1984 NATIONAL CHAMPIONS • 35 BOWL GAMES • NO. 6 IN WINS OVER LAST 40 SEASONS

	2018 SCHEDUL	E (Local times)	
DATE	OPPONENT	TIME/RESULT	TV
9/1	at Arizona	W 28-23	ESPN

BYU dominated the line of scrimmage and Squally Canada ran for three touchdowns en route to a 28-23 victory on the road at Arizona.

9/8	California	L 21-18	ESPN2
Despite for	cing three turnovers, BYU	couldn't ge	t the
offonoo go	ing in a 21 10 loss to Cal	in the home	opopor of

offense going in a 21-18 loss to Cal in the home opener at LaVell Edwards Stadium

9/15	at Wisconsin	W 24-21	ABC
BYU stunne	ed the No. 6 team in the	country with	stout play

in the trenches, going toe-to-toe with Big Ten powerhouse and winning 24-21.

9/22	McNeese State	4:00 p.m.	BYUtv
FCS power McNeese State will visit Provo for the first time.			
The Cowboys have 13 consecutive winning seasons entering			
2018 and (	only for losing seasons over	er the past 3	0 years.

9/29 at Washington 5:30 p.m. FOX Its been 10 years since BYU visited Washington. The Cougars blocked the Huskies PAT attempt in 2008 and held on to win 28-27.

10/5	Utah State	7:00 p.m.	ESPN2
LaVell Edw	return to Provo in a Frida ards Stadium. Utah State turnovers last season, wii	took advant	age of
10/13	Hawai'i	TRA	TRA

10/13	nawai i	IDA	IDA
BYU defeated Hawai'i in Honolulu last season in the			
regular-season finale 30-20 behind 285 rushing yards and			
a stout defensive performance.			

10/27	Northern Illinois	TBA	TBA
Northern III	inois and BYU meet for th	e first time.	The game
is the first of a home-and-home series with the Cougars			
returnina tl	ne game in 2019.		

11/3	at Boise State	TBA	ESPN Networks
	ead back to the blue turf for		
series. The road team won for the first time in the renewed			
series last	year with BSU defeating t	he Cougars	24-7.

11/10	at UMass	12 p.m.	TBA
last seasor	ay setback in 2017, BYU k n. BYU travels to Gillette St nd Patriots to take on the	tadium, hom	e of the
11/17	New Mexico State	TBA	TBA
topped Nev	rs host the Aggies for the v Mexico State 42-7 in 20 nd 50-14 in 2012 in Las (	011 at LaVe	
11/24	at Utah	TBA	TBA
The Deseret Duel returns to the final regular season game for the first time since 2010. BYU looks to snap Utah's seven game winnng streak.			

# GAME NOTES TWITTER



For the most up-to-date notes follow @BYUGameNotes on Twitter throughout gameday. Track milestones, news and notes as they happen, along with other exciting facts, stats and more.



# **ICNEESE STATE** COWBOYS (3-0)

Head Coach. . Lance Guidry (3rd yr) Alma Mater . . . . McNeese State (1995) 

Kickoff	
TVBYUtv/ESPN3	
Dave McCann (PxP), Blaine Fowler (analyst),	
Lauren McClain (sideline)	
Radio BYU Sports Network	
BYU Radio Sirius XM 143/89.1 FM HD2,	
KSL 1160 AM/102.7 FM	
Greg Wrubell (play-by-play), Marc Lyons (analyst),	
Mitchell Juergens (sideline)	
Radio start	
Pregame showBYUtv, 3:00 p.m.MDT	

GAME INFORMATION

# SERIES INFORMATION

Games Played
Games Played
In Lake Charles
In Provo
Neutral



### o. 25 BYL COUGARS (2-1)

Head Coach Kalani Sitake (3rd yr)
Alma Mater BYU, 2000
Career Record
Record at BYU same
Sitake vs. McNeese State 0-0

# **GAME STORYLINES**

• MCNEESE. The Cowboys are one of the premier programs of the FCS and are currently ranked No. 9 in the STATS media poll and No. 10 in the American Football Coaches Association FCS Poll. The Cowboys have won 19 conference championships and have had 16 FCS playoff appearances. McNeese is celebrating its 75th year of football in 2018. The Cowboys have an overall record of 498-286-23 and have put together 13 consecutive winning seasons entering this year.

- ALMA MATER COACHES. Both head coaches in the matchup are coaching at their respective alma mater. Lance Guidry played defensive back for the Cowboys from 1990-93, while Kalani Sitake was a fullback at BYU in 1994, 97-2000. • BYU AGAINST THE FCS. BYU has gone 11-0 in the last 30 years against programs from the Football Championship Subdivision, including a 2-0 mark under Kalani Sitake.
- POWER 5 TO OPEN THE SEASON. BYU, Ohio State and UTSA are the only teams to open the season with their first three games against Power 5 opponents. The Cougars are one of just nine teams to win two games against Power 5 opponents in the first three games. BYU and Duke are the only two teams to win two Power 5 games on the road in the first three weeks of the season.
- GRIMES NAMED ATHLON SPORTS COORDINATOR OF THE WEEK. BYU offensive coordinator Jeff Grimes was named Athlon Sports Coordinator of the Week after the BYU's upset of the Badgers. Grimes put together an offensive game plan to match up with the physical Wisconsin front and outgained the Badgers at their own game, averaging 6.8 yards per rush to 4.7 on just 28 carries.
- takitaki national player of the week. Sione Takitaki was selected as College Sports Madness National Player of the Week. Takitaki led BYU with 13 tackles, two tackles for loss and one sack and was the defensive leader in BYU's win. Squally Canada also earned the Independent Offensive Player of the Week honor as he ran for 118 yards and two touchdowns on just 11 carries against Wisconsin.

Т	EAM COMPARISO	<b>N</b>	GET TO KNOW THE COUGARS
MCNEESE	CATEGORY	BYU	ZAYNE ANDERSON
29.3	Scoring Offense	23.3	RAN TRACK IN HS - 3A state champion in Utah in the 4x100
19.3	Scoring Defense	21.7	meter relay, 100-meter, 200-meter and medley relay. • MOVED FROM SAFETY. Started 12 games at safety in 2017
18.7	First Downs	18.0	before moving to linebacker in 2018.
133.7	Rushing Off.	155.0	
96.7	Rushing Def.	166.7	MORONI LAULU-PUTUTAU
239.3	Passing Off.	175.0	LDS MISSION TO CHILE - Served an LDS mission to Antofa-
288.7	Passing Def.	202.0	gasta, Chile, the same mission as quarterback Tanner Mangum. • CONSTRUCTION MANAGEMENT MAJOR
373.0	Total Offense	330.0	ALSO PLAYED BASKETBALL AND RAN TRACK IN HS - Was
385.3	Total Defense	368.7	a first-team all-state selection as a junior and senior in basketball. Averaged 14.5 points, 7.5 rebounds and 3.2 assists per game. Also ran the hurdles for
23.4	Kickoff Return	17.0	the track team.
18.2	Punt Return	6.8	
68.0	Penalties (YPG)	65.0	• FAMILY TIES - Kaufusi is the middle of five kids. All five have
36.9	Net Punting	42.6	played a collegiate sport including football, basketball and
32:39	Time of Poss.	30:30	soccer. His older brother Bronson plays for the Baltimore Ravens. His father, former longtime BYU coach, Steve Kaufusi, played
38.1	3rd Down %	38.9	defensive line at BYU and in the NFL with the Philadelphia Eagles.
66.7	4th Down %	40.0	His mother is Michelle Kaufusi, the current mayor of Provo and a former BYU Cougarette.
14-72	Sacks-Yards	3-24	• PLAYED THREE YEARS WITH BYU BASKETBALL - Played three seasons with
7-41	Sacks Allowed	3-19	BYU's basketball team. Played in 86 games, starting 36 at center.
70.0	Blue Zone %	87.5	
77.8	Opp. Blue Zone %	88.9	



- etball. Averaged the hurdles for



### **MEDIA INFORMATION-2**

#### FOOTBALL CONTACTS

FUUIDALL CUNIA	513
Football Media Relations Director	Brett Pyne
Office	801-422-4912
Cell	801-367-1631
Email	brett_pyne@byu.edu
Assistant FB Media Relations Director	Kenny Cox
Office	801-422-5202
Cell	801-420-7703
Email	kenny_cox@byu.edu
FB Media Relations Graduate Assistant	Ari Davis
Office	801-422-8999
Cell	801-243-8265
Email	footballpr@byu.edu
Associate AD/Communications	Duff Tittle
Office	(801) 422-4910
Email	duff_tittle@byu.edu
Media Relations Main Office	801-422-8948
Media Relations Fax	801-422-0633
LaVell Edwards Stadium Press Box	801-422-2609
Website w	ww.byucougars.com
Twitter @BYUcougars, @BYUgamenote	es, @BYUCougarsPR
Facebookfacel	book.com/byufootball
Address	se, Provo, UT 84602

# 2018 QUICK FACTS

L0Ldli011
Elevation
Enrollment
Founded
$Owned\ \ldots\ldots\ldots$ . The Church of Jesus Christ of Latter-day Saints
Nickname
Mascot
Colors
Stadium LaVell Edwards Stadium
Surface
BYU President Kevin J Worthen (BYU, 1982)
Athletics Director
Head Coach Kalani Sitake (BYU, 2000)
Seasons
Career Record
Record at BYUSame
Defensive Set 4-3
Offensive Set Multiple
2018 Record
2018 Nat'l Ranking (High)
2017 Record
2017 National Ranking (High)
Offensive Starters Returning/Lost
Offensive Returners with Starting Exp
Defensive Starters Returning/Lost
Defensive/Specialist Returners with Starting Exp
Letterwinners Returning/Lost
Offensive Letterwinners Returning/Lost
Defensive Letterwinners Returning/Lost 29/13
Specialists Letterwinners Returning/Lost
National Championships 1 (1984)
Bowl Appearances
Bowl Record
Last Bowl Appearance 2016 Poinsettia Bowl
Last Bowl Victory same
First Year of Football
All-time Record
All-time Home Record
All-time Road Record
All-time Neutral Record
All-time Independent Record
LaVell Edwards Stadium Record

Football Medi Relations Dir Office: (801) Cell: (801) Cell: (801) Cell: (801) Cell: (801) Cell: (801) Cell: (801)	sctor 422-4912 37-1631 syne@byu.edu	Assistant Football Media Relations Director Office: (801) 422-5202 Cell: (801) 420-7703 Email: kenny_cox/8/byu.edd @kennycox/c	For Gra Off Cel Em @z	RIDAVIS stall Media Relations duate Assistant ice: (801) 424-8999 i: (801) 243-8265 ai: footballpr@byu.edu dravis2_	Associate Athletic Director Communications Office: (801) 422-4910 Call: (801) 372-4401 Email: duff. tittle@tyu.edu @duffittle
MON 9/17 12:00 p.m. MDT Press briefing - kalani Sitake and se- lect players available. Meet in football lobby (2nd floor Student Athlete Building).	TUES 9/18 5:50 p.m. MDT Post-practice availability Defensive Coaches/Players Legacy Hall/SAB	WED 9/19 5:50 p.m. MDT- Post-practice availability Offensive Coaches/Players Legacy Hall/SAB	THU9/20 No media availability	FRI 9/21 No media availability	SAT 9/22 4:00 p.m. MDT BYUtv BYU vs. McNeese State Head coach Kalani Sitake and select players available postgame.
11-12 p.m. MT Coordinators' Corner Radio Show (BYU coordinators) BYUtv, BYU Radio Sirius XM 143, ESPN 960 AM)	6-7 p.m. MDT BYU Football with Kalani Sitake BYUtv, BYU Radio Sirius XM 143, BYUradio.org				

#### WEEKLY GAME NOTES

9-10 p.m. KSL Newsra dio 102.7 FM/1160 AM

Thank you for your coverage of BYU football for the 2018 season. These game notes have been designed to provide local, regional and national media with useful information about the BYU football program, specific to this week's game. Additional information on BYU's history and tradition, along with much more in-depth team information can be found in your copy of the 2018 BYU Football Almanac or at BYUCougars.com. Should you need additional information such as photographs, video or additional almanacs, please contact the BYU Athletic Communications office at (801) 422-8948.

#### SOCIAL MEDIA

BYU AthleticsTwitter : @BYUcougars

BYU Football Twitter: @BYUFootball BYU Game Notes Twitter: @BYUgamenotes (Follow this account for the most up-to-date notes and milestones during games) BYU Athletic Communications: @BYUCougars PR (Follow this account for news and press releases) Instagram: BYUcougars, BYUfootball Facebook: BYU Football Head coach Kalani Sitake: @kalanifsitake Use the hashtags: #BYUFootball #GoCougs

#### BYUCOUGARS.COM

Please visit byucougars.com for press releases, updated player and coach bios, statistics, game notes, press conference transcripts and schedules. In addition, the site features numerous video highlights, interviews and features posted daily. The 2018 BYU Football Almanac is also available online in PDF at https://byucougars.com/dl/sites/default/files/Football%20Menu%20Files/2018-Football-Almanac-Online.pdf

#### LIVE RADIO AND STREAMING

Listen to Greg Wrubell, Marc Lyons and Mitchell Juergens on the radio broadcast live on the BYU Sports Network on BYU Radio Sirius XM 143/89.1 FM HD2, KSL Newsradio 1160 AM/102.7 FM, BYUCougars.com/LiveRadio, BYURadio.org and on the BYU Cougars app, BYU Radio app and KSL app.

### BYUtv PREGAME AND POSTGAME SHOWS

Watch the football pregame and postgame shows before every kickoff and after the game on BYUtv and byutv.org. Also tune into BYUtv and byutv.org for complete replays of every home game.

#### PRACTICES AND MEDIA AVAILABILITY

Members of the media will be invited to conduct interviews at the conclusion of select practices. Please give at least 24 hours notice with special requests. (PLEASE NOTE THE CALENDAR ABOVE FOR MEDIA AVAILABILITY FOR THE WEEK.)

#### ATHLETIC STAFF INTERVIEWS

Interview requests for director of athletics Tom Holmoe or any other member of the athletic administration should be directed to associate director of athletics Duff Tittle. Duff can be contacted at duff\_tittle@byu.edu or at (801) 422-4910.

#### POSTGAME MEDIA AVAILABILITY

After home games, postgame press conference will be conducted in the LaVell Edwards Stadium press room, located on the southeast end of the stadium next to the BYU locker room. At the descretion of the visiting team, opponent interviews will be conducted in the Blue Zone, near the opponent's locker room located on northwest end of the stadium. Coach Sitake and select players will be available following the NCAA mandatory cooling off period. Members of the media are invited to move from the press box down to the field and to the press room four minutes prior to the ending of the game. A direct video feed will also be sent to the press box from the BYU postgame press conference. A basic transcript of Sitake's comments from the postgame press conference will be provided with additional player quotes upon availability. For road games, BYU will conduct interviews outside the locker room or in a location designated by the host school.

### POLICY REMINDERS

Other than during the recognized interview time after practice sessions, press conferences and other organized media availability, interviews and information inquiries must be initiated and arranged through the Athletic Communications office prior to being conducted. Media members should not contact directly BYU players, coaches, support staff or other athletic department personnel for any reason. Some players may not be available at every practice depending on circumstances such as classes, exams or other obligations.

We support and maintain the philosophy that reports submitted via blog, Twitter or any other form of social media or mass communication should maintain the same standards of professional conduct, judgment and ethics as would any reports broadcast or published by your organization under the scrutiny of standard professional editorial guidelines and principles. We request your cooperation in our efforts to maintain a professional environment.



# SWEET REVENGE - COWBOYS **DOWN COLONELS 20-10**

LAKE CHARLES - Lightning forced a 1-hour, 6-minute delay in the highly anticipated matchup between 15th-ranked McNeese and No. 12 Nicholls.

But once the all clear was given, all-conference linebacker B.J. Blunt created his own electricity on the opening kickoff when he forced a fumble which turned into the fastest non-kickoff return score in school history and leading to a 20-10 McNeese win in front of 13,140 in the Cowboys' home opener on Saturday.

Blunt kept the fire burning within the Defense With Attitude crew as the unit kept pressure on the talented Nicholls quarterback Chase Fourcade all night.

McNeese (3-0, 2-0 SLC) scored four seconds after forcing the turnover when James Tabary found Lawayne Ross from 16-yards out to put the Cowboys up 7-0 just 10 seconds into the game.

Tabary continued to display his efficient play after he completed 14 of 19 passes for 133 yards and two touchdowns, and for the second straight game, did not throw an interception.

The defense kept the pressure on the Colonels (1-2, 0-1 SLC) the next two possessions, forcing back-to-back three-and-outs then back-toback missed field goals.

The Cowboys went up 14-0 when Tabary threw his second TD pass on the night on an 11-yard dart to Cyron Sutton with 12:37 to play in the second guarter.

Nicholls got on the board following a 21-yard field goal by Lorran Fonsecda to make it 14-3 with 3:08 to play in the first half.

Gunnar Raborn added field goals of 24 and 42 yards, one in the third and one in the fourth quarters, to make it a 20-3 game before Nicholls found the end zone with six seconds to play to cap the scoring.

McNeese ran for 147 yards on the night, led by Justin Pratt's 45 yards on 11 carries. Six different runners had carries for 10 yards or more and four with a 20-plus yard carry on the night.

In the receiving department, Sutton led the team with five catches for 56 yards and a score, his third touchdown in the last two games.

McNeese entered the game ranked No. 2 in the FCS in turnovers gained with seven and added two more to that total with two fumble recoveries, both leading to scores.

#### @Southeastern La. 7:00 p.m. Sat 11/10 Sat. @Northwestern State 6:00 p.m. 11/17 Sat. Lamar 6:00 p.m.

MCNEESE STATE COACHING STAFF Head Coach. . . . . . . . . . . . . . . . . . Lance Guidry,

..... McNeese, '95 (3rd season)

Off. Coord./Wide Receivers..... Landon Hoefer,

.....Texas Tech, '08

Co-Offensive Coord/Quarterbacks. ..... Kerry Joseph,

Special Teams Coord/Running Backs. . . . . Dennis Smith,

..... Miami, '05

Offensive Line . . . . . . . . . . . . . . . . . . Ben Norton,

..... Stephen F. Austin, '93 

......McNeese, '87

Linebackers.....Charlie Ayro, .....McNeese, '08

Safeties. . . . . . . . . . . . . . . . . . Zach Bronson,

Defensive Ends ..... Alec Osborne,

..... University of Louisiana at Monroe, '15

Cornerbacks..... Wayne Cordova, 

Tight Ends.....Tyler Bolfing, 

**PROJECTED STARTERS** 

OL WT

OL HT

DL WT

DL HT

BYU

302

6-6

285

6-4.5

TALE OF THE TAPE

DL WT

DL HT

OL WT

OL HT

McN

271.5

6-1

291

6-3

MCNEESE STATE 2018 SCHEDULE

@Northern ColoradoW, 17-14

@Houston Baptist W, 51-34

Stephen F. Austin 6:00 p.m.

Abilene Christian 6:00 p.m.

@Incarnate Word 4:00 p.m.

Central Arkansas 6:00 p.m.

Time/Result

W. 20-10 5:00 p.m.

Opponent

Nicholls

@BYU

All times local

Date

9/1

9/8

9/15

9/22

9/29

10/6

10/20

10/27

11/3

Day

Sat.

Sat.

Sat

Sat.

Sat.

Sat

Sat.

Sat.

# **BYU VS. MCNEESE STATE SERIES**

BYU vs. McNeese State Series (Overall)           at BYU.         .0-0           at Wisconsin.         .0-0           Neutral.         .0-0
BYU vs. McNeese State Series (By Decade)
2010s
2000s
1990s
1980s
1970s
1960s
1950s
1930s0-0

# 

# BYU VS. CURRENT SOUTHLAND OPPONENTS

Abiliana Obviation 0.0
Abilene Christian
Central Arkansas
Houston Baptist
Incarnate Word
McNeese State
University of New Orleans
Nicholls
Northwestern State
Sam Houston State0-0
Southeastern Louisiana0-0
Stephen F. Austin
Texas A&M - Corpus Christi0-0
Total

MCNEESE STATE QUICK FACTS
Location Lake Charles, Louisiana
Founded
Enrollment
President Dr. Daryl Burckel
Athletics Director Bruce Hemphill
Colors
Nickname Cowboys
Conference (Division)
Stadium (Capacity) Louis Bonnette Field (17,610)
2017 Overall Record
2017 Southland Record

### MCNEESE STATE STATISTICAL RANKINGS

(as of 9/16)
Total Offense
Total Defense
Passing Offense
Pass Defense
Passing Efficiency
Pass Efficiency Defense 126.35 (54)
Rushing Offense
Rushing Defense
Scoring Offense
Scoring Defense
First Downs
Third Down Conversions 0.381 (50)
Net Punting
Kickoff Returns
Turnover Margin

# MCNEESE PLAYERS TO WATCH

# #4 | JAMES TABARY | QB | 6-2 | 215 | SR. | NEW ORLEANS, LA | HOLLY CROSS HS

[	GP	EFFIC	COMP	ATT	YDS	Y/G	PCT	LNG	INT	TD	R ATT	YDS	Y/A	LNG	TD
	3	175.81	54	74	694	231.33	.72	65	1	6	12	-21	-1.8	9	1

# #1 | CYRON SUTTON | WR | 5-10 | 174 | SO. | NEW ORLEANS, LA | LAKE AREA NEW TECH HS

GP	REC	YDS	Y/A	LNG	TD
3	11	153	13.91	65	2

# #20 | JUSTIN PRATT | RB | 5-7 | 205 | JR. | SPRING, TX | KLEIN COLLINS HS

GP	RUSH	YDS	Y/A	LNG	TD	REC	YDS	Y/A	LNG	TD
3	38	168	4.4	41	1	1	4	4	4	0

# #8 | BJ BLUNT | LB | 6-1 | 220 | SR. | NEW ORLEANS, LA | MCDONOUGH

	GP	SOLO	AST	TOT	TFL	YDS	SACKS	YDS	INT	YDS
	3	14	6	20	6.0	33	5.0	32	0	0

#### **OPPONENT OUTLOOK-3**

# **INDEPENDENCE: YEAR EIGHT**

The 12-game independent schedule for 2018 features eight teams that played in a bowl game in 2017. Four games are against Pac-12 opponnts. BYU also takes on likely top-10 opponent Wisconsin on the road and features games against Mountain West foes Utah State, Boise State and Hawai'i. Independents UMass and New Mexico State also appear on the schedule along with Mid-American favorite Northern Illinois and FCS power McNeese State.

The Cougars will host six home games including Cal, McNeese State, Utah State, Hawai'i, Northern Illinois and New Mexico State. BYU is on the road against Arizona, Wisconsin, Washington, Boise State, UMass (Gillette Stadium) and Utah in Salt Lake City.



# **BOWLING OPPONENTS**

Of BYU's 12 opponents in 2018, eight played in a bowl game last year: Utah State, Northern Illinois, New Mexico State, Arizona, Wisconsin, Washington, Boise State and Utah.

# **BYU VS. POWER 5 TEAMS**

BYU has the most wins (25) over Power 5 teams by a non-Power 5 opponent school since 2003. BYU had a streak of 11 consecutive seasons with at least one win over a Power 5 team snapped last season. Navy is No. 2 at 24.

## **TEAM CAPTAINS**

BYU will have eight captains for the 2018 season, with four on offense and four on defense. The captains will rotate for the coin toss. **OFFENSE** 

OFFENSE	DEFENSE
Brayden El-Bakri	Zayne Anderson
Austin Hoyt	Corbin Kaufusi
Tanner Mangum	Butch Pau'u
Micah Simon	Sione Takitaki

### **FLAG BEARERS**

BYU has a tradition of carrying team flags out of the tunnel, along with an American Flag and alumni flags. Each week different players and alumni have the honor of being a flag bearer.

## LAVELL EDWARDS STADIUM

LaVell Edwards Stadium with its 63,470-seat capacity is home to BYU football. Originally Cougar Stadium, it was built in 1964 and seated 30,000. It was expanded in 1982 to seat 65,000 permanent seats before official capacity became 63,470 after various refurbishments. For the 2012 season the stadium featured new video walls and LED ribbons on the north and south end zone stands. BYU's winning percentage at LaVell Edwards Stadium is ranked No. 14 among teams playing in their current stadium. *Stadium record: 238-75 (.760)* 

Since 2005: 63-17 (.788) 2018: 0-1

### MISSIONS

Brigham Young University is owned and operated by The Church of Jesus Christ of Latter-day Saints. The missionary emphasis of the Church is perhaps one of its most recognized characteristics.

Since the organization of the Church in 1830, over one million missionaries have served. The Church operates more than 400 missions around the world in over 150 nations speaking more than 160 languages. More than 67,000 missionaries representing the Church are serving proselytizing missions around the world. Most of the Church's proselytizing missionaries are young men between the ages of 18 and 26. A substantial number of young women and older couples also serve proselytizing missions. Missionaries work long hours — seven days a week for two years (or 18 months for women and couples) — teaching the Gospel of Jesus Christ and participating in community service.

About 65 percent of the current team has served a mission. Members of the team have served in 28 different countries and six of the seven continents around the globe. More than 30 members of the team (previous signees or on roster) are currently serving in the mission field.

### HONOR CODE

BYU's Honor Code helps maintain this learning environment. Initiated by students in 1949, the Honor Code emphasizes being honest, living a chaste and virtuous life, abstaining from alcohol and tobacco, using clean language, and following other values in line with the doctrines of the Church of Jesus Christ of Latter-day Saints.

# 2018 NATIONAL RANKINGS:

**#**12345678910

	2018 NATIO	NAL RANI	KINGS:
	Associate	d Press Top	
	Team (1st place)	Record 3-0	Votes 1521
	Alabama(58)	3-0	1416
	Georgia Clemson(3)	3-0	1405
	Oregon State	3-0	1357
	Oklahoma	3-0	1283
	LSU	3-0	1241
	Stanford	3-0	1055
		3-0	1034
	Auburn		958
)	Penn State		947
	Washington	2-1	947
2	West Virginia		841
3	Virginia Ťech		816
1	Mississippi State	3-0	790
5	Oklahoma State	3-0	587
5	UCF	2-0	556
2	TCU		502
345578901234	Wisconsin	2-1	486
1	Michigan		448
)	Oregon	3-0	399
	Miami	2-1 2-1	362
5	Texas A&M	3-0	193 130
) 1	Boston College Mighican State	1-1	86
5	BYU	2-1	75
	ers receiving votes: Iowa 6		
	rado 49 California 40	Kentucky 38 Sc	buth Florida 14
exa	rado 49, <b>California 40</b> , 1 Is 12, NC State 10, Arizor	na State 9. Miss	ouri 8. Utah 6.
in	Diego State 5, North Texa	as 4. South Car	olina 4. Washington
ate	e 2, Syracuse 2	,	<b>.</b> , <b>.</b>
	, ,		
	USA Toda	y Coaches	Poll
	Team (1st place)		Votes
	Alabama60)	3-0	1572

#	Team (1st place) Alabama60) Clemson2) Georgia Oregon State(1) Oklahoma LSU Stanford Notre Dame Penn State Virginia Tech Auburn Wasthington West Viroinia	Record	Votes	
1	Alabama60) Clemson2) Georgia Oregon State(1) Oklaboma	3-0	1572	
2	Clemson2)	3-0	1477	
3	Georgia	3-0	1436	
4	Oregon State(1)	3-0	1405	
5	Oklahoma	3-0	1339	
6	LSU	3-0	1171	
(	Stanford	3-0	1116	
8	Notre Dame	3-0	1083	
9	Penn State	3-0	1070	
10	Virginia lech	2-0	927	
11	Auburn	2-1	921	
12	Washington West Virginia Mississippi State Oklahoma Wisconsin TCU	2-1	909	
13	west virginia	2-0	824	
14	IVIISSISSIPPI State	3-0	780	
10	Ukianoma	3-0	672	
17	TOU	2-1	<b>626</b>	
10		2-1	508	
10	TCU UCF Oregon Miami Michigan Texas A&M Mighican State <b>Boise State</b> <b>Boston</b> College	2-0	500 384	
20	Miami	2 1	373	
20	Michigan	2-1	354	
22	Texas A&M	2-1	150	
23	Mighican State	1-1	141	
24	Roise State	2-1	114	
25	Boston College	3-0		
Oth	ers receiving votes: Ke	ntucky 98, Duke	55, South Florid	a 45

Others receiving votes: Kentucky 98, Duke 55, South Florida 45, Colorado 41, South Carolina 40, Iowa 36, Washington State 35, BYU 30, Missouri 21, NC State 19, Appalachian State 13, Syracuse 11, California 11, Utah 10, Cincinnati 10, Texas 9, North Texas 5, Troy 4, Minnesota 3, Florida 3, Arizona State 3, San Diego State 3, Vanderbilt 2, Houston 2, Tennessee 2, Arkansas State 2, Fresno State 1

Bold = 2018 opponent

#### INDEPENDENTS SNAPSHOT

BYU is one of six FBS Independent teams. Here is a look at how the Cougars and the other independents did last week.

Team	W-L	Last game	Next Game
Notre Dame	3-0	W, 22-17 vs. Vanderbilt	at Wake Forest
BYU	2-1	@, 24-21 vs. Wisconsin	McNeese State
Army	2-1	W, 28-21 vs. Hawaii	No. 5 Oklahoma
Liberty	1-1	Postponed vs Norfolk State	North Texas
UMass	1-3	L, 63-24 vs. FIU	Charlotte
New Mexico St	0-4	L. 42-25 vs. New Mexico	UTEP

# **TEAM NOTES-4**

#### POLYNESIAN PIPELINE

The Polynesian Islands have become a hotbed for recuiting in recent years, but BYU has been one of the pioneers in bringing these players from Tonga, Samoa, the Hawaiian Islands and all of Polynesia to the forefront of college football since the early 1950s. About 40 members of the current roster are of Polynesian descent.

Some of BYU's most celebrated and decorated players have come from the Pacific islands, including All-Americans, national record holders, players who have gone on to compete in the NFL and now, several members of BYU's current coaching and support staff.

Kalani Sitake was named BYU's 14th head coach on Dec. 19, 2015, becoming the first Tongan head football coach in the NCAA. His staff includes Polynesians Ilaisa Tuiaki, Fesi Sitake, Nu'u Tafisi, Jack Damuni, Jasen Ah You, Alema Fitisemanu, Vince Feula, Matt Ah You and Harvey Unga.

#### FORMER PLAYERS ON STAFF

There are 18 former BYU football players on the football and athletic administration staff. Members of the staff were part of Cougar teams that won the 1980 "Miracle Bowl," the 1984 National Championship, Heisman Trophy, 1996 Cotton Bowl along with many other accolades.

Tom Holmoe	DB	1978-82	Athletic Director
Kalani Sitake	RB/FB	1994, 97-00	Head Football Coach
Chad Lewis	TE	1993-96	Associate AD/Development
Lee Johnson	Р	1980-84	Assistant Development Director
Robbie Bosco	QB	1981-85	Varsity Club/Development
Fui Vakapuna	RB	2002-03, 06-08	Assistant to the AD
Ed Lamb	LB/DE	1994-96	Asst. Head Coach/Linebackers/Sp. Tms
Aaron Roderick	WR	1996-98	Pass Game Coordinator/Quarterbacks
Jernaro Gilford	DB	1999-03	Cornerbacks
Preston Hadley	DB	2011-12	Safeties
Alema Fitisemanu	LB	1984-85, 89-90	Player Personnel Coordinator
Jack Damuni	DB	1993-94	Community Relations Coordinator
JD Falslev	WR	2009-13	Football Analyst
Matt Ah You	LB	2003-05, 08	Football Analyst
Vince Feula	DL	2004-05	Graduate Assistant/Defense
Manase Tonga	RB	2005-09	Graduate Assistant/Defense
Harvey Unga	RB	2006-09	Graduate Assistant/Offense
Dallas Reynolds	OL	2005-08	Graduate Assistant/Offense

#### AVERAGE AGE, MARRIED PLAYERS, ETC.

FATHERS AND SONS

The average age of BYU's 2018 roster is 21.5 years of age. The Cougars also have 25 married players. Six of the married players have a child.

#### BROTHERS IN ARMS

FI-Bakri

Kaufusi Kaufusi

Pau'u Pulsipher

Romney

BYU has a family legacy unique to many other institutions. This year's BYU squad features nine players with fathers who also played football at BYU. scho

Dylan Collie, WR James Empey, OL	Scott Collie, WR (1978-82) Mike Empey, OL (1987, 91-93)
Gavin Fowler, DB	Blaine Fowler, QB (1981-85)
Kyle Griffitts, RB	Bobby Griffitts, DB (1987, 92-93)
Jaren Hall, QB	Kalin Hall, RB (1992-93)
Corbin Kaufusi, DL	Steve Kaufusi, DL (1985-87)
Devin Kaufusi, DL	Steve Kaufusi, DL (1985-87)
Ului Lapuaho, OL	Robert Lapuaho, DL (1985-89)
Payton Wilgar, LB	Dana Wilgar, DB (1973-76)

BYU has six sets of brothers on the current roster, more than any other school.

Brayden (Sr. RB) and Bracken (So. DL) Corbin (Sr., DL) and Devin (Fr., DL) Isaiah (So. LB) and Jackson (Fr. LB) Butch (Sr. LB) and Neil (So. WR) Adam (Sr. LB) and Addison (Jr. TE) Baylor (Fr., QB) and Gunner (Fr., WR)

# 2018 OPPONENTS

**TEAM NOTES-5** 

ARIZONA	1-2
Last week	W 62-31vs. Southern Utah
This week	at Oregon State
Next week	USC
CALIFORNIA	3-0
Last week	W 45-23 vs. Idaho State
This week	Bye
Next week	Oregon
WISCONSIN	2-1
Last week	L, 24-21 vs. BYU
This week	at Iowa
Next week	Bye
MCNEESE STATE	3-0
Last week	W, 20-10 vs. Nicholls State
This week	at BYU
Next week	Stephen F. Austin
WASHINGTON	2-1
Last week	W, 21-7 at Utah
This week	Arizona State
Next Week	BYU
UTAH STATE	2-1
Last week	W, 73-12 vs. Tennessee Tech
This week	Air Force
Next week	Bye
HAWAI'I	3-1
Last week	L, 28-21 at Army
This week	Duquesne
Next week	at San Jose State
NORTHERN ILLINOIS	S 1-2
Last week	W 24-16 vs. Central Michigan
This week	at Florida State
Next week	at Eastern Michigan
BOISE STATE	2-1
Last week	L 44-21 at Oklahoma State
This week	Bye
Next week	at Wyoming
UMASS	1-3
Last week	L, 63-24 at Florida International
This week	Charlotte
Next week	at Ohio
NEW MEXICO ST.	0-4
Last week	L, 42-25 vs. New Mexico
This week	at UTEP
Next week	Bye
UTAH	2-1
Last week	L 21-7 vs. Washington
This week	Bye
Next week	at Washington State
Combined re	ecord: 22-17

# BYU UPSETS NO. 6 WISCONSIN ON THE ROAD

MADISON, Wis. - The BYU football team upset No. 6 Wisconsin on the road with a 24-21 win Saturday afternoon at Camp Randall Stadium.

The win over a top-10 team on the road was the first since BYU's 20-14 win over No. 3 Pitt. The Cougars defeated No. 3 Oklahoma 14-13 on a neutral field at Cowboys Stadium in 2009. The victory also snapped Wisconsin's 41-game non-conference home winning streak.

BYU went toe-to-toe with the Badgers with the defense making plays and holding on critical situations while the offense rattled off a few big plays to keep Wisconsin on its heels. The Cougars outgained the Badgers in yards per play at 6.1 to 5.5 and picked up two sacks and forced one turnover.

Senior running back Squally Canada had 118 rushing yards with two touchdowns, including a pair of 40-yard runs at 46 and 44 yards. Senior tight end Moroni Laulu-Pututau caught three receptions for 33 yards and one touchdown. Senior linebacker Sione Takitaki led the BYU defense with 13 total tackles including eight solo stops and one sack. Senior Zayne Anderson recorded his first career interception as well as 11 total tackles.

Wisconsin running back Jonathan Taylor set the momentum for the Badgers to start in the first quarter. Taylor rushed for a total of 29 yards on the drive while a 27-yard pass to Jake Fergeson from Wisconsin quarterback Alex Hornibrook set up Taiwan Deal for a touchdown putting the first points of the game on the board with Wisconsin leading 7-0 at the 7:12 mark.

BYU immediately answered back with a touchdown of their own. A 44-yard run from Canada put the Cougars on the Wisconsin 28-yard line. Three plays later Canada pushed over center to give the Cougars its first points of the game. and tie it up at 7-7 with under four minutes to go in the first.

The Cougars took the lead for the first time at the beginning of the second quarter with a double pass trick play. BYU quarterback Tanner Mangum threw from behind the line of scrimmage to Aleva Hifo who threw a 31-yard pass downfield to a wide-open Laulu-Pututau who trotted in for six. The Skyler Southam PAT gave BYU a 14-7 lead in the second quarter.

However, with only 1:17 left on the clock in the second quarter the Badgers tied the game. An 18-yards pass to Danny Davis and short-yardage fourth-down conversion set the Badgers in motion to get in the back of the end zone. A reception from Alec Ingold tied the game at 14-14 going into halftime.

On Wisconsin's first drive of the second half, Zayne Anderson recorded his first interception of the season returning the ball 12-yards to shift the momentum to the Cougar offense with a short field of 27 yards. Hifo recorded an 18-yard reception and Canada punched the ball in for a touchdown as the Cougars took the lead for the second time at 21-14 with 9:48 left on the clock in the third quarter.

To start the fourth quarter Wisconsin answered back with a touchdown as Deal scored his second rushing touchdown of the game and tied the game for the third time. But, it wasn't long before BYU took the lead again with a 45-yard field goal from Southam to put the score at 24-21 with 9:58 left in the fourth quarter. Canada broke loose for a 46-yard gain to setup the kick.

With 41 seconds left on the clock, the Badgers set up for a field goal but the kick went wide left and the Cougars took the victory formation to secure the win over Wisconsin 24-21.

## **ROSTER-6**

2018 BYU FOOTBA	LL						
NUMERICAL ROST No. Name	Pos.	No.Name 45 Allgeier, Tyler	<b>Pos.Ht.</b> RB 5-11	<b>Wt.</b> 200	<b>Yr.</b> Fr.	Hometown/Last School Fontana, CA / Kaiser HS	PRONUNCIA
1 Davis, Akile 1 Warner, Troy	WR DB	26 Almond, Rhett	P/K 6-4	200	R-Sr.	Valencia, CA / Hart HS	Squally Canada
2 Hadley, Matthew	RB/LB	23 Anderson, Zayne 3 Armstrong, Isaiah	LB 6-2 DB 6-2	215 195	Sr. Jr.	Stansbury Park, UT / Stansbury HS Bedlands, CA / Biverside City College	Akile Davis
3 Armstrong, Isaiah 3 Collie, Dylan	DB WR	56 Barrington, Clark	OL 6-6	275	Fr.	Redlands, CA / Riverside City College Spokane, WA / University HS	Brayden/Bracken
4 Davis, Brach	DB	98 Bruno, Michael 34 Burt, Riley	DL 6-5 RB 6-1	240 210	Fr. R-Jr.	Grand Anse, Grenada / Wesley College Secondary Mantua, UT / Box Elder HS	El-Bakri
4 Katoa, Lopini 5 Ghanwoloku, Dayan	RB DB	89 Bushman, Matt 22 Canada, Squally	TE 6-5 RB 5-11	245 210	So. R-Sr.	Tucson, AZ / Sabino HS Milpitas, CA / Washington State	Keenan Ellis
7 Greene, Trevion 7 Hoge, Beau	DB RB/QB	97 Chambers, Austin	DL 6-5	310	R-So.	Shawnee Mission, KS / Shawnee Mission West HS	James Empey
10 Critchlow, Joe	QB	67 Christensen, Brady 3 Collie, Dylan	OL 6-5 WR 5-10	295 180	R-Fr. R-Sr.	Bountiful, UT / Bountiful HS El Dorado Hills, CA / Hawai'i	Lorenzo Fauatea
10 Herron, Isaiah 11 Lee, Austin	DB DB	17 Conner, Stacy	QB 6-5	190	Fr.	While TY / While HS	Kavika Fonua
11 Wilson, Zach	QB	85 Cosper, Brayden 37 Criddle, Matthew	WR 6-3 DB 6-1	205 195	Fr. R-Fr.	South Jordan, UT / Bingham HS Highland, UT / Snow College	Christian Folau
12 Mangum, Tanner 12 Moore, Malik	QB DB	10 Critchlow, Joe	QB 6-4	215	So.	Franklin, IN / Franklin HS	Dayan Ghanwoloku Trevion Greene
13 Romney, Baylor 13 Simon, Micah	QB WR	1 Davis, Akile 4 Davis, Brach	WR 6-2 DB 6-1	205 170	R-Jr. Fr.	DeSoto, TX / DeSoto HS Salt Lake City, UT / Olympus HS	Chandon Herring
15 Hifo, Aleva	WR	99 Dawe, Zac	DL 6-4	280	R-So.	Pleasant Grove, UT / Pleasant Grove HS	Aleva Hifo
16 Hall, Jaren 16 Takitaki, Sione	QB LB	93 El-Bakri, Bracken 35 El-Bakri, Brayden	DL 6-3 RB 6-0	285 245	R-So. R-Sr.	Salt Lake City, UT / Brighton HS Salt Lake City, UT / Brighton HS	Beau/Tristen Hoge
17 Conner, Stacy	QB	30 Ellis, Keenan	DB 6-0 OL 6-4	175 297	R-Fr. R-Fr.	Chula Vista, ĆA / Bonita Vista HS American Fork, UT / American Fork HS	Jacob Jimenez
18 Shelton, Michael	TE DB	66 Empey, James 55 Fauatea, Lorenzo	DL 6-4	300	R-Fr.	West Valley, Utah / Hunter HS	Austin Kafentzis
19 Jones, Danny 20 McChesney, Austin	P DB	42 Finau, Sione 31 Folau, Christian	RB 5-11 LB 6-1	180 237	Fr. R-Fr.	Kearns, UT / Kearns HS Salt Lake City, UT / East HS	Jared Kapisi
20 Southam, Skyler	K	64 Foley, Matt	LS 6-1	215	Sr.	Temecula, CA / Temecula Valley HS Kaysville, UT / Davis HS	Lopini Katoa
21 Shumway, Talon 22 Canada, Squally	WR RB	27 Fowler, Gavin 68 Gentry, JT	DB 6-0 OL 6-5	191 280	R-Sr. Fr.	Kaysville, UT / Davis HS Littleton, CO / Columbine HS	Kaufusi
23 Anderson, Zayne	LB	5 Ghanwoloku, Dayan	DB 5-11	200	R-Jr.	Layton, UT / Northridge HS	Motekiai Langi
24 Kafentzis, Austin 25 Jacobson, Tanner	DB DB/RB	7 Greene, Trevion 42 Griffitts, Kyle	DB 6-3 RB 6-3	195 235	Jr. R-So.	East Palo Alto, CA / Chabot College Windermere, FL / West Orange HS	
26 Almond, Rhett 26 Harris, Koy	P/K WR	2 Hadley, Matthew	RB 6-0	210	R-Sr.	Connell, WA / Connell HS	Ului Lapuaho
27 Fowler, Gavin	DB	1 Hall, Jaren 26 Harris, Koy	QB 6-1 WR 6-1	210 175	Fr. Fr.	Spanish Fork, UT / Maple Mountain HS Henderson, NV / Coronado HS	
28 Powell, Sawyer 29 Mikkelsen, Andrew	DB K	98 Harris, Mitch	LS 6-4	216	R-Jr.	Gilbert, AZ / Perry HS	Moroni
30 Ellis, Keenan	DB	80 Heaps, Nate 77 Herring, Chandon	TE 6-4 OL 6-7	245 302	R-Fr. R-So.	American Fork, ÚT / American Fork HS Gilbert, AZ / Perry HS	Laulu-Pututau
<ol> <li>Folau, Christian</li> <li>Wilcox, Chris</li> </ol>	LB DB	TU Herron, Isalan	DR 0-1	175	Fr.	Las Vegas, NV / Arbor View HS	Uriah Leiataua
32 Holker, Dallin 33 Tooley, Max	TE LB	15 Hifo, Aleva 7 Hoge, Beau	WR 5-10 RB 6-1	187 220	Jr. R-Jr.	Menifee, CA / Heritage HS Fort Thomas, KY / Highlands HS Pocatello, ID / Notre Dame Labi LY (Labi HS	Ullali Lelalaua
34 Burt, Riley	RB	69 Hoge, Tristen 32 Holker, Dallin	OL 6-5 TE 6-5	305 230	R-So. Fr.	Pocatello, ID / Notre Dame Lehi, UT / Lehi HS	AJ Lolohea
35 El-Bakri, Brayden 36 Mandell, D'Angelo	RB DB	71 Hoyt, Austin	OL 6-8	315	R-Sr.	lone, CA / Argonaut HS	Inoke Lotulelei
37 Criddle, Matthew	DB	25 Jacobson, Tanner 39 Jensen, Drew	RB 5-10 LB 6-2	185 205	Sr. Fr.	Southlake, TX / Texas Tech Salt Lake City, UT / Brighton HS	David Lui
<ul><li>37 Whetzel, Austin</li><li>38 Pau'u, Butch</li></ul>	WR LB	70 Jimenez, Jacob	OL 6-5	305	R-Jr.	Pflugerville, TX / Pflugerville HS	Tanner Mangum
<ol> <li>Jensen, Drew</li> <li>Kapisi, Jared</li> </ol>	LB DB/K	19 Jones, Danny 24 Kafentzis, Austin	P 6-4 DB 6-1	240 195	R-So. R-Jr.	Essendon, Australia / La Trobe University Sandy, UT / Arizona Western College	Dax Milne
41 Pulsipher, Adam	LB	94 Kaluhiokalani, Kamalani	DL 6-0	290	Sr.	Kane'ohe, HI/ Kamehameha HS	Tevita Mo'unga
42 Finau, Sione 42 Griffitts, Kyle	RB RB	39 Kapisi, Jared 4 Katoa, Lopini	DB/K 6-0 RB 6-1	190 210	R-So. R-Fr.	Pukalani, HI / Maui HS American Fork, UT / American Fork HS	JJ Nwigwe
42 Tapusoa, Johnny	RB	90 Kaufusi, Corbin	DL 6-9	275	R-Sr.	Provo, UT / Timpview HS	Butch/Neil Pau'u
43 Lolohea, AJ 43 Price, Mitchell	LB DB	92 Kaufusi, Devin 53 Kaufusi, Isaiah	DL 6-7 LB 6-2	255 210	Fr. R-So.	Provo, UT / Timpview HS Cottonwood Heights, UT / Brighton HS	Trajan Pili
44 Powell, Riggs 45 Allgeier, Tyler	LB RB	47 Kaufusi, Jackson 76 LaChance, Harris	LB 6-2 OL 6-8	220 303	Fr. Fr.	Cottonwood Heights, UT / Brighton HS Cottonwood Heights, UT / Brighton HS	Keanu Saleapaga
46 Sandlin, Rhett	LB	60 Langi, Motekiai	DL 6-7	385	R-Fr.	Herriman, UT / Herriman HS Matangiake, Tonga / Tonga HS	o
47 Kaufusi, Jackson 48 McFarland, Darius	LB RB	73 Lapuaho, Ului 17 Laulu-Pututau, Moroni	OL 6-7 TE 6-5	330 240	R-Sr. R-Jr.	West Valley, UT / Hunter HS Hyrum, UT / Mountain Crest HS	Sione Takitaki
49 Wilgar, Payton	LB	11 Lee, Austin	DB 6-0	200	R-Jr.	Sandy, UT / Utah/SLCC	Marill Taliauli
50 Mo'unga, Tevita 50 Sampson, Nate	DL LB	58 Leiataua, Uriah 43 Lolohea, AJ	DL 6-4 LB 6-3	265 235	R-So. R-Fr.	Compton, CA / Dominguez HS Salt Lake City, UT / West HS	Merill Taliauli Johnny Tapusoa
52 Pili, Trajan 53 Kaufusi, Isaiah	DL LB	74 Longson, Kieffer	OL 6-7	305	R-So.	San Ramon, CA / Dougherty Valley HS	Kesni Tausinga
54 Taliauli, Merrill	DL	83 Lotulelei, Inoke 62 Mahe, Atunaisa	WR 5-9 DL 6-1	190 290	Jr. Fr.	Midvale, UT / Cottonwood HS West Jordan, UT / West Jordan HS	Wayne Tei-Kirby
55 Fauatea, Lorenzo 56 Barrington, Clark	DL OL	36 Mandell, D'Angelo	DB 6-1	175	R-Fr.	San Diego, CA / Del Norte HS	Alden Tofa
57 Tofa, Alden	DL	12 Mangum, Tanner 20 McChesney, Austin	QB 6-3 DB 6-1	205 180	Sr. R-So.	Eagle, ID / Eagle HS Highland, UT / Lone Peak HS	Khyiris Tonga
58 Leiataua, Uriah 59 Shoaf, Thomas	DL OL	48 McFarland, Darius 29 Mikkelsen, Andrew	RB 6-2	270	Fr.	Brigham City, UT / Box Elder HS Canby, OR / Oregon State	
60 Langi, Motekiai 61 Saleapaga, Keanu	DL OL	82 Milne, Dax	K 6-0 WR 6-0	200 180	Sr. Fr.	South Jordan, UT / Bingham HS San Diego, CA / Point Loma HS	Jeddy Tuiloma
62 Mahe, Atunaisa	DL	12 Moore, Malik 50 Mo'unga, Tevita	DB 6-1 DL 6-3	175 340	Fr. R-Jr.	San Diego, CA / Point Loma HS Murrieta, CA / Vista Murrieta HS	Earl Tuioti-Mariner
64 Foley, Matt 66 Empey, James	LS OL	88 Nwigwe, JJ	TE 6-5	260	Sr.	Rockwall, TX / Rockwall-Heath HS	**Please visit with B
67 Christensen, Brady	OL	84 Pau'u, Neil 38 Pau'u, Butch	WR 6-4 LB 6-0	213 225	So. R-Sr.	Anaheim, CA / Servite HS Anaheim, CA / Servite HS	date and correct pro
68 Gentry, JT 69 Hoge, Tristen	OL OL	52 Pili, Trajan	DL 6-2	247	R-Jr.	Las Vegas, NV / Centennial HS	date and corroct pre
70 Jimenez, Jacob 71 Hoyt, Austin	OL OL	44 Powell, Riggs 28 Powell, Sawyer	LB 6-2 DB 6-1	220 195	R-Sr. R-Sr.	Aptos, CA / Cabrillo College West Richland, WA / Richland HS	
73 Lapuaho, Ului	OL	43 Price, Mitchell	DB 6-0	190	So.	Pleasant Grove, UT / Pleasant Grove HS	
74 Longson, Kieffer 76 LaChance, Harris	OL OL	41 Pulsipher, Adam 87 Pulsipher, Addison	LB 6-1 TE 6-5	220 295	R-Sr. R-Jr.	Temecula, CA / Temecula Valley HS Temecula, CA / Temecula Valley HS	
77 Herring, Chandon	OL	13 Romney, Baylor	QB 6-2	190	Fr.	El Paso, TX / Franklin HS	
78 Thorson, Michael 79 Smith, Jacob	OL OL	80 Romney, Gunner 61 Saleapaga, Keanu	WR 6-3 OL 6-6	185 295	Fr. R-Fr.	Chandler, AZ / Chandler HS Lakewood, California / La Mirada HS	
80 Heaps, Nate 80 Romney, Gunner	TE WR	50 Sampson, Nate	LB 6-2	230 230	R-Sr.	Pleasant Grove, UT / Pleasant Grove HS	
82 Milne, Dax	WR	46 Sandlin, Rhett 18 Shelton, Michael	LB 6-3 DB 5-8	175	R-Sr. R-Sr.	Draper, UT / Alta HS Raleigh, NC / Wakefield HS	
83 Lotulelei, Inoke 84 Pau'u, Neil	WR WR	59 Shoaf, Thomas	OL 6-5 WR 6-3	300	R-Jr.	Raleigh, NC / Wakefield HS Columbus, IN / Columbus HS	
85 Cosper, Brayden	WR	21 Shumway, Talon 13 Simon, Micah	WR 6-3 WR 6-1	210 190	R-Jr. R-Jr.	South Jordan, UT / Lone Peak HS Dallas, TX / Bishop Dunne HS	
85 Tuipulotu, Hank 86 Ward, Benjamin	TE TE	79 Smith, Jacob 20 Southam, Skyler	OL 6-5 K 6-0	290 190	Fr. Fr.	Farmington, MN / Rosemount HS Heber City, UT / Wasatch HS	
87 Pulsipher, Addison 88 Nwigwe, JJ	TE TE	16 Takitaki, Sione	LB 6-2	230	R-Sr.	Fontana, CA / Heritage HS	
89 Bushman, Matt	TE	54 Taliauli, Merrill 42 Tapusoa, Johnny	DL 6-2 RB 5-10	310 225	Sr. Jr.	Salt Lake City, UT / East HS Laie, HI / Kahuku HS	
90 Kaufusi, Corbin 91 Tuioti-Mariner, Earl	DL DL	96 Tei-Kirby, Wayne	DL 6-3	315	R-So.	Pocatello, Idaho / Oregon	
92 Kaufusi, Devin	DL	78 Thorson, Michael 57 Tofa, Alden	OL 6-5 DL 6-4	290 271	Fr. R-Fr.	Ramona, CA / Ramona HS West Jordan, UT / West Jordan HS	
93 El-Bakri, Bracken 94 Kaluhiokalani, Kamalani	DL DL	95 Tonga, Khyiris	DL 6-4	340	So.	West Jordan, UT / West Jordan HS West Valley, Utah / Granger HS Bountful, UT / Bountful, HS Topeka, KS / Butler Community College	
34 Naiuniukaiani, Nainaiani	DL DL	33 Tooley, Max 94 Tuiloma, Jeddy	LB 6-2 DL 6-1	210 281	Fr. So.	Topeka, KS / Butler Community College	
94 Tuiloma, Jeddy	UL		DL 6-4	280	R-Fr.	lopeka, KS / Washburn HS	
94 Tuiloma, Jeddy 95 Tonga, Khyiris 96 Tei-Kirby, Wayne	DL	91 Tuioti-Mariner, Earl		005		Fort Mill CC / Notion Ford UC	
<ul> <li>94 Tuiloma, Jeddy</li> <li>95 Tonga, Khyiris</li> <li>96 Tei-Kirby, Wayne</li> <li>97 Chambers, Austin</li> </ul>	DL DL	91 luioti-Mariner, Earl 85 Tuipulotu, Hank 86 Ward, Benjamin	TE 6-3 TE 6-5	225 235	Fr. Fr.	Fort Mill, SC / Nation Ford HS Dallastown, PA / Dallastown HS	
94     Tuiloma, Jeddy       95     Tonga, Kriyiris       96     Tei-Kirby, Wayne       97     Chambers, Austin       98     Bruno, Michael       98     Harris, Mitch	DL DL DL LS	85 Tuipulotu, Hank 86 Ward, Benjamin 1 Warner, Troy	TE 6-3 TE 6-5 DB 6-1	225 235 197	Fr. Jr.	Dallastown, PA / Dallastown HS San Marcos, CA / Mission Hills HS	
94 Tuiloma, Jeddy 95 Tonga, Khyiris 96 Tei-Kirby, Wayne 97 Chambers, Austin 98 Bruno, Michael	DL DL DL	85 Tuipulotu, Hank 86 Ward, Benjamin 1 Warner, Troy 37 Whetzel, Austin 32 Wilcox, Chris	TE 6-3 TE 6-5 DB 6-1 WR 5-11 DB 6-2	225 235 197 175 195	Fr. Jr. R-So. Jr.	Dallastown, PA / Dallastown HS San Marcos, CA / Mission Hills HS Lehi, UT / Lehi HS Fontana, CA / Eleanor Roosevelt HS	
94     Tuiloma, Jeddy       95     Tonga, Kriyiris       96     Tei-Kirby, Wayne       97     Chambers, Austin       98     Bruno, Michael       98     Harris, Mitch	DL DL DL LS	85 Tuipulotu, Hank 86 Ward, Benjamin 1 Warner, Troy 37 Whetzel, Austin	TE 6-3 TE 6-5 DB 6-1 WR 5-11	225 235 197 175	Fr. Jr. R-So.	Dallastown, PA / Dallastown HS San Marcos, CA / Mission Hills HS Lehi, UT / Lehi HS	

**ONUNCIATION GUIDE** ally Canada squall-ee ah-KEE-lay den/Bracken el-BACK-ree Kee-nan Ellis Emp-ee Lo-Ren-zo Fow-uh-tay-uh nzo Fauatea ka-VEE-kah fo-NOO-ah stian Folau Fo-LAUW Die-an GAH-WOH-lo-koo in Ghanwoloku on Greene TRAY-vee-on ndon Herring CHAN-don Hair-ing Uh-leh-vuh Hee-fo ı/Tristen Hoge Hawj b Jimenez Him-EN-ez in Kafentzis Kuh-FENT-zis Kah-pee-see Loh-pee-nee Kah-TOH-uh Kah-F00-see Moh-teh-kee-ah-ee Long-ee oo-LOO-ee lah-poo-ah-ho more-OH-nigh la-oo-loo POO-too-tau Ur-eye-uh Lay-ah-Ta-00-ah Lo-lo-Hay-uh in-oh-keh lo-too-leh-lay L00-ee er Mangum Maingum Milln a Mo'unga Tah-vee-tuh Mo-OONG-gah No-WIG-wee h/Neil Pau'u Pauw-oo Tray-jun Pee-lee iu Saleapaga Kee-AH-noo Saw-lay-uh-pah-gah See-OH-nay TOCK-ee-TOCK-ee tall-ee-Ah-oo-lee Tap-oo-So-ah ny Tapusoa i Tausinga kez-nee tau-Sing-ah ne Tei-Kirby Tay-Kirby All-den TOH-fah Kye-riss Tonga (like the country)

ase visit with BYU's media relations staff for the most up-toand correct pronunciation

Too-ee-oh-tee Mare-in-er

Too-ee-loh-mah

2018	BYU FO	DOTBALL								DEPT	H CHART-7
		OFFE	NSE					DEFENSE			
QB	12 11	Tanner Mangum Zach Wilson	6-3 6-3	205 205	Sr. Fr.	E	52 58 57	Trajan Pili Uriah Leiataua Alden Tofa	6-2 6-4 6-4	247 265 271	R-Jr. R-So. R-Fr.
<b>RB</b> -or-	22 4	Squally Canada Lopini Katoa	5-11 6-1	210 210	R-Sr. R-Fr.	Ν	95 54 55	Khyiris Tonga Merrill Taliauli	6-4 6-2 6-4	340 310 300	So. Sr. R-Fr.
FB	35 48	Brayden El-Bakri Darius McFarland	6-0 6-2	245 265	R-Sr. Fr.	т	93	Lorenzo Fauatea Bracken El-Bakri	6-3	285	R-So.
WR	13 21	Micah Simon Talon Shumway	6-1 6-3	190 210	R-Jr. R-Jr.	-or-	99 91	Zac Dawe Earl Tuioti-Mariner	6-4 6-4	280 280	R-So. R-Fr.
WR	82 84	Dax Milne Neil Pau'u	6-0 6-4	180 213	Fr. So.	0E	90 92	Corbin Kaufusi Devin Kaufusi	6-9 6-7	275 260	R-Sr. Fr.
-0r-	1 80	Akile Davis Gunner Romney	6-2 6-3	205 185	R-Jr. Fr.	FLB	23 44 37	Zayne Anderson Riggs Powell Matthew Criddle	6-2 6-2 6-1	215 220 200	Sr. R-Sr. R-Fr.
<b>SLOT</b> -or-	3 15 83	Dylan Collie Aleva Hifo Inoke Lotulelei	5-10 5-10 5-9	180 187 190	R-Sr. Jr. Jr.	<b>MLB</b> -or-	38 41 46	Butch Pauʻu Adam Pulsipher Rhett Sandlin	6-0 6-1 6-3	225 220 230	R-Sr. R-Sr. R-Sr.
<b>TE</b> -or- -or- -or-	89 32 17 88	Matt Bushman Dallin Holker Moroni Laulu-Pututau JJ Nwigwe	6-5 6-5 6-5 6-5	245 230 245 260	So. Fr. R-Jr. Sr.	WLB	16 53 49	Sione Takitaki Isaiah Kaufusi Payton Wilgar	6-2 6-2 6-3	230 210 220	R-Sr. R-So. Fr.
LT	87 67	Addison Pulsipher Brady Christensen	6-5 6-6	285 295	R-Jr. R-Fr.	-or-	18 30	Michael Shelton Keenan Ellis	5-8 6-0	175 175	R-Sr. R-Fr.
	74	Kieffer Longson	6-7	305	R-So.	LC	18 10 12	Michael Shelton Isaiah Herron Malik Moore	5-8 6-1 6-1	175 175 175	R-Sr. Fr. Fr.
<b>LG</b> -or-	59 61	Thomas Shoaf Keanu Saleapaga	6-5 6-6	300 295	R-Jr. R-Fr.	-or- <b>FS</b>	11	Austin Lee	6-0	200	R-Jr.
C	66 70	James Empey Jacob Jimenez	6-4 6-5	297 305	R-Fr. R-Jr.	-0r-	1 3 24	Troy Warner Isaiah Armstrong Austin Kafentzis	6-1 6-2 6-1	197 195 195	Jr. R-Jr. R-Jr.
RG	69 77	Tristen Hoge Chandon Herring	6-5 6-7	305 302	R-So. R-So.	<b>SS</b> -or-	5 1 28	Dayan Ghanwoloku Troy Warner Sawyer Powell	5-11 6-1 6-1	200 197 195	R-Jr. Jr. R-Sr.
RT	71 73 76	Austin Hoyt Ului Lapuaho Uarria LaChanaa	6-8 6-7	315 330	R-Sr. R-Sr.	50	27	Gavin Fowler	6-0	191	R-Sr.
-0r-	76	Harris LaChance	6-8	303	Fr.	RC	32 30 36	Chris Wilcox Keenan Ellis D'Angelo Mandell	6-2 6-0 6-1	195 175 175	Jr. R-Fr. R-Fr.

# **SPECIALISTS**

PK	20 29	Skyler Southam Andrew Mikkelsen	6-0 6-0	195 200	Fr. R-Sr.	Р	26 19	Rhett Almond Danny Jones	6-4 6-4	200 240	R-Sr. R-So.
KO	29 20	Andrew Mikkelsen Skyler Southam	6-0 6-0	200 195	R-Sr. Fr.	KRET	15 2	Aleva Hifo Matt Hadley	5-10 6-0	187 210	Jr. R-Sr.
н	27 25	Gavin Fowler Tanner Jacobson	6-0 5-10	191 185	R-Sr. Sr.	-or-	18 3 15	Michael Shelton Dylan Collie Aleva Hifo	5-8 5-10 5-10	175 180 187	R-Sr. R-Sr. Jr.
LS	98 64	Mitch Harris Matt Foley	6-4 6-1	216 215	R-Jr. Sr.	01	10	7.1044 1.110	0 10	101	01.

# 2018 GAME-BY-GAME STARTERS/SUPERLATIVES/SCORING DRIVES-8

2018 OFFENSIVE STARTERS											
GAME	QB	RB	RB/WR/TE	WR/TE	WR/TE	WR/TE	LT	LG	С	RG	RT
ARIZONA	MANGUM	CANADA	BUSHMAN	HIFO	n. Pau'u	SIMON	CHRISTENSEN	SHOAF	EMPEY	T. HOGE	HOYT
CAL	MANGUM	CANADA	ADD. PULSIPHER	NWIGWE	LAULU-PUTUTAU	HIFO	CHRISTENSEN	SHOAF	EMPEY	T. HOGE	HOYT
WISCONSIN	MANGUM	CANADA	HOLKER	LAULU-PUTUTAU	SHUMWAY	HIFO	CHRISTENSEN	SALEAPAGA	EMPEY	T. HOGE	HOYT
MCNEESE ST.											
WASHINGTON											
UTAH STATE											
HAWAII											
N. ILLINOIS											
BOISE STATE											
UMASS											
NEW MEXICO ST.											
UTAH											

# 2018 DEFENSIVE STARTERS

GAME		N		OE	FLB	MLB/NICKEL	BLB	LC	FS	SS	RC
ARIZONA	PILI	Bk. EL-BAKRI	TONGA	C. KAUFUSI	ANDERSON	B. PAU'U	TAKITAKI	SHELTON	LEE	GHANWOLOKU	WILCOX
CAL	PILI	Bk. EL-BAKRI	TONGA	C. KAUFUSI	ANDERSON	B. PAU'U	TAKITAKI	SHELTON	LEE	GHANWOLOKU	WILCOX
WISCONSIN	Bk. EL-BAKRI	TALIAULI	TONGA	C. KAUFUSI	ANDERSON	A. PULSIPHER	TAKITAKI	SHELTON	LEE	GHANWOLOKU	WILCOX
MCNEESE ST.											
WASHINGTON											
UTAH STATE											
HAWAII											
N. ILLINOIS											
BOISE STATE											
UMASS											
NEW MEXICO ST.											
UTAH											

2018	BYU SCORING D	DRIVES	
<b>OTR</b>	OPP.	SCDRING PLAY	PLAYS-YDS-TOP
2	<sup>AZ</sup>	Squally Canada 1-yard run (Skyler Southam kick)	9-59-4:38
3	AZ	Matt Bushman 24-yard pass from Tanner Mangum (Skyler Southam kick)	10-75-6:35
3	AZ	Squally Canada 1-yard run (Skyler Southam kick)	9-58-2:35
3	AZ	Squally Canada 2-yard run (Skyler Southam kick)	5-36-2:14
2	CAL	Skyler Southam 36-yard field goal	13-67-6:15
3	CAL	Dayan Ghanwoloku 36-yard fumble recovery (Skyler Southam kick)	
4	CAL	Brayden El-Bakri 1-yard pass from Tanner Mangum (Micah Simon pass from Mangum)	13-73-2:47
1	WISCONSIN	Squally Canada 3-yard run (Skyler Southam kick)	8-61-3:58
2	WISCONSIN	Moroni Laulu-Pututau 31-yard pass from Aleva Hifo (Skyler Southam kick)	10-89-4:43
3	WISCONSIN	Squally Canada 2-yard run (Skyler Southam kick)	6-27-2:11
4	WISCONSIN	Skyler Southam 45-yard field goal	5-47-2:45

PERLATIVES/SCORING	G DRIVES-8
2018 BYU SUPERL	ATIVES
Overall record	2-1
Current streak	Won 1
Home record	0-1
Current home streak	Lost 2 (2017)
Road record	2-0
Current road streak	Won 4 (2017)
Neutral record	0-0
Current neutral streak	Lost 1 (2017) 1-0
Day games Current day streak	Won 2 (2017)
Night games	1-1
Current night streak	Lost 1
Friday games	0-0
Current Friday streak	Won 1 (2017)
BYU wins toss	1-0
BYU loses toss	1-1
BYU scores first	1-0
Opp. scores first	1-1
BYU leads after 1Q	1-0
BYU trails after 1Q	0-1
Tied after 1Q BYU leads at half	1-0 0-0
BYU trails at half	1-1
Tied at the half	1-0
BYU leads after 3Q	2-0
BYU trails after 3Q	0-1
Tied after 3Q	0-0
OT Games	0-0
BYU has more yards	1-0
Opp. has more yards	1-1
Yards even	0-0
BYU has more turnovers	0-0
Opp. has more turnovers	1-1 1-0
Turnovers are equal Record in September	2-1
Streak	Won 1
Record in October	0-0
Streak	Won 1 (2017)
Record in November	0-0
Streak	Won 1 (2017)
Vs. top-25 teams	1-0
Streak	Won 1
Vs. non-ranked teams	1-1
Streak	Lost 1
On ESPN On ESPN2	1-0 0-1
On ESPNU	0-1
On ESPN3	0-0
On ESPNWS	0-0
On ABC	1-0
On NBC	0-0
On FOX	0-0
On Fox Sports	0-0
On CBS Sports	0-0
On SEC Network	0-0
On BYUtv	0-0

# **BYU OFFENSE BY THE NUMBERS**



7-7-7-3 BYU scored in every quarter for the first time this season. Since 2005, BYU is 51-7 when scoring in all four quarters.

6.1

BYU outgained Wisconsin in yards per play 6.1 to 5.5. BYU ran just 51 plays to Wisconsin's 71, but were more efficient than the Badgers.

Squally Canada ran for a season-best 118 yards against Wisconsin. He ran for one more yard than Heisman 118 Trophy hopeful Jonathan Taylor did for the Badgers. He did it on just 11 carries to Taylor's 26 touches. Canada broke off season long runs of 46 and 44 yards en route to his third career 100-yard game.



With two receptions from Dylan Collie, the Collie family has 302 career receptions at BYU. The four family members have combined for 4,618 receiving yards at BYU. The school's all-time family leaders are the Bellini brothers with 350 receptions and 5,064 yards.

CAREER HIGHS (2017)

Passing Yards Att

CAREER HIGHS

Rushing att Rush yards

Rush TD

Long rush

Receptions

25, @UNLV (2017)

213, @UNLV (2017)

3. @Arizona (2018)

54, @UNLV (2017)

3, @Boise State (2016)

365, UConn (2015) 56, vs. Utah (2015)

#### #12 | TANNER MANGUM | QB | 6-3 | 205 | R-SR. | EAGLE, ID | EAGLE HS

Started eight games in 2017 prior to season-ending injury

Started 24 of 29 career games

Six career 300-yard games



GP COM	P ATT	YDS	Y/A	PCT	LNG	INT	TD	EFFIC	ATT	YDS	Y/A	LNG	TD	
18 PASSING ST	ATS								RUSHING	STATS				
	• No. 13	er 300-yar in BYU histi the 2015 f	ory with 5,				lub of Col	umbus		Comp Passing Rush Att Rush YD Rushing	S	35, UC 4, @ 11, tv	conn (2015) USU (2015) vice (2015) SUU (2016) ('15 & '16)	

CD	COMD	
62	GUIVIP	. F

GP	COMP	ATT	YDS	Y/A	PCT	LNG	INT	TD	EFFIC	ATT	YDS	Y/A	LNG	TD
3	52	91	494	5.43	0.57	30	2	2	105.60	9	-11	-1.22	3	0

# #15 | ALEVA HIFO | WR | 5-10 | 187 | JR. | MENIFEE, CA | HERITAGE HS

• Posted three catches for 32 yards, had five rushes for 45 yards and threw a 31-	CAREER HIG	iHS
yard touchdown pass against Wisconsin	Receptions	9, @ECU (2017)
Also has 11 carries for 80 yards	Receiving Yards	148, @ECU (2017)
No. 2 in receptions and receiving yards on the team in 2017	Receiving TD Long Reception	1, twice (2017) 46, @ECU (2017)
<ul> <li>Posted a career-best nine receptions and 148 receiving yards against ECU</li> </ul>	All-Purpose Yards	148, twice
Has played in 29 career games		

#### 2018 RECEIVING STATS

GP	REC	YDS	Y/R	LNG	TD
3	8	91	11.38	30	0

# #17 | MORONI LAULU-PUTUTAU | TE | 6-5 | 245 | R-JR. | HYRUM, UT | MOUNTAIN CREST HS

AL AL	<ul> <li>BYU leader in receptions through first three games</li> <li>Caught three passes for 33 yards and a touchdown at Wisconsin</li> <li>Led team with 5 receptions for 56 yards against Cal</li> <li>Caught a pass in seven consecutive games</li> <li>Missed the 2017 ceason with inury</li> </ul>		6, UCLA (2016) 95, Fresno State (2015) 1, four times 54, Fresno State (2015) 95, Fresno State (2015)
1	<ul> <li>Missed the 2017 season with injury</li> </ul>	All-Purpose Yards	95, Fresno State (2015)

1	2018 RECEIVING STATS					
	GP	REC	YDS	Y/R	LNG	TD
	3	11	113	10.27	31	1

# #22 | SQUALLY CANADA | RB | 5-11 | 210 | R-SR. | MILPITAS, CA | WASHINGTON STATE

	• Ran for 118 yards and two touchdowns at Wisconsin
	<ul> <li>Posted a career-best three touchdowns at Arizona</li> </ul>
361	Led the 2017 team in rushing with 120 carries for 710

hdowns at Arizona

- th 120 carries for 710 yards and six touchdowns • Ran for career-high 213 yards against UNLV - the 10-most rushing yards in a
- single game by a BYU player

								Receiving Ya Receiving TI Long Recep	D tion 15, @	#Arizona (2018)  @Arizona (2018)	
2018 RUSHIN	G STATS					RECEIVING S	TATS	All-Purpose	Yards 213	, @UNLV (2017)	
GP	ATT	YARDS	Y/A	LONG	TD	REC	YARDS	Y/R	LONG	TD	
3	51	265	5.20	46	5	3	36	12.00	15	0	

#### **OFFENSIVE NOTES-9**

### BYU OFFENSE IN THE NCAA (As of 9.17.18) TEAM

Total Offense
Passing Offense
Passing Efficiency
Rushing Offense
Scoring Offense
Total First Downs
Third Down Conversions
Sacks Allowed/G 1.0 (21)
Tackles for loss allowed/G5.0 (42)
Fumbles lost 0 (1)
Passing yards per completion
Red zone conversions
Time of Possession
Rushing touchdowns Squally Canada, 5 (9)
Points scored/G
Rushing yards per game
Total rushing yards Squally Canada, 265 (40)
Total touchdowns Squally Canada, 5 (12)
Receptions per game Moroni Laulu-Pututau, 3.7 (175)

#### **OTHER OFFENSIVE PLAYERS TO WATCH**

#### #1 Akile Davis, WR, R-Jr,

Has played in 16 games, mostly on special teams with one reception for nine yards.

#### #2 Matt Hadley, RB, R-Sr.

Spent time at linebacker, safety, kick returner and running back. Has played in 38 games.

#### #3 Dylan Collie, WR, R-Sr.

Caught three passes for 15 yards at Wisconsin. A graduate transfer from Hawai'i, posted 1,300 receiving yards in his career. Younger brother of Zac and Austin Collie.

#### #4 Lopini Katoa, RB, R-Fr.

Had three carries and one reception at Wisconsin. Posted to carries and two receptions for 26 total yards against Cal. Served as the scout team running back in 2017, earning high praise from BYU's No. 1 defense.

### #7 Beau Hoge, RB, R-Jr.

Saw first action of 2018 against Cal. The son of NFL running back Merrill Hoge, he is a natural runner with a big upside. #13 Micah Simon, WR, So.

Team captain, had one reception for 11 yards against Cal. Had 27 receptions for 386 yards and three touchdowns in 2017. Caught a pass in 12 of 13 games last season.

# #21 Talon Shumway, WR, R-Jr.

Has 29 receptions for 327 yards over a 20game career. Had a 21-yard reception at Wisconsin. Caught at least one pass in 11 games played last season.

### #34, Riley Burt, RB, R-Jr.

Had two carries for 14 yards at Wisconsin. Ran 23 times last season for 104 yards and one touchdown. Has played in 17 games in his career.

#### #35 Brayden El-Bakri, RB, Jr.

Played in 31 games, mostly as BYU's primary fullback and on special teams. Caught a 1-yard touchdown againt Cal.

# #84 Neil Pau'u, WR, Fr.

Had one catch and two carries against Cal. Played in 11 games last season as a true freshman and had 14 receptions, 139 yards and two touchdowns.

#### #88 JJ Nwigwe, TE, Sr.

Has appeared in 31 games, playing on special teams, offensive line and tight end. Caught one pass for 12 yards last season.

#### #89 Matt Bushman, TE, So.

Had two receptions for 22 yards against Cal. Caught a 24-yard touchdown at Arizona. A freshman All-American in 2017 after posting 49 receptions, 520 yards and three touchdowns.

# **CHART TOPPERS**

### **Passing Yards (Career)**

1. Ty Detmer	15,031
9. Marc Wilson	7,637
10. Steve Sarkisian	7,464
11. Taysom Hill	6,935
12. Gifford Nielsen	5,830
13. Tanner Mangum	5,652

# **Passing Completions (Career)**

1. Ty Detmer	58
8. Steve Young	92
9. John Walsh	38
10. Marc Wilson	35
11. Steve Sarkisian	28
12. Tanner Mangum	36

# **Passing Attempts (Career)**

1. Ty Detmer	)
8. John Walsh	3
9. Marc Wilson	7
10. Steve Young	3
11. Steve Sarkisian	)
12. Tanner Mangum	3

#### **Passing Touchdowns (Career)**

1. Ty Detmer	21
12. Virgil Carter	50
13. Gary Sheide	15
14. Taysom Hill	13
15. Tanner Mangum	36

# **Rushing Yards (Career)**

1. Jamaal Williams	3,901
19. Hema Heimuli	1,426
20. Fahu Tahi	1,358
21. Algernon Brown	1,310
22. Kalin Hall	
23. Squally Canada	1,291

# **Rushing Attempts (Career)**

1. Jamaal Williams
31. Kalin Hall
32. Fui Vakapuna
32. Dave Coon
34. Kevin Feterik
35. Squally Canada

# **Receptions (Career)**

1. Cody Hoffman
88. Jamaal Williams
89. Skyler Ridley
90. Bruce Smith
90. Nate Meikle
92. Aleva Hifo

# **Receiving Yards (Career)**

1. Cody Hoffman	
103. Otis Sterling	
104. Bill Miller	
105. Nate Meikle	
106. Zac Collie	
107. Aleva Hifo	

# THE BYU OFFENSE

- GAME EXPERIENCE. BYU returns experience at key positions. Quarterback Tanner Mangum has played in 29 games with 24 starts. Offensive linemen Thomas Shoaf and Austin Hoyt have combined for 44 starts and played in 68 games. Running back Squally Canada has 28 games under his belt while fullback Brayden El-Bakri has 31 games. Dylan Collie played in 39 games at Hawaii before coming back to BYU.
- GETTING GRIMEY. Offensive coordinator Jeff Grimes is not a stranger to BYU, having spent the 2004-06 seasons with the Cougars as the offensive line coach. In 2005 BYU ranked No. 13 in total offense with 462 yards per game and in 2006 ranked No. 4 at 465 yards per game.
- COACHING EXPERIENCE. The BYU offensive staff has more than 80 years of coaching experience. Jeff Grimes has the most with about 25 years. Tight ends coach Steve Clark has been coaching since 1994 and passing game coordinator Aaron Roderick is approaching 20 years in the profession. Roderick, Clark and wide receivers coach Fesi Sitake have all been offensive coordinators at the college level.

NOTEAE	BLE OFFENSIVE PLAYERS	6 2018 SE	ASON/CAREER HIGHS IN	A GAME	
	#1 AKILE DAVIS, WR		#13 MICAH SIMON, WR	#35 B	RAYDEN EL-BAKRI, RB
Rec.	-/1, Wagner '15	Rec.	1, twice/4, twice '17		2, at AZ/4, SUU '16
Rec. Yds	-/9, Wagner '15		20, at AZ/67, SJSU '17	Rec. Yds	19, at AZ/69, SUU '16
Rec. TD	-	Rec. TD	-/2, SJSU '17	Rec. TD	1, Cal/1, twice
Long Rec.	-/9, Wagner '15	Long Rec.	20, at AZ/50, Wisconsin '17	Long Rec.	13, at AZ/27, SUU '16
				Rush Att.	-/5, twice
	#2 MATT HADLEY, RB		#15 ALEVA HIFO, WR	Rush Yards	-/23, at Fresno State '17
Rec.	-	Rec.	3,twice/9, at ECU '17	Rush TD	-/1, twice
Rec. Yds	-	Rec. Yds	36, at AZ/148, at ECU '17	Long Rush	-/15, San Jose State '17
Rec. TD	-	Rec. TD	-/1, twice '17		
Long Rec.	-	Long Rec.	30, at AZ/46, at ECU '17		INOKE LOTULELEI, WR
Rush Att.	-			Rec.	-
Rush Yards	-		IORONI LAULU-PUTUTAU, TE		-
Rush TD	-	Rec.	3, twice/6, UCLA '16		-
Long Rush	-	Rec. Yds Rec. TD	31, at Wisc/95, Fresno St. '15 1, at Wisc/1, four times	Long Rec.	-
	#3 DYLAN COLLIE, WR				#84 NEIL PAU'U, WR
Rec.	3, at Wisconsin/same	LUNY NEC.	51, at W150/04, 1165110 St. 15	Rec.	3, at AZ/4, at USU '17
Rec. Yds	25, Cal/same	#18	GUNNER ROMNEY, WR		10, at AZ/29, at ECU '17
Rec. TD	-	Rec.	2, twice/same		-/1, PSU '17
Long Rec.	22, at Arizona/same		29, Cal/same		4, at AZ/28, PSU '17
	,	Rec. TD			.,,
	#4, LOPINI KATOA, RB	Long Rec.	18, Cal/same		#88 JJ NWIGWE, TE
Rec.	2, twice/same	0		Rec.	-/1, San Jose State '17
Rec. Yds	11, at Arizona/same	#21	TALON SHUMWAY, WR	Rec. Yds	-/12, San Jose State '17
Rec. TD	-	Rec.	1, at Wisc/4, Wisconsin '17	Rec. TD	-
Long Rec.	8, at Arizona/same	Rec. Yds	21, at Wisc/47, PSU '17	Long Rec.	-/12, San Jose State '17
Rush Att.	8, at Arizona/same		-		
Rush Yards	39, at Arizona/same	Long Rec.	21, at Wisc/33, PSU '17		39 MATT BUSHMAN, TE
Rush TD	-			Rec.	2, Cal/9, at Fresno St. '17
Long Rush	13, Cal/same		SQUALLY CANADA, RB		24, at AZ/97, at Fresno St. '17
		Rec.	3, at AZ/same, twice		1, at AZ/1, four times
Duchas	#7 BEAU HOGE, RB		39, at AZ/same	Long Rec.	24, at AZ/37, at Hawaii '17
Rushes Rush Yds	3, Cal/12, Wagner '15 6, Cal//47, Wagner '15		- 15, at AZ/same		
Rush TD	-/2, Wagner '15		24, at AZ/25, at UNLV '17		
Long Rush	4, Cal/16, Wagner '15				
Long Huon		Rush TD	3, at AZ/same		
	#11 ZACH WILSON, QB		46, at Wisc./54, at UNLV '17		
Comp.		Long naon			
Attempts	-	#	32 DALLIN HOLKER, TE		
Pass Yds	-	Rec.	2, Cal/same		
Pass TD	-	Rec. Yds	14, at AZ/same		
Long Pass	-	Rec. TD	-		
Rushes	-	Long Rec.	14, at AZ/same		
Rush Yds	-				
Rush TD	-		#34 RILEY BURT, RB		
Long Rush	-	Rec.	-/1,at Miss. St. '17		
		Rec. Yds	-/3 at Miss. St. '17		
	TANNER MANGUM, QB	Rec. TD	- /0. at Miss. 0t. 117		
Comp. Attempts	22, Cal/35, UConn '15 41, Cal/56, vs. Utah '15	Long Rec.	-/3, at Miss. St. '17 2, at Wisc./13, at Hawaii '17		
		Rush Att.			
Pass Yds Pass TD	209, at AZ/365, UConn '15 1, twice/4, @USU '15	Rush Yards	14, at wisc./75, at Hawaii '17		
Long Pass	30, at AZ/84, Boise St. '15	Rush TD	-/1 at Hawaii, '17		
Rushes	4, Cal/11, twice '15	Long Rush	13, at Wisc./41, Cincinnati		
Rush Yds	0, at AZ/42, SUU '16	Long huon	'15		
Rush TD	-/1, three times		10		
Long Rush	3, Cal/35, SUU '16				
-					

# **DEFENSIVE NOTES-11**

8 DEFEN GP	and With reco Seni total 12 f	Zac Daw his first : or lineba tackles v or a pers ANDER • 2018 t • Record • Posted	ve both re sack of th 12.5 care ckers Zay with 28 a onal best SON   I ream cap led a care led first T first sea:	corded th le season er sacks. /ne Ander: nd 22, res against C _B   6-2 tain eer high 1 FL agains son interc	ed his first eir first sa against No soon and S spectively. cal and Tak <b>2 tackles</b> 2 tackles	ck of the b. 6 Wisc ione Tak The two sitaki wit	e seaon, w onsin, Sioi itaki have hit careei h 13 for a	vith Daw ne Takita combin r highs ii	e's being ki is now ed for 50 n the las	) the first v No. 5 or ) tackles t two we	n the BYU and are l	areer. I all-time leading th Anderson	individual ne team ir	1
50 23] ZA 23] ZA 23] ZA 24 25 25 26 27 27 27 27 27 27 27 27 27 27 27 27 27	Seni total 12 f	ior lineba l tackles v or a pers ANDER • 2018 t • Record • Record • Posted	12.5 care ckers Zay with 28 a onal best SON   L eam cap led a care led first T first sea:	er sacks. yne Ander nd 22, res against C <b>_B   6-2</b> tain ser high 1 FL agains son interco	son and S spectively. Cal and Tak 215   S 2 tackles	ione Tak The two kitaki wit	itaki have hit caree h 13 for a	combin r highs ii	ed for 50 n the las	) tackles t two we	and are l	leading th Anderson	ne team ir	1
23 ZA		ANDER • 2018 t • Record • Posted	son   L son   L eam cap led a care led first T first sea	nd 22, res against C -B   6-2 tain eer high 1 FL agains son interc	spectively. cal and Tał <b>  215   S</b> 2 tackles	The two kitaki wit	hit caree h 13 for a	r highs i	n the las	t two we	eks with <i>i</i>	Anderson		1
8 DEFEN GP		<ul> <li>2018 t</li> <li>Record</li> <li>Record</li> <li>Posted</li> </ul>	eam cap led a care led first T first sea	tain eer high 1 FL agains son interc	2 tackles	R.   ST					αιο μαυί	JCI 3.		
GP 3		<ul> <li>Record</li> <li>Record</li> <li>Posted</li> </ul>	led a care led first T first sea	eer high 1 FL agains son interc			ANSBU	IRY PA	RK, U	T   STA	NSBUR	ry par	K HS	
GP 3		ATS			st Cal for t eption ag ling 41 so	wo yard: ainst No	s . 6 Wisco	nsin			Tackle Solo Assist TFL Sacks	ed		12, Ca 9, Ca 6, twice 1, Ca 2, twice 1, three time: 2, twice
	SOLO	AST	TOT	TFL/Y	SACKS	YDS	INT	YDS	TD	FF	FR	FRYD	QBH	PBU
3	17	11	28	1/2	0.0	0	1	12	0	0	0	0	0	2
8 DEFEN		Season-high 12 tackles at Mississippi State last season     Younger brother Neil is a wide receiver on the team     Sacks     Intercetions     PBU     Assisted     Asu     Assisted     Asu     Sacks     Intercetions     PBU						, UCLA (2016 8, UCLA(2016 1, twice e State (2016 /irginia (2016 1, twice						
GP 🛛	SOLO	AST	TOT	TFL/Y	SACKS	YDS	INT	YDS	TD	FF	FR	FRYD		
2	11	1	12	0/0	0	0	0	0	0	1	0	0	0	0
		<ul> <li>Team of Had a for one sa</li> <li>Played</li> <li>Started</li> <li>Younge</li> <li>Older b</li> </ul>	captain in team-bes ck in all 13 l playing er brother	2018 st seven to games in football a of New Y	275   R otal tackle 2017, sta bYU afte fork Jets c e lineman	s at Ariz arting fiv r two se lefensive	rona, with ve asons wit e end Bro	two tac th men's	kles for baskett	loss and	CAF Tackle Solo Assist TFL Sacks	ed	9, M 9, Miss 1.5, @Bois	iss. St. (2017 7, Arizona 5. State (2017 2, twica e State (2016 1, three time: 1, twica
GP 3	<b>SOLO</b>	<b>AST</b> 5	<b>TOT</b> 16	<b>TFL/Y</b> 2/16	SACKS	<b>YDS</b> 12	<b>INT</b>	<b>YDS</b>	<b>TD</b>	<b>FF</b>	<b>FR</b>	<b>QBH</b>	<b>PBU</b>	0
5	11	5	10	2/10	1	12	0	0	0	0	0	0	0	0
16   SI		<ul> <li>Team of eight s</li> <li>Record</li> <li>Posted</li> <li>Had tw</li> <li>Led teat</li> </ul>	captain in career hig olo stops led two T five solo ro pass bi	2018 gh tackles FL agains tackles a reakups a	30   R-S s against I t Cal and gainst Ca and four ta ss with 12	No. 6 Wi No. 6 W I and tw ickles at	sconsin ir 'isconsin o TFL for : Arizona	ncluding	a caree		CAF Tackle Solo Assist TFL Sacks	ed		13, Wisconsir 8, twice 7, twice 3, PSU (2017 2, three times 2, Arizona
GP S	SOLO	AST	TOT	TFL/Y	SACKS	YDS	INT	YDS	TD	FF	FR	FRYD	S QBH	PBU
3	17	5	22	4/7	1	4	0	0	0	0	0	0	1	3
5   <u>DA</u>	YAN G	HANW	<u>OLOKI</u>	J   <u>DB  </u>	5-11   20	00 <u>  R-</u>	JR.   LA	YTON.	UT   N	IORTH	RIDGE	PEAK	HS	
		<ul> <li>Recover Cal</li> <li>Posted</li> <li>Had tw</li> </ul>	ered two t seven to vo interce	fumbles fo tal tackle ptions at	or 36 yard s including Mississipp ds at BYU	ls return g 5 solo pi State i	ing one fo stops aga in 2017 fo	or a touc ainst Ca	hdown a	against	CAF Tackle Solo	REER H	IGHS 9, 8,	Toledo (2016 Toledo (2016 6, USU (2017 1, twice

for a TD at Boise State in 2016

TFL/Y SACKS

0

0/0

YDS

0

INT

0

YDS

0

FF

0

FR

2

TOT

12

2018 DEFENSIVE STATS

SOLO

9

AST

3

GP

3

#### BYU DEFENSE IN THE NCAA (As of 9/17) TEAM

Total Defense	
Pass Defense	
Pass Efficiency Defense	
Rushing Defense	
Scoring Defense	
Sacks	1.00 (107)
First Downs Allowed/G	
3rd Down Conversions Allowed	0.419 (88)
4th Down Conversions Allowed	0.714 (103)
Blue Zone Conversions Allowed	0.889 (86)
Tackles for Loss	2.7 (124)
Turnovers Gained	
Passes Intercepted	

### INDIVIDUAL

Fumbles Recovered	Dayan Ghanwoloku, 2 (3)
Solo Tackles	Zayne Anderson/Sione Takitaki, 5.7 (26)
Total Tackls	Zayne Anderson, 9.3 (34)

# OTHER DEFENSIVE PLAYERS TO WATCH

### #1 Troy Warner, DB, JR.

Recorded four total tackles against Cal and No. 6 Wisconsin including two solo stops. Recorded his first career tackle for loss against Wisconsin in 2017 and recovered a fumble against Utah and Bosise State. Posted a team-best seven pass breakups in 2017.

# #11, Austin Lee, DB, R-Jr.

Recorded a career high of five total tackles against Cal ncluding a season high of two solo stops. Started at Arizona and posted two tackles. In 2017, recorded 15 total tackles, ncluding 10 solo stops. Had a fumble recovery against San Jose State.

#### #18 Michael Shelton, DB, R-Sr.

Started at Arizona and posted two tackles and a pass breakup. He also blocked a field goal. Had an interception against San Jose State in 2017. Recorded 11 total tackles including 10 solo and 1 assisted as a defensive back during 2017. Posted 373 all-purpose yards on both punt and kick returns.

# #32 Chris Wilcox, DB, Jr.

Recorded a season high nine tackles against No. 6 Wisconsin including tying his career solo stops of six. In 2017, recorded 32 tackles, including 23 solo stops. Had five pass breakups and one tackles for loss.

# #41 Adam Pulsipher, LB, R-Sr.

Tied his career record of eight total tackles against Wisconsin and a season high of three solo stops. Recovered a fumble at ECU and forced a fumble against Boise State in 2017. Recorded 54 total tackles, including 29 solo stops and one tackle for loss during the 2017 season.

#### #52 Trajan Pili, DL, R-Jr.

Started at Arizona and had four total tackles. Played in 13 games, starting one during the 2017 season. Totaled 17 tackles, including eight solo stops. Had 3.0 tackles for loss for eight yards and one sack for three yards

#### #54 Merrill Taliauli, DL, Sr.

Recorded season high and tied his career high tackles of three against No. 6 Wisconsin. Returned one fumble for eight yards at Hawai'i in 2017.

#### #93 Bracken El-Bakri, DL, R-So.

Recorded three total tackles against Cal including one solo stop. Started at Arizona and had one tackle. Younger brother of fullback Brayden El-Bakri. Played in seven games last season.

#### #95 Khyiris Tonga, DL, So.

BLKD

0

FRYD

36

QBH

0

PBU

0

Started first three games and recordined two tackles and one pass breakup against Arizona and Cal. In 2017, recorded 19 tackles, including nine solo stops. Had four tackles for loss for 17 yards and two sacks for 12 yards. Recorded a forced fumble against San Jose State.

# **DEFENSIVE NOTES-12**

# **DEFENSIVE RECORDS SINCE 2000**

# (Only defensive statistics since 2000 are officially recognized by the NCAA)

# Individual Career Sacks

- Jan Jorgensen (2006-09) 1. 30 2
- 27 Bronson Kaufusi (2012-15) 3.
- 26 Kyle Van Noy (2010-13)
- 19 Brady Poppinga (2001-04) 4. 5.
- 12.5 Sione Takitaki (2014-15, 2017-present)

# **Individual Career Forced Fumbles**

- Kyle Van Noy (2010-13) 11 1. 6 Andrew Rich (2008-10) 2.
- Aaron Francisco (2001-04) 6
- 3. 5 Bronson Kaufusi (2012-2015)
- 4 Three players tied with 4 4
- Active player: 3 Zayne Anderson

# Individual Career Fumble Recoveries

6 Shawn Doman (2006-09)	
3. 5 Spencer Hadley (2008, 11-13)	
5 Fred Warner (2014-2017)	
5. 4 Matt Bauman (2004, 07-09)	
4 Brett Denney (2006-09)	
Individual Career Interceptions	
1. 13 Kai Nacua (2013-16)	
2. 10 Andrew Rich (2008-10)	
3. 9 Jernaro Gilford (1999, 2001-03)	
Active player: 5 Dayan Ghanwoloku	
notivo playor. O bayan anamoloka	
Individual Career Pass Breakups	
1. 23 Robertson Daniel (2013-14)	
23 Daniel Sorensen (2008, 11-13)	
3. 21 Brian Logan (2009-10)	
4. 20 Preston Hadley (2011-12)	
5. 17 Michael Davis (2013-16)	
Active player: 11 Troy Warner	
Active player. I'r ney wanter	
Individual Career Total Tackles	
1. 330 Aaron Francisco (2001-04)	
2. 294 Cameron Jensen (2004-06)	
3. 275 David Nixon (2003, 06-08)	

Paul Walkenhorst (2000-05)

264 Fred Warner (2014-2017)

Active player: 172 Butch Pau'u

4. 267

5.

# THE BYU DEFENSE

INT

TFL

-/1, twice

1, Cal/same

• MOVING UP THE CHARTS. BYU senior linebacker Sione Takitaki has moved into the No. 5 at BYU for individual career sacks (since 2000) with 12.5. Takitaki recorded three sacks during the 2014 season and then tacked on another 3.5 the following season. As a junior, he recorded a career high of five during the 2017. The senior captain posted his first sack of the 2018 season in the upset against No. 6 Wisconsin. He surpassed David Nixon who totalled 11.5 and is now behind Brady Poppinga who had 19.

• FEEL THE POWER OF THE DARK SIDE. BYU had a few players from the offense join the defense for the 2018 season. Wildcat quarterback and running back Austin Kafentzis moved to safety in the spring while wide receiver Beau Tanner moved to defensive back. Austin Chambers swapped to defensive line from the offensive line while Nate Sampson left the tight end group to join the linebackers. Bracken El-Bakri moved to defensive line after spending time as a fullback last season.

• GETTING THE BEST 11. A few players on the defense moved positions to help put the best 11 on the field. Sione Takitaki moved back from defensive line to linebacker, his more natural position. Zayne Anderson moved up to flash linebacker from safety to fill the void left by NFL linebacker Fred Warner. Dayan Ghanwoloku and Troy Warner both moved to safety from corner to allow the young up-and-coming corners to get some more experience and provide leadership in the middle.

### DEFENSIVE PLAYERS' SEASON HIGHS/CAREER HIGHS IN A GAME

	#1 TROY WARNER DB		#28 SAWYER POWELL DB	#	54 MERRILL TALIAULI DL
Tackles	4, twice/9, LSU '17	Tackles	1, Arizona/1, four times	Tackles	2, Wisconsin/4, twice
Solo	2, twice/5, twice	Solo	1, Arizona/1, four times	Solo	1, Wisconsin/3, Wisc. '17
Assisted	2, twice /5, LSU'17	FF	-/1, @Utah '16	Assisted	1, twice/3, at Miss. St. '17
FR	-/1, twice		*	FR	-/1, Hawaii '17
PBU	-/3, @Cincy '16	<b>T</b> 11	#30 KEENAN ELLIS DB	PBU	-/1, twice
#31	SAIAH ARMSTRONG DB	Tackles Solo	3, Cal /same 3, Cal /same		5 LORENZO FAUATEA DL
Tackles	1, Cal/1, UMass '16	0010		Tackles	3, Wisconsin, /3, twice
Solo	1, Cal/1, UMass '16	<b>-</b>	#32 CHRIS WILCOX DB	Solo	1, twice/same
INT	-/1, UMass '16	Tackles	9, Wisconsin/same	Assisted	2, Wisconsin/3, at USU'17
		Solo	6, Wisconsin/same	TFL	-/0.5, at USU '17
	YAN GHANWOLOKU DB	Assisted	3, Wisc./4, at Fres. St. '17	PBU	1, Cal/same
Tackles	5, Cal/9, Toledo '16	TFL PBU	-/1.0, at Mississppi St. '17		
Solo	5, Cal/8, Toledo '16 2, Cal/6, Utah State '17	PBU	1, Cal/2, at UNLV '17	Tackles	#58 URIAH LEIATAUA DL
Assisted TFL	, ,		#38 BUTCH PAU'U LB	Solo	2, Arizona/same 1, Arizona/2, SJS '17
PBU	-/1, twice -/3, at ECU '17	Tackles	7, Arizona/19, UCLA '16	Assisted	1, Arizona/1, three times
INT	-/2, at Mississippi St. '17	Solo	7, Arizona/11, UCLA '16	A2212160	
FF	2, Cal/same	Assisted	1, Cal/10, at Miss. St. '17		#90 CORBIN KAUFUSI DL
		TFL	-/2.5, twice	Tackles	7, Arizona/9, Miss. St. '17
	#10 ISAIAH HERRON DB	PBU	-/1, twice	Solo	7, Arizona/same
Tackles	-	QBH	-/twice	Assisted	4, Wisconsin/9, MSU '17
Solo	-	FF	1, Cal/twice	TFL	2.0, Arizona/twice
Assisted	1, Wisconsin/same		#41 ADAM PULSIPHER LB	Sacks	1, Arizona/1.5, BSU '16
	#11 AUSTIN LEE DB	Tackles	8, Wisconsin/8, twice	FF	-/1, twice
Tackles	5, Cal /same	Solo	3, Wisconsin/6, Toledo '16	PBU	-/1, twice
Solo	2, Cal/3, at Hawaii '17	Assisted	5, Wisconsin/6, ECU '17	QBH	-/1, three times
Assisted	3, Cal /same	TFL	-/1, LSU '17	BLKD	-/1, three times
FR	-/1, SJSU '17	FF	-/1, BSU '17		<b>#95 KHYIRIS TONGA DL</b>
	#16 SIONE TAKITAKI LB	FR	-/1, ECU '17	Tackles	3, Wisconsin/5, USU '17
Tackles	13, Wisconsin/same		#44 RIGGS POWELL LB	Solo	2, twice/3, USU '17
Solo	8, Wisconsins./8, twice	Tackles	5, Wisconsin/same	Assisted	2, Wisconsin/2, three times
Assisted	5, Wisconsins/7, twice	Solo	3, Wisconsin/same	Sacks	-/1.5, twice '17
TFL	2, twice/3, PSU	Assisted	2, Wisconsin/same	TFL	-/1.0, BSU '17
Sacks	1, Wisconsin/1.5, three times			PBU	1, twice/1, four times
QBH	1, Cal/2, twice	<b>T</b> 11	#46 RHETT SANDLIN LB	FF	-/1, SJSU '17
PBU	2, Arizona/same	Tackles	-/3, LSU '17		#99 ZAC DAWE DL
#40	MICHAEL SHELTON DB	Solo Assisted	-/2, LSU '17	Tackles	2, twice/same
Tackles	2, Arizona/5, at Hawaii '17	Assisted	-/1, three times	Solo	2, Arizona/same
Solo	2, Anzona/5, at Hawaii 17 1, Cal/5, at Hawaii '17		#52 TRAJAN PILI DL	Assisted	1, Wisconsin/same
Assisted	2, Arizona/twice	Tackles	4, Arizona/same	Sacks	1, Wisconsin/same
TFL	-/1, three times	Solo	3, Arizona/twice		
PBU	1, Arizona/1, five times	Assisted	1, Arizona/3, at USU '17		
INT	-/1, twice	Sacks	-/1.5, at BSU '16		
	,	QBH	1, Wisconsin/1, three times		
	3 ZAYNE ANDERSON LB	PBU	1, Cal/same		
Tackles	12, Cal/same		#53 ISAIAH KAUFUSI LB		
Solo	9, Cal/same	Tackles	4, Wisc./6, at Miss. St. '17		
Assisted	6, Wisconsin/6, twice	Solo	3, Wisconsin/same		
PBU FF	-/1, twice	Assisted	1, Wisc./4, at Miss. St. '17		
FF INT	-/1, three times	INT	1, Cal/same		
	-/ L. DWICe				

BYU SPECIAL TEAMS IN THE NCAA (As of 9/2)

Yards/Kick Return ......5.7 (127) 

Field Goal Percentage ......0.667 (52) Field Goals Made ..... 2 (76)

Punting . . . . . . . . . . . . . . . . . . Rhett Almond, 44.2 (20) Punt Returns . . . . . . . . . . . Michael Shelton, 6.8 (46)

TEAM

INDIVIDUAL

# BYU SPECIAL TEAMS BY THE NUMBERS



BYU's punt return defense ranks No. 12 nationally, allowing just 0.67 yards per return. Last year, the Cougars finished ranked No. 11 in punt return defense.

42.64

BYU is ranked No. 10 nationally in net punting at 42.64 yards. Rhett Almond has put the Cougar defense in good positions in his first season as the full-time punter. His 44.2 yards per punt is good for No. 20 nationally.

Freshman Skyler Southam made hs second career field goal at No. 6 Wisconsin, a 45-yarder that proved to be the 45 game-winner. He also made a 36-yard field goal againt Cal.

# #26 | RHETT ALMOND | P | 6-4 | 200 | SR. | VALENCIA, CA | HART HS · Recorded his longest punt of 52 yards against Cal

Has made 60-consecutive PATs

- - with 80.95 percent Kicked a game-winning 19-yard field goal against Toledo in 55-53 win last year

· Made 17 of 21 field goals in 2016- No. 4 at BYU in single-season FG percentage

2018 PUNTING STATS

GP	PUNT	YDS	AVG	LNG	IN20	50+	FC	TB	BLK
3	14	619	44.21	52	5	4	5	1	0

### MICHAEL SHELTON | PR/KR | 5-8 | 175 | SR. | RALEIGH, NC | WAKE FIELD HS

- · Posted three punt returns for 45 yards against Arizona
- · Had a 31-vard kick return vs. UNLV in 2017
- · Posted six punt returns for 86 yards against UMass

60

2018 KICKOFF STATS GP

3

KO

13

YDS

823

AVG

63.31

2018 RETURN STATS									
GP	PR	YDS	AVG	LNG	TD				
3	6	41	6.8	37	0				

- · Made career long 45-yard field goal against No. 6 Wisconsin CAREER HIGHS · Made first career field goal against Cal for 36-yards Most PATs Most PAT Att
  - Went 4 for 4 on PATs in his collegiate debut at Arizona
  - Deseret News 4A All-State Second Team in 2014
  - Holds the Utah record for most field goals in a single season with 20 in 2015

2018 FIELD GOAL STATS										2018 PAT	STATS		
GP	0-19	20-29	30-39	40-49	50+	FGM	FGA	PCT	LNG	XPM	XPA	PCT	PTS
3	0-0	0-0	1-1	1-1	0-1	2	3	66.67	45	8	8	100	14

# #29 | ANDREW MIKKELSEN | K | 6-0 | 200 | SR. | CANBY, OR | OREGON STATE

	Kicked-off	five times	against Arizona	for 324	vards
14	Nickou on	nvo unico	uguinot Anzona	101 024	yuruo

TB

3

OB

0

<ul> <li>Kicked-off five times against Arizona for 324 yards</li> </ul>	CAREER HIG	HS
<ul> <li>Kicked a career-high 503 yards on eight kicks against San Jose State in 2017</li> </ul>	Kick Offs	
- Averages 62 6 verde per kiek off	Kick Off Yards	50

- Averages 62.6 yards per kick off
- Kicked off three times at Cincinnati in 2016 for 194 yards, averaging 64.7

CAREER HIGHS	
Most Punts	6, Cal
Most Punt Yards	266, Cal
Longoot Dunt	EQ Col

5, at Fresno St. (2017) 99, at Fresno St. (2017)

31, at UNLV (2017) 6, UMass (2017)

86. UMass (2017)

40, Wagner (2015)

4 Arizona

4, at Arizona

6. Wisconsin

8, SJSU (2017) 503, SJSU (2017)

Most Punt Longest Pun

CAREER HIGHS

Kick Returns Kick Return Yards

Long Kick Return Punt Returns

Punt Return Yards

Long Punt Return

Most Points

52, Ca

**OTHER SPECIAL TEAMERS** 

#2 Matt Hadley, KR/RB, Sr.

#3 Dylan Collie, PR/WR, Sr. At Hawaii in 2017, returned four punts for 19 yards. Posted a long of 11 yards with an average of 4.8 per return.

Posted seven kick returns for 195 yards, leading the team

with a 27.9 kick return average in 2016. Recorded a

career-high return of 41 yards against West Virginia.

### #15 Aleva Hifo, WR/KR, So.

Returned one kick 17 yards against Cal. Was BYUs primary returner in 2016. Had 21 kick returns for 440 yards for a 21.0 vard average.

#### #19, Danny Jones P, So.

Played Australian rules football for the Birchip-Watchem Bulls and Bendigo Pioneers before coming to BYU.

#### #98 Mitch Harris, LS, Sr.

BYU's primary long snapper in 2017.

# **KALANI SITAKE**

HEAD COACH YEARS AT BYU 3rd year at BYU YEARS OVERALL 3rd year as head coach, over 15 years in coaching

Kalani Sitake (pronounced kah-lah-nee see-tah-kay) was named head coach overseeing the BYU football program on December 19, 2015, by director of athletics Tom Holmoe.

Sitake is the 14th head coach in BYU history. He came to BYU from Oregon State, where he served as assistant head coach and defensive coordinator.

A former Cougar running back (1994, 1997-2000), Sitake returned to his alma mater with 15 years of coaching experience, including seven years a defensive coordinator and four seasons as an assistant head coach. He enters his 18th season overall in 2018.

Prior to serving as assistant head coach and defensive coordinator at Oregon State in 2015. Sitake spent 10 seasons at the University of Utah. He started at Utah in 2005 as the linebackers coach and was promoted to defensive coordinator in 2009 before also being named assistant head coach in 2012.

Sitake coached several Pac-12 and Mountain West Conference honorees, including Morris Trophy winners Star Lotulelei (2011) and Nate Orchard (2014). He also helped 14 players who became NFL Draft picks during his time at Utah, coaching 12 all-league players and three freshmen All-Americans. He helped the Utes win seven of eight bowl games during his tenure.

During his career, Sitake has helped mentor 16 NFL Draft picks, including BYU linebacker Fred Warner, drafted in the third round in 2018 by the San Francisco 49ers, and running back Jamaal Williams, who was selected in the fourth round by the Green Bay

Packers in the 2017 NFL Draft. Williams finished his BYU career as the school's all-time leading rusher after averaging the nation's fifth-best per-game totals at 137.5 yards per outing for Sitake's Cougars in 2016.

Sitake began his coaching career in 2001 as the defensive backs and special teams coach at Eastern Arizona before becoming a defensive graduate assistant at BYU in 2002. Sitake then joined the staff at Southern Utah where he coached running backs, tight ends and offensive line during the 2003 and 2004 seasons.

Born in Nuku'alofa, Tonga, and raised in Laie, Hawai'i and Provo, Utah, Sitake becomes the first FBS head football coach of Tongan descent. He is just the fourth BYU head coach to guide the program since 1972, when Hall of Fame coach LaVell Edwards took over the program. He is the first former player under Edwards to be named head coach at BYU.

Sitake began his BYU playing career in 1994 prior to serving a two-year mission for The Church of Jesus Christ of Latter-day Saints to Oakland, California. After returning and redshirting in 1997, Sitake was a three-year starter at fullback for the Cougars from 1998-2000 under Edwards.

He was named BYU's Football Scholar Athlete of the Year in 1998, Impact Player of the Year in 1999, along with team captain and the most valuable running back in 2000. He signed a free agent contract with the Cincinnati Bengals in 2001, but was forced to retire due to an injury.

Sitake graduated from BYU in 2000 with a bachelor's degree in English. He and his wife Timberly have three children, Skye, Sadie and Kelaokalani (KK).

## **Notables**

• 13 All-Conference players at Oregon State and Utah

- 16 NFL Draft picks
- 5 Freshmen All-Americans
- Coached in 9 bowl games

# NFL Draft Picks coached by Sitake

- Star Lotulelei (1st Rd, Carolina)
- · Koa Misi (2nd Rd, Miami)
- Eric Rowe (2nd Rd, Philadelphia)
- Nate Orchard (2nd Rd, Cleveland)
- Jeremiah Poutasi (3rd Rd, Tennessee)
- Fred Warner (3rd Rd, 49ers)
- Jamaal Williams (4th Rd, Green Bay)
- Keith McGill (4th Rd, Oakland)
- Robert Johnson (5th Rd, Tennessee)
- Stevenson Sylvester (5th Rd, Pittsburgh)
- · Brandon Burton (5th Rd, Minnesota)

# • Spencer Toone (5th Rd, Tennessee)

- Kaelin Clay (6th Rd, Tampa Bay)
- R.J. Stanford (7th Rd. Carolina)
- Joe Kruger (7th Rd, Philadelphia)
- Trevor Reilly (7th Rd, New York Jets)

#### Playing Career

- 1994, 97-2000 BYU fullback
- Team captain 2000
- · Signed with Cincinnati Bengals in 2001

# Education/Family

- Bachelor of Arts English (2000)
- Married to Timberly Friddle
- 3 children: Skye, Sadie, Kelaokalani
- · Birthplace: Nuku'alofa, Tonga
- Hometown: Laie, Hawai'i/Provo, Utah
- LDS Mission: Oakland, California

# COACH SITAKE/COACHES NOTES-14

# BYU COACHING STAFF

### Asst. HC/Sp. Tms. Coord./LB Ed Lamb (Field)

BYU, Assistant Head Coach (2016-present) Southern Utah, Head Coach (2008-15) USD, Defensive Backs, Special teams & Recruiting coord.(2005-07) University of Idaho, Defensive coordinator (2002-03) BYU. Defensive oraduate assistant-Linebackers (2001) University of Redlands, defensive coord. (1998-00), defensive line (1997)

#### **Jeff Grimes (Field)**

BYU, Offensive Coordinator (2018-present) LSU, Run game coordinator, offensive line (2014-17) Virginia Tech, Run game coordinator, offensive line (2013) Auburn, Offensive line (2009-12) Colorado, Asst. head coach, run game coord., offensive line (2007-08) BYU, Offensive line (2004-06) Arizona State, Run game coordinator, offensive line (2001-03) Bosie State, Offensive line (2000) Hardin-Simmons, Offensive line (1998-99) Texas A&M, Graduate assistant (1996-97) Rice, Graduate assistant (1995) Riverside HS, Coach (1993-94)

#### Defensive Coord./DL Ilaisa Tuiaki (Field)

Offensive Coord.

BYU, Defensive Coordinator (2016-present) Oregon State, Linebackers & Special Teams (2015) Utah, defensive line (2013-14), fullbacks, tight Ends (2012) Utah State, Running Backs (2011), Running Backs & Special Teams (2009-10) Utah, Defensive Graduate Assistant (2008) Kearns HS, Offensive Coord. (2007), Receivers & Outside Linebackers (2006)

### Pass Game Coor./QB Aaron Roderick (Booth)

BYU, Passing game coord., quarterbacks (2018-present) Utah (2005-13) Co-offensive coordinator, quarterbacks (2015-16) Passing game coordinator, guarterbacks (2014) Passing game coordinator, wide receivers (2012-13) Co-offensive coordinator, wide receivers (2010) Wide receivers (2005-13) Southern Utah, offensive coord., quarterbacks, recruiting coord. (2003-04) Snow College, Running backs (2002) BYU, Graduate assistant - linebackers (1999) Receivers (2000-01)

#### **Offensive Line**

Ryan Pugh (Field) BYU, Offensive line (2018-present) UT-San Antonio, Offensive line (2016-17) LSU, Graduate assistant - offensive line (2015

Cincinnati. Graduate assistant – offensive line (2014) Virginia Tech, Graduate assistant - offensive line (2013) Auburn, Graduate assistant - offensive line (2012)

### Fesi Sitake (Field)

#### Wide Receivers BYU, Wide Receivers (2018-present)

Weber State, Off. Coord. (2016-17), Passing game coord., WR (2014-15)

#### Steve Clark (Booth)

# **Tight Ends**

Cornerbacks

BYU, Tight Ends Coach (2016-present) Weber State, Offensive Coordinator, Quarterbacks (2014-16) Southern Utah, Offensive Coordinator, Quarterbacks (2008-13) RYLL Graduate Assistant w/offensive line & special teams (2005-07)

Utah, Defensive assistant (2004) St. Mary's, Passing Game Coordinator (2003)

Utah, Director of Operations (2002) Provo High School, Offensive coord. (1997-2000), assistant (1994-1996)

#### **Running Backs** AJ Steward (Field) BYU, Running Backs Coach (2018-present)

Rice, Running backs (2014-17), Graduate Assistant (2012-13)

### Jernaro Gilford (Field)

BYU, Cornerbacks Coach (2016-present) Southern Utah, Secondary Coach (2014-15) Whittier College, Graduate Assistant, Cornerbacks & Special Tms (2012-13)

### Safeties

#### **Preston Hadley (Booth)** BYU, Safeties (2018-present)

Weber State, Secondary, recruiting coordinator (2016-17) Santa Ana College, Cornerbacks, kick/punt teams, recruiting coord. (2015) BYU, Graduate assistant - defensive backs, wide receivers (2013-14)



SITAKE C	OACHING EXPE	RIENCE
2016-	BYU	Head Coach
2015	Oregon State	Assistant HC/DC
2012-14	Utah	Assistant HC/DC/ Linebackers
2009-12	Utah	Def. Coordinator/LB
2005-08	Utah	Linebackers
2004	Southern Utah	Offensive Line/TE
2003	Southern Utah	Running Backs/TE
2002	BYU	GA-Defense
2001	Eastern Arizona	Defensive Backs/Sp. Teams

# COACHING STAFF PHOTOS-15




KALANI SITAKE Head Coach - Field (kah-Lah-nee See-Tah-kay)



ILAISA TUIAKI Defensive Coordinator/DL - Field (ee-LIE-suh Too-ee-ah-kee)



ED LAMB Assistant Head Coach/LB/ Special Teams Coordinator - Field




AARON RODERICK Pass Game Coordinator/QB - Booth




JEFF GRIMES Offensive Coordinator - Field




RYAN PUGH Offensive Line - Field (Like Hugh with a P)



STEVE CLARK Tight ends - Booth



JERNARO GILFORD Cornerbacks - Field (Jer-nar-oh)



FESI SITAKE Wide receivers - Field (Fess-ee See-Tah-kay)



PRESTON HADLEY Safeties - Booth



AJ STEWARD Running Backs - Field

TEAM DFFENSE scored 70 POINTS OR MORE: BYU: 2015, vs. Wagner (W, 70-6) Opp: 2001, vs. Hawaîî (L, 72-45)

SCORED 60-69 POINTS: BYU: 2014, vs. SSU (W, 64-0) Opp: 2001, Hawai'i (L, 72-45)

SCORED 50-59 POINTS: BYU: 2016, UMass (W, 51-9) Opp: 2016, Toledo (W, 55-53)

SCORED DOUBLE-DIGITS EVERY QUARTER: BYU: 2015, 10, 14, 14, 13 at Utah State (W, 51-28) Opp: 2007, 14, 17, 14, 10 at Tulsa (L, 47-55)

DID NOT SCORE A TOUCHDOWN: BYU: 2017, vs. Wisconsin (L, 40-6) Opp: 2016, at Cincinnati (W, 20-3)

**TOTAL OFFENSE 600 YARDS OR MORE:** BYU: 2015, 741 vs. Wagner (W, 70-6) Opp: 2016, 692 vs. Toledo (W, 55-53)

**TOTAL OFFENSE 500-599 YARDS:** BYU: 2017, 598 vs. San Jose State (W, 41-20) Opp: 2017, 546 at Mississippi State (L, 35-10)

TOTAL OFFENSE 200 YARDS OR LESS: BYU: 2017, 176, at Mississippi State (L 35-10) Opp: 2016, 200 vs. Utah State (W, 28-10)

PASSING 500 YARDS OR MORE: BYU: 2007, 537 at Tulsa (L, 47-55) Opp: 2016, 505 vs. Toledo (W, 55-53)

**PASSING 400-499 YARDS:** BYU: 2016, 441 vs. SUU (W, 37-7) Opp: 2016. 442 at Boise State (W, 28-27)

PASSING 300-399 YARDS: BYU: 2017, 319 at ECU (L, 33-17) Opp: 2015, 385 vs. ECU (W, 45-38)

PASSING 51-100 YARDS: BYU: 2016, 96 vs. Wyoming (W, 24-21) Opp: 2012, 40 at Georgia Tech (W, 41-17)

PASSING 50 YARDS OR LESS: BYU: 2003, 41 vs. Utah (L, 3-0) Opp: 2015, 46 vs. Wagner (W, 70-6)

PASSING 10 COMPLETIONS OR LESS: BYU: 2016, 8 vs. Wyoming (W, 24-21) Opp: 2015, 8 vs. Wagner (W, 70-6)

PASSING 5 TOUCHDOWNS OR MORE: BYU: 2012, 6 at New Mexico State (W, 50-14) Opp: 2008, 5 at Utah (L, 48-24)

**RUSHING 300 YARDS OR MORE:** BYU: 2017, 338 vs. Toledo (W, 55-53) Opp: 2017, 306 at Mississippi State (L, 35-10)

**RUSHING 200-299 YARDS:** BYU: 2017, 285, at Hawaii (W 30-20) Opp: 2015, 202 at Utah State (W, 51-28)

**RUSHING 51-100 YARDS:** BYU: 2017, 66 vs. Boise State (L, 24-7) Opp: 2017, 86, vs. Portland State (W 20-6)

**RUSHING 50 YARDS OR LESS:** BYU: 2017, 42 vs. UMass (L, 16-10) Opp: 2016, 40 vs. UMass (W, 51-9)

**RUSHING ZERO YARDS OR LESS:** BYU: 2017, minus-5 vs. LSU (L, 27-0) Opp: 2012, minus-5 vs. WSU (W, 30-6)

**RUSHING 60 ATTEMPTS OR MORE:** BYU: 2014, 62 vs Houston (W, 33-25) Opp: 2010, 65 at Air Force (L, 14-35)

**RUSHING 50-59 ATTEMPTS:** BYU: 2017, 54 at Hawaii (W 30-20) Opp: 2015, 53, at Mississippi State (L 35-10)

**RUSHING 4 TOUCHDOWNS OR MORE:** BYU: 2016, 4 vs. UMass (W, 51-9) Opp: 2015, 6 vs. Wagner (W, 70-6) FIRST DOWNS 30 OR MORE: BYU: 2016, 33 vs. SUU (W, 37-7) Opp: 2016, 35 at Mississippi State (L, 35-10)

**FIRST DOWNS 10 OR LESS:** BYU: 2015, 8 at Mississippi State (L, 35-10) Opp: 2016, 7 vs. SUU (W, 37-7)

THIRD-DOWN CONVERSION 70% OR MORE: BYU: 2011, 71% (10/14) vs. New Mexico St (W, 42-7) Opp: 2005, 78% (7/9) at Wyoming (W, 35-21)

THIRD-DOWN CONVERSION 75% OR MORE: BYU: 2011, 79% (11/14) at Oregon State (W, 38-28) Opp: 2005, 78% (7/9) at Wyoming (W, 35-21)

THIRD-DOWN CONVERSION 80% OR MORE: BYU: 2015, 89% vs. Wagner (W, 70-6)

**THIRD-DOWN CONVERSION 90% OR MORE:** BYU: 2010, 92% (12/13) vs. Colorado State (W, 49-10)

# INDIVIDUAL OFFENSE

ALL-PURPOSE 200-299 YARDS: BYU: 2017, 213, Squally Canada at UNLV (W 31-21) Opp: 2016, J. McNichols 249 at Boise State (L, 28-27)

ALL-PURPOSE 300 YARDS OR MORE: BYU: 2007, A. Collie 366 at Tulsa (L, 47-55)

ALL-PURPOSE 2 PLAYERS 100 YARDS OR MORE: BYU: 2016, J. Williams 180 & T. Hill 101 vs. West Virginia (L, 35-32) Opp: 2016, T. Green 120 & D. Gray 105 at Cincinnati (W, 20-3)

ALL-PURPOSE 3 PLAYERS 100 YARDS OR MORE: BYU: 2014, M. Mathews 120, 116 P. Lasike, J. Leslie 101 vs. UNLV (W, 42-23) Opp: 2014, S. Williams-Rhodes 108, J. McNichols 128, J. Ajayi 144, T. Sperbeck 148, at Boise State (L, 55-30)

TOUCHDOWNS SCORED 4 OR MORE IN A QUARTER: BYU: 1952, D. Felt (4 rushing) at San Jose State (L, 44-27) NCAA Record

TOUCHDOWNS SCORED 4 OR MORE IN A HALF: BYU: 2010, L. Ashworth (4 receiving) at CSU (W, 49-10)\*

INDIVIDUAL PASSING PASSING 600 YARDS OR MORE: BYU: 1993, J. Walsh 619 at Utah State (L, 56-58) Opp: Never

PASSING 500-599 YARDS: BYU: 2007, M. Hall 537 at Tulsa (L, 55-47) Opp: 2016, L. Woodside 505 vs. Toledo (W, 55-53)

PASSING 400-499 YARDS: BYU: 2014, C. Stewart 408 vs. NEV (L, 42-35) Opp: 2016, B. Rypien 442 @ Boise State (L, 28-27)

PASSING NO TOUCHDOWNS: BYU: 2018, T. Mangum, at Wisconsin (W, 24-21) Opp: 2018, A. Horibrook vs. Wisconsin (W, 24-21)

PASSING 25-29 COMPLETIONS: BYU: 2017, T. Mangum 26 at ECU (L, 33-17) Opp: 2017, M. Aaron 25 vs. San Jose State (W, 41-20)

PASSING 30-39 COMPLETIONS: BYU: 2015, T. Mangum 35 vs. UConn (W, 30-13) Opp: 2016, L. Woodside 30 vs. Toledo (W, 55-53)

PASSING 40-49 COMPLETIONS: BYU: 2005, J. Beck 41 vs. Boston College (L, 3-20)

PASSING 50-59 ATTEMPTS: BYU: 2015, T. Mangum 53 vs. UConn (W, 30-13) Opp: 2014, J. Holman 51 at UCF (L, 31-24)

PASSING 60 ATTEMPTS OR MORE: BYU: 2014, C. Stewart 63 vs. NEV (L, 42-35)

PASSING 3 TOUCHDOWNS: BYU: 2017, T. Mangum vs. San Jose State (W, 41-20) Opp: 2016, B. Rypien vs. Boise State (L, 28-27)

PASSING 4 TOUCHDOWNS: BYU: 2015, Tanner Mangum 4, at Utah State (W 51-28) Opp: 2014, P. Lynch 4 vs. Memphis (L, 55-48 20T) PASSING 5 TOUCHDOWNS: BYU: 2012, J. Lark 6 at New Mexico State (W, 50-14) Opp: 2016, L. Woodside 5 vs. Toledo (W, 55-53)

PASSING 6 TOUCHDOWNS: BYU: 2012, J. Lark 6 at New Mexico State (W, 50-14)

PASSING 7 TOUCHDOWNS OR MORE: BYU: 2008, M. Hall 7 vs. UCLA (W, 59-0)

NON-QB PASSING TOUCHDOWN: BYU: 2018, A. Hifo 31-yards to M. Laulu-Pututau vs. Wisconsin (W 24-21)

INDIVIDUAL RECEIVING RECEIVING 150-199 YARDS: BYU: 2015, M. Juergens 172 vs. Boise State (W, 35-24) Opp: 2016, J. Johnson 182, C. Thompson 161 vs. Toledo (W, 55-53)

RECEIVING 200 YARDS OR MORE: BYU: 2008. D. Pitta 213 vs. Northern Iowa (W. 41-17)

**RECEIVING 10-14 RECEPTIONS:** BYU: 2015, M. Juergens 10 vs. UConn (W, 30-13) Opp: 2015, I. Jones 10 vs. ECU (W, 45-38)

**RECEIVING 15 RECEPTIONS OR MORE:** BYU: 2014, M. Mathews 16 vs. NEV (L, 42-35)

10 RECEIVERS WITH AT LEAST 1 CATCH:

BYU: 2018, 11 vs. Cal (L, 21-18) Opp: 2016, 10 vs. West Virginia (L, 35-32)

RECEIVING 3 TOUCHDOWNS: BYU: 2013, Mitch Mathews 3 at Utah State (W, 31-14) Opp: 2016, J. Johnson 3 vs. Toledo (W, 55-53)

RECEIVING 4 TOUCHDOWNS OR MORE: BYU: 2012, C. Hoffman 5 at New Mexico State (W, 50-14)

RECEIVING 50-69 YARD TOUCHDOWN: BYU: 2015, N. Kurtz 53 yards from T. Mangum vs. Cincinnati (W, 38-24) Opp: 2013, D. Daniels 61 yards from T. Rees at Notre Dame (L, 23-13)

**RECEIVING 70-79 YARD TOUCHDOWN:** BYU: 2016, J. Trinnaman 75 vs. Toledo (W, 55-53) Opp: 2016, B. Davis 70 vs. UMass (W, 51-9)

**RECEIVING 80 YARD or more TOUCHDOWN:** BYU: 2015, M. Juergens 84 vs. Boise State (W, 35-24)

RECEIVING TWO 100-YARD RECEIVERS: BYU: 2015, D. Blackmon 105, M. Juergens 172 vs. Boise State (W, 35-24) Opp: 2016, T. Sperbeck 109, J. McNichols 109 @ Boise State (L, 28-27)

INDIVIDUAL RUSHING RUSHING 20-29 CARRIES: BYU: 2018, S. Canada 24, at Arizona (W 28-23) Opp: 2018, J. Taylor 26 vs. Wisconsin (W, 24-21)

RUSHING 30-34 CARRIES: BYU: 2016, J. Williams 30 at Michigan State (W, 31-14) Opp: 2016, J. McNichols 20 @ Boise State (L, 28-27)

**RUSHING 35 CARRIES OR MORE:** BYU: 1976, J. Blanc 36 vs. Wyoming (L, 29-34) Opp: 2003, J. Jones 35 at Notre Dame (L, 33-14)

RUSHING 100-149 YARDS: BYU: 2018, S. Canada 118 vs. Wisconsin (W, 24-21) Opp: 2018, J. Taylor 117 vs. Wisconsin (W, 24-21)

RUSHING 150-199 YARDS: BYU: 2016, J. Williams 163 at Michigan State (W, 31-14) Opp: 2016, K. Hunt 146 vs. Toledo (W, 55-53)

**RUSHING 200 YARDS OR MORE:** BYU: 2017, S. Canada 213 at UNLV (W 31-21) Opp: 2015, P. Perkins 220 at UCLA (L, 24-23)

RUSHING TWO 100-YARD RUSHERS: BYU: 2016, J. Williams 170 & T. Hill 101 vs. West Virginia (L, 35-32)

Opp: 2017, A. Williams 114 & N. Fitzgerald 103 at Miss. State (L, 35-10)

RUSHING THREE 100-YARD RUSHERS: BYU: 2001, L. Staley 142, B. Doman 116, B. McDonald 110; vs. Tulane (W, 70-35)

RUSHING 5 TOUCHDOWNS OR MORE: BYU: 2016, J. Williams 5 vs. Toledo (W, 55-53)

**RUSHING 4 TOUCHDOWNS:** BYU: 2005, C. Brown 4 vs. Air Force (W, 62-41) Opp: 2002, C. Harridge 4 Air Force (L, 52-9)

**RUSHING 3 TOUCHDOWNS:** BYU: 2018, S. Canada at Arizona (W 28-23) Opp: 2014, P. Lynch 3 vs. Memphis (L, 55-48 20T)

**RUSHING 50-69-YARD TOUCHDOWN:** BYU: 2016, J. Williams 62 vs. Toledo (W, 55-53) Opp: 2015, C. Keeton 52 at Utah State (W 51-28)

**RUSHING 70-YARD TOUCHDOWN OR MORE:** 

BYU: 2017, KJ Hall 75 yards vs. San Jose State (W 41-20) Opp: 2011, P. McCarty 82 yards vs. Idaho (W, 42-7)

**TEAM DEFENSE** TACKLES 90-99: BYU: 2013, 96 vs. Boise State (W, 37-20) Opp: 2016, 93 at Cincinnati (W, 20-3)

TACKLES 100 OR MORE: BYU: 2017, 107 at Mississippi State (L, 35-10) Opp: 2013, 117 at Houston (W, 47-46)

TACKLES 3 WITH DOUBLE-DIGITS: BYU: 2013, U. Unga 17, S. Hadley 12, A. Fua 12 vs. Boise State (W, 37-20) Opp: 2017, A. Ramseur 12, D. Sutton 10, J. Williams 10 at ECU (L, 33-17)

TACKLES 4 WITH DOUBLE-DIGITS: BYU: 2009, Denney 13, Johnson 11, Doman 11, Jorgensen 10 vs. Air Force (W, 38-21) Opp: 2013, Oliphant 16, Taylor 15, McDonald 13, Mathews 12, Stewart 10, McMillian 10 at HOU (W, 47-46)

SACKS 5 OR MORE: BYU: 2016, 5 vs. UMass (W, 51-9) Opp: 2017, 7 vs. UMass (L, 16-10)

**TURNOVERS CAUSED 4-5:** BYU: 2017, 5 vs. San Jose State (W, 41-20) Opp: 2014, 4 vs. Memphis (L, 55-48 20T)

**TURNOVERS CAUSED 6 OR MORE:** BYU: 2016, 6 at Utah (L, 19-20) Opp: 2017, 7 at Utah State (L, 40-24)

INTERCEPTIONS 4 OR MORE: BYU: 2006, 4 vs. UNLV (W, 52-7) Opp: 2017, 4 vs. UMass (L, 16-10)

FUMBLES RECOVERED 3-4: BYU: 2017, 4 vs. San Jose State (W, 41-20) Opp: 2014, 3 vs. NEV (L, 42-35)

FUMBLES RECOVERED 5 OR MORE: Opp: 2011, 6 vs. Utah (L. 54-10)

FUMBLES FORCED 5 OR MORE: BYU: 2008, 5 vs. Northern Iowa (W, 41-17) Opp: 2011, 7 vs. Utah (L, 54-10)

SCORED A DEFENSIVE TOUCHDOWN: BYU: 2018, FF return vs. Cal (L, 21-18) Opp: 2017, INT return at Utah State (L, 40-24)

SCORED TWO DEFENSIVE TOUCHDOWNS: BYU: 2016, 2 INT returns at Boise State (L, 27-27) Opp: 2015, 2 INT returns at Utah State (L, 40-24)

**RETURNED AN INT FOR A TOUCHDOWN:** BYU: 2017, at Utah State (L, 40-24) Opp: 2017, at Utah State (L, 40-24)

**RETURNED TWO INTS FOR TOUCHDOWNS:** BYU: 2016, Fred Warner & Dayan Lake at Boise State (L, 28-27) Opp: 2017, J. Davis twice at Utah State (L, 40-24)

FUMBLE RECOVERY/RETURN FOR TD: BYU: 2018, vs. Cal (L, 21-18) Opp: 2012, at Utah (L, 24-21)

SAFETY WAS SCORED: BYU: 2014, vs. SSU (W, 64-0) Opp: 2017, vs. Wisconsin (L, 40-6)

INDIVIDUAL DEFENSE TACKLES 15 OR MORE: BYU: 2016, F. Bernard 16 vs. Mississippi State (W, 28-21) Opp: 2014, T. Plummer 17 at UCF (L, 31-24)

TACKLES FOR LOSS 4 OR MORE: BYU: 2015, B. Kaufusi 4 vs. Fresno State (W 52-10) Opp: 2014, T. Plummer 4.5 at UCF (L, 31-24)

SACKS 2: BYU: 2017, S. Takitaki 2 vs. Portland State (W, 20-6) Opp: 2014, J. Dillon 2 vs. Memphis (L, 55-48 20T)

SACKS 3: BYU: 2015, B. Kaufusi 3 vs. Fresno State (W 52-10) Opp: 2014, M. Brown 3 at Texas (W, 41-7)

SACKS 4 OR MORE: BYU: 1999, S. Gali 4 vs. New Mexico (W, 31-7) Opp: 2008, J. Hughes 4 vs. TCU (L, 32-7)

INTERCEPTION RETURNED FOR A TD: BYU: 2017, M. Hannemann at Utah State (L, 40-24) Opp: 2017, J. Davis twice at Utah State (L, 40-24)

**INTERCEPTIONS 2:** BYU: 2017, D. Ghanwoloku at Mississippi State (L, 35-10) Opp: 2016, S. Tauteoli at Utah (L, 19-20)

INTERCEPTIONS 3 OR MORE: BYU: 2015, K. Nacua vs. Boise State (W, 35-24) Opp: 2017, J. Davis at Utah State (L, 40-24)

FUMBLE WAS RETURNED FOR A TD: BYU: 2018, D. Ghanwoloku vs. Cal (L, 21-18) Opp: 2012, M. Lee at Utah (L, 24-21)

FUMBLE FORCED 2: BYU: 2015, B. Kaufusi 2 at Missouri (L, 20-16) Opp: 2012, K. Smith 2 at San Jose State (L, 20-14)

FUMBLE RECOVERIES 3 OR MORE: BYU: 2005, J. Luettgerodt at Wyoming (W, 35-21)

SPECIAL TEAMS SCORED 15 OR MORE POINTS KICKING: BYU: 2013, J. Sorensen 16 vs. Texas (W, 40-21) Opp: 2014, I. Frye 15 vs. UVa (W, 41-33)

FIELD GOAL 40-49 YARDS: BYU: 2018, S. Southam 45 vs. Wisconsin (W, 24-21) Opp: 2016, J. Vest 40 vs. Toledo (W, 55-53)

FIELD GOAL 50 YARDS OR MORE: BYU: 2006, J. McLaughlin 53 yards at Air Force (W, 33-14) Opp: 2013, J. Elliott 53 yards vs. Memphis (L, 55-48 20T)

FIELD GOAL BLOCK: BYU: 2018, M. Shelton at Arizona (W 28-23) Opp: 2016, D. Moa at Boise State (L, 28-27)

FIELD GOAL BLOCKED FOR A TOUCHDOWN: BYU: 2001, R. Denney at SDSU (W, 59-21)

FIELD GOALS 4 OR MORE CONVERTED: BYU: 2013, J. Sorensen 4 vs. Texas (W, 40-21) Opp: 2017, M. Gay 4 vs. Utah (L, 19-13)

FIELD GOAL GAME-WINNING: BYU: 2018, vs. Wisconsin (W, 24-21) Opp: 2006, at Arizona (L, 16-13)

PAT 10 OR MORE CONVERTED: BYU: 2001, M. Payne 10 vs. Tulane (W, 70-35) 2015, T. Samson 10 vs. Wagner (W, 70-6)

BLOCKED A PAT: BYU: 2015, L. Taele, vs. Wagner (W 70-6) Opp: 2012, B. Yap vs. Hawaii (W, 47-0)

TWO-POINT PAT WAS CONVERTED: BYU: 2018, T. Mangum pass to M. Simon, Cal (L, 21-18) Opp: 2016, Roberts pass Woodside, Toledo (W 55-53)

KICKOFF RETURN TEAM 150 YARDS OR MORE: BYU: 2011, 167 vs. TCU (L, 38-28) Opp: 2014, 166 vs. Memphis (L, 55-48 20T)

KICKOFF RETURN 100 TOTAL YARDS OR MORE: BYU: 2016, A. Hifo 148 vs. Toledo (W, 55-53) Opp: 2015, D. Fuller 114 at UCLA (L, 24-23)

THE LAST TIME . . . (DEFENSE, SPEC. TEAMS, GENERAL)-17

KICKOFF RETURN 50-99 YARDS: BYU: 2016, A. Hifo 66 vs. Wyoming (W, 24-21) Opp: 2016, R. Shelton 69 at Michigan State (W, 31-14)

KICKOFF RETURN 100 YARDS: BYU: 1996, J. Dye vs. UTEP (W, 40-18)

KICKOFF RETURN FOR A TOUCHDOWN: BYU: 2014, A. Hine vs. UVa (W, 41-33) Opp: 2013, J. Ross vs. Washington (L, 31-16)

PUNT RETURN TEAM 100 YARDS OR MORE: BYU: 2013, 107 vs. Mid. Tenn. (W, 37-10)

PUNT RETURN FOR A TD: BYU: 2013, J. Falslev vs. MTSU (W, 37-10) Opp: 2001, C. Owens at Hawai'i (L, 72-45)

PUNT WAS BLOCKED: BYU: 2016, by M. Unga vs. UMass (W, 51-9) Opp: 2015, by T. Hicks vs. ECU (W, 45-38)

PUNT BLOCKED FOR A TOUCHDOWN: BYU: 2004, by G. Lovely at Air Force (W, 41-24) Opp: 2015, by T. Hicks (rec. by Y. Bowden for TD) vs. ECU (W, 45-38)

PUNT 60-69 YARDS: BYU: 2016, J. Linehan 62 vs. Mississippi State (W, 28-21) Opp: 2015, S. Geraci 61 vs. Cincinnati (W, 38-24)

PUNT 70-79 YARDS: BYU: 2015, J. Linehan 77 at Nebraska (W, 33-28. Opp: 2011, T. Campbell 73 at Ole Miss (W, 14-13)

PUNT 80 YARDS OR MORE: BYLI: 2014 S Arellano 81 at Middle Tennessee (W 27-7)

PUNT AVERAGE 50 OR MORE (min. 3): BYU: 2015, J. Linehan 51.0 at Nebraska (W, 33-28) Opp: 2014, A. Vozenilek 50.7 vs. UVa (W, 41-33)

DID NOT PUNT DURING ENTIRE GAME: BYU: 2015, vs. Wagner (W 70-6)

GENERAL DEFEATED A RANKED OPPONENT: BYU: 2018, vs. No. 6 Wisconsin (W, 24-21) Opp: 2015, at Michigan (L, 31-0)

THE LAST TIME OVERTIME WAS PLAYED: BYU: 2016, vs. Mississippi State (W, 28-21 20T)

TEAM WAS AHEAD AT HALF AND LOST: BYU: 2015, at UCLA (ahead 10-3, lost 24-23) Opp: 2016, vs. Mississippi State (ahead 14-7, lost 28-21)

SHUTOUT BY OPPONENT IN FIRST HALF: BYU: 2017, vs. UMass (L, 16-10) Opp: 2016, vs. Wyoming (W, 24-21)

SHUTOUT BY OPPONENT IN SECOND HALF: BYU: 2017, vs. Boise State (L, 24-7) Opp: 2017, vs. Portland State (W, 20-6)

SHUTOUT BY OPPONENT: BYU: 2017, vs. LSU (L, 27-0) Opp: 2014, Savannah State (W 64-0)

PENALTIES 10 OR MORE: BYU: 2018, 10 at Arizona (W, 28-23) Opp: 2016, 11 vs. Utah State (W, 28-10)

**PENALTY YARDS 100 OR MORE:** BYU: 2016, 112 at Utah (L, 19-20) Opp: 2014, 105 vs USU (L, 35-20)

PENALTIES 1 OR LESS: BYU: 2017, at Hawaii (W 30-20) Opp: 2011, vs. Tulsa (W, 24-21)

NO TURNOVERS: BYU: 2018, at Wisconsin (W 24-21) Opp: 2015, vs. Utah (L 35-28)

TIME OF POSSESSION 40 MINUTES OR MORE: BYU: 2015, 40:37 at UCLA (L, 24-23) Opp: 2017, 40:09 vs. Wisconsin (L 40-6)

Quickie Statistics (Final) Arizona (09/01/18 at Tucso BVII vs Arizo n Ariz)

	BYU vs Arizona (09/	01/18 at Tucson, A	Ariz.)	
		BYU	ARIZ	
	Score	28	23	
	FIRST DOWNS	23	22	
	RUSHES-YARDS (NET)	43-183	35-129	
	PASSING YDS (NET)	209	197	
	Passes Att-Comp-Int TOTAL OFFENSE PLAYS-YARDS	28-18-0 71-392	34-17-0 69-326	
	Fumble Returns-Yards	0-0	09-320	
	Punt Returns-Yards	3-45	0-0	
	Kickoff Returns-Yards	0-0	3-71	
	Interception Returns-Yards	0-0	0-0	
	Punts (Number-Avg)	4-40.0	5-45.6	
	Fumbles-Lost	0-0	0-0	
	Penalties-Yards	10-94	4-26	
	Possession Time	36:33	23:27	
	Third-Down Conversions	5 of 12	6 of 15	
	Fourth-Down Conversions	1 of 2	2 of 2	
	Red-Zone Scores-Chances	3-3	4-4	
BYU		Arizona		
Rushing	No. Gain Loss Net TD Lg Avg	Rushing	No. Gain I	loss Net TD Lg Avg
CANADA, Squally	24 98 0 98 3 9 4.1	Taylor, J.J.	18 89	4 85 1 26 4.7
KATOA, Lopini	8 40 1 39 0 10 4.9	Brightwell, G.	9 30	0 30 0 7 3.3
HIFO, Aleva	4 19 0 19 0 9 4.8	Tate, K.	8 26	12 14 1 10 1.8
COLLIE, Dylan	1 13 0 13 0 13 13.0			
Passing	C-A-I Yds TD Long Sack	Passing	C-A-I	Yds TD Long Sack
MANGUM, Tanner	18-28-0 209 1 30 0	Tate, K.	17-34-0	197 1 33 1
Receiving	No. Yards TD Long	Receiving	No. Yard	
LAULU-PUTUTAU, PAU'U, Neil	A 3 24 0 10 3 10 0 4	Poindexter, S. Ellison, T.	4 6	
HIFO, Aleva	2 36 0 30	Taylor, J.J.	4 4	
CANADA, Squally	2 29 0 15	Peterson, C.	2 2	
Punting	No. Yds Avg Long In20 TB	Punting	No. Yds	Avg Long In20 TB
ALMOND, Rhett	4 160 40.0 44 1 0	Klumph, D.	5 228	45.6 53 1 1
Punt Returns	No. Yards TD Long	Punt Returns	No. Yards	s TD Long
SHELTON, Michael	3 45 0 37			
Kick Returns	No. Yards TD Long	Kick Returns	No. Yards	s TD Long
		Taylor, J.J.	3 71	0 25
Tackles	UA-A Total Sacks TFL	Tackles	UA-A Tot	al Sacks TFL
KAUFUSI, Corbin	7-0 7 1.0 2.0	Schooler, C.		16 0.0 1.0
PAU'U, Butch	7-0 7 0.0 0.0	Hayes, I.		13 0.0 0.0
WILCOX, Chris	5-0 5 0.0 0.0	Fields II, T.		11 0.0 0.0
ANDERSON, Zayne	3-2 5 0.0 0.0	Hough, T.	4-2	6 0.0 0.0
Qtr Time	Scoring Play			V-H
2nd 09:58	BYU - CANADA, Squally 1 yd run (SOUTHAM,	Skyler kick), 9-59 4:38		7 - 0
05:39	ARIZ - Havrisik, L. 24 yd field goal, 12-71 4:13			7 - 3
00:50	ARIZ - Ellison, T. 15 yd pass from Tate, K. (Havr			7 - 10
3rd 08:25	BYU - BUSHMAN, Matt 24 yd pass from MAN		AM, Skyler kicl	
04:29	BYU - CANADA, Squally 1 yd run (SOUTHAM,	Skyler kick), 9-58 2:35		21 - 10
01:07	BYU - CANADA, Squally 2 yd run (SOUTHAM,			28 - 10
01:07 4th 13:29 03:20		2:31		28 - 10 28 - 17 28 - 23

#### BYU 18 17 33-91 196 41-22-2 74-287 Score FIRST DOWNS RUSHES-YARDS (NET) PASSING YDS (NET) 21 22 38-172 214 35-23-1 73-386 Passes Att-Comp-Int TOTAL OFFENSE PLAYS-YARDS TOTAL OFFENSE PLAY Fumble Returns-Yards Puth Returns-Yards Kickoff Returns-Yards Interception Returns-Yards Pumbles-Loost Penaltics-Yards Possession Time Third-Down Conversions Fourth-Down Conversions Red-Zone Scores-Chances 0-0 2-1 4-63 2-20 1-36 3--4 1-17 1-15 6-44.3 1-0 7-65 29:18 6 of 17 1 of 3 6-42.5 2-2 9-65 30:42 8 of 15 1 of 2 1-2 2-3 CAL BYU No. Gain Loss Net TD Lg Avg 16 74 0 74 1 17 4.6 5 45 0 45 0 17 9.0 10 32 2 30 0 10 3.0 2 11 0 11 0 6 5.5 No. Gain Loss 16 56 7 2 16 0 2 16 0 1 8 0 Rushing CANADA, Squally HIFO, Aleva KATOA, Lopini SIMON, Micah Net TD Lg 49 0 9 16 0 9 16 0 13 8 0 8 Rushing McIlwain, Brand Avg 3.1 3.1 8.0 8.0 8.0 Garbers, Chase Laird, Patrick Noa, Kanawai 9 13 8 Passing Garbers, Chase McIlwain, Brand Yds 176 38 C-A-I 18-28-1 TD Long 2 52 Sack 0 C-A-I 22-41-2 Yds TD Long Sack 196 1 24 2 Passing MANGUM, Tanner 5-7-0 0 12 0 Receiving Noa, Kanawai Laird, Patrick Wharton III, Vi Duncan, Jordan Receiving LAULU-PUTUTAU,M HIFO, Aleva ROMNEY, Gunner COLLIE, Dylan No. Yards TD Long Yards TD Long 24 23 29 25 53 24 30 25 12 25 0 0 0 16 18 20 4 2 1 0 0 Yds Avg Long In20 TB 255 42.5 48 3 0 Punting Coutts, Stever Avg Long In20 TB 44.3 52 2 1 Yds 266 Punting ALMOND, Rhett Punt Returns Wharton III, Vi Yards TD Long Punt Returns SHELTON, Michael No. Yards TD Long No. Kick Returns Davis, Ashtyn Hawkins, Jaylin Yards TD 63 0 0 0 Kick Returns HIFO, Aleva No. Yards TD Long No. Long 26 Tackles Kunaszyk, Jorda Weaver, Evan Hicks, Elijah Davis, Ashtyn Sacks 0.0 0.0 0.0 0.0 TFL 0.0 0.0 2.0 0.0 Tackles ANDERSON, Zayne GHANWOLOKU, Da TAKITAKI, Sione PAU'U, Butch **TFL** 1.0 0.0 2.0 0.0 Total 12 12 7 5 UA-A 10-2 7-5 4-3 4-1 UA-A 9-3 Total 12 7 9-3 5-2 5-0 4-1 0.0 0.0 0.0 0.0 5 Scoring Play V-H CAL - Laird, Patrick 25 vd pass from Garbers, Chase (Thomas, Greg kick), 11-80 4:31 7.0 BYU - SOUTHAM, Skyler 36 vd field goal, 13-67 6:15 7.3 CAL - Nea, Kanawai 52 vd pass from Garbers, Chase (Thomas, Greg kick), 7-79 2:44 14.3 BYU - GULVMOLDKU, Dayam 36 vd fimble recovery (SOUTHAM, Skyler kick) 14.10 CAL - McIlowain, Brand 2 vd run (Thomas, Greg kick), 11-85 4:57 21.10 BYU - EL-BAKRI, Brayden 1 vd pass from MANGUM, Tanner (SIMON, Micah pass from MANGU 21.18 Qtr Tim Ofr Time 1st 01:46 2nd 07:53 3rd 12:10 10:07 4th 4th 13:42 00:51

# Quickie Statistics (Final) BYU vs #6 Wisconsin (Sep 15, 2018 at Madison, Wis)

		BYU	WIS		
	Score	24	21		
	FIRST DOWNS	14	20		
	RUSHES-YARDS (NET)	28-191	43-204		
	PASSING YDS (NET)	120	190		
	Passes Att-Comp-Int	23-13-0	28-18-1		
	TOTAL OFFENSE PLAYS-YARDS	51-311	71-394		
	Fumble Returns-Yards	0-0	0-0		
	Punt Returns-Yards	0-0	1-1		
	Kickoff Returns-Yards	0-0	4-84		
	Interception Returns-Yards	1-12	0-0		
	Punts (Number-Avg)	4-48.2	4-43.0		
	Fumbles-Lost	0-0	0-0		
	Penalties-Yards	4-36	6-33		
	Possession Time	25:40	34:20		
	Third-Down Conversions	3 of 9	4 of 13		
	Fourth-Down Conversions	0 of 0	2 of 3		
	Red-Zone Scores-Chances	2-2	3-3		
BYU		Wisconsin			
Rushing	No. Gain Loss Net TD Lg Avg	Rushing	No. Gain l	loss Net TD	Lg Avg
CANADA, Squally	11 121 3 118 2 46 10.7	Taylor, J.	26 118	1 117 0	15 4.5
HIFO, Aleva	5 45 0 45 0 19 9.0	Groshek, G.	6 45	0 45 0	31 7.5
BURT, Riley	2 14 0 14 0 13 7.0	Prvor, Kendric	1 21	0 21 0	21 21.0
COLLIE, Dylan	2 14 0 14 0 14 7.0	Deal, Taiwan	6 15	0 15 2	5 2.5
		Dear, Farwan			
Passing	C-A-I Yds TD Long Sack	Passing	C-A-I		ong Sack
MANGUM, Tanner	12-22-0 89 0 21 1	Hornibrook, A.	18-28-1	190 0	27 2
HIFO, Aleva	1-1-0 31 1 31 0				
Receiving	No. Yards TD Long	Receiving	No. Yard		
LAULU-PUTUTAU,		Davis, Danny		0 0 18	
HIFO, Aleva	3 32 0 18	Groshek, G.	4 2		
COLLIE, Dylan	3 15 0 8	Ferguson, Jake	3 6		
ROMNEY, Gunner	2 21 0 11	Taylor, J.	3 1	4 0 10	
Punting	No. Yds Avg Long In20 TB	Punting	No. Yds	Avg Long	In20 TB
ALMOND, Rhett	4 193 48.2 50 2 0	Lotti, Anthony	4 172	43.0 63	2 0
Punt Returns	No. Yards TD Long	Punt Returns	No. Yard	s TD Long	
T une recturns	the funds fib flong	Davis, Danny		1 0 1	-
Kick Returns	No. Yards TD Long	Kick Returns	No. Yard		
		Cruickshank, A.	4 8	4 0 24	
Tackles	UA-A Total Sacks TFL	Tackles	UA-A To	al Sacks	TFL
TAKITAKI, Sione	8-5 13 1.0 2.0	Connelly, Ryan	4-4	8 0.0	1.0
ANDERSON, Zayne		Williams, C.	4-1	5 0.0	0.0
WILCOX, Chris	6-3 9 0.0 0.0	Hicks, Faion	3-2	5 0.0	0.0
PULSIPHER, Adam	3-5 8 0.0 0.0	Nelson, Scott	1-4	5 0.0	1.5
Qtr Time	Scoring Play				V-H
1st 07:12	WIS - Deal, Taiwan 2 yd run (Gaglianone, R. kick	() 8-61 3:58			0 - 7
04:02	BYU - CANADA, Squally 3 yd run (SOUTHAM				7 - 7
2nd 12:17	BYU - LAULU-PUTUTAU, Moroni 31 yd pass		JTHAM, Skyler	kick), 10-89 4	14 - 7
01:17	WIS - Ingold, Alec 2 yd run (Gaglianone, R. kick		. , , ,	. ,,	14 - 14
3rd 09:54	BYU - CANADA, Squally 2 yd run (SOUTHAM				21 - 14
4th 12:43	WIS - Deal, Taiwan 5 yd run (Gaglianone, R. kich				21 - 21
09:58	BYU - SOUTHAM, Skyler 45 yd field goal, 5-47				24 - 21

# Quickie Statistics (Final) CAL vs BYU (Sep 08, 2018 at Provo, Utah)

CAL

turns-Yards	1-12	2	0-0				
-Avg)	4-48.2	2 4-4	43.0				
	0-0	)	0-0				
s	4-36	5 6	5-33				
ne	25:40	) 34	4:20				
onversions	3 of 9	9 4 0	f 13				
Conversions	0 of (	2	of 3				
es-Chances	2-2	2	3-3				
	Wisconsin						
et TD Lg A	vg Rushing	No. G	ain Loss	Net	TD	Lg	Avg
	0.7 Taylor, J.		118 1		0	15	4.5
45 0 19 9	0.0 Groshek, G.	6	45 0	) 45	0	31	7.5
	<ol> <li>Pryor, Kendric</li> </ol>	1	21 0		0	21	21.0
14 0 14 7	.0 Deal, Taiwan	6	15 0	) 15	2	5	2.5
TD Long Sa		C-A-		ds TE			Sack
0 21	<ol> <li>Hornibrook, A.</li> </ol>	18-28	-1	190 (	,	27	2
1 31	0						
Long	Receiving	No.	Yards	TD	Long		
31	Davis, Danny	4	40	0	18		
18	Groshek, G.	4	29	0	11		
8	Ferguson, Jake	3	61	0	27		
11	Taylor, J.	3	14	0	10		
	-						
Long In20	TB Punting	No.			ong	In20	TB
50 2	0 Lotti, Anthony	4	172 4	3.0	63	2	0
T	D	Ν.	V	TD			
Long	Punt Returns	No.	Yards	<b>TD</b> 0	Long		
	Davis, Danny	1	1	U	1		
Long	Kick Returns	No.	Yards	TD	Long		
	Cruickshank, A.	4	84	0	24		
acks TFL	Tackles	UA-A	Total	Sack	s	TFL	
1.0 2.0	Connelly, Ryan	4-4	8	0		1.0	
0.0 0.0	Williams, C.	4-1	5	0		0.0	
0.0 0.0	Hicks, Faion	3-2	5	0		0.0	
0.0 0.0	Nelson, Scott	1-4			.0		

# BYU Combined Team Statistics (as of Sep 18, 2018) All games

Date Opponent 09/01/18 at Arizona Sep 08, 201 CAL Sep 15, 201 at #6 Wisconsin	Score Att. W 28-23 51002 L 18-21 52602 W 24-21 80720	Record: All games Conference Non-Conference	Overall 2-1 0-0 2-1	Home 0-1 0-0 0-1	Away 2-0 0-0 2-0	Neutral 0-0 0-0 0-0
KATOA, Lopini         3-0         13         67           COLLIE, Dylan         3-0         5         35           SIMON, Micah         3-1         2         14           BURT, Riley         1-0         2         14           PAU'U, Neil         3-1         4         13	$\begin{array}{cccccccccccccccccccccccccccccccccccc$	Team Statistics FIRST DOWNS Rushing Passing Penalty RUSHING YARD Rushing Attemp Average Per Ru Average Per Ga TDs Rushing PASSING YARD/ Comp-Att-Int	ts sh me	1	BYU 54 27 26 1 465 104 4.5 55.0 525 92-2	OPP 64 27 30 7 500 115 4.3 166.7 6 606 59-98-2
Passing         gp-gs         effic comp-a           MANGUM, Tanner         3-3105.60         52-9'           HIFO, Aleva         3-3690.40         1-1-           Total         3111.96         53-9'           Opponents         3118.17         59-9'	I-2 57.1 494 2 30164.7 0 100. 31 1 31 10.3	Average Per Par Average Per Ca Average Per Ga TDs Passing TOTAL OFFENS Average Per Pla	tch me E		5.7 9.9 175.0 3 990 5.1	6.2 10.3 202.0 3 1106 5.2
HIFO, Aleva       3-3       8       91       1         COLLIE, Dylan       3-0       6       62       10         KATOA, Lopini       3-0       5       19       3         ROMNEY, Gunner       2-0       4       50       12         PAU'U, Neil       3-1       4       13       3         BUSHMAN, Matt       3-1       3       46       12         CANADA, Squally       3-3       3       36       12         HOLKER, Dallin       3-1       3       23       7	vg         td         lg avg/g           0.3         1         31         37.7           .4         0         30         30.3           0.3         0         22         20.7           8.8         0         8         6.3           2.5         0         18         25.0           6.2         0         4         4.3           2.3         1         24         15.3           2.0         0         15         12.0           7.7         0         14         7.7	Average Per Ga KICK RETURNS: PUNT RETURNS: INT RETURNS: # FUMBLES-LOST PENALTIES-Yarc PUNTS-AVG TIME OF POSSE 3RD-DOWN Con 4TH-DOWN Con	me #-Yards -Yards -Yards Is SSION/G versions	21 14	330.0 1-17 6-41 2-27 1-0 -195 -44.2 30:30 4/38 2/5	368.7 10-218 3-2 2-20 2-2 19-124 15-43.7 29:30 18/43 5/7
SHUMWAY, Talon 3-1 1 21 21 Total 3 53 525 9	0.7     1     13     10.0       5.5     0     20     10.3       .0     0     21     7.0       0.9     3     31     175.0       0.3     3     52     202.0	Interceptions ANDERSON, Zay KAUFUSI, Isaiah	1	12 12.0 15 15.0	td lg 0 12 0 15	
Field Goals fg pct. 01-19 20-3 SOUTHAM, Skyler 2-3 66.7 0-0 0-1	29 30-39 40-49 50-99 lg.blk D 1-1 1-1 0-1 45 0	Punting ALMOND, Rhett		s avg lg 944.252	155	050+ blk 5 4 0
	PAT ish rcv pass dxp saf pts 	Punt Returns SHELTON, Micha Total Opponents	no. el 6 3	yds avg 41 6.8 41 6.8 2 0.7	td lg 0 37 0 37 0 2	
LAULU-PUTUTAU, 1 BUSHMAN, Matt 1 EL-BAKRI, Brayden 1 GHANWOLOKU, D 1 SIMON Micah	6 6 6 	Kick Returns HIFO, Aleva Total Opponents	1	yds avg 17 17.0 17 17.0 218 21.8	td lg 0 17 0 17 0 26	
Total         9         2-3         8-8           Opponents         9         1-3         8-8	- i 1-1 70 0-1 65 4 <u>th ot Total</u> 11 0 70 27 0 65	All Purpose CANADA, Sq 3 HIFO, Aleva 3 LAULU-PUTU 3 COLLIE, Dyla 3 KATOA, Lopin 3 Total 3 Opponents 3	265 80 0 1 34 65 465 5	13 0 62 0 19 0	$\begin{array}{cccccccccccccccccccccccccccccccccccc$	otal avg/g 301 100.3 188 62.7 113 37.7 96 32.0 84 28.0 375 358.3 346 448.7
		Total Offense MANGUM, Tanne CANADA, Squally HIFO, Aleva KATOA, Lopini COLLIE, Dylan Total Opponents	y 3 3 3 3 3 1	ys rush 00 -11 51 265 12 80 13 65 5 34 96 465 13 500	0 265 31 11 0 65 0 34	5 21.7 4 11.3 0330.0
23ANDERSON, Zayne3-316TAKITAKI, Sione3-390KAUFUSI, Corbin3-33CWILCOX, Chris3-3	Tackles           ua         a         tot         tfl/yds           17         11         28         1.0-2           16         5         21         3.0-3           12         5         17         3.0-20           13         3         16         .	Sacks Pass no-yds int-yds . 1-12 2.0-16 .	defense brup q 1 3 1 1	bh rcv-y 1	· · ·	blkd kick saf
5 GHANWOLOKU, Dayan 3-3 Total 3 1 Opponents 3 1	9 3 12 . 32 68 200 8-33 09 76 185 14-41	3-24 2-27 3-19 2-20	11 16		-36 . -36 1 . 1	<u>1</u> .

# BYU Game Results (as of Sep 18, 2018) All games

Date	Opponent		Score	Overall	Conference	Time	Attend
09/01/18	at Arizona	W	28-23	1-0	0-0	3:24	51002
Sep 08, 2018	CAL	L	18-21	1-1	0-0	3:29	52602
Sep 15, 2018	at #6 Wisconsin	W	24-21	2-1	0-0	3:07	80720

# BYU Overall Team Statistics (as of Sep 18, 2018) All games

Team Statistics	BYU	OPP
SCORING	70	65
Points Per Game	23.3	21.7
Points Off Turnovers	14	0
FIRST DOWNS	54	64
Rushing	27	27
Passing	26	30
Penalty	1	7
RUSHING YARDAGE	465	500
Yards gained rushing	514	534
Yards lost rushing	49	34
Rushing Attempts	104	115
Average Per Rush	4.5	4.3
Average Per Game	155.0	166.7
TDs Rushing	5	6
PASSING YARDAGE	525	606
Comp-Att-Int	53-92-2	59-98-2
Average Per Pass	5.7	6.2
Average Per Catch	9.9	10.3
Average Per Game	175.0	202.0
TDs Passing	3	3
TOTAL OFFENSE	990	1106
Total Plays	196	213
Average Per Play	5.1	5.2
Average Per Game	330.0	368.7
KICK RETURNS: #-Yards	1-17	10-218
PUNT RETURNS: #-Yards	6-41	3-2
INT RETURNS: #-Yards	2-27	2-20
KICK RETURN AVERAGE	17.0	21.8
PUNT RETURN AVERAGE	6.8	0.7
INT RETURN AVERAGE	13.5	10.0
FUMBLES-LOST	1-0	2-2
PENALTIES-Yards	21-195	19-124
Average Per Game	65.0	41.3
PUNTS-Yards	14-619	15-655
Average Per Punt	44.2	43.7
8	44.2	39.6
Net punt average KICKOFFS-Yards	13-823	13-842
	63.3	64.8
Average Per Kick		
Net kick average TIME OF POSSESSION/Game	40.8 30:30	42.3 29:30
3RD-DOWN Conversions		
	14/38	18/43
3rd-Down Pct	37%	42%
4TH-DOWN Conversions	2/5	5/7
4th-Down Pct	40%	71%
SACKS BY-Yards	3-24	3-19
MISC YARDS	5	0
TOUCHDOWNS SCORED	9	9
FIELD GOALS-ATTEMPTS	2-3	1-3
ON-SIDE KICKS	0-1	0-0
RED-ZONE SCORES	(7-8) 88%	(8-9) 89%
RED-ZONE TOUCHDOWNS	(6-8) 75%	(7-9) 78%
PAT-ATTEMPTS	(8-8) 100%	(8-8) 100%
ATTENDANCE	52602	131722
Games/Avg Per Game	1/52602	2/65861
Neutral Site Games		0/0
Score by Quarters 1st 2nd 3rd 4th OT Total		
BYU 7 17 35 11 0 70		
Opponents 14 17 7 27 0 65		

# BYU Overall Individual Statistics (as of Sep 18, 2018) All games

Rushing	gp-gs	att	gain	loss	net	avg	td	lg	avg/g
CANADA, Squally	3-3	51	275	10	265	5.2	5	46	88.3
HIFO, Aleva	3-3	11	80	0	80	7.3	0	19	26.7
KATOA, Lopini	3-0	13	67	2	65	5.0	0	13	21.7
COLLIE, Dylan	3-0	5	35	1	34	6.8	0	14	11.3
SIMON, Micah	3-1	2	14	0	14	7.0	0	8	4.7
BURT, Riley	1-0	2	14	0	14	7.0	0	13	14.0
PAU'U, Neil	3-1	4	13	0	13	3.2	0	8	4.3
HOGE, Beau	1-0	3	6	0	6	2.0	0	4	6.0
MILNE, Dax	1-0	1	0	5	-5	-5.0	0	0	-5.0
Team	3-0	3	0	10	-10	-3.3	0	0	-3.3
MANGUM, Tanner	3-3	9	10	21	-11	-1.2	0	3	-3.7
Total	3	104	514	49	465	4.5	5	46	155.0
Opponents	3	115	534	34	500	4.3	6	31	166.7
Passing	gp-gs		ic com			ct y	/ds	td	lg avg/g
MANGUM, Tanner		105.6		2-91-2	2 57	.1 4	94	2	30164.7
HIFO, Aleva		590.4		-1-0	10		31	1	31 10.3
Total		111.9		-92-2			525	3	31175.0
Opponents	31	118.1	7 59	-98-2	. 60	.2 6	606	3	52202.0
Receiving	gp-gs	no.	yds	avg			avg/		
LAULU-PUTUTAU		11	113	10.3	1		37.		
HIFO, Aleva	3-3	8	91	11.4		30	30.		
COLLIE, Dylan	3-0	6	62	10.3		22	20.		
KATOA, Lopini	3-0	5	19	3.8		8	6.		
ROMNEY, Gunner	2-0	4	50	12.5		18	25.		
PAU'U, Neil	3-1	4	13	3.2		4	4.		
BUSHMAN, Matt	3-1	3	46	15.3		24	15.		
CANADA, Squally	3-3	3	36	12.0		15	12.		
HOLKER, Dallin	3-1	3	23	7.7	0	14	7.		
EL-BAKRI, Brayde	2-0	3	20	6.7	1	13	10.		
SIMON, Micah	3-1	2	31	15.5		20	10.		
SHUMWAY, Talon	3-1	1	21	21.0		21	7.	_	
Total	3	53	525	9.9	-		175.		
Opponents	3	59	606	10.3	3	522	202.	0	

Punt Returns	no.	yds avg	td	lg
SHELTON, Michael	6	41 6.8	0	37
Total	6	41 6.8	0	37
Opponents	3	2 0.7	0	2
Interceptions	no.	yds avg	td	lg
ANDERSON, Zayn	1	1212.0	0	12
KAUFUSI, Isaiah	1	1515.0	0	15
Total	2	2713.5	0	15
Opponents	2	2010.0	0	20
Kick Returns	no.	yds avg	td	lg
HIFO, Aleva	1	1717.0	0	17
Total	1	1717.0	0	17
Opponents	10	21821.8	0	26
Fumble Returns	no.	yds avg	td	lg
GHANWOLOKU, D	1	3636.0	1	36
Total	1	3636.0	1	36
Opponents	0	0.0	0	0

# BYU Overall Individual Statistics (as of Sep 18, 2018) All games

				PAT	Г				
Scoring	td	fg	kick	rush	rcv p	ass	dx s	saf	pts
CANADA, Squally	5	-	-	-	-	-	-	-	30
SOUTHAM, Skyler	-	2-3	8-8	-	-	-	-	-	14
BUSHMAN, Matt	1	-	-	-	-	-	-	-	6
GHANWOLOKU, D	1	-	-	-	-	-	-	-	6
EL-BAKRI, Brayde	1	-	-	-	-	-	-	-	6
LAULU-PUTUTAU,	1	-	-	-	-	-	-	-	6
SIMON, Micah	-	-	-	-	1	-	-	-	2
MANGUM, Tanner	-	-	-	-	- '	1-1	-	-	0
Total	9	2-3	8-8	-	1 .	1-1	-	-	70
Opponents	9	1-3	8-8	-	- (	D-1	-	-	65

Total Offense	g	plays	rush	pass	total	avg/g
MANGUM, Tanner	3	100	-11	494	483	161.0
CANADA, Squally	3	51	265	0	265	88.3
HIFO, Aleva	3	12	80	31	111	37.0
KATOA, Lopini	3	13	65	0	65	21.7
COLLIE, Dylan	3	5	34	0	34	11.3
BURT, Riley	1	2	14	0	14	14.0
SIMON, Micah	3	2	14	0	14	4.7
PAU'U, Neil	3	4	13	0	13	4.3
HOGE, Beau	1	3	6	0	6	6.0
MILNE, Dax	1	1	-5	0	-5	-5.0
Team	3	3	-10	0	-10	-3.3
Total	3	196	465	525	990	330.0
Opponents	3	213	500	606	11063	368.7

Field Goals	fg pct. 01-1	9 20-29 30	-39 40-49	50-99	lg blk	Punting	no.	yds avg	lg	tb	fc i2	2050	)+ b	lk
SOUTHAM, Skyler	2-3 66.7 0-0	0-0 1	-1 1-1	0-1	45 0	ALMOND, Rhett	14	61944.2	52	1	5	5	4	0
						Total	14	61944.2	52	1	5	5	4	0
FG Sequence	BYU	С	pponent	S		Opponents	15	65543.7	63	1	6	6	2	0
Arizona	-	4	3,(24)											
CAL	(36)	-				Kickoffs	no.	yds avg	tb	ob	retn	net	t yd	In
Wisconsin	52,(45)	4	2			MIKKELSEN, Andr	13	82363.3	3	0				_
						Total	13	82363.3	3	02	21.84	40.8	3 2	24
Numbers in (parentheses) indicate field go			oal was made.			Opponents	13	84264.8	11	11	7.04	42.3	3 2	22

# BYU Overall Individual Statistics (as of Sep 18, 2018) All games

All Purpose	g	rush	rcv	pr	kr	ir	total	avg/g
CANADA, Sq	3	265	36	0	0	0	301	100.3
HIFO, Aleva	3	80	91	0	17	0	188	62.7
LAULU-PUT	3	0	113	0	0	0	113	37.7
COLLIE, Dyla	3	34	62	0	0	0	96	32.0
KATOA, Lopi	3	65	19	0	0	0	84	28.0
ROMNEY, G	2	0	50	0	0	0	50	25.0
BUSHMAN,	3	0	46	0	0	0	46	15.3
SIMON, Mica	3	14	31	0	0	0	45	15.0
SHELTON, M	3	0	0	41	0	0	41	13.7
PAU'U, Neil	3	13	13	0	0	0	26	8.7
HOLKER, Dal	3	0	23	0	0	0	23	7.7
SHUMWAY,	3	0	21	0	0	0	21	7.0
EL-BAKRI, Br	2	0	20	0	0	0	20	10.0
KAUFUSI, Is	2	0	0	0	0	15	15	7.5
BURT, Riley	1	14	0	0	0	0	14	14.0
ANDERSON,	3	0	0	0	0	12	12	4.0
HOGE, Beau	1	6	0	0	0	0	6	6.0
MILNE, Dax	1	-5	0	0	0	0	-5	-5.0
Team	3	-10	0	0	0	0	-10	-3.3
MANGUM, T	3	-11	0	0	0	0	-11	-3.7
Total	3	465	525	41	17	27	1075	358.3
Opponents	3	500	606	2	218	20	13464	448.7

# BYU Overall Defensive Statistics (as of Sep 18, 2018) All games

			Та	ckles		Sacks	Pass o	defense		Fumbles		blkd	
## Defensive Leaders	gp-gs	ua	а	tot	tfl/yds	no-yds	int-yds	brup	qbh	rcv-yds	ff	kick	saf
23 ANDERSON, Zayne	3-3	17	11	28	1.0-2		1-12	1					
16 TAKITAKI, Sione	3-3	16	5	21	3.0-3			3	1				
90 KAUFUSI, Corbin	3-3	12	5	17	3.0-20	2.0-16		1					
3C WILCOX, Chris	3-3	13	3	16				1					
5 GHANWOLOKU, Dayan	3-3	9	3	12						2-36			
38 PAU'U, Butch	2-2	11	1	12							1		
11 LEE, Austin	3-3	4	6	10									
1D WARNER, Troy	3-0	5	4	9									
41 PULSIPHER, Adam	3-1	3	6	9									
44 POWELL, Riggs	3-0	5	3	8									
93 EL-BAKRI, Bracken	3-3	4	3	7									
95 TONGA, Khyiris	3-3	5	2	7				2					
52 PILI, Trajan	3-2	5	1	6				1	1				
55 FAUATEA, Lorenzo	3-0	3	2	5				1					
99 DAWE, Zac	3-0	3	1	4	1.0-8	1.0-8							
53 KAUFUSI, Isaiah	2-0	3	1	4			1-15						
18 SHELTON, Michael	3-3	1	3	4				1				1	
30 ELLIS, Keenan	3-0	4		4									
54 TALIAULI, Merrill	3-1	1	2	3									
97 CHAMBERS, Austin	1-0		2	2									
58 LEIATAUA, Uriah	2-0	1	1	2									
24 KAFENTZIS, Austin	3-0		2	2									
17 LAULU-PUTUTAU, Moro	3-2	1		1									
35 EL-BAKRI, Brayden	2-0	1		1									
10 HERRON, Isaiah	3-0		1	1									
28 POWELL, Sawyer	3-0	1		1									
39 KAPISI, Jared	3-0	1		1									
92 KAUFUSI, Devin	3-0	1		1									
2 HADLEY, Matt	2-0	1		1									
91 TUIOTI-MARINER,	3-0	1		1									
Total	3	132	68	200	8-33	3-24	2-27	11	2	2-36	1	1	
Opponents	3	109	76	185	14-41	3-19	2-20	16	7		1		

# BYU Team Game-by-Game (as of Sep 18, 2018) All games

# TEAM STATISTICS

	F	Rushir	ig	R	eceivi	ng	Pas	sing		Kick	Retu	urns	Pur	nt Ret	urns	tot
Date Opponent	no.	yds	td Ig	no.	yds	td Ig	cmp-att-int	yds	td Ig	no. y	yds	td Ig	no.	yds	td Ig	off
09/01/18 at Arizona	43	183	3 13	18	209	1 30	18-28-0	209	1 30	0	0	0 0	3	45	0 37	392
Sep 08 CAL	33	91	0 13	22	196	1 24	22-41-2	196	1 24	1	17	0 17	3	-4	0 0	287
Sep 15 at Wisconsin	28	191	2 46	13	120	1 31	13-23-0	120	1 31	0	0	0 0	0	0	0 0	311
	104	465	5 46	53	525	3 31	53-92-2	525	3 31	1	17	0 17	6	41	0 37	990
Opponents	115	500	6 31	59	606	3 52	59-98-2	606	3 52	10 2	218	0 26	3	2	0 2	1106

Games: 3 • Avg/rush: 4.5 • Avg/catch: 9.9 • Pass effic: 111.96 • KR avg: 17.0 • PR avg: 6.8 • All purpose avg/game: 358.3 • Total offense av

		Та	ckles		Sacks	Fur	nble	Pass I	Defen	se	blkd	PAT At	temp	ots		off	
Date Opponent	ua	а	total	tfl-yds	no-yds	ff	fr-yds	int-yds	qbh	brup	kick	kick r	ush	rcv	saf	t/o	pts
09/01/ at Arizona	43	10	53	2.0-16	1.0-12	0	0-0	0-0	0	5	1	4-4	0	0	0	0	28
Sep 0 CAL	48	16	64	3.0-4	0.0-0	1	2-36	1-15	1	5	0	1-1	0	1	0	7	18
Sep 1 at Wisconsin	41	42	83	3.0-13	2.0-12	0	0-0	1-12	1	1	0	3-3	0	0	0	7	24
	132	68	200	8.0-33	3.0-24	1	2-36	2-27	2	11	1	8-8	0	1	0	14	70
Opponents	109	76	185	14.0-41	3.0-19	1	0-0	2-20	7	16	0	8-8	0	0	0	0	65

				Pur	nting					Field	Goals		Ki	ckoffs		
Date Opponent	no.	yds	avg	long	blkd	tb	fc	50+	i20	md-att	long blkd	no.	yds	avg	tb	ob
09/01/ at Arizona	4	160	40.0	44	0	0	2	0	1	0-0	0 0	5	324	64.8	2	0
Sep 0 CAL	6	266	44.3	52	0	1	2	2	2	1-1	36 0	3	190	63.3	0	0
Sep 1 at Wisconsin	4	193	48.2	50	0	0	1	2	2	1-2	45 0	5	309	61.8	1	0
	14	619	44.2	52	0	1	5	4	5	2-3	45 0	13	823	63.3	3	0
Opponents	15	655	43.7	63	0	1	6	2	6	1-3	24 1	13	842	64.8	11	1

# BYU Opponent Game-by-Game (as of Sep 18, 2018) All games

# OPPONENT STATISTICS

	F	Rushir	ng	Receiving			Pas	sing		Kick	Retu	irns	Pur	t Ret	urns	tot
Date Opponent	no.	yds	td Ig	no.	yds	td Ig	cmp-att-int	yds	td Ig	no. y	'ds	td Ig	no.	yds	td lo	g off
09/01/18 at Arizona	35	129	2 26	17	197	1 33	17-34-0	197	1 33	3	71	0 25	0	0	0 0	) 326
Sep 08 CAL	37	167	1 17	24	219	2 52	24-36-1	219	2 52	3	63	0 26	2	1	0 2	2 386
Sep 15 at Wisconsin	43	204	3 31	18	190	0 27	18-28-1	190	0 27	4	84	0 24	1	1	0 1	394
	115	500	6 31	59	606	3 52	59-98-2	606	3 52	10 2	18	0 26	3	2	0 2	2 1106
BYU	104	465	5 46	53	525	3 31	53-92-2	525	3 31	1	17	0 17	6	41	0 37	/ 990

Games: 3 • Avg/rush: 4.3 • Avg/catch: 10.3 • Pass effic: 118.17 • KR avg: 21.8 • PR avg: 0.7 • All purpose avg/game: 448.7 • Total offense a

		Та	ckles		Sacks	Fur	nble	Pass [	Defen	se	blkd	PAT At	temp	ots		off	
Date Opponent	ua	а	total	tfl-yds	no-yds	ff	fr-yds	int-yds	qbh	brup	kick	kick r	ush	rcv	saf	t/o	pts
09/01/ at Arizona	43	28	71	2.0-3	0.0-0	0	0-0	0-0	0	4	0	2-2	0	0	0	0	23
Sep 0 CAL	42	24	66	6.0-22	2.0-14	1	0-0	2-20	3	7	0	3-3	0	0	0	0	21
Sep 1 at Wisconsin	24	24	48	6.0-16	1.0-5	0	0-0	0-0	4	5	0	3-3	0	0	0	0	21
	109	76	185	14.0-41	3.0-19	1	0-0	2-20	7	16	0	8-8	0	0	0	0	65
BYU	132	68	200	8.0-33	3.0-24	1	2-36	2-27	2	11	1	8-8	0	1	0	14	70

				Pur	nting					Field	Goals		Ki	ckoffs		
Date Opponent	no.	yds	avg	long	blkd	tb	fc	50+	i20	md-att	long blkd	no.	yds	avg	tb	ob
09/01/ at Arizona	5	228	45.6	53	0	1	1	1	1	1-2	24 1	5	322	64.4	4	1
Sep 0 CAL	6	255	42.5	48	0	0	2	0	3	0-0	0 0	4	260	65.0	3	0
Sep 1 at Wisconsin	4	172	43.0	63	0	0	3	1	2	0-1	0 0	4	260	65.0	4	0
	15	655	43.7	63	0	1	6	2	6	1-3	24 1	13	842	64.8	11	1
BYU	14	619	44.2	52	0	1	5	4	5	2-3	45 0	13	823	63.3	3	0

# INDIVIDUAL GAME HIGHS

Rushes	24	CANADA, Squally at Arizona (09/01/18)
Yards Rushing	118	CANADA, Squally at Wisconsin (Sep 15, 2018)
TD Rushes	3	CANADA, Squally at Arizona (09/01/18)
Long Rush	46	CANADA, Squally at Wisconsin (Sep 15, 2018)
Pass attempts	41	MANGUM, Tanner vs CAL (Sep 08, 2018)
Pass completions	22	MANGUM, Tanner vs CAL (Sep 08, 2018)
Yards Passing	209	MANGUM, Tanner at Arizona (09/01/18)
TD Passes	1	MANGUM, Tanner at Arizona (09/01/18)
	1	MANGUM, Tanner vs CAL (Sep 08, 2018)
	1	HIFO, Aleva at Wisconsin (Sep 15, 2018)
Long Pass	31	HIFO, Aleva at Wisconsin (Sep 15, 2018)
Receptions	5	LAULU-PUTUTAU,Moroni vs CAL (Sep 08, 2018)
Yards Receiving	56	LAULU-PUTUTAU,Moroni vs CAL (Sep 08, 2018)
TD Receptions	1	BUSHMAN, Matt at Arizona (09/01/18)
	1	EL-BAKRI, Brayden vs CAL (Sep 08, 2018)
	1	LAULU-PUTUTAU, Moroni at Wisconsin (Sep 15, 2018)
Long Reception	31	LAULU-PUTUTAU, Moroni at Wisconsin (Sep 15, 2018)
Field Goals	1	SOUTHAM, Skyler vs CAL (Sep 08, 2018)
	1	SOUTHAM, Skyler at Wisconsin (Sep 15, 2018)
Long Field Goal	45	SOUTHAM, Skyler at Wisconsin (Sep 15, 2018)
Punts	6	ALMOND, Rhett vs CAL (Sep 08, 2018)
Punting Avg	48.2	ALMOND, Rhett at Wisconsin (Sep 15, 2018)
Long Punt	52	ALMOND, Rhett vs CAL (Sep 08, 2018)
Punts inside 20	2	ALMOND, Rhett vs CAL (Sep 08, 2018)
	2	ALMOND, Rhett at Wisconsin (Sep 15, 2018)
Long Punt Return	37	SHELTON, Michael at Arizona (09/01/18)
Long Kickoff Return	17	HIFO, Aleva vs CAL (Sep 08, 2018)
Tackles	12	ANDERSON, Zayne vs CAL (Sep 08, 2018)
	12	TAKITAKI, Sione at Wisconsin (Sep 15, 2018)
Sacks	1.0	KAUFUSI, Corbin at Arizona (09/01/18)
	1.0	KAUFUSI, Corbin at Wisconsin (Sep 15, 2018)
	1.0	DAWE, Zac at Wisconsin (Sep 15, 2018)
Tackles For Loss	2.0	KAUFUSI, Corbin at Arizona (09/01/18)
	2.0	TAKITAKI, Sione vs CAL (Sep 08, 2018)
Interceptions	1	KAUFUSI, Isaiah vs CAL (Sep 08, 2018)
	1	ANDERSON, Zayne at Wisconsin (Sep 15, 2018)

# TEAM GAME HIGHS

	1	
Rushes	43	at Arizona (09/01/18)
Yards Rushing	191	at Wisconsin (Sep 15, 2018)
Yards Per Rush	6.8	at Wisconsin (Sep 15, 2018)
TD Rushes	3	at Arizona (09/01/18)
Pass attempts	41	vs CAL (Sep 08, 2018)
Pass completions	22	vs CAL (Sep 08, 2018)
Yards Passing	209	at Arizona (09/01/18)
Yards Per Pass	7.5	at Arizona (09/01/18)
TD Passes	1	at Arizona (09/01/18)
	1	vs CAL (Sep 08, 2018)
	1	at Wisconsin (Sep 15, 2018)
Total Plays	74	vs CAL (Sep 08, 2018)
Total Offense	392	at Arizona (09/01/18)
Yards Per Play	6.1	at Wisconsin (Sep 15, 2018)
Points	28	at Arizona (09/01/18)
Sacks By	2	at Wisconsin (Sep 15, 2018)
First Downs	23	at Arizona (09/01/18)
Penalties	10	at Arizona (09/01/18)
Penalty Yards	94	at Arizona (09/01/18)
Turnovers	2	vs CAL (Sep 08, 2018)
Interceptions By	1	vs CAL (Sep 08, 2018)
	1	at Wisconsin (Sep 15, 2018)
Punts	6	vs CAL (Sep 08, 2018)
Punting Avg	48.2	at Wisconsin (Sep 15, 2018)
Long Punt	52	vs CAL (Sep 08, 2018)
Punts inside 20	2	vs CAL (Sep 08, 2018)
	2	at Wisconsin (Sep 15, 2018)
Long Punt Return	37	at Arizona (09/01/18)

# OPPONENT INDIVIDUAL GAME HIGHS

Rushes	26	Taylor, J., at Wisconsin (Sep 15, 2018)
Yards Rushing	117	Taylor, J., at Wisconsin (Sep 15, 2018)
TD Rushes	2	Deal, Taiwan, at Wisconsin (Sep 15, 2018)
Long Rush	31	Groshek, G., at Wisconsin (Sep 15, 2018)
Pass attempts	34	Tate, K., at Arizona (09/01/18)
Pass completions	18	Garbers, Chase, vs CAL (Sep 08, 2018)
	18	Hornibrook, A., at Wisconsin (Sep 15, 2018)
Yards Passing	197	Tate, K., at Arizona (09/01/18)
TD Passes	2	Garbers, Chase, vs CAL (Sep 08, 2018)
Long Pass	52	Garbers, Chase, vs CAL (Sep 08, 2018)
Receptions	8	Noa, Kanawai, vs CAL (Sep 08, 2018)
Yards Receiving	98	Noa, Kanawai, vs CAL (Sep 08, 2018)
TD Receptions	1	Ellison, T., at Arizona (09/01/18)
	1	Laird, Patrick, vs CAL (Sep 08, 2018)
	1	Noa, Kanawai, vs CAL (Sep 08, 2018)
Long Reception	52	Noa, Kanawai, vs CAL (Sep 08, 2018)
Field Goals	1	Havrisik, L., at Arizona (09/01/18)
Long Field Goal	24	Havrisik, L., at Arizona (09/01/18)
Punts	6	Coutts, Steven, vs CAL (Sep 08, 2018)
Punting Avg	45.6	Klumph, D., at Arizona (09/01/18)
Long Punt	63	Lotti, Anthony, at Wisconsin (Sep 15, 2018)
Punts inside 20	3	Coutts, Steven, vs CAL (Sep 08, 2018)
Long Punt Return	2	Wharton III, Vi, vs CAL (Sep 08, 2018)
Long Kickoff Return	26	Davis, Ashtyn, vs CAL (Sep 08, 2018)
Tackles	16	Schooler, C., at Arizona (09/01/18)
Sacks	1.0	Funches, Alex, vs CAL (Sep 08, 2018)
	1.0	Johnson, Zeanda, vs CAL (Sep 08, 2018)
	1.0	Sagapolu, Olive, at Wisconsin (Sep 15, 2018)
Tackles For Loss	2.0	Hicks, Elijah, vs CAL (Sep 08, 2018)
	2.0	Paul, Tevin, vs CAL (Sep 08, 2018)
Interceptions	1	Hawkins, Jaylin, vs CAL (Sep 08, 2018)
	1	Beck, Traveon, vs CAL (Sep 08, 2018)

# OPPONENT TEAM GAME HIGHS

Rushes	43	at Wisconsin (Sep 15, 2018)
Yards Rushing	204	at Wisconsin (Sep 15, 2018)
Yards Per Rush	4.7	at Wisconsin (Sep 15, 2018)
TD Rushes	3	at Wisconsin (Sep 15, 2018)
Pass attempts	36	vs CAL (Sep 08, 2018)
Pass completions	24	vs CAL (Sep 08, 2018)
Yards Passing	219	vs CAL (Sep 08, 2018)
Yards Per Pass	6.8	at Wisconsin (Sep 15, 2018)
TD Passes	2	vs CAL (Sep 08, 2018)
Total Plays	73	vs CAL (Sep 08, 2018)
Total Offense	394	at Wisconsin (Sep 15, 2018)
Yards Per Play	5.5	at Wisconsin (Sep 15, 2018)
Points	23	at Arizona (09/01/18)
Sacks By	2	vs CAL (Sep 08, 2018)
First Downs	22	at Arizona (09/01/18)
	22	vs CAL (Sep 08, 2018)
Penalties	9	vs CAL (Sep 08, 2018)
Penalty Yards	65	vs CAL (Sep 08, 2018)
Turnovers	3	vs CAL (Sep 08, 2018)
Interceptions By	2	vs CAL (Sep 08, 2018)
Punts	6	vs CAL (Sep 08, 2018)
Punting Avg	45.6	at Arizona (09/01/18)
Long Punt	63	at Wisconsin (Sep 15, 2018)
Punts inside 20	3	vs CAL (Sep 08, 2018)
Long Punt Return	2	vs CAL (Sep 08, 2018)

# BYU Red-Zone Results (as of Sep 18, 2018) All games

# BYU Inside Opponent Red-Zone

			Times	Times	Total		Rush	Pass	FGs		Failed to score inside RZ						
Date	Opponent	Score	In RZ	Score	Pts	TDs	TDs	TDs	Made	FGA	Dow	Int	Fum	Half	Gam		
09/01/18	at Arizona	28-23	3	3	21	3	3	0	0	0	0	0	0	0	0		
Sep 08, 201	CAL	L 18-21	3	2	11	1	0	1	1	0	0	1	0	0	0		
Sep 15, 201	at Wisconsin	24-21	2	2	14	2	2	0	0	0	0	0	0	0	0		
	Totals		8	7	46	6	5	1	1	0	0	1	0	0	0		

7 of 8 (87.5%)

# Opponents Inside BYU Red-Zone

			Times	Times	Total		Rush	Pass	FGs		Failed to score inside RZ				
Date	Opponent	Score	In RZ	Score	Pts	TDs	TDs	TDs	Made	FGA	Dow	Int	Fum	Half	Gam
09/01/18	at Arizona	28-23	4	4	23	3	2	1	1	0	0	0	0	0	0
Sep 08, 201	CAL	L 18-21	2	1	7	1	1	0	0	0	1	0	0	0	0
Sep 15, 201	at Wisconsin	24-21	3	3	21	3	3	0	0	0	0	0	0	0	0
	Totals		9	8	51	7	6	1	1	0	1	0	0	0	0

8 of 9 (88.9%)

# BYU Games Played (as of Sep 18, 2018) All games

##	PLAYER	GP-GS	ARIZ	CAL	WIS
26	ALMOND, Rhett	3/-	XXX	XXX	XXX
23	ANDERSON, Zayne	3/3	START	START	START
3D	ARMSTRONG, I.	3/-	XXX	XXX	XXX
34	BURT, Riley	1/-			XXX
89	BUSHMAN, Matt	3/1	START	XXX	XXX
22	CANADA, Squally	3/3	START	START	START
97	CHAMBERS, A.	1/-			XXX
67	CHRISTENSEN, B.	3/3	START	START	START
3	COLLIE, Dylan	3/-	XXX	XXX	XXX
37	CRIDDLE, Matt	3/-	XXX	XXX	XXX
1	DAVIS, Akile	3/-	XXX	XXX	XXX
99	DAWE, Zac	3/-	XXX	XXX	XXX
93	EL-BAKRI, Brac.	3/3	START	START	START
35	EL-BAKRI, Bray.	2/-	XXX	XXX	
30	ELLIS, Keenan	3/-	XXX	XXX	XXX
66	EMPEY, James	3/3	START	START	START
55	FAUATEA, L.	3/-	XXX	XXX	XXX
64	FOLEY, Matt	1/-	XXX		
27	FOWLER, Gavin	3/-	XXX	XXX	XXX
5	GHANWOLOKU, D.	3/3	START	START	START
2	HADLEY, Matt	2/-	XXX	XXX	JIAN
2 98	HARRIS, Mitch	3/-	XXX	XXX	XXX
90 77	HERRING, C.	2/-	XXX	XXX	
10	HERRON, Isaiah	3/-	XXX	XXX	 XXX
15	HIFO, Aleva	3/3	START	START	START
7	HOGE, Beau	1/-		XXX	
, 69	HOGE, Tristen	3/3	 START	START	 START
32	HOLKER, Dallin	3/3	XXX	XXX	START
32 71	HOYT, Austin	3/3	START	START	START
25	JACOBSON, T.	3/3	XXX		
23 24		3/-	XXX	 XXX	 XXX
24 39	KAFENTZIS, A.	3/-			
	KAPISI, Jared	3/- 3/-	XXX	XXX	XXX
4	KATOA, Lopini	3/-	XXX	XXX	XXX
90	KAUFUSI, Corbin		START	START	START
92	KAUFUSI, Devin	3/-	XXX	XXX	XXX
53	KAUFUSI, Isaiah	2/-		XXX	XXX
73	LAPUAHO, Ului	3/-	XXX	XXX	XXX
17	LAULU-PUTUTAU,M	3/2	XXX	START	START
11	LEE, Austin	3/3	START	START	START
58	LEIATAUA, U.	2/-	XXX	XXX	
74	LONGSON, K.	3/-	XXX	XXX	XXX
83	LOTULELEI, I.	1/-		XXX	
36	MANDELL, D.	3/-	XXX	XXX	XXX
12	MANGUM, Tanner	3/3	START	START	START
		3/-	XXX	XXX	XXX
29	MIKKELSEN, A.			ЛЛЛ	
29 82 1C	MIRRELSEN, A. MILNE, Dax MOORE, Malik	3/- 1/- 3/-	 XXX	 XXX	XXX XXX

# BYU Games Played (as of Sep 18, 2018) All games

##	PLAYER	GP-GS	ARIZ	CAL	WIS
88	NWIGWE, JJ	3/1	XXX	START	XXX
38	PAU'U, Butch	2/2	START	START	
84	PAU'U, Neil	3/1	START	XXX	XXX
52	PILI, Trajan	3/2	START	START	XXX
44	POWELL, Riggs	3/-	XXX	XXX	XXX
28	POWELL, Sawyer	3/-	XXX	XXX	XXX
43	PRICE, Mitchell	3/-	XXX	XXX	XXX
41	PULSIPHER, Adam	3/1	XXX	XXX	START
87	PULSIPHER, Add.	3/1	XXX	START	XXX
80	ROMNEY, Gunner	2/-		XXX	XXX
61	SALEAPAGA, K.	1/1			START
46	SANDLIN, Rhett	3/-	XXX	XXX	XXX
18	SHELTON, M.	3/3	START	START	START
59	SHOAF, Thomas	3/2	START	START	XXX
21	SHUMWAY, Talon	3/1	XXX	XXX	START
13	SIMON, Micah	3/1	START	XXX	XXX
20	SOUTHAM, Skyler	3/-	XXX	XXX	XXX
16	TAKITAKI, Sione	3/3	START	START	START
54	TALIAULI, M.	3/1	XXX	XXX	START
57	TOFA, Alden	1/-	XXX		
95	TONGA, Khyiris	3/3	START	START	START
91	TUIOTI-MARINER,	3/-	XXX	XXX	XXX
1D	WARNER, Troy	3/-	XXX	XXX	XXX
3C	WILCOX, Chris	3/3	START	START	START