

# **SOUTHERN UTAH BASKETBALL**

**BRYSON LESTER | ASST. AD COMMUNICATION/MARKETING** C: (801) 860-8653 EMAIL: BRYSONLESTER@SUU.EDU

# #BigSkyMBB STANDINGS OPPONENT:

SCHOOL (As of 11/10)	CONF	OVERALL	STREAK
Eastern Washington	0-0	2-0	W2
Southern Utah	0-0	2-0	W2
Sacramento State	0-0	1-1	W1
Idaho	0-0	1-0	L1
Idaho State	0-0	1-1	W1
Montana State	0-0	1-1	W1
Northern Colorado	0-0	1-1	W1
Portland State	0-0	1-1	L1
Montana	0-0	0-1	L1
Northern Arizona	0-0	0-1	L1
Weber State	0-0	0-1	L1

### **University Information**

Name of School	Southern Utah University
Location	Cedar City, Utah
Enrollment	11,060
Colors	Red, White and Black
America First Event Center Capaci	ity4,800
Conference	Big Sky Conference
Athletics Website	www.suutbirds.com

### **Coaching Staff**

Head Coach	Todd Simon, Third Season (38-63)
Associate Head Coad	ch/YearJohn Wardenburg, Fourth
Assistant Coach/Year	Chris Pompey, Third
Assistant Coach/Year	Flynn Clayman, Third
Director of Operation	ns Bryce Martin, Fourth
Special Assistant	Adam Topp, First
Athletic Trainer	Quade Haynie
Strength & Condition	ningTravis Illian

### Administration

Athletic Director	Debbie Corum
Executive Sr. Assoc. AD	Todd Brown
Executive Sr. Assoc. AD	Dan Moye



# Schedule 2019-20

Reco	rd: 2-0 Big Sk	y: 0-0	
Date	Opponent	Location Tim	ne (MT)/Result
Nov 5	Bethesda	Cedar City, Utah	110-66 (W)
Nov 9	Nebraska	Lincoln, Neb.	79-78 (W, 2OT)
	the Mainland		
Nov 13		Provo, Utah	7:00 PM
Nov 18	UCLA	Los Angeles, Calif.	9:00 PM
	Charleston Southern	Johnson City, Tenn.	9:30 AM
Nov 24	TBA	Johnson City, Tenn.	TBA
Nov 29	West Coast Baptist	Cedar City, Utah	12:00 PM
Dec 1	LMU	Los Angeles, Calif.	2:00 PM
Dec 7	Utah Valley	Cedar City, Utah	2:00 PM
Dec 14	UC Santa Barbara	Cedar City, Utah	2:00 PM
Dec 19	Long Beach State	Long Beach, Calif.	8:00 PM
Dec 30	Portland State*	Portland, Ore.	8:00 PM
Jan 2	Montana*	Cedar City, Utah	7:00 PM
Jan 4	Montana State*	Cedar City, Utah	2:00 PM
Jan 9	Idaho State*	Pocatello, Idaho	7:00 PM
Jan 16	Northern Arizona*	Cedar City, Utah	7:00 PM
Jan 18	Sacramento State*	Cedar City, Utah	1:00 PM
Jan 25	Eastern Washington*	Cheney, Wash.	3:00 PM
Jan 27	Idaho*	Moscow, Idaho	7:30 PM
Jan 30	Weber State*	Cedar City, Utah	7:00 PM
Feb 1	Idaho State*	Cedar City, Utah	7:00 PM
Feb 6	Northern Colorado*	Cedar City, Utah	7:00 PM
Feb 8	Portland State*	Cedar City, Utah	2:00 PM
Feb 13	Sacramento State*	Sacramento, Calif.	8:00 PM
Feb 15	Northern Arizona*	Flagstaff, Ariz.	4:00 PM
Feb 20	Northern Colorado*	Greeley, Colo.	7:00 PM
Feb 22	Weber State*	Ogden, Utah	7:00 PM
Feb 27	Eastern Washington*	Cedar City, Utah	7:00 PM
Feb 29	Idaho*	Cedar City, Utah	7:00 PM
Mar 5	Montana State*	Bozeman, Mont.	7:00 PM
Mar 7	Montana*	Missoula, Mont.	7:00 PM







<sup>\*</sup> Conference Game & Home Games are in Red

### **ROSTERS**

**Numerical Roster** 

No.	Name	Pos.	Ht.	Wt.	Yr.	Hometown (HS/Prev. School)
0	Damani McEntire	G	6-4	179	Fr.	Indianapolis, Ind. (Deer Park HS)
1	Jakolby Long	G	6-5	208	RJr.	Mustang, Okla. (Mustang HS/Iowa State)
3	John Knight III	G	6-3	205	Jr.	Jackson, Miss. (Callaway HS/Utah State)
4	Dre Marin	G	6-0	170	Jr.	Glendale, Ariz. (Apollo HS)
12	Maizen Fausett	F	6-6	225	Fr.	Saratoga Springs, Utah (West Lake HS)
13	Chase Verdugo	G	6-3	174	Fr.	Sahuarita, Ariz. (Walden Grove HS)
14	Douda "David" N'Diay	re C	7-0	215	RSr.	Dakar, Senegal (Windermere Prep/Illinois State)
15	Harrison Butler	G	6-5	220	So.	Santa Ana, Calif. (Mater Dei HS)
21	Josh Cornish	G	6-2	165	RFr.	Cockeysville, Md. (Dulaney HS)
22	Ivan Madunic	F/C	6-11	225	Sr.	Split, Croatia
23	Cameron Oluyitan	G/F	6-7	195	RSr.	Sugarland, Texas (Boise State)
25	Dwayne Morgan	F	6-8	218	RSr.	Baltimore, Md. (UNLV)
32	Andre Adams	F	6-9	230	Sr.	Avondale, Ariz. (Arizona State)
33	Jarryd Hoppo	F	6-9	186	Fr.	South Adelaide, Australia (Westminster)

**Alphabetical Roster** 

No.	Name	Pos.	Ht.	Wt.	Yr.	Hometown (HS/Prev. School)
32	Andre Adams	F	6-9	230	Sr.	Avondale, Ariz. (Arizona State)
15	Harrison Butler	G	6-5	220	So.	Santa Ana, Calif. (Mater Dei HS)
21	Josh Cornish	G	6-2	165	RFr.	Cockeysville, Md. (Dulaney HS)
12	Maizen Fausett	F	6-6	225	Fr.	Saratoga Springs, Utah (West Lake HS)
33	, , , , ,		6-9	186	Fr.	South Adelaide, Australia (Westminster)
3	3		6-3	205	Jr.	Jackson, Miss. (Callaway HS/Utah State)
1	1 Jakolby Long		6-5	208	RJr.	Mustang, Okla. (Mustang HS/Iowa State)
22	Ivan Madunic	F/C	6-11	225	Sr.	Split, Croatia
4	Dre Marin	G	6-0	170	Jr.	Glendale, Ariz. (Apollo HS)
0	Damani McEntire	G	6-4	179	Fr.	Indianapolis, Ind. (Deer Park HS)
25	Dwayne Morgan	F	6-8	218	RSr.	Baltimore, Md. (UNLV)
14	Douda "David" N'Diay	ve C	7-0	215	RSr.	Dakar, Senegal (Windermere Prep/Illinois State)
23	Cameron Oluyitan	G/F	6-7	195	RSr.	Sugarland, Texas (Boise State)
13	Chase Verdugo	G	6-3	174	Fr.	Sahuarita, Ariz. (Walden Grove HS)



# PRONUNCIATION GUIDE

**Dre Marin** - Muh-reen **Ivan Madunic** - E-Von Ma-doon-each **David N'Diaye** - N-Jye **Cameron Oluyitan** - Ooh-loo-yeh-ten

### **TV/RADIO ROSTER**



#0 Damani McEntire 6-4 | G | Fr. Indianapolis, Ind. Deer Park HS



#1 Jakolby Long 6-5 | G | RJr. Mustang, Okla. Iowa State



#3 John Knight III 6-3 | G | Jr. Jackson, Miss. Utah State



#4 Dre Marin 6-0 | G | Jr. Glendale, Ariz. Apollo HS



#12 Maizen Fausett 6-5 | F | So. Saratoga Springs, Utah West Lake HS



#13 Chase Verdugo 6-3 | G | Fr. Sahuarita, Ariz. Walden Grove HS



#14 David N'Diaye 7-0 | C | RSr. Dakar, Senegal Illinois State



#15 Harrison Butler 6-5 | G | So. Santa Ana, Calif. Hater Dei HS



#21 Josh Cornish 6-2 | G | RFr. Cockeysville, Md. Dulaney HS



#22 Ivan Madunic 6-11 | F/C | Sr. Split, Croatia



#23 Cam Oluyitan 6-7 | G/F | RSr. Sugarland, Texas Boise State



#25 Dwayne Morgan 6-8 | F | RSr. Baltimore, Md. UNLV



#32 Andre Adams 6-9 | F | Sr. Avondale, Ariz. Arizona State



#33 Jarryd Hoppo 6-9 | F | Fr. South Adelaide, Australia Westminster School

**Dre Marin** - Muh-reen **Ivan Madunic** - E-Von Ma-doon-each **David N'Diaye** - N-Jye **Cameron Oluyitan** - Ooh-loo-yeh-ten

### COACHES



# Head Coach Todd Simon

THIRD SEASON 38-63 Overall, 17-39 Big Sky

At the start of the 2019-20 season Todd Simon will be in his fourth year at the helm of the Southern Utah University men's basketball team after being named the head coach on March 24, 2016.

Simon's third season with the program was one for the record books, and one of the most successful the program has experienced in recent memory. The Thunderbirds qualified for postseason play for the first time since 2001, and won the first postseason game in the program's Division I history in the First Round of the CollegeInsider.com Postseason Tournament. The T-Birds defeated the Drake Bulldogs, who were Co-Regular Season Champions of the Missouri Valley Conference.

The 2018-19 season provided several milestones. SUU finished .500 for the first time since the 2006-07 season with a mark of 17-17. The T-Birds won nine Big Sky Conference games, which was the most the program had earned since joining the league. They also secured back-to-back winning non-conference records. Along with those accolades, Cameron Oluyitan won Big Sky Newcomer of the Year, and the T-Birds swept rival Weber State.

SUU also found plenty of success in the Big Sky Tournament in Simon's third season, knocking off Idaho State and Northern Colorado to make the Big Sky Semifinals for the second-consecutive season.

In his second year with the team the Thunderbirds won 13 contests in 2017-18, and made it to the semifinals of the Big Sky Conference Championship Tournament for the first time in the history of the program. The 13 wins the program reached more than doubled the win total of the team Simon inherited.

In 2017-18 the Thunderbirds finished 9-5 at home. They beat a team from the Mountain West Conference for the first time since 2006 and a team from the West Coast Conference since the turn of the century. The Thunderbirds finished non-conference play 6-5, marking the first time the team had finished above .500 outside of league play since the 2006-07 season.

In his first year with the program Simon led the Thunderbirds to a first-round win at the Big Sky Road to Reno Conference Tournament with a triple overtime victory over Montana State. The Thunderbirds concluded the season with a 6-27 overall record and a 3-15 conference record.

Simon was named interim head coach of the UNLV men's basketball program in January 2016 and immediately led them to three consecutive victories. During Simon's 17 games, the Runnin' Rebels ranked as the number one team in the nation in adjusted tempo, scoring more than 100 points in four games. UNLV finished with a 9-8 record, despite playing with as few as five scholarship players.

Prior to being named interim head coach, Simon was in his third year as associate head coach with UNLV and had a critical role in assembling UNLV's roster, which Rivals.com ranked its 2014 recruiting class No. 5 in the nation, while the 2015 class was ranked No. 11.

A native of Fowler, Michigan, Simon earned his bachelor's degree from Central Michigan with a double major in sport studies and management information systems in 2003. He earned his master's degree from UNLV in sport education leadership in 2010. Todd and his wife, Kati, have three sons and one daughter: Rece, Raylan, Ryder and Sophia.

### COACHES

### John Wardenburg, Associate Head Coach (Fourth Year)

Associate Head Coach John Wardenburg is under his third season on the Thunderbird staff after joining head coach Todd Simon in May of 2016. Wardenburg was hired on as an Assistant Coach, but was promoted in August of 2018.

Wardenburg was been an integral part of the rebuilding process at Southern Utah, which culminated in the program's first-ever postseason tournament victory. Wardenburg spent nine years as an assistant basketball coach at Brigham Young University, from May 2001 to July 2010.



### **Chris Pompey, Assistant Coach (Third)**

Chris Pompey joined the Thunderbird basketball coaching staff in June of 2017. Pompey joins the Thunderbird family with 17 years of collegiate coaching experience, most recently spending four seasons with the Cal State Northridge Matadors. Two seasons ago, Pompey was rated the 5th best low to mid major assistant coach by Basketball Times. In is first year at Northridge, he helped compile a top 40 recruiting class.



### Flynn Clayman, Assistant Coach (Third Year)

Flynn Clayman joined the Southern Utah staff in August 2017 as a Graduate Assistant. He previously spent 18 months as the Head Coach of AUSA hoops, based out of Sydney, Australia, coaching players from all over the country. Players coached from AUSA AAU teams and academies have signed at DI schools like Marquette, TCU, Stanford, LSU, Umass, Creighton, Eastern Kentucky, Columbia, Drake, Albany, Yale, Lehigh, Rider, Seattle and Abilene Christian.



### Bryce Martin, Director of Basketball Operations (Fourth Year)

Bryce Martin is in his third season as the director of basketball operations for Southern Utah University basketball after joining the staff in September of 2016.

Martin's responsibilities include handling the program's budget, all aspects of team and recruiting travel, academic development. He is the primary liaison with University and Athletic Administration, community service groups and opposing schools. Martin also serves as assistant director of Southern Utah Boys Basketball Summer Camps.



### Adam Topp, Special Assistant (First Year)

Adam Topp is in his first season with the Thunderbird men's basketball program. He assists with day-to-day operations.





6-4

179

Fr.

G

### **#0 Damani McEntire**

**SEASON HIGHS** 

Scoring: 4 (11/6/19)

Assists: 4 (11/6/19)

Rebounding: 4 (11/6/19)

Steals: 4 (11/6/19)

Blocks: 0

Indianapolis, Indiana

**CAREER HIGHS** 

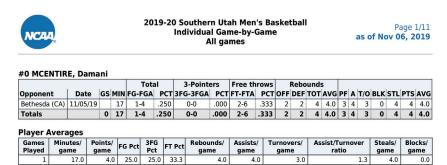
Scoring: 4 (11/6/19)

Assists: 4 (11/6/19)

Rebounding: 4 (11/6/19)

Steals: 4 (11/6/19)

Blocks: 0





G

# **#1 Jakolby Long**

**SEASON HIGHS** 

Scoring: 16 (11/6/19)

Assists: 2 (X2)

Rebounding: 4 (11/6/19)

Steals: 4 (11/9/19)

Blocks: 0

6-5 208 RJr. Mustang, Oklahoma

**CAREER HIGHS** 

Scoring: 16 (11/6/19)

Assists: 2 (X2)

Rebounding: 4 (11/6/19)

Steals: 4 (11/9/19)

Blocks: 0

NCAA.	2019-20 Southern Utah Men's Basketball Individual Game-by-Game All games														Page 2/1 as of Nov 10, 201						
#1 LONG, Ja	akolby			Tota	al	3-Point	ers	Free t	hrows		Rebo	und	5								
Opponent	Date	GS	MIN	FG-FGA	PCT	3FG-3FGA	PCT	FT-FTA	PCT	OFF	DEF	тот	AVG	PF	A	T/O	BLK	STL	PTS	AVG	
Bethesda (CA)	11/05/1	9	19:19	7-9	.778	0-0	.000	2-2	1.000	0	4	4	4.0	2	2	1	0	1	16	16.0	
at Nebraska	11/09/1	9	36:49	4-8	.500	0-1	.000	2-2	1.000	1	1	2	3.0	4	2	3	0	4	10	13.0	
Totals		0	56:08	11-17	.647	0-1	.000	4-4	1.000	1	5	6	3.0	6	4	4	0	5	26	13.0	
Player Aver		Point	s/	3FG	i	. Rebou	nds/	Assists	s/ Tu	rnove	ers/	As	sist/T	Turi	nov	/er	Stea	als/	Ble	ocks/	
	ame	gam		Pct		Pct gam		game		game				tio			gar			ame	
2	28.1	13	3.0 6	4.7 64.	7 100	0.0	3.0	2	.0		2.0					1.0		2.5		0.0	



6-3

205

# #3 John Knight III

**SEASON HIGHS** 

Scoring: 14 (11/6/19)

Assists: 4 (11/6/19)

Rebounding: 2 (X2)

Steals: 1 (11/6/19)

Blocks: 3 (11/6/19)

Jackson, Mississippi

**CAREER HIGHS** 

Scoring: 14 (11/6/19)

Assists: 4 (11/6/19)

Rebounding: 2 (X2)

Steals: 1 (11/6/19)

Blocks: 3 (11/6/19)



Jr.

2019-20 Southern Utah Men's Basketball Individual Game-by-Game All games

Page 3/13 as of Nov 10, 2019

				Tota	al	3-Pointe	ers	Free th	rows	1	Rebo	ounds	5							
Opponent	Date	GS	MIN	FG-FGA	PCT	3FG-3FGA	PCT	FT-FTA	PCT	OFF	DEF	TOT	AVG	PF	Α	T/O	BLK	STL	PTS	AVG
Bethesda (CA)	11/05/19	*	18:51	5-6	.833	0-0	.000	4-7	.571	0	1	1	1.0	0	4	1	1	1	14	14.0
at Nebraska	11/09/19	*	21:12	1-7	.143	0-1	.000	0-0	.000	1	1	2	1.5	1	1	3	3	0	2	8.0
Totals		2	40:03	6-13	.462	0-1	.000	4-7	.571	1	2	3	1.5	1	5	4	4	1	16	8.0

Player <i>l</i>	Averages										
Games Played	Minutes/ game	Points/ game	FG Pct	3FG Pct	FT Pct	Rebounds/ game	Assists/ game	Turnovers/ game	Assist/Turnover ratio	Steals/ game	Blocks/ game
2	20.0	8.0	46.2	46.2	57.1	1.5	2.5	2.0	1.3	0.5	2.0



### **#4 Dre Marin**

### **SEASON HIGHS**

Scoring: 20 (11/6/19)

Assists: 3 (11/9/19)

Rebounding: 5 (11/9/19)

Steals: 0

Blocks: 1 (X2)
Glendale, Arizona

### **CAREER HIGHS**

Scoring: 20 (X2)

Assists: 7 (X2)

Rebounding: 7 (X4)

Steals: 2 (X11)

Blocks: 1 (x8)



2019-20 Southern Utah Men's Basketball Individual Game-by-Game All games

Page 4/13 as of Nov 10, 2019

				Tota	al	3-Pointe	ers	Free th	irows	1	Rebo	unds	5							
Opponent	Date	GS	MIN	FG-FGA	PCT	3FG-3FGA	PCT	FT-FTA	PCT	OFF	DEF	тот	AVG	PF	A	T/O	BLK	STL	PTS	AVG
Bethesda (CA)	11/05/19	*	18:09	7-11	.636	2-5	.400	4-5	.800	1	1	2	2.0	0	2	0	1	0	20	20.0
at Nebraska	11/09/19	*	37:56	3-10	.300	2-8	.250	2-2	1.000	0	5	5	3.5	2	3	1	1	0	10	15.0
Totals		2	56:05	10-21	.476	4-13	.308	6-7	.857	1	6	7	3.5	2	5	1	2	0	30	15.0

Player A	Averages										
Games Played	Minutes/ game	Points/ game	FG Pct	3FG Pct	FT Pct	Rebounds/ game	Assists/ game	Turnovers/ game	Assist/Turnover ratio	Steals/ game	Blocks/ game
2	28.0	15.0	47.6	47.6	85.7	3.5	2.5	0.5	5.0	0.0	1.0



6-6

### **#12 Maizen Fausett**

**SEASON HIGHS** 

Scoring: 13 (11/9/19)

Assists: 1 (11/9/19)

Rebounding: 8 (11/9/19)

Steals: 0

Blocks: 1 (11/9/19)

Saratoga Springs, Utah

9.0 53.8 53.8 33.3

**CAREER HIGHS** 

Scoring: 16 (11/7/18)

Assists: 3 (11/29/18)

Rebounding: 14(11/29/18)

Steals: 4 (11/7/18)

Blocks: 3 (3/22/19)



So.

225

2019-20 Southern Utah Men's Basketball Individual Game-by-Game All games

Page 5/13 as of Nov 10, 2019

				Tota	al	3-Pointe	ers	Free th	rows		Rebo	und	5							
Opponent	Date	GS	MIN	FG-FGA	PCT	3FG-3FGA	PCT	FT-FTA	PCT	OFF	DEF	TOT	AVG	PF	A	T/O	BLK	STL	PTS	AVO
Bethesda (CA)	11/05/19		11:22	2-3	.667	0-0	.000	1-3	.333	1	1	2	2.0	3	0	1	0	0	5	5.0
at Nebraska	11/09/19		23:11	5-10	.500	1-5	.200	2-6	.333	2	6	8	5.0	0	1	3	1	0	13	9.0
Totals		0	34:33	7-13	.538	1-5	.200	3-9	.333	3	7	10	5.0	3	1	4	1	0	18	9.0



6-3

174

# **#13 Chase Verdugo**

**SEASON HIGHS** 

Scoring: 4 (11/6/19)

Assists: 0

Rebounding: 1 (11/6/19)

Steals: 0

Blocks: 0

Sahuarita, Arizona

**CAREER HIGHS** 

Scoring: 4 (11/6/19)

Assists: 0

Rebounding: 1 (11/6/19)

Steals: 0

Blocks: 0



2019-20 Southern Utah Men's Basketball Individual Game-by-Game All games

Page 6/11 as of Nov 06, 2019

#13 VERDU	GO, Chas	e		Total	al	3-Point	ers	Free th	rows		Rebo	und	5							
Opponent	Date	GS	MIN	FG-FGA	PCT	3FG-3FGA	PCT	FT-FTA	PCT	OFF	DEF	тот	AVG	PF	A	T/O	BLK S	STL	PTS	AVC
Bethesda (CA)	11/05/19		8	2-5	.400	0-2	.000	0-0	.000	1	0	1	1.0	1	0	1	0	0	4	4.0
Totals		0	8	2-5	.400	0-2	.000	0-0	.000	1	0	1	1.0	1	0	1	0	0	4	4.0

Player A	Averages										
Games Played	Minutes/ game	Points/ game	FG Pct	3FG Pct	FT Pct	Rebounds/ game	Assists/ game	Turnovers/ game	Assist/Turnover ratio	Steals/ game	Blocks/ game
1	8.0	4.0	40.0	40.0	0.0	1.0	0.0	1.0	0.0	0.0	0.0



7-0

215

# #14 David N'Diaye

**SEASON HIGHS** 

Scoring: 0

Assists: 0

Rebounding: 2 (11/9/19)

Steals: 0

Blocks: 1 (11/9/19)

**Dakar, Senegal** 

**CAREER HIGHS** 

Scoring: 0

Assists: 0

Rebounding: 2 (11/9/19)

Steals: 0

Blocks: 1 (11/9/19)




Sr.

2019-20 Southern Utah Men's Basketball Individual Game-by-Game All games

Page 7/13 as of Nov 10, 2019

#14 NDIAY	L, Daou	ua		Tota	ai	3-Pointe	ers	Free th	rows		Rebo	unds	5							
Opponent	Date	GS	MIN	FG-FGA	PCT	3FG-3FGA	PCT	FT-FTA	PCT	OFF	DEF	тот	AVG	PF	A	T/O	BLK	STL	PTS	AVG
at Nebraska	11/09/19		10:10	0-0	.000	0-0	.000	0-0	.000	1	1	2	2.0	1	0	0	1	0	0	0.0
Totals		0	10:10	0-0	.000	0-0	.000	0-0	.000	1	1	2	2.0	1	0	0	1	0	0	0.0

Player A	Averages										
Games Played	Minutes/ game	Points/ game	FG Pct	3FG Pct	FT Pct	Rebounds/ game	Assists/ game	Turnovers/ game	Assist/Turnover ratio	Steals/ game	Blocks/ game
1	10.2	0.0	0.0	0.0	0.0	2.0	0.0	0.0	0.0	0.0	1.0



6-5

220

G

### **#15 Harrison Butler**

**SEASON HIGHS** 

Scoring: 7 (11/6/19)

Assists: 3 (11/6/19)

Rebounding: 12 (11/6/19) Rebounding: 13 (X2)

Steals: 2 (11/6/19)

Blocks: 2 (11/6/19) Santa Ana, California

**CAREER HIGHS** 

Scoring: 21 (X2)

Assists: 3 (X4)

Steals: 4 (2/4/19)

Blocks: 3 (2/2/19)



So.

2019-20 Southern Utah Men's Basketball Individual Game-by-Game All games

Page 8/13 as of Nov 10, 2019

#15 BUTLER	R, Harris	on																		
	v			Tota	al	3-Pointe	ers	Free th	rows		Rebo	und	s		N 172					
Opponent	Date	GS	MIN	FG-FGA	PCT	3FG-3FGA	PCT	FT-FTA	PCT	OFF	DEF	тот	AVG	PF	Α	T/O	BLK	STL	PTS	AVG
Bethesda (CA)	11/05/19	*	22:55	3-6	.500	0-0	.000	1-2	.500	3	9	12	12.0	1	3	3	2	2	7	7.0
at Nebraska	11/09/19		22:27	3-7	.429	0-0	.000	0-2	.000	0	5	5	8.5	4	2	0	0	0	6	6.5
Totals		1	45:22	6-13	.462	0-0	.000	1-4	.250	3	14	17	8.5	5	5	3	2	2	13	6.5

Player A	werages										
Games Played	Minutes/ game	Points/ game	FG Pct	3FG Pct	FT Pct	Rebounds/ game	Assists/ game	Turnovers/ game	Assist/Turnover ratio	Steals/ game	Blocks/ game
2	22.7	6.5	46.2	46.2	25.0	8.5	2.5	1.5	1.7	1.0	1.0





G

### **#21 Josh Cornish**

**SEASON HIGHS** 

Scoring: 0

Assists: 2 (11/6/19)

Rebounding: 3 (11/6/19)

Steals: 0

Blocks: 0

6-2 165 RFr. Cockeysville, Maryland

**CAREER HIGHS** 

Scoring: 9 (11/29/18)

Assists: 3 (X2)

Rebounding: 5 (11/29/18)

Steals: 2 (11/7/18)

Blocks: 1 (11/29/18)



2019-20 Southern Utah Men's Basketball Individual Game-by-Game All games

Page 8/11 as of Nov 06, 2019

			Tota	ıl	3-Pointe	ers	Free th	rows	R	ebo	unds								
Date	GS	MIN	FG-FGA	PCT	3FG-3FGA	PCT	FT-FTA	PCT	OFF I	DEF	тот	AVG	PF	A	T/O	BLK	STL	PTS	AVC
11/05/19		20	0-6	.000	0-5	.000	0-0	.000	1	2	3	3.0	0	2	1	0	0	0	0.0
	0	20	0-6	.000	0-5	.000	0-0	.000	1	2	3	3.0	0	2	1	0	0	0	0.0
1		11/05/19	11/05/19 20	11/05/19 20 0-6	11/05/19 20 0-6 .000	11/05/19 20 0-6 .000 0-5	1/05/19 20 0-6 .000 0-5 .000	1/05/19 20 0-6 .000 0-5 .000 0-0	1/05/19 20 0-6 .000 0-5 .000 0-0 .000	Date         GS MIN         FG-FGA         PCT 3FG-3FGA         PCT FT-FTA         PCT 0FF I           1/105/19         20         0-6         .000         0-5         .000         0-0         .000         1	Date         GS MIN FG-FGA         PCT 3FG-3FGA         PCT FT-FTA         PCT 0FF DEF           1:105/19         20         0-6         .000         0-5         .000         0-0         .000         1         2	Date         GS MIN         FG-FGA         PCT         3FG-3FGA         PCT         FT-FTA         PCT         FDF         DEF         TOT           1:1/05/19         20         0-6         .000         0-5         .000         0-0         .000         1         2         3	Date         GS MIN         FG-FGA         PCT         3FG-3FGA         PCT         FT-FTA         PCT         OFF         DEF         TOT         AVG           1:1/05/19         20         0-6         .000         0-5         .000         0-0         .000         1         2         3         3.0	Date         GS MIN         FG-FGA         PCT 3FG-3FGA         PCT FT-FTA         PCT 0FF DEF TOT AVG         PF           1:1/05/19         20         0-6         .000         0-5         .000         0-0         .000         1         2         3         3.0         0	Date         GS MIN         FG-FGA         PCT         3FG-3FGA         PCT         F-FTA         PCT         OFF         DEF         TOT         AVG         PF         A           1.1/05/19         20         0-6         .000         0-5         .000         0-0         .000         1         2         3         3.0         0         2	Date         GS MIN         FG-FGA         PCT         3FG-3FGA         PCT         FT-FTA         PCT         0FF         DEF         TOT         AVG         PF         A         T/O           1.1/05/19         20         0-6         .000         0-5         .000         0-0         .000         1         2         3         3.0         0         2         1	Date         GS MIN FG-FGA         PCT 3FG-3FGA         PCT FT-FTA         PCT 0FF DEF TOT AVG PF A 7/0 BLK         P A 7/0 BLK           1.1/05/19         20         0.66         .000         0.55         .000         0.00         1         2         3         3.0         0         2         1         0	Date         GS MIN FG-FGA         PCT 3FG-3FGA         PCT FT-FTA         PCT 0FF DEF TOT AVG PF A 7/0 BLK STL         AT/0 BLK STL           11/05/19         20         0.66         .000         0.55         .000         0.00         1         2         3         3.0         0         2         1         0         0	Date         GS MIN FG-FGA         PCT 3FG-3FGA         PCT FT-FTA         PCT 0FF DEF TOT AVG PF A 7/0 BLK STL PTS           11/05/19         20         0.66         .000         0.55         .000         0.00         1         2         3         3.0         0         2         1         0         0         0



F/C 6-11 225 Sr.

# **#22 Ivan Madunic**

**SEASON HIGHS** 

Scoring: 0

Assists: 0

Rebounding: 0

Steals: 0

Blocks: 0
Split, Croatia

**CAREER HIGHS** 

Scoring: 16 (11/17/17)

Assists: 3 (X2)

Rebounding: 13 (11/18/16)

Steals: 3 (12/19/17)

Blocks: 5 (12/8/16)



# **#23 Cameron Oluyitan**

**SEASON HIGHS** 

Scoring: 15 (11/6/19)

Assists: 7 (11/6/19)

Rebounding: 7 (X2)

Steals: 4 (11/6/19)

Blocks: 0

G/F 6-7 955 RSr. Sugerland, Texas

**CAREER HIGHS** 

Scoring: 22 (3/4/19)

Assists: 7 (11/6/19)

Rebounding: 9 (3/22/19)

Steals: 4 (X2)

Blocks: 2 (12/21/18)



2019-20 Southern Utah Men's Basketball Individual Game-by-Game All games

Page 10/13 as of Nov 10, 2019

				Tota	al	3-Point	ers	Free th	rows	1	Rebo	unds	5						
Opponent	Date	GS	MIN	FG-FGA	PCT	3FG-3FGA	PCT	FT-FTA	PCT	OFF	DEF	тот	AVG	PF	A	T/O	<b>BLK STI</b>	. PTS	AVG
Bethesda (CA)	11/05/19	*	26:54	4-9	.444	2-4	.500	5-6	.833	0	7	7	7.0	1	7	1	0 4	15	15.0
at Nebraska	11/09/19	*	37:54	5-11	.455	1-4	.250	0-0	.000	1	6	7	7.0	3	0	1	0 1	11	13.0
Totals		2	64:48	9-20	.450	3-8	.375	5-6	.833	1	13	14	7.0	4	7	2	0 5	26	13.0

Games Played	Minutes/ game	Points/ game	FG Pct	3FG Pct	FT Pct	Rebounds/ game	Assists/ game	Turnovers/ game	Assist/Turnover ratio	Steals/ game	Blocks/ game
2	32.4	13.0	45.0	45.0	83.3	7.0	3.5	1.0	3.5	2.5	0.0



6-8

218

# #25 Dwayne Morgan

**SEASON HIGHS** 

Scoring: 19 (11/9/19)

Assists: 1 (X2)

Rebounding: 11 (11/9/19) Rebounding: 11(X2)

Steals: 4 (11/6/19)

Blocks: 1 (X2) RSr. **Baltimore, Maryland** 

**CAREER HIGHS** 

Scoring: 26 (1/4/18)

Steals: 4 (11/6/19)

Blocks: 3 (X2)

Assists: 3 (x3)

NC	'44
	°

2019-20 Southern Utah Men's Basketball Individual Game-by-Game All games

Page 11/13 as of Nov 10, 2019

				Tota	al	3-Pointe	ers	Free th	rows	I	Rebo	und	5						
Opponent	Date	GS	MIN	FG-FGA	PCT	3FG-3FGA	PCT	FT-FTA	PCT	OFF	DEF	тот	AVG	PF	A	T/O	BLK ST	L PTS	AVG
Bethesda (CA)	11/05/19	*	19:56	7-10	.700	3-6	.500	1-1	1.000	0	3	3	3.0	1	1	2	1 4	18	18.0
at Nebraska	11/09/19	*	35:11	6-16	.375	0-4	.000	7-8	.875	4	7	11	7.0	4	1	4	1 2	19	18.5
Totals		2	55:07	13-26	.500	3-10	.300	8-9	.889	4	10	14	7.0	5	2	6	2 (	37	18.5

•	iaye. F	ive. ages										
	Games Played	Minutes/ game	Points/ game	FG Pct	3FG Pct	FT Pct	Rebounds/ game	Assists/ game	Turnovers/ game	Assist/Turnover ratio	Steals/ game	Blocks/ game
	2	27.6	18.5	50.0	50.0	88.9	7.0	1.0	3.0	0.3	3.0	1.0



6-9

230

Sr.

# **#32 Andre Adams**

**SEASON HIGHS** 

Scoring: 8 (11/9/19)

Assists: 0

Rebounding: 11 (11/9/19) Rebounding: 14 (2/4/19)

Steals: 0

Blocks: 0

Avondale, Arizona

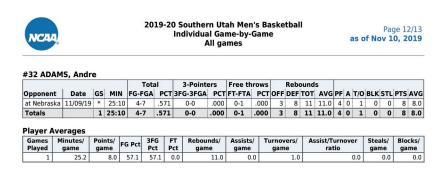
**CAREER HIGHS** 

Scoring: 23 (X2)

Assists: 3 (x2)

Steals: 4 (11/7/18)

Blocks: 2 (x5)





6-9

230

Sr.

**#33 Jarryd Hoppo** 

**SEASON HIGHS** 

Scoring: 7 (11/6/19)

Assists: 0

Rebounding: 8 (11/6/19)

Steals: 0

Blocks: 2 (11/6/19)

Avondale, Arizona

**CAREER HIGHS** 

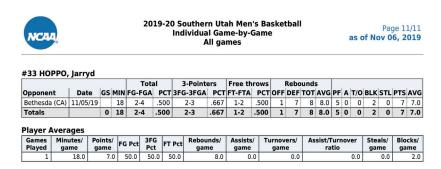
Scoring: 7 (11/6/19)

Assists: 0

Rebounding: 8 (11/6/19)

Steals: 0

Blocks: 2 (11/6/19)



### **2018-19 SEASON STATS**



#### 2019-20 Southern Utah Men's Basketball Combined Team Statistics All games

Page 1/1 as of Nov 10, 2019

#### **Game Records**

Record	Overall	Home	Away	Neutral
ALL GAMES	2-0	1-0	1-0	0-0
CONFERENCE	0-0	0-0	0-0	0-0
NON-CONFERENCE	2-0	1-0	1-0	0-0

#### **Score by Periods**

Team	1st	2nd	ОТ	тот
Southern Utah	88	91	10	189
Opponents	68	67	9	144

#### **Team Box Score**

					Tota	ıl	3-Poi	nt	F-Th	row		Reb	ound	5								
No.	Player	GP-GS	MIN	AVG	FG-FGA	FG%	3FG-FGA	3FG%	FT-FTA	FT%	OFF	DEF	тот	AVG	PF	DQ	Α	то	BLK	STL	PTS	AVG
25	MORGAN, Dwayne	2-2	55:07	27.6	13-26	.500	3-10	.300	8-9	.889	4	10	14	7.0	5	0	2	6	2	6	37	18.5
4	MARIN, Dre	2-2	56:05	28.0	10-21	.476	4-13	.308	6-7	.857	1	6	7	3.5	2	0	5	1	2	0	30	15.0
1	LONG, Jakolby	2-0	56:08	28.1	11-17	.647	0-1	.000	4-4	1.000	1	5	6	3.0	6	0	4	4	0	5	26	13.0
23	OLUYITAN, Cameron	2-2	64:48	32.4	9-20	.450	3-8	.375	5-6	.833	1	13	14	7.0	4	0	7	2	0	5	26	13.0
12	FAUSETT, Maizen	2-0	34:33	17.3	7-13	.538	1-5	.200	3-9	.333	3	7	10	5.0	3	0	1	4	1	0	18	9.0
3	KNIGHT III, John	2-2	40:03	20.0	6-13	.462	0-1	.000	4-7	.571	1	2	3	1.5	1	0	5	4	4	1	16	8.0
32	ADAMS, Andre	1-1	25:10	25.2	4-7	.571	0-0	.000	0-1	.000	3	8	11	11.0	4	0	0	1	0	0	8	8.0
33	HOPPO, Jarryd	1-0	18:15	18.3	2-4	.500	2-3	.667	1-2	.500	1	7	8	8.0	5	1	0	0	2	0	7	7.0
15	BUTLER, Harrison	2-1	45:22	22.7	6-13	.462	0-0	.000	1-4	.250	3	14	17	8.5	5	0	5	3	2	2	13	6.5
0	MCENTIRE, Damani	1-0	16:47	16.8	1-4	.250	0-0	.000	2-6	.333	2	2	4	4.0	3	0	4	3	0	4	4	4.0
13	VERDUGO, Chase	1-0	07:48	7.8	2-5	.400	0-2	.000	0-0	.000	1	0	1	1.0	1	0	0	1	0	0	4	4.0
14	NDIAYE, Daouda	1-0	10:10	10.2	0-0	.000	0-0	.000	0-0	.000	1	1	2	2.0	1	0	0	0	1	0	0	0.0
21	CORNISH, Josh	1-0	19:44	19.7	0-6	.000	0-5	.000	0-0	.000	1	2	3	3.0	0	0	2	1	0	0	0	0.0
Tea	m										2	3	5					2				
Tot	al	2			71-149	.477	13-48	.271	34-55	.618	25	80	105	52.5	40	1	35	32	14	23	189	94.5
Op	ponents	2			51-142	.359	12-51	.235	30-44	.682	17	61	78	39.0	41	-	25	36	5	15	144	72.0

#### **Team Statistics**

	SUU	OPF
Scoring	189	144
Points per game	94.5	72.0
Scoring margin	+22.5	-
Field goals-att	71-149	51-142
Field goal pct	.477	.359
3 point fg-att	13-48	12-51
3-point FG pct	.271	.235
3-pt FG made per game	6.5	6.0
Free throws-att	34-55	30-44
Free throw pct	.618	.682
F-Throws made per game	17.0	15.0
Rebounds	105	78
Rebounds per game	52.5	39.0
Rebounding margin	+13.5	-
Assists	35	25
Assists per game	17.5	12.5
Turnovers	32	36
Turnovers per game	16.0	18.0
Turnover margin	+2.0	-
Assist/turnover ratio	1.1	0.7
Steals	23	15
Steals per game	11.5	7.5
Blocks	14	5
Blocks per game	7.0	2.5
Winning streak	2	
Home win streak	1	-
Attendance	2087	15828
Home games-Avg/Game	1-2087	1-15828
Neutral site-Avg/Game	-	0-0

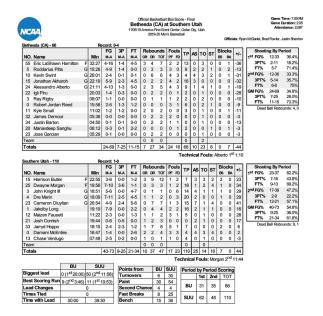
### **Team Results**

Date	Opponent		Score	Att.
11/05/19	Bethesda (CA)	W	110-66	2087
11/09/19	at Nebraska	W	79-78	15828



### **GAME BOX SCORES**

### GAME 1 SUU 110, Bethesda 66





### GAME 2 SUU 79, Nebraska 78 (2OT)

Official Basketball Box Score - Final Southern Utah vs Nebraska 11/09/19 Prmacle Bank Arena, Lincoln, NE

Game Time: 1:01 P

Southern Utah - 79 • 2-0

## Bl		Total	3-Ptr	FT-FTA		boun		PF	TP	Α	TO	Blk	StI	Min
## Player		FG-FGA	FG-FGA		Off	Def	Tot							
25 Dwayne Morgan	F	6-16	0-4	7-8	4	7	11	4	19	1	4	1	2	35:11
32 Andre Adams	F	4-7	0-0	0-1	3	8	11	4	8	0	1	0	0	25:10
3 John Knight III	G	1-7	0-1	0-0	1	1	2	1	2	1	3	3	0	21:12
4 Dre Marin	G	3-10	2-8	2-2	0	5	5	2	10	3	1	1	0	37:56
23 Cameron Oluyitan	G	5-11	1-4	0-0	1	6	7	3	11	0	1	0	1	37:54
1 Jakolby Long		4-8	0-1	2-2	1	1	2	4	10	2	3	0	4	36:49
15 Harrison Butler		3-7	0-0	0-2	0	5	5	4	6	2	0	0	0	22:27
12 Maizen Fausett		5-10	1-5	2-6	2	6	8	0	13	1	3	1	0	23:11
14 Daouda Ndiaye		0-0	0-0	0-0	1	1	2	1	0	0	0	1	0	10:10
Team					2	3	5				2			
Totals		31-76	4-23	13-21	15	43	58	23	79	10	18	7	7	250:00

DeadBall Rebounds 4, 0

Nebraska - 78 • 0-2

## Plaver	Total FG-FGA	3-Ptr FG-FGA	FT-FTA	Rel	boun Def	ds Tot	PF	TP	Α	то	Blk	Stl	Min
24 Yvan Ouedraogo	1-6	0-0	0-0	2	3	5	1	2	0	2	0	0	13:59
3 Cam Mack (		0-6	3-6	1	6	7	2	13	11	3	1	2	41:41
11 Dachon Burke (		1-4	4-4	0	4	4	4	13	2	1	1	1	33:58
22 Haanif Cheatham (		0-0	2-5	0	5	5	3	4	1	1	1	2	35:34
23 Jervay Green (		2-8	4-6	2	6	8	2	18	1	2	1	3	45:34
1 Kevin Cross	8-15	1-3	2-2	3	2	5	1	19	0	2	1	0	35:50
25 Matej Kavas	0-3	0-2	2-4	0	2	2	2	2	0	0	0	0	18:47
15 Samari Curtis	0-1	0-1	0-0	0	0	0	1	0	0	1	0	0	03:06
34 Thorir Thorbjarnarson	2-3	1-2	2-2	0	4	4	1	7	0	1	0	1	21:31
Team				2	2	4				0			
Totals	27-73	5-26	19-29	10	34	44	17	78	15	13	5	9	250:00
FG % 1st: 13-34 38.2% 2nd: 3PT % 1st: 3-11 27.3% 2nd: FT % 1st: 8-9 88.9% 2nd:	11-26 42.3% 2-9 22.2% 8-13 61.5%	OT:	3-13 23.1% 0-6 0.0% 3-7 42.9%	Game: Game: Game:	27-73 5-26 19-29	19.	.0% .2% .5%						DeadBall Rebounds 3, 0

Officials: Bill Ek, Donnie Eppley, Brandon Cruz Technical fouls: Southern Utah - D, Marin. Nebraska - NONE Attendance: 15828

Attendance: 15828

Score by periods	1st	2nd	ОТ	Total
Southern Utah	26	43	10	79
Nebraska	37	32	9	78

Last FG - SU OT2-0:02: NEB OT2 - 0:53. Largest lead - SU by 3 2nd - 0:05, NEB by 14 1st - 4:10 SU led for 5:22. NEB led for 37:14. Game was tied for 07:24 
 In
 Off
 2nd
 Fast

 Points
 Paint
 T/O
 Chance
 Break
 Bench

 SU
 48
 13
 9
 14
 29

 NEB
 42
 12
 3
 17
 28

Score tied - 7 times. Lead changed - 9 times.

### YEAR-BY-YEAR LEADERS

2018-19 2012-13 Points (Total & Average): Cameron Oluyitan (444) Points (Total & Average): Jackson Stevenett (528) Rebounds (Average): Andre Adams (6.5) Rebounds (Total): Jayson Cheesman (186) Rebounds (Total): Andre Adams & Harrison Butler Rebounds (Average): Jackson Stevenett (6.1) Assists: Damon Heuir (96) (215)Blocks: Jayson Cheesman (60) Assists: Dre Marin (102) Steals: Jordan Johnson (32) Blocks: Andre Adams (23) Steals: Cameron Oluyitan (38) 2011-12 2017-18 Points (Total & Average): Jackson Stevenett (438) Points (Average): Brandon Better (12.8) Rebounds (Total & Average): Jackson Stevenett (176) Points (Total): Jamal Aytes (405) (5.7)Rebounds (Total): Jamal Aytes (168) Assists: Ray Jones Jr. (140) Rebounds (Average): Dwyane Morgan (6.7) Blocks: Jackson Stevenett (22) Assists: Jadon Cohee (98) Steals: Ray Jones Jr. (38) Blocks: Ivan Madunic (28) Steals: Dre Marin (31) 2010-11 2016-17 Points (Average): Jackson Stevenett (10.1) Points (Total): Ryan Brimley (283) Points (Total & Average): Randy Onwuasor (780) Rebounds (Total & Average): Kyle Davis (158) (5.3) Assists: Ray Jones (119) Rebounds (Average & Total): Randy Onwuasor (217) Blocks: Matt Hodgson (35) (6.6)Steals: Ray Jones (39) Assists: Randy Onwuasor (107) Blocks: Ivan Madunic (34) 2009-10 Steals: Randy Onwuasor (50) Points (Total & Average): Davis Baker (490) (16.9) 2015-16 Rebounds (Total & Average): Davis Baker (156) (5.4) Assists: Jake Nielson (83) Points (Total & Average): James Mcgee (340) (21.1) Blocks: Matt Hodgson (64) Rebounds (Average & Total): Travon Langston (130) Steals: Jake Nielson (41) (4.8)Assists: John Marshall (66) 2008-09 Blocks: Daniel Melifonwu (17) Steals: James McGee (26) Points (Total & Average): Davis Baker (540) (17.4) Rebounds (Total & Average): John Clifford (254) (8.2) 2014-15 Assists: Dave Marek (90) Blocks: John Clifford (15) Steals: Mike Josserand (33) Points (Total & Average): AJ Hess (338) (11.7) Rebounds (Average & Total): Casey Oliverson (120) (4.1)2007-08 Assists: Trey Kennedy (58) Points (Total & Average): Geoff Payne (618) (20.6) Blocks: Tyler Rawson (35) Steals: Travon Langston (25) Rebounds (Total & Average): Geoff Payne (204) (6.8) Assists: Dave Marek (112) Blocks: Tate Sorensen (14) 2013-14 Steals: Geoff Payne (54) Points (Total & Average): Trey Kennedy (276) (9.5) Rebounds (Average & Total): Casey Oliverson (155) 2006-07 (5.3)Points (Total & Average): Steve Barnes (387) (12.9) Assists: John Marshall (68) Blocks: Jayson Cheesman (24) Rebounds (Total & Average): Orlando Griego (126) Steals: John Marshall (29) Assists: Steve Barnes (172)

Blocks: Brad Kanis (29) Steals: Justin Allen (36)

### YEAR-BY-YEAR LEADERS

2005-06

Points (Total & Average): Henry Uhegwu (391) (13.5) Rebounds (Total & Average): Lubor Olsovsky (124)

(5.2)

Assists: Steve Barnes (149) Blocks: Fernando Bonfim (26)

Steals: Nate Janes (30) Rand Janes (30)

2004-05

Points (Total & Average): Tim Gainey (376) (13.9) Rebounds (Total & Average): DeAngelo Newsom

(197)(7.0)

Assists: Steve Barnes (118) Blocks: Tim Gainey (18) Steals: DeAngelo Newsom (65)

2003-04

Points (Total & Average): David Palmer (337) (15.1) Rebounds (Total & Average): DeAngelo Newsom

(180)(6.9)

Assists: Jason Baker (67) Blocks: Robbie Warren (24) Steals: DeAngelo Newsom (59)

2002-03

Points (Total & Average): David Palmer (327) (11.7) Rebounds (Total & Average): Donnie Jackson (147)

(5.3)

Assists: Jay Collins (178) Blocks: Donnie Jackson (33) Steals: Jay Collins (48)

2001-02

Points (Total & Average): Dan Beus (351) (13.5) Rebounds (Total & Average): Dan Beus (191) (7.3)

Assists: Dan Beus (83)

Blocks: Donnie Jackson (22) Steals: Brian Gardner (52)

2000-01

Points (Total & Average): Fredrick House (553) (17.8) Rebounds (Total & Average): Dan Beus (266) (8.6)

Assists: Dan Beus (162) Blocks: Fredrick House (28) Steals: Fredrick House (93)

1999-00

Points (Total & Average): Fred House (429) (14.8) Rebounds (Total & Average): Fred House (170) (5.9) Assists: Jeff Monaco (149) Blocks: Nate Bloom (25) Steals: Fred House (98)

1998-99

Points (Total & Average): Kenyatta Clyde (498) (16.6) Rebounds (Total & Average): Kenyatta Clyde (217)

(7.2)

Assists: Jeff Monaco (149) Blocks: Kenyatta Clyde Steals: Jeff Monaco

1997-98

Points (Total & Average): Kenyatta Clyde (331) (14.4) Rebounds (Total & Average): Tarvish Felton (197)

(7.6)

Assists: Tyrone Ellis (94) Blocks: Kenyatta Clyde (39) Steals: Tarvish Felton (48)

1996-97

Points (Total & Average): Mark Schweigert (378)

(14.5)

Rebounds (Total & Average): Don Faux (195) (7.8)

Assists: Andy Newman (97) Blocks: Tarvish Felton (22) Steals: Andy Newman (45)

1995-96

Points (Total & Average): Jon Gaines (440) (15.7) Rebounds (Total & Average): Don Faux (203) (7.5)

Assists: Reggie Ingram (104) Blocks: Reggie Ingram (10) Steals: Jon Gaines (29)

1994-95

Points (Total & Average): Sean Allen (410) (15.2) Rebounds (Total & Average): Sean Allen (158) (5.9)

Assists: Keith Berard (97) Blocks: Sean Allen (60) Steals: Keith Berard (57)

1993-94

Points (Total & Average): Sean Allen (453) (16.8) Rebounds (Total & Average): Sean Allen (178) (6.6)

Assists: Keith Berard (83) Blocks: Sean Allen (53) Steals: Keith Berard (54)

# SINGLE GAME RECORDS

Point	ts .	Steals	
51 49 48 43 42 42 41 41 40 39 38	Skip Mead, 1970 v Westminster Rod Oliver, 1966 v Westmont Randy Onwuasor, 2016-17 v Montana State (Big Sky Tournament) Davor Marcelic, 1991 v Cal State Northridge Richard Barton, 1991 v Denver Doug Rhodus, 1972 v Westminster Tim Lewis, 1970 v Ft. Lewis Doug Rhodus, 1971 v Ft. Lewis John Johnson, 1966 v Fr. Lewis Ted Thomas, 1988 v US International David Palmer, 2004 v Denver	9 9 8 7 7 7 7 6 6	Frederick House v Western Oregon (12/19/2000) Frederick House v Idaho State (11/25/2000) Jeff Monaco @ Utah (1/1/2000) Dana Achtezehn @ Stanford (1/2/1992) Keith Berard v Humbold State (11/25/1994) Frederick House v Western Illinois (3/5/2000) Frederick House v Oakland (2/10/2000) Frederick House v Montana (11/29/1999) Randy Onwuasor v Montana State (3/7/2017) Geoff Payne @ UMKC (1/12/2008)*
Rebo 27 25 23 23 22 22 20 19 17 Assis	Mel Wadsworth, 1966 Gil Mullen, 1970 Al Winfield, 1971 Eddie Owens, 1970 Quinton Davis, 1976 v LA Baptist Eddie Owens, 1970 Joh Carey, 1967 Kerry Sherwood, 1991 v Wisoncis-Wilwaukee Butch Doublas, 1979 v Western State Jim Crosbie, 1996 v Cal Poly*	10 7 6 6 6 5 5 5 5 5	Brad Kanis @ Utah Valley State (2007) Sean Allen v North West Nazarene (1994) Matt Hodgson v IPFW (2010) Sean Allen @ Cal Poly (1995) Sean Allen v Sacramento State (1995) Ivan Madunic @ Seattle (2016-2017) Jayson Cheesman @ Weber State (2013) Cal Hanks v North Dakota (2013) Jayson Cheesman @ Gonzaga (2013 Kenyatta Clyde v Weber State (1998) Sean Allen v Eastern Washington (1993)
15 15 14 13 13 12 12 12 11	Jeff Monaco, 2000-2001 @ Western Illinois Steve Hoagland, 1979-1980 Rod Dixon, 1990-1991 v Denver Jeff Monaco, 1998-1999 v IUPUI Maz Trakh, 1985-1986 v Grand Canyon Jay Collins, 2002-2003 v Long Beach State Maz Trakh, 1985-1986 v LaVerne Trent Scarlet, 1984-1985 v Adams State Geoff Payne, 2007-2008 v Centenary*		

# **SINGLE SEASON RECORDS**

Randy Omwuasor	Point	s	60	Sean Allen (1994-1995)
Geoff Payne (2008-2008)   39		Randy Onwuasor	53	Sean Allen (1993-1994)
Ted Thomas (1987-1988)   35	659	Davor Marcelic (1991-1992)	48	Kenyatta Clyde (1998-1999)
Dana Achtzehn (1991-1992)   35		Geoff Payne (2008-2008)		Kenyatta Clyde (1997-1998)
See   Dave Pinamonti (1968-1969)   35   Matt Hodgson (2010-2011)   559   Robert Lee (1975-1976)   34   Kerry Sherwood (1991-1992)   553   Frederick House (2000-2001)   34   Bryan Olson (1983-1984)   549   Richard Barton (1992-1993)   541   Russell Otis (1985-1986)   FG   150   Attempts min.   540   Davis Baker (2008-2009)   0.624   John Clifford (2008-2009)   0.613   Casey Oliverson (2014-2015)   6603   Bcott Brown (1978-1979)   312   Eddic Owens (1969-1970)   0.584   Butch Douglas (1978-1979)   308   John Carey (1966-1967)   0.579   March Wilson (1978-1979)   0.577   Scott Brown (1977-1978)   0.575   Andre Adams (2018-19)   261   Dana Achtzehn (1991-1992)   0.575   Dana Achtzehn (1991-1992)   0.574   Dana O'Driscoll (1980-1981)   257   Robert Lee (1975-1976)   0.573   Monte Middison (1977-1978)   254   John Clifford (2008-2009)   0.571   Drian Devincenzi (1982-1983)   245   Dan Beus (2000-2001)   0.569   Nate Janes (2005-2006)   2.574   Dana O'Driscoll (1980-1981)   2.574   Dana Beus (2000-2001)   0.569   Nate Janes (2005-2006)   2.574   Dean O'Driscoll (1980-1981)   2.584   Dana Beus (2000-2001)   0.569   Nate Janes (2005-2006)   2.574   Dean O'Driscoll (1980-1981)   2.584   Dana Beus (2000-2001)   0.569   Nate Janes (2005-2006)   2.574   Dean O'Driscoll (1980-1981)   2.584   Dana Beus (2000-2001)   0.569   Nate Janes (2005-2006)   2.574   Dean O'Driscoll (1990-1991)   2.582   Dana Beus (2000-2001)   0.886   Steve Barnes (2006-2007)   2.892   Hal Welch (1980-1981)   2.893   2.894		Ted Thomas (1987-1988)		
September   Sept	589	Dana Achtzehn (1991-1992)	35	
September   Sept	568	Dave Pinamonti (1968-1969)	35	Matt Hodgson (2010-2011)
State			34	
S41   Russell Otis (1985-1986)   FG % 150 Attempts min.		Frederick House (2000-2001)	34	Bryan Olson (1983-1984)
Davis Baker (2008-2009)   0.624   John Clifford (2008-2009)   0.613   Casey Oliverson (2014-2015)				
Rebounds				
Rebounds         0.603         Bcott Brown (1978-1979)           312         Eddie Owens (1969-1970)         0.584         Butch Douglas (1978-1979)           308         John Carey (1966-1967)         0.579         March Wilson (1978-1979)           282         Gil Mullen (1969-1970)         0.575         Scott Brown (1977-1978)           269         Jim Wilding (1972-1973)         0.575         Andre Adams (2018-19)           264         Mel Wadsworth (1965-1966)         0.575         Dana Achtzehn (1991-1992)           261         Dana Achtzehn (1991-1992)         0.574         Dean O'Driscoll (1980-1981)           257         Robert Lee (1975-1976)         0.573         Monte Middison (1977-1978)           254         John Cliffford (2008-2009)         0.571         Drian Devincenzi (1982-1983)           245         Dan Beus (2000-2001)         0.569         Nate Janes (2005-2006)           Assists         FT % 50 Attempts min.           178         Jay Collins (2002-2003)         0.91         Jeff Monaco (1998-1999)           172         Steve Barnes (2006-2007)         0.892         Hal Welch (1980-1981)           162         Jeff Monaco (1990-1991)         0.886         Steve Barnes (2006-2007)           162         Rod Dixon (1990-1991)         0.887	540	Davis Baker (2008-2009)		
312   Eddie Owens (1969-1970)   0.584   Butch Douglas (1978-1979)   308   John Carey (1966-1967)   0.579   March Wilson (1978-1979)   0.577   Scott Brown (1977-1978)   269   Jim Wilding (1972-1973)   0.575   Andre Adams (2018-19)   261   Dana Achtzehn (1991-1992)   0.575   Dana Achtzehn (1991-1992)   0.574   Dean O'Driscoll (1980-1981)   257   Robert Lee (1975-1976)   0.573   Monte Middison (1977-1978)   254   John Clifford (2008-2009)   0.571   Drian Devincenzi (1982-1983)   245   Dan Beus (2000-2001)   0.569   Nate Janes (2005-2006)   Nate Janes (2006-2007)   Nate Janes (2008-2009)   Nate Janes (2008-2008)   N	_			
John Carey (1966-1967)   0.579   March Wilson (1978-1979)				· · · · · · · · · · · · · · · · · · ·
282         Gil Mullen (1969-1970)         0.577         Scott Brown (1977-1978)           269         Jim Wilding (1972-1973)         0.575         Andre Adams (2018-19)           264         Mel Wadsworth (1965-1966)         0.575         Dana Achtzehn (1991-1992)           261         Dana Achtzehn (1991-1992)         0.574         Dean O'Driscoll (1980-1981)           257         Robert Lee (1975-1976)         0.573         Monte Middison (1977-1978)           254         John Clifford (2008-2009)         0.571         Drian Devincenzi (1982-1983)           245         Dan Beus (2000-2001)         0.569         Nate Janes (2005-2006)           Assists         FT % 50 Attempts min.           178         Jay Collins (2002-2003)         0.91         Jeff Monaco (1998-1999)           172         Steve Barnes (2006-2007)         0.892         Hal Welch (1980-1981)           169         Steve Hoagland (1981-1982)         0.889         James McGee (2015-2016)           162         Jeff Monaco (2000-2001)         0.886         Steve Barnes (2006-2007)           162         Rod Dixon (1990-1991)         0.882         Davor Marcelic (1991-1992)           163         Steve Hoagland (1980-1981)         0.877         Davis Baker (2008-2009)           149         Stew		· · · · · · · · · · · · · · · · · · ·		
269				
264         Mel Wadsworth (1965-1966)         0.575         Dana Achtzehn (1991-1992)           261         Dana Achtzehn (1991-1992)         0.574         Dean O'Driscoll (1980-1981)           257         Robert Lee (1975-1976)         0.573         Monte Middison (1977-1978)           254         John Clifford (2008-2009)         0.571         Drian Devincenzi (1982-1983)           245         Dan Beus (2000-2001)         0.569         Nate Janes (2005-2006)           Assists         FT % 50 Attempts min.           178         Jay Collins (2002-2003)         0.91         Jeff Monaco (1998-1999)           172         Steve Barnes (2006-2007)         0.892         Hal Welch (1980-1981)           169         Steve Hoagland (1981-1982)         0.889         James McGee (2015-2016)           161         Jeff Monaco (2000-2001)         0.886         Steve Barnes (2006-2007)           162         Jeff Monaco (1990-1991)         0.882         Davor Marcelic (1991-1992)           159         Steve Hoagland (1980-1981)         0.877         Davis Baker (2008-2009)           149         Jeff Monaco (1998-1999)         0.875         AJ Hess (2013-2014)           149         Jeff Monaco (1998-1999)         0.87         Steve Hoagland (1981-1982)           140				
261 Dana Achtzehn (1991-1992) 257 Robert Lee (1975-1976) 254 John Clifford (2008-2009) 255 Dan Beus (2000-2001) 256 Dan Beus (2000-2001) 257 Steve Barnes (2006-2007) 258 Steve Hoagland (1981-1982) 259 Steve Hoagland (1981-1982) 250 Steve Barnes (2000-2001) 251 Steve Barnes (2000-2001) 252 Steve Barnes (2000-2001) 253 Steve Hoagland (1981-1982) 254 John Clifford (2008-2007) 255 Steve Hoagland (1981-1982) 256 Steve Hoagland (1981-1982) 257 Steve Hoagland (1980-1981) 258 Steve Hoagland (1980-1981) 259 Steve Hoagland (1980-1981) 250 Steve Hoagland (1980-1981) 251 Steve Hoagland (1980-1981) 252 Steve Barnes (2005-2006) 253 Steve Hoagland (1980-1981) 254 Steve Barnes (2005-2006) 255 AJ Hess (2013-2014) 257 Jakes (2013-2014) 258 Steve Hoagland (1980-1981) 259 Jeff Monaco (1999-2000) 250 Jeff Monaco (1999-2000) 250 Jeff Monaco (1998-1999) 250 Jeff Monaco (1999-2000) 260 DeAngelo Newsom (2003-2004) 261 DeAngelo Newsom (2003-2004) 262 Willie Hicks (1981-1982) 263 Jeff Monaco (2000-2001) 264 Jeff Monaco (1999-2000) 265 DeAngelo Newsom (2003-2004) 266 DeAngelo Newsom (2003-2004) 267 Jeff Monaco (2000-2001) 268 Jeff Monaco (1999-1990) 269 Willie Hicks (1981-1982) 260 Jeff Monaco (1999-2000) 270 Jeff Monaco (1999-2000) 271 Jeff Monaco (2000-2001) 272 Jeff Monaco (2000-2001) 273 Jeff Monaco (2000-2001) 274 Jason Baker (2003-2004) 275 Jeff Monaco (1999-1992) 276 Jeff Monaco (2000-2001) 277 Jeff Monaco (2000-2001) 277 Jeff Monaco (2000-2001) 278 Jeff Monaco (2000-2001) 279 Jeff Monaco (2000-2001) 287 Jason Baker (2003-2004) 288 Jason Baker (2004-2005) 288 Jason Baker (2008-2004) 288 Jason Baker (2008-2004) 288 Jason				` ,
257 Robert Lee (1975-1976) 0.573 Monte Middison (1977-1978) 254 John Clifford (2008-2009) 0.571 Drian Devincenzi (1982-1983) 245 Dan Beus (2000-2001) 0.569 Nate Janes (2005-2006)  **Assists***  **FT % 50 Attempts min.**  178 Jay Collins (2002-2003) 0.892 Hal Welch (1980-1981) 169 Steve Barnes (2006-2007) 0.892 Hal Welch (1980-1981) 160 Steve Hoagland (1981-1982) 0.889 James McGee (2015-2016) 161 Jeff Monaco (2000-2001) 0.885 Steve Barnes (2006-2007) 162 Rod Dixon (1990-1991) 0.882 Davor Marcelic (1991-1992) 159 Steve Hoagland (1980-1981) 0.877 Davis Baker (2008-2009) 149 Steve Barnes (2005-2006) 0.875 AJ Hess (2013-2014) 149 Jeff Monaco (1999-2000) 0.871 Davor Marcelic (1990-1991) 140 Ray Jones Jr. (2011-2012) 0.867 Jackson Stevenett (2012-2013) 140 Ray Jones Jr. (2011-2012) 0.867 Jackson Stevenett (2012-2013) 158eals* 0.867 Jeff Monaco (2000-2001) 1696 Willie Hicks (1982-1983) 1793 Frederick House (2000-2001) 3-PT FG % 75 Attempts min. 1794 Jeff Monaco (1999-2000) 0.496 David Palmer (2003-2004) 1896 DeAngelo Newsom (2003-2004) 0.488 Steve Barnes (2005-2006) 1897 Jeff Monaco (2000-2001) 0.487 Jason Baker (2004-2005) 1898 Jeff Monaco (2000-2001) 0.487 Davor Marcelic (1990-1991) 1899 Jeff Monaco (2000-2001) 0.487 Davor Marcelic (1990-1991) 1890 Jeff Monaco (2000-2001) 0.487 Davor Marcelic (1990-1991) 1890 Jeff Monaco (2000-2001) 0.487 David Palmer (2002-2003) 1891 Jeff Monaco (2000-2001) 0.458 Andy Ward (1993-1994) 1899 Jerry Naulls (1988-1989) 0.457 David Palmer (2002-2003) 1890 Jeff Monaco (2009-2010) 0.434 Dave Marek (2008-2009)				
254   John Clifford (2008-2009)   0.571   Drian Devincenzi (1982-1983)   245   Dan Beus (2000-2001)   0.569   Nate Janes (2005-2006)		· · · · · · · · · · · · · · · · · · ·		` '
Assists		· · · · · · · · · · · · · · · · · · ·		· · · · · · · · · · · · · · · · · · ·
Assists         FT % 50 Attempts min.           178 Jay Collins (2002-2003)         0.91 Jeff Monaco (1998-1999)           172 Steve Barnes (2006-2007)         0.892 Hal Welch (1980-1981)           169 Steve Hoagland (1981-1982)         0.889 James McGee (2015-2016)           162 Jeff Monaco (2000-2001)         0.886 Steve Barnes (2006-2007)           162 Rod Dixon (1990-1991)         0.882 Davor Marcelic (1991-1992)           159 Steve Hoagland (1980-1981)         0.877 Davis Baker (2008-2009)           149 Steve Barnes (2005-2006)         0.875 AJ Hess (2013-2014)           149 Jeff Monaco (1999-2000)         0.871 Davor Marcelic (1990-1991)           149 Jeff Monaco (1998-1999)         0.87 Steve Hoagland (1981-1982)           140 Ray Jones Jr. (2011-2012)         0.867 Jackson Stevenett (2012-2013)           0.867 Jeff Monaco (2000-2001)         0.867 Jerry Naulls (1987-1988)           98 Frederick House (1999-2000)         0.867 Skip Mead (1969-1970)           96 Willie Hicks (1982-1983)         3-PT FG % 75 Attempts min.           93 Jeff Monaco (1999-2000)         0.496 David Palmer (2003-2004)           66 DeAngelo Newsom (2003-2004)         0.496 David Palmer (2003-2006)           65 DeAngelo Nesom (2004-2005)         0.487 Jason Baker (2004-2005)           62 Willie Hicks (1981-1982)         0.487 Davor Marcelic (1990-1991)           59 Jeff Monaco (2000-2001)<		,		
178       Jay Collins (2002-2003)       0.91       Jeff Monaco (1998-1999)         172       Steve Barnes (2006-2007)       0.892       Hal Welch (1980-1981)         169       Steve Hoagland (1981-1982)       0.889       James McGee (2015-2016)         162       Jeff Monaco (2000-2001)       0.886       Steve Barnes (2006-2007)         162       Rod Dixon (1990-1991)       0.882       Davor Marcelic (1991-1992)         159       Steve Hoagland (1980-1981)       0.877       Davis Baker (2008-2009)         149       Steve Barnes (2005-2006)       0.875       AJ Hess (2013-2014)         149       Jeff Monaco (1999-2000)       0.871       Davor Marcelic (1990-1991)         149       Jeff Monaco (1998-1999)       0.87       Steve Hoagland (1981-1982)         140       Ray Jones Jr. (2011-2012)       0.867       Jackson Stevenett (2012-2013)         0.867       Jeff Monaco (2000-2001)       0.867       Jeff Monaco (2000-2001)         Steals       0.867       Jerry Naulls (1987-1988)         98       Frederick House (1999-2000)       0.867       Skip Mead (1969-1970)         96       Willie Hicks (1982-1983)       3       3-PT FG % 75 Attempts min.         80       Jeff Monaco (2000-2001)       0.496       David Palmer (2003-2004) </td <td>245</td> <td>Dan Beus (2000-2001)</td> <td>0.569</td> <td>Nate Janes (2005-2006)</td>	245	Dan Beus (2000-2001)	0.569	Nate Janes (2005-2006)
172       Steve Barnes (2006-2007)       0.892       Hal Welch (1980-1981)         169       Steve Hoagland (1981-1982)       0.889       James McGee (2015-2016)         162       Jeff Monaco (2000-2001)       0.886       Steve Barnes (2006-2007)         162       Rod Dixon (1990-1991)       0.882       Davor Marcelic (1991-1992)         159       Steve Hoagland (1980-1981)       0.877       Davis Baker (2008-2009)         149       Steve Barnes (2005-2006)       0.875       AJ Hess (2013-2014)         149       Jeff Monaco (1999-2000)       0.871       Davor Marcelic (1990-1991)         149       Jeff Monaco (1998-1999)       0.87       Steve Hoagland (1981-1982)         140       Ray Jones Jr. (2011-2012)       0.867       Jackson Stevenett (2012-2013)         0.867       Jeff Monaco (2000-2001)       0.867       Jeff Monaco (2000-2001)         Steals       0.867       Jerry Naulls (1987-1988)         98       Frederick House (1999-2000)       0.867       Skip Mead (1969-1970)         96       Willie Hicks (1982-1983)       3       3-PT FG % 75 Attempts min.         80       Jeff Monaco (2000-2001)       3-PT FG % 75 Attempts min.         80       Jeff Monaco (2003-2004)       0.489       Steve Barnes (2005-2006)	Assis	ts	FT %	50 Attempts min.
169       Steve Hoagland (1981-1982)       0.889       James McGee (2015-2016)         162       Jeff Monaco (2000-2001)       0.886       Steve Barnes (2006-2007)         162       Rod Dixon (1990-1991)       0.882       Davor Marcelic (1991-1992)         159       Steve Hoagland (1980-1981)       0.877       Davis Baker (2008-2009)         149       Steve Barnes (2005-2006)       0.875       AJ Hess (2013-2014)         149       Jeff Monaco (1999-2000)       0.871       Davor Marcelic (1990-1991)         149       Jeff Monaco (1998-1999)       0.87       Steve Hoagland (1981-1982)         140       Ray Jones Jr. (2011-2012)       0.867       Jackson Stevenett (2012-2013)         0.867       Jackson Stevenett (2012-2013)       0.867       Jerry Naulls (1987-1988)         98       Frederick House (1999-2000)       0.867       Skip Mead (1969-1970)         96       Willie Hicks (1982-1983)       3-PT FG % 75 Attempts min.         90       Jeff Monaco (1999-2000)       0.496       David Palmer (2003-2004)         66       DeAngelo Nesom (2004-2005)       0.496       David Palmer (2005-2006)         65       DeAngelo Nesom (2004-2005)       0.487       Jason Baker (2004-2005)         62       Willie Hicks (1981-1982)       0.487       Dav		Jay Collins (2002-2003)	0.91	Jeff Monaco (1998-1999)
162       Jeff Monaco (2000-2001)       0.886       Steve Barnes (2006-2007)         162       Rod Dixon (1990-1991)       0.882       Davor Marcelic (1991-1992)         159       Steve Hoagland (1980-1981)       0.877       Davis Baker (2008-2009)         149       Steve Barnes (2005-2006)       0.875       AJ Hess (2013-2014)         149       Jeff Monaco (1999-2000)       0.871       Davor Marcelic (1990-1991)         149       Jeff Monaco (1998-1999)       0.87       Steve Hoagland (1981-1982)         140       Ray Jones Jr. (2011-2012)       0.867       Jackson Stevenett (2012-2013)         0.867       Jeff Monaco (2000-2001)       0.867       Jeff Monaco (2000-2001)         Steals       0.867       Jerry Naulls (1987-1988)         98       Frederick House (1999-2000)       0.867       Skip Mead (1969-1970)         96       Willie Hicks (1982-1983)       3-PT FG % 75 Attempts min.         93       Frederick House (2000-2001)       3-PT FG % 75 Attempts min.         80       Jeff Monaco (1999-2000)       0.496       David Palmer (2003-2004)         66       DeAngelo Nesom (2004-2005)       0.487       Jason Baker (2004-2005)         62       Willie Hicks (1981-1982)       0.487       Davor Marcelic (1990-1991)         59 <td>172</td> <td></td> <td>0.892</td> <td>Hal Welch (1980-1981)</td>	172		0.892	Hal Welch (1980-1981)
162       Rod Dixon (1990-1991)       0.882       Davor Marcelic (1991-1992)         159       Steve Hoagland (1980-1981)       0.877       Davis Baker (2008-2009)         149       Steve Barnes (2005-2006)       0.875       AJ Hess (2013-2014)         149       Jeff Monaco (1999-2000)       0.871       Davor Marcelic (1990-1991)         149       Jeff Monaco (1998-1999)       0.87       Steve Hoagland (1981-1982)         140       Ray Jones Jr. (2011-2012)       0.867       Jackson Stevenett (2012-2013)         0.867       Jeff Monaco (2000-2001)       0.867       Jeff Monaco (2000-2001)         Steals       0.867       Jerry Naulls (1987-1988)         98       Frederick House (1999-2000)       0.867       Skip Mead (1969-1970)         96       Willie Hicks (1982-1983)       3       3-PT FG % 75 Attempts min.         90       Jeff Monaco (1999-2000)       0.496       David Palmer (2003-2004)         90       DeAngelo Newsom (2003-2004)       0.489       Steve Barnes (2005-2006)         90       DeAngelo Nessom (2004-2005)       0.487       Jason Baker (2004-2005)         90       Willie Hicks (1981-1982)       0.487       Davor Marcelic (1990-1991)         90       Jeff Monaco (2000-2001)       0.473       David Palmer (2002-2003) <td>169</td> <td>Steve Hoagland (1981-1982)</td> <td></td> <td></td>	169	Steve Hoagland (1981-1982)		
159 Steve Hoagland (1980-1981) 149 Steve Barnes (2005-2006) 149 Jeff Monaco (1999-2000) 149 Jeff Monaco (1999-2000) 149 Jeff Monaco (1998-1999) 140 Ray Jones Jr. (2011-2012) 140 Ray Jones Jr. (2011-2012) 150 Steals 150 Frederick House (1999-2000) 150 Willie Hicks (1982-1983) 151 Jeff Monaco (1998-1990) 152 Jeff Monaco (1999-2000) 153 Frederick House (2000-2001) 154 Jeff Monaco (1999-2000) 155 Jeff Monaco (1999-2000) 156 De Angelo Newsom (2003-2004) 157 Jeff Monaco (1999-2000) 158 Jeff Monaco (1999-2000) 159 Jeff Monaco (2000-2001) 150 Jeff Monaco (1991-1982) 150 Jeff Monaco (2000-2001) 151 Jeff Monaco (2000-2001) 152 Jeff Monaco (2000-2001) 153 Jeff Monaco (2000-2001) 154 Jason Baker (2004-2005) 155 Jeff Monaco (2000-2001) 156 Jeff Monaco (2000-2001) 157 Jeff Monaco (2000-2001) 158 Jeff Monaco (2000-2001) 159 Jeff Monaco (2000-2001) 150 Jeff Monaco (2000-2000) 150 Jeff Monaco (2000-200	162	Jeff Monaco (2000-2001)	0.886	Steve Barnes (2006-2007)
149       Steve Barnes (2005-2006)       0.875       AJ Hess (2013-2014)         149       Jeff Monaco (1999-2000)       0.871       Davor Marcelic (1990-1991)         149       Jeff Monaco (1998-1999)       0.87       Steve Hoagland (1981-1982)         140       Ray Jones Jr. (2011-2012)       0.867       Jackson Stevenett (2012-2013)         0.867       Jeff Monaco (2000-2001)         Steals       0.867       Jerry Naulls (1987-1988)         98       Frederick House (1999-2000)       0.867       Skip Mead (1969-1970)         96       Willie Hicks (1982-1983)       3-PT FG % 75 Attempts min.         80       Jeff Monaco (1999-2000)       0.496       David Palmer (2003-2004)         66       DeAngelo Newsom (2003-2004)       0.489       Steve Barnes (2005-2006)         65       DeAngelo Nesom (2004-2005)       0.487       Jason Baker (2004-2005)         62       Willie Hicks (1981-1982)       0.487       Davor Marcelic (1990-1991)         59       Jeff Monaco (2000-2001)       0.473       Daryl Christopher (1994-1995)         59       Rod Dixon (1991-1992)       0.458       Andy Ward (1993-1994)         59       Jerry Naulls (1988-1989)       0.457       David Palmer (2002-2003)         0.454       Rhet Parsons (1986-1987)			0.882	Davor Marcelic (1991-1992)
149Jeff Monaco (1999-2000)0.871Davor Marcelic (1990-1991)149Jeff Monaco (1998-1999)0.87Steve Hoagland (1981-1982)140Ray Jones Jr. (2011-2012)0.867Jackson Stevenett (2012-2013)0.867Jeff Monaco (2000-2001)0.867Jeff Monaco (2000-2001)98Frederick House (1999-2000)0.867Skip Mead (1969-1970)96Willie Hicks (1982-1983)3-PT FG % 75 Attempts min.93Frederick House (2000-2001)3-PT FG % 75 Attempts min.80Jeff Monaco (1999-2000)0.496David Palmer (2003-2004)66DeAngelo Newsom (2003-2004)0.489Steve Barnes (2005-2006)65DeAngelo Nesom (2004-2005)0.487Jason Baker (2004-2005)62Willie Hicks (1981-1982)0.487Davor Marcelic (1990-1991)59Jeff Monaco (2000-2001)0.473Daryl Christopher (1994-1995)59Rod Dixon (1991-1992)0.458Andy Ward (1993-1994)59Jerry Naulls (1988-1989)0.457David Palmer (2002-2003)0.454Rhet Parsons (1986-1987)Blocks0.437John Gaines (1995-1996)64Matt Hodgson (2009-2010)0.434Dave Marek (2008-2009)				
149Jeff Monaco (1998-1999)0.87Steve Hoagland (1981-1982)140Ray Jones Jr. (2011-2012)0.867Jackson Stevenett (2012-2013)0.867Jeff Monaco (2000-2001)Steals0.867Jerry Naulls (1987-1988)98Frederick House (1999-2000)0.867Skip Mead (1969-1970)96Willie Hicks (1982-1983)3-PT FG % 75 Attempts min.93Frederick House (2000-2001)3-PT FG % 75 Attempts min.80Jeff Monaco (1999-2000)0.496David Palmer (2003-2004)66DeAngelo Newsom (2003-2004)0.489Steve Barnes (2005-2006)65DeAngelo Nesom (2004-2005)0.487Jason Baker (2004-2005)62Willie Hicks (1981-1982)0.487Davor Marcelic (1990-1991)59Jeff Monaco (2000-2001)0.473Daryl Christopher (1994-1995)59Rod Dixon (1991-1992)0.458Andy Ward (1993-1994)59Jerry Naulls (1988-1989)0.457David Palmer (2002-2003)0.454Rhet Parsons (1986-1987)Blocks0.437John Gaines (1995-1996)64Matt Hodgson (2009-2010)0.434Dave Marek (2008-2009)		· · · · · · · · · · · · · · · · · · ·		,
140       Ray Jones Jr. (2011-2012)       0.867 Jackson Stevenett (2012-2013)         0.867       Jeff Monaco (2000-2001)         98       Frederick House (1999-2000)       0.867 Skip Mead (1969-1970)         96       Willie Hicks (1982-1983)       93         93       Frederick House (2000-2001)       3-PT FG % 75 Attempts min.         80       Jeff Monaco (1999-2000)       0.496 David Palmer (2003-2004)         66       DeAngelo Newsom (2003-2004)       0.489 Steve Barnes (2005-2006)         65       DeAngelo Nesom (2004-2005)       0.487 Jason Baker (2004-2005)         62       Willie Hicks (1981-1982)       0.487 Davor Marcelic (1990-1991)         59       Jeff Monaco (2000-2001)       0.473 Daryl Christopher (1994-1995)         59       Rod Dixon (1991-1992)       0.458 Andy Ward (1993-1994)         59       Jerry Naulls (1988-1989)       0.457 David Palmer (2002-2003)         0.454 Rhet Parsons (1986-1987)         Blocks       0.437 John Gaines (1995-1996)         64       Matt Hodgson (2009-2010)       0.434 Dave Marek (2008-2009)	149	Jeff Monaco (1999-2000)	0.871	Davor Marcelic (1990-1991)
Steals       0.867 Jeff Monaco (2000-2001)         98       Frederick House (1999-2000)       0.867 Skip Mead (1969-1970)         96       Willie Hicks (1982-1983)       3         93       Frederick House (2000-2001)       3-PT FG % 75 Attempts min.         80       Jeff Monaco (1999-2000)       0.496 David Palmer (2003-2004)         66       DeAngelo Newsom (2003-2004)       0.489 Steve Barnes (2005-2006)         65       DeAngelo Nesom (2004-2005)       0.487 Jason Baker (2004-2005)         62       Willie Hicks (1981-1982)       0.487 Davor Marcelic (1990-1991)         59       Jeff Monaco (2000-2001)       0.473 Daryl Christopher (1994-1995)         59       Rod Dixon (1991-1992)       0.458 Andy Ward (1993-1994)         59       Jerry Naulls (1988-1989)       0.457 David Palmer (2002-2003)         0.454       Rhet Parsons (1986-1987)         0.455       Dave Marek (2008-2009)	149	,		
Steals       0.867 Jerry Naulls (1987-1988)         98 Frederick House (1999-2000)       0.867 Skip Mead (1969-1970)         96 Willie Hicks (1982-1983)       3-PT FG % 75 Attempts min.         93 Frederick House (2000-2001)       3-PT FG % 75 Attempts min.         80 Jeff Monaco (1999-2000)       0.496 David Palmer (2003-2004)         66 DeAngelo Newsom (2003-2004)       0.489 Steve Barnes (2005-2006)         65 DeAngelo Nesom (2004-2005)       0.487 Jason Baker (2004-2005)         62 Willie Hicks (1981-1982)       0.487 Davor Marcelic (1990-1991)         59 Jeff Monaco (2000-2001)       0.473 Daryl Christopher (1994-1995)         59 Rod Dixon (1991-1992)       0.458 Andy Ward (1993-1994)         59 Jerry Naulls (1988-1989)       0.457 David Palmer (2002-2003)         0.454 Rhet Parsons (1986-1987)         0.437 John Gaines (1995-1996)         0.434 Dave Marek (2008-2009)	140	Ray Jones Jr. (2011-2012)	0.867	Jackson Stevenett (2012-2013)
98 Frederick House (1999-2000) 96 Willie Hicks (1982-1983) 93 Frederick House (2000-2001) 80 Jeff Monaco (1999-2000) 66 DeAngelo Newsom (2003-2004) 65 DeAngelo Nesom (2004-2005) 62 Willie Hicks (1981-1982) 59 Jeff Monaco (2000-2001) 59 Rod Dixon (1991-1992) 59 Jerry Naulls (1988-1989)  Blocks 64 Matt Hodgson (2009-2010)  0.867 Skip Mead (1969-1970)  0.486 David Palmer (2003-2004) 0.496 David Palmer (2003-2004) 0.489 Steve Barnes (2005-2006) 0.487 Jason Baker (2004-2005) 0.487 Davor Marcelic (1990-1991) 0.473 Daryl Christopher (1994-1995) 0.458 Andy Ward (1993-1994) 0.457 David Palmer (2002-2003) 0.454 Rhet Parsons (1986-1987) 0.437 John Gaines (1995-1996) 0.434 Dave Marek (2008-2009)			0.867	Jeff Monaco (2000-2001)
96 Willie Hicks (1982-1983) 93 Frederick House (2000-2001) 80 Jeff Monaco (1999-2000) 66 DeAngelo Newsom (2003-2004) 65 DeAngelo Nesom (2004-2005) 62 Willie Hicks (1981-1982) 63 Jeff Monaco (2000-2001) 64 Rhet Parsons (1980-1994) 65 Jerry Naulls (1988-1989) 66 DeAngelo Nesom (2004-2005) 67 Willie Hicks (1981-1982) 68 Rod Dixon (1991-1992) 69 Jeff Monaco (2000-2001) 60 DeAngelo Nesom (2004-2005) 60 Jeff Monaco (2004-2005) 61 Willie Hicks (1981-1982) 62 Willie Hicks (1981-1982) 63 Davor Marcelic (1990-1991) 64 Jerry Naulls (1988-1989) 65 DeAngelo Newsom (2004-2005) 66 David Palmer (2004-2005) 67 David Palmer (2002-2003) 68 Rhet Parsons (1986-1987) 69 Jerry Naulls (1988-1989) 60 Matt Hodgson (2009-2010) 60 David Palmer (2004-2005) 61 Jerry Naulls (1988-1989) 62 Jerry Naulls (1988-1989) 63 David Palmer (2002-2003) 64 Matt Hodgson (2009-2010) 65 David Palmer (2002-2003) 65 DeAngelo Newsom (2004-2005) 66 David Palmer (2004-2005) 67 David Palmer (2002-2003) 68 David Palmer (2002-2003) 69 David Palmer (2004-2005) 69 David Palmer (2004-2005) 60 David Palmer (2004-2005) 60 David Palmer (2004-2005) 61 David Palmer (2004-2005) 62 David Palmer (2004-2005) 63 David Palmer (2004-2005) 64 David Palmer (2004-2005) 65 David Palmer (2004-2005) 66 David Palmer (2004-2005) 67 David Palmer (2004-2005) 68 David Palmer (2004-2005) 69 David Palmer (2004-2005) 60 David Palmer (2004-2005)			0.867	
93       Frederick House (2000-2001)       3-PT FG % 75 Attempts min.         80       Jeff Monaco (1999-2000)       0.496 David Palmer (2003-2004)         66       DeAngelo Newsom (2003-2004)       0.489 Steve Barnes (2005-2006)         65       DeAngelo Nesom (2004-2005)       0.487 Jason Baker (2004-2005)         62       Willie Hicks (1981-1982)       0.487 Davor Marcelic (1990-1991)         59       Jeff Monaco (2000-2001)       0.473 Daryl Christopher (1994-1995)         59       Rod Dixon (1991-1992)       0.458 Andy Ward (1993-1994)         59       Jerry Naulls (1988-1989)       0.457 David Palmer (2002-2003)         0.454       Rhet Parsons (1986-1987)         0.437       John Gaines (1995-1996)         0.434       Dave Marek (2008-2009)		,	0.867	Skip Mead (1969-1970)
80Jeff Monaco (1999-2000)0.496David Palmer (2003-2004)66DeAngelo Newsom (2003-2004)0.489Steve Barnes (2005-2006)65DeAngelo Nesom (2004-2005)0.487Jason Baker (2004-2005)62Willie Hicks (1981-1982)0.487Davor Marcelic (1990-1991)59Jeff Monaco (2000-2001)0.473Daryl Christopher (1994-1995)59Rod Dixon (1991-1992)0.458Andy Ward (1993-1994)59Jerry Naulls (1988-1989)0.457David Palmer (2002-2003)0.454Rhet Parsons (1986-1987)Blocks0.437John Gaines (1995-1996)64Matt Hodgson (2009-2010)0.434Dave Marek (2008-2009)		· · · · · · · · · · · · · · · · · · ·		
66       DeAngelo Newsom (2003-2004)       0.489       Steve Barnes (2005-2006)         65       DeAngelo Nesom (2004-2005)       0.487       Jason Baker (2004-2005)         62       Willie Hicks (1981-1982)       0.487       Davor Marcelic (1990-1991)         59       Jeff Monaco (2000-2001)       0.473       Daryl Christopher (1994-1995)         59       Rod Dixon (1991-1992)       0.458       Andy Ward (1993-1994)         59       Jerry Naulls (1988-1989)       0.457       David Palmer (2002-2003)         0.454       Rhet Parsons (1986-1987)         Blocks       0.437       John Gaines (1995-1996)         64       Matt Hodgson (2009-2010)       0.434       Dave Marek (2008-2009)		,		
65       DeAngelo Nesom (2004-2005)       0.487       Jason Baker (2004-2005)         62       Willie Hicks (1981-1982)       0.487       Davor Marcelic (1990-1991)         59       Jeff Monaco (2000-2001)       0.473       Daryl Christopher (1994-1995)         59       Rod Dixon (1991-1992)       0.458       Andy Ward (1993-1994)         59       Jerry Naulls (1988-1989)       0.457       David Palmer (2002-2003)         0.454       Rhet Parsons (1986-1987)         Blocks       0.437       John Gaines (1995-1996)         64       Matt Hodgson (2009-2010)       0.434       Dave Marek (2008-2009)		· · · · · · · · · · · · · · · · · · ·		
62       Willie Hicks (1981-1982)       0.487       Davor Marcelic (1990-1991)         59       Jeff Monaco (2000-2001)       0.473       Daryl Christopher (1994-1995)         59       Rod Dixon (1991-1992)       0.458       Andy Ward (1993-1994)         59       Jerry Naulls (1988-1989)       0.457       David Palmer (2002-2003)         0.454       Rhet Parsons (1986-1987)         Blocks       0.437       John Gaines (1995-1996)         64       Matt Hodgson (2009-2010)       0.434       Dave Marek (2008-2009)				,
59       Jeff Monaco (2000-2001)       0.473       Daryl Christopher (1994-1995)         59       Rod Dixon (1991-1992)       0.458       Andy Ward (1993-1994)         59       Jerry Naulls (1988-1989)       0.457       David Palmer (2002-2003)         0.454       Rhet Parsons (1986-1987)         Blocks       0.437       John Gaines (1995-1996)         64       Matt Hodgson (2009-2010)       0.434       Dave Marek (2008-2009)				
59       Rod Dixon (1991-1992)       0.458       Andy Ward (1993-1994)         59       Jerry Naulls (1988-1989)       0.457       David Palmer (2002-2003)         0.454       Rhet Parsons (1986-1987)         Blocks       0.437       John Gaines (1995-1996)         64       Matt Hodgson (2009-2010)       0.434       Dave Marek (2008-2009)		· · · · · · · · · · · · · · · · · · ·		,
59 Jerry Naulls (1988-1989)  0.457 David Palmer (2002-2003) 0.454 Rhet Parsons (1986-1987)  81 John Gaines (1995-1996) 0.437 David Palmer (2002-2003) 0.454 Rhet Parsons (1986-1987) 0.437 John Gaines (1995-1996) 0.434 Dave Marek (2008-2009)		· · · · · · · · · · · · · · · · · · ·		
0.454 Rhet Parsons (1986-1987) <b>Blocks</b> 0.437 John Gaines (1995-1996) 64 Matt Hodgson (2009-2010) 0.434 Dave Marek (2008-2009)				
Blocks       0.437 John Gaines (1995-1996)         64 Matt Hodgson (2009-2010)       0.434 Dave Marek (2008-2009)	59	Jerry Naulls (1988-1989)		
64 Matt Hodgson (2009-2010) 0.434 Dave Marek (2008-2009)				· · · · · · · · · · · · · · · · · · ·
60 Jayson Cheesman (2012-2013) 0.434 Jim Crosbie (1995-1996)				,
	60	Jayson Cheesman (2012-2013)	0.434	Jim Crosbie (1995-1996)

# CAREER RECORDS

Point	s	Block	s
	Davor Marcelic (1989-1992)	113	Sean Allen (1993-1995)
	Jeff Monaco (1997-2001)	99	Matt Hodgson (2009-2011)
	Richard Barton (1987, 1990-1993)	84	Jayson Cheesman (2012-2014)
	James McGee (2014-2018	85	Kenyatta Clyde (1997-1999)
	Skip Mead (1968-1970)	80	Ivan Madunic (CURRENT)
	Jackson Stevenett (2010-2013)	68	Tarvish Felton (1996-1999)
	Robert Lee (1974-1977)	66	Cal Hanks (2011-2013)
	Davis Baker (2007-2010)	59	Kerry Sherwood (1989-1991)
	Kerry Rupp (1975-1977)	55	Donnie Jackson (2001-2003)
	Gary Crosby (1970, 1973-1975)	46	Frederick House (1999-2001)
	Ted Thomas, 1986-1988)	45	Richard Barton (1986-1987, 1990-1993)
1,007	100 1700/	13	Remard Barton (1700-1707, 1770-1773)
Rebou			(375 Attempts min.)
808	Gil Mullen (1965, 1968-1970)		Scott Brown (1977-1978, 1983-1984)
652	Robert Lee (1974-1977)		Casey Oliverson (2013-2016)
618	Mel Wadsworth (1964-1966)	0.568	Dana Achtzehn (1991-1992)
557	Richard Barton (1987, 1990-1993)	0.567	Geoff Payne (2007-2008)
514	John Carey (1966-1968)	0.563	Dean O'Driscoll (1981-1982)
508	Jim Wilding (1973-1975)	0.553	Dave Knudsen (1980-1981)
505	Tarvish Felton (1996-1999)	0.552	Norman Adams (1981-1982)
502	Jackson Stevenett (2010-2013)	0.551	Marc Wilson (1977-1979)
498	Lew Christensen (1965-1969)	0.539	Nate James (2004-2006)
492	Dana Achzehn (1990-1992)	0.531	Monte Widdison (1976-1978)
		0.531	Steve Hoagland (1980-1982)
Assist			(407.4)
547	Jeff Monaco (1997-2001)		(125 Attempts min.)
440	Steve Barnes (2004-2007)		Jeff Monaco (1997-2001)
326	Steve Hoagland (1981-1982)		Davis Daker (2007-2010)
313	Reggie Ingram (1992-1996)		Davor Marcelic (1989-1992)
282	John Marshall (2013-2017)		Steve Hoadland (1981-1982)
282	Rod Dixon (1991-1992)		Skip Mead (1968-1970)
270	Davor Marcelic (1989-1992)		Karl Anderson (1982-1983)
243	Jerry Naulls (1987-1989)		AJ Hess (2012-2016)
242	Jay Collins (2001-2003)		Steve Barnes (2004-2007)
241	Maz Trakh (1984-1986)		Jerry Naulls (1987-1989)
			Hal Welch (1980-1982)
Steals		0.810	Maz Trakh (1983-1986)
225	Jeff Monaco (1997-2001)		
191	Frederick House (1999-2001)		FG % (150 Attempts min.)
158	Willie Hicks (1981-1983)		David Palmer (2002-2004)
149	Jimmy Faulkner (1993-1995, 1998-2000)		Jason Baker (2001-2005)
139	Tarvish Felton (1996-1999)		Steve Barnes (2004-2007)
131	DeAngelo Newsom (2004-2005)		Jon Gaines (1995-1996)
118	Reggie Ingram (1993-1996)		Davor Marcelic (1988-1992)
116	Rand Janes (2002-2006)		Dave Marek (2005-2009)
115	Jerry Naulls (1987-1989)		Jim Crosbie (1994-1996)
111	Keith Berard (1993-1995)		Jerry Naulis (1987-1889)
			Keith Berard (1993-1995)
		0.402	Reggie Ingram (1992-1996)

### SINGLE GAME TEAM RECORDS

#### **Points Scored**

143 vs. Westminster, 2/17/70

#### **Fewest Points Allowed**

34 vs. Montana Tech, 12/19/02 (vs. all opponents) 35 at Chicago State, 2/16/02 (vs. Division I opponent)

#### Field Goals Made

58 vs. South Alabama, 12/10/94

#### **Field Goal Attempts**

106 vs. Cal Baptist, 1976-77

#### Field Goal Percentage

.780 vs. Montana Tech, 12/19/02 (vs. all opponents) .696 vs. Cal State Northridge, 1/30/93 (vs. Division I opponent)

#### 3-Pt. Field Goals

16 vs. NAU 12/31/16

#### 15 vs. SDCC, 11/29//18

15 vs. UTSA, 11/30/14

14 vs. South Alabama, 12/10/94

14 at Chicago State, 2/26/00

14 vs. Oakland, 2/23/06

14 vs. Seattle U.

#### 3-Pt. Field Goal Attempts

39 vs. Pepperdine, 12/15/18

39 vs Seattle U. 12/17/16

#### 33 vs. Idaho, 2/23/19

32 vs Portland State, 1/14/17

30 vs. Cal Poly SLO, 2/8/96

30 at Sacramento State, 11/22/99

#### 3-Pt. Field Goal Percentage

(min. 10 att) .833 (10-12) at CS Northridge, 3/1/91

#### Free Throws Made

54 vs. Bethesda University, 11/18/16

44 vs. Weber State, 12/14/91

#### Free Throw Attempts

78 vs. Bethesda University, 11/18/16

51 vs. Cal State Los Angeles, 1984-85

51 vs. Weber State, 12/14/91

#### Free Throw Percentage

1.000 (14-14) vs. Western New Mexico, 1980-81

#### Rebounds

98 vs. Greenville, 1967-68

98 vs. Los Angeles Baptist, 1976-77

#### **Assists**

36 vs. South Alabama, 1994-95

36 vs. New Mexico Highlands, 1980-81

#### **High Score:**

143 vs. Westminster, 2/17/70 (SUU 143, Westminster 106) - H

#### **High Road Score:**

140 vs. South Alabama, 12/10/94 (SUU 140, USA 72) - N

#### **High Opponent Score:**

132 by Oklahoma, 12/20/88 at Oklahoma (SUU 64)

#### **High Opponent Score at Home:**

121 by Grand Canyon, 1987-88 (SUU 101)

#### **High Losing Score**:

106 vs. UNLV, 2/12/68 (UNLV 109, SUU 106)

#### **Opponent High Losing Score:**

111 by Westmont(1965-66) and Adams State (1968-69) (SUU 132,

Westmont 111 and SUU 125, Adams State 111)

#### **Largest Winning Margin:**

68 vs. South Alabama, 12/10/94 (SUU 140, USA 72)

#### **Largest Losing Margin:**

68 vs. Oklahoma 12/20/88 (Oklahoma 132, SUU 64)

#### **Highest Combined Score**:

249, SUU 143, Westminster 106, 2/17/70