	JYU	F001	IBAL
	1984 NATIONAL CHAI	MPIONS • 35 BOWL GAMES • NO. 6 IN	WINS OVER LAST 40 SEASONS

	2018 SCHEDULE (Local times)			
DATE	OPPONENT	TIME/RESULT	тν	
9/1	at Arizona	W 28-23	ESPN	

BYU dominated the line of scrimmage and Squally Canada ran for three touchdowns en route to a 28-23 victory on the road at Arizona.

9/8	California	L 21-18	ESPN2
Despite for	cing three turnovers, BYU	couldn't ge	t the

offense going in a 21-18 loss to Cal in the home opener at LaVell Edwards Stadium.

9/15	at No. 6 Wisconsin	W 24-21	ABC
BYU stunne	ed the No. 6 team in the c	ountry with	stout play
in the trenches, going toe-to-toe with Big Ten powerhouse		werhouse	
and winnin	g 24-21.		

9/22	McNeese State	W 30-3	BYUtv
	second quarter sparked b J to its third win of the sea	,	0

No. 10 school in the FCS. 9/29 at No. 11 Washington L 35-7 FOX The No. 11 Huskies defeated the Cougars 35-7 in Seattle at

Husky Stadium. Washington was able to control both sides of the ball in a lopsided victory.

. .- ...

40/=

	10/5	utan State	L 45-20	ESPNZ
	The Aggies	took advantage of BYU's	mistakes ag	gain to the
tune of a 45-20 win at LaVell Edwards Stadium. Utah State		Utah State		
	scored 21	points of BYU's three turn	overs.	

10/13	Hawai'i	W 49-23	ESPN2
BYU's offer	nse and defense came to	play as the	Cougars
domminated Hawai'i on both sides to the tune of a 49-23		f a 49-23	
victory on I	nomecoming.		

10/27	Northern Illinois	L 7-6	ESPNU
Northern Illinois scored a touchdown to start the second			
half and it was enough in a defensive struggle. The Cougars			
kicked two	field goals in the loss.		

11/3	at Boise State	8:15 p.m.	ESPN2		
series. The	BYU will head back to the blue turf for the next game of the series. The road team won for the first time in the renewed series last year with BSU defeating the Cougars 24-7.				
11/10	at UMass	12 p.m.	11/NESN		
A senior day setback in 2017, BYU lost 16-10 to UMass last season. BYU travels to Gillette Stadium, home of the New England Patriots to take on the Minutemen this year.					
11/17	New Mexico State	TBA	TBA		
The Cougars host the Aggies for the second time. BYU topped New Mexico State 42-7 in 2011 at LaVell Edwards Stadium and 50-14 in 2012 in Las Cruces.					
11/24	at Utah	TBA	TBA		
The Deser	et Duel returns to the fina	l regular sea	ison game		
for the firs	t time since 2010. BYU lo	oks to snap	Utah's		
seven gan	ne winnng streak.				
GAME NOTES TWITTER					
For the most up-to-date notes follow					



@BYUGameNotes on Twitter throughout gameday. Track milestones, news and notes as they happen, along with other exciting facts, stats and more.

85.7

Opp. Blue Zone %



BYU (4-4) COUGARS Head Coach. . Kalani Sitake (3rd yr)

Alma Mater	BYU, 2000
Career Record	17-17
Record at BYU	same
Sitake vs. Boise State	0-2

GAME INFORMATION Kickoff	
SERIES INFORMATION Games Played	BOISE STAT
Series .2-6 In Boise .0-4 In Provo .2-2 Neutral .0-0 Last meeting	Head Coach Alma Mater Career Record. Record at Boise

Head Coach Bryan Harsin (5th yr)
Alma Mater BSU, 2000
Career Record
Record at Boise State
Harsin vs. BYU

(6-2)

GAME STORYLINES

• THE SERIES. BYU and Boise State are playing for the ninth time. The Cougars trail in the series 2-6 and have never won on the blue turf in Boise (0-4). The last time the two teams met, the Broncos won 24-7 in Provo in 2017. The last time BYU played in Boise, the Boise State edged the Cougars 28-27 in 2016.

- MOUNTAIN WEST. This is the third team from the Mountain West Conference BYU is facing this season. The Cougars have already played Utah State and Hawai'i, splitting the two games against MW foes. BYU competed in the Mountain West as a member from the inaugural season in 1999 until 2010. The Cougars won the title four times and finished third or better in 10 of 12 seasons as a member of the league.
- ALMA MATER COACHES. Both head coaches in the matchup are coaching at their respective alma mater. Bryan Harsin played quarterback at Boise State from 1995-99, while Kalani Sitake was a fullback at BYU in 1994, 97-2000. BYU is 3-1 this season against teams with head coaches at their alma maters with wins over Wisconsin (Paul Chryst), McNeese (Lance Guidry), Hawai'i (Nick Rolovich) and a loss to Utah State (Matt Wells).
- 100 GAMES IN INDEPENDENCE. BYU's game against Boise State marks the 100th game as an independent program. The Cougars played their first season as an independent in 2011 after leaving the Mountain West. Since going it alone, BYU has compiled a 60-39 record and has played teams from more than two dozen states. The Cougars have also defeated at least one team from each of the Power 5 conferences. Of the 100 games, 38 have been against Power 5 opponents.
- YOUNG GUNS. BYU has played 25 freshmen this season, including 15 true freshmen. There have been 11 freshmen that have started games for the Cougars, including five true freshmen. Against Hawai'i, BYU started seven freshmen, including six on offense. Only Minnesota has started more freshmen on offense in a game (7). Freshmen have accounted for just over half of BYU's total scoring this year (95 of 182 total points - 52.2 percent).

T	EAM COMPARISC	N	GET TO KNOW THE COUGARS
BYU	CATEGORY	BOISE ST.	GUNNER ROMNEY
22.8	Scoring Offense	40.1	FAMILY CONNECTION - His older brother, Baylor Romney is a
22.2	Scoring Defense	24.6	quarterback on the current roster. Gunner is also the nephew of
18.1	First Downs	24.8	 former Cougar wideout Matt Allen. Allen played from 2003-2007, catching 80 passes for 1,076 yards and eight touchdowns in
134.0	Rushing Off.	154.4	his career.
141.9	Rushing Def.	132.0	HIGH SCHOOL. Romney helped Chandler High School to back-to-back state titles as a junior and conjer
192.4	Passing Off.	332.0	titles as a junior and senior.
193.1	Passing Def.	227.2	DAX MILNE
326.4	Total Offense	486.4	SCHOOLMATES - Dax Milne and fellow BYU wide receiver
335.0	Total Defense	359.2	Brayden Cosper played together at Bingham High School. The two helped the Miners to three state championships in football. In their
20.2	Kickoff Return	22.3	senior years, Cosper had 976 yards and 10 scores while Milne
6.9	Punt Return	11.1	had 619 yards and 12 touchdowns.
57.2	Penalties (YPG)	53.0	BASKETBALL - He was also a member of two state championship Miner basketball teams.
41.9	Net Punting	32.0	MICHAEL SHELTON
31:05	Time of Poss.	32:02	GRADUATE - Shelton graduated in April with a degree in family
34.0	3rd Down %	55.6	and life studies. He is one of six graduates on the current roster.
46.2	4th Down %	64.3	HOOPS LOVE - Growing up in North Carolina basketball was his
12-91	Sacks-Yards	24-195	first love. He frequently played against Brandam Ingram of the
14-92	Sacks Allowed	21-128	Los Angeles Lakers and continues to keep in contact. BOO-METER CHAMP - He won a gold medal in the US Track and Field Junior
85.2	Blue Zone %	85.2	Olympic Championships in the 800-meter.

87.5





MEDIA INFORMATION-2

FOOTBALL CONTACTS

Football Media Relations Director	Brett Pyne
Office	801-422-4912
Cell	801-367-1631
Email	
Assistant FB Media Relations Director	Kenny Cox
Office	801-422-5202
Cell	801-420-7703
Email	. kenny_cox@byu.edu
FB Media Relations Graduate Assistant	Ari Davis
Office	801-422-8999
Cell	801-243-8265
Email	footballpr@byu.edu
Associate AD/Communications	Duff Tittle
Office	(801) 422-4910
Email	duff_tittle@byu.edu
Media Relations Main Office	801-422-8948
Media Relations Fax	801-422-0633
LaVell Edwards Stadium Press Box	801-422-2609
Website	www.byucougars.com
Twitter @BYUcougars, @BYUgamend	otes, @BYUCougarsPR
Facebookfac	ebook.com/byufootball
Address	ouse, Provo, UT 84602

2018 QUICK FACTS

Elevation
Enrollment
Founded October 16, 1875
$Owned\ \ldots\ldots\ldots$. The Church of Jesus Christ of Latter-day Saints
Nickname
Mascot
Colors
Stadium LaVell Edwards Stadium
Surface Natural Grass
BYU President
Athletics Director
Head Coach Kalani Sitake (BYU, 2000)
Seasons
Career Record
Record at BYUSame
Defensive Set
Offensive Set
2018 Record
2018 Nat'l Ranking (High) N/A (20 AP poll)
2017 Record
2017 National Ranking (High)
Offensive Starters Returning/Lost
Offensive Returners with Starting Exp
Defensive Starters Returning/Lost
Defensive/Specialist Returners with Starting Exp
Letterwinners Returning/Lost
Offensive Letterwinners Returning/Lost
Defensive Letterwinners Returning/Lost 29/13
Specialists Letterwinners Returning/Lost
National Championships 1 (1984)
Bowl Appearances
Bowl Record
Last Bowl Appearance 2016 Poinsettia Bowl
(W 24-21 vs. Wyoming)
Last Bowl Victorysame
First Year of Football
All-time Record
All-time Home Record
All-time Road Record
All-time Neutral Record
All-time Independent Record
LaVell Edwards Stadium Record

Football Med Relations Dire Office: (801) Cell: (801) 36	actor 422-4912	Assistant Football Media Relations Director Office: (801) 422-5202 Cell: (801) 420-7703 Email: kenny_cox@byu.ed @kennycoxkc	u Foc	RIDAVIS tball Media Relations tbulte Assistant foc: (601) 422-8999 i: (601) 243-8265 aii: footballpr@byu.edu tdavis22_	BUFF TITTLE Associate Athletic Director Communications Office: (801) 422-4910 Cell: (801) 372-4401 Cell: (801) 372-4401 Email: oldf: Ittle://@byu.edu
BYU MEDIA AV MON 10/29 12:00 p.m. MDT Press briefing - Kalani Sitake and se- lect players available. Meet in football lobby (2nd floor Student Athlete Building).	AILABILITY (su TUES 10/30 5:50 p.m. MDT Post-practice availability Defensive Coaches/Players Legacy Hall/SAB	bject to change) WED 10/31 5:40 p.m. MDT Post-practice availability Offensive Coaches/Players Legacy Hall/SAB	THU 11/1 No media availability	FRI 11/2 No media availability	SAT 11/3 8:15 p.m. MDT ESPN2 BYU at Boise State Head coach Kalani Sitake and select players available postgame.
11-12 p.m. MT Coordinators' Corner Radio Show (BYU coordinators) BYUtv, BYU Radio Sirius XM 143, ESPN 960 AM)	6-7 p.m. MDT BYU Football with Kalani Sitake BYUtv, BYU Radio Sirius XM 143, BYUradio.org 9-10 p.m. KSL Newsra-				

WEEKLY GAME NOTES

dio 102.7 FM/1160 AM

Thank you for your coverage of BYU football for the 2018 season. These game notes have been designed to provide local, regional and national media with useful information about the BYU football program, specific to this week's game. Additional information on BYU's history and tradition, along with much more in-depth team information can be found in your copy of the 2018 BYU Football Almanac or at BYUCougars.com. Should you need additional information such as photographs, video or additional almanacs, please contact the BYU Athletic Communications office at (801) 422-8948.

SOCIAL MEDIA

BYU AthleticsTwitter : @BYUcougars

BYU Football Twitter: @BYUFootball BYU Game Notes Twitter: @BYUgamenotes (Follow this account for the most up-to-date notes and milestones during games) BYU Athletic Communications: @BYUCougars PR (Follow this account for news and press releases) Instagram: BYUcougars, BYUfootball Facebook: BYU Football Head coach Kalani Sitake: @kalanifsitake Use the hashtags: #BYUFootball #GoCougs

BYUCOUGARS.COM

Please visit byucougars.com for press releases, updated player and coach bios, statistics, game notes, press conference transcripts and schedules. In addition, the site features numerous video highlights, interviews and features posted daily. The 2018 BYU Football Almanac is also available online in PDF at https://byucougars.com/dl/sites/default/files/Football%20Menu%20Files/2018-Football-Almanac-Online.pdf

LIVE RADIO AND STREAMING

Listen to Greg Wrubell, Marc Lyons and Mitchell Juergens on the radio broadcast live on the BYU Sports Network on BYU Radio Sirius XM 143/89.1 FM HD2, KSL Newsradio 1160 AM/102.7 FM, BYUCougars.com/LiveRadio, BYURadio.org and on the BYU Cougars app, BYU Radio app and KSL app.

BYUtv PREGAME AND POSTGAME SHOWS

Watch the football pregame and postgame shows before every kickoff and after the game on BYUtv and byutv.org. Also tune into BYUtv and byutv.org for complete replays of every home game.

PRACTICES AND MEDIA AVAILABILITY

Members of the media will be invited to conduct interviews at the conclusion of select practices. Please give at least 24 hours notice with special requests. (PLEASE NOTE THE CALENDAR ABOVE FOR MEDIA AVAILABILITY FOR THE WEEK.)

ATHLETIC STAFF INTERVIEWS

Interview requests for director of athletics Tom Holmoe or any other member of the athletic administration should be directed to associate director of athletics Duff Tittle. Duff can be contacted at duff_tittle@byu.edu or at (801) 422-4910.

POSTGAME MEDIA AVAILABILITY

After home games, postgame press conference will be conducted in the LaVell Edwards Stadium press room, located on the southeast end of the stadium next to the BYU locker room. At the descretion of the visiting team, opponent interviews will be conducted in the Blue Zone, near the opponent's locker room located on northwest end of the stadium. Coach Sitake and select players will be available following the NCAA mandatory cooling off period. Members of the media are invited to move from the press box down to the field and to the press room four minutes prior to the ending of the game. A direct video feed will also be sent to the press box from the BYU postgame press conference. A basic transcript of Sitake's comments from the postgame press conference will be provided with additional player quotes upon availability. For road games, BYU will conduct interviews outside the locker room or in a location designated by the host school.

POLICY REMINDERS

Other than during the recognized interview time after practice sessions, press conferences and other organized media availability, interviews and information inquiries must be initiated and arranged through the Athletic Communications office prior to being conducted. Media members should not contact directly BYU players, coaches, support staff or other athletic department personnel for any reason. Some players may not be available at every practice depending on circumstances such as classes, exams or other obligations.

We support and maintain the philosophy that reports submitted via blog, Twitter or any other form of social media or mass communication should maintain the same standards of professional conduct, judgment and ethics as would any reports broadcast or published by your organization under the scrutiny of standard professional editorial guidelines and principles. We request your cooperation in our efforts to maintain a professional environment.



RYPIEN'S FIVE TOUCHDOWN PASSES LEADS BRONCOS TO VICTORY AT AIR FORCE

AIR FORCE ACADEMY, Colo. - Brett Rypien threw for five touchdowns — three of them to John Hightower — and Boise State pulled away late to beat Air Force 48-38 on Saturday night.

Rypien completed 20 of 34 passes for 399 yards with touchdowns of 61, 44 and 18 yards to Hightower, 21 yards to A.J. Richardson and 35 yards to C.T. Thomas. It was his fifth 300-yard passing game of the season and 20th of his career, most in school history.

Hightower finished with eight catches for 182 yards and Sean Modster had 6 receptions for 101 yards for Boise State (6-2, 4-1 Mountain West), which won for the first time in three trips to Air Force (3-5, 1-4). Boise State's Alexander Mattison ran 22 times for 136 yards and a touchdown.

Haden Hoggarth's second field goal, a 47-yarder with 12:14 remaining, restored a 10-point lead for the Broncos. But Air Force again came back, driving nearly the length of the field before Sanders shoveled a 5-yard pass to Kadin Remsberg for a touchdown, pulling the Falcons to within three points with 5:24 remaining

It didn't take long for Boise State to answer. Hightower shot past cornerback Zane Lewis' press coverage near the line of scrimmade and sprinted into the clear along the right sideline. Rypien spotted him, threw downfield and Hightower caught it on the run to complete the 61-yard score with 3:21 to go.

Air Force failed to convert a fourth down near midfield and Boise State ran out the clock to secure the victory.

The Broncos took a 38-31 lead into the fourth quarter, getting a 30-yard field goal from Hoggarth and a 1-yard touchdown run by Mattison that was set up by Avery Williams' 67-yard punt return to the Falcons' 5-yard line. Air Force squeezed in a 30-yard field goal by Jake Koehnke.

Rypien threw his fourth touchdown pass of the game to Thomas with five seconds left in the second quarter, allowing the Broncos to pull into a 28-all tie in a wild first half that saw the teams taking turns zipping down the field.

The Broncos broke on top with two quick first quarter scoring strikes from Rypien to Hightower around Air Force's first touchdown, a 17-yard burst up the middle by fullback Cole Fagan.

The Falcons finished off a 21-point second quarter with Sanders' 5-yard touchdown run and halfback Joseph Saucier's 32-yard touchdown pass to wide receiver Andrew Smith that pushed Air Force briefly in front 28-21.

	BOISE	E STATE 2018 SI	CHEDULE
Date	Day	Opponent	Time/Result
9/1	Sat.	@Troy	W, 56-20
9/8	Sat.	UConn	W, 62-7
9/15	Sat.	@Oklahoma State	W, 44-21
9/29	Sat.	@Wyoming	LW, 34-14
10/6	Sat.	San Diego State	L, 19-13
10/13	Sat.	@Nevada	W, 31-27
10/19	Fri.	Colorado State	W, 56-28
10/27	Sat.	@Air Force	5:00 p.m.
11/3	Sat.	BYU	TBD
11/9	Fri.	Fresno State	8:15 p.m.
11/16	Fri.	@New Mexioc	7:00 p.m.
11/24	Tues.	Utah State	TBD
All times	local		

BOISE STATE COACHING STAFF

Head Coach Bryan Harsin,
Boise State, '00 (5th season)
Assoc. HC/Special Tms Coord./Tight Ends Kent Riddle,
Oregon State, '92
Offensive Coord/Quarterbacks
Defensive Coord./Linebackers Andy Avalos,
Boise State, '04
Offensive Line Brad Bedell,
STUDsSpencer Danielson,
Safeties
Boise State, '04
Defensive Line
Utah, '97
Wide ReceiversEric Kieasau,
Punping Backa
Running Backs Lee Marks,
Boise State, '06
Cornerbacks Jeff Popovich
Miami, '00

TALE OF	THE TAPE		
BSU	PROJECTE	O STARTERS	BYU
278	DL WT	OL WT	302
6-3	DL HT	OL HT	6-6
304	OL WT	DL WT	285
6-5	OL HT	DL HT	6-5

OPPONENT OUTLOOK-3

BYU VS. BOISE STATE SERIES

at BYU														
at Boise Sta	ate							• • •		 		 	 	0.
Neutral			• • •	• •	• •	• •			• •		• •	 	 	0
BYU vs.	Bosie	e Sta	ite	(B	/ C)ee	cad	de)						
2010s					· 					 		 	 	2.
2000s										 		 	 	0-
990s										 		 	 	0-
980s										 		 	 	0.
1970s										 		 	 	0-
960s										 		 	 	0-
950s										 		 	 	0-
940s										 		 	 	0-
1000														0-

BYU VS. CURRENT MOUNTAIN WEST OPPONENTS
BYD VS. CURRENT MOUNTAIN WEST OPPONENTS Air Force Academy 24-7-0 Boise State. 26-60 Colorado State. 39-27-3 Fresno State. 5-6-0 Hawai'i. 23-8-0 Nevada. 5-3-2 VNLV. 17-3-0
New Mexico. .45-14-1 San Diego State. .28-7-1 San Jose State .8-10-0 Utah State. .48-38-3 Wyoming. .45-30-3 Total .289-159-13

BOISE STATE OUICK FACTS

Location Boise, Idaho
Founded
Enrollment
Interim President Martin Schimfp
Athletics Director
Colors
Nickname Broncos
Conference (Division) Mountain West (Mountain)
Stadium (Capacity) Albertsons Stadium (36,387)
2017 Overall Record 11-3
2017 MAC Record (Overall/Finish) 7-1/1st

BOISE STATE STATISTICAL RANKINGS

(as of	10/28)
--------	--------

(43 01 10/20)
Total Offense
Total Defense
Passing Offense
Pass Defense
Passing Efficiency
Pass Efficiency Defense
Rushing Offense
Rushing Defense
Scoring Offense
Scoring Defense
First Downs
Third Down Conversions 0.556 (2)
Net Punting
Kickoff Returns
Turnover Margin

BOISE STATE PLAYERS TO WATCH

#4 | BRETT RYPIEN | QB | 6-2 | 202 | SR | SPOKANE, WA | SHADLE PARK HS

GP	EFFIC	COMP	ATT	YDS	Y/G	PCT	LNG	INT	TD	R ATT	YDS	Y/A	LNG	TD
7	158.43	179	259	2,166	309.4	69.1	74	5	18	44	-2	-0.3	15	0

#8 | SEAN MODSTER | WR | 5-11 | 195 | RS SR | MISSION VIEJO, CA | MISSION VIEGO HS

GP	REC	YDS	Y/C	LNG	TD
8	43	642	14.9	54	4

#22 | ALEX MATTISON | RB | 5-11 | 211 | JR | SAN BERNARDINO, CA | SAN BERNARDO HS

[GP	RUSH	YDS	Y/A	LNG	TD	REC	YDS	Y/A	LNG	TD
[8	150	637	4.2	35	8	13	66	5.1	13	0

#10 | KEKOA NAWAHINE | S | 6-2 | 207 | JR | MERIDIAN, ID | ROCKY MOUNTAIN HS

GP	SOLO	AST	TOT	TFL	YDS	SACKS	YDS	FR	FF
8	27	20	47	0.5	0	0	0	1	1

INDEPENDENCE: YEAR EIGHT

The 12-game independent schedule for 2018 features eight teams that played in a bowl game in 2017. Four games are against Pac-12 opponnts. BYU also takes on likely top-10 opponent Wisconsin on the road and features games against Mountain West foes Utah State, Boise State and Hawai'i. Independents UMass and New Mexico State also appear on the schedule along with Mid-American favorite Northern Illinois and FCS power McNeese State.

The Cougars will host six home games including Cal, McNeese State, Utah State, Hawai'i, Northern Illinois and New Mexico State. BYU is on the road against Arizona, Wisconsin, Washington, Boise State, UMass (Gillette Stadium) and Utah in Salt Lake City.



BOWLING OPPONENTS

Of BYU's 12 opponents in 2018, eight played in a bowl game last year: Utah State, Northern Illinois, New Mexico State, Arizona, Wisconsin, Washington, Boise State and Utah.

BYU VS. POWER 5 TEAMS

BYU has the most wins (25) over Power 5 teams by a non-Power 5 opponent school since 2003. BYU had a streak of 11 consecutive seasons with at least one win over a Power 5 team snapped last season. Navy is No. 2 at 24.

TEAM CAPTAINS

BYU will have eight captains for the 2018 season, with four on offense and four on defense. The captains will rotate for the coin toss.

OFFENSE	DEFENSE
Brayden El-Bakri	Zayne Anderson
Austin Hoyt	Corbin Kaufusi
Tanner Mangum	Butch Pau'u
Micah Simon	Sione Takitaki

FLAG BEARERS

BYU has a tradition of carrying team flags out of the tunnel, along with an American Flag and alumni flags. Each week different players and alumni have the honor of being a flag bearer.

LAVELL EDWARDS STADIUM

LaVell Edwards Stadium with its 63,470-seat capacity is home to BYU football. Originally Cougar Stadium, it was built in 1964 and seated 30,000. It was expanded in 1982 to seat 65,000 permanent seats before official capacity became 63,470 after various refurbishments. For the 2012 season the stadium featured new video walls and LED ribbons on the north and south end zone stands. BYU's winning percentage at LaVell Edwards Stadium is ranked No. 14 among teams playing in their current stadium. *Stadium record: 240-77 (.757)*

Since 2005: 65-19 (.773) 2018: 2-3

MISSIONS

Brigham Young University is owned and operated by The Church of Jesus Christ of Latter-day Saints. The missionary emphasis of the Church is perhaps one of its most recognized characteristics.

Since the organization of the Church in 1830, over one million missionaries have served. The Church operates more than 400 missions around the world in over 150 nations speaking more than 160 languages. More than 67,000 missionaries representing the Church are serving proselytizing missions around the world. Most of the Church's proselytizing missionaries are young men between the ages of 18 and 26. A substantial number of young women and older couples also serve proselytizing missions. Missionaries work long hours — seven days a week for two years (or 18 months for women and couples) — teaching the Gospel of Jesus Christ and participating in community service.

About 65 percent of the current team has served a mission. Members of the team have served in 28 different countries and six of the seven continents around the globe. More than 30 members of the team (previous signees or on roster) are currently serving in the mission field.

HONOR CODE

BYU's Honor Code helps maintain this learning environment. Initiated by students in 1949, the Honor Code emphasizes being honest, living a chaste and virtuous life, abstaining from alcohol and tobacco, using clean language, and following other values in line with the doctrines of The Church of Jesus Christ of Latter-day Saints.

2018 NATIONAL RANKINGS:

ш	Associated									
#	Team (1st place) Alabama(60) Clemson Notre Dame LSU Michigan Georgia Oklahoma Ohio State UCF Washington State Kentucky	Record	Votes 1500							
2	Clomeon	0-0	1433							
2	Notro Damo	8-0	1374							
4	I SII	7-1	1317							
5	Michigan	7-1	1240							
ñ	Georgia	7-1	1202							
7	Oklahoma	7-1	1132							
8	Ohio State	7-1	1022							
<u>9</u>	UCF	7-0	1014							
10	Washington State	7-1	938							
11	Kentucky West Virginia Florida	7-1	905							
12	West Virginia	6-1	891							
13	Florida	6-2	734							
	Penn State	6-2	733							
	Texas	6-2	719							
	Utah	6-2	593							
1/	Houston	7-1	403							
	Utah State Iowa	7-1	340							
19	IUWd Froono Stato	6-2 7-1	323							
20	Micciccippi State	5-3	261 204							
21	Svracued	6-2	192							
22	Virginia	6-2	175							
24	Fresno State Mississispi State Syracuse Virginia Boston College	6-2	169							
25	Texas A&M	5-3	132							
Othe	ers receiving votes: Wa									
Geor	nia Southern 62 Michina	n State 51 Cin	cinnati 45 Iowa							

Others receiving votes: Washington 120, Northwestern 86, Georgia Southern 62, Michigan State 51, Cincinnati 45, Iowa State 42, South Florida 29, Stanford 26, Oklahoma State 24, UAB 17, Oregon 13, Wisconsin 12, Auburn 7, San Diego State 6, Army 6, NC State 5, California 2, Buffalo 1

	USA Today Coaches Poll											
#			Votes									
1	Alabama(62)	8-0	1598									
2	Clemson(2)	8-0	1537									
3	Notre Dame	8-0	1458									
4	LSU	7-1	1403									
5	Michigan	7-1	1295									
5	Georgia	8-0 8-0 8-0 7-1 7-1 7-1 7-1	1295									
1	Oklahoma	7-1										
8	Ohio State	7-1 7-0 6-1 7-1 7-1 6-2	1096									
9	UCF	7-0	1082									
10	west virginia	6-1	992									
10	wasnington State	/-	962									
12	Kenlucky	1-1	932									
13	Florido	0-2	791									
14	FIULIUA	6.2	743									
16	West Virginia Washington State Kentucky Penn State Florida Texas Utah Houston Iowa Washington Utab State	6-2 6-2	721 620									
17	Houston	7 1	380									
18	lowa	6-2	356									
19	Washington	6-3	285									
20	Utah State	7-1	201									
21	Mississinni State	5-3	226									
22	Virginia	6-2	207									
23	Fresno State	7-1	191									
24	Svracuse	6-2	183									
25	Mississippi State Virginia Fresno State Syracuse Boston College	6-2	171									
Othe	ers receiving votes	: Texas A&M 167	, Cincinnati 116,	South								
Flori	da 87, Michigan Stat	e 48, Wisconsin	41, Northwester	m 40,								
NC S	State 40, Miami 38, 0	Georgia Southern	32, Oklahoma St	ate								
31,1	JAB 24, Auburn 21, 3 e 16, Buffalo 14, Arm wa State 6, Virginia 1	Stanford 21, Oreg	jon 20, San Dieg	0								
State	e 16, Buffalo 14, Arm	iy 13, South Caro	lina 11, Florida Ir	ntl								
6, 10	wa State 6, Virginia I	ech 5, Pittsburgh	3, Duke 3, Bois	e								

Bold = 2018 opponent

State 2

INDEPENDENTS SNAPSHOT

BYU is one of six FBS Independent teams. Here is a look at how the Cougars and the other independents did last week.

Team	W-L	Last game	Next Game
Notre Dame	8-0	W, 44-22 vs Navy	at Northwestern
BYU	4-3	L, 7-6 vs Northern Illinois	at Boise State
Army	6-2	W, 37-22 at Eastern MI	Air Force
Liberty	4-3	W, 48-41 at Idaho State	at UMass
New Mexico St	2-7	L, 27-20 at Texas State	Alcorn State
UMass	3-6	W. 22-17 at Connecticut	l ibertv

TEAM NOTES-4

POLYNESIAN PIPELINE

The Polynesian Islands have become a hotbed for recuiting in recent years, but BYU has been one of the pioneers in bringing these players from Tonga, Samoa, the Hawaiian Islands and all of Polynesia to the forefront of college football since the early 1950s. About 40 members of the current roster are of Polynesian descent.

Some of BYU's most celebrated and decorated players have come from the Pacific islands, including All-Americans, national record holders, players who have gone on to compete in the NFL and now, several members of BYU's current coaching and support staff.

Kalani Sitake was named BYU's 14th head coach on Dec. 19, 2015, becoming the first Tongan head football coach in the NCAA. His staff includes Polynesians Ilaisa Tuiaki, Fesi Sitake, Nu'u Tafisi, Jack Damuni, Jasen Ah You, Alema Fitisemanu, Vince Feula, Matt Ah You and Harvey Unga.

FORMER PLAYERS ON STAFF

There are 18 former BYU football players on the football and athletic administration staff. Members of the staff were part of Cougar teams that won the 1980 "Miracle Bowl," the 1984 National Championship, Heisman Trophy, 1996 Cotton Bowl along with many other accolades.

Tom Holmoe	DB	1978-82	Athletic Director
Kalani Sitake	RB/FB	1994, 97-00	Head Football Coach
Chad Lewis	TE	1993-96	Associate AD/Development
Lee Johnson	Р	1980-84	Assistant Development Director
Robbie Bosco	QB	1981-85	Varsity Club/Development
Fui Vakapuna	RB	2002-03, 06-08	Assistant to the AD
Ed Lamb	LB/DE	1994-96	Asst. Head Coach/Linebackers/Sp. Tms
Aaron Roderick	WR	1996-98	Pass Game Coordinator/Quarterbacks
Jernaro Gilford	DB	1999-03	Cornerbacks
Preston Hadley	DB	2011-12	Safeties
Alema Fitisemanu	LB	1984-85, 89-90	Player Personnel Coordinator
Jack Damuni	DB	1993-94	Community Relations Coordinator
JD Falslev	WR	2009-13	Football Analyst
Matt Ah You	LB	2003-05, 08	Football Analyst
Vince Feula	DL	2004-05	Graduate Assistant/Defense
Manase Tonga	RB	2005-09	Graduate Assistant/Defense
Harvey Unga	RB	2006-09	Graduate Assistant/Offense
Dallas Reynolds	OL	2005-08	Graduate Assistant/Offense

AVERAGE AGE, MARRIED PLAYERS, ETC.

BYU has a family legacy unique to many other institutions. This year's

squad features nine players with fathers who also played football at BYU.

FATHERS AND SONS

The average age of BYU's 2018 roster is 21.5 years of age. The Cougars also have 25 married players. Six of the married players have a child.

BROTHERS IN ARMS

El-Bakri

Griffitts

Kaufusi

Kaufusi

Pau'u

Pulsipher

Romney

BYU has seven sets of brothers on the current roster, more than any other school.

Dvlan Collie. WR Scott Collie, WR (1978-82) Mike Empey, OL (1987, 91-93) James Empey, OL Gavin Fowler, DB Blaine Fowler, QB (1981-85) Kyle Griffitts, RB Bobby Griffitts, DB (1987, 92-93) Hayden Griffitts, QB Bobby Griffitts, DB (1987, 92-93) Kalin Hall, RB (1992-93) Jaren Hall, QB Corbin Kaufusi, DL Steve Kaufusi, DL (1985-87) Devin Kaufusi, DL Steve Kaufusi, DL (1985-87) Ului Lapuaho, OL Robert Lapuaho, DL (1985-89) Pavton Wilgar, LB Dana Wilgar, DB (1973-76)

Bravden (Sr. RB) and Bracken (So. DL) Kyle (So. RB) and Hayden (So. QB) Corbin (Sr., DL) and Devin (Fr., DL) Isaiah (So. LB) and Jackson (Fr. LB) Butch (Sr. LB) and Neil (So. WR) Adam (Sr. LB) and Addison (Jr. TE) Baylor (Fr., QB) and Gunner (Fr., WR)

2018 OPPONENTS

ARIZONA	4-5
Last week	W 44-15 vs. Oregon
This week	Colorado
Next week	Bye
CALIFORNIA	5-3
Last week	W 12-10 vs. Washington
This week	at Washington State
Next week	at USC
WISCONSIN	5-3
Last week	L 31-17 vs. Northwestern
This week	at Rutgers
Next week	Penn State
MCNEESE STATE	6-2
Last week	W 23-21 at Central Arkansas
This week	SE Louisiana
Next week	Northwestern State
WASHINGTON	6-3
Last week	L 12-10 at California
This week	Stanford
Next Week	Bye
UTAH STATE	7-1
Last week	W 61-19 vs. New Mexico
This week	at Hawai'i
Next week	San Jose State
HAWAI'I	6-4
Last week	L 50-20 at Fresno State
This week	Utah State
Next week	UNLV
NORTHERN ILLINO	S 5-3
Last week	W 7-6 at BYU
This week	Akron
Next week	at Toledo
BOISE STATE	6-2
Last week	W 48-38 at Air Force
This week	BYU
Next week	Fresno State
UMASS	3-6
Last week	W 22-17 at UConn
This week	Liberty
Next week	BYU
NEW MEXICO ST.	2-7
Last week	L 27-20 vs. Texas State
This week	Alcorn State
Next week	Bye
UTAH	6-2
Last week	W 41-10 at UCLA
This week	at Arizona State
Next week	Oregon
Combined re	ecord: 61-41 (.598)

Combined record: 61-41 (.598)

BYU LOSES DEFENSIVE BATTLE 7-6 TO NIU

PROVO, Utah - BYU held Northern Illinois to just 204 total yards but it wasn't enough as the Cougars fell to the Huskies, 7-6, at LaVell Edwards Stadium Saturday

BYU possessed the ball for nearly 35 of the 60 total minutes in the game, and put in 301 total yards, but were unable to score a touchdown for the first time since last year's game against Wisconsin. Freshman kicker Skyler Southam converted two of his three field goal attempts as BYU's only scorer on the day.

Quarterback Zach Wilson accounted for 215 of the Cougars 301 yards, with 208 in the air and seven on the ground, including a highlight hurdle over a Huskie defender. Sophomore tight end Matt Bushman led all receivers with 63 yards, averaging 21 yards per catch on three catches. Talon Shumway was the only other Cougar to go for over 50 receiving yards with 52, including a game-long 42-yard catch.

On the defensive side, Sione Takitaki led the way with 11 total tackles, eight of which were solo, with one sack. Isaiah Kaufusi and Dayan Ghankwoloku each had two tackles for loss, and Corbin Kaufusi and Khyiris Tonga shared the Cougars' other sack in the game

BYU started the game with a 36-yard kickoff return by Tyler Allgeier, but then went three-and-out on the opening drive. The Cougar defense forced the Huskies to punt on their first drive, putting the ball back in BYU's hands with 9:36 remaining in the quarter. Two penalties on NIU brought BYU across the 50-yard line, but an incompletion to Gunner Romney brought up fourth down for the Cougars. BYU went for it and Wilson completed a pass to Micah Simon for a first down. Skyler Southam then converted a 35-yard field goal attempt to open the scoring and put the Cougars up 3-0 late in the first quarter.

Wilson threw a 28-yard pass to Bushman to start the BYU drive. The Cougars then went for it on fourth down and were unable to convert. NIU went for its own fourth down on its following drive as well, but were flagged for a false start and forced to punt with 9:26 left in the half. The teams were a combined 0 for 9 on third down conversions to that point.

BYU opened the following drive with two passes to Bushman and Holker for 16 and 12 yards, respectively. Wilson was sacked on the following play and the Cougars once again punted after failing to convert on a third-down pass to Gunner Romney. The Huskies had a chance to score on their following drive, but missed a 41-yard field goal attempt that would have tied the game.

NIU marched the ball 65 yards down the field in the opening minutes of the second half to score the first touchdown of the game and go up 7-3 on the Cougars. Wilson got sacked for the second time in the Cougars' opening drive of the half, but a 54-yard punt by Rhett Almond put NIU's offense in a tough position on its own one-yard line. BYU's defense held NIU to a three-and-out, putting the ball back in the offense's hands.

Wilson completed his longest pass of the game to Talon Shumway for a 42-yard gain, putting the Cougars on the 17-yard line, the closest they had been to the end-zone all game. Wilson then got the highlight play of the game with a hurdle over a Huskie defender for a first down on the five-yard line. Southam hit his second field goal of the game to pull BYU within one, 7-6, with 3:31 left in the third quarter.

Wilson opened the fourth quarter with back-to-back passes to Micah Simon and Akile Davis, for 14 and 13 yards. Matt Hadley broke away for 13 yards to convert the third down and put the Cougars on the NIU 29yard line. Southam's longest field goal attempt of the year from 51 yards out went just right of the uprights, keeping the score at 7-6 in favor of the Huskies.

The Cougars began the following drive on their own one-yard line, with Squally Canada running for 14 quick yards to give them some breathing room. A 19-yard pass to Bushman gave the Cougars a first down and brought them up to their own 40-yard line. A couple of incomplete passes brought up a 4th down on the BYU 46-yard line, which BYU elected to punt on. The BYU defense held NIU to a three-and-out, but Wilson threw his first interception of the game on the first play of the next drive to give the Huskies the ball back. NIU ran the clock out, holding the Cougars to their lowest point total all season and bringing their record to

DSTER-6

20	2018 BYU FOOTBALL ROSTER-6										
	JMERICAL ROSTER		No.Name	Pos.Ht.	Wt.	Yr.	Hometown/Last School				
1 1	Davis, Akile	Pos. WR	45 Allgeier, Tyler 26 Almond, Rhett	RB 5-11 P/K 6-4	200	Fr. R-Sr.	Fontana, CA / Kaiser HS Valencia, CA / Hart HS	PRONUNCIA Squally Canada	squall-ee		
1 2	Warner, Troy Hadley, Matthew	DB RB/LB	23 Anderson, Zayne 3 Armstrong, Isaiah	LB 6-2 DB 6-2	215 195	Sr. Jr.	Stansbury Park, UT / Stansbury HS	Akile Davis	ah-KEE-lay		
3	Armstrong, Isaiah Collie, Dylan	DB WR	65 Atagi, Ethan	OL 6-5	320	Fr.	Redlands, CA / Riverside City College Ogden, UT / Bonneville HS	Brayden/Bracken			
4	Davis, Brach	DB	56 Barrington, Clark 82 Bastian, Brock	OL 6-6 LS 6-2	275 200	Fr. R-Fr.	Spokane, WA / University HS Central Valley, UT / South Sevier HS	El-Bakri	el-BACK-ree		
4	Katoa, Lopini Ghanwoloku, Dayan	RB DB	48 Biagi, Michael 98 Bruno, Michael	LB 6-3 DL 6-5	205 240	Fr. Fr.	Provo LIT / Provo HS	Keenan Ellis	Kee-nan Ellis		
7	Greene, Trevion Hoge, Beau	DB RB/QB	24 Buhler, Joshua	DB 6-1	205	Jr.	Grand Anse, Grenada / Wesley College Secondary Springville, UT / Snow College Mantua, UT / Box Elder HS	James Empey	Emp-ee		
10	Critchlow, Joe	QB	34 Burt, Riley 89 Bushman, Matt	RB 6-1 TE 6-5	210 245	R-Jr. So.	Mantua, UT / Box Elder HS Tucson, AZ / Sabino HS	Lorenzo Fauatea	Lo-Ren-zo Fow-uh-tay-uh		
10 11	Herron, Isaiah Lee, Austin	DB DB	22 Canada, Squally 97 Chambers, Austin	RB 5-11 DL 6-5	210 310	R-Sr. R-So.	Milpitas, CA / Washington State Shawnee Mission, KS / Shawnee Mission West HS	Kavika Fonua	ka-VEE-kah fo-NOO-ah		
11 12	Wilson, Zach Mangum, Tanner	QB QB	67 Christensen, Brady	OL 6-5	295	R-Fr.	Bountiful, UT / Bountiful HS	Christian Folau Dayan Ghanwoloku	Fo-LAUW Die-an GAH-WOH-Io-koo		
12	Moore, Malik Romney, Baylor	DB QB	3 Collie, Dylan 17 Conner, Stacy	WR 5-10 QB 6-5	180 190	R-Sr. Fr.	El Dorado Hills, CA / Hawai'i Wylie, TX / Wylie HS	Trevion Greene	TRAY-vee-on		
13	Simon, Micah	WR	85 Cosper, Brayden 37 Criddle, Matthew	WR 6-3 DB 6-1	205 195	Fr. R-Fr.	South Jordan, UT / Bingham HS Highland, UT / Snow College	Chandon Herring	CHAN-don Hair-ing		
15 15	Griffitts, Hayden Hifo, Aleva	QB WR	10 Critchlow, Joe	QB 6-4	215	So.	Franklin, TN / Franklin HS	Aleva Hifo	Uh-leh-vuh Hee-fo		
16 16	Hall, Jaren Takitaki, Sione	QB LB	1 Davis, Akile 4 Davis, Brach	WR 6-2 DB 6-1	205 170	R-Jr. Fr.	DeSoto, TX / DeSoto HS Salt Lake City, UT / Olympus HS	Beau/Tristen Hoge	Hawj		
17	Conner, Stacy	QB	99 Dawe, Zac 93 El-Bakri, Bracken	DL 6-4 DL 6-3	280 285	R-So. R-So.	Pleasant Grove, UT / Pleasant Grove HS Salt Lake City, UT / Brighton HS	Jacob Jimenez	Him-EN-ez		
17 18	Laulu-Pututau, Moroni Shelton, Michael	TE DB	35 El-Bakri, Brayden	RB 6-0	245	R-Sr. R-Fr.	Salt Lake City, UT / Brighton HS Chula Vista, CA / Bonita Vista HS	Austin Kafentzis	Kuh-FENT-zis		
19 20	Jones, Danny McChesney, Austin	P DB	30 Ellis, Keenan 66 Empey, James	OL 6-4	175 297	R-Fr.	American Fork, UT / American Fork HS	Jared Kapisi	Kah-pee-see		
20	Southam, Skyler	K LB	55 Fauatea, Lorenzo 42 Finau, Sione	DL 6-4 RB 5-11	300 180	R-Fr. Fr.	West Valley, Utah / Hunter HS Kearns, UT / Kearns HS	Lopini Katoa Kaufusi	Loh-pee-nee Kah-TOH-uh Kah-FOO-see		
21 21	Lee, Sam Shumway, Talon	WR	31 Folau, Christian	LB 6-1 LS 6-1	237 215	R-Fr. Sr.	Salt Lake City, UT / East HS	Motekiai Langi	Moh-teh-kee-ah-ee		
22 23	Canada, Squally Anderson, Zayne	RB LB	64 Foley, Matt 27 Fowler, Gavin	DB 6-0	191	R-Sr.	Temecula, CA / Temecula Valley HS Kaysville, UT / Davis HS	Wotordar Earlyr	Long-ee		
24	Buhler, Joshua Kafentzis, Austin	DB DB	68 Gentry, JT 5 Ghanwoloku, Dayan	OL 6-5 DB 5-11	280 200	Fr. R-Jr.	Littleton, CO / Columbine HS Layton, UT / Northridge HS	Ului Lapuaho	oo-LOO-ee		
24 24	Vickers, Jaylon	DB	7 Greene, Trevion 42 Griffitts, Kyle	DB 6-3	195	Jr. R-So.	East Palo Alto, CA / Chabot College		lah-poo-ah-ho		
25 26	Jacobson, Tanner Almond, Rhett	DB/RB P/K	15 Griffitts, Hayden	RB 6-3 QB 6-2	235 205	R-So.	Windermere, FL / West Orange HS Windermere, FL / West Orange HS	Moroni			
26 27	Harris, Koy Fowler, Gavin	WR DB	2 Hadley, Matthew 1 Hall, Jaren	LB 6-0 QB 6-1	215 210	R-Sr. Fr.	Connell, WA / Connell HS Spanish Fork, UT / Maple Mountain HS	Laulu-Pututau	more-OH-nigh la-oo-loo		
28	Powell, Sawyer	DB	26 Harris, Koy	WR 6-1	175	Fr.	Henderson, NV / Coronado HS		P00-too-tau		
29 30	Mikkelsen, Andrew Ellis, Keenan	K DB	98 Harris, Mitch 80 Heaps, Nate	LS 6-4 TE 6-4	216 245	R-Jr. R-Fr.	Gilbert, AZ / Perry HS American Fork, UT / American Fork HS	Uriah Leiataua	Ur-eye-uh		
31 31	Folau, Christian Tooley, Max	LB LB	77 Herring, Chandon 10 Herron, Isaiah	OL 6-7 DB 6-1	302 175	R-So. Fr.	Gilbert, AZ / Perry HS Las Vegas, NV / Arbor View HS Menifee, CA / Heritage HS	AJ Lolohea	Lay-ah-Ta-OO-ah Lo-Io-Hay-uh		
32	Wilcox, Chris	DB	15 Hifo, Aleva	WR 5-10	187	Jr.	Menifec CA / Heritage HS	Inoke Lotulelei	in-oh-keh lo-too-leh-lay		
32 34	Holker, Dallin Burt, Riley	TE RB	7 Hoge, Beau 69 Hoge, Tristen	RB 6-1 OL 6-5	220 305	R-Jr. R-So.	Fort Thomas, KY / Highlands HS Pocatello, ID / Notre Dame	David Lui	L00-ee		
35 36	El-Bakri, Brayden Mandell, D'Angelo	RB DB	32 Holker, Dallin 71 Hoyt, Austin	TE 6-5 OL 6-8	230 315	Fr. R-Sr.	Lehi, UT / Lehi HS Ione, CA / Argonaut HS	Tanner Mangum	Maingum		
36 37	Pyper, Morgan	LB DB	25 Jacobson, Tanner	RB 5-10	185	Sr.	Southlake, TX / Texas Tech	Dax Milne	Milln		
37	Criddle, Matthew Whetzel, Austin	WR	39 Jensen, Drew 70 Jimenez, Jacob	LB 6-2 OL 6-5	205 305	Fr. R-Jr.	Salt Lake City, UT / Brighton HS Pflugerville, TX / Pflugerville HS Essendon, Australia / La Trobe University	Tevita Mo'unga	Tah-vee-tuh Mo-OONG-gah		
38 39	Pau'u, Butch Jensen, Drew	LB LB	19 Jones, Danny 24 Kafentzis, Austin	P 6-4 DB 6-1	240 195	R-So. R-Jr.	Essendon, Australia / La Trobe University Sandy, UT / Arizona Western College	JJ Nwigwe	No-WIG-wee		
39 41	Kapisi, Jared Pulsipher, Adam	DB/K LB	94 Kaluhiokalani, Kamalani	DL 6-0	290	Sr.	Kane'ohe, HI/ Kamehameha HS	Butch/Neil Pau'u	Pauw-oo		
42	Finau, Sione	RB	39 Kapisi, Jared 4 Katoa, Lopini	DB/K 6-0 RB 6-1	190 210	R-So. R-Fr.	Pukalani, HI / Maui HS American Fork, UT / American Fork HS	Trajan Pili	Tray-jun Pee-lee		
42 42	Griffitts, Kyle Tapusoa, Johnny	RB RB	90 Kaufusi, Corbin 92 Kaufusi, Devin	DL 6-9 DL 6-7	275 255	R-Sr. Fr.	Provo, UT / Timpview HS Provo, UT / Timpview HS	Keanu Saleapaga	Kee-AH-noo Saw-lay-uh-pah-gah		
43 43	Lolohea, AJ Price, Mitchell	LB DB	53 Kaufusi, Isaiah 47 Kaufusi, Jackson	LB 6-2 LB 6-2	210 220	R-So. Fr.	Cottonwood Heights, UT / Brighton HS Cottonwood Heights, UT / Brighton HS	Sione Takitaki	See-OH-nay		
44	Powell, Riggs	LB	76 LaChance, Harris	OL 6-8	303	Fr.	Herriman, UT / Herriman HS	Ciono rantan	TOCK-ee-TOCK-ee		
45 46	Allgeier, Tyler Sandlin, Rhett	RB LB	60 Langi, Motekiai 73 Lapuaho, Ului	DL 6-7 OL 6-7	385 330	R-Fr. R-Sr.	Matangiake, Tonga / Tonga HS West Valley, UT / Hunter HS	Merill Taliauli	tall-ee-Ah-oo-lee		
47 48	Kaufusi, Jackson Biagi, Michael	LB LB	17 Laulu-Pututau, Moroni 11 Lee, Austin	TE 6-5 DB 6-0	240 200	R-Jr. R-Jr.	Hyrum, UT / Mountain Crest HS Sandy, UT / Utah/SLCC	Johnny Tapusoa	Tap-oo-So-ah		
48 49	McFarland, Darius	RB DL	21 Lee, Sam	LB 6-1	200	R-Fr.	Escondido, CA / San Pasqual HS	Wayne Tei-Kirby	Tay-Kirby		
50	Tuifua, Langi Mo'unga, Tevita	DL	58 Leiataua, Uriah 96 Leishman, Tanner	DL 6-4 TE 6-6	265 230	R-So. R-Fr.	Compton, CA / Dominguez HS Las Vegas, NV / Desert Hills HS	Alden Tofa	All-den TOH-fah		
50 51	Sampson, Nate Tuiloma, Jeddy	LB DL	43 Lolohea, AJ 74 Longson, Kieffer	LB 6-3 01 6-7	235 305	R-Fr. R-So.	Salt Lake City, UT / West HS San Ramon, CA / Dougherty Valley HS	Khyiris Tonga	Kye-riss Tonga		
52 53	Pili, Trajan Kaufusi, Isaiah	DL LB	83 Lotulelei, Inoke	WR 5-9	190	Jr.	Midvale, UT / Cottonwood HS	Jeddy Tuiloma	(like the country)		
54	Taliauli, Merrill	DL	62 Mahe, Atunaisa 36 Mandell, D'Angelo	DL 6-1 DB 6-1	290 175	Fr. R-Fr.	West Jordan, UT / West Jordan HS San Diego, CA / Del Norte HS	Earl Tuioti-Mariner	Too-ee-loh-mah Too-ee-oh-tee Mare-in-er		
55 56	Fauatea, Lorenzo Barrington, Clark	DL OL	12 Mangum, Tanner 20 McChesney, Austin	QB 6-3 DB 6-1	205 180	Sr. R-So.	San Diego, CA / Del Norte HS Eagle, ID / Eagle HS Highland, UT / Lone Peak HS				
56 57	Wilgar, Payton Tofa, Alden	LB DL	48 McFarland, Darius	RB 6-2	270	Fr.	Brigham City, UT / Box Flder HS		'U's media relations staff for the most up-to-		
58	Leiataua, Uriah	DL	29 Mikkelsen, Andrew 82 Milne, Dax	K 6-0 WR 6-0	200 180	Sr. Fr.	Canby, OR / Oregon State South Jordan, UT / Bingham HS	date and correct pro	nunciation		
59 60	Shoaf, Thomas Langi, Motekiai	OL DL	12 Moore, Malik 50 Mo'unga, Tevita	DB 6-1 DL 6-3	175 340	Fr. R-Jr.	San Diego, CA / Point Loma HS Murrieta, CA / Vista Murrieta HS				
61 62	Saleapaga, Keanu Mahe, Atunaisa	OL DL	88 Nwigwe, JJ	DL 6-5	260	Sr.	Rockwall, TX / Rockwall-Heath HS				
64 65	Foley, Matt Atagi, Ethan	LS OL	84 Pau'u, Neil 38 Pau'u, Butch	WR 6-4 LB 6-0	213 225	So. R-Sr.	Anaheim, CA / Servite HS Anaheim, CA / Servite HS				
66	Empey, James	0L	52 Pili, Trajan 44 Powell, Riggs	DL 6-2 LB 6-2	247 220	R-Jr. R-Sr.	Las Vegas, NV / Centennial HS Aptos, CA / Cabrillo College				
67 68	Christensen, Brady Gentry, JT	OL OL	28 Powell, Sawyer	DB 6-1	195	R-Sr.	West Richland, WA / Richland HS				
69 70	Hoge, Tristen Jimenez, Jacob	OL OL	43 Price, Mitchell 41 Pulsipher, Adam	DB 6-0 LB 6-1	190 220	So. R-Sr.	Pleasant Grove, UT / Pleasant Grove HS Temecula, CA / Temecula Valley HS				
71 73	Hoyt, Austin	OL OL	87 Pulsipher, Addison 36 Pyper, Morgan	TE 6-5 RB 6-2	295 205	R-Jr. R-Fr.	Temecula, CA / Temecula Valley HS Idaho Falls, ID / Hillcrest HS				
74	Lapuaho, Ului Longson, Kieffer	OL	13 Romney, Baylor	QB 6-2	190	Fr.	El Paso, TX / Franklin HS				
76 77	LaChance, Harris Herring, Chandon	OL OL	80 Romney, Gunner 61 Saleapaga, Keanu	WR 6-3 OL 6-6	185 295	Fr. R-Fr.	Chandler, AZ / Chandler HS Lakewood, California / La Mirada HS				
78 79	Thorson, Michael Smith, Jacob	OL OL	50 Sampson, Nate 46 Sandlin, Rhett	LB 6-2 LB 6-3	230 230	R-Sr. R-Sr.	Pleasant Grove, UT / Pleasant Grove HS Draper, UT / Alta HS				
80	Heaps, Nate	TE	18 Shelton, Michael	DB 5-8	175	R-Sr.	Raleigh, NC / Wakefield HS				
80 82	Romney, Gunner Milne, Dax	WR WR	59 Shoaf, Thomas 21 Shumway, Talon	OL 6-5 WR 6-3	300 210	R-Jr. R-Jr.	Columbus, IN / Columbus HS South Jordan, UT / Lone Peak HS				
83 84	Lotulelei, Inoke Pau'u, Neil	WR WR	13 Simon, Micah 79 Smith, Jacob	WR 6-1 OL 6-5	190 290	R-Jr. Fr.	Dallas, TX / Bishop Dunne HS Farmington, MN / Rosemount HS				
85	Cosper, Brayden	WR	20 Southam, Skyler	K 6-0	190 230	Fr. R-Sr.	Heber City, UT / Wasatch HS				
85 86	Tuipulotu, Hank Ward, Benjamin	TE TE	16 Takitaki, Sione 54 Taliauli, Merrill	DL 6-2	310	Sr.	Fontana, ČA / Heritage HS Salt Lake City, UT / East HS				
87 88	Pulsipher, Addison Nwigwe, JJ	TE TE	42 Tapusoa, Johnny 96 Tei-Kirby, Wayne	RB 5-10 DL 6-3	225 315	Jr. R-So.	Laie, HI / Kahuku HS Pocatello, Idaho / Oregon				
89	Bushman, Matt	TE	78 Thorson, Michael	OL 6-5	290	Fr.	Ramona, CA / Ramona HS				
90 91	Kaufusi, Corbin Tuioti-Mariner, Earl	DL DL	57 Tofa, Alden 95 Tonga, Khyiris	DL 6-4 DL 6-4	271 340	R-Fr. So.	West Jordan, UT / West Jordan HS West Valley, Utah / Granger HS				
92 93	Kaufusi, Devin El-Bakri, Bracken	DL DL	31 Tooley, Max 49 Tuifua, Langi	LB 6-2 DL 6-3	210 230	Fr. So.	Bountiful, UT / Bountiful HS South Jordan, UT / Bingham HS				
94 94	Kaluhiokalani, Kamalani Tuiloma, Jeddy	DL DL	51 Tuiloma, Jeddy	DL 6-1	281	So.	Topeka, KS / Butler Community College				
95	Tonga, Khyiris	DL	85 Tuipulotu, Hank	DL 6-4 TE 6-3	280 225	R-Fr. Fr.	Topeka, KS / Washburn HS Fort Mill, SC / Nation Ford HS				
96 96	Leishman, Tanner Tei-Kirby, Wayne	TE DL	24 Vickers, Jaylon 86 Ward, Benjamin	DB 5-9 TE 6-5	180 235	Fr. Fr.	Salt Lake City, UT / East HS Dallastown, PA / Dallastown HS				
97 98	Chambers, Austin Bruno, Michael	DL DL	1 Warner, Troy	DB 6-1	197	Jr.	Dallastown, PA / Dallastown HS San Marcos, CA / Mission Hills HS				
98	Harris, Mitch	LS	37 Whetzel, Austin 32 Wilcox, Chris	WR 5-11 DB 6-2	175 195	R-So. Jr.	Lehi, UT / Lehi HS Fontana, CA / Eleanor Roosevelt HS				
99	Dawe, Zac	DL	56 Wilgar, Payton 11 Wilson, Zach	LB 6-3 QB 6-3	220 205	Fr. Fr.	St. George, UT / Dixie HS Draper, UT / Corner Canyon HS				
				40 00	_00		spen, ett. eetter ourgen no				

2018	BYU FO	OOTBALL								DEPT	H CHART-7
		OFFE	NSE					DEFENSE			
QB	11 12	Zach Wilson Tanner Mangum	6-3 6-3	205 205	Fr. Sr.	E	52 58 57	Trajan Pili Uriah Leiataua Alden Tofa	6-2 6-4 6-4	247 265 271	R-Jr. R-So. R-Fr.
RB -or- -or-	22 4 2 34	Squally Canada Lopini Katoa Matt Hadley Riley Burt	5-11 6-1 6-0 6-1	210 210 210 210	R-Sr. R-Fr. R-Sr. R-Jr.	Ν	95 54 55	Khyiris Tonga Merrill Taliauli Lorenzo Fauatea	6-4 6-2 6-4	340 310 300	So. Sr. R-Fr.
FB	35 48	Brayden El-Bakri Darius McFarland	6-0 6-2	245 265	R-Sr. Fr.	T -or-	93 99 91	Bracken El-Bakri Zac Dawe Earl Tuioti-Mariner	6-3 6-4 6-4	285 280 280	R-So. R-So. R-Fr.
WR	21 13 1	Talon Shumway Micah Simon Akile Davis	6-3 6-1 6-2	210 190 205	R-Jr. R-Jr. R-Jr.	OE	90 92	Corbin Kaufusi Devin Kaufusi	6-9 6-7	275 260	R-Sr. Fr.
WR	80 84	Gunner Romney Neil Pau'u	6-3 6-4	185 213	Fr. So.	FLB	44 41	Riggs Powell Adam Pulsipher	6-2 6-1	220 220	R-Sr. R-Sr.
	82	Dax Milne	6-0	180	Fr.	MLB	16 38	Sione Takitaki Butch Pau'u	6-2 6-0	230 225	R-Sr. R-Sr.
SLOT	15 3 83	Aleva Hifo Dylan Collie Inoke Lotulelei	5-10 5-10 5-9	187 180 190	Jr. R-Sr. Jr.	WLB	53 37	Isaiah Kaufusi Matt Criddle	6-2 6-1	210 200	R-So. R-Fr.
TE -or-	89 32	Matt Bushman Dallin Holker	6-5 6-5	245 230	So. Fr.	NICKEL	18 25	Michael Shelton Tanner Jacobson	5-8 5-10	175 185	R-Sr. Sr.
LT	67 74	Brady Christensen Kieffer Longson	6-6 6-7	295 305	R-Fr. R-So.	LC -or-	18 10 12	Michael Shelton Isaiah Herron Malik Moore	5-8 6-1 6-1	175 175 175	R-Sr. Fr. Fr.
LG -or-	61 59	Keanu Saleapaga Thomas Shoaf	6-6 6-5	295 300	R-Fr. R-Jr.	FS -or-	11 1 3	Austin Lee Troy Warner Isaiah Armstrong	6-0 6-1 6-2	200 197 195	R-Jr. Jr. R-Jr.
C	66 70	James Empey Jacob Jimenez	6-4 6-5	297 305	R-Fr. R-Jr.	SS	24 5	Austin Kafentzis Dayan Ghanwoloku	6-1 5-11	195 200	R-Jr. R-Jr.
RG	69 77	Tristen Hoge Chandon Herring	6-5 6-7	305 302	R-So. R-So.	-or-	1 28 27	Troy Warner Sawyer Powell Gavin Fowler	6-1 6-1 6-0	197 195 191	Jr. R-Sr. R-Sr.
RT -or-	71 73 76	Austin Hoyt Ului Lapuaho Harris LaChance	6-8 6-7 6-8	315 330 303	R-Sr. R-Sr. Fr.	RC	32 36 30	Chris Wilcox D'Angelo Mandell Keenan Ellis	6-2 6-1 6-0	195 175 175	Jr. R-Fr. R-Fr.

					3FEP	IALISIS	נ				
PK	20 29	Skyler Southam Andrew Mikkelsen	6-0 6-0	195 200	Fr. R-Sr.	Р	26 19	Rhett Almond Danny Jones	6-4 6-4	200 240	R-Sr. R-So.
KO	29 20	Andrew Mikkelsen Skyler Southam	6-0 6-0	200 195	R-Sr. Fr.	KRET	15 2	Aleva Hifo Matt Hadley	5-10 6-0	187 210	Jr. R-Sr.
H	27 25	Gavin Fowler Tanner Jacobson	6-0 5-10	191 185	R-Sr. Sr.	PRET -or-	18 3 15	Michael Shelton Dylan Collie Aleva Hifo	5-8 5-10 5-10	175 180 187	R-Sr. R-Sr. Jr.
LS	98 64	Mitch Harris Matt Foley	6-4 6-1	216 215	R-Jr. Sr.						

SPECIALISTS

2018 GAME-BY-GAME STARTERS/SUPERLATIVES/SCORING DRIVES-

2018 UFFENSIVE STARTERS											
GAME	QB	RB	RB/WR/TE	WR/TE	WR/TE	WR/TE	LT	LG	С	RG	RT
ARIZONA	MANGUM	CANADA	BUSHMAN	HIFO	n. Pau'u	SIMON	CHRISTENSEN	SHOAF	EMPEY	T. HOGE	HOYT
CAL	MANGUM	CANADA	ADD. PULSIPHER	NWIGWE	LAULU-PUTUTAU	HIFO	CHRISTENSEN	SHOAF	EMPEY	T. HOGE	HOYT
WISCONSIN	MANGUM	CANADA	HOLKER	LAULU-PUTUTAU	SHUMWAY	HIFO	CHRISTENSEN	SALEAPAGA	EMPEY	T. HOGE	HOYT
MCNEESE ST.	MANGUM	CANADA	LAULU-PUTUTAU	MILNE	ROMNEY	SIMON	CHRISTENSEN	SALEAPAGA	EMPEY	T. HOGE	HOYT
WASHINGTON	MANGUM	CANADA	LAULU-PUTUTAU	MILNE	SHUMWAY	HIFO	CHRISTENSEN	SALEAPAGA	EMPEY	T. HOGE	HOYT
UTAH STATE	MANGUM	KATOA	BUSHMAN	MILNE	SHUMWAY	HIFO	CHIRSTENSEN	SALEAPAGA	EMPEY	T. HOGE	HOYT
HAWAII	WILSON	KATOA	ADD. PULSIPHER	ROMNEY	SHUMWAY	HIFO	CHRISTENSEN	SALEAPAGA	EMPEY	T. HOGE	HOYT
N. ILLINOIS	WILSON	HADLEY	BUSHMAN	ROMNEY	SHUMWWAY	HIFO	CHRISTENSEN	SALEAPAGA	EMPEY	T. HOGE	HOYT
BOISE STATE											
UMASS											
NEW MEXICO ST.											
UTAH											

2018 DEFENSIVE STARTERS

GAME	E	N	Т	0E	FLB	MLB/NICKEL	BLB	LC	FS	SS	RC
ARIZONA	PILI	Bk. EL-BAKRI	TONGA	C. KAUFUSI	ANDERSON	B. PAU'U	TAKITAKI	SHELTON	LEE	GHANWOLOKU	WILCOX
CAL	PILI	Bk. EL-BAKRI	TONGA	C. KAUFUSI	ANDERSON	B. PAU'U	TAKITAKI	SHELTON	LEE	GHANWOLOKU	WILCOX
WISCONSIN	Bk. EL-BAKRI	TALIAULI	TONGA	C. KAUFUSI	ANDERSON	A. PULSIPHER	TAKITAKI	SHELTON	LEE	GHANWOLOKU	WILCOX
MCNEESE ST.	PILI	Bk. EL-BAKRI	TONGA	C. KAUFUSI	R. POWELL	A. PULSIPHER	TAKITAKI	SHELTON	LEE	WARNER	WILCOX
WASHINGTON	D. KAUFUSI	Bk. EI-BAKRI	TONGA	C. KAUFUSI	TALIAULI (T)	B. PAU'U	TAKITAKI	SHELTON	LEE	WARNER	WILCOX
UTAH STATE	PILI	TALIAULI	TONGA	C. KAUFUSI	ANDERSON	TAKITAKI	HADLEY	SHELTON	LEE	WARNER	WILCOX
HAWAII	PILI	DAWE	TONGA	C. KAUFUSI	I. KAUFUSI	SHELTON	TAKITAKI	MANDELL	LEE	GHANWOLOKU	WILCOX
N. ILLINOIS	PILI	Bk. EL-BAKRI	TALIAULI	FAUATEA	I. KAUFUSI	TAKITAKI	C. KAUFUSI	MANDELL	WARNER	GHANWOLOKU	WILCOX
BOISE STATE											
UMASS											
NEW MEXICO ST.											
UTAH											

2018	BYU SCORING D	DRIVES	
QTR	OPP.	SCORING PLAY	PLAYS-YDS-TOP
2	AZ	Squally Canada 1-yard run (Skyler Southam kick)	9-59-4:38
3	AZ	Matt Bushman 24-yard pass from Tanner Mangum (Skyler Southam kick)	10-75-6:35
3	AZ	Squally Canada 1-yard run (Skyler Southam kick)	9-58-2:35
3	AZ	Squally Canada 2-yard run (Skyler Southam kick)	5-36-2:14
2 3 3 2 3	CAL	Skyler Southam 36-yard field goal	13-67-6:15
3	CAL	Dayan Ghanwoloku 36-yard fumble recovery (Skyler Southam kick)	
4	CAL	Brayden El-Bakri 1-yard pass from Tanner Mangum (Micah Simon pass from Mangum)	13-73-2:47
1	WISCONSIN	Squally Canada 3-yard run (Skyler Southam kick)	8-61-3:58
2	WISCONSIN	Moroni Laulu-Pututau 31-yard pass from Aleva Hifo (Skyler Southam kick)	10-89-4:43
2 3	WISCONSIN	Squally Canada 2-yard run (Skyler Southam kick)	6-27-2:11
4	WISCONSIN	Skyler Southam 45-yard field goal	5-47-2:45
2	MCNEESE	Lopini Katoa 4-yard run (Skyler Southam kick)	8-79-2:56
2 2 2 3 3 4 2 3	MCNEESE	Talon Shumway 7-yard pass from Tanner Mangum (Skyler Southam kick)	5-31-1:37
2	MCNEESE	Lopini Katoa 14-yard run (Skyler Southam kick)	4-35-1:28
2	MCNEESE	Skyler Southam 30-yard field goal	4-12-0:53
3	MCNEESE	Skyler Southam 22-yard field goal	12-70-6:07
3	MCNEESE	Skyler Southam 47-yard field goal	4-7-1:16
4	WASHINGTON	Lopini Katoa 1-yard run (Skyler Southam kick)	7-21-4:08
2	UTAH STATE	Lopini Katoa 5-yard pass from Tanner Mangum (Skyler Southam kick)	9-88-4:46
3	UTAH STATE	Dylan Collie 9-yard pass from Tanner Mangum (Skyler Southam kick failed)	5-75-1:48
4	UTAH STATE	Gunner Romney 18-yard pass from Zach Wilson (Andrew Mikkelsen kick)	6-77-2:32
1	HAWAII	Lopini Katoa 12-yard run (Skyler Southam kick)	12-87-4:32
1	HAWAII	Zach Wilson 23-yard run (Skyler Southam kick)	7-56-3:03
2	HAWAII	Matt Hadley 21-yard run (Skyler Southam kick)	6-54-3:04
2 2 3	HAWAII	Dallin Holker 13-yard pass from Zach Wilson (Skyler Southam kick)	1-13-0:06
3	HAWAII	Riley Burt 3-yard run (Skyler Southam kick)	5-35-1:44
4	HAWAII	Aleva Hifo 24-yard pass from Zach Wilson (Skyler Southam kick)	12-75-7:07
4	HAWAII	Gunner Romney 26-yard pass from Zach Wilson (Skyler Southam kick)	7-75-3:17
1	NIU	Skyler Southam 35-yard field goal	13-72-6:28
3	NIU	Skyler Southam 22-yard field goal	9-57-4:10

UPERLATIVES/SCORIN	G DRIVES-8
2018 BYU SUPERL	ATIVES
Overall record	4-4
Current streak	Lost 1
Home record	2-3
Current home streak	Lost 1
Road record	2-1
Current road streak	Lost 1
Neutral record	0-0
Current neutral streak	Lost 1 (2017)
Day games	2-1
Current day streak	Lost 1
Night games	2-3
Current night streak	Won 1
Friday games	0-1
Current Friday streak	Lost 1
BYU wins toss	2-1
BYU loses toss	3-3
BYU scores first	2-1
Opp. scores first	2-3
BYU leads after 1Q	2-1
BYU trails after 1Q	1-3
Tied after 1Q	1-0
BYU leads at half	2-1
BYU trails at half	1-3
Tied at the half	1-0
BYU leads after 3Q	4-0
BYU trails after 3Q	0-4
Tied after 3Q	0-0
OT Games	0-0
BYU has more yards	3-1
Opp. has more yards	1-3
Yards even	0-0
BYU has more turnovers	0-2 3-1
Opp. has more turnovers	3-1 1-1
Turnovers are equal Record in September	3-2
Streak	Lost 1
Record in October	1-2
Streak	Lost 1
Record in November	0-0
Streak	Won 1 (2017)
Vs. top-25 teams	1-1
Streak	Lost 1
Vs. non-ranked teams	3-3
Streak	Lost 1
On ESPN	1-0
On ESPN2	1-2
On ESPNU	0-1
On ESPN3	1-0
On ESPNWS	0-0
On ABC	1-0
On NBC	0-0
On FOX	0-1
On Fox Sports	0-0
On CBS Sports	0-0
On SEC Network	0-0
On BYUtv	1-0

OFFENSIVE NOTES-9

BYU OFFENSE BY THE NUMBERS



Six freshmen started on offense for the Cougars against Hawai'i. Quarterback Zach Wilson, running back Lopini Katoa, wide receiver Gunner Romney and offensive linemen Brady Christensen, James Empey and Keanu Salea-paga all started for BYU. Five started against Northern Illinois.

7x7

BYU scored seven touchdowns on all seven scoring drives against Hawai'i. The Cougars never attempted any field goals in the game. BYU was 5 of 6 in the blue zone, with their only miss inside the 20s was a kneel down to end the game. Against NIU, BYU was 2 of 2 in the blue zone, but managed only field goals.

BYU is spreading the ball around to an average of more than nine receivers per game. The Cougars have had 10 9+ or more different receivers catch passes four times this year in a single game (Arizona, Cal, Utah State, NIU).

#15 | ALEVA HIFO | WR | 5-10 | 187 | JR. | MENIFEE, CA | HERITAGE HS

 Posted three catches for 32 yards, had five rushes for 45 yards and threw a 31-CAREER HIGHS Receptions Receiving Yards yard touchdown pass against Wisconsin Also has 19 carries for 100 vards Receiving TD Leads BYU in receptions and receiving vards Long Reception · Has played in 33 career games All-Purpose Yards

2010	DECEMINO	CTATC

2018 RECEIVING STATS									
GP	REC	YDS	Y/R	LNG	TD				
8	23	229	9.96	30	1				

#22 | SQUALLY CANADA | RB | 5-11 | 210 | R-SR. | MILPITAS. CA | WASHINGTON STATE

2018 RUSH	• Post • Led • Ran sing	for 118 yard ted a career-l the 2017 tea for career-hi le game by a	best three to m in rushing gh 213 yard	uchdowns at with 120 car	t Arizona rries for 710			Rushing att	213, 3, @ 54, 3, @Boi ards 29, @ D tion 15, @	@UNLV (2017) @UNLV (2017) @UNLV (2017) @UNLV (2017) se State (2016) @Arizona (2018) @Arizona (2018) @UNLV (2017)	
GP	GP ATT YARDS Y/A LONG TD REC YARDS Y/R LONG TD										
7	81	81 366 4.52 46 5 4 40 10.0 15 0									

#4 | LOPINI KATOA | RB | 6-1 | 210 | R-FR. | AMERICAN FORK, UT | AMERICAN FORK HS

DIB RUSHING	• Scor • Cau	for 27 yards red two touch ght first care	ndowns agair	nst McNeese		0,7	t Washington	CAREE Rushing att Rush yards Rush TD Long rush Receptions Receiving Ya Receiving TI Long Recep All-Purpose	ards 66 D tion 27	16, Hawaii 83, Utah 2, McNeese 16, Hawaii , at Washington 1, Utah State , at Washington at Washington
GP	ATT	YARDS	Y/A	LONG	TD	REC	YARDS	Y/R	LONG	TD
8	56	264	4.71	16	4	19	109	5.74	27	1

MATT BU	SHMAN TE 6-5 2	245 SO. TUCSO	N, AZ SABINO HS								
• (3 • H • H	 Posted four receptions and 78 yards against Utah State Caught two passes for 47 yards at Washington, including a career-best 39-yarder Has a reception in 20 of 21 career games Had a 24-yard touchdown at Arizona in the season opener Named a Freshman All-American in 2017 with 49 receptions and 520 yards 										
GP	REC	YDS	Y/R	LNG	TD						
8	15	270	18.0	39	1						
• V • T	ACH WILSON QB 6-3 205 FR. DRAPER, UT CORNER CANYON HS Won first start as a true freshman vs. Hawai'i Totaled four touchdowns (3 passing, 1 rushing) - the most by a freshman QB in first start CAREER HIGHS (2018) Passing Yards 208, vs. NU 20, ve. NU										
• 5	Set freshman record for pass efficiency rating in first start - 167.5 Att 30, vs. NU Comp 18, vs. NU										

	A										Rushing	TD	1	, vs. Hawai
2018 PAS	SING STAT	s								RUSHING	STATS			
GP	COMP	ATT	YDS	Y/A	PCT	LNG	INT	TD	EFFIC	ATT	YDS	Y/A	LNG	TD
4	38	60	466	7.77	0.63	42	2	4	143.91	21	48	2.3	26	1

BYU OFFENSE IN THE NCAA (As of 10.29.18) TFAM

Total Offense	
Passing Offense	
Passing Efficiency	
Rushing Offense	
Scoring Offense	
Total First Downs	
Third Down Conversions	
Sacks Allowed/G	1.75 (46)
Tackles for loss allowed/G	
Fumbles lost	
Passing yards per completion	
Red zone conversions	
Time of Possession	
Rushing touchdowns	Squally Canada, 5 (101)
	Lopini Katoa 4 (145)
Rushing yards per game	.Squally Canada, 52.3 (151)
Total rushing yards	. Squally Canada, 366 (172)

OTHER OFFENSIVE PLAYERS TO WATCH

#1 Akile Davis, WR, R-Jr.

9, @ECU (2017) 148, @ECU (2017)

1, twice (2017) 46, @ECU (2017)

148, twice

3, vs. Hawaii 11, vs. NIU

25. vs. Utah State

Passing TD

Rush Att

Rush YDS

Has played in 20 games, mostly on special teams. Caught a 13-yard pass against NIU.

#3 Dylan Collie, WR, R-Sr.

Caught a 9-yard touchdown pass against Utah State. A graduate transfer from Hawai'i, posted 1,300 receiving yards in his career. Younger brother of Zac and Austin Collie.

#12 Tanner Mangum, QB, Sr.

Started the first six games and completed 112 of 182 passes for 1,042 yards and five touchdowns.

#13 Micah Simon, WR, So.

Team captain, caught two passes for 21 yards against NIU. Had 27 receptions for 386 yards and three touchdowns in 2017. Caught a pass in 12 of 13 games last season.

#21 Talon Shumway, WR, R-Jr.

Posted career highs with five receptions and 110 yards against Utah State. Caught first career touchdown pass against McNeese. Had three receptions for 52 yards against Northern Illinois.

#32 Dallin Holker, TE, Fr.

Caught a 13-yard touchdown pass against Hawaii. Caught two passes for 23 yards against NIU. Has played in all seven games. Totaled nine receptions for 60 yards and one score.

#34, Riley Burt, RB, R-Jr.

Rushed nine times for 59 yards and a touchdown against Hawaii. Ran 23 times last season for 104 yards and one touchdown. Has played in 21 games in his career.

#35 Brayden El-Bakri, RB, Jr.

Played in 35 games, mostly as BYU's primary fullback and on special teams. Caught a 1-yard touchdown againt Cal.

#80 Gunner Romney, WR, Fr.

Has played in seven games, totaling 11 receptions for 140 yards. Caught two balls for 39 yards, including a 26-yard touchdown against Hawaii.

#82 Dax Milne, WR, Fr.

Caught four passes for 27 yards against Utah State and two for 14 against Hawaii. Has played in five games and has eight receptions for 57 yards.

#84 Neil Pau'u, WR, So.

Caught an 11-yard pass against NIU. Played in 11 games last season as a true freshman and had 14 receptions, 139 vards and two touchdowns.

CHART TOPPERS

Passing Yards (Career)

1. Ty Detmer 1	5,031
8. Steve Young	7,733
9. Marc Wilson.	7,637
10. Steve Sarkisian	7,464
11. Taysom Hill	6,935
12. Tanner Mangum	6,200

Passing Completions (Career)

1. Ty Detmer	3
6. Taysom Hill)
7. Kevin Feterik)
8. Steve Young	2
9. John Walsh	3
10. Tanner Mangum	3

Passing Attempts (Career)

1. Ty Detmer	530
6. Kevin Feterik	004
7. Robbie Bosco	997
8. John Walsh	976
9. Marc Wilson	937
10. Tanner Mangum	918

Passing Touchdowns (Career)

1. Ty Detmer	
12. Virgil Carter	
13. Gary Sheide	
14. Taysom Hill	
15. Tanner Mangum	

Rushing Yards (Career)

1. Jamaal Williams	3,901	
16. Peter Tuipulotu	1,528	
17. Casey Tiumalu	1,504	
18. Weldon Jackson	1,449	
19. Hema Heimuli	1,426	
20. Squally Canada	1,360	

Rushing Attempts (Career)

• •					
1. Jamaal Williams	 	 	 	 . 726	
23. Peter Tuipulotu	 	 	 	 . 277	
24. Todd Christensen	 	 	 	 . 270	
25. Steve Young	 	 	 	 . 269	
26. John Beck	 	 	 	 . 267	
27. Squally Canada	 	 	 	 . 266	

Receptions (Career)

1. Cody Hoffman
65. Mike Johnston
66. Rod Wilkerson
67. Jeff Blanc
68. Three tied
71. Aleva Hifo, three others

Receiving	Yards	Career
-----------	-------	--------

1. Cody Hoffman	
90. Casey Tiumalu	
91. Terenn Houk	
92. Fahu Tahi	
93. Matt Bushman	
94. Aleva Hifo	

THE BYU OFFENSE

- COACHING EXPERIENCE. The BYU offensive staff has more than 80 years of coaching experience. Jeff Grimes has the most with about 25 years. Tight ends coach Steve Clark has been coaching since 1994 and passing game coordinator Aaron Roderick is approaching 20 years in the profession. Roderick, Clark and wide receivers coach Fesi Sitake have all been offensive coordinators at the college level.
- FROSH SCORES. With a dozen freshmen seeing playing time on offense, BYU has gotten touchdowns out of four different freshmen, including all four getting into the end zone against Hawaii. Lopini Katoa leads with five total touchdowns, Gunner Romney has two, Dallin Holker has one while Zach Wilson has one rushing touchdown to go along with his four passing touchdowns. Including freshman kicker Skyler Southam, three of BYU's top four scorers are freshmen. Including Southam, freshmen have accounted for just over half of the Cougars' total points this season (95 of 182 52.2 percent).
- MID-RANGE GAME. BYU is outscoring its opponents in both the second and third quarters this season. The Cougars have a 62-41 edge in the second quarter and 57-56 in the third frame.

Rec. Yds 16, Hawail/same Rec. Yds 45, Hawail/148, at ECU '17 Rec. Yds 39, Hawail/ 1, twize/ Rec. TD Long Rec. 16, Hawail/same Long Rec. 30, at AZ/46, at ECU '17 Rec. Yds 26, Hawail/ 1, kiwail/ Rec. Yds Cong Rec. 30, at AZ/46, at ECU '17 Rec. Yds 26, Hawail/ 1, kiwail/ Rec. Yds Rec. Yds 3, at Wisconsin/same Rec. Yds 3, at Wisconsin/same Rec. Yds 3, at Wisconsin/same Rec. Yds 27, USU/ Rec. Yds Rec. Yds 3, at Wisconsin/same Rec. Yds 27, USU/ Rec. Yds Rec. Yds 27, USU/ Rec. Yds Rec. Yds 27, USU/ Rec. Yds Rec. Yds 11, USU/same Rec. TD 1, at Wiscr/S4, Fresno St. '15 Long Rec. TD 1, USU/same Rec. Yds Rec. Yds Rec. TD Long Rec. TD <td< th=""><th>NOTEAE</th><th>BLE OFFENSIVE PLAYERS</th><th>6 2018 SEA</th><th>SON/CAREER HIGHS IN</th><th>A GAME</th><th></th></td<>	NOTEAE	BLE OFFENSIVE PLAYERS	6 2018 SEA	SON/CAREER HIGHS IN	A GAME	
Rec. 1, three times/four times Rec. 4, McNeese/9, at EQU '17 Rec. 2, four times/3 Rec. T0 - Rec. T0 - Rec. T0 1, Hawaii/Athee times Rec. T0 1, Nivice/ #3 DYLAN COLLIE, WR #17 MORONI LAULU-PUTUTAU, TE #82 DAX MILLE, Rec. T0 1, Nivice/ Rec. T0 3, at Wisconsin/same Rec. T0 3, three times/6, UCLA '16 Rec. T0 - Rec. T0 Rec. T0 - Rec. T0 - Rec. T0 Rec. T0 - Rec. T0 - Rec. T0 - Rec. T0 Rec. T0 - Rec. T0		#1 AKILE DAVIS. WR		#15 ALEVA HIFO. WR	#80	GUNNER ROMNEY. WR
Rec. Yds 16, Hawaii/same Rec. Yds 45, Hawaii/148, at ECU '17 Rec. Yds 39, Hawaii/ Rec. TD Are. TD - - Rec. TO 1, Hawaii/Ane et times Rec. TD 1, Nitized Are. TD - Rec. TO 30, at AZ/46, at ECU '17 Rec. TD 1, Nitized Are. TO 3, at Wisconsin/same Rec. Yds 25, Cal/same Rec. Yds 27, USU/ Rec. Yds Rec. Yds 27, USU/ Rec. TD Rec. Yds 31, at Wisc/95, Fresn OSt. '15 Rec. Td Rec. Td 483 INOKE LOTULELEI, Rec. Ta 483 INOKE LOTULELEI, Rec. Ta Rec. Yds 86. TD Long Rec. TD 1, USU/same Rec. Td	Rec.		Rec.	-		2, four times/same
Rec. TD Rec. TD 1, Hawaii/same Rec. TD 1, Hawaii/same Rec. TD 1, hivide/ Long Rec. Sec. TD 1, hivide/ Long Rec. Cong Rec. 26, Hawaii/same #3 DYLAN COLLIE, WR Rec. To ************************************						39, Hawaii/same
Long Rec. 16, Hawaii/same Long Rec. 30, at AZ/46, at ECU '17 Long Rec. 26, Hawaii/ #3 DYLAN COLLIE, WR Rec. Vds #17 MORONI LAULU-PUTUTAU, TE 3, at Wisconsin/same #62. A. Sthree times/6, UCLA '16 Rec. 4. SUULNE, Rec. Vds 7. Sthree times/6, UCLA '16 Rec. 4. SUULNE, Rec. Vds Rec. Vds 31, at Wisc/95, Freson St. '15 Rec. To Long Rec. 1. at Wisc/14, four times Rec. To Rec. To 1. at Wisc/14, four times Rec. To Rec. To 9. at Washington/ Stame Rec. Vds 7, at Washington/same Rec. Vds 10, USU/same Rec. To Rec. To 1. MSU/same Rec. Vds Rec. Vds Rec. Vds Rec. To 1. Mokeeser/same Rec. Vds 3. at AZ/same Rec. TD 1. at AZ/sam		-				1, twice/same
#3 DYLAN COLLIE, WR #17 MORONI LAULU-PUTUTAU, TE #82 DAX MILNE, Rec. 3, at Wisconsin/same Rec. 3, three times/6, UCLA '16 Rec. 4, USU/ Rec. Yds 25, Cal/same Rec. Yds 31, at Wisc/15, forson St. '15 Rec. TD 1, at Wisc/1, four times Rec. TD 1, at Washington/same Rec. TD 1, at Wisc/1, four times Rec. TD 1, at Washington/same Rec. Yds 10, USU/same Rec. Yds Rec. Yds 10, USU/same Rec. Yds Rec. Yds 10, USU/same Rec. Yds 10, USU/same Rec. Yds 10, USU/same Rec. Yds 10, USU/same Rec. Yds 110, USU/same Rec. Yds 3, at AZ/same Long Rec. TD 1, at Wisc/1, four Max Rec. Yds 3, at AZ/4, at US Rush Yds 83, Havaii/same Rec. Yds 3, at AZ/same Rec. Yds 3, at AZ/same Rec. Yds 3, at AZ/4, at US Rush Yds 6, Cal/AT, Wagner '15 Rush Att. 16, Hawaii/same Rec. Yds 12, McNeese/28, PS 7, I, PS Rush Yds 6, Cal/AT, Wagner '15 Rush Att. 2		16, Hawaii/same		,		26, Hawaii/same
Rec. 3, at Wisconsin/same Rec. 3, three times/6, UCLA ¹¹ 6 Rec. 4, USU/ 4, Cal To Rec. Tds 25, Cal/same Rec. Tds 31, at Wisc/95, Fresno St. ¹¹⁵ Rec. Tds 27, USU/ 4, at Vashington/same Rec. TD 1, at Wisc/54, Fresno St. ¹¹⁵ Long Rec. 9, at Washington/ 4, at Vashington/same Rec. TD 1, at Wisc/54, Fresno St. ¹¹⁵ Long Rec. 9, at Washington/ 4, at Vashington/same Rec. TD 1, at Wisc/54, Fresno St. ¹¹⁵ Long Rec. 9, at Washington/ 4, at Vashington/same Rec. Tds 66, at Washington/same Rec. Tds 110, USU/same Rec. Tds Rec. Tds Area Natt. 16, Hawaii/same Rec. Tds 3, at AZ/same, twice Rec. Tds 3, at AZ/same, twice Rush Att. 16, Hawaii/same Rec. TD 1, at Wisc/213, at UNLV ¹¹⁷ Rec. TD -, 1, RS Rush Yards 3, Cal/12, Wagner ¹¹⁵ Rush Att 24, at AZ/same, twice Rec. TD -, 1, RS Rush Yards 6, Cal/47, Wagner ¹¹⁵ Rush Yards 18, at Wisc/54, at UNLV ¹¹⁷ #99 MATT BUSHMAN Rush Yards 0, Cal/12, Wagner ¹¹⁵ Rush Att 24, at AZ/213, at UNL	-		-		0	
Rec. Yds 25, Cal/same Rec. Yds 31, at Wisc/95, Fresno St. '15 Rec. Yds 27, USU/ 1, at Wisc/1, four times Nec. TD 1, USU/same Rec. TD 1, at Wisc/1, four times Rec. 'Yds 9, at Washington/ 31, at Wisc/54, Fresno St. '15 Rec. Yds 9, at Washington/ 31, at Wisc/54, Fresno St. '15 Long Rec. 9, at Washington/ 31, at Wisc/54, Fresno St. '15 Rec. Yds 9, at Washington/ 31, at Wisc/54, Fresno St. '15 Rec. 'Nds 9, at Washington/ 31, at Wisc/54, Fresno St. '15 Rec. 'Nds 9, at Washington/ 31, at Wisc/54, Fresno St. '15 Rec. 'Nds 9, at Washington/ 30, at Washington/ 30, at Washington/ 30, at Washington/ 30, at Washington/ 30, Rec. '27, at Washington/ 30, Rec. '27, at Washington/ 30, Rec. '27, at Washington/ 30, at Washington/ 30, Rec. '27, at Washington/ 30, at AZ/ 30, at AZ/ 31, at Wisc./21, at UNU '17 #84 NEIL PAU'U, 78, USU/92, at Fresno S 78, USU/92, at Washington/ 77, USU/32, USU/32, USU 70, USU/32, USU/32, USU 70, USU/32, USU/32, USU 70, USU/32, USU/32, USU 70, USU/32, USU/32					Dee	#82 DAX MILNE, WR
Rec. TD 1, USU/same Rec. TD 1, at Wisc/1, four times Rec. TD 1, at Wisc/1, four times Rec. TD 1, at Wisc/1, four times #4, LOPINI KATOA, RB 22, at Arizona/same Long Rec. 31, at Wisc/14, Fresno St. '15 Long Rec. 9, at Washington/same Rec. Yds 66, at Washington/same Rec. '10 1, USU/same Rec. '10 Rec. '10 Ace. TD 1, USU/same Rec. '10 1, McNeese/same Rec. '10 Rec. '10 Aush Yat 83, Hawaii/same #22 SQUALLY CANADA, RB #84 NEIL PAU'U, Rec. '10 12, McNeese/same Rush Yat 83, Hawaii/same #22 SQUALLY CANADA, RB #84 NEIL PAU'U, Rec. '10 12, McNeese/29, at EC Rush Yat 8, Cal/12, Wagner '15 Rec. '10 -7, PS Rec. '10 -7, PS #7 BEAU HOGE, RB Long Rec. 13, at Wisc/21, at UNU'17 Rec. '10 -7, PS #17 CACH WILSON, QB Rec. '10 Rec. '10, at AZ/1, four -7, PS -7, BS -7, GUSU/3, at H2/3, at Wash'24, at AZ/25, at UNL'17 Rec. '10 -1, at AZ/1, four #12 ACH WILSON, QB Rec. '14, at AZ/						4, USU/same
Long Rec. 22, at Arizona/same Long Rec. 31, at Wisc/54, Fresno St. '15 Long Rec. 9, at Washington/same #4, LOPINI KATOA, RB #21 TALON SHUMWAY, WR #83 INOKE LOTULELEI, Rec. 7, at Washington/same Rec. 'US 110, USU/same Rec. 'US Rec. TD 1, USU/same Rec. 'US 100, USU/same Rec. 'US Rush Yards 83, Hawaii/same Rec. 'US Long Rec. 3, at AZ/same, twice Rec. 'D Mush Yards 83, Hawaii/same Rec. 'US 3, at AZ/same, twice Rec. 'D -//. (Nebees/earme Wash Yards 83, Cal/12, Wagner '15 Rush Yards Rec. 'US 3, at AZ/same, twice Rec. 'D -//. (Nebees/28, PS Washes 3, Cal/12, Wagner '15 Rush Yards 118, at Wisc./21, at UNU '17 Rec. 'D -//. (Nebees/28, PS Rush Yads 6, Cal/14, Wagner '15 Rush Yards 118, at Wisc./23, at UNU '17 Rec. 'D -//. (Nebees/28, PS Rush Yads 3, Cal/12, Wagner '15 Rush Yards 3, at AZ/same Rec. 'D -//. (Nebees/28, PS Rush Yads 2, Cal/14, Wagner '15						27, USU/Same
#4, LOPINI KATOA, RB #21 TALON SHUMWAY, WR #83 INOKE LOTULELEI, Rec. 7, at Washington/same Rec. 5, USU/same Rec. Yds Rec. TD 1, USU/same Rec. TD 1, McNeese/same Rec. TD Long Rec. 27, at Washington/same Rec. TD 1, McNeese/same Rec. TD Rush Att. 16, Hawaii/same #22 SQUALLY CANADA, RB Rec. Yds Rec. TD Rush Yards 3, at Azisame Rec. 3, at Azisame Rec. TD Rush Att. 16, Hawaii/same Rec. TD Rec. TD Rec. TD Rush Att. 16, Hawaii/same Rec. TD Rec. TD Rec. TO		,		, , ,		-
Rec. 7, at Washington/same Rec. 5, USU/same Rec. Aec. Yds 66, at Washington/same Rec. Yds 110, USU/same Rec. TD Aec. TD 1, Mushington/same Rec. TD 1, McNeese/same Rec. TD Aush Att. 16, Hawaii/same Long Rec. 46, USU/same Rec. TD Aush Att. 16, Hawaii/same #22 SQUALLY CANADA, RB #84 NEIL PAU'U, Aush TD 2, McNeese/same Rec. TO 3, at AZ/same, twice Rec. TD 1, McNeese/same Rec. TO -//, RB Aush TD 2, McNeese/same Rec. TO -//, RB Aush TD 3, Cal/12, Wagner '15 Rush Att. 24, at AZ/2s at UNLV '17 Rush S 3, Cal/12, Wagner '15 Rush Nards 118, at Wisc./213, at UNLV '17 Rush Yds 6, Cal/47, Wagner '15 Rush Nards 3, at AZ/same Rec. TD 1, At AZ/same Rec. TO 1, at AZ/1, four Jong Rush 4, Cal/16, Wagner'15 Rec. TD 1, at AZ/same Comp. 18, NU/same Rec. TD 1, at AZ/same	LUNY NEC.	ZZ, at Anzona/Same	LUNG NEC.	51, at WISC/54, FIESHO 51. 15	LUNY NEC.	9, at washington/same
Rec. Yds 66, at Washington/same Rec. Yds 110, USU/same Rec. TD Yds. TD 1, USU/same Rec. TD 1, McNeese/same Rec. TD Long Rec. Yds. Matt. 16, Hawaii/same #22 SQUALLY CANADA, RB #84 NEIL PAU'U, Rush Att. 16, Hawaii/same #22 SQUALLY CANADA, RB Rec. TD					#83	INOKE LOTULELEI, WR
Rec. TD 1, USU/same Rec. TD 1, McNeese/same Rec. TD Long Rec. 27, at Washington/same Long Rec. 46, USU/same 46, USU/same Rush Att. 16, Hawaii/same #22 SQUALLY CANADA, RB #84 NEIL PAU'U, Rush Yards 83, Hawaii/same #22 SQUALLY CANADA, RB #84 NEIL PAU'U, Rush TD 2, McNeese/same Rec. 73, at AZ/same, twice Rec. 74, at US Rec. TD - Rec. 74, rec. 75, rec. 70, rec. 76, USU/97, ref. resno S, rec. 70, rec. 75, rec. 70, rec. 76, USU/97, ref. resno S, rec. 70, rec. 74, rec. 75, rec. 70, rec. 76, USU/97, ref. resno S, rec. 70, rec. 74, rec. 73, rec. 76, rec. 70, rec. 76, USU/97, ref. resno S, rec. 70, rec. 74, rec. 73, rec. 76, rec. 70, rec. 76, USU/97, ref. resno S, rec. 70, rec. 74, rec. 74, rec. 76, USU/97, ref. resno S, rec. 70, rec. 74, rec. 73, rec. 76, rec. 70, rec. 76, uSU/97, ref. resno S, rec. 70, rec. 74, rec. 73, rec. 76, rec. 70, rec. 78, uSU/97, ref. resno S, rec. 70, rec. 74, rec. 74, rec. 76, uSU/97, ref. resno S, rec. 70, rec. 74, rec. 74, rec. 76, uSU/97, ref. resno S, rec. 70, rec. 74, rec. 74, rec. 74, rec. 75, rec. 70, rec. 73, rec. 76, rec. 70, rec. 73, rec. 74, rec. 74, rec. 75, rec. 70, rec. 74, rec.	Rec.	7, at Washington/same	Rec.	5, USU/same	Rec.	-
Long Rec. 27, at Washington/same Long Rec. 46, USU/same Long Rec. Hawaii/same Rush Att. 16, Hawaii/same #22 SQUALLY CANADA, RB #84 NEIL PAU'U, Rush To 2, McNeeses/same Rec. 3, at AZ/same, twice Rec. 3, at AZ/same, twice Long Rush 16, Hawaii/same Rec. Yds 39, at AZ/same, twice Rec. TO -, 74, PS #7 BEAU HOGE, RB Long Rec. 15, at AZ/same, twice Rec. TO -, 74, PS Rush Yds 6, Cal//47, Wagner '15 Rush Att. 24, at AZ/25, att UNLV '17 Rec. TO -, 74, PS Rush TD -/2, Wagner '15 Rush TD 3, at AZ/same Rec. '44, USU/9, at Fresno S Rec. '44, USU/9, at Fresno S Long Rush 4, Cal/16, Wagner '15 Rush TD 3, at AZ/same Rec. '44, USU/9, at Fresno S Hattmyts 30, NIU/same Rec. '10 1, at AZ/1, four Rec. '44, USU/9, at Fresno S Rush Yds 208, NIU/same Rec. '10 1, Hawaii/same Long Rec. '44, at Z/same Long Rec. '44, USU/9, at Fresno S Rush Yds 20, NIU/same Rec. '10 1, Hawaii/same Long Rec. '44, at AZ/same Long Rec. '14, at AZ/same	Rec. Yds	66, at Washington/same	Rec. Yds	110, USU/same	Rec. Yds	-
Rush Att. 16, Hawaii/same #22 SQUALLY CANADA, RB #84 NEIL PAU'U, Rush Yards 83, Hawaii/same #22 SQUALLY CANADA, RB #84 NEIL PAU'U, Rush TD 2, McNeese/same Rec. 3, at AZ/same, twice Rec. 3, at AZ/same, twice Rush TD 2, McNeese/same Rec. 3, at AZ/same, twice Rec. TD Rec. TD -7.1, PS #7 BEAU HOGE, RB Long Rec. 15, at AZ/same Rec. TD -7.1, PS Rush S 3, Cal/12, Wagner '15 Rush Att. 24, at AZ/25, at UNLV '17 H89 MATT BUSHMAN Rush Yards 18, at Wisc./213, at UNLV '17 #89 MATT BUSHMAN Rec. TD -1, esc. Yds Kush TD -/2, Wagner '15 Rush Yards 18, at Wisc./213, at UNLV '17 Rec. TG Rec. TD 1, at AZ/same Mush TD -/2, Wagner '15 Long Rush 46, at Wisc./54, at UNLV '17 Rec. TG 1, at AZ/1, four Long Rush 4, Cal/16, Wagner '15 Rec. TD 1, at AZ/same Rec. TD 1, at AZ/1, four Comp. 18, NIU/same Rec. TD 1, at AZ/same Rec. TD 1, at AZ/same Rec. TD 1, at AZ/same Rec. TD 1, at AZ	Rec. TD	1, USU/same	Rec. TD	1, McNeese/same	Rec. TD	-
Rush Yards 83, Hawaii/same #22 SQUALLY CANADA, RB #84 NEIL PAU'U, Rush TD 2, McNeese/same Rec. 3, at AZ/same, twice Rec. McNebese/29, at EC. Nc McNebese/29, at EC. Nc McNebese/29, at EC. Nc McNebese/29, at EC. Nc McNebese/28, PS Rec. Nc McNebese/28, PS Nc McNebese/28, PS Nc McNebese/28, PS Nc McNebese/28, PS Rec. Td Nc McNebese/28, PS <	ong Rec.		Long Rec.	46, USU/same	Long Rec.	-
Rush TD 2, McNeese/same Rec. 3, at AZ/same, twice Rec. Nather State 12, McNeese/29, at EC #77 BEAU HOGE, RB Long Rec. 15, at AZ/same Rec. TD -/1, PS Cong Rec. 12, McNeese/28, PS Rushes 3, Cal/12, Wagner '15 Rush Att. 24, at AZ/25, at UNLV '17 #89 MATT BUSHMAN Rush Yds 6, Cal//47, Wagner '15 Rush Att. 24, at AZ/25, at UNLV '17 #89 MATT BUSHMAN Rush TD -/2, Wagner '15 Rush Att. 24, at AZ/25, at UNLV '17 #89 MATT BUSHMAN Rush TD -/2, Wagner '15 Rush Att. 24, at AZ/25, at UNLV '17 #89 MATT BUSHMAN Rush TD -/2, Wagner '15 Rush Att. 24, at AZ/25, at UNLV '17 #89 MATT BUSHMAN Rush TD -/2, Wagner '15 Rush Att. 24, at Wisc./54, at UNLV '17 #89 MATT BUSHMAN Rec. 30, NU/same Rec. 3, at AZ/same Rec. '10 1, at AZ/1, four Comp. 18, NIU/same	Rush Att.	16, Hawaii/same				
Long Rush 16, Hawaii/same Rec. Yds 39, at AZ/same Rec. TD Rec. Yds 12, McNeese/29, at EC Rec. TD #7 BEAU HOGE, RB Rushes J. Cal/12, Wagner '15 Long Rec. 15, at AZ/same Long Rec. Rec. TD -/1, PS Rush Yds 6, Cal//47, Wagner '15 Rush Yards 118, at Wisc./213, at UNLV '17 #89 MATT BUSHMAN Rush Yds 6, Cal//47, Wagner '15 Rush Yards 118, at Wisc./243, at UNLV '17 Rec. 4, USU/9, at Fresno S Rush Yds 6, Cal//47, Wagner '15 Rush Yards 118, at Wisc./243, at UNLV '17 Rec. 4, USU/9, at Fresno S Long Rush 4, Cal/16, Wagner '15 Rush Yards 12, McNeese/28, PS Rec. 4, USU/9, at Fresno S Long Rush 4, Cal/16, Wagner '15 Rush Yards 118, NUL/Same Rec. 3, McNeese/same #11 ZACH WILSON, QB #32 DALLIN HOLKER, TE Long Rec. 10, at AZ/1, four Comp. 18, NIU/same Rec. Yds 23, twice/same Long Rec. 14, at AZ/same Pass TD 3, Hawaii/same #34 RILEY BURT, RB Rec. Yds -/1, at Miss. St. '17 Rush Yds 26, USU	Rush Yards	83, Hawaii/same	#22	SQUALLY CANADA, RB		#84 NEIL PAU'U, WR
Rec. TD Rec. TD -/1, PS #7 BEAU HOGE, RB Long Rec. 15, at AZ/same Long Rec. 12, McNeese/28, PS Rush v3 3, Cal/12, Wagner '15 Rush Att. 24, at AZ/25, at UNLV '17 #89 MATT BUSHMAN Rush TD -/2, Wagner '15 Rush TD 3, at AZ/same Rec. 4, USU/9, at Fresno S Rush TD -/2, Wagner '15 Rush TD 3, at AZ/same Rec. 4, USU/9, at Fresno S Romp. 4, Cal/16, Wagner '15 Long Rush 46, at Wisc./54, at UNLV '17 #89 MATT BUSHMAN Rush TD -/2, Wagner '15 Rush TD 3, at AZ/same Rec. 'ds 78, USU/97, at Fresno S Comp. 4, Cal/16, Wagner '15 Long Rush 46, at Wisc./54, at UNLV '17 Rec. 'ds 78, USU/97, at Fresno S Pass Yds 208, NIU/same Rec. 'ds 23, twice/same Long Rec. 1, at AZ/1, four Pass Yds 208, NIU/same Rec. 'ds -/1, at Miss. St. '17 Long Rec. 1, at AZ/same Rush Yds 25, USU/same Rec. 'ds -/3, at Miss. St. '17 Rec. TD	Rush TD	2, McNeese/same	Rec.	3, at AZ/same, twice	Rec.	3, at AZ/4, at USU '17
#7 BEAU HOGE, RB Long Rec. 15, at AZ/same Long Rec. 12, McNeese/28, PS Rushes 3, Cal/12, Wagner '15 Rush Att. 24, at AZ/25, at UNLV '17 #89 MATT BUSHMAN Rush Yds 6, Cal//47, Wagner '15 Rush Yards 118, at Wisc./213, at UNLV '17 #89 MATT BUSHMAN Rush TD -/2, Wagner '15 Rush TD 3, at AZ/same Rec. 4, USU/9, at Fresno S Long Rush 4, Cal/16, Wagner '15 Long Rush 46, at Wisc./54, at UNLV '17 #89 MATT BUSHMAN Rush TD -/2, Wagner '15 Rush TD 3, at AZ/same Rec. 4, USU/9, at Fresno S Long Rush 4, Cal/16, Wagner '15 Long Rush 46, at Wisc./54, at UNLV '17 Rec. '45, USU/97, at Fresno S Comp. 18, NIU/same #32 DALLIN HOLKER, TE Long Rec. '45 39, at Washington/ Comp. 18, NIU/same Rec. '05 23, twice/same Long Rec. '14, at AZ/same Long Rec. '45 39, at Washington/ Comp. 3, Hawaii/same Long Rec. '14, at AZ/same Long Rec. '17, at Miss. St. '17 Rush Yds 25, USU/same Rec. '10 <	_ong Rush	16, Hawaii/same		39, at AZ/same		12, McNeese/29, at ECU '17
Rushes 3, Cal/12, Wagner '15 Rush Att. 24, at AZ/25, at UNLV '17 #89 MATT BUSHMAN Rush Yds 6, Cal//47, Wagner '15 Rush Yards 118, at Wisc./213, at UNLV '17 #89 MATT BUSHMAN Rush TD -/2, Wagner '15 Rush TD 3, at AZ/same Rec. 4, USU/97, at Fresno S Long Rush 4, Cal/16, Wagner '15 Long Rush 46, at Wisc./54, at UNLV '17 #89 MATT BUSHMAN #11 ZACH WILSON, QB #32 DALLIN HOLKER, TE Rec. '4, USU/97, at Fresno S Rec. TD 1, at AZ/1, four Comp. 18, NIU/same Rec. 3, McNeese/same Rec. TD 1, at AZ/1, four Pass Yds 208, NIU/same Rec. TD 1, Hawaii/same Long Rec. 14, at AZ/same Aushes 11, NIU/same #34 RILEY BURT, RB Rec. '14, at AZ/same			Rec. TD	-	Rec. TD	-/1, PSU '17
Rush Yds 6, Call/47, Wagner '15 Rush Yards 118, at Wisc./213, at UNLV '17 #89 MATT BUSHMAN Rush TD -/2, Wagner '15 Rush TD 3, at AZ/same Rec. 4, USU/9, at Fresno S Long Rush 4, Cal/16, Wagner '15 Long Rush 46, at Wisc./54, at UNLV '17 Rec. 4, USU/9, at Fresno S #11 ZACH WILSON, QB #32 DALLIN HOLKER, TE Long Rec. 3, McNeese/same Comp. 18, NIU/same Rec. 3, McNeese/same Long Rec. 39, at Washington/ Pass Yds 208, NIU/same Rec. 14, at AZ/same Long Rec. 39, at Washington/ Pass TD 3, Hawaii/same Long Rec. 14, at AZ/same Long Rec. 39, at Washington/ Pass TD 3, Hawaii/same Long Rec. 14, at AZ/same Long Rec. 39, at Washington/ Rush Yds 25, USU/same Rec. TD 1, Hawaii/same Long Rec. 3, at Miss. St. '17 Rush TD 1, Hawaii Rec. TD - Long Rec. -/3, at Miss. St. '17 Rush TD 1, Hawaii S9, Hawaii/13, at Hawaii 17 Pass TD 2, USU/36, UConn '15 Rush TD 2,		#7 BEAU HOGE, RB	Long Rec.	15, at AZ/same	Long Rec.	12, McNeese/28, PSU '17
Rush TD -/2, Wagner '15 Rush TD 3, at AZ/same Rec. 4, USU/9, at Fresno S Long Rush 4, Cal/16, Wagner '15 Long Rush 46, at Wisc./54, at UNLV '17 Rec. 78, USU/97, at Fresno S #11 ZACH WILSON, QB #32 DALLIN HOLKER, TE Long Rec. 39, at Washington/ Comp. 18, NIU/same Rec. 3, McNeese/same 39, at Washington/ Attempts 30, NIU/same Rec. 1, Hawaii/same 100 Rec. 14, at AZ/same Pass TD 3, Hawaii/same Rec. 14, at AZ/same 100 Rec. 39, at Washington/ Comp Pass 26, Hawaii/same Rec. 14, at AZ/same 100 Rec. 14, at AZ/same Rush Yds 25, USU/same Rec. -11, at Miss. St. '17 17 Rush TD 1, Hawaii Rec. TG -100 Rec. -3, at Miss. St. '17 #12 TANNER MANGUM, QB Rush Att. 9, Hawaii/13, at Hawaii 17 Pass TD 27, USU/36, UConn '15 Rush TD 1, Hawaii/13, at Hawaii 17 Pass TD 2, USU/4, @USU '15 Long Rush 16, Hawaii/13, at Hawaii, '17 17 Pass TD 2, USU		3, Cal/12, Wagner '15	Rush Att.	24, at AZ/25, at UNLV '17		
Long Rush 4, Cal/16, Wagner '15 Long Rush 46, at Wisc./54, at UNLV '17 Rec. Yds 78, USU/97, at Fresno S #11 ZACH WILSON, QB #32 DALLIN HOLKER, TE Long Rec. 39, at Washington/ Comp. 18, NIU/same Rec. Yds 23, twice/same 39, at Washington/ Pass Yds 208, NIU/same Rec. TD 1, Hawaii/same 1, at AZ/same Long Rush 26, Hawaii/same Long Rec. -/1, at Miss. St. '17 Rec. Yds -/3 at Miss. St. '17 Rush Yds 26, USU/same Rec. TD -/1, at Miss. St. '17 Rec. TD - Mush Yds 26, USU/same Rec. TD -/3 at Miss. St. '17 Rec. TD - Mush Yds 26, USU/same Rec. TD - - - Long Rush 26, USU/same Rec. TD - - Rush Yds 27, USU/35, UConn '15 Rush Att. 9, Hawaii/13, at Hawaii 17 Pass Yds 270, USU/365, UConn '15 Rush TD 1, Hawaii/1 at Hawaii, '17 - Pass Yds 270, USU/365, UConn '15 Rush TD 1, Hawaii/1 at Hawaii, '17 - Pass TD 2, USU/46, WSU '1	Rush Yds	6, Cal//47, Wagner '15	Rush Yards	118, at Wisc./213, at UNLV '17	#	#89 MATT BUSHMAN, TE
#11 ZACH WILSON, QB#32 DALLIN HOLKER, TE Mashington/Rec. TD1, at AZ/1, four 39, at Washington/Comp.18, NIU/same Rec. 30, NIU/sameRec.3, McNeese/same Rec. 7ds39, at Washington/Pass Yds208, NIU/same Rec. TDRec. TD1, Hawaii/same Long Rec.14, at AZ/samePass TD3, Hawaii/same Long PassLong Rec.14, at AZ/sameSushes11, NIU/same Rec. TD#34 RILEY BURT, RB Rec.Rec.Rush Yds25, USU/same Rec. TDRec /1, at Miss. St. '17#12 TANNER MANGUM, QB Comp.Rec. Yds-/3 at Miss. St. '17#12 TANNER MANGUM, QB Rush 26, USU/35, UConn '15Rush Att.9, Hawaii/13, at HawaiiComp.27, USU/35, UConn '15Rush Att.9, Hawaii/13, at HawaiiComp.27, USU/35, UConn '15Rush Att.9, Hawaii/13, at HawaiiComp.27, USU/36, UConn '15Rush TD1, Hawaii/1 at HawaiiPass Yds270, USU/365, UConn '15Rush TD1, Hawaii/1 at HawaiiComp.27, USU/36, UConn '15Rush TD1, Hawaii/1 at HawaiiPass TD2, USU/4, @USU '15Long Rush16, Hawaii/1 at HawaiiComp Ress46, USU/84, Boise St. '15#35 BRAYDEN EL-BAKRI, RBRush Yds0, at AZ/42, SUU '16Rec.2, at AZ/4, SUU '16Rush TD-/1, three timesRec. Yds19, at AZ/69, SUU '16						4, USU/9, at Fresno St. '17
#11 ZACH WILSON, QB #32 DALLIN HOLKER, TE Long Rec. 39, at Washington/ Comp. 18, NIU/same Rec. 3, McNeese/same 39, at Washington/ Attempts 30, NIU/same Rec. Yds 23, twice/same 39, at Washington/ Pass Yds 208, NIU/same Rec. TD 1, Hawaii/same 100 Rec. 14, at AZ/same Pass TD 3, Hawaii/same Long Rec. 14, at AZ/same 11, NIU/same Rec. Yds -/1, at Miss. St. '17 Rush Yds 25, USU/same Rec. Yds -/3 at Miss. St. '17 11 Aush TD 1, Hawaii Rec. TD - - Long Rush 26, USU/same Rec. TD - - Rush Yds 21, USU/s5, UConn '15 Rush Att. 9, Hawaii/13, at Hawaii '17 - Pass Yds 270, USU/35, UConn '15 Rush TD 1, Hawaii/1 at Hawaii, '17 - - Pass Yds 270, USU/36, UConn '15 Rush TD 1, Hawaii/1 at Hawaii, '17 - - Pass Yds 270, USU/36, UConn '15 Rush TD 1, Hawaii/1 at Hawaii, '17 - - Pass TD 2, USU/46, WSU '15	ong Rush	4, Cal/16, Wagner '15	Long Rush	46, at Wisc./54, at UNLV '17		78, USU/97, at Fresno St. '17
Comp. 18, NIU/same Rec. 3, McNeese/same Attempts 30, NIU/same Rec. Yds 23, twice/same Pass Yds 208, NIU/same Rec. TD 1, Hawaii/same Pass TD 3, Hawaii/same Long Rec. 14, at AZ/same Pass 26, Hawaii/same Long Rec. 14, at AZ/same Rushes 11, NIU/same #34 RILEY BURT, RB Rush Yds 25, USU/same Rec. '/1, at Miss. St. '17 Rush Yds 26, USU/same Rec. TD - Long Rush 26, USU/same Rec. TD - ush Yds 27, USU/35, UConn '15 Rush Att. 9, Hawaii/13, at Hawaii '17 Pass Yds 270, USU/36, UConn '15 Rush TD 1, Hawaii/13, at Hawaii '17 Pass Yds 270, USU/36, UConn '15 Rush TD 1, Hawaii/14, Cincinnati '15 Orap Rass 46, USU/Me, @USU '15 Long Rush 16, Hawaii/41, Cincinnati '15 Ong Pass 46, USU/84, Boise St. '15 #35 BRAYDEN EL-BAKRI, RB Rush Yds 0, at AZ/42, SUU '16 Rec. 2, at AZ/4, SUU '16 Rush Yds 0, at AZ/42, SUU '16 Rec. 2, at AZ/4, SUU '16 <td></td> <td></td> <td></td> <td></td> <td></td> <td>1, at AZ/1, four times</td>						1, at AZ/1, four times
Attempts30, NIU/sameRec. Yds23, twice/samePass Yds208, NIU/sameRec. TD1, Hawaii/samePass TD3, Hawaii/sameLong Rec.14, at AZ/samePass S ds26, Hawaii/sameLong Rec.14, at AZ/sameRush Yds25, USU/sameRec/1, at Miss. St. '17Rush Yds26, USU/sameRec/1, at Miss. St. '17Rush Yds26, USU/sameRec/3, at Miss. St. '17Rush Yds27, USU/35, UConn '15Rec/3, at Miss. St. '17H12 TANNER MANGUM, QBRush Att.9, Hawaii/13, at Hawaii17Pass Yds270, USU/36, vs. Utah '15'17Pass Yds270, USU/36, UConn '15Rush Att.9, Hawaii/1 at HawaiiComp.27, USU/36, UConn '15Rush TD1, Hawaii/1 at HawaiiOrap Res46, USU/36, UConn '15Rush TD16, Hawaii/1 at HawaiiOng Pass46, USU/48, Boise St. '15'17Rush Yds0, at AZ/42, SUU '16Rec.2, at AZ/4, SUU '16Rush Yds0, at AZ/42, SUU '16Rec.2, at AZ/4, SUU '16Rush TD-/1, three timesRec.2, at AZ/4, SUU '16				,	Long Rec.	39, at Washington/same
Pass Yds 208, NIU/same Rec. TD 1, Hawaii/same Pass TD 3, Hawaii/same Long Rec. 14, at AZ/same Pass TD 3, Hawaii/same Long Rec. 14, at AZ/same Rush S 11, NIU/same #34 RILEY BURT, RB Rush Yds 25, USU/same Rec11, at Miss. St. '17 Rush TD 1, Hawaii Rec. Yds -3 at Miss. St. '17 more Rush 26, USU/same Rec. TD - Long Rush 26, USU/same Rec. TD - more Rush 26, USU/same Rec. TD - more Rush 26, USU/same Rec. TD - Mush Att 9, Hawaii/13, at Hawaii '17 Rush Att. 9, Hawaii/13, at Hawaii '17 Pass Yds 270, USU/36, UConn '15 Rush TD 1, Hawaii/1 at Hawaii, '17 Pass TD 2, USU/4, @USU '15 Long Rush '16, Hawaii/41, Cincinnati '15 Ong Pass 46, USU/84, Boise St. '15 #35 BRAYDEN EL-BAKRI, RB Rush Yds 0, at AZ/42, SUU '16 Rec. 2, at AZ/4, SUU '16 Rush TD -/1, three times Rec. Yds 19, at AZ/69, SUU '16		,		,		
Pass TD 3, Hawaii/same Long Rec. 14, at AZ/same Long Pass 26, Hawaii/same Hawaii/same Rushes 11, NIU/same #34 RILEY BURT, RB Rush Yds 25, USU/same Rec. -/1, at Miss. St. '17 Rush TD 1, Hawaii Rec. Yds -/3 at Miss. St. '17 Index Comp. 26, USU/same Rec. TD - Index Comp. 27, USU/35, UConn '15 Rush Att. 9, Hawaii/13, at Hawaii '17 Pass TD 2, USU/36, UConn '15 Rush TD 1, Hawaii '17 Pass TD 2, USU/36, UConn '15 Rush TD 1, Hawaii/1 at Hawaii, '17 Pass TD 2, USU/4, @USU '15 Long Rush 16, Hawaii/41, Cincinnati '15 Ong Pass 46, USU/84, Boise St. '15 #35 BRAYDEN EL-BAKRI, RB Rush Yds 0, at AZ/42, SUU '16 Rec. 2, at AZ/4, SUU '16 Rush TD -/1, three times Rec. Yds 19, at AZ/69, SUU '16		,		,		
Long Pass 26, Hawaii/same Rushes 11, NIU/same Rush Yds 25, USU/same Rush TD 1, Hawaii Rush TD 1, Hawaii Rush Yds 26, USU/same Rec. -/1, at Miss. St. '17 H12 TANNER MANGUM, QB Rec. TD #12 TANNER MANGUM, QB Rush Att. 9, Hawaii/13, at Hawaii '17 Pass Yds 27, USU/36, UConn '15 Pass Yds 270, USU/365, UConn '15 Rush TD 1, Hawaii/1 at Hawaii, '17 Pass Yds 270, USU/46, @USU '15 Cong Pass 46, USU/84, @USU '15 Rush Yds 0, at AZ/42, SUU '16 Rush Yds 0, at AZ/42, SUU '16 Rush Yds 0, at AZ/42, SUU '16 Rush TD -/1, three times Rec. 2, at AZ/4, SUU '16				,		
Rushes 11, NIU/same #34 RILEY BURT, RB Rush Yds 25, USU/same Rec. -/1, at Miss. St. '17 Rush TD 1, Hawaii Rec. -/3 at Miss. St. '17 Long Rush 26, USU/same Rec. -/3, at Miss. St. '17 #12 TANNER MANGUM, QB Rush Att. 9, Hawaii/13, at Hawaii - #12 TANNER MANGUM, QB Rush Att. 9, Hawaii/13, at Hawaii - #12 TANNER MANGUM, QB Rush Att. 9, Hawaii/13, at Hawaii - #12 TANNER MANGUM, QB Rush Att. 9, Hawaii/13, at Hawaii - Pass Yds 27, USU/36, UConn '15 Rush Att. 9, Hawaii/13, at Hawaii - Pass Yds 270, USU/36, UConn '15 Rush TD 1, Hawaii/14 t Hawaii, '17 Pass Yds 270, USU/36, UConn '15 Rush TD 1, Hawaii/41, Cincinnati '15 Long Rass 4, Cal/11, twice '15 #35 BRAYDEN EL-BAKRI, RB Rush Yds 0, at AZ/42, SUU '16 Rec. 2, at AZ/4, SUU '16 Rush Yds 0, at AZ/42, SUU '16 Rec. Yds 19, at AZ/69, SUU '16			Long Rec.	14, at AZ/same		
Rush Yds 25, USU/same Rec. -/1, at Miss. St. '17 Rush TD 1, Hawaii Rec. Yds -/3 at Miss. St. '17 Long Rush 26, USU/same Rec. TD - #12 TANNER MANGUM, QB Rush Att. 9, Hawaii/13, at Hawaii -/3, at Miss. St. '17 #12 TANNER MANGUM, QB Rush Att. 9, Hawaii/13, at Hawaii -/3 Comp. 27, USU/35, UConn '15 Rush Att. 9, Hawaii/13, at Hawaii -/1 Pass Yds 270, USU/36, UConn '15 Rush TD 1, Hawaii/1 at Hawaii, '17 Pass Yds 270, USU/36, UConn '15 Rush TD 1, Hawaii/1 at Hawaii, '17 Pass TD 2, USU/4, @USU '15 Long Rush 16, Hawaii/41, Cincinnati '15 Ong Pass 46, USU/84, Boise St. '15 #35 BRAYDEN EL-BAKRI, RB Rush Yds 0, at AZ/42, SUU '16 Rec. 2, at AZ/4, SUU '16 Rush TD -/1, three times Rec. Yds 19, at AZ/69, SUU '16		'				
Rush TD 1, Hawaii Rec. Yds -/3 at Miss. St. '17 Long Rush 26, USU/same Rec. TD - Long Rec. -/3, at Miss. St. '17 #12 TANNER MANGUM, QB Rush Att. 9, Hawaii/13, at Hawaii '17 Rush TD 27, USU/35, UConn '15 Rush Att. 9, Hawaii/13, at Hawaii Attempts 45, USU/36, UConn '15 Rush Yards 59, Hawaii/75, at Hawaii Pass Yds 270, USU/36, UConn '15 Rush TD 1, Hawaii/1 at Hawaii, '17 Pass TD 2, USU/4, @USU '15 ID 17 Cong Pass 46, USU/84, Boise St. '15 Hawaii/41, Cincinnati '15 Rush Pass 4, Cal/11, twice '15 #35 BRAYDEN EL-BAKRI, RB Rush Yds 0, at AZ/42, SUU '16 Rec. 2, at AZ/4, SUU '16 Rush TD -/1, three times Rec. Yds 19, at AZ/69, SUU '16			_			
Long Rush 26, USU/same Rec. TD Long Rec. -/3, at Miss. St. '17 #12 TANNER MANGUM, QB Rush Att. 9, Hawaii/13, at Hawaii '17 Wash Att. 9, Hawaii/13, at Hawaii '17 Comp. 27, USU/35, UConn '15 Rush Att. 9, Hawaii/75, at Hawaii Attempts 45, USU/56, vs. Utah '15 '17 Pass Yds 270, USU/36, UConn '15 Rush TD 1, Hawaii/1 at Hawaii, '17 Comp. 2, USU/4, @USU '15 Kush TD 1, Hawaii/41, Cincinnati '15 Ong Pass 46, USU/84, Boise St. '15 #35 BRAYDEN EL-BAKRI, RB Rush Yds 0, at AZ/42, SUU '16 Rec. 2, at AZ/4, SUU '16 Rush TD -/1, three times Rec. Yds 19, at AZ/69, SUU '16						
Long Rec. -/3, at Miss. St. '17 #12 TANNER MANGUM, QB Rush Att. 9, Hawaii/13, at Hawaii '17 Comp. 27, USU/35, UConn '15 Rush Att. 9, Hawaii/13, at Hawaii '17 Attempts 45, USU/56, vs. Utah '15 '17 Pass Yds 270, USU/365, UConn '15 Rush TD 1, Hawaii/1 at Hawaii Ong Pass 270, USU/365, UConn '15 Rush TD 1, Hawaii/1 at Hawaii Ong Pass 270, USU/365, UConn '15 Rush TD 1, Hawaii/1 at Hawaii '17 Pass Yds 270, USU/365, UConn '15 Rush TD 1, Hawaii/1 at Hawaii '17 Ong Pass 46, USU/84, Boise St. '15 Bush TD 16, Hawaii/41, Cincinnati '15 Bash Yds 0, at AZ/42, SUU '16 Rec. 2, at AZ/4, SUU '16 Rush TD -/1, three times Rec. 2, at AZ/45, SUU '16				-/3 at Miss. St. '17		
#12 TANNER MANGUM, QB Rush Att. 9, Hawaii/13, at Hawaii '17 Comp. 27, USU/35, UConn '15 Rush Att. 9, Hawaii/13, at Hawaii '17 Yatempts 45, USU/56, vs. Utah '15 '17 Pass Yds 270, USU/365, UConn '15 Rush TD 1, Hawaii/1 at Hawaii, '17 Pass TD 2, USU/4, @USU '15 Long Rush 16, Hawaii/41, Cincinnati '15 Sush Sas TD 0, at AZ/42, SUU '16 Rec. 2, at AZ/4, SUU '16 Rush Yds 0, at AZ/42, SUU '16 Rec. 2, at AZ/4, SUU '16	ong Rush	26, USU/same		-		
Comp. 27, USU/35, UConn '15 Rush Yards 59, Hawaii/75, at Hawaii Attempts 45, USU/56, vs. Utah '15 '17 Pass Yds 270, USU/365, UConn '15 Rush TD 1, Hawaii/1 at Hawaii, '17 Pass TD 2, USU/4, @USU '15 Long Rush 16, Hawaii/41, Cincinnati '15 Long Pass 46, USU/84, Boise St. '15 #35 BRAYDEN EL-BAKRI, RB Rush Yds 0, at AZ/42, SUU '16 Rec. 2, at AZ/4, SUU '16 Rush TD -/1, three times Rec. Yds 19, at AZ/69, SUU '16						
Attempts 45, USU/56, vs. Utah '15 '17 Pass Yds 270, USU/365, UConn '15 Rush TD 1, Hawaii/1 at Hawaii, '17 Pass TD 2, USU/4, @USU '15 Long Rush 16, Hawaii/41, Cincinnati '15 Pass TD 2, USU/4, @USU '15 Long Rush 16, Hawaii/41, Cincinnati '15 Pass 46, USU/84, Boise St. '15 #35 BRAYDEN EL-BAKRI, RB Rush Yds 0, at AZ/42, SUU '16 Rec. 2, at AZ/4, SUU '16 Rush TD -/1, three times Rec. Yds 19, at AZ/69, SUU '16						
Pass Yds 270, USU/365, UConn '15 Rush TD 1, Hawaii/1 at Hawaii, '17 Pass TD 2, USU/4, @USU '15 Long Rush 16, Hawaii/41, Cincinnati '15 Long Pass 46, USU/84, Boise St. '15 #35 BRAYDEN EL-BAKRI, RB Rush Yds 0, at AZ/42, SUU '16 Rec. 2, at AZ/4, SUU '16 Rush TD -/1, three times Rec. Yds 19, at AZ/69, SUU '16			Rush Yards			
Pass TD 2, USU/4, @USU '15 Long Rush 16, Hawaii/41, Cincinnati '15 Long Pass 46, USU/84, Boise St. '15 #35 BRAYDEN EL-BAKRI, RB Rushes 4, Cal/11, twice '15 #35 BRAYDEN EL-BAKRI, RB Rush Yds 0, at AZ/42, SUU '16 Rec. 2, at AZ/4, SUU '16 Rush TD -/1, three times Rec. Yds 19, at AZ/69, SUU '16		· · ·				
Long Pass 46, USU/84, Boise St. '15 Rushes 4, Cal/11, twice '15 #35 BRAYDEN EL-BAKRI, RB Rush Yds 0, at AZ/42, SUU '16 Rec. 2, at AZ/4, SUU '16 Rush TD -/1, three times Rec. Yds 19, at AZ/69, SUU '16						
Rushes 4, Cal/11, twice '15 #35 BRAYDEN EL-BAKRI, RB Rush Yds 0, at AZ/42, SUU '16 Rec. 2, at AZ/4, SUU '16 Rush TD -/1, three times Rec. Yds 19, at AZ/69, SUU '16			Long Rush	16, Hawaii/41, Cincinnati 15		
Rush Yds 0, at AZ/42, SUU '16 Rec. 2, at AZ/4, SUU '16 Rush TD -/1, three times Rec. Yds 19, at AZ/69, SUU '16			#05 D			
Rush TD -/1, three times Rec. Yds 19, at AZ/69, SUU '16						
		,		, ,		
Long Rush 3, twice/35, SUU '16 Rec. TD 1, Cal/1, twice Long Rec. 13, at AZ/27, SUU '16	Long Rush	3, twice/35, 500 16				
#13 MICAH SIMON, WR Rush Att/5, twice	#	#13 MICAH SIMON. WR				
Rec. 2, twice/4, twice '17 Rush Yards -/23, at Fresno State '17						
Rec. Yds 21, NIU/67, SJSU '17 Rush TD -/1, twice						
Rec. TD -/2, SJSU '17 Long Rush -/15, San Jose State '17				· · · · · · · · · · · · · · · · · · ·		
Long Rec. 20, at AZ/50, Wisconsin '17			U	,		

BYU DEFENSE BY THE NUMBERS



BYU shutout Northern Illinois in the first half in the game on Saturday. The last time the Cougars shut out their opponent in the first half was against Wyoming in the first half of the Poinsettia Bowl in 2016, which BYU won 24-21.

Three Cougars got into the backfield for two sacks during the game against Northern Illinois. Sione Takitaki record-3 ed his first sack of the season to bring his career total to 12.5 while Corbin Kaufusi and Khyiris Tonga combined for a sack.

6x5

27

The Cougar defense totalled six tackles for loss in the game against Northern Illinois. Dayan Ghanwoloku and Isaiah Kaufusi both recorded career high's of two TFL. Sione Takitaki (1.0), Corbin Kaufusi (0.5) and Khyiris Tonga (0.5) combined to bring the total to six.

After the game against Northern Illinois, BYU is ranked No. 27 nationally in total defense at 335.0 yards per game. The Cougars rank at No. 30 nationally in pass defense with 193.1 yards per game.

#16 | SIONE TAKITAKI | LB | 6-2 | 230 | R-SR. | FONTANA, CA | HERITAGE HS

2018 DEF	6	Team captain in 2018 Had a career high tackles against No. 6 Wisconsin including a career high of eight solo stops Recorded two TFL against Cal and one against No. 6 Wisconsin Had two pass breakups and four tackles at Arizona Led team in tackles for loss with 12.5 in 2017 TATS AST TOT TFL/Y SACKS YDS INT YDS TD FF							CARE Tackles Solo Assisted TFL Sacks QBH PBU	ER HIG	12, at Wise 8, 7 2, 2, at Mic	consin ('18) three times , twice ('17) 3, PSU ('17) three times chigan ('15) rizona ('18)		
GP	SOLO	AST	TOT	TFL/Y	SACKS	YDS	INT	YDS	TD	FF	FR	FRYDS	QBH	PBU
8	41	16	57	4/12	1	9	0	0	0	0	0	0	3	3

#38	BUTCH	PAU'U	LB 6	6-0 225	5 R-SF	. ANA	HEIM,	CA SE	RVITE	HS				
2018 DEF	FENSIVE ST	 Forced Tied fo Record Younge 	l a fumble r the mos led a TFL	e against st tackles . against l	2017-20 Cal whic against No. 11 W wide rec	h was ret Arizona a ashingtoi	nd Wash n	ington wi			CARE Tackles Solo Assisted Sacks INT FF PBU		19 11 10, at Miss 5, at Bois 1, West), UCLA ('16) , UCLA ('16) s. State ('17) e State ('16) /irginia ('16) 1, twice , twice ('17)
GP	SOLO	AST	TOT	TFL/Y	SACKS	YDS	INT	YDS	TD	FF	FR	FRYDS	QBH	PBU
6	17	5	22	0.5/0	0	0	0	0	0	1	0	0	0	0
#90 l	CORBI		USI D	L 6-9	275 F	R-SR.	PROVO). UT T	IMPVIE	W HS				
2018 DEF	Had a team-best seven total tackles at Arizona, with two tackles for loss and one sack Recorded 7.5 sacks in the 2018 season Started playing football at BYU after two seasons with men's basketball Younger brother of New York Jets defensive end Bronson Kaufusi											Kicks	9, at M 9, at Miss 2 2.0,	liss. St. ('17) 7, twice ('18) 8. State ('17) , three times Hawai'i ('18) 1, twice ('17) 1, four times
GP	GP SOLO AST TOT TFL/Y SACKS YDS INT YDS TD FF										FR	QBH	PBU	BLKD
8	29	9	38	7.5/52	6.5	48	0	0	0	0	0	1	1	1
#5 C	DAYAN (HANW	OLOK	J DB	5-11 2	200 R-	JR. L/	YTON,	UT N	ORTHR	IDGE F	PEAK H	s	
Posted seven total tackles including 5 solo stops against Cal Posted seven total tackles including 5 solo stops against Cal Had two interceptions at Mississippi State in 2017 for 105 yards, ranking No. Sin career reception yards at BYU with 218										S. State ('16) 2, Cal ('18)				
GP	SOLO	AST	TOT	TFL/Y	SACKS	YDS	INT	YDS	FF	FR	FRYD	QBH	PBU	BLKD
5	17	3	20	2/4	0	0	0	0	0	3	36	0	1	0
#11		PlayedHad a	freshma career-hi led first c	n season gh seven areer tac	at Utah total tack kle for lo:	kles again ss agains	nst No. 6 st McNee	Wisconsi se State 1	in	yards	CARE Tackles Solo Assisted	ER HIG	7, at Wasl	nington ('18) i, twice ('18) 3, Cal ('18)

													., our oooc	() () () () () () () () () ()
2018 DEFENSIVE STATS														
GP	SOLO	AST	TOT	TFL/Y	SACKS	YDS	INT	YDS	TD	FF	FR	FRYDS	QBH	PBU
7	19	8	27	1/8	0	0	1	36	0	1	0	0	0	0

FR

San Jose State ('17

DEFENSIVE NOTES-11

BYU DEFENSE IN THE NCAA (As of 10.28.18) TEAM

Total Defense. .335.0 (26) Pass Defense. .193.1 (30)
Pass Efficiency Defense
Rushing Defense
Scoring Defense
Sacks
First Downs Allowed/G
3rd Down Conversions Allowed0.365 (74)
4th Down Conversions Allowed 0.600 (86)
Blue Zone Conversions Allowed 0.871 (85)
Tackles for Loss
Turnovers Gained 11 (76)
Passes Intercepted

INDIVIDUAL

Fumbles Recovered	Dayan Ghanwoloku, 3 (1)
Sacks	Corbin Kaufusi, 0.81 (21)
Solo Tackles	Sione Takitaki, 5.1 (42)

OTHER DEFENSIVE PLAYERS TO WATCH

#1 Troy Warner, DB, JR.

Started and tallied a season high of five total tackles against No. 11 Washington including 2 solo stops and 3 assisted tackles. Returned a blocked kick for 22 yards against McNeese. Recorded his first career tackle for loss against Wisconsin in 2017 and recovered a fumble against Utah and Bosise State. Posted a team-best seven pass breakups in 2017

#18 Michael Shelton, DB, R-Sr.

Had a team high and a career high of six solo tackles against McNeese as well as a forced fumble. Had an interception against San Jose State in 2017. Posted 373 all-purpose yards on both punt and kick returns in 2017.

#32 Chris Wilcox, DB, Jr.

Recorded a career high of two tackles for loss against Mc-Neese for two yards. Had a career high nine tackles against No. 6 Wisconsin including a career high six solo stops.

#41 Adam Pulsipher, LB, R-Sr.

Had his first career pass breakup against McNeese. Tied his career record of eight total tackles against Wisconsin and a season high of three solo stops. Recovered a fumble at ECU and forced a fumble against Boise State in 2017. Recorded 54 total tackles, including 29 solo stops and one tackle for loss during the 2017 season.

#52 Trajan Pili, DL, R-Jr.

Started at Arizona and had four total tackles. Played in 13 games, starting one during the 2017 season. Totaled 17 tackles, including eight solo stops. Had 3.0 tackles for loss for eight yards and one sack for three yards

#53 Isaiah Kaufusi, LB, R-So.

Posted a career high of seven tackles against Hawai'i and NIU including a career-high six solo stops against the Huskies. Tallied first two TFL against NIU. Also recordecd first career sack, forced fumble and two pass breakups in the game against Hawai'i. Had first career interception against Cal returning it for 15 yards.

#54 Merrill Taliauli, DL, Sr.

Recorded season high and tied his career high tackles of three against No. 6 Wisconsin. Returned one fumble for eight yards at Hawai'i in 2017.

#93 Bracken El-Bakri, DL, R-So.

Recorded three total tackles against Cal including one solo stop. Started at Arizona and had one tackle. Younger brother of fullback Brayden El-Bakri. Played in seven games last season

#95 Khyiris Tonga, DL, So.

Had first sack of the 2018 season against Hawai'i for a tackle for loss of 11 yards. Tallied his first TFL against No. 11 Washington for four yards while also posting five total tackles. Started the first five games in the 2018 season posting a total of 12 tackles inclduing 8 solo stops.

DEFENSIVE RECORDS SINCE 2000 (Only defensive statistics since 2000 are officially recognized by the NCAA)

Individual Career Sacks

- Jan Jorgensen (2006-09) 1. 30
- 2 27 Bronson Kaufusi (2012-15) 3. 26
- Kyle Van Noy (2010-13) 4. 19 Brady Poppinga (2001-04)
- 5. 15 Corbin Kaufusi (2016-present)

Individual Career Forced Fumbles

- Kyle Van Noy (2010-13) 11 1.
- 6 Andrew Rich (2008-10) 2.
- Aaron Francisco (2001-04) 6 Bronson Kaufusi (2012-2015)
- 3. 4 Three players tied with 4 4
- Active player: 3 Zayne Anderson

Individual Career Fumble Deservories

Ind	lividua	al Career Fumble Recoveries
1.	6	Jan Jorensen (2006-09)
	6	Shawn Doman (2006-09)
3.	5	Spencer Hadley (2008, 11-13)
÷.	5	Fred Warner (2014-2017)
5.	4	Matt Bauman (2004, 07-09)
0.	4	Brett Denney (2006-09)
	7	Brott Borniey (2000-00)
Ind	lividua	al Career Interceptions
1.	13	Kai Nacua (2013-16)
2.	10	
	9	
		er: 5 Dayan Ghanwoloku
Ind	lividua	al Career Pass Breakups
1.	23	
	23	
3.	21	
	20	
5.		Michael Davis (2013-16)
Acti	ve plav	er: 11 Troy Warner
Ind	lividua	al Career Total Tackles
1.	330	Aaron Francisco (2001-04)
2.	294	Cameron Jensen (2004-06)
	275	
4.	267	Paul Walkenhorst (2000-05)
	264	
		er: 187 Butch Pau'u
	,,	· · · · · · · · · · · ·

THE BYU DEFENSE

• MOVING UP THE CHARTS. BYU senior Corbin Kaufusi recorded two sacks against Hawai'i and 0.5 against NIU to total 7.5 on the season. He now ranks No. 5 at BYU in individual career sacks (since 2000) with a total of 15 through his three seasons at BYU. Kaufusi recorded six sacks during the 2017 season and 2.5 in the 2016 season. The defensive lineman's older brother Bronson holds the No. 2 spot for BYU with 26.5 career sacks. Current senior linebacker Sione Takitaki is on the tails of Kaufusi with 11.5 career sacks.

• KAUFUSI FAMILY. Four Kaufusi's ioined the BYU defense for the 2018 season. Defensive lineman Corbin Kaufusi is the veteran family member returning for his senior season. Corbin's little brother, Devin, joined the defensive lineman as a freshman after returning from a mission for The Church of Jesus Christ of Latter-day Saints. Corbin and Devin's cousins Isaiah and Jackson (brothers) are also helping the defense for the 2018 season. Isaiah redshirted the 2016 but has already made an impact for the defense as a linebacker starting two games in 2018. His little brother, Jackson, recently returned a mission and has played in three games thus far this season. Corbin and Devin's father, Steve is the older brother to Isaiah and Jackson's father, Jeff. The Kaufusi name has accounted for 66.5 sacks at BYU, more than any other family.

DEFENSIVE PLAYERS' SEASON HIGHS/CAREER HIGHS IN A GAME

#53 ISAIAH KAUFUSI LB		28 SAWYER POWELL DB	#	#1 TROY WARNER DB	
7, twice/same	Tackles	4, twice/same	Tackles	5, at Washington/9, LSU '17	Tackles
6, Northern Illinois/same	Solo	4, USU/same	Solo	2, four times/5, twice	Solo
2, at Wash./4, at Miss. St. '17	Assisted	1, twice/same	Assisted	3, at Washington /5, LSU'17	Assisted
2, Northern Illinois/same	TFL	-/1, at Utah '16	FF	-/1, twice	FR
1, Cal/same	INT	1, McNeese/same	FR	-/3, at Cincy '16	PBU
1, Hawai'i/same	FF	#30 KEENAN ELLIS DB		#2 MATT HADLEY LB	
2, Hawai'i/same	PBU	3, Cal /same	Tackles	3, twice/7, ECU '15	Tackles
4 MERRILL TALIAULI DL	#5	3, Cal /same	Solo	3, at Washington/4, four times	Solo
2, at Wisconsin/4, twice '17	Tackles	#32 CHRIS WILCOX DB		1, USU/4, West Virginia '16	Assisted
1, twice/3, Wisc. '17	Solo	9, at Wisconsin/same	Tackles	-/1, three times	FFL
1, four times/3, at Miss. St. '17	Assisted	6, at Wisconsin/same	Solo	1, USU/1, twice '15	PBU
-/1, at Hawaii '17	FR	3, at Wisc./4, at Fres. St. '17			
1, NIU/1, twice '17	PBU		Assisted TFL	YAN GHANWOLOKU DB	
LORENZO FAUATEA DL	#61	2, McNeese/same	PBU	5, Cal/9, Toledo '16	ackles
3, at Wisconsin, /3, twice	Tackles	1, twice/2, at UNLV '17	PDU	5, Cal/8, Toledo '16 2, Cal/6, at Utah State '17	Solo
2, Hawai'i/same	Solo	#38 BUTCH PAU'U LB		2, Cal/o, at Clair State 17 2, Northern Illinois/same	Assisted TFL
2, at Wisconsin/3, at USU'17	Assisted	7, twice/19, UCLA '16	Tackles		NT
-/0.5, at USU '17	TFL	7, at Arizona/11, UCLA '16	Solo	-/2, at Mississippi St. '17	R
-/1, at Utah State '17	QBH	4, Wash./10, at Miss. St. '17	Assisted	2, Cal/same -/3, at ECU '17	PBU
1, Cal/same	PBU	0.5, Washington/2.5, twice	TFL		DU
		-/1, twice	PBU	#11 AUSTIN LEE DB	
#58 URIAH LEIATAUA DL		-/1 twice	QBH	7, at Washington/same	ackles
2, at Arizona/twice	Tackles	1, Cal/1 twice	FF	5, twice/same	olo
1, at Arizona/2, SJSU '17	Solo	41 ADAM PULSIPHER LB	#	3, Cal/same	Assisted
1, at Arizona/1, three times	Assisted	8, at Wisconsin/8, twice	Tackles	1, McNeese/same	FL
90 CORBIN KAUFUSI DL	1	3, at Wisconsin/6, Toledo '16	Solo	1, Hawai'i/same	NT
7, twice/9, Miss. St. '17	Tackles	5, at Wisconsin/6, at ECU '17	Assisted	1, McNeese/same	F
7, at Arizona/same	Solo	-/1, twice	TFL	-/1, SJSU ('17)	R
4, at Wisconsin/9, MSU '17	Assisted	-/1, BSU '17	FF	#16 SIONE TAKITAKI LB	
2, at Arizona/twice	TFL	-/1, at ECU '17	FR	12, at Wisconsin/same	ackles
1, four times/1.5, BSU '16	Sacks	1, McNeese/same	PBU	8, twice/8, three times	olo
-/1, twice	FF	#44 RIGGS POWELL LB		5, at Wisconsin/7, twice ('17)	ssisted
1, NIU/1, four times	QBH	5, at Wisconsin/same	Tackles	2, Cal/3, PSU ('17)	FL
1, at Wisconsin/1, three times	PBU	3, at Wisconsin/same	Solo	1, NIU/1.5, three times	Sacks
1, McNeese/1, four times	BLKD	2, at Wisconsin/same	Assisted	1, three times/2, twice)BH
BRACKEN EL-BAKRI DL	#93		/ 10010100	2, at Arizona/same	BU
4, Cal/same	Tackles	#46 RHETT SANDLIN LB		MICHAEL SHELTON DB	#19
2, Cal/same	Solo	2, McNeese/3, LSU '17	Tackles	6, McNeese/same	ackles
2, Cal/same	Assisted	2, McNeese/2, twice	Solo	6, McNeese/same	Solo
#95 KHYIRIS TONGA DL		-/1, three times	Assisted	2, three times/2, four times	Assisted
4, at Wash./5, at USU '17	Tackles	1, McNeese/same	INT	1, USU/1, four times	FL
2, four times/3, at USU '17	Solo	#52 TRAJAN PILI DL		-/1, twice	NT
2, twice/2, four times	Assisted	4, at Arizona/same	Tackles	1, McNeese/same	F
1.5, at Washington/same	TFL	3, twice/3, three times	Solo	-/1, USU	R
1, Hawai'i/1.5, twice '17	Sacks	1, at Arizona/3, at USU '17	Assisted	1, three times/1, seven times	PBU
-/1, SJSU '17	FF	-/1.5, at BSU '16	Sacks		
1, McNeese/same	QBH	1, twice/1, four times	QBH	ZAYNE ANDERSON LB	
1, twice/1, five times	PBU	1, Cal/same	PBU	12, Cal/same	ackles
				9, Cal/same	Solo
#99 ZAC DAWE DL	Tooklas			6, at Wisconsin/6, twice	Assisted
3, USU/same	Tackles			1, Cal/same	FL
3, USU/same	Solo			1, at Wisconsin/1, three times	NT
1, three times/same	Assisted				
1, USU/2, twice	TFL				
1, USU/2, twice 1, at Wisconsin/same	TFL Sacks				

BYU SPECIAL TEAMS IN THE NCAA (As of 10/28)

Yards/Punt Return6.88 (91)

Field Goal Percentage0.636 (86)

Punt Returns Michael Shelton, 6.7 (45)

Posted seven kick returns for 195 yards, leading the team

At Hawaii in 2017, returned four punts for 19 yards. Posted a long of 11 yards with an average of 4.8 per return.

with a 27.9 kick return average in 2016. Recorded a

career-high return of 41 yards against West Virginia.

TEAM

INDIVIDUAL

OTHER SPECIAL TEAMERS

#2 Matt Hadley, KR/RB, Sr.

#3 Dylan Collie, PR/WR, Sr.

BYU SPECIAL TEAMS BY THE NUMBERS



BYU has forced opponents to attempt 11 field goals this season, making only four, ranking No. 3 nationally. They Cougars have blocked two tickes for No. 18 nationally during the 2018 season.



294

The Cougars' special teams unit has only allowed 3.90 yards on opponent punt returns. They are ranked No. 17 nationally this season.

Rhett Almond recorded a career high of 294 punting yards against Northern Illinois. He punted seven times including a career long of 57 yards.

#26 | RHETT ALMOND | P | 6-4 | 200 | SR. | VALENCIA, CA | HART HS

- Recorded his longest punt of 57 yards against Northern Illinois
- · Made 17 of 21 field goals in 2016- No. 4 at BYU in single-season FG percentage with 80.95 percent
- · Kicked a game-winning 19-yard field goal against Toledo in 55-53 win last year

CAREER HIGHS Most Punts Most Punt Yards Longest Punt

2018 PUNTING STATS

ſ	GP	PUNT	YDS	AVG	LNG	IN20	50+	FC	TB	BLK
	8	33	1,409	42.70	57	10	7	12	1	0

18 | MICHAEL SHELTON | PR | 5-8 | 175 | SR. | RA

- Recorded two punt returns for 29 yards against I
- · Had a 31-vard kick return vs. UNLV in 2017
- · Posted six punt returns for 86 yards against UMa
- · Had 373 all-purpose vards on both punt and kick

2019 DETUDN STATE

GP	PR	YDS	AVG	LNG	TD				
8	16	107	6.7	37	0				

#20 | SKYLER SOUTHAM | K | 6-0 | 195 | FR. | HEBER CITY, UT | WASATCH HS

- Tallied career high of seven PAT's against Hawai'i
- · Recorded a career long 47-yard field goal against McNeese
- Made a 45-yard game winning field goal against No. 6 Wisconsin
- Made first career field goal against Cal for 36 yards
- · Went 4 for 4 on PATs in his collegiate debut at Arizona

2018 F	2018 FIELD GOAL STATS 2018 PAT STATS												
GP	0-19	20-29	30-39	40-49	50+	FGM	FGA	PCT	LNG	XPM	XPA	PCT	PTS
8	0-0	2-2	3-3	2-4	0-2	7	11	63.64	47	20	21	95.24	41

#29 | ANDREW MIKKELSEN | K | 6-0 | 200 | SR. | CANBY, OR | OREGON STATE

 Kicked-off seven times against Hawai'i for a season high of 431 yards 	CAREER HIGHS
 Averages 62.6 yards per kick off 	Kick Offs
	Kick Off Varde

Kicked a career-high 503 yards on eight kicks against San Jose State in 2017

CAREER HIGHS	
(ick Offs (ick Off Yards	8, SJSU ('17) 503, SJSU ('17)

2018 KICKOFF STATS

GP	KO	YDS	AVG	TB	OB	
8	34	2,123	62.44	10	1	

#15 | ALEVA HIFO | KR | 5-10 | 185 | JR. | MENIFEE, CA | HERITAGE HS

- Career-high of four kickoff returns for 78 yards against Utah State
 - · Season-long return of 25 yards against Hawai'i
 - · Returned one punt against Hawai'i for 10 yards
 - Had 21 kick returns for 440 yards for a 21.0 yard average in 2016

2018 RETURN STATS

CD	KD.	-	AV/0	1.110	TD
GP	KR	YDS	AVG	LNG	TD
8	7	135	19.3	25	0

7 Hawai'i ('18)

7, Hawai'i ('18) 12, McNeese ('18)

3, McNeese ('18) 47, McNeese ('18)

#25 Tanner Jacobson, DB, Sr. Returned his first kickoff in the 2018 season for 10 yards against Hawai'i

#45 Tyler Allgeier, RB/KR, Fr.

Returned his first kickoff in the game against Hawai'i for 21 yards. Had a career-long 36 yard kickoff return against Northern Illinois

#98 Mitch Harris, LS, Sr.

Tallied his first career fumble recovery against No. 11 Washington to put the Cougars in scoring position. BYU's primary long snapper in 2018.

	#19 Danny Jones, P, So.
	Had one punt for 38 yards against No. 11 Washington.
	Recorded his first two career punt against McNeese for
HS	81 yards. Played Australian rules football for the Bir-
5, at Fresno St. ('17) 99, at Fresno St. ('17)	chip-Watchem Bulls and Bendigo Pioneers before coming
31 at LINLV (17)	to BYU.

LEIGH, NC WAKE FI	LEIGH, NC WAKE FIELD HS								
McNeese	CAREER HIG	HS 5. a							
ass in 2017 k returns in 2017	Kick Return Yards Long Kick Return Punt Returns Punt Return Yards Long Punt Return	99, i							

EER HIG	HS
eturns	5, at Fresno St. ('17)
eturn Yards	99, at Fresno St. ('17)
ick Return	31, at UNLV ('17)
eturns	6, UMass ('17)
eturn Yards	86, UMass ('17)
unt Return	40, Wagner ('15)

Kick Returns	5, at Fresno
Kick Return Yards	99, at Fresn
Long Kick Return	31, at L
Punt Returns	6, UN
Punt Return Yards	86, UN
Long Punt Return	40, Wa

CAREER HIGHS

Most PATs

Most PAT Att

Most Points

Most FGM

Long FGM



7. NIU ('18' 294 NILL ('18) 57, NIU ('18)

KALANI SITAKE

HEAD COACH YEARS AT BYU 3rd year at BYU YEARS OVERALL 3rd year as head coach, over 15 years in coaching

Kalani Sitake (pronounced kah-lah-nee see-tah-kay) was named head coach overseeing the BYU football program on December 19, 2015, by director of athletics Tom Holmoe.

Sitake is the 14th head coach in BYU history. He came to BYU from Oregon State, where he served as assistant head coach and defensive coordinator.

A former Cougar running back (1994, 1997-2000), Sitake returned to his alma mater with 15 years of coaching experience, including seven years a defensive coordinator and four seasons as an assistant head coach. He enters his 18th season overall in 2018.

Prior to serving as assistant head coach and defensive coordinator at Oregon State in 2015. Sitake spent 10 seasons at the University of Utah. He started at Utah in 2005 as the linebackers coach and was promoted to defensive coordinator in 2009 before also being named assistant head coach in 2012.

Sitake coached several Pac-12 and Mountain West Conference honorees, including Morris Trophy winners Star Lotulelei (2011) and Nate Orchard (2014). He also helped 14 players who became NFL Draft picks during his time at Utah, coaching 12 all-league players and three freshmen All-Americans. He helped the Utes win seven of eight bowl games during his tenure.

During his career, Sitake has helped mentor 16 NFL Draft picks, including BYU linebacker Fred Warner, drafted in the third round in 2018 by the San Francisco 49ers, and running back Jamaal Williams, who was selected in the fourth round by the Green Bay

Packers in the 2017 NFL Draft. Williams finished his BYU career as the school's all-time leading rusher after averaging the nation's fifth-best per-game totals at 137.5 yards per outing for Sitake's Cougars in 2016.

Sitake began his coaching career in 2001 as the defensive backs and special teams coach at Eastern Arizona before becoming a defensive graduate assistant at BYU in 2002. Sitake then joined the staff at Southern Utah where he coached running backs, tight ends and offensive line during the 2003 and 2004 seasons.

Born in Nuku'alofa, Tonga, and raised in Laie, Hawai'i and Provo, Utah, Sitake becomes the first FBS head football coach of Tongan descent. He is just the fourth BYU head coach to guide the program since 1972, when Hall of Fame coach LaVell Edwards took over the program. He is the first former player under Edwards to be named head coach at BYU.

Sitake began his BYU playing career in 1994 prior to serving a two-year mission for The Church of Jesus Christ of Latter-day Saints to Oakland, California. After returning and redshirting in 1997, Sitake was a three-year starter at fullback for the Cougars from 1998-2000 under Edwards.

He was named BYU's Football Scholar Athlete of the Year in 1998, Impact Player of the Year in 1999, along with team captain and the most valuable running back in 2000. He signed a free agent contract with the Cincinnati Bengals in 2001, but was forced to retire due to an injury.

Sitake graduated from BYU in 2000 with a bachelor's degree in English. He and his wife Timberly have three children, Skye, Sadie and Kelaokalani (KK).

Notables

• 13 All-Conference players at Oregon State and Utah

- 16 NFL Draft picks
- 5 Freshmen All-Americans
- Coached in 9 bowl games

NFL Draft Picks coached by Sitake

- Star Lotulelei (1st Rd, Carolina)
- · Koa Misi (2nd Rd, Miami)
- Eric Rowe (2nd Rd, Philadelphia)
- Nate Orchard (2nd Rd, Cleveland)
- Jeremiah Poutasi (3rd Rd, Tennessee)
- Fred Warner (3rd Rd, 49ers)
- Jamaal Williams (4th Rd, Green Bay)
- Keith McGill (4th Rd, Oakland)
- Robert Johnson (5th Rd, Tennessee)
- Stevenson Sylvester (5th Rd, Pittsburgh)
- · Brandon Burton (5th Rd, Minnesota)

• Spencer Toone (5th Rd, Tennessee)

- Kaelin Clay (6th Rd, Tampa Bay)
- R.J. Stanford (7th Rd. Carolina)
- Joe Kruger (7th Rd, Philadelphia)
- Trevor Reilly (7th Rd, New York Jets)

Playing Career

- 1994, 97-2000 BYU fullback
- Team captain 2000
- · Signed with Cincinnati Bengals in 2001

Education/Family

- Bachelor of Arts English (2000)
- Married to Timberly Friddle
- 3 children: Skye, Sadie, Kelaokalani
- · Birthplace: Nuku'alofa, Tonga
- Hometown: Laie, Hawai'i/Provo, Utah
- LDS Mission: Oakland, California

COACH SITAKE/COACHES NOTES-14

BYU COACHING STAFF

Asst. HC/Sp. Tms. Coord./LB Ed Lamb (Field)

BYU, Assistant Head Coach (2016-present) Southern Utah, Head Coach (2008-15) USD, Defensive Backs, Special teams & Recruiting coord.(2005-07) University of Idaho, Defensive coordinator (2002-03) BYU. Defensive oraduate assistant-Linebackers (2001) University of Redlands, defensive coord. (1998-00), defensive line (1997)

Jeff Grimes (Field)

BYU, Offensive Coordinator (2018-present) LSU, Run game coordinator, offensive line (2014-17) Virginia Tech, Run game coordinator, offensive line (2013) Auburn, Offensive line (2009-12) Colorado, Asst. head coach, run game coord., offensive line (2007-08) BYU, Offensive line (2004-06) Arizona State, Run game coordinator, offensive line (2001-03) Bosie State, Offensive line (2000) Hardin-Simmons, Offensive line (1998-99) Texas A&M, Graduate assistant (1996-97) Rice, Graduate assistant (1995) Riverside HS, Coach (1993-94)

Defensive Coord./DL Ilaisa Tuiaki (Field)

Offensive Coord.

BYU, Defensive Coordinator (2016-present) Oregon State, Linebackers & Special Teams (2015) Utah, defensive line (2013-14), fullbacks, tight Ends (2012) Utah State, Running Backs (2011), Running Backs & Special Teams (2009-10) Utah, Defensive Graduate Assistant (2008) Kearns HS, Offensive Coord. (2007), Receivers & Outside Linebackers (2006)

Pass Game Coor./QB Aaron Roderick (Booth)

BYU, Passing game coord., quarterbacks (2018-present) Utah (2005-13) Co-offensive coordinator, quarterbacks (2015-16) Passing game coordinator, guarterbacks (2014) Passing game coordinator, wide receivers (2012-13) Co-offensive coordinator, wide receivers (2010) Wide receivers (2005-13) Southern Utah, offensive coord., quarterbacks, recruiting coord. (2003-04) Snow College, Running backs (2002) BYU, Graduate assistant - linebackers (1999) Receivers (2000-01)

Offensive Line

Ryan Pugh (Field) BYU, Offensive line (2018-present) UT-San Antonio, Offensive line (2016-17) LSU, Graduate assistant - offensive line (2015

Cincinnati. Graduate assistant – offensive line (2014) Virginia Tech, Graduate assistant - offensive line (2013) Auburn, Graduate assistant - offensive line (2012)

Fesi Sitake (Field)

Wide Receivers BYU, Wide Receivers (2018-present)

Weber State, Off. Coord. (2016-17), Passing game coord., WR (2014-15)

Steve Clark (Booth)

Tight Ends

Cornerbacks

BYU, Tight Ends Coach (2016-present) Weber State, Offensive Coordinator, Quarterbacks (2014-16) Southern Utah, Offensive Coordinator, Quarterbacks (2008-13) RYLL Graduate Assistant w/offensive line & special teams (2005-07)

Utah, Defensive assistant (2004) St. Mary's, Passing Game Coordinator (2003)

Utah, Director of Operations (2002) Provo High School, Offensive coord. (1997-2000), assistant (1994-1996)

Running Backs AJ Steward (Field) BYU, Running Backs Coach (2018-present)

Rice, Running backs (2014-17), Graduate Assistant (2012-13)

Jernaro Gilford (Field)

BYU, Cornerbacks Coach (2016-present) Southern Utah, Secondary Coach (2014-15) Whittier College, Graduate Assistant, Cornerbacks & Special Tms (2012-13)

Safeties

Preston Hadley (Booth) BYU, Safeties (2018-present)

Weber State, Secondary, recruiting coordinator (2016-17) Santa Ana College, Cornerbacks, kick/punt teams, recruiting coord. (2015) BYU, Graduate assistant - defensive backs, wide receivers (2013-14)



SITAKE C	OACHING EXPE	RIENCE
2016-	BYU	Head Coach
2015	Oregon State	Assistant HC/DC
2012-14	Utah	Assistant HC/DC/ Linebackers
2009-12	Utah	Def. Coordinator/LB
2005-08	Utah	Linebackers
2004	Southern Utah	Offensive Line/TE
2003	Southern Utah	Running Backs/TE
2002	BYU	GA-Defense
2001	Eastern Arizona	Defensive Backs/Sp. Teams

COACHING STAFF PHOTOS-15




KALANI SITAKE Head Coach - Field (kah-Lah-nee See-Tah-kay)



ILAISA TUIAKI Defensive Coordinator/DL - Field (ee-LIE-suh Too-ee-ah-kee)



ED LAMB Assistant Head Coach/LB/ Special Teams Coordinator - Field




AARON RODERICK Pass Game Coordinator/QB - Booth




JEFF GRIMES Offensive Coordinator - Field




RYAN PUGH Offensive Line - Field (Like Hugh with a P)



STEVE CLARK Tight ends - Booth



JERNARO GILFORD Cornerbacks - Field (Jer-nar-oh)



FESI SITAKE Wide receivers - Field (Fess-ee See-Tah-kay)



PRESTON HADLEY Safeties - Booth



AJ STEWARD Running Backs - Field

TEAM DFFENSE scored 70 POINTS OR MORE: BYU: 2015, vs. Wagner (W, 70-6) Opp: 2001, vs. Hawai'i (L, 72-45)

SCORED 60-69 POINTS: BYU: 2014, vs. SSU (W, 64-0) Opp: 2001, Hawai'i (L, 72-45)

SCORED 50-59 POINTS: BYU: 2016, UMass (W, 51-9) Opp: 2016, Toledo (W, 55-53)

SCORED DOUBLE-DIGITS EVERY QUARTER: BYU: 2015, 10, 14,14, 13 at Utah State (W, 51-28) Opp: 2007, 14, 17, 14, 10 at Tulsa (L, 47-55)

TOUCHDOWNS ON THE FIRST TWO DRIVES: BYU: 2018 vs. Hawai'i (W 49-23)

DID NOT SCORE A TOUCHDOWN: BYU: 2018, vs. Northern Illinois (L, 7-6) Opp: 2018, vs. McNeese (W, 30-3)

TOTAL OFFENSE 600 YARDS OR MORE: BYU: 2015, 741 vs. Wagner (W, 70-6) Opp: 2016, 692 vs. Toledo (W, 55-53)

TOTAL OFFENSE 500-599 YARDS: BYU: 2017, 598 vs. San Jose State (W, 41-20) Opp: 2017, 546 at Mississippi State (L, 35-10)

TOTAL OFFENSE 200 YARDS OR LESS: BYU: 2018, 194, at Washington (L, 35-7) Opp: 2016, 200 vs. Utah State (W, 28-10)

PASSING 500 YARDS OR MORE: BYU: 2007, 537 at Tulsa (L, 47-55) Opp: 2016, 505 vs. Toledo (W, 55-53)

PASSING 400-499 YARDS: BYU: 2016, 441 vs. SUU (W, 37-7) Opp: 2016. 442 at Boise State (W, 28-27)

PASSING 300-399 YARDS: BYU: 2018, 322 vs. Utah State (L, 45-20) Opp: 2015, 385 vs. ECU (W, 45-38)

PASSING 51-100 YARDS: BYU: 2016, 96 vs. Wyoming (W, 24-21) Opp: 2012, 40 at Georgia Tech (W, 41-17)

PASSING 50 YARDS OR LESS: BYU: 2003, 41 vs. Utah (L, 3-0) Opp: 2015, 46 vs. Wagner (W, 70-6)

PASSING 10 COMPLETIONS OR LESS: BYU: 2016, 8 vs. Wyoming (W, 24-21) Opp: 2018, 10 vs. Northern Illinois (L, 7-6)

PASSING 5 TOUCHDOWNS OR MORE: BYU: 2012, 6 at New Mexico State (W, 50-14) Opp: 2008, 5 at Utah (L, 48-24)

RUSHING 300 YARDS OR MORE: BYU: 2017, 338 vs. Toledo (W, 55-53) Opp: 2017, 306 at Mississippi State (L, 35-10)

RUSHING 200-299 YARDS: BYU: 2018, 280, vs. Hawai'i (W, 49-23) Opp: 2018, 223 vs. Utah State (L, 45-20)

RUSHING 51-100 YARDS: BYU: 2018, 93 vs. Northern Illinois (L, 7-6) Opp: 2018, 89 vs. Northern Illinois (L, 7-6)

RUSHING 50 YARDS OR LESS: BYU: 2018, 39, vs. Utah State (L, 45-25) Opp: 2016, 40 vs. UMass (W, 51-9)

RUSHING ZERO YARDS OR LESS: BYU: 2017, minus-5 vs. LSU (L, 27-0) Opp: 2012, minus-5 vs. WSU (W, 30-6)

RUSHING 60 ATTEMPTS OR MORE: BYU: 2014, 62 vs Houston (W, 33-25) Opp: 2010, 65 at Air Force (L, 14-35)

RUSHING 50-59 ATTEMPTS: BYU: 2017, 54 at Hawaii (W 30-20) Opp: 2015, 53, at Mississippi State (L 35-10)

RUSHING 4 TOUCHDOWNS OR MORE: BYU: 2018, 4 vs Hawai'i (W, 49-23) Opp: 2018, 4 at Washington (L, 35-7) FIRST DOWNS 30 OR MORE: BYU: 2016, 33 vs. SUU (W, 37-7) Opp: 2016, 35 at Mississippi State (L, 35-10)

FIRST DOWNS 10 OR LESS: BYU: 2018, 7 at Washington (L, 35-7) Opp: 2018, 10 vs. McNeese (W, 30-3)

THIRD-DOWN CONVERSION 70% OR MORE: BYU: 2011, 71% (10/14) vs. New Mexico St (W, 42-7) Opp: 2005, 78% (7/9) at Wyoming (W, 35-21)

THIRD-DOWN CONVERSION 75% OR MORE: BYU: 2011, 79% (11/14) at Oregon State (W, 38-28) Opp: 2018, 75% (9/12) at Washington (L, 35-7)

THIRD-DOWN CONVERSION 80% OR MORE: BYU: 2015, 89% vs. Wagner (W, 70-6)

THIRD-DOWN CONVERSION 90% OR MORE: BYU: 2010, 92% (12/13) vs. Colorado State (W, 49-10)

INDIVIDUAL DFFENSE ALL-PURPOSE 200-299 YARDS: BYU: 2017, 213, Squally Canada at UNLV (W 31-21) Opp: 2016, J. McNichols 249 at Boise State (L, 28-27)

ALL-PURPOSE 300 YARDS OR MORE: BYU: 2007, A. Collie 366 at Tulsa (L, 47-55)

ALL-PURPOSE 2 PLAYERS 100 YARDS OR MORE: BYU: 2018, T. Shumway 110 & A. Hifo 110 vs. Utah State (L, 45-20) Opp: 2018, D. Thompson 131 & G. Bright 120 vs. Utah State (L, 45-20)

ALL-PURPOSE 3 PLAYERS 100 YARDS OR MORE: BYU: 2014, M. Mathews 120, 116 P. Lasike, J. Leslie 101 vs. UNLV (W, 42-23) Opp: 2014, S. Williams-Rhodes 108, J. McNichols 128, J. Ajayi 144, T. Sperbeck 148, at Boise State (L, 55-30)

TOUCHDOWNS SCORED 4 OR MORE IN A QUARTER:

BYU: 1952, D. Felt (4 rushing) at San Jose State (L, 44-27) NCAA Record

TOUCHDOWNS SCORED 4 OR MORE IN A HALF: BYU: 2010, L. Ashworth (4 receiving) at CSU (W, 49-10)*

INDIVIDUAL PASSING PASSING 600 YARDS OR MORE: BYU: 1993, J. Walsh 619 at Utah State (L, 56-58) Opp: Never

PASSING 500-599 YARDS: BYU: 2007, M. Hall 537 at Tulsa (L, 55-47) Opp: 2016, L. Woodside 505 vs. Toledo (W, 55-53)

PASSING 400-499 YARDS: BYU: 2014, C. Stewart 408 vs. NEV (L, 42-35) Opp: 2016, B. Rypien 442 @ Boise State (L, 28-27)

PASSING NO TOUCHDOWNS:

BYU: 2018, Z. Wilson vs. Northern Illinois (L, 7-6) Opp: 2018, M. Childers vs. Northern Illinois (L, 7-6) PASSING 25-29 COMPLETIONS:

PASSING 25-29 COMPLETIONS: BYU: 2018, T. Mangum 27 vs. Utah State (L, 45-20) Opp: 2017, M. Aaron 25 vs. San Jose State (W, 41-20)

PASSING 30-39 COMPLETIONS: BYU: 2015, T. Mangum 35 vs. UConn (W, 30-13) Opp: 2016, L. Woodside 30 vs. Toledo (W, 55-53)

PASSING 40-49 COMPLETIONS: BYU: 2005, J. Beck 41 vs. Boston College (L, 3-20)

PASSING 50-59 ATTEMPTS: BYU: 2015, T. Mangum 53 vs. UConn (W, 30-13) Opp: 2014, J. Holman 51 at UCF (L, 31-24)

PASSING 60 ATTEMPTS OR MORE: BYU: 2014, C. Stewart 63 vs. NEV (L, 42-35)

PASSING 3 TOUCHDOWNS: BYU: 2018, Z. Wilson vs. Hawai'i (W, 49-23) Opp: 2016, B. Rypien vs. Boise State (L, 28-27)

PASSING 4 TOUCHDOWNS: BYU: 2015, Tanner Mangum 4, at Utah State (W 51-28) Opp: 2018, J. Love 4 vs. Utah State (L, 45-20)

PASSING 5 TOUCHDOWNS: BYU: 2012, J. Lark 6 at New Mexico State (W, 50-14) Opp: 2016, L. Woodside 5 vs. Toledo (W, 55-53)

THE LAST TIME . . . (OFFENSE)-16

PASSING 6 TOUCHDOWNS: BYU: 2012, J. Lark 6 at New Mexico State (W, 50-14)

PASSING 7 TOUCHDOWNS OR MORE: BYU: 2008, M. Hall 7 vs. UCLA (W, 59-0)

NON-QB PASSING TOUCHDOWN: BYU: 2018, A. Hifo 31-yards to M. Laulu-Pututau vs. Wisconsin (W 24-21)

INDIVIDUAL RECEIVING

RECEIVING 150-199 YARDS: BYU: 2015, M. Juergens 172 vs. Boise State (W, 35-24) Opp: 2016, J. Johnson 182, C. Thompson 161 vs. Toledo (W, 55-53)

RECEIVING 200 YARDS OR MORE: BYU: 2008, D. Pitta 213 vs. Northern Iowa (W, 41-17)

RECEIVING 10-14 RECEPTIONS: BYU: 2015, M. Juergens 10 vs. UConn (W, 30-13)

Opp: 2015, I. Jones 10 vs. ECU (W, 45-38)

RECEIVING 15 RECEPTIONS OR MORE: BYU: 2014, M. Mathews 16 vs. NEV (L, 42-35)

10 RECEIVERS WITH AT LEAST 1 CATCH:

BYU: 2018, 10 vs. Northern Illinois (L, 7-6) Opp: 2016, 10 vs. West Virginia (L, 35-32)

RECEIVING 3 TOUCHDOWNS:

BYU: 2013, Mitch Mathews 3 at Utah State (W, 31-14) Opp: 2016, J. Johnson 3 vs. Toledo (W, 55-53)

RECEIVING 4 TOUCHDOWNS OR MORE: BYU: 2012. C. Hoffman 5 at New Mexico State (W. 50-14)

RECEIVING 50-69 YARD TOUCHDOWN:

BYU: 2015, N. Kurtz 53 yards from T. Mangum vs. Cincinnati (W, 38-24) Opp: 2013, D. Daniels 61 yards from T. Rees at Notre Dame (L, 23-13)

RECEIVING 70-79 YARD TOUCHDOWN:

BYU: 2016, J. Trinnaman 75 vs. Toledo (W, 55-53) Opp: 2016, B. Davis 70 vs. UMass (W, 51-9)

RECEIVING 80 YARD or more TOUCHDOWN: BYU: 2015, M. Juergens 84 vs. Boise State (W, 35-24)

RECEIVING TWO 100-YARD RECEIVERS: BYU: 2015, D. Blackmon 105, M. Juergens 172 vs. Boise State (W,

35-24) Opp: 2016, T. Sperbeck 109, J. McNichols 109 @ Boise State (L, 28-27)

INDIVIDUAL RUSHING

RUSHING 20-29 CARRIES: BYU: 2018, S. Canada 24, at Arizona (W 28-23) Opp: 2018, J. Taylor 26 vs. Wisconsin (W, 24-21)

RUSHING 30-34 CARRIES: BYU: 2016, J. Williams 30 at Michigan State (W, 31-14) Opp: 2016, J. McNichols 20 @ Boise State (L, 28-27)

RUSHING 35 CARRIES OR MORE: BYU: 1976, J. Blanc 36 vs. Wyoming (L, 29-34) Opp: 2003, J. Jones 35 at Notre Dame (L, 33-14)

RUSHING 100-149 YARDS:

BYU: 2018, S. Canada 118 vs. Wisconsin (W, 24-21) Opp: 2018, D. Thompson 109 vs. Utah State (L, 45-20)

RUSHING 150-199 YARDS: BYU: 2016, J. Williams 163 at Michigan State (W, 31-14) Opp: 2016, K. Hunt 146 vs. Toledo (W, 55-53)

RUSHING 200 YARDS OR MORE: BYU: 2017, S. Canada 213 at UNLV (W 31-21) Opp: 2015, P. Perkins 220 at UCLA (L, 24-23)

RUSHING TWO 100-YARD RUSHERS:

BYU: 2016, J. Williams 170 & T. Hill 101 vs. West Virginia (L, 35-32) Opp: 2017, A. Williams 114 & N. Fitzgerald 103 at Miss. State (L, 35-10)

RUSHING THREE 100-YARD RUSHERS:

BYU: 2001, L. Staley 142, B. Doman 116, B. McDonald 110; vs. Tulane (W, 70-35)

RUSHING 5 TOUCHDOWNS OR MORE: BYU: 2016, J. Williams 5 vs. Toledo (W, 55-53)

RUSHING 4 TOUCHDOWNS: BYU: 2005, C. Brown 4 vs. Air Force (W, 62-41) Opp: 2002, C. Harridge 4 Air Force (L, 52-9)

RUSHING 3 TOUCHDOWNS: BYU: 2018, S. Canada at Arizona (W 28-23) Opp: 2014, P. Lynch 3 vs. Memphis (L, 55-48 20T)

RUSHING 50-69-YARD TOUCHDOWN: BYU: 2016, J. Williams 62 vs. Toledo (W, 55-53) Opp: 2015, C. Keeton 52 at Utah State (W 51-28)

RUSHING 70-YARD TOUCHDOWN OR MORE:

BYU: 2017, KJ Hall 75 yards vs. San Jose State (W 41-20) Opp: 2011, P. McCarty 82 yards vs. Idaho (W, 42-7)

TEAM DEFENSE TACKLES 90-99: BYU: 2013, 96 vs. Boise State (W, 37-20) Opp: 2016, 93 at Cincinnati (W, 20-3)

TACKLES 100 OR MORE: BYU: 2017, 107 at Mississippi State (L, 35-10) Opp: 2013, 117 at Houston (W, 47-46)

TACKLES 3 WITH DOUBLE-DIGITS: BYU: 2013, U. Unga 17, S. Hadley 12, A. Fua 12 vs. Boise State (W, 37-20) Opp: 2017, A. Ramseur 12, D. Sutton 10, J. Williams 10 at ECU (L, 33-17)

TACKLES 4 WITH DOUBLE-DIGITS: BYU: 2009, Denney 13, Johnson 11, Doman 11, Jorgensen 10 vs. Air Force (W, 38-21) Opp: 2013, Oliphant 16, Taylor 15, McDonald 13, Mathews 12, Stewart 10, McMillian 10 at HOU (W, 47-46)

SACKS 5 OR MORE: BYU: 2016, 5 vs. UMass (W, 51-9) Opp: 2018, 5 vs. Northern Illinoise (L, 7-6)

TURNOVERS CAUSED 4-5: BYU: 2018, 4 vs. McNeese (W, 30-3) Opp: 2014, 4 vs. Memphis (L, 55-48 20T)

TURNOVERS CAUSED 6 OR MORE: BYU: 2016, 6 at Utah (L, 19-20) Opp: 2017, 7 at Utah State (L, 40-24)

INTERCEPTIONS 4 OR MORE: BYU: 2006, 4 vs. UNLV (W, 52-7) Opp: 2017, 4 vs. UMass (L, 16-10)

FUMBLES RECOVERED 3-4: BYU: 2017, 4 vs. San Jose State (W, 41-20) Opp: 2014, 3 vs. NEV (L, 42-35)

FUMBLES RECOVERED 5 OR MORE: Opp: 2011, 6 vs. Utah (L. 54-10)

FUMBLES FORCED 5 OR MORE: BYU: 2008, 5 vs. Northern Iowa (W, 41-17) Opp: 2011, 7 vs. Utah (L, 54-10)

SCORED A DEFENSIVE TOUCHDOWN: BYU: 2018, FF return vs. Cal (L, 21-18) Opp: 2018, INT return vs. Utah State (L, 45-20)

SCORED TWO DEFENSIVE TOUCHDOWNS: BYU: 2016, 2 INT returns at Boise State (L, 27-27) Opp: 2015, 2 INT returns at Utah State (L, 40-24)

RETURNED AN INT FOR A TOUCHDOWN: BYU: 2017, at Utah State (L, 40-24)

Opp: 2018, vs. Utah State (L, 45-20)

RETURNED TWO INTS FOR TOUCHDOWNS: BYU: 2016, Fred Warner & Dayan Lake at Boise State (L, 28-27) Opp: 2017, J. Davis twice at Utah State (L, 40-24)

FUMBLE RECOVERY/RETURN FOR TD: BYU: 2018, vs. Cal (L, 21-18) Opp: 2012, at Utah (L, 24-21)

SAFETY WAS SCORED: BYU: 2014, vs. SSU (W, 64-0) Opp: 2017, vs. Wisconsin (L, 40-6)

INDIVIDUAL DEFENSE TACKLES 15 OR MORE: BYU: 2016, F. Bernard 16 vs. Mississippi State (W, 28-21) Opp: 2014, T. Plummer 17 at UCF (L, 31-24)

TACKLES FOR LOSS 4 OR MORE: BYU: 2015, B. Kaufusi 4 vs. Fresno State (W 52-10) Opp: 2014, T. Plummer 4.5 at UCF (L, 31-24)

SACKS 2: BYU: 2018, C. Kaufusi 2 vs. Hawaii (W, 49-23) Opp: 2018, J. Corcoran 2 vs. Northern Illinois (L, 7-6)

SACKS 3: BYU: 2015, B. Kaufusi 3 vs. Fresno State (W 52-10) Opp: 2014, M. Brown 3 at Texas (W, 41-7)

SACKS 4 OR MORE: BYU: 1999, S. Gali 4 vs. New Mexico (W, 31-7) Opp: 2008, J. Hughes 4 vs. TCU (L, 32-7)

INTERCEPTION RETURNED FOR A TD: BYU: 2017, M. Hannemann at Utah State (L, 40-24) Opp: 2018, T. Galeai vs. Utah State (L, 45-20)

INTERCEPTIONS 2: BYU: 2017, D. Ghanwoloku at Mississippi State (L, 35-10) Opp: 2016, S. Tauteoli at Utah (L, 19-20)

INTERCEPTIONS 3 OR MORE: BYU: 2015, K. Nacua vs. Boise State (W, 35-24) Opp: 2017, J. Davis at Utah State (L, 40-24)

FUMBLE WAS RETURNED FOR A TD: BYU: 2018, D. Ghanwoloku vs. Cal (L, 21-18) Opp: 2012, M. Lee at Utah (L, 24-21)

FUMBLE FORCED 2: BYU: 2015, B. Kaufusi 2 at Missouri (L, 20-16) Opp: 2012, K. Smith 2 at San Jose State (L, 20-14)

FUMBLE RECOVERIES 3 OR MORE: BYU: 2005, J. Luettgerodt at Wyoming (W, 35-21)

SPECIAL TEAMS SCORED 15 OR MORE POINTS KICKING: BYU: 2013, J. Sorensen 16 vs. Texas (W, 40-21) Opp: 2014, I. Frye 15 vs. UVa (W, 41-33)

FIELD GOAL 40-49 YARDS: BYU: 2018, S. Southam 47 vs. McNeese (W, 30-3) Opp: 2018, D. Eberle 47 vs. Utah State (L, 45-20)

FIELD GOAL 50 YARDS OR MORE: BYU: 2006, J. McLaughlin 53 yards at Air Force (W, 33-14) Opp: 2013, J. Elliott 53 yards vs. Memphis (L, 55-48 20T)

FIELD GOAL BLOCK: BYU: 2018, C. Kaufusi (W 30-3) Opp: 2016, D. Moa at Boise State (L, 28-27)

FIELD GOAL BLOCKED FOR A TOUCHDOWN: BYU: 2001, R. Denney at SDSU (W, 59-21)

FIELD GOALS 4 OR MORE CONVERTED: BYU: 2018, S. Southam 4 vs. Arizona (W, 28-23) Opp: 2017, M. Gay 4 vs. Utah (L, 19-13)

FIELD GOAL GAME-WINNING: BYU: 2018, vs. Wisconsin (W, 24-21) Opp: 2006, at Arizona (L, 16-13)

PAT 10 OR MORE CONVERTED: BYU: 2001, M. Payne 10 vs. Tulane (W, 70-35) 2015, T. Samson 10 vs. Wagner (W, 70-6)

BLOCKED A PAT: BYU: 2015, L. Taele, vs. Wagner (W 70-6) Opp: 2012, B. Yap vs. Hawaii (W, 47-0)

TWO-POINT PAT WAS CONVERTED: BYU: 2018, T. Mangum pass to M. Simon, Cal (L, 21-18) Opp: 2016, Roberts pass Woodside, Toledo (W 55-53)

KICKOFF RETURN TEAM 150 YARDS OR MORE: BYU: 2011, 167 vs. TCU (L, 38-28) Opp: 2014, 166 vs. Memphis (L, 55-48 20T)

KICKOFF RETURN 100 TOTAL YARDS OR MORE: BYU: 2016, A. Hifo 148 vs. Toledo (W, 55-53) Opp: 2015, D. Fuller 114 at UCLA (L, 24-23)

THE LAST TIME . . . (DEFENSE, SPEC. TEAMS, GENERAL)-17

KICKOFF RETURN 50-99 YARDS: BYU: 2016, A. Hifo 66 vs. Wyoming (W, 24-21) Opp: 2018, J. Augafa 89 vs. Hawai'i (W, 49-23)

KICKOFF RETURN 100 YARDS: BYU: 1996, J. Dye vs. UTEP (W, 40-18)

KICKOFF RETURN FOR A TOUCHDOWN: BYU: 2014, A. Hine vs. UVa (W, 41-33) Opp: 2013, J. Ross vs. Washington (L, 31-16)

PUNT RETURN TEAM 100 YARDS OR MORE: BYU: 2013, 107 vs. Mid. Tenn. (W, 37-10)

PUNT RETURN FOR A TD: BYU: 2013, J. Falslev vs. MTSU (W, 37-10) Opp: 2001, C. Owens at Hawai'i (L, 72-45)

PUNT WAS BLOCKED: BYU: 2016, by M. Unga vs. UMass (W, 51-9) Opp: 2015, by T. Hicks vs. ECU (W, 45-38)

PUNT BLOCKED FOR A TOUCHDOWN: BYU: 2004, by G. Lovely at Air Force (W, 41-24) Opp: 2015, by T. Hicks (rec. by Y. Bowden for TD) vs. ECU (W, 45-38)

PUNT 60-69 YARDS: BYU: 2016, J. Linehan 62 vs. Mississippi State (W, 28-21) Opp: 2015, S. Geraci 61 vs. Cincinnati (W, 38-24)

PUNT 70-79 YARDS: BYU: 2015, J. Linehan 77 at Nebraska (W, 33-28. Opp: 2011, T. Campbell 73 at Ole Miss (W, 14-13)

PUNT 80 YARDS OR MORE: BYLI: 2014 S Arellano 81 at Middle Tennessee (W 27-7)

PUNT AVERAGE 50 OR MORE (min. 3): BYU: 2015, J. Linehan 51.0 at Nebraska (W, 33-28) Opp: 2014, A. Vozenilek 50.7 vs. UVa (W, 41-33)

DID NOT PUNT DURING ENTIRE GAME: BYU: 2015, vs. Wagner (W 70-6)

GENERAL **DEFEATED A RANKED OPPONENT:** BYU: 2018, vs. No. 6 Wisconsin (W, 24-21) Opp: 2018, at Washington (L, 35-7)

THE LAST TIME OVERTIME WAS PLAYED: BYU: 2016, vs. Mississippi State (W, 28-21 20T)

TEAM WAS AHEAD AT HALF AND LOST: BYU: 2018, vs. Northern Illinois (ahead 3-0, lost 7-6)) Opp: 2016, vs. Mississippi State (ahead 14-7, lost 28-21)

SHUTOUT BY OPPONENT IN FIRST HALF: BYU: 2018, at Washington (L, 35-7) Opp: 2018, vs. Northern Illinois (L, 7-6)

SHUTOUT BY OPPONENT IN SECOND HALF: BYU: 2017, vs. Boise State (L, 24-7) Opp: 2018, vs. McNeese (W, 30-3)

SHUTOUT BY OPPONENT: BYU: 2017, vs. LSU (L, 27-0) Opp: 2014, Savannah State (W 64-0)

PENALTIES 10 OR MORE: BYU: 2018, 10 at Arizona (W, 28-23) Opp: 2018, 10 vs. Northern Illinois (L,7-6)

PENALTY YARDS 100 OR MORE: BYU: 2016, 112 at Utah (L, 19-20) Opp: 2018, 125 vs. USU (L, 45-20)

PENALTIES 1 OR LESS: BYU: 2017, at Hawaii (W 30-20)

Opp: 2011, vs. Tulsa (W, 24-21)

NO TURNOVERS: BYU: 2018, at Wisconsin (W 24-21) Opp: 2018, vs. Northern Illinois (L 7-6)

TIME OF POSSESSION 40 MINUTES OR MORE: BYU: 2015, 40:37 at UCLA (L, 24-23) Opp: 2017, 40:09 vs. Wisconsin (L 40-6)

Quickie Statistics (Final) DATE

								BYU	A	RIZ				
			Score					28		23				
			FIRST	r dow	NS			23		22				
			RUSH	ES-YA	ARDS (N	NET)		43-183	3	5-129				
			PASSI	ING Y	DS (NE	Γ)		209		197				
			Passes	Att-Co	omp-Int			28-18-0	34	-17-0				
			TOTA	L OFI	FENSE	PLAYS	S-YARDS	71-392	6	9-326				
					rns-Yard	s		0-0		0-0				
			Punt R	eturns-	Yards			3-45		0-0				
			Kickot	f Retur	rns-Yard	ls		0-0		3-71				
					Returns-	Yards		0-0		0-0				
					er-Avg)			4-40.0	5	-45.6				
				es-Lost				0-0		0-0				
				ies-Yar				10-94		4-26				
				sion Ti				36:33		23:27				
					Conversi			5 of 12		of 15				
					Conver			1 of 2		2 of 2				
			Red-Z	one Sco	ores-Cha	nces		3-3		4-4				
BYU								Arizona						
Rushing			Gain L	oss	Net TI	D Lg	Avg	Rushing	No.	Gain Lo	ss N	iet TD	Lg	A
CANADA	, Squally	24	98	0		3 9		Taylor, J.J.	18	89		85 1	26	
KATOA,		8	40	1		0 10		Brightwell, G.	9	30		30 0	7	÷
HIFO, Ale		4	19	0		09		Tate, K.	8	26	12	14 1	10	
COLLIE,	Dylan	1	13	0	13 (0 13	13.0							
Passing		C-/		Yds	TD	Long	Sack	Passing	C-/			TD Lo	ong	Sa
MANGUN	M, Tanner	18-2	28-0	209	1	30	0	Tate, K.	17-3	4-0	197	1	33	
Receiving		No.	Yards	s TE) Lo	ng		Receiving	No.	Yards	TD	Long	t.	
	UTUTAU,M		24			10		Poindexter, S.	4	68	0	33		
PAU'U, N		3	10			4		Ellison, T.	4	45	1	15		
HIFO, Ale		2	36			30		Taylor, J.J.	4	27	0	18		
CANADA	, Squally	2	29) ()	15		Peterson, C.	2	24	0	16	i .	
Punting		No.	Yds	Avg	Long	In20	0 <u>TB</u>	Punting	No.	Yds	Avg	Long	In20	
ALMONE	O, Rhett	4	160	40.0	44		1 0	Klumph, D.	5	228	45.6	53	1	
Punt Ret		No.	Yards					Punt Returns	No.	Yards	TD	Long		
SHELTO	N, Michael	3	45	0	1 2	37								
Kick Ret	urns	No.	Yards	TD) Lor	ag		Kick Returns	No.	Yards	TD	Long		
								Taylor, J.J.	3	71	0	25		
Fackles		UA-A	Tota	al i	Sacks	TF	⁷ L	Tackles	UA-A	Tota	s	acks	TFL	
KAUFUS		7-0		7	1.0		2.0	Schooler, C.	6-10	16		0.0	1.0	
PAU'U, B		7-0		7	0.0		0.0	Hayes, I.	11-2	13		0.0	0.0	
WILCOX		5-0		5	0.0		0.0	Fields II, T.	8-3	11		0.0	0.0	
ANDERS	ON, Zayne	3-2		5	0.0	0	0.0	Hough, T.	4-2	6	,	0.0	0.0	1
Qtr	Time	Scoring l	Play										V-H	ſ
2nd	09:58			A, Squa	illy 1 yd	run (SC	OUTHAM,	Skyler kick), 9-59 4:38					7 - (
	05:39	ARIZ - I	Havrisik,	L. 24	yd field	goal, 12	2-71 4:13						7 - 3	3
	00:50	ARIZ - I	Ellison, 7	Г. 15 ус	d pass fro	om Tate	e, K. (Havri	isik, L. kick), 9-77 2:29					7 - 1	0
3rd	08:25							GUM, Tanner (SOUT		yler kick)	, 10-7	6:35	14 - 1	
	04:29							Skyler kick), 9-58 2:35					21 - 1	
	01:07							Skyler kick), 5-36 2:14					28 - 1	
													28 - 1	
4th	13:29 03:20						kick), 9-75 bass failed),						28 - 2	

Quickie Statistics (Final) BYU vs #6 Wisconsin (Sep 15, 2018 at Madison, Wis)

		BYU	WIS	
	Score	24	21	
	FIRST DOWNS	14	20	
	RUSHES-YARDS (NET)	28-191	43-204	
	PASSING YDS (NET)	120	190	
	Passes Att-Comp-Int	23-13-0	28-18-1	
	TOTAL OFFENSE PLAYS-YARDS	51-311	71-394	
	Fumble Returns-Yards	0-0	0-0	
	Punt Returns-Yards	0-0	1-1	
	Kickoff Returns-Yards	0-0	4-84	
	Interception Returns-Yards	1-12 4-48.2	0-0 4-43.0	
	Punts (Number-Avg) Fumbles-Lost	4-48.2	4-43.0	
	Penalties-Yards	4-36	6-33	
	Possession Time	25:40	34:20	
	Third-Down Conversions	2.5.40 3 of 9	4 of 13	
	Fourth-Down Conversions	0 of 0	2 of 3	
	Red-Zone Scores-Chances	2-2	2 01 5 3-3	
BYU		Wisconsin		
Rushing	No. Gain Loss Net TD Lg Avg	Rushing	No Color Los	s Net TD Lg Avg
CANADA, Squally	No. Gain Loss Net TD Lg Avg 11 121 3 118 2 46 10.7	Taylor, J.	No. Gain Los 26 118	s Net TD Lg Avg 1 117 0 15 4.5
HIFO, Aleva	5 45 0 45 0 19 9.0	Groshek, G.		0 45 0 31 7.5
BURT, Riley	2 14 0 14 0 13 7.0	Pryor, Kendric		0 21 0 21 21.0
COLLIE, Dylan	2 14 0 14 0 15 7.0	Deal, Taiwan		0 15 2 5 2.5
Passing	C-A-I Yds TD Long Sack	Passing		Yds TD Long Sack
MANGUM, Tanner HIFO, Aleva	12-22-0 89 0 21 1 1-1-0 31 1 31 0	Hornibrook, A.	18-28-1	190 0 27 2
hiro, Aieva	1-1-0 51 1 51 0			
Receiving	No. Yards TD Long	Receiving	No. Yards	TD Long
LAULU-PUTUTAU,		Davis, Danny	4 40	0 18
HIFO, Aleva	3 32 0 18 3 15 0 8	Groshek, G.	4 29 3 61	0 11 0 27
COLLIE, Dylan ROMNEY, Gunner	2 21 0 11	Ferguson, Jake Taylor, J.	3 14	0 10
KOWINE I, Gunner	2 21 0 11	Taylor, J.	5 14	0 10
Punting	No. Yds Avg Long In20 TB	Punting		Avg Long In20 TB
ALMOND, Rhett	4 193 48.2 50 2 0	Lotti, Anthony	4 172	43.0 63 2 0
Punt Returns	No. Yards TD Long	Punt Returns	No. Yards	TD Long
		Davis, Danny	1 1	0 1
Kick Returns	No. Yards TD Long	Kick Returns	No. Yards	TD Long
		Cruickshank, A.	4 84	0 24
Tackles	UA-A Total Sacks TFL	Tackles	UA-A Total	Sacks TFL
TAKITAKI, Sione	8-5 13 1.0 2.0	Connelly, Ryan	4-4 8	0.0 1.0
ANDERSON, Zayne		Williams, C.	4-1 5	0.0 0.0
WILCOX, Chris	6-3 9 0.0 0.0	Hicks, Faion	3-2 5	0.0 0.0
PULSIPHER, Adam	3-5 8 0.0 0.0	Nelson, Scott	1-4 5	0.0 1.5
	6 : m			V-H
Qtr Time	Scoring Play			
1st 07:12	WIS - Deal, Taiwan 2 yd run (Gaglianone, R. kick			0 - 7
1st 07:12 04:02	WIS - Deal, Taiwan 2 yd run (Gaglianone, R. kick BYU - CANADA, Squally 3 yd run (SOUTHAM,	Skyler kick), 6-75 3:10		0 - 7 7 - 7
1st 07:12 04:02 2nd 12:17	WIS - Deal, Taiwan 2 yd run (Gaglianone, R. kick BYU - CANADA, Squally 3 yd run (SOUTHAM, BYU - LAULU-PUTUTAU,Moroni 31 yd pass	, Skyler kick), 6-75 3:10 from HIFO, Aleva (SOU	THAM, Skyler kic	0 - 7 7 - 7 k), 10-89 4: 14 - 7
1st 07:12 04:02 2nd 12:17 01:17	WIS - Deal, Taiwan 2 yd run (Gaglianone, R. kick BYU - CANADA, Squally 3 yd run (SOUTHAM, BYU - LAULU-PUTUTAU, Moroni 31 yd pass WIS - Ingold, Alec 2 yd run (Gaglianone, R. kick)	, Skyler kick), 6-75 3:10 from HIFO, Aleva (SOU), 10-65 4:38	THAM, Skyler kic	0 - 7 7 - 7 k), 10-89 4: 14 - 7 14 - 14
1st 07:12 04:02 2nd 12:17 01:17 3rd 09:54	WIS - Deal, Taiwan 2 yd run (Gaglianone, R. kick BYU - CANADA, Squally 3 yd run (SOUTHAM, BYU - LAULU-PUTUTAU, Moroni 31 yd pass t WIS - Ingold, Alec 2 yd run (Gaglianone, R. kick) BYU - CANADA, Squally 2 yd run (SOUTHAM,	, Skyler kick), 6-75 3:10 from HIFO, Aleva (SOU I, 10-65 4:38 , Skyler kick), 6-27 2:11	THAM, Skyler kic	0 - 7 7 - 7 k), 10-89 4: 14 - 7 14 - 14 21 - 14
1st 07:12 04:02 2nd 12:17 01:17	WIS - Deal, Taiwan 2 yd run (Gaglianone, R. kick BYU - CANADA, Squally 3 yd run (SOUTHAM, BYU - LAULU-PUTUTAU, Moroni 31 yd pass WIS - Ingold, Alec 2 yd run (Gaglianone, R. kick)	Skyler kick), 6-75 3:10 from HIFO, Aleva (SOU), 10-65 4:38 , Skyler kick), 6-27 2:11 (), 10-82 4:31	THAM, Skyler kic	0 - 7 7 - 7 k), 10-89 4: 14 - 7 14 - 14

Quickie Statistics (Final) CAL vs BYU (Sep 08, 2018 at Provo, Utah)

		CAL	BYU		
	Score	21	18		
	FIRST DOWNS	22	17		
	RUSHES-YARDS (NET)	38-172	33-91		
	PASSING YDS (NET)	214	196		
	Passes Att-Comp-Int	35-23-1	41-22-2		
	TOTAL OFFENSE PLAYS-YARDS	73-386	74-287		
	Fumble Returns-Yards	73-380	1-36		
	Punt Returns-Yards	2-1	34		
	Kickoff Returns-Yards	4-63	1-17		
	Interception Returns-Yards	2-20	1-15		
	Punts (Number-Avg)	6-42.5	6-44.3		
	Fumbles-Lost	2-2	1-0		
	Penalties-Yards	9-65	7-65		
	Possession Time	30:42	29:18		
	Third-Down Conversions	8 of 15	6 of 17		
	Fourth-Down Conversions	1 of 2	1 of 3		
	Red-Zone Scores-Chances	1-2	2-3		
CAL		BYU			
Rushing	No. Gain Loss Net TD Lg Avg		No. Gain	Loss Net TD	La 1-
for the second s	No. Gain Loss Net TD Lg Avg 16 74 0 74 1 17 4.6	Rushing CANADA, Squally	16 56	<u>Loss Net TD</u> 7 49 0	Lg Av 9 3
Jarbers, Chase		HIFO, Aleva	2 16 2 16		
.aird, Patrick		KATOA, Lopini			
loa, Kanawai	2 11 0 11 0 6 5.5	SIMON, Micah	1 8	0 8 0	8 8
assing	C-A-I Yds TD Long Sack	Passing	C-A-I		ong Sac
Garbers, Chase	18-28-1 176 2 52 0	MANGUM, Tanner	22-41-2	196 1	24
McIlwain, Brand	5-7-0 38 0 12 0				
Receiving	No. Yards TD Long	Receiving	No. Ya		
Noa, Kanawai	7 93 1 52	LAULU-PUTUTAU,M	5	56 0 24	
.aird, Patrick	7 53 1 25	HIFO, Aleva	3	23 0 16	
Wharton III, Vi	4 24 0 12				
		ROMNEY, Gunner	2	29 0 18	3
Duncan, Jordan	$ \begin{array}{cccccccccccccccccccccccccccccccccccc$	ROMNEY, Gunner COLLIE, Dylan	2 2	29 0 18 25 0 20	
				25 0 20)
Punting	2 30 0 25	COLLIE, Dylan	2	25 0 20 Avg Long)
Duncan, Jordan Punting Coutts, Steven Punt Returns	2 30 0 25 No. Yds Avg Long In20 TB	COLLIE, Dylan Punting	2 No. Yds	25 0 20 s Avg Long 5 44.3 52	<u>In20</u>
Punting Coutts, Steven Punt Returns	2 30 0 25 No. Yds Avg Long In20 TB 6 255 42.5 48 3 0	COLLIE, Dylan Punting ALMOND, Rhett	2 No. Yds 6 266	25 0 20 s Avg Long 5 44.3 52	<u>In20</u>
Punting Coutts, Steven	2 30 0 25 No. Yds Avg Long In20 TB 6 255 42.5 48 3 0 No. Yards TD Long	COLLIE, Dylan Punting ALMOND, Rhett Punt Returns	2 <u>No.</u> Yds 6 266 <u>No.</u> Yan	25 0 20 5 Avg Long 5 44.3 52 rds TD Long -4 0 0	<u>In20</u>
Punting Coutts, Steven Punt Returns Wharton III, Vi Kick Returns Davis, Ashtyn	$\begin{array}{c ccccccccccccccccccccccccccccccccccc$	COLLIE, Dylan Punting ALMOND, Rhett Punt Returns SHELTON, Michael	2 No. Ydd 6 266 No. Yan 3	25 0 20 5 Avg Long 5 44.3 52 rds TD Long -4 0 0	<u>In20</u>
Punting Coutts, Steven Punt Returns Wharton III, Vi Kick Returns	2 30 0 25 No. Yds Arg. Long In20 TB 6 255 42.5 48 3 0 No. Yards TD Long 2 1 0 2 No. Yards TD Long	COLLIE, Dylan Punting ALMOND, Rhett Punt Returns SHELTON, Michael Kick Returns	2 No. Ydd 6 266 No. Yan 3	25 0 20 s Avg Long 0 44.3 52 rds TD Long -4 0 0 rds TD Long	<u>In20</u>
Punting Coutts, Steven Punt Returns Wharton III, Vi Kick Returns Davis, Ashtyn Hawkins, Jaylin Fackles	2 30 0 25 No. Yds Arg Long In20 TB 6 255 42.5 48 3 0 No. Yards TD Long 2 1 0 2 2 1 0 2 No. Yards TD Long 2 2 1 0 2 2 No. Yards TD Long 2 2 1 0 2 1 0 2 1 0 2 1 1 1 0 1	COLLIE, Dylan Punting ALMOND, Rhett Punt Returns SHELTON, Michael Kick Returns HIFO, Aleva Tackles	2 <u>No.</u> Yds 6 266 <u>No.</u> Yan 3 <u>No.</u> Yan 1 UA-A T	25 0 20 s Avg Long 5 44.3 52 rds TD Long -4 0 0 rds TD Long 17 0 17 fotal Sacks Sacks	1n20 2
Punting Coutts, Steven Punt Returns Wharton III, Vi Kick Returns Davis, Ashtyn Hawkins, Jaylin Fackles	$\begin{array}{c c c c c c c c c c c c c c c c c c c $	COLLIE, Dylan Punting ALMOND, Rhett Punt Returns SHELTON, Michael Kick Returns HIFO, Aleva	2 <u>No.</u> Ydd 6 266 <u>No.</u> Yan 3 <u>No.</u> Yan 1 <u>UA-A</u> T 9-3	25 0 20 s Avg Long 5 44.3 52 rds TD Long -4 0 0 rds TD Long 17 0 17 rotal Sacks 12 0.0	<u>In20</u> 2 <u>TFL</u> 1.0
Punting Coutts, Steven Punt Returns Wharton III, Vi Kick Returns Davis, Ashtyn Hawkins, Jaylin Fackles Kunaszyk, Jorda	2 30 0 25 No. Yds Arg Long In20 TB 6 255 42.5 48 3 0 No. Yards TD Long 2 1 0 2 2 1 0 2 No. Yards TD Long 2 2 1 0 2 2 No. Yards TD Long 2 2 1 0 2 1 0 2 1 0 2 1 1 1 0 1	COLLIE, Dylan Punting ALMOND, Rhett Punt Returns SHELTON, Michael Kick Returns HIFO, Aleva Tackles	2 <u>No.</u> Yds 6 266 <u>No.</u> Yan 3 <u>No.</u> Yan 1 UA-A T	25 0 20 s Avg Long 5 44.3 52 rds TD Long -4 0 0 rds TD Long 17 0 17 fotal Sacks Sacks	<u>In20</u>
vanting coutts, Steven Pant Returns Vharton III, Vi Kick Returns Davis, Ashtyn Iawkins, Jaylin Fackles Kunazyk, Jorda Weaver, Evan	$\begin{array}{c c c c c c c c c c c c c c c c c c c $	COLLIE, Dylan Punting ALMOND, Rhett Punt Returns SHELTON, Michael Kick Returns HIFO, Aleva Tackles ANDERSON, Zayne	2 <u>No.</u> Ydd 6 266 <u>No.</u> Yan 3 <u>No.</u> Yan 1 <u>UA-A</u> T 9-3	25 0 20 s Avg Long 5 44.3 52 rds TD Long -4 0 0 rds TD Long 17 0 17 rotal Sacks 12 0.0	<u>In20</u> 2 <u>TFL</u> 1.0
Coutts, Steven Coutts, Steven Punt Returns Wharton III, Vi Kick Returns Davis, Ashtyn Hawkins, Jaylin Fackles Cunaszyk, Jorda Veaver, Evan Keks, Elijah	$\begin{array}{c ccccccccccccccccccccccccccccccccccc$	COLLIE, Dylan Punting ALMOND, Rhett Punt Returns SHELTON, Michael HIFO, Aleva Tackles ANDERSON, Zayne GHANWOLOKU, Da	2 No. Yds 6 266 No. Yan 3 No. Yan 1 UA-A T 9-3 5-2	25 0 20 a Avg Long 5 44.3 52 rds TD Long -4 0 0 rds TD Long 17 0 17 rotal Sacks 12 0.0 7 0.0 7	<u>In20</u> 2 <u>TFL</u> 1.0 0.0
Coutts, Steven Coutts, Steven Punt Returns Wharton III, Vi Kick Returns Davis, Ashtyn Hawkins, Jaylin Fackles Cunaszyk, Jorda Veaver, Evan Keks, Elijah	$\begin{array}{c c c c c c c c c c c c c c c c c c c $	COLLIE, Dylan Punting ALMOND, Rhett Punt Returns SHELTON, Michael Kick Returns HIFO, Aleva Tackles ANDERSON, Zayne GHANWOLOKU, Da	2 No. Yde 6 266 No. Yan 3 No. Yan 1 UA-A T 9-3 5-2 5-0	25 0 20 s Avg Long 0 44.3 52 rds TD Long -4 0 0 rds TD Long 17 0 17 otat Sacks 12 12 0.0 5 5 0.0 5	In20 2 TFL 1.0 0.0 2.0
touting Courts, Steven Pant Returns Wharton III, Vi Sick Returns Davis, Ashtyn Tackles Cumaszyk, Jorda Weaver, Evan Hicks, Elijah Javis, Ashtyn	$\begin{array}{c c c c c c c c c c c c c c c c c c c $	COLLIE, Dylan Punting ALMOND, Rhett Punt Returns SHELTON, Michael MIFO, Aleva MIFO, Aleva Tackles ANDERSON, Zayne GHANWOLOKU, Da TAKITAKI, Sione PAUU, Butch	2 No. Yels 6 266 No. Yan 3 No. Yan 1 UA-A T 9-3 5-2 5-0 4-1	25 0 20 s Avg Long 0 44.3 52 rds TD Long -4 0 0 rds TD Long 17 0 17 otat Sacks 12 12 0.0 5 5 0.0 5	In20 2 TFL 1.0 0.0 2.0 0.0
Panting Coutts, Steven Pant Returns Wharton III, Vi Kick Returns Davis, Ashtyn Hawkins, Jaylin Tackles Kunaszyk, Jorda Neaver, Evan ticks, Elijah Davis, Ashtyn Qtr Time	$\begin{array}{c c c c c c c c c c c c c c c c c c c $	COLLIE, Dylan Punting ALMOND, Rhett Punt Returns SHELTON, Michael Kick Returns HIFO, Aleva Tackles ANDERSON, Zayne GHANWOLOKU, Da TAKITAKI, Sione PAUU, Butch ase (Thomas, Greg kick).	2 No. Yels 6 266 No. Yan 3 No. Yan 1 UA-A T 9-3 5-2 5-0 4-1	25 0 20 s Avg Long 0 44.3 52 rds TD Long -4 0 0 rds TD Long 17 0 17 otat Sacks 12 12 0.0 5 5 0.0 5	In20 2 TFL 1.0 0.0 2.0 0.0 V-H
unting Outts, Steven 2unt Returns Wharton III, Vi Kick Returns Davis, Ashtyn Hawkins, Jaylin Fackles Kumaszyk, Jorda Weaver, Evan Hicks, Elijah Davis, Ashtyn Qtr Time Ist 01:46 2nd 07:53 2nd 07:53	$\begin{array}{c c c c c c c c c c c c c c c c c c c $	COLLIE, Dylan Punting ALMOND, Rhett Punt Returns SHELTON, Michael Kick Returns HIFO, Aleva Tackles ANDERSON, Zayne GHANWOLOKU, Da TAKITAKI, Sione PAUU, Butch ase (Thomas, Greg kick), 6 (515	2 No. Yeb 6 260 No. Yan 1 UA-A T 9-3 5-0 5-0 4-1 11-80 4:31	25 0 20 s Avg Long 0 44.3 52 rds TD Long -4 0 0 rds TD Long 17 0 17 otat Sacks 12 12 0.0 5 5 0.0 5	In20 2 2 TFL 1.0 0.0 2.0 0.0 2.0 0.0 2.0 0.0 2.0 0.0 7 - 0 7 - 3
Aunting Coutts, Steven Pant Returns Wharfon III, Vi Kick Returns Davis, Ashtyn Hawkins, Jaylin Tackles Kumaszyk, Jorda Weaver, Evan Hicks, Elijah Davis, Ashtyn Ist 01:46 Zad 07:53	$\begin{array}{c c c c c c c c c c c c c c c c c c c $	COLLIE, Dylan Punting ALMOND, Rhett Punt Returns SHELTON, Michael Kick Returns HIFO, Aleva Tackles ANDERSON, Zayne GHANWOLOKU, Da TAKITAKI, Sione PAUU, Butch ase (Thomas, Greg kick), 76:15	2 No. Yeb 6 266 No. Yan 1 UA-A T 9-3 5-2 5-0 4-1 11-80 4:31 7-79 2:44	25 0 20 s Avg Long 0 44.3 52 rds TD Long -4 0 0 rds TD Long 17 0 17 otat Sacks 12 12 0.0 5 5 0.0 5	In20 2 TFL 1.0 0.0 2.0 0.0 V-H 7 - 0
Punt Recturns Courts, Steven Punt Recturns Wharton III, Vi Kick Returns Davis, Ashtyn Hawkins, Jaylin Tackles Kunaszyk, Jorda Weaver, Evan Ticks, Elijah Davis, Ashtyn Ist 01:46 2nd 07:51 3rd 12:10	$\begin{array}{c c c c c c c c c c c c c c c c c c c $	COLLIE, Dylan Punting ALMOND, Rhett Punt Returns SHELTON, Michael Kick Returns HIFO, Aleva Tackes ANDERSON, Zayne GHANWOLOKU, Da TAKITAKI, Sione PAUU, Butch ase (Thomas, Greg kick), ase (Thomas, Greg kick), ase (Thomas, Greg kick),	2 No. Yeb 6 266 No. Yan 1 UA-A T 9-3 5-2 5-0 4-1 11-80 4:31 7-79 2:44	25 0 20 s Avg Long 0 44.3 52 rds TD Long -4 0 0 rds TD Long 17 0 17 otat Sacks 12 12 0.0 5 5 0.0 5	In20 2 TFL 1.0 0.0 2.0 0.0 V-H 7 - 0 7 - 3 14 - 3

Quickie Statistics (Final) McNeese vs BYU (Sep 22, 2018 at Provo, Utah)

		MCN	BYU		
	Score	3	30		
	FIRST DOWNS	10	18		
	RUSHES-YARDS (NET)	28-73	42-161		
	PASSING YDS (NET)	134	130		
	Passes Att-Comp-Int	26-18-2	27-16-0		
	TOTAL OFFENSE PLAYS-YARDS	54-207	69-291		
	Fumble Returns-Yards	0-0	1-0		
	Punt Returns-Yards	2-17	2-29		
	Kickoff Returns-Yards	2-37	0-0		
	Interception Returns-Yards	0-0	2-39		
	Punts (Number-Avg)	4-46.0	4-43.0		
	Fumbles-Lost	3-2	2-1		
	Penalties-Yards	10-70	5-56		
	Possession Time	27:33	32:27		
	Third-Down Conversions	0 of 10	7 of 16		
	Fourth-Down Conversions	1 of 2	0 of 1		
	Red-Zone Scores-Chances	1-2	5-6		
AcNeese		BYU			
Rushing	No. Gain Loss Net TD Lg Avg	Rushing	No. Gain Lo	oss Net TD	Lg Avg
lamm, David	8 29 0 29 0 8 3.6	KATOA, Lopini	10 65	1 64 2	15 6.4
ratt, Justin	8 28 0 28 0 9 3.5	CANADA, Squally	10 60	3 57 0	18 5.7
Orgeron, Cody	5 25 11 14 0 14 2.8	HADLEY, Matt	3 25	2 23 0	20 7.7
loss, Ryan	4 13 0 13 0 6 3.2	BURT, Riley	8 22	2 20 0	8 2.5
assing	C-A-I Yds TD Long Sack	Passing	C-A-I	Yds TD L	ong Sack
abary, James	14-21-1 121 0 39 1	MANGUM, Tanner	15-25-0	118 1	16 0
Orgeron, Cody	4-5-1 13 0 9 1	WILSON, Zach	1-2-0	12 0	12 0
Receiving	No. Yards TD Long	Receiving	No. Yards	TD Lon	a
Orgeron, Parker	4 15 0 9	HIFO, Aleva	4 38	0 1	
Sutton, Cyron	3 72 0 39	HOLKER, Dallin	3 23	0 1	
lighshaw, Kylon	2 23 0 18	LAULU-PUTUTAU,M	3 7		6
Briscoe, Mac	2 3 0 3	BUSHMAN, Matt	1 16	0 1	
unting	No. Yds Avg Long In20 TB	Punting	No. Yds	Avg Long	In20 T
jellsten, Alex	4 184 46.0 66 1 1	ALMOND, Rhett	2 91	45.5 48	0
-,		JONES, Danny	2 81	40.5 43	ī
Punt Returns	No. Yards TD Long	Punt Returns	No. Yards	TD Long	
Orgeron, Parker	2 17 0 12	SHELTON, Michael	2 29	0 21	
Kick Returns	No. Yards TD Long	Kick Returns	No. Yards	TD Long	,
Jones, Benjamin	2 37 0 22				-
Fackles	UA-A Total Sacks TFL	Tackles	UA-A Tota	I Sacks	TFL
acobs, C.	8-0 8 0.0 2.0	SHELTON, Michael		5 0.0	0.0
ackson, Trent	5-1 6 0.0 0.0	KAUFUSI, Corbin	4-1 4	5 1.0	1.0
McCoy, Cory	4-2 6 0.0 2.5	LEE, Austin	4-0 4	4 0.0	1.0
Blunt, BJ	3-1 4 0.0 0.0	TAKITAKI, Sione	3-1 4	4 0.0	0.0
Qtr Time	Scoring Play				V-H
1st 06:38	MCN - Raborn, Gunnar 20 yd field goal, 8-48 2:43				3 - 0
2nd 08:42	BYU - KATOA, Lopini 4 yd run (SOUTHAM, Sk	yler kick), 8-79 2:56			3 - 7
06:37	BYU - SHUMWAY, Talon 7 yd pass from MANG	UM, Tanner (SOUTHAI	M, Skyler kick), 5	-31 1:37	3 - 14
01:09	BYU - KATOA, Lopini 14 yd run (SOUTHAM, S	kyler kick), 4-35 1:28			3 - 21
00:00	BYU - SOUTHAM, Skyler 30 yd field goal, 4-12 0				3 - 24
3rd 08:53	BYU - SOUTHAM, Skyler 22 yd field goal, 12-70	6:07			3 - 27

BYU Baching KATUA, Lap CANADA, So HIFD, Alwa BURT, Kiby

Quickie Statistics (Final) eduction (19/29/18 at Seattle, Wash.) RVII ve Wa

						BRU		VASH	
3	•					7		35	
FIR	IST DO	WNS				7		27	
1.0		ALLOS	i OliE	D.		28-94		17-211	
PAS	SSING	YDS (?	VET)			160		277	
Peer	uns. Alth-Q	Samp-J				21-18-0	2	5-23-0	
TO	TAL O	FFENS	E PL	AYS	YARDS	49-194		62-488	
Fee	isis Kal	-Y	ands.			0-0		D-Q	
Pun	t Return	s-Yard	5			0-0		3-16	
	laff Rat					1-16		D-Q	
Inte	rception	Return	is-Ya	rds		0-0		0-0	
Page	ts (Nines	har-As	e)			6-38.8		1-40.0	
Fun	nbles-Lo	st	-			3-1		2-1	
Peak	dim-Y	obs -				I-SD		5-40	
Pos	session	Time				28:53		31:07	
This	d-Com	Course	. i .			5 of 14	•	of 12	
Fou	rth-Dow	n Con	versio	ns		1 of 1		0 of 0	
Bed	Zom S	-		-		1-2		5-7	
						Washington.			
Sec.	Less	Net	D	Ŀε	Avg	Reching	No.	Gaia	L
25	1	27	1	6	3.4	Abaral, Salvea	10	35	
15	z	15	a	6	15	Geskin, Myhs	14	52	
12	3	9	a	6	12	Team.	1	22	
10	1	9	a	6	12	McGorw, Scan		12	

 TD
 Lg
 Avg

 2
 21
 8.6

 1
 21
 5.8

 D
 22
 22.0

 D
 1
 3.0

Persian	C-A	-I	Yès	נפת		Seek	Paraine	C-4	-I	Yes	110	Lan	Sark
MANGUM, Tanan	18-2		160	D	39	2	Barraing, Julio	23-2		277	1	30	
Rentiting	No.	Yants					Louising	Nia.	Ymb	TD			
KATUA, Lepini	7				27		Faller, Anna		107	D		19	
HIFU, Aleva	3	21	. a		12		Sample, Dawn	5	37	1		15	
BUSHMAN, Mar	2	47	a		19		Bernilis, A.	- 4	62	D		30	
MILNE, Det	2	16	a		9		People, Quinter	2	24	D		17	
Penting	Na.	Y.	Ave.	Les	1 -20	тв	Partie	No.	Y	Ave	L		т
ALMEND, Russ	5	195	39.0	46	D	D	Whitehall, Surd	1	40	40.0	40		L a
JUNES Damy	1	36	ма	38	D	D							
Point Returns	No.	Tank	TD	L	-		Paul Batanas	No.	Yank	тр	L	-	
					-		Faller, Asses	2	16	a		16	
							M-Charles, C.	1	D	a		a –	
							McChieles, C.	1	D	a		a	
Kirk Returns	No.	Ymis	TD	1-	=		McChicker, C. Rick Batacas	1 No.	D Yarak	-	L	-	
Kirk Returns HilfO, Alexa	<u>Nin.</u> 1	<u>Panis</u> 16	TD D		E . 16			-	-	-	L	-	
			D			-		-	-	700	L	-	L
HIFO, Aleve	1	lé Tete	D	1	16		Kirk Bataras	No.	Yark	<u>- 110</u>		s. T	<u>L</u>
HIFO, Alexa Tastiles	1 UA-A	16 Tata	D 1 8	, 	іб пеі		Kirk Esterns	No.	Yards Tata	100- 1 5		E <u>1</u> 2	
HIFO, Aleres Tankins LEE, Austin	1 UA-A 5-2	16 Tata	D 1 8 7 7	1 	іб пеі ол	5	Kiels Bataras Taeklas Reynat, Myles	No. UA-A 4-3	Yands Tata	100	interior 1.0	= = = = = =	a
HIFO, Alexa Tarkin. LEE, Actin PALTU, Batch	1 D <u>A-A</u> 5-2 3-4	16 Teta	D 1 8 7 7	1 	16 11P1 0.1 0.1	5	Kirk Bataras Tarkins Raynat, Myks Han-Kirwan, Jan	No. UA-A 4-3 4-2	Yanis Tata 2	100	10 10	= = = = = =	0 0 0
HIFO, Aleva Tankles. LEE, Acatin PADU, Bank TARITARI, Samu WARNER, Tany	1 04-4 5-2 3-4 5-1	16 Teta	D 8 8 7 7 6	ر م اند مو مو	16 1121 113 113 113 113 113 113 113 113 11	5	Kirk Bataras Tarklas Rayast, Myks Bac-Riven, Jan Maghy, Byon	No. UA-A 4-3 4-2 4-2	Yank Tata 0	100	10 10 00	E 10 2 3 2	0 0 0
HIFO, Aleva Tankles. LEE, Acatin PADU, Bank TARITARI, Samu WARNER, Tany	1 5-2 3-4 5-1 2-3 forming f	16 Tata 1 1 1	D 1 8 7 7 5	1 00 00 00 00	16 1121 01 01 01	0 5 0	Kick Batzens Turkka Reynst, Myles Bau-Risven, Ron. Maging, Byen. Baulist, Towis	No. UA-A 4-3 4-2 4-2	Yank Tata 0	100	10 10 00	2 2 2 0	0 0 0 0
HIFO, Aleva Tarkin: LEE, Aostin PADU, Bash TARITARI, Sam WARNER, Tary Qr. Tarr	1 5-2 3-4 5-1 2-3 forming P WASE	16 Tata Tata Tata Tata Salarad	D 4 8 7 7 5 5 5	1 DA DA DA DA DA	16 T121 DJ DJ DJ DJ	o i o y, Peyter	Kirk Bataras Tarklas Rayast, Myks Bac-Riven, Jan Maghy, Byon	No. UA-A 4-3 4-2 4-2	Yank Tata 0	100	10 10 00	= = 2 3 2 4 3 4 4 4 4 4 4 4 4 4 4 4 4 4 4 4	0 0 0 0 8
HIPO, Aleren Tantikes LLEE, Austien PADTU, Basels TARKTARKT, Same WARNER, Tany <u>Qtr Time</u> 14 07:19	1 5-2 3-4 5-1 2-3 Contag P WASH - WASH -	lá Tata Tata S S S S S S S S S S S S S S S S S S	D 7 7 6 5 <u>Salvon</u> Myles () DD DD DD DD DD Syl m	TPI DJ DJ DJ DJ DJ DJ DJ	y, Peyton	Kirk Batures Taribles Rynat, Joffes Rou-Rieven, Res Magity, Byrns Barthet, Theirs Barthy, R-62 3-45	No. UA-A 4-3 4-2 4-2	Yank Tata 0	100	10 10 00	TF 2 2 2 2 2 2 2 0 2 0	0 0 0 0 0 7 14
HIPO, Aleve Taskin: LEE, Asstin PADTU, Rodek TARITARI, Simm WARNER, Tany Qr Theo 1 07:19 2nt 11:05	1 5-2 3-4 5-1 2-3 Contag WASE - WASE - WASE	16 Tata 1 1 1 1 1 1 1 1 1 1 1 1 1 1 1 1 1 1	D 4 8 7 6 5 5 Salwan Myles (10, Jako) DA DA DA DA Sylan Sylan Sylan	i TIPI DJ DJ DJ DJ DJ DJ DJ DJ DJ DJ DJ DJ DJ	y, Peytes , Peytes y, Peytes	Kick Batres Tacklas Bayat, Myler: Bayat, Myler: Maphy, Byrn Karkst, Treis skick), 8-45 2-45 kick), 6-72 2-37 kick), 6-72 8-17	No. <u>UA-A</u> 4-3 4-2 4-2 3-3	Yards Tata 0 0	100	10 10 00	T 2 a 2 a 2 a 2 a 2 a 2 a 2 a 2 a 2 a 2	0 0 0 0 0 8 -7 14 21
HIFO, Aleres Tankin: LEE, Austin PAUTU, Batch TARTIARS, Same WAENEE, Tany Qr Tany 14 07:19 11:05 02:05	1 5-2 3-4 5-1 2-3 Contag P WASH WASH - WASH -	16 Teta Teta Sanga Almad, Gaskin, Bornain Sample,	D 4 8 7 6 5 5 5 5 5 5 5 5 5 5 5 5 5 5 5 5 5 5	1 D0 D0 D0 Syd su Syd su Syd su Syd su Syd su	IG TIPI DJ DJ DJ DJ DJ DJ DJ CHenry a (Henry ass from	y, Peyton y, Peyton y, Peyton Brownia	Kirk Batzers Tarkin Beynst, Mykes Bear Kiswen, Den Marphy, Byen Barthet, Tweis skick), 6-45 3:45 kick), 6-72 2:37	No. <u>UA-A</u> 4-3 4-2 4-2 3-3	Yards Tata 0 0	100	10 10 00	T 2 a 2 a 2 a 2 a 2 a 2 a 2 a 2 a 2 a 2	0 0 0 0 7 7 14 21 28

Quickie Statistics (Final) Hawaii vs BYU (Oct 13, 2018 at Provo, Utah)

	UH	BYU
Score	23	49
FIRST DOWNS	18	26
RUSHES-YARDS (NET)	28-63	47-280
PASSING YDS (NET)	248	194
Passes Att-Comp-Int	38-22-1	24-16-1
TOTAL OFFENSE PLAYS-YARDS	66-311	71-474
Fumble Returns-Yards	0-0	0-0
Punt Returns-Yards	1-1	3-23
Kickoff Returns-Yards	5-89	3-55
Interception Returns-Yards	1-4	1-36
Punts (Number-Avg)	4-44.2	3-38.0
Fumbles-Lost	3-1	0-0
Penalties-Yards	4-25	6-55
Possession Time	27:50	32:10
Third-Down Conversions	3 of 13	5 of 11
Fourth-Down Conversions	2 of 4	2 of 2
Red-Zone Scores-Chances	4-4	5-6

 Net
 TD
 Lg
 Avg

 28
 1
 8
 2.8

 22
 0
 7
 1.7

 8
 0
 4
 4.0

 5
 0
 5
 5
 BYU Hawaii Rushing FURUTA, Dayton MCDONALD, Cole HOLLY III, F. No. Gain 10 32 13 45 2 8 3 5 Rushing HADLEY, Matt KATOA, Lopini Loss 4 23 0 0 DALE, Elijah Passing MCDONALD, Cole C-A-I 22-38-1 Yds TD Long Sack 248 2 42 4
 TD
 Long

 1
 26

 0
 42

 0
 21

 0
 9
 Receiving URSUA, John BYRD, Cedric ARMSTRONG-BRO WARD, JoJo Yards 80 No. 89 80 43 16 6 4 2 Punting GAUDION, Stan
 Yds
 Avg
 Long
 In20
 TB

 177
 44.2
 45
 1
 0
 No. Punt Returns AUGAFA, Justice No. Yards TD Long Kick Returns AUGAFA, Justice No. Yards TD Long Sacks 1.0 0.0 0.0 Total 11 6 5 Tackles TAVAI, Jahlani PAVIHI, Penei FORD, Eugene **TFL** 1.0 UA-A 8-3 6-0 5-0 0.0 0.0
 Qtr
 Time

 1st
 07:48

 01:02
 01:02

 2nd
 07:24

 01:35
 3rd

 3rd
 10:25

 06:39
 02:57

 4th
 10:50

 07:08
 03:45

										BYU								
	No.	Gain	Los	ss 1	Net	TD	Lg	Avg		Rushing	No.	Gain	Lo	ss I	Net	TD	Lg	Avg
	10	32		4	28	1	8	2.8		HADLEY, Matt	9	91		0	91	1	39	10.1
	13	45		3	22	0	7	1.7		KATOA, Lopini	16	85		2	83	1	16	5.2
	2	8		0	8	0	4	4.0		BURT, Riley	9	59		0	59	1	16	6.6
	3	5		0	5	0	5	1.7		WILSON, Zach	6	30		14	16	1	23	2.7
	c-	A-I		Yds	TD	Lo	ong	Sack		Passing	с	-A-I		Yds	TD	Lo	ng	Sack
	22-	38-1		248	2		42	4		WILSON, Zach	16	-24-1		194	3		26	3
	No.		rds	т		Long				Receiving	No		rds	TD		Long		
	9		89	1		26				HIFO, Aleva	3		45	1		24		
	6		80	0		42				SHUMWAY, Talon	3		32	0		16		
0	4		43	(21				ROMNEY, Gunner	2		39	1		26		
	2		16	()	9)			BUSHMAN, Matt	2	2	20	0		15		
	No.	Yds		Avg	Lo	ong	In20	тв		Punting	No.	Yds	5	Avg	Lo	ng	In20	ТВ
	4	177	7.	44.2		45	1	0		ALMOND, Rhett	2	84	1	42.0		42	0	0
										JONES, Danny	1	30)	30.0		30	0	0
	No.	Ya	ds	TD		Long				Punt Returns	No.	Yaı	rds	TD	1	Long		
	1		1	0		0				SHELTON, Michael	2		13	0		7		
										HIFO, Aleva	1		10	0		10		
	No.	Ya	rds	TD		Long				Kick Returns	No.	Yaı	rds	TD	1	Long		
	5		89	0	-	25	-			ALLGEIER, Tyler	1		21	0		21		
										JACOBSON, Tanner	1		10	0		10		
	UA-A	ι	otal	:	Sack	s	TFI			Tackles	UA-	а т	otal		Sack	s	TFI	
	8-3		11		1.	0	1.0)		KAUFUSI, Corbin	7-1		8		2.0	0	2.)
	6-0		6		0.	0	0.0)		KAUFUSI, Isaiah	5-2		7		- 1.9	0	1.1)
	5-0		5		0.	.0	0.0)		TAKITAKI, Sione	3-3		6	i i	0.0	0	0.)
	Scoring	Play															V-I	ł
			A.L	opini	12 v	d run	(SOU	THAM	. S	kyler kick), 12-87 4:32							0 -	7
										kyler kick), 7-56 3:03							0 - 1	4
	BYU -	HADL	EY.	Matt	21 v	d run	(SOU	THAM	. S	kyler kick), 6-54 3:04							0 - 2	21
	UH - M																3 - 2	21
	BYU -	HOLK	ER.	Dalli	n 13	vd pa	ss fror	n WILS	50	N. Zach (SOUTHAM, Sky	vler kie	:k). 1-1	3 0:	06			3 - 2	28
	UH - F	URUT.	A, D	ayton	1 yd	i run (MESH	KELL, I	Ry	an kick), 9-52 3:23							10 -	28
										r kick), 5-35 1:44							10 -	
										17 -								
										17 -	42							
											23 -	42						
	BYU -	ROMN	νEΥ,	Gun	ner 2	6 yd p	oass fr	om WII	LS	ON, Zach (SOUTHAM, S	kyler l	cick), 7	-75	3:17			23 -	49

_				
	$\mathbf{n}\mathbf{v}$	200	RES	- 10
		360		- 13

Quickie Statistics (Final) Utah State vs BYU (Oct 05, 2018 at Provo, Utah)

	Utan State vs B I U (U	ct 05, 2018 at Prove	o, Otan)		
		USU	BYU		
	Score	45	20		
	FIRST DOWNS	19	23		
	RUSHES-YARDS (NET)	42-223	16-39		
	PASSING YDS (NET)	165	322		
	Passes Att-Comp-Int	28-18-0	49-30-1		
	TOTAL OFFENSE PLAYS-YARD	S 70-388	65-361		
	Fumble Returns-Yards	0-0	0-0		
	Punt Returns-Yards	0-0	2-15		
	Kickoff Returns-Yards	3-57	4-78		
	Interception Returns-Yards	1-56	0-0		
	Punts (Number-Avg)	5-42.8	5-40.8		
	Fumbles-Lost	0-0	2-2		
	Penalties-Yards	12-125	6-50		
	Possession Time	31:12	28:48		
	Third-Down Conversions	5 of 12	1 of 9		
	Fourth-Down Conversions	1 of 1	0 of 2		
	Red-Zone Scores-Chances	5-5	3-3		
Utah State		BYU			
Rushing	No. Gain Loss Net TD Lg Avg	Rushing	No. Gain I	.oss Net TD	Lg Avg
THOMPSON, D.	17 110 1 109 0 31 6.4	WILSON, Zach	2 26	1 25 0	
BRIGHT, GEROLI	D 14 62 1 61 0 11 4.4	KATOA, Lopini	8 24	0 24 0	5 3.0
VAUGHNS, AARI		HIFO, Aleva	1 3	0 3 0	3 3.0
LOVE, JORDAN	3 8 0 8 1 5 2.7	SIMON, Micah	1 3	0 3 0	3 3.0
Passing	C-A-I Yds TD Long Sack	Passing	C-A-I	Yds TD L	ong Sack
LOVE, JORDAN	18-28-0 165 4 40 0	MANGUM, Tanner	27-45-1	270 2	46 1
Love, Jones III	10200 100 1 10 0	WILSON, Zach	3-4-0	52 1	20 0
Receiving	No. Yards TD Long	Receiving	No. Yard		
GREENE, JALEN	5 53 1 17 3 22 0 12	KATOA, Lopini	6 2		
THOMPSON, D.		SHUMWAY, Talon	5 11		
VAUGHNS, AARI TARVER, R.	EN 3 21 0 16 3 18 2 8	BUSHMAN, Matt MILNE, Dax	4 7 4 2		2 8
IAKVEK, K.	3 18 2 8	MILINE, Dax	4 2	/ 0	3
Punting	No. Yds Avg Long In20 TB	Punting	No. Yds	Avg Long	In20 TB
HINTZE, TAYLOR		ALMOND, Rhett	3 126	42.0 51	1 0
		JONES, Danny	2 78	39.0 43	1 0
Dent D. terrer	No. Yards TD Long	Dent D. terrer	N	TD 1	
Punt Returns	No. Yards TD Long	Punt Returns SHELTON, Michael	No. Yard 2 1		
		STILL FOR, MICHAEI	2 1.	, , ,	
Kick Returns	No. Yards TD Long	Kick Returns	No. Yard	s TD Long	,
BRIGHT, GEROL		HIFO, Aleva	4 71		
Tackles	UA-A Total Sacks TFL	Tackles	UA-A Tot	al Sacks	TFL
INGRAM, J.	6-0 6 0.0 0.0	TAKITAKI, Sione	6-3	9 0.0	0.0
WOODWARD, D.		ANDERSON, Zayne	6-2	8 0.0	0.0
BOND, SHAQ	40 4 0.0 0.0	LEE, Austin	5-0	5 0.0	0.0
WADE, AARON	3-1 4 0.0 0.0	SHELTON, Michael	4-1	5 0.0	1.0
Qtr Time	Scoring Play				V-H
1st 07:35	USU - GALEAI, TIPA 56 yd interception return				7 - 0
01:50	USU - BRIGHT, GEROLD 2 yd pass from LOV			3	14 - 0
2nd 12:23	USU - TARVER, R. 6 yd pass from LOVE, JOF				21 - 0
04:28	BYU - KATOA, Lopini 5 yd pass from MANGI			3 4:46	21 - 7
3rd 10:35	USU - GREENE, JALEN 6 yd pass from LOVE				28 - 7
04:55	USU - TARVER, R. 4 yd pass from LOVE, JOF				35 - 7 35 - 13
02.07					
03:07	BYU - COLLIE, Dylan 9 yd pass from MANG		I, SKYIET KICK IA	lied), 5-75 1.4	
4th 12:03	USU - LOVE, JORDAN 2 yd run (EBERLE, D.		I, SKYIET KICK IA	lied), 5-75 1.4	42 - 13
		kick), 9-51 2:57			

Quickie Statistics (Final) Northern Illinois vs BYU (Oct 27, 2018 at Provo, Utah)

0	NIU	BYU
Score	7	6
FIRST DOWNS	11	17
RUSHES-YARDS (NET)	36-89	37-93
PASSING YDS (NET)	115	208
Passes Att-Comp-Int	21-10-0	30-18-1
TOTAL OFFENSE PLAYS-YARDS	57-204	67-301
Fumble Returns-Yards	0-0	0-0
Punt Returns-Yards	1-3	4-9
Kickoff Returns-Yards	1-14	1-36
Interception Returns-Yards	1-4	0-0
Punts (Number-Avg)	9-46.8	7-42.0
Fumbles-Lost	0-0	1-0
Penalties-Yards	10-80	7-52
Possession Time	25:12	34:48
Third-Down Conversions	3 of 14	3 of 15
Fourth-Down Conversions	0 of 1	1 of 2
Red-Zone Scores-Chances	1-1	2-2

Northern Illinois		BYU						
Rushing	No. Gain Loss Net TD Lg Avg	Rushing	No.	Gain Lo	ss Net	TD Lg	Avg	
HARBISON, Tre	11 54 0 54 0 9 4.9	HADLEY, Matt	9	38	0 38	0 13	4.2	
CHILDERS, Marcu	13 36 17 19 1 11 1.5	CANADA, Squally	10	32	0 32	0 8	3.2	
JONES, Marcus	2 11 0 11 0 7 5.5	HIFO, Aleva	2	10	0 10	0 7	5.0	
NETTLES, Jordan	4 11 2 9 0 7 2.2	WILSON, Zach	11	31	24 7	0 11	0.6	
Passing	C-A-I Yds TD Long Sack	Passing	C		Yds TE) Long	Sack	
CHILDERS, Marcu	10-21-0 115 0 29 2	WILSON, Zach	18-3	30-1	208 0) 42	5	
Receiving	No. Yards TD Long	Receiving	No.	Yards	TD	Long		
WESLEY, Jauan	4 70 0 29	BUSHMAN, Matt	3	63	0	28		
TEARS, Spencer	3 34 0 26	SHUMWAY, Talon	3	52	0	42		
BROWN, D.J.	1 7 0 7	HOLKER, Dallin	2	23	0	12		
JONES, Marcus	1 2 0 2	SIMON, Micah	2	21	0	14		
Punting	No. Yds Avg Long In20 TB	Punting	No.	Yds	Avg L	ong In20	ТВ	
FERENCE, Matt	9 421 46.8 56 3 1	ALMOND, Rhett	7	294	42.0	57 4	0	
Punt Returns	No. Yards TD Long	Punt Returns	No.	Yards	TD	Long		
TUCKER, Cole	1 3 0 3	SHELTON, Michael	4	9	0	6		
Kick Returns	No. Yards TD Long	Kick Returns	No.	Yards	TD	Long		
EMBRY, Jalen	1 14 0 14	ALLGEIER, Tyler	1	36	0	36		
Tackles	UA-A Total Sacks TFL	Tackles	UA-A	Tota	I Sack	s TF	L	
JONES-DAVIS, A	6-1 7 1.0 2.0	TAKITAKI, Sione	8-3	11	1	.0 1.	0	
PUGH, Kyle	3-4 7 0.0 0.0	KAUFUSI, Isaiah	6-1	7	0	.0 2.	0	
HEFLIN, Jack	5-0 5 0.0 1.0	GHANWOLOKU, Da	4-0	4	0	.0 2.	0	
EMBRY, Jalen	5-0 5 0.0 1.0	KAUFUSI, Corbin	3-1	4	+ 0	.5 0.	5	
Qtr Time	Scoring Play					V-1	H	
1st 03:08	BYU - SOUTHAM, Skyler 35 vd field goal, 13	-72 6:28				0 -	3	
3rd 11:19 NIU - CHILDERS, Marcu 1 yd run (GANTZ, Andrew kick), 10-65 3:41						7 -	3	
03:31 BYU - SOUTHAM, Skyler 22 yd field goal, 9-57 4:10								

BYU Combined Team Statistics (as of Oct 27, 2018) All games

Date Opponent 09/01/18 at Arizona Sep 08, 201 CAL Sep 15, 201 at #6 Wisconsin Sep 22, 201 MCNEESE 09/29/18 at Washington Oct 05, 201 UTAH STATE	Score Att. W 28-23 51002 L 18-21 52602 W 24-21 80720 W 30-3 53223 L 7-35 70155 L 20-45 58087	Record: All games Conference Non-Conference Team Statistics FIRST DOWNS	Overall 4-4 0-0 4-4	Home 2-3 0-0 2-3	Away 2-1 0-0 2-1 BYU 145	Neutral 0-0 0-0 0-0 0PP 148
Oct 13, 201 HAWAII Oct 27, 201 ORTHERN ILLINOIS Rushing gp-gs att gain loss CANADA, Squally 7-5 81 385 19 KATOA, Lopini 8-2 55 266 6 HADLEY, Matt 7-2 22 158 2 HIFO, Aleva 8-7 21 114 4 BURT, Riley 5-0 25 112 3 WILSON, Zach 4-2 21 87 39 COLLIE, Dylan 8-0 8 46 6 PAU'U, Neil 8-1 4 13 0 HOGE, Beau 3-0 4 6 0 SIMON, Micah 8-2 4 17 12 ROMNEY, Gunner 7-3 2 5 7	$\begin{array}{cccccccccccccccccccccccccccccccccccc$	Rushing Passing Penalty RUSHING YARD Rushing Attemp Average Per Ru Average Per Ra TDs Rushing PASSING YARD Comp-Att-Int Average Per Pa Average Per Ga TDS Passing TOTAL OFFENS Average Per Pla Average Per Pla Average Per Ga KICK RETURNS	ish ame AGE ss tich ame E ay ame : #-Yards	1 151-2 1 3 10	6.3 10.2 92.4 10 2611 5.1 226.4 -202	59751411352864.0141.913154550-236-56.510.3193.11026805.1335.021-415
Passing gp-gs effic comp-at MANGUM, Tanner 6-6 115.40 112-18 WILSON, Zach 4-2 143.91 38-60 HIFO, Aleva 8-7690.40 1-1-0 Total 8 124.80 151-24 Opponents 8 128.30 150-23	-2 63.3 466 4 42116.5	PUNT RETURNS INT RETURNS: # FUMBLES-LOST PENALTIES-Yarc PUNTS-AVG TIME OF POSSE 3RD-DOWN Con 4TH-DOWN Con	#-Yards ds SSION/G versions	53 53 39- 3	-117 -102 9-4 -458 -41.9 31:05 5/103 6/13	10-39 5-84 10-6 60-464 38-44.5 28:55 38/104 9/15
Receiving gp-gs no. yds av HIFO, Aleva 8-7 23 229 10 KATOA, Lopini 8-2 19 109 5 BUSHMAN, Matt 8-3 15 270 18 LAULU-PUTUTAU, 5-4 14 120 8 SHUMWAY, Talon 8-5 13 222 17 ROMNEY, Gunner 7-3 11 140 12 HOLKER, Dallin 8-1 11 83 7	7 1 27 13.6 0 1 39 33.8 6 1 31 24.0 1 1 46 27.8 7 2 26 20.0	Interceptions SANDLIN, Rhett KAUFUSI, Isaiah LEE, Austin JACOBSON, Tan ANDERSON, Zay	1 1 Ine 1	yds avg 20 20.0 15 15.0 36 36.0 19 19.0 12 12.0	td lg 0 20 0 15 0 36 0 19 0 12	
COLLIE, Dylan 8-0 9 78 8 MILNE, Dax 6-3 8 57 7 SIMON, Micah 8-2 7 75 10 PAU'U, Neil 8-1 6 36 6 CANADA, Squally 7-5 4 40 10 EL-BAKRI, Brayden 6-0 4 23 5	$\begin{array}{cccccccccccccccccccccccccccccccccccc$	Punting ALMOND, Rhett JONES, Danny Punt Returns SHELTON, Micha HIFO, Aleva	6 22 no.	ls avg lg 0 42.7 57 7 37.8 43 yds avg 107 6.7 10 10.0	tb fc i2 1 12 1 0 2 td lg 0 37 0 10	050+ blk 0 7 0 2 0 0
DAVIS, Akile 8-1 3 41 13 HADLEY, Matt 7-2 2 10 5 Total 8 151 1539 10 Opponents 8 150 1545 10	.0 0 5 1.4 .2 10 46192.4	Total Opponents Kick Returns	17 10 no.	117 6.9 39 3.9	0 37 0 16 td lg	
SOUTHAM, Skyler 7-11 63.6 0-0 2-2	9 30-39 40-49 50-99 lg blk 3-3 2-4 0-2 47 0 AT sh rcv pass dxp saf pts	HIFO, Aleva ALLGEIER, Tyler JACOBSON, Tan Total Opponents	ine 1 10	135 19.3 57 28.5 10 10.0 202 20.2 415 19.8	0 25 0 36 0 10 0 36 0 26	
ScoringtdfgkickruSOUTHAM, Skyler-7-1120-21-KATOA, Lopini5CANADA, Squally5ROMNEY, Gunner2EL-BAKRI, Brayden1BUSHMAN, Matt1SHUMWAY, Talon1COLLIE, Dylan1HOLKER, Dallin1GHANWOLOKU, D1	$\begin{array}{cccccccccccccccccccccccccccccccccccc$	All Purpose HIFO, Aleva CANADA, Sq KATOA, Lopin BUSHMAN, M SHUMWAY, T SHUMWAY, T STotal	g rush 3 110 2 7 366 3 260 1 3 0 2	rcv pr 29 10 1 40 0 09 0 70 0 22 0 39 117 2	kr ir t 35 0 0 0 0 0 0 0 0 0 02 102 3	otal avg/g 484 60.5 406 58.0 369 46.1 270 33.8 222 27.8 032 379.0 218 402.2
HIFO, Aleva 1 - - LAULU-PUTUTAU, 1 - - HADLEY, Matt 1 - - WILSON, Zach 1 - - BURT, Riley 1 - - Total 23 7-11 21-22 Opponents 24 4-11 22-22	$\begin{array}{c ccccccccccccccccccccccccccccccccccc$	Total Offense MANGUM, Tanne WILSON, Zach CANADA, Squally KATOA, Lopini HADLEY, Matt Total Opponents	er 6 1 4 y 7 8 7 8 5	81 48 81 366 55 260 22 156	1042 99 466 51 0 36 0 26 0 15 1539 261	
BYU 24 62 57	<u>ith от Total</u> 39 0 182 43 0 178 Tackles	Sacks Pass	defense	Frm	mbles	blkd
16IAKITAKI, Sione8-890KAUFUSI, Corbin8-82ZANDERSON, Zayne4-43CWILCOX, Chris8-8	a tot tfl/yds 11 16 57 4.0-12 12 9 38 7.5-52 13 36 1.0-2 24 4 28 2.0-2 9 8 27 1.0-8 23 136 459 28-117	no-yds int-yds 1.0-9 . 6.5-48 . . 1-12 . 1-36	brup c 3 1 2 	bh rcv-y 3 1 7 6		kick saf

BYU Game Results (as of Oct 27, 2018) All games

Date	Opponent		Score	Overall	Conference	Time	Attend
09/01/18	at Arizona	W	28-23	1-0	0-0	3:24	51002
Sep 08, 2018	CAL	L	18-21	1-1	0-0	3:29	52602
Sep 15, 2018	at #6 Wisconsin	W	24-21	2-1	0-0	3:07	80720
Sep 22, 2018	MCNEESE	W	30-3	3-1	0-0	3:03	53223
09/29/18	at Washington	L	7-35	3-2	0-0	2:52	70155
Oct 05, 2018	UTAH STATE	L	20-45	3-3	0-0	3:25	58087
Oct 13, 2018	HAWAII	W	49-23	4-3	0-0	3:27	52354
Oct 27, 2018	NORTHERN ILLINOIS	L	6-7	4-4	0-0	3:07	51084

BYU Overall Team Statistics (as of Oct 27, 2018) All games

Team Statistics	BYU	OPP
SCORING	182	178
Points Per Game	22.8	22.2
Points Off Turnovers	48	28
FIRST DOWNS	145	148
Rushing	58	59
Passing	73	75
Penalty	14	14
RUSHING YARDAGE	1072	1135
Yards gained rushing	1242	1277
Yards lost rushing	170	142
Rushing Attempts	274	286
Average Per Rush	3.9	4.0
Average Per Game	134.0	141.9
TDs Rushing	12	13
PASSING YARDAGE	1539	1545
Comp-Att-Int	151-243-5	150-236-5
Average Per Pass	6.3	6.5
Average Per Catch	10.2	10.3
Average Per Game	192.4	193.1
TDs Passing	10	10
TOTAL OFFENSE	2611	2680
Total Plays	517	522
Average Per Play	5.1	5.1
Average Per Game	326.4	335.0
KICK RETURNS: #-Yards	10-202	21-415
PUNT RETURNS: #-Yards	17-117	10-39
INT RETURNS: #-Yards	5-102	5-84
KICK RETURN AVERAGE	20.2	19.8
PUNT RETURN AVERAGE	6.9	3.9
INT RETURN AVERAGE	20.4	16.8
		10.8
FUMBLES-LOST	9-4	
PENALTIES-Yards	53-458	60-464
Average Per Game	57.2	58.0
PUNTS-Yards	39-1636	38-1691
Average Per Punt	41.9	44.5
Net punt average	40.4	39.8
KICKOFFS-Yards	36-2192	36-2302
Average Per Kick	60.9	63.9
Net kick average	42.4	41.7
TIME OF POSSESSION/Game	31:05	28:55
3RD-DOWN Conversions	35/103	38/104
3rd-Down Pct	34%	37%
4TH-DOWN Conversions	6/13	9/15
4th-Down Pct	46%	60%
SACKS BY-Yards	12-91	14-92
MISC YARDS	40	0
TOUCHDOWNS SCORED	23	24
FIELD GOALS-ATTEMPTS	7-11	4-11
ON-SIDE KICKS	0-1	0-0
RED-ZONE SCORES	(23-27) 85%	(24-28) 86%
RED-ZONE TOUCHDOWNS	(18-27) 67%	(21-28) 75%
PAT-ATTEMPTS	(21-22) 95%	(22-22) 100%
ATTENDANCE	267350	201877
Games/Avg Per Game	5/53470	3/67292
Neutral Site Games		0/0
Score by Quarters de la		
Score by Quarters1st2nd3rd4thOTTotalBYU246257390182		
Opponents 24 62 57 67 162		

BYU Overall Individual Statistics (as of Oct 27, 2018) All games

Rushing	gp-gs	att	gain	loss	not	avg	td I	g avg/g
CANADA, Squally	<u>99 93</u> 7-5	81	385	19	366			<u>g uvg,g</u> 6 52.3
KATOA, Lopini	8-2	55	266	6	260			6 32.5
HADLEY, Matt	7-2	22	158	2	156	7.1		9 22.3
HIFO, Aleva	8-7	21	114	4	110	5.2		9 13.8
BURT, Riley	5-0	25	112	3	109			6 21.8
WILSON, Zach	4-2	21	87	39	48	2.3		6 12.0
COLLIE, Dylan	8-0	8	46	6	40			4 5.0
ALLGEIER, Tyler	2-0	2	14	0	14	7.0		8 7.0
PAU'U, Neil	8-1	4	13	0	13	3.2		8 1.6
HOGE, Beau	3-0	4	6	0	6	1.5		4 2.0
SIMON, Micah	8-2	4	17	12	5	1.2		8 0.6
ROMNEY, Gunner	7-3	2	5	1	4	2.0		5 0.6
MILNE, Dax	6-3	4	6	6		0.0		5 0.0
CHRISTENSEN, BI		1	0	1		-1.0		0 -0.1
Team	6-0	7	0	14	-14			0 -2.3
MANGUM, Tanner	6-6	13	13	57	-44			3 -7.3
Total			1242					<u>5 -7.5</u> 6134.0
			1242					6141.9
Opponents	0	200	1277	142	1130	4.0	13 3	0141.9
Passing	an ac	off	iccom	n att	in n	~t \	vds td	
MANGUM, Tanner	gp-gs		0 112					
WILSON, Zach		143.9					66 4	
HIFO, Aleva		690.4		-1-0	. 03. 10(31 1	
Total							39 10	
Opponents							45 10	
Opponents	0	120.0	0 150	-230-	.5 05.	0 15	45 10	52175.1
Receiving	gp-gs	no.	yds	avg	td	la :	avg/g	
HIFO, Aleva	<u>9p-93</u> 8-7	23	229	10.0			28.6	
KATOA, Lopini	8-2	19	109	5.7			13.6	
BUSHMAN, Matt	8-3	15	270	18.0		39	33.8	
LAULU-PUTUTAU,		14	120	8.6		31	24.0	
SHUMWAY, Talon	8-5	13	222	17.1	1	46	27.8	
ROMNEY, Gunner	7-3	11	140	12.7		26	20.0	
HOLKER, Dallin	8-1	11	83	7.5		14	10.4	
COLLIE, Dylan	8-0	9	78	8.7	1	22	9.8	
MILNE, Dax	6-3	8	57	7.1	0	22	9.5	
SIMON, Micah	8-2	7	75	10.7		20	9.3 9.4	
PAU'U, Neil	8-2 8-1	6	36	6.0		12	9.4 4.5	
	7-5		30 40			12	4.5 5.7	
CANADA, Squally		4		10.0		13		
EL-BAKRI, Brayde	6-0	4	23	5.8			3.8 E 1	
DAVIS, Akile	8-1	3	41	13.7		16	5.1	
HADLEY, Matt	7-2	2 1	10	5.0		5	1.4	
BURT, Riley	5-0		4	4.0		4	0.8	
MANGUM, Tanner	6-6	1	2	2.0		2	0.3	
Total			1539	10.2			192.4	
Opponents	8	150	1545	10.3	10	ъZ	193.1	

Punt Returns	no.	yds avg	td	lg
SHELTON, Michael	16	107 6.7	0	37
HIFO, Aleva	1	1010.0	0	10
Total	17	117 6.9	0	37
Opponents	10	39 3.9	0	16
Interceptions	no.	yds avg	td	lg
ANDERSON, Zayn	1	1212.0	0	12
KAUFUSI, Isaiah	1	1515.0	0	15
LEE, Austin	1	3636.0	0	36
JACOBSON, Tann	1	1919.0	0	19
SANDLIN, Rhett	1	2020.0	0	20
Total	5	10220.4	0	36
Opponents	5	8416.8	1	56
Kick Returns	no.	yds avg	td	lg
HIFO, Aleva	7	13519.3	0	25
ALLGEIER, Tyler	2	5728.5	0	36
JACOBSON, Tann	1	1010.0	0	10
Total	10	20220.2	0	36
Opponents	21	41519.8	0	26
Fumble Returns	no.	yds avg	td	lg
TOFA, Alden	1	0.0	0	0
GHANWOLOKU, D	1	3636.0	1	36
Total	2	3618.0	1	36
Opponents	0	0.0	0	0

BYU Overall Individual Statistics (as of Oct 27, 2018) All games

				PAT	-			
Scoring	td	fg	kick	rush	rcv pass	dx s	saf	pts
SOUTHAM, Skyler	-	7-11	20-21	-		-	-	41
CANADA, Squally	5	-	-	-		-	-	30
KATOA, Lopini	5	-	-	-		-	-	30
ROMNEY, Gunner	2	-	-	-		-	-	12
HIFO, Aleva	1	-	-	-		-	-	6
HOLKER, Dallin	1	-	-	-		-	-	6
BUSHMAN, Matt	1	-	-	-		-	-	6
LAULU-PUTUTAU,	1	-	-	-		-	-	6
EL-BAKRI, Brayde	1	-	-	-		-	-	6
WILSON, Zach	1	-	-	-		-	-	6
GHANWOLOKU, D	1	-	-	-		-	-	6
HADLEY, Matt	1	-	-	-		-	-	6
BURT, Riley	1	-	-	-		-	-	6
COLLIE, Dylan	1	-	-	-		-	-	6
SHUMWAY, Talon	1	-	-	-		-	-	6
SIMON, Micah	-	-	-	-	1 -	-	-	2
MIKKELSEN, Andr	-	-	1-1	-		-	-	1
MANGUM, Tanner	-	-	-	-	- 1-1	-	-	0
Total	23	7-11	21-22	-	1 1-1	-	-	182
Opponents	24	4-11	22-22	0-1	- 0-1	-	-	178

Tatal Offerse	~ .		مامير		total	
Total Offense	0	olays	rush	-		avg/g
MANGUM, Tanner	6	195	-44	1042	9981	166.3
WILSON, Zach	4	81	48	466	5141	128.5
CANADA, Squally	7	81	366	0	366	52.3
KATOA, Lopini	8	55	260	0	260	32.5
HADLEY, Matt	7	22	156	0	156	22.3
HIFO, Aleva	8	22	110	31	141	17.6
BURT, Riley	5	25	109	0	109	21.8
COLLIE, Dylan	8	8	40	0	40	5.0
ALLGEIER, Tyler	2	2	14	0	14	7.0
PAU'U, Neil	8	4	13	0	13	1.6
HOGE, Beau	3	4	6	0	6	2.0
SIMON, Micah	8	4	5	0	5	0.6
ROMNEY, Gunner	7	2	4	0	4	0.6
CHRISTENSEN, Br	8	1	-1	0	-1	-0.1
Team	6	7	-14	0	-14	-2.3
Total	8	517	1072	1539	26113	326.4
Opponents	8	522	1135	1545	26803	335.0

Field Goals	fg	pct. 01-19	20-29	30-39	40-49	50-99	lg k	olk
SOUTHAM, Skyler	7-11	63.6 0-0	2-2	3-3	2-4	0-2	47	0

FG Sequence	BYU	Opponents	Tota
Arizona	-	43,(24)	Opp
CAL	(36)	-	- 1-1-
Wisconsin	52,(45)	42	Kick
McNeese	(30),(22),(47)	(20),35,40	MIK
Washington	45	40,24	<u>SOI</u>
Utah State	43	(47)	Tota
Hawaii	-	(33)	Орр
Northern Illinois	(35),(22),51	41	

ALMOND, Rhett 33 140 42.7 57 1 12 10 7 0 JONES, Danny 6 227 37.8 43 0 2 2 0 0 39 163 41.9 57 1 14 12 7 0 tal 38 169 44.5 66 3 10 14 8 0 ponents no. yds avg tb ob retn net ydln koffs KKELSEN, Andr 34 21262.4 10 2 UTHAM, Skyler 2 6934.5 0 0 36 21960.9 10 219.842.4 22 tal ponents 36 230 63.9 24 1 20.2 41.7 23

no. yds avg lg tb fc i2050+ blk

Punting

Numbers in (parentheses) indicate field goal was made.

BYU Overall Individual Statistics (as of Oct 27, 2018) All games

All Purpose	g	rush	rcv	pr	kr	ir	total	avg/g
HIFO, Aleva	8	110	229	10	135	0	484	60.5
CANADA, Sq	7	366	40	0	0	0	406	58.0
KATOA, Lopi	8	260	109	0	0	0	369	46.1
BUSHMAN,	8	0	270	0	0	0	270	33.8
SHUMWAY,	8	0	222	0	0	0	222	27.8
HADLEY, Ma	7	156	10	0	0	0	166	23.7
ROMNEY, G	7	4	140	0	0	0	144	20.6
LAULU-PUT	5	0	120	0	0	0	120	24.0
COLLIE, Dyla	8	40	78	0	0	0	118	14.8
BURT, Riley	5	109	4	0	0	0	113	22.6
SHELTON, M	8	0	0	107	0	0	107	13.4
HOLKER, Dal	8	0	83	0	0	0	83	10.4
SIMON, Mica	8	5	75	0	0	0	80	10.0
ALLGEIER, T	2	14	0	0	57	0	71	35.5
MILNE, Dax	6	0	57	0	0	0	57	9.5
PAU'U, Neil	8	13	36	0	0	0	49	6.1
WILSON, Zac	4	48	0	0	0	0	48	12.0
DAVIS, Akile	8	0	41	0	0	0	41	5.1
LEE, Austin	7	0	0	0	0	36	36	5.1
JACOBSON,	6	0	0	0	10	19	29	4.8
EL-BAKRI, Br	6	0	23	0	0	0	23	3.8
SANDLIN, Rh	8	0	0	0	0	20	20	2.5
KAUFUSI, Is	7	0	0	0	0	15	15	2.1
ANDERSON,	4	0	0	0	0	12	12	3.0
HOGE, Beau	3	6	0	0	0	0	6	2.0
CHRISTENS	8	-1	0	0	0	0	-1	-0.1
Team	6	-14	0	0	0	0	-14	-2.3
MANGUM, T	6	-44	2	0	0	0	-42	-7.0
Total	8		1539	117	202		30323	
Opponents	8	1135	1545	39	415	84	32184	402.2

BYU Overall Defensive Statistics (as of Oct 27, 2018) All games

				Та	ckles		Sacks	Pass o	defense		Fumbles		blkd	
##	Defensive Leaders	gp-gs	ua	а	tot	tfl/yds	no-yds	int-yds	brup	qbh	rcv-yds	ff	kick	saf
16	TAKITAKI, Sione	8-8	41	16	57	4.0-12	1.0-9		3	3				
90	KAUFUSI, Corbin	8-8	29	9	38	7.5-52	6.5-48		1	1			1	
2Z	ANDERSON, Zayne	4-4	23	13	36	1.0-2		1-12	1					
3C	WILCOX, Chris	8-8	24	4	28	2.0-2			2					
11	LEE, Austin	7-7	19	8	27	1.0-8		1-36				1		
53	KAUFUSI, Isaiah	7-2	17	7	24	4.0-10	1.0-3	1-15	2			1		
18	SHELTON, Michael	8-7	13	9	22	1.0-2			3			1	1	
38	PAU'U, Butch	6-3	17	5	22	0.5-0						1		
5	GHANWOLOKU, Dayan	5-5	17	3	20	2.0-4			1		3-36			
1D	WARNER, Troy	8-3	11	7	18									
95	TONGA, Khyiris	8-7	12	6	18	3.0-16	1.5-12		2	1				
41	PULSIPHER, Adam	8-2	4	10	14				1					
44	POWELL, Riggs	8-1	8	5	13									
93	EL-BAKRI, Bracken	7-6	7	5	12									
52	PILI, Trajan	8-6	10	1	11				1	2				
99	DAWE, Zac	8-1	8	3	11	2.0-9	1.0-8							
28	POWELL, Sawyer	8-0	9	2	11						1-0			
25	JACOBSON, Tanner	6-0	6	3	9			1-19						
55	FAUATEA, Lorenzo	8-1	6	2	8				1					
2	HADLEY, Matt	7-2	6	1	7				1					
54	TALIAULI, Merrill	8-4	2	4	6				1					
91	TUIOTI-MARINER,	8-0	4	1	5									
35	EL-BAKRI, Brayden	6-0	4		4									
10	HERRON, Isaiah	4-0	2	2	4									
30	ELLIS, Keenan	7-0	4		4									
24	KAFENTZIS, Austin	8-0	1	2	3									
36	MANDELL, D'Angelo	8-2	2	1	3									
13	SIMON, Micah	8-2	3		3									
57	TOFA, Alden	5-0	1	2	3						1-0			
46	SANDLIN, Rhett	8-0	2		2			1-20						
58	LEIATAUA, Uriah	4-0	1	1	2									
97	CHAMBERS, Austin	3-0		2	2									
3D		8-0	1	1	2									
92	KAUFUSI, Devin	7-1	1	1	2									
23	FINAU, Sione	2-0	1		1									
	BUSHMAN, Matt	8-3	1		1									
	LAULU-PUTUTAU, Moro	5-4	1		1									
50		4-0	1		1							1		
47	KAUFUSI, Jackson	4-0	1		1									
1C	MOORE, Malik	8-0	1		1									
43	PRICE, Mitchell	6-0	1		1									
39	KAPISI, Jared	8-0	1	•	1									
98		8-0									1-0		•	
	Total	8	323	136	459	28-117	12-91	5-102	20	7	6-36	5	2	
	Opponents	8	331	146	477	47-153	14-92	5-84	34	15	4-0	7	-	
		-					· · =			- 1		. 1	-	

BYU Team Game-by-Game (as of Oct 27, 2018) All games

TEAM STATISTICS

		Rushir	ng	F	Receivi	ing	Pas	ssing		Kic	k Ret	urns	Pur	nt Ret	urns	tot
Date Opponent	no.	yds	td Ig	no.	yds	td Ig	cmp-att-int	yds	td Ig	no.	yds	td Ig	no.	yds	td Ig	off
09/01/18 at Arizona	43	183	3 13	18	209	1 30	18-28-0	209	1 30	0	0	0 0	3	45	0 37	392
Sep 08 CAL	33	91	0 13	22	196	1 24	22-41-2	196	1 24	1	17	0 17	3	-4	0 0	287
Sep 15 at Wisconsin	28	191	2 46	13	120	1 31	13-23-0	120	1 31	0	0	0 0	0	0	0 0	311
Sep 22 MCNEESE	42	161	2 20	16	130	1 16	16-27-0	130	1 16	0	0	0 0	2	29	0 21	291
09/29/18 at Washington	28	34	1 6	18	160	0 39	18-21-0	160	0 39	1	16	0 16	0	0	0 0	194
Oct 05 UTAH STATE	16	39	0 26	30	322	3 46	30-49-1	322	3 46	4	78	0 25	2	15	08	361
Oct 13 HAWAII	47	280	4 39	16	194	3 26	16-24-1	194	3 26	3	55	0 24	3	23	0 10	474
Oct 27 NORTHERN ILLINOIS	37	93	0 13	18	208	0 42	18-30-1	208	0 42	1	36	0 36	4	9	06	301
BYU	274	1072	12 46	151	1539	10 46	151-243-5	1539	10 46	10	202	0 36	17	117	0 37	2611
	286	1135	13 36	150	1545	10 52	150-236-5	1545	10 52	21	415	0 26	10	39	0 16	2680

Games: 8 • Avg/rush: 3.9 • Avg/catch: 10.2 • Pass effic: 124.80 • KR avg: 20.2 • PR avg: 6.9 • All purpose avg/game: 379.0 • Total offense a

		Та	ckles		Sacks	Fur	nble	Pass I	Defen	se	blkd	PAT At	temp	ots		off	
Date Opponent	ua	а	total	tfl-yds	no-yds	ff	fr-yds	int-yds	qbh	brup	kick	kick r	ush	rcv	saf	t/o	pts
09/01/ at Arizona	43	10	53	2.0-16	1.0-12	0	0-0	0-0	0	5	1	4-4	0	0	0	0	28
Sep 0 CAL	48	16	64	3.0-4	0.0-0	1	2-36	1-15	1	5	0	1-1	0	1	0	7	18
Sep 1 at Wisconsin	41	42	83	3.0-13	2.0-12	0	0-0	1-12	1	1	0	3-3	0	0	0	7	24
Sep 2 MCNEESE	35	10	45	4.0-19	2.0-9	2	2-0	2-39	1	1	1	3-3	0	0	0	13	30
09/29/ at Washington	34	26	60	3.0-17	1.0-13	1	1-0	0-0	0	0	0	1-1	0	0	0	7	7
Oct 05 UTAH STATE	52	8	60	3.0-4	0.0-0	0	0-0	0-0	2	2	0	2-3	0	0	0	0	20
Oct 13 HAWAII	34	16	50	4.0-23	4.0-23	1	1-0	1-36	1	5	0	7-7	0	0	0	14	49
Oct 27 NORTHERN ILLINOI	36	8	44	6.0-21	2.0-11	0	0-0	0-0	1	1	0	0-0	0	0	0	0	6
BYU	323	136	459	28.0-117	11.0-80	5	6-36	5-102	7	20	2	21-22	0	1	0	48	182
	331	146	477	47.0-153	14.0-92	7	4-0	5-84	15	34	0	22-22	0	0	0	28	178

				Pur	nting					Field	Goals		Ki	ckoffs		
Date Opponent	no.	yds	avg	long	blkd	tb	fc	50+	i20	md-att	long blkd	no.	yds	avg	tb	ob
09/01/ at Arizona	4	160	40.0	44	0	0	2	0	1	0-0	0 0	5	324	64.8	2	0
Sep 0 CAL	6	266	44.3	52	0	1	2	2	2	1-1	36 0	3	190	63.3	0	0
Sep 1 at Wisconsin	4	193	48.2	50	0	0	1	2	2	1-2	45 0	5	309	61.8	1	0
Sep 2 MCNEESE	4	172	43.0	48	0	0	0	0	1	3-3	47 0	6	369	61.5	4	0
09/29/ at Washington	6	233	38.8	48	0	0	2	0	0	0-1	0 0	2	129	64.5	1	0
Oct 05 UTAH STATE	5	204	40.8	51	0	0	3	1	2	0-1	0 0	4	199	49.8	0	0
Oct 13 HAWAII	3	114	38.0	42	0	0	0	0	0	0-0	0 0	8	490	61.2	1	1
Oct 27 NORTHERN ILLINOI	7	294	42.0	57	0	0	4	2	4	2-3	35 0	3	182	60.7	1	1
BYU	39	1636	41.9	57	0	1	14	7	12	7-11	47 0	36	2192	60.9	10	2
	38	1691	44.5	66	0	3	10	8	14	4-11	47 2	36	2302	63.9	24	1

BYU Opponent Game-by-Game (as of Oct 27, 2018) All games

OPPONENT STATISTICS

		Rushir	ng	Receiving			Pas	ssing		Kick	k Ret	urns	Pur	nt Ret	urns		tot
Date Opponent	no.	yds	td Ig	no.	yds	td Ig	cmp-att-int	yds	td Ig	no.	yds	td Ig	no.	yds	td	Ig	off
09/01/18 at Arizona	35	129	2 26	17	197	1 33	17-34-0	197	1 33	3	71	0 25	0	0	0	0	326
Sep 08 CAL	37	167	1 17	24	219	2 52	24-36-1	219	2 52	3	63	0 26	2	1	0	2	386
Sep 15 at Wisconsin	43	204	3 31	18	190	0 27	18-28-1	190	0 27	4	84	0 24	1	1	0	1	394
Sep 22 MCNEESE	28	73	0 14	18	134	0 39	18-26-2	134	0 39	2	37	0 22	2	17	0	12	207
09/29/18 at Washington	37	187	4 28	23	277	1 30	23-25-0	277	1 30	0	0	0 0	3	16	0 .	16	464
Oct 05 UTAH STATE	42	223	1 36	18	165	4 40	18-28-0	165	4 40	3	57	0 22	0	0	0	0	388
Oct 13 HAWAII	28	63	1 8	22	248	2 42	22-38-1	248	2 42	5	89	0 25	1	1	0	0	311
Oct 27 NORTHERN ILLINOIS	36	89	1 11	10	115	0 29	10-21-0	115	0 29	1	14	0 14	1	3	0	3	204
Opponents	286	1135	13 36	150	1545	10 52	150-236-5	1545	10 52	21 4	415	0 26	10	39	0 '	16	2680
	274	1072	12 46	151	1539	10 46	151-243-5	1539	10 46	10 2	202	0 36	17	117	0 3	37	2611

Games: 8 • Avg/rush: 4.0 • Avg/catch: 10.3 • Pass effic: 128.30 • KR avg: 19.8 • PR avg: 3.9 • All purpose avg/game: 402.2 • Total offense a

		Та	ckles		Sacks	Fur	nble	Pass [Defen	se	blkd	PAT At	temp	ots		off	
Date Opponent	ua	а	total	tfl-yds	no-yds	ff	fr-yds	int-yds	qbh	brup	kick	kick r	ush	rcv	saf	t/o	pts
09/01/ at Arizona	43	28	71	2.0-3	0.0-0	0	0-0	0-0	0	4	0	2-2	0	0	0	0	23
Sep 0 CAL	42	24	66	6.0-22	2.0-14	1	0-0	2-20	3	7	0	3-3	0	0	0	0	21
Sep 1 at Wisconsin	24	24	48	6.0-16	1.0-5	0	0-0	0-0	4	5	0	3-3	0	0	0	0	21
Sep 2 MCNEESE	50	8	58	8.0-10	0.0-0	1	1-0	0-0	0	5	0	0-0	0	0	0	0	3
09/29/ at Washington	31	28	59	8.0-36	2.0-21	3	1-0	0-0	0	2	0	5-5	0	0	0	7	35
Oct 05 UTAH STATE	41	8	49	5.0-24	1.0-15	2	2-0	1-56	4	8	0	6-6	0	0	0	21	45
Oct 13 HAWAII	50	14	64	4.0-16	3.0-14	0	0-0	1-4	3	1	0	2-2	0	0	0	0	23
Oct 27 NORTHERN ILLINOI	50	12	62	8.0-26	5.0-23	0	0-0	1-4	1	2	0	1-1	0	0	0	0	7
Opponents	331	146	477	47.0-153	14.0-92	7	4-0	5-84	15	34	0	22-22	0	0	0	28	178
	323	136	459	28.0-117	11.0-80	5	6-36	5-102	7	20	2	21-22	0	1	0	48	182

				Pur	nting					Field	Goals		Ki	ckoffs		
Date Opponent	no.	yds	avg	long	blkd	tb	fc	50+	i20	md-att	long blkd	no.	yds	avg	tb	ob
09/01/ at Arizona	5	228	45.6	53	0	1	1	1	1	1-2	24 1	5	322	64.4	4	1
Sep 0 CAL	6	255	42.5	48	0	0	2	0	3	0-0	0 0	4	260	65.0	3	0
Sep 1 at Wisconsin	4	172	43.0	63	0	0	3	1	2	0-1	0 0	4	260	65.0	4	0
Sep 2 MCNEESE	4	184	46.0	66	0	1	0	2	1	1-3	20 1	2	135	67.5	2	0
09/29/ at Washington	1	40	40.0	40	0	0	1	0	1	0-2	0 0	6	364	60.7	4	0
Oct 05 UTAH STATE	5	214	42.8	50	0	0	1	1	2	1-1	47 0	8	525	65.6	4	0
Oct 13 HAWAII	4	177	44.2	45	0	0	1	0	1	1-1	33 0	5	309	61.8	2	0
Oct 27 NORTHERN ILLINOI	9	421	46.8	56	0	1	1	3	3	0-1	0 0	2	127	63.5	1	0
Opponents	38	1691	44.5	66	0	3	10	8	14	4-11	47 2	36	2302	63.9	24	1
	39	1636	41.9	57	0	1	14	7	12	7-11	47 0	36	2192	60.9	10	2

INDIVIDUAL GAME HIGHS

Rushes	24	CANADA, Squally at Arizona (09/01/18)
Yards Rushing	118	CANADA, Squally at Wisconsin (Sep 15, 2018)
TD Rushes	3	CANADA, Squally at Arizona (09/01/18)
Long Rush	46	CANADA, Squally at Wisconsin (Sep 15, 2018)
Pass attempts	45	MANGUM, Tanner vs Utah State (Oct 05, 2018)
Pass completions	27	MANGUM, Tanner vs Utah State (Oct 05, 2018)
Yards Passing	270	MANGUM, Tanner vs Utah State (Oct 05, 2018)
TD Passes	3	WILSON, Zach vs Hawaii (Oct 13, 2018)
Long Pass	46	MANGUM, Tanner vs Utah State (Oct 05, 2018)
Receptions	7	KATOA, Lopini at Washington (09/29/18)
Yards Receiving	110	SHUMWAY, Talon vs Utah State (Oct 05, 2018)
TD Receptions	1	BUSHMAN, Matt at Arizona (09/01/18)
TB Receptions	1	EL-BAKRI, Brayden vs CAL (Sep 08, 2018)
	1	LAULU-PUTUTAU, Moroni at Wisconsin (Sep 15, 2018)
	1	SHUMWAY, Talon vs McNeese (Sep 22, 2018)
	1	KATOA, Lopini vs Utah State (Oct 05, 2018)
	1	ROMNEY, Gunner vs Utah State (Oct 05, 2018)
	1	COLLIE, Dylan vs Utah State (Oct 05, 2018)
	1	HIFO, Aleva vs Hawaii (Oct 13, 2018)
	1	ROMNEY, Gunner vs Hawaii (Oct 13, 2018)
	1	HOLKER, Dallin vs Hawaii (Oct 13, 2018)
Long Reception	46	SHUMWAY, Talon vs Utah State (Oct 05, 2018)
Field Goals		SOUTHAM, Skyler vs McNeese (Sep 22, 2018)
Long Field Goal	3 47	SOUTHAM, Skyler vs McNeese (Sep 22, 2018) SOUTHAM, Skyler vs McNeese (Sep 22, 2018)
Punts	47	ALMOND, Rhett vs Northern Illinois (Oct 27, 2018)
	48.2	
Punting Avg	46.2	ALMOND, Rhett at Wisconsin (Sep 15, 2018)
Long Punt Punts inside 20		ALMOND, Rhett vs Northern Illinois (Oct 27, 2018)
	4 37	ALMOND, Rhett vs Northern Illinois (Oct 27, 2018)
Long Punt Return		SHELTON, Michael at Arizona (09/01/18)
Long Kickoff Return	36	ALLGEIER, Tyler vs Northern Illinois (Oct 27, 2018)
Tackles	12	ANDERSON, Zayne vs CAL (Sep 08, 2018)
Caalka	12	TAKITAKI, Sione at Wisconsin (Sep 15, 2018)
Sacks	2.0	KAUFUSI, Corbin vs Hawaii (Oct 13, 2018)
Tackles For Loss	2.0	KAUFUSI, Corbin at Arizona (09/01/18)
	2.0	TAKITAKI, Sione vs CAL (Sep 08, 2018)
	2.0	WILCOX, Chris vs McNeese (Sep 22, 2018)
	2.0	KAUFUSI, Corbin vs Hawaii (Oct 13, 2018)
	2.0	GHANWOLOKU, Dayan vs Northern Illinois (Oct 27, 2018)
[2.0	KAUFUSI, Isaiah vs Northern Illinois (Oct 27, 2018)
Interceptions	1	KAUFUSI, Isaiah vs CAL (Sep 08, 2018)
	1	ANDERSON, Zayne at Wisconsin (Sep 15, 2018)
	1	JACOBSON, Tanner vs McNeese (Sep 22, 2018)
	1	SANDLIN, Rhett vs McNeese (Sep 22, 2018)
	1	LEE, Austin vs Hawaii (Oct 13, 2018)

TEAM GAME HIGHS

Rushes	47	vs Hawaii (Oct 13, 2018)
Yards Rushing	280	vs Hawaii (Oct 13, 2018)
Yards Per Rush	6.8	at Wisconsin (Sep 15, 2018)
TD Rushes	4	vs Hawaii (Oct 13, 2018)
Pass attempts	49	vs Utah State (Oct 05, 2018)
Pass completions	30	vs Utah State (Oct 05, 2018)
Yards Passing	322	vs Utah State (Oct 05, 2018)
Yards Per Pass	8.1	vs Hawaii (Oct 13, 2018)
TD Passes	3	vs Utah State (Oct 05, 2018)
	3	vs Hawaii (Oct 13, 2018)
Total Plays	74	vs CAL (Sep 08, 2018)
Total Offense	474	vs Hawaii (Oct 13, 2018)
Yards Per Play	6.7	vs Hawaii (Oct 13, 2018)
Points	49	vs Hawaii (Oct 13, 2018)
Sacks By	4	vs Hawaii (Oct 13, 2018)
First Downs	26	vs Hawaii (Oct 13, 2018)
Penalties	10	at Arizona (09/01/18)
Penalty Yards	94	at Arizona (09/01/18)
Turnovers	3	vs Utah State (Oct 05, 2018)
Interceptions By	2	vs McNeese (Sep 22, 2018)
Punts	7	vs Northern Illinois (Oct 27, 2018)
Punting Avg	48.2	at Wisconsin (Sep 15, 2018)
Long Punt	57	vs Northern Illinois (Oct 27, 2018)
Punts inside 20	4	vs Northern Illinois (Oct 27, 2018)
Long Punt Return	37	at Arizona (09/01/18)

OPPONENT INDIVIDUAL GAME HIGHS

Rushes	26	Taylor, J., at Wisconsin (Sep 15, 2018)
Yards Rushing	117	Taylor, J., at Wisconsin (Sep 15, 2018)
TD Rushes	2	Deal, Taiwan, at Wisconsin (Sep 15, 2018)
	2	Ahmed, Salvon, at Washington (09/29/18)
Long Rush	36	VAUGHNS, AAREN, vs Utah State (Oct 05, 2018)
Pass attempts	38	MCDONALD, Cole, vs Hawaii (Oct 13, 2018)
Pass completions	23	Browning, Jake, at Washington (09/29/18)
Yards Passing	277	Browning, Jake, at Washington (09/29/18)
TD Passes	4	LOVE, JORDAN, vs Utah State (Oct 05, 2018)
Long Pass	52	Garbers, Chase, vs CAL (Sep 08, 2018)
Receptions	9	URSUA, John, vs Hawaii (Oct 13, 2018)
Yards Receiving	107	Fuller, Aaron, at Washington (09/29/18)
TD Receptions	2	TARVER, R., vs Utah State (Oct 05, 2018)
Long Reception	52	Noa, Kanawai, vs CAL (Sep 08, 2018)
Field Goals	1	Havrisik, L., at Arizona (09/01/18)
	1	Raborn, Gunnar, vs McNeese (Sep 22, 2018)
	1	EBERLE, D., vs Utah State (Oct 05, 2018)
	1	MESKELL, Ryan, vs Hawaii (Oct 13, 2018)
Long Field Goal	47	EBERLE, D., vs Utah State (Oct 05, 2018)
Punts	9	FERENCE, Matt, vs Northern Illinois (Oct 27, 2018)
Punting Avg	46.8	FERENCE, Matt, vs Northern Illinois (Oct 27, 2018)
Long Punt	66	Kjellsten, Alex, vs McNeese (Sep 22, 2018)
Punts inside 20	3	Coutts, Steven, vs CAL (Sep 08, 2018)
	3	FERENCE, Matt, vs Northern Illinois (Oct 27, 2018)
Long Punt Return	16	Fuller, Aaron, at Washington (09/29/18)
Long Kickoff Return	26	Davis, Ashtyn, vs CAL (Sep 08, 2018)
Tackles	16	Schooler, C., at Arizona (09/01/18)
Sacks	2.0	HENDRIE, M., vs Hawaii (Oct 13, 2018)
	2.0	CORCORAN, Josh, vs Northern Illinois (Oct 27, 2018)
Tackles For Loss	2.5	McCoy, Cory, vs McNeese (Sep 22, 2018)
Interceptions	1	Hawkins, Jaylin, vs CAL (Sep 08, 2018)
	1	Beck, Traveon, vs CAL (Sep 08, 2018)
	1	GALEAI, TIPA, vs Utah State (Oct 05, 2018)
	1	FARRIS, R., vs Hawaii (Oct 13, 2018)
	1	WILLIAMS, Mykel, vs Northern Illinois (Oct 27, 2018)

OPPONENT TEAM GAME HIGHS

Rushes	43	at Wisconsin (Sep 15, 2018)
Yards Rushing	223	vs Utah State (Oct 05, 2018)
Yards Per Rush	5.3	vs Utah State (Oct 05, 2018)
TD Rushes	4	at Washington (09/29/18)
Pass attempts	38	vs Hawaii (Oct 13, 2018)
Pass completions	24	vs CAL (Sep 08, 2018)
Yards Passing	277	at Washington (09/29/18)
Yards Per Pass	11.1	at Washington (09/29/18)
TD Passes	4	vs Utah State (Oct 05, 2018)
Total Plays	73	vs CAL (Sep 08, 2018)
Total Offense	464	at Washington (09/29/18)
Yards Per Play	7.5	at Washington (09/29/18)
Points	45	vs Utah State (Oct 05, 2018)
Sacks By	5	vs Northern Illinois (Oct 27, 2018)
First Downs	26	at Washington (09/29/18)
Penalties	12	vs Utah State (Oct 05, 2018)
Penalty Yards	125	vs Utah State (Oct 05, 2018)
Turnovers	4	vs McNeese (Sep 22, 2018)
Interceptions By	2	vs CAL (Sep 08, 2018)
Punts	9	vs Northern Illinois (Oct 27, 2018)
Punting Avg	46.8	vs Northern Illinois (Oct 27, 2018)
Long Punt	66	vs McNeese (Sep 22, 2018)
Punts inside 20	3	vs CAL (Sep 08, 2018)
	3	vs Northern Illinois (Oct 27, 2018)
Long Punt Return	16	at Washington (09/29/18)

BYU Red-Zone Results (as of Oct 27, 2018) All games

BYU Inside Opponent Red-Zone

				Times	Times	Total		Rush	Pass	FGs	Failed to score inside RZ					
Date	Opponent		Score	In RZ	Score	Pts	TDs	TDs	TDs	Made	FGA	Dow	Int	Fum	Half	Gam
09/01/18	at Arizona		28-23	3	3	21	3	3	0	0	0	0	0	0	0	0
Sep 08, 201	CAL	L	18-21	3	2	11	1	0	1	1	0	0	1	0	0	0
Sep 15, 201	at Wisconsin		24-21	2	2	14	2	2	0	0	0	0	0	0	0	0
Sep 22, 201	MCNEESE		30-3	6	5	27	3	2	1	2	0	0	0	0	1	0
09/29/18	at Washington	L	7-35	2	1	7	1	1	0	0	1	0	0	0	0	0
Oct 05, 201	UTAH STATE	L	20-45	3	3	20	3	0	3	0	0	0	0	0	0	0
Oct 13, 201	HAWAII		49-23	6	5	35	5	3	2	0	0	0	0	0	1	0
Oct 27, 201	NORTHERN ILLINOIS	L	6-7	2	2	6	0	0	0	2	0	0	0	0	0	0
	Totals			27	23	141	18	11	7	5	1	0	1	0	2	0

23 of 27 (85.2%)

Opponents Inside BYU Red-Zone

					Times	Total		Rush	Pass	FGs		Failed t	o sco	re insi	de RZ	
Date	Opponent		Score	In RZ	Score	Pts	TDs	TDs	TDs	Made	FGA	Dow	Int	Fum	Half	Gam
09/01/18	at Arizona		28-23	4	4	23	3	2	1	1	0	0	0	0	0	0
Sep 08, 201	CAL	L	18-21	2	1	7	1	1	0	0	0	1	0	0	0	0
Sep 15, 201	at Wisconsin		24-21	3	3	21	3	3	0	0	0	0	0	0	0	0
Sep 22, 201	MCNEESE		30-3	2	1	3	0	0	0	1	1	0	0	0	0	0
09/29/18	at Washington	L	7-35	7	5	35	5	4	1	0	2	0	0	0	0	0
Oct 05, 201	UTAH STATE	L	20-45	5	5	35	5	1	4	0	0	0	0	0	0	0
Oct 13, 201	HAWAII		49-23	4	4	23	3	1	2	1	0	0	0	0	0	0
Oct 27, 201	NORTHERN ILLINOIS	L	6-7	1	1	7	1	1	0	0	0	0	0	0	0	0
	Totals			28	24	154	21	13	8	3	3	1	0	0	0	0
	24 of 28 (85.7%)															

BYU Games Played (as of Oct 27, 2018) All games

##	PLAYER	GP-GS	ARIZ	CAL	WIS	MCN	WASH	USU	UH	NIU
45	ALLGEIER, Tyler	2/-							XXX	XXX
26	ALMOND, Rhett	8/-	XXX	XXX	XXX	XXX	XXX	XXX	XXX	XXX
23	ANDERSON, Zayne	4/4	START	START	START			START		
3D	ARMSTRONG, I.	8/-	XXX	XXX	XXX	XXX	XXX	XXX	XXX	XXX
34	BURT, Riley	5/-			XXX	XXX	XXX		XXX	XXX
89	BUSHMAN, Matt	8/3	START	XXX	XXX	XXX	XXX	START	XXX	START
22	CANADA, Squally	7/5	START	START	START	START	START	XXX		XXX
97	CHAMBERS, A.	3/-			XXX	XXX	XXX			
67	CHRISTENSEN, B.	8/8	START	START	START	START	START	START	START	START
3	COLLIE, Dylan	8/-	XXX	XXX	XXX	XXX	XXX	XXX	XXX	XXX
37	CRIDDLE, Matt	8/-	XXX	XXX	XXX	XXX	XXX	XXX	XXX	XXX
1	DAVIS, Akile	8/1	XXX	XXX	XXX	XXX	START	XXX	XXX	XXX
99	DAWE, Zac	8/1	XXX	XXX	XXX	XXX	XXX	XXX	START	XXX
93	EL-BAKRI, Brac.	7/6	START	START	START	START			XXX	START
35	EL-BAKRI, Bray.	6/-	XXX	XXX			XXX	XXX	XXX	XXX
30	ELLIS, Keenan	7/-	XXX	XXX	XXX	XXX	XXX		XXX	XXX
66	EMPEY, James	8/8	START	START	START		START	START	START	START
55	FAUATEA, L.	8/1	XXX	XXX	XXX	XXX	XXX	XXX	XXX	START
23	FINAU, Sione	2/-							XXX	XXX
		2/-							XXX	
64	FOLEY, Matt	2/- 8/-	XXX	 VVV	 VVV	 VVV	 VVV	 VVV		
27	FOWLER, Gavin		XXX	XXX	XXX	XXX	XXX	XXX	XXX	XXX
5	GHANWOLOKU, D.	5/5	START	START	START			 СТАРТ	START	START
2	HADLEY, Matt	7/2	XXX	XXX		XXX	XXX	START	XXX	START
33	HARRIS, Koy	1/-					XXX			
98 77	HARRIS, Mitch	8/-	XXX	XXX	XXX	XXX	XXX	XXX	XXX	XXX
77	HERRING, C.	7/-	XXX	XXX	XXX	XXX	XXX		XXX	XXX
10	HERRON, Isaiah	4/-	XXX	XXX	XXX				XXX	
15	HIFO, Aleva	8/7	START	START	START	XXX	START	START	START	START
7	HOGE, Beau	3/-		XXX		XXX	XXX			
69	HOGE, Tristen	8/8	START	START	START	START		START	START	START
32	HOLKER, Dallin	8/1	XXX	XXX	START	XXX	XXX	XXX	XXX	XXX
71	HOYT, Austin	8/8	START	START	START				START	
25	JACOBSON, T.	6/-	XXX			XXX	XXX	XXX	XXX	XXX
70	JIMENEZ, Jacob	4/-				XXX	XXX		XXX	XXX
19	JONES, Danny	4/-				XXX	XXX	XXX	XXX	
24	KAFENTZIS, A.	8/-	XXX	XXX	XXX	XXX	XXX	XXX	XXX	XXX
94	KALUHIOKALANI,K	1/-				XXX				
39	KAPISI, Jared	8/-	XXX	XXX	XXX	XXX	XXX	XXX	XXX	XXX
4	KATOA, Lopini	8/2	XXX	XXX	XXX	XXX	XXX	START	START	XXX
90	KAUFUSI, Corbin	8/8	START	START	START	START	START	START	START	START
92	KAUFUSI, Devin	7/1	XXX	XXX	XXX	XXX	START	XXX	XXX	
53	KAUFUSI, Isaiah	7/2		XXX	XXX	XXX	XXX	XXX		START
47	KAUFUSI, J.	4/-				XXX	XXX		XXX	XXX
76	LaCHANCE, H.	2/-				XXX		XXX		
73	LAPUAHO, Ului	8/-	XXX	XXX	XXX	XXX	XXX	XXX	XXX	XXX
17	LAULU-PUTUTAU,M	5/4	XXX	START	START	START	START			
11	LEE, Austin	7/7	START	START	START	START	START	START	START	
			5174111	5171111	5171111	5171111	5174111	517011	5	

BYU Games Played (as of Oct 27, 2018) All games

##	PLAYER	GP-GS	ARIZ	CAL	WIS	MCN	WASH	USU	UH	NIU
58	LEIATAUA, U.	4/-	XXX	XXX			XXX		XXX	
74	LONGSON, K.	4/-	XXX	XXX					XXX	XXX
83	LOTULELEI, I.	2/-		XXX		XXX				
36	MANDELL, D.	8/2	XXX	XXX	XXX	XXX	XXX	XXX	START	START
12	MANGUM, Tanner	6/6	START	START	START	START	START	START		
29	MIKKELSEN, A.	8/-	XXX							
82	MILNE, Dax	6/3			XXX	START	START	START	XXX	XXX
1C	MOORE, Malik	8/-	XXX							
88	NWIGWE, JJ	4/1	XXX	START	XXX	XXX				
38	PAU'U, Butch	6/3	START	START		XXX	START	XXX	XXX	
84	PAU'U, Neil	8/1	START	XXX						
52	PILI, Trajan	8/6	START	START	XXX	START	XXX	START	START	START
44	POWELL, Riggs	8/1	XXX	XXX	XXX	START	XXX	XXX	XXX	XXX
28	POWELL, Sawyer	8/-	XXX							
43	PRICE, Mitchell	6/-	XXX	XXX	XXX	XXX	XXX		XXX	
41	PULSIPHER, Adam	8/2	XXX	XXX	START	START	XXX	XXX	XXX	XXX
87	PULSIPHER, Add.	8/2	XXX	START	XXX	XXX	XXX	XXX	START	XXX
80	ROMNEY, Gunner	7/3		XXX	XXX	START	XXX	XXX	START	START
61	SALEAPAGA, K.	6/6			START	START	START	START	START	START
50	SAMPSON, Nate	4/-				XXX		XXX	XXX	XXX
46	SANDLIN, Rhett	8/-	XXX							
18	SHELTON, M.	8/7	START	XXX						
59	SHOAF, Thomas	7/2	START	START	XXX	XXX	XXX	XXX	XXX	
21	SHUMWAY, Talon	8/5	XXX	XXX	START	XXX	START	START	START	START
13	SIMON, Micah	8/2	START	XXX	XXX	START	XXX	XXX	XXX	XXX
20	SOUTHAM, Skyler	8/-	XXX							
16	TAKITAKI, Sione	8/8	START							
54	TALIAULI, M.	8/4	XXX	XXX	START	XXX	START	START	XXX	START
57	TOFA, Alden	5/-	XXX			XXX	XXX	XXX	XXX	
95	TONGA, Khyiris	8/7	START	XXX						
3E	TOOLEY, Max	1/-							XXX	
49	TUIFUA, Langi	1/-							XXX	
51	TUILOMA, Jeddy	2/-				XXX				XXX
91	TUIOTI-MARINER,	8/-	XXX							
1D	WARNER, Troy	8/3	XXX	XXX	XXX	START	XXX	START	XXX	START
3C	WILCOX, Chris	8/8	START							
56	WILGAR, Payton	2/-							XXX	XXX
1B	WILSON, Zach	4/2				XXX		XXX	START	START