BYU FOOTBALL

1984 NATIONAL CHAMPIONS • 35 BOWL GAMES • NO. 6 IN WINS OVER LAST 40 SEASONS

2018 SCHEDULE (Local times)			
DATE	OPPONENT	TIME/RESULT	TV
9/1	at Arizona	W 28-23	ESPN

BYU dominated the line of scrimmage and Squally Canada ran for three touchdowns en route to a 28-23 victory on the road at Arizona.

Despite forcing three turnovers, BYU couldn't get the offense going in a 21-18 loss to Cal in the home opener at LaVell Edwards Stadium.

9/15	at Wi	scons	in		W 24-	21	ABC	
BYU stunne	ed the	No. 6	team	in the	country	with	stout	play

BYU stunned the No. 6 team in the country with stout play in the trenches, going toe-to-toe with Big Ten powerhouse and winning 24-21.

9/22	McNeese State	W 30-3	BYUtv

A 24-point second quarter sparked by a blocked field goal carried BYU to its third win of the season over McNeese, the No. 10 school in the FCS.

9/29 at Washington 5:30 p.m. FOX

Its been 10 years since BYU visited Washington. The Cougars blocked the Huskies PAT attempt in 2008 and held on to win 28-27.

10/5	Utah State	7:00 p.m.	ESPN2
The Aggies	return to Provo in a Frida	y night mate	chup at
	1 01 11 111 1 01 1		

LaVell Edwards Stadium. Utah State took advantage of seven BYU turnovers last season, winning 40-24.

10/13 H	awai'i	TBA	TBA
---------	--------	-----	-----

BYU defeated Hawai'i in Honolulu last season in the regular-season finale 30-20 behind 285 rushing yards and a stout defensive performance.

		1	
10/27	Northern Illinois	TBA	TBA

Northern Illinois and BYU meet for the first time. The game is the first of a home-and-home series with the Cougars returning the game in 2019.

11/3	at Boise State	TBA	ESPN Networks
BYU will he	ead back to the blue turf	for the next o	jame of the

series. The road team won for the first time in the renewed series last year with BSU defeating the Cougars 24-7.

11/10	at UMass	12 p.m.	TBA
A senior da	ay setback in 2017, BYU k	ost 16-10 to	UMass
last seasor	n. BYU travels to Gillette St	tadium, hom	e of the

last season. BYU travels to Gillette Stadium, home of the	
	on. BYU travels to Gillette Stadium, home of the
New England Patriots to take on the Minuetmen this year	and Patriots to take on the Minuetmen this year.

11/17 New Mexico State

The Couga	rs host the Aggies for the	second time	e. BYU
topped Ne	w Mexico State 42-7 in 20	011 at LaVe	II Edwards
Stadium a	nd 50-14 in 2012 in Las (Cruces.	

11/24	at Iltah	TBA	TRΔ

The Deseret Duel returns to the final regular season game for the first time since 2010. BYU looks to snap Utah's seven game winning streak.

GAME NOTES TWITTER



For the most up-to-date notes follow @BYUGameNotes on Twitter throughout gameday. Track milestones, news and notes as they happen, along with other exciting facts, stats and more.

TBA



No. 20 BYU COUGARS (3-1)

Head Coach Kalani Sitake (3rd yr)
Alma Mater BYU, 2000
Career Record 16-14
Record at BYU same
Sitake vs. Washington 0-0

GAME INFORMATION

Kickoff. 5:30 p.m. PDT
TV. FOX
Joe Davis or Aaron Goldsmith (PxP), Brady Quinn
(analyst), Bruce Feldman (sideline)
Radio BYU Sports Network
BYU Radio Sirius XM 143/89.1 FM HD2,
KSL 1160 AM/102.7 FM
Greg Wrubell (play-by-play), Marc Lyons (analyst),
Mitchell Juergens (sideline)
Radio start. 3:30 p.m.PDT
Pregame show BYUtv, 4:30 p.m.PDT

SERIES INFORMATION

Games Played
Series
In Seattle
In Provo
Neutral
Last meeting Washington won, 31-16 on
Dec. 27, 2013 (Kraft Fight Hunger Bowl)
,



No. 11 WASHINGTON **HUSKIES (3-1)**

5	Head Coach	Chris Petersen
3	Alma Mater	. UC Davis, 1988
	Career Record	
1	Record at Washington	40-18
)	Petersen vs. BYU	1-1

GAME STORYLINES

- THE SERIES. BYU and Washington are meeting for the 10th time in the series, with BYU looking to even the series at five wins apiece. The last time the two schools met was in the 2013 Kraft Fight Hunger Bowl. The Cougars led 16-14 at halftime but were shutout in the second half and fell to the Huskies 31-16. The last time in Seattle, BYU won 28-27 on a blocked extra point.
- GOOD START. BYU is off to its best start since a 4-0 start in 2014. It is just the third time in the last 10 seasons the Cougars have won at least three of the first four games including the 2014 campaign. BYU got off to a 3-1 start in 2009 before finishing the season ranked No. 12 with a record of 11-2.
- PAC-12 AGAIN. This will be the third game of four scheduled matchups with the Pac-12 this season. BYU beat Arizona 28-23 in the season opener and then fell to Cal 21-18 in week two. The Cougars will end the regular season against Utah. Four games against the Pac-12 will be the most BYU has ever played in a regular season. Since 2003, BYU has played at least one team from the Pac-12 every year, including the postseason. The Cougars have played at least two Pac-12 teams in six of eight seasons as an independent. A win for BYU would give the program its first season since 2008 with two wins over the Pac-12 in the same year. The Cougars defeated Washington (28-27) and UCLA (59-0) in 2008.
- POWER 5 WINS. BYU already has two Power 5 wins with victories over Arizona and Wisconsin. A win over Washington would give BYU at least three wins over Power 5 opponents for the second time in three years. In 2016 BYU defeated Arizona, Michigan State and Mississippi State. The Cougars have 25 wins over Power 5 opponents since 2003, the most among non-Power 5 teams.
- RANKED MATCHUP. The Cougars and Huskies are meeting as ranked teams. The last time BYU played a ranked team while being ranked was 2015 against No. 10 UCLA when the Cougars were No. 19. BYU came up just short to the Bruins in a 24-23 loss at the Rose Bowl.

TEAM COMPARISON

BYU	CATEGORY	WASHINGTON
25.0	Scoring Offense	27.2
17.0	Scoring Defense	12.8
18.0	First Downs	23.3
156.5	Rushing Off.	160.0
143.2	Rushing Def.	148.8
163.8	Passing Off.	272.5
185.0	Passing Def.	154.0
320.2	Total Offense	432.5
328.2	Total Defense	302.8
17.0	Kickoff Return	22.3
8.8	Punt Return	5.0
62.8	Penalties (YPG)	51.2
41.8	Net Punting	30.6
31:00	Time of Poss.	30:59
38.9	3rd Down %	43.4
33.3	4th Down %	0.0
5-44	Sacks-Yards	6-43
3-19	Sacks Allowed	7-43
85.7	Blue Zone %	80.0
81.8	Opp. Blue Zone %	72.7

GET TO KNOW THE COUGARS

LOPINI KATOA

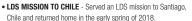
- LDS MISSION TO MISSOURI Served his LDS mission to Independence, Missouri.
- SCOUT TEAM STAR Was the scout team running back in 2017. Defensive players pushed for him to play in 2017 but he redshirted the year.

ALEVA HIFO

- COUSINS Hifo and Sione Takitaki are cousins that played at the same high school, Heritage High School, in California.
- EXERCISE SCIENCE MAJOR
- VERSATILE In high school, played cornerback, wide receiver, running back, kick returner and punter. Hifo averaged 35.3 yards per punt on 15 boots as a senior at Heritage HS. He also played baseball.

SKYLER SOUTHAM

 ARMY ALL-AMERICAN - Southam was named an Army All-American in 2015. He set the state record in Utah for field goals in a single season with 20 makes.



SOCCER FAN. Southam's other favorite sport in soccer, but he is an even bigger
fan of Cristiano Ronaldo, due to his ability to connect on free kicks.



2018 BYU FOOTBALL **MEDIA INFORMATION-2**

FOOTBALL CONTA	
Football Media Relations Director	
Office	
Cell	
Email	
Assistant FB Media Relations Director	
Office	801-422-5202
Cell	
Email	
FB Media Relations Graduate Assistant	
Office	
Cell	
Email	
Associate AD/Communications	
Office	` '
Email	_ ,
Media Relations Main Office	
Media Relations Fax	
LaVell Edwards Stadium Press Box	
Website	
Twitter @BYUcougars, @BYUgameno	
Facebook	
Address 30 Smith Fieldho	
2018 QUICK FAC	
Location	
Elevation	
Enrollment	
Founded	
Owned The Church of Jesus Chris	•
Nickname	
Mascot	
Colors	
StadiumLa\ Surface	
BYU President Kevin J	
Athletics Director	, , ,
Head Coach Kalai	
Seasons	
Career Record.	
Record at BYU	
Defensive Set	
Offensive Set.	
2018 Record.	
2018 Nat'l Ranking (High)	
2017 Record	
2017 National Ranking (High)	
Offensive Starters Returning/Lost	' '
Offensive Returners with Starting Exp	
Defensive Starters Returning/Lost	
Defensive/Specialist Returners with Starting E	кр 16
Letterwinners Returning/Lost	58/25
Offensive Letterwinners Returning/Lost	25/10
Defensive Letterwinners Returning/Lost	29/13
Specialists Letterwinners Returning/Lost	4/2
National Championships	1 (1984)
Bowl Appearances	35
Bowl Record	14-20-1
Last Bowl Appearance	2016 Poinsettia Bowl
(W	24-21 vs. Wyoming)
Last Bowl Victory	same
First Year of Football	
All-time Record	
All-time Home Record	
All-time Road Record	
All-time Neutral Record	28-26-1 (.518)

All-time Independent Record 59-36 (.621)

LaVell Edwards Stadium Record............... 239-75 (.761)



BRETT PYNE

Relations Director Office: (801) 422-4912 Cell: (801) 367-1631 Email: brett_pyne@byu.edu @brettpyne



KENNY COX

Assistant Football Media Relations Director Office: (801) 422-5202 Cell: (801) 420-7703 Email: kenny_cox@byu.edu @kennycoxkc



ARI DAVIS

Football Media Relations Graduate Assistant Office: (801) 422-8999 Cell: (801) 243-8265 Email: footballpr@byu.edu



DUFF TITTLE Associate Athletic Directo Communications Office: (801) 422-4910 Cell: (801) 372-4401 Email: duff_tittle@byu.edu @dufftittle

VII MEDIA AVAILADILITY /

BYU MEDIA A	VAILABILITY (SU	bject to change)			
MON 9/24 12:00 p.m. MDT Press briefing - Kalani Sitake and se- lect players available. Meet in football lobby (2nd floor Student Athlete Building).	TUES 9/25 5:50 p.m. MDT Post-practice availability Defensive Coaches/Players Legacy Hall/SAB	WED 9/26 5:50 p.m. MDT- Post-practice availability Offensive Coaches/Players Legacy Hall/SAB	THU9/27 No media availability	FRI 9/28 No media availability	SAT 9/29 5:30 p.m. PDT FOX BYU at Washington Head coach Kalani Sitake and select play available postgame.
11-12 p.m. MT Coordinators' Corner Radio Show (BYU coordinators) BYUtv, BYU Radio Sirius XM 143, ESPN 960 AM)	6-7 p.m. MDT BYU Football with Kalani Sitake BYUtv, BYU Radio Sirius XM 143, BYUradio.org 9-10 p.m. KSL Newsra- dio 102.7 FW/1160 AM				

WEEKLY GAME NOTES

Thank you for your coverage of BYU football for the 2018 season. These game notes have been designed to provide local, regional and national media with useful information about the BYU football program, specific to this week's game. Additional information on BYU's history and tradition, along with much more in-depth team information can be found in your copy of the 2018 BYU Football Almanac or at BYUCougars.com. Should you need additional information such as photographs, video or additional almanacs, please contact the BYU Athletic Communications office at (801) 422-8948.

SOCIAL MEDIA

BYU AthleticsTwitter: @BYUcougars BYU Football Twitter: @BYUFootball

BYU Game Notes Twitter: @BYUgamenotes (Follow this account for the most up-to-date notes and milestones during games)

BYU Athletic Communications: @BYUCougars PR (Follow this account for news and press releases)

Instagram: BYUcougars, BYUfootball

Facebook: BYU Football

Head coach Kalani Sitake: @kalanifsitake Use the hashtags: #BYUFootball #GoCougs

BYUCOUGARS.COM

Please visit byucougars.com for press releases, updated player and coach bios, statistics, game notes, press conference transcripts and schedules. In addition, the site features numerous video highlights, interviews and features posted daily. The 2018 BYU Football Almanac is also available online in PDF at https://byucougars.com/dl/sites/default/files/Football%20Menu%20Files/2018-Football-Almanac-On-

LIVE RADIO AND STREAMING

Listen to Greg Wrubell, Marc Lyons and Mitchell Juergens on the radio broadcast live on the BYU Sports Network on BYU Radio Sirius XM 143/89.1 FM HD2, KSL Newsradio 1160 AM/102.7 FM, BYUCougars.com/LiveRadio, BYURadio.org and on the BYU Cougars app, BYU Radio app and KSL app.

BYUtv PREGAME AND POSTGAME SHOWS

Watch the football pregame and postgame shows before every kickoff and after the game on BYUtv and byutv.org. Also tune into BYUtv and byutv.org for complete replays of every home game.

PRACTICES AND MEDIA AVAILABILITY

Members of the media will be invited to conduct interviews at the conclusion of select practices. Please give at least 24 hours notice with special requests. (PLEASE NOTE THE CALENDAR ABOVE FOR MEDIA AVAILABILITY FOR THE WEEK.)

ATHLETIC STAFF INTERVIEWS

Interview requests for director of athletics Tom Holmoe or any other member of the athletic administration should be directed to associate director of athletics Duff Tittle. Duff can be contacted at duff_tittle@byu.edu or at (801) 422-4910.

POSTGAME MEDIA AVAILABILITY

After home games, postgame press conference will be conducted in the LaVell Edwards Stadium press room, located on the southeast end of the stadium next to the BYU locker room. At the descretion of the visiting team, opponent interviews will be conducted in the Blue Zone, near the opponent's locker room located on northwest end of the stadium. Coach Sitake and select players will be available following the NCAA mandatory cooling off period. Members of the media are invited to move from the press box down to the field and to the press room four minutes prior to the ending of the game. A direct video feed will also be sent to the press box from the BYU postgame press conference. A basic transcript of Sitake's comments from the postgame press conference will be provided with additional player guotes upon availability. For road games, BYU will conduct interviews outside the locker room or in a location designated by the host school.

POLICY REMINDERS

Other than during the recognized interview time after practice sessions, press conferences and other organized media availability, interviews and information inquiries must be initiated and arranged through the Athletic Communications office prior to being conducted. Media members should not contact directly BYU players, coaches, support staff or other athletic department personnel for any reason. Some players may not be available at every practice depending on circumstances such as classes, exams or other obligations.

We support and maintain the philosophy that reports submitted via blog, Twitter or any other form of social media or mass communication should maintain the same standards of professional conduct, judgment and ethics as would any reports broadcast or published by your organization under the scrutiny of standard professional editorial guidelines and principles. We request your cooperation in our efforts to maintain a professional environment.

2018 BYU FOOTBALL OPPONENT OUTLOOK-3



NO. 10 HUSKIES BEAT ARIZONA STATE, 27-20

SEATTLE (AP) — Jake Browning threw a pair of touchdown passes in the first quarter, added a third TD toss early in the fourth quarter, and No. 10 Washington outlasted Arizona State 27-20 on Saturday night.

Browning hit Aaron Fuller and Ty Jones on TD passes during a brilliant first quarter, and found Cade Otton in the back corner of the end zone early in the fourth quarter on a 5-yard TD to give Washington (3-1, 2-0 Pac-12) a 27-13 lead.

Arizona State (2-2, 0-1) rediscovered its run game that was absent the previous two weeks, with Eno Benjamin rushing for 104 yards. But quarterback Manny Wilkins threw for only 104 yards and star wide receiver N'Keal Harry was limited to five catches for 20 yards, unable to find space against Washington's stellar secondary.

Wilkins scored on a 1-yard TD run with 2:54 left to pull the Sun Devils within 27-20. Arizona State kicked deep with three timeouts remaining, but Washington converted a key third-and-6 when Browning hit Andre Baccellia for 9 yards with 2:34 left on a call that was overturned on replay.

Browning finished 15 of 22 passing for 202 yards, but was at his best in the first quarter when he hit 6 of 7 passes for 110 yards and his first two touchdowns. Fuller, the Huskies leading receiver, caught his first TD of the season on an 11-yard reception. Jones' TD was his fourth, an impressive 19-yard catch as he was falling backward in the end zone.

Browning became the second quarterback in Washington history to top 10,000 career passing yards when he hit Otton on a 24-yard completion in the third quarter. He trails only Cody Pickett in career yards passing at the school. Browning topped 10,000 career yards of total offense earlier in the game and his three TD passes gave him 85 for his career, moving him into a tie for eighth in Pac-12 history.

Washington linebacker Ben Burr-Kirven finished with 20 total tackles, a pair of forced fumbles and a fumble recovery.

The Huskies pass protection could not have been much better allowing Browning time to find his receivers down field, especially in the first quarter. Browning was sacked only once against a defense that had 12 sacks coming into the game.

The Huskies close out the nonconference portion of their schedule hosting BYU next Saturday.

	WASH	INGTON 2018 S	CHEDULE
Date	Day	Opponent	Time/Result
9/1	Sat.	Auburn	L, 21-16
9/8	Sat.	North Dakota	W, 45-3
9/15	Sat.	@Utah	W, 21-7
9/22	Sat.	Arizona State	W, 27-20
9/29	Sat.	BYU	5:30 p.m.
10/6	Sat.	@UCLA	TBD
10/13	Sat.	@No.19 Oregon	TBD
10/20	Sat.	Colorado	TBD
10/27	Sat.	@No. 24 California	TBD
11/3	Sat.	No. 7 Stanford	TBD
11/17	Sat.	Oregon State	TBD
11/23	Fri.	@Washington State	5:30 p.m.
All times	local		

WASHINGTON COACHING STAFF Head Coach......Chris Petersen, UC Davis, '88 (5th season) Running backs..... Keith Bhonapha, Asst. HC/Linebackers/Spec. Teams. Bob Gregory, Offensive Coord./QB. Bush Hamdan, Boise State, '06 Asst. Defensive Backs Will Harris, USC, '09 Offensive Line/Run Game Coord Scott Huff, Boise State, '02 Defensive CoordPete Kwiatkowski, Boise State, '90 Defensive Coord./Defensive Backs......Jimmy Lake, Eastern Washington, '00 Wide Receivers/Co-Offensive Coord Matt Lubick,San Diego, '08

TALE OF THE TAPE									
WASH	PROJECTE	BYU							
297	DL WT	OL WT	302						
6-3	DL HT	OL HT	6-6						
313	OL WT	DL WT	285						
6-6	OL HT	DL HT	6-4.5						

BYU vs. Washington Series (Overall) at BYU. .3-1 at Washington. .1-3 Neutral. .0-1 BYU vs. Washington Series (By Decade) 2010s. .1-1 2000s. .1-3 1990s. .1-3 1980s. .1-1 1970s. .0-0 1950s. .0-0 1950s. .0-0 1930s. .0-0

BYU VS. CURRENT PAC-12 OPPONENTS
Arizona
Arizona State7-20-0
California
Colorado
Oregon
Oregon State
Stanford
UCLA
USC
Utah
Washington
Washington State3-1-0
Total

WASHINGTON QUICK FACTS							
Location Seattle, Washington							
Founded							
Enrollment							
President Ana Mari Cauce							
Athletics Director Jennifer Cohen							
Colors Purple & Gold							
Nickname							
Conference (Division)							
Stadium (Capacity)							
2017 Overall Record							
2017 PAC-12 Record 7-2/tied 1st (North Divison)							

WASHINGTON STATISTICAL RANKINGS
(as of 9/23)
Total Offense 423.5 (54) Total Defense 302.8 (17) Passing Offense 272.5 (39) Pass Defense 154.0 (11) Passing Efficiency 149.97 (37)
Pass Efficiency Defense 98.55 (15) Rushing Offense 160.0 (86) Rushing Defense 148.8 (64) Scoring Offense 27.3 (82)
Scoring Defense 12.8 (4) First Downs .93 (28) Third Down Conversions 0.434 (47) Net Punting 30.65 (124) Kickoff Returns 22.33 (48) Turnover Margin -0.25 (75)

WASHINGTON PLAYERS TO WATCH

#3 | JAKE BROWNING | QB | 6-2 | 210 | SR. | FOLSOM, CA | FOLSOM HS

GP	EFFIC	COMP	ATT	YDS	Y/G	PCT	LNG	INT	TD	R ATT	YDS	Y/A	LNG	TD
4	144.6	70	115	966	241.5	.61	57	4	6	20	-5	-0.3	13	1

#2 | AARON FULLER | WR | 5-11 | 186 | JR. | MCKINNEY, TX | LOVEJOY HS

GP	REC	YDS	Y/A	LNG	TD
4	22	367	16.7	42	1

#9 | MYLES GASKINS | RB | 5-10 | 193 | SR. | LYNNWOOD, WA | O'DEA HS

GP	RUSH	YDS	Y/A	LNG	TD	REC	YDS	Y/A	LNG	TD
4	83	357	4.3	38	2	6	24	4.0	14	0

#25 | BEN BURR-KIRVEN | LB | 6-0 | 221 | SR. | MENLO PARK, CA | SACRED HEART PREP

GP	S0L0	AST	TOT	TFL	YDS	SACKS	YDS	INT	YDS
4	26	27	53	0.5	0	0	0	0	0

2018 BYU FOOTBALL TEAM NOTES-4

INDEPENDENCE: YEAR EIGHT

The 12-game independent schedule for 2018 features eight teams that played in a bowl game in 2017. Four games are against Pac-12 opponnts. BYU also takes on likely top-10 opponent Wisconsin on the road and features games against Mountain West foes Utah State, Boise State and Hawai'i. Independents UMass and New Mexico State also appear on the schedule along with Mid-American favorite Northern Illinois and FCS power McNeese State.

The Cougars will host six home games including Cal, McNeese State, Utah State, Hawai'i, Northern Illinois and New Mexico State. BYU is on the road against Arizona, Wisconsin, Washington, Boise State, UMass (Gillette Stadium) and Utah in Salt Lake City.



BOWLING OPPONENTS

Of BYU's 12 opponents in 2018, eight played in a bowl game last year: Utah State, Northern Illinois, New Mexico State, Arizona, Wisconsin, Washington, Boise State and Utah.

BYU VS. POWER 5 TEAMS

BYU has the most wins (25) over Power 5 teams by a non-Power 5 opponent school since 2003. BYU had a streak of 11 consecutive seasons with at least one win over a Power 5 team snapped last season. Navy is No. 2 at 24.

TEAM CAPTAINS

BYU will have eight captains for the 2018 season, with four on offense and four on defense. The captains will rotate for the coin toss.

OFFENSE
Brayden El-Bakri
Austin Hoyt
Tanner Mangum
Micah Simon

DEFENSE
Zayne Anderson
Corbin Kaufusi
Butch Pau'u
Micah Simon
Sione Takitaki

FLAG BEARERS

BYU has a tradition of carrying team flags out of the tunnel, along with an American Flag and alumni flags. Each week different players and alumni have the honor of being a flag bearer.

LAVELL EDWARDS STADIUM

LaVell Edwards Stadium with its 63,470-seat capacity is home to BYU football. Originally Cougar Stadium, it was built in 1964 and seated 30,000. It was expanded in 1982 to seat 65,000 permanent seats before official capacity became 63,470 after various refurbishments. For the 2012 season the stadium featured new video walls and LED ribbons on the north and south end zone stands. BYU's winning percentage at LaVell Edwards Stadium is ranked No. 14 among teams playing in their current stadium. Stadium record: 239-75 (.760)

Since 2005: 64-17 (.788)

2018: 1-1

MISSIONS

Brigham Young University is owned and operated by The Church of Jesus Christ of Latter-day Saints. The missionary emphasis of the Church is perhaps one of its most recognized characteristics.

Since the organization of the Church in 1830, over one million missionaries have served. The Church operates more than 400 missions around the world in over 150 nations speaking more than 160 languages. More than 67,000 missionaries representing the Church are serving proselytizing missions around the world. Most of the Church's proselytizing missionaries are young men between the ages of 18 and 26. A substantial number of young women and older couples also serve proselytizing missions. Missionaries work long hours — seven days a week for two years (or 18 months for women and couples) — teaching the Gospel of Jesus Christ and participating in community service.

About 65 percent of the current team has served a mission. Members of the team have served in 28 different countries and six of the seven continents around the globe. More than 30 members of the team (previous signees or on roster) are currently serving in the mission field.

HONOR CODE

BYU's Honor Code helps maintain this learning environment. Initiated by students in 1949, the Honor Code emphasizes being honest, living a chaste and virtuous life, abstaining from alcohol and tobacco, using clean language, and following other values in line with the doctrines of the Church of Jesus Christ of Latter-day Saints.

2018 NATIONAL RANKINGS:

	Associ	ated Press T	op 25
#	Team (1st place)	Record	Votes
1 2 3 4 5 6 7 8 9	Alabama(60)	4-0	1523
2	Georgia	4-0	1422
3	Clemson(1)	4-0	1409
4	Ohio State	4-0	1363
5	LSU	4-0	1238
6	Oklahoma	4-0	1201
/	Stanford	4-0	1143
8	Notre Dame	4-0	1067
9	Penn State	4-0	1001
10	Auburn	3-1	987
11 12 13	Washington	3-1	946
12	West Virginia	3-0	923
13	UCF	3-0	727
14	Mighican	3-1	698
15 16	Wisconsin Miami	3-1 3-1	662 571
17			541
18	Kentucky Texas	4-0 3-1	308
19	Oregon	3-1	297
20	BYU	3-1	270
21	Mighican State	2-1	256
21 22	Duke	4-0	244
23 24	Mississinni State	3-1	241
24	Mississippi State California	3-0	118
25	Texas Tech	3-1	106
		- · · ·	

Others receiving votes: Colorado 83, Boise State 58, Virginia Tech 55, South Florida 50, Oklahoma State 44, Texas A&M 41, lowa 31, South Carolina 31, Florida 29, NC State 28, Syracuse 25, TCU 24, Cincinnati 10, North Texas 10, Utah 9, Missouri 7, Ole Miss 7, Maryland 6, Buffalo 6, San Diego State 5, Arizona State 4

Stat	State 4					
	USA To	day Coache	s Poll			
#	Team (1st place)	Record	Votes			
1	Alabama(61)	4-0	1597			
2	Clemson(2)	4-0	1497			
3	Georgia	4-0	1473			
4	Ohio State(1)	4-0	1431			
5	Oklahoma	4-0	1300			
1 2 3 4 5 6 7	LSU	4-0	1234			
7	Stanford	4-0	1206			
8 9 10 11	Notre Dame	4-0	1135			
9	Penn State	4-0	1108			
10	Auburn	3-1	997			
11 12	Washington	3-1	959			
12	West Virginia	3-0	946			
13	Wisconsin	3-1	776			
14	UCF	3-0 3-1	705			
15	Michigan	3-1	603			
16	Miamí	3-1	554			
17 18	Kentucky	4-0	531			
18	Michigan State	2-1	376			
19	Misissippi State	3-1	311			
20	Oregon	3-1 3-1	281			
21	Oklahoma State	3-1	199			
20 21 22 23	Texas	3-1	171			
23	Duke	4-0	170			
24	Virginia Tech	2-1	160			
25	Boise State	2-1	145			

Others receiving votes: *BYU 141*, South Florida 113, Syracuse 83, Colorado 73, TCU 67, NC State 61, Texas Tech 56, South Carolina 52, California 38, Washington State 34, Florida 29, Texas A&M 29, Appalachian State 25, Iowa 23, Cincinnati 22, Vorth Texas 17, Missouri 14, Maryland 9, Boston College 8, USC 8, Arizona State 8, San Diego State 6, Troy 5, Army 4, Arkansas State 3, Virginia 3, *Utah* 2, Buffalo 2 *Bold* = 2018 opponent

INDEPENDENTS SNAPSHOT

BYU is one of six FBS Independent teams. Here is a look at how the Cougars and the other independents did last week.

Team	W-L	Last game	Next Game
Notre Dame	4-0	W, 56-27 at Wake Forest	No. 7 Stanford
BYU	3-1	W, 30-3 vs. McNeese	No. 11 Wash
Army	2-2	L, 28-21 at Oklahoma	at Buffalo
UMass	2-3	W, 49-31 vs. Charottle	Ohio
Liberty	1-2	L, 47-7 vs. North Texas	at New Mexico
New Mexico St	1-4	W, 27-20 vs. UTEP	Liberty

2018 BYU FOOTBALL TEAM NOTES-5

POLYNESIAN PIPELINE

The Polynesian Islands have become a hotbed for recuiting in recent years, but BYU has been one of the pioneers in bringing these players from Tonga, Samoa, the Hawaiian Islands and all of Polynesia to the forefront of college football since the early 1950s. About 40 members of the current roster are of Polynesian descent.

Some of BYU's most celebrated and decorated players have come from the Pacific islands, including All-Americans, national record holders, players who have gone on to compete in the NFL and now, several members of BYU's current coaching and support staff.

Kalani Sitake was named BYU's 14th head coach on Dec. 19, 2015, becoming the first Tongan head football coach in the NCAA. His staff includes Polynesians Ilaisa Tuiaki, Fesi Sitake, Nu'u Tafisi, Jack Damuni, Jasen Ah You, Alema Fitisemanu, Vince Feula, Matt Ah You and Harvey Unga.

FORMER PLAYERS ON STAFF

There are 18 former BYU football players on the football and athletic admnistration staff. Members of the staff were part of Cougar teams that won the 1980 "Miracle Bowl," the 1984 National Championship, Heisman Trophy, 1996 Cotton Bowl along with many other accolades.

Tom Holmoe	DB	1978-82	Athletic Director
Kalani Sitake	RB/FB	1994, 97-00	Head Football Coach
Chad Lewis	TE	1993-96	Associate AD/Development
Lee Johnson	Р	1980-84	Assistant Development Director
Robbie Bosco	QB	1981-85	Varsity Club/Development
Fui Vakapuna	RB	2002-03, 06-08	Assistant to the AD
Ed Lamb	LB/DE	1994-96	Asst. Head Coach/Linebackers/Sp. Tms
Aaron Roderick	WR	1996-98	Pass Game Coordinator/Quarterbacks
Jernaro Gilford	DB	1999-03	Cornerbacks
Preston Hadley	DB	2011-12	Safeties
Alema Fitisemanu	LB	1984-85, 89-90	Player Personnel Coordinator
Jack Damuni	DB	1993-94	Community Relations Coordinator
JD Falslev	WR	2009-13	Football Analyst
Matt Ah You	LB	2003-05, 08	Football Analyst
Vince Feula	DL	2004-05	Graduate Assistant/Defense
Manase Tonga	RB	2005-09	Graduate Assistant/Defense
Harvey Unga	RB	2006-09	Graduate Assistant/Offense
Dallas Reynolds	0L	2005-08	Graduate Assistant/Offense

AVERAGE AGE, MARRIED PLAYERS, ETC.

The average age of BYU's 2018 roster is 21.5 years of age. The Cougars also have 25 married players. Six of the married players have a child.

FATHERS AND SONS

BYU has a family legacy unique to many other institutions. This year's squad features nine players with fathers who also played football at BYU.

Dylan Collie, WR	Scott Collie, WR (1978-82)
James Empey, OL	Mike Empey, OL (1987, 91-93)
Gavin Fowler, DB	Blaine Fowler, QB (1981-85)
Kyle Griffitts, RB	Bobby Griffitts, DB (1987, 92-93)
Jaren Hall, QB	Kalin Hall, RB (1992-93)
Corbin Kaufusi, DL	Steve Kaufusi, DL (1985-87)
Devin Kaufusi, DL	Steve Kaufusi, DL (1985-87)
Ului Lapuaho, OL	Robert Lapuaho, DL (1985-89)
Ului Lapuaho, OL	Robert Lapuaho, DL (1985-89)
Payton Wilgar, LB	Dana Wilgar, DB (1973-76)

BROTHERS IN ARMS

BYU has six sets of brothers on the current roster, more than any other

El-Bakri	Brayden (Sr. RB) and Bracken (So. DL)
Kaufusi	Corbin (Sr., DL) and Devin (Fr., DL)
Kaufusi	Isaiah (So. LB) and Jackson (Fr. LB)
Pau'u	Butch (Sr. LB) and Neil (So. WR)
Pulsipher	Adam (Sr. LB) and Addison (Jr. TE)
Romney	Baylor (Fr., QB) and Gunner (Fr., WR)

2018 OPPONENTS

בטוט טו	LOMEMIA			
ARIZONA	2-2			
Last week	W 35-14 at Oregion State			
This week	USC			
Next week	Cal			
CALIFORNIA	3-0			
Last week	Bye			
This week	Oregon			
Next week	at Arizona			
WISCONSIN	3-1			
Last week	W 28-17 at Iowa			
This week	Bye			
Next week	Nebraska			
MCNEESE STATE	3-1			
Last week	L 30-3 at BYU			
This week	Stephen F. Austin			
Next week	Stephen F. Austin			
WASHINGTON	3-1			
Last week	W, 27-20 vs. Arizona State			
This week	BYU			
Next Week	at UCLA			
UTAH STATE	3-1			
Last week	W, 42-32 vs. Air Force			
This week	Bye			
Next week	UNLV			
HAWAI'I	4-1			
Last week	W 42-21 vs. Duquesne			
This week	at San Jose State			
Next week	Wyoming			
NORTHERN ILLINO	IS 1-3			
Last week	L 37-19 at Florida State			
This week	at Eastern Michigan			
Next week	at Ball State			
BOISE STATE	2-1			
Last week	Bye			
This week	at Wyoming			
Next week	San Diego State			
UMASS	2-3			
Last week	W 49-31 vs. Charlotte			
This week	at Ohio			
Next week	USF			
NEW MEXICO ST.	1-4			
Last week	W 27-20 at UTEP			
This week	Bye			
Next week	Liberty			
UTAH	2-1			
Last week	Bye			
This week	at Washington State			
Next week	at Stanford			
Combined record: 29-19				

NO. 25 BYU EARNS HOME VICTORY 30-3 OVER MCNEESE STATE

PROVO, Utah - A 24-point second quarter, led by freshman Lopini Katoa's two touchdowns, gave the No. 25 BYU football team a 30-3 win over McNeese State at LaVell Edwards Stadium.

It was the first meeting between BYU and McNeese, as well as the Cougars' lone Football Championship Subdivision matchup of the year. The upset-minded Cowboys came into Provo ranked No. 10 among FCS teams.

Katoa led BYU in scoring, notching two touchdowns en route to 24 points in the second quarter. He also led the running game with 64 yards on 10 attempts. Senior Squally Canada was right behind Katoa with 57 yards on 10 attempts. Matt Hadley got his first action at running back of the season, running for a team-high 20 yarder in the fourth quarter.

BYU's passing game featured nine players getting receptions, with six players going for double-digit receiving yards. Aleva Hifo led the group with 38 yards, while Talon Shumway had the lone score among the receivers with a 7-yard touchdown.

On the defensive side, the Cougars forced four turnovers, a new season high, with two fumbles and two interceptions. Senior Michael Shelton led the squad with six tackles, all of them solo, and forced the first fumble of his career. Corbin Kaufusi was next with five tackles, including one sack, as well as a blocked field goal early in the decisive second quarter.

McNeese marched down the field following the opening kickoff, making it all the way to the BYU 38-yard line before a tackle for loss by Chris Wilcox on third down forced a punt. The Cougars were unable to capitalize on their opening drive after a fumble that they managed to recover set them behind the chains.

BYU's defense appeared to stop the Cowboys on third down once again on the following drive, but a facemask penalty gave the offense an automatic first down and great field position in the red zone. The Cougars were able to hold the Cowboys to a field goal, going down 3-0 midway through the first quarter.

McNeese quarterback James Tabary threw a 39-yard pass to Cyron Sutton early in the second quarter to bring the Cowboys up to the BYU 26-yard line. Corbin Kaufusi blocked a field goal attempt and it was recovered by Troy Warner and returned for a 22-yard gain. BYU then quickly moved the ball up the field, and Katoa punched in a 4-yard touchdown run to put the Cougars up 7-3 with 8:42 left in the first half.

Tanner Jacobson intercepted a McNeese pass early on the following drive, putting BYU's offense back on the 31-yard line. Canada then broke away for a 16-yard run to bring the Cougars inside the 20. A 7-yard pass gave wide receiver Talon Shumway his first career touchdown, and put BYU up double digits, 14-3, with 6:37 left in the first half.

Corbin Kaufusi was then able to pursue and sack the McNeese quarterback on third down, followed by 21-yard punt return by Shelton. Canada topped his previous game-high run with an 18-yard breakaway, followed by a 14-yard run by Katoa into the end zone for his second touchdown of the game.

A fumble on the Cowboys' first play of the following drive was recovered by the Sawyer Powell, putting BYU back on the 25-yard line. A 30-yard field goal from Skyler Southam gave BYU a 24-3 lead heading into halftime. The Cougars forced two turnovers and converted them into 10 points in the second guarter alone, scoring 24 unanswered points in the period.

2018 BYU FOOTBALL ROSTER-6

201	18 BYU FOOTBA	LL
	MERICAL ROS	
No.	Name Davis, Akile	Pos WR
1 2	Warner, Troy Hadley, Matthew	DB RB/LE
3	Armstrong, Isaiah Collie, Dylan	DB WR
4	Davis, Brach Katoa, Lopini	DB RB
5	Ghanwoloku, Dayan	DB
7	Greene, Trevion	DB
7	Hoge, Beau	RB/Q
10	Critchlow, Joe	QB
10	Herron, Isaiah	DB
11	Lee, Austin	DB
11	Wilson, Zach	QB
12	Mangum, Tanner	QB
12	Moore, Malik	DB
13	Romney, Baylor	QB
13	Simon, Micah	WR
15	Hifo, Aleva	WR
16 16	Hall, Jaren Takitaki, Sione Conner, Stacy	QB LB
17	Conner, Stacy	QB
17	Laulu-Pututau, Moroni	TE
18	Shelton, Michael	DB
19	Jones, Danny	P
20	McChesney, Austin	DB
20	Southam, Skyler	K
21	Shumway, Talon Canada, Squally	WR
22 23	Anderson, Zayne	RB LB
24	Kafentzis, Austin	DB
25	Jacobson, Tanner	DB/RI
26	Almond, Rhett	P/K
26	Harris, Koy	WR
27	Fowler, Gavin	DB
28	Powell, Sawyer	DB
29	Mikkelsen, Andrew	K
30	Ellis, Keenan	DB
31	Folau, Christian	LB
32	Wilcox, Chris	DB
32	Holker, Dallin	TE
33	Tooley, Max	LB
34	Burt, Riley	RB
35	El-Bakri, Brayden	RB
36	Mandell, D'Angelo	DB
37	Criddle, Matthew	DB
37	Whetzel, Austin	WR
38	Pau'u, Butch	LB
39	Jensen, Drew	LB
39	Kapisi, Jared	DB/K
41	Pulsipher, Adam	LB
42	Finau, Sione	RB
42	Griffitts, Kyle	RB
42	Tapusoa, Johnny	RB
43	Lolohea, AJ	LB
43	Price, Mitchell	DB
44 45	Powell, Riggs	LB RB
46	Allgeier, Tyler Sandlin, Rhett	LB
47	Kaufusi, Jackson	LB
48	McFarland, Darius	RB
49	Wilgar, Payton	LB
50	Mo'unga, Tevita	DL
50	Sampson, Nate	LB
52	Pili, Trajan	DL
53	Kaufusi, Isaiah	LB
54	Taliauli, Merrill	DL
55	Fauatea, Lorenzo	DL
56	Barrington, Clark	OL
57	Tofa, Alden	DL
58	Leiataua, Uriah	DL
59	Shoaf, Thomas	OL
60	Langi, Motekiai	DL
61	Saleapaga, Keanu	OL
62	Mahe, Atunaisa	DL
64	Foley, Matt	LS
66	Empey, James	OL
67	Christensen, Brady	OL
68 69	Gentry, JT	OL OL
70	Hoge, Tristen Jimenez, Jacob	0L
71	Hoyt, Austin	OL
73	Lapuaho, Ului	OL
74	Longson, Kieffer	OL
76	LaChance, Harris	OL
77	Herring, Chandon	OL
78	Thorson, Michael	OL
79	Smith, Jacob	OL
80	Heaps, Nate	TE
80	Romney, Gunner	WR WR
82 83	Milne, Dax Lotulelei, Inoke	WR
84	Pau'u, Neil	WR
85	Cosper, Brayden	WR
85	Tuipulotu, Hank	TE
86	Ward, Benjamin	TE
87	Pulsipher, Addison	TE
88	Nwigwe, JJ	TE
89	Bushman, Matt	TE
90	Kaufusi, Corbin	DL
91	Tuioti-Mariner, Earl	DL
92	Kaufusi, Devin	DL
93	El-Bakri, Bracken	DL
94	Kaluhiokalani, Kamalani	DL
94	Tuiloma, Jeddy	DL
95	Tonga, Khyiris	DL
96	Tei-Kirby, Wayne	DL
97	Chambers, Austin	DL
98	Bruno, Michael	DL
98	Harris, Mitch	LS
99	Dawe, Zac	DL
33	_ arroj 2.40	DL

No.Name	Pos.Ht.	Wt.	Yr.	Hometown/Last School
45 Allgeier, Tyler 26 Almond, Rhett	RB 5-11 P/K 6-4	200	Fr. R-Sr.	Fontana, CA / Kaiser HS Valencia, CA / Hart HS
23 Anderson, Zayne	LB 6-2	215	Sr.	Stansbury Park, UT / Stansbury HS
3 Armstrong, Isaiah 56 Barrington, Clark	DB 6-2 OL 6-6	195 275	Jr. Fr.	Redlands, CA / Riverside City College
56 Barrington, Clark 98 Bruno, Michael	DL 6-5	240	Fr.	Spokane, WA / University HS Grand Anse, Grenada / Wesley College Secondary
34 Burt, Riley	RB 6-1	210	R-Jr.	Mantua, UT / Box Elder HS
89 Bushman, Matt 22 Canada, Squally	TE 6-5 RB 5-11	245 210	So. R-Sr.	Tucson, AZ / Sabino HS Milpitas, CA / Washington State
97 Chambers, Austin	DL 6-5	310	R-So.	Shawnee Mission, KS / Shawnee Mission West HS
67 Christensen, Brady 3 Collie, Dylan	OL 6-5 WR 5-10	295 180	R-Fr. R-Sr.	Bountiful, UT / Bountiful HS El Dorado Hills, CA / Hawai'i
17 Conner, Stacy	QB 6-5	190	Fr.	Wylie, TX / Wylie HS
85 Cosper, Brayden 37 Criddle, Matthew	WR 6-3 DB 6-1	205 195	Fr. R-Fr.	South Jordan, UT / Bingham HS Highland, UT / Snow College
10 Critchlow, Joe	QB 6-4	215	So.	Franklin, TN / Franklin HS
1 Davis, Akile 4 Davis, Brach	WR 6-2 DB 6-1	205	R-Jr. Fr.	DeSoto, TX / DeSoto HS
4 Davis, Brach 99 Dawe, Zac	DB 6-1 DL 6-4	170 280	R-So.	Salt Lake City, UT / Olympus HS Pleasant Grove, UT / Pleasant Grove HS
93 El-Bakri, Bracken	DL 6-3	285	R-So.	Salt Lake City, UT / Brighton HS
35 El-Bakri, Brayden 30 Ellis, Keenan	RB 6-0 DB 6-0	245 175	R-Sr. R-Fr.	Salt Lake City, UT / Brighton HS Chula Vista, CA / Bonita Vista HS
66 Empey, James	OL 6-4	297	R-Fr.	American Fork, UT / American Fork HS
55 Fauatea, Lorenzo 42 Finau, Sione	DL 6-4 RB 5-11	300 180	R-Fr. Fr.	West Valley, Utah / Hunter HS Kearns, UT / Kearns HS
31 Folau, Christian	LB 6-1	237	R-Fr.	Salt Lake City, UT / East HS
64 Foley, Matt 27 Fowler, Gavin	LS 6-1 DB 6-0	215 191	Sr. R-Sr.	Temecula, CA / Temecula Valley HS
27 Fowler, Gavin 68 Gentry, JT	OL 6-5	280	Fr.	Kaysville, UT / Davis HS Littleton, CO / Columbine HS
5 Ghanwoloku, Dayan	DB 5-11	200	R-Jr.	Layton, UT / Northridge HS
7 Greene, Trevion 42 Griffitts, Kyle	DB 6-3 RB 6-3	195 235	Jr. R-So.	East Palo Alto, CA / Chabot College Windermere, FL / West Orange HS
2 Hadley, Matthew	RB 6-0	210	R-Sr.	Connell, WA / Connell HS
1 Hall, Jaren 26 Harris, Koy	QB 6-1 WR 6-1	210 175	Fr. Fr.	Spanish Fork, UT / Maple Mountain HS Henderson, NV / Coronado HS
98 Harris, Mitch	LS 6-4	216	R-Jr.	Gilbert, AZ / Perry HS
80 Heaps, Nate	TE 6-4	245	R-Fr.	American Fork, UT / American Fork HS
77 Herring, Chandon 10 Herron, Isaiah	OL 6-7 DB 6-1	302 175	R-So. Fr.	Gilbert, AZ / Perry HS Las Vegas, NV / Arbor View HS
15 Hifo, Aleva	WR 5-10	187	Jr.	Menifee, CA / Heritage HS
7 Hoge, Beau 69 Hoge, Tristen	RB 6-1 OL 6-5	220 305	R-Jr. R-So.	Fort Thomas, KY / Highlands HS Pocatello, ID / Notre Dame
32 Holker, Dallin	TE 6-5	230	Fr.	Lehi, UT / Lehi HS
71 Hoyt, Austin 25 Jacobson, Tanner	OL 6-8 RB 5-10	315 185	R-Sr. Sr.	lone, CA / Argonaut HS Southlake, TX / Texas Tech
39 Jensen, Drew	LB 6-2	205	Fr.	Salt Lake City, UT / Brighton HS
70 Jimenez, Jacob	OL 6-5 P 6-4	305	R-Jr.	Pflugerville, TX / Pflugerville HS
19 Jones, Danny 24 Kafentzis, Austin	P 6-4 DB 6-1	240 195	R-So. R-Jr.	Essendon, Australia / La Trobe University Sandy, UT / Arizona Western College
94 Kaluhiokalani, Kamalani	DL 6-0	290	Sr.	Kane'ohe, HI/ Kamehameha HS
39 Kapisi, Jared 4 Katoa, Lopini	DB/K 6-0 RB 6-1	190 210	R-So. R-Fr.	Pukalani, HI / Maui HS American Fork, UT / American Fork HS
90 Kaufusi, Corbin	DL 6-9	275	R-Sr.	Provo, UT / Timpview HS
92 Kaufusi, Devin 53 Kaufusi, Isaiah	DL 6-7 LB 6-2	255 210	Fr. R-So.	Provo, UT / Timpview HS Cottonwood Heights, UT / Brighton HS
47 Kaufusi, Jackson	LB 6-2	220	Fr.	Cottonwood Heights, UT / Brighton HS
76 LaChance, Harris 60 Langi, Motekiai	OL 6-8 DL 6-7	303 385	Fr. R-Fr.	Herriman, UT / Herriman HS
73 Lapuaho, Ului	OL 6-7	330	R-Sr.	Matangiake, Tonga / Tonga HS West Valley, UT / Hunter HS
17 Laulu-Pututau, Moroni	TE 6-5	240	R-Jr.	Hyrum, UT / Mountain Crest HS
11 Lee, Austin 58 Leiataua, Uriah	DB 6-0 DL 6-4	200 265	R-Jr. R-So.	Sandy, UT / Utah/SLCC Compton, CA / Dominguez HS
43 Lolohea, AJ	LB 6-3	235	R-Fr.	Salt Lake City, UT / West HS
74 Longson, Kieffer 83 Lotulelei, Inoke	OL 6-7 WR 5-9	305 190	R-So. Jr.	San Ramon, CA / Dougherty Valley HS Midvale, UT / Cottonwood HS
62 Mahe, Atunaisa	DL 6-1	290	Fr.	West Jordan, UT / West Jordan HS
36 Mandell, D'Angelo	DB 6-1	175	R-Fr.	San Diego, CA / Del Norte HS
12 Mangum, Tanner 20 McChesney, Austin	QB 6-3 DB 6-1	205 180	Sr. R-So.	Eagle, ID / Eagle HS Highland, UT / Lone Peak HS
48 McFarland, Darius	RB 6-2	270	Fr.	Brigham City, UT / Box Elder HS
29 Mikkelsen, Andrew 82 Milne, Dax	K 6-0 WR 6-0	200 180	Sr. Fr.	Canby, OR / Oregon State South Jordan, UT / Bingham HS
12 Moore, Malik	DB 6-1	175	Fr.	San Diego, CA / Point Loma HS
50 Mo'unga, Tevita 88 Nwigwe, JJ	DL 6-3 TE 6-5	340 260	R-Jr. Sr.	Murrieta, CA / Vista Murrieta HS Rockwall, TX / Rockwall-Heath HS
84 Pau'u, Neil	WR 6-4	213	So.	Anaheim, CA / Servite HS Anaheim, CA / Servite HS Las Vegas, W / Centennial HS Aptos, CA / Cabrillo College
38 Pau'u, Butch 52 Pili, Trajan	LB 6-0 DL 6-2	225 247	R-Sr. R-Jr.	Anaheim, CA / Servite HS
52 Pili, Trajan 44 Powell, Riggs	LB 6-2	220	R-Sr.	Aptos, CA / Cabrillo College
28 Powell, Sawyer	DB 6-1	195	R-Sr.	West Richiand, WA / Richiand HS
43 Price, Mitchell 41 Pulsipher, Adam	DB 6-0 LB 6-1	190 220	So. R-Sr.	Pleasant Grove, UT / Pleasant Grove HS Temecula, CA / Temecula Valley HS
87 Pulsipher, Addison	TE 6-5	295	R-Jr.	Temecula, CA / Temecula Valley HS
13 Romney, Baylor 80 Romney, Gunner	QB 6-2 WR 6-3	190 185	Fr. Fr.	El Paso, TX / Franklin HS Chandler, AZ / Chandler HS
61 Saleapaga, Keanu	OL 6-6	295	R-Fr.	Lakewood, California / La Mirada HS
50 Sampson, Nate 46 Sandlin, Rhett	LB 6-2 LB 6-3	230 230	R-Sr. R-Sr.	Pleasant Grove, UT / Pleasant Grove HS Draper, UT / Alta HS
46 Sandlin, Rhett 18 Shelton, Michael	DB 5-8	175	R-Sr.	Raleigh, NC / Wakefield HS
59 Shoaf, Thomas	OL 6-5	300	R-Jr.	Columbus, IN / Columbus HS
21 Shumway, Talon 13 Simon, Micah	WR 6-3 WR 6-1	210 190	R-Jr. R-Jr.	South Jordan, UT / Lone Peak HS Dallas, TX / Bishop Dunne HS
79 Smith, Jacob	OL 6-5	290	Fr.	Farmington, MN / Rosemount HS
20 Southam, Skyler 16 Takitaki, Sione	K 6-0 LB 6-2	190 230	Fr. R-Sr.	Heber City, UT / Wasatch HS Fontana, CA / Heritage HS
54 Taliauli, Merrill	DL 6-2	310	Sr.	Salt Lake City, UT / East HS
42 Tapusoa, Johnny	RB 5-10	225	Jr.	Laie, HI / Kahuku HS
96 Tei-Kirby, Wayne 78 Thorson, Michael	DL 6-3 OL 6-5	315 290	R-So. Fr.	Pocatello, Idaho / Oregon Ramona, CA / Ramona HS
57 Tofa, Alden	DL 6-4	271	R-Fr.	West Jordan, UT / West Jordan HS
95 Tonga, Khyiris 33 Tooley, Max	DL 6-4 LB 6-2	340 210	So. Fr.	West Valley, Utah / Granger HS Bountiful, UT / Bountiful HS
94 Tuiloma, Jeddy	DL 6-1	281	So.	Topeka, KS / Butler Community College
91 Tuioti-Mariner, Earl	DL 6-4	280	R-Fr.	Topeka, KS / Washburn HS
85 Tuipulotu, Hank 86 Ward, Benjamin	TE 6-3 TE 6-5	225 235	Fr. Fr.	Fort Mill, SC / Nation Ford HS Dallastown, PA / Dallastown HS
1 Warner, Troy	DB 6-1	197	Jr.	San Marcos, CA / Mission Hills HS
37 Whetzel, Austin 32 Wilcox, Chris	WR 5-11 DB 6-2	175 195	R-So. Jr.	Lehi, UT / Lehi HS Fontana, CA / Eleanor Roosevelt HS
49 Wilgar, Payton	LB 6-3	220	Fr.	St. George, UT / Dixie HS
11 Wilson, Zach	QB 6-3	205	Fr.	Draper, UT / Corner Canyon HS

PRONUNCIATION GUIDE

Squally Canada squall-ee Akile Davis ah-KEE-lay

Brayden/Bracken

El-Bakri el-BACK-ree Keenan Ellis Kee-nan Ellis James Empey Emp-ee

Lorenzo Fauatea Lo-Ren-zo Fow-uh-tay-uh Kavika Fonua ka-VEE-kah fo-NOO-ah Christian Folau Fo-LAUW

Dayan Ghanwoloku Die-an GAH-WOH-lo-koo Trevion Greene TRAY-vee-on

Chandon Herring CHAN-don Hair-ing
Aleva Hifo Uh-leh-vuh Hee-fo

Beau/Tristen Hoge Hawj
Jacob Jimenez Him-EN-ez
Austin Kafentzis Kuh-FENT-zis
Jared Kapisi Kah-pee-see

Lopini Katoa Loh-pee-nee Kah-TOH-uh Kaufusi Kah-F00-see

Motekiai Langi Moh-teh-kee-ah-ee

Long-ee oo-LOO-ee

Ului Lapuaho oo-LOO-ee lah-poo-ah-ho

Moroni

Laulu-Pututau more-OH-nigh la-oo-loo POO-too-tau

Uriah Leiataua Ur-eye-uh Lay-ah-Ta-00-ah

AJ Lolohea Lo-lo-Hay-uh
Inoke Lotulelei in-oh-keh lo-too-leh-lay

David Lui LOO-ee Tanner Mangum Maingum

Dax Milne Milln

Tevita Mo'unga Tah-vee-tuh Mo-OONG-gah

JJ Nwigwe No-WIG-wee
Butch/Neil Pau'u Pauw-oo
Trajan Pili Tray-jun Pee-lee
Keanu Saleapaga Kee-AH-noo

Saw-lay-uh-pah-gah Sione Takitaki See-OH-nay

TOCK-ee-TOCK-ee

Merill Taliauli tall-ee-Ah-oo-lee

Johnny Tapusoa Tap-oo-So-ah

Kesni Tausinga kez-nee tau-Sing-ah

Wayne Tei-Kirby
Alden Tofa
All-den TOH-fah
Khyiris Tonga
(like the country)

Jeddy Tuiloma Too-ee-loh-mah

Earl Tuioti-Mariner Too-ee-oh-tee Mare-in-er

^{**}Please visit with BYU's media relations staff for the most up-todate and correct pronunciation

2018	BYU F	OOTBALL								DEPT	H CHART-7
		OFFE	NSE					DEFENS	E		
QB	12 11	Tanner Mangum Zach Wilson	6-3 6-3	205 205	Sr. Fr.	E	52 58 57	Trajan Pili Uriah Leiataua Alden Tofa	6-2 6-4 6-4	247 265 271	R-Jr. R-So. R-Fr.
RB -or-	22 4	Squally Canada Lopini Katoa	5-11 6-1	210 210	R-Sr. R-Fr.	N	95 54	Khyiris Tonga Merrill Taliauli	6-4 6-2	340 310	So. Sr.
FB	35 48	Brayden El-Bakri Darius McFarland	6-0 6-2	245 265	R-Sr. Fr.	T	55 93	Lorenzo Fauatea Bracken El-Bakri	6-4	300 285	R-Fr. R-So.
WR	21 13	Talon Shumway Micah Simon	6-3 6-1	210 190	R-Jr. R-Jr.	-or-	99 91	Zac Dawe Earl Tuioti-Mariner	6-4 6-4	280 280	R-So. R-Fr.
WR	1 80	Akile Davis Gunner Romney	6-2 6-3	205 185	R-Jr. Fr.	0E	90 92	Corbin Kaufusi Devin Kaufusi	6-9 6-7	275 260	R-Sr. Fr.
	84 82	Neil Pau'u Dax Milne	6-4 6-0	213 180	So. Fr.	FLB	23 44 37	Zayne Anderson Riggs Powell Matthew Criddle	6-2 6-2 6-1	215 220 200	Sr. R-Sr. R-Fr.
SL0T	15 3 83	Aleva Hifo Dylan Collie Inoke Lotulelei	5-10 5-10 5-9	187 180 190	Jr. R-Sr. Jr.	MLB -Or-	38 41 46	Butch Pauʻu Adam Pulsipher Rhett Sandlin	6-0 6-1 6-3	225 220 230	R-Sr. R-Sr. R-Sr.
TE -or- -or-	17 32 89	Moroni Laulu-Pututau Dallin Holker Matt Bushman	6-5 6-5 6-5	245 230 245	R-Jr. Fr. So.	WLB	16 53 49	Sione Takitaki Isaiah Kaufusi Payton Wilgar	6-2 6-2 6-3	230 210 220	R-Sr. R-So. Fr.
LT	67 74	Brady Christensen Kieffer Longson	6-6 6-7	295 305	R-Fr. R-So.	NICKEL -or-	. 18 30	Michael Shelton Keenan Ellis	5-8 6-0	175 175	R-Sr. R-Fr.
LG -or-	59 61	Thomas Shoaf Keanu Saleapaga	6-5 6-6	300 295	R-Jr. R-Fr.	LC -or-	18 10 12	Michael Shelton Isaiah Herron Malik Moore	5-8 6-1 6-1	175 175 175	R-Sr. Fr. Fr.
C	66 70	James Empey Jacob Jimenez	6-4 6-5	297 305	R-Fr. R-Jr.	FS -or-	11 1 3	Austin Lee Troy Warner Isaiah Armstrong	6-0 6-1 6-2	200 197 195	R-Jr. Jr. R-Jr.
RG	69 77	Tristen Hoge Chandon Herring	6-5 6-7	305 302	R-So. R-So.	SS	24 5	Austin Kafentzis Dayan Ghanwoloku	6-1 5-11	195	R-Jr. R-Jr.
RT -or-	71 73 76	Austin Hoyt Ului Lapuaho Harris LaChance	6-8 6-7 6-8	315 330 303	R-Sr. R-Sr. Fr.	-Or-	1 28 27	Troy Warner Sawyer Powell Gavin Fowler	6-1 6-1 6-0	197 195 191	Jr. R-Sr. R-Sr.
						RC	32 30 36	Chris Wilcox Keenan Ellis D'Angelo Mandell	6-2 6-0 6-1	195 175 175	Jr. R-Fr. R-Fr.
					SPEC	IALISTS					
PK	20 29	Skyler Southam Andrew Mikkelsen	6-0 6-0	195 200	Fr. R-Sr.	P 26		Rhett Almond 6-4 Danny Jones 6-4	200 240	R-Si	
KO	29 20	Andrew Mikkelsen Skyler Southam	6-0 6-0	200 195	R-Sr. Fr.	KRET 19		Aleva Hifo 5-10 Matt Hadley 6-0	187 210	Jr. R-Si	r.
Н	27 25	Gavin Fowler Tanner Jacobson	6-0 5-10	191 185	R-Sr. Sr.	PRET 18 3 -or- 19		Michael Shelton 5-8 Dylan Collie 5-10 Aleva Hifo 5-10		R-S R-S Jr.	
LS	98 64	Mitch Harris Matt Foley	6-4 6-1	216 215	R-Jr. Sr.	OI I	0	7.10.04.11110	, 107	UI.	

2018 BYU FOOTBALL

2018 GAME-BY-GAME STARTERS/SUPERLATIVES/SCORING DRIVES-8

2018 OFFENSIVE STARTERS

GAME	QB	RB	RB/WR/TE	WR/TE	WR/TE	WR/TE	LT	LG	С	RG	RT
ARIZONA	MANGUM	CANADA	BUSHMAN	HIF0	N. PAU'U	SIMON	CHRISTENSEN	SHOAF	EMPEY	T. HOGE	HOYT
CAL	MANGUM	CANADA	ADD. PULSIPHER	NWIGWE	LAULU-PUTUTAU	HIFO	CHRISTENSEN	SHOAF	EMPEY	T. HOGE	HOYT
WISCONSIN	MANGUM	CANADA	HOLKER	LAULU-PUTUTAU	SHUMWAY	HIFO	CHRISTENSEN	SALEAPAGA	EMPEY	T. HOGE	HOYT
MCNEESE ST.	MANGUM	CANADA	LAULU-PUTUTAU	MILNE	ROMNEY	SIMON	CHRISTENSEN	SALEAPAGA	EMPEY	T. HOGE	HOYT
WASHINGTON											
UTAH STATE											
HAWAII											
N. ILLINOIS											
BOISE STATE											
UMASS											
NEW MEXICO ST.											
UTAH											

2018 DEFENSIVE STARTERS

GAME	E	N	T	0E	FLB	MLB/NICKEL	BLB	LC	FS	SS	RC
ARIZONA	PILI	Bk. EL-BAKRI	TONGA	C. KAUFUSI	ANDERSON	B. PAU'U	TAKITAKI	SHELTON	LEE	GHANWOLOKU	WILCOX
CAL	PILI	Bk. EL-BAKRI	TONGA	C. KAUFUSI	ANDERSON	B. PAU'U	TAKITAKI	SHELTON	LEE	GHANWOLOKU	WILCOX
WISCONSIN	Bk. EL-BAKRI	TALIAULI	TONGA	C. KAUFUSI	ANDERSON	A. PULSIPHER	TAKITAKI	SHELTON	LEE	GHANWOLOKU	WILCOX
MCNEESE ST.	PILI	Bk. EL-BAKRI	TONGA	C. KAUFUSI	R. POWELL	A. PULSIPHER	TAKITAKI	SHELTON	LEE	WARNER	WILCOX
WASHINGTON											
UTAH STATE											
HAWAII											
N. ILLINOIS											
BOISE STATE											
UMASS											
NEW MEXICO ST.											
UTAH											

2018 BYU SCORING DRIVES

		····	
QTR	OPP.	SCORING PLAY	PLAYS-YDS-TOP
2	AZ	Squally Canada 1-yard run (Skyler Southam kick)	9-59-4:38
3	AZ	Matt Bushman 24-yard pass from Tanner Mangum (Skyler Southam kick)	10-75-6:35
3	AZ	Squally Canada 1-yard run (Skyler Southam kick)	9-58-2:35
3	AZ	Squally Canada 2-yard run (Skyler Southam kick)	5-36-2:14
2	CAL	Skyler Southam 36-yard field goal	13-67-6:15
3	CAL	Dayan Ghanwoloku 36-yard fumble recovery (Skyler Southam kick)	
4	CAL	Brayden El-Bakri 1-yard pass from Tanner Mangum (Micah Simon pass from Mangum)	13-73-2:47
1	WISCONSIN	Squally Canada 3-yard run (Skyler Southam kick)	8-61-3:58
2	WISCONSIN	Moroni Laulu-Pututau 31-yard pass from Aleva Hifo (Skyler Southam kick)	10-89-4:43
3	WISCONSIN	Squally Canada 2-yard run (Skyler Southam kick)	6-27-2:11
4	WISCONSIN	Skyler Southam 45-yard field goal	5-47-2:45
2	MCNEESE	Lopini Katoa 4-yard run (Skyler Southam kick)	8-79-2:56
2	MCNEESE	Talon Shumway 7-yard pass from Tanner Mangum (Skyler Southam kick)	5-31-1:37
2	MCNEESE	Lopini Katoa 14-yard run (Skyler Southam kick)	4-35-1:28
2	MCNEESE	Skyler Southam 30-yard field goal	4-12-0:53
3	MCNEESE	Skyler Southam 22-yard field goal	12-70-6:07
3	MCNEESE	Skyler Southam 47-yard field goal	4-7-1:16

2018 BYU SUPERL	ATIVE	S
Overall record		3-1
Current streak		Won 2
Home record		1-1
Current home streak		Won 1
Road record		2-0
Current road streak	Won 4	(2017)
Neutral record		0-0
Current neutral streak	Lost 1	(2017)
Day games		2-0
Current day streak	Won 3	(2017)
Night games		1-1
Current night streak		Lost 1
Friday games		0-0
Current Friday streak	Won 1	(2017)
BYU wins toss		2-0
BYU loses toss		1-1
BYU scores first		1-0
Opp. scores first		2-1
BYU leads after 1Q		1-0
BYU trails after 1Q		1-1
Tied after 1Q		1-0
BYU leads at half		1-0
BYU trails at half		1-1
Tied at the half		1-0
BYU leads after 3Q		3-0
BYU trails after 3Q		0-1
Tied after 3Q		0-0
OT Games		0-0
BYU has more yards		2-0 1-1
Opp. has more yards Yards even		0-0
BYU has more turnovers		0-0
Opp. has more turnovers		2-1
Turnovers are equal		1-0
Record in September		3-1
Streak		Won 2
Record in October		0-0
Streak	Won 1	(2017)
Record in November	*****	0-0
Streak	Won 1	(2017)
Vs. top-25 teams		1-0
Streak		Won 1
Vs. non-ranked teams		2-1
Streak		Won 1
On ESPN		1-0
On ESPN2		0-1
On ESPNU		0-0
On ESPN3		1-0
On ESPNWS		0-0
On ABC		1-0
On NBC		0-0
On FOX		0-0
On Fox Sports		0-0
On CBS Sports		0-0
On SEC Network		0-0
On BYUtv		1-0

2018 BYU FOOTBALL OFFENSIVE NOTES-9

BYU OFFENSE BY THE NUMBERS

The Cougar offensive line has allowed less than one sack per game (0.75) through the first four contests. BYU gave up two sacks to Cal and one at Wisconsin and kept Tanner Mangum clean against Arizona and McNeese.

BYU has had just three turnovers through the first four games, ranking No. 12 nationally. The Cougars have been one of the top teams protecting the football. Last year, BYU had six in the first four games.

Squally Canada's five touchdowns rank tied for No. 12 nationally. Canada has been scoring in bunches, with three against Arizona and two against Wisconsin.

With three receptions from Dylan Collie, the Collie family has 302 career receptions at BYU. The four family members have combined for 4,618 receiving yards at BYU. The school's all-time family leaders are the Bellini brothers with 350 receptions and 5,064 yards.

#12 | TANNER MANGUM | QB | 6-3 | 205 | R-SR. | EAGLE, ID | EAGLE HS



Started 25 of 30 career games

- Started eight games in 2017 prior to season-ending injury
- . Six career 300-vard games
- No. 13 in BYU history with 5,770 career passing yards
- Named the 2015 Freshman of the Year by the Touchdown Club of Columbus

CAREER HIGHS (2017)

assing Yards 56, vs. Utah (2015) Att 35, UConn (2015) 4, @USU (2015) Passing TD Rush Att 11, twice (2015) 42, SUU (2016) Rush YDS Rushing TD 1, three times ('15 & '16)

18 PASSING STATS	RUSHING STATS

GP	COMP	ATT	YDS	Y/A	PCT	LNG	INT	TD	EFFIC	ATT	YDS	Y/A	LNG	TD
4	67	116	612	5.28	0.58	30	2	3	107.16	9	-11	-1.22	3	0

#15 | ALEVA HIFO | WR | 5-10 | 187 | JR. | MENIFEE, CA | HERITAGE HS



- · Posted three catches for 32 yards, had five rushes for 45 yards and threw a 31yard touchdown pass against Wisconsin
- · Also has 13 carries for 82 vards
- . No. 2 in receptions and receiving yards on the team in 2017
- Posted a career-best nine receptions and 148 receiving yards against ECU
- · Has played in 30 career games

CAREER HIGHS

Receptions Receiving Yards 9, @ECU (2017) 148, @ECU (2017) Receiving TD Long Reception 1, twice (2017) 46, @ECU (2017) All-Purpose Yards 148, twice

2018 RECEIVING STATS

GP	REC	YDS	Y/R	LNG	TD
4	12	129	10.75	30	0

#17 | MORONI LAULU-PUTUTAU | TE | 6-5 | 245 | R-JR. | HYRUM, UT | MOUNTAIN CREST HS



- · BYU leader in receptions through first four games
- · Caught three passes for 33 yards and a touchdown at Wisconsin
- · Led team with 5 receptions for 56 yards against Cal
- · Caught a pass in eight consecutive games
- · Missed the 2017 season with injury

CAREER HIGHS

Receptions Receiving Yards 6, UCLA (2016) 95, Fresno State (2015) Receiving TD 1 four times Long Reception 54, Fresno State (2015)
All-Purpose Yards 95, Fresno State (2015)

2018 RECEIVING STATS

GP	REC	YDS	Y/R	LNG	TD
4	14	120	8.57	31	1

#22 | SQUALLY CANADA | RB | 5-11 | 210 | R-SR. | MILPITAS, CA | WASHINGTON STATE



- · Ran for 118 yards and two touchdowns at Wisconsin
- · Posted a career-best three touchdowns at Arizona
- Led the 2017 team in rushing with 120 carries for 710 yards and six touchdowns
- Ran for career-high 213 yards against UNLV the 10-most rushing yards in a single game by a BYU player

CAREER HIGHS

25. @UNI V (2017) Rushing att Rush yards 213, @UNLV (2017) Rush TD 3 @Arizona (2018) 54, @UNLV (2017) Long rush Receptions 3, @Boise State (2016) Receiving Yards 29, @Arizona (2018) Receiving TD

Long Reception 15, @Arizona (2018)

2018 RUSHIN	G STATS					RECEIVING S	TATS			213, @UNLV (201	
GP	ATT	YARDS	Y/A	LONG	TD	REC	YARDS	Y/R	LONG	TD	
4	61	322	5.28	46	5	3	36	12.00	15	0	

BYU OFFENSE IN THE NCAA (As of 9.24.18)

TEAM

Passing Offense. 163.8 (113) Passing Efficiency 111.95 (112) Rushing Offense 156.5 (91) Scoring Offense. 25.0 (98) Total First Downs 72 (92) Third Down Conversions. 38.9 (71) Sacks Allowed/G 0.75 (9) Tackles for loss allowed/G 5.50 (58)
Passing Efficiency 111.95 (112) Rushing Offense 156.5 (91) Scoring Offense 25.0 (98) Total First Downs 72 (92) Third Down Conversions 38.9 (71) Sacks Allowed/G 0.75 (9) Tackles for loss allowed/G 5.50 (58)
Scoring Offense .25.0 (98) Total First Downs .72 (92) Third Down Conversions 38.9 (71) Sacks Allowed/G 0.75 (9) Tackles for loss allowed/G 5.50 (58)
Total First Downs 72 (92) Third Down Conversions 38.9 (71) Sacks Allowed/G 0.75 (9) Tackles for loss allowed/G 5.50 (58)
Third Down Conversions. 38.9 (71) Sacks Allowed/G 0.75 (9) Tackles for loss allowed/G 5.50 (58)
Sacks Allowed/G .0.75 (9) Tackles for loss allowed/G 5.50 (58)
Tackles for loss allowed/G 5.50 (58)
F 11 1 1
Fumbles lost
Passing yards per completion
Red zone conversions
Time of Possession
Rushing touchdowns Squally Canada, 5 (12)
Points scored/G
Rushing yards per game Squally Canada, 80.5 (55)
Total rushing yards Squally Canada, 322 (43)
Total touchdowns Squally Canada, 5 (23)
Receptions per game Moroni Laulu-Pututau, 3.5 (194)
Completions per game Tanner Mangum, 16.75 (60)

OTHER OFFENSIVE PLAYERS TO WATCH

#1 Akile Davis, WR, R-Jr.

Has played in 17 games, mostly on special teams. Caught a 12-yard pass against McNeese.

#2 Matt Hadley, RB, R-Sr.

Spent time at linebacker, safety, kick returner and running back. Has played in 39 games. Had three carries for 23 yards against McNeese.

#3 Dylan Collie, WR, R-Sr.

Caught three passes for 15 yards at Wisconsin. A graduate transfer from Hawai'i, posted 1,300 receiving yards in his career. Younger brother of Zac and Austin Collie.

#4 Lopini Katoa, RB, R-Fr.

Led BYU in rushing against McNeese with 10 carries, 64 yards and two touchdowns. Served as the scout team running back in 2017, earning high praise from BYU's No. 1 defense.

#7 Beau Hoge, RB, R-Jr.

Saw first action of 2018 against Cal. The son of NFL running back Merrill Hoge, he is a natural runner with a big upside.

#13 Micah Simon, WR, So.

Team captain, had one reception for three yards against Mc-Neese. Had 27 receptions for 386 yards and three touchdowns in 2017. Caught a pass in 12 of 13 games last season.

#21 Talon Shumway, WR, R-Jr.

Has 30 receptions for 334 yards over a 22 game career. Caught first career touchdown pass against McNeese. Had at least one reception in 11 games played last season.

#34, Riley Burt, RB, R-Jr.

Rushed for 20 yards against McNeese . Ran 23 times last season for 104 yards and one touchdown. Has played in 18

#35 Brayden El-Bakri, RB, Jr.

Played in 31 games, mostly as BYU's primary fullback and on special teams. Caught a 1-yard touchdown againt Cal.

#84 Neil Pau'u, WR, Fr.

Caught a 12-yard pass against McNeese. Played in 11 games last season as a true freshman and had 14 receptions, 139 yards and two touchdowns.

#88 JJ Nwigwe, TE, Sr.

Has appeared in 32 games, playing on special teams, offensive line and tight end. Caught one pass for 12 yards last season

#89 Matt Bushman, TE, So.

Had a 16-vard reception againt McNeese. Caught a 24-vard touchdown at Arizona. A freshman All-American in 2017 after posting 49 receptions, 520 yards and three touchdowns.

2018 BYU FOOTBALL **OFFENSIVE NOTES-10**

CHAR	ГΤ	О	٦P	ER:

Bassina Vanda (Osmanı)
Passing Yards (Career) 1. Ty Detmer
9. Marc Wilson
10. Steve Sarkisian
11. Taysom Hill 6,935
12. Gifford Nielsen
13. Tanner Mangum
Passing Completions (Career)
1. Ty Detmer
8. Steve Young
9. John Walsh
10. Marc Wilson
11. Steve Sarkisian
12. Tanner Mangum503
Passing Attempts (Career)
1. Ty Detmer
7. Robbie Bosco
8. John Walsh
9. Marc Wilson
10. Steve Young
11. Tanner Mangum852
Passing Touchdowns (Career)
1. Ty Detmer
12. Virgil Carter
13. Gary Sheide
14. Taysom Hill
15. Tanner Mangum37
Rushing Yards (Career)
1. Jamaal Williams 3,901
17. Casey Tiumalu
18. Weldon Jackson
19. Hema Heimuli
20. Fahu Tahi
21. Squally Canada
Rushing Attempts (Career)
1. Jamaal Williams
27. Jim McMahon
28. Ty Detmer
29. Marcus Whalen
30. Algernon Brown
31. Squally Canada
Receptions (Career)
1. Cody Hoffman
79. Three tied
82. Kalani Sitake, three others
86. Logan Hunter
87. Aleva Hifo
Receiving Yards (Career)
1. Cody Hoffman
99. Vai Sikahema
100. George Harris
101. Brian Billick
102. Jonah Trinnaman
103. Aleva Hifo

THE BYU OFFENSE

- GAME EXPERIENCE. BYU returns experience at key positions. Quarterback Tanner Mangum has played in 30 games with 25 starts. Offensive linemen Thomas Shoaf and Austin Hoyt have combined for 45 starts and played in 70 games. Running back Squally Canada has 29 games under his belt while fullback Brayden El-Bakri has 31 games. Dylan Collie played in 39 games at Hawaii before coming back to BYU.
- GETTING GRIMEY. Offensive coordinator Jeff Grimes is not a stranger to BYU, having spent the 2004-06 seasons with the Cougars as the offensive line coach. In 2005 BYU ranked No. 13 in total offense with 462 yards per game and in 2006 ranked No. 4 at 465 yards per game.
- COACHING EXPERIENCE. The BYU offensive staff has more than 80 years of coaching experience. Jeff Grimes has the most with about 25 years. Tight ends coach Steve Clark has been coaching since 1994 and passing game coordinator Aaron Roderick is approaching 20 years in the profession. Roderick, Clark and wide receivers coach Fesi Sitake have all been offensive coordinators at the college level.

NOTEABLE OF	FENSIVE PLAYERS 2018 SI	EASON/CAREER HIGHS IN A GAME

	#1 AKILE DAVIS, WR		#13 MICAH SIMON, WR		RAYDEN EL-BAKRI, RB
Rec.	1, McNeese/twice	Rec.	1, three times/4, twice '17	Rec.	2, at AZ/4, SUU '16
Rec. Yds	12, McNeese/same	Rec. Yds	20, at AZ/67, SJSU '17	Rec. Yds	19, at AZ/69, SUU '16
Rec. TD	-	Rec. TD	-/2, SJSU '17	Rec. TD	1, Cal/1, twice
Long Rec.	12, McNeese/same	Long Rec.	20, at AZ/50, Wisconsin '17	Long Rec.	13, at AZ/27, SUU '16
				Rush Att.	-/5, twice
	#2 MATT HADLEY, RB		#15 ALEVA HIFO, WR	Rush Yards	-/23, at Fresno State '17
Rec.	-	Rec.	4, McNeese/9, at ECU '17	Rush TD	-/1, twice
Rec. Yds	-	Rec. Yds	38, McNeese/148, at ECU	Long Rush	-/15, San Jose State '17
Rec. TD	-		'17		
Long Rec.	-	Rec. TD	-/1, twice '17		INOKE LOTULELEI, WR
Rush Att.	3, McNeese/same	Long Rec.	30, at AZ/46, at ECU '17	Rec.	-
Rush Yards	23, McNeese/same			Rec. Yds	-
Rush TD	-	#17 N	MORONI LAULU-PUTUTAU, TE	Rec. TD	-
Long Rush	20, McNeese/same	Rec.	3, three times/6, UCLA '16	Long Rec.	-
		Rec. Yds	31, at Wisc/95, Fresno St. '15		
	#3 DYLAN COLLIE, WR	Rec. TD	1, at Wisc/1, four times		#84 NEIL PAU'U, WR
Rec.	3, at Wisconsin/same	Long Rec.	31, at Wisc/54, Fresno St. '15	Rec.	3, at AZ/4, at USU '17
Rec. Yds	25, Cal/same			Rec. Yds	12, McNeese/29, at ECU '17
Rec. TD	-	#18	GUNNER ROMNEY, WR	Rec. TD	-/1, PSU '17
Long Rec.	22, at Arizona/same	Rec.	2, twice/same	Long Rec.	12, McNeese/28, PSU '17
		Rec. Yds	29, Cal/same		
	#4, LOPINI KATOA, RB	Rec. TD	-		#88 JJ NWIGWE, TE
Rec.	2, twice/same	Long Rec.	18, Cal/same	Rec.	-/1, San Jose State '17
Rec. Yds	11, at Arizona/same			Rec. Yds	-/12, San Jose State '17
Rec. TD	-	#21	TALON SHUMWAY, WR	Rec. TD	-
Long Rec.	8, at Arizona/same	Rec.	1, twice/4, Wisconsin '17	Long Rec.	-/12, San Jose State '17
Rush Att.	10, McNeese/same	Rec. Yds	21, at Wisc/47, PSU '17		
Rush Yards	64, McNeese/same	Rec. TD	1, McNeese/same	#8	39 MATT BUSHMAN, TE
Rush TD	2, McNeese/same	Long Rec.	21, at Wisc/33, PSU '17		2, Cal/9, at Fresno St. '17
Long Rush	15, McNeese/same			Rec. Yds	24, at AZ/97, at Fresno St. '17
			SQUALLY CANADA, RB	Rec. TD	1, at AZ/1, four times
	#7 BEAU HOGE, RB	Rec.	3, at AZ/same, twice	Long Rec.	24, at AZ/37, at Hawaii '17
Rushes	3, Cal/12, Wagner '15	Rec. Yds	39, at AZ/same		
Rush Yds	6, Cal//47, Wagner '15	Rec. TD	-		
Rush TD	-/2, Wagner '15	Long Rec.	15, at AZ/same		
Long Rush	4, Cal/16, Wagner '15	Rush Att.	24, at AZ/25, at UNLV '17		
		Rush Yards	, ,		
	#11 ZACH WILSON, QB	Rush TD	3, at AZ/same		
Comp.	1, McNeese/same	Long Rush	46, at Wisc./54, at UNLV '17		
Attempts	2, McNeese/same				
Pass Yds	12, McNeese/same		32 DALLIN HOLKER, TE		
Pass TD		Rec.	3, McNeese/same		
Long Pass	12, McNeese/same	Rec. Yds	23, McNeese/same		
Rushes	2, McNeese/same	Rec. TD	- 4.4 - 4.7/		
Rush Yds	0, McNeese/same	Long Rec.	14, at AZ/same		
Rush TD	- MaNagagagama		#04 DU EV BUDT DD		
Long Rush	0, McNeese/same	D	#34 RILEY BURT, RB		
"40	TANINED MANIQUIM OF	Rec.	-/1,at Miss. St. '17		
	TANNER MANGUM, QB	Rec. Yds	-/3 at Miss. St. '17		
Comp.	22, Cal/35, UConn '15	Rec. TD	- /O at Miss Ot 147		
Attempts	41, Cal/56, vs. Utah '15	Long Rec.	-/3, at Miss. St. '17		
Pass Yds	209, at AZ/365, UConn '15	Rush Att.	8, McNeese/13, at Hawaii '17		
Pass TD	1, three times/4, @USU '15	Rush Yards	20, McNeese/75, at		

Hawaii '17

-/1 at Hawaii, '17 13, at Wisc./41, Cincinnati

30, at AZ/84, Boise St. '15

4, Cal/11, twice '15 Rush TD

0, at AZ/42, SUU '16 Long Rush

-/1, three times

3, Cal/35, SUU '16

Long Pass

Rushes

Rush Yds Rush TD

Long Rush

2018 BYU FOOTBALL DEFENSIVE NOTES-11

BYU DEFENSE BY THE NUMBERS

BYU held McNeese without a third down conversion for the game. The Cougar defense stymied the Cowboys 0 for 10 on third down throughout the game. The defense gave up just 10 first downs to McNeese for the game.

BYU forced four turnovers during the 30-3 win against McNeese. Six players had a hand in the turnovers, including Tanner Jacobson and Rhett Sandlin both both with their first career interceptions which were returned for 19-yards and 20-yards, respectively. Michael Shelton recorded his first forced fumble which was picked up by Sawyer Powell for his first career fumble recovery. Austin Kafentzis forced his first fumble that Alden Tofa recovered, also for his first.

Ranked No. 23 in the nation for scoring defense at 17.0 points per game, the BYU held McNeese to only three points and no touchdowns. It was the first time since a 20-3 win at Cincinnati in 2016 that BYU held a team out of the end zone.

#23| ZAYNE ANDERSON | LB | 6-2 | 215 | SR. | STANSBURY PARK, UT | STANSBURY PARK HS

50	and the	1	
	5		0
8	VE.		'
-	च	1	

2018 team captain

· Recorded a career high 12 tackles against Cal

- . Recorded first TFL against Cal for two yards
- Posted first season interception against No. 6 Wisconsin
- Totaled 61 tackles, including 41 solo stops in 2017

				7 7 1 7		
• 20	018 team cap	tain			CAREER HIGHS	3

Tackles	12, Cal
Solo	9, Cal
Assisted	6, twice
TFL	1, Cal
Sacks	2, twice
Interceptions	1, three times
PBU	2, twice

2018	DEFENSIVE	STATS

GP	S0L0	AST	TOT	TFL/Y	SACKS	YDS	INT	YDS	TD	FF	FR	FRYD	QBH	PBU
3	17	11	28	1/2	0.0	0	1	12	0	0	0	0	0	2

#38 | BUTCH PAU'U | LB | 6-0 | 225 | R-SR. | ANAHEIM, CA | SERVITE HS



Two-time team captain (2017-2018)

- · Forced a fumble against Cal which was returned for a touchdown
- Tied for the most tackles at Arizona with seven
- Season-high 12 tackles at Mississippi State last season

CAREER HIGHS

19, UCLA (2016) Tackles 11, UCLA (2016) 8, UCLA(2016) Solo Assisted twice 1.5, @Boise State (2016) 1, West Virginia (2016) Sacks Intercetions PRU 1. twice

•	rounger	DIOUIGI	IACII	10	а	WILL	ICCCIVE	UII	uic	ισαπ

018 DEFE	ENSIVE ST	ATS
		_

GP	SOLO	AST	TOT	TFL/Y	SACKS	YDS	INT	YDS	TD	FF	FR	FRYDS	QBH	PBU
3	11	1	12	0/0	0	0	0	0	0	1	0	0	0	0

#90 | CORBIN KAUFUSI | DL | 6-9 | 275 | R-SR. | PROVO, UT | TIMPVIEW HS



Team captain in 2018

- Had a team-best seven total tackles at Arizona, with two tackles for loss and one sack
- Played in all 13 games in 2017, starting five
- · Started playing football at BYU after two seasons with men's basketball Younger brother of New York Jets defensive end Bronson Kaufusi
- · Older brother of defensive lineman Devin Kaufusi

CAREER HIGHS

9, Miss. St. (2017) Tackles Solo 7, Arizona 9. Miss. State (2017) Assisted 1.5. @Boise State (2016) Sacks Blocked kicks 1, four times

2018	DEF	ENSI	VE S	STATS	

GP	SOLO	AST	TOT	TFL/Y	SACKS	YDS	INT	YDS	TD	FF	FR	QBH	PBU	BLKD
4	16	6	22	4/29	3	25	0	0	0	0	0	0	1	1

#16 | SIONE TAKITAKI | LB | 6-2 | 230 | R-SR. | FONTANA, CA | HERITAGE HS



Team captain in 2018

- Had a career high tackles against No. 6 Wisconsin including a career high of eight solo stops
- · Recorded two TFL against Cal and No. 6 Wisconsin
- Posted five solo tackles against Cal and two TFL for two yards Had two pass breakups and four tackles at Arizona
- Led team in tackles for loss with 12.5 in 2017

CAREER HIGHS

Tackles	13, Wisconsin
Solo	8, twice
Assisted	7, twice
TFL	3, PSU (2017)
Sacks	2, three times
Pass breakups	2, Arizona

2018 DEFENSIVE STATS

GP	SOLO	AST	TOT	TFL/Y	SACKS	YDS	INT	YDS	TD	FF	FR	FRYDS	QBH	PBU
4	19	6	25	3/3	1	4	0	0	0	0	0	0	1	3

#5 | DAYAN GHANWOLOKU | DB | 5-11 | 200 | R-JR. | LAYTON, UT | NORTHRIDGE PEAK HS



018 DEFEN GP

Recovered two fumbles for 36 yards returning one for a touchdown against

- Posted seven total tackles including 5 solo stops against Cal
- Had two interceptions at Mississippi State in 2017 for 105 yards, ranking No. 5 in career reception yards at BYU with 218
- Had three picks in the 2017 season, including a 50-yard interception return

CARFER HIGHS

Tackles	9, Toledo (2016)
Solo	8, Toledo (2016)
Assisted	6, USU (2017)
TFL	1, twice
Intercecptions	2, MSU (2016)
Pass breakups	3, East Carolina (2017)
Fumbles	2. Cal

for a TD at Boise State in 2016

NSIVE ST	TATS												
S0L0	AST	TOT	TFL/Y	SACKS	YDS	INT	YDS	FF	FR	FRYD	QBH	PBU	BLKD
q	3	12	0/0	n	Λ	Λ	n	n	2	36	n	n	n

BYU DEFENSE IN THE NCAA (As of 9.23.18)	
TEAM	
Total Defense	(28)
Pass Defense	(42)
Pass Efficiency Defense	(38)
Rushing Defense	(61)
Scoring Defense	(23)
Sacks	107)
First Downs Allowed/G	(51)
3rd Down Conversions Allowed0.340	(44)
4th Down Conversions Allowed 0.667	(94)
Blue Zone Conversions Allowed 0.818	(62)
Tackles for Loss	125)
Turnovers Gained	(21)
Passes Intercepted 4	(31)

INDIVIDUAL

Fumbles Recovered	Dayan Ghanwoloku, 2 (3)
Solo Tackles	Zayne Anderson, 5.7 (30)
Total Tackls	Zavne Anderson, 9.3 (40)

OTHER DEFENSIVE PLAYERS TO WATCH

#1 Troy Warner, DB, JR.

Returned a blocked kick for 22-yards against McNeese. Recorded his first career tackle for loss against Wisconsin in 2017 and recovered a fumble against Utah and Bosise State. Posted a team-best seven pass breakups in 2017.

#11, Austin Lee, DB, R-Jr.

Posted a career high four solo tackles and first career TFL for eight yards against McNeese. Recorded a career high of five total tackles against Cal. Started at Arizona and posted two tackles.

#18 Michael Shelton, DB, R-Sr.

Had a team high and a career high of six solo tackles against McNeese as well as a forced fumble. Had an interception against San Jose State in 2017. Posted 373 all-purpose yards on both punt and kick returns in 2017.

#32 Chris Wilcox, DB, Jr.

Recorded a career high of two tackles for loss against Mc-Neese for two yards. Had a career high nine tackles against No. 6 Wisconsin including a career high six solo stops.

#41 Adam Pulsipher, LB, R-Sr.

Had his first career pass breakup against McNeese. Tied his career record of eight total tackles against Wisconsin and a season high of three solo stops. Recovered a fumble at ECU and forced a fumble against Boise State in 2017. Recorded 54 total tackles, including 29 solo stops and one tackle for loss during the 2017 season.

#52 Trajan Pili, DL, R-Jr.

Started at Arizona and had four total tackles. Played in 13 games, starting one during the 2017 season. Totaled 17 tackles, including eight solo stops. Had 3.0 tackles for loss for eight yards and one sack for three yards

#54 Merrill Taliauli, DL, Sr.

Recorded season high and tied his career high tackles of three against No. 6 Wisconsin. Returned one fumble for eight yards at Hawai'i in 2017.

#93 Bracken El-Bakri, DL, R-So.

Recorded three total tackles against Cal including one solo stop. Started at Arizona and had one tackle. Younger brother of fullback Brayden El-Bakri. Played in seven games last season

#95 Khyiris Tonga, DL, So.

Started first three games and recorded two tackles and one pass breakup against Arizona and Cal. In 2017, recorded 19 tackles, including nine solo stops. Had four tackles for loss for 17 yards and two sacks for 12 yards. Recorded a forced fumble against San Jose State.

DEFENSIVE NOTES-12 2018 BYU FOOTBALL

DEFENSIVE RECORDS SINCE 2000

(Only defensive statistics since 2000 are officially recognized by the NCAA)

Individual Career Sacks

Jan Jorgensen (2006-09)

Bronson Kaufusi (2012-15)

3. 26 Kyle Van Noy (2010-13)

19 Brady Poppinga (2001-04)

David Nixon (2003, 2006-08)

Active Player: 11.5 Sione Takitaki

Individual Career Forced Fumbles

Kyle Van Noy (2010-13)

Andrew Rich (2008-10) 6 Aaron Francisco (2001-04)

3. Bronson Kaufusi (2012-2015) Three players tied with 4

Active player: 3 Zayne Anderson

Individual Career Fumble Recoveries

Jan Jorensen (2006-09) 6

Shawn Doman (2006-09) 3. Spencer Hadley (2008, 11-13) 5

Fred Warner (2014-2017)

5. Matt Bauman (2004, 07-09)

Brett Denney (2006-09)

Individual Career Interceptions

13 Kai Nacua (2013-16)

Andrew Rich (2008-10)

Jernaro Gilford (1999, 2001-03) 9

Active player: 5 Dayan Ghanwoloku

Individual Career Pass Breakups

Robertson Daniel (2013-14)

23 Daniel Sorensen (2008, 11-13)

21 Brian Logan (2009-10)

20 Preston Hadley (2011-12) 17 Michael Davis (2013-16)

Active player: 11 Troy Warner

Individual Career Total Tackles

330 Aaron Francisco (2001-04)

Cameron Jensen (2004-06)

275 David Nixon (2003, 06-08) Paul Walkenhorst (2000-05)

264 Fred Warner (2014-2017)

Active player: 177 Butch Pau'u

THE BYU DEFENSE

- TURNOVERS. BYU's defense has forced eight turnovers in the first four games, nabbing four interceptions and picking up four fumbles. The Cougars are tied for No. 21 nationally with their eight takeaways. BYU is ranked No. 9 in turnover margin at +5.
- FEEL THE POWER OF THE DARK SIDE. BYU had a few players from the offense join the defense for the 2018 season. Wildcat quarterback and running back Austin Kafentzis moved to safety during the off-season. Austin Chambers swapped to defensive line from the offensive line while Nate Sampson left the tight end group to join the linebackers. Bracken El-Bakri moved to defensive line after spending time as a fullback last season.
- GETTING THE BEST 11. A few players on the defense moved positions to help put the best 11 on the field. Sione Takitaki moved back from defensive line to linebacker, his more natural position. Zayne Anderson moved up to flash linebacker from safety to fill the void left by NFL linebacker Fred Warner. Dayan Ghanwoloku and Troy Warner both moved to safety from corner to allow the young up-and-coming corners to get some more experience and provide leadership in the middle.

DEFENSIVE PLAYERS' SEASON HIGHS/CAREER HIGHS IN A GAME

	#1 TROY WARNER DB	;	#28 SAWYER POWELL DB		#53 ISAIAH KAUFUSI LB
Tackles	4, twice/9, LSU '17	Tackles	2, McNeese/same	Tackles	4, Wisc./6, at Miss. St. '17
Solo	2, twice/5, twice	Solo	1, twice/1, five times	Solo	3, Wisconsin/same
Assisted	2, twice /5, LSU'17	Assisted	1, McNeese/same	Assisted	1, Wisc./4, at Miss. St. '17
FR	-/1, twice	FF	1, McNeese/1, twice	INT	1, Cal/same
PBU	-/3, @Cincy '16		#30 KEENAN ELLIS DB	#5	54 MERRILL TALIAULI DL
#3 I	SAIAH ARMSTRONG DB	Tackles	3, Cal /same	Tackles	2, Wisconsin/4, twice
Tackles	1, Cal/1, UMass '16	Solo	3, Cal /same	Solo	1, twice/3, Wisc. '17
Solo	1, Cal/1, UMass '16		#32 CHRIS WILCOX DB	Assisted	1, twice/3, at Miss. St. '17
INT	-/1, UMass '16	Tackles	9, Wisconsin/same	FR	-/1, Hawaii '17
#5 D/	YAN GHANWOLOKU DB	Solo	6, Wisconsin/same	PBU	-/1, twice
Tackles	5, Cal/9, Toledo '16	Assisted	3, Wisc./4, at Fres. St. '17	#5	5 LORENZO FAUATEA DL
Solo	5, Cal/8, Toledo '16	TFL	2, McNeese/same	Tackles	3, Wisconsin, /3, twice
Assisted	2, Cal/6, Utah State '17	PBU	1, Cal/2, at UNLV '17	Solo	1, twice/same
TFL	-/1, twice	1 00		Assisted	2, Wisconsin/3, at USU'17
PBU	-/3, at ECU '17		#38 BUTCH PAU'U LB	TFL	-/0.5, at USU '17
INT	-/2, at Mississippi St. '17	Tackles	7, Arizona/19, UCLA '16	PBU	1, Cal/same
FF	2, Cal/same	Solo	7, Arizona/11, UCLA '16	. 50	
		Assisted	1, Cal/10, at Miss. St. '17	T	#58 URIAH LEIATAUA DL
Tooldoo	#11 AUSTIN LEE DB	TFL	-/2.5, twice	Tackles	2, Arizona/same
Tackles Solo	5, Cal /same	PBU QBH	-/1, twice	Solo Agginted	1, Arizona/2, SJS '17
Assisted	4, McNeese/same 3, Cal /same	FF	-/twice	Assisted	1, Arizona/1, three times
FR	-/1, SJSU '17		1, Cal/twice		#90 CORBIN KAUFUSI DL
TFL	1, McNeese/same		#41 ADAM PULSIPHER LB	Tackles	7, Arizona/9, Miss. St. '17
IIL		Tackles	8, Wisconsin/8, twice	Solo	7, Arizona/same
	#16 SIONE TAKITAKI LB	Solo	3, Wisconsin/6, Toledo '16	Assisted	4, Wisconsin/9, MSU '17
Tackles	13, Wisconsin/same	Assisted	5, Wisconsin/6, ECU '17	TFL	2, Arizona/twice
Solo	8, Wisconsins./8, twice	PBU	1, McNeese/same	Sacks	1, Arizona/1.5, BSU '16
Assisted	5, Wisconsins/7, twice	TFL	-/1, LSU '17		-/1, twice
TFL	2, twice/3, PSU	FF	-/1, BSU '17	PBU	-/1, twice
Sacks	1, Wisconsin/1.5, three times	FR	-/1, ECU '17	QBH	-/1, three times
QBH PBU	1, Cal/2, twice 2, Arizona/same		#44 RIGGS POWELL LB	BLKD #0'	1, McNeese/1, four times 3 BRACKEN EL-BAKRI DL
		Tackles	5, Wisconsin/same	Tackles	4, Cal/same
	MICHAEL SHELTON DB	Solo	3, Wisconsin/same	Solo	2, Cal/same
Tackles	6, McNeese/same	Assisted	2, Wisconsin/same	Assisted	2, Cal/same
Solo	6, McNeese/same		#46 RHETT SANDLIN LB	710010100	,
Assisted	2, Arizona/twice	Tackles	2, McNeese/3, LSU '17	-	#95 KHYIRIS TONGA DL
TFL	-/1, three times	Solo	2, McNeese/2, twice	Tackles	3, Wisconsin/5, USU '17
PBU	1, Arizona/1, five times	Assisted	-/1, three times	Solo	2, twice/3, USU '17
INT	-/1, twice	INT	1, McNeese/same	Assisted	2, Wisconsin/2, three times
FF	1, McNeese/same		#52 TRAJAN PILI DL	Sacks TFL	-/1.5, twice '17
#2	3 ZAYNE ANDERSON LB	Tackles	4, Arizona/same	PBU	-/1.0, BSU '17 1, twice/1, four times
Tackles	12, Cal/same	Solo	3, Arizona/twice	PBU FF	-/1, SJSU '17
Solo	9, Cal/same	Assisted	1, Arizona/3, at USU '17	CE QBH	1, McNeese/same
Assisted	6, Wisconsin/6, twice	Sacks	-/1.5, at BSU '16	ווטא	•
PBU	-/1, twice	QBH	1, Wisconsin/1, three times		#99 ZAC DAWE DL
FF	-/1, three times	PBU	1, Cal/same	Tackles	2, twice/same
INT	-/1, twice		,	Solo	2, Arizona/same
TFL	1, Cal/same			Assisted	1, Wisconsin/same
				Sacks	1, Wisconsin/same

2018 BYU FOOTBALL SPECIAL TEAMS NOTES-13

BYU SPECIAL TEAMS BY THE NUMBERS

Freshman Skyler Southam is currently 11-for-11 on PAT's. He has made a PAT in every game as a Cougar, with three PAT's against McNeese. Also, the primary field goal kicker, the freshman is 5-for-6 ranking No. 28 in the nation at 83.3%.

41.78

BYU is ranked No. 16 nationally in net punting at 41.78 yards. Rhett Almond has put the Cougar defense in good positions in his first season as the full-time punter. His 44.4 yards per punt is good for No. 19 nationally.

47

Southam topped his career high 45-yarder that proved to be the game-winner in the game against No. 6 Wisconsin with a 47-yard kick against McNeese. It was BYU's longest field goal since 2010 when Mitch Payne hit a 48-yarder against UNLV. Southam made two other field goals against McNeese.

BYU SPECIAL TEAMS IN THE NCAA (As of 9/23/18) TEAM 17.5 (54) Yards/Punt Return 17.5 (54) Yards/Kick Return 4.3 (128) Net Punting 41.78 (16) Kickoffs 60.15 (98) Opponent Kick Returns 19.62 (49) Opponent Punt Returns 3.80 (28) Field Goal Percentage 0.833 (38) Field Goals Made 5 (34) INDIVIDUAL Punting Rhett Almond, 44.4 (19) Field Goal Percentage Skyler Southarm, 833 (28) Punt Returns Michael Shelton, 8.8 (40)

#26 | RHETT ALMOND | P | 6-4 | 200 | SR. | VALENCIA, CA | HART HS



- · Recorded his longest punt of 52 yards against Cal
- No. 19 nationally with 44.4 yards per punt
- Made 17 of 21 field goals in 2016- No. 4 at BYU in single-season FG percentage with 80.95 percent
- · Kicked a game-winning 19-yard field goal against Toledo in 55-53 win last year

2018 PUNTING STATS

GP	PUNT	YDS	AVG	LNG	IN20	50+	FC	TB	BLK
4	16	710	44.38	52	5	4	5	1	0

#18 | MICHAEL SHELTON | PR/KR | 5-8 | 175 | SR. | RALEIGH, NC | WAKE FIELD HS



- · Recorded two punt returns for 29 yards against McNeese
- Had a 31-yard kick return vs. UNLV in 2017
- Posted six punt returns for 86 yards against UMass in 2017
- Had 373 all-purpose yards on both punt and kick returns in 2017

. _ . . .

CAREER HIGHS

6. Cal

266 Cal

Most Punts Most Punt Yards

Longest Punt

 CAREER HIGHS

 Kick Returns
 5, at Fresno St. (2017)

 Kick Return Yards
 99, at Fresno St. (2017)

 Long Kick Return
 31, at UNLV (2017)

 Punt Return Yards
 6, UMass (2017)

 Long Punt Return
 40, Wagner (2015)

2018 RETURN STATS

GP	PR	YDS	AVG	LNG	TD
4	6	41	6.8	37	0

#20 | SKYLER SOUTHAM | K | 6-0 | 195 | FR. | HEBER CITY, UT | WASATCH HS



- Recorded a career long 47-yard field goal against McNeese
- Made a 45-yard game winning field goal against No. 6 Wisconsin
- Made first career field goal against Cal for 36-yards
- Went 4 for 4 on PATs in his collegiate debut at Arizona

CAREER HIGHS

 Most PATs
 4, Arizona

 Most PAT Att
 4, at Arizona

 Most Points
 12, McNeese

 Most FGM
 3, McNeese

 Long FG
 47, McNeese

8 FIELD GOAL STATS 2018 PAT ST

2018 FIEL	LD GOAL	SIAIS				2010 PAI 31AI3							
GP	0-19	20-29	30-39	40-49	50+	FGM	FGA	PCT	LNG	XPM	XPA	PCT	PTS
4	0-0	1-1	2-2	2-2	0-1	5	6	83 33	47	11	11	100	26

#29 | ANDREW MIKKELSEN | K | 6-0 | 200 | SR. | CANBY, OR | OREGON STATE



- Kicked-off six times against McNeese for 369 yards
- Averages 62.5 yards per kick off
- \bullet Kicked a career-high 503 yards on eight kicks against San Jose State in 2017

CAREER HIGHS

Kick Offs 8, SJSU (2017) Kick Off Yards 503, SJSU (2017)

2018 KICKOFF STATS

2010 KIO	NOIT SIF	113			
GP	KO	YDS	AVG	TB	OB
4	19	1.192	62.5	7	0

OTHER SPECIAL TEAMERS

#2 Matt Hadley, KR/RB, Sr.

Posted seven kick returns for 195 yards, leading the team with a 27.9 kick return average in 2016. Recorded a career-high return of 41 yards against West Virginia.

#3 Dylan Collie, PR/WR, Sr.

At Hawaii in 2017, returned four punts for 19 yards. Posted a long of 11 yards with an average of 4.8 per return.

#15 Aleva Hifo, WR/KR, So.

Returned one kick 17 yards against Cal. Was BYUs primary returner in 2016. Had 21 kick returns for 440 yards for a 21.0 yard average.

#19, Danny Jones P, So.

Recorded his first two career punt against McNeese for 81 yards. Played Australian rules football for the Birchip-Watchem Bulls and Bendigo Pioneers before coming to BYU.

#98 Mitch Harris, LS, Sr.

BYU's primary long snapper in 2017.

KALANI SITAKE

HEAD COACH YEARS AT BYU 3rd year at BYU

YEARS OVERALL

3rd year as head coach, over 15 years in coaching

Kalani Sitake (pronounced kah-lah-nee see-tah-kay) was named head coach overseeing the BYU football program on December 19, 2015, by director of athletics Tom Holmoe.

Sitake is the 14th head coach in BYU history. He came to BYU from Oregon State, where he served as assistant head coach and defensive coordinator.

A former Cougar running back (1994, 1997-2000), Sitake returned to his alma mater with 15 years of coaching experience, including seven years a defensive coordinator and four seasons as an assistant head coach. He enters his 18th season overall in 2018.

Prior to serving as assistant head coach and defensive coordinator at Oregon State in 2015. Sitake spent 10 seasons at the University of Utah. He started at Utah in 2005 as the linebackers coach and was promoted to defensive coordinator in 2009 before also being named assistant head coach in 2012.

Sitake coached several Pac-12 and Mountain West Conference honorees, including Morris Trophy winners Star Lotulelei (2011) and Nate Orchard (2014). He also helped 14 players who became NFL Draft picks during his time at Utah, coaching 12 all-league players and three freshmen All-Americans. He helped the Utes win seven of eight bowl games during his tenure.

During his career, Sitake has helped mentor 16 NFL Draft picks, including BYU linebacker Fred Warner, drafted in the third round in 2018 by the San Francisco 49ers, and running back Jamaal Williams, who was selected in the fourth round by the Green Bay

Packers in the 2017 NFL Draft. Williams finished his BYU career as the school's all-time leading rusher after averaging the nation's fifth-best per-game totals at 137.5 yards per outing for Sitake's Cougars in 2016.

Sitake began his coaching career in 2001 as the defensive backs and special teams coach at Eastern Arizona before becoming a defensive graduate assistant at BYU in 2002. Sitake then joined the staff at Southern Utah where he coached running backs, tight ends and offensive line during the 2003 and 2004 seasons.

Born in Nuku'alofa, Tonga, and raised in Laie, Hawai'i and Provo, Utah, Sitake becomes the first FBS head football coach of Tongan descent. He is just the fourth BYU head coach to guide the program since 1972, when Hall of Fame coach LaVell Edwards took over the program. He is the first former player under Edwards to be named head coach at BYU.

Sitake began his BYU playing career in 1994 prior to serving a two-year mission for The Church of Jesus Christ of Latter-day Saints to Oakland, California. After returning and redshirting in 1997, Sitake was a three-year starter at fullback for the Cougars from 1998-2000 under Edwards.

He was named BYU's Football Scholar Athlete of the Year in 1998, Impact Player of the Year in 1999, along with team captain and the most valuable running back in 2000. He signed a free agent contract with the Cincinnati Bengals in 2001, but was forced to retire due to an injury.

Sitake graduated from BYU in 2000 with a bachelor's degree in English. He and his wife Timberly have three children, Skye, Sadie and Kelaokalani (KK).

Notables

- 13 All-Conference players at Oregon State and Utah
- 16 NFL Draft picks
- 5 Freshmen All-Americans
- Coached in 9 bowl games

NFL Draft Picks coached by Sitake

- Star Lotulelei (1st Rd, Carolina)
- Koa Misi (2nd Rd, Miami)
- Eric Rowe (2nd Rd, Philadelphia)
- Nate Orchard (2nd Rd, Cleveland)
- Jeremiah Poutasi (3rd Rd, Tennessee) • Fred Warner (3rd Rd, 49ers)
- Jamaal Williams (4th Rd, Green Bay)
- Keith McGill (4th Rd, Oakland)
- Robert Johnson (5th Rd. Tennessee)
- Stevenson Sylvester (5th Rd, Pittsburgh)
- Brandon Burton (5th Rd, Minnesota)



SITAKE C	OACHING EXPE	RIENCE						
2016-	BYU	Head Coach						
2015	Oregon State	Assistant HC/DC						
2012-14	Utah	Assistant HC/DC/ Linebackers						
2009-12	Utah	Def. Coordinator/LB						
2005-08	Utah	Linebackers						
2004	Southern Utah	Offensive Line/TE						
2003	Southern Utah	Running Backs/TE						
2002	BYU	GA-Defense						
2001 Eastern Arizona Defensive Back Teams								

BYU COACHING STAFF

Asst. HC/Sp. Tms. Coord./LB Ed Lamb (Field)

BYU, Assistant Head Coach (2016-present) Southern Utah, Head Coach (2008-15) USD, Defensive Backs, Special teams & Recruiting coord.(2005-07) University of Idaho, Defensive coordinator (2002-03)

BYU. Defensive graduate assistant-Linebackers (2001) University of Redlands, defensive coord. (1998-00), defensive line (1997)

Offensive Coord. **Jeff Grimes (Field)**

BYU, Offensive Coordinator (2018-present) LSU, Run game coordinator, offensive line (2014-17) Virginia Tech, Run game coordinator, offensive line (2013)

Auburn, Offensive line (2009-12) Colorado, Asst. head coach, run game coord., offensive line (2007-08) BYU, Offensive line (2004-06)

Arizona State, Run game coordinator, offensive line (2001-03)

Bosie State, Offensive line (2000) Hardin-Simmons, Offensive line (1998-99) Texas A&M, Graduate assistant (1996-97)

Rice, Graduate assistant (1995) Riverside HS, Coach (1993-94)

Defensive Coord./DL Ilaisa Tuiaki (Field)

BYU, Defensive Coordinator (2016-present) Oregon State, Linebackers & Special Teams (2015) Utah, defensive line (2013-14), fullbacks, tight Ends (2012) Utah State, Running Backs (2011), Running Backs & Special Teams (2009-10) Utah, Defensive Graduate Assistant (2008) Kearns HS, Offensive Coord. (2007), Receivers & Outside Linebackers (2006)

BYU, Passing game coord., quarterbacks (2018-present) Utah (2005-13)

Co-offensive coordinator, quarterbacks (2015-16) Passing game coordinator, quarterbacks (2014)

Passing game coordinator, wide receivers (2012-13) Co-offensive coordinator, wide receivers (2010)

Wide receivers (2005-13)

Southern Utah, offensive coord., quarterbacks, recruiting coord. (2003-04) Snow College, Running backs (2002)

BYU, Graduate assistant - linebackers (1999) Receivers (2000-01)

Offensive Line

Ryan Pugh (Field)

BYU, Offensive line (2018-present) UT-San Antonio, Offensive line (2016-17) LSU, Graduate assistant - offensive line (2015 Cincinnati, Graduate assistant - offensive line (2014) Virginia Tech, Graduate assistant - offensive line (2013) Auburn, Graduate assistant - offensive line (2012)

Wide Receivers

Fesi Sitake (Field)

BYU, Wide Receivers (2018-present) Weber State, Off. Coord. (2016-17), Passing game coord., WR (2014-15)

Tight Ends

Steve Clark (Booth)

BYU, Tight Ends Coach (2016-present) Weber State, Offensive Coordinator, Quarterbacks (2014-16) Southern Utah, Offensive Coordinator, Quarterbacks (2008-13) BYLL Graduate Assistant w/offensive line & special teams (2005-07)

> Utah, Defensive assistant (2004) St. Mary's, Passing Game Coordinator (2003)

Utah, Director of Operations (2002) Provo High School, Offensive coord. (1997-2000), assistant (1994-1996)

Running Backs

AJ Steward (Field)

BYU, Running Backs Coach (2018-present) Rice, Running backs (2014-17), Graduate Assistant (2012-13)

Cornerbacks

Safeties

Jernaro Gilford (Field)

BYU, Cornerbacks Coach (2016-present) Southern Utah, Secondary Coach (2014-15) Whittier College, Graduate Assistant, Cornerbacks & Special Tms (2012-13)

Preston Hadley (Booth)

BYU, Safeties (2018-present)

Weber State, Secondary, recruiting coordinator (2016-17) Santa Ana College, Cornerbacks, kick/punt teams, recruiting coord. (2015)

BYU, Graduate assistant - defensive backs, wide receivers (2013-14)

Playing Career

• 1994, 97-2000 BYU fullback

• Spencer Toone (5th Rd, Tennessee)

• Kaelin Clay (6th Rd, Tampa Bay)

• R.J. Stanford (7th Rd. Carolina)

• Joe Kruger (7th Rd, Philadelphia)

• Trevor Reilly (7th Rd, New York Jets)

- Team captain 2000
- · Signed with Cincinnati Bengals in 2001

• Education/Family

- Bachelor of Arts English (2000)
- Married to Timberly Friddle • 3 children: Skye, Sadie, Kelaokalani
- · Birthplace: Nuku'alofa, Tonga
- Hometown: Laie, Hawai'i/Provo, Utah
- · LDS Mission: Oakland, California

2018 BYU FOOTBALL COACHING STAFF PHOTOS-15



KALANI SITAKE Head Coach - Field (kah-Lah-nee See-Tah-kay)



ED LAMBAssistant Head Coach/LB/
Special Teams Coordinator - **Field**




JEFF GRIMES
Offensive Coordinator - Field



ILAISA TUIAKI
Defensive Coordinator/DL - Field
(ee-LIE-suh Too-ee-ah-kee)




AARON RODERICKPass Game Coordinator/QB - **Booth**



RYAN PUGH
Offensive Line - Field
(Like Hugh with a P)



STEVE CLARK
Tight ends - Booth



FESI SITAKE
Wide receivers - Field

(Fess-ee See-Tah-kay)



AJ STEWARDRunning Backs - **Field**



JERNARO GILFORD Cornerbacks - Field (Jer-nar-oh)



PRESTON HADLEY
Safeties - Booth

TEAM OFFENSE SCORED 70 POINTS OR MORE:

BYU: 2015, vs. Wagner (W, 70-6) Opp: 2001, vs. Hawai'i (L, 72-45)

SCORED 60-69 POINTS:

BYU: 2014, vs. SSU (W, 64-0) Opp: 2001, Hawai'i (L, 72-45)

SCORED 50-59 POINTS:

BYU: 2016, UMass (W, 51-9) Opp: 2016, Toledo (W, 55-53)

SCORED DOUBLE-DIGITS EVERY QUARTER:

BYU: 2015, 10, 14,14, 13 at Utah State (W, 51-28) Opp: 2007, 14, 17, 14, 10 at Tulsa (L, 47-55)

DID NOT SCORE A TOUCHDOWN:

BYU: 2017, at Wisconsin (L, 40-6) Opp: 2018, vs. McNeese (W, 30-3)

TOTAL OFFENSE 600 YARDS OR MORE:

BYU: 2015, 741 vs. Wagner (W, 70-6) Opp: 2016, 692 vs. Toledo (W, 55-53)

TOTAL OFFENSE 500-599 YARDS:

BYU: 2017, 598 vs. San Jose State (W, 41-20) Opp: 2017, 546 at Mississippi State (L, 35-10)

TOTAL OFFENSE 200 YARDS OR LESS:

BYU: 2017, 176, at Mississippi State (L 35-10) Opp: 2016, 200 vs. Utah State (W, 28-10)

PASSING 500 YARDS OR MORE:

BYU: 2007, 537 at Tulsa (L, 47-55) Opp: 2016, 505 vs. Toledo (W, 55-53)

PASSING 400-499 YARDS:

BYU: 2016, 441 vs. SUU (W, 37-7) Opp: 2016. 442 at Boise State (W, 28-27)

PASSING 300-399 YARDS:

BYU: 2017, 319 at ECU (L, 33-17) Opp: 2015, 385 vs. ECU (W, 45-38)

PASSING 51-100 YARDS: BYU: 2016, 96 vs. Wyoming (W, 24-21) Opp: 2012, 40 at Georgia Tech (W, 41-17)

PASSING 50 YARDS OR LESS:

BYU: 2003, 41 vs. Utah (L, 3-0) Opp: 2015, 46 vs. Wagner (W, 70-6)

PASSING 10 COMPLETIONS OR LESS:

BYU: 2016, 8 vs. Wyoming (W, 24-21) Opp: 2015, 8 vs. Wagner (W, 70-6)

PASSING 5 TOUCHDOWNS OR MORE:

BYU: 2012, 6 at New Mexico State (W, 50-14) Opp: 2008, 5 at Utah (L, 48-24)

RUSHING 300 YARDS OR MORE:

BYU: 2017, 338 vs. Toledo (W, 55-53) Opp: 2017, 306 at Mississippi State (L, 35-10)

RUSHING 200-299 YARDS:BYU: 2017, 285, at Hawaii (W 30-20)
Opp: 2015, 202 at Utah State (W, 51-28)

RUSHING 51-100 YARDS:

BYU: 2017, 66 vs. Boise State (L, 24-7) Opp: 2018, 73, vs. McNeese (W 30-3)

RUSHING 50 YARDS OR LESS:

BYU: 2017, 42 vs. UMass (L, 16-10) Opp: 2016, 40 vs. UMass (W, 51-9)

RUSHING ZERO YARDS OR LESS:

BYU: 2017, minus-5 vs. LSU (L, 27-0) Opp: 2012, minus-5 vs. WSU (W, 30-6)

RUSHING 60 ATTEMPTS OR MORE:

BYU: 2014, 62 vs Houston (W, 33-25) Opp: 2010, 65 at Air Force (L, 14-35)

RUSHING 50-59 ATTEMPTS:

BYU: 2017, 54 at Hawaii (W 30-20) Opp: 2015, 53, at Mississippi State (L 35-10)

RUSHING 4 TOUCHDOWNS OR MORE:

BYU: 2016, 4 vs. UMass (W, 51-9) Opp: 2015, 6 vs. Wagner (W, 70-6)

FIRST DOWNS 30 OR MORE:

BYU: 2016, 33 vs. SUU (W, 37-7) Opp: 2016, 35 at Mississippi State (L, 35-10)

FIRST DOWNS 10 OR LESS:

BYU: 2015, 8 at Mississippi State (L, 35-10) Opp: 2018, 10 vs. McNeese (W, 30-3)

THIRD-DOWN CONVERSION 70% OR MORE: BYU: 2011, 71% (10/14) vs. New Mexico St (W, 42-7) Opp. 2005, 78% (7/9) at Wyoming (W, 35-21)

THIRD-DOWN CONVERSION 75% OR MORE:

BYU: 2011, 79% (11/14) at Oregon State (W, 38-28) Opp: 2005, 78% (7/9) at Wyoming (W, 35-21)

THIRD-DOWN CONVERSION 80% OR MORE:

BYU: 2015, 89% vs. Wagner (W, 70-6)

THIRD-DOWN CONVERSION 90% OR MORE:

BYU: 2010, 92% (12/13) vs. Colorado State (W, 49-10)

INDIVIDUAL OFFENSE ALL-PURPOSE 200-299 YARDS:

BYU: 2017, 213, Squally Canada at UNLV (W 31-21) Opp: 2016, J. McNichols 249 at Boise State (L, 28-27)

ALL-PURPOSE 300 YARDS OR MORE:

BYU: 2007, A. Collie 366 at Tulsa (L, 47-55)

ALL-PURPOSE 2 PLAYERS 100 YARDS OR MORE:

BYU: 2016, J. Williams 180 & T. Hill 101 vs. West Virginia (L, 35-32) Opp: 2016, T. Green 120 & D. Gray 105 at Cincinnati (W, 20-3)

ALL-PURPOSE 3 PLAYERS 100 YARDS OR MORE:

BYU: 2014, M. Mathews 120, 116 P. Lasike, J. Leslie 101 vs. UNLV (W, 42-23)

Opp: 2014, S. Williams-Rhodes 108, J. McNichols 128, J. Ajayi 144, T. Sperbeck 148, at Boise State (L. 55-30)

TOUCHDOWNS SCORED 4 OR MORE IN A QUARTER:

BYU: 1952, D. Felt (4 rushing) at San Jose State (L, 44-27) NCAA Record

TOUCHDOWNS SCORED 4 OR MORE IN A HALF:

BYU: 2010, L. Ashworth (4 receiving) at CSU (W, 49-10)*

INDIVIDUAL PASSING PASSING 600 YARDS OR MORE:

BYU: 1993, J. Walsh 619 at Utah State (L, 56-58) Opp: Never

PASSING 500-599 YARDS:

BYU: 2007, M. Hall 537 at Tulsa (L, 55-47) Opp: 2016, L. Woodside 505 vs. Toledo (W, 55-53)

PASSING 400-499 YARDS:

BYU: 2014, C. Stewart 408 vs. NEV (L, 42-35) Opp: 2016, B. Rypien 442 @ Boise State (L, 28-27)

PASSING NO TOUCHDOWNS:

BYU: 2018, T. Mangum, at Wisconsin (W, 24-21) Opp: 2018, A. Horibrook vs. Wisconsin (W, 24-21)

PASSING 25-29 COMPLETIONS:

BYU: 2017, T. Mangum 26 at ECU (L, 33-17) Opp: 2017, M. Aaron 25 vs. San Jose State (W, 41-20)

PASSING 30-39 COMPLETIONS:

BYU: 2015, T. Mangum 35 vs. UConn (W, 30-13) Opp: 2016, L. Woodside 30 vs. Toledo (W, 55-53)

PASSING 40-49 COMPLETIONS:

BYU: 2005, J. Beck 41 vs. Boston College (L, 3-20)

PASSING 50-59 ATTEMPTS:BYU: 2015, T. Mangum 53 vs. UConn (W, 30-13)
Opp: 2014, J. Holman 51 at UCF (L, 31-24)

PASSING 60 ATTEMPTS OR MORE:

BYU: 2014, C. Stewart 63 vs. NEV (L, 42-35)

PASSING 3 TOUCHDOWNS:

BYU: 2017, T. Mangum vs. San Jose State (W, 41-20) Opp: 2016, B. Rypien vs. Boise State (L, 28-27)

PASSING 4 TOUCHDOWNS:

BYU: 2015, Tanner Mangum 4, at Utah State (W 51-28) Opp: 2017, A. Hornibrook vs. Wisconsin (L, 40-6)

PASSING 5 TOUCHDOWNS:

BYU: 2012, J. Lark 6 at New Mexico State (W, 50-14) Opp: 2016, L. Woodside 5 vs. Toledo (W, 55-53)

PASSING 6 TOUCHDOWNS:

BYU: 2012, J. Lark 6 at New Mexico State (W, 50-14)

PASSING 7 TOUCHDOWNS OR MORE:

BYU: 2008. M. Hall 7 vs. UCLA (W. 59-0)

NON-QB PASSING TOUCHDOWN:

BYU: 2018, A. Hifo 31-yards to M. Laulu-Pututau vs. Wisconsin (W 24-21)

INDIVIDUAL RECEIVING **RECEIVING 150-199 YARDS:**

BYU: 2015, M. Juergens 172 vs. Boise State (W, 35-24) Opp: 2016, J. Johnson 182, C. Thompson 161 vs. Toledo (W, 55-53)

RECEIVING 200 YARDS OR MORE:

BYU: 2008 D. Pitta 213 vs. Northern Iowa (W. 41-17).

RECEIVING 10-14 RECEPTIONS:

BYU: 2015, M. Juergens 10 vs. UConn (W, 30-13) Opp: 2015, I. Jones 10 vs. ECU (W, 45-38)

RECEIVING 15 RECEPTIONS OR MORE:

BYU: 2014, M. Mathews 16 vs. NEV (L, 42-35)

10 RECEIVERS WITH AT LEAST 1 CATCH:

BYU: 2018, 11 vs. Cal (L, 21-18) Opp: 2016, 10 vs. West Virginia (L, 35-32)

RECEIVING 3 TOUCHDOWNS:

BYU: 2013, Mitch Mathews 3 at Utah State (W, 31-14) Opp: 2016, J. Johnson 3 vs. Toledo (W, 55-53)

RECEIVING 4 TOUCHDOWNS OR MORE:

BYU: 2012, C. Hoffman 5 at New Mexico State (W. 50-14)

RECEIVING 50-69 YARD TOUCHDOWN:

BYU: 2015, N. Kurtz 53 yards from T. Mangum vs. Cincinnati (W, 38-24) Opp: 2013, D. Daniels 61 yards from T. Rees at Notre Dame (L, 23-13)

RECEIVING 70-79 YARD TOUCHDOWN:

BYU: 2016, J. Trinnaman 75 vs. Toledo (W. 55-53) Opp: 2016, B. Davis 70 vs. UMass (W, 51-9)

RECEIVING 80 YARD or more TOUCHDOWN:

BYU: 2015, M. Juergens 84 vs. Boise State (W, 35-24)

RECEIVING TWO 100-YARD RECEIVERS:

BYU: 2015, D. Blackmon 105, M. Juergens 172 vs. Boise State (W, 35-24)

Opp: 2016, T. Sperbeck 109, J. McNichols 109 @ Boise State (L,

INDIVIDUAL RUSHING **RUSHING 20-29 CARRIES:**

BYU: 2018, S. Canada 24, at Arizona (W 28-23)

Opp: 2018, J. Taylor 26 vs. Wisconsin (W, 24-21)

RUSHING 30-34 CARRIES:

BYU: 2016, J. Williams 30 at Michigan State (W, 31-14) Opp: 2016, J. McNichols 20 @ Boise State (L, 28-27)

RUSHING 35 CARRIES OR MORE:

BYU: 1976, J. Blanc 36 vs. Wyoming (L, 29-34) Opp: 2003, J. Jones 35 at Notre Dame (L, 33-14)

RUSHING 100-149 YARDS:

BYU: 2018, S. Canada 118 vs. Wisconsin (W, 24-21) Opp: 2018, J. Taylor 117 vs. Wisconsin (W, 24-21)

RUSHING 150-199 YARDS:

BYU: 2016, J. Williams 163 at Michigan State (W, 31-14) Opp: 2016, K. Hunt 146 vs. Toledo (W, 55-53)

RUSHING 200 YARDS OR MORE:

BYU: 2017, S. Canada 213 at UNLV (W 31-21) Opp: 2015, P. Perkins 220 at UCLA (L, 24-23)

RUSHING TWO 100-YARD RUSHERS: BYU: 2016, J. Williams 170 & T. Hill 101 vs. West Virginia (L, 35-32) Opp: 2017, A. Williams 114 & N. Fitzgerald 103 at Miss. State (L, 35-10)

RUSHING THREE 100-YARD RUSHERS:

BYU: 2001, L. Staley 142, B. Doman 116, B. McDonald 110; vs. Tulane (W. 70-35)

RUSHING 5 TOUCHDOWNS OR MORE:

BYU: 2016, J. Williams 5 vs. Toledo (W, 55-53)

RUSHING 4 TOUCHDOWNS:BYU: 2005, C. Brown 4 vs. Air Force (W, 62-41)
Opp: 2002, C. Harridge 4 Air Force (L, 52-9)

RUSHING 3 TOUCHDOWNS:

BYU: 2018, S. Canada at Arizona (W 28-23) Opp: 2014, P. Lynch 3 vs. Memphis (L, 55-48 20T)

RUSHING 50-69-YARD TOUCHDOWN:

BYU: 2016, J. Williams 62 vs. Toledo (W, 55-53) Opp: 2015, C. Keeton 52 at Utah State (W 51-28)

RUSHING 70-YARD TOUCHDOWN OR MORE:

BYU: 2017, KJ Hall 75 yards vs. San Jose State (W 41-20) Opp: 2011, P. McCarty 82 yards vs. Idaho (W, 42-7)

TEAM DEFENSE TACKLES 90-99:

BYU: 2013, 96 vs. Boise State (W, 37-20) Opp: 2016, 93 at Cincinnati (W, 20-3)

TACKLES 100 OR MORE:

BYU: 2017, 107 at Mississippi State (L, 35-10) Opp: 2013, 117 at Houston (W, 47-46)

TACKLES 3 WITH DOUBLE-DIGITS:

BYU: 2013, U. Unga 17, S. Hadley 12, A. Fua 12 vs. Boise State (W,

Opp: 2017, A. Ramseur 12, D. Sutton 10, J. Williams 10 at ECU (L,

TACKLES 4 WITH DOUBLE-DIGITS:

BYU: 2009, Denney 13, Johnson 11, Doman 11, Jorgensen 10 vs. Air Force (W, 38-21) Opp: 2013, Oliphant 16, Taylor 15, McDonald 13, Mathews 12, Stewart 10, McMillian 10 at HOU (W, 47-46)

SACKS 5 OR MORE:

BYU: 2016, 5 vs. UMass (W, 51-9) Opp: 2017, 7 vs. UMass (L, 16-10)

TURNOVERS CAUSED 4-5:

BYU: 2018, 4 vs. McNeese (W, 30-3) Opp: 2014, 4 vs. Memphis (L, 55-48 20T)

TURNOVERS CAUSED 6 OR MORE:

BYU: 2016, 6 at Utah (L, 19-20) Opp: 2017, 7 at Utah State (L, 40-24)

INTERCEPTIONS 4 OR MORE:

BYU: 2006, 4 vs. UNLV (W, 52-7) Opp: 2017, 4 vs. UMass (L, 16-10)

FUMBLES RECOVERED 3-4:

BYU: 2017, 4 vs. San Jose State (W, 41-20) Opp: 2014, 3 vs. NEV (L, 42-35)

FUMBLES RECOVERED 5 OR MORE:

Opp: 2011, 6 vs. Utah (L. 54-10)

FUMBLES FORCED 5 OR MORE:

BYU: 2008, 5 vs. Northern Iowa (W, 41-17) Opp: 2011, 7 vs. Utah (L, 54-10)

SCORED A DEFENSIVE TOUCHDOWN: BYU: 2018, FF return vs. Cal (L, 21-18)

Opp: 2017, INT return at Utah State (L, 40-24)

SCORED TWO DEFENSIVE TOUCHDOWNS:

BYU: 2016, 2 INT returns at Boise State (L, 27-27)
Opp: 2015, 2 INT returns at Utah State (L, 40-24)

RETURNED AN INT FOR A TOUCHDOWN:

BYU: 2017, at Utah State (L, 40-24) Opp: 2017, at Utah State (L, 40-24)

RETURNED TWO INTS FOR TOUCHDOWNS:

BYU: 2016, Fred Warner & Dayan Lake at Boise State (L, 28-27) Opp: 2017, J. Davis twice at Utah State (L, 40-24)

FUMBLE RECOVERY/RETURN FOR TD:

BYU: 2018, vs. Cal (L, 21-18) Opp: 2012, at Utah (L, 24-21)

SAFETY WAS SCORED:

BYU: 2014, vs. SSU (W, 64-0) Opp: 2017, vs. Wisconsin (L, 40-6)

INDIVIDUAL DEFENSE TACKLES 15 OR MORE:

BYU: 2016, F. Bernard 16 vs. Mississippi State (W, 28-21) Opp: 2014, T. Plummer 17 at UCF (L, 31-24)

TACKLES FOR LOSS 4 OR MORE:

BYU: 2015, B. Kaufusi 4 vs. Fresno State (W 52-10) Opp: 2014, T. Plummer 4.5 at UCF (L, 31-24)

BYU: 2017, S. Takitaki 2 vs. Portland State (W, 20-6) Opp: 2014, J. Dillon 2 vs. Memphis (L, 55-48 20T)

BYU: 2015, B. Kaufusi 3 vs. Fresno State (W 52-10) Opp: 2014, M. Brown 3 at Texas (W, 41-7)

SACKS 4 OR MORE:

BYU: 1999, S. Gali 4 vs. New Mexico (W, 31-7) Opp: 2008, J. Hughes 4 vs. TCU (L, 32-7)

INTERCEPTION RETURNED FOR A TD: BYU: 2017, M. Hannemann at Utah State (L, 40-24) Opp: 2017, J. Davis twice at Utah State (L, 40-24)

INTERCEPTIONS 2:

BYU: 2017, D. Ghanwoloku at Mississippi State (L, 35-10) Opp: 2016, S. Tauteoli at Utah (L, 19-20)

INTERCEPTIONS 3 OR MORE:

BYU: 2015, K. Nacua vs. Boise State (W, 35-24) Opp: 2017, J. Davis at Utah State (L, 40-24)

FUMBLE WAS RETURNED FOR A TD:

BYU: 2018, D. Ghanwoloku vs. Cal (L, 21-18) Opp: 2012, M. Lee at Utah (L, 24-21)

FUMBLE FORCED 2:

BYU: 2015, B. Kaufusi 2 at Missouri (L, 20-16) Opp: 2012, K. Smith 2 at San Jose State (L, 20-14)

FUMBLE RECOVERIES 3 OR MORE:

BYU: 2005, J. Luettgerodt at Wyoming (W, 35-21)

SPECIAL TEAMS SCORED 15 OR MORE POINTS KICKING:

BYU: 2013, J. Sorensen 16 vs. Texas (W, 40-21) Opp: 2014, I. Frye 15 vs. UVa (W, 41-33)

FIELD GOAL 40-49 YARDS:

BYU: 2018, S. Southam 47 vs. McNeese (W, 30-3) Opp: 2016, J. Vest 40 vs. Toledo (W, 55-53)

FIELD GOAL 50 YARDS OR MORE:

BYU: 2006, J. McLaughlin 53 yards at Air Force (W, 33-14) Opp: 2013, J. Elliott 53 yards vs. Memphis (L, 55-48 20T)

FIELD GOAL BLOCK:

BYU: 2018, C. Kaufusi vs. McNeese (W 30-3) Opp: 2016, D. Moa at Boise State (L, 28-27)

FIELD GOAL BLOCKED FOR A TOUCHDOWN:

BYU: 2001, R. Denney at SDSU (W, 59-21)

FIELD GOALS 4 OR MORE CONVERTED:

BYU: 2018, S. Southam 4 vs. Arizona (W, 28-23) Opp: 2017, M. Gay 4 vs. Utah (L, 19-13)

FIELD GOAL GAME-WINNING:

BYU: 2018, vs. Wisconsin (W, 24-21) Opp: 2006, at Arizona (L, 16-13)

PAT 10 OR MORE CONVERTED:BYU: 2001, M. Payne 10 vs. Tulane (W, 70-35)
2015, T. Samson 10 vs. Wagner (W, 70-6)

BLOCKED A PAT:

BYU: 2015, L. Taele, vs. Wagner (W 70-6) Opp: 2012, B. Yap vs. Hawaii (W, 47-0)

TWO-POINT PAT WAS CONVERTED:

BYU: 2018, T. Mangum pass to M. Simon, Cal (L, 21-18) Opp: 2016, Roberts pass Woodside, Toledo (W 55-53)

KICKOFF RETURN TEAM 150 YARDS OR MORE:

BYU: 2011, 167 vs. TCU (L, 38-28) Opp: 2014, 166 vs. Memphis (L, 55-48 20T)

KICKOFF RETURN 100 TOTAL YARDS OR MORE:

BYU: 2016, A. Hifo 148 vs. Toledo (W, 55-53) Opp: 2015, D. Fuller 114 at UCLA (L, 24-23)

KICKOFF RETURN 50-99 YARDS:

BYU: 2016, A. Hifo 66 vs. Wyoming (W, 24-21) Opp: 2016, R. Shelton 69 at Michigan State (W, 31-14)

KICKOFF RETURN 100 YARDS:

BYU: 1996, J. Dye vs. UTEP (W, 40-18)

KICKOFF RETURN FOR A TOUCHDOWN:

BYU: 2014, A. Hine vs. UVa (W, 41-33) Opp: 2013, J. Ross vs. Washington (L, 31-16)

PUNT RETURN TEAM 100 YARDS OR MORE:

BYU: 2013, 107 vs. Mid. Tenn. (W, 37-10)

PUNT RETURN FOR A TD:

BYU: 2013, J. Falslev vs. MTSU (W, 37-10) Opp: 2001, C. Owens at Hawai'i (L, 72-45)

PUNT WAS BLOCKED:

BYU: 2016, by M. Unga vs. UMass (W, 51-9) Opp: 2015, by T. Hlcks vs. ECU (W, 45-38)

PUNT BLOCKED FOR A TOUCHDOWN:

BYU: 2004, by G. Lovely at Air Force (W, 41-24) Opp: 2015, by T. Hicks (rec. by Y. Bowden for TD) vs. ECU (W, 45-38)

PUNT 60-69 YARDS:

BYU: 2016, J. Linehan 62 vs. Mississippi State (W, 28-21) Opp: 2015, S. Geraci 61 vs. Cincinnati (W, 38-24)

PUNT 70-79 YARDS:

BYU: 2015, J. Linehan 77 at Nebraska (W, 33-28. Opp: 2011, T. Campbell 73 at Ole Miss (W, 14-13)

PUNT 80 YARDS OR MORE:

BYU: 2014 S Arellano 81 at Middle Tennessee (W 27-7)

PUNT AVERAGE 50 OR MORE (min. 3):

BYU: 2015, J. Linehan 51.0 at Nebraska (W, 33-28) Opp: 2014, A. Vozenilek 50.7 vs. UVa (W, 41-33)

DID NOT PUNT DURING ENTIRE GAME:

BYU: 2015, vs. Wagner (W 70-6)

GENERAL

DEFEATED A RANKED OPPONENT: BYU: 2018, vs. No. 6 Wisconsin (W, 24-21)

Opp: 2015, at Michigan (L, 31-0)

THE LAST TIME OVERTIME WAS PLAYED:

BYU: 2016, vs. Mississippi State (W, 28-21 20T)

TEAM WAS AHEAD AT HALF AND LOST:

BYU: 2015, at UCLA (ahead 10-3, lost 24-23) Opp: 2016, vs. Mississippi State (ahead 14-7, lost 28-21)

SHUTOUT BY OPPONENT IN FIRST HALF:

BYU: 2017, vs. UMass (L, 16-10) Opp: 2016, vs. Wyoming (W, 24-21)

SHUTOUT BY OPPONENT IN SECOND HALF:

BYU: 2017, vs. Boise State (L, 24-7) Opp: 2018, vs. McNeese (W, 30-3)

SHUTOUT BY OPPONENT:

BYU: 2017, vs. LSU (L, 27-0) Opp: 2014, Savannah State (W 64-0)

PENALTIES 10 OR MORE:

BYU: 2018, 10 at Arizona (W, 28-23) Opp: 2018, 10 vs. McNeese (W, 30-3)

PENALTY YARDS 100 OR MORE: BYU: 2016, 112 at Utah (L, 19-20) Opp: 2014, 105 vs USU (L, 35-20)

PENALTIES 1 OR LESS:

BYU: 2017, at Hawaii (W 30-20) Opp: 2011, vs. Tulsa (W, 24-21)

NO TURNOVERS:

BYU: 2018, at Wisconsin (W 24-21) Opp: 2015, vs. Utah (L 35-28)

TIME OF POSSESSION 40 MINUTES OR MORE:

BYU: 2015, 40:37 at UCLA (L, 24-23) Opp: 2017, 40:09 vs. Wisconsin (L 40-6) 2018 BYU FOOTBALL **BOX SCORES - 18**

Quickie Statistics (Final) BYU vs Arizona (09/01/18 at Tucson, Ariz.)

	BYU	ARIZ
Score	28	23
FIRST DOWNS	23	22
RUSHES-YARDS (NET)	43-183	35-129
PASSING YDS (NET)	209	197
Passes Att-Comp-Int	28-18-0	34-17-0
TOTAL OFFENSE PLAYS-YARDS	71-392	69-326
Fumble Returns-Yards	0-0	0-0
Punt Returns-Yards	3-45	0-0
Kickoff Returns-Yards	0-0	3-71
Interception Returns-Yards	0-0	0-0
Punts (Number-Avg)	4-40.0	5-45.6
Fumbles-Lost	0-0	0-0
Penalties-Yards	10-94	4-26
Possession Time	36:33	23:27
Third-Down Conversions	5 of 12	6 of 15
Fourth-Down Conversions	1 of 2	2 of 2
Red-Zone Scores-Chances	3-3	4-4

BYU								Arizona							
Rushing			Loss	Net	TD	Lg		Rushing		Gain		Net	TD	Lg	Avg
CANADA, Squally	24	98	0	98	3	9	4.1	Taylor, J.J.	18	89	4	85	1	26	4.7
KATOA, Lopini	8	40	1	39	0	10	4.9	Brightwell, G.	9	30	0	30	0	7	3.3
HIFO, Aleva	4	19	0	19	0	9	4.8	Tate, K.	8	26	12	14	1	10	1.8
COLLIE, Dylan	1	13	0	13	0	13	13.0								
Passing	c.	A-I	Yd	ls TI	L	ong	Sack	Passing	C-	A-I	Y	is TI) L	ong	Sack
MANGUM, Tanner	18-	28-0	20	9 1	l	30	0	Tate, K.	17-	34-0	19	97	1	33	1
Receiving	No.	Ya	rds 1	ΓD	Long			Receiving	No.	Ya	rds	TD	Long	z	
LAULU-PUTUTAU,M	3		24	0	10			Poindexter, S.	4		68	0	33		
PAU'U, Neil	3		10	0	4			Ellison, T.	4		45	1	15	5	
HIFO, Aleva	2		36	0	30)		Taylor, J.J.	4		27	0	18	3	
CANADA, Squally	2		29	0	15			Peterson, C.	2		24	0	16	5	
Punting	No.	Yds	s Av	g L	ong	In20	ТВ	Punting	No.	Yds	A	g L	ong	In20	ТВ
ALMOND, Rhett	4	160	40.	.0	44	1	. 0	Klumph, D.	5	228	45	.6	53	1	1
Punt Returns	No.				Long			Punt Returns	No.	Yaı	ds	ΓD	Long		
SHELTON, Michael	3		45	0	37										
Kick Returns	No.	Yaı	rds T	D	Long			Kick Returns	No.			ΓD	Long		
								Taylor, J.J.	3		71	0	25		
Tooklos	TIA.	. т	otal	Sacl	70	TE		Tackles	TIA.	. т	otal	Sac	lre .	TE	

NI	DERS	ON, Zayne	3-2	5	0.0	0.0	Hough, T.	4-2	6	0.0	0.0
	Qtr	Time	Scoring Play								V-H
	2nd	09:58	BYU - CAN	ADA, Squ	ually 1 yd r	un (SOUTH	AM, Skyler kick), 9-59 4	:38			7 - 0
		05:39	ARIZ - Havi	risik, L. 24	4 yd field g	oal, 12-71 4:	13				7 - 3
		00:50	ARIZ - Ellis	on, T. 15	yd pass froi	n Tate, K. (I	Havrisik, L. kick), 9-77 2	29			7 - 10
	3rd	08:25	BYU - BUS	HMAN, N	Matt 24 yd	pass from I	MANGUM, Tanner (SO	UTHAM, Skyler	kick), 10	-75 6:35	14 - 10
		04:29	BYU - CAN	ADA, Squ	ually 1 yd r	un (SOUTH	AM, Skyler kick), 9-58 2	:35			21 - 10
		01:07	BYU - CAN	ADA, Squ	ually 2 yd r	un (SOUTH	AM, Skyler kick), 5-36 2	:14			28 - 10
	4th	13:29	ARIZ - Tate	K. 2 yd r	un (Havrisi	k, L. kick),	9-75 2:31				28 - 17
		03:20	ARIZ - Tayl	or, JJ. 1 y	d run (Tate	, K. pass fai	led), 8-67 1:28				28 - 23

Quickie Statistics (Final) BYU vs #6 Wisconsin (Sep 15, 2018 at Madison, Wis)

	BYU	WIS
Score	24	21
FIRST DOWNS	14	20
RUSHES-YARDS (NET)	28-191	43-204
PASSING YDS (NET)	120	190
Passes Att-Comp-Int	23-13-0	28-18-1
TOTAL OFFENSE PLAYS-YARDS	51-311	71-394
Fumble Returns-Yards	0-0	0-0
Punt Returns-Yards	0-0	1-1
Kickoff Returns-Yards	0-0	4-84
Interception Returns-Yards	1-12	0-0
Punts (Number-Avg)	4-48.2	4-43.0
Fumbles-Lost	0-0	0-0
Penalties-Yards	4-36	6-33
Possession Time	25:40	34:20
Third-Down Conversions	3 of 9	4 of 13
Fourth-Down Conversions	0 of 0	2 of 3
Red-Zone Scores-Chances	2-2	3-3

		Timu-Do	wii Conver	310113		5017		10115					
		Fourth-Do	own Conve	rsions		0 of 0		2 of 3					
		Red-Zone	Scores-Ch	nances		2-2		3-3					
BYU						Wisconsin							
Rushing	No. G	ain Loss	Net T	D Lg	Avg	Rushing	No.	Gain	Loss	Net	TD	Lg	Avg
CANADA, Squally	11	121 3	118	2 46	10.7	Taylor, J.	26	118	1	117	0	15	4.5
HIFO, Aleva	5	45 0	45	0 19	9.0	Groshek, G.	6	45	0	45	0	31	7.5
BURT, Riley	2	14 0	14	0 13	7.0	Pryor, Kendric	1	21	0	21	0	21	21.0
COLLIE, Dylan	2	14 0	14	0 14	7.0	Deal, Taiwan	6	15	0	15	2	5	2.5
Passing	C-A		ds TD	Long	Sack	Passing		-A-I		ds TI) Lo	ng	Sack
MANGUM, Tanner	12-22	2-0	89 0	21	1	Hornibrook, A.	18-	28-1	11	90	D	27	2
HIFO, Aleva	1-1-	0	31 1	31	0								
Receiving	No.	Yards	TD L	ong		Receiving	No	. Yaı	rds	TD	Long		
LAULU-PUTUTAU,N	3	33	1	31		Davis, Danny	- 4		40	0	18		
HIFO, Aleva	3	32	0	18		Groshek, G.	4		29	0	11		
COLLIE, Dylan	3	15	0	8		Ferguson, Jake	3		61	0	27		
ROMNEY, Gunner	2	21	0	11		Taylor, J.	3		14	0	10		
Punting	No.		vg Long		TB	Punting	No.	Yds			ong	In20	TI
ALMOND, Rhett	4	193 4	8.2 50	0 2	0	Lotti, Anthony	4	172	43	3.0	63	2	(
Punt Returns	No.	Yards	TD Lo	ong		Punt Returns	No.	Yar	ds	TD	Long		
						Davis, Danny	1		1	0	1		
Kick Returns	No.	Yards	TD Lo	ong		Kick Returns	No.			TD	Long		
						Cruickshank, A.	4		84	0	24		
Tackles	UA-A	Total	Sacks	TFI	_	Tackles	UA-	A T	otal	Sacl	ks	TFL	_
TAKITAKI, Sione	8-5	13	1.0	2.0		Connelly, Ryan	4-4		8		.0	1.0	
ANDERSON, Zayne	5-6	11	0.0	0.0)	Williams, C.	4-1		5	0	.0	0.0)
WILCOX, Chris	6-3	9	0.0	0.0)	Hicks, Faion	3-2		5	0	.0	0.0)
PULSIPHER, Adam	3-5	8	0.0	0.0)	Nelson, Scott	1-4		5	0	.0	1.5	5
Qtr Time	Scoring Pl											V-E	ī
1st 07:12	WIS - De	al, Taiwan	2 yd run (Gaglianor	e, R. ki	ck), 8-61 3:58						0 - 1	
04:02						M, Skyler kick), 6-75 3:10						7 - 1	
2nd 12:17	BYU - LA	ULU-PU1	TUTAU,M	oroni 31	yd pass	from HIFO, Aleva (SOI	JTHAM	, Skyle	r kick), 10-8	9 4:	14 -	7
01-17	WIC Inc	old Alon?	2 vid man (C	loolionon.	D Iria	10 10 65 4.20						14	14

LSIPH	ER, Adam	3-5	8	0.0	0.0	Nelson, Scott	1-4	5	0.0	1.5
Qtr	Time	Scoring Play								V-H
1st	07:12	WIS - Deal,	Taiwan 2	yd run (Ga	glianone, R.	kick), 8-61 3:58				0 - 7
	04:02	BYU - CAN	ADA, Squ	nally 3 yd r	un (SOUTH.	AM, Skyler kick), 6-75 3:	10			7 - 7
2nd	12:17	BYU - LAUI	LU-PUTÛ	TAU, Moro	oni 31 yd pa	iss from HIFO, Aleva (S	OUTHAM, Sk	yler kick),	10-89 4:	14 - 7
	01:17	WIS - Ingolo	i, Alec 2 y	d run (Gag	lianone, R. k	tick), 10-65 4:38				14 - 14
3rd	09:54	BYU - CAN	ADA, Sqi	nally 2 yd r	un (SOUTH.	AM, Skyler kick), 6-27 2:	11			21 - 14
4th	12:43	WIS - Deal,	Taiwan 5	yd run (Ga	glianone, R.	kick), 10-82 4:31				21 - 21
	09:58	BYU - SOU	THAM, S	kyler 45 yd	field goal, 5	-47 2:45				24 - 21

Quickie Statistics (Final) CAL vs BYU (Sep 08, 2018 at Provo, Utah)

	CAL	BYU
Score	21	18
FIRST DOWNS	22	17
RUSHES-YARDS (NET)	38-172	33-91
PASSING YDS (NET)	214	196
Passes Att-Comp-Int	35-23-1	41-22-2
TOTAL OFFENSE PLAYS-YARDS	73-386	74-287
Fumble Returns-Yards	0-0	1-36
Punt Returns-Yards	2-1	34
Kickoff Returns-Yards	4-63	1-17
Interception Returns-Yards	2-20	1-15
Punts (Number-Avg)	6-42.5	6-44.3
Fumbles-Lost	2-2	1-0
Penalties-Yards	9-65	7-65
Possession Time	30:42	29:18
Third-Down Conversions	8 of 15	6 of 17
Fourth-Down Conversions	1 of 2	1 of 3
Red-Zone Scores-Chances	1-2	2-3

CAL							BYU						
Rushing	No. (Gain Los	s N	et TD	Lg	Αvg	Rushing	No.	Gain L	oss	Net TD	Lα	Avg
McIlwain, Brand	16			74 1	17	4.6	CANADA, Squally	16	56	7	49 0	9	3.1
Garbers, Chase	5	45	0 4	15 0	17	9.0	HIFO, Aleva	2	16	0	16 0	9	8.0
Laird, Patrick	10			30 0	10	3.0	KATOA, Lopini	2	16	0	16 0	13	8.0
Noa, Kanawai	2			11 0	6	5.5	SIMON, Micah	1	8	0	8 0	8	8.0
Passing	C-A	-I	Yds	TD L	ong :	Sack	Passing	C	A-I	Yds	TD L	ong	Sack
Garbers, Chase	18-2	8-1	176	2	52	0	MANGUM, Tanner	22-4	1-2	196	1	24	2
McIlwain, Brand	5-7	-0	38	0	12	0							
Receiving	No.	Yards	TD	Long	2		Receiving	No.	Yards	s TI) Long	2	
Noa, Kanawai	7	93	1	5.	2		LAULU-PUTUTAU,M	5	56	5 () 24	Ī	
Laird, Patrick	7	53	1	2:	5		HIFO, Aleva	3	23	3 () 16	5	
Wharton III, Vi	4	24	0	13	2		ROMNEY, Gunner	2	29) () 18	3	
Duncan, Jordan	2	30	0	2	5		COLLIE, Dylan	2	25	5 () 20)	
Punting	No.	Yds	Avg	Long	In20	ТВ	Punting	No.	Yds	Avg	Long	In20	ТВ
Coutts, Steven	6	255	42.5	48	3	0	ALMOND, Rhett	6	266	44.3	52	2	1
Punt Returns	No.	Yards	TD	Long			Punt Returns	No.	Yards	TD	Long		
Wharton III, Vi	2	1	0	2			SHELTON, Michael	3	-4				
Kick Returns	No.	Yards	TD	Long			Kick Returns	No.	Yards	TD	Long		
Davis, Ashtyn	3	63	0	26			HIFO, Aleva	- 1	17				
Hawkins, Jaylin	1	0	0	()								
Tackles	UA-A	Total	S	acks	TFL		Tackles	UA-A	Tota	al	Sacks	TFL	,
Kunaszyk, Jorda	10-2	12		0.0	0.0		ANDERSON, Zayne	9-3	1	2	0.0	1.0)
Weaver, Evan	7-5	12		0.0	0.0		GHANWOLOKU, Da	5-2		7	0.0	0.0)
Hicks, Elijah	4-3	7		0.0	2.0		TAKITAKI, Sione	5-0		5	0.0	2.0)
Davis, Ashtyn	4-1	5		0.0	0.0		PAU'U, Butch	4-1		5	0.0	0.0)
Qtr Time	Scoring P	Play										V-H	
Qtr Time 1st 01:46			:k 25 y	d pass fi	rom Ga	rbers, C	hase (Thomas, Greg kick),	11-80 4	31			V-H	
	CAL - L							11-80 4	31)
1st 01:46	CAL - La BYU - S	aird, Patric	1, Skyl	er 36 yd	field ge	oal, 13-6	67 6:15					7 - (3
1st 01:46 2nd 07:53	CAL - L: BYU - S CAL - N	aird, Patric OUTHAN oa, Kanaw	1, Skyl ai 52	er 36 yd yd pass 1	field go rom Ga	oal, 13-6 rbers, C	57 6:15 Chase (Thomas, Greg kick),	7-79 2:4				7 - (3
1st 01:46 2nd 07:53 3rd 12:10	CAL - La BYU - S CAL - N BYU - G	aird, Patric OUTHAN oa, Kanaw HANWO	1, Skyl /ai 52 y LOKU	er 36 yd yd pass f , Dayan	field go rom Ga 36 yd f	oal, 13-6 rbers, C umble r	67 6:15	7-79 2:4				7 - 0 7 - 1 14 -	3 3 10
1st 01:46 2nd 07:53 3rd 12:10 10:07	CAL - La BYU - S CAL - N BYU - G CAL - M	aird, Patric OUTHAN oa, Kanaw HANWOI IcIlwain, E	1, Skyl /ai 52 LOKU Brand 2	er 36 yd yd pass f , Dayan ? yd run	field go rom Ga 36 yd f (Thoma	oal, 13-6 rbers, C umble r is, Greg	57 6:15 Chase (Thomas, Greg kick), ecovery (SOUTHAM, Skyl	7-79 2: ler kick)	14	rom M	ANGU	7 - 0 7 - 1 14 - 1	3 3 10

Quickie Statistics (Final) McNeese vs BYU (Sep 22, 2018 at Provo, Utah)

	MCN	BYU
Score	3	30
FIRST DOWNS	10	18
RUSHES-YARDS (NET)	28-73	42-161
PASSING YDS (NET)	134	130
Passes Att-Comp-Int	26-18-2	27-16-0
TOTAL OFFENSE PLAYS-YARDS	54-207	69-291
Fumble Returns-Yards	0-0	1-0
Punt Returns-Yards	2-17	2-29
Kickoff Returns-Yards	2-37	0-0
Interception Returns-Yards	0-0	2-39
Punts (Number-Avg)	4-46.0	4-43.0
Fumbles-Lost	3-2	2-1
Penalties-Yards	10-70	5-56
Possession Time	27:33	32:27
Third-Down Conversions	0 of 10	7 of 16
Fourth-Down Conversions	1 of 2	0 of 1
Red-Zone Scores-Chances	1-2	5-6

			Red-Z	Zone Sc	ores-(Chanc	es		1-2		5-6					
McNeese									BYU							
Rushing		No. (Gain I	Loss	Net	TD	Lg	Avg	Rushing	No.	Gain	Loss	Net	TD	Lg	Avg
Hamm, Dav	vid	8	29	0	29	0	8	3.6	KATOA, Lopini	10	65	1	64	2	15	6.4
Pratt, Justin	1	8	28	0	28	0	9	3.5	CANADA, Squally	10	60	3	57	0	18	5.7
Orgeron, Co	ody	5	25	11	14	0	14	2.8	HADLEY, Matt	3	25	2	23	0	20	7.7
Ross, Ryan		4	13	0	13	0	6	3.2	BURT, Riley	8	22	2	20	0	8	2.5
Passing		C-A		Yds	TD	Lo	ng	Sack	Passing		A-I	Y	ls TI	L	ong	Sack
Tabary, Jan	nes	14-2	21-1	121	0		39	1	MANGUM, Tanner	15-2	25-0	11	18	1	16	0
Orgeron, Co	ody	4-5	-1	13	0		9	1	WILSON, Zach	1-2	2-0	1	12	D	12	0
Receiving		No.	Yard			Long			Receiving	No.	Yar		TD	Long		
Orgeron, Pa		4			D	9			HIFO, Aleva	4		38	0	15		
Sutton, Cyre		3			D	39			HOLKER, Dallin	3	- 1	23	0	11		
Highshaw, l		2			D	18			LAULU-PUTUTAU,M	3		7	0	6		
Briscoe, Ma	ac	2		3 (D	3			BUSHMAN, Matt	1		16	0	16	5	
Punting		No.	Yds	Avg	Lo	ng	In20	TB	Punting	No.	Yds			ong	In20	
Kjellsten, A	Alex	4	184	46.0		66	1	1	ALMOND, Rhett	2	91	45		48	0	
									JONES, Danny	2	81	40	.5	43	1	
		No.	Yard			Long			Punt Returns	No.	Yard		ΓD	Long		
Punt Retur Orgeron, Pa		No. 2	Yard 1			Long 12			Punt Returns SHELTON, Michael	No. 2		ls 1	ΓD	Long 21		
Orgeron, Pa	arker rns	No.	l' Yard	7 (s TD))]	12 Long						19			-	
Orgeron, Pa	arker rns	2	1	7 (s TD))]	12			SHELTON, Michael	2	2	19	0	21	-	
Orgeron, Pa Kick Retur Jones, Benj Tackles	arker rns	2 No. 2 UA-A	Yard 3	7 (s TE 7 ()) Sack	Long 22	TFI		SHELTON, Michael Kick Returns Tackles	No.	Yard	ls :	0 FD Saci	21 Long	TF	
Orgeron, Pa Kick Return Jones, Benj Tackles Jacobs, C.	arker rns jamin	2 No. 2 UA-A 8-0	Yard 3	7 (s TD 7 (tal 8)]) Sack: 0.0	12 Long 22 s	2.0	D	Kick Returns Tackles SHELTON, Michael	2 No. UA-A 6-0	Yard	ls :	O FD Saci	Long ks		0
Kick Retur Jones, Benj Tackles Jacobs, C. Jackson, Tr	rns jamin	2 No. 2 UA-A 8-0 5-1	Yard 3	7 (1) 8 TD 7 (1) 8 6	Sack 0.0	12 Long 22 s	2.0	D D	SHELTON, Michael Kick Returns Tackles SHELTON, Michael KAUFUSI, Corbin	2 No. UA-A 6-0 4-1	Yard	ls :	O FD Saci	21 Long ks .0	TF1	0
Orgeron, Pa Kick Retur Jones, Benj Tackles Jacobs, C. Jackson, Tr	rns jamin	2 No. 2 UA-A 8-0 5-1 4-2	Yard 3	7 (s TD 7 (tal 8)]) Sack: 0.0	12 Long 22 s	2.0 0.0 2.5	0 0 5	SHELTON, Michael Kick Returns Tackles SHELTON, Michael KAUFUSI, Corbin LEE, Austin	2 No. UA-A 6-0 4-1 4-0	Yard	19 1s 1	0 Saci	21 Long ks .0 .0	TF1	0 0 0
Orgeron, Pa Kick Retur Jones, Benj Tackles Jacobs, C. Jackson, Tr McCoy, Co	rns jamin	2 No. 2 UA-A 8-0 5-1	Yard 3	7 (1) 8 TD 7 (1) 8 6	Sack 0.0	12 Long 22 s	2.0	0 0 5	SHELTON, Michael Kick Returns Tackles SHELTON, Michael KAUFUSI, Corbin	2 No. UA-A 6-0 4-1	Yard	ls :	0 Saci	21 Long ks .0	TF1	0 0 0
Orgeron, Pa Kick Retur Jones, Benj Tackles Jacobs, C. Jackson, Tr McCoy, Co	rns jamin rent ory	2 No. 2 UA-A 8-0 5-1 4-2 3-1 Scoring I	Yard 3' Tot	7 (1) 8 TE 7 (1) 8 6 6 4	Sack 0.0 0.0 0.0	12 Long 22 s))	2.0 0.0 2.5 0.0	0 0 5 0	SHELTON, Michael Kick Returns Tackles SHELTON, Michael KAUFUSI, Corbin LEE, Austin TAKITAKI, Sione	2 No. UA-A 6-0 4-1 4-0	Yard	19 1s 1	0 Saci	21 Long ks .0 .0	TF1 0.1 1.1 0.2 V-1	0 0 0 0 0
Orgeron, Pa Kick Retur Jones, Benj Tackles Jacobs, C. Jackson, Tr McCoy, Co Blunt, BJ	rns jamin rent ory Time 06:38	2 No. 2 UA-A 8-0 5-1 4-2 3-1 Scoring I	Yard 3' Tot	7 (1) 8 TE 7 (1) 8 6 6 4 Gunnar	Sack 0.0 0.0 0.0	12 Long 22 s))) d field	2.0 0.0 2.5 0.0	0 5 0 5 0	SHELTON, Michael Kick Returns Tackles SHELTON, Michael KAUFUSI, Corbin LEE, Austin TAKITAKI, Sione	2 No. UA-A 6-0 4-1 4-0	Yard	19 1s 1	0 Saci	21 Long ks .0 .0	TF1 0: 1: 0: V-1 3-	0 0 0 0 0
Orgeron, Pa Kick Retur Jones, Benj Tackles Jacobs, C. Jackson, Tr McCoy, Co Blunt, BJ	rns jamin rent ory	2 No. 2 UA-A 8-0 5-1 4-2 3-1 Scoring I MCN - I BYU - K	Yard 3 Tot	7 C s TE 7 C tal 8 6 6 4 Gunnar , Lopini	Sack 0.0 0.0 0.0 0.0 0.0	Long 22 s)))) d field run (S	2.0 0.0 2.: 0.0 I goal	0 5 0 , 8-48 2: THAM, 5	SHELTON, Michael Kick Returns Tackles SHELTON, Michael KAUFUSI, Corbin LEE, Austin LEE, Austin AKITAKI, Sione 13 kyler kick), 8-79 2-56	2 No. UA-A 6-0 4-1 4-0 3-1	Yaro	otal 6 5 4 4	Sact 0 1 0 0 0	21 Long ks .0 .0	TF1 0.1 1.1 0.2 V-1	0 0 0 0 0
Orgeron, Pa Kick Retur Jones, Benj Tackles Jacobs, C. Jackson, Tr McCoy, Co Blunt, BJ Qtr Ist	rns jamin Time 06:38 08:42 06:37	2 No. 2 UA-A 8-0 5-1 4-2 3-1 Scoring I MCN - I BYU - K BYU - S	Yard 3 Tot Play Raborn, KATOA	7 C s TE 7 C tal 8 6 6 4 Gunnar , Lopini	Sack 0.0 0.0 0.0 0.0 14 yd alon 7	Long 22 s)))) d field run (S	2.0 0.0 2.1 0.0 I goal SOUT	0 5 0 , 8-48 2: FHAM, S	SHELTON, Michael Kick Returns Tacklee SHELTON, Michael KAUFUSI, Corbin LEE, Austin TAKITAKI, Sione 13 kyler kick), 8-79 2:56 GUM, Tanner (SOUTHAM	2 No. UA-A 6-0 4-1 4-0 3-1	Yaro	otal 6 5 4 4	Sact 0 1 0 0 0	21 Long ks .0 .0	TFI 0.1 1.1 0.7 V-1 3 - 3 - 3 - 3	0 0 0 0 0 0 H 0 7
Orgeron, Pa Kick Retur Jones, Benj Tackles Jacobs, C. Jackson, Tr McCoy, Co Blunt, BJ Qtr Ist	rns jamin rent ory Time 06:38 08:42	2 No. 2 UA-A 8-0 5-1 4-2 3-1 Scoring I MCN - I BYU - K BYU - S	Yard 3 Tot Play Raborn, KATOA	7 C s TE 7 C tal 8 6 6 4 Gunnar , Lopini	Sack 0.0 0.0 0.0 0.0 14 yd alon 7	Long 22 s)))) d field run (S	2.0 0.0 2.1 0.0 I goal SOUT	0 5 0 , 8-48 2: FHAM, S	SHELTON, Michael Kick Returns Tackles SHELTON, Michael KAUFUSI, Corbin LEE, Austin LEE, Austin AKITAKI, Sione 13 kyler kick), 8-79 2-56	2 No. UA-A 6-0 4-1 4-0 3-1	Yaro	otal 6 5 4 4	Sact 0 1 0 0 0	21 Long ks .0 .0	TFI 0: 1: 0: V-I 3 - 3 -	0 0 0 0 0 0 H 0 7
Orgeron, Pa Kick Retur Jones, Benj Tackles Jacobs, C. Jackson, Tr McCoy, Co Blunt, BJ Qtr Ist	rns jamin Time 06:38 08:42 06:37	2 No. 2 UA-A 8-0 5-1 4-2 3-1 Scoring I MCN - I BYU - K BYU - S	Yard 3' Tot Play Raborn, KATOA GHUMW KATOA	7 C s TD 7 C tal 8 6 6 4 Gunnar , Lopini VAY, Ta	Sack 0.0 0.0 0.0 0.0 14 yd i 14 yd	Long 22 s)) d field run (5' yd pad d run	2.0 0.0 2.2 0.0 I goal SOUT ass fro	, 8-48 2: THAM, Som MAN	SHELTON, Michael Kick Returns Tackles SHELTON, Michael KAUFUSI, Corbin LEE, Austin TAKITAKI, Sione 3 kyler kick), 8-79 2-56 GUM, Tanner (SOUTHAM) Skyler kick), 4-35 1-28	2 No. UA-A 6-0 4-1 4-0 3-1	Yaro	otal 6 5 4 4	Sact 0 1 0 0 0	21 Long ks .0 .0	TFI 0.1 1.1 0.7 V-1 3 - 3 - 3 - 3	0 0 0 0 0 0 H 0 7 14 21
Orgeron, Pa Kick Retur Jones, Benj Tackles Jacobs, C. Jackson, Tr McCoy, Co Blunt, BJ Qtr Ist	rns jamin Time 06:38 06:37 01:09	2 No. 2 UA-A 8-0 5-1 4-2 3-1 Scoring I MCN - I BYU - K BYU - K	Yard 3' Tot Play Raborn, KATOA SHUMW KATOA	7 C s TE 7 C tal 8 6 6 4 Gunnar , Lopini VAY, Ta , Lopini AM, Sk	Sack 0.0 0.0 0.0 0.0 0.0 14 yd alon 7 i 14 y	12 Long 22 s 0) of field run (5) yd pad d run (6) yd yd field run (7) yd pad d run (8) yd yd field run (8)	2.0 0.0 2.5 0.0 I goal SOUT ass fro (SOU field g	, 8-48 2: THAM, Som MAN	SHELTON, Michael Kick Returns Tackles SHELTON, Michael KANFUSI, Corbin LEE, Austin TAKITAKI, Sione 13 kyler kick), 8-79 2-56 GUM, Tanner (SOUTHAN Skyler kick), 4-35 1:28 0-53	2 No. UA-A 6-0 4-1 4-0 3-1	Yaro	otal 6 5 4 4	Sact 0 1 0 0 0	21 Long ks .0 .0	TFI 0: 1: 0: 1: 0: V-I 3- 3- 3- 3- 3- 3- 3- 3- 3- 3- 3- 3- 3-	0 0 0 0 0 0 0 1 14 21 24

BYU Combined Team Statistics (as of Sep 22, 2018) All games

Date Opponent Score Att. 09/01/18 at Arizona W 28-23 51002 Sep 08, 201 CAL L 18-21 52602 Sep 15, 201 at #6 Wisconsin W 24-21 80720 Sep 22, 201 MCNEESE W 30-3 53223	Record: Overall Home Away Neutral All games 3-1 1-1 2-0 0-0 Conference 0-0 0-0 0-0 0-0 Non-Conference 3-1 1-1 2-0 0-0
Rushing CANADA, Squally 4-4 61 335 13 322 5.3 5 46 80.5 KATOA, Lopini 4-0 23 132 3 129 5.6 2 15 32.2 HIFO, Aleva 4-3 13 83 1 82 6.3 0 19 20.5 COLLIE, Dylan 4-0 5 35 1 34 6.8 0 14 8.5 BURT, Riley 2-0 10 36 2 34 3.4 0 13 17.0 HADLEY, Matt 3-0 3 25 2 23 7.7 0 20 7.7 PAU'U, Neil 4-1 4 13 0 13 3.2 0 8 3.2 HOGE, Beau 2-0 4 6 0 6 1.5 0 4 3.0 ROMNEY, Gunner SIMON, Micah 4-2 3 14 12 2 0.7 0 8 0.5 Total 4 146 699 73 626 4.3 7 46156.5 Opponents 4 143 634 61 573 4.0 6 31143.2	Team Statistics BYU FIRST DOWNS OPP FIRST DOWNS FIRST DOWNS 72 74 Rushing 36 31 Passing 33 34 Penalty 3 9 RUSHING YARDAGE 626 573 Rushing Attempts 146 143 Average Per Rush 4.3 4.0 Average Per Game 156.5 143.2 TDs Rushing 7 6 PASSING YARDAGE 655 7.40 Comp-Att-Int 69-119-2 77-124-4 Average Per Pass 5.5 6.0 Average Per Catch 9.5 9.6 Average Per Game 163.8 185.0
Passing MANGUM, Tanner WILSON, Zach HIFO, Aleva Total Opponents Gp-gs efficcomp-att-int pct yds td Ig avg/g 4-4 107.16 67-116-2 57.8 612 3 30 153.0 15	TDs Passing 4 3 TOTAL OFFENSE 1281 1313 Average Per Play 4.8 4.9 Average Per Game 320.2 328.2 KICK RETURNS: #-Yards 1-17 12-255 PUNT RETURNS: #-Yards 8-70 5-19 INT RETURNS: #-Yards 4-66 2-20
Receiving gp-gs no. yds avg td lg avg/g LAULU-PUTUTAU, 4-3 14 120 8.6 1 31 30.0 HIFO, Aleva 4-3 12 129 10.8 0 30 32.2 COLLIE, Dylan 4-0 6 62 10.3 0 22 15.5 HOLKER, Dallin 4-1 6 46 7.7 0 14 11.5 ROMNEY, Gunner 3-1 5 62 12.4 0 18 20.7 PAU'U, Neil 4-1 5 25 5.0 0 12 6.2	PENALTIES-Yards 26-251 29-194 PUNTS-AVG 18-43.9 19-44.2 TIME OF POSSESSION/G 31:00 29:00 3RD-DOWN Conversions 21/54 18/53 4TH-DOWN Conversions 2/6 6/9
HOLKER, Dallin 4-1 6 46 7.7 0 14 11.5 ROMNEY, Gunner 3-1 5 62 12.4 0 18 20.7 PAU'U, Neil 4-1 5 25 5.0 0 12 6.2 KATOA, Lopini 4-0 5 19 3.8 0 8 4.8 BUSHMAN, Matt 4-1 4 62 15.5 1 24 15.5 CANADA, Squally 4-4 3 36 12.0 0 15 9.0 SIMON, Micah 4-2 3 34 11.3 0 20 8.5 EL-BAKRI, Brayden 2-0 3 20 6.7 1 13 10.0 SHUMWAY, Talon 4-1 2 28 14.0 1 21 7.0 DAVIS, Akile 4-0 1 12 12.0 0 12 3.0	Interceptions no. yds avg td lg ANDERSON, Zayne 1 12 12 0 0 12 KAUFUSI, Isaiah 1 15 15 0 0 15 JACOBSON, Tanne 1 19 19 0 0 19 SANDLIN, Rhett 1 20 20 0 0 20 Punting no. yds avg lg tb fc i2050+ blk ALMOND, Rhett 16 710 44 4 52 1 5 5 4 0
Total 4 69 655 9.5 4 31 163.8 Opponents 4 77 740 9.6 3 52 185.0	JONES, Danny 2 81 40.5 43 0 0 1 0 0
Field Goals fg pct. 01-19 20-29 30-39 40-49 50-99 lg blk SOUTHAM, Skyler 5-6 83.3 0-0 1-1 2-2 2-2 0-1 47 0	Punt Returns no. yds avg td lg SHELTON, Michael 8 70 8.8 0 37 Total 8 70 8.8 0 37 Opponents 5 19 3.8 0 12
Scoring CANADA, Squally td fg kick rush rcv pass dxp saf pts CANADA, Squally 5 - - - - - 30 SOUTHAM, Skyler - 5-6 11-11 - - - - 26 KATOA, Lopini 2 - - - - - - - 6 BUSHMAN, Matt 1 - - - - - 6	Kick Returns no. yds avg td lg HIFO, Aleva 1 17 17.0 0 17 Total 1 17 17.0 0 17 Opponents 12 255 21.2 0 26
LAULU-PUTUTAU, 1 6 GHANWOLOKU, D 1 6 EL-BAKRI, Brayden 1 6 SIMON, Micah 1 2 Total 12 5-6 11-11 - 1 1-1 - 100 Opponents 9 2-6 8-8 0-1 - 68	All Purpose g rush rcv pr kr ir total avg/g CANADA, Sq 4 322 36 0 0 0 358 89.5 HIFO, Aleva 4 82 129 0 17 0 228 57.0 KATOA, Lopin 4 129 19 0 0 0 148 37.0 LAULU-PUTU 4 0 120 0 0 0 120 30.0 COLLIE, Dyla 4 34 62 0 0 0 96 24.0 Total 4 626 655 70 17 66 1434 358.5 Opponents 4 573 740 19 255 20 1607 401.8
Score by Quarters 1st 2nd 3rd 4th OT 10fal BYU 7 41 41 11 0 100 Opponents 17 17 7 27 0 68	Total Offense g plays rush pass total avg/g MANGUM, Tanner 4 125 -11 612 601 150.2
	CANADA, Squally 4 61 322 0 322 80.5 KATOA, Lopini 4 23 129 0 129 32.2 HIFO, Aleva 4 14 82 31 113 28.2 BURT, Riley 2 10 34 0 34 17.0 Total 4 265 626 655 1281 320.2 Opponents 4 267 573 740 1313 328.2
## Defensive Leaders gp-gs ua a tot tfl/yds 23 ANDERSON, Zayne 3-3 17 11 28 1.0-2	Sacks Pass defense Fumbles blkd no-yds int-yds brup qbh rcv-yds ff kick sa
16 TAKITAKI, Sione 4-4 19 6 25 3.0-3 90 KAUFUSI, Corbin 4-4 16 6 22 4.0-29 3C WILCOX, Chris 4-4 15 3 18 2.0-2	3.0-25
11 LEE, Austin 4-4 8 6 14 1.0-8 Total 4 167 78 245 12-52 Opponents 4 159 84 243 22-51	5-44 4-66 12 3 4-36 3 2 3-19 2-20 21 7 1-0 2 .

BYU Game Results (as of Sep 22, 2018) All games

Date	Opponent		Score	Overall	Conference	Time	Attend
09/01/18	at Arizona	W	28-23	1-0	0-0	3:24	51002
Sep 08, 20	018 CAL	L	18-21	1-1	0-0	3:29	52602
Sep 15, 20	018 at #6 Wisconsin	W	24-21	2-1	0-0	3:07	80720
Sep 22, 20	018 MCNEESE	W	30-3	3-1	0-0	3:03	53223

BYU Overall Team Statistics (as of Sep 22, 2018) All games

Team Statistics	BYU	OPP
SCORING	100	68
Points Per Game	25.0	17.0
Points Off Turnovers	27	0
FIRST DOWNS	72	74
Rushing	36	31
Passing	33	34
Penalty	3	9
RUSHING YARDAGE	626	573
Yards gained rushing	699	634
Yards lost rushing	73	61
Rushing Attempts	146	143
Average Per Rush	4.3	4.0
Average Per Game	156.5	143.2
TDs Rushing	7	6
PASSING YARDAGE	655	740
Comp-Att-Int	69-119-2	77-124-4
Average Per Pass	5.5	6.0
Average Per Catch	9.5	9.6
Average Per Game	163.8	185.0
TDs Passing	4	3
TOTAL OFFENSE	1281	1313
Total Plays	265	267
Average Per Play	4.8	4.9
Average Per Game	320.2	328.2
KICK RETURNS: #-Yards	1-17	12-255
PUNT RETURNS: #-Yards	8-70	5-19
INT RETURNS: #-Yards	4-66	2-20
KICK RETURN AVERAGE	17.0	21.2
PUNT RETURN AVERAGE	8.8	3.8
INT RETURN AVERAGE	16.5	10.0
FUMBLES-LOST	3-1	5-4
PENALTIES-Yards	26-251	29-194
Average Per Game	62.8	48.5
PUNTS-Yards	18-791	19-839
Average Per Punt	43.9	44.2
Net punt average	41.8	38.4
KICKOFFS-Yards	19-1192	15-977
Average Per Kick	62.7	65.1
Net kick average	40.1	42.3
TIME OF POSSESSION/Game	31:00	29:00
3RD-DOWN Conversions	21/54	18/53
3rd-Down Pct	39%	34%
4TH-DOWN Conversions	2/6	6/9
4th-Down Pct	33%	67%
SACKS BY-Yards	5-44	3-19
MISC YARDS	40	0
TOUCHDOWNS SCORED	12	9
FIELD GOALS-ATTEMPTS	5-6	2-6
ON-SIDE KICKS	0-1	0-0
RED-ZONE SCORES	(12-14) 86%	(9-11) 82%
RED-ZONE TOUCHDOWNS	(9-14) 64%	(7-11) 64%
PAT-ATTEMPTS	(11-11) 100%	(8-8) 100%
ATTENDANCE	105825	131722
Games/Avg Per Game	2/52912	2/65861
Neutral Site Games		0/0

Score by Quarters	1st	2nd	3rd	4th	ОТ	Total
BYU	7	41	41	11	0	100
Opponents	17	17	7	27	Ο	68

BYU Overall Individual Statistics (as of Sep 22, 2018) All games

Rushing	gp-gs	att	gain	loss	net avg	td	lg :	avg/g	Punt Returns	no.	yds avg	td	lg
CANADA, Squally	4-4	61	335	13	322 5.3	5	46 80.5 SHELTON, Michael		8	70 8.8	0	37	
KATOA, Lopini	4-0	23	132	3	129 5.6	2	15	32.2	Total	8	70 8.8	0	37
HIFO, Aleva	4-3	13	83	1	82 6.3	0	19	20.5	Opponents	5	19 3.8	0	12
COLLIE, Dylan	4-0	5	35	1	34 6.8	0	14	8.5					
BURT, Riley	2-0	10	36	2	34 3.4	0	13	17.0	Interceptions	no.	yds avg	td	Ig
HADLEY, Matt	3-0	3	25	2	23 7.7	0	20	7.7	ANDERSON, Zayn	1	1212.0	0	12
PAU'U, Neil	4-1	4	13	0	13 3.2	0	8	3.2	SANDLIN, Rhett	1	2020.0	0	20
HOGE, Beau	2-0	4	6	0	6 1.5	0	4	3.0	JACOBSON, Tann	1	1919.0	0	19
ROMNEY, Gunner	3-1	1	5	0	5 5.0	0	5	1.7	KAUFUSI, Isaiah	1	1515.0	0	<u> 15</u>
SIMON, Micah	4-2	3	14	12	2 0.7	0	8	0.5	Total	4	6616.5	0	20
WILSON, Zach	1-0	2	0	0	0.0	0	0	0.0	Opponents	2	2010.0	0	20
MILNE, Dax	2-1	3	5	6	-1 -0.3	0	5	-0.5					
MANGUM, Tanner	4-4	9	10	21	-11 -1.2	0	3	-2.8	Kick Returns	no.	yds avg	td	Ig
Team	4-0	5	0	12	-12 -2.4	0	0	-3.0	HIFO, Aleva	1	1717.0	0	<u> 17</u>
Total	4	146	699	73	626 4.3	7	461	156.5	Total	1	1717.0	0	17
Opponents	4	143	634	61	573 4.0	6	311	143.2	Opponents	12	255 21.2	0	26
Passing	gp-gs	eff	ic com	p-att	-in pct	yds	td	lg avg/g	Fumble Returns	no.	yds avg	td	Ig
MANGUM, Tanner	4-41	107.1	6 67-	116-	2 57.8	512	3	30153.0	GHANWOLOKU, D	1	3636.0	1	36
WILSON, Zach	1-01	100.4	0 1	-2-0	50.0	12	0	12 12.0	TOFA, Alden	1	0.0	0	0
HIFO, Aleva	4-36	90.4	0 1	-1-0	100.	31	1	31 7.8	Total	2	3618.0	1	36

4111.95 69-119-2 58.0 655 4 31163.8

4113.76 77-124-4 62.1 740 3 52185.0

Opponents

0 0.0 0

					. ,
gp-gs	no.	yds	avg	td	lg avg/g
4-3	14	120	8.6	1	31 30.0
4-3	12	129	10.8	0	30 32.2
4-0	6	62	10.3	0	22 15.5
4-1	6	46	7.7	0	14 11.5
3-1	5	62	12.4	0	18 20.7
4-1	5	25	5.0	0	12 6.2
4-0	5	19	3.8	0	8 4.8
4-1	4	62	15.5	1	24 15.5
4-4	3	36	12.0	0	15 9.0
4-2	3	34	11.3	0	20 8.5
2-0	3	20	6.7	1	13 10.0
4-1	2	28	14.0	1	21 7.0
4-0	1	12	12.0	0	12 3.0
4	69	655	9.5	4	31163.8
4	77	740	96	3	52185.0
	4-3 4-0 4-1 3-1 4-0 4-1 4-4 4-2 2-0 4-1 4-0	4-3 14 4-3 12 4-0 6 4-1 6 3-1 5 4-1 5 4-0 5 4-1 4 4-4 3 4-2 3 2-0 3 4-1 2 4-0 1	4-3 14 120 4-3 12 129 4-0 6 62 4-1 6 46 3-1 5 62 4-1 5 25 4-0 5 19 4-1 4 62 4-4 3 36 4-2 3 34 2-0 3 20 4-1 2 28 4-0 1 12 4 69 655	4-3 14 120 8.6 4-3 12 129 10.8 4-0 6 62 10.3 4-1 6 46 7.7 3-1 5 62 12.4 4-1 5 25 5.0 4-0 5 19 3.8 4-1 4 62 15.5 4-4 3 36 12.0 4-2 3 34 11.3 2-0 3 20 6.7 4-1 2 28 14.0 4-0 1 12 12.0 4 69 655 9.5	4-3 14 120 8.6 1 4-3 12 129 10.8 0 4-0 6 62 10.3 0 4-1 6 46 7.7 0 3-1 5 62 12.4 0 4-1 5 25 5.0 0 4-0 5 19 3.8 0 4-1 4 62 15.5 1 4-4 3 36 12.0 0 4-2 3 34 11.3 0 2-0 3 20 6.7 1 4-1 2 28 14.0 1 4-0 1 12 12.0 0

Total

Opponents

BYU Overall Individual Statistics (as of Sep 22, 2018) All games

				PA				
Scoring	td	fg	kick	rush	rcv pass	dx s	af	pts
CANADA, Squally	5	-	-	-		-	-	30
SOUTHAM, Skyler	-	5-6	11-11	-		-	-	26
KATOA, Lopini	2	-	-	-		-	-	12
SHUMWAY, Talon	1	-	-	-		-	-	6
GHANWOLOKU, D	1	-	-	-		-	-	6
EL-BAKRI, Brayde	1	-	-	-		-	-	6
LAULU-PUTUTAU,	1	-	-	-		-	-	6
BUSHMAN, Matt	1	-	-	-		-	-	6
SIMON, Micah	-	-	-	-	1 -	-	-	2
MANGUM, Tanner	-	-	-	-	- 1-1	-	-	0
Total	12	5-6	11-11	-	1 1-1	-	-	100
Opponents	9	2-6	8-8	-	- 0-1	-	-	68

Total Offense	g ı	olays	rush	pass	total	avg/g
MANGUM, Tanner	4	125	-11	612	601	150.2
CANADA, Squally	4	61	322	0	322	80.5
KATOA, Lopini	4	23	129	0	129	32.2
HIFO, Aleva	4	14	82	31	113	28.2
BURT, Riley	2	10	34	0	34	17.0
COLLIE, Dylan	4	5	34	0	34	8.5
HADLEY, Matt	3	3	23	0	23	7.7
PAU'U, Neil	4	4	13	0	13	3.2
WILSON, Zach	1	4	0	12	12	12.0
HOGE, Beau	2	4	6	0	6	3.0
ROMNEY, Gunner	3	1	5	0	5	1.7
SIMON, Micah	4	3	2	0	2	0.5
MILNE, Dax	2	3	-1	0	-1	-0.5
Team	4	5	-12	0	-12	-3.0
Total	4	265	626	655	1281	320.2
Opponents	4	267	573	740	1313	328.2

Field Goals	fg	pct. 01-19	20-29	30-39	40-49	50-99	lg l	olk_
SOUTHAM, Skyler	5-6	83.3 0-0	1-1	2-2	2-2	0-1	47	0

FG Sequence	BYU	Opponents
Arizona	-	43,(24)
CAL	(36)	-
Wisconsin	52,(45)	42
McNeese	(30),(22),(47)	(20),35,40

Numbers in (parentheses) indicate field goal was made.

Punting	no.	yds	avg	lg	tb	fc i	205	0+	<u>blk</u>
ALMOND, Rhett	16	710	44.4	52	1	5	5	4	0
JONES, Danny	2	81	40.5	43	0	0	1	0	0
Total	18	791	43.9	52	1	5	6	4	0
Opponents	19	839	44.2	66	2	6	7	4	0
Kickoffs	no.	vds	ava	tb	ob	retn	ne	et v	dln

KICKOHS	HO.	yus avy	ιb	ob retir fiet	yuiii
MIKKELSEN, Andr	19	11962.7	7	0	
Total	19	11962.7	7	021.240.1	24
Opponents	15	97765.1	13	117.042.3	22

BYU Overall Individual Statistics (as of Sep 22, 2018) All games

All Purpose	g	rush	rcv	pr	kr	ir	total avg/g
CANADA, Sq	4	322	36	0	0	0	358 89.5
HIFO, Aleva	4	82	129	0	17	0	228 57.0
KATOA, Lopi	4	129	19	0	0	0	148 37.0
LAULU-PUT	4	0	120	0	0	0	120 30.0
COLLIE, Dyla	4	34	62	0	0	0	96 24.0
SHELTON, M	4	0	0	70	0	0	70 17.5
ROMNEY, G	3	5	62	0	0	0	67 22.3
BUSHMAN,	4	0	62	0	0	0	62 15.5
HOLKER, Dal	4	0	46	0	0	0	46 11.5
PAU'U, Neil	4	13	25	0	0	0	38 9.5
SIMON, Mica	4	2	34	0	0	0	36 9.0
BURT, Riley	2	34	0	0	0	0	34 17.0
SHUMWAY,	4	0	28	0	0	0	28 7.0
HADLEY, Ma	3	23	0	0	0	0	23 7.7
EL-BAKRI, Br	2	0	20	0	0	0	20 10.0
SANDLIN, Rh	4	0	0	0	0	20	20 5.0
JACOBSON,	2	0	0	0	0	19	19 9.5
KAUFUSI, Is	3	0	0	0	0	15	15 5.0
ANDERSON,	3	0	0	0	0	12	12 4.0
DAVIS, Akile	4	0	12	0	0	0	12 3.0
HOGE, Beau	2	6	0	0	0	0	6 3.0
MILNE, Dax	2	-1	0	0	0	0	-1 -0.5
MANGUM, T	4	-11	0	0	0	0	-11 -2.8
Team	4	-12	0	0	0	0	-12 -3.0
Total	4	626	655	70	17	66	1434358.5
Opponents	4	573	740	19	255	20	1607401.8

BYU Overall Defensive Statistics (as of Sep 22, 2018) All games

			_	Та	ickles		Sacks	Pass	defense		Fumbles		blkd	
##	Defensive Leaders	gp-gs	ua	а	tot	tfl/yds	no-yds	int-yds	brup	qbh	rcv-yds	ff	kick	saf
23	ANDERSON, Zayne	3-3	17	11	28	1.0-2		1-12	1					
16	TAKITAKI, Sione	4-4	19	6	25	3.0-3			3	1				
90	KAUFUSI, Corbin	4-4	16	6	22	4.0-29	3.0-25		1				1	
3C	WILCOX, Chris	4-4	15	3	18	2.0-2			1					
11	LEE, Austin	4-4	8	6	14	1.0-8								
38	PAU'U, Butch	3-2	11	1	12							1		
5	GHANWOLOKU, Dayan	3-3	9	3	12						2-36			
41	PULSIPHER, Adam	4-2	4	8	12				1					
1D	WARNER, Troy	4-1	6	4	10									
44	POWELL, Riggs	4-1	6	4	10									
18	SHELTON, Michael	4-4	7	3	10				1			1	1	
93	EL-BAKRI, Bracken	4-4	5	4	9									
95	TONGA, Khyiris	4-4	6	2	8				2	1				
52	PILI, Trajan	4-3	6	1	7				1	1				
53	KAUFUSI, Isaiah	3-0	4	1	5			1-15						
55	FAUATEA, Lorenzo	4-0	3	2	5				1					
54	TALIAULI, Merrill	4-1	2	2	4									
30	ELLIS, Keenan	4-0	4		4									
99	DAWE, Zac	4-0	3	1	4	1.0-8	1.0-8							
28	POWELL, Sawyer	4-0	2	1	3						1-0			
46	SANDLIN, Rhett	4-0	2		2			1-20						
25	JACOBSON, Tanner	2-0	1	1	2			1-19						
58	LEIATAUA, Uriah	2-0	1	1	2									
91	TUIOTI-MARINER,	4-0	1	1	2									
	KAFENTZIS, Austin	4-0		2	2									
	CHAMBERS, Austin	2-0		2	2									
35	EL-BAKRI, Brayden	2-0	1		1									
47	KAUFUSI, Jackson	1-0	1		1									
50	SAMPSON, Nate	1-0	1		1							1		
13	SIMON, Micah	4-2	1		1									
92	KAUFUSI, Devin	4-0	1		1									
43	PRICE, Mitchell	4-0	1		1									
39	KAPISI, Jared	4-0	1		1									
10	HERRON, Isaiah	3-0		1	1									
17	LAULU-PUTUTAU, Moro	4-3	1		1									
57	TOFA, Alden	2-0		1	1						1-0			
2	HADLEY, Matt	3-0	1		1									
	Total	4	167	78	245	12-52	5-44	4-66	12	3	4-36	3	2	
	Opponents	4	159	84	243	22-51	3-19	2-20	21	7	1-0	2		

BYU Team Game-by-Game (as of Sep 22, 2018) All games

TEAM STATISTICS

		F	Rushir	ng	R	eceivi	ng	Pas	sing		Kick F	Returns	P	unt Re	turns	tot
Date	Opponent no. yds td lg no. yds td				td Ig	cmp-att-int	yds	td Ig	no. yo	ds td I	g no	. yds	td Ig	off		
09/01/18	at Arizona	43	183	3 13	18	209	1 30	18-28-0	209	1 30	0	0 0	0 :	3 45	0 37	392
Sep 08	CAL	33	91	0 13	22	196	1 24	22-41-2	196	1 24	1 1	7 0 1	7 :	3 -4	0 0	287
Sep 15	at Wisconsin	28	191	2 46	13	120	1 31	13-23-0	120	1 31	0	0 0	0 (0 0	0 0	311
Sep 22	MCNEESE	42	161	2 20	16	130	1 16	16-27-0	130	1 16	0	0 0	0 :	2 29	0 21	291
BYU		146	626	7 46	69	655	4 31	69-119-2	655	4 31	1 1	7 0 1	7 :	3 70	0 37	1281
	143 573 6 31 77 740 3 5				3 52	77-124-4	740	3 52	12 25	5 0 2	6	5 19	0 12	1313		

Games: 4 • Avg/rush: 4.3 • Avg/catch: 9.5 • Pass effic: 111.95 • KR avg: 17.0 • PR avg: 8.8 • All purpose avg/game: 358.5 • Total offense avg

		Tackles		Sacks	Fur	mble	Pass [Defen	ise	blkd	PAT At	ttemp	ots		off		
Date Opponent	ua	а	total	tfl-yds	no-yds	ff	fr-yds	int-yds	qbh	brup	kick	kick r	ush	rcv	saf	t/o	pts
09/01/ at Arizona	43	10	53	2.0-16	1.0-12	0	0-0	0-0	0	5	1	4-4	0	0	0	0	28
Sep 0 CAL	48	16	64	3.0-4	0.0-0	1	2-36	1-15	1	5	0	1-1	0	1	0	7	18
Sep 1 at Wisconsin	41	42	83	3.0-13	2.0-12	0	0-0	1-12	1	1	0	3-3	0	0	0	7	24
Sep 2 MCNEESE	35	10	45	4.0-19	2.0-9	2	2-0	2-39	1	1	1	3-3	0	0	0	13	30
BYU	167	78	245	12.0-52	4.0-33	3	4-36	4-66	3	12	2	11-11	0	1	0	27	100
	159	84	243	22.0-51	3.0-19	2	1-0	2-20	7	21	0	8-8	0	0	0	0	68

				Pur	nting					Field	Goals		Ki	ckoffs		
Date Opponent	no.	yds	avg	long	blkd	tb	fc	50+	i20	md-att	long blkd	no.	yds	avg	tb	ob
09/01/ at Arizona	4	160	40.0	44	0	0	2	0	1	0-0	0 0	5	324	64.8	2	0
Sep 0 CAL	6	266	44.3	52	0	1	2	2	2	1-1	36 0	3	190	63.3	0	0
Sep 1 at Wisconsin	4	193	48.2	50	0	0	1	2	2	1-2	45 0	5	309	61.8	1	0
Sep 2 MCNEESE	4	172	43.0	48	0	0	0	0	1	3-3	47 0	6	369	61.5	4	0
BYU	18	791	43.9	52	0	1	5	4	6	5-6	47 0	19	1192	62.7	7	0
	19	839	44.2	66	0	2	6	4	7	2-6	24 2	15	977	65.1	13	1

BYU Opponent Game-by-Game (as of Sep 22, 2018) All games

OPPONENT STATISTICS

		F	Rushir	ng	R	eceivi	ng	Pas	sing		Kic	k Ret	urns		Pur	nt Ret	urns	s	tot
Date	Opponent	no.	yds	td Ig	no.	yds	td Ig	cmp-att-int	yds	td Ig	no.	yds	td	Ig	no.	yds	td	Ig	off
09/01/18	at Arizona	35	129	2 26	17	197	1 33	17-34-0	197	1 33	3	71	0 :	25	0	0	0	0	326
Sep 08	CAL	37	167	1 17	24	219	2 52	24-36-1	219	2 52	3	63	0 :	26	2	1	0	2	386
Sep 15 at Wisconsin		43	204	3 31	18	190	0 27	18-28-1	190	0 27	4	84	0 :	24	1	1	0	1	394
Sep 22 MCNEESE		28	73	0 14	18	134	0 39	18-26-2	134	0 39	2	37	0 :	22	2	17	0	12	207
Opponents		143	573	6 31	77	740	3 52	77-124-4	740	3 52	12	255	0 :	26	5	19	0	12	1313
	146 626 7 46 69 655		655	4 31	69-119-2	655	4 31	1	17	0	17	8	70	0	37	1281			

Games: 4 • Avg/rush: 4.0 • Avg/catch: 9.6 • Pass effic: 113.76 • KR avg: 21.2 • PR avg: 3.8 • All purpose avg/game: 401.8 • Total offense avg/game: 401.8 • To

		Tackles		Sacks	Fur	mble	Pass [Defen	se	blkd	PAT At	temp	ots		off		
Date Opponent	ua	а	total	tfl-yds	no-yds	ff	fr-yds	int-yds	qbh	brup	kick	kick r	ush	rcv	saf	t/o	pts
09/01/ at Arizona	43	28	71	2.0-3	0.0-0	0	0-0	0-0	0	4	0	2-2	0	0	0	0	23
Sep 0 CAL	42	24	66	6.0-22	2.0-14	1	0-0	2-20	3	7	0	3-3	0	0	0	0	21
Sep 1 at Wisconsin	24	24	48	6.0-16	1.0-5	0	0-0	0-0	4	5	0	3-3	0	0	0	0	21
Sep 2 MCNEESE	50	8	58	8.0-10	0.0-0	1	1-0	0-0	0	5	0	0-0	0	0	0	0	3
Opponents	159	84	243	22.0-51	3.0-19	2	1-0	2-20	7	21	0	8-8	0	0	0	0	68
	167	78	245	12.0-52	4.0-33	3	4-36	4-66	3	12	2	11-11	0	1	0	27	100

				Pur	nting					Field	Goals		Ki	ckoffs		
Date Opponent	no.	yds	avg	long	blkd	tb	fc	50+	i20	md-att	long blkd	no.	yds	avg	tb	ob
09/01/ at Arizona	5	228	45.6	53	0	1	1	1	1	1-2	24 1	5	322	64.4	4	
Sep 0 CAL	6	255	42.5	48	0	0	2	0	3	0-0	0 0	4	260	65.0	3	0
Sep 1 at Wisconsin	4	172	43.0	63	0	0	3	1	2	0-1	0 0	4	260	65.0	4	0
Sep 2 MCNEESE	4	184	46.0	66	0	1	0	2	1	1-3	20 1	2	135	67.5	2	0
Opponents	19	839	44.2	66	0	2	6	4	7	2-6	24 2	15	977	65.1	13	<u> </u>
	18	791	43.9	52	0	1	5	4	6	5-6	47 0	19	1192	62.7	7	0

INDIVIDUAL GAME HIGHS

Rushes	24	CANADA, Squally at Arizona (09/01/18)
Yards Rushing	118	CANADA, Squally at Wisconsin (Sep 15, 2018)
TD Rushes	3	CANADA, Squally at Arizona (09/01/18)
Long Rush	46	CANADA, Squally at Wisconsin (Sep 15, 2018)
Pass attempts	41	MANGUM, Tanner vs CAL (Sep 08, 2018)
Pass completions	22	MANGUM, Tanner vs CAL (Sep 08, 2018)
Yards Passing	209	MANGUM, Tanner at Arizona (09/01/18)
TD Passes	1	MANGUM, Tanner at Arizona (09/01/18)
	1	MANGUM, Tanner vs CAL (Sep 08, 2018)
	1	HIFO, Aleva at Wisconsin (Sep 15, 2018)
	1	MANGUM, Tanner vs McNeese (Sep 22, 2018)
Long Pass	31	HIFO, Aleva at Wisconsin (Sep 15, 2018)
Receptions	5	LAULU-PUTUTAU, Moroni vs CAL (Sep 08, 2018)
Yards Receiving	56	LAULU-PUTUTAU, Moroni vs CAL (Sep 08, 2018)
TD Receptions	1	BUSHMAN, Matt at Arizona (09/01/18)
·	1	EL-BAKRI, Brayden vs CAL (Sep 08, 2018)
	1	LAULU-PUTUTAU, Moroni at Wisconsin (Sep 15, 2018)
	1	SHUMWAY, Talon vs McNeese (Sep 22, 2018)
Long Reception	31	LAULU-PUTUTAU, Moroni at Wisconsin (Sep 15, 2018)
Field Goals	3	SOUTHAM, Skyler vs McNeese (Sep 22, 2018)
Long Field Goal	47	SOUTHAM, Skyler vs McNeese (Sep 22, 2018)
Punts	6	ALMOND, Rhett vs CAL (Sep 08, 2018)
Punting Avg	48.2	ALMOND, Rhett at Wisconsin (Sep 15, 2018)
Long Punt	52	ALMOND, Rhett vs CAL (Sep 08, 2018)
Punts inside 20	2	ALMOND, Rhett vs CAL (Sep 08, 2018)
	2	ALMOND, Rhett at Wisconsin (Sep 15, 2018)
Long Punt Return	37	SHELTON, Michael at Arizona (09/01/18)
Long Kickoff Return	17	HIFO, Aleva vs CAL (Sep 08, 2018)
Tackles	12	ANDERSON, Zayne vs CAL (Sep 08, 2018)
	12	TAKITAKI, Sione at Wisconsin (Sep 15, 2018)
Sacks	1.0	KAUFUSI, Corbin at Arizona (09/01/18)
	1.0	KAUFUSI, Corbin at Wisconsin (Sep 15, 2018)
	1.0	DAWE, Zac at Wisconsin (Sep 15, 2018)
	1.0	KAUFUSI, Corbin vs McNeese (Sep 22, 2018)
Tackles For Loss	2.0	KAUFUSI, Corbin at Arizona (09/01/18)
	2.0	TAKITAKI, Sione vs CAL (Sep 08, 2018)
	2.0	WILCOX, Chris vs McNeese (Sep 22, 2018)
Interceptions	1	KAUFUSI, Isaiah vs CAL (Sep 08, 2018)
	1	ANDERSON, Zayne at Wisconsin (Sep 15, 2018)
	1	JACOBSON, Tanner vs McNeese (Sep 22, 2018)
	1	SANDLIN, Rhett vs McNeese (Sep 22, 2018)

TEAM GAME HIGHS

Rushes	43	at Arizona (09/01/18)
Yards Rushing	191	at Wisconsin (Sep 15, 2018)
Yards Per Rush	6.8	at Wisconsin (Sep 15, 2018)
TD Rushes	3	at Arizona (09/01/18)
Pass attempts	41	vs CAL (Sep 08, 2018)
Pass completions	22	vs CAL (Sep 08, 2018)
Yards Passing	209	at Arizona (09/01/18)
Yards Per Pass	7.5	at Arizona (09/01/18)
TD Passes	1	at Arizona (09/01/18)
	1	vs CAL (Sep 08, 2018)
	1	at Wisconsin (Sep 15, 2018)
	1	vs McNeese (Sep 22, 2018)
Total Plays	74	vs CAL (Sep 08, 2018)
Total Offense	392	at Arizona (09/01/18)
Yards Per Play	6.1	at Wisconsin (Sep 15, 2018)
Points	30	vs McNeese (Sep 22, 2018)
Sacks By	2	at Wisconsin (Sep 15, 2018)
	2	vs McNeese (Sep 22, 2018)
First Downs	23	at Arizona (09/01/18)
Penalties	10	at Arizona (09/01/18)
Penalty Yards	94	at Arizona (09/01/18)
Turnovers	2	vs CAL (Sep 08, 2018)
Interceptions By	2	vs McNeese (Sep 22, 2018)
Punts	6	vs CAL (Sep 08, 2018)
Punting Avg	48.2	at Wisconsin (Sep 15, 2018)
Long Punt	52	vs CAL (Sep 08, 2018)
Punts inside 20	2	vs CAL (Sep 08, 2018)
	2	at Wisconsin (Sep 15, 2018)
Long Punt Return	37	at Arizona (09/01/18)

OPPONENT INDIVIDUAL GAME HIGHS

Yards Rushing 117 Taylor, J., at Wisconsin (Sep 15, 2018) TD Rushes 2 Deal, Taiwan, at Wisconsin (Sep 15, 2018)	Rushes	26	Taylor, J., at Wisconsin (Sep 15, 2018)
TD Rushes 2 Deal, Taiwan, at Wisconsin (Sep 15, 2018)	Yards Rushing	117	Taylor, J., at Wisconsin (Sep 15, 2018)
	TD Rushes	2	Deal, Taiwan, at Wisconsin (Sep 15, 2018)
Long Rush 31 Groshek, G., at Wisconsin (Sep 15, 2018)	Long Rush	31	Groshek, G., at Wisconsin (Sep 15, 2018)
Pass attempts 34 Tate, K., at Arizona (09/01/18)	Pass attempts	34	Tate, K., at Arizona (09/01/18)
Pass completions 18 Garbers, Chase, vs CAL (Sep 08, 2018)	Pass completions	18	Garbers, Chase, vs CAL (Sep 08, 2018)
Hornibrook, A., at Wisconsin (Sep 15, 2018)		18	Hornibrook, A., at Wisconsin (Sep 15, 2018)
Yards Passing 197 Tate, K., at Arizona (09/01/18)	Yards Passing	197	Tate, K., at Arizona (09/01/18)
TD Passes 2 Garbers, Chase, vs CAL (Sep 08, 2018)	TD Passes	2	Garbers, Chase, vs CAL (Sep 08, 2018)
Long Pass 52 Garbers, Chase, vs CAL (Sep 08, 2018)	Long Pass	52	Garbers, Chase, vs CAL (Sep 08, 2018)
Receptions 8 Noa, Kanawai, vs CAL (Sep 08, 2018)	Receptions	8	Noa, Kanawai, vs CAL (Sep 08, 2018)
Yards Receiving 98 Noa, Kanawai, vs CAL (Sep 08, 2018)	Yards Receiving	98	Noa, Kanawai, vs CAL (Sep 08, 2018)
TD Receptions 1 Ellison, T., at Arizona (09/01/18)	TD Receptions	1	Ellison, T., at Arizona (09/01/18)
1 Laird, Patrick, vs CAL (Sep 08, 2018)		1	Laird, Patrick, vs CAL (Sep 08, 2018)
1 Noa, Kanawai, vs CAL (Sep 08, 2018)		1	Noa, Kanawai, vs CAL (Sep 08, 2018)
Long Reception 52 Noa, Kanawai, vs CAL (Sep 08, 2018)	Long Reception	52	Noa, Kanawai, vs CAL (Sep 08, 2018)
Field Goals 1 Havrisik, L., at Arizona (09/01/18)	Field Goals	1	Havrisik, L., at Arizona (09/01/18)
1 Raborn, Gunnar, vs McNeese (Sep 22, 2018)		1	Raborn, Gunnar, vs McNeese (Sep 22, 2018)
Long Field Goal 24 Havrisik, L., at Arizona (09/01/18)	Long Field Goal	24	Havrisik, L., at Arizona (09/01/18)
Punts 6 Coutts, Steven, vs CAL (Sep 08, 2018)	Punts	6	Coutts, Steven, vs CAL (Sep 08, 2018)
Punting Avg 46.0 Kjellsten, Alex, vs McNeese (Sep 22, 2018)	Punting Avg	46.0	Kjellsten, Alex, vs McNeese (Sep 22, 2018)
Long Punt 66 Kjellsten, Alex, vs McNeese (Sep 22, 2018)	Long Punt	66	Kjellsten, Alex, vs McNeese (Sep 22, 2018)
Punts inside 20 3 Coutts, Steven, vs CAL (Sep 08, 2018)	Punts inside 20	3	Coutts, Steven, vs CAL (Sep 08, 2018)
Long Punt Return 12 Orgeron, Parker, vs McNeese (Sep 22, 2018)	Long Punt Return	12	Orgeron, Parker, vs McNeese (Sep 22, 2018)
Long Kickoff Return 26 Davis, Ashtyn, vs CAL (Sep 08, 2018)	Long Kickoff Return	26	Davis, Ashtyn, vs CAL (Sep 08, 2018)
Tackles 16 Schooler, C., at Arizona (09/01/18)	Tackles	16	Schooler, C., at Arizona (09/01/18)
Sacks 1.0 Funches, Alex, vs CAL (Sep 08, 2018)	Sacks	1.0	Funches, Alex, vs CAL (Sep 08, 2018)
1.0 Johnson, Zeanda, vs CAL (Sep 08, 2018)		1.0	Johnson, Zeanda, vs CAL (Sep 08, 2018)
1.0 Sagapolu, Olive, at Wisconsin (Sep 15, 2018)		1.0	Sagapolu, Olive, at Wisconsin (Sep 15, 2018)
Tackles For Loss 2.5 McCoy, Cory, vs McNeese (Sep 22, 2018)	Tackles For Loss	2.5	McCoy, Cory, vs McNeese (Sep 22, 2018)
Interceptions 1 Hawkins, Jaylin, vs CAL (Sep 08, 2018)	Interceptions	1	Hawkins, Jaylin, vs CAL (Sep 08, 2018)
1 Beck, Traveon, vs CAL (Sep 08, 2018)		1	Beck, Traveon, vs CAL (Sep 08, 2018)

OPPONENT TEAM GAME HIGHS

Rushes	43	at Wisconsin (Sep 15, 2018)
Yards Rushing	204	at Wisconsin (Sep 15, 2018)
Yards Per Rush	4.7	at Wisconsin (Sep 15, 2018)
TD Rushes	3	at Wisconsin (Sep 15, 2018)
Pass attempts	36	vs CAL (Sep 08, 2018)
Pass completions	24	vs CAL (Sep 08, 2018)
Yards Passing	219	vs CAL (Sep 08, 2018)
Yards Per Pass	6.8	at Wisconsin (Sep 15, 2018)
TD Passes	2	vs CAL (Sep 08, 2018)
Total Plays	73	vs CAL (Sep 08, 2018)
Total Offense	394	at Wisconsin (Sep 15, 2018)
Yards Per Play	5.5	at Wisconsin (Sep 15, 2018)
Points	23	at Arizona (09/01/18)
Sacks By	2	vs CAL (Sep 08, 2018)
First Downs	22	at Arizona (09/01/18)
	22	vs CAL (Sep 08, 2018)
Penalties	10	vs McNeese (Sep 22, 2018)
Penalty Yards	70	vs McNeese (Sep 22, 2018)
Turnovers	4	vs McNeese (Sep 22, 2018)
Interceptions By	2	vs CAL (Sep 08, 2018)
Punts	6	vs CAL (Sep 08, 2018)
Punting Avg	46.0	vs McNeese (Sep 22, 2018)
Long Punt	66	vs McNeese (Sep 22, 2018)
Punts inside 20	3	vs CAL (Sep 08, 2018)
Long Punt Return	12	vs McNeese (Sep 22, 2018)

BYU Red-Zone Results (as of Sep 22, 2018) All games

BYU Inside Opponent Red-Zone

			Times	Times	Total		Rush	Pass	FGs		Failed t	o sco	re insi	de RZ	
Date	Opponent	Score	In RZ	Score	Pts	TDs	TDs	TDs	Made	FGA	Dow	Int	Fum	Half	Gam
09/01/18	at Arizona	28-23	3	3	21	3	3	0	0	0	0	0	0	0	0
Sep 08, 201	CAL	L 18-21	3	2	11	1	0	1	1	0	0	1	0	0	0
Sep 15, 201	at Wisconsin	24-21	2	2	14	2	2	0	0	0	0	0	0	0	0
Sep 22, 201	MCNEESE	30-3	6	5	27	3	2	1	2	0	0	0	0	1	0
	Totals		14	12	73	9	7	2	3	0	0	1	0	1	0
	12 of 14 (85.7%)														

Opponents Inside BYU Red-Zone

			Times	Times	Total		Rush	Pass	FGs	Failed to score inside RZ					
Date	Opponent	Score	In RZ	Score	Pts	TDs	TDs	TDs	Made	FGA	Dow	Int	Fum	Half	Gam
09/01/18	at Arizona	28-23	4	4	23	3	2	1	1	0	0	0	0	0	0
Sep 08, 201	CAL	L 18-21	2	1	7	1	1	0	0	0	1	0	0	0	0
Sep 15, 201	at Wisconsin	24-21	3	3	21	3	3	0	0	0	0	0	0	0	0
Sep 22, 201	MCNEESE	30-3	2	1	3	0	0	0	1	1	0	0	0	0	0
	Totals		11	9	54	7	6	1	2	1	1	0	0	0	0
	9 of 11 (81.8%)														

BYU Games Played (as of Sep 22, 2018) All games

##	PLAYER	GP-GS	ARIZ	CAL	WIS	MCN
26	ALMOND, Rhett	4/-	XXX	XXX	XXX	XXX
23	ANDERSON, Zayne	3/3	START	START	START	
3D	ARMSTRONG, I.	4/-	XXX	XXX	XXX	XXX
34	BURT, Riley	2/-			XXX	XXX
89	BUSHMAN, Matt	4/1	START	XXX	XXX	XXX
22	CANADA, Squally	4/4	START	START	START	START
97	CHAMBERS, A.	2/-			XXX	XXX
67	CHRISTENSEN, B.	4/4	START	START	START	START
3	COLLIE, Dylan	4/-	XXX	XXX	XXX	XXX
37	CRIDDLE, Matt	4/-	XXX	XXX	XXX	XXX
1	DAVIS, Akile	4/-	XXX	XXX	XXX	XXX
99	DAWE, Zac	4/-	XXX	XXX	XXX	XXX
93	EL-BAKRI, Brac.	4/4	START	START	START	START
35	EL-BAKRI, Bray.	2/-	XXX	XXX		
30	ELLIS, Keenan	4/-	XXX	XXX	XXX	XXX
66	EMPEY, James	4/4	START	START	START	START
55	FAUATEA, L.	4/-	XXX	XXX	XXX	XXX
64	FOLEY, Matt	1/-	XXX			
27	FOWLER, Gavin	4/-	XXX	XXX	XXX	XXX
5	GHANWOLOKU, D.	3/3	START	START	START	
2	HADLEY, Matt	3/-	XXX	XXX		XXX
98	HARRIS, Mitch	4/-	XXX	XXX	XXX	XXX
77	HERRING, C.	4/-	XXX	XXX	XXX	XXX
10	HERRON, Isaiah	3/-	XXX	XXX	XXX	
15	HIFO, Aleva	4/3	START	START	START	XXX
7	HOGE, Beau	2/-		XXX		XXX
69	HOGE, Tristen	4/4	START	START	START	START
32	HOLKER, Dallin	4/1	XXX	XXX	START	XXX
71	HOYT, Austin	4/4	START	START	START	START
25	JACOBSON, T.	2/-	XXX			XXX
70	JIMENEZ, Jacob	1/-				XXX
19	JONES, Danny	1/-				XXX
24	KAFENTZIS, Á.	4/-	XXX	XXX	XXX	XXX
94	KALUHIOKALANI,K	1/-				XXX
39	KAPISI, Jared	4/-	XXX	XXX	XXX	XXX
4	KATOA, Lopini	4/-	XXX	XXX	XXX	XXX
90	KAUFUSI, Corbin	4/4	START	START	START	START
92	KAUFUSI, Devin	4/-	XXX	XXX	XXX	XXX
53	KAUFUSI, Isaiah	3/-		XXX	XXX	XXX
47	KAUFUSI, J.	1/-				XXX
76	LaCHANCE, H.	1/-				XXX
73	LAPUAHO, Ului	4/-	XXX	XXX	XXX	XXX
17	LAULU-PUTUTAU,M	4/3	XXX	START	START	START
11	LEE, Austin	4/4	START	START	START	START
58	LEIATAUA, U.	2/-	XXX	XXX		
74	LONGSON, K.	3/-	XXX	XXX	XXX	
83	LOTULELEI, I.	2/-		XXX		XXX

BYU Games Played (as of Sep 22, 2018) All games

##	PLAYER	GP-GS	ARIZ	CAL	WIS	MCN
36	MANDELL, D.	4/-	XXX	XXX	XXX	XXX
12	MANGUM, Tanner	4/4	START	START	START	START
29	MIKKELSEN, A.	4/-	XXX	XXX	XXX	XXX
82	MILNE, Dax	2/1			XXX	START
1C	MOORE, Malik	4/-	XXX	XXX	XXX	XXX
88	NWIGWE, JJ	4/1	XXX	START	XXX	XXX
38	PAU'U, Butch	3/2	START	START		XXX
84	PAU'U, Neil	4/1	START	XXX	XXX	XXX
52	PILI, Trajan	4/3	START	START	XXX	START
44	POWELL, Riggs	4/1	XXX	XXX	XXX	START
28	POWELL, Sawyer	4/-	XXX	XXX	XXX	XXX
43	PRICE, Mitchell	4/-	XXX	XXX	XXX	XXX
41	PULSIPHER, Adam	4/2	XXX	XXX	START	START
87	PULSIPHER, Add.	4/1	XXX	START	XXX	XXX
80	ROMNEY, Gunner	3/1		XXX	XXX	START
61	SALEAPAGA, K.	2/2			START	START
50	SAMPSON, Nate	1/-				XXX
46	SANDLIN, Rhett	4/-	XXX	XXX	XXX	XXX
18	SHELTON, M.	4/4	START	START	START	START
59	SHOAF, Thomas	4/2	START	START	XXX	XXX
21	SHUMWAY, Talon	4/1	XXX	XXX	START	XXX
13	SIMON, Micah	4/2	START	XXX	XXX	START
20	SOUTHAM, Skyler	4/-	XXX	XXX	XXX	XXX
16	TAKITAKI, Sione	4/4	START	START	START	START
54	TALIAULI, M.	4/1	XXX	XXX	START	XXX
57	TOFA, Alden	2/-	XXX			XXX
95	TONGA, Khyiris	4/4	START	START	START	START
51	TUILOMA, Jeddy	1/-				XXX
91	TUIOTI-MARINER,	4/-	XXX	XXX	XXX	XXX
1D	WARNER, Troy	4/1	XXX	XXX	XXX	START
3C	WILCOX, Chris	4/4	START	START	START	START
1B	WILSON, Zach	1/-				XXX