Kyle Chilton, BYU Athletic Communications | 0: 801-422-4909 | C: 801-372-2080 | kyle_chilton@byu.edu | 30 Smith Fieldhouse | Provo, UT | 84602

SKE

2019-20 BYU SCHEDULE

	20	19-20 010 30					
N5	Tue	Cal State Fullerton	BYUtv W, 7	76-58			
N9	Sat	San Diego State	BYUtv L, 7	71-76			
N13	Wed	Southern Utah+	BYUtv W, 6	58-63			
N15	Fri	at Houston	ESPNUW, 7	72-71			
N20	Wed	at Boise State (OT)	CBS SN L, 6	58-72			
N25	Mon	vs. UCLA+	ESPN2 W, 7	78-63			
N26	Tue	vs. No. 4/5 Kansas+	ESPN L, S	56-71			
N27	Wed	vs. Virginia Tech+	ESPN2 W, S	90-77			
N30	Sat	Montana Tech	BYUtv W, 9	98-63			
D4	Wed	at Utah (OT)	Pac-12L, 9	5-102			
D7	Sat	UNLV#	BYUtv W, 8	33-50			
D10	Tue	Nevada	ESPNU	7 pm			
D14	Sat	Utah State ^	BYUtv	6 pm			
D21	Sat	Weber State	BYUtv	7 pm			
D28	Sat	Oral Roberts	BYUtv	7 pm			
J4	Sat	Loyola Marymount*	BYUtv	7 pm			
J9	Thu	at Saint Mary's*	ESPN2 or ESPNU	8 pm			
J11	Sat	Portland*	BYUtv	7 pm			
J16	Thu	San Diego*	BYUtv	7 pm			
J18	Sat	at Gonzaga*	ESPN2 or ESPNU	7 pm			
J23	Thu	at Pacific*	Stadium	7 pm			
J25	Sat	at San Francisco*	Stadium	2 pm			
J30	Thu	Pepperdine*	CBS SN 6:3	30 pm			
F1	Sat	Saint Mary's*	ESPN2 or ESPNU	8 pm			
F6	Thu	at Portland*	Stadium	7 pm			
F8	Sat	San Francisco*	BYUtv	7 pm			
F13	Thu	at Loyola Marymount	*ESPN2 or ESPNU	8 pm			
F15	Sat	at San Diego*	CBS SN	7 pm			
F20	Thu	Santa Clara*	CBS SN	7 pm			
F22	Sat	Gonzaga*	ESPN Networks	8 pm			
F29	Sat	at Pepperdine*	CBS SN	3 pm			
M5-1	0	WCC Championships					
+Maui Jim Maui Invitational							

at Vivint Smart Home Arena

^ Beehive Classic at Vivint Smart Home Arena

* WCC Game

All times local to site

OFF THE BYU BENCH

SOCIAL MEDIA

Website: www.BYUcougars.com Facebook: /BYUbasketball | /BYUcougars Twitter: @BYUbasketball | @BYUcougars Instagram: BYUcougars (Õ Hashtags: #BYUhoops #GoCougs

Follow @BYUgamenotes on Twitter for in-game Cougar achievements, milestones and notes,





Alma Mater Indiana 1987	
Division Career Record	
Alma Mater Indiana, 1987 Division I Career Record 594-301 (29th) Record at Nevada	
	'

BYU STORYLINES

BYU

• BYU has hit 10-plus 3-point field goals in four-straight games (17 vs. Virginia Tech in Maui, 12 vs. Montana Tech in Provo, 12 at Utah and 14 vs. UNLV at Vivint Smart Home Arena), a school record for consecutive games with doubledigit 3s. The old record of three-straight games happened four times, initially in January 2008 and most recently in February of 2016. During the current streak, BYU is shooting 50.9 percent (55 of 108) from 3-point range.

Last Meeting. . . Nevada won 86-70, 11/6/18

H/A/N 5-1/2-6/6-0

BYU (7-4, 0-0 WCC) COUGARS

Head Coach Mark Pope

Alma Mater. Kentucky, 1996

- Senior forward Dalton Nixon had a career day against UNLV, scoring a career-best 17 points while hitting a careerhigh three 3-pointers. He hit 5 of 7 from the field, 3 of 3 from 3-point range and 4 of 4 from the free-throw line.
- After shooting below 50 percent from the field in the first five games of the season, BYU has shot above 50 percent in five of the last six games including each of the last four.

BBAI	IECTED STARTING LI									
PROJ	#30 TJ Haws	GP/GS	MPG	Pts	Reb	AME) Ast	Stl	FG%	3PT%	FT%
	1	11/11	30.7	12.5	2.3	4.3	0.9	.445	.358	.619
	Guard 6-4 170 Sr. Alpine, Utah Lone Peak HS	Notes: Nar Houston games this All-District	scored a s season	eason-best an All-WCC	20 points Preseasor	vs. Virginia 1 honoree	Tech ha . named All	s scored in -WCC Seco	double figu nd Team ar	ires in nin
	#4 Alex Barcello	GP/GS	MPG	Pts	Reb	Ast	Stl	FG%	3PT%	FT%
	Guard	11/11	30.5	10.5	3.2	2.4	1.1	.529	.455	.786
	6-2 180 Jr. Chandler, Arizona f	Notes: Has of 11 game for the Wild No. 2 recru	s played lcats pos	l his freshm sted career	ian and sop highs of 16	ohomore se 5 points, 5 r	asons at Ar ebounds ar	izona ap 1d 6 assist:	peared in 5	1 games
	#5 Jake Toolson	GP/GS	MPG	Pts	Reb	Ast	Stl	FG%	3PT%	FT%
7	Guard	11/11	34.5	15.3	4.9	3.6	0.6	.456	.421	.909
	6-5 205 Sr. Gilbert, Arizona Utah Valley	Notes: Tiec season, inc previous tw highs of 27	luding 20- vo seasons	plus three t at Utah Va	imes ha: lley was	s hit a 3 in the 2018-1	all but one ; 9 WAC Play	game this : ver of the Ye	season p ear poste	layed the
6 .	#23 Yoeli Childs	GP/GS	MPG	Pts	Reb	Ast	Stl	FG%	3PT%	FT%
	Forward	2/2	24.4	21.0	10.5	1.0	1.0	.593	.800	.750
	6-8 225 Sr. South Jordan, Utah Bingham HS	Notes: Mac candidate f season Top 20-plus po	or the Karl 50 an A	Malone Pov II-WCC Pre	ver Forward season hon	d of the Yea oree in 2	r Award 1 1018-19 ha	named to t d 17 doubl	he Wooden e-doubles a	Award Pre ind scored
2	#40 Kolby Lee	GP/GS	MPG	Pts	Reb	Ast	Stl	FG%	3PT%	FT%
	Forward	11/11	20.0	7.9	3.1	1.4	0.2	.583	.500	.652
	6-9 240 So. Meridian, Idaho	Notes: Has four games per game	and five o	f the last si	x in Mau	i hit 17 of 2	0 from the	field and a	veraged 12	.0 points

per game ... posted career highs of 14 points, 7 rebounds and 4 assists at Houston ... made his first career start vs. Cal State Fullerton

No.	Name	Pos.	Ht.	Wt.	Yr.	Pts.	Reb.	Hometown (Previous School)	Notes		
1	Wyatt Lowell	F	6-10	205	So.	0.0	0.0	Gilbert, Arizona (Utah Valley)	Was the 2018-19 WAC Freshman of the Year sitting out due to NCAA transfer rules		
2	Zac Seljaas	G	6-7	215	Sr.	7.4	4.6	Bountiful, Utah (Bountiful HS)	Scored a season-best 14 points and added 6 rebounds and 2 steals vs. Montana Tech		
3	Blaze Nield	G	6-1	185	So.	1.6	0.0	Lehi, Utah (USU Eastern)	Had 3 points and 3 assists against Montana Tech		
10	Jesse Wade	G	6-1	175	So.	0.0	0.0	Kaysville, Utah (Gonzaga)	Played his freshman season at Gonzaga sat out last season due to NCAA transfer rules		
13	Taylor Maughan	G	6-4	210	Sr.	0.5	0.7	Fullerton, California (BYU-Hawaii)	Against Montana Tech made his first career field goal, a 3-pointer		
15	Cameron Pearson	G	6-0	175	Fr.	0.0	0.2	Lakewood, Colorado (Chatfield HS)	Was a member of the practice squad in 2018-19		
21	Trevin Knell	G	6-5	190	Fr.	2.6	1.0	Woods Cross, Utah (Woods Cross HS)	Hit a pair of 3-pointers for 6 points against Virginia Tech		
24	Evan Troy	G	6-5	180	Sr.	0.5	0.6	Longview, Washington (Mark Morris HS)	Made his first career 3-pointer against Kansas		
25	Gavin Baxter	F	6-9	210	So.	0.0	0.0	Provo, Utah (Timpview HS)	Named to the All-WCC Freshman Team in 2018-19 out indefinitely with a shoulder injury		
33	Dalton Nixon	F	6-7	215	Sr.	9.2	4.4	Orem, Utah (Orem HS)	Started the first nine games of the season has made multiple 3s four times		
42	Richard Harward	С	6-11	255	Jr.	0.0	0.0	Orem, Utah (Utah Valley)	Posted three double-doubles in 2018-19 sitting out due to NCAA transfer rules		
44	Connor Harding	G	6-6	185	So.	7.3	3.6	Pocatello, Idaho (Highland HS)	Had 11 points, a career-best 8 rebounds and 3 assists vs. Cal State Fullerton		

Rocky Mountain HS

COACH MARK POPE

Career Highlights

- As head coach of Utah Valley from 2015-19, led the Wolverines to a record of 77-56
- As head coach of Utah Valley from 2015-19, led the Wolverines to a record of 77-56
 Led Utah Valley to three-straight bids to the College Basketball Invitational (2017, 2018, 2019), including a trip to the semifinals in 2017
 Coached the Wolverines to 23 and 25 wins in 2017-18 and 2018-19, the first back-to-back 20-win seasons in Utah Valley history
 Utah Valley's 25 wins in 2018-19 are a school record
 Coached the 2019 Western Athletic Conference Player of the Year and Freshman of the Year
 Utah Valley was 30-2 at home from 2017-19
 Led the Wolverines to 22-straight home wins from 2017-19, the nation's second-longest active home win streak at the time and the longest home win streak in school history

- win streak at the time and the longest home win streak in school history In 2018-19 led Utah Valley to its first-ever preseason tournament title as the Wolverines won the MGM .
- Main Event Middleweight Championship in Las Vegas Helped create and organize the #Toughest24 as Utah Valley opened the 2017-18 season playing at No. 4 Kentucky and at No. 1 Duke on back-to-back nights As an assistant to Dave Rose at BYU from 2011-15, helped BYU to at record of 98-43, three NCAA tournament appearances and a trip to the semifinals of the NIT

- Coaching Experience

 BYU Head Coach (2019-present)
 Utah Valley Head Coach (2015-19)
 - BYU Assistant Coach (2011-2015)
 - Wake Forest Assistant Coach (2010-11)
 - Georgia Director of Basketball Operations (2009-10)

Education

- Kentucky (1996, B.A. in English)
 Completed two years of medical school at Columbia University in New York
 Newport HS in Bellevue, Wash. (1991)

Playing Career

- Played freshman and sophomore seasons at Washington (1991-93)

- Played freshman and sophomore seasons at Washington (1991-93)
 Earned Pac-10 All-Academic honors as a sophomore
 Played junior and senior seasons at Kentucky (1994-96)
 Helped Kentucky to SEC title and Elite Eight run while earning Academic All-SEC honors in 1995
 Helped Kentucky to SEC title and NCAA National Championship as a team captain in 1996
 Drafted in the second round of the 1996 NBA Draft by the Indiana Pacers
 Played for the Indiana Pacers under Larry Bird from 1997-99 and helped the Pacers to the 1998 Eastern Conference Finals
- Played for the La Crosse Bobcats of the CBA and Ulkerspor in Turkey in 1999-00 Played for the Milwaukee Bucks under coach George Karl from 2000-02 and helped the Bucks to the • Eastern Conference Finals in 2001
- Spent the 2002-03 season on injured reserve with the New York Knicks
 Played for the Denver Nuggets from 2003-05

Personal/Family

- Wife: Lee Anne
- · Daughters: Ella, Avery, Layla and Shay

POPE'S	POPE'S DIVISION I HEAD COACHING RECORD												
Season	School	Overall	Pct.	Home	Pct.	Away	Pct.	Neutral	Pct.	Conf.	Pct.	Conf. Tourney	Postseason
2015-16	Utah Valley	12-18	.400	7-8	.467	5-9	.357	0-1	.000	6-8	.429	0-1	N/A
2016-17	Utah Valley	17-17	.500	8-5	.615	8-11	.421	1-1	.500	6-8	.429	1-1	2-1 CBI
2017-18	Utah Valley	23-11	.676	16-1	.941	6-9	.400	1-1	.500	10-4	.714	1-1	1-1 CBI
2018-19	Utah Valley	25-10	.714	14-1	.933	8-8	.500	3-1	.750	12-4	.750	1-1	1-1 CBI
2019-20	BYU	7-4	.636	3-1	.750	1-2	.333	3-1	.750	0-0	.000	0-0	0-0
	Totals	84-60	.583	48-16	.750	28-39	.418	8-5	.615	34-24	.586	3-4	4-3



BYU VS. NEVADA

- Overall Series Record: 13-7 BYU Record in Provo: 5-1
- BYU Record at Nevada: 2-6 BYU Record at Neutral Sites: 6-0

Last 10 Games vs. Nevada

	11/06/18	Reno, Nevada	70-86	L					
	11/25/11	Hoffman Estates, Illinois*	76-55	W					
	12/22/09	Las Vegas, Nevada	110-104	W					
	11/28/95	Reno, Nevada	77-79	L					
	12/03/94	Provo, Utah	96-80	W					
	11/29/77	Reno, Nevada	66-100	L					
	12/19/75	Provo, Utah	85-76	W					
	01/04/49	Los Angeles+	61-57	W					
	01/03/49	Los Angeles+	59-56	W					
	01/03/48	Reno, Nevada	57-64	L					
*Chicago Invitational Challenge									
	+Los Angeles Invitational								

Nevada's projected starting lineup

No.	Name	Pos.	Ht.	Ppg	Rpg
22	Jazz Johnson	G	5-10	18.3	3.6
2	Jalen Harris	G	6-5	17.8	6.7
14	Lindsey Drew	G	6-4	13.4	6.1
12	Johncarlos Reyes	F	6-10	4.4	4.4
1	Robby Robinson	F	6-8	3.6	5.1

Nevada's last game

W, 100-85 at Air Force, 12/07/19

BYU	CATEGORY	NEVADA		
7-4, 0-0	W-L	7-3, 0-0		
6-4	Last 10	7-3		
3-2	Last 5	5-0		
77.7	PPG	79.6		
69.6	Opp PPG	71.9		
+8.1	Margin	+7.7		
.494	FG%	.462		
.457	FG% Def	.408		
.420	3FG%	.405		
10.5	3FG/Game	10.7		
.311	Opp 3FG%	.277		
.740	FT%	.707		
32.5	RPG	38.6		
33.5	Opp RPG	35.7		
-0.9	Margin	+2.9		
16.5	Assist/Game	15.7		
12.9	TO/Game	12.1		
12.6	Opp TO/Game	11.3		
-0.3	Margin	-0.8		
5.4	Steals/Game	5.6		
1.5	Blocks/Game	3.3		

BY THE NUMBERS

14	BYU has posted a winning on-court record in 14-straight seasons (officially $12 - all$ but one win in 2015-16 and 2016-17 were vacated by the NCAA). The Cougars won 20-plus games in 13 of those seasons and 19 in the other.
38	The number of career double-doubles for Yoeli Childs – third all-time in BYU history. He had five as a freshman, 15 as a sophomore in 2017-18 and 17 as a junior in 2018-19.
112	TJ Haws has started every game of his BYU career, giving him 112-consecutive starts – the fifth-longest streak in BYU history. Jeff Chatman holds the school record at 122.
903	Yoeli Childs is fifth all-time in career rebounds at BYU. The record of 1,047 is held by Kyle Collinsworth.
1,588	The number of career points for senior guard TJ Haws. Haws is currently 15th all-time in BYU history.
1,651	The number of career points for senior forward Yoeli Childs. Childs is currently 14th all- time in BYU history.

HOOPS HALL AWARDS: KARL MALONE CANDIDATE

For the second-straight season, the Naismith Memorial Basketball Hall of Fame has named BYU forward Yoeli Childs to its preseason watch list for the Karl Malone Power Forward of the Year Award. Named after Class of 2010 Hall of Famer and two-time NBA Most Valuable Player Karl Malone, the annual honor in its sixth year recognizes the top power forwards in Division I men's college basketball. A national committee of top college basketball personnel determined the watch list of 20 candidates.

CHILDS NAMED TO WOODEN AWARD PRESEASON TOP 50

BYU senior forward Yoeli Childs has been named to the Preseason Top 50 Watch for the The John R. Wooden Award®, presented by Wendy's®. Chosen by a preseason poll of national college basketball experts, the list is comprised of 50 student-athletes who are the early front-runners for the most prestigious honors in college basketball, the Wooden Award All American Team[™] and Most Outstanding Player Award.

HAWS NAMED WCC PLAYER OF THE WEEK - 12/02/19

The West Coast Conference has named BYU senior guard TJ Haws its Men's Basketball Player of the Week for Dec. 2, 2019. Haws led the Cougars to a 3-1 record and a third-place finish at the Maui Jim Maui Invitational while averaging 16.5 points and 4.8 assists and shooting 54.8 percent from the field, 54.2 percent from 3-point range and 77.8 percent from the free-throw line.

LAST TIME VS. NEVADA – COUGARS FALL TO NEVADA IN OPENER, 11/06/18

RENO, Nev. - The BYU men's basketball team fell 86-70 to No. 7/9 Nevada in the 2018-19 season opener Tuesday night at Lawlor Events Center.

Jahshire Hardnett led the Cougars with 17 points, four rebounds and three assists. Yoeli Childs recorded his 21st career double-double with 16 points and 12 rebounds. Eight other players entered the scoring column.

After Nevada opened with an 8-0 advantage, BYU went on a run and a trey by TJ Haws on a fast break gave BYU its first lead of the night, 22-20, with under nine minutes to go in the first half. Nevada rallied for a six-point lead but the Cougars evened the score at 34-all at the half.

Childs scored the first bucket of the second half and the two teams went on to trade baskets throughout the first two minutes.

Nixon, Seljaas and Hardnett combined for nine points to give BYU a 50-47 advantage with 15:18 remaining in the game. With 11:28 on the clock, the Wolf Pack had a 59-52 lead after going on a 10-0 run. A layup by Childs and a 3-pointer by Rylan Bergersen brought the Cougars within two, 59-57.

Nevada took control and claimed a double-digit lead at 72-61 with four and a half minutes to play and the Wolf Pack held on for the 16-point win.

Official Basketball Box Score -- Game Totals -- Final Statistics BYU vs Nevada 11/06/18 8:06 p.m. at Reno, Nevada (Lawlor Events Center) BYU 70 • 0-1

Total 3-Ptr

Rebounds

**	Player		FG-FGA	FG-FGA	FT-FTA			Tot	PF	TP	A	TO	Blk	Stl	Min
23	Childs,Yoeli	f	7-15	0-1	2-2	3	9	12	5	16	3	0	0	0	26
33	Nixon, Dalton	f	2-5	0-2	0-0	0	1	1	5	4	1	1	0	1	17
00	Hardnett, Jashire	9	6-15	1-5	4-6	0	4	4	3	17	3	1	0	0	27
02	Seljaas,Zac	9	3-6	2-5	0-0	0	5	5	3	8	0	0	1	0	24
30	Haws,TJ	9	2-9	1-5	0-0	1	3	4	2	5	5	- 5	0	2	32
01	Bergersen, Rylan		1-4	1-3	3-5	0	1	1	0	6	0	0	0	1	13
24	Cannon, McKay		1-6	1-6	0-0	0	1	1	1	3	2	0	0	0	20
25	Baxter,Gavin		2-2	0-0	0-1	2	2	4	4	4	1	0	1	0	15
40	Lee,Kolby		1-1	0-0	0-0	1	1	2	0	2	0	0	0	0	4
41	Worthington,Luke		0-1	0-0	0-0	0	2	2	3	0	1	0	0	0	3
44	Harding,Connor		1-5	0-4	3-5	0	3	3	1	5	1	0	2	0	19
	Team					2	3	5				1			
_	Totals		26-69	6-31	12-19	9	35	44	27	70	17	8	4	4	200
50	i % 1st Half: 11-35 31.4%	2	i half: 15		N Car	ne: 2			70/						Deadball
	% 1st Half: 3-16 18.8%		i half: 3			ne: 4			4%						ebounds
	% 1st Half: 9-13 69.2%			-6 50.0		ne: 1									3
Ne	vada 86 • 1-0														
			Total	3-Ptr			boun								
**	Player		FG-FGA	FG-FGA	FT-FTA		Def			TP	A		Blk	Stl	Min
00	THURMAN, Tre'Shawn	f	1-2	1-1	2-2	2	7	9	5	5	0	2	0	1	21
15	PORTER, Trey	f	3-7	0-0	3-6	3	4	7	1	9	0	1	3	0	22
24	CAROLINE, Jordan	f	8-16	0-1	9-14	4	12	16	2	25	2	0	0	1	38
10	MARTIN, Caleb	9	4-13	3-9	10-12	0	3	3	4	21	2	1	0	1	24
11	MARTIN, Cody	9	0-4	0-2	0-0	1	6	7	3	0	11	2	1	1	29
02	HENSON, Corey		2-6	0-3	2-2	0	0	0	3	6	2	0	0	0	25
05	ZOUZOUA, Nisré		2-7	1-5	0-0	0	1	1	1	5	0	1	0	0	12
21	BROWN, Jordan		1-2	0-0	1-2	0	0	0	1	3	1	1	0	0	5
22	JOHNSON, Jazz		4-9	3-7	1-1	0	2	2	0	12	1	0	0	0	24
	Team					1	2	3							
	Totals		25-66	8-28	28-39	11	37	48	20	86	19	8	4	4	200
EC	6 % 1st Half: 10-37 27.0%	. 200	i half: 15	-20 51 7	96 Gar	ne: 2	5.6	5 37	0.0%						Deadball
	% 1st Half: 1-12 8.3%		i half: 7			ne: 1									ebounds
FI	FT % 13t Half: 13-21 61.9% 2nd half: 15-18 83.3% Game: 28-39 71.8% 6,1														
0/7	AND IN THE REPORT OF THE														
	Officials: David Hall, Mike Reed, Larry Spaulding Technical fouls: BYU-None, Nevada-None,														
	ndance: 11094		un ne -												
	re by periods	1st		otal											
BYU		34		70											
Nev	ada	34	52 8	36											

QUICK FACTS

University Information Location: Provo, Utah 84602 Elevation: 4,553 feet Enrollment: 33,511 (Daytime) Founded: October 15, 1875 Owned: The Church of Jesus Christ of Latter-day Saints Nickname: Cougars Mascot: Cosmo Colors: Blue and White Arena (capacity): Marriott Center (18,987) Conference: West Coast Conference President: Kevin J Worthen (BYU, 1979) Athletic Director: Tom Holmoe (BYU, 1983) Athletic Website: BYUcougars.com Tickets: (801) 422-BYU1 or (800) 322-BYU1

2019-20 Preview

Lettermen Returning/Lost: 9/5 Newcomers: 6 Returning Redshirts: 2 Starters Returning/Lost: 5/3 Returning Scoring: 76.3% (1,929 of 2,527) Returning Rebounding: 72.5% (810 of 1,118) Returning Assists: 69.5% (335 of 482) Returning Blocks: 92.5% (99 of 107) Returning Minutes: 66.9% (4,334 of 6,475)

2018-19 Review

Overall Record: 19-13 H/A/N Record: 13-3/5-8/1-2 Conference Record/Finish: 11-5 (T-2nd) 2019 Postseason: None 2019 Final National Ranking: NR/NR

BYU Coaching Staff

Head Coach: Mark Pope Alma Mater (year): Kentucky (1996) Record at School (years): 7-4 (1st year) Career Division I Record (years): 84-60 (5th) Assistant Coach: Chris Burgess (Utah, 2014) Assistant Coach: Cody Fueger (Utah, 2006) Assistant Coach: Nick Robinson (Stanford, 2005) Director of Basketball Operations:

Bobby Horodyski (Central Florida, 2013)

BYU History

First Year of Basketball: 1903 All-Time On-Court Record: 1836-1099 (.626) All-Time Adjusted Record: 1789-1097 (.620) Winning Seasons: 92/90 (last 2018-19) Regular Season Conf. Championships: 29 (last 2010-11) Postseason Appearances (record): 43/41 (33-44/30-42)* Total NCAA Appearances (record): 29 (15-32) Last NCAA Appearance: 2015 First Round: L vs. No. 11 seed Ole Miss, 90-94 Total NIT Appearances (Record): 14/12 (18-12/15-10)* Last NIT Appearance: 2018 First Round: L at No. 3 seed Stanford, 86-89 *On court record/official adjusted record

Media Relations

Men's Basketball Contact: Kyle Chilton Cell Phone: 801-372-2080 Office Phone: 801-422-4909 Email: kyle_chilton@byu.edu

Media Information

Radio Station: BYU Sports Network BYU Radio – Sirius XM 143/89.1 FM HD2 KSL 102.7 FM and 1160 AM Play-By-Play Announcer: Greg Wrubell Beat Writers: Jeff Call, Deseret News Darnell Dickson, Daily Herald Norma Gonzalez, Salt Lake Tribune

2019-20 BVII STARTING LINELIPS

Opponent	(1)	(2)	(3)	(4)	(5)		
Cal State Fullerton	TJ Haws	Alex Barcello	Jake Toolson	Dalton Nixon	Kolby Lee		
San Diego State	TJ Haws	Alex Barcello	Jake Toolson	Dalton Nixon	Kolby Lee		
Southern Utah	TJ Haws	Alex Barcello	Jake Toolson	Dalton Nixon	Kolby Lee		
at Houston	TJ Haws	Alex Barcello	Jake Toolson	Dalton Nixon	Kolby Lee		
at Boise State	TJ Haws	Alex Barcello	Jake Toolson	Dalton Nixon	Kolby Lee		
vs. UCLA	TJ Haws	Alex Barcello	Jake Toolson	Dalton Nixon	Kolby Lee		
vs. Kansas	TJ Haws	Alex Barcello	Jake Toolson	Dalton Nixon	Kolby Lee		
vs. Virginia Tech	TJ Haws	Alex Barcello	Jake Toolson	Dalton Nixon	Kolby Lee		
Montana Tech	TJ Haws	Alex Barcello	Jake Toolson	Dalton Nixon	Kolby Lee		
at Utah	TJ Haws	Alex Barcello	Jake Toolson	Yoeli Childs	Kolby Lee		
UNLV	TJ Haws	Alex Barcello	Jake Toolson	Yoeli Childs	Kolby Lee		
Nevada							
Utah State							
Weber State							
Oral Roberts							
Loyola Marymount							
at Saint Mary's							
Portland							
San Diego							
at Gonzaga							
at Pacific							
at San Francisco							
Pepperdine							
Saint Mary's							
at Portland							
San Francisco							
at Loyola Marymount							
at San Diego							
Santa Clara							
Gonzaga							
at Pepperdine							
Won-Loss Records	(1)	(2)	(3)	(4)	(5)		
6-3	TJ Haws	Alex Barcello	Jake Toolson	Dalton Nixon	Kolby Lee		
1-1	TJ Haws	Alex Barcello	Jake Toolson	Yoeli Childs	Kolby Lee		
CAMES DI AVED (DECC		CA	MES STADTED /				
GAMES PLAYED (RECORD) GAMES STARTED (RECORD)							

TJ Haws

Yoeli Childs

Zac Seljaas Connor Harding

Dalton Nixon

Gavin Baxter

Jake Toolson

Alex Barcello

Kolby Lee

	2019-20	Career							
Zac Seljaas	11 (7-4)	113 (74-39)							
TJ Haws	11 (7-4)	112 (72-40)							
Yoeli Childs	2 (1-1)	102 (65-37)							
Dalton Nixon	11 (7-4)	86 (56-30)							
Jake Toolson	11 (7-4)	47 (33-14)							
Connor Harding	11 (7-4)	43 (26-17)							
Gavin Baxter	-	30 (17-13)							
Evan Troy	10 (6-4)	34 (24-10)							
Kolby Lee	11 (7-4)	28 (18-10)							
Taylor Maughan	6 (5-1)	20 (14-6)							
Alex Barcello	11 (7-4)	11 (7-4)							
Trevin Knell	10 (6-4)	10 (6-4)							
Blaze Nield	5 (4-1)	5 (4-1)							
Cameron Pearson	5 (4-1)	5 (4-1)							

SIREAKS		
Streak	2019-20	Overall
Current won/loss streak	1 win	same
At home	2 wins	same
On the road	2 losses	same
On a neutral floor	2 wins	same
At home vs. Nonconference	2 wins	same
At home vs. WCC	-	1 win
On the road vs. Nonconference	2 losses	same
On the road vs. WCC	_	1 loss
On a neutral floor vs. Nonconference	2 wins	same
On a neutral floor vs. WCC	-	2 losses
At regular season tournament	1 win	same
At WCC Tournament	-	1 loss
NCAA Tournament	-	3 losses
At NIT	-	2 losses
Games with a 3-point make	11 games	196 games
Vs. in-state teams	1 loss	same
At home vs. in-state teams	1 win	5 wins
On the road vs. in-state teams	1 loss	2 losses
On a neutral floor vs. in-state teams	_	6 wins

LEADS AND DEFICITS, BYU'S BIGGEST				
21 (46-25 vs. UNLV, 12/07/19)				
8 (41-33 at Utah, 12/04/19)				
7 (2x last 20-27 at BSU, 11/20/19)				
2 (35-37 vs. Virginia Tech, 11/27/19)				
38 (71-33 vs. UNLV, 12/07/19)				
35 (98-63 vs. Montana Tech, 11/30/19)				
15 (56-71 vs. Kansas, 11/26/19)				
16 (60-44 at Utah, 12/04/19)				
20 (48-68 vs. Kansas, 11/26/19)				
5 (41-46 vs. Virginia Tech, 11/27/19)				

2019-20

11 (7-4)

2 (1-1)

9 (6-3)

11 (7-4)

11 (7-4)

11 (7-4)

Career

112 (72-40)

94 (59-35)

27 (17-10) 14 (8-6)

19 (11-8)

8 (5-3)

16 (11-5)

11 (7-4)

11 (7-4)

AWARDS CANDIDATES

Yoeli Childs (2018-19 Highlights)

- Named to the All-WCC First Team
- Named to the USBWA All-District VIII Team
- Named to the NABC All-District 9 First Team
 Named the Dec. 10 WCC Player of the Week and
- NCAA.com March Madness Player of the Week
- Named the Jan. 14 WCC Player of the Week
- Scored 31 points in three-straight games (Weber State, Utah State Utah), the first Cougar to scored 30-plus in three-straight games since Jimmer Fredette in the final five games of the 2010-11 season
- Posted season highs of 31 points (3 times), 16 rebounds (twice), 6 assists (at Illinois State), 4 blocks (San Diego) and 5 steals (Utah State)
- Nationally was 15th in double-doubles, 24th in rebounds per game, 29th in points per game and 92nd in field goal percentage
- In the WCC was first in scoring, first in rebounding, first in double-doubles, first in defensive rebounds, sixth in blocked shots, sixth in offensive rebounds and 10th in field goal percentage
- Scored in double figures 31 times, had 20-plus points and 30-plus points three times
- Had 17 double-doubles, three-plus blocks twice, three-plus steals twice and three-plus 3-pointers three times
- Led the team in scoring 20 times, rebounding 27 times and assists six times

TJ Haws (2018-19 Highlights)

- Named to the All-WCC Second Team
- Named to the NABC All-District 9 Second Team
- Named the Feb. 18 WCC Player of the Week
- Named to the WCC All-Academic Team
 Received Bronze Honors on the WCC Commissioner's
- Honor RollNamed to the Google Cloud Academic All-District 8
- First Team
 Scored 34 points vs. Pepperdine and hit 18 of 22 from the free-throw line only Jimmer Fredette has made and attempted more free throws in a single game in BYU history
- Posted season highs of 35 points (at San Diego), 8 rebounds (twice), 8 assists (4 times), 2 blocks (Utah), 3 steals (3 times) and 6 3-point field goals (Houston)
- Nationally was 27th in free-throw percentage, 38th in free throws made, 59th in assists per game, 70th in assist to turnover ratio, 82nd in free throw attempts and 102nd in points per game
- In the WCC was first in free-throw percentage, fourth in assists, fourth in assist to turnover ratio, sixth in scoring, 10th in minutes played, 12th in 3-point field goals made and 14th in steals
- Scored in double figures 26 times and 20-plus points 12 times
- Had three-plus steals three times and three-plus 3-point field goals 12 times
- Led the team in scoring 11 times, rebounds once and assists 25 times

Jake Toolson (2018-19 Highlights)

- Named the 2018-19 WAC Player of the Year while playing for Utah Valley
- Named to the NABC All-District 6 First Team
- Named to the NABC Honors Court
- Named the Nov. 26, 2018, WAC Player of the Week
 Averaged a team-best 15.7 points while adding 4.5
- rebounds and 2.3 assists • Shot 53.7 percent from the field, 44.8 percent from 3-point range and 85.1 percent from the free-throw line
- Was one of seven 180 shooters (FG%+3PT%+FT%=180-plus) in the country with a
- minimum 100 free-throw and 100 3-point field goal attemptsScored in double figures 26 times and 20-plus points
- Scored in double rigures 26 times and 20-plus points 10 times
 Mode three plus 2 pointer sight times
- Made three-plus 3-pointers eight times
- Led Utah Valley to a record of 25-10 and a trip to the CBI

NOTES AND STORYLINES

First-year coaches

Mark Pope is the 19th head coach in BYU history. He comes to Provo after four seasons at Utah Valley in Orem where he led the Wolverines to 77 wins, three-straight postseason bids and back-to-back 20-win seasons. Of the previous 18 head coaches, four opened their BYU coaching tenure with 20-plus wins in their first season, including G. Ott Romney (20-10 in 1928-29), Stan Watts (22-12 in 1949-50), Roger Reid (21-9 in 1989-90) and Dave Rose (20-9 in 2005-06). Floyd Millet had the best win percentage by a Cougar coach in his first season* at .850 (17-3 in 1941-42). BYU opened the Pope era with a 76-58 win over Cal State Fullerton. Other coaches who won their first games at the helm include C.T. Teetzel in 1905, Henry Rose in 1910, E.L. Roberts in 1911, Edwin R. Kimball in 1935, Fred 'Buck' Dixon in 1936, Floyd Millet in 1941, Stan Watts in 1949, Glenn Potter in in 1972, Roger Reid in 1989 and Steve Cleveland in 1997.

Missions

Thirteen of BYU's players and three members of the coaching staff have served missions for The Church of Jesus Christ of Latter-day Saints. See the list below:

Players	Players	Coaches
Gavin Baxter: Washington, D.C.	Taylor Maughan: Oklahoma City, Oklahoma	Nick Robinson: Brazil
Connor Harding: Atlanta, Georgia	Blaze Nield: Washington, D.C.	Nate Austin: Texas
Richard Harward: Australia	Dalton Nixon: Boston, Massachusetts	Luke Worthington: Chile
TJ Haws: France	Cameron Pearson: Chile	
Trevin Knell: Uruguay	Zac Seljaas: Des Moines, Iowa	
Kolby Lee: Australia	Jesse Wade: France	
Wyatt Lowell: Minnesota		

Childs and Haws in the BYU record book

Seniors Yoeli Childs and TJ Haws have etched their names throughout the BYU men's basketball record book. Childs is 14th all-time in scoring (1,651 points), ninth in field goals made (642), fifth in rebounds (903) and fifth in blocks (144). Haws is 15th all-time in scoring (1,588 points), sixth in 3-point field goals made (202), 16th in made free throws (360), eighth in free-throw percentage (82.6%), seventh in assists (465) and T-14th in steals (125).

Jake Toolson 180 shooter

The addition of senior Jake Toolson, the 2018-19 WAC Player of the Year, gives BYU one of the most efficient shooters in the country. Last season, he was one of only seven players in the country per Ken Pomeroy who was a 180 shooter (FG%+3PT%+FT%=180-plus) with a minimum 100 free-throw and 100 3-point field goal attempts. Toolson shot 53.7 percent from the field, 44.8 percent from 3-point range and 85.1 percent from the free-throw line. See below for a list of all seven 180 shooters from 2018-19.

Name, School	FG%	3PT%	FT%	Total	PPG
Davide Moretti, Texas Tech	49.8	45.9	92.4	188.1	11.5
Kyle Leufroy, Lehigh	46.7	50.0	91.0	187.7	13.8
Schadrac Casimir, Florida Gulf Coast	48.0	47.7	87.9	183.6	14.1
Darnell Edge, Fairleigh Dickinson	47.3	46.9	89.4	183.6	16.6
Jake Toolson, Utah Valley	53.7	44.8	85.1	183.6	15.7
Dylan Windler, Belmont	54.0	42.9	84.7	181.6	21.3
Matt Morgan, Cornell	51.3	43.1	86.0	180.4	22.2

Cougars with 1,000 points

BYU has three players on its roster with 1,000 career points, including two in the top 20 on the BYU career scoring list. Yoeli Childs is 14th all-time with 1,638 points and a career average of 16.1 points per game. TJ Haws is 15th on the list with 1,581 points and a 14.2 career scoring average. Utah Valley transfer and 2019 WAC Player of the Year Jake Toolson has scored 1,168 career points, including 905 in his two seasons with the Wolverines.

Iron man streaks

Senior guard TJ Haws has not missed a game in his BYU career and has started every game he has played. His current streak of 111-consecutive starts is the third-longest active streak in the country and the fifth-longest streak in BYU history (as of 12/08/19*).

,			
Longest Current Streaks*		BYU Record	
Name, School	#	Name, Years	#
Payton Pritchard, Oregon	118	Jeff Chatman, 1984-88	122
Lamar Stevens, Penn State	113	Fred Roberts, 1978-82	119
TJ Haws, BYU	112	Mark Bigelow, 1998-99, 01-04	118
		Devin Durrant, 1978-80, 82-84	117
		TJ Haws, 2016-19	112
		Lee Cummard, 2005-09	102

100 career 3-pointers

Three Cougars have made 100 career 3-pointers, including seniors TJ Haws, Zac Seljaas and Jake Toolson. Haws, sixth all-time in BYU history in career 3-pointers, was the third fastest in program history to 100 career 3s in terms of games played. Seljaas became the 11th fastest to 100 career 3s in 2018-19. Toolson has made 146 career 3-pointers, including 99 while at Utah Valley.

5-pointers, melauning 55 while at Otah valley.						
Rk	Name	Years	Career 3FG	Games to 100		
1	Chase Fischer	2014-16	215	34		
2	Terrell Lyday	1999-01	127	49		
3	TJ Haws	2016-20	202	50		
4	Nick Sanderson	1991-93	129	51		
5	Elijah Bryant	2016-18	100	53		
6	Mark Bigelow	1998-99, 01-04	213	55		
7	Jonathan Tavernari	2006-10	265	57		
8	Matt Carlino	2011-14	157	64		
9	Mike Rose	2003-07	163	69		
10	Jimmer Fredette	2007-11	296	72		
11	Zac Seljaas	2015-16, 17-20	149	75		
12	Jackson Emery	2005-06, 08-11	230	79		

5

CAREER RECORDS

Points Scored

	Name, Years	G	Pts	Avg
1	Tyler Haws, 2009-10, 12-15	139	2,720	19.6
2 3	Jimmer Fredette, 2007-11	139	2,599	18.7
	Danny Ainge, 1977-81	118	2,467	20.9
4	Michael Smith, 1983-84, 86-89	122	2,319	19.0
5	Devin Durrant, 1978-80, 82-84	117	2,285	19.5
6	Russell Larson, 1991-95	129	1,885	14.6
7	Fred Roberts, 1978-82	119	1,841	15.5
8	Jeff Chatman, 1984-88	122	1,824	15.0
9	Mekeli Wesley, 1997-01	115	1,740	15.1
10	Mark Bigelow, 1998-99, 01-04	120	1,715	14.3
11	Kyle Collinsworth, 2010-11, 13-16	140	1,707	12.2
12	Brandon Davies, 2009-13	135	1,680	12.4
13	Ken Roberts, 1990-91, 93-96	126	1,652	13.1
14	Yoeli Childs, 2016-present	102	1,651	16.2
15	TJ Haws, 2016-present	112	1,588	14.2
16	Lee Cummard, 2005-09	131	1,569	12.0
17	Jonathan Tavernari, 2006-10	132	1,519	11.5
18	Kresimir Cosic, 1970-73	79	1,513	19.2
19	Joe Nelson, 1946-50	114	1,494	13.1
20	Jay Cheesman, 1973-77	103	1,408	13.7
21	Roland Minson, 1948-51	105	1,407	13.4
22	Andy Toolson, 1984-85, 87-90	117	1,388	11.9
23	Trent Plaisted, 2004-08	103	1,372	13.3
24	Marty Haws, 1986-90	123	1,337	10.9
25	Dick Nemelka, 1963-66	78	1,299	16.7
26	Alan Taylor, 1976-80	110	1,284	11.7
27	Jackson Emery, 2005-06, 08-11	133	1,235	9.3
28	Doug Richards, 1971-74	78	1,218	15.6
29	Gary Trost, 1987-88, 90-93	114	1,205	10.6
30	Matt Carlino, 2011-14	96	1,201	12.5
31	Eldon Brinley, 1927-31		1,195	
32	Noah Hartsock, 2008-12	134	1,191	8.9
33	Joe Richey, 1950-53	89	1,177	13.2
34	Randy Reid, 1992-96	125	1,170	9.4
35	Kari Liimo, 1966-69	76	1,156	15.2
36	Elwood Romney, 1929-33		1,150	
37	Doug Howard, 1967-70	79	1,143	14.5
38	Mel Hutchins, 1947-48, 49-51	97	1,141	11.8
39	Travis Hansen, 2000-03	86	1,137	13.2
40	Steve Schreiner, 1988-91	93	1,128	12.1
41	Chase Fischer, 2014-16	71	1,121	15.8
42	John Fairchild, 1963-65	53	1,109	20.9
43	Gary Earnest, 1958-61	77	1,103	14.4
44	Terrell Lyday, 1999-01	66	1,105	16.7
44	Mark Handy, 1973-77	96	1,105	11.4
46	Bruce Burton, 1960-63	78		14.0
40 47	Eric Mika, 2013-14, 16-17	67	1,089	16.1
47 48	Keena Young, 2004-07	88		
			1,068	12.1
49	Scott Runia, 1976-80	110	1,051	9.6
50	Bernie Fryer, 1970-72	55	1,031	18.7
51	Dave Eastis, 1958-61	69	1,015	14.7

Field Goals Made

Rk	Name,	Years
----	-------	-------

Rk	Name, Years	FG
1	Danny Ainge, 1977-81	987
2	Tyler Haws, 2009-10, 12-15	917
3	Michael Smith, 1983-84, 86-89	886
4	Jimmer Fredette, 2007-11	838
5	Devin Durrant, 1978-80, 82-84	832
6	Jeff Chatman, 1984-88	751
7	Fred Roberts, 1978-82	687
8	Russell Larson, 1991-95	660
9	Yoeli Childs, 2016-19	642
10	Kyle Collinsworth, 2010-11, 13-16	617

3-Point Field Goals Made

Rk Name, Years

1	Jimmer Fredette, 2007-11	296
2	Jonathan Tavernari, 2006-10	265
3	Jackson Emery, 2005-06, 08-11	230
4	Chase Fischer, 2014-16	215
5	Mark Bigelow, 1998-99, 01-04	213
6	TJ Haws, 2016-present	202
7	Mike Rose, 2003-07	163
8	Tyler Haws, 2009-10, 12-15	162
9	Matt Carlino, 2011-14	157
10	Lee Cummard, 2005-09	153
11	Zac Seljaas, 2015-16, 17-present	147
12	Andy Toolson, 1984-85, 87-90	141
13	Nick Sanderson, 1991-93	129
14	Terrell Lyday, 1999-01	127
15	Mark Heslop, 1988-92	126

3-Point Field Goals Per Game

Rk	Name, Years	G	3FG	Avg
1	Chase Fischer, 2014-16	71	103	3.03
2	Jimmer Fredette, 2007-11	139	296	2.13
3	Jonathan Tavernari, 2006-10	132	265	2.01
4	Nick Sanderson, 1991-93	65	129	1.98
5	Terrell Lyday, 1999-01	66	127	1.92
6	Elijah Bryant, 2016-18	58	110	1.90
7	TJ Haws, 2016-present	112	202	1.80
8	Mark Bigelow, 1998-99, 01-04	120	213	1.78

Free-Throw Percentage

Rk	Name, Years	FT	FTA	Pct
1	Tyler Haws, 2009-10, 12-15	724	820	.883
2	Jimmer Fredette, 2007-11	627	711	.882
3	Michael Smith, 1983-84, 86-89	431	491	.878
4	Lee Cummard, 2005-09	294	349	.842
5	Randy Reid, 1992-96	338	407	.8305
6	Elijah Bryant, 2016-18	225	271	.8302
7	Brian Taylor, 1982-84, 86-88	229	277	.827
8	TJ Haws, 2016-19	360	436	.82569
9	Gary Batchelor, 1960-63	251	304	.82566
10	Noah Hartsock, 2008-12	230	281	.819

Rebounds

Rk	Name, Years	G	Reb	Av
1	Kyle Collinsworth, 2010-11, 13-16	140	1,047	7.
2	Michael Smith, 1983-84, 86-89	122	922	7.
3	Kresimir Cosic, 1970-73	79	919	11.
	Alan Taylor, 1976-80	110	919	8.
5	Yoeli Childs, 2016-present	102	903	8.
6	Greg Kite, 1979-83	112	847	7.
7	Brandon Davies, 2009-13	135	840	6.3
8	Fred Roberts, 1978-82	119	838	7.0
9	Steve Trumbo, 1978-82	116	835	7.
10	Russell Larson, 1991-95	129	821	6.

Rebounds Per Game

Rk	Name, Years	G	Reb	Avg
1	John Fairchild, 1963-65	53	678	12.8
2	Kresimir Cosic, 1970-73	79	919	11.6
3	John Nicoll, 1957-59	40	455	11.4
4	John Benson, 1954-57	78	803	10.3
5	Bruce Burton, 1960-63	78	776	9.94
6	Herschel Pedersen, 1953-56	73	721	9.88
7	Paul Ruffner, 1968-70	54	522	9.7
8	Rafael Araujo, 2002-04	62	589	9.5
9	Brett Applegate, 1982-84	60	566	9.4
10	Nick Mateljan, 1951-54	87	789	9.1
11	Yoeli Childs, 2016-present	102	903	8.9
12	Dave Eastis, 1958-61	69	597	8.652
13	Bob Skousen, 1958-59, 61-63	54	467	8.648
14	Kari Liimo, 1966-69	76	655	8.6
15	Alan Taylor, 1976-80	110	919	8.4

Assists

Rk	Name, Years	G	Blk	Avg
1	Kyle Collinsworth, 2010-11, 13-16	140	703	5.0
2	Matt Montague, 1996-97, 99-02	122	570	4.7
3	Danny Ainge, 1977-81	118	539	4.6
4	Nathan Call, 1986-88, 90-92	129	528	4.1
5	Jimmer Fredette, 2007-11	139	515	3.7
6	Marty Haws, 1986-90	123	502	4.1
7	TJ Haws, 2016-present	112	465	4.2
8	Randy Reid, 1992-96	125	458	3.7
9	Matt Carlino, 2011-14	96	437	4.6
10	Scott Runia, 1976-80	110	405	3.7

Assists Per Game

Rk	Name, Years	G	Ast	Avg
1	Kyle Collinsworth, 2010-11, 13-16	140	703	5.02
2	Matt Montague, 1996-97, 99-02	122	570	4.67
3	Danny Ainge, 1977-81	118	539	4.57
4	Matt Carlino, 2011-14	96	437	4.55
5	TJ Haws, 2016-present	112	465	4.15
6	Nathan Call, 1986-88, 90-92	129	528	4.09
7	Marty Haws, 1986-90	123	502	4.08
8	Jimmer Fredette, 2007-11	139	515	3.7
9	Scott Runia, 1976-80	110	405	3.68
10	Randy Reid, 1992-96	125	458	3.66

Blocks

3FG

Rk Name, Years	G	Blk	Av
1 Greg Kite, 1979-83	112	208	1.5
2 Shawn Bradley, 1990-91	34	177	5.3
Noah Hartsock, 2008-12	134	177	1.3
4 Russell Larson, 1991-95	129	166	1.3
5 Yoeli Childs, 2016-present	102	144	1.4
6 Brandon Davies, 2009-13	135	123	0.9
7 Alan Taylor, 1976-80	110	119	1.
8 Trent Plaisted, 2004-08	103	107	1.0
Jeff Chatman, 1984-88	122	107	0.9
10 Lee Cummard, 2005-09	131	106	0.0

Blocks Per Game

Rk	Name, Years	G	Blk	Avg
1	Shawn Bradley, 1990-91	34	177	5.21
2	Greg Kite, 1979-83	112	208	1.86
3	Yoeli Childs, 2016-present	102	144	1.41
4	Noah Hartsock, 2008-12	134	177	1.32
5	Eric Mika, 2013-14, 16-17	67	87	1.30
6	Russell Larson, 1991-95	129	166	1.29
7	Alan Taylor, 1976-80	110	119	1.08
8	Trent Plaisted, 2004-08	103	107	1.04
9	Alan Pollard, 1984-86	60	62	1.03
10	Corbin Kaufusi, 2014-16	86	80	0.93

Rk	Name, Years	G	Stl	Avg
1	Jackson Emery, 2005-06, 08-11	133	249	1.9
2	Kyle Collinsworth, 2010-11, 13-16	140	229	1.6
3	Danny Ainge, 1977-81	118	195	1.7
4	Marty Haws, 1986-90	123	182	1.5
5	Jimmer Fredette, 2007-11	139	167	1.2
6	Jonathan Tavernari, 2006-10	132	165	1.3
7	Matt Carlino, 2011-14	96	161	1.7
8	Scott Sinek, 1981-85	115	140	1.2
9	Nathan Call, 1986-88, 90-92	129	138	1.1
	Tyler Haws, 2009-10, 12-15	139	138	1.0
11	Brandon Davies, 2009-13	135	132	1.0
12	Russell Larson, 1991-95	129	131	1.0
13	Lee Cummard, 2005-09	131	129	1.0
14	TJ Haws, 2016-present	112	125	1.1
15	Matt Montague, 1996-97, 99-02	122	124	1.0

Assist/Turnover Ratio

Steals

Rk	Name, Years	Α	то	A:TO
1	Marty Perry, 1982-85	299	117	2.56:1
2	Nathan Call, 1986-88, 90-92	528	236	2.24:1
3	Scott Runia, 1976-80	405	185	2.19:1
4	Kevin Santiago, 1988-90	193	90	2.14:1
5	Marty Haws, 1986-90	502	244	2.06:1
6	Randy Reid, 1992-96	458	232	1.97:1
7	Kyle Collinsworth, 2010-11, 13-16	703	367	1.92:1
8	Matt Montague, 1996-97, 99-02	570	300	1.90:1
9	TJ Haws, 2016-present	465	257	1.81:1
10	Matt Carlino, 2011-14	437	243	1.80:1

5 Blocks Games

Rk	Name, Years	#
1	Shawn Bradley, 1990-91	22
2	Greg Kite, 1979-83	12
3	Alan Taylor, 1976-80	3
	Trent Plaisted, 2004-08	3
5	Alan Pollard, 1984-86	2
	Russell Larson, 1991-95	2
	James Anderson, 2008-11	2
	Yoeli Childs, 2016-present	2

3 Blocks Games

Rk Name, Years	#
1 Greg Kite, 1979-83	35
2 Shawn Bradley, 1990-91	28
3 Noah Hartsock, 2008-12	24
4 Russell Larson, 1991-95	21
5 Yoeli Childs, 2016-present	17

3 3-pointers Games

Rk Name, Years	#
1 Jimmer Fredette, 2007-11	47
2 Jonathan Tavernari, 2006-10	46
3 Chase Fischer, 2014-16	39
TJ Haws, 2016-present	39
5 Mark Bigelow, 1998-99, 01-04	34
Jackson Emery, 2005-06, 08-11	34

Consecutive Games Started

Rk	Name, Years	#
1	Jeff Chatman, 1984-88	12
2	Fred Roberts, 1978-82	11
3	Mark Bigelow, 1998-99, 01-04	11
4	Devin Durrant, 1978-80, 82-84	11
5	TJ Haws, 2016-present	11
6	Lee Cummard, 2005-09	10
7	Marty Haws, 1986-90	9
8	Michael Smith, 1983-84, 86-89	9
9	Mekeli Wesley, 1997-01	7
	Brandon Davies, 2009-13	7

Double-Doubles

Rk	Name, Years	#
1	Kresimir Cosic, 1970-73	48
2	John Fairchild, 1964-65	39
3	Yoeli Childs, 2016-present	38
4	Kyle Collinsworth, 2010-11, 13-16	37
5	Alan Taylor, 1976-80	34
6	Bruce Burton, 1960-63	31
7	Steve Trumbo, 1978-82	30
8	Michael Smith, 1983-84, 86-89	29
9	Brett Applegate, 1982-84	28
10	Russell Larson, 1991-95	27

COUGARS IN THE BYU RECORD BOOK

20-Point Games

Rk Name, Years

I N N	Name, rears	- 77
1	Tyler Haws, 2009-10, 12-15	74
2	Michael Smith, 1983-84, 86-89	6
3	Danny Ainge, 1977-81	6
4	Jimmer Fredette, 2007-11	6
5	Devin Durrant, 1978-80, 82-84	5
6	Kresimir Cosic, 1970-73	38
7	Jeff Chatman, 1984-88	3
B	Russell Larson, 1991-95	34
	Yoeli Childs, 2016-present	34
10	Fred Roberts, 1978-82	3
11	Ken Roberts, 1990-91, 93-96	3
12	John Fairchild, 1963-65	30
	Mekeli Wesley, 1997-01	30
14	Dick Nemelka, 1963-66	2
15	Brandon Davies, 2009-13	20

30-Point Games

Rk	Name, Years	#
1	Jimmer Fredette, 2007-11	24
2	Devin Durrant, 1978-80, 82-84	17
	Michael Smith, 1983-84, 86-89	17
4	Tyler Haws, 2009-10, 12-15	15
4 5	Danny Ainge, 1977-81	12
6	Kresimir Cosic, 1970-73	10
7	Dick Nemelka, 1963-66	8
8	John Fairchild, 1963-65	7
9	Timo Saarelainen, 1980-85	5
10	Terry Tebbs, 1953-56	4
	Jon Nicoll, 1957-59	4
	Russell Larson, 1991-95	4
	Ken Roberts, 1990-91, 93-96	4
	Mekeli Wesley, 1997-01	4
	Yoeli Childs, 2016-present	4

SINGLE GAME RECORDS

30-Point Games

Rł	Name, Years	#
1	vs. Chaminade, 11/25/2014	17
	at San Francisco, 02/11/2016	17
	vs. Virginia Tech, 11/27/19	17
3	vs. New Mexico, 12/23/2015	16
4	vs. UNLV, 02/03/2007	15
	at Air Force, 02/09/2011	15
	vs. Longwood, 11/18/2011	15
	vs. Eastern Kentucky, 11/29/2014	15
	at San Francisco, 01/03/2015	15
	vs. Santa Clara, 01/31/2015	15
	vs. Ole Miss, 03/17/2015	15
	vs. San Francisco, 01/09/2016	15
12	vs. Southern Utah, 12/28/2002	14
	vs. TCU, 01/10/2007	14
	at Arizona, 12/28/2009	14
	at UNLV, 01/05/2011	14
	at Utah, 01/11/2011	14
	at San Diego State, 02/26/2011	14
	vs. Gonzaga, 03/19/2011	14
	vs. Central Michigan, 12/18/2015	14
	vs. UNLV, 12/07/2019	14

vs. UNLV, 12/07/2019

BYU'S RECORD WHEN/MISCELLANEOUS STATS

BYU'S RECORD WHE	Ν				BYU'S RE
Venue	19-20	H	Α	N	On television
Overall	7-4	3-1	1-2	3-1	All games on T
Lead at the half/end of game	19-20	H	A	N	On BYUtv
BYU leads at the half	6-1	3-0	1-1	2-0	On ESPN
Opponent leads at the half	1-3	0-1	0-1	1-1	On ESPN2
Score tied at the half	0-0	0-0	0-0	0-0	On ESPNU
BYU leads w/5 min left	7-3	3-1	1-2	3-0	On ESPNEWS
Opponent leads w/5 min left	0-1	0-0	0-0	0-1	ESPN3
Score tied w/5 min left BYU leads w/1 min left	0-0 6-1	0-0 3-0	0-0	0-0 3-0	ESPN+
Opponent leads w/1 min left	1-2	0-1	1-0	0-1	On CBS Sports On Pac-12 Netv
Score tied w/1 min left	0-1	0-0	0-1	0-0	Top 25
Game goes into overtime	0-0	0-0	0-0	0-0	vs. a top 25 op
BYU scores	19-20	H	A	N	as a top 25 tea
100-plus points	0-0	0-0	0-0	0-0	Months
90-99 points	2-1	1-0	0-1	1-0	November
80-89 points	1-0	0-0	0-0	1-0	December
70-79 points	3-1	1-1	1-0	1-0	January
60-69 points	1-1	1-0	0-1	0-0	February
60 or less points	0-1	0-0	0-0	0-1	March
Opponent scores	19-20	Н	A	N	April
100-plus points	0-1	0-0	0-1	0-0	Margin of victo
90-99 points	0-0	0-0	0-0	0-0	1-4 points
80-89 points	0-0	0-0	0-0	0-0	5-9 points
70-79 points	2-3	0-1	1-1	1-1	10-15 points
60-69 points	3-0	2-0	0-0	1-0	16-19 points
50-59 points	1-0	1-0	0-0	0-0	20-29 points
50 or less points	1-0	0-0	0-0	1-0	30-39 points
BYU double figure scorers	19-20	H	A	N	40-49 points
One player in double figures	0-0	0-0	0-0	0-0	50 + points
Two players in double figures	0-1	0-0	0-0	0-1	BYU points per
Three players in double figures Four players in double figures	3-2 3-1	2-1 1-0	1-1	0-0	>1.4 1.3-1.399
Five players in double figures	0-0	0-0	0-0	0-0	1.2-1.299
Six players in double figures	1-0	0-0	0-0	1-0	1.1-1.199
Seven players in double figures	0-0	0-0	0-0	0-0	1.0-1.099
Shooting, rebounding and TOs	19-20	H	A	N	0.9-0.999
BYU shoots 50% or better	4-1	1-0	0-1	3-0	0.8-0.899
Opponent shoots 50% or better	1-1	0-0	0-1	1-0	< 0.8
BYU outshoots opponent	5-1	2-1	0-0	3-0	Opp points per
Opponent outshoots BYU	2-3	1-0	1-2	0-1	>1.4
Teams shoot equal FG percentage	0-0	0-0	0-0	0-0	1.3-1.399
BYU outrebounds opponent	3-2	2-0	0-2	1-0	1.2-1.299
Opponent outrebounds BYU	4-2	1-1	1-0	2-1	1.1-1.199
BYU, opponent tie in rebounds	0-0	0-0	0-0	0-0	1.0-1.099
BYU has a positive TO margin	3-1	1-1	0-0	2-0	0.9-0.999
BYU has a negative TO margin	2-3	1-0	1-2	0-1	0.8-0.899
BYU, opponent tie in TOs	2-0	1-0	0-0	1-0	<0.8
Wins, losses and rest	19-20	H	A	N	DUNKS
Coming off a win	2-4	1-1	1-2	0-1	
Coming off a loss	5-0	2-0	0-0	3-0	Yoeli Childs
Two-plus days between games	5-2	3-1	0-1	2-0	TJ Haws
One day between games Playing the next day	1-0 1-1	0-0 0-0	1-0 0-0	0-0	Dalton Nixon
Days	19-20	H	A	1-1 N	Gavin Baxter
Monday	19-20	0-0	0-0	1-0	Connor Hardin
Tuesday	1-0	1-0	0-0	0-1	Zac Seljaas
	2-2	1-0	0-0	1-0	Jake Toolson
	L'L	1.0			Kalbu Laa
Wednesday Thursday	0-0	0-0	0_0	0_0	Kolby Lee
Thursday Friday	0-0	0-0 0-0	0-0	0-0	BYU Opponents

BYU'S RECORD W	HEN				LATE O
On television	19-20		A	N	Player
All games on TV	7-4	3-1	1-2	3-1	TJ Haws
On BYUtv	4-1	3-1	0-0	1-0	Yoeli Childs
On ESPN	0-1	0-0	0-0	0-1	Zac Seljaas
On ESPN2	2-0	0-0	0-0	2-0	Evan Troy
On ESPNU	1-0	0-0	1-0	0-0	Dalton Nixo
On ESPNEWS	0-0	0-0	0-0	0-0	Connor Hai
ESPN3	0-0	0-0	0-0	0-0	Kolby Lee
ESPN+	0-0	0-0	0-0	0-0	Gavin Baxt
On CBS Sports Network	0-1	0-0	0-1	0-0	Jake Toolso
On Pac-12 Network	0-1	0-0	0-1	0-0	Blaze Nield
Top 25	19-20	H	A	N	Totals
vs. a top 25 opponent	0-1	0-0	0-0	0-1	LATE G
as a top 25 team	0-0	0-0	0-0	0-0	Player
Months	19-20	H	A	N	TJ Haws
November	6-3	3-1	1-1	2-1	Yoeli Childs
December	1-1	0-0	0-1	1-0	Zac Seljaas
January	0-0	0-0	0-0	0-0	Dalton Nixo
February	0-0	0-0	0-0	0-0	Evan Troy
March	0-0	0-0	0-0	0-0	Gavin Baxt
April Marrie of vistory (defect	0-0	0-0	0-0	0-0	Kolby Lee
Margin of victory/defeat	19-20	H	A	N	Connor Hai
1-4 points	1-1	0-0	1-1	0-0	Taylor Mau
5-9 points 10-15 points	1-2 2-1	1-1 0-0	0-1	0-0	Jake Toolso
<u> </u>	1-0	1-0	0-0	2-1 0-0	Alex Barcel
16-19 points 20-29 points	0-0	0-0	0-0	0-0	Totals
30-39 points	2-0	1-0	0-0	1-0	
40-49 points	0-0	0-0	0-0	0-0	
50 + points	0-0	0-0	0-0	0-0	
BYU points per possession	19-20	H	A	N	
>1.4	0-0	0-0	0-0	0-0	
1.3-1.399	3-0	1-0	0-0	2-0	
1.2-1.299	1-0	0-0	0-0	1-0	
1.1-1.199	0-1	0-0	0-1	0-0	
1.0-1.099	2-1	1-1	1-0	0-0	
0.9-0.999	1-0	1-0	0-0	0-0	
0.8-0.899	0-1	0-0	0-1	0-0	1
<0.8	0-1	0-0	0-0	0-1	
Opp points per possession	19-20	Н	A	N	
>1.4	0-0	0-0	0-0	0-0	
1.3-1.399	0-0	0-0	0-0	0-0	
1.2-1.299	0-0	0-0	0-0	0-0	
1.1-1.199	1-2	0-1	0-1	1-0	
1.0-1.099	2-1	0-0	1-0	1-1	
0.9-0.999	0-1	0-0	0-1	0-0	
0.8-0.899	2-0	2-0	0-0	0-0	
<0.8	2-0	1-0	0-0	1-0	
DUNKS					
	2	019-20)	(Career
Yoeli Childs		3			140
TJ Haws		0			2
Dalton Nixon		1			11
Gavin Baxter		0			26
Connor Harding		0			5
Zac Seljaas		0			3
Jake Toolson					2
Kolby Lee	-	2			۷
RVII					
BYU Opponents		7 17			

LATE GAME	FREE THROWS,	5:00-2:00
Player	Season	Career
TJ Haws	3-5 (.600)	49-61 (.803)
Yoeli Childs	0-0 (.000)	32-53 (.604)
Zac Seljaas	0-0 (.000)	6-7 (.857)
Evan Troy	0-0 (.000)	0-1 (.000)
Dalton Nixon	2-2 (1.000)	7-10 (.700)
Connor Harding	2-3 (.667)	7-8 (.875)
Kolby Lee	0-0 (.000)	1-4 (.250)
Gavin Baxter	0-0 (.000)	2-3 (.667)
Jake Toolson	0-0 (.000)	2-2 (1.000)
Blaze Nield	1-3 (.333)	1-3 (.333)
Totals	8-13 (.615)	
LATE GAME	FREE THROWS,	2:00-0:00
Player	Season	Career
TJ Haws	2-4 (.500)	79-89 (.888)
Yoeli Childs	0-0 (.000)	27-43 (.628)
Zac Seljaas	2-2 (1.000)	17-22 (.773)
Dalton Nixon	0-2 (.000)	7-13 (.538)
Evan Troy	0-2 (.000)	4-9 (.444)
Gavin Baxter	0-0 (.000)	2-5 (.400)
Kolby Lee	0-0 (.000)	2-4 (.500)
Connor Harding	0-0 (.000)	4-5 (.800)
Taylor Maughan	0-0 (.000)	2-2 (1.000)
Jake Toolson	8-9 (.889)	8-9 (.889)
Alex Barcello	5-6 (.833)	5-6 (.833)
Totals	17-25 (.680)	

2019-20 SCOR	ING BY H	ALF (B	YU-OPP	ONENT)								
Opponent	1st half	Margin	FG %	2nd half	Margin	FG %	OT	Margin	FG %	Final	Margin	FG %
Cal State Fullerton	38-24	+14	42.3-32.1	38-34	+4	54.8-41.4	_	-	_	76-58	+18	49.1-36
San Diego State	29-36	-7	36.4-48.3	42-40	+2	50.0-40.6	-	-	-	71-76	-5	44.6-44
Southern Utah	36-31	+5	43.8-52.0	32-32	0	32.1-48.4	-	-	-	68-63	+5	38.3-50
at Houston	35-28	+7	39.4-36.7	37-43	-6	53.6-56.3	-	-	-	72-71	+1	45.9-46
at Boise State	20-27	-7	25.0-40.7	38-31	+7	48.4-35.7	10-14	-4	45.5-66.7	68-72	-4	37.8-41
vs. UCLA	36-32	+4	65.2 -44.8	42-31	+11	59.3-46.2	-	-	-	78-63	+15	62.0-45
vs. Kansas	27-29	-2	38.5-41.4	29-42	-13	42.9-53.1	-	-	-	56-71	-15	40.7-47
vs. Virginia Tech	35-37	-2	43.3-55.6	55 -40	+15	65.5 -51.6	-	-	-	90-77	+13	54.2-53
Montana Tech	51 -35	+16	73.9-38.2	47-28	+19	64.3-50.0	-	-	-	98 -63	+ 35	68.6 -43
at Utah	41-33	+8	55.2-53.8	45-53	-8	53.3-56.3	9-16	-7	50.0-83.3	95-102	-7	53.8-57
UNLV	46-25	+21	60.7-35.7	37-25	+12	48.0-34.5	-	-	-	83-50	+ 33	54.7-35
Nevada												
Utah State												
Weber State												
Oral Roberts												
Loyola Marymount												
at Saint Mary's												
Portland												
San Diego												
at Gonzaga												
at Pacific												
at San Francisco												
Pepperdine												
Saint Mary's												
at Portland												
San Francisco												
at Loyola Marymount												
at San Diego												
Santa Clara												
Gonzaga												
at Pepperdine												
Totals	35.8-0.6	+5.2	46.7-43.3	40.2-36.3	+3.9	52.0-46.9	9.5-15.0	-5.0	47.1-75.0	77.7-69.6	+8.1	49.4-45.
* Superlatives in bold												
2010 20 0#		(
2019-20 Unens	sive Irend	s (BYU	-Opponer	nt)								
	Sive Irend Points/			nt) Off TO	2nd Cha	ince Points	Fastbrea	k Points	Bench	Points	Big Run	Big Lea
Opponent	Points/	'Paint				ince Points 8				Points 14	Big Run 12/7	
Opponent Cal State Fullerton	Points/ 26	'Paint 26	Points 18	0ff T0 15	8	nce Points 8 14	9	6	25	14	12/7	24/4
Opponent Cal State Fullerton San Diego State	Points/ 26 30	'Paint 26 22	Points 18 16	0ff T0 15 10	8 5	8	9 15	6 6	25 17	14 19	12/7 16/8	24/4 9/9
Opponent Cal State Fullerton San Diego State Southern Utah	Points/ 26 30 22	Paint 26 22 46	Points 18 16 15	0ff T0 15 10 8	8 5 6	8 14 8	9 15 3	6 6 11	25 17 8	14 19 35	12/7 16/8 10/8	24/4 9/9 10/4
Opponent Cal State Fullerton San Diego State Southern Utah at Houston	Points/ 26 30 22 32	Paint 26 22 46 36	Points 18 16 15 17	0ff T0 15 10 8 14	8 5 6 5	8 14 8 12	9 15 3 4	6 6 11 4	25 17 8 11	14 19 35 28	12/7 16/8 10/8 7/7	24/4 9/9 10/4 14/3
Opponent Cal State Fullerton San Diego State Southern Utah at Houston at Boise State	Points/ 26 30 22 32 32 34	Paint 26 22 46 36 44	Points 18 16 15 17 8	0ff T0 15 10 8 14 13	8 5 6 5 4	8 14 8 12 6	9 15 3 4 11	6 6 11 4 13	25 17 8 11 22	14 19 35 28 11	12/7 16/8 10/8 7/7 6/8	24/4 9/9 10/4 14/3 3/9
Opponent Cal State Fullerton San Diego State Southern Utah at Houston at Boise State vs. UCLA	Points/ 26 30 22 32 34 40	Paint 26 22 46 36 44 32	Points 18 16 15 17 8 16 16	0ff T0 15 10 8 14 13 16	8 5 6 5 4 12	8 14 8 12 6 11	9 15 3 4 11 9	6 6 11 4 13 6	25 17 8 11 22 13	14 19 35 28 11 18	12/7 16 /8 10/8 7/7 6/8 11/7	24/4 9/9 10/4 14/3 3/9 20/2
2019-20 Offens Opponent Cal State Fullerton San Diego State Southern Utah at Houston at Boise State vs. UCLA vs. Kansas vs. Virzinia Tech	Points/ 26 30 22 32 34 40 18	Paint 26 22 46 36 44 32 42	Points 18 16 15 17 8 16 16 4	0ff T0 15 10 8 14 13 16 17	8 5 6 5 4 12 7	8 14 8 12 6 11 7	9 15 3 4 11 9 5	6 6 11 4 13 6 13	25 17 8 11 22 13 10	14 19 35 28 11 18 10	12/7 16/8 10/8 7/7 6/8 11/7 5/10	9/9 10/4 14/3 3/9 20/2 2/20
Opponent Cal State Fullerton San Diego State Southern Utah at Houston at Boise State vs. UCLA vs. Kansas vs. Virginia Tech	Points, 26 30 22 32 34 40 18 22	Paint 26 22 46 36 44 32 42 30	Points 18 16 15 17 8 16 4 4	Off TO 15 10 8 14 13 16 17 11	8 5 5 4 12 7 5	8 14 8 12 6 11 7 4	9 15 3 4 11 9 5 5 5	6 6 11 4 13 6 13 2	25 17 8 11 22 13 10 22	14 19 35 28 11 18 10 10	12/7 16/8 10/8 7/7 6/8 11/7 5/10 10/7	24/4 9/9 10/4 14/3 3/9 20/2 2/20 2/20 18/5
Opponent Cal State Fullerton San Diego State Southern Utah at Houston at Boise State vs. UCLA vs. Kansas vs. Kansas vs. Virginia Tech Montana Tech	Points, 26 30 22 32 34 40 18 22 20	Paint 26 22 46 36 44 32 42 30 40	Points 18 16 15 17 8 16 4 4 22	Off TO 15 10 8 14 13 16 17 11 11	8 5 6 5 4 12 7 5 6	8 14 8 12 6 11 7 4 3	9 15 3 4 11 9 5 5 5 14	6 6 11 4 13 6 13 2 2	25 17 8 11 22 13 10 22 37	14 19 35 28 11 18 10 10 25	12/7 16/8 10/8 7/7 6/8 11/7 5/10 10/7 12/6	24/4 9/9 10/4 14/3 3/9 20/2 2/20 18/5 35/0
Opponent Cal State Fullerton San Diego State Southern Utah at Houston at Boise State vs. UCLA vs. Kansas vs. Virginia Tech Montana Tech at Utah	Points, 26 30 22 32 34 40 18 22 20 38	Paint 26 22 46 36 44 32 42 30 40 62	Points 18 16 15 17 8 16 4 4 22 13	Off TO 15 10 8 14 13 16 17 11 12	8 5 5 4 12 7 5 6 7	8 14 8 12 6 11 7 4 3 4	9 15 3 4 11 9 5 5 5 14 7	6 6 11 4 13 6 13 2 2 2 31	25 17 8 11 22 13 10 22 37 23	14 19 35 28 11 18 10 10 25 28	12/7 16 /8 10/8 7/7 6/8 11/7 5/10 10/7 12/6 7/10	24/4 9/9 10/4 14/3 3/9 20/2 2/20 18/5 35/0 16/7
Opponent Cal State Fullerton San Diego State Southern Utah at Houston at Houston at Boise State vs. UCLA vs. Kansas vs. Virginia Tech Montana Tech Montana Tech UNLV	Points, 26 30 22 32 34 40 18 22 20	Paint 26 22 46 36 44 32 42 30 40	Points 18 16 15 17 8 16 4 4 22	Off TO 15 10 8 14 13 16 17 11 11	8 5 6 5 4 12 7 5 6	8 14 8 12 6 11 7 4 3	9 15 3 4 11 9 5 5 5 14	6 6 11 4 13 6 13 2 2	25 17 8 11 22 13 10 22 37	14 19 35 28 11 18 10 10 25	12/7 16/8 10/8 7/7 6/8 11/7 5/10 10/7 12/6	24/4 9/9 10/4 14/3 3/9 20/2 2/20 18/5 35/0
Opponent Cal State Fullerton San Diego State Southern Utah at Houston at Boise State vs. UCLA vs. Kansas vs. Virginia Tech Montana Tech at Utah UNLV Nevada	Points, 26 30 22 32 34 40 18 22 20 38	Paint 26 22 46 36 44 32 42 30 40 62	Points 18 16 15 17 8 16 4 4 22 13	Off TO 15 10 8 14 13 16 17 11 12	8 5 5 4 12 7 5 6 7	8 14 8 12 6 11 7 4 3 4	9 15 3 4 11 9 5 5 5 14 7	6 6 11 4 13 6 13 2 2 2 31	25 17 8 11 22 13 10 22 37 23	14 19 35 28 11 18 10 10 25 28	12/7 16 /8 10/8 7/7 6/8 11/7 5/10 10/7 12/6 7/10	24/4 9/9 10/4 14/3 3/9 20/2 2/20 18/5 35/0 16/7
Opponent Cal State Fullerton San Diego State Southern Utah at Houston at Boise State vs. UCLA vs. Kansas vs. Virginia Tech Montana Tech at Utah UNLV Nevada Utah Utak State	Points, 26 30 22 32 34 40 18 22 20 38	Paint 26 22 46 36 44 32 42 30 40 62	Points 18 16 15 17 8 16 4 4 22 13	Off TO 15 10 8 14 13 16 17 11 12	8 5 5 4 12 7 5 6 7	8 14 8 12 6 11 7 4 3 4	9 15 3 4 11 9 5 5 5 14 7	6 6 11 4 13 6 13 2 2 2 31	25 17 8 11 22 13 10 22 37 23	14 19 35 28 11 18 10 10 25 28	12/7 16 /8 10/8 7/7 6/8 11/7 5/10 10/7 12/6 7/10	24/4 9/9 10/4 14/3 3/9 20/2 2/20 18/5 35/0 16/7
Opponent Cal State Fullerton San Diego State Southern Utah at Houston at Boise State vs. UCLA vs. Kansas vs. Virginia Tech Montana Tech at Utah UNLV Nevada Utah State Weber State	Points, 26 30 22 32 34 40 18 22 20 38	Paint 26 22 46 36 44 32 42 30 40 62	Points 18 16 15 17 8 16 4 4 22 13	Off TO 15 10 8 14 13 16 17 11 12	8 5 5 4 12 7 5 6 7	8 14 8 12 6 11 7 4 3 4	9 15 3 4 11 9 5 5 5 14 7	6 6 11 4 13 6 13 2 2 2 31	25 17 8 11 22 13 10 22 37 23	14 19 35 28 11 18 10 10 25 28	12/7 16 /8 10/8 7/7 6/8 11/7 5/10 10/7 12/6 7/10	24/4 9/9 10/4 14/3 3/9 20/2 2/20 18/5 35/0 16/7
Opponent Cal State Fullerton San Diego State Southern Utah at Houston at Boise State vs. UCLA vs. Kansas vs. Virginia Tech Montana Tech at Utah UNLV Nevada Utah State Weber State Oral Roberts	Points, 26 30 22 32 34 40 18 22 20 38	Paint 26 22 46 36 44 32 42 30 40 62	Points 18 16 15 17 8 16 4 4 22 13	Off TO 15 10 8 14 13 16 17 11 12	8 5 5 4 12 7 5 6 7	8 14 8 12 6 11 7 4 3 4	9 15 3 4 11 9 5 5 5 14 7	6 6 11 4 13 6 13 2 2 2 31	25 17 8 11 22 13 10 22 37 23	14 19 35 28 11 18 10 10 25 28	12/7 16 /8 10/8 7/7 6/8 11/7 5/10 10/7 12/6 7/10	24/4 9/9 10/4 14/3 3/9 20/2 2/20 18/5 35/0 16/7
Opponent Cal State Fullerton San Diego State Southern Utah at Houston at Boise State vs. UCLA vs. Kansas vs. Virginia Tech Montana Tech Montana Tech UNLV Nevada Utah State Weber State Oral Roberts Loyola Marymount	Points, 26 30 22 32 34 40 18 22 20 38	Paint 26 22 46 36 44 32 42 30 40 62	Points 18 16 15 17 8 16 4 4 22 13	Off TO 15 10 8 14 13 16 17 11 12	8 5 5 4 12 7 5 6 7	8 14 8 12 6 11 7 4 3 4	9 15 3 4 11 9 5 5 5 14 7	6 6 11 4 13 6 13 2 2 2 31	25 17 8 11 22 13 10 22 37 23	14 19 35 28 11 18 10 10 25 28	12/7 16 /8 10/8 7/7 6/8 11/7 5/10 10/7 12/6 7/10	24/4 9/9 10/4 14/3 3/9 20/2 2/20 18/5 35/0 16/7
Opponent Cal State Fullerton San Diego State Southern Utah at Houston at Boise State vs. UCLA vs. Kansas vs. Virginia Tech Montana Tech Montana Tech UNLV Nevada UUAV Nevada Utah State Weber State Oral Roberts Loyola Marymount at Saint Mary's	Points, 26 30 22 32 34 40 18 22 20 38	Paint 26 22 46 36 44 32 42 30 40 62	Points 18 16 15 17 8 16 4 4 22 13	Off TO 15 10 8 14 13 16 17 11 12	8 5 5 4 12 7 5 6 7	8 14 8 12 6 11 7 4 3 4	9 15 3 4 11 9 5 5 5 14 7	6 6 11 4 13 6 13 2 2 2 31	25 17 8 11 22 13 10 22 37 23	14 19 35 28 11 18 10 10 25 28	12/7 16 /8 10/8 7/7 6/8 11/7 5/10 10/7 12/6 7/10	24/4 9/9 10/4 14/3 3/9 20/2 2/20 18/5 35/0 16/7
Opponent Cal State Fullerton San Diego State Southern Utah at Houston at Boise State vs. UCLA vs. Kansas vs. Virginia Tech Montana Tech at Utah Utah Utah State Weber State Oral Roberts Loyola Marymount at Saint Mary's Portland	Points, 26 30 22 32 34 40 18 22 20 38	Paint 26 22 46 36 44 32 42 30 40 62	Points 18 16 15 17 8 16 4 4 22 13	Off TO 15 10 8 14 13 16 17 11 12	8 5 4 12 7 5 6 7	8 14 8 12 6 11 7 4 3 4	9 15 3 4 11 9 5 5 5 14 7	6 6 11 4 13 6 13 2 2 2 31	25 17 8 11 22 13 10 22 37 23	14 19 35 28 11 18 10 10 25 28	12/7 16 /8 10/8 7/7 6/8 11/7 5/10 10/7 12/6 7/10	24/4 9/9 10/4 14/3 3/9 20/2 2/20 18/5 35/0 16/7
Opponent Cal State Fullerton San Diego State Southern Utah at Houston at Boise State vs. Ucitan vs. Ucitan vs. Virginia Tech Montana Tech at Utah UNLV Nevada Utah State Weber State Oral Roberts Loyola Marymount at Saint Mary's Portland San Diego	Points, 26 30 22 32 34 40 18 22 20 38	Paint 26 22 46 36 44 32 42 30 40 62	Points 18 16 15 17 8 16 4 4 22 13	Off TO 15 10 8 14 13 16 17 11 12	8 5 4 12 7 5 6 7	8 14 8 12 6 11 7 4 3 4	9 15 3 4 11 9 5 5 5 14 7	6 6 11 4 13 6 13 2 2 2 31	25 17 8 11 22 13 10 22 37 23	14 19 35 28 11 18 10 10 25 28	12/7 16 /8 10/8 7/7 6/8 11/7 5/10 10/7 12/6 7/10	24/4 9/9 10/4 14/3 3/9 20/2 2/20 18/5 35/0 16/7
Opponent Cal State Fullerton San Diego State Southern Utah at Houston at Boise State vs. UCLA vs. UCLA vs. Virginia Tech Montana Tech at Utah utLV Nevada Utah State Weber State Oral Roberts Loyola Marymount at San Diego at Gonzaga	Points, 26 30 22 32 34 40 18 22 20 38	Paint 26 22 46 36 44 32 42 30 40 62	Points 18 16 15 17 8 16 4 4 22 13	Off TO 15 10 8 14 13 16 17 11 12	8 5 4 12 7 5 6 7	8 14 8 12 6 11 7 4 3 4	9 15 3 4 11 9 5 5 5 14 7	6 6 11 4 13 6 13 2 2 2 31	25 17 8 11 22 13 10 22 37 23	14 19 35 28 11 18 10 10 25 28	12/7 16 /8 10/8 7/7 6/8 11/7 5/10 10/7 12/6 7/10	24/4 9/9 10/4 14/3 3/9 20/2 2/20 18/5 35/0 16/7
Opponent Cal State Fullerton San Diego State Southern Utah at Houston at Boise State vs. UCLA vs. UCLA vs. Virginia Tech Montana Tech Montana Tech Webata UULV Nevada Utah State Weber State Oral Roberts Loyola Marynount at Saint Mary's Portland San Diego at Gonzaga at Pacific	Points, 26 30 22 32 34 40 18 22 20 38	Paint 26 22 46 36 44 32 42 30 40 62	Points 18 16 15 17 8 16 4 4 22 13	Off TO 15 10 8 14 13 16 17 11 12	8 5 4 12 7 5 6 7	8 14 8 12 6 11 7 4 3 4	9 15 3 4 11 9 5 5 5 14 7	6 6 11 4 13 6 13 2 2 2 31	25 17 8 11 22 13 10 22 37 23	14 19 35 28 11 18 10 10 25 28	12/7 16 /8 10/8 7/7 6/8 11/7 5/10 10/7 12/6 7/10	24/4 9/9 10/4 14/3 3/9 20/2 2/20 18/5 35/0 16/7
Opponent Cal State Fullerton San Diego State Southern Utah at Houston at Boise State vs. UCLA vs. VICIA vs. Virginia Tech Montana Tech ut Utah UNLV Nevada Utah State Weber State Oral Roberts Loyola Marymount at Saint Mary's Portland San Diego at Pacific at Pacific	Points, 26 30 22 32 34 40 18 22 20 38	Paint 26 22 46 36 44 32 42 30 40 62	Points 18 16 15 17 8 16 4 4 22 13	Off TO 15 10 8 14 13 16 17 11 12	8 5 4 12 7 5 6 7	8 14 8 12 6 11 7 4 3 4	9 15 3 4 11 9 5 5 5 14 7	6 6 11 4 13 6 13 2 2 2 31	25 17 8 11 22 13 10 22 37 23	14 19 35 28 11 18 10 10 25 28	12/7 16 /8 10/8 7/7 6/8 11/7 5/10 10/7 12/6 7/10	24/4 9/9 10/4 14/3 3/9 20/2 2/20 18/5 35/0 16/7
Opponent Cal State Fullerton San Diego State Southern Utah at Houston at Boise State vs. VICLA vs. Kansas vs. VICLA ws. Kansas vs. Virginia Tech Montana Tech at Utah UNLV Nevada Utah State Weber State Oral Roberts Loyola Marymount at Saint Mary's Portland San Diego at Gonzaga at San Francisco Pepperdine	Points, 26 30 22 32 34 40 18 22 20 38	Paint 26 22 46 36 44 32 42 30 40 62	Points 18 16 15 17 8 16 4 4 22 13	Off TO 15 10 8 14 13 16 17 11 12	8 5 4 12 7 5 6 7	8 14 8 12 6 11 7 4 3 4	9 15 3 4 11 9 5 5 5 14 7	6 6 11 4 13 6 13 2 2 2 31	25 17 8 11 22 13 10 22 37 23	14 19 35 28 11 18 10 10 25 28	12/7 16 /8 10/8 7/7 6/8 11/7 5/10 10/7 12/6 7/10	24/4 9/9 10/4 14/3 3/9 20/2 2/20 18/5 35/0 16/7
Opponent Cal State Fullerton San Diego State Southern Utah at Houston at Boise State vs. Ucla vs. Vanaas vs. Virginia Tech Montana Tech at Utah ututh Vexada UULV Nevada Utah State Weber State Oral Roberts Loyola Marymount at Sain Tearga at Oorzaga at San Francisco Peppeprdine Saint Mary's	Points, 26 30 22 32 34 40 18 22 20 38	Paint 26 22 46 36 44 32 42 30 40 62	Points 18 16 15 17 8 16 4 4 22 13	Off TO 15 10 8 14 13 16 17 11 12	8 5 4 12 7 5 6 7	8 14 8 12 6 11 7 4 3 4	9 15 3 4 11 9 5 5 5 14 7	6 6 11 4 13 6 13 2 2 2 31	25 17 8 11 22 13 10 22 37 23	14 19 35 28 11 18 10 10 25 28	12/7 16 /8 10/8 7/7 6/8 11/7 5/10 10/7 12/6 7/10	24/4 9/9 10/4 14/3 3/9 20/2 2/20 18/5 35/0 16/7
Opponent Cal State Fullerton San Diego State Southern Utah at Houston at Boise State vs. UCLA vs. UCLA vs. VIrginia Tech Montana Tech at Utah utUtah vs. Virginia Tech Wontana Tech utUtah vexada UULA Weber State Oral Roberts Loyola Marymount at San Diego at Gonzaga at Pacific at Sain Francisco Pepperdine Saint Mary's	Points, 26 30 22 32 34 40 18 22 20 38	Paint 26 22 46 36 44 32 42 30 40 62	Points 18 16 15 17 8 16 4 4 22 13	Off TO 15 10 8 14 13 16 17 11 12	8 5 4 12 7 5 6 7	8 14 8 12 6 11 7 4 3 4	9 15 3 4 11 9 5 5 5 14 7	6 6 11 4 13 6 13 2 2 2 31	25 17 8 11 22 13 10 22 37 23	14 19 35 28 11 18 10 10 25 28	12/7 16 /8 10/8 7/7 6/8 11/7 5/10 10/7 12/6 7/10	24/4 9/9 10/4 14/3 3/9 20/2 2/20 18/5 35/0 16/7
Opponent Cal State Fullerton San Diego State Southern Utah at Houston at Boise State vs. UCLA vs. UCLA vs. Virginia Tech Montana Tech at Utah utUth Vexada UULV Nevada Utah State Weber State Oral Roberts Loyola Marymount at Saint Mary's Portland San Diego at Gonzaga at Pacific at Saint Mary's Peperdine Saint Mary's Saint Mary's	Points, 26 30 22 32 34 40 18 22 20 38	Paint 26 22 46 36 44 32 42 30 40 62	Points 18 16 15 17 8 16 4 4 22 13	Off TO 15 10 8 14 13 16 17 11 12	8 5 4 12 7 5 6 7	8 14 8 12 6 11 7 4 3 4	9 15 3 4 11 9 5 5 5 14 7	6 6 11 4 13 6 13 2 2 2 31	25 17 8 11 22 13 10 22 37 23	14 19 35 28 11 18 10 10 25 28	12/7 16 /8 10/8 7/7 6/8 11/7 5/10 10/7 12/6 7/10	24/4 9/9 10/4 14/3 3/9 20/2 2/20 18/5 35/0 16/7
Opponent Cal State Fullerton San Diego State Southern Utah at Houston at Boise State vs. UCLA vs. UCLA vs. Virginia Tech Montana Tech at Utah UNLV Nevada Utah State Weber State Oral Roberts Loyola Marymount at Saint Mary's Portland San Diego at Pacific at Pacific san Francisco Pepperdine Sain Francisco at Portland San Francisco	Points, 26 30 22 32 34 40 18 22 20 38	Paint 26 22 46 36 44 32 42 30 40 62	Points 18 16 15 17 8 16 4 4 22 13	Off TO 15 10 8 14 13 16 17 11 12	8 5 4 12 7 5 6 7	8 14 8 12 6 11 7 4 3 4	9 15 3 4 11 9 5 5 5 14 7	6 6 11 4 13 6 13 2 2 2 31	25 17 8 11 22 13 10 22 37 23	14 19 35 28 11 18 10 10 25 28	12/7 16 /8 10/8 7/7 6/8 11/7 5/10 10/7 12/6 7/10	24/4 9/9 10/4 14/3 3/9 20/2 2/20 18/5 35/0 16/7
Opponent Cal State Fullerton San Diego State Southern Utah at Houston at Boise State vs. Usingina Tech Montana Tech at Utah utuh utuh utuh vs. Kansas vs. Virginia Tech Montana Tech at Utah UNLV Nevada Utah State Weber State Oral Roberts Loyola Marymount at Saint Mary's Portland San Diego at San Francisco Pepperdine Saint Mary's at Portland San Francisco at Loyola Marymount at Loyola Marymount	Points, 26 30 22 32 34 40 18 22 20 38	Paint 26 22 46 36 44 32 42 30 40 62	Points 18 16 15 17 8 16 4 4 22 13	Off TO 15 10 8 14 13 16 17 11 12	8 5 5 4 12 7 5 6 7	8 14 8 12 6 11 7 4 3 4	9 15 3 4 11 9 5 5 5 14 7	6 6 11 4 13 6 13 2 2 2 31	25 17 8 11 22 13 10 22 37 23	14 19 35 28 11 18 10 10 25 28	12/7 16 /8 10/8 7/7 6/8 11/7 5/10 10/7 12/6 7/10	24/4 9/9 10/4 14/3 3/9 20/2 2/20 18/5 35/0 16/7
Opponent Cal State Fullerton San Diego State Southern Utah at Houston at Boise State vs. UCLA vs. Kansas vs. Virginia Tech Montana Tech at Utah ututh Variate Weber State Oral Roberts Loyola Marymount at San Diego at San Francisco Pepperdine Saint Mary's San Francisco San Francisco Sant Mary's Sant Portland San Francisco Sant Mary's at Portland San Francisco Sant Joiego at Loyola Marymount at San Diego Sant Clana	Points, 26 30 22 32 34 40 18 22 20 38	Paint 26 22 46 36 44 32 42 30 40 62	Points 18 16 15 17 8 16 4 4 22 13	Off TO 15 10 8 14 13 16 17 11 12	8 5 5 4 12 7 5 6 7	8 14 8 12 6 11 7 4 3 4	9 15 3 4 11 9 5 5 5 14 7	6 6 11 4 13 6 13 2 2 2 31	25 17 8 11 22 13 10 22 37 23	14 19 35 28 11 18 10 10 25 28	12/7 16 /8 10/8 7/7 6/8 11/7 5/10 10/7 12/6 7/10	24/4 9/9 10/4 14/3 3/9 20/2 2/20 18/5 35/0 16/7
Opponent Cal State Fullerton San Diego State Southern Utah at Houston at Boise State vs. UCLA vs. UCLA vs. VCIA vs. Virginia Tech Montana Tech at Utah ut Utah vs. Virginia Tech Wontana Tech at Utah UNLV Nevada Utah State Weber State Oral Roberts Loyola Marymount at San Diego at Gonzaga at Pacific at San Francisco Pepperdine Saint Mary's Portland San Diego at Francisco Pepperdine Saint Mary's at Portland San Francisco Paperdine Saint Mary's at San Francisco at Portland San Francisco at Portland Sant Clara G	Points, 26 30 22 32 34 40 18 22 20 38	Paint 26 22 46 36 44 32 42 30 40 62	Points 18 16 15 17 8 16 4 4 22 13	Off TO 15 10 8 14 13 16 17 11 12	8 5 5 4 12 7 5 6 7	8 14 8 12 6 11 7 4 3 4	9 15 3 4 11 9 5 5 5 14 7	6 6 11 4 13 6 13 2 2 2 31	25 17 8 11 22 13 10 22 37 23	14 19 35 28 11 18 10 10 25 28	12/7 16 /8 10/8 7/7 6/8 11/7 5/10 10/7 12/6 7/10	24/4 9/9 10/4 14/3 3/9 20/2 2/20 18/5 35/0 16/7
Opponent Cal State Fullerton San Diego State Southern Utah at Houston at Boise State vs. UCLA vs. UCLA vs. UCLA vs. Virginia Tech Montana Tech at Utah utUth Vexada Ultah State Weber State Oral Roberts Loyola Marymount at Saint Mary's Portland San Diego at Gonzaga at Particico Sant Ciago at Francisco Pepperdine Saint Mary's San Diego at Onzaga at Pacific at San Francisco Pepperdine Saint Mary's at Portland San Francisco San Francisco San Francisco Santa Clara Gonzaga at Pepperdine	Points, 26 30 22 32 34 40 18 22 20 38 24 	Paint 26 22 46 36 44 32 42 40 62 20	Points 18 16 15 17 8 16 4 4 4 4 22 13 24	Off TO 15 10 8 14 13 16 17 11 24 6	8 5 6 5 4 12 7 5 6 6 7 0	8 14 8 12 6 11 7 4 3 4 1	9 15 3 4 11 9 5 5 14 7 16 	6 6 11 4 13 6 13 2 2 31 1	25 17 8 11 22 13 10 22 37 23 42 	14 19 35 28 11 18 10 25 28 12	12/7 16 /8 10/8 7/7 6/8 11/7 5/10 10/7 12/6 7/10	24/4 9/9 10/4 14/3 3/9 20/2 2/20 18/5 35/0 16/7
Deponent Cal State Fullerton Cal State Fullerton San Diego State Southern Utah at Houston at Boise State s. Virginia Tech Wontana Tech At Utah Utah Utah Utah Utah Utah Utah Vevada Utah San Diego at Gonzaga at Pacific San Trancisco San Francisco San Taracisco San San Jiego San Francisco San San Jiego San Francisco San San Jiego San Francisco San San San Jiego San Francisco San San San Jiego San	Points, 26 30 22 32 34 40 18 22 20 38	Paint 26 22 46 36 44 32 42 30 40 62 20 	Points 18 16 15 17 8 16 4 4 4 22 13 24	Off TO 15 10 8 14 13 16 17 11 12	8 5 6 3 4 4 12 7 5 6 7 0 0	8 14 8 12 6 11 7 4 3 4	9 15 3 4 11 9 5 5 5 14 7	6 6 11 4 13 6 13 2 2 31 1 1	25 17 8 11 22 13 10 22 37 23	14 19 35 28 11 18 10 25 28 12	12/7 16 /8 10/8 7/7 6/8 11/7 5/10 10/7 12/6 7/10	24/4 9/9 10/4 14/3 3/9 20/2 2/20 18/5 35/0 16/7

ROSTER AND CAREER HIGHS

No.	Name	Pos.	Ht.	Wt.	Yr.	Hometown (Previous School)
1	Wyatt Lowell	F	6-10	205	So.	Gilbert, Arizona (Utah Valley)
2	Zac Seljaas	G	6-7	215	Sr.	Bountiful, Utah (Bountiful HS)
3	Blaze Nield	G	6-1	185	So.	Lehi, Utah (USU Eastern)
4	Alex Barcello	G	6-2	180	Jr.	Chandler, Arizona (Arizona)
5	Jake Toolson	G	6-5	205	Sr.	Gilbert, Arizona (Utah Valley)
10	Jesse Wade	G	6-1	175	So.	Kaysville, Utah (Gonzaga)
13	Taylor Maughan	G	6-4	210	Sr.	Fullerton, California (BYU-Hawaii)
15	Cameron Pearson	G	6-0	175	Fr.	Lakewood, Colorado (Chatfield HS)
21	Trevin Knell	G	6-5	190	Fr.	Woods Cross, Utah (Woods Cross HS)
23	Yoeli Childs	F	6-8	225	Sr.	South Jordan, Utah (Bingham HS)
24	Evan Troy	G	6-5	180	Sr.	Longview, Washington (Mark Morris HS)
25	Gavin Baxter	F	6-9	210	So.	Provo, Utah (Timpview HS)
30	TJ Haws	G	6-4	170	Sr.	Alpine, Utah (Lone Peak HS)
33	Dalton Nixon	F	6-7	215	Sr.	Orem, Utah (Orem HS)
40	Kolby Lee	F	6-9	240	So.	Meridian, Idaho (Rocky Mountain HS)
42	Richard Harward	С	6-11	255	Jr.	Orem, Utah (Utah Valley)
44	Connor Harding	G	6-6	185	So.	Pocatello, Idaho (Highland HS)

Pronunciations

ALEX BARCELLO bar-SELL-o

YOELI CHILDS YO-lee

TAYLOR MAUGHAN mawn (rhymes with lawn)

ZAC SELJAAS SELL-yus

ROBERT RAMOS RAY–mus

ERICK SCHORK SH-ork

Head Coach: Mark Pope, 1st year (Kentucky, 1996) Assistant Coaches: Chris Burgess (Utah, 2014), Cody Fueger (Utah, 2006), Nick Robinson (Stanford, 2005) Director of Basketball Operations: Bobby Horodyski (Central Florida, 2013) Video Coordinator: Keegan Brown (BYU, 2017) Graduate Assistants: Nate Austin (BYU, 2016), Luke Worthington (BYU, 2019) Athletic Trainer: Robert Ramos (BYU, 1995) Strength and Conditioning Coach: Erick Schork (Springfield, 1995)

2019-20 SEASON AND CAREER HIGH

#	Player		Points	Rebounds	Assists
2	Zac Seljaas	Season Career	14 vs. Montana Tech 25 vs. Central Michigan (2015-16)	11 vs. UCLA Same	2 (3x) last vs. Virginia Tech 5 (3x) last vs. Idaho State (2017-18)
3	Blaze Nield	Season Career	3 (2x) last vs. Montana Tech Same	—	3 vs. Montana Tech —
4	Alex Barcello	Season BYU Career D1 Career	17 vs. Cal State Fullerton Same Same	7 at Boise State Same Same	5 vs. UCLA Same 6 vs. UMBC (2017-18)
5	Jake Toolson	Season BYU Career D1 Career	27 at Utah Same 27 (2x) last at Utah (2019-20)	9 at Utah Same 12 at Weber State (2018-19)	8 vs. Virginia Tech Same 9 vs. Weber State (2016-17)
10	Jesse Wade	Season BYU Career D1 Career	— — 9 vs. Howard (2017-18)	— — 3 vs. Santa Clara (2017-18)	— — 1 vs. LMU (2017-18)
13	Taylor Maughan	Season Career	3 vs. Montana Tech Same	2 (2x) last vs. Montana Tech Same	2 vs. Montana Tech Same
15	Cameron Pearson	Season Career		1 vs. Cal State Fullerton Same	_
21	Trevin Knell	Season Career	9 vs. Montana Tech Same	3 vs. San Diego State Same	2 vs. San Diego State Same
23	Yoeli Childs	Season Career	29 at Utah 33 vs. Saint Mary's (2018 WCC)	13 vs. UNLV 17 at San Francisco (2016-17)	2 vs. UNLV 8 at Santa Clara (2017-18)
24	Evan Troy	Season Career	3 vs. Kansas Same	2 vs. Montana Tech 2 (3x) last vs. Montana Tech (2019-20)	 1 (3x) last at Portland (2018-19)
30	TJ Haws	Season Career	20 vs. Virginia Tech 35 at San Diego (2018-19)	4 (3x) last at Boise State 8 (2x) last at Illinois State (2018-19)	7 vs. UNLV 8 (5x) last at LMU (2018-19)
33	Dalton Nixon	Season Career	17 vs. UNLV Sames	7 vs. Southern Utah 8 vs. UT Arlington (2017-18)	3 (2x) last at Boise State 4 (3x) last vs. Houston (2018-19)
40	Kolby Lee	Season Career	14 vs. Houston Same	7 (2x) last at Boise State Same	4 (2x) last vs. Virginia Tech Same
44	Connor Harding	Season Career	12 vs. UNLV 14 vs. Utah State (2018-19)	8 vs. Cal State Fullerton Same	3 (2x) last vs. Montana Tech 4 vs. Santa Clara (2018-19)

GEOGRAPHIC BREAKDO	WN		
Arizona		Alex Barcello Wyatt Lowell Jake Toolson	
California		Taylor Maughan	
Colorado		Cameron Pearson	
ldaho		Connor Harding Kolby Lee	
Utah	Gavin Baxter Yoeli Childs Richard Harward	TJ Haws Trevin Knell Blaze Nield	Dalton Nixon Zac Seljaas Jesse Wade
Washington		Evan Troy	

CLASS BREAKDOWN								
Seniors	Juniors	Sophomores	Freshmen					
Yoeli Childs	Alex Barcello	Gavin Baxter	Trevin Knell					
TJ Haws	Richard Harward	Connor Harding	Cameron Pearson					
Taylor Maughan		Kolby Lee						
Dalton Nixon		Wyatt Lowell						
Zac Seljaas		Blaze Nield						
Jake Toolson		Jesse Wade						
Evan Troy								



BOUNTIFUL HS

201	9-20 SEAS	SON HIGH	IS	 Receive In the
PTS	14 vs. Montan	/19	3-point	
1st H		Fullerton – 11,		• Finishe
2nd H	12 vs. Montan	/19	season	
REB	11 vs. UCLA -		• His 7 3	
AST	2 (3x) last vs.	11/27/19	in a sir	
STL	2 (4x) last vs.			
BLK	1 (2x) last vs.	2019-		
FGM	5 vs. Montana		Opponent	
FGA	6 vs. Montana	19	Cal State F	
3PM	2 (6x) last vs.	19	San Diego	
3PA	5 (2x) vs. UNL	Southern U		
FTM	4 vs. Virginia T	at Houston		
FTA	4 (2x) last vs.	at Boise St		
MIN	24 vs. UCLA -	vs. UCLA		
CAD	EER HIGH		vs. Kansas	
				vs. Virginia
PTS	25 vs. CMU - 2			Montana T
1st H		ncisco – 01/09/	/16	at Utah vs. UNLV
2nd H	19 vs. CMU –			Nevada
REB	11 vs. UCLA -			vs. Utah St
AST		daho State –12	2/21/17	Weber Stat
BLK	3 vs. Valparais			Oral Robert
STL	5 vs. Utah – 12			Loyola Mar
FGM	9 vs. CMU – 12			at Saint Ma
FGA	14 vs. Utah – 1			Portland
3PM	7 vs. CMU – 12			San Diego
3PA		San Francisco		at Gonzaga
FTM		oi State – 12/29		at Pacific
FTA		oi State – 12/29		at San Fra
MIN	37 (2x) last vs	. Utah – 12/08/	18	Pepperdine
MIS	CELLANEC	DUS		Saint Mary
		19-20	Career	at Portland
Double	Figure Points	28 (23-5)	San Franci	
20-plus	-	at Loyola N		
	Figure Reb	1 (1-0)	2 (2-0) 2 (2-0)	at San Die
	Doubles	1 (1-0)	0 (0-0)	Santa Clar
			3 (2-1)	Gonzaga
3-plus		-	3 (2-1)	at Pepperd
3-plus	Totals			
3-pius .	3-point FG	-	14 (12-2)	

2018-19 • Junior

- · Received the Competitive Spirit Award at the end of season banquet Played in 32 games and started 15
- · Posted season highs of 15 points (Alabama A&M), 10 rebounds (at Pepperdine), 4 assists (3 times), 1 block (12 times), 5 steals (vs. Utah) and 5 3-point field goals (Alabama A&M)
- Scored in double figures 9 times and had double figure rebounds once · Had three-plus steals twice and three plus 3-pointers three times

2017-18 • Sophomore

- Played in 35 games and started 11
- · Posted season highs of 11 points (4 times), 5 rebounds, 5 assists, 2 blocks and 2 steals (twice)
- Hit 4 of 5 from the field and 3 of 4 from 3-point range for 11 points at Princeton
- · Made 5 of 8 field goals for 11 points and added 2 assists at Santa Clara
- · Scored in double figures five times and had three-plus 3-pointers once · Led the team in assists twice

2015-16 • Freshman

- Played in 35 games and started 1 Received the Sixth Man Award at the team banquet
- In the WCC was 2nd in 3-point field goal percentage and 11th in 3-point field goals
- Finished the 2015-16 season 2nd in 3-point field goal percentage in a season at BYU and T-13th in made 3-point field goals
- · His 7 3-point field goals against Central Michigan are tied for 8th most

in a single game in BYU history

2019-20 GAME-BY-GAME

Before BYU

- A four-year letterman for coach Mike Maxwell at Bountiful High School Finished Bountiful career with totals of 1,704 points, 494 rebounds, 325 assists, 140 steals and 217 3-point field goals
- Named the Utah Gatorade Player of the Year
- · Named the 4A MVP and first-team all-state by the Deseret News, received All-Tribune (top players in the state regardless of classification) honors from the Salt Lake Tribune
- Led Bountiful to a record of 22-6 overall and 14-0 in Region and the 4A state title
- · Averaged 25.4 points, 6.1 rebounds, 4.3 assists and 1.7 steals and hit 82 threes · Named to the 4A all-state first team by the Deseret News and the Salt
- Lake Tribune as a junior · Led Bountiful to a record of 26-1 overall and 14-0 in Region 6 and the

4A state title Personal

 Date
 GS
 Min
 FG
 FGA
 Pct
 SFGA
 Pct
 FTA
 Pct
 Off
 Def
 TR
 Avg
 PF
 FO
 A
 TO
 Blk
 Stl
 Pts
 Avg

- Wife's name is Kate · Parents are Gary and Carleen Seljaas
- · Has two sisters and one brother
- Sister Nancy played at BYU from 2002-05
- · Served a mission for The Church of Jesus Christ of Latter-day Saints in Iowa

	11/30/15		_ 1			11.0	05/10		10			000			07.0	0		75.0	1	7	0	0.0	0	0	-		0	0	0	0.0
Tech – I	11/30/19		- I E	Cal State Ful			05/19		18	1	5	.200	1	4	.250	3	4	.750	1	7	8	8.0	3	0	2	1	0	0	6	6.0
UNLV –	12/07/19			San Diego St			09/19		19	3	4	.750	2	3	.667	0	0	.000	0	3	3	5.5	5	1	0	0	0	2	8	7.0
V — 12/0	7/19		1 1	Southern Uta	h		13/19		20	1	4	.250	0	2	.000	2	2	1.000	3	0	3	4.7	2	0	1	2	0	2	4	6.0
ech – 11	1/27/19			at Houston			15/19		18	2	6	.333	0	4	.000	1	1	1.000	0	2	2	4.0	4	0	0	1	0	1	5	5.8
	Tech – 11	1/27/19	1 1	at Boise St.			20/19		20	3	10	.300	2	5	.400	1	1	1.000	2	4	6	4.4	4	0	0	0	0	2	9	6.4
- 11/25/2		, ., .		vs. UCLA			25/19		24	3	4	.750	1	1	1.000	2	2	1.000	3	8	11	5.5	3	0	0	1	0	0	9	6.8
, ,	10			vs. Kansas			26/19		22	0	4	.000	0	4	.000	2	3	.667	0	1	1	4.9	0	0	2	0	0	0	2	6.1
S				vs. Virginia T			27/19		17	2	4	.500	2	4	.500	4	4	1.000	1	5	6	5.0	1	0	2	0	1	1	10	6.6
12/1/8/1	5		Þ	Montana Tec	h		30/19		21	5	6	.833	2	3	.667	2	2	1.000	0	6	6	5.1	2	0	1	3	0	2	14	7.4
ncisco –	01/09/16	6		at Utah			04/19		27	3	5	.600	2	4	.500	0	0	.000	0	2	2	4.8	4	0	0	1	0	0	8	7.5
12/1/8/1	5			vs. UNLV			07/19	_	22	2	5	.400	2	5	.400	0	0	.000	0	3	3	4.6	1	0	0	0	1	1	6	7.4
11/25/1	19		- I F	Nevada			10/19																							
daho Sta	ate –12/2	21/17	_ I B	vs. Utah Stat	te		14/19	_																						
o — 03/2	9/16		1 1	Weber State			21/19																							
/08/18				Oral Roberts			28/19																					_		
2/1/8/15			1 1	Loyola Maryr			04/20																							
2/08/18				at Saint Mar	/'S		09/20																					_		
2/1/8/15			1 1	Portland			11/20																							
		01/09/16		San Diego			16/20																					_		
	- 12/29/1			at Gonzaga			18/20																							
	- 12/29/1		- I F	at Pacific	inne		23/20																							
. Utah — :	12/08/18		- I B	at San Franc	ISCO		25/20	-																						
ous				Pepperdine Saint Mary's			30/20 01/20																					_	_	
	00	0		at Portland			06/20		_																			-		
19-1		Career		San Francisc	0		08/20																					_	-	
2 (2		28 (23-5)		at Loyola Ma			13/20		_																			-		_
-		2 (2-0)	1 1	at San Diego			15/20																							
1 (1-		2 (2-0)		Santa Clara			20/20																							_
-		0 (0-0)	1 1	Gonzaga			22/20																							
-		3 (2-1)		at Pepperdin	e		29/20																							
-		1 (0-1)	1 1	Totals			., .	0 3	228	25	57	.439	14	39	.359	17	19	.895	10	41	51	4.6	29	1	8	9	2	11	81	7.4
-		14 (12-2)																												
-		2 (2-0)																												
3 (3-	-0)	6 (5-1)																												
-		4 (3-1)																												
ISTIC	S (AL	L GAN	NES	;)																										
GS	Min	Avg	FC		Pct	3FG	FGA	Pct		FT	FTA	A P	ct	Off	Def		TR	Avg	PF		FO	A		TO	B	k	Stl	Pt	s	Avg
1	698	19.9	88		.494	68	136	.50	_	23	33	_	97	19	81	_	.00	2.9	63	_	1	41		21	1		21	26	_	7.6
11	696	19.9	66		.455	23	78	.29	_	24	29	_	28	15	49	_	64	1.8	61	_	2	49	_	27	1		13	17		5.1
15	723	22.6	7:		.424	44	118	.37	_	33	43	_	67	26	85	_	.11	3.5	63	_	1	41	-	30	1	_	23	22		7.1
0	228	20.7	2		.439	14	39	.35	_	17	19	_	95	10	41	_	51	4.6	29	_	1	8	_	9	2		11	8	-	7.4
27	2345	-	25		.456	149	371	.40		97	124	-	82	70	256	_	326	2.9	21	_	5	13		87	4	_	68	75	_	6.7
						145	5/1	1.40		51	1 1 2 6	/ .	52	10	200		.20	2.5	1 21		5	1 13		07	-+		00	///	т	5.7
		ONFER	_	_		050	EC.1							0.11			TD				50			TO			0			
GS	Min	Avg	FC		Pct	3FG	FGA	Pct		FT	FTA	_	ct	Off	Def	_	TR	Avg	PF	_	FO	A		TO	B		Stl	Pt		Avg
0	340	20.0	39		.429	30	72	.41	_	8	12	_	67	15	48	_	63	3.7	30	_	0	29	_	11	7		6	11	-	6.8
7	312	17.3	3		.492	6	24	.250	_	8	10	_	00	10	19	_	29	1.6	28		1	20		10	4		8	70	_	4.2
0	347	21.7	36	5 71	.507	20	46	.43	5	11	16	.6	88	11	45	1	56	3.5	34	1	0	17	/	14	4	ŀ	8	10	3	6.4
7	999	19.6	10	6 225	.471	56	142	.39	4	27	38	.7	11	36	112	2 1	.48	2.9	92	2	1	66	5	35	1	5	22	29	5	5.8
										#	BYU	hoop	S																	

ZAC SELJAAS

Scoring Leader Rebound Leader Assist Leader

Year

2015-16

2017-18

2018-19

2019-20

2015-16 2017-18

2018-19

2019-20

TOTAL

Year

CAREER STATIS

GP G

35 1

35 1 32

11

113 2

17

18

16

51

CAREER STATIS GΡ G



CAREER HIGHS

3-plus 3-point FG Scoring Leader Rebound Leader Assist Leader

CAREER STATISTI

CAREER STATISTI

GΡ

5

5

GP GS

GS

0

0

Year

2019-20

TOTAL

Year

2019-20 TOTAL

CAR		3									
PTS	3 (2x) last vs.	Montana Tech -	- 11/30/19								
1st H	-										
2nd H	3 (2x) last vs.	Montana Tech ·	- 11/30/19								
REB	-										
AST	3 vs. Montana Tech – 11/30/19 –										
STL	-										
BLK	– 1 (3x) last vs. UNLV – 12/07/19										
FGM											
FGA	2 (2x) last vs. UNLV – 12/07/19										
3PM	1 vs. Cal State	Fullerton - 11/	/05/19								
3PA	1 (2x) last vs.	UNLV – 12/07/	19								
FTM	1 vs. Montana	Tech - 11/30/	19								
FTA	3 vs. Montana	Tech - 11/30/	19								
MIN	9 vs. UNLV – 1	2/07/19									
MISC	ELLANEC	DUS									
		19-20	Career								
Double-	Figure Points	-	-								
20-plus	Points	-	-								
Double-	Figure Reb	-	-								
Double-	Doubles	-	_								
3-plus S	teals	-	-								
3-plus E	llocks	-	-								

Before BYU

- Played his freshman season at Utah State Eastern • Averaged 20.6 points, 5.2 rebounds and 4.1 assists and 1.6 steals
- while shooting 44.3 percent from the field, 40.7 percent from 3-point range and 75.3 percent from the free-throw line
- Posted season highs of 33 points, 11 rebounds, nine assists, five steals and five 3-point field goals
- · Prepped at Lehi High School
- 17.3 points, 3.1 assists, 2.0 rebounds and 1.6 steals per game as a senior
- Was named all-state honorable mention by the Deseret NewsRanked the No. 2 point guard and No. 10 overall player in Utah in the 2016 recruiting class

Personal

- Mother is Marquelle Nield
- Served a mission for The Church of Jesus Christ of Latter-day Saints in Washington, D.C.

			20)19-2	0 GAN	/IE-BY	-GAN	ΛE																						
- 12/	/07/19			onent			late	GS	Min	FG	FGA	Pct	3FG	FGA	Pct	FT	FTA	Pct	Off	Def	TR	Avg	PF		Α	TO	Blk	Stl		Avg
,	/07/19		Cal	State Ful	lerton	11/	05/19		8	1	2	.500	1	1	1.000	0	0	.000	0	0	0	0.0	1	0	0	0	0	0	3	3.0
	- 11/05	/19		Diego St			09/19											DN	IP											
	/07/19	/10		thern Uta	h		13/19											DN												
	/30/19			louston			15/19											DN												
	30/19			Boise Stat	е		20/19											DN												
/19	00/10			UCLA			25/19											DN												
				Kansas			26/19		2	0	0	.000	0	0	.000	0	0	.000	0	0	0	0.0	0	0	1	0	0	0	0	1.5
;				Virginia T			27/19		1	0	0	.000	0	0	.000	0	0	.000	0	0	0	0.0	0	0	0	0	0	0	0	1.0
9-20		Career		ntana Tec	h		30/19		8	1	1	1.000	0	0	.000	1	3	.333	0	0	0	0.0	0	0	3	0	0	0	3	1.5
-		-		Jtah			04/19											DN	IP											
-		-	VS.	UNLV			07/19		8	1	2	.500	0	1	.000	0	0	.000	0	0	0	0.0	1	0	0	1	0	0	2	1.6
-		-		rada			10/19																							
_		-		Utah Stat	e		14/19																							
_		_		oer State			21/19																							
_		_		l Roberts			28/19																							
_	-		Loy	ola Maryn	nount	01/	04/20																							
	_		at S	Saint Mary	/'S	01/	09/20																							
-	_	-	Por	tland			11/20																							
-		-	Sar	Diego		01/	16/20																							
-		-	at (Gonzaga		01/	18/20																							
			at F	Pacific			23/20																							
			at S	San Franc	isco	01/	25/20																							
			Pep	perdine		01/	30/20																							
			Sai	nt Mary's		02/	01/20																							
			at F	ortland		02/	06/20																							
			Sar	Francisc	0	02/	08/20																							
			at L	.oyola Ma	rymount	02/	13/20																							
			at S	San Diego		02/	15/20																							
			Sar	ta Clara		02/	20/20																							
			Gor	zaga		02/	22/20																							
			at F	Pepperdin	е	02/	29/20																							
			Tota	als				0	27	3	5	.600	1	2	.500	1	3	.333	0	0	0	0.0	2	0	4	1	0	0	8	1.6
ICS	(A <u>L</u>	L GAI	MES)																					_		_				
5	Min	Avg	FG	FGA	Pct	3FG	FGA	P	Pct	FT	FT.	A F	ct	Off	Def		TR	Avg	PF	-	FO	A		TO	B	lk	Stl	P	ts	Avg
	27	5.4	3	5	.600	1	2	_	00	1	3	.3	33	0	0	_	0	0.0	2	_	0	4		1	0)	0	8	_	1.6
	27	5.4	3	5	.600	1	2	_	00	1	3		33	0	0		0	0.0	2	_	0	4		1	0		0	8		1.6
ICS	(C <u>C</u>	NFE	RENCI	E GAN	IES)	_												_						_						
_	Min	Avg	FG	FGA	Pct	3FG	FGA	P	ct	FT	FT	A F	Pct	Off	Def		TR	Avg	PF		FO	A		TO	B	lk	Stl	P	ts	Avg
					1				_				_															- 1		



2019	9-20	SEA	SON H	HIGH	s																												
PTS	17 vs.	. Cal Sta	te Fullert	on – 11/	/05/19																												
1st H	12 at 1	Houston	- 11/16	/19																													
2nd H	_		Tech – 11			-																											
REB		-	te – 11/2			-																											
AST	_		11/25/1			-																											
STL	_				- 11/09/19																												
BLK			e Fullerto			20	019-2	0 GAM	E-BY-	GAM	E																						
FGM			e Fullerto			Opp	onent		Da	ite	GS	Min	FG	FGA	Pct	3FG	FGA	Pct	FT	FTA	Pct	Off	Def	TR	Avg	PF	FO	Α	TO	Blk	Stl	Pts	Avg
FGA	_				11/27/19	Cal	State Ful	lerton	11/0	5/19	*	31	7	9	.778	3	4	.750	0	0	.000	0	0	0	0.0	0	0	2	3	2	3	17	17.0
3PM			UNLV –			San	Diego St	ate	11/0	9/19	*	28	4	7	.571	1	2	.500	2	4	.500	0	2	2	1.0	0	0	0	2	0	3	11	14.0
3PA			Tech – 1		J	Sou	thern Uta	h	11/1	3/19	*	35	3	10	.300	0	1	.000	2	2	1.000	1	4	5	2.3	1	0	3	1	0	1	8	12.0
FTM		tah – 12		1/2//19		at H	louston		11/1	5/19	*	36	6	12	.500	2	3	.667	2	2	1.000	0	4	4	2.8	2	0	3	1	0	1	16	13.0
FTA			2/04/19 Utah – 12	2/04/10		at B	loise St.		11/2	0/19	*	40	2	6	.333	0	2	.000	0	0	.000	1	6	7	3.6	1	0	3	2	0	1	4	11.2
MIN			tate – 11,			vs.	UCLA		11/2	5/19	*	29	4	5	.800	1	2	.500	0	0	.000	0	1	1	3.2	3	0	5	2	0	0	9	10.8
						VS.	Kansas		11/2	6/19	*	25	2	5	.400	1	4	.250	0	0	.000	0	3	3	3.1	2	0	1	1	0	1	5	10.0
CAR	EER	HIGH	is (d)	1 CAF	REER)	vs.	Virginia T	ech	11/2	7/19	*	33	5	12	.417	3	6	.500	0	0	.000	0	2	2	3.0	2	0	2	1	0	0	13	10.4
PTS	17 vs.	Cal Sta	te Fullerto	on – 11/	05/19		Itah 12		11/3		*	26	3	5	.600	1	3	.333	2	2	1.000	0	6	6	3.3	1	0	2	2	0	0	9	10.2
1st H	12 at I	Houston	- 11/16/	/19		at U			12/0		*	26	4	9	.444	0	3	.000	3	4	.750	1	2	3	3.3	3	0	2	2	0	1	11	10.3
2nd H	8 vs. V	Virginia 1	Tech – 11	1/27/19			-		12/0	., .	*	25	5	5	1.000	3	3	1.000	0	0	.000	0	2	2	3.2	2	0	3	1	0	1	13	10.5
REB	7 at B	oise Stat	te – 11/2	0/19			ada		12/1	-																							
AST	6 vs. l	UMBC –	11/12/17	7			Utah Stat	e	12/1	-																						\rightarrow	
STL	3 (2x)	last vs.	San Dieg	o State -	- 11/09/19		oer State		12/2																								
BLK	2 vs. (Cal State	e Fullertor	n — 11/0	5/19		Roberts		12/2	-																						_	
FGM	7 vs. (Cal State	e Fullertor	n — 11/0	5/19		ola Maryr		01/0																								
FGA	12 (2x	() last vs	s. Virginia	Tech –	11/27/19		aint Mar	ľS	01/0	-																					\rightarrow	-	
3PM	3 (4x)	last vs.	UNLV – 1	2/07/19)		tland		01/1	1 .																							
3PA	5 vs. (California	a – 02/21	1/19			Diego lonzaga		01/1	-																						_	
FTM	7 vs. (California	a – 02/21	1/19			acific		01/1																								
FTA	7 vs. (California	a – 02/21	1/19			an Franc	icoo	01/2	-																						-	
MIN	41 at	Boise St	tate – 11,	/20/19			perdine	1500	01/2																								_
MISC	FII	ANE	0115				nt Mary's		01/3	·																						_	
WHOC			19-	20	Comon		ortland		02/0																							-	_
D. H.	F D		-		Career		Francisc	0	02/0	-																							
Double-		oints	7 (5		7 (5-2)		oyola Ma		02/0																-								
20-plus		2.1			-		an Diego	ijilloulit	02/1	., .																						-	
Double-	<u> </u>				-		ta Clara		02/2																								
Double-		\$	-		-		zaga		02/2	-																							
3-plus S			2 (1	<i>,</i>	2 (1-1)		epperdin	e	02/2																								
3-plus E			-		-	- Tota			-		11	334	45	85	.529	15	33	.455	11	14	.786	3	32	35	3.2	17	0	26	18	2	12	116	10.5
3-plus 3		FG	3 (3		3 (3-0)				·																								
Scoring			2 (2		2 (2-0)	_																											
Rebound		r	2 (1	,	2 (1-1)	_																											
Assist L	eader		2 (2	-0)	2 (2-0)																												
CAR	EER	STAT	ISTIC	S (A	LL GAI	MES) -	– BYU	CARE	ER																								
Year		GP	GS	Min	Avg	FG	FGA	Pct	3FG	FGA	P	ct	FT	FT.	AF	Pct	Off	Det	f 1	TR	Avg	PF		FO	A		TO	В	k	Stl	Pt	ts	Avg
2019	-20	11	11	334		45	85	.529	15	33	.4	55	11	14	1.7	86	3	32	1	35	3.2	17	'	0	26	5	18	2)	12	11		10.5
TOTA	L	11	11	334	30.4	45	85	.529	15	33	.4	55	11	14	1.7	86	3	32		35	3.2	17	'	0	26	5	18	2	2	12	11	6	10.5
		STAT		-	ONFER				BYU (í.		
-	EER	GP	GS	Min		FG	FGA	Pct	3FG	FGA	P		FT	FT		Pct	Off	Det	f -	TR	Δ	PF		FO			TO	В		Stl	Pt	to	Aur
Year	20	GP	63	IVIII	Avg	гu	FGA	PCL	SFG	rGA			r I	T E L		CL	OIL	Del		117	Avg			ΓU	A		10	B	ĸ	Su			Avg
2019																															-	_	
TOTA	L																																

Before BYU

- Played his freshman and sophomore seasons at Arizona • As a sophomore in 2018-19, played in 30 games and averaged 3.3
- points and added 26 rebounds, 15 assists and 10 steals • As a freshman in 2017-18, played in 21 games and averaged 2.4
- points and added 22 rebounds and 20 assists • Prepped at Corona del Sol High School
- Was the No. 2 recruit in the state of Arizona and a member of the ESPN Top 100 in the class of 2017
- Named the 2015 and 2017 Arizona Gatorade Player of the Year
- · Helped lead Corona del Sol to a pair of 6A state championships
- . In the 2015 state tournament scored 51 points on 19 of 25 shooting against Gilbert Perry
- A member of AZ Central Sports' All-Arizona Teams as a sophomore, junior and senior
- Tallied 31 points in his team's win over Christ the King HS in Hoophall Classic as a senior
- Advanced to finals of American Family Insurance National 3-Point Shooting Competition



GILBERT, ARIZONA UTAH VALLEY

2010 20 SEASON HICHS

2019	9-20 SEASON HIGHS
PTS	27 at Utah — 12/04/19
1st H	12 vs. Montana Tech – 11/30/19
2nd H	18 at Utah — 12/04/19
REB	9 at Utah — 12/04/19
AST	8 vs. Virginia Tech – 11/27/19
STL	3 vs. UCLA - 11/25/19
BLK	2 at Utah - 12/04/19
FGM	9 at Utah — 12/04/19
FGA	21 vs. Southern Utah – 11/13/19
3PM	4 at Houston — 11/16/19
3PA	8 vs. Southern Utah – 11/13/19
FTM	6 at Utah – 12/04/19
FTA	6 at Utah — 12/04/196
MIN	42 (2x) last at Utah – 12/04/19
	42 (2x) last at Utah – 12/04/19 EER HIGHS (D1 CAREER)
CAR	EER HIGHS (D1 CAREER)
CARI PTS	EER HIGHS (D1 CAREER) 27 vs. Idaho State – 11/14/17
CARI PTS 1st H	EER HIGHS (D1 CAREER) 27 vs. Idaho State – 11/14/17 12 vs. Montana Tech – 11/30/19*
CARI PTS 1st H 2nd H	EER HIGHS (D1 CAREER) 27 vs. Idaho State – 11/14/17 12 vs. Montana Tech – 11/30/19* 18 at Utah – 12/04/19
CARI PTS 1st H 2nd H REB	EER HIGHS (D1 CAREER) 27 vs. Idaho State - 11/14/17 12 vs. Montana Tech - 11/30/19* 18 at Utah - 12/04/19 12 at Weber State - 12/15/18
CARI PTS 1st H 2nd H REB AST	EER HIGHS (D1 CAREER) 27 vs. Idaho State - 11/14/17 12 vs. Montana Tech - 11/30/19* 18 at Utah - 12/04/19 12 at Weber State - 12/15/18 9 vs. Weber State - 12/06/17
CARI PTS 1st H 2nd H REB AST STL	EER HIGHS (D1 CAREER) 27 vs. Idaho State - 11/14/17 12 vs. Montana Tech - 11/30/19* 18 at Utah - 12/04/19 12 at Weber State - 12/15/18 9 vs. Weber State - 12/26/17 3 (3x) last vs. UCLA - 11/25/19
CARI PTS 1st H 2nd H REB AST STL BLK	EER HIGHS (D1 CAREER) 27 vs. Idaho State - 11/14/17 12 vs. Montana Tech - 11/30/19* 18 at Utah - 12/04/19 12 at Weber State - 12/15/18 9 vs. Weber State - 12/06/17 3 (3x) last vs. UCLA - 11/25/19 2 (4x) last at Utah - 12/04/19
CARI PTS 1st H 2nd H REB AST STL BLK FGM	EER HIGHS (D1 CAREER) 27 vs. Idaho State - 11/14/17 12 vs. Montana Tech - 11/30/19* 18 at Utah - 12/04/19 12 at Weber State - 12/15/18 9 vs. Weber State - 12/06/17 3 (3x) last vs. UCLA - 11/25/19 2 (4x) last at Utah - 12/04/19 12 ster Utah - 12/04/19
CARI PTS 1st H 2nd H REB AST STL BLK FGM FGA	EER HIGHS (D1 CAREER) 27 vs. Idaho State – 11/14/17 12 vs. Montana Tech – 11/30/19* 18 at Utah – 12/04/19 12 at Weber State – 12/15/18 9 vs. Weber State – 12/15/18 9 vs. Weber State – 12/06/17 3 (3x) last vs. UCLA – 11/25/19 2 (4x) last at Utah – 12/04/19 12 vs. Idaho State – 11/14/17 12 vs. Southern Utah – 11/13/19
CARI PTS 1st H 2nd H REB AST STL BLK FGM FGA 3PM	EER HIGHS (D1 CAREER) 27 vs. Idaho State – 11/14/17 12 vs. Montana Tech – 11/30/19* 18 at Utah – 12/04/19 12 at Weber State – 12/15/18 9 vs. Weber State – 12/15/18 9 vs. Weber State – 12/06/17 3 (3x) last vs. UCLA – 11/25/19 2 (4x) last at Utah – 12/04/19 12 vs. Idaho State – 11/14/17 21 vs. Southern Utah – 11/13/19 6 vs. Chicago State – 02/21/19
CARI PTS 1st H 2nd H REB AST STL BLK FGM FGA 3PM 3PA	ER HIGHS (D1 CAREER) 27 vs. Idaho State - 11/14/17 12 vs. Montana Tech - 11/30/19* 18 at Utah - 12/04/19 12 at Weber State - 12/15/18 9 vs. Weber State - 12/05/17 3 (3x) last vs. UCLA - 11/25/19 2 (4x) last at Utah - 12/04/19 12 vs. Idaho State - 12/06/17 3 (3x) last vs. UCLA - 11/25/19 2 (4x) last at Utah - 12/04/19 12 vs. Idaho State - 11/14/17 21 vs. Southern Utah - 11/13/19 6 vs. Chicago State - 02/21/19 9 (2x) last vs. Chicago State - 02/21/19
CARI PTS 1st H 2nd H REB AST STL BLK FGM FGA 3PM 3PA FTM	ER HIGHS (D1 CAREER) 27 vs. Idaho State - 11/14/17 12 vs. Montana Tech - 11/30/19* 18 at Utah - 12/04/19 12 at Weber State - 12/15/18 9 vs. Weber State - 12/15/18 9 vs. Weber State - 12/06/17 3 (3x) last vs. UCLA - 11/25/19 2 (4x) last at Utah - 12/04/19 12 vs. Idaho State - 11/14/17 2 vs. Southern Utah - 11/13/19 6 vs. Chicago State - 02/21/19 9 (2x) last at UMKC - 01/24/19 10 at UMKC - 01/24/19 42 (2x) last at Utah - 12/04/19

	19-20	Career
Double-Figure Points	8 (5-3)	10 (7-3)
20-plus Points	3 (2-1)	3 (2-1)
Double-Figure Reb	-	-
Double-Doubles	-	-
3-plus Steals	1 (1-0)	2 (2-0)
3-plus Blocks	-	-
3-plus 3-point FG	5 (4-1)	7 (6-1)
Scoring Leader	5 (3-2)	6 (4-2)
Rebound Leader	3 (1-2)	4 (2-2)
Assist Leader	5 (3-2)	5 (3-2)
CAREER STAT	ISTICS (A	ALL GAMI

GP

26

10

11

47 CAREER STATI

GP

14

14

Year

2014-15

2015-16

2019-20

2014-15

2019-20 TOTAL

TOTAL

Year

At BYU (2014-16)

- Played in 26 games as a freshman in 2014-15 Scored 15 points and posted 7 boards, 4 assists and 4 steals vs.
 - Southern Virginia
 - Totaled 11 points, hit 3 of 4 from 3 and added 3 boards and 1 assist at San Francisco
- Played in the first 10 games and started 5 times before sitting out the remainder of the season due to health issues
- Posted season highs of 7 points (Weber State), 3 rebounds (Utah Valley), 3 assists (Adams State), 1 steal (3 times) and 2 3-pointers (twice)

Before BYU

Opponent

- · Played his sophomore and junior seasons at Utah Valley
- Named the 2018-19 Western Athletic Conference Player of the Year
- Named to the NABC All-District 6 First Team
- · Named to the 2018-19 NABC Honors Court
- Named the Nov. 26, 2018, WAC Player of the Week · Averaged a team-best 15.7 points while adding 4.5 rebounds and 2.3
- assists and shooting 53.7 percent from the field, 44.8 percent from 3-point range and 85.1 percent from the free-throw line in 2019-20 Was one of seven 180 shooters (FG%+3PT%+FT%=180-plus) in the
- country with a minimum 100 free-throw and 100 3-point field goal attempts
- Led Utah Valley to a record of 25-10 and a trip to the CBI As a sophomore in 2017-18, averaged 10.9 points, 4.7 rebounds and 2.9 assists while shooting 49.6 percent from the field, 35.7 percent from 3-point range and 84.6 percent from the free-throw line

2019-20 GAME-BY-GAME

JAKE TOOLSON

- Two-time WAC Player of the Week in 2017-18 (Nov. 20, 2017, and Feb. 19, 2018)
- Named Academic All-WAC in 2017-18
- · Earned a spot on the 2017-18 WAC All-Newcomer Team · A four-year letterman and two-time first-team all-state honoree playing
- for Derrick Donaldson at Highland High School
- · Scored 2,007 career points at Highland and averaged 19.1 points per game
- Named first-team Division I All-Arizona by AZcentral.com and first-team All-Tribune by the East Valley Tribune as a junior and senior

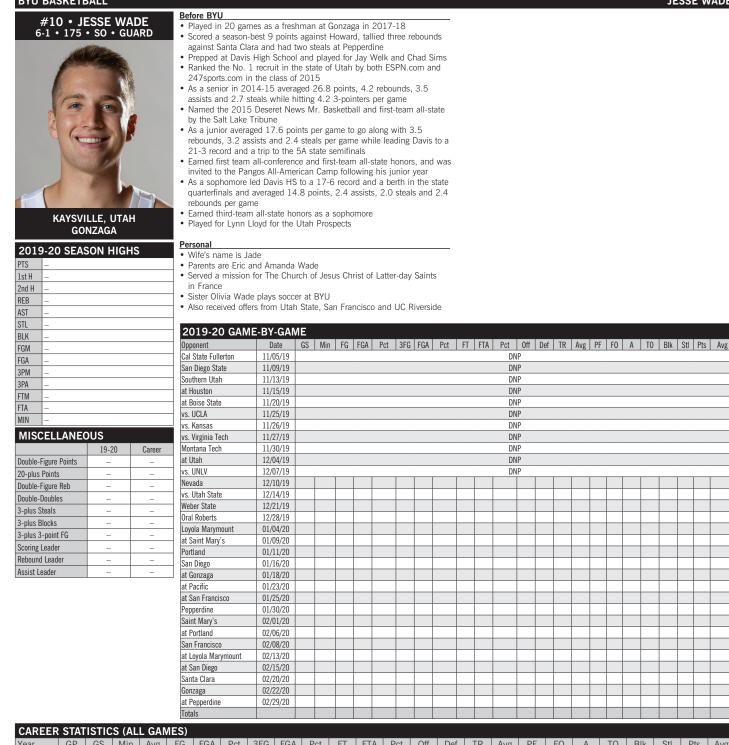
Personal

- Wife's name is Sarah and they have a son, Gus
- · Parents are Troy and Sheila Toolson
- · Has one brother and two sisters

GS Min FG FGA Pct 3FG FGA Pct FT FTA Pct 0ff Def TR Avg PF FO A TO Blk Stl Pts Avg

- · Also recruited by Arizona State, Boston College, Utah State and Saint Marv's
- Nephew of former BYU great Danny Ainge

2/04/19				IOHEIIL				63	IVIIII	-	FGA	FUL	SEG		ru	ГІ	FIA	FUL	UII	Dei	71	Avg			A	10	DIK	้อแ		Avg
n Utah –	11/13/19	9		State Full			05/19	*	30	3	9	.333	1	3	.333	0	0	.000	0	5	5	5.0	1	0	4	3	0	0	7	7.0
- 11/16/1				Diego Sta			09/19	*	32	7	13	.538	2	5	.400	2	2	1.000	0	4	4	4.5	2	0	4	1	0	2	18	12.5
Utah – 1				thern Uta	h		13/19	*	36	8	21	.381	2	8	.250	4	5	.800	1	1	2	3.7	0	0	3	1	0	0	22	15.7
2/04/19				louston			15/19	*	35	5	8	.625	4	4	1.000	0	0	.000	2	3	5	4.0	1	0	2	5	0	0	14	15.3
2/04/196				Boise St.			20/19	*	43	7	20	.350	2	4	.500	3	4	.750	0	6	6	4.4	1	0	4	2	0	0	19	16.0
Utah — 1				UCLA			25/19	*	36	8	14	.571	3	7	.429	1	1	1.000	0	3	3	4.2	2	0	2	3	1	3	20	16.7
				Kansas			26/19	*	33	3	9	.333	1	5	.200	0	0	.000	0	7	7	4.6	1	0	2	2	0	0	7	15.3
IS (D1		(EER)		Virginia T			27/19	*	37	3	10	.300	3	9	.333	2	2	1.000	0	7	7	4.9	4	0	8	0	0	0	11	14.8
tate – 11				ntana Tec	h		30/19	*	28	7	10	.700	3	5	.600	0	0	.000	0	4	4	4.8	1	0	1	2	1	1	17	15.0
a Tech –	11/30/19	9*	at L				04/19	*	42	9	15	.600	3	3	1.000	6	6	1.000	3	6	9	5.2	2	0	6	3	2	0	27	16.2
2/04/19				UNLV			07/19	*	27	2	7	.286	0	4	.000	2	2	1.000	0	2	2	4.9	1	0	4	1	0	1	6	15.3
tate – 12,	/15/18			rada			10/19																							
ate – 12/	/06/17			Utah Stat	e		14/19																							
UCLA –	11/25/19)		per State			21/19																							
Jtah – 12	/04/19			l Roberts			28/19																						_	
tate – 11	/14/17			ola Maryn			04/20																							
n Utah –		9		Saint Mary	ľS		09/20																						_	
State – O				tland			11/20																							
Chicago S		2/21/19		Diego			16/20																						_	
JMKC – O				Gonzaga			18/20																							
01/24/19				Pacific			23/20																						_	
Utah – 1				San Franci	ISCO		25/20																							
	_,,			perdine			30/20																						_	
DUS (BYUS	STATS		nt Mary's			01/20																							
19-		Career	alr	Portland			06/20																						_	
8 (5	-	10 (7-3)		Francisc			08/20																						_	
3 (2		3 (2-1)		oyola Ma	rymount		13/20																						_	
3 (2-		J (Z-1)		San Diego			15/20																							
				ta Clara			20/20																						_	
-		-		izaga			22/20																			_				
1 (1-		2 (2-0)		Pepperdin	6	02//	29/20	11	070	<u> </u>	100	45.0	04	57	401	00	00	000	0	40	E 4	4.0	1.0	0	40	00	4	7	1.00	15.0
-		-	Tota	115				11	379	62	136	.456	24	57	.421	20	22	.909	6	48	54	4.9	16	0	40	23	4	/	168	15.3
5 (4		7 (6-1)	_																											
5 (3-		6 (4-2)	_																											
3 (1-		4 (2-2)	_																											
5 (3-	-2)	5 (3-2)																												
ISTIC	S (AL	L GAN	IES) ·	– BYU		EER																								
GS	Min	Avg	FG	FGA	Pct	3FG	FGA	P	ct	FT	FT/	A P	ct	Off	Def		TR	Avg	PF		FO	A		TO	BI	k	Stl	P	S	Avg
0	202	7.8	21	50	.420	16	40	-	00	2	2	_	000	3	34	_	37	1.4	18	_	0	12	>	6	0	_	7	6		2.3
5	138	13.8	15	33	.455	7	19		68	2	2	_	000	2	14	_	16	1.6	7	_	0	12		7	0		3	3		3.9
11	379	34.5	62	136	.456	24	57	-	21	20	22	_	09	6	48	_	54	4.9	16	_	0	40		23	4		7	16		15.3
			98			47	116				26				96	_				_	-		_	23 36	4	_	17			
16	719	15.3		219	.447				05	24	26	9 .9	23	11	96		07	2.3	41		0	64		30	4		1/	26	0/	5.7
ISTIC	S (CC	ONFER	ENCE	E GAN	1ES) –	BYU	CARE	ER																						
GS	Min	Avg	FG	FGA	Pct	3FG	FGA	P	ct 🛛	FT	FT/	A P	ct	Off	Def		TR	Avg	PF		FO	A		TO	BI	k	Stl	P	S	Avg
0	119	8.5	11	29	.379	8	25	.3	20	2	2	1.0	000	1	16		17	1.2	11		0	5		4	0)	2	3		2.3
0	119	8.5	11	29	.379	8	25	.3	20	2	2	1.0	000	1	16		17	1.2	11		0	5		4	0)	2	3	2	2.3
0	110	0.0	**		1.0,0	0		1.07						-	1 10		,	2.0			5						-		- (1.0



CAREER	STAT	ISTIC	S (AL	L GAN	MES)																				
Year	GP	GS	Min	Avg	FG	FGA	Pct	3FG	FGA	Pct	FT	FTA	Pct	Off	Def	TR	Avg	PF	FO	А	TO	Blk	Stl	Pts	Avg
2019-20																									
TOTAL																									
CAREER	STAT	ISTIC	S (CO	NFER	ENCE	E GAN	IES)																		
CAREER Year	STA T GP	GS	S (CO Min	Avg	FG	GAN FGA	ES) Pct	3FG	FGA	Pct	FT	FTA	Pct	Off	Def	TR	Avg	PF	FO	A	TO	Blk	Stl	Pts	Avg
							-	3FG	FGA	Pct	FT	FTA	Pct	Off	Def	TR	Avg	PF	FO	A	TO	Blk	Stl	Pts	Avg

TAYLOR MAUGHAN

Served a Spanish speaking mission for The Church of Jesus Christ of Latter-day Saints in Columbus, Ohio and Oklahoma City, Oklahoma

Is a certified EMT

#13 • TAYLOR MAUGHAN 6-4 • 210 • SR • GUARD

FULLERTON, CALIFORNIA BYU-HAWAII

2019-20 SEASON HIGHS

2013	-20 SEAS		13
PTS	3 vs. Montana	Tech – 11/30/	19
1st H	-		
2nd H	3 vs. Montana	Tech - 11/30/	19
REB	2 (2x) last vs.	Montana Tech -	- 11/30/19
AST	2 vs. Montana	Tech - 11/30/	19
BLK	-		
STL	-		
FGM	1 vs. Montana	Tech - 11/30/	19
FGA	2 vs. Montana	Tech - 11/30/	19
3PM	1 vs. Montana	Tech - 11/30/	19
3PA	2 vs. Montana	Tech - 11/30/	19
FTM	-		
FTA	-		
MIN	8 vs. Montana	Tech - 11/30/	19
CARE	EER SEAS	ON HIGH	S
PTS	3 vs. Montana	Tech – 11/30/	19
1st H	-		
2nd H	3 vs. Montana	Tech – 11/30/	19
REB	2 (2x) last vs.	Montana Tech -	- 11/30/19
AST	2 vs. Montana	Tech – 11/30/	19
STL	-		
BLK	1 vs. San Dieg	o — 03/09/19	
FGM	1 vs. Montana	Tech - 11/30/	19
FGA	2 vs. Montana	Tech - 11/30/	19
3PM	1 vs. Montana	Tech - 11/30/	19
3PA	2 vs. Montana	Tech - 11/30/	19
FTM	-		
FTA	-		
MIN	8 vs. Montana	Tech - 11/30/	19
MISC	ELLANEC	DUS	
		19-20	Career
Double-I	Figure Points	-	-
20-plus	Points	-	-
Double-I	Figure Reb	-	-
Double-I	Doubles	-	-
3-plus S	teals	-	-
0.1.0		İ	

3-plus Blocks 3-plus 3-point FG Scoring Leader Rebound Leader Assist Leader

Year

2018-19

2019-20

TOTAL

Year 2018-19

2019-20

TOTAL

CAREER STATISTICS

GΡ

14

6

20

6

6

CAREER STATISTICSYearGPGS

GS

0

0

0

0

0

9 1.5 0

.000 0

2018-19 • Junior Played in 14 games

Hit 2 of 2 from the free-throw line at Portland for his first career points
Had his first career rebound vs. Alabama A&M and first career assist vs. Portland State

Before BYU

- Played his freshman season at BYU-Hawaii where he appeared in 27 games
- As a freshman at BYU-Hawaii averaged 4.5 points while shooting 39.2% from the field and 34.7% from 3
- Prepped at Troy High School for Coach Scott Blake
- As a senior averaged 21.5 points, 6.7 rebounds and 2.3 assists while leading Troy to 22-7 overall record
- Named to the All-County team as a senior
- Ranked in the top-10 in Orange County in scoring
 Holds his high school record for most 2 pointers in a single
- Holds his high school record for most 3-pointers in a single game with eight 3s
- As a junior averaged 16.7 points, 5.5 rebounds and 2.4 assists
 Named to the All-League first team as a junior and senior
- Named to the All-League fi
 Four-year scholar athlete
- Played AAU for Branch West for Bob Gotlieb
- Lettered in track and field as a high jumper

Personal

- Wife's name is Kaylee
- Parents are Reed and Patricia Maughan
- Has four siblings: Jason, Melissa, Stefanie and Jessica

2019-20 GAME-BY-GAME

			719-2	U GAI	<u> </u>	- CIAIV																							
11/30/1	19	Opp	onent		D	ate	GS I	Min	FG	FGA	Pct	3FG	FGA	Pct	FT	FTA	Pct	Off	Def	TR	Avg	PF	FO	Α	TO	Blk	Stl	Pts	Avg
11/30/1		Cal	State Full	lerton		05/19		2	0	0	.000	0	0	.000	0	0	.000	0	0	0	0.0	2	0	0	0	0	0	0	0.0
1/30/1		San	Diego Sta	ate	11/0	09/19											DN	Р											
1/30/1		Sou	thern Uta	h	11/2	13/19											DN	Р											
1/30/1	15		louston		11/2	15/19		1	0	0	.000	0	0	.000	0	0	.000	0	0	0	0.0	0	0	0	0	0	0	0	0.0
		at E	Boise Stat	е	11/2	20/19											DN	IP											
1/20/	10	VS.	UCLA		11/2	25/19											DN	IP											
1/30/1		VS.	Kansas		11/2	26/19		3	0	0	.000	0	0	.000	0	0	.000	0	2	2	0.7	1	0	0	1	0	0	0	0.0
llGH	IS	VS.	Virginia T	ech	11/2	27/19		1	0	0	.000	0	0	.000	0	0	.000	0	0	0	0.5	0	0	0	0	0	0	0	0.0
1/30/1	19	Mor	ntana Tecl	h	11/3	30/19		8	1	2	.500	1	2	.500	0	0	.000	0	2	2	0.8	1	0	2	0	0	0	3	0.6
		at l	Jtah		12/0	04/19											DN	IP		-			·						
1/30/1	19	VS.	UNLV		12/0	07/19		1	0	0	.000	0	0	.000	0	0	.000	0	0	0	0.7	0	0	0	0	0	0	0	0.5
	- 11/30/19	Nev	ada		12/	10/19																							
1/30/1		VS.	Utah Stat	е	12/	14/19																							
1/30/1	15	Wet	oer State		12/2	21/19																							
9/19		- Ora	l Roberts		12/2	28/19																							
	10	Loy	ola Maryn	nount	01/0	04/20																							
1/30/			Saint Mary			09/20																							
1/30/1			tland			11/20																							
1/30/1			Diego			16/20																			_				
1/30/1	19		Gonzaga			18/20																			_				
			acific			23/20																			_			_	
			San Franci	isco		25/20																			_				
1/30/1	19		perdine			30/20									-				_						_			_	
			nt Mary's			01/20																			_				
20	Career		Portland			06/20			-										_						_				
20	Galeei		Francisc	0		08/20																							
	-		.oyola Ma			13/20																			_				_
	-		San Diego	lymount		15/20																			_				
	-		ta Clara			20/20													_						-				_
	-		Izaga			22/20																			_				
	-		epperdine	0		29/20																			-			_	
	-	- Tota		5	02/1	23/20	0	16	1	2	.500	1	2	.500	0	0	.000	0	4	4	0.7	4	0	2	1	0	0	3	0.5
	-	1014	115				0	10	1	2	.000	1	2	.JUU	U		.000		4	4	0.7	4	U	2	1	U	0	5	0.J
	-																												
	-																												
	_																												
	ALL GAN						_				_				_												_		
Mir	n Avg	FG	FGA	Pct	3FG	FGA	Pct		FT	FTA	N P	'ct	Off	Def		TR	Avg	PF		FO	A		TO	BI	k	Stl	P	IS	Avg
24	1.7	0	3	.000	0	3	.000	<u> </u> כ	2	2	1.0	000	0	2		2	0.1	3		0	1		1	0		1	2	/	0.1
16	5 2.7	1	2	.500	1	2	.500	зT	0	0	.0	00	0	4		4	0.7	4		0	2		1	0		0	3	3	0.5
40) 2.0	1	5	.200	1	5	.200	2	2	2	1.0	000	0	6		6	0.3	7		0	3		2	0		1	5	;	0.3
S 10	CONFER																									_			
_			-		0.50	50.1			ET.				0.11			TD				50			TO			0.11			
Mir		FG	FGA	Pct	3FG	FGA	Pct	_	FT	FTA	_	'ct	Off	Def		TR	Avg	PF		FO	A		TO	BI		Stl	P	_	Avg
9	1.5	0	1	.000	0	1	.000	2	2	2	1.0	000	0	0		0	0.0	1		0	0		0	0		0	2	2	0.3
1	1	1	1	1	1	1	1			1				1	1	I		1			1			1	1		1	1	1

2

.000

1.000

0

0

0

0.0

0

0

0

0

2 0.3

#15 • CAMERON PEARSON 6-5 • 190 • FR • GUARD

Personal

in Chile

2019-20 GAME-BY-GAME

11/05/19

Opponent Cal State Fullerton

 Before BYU

 • Prepped at Chatfield High School

 • Averaged 14.1 points, 3.4 rebounds, 1.8 assists and 1.4 steals per game as a senior in 2015-16

 • Helped Chatfield finish 24-3 overall and 14-0 in league play in 2015-16

16

• Served a mission for The Church of Jesus Christ of Latter-day Saints

LAKEWOOD, COLORADO CHATFIELD HS

CAREER HIGHS

PTS	_
1st H	_
2nd H	_
REB	1 vs. Cal State Fullerton – 11/05/19
AST	_
STL	_
BLK	-
FGM	-
FGA	1 vs. Montana Tech – 11/30/19
3PM	-
3PA	-
FTM	-
FTA	-
MIN	1 (3x) last vs. Virginia Tech – 11/27/19
MISC	ELLANEOUS

	19-20	Career
Double-Figure Points	-	
20-plus Points	-	
Double-Figure Reb	-	
Double-Doubles	-	
3-plus Steals	-	
3-plus Blocks	-	
3-plus 3-point FG	-	
Scoring Leader	-	
Rebound Leader	-	
Assist Leader	-	


DM Southen 11/13/19 USA Southen Southen 11/13/19 USA Southen	3PM -	11/	/09/19											DN																		
Image: Protect in the state 11/15/19 Image: Protect in the state UNP If All all stro. Kingina Tech - 11/27/19 Image: Protect in the state DNP DNP MISCELLANEOUS Diversity DNP DNP DNP DNP DNP MISCELLANEOUS Statas 11/27/19 I 0 0 0.00 0 </td <td></td> <td></td> <td></td> <td></td> <td>Sout</td> <td>thern Uta</td> <td>h</td> <td>11/</td> <td>/13/19</td> <td></td> <td>DN</td> <td>P</td> <td></td>					Sout	thern Uta	h	11/	/13/19											DN	P											
PA -					at H	ouston		11/	/15/19																							
NM 1 (3b) last vs. Virginia Tech - 11/27/19 1 0 0 000 0							е																									
MISCELLANEOUS vs. Amissa 11/26/19 1 0 <t< td=""><td></td><td>Virginia Tooh</td><td>11/27/</td><td>10</td><td>vs. l</td><td>UCLA</td><td></td><td></td><td></td><td></td><td></td><td></td><td></td><td></td><td></td><td></td><td></td><td></td><td></td><td>DN</td><td>P</td><td></td><td></td><td></td><td></td><td></td><td></td><td></td><td></td><td></td><td></td><td></td></t<>		Virginia Tooh	11/27/	10	vs. l	UCLA														DN	P											
IP-20 Career Montana Tach I120/I19 3 0 1 0.00 0 </td <td></td> <td></td> <td>- 11/2//</td> <td>19</td> <td></td> <td>0</td> <td></td> <td></td> <td>0</td> <td>0</td> <td></td> <td>0</td> <td>0</td> <td></td> <td></td> <td></td> <td></td> <td>0</td> <td></td> <td></td> <td></td> <td>0</td> <td></td>			- 11/2//	19											0			0	0		0	0					0				0	
Double-Figure Points - ONP 20-plus Points - Visual 120/plus 1 0 <	MISCELLANEO	DUS				<u> </u>						_	0																		-	
Dayling Num Dayling Num Dign Num		19-20	Ca	reer			h				3	0	1	.000	0	0	.000	0	0		-	0	0	0.3	0	0	0	0	0	0	0	0.0
Imposite	Double-Figure Points	-																			P											
Condition	20-plus Points	-									1	0	0	.000	0	0	.000	0	0	.000	0	0	0	0.2	0	0	0	0	0	0	0	0.0
Double-Doubles -	Double-Figure Reb	-																														
3-plus Statels - Weber State 1/2/1/9 - <		_	-				е																									
3-plus Blocks - 0rl Roberts 12/28/19 - <			+																													
3-plus 3-point RG - Loyal Maymount 01/04/20 -	· · · · · · · · ·		-		-																											
Scoring Leader -			+																													
Rebound Leader	· · ·		+				's																									
Assist Leader - <			-																													
A doutage 01/320 0					San	Diego																										
at San Francisco 01/25/20 Image: Constraint of the constrai	Assist Leader	-																														
Peppendine 01/30/20 Image: Control of the control																																
Saint Mary's 02/01/20 Image: Saint Mary's 0							SCO																									
at Portland 02/06/20 I		Pepperdine																														
San Francisco 02/08/20 Image: 02					Sain	nt Mary's		02/	/01/20																							
at Loyal Marymount 02/13/20 Image: 02/15/20					at P	ortland		02/	/06/20																							
at San Diego 02/15/20 Image: Colspan="12">Image: Colspan="12" San Diego 02/15/20 Image: Colspan="12" San Diego 02/15/20 Image: Colspan="12" San Diego 02/15/20 Image: Colspan="12" San Diego 02/12/20 Image: Colspan="12" San Diego 0<					San	Francisco	0																									
Santa Clara 02/20/20 Image: Colspan="12">Out of the construction of the					at Lo	oyola Mai	rymount	02/	/13/20																							
Gonzaga 02/22/20 Image: Colspan="12">Colspan="12" Colspan="12">Colspan="12" Colspan="12">Colspan="12" Colspan="12">Colspan="12" Colspan="12">Colspan="12" Colspan="12">Colspan="12" Colspan="12" Colspa="12" Colspan="12"					at S	an Diego		02/	/15/20																							
at Pepperdine 02/29/20 0 7 0 1 0.00 0					Sant	ta Clara		02/	/20/20																							
Totals 0 7 0 1 .000 0 0 0 0 1 1 0.2 0 </td <td></td> <td></td> <td></td> <td></td> <td>Gona</td> <td>zaga</td> <td></td> <td>02/</td> <td>/22/20</td> <td></td>					Gona	zaga		02/	/22/20																							
CAREER STATISTICS (ALL GAMES) Year GP GS Min Avg FG FGA Pct STG FTA Pct Off Def TR Avg PF FO A TO Blk Stl Pts Avg 2019-20 5 0 7 1.4 0 1 .000 0 0 0.000 0 1 1 0.2 0					at P	epperdine	9	02/	/29/20																							
Year GP GS Min Avg FG FGA Pct 3FG FGA Pct FT FTA Pct Off Def TR Avg PF FO A TO Blk Stl Pts Avg 2019-20 5 0 7 1.4 0 1 .000 0 0 0 0 1 1 0.2 0								0	7	0	1	.000	0	0	.000	0	0	.000	0	1	1	0.2	0	0	0	0	0	0	0	0.0		
Year GP GS Min Avg FG FGA Pct 3FG FGA Pct FT FTA Pct Off Def TR Avg PF FO A TO Blk Stl Pts Avg 2019-20 5 0 7 1.4 0 1 .000 0 0 0 0 1 1 0.2 0																																
2019-20 5 0 7 1.4 0 1 .000 0 0 .000 0 1 1 0.2 0			<u>`</u>	-		50/		0.50	50.1							0.11							50			TO			0.11			
TOTAL 5 0 7 1.4 0 1 .000 0 0.000 0 0.000 0 1 1 0.2 0 0 0 0 0 0.000 0 0.000 0 1 1 0.2 0 0 0 0 0 0.000 0 0.000 0 1 1 0.2 0 <td></td> <td></td> <td></td> <td></td> <td></td> <td></td> <td></td> <td></td> <td>-</td> <td>_</td> <td>_</td> <td></td> <td>-</td> <td>_</td> <td></td> <td>-</td> <td>-</td> <td>_</td> <td></td> <td></td> <td></td> <td></td> <td>-</td> <td>-</td> <td></td> <td></td> <td>-</td> <td></td> <td></td> <td>-</td> <td>_</td> <td></td>									-	_	_		-	_		-	-	_					-	-			-			-	_	
CAREER STATISTICS (CONFERENCE GAMES) Year GP GS Min Avg FG FGA Pct STA Pct Off Def TR Avg PF FO A TO Blk Stl Pts Avg 2019-20								-				-	-		1				-			-	-		-		-					
Year GP GS Min Avg FG FGA Pct 3FG FGA Pct FT FTA Pct Off Def TR Avg PF FO A TO Blk Stl Pts Avg 2019-20 </td <td>TOTAL 5</td> <td>0</td> <td>7 1</td> <td>.4</td> <td>0</td> <td>1</td> <td>.000</td> <td>0</td> <td>0</td> <td>.0</td> <td>00</td> <td>0</td> <td>0</td> <td>0.</td> <td>00</td> <td>0</td> <td>1</td> <td></td> <td>1</td> <td>0.2</td> <td>0</td> <td></td> <td>0</td> <td>0</td> <td></td> <td>0</td> <td>0</td> <td>)</td> <td>0</td> <td>C</td> <td></td> <td>0.0</td>	TOTAL 5	0	7 1	.4	0	1	.000	0	0	.0	00	0	0	0.	00	0	1		1	0.2	0		0	0		0	0)	0	C		0.0
Year GP GS Min Avg FG FGA Pct 3FG FGA Pct FT FTA Pct Off Def TR Avg PF FO A TO Blk Stl Pts Avg 2019-20 </td <td>CAREER STAT</td> <td colspan="2">CAREER STATISTICS (CONFERENCE GAMES)</td> <td>_</td> <td></td> <td>_</td> <td></td> <td>_</td> <td></td> <td>_</td> <td></td> <td></td> <td></td> <td></td> <td></td> <td></td> <td></td> <td>_</td> <td></td> <td>_</td> <td>_</td> <td>_</td> <td></td> <td>_</td> <td>_</td> <td></td> <td></td> <td></td>	CAREER STAT	CAREER STATISTICS (CONFERENCE GAMES)		_		_		_		_								_		_	_	_		_	_							
2019-20								3FG	FGA	P	ct	FT	FT/	A P	ct	Off	Def	Т	rr I	Avg	PF		FO	A		TO	B	k	Stl	Pt	ts	Avg
								0.0		-				-		0	0.01	-											01.	-	-	
																														1	-	
	TOTAL																															

 Date
 GS
 Min
 FG
 FGA
 Pct
 SFG
 FCA
 Pct
 FT
 FA
 Pct
 Off
 Def
 TR
 Avg
 PF
 FO
 A
 TO
 Blk
 Stl
 Pts
 Avg

 11/05/19
 1
 0
 0
 .000
 0
 0
 .000
 0
 1
 1
 1.0
 0
 0
 0
 0
 0
 0
 0
 0
 0
 0
 0
 0
 0
 0
 0
 0
 0
 0
 0
 0
 0
 0
 0
 0
 0
 0
 0
 0
 0
 0
 0
 0
 0
 0
 0
 0
 0
 0
 0
 0
 0
 0
 0
 0
 0
 0
 0
 0
 0
 0
 0
 0
 0
 0
 0
 0
 0
 0
 0
 0
 0
 0
 0
 0
 0
 0
 0

16





WOODS CROSS HS

CAREER HIGHS

PTS	9 vs. Montana Tech – 11/30/19
1st H	6 vs. Virginia Tech – 11/27/19
2nd H	9 vs. Montana Tech – 11/30/19
REB	3 vs. San Diego State – 11/09/19
AST	2 vs. San Diego State – 11/09/19
STL	1 vs. San Diego State – 11/09/19
BLK	1 vs. Kansas – 11/26/19
FGM	4 vs. Montana Tech – 11/30/19
FGA	6 vs. Montana Tech – 11/30/19
3PM	2 vs. Virginia Tech – 11/27/19
3PA	4 (2x) last vs. Virginia Tech – 11/27/19
FTM	_
FTA	_
MIN	13 vs. San Diego State – 11/09/19
MISC	ELLANEOUS

	~~~	
	19-20	Career
Double-Figure Points	-	-
20-plus Points	-	-
Double-Figure Reb	-	-
Double-Doubles	-	-
3-plus Steals	-	-
3-plus Blocks	-	-

## Before BYU

- Prepped at Woods Cross High School
- As a senior in 2016-17, averaged 25.4 points, 6.4 rebounds, 2.0 assists and 1.8 steals per game while leading Woods Cross to a record of 22-3 overall and 12-0 in Region 5 play Named first-team all-state by the Deseret News and Salt Lake Tribune
- · As a junior in 2015-16 averaged 21.2 points while helping the Wildcats reach the 4A semifinals and finish with a 19-5 overall record, including 10-2 in region play
- The No. 2 recruit in Utah in the class of 2017 according to ESPN.com
  Finished his high school career with 1,495 points and 225 3-point
  - field goals and posted career highs of 37 points, 16 rebounds and six 3-pointers
- Also received offers from Air Force, Cal, Montana, Rice, Robert Morris, San Diego, Santa Clara, Southern Utah, Utah State, Utah Valley, Washington State, Weber State and Wyoming
- Personal • Parents are Richard and Vicki Knell
- Has three older sisters and one younger brother
  Served a mission for The Church of Jesus Christ of Latter-day Saints in Uruguay

	-			-																											
STL 1 vs. San Dieg		) GAN	IF-RY	-GAN	١F																										
BLK 1 vs. Kansas -					onent	o artiv	_	ate	GS	Min	FG	FGA	Pct	3FG	ECA	Pct	FT	FTA	Pct	Off	Def	TR	Avg	PF	FO	A	TO	Blk	Stl	Pts	Avg
FGM 4 vs. Montana					State Full	orton	11/0		0.5	10	1	4	.250	1	3	.333	0	0	.000	0	1	1	1.0	2	0	0	0	0	0	3	3.0
FGA 6 vs. Montana					Diego Sta		11/0			13	0	4	.000	0	4	.000	0	0	.000	0	3	3	2.0	1	0	2	0	0	1	0	1.5
3PM 2 vs. Virginia					thern Utal		11/0		_	3	0	4	.000	0	4	.000	0	0	.000	0	0	0	1.3	1	0	0	0	0		0	1.0
3PA 4 (2x) last vs.	Virginia T	ech – 11	/27/19		louston	1	11/1			J	0	1	.000	0	1	.000	0	0	DN	-	0	0	1.5	1					0	0	1.0
FTM –					lousion loise St.			20/19		4	1	2	.500	1	2	.500	0	0	.000	0	0	0	1.0	0	0	0	0	0	0	3	1.5
FTA –					UCLA		11/2			4	0	1	.000	0	0	.000	0	0	.000	0	1	1	1.0	0	0	0	0	0	0	0	1.2
MIN 13 vs. San Die	ego State -	- 11/09/	19		Kansas			26/19		3	0	1	.000	0	1	.000	0	0	.000	0	1	1	1.0	2	0	0	0	1	0	0	1.0
MISCELLANE	ous				Virginia Te	rh	11/2			11	2	5	.400	2	4	.500	0	0	.000	0	0	0	0.9	0	0	0	0	0	0	6	1.7
	19-2	0	Career		ntana Tech			80/19		12	4	6	.667	1	3	.333	0	0	.000	0	1	1	0.9	2	0	0	0	0	0	9	2.6
Double-Figure Points	152	.0		at L				)4/19		10	0	1	.000	0	1	.000	0	0	.000	0	2	2	1.0	1	0	0	1	0	0	0	2.3
20-plus Points	-		_		UNLV			)7/19		9	2	2	1.000	1	1	1.000	0	0	.000	0	1	1	1.0	0	0	0	0	0	0	5	2.6
Double-Figure Reb	_				ada			0/19																							
Double-Figure Reb Double-Doubles	-		_		Utah State	9		4/19																							
3-plus Steals				Web	oer State		12/2	21/19																							
3-plus Blocks	-		-	Ora	l Roberts		12/2	28/19																	$\square$			$\square$			
	-		-	Loy	ola Marym	iount	01/0	)4/20																							
3-plus 3-point FG	-		-	at S	aint Mary	's	01/0	)9/20																							
Scoring Leader	-		-	Port	tland		01/1	1/20																							
Rebound Leader	-		-	San	Diego		01/1	6/20																							
Assist Leader	-		-	at G	ionzaga		01/1	8/20																							
				at P	acific		01/2	23/20																							
				at S	an Franci	SC0		25/20																							
				Pep	perdine			30/20																							
				Sair	nt Mary's			01/20																							
					ortland			06/20																							
				San	Francisco	)		08/20																							
					oyola Mar	ymount		3/20																							
					an Diego			5/20																							
					ta Clara			20/20																							
					zaga			22/20																					$ \longrightarrow $		
					epperdine		02/2	29/20																					$ \rightarrow $	_	
				Tota	als				0	79	10	27	.370	6	20	.300	0	0	.000	0	10	10	1.0	9	0	2	1	1	1	26	2.6
CAREER STAT	ISTIC	S (AL	I GAN	/FS)_								_						_			_	_									
Year GP	GS	Min	Avg	FG	FGA	Pct	3FG	FGA	P	~t	FT	FT		ct	Off	Def	-	TR	Avg	PF		FO	A		TO	B	lk	Stl	Pt	1	Avg
2019-20 10	0	79	7.9	10	27	.370	6	20	.30		0	0	_	00	0	10		10	1.0	9		0	2	_	10	1		1	26		2.6
TOTAL 10	0	79	7.9	10	27	.370	6	20	.30		0	0	_	00	0	10	_	10	1.0	9		0	2		1	1		1	26		2.6
					1		0	20		101	0	0	1.0	001	0	10		10	1.0	9		0	2		1	1		1	20		2.0
CAREER STATISTICS (CONFERENCE GAMES)																															
Year GP	GS	Min	Avg	FG	FGA	Pct	3FG	FGA	P	ct	FT	FTA	A P	ct	Off	Def	f -	TR	Avg	PF	-	FO	A		TO	B	lk	Stl	Pt	S	Avg
2019-20																															
TOTAL								_																							
												_								_			_								

# #23 • YOELI CHILDS 6-8 • 225 • SR • FORWARD

SOUTH JORDAN, UTAH **BINGHAM HS** 

201	9-20	) SEAS		чісн	s				Sopho				
PTS		t Utah – 1		nun	0				o the Al o the U				
1st H		t Utah – 1 t Utah – 1				-			o the N				
2nd H		t Utah – 1				-			spot or				
REB		s. UNLV –		٥		-			o the B				
AST		UNLV -				-			he Jan.				
STL		Utah – 12				-	• R	eceived	the Ma	ale (	Crov	vd Ple	ase
BLK		UNLV –				-	20	)19-2	0 GAN	/E-	ΒY	-GAN	lΕ
FGM		t Utah – 1				-	Opp	onent			D	ate	GS
FGA		t Utah – 1				-	Cal	State Full	erton		11/0	)5/19	
3PM		Utah – 12				-	San	Diego Sta	ate		11/0	)9/19	
3PA		Utah – 12				-	Sou	thern Utal	h		11/	13/19	
FTM		UNLV –				-	at H	ouston			11/	15/19	
FTA		UNLV -				-	at B	oise State	9		11/2	20/19	
MIN		t Utah – 1				-	vs.	UCLA			11/2	25/19	
						_		Kansas				26/19	
	_	HIGH						Virginia Te				27/19	
PTS	33 v:	s. Saint M	ary's – O	3/05/18	3			itana Tecl	1			30/19	
1st H	18 (2	2x) last at	Utah – 1	2/04/19	)		at U					04/19	*
2nd H	20 (2	2x) last vs	. Portland	d – 01/1	0/19		-	UNLV				07/19	*
REB		t San Fran			7			ada		_		10/19	
AST	8 at	Santa Cla	ra – 01/1	3/18				Utah Stat	8	_		14/19	
STL	5 (2x	) last vs. L	.MU - 01	/18/18				er State				21/19	
BLK	5 vs.	Utah Sta	te – 12/0	)5/18				Roberts		_		28/19	
FGM	13 (4	lx) last vs	. Utah – 1	2/08/18			<u> </u>	ola Maryn				04/20	
FGA	24 v	s. Saint M	ary's – O	1/24/19				aint Mary Iand	S	_		09/20 11/20	
3PM	3 (6x	:) last at L	ltah — 12	/04/19				Diego				16/20	
3PA	6 at	San Diego	- 02/14/	19				onzaga		-		18/20	
FTM	8 (3x	) last vs.	Portland	- 01/10	/19			acific			_	23/20	
FTA	13 vs	s. CSU Ba	kersfield	- 12/22	2/16			an Franci	0.02			25/20	
MIN	45 vs	s. San Fra	ncisco –	02/10/1	.8			perdine	000			30/20	_
MIS	CELI	LANE	DUS					it Mary's				01/20	
			19-1	20	Career			ortland				)6/20	
Double-	Figure	Points	2 (1-		79 (53-26	3		Francisco	D			)8/20	
20-plus			1 (0-	-	34 (23-11	-	at L	oyola Mar	ymount			13/20	
Double-			1 (1		44 (33-11	-	at S	an Diego			02/	15/20	
Double-			1 (1		38 (28-10	-	San	ta Clara			02/2	20/20	
3-plus \$		53	- 1 (1		4 (4-0)	-	Gon	zaga			02/2	22/20	
3-plus					17 (14-3)		at P	epperdine	)		02/2	29/20	
3-plus 3		- EC	1 (0-		6 (3-3)	-	Tota	ıls					2
Scoring			1 (0		36 (22-14	,							
Reboun			1 (1		63 (42-21	-							
Assist L		ei	1 (1	-0)		-							
		OTAT			14 (6-8)	_	-0)						
CAR Year	EER	GP	GS	S (A Min	LL GAI Avg		<b>LS)</b> FG	FGA	Pct	30	G	FGA	
2016	17	33	26	854		-	122	222	.550		) )	2 FGA	
	.7-18 35 34 1191 34.0						246	455				48	÷
									.541	-	5	-	+·
	18-19 32 32 1066 33.3 19-20 2 2 48 24.0						258	509	.507	-	2	99	+ ·
2013	-20	2	2	48	24.0	1	16	27	.593	4	1	5	

|--|

A preseason candidate for the Karl Malone Award and the Wooden Award · Named to the All-WCC Preseason Team

## 2018-19 • Junior • Named to the All-WCC First Team

- Named first-team all-district by the USBWA and NABC
- Named the Dec. 10 WCC Player of the Week and NCAA.com March Madness Player of the Week
- Named the Jan. 14 WCC Player of the Week
- Named to the mid-season watch lists for the Lute Olson Player of the Year and the Lou Henson Mid-Major Player of the Year awards
  Named the Male Athlete of the Year at the Y Awards
- · Received the Co-Most Outstanding Player Award at the end of season banquet
- Named to the Men Against Breast Cancer Cougar Cup All-Tournament Team Scored 31 points in three-straight games (Weber State, Utah State Utah), the first Cougar to scored 30-plus in three-straight games since Jimmer Fredette in the final five games of the 2010-11 season
- Nationally was 15th in double-doubles, 24th in rebounds per game,
- 29th in points per game and 92nd in field goal percentage In the WCC was first in scoring, rebounding and double-doubles

- 18 Sophomore ed to the All-WCC First Team
- ed to the USBWA All-District VIII Team
- ed to the NABC All-District 9 First Team
- ed a spot on the WCC All-Tournament Team
  - ed to the Barclays Center Classic All-Tournament Team
- ed the Jan. 15, 2018, WCC Player of the Week ived the Male Crowd Pleaser Award at the 2018 Y Awards

- · Received the Most Outstanding Player Award at the end of season banguet
- · Nationally was 20th in double-doubles, 41st in defensive rebounds per game, 59th in field-goal percentage, 61st in blocked shots per game

- **2016-17 Freshman**  Named to the All-WCC Freshman Team
- Nationally was 53rd in defensive rebounds per game, 85th in total rebounds, 93rd in rebounds per game, 105th in total blocks
- · Nationally among freshmen was 3rd in rebounds per game, 3rd in defensive rebounds per game, 15th in blocks per game
- In the WCC was 2nd in defensive rebounds, 3rd in rebounding, 5th in field goal percentage, 5th in blocked shots, 5th in double-doubles
  First all-time among BYU freshmen in rebounds

## Before BYU

- Played for Jake Schroeder at Bingham High School
- As a senior in 2015-16 averaged 18.5 points, 10.7 rebounds and 2.4 assists and led Bingham to a record of 24-2 overall and 12-0 in district play and the 5A state title
- Named the 5A MVP by the Deseret News and first-team all-state by the Salt Lake Tribune in 2016
- As a junior in 2014-15 averaged 16.4 points, 10.7 rebounds and 2.4 assists and led Bingham to a record of 20-4 overall
- Named 5A first-team all-state by the Deseret News and the Salt Lake Tribune in 2015

## Personal

- Wife Megan plays volleyball at Utah Valley
- · Mother is Kara Childs
- · Has one brother

' - 1	2/07/19				13-2		IE-D1																						
	2/04/19			Opp	onent				GS Mi	n FG	FGA	Pct	3FG	FGA	Pct	FT	FTA	Pct	0ff	Def	TR	Avg	PF	FO	A T	0 E	3lk S	tl Pts	Avg
	2/04/19			Cal	State Full	erton		5/19										DN											
	/04/19			San	Diego Sta	ate	11/0	9/19										DN	P										
	/04/19			Sou	thern Uta	h	11/1	3/19										DN	P										
	2/07/19			at H	louston		11/1	5/19										DN	P										
	2/07/19			at B	loise State	9	11/2	0/19										DN	Р										
	2/07/19			vs.	UCLA		11/2	5/19										DN	Р										
				vs.	Kansas		11/2	6/19										DN	Р										
GH	S			vs. V	Virginia Te	ech	11/2	7/19										DN	Р										
nt Ma	ıry's – O	3/05/18		Mon	ntana Tecl	1	11/3	0/19										DN	Р										
		2/04/19		at U	ltah		12/0	4/19	* 25	12	16	.750	3	3	1.000	2	3	.667	1	6	7	7.0	1	0	1 4	5	0	2 29	29.0
t vs.	Portland	d - 01/10	/19	VS.	UNLV		12/0	7/19	* 23	4	11	.364	1	2	.500	4	5	.800	2	12	14	10.5	0	0	2	1	2	D 13	21.0
		)2/11/17		Nev	ada		12/1	0/19																					
	a — 01/1			VS.	Utah Stat	е	12/1	4/19																					
	MU - 01			Web	oer State		12/2	1/19																					
	e – 12/0			Oral	Roberts		12/2	8/19																					
		2/08/18		Loyo	ola Marym	nount	01/0	4/20																					
				at S	aint Mary	's	01/0	9/20																					
	· ·	1/24/19		Port	land		01/1	1/20																					
	tah - 12			San	Diego			6/20																					
	- 02/14/			at G	ionzaga		01/1	8/20																					
		- 01/10/2		at P	acific		01/2	3/20																					
		- 12/22/		at S	an Franci	SCO	01/2	5/20																					
Frar	icisco –	02/10/18		Pep	perdine		01/3	0/20																					
EC	US				nt Mary's		02/0	1/20																					
	19-1	20	Career		ortland		02/0	6/20																					
	2 (1-		9 (53-26		Francisco	0		8/20																					
<u> </u>	1 (0-		9 (33-20 4 (23-11		oyola Mar			3/20													_					T			
_			4 (23-11	/	an Diego			5/20																					
	1 (1			/ Con	ta Clara			0/20											_		_								
	1 (1-		8 (28-10		zaga		02/2																						
	-		4 (4-0)	at P	epperdine	<u>,</u>	- 1	9/20											_		_							-	
	-		17 (14-3)	Tota		-		-/	2 48	3 16	27	.593	4	5	.800	6	8	.750	3	18	21	10.5	1	0	3	6	2	2 42	21.0
	1 (0-		6 (3-3)																										
	1 (0-	-1) 3	6 (22-14	)																									
	1 (1-	-0) 6	3 (42-21	)																									
	-		14 (6-8)																										
۸т	ICTIC	S (AL																											
					50.4		0.50	50.4		P.T.	ET			0.0	D (				DI		50			TO	DI			Di	
·	GS	Min	Avg	FG	FGA	Pct	3FG	FGA	Pct	FT	FT		Pct	Off	Def	_	R	Avg	PF	_	FO	A	_	TO	Blk	_	Stl	Pts	Avg
5	26	854	25.9	122	222	.550	0	2	.000	62	10		585	62	210	_	72	8.2	80	_	3	41		57	46	_	9	306	9.3
)	34	1191	34.0	246	455	.541	15	48	.313	117	18		643	70	231	_	01	8.6	79	_	3	77		76	63	_	30	624	17.8
-	32	1066	33.3	258	509	.507	32	99	.323	131	18	_	708	66	243	-	09	9.7	84	_	4	66		88	33	-	31	679	21.2
	2	48	24.0	16	27	.593	4	5	.800	6	8	_	750	3	18	_	21	10.5	1	_	0	3		6	2	_	2	42	21.0
2	94	3159	31.0	642	1213	.529	51	154	.331	316	48	1.	657	201	702	9	03	8.9	24	4	10	187	7 2	227	144	8	32	1651	16.2
AT	ISTIC	S (CO	NFER	RENCE	E GAN	IES)																							
	GS	Min	Avg	FG	FGA	Pct	3FG	FGA	Pct	FT	FT	A	Pct	Off	Def	Т	R	Avg	PF		FO	A		TO	Blk	S	Stl	Pts	Avg
,	16	452	26.6	68	130	.523	0	2	.000	34	57		596	37	103	_	40	8.2	47	_	3	20		26	23	_	.0	170	10.0
2	17	613	34.1	126	224	.563	5	21	.238	65	9		670	33	126	_	59	8.8	45	_	2	50	_	41	29	_	1	322	17.9
,	16	549	34.1		249	.474		55		75						_		0.0 9.5		_	2		_	41		_			20.7
)	10	549	34.3	118	249	.4/4	20	00	.364	10	11	<u> </u>	682	31	121	1	52	9.0	41	·	2	26		40	16	+	.8	331	20.7
	40	1014	21.0	210	602	<b>F17</b>	05	70	201	174	00		CF0	101	250		<b>F</b> 1	0.0	1.0	_	7	000		110	60			002	101
	49	1614	31.6	312	603	.517	25	78	.321	174	26	4   .	659	101	350	4	51	8.8	13	3	7	96		112	68	3	39	823	16.1
											// DV/																		

## TOTAL 18

TOTAL CAREER STA GΡ

Year

2016-17 2017-18

2018-19

2019-20

17

18

16

51

## YOELI CHILDS

# #24 • EVAN TROY 6-5 • 180 • SR • GUARD



LONGVIEW, WASHINGTON MARK MORRIS HS

### 2019-20 SEASON HIGHS PTS 3 vs. Kansas - 11/26/19 1st H 2nd H <u>3 vs. Kansas – 11/26/</u>19 REB 2 vs. Montana Tech – 11/30/19 AST STL BLK FGM 1 (2x) last vs. Kansas – 11/26/19 FGA 1 (2x) last vs. Kansas - 11/26/19 3PM

### REB 2 (3x) last vs. Montana Tech – 11/30/ AST 1 (3x) last at Portland - 02/07/19 STL BLK 1 vs. Loyola Marymount – 01/18/18 FGM 1 (4x) last vs. Kansas – 11/26/19 FGA 2 vs. Portland State - 12/12/18 3PM 1 vs. Kansas - 11/26/19 3PA 1 (5x) last vs. Kansas - 11/26/19 FTM 2 (2x) last vs. Pepperdine - 01/11/18 FTA 2 (4x) last at Utah - 12/04/19 MIN 11 vs. Montana Tech - 11/30/19

## **MISCELLANEOUS**

2018-19

2019-20

TOTAL

Year 2017-18

	19-20	Career
Double-Figure Points	-	0 (0-0)
20-plus Points	-	0 (0-0)
Double-Figure Reb	-	0 (0-0)
Double-Doubles	-	0 (0-0)
3-plus Steals	-	0 (0-0)
3-plus Blocks	-	0 (0-0)
3-plus 3-point FG	-	0 (0-0)
Scoring Leader	-	0 (0-0)
Rebound Leader	-	0 (0-0)
Assist Leader	-	0 (0-0)

Min

11

6

Avg FG

1.6 1

1.5 0

1.5

FGA

2

GAMES)

Pct

.500 0

.000

333 0

3FG

0

FGA

1

0

Pct FT

.000 2

.000

000.

0

2

GΡ

7

4

11

GS

0

0

0

**CAREER STATISTICS (CONFERENCE** 

## 2018-19 • Junior Plaved in 12 games

· Scored 2 points and added 1 rebound vs. Oral Roberts Had 2 rebounds and 1 assist at Portland

## 2017-18 · Sophomore

## Played in 12 games

- · Posted season highs of 2 points (3 times), 1 rebound (twice) and 1 assist (twice)
- · Scored his first career points on a pair of free throws vs. Idaho State · Made his first career field goal at Loyola Marymount

## 2016-17 • Freshman

· Was a member of the practice squad

## Before BYU

- Prepped at Mark Morris High School for Bill Bakamus
- · As a senior in 2015-16, was team captain and averaged 11.3 points, 7.8 rebounds, 3.6 assists and 2.6 steals per game
- Led Mark Morris (26-4) to a district championship and the 2A state tournament where the Monarchs won the consolation game
- Named first-team all-league and first-team all-area as a senior by the Daily News
- Named Washington Interscholastic Activities Association (WIAA)
- Washington State Athlete of the Week
- Selected to play in All-Washington state game
- As a junior in 2014-15, averaged 9 points and 5.3 rebounds per game · Led Mark Morris (20-7) to a district championship and a sixth-place
- finish at the 2A state tournament

BLK					20	019-20	) gami	E-BY-G	AME																						
FGM		Kansas -	_ 11/26/1	9	Opp	onent		Date	(	GS Mi	ı FG	FGA	Pct	3FG	FGA	Pct	FT	FTA	Pct	0ff	Def	TR	Avg	PF	FO	A	TO	Blk	Stl	Pts	Avg
FGA	1 (2x) last vs.		1		Cal	State Full	erton	11/05/1	9	3	1	1	1.000	0	0	.000	0	0	.000	0	0	0	0.0	0	0	0	0	0	0	2	2.0
3PM	1 (28) 1031 93.	Nalisas -	- 11/20/1	.J	Sar	ı Diego Sta	ite	11/09/1	9	8	0	0	.000	0	0	.000	0	0	.000	0	0	0	0.0	0	0	0	1	0	0	0	1.0
3PA	-				Sou	ithern Utał	1	11/13/1	9	9	0	0	.000	0	0	.000	0	0	.000	0	1	1	0.3	1	0	0	0	0	0	0	0.7
FTM	-				at H	louston		11/15/1	9	2	0	0	.000	0	0	.000	0	0	.000	0	0	0	0.3	0	0	0	0	0	0	0	0.5
		2/0/1/10			at E	Boise St.		11/20/1		6	0	0	.000	0	0	.000	0	0	.000	0	1	1	0.4	1	0	0	0	0	0	0	0.4
MIN	11 vs. Montan		11/20/10	)	VS.	UCLA		11/25/1	9										DN	P											
			11/30/13	1	VS.	Kansas		11/26/1		1	1	1	1.000	1	1	1.000	0	0	.000	0	0	0	0.3	0	0	0	0	0	0	3	0.8
CARE	ER HIGH	IS			VS.	Virginia Te	ch	11/27/1		1	0	0	.000	0	0	.000	0	0	.000	0	1	1	0.4	0	0	0	0	0	0	0	0.7
PTS	3 vs. Kansas -	- 11/26/1	9		Mo	ntana Tech	1	11/30/1		6	_	0	.000	0	0	.000	0	0	.000	0	2	2	0.6	0	0	0	2	0	0	0	0.6
1st H	-				at l	Jtah		12/04/1		2	_	0	.000	0	0	.000	0	2	.000	0	0	0	0.6	1	0	0	0	0	0	0	0.6
2nd H	3 vs. Kansas -	- 11/26/1	9		VS.	UNLV		12/07/1		2	0	0	.000	0	0	.000	0	0	.000	0	1	1	0.6	0	0	0	0	0	0	0	0.5
REB	2 (3x) last vs.	Montana	Tech – 1	1/30/19		/ada		12/10/1																							
AST	1 (3x) last at F	ortland –	02/07/19			Utah State	9	12/14/1																							
STL	-					ber State		12/21/1	_																						
BLK	1 vs. Loyola M	arymount	t - 01/18	/18		l Roberts		12/28/1	-																	L				$ \longrightarrow $	
FGM	1 (4x) last vs.	Kansas –	11/26/19	)		ola Marym		01/04/2																							
FGA	2 vs. Portland S	State – 12	/12/18			Saint Mary	's	01/09/2																		L				$ \rightarrow $	
3PM	1 vs. Kansas -					tland		01/11/2	_		_																				
3PA	1 (5x) last vs.	Kansas –	- 11/26/1	9		n Diego		01/16/2	_		_															<u> </u>					
FTM					Gonzaga		01/18/2																		<u> </u>						
FTA			-,		Pacific		01/23/2	_	_	_															<u> </u>		$\square$				
MIN	11 vs. Montan			)		San Franci	SCO	01/25/2			_															<u> </u>					
					· · ·	perdine		01/30/2		_	_															<u> </u>					
WISC	ELLANE					nt Mary's		02/01/2			_															<u> </u>					
		19-2	20	Career		Portland		02/06/2		_	_															<u> </u>				$\rightarrow$	
	igure Points	-		0 (0-0)		Francisco		02/08/2		_	-															<u> </u>		$\mid$			
20-plus		-		0 (0-0)		oyola Mar	ymount	02/13/2	_	_	_															-		$\square$			
Double-F	igure Reb	-		0 (0-0)		San Diego		02/15/2		-																<u> </u>		$\left  - \right $			
Double-D	Doubles	-		0 (0-0)		ita Clara		02/20/2		_	_															-					
3-plus S	teals	-		0 (0-0)		izaga		02/22/2		-																<u> </u>		┝──┤			
3-plus B	locks	-		0 (0-0)	- Tot	Pepperdine		02/29/2	_	0 40	2	2	1.000	1	1	1.000	0	2	.000	0	6	6	0.6	3	0	0	3	0	0	5	0.5
3-plus 3	-point FG	-		0 (0-0)		415				0 41	2	2	1.000	1	1	1.000	U	_ Ζ	.000	U	0	0	0.0	13	U	U	3	U	U	0	0.0
Scoring L	eader	-		0 (0-0)	7																										
Rebound	Leader	-		0 (0-0)	1																										
Assist Le	ader	-		0 (0-0)	1																										
	ER STAT	ICTIC	C (AL							_																					
-			<u> </u>			FCA	Det	250 5		Det	ET	<b>F</b> 7		ot	Off	Def		TD	Aur	D		FO	٨		TO			C+I		to	Aur
Year	GP	GS	Min	Avg	FG	FGA			GA	Pct	FT	FT		ct	Off	Det	_	TR	Avg	PF		FO	A		TO	B		Stl	Pi		Avg
2017-		0	18	1.5	1	4	.250		2	.000	4	6		67	0	2	_	2	0.2	0		0	2	_	0	_	2	1	6	-	0.5
2018-		0	24	2.0	1	7	.143		2	.000	0	2		00	1	6	_	7	0.6	2	_	0	1	_	4	_	C	0	2		0.2
2019-		0	40	4.0	2	2	1.000	-	1	1.000	0	2		00	0	6	_	6	0.6	3	_	0	0		3	(		0	5	-	0.5
TOTAL	. 34	0	82	2.4	4	13	.308	1	5	.200	4	1	) .4	00	1	14	1	15	0.4	5		0	3		7		) C	1	1	3	0.4

Def

1

2

Off

0

1

Pct

.667

.000

.400

Avg

0.1

0.8

0.4

TR

1

3

PF

0

FO

0

0

А

1

TO

0

2

Blk Stl

0

0 0

1

## · Named honorable mention all-league as a junior by the Daily News

**EVAN TROY** 

- Named a 2014 Academic State Champion
- · Played AAU for Roots Basketball, coached by Josh Wilson

## Personal

- Parents are JD and Terri Troy
- · Has one brother and two sisters
- · Mother played college basketball and his father wrestled in college

FTA

3

2

5

Avg

0.0

0.4

Pts

4 0.6

0

4

# #30 • TJ HAWS 6-4 • 170 • SR • GUARD



ALPINE, UTAH LONE PEAK HS

2019-20 SEASON HIGHS

### 20 vs. Virginia Tech – 11/27/19 PTS 1st H 10 vs. Southern Utah – 11/13/19 17 vs. Virginia Tech – 11/27/19 2nd H REB 4 (3x) last at Boise State - 11/20/19 AST 7 vs. UNLV - 12/07/19 STL 2 (3x) last at Houston - 11/16/19 BLK 1 (2x) last vs. Virginia Tech – 11/27/197 (2x) last vs. Virginia Tech – 11/27/19 FGM FGA 16 at Boise State 3PM 4 (2x) last vs. Mo 3PA 9 vs. Kansas – 1 FTM 3 (2x) last vs. UC FTA 7 vs. Cal State Fu MIN 38 at Houston -**CAREER HIGHS** PTS 35 at San Diego 1st H 18 vs. Portland Sta 23 vs. Gonzaga – 2nd H REB 8 (2x) last at Illino AST 8 (5x) last at Gonz STL 2 (2x) last vs. Utał BLK 4 (2x) last vs. San FGM 11 at San Diego – FGA 19 (2x) last vs. Ho 3PM 6 (2x) last vs. Hou 3PA 12 (2x) last vs. Ho FTM 18 at Pepperdine -FTA 22 at Pepperdine -

### MIN 40 (6x) last vs. U

GP

34

35

32

11

112 CAREER STATIS GP

18

18

16

52

MISCELLANEO	US	
	19-20	Career
Double-Figure Points	9 (6-3)	84 (55-29)
20-plus Points	1 (1-0)	22 (15-7)
Double-Figure Reb	-	-
Double-Doubles	-	-
3-plus Steals	-	12 (6-6)
3-plus Blocks	-	-
3-plus 3-point FG	3 (2-1)	39 (29-10)
Scoring Leader	3 (2-1)	25 (14-11)
Rebound Leader	-	1 (0-1)
Assist Leader	5 (3-2)	58 (38-20)
Assist Leader	,	

## 2019-20 · Senior

Named to the All-WCC Preseason Team · Named the Dec. 2 WCC Player of the Week

## 2018-19 · Junior

- A team captain · Named to the All-WCC Second Team
- Named to the NABC All-District 9 Second Team
- Named the Feb. 18 WCC Player of the Week
- Named to the WCC All-Academic Team
- Named to the Google Cloud Academic All-District 8 First Team
- Received the Academic Excellence Award and Co-Most Outstanding Player Award at the end of season banquet
- Named the Male Crowd Pleaser at the Y Awards
- Named to the Men Against Breast Cancer Cougar Cup All-Tournament Team
   Scored 34 points vs. Pepperdine and hit 18 of 22 from the free-throw line only Jimmer Fredette has made and attempted more free throws in a single
- Same in BYU history Nationally was 27th in free-throw percentage, 38th in free throws made, 59th in assists per game, 70th in assist to turnover ratio, 82nd in free throw attempts and 102nd in points per game
- In the WCC was first in free-throw percentage, fourth in assists, fourth in assist to turnover ratio, sixth in scoring, 10th in minutes played, 12th in 3-point field goals made and 14th in steals

Opponent

- 2017-18 Sophomore Received All-WCC Honorable Mention
- · Named to the WCC All-Academic Team

2019-20 GAME-BY-GAME

Received the Playmaker Award at the end of season banquet Nationally was 80th in assist/turnover ratio and 113th in total assists

Date

In the WCC was fourth in assist/turnover ratio, fifth in free-throw percentage, fifth in steals, eighth in assists and 20th in scoring

## 2016-17 • Freshman

- Named to the All-WCC First Team · Named to the All-WCC Freshman Team
- Received Silver Honors on the WCC Commissioner's Honor Roll
- Received the Competitive Spirit Award at the end of season banquet
- Nationally was 135th in 3-point field goals made, 187th in 3-point field goals per game, 207th in 3-point field goal attempts and 209th in free-throw percentage
- Nationally among freshmen was 10th in 3-point field goals per game, 35th in points per game, 45th in assists per game

## Before BYU

- A four-time 5A Utah state champion (2011, 2012, 2013, 2014) and a
- 2013 MaxPreps.com National Champion at Lone Peak High School
- Posted career totals of 1.896 points (18.4 ppg) and 264 3s · A three-time first-team all-state honoree by the Deseret News and the SL Tribune
- As a senior in 2013-14 averaged 25.2 points, 3.5 rebounds, 5.2 assists and 1.8 steals and hit 95 3s while leading Lone Peak to a 23-3, 11-1 record
- · Named the 2014 Mr. Basketball by the Deseret News, the 2014 Utah Gatorade Player of the Year and the 2014 5A Tournament MVP honors

## Personal

· Wife's name is Lauren

GS Min FG FGA Pct 3FG FGA Pct FT FT Pct Off Def TR Avg PF FO A TO Blk Stl Pts Avg

- · Parents are Marty and Tiffanie Haws
- Brother Tyler (2009-10, 12-15) is BYU's all-time leading scorer
- · His father Marty played for BYU from 1986-90 and earned All-WAC honors · Served a mission for The Church of Jesus Christ of Latter-day Saints in France

irginia 1	Fech – 1	1/27/19		onen		_			_	гu	FGA		_	FGA	FCL	ГІ	_	FUL	UII	Dei	л	Avg	_	ΓU	A	10	DIK	้อแ	_	Avg
te – 11/			Cal	State Full	erton	11/0	)5/19	*	29	7	12	.583	0	2	.000	3	7	.429	0	2	2	2.0	0	0	3	2	0	1	17	17.0
		11/30/19	San	Diego Sta	ate	11/0	09/19		32	5	14	.357	1	5	.200	2	3	.667	2	2	4	3.0	3	0	6	2	1		13	15.0
11/26/		11/00/10	Sou	thern Utał	h	11/1	13/19	*	26	4	10	.400	2	4	.500	0	0	.000	0	1	1	2.3	4	0	1	3	0	2	10	13.3
	11/25/1	9	at H	louston			15/19		38	4	13	.308	1	6	.167	1	2	.500	1	3	4	2.8	2	0	5	3	0	2	10	12.5
	11/25/1 1 - 11/0		at E	Boise St.		11/2	20/19	*	36	5	16	.313	0	8	.000	0	0	.000	0	4	4	3.0	1	0	3	5	0	1	10	12.0
- 11/16		JJ/15	VS.	UCLA		11/2	25/19	*	31	5	11	.455	2	4	.500	3	4	.750	0	1	1	2.7	2	0	4	4	0	0	15	12.5
	/19		VS.	Kansas		11/2	26/19	*	34	6	14	.429	3	9	.333	1	1	1.000	1	2	3	2.7	1	0	5	4	0	1	16	13.0
S			vs.	Virginia Te	ech	11/2	27/19	*	27	7	11	.636	4	7	.571	2	3	.667	0	2	2	2.6	3	0	4	0	1	1	20	13.9
- 02/14	/19		Mor	ntana Tech	1	11/3	30/19	*	28	5	6	.833	4	4	1.000	1	1	1.000	1	1	2	2.6	2	0	6	2	0	0	15	14.0
State – 1	2/12/18		at L	Jtah		12/0	04/19	*	26	2	7	.286	1	2	.500	0	0	.000	0	0	0	2.3	5	1	3	5	0	0	5	13.1
- 02/02			VS.	UNLV		12/0	07/19	*	29	3	5	.600	1	3	.333	0	0	.000	0	2	2	2.3	1	0	7	0	0	0	7	12.5
	nte – 11	/28/18	Nev	rada		12/1	10/19																							
	02/23/1		VS.	Utah State	е	12/	14/19																							
tah — 12			Web	oer State		12/2	21/19																							
	0 – 01/2	20/18	Ora	l Roberts		12/2	28/19																							
– 02/14		10/10	Loy	ola Marym	nount	01/0	04/20																							
. , .		1/10		Saint Mary		01/0	09/20																							
	$1 - \frac{11}{2}$			tland			11/20																							
	- 11/24			Diego			16/20																							
	1 - 11/2	4/18		Gonzaga			18/20																							
e – 01/1				Pacific			23/20									_														
e – 01/1				San Francis	SCO		25/20																							
UNLV -	12/15/	18		perdine			30/20																							
US				nt Mary's			01/20																							
19-1	20	Career		ortland		_	)6/20																							
9 (6-		84 (55-29		Francisco	0		08/20																							
1 (1-		22 (15-7)	<u>/</u>	.oyola Mar			13/20																							
1 (1-				San Diego			15/20																							
				ta Clara			20/20																							
-		- 10 (0 0)		izaga			22/20																							
-		12 (6-6)		epperdine	)		29/20																							
-		-	Tota					11 3	337	53	119	.445	19	53	.358	13	21	.619	5	20	25	2.3	24	1	47	30	2	10	138	12.5
3 (2		39 (29-10																												
3 (2		25 (14-11	)																											
-		1 (0-1)																												
5 (3-	-2)	58 (38-20	)																											
STIC	S (A	LL GAN	MES)						_	_	_		_			_	_				_		_	_	_	_			_	
	Min	_		EC A	Pct	3EC	FGA	Pct		FT	ET A	D	st	Off	Def		TR	Aug	PF		FO	A		TO	BI	k	Stl	D+		Aug
GS			FG	FGA		3FG			_		FTA	_	_		_			Avg					_		-	_		Pt	_	Avg
34		30.6	147	347	.424	76	188	.404	_	.00	127	_		9	88	_	97	2.9	77		2	110	_	86	4		34	47	-	13.8
35		33.7	139	339	.410	50	162	.309	_	82	98	_	_	12	84	_	96	2.7	69		1	140	_	66	10		43	41	_	11.7
32		33.4	174	376	.463	57	162	.35	_	65	190	_	_	10	102	_	.12	3.5	69	_	1	16	_	75	9		38	57		17.8
11	337	_	53	119	.445	19	53	.35	_	13	21	.61	_	5	20	_	25	2.3	24	_	1	47	_	30	2		10	13	_	12.5
112	3626	32.4	513	1181	.434	202	565	.35	3 3	860	436	5 .82	26	36	294	1 3	330	2.9	23	9	5	46	5	257	2	5	125	158	38	14.2
STIC	S (C	ONFER	RENCE	E GAM	ES)																									
GS	Min		FG	FGA	Pct	3FG	FGA	Pct		FT	FTA	P	~t	Off	Def		TR	Avg	PF		FO	A		TO	BI	k	Stl	Pt		Avg
18	546		84	189	.444	44	105	.419	_	57	73	_	_	3	48	_	51	2.8	45	_	2	58		48	4	_	14	26		14.9
-									_			_			-	_	-		<u> </u>	_			_		-				-	
18	627	_	75	177	.424	27	83	.32	_	38	47	.80		8	36	_	44	2.4	34	_	0	77	_	37	6		27	21	-	11.9
16	536	33.5	86	186	.462	26	77	.33	5 1	03	118	3 .87	13	6	42		48	3.0	37		0	84	-	43	3	)	20	30	1	18.8
5.0	1 7 6		0.15			0-	0.05	0.5		0.0				1 -			10	0.0		6	0	6.5		1.0.0		-	6.5	-	-	15.1
52	1709	9 32.9	245	552	.444	97	265	.36	5   1	98	238	8   .83	32	17	126	)   1	.43	2.8	11	6	2	219	9	128	13	3	61	78	5	15.1
										#	BYU	hoop	s																	
										.,		p	-																	

Year

2016-17

2017-18

2018-19

2019-20

2017-18

2018-19

2019-20

TOTAL

Year 2016-17



OREM HS

2019	9-20 SEAS	SON HI <u>G</u> F	IS
PTS	17 vs. UNLV –	12/07/19	
1st H	7 at Houston –	11/16/19	
2nd H	14 vs. UNLV –	12/07/19	
REB	7 vs. Southern	Utah - 11/13/	19
AST	3 (2x) last at B	loise State – 11	/20/19
STL	3 vs. Kansas –	- 11/26/19	
BLK	1 (2x) last vs.	UCLA - 11/25,	/19
FGM	6 vs. Virginia T	ech – 11/27/19	)
FGA		Utah - 11/13/	19
3PM	3 vs. UNLV – 1	2/07/19	
3PA	5 vs. Kansas –	- 11/26/19	
FTM	4 vs. UNLV – 1	2/07/19	
FTA	5 vs. Southern	Utah - 11/13/	19
MIN	32 vs. UCLA -	11/25/19	
CAR	EER HIGH	S	
PTS	vs. UNLV – 12/		
1st H	7 (3x) last at H		6/19
2nd H	14 vs. UNLV -		-,
REB	8 vs. UT Arlingt		
AST	4 (2x) vs. Saint		5/18
STL	3 vs. Kansas –		-,
BLK	2 vs. Santa Cla		
FGM	5 (3x) last at P		2/18
FGA	10 at Portland		
3PM	3 vs. UNLV – 1	2/07/19	
3PA	5 vs. Kansas –		
FTM		Alabama — 11/	24/17
FTA	6 (2x) last vs.	Alabama — 11/	24/17
MIN	32 vs. UCLA –		
MISC	ELLANEC	nis	
		19-20	Career
Double-	Figure Points	3 (3-1)	9 (7-2)
20-plus	-	5 (5-1)	0 (0-0)
	Figure Reb	_	0 (0-0)
Double-	-		0 (0-0)
3-plus S		1 (0-1)	1 (0-1)
3-plus 3		1 (0-1)	0 (0-0)
	Slocks S-point FG	1 (1-0)	1 (1-0)
Scoring Rebound		1 (1-0)	2 (1-1) 4 (2-2)
		2 (1-1)	
Assist L		1 (1-0)	2 (2-0)
CAR	EER STAT	ISTICS (A	LL GAM

Year

2014-15

2017-18

2018-19

2019-20

2017-18

2018-19

2019-20

TOTAL

TOTAL

Year 2014-15 GP G

27 2

25

11С

86 CAREER STATIS

> GΡ G

14

11 С

10

35

С 23

## 2018-19 · Sophomore Played in 25 games and started 8

- Posted season highs of 15 points (Northwestern State), 7 rebounds (twice), 4 assists (Houston), 2 blocks (San Diego) and 3 steals (Utah
- State) • Hit 5 of 9 from the field and 4 of 4 from the free-throw line for 15
- points vs. Northwestern State · Posted 5 points, 6 rebounds and 4 assists vs. Houston

## 2017-18 • Freshman

- Played in 23 games, missed 12 due to injury
- · Received the Best Conditioned Post Player Award at the end of season banquet
- · Posted season highs of 15 points (UT Arlington), 8 rebounds (UT Arlington), 4 assists (Saint Mary's), 1 block (5 times), 2 steals (twice) and 2 3-point field goals (at Portland)
- . Hit 5 of 6 from the field and 5 of 6 from the free-throw line for a career-best 15 points vs. UT Arlington
- Made 5 of 6 field goals for 12 points vs. Santa Clara .
- At Portland made 5 of 10 from the field and 2 of 4 from 3-point field • goals for 14 points

## 2014-15 • Freshman

- Played in 27 games and started 2
- Posted season highs of 10 points (Southern Virginia), 4 rebounds (4 times), 4 assists (San Francisco), 2 blocks (Santa Clara) and 1 steal (4 times)

## 2019-20 GAME-BY-GAME

## Before BYU

- · A four-year letterman playing for Golden Holt at Orem High School • Orem's all-time leading scorer with 1,367 points and a three-time firstteam all-state honoree
- As a senior averaged 20.2 points, 8.9 rebounds, 1.7 assists and 1.1 steals as Orem finished 18-9 overall, 10-2 in region play and advanced to the 4A state championship game
- · Named first-team all-state by the Deseret News and the Salt Lake Tribune
- As a junior averaged 17.5 points, 8.2 rebounds, 1.7 assists and 1.3 steals and hit 21 threes as Orem finished 20-4 overall and 13-1 in region play
- Named first-team all-state by the Deseret News and the Salt Lake Tribune, All-Valley by the Daily Herald
- As a sophomore averaged 12.5 points and 5.5 rebounds and hit 33 threes as Orem finished 24-1 overall, 14-0 in region play and won the 4A Utah state title - named the 4A Tournament MVP as a sophomore
- · Named first-team all-state by the Deseret News and the Salt Lake Tribune and All-Valley by the Daily Herald

## Personal

- Parents are Kevin and Stephanie Nixon
  - Has two sisters
- His father Kevin Nixon played at BYU from 1991-93
- Also recruited by Arizona State, Creighton, Hawaii, San Diego, San Francisco, Utah, Utah State and Weber State
- Served a mission for The Church of Jesus Christ of Latter-day Saints in Boston

UGLA -	11/23/13	9	_								504			504					0.00		-					-		0.1		
ech – 11	/27/19			Opponent		_		GS	Min	FG	FGA	Pct	3FG		Pct	FT	FTA	Pct	Off	Def	TR	Avg	PF	FO	A	TO	Blk		Pts	Avg
Utah – 1	1/13/19	)	- I E	Cal State Full		11/0	-	*	26	2	6	.333	1	3	.333	0	0	.000	0	2	2	2.0	3	0	1	3	0	1	5	5.0
2/07/19				San Diego Sta			9/19	*	29	3	6	.500	1	2	.500	0	0	.000	0	5	5	3.5	5	1	2	1	0	0	7	6.0
11/26/1	9		1 1	Southern Uta	n		.3/19	*	27	4	9	.444	2	4	.500	3	5	.600	2	5	7	4.7	4	0	3	1	1	2	13	8.3
2/07/19			- I E	at Houston			.5/19	*	23	3	6	.500	1	3	.333	0	2	.000	1	4	5	4.8	3	0	1	2	0	0	7	8.0
Utah – 1	1/13/19	)		at Boise St. vs. UCLA			20/19	*	17 32	3	5	.600	0	1 3	.000	0	0	.000 .000	2	4	6	5.0 4.8	5	1	3	0	0	0	6 8	7.6
11/25/1	9		- I E	vs. UGLA			26/19	*	26	2	8	.250	1	5	.200	0	0	.000	1	3	4	4.0	2	0	2	5	0	3	5	7.3
s				vs. Virginia Te	ech		27/19	*	20	6	7	.857	2	2	1.000	0	0	.000	0	3	3	4.7	4	0	1	1	0	1	14	8.1
/07/19				Montana Tecl			30/19	*	20	3	4	.750	0	1	.000	3	4	.750	0	5	5	4.6	1	0	2	1	0	1	9	8.2
ouston -	11/16/	10	_ +	at Utah			)4/19		27	3	6	.500	2	4	.500	2	2	1.000	1	3	4	4.5	5	1	2	1	0	1	10	8.4
12/07/19		15	F	vs. UNLV			)7/19		23	5	7	.714	3	3	1.000	4	4	1.000	0	3	3	4.4	0	0	2	0	0	1	17	9.2
$\frac{12}{07}$ on $-11/$			F	Nevada			0/19			-			-						-	-	-		-	-		-				
t Mary's -		/10	- I F	vs. Utah Stat	e	-	4/19																							
11/26/1		10		Weber State			21/19																							
ra – 1/3			- I F	Oral Roberts			28/19																_							
		10	-11	Loyola Maryn	nount	01/0	04/20																							
ortland –		10	-  [	at Saint Mary	r's	01/0	)9/20																							
- 02/22/	10		_ L E	Portland		01/1	1/20																							
2/07/19	0		-  [	San Diego		01/1	6/20																							
11/26/1		1/17	- 6	at Gonzaga		01/1	8/20																							
Alabama			-  [	at Pacific		01/2	23/20																							
Alabama		/1/	- 6	at San Franci	isco	01/2	25/20																							
11/25/1	9			Pepperdine		01/3	30/20																							
OUS				Saint Mary's		02/0	)1/20																							
19-2	20	Career		at Portland		02/0	06/20																							
3 (3-	-1)	9 (7-2)		San Francisc	0	02/0	08/20																							
-		0 (0-0)		at Loyola Mar	rymount	02/1	3/20																							
-		0 (0-0)		at San Diego			5/20																							
-		0 (0-0)		Santa Clara			20/20																							
1 (0-		1 (0-1)		Gonzaga		_	22/20																							
- (*	,	0 (0-0)	1 1	at Pepperdine	9	02/2	29/20																							
1 (1-	-0)	1 (1-0)	10	Totals				9	271	37	69	.536	15	31	.484	12	17	.706	8	40	48	4.4	35	3	20	16	2	11	101	9.2
1 (1-		2 (1-1)	1																											
2 (1-		4 (2-2)																												
1 (1-		2 (2-0)	-																											
																													_	
		L GAN	ЛES													_												<u> </u>		
GS	Min	Avg	FC	_	Pct	3FG	FGA	_	ct	FT	FT/	_	ct	Off	Def	_	ΓR	Avg	PF	_	FO	A	_	TO	В		Stl	Pt	_	Avg
2	262	9.7	20		.426	3	18	-		13	13	_	000	12	33	_	15	1.7	32	_	1	21	_	12	4		4	5		2.1
0	399	17.3	49	9 93	.527	5	21	.2	38	36	50	) .7	20	27	42	6	59	3.0	42	2	0	30	)	19	5	5	14	13	;9	6.0
8	311	12.4	29	9 66	.439	1	16	.0	63	28	36	5 .7	78	22	44	6	56	2.6	48	3	1	19		18	6	5	10	8	7	3.5
9	271	24.6	37	7 69	.536	15	31	.4	84	12	17	/ .7	06	8	40	4	18	4.4	35	5	3	20		16	2	2	11	10	)1	9.2
19	1243	14.5	13	5 275	.491	24	86	.2	79	89	11	6 .7	67	69	159	) 2	28	2.7	15	7	5	90		65	1	7	39	38	33	4.5
ISTIC	S (CC			CE GAN																										
GS	Min	Avg	FC		Pct	3FG	FGA	P	ct	FT	FT/		ct	Off	Def	1	ΓR	Avg	PF		FO	A		TO	В	Ik	Stl	Pt	c l	Avg
2	168	12.0	8	_	.444	1	8 FGA	_		10	10	_	000	5	19	_	24	1.7	19		1	12	_	9	3		2	2	_	
	179		21			5	12					_			19	_		2.1	16	_	0	12	_		2		5			1.9
0		16.3			.538	-		-	17	13	17	_	65	6		_	23		-	_	-			8	-		-	6		5.5
0	60	6.0	2	9	.222	0	1	1.0	00	5	6	8.	33	1	12	+-	13	1.3	8	-	0	1	_	1	1	-	3	g	'+	0.9
0	407	11.0	2.5		170	6	01		06	20	2		40	1.0	40		0	1 7	1	,	1	05		10	-	-	10		G	27
2	407	11.6	31	L   66	.470	6	21	1.2	86	28	33	8.   0	48	12	48	16	50	1.7	43		1	25		18	6		10	9	з	2.7

## DALTON NIXON

## #40 • KOLBY LEE 6-9 • 240 • SO • FORWARD



MERIDIAN, IDAHO ROCKY MOUNTAIN HS

## 2019-20 SEASON HIGHS

PTS	14 at Houston	- 11/16/19	
1st H	9 vs. UCLA –	11/25/19	
2nd H	8 vs. Kansas –	11/26/19	
REB	7 (2x) last at B	oise State – 11	/20/19
AST	4 (2x) last vs.	Virginia Tech –	11/27/19
STL	2 vs. UCLA –	11/25/19	
BLK	1 vs. Montana	Tech – 11/30/	19
FGM	6 (3x) last vs.	Kansas – 11/2	6/19
FGA	10 at Houston	- 11/16/19	
3PM	1 (2x) last vs.	Kansas – 11/2	6/19
3PA	2 vs. Kansas –	11/26/19	
FTM	3 (3x) last vs.	Montana Tech -	- 11/30/19
FTA	5 at Houston –	11/16/19	
MIN	29 at Boise Sta	nte – 11/20/19	
CAR	EER HIGH	s	
PTS	14 at Houston	- 11/16/19	
1st H	9 vs. UCLA – 1	1/25/19	
2nd H	8 vs. Kansas –		
REB	7 (2x) last at B	oise State – 11	/20/19
AST	4 (2x) last vs. \	/irginia Tech –	11/27/19
STL	2 vs. UCLA –	11/25/19	
BLK	1 vs. Montana	Tech – 11/30/	19
FGM	6 (3x) last vs. M		
FGA	10 at Houston		
3PM	1 (3x) last vs.	Kansas – 11/2	6/19
3PA	1 (7x) last vs.	Kansas – 11/2	6/19
FTM	3 (3x) last vs.	Montana Tech -	- 11/30/19
FTA	5 at Houston –	11/16/19	
MIN	29 at Boise Sta	ite – 11/20/19	
MISC	ELLANEC	ous	
		19-20	Career
Double-H	Figure Points	5 (4-1)	5 (4-1)
20-plus	Points	-	-
Double-F	Figure Reb	-	-
Double-I	Doubles	-	-
3-plus S	teals	-	-
3-plus B	locks	-	-
3-plus 3	-point FG	-	-

1 (0-1)

Min

GS

0 54

11 221

CAREER STATISTICS (AL

GΡ

# • Played in 17 games

Posted season highs of 5 points (twice), 2 rebounds (5 times) and 1

- assist (Oral Roberts) • Hit 2 of 3 from the field for 5 points against Rice
- Made 2 of 2 from the field, including his first career 3-pointer, at San Diego State for 5 points

## Before BYU

- Played for Dane Roy at Rocky Mountain High School
- As a senior led Rocky Mountain High School to a record of 26-1 and the school's first state title
- Averaged 16.6 points, 9.3 rebounds and 2.6 blocks per game
- Named the 2017 Idaho Gatorade Player of the Year
- Named the 5A Player of the Year by the Idaho Statesman
  As a junior led Rocky Mountain High School to a record of 19-7 and the consolation title in the 5A state tournament
- Averaged 14.8 points, 8.9 rebounds and 1.0 block as a junior
- Named to the 5A All-Idaho Second Team by the Idaho Statesman
- As a software de Rocky Mountain to a 21-6 record, a district title and the consolation title in the 5A state tournament
- Averaged 13.7 points and 7.0 rebounds as a sophomore
- As a freshman helped Rocky Mountain to an 18-8 record and a trip to
- semifinals of 5A state tournament
  - Competed in the 2016 NBPA Top 100 High School Camp at University of Virginia
- Named a four star recruit by ESPN.com
- Named the No. 1 recruit in the state of Idaho for the class of 2017
- Played AAU for Hoop Dreams Idaho and Team Fast

## 2019-20 GAME-BY-GAME

9		019-20	GAIN			_																						
/19		ponent			ate	GS	Min	FG	FGA	Pct	3FG	FGA	Pct	FT	FTA	Pct	Off	Def	TR	Avg	PF	FO	Α	TO	Blk	Stl	Pts	Avg
		l State Fulle			)5/19	*	17	1	3	.333	0	0	.000	3	4	.750	2	2	4	4.0	2	0	1	2	0	0	5	5.0
/19		n Diego Stat			)9/19	*	16	1	5	.200	0	1	.000	3	3	1.000	0	1	1	2.5	1	0	0	0	0	0	5	5.0
		uthern Utah			13/19	*	22	2	4	.500	1	1	1.000	2	4	.500	0	2	2	2.3	1	0	2	2	0	0	7	5.7
11/30/19		Houston			15/19	*	28	6	10	.600	0	0	.000	2	5	.400	3	4	7	3.5	2	0	4	3	0	0	14	7.8
11/30/13		Boise St.			20/19	*	29	3	9	.333	0	0	.000	1	2	.500	3	4	7	4.2	2	0	2	2	0	0	7	7.6
		. UCLA			25/19	*	22	6	7	.857	0	0	.000	1	1	1.000	2	0	2	3.8	2	0	0	1	0	2	13	8.5
		. Kansas		-	26/19	*	27	6	8	.750	1	2	.500	0	0	.000	2	1	3	3.7	4	0	1	2	0	0	13	9.1
		. Virginia Teo	ch		27/19	*	22	5	5	1.000	0	0	.000	0	0	.000	2	1	3	3.6	1	0	4	2	0	0	10	9.3
	Mo	ontana Tech			30/19	*	19	4	6	.667	0	0	.000	3	4	.750	0	4	4	3.7	3	0	1	1	1	0	11	9.4
	at	Utah			)4/19	*	9	0	0	.000	0	0	.000	0	0	.000	0	0	0	3.3	4	0	0	1	0	0	0	8.5
	VS.	. UNLV		12/0	)7/19	*	10	1	3	.333	0	0	.000	0	0	.000	0	1	1	3.1	5	1	0	0	0	0	2	7.9
20/19	Ne	vada			10/19																							
1/27/19		. Utah State			14/19																							
,=-		eber State			21/19																							
)	Ora	al Roberts			28/19																							
19		yola Marymo			04/20																							
10	at	Saint Mary's	s		)9/20																							
/19	Po	rtland		01/1	11/20																							
19 /19	Sa	n Diego		01/1	16/20																							
	at	Gonzaga		01/1	18/20																							
11/30/19	- at	Pacific		01/2	23/20																							
	at	San Francis	iC0	01/2	25/20																							
	Pe	pperdine		01/3	30/20																							
	Sai	int Mary's		02/0	)1/20																							
Career	at	Portland		02/0	)6/20																							
5 (4-1)	Sa	n Francisco		02/0	)8/20																							
-	at	Loyola Mary	/mount	02/1	13/20																							
_	at	San Diego		02/1	15/20																							
		nta Clara		02/2	20/20																							
-	Go	nzaga		02/2	22/20																							
-		Pepperdine			29/20																							
-	- Tot	tals				11	221	35	60	.583	2	4	.500	15	23	.652	14	20	34	3.1	27	1	15	16	1	2	87	7.9
-																												
-	_																											
1 (0-1)																												
-																												
LL GAN	(IES)																											
Avg	FG	FGA	Pct	3FG	FGA	Р	ct	FT	FT	AF	ct	Off	Def	f	TR	Avg	PF		FO	A		TO	В	lk	Stl	P	ts	Avg
3.2	10	24	.417	1	4		50	3	12		50	6	11		17	1.0	12		0	1		2	0	_	0	_	4	1.4
20.1	35	60	.583	2	4			15	23		52	14	20		34	3.1	27	_	1	15	;	16	1		2	_	7	7.9
9.8	45	84	.536	3	8			18	35		14	20	31	_	54	1.8	39		1	16	_	18	1		2	1		4.0
				5	0	1.0	/ 5	10	1 30	. 1.0	14	20	1 31			1.0	1 35		1	10	,	10	1 1		2	11.		4.0
ONFER	ENC	E GAM	ES)																								ſ	

																- ·	- · -		-			-		<i>— 1</i>	
TOTAL	28	11	275	9.8	45	84	.536	3	8	.375	18	35	.514	20	31	51	1.8	39	1	16	18	1	2	111	4.0
CAREER	STAT	ISTIC	S (CC	NFER	ENCE	E GAN	IES)																		
Year	GP	GS	Min	Avg	FG	FGA	Pct	3FG	FGA	Pct	FT	FTA	Pct	Off	Def	TR	Avg	PF	FO	А	TO	Blk	Stl	Pts	Avg
2018-19	7	0	15	2.1	3	6	.500	0	0	.000	0	6	.000	3	2	5	0.7	3	0	0	1	0	0	6	0.9
2019-20																									
TOTAL	7	0	15	2.1	3	6	.500	0	0	.000	0	6	.000	3	2	5	0.7	3	0	0	1	0	0	6	0.9

## KOLBY LEE

 Also recruited by Iowa, Oregon State, Washington State, Purdue, Utah State, Boise State, Richmond, Portland, Kent State, Depaul, UC Davis

## Personal

- Parents are Brian and Jill Lee
- Has one older sister

Scoring Leader Rebound Leader

Assist Leader

2018-19 17

2019-20 11

Year



	ROCKY M	OUNTAIN	HS
2019	9-20 SEAS	SON HIGH	IS
PTS	12 vs. UNLV –		
1st H	11 vs. Cal Stat	e Fullerton – 1	1/05/19
2nd H	6 (2x) last at B	loise State – 11	/20/19
REB	8 vs. Cal State	Fullerton – 11,	/05/19
AST	3 (2x) last vs.	Montana Tech -	- 11/30/19
STL	1 (2x) last vs.	UCLA - 11/25,	/19
BLK	-		
FGM	4 (3x) last vs.	UNLV – 12/07/	19
FGA	6 (4x) last vs.	UNLV - 12/07/	19
3PM	3 (2x) last vs.		
3PA	5 vs. UNLV – 1	2/07/19	
FTM	4 (2x) last vs.	Montana Tech	- 11/30/19
FTA	5 vs. Montana	Tech - 11/30/	19
MIN	30 at Utah – 1	2/04/19	
CAR	EER HIGH	S	
PTS	14 vs. Utah Sta	ate – 12/05/18	
1st H	11 vs. Cal Stat	e Fullerton – 1	1/05/19
2nd H	12 vs. San Die	go — 03/09/19	
REB	8 vs. Cal State	Fullerton - 11/	/05/19
AST	4 vs. Santa Cla	ara – 01/12/19	
BLK	2 (2x) last vs.	Portland – 01/1	10/19
STL	2 vs. Oral Robe	erts – 11/15/18	
FGM	5 (3x) last vs.	San Diego – 03	/09/19
FGA	9 vs. Portland S	State – 12/12/18	3
3PM	3 (3x) last vs. l	JNLV - 12/07/2	19
3PA	6 vs. Rice – 11	1/21/18	
FTM	4 (4x) last vs.	Montana Tech -	- 11/30/19
FTA	6 vs. San Dieg	o — 03/02/19	
MIN	30 (2x) last at	Utah – 12/04/	19
MISC	ELLANEC	DUS	
		19-20	Career
Double-	Figure Points	3 (2-1)	8 (6-2)
20-plus	Points	-	-
Double-	Figure Reb	-	-
Double-	Doubles	-	-
3-plus S	Steals	-	-
3-plus E	Blocks	-	-
3-plus 3	l-point FG	2 (2-0)	3 (3-0)

16

TOTAL

9 292 18.3 23 60

- 2018-19 Freshman Received Bronze Honors on the WCC Commissioner's Honor Roll • Played in 32 games and started 14
- Posted season highs of 14 points (Utah State), 7 rebounds (twice), 4 assists (Santa Clara), 2 blocks (twice), 2 steals (Oral Roberts) and 3 3-point field goals (Pacific)
- · Scored in double figures five times and three 3-point field goals once · Led the team in rebounds once and assists once

## Before BYU

- Played for Chris Frost at Highland High School • As a senior in 2015-16 averaged 18.5 points, 6.3 rebounds and 2.3 assists
- · Led Highland to a 19-6 record and the 5A state title
- Named the USA Today Idaho Player of the Year, Idaho Gatorade Player
- of the Year and 5A Idaho Statesman Player of the Year • As a junior in 2014-15 averaged 16.6 points, 8.5 rebounds and 3.7
- assists • Named to the American Family Insurance ALL-USA Idaho Boys
- Basketball First Team
- A second-team all-state performer as a sophomore •
- Named a four star recruit by ESPN and a three star recruit by Scout and Rivals
- Ranked No. 27 nationally among shooting guards by ESPN .
- Named the top recruit in Idaho by ESPN
- Also recruited by Arizona State, California, Davidson, Harvard, Idaho State, Oregon State, Stanford, Utah and Utah State
- · Plays for the Utah Prospects AAU team coached by Tim Davis

## 2019-20 GAME-BY-GAME

BLK	-					20	)19-2	0 GAN		-																							
FGM	4 (3x) I	last vs.	UNLV – I	12/07/19			onent			ate	GS	Min	FG	FGA	Pct	3FG	-	Pct	FT	FTA	Pct	Off	Def	TR	Avg	PF	FO	Α	TO	Blk	Stl	_	Avg
FGA	6 (4x) I	last vs.	UNLV – I	12/07/19			State Ful			5/19		25	4	6	.667	3	4	.750	0	0	.000	0	8	8	8.0	3	0	3	1	0	-	11	11.0
3PM	3 (2x) I	last vs.	UNLV – I	12/07/19			Diego St			9/19		23	2	3	.667	1	2	.500	4	4	1.000	0	3	3	5.5	1	0	2	1	0		9	10.0
3PA	5 vs. U	INLV – 1	12/07/19				thern Uta	h		3/19		22	1	1	1.000	1	1	1.000	1	2	.500	0	6	6	5.7	1	0	1	0	0	-	4	8.0
FTM	4 (2x) I	last vs.	Montana	Tech – 1	1/30/19		louston			5/19		19	2	6	.333	0	2	.000	2	2	1.000	1	1	2	4.8	2	0	1	0	0		6	7.5
FTA	5 vs. M	lontana	Tech – 1	1/30/19			Boise St.			0/19		29	4	6	.667	2	2	1.000	0	0	.000	1	3	4	4.6	4	0	0	0	0		10	8.0
MIN	30 at U	Jtah – 1	2/04/19				UCLA			5/19		22	2	3	.667	0	1	.000	0	0	.000	0	2	2	4.2	2	0	1	1	0	1	4	7.3
CARE	FRI	нісн	IS				Kansas Virginia T	ach		6/19 7/19		23 29	2	4	.500	1	2	.500	0	0	.000	1	6	7	4.6 4.4	3	0	0	3	0	0	5	7.0 6.9
PTS			ate – 12/	/05/18			ntana Tec			0/19		20	2	4	.500	0	2	.000	4	5	.800	1	1	2	4.4	0	0	3	2	0	-	8	7.0
				on – 11/0	15/10	at L				4/19		31	2	6	.333	1	4	.250	0	0	.000	0	2	2	3.9	3	0	2	1	0	0	5	6.8
			go – 03/	. , .	13/13		UNLV			7/19		20	4	6	.667	3	5	.600	1	2	.500	0	1	1	3.6	1	0	1	2	0		12	7.3
-			<u> </u>	ı — 11/05	./10		rada			0/19				-		-	-		-				-	_		-		-		_			
			ara – 01/		/15	VS.	Utah Stat	te	-	4/19																							
-			,	- 01/10/	10	Web	oer State		12/2	1/19																							
	. ,		erts – 11	. , .,	15	Ora	l Roberts		12/2	8/19																							
				0 - 03/09	9/19	Loy	ola Maryn	nount	01/0	4/20																							
			State – 12		5/15	at S	Saint Mary	/'S	01/0	9/20																							
			UNLV - 1				tland			1/20																							
			1/21/18	.2/07/13			Diego			6/20																					$\square$		
			, , .	Tech – 1	1/30/19		Gonzaga			.8/20																							
			0 - 03/0		1/30/13		Pacific			3/20																			$ \rightarrow $		$ \rightarrow $	_	
			Utah – 1				San Franc	isco		5/20																					$ \rightarrow $		
MISC				2/01/20			perdine			0/20																			<b>     </b>		-	_	
IVIISC	ELL/	ANEC					nt Mary's			1/20																							
			19-2	-	Career		Portland	-		6/20									_													-	
Double-F	<u> </u>	oints	3 (2-	-	8 (6-2)		Francisc .oyola Ma	-		18/20 .3/20																					<u> </u>	-	
20-plus I			-		-		San Diego			.5/20																					<u> </u>	-	
Double-F	<u> </u>	eb	-		-		ita Clara			0/20																						-	_
Double-D			-		-		Izaga			2/20																						-	
3-plus St			-		-		epperdin	e		9/20					_																		
3-plus B			-		-	Tota		-		.,	0	263	27	50	.540	13	27	.481	13	17	.765	4	36	40	3.6	21	0	15	11	0	3	80	7.3
3-plus 3-	·	G	2 (2-		3 (3-0)																												
Scoring L			-		-	_																											
Rebound			2 (1-	-1)	3 (2-1)																												
Assist Le	eader		-		1 (0-1)																												
CARE	EER S	STAT	ISTIC	S (AL	L GAN	/IES)																											
Year		GP	GS	Min	Avg	FG	FGA	Pct	3FG	FGA	P	ct	FT	FT/	A P	ct	Off	Def	1	ΓR	Avg	PF		FO	A		TO	B	lk	Stl	Pt	s	Avg
2018-	19	32	14	621	19.4	68	147	.463	21	68	.30	09	41	61	6	72	12	82	ç	94	2.9	48	3	1	37	'	25	6	i l	11	19	8	6.2
2019-	20	11	0	263	23.9	27	50	.540	13	27	.48	81	13	17	.7	65	4	36	4	40	3.6	21		0	15	;	11	0	)	3	80	)	7.3
TOTAL	-	43	14	884	20.6	95	197	.482	34	95	.3	58	54	78	3 .6	92	16	118	3 1	34	3.1	69	)	1	52	2	36	6	i i	14	27		6.5
CARE	ER 9	STAT	ISTIC	S (CC	NFER	ENC	GAN	IES)																									
Year		GP	GS	Min	Avg	FG	FGA	Pct	3FG	FGA	P	ct	FT	FT/		ct	Off	Def		ΓR	Avg	PF		FO	A		TO	B	lk	Stl	Pt	c	Avg
2018-		16	9	292	18.3	23	60	.383	9	29	_	10	17	26	_	54	3	31	_	34	2.1	20	_	0	17		10	3		5	72		4.5
2018-		10	9	292	10.3	23		.505	3	29	S.	10	1/	20	, .0	54	J	51		-+-	2.1	20	<u> </u>	0	L 1/		10		,		+ 12	-	<del>4.</del> 5
16013-	<u>-</u> U I	1		1	1		1	1			1			1	1			1	1			1						1	1		1		

26

.654 3 31 34 2.1

29

.310

.383

9

Personal • Parents are Robert and Robyn and stepmother is Alison

Has six siblings

0

17

10

20

- - · Served a mission for The Church of Jesus Christ of Latter-day Saints in Atlanta

4.5

5 players scored in double figures 11/27/19 vs. Virginia Tech, Haws 20, Nixon 14, Barcello 13, Toolson 11, Lee 10, Seljaas 10

6 players scored in double figures 11/27/19 vs. Virginia Tech, Haws 20, Nixon 14, Barcello 13, Toolson 11, Lee 10, Seljaas 10

One player recorded a double-double 12/07/19 vs. UNLV Yoeli Childs 13 points, 14 rebounds

Two players recorded a double-double 03/14/18 at Stanford Yoeli Childs, 11 points, 10 rebounds Elijah Bryant, 28 points, 10 rebounds

One player recorded a triple-double 03/16/16 vs. UAB Kyle Collinsworth, 19 points, 10 rebounds, 12 assists

Two double-digit rebounders 03/14/18 at Stanford Yoeli Childs 10, Elijah Bryant 10

Six players had 5 or more rebounds 11/30/16 vs. Utah State, Childs 12, Rose 9, Mika 7, Emery 6, Guinn 6, Shaw 5

Five players had 6 or more rebounds 11/20/19 at Houston, Kolby Lee 7, Alex Barcello 7, Dalton Nixon 6, Jake Toolson 6, Zac Seljaas 6

Four players had 9 or more rebounds 12/30/06 vs. Seton Hall, Cummard 12, Plaisted 9 Young 9, Ainge 9

 Two players fouled out

 12/29/18
 at Mississippi State

 Nick Emery, Luke Worthington

Three or more players fouled out 12/01/18 at Weber State Yoeli Childs, TJ Haws, Connor Harding

A BYU player received a technical/flagrant foul 03/09/19 vs. San Diego, Yoeli Childs

An opponent player received a technical/flagrant foul 03/02/19 vs. San Diego

A BYU coach received a technical foul 02/23/19 at Gonzaga, Dave Rose and BYU bench

An opponent coach received a technical foul 11/15/17 at Princeton, Mitch Henderson

A BYU player ejected from a game 12/02/15 at Utah, Nick Emery (flagrant 2 foul)

An opponent player ejected from a game 02/01/14 vs. Saint Mary's, Garrett Jackson (flagrant 2 foul)

A coach ejected from the game 11/15/17 at Princeton Princeton coach Mitch Henderson (2 technical fouls)

AT LEAST two players scored 20+ points 12/04/19 at Utah, Childs 29, Toolson 27

Three players scored 20+ points 01/09/16 vs. San Francisco, Fischer 25, Emery 21, Seljaas 20

Four players scored 20+ points 01/13/79 vs. New Mexico, D. Ainge-27, Scott Runia-25, Devin Durrant-20, Alan Taylor-20

Two players scored 25+ points 12/04/19 at Utah, Childs 29, Toolson 27

A player scored 30+ points 02/14/19 at San Diego, TJ Haws 35

A player scored 40+ points 12/23/15 vs. New Mexico, Chase Fischer 41

A player attempted 20 or more field goals 11/20/19 at Boise State, Jake Toolson 20

A player had 5 or more steals 12/08/18 vs. Utah, Zac Seljaas 5

A player had 5 or more blocks 02/21/19 vs. San Francisco, Gavin Baxter 5

A player had double-digit assists 03/18/16 vs. Virginia Tech, Kyle Collinsworth 10

A player made double-digit free throws 03/02/19 vs. San Diego, TJ Haws (11-12)

A player shot 100% at the free throw line (min. 8 atts) 02/16/19 at Loyola Marymount, TJ Haws (9-9)

A player shot 100% from the floor (min. 5 atts) 11/27/19 vs. Virginia Tech, Kolby Lee (5-5)

A player shot 100% on threes (min. 3 atts) 11/16/19 at Houston, Jake Toolson (4-4)

24

Did not make a 3-point field goal 03/08/14 vs. Loyola Marymount (0-12) W

Opponent did not make a 3-point field goal 11/13/19 vs. Southern Utah (0-12) W

BYU had five or fewer turnovers  $01/24/19 \quad$  vs. Saint Mary's, 2 W

**BYU committed 25-plus turnovers** 12/15/07 vs. Pepperdine, 29 W

BYU committed 11 or less team fouls in a game 12/09/17 vs. Weber State, 11 W

**BYU scored 90 points** 12/04/19 vs. Utah, 95 L

BYU scored 100 points 12/01/18 at Weber State, 103 L

**BYU scored 110 points** 02/11/16 at San Francisco, 114 W

BYU scored less than 50 points in a game 1/15/08 at UNLV 41-70 L

Held opponent to less than 50 points in a game 02/07/19 at Portland 83-48 W

**BYU scored less than 40 points in a game** 2/21/05 at Air Force 39-70 L

Held opponent to less than 40 points in a game 02/20/16 vs. San Diego 91-33 W

Shot 60% from the field 11/30/19 vs. Montana Tech (.686) 35-51

**Opponent shot 60% from the field** 12/22/05 at Utah State (.600) 36-60

Shot 70% from the field in a half 01/27/18 vs. Pacific (.750) 15-20

Did not miss a 2-point FG attempt in a half 02/23/04 vs. Air Force, 13-13 inside the arc, (14-17, .824 overall)

Shot less than 30% from the field 02/21/05 at Air Force, (.280), 14-50

Shot 100% from the free throw line 11/26/11 vs. Wisconsin (11-11)

Shot 90% from the free throw line (at least 10 attempts) 2/17/18 at San Diego, (.905), 19-21

Shot less than 50% from the free throw line 11/16/15 at Long Beach State, (.381), 8-21

Shot 60% on 3-pointers 02/11/16 at San Francisco (.630), 17-27

Shot 70% on 3-pointers 12/11/13 vs. Prairie View A&M (.714), 10-14

Opponent scored less than 20 points in the 1st half 02/20/16 vs. San Diego, 11 (39-11, 91-33 W)

**Opponent scored less than 20 points in the 2nd half** 01/10/13 vs. Pepperdine, 16 (46-16, 76-51 W)

BYU scored less than 20 points in the 1st half 03/09/19 vs. San Diego, 19 (BYU trailed 19-46)

BYU scored less than 20 points in the 2nd half 01/15/00 vs. Utah, 19

Opponent scored 50 or more points in a half 12/04/19 at Utah, 53, 2nd half

BYU scored 50 or more points in the first half 11/30/19 vs. Montana Tech, 51

BYU scored 50 or more points in the second half 11/27/19 vs. Virginia Tech, 55

BYU scored 60 or more points in the first half 11/25/14 vs. Chaminade, 66

BYU scored 60 or more points in the second half 11/21/17 vs. Niagara, 64

Won by 60 or more points (largest margin ever) 12/22/06 vs. W. Oregon (62) 102-40

Won by 50 or more points 02/20/16 vs. San Diego (58) 91-33

Won by 40 or more points 02/20/16 vs. San Diego (58) 91-33

Won by 30 or more points 12/07/19 vs. UNLV (33) 83-50

Won by 25 or more points 12/07/19 vs. UNLV (33) 83-50

Lost by 35-plus points 11/22/04 vs. North Carolina (36) 86-50

#BYUhoops

Lost by 30-plus points 02/23/19 at Gonzaga (34) 68-102

Lost by 25-plus points 02/23/19 at Gonzaga (34) 68-102

Played an overtime game 12/04/19 at Utah, 95-102 L (OT)

Won in single overtime 02/14/19 at San Diego, 88-82 W (OT)

Lost in overtime 12/04/19 at Utah, 95-102 L (OT)

Played a double OT game 11/24/14 vs. San Diego State, 87-92 L (20T)

Played a triple OT game 01/23/14 at Portland, 114-110 L (30T)

Won 15-straight games 2009-10 (15)

Won 10-straight games 2010-11 (10)

Lost 3-straight games 2018-19 vs. vs. UNLV, @ San Diego State, @ Mississippi State

THE LAST TIME

Lost 4-straight games 2013-14 @ Utah, @ Oregon, @ LMU, @ Pepperdine

Lost 5-straight games 2004-05 @ UNM, @ AFA, @ Utah, UNLV, vs. UNM (at MWC)

Lost 9-straight games 1997-98

Lost 10-straight games 1996-97 (21) - school record

Played an NCAA tournament game 03/17/15 vs. Ole Miss-NCAA 1st Round, 90-94

Won an NCAA tournament game 03/13/12 vs. Iona-NCAA 1st Round, 78-72

Won two NCAA tournament games1980-81Princeton 60-51, UCLA 78-55, Notre Dame<br/>51-50, then lost to Virginia 60-742010-11Wofford 74-66, Gonzaga 89-67

Won three NCAA tournament games 1980-81 Princeton 60-51, UCLA 78-55, Notre Dame 51-50, then lost to Virginia 60-74

Played in the NIT 03/14/18 at Stanford, 83-86 L

Won two NIT games 2015-16 UAB 97-79, Virginia Tech 80-77, Creighton 88-82 (wins vacated by the NCAA)

Won three NIT games 2015-16 Advanced to NIT semifinals (appearance vacated by the NCAA) 2012-13 Advanced to NIT semifinals 1965-66 NIT CHAMPIONS 1950-51 NIT CHAMPIONS

Won a conference tournament 2000-01

Won a regular season conference title 2010-11

Won a conference regular season outright 2007-08

Defeated a ranked team 03/05/18 vs. Saint Mary's (20/22), 85-72

Defeated a ranked team at home 02/04/16 vs. Saint Mary's (rv/25), 70-59

Defeated a ranked team on the road 02/25/17 at Gonzaga (1/1), 79-71

Was ranked in the top 25 Coaches Poll 03/29/11 Ranked 13th

Finished season ranked in the top 25 polls 2010-11 10th (AP), 13th (Coaches)

Was ranked in the top 25 AP Poll 03/14/11 Ranked 10th

NC	CAA,						Cal	St. 19 M	ketbal Fulle arriott ( 20 Mer	erto Cente	n af	t BY	U								Game Du	me: 2:05 A aration: 1: ance: 11,1
	it. Fullerton - 58			cord: 0-													Offi	ials: T	om Nal	ly, Brady	Chelette, M	/ichael Rap
ais	ot. Fullerton - 58		He	FG	3P	FT	Po	bou	ndo	Fo	uls	-				Blo	oko	-	-	Cheeti	ng By Pe	ania d
NO.	. Name		Min	M-A	M-A	M-A		DR			FD	ΤР	AS	то	ST	BS	BA	+/-	1st	FG%	9-28	32.1%
5	Davon Clare	F	19:55	3-7	1-2	0-0	0	2	2	3	0	7	1	2	1	0	0	-1	1.	3PT%	3-8	37.5%
33	Johnny Wang	F	21:39	2-4	0-0	0-0	1	3	4	4	3	4	0	3	0	0	0	-12		FT%	3-6	50%
2	Daniel Venzant	G	33:18	3-5	1-1	1-2	1	2	3	1	2	8	1	1	2	ō	Ō	-14	ond	FG%	12-29	41.4%
10	Austen Awosika	G	30:43	7-13	1-1	1-2	1	5	6	1	1	16	1	1	1	0	1	-21	2	3PT%	2-6	33.3%
11	Wayne Arnold	G	32:55	3-13	1-5	2-2	0	6	6	2	2	9	0	3	2	1	1	-12		FT%	8-12	66.7%
24	Josh Pitts		14:03	1-3	0-0	0-2	2	2	4	4	3	2	0	2	0	0	0	-1	GM	FG%	21-57	36.8%
23	Tory San Antonio		09:46	0-3	0-1	2-3	0	1	1	2	2	2	1	2	0	0	0	4		3PT%	5-14	35.7%
1	Brandon Kamga		17:54	2-6	1-1	5-7	0	4	4	4	4	10	0	2	0	0	0	-14		FT%	11-18	61.1%
15	Emmanuel Taban		10:03	0-2	0-2	0-0	0	0	0	0	0	0	0	0	0	0	0	-7	L	Dead	Ball Rebo	unds: 4
			09:44	0-1	0-1	0-0	0	0	0	0	0	0	0	0	1	0	0	-12				
12	Mojus Mojus		09:44	0-1																		
12 Tear			09:44	0-1	0-1	0.0	4	0	4	0	-	0		0								
Tear	m		09:44	21-57	• ·	11-18	-			21	17	0 58	4	16	7	1	2	-18				
Tear Tota	m als			21-57	5-14		4	0	4		17	÷		16		1 Fou	_	-18 ONE				
Tear	m als				5-14		4 9	0	4 34	21	17	58	Te	16 echn	ical		_	ONE		Shooti	na By Pi	eriod
Tear Tota	m als			21-57	5-14 0	11-18	4 9 Re	0 25	4 34	21	uls	÷		16			Is::N		1 st	Shooti FG%	ng By Po 11-26	eriod 42.3%
Tear Tota	- 76	F	Re	21-57 cord: 1- FG	5-14 0 3P	11-18	4 9 Re	0 25	4 34	21 Fo	uls	58	Te	16 echn	ical	Blo	ls::N	ONE	1 st			
Tear Tota YU -	m als - 76 . Name	F	Re	21-57 cord: 1- FG M-A	5-14 0 3P M-A	11-18 FT M-A	4 9 8 0R	0 25 ebou	4 34 Inds TOT	21 FC	uls FD	58 TP	Te	16 echn	ical ST	Blo	IS::N	ONE	1 st	FG%	11-26	42.3% 57.1%
Tear Tota BYU - NO. 33	m als - 76 . Name Dalton Nixon		Re Min 25:27	21-57 cord: 1- FG M-A 2-6	5-14 0 3P M-A 1-3	11-18 FT M-A 0-0	4 9 0R 0	0 25 bou DR 2	4 34 Inds TOT 2	21 FC PF 3	uls FD	58 TP 5	Te AS 1	16 echn TO 3	ical ST	Blc BS 0	IS::N OCKS BA 0	ONE +/- 8	Ĺ	FG% 3PT%	11-26 8-14	42.3%
Tear Tota NO. 33 40	m als - 76 - Name Dalton Nixon Kolby Lee	F	Re Min 25:27 17:04	21-57 FG M-A 2-6 1-3	5-14 3P M-A 1-3 0-0	11-18 FT M-A 0-0 3-4	4 9 0R 0 2	0 25 bou DR 2 2	4 34 Inds TOT 2 4	21 PF 3 2	FD 1 4	58 <b>TP</b> 5 5	<b>AS</b> 1	16 echn 3 2	ical ST	Blc BS 0	DCKS BA 0 0	ONE +/- 8 -4	Ĺ	FG% 3PT% FT%	11-26 8-14 8-10	42.3% 57.1% 80% 54.8%
Tear Tota YU - NO. 33 40 4	m als - 76 - Name Dalton Nixon Kolby Lee Alex Barcello	F	Re Min 25:27 17:04 30:51	21-57 FG M-A 2-6 1-3 7-9	5-14 0 M-A 1-3 0-0 3-4	11-18 FT M-A 0-0 3-4 0-0	4 9 0R 0 2 0	0 25 bou DR 2 2 0	4 34 inds tot 2 4 0	21 PF 3 2 0	uls FD 1 4 5	58 58 5 5 17	<b>AS</b> 1 1 2	16 echn 3 2 3	ical ST 1 3	Blc BS 0 2	BA 0 0 0	ONE +/- 8 -4 14	Ĺ	FG% 3PT% FT% FG%	11-26 8-14 8-10 17-31	42.3% 57.1% 80% 54.8% 33.3%
<b>NO.</b> 33 40 4 5	m als - 76 . Name Dalton Nixon Kolby Lee Alex Barcello Jake Toolson	F G G	Re Min 25:27 17:04 30:51 30:28	21-57 cord: 1- FG M-A 2-6 1-3 7-9 3-9	5-14 0 M-A 1-3 0-0 3-4 1-3	11-18 FT M-A 0-0 3-4 0-0 0-0	4 9 0 0 2 0 0 0	0 25 DR 2 2 0 5	4 34 Inds TOT 2 4 0 5	21 PF 3 2 0 1	FD 1 4 5 1	58 58 5 5 17 7	<b>AS</b> 1 1 2 4	16 echn 3 2 3 3 3	ical ST 1 0 3 0	Blc BS 0 2 0	BA 0 0 0 0 0 0	+/- 8 -4 14 22	2 nd	FG% 3PT% FT% FG% 3PT%	11-26 8-14 8-10 17-31 3-9	42.39 57.19 809 54.89 33.39 209
<b>NO.</b> 33 40 5 30	n Jas - 76 - 76 Dalton Nixon Kolby Lee Alex Barcello Jake Toolson T J Haws	F G G	Re Min 25:27 17:04 30:51 30:28 29:35	21-57 FG M-A 2-6 1-3 7-9 3-9 7-12	5-14 0 M-A 1-3 0-0 3-4 1-3 0-1	11-18 FT M-A 0-0 3-4 0-0 0-0 3-7	4 9 0 0 2 0 0 0 0	0 25 25 0 2 2 0 5 2	4 34 100 2 4 0 5 2	21 PF 3 2 0 1 0	1 5 5	58 58 5 5 17 7 17	<b>AS</b> 1 1 2 4 3	16 echn 3 2 3 3 2	ical ST 1 0 3 0 1	Blc BS 0 2 0 0	BA 0 0 0 0 1	+/- 8 -4 14 22 4	2 nd	FG% 3PT% FT% FG% 3PT% FT%	11-26 8-14 8-10 17-31 3-9 1-5	42.39 57.19 809 54.89 33.39 209 49.19
<b>NO.</b> 33 40 5 30 2	m -76 -76 Dalton Nixon Kolby Lee Alex Barcello Jake Toolson TJ Haws Zac Seljaas	F G G	Re Min 25:27 17:04 30:51 30:28 29:35 17:25	21-57 FG M-A 2-6 1-3 7-9 3-9 7-12 1-5	5-14 0 3P M-A 1-3 0-0 3-4 1-3 0-1 1-4	11-18 FT M-A 0-0 3-4 0-0 0-0 3-7 3-4	4 9 0 0 0 0 0 0 1	0 25 25 20 2 2 0 5 2 7	4 34 1005 2 4 0 5 2 8	21 PF 3 2 0 1 0 3	FD 1 4 5 1 5 4	58 58 5 5 17 7 17 6	<b>AS</b> 1 1 2 4 3 2	16 echn 3 2 3 2 3 2 1	ical ST 1 0 3 0 1 0	Blc BS 0 2 0 0 0 0	BA 0 0 0 0 1 0	+/- 8 -4 14 22 4 26	2 nd	FG% 3PT% FT% FG% 3PT% FT% FG%	11-26 8-14 8-10 17-31 3-9 1-5 28-57	42.39 57.19 809 54.89 33.39 209 49.19 47.89
<b>NO.</b> 33 40 4 30 2 44	m -76 -76 - Name Dalton Nixon Kolby Lee Alex Barcello Jake Toolson TJ Haws Zac Seljaas Connor Harding	F G G	Re Min 25:27 17:04 30:51 30:28 29:35 17:25 25:13	21-57 FG M-A 2-6 1-3 7-9 3-9 7-12 1-5 4-6	5-14 0 3P M-A 1-3 0-0 3-4 1-3 0-1 1-4 3-4	11-18 FT M-A 0-0 3-4 0-0 0-0 3-7 3-4 0-0	4 9 0 0 0 0 0 0 0 1 0 0	0 25 25 2 2 2 0 5 2 7 8	4 34 1005 2 4 0 5 2 8 8 8	21 Fc PF 3 2 0 1 0 3 3 3	1 5 1 5 4 0	58 58 5 5 17 7 17 6 11	<b>AS</b> 1 1 2 4 3 2 3	16 echn 3 2 3 2 3 2 1 1	ical ST 1 0 3 0 1 0 0	Blc BS 0 0 2 0 0 0 0 0 0	DCks BA 0 0 0 0 1 0 0	ONE +/- 8 -4 14 22 4 26 17	2 nd	FG% 3PT% FT% FG% 3PT% FG% 3PT% FT%	11-26 8-14 8-10 17-31 3-9 1-5 28-57 11-23	42.3% 57.1% 80% 54.8% 33.3% 20% 49.1% 47.8% 60.0%
<b>NO.</b> 33 40 4 30 2 44 21	m -76 -76 Dalton Nixon Kolby Lee Alex Barcello Jake Toolson T J Haws Zac Seljaas Connor Harding Trevin Knell	F G G	Re 25:27 17:04 30:51 30:28 29:35 17:25 25:13 10:07	21-57 FG M-A 2-6 1-3 7-9 3-9 7-12 1-5 4-6 1-4	5-14 3P M-A 1-3 0-0 3-4 1-3 0-1 1-4 3-4 1-3	11-18 FT м-а 0-0 3-4 0-0 0-0 3-7 3-4 0-0 0-0 0-0 0-0	4 9 0 0 0 0 0 0 0 0 0 0 0 0 0 0 0 0 0 0	0 25 25 20 5 2 7 8 1	4 34 100 2 4 0 5 2 8 8 8 1	21 PF 3 2 0 1 0 3 3 2 2	FD 1 4 5 1 5 4 0 0	58 57 55 17 77 17 6 11 3	<b>AS</b> 1 1 2 4 3 2 3 0	16 echn 3 2 3 2 3 2 1 1 0	ical ST 1 0 3 0 1 0 0 0 0	Bic BS 0 0 2 0 0 0 0 0 0 0 0	BA 0 0 0 0 0 0 1 0 0 0 0 0 0 0	ONE +/- 8 -4 14 22 4 26 17 -3	2 nd	FG% 3PT% FT% FG% 3PT% FG% 3PT% FT%	11-26 8-14 8-10 17-31 3-9 1-5 28-57 11-23 9-15	42.3% 57.1% 80% 54.8% 33.3% 20% 49.1% 47.8% 60.0%
<b>NO.</b> 33 40 4 5 30 2 44 21 24	m - 76 - 76 - 76 Dalton Nixon Koßby Lee Alex Barcello Jake Toolson TJ Haws Zac Seljaas Connor Harding Trevin Knell Evan Troy	F G G	Re 25:27 17:04 30:51 30:28 29:35 17:25 25:13 10:07 03:13	21-57 FG M-A 2-6 1-3 7-9 3-9 7-12 1-5 4-6 1-4 1-1	5-14 3P M-A 1-3 0-0 3-4 1-3 0-1 1-4 3-4 1-3 0-0	11-18 FT м-А 0-0 3-4 0-0 0-0 3-7 3-4 0-0 0-0 0-0 0-0 0-0 0-0	4 9 0 0 0 0 0 0 0 0 0 0 0 0 0 0 0 0 0 0	0 25 25 20 5 2 7 8 1 0	4 34 100 2 4 0 5 2 8 8 8 1 0	21 PFC 9F 3 2 0 1 0 3 3 2 0 3 2 0	FD 1 4 5 1 5 4 0 0 0	58 55 55 17 7 17 6 11 3 2	Te AS 1 1 2 4 3 2 3 0 0	16 echn 3 2 3 3 2 1 1 0 0	ical ST 1 0 3 0 1 0 0 0 0 0 0	Bic BS 0 2 0 0 0 0 0 0 0 0 0 0 0	BA 0 0 0 0 0 0 0 1 0 0 0 0 0 0 0 0 0 0 0	ONE +/- 8 -4 14 22 4 26 17 -3 -3	2 nd	FG% 3PT% FT% FG% 3PT% FG% 3PT% FT%	11-26 8-14 8-10 17-31 3-9 1-5 28-57 11-23 9-15	42.3% 57.1% 80% 54.8% 33.3% 20% 49.1% 47.8% 60.0%
<b>NO.</b> 33 40 4 5 30 2 44 21 24 3	m 76 76 Name Dalton Nixon Koby Lee Alex Barcello Jake Toolson TJ Haws Zac Seljaas Connor Harding Trevin Knell Evan Troy Blaze Nield	F G G	Re Min 25:27 17:04 30:51 30:28 29:35 17:25 29:35 17:25 29:35 17:25 25:13 10:07 03:13 07:47	21-57 FG M-A 2-6 1-3 7-9 3-9 7-12 1-5 4-6 1-4 1-1 1-2	5-14 3P M-A 1-3 0-0 3-4 1-3 0-1 1-4 3-4 1-3 0-0 1-1	11-18 FT M-A 0-0 3-4 0-0 0-0 3-7 3-4 0-0 0-0 0-0 0-0 0-0 0-0 0-0	4 9 0 0 0 0 0 0 0 0 0 0 0 0 0 0 0 0 0 0	0 25 25 20 7 2 2 0 5 2 7 8 1 0 0 0	4 34 100 2 4 0 5 2 8 8 8 1 0 0 0	21 Fc PF 3 2 0 1 0 3 2 0 1 0 1 0 1 0 1 0 1 0 1 0 1 0 1 0 1 0 1 0 1 0 1 0 1 0 1 0 1 0 1 0 1 0 1 0 1 0 1 0 1 0 1 0 1 0 1 0 1 0 1 0 1 0 1 0 1 0 1 0 1 0 1 0 1 0 1 0 1 0 1 0 1 0 1 0 1 0 1 0 1 0 1 0 1 0 1 0 1 0 1 0 1 0 1 0 1 0 1 0 1 0 1 0 1 0 1 0 1 0 1 0 1 0 1 0 1 0 1 0 1 0 1 0 1 0 1 0 1 0 1 0 1 0 1 0 1 0 1 0 1 0 1 0 1 0 1 0 1 0 1 0 1 0 1 0 1 0 1 0 1 0 1 0 1 0 1 0 1 0 1 0 1 0 1 0 1 0 1 0 1 0 1 0 1 0 1 0 1 0 1 0 1 0 1 0 1 0 1 0 1 0 1 0 1 0 1 0 1 0 1 0 1 0 1 0 1 0 1 0 1 0 1 0 1 0 1 0 1 0 1 0 1 0 1 0 1 0 1 0 1 0 1 0 1 0 1 0 1 0 1 1 1 1 1 1 1 1 1 1 1 1 1	FD 1 4 5 1 5 4 0 0 0 1	58 57 5 5 17 7 7 17 6 11 3 2 3	Te AS 1 1 2 4 3 2 3 0 0 0 0 0	16 echn 3 2 3 3 2 1 1 0 0 0	ical ST 1 0 3 0 1 0 0 0 0 0 0 0	Bic BS 0 0 2 0 0 0 0 0 0 0 0 0 0 0 0	BA 0 0 0 0 0 0 0 0 0 0 0 0 0 0 0 0 0 0 0	ONE +/- 8 -4 14 22 4 26 17 -3 -3 13	2 nd	FG% 3PT% FT% FG% 3PT% FG% 3PT% FT%	11-26 8-14 8-10 17-31 3-9 1-5 28-57 11-23 9-15	42.39 57.19 809 54.89 33.39 209 49.19 47.89 60.09
<b>NO.</b> 33 40 4 5 30 2 44 21 24 3 13	m - 76 - 7	F G G	Re Min 25:27 17:04 30:51 30:28 29:35 17:25 25:13 10:07 03:13 07:47 01:25	21-57 FG M-A 2-6 1-3 7-9 3-9 7-12 1-5 4-6 1-4 1-1 1-2 0-0	5-14 0 3P M-A 1-3 0-0 3-4 1-3 0-1 1-4 3-4 1-3 0-0 1-1 0-0	11-18 FT м-А 0-0 3-4 0-0 3-7 3-4 0-0 0-0 0-0 0-0 0-0 0-0 0-0 0	4 9 0 0 2 0 0 0 0 0 0 0 0 0 0 0 0 0 0 0 0	0 25 25 2 2 2 0 5 2 2 7 8 1 0 0 0 0 0	4 34 34 707 2 4 0 5 2 8 8 8 1 0 0 0 0	21 Fc PF 3 2 0 1 0 3 2 0 1 2 0 1 2 0 1 2 0 1 2 0 1 2 0 1 2 0 1 2 0 1 2 0 1 2 0 1 1 2 0 1 1 2 0 1 1 1 2 0 1 1 1 1 1 1 1 1 1 1 1 1 1	Puls FD 1 4 5 1 5 4 0 0 0 0 1 0	58 5 5 5 17 7 17 6 11 3 2 3 0	<b>AS</b> 1 1 2 4 3 2 3 0 0 0 0 0 0 0	16 echn 3 2 3 3 2 1 1 0 0 0 0 0	ical ST 1 0 3 0 1 0 0 0 0 0 0 0 0 0	Bic BS 0 0 2 0 0 0 0 0 0 0 0 0 0 0 0 0	BA 0 0 0 0 0 0 0 0 0 0 0 0 0 0 0 0 0 0 0	ONE +/- 8 -4 14 22 4 26 17 -3 -3 13 -2	2 nd	FG% 3PT% FT% FG% 3PT% FG% 3PT% FT%	11-26 8-14 8-10 17-31 3-9 1-5 28-57 11-23 9-15	42.3% 57.1% 80% 54.8% 33.3% 20% 49.1% 47.8% 60.0%

	CSF	BYU							
		-	Points from	CSF	BYU	Period	hy P	eriod S	coring
Biggest lead	4 (1 st 16:47)	24 (2 nd 7:04)	Turnovers	15	18		1st	2nd	TOT
Best Scoring Run	7(2nd 3:43)	12(1st 2:53)	Paint	26	26				
Lead Changes		1	Second Chance	8	8	CSF	24	34	58
Times Tied		1	Fast Breaks	6	9	BYU	38	38	76
Time with Lead	03:24	34:30	Bench	14	25	БТО	36	38	10

NC	aa.						11/14	/19 M	ern l larriott -20 Me	Cente	r, Pro	ovo, U	-					Offic	als: V	'erne Harris	Attenda	ration: 2:0 ince: 10,66 ed, Kelly Se
outh	nern Utah - 63		Ree	cord: 2-	1														_			
				FG	3P	FT	Ret	bou	nds	Fou		тр	AS	то	ST	Blo		+/-			ng By Pe	eriod
NO.	Name		Min	M-A	M-A	M-A	OR	DR	TOT	PF	FD		-		51	BS	BA		1 ⁵¹	FG%	13-25	52.0%
25	Dwayne Morgan		19:02	2-5	0-2	0-0	1	2	3	4	0	4	2	3	1	2	0	-7		3PT%	0-7	0.0%
32	Andre Adams		21:43	6-8	0-0	0-0	1	2	3	4	0	12	0	1	1	1	0	-5		FT%	5-6	83.3%
1	Jakolby Long	G	30:33	2-4	0-0	0-1	0	4	4	0	1	4	3	1	0	0	0	2	2 ⁿ	d FG%	15-31	48.4%
4	Dre Marin	G	25:15	1-7	0-5	2-2	1	3	4	1	3	4	0	2	1	0	0	-3		3PT%	0-5	0.0%
23	Cameron Oluyitan	G	26:40	2-4	0-2	0-0	0	4	4	1	1	4	1	5	0	1	0	-16		FT%	2-4	50%
3	John Knight III		22:00	9-14	0-0	4-5	3	3	6	4	4	22	1	3	1	0	1	-7	GI	IFG%	28-56	50.0%
12	Maizen Fausett		18:02	1-3	0-2	0-0	0	1	1	2	1	2	3	0	2	0	0	6		3PT%	0-12	0.0%
14	Daouda Ndiaye		09:55	0-1	0-0	0-0	0	3	3	2	0	0	0	0	0	2	0	11		FT%	7-10	70.0%
15	Harrison Butler		26:50	5-10	0-1	1-2	1	8	9	2	5	11	1	3	0	0	0	-6		Dead	Ball Rebr	unds: 2
										_	0											
Tear	n						1	0	1			0		0								
				28-56	0-12	7-10	1		1	20			11	0 18	6	6	1	-5				
					0-12	7-10	1	0	1			0		18			1 s::N					
Tota	ls					7-10	1	0	1			0		18			1  s::N					
Tota	ls			28-56		7-10 FT	8	0 30	1	20		0 63	Т	18 echn	ical	Fou	1 Is::N	ONE		Shootin	ng By Pe	eriod
Tota	ls			28-56	1		1 8 Re	0 30	1 38	20	15	0		18	ical	Fou			15	Shootii	ng By Pe 14-32	eriod 43.8%
Tota	68	F	Re	28-56 cord: 2- FG	3P	FT	1 8 Re	0 30	1 38 unds	20 Fo	15 uls	0 63	Т	18 echn	ical	Fou	ocks	ONE	1 ⁵¹			
Tota	68 Name		Re	28-56 cord: 2- FG M-A	3P M-A	FT M-A	1 8 Re OR	0 30 ebou	1 38 JINds TOT	20 Fo	15 uls FD	0 63 TP	T	18 echn	ical ST	Fou Blo BS	BA	-+/-	1 ⁵¹	FG%	14-32	43.8%
NO.	ls 68 Name Dalton Nixon		Rec Min 26:36	28-56 cord: 2- FG M-A 4-9	3P M-A 2-4	FT M-A 3-5	1 8 Re 0R 2	0 30 bou DR 5	1 38 JINDS TOT 7	20 F0 PF 4	15 uls FD 5	0 63 <b>TP</b> 13	AS 3	18 echn TO 1	ical ST 2	Fou Blo BS	BA 2	+/- 5	Ĺ	FG% 3PT%	14-32 5-8	43.8% 62.5%
<b>NO.</b> 33 40	Is 68 Name Dalton Nixon Kolby Lee	F	Rec Min 26:36 21:59	28-56 cord: 2- FG M-A 4-9 2-4	3P M-A 2-4 1-1	FT M-A 3-5 2-4	1 8 0R 2 0	0 30 bou 5 2	1 38 JINDS TOT 7 2	20 PF 4 1	15 FD 5 3	0 63 TP 13 7	T AS 3 2	18 echn TO 1 2	ical ST 2	Fou Blo BS 1 0	BA 2 0	+/- 5 1	Ĺ	FG% 3PT% FT%	14-32 5-8 3-5	43.8% 62.5% 60% 32.1%
NO. 33 40 4	68 Name Dalton Nixon Kolby Lee Alex Barcello	F	Rev Min 26:36 21:59 35:21	28-56 FG M-A 4-9 2-4 3-10	3P M-A 2-4 1-1 0-1	FT M-A 3-5 2-4 2-2	1 8 0R 2 0 1	0 30 bou DR 5 2 4	1 38 Inds TOT 7 2 5	20 PF 4 1	15 FD 5 3 3	0 63 TP 13 7 8	T AS 3 2 3	18 echn 1 2 1	ical ST 2 0 1	Fou Blo BS 1 0 0	0 <b>cks</b> BA 2 0 2	+/- 5 1 4	Ĺ	FG% 3PT% FT% FG%	14-32 5-8 3-5 9-28	43.8% 62.5% 60% 32.1% 21.4%
NO. 33 40 5	68 Name Dalton Nixon Kolby Lee Alex Barcello Jake Toolson	F G G	Rec <u>Min</u> 26:36 21:59 35:21 36:03	28-56 FG M-A 4-9 2-4 3-10 8-21	3P M-A 2-4 1-1 0-1 2-8	FT M-A 3-5 2-4 2-2 4-5	1 8 0R 2 0 1 1	0 30 bou 5 2 4 1	1 38 Inds TOT 7 2 5 2	20 <b>Fo</b> <b>PF</b> 4 1 1 0	115 FD 5 3 3 7	0 63 13 7 8 22	T AS 3 2 3 3 3	18 echn 1 2 1 1 1	ical ST 2 0 1 0	Fou Blc BS 1 0 0 0	00000000000000000000000000000000000000	+/- 5 1 4 8	2 ⁿ	FG% 3PT% FT% FG% 3PT%	14-32 5-8 3-5 9-28 3-14	43.8% 62.5% 60% 32.1% 21.4% 73.3%
NO. 33 40 4 5 30	Is Kame Dalton Nixon Kolby Lee Alex Barcello Jake Toolson TJ Haws Zac Seljaas Connor Harding	F G G	Ret 26:36 21:59 35:21 36:03 26:15	28-56 FG M-A 4-9 2-4 3-10 8-21 4-10	3P M-A 2-4 1-1 0-1 2-8 2-4	FT M-A 3-5 2-4 2-2 4-5 0-0 2-2 1-2	1 8 0R 2 0 1 1 0	0 30 bou DR 5 2 4 1	1 38 <b>Inds</b> TOT 7 2 5 2 1	20 PF 4 1 1 0 4	115 FD 5 3 3 7 0	0 63 13 7 8 22 10	To AS 3 2 3 3 1	18 echn 1 1 2 1 1 3	ical ST 2 0 1 0 2	Fou Blc BS 1 0 0 0 0	00000000000000000000000000000000000000	+/- 5 1 4 8 3 -1 6	2 ⁿ	FG% 3PT% FT% d FG% 3PT% FT%	14-32 5-8 3-5 9-28 3-14 11-15	43.8% 62.5% 60% 32.1% 21.4% 73.3% 38.3%
NO. 33 40 4 5 30 2	68 Name Dalton Nixon Kolby Lee Alex Barcello Jake Toolson TJ Haws Zac Seljaas	F G G G	Rev 26:36 21:59 35:21 36:03 26:15 19:57	28-56 FG M-A 4-9 2-4 3-10 8-21 4-10 1-4 1-1 0-1	3P M-A 2-4 1-1 0-1 2-8 2-4 0-2	FT M-A 3-5 2-4 2-2 4-5 0-0 2-2	1 8 0R 2 0 1 1 0 3	0 30 bbou DR 5 2 4 1 1 0	1 38 <b>JINDS</b> TOT 7 2 5 2 1 3	20 PF 4 1 1 0 4 2	115 115 115 115 115 115 115	0 63 13 7 8 22 10 4	To AS 3 2 3 3 1 1	18 echn 1 1 2 1 1 3 2	ical ST 2 0 1 0 2 2 2	Fou Blc BS 1 0 0 0 0 0	Cks BA 2 0 2 2 0 0 0	+/- 5 1 4 8 3 -1	2 ⁿ	FG% 3PT% FT% d FG% 3PT% FT% M FG%	14-32 5-8 3-5 9-28 3-14 11-15 23-60	43.8% 62.5% 60% 32.1% 21.4% 73.3% 38.3% 36.4%
NO. 33 40 4 5 30 2 44	Is Kame Dalton Nixon Kolby Lee Alex Barcello Jake Toolson TJ Haws Zac Seljaas Connor Harding	F G G G	Min 26:36 21:59 35:21 36:03 26:15 19:57 21:53	28-56 FG M-A 4-9 2-4 3-10 8-21 4-10 1-4 1-1	3P M-A 2-4 1-1 0-1 2-8 2-4 0-2 1-1	FT M-A 3-5 2-4 2-2 4-5 0-0 2-2 1-2	1 8 0R 2 0 1 1 0 3 0	0 30 bou DR 5 2 4 1 1 0 6	1 38 <b>JINDS</b> TOT 7 2 5 2 1 3 6	20 PF 4 1 1 0 4 2 1	15 15 5 3 7 0 1	0 63 13 7 8 22 10 4 4 4	To AS 3 2 3 3 1 1 1	18 echn 1 2 1 1 3 2 0	ical ST 2 0 1 0 2 2 0	Fou Blc BS 1 0 0 0 0 0 0 0	0 BA 2 0 2 2 0 0 0 0 0	+/- 5 1 4 8 3 -1 6	2 ⁿ	FG% 3PT% FT% d FG% 3PT% FT% 3PT% FT%	14-32 5-8 3-5 9-28 3-14 11-15 23-60 8-22 14-20	43.8% 62.5% 60% 32.1% 73.3% 73.3% 38.3% 36.4% 70.0%
<b>NO.</b> 33 40 4 5 30 2 44 21	Is 68 Name Dation Nixon Kolby Lee Alex Barcello Jake Toolson TJ Haws Zac Seljaas Connor Harding Trevin Knell Evan Troy	F G G G	Rec 26:36 21:59 35:21 36:03 26:15 19:57 21:53 02:59	28-56 FG M-A 4-9 2-4 3-10 8-21 4-10 1-4 1-1 0-1	3P M-A 2-4 1-1 0-1 2-8 2-4 0-2 1-1 0-1	FT M-A 3-5 2-4 2-2 4-5 0-0 2-2 1-2 0-0	1 8 0 1 1 0 3 0 0 0	0 30 br 5 2 4 1 1 0 6 0	1 38 <b>TOT</b> 7 2 5 2 1 3 6 0	20 <b>Fo</b> <b>PF</b> 4 1 1 0 4 2 1 1	15 FD 5 3 7 0 1 1 0	0 63 13 7 8 22 10 4 4 0	To AS 3 2 3 3 1 1 1 1 0	18 echn 1 2 1 1 3 2 0 0	iical ST 2 0 1 0 2 2 0 0 0	Fou Blc BS 1 0 0 0 0 0 0 0 0 0 0	0 Cks BA 2 0 2 2 0 0 0 0 0 0 0	+/- 5 1 4 8 3 -1 6 -5	2 ⁿ	FG% 3PT% FT% d FG% 3PT% FT% 3PT% FT%	14-32 5-8 3-5 9-28 3-14 11-15 23-60 8-22 14-20	43.8% 62.5% 60% 32.1% 21.4% 73.3% 38.3% 36.4%

# 3 1 4 0 2 23-60 8-22 14-20 10 21 31 15 20 68 14 12 7 1 6 5 Technical Fouls::NONE

	SUU	BYU	Points from	C1111	BYU				
Biggest lead	4 (2 nd 13:25)	10 (1 st 6:03)		500		Period			
			Turnovera	8	15		1st	2nd	TOT
Best Scoring Run	8(2 nd 14:20)	10(2 nd 5:30)		46	22	SUU	21	32	63
Lead Changes	5	5	Second Chance	8	6	300	31	32	03
Times Tied	1	1	Fast Breaks	11	3	BYU	36	32	68
Time with Lead	07:15	31:59	Bench	35	8	вто	30	32	00

# 2019-20 BOX SCORES

Official Basketball Box Score - Final San Diego St. at BYU 11/09/19 Marriott Center, Provo, Utah 2019-20 Men's Basketball

NCAA

Game Time: 9:05 PM Game Duration: 1:56 Attendance: 12,567

Officials: Randy McCall, John Higgins, Nate Ha

	Diego St 76		1	cord: 2- FG	3P	FT	Re	hou	inds	Fo	ule	-				Blo	cks		Shooti	ng By Pe	riod
NO.	Name		Min	M-A	M-A	M-A			тот	PF		TP	AS	то	ST	BS	BA	+/-	1 st FG%	14-29	48.3
5	Yanni Wetzell	F	22:55	1-5	0-1	0-0	0	6	6	2	0	2	2	2	0	1	0	5	3PT%	3-10	30.0
31	Nathan Mensi	ah F	23:08	3-4	0-0	1-4	5	6	11	1	6	7	1	1	0	0	0	-7	FT%	5-6	83.3
10	KJ Feagin	G	32:49	3-8	2-4	4-4	2	3	5	1	3	12	1	0	0	0	1	-2	2 nd FG%	13-32	40.6
20	Jordan Schak	el G	26:04	7-9	5-7	0-0	1	4	5	2	0	19	0	3	0	0	0	1	- 3PT%	6-10	60.0
22	Malachi Flynn	ı G	37:42	6-17	2-5	3-4	0	1	1	4	3	17	5	з	3	0	0	6	FT%	8-12	66.7
3	Aguek Arop		16:11	4-9	0-1	0-0	2	0	2	1	0	8	0	0	1	0	0	8	GM FG%	27-61	44.3
11	Matt Mitchell		22:39	2-6	0-2	5-6	0	6	6	2	6	9	2	4	0	0	0	13	3PT%	9-20	45.0
4	Trey Pulliam		13:32	1-3	0-0	0-0	1	1	2	1	0	2	1	1	1	0	0	4	FT%	13-18	72.2
0	Keshad Johns	son	05:00	0-0	0-0	0-0	0	0	0	1	0	0	0	0	0	0	0	-3	Dead	Ball Rebo	unds: '
Tear	n						4	1	5			0		0							
Tota	lls			27-61	9-20	13-18	15	28	43	15	18	76	12	14	5	1	1	5			
NO.	Name		Min	M-A	M-A	M-A			nds TOT	Fou PF		ΤР	AS	то	ST	Blo BS	BA	+/-	1 st FG%	ng By Pe 8-22	36.4
33	Dalton Nixon	F	26:54	3-6	1-2	0-0	0	5	5	5	0	7	2	1	0	0	0	2	3PT%	3-10	30.0
40	Kolby Lee	F																			
			17:48	1-5	0-1	3-3	0	1	1	1	2	5	0	0	0	0	0	-3	FT%	10-12	
4	Alex Barcello	G		1-5 4-7	0-1 1-2	3-3 2-4					~		-	0	~		~				83.3
4 5	Alex Barcello Jake Toolson	G				~ ~	0	1	1	1	2	5	0		0	0	0	-3	FT%	10-12	83.3 50.0
4 5 30		G	28:01 31:46	4-7	1-2	2-4	0	1	1	1 0	22	5 11	0	2	0	0	0	-3 0	FT% 2 nd FG%	10-12 17-34	83.3 50.0 35.7
	Jake Toolson	G	28:01 31:46	4-7 7-13	1-2 2-5	2-4 2-2	0 0	1 2 4	1 2 4	1 0 2	2 2 2	5 11 18	0 0 4	2 1	0 3 2	0 0 0	0 0 1	-3 0 -6	FT% 2 nd FG% 3PT%	10-12 17-34 5-14	83.3 50.0 35.7 75
	Jake Toolson TJ Haws Zac Seljaas Connor Hardir	G G	28:01 31:46 32:08 18:35 23:16	4-7 7-13 5-14 3-4 2-3	1-2 2-5 1-5 2-3 1-2	2-4 2-2 2-3	0 0 0 2	1 2 4 2 3 3	1 2 4 4	1 0 2 3	2 2 2 6	5 11 18 13 8 9	0 0 4 6 0 2	2 1 2	0 3 2 2	0 0 0 1	0 0 1 0 0 0	-3 0 -6 -6 5 -12	FT% 2 nd FG% 3PT% FT%	10-12 17-34 5-14 3-4	83.3 50.0 35.7 75 44.6
30 2 44 24	Jake Toolson TJ Haws Zac Seljaas Connor Hardii Evan Troy	G G	28:01 31:46 32:08 18:35 23:16 08:10	4-7 7-13 5-14 3-4 2-3 0-0	1-2 2-5 1-5 2-3 1-2 0-0	2-4 2-2 2-3 0-0 4-4 0-0	0 0 2 0 0 0	1 2 4 2 3 3 0	1 2 4 4 3 3 0	1 2 3 5 1 0	2 2 2 2 6 0 3 0	5 11 18 13 8 9 0	0 0 4 6 0 2 0	2 1 2 0 1	0 3 2 2 2 1 0	0 0 1 0 0 0	0 0 1 0 0 0 0	-3 0 -6 -6 5 -12 -3	FT% 2 nd FG% 3PT% FT% GM FG%	10-12 17-34 5-14 3-4 25-56	83.3 50.0 35.7 75 44.6 33.3
30 2 44 24 21	Jake Toolson TJ Haws Zac Seljaas Connor Hardin Evan Troy Trevin Knell	G G	28:01 31:46 32:08 18:35 23:16	4-7 7-13 5-14 3-4 2-3	1-2 2-5 1-5 2-3 1-2	2-4 2-2 2-3 0-0 4-4	0 0 2 0 0 0 0 0	1 2 4 2 3 3 0 3	1 2 4 3 3 0 3	1 0 2 3 5 1	2 2 2 6 0 3	5 11 18 13 8 9 0 0	0 0 4 6 0 2	2 1 2 0 1 1 0	0 3 2 2 2 1	0 0 0 1 0 0	0 0 1 0 0 0	-3 0 -6 -6 5 -12	FT% 2 nd FG% 3PT% FT% GM FG% 3PT% FT%	10-12 17-34 5-14 3-4 25-56 8-24	83.3 50.0 35.7 75 44.6 33.3 81.3
30 2 44 24 21 Tear	Jake Toolson TJ Haws Zac Seljaas Connor Hardin Evan Troy Trevin Knell m	G G	28:01 31:46 32:08 18:35 23:16 08:10	4-7 7-13 5-14 3-4 2-3 0-0 0-4	1-2 2-5 1-5 2-3 1-2 0-0 0-4	2-4 2-2 2-3 0-0 4-4 0-0 0-0	0 0 2 0 0 0 0 0 0 2	1 2 4 2 3 3 0 3 0 3 0	1 2 4 3 3 0 3 2	1 0 2 3 5 1 0 1	2 2 2 6 0 3 0 0	5 11 18 13 8 9 0 0 0	0 0 4 6 0 2 0 2	2 1 2 0 1 1 0 0 0	0 3 2 2 2 1 0 1	0 0 1 0 0 0	0 0 1 0 0 0 0	-3 0 -6 -6 5 -12 -3 -2	FT% 2 nd FG% 3PT% FT% GM FG% 3PT% FT%	10-12 17-34 5-14 3-4 25-56 8-24 13-16	83.3 50.0 35.7 75 44.6 33.3 81.3
30 2 44 24 21	Jake Toolson TJ Haws Zac Seljaas Connor Hardin Evan Troy Trevin Knell m	G G	28:01 31:46 32:08 18:35 23:16 08:10	4-7 7-13 5-14 3-4 2-3 0-0 0-4	1-2 2-5 1-5 2-3 1-2 0-0	2-4 2-2 2-3 0-0 4-4 0-0	0 0 2 0 0 0 0 0	1 2 4 2 3 3 0 3	1 2 4 3 3 0 3	1 2 3 5 1 0	2 2 2 6 0 3 0 0	5 11 18 13 8 9 0 0	0 0 4 6 0 2 0 2 16	2 1 2 0 1 1 0 0 8	0 3 2 2 2 1 0 1	0 0 1 0 0 0 0 0 0	0 0 1 0 0 0 0 0 0	-3 0 -6 -6 5 -12 -3 -2 -5	FT% 2 nd FG% 3PT% FT% GM FG% 3PT% FT%	10-12 17-34 5-14 3-4 25-56 8-24 13-16	83.3 50.0 35.7 75 44.6 33.3 81.3
30 2 44 24 21 Tear	Jake Toolson TJ Haws Zac Seljaas Connor Hardin Evan Troy Trevin Knell m	G G ng	28:01 31:46 32:08 18:35 23:16 08:10 13:22	4-7 7-13 5-14 3-4 2-3 0-0 0-4 25-56	1-2 2-5 1-5 2-3 1-2 0-0 0-4	2-4 2-2 2-3 0-0 4-4 0-0 0-0	0 0 2 0 0 0 0 0 0 2	1 2 4 2 3 3 0 3 0 3 0	1 2 4 3 3 0 3 2	1 0 2 3 5 1 0 1	2 2 2 6 0 3 0 0	5 11 18 13 8 9 0 0 0	0 0 4 6 0 2 0 2 16	2 1 2 0 1 1 0 0 8	0 3 2 2 2 1 0 1	0 0 1 0 0 0	0 0 1 0 0 0 0 0 0	-3 0 -6 -6 5 -12 -3 -2 -5	FT% 2 nd FG% 3PT% FT% GM FG% 3PT% FT%	10-12 17-34 5-14 3-4 25-56 8-24 13-16	83.3 50.0 35.7 75 44.6 33.3 81.3
30 2 44 24 21 Tear Tota	Jake Toolson TJ Haws Zac Seljaas Connor Hardin Evan Troy Trevin Knell m	G G	28:01 31:46 32:08 18:35 23:16 08:10	4-7 7-13 5-14 3-4 2-3 0-0 0-4 25-56	1-2 2-5 1-5 2-3 1-2 0-0 0-4 8-24	2-4 2-2 2-3 0-0 4-4 0-0 0-0	0 0 2 0 0 0 0 0 0 2 4	1 2 4 2 3 3 0 3 0 3 0 23	1 2 4 3 3 0 3 2 27	1 0 2 3 5 1 0 1 18	2 2 2 6 0 3 0 0	5 11 18 13 8 9 0 0 0 0 71	0 4 6 0 2 0 2 16	2 1 2 0 1 1 0 8 8	0 3 2 2 2 1 0 1 11 11 ical	0 0 1 0 0 0 0 1 <b>Foul</b>	0 0 1 0 0 0 0 0 1 <b>s</b> ::N	-3 0 -6 -6 5 -12 -3 -2 -5	FT% 2 nd FG% 3PT% FT% GM FG% 3PT% FT%	10-12 17-34 5-14 3-4 25-56 8-24 13-16	83.3 50.0 35.7 75 44.6 33.3 81.3
30 2 44 24 21 Tear Tota	Jake Toolson TJ Haws Zac Seljaas Connor Hardin Evan Troy Trevin Knell m	G G ng	28:01 31:46 32:08 18:35 23:16 08:10 13:22	4-7 7-13 5-14 3-4 2-3 0-0 0-4 25-56	1-2 2-5 1-5 2-3 1-2 0-0 0-4 8-24	2-4 2-2 2-3 0-0 4-4 0-0 0-0 13-16	0 0 2 0 0 0 0 0 0 2 4	1 2 4 2 3 3 0 3 0 23 <b>SI</b>	1 2 4 3 3 0 3 2 27	1 0 2 3 5 1 0 1	2 2 2 6 0 3 0 0	5 11 18 13 8 9 0 0 0 0 71	0 4 6 0 2 0 2 16 Te	2 1 2 0 1 1 0 8 8 echn	0 3 2 2 2 1 0 1 11 11 ical	0 0 1 0 0 0 0 0 0 0 0 0 0 0 0 0 0 0 0 0	0 0 1 0 0 0 0 0 0 1 s::N	-3 0 -6 -6 5 -12 -3 -2 -5	FT% 2 nd FG% 3PT% FT% GM FG% 3PT% FT%	10-12 17-34 5-14 3-4 25-56 8-24 13-16	83.3 50.0 35.7 75 44.6 33.3 81.3
30 2 44 24 21 Tear Tota	Jake Toolson TJ Haws Zac Seljaas Connor Hardin Evan Troy Trevin Knell m	G G ng <u>SDS</u> 9 (2 nd 18:50)	28:01 31:46 32:08 18:35 23:16 08:10 13:22	4-7 7-13 5-14 3-4 2-3 0-0 0-4 25-56	1-2 2-5 1-5 2-3 1-2 0-0 0-4 8-24	2-4 2-2 2-3 0-0 4-4 0-0 0-0 13-16	0 0 2 0 0 0 0 0 0 2 4	1 2 4 2 3 3 0 3 0 23 0 23	1 2 4 3 3 0 3 2 27 27 <b>DS B</b>	1 0 2 3 5 1 0 1 1 18	2 2 2 6 0 3 0 0 15	5 11 18 13 8 9 0 0 0 0 71	0 4 6 0 2 0 2 16	2 1 2 0 1 1 1 0 0 8 echn Peri	0 3 2 2 2 1 0 1 11 11 ical	0 0 1 0 0 0 0 1 <b>Foul</b>	0 0 1 0 0 0 0 0 0 0 0 0 0 1 <b>s::</b> N	-3 0 -6 -6 5 -12 -3 -2 -5	FT% 2 nd FG% 3PT% FT% GM FG% 3PT% FT%	10-12 17-34 5-14 3-4 25-56 8-24 13-16	83.3 50.0 35.7 75 44.6 33.3 81.3

									coring
Biggest lead 9 (2)	18:50)	9 (2 nd 13:47)	Turnovers	10	16		1st	2nd	TOT
Best Scoring Run 8(2	2 nd 0:51)	16(2 nd 15:03)	Paint	22	30	000			70
Lead Changes	3	3	Second Chance	14	5	SDS	36	40	76
Times Tied	4	1	Fast Breaks	6	15	BYU	29	42	71
Time with Lead	22:45	15:21	Bench	19	17	BTU	29	42	/1

NC	ТАА						11/	BY 16/19	ketba Uat Fertitta 0 Hou	Ho a Cen	usto ter, H	ousto			o	fficial	s: Chu	ck Jon	es, Randy Heim		dance: 7
YU -	- 72		Rec	ord: 3-1		_	-			-											
	Name		Min	FG M-A	3P M-A	FT M-A	-	DR		Fo		ΤР	AS	то	ST	BIC	RA	+/-	1 st FG%	ng By Pe 13-33	ariod 39.4
33	Dalton Nixon	F	22:35	3-6	1-3	0-2	1	4	5	3	3	7	1	2	0	0	0	-2	3PT%	6-15	
33 40	Kolby Lee	F	22:35	3-6 6-10	1-3	2-5	1	4	5	3	3	14	1	2	0	0	2	-2	3PT% FT%	6-15 3-3	40.0
40	Alex Barcello	G	36:31	6-12	2-3	2-2	0	4	4	2	2	14	3	1	1	0	2	-2	2 nd FG%	15-28	53.6
5	Jake Toolson	G	35:37	5-8	4-4	0-0	2	3	5	1	2	14	2	5	0	0	2	-2	2 nd FG% 3PT%	2-7	28.6
30	TJ Haws	G	38:03	4-13	1-6	1-2	1	3	4	2	2	10	5	3	2	0	3	3	SP1% FT%	2-7 5-11	28.0 45.5
2	Zac Seljaas		17:34	2-6	0-4	1-1	0	2	2	4	1	5	0	1	1	0	0	8	GM EG%	28-61	45.9
44	Connor Harding		19:13	2-6	0-2	2-2	1	1	2	2	2	6	1	0	0	0	0	-1	3PT%	8-22	36.4
13	Taylor Maughan		01:21	0-0	0-0	0-0	0	0	0	0	0	0	0	0	0	0	0	-3	ET%	8-14	57.1
24	Evan Trov		01:46	0-0	0-0	0-0	0	0	0	0	0	0	0	0	0	0	0	-2	Dead	Ball Rebr	
Tear	n						2	3	5			0		0							
				28-61	8-22	8-14	-	3 24	5 34	16	15	0 72	16	0 15	4	0	8	1			
Tear Tota	ls		Per		-	8-14	-			16	15	ŀ		15			8 I <b>s:</b> :N				
Tear Tota			Rec	cord: 1-1	1	-	10	24	34			72	Т	15 echn	ical	Fou	Is::N		Shooti	ng By Pr	ariod
Tear Tota Ious	ls		Rec		-	8-14 FT M-A	10 Re	24 bou	34	16 F0 PF	uls	ŀ		15	ical	Fou			Shootin 1st FG%	ng By Pe 11-30	
Fear Fota lous	ton - 71	F		FG	1 3P	FT	10 Re	24 bou	34 nds	Fo	uls	72	Т	15 echn	ical	Fou	ls::No	ONE		5,	36.7
Fear Fota lous	ton - 71 Name	F	Min	FG M-A	3P M-A	FT M-A	10 Re OR	24 bour	34 nds тот	Fo	uls FD	72 TP	Te	15 echn	ical ST	Fou Blo BS	IS::NO	ЭМЕ +/+	1 st FG%	11-30	36.1 18.2
Fear Fota lous NO. 35	ton - 71 Name Fabian White Jr		Min 24:13	FG M-A 7-11	3P M-A 0-0	FT M-A 0-0	10 Re OR 3	24 bou DR 2	34 nds TOT 5	Fo PF 2	uls FD 3	72 TP 14	Te AS 1	15 echn TO 3	ical ST 0	Fou Blo BS 2	Is::No ocks BA 0	+/- -6	1 st FG% 3PT%	11-30 2-11	36.1 18.2 50
Tear Tota lous NO. 35 1	ton - 71 Name Fabian White Jr Chris Harris Jr.	C	Min 24:13 18:12	FG M-A 7-11 2-3	3P M-A 0-0 0-0	FT M-A 0-0 1-2	10 Re 0R 3 0	24 bour DR 2 4	34 nds TOT 5 4	Fo PF 2	uls FD 3	72 TP 14 5	<b>AS</b> 1 0	15 echn 3 0	ical ST 0 0	Fou Blc BS 2 3	IS::NO BA 0 0	+/- -6 -5	1 st FG% 3PT% FT%	11-30 2-11 4-8	36.3 18.2 50 56.3
Tear Tota lous NO. 35 1 3	ton - 71 Name Fabian White Jr Chris Harris Jr. DeJon Jarreau	C	Min 24:13 18:12 26:58	FG M-A 7-11 2-3 4-12	3P M-A 0-0 0-0 0-4	FT M-A 0-0 1-2 2-2	10 Re OR 3 0 0	24 bou DR 2 4 3	34 nds TOT 5 4 3	Fo PF 2 1 2	uls FD 3 1 4	72 72 14 5 10	<b>AS</b> 1 2	15 echn 3 0 3	ical ST 0 0	Fou Blo BS 2 3 0	Is::NO	+/- -6 -5 4	1 st FG% 3PT% FT% 2 nd FG%	11-30 2-11 4-8 18-32	36.7 18.2 56.3 33.3
NO. 35 1 31	Is Name Fabian White Jr Chris Harris Jr. DeJon Jarreau Nate Hinton Quentin Grimes Justin Gorham	G	Min 24:13 18:12 26:58 28:41 31:54 06:49	FG M-A 7-11 2-3 4-12 1-5	3P M-A 0-0 0-0 0-4 1-2	FT M-A 0-0 1-2 2-2 1-2	10 Re OR 3 0 0 1	24 bout DR 2 4 3 6	34 nds TOT 5 4 3 7	Fo PF 2 1 2 2	uls FD 3 1 4	72 72 14 5 10 4 10 3	Te AS 1 2 2	15 schn 3 0 3 2 2 1	ical ST 0 0 3	<b>Bio</b> 85 2 3 0 0	BA 0 0 0 0	+/- -6 -5 4 -2 4 -1	1 st FG% 3PT% FT% 2 nd FG% 3PT%	11-30 2-11 4-8 18-32 2-6	36.7 18.2 56.3 33.3 83.3
NO. 35 1 3 11 24	Is Name Fabian White Jr Chris Harris Jr. DeJon Jarreau Nate Hinton Quentin Grimes Justin Gorham Brison Gresham	G	Min 24:13 18:12 26:58 28:41 31:54 06:49 13:30	<b>FG</b> M-A 7-11 2-3 4-12 1-5 4-9 1-2 1-2	3P M-A 0-0 0-0 0-4 1-2 0-2 1-2 0-0	FT M-A 0-0 1-2 2-2 1-2 2-4 0-0 0-0	10 Re OR 3 0 0 1 0 5	24 <b>bou</b> 2 4 3 6 2 2 0	34 nds TOT 5 4 3 7 2 5 5	Fo PF 2 1 2 2 2 1 1	uls FD 3 1 4 1 2 0	72 72 14 5 10 4 10 3 2	<b>AS</b> 1 2 2 0 1	15 schn 3 0 3 2 2 1 2	ical ST 0 0 0 3 1 0 0	Fou Blo BS 2 3 0 0 0 0 2 2	BA 0 0 0 0 0 0 0 0 0 0 0	+/- -6 -5 4 -2 4 -1 2	1 st FG% 3PT% FT% 2 nd FG% 3PT% FT% GM FG% 3PT%	11-30 2-11 4-8 18-32 2-6 5-6	36.7 18.2 56.3 33.3 83.3 46.8
NO. 35 1 3 11 24 4	Is Name Fabian White Jr Chris Harris Jr. DeJon Jarreau Nate Hinton Quentin Grimes Justin Gorham Brison Gresham Marcus Saser	G	Min 24:13 18:12 26:58 28:41 31:54 06:49 13:30 07:34	<b>FG</b> M-A 7-11 2-3 4-12 1-5 4-9 1-2 1-2 0-2	3P M-A 0-0 0-4 1-2 0-2 1-2 0-0 0-2	FT M-A 0-0 1-2 2-2 1-2 2-4 0-0 0-0 0-0 0-0	10 Re OR 3 0 1 0 0 1 0	24 bout DR 2 4 3 6 2 2 0 0 0	34 <b>nds</b> <u>TOT</u> 5 4 3 7 2 2 5 0	Fo PF 2 1 2 2 2 1 1 1 1	uls FD 3 1 4 1 2 0 1 0	72 72 14 5 10 4 10 3 2 0	To AS 1 0 2 2 2 0 1 1	15 schn 3 0 3 2 2 1	ical ST 0 0 0 3 1 0	Fou BS 2 3 0 0 0 2 0 2 0	0 0 0 0 0 0 0 0 0 0 0 0 0	+/- -6 -5 4 -2 4 -1	1 st FG% 3PT% FT% 2 nd FG% 3PT% FT% GM FG%	11-30 2-11 4-8 18-32 2-6 5-6 29-62	eriod 36.7 18.2 56.3 33.3 46.8 23.9 64.3
Tear Tota NO. 35 1 24 4 55 0 2	Is ton - 71 Name Fabian White Jr Chris Harris Jr. DeJon Jarreau Nate Hinton Quentin Grimes Justin Gorham Brison Gresham Marcus Sasser Caleb Mills	G	Min 24:13 18:12 26:58 28:41 31:54 06:49 13:30 07:34 25:36	FG M-A 7-11 2-3 4-12 1-5 4-9 1-2 1-2 1-2 0-2 7-13	3P M-A 0-0 0-0 0-4 1-2 0-2 1-2 0-0 0-2 1-3	FT M-A 0-0 1-2 2-2 1-2 2-4 0-0 0-0 0-0 2-2	10 Re or 3 0 0 1 0 0 5 0 0 0 0 0 0 0 0 0 0 0 0 0	24 <b>bou</b> <b>DR</b> 2 4 3 6 2 2 0 0 2 2 0 2	34 nds TOT 5 4 3 7 2 2 5 0 2	Fo PF 2 1 2 2 2 1 1 1 1 2	uls FD 3 1 4 1 2 0 1 0 1 0 3	72 72 14 5 10 4 10 3 2 0 17	<b>AS</b> 1 0 2 2 2 0 1 1 2	15 echn 3 0 3 2 2 1 2 0 0 0	ical ST 0 0 0 3 1 0 0 0 0 0 0 0	<b>Blc</b> BS 2 3 0 0 0 0 2 0 0 0 0	BA 0 0 0 0 0 0 0 0 0 0 0 0 0 0 0 0 0 0 0	+/- -6 -5 4 -2 4 -1 2 -8 -1	1 st FG% 3PT% FT% 2 nd FG% 3PT% FT% GM FG% 3PT% FT%	11-30 2-11 4-8 18-32 2-6 5-6 29-62 4-17	36.7 18.2 56.3 33.3 83.3 46.8 23.5 64.5
Tear Tota NO. 35 1 3 11 24 4 55 0 2 23	ton - 71 Name Fabian White Jr Chris Harris Jr. DeJon Jarreau Nate Hinton Quentin Grimes Justin Gorham Brison Gresham Marcus Sasser Cateb Mills Cedrick Alley Jr.	G	Min 24:13 18:12 26:58 28:41 31:54 06:49 13:30 07:34	<b>FG</b> M-A 7-11 2-3 4-12 1-5 4-9 1-2 1-2 0-2	3P M-A 0-0 0-4 1-2 0-2 1-2 0-0 0-2	FT M-A 0-0 1-2 2-2 1-2 2-4 0-0 0-0 0-0 0-0	10 Re or 3 0 0 1 0 5 0 0 1 0 1 0 1 0 1 0 1 0 1 0 1 0 1 0 1 0 1 0 1 0 1 0 1 0 1 0 1 0 1 0 1 0 1 0 1 0 1 0 1 0 1 0 1 0 1 0 1 0 1 0 1 0 1 0 1 0 1 0 1 0 1 0 1 0 1 0 1 0 1 0 1 0 1 0 1 0 1 0 1 0 1 0 1 0 1 0 1 0 1 0 1 0 1 0 1 0 1 0 1 0 1 0 1 0 1 0 1 0 1 0 1 0 1 0 1 0 1 0 1 0 1 0 1 0 0 1 0 1 0 1 0 0 1 0 1 0 1 0 1 0 1 0 1 0 1 0 1 0 1 0 1 0 1 0 1 0 0 1 0 1 0 1 0 1 0 1 0 1 0 1 1 0 0 0 1 0 1 0 0 0 1 0 0 1 0 0 1 0 0 1 0 0 1 0 1 0 1 0 1 0 1 0 1 0 1 0 1 0 1 0 1 1 1 1 1 1 1 1 1 1 1 1 1	24 <b>bou</b> DR 2 4 3 6 2 2 0 0 2 2 2 2	34 TOT 5 4 3 7 2 5 0 2 3 3	Fo PF 2 1 2 2 2 1 1 1 1	uls FD 3 1 4 1 2 0 1 0	72 72 14 5 10 4 10 3 2 0 17 6	To AS 1 0 2 2 2 0 1 1	15 echn 3 0 3 2 2 1 2 0 0 0 0 0	ical ST 0 0 0 3 1 0 0 0 0	Fou BS 2 3 0 0 0 2 0 2 0	BA 0 0 0 0 0 0 0 0 0 0 0 0 0 0 0	+/- -6 -5 4 -2 4 -1 2	1 st FG% 3PT% FT% 2 nd FG% 3PT% FT% GM FG% 3PT% FT%	11-30 2-11 4-8 18-32 2-6 5-6 29-62 4-17 9-14	36.7 18.2 56.3 33.3 83.3 46.8 23.5 64.5
Tear Tota NO. 35 1 24 4 55 0 2	ton - 71 Name Fabian White Jr Chris Harris Jr. DeJon Jarreau Nate Hinton Quentin Grimes Justin Gorham Brison Gresham Marcus Sasser Cateb Mills Cedrick Alley Jr.	G	Min 24:13 18:12 26:58 28:41 31:54 06:49 13:30 07:34 25:36	FG M-A 7-11 2-3 4-12 1-5 4-9 1-2 1-2 1-2 0-2 7-13	3P M-A 0-0 0-0 0-4 1-2 0-2 1-2 0-0 0-2 1-3	FT M-A 0-0 1-2 2-2 1-2 2-4 0-0 0-0 0-0 2-2	10 Re or 3 0 0 1 0 0 5 0 0 0 0 0 0 0 0 0 0 0 0 0	24 bou DR 2 4 3 6 2 2 0 0 2 2 3 3	34 nds TOT 5 4 3 7 2 2 5 0 2	Fo PF 2 1 2 2 2 1 1 1 1 2 1	uls FD 3 1 4 1 2 0 1 0 1 0 3	72 72 14 5 10 4 10 3 2 0 17	<b>AS</b> 1 0 2 2 2 0 1 1 2	15 echn 3 0 3 2 2 1 2 0 0 0	ical ST 0 0 0 3 1 0 0 0 0 0 0 0	<b>Blc</b> BS 2 3 0 0 0 0 2 0 0 0 0	BA 0 0 0 0 0 0 0 0 0 0 0 0 0 0 0 0 0 0 0	+/- -6 -5 4 -2 4 -1 2 -8 -1	1 st FG% 3PT% FT% 2 nd FG% 3PT% FT% GM FG% 3PT% FT%	11-30 2-11 4-8 18-32 2-6 5-6 29-62 4-17 9-14	36.7 18.2 56.3 33.3 83.3 46.8 23.5 64.5

BYU	HOU	·						
of a	et.	Points from	BYU	HOU	Period	by Pe	eriod S	coring
14 (1 ⁵¹ 6:24)	3 (1° 19:05)	Turnovers	17	14		1st	2nd	TOT
7(1 st 15:52)	7(2 nd 19:27)	Paint	32	36				
3	3	Second Chance	5	12	BYU	35	37	72
3	3	Fast Breaks	4	4	11011	00	40	71
35:24	03:03	Bench	11	28	HOU	20	43	/1
	14 (1 st 6:24) 7(1 st 15:52)	14 (1 st 6:24) 3 (1 st 19:05) 7(1 st 15:52) 7(2 nd 19:27) 3 3	Points from           14 (1 st 6:24) 3 (1 st 19:05)         Turnovers           7(1 st 15:52)         7(2 nd 19:27)           3         Second Chance           3         Fast Breaks	Points from         BYU           14 (1 st 6:24)         3 (1 st 19:05)         Turnovers         17           7(1 st 15:52)         7(2 rd 19:27)         Paint         32           3         Second Chance         5           3         Fast Breaks         4	Points from         BVU HOU           14 (1 st 6:24) 3 (1 st 19:05)         Turnovers         17           7(1 st 15:52) 7(2 rd 19:27)         Paint         32         36           3         Fast Breaks         4         4	Holins from         BYU   HOU         Period           14 (1 st 6.24) 3 (1 st 19:05)         Turnovers         17         14           7(1 st 15:52) 7(2 nd 19:27)         Paint         32         36           3         Fast Breaks         4         4	Points from         BVU HOU         Period by P.           14 (1 ⁴⁵ 6.24)         3 (1 ⁴⁵ 19.55)         Turnovers         17         14         1st           7(1 ⁴⁵ 15.52)         7(2 ⁷⁶ 19.27)         Paint         32         36         36           3         Fast Breaks         4         4         HOU         28	Points from         BVI HOU         Period by Period S           14 (1 ⁴⁶ :624) (1 ⁴⁶ :19:05)         Turnovers         17 14         14         15         17         14         14         14         14         14         14         14         14         14         14         14         14         14         14         14         14         14         14         14         14         14         14         14         14         14         14         14         14         14         14         14         14         14         14         14         14         14         14         14         14         14         14         14         14         14         14         14         14         14         14         14         14         14         14         14         14         14         14         14         14         14         14         14         14         14         14         14         14         14         14         14         14         14         14         14         14         14         14         14         14         14         14         14         14         14         14         14

NC	TAA.						Cal	St. /19 M	ketbal Fulle arriott (	erto Dente	n at	BY	U								Game Du	me: 2:05 AM ration: 1:50 ince: 11,116
																	Offic	ials: T	om Nally	, Brady	Chelette, M	lichael Rapp
Cal S	t. Fullerton - 58		Re	cord: 0-			_												_			
				FG	3P	FT		bou		Fo		тр	AS	то	сτ	Blo		+/-			ng By Pe	eriod
NO.	Name		Min	M-A	M-A	M-A	OR	DR	тот	PF	FD		~5	10	5	BS	BA	+/-	1 st	FG%	9-28	32.1%
5	Davon Clare	F	19:55	3-7	1-2	0-0	0	2	2	3	0	7	1	2	1	0	0	-1	:	3PT%	3-8	37.5%
33	Johnny Wang	F	21:39	2-4	0-0	0-0	1	3	4	4	3	4	0	3	0	0	0	-12	1	FT%	3-6	50%
2	Daniel Venzant	G	33:18	3-5	1-1	1-2	1	2	3	1	2	8	1	1	2	0	0	-14	2nd	FG%	12-29	41.4%
10	Austen Awosika	G	30:43	7-13	1-1	1-2	1	5	6	1	1	16	1	1	1	0	1	-21		3PT%	2-6	33.3%
11	Wayne Arnold	G	32:55	3-13	1-5	2-2	0	6	6	2	2	9	0	3	2	1	1	-12		FT%	8-12	66.7%
24	Josh Pitts		14:03	1-3	0-0	0-2	2	2	4	4	3	2	0	2	0	0	0	-1	GM	FG%	21-57	36.8%
23	Tory San Antonio		09:46	0-3	0-1	2-3	0	1	1	2	2	2	1	2	0	0	0	4	1	3PT%	5-14	35.7%
1	Brandon Kamga		17:54	2-6	1-1	5-7	0	4	4	4	4	10	0	2	0	0	0	-14		FT%	11-18	61.1%
15	Emmanuel Taban		10:03	0-2	0-2	0-0	0	0	0	0	0	0	0	0	0	0	0	-7	-	Dead	Rall Rehr	unds: 4, 0
12	Mojus Mojus		09:44	0-1	0-1	0-0	0	0	0	0	0	0	0	0	1	0	0	-12		Deud	Dun nooc	
Tear	, ,						4	0	4		-	0		0			-					
Tota				21-57	5-14	11-18	9	25	34	21	17	58	4	16	7	1	2	-18				
				21.07	0.14		v	20	0.	2.	.,	00				Faul		ONE				
													16	schn	icai	FOU	IS::IN	ONE				
BYU	- 76		Re	cord: 1- FG	3P	FT			inds	-	uls	-	-		-		ocks	-	_			
												ΤР	AS	то	ST		RA	+/-			ng By Pe	
	Name		Min	M-A	M-A	M-A			TOT	PF	FD					BS				FG%	11-26	42.3%
33	Dalton Nixon	F	25:27	2-6	1-3	0-0	0	2	2	3	1	5	1	3	1	0	0	8		3PT%	8-14	57.1%
40	Kolby Lee	F	17:04	1-3	0-0	3-4	2	2	4	2	4	5	1	2	0	0	0	-4		FT%	8-10	80%
4	Alex Barcello	G	30:51	7-9	3-4	0-0	0	0	0	0	5	17	2	3	3	2	0	14	2nd	FG%	17-31	54.8%
5	Jake Toolson	G	30:28	3-9	1-3	0-0	0	5	5	1	1	7	4	3	0	0	0	22		3PT%	3-9	33.3%
30	TJ Haws	G	29:35	7-12	0-1	3-7	0	2	2	0	5	17	3	2	1	0	1	4	1	FT%	1-5	20%
2	Zac Seljaas		17:25	1-5	1-4	3-4	1	7	8	3	4	6	2	1	0	0	0	26	GM	FG%	28-57	49.1%
44	Connor Harding		25:13	4-6	3-4	0-0	0	8	8	3	0	11	3	1	0	0	0	17	1 :	3PT%	11-23	47.8%
21	Trevin Knell		10:07	1-4	1-3	0-0	0	1	1	2	0	3	0	0	0	0	0	-3		FT%	9-15	60.0%
24	Evan Troy		03:13	1-1	0-0	0-0	0	0	0	0	0	2	0	0	0	0	0	-3		Dead	Ball Rebo	unds: 5, 0
3	Blaze Nield		07:47	1-2	1-1	0-0	0	0	0	1	1	3	0	0	0	0	0	13				
13	Taylor Maughan		01:25	0-0	0-0	0-0	0	0	0	2	0	0	0	0	0	0	0	-2				
15	Cameron Pearson		01:25	0-0	0-0	0-0	0	1	1	0	0	0	0	0	0	0	0	-2				
Tear	n						2	2	4	1		0		1	1	•						
Tota	ls			28-57	11-23	9-15	5	30	35	17	21	76	16	16	5	2	1	18				
																	s::N	ONE				

	CSF	BYU	Points from	COL	BYU				
Biggest lead	4 (1 st 16.47)	24 (2 nd 7:04)			-	Period	by P	eriod S	
	· · · · ·	· · · /	Turnovers	15	18		1st	2nd	TOT
Best Scoring Run	7(2 nd 3:43)	12(1st 2:53)	Paint	26	26	005	24	34	50
Lead Changes		1	Second Chance	8	8	CSF	24	34	58
Times Tied		1	Fast Breaks	6	9	BYU	38	38	76
Time with Lead	03:24	34:30	Bench	14	25	вто	30	30	76

vc			_					<b>Ka</b> 3/19 La	sketb ansa ahaina 9-20 M	is at Ovic (	BY Cente	U , Lah					Offic	xia <b>li</b> s: T	ierry Wymer, Chr	Game I Atter	Time: 5:30 P Duration: 1:4 Idance: 2,40 r, Keith Kinth
Cans	as - 71		Re	FG		FT			unds	15-		_	-	_	-	DL		-	Chast		and and
	Name		Min	FG M-A	3P M-A	FT M-A		edol DR		Fo	FD	ΤР	AS	то	ST	BS	BA BA	+/	1 st FG%	ng By Pe 12-29	41.4%
		-										40							1°' FG% 3PT%	2-9	41.4% 22.2%
33	David McCormack	F	19:51	7-9	0-0	2-2	1	4	5	0	2	16	1	1	0	0	0	4	SP1%	2-9 3-3	100%
35	Udoka Azubuike		26:26	5-6	0-0	1-5	3	7	10	1	4	11	1	2	1	0	0	18	2nd FG%	17-32	53,1%
00	Marcus Garrett	G	25:14	3-5	1-3	0-0	0	6	6	3	0	7	3	2	2	0		14	2 nd PG% 3PT%	2-9	22.2%
1	Devon Dotson	G	37:25	5-16	0-3	3-3	1	1	2	1	5	13	8	2	2	0	0	19	FT%	6-12	50%
30	Ochai Agbaji	G	30:49	6-9	2-4	0-0	1	4	5		2	14	3	2	1	0	1	14	GM FG%	29-61	47.5%
4	Isaiah Moss		29:42	2-8	1-5	0-1	1	2	3	2	2	5	1	1	2	0	0	19	3PT%	4-18	22.2%
13	Tristan Enaruna		16:20	0-3	0-1	3-4	1	0	1	0	2	3	1	1	1	1	0	-1	FT%	9-15	60.0%
2	Christian Braun		08:20	1-3	0-2	0-0	0	0	0		0	2	0	1	0	0	0	-2	Dead	Ball Rebo	unds: 2, 0
22	Silvio DeSousa		03:34	0-2	0-0	0-0	1	1	2	1	0	0	0	0	0	0	0	-4			
20	Michael Jankovich		01:15	0-0	0-0	0-0	0	0	0	1	0	0	0	0	0	0	0	0			
5	Elijah E∎ott Chris Teahan		00:32	0-0	0-0	0-0	0	0													
12				0.0	0.0	0.0	l c					0	0	0	0	0	0	-3			
			00:32	0-0	0-0	0-0	0	0	0	0	0	0	0	0	0	0	0	3			
Tea	m		00:32				0	0	0	0	0	0	0	0	0	0	0	-3			
Tea Tota	m		00:32	0-0 29-61	0-0 4-18	0-0 9-15	-	0	0		0	0	0	0 0 12	0	0	0	-3 15			
Tota	m als		1	29-61	4-18		0	0	0	0	0	0	0	0 0 12	0	0	0	-3 15			
Tota	m als		1		4-18		0 9	0	0 1 35	0	0	0 0 71	0	0 0 12 ech	0 9 nica	0	0 1 <b>JIS:</b> N	-3 15 ONE	Shooti	ng By Pe	eriod
Tota 3YU	m als		1	29-61	4-18 3	9-15	0 9	0 1 26	0 1 35	0 10 Fou	0	0	0	0 0 12 ech	0	0 1 Fot	0 1 <b>JIS:</b> N	-3 15	Shooti 1 st FG%	ng By Pe 10-26	eriod 38,5%
Tota 3YU	m als • 56	F	Re	29-61 cord: 4	4-18 3 3P	9-15 FT	0 9 <b>Re</b>	0 1 26	0 1 35	0 10 Fou	0 17	0 0 71	0	0 0 12 ech	0 9 nica	0 1 Fou	0 1 IIS: N	-3 15 ONE			
Tota 3YU NO.	m als 56 Name	F	Re	29-61 cord: 4 FG M-A	4-18 3 3P M-A	9-15 FT M-A	0 9 Re OR	0 1 26 bour	0 1 35 nds TOT	0 10 Fol PF	0 17 IIS FD	0 0 71	0 18 AS	0 0 12 TC	0 9 nica	0 1 Fou Blo BS	0 1 IIS: N CKS BA	-3 15 ONE	1 st FG%	10-26	38.5%
Tota BYU NO. 33	n als 56 Name Dalton Nixon		Re Min 25:46 27:03	29-61 cord: 4 FG M-A 2-8	4-18 3 3P M-A 1-5	9-15 FT M-A 0-0	0 9 Re 0R 1	0 1 26 bout DR 3	0 1 35 nds TOT 4	0 10 FoL PF 3	0 17 FD 2	0 0 71 TP 5	0 18 AS 2	0 0 12 Techi 5	0 9 nica ST 3	0 Fou Blo BS 0	0 1 Ils: N Cks BA 0	-3 15 ONE +/- 9	1 st FG% 3PT%	10-26 5-17	38.5% 29.4%
NO. 33 40	n <b>3IS</b> 56 Name Datton Nixon Kolby Lee	F	Re Min 25:46 27:03	29-61 FG M-A 2-8 6-8	4-18 3 3P M-A 1-5 1-2	9-15 FT M-A 0-0 0-0	0 9 <b>Re</b> 0R 1 2	0 1 26 bout DR 3 1	0 1 35 nds TOT 4 3	0 10 FoL PF 3 4	0 17 FD 2 0	0 0 71 <b>TP</b> 5 13	0 18 AS 2 1	0 0 12 ech TO 5 2	0 9 nica ST 3 0	0 Fou Blo BS 0 0	0 1 IIS: N CKS BA 0 0	-3 15 ONE +/ -9 -9	1 st FG% 3PT% FT%	10-26 5-17 2-3	38.5% 29.4% 66.7%
NO. 33 40 4 5	n 56 54 Datton Nixon Kolby Lee Alex Barcello Jake Toolson	F G G	Re 25:46 27:03 24:36 33:20	29-61 FG M-A 2-8 6-8 2-5 3-9	4-18 3 3P M-A 1-5 1-2 1-4 1-5	9-15 FT M-A 0-0 0-0 0-0 0-0	0 9 <b>Re</b> 0R 1 2 0 0	0 1 26 <b>bou</b> DR 3 1 3 7	0 1 35 nds TOT 4 3 3 7	0 10 Fot PF 3 4 2 1	0 17 17 2 0 0 0 0 0	0 71 71 5 13 5 7	0 18 AS 2 1 1 2	0 0 12 ech 5 2 1 2	0 9 nica 5T 3 0 1	0 Fot Blo BS 0 0 0 0	0 1 s: N BA 0 0 0 0	-3 15 ONE +/ -9 -9 -11 -17	1 st FG% 3PT% FT% 2 nd FG%	10-26 5-17 2-3 12-28	38.5% 29.4% 66.7% 42.9%
NO. 33 40 4 5 30	m 56 58 Dation Nixon Koby Lee Aex Barcello Jake Toolson T J Haws	F	Re 25:46 27:03 24:36 33:20 34:02	29-61 FG M-A 2-8 6-8 2-5 3-9 6-14	4-18 3 <b>3P</b> M-A 1-5 1-2 1-4 1-5 3-9	9-15 FT M-A 0-0 0-0 0-0 0-0 1-1	0 9 0R 1 2 0 0 1	0 1 26 bout DR 3 1 3	0 1 35 nds TOT 4 3 3	0 10 FoL PF 3 4 2 1 1	0 17 17 2 0 0 0 0 4	0 0 71 5 13 5 7 16	0 18 AS 2 1 1 2 5	0 0 12 ech 5 2 1 2 4	0 9 nica 5T 3 0 1 0 1 0	0 Fot Blo BS 0 0 0 0 0 0	0 1 cks BA 0 0 0 0 0 1	-3 15 ONE +/ -9 -9 -11 -17 -11	1 st FG% 3PT% FT% 2 nd FG% 3PT% FT% GM FG%	10-26 5-17 2-3 12-28 4-16 1-1 22-54	38,5% 29,4% 66,7% 42,9% 25,0% 100% 40,7%
NO. 33 40 4 5	m 56 56 Dation Nixon Kotipy Lee Alex Barcello Jake Toolson TJ Haws Zac Seligas	F G G	Re 25:46 27:03 24:36 33:20 34:02 22:21	29-61 FG M-A 2-8 6-8 2-5 3-9	4-18 3 M-A 1-5 1-2 1-4 1-5 3-9 0-4	9-15 FT M-A 0-0 0-0 0-0 0-0	0 9 <b>Re</b> 0R 1 2 0 0	0 1 26 <b>bou</b> 0R 3 1 3 7 2 1	0 1 35 nds TOT 4 3 3 7 3	0 10 <b>Fol</b> <b>PF</b> 3 4 2 1 1 0	0 17 17 2 0 0 0 0 0	0 0 71 <b>TP</b> 5 13 5 7 16 2	0 18 AS 2 1 1 2 5 2	0 0 12 ech 5 2 1 2 4 0	0 9 nical ST 3 0 1 0 1 0 1	0 <b>Fou</b> <b>Blo</b> <b>Blo</b> <b>0</b> 0 0 0 0 0 0 0 0 0 0 0 0 0	0 1 s: N BA 0 0 0 0	-3 15 ONE +/ -9 -9 -11 -17 -11 -14	1 st FG% 3PT% FT% 2 nd FG% 3PT% FT% GM FG% 3PT%	10-26 5-17 2-3 12-28 4-16 1-1 22-54 9-33	38,5% 29,4% 66,7% 42,9% 25,0% 100% 40,7% 27,3%
NO. 33 40 4 5 30 2 44	n 56 Name Datton Nixon Koby Lee Aex Barcello Jake Toolson TJ Haws Zac Seljaas Connor Harding	F G G	Re 25:46 27:03 24:36 33:20 34:02 22:21 22:59	29-61 FG M-A 2-8 6-8 2-5 3-9 6-14 0-4 2-4	4-18 3 <b>3P</b> 1-5 1-2 1-4 1-5 3-9 0-4 1-2	9-15 FT M-A 0-0 0-0 0-0 0-0 1-1 2-3 0-0	0 9 0R 1 2 0 0 1 0 1 0	0 1 26 <b>boun</b> <b>DR</b> 3 1 3 7 2 1 6	0 1 35 <b>nds</b> <b>TOT</b> 4 3 3 7 3 1 7 3 1 7	0 10 10 FoL PF 3 4 2 1 1 0 3	0 17 17 2 0 0 0 0 4 1 1	0 0 71 5 13 5 7 16 2 5	0 18 AS 2 1 1 2 5 2 0	0 0 12 <b>TO</b> 5 2 1 2 4 0 3	0 9 nical ST 3 0 1 0 1 0 1 0	0 1 For Blo BS 0 0 0 0 0 0 0 0 0 0 0	0 1 s: N cks BA 0 0 0 0 0 1 0	-3 15 ONE -9 -9 -11 -17 -11 -14 -13	1 st FG% 3PT% FT% 2 nd FG% 3PT% FT% GM FG% 3PT% FT%	10-26 5-17 2-3 12-28 4-16 1-1 22-54 9-33 3-4	38,5% 29,4% 66,7% 42,9% 25,0% 100% 40,7% 27,3% 75,0%
NO. 33 40 4 5 30 2 44 13	m 56 Name Daton Nixon Kotoy Lee Alex Barcello Jake Toolson Jake Toolson Jake Toolson Zac Seljaas Connor Harding Taylor Maughan	F G G	Re 25:46 27:03 24:36 33:20 34:02 22:21 22:59 03:42	29-61 FG M-A 2-8 6-8 2-5 3-9 6-14 0-4	4-18 3 <b>3P</b> M-A 1-5 1-2 1-4 1-5 3-9 0-4 1-2 0-0	9-15 FT M-A 0-0 0-0 0-0 0-0 1-1 2-3	0 9 0 0 1 2 0 0 1 0 1 0 1 0	0 1 26 <b>bou</b> 0R 3 1 3 7 2 1	0 1 35 nds TOT 4 3 3 7 3 1	0 10 Fol PF 3 4 2 1 1 0 3 1	0 17 17 2 0 0 0 0 0 4 1	0 0 71 <b>TP</b> 5 13 5 7 16 2	0 18 AS 2 1 1 2 5 2 0 0 0	0 0 12 ech 5 2 1 2 4 0 3 1	0 9 nical ST 3 0 1 0 1 0 0 0 0	0 <b>Blo</b> <b>Blo</b> 0 0 0 0 0 0 0 0 0 0 0 0 0	0 1 cks BA 0 0 0 0 0 0 1 0 0 0	-3 15 ONE +/ 9 9 11 17 11 17 11 14 13 3	1 st FG% 3PT% FT% 2 nd FG% 3PT% FT% GM FG% 3PT% FT%	10-26 5-17 2-3 12-28 4-16 1-1 22-54 9-33 3-4	38,5% 29,4% 66,7% 42,9% 25,0% 100% 40,7% 27,3%
<b>NO.</b> 33 40 4 5 30 2 44 13 21	n 56 Name Dation Nixon Koby Lee Aex Barcello Jake Toolson TJ Haws Zac Seljaas Connor Harding Taylor Maughan Trevin Knel	F G G	Re 25:46 27:03 24:36 33:20 34:02 22:21 22:59 03:42 02:43	29-61 FG M-A 2-8 6-8 2-5 3-9 6-14 0-4 2-4 0-0 0-1	4-18 3 <b>3P</b> M-A 1-5 1-2 1-4 1-5 3-9 0-4 1-2 0-0 0-1	9-15 FT M-A 0-0 0-0 0-0 1-1 2-3 0-0 0-0 0-0 0-0 0-0 0-0 0-0 0	0 9 0R 1 2 0 0 1 0 1 0 1 0 0	0 1 26 <b>boun</b> 3 1 3 7 2 1 6 2 1	0 1 35 <b>nds</b> <b>TOT</b> 4 3 3 7 3 1 7 3 1 7 2 1	0 10 Fol PF 3 4 2 1 1 0 3 1 2	0 17 17 2 0 0 0 4 1 1 1 1 0	0 0 71 <b>TP</b> 5 13 5 7 16 2 5 0 0 0	0 18 AS 2 1 1 2 5 2 0 0 0 0 0	0 0 12 ech 5 2 1 2 4 0 3 1 0	0 9 nical ST 3 0 1 0 1 0 0 0 0 0	0 <b>Blo</b> <b>Blo</b> 0 0 0 0 0 0 0 0 1	0 1 1 1 1 1 5 : N 6 8 4 0 0 0 0 0 0 1 0 0 0 0 0 0 0 0 0 0 0 0	-3 15 ONE +/ -9 9 11 17 11 17 11 14 13 3 2	1 st FG% 3PT% FT% 2 nd FG% 3PT% FT% GM FG% 3PT% FT%	10-26 5-17 2-3 12-28 4-16 1-1 22-54 9-33 3-4	38,5% 29,4% 66,7% 42,9% 25,0% 100% 40,7% 27,3% 75,0%
NO. 33 40 4 5 30 2 44 13 21 3	n 56 Name Dation Nixon Koby Lee Aex Barcello Jake Toolson T J Haws Zac Seljaas Connor Harding Travin Knell Biaze Niekl	F G G	Re 25:46 27:03 24:36 33:20 34:02 22:21 22:59 03:42 02:43 02:24	29-61 FG M-A 2-8 6-8 2-5 3-9 6-14 0-4 2-4 0-0	4-18 3 3P M-A 1-5 1-2 1-4 1-5 3-9 0-4 1-2 0-0 0-1 0-0	9-15 FT M-A 0-0 0-0 0-0 1-1 2-3 0-0 0-0 0-0	0 9 0R 1 2 0 0 1 0 1 0 1 0 0 0	0 1 26 boun DR 3 1 3 7 2 1 6 2 1 0	0 1 35 TOT 4 3 7 3 1 7 2 1 0	0 10 Fol PF 3 4 2 1 1 0 3 1 2 0	0 17 FD 2 0 0 0 0 4 1 1 1	0 0 71 <b>TP</b> 5 13 5 7 16 2 5 0	0 18 AS 2 1 1 2 5 2 0 0 0 0 1	0 0 12 <b>TO</b> 5 2 1 2 4 0 3 1 0 0	0 9 nical ST 3 0 1 0 1 0 0 0 0	0 <b>Blo</b> <b>Blo</b> 0 0 0 0 0 0 0 0 0 0 0 0 0	0 1 1 1 1 1 1 1 1 0 0 0 0 0 0 0 0 0 0 0	-3 15 ONE +/ -9 -9 -11 -17 -11 -14 -13 -2 -2 2	1 st FG% 3PT% FT% 2 nd FG% 3PT% FT% GM FG% 3PT% FT%	10-26 5-17 2-3 12-28 4-16 1-1 22-54 9-33 3-4	38,5% 29,4% 66,7% 42,9% 25,0% 100% 40,7% 27,3% 75,0%
<b>NO.</b> 33 40 4 5 30 2 44 13 21 3 15	n 56 Datton Nixon Koby Lee Alex Barcello Jake Toolson TJ Haws Zac Seljaas Connor Harding Taylor Maughan Travin Knell Biaze Niekl Cameron Pearson	F G G	Re 25:46 27:03 24:36 33:20 34:02 22:21 22:59 03:42 02:43 02:24 00:32	29-61 FG M-A 2-8 6-8 2-5 3-9 6-14 0-4 2-4 0-4 2-4 0-0 0-1 0-0 0-0	4-18 3 3P M-A 1-5 1-2 1-4 1-5 3-9 0-4 1-2 0-0 0-1 0-0 0-0	9-15 <b>FT</b> <b>M-A</b> 0-0 0-0 0-0 0-0 0-0 0-0 0-0 0-	0 9 0R 1 2 0 0 1 0 1 0 0 1 0 0 0 0 0 0 0 0 0 0	0 1 26 <b>bou</b> 3 1 3 7 2 1 6 2 1 6 2 1 0 0	0 1 35 TOT 4 3 7 3 1 7 2 1 0 0	0 10 <b>Fot</b> 7 3 4 2 1 1 0 3 1 2 0 0 0	0 17 17 2 0 0 0 0 0 4 1 1 1 1 0 1 0 0	0 0 71 <b>TP</b> 5 13 5 7 16 2 5 0 0 0 0 0 0	0 18 AS 2 1 1 2 5 2 0 0 0 0 1 0	0 0 12 ech 5 2 1 2 4 0 3 1 0 0 0 0	0 9 nica ST 3 0 1 0 1 0 1 0 0 0 0 0 0 0 0	0 <b>Blo</b> <b>Blo</b> 0 0 0 0 0 0 0 0 0 0 0 0 0	0 1 1 1 1 1 1 1 1 1 1 1 0 0 0 0 0 0 0 0 0 0 0 0 0	-3 15 ONE +/ 9 9 9 11 17 11 14 13 3 2 2 3	1 st FG% 3PT% FT% 2 nd FG% 3PT% FT% GM FG% 3PT% FT%	10-26 5-17 2-3 12-28 4-16 1-1 22-54 9-33 3-4	38,5% 29,4% 66,7% 42,9% 25,0% 100% 40,7% 27,3% 75,0%
<b>NO</b> 33 40 4 5 30 2 44 13 21 3 15 24	n 56 Satton Nixon Koby Lee Aex Barcelo Jake Toolson Taylor Maughan Trevin Knell Bizze Nied Cameron Pearson Cameron Pearson Cameron Pearson Cameron Pearson	F G G	Re 25:46 27:03 24:36 33:20 34:02 22:21 22:59 03:42 02:43 02:24	29-61 FG M-A 2-8 6-8 2-5 3-9 6-14 0-4 2-4 0-0 0-1 0-0	4-18 3 3P M-A 1-5 1-2 1-4 1-5 3-9 0-4 1-2 0-0 0-1 0-0	9-15 FT M-A 0-0 0-0 0-0 0-0 1-1 2-3 0-0 0-0 0-0 0-0 0-0 0-0 0-0 0	0 9 0R 1 2 0 1 0 1 0 1 0 0 0 0 0 0 0 0 0 0 0 0	0 1 26 <b>bou</b> 3 1 3 7 2 1 6 2 1 6 2 1 0 0 0 0	0 1 35 <b>ror</b> 4 3 7 3 1 7 3 1 7 2 1 0 0 0 0	0 10 Fol PF 3 4 2 1 1 0 3 1 2 0	0 17 FD 2 0 0 0 0 4 1 1 1 1 0 1	0 0 71 <b>TP</b> 5 13 5 7 16 2 5 0 0 0 0 3	0 18 AS 2 1 1 2 5 2 0 0 0 0 1	0 0 12 ech 5 2 1 2 4 0 3 1 0 0 0 0 0	0 9 nica ST 3 0 1 0 1 0 1 0 0 0 0 0 0 0	0 <b>Blo</b> <b>Blo</b> 0 0 0 0 0 0 0 0 0 0 0 0 0	0 1 1 1 1 1 1 1 1 1 1 1 0 0 0 0 0 0 0 0 0 0 0 0 0	-3 15 ONE +/ -9 -9 -11 -17 -11 -14 -13 -2 -2 2	1 st FG% 3PT% FT% 2 nd FG% 3PT% FT% GM FG% 3PT% FT%	10-26 5-17 2-3 12-28 4-16 1-1 22-54 9-33 3-4	38,5% 29,4% 66,7% 42,9% 25,0% 100% 40,7% 27,3% 75,0%
<b>NO.</b> 333 40 4 5 30 2 44 13 21 3 15 24 <b>Tea</b>	n 56 56 Dation Nixon Koby Lee Alex Barcello Jake Toolson TJ Haws Zac Seljaas Connor Harding Taylor Maughan Trevin Knell Biaze Niel Cameron Pearson Evan Troy m	F G G	Re 25:46 27:03 24:36 33:20 34:02 22:21 22:59 03:42 02:43 02:24 00:32	29-61 FG M-A 2-8 6-8 2-5 3-9 6-14 0-4 2-4 0-4 2-4 0-0 0-1 0-0 0-0 1-1	4-18 3 <b>3P</b> <b>M-A</b> 1-5 1-2 1-4 1-5 3-9 0-4 1-2 0-0 0-1 0-0 0-0 1-1	9-15 FT M-A 0-0 0-0 0-0 0-0 0-0 0-0 0-0 0	0 9 0R 1 2 0 0 1 0 1 0 0 1 0 0 0 0 0 0 0 0 0 0	0 1 26 <b>boun</b> 3 1 3 7 2 1 6 2 1 6 2 1 0 0 0 0 1	0 1 35 TOT 4 3 7 3 1 7 2 1 0 0 0 1 1	0 10 10 10 10 10 12 1 1 0 3 1 2 0 0 0 0 0	0 17 FD 2 0 0 0 0 4 1 1 1 1 0 1 0 0 0	0 0 71 <b>TP</b> 5 13 5 7 16 2 5 0 0 0 0 3 0 0	0 18 AS 2 1 1 2 5 2 0 0 0 0 1 0 0 0 1 0 0 0 1 0 0 0 1 0 0 0 0 0 0 0 0 0 0 0 0 0	0 0 12 ech 5 2 1 2 4 0 3 1 0 0 0 0 0 2	0 9 nical 3 0 1 0 1 0 0 0 0 0 0 0 0 0 0	0 <b>Blo</b> <b>Blo</b> 0 0 0 0 0 0 0 0 0 0 0 0 0	0 1 1 1 1 1 1 1 0 0 0 0 0 0 0 0 0 0 0 0 0	-3 15 ONE +/ -9 -9 -11 -17 -11 -14 -13 -2 2 3 -3 -3 -3	1 st FG% 3PT% FT% 2 nd FG% 3PT% FT% GM FG% 3PT% FT%	10-26 5-17 2-3 12-28 4-16 1-1 22-54 9-33 3-4	38,5% 29,4% 66,7% 42,9% 25,0% 100% 40,7% 27,3% 75,0%
<b>NO</b> 33 40 4 5 30 2 44 13 21 3 15 24	n 56 56 Dation Nixon Koby Lee Alex Barcello Jake Toolson TJ Haws Zac Seljaas Connor Harding Taylor Maughan Trevin Knell Biaze Niel Cameron Pearson Evan Troy m	F G G	Re 25:46 27:03 24:36 33:20 34:02 22:21 22:59 03:42 02:43 02:24 00:32	29-61 FG M-A 2-8 6-8 2-5 3-9 6-14 0-4 2-4 0-4 2-4 0-0 0-1 0-0 0-0	4-18 3 3P M-A 1-5 1-2 1-4 1-5 3-9 0-4 1-2 0-0 0-1 0-0 0-0	9-15 <b>FT</b> <b>M-A</b> 0-0 0-0 0-0 0-0 0-0 0-0 0-0 0-	0 9 0R 1 2 0 0 1 0 1 0 0 1 0 0 0 0 0 0 0 0 0 0	0 1 26 <b>bou</b> 3 1 3 7 2 1 6 2 1 6 2 1 0 0 0 0	0 1 35 <b>ror</b> 4 3 7 3 1 7 3 1 7 2 1 0 0 0 0	0 10 10 10 10 10 12 1 1 0 3 1 2 0 0 0 0 0	0 17 17 2 0 0 0 0 0 4 1 1 1 1 0 1 0 0	0 0 71 <b>TP</b> 5 13 5 7 16 2 5 0 0 0 0 3	0 18 <b>AS</b> 2 1 1 2 5 2 0 0 0 0 1 0 0 14	0 0 12 ech 5 2 1 2 4 0 3 1 0 0 0 0 0 0 2 2 0	0 9 9 5 5	0 <b>Blo</b> <b>Blo</b> 0 0 0 0 0 0 0 0 0 0 0 0 0	0 1 1 1 1 1 1 1 1 1 1 1	3 15 ONE +/- -9 -9 -9 -11 -17 -11 -14 -13 -2 2 3 -3 -3 	1 st FG% 3PT% FT% 2 nd FG% 3PT% FT% GM FG% 3PT% FT%	10-26 5-17 2-3 12-28 4-16 1-1 22-54 9-33 3-4	38,5% 29,4% 66,7% 42,9% 25,0% 100% 40,7% 27,3% 75,0%
<b>NO.</b> 33 40 4 5 30 2 44 13 21 3 15 24 <b>Tea</b>	n 56 56 Dation Nixon Koby Lee Aex Barcelo Jake Toolson TJ Havs Zac Seljaas Connor Harding Taylor Maughan Trevin Knel Blaze Niekl Cameron Pearson Evan Troy n Is	F G G	Re 25:46 27:03 34:02 22:21 22:59 03:42 02:43 00:32 00:32	29-61 cord: 4 FG M-A 2-8 6-8 2-8 6-14 0-4 2-4 0-0 0-1 0-0 0-1 1-1 22-54	4-18 3 <b>3P</b> <b>M-A</b> 1-5 1-2 1-4 1-5 3-9 0-4 1-2 0-0 0-1 0-0 0-0 1-1	9-15 FT M-A 0-0 0-0 0-0 0-0 0-0 0-0 0-0 0	0 9 0R 1 2 0 0 1 0 1 0 0 1 0 0 0 0 0 0 0 0 0 0	0 1 26 <b>boun</b> 3 1 3 7 2 1 6 2 1 6 2 1 0 0 0 0 1	0 1 35 TOT 4 3 7 3 1 7 2 1 0 0 0 1 1	0 10 10 10 10 10 12 1 1 0 3 1 2 0 0 0 0 0	0 17 FD 2 0 0 0 0 4 1 1 1 1 0 1 0 0 0	0 0 71 <b>TP</b> 5 13 5 7 16 2 5 0 0 0 0 3 0 0	0 18 <b>AS</b> 2 1 1 2 5 2 0 0 0 0 1 0 0 14	0 0 12 ech 5 2 1 2 4 0 3 1 0 0 0 0 0 0 2 2 0	0 9 9 5 5	0 <b>Blo</b> <b>Blo</b> 0 0 0 0 0 0 0 0 0 0 0 0 0	0 1 1 1 1 1 1 1 0 0 0 0 0 0 0 0 0 0 0 0 0	3 15 ONE +/- -9 -9 -9 -11 -17 -11 -14 -13 -2 2 3 -3 -3 	1 st FG% 3PT% FT% 2 nd FG% 3PT% FT% GM FG% 3PT% FT%	10-26 5-17 2-3 12-28 4-16 1-1 22-54 9-33 3-4	38,5% 29,4% 66,7% 42,9% 25,0% 100% 40,7% 27,3% 75,0%
NO.         33           30         4           5         30           2         44           13         21           315         24           Team         Tota	n 56 56 5 Dation Nixon Koby Lee Aex Barcello Jake Toolson TJ Haws Zac Seljaas Connor Harding Taylor Maughan Trevin Knell Biaze Nietd Cameron Pearson Evan Troy n Is KU KU	G	Re Min 25:46 27:03 34:02 22:21 22:59 03:42 02:43 02:24 00:32 00:32 00:32	29-61 cord: 4 FG M-A 2-8 6-8 2-8 6-2 3-9 6-14 0-4 2-4 0-0 0-1 0-0 0-1 1-1 22-54 J	4-18 3 <b>3P</b> <b>M-A</b> 1-5 1-2 1-4 1-5 3-9 0-4 1-2 0-0 0-1 0-0 0-0 1-1	9-15 FT M-A 0-0 0-0 0-0 0-0 0-0 0-0 0-0 0	0 9 0R 1 2 0 0 1 0 1 0 0 0 0 0 0 0 0 5	0 1 26 boun DR 3 1 3 7 2 1 6 2 1 0 0 0 1 27	0 1 35 TOT 4 3 7 3 1 7 2 1 0 0 0 1 32	0 10 10 10 10 10 12 1 1 0 3 1 2 0 0 0 0 0	0 17 17 17 2 0 0 0 0 4 1 1 1 0 1 0 10 10 10 10 10	0 0 71 5 13 5 7 16 2 5 0 0 0 0 0 0 3 0 0 5 5 6	0 18 <b>AS</b> 2 1 1 2 5 2 0 0 0 0 1 0 0 14	0 0 12 ech 5 2 1 2 4 0 3 1 0 0 0 0 0 2 20 ech	0 9 9 nical 3 0 1 0 1 0 0 0 0 0 0 0 0 0 0 0 0 0 0	0 Blo BS 0 0 0 0 0 0 0 0 0 0 0 0 0	0 1 1 1 1 1 1 1 1 1 1 1 0 0 0 0 0 0 0 0 0 0 0 0 0	3 15 ONE +/- -9 -9 -9 -11 -17 -11 -14 -13 -2 2 3 -3 -3 	1 st FG% 3PT% FT% 2 nd FG% 3PT% FT% GM FG% 3PT% FT%	10-26 5-17 2-3 12-28 4-16 1-1 22-54 9-33 3-4	38,5% 29,4% 66,7% 42,9% 25,0% 100% 40,7% 27,3% 75,0%
NO.         33           30         4           5         30           2         44           13         21           315         24           Team         Tota	n 56 56 Dation Nixon Koby Lee Aex Barcelo Jake Toolson TJ Havs Zac Seljaas Connor Harding Taylor Maughan Trevin Knel Blaze Niekl Cameron Pearson Evan Troy n Is	G	Re 25:46 27:03 34:02 22:21 22:59 03:42 02:43 00:32 00:32	29-61 cord: 4 FG M-A 2-8 6-8 2-8 6-2 3-9 6-14 0-4 2-4 0-0 0-1 0-0 0-1 1-1 22-54 J	4-18 3 3P M-A 1-5 1-2 1-4 1-5 3-9 0-4 1-2 0-0 0-1 1-1 9-33 Point	9-15 FT M-A 0-0 0-0 0-0 0-0 0-0 0-0 0-0 0	0 9 0R 1 2 0 0 1 0 1 0 0 1 0 0 0 0 0 0 5	0 1 26 bout 0 0 1 3 1 3 7 2 1 6 2 1 0 0 0 1 27 1	0 1 35 TOT 4 3 7 3 1 7 2 1 0 0 0 1 32	0 10 <b>Fol</b> <b>PF</b> 3 4 2 1 1 0 3 1 2 0 0 0 0 0	0 17 17 17 2 0 0 0 0 4 1 1 1 0 1 0 10 10 10 10 10	0 0 71 5 13 5 7 16 2 5 0 0 0 0 0 0 3 0 0 5 5 6	0 18 AS 2 1 1 2 5 2 0 0 0 1 0 0 14 1 0 0 0 14	0 0 12 ech 5 2 1 2 4 0 3 1 0 0 0 0 2 20 ech 9 Per	9 9 nical 3 0 1 0 1 0 0 0 0 0 0 0 0 0 0 0 0 0 0 0	0 1 Fou Blo BS 0 0 0 0 0 0 0 0 0 0 0 0 0	0 1 1 1 1 1 1 1 1 1 1 0 0 0 0 0 0 0 0 0 0 0 0 0	3 15 ONE +/- -9 -9 -9 -11 -17 -11 -14 -13 -2 2 3 -3 -3 	1 st FG% 3PT% FT% 2 nd FG% 3PT% FT% GM FG% 3PT% FT%	10-26 5-17 2-3 12-28 4-16 1-1 22-54 9-33 3-4	38,5% 29,4% 66,7% 42,9% 25,0% 100% 40,7% 27,3% 75,0%
NO.           33           40           5           30           2           44           13           21           3           15           24           Tean           Tota           Bigg	n 56 56 5 Dation Nixon Koby Lee Aex Barcello Jake Toolson TJ Haws Zac Seljaas Connor Harding Taylor Maughan Trevin Knell Biaze Nietd Cameron Pearson Evan Troy n Is KU KU	F G G G G () () () () () () () () () () () () ()	Re Min 25:46 27:03 34:02 22:21 22:59 03:42 02:43 02:24 00:32 00:32 00:32	29-61 507ct: 4 FG M-A 2-8 6-8 2-5 3-9 6-14 0-4 2-4 0-0 0-1 0-0 0-1 1-1 22-54 J 5:246)	4-18 3 3P M-A 1-5 1-2 1-4 1-5 3-9 0-4 1-2 0-0 0-1 1-1 9-33 Point	9-15 FT M-A 0-0 0-0 0-0 0-0 0-0 0-0 0-0 0	0 9 0R 1 2 0 0 1 0 1 0 0 1 0 0 0 0 0 0 5	0 1 26 bound DR 3 1 3 7 2 1 6 2 1 0 0 0 1 27 1 1 1 1 2 1 1 2 1 1 2 1 1 2 1 1 2 1 1 2 1 1 2 1 1 2 1 1 2 1 1 2 1 1 2 1 2 1 1 2 1 1 2 1 1 2 1 1 2 1 1 2 1 1 2 1 1 2 1 1 2 1 1 2 1 1 2 1 1 2 1 1 2 1 1 2 1 1 1 2 1 1 2 1 1 1 2 1 1 1 2 1 1 2 1 1 1 1 2 1 1 1 2 1 1 1 2 1 1 1 2 1 1 1 2 1 1 1 1 2 1 1 1 2 1 1 2 1 1 1 2 1 1 1 2 1 1 1 2 1 1 2 1 1 1 1 2 1 1 2 1 1 1 2 1 1 1 2 1 1 1 2 1 1 2 1 1 1 2 1 1 1 2 1 1 2 1 1 2 1 1 2 1 1 2 1 1 2 1 1 2 1 1 2 1 1 2 1 1 2 1 1 2 1 1 2 1 1 2 1 1 2 1 1 2 1 1 1 1 2 1 1 1 2 1 1 1 1 1 1 1 1 1 1 1 1 1	0 1 35 Tor 4 3 7 3 1 7 2 1 0 0 0 1 32 KU	0 Fol. PF 3 4 2 1 1 0 3 1 2 0 0 0 0 17 BYU	0 17 17 17 2 0 0 0 0 4 1 1 1 0 1 0 10 10 10 10 10	0 0 71 5 13 5 7 16 2 5 0 0 0 0 0 0 3 0 0 5 5 6	0 18 AS 2 1 1 2 5 2 0 0 0 0 1 0 0 14 14 14 14 14 14 14 14 14 14	0 0 12 ech 5 2 1 2 4 0 3 1 0 0 0 0 2 20 ech 9 Per	0 9 9 nical 3 0 1 0 1 0 0 0 0 0 0 0 0 0 0 0 0 0 0	0 1 Fol Blo BS 0 0 0 0 0 0 0 0 0 0 0 0 0	0 1 1 1 1 1 1 1 1 1 1 1 0 0 0 0 0 0 0 0 0 0 0 0 0	3 15 ONE +/- -9 -9 -9 -11 -17 -11 -14 -13 -2 2 3 -3 -3 	1 st FG% 3PT% FT% 2 nd FG% 3PT% FT% GM FG% 3PT% FT%	10-26 5-17 2-3 12-28 4-16 1-1 22-54 9-33 3-4	38,5% 29,4% 66,7% 42,9% 25,0% 100% 40,7% 27,3% 75,0%

Biggest lead	oo lond o o ti	a cest ce car	1 1				i enou		nou c	comig
	20 (2 nd 3:04)			Turnovers	17	4		1st	2nd	TOT
Best Scoring Run	10 (2 nd 7:31)	5 (1 st 9:52)	ΙĒ	Paint	42	18				
Lead Changes	1	0	1 [	Second Chance	7	7	ĸu	29	42	71
Times Tied	3	3	1 [	Fast Breaks	13	5	BYU	07	29	56
Time with Lead	30:43	08:03	] [	Bench	10	10	БТО	21	29	00

## 2019-20 BOX SCORES

Official Basketball Box Score - Final BYU at UCLA 11/26/19 Lahaina Cvic Center, Lahaina, Maui 2019-20 Men's Basketball

Game Time: 4:30 AM Game Duration: 1:56 Attendance: 2,400

NC	244							2019	-20 Me	ans B	asket	Dall						Official			
	æ																	omeia	s: Vern Harris,	Les Jones,	, нау е
BYU -	- 78		Rec	cord: 4-2	2																
				FG	3P	FT	Re	bour	nds	For	uls	TP	AS	то	ST	Blo	ocks	+/-	Shooti	ing By Pe	eriod
NO.	Name		Min	M-A	M-A	M-A	OR	DR	тот	PF			ç	10	51	BS	BA	<b>T</b> /-	1 st FG%	15-23	65.
33	Dalton Nixon	F	32:15	3-5	2-3	0-0	1	3	4	2	2	8	1	1	1	1	0	14	3PT%	5-10	50.
40	Kolby Lee	F	22:33	6-7	0-0	1-1	2	0	2	2	1	13	0	1	2	0	0	4	FT%	1-2	5
4	Alex Barcello	G	29:10	4-5	1-2	0-0	0	1	1	3	2	9	5	2	0	0	0	14	2 nd FG%	16-27	59.
5	Jake Toolson	G	34:56	8-14	3-7	1-1	0	3	3	2	4	20	2	3	3	1	0	13	3PT%	4-8	50.
30	TJ Haws	G	30:47	5-11	2-4	3-4	0	1	1	2	4	15	4	4	0	0	0	11	FT%	6-6	10
44	Connor Harding		22:55	2-3	0-1	0-0	0	2	2	2	0	4	1	1	1	0	0	6	GM FG%	31-50	62.
2	Zac Seljaas		23:34	3-4	1-1	2-2	3	8	11	3	3	9	0	1	0	0	0	15	3PT%	9-18	50.
21	Trevin Knell		03:50	0-1	0-0	0-0	0	1	1	0	0	0	0	0	0	0	0	-2	FT%	7-8	87.
Tear	n						0	1	1			0		0						Ball Rebr	
rear																			Dead	Ball Repo	
Tota			Dec	31-50	9-18	7-8	6	20	26	16	16	78	13 T	13	7 nical	2 Fou	0 I <b>ls:</b> :N	15 ONE	Dead	I Ball Heb(	ounas.
			Rec	31-50 cord: 4-2		7-8	6	20	26	16 Fo		78	т	13 echr		Fou	Is::N	ONE			
Tota			Rec	cord: 4-2	2		6 Re	_,	26 nds		uls			13	7 nical ST	Fou				ing By Pe 13-29	eriod
Tota	l - 63	F		cord: 4-2 FG	2 3P	FT	6 Re	ebou	26 nds	Fo	uls	78	т	13 echr		Fou Blo	ils::N	ONE	Shooti	ing By Pe	eriod 44.
Tota JCLA NO.	A - 63 Name	F	Min	FG M-A	2 3P M-A	FT M-A	6 Re OR	bou	26 nds TOT	Fo	uls FD	78 TP	T	13 echr	ST	Fou Blo BS	IS::N	ONE +/-	Shooti 1 st FG%	ing By Pe 13-29	eriod 44. 33.
Tota JCLA NO. 2	Name Cody Riley		Min 30:55	FG M-A 6-11	2 3P M-A 0-0	FT M-A 0-2	6 Re OR 3	bou DR 3	26 nds TOT 6	Fo PF 2	uls FD 6	78 TP 12	T AS 1	13 echr TO 3	<b>ST</b>	Fou Blo BS	IS::N	ONE +/- -8	Shooti 1 st FG% 3PT%	ing By Pe 13-29 3-9	
Tota JCLA NO. 2 24	A - 63 Name Cody Riley Jalen Hill	C	Min 30:55 27:16	FG M-A 6-11 4-6	2 3P M-A 0-0 0-0	FT M-A 0-2 0-0	6 0R 3 1	bou DR 3	26 nds TOT 6 2	Fo PF 2 1	uls FD 6	78 TP 12 8	T AS 1 3	13 echr TO 3 2	<b>ST</b> 1	Fou Blo BS 0 0	IS::N BA 0 0	ONE +/- -8 -7	Shooti 1 st FG% 3PT% FT%	ing By Pe 13-29 3-9 3-4	eriod 44. 33. 7 46.
Tota JCLA NO. 2 24 5	A - 63 Name Cody Riley Jalen Hill Chris Smith	C	Min 30:55 27:16 27:17	FG M-A 6-11 4-6 1-6	2 3P M-A 0-0 0-0 0-2	FT M-A 0-2 0-0 2-2	6 0R 3 1 1	bou DR 3 1 4	26 nds TOT 6 2 5	Fo PF 2 1 0	uls FD 6 1	78 78 12 8 4	T AS 1 3 6	13 echr TO 3 2 3	<b>ST</b> 1 0 3	Fou Blo BS 0 0 0	IS::N BA 0 1	+/- -8 -7 -18	Shooti 1 st FG% 3PT% FT% 2 nd FG%	ing By Pe 13-29 3-9 3-4 12-26	eriod 44. 33. 7
Tota JCLA NO. 2 24 5 10	- 63 Name Cody Riley Jalen Hill Chris Smith Tyger Campbell	G	Min 30:55 27:16 27:17 22:10	<b>FG</b> M-A 6-11 4-6 1-6 4-7	3P M-A 0-0 0-0 0-2 2-2	FT M-A 0-2 0-0 2-2 1-3	6 0R 3 1 1 0	DR 3 1 4 1	26 nds ToT 6 2 5 1	Fo PF 2 1 0 3	uls FD 6 1 3	78 78 12 8 4 11	T AS 1 3 6 2	13 echr 3 2 3 3	<b>ST</b> 1 0 3 1	<b>Blo</b> BS 0 0 0 0	IS::N BA 0 1 0	+/- -8 -7 -18 -10	Shooti 1 st FG% 3PT% FT% 2 nd FG% 3PT%	ing By Pe 13-29 3-9 3-4 12-26 2-5	eriod 44. 33. 7 46. 40. 45.
Tota JCLA NO. 2 24 5 10 23	A - 63 Name Cody Riley Jalen Hill Chris Smith Tyger Campbell Prince Ali	G	Min 30:55 27:16 27:17 22:10 27:08	<b>FG</b> <b>M-A</b> 6-11 4-6 1-6 4-7 4-11	3P M-A 0-0 0-0 0-2 2-2 0-2	FT M-A 0-2 0-0 2-2 1-3 2-3	6 0R 3 1 1 0 3	<b>bou</b> DR 3 1 4 1	26 nds TOT 6 2 5 1 4	Fo PF 2 1 0 3 2	uls FD 6 1 1 3 2	78 78 12 8 4 11 10	T AS 1 3 6 2 1	13 echr 3 2 3 3 0	<b>ST</b> 1 3 1 2	<b>Blo</b> BS 0 0 0 0 0	0 0 0 1 0 0 0	+/- -8 -7 -18 -10 -11	Shooti 1 st FG% 3PT% FT% 2 nd FG% 3PT% FT%	ing By Pe 13-29 3-9 3-4 12-26 2-5 5-11	eriod 44. 33. 7 46. 40. 45. 45.
Tota JCLA 2 24 5 10 23 3	- 63 Name Cody Riley Jalen Hill Chris Smith Tyger Campbell Prince Ali Jules Bernard Shareef O'Neal David Singleton	G	Min 30:55 27:16 27:17 22:10 27:08 29:16	<b>FG</b> <b>M-A</b> 6-11 4-6 1-6 4-7 4-11 5-11	3P M-A 0-0 0-0 0-2 2-2 0-2 3-7	FT M-A 0-2 0-0 2-2 1-3 2-3 3-5	6 0R 3 1 1 0 3 3	DR 3 1 4 1 1 3	26 nds ToT 6 2 5 1 4 6	Fo PF 2 1 0 3 2 3 1 0	uls FD 6 1 3 2 3	78 78 12 8 4 11 10 16 0 0	T AS 1 3 6 2 1 2	13 echr 3 2 3 3 0 1	<b>ST</b> 1 0 3 1 2 1	<b>Blo</b> BS 0 0 0 0 0 0 0	0 0 0 0 1 0 0 1 0 0	+/- -8 -7 -18 -10 -11 -9	Shooti 1 st FG% 3PT% 2 nd FG% 3PT% FT% GM FG%	ing By Pe 13-29 3-9 3-4 12-26 2-5 5-11 25-55	eriod 44. 33. 7 46. 40. 45. 45. 35.
Tota JCLA 2 24 5 10 23 3 22	A - 63 Name Cody Riley Jalen Hill Chris Smith Tyger Campbell Prince Ali Jules Bernard Shareef O'Neal	G	Min 30:55 27:16 27:17 22:10 27:08 29:16 02:46	<b>FG</b> <b>M-A</b> 6-11 4-6 1-6 4-7 4-11 5-11 0-0	3P M-A 0-0 0-2 2-2 0-2 3-7 0-0	FT M-A 0-2 0-0 2-2 1-3 2-3 3-5 0-0	6 Re 0R 3 1 1 0 3 3 0	20000 DR 3 1 4 1 1 3 0	26 nds ToT 6 2 5 1 4 6 0	Fo PF 2 1 0 3 2 3 1	uls FD 6 1 3 2 3 0	78 78 12 8 4 11 10 16 0	T AS 1 3 6 2 1 2 0	13 echr 3 2 3 0 1 0	ST 1 0 3 1 2 1 0	<b>Blo</b> BS 0 0 0 0 0 0 0 0 0 0	0 0 0 0 1 0 0 1 0 0 1 0 0	+/- -8 -7 -18 -10 -11 -9 -6 -3 2	Shooti 1 st FG% 3PT% FT% 2 nd FG% 3PT% FT% GM FG% 3PT% FT%	ing By Pe 13-29 3-9 3-4 12-26 2-5 5-11 25-55 5-14	eriod 44. 33. 7 46. 40. 45. 45. 35. 53.
Tota JCLA 2 24 5 10 23 3 22 34	- 63 Name Cody Riley Jalen Hill Chris Smith Tyger Campbell Prince Ali Jules Bernard Shareef O'Neal David Singleton	G	Min 30:55 27:16 27:17 22:10 27:08 29:16 02:46 12:29 09:54 10:41	<b>FG</b> <b>M-A</b> 6-11 4-6 1-6 4-7 4-11 5-11 0-0 0-1	3P M-A 0-0 0-2 2-2 0-2 3-7 0-0 0-1	FT M-A 0-2 0-0 2-2 1-3 2-3 3-5 0-0 0-0	6 Re 0R 3 1 1 0 3 3 0 0 0	bour DR 3 1 4 1 1 3 0 0	26 nds TOT 6 2 5 1 4 6 0 0 0	Fo PF 2 1 0 3 2 3 1 0	uls FD 6 1 3 2 3 0 0	78 78 12 8 4 11 10 16 0 0	T AS 1 3 6 2 1 2 0 0	13 echr 3 2 3 3 0 1 0 1 0	ST 1 0 3 1 2 1 0 0	<b>Blo</b> BS 0 0 0 0 0 0 0 0 0 0 0 0 0 0 0 0 0 0	0 0 0 0 1 0 0 1 0 0 1 0 0 0	+/- -8 -7 -18 -10 -11 -9 -6 -3	Shooti 1 st FG% 3PT% FT% 2 nd FG% 3PT% FT% GM FG% 3PT% FT%	ing By Pe 13-29 3-9 3-4 12-26 2-5 5-11 25-55 5-14 8-15	eriod 44. 33. 7 46. 40. 45. 45. 35. 53.
<b>NO.</b> 2 24 5 10 23 3 22 34 00 4	- 63 Name Cody Riley Jalen Hill Chris Smith Tyger Campbell Prince Ali Jules Bernard Shareet O'Neal David Singleton Alex Olesinski	G	Min 30:55 27:16 27:17 22:10 27:08 29:16 02:46 12:29 09:54	<b>FG</b> <b>M-A</b> 6-11 4-6 1-6 4-7 4-11 5-11 0-0 0-1 1-1	2 3P M-A 0-0 0-2 2-2 0-2 3-7 0-0 0-1 0-0 0-1 0-0	FT M-A 0-2 0-0 2-2 1-3 2-3 3-5 0-0 0-0 0-0 0-0	6 Re 0R 3 1 1 0 3 3 0 0 1	bour DR 3 1 4 1 1 3 0 0 1	26 nds TOT 6 2 5 1 4 6 0 0 2	Fo PF 2 1 0 3 2 3 1 0 2	uls FD 6 1 3 2 3 0 0 0 0	78 78 12 8 4 11 10 16 0 0 2	T AS 1 3 6 2 1 2 0 0 0 0	13 iechr 3 2 3 3 0 1 0 1 0	ST 1 3 1 2 1 0 0 0	<b>Blo</b> BS 0 0 0 0 0 0 0 0 0 0 0 0 0 0 0 0 0 0	0 0 0 0 1 0 0 1 0 0 0 0 0 0 0 0 0 0 0 0	+/- -8 -7 -18 -10 -11 -9 -6 -3 2	Shooti 1 st FG% 3PT% FT% 2 nd FG% 3PT% FT% GM FG% 3PT% FT%	ing By Pe 13-29 3-9 3-4 12-26 2-5 5-11 25-55 5-14 8-15	eriod 44. 33. 7 46. 40. 45. 45. 35. 53.
<b>NO.</b> 2 24 5 10 23 3 22 34 00 4	53 Name Cody Riley Jalen Hill Chris Smith Tyger Campbell Prince Ali Jules Bernard Shareet O'Neal David Singleton Alex Olesinski Jaime Jaquez Jr. Jake Kyman	G	Min 30:55 27:16 27:17 22:10 27:08 29:16 02:46 12:29 09:54 10:41	FG M-A 6-11 4-6 1-6 4-7 4-11 5-11 0-0 0-1 1-1 0-1	2 3P M-A 0-0 0-0 0-2 2-2 0-2 3-7 0-0 0-1 0-0 0-1 0-0 0-0 0-0 0-0	FT M-A 0-2 0-0 2-2 1-3 2-3 3-5 0-0 0-0 0-0 0-0 0-0	6 Re 0R 3 1 1 0 3 3 0 0 1 0 1 0	2000 DR 3 1 4 1 1 3 0 0 0 1 0	226 TOT 6 2 5 1 4 6 0 0 2 0	Fo PF 2 1 0 3 2 3 1 0 2 2 2	uls FD 6 1 1 3 2 3 0 0 0 0 0 0	78 78 12 8 4 11 10 16 0 2 0	T AS 1 3 6 2 1 2 0 0 0 0 0 0 0	13 iechr 3 2 3 3 0 1 0 1 0 1 0 0	ST 1 0 3 1 2 1 0 0 0 0 2	<b>Blo</b> BS 0 0 0 0 0 0 0 0 0 0 0 0 0 0 0 0 0 0	Cks BA 0 0 1 0 1 0 0 1 0 0 0 0 0 0	+/- -8 -7 -18 -10 -11 -9 -6 -3 2 -5	Shooti 1 st FG% 3PT% FT% 2 nd FG% 3PT% FT% GM FG% 3PT% FT%	ing By Pe 13-29 3-9 3-4 12-26 2-5 5-11 25-55 5-14 8-15	eriod 44. 33. 7 46. 40. 45. 45. 35. 53.

	BYU	UCL			· · · · · ·				
1			Points from	BYU	UCL	Period	by D	ariod S	coring
	20 (2 nd 1:54)	· · /	Turnovers	16	16	renou	1st	2nd	TOT
Best Scoring Run	11(2 nd 1:54)	7(1 st 4:11)	Paint	40	32	BYU	36	42	70
Lead Changes	1	1	Second Chance	12	11	BIU	36	42	78
Times Tied	8		Fast Breaks	9	6	UCL	32	31	63
Time with Lead	30:44	05:37	Bench	13	18	UCL	32	31	63

NC	TAA						Vi 1/28/	l Basi i <b>rgin</b> 19 Lai 2019-	ia T naina (	ech	at I	BYU r, Lahi	1					Offic	ials: To	m Eads,	Game Du Attend	me: 4:30 Al aration: 1:4 fance: 2,40
Virgin	nia Tech - 77		Re	cord: 6-	-														_			
				FG	3P	FT	Re	bour	nds	For	ıls	ΤР	AS	то	ST	Blo	cks	+/-			ng By Pe	eriod
NO.	Name		Min	M-A	M-A	M-A	OR	DR 1		PF	FD		~5	10	51	BS	BA	<b>T</b> /-	1 st	FG%	15-27	55.6%
2	Landers Nolle	y II	F 35:30	9-18	3-4	1-1	0	7	7	1	3	22	1	1	1	0	1	-10		3PT%	5-9	55.6%
14	P.J. Horne		F 31:23	5-6	3-4	0-0	0	4	4	1	1	13	1	1	0	1	0	-8		FT%	2-2	100%
3	Wabissa Bede			5-13	1-5	0-1	1	3	4	2	1	11	7	2	0	0	0	-3	2nd	FG%	16-31	51.6%
4	Nahiem Alleyr	ne (	36:28	5-8	2-4	0-0	0	3	3	1	2	12	4	2	0	1	0	-10		3PT%	6-13	46.2%
23	Tyrece Radfor	rd (	3 19:51	4-5	0-0	1-2	2	0	2	1	3	9	1	0	0	0	0	-8		FT%	2-5	40%
0	Hunter Cattoo	r	21:01	1-2	1-2	0-1	0	4	4	3	4	3	0	1	0	0	0	-7	GM	FG%	31-58	53.4%
1	Isaiah Wilkins		10:51	1-1	1-1	0-0	0	1	1	1	1	3	0	0	0	0	0	-7		3PT%	11-22	50.0%
15	Jalen Cone		05:53	0-3	0-2	2-2	0	0	0	1	1	2	0	0	0	0	1	-10		FT%	4-7	57.1%
21	John Ojiako		04:56	1-2	0-0	0-0	1	1	2	2	0	2	0	1	0	0	0	-2		Dead	Ball Rebo	ounds: 1, 0
Tear	n						0	1	1			0		0								
Tota	ls			31-58	11-22	4-7	4	24	28	13	16	77	14	8	1	2	2	-13				
													Τe	echn	nical	Fou	Is::N	ONE				
BYU -	- 90		Be	cord: 5-	3																	
			1	FG	3P	FT	Be	bou	nds	Fc	uls	1			1	Blo	ocks	1		Shooti	ng By Pe	eriod
NO.	Name		Min	M-A	M-A	M-A	OR	DR	тот	PF	FD	ΤР	AS	то	ST	BS	BA	+/-		EG%	13-30	43.3%
33	Dalton Nixon		F 20:46	6-7	2-2	0-0	0	3	3	4	1	14	1	1	1	0	0	-5	· ·	3PT%	9-20	45.0%
40	Kolby Lee		F 21:35	5-5	0-0	0-0	2	1	3	1	1	10	4	2	0	0	0	10		FT%	0-0	40.0%
4	Alex Barcello	(		5-12	3-6	0-0	0	2	2	2	0	13	2	1	0	0	1	16	ond	FG%	19-29	65.5%
5	Jake Toolson			3-10	3-9	2-2	0	7	7	4	4	11	8	0	0	0	0	13	-	3PT%	8-14	57.1%
	TJ Haws			7-11	4-7	2-3	0	2	2	3	3	20	4	0	1	1	1	14		FT%	9-11	81.8%
2	Zac Seliaas		17:08	2-4	2-4	4-4	1	5	6	1	3	10	2	0	1	1	0	12		FG%	32-59	54.2%
44	Connor Hardir	na	29:03	2-5	1-2	1-2	0	3	3	1	1	6	1	0	0	0	Ő	20		3PT%	17-34	50.0%
21	Trevin Knell	.9	11:08	2-5	2-4	0-0	0	0	0	0	0	6	0	0	0	0	0	-3		FT%	9-11	81.8%
3	Blaze Nield		00:55	0-0	0-0	0-0	0	0	0	0	0	0	0	0	0	0	0	-3			-	ounds: 1. 0
13	Taylor Maugh	an	00:55	0-0	0-0	0-0	0	0	0	0	0	0	0	0	0	0	0	-3		Deau	bail neos	Julius. 1, 0
15	Cameron Pea		00:55	0-0	0-0	0-0	0	ő	0	0	0	Ő	0	0	0	0	ő	-3				
		10011	00:55	0-0	0-0	0-0	0	1	1	0	0	0	0	0	0	0	0	-3				
Tear	,		00.00	00	00	00	1	1	2		0	0	•	2	Ŭ	Ŭ	0	Ŭ				
Tota				32-59	17-34	9-11	4	25	29	16	13	90	22	6	3	2	2	13				
1018	13			02-00	17-54	3-11	4	20	23	10	10	50						IONE				
														SCIII	nudi	rou	10[\	UNE				
		VT	BY	-	Points	from	1	V	ГВ	YU	Pr	eriod	by I	Perie	od S	cori	na					
Bigg	jest lead	5 (1 st 11:10)	18 (2 nd	8:08)	Turnov	/ers		11	1	4	f		1st		nd	TO	-					
Boot	Scoring Run	7(1st 5:22)	10(2 nd 1	3:09)	Paint			30	) :	22	+					-						
Desi			9		Secon	d Ch	ance	4		5		VT	37	4	40	77	7					
	I Changes		9																			
Lead	I Changes es Tied		9		Fast B			2		5	t	IYU	35		55	90						

NC	ад							2010	-20 146	n's Ba	sketba						Of	icials:	Deldre	Carr. Ton	n Nally, Le	wis Garris
Nonta	ina Tech - 63		Re	cord: 4-	3																	
				FG	3P	FT	Re	bou	nds	Fou	IS T	D /	AS 1	ю	ST	Blo	cks	+/-		Shooti	ng By P	eriod
NO.	Name		Min	M-A	M-A	M-A	OR	DR	тот	PF F	D				51	BS	BA	<del>-</del> /-	1 st	FG%	13-34	38.2%
0	Sindou Diallo	G	27:47	4-8	1-2	0-0	1	2	3	3	2 9	Э	0	2	1	0	0	-26		3PT%	7-14	50.09
3	Troy Owens Jr.	G	18:11	2-12	2-6	0-0	0	2	2		0 0			1	1	0	2	-15		FT%	2-4	50%
5	Dylan Pannabecker	G	11:19	2-3	1-1	0-0	0	0	0		0 1			3	0	0	0	-11	2 nd	FG%	12-24	50.0%
20	Taylor England	G	27:45	7-14	0-0	2-3	1	3	4	1	7 1		4	3	1	0	0	-21		3PT%	1-1	100.09
24	Drew Huse	G	25:39	1-4	0-1	0-0	0	3	3	1	0 1	2	2	0	1	0	0	-29		FT%	3-6	50%
30	Derrius Collins		28:34	4-6	2-2	1-3	2	3	5	3	2 1	1	0	1	0	0	0	-19	GN	IFG%	25-58	43.1%
4	Christian Jones		21:21	3-4	1-2	1-2	0	1	1	0	1 8	3	1	0	1	1	0	-17		3PT%	8-15	53.3%
32	Cody Baumstarck		16:22	1-4	0-0	1-2	1	2	3		1 3		3	1	2	0	0	-17		FT%	5-10	50.0%
2	Connor Kieckbusch		14:21	1-2	1-1	0-0	0	0	0	2	0 3	3	1	0	1	0	0	-6	_	Dead	Ball Reb	ounds: 0,
33	William Mytty		05:34	0-1	0-0	0-0	0	1	1	2	0 0	)	0	0	0	0	0	-9				
	Cody Liles		03:07	0-0	0-0	0-0		0	0	0	0 0	)	0	1	0	0						
11					0-0	0-0	0	0	0	U	0				U	U	0	-5				
11 Tean			00.07	00	0.0	0-0	0	0	0	0			-	1	0	0	0	-5				
Tean <b>Tota</b> i	n Is			25-58	8-15							)	13	13	8	1	2	-5 -35 ONE				
Tean <b>Tota</b> i	n Is			25-58	8-15	5-10	0	0	0	21	3 6	)	13	13	8	1 Fou	2 Is::N	-35	_	Chaoti	an Du D	uia d
Tean Total IYU -	n Is 98			25-58	8-15		0 5	0 17 Rebo	0	21 1	(	)	13 Ter	13	8 ical	1 Fou	2	-35	1st		1 <b>g By P</b>	
Tean Total IYU - NO.	n Is 98 Name	F	Re	25-58 cord: 6- FG M-A	8-15 3 3P M-A	5-10 FT	0 5	0 17 Rebo	0 22 ounds	21 1 F0	uls FD	) 3 1	13 Ter	13 chn TO	8 ical	1 Fou Blo	2 Is::N DCks BA	-35 ONE +/-	1 st	FG%	17-23	73.9%
Tean Total NO. 33	n Is 98 Name Dalton Nixon	F	Re Min 20:57	25-58 cord: 6-	8-15 3 3P	5-10	0 5 F 0	0 17 Rebo R DF	0 22 9unds 8 TOT 5	21 1 FO PF	uls FD 4	3	13 Ter AS 2	13 chn TO 1	8 ical ST	1 Fou	2 Is::N DCks BA 0	-35 ONE +/-	1 st			73.9% 55.6%
rean rotal NO. 33 40	n Is 98 Name	F	Re Min 20:57 18:57	25-58 FG M-A 3-4 4-6	8-15 3 3P M-A 0-1	5-10 FT M-/ 3-4	0 5 F 1 0 1 (	0 17 Rebo R DF ) 5 ) 4	0 22 ounds a To 5 4	21 1 F0 PF 1 3	uls FD	) 3 7 9 11	13 Ter AS 2 1	13 chn TO 1 1	8 ical ST 1 0	1 Fou Blo BS 0 1	2 Is::N BA 0 0	-35 ONE +/- 15 18		FG% 3PT% FT%	17-23 5-9 12-14	73.99 55.69 85.79
Tean Total YU - NO. 33 40 4	n Is 98 Name Dalton Nixon Kolby Lee	F	Re Min 20:57 18:57 25:45	25-58 cord: 6-3 FG M-A 3-4	8-15 3P M-A 0-1 0-0	5-10 FT M-7 3-4	0 5 F 0 1 0 1 0 2 0	0 17 Rebo R DF ) 5 ) 4	0 22 aunds a tot 5 4 6	21 1 FOF 1 3 1	uls FD 4 2	) 3 TP 9	13 Ter AS 2	13 chn TO 1 2	8 ical ST	1 Fou Blo BS 0	2 Is::N BA 0 0 0	-35 ONE +/- 15 18 16		FG% 3PT% FT% FG%	17-23 5-9 12-14 18-28	73.9% 55.6% 85.7% 64.3%
<b>NO.</b> 33 40 5	n 98 98 Dalton Nixon Kolby Lee Alex Barcello Jake Toolson	F G G	Re <u>Min</u> 20:57 18:57 25:45 28:35	25-58 FG M-A 3-4 4-6 3-5 7-10	8-15 3P M-A 0-1 0-0 1-3	5-10 FT M-J 3-4 2-2	0 5 F 4 0 4 0 2 0 0	0 17 Rebo R DF ) 5 ) 4 ) 6 ) 4	0 22 aunds a tot 5 4 6	21 1 Fo PF 1 3 1	uls FD 4 3	) 3 7 9 11 9 17	13 Ter AS 2 1 2 1 2	13 chn 1 1 2 2	8 ical 1 0 1	1 Fou BS 0 1 0 1	2 Is::N BA 0 0 0 0	-35 ONE +/- 15 18 16 20		FG% 3PT% FT% FG% 3PT%	17-23 5-9 12-14 18-28 7-14	73.9% 55.6% 85.7% 64.3% 50.0%
<b>NO.</b> 33 40 4 5 30	n ss 98 Name Dalton Nixon Kolby Lee Alex Barcello Jake Toolson TJ Haws	F G G	Re 20:57 18:57 25:45 28:35 27:34	25-58 FG M-A 3-4 4-6 3-5 7-10 5-6	8-15 3P M-A 0-1 0-0 1-3 3-5 4-4	5-10 FT M-/ 3-4 2-2 0-0 1-1	0 5 4 0 4 0 2 0 0 0	0 17 Rebo R DF ) 5 ) 4 ) 6 ) 4 ) 4 1 1	0 22 a tot 5 4 6 4 2	21 7 PF 1 3 1 1 2	uls FD 4 2 3 2 3	) 3 7 9 11 9 17 15	AS 2 1 2 1 2 1 6	13 chn 1 1 2 2 2	8 ical 1 0 0 1 0	1 Fou BIG BS 0 1 0 1 0	2 Is::N BA 0 0 0 0 0 0	-35 ONE +/- 15 18 16 20 20	2 nd	FG% 3PT% FT% FG% 3PT% FT%	17-23 5-9 12-14 18-28 7-14 4-7	73.99 55.69 85.79 64.39 50.09 57.19
rean rotal vu - 33 40 4 5 30 2	n 98 98 Dalton Nixon Kolby Lee Alex Barcello Jake Toolson	F G G	Re <u>Min</u> 20:57 18:57 25:45 28:35	25-58 FG M-A 3-4 4-6 3-5 7-10	8-15 3P M-A 0-1 0-0 1-3 3-5	5-10 FT M-4 3-4 2-2 0-0	0 5 4 0 4 0 2 0 0 1 1 2 0	0 17 Rebo R DF ) 5 ) 4 ) 6 ) 4 ) 6 ) 4 ] 1	0 22 a tot 5 4 6 4 2	21 1 Fo PF 1 3 1	uls FD 4 2 3 2	) 3 7 9 11 9 17	13 Ter AS 2 1 2 1 2	13 chn 1 1 2 2	8 ical 1 0 1	1 Fou BS 0 1 0 1	2 Is::N BA 0 0 0 0	-35 ONE +/- 15 18 16 20	2 nd	FG% 3PT% FT% FG% 3PT%	17-23 5-9 12-14 18-28 7-14	73.99 55.69 85.79 64.39 50.09 57.19 68.69
<b>NO.</b> 33 40 4 5 30 2 44	n 58 58 Dalton Nixon Kolby Lee Alex Barcello Jake Toolson TJ Haws Zac Seljaas	F G G	Re 20:57 18:57 25:45 28:35 27:34 20:09	25-58 FG M-A 3-4 4-6 3-5 7-10 5-6 5-6	8-15 3P M-A 0-1 0-0 1-3 3-5 4-4 2-3	5-10 FT M-4 3-4 2-2 0-0 1-1 2-2	• F • F • 0 • 0 • 5 • • • • • • • • • • • • • • • • • •	0 17 Rebo R DF ) 5 ) 4 ) 6 ) 4 1 1 ) 6 1 1	0 22 0 0 0 0 0 0 0 0 0 0 0 0 0 0 0 0 0	21 1 PF 1 3 1 1 2 2	Uls FD 4 2 3 2 3 2	) 3 7 9 11 9 17 15 14	AS 2 1 2 1 2 1 6 1	13 chn 1 1 2 2 2 3	8 ical 1 0 1 0 2	1 Fou BS 0 1 0 1 0 0	2 Is::N BA 0 0 0 0 0 0	-35 ONE 15 18 16 20 20 10	2 nd	FG% 3PT% FT% FG% 3PT% FT%	17-23 5-9 12-14 18-28 7-14 4-7 35-51	73.99 55.69 85.79 64.39 50.09 57.19 68.69 52.29
<b>NO.</b> 33 40 4 30 2 44 21	n 15 98 98 Name Datton Nixon Kolby Lee Alex Barcello Jake Toolson TJ Haws Zac Seljaas Connor Harding	F G G	Rev 20:57 18:57 25:45 28:35 27:34 20:09 20:19	25-58 FG M-A 3-4 4-6 3-5 7-10 5-6 5-6 2-4	8-15 3P M-A 0-1 0-0 1-3 3-5 4-4 2-3 0-2	5-10 FT M-4 3-4 2-2 0-0 1-1 2-2 4-5	• F • F • O • O • O • O • O • O • O • O	0 17 Rebo R DF ) 5 ) 4 ) 6 ) 4 ) 6 ) 4 1 1 ) 6 ) 1	0 22 3 Tol 5 4 6 4 2 6 2 1	21 1 PF 1 3 1 1 2 2 0	( 13 6 FD 4 2 3 2 3 2 4	) 3 7 9 11 9 17 15 14 8	AS 13 7 1 2 1 2 1 6 1 3	13 chn 1 2 2 3 2 2	8 ical 5 T 0 1 0 2 0	1 Fou Ble BS 0 1 0 1 0 0 0 0 0	2 Is::N BA 0 0 0 0 0 0 0 0 0 0	-35 ONE +/- 15 18 16 20 20 10 28	2 nd	FG% 3PT% FT% FG% 3PT% FT% SPT% FT%	17-23 5-9 12-14 18-28 7-14 4-7 35-51 12-23 16-21	73.99 55.69 85.79 64.39 50.09 57.19 68.69 52.29 76.29
<b>NO.</b> 33 40 4 5 30 2 44 21 24	n Is 98 Dalton Nixon Kolby Lee Alex Barcello Jake Toolson TJ Haws Zac Seljaas Connor Harding Trevin Knell Evan Troy	F G G	Rev 20:57 18:57 25:45 28:35 27:34 20:09 20:19 12:17	25-58 FG M-A 3-4 4-6 3-5 7-10 5-6 5-6 2-4 4-6	8-15 3P M-A 0-1 0-0 1-3 3-5 4-4 2-3 0-2 1-3	5-10 FT M-4 3-4 2-2 0-0 1-1 2-2 4-5 0-0	0 5 5 4 (1 4 (2 2 (2) (1) 5 5 7 (1) (2) (1) (2) (1) (1) (2) (1) (1) (1) (1) (1) (1) (1) (1) (1) (1	0 17 Rebo R DF ) 5 ) 4 ) 6 ) 4 1 ) 6 1 1 ) 1 ) 2	0 22 0 0 22 0 0 0 5 5 4 6 6 4 2 6 6 2 1 2	21 1 PF 1 3 1 1 2 2 0 2	( 3 6 FD 4 2 3 2 3 2 4 0	) 3 7 9 11 9 17 15 14 8 9	AS 2 1 2 1 2 1 6 1 3 0	13 chn 1 2 2 2 3 2 0	8 ical 1 0 0 1 0 2 0 0	1 Fou BS 0 1 0 1 0 0 0 0 0 0	2 Is::N BA 0 0 0 0 0 0 0 0 0 0 0 0 0	-35 ONE +/- 15 18 16 20 20 10 28 12	2 nd	FG% 3PT% FT% FG% 3PT% FT% SPT% FT%	17-23 5-9 12-14 18-28 7-14 4-7 35-51 12-23 16-21	73.9% 55.6% 85.7% 64.3% 50.0% 57.1% 68.6% 52.2% 76.2%
NO.         33           40         4           5         30           2         44           21         24           13         3	n 15 28 Dalton Nixon Kolby Lee Alex Barcello Jake Toolson TJ Haws Zac Seljaas Connor Harding Trevin Knell	F G G	Re 20:57 18:57 25:45 28:35 27:34 20:09 20:19 12:17 05:56	25-58 FG M-A 3-4 4-6 3-5 7-10 5-6 5-6 2-4 4-6 0-0	8-15 3P M-A 0-1 0-0 1-3 3-5 4-4 2-3 0-2 1-3 0-0	5-10 FT M-A 3-4 2-2 2-2 0-0 1-1 2-2 4-5 0-0 0-0	0         0           5         5           4         0           4         0           4         0           1         1           2         0           1         1           2         0           1         1           2         0           1         1           1         1           2         0           1         1           1         1           1         1           1         1           1         1           1         1           1         1           1         1           1         1           1         1           1         1           1         1           1         1           1         1           1         1           1         1           1         1           1         1           1         1           1         1           1         1           1         1	0 17 Rebo R DF ) 5 ) 4 ) 5 ) 4 ) 6 ) 4 1 1 ) 6 1 1 ) 2 ) 2	0 22 0 0 0 22 0 0 0 0 0 0 0 0 0 0 0 0 0	21 Fo PF 1 3 1 1 2 2 0 2 0	( 3 6 FD 4 2 3 2 3 2 4 0 0	0 3 7 7 9 11 9 17 15 14 8 9 0	AS 2 1 2 1 2 1 6 1 3 0 0 0	13 chn 1 2 2 2 3 2 0 2	8 ical 1 0 1 0 2 0 0 0	1 Fou BI BS 0 1 0 1 0 0 0 0 0 0 0	2 Is::N BA 0 0 0 0 0 0 0 0 0 0 0 0 0	-35 ONE 15 18 16 20 20 10 28 12 11	2 nd	FG% 3PT% FT% FG% 3PT% FT% SPT% FT%	17-23 5-9 12-14 18-28 7-14 4-7 35-51 12-23 16-21	73.9% 55.6% 85.7% 64.3% 50.0% 57.1% 68.6% 52.2% 76.2%
<b>NO.</b> 33 40 4 5 30 2 44 21 24 13 3	n 15 98 Name Dalton Nixon Kolby Lee Alex Barcello Jake Toolson TJ Havs Zac Seljaas Connor Harding Tevin Knell Evan Troy Taylor Maughan	F G G	Re 20:57 18:57 25:45 28:35 27:34 20:09 20:19 12:17 05:56 08:29	25-58 FG M-A 3-4 4-6 3-5 7-10 5-6 5-6 2-4 4-6 0-0 1-2	8-15 3P M-A 0-1 0-0 1-3 3-5 4-4 2-3 0-2 1-3 0-0 1-2	5-10 FT 3-4 2-2 0-0 1-1 2-2 4-5 0-0 0-0 0-0 0-0	0           5           F           6           1           2           1           2           1           2           1           2           1           2           1           1           2           1           1           2           1           1           2           1           1           2           1           1           1           1           1           1           1           1           1           1           1           1           1           1           1           1           1           1           1           1           1           1           1           1           1           1           1           1	0 17 Rebo R DF ) 5 ) 4 ) 6 ) 4 1 1 ) 6 1 1 ) 2 ) 2 ) 0	0 22 3 TO 5 4 6 4 2 6 2 1 2 2 0	21 Fo PF 1 3 1 1 2 2 0 2 0 1	( 3 6 FD 4 2 3 2 4 0 0 0 0	) 3 1 3 1 9 11 9 17 15 14 8 9 0 3	AS 2 1 2 1 6 1 3 0 0 2	13 chn 1 chn 1 1 2 2 3 2 0 2 0 2 0	8 ical 1 0 1 0 2 0 0 0 0 0 0	1 Fou BS 0 1 0 1 0 0 0 0 0 0 0 0 0	2 Is::N BA 0 0 0 0 0 0 0 0 0 0 0 0 0 0 0 0 0 0	-35 ONE +/- 15 18 16 20 20 10 28 12 11 11	2 nd	FG% 3PT% FT% FG% 3PT% FT% SPT% FT%	17-23 5-9 12-14 18-28 7-14 4-7 35-51 12-23 16-21	73.9% 55.6% 85.7% 64.3% 50.0% 57.1% 68.6% 52.2% 76.2%
<b>NO.</b> 33 40 4 5 30 2 44 21 24 13 3 15	n 98 Dalton Nixon Kolby Lee Alex Barcello Jake Toolson TJ Haws Zac Seljaas Connor Harding Trevin Knell Evan Troy Taylor Maughan Biaze Nield Cameron Pearson	F G G	Re Min 20:57 18:57 25:45 28:35 27:34 20:09 20:19 12:17 05:56 08:29 07:55	25-58 FG M-A 3-4 4-6 3-5 7-10 5-6 5-6 2-4 4-6 0-0 1-2 1-1	8-15 3P M-A 0-1 0-0 1-3 3-5 4-4 2-3 0-2 1-3 0-0 1-2 0-0	5-10 FT 3-4 2-2 0-0 1-1 2-2 4-5 0-0 0-0 0-0 1-3	0           5           F           6           1           2           1           2           1           2           1           2           1           2           1           1           2           1           1           2           1           1           2           1           1           2           1           1           1           1           1           1           1           1           1           1           1           1           1           1           1           1           1           1           1           1           1           1           1           1           1           1           1           1	0 17 Rebo R DF ) 5 ) 4 ) 6 ) 4 1 1 ) 6 1 1 ) 2 ) 2 ) 0 ) 0 ) 0	0 22 3 TO 5 4 6 4 2 6 2 1 2 2 0	21 Fo PF 1 3 1 1 2 2 0 2 0 1 0 1 0	( 3 6 FD 4 2 3 2 3 2 4 0 0 0 1	<b>TP</b> 9 11 9 17 15 14 8 9 0 3 3	AS 2 1 2 1 2 1 6 1 3 0 0 2 3	13 chn 1 chn 1 1 2 2 2 3 2 0 2 0 2 0 0 0 0 0	8 ical 1 0 0 1 0 2 0 0 0 0 0 0 0 0	1 Fou BB BS 0 1 0 1 0 0 0 0 0 0 0 0 0 0 0 0	2 Is::N BA 0 0 0 0 0 0 0 0 0 0 0 0 0 0 0 0 0 0	-35 ONE +/- 15 18 16 20 20 10 28 12 11 11 9	2 nd	FG% 3PT% FT% FG% 3PT% FT% SPT% FT%	17-23 5-9 12-14 18-28 7-14 4-7 35-51 12-23 16-21	73.9% 55.6% 85.7% 64.3% 50.0% 57.1% 68.6% 52.2% 76.2%
<b>NO.</b> 33 40 4 5 30 2 44 21 24 13 3	n is 98 Dalton Nixon Kobly Lee Alex Barcello Jake Toolson TJ Haws Zac Seljaas Connor Harding Trevin Knell Evan Trevi Taylor Maughan Blaze Nield Cameron Pearson n	F G G	Re Min 20:57 18:57 25:45 28:35 27:34 20:09 20:19 12:17 05:56 08:29 07:55	25-58 FG M-A 3-4 4-6 3-5 7-10 5-6 5-6 2-4 4-6 0-0 1-2 1-1	8-15 3P M-A 0-1 0-0 1-3 3-5 4-4 2-3 0-2 1-3 0-0 1-2 0-0	5-10 FT M-4 3-4 2-2 2-2 0-0 0-1-1 2-2 4-5 0-0 0-0 0-0 0-0 0-0 0-0 0-0	· F · F · C · F · C · F · C · C · C · C · C · C · C · C	0 17 Rebo R DF 5 5 4 5 4 1 1 6 1 1 2 2 0 0 0 0 0 1 1	0 22 3 TO 5 4 4 6 4 2 2 1 1 2 2 2 0 0 0 2	21 Fo PF 1 3 1 1 2 2 0 2 0 1 0 1 0	Uls FD 4 2 3 2 4 0 0 0 1 0	<b>TP</b> 9 11 9 17 15 14 8 9 0 3 3 0	AS 2 1 2 1 2 1 6 1 3 0 0 2 3	13 chn 1 2 2 2 3 2 0 2 0 2 0 0 0 0 0 0 0 0 0	8 ical 1 0 0 1 0 2 0 0 0 0 0 0 0 0	1 Fou BB BS 0 1 0 1 0 0 0 0 0 0 0 0 0 0 0 0	2 Is::N BA 0 0 0 0 0 0 0 0 0 0 0 0 0 0 0 0 0 0	-35 ONE +/- 15 18 16 20 20 10 28 12 11 11 9	2 nd	FG% 3PT% FT% FG% 3PT% FT% SPT% FT%	17-23 5-9 12-14 18-28 7-14 4-7 35-51 12-23 16-21	eriod 73.9% 55.6% 85.7% 64.3% 50.0% 57.1% 68.6% 52.2% 76.2% ounds: 1,

Scoring
1 TOT
63
98
50
,

NC							Offic	ι	15ketb JNL\ 12 9-20 M	/ at	BYU		inal								Game Tir Game Du Attenda	
INLV	50		De	cord: 4-7	,												Offi	cials: E	lavid Hall,	Bob S	taffen, Fran	ik Harve
	- 50		nei	FG	3P	FT	Po	bou	nde	Fou	le					Blo	cke	1	S	hooti	ng By Pe	nind
NO.	Name		Min	M-A	M-A	M-A		DR			FD	ΓP	AS	то	ST	BS	BA	+/-	1 st Fi		10-28	35.7
2	Donnie Tillman	F	32:53	5-8	3-5	0-0	1	3	4	4	3	13	3	3	0	0	1	-22	31	РТ%	4-13	30.8
22	Vitaliy Shibel	F	17:09	1-6	1-5	0-0	0	3	3	1	0	3	0	0	0	0	0	-12	F	Г%	1-2	50
34	Cheikh Mbacke Diong	F	34:44	3-8	0-2	1-3	4	3	7	4	3	7	0	1	0	0	0	-26	2nd F	G%	10-29	34.5
3	Amauri Hardy	G	37:01	3-11	2-6	1-2	0	2	2	1	2	9	2	1	2	0	0	-25	3	РТ%	3-11	27.3
13	Bryce Hamilton	G	26:08	2-9	1-2	1-2	3	3	6	3	1	6	1	4	0	0	0	-25	F	Г%	2-6	33.3
31	Marvin Coleman		25:22	1-6	0-2	0-0	1	2	3	0	1	2	0	1	2	0	1	-25	GM F	G%	20-57	35.1
20	Nick Blair		22:51	5-8	0-2	0-1	0	7	7	0	2	10	0	1	1	0	0	-21	38	РТ%	7-24	29.2
15	Cheickna Dembele		03:52	0-1	0-0	0-0	0	0	0	2	0	0	0	0	0	0	1	-9	F	Т%	3-8	37.5
Tean	n						0	0	0			0		0						Dead	Ball Rebo	unds: 3
										45	12 !	50	6	11	5	0	3	-33				
			Ber	20-57	7-24	3-8	9	23	32	15	12 3		•	echn		-	Is::N					
			Re	20-57 cord: 7-4		3-8			32 ound		ouls	1	Te		ical	Fou	-	ONE	S	hooti	ng By Pe	riod
BYU -	83 Name		Min	FG M-A	3P M-A	F	Γ I A (	Reb	ound or to	S F	ouls FD	тр	AS		ical	Fou	IS::N DCKS BA		1 st F	G%	ng By Pe 17-28	
YU -	83	F	Min 23:19	cord: 7-4 FG M-A 4-11	3P M-A 1-2	F M- 4-	<b>r</b>   A (	Reb or c	ound or to 2 1-	S F DT PI	ouls FD 5	<b>TP</b> 13	Te	<b>TO</b>	ical ST	Fou Blo BS 2	DCKS BA	ONE +/- 18	1 st F 31	G% PT%	17-28 9-13	60.7 69.2
NO. 23 40	83 Name Yoeli Childs Kolby Lee	F	Min 23:19 10:04	Cord: 7-4 FG M-A 4-11 1-3	3P M-A 1-2 0-0	F M- 4- 0-	<b>F</b>   A (0) 5	Reb or c 2 1 0	ound 08 TC 12 1- 1 1	IS F IT PI 4 0	ouls FD 5 0	TP 13 2	Te AS 2 0	1 0	ical ST 0	Fou Blo BS 2 0	DCKS BA 0 0	+/- 18 5	1 st F 31	G%	17-28	60.7 69.2
NO. 23 40 4	83 Name Yoeli Childs Kolby Lee Alex Barcello	F	Min 23:19 10:04 25:09	FG M-A 4-11 1-3 5-5	3P M-A 1-2 0-0 3-3	F M- 4- 0-	<b>F</b>   A (0 5 0	Reb or c 2 1 0 1	ound 08 TC 12 1- 11 1 2 2	IS F DT PI 4 0 5 2 2	ouls FD 5 0	TP 13 2 13	Te AS 2 0 3	1 0 1	ST 0 1	Fou Blo BS 2 0 0	DCks BA 0 0 0	+/- 18 5 25	1 st F 31	G% PT% T%	17-28 9-13	60.7 69.2 75
NO. 23 40 4 5	83 Voeli Childs Kolby Lee Alex Barcello Jake Toolson	F G G	Min 23:19 10:04 25:09 27:08	FG M-A 4-11 1-3 5-5 2-7	3P M-A 1-2 0-0 3-3 0-4	F M- 4- 0- 2-	<b>F</b>     A   <b>G</b> 5     0   2	Reb 2 1 0 1 0 1	ound 08 TC 12 1- 1 1 2 2 2 2	S F PI 4 0 2 2 1	5 0 1 2	TP 13 2 13 6	Te AS 2 0 3 4	1 0 1 1	ical ST 0 1	Fou Blo BS 2 0 0 0	0 0 0 0 0 0 0 0 0	+/- 18 5 25 28	1 st F 31 F 2 ^{nd F1}	G% PT% T%	17-28 9-13 3-4	60.7 69.2 75 48.0
NO. 23 40 4	83 Name Yoeli Childs Kolby Lee Alex Barcelio Jake Toolson TJ Haws	F	Min 23:19 10:04 25:09 27:08 28:24	FG M-A 4-11 1-3 5-5 2-7 3-5	3P M-A 1-2 0-0 3-3 0-4 1-3	F M- 0- 0- 2- 0-	<b>F</b>   <b>A</b>   <b>C</b> <b>D</b>   <b>D</b>   Reb 0 2 1 0 2 0 2 0 2 0 2 0 2 0 2 0 2 0 2 0 2 0 2	ound 08 TC 12 1- 1 1 2 2 2 2 2 2	IS F 0T PI 4 0 5 2 2 2 1 2 1	ouls FD 5 0 1 2 1	TP 13 2 13 6 7	<b>AS</b> 2 0 3 4 7	<b>TO</b>	ST 0 1	Fou Blo BS 2 0 0 0 0 0	0 0 0 0 0 0 0 0 0 0	+/- 18 5 25 28 20	1 st F 31 F 2 ^{nd F1} 31	G% PT% T% G%	17-28 9-13 3-4 12-25	60.7 69.2 75 48.0 35.7	
NO. 23 40 4 5	83 Name Yoeli Childs Kolby Lee Alex Barcello Jake Toolson T J Haws Dalton Nixon	F G G	Min 23:19 10:04 25:09 27:08 28:24 28:24 22:17	FG M-A 4-11 1-3 5-5 2-7 3-5 5-7	3P M-A 1-2 0-0 3-3 0-4 1-3 3-3	F M- 0- 0- 2- 0- 4-	<b>F</b>   <b>A</b> (0) 5 0 2 0 4	Reb 0 2 1 0 2 0 2 0 2 0 2 0 2 0 2 0 2 0 2 0 2 0 2	ound 0 T C 12 1- 1 1 2 2 2 2 3 3	IS F PT P1 4 0 5 2 2 2 1 2 1 4 0	5 0 1 2 5	TP 13 2 13 6 7 17	<b>AS</b> 2 0 3 4 7 2	TO 1 1 1 1 0 0 0	<b>ST</b> 0 1 1 0 1	Foul BIC BS 2 0 0 0 0 0 0 0	0 0 0 0 0 0 0 0 0 0 0 0 0	+/- 18 5 25 28 20 27	1 st F 31 F 2 nd F 31 F 31 F GM F	G% PT% G% PT% F% G%	17-28 9-13 3-4 12-25 5-14 8-9 29-53	60.7 69.2 75 48.0 35.7 88.9 54.7
NO. 23 40 4 5 30 33 44	83 Name Yoeli Childs Kolby Lee Alex Barcello Jake Toolson TJ Haws Dalton Nixon Connor Harding	F G G	Min 23:19 10:04 25:09 27:08 28:24 22:17 19:24	FG M-A 4-11 1-3 5-5 2-7 3-5 5-7 4-6	3P M-A 1-2 0-0 3-3 0-4 1-3 3-3 3-3 3-5	F M- 0- 0- 2- 0- 4- 1-	<b>F</b>   A (0) 5 0 2 0 4 2	Reb 0 2 1 0 2 0 2 0 2 0 2 0 2 0 2 0 2 0 2 0 2 0 2	ound 08 TO 12 1- 1 1 2 2 2 2 2 2 3 3 1 1	IS F PT PI 4 0 5 2 2 2 1 2 1 3 0 1	5 0 1 2 1 5	TP 13 2 13 6 7 17 12	<b>AS</b> 2 0 3 4 7 2 1	<b>TO</b> 1 1 1 1 0 0 2	ical ST 0 1 1 0 1 1 1 1	Foul Blc BS 2 0 0 0 0 0 0 0 0	0 0 0 0 0 0 0 0 0 0 0 0 0 0	+/- 18 5 25 28 20 27 19	1 st F 31 F 2 nd F 31 F GM F 31	G% F% G% F% F% G% PT%	17-28 9-13 3-4 12-25 5-14 8-9 29-53 14-27	60.7 69.2 75 48.0 35.7 88.9 54.7 51.9
23 40 4 5 30 33 44 2	83 Name Yoeli Childs Kolby Lee Alex Barcello Jake Toolson TJ Haws Dalton Nixon Connor Harding Zac Sejaas	F G G	Min 23:19 10:04 25:09 27:08 28:24 22:17 19:24 22:36	Cord: 7-4 FG M-A 4-11 1-3 5-5 2-7 3-5 5-7 4-6 2-5	3P M-A 1-2 0-0 3-3 0-4 1-3 3-3 3-5 2-5	F M- 0- 0- 2- 0- 4- 1- 0-	<b>r</b> <b>a</b> <b>c</b> 5 0 0 2 0 4 2 0 0 4 2 0 0	Reb 0 2 1 0 2 0 2 0 2 0 2 0 2 0 2 0 2 0 2 0 2 0 2	ound 0R TC 12 1- 1 1 2 2 2 2 3 3 1 1 3 3	IS F 1 PI 4 0 5 2 2 1 1 1 1 1 1 1	ouls FD 5 0 1 2 1 5 1 5	TP 13 2 13 6 7 17 12 6	<b>AS</b> 2 0 3 4 7 2 1 0	TO 1 1 1 1 0 2 0	<b>ST</b> 0 1 1 1 1 1 1	<b>Fou</b> Blo BS 2 0 0 0 0 0 0 0 0 1	0 0 0 0 0 0 0 0 0 0 0 0 0 0 0 0 0	+/- 18 5 25 28 20 27 19 12	1 st F 31 F 2 nd F 31 F GM F 31	G% PT% G% PT% F% G%	17-28 9-13 3-4 12-25 5-14 8-9 29-53	60.7 69.2 75 48.0 35.7 88.9 54.7 51.9
NO. 23 40 4 30 33 44 2 21	83 Yoeli Childs Kolby Lee Alex Barcello Jake Toolson TJ Haws Dalton Nixon Connor Harding Zac Seljaas Trevin Knell	F G G	Min 23:19 10:04 25:09 27:08 28:24 22:17 19:24 22:36 09:11	Cord: 7-4 FG M-A 4-11 1-3 5-5 2-7 3-5 5-7 4-6 2-5 2-2	3P M-A 1-2 0-0 3-3 0-4 1-3 3-3 3-5 2-5 1-1	F M- 0- 2- 0- 4- 1- 0- 0-	<b>F</b>	Reb OR E 2 1 0 2 0 2 0 2 0 2 0 2 0 2 0 2 0 2	ound 08 TC 12 1- 1 1 2 2 2 2 3 3 1 1 3 3 1 1	Is F PT PI 4 0 5 2 2 2 1 2 1 4 0 1 4 0 1 1 1 1 1 0	<b>Duis</b> FD 5 0 1 2 1 5 1 5 0 0 0	TP 13 2 13 6 7 17 12 6 5	Te AS 2 0 3 4 7 2 1 0 0	TO 1 1 1 1 0 2 0 0	<b>ST</b> 0 1 1 0 1 1 1 1 0	Fou Blc BS 2 0 0 0 0 0 0 0 0 0 0 0 0 0 0 0 0 0 0	DCKS BA 0 0 0 0 0 0 0 0 0 0 0 0 0 0 0 0 0 0	+/- 18 5 25 28 20 27 19 12 8	1 st F ¹ 31 2 ^{nd F1} 31 F ¹ GM F ¹ 31 F ¹	G% PT% G% PT% F% G% PT% F%	17-28 9-13 3-4 12-25 5-14 8-9 29-53 14-27	60.7 69.2 75 48.0 35.7 88.9 54.7 51.9 84.6
NO. 23 40 4 5 30 33 44 2 21 3	83 Name Yoeii Childs Kolby Lee Alex Barcello Jake Toolson T Haws Dalton Nixon Connor Harding Zac Seljaas Trevin Knell Biaze Nield	F G G	Min 23:19 10:04 25:09 27:08 28:24 22:17 19:24 22:36 09:11 08:28	Cord: 7-4 FG M-A 4-11 1-3 5-5 2-7 3-5 5-7 4-6 2-5 2-2 2-2 1-2	3P M-A 1-2 0-0 3-3 0-4 1-3 3-3 3-5 2-5 1-1 0-1	F M- 0- 0- 2- 0- 4- 1- 0- 0- 0- 0- 0-	<b>F</b> <b>A</b> <b>C</b> <b>C</b> <b>C</b> <b>C</b> <b>C</b> <b>C</b> <b>C</b> <b>C</b>	Reb OR E 2 1 0 2 0 2 0 2 0 2 0 2 0 2 0 2 0 2	ound 0R TO 12 1- 1 1 2 2 2 2 3 3 1 1 3 3 1 1 0 0	IS F PT PH 4 0 52 2 2 1 2 1 4 0 1 1 3 1 0 0 0 1	5 5 0 1 2 1 5 1 0 0 0 0 0	TP 13 2 13 6 7 17 12 6 5 2	Te AS 2 0 3 4 7 2 1 0 0 0	TO 1 1 0 1 1 1 0 0 2 0 0 0 1	<b>ST</b> 0 1 1 1 1 1 1 0 0	Fou Blc BS 2 0 0 0 0 0 0 0 0 0 0 0 1 0 0 0	BA 0 0 0 0 0 0 0 0 0 0 0 0 0 0 0 0 0 0 0	+/- 18 5 25 28 20 27 19 12 8 -2	1 st F ¹ 31 2 ^{nd F1} 31 F ¹ GM F ¹ 31 F ¹	G% PT% G% PT% F% G% PT% F%	17-28 9-13 3-4 12-25 5-14 8-9 29-53 14-27 11-13	60.7 69.2 75 48.0 35.7 88.9 54.7 51.9 84.6
NO. 23 40 4 5 30 33 44 2 21 3 24	83 Name Yoeli Childs Kolby Lee Alex Barcello Jake Toolson TJ Haws Dalton Nixon Connor Harding Zac Seljaas Trevin Knell Biaze Nield Evan Troy	F G G	Min 23:19 10:04 25:09 27:08 28:24 22:17 19:24 22:36 09:11 08:28 02:16	Cord: 7-4 FG M-A 4-11 1-3 5-5 2-7 3-5 5-7 4-6 2-5 2-2 1-2 0-0	3P M-A 1-2 0-0 3-3 0-4 1-3 3-3 3-5 2-5 1-1 0-1 0-0	F M- 0- 0- 2- 0- 2- 0- 4- 1- 0- 0- 0- 0- 0- 0-	<b>F</b> <b>A</b> <b>C</b> <b>C</b> <b>C</b> <b>C</b> <b>C</b> <b>C</b> <b>C</b> <b>C</b>	Reb 0 2 1 0 2 0 2 0 2 0 2 0 2 0 2 0 2 0 2	ound or to 2 1. 1 1 2 2 2 2 2 2 2 2 2 2 2 2 2 2	IS F PIT PI 4 0 5 2 2 2 1 3 0 1 1 3 1 0 0 0 1 0 0 0	Duls FD 5 0 1 2 1 5 1 0 0 0 0 0 0	TP 13 2 13 6 7 17 12 6 5 2 0	<b>AS</b> 2 0 3 4 7 2 1 0 0 0 0 0	TO 1 1 1 1 1 1 0 2 0 0 0 1 0 0	<b>ST</b> 0 0 1 1 1 1 1 1 0 0 0 0	Fou Blc BS 2 0 0 0 0 0 0 0 0 0 0 0 0 0	BA 0 0 0 0 0 0 0 0 0 0 0 0 0	+/- 18 5 25 28 20 27 19 12 8 -2 1	1 st F ¹ 31 2 ^{nd F1} 31 F ¹ GM F ¹ 31 F ¹	G% PT% G% PT% F% G% PT% F%	17-28 9-13 3-4 12-25 5-14 8-9 29-53 14-27 11-13	60.7 69.2 75 48.0 35.7 88.9 54.7 51.9 84.6
NO. 23 40 4 5 30 33 44 2 21 3 24 13	83 Name Voeli Childs Kolby Lee Akes Barcello Jake Toolson TJ Have Dalton Nixon Connor Harding Zac Seligas Trevin Knell Biaze Nield Evan Troy Taylor Maughan	F G G	Min 23:19 10:04 25:09 27:08 28:24 22:17 19:24 22:36 09:11 08:28 02:16 00:52	<b>FG</b> <b>M-A</b> 4-11 1-3 5-5 2-7 3-5 5-7 4-6 2-5 2-2 1-2 0-0 0-0	3P M-A 1-2 0-0 3-3 0-4 1-3 3-3 3-5 2-5 1-1 0-1 0-1 0-0 0-0	F M- 4- 0- 2- 0- 2- 0- 4- 1- 0- 0- 0- 0- 0- 0- 0- 0-	<b>r</b>     <b>a</b>   <b>c</b> 55   0 00 22   0 04 22   0 00 00 00 00 00 00 00 00 00	Reb OR E 2 1 0 0 0 0 0 0 0 0 0 0 0 0 0	ound or TC 12 1- 12 2 2 2 2 2 2 2 2 2 2 2 2 2 2	IS F PT PI 44 00 52 22 2 1 2 1 4 00 11 4 00 11 0 00 0 00 0 00	Duls FD 5 0 1 2 1 5 1 0 0 0 0 0 0 0	TP 13 2 13 6 7 12 6 5 2 0 0	<b>AS</b> 2 0 3 4 7 2 1 0 0 0 0 0 0	TO 1 1 0 1 1 1 0 0 0 0 0 1 0 0 0	ical ST 0 0 1 1 1 1 1 0 0 0 0 0 0	<b>Bid</b> <b>BS</b> 2 0 0 0 0 0 0 0 0 0 0 0 0 0	Docks BA 0 0 0 0 0 0 0 0 0 0 0 0 0 0 0 0 0 0	+/- 18 5 25 28 20 27 19 12 8 -2 1 2	1 st F ¹ 31 2 ^{nd F1} 31 F ¹ GM F ¹ 31 F ¹	G% PT% G% PT% F% G% PT% F%	17-28 9-13 3-4 12-25 5-14 8-9 29-53 14-27 11-13	60.7 69.2 75 48.0 35.7 88.9 54.7 51.9 84.6
NO. 23 40 4 5 30 33 44 2 21 3 24 13 15	83 Name Voeli Childs Kolby Lee Alex Barcello Jake Toolson TJ Haws Dalton Nixon Connor Harding Zac Seljaas Trevin Knell Biaze Nield Evan Troy Taylor Maughan Cameron Pearson	F G G	Min 23:19 10:04 25:09 27:08 28:24 22:17 19:24 22:36 09:11 08:28 02:16	Cord: 7-4 FG M-A 4-11 1-3 5-5 2-7 3-5 5-7 4-6 2-5 2-2 1-2 0-0	3P M-A 1-2 0-0 3-3 0-4 1-3 3-3 3-5 2-5 1-1 0-1 0-0	F M- 0- 0- 2- 0- 2- 0- 4- 1- 0- 0- 0- 0- 0- 0-	<b>F</b>     <b>A</b>     <b>5</b>   <b>0</b>   <b>2</b>   <b>0</b>   <b>2</b>   <b>0</b>   <b>4</b>   <b>2</b>   <b>0</b>   <b>4</b>   <b>2</b>   <b>0</b>   <b>4</b>   <b>2</b>   <b>0</b>   <b>0</b>   <b>1</b>   <b>1</b>   <b>1</b>   <b>1</b>   <b>1</b>   <b>1</b>   <b>1</b>   <b>1</b>   <b>1</b>   <b>1</b>   <b>1</b>	Reb 0 2 1 0 2 1 1 1 1 1 1 1 1 1 1 1 1 1 1 1 1 1 1	ound or to 12 1- 1 1 2 2 2 2 2 2 2 2 2 2 2 2 2 2	IS F PT PI 44 00 52 22 2 1 2 1 4 00 11 4 00 11 0 00 0 00 0 00	Duls FD 5 0 1 2 1 5 1 0 0 0 0 0 0 0	TP 13 2 13 6 7 17 12 6 5 2 0 0 0	<b>AS</b> 2 0 3 4 7 2 1 0 0 0 0 0	TO 1 1 1 1 1 1 1 1 1 1 0 2 0 0 0 1 0 0 0 0 0 0 0 0 0 0 0 0 0	<b>ST</b> 0 0 1 1 1 1 1 1 0 0 0 0	Fou Blc BS 2 0 0 0 0 0 0 0 0 0 0 0 1 0 0 0 0 0 0 0	BA 0 0 0 0 0 0 0 0 0 0 0 0 0	+/- 18 5 25 28 20 27 19 12 8 -2 1	1 st F ¹ 31 2 ^{nd F1} 31 F ¹ GM F ¹ 31 F ¹	G% PT% G% PT% F% G% PT% F%	17-28 9-13 3-4 12-25 5-14 8-9 29-53 14-27 11-13	60.7 69.2 75 48.0 35.7 88.9 54.7 51.9 84.6
NO. 23 40 4 5 30 33 44 2 21 3 24 13	83 Yoeli Childs Kolby Lee Alex Barcello Jake Toolson TJ Haws Dalton Nixon Connor Harding Zac Seljaas Trevin Knell Biaze Nield Evan Troy Taylor Maughan Cameron Pearson n	F G G	Min 23:19 10:04 25:09 27:08 28:24 22:17 19:24 22:36 09:11 08:28 02:16 00:52	Cord: 7-4 FG M-A 4-11 1-3 5-5 2-7 3-5 5-7 4-6 2-5 2-2 1-2 0-0 0-0 0-0 0-0	3P M-A 1-2 0-0 3-3 0-4 1-3 3-3 3-5 2-5 1-1 0-1 0-1 0-0 0-0	F M- 4- 0- 2- 0- 2- 0- 4- 1- 0- 0- 0- 0- 0- 0- 0- 0-	r         a         c           55         0         0           22         0         4           22         0         0           00         0         0           00         0         0           00         0         0           00         0         0	Reb OR E 2 1 0 0 0 0 0 0 0 0 0 0 0 0 0	ound or TC 12 1- 1 1 2 2 2 2 2 2 2 2 2 2 2 2 2 2	IS F PI PIT PI 4 0 52 22 1 1 3 0 1 1 3 0 0 1 1 0 0 0 0 0 0 0 0	Duls FD 5 0 1 2 1 5 1 0 0 0 0 0 0 0	TP 13 2 13 6 7 12 6 5 2 0 0	<b>AS</b> 2 0 3 4 7 2 1 0 0 0 0 0 0	TO 1 1 0 1 1 1 0 0 0 0 0 1 0 0 0	ical ST 0 0 1 1 1 1 1 0 0 0 0 0 0	<b>Bid</b> <b>BS</b> 2 0 0 0 0 0 0 0 0 0 0 0 0 0	Docks BA 0 0 0 0 0 0 0 0 0 0 0 0 0 0 0 0 0 0	+/- 18 5 25 28 20 27 19 12 8 -2 1 2	1 st F ¹ 31 2 ^{nd F1} 31 F ¹ GM F ¹ 31 F ¹	G% PT% G% PT% F% G% PT% F%	17-28 9-13 3-4 12-25 5-14 8-9 29-53 14-27 11-13	60.7 69.2 75 48.0 35.7 88.9 54.7 51.9 84.6

	ULV	BYU							
		-	Points from	ULV	BYU	Period	by Pr	eriod S	coring
	- ( )	38 (2 nd 9:13)	Turnovers	6	24		1st	2nd	TOT
Best Scoring Run	6(2nd 15:14)	13(2 nd 9:13)	Paint	20	24			05	
Lead Changes		0	Second Chance	1	0	ULV	25	25	50
Times Tied		1	Fast Breaks	1	16	BYU	46	37	83
Time with Lead	00:00	38:18	Bench	12	42	БТО	40	3/	63

-----

# 2019-20 BOX SCORES

Official Basketball Box Score - Final BYU at Utah 12/05/19 Jon M. Huntsman Center, Salt Lake City 2019-20 Utah Men's Basketbal

Officials: Greg Nixon, Mike Scyphers, Shawn Lehigh

				FG	3P	FT	Re	ebo	unds	Fo	uls	_		_	-	Blo	cks			Shootin	ng By Pe	eriod
NO.	Name		Min	M-A	M-A	M-A	OR	DR	тот	PF	FD	ΤР	AS	то	ST	BS	BA	+/-	1 st	FG%	16-29	55.29
23	Yoeli Childs	F	25:27	12-16	3-3	2-3	1	6	7	1	5	29	1	5	2	0	0	2		3PT%	8-12	66.79
40	Kolby Lee	F	09:03	0-0	0-0	0-0	0	0	0	4	0	0	0	1	0	0	0	2		FT%	1-2	50%
4	Alex Barcello	G	25:57	4-9	0-3	3-4	1	2	3	3	3	11	2	2	1	0	0	-12	2nd	FG%	16-30	53.39
5	Jake Toolson	G	42:00	9-15	3-3	6-6	3	6	9	2	5	27	6	3	0	2	0	2		3PT%	4-11	36.49
30	TJ Haws	G	26:43	2-7	1-2	0-0	0	0	0	5	0	5	з	5	0	0	1	11		FT%	9-9	1009
33	Dalton Nixon		26:46	3-6	2-4	2-2	1	3	4	5	2	10	2	1	1	0	0	2	:OT	FG%	3-6	50.09
44	Connor Harding		30:16	2-6	1-4	0-0	0	2	2	3	0	5	2	1	0	0	0	-15		3PT%	0-1	0.09
2	Zac Seljaas		27:09	3-5	2-4	0-0	0	2	2	4	0	8	0	1	0	0	0	-17		FT%	3-6	50%
21	Trevin Knell		09:26	0-1	0-1	0-0	0	2	2	1	1	0	0	1	0	0	0	-9	GM	FG%	35-65	53.89
24	Evan Troy		02:13	0-0	0-0	0-2	0	0	0	1	1	0	0	0	0	0	0	-1		3PT%	12-24	50.09
	-						1	3	4			0		0						FT%	13-17	76.5%
l ear	m																					
Tota			Re	35-65 cord: 6-	12-24 2	13-17	7	26	33	29	17	95	16 Te	20 echn	4 ical	2 Foul	1 I <b>s:</b> :N	-7 ONE		Dead	Ball Rebo	ounds: 3,
Tota	als		Re			13-17 FT				29 Fot			Te	echn	ical	Foul	1 Is::N	ONE			Ball Rebo ng By Pe	
Tota	als		Re	cord: 6-	2		Re	bou		Foi		95 TP		echn	÷.,	Foul		•	1 st			eriod
Tota	als - 102	F		cord: 6- FG	2 3P	FT	Re	bou	nds	Foi	ıls		Te	chn	ical	Fou	cks	ONE	1 st	Shootii	ng By Pe	eriod 53.8%
Tota Itah	- 102 . Name	F	Min 42:14	cord: 6- FG M-A	2 3P M-A	FT M-A	Rel	bou DR	nds TOT	Fou	J <b>IS</b> FD	ТР	Te	TO	ical ST	Foul Blo BS	CKS BA	•/•	1 st	Shootii FG%	ng By Pe 14-26	eriod 53.8% 14.3%
Itah NO.	als - 102 . Name Timmy Allen		Min 42:14	cord: 6- FG M-A 12-20	2 3P M-A 0-2	FT M-A 3-5	Rel or	bou DR 5	nds TOT 5	For PF	uls FD 4	<b>TP</b> 27	Те АS 5	TO 1	ical ST	Blo BS 0	cks BA	ONE +/- 10	Ĺ	Shootii FG% 3PT%	ng By Pe 14-26 1-7	eriod 53.8% 14.3% 50%
Tota Jtah NO. 1 21	- 102 - Name Timmy Allen Riley Battin	F	Min 42:14 24:20	Cord: 6- FG M-A 12-20 5-6	2 3P M-A 0-2 1-2	FT M-A 3-5 3-4	Rel or 0	bou DR 5	nds TOT 5 1	For PF 3 2	uls FD 4 4	<b>TP</b> 27 14	Te AS 5 0	TO 1 0	ical ST	Blo BS 0 0	cks BA 1 0	+/- 10 -5	Ĺ	Shootin FG% 3PT% FT%	ng By Pe 14-26 1-7 4-8	,
NO. 1 21 35	- 102 - Name Timmy Allen Riley Battin Branden Carlson	F	Min 42:14 24:20 09:53	FG M-A 12-20 5-6 1-1	2 3P M-A 0-2 1-2 0-0	FT M-A 3-5 3-4 0-0	Rel or 0 0	bou DR 5 1	nds <u>TOT</u> 5 1 1	Foi PF 3 2 3	uls FD 4 4 0	<b>TP</b> 27 14 2	<b>AS</b> 5 0 1	TO 1 2	ical ST 1 3 0	Blo BS 0 1	<b>cks</b> BA 1 0 0	+/- 10 -5 -12	Ĺ	Shootii FG% 3PT% FT% FG%	ng By Pe 14-26 1-7 4-8 18-32	53.89 14.39 509 56.39 27.39
Tota Jtah 1 21 35 11	- 102 - 102 Name Timmy Allen Riley Battin Branden Carlson Both Gach	F C G	Min 42:14 24:20 09:53 32:09	Cord: 6- FG M-A 12-20 5-6 1-1 2-6	2 3P M-A 0-2 1-2 0-0 0-2 3-7 0-2	FT M-A 3-5 3-4 0-0 2-4	Rel 0R 0 0 0	bou DR 5 1 1 3	nds ToT 5 1 1 3	For PF 3 2 3 1	JIS FD 4 4 0 4 8 2	<b>TP</b> 27 14 2 6	Te AS 5 0 1 3	TO 1 2 1	ical ST 1 3 0 1	<b>Blo</b> BS 0 1 0	<b>cks</b> BA 1 0 0	+/- 10 -5 -12 3	2 nd	Shootin FG% 3PT% FT% FG% 3PT%	ng By Pe 14-26 1-7 4-8 18-32 3-11	eriod 53.89 14.39 509 56.39 27.39 82.49
Tota Jtah 1 21 35 11 15	- 102 - 102 Name Timmy Allen Riley Battin Branden Carlson Both Gach Rylan Jones	F C G	Min 42:14 24:20 09:53 32:09 41:50	Cord: 6- FG M-A 12-20 5-6 1-1 2-6 9-15	2 3P M-A 0-2 1-2 0-0 0-2 3-7	FT M-A 3-5 3-4 0-0 2-4 4-4	Rel 0 0 0 0 0 0	bou DR 5 1 1 3 3	nds <u>TOT</u> 5 1 1 3 3 1 6	For PF 3 2 3 1 3	<b>JIS</b> FD 4 4 0 4 8	<b>TP</b> 27 14 2 6 25	<b>AS</b> 5 0 1 3 6	TO 1 2 1 3	ical ST 1 3 0 1 3	<b>Blo</b> BS 0 1 0 0	<b>cks</b> BA 1 0 0 0	+/- 10 -5 -12 3 4	2 nd	Shootin FG% 3PT% FT% FG% 3PT% FT%	ng By Pe 14-26 1-7 4-8 18-32 3-11 14-17	53.8% 53.8% 14.3% 50% 56.3%
1 1 1 1 1 1 1 1 1 1 1 1 1 1 1 1 1 1 1	- 102 - 102 - Mame Timmy Allen Riley Battin Branden Carlson Both Gach Rylan Jones Jaxon Brenchley Mikael Jantunen Lahat Thioune	F C G	Min 42:14 24:20 09:53 32:09 41:50 17:45	Cord: 6- FG M-A 12-20 5-6 1-1 2-6 9-15 0-3	2 3P M-A 0-2 1-2 0-0 0-2 3-7 0-2	FT M-A 3-5 3-4 0-0 2-4 4-4 4-4	Rel 0R 0 0 0 0 0 0 0	bou DR 5 1 3 3 1	nds ToT 5 1 1 3 3 1	For PF 3 2 3 1 3 0	JIS FD 4 4 0 4 8 2	<b>TP</b> 27 14 2 6 25 4	<b>AS</b> 5 0 1 3 6 0	TO 1 2 1 3 0	ical ST 1 3 0 1 3 1	<b>Blo</b> BS 0 1 0 0 0 0 0	cks BA 1 0 0 0 1 0	+/- 10 -5 -12 3 4 10	2 nd	Shootin FG% 3PT% FT% FG% 3PT% FT% FG%	ng By Pe 14-26 1-7 4-8 18-32 3-11 14-17 5-6	eriod 53.89 14.39 509 56.39 27.39 82.49 83.39
Tota Jtah NO. 1 21 35 11 15 5 20	- 102 - 102 - Mame Timmy Allen Riley Battin Branden Carison Both Gach Rylan Jones Jaxon Brenchley Mikael Jantunen	F C G	Min 42:14 24:20 09:53 32:09 41:50 17:45 31:11	Cord: 6- FG M-A 12-20 5-6 1-1 2-6 9-15 0-3 5-7	2 3P M-A 0-2 1-2 0-0 0-2 3-7 0-2 0-2 0-0	FT M-A 3-5 3-4 0-0 2-4 4-4 4-4 8-8	Rel 0 0 0 0 0 0 0 2	bou DR 5 1 1 3 3 1 4	nds <u>TOT</u> 5 1 1 3 3 1 6	For PF 3 2 3 1 3 0 4	<b>JIS</b> FD 4 4 4 0 4 8 2 5	<b>TP</b> 27 14 2 6 25 4 18	<b>AS</b> 5 0 1 3 6 0 0	TO 1 0 2 1 3 0 3 1 0	ical ST 1 3 0 1 3 1 0	<b>Blo</b> BS 0 0 1 0 0 0 0 0 0	cks BA 1 0 0 0 1 0 0	+/- 10 -5 -12 3 4 10 19	2 nd :01	Shootin FG% 3PT% FT% FG% 3PT% FG% 3PT%	ng By Pe 14-26 1-7 4-8 18-32 3-11 14-17 5-6 0-0	eriod 53.89 14.39 509 56.39 27.39 82.49 83.39 0.09
Tota Itah NO. 1 21 35 11 15 5 20 32	- 102 -	F C G	Min 42:14 24:20 09:53 32:09 41:50 17:45 31:11 14:57	cord: 6- FG M-A 12-20 5-6 1-1 2-6 9-15 0-3 5-7 2-2	2 3P M-A 0-2 1-2 0-0 0-2 3-7 0-2 0-0 0-2 0-0 0-2 0-0 0-2	FT M-A 3-5 3-4 0-0 2-4 4-4 4-4 8-8 0-2	Re 0R 0 0 0 0 0 0 0 0 2 2	bou DR 5 1 3 3 1 4 3	nds ToT 5 1 1 3 3 1 6 5	For PF 3 2 3 1 3 0 4 1	JIS FD 4 4 0 4 8 2 5 2	TP 27 14 2 6 25 4 18 4	Te AS 5 0 1 3 6 0 0 0 0	TO 1 2 1 3 0 3 1	ical ST 1 3 0 1 3 1 0 0 0	<b>Blo</b> BS 0 1 0 0 0 0 0 0 0	cks BA 1 0 0 1 0 1 0 0 0	+/- 10 -5 -12 3 4 10 19 3	2 nd :01	Shootin FG% 3PT% FG% 3PT% FT% FG% 3PT% FT%	ng By Pe 14-26 1-7 4-8 18-32 3-11 14-17 5-6 0-0 6-6	eriod 53.89 14.39 509 56.39 27.39 82.49 83.39 0.09 1009

	BYU	UTES								
			Points from	BYU	UTES	Period	by/	Doric	od So	oring
Biggest lead	16 (1 st 7:28)	7 (1 ^{st OT} 0:29)	Turnovers	13	24	renoc			OT1	
Best Scoring Run	7(1st 14:43)	10(1 st 4:15)	Paint	38	62		131		-	
Lead Changes		1	Second Chance	7	4	BYU	41	45	9	95
Times Tied		5	Fast Breaks	7	31	UTES	00	53	16	102
Time with Lead	37:59	04:30	Bench	23	28	UIES	33	53	10	102

NCAA



## 2019-20 BYU Men's Basketball **Combined Team Statistics**

# Page 1/1 as of Dec 07, 2019

### . -

Game Records				Score by Periods								
Record	Overall	Home	Away	Neutral	Team	1st	2nd	ОТ	тот			
ALL GAMES	7-4	3-1	1-2	3-1	BYU	394	442	19	855			
CONFERENCE	0-0	0-0	0-0	0-0	Opponents	337	399	30	766			
NON-CONFERENCE	7-4	3-1	1-2	3-1								

## **Team Box Score**

No	Player		Total			3-Poi	3-Point F-Throw			Rebounds												
NU.	Flayer	GP-GS	MIN	AVG	FG-FGA	FG%	3FG-FGA	3FG%	FT-FTA	FT%	OFF	DEF	тот	AVG	PF	DQ	Α	то	BLK	STL	PTS	AVG
23	CHILDS, Yoeli	2-2	48:46	24.4	16-27	.593	4-5	.800	6-8	.750	3	18	21	10.5	1	0	3	6	2	2	42	21.0
5	TOOLSON, Jake	11-11	379:03	34.5	62-136	.456	24-57	.421	20-22	.909	6	48	54	4.9	16	0	40	23	4	7	168	15.3
30	HAWS, TJ	11-11	337:29	30.7	53-119	.445	19-53	.358	13-21	.619	5	20	25	2.3	24	1	47	30	2	10	138	12.6
4	BARCELLO, Alex	11-11	335:11	30.5	45-85	.529	15-33	.455	11-14	.786	3	32	35	3.2	17	0	26	18	2	12	116	10.6
33	NIXON, Dalton	11-9	268:42	24.4	37-69	.536	15-31	.484	12-17	.706	8	40	48	4.4	35	3	20	16	2	11	101	9.2
40	LEE, Kolby	11-11	220:24	20.0	35-60	.583	2-4	.500	15-23	.652	14	20	34	3.1	27	1	15	16	1	2	87	7.9
2	SELJAAS, Zac	11-0	226:30	20.6	25-57	.439	14-39	.359	17-19	.895	10	41	51	4.6	29	1	8	9	2	11	81	7.4
44	HARDING, Connor	11-0	263:23	23.9	27-50	.540	13-27	.481	13-17	.765	4	36	40	3.6	21	0	15	11	0	3	80	7.3
21	KNELL, Trevin	10-0	79:21	7.9	10-27	.370	6-20	.300	0-0	.000	0	10	10	1.0	9	0	2	1	1	1	26	2.6
3	NIELD, Blaze	5-0	27:29	5.5	3-5	.600	1-2	.500	1-3	.333	0	0	0	0.0	2	0	4	1	0	0	8	1.6
13	MAUGHAN, Taylor	6-0	16:44	2.8	1-2	.500	1-2	.500	0-0	.000	0	4	4	0.7	4	0	2	1	0	0	3	0.5
24	TROY, Evan	10-0	40:08	4.0	2-2	1.000	1-1	1.000	0-2	.000	0	6	6	0.6	3	0	0	3	0	0	5	0.5
15	PEARSON, Cameron	5-0	06:51	1.4	0-1	.000	0-0	.000	0-0	.000	0	1	1	0.2	0	0	0	0	0	0	0	0.0
Теа	m										13	16	29					7				
Tot	al	11			316-640	.494	115-274	.420	108-146	.740	66	292	358	32.6	188	6	182	142	16	59	855	77.7
Ор	oonents	11			297-650	.457	60-193	.311	112-173	.647	94	274	368	33.5	174	-	128	139	24	73	766	69.6

## **Team Statistics**

	BYU	OPP
Scoring	855	766
Points per game	77.7	69.6
Scoring margin	+8.1	-
Field goals-att	316-640	297-650
Field goal pct	.494	.457
3 point fg-att	115-274	60-193
3-point FG pct	.420	.311
3-pt FG made per game	10.5	5.5
Free throws-att	108-146	112-173
Free throw pct	.740	.647
F-Throws made per game	9.8	10.2
Rebounds	358	368
Rebounds per game	32.6	33.5
Rebounding margin	-0.9	-
Assists	182	128
Assists per game	16.6	11.6
Turnovers	142	139
Turnovers per game	12.9	12.6
Turnover margin	-0.3	-
Assist/turnover ratio	1.3	0.9
Steals	59	73
Steals per game	5.4	6.6
Blocks	16	24
Blocks per game	1.5	2.2
Winning streak	1	-
Home win streak	2	-
Attendance	45334	24743
Home games-Avg/Game	4-11334	3-8248
Neutral site-Avg/Game	.	4-4639


## **Team Results**

Date	Opponent		Score	Att.
11/05/19	Cal St. Fullerton	W	76-58	11116
11/09/19	San Diego St.	L	71-76	12567
11/13/19	Southern Utah	W	68-63	10661
11/15/19	at Houston	W	72-71	7035
11/20/19	at Boise St.	L	68-72	6143
11/25/19	vs UCLA	W	78-63	2400
11/26/19	vs Kansas	L	56-71	2400
11/27/19	vs Virginia Tech	W	90-77	2400
11/30/19	Montana Tech	W	98-63	10990
12/04/19	at Utah	L	95-102	11565
12/07/19	vs UNLV	W	83-50	11356

## **BROADCAST ROSTER**



#1 WYATT LOWELL 6-10 | 205 | Sophomore | Forward Gilbert, Arizona | Utah Valley



#2 ZAC SELJAAS 6-7 | 215 | Senior | Guard Bountiful, Utah | Bountiful HS



**#3 BLAZE NIELD** 6-1 | 185 | Sophomore | Guard Lehi, Utah | USU Eastern



#4 ALEX BARCELLO 6-2 | 180 | Junior | Guard Chandler, Arizona | Arizona



#5 JAKE TOOLSON 6-4 | 190 | Senior | Guard Gilbert, Arizona | Utah Valley



#10 JESSE WADE 6-1 | 175 | Sophomore | Guard Kaysville, Utah | Gonzaga



#13 TAYLOR MAUGHAN 6-4 | 200 | Senior | Guard Fullerton, California | BYU-Hawaii



**#15 CAMERON PEARSON** 6-0 | 175 | Freshman | Guard Lakewood, Colorado | Chatfield HS



6-5 | 190 | Freshman | Guard Woods Cross, Utah | Woods Cross HS





#24 EVAN TROY 6-5 | 180 | Senior | Guard Longview, Washington | Mark Morris HS





#42 RICHARD HARWARD 6-11 | 255 | Junior | Forward Orem, Utah | Utah Valley





#44 CONNOR HARDING 6-6 | 185 | Sophomore | Guard Pocatello, Idaho | Highland HS



#30 TJ HAWS 6-4 | 170 | Senior | Guard Alpine, Utah | Lone Peak HS



MARK POPE Head Coach (1st Season)



#33 DALTON NIXON 6-7 | 215 | Senior | Forward Orem, Utah | Orem HS



#40 KOLBY LEE 6-9 | 240 | Sophomore | Forward Meridian, Idaho | Rocky Mountain HS