Kyle Chilton, BYU Athletic Communications | 0: 801-422-4909 | C: 801-372-2080 | kyle_chilton@byu.edu | 30 Smith Fieldhouse | Provo, UT | 84602

K

E'

GAME INFORMATION

Date/Time. . . .March 9, 2020, 8:30 p.m. PDT

TV.....ESPN2

TV Talent....Bob Wischusen (play-by-play)

..... Sean Farnham (analyst)

Live Video..... WatchESPN.com

RadioBYU Sports Network

. BYU Radio - Sirius XM 143, KSL 102.7 FM/1160 AM

Radio Talent Greg Wrubell (play-by-play)

..... Mark Durrant (analyst)

SERIES INFORMATION

Series Record *15/14-15

Last Meeting.BYU won 81-79, 2/1/20

2019-20 BYU SCHEDULE

	20	13-20 010 301					
N5	Tue	Cal State Fullerton	BYUtv W, 76-58				
N9	Sat	San Diego State	BYUtv L, 71-76				
N13	Wed	Southern Utah+	BYUtv W, 68-63				
N15	Fri	at Houston	ESPNU W, 72-71				
N20	Wed	at Boise State (OT)	CBS SN L, 68-72				
N25	Mon	vs. UCLA+	ESPN2 W, 78-63				
N26	Tue	vs. No. 4/5 Kansas+	ESPN L, 56-71				
N27	Wed	vs. Virginia Tech+	ESPN2 W, 90-77				
N30	Sat	Montana Tech	BYUtv W, 98-63				
D4	Wed	at Utah (OT)	Pac-12L, 95-102				
D7	Sat	UNLV#	BYUtv W, 83-50				
D10	Tue	Nevada	ESPNU W, 74-42				
D14	Sat	Utah State ^	BYUtv W, 68-64				
D21	Sat	Weber State	BYUtv W, 91-61				
D28	Sat	Oral Roberts	BYUtv W, 79-73				
J4	Sat	Loyola Marymount*	BYUtv W, 63-38				
J9	Thu	at Saint Mary's* (OT)	ESPN2 L, 84-87				
J11	Sat	Portland*	BYUtv W, 96-70				
J16	Thu	San Diego*	BYUtv W, 93-70				
J18	Sat	at No. 1/1 Gonzaga*	ESPN2 L, 69-92				
J23	Thu	at Pacific*	StadiumW, 74-60				
J25	Sat	at San Francisco*	Stadium L, 82-83				
J30	Thu	Pepperdine*	CBS SN W, 107-80				
F1	Sat	Saint Mary's*	ESPN2 W, 81-79				
F6	Thu	at Portland*	StadiumW, 85-54				
F8	Sat	San Francisco*	BYUtv W, 90-76				
F13	Thu	at Loyola Marymount*	ESPNU W, 77-54				
F15	Sat	at San Diego*	CBS SNW, 72-71				
F20	Thu	Santa Clara*	CBS SNW, 85-75				
F22	Sat	No. 2/2 Gonzaga*	ESPN2 W, 91-78				
F29	Sat	at Pepperdine*	CBS SNW, 81-64				
M9	Mon	vs. Saint Mary's@	ESPN2 8:30 pm				
+Maui Jim Maui Invitational							
# at '	Vivint S	Smart Home Arena					
	1.1						

^ Beehive Classic at Vivint Smart Home Arena * WCC Game

@ WCC Tournament

All times local to site

SOCIAL MEDIA Website: www.BYUcougars.com Facebook: /BYUbasketball | /BYUcougars Twitter: @BYUbasketball | @BYUcougars Instagram: BYUcougars (0

Hashtags: #BYUhoops #GoCougs

Follow @BYUgamenotes on Twitter for in-game Cougar achievements, milestones and notes.



Saint Mary's (25-7, 11-5 WCC) GAELS – No. 3 Seed

Head Coach Randy Bennett Alma Mater. UC San Diego, 1986 Record at Saint Mary's Same

BYU STORYLINES

wins since joining the league.

• BYU seniors Yoeli Childs, TJ Haws and Jake Toolson earned All-WCC First Team recognition and Toolson was named Newcomer of the Year. It marks the first time BYU has had three All-WCC First Team honorees since joining the league.

BYU'S PROJECTED STARTING LINEUP (BASED ON THE PREVIOUS GAME)

- BYU coach Mark Pope has been selected as one of 10 coaches across eight different confer-
- ences in the running for the 2020 Werner Ladder Naismith Men's Coach of the Year Award. • The Cougars are ranked No. 15 and own a nine-game win streak. BYU finished second in the WCC at 13-3 (.813), the program's best win percentage and tied for the most conference



No. 14 BYU (24-7, 13-3 WCC) COUGARS – No. 2 Seed

Head Coach Mark Pope

Alma Mater. Kentucky, 1996

#30 TJ Haws Guard 6-4 170 Sr. Alpine, Utah Lone Peak HS	GP/GS MPG 31/31 32.4 Notes: All-WCC First Te (Dec. 2) hit a buzzer left posted a season hit a 3 in 23-straight	-beater to w -high 29 poi t games V	vin at Hous ints at Sai VCC All-Ad	ston, game nt Mary's .	-winner vs. had a car father Mart	Saint Mar eer-best 1 y, brother	y's with 8.6 4 assists vs Tyler played	seconds . Portland for BYU
#4 Alex Barcello Guard 6-2 180 Jr. Chandler, Arizona Arizona	GP/GS MPG 31/31 30.0 Notes: Has scored in d 10-straight games with career-best 6 of 8 from State played his fres	i a made 3 . 3 at Loyola	has ma Marymou	de 21 of las int score	st 34 attem d a career-l	ots from 3	-point range	hit a
#5 Jake Toolson Guard 6-5 205 Sr. Gilbert, Arizona Utah Valley	GP/GSMPG31/3133.5Notes: All-WCC First Teat Pacific set a newin double figures 24 tina 3 was the 2018-15	career high 1es, includir	for 3s, hit ng 20-plus	ting 7 of 10 eight time	for 25 poin s had a s	ts vs. Pep	perdine h	as scored
#23 Yoeli Childs Forward 6-8 225 Sr. South Jordan, Utah Bingham HS	GP/GS MPG 18/18 28.7 Notes: All-WCC First Tenior CLASS Award Fina 38 points at Pepperdint 20-plus points 11 time	ist two-t e had 28	ime WCC I and 10 in	Player of th win over N	e Week (2/2 o. 2 Gonzag	25, 3/2) a has se	scored a ca even double	ireer-best
#40 Kolby Lee Forward 6-9 240 So. Meridian, Idaho Rocky Mountain HS	GP/GS MPG 30/28 17.3 Notes: Has shot 50.0 p grabbed a career-high points against San Dieg posted career highs	10 rebounds go in Mau	s at Portla i hit 17 of	nd hit 8 (20 from th	of 8 from th e field and	e field for	a career-be	st 21

OFF THE BYU B	OFF THE BYU BENCH								
No. Name	Pos.	Ht.	Wt.	Yr.	Pts.	Reb.	Hometown (Previous School)	Notes	
1 Wyatt Lowell	F	6-10	205	So.	0.0	0.0	Gilbert, Arizona (Utah Valley)	Was the 2018-19 WAC Freshman of the Year sitting out due to NCAA transfer rules	
2 Zac Seljaas	G	6-7	215	Sr.	6.7	4.0	Bountiful, Utah (Bountiful HS)	Averaged 12.0 points, 5.5 rebounds, 2.5 assists, 1.0 steal over last two games	
3 Blaze Nield	G	6-1	185	So.	0.7	0.1	Lehi, Utah (USU Eastern)	Had 3 points and 3 assists against Montana Tech	
10 Jesse Wade	G	6-1	175	So.	0.0	0.0	Kaysville, Utah (Gonzaga)	Out with a knee injury sat out last season due to NCAA transfer rules	
13 Taylor Maughan	G	6-4	210	Sr.	0.4	0.4	Fullerton, California (BYU-Hawaii)	Against Montana Tech made his first career field goal, a 3-pointer	
15 Cameron Pearson	G	6-0	175	Fr.	0.0	0.2	Lakewood, Colorado (Chatfield HS)	Was a member of the practice squad in 2018-19	
21 Trevin Knell	G	6-5	190	Fr.	1.5	0.6	Woods Cross, Utah (Woods Cross HS)	Has appeared in 19 games has season highs of 9 points, 3 rebounds, 2 assists	
24 Evan Troy	G	6-5	180	Sr.	0.5	0.4	Longview, Washington (Mark Morris HS)	Hit a 3 at Loyola Marymount, BYU's team record-setting 18th of the night	
25 Gavin Baxter	F	6-9	210	So.	0.7	1.3	Provo, Utah (Timpview HS)	Hit 2 of 2 from the field for four points against Gonzaga, his first points of the season	
33 Dalton Nixon	F	6-7	215	Sr.	7.5	4.3	Orem, Utah (Orem HS)	Out with a right foot injury has scored in double figures 7 times and started 16 games	
42 Richard Harward	С	6-11	255	Jr.	0.0	0.0	Orem, Utah (Utah Valley)	Posted three double-doubles in 2018-19 sitting out due to NCAA transfer rules	
44 Connor Harding	G	6-6	185	So.	6.3	3.3	Pocatello, Idaho (Highland HS)	Hit 3 of 3 from 3-point range at LMU had a career-best 9 boards at Portland	

COACH MARK POPE

Career Highlights

- · A semifinalist for the Werner Ladder Naismith Men's Coach of the Year
- In his first year at BYU in 2019-20, led the Cougars back into the AP Poll and USA Today Coaches Poll Top 25 for the first time since 2010-11
- In WCC play led the Cougars to a second-place finish at 13-3 (.813) the best win percentage and tied for the most wins since BYU joined the WCC in 2011-12
 As head coach of Utah Valley from 2015-19, led the Wolverines to a record of 77-56
 Led Utah Valley to three-straight bids to the College Basketball Invitational (2017, 2018, 2019), including a trip to the semifinals in 2017
 Orgentation to 2010 and 25 minutes in 2017
- Coached the Wolverines to 23 and 25 wins in 2017-18 and 2018-19, the first back-to-back 20-win

- Seasons in Utah Valley history Utah Valley's 25 wins in 2018-19 are a school record Coached the 2019 Western Athletic Conference Player of the Year and Freshman of the Year

- Coached the 2019 Western Athletic Conference Player of the Year and Freshman of the Year
 Utah Valley was 30-2 at home from 2017-19
 Led the Wolverines to 22-straight home wins from 2017-19, the nation's second-longest active home win streak at the time and the longest home win streak in school history
 In 2018-19 led Utah Valley to its first-ever preseason tournament title as the Wolverines won the MGM Main Event Middleweight Championship in Las Vegas
 Helped create and organize the #Toughest24 as Utah Valley opened the 2017-18 season playing at No.
- 4 Kentucky and at No. 1 Duke on back-to-back nights
- As an assistant to Dave Rose at BYU from 2011-15, helped BYU to at record of 98-43, three NCAA tournament appearances and a trip to the semifinals of the NIT

- Coaching Experience BYU Head Coach (2019-present) Utah Valley Head Coach (2015-19) BYU Assistant Coach (2011-2015) Wake Forest Assistant Coach (2010-11) Georgia Director of Basketball Operations (2009-10)

Education

- Kentucky (1996, B.A. in English)
- Completed two years of medical school at Columbia University in New York
 Newport HS in Bellevue, Wash. (1991)

Playing Career

- Played freshman and sophomore seasons at Washington (1991-93)
- Earned Pac-10 All-Academic honors as a sophomore
 Played junior and senior seasons at Kentucky (1994-96)
 Helped Kentucky to SEC title and Elite Eight run while earning Academic All-SEC honors in 1995 •
- Helped Kentucky to SEC title and NCAA National Championship as a team captain in 1996
- Drafted in the second round of the 1996 NBA Draft by the Indiana Pacers
- Played the 1996-97 season for Efes Pilsen in Turkey Played for the Indiana Pacers under Larry Bird from 1997-99 and helped the Pacers to the 1998 Eastern Conference Finals
- Played for the La Crosse Bobcats of the CBA and Ulkerspor in Turkey in 1999-00 Played for the Milwaukee Bucks under coach George Karl from 2000-02 and helped the Bucks to the Eastern Conference Finals in 2001
- Spent the 2002-03 season on injured reserve with the New York Knicks
- Played for the Denver Nuggets from 2003-05

Personal/Family

Wife: Lee Anne Daughters: Fila Avery Lavia and Shav

2.	augineerer	,	,	20,910	ana	onay	

POPE'S	POPE'S DIVISION I HEAD COACHING RECORD												
Season	School	Overall	Pct.	Home	Pct.	Away	Pct.	Neutral	Pct.	Conf.	Pct.	Conf. Tourney	Postseason
2015-16	Utah Valley	12-18	.400	7-8	.467	5-9	.357	0-1	.000	6-8	.429	0-1	N/A
2016-17	Utah Valley	17-17	.500	8-5	.615	8-11	.421	1-1	.500	6-8	.429	1-1	2-1 CBI
2017-18	Utah Valley	23-11	.676	16-1	.941	6-9	.400	1-1	.500	10-4	.714	1-1	1-1 CBI
2018-19	Utah Valley	25-10	.714	14-1	.933	8-8	.500	3-1	.750	12-4	.750	1-1	1-1 CBI
2019-20	BYU	24-7	.774	14-1	.933	6-5	.545	4-1	.800	13-3	.813	0-0	0-0
	Totals	101-63	.616	59-16	.787	33-42	.440	9-5	.643	47-27	.635	3-4	4-3



BYU VS. SAINT MARY'S

Overall Series Record: *15/14-15 BYU Record in Provo: *11/10-5 BYU Record at Saint Marv's: 2-9 BYU Record at Neutral Sites: 2-1 by NCAA

Last 10 Games vs Saint Marv's

Last IO Ga	inco vo. Janit mary 5		
02/01/20	Provo, Utah	81-79	W
01/09/20	Moraga, California (OT)	84-87	L
01/24/19	Provo, Utah	71-66	W
01/05/19	Moraga, California	66-88	L
03/05/18	Las Vegas ^	85-72	W
01/25/17	Moraga, California	62-75	L
12/30/17	Provo, Utah (OT)	64-74	L
03/06/17	Las Vegas ^	50-81	L
02/18/17	Provo, Utah	57-70	L
01/05/17	Moraga, California	68-81	L
^ WCC Cha	ampionships		

Saint Mary's projected starting lineup

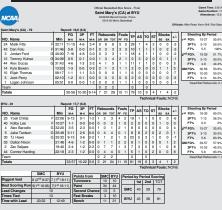
No.	Name	Pos.	Ht.	Ppg	Rpg
3	Jordan Ford	G	6-1	21.8	3.1
12	Tommy Kuhse	G	6-2	5.8	3.3
24	Malik Fitts	F	6-8	16.7	7.0
00	Tanner Krebs	G	6-6	9.7	4.1
42	Dan Fotu	F	6-7	6.3	3.5

Saint Mary's last game

W, 89-82 vs. Pepperdine (20T), 03/07/20

BYU	CATEGORY	SMC		
24-7, 13-3	W-L	25-7, 11-5		
9-1	Last 10	7-3		
5-0	Last 5	4-1		
80.6	PPG	76.3		
68.9	Opp PPG	66.9		
+11.6	Margin	+9.4		
.504	FG%	.483		
.440	FG% Def	.452		
.423	3FG%	.397		
10.5	3FG/Game	8.2		
.311	Opp 3FG%	.337		
.704	FT%	.752		
33.2	RPG	32.5		
33.6	Opp RPG	30.1		
-0.4	Margin	+2.4		
17.7	Assist/Game	12.1		
10.9	TO/Game	9.8		
12.9	Opp TO/Game	11.9		
+2.0	Margin	+2.1		
5.9	Steals/Game	6.7		
2.1	Blocks/Game	2.0		

LAST TIME VS. SAINT MARY'S



BY THE NUMBERS

- The number of consecutive games BYU made 10-plus 3-pointers on two occasions (11/27 to 12/14 and Jan. 6 25 to Feb. 13), a school record for consecutive games with double-digit 3s. The previous record was three. The number of consecutive games BYU shot 50.0 percent-plus from the field (1/11/20 to 2/9/20), tied for the
- longest streak in team history. The previous record was set in the final nine games of the 1988-89 season. Including this season, BYU has posted a winning on-court record in 15-straight seasons (officially 12 -
- 15 all but one win in 2015-16 and 2016-17 were vacated by the NCAA). The Cougars won 20-plus games in 14 of those seasons and 19 in the other.
- The number of games BYU has made double-digit 3-pointers this season, a Cougar record for games in a 16 season with double-digit 3s. The 2015-16 team had 13 games with double-digit 3-pointers. The 2010-11 and 2014-15 teams reached the mark 12 times and the 2007-08 team made 10-plus 3s 11 times.
- The number of career double-doubles for Yoeli Childs tied for second all-time in BYU history. He had five as a freshman, 15 as a sophomore in 2017-18, 17 as a junior in 2018-19 and seven this season.
- TJ Haws has started every game of his BYU career, giving him 132-consecutive starts the longest 132 streak in BYU history. The previous record of 122 was held by Jeff Chatman.
- 1.043 Yoeli Childs is second all-time in career rebounds at BYU. The record of 1,047 is held by Kyle Collinsworth.
- 1.894 The number of career points for senior guard TJ Haws. Haws is currently seventh all-time in BYU history.
- 2.008 The number of career points for senior forward Yoeli Childs. Childs is currently sixth all-time in BYU history.

HOOPS HALL AWARDS: KARL MALONE CANDIDATE

The Naismith Memorial Basketball Hall of Fame announced BYU forward Yoeli Childs is one of five finalists for the 2020 Karl Malone Power Forward of the Year Award, which recognizes the top power forwards in Division I men's college basketball. The other four finalists for the 2020 Karl Malone Award are Obi Toppin (Dayton), Killian Tillie (Gonzaga), Jalen Smith (Maryland) and Reggie Perry (Mississippi State).

POPE A SEMIFINALIST FOR THE WERNER LADDER NAISMITH MEN'S COACH OF THE YEAR

BYU men's basketball coach Mark Pope has been selected as one of 10 coaches across eight different conferences in the running for the 2020 Werner Ladder Naismith Men's Coach of the Year Award as announced by the Atlanta Tipoff Club. The other semifinalists are John Calipari (Kentucky), Patrick Chambers (Penn State), Scott Drew (Baylor), Brian Dutcher (San Diego State), Mark Few (Gonzaga), Anthony Grant (Dayton), Leonard Hamilton (Florida State), Greg McDermott (Creighton) and Bruce Pearl (Auburn).

WCC PLAYER OF THE WEEK - HAWS (12/02/19) AND CHILDS (02/24/20 AND 03/02/20)

TJ Haws earned WCC Player of the Week Honors when he led the Cougars to a 3-1 record and a third-place finish at the Maui Jim Maui Invitational while averaging 16.5 points and 4.8 assists. Childs was named WCC Player of the Week when he led BYU to wins over Santa Clara and No. 2 Gonzaga, averaging 25.0 points and 10.5 rebounds. He repeated as player of the week after he had 38 points and 14 rebounds against Pepperdine.

CHILDS NAMED A FINALIST FOR SENIOR CLASS AWARD

BYU senior forward Yoeli Childs has been named a top 10 finalist for the 2019-20 Senior CLASS Award. To be eligible for the award, student-athletes must be classified as NCAA Division I seniors and have notable achievements in four areas of excellence: community, classroom, character and competition. Jake Toolson and TJ Haws were among the top 30 candidates before the list was narrowed down on Feb. 5.

THE ATHLETIC RECOGNIZES CHILDS AND TOOLSON

The Athletic named Yoeli Childs and Jake Toolson to its Mid-Major All-America Team on Monday, March 9. Childs was named to the first team and Toolson earned a spot on the second team.

ASSOCIATED PRESS AND USA TODAY COACHES TOP 25 - MARCH 9

BYU men's baske ball is ranked for the first time since 2010-11. The Cougars entered the AP Poll for the first time this season on Feb. 17 and the USA toda Coaches poll on Feb. 24.

	AP	Poll				USA Today	Coaches Po	ll l
Rank	Team	Record	Points	Previous	Rank	Team	Record	Points
	Kansas	28-3	1,625	1	1	Kansas (32)	28-3	800
2	Gonzaga	29-2	1,546	2	2	Gonzaga	29-2	755
}	Dayton	29-2	1,507	3	3	Dayton	29-2	743
ļ	Florida State	26-5	1,384	7	4	Florida State	26-5	659
;	Baylor	26-4	1,322	4	5	Baylor	26-4	656
6	San Diego State	30-2	1,261	5	6	San Diego St.	30-2	584
1	Creighton	24-7	1,157	11	7	Kentucky	25-6	570
}	Kentucky	25-6	1,118	6	8	Villanova	24-7	524
)	Michigan State	22-9	995	16	9	Creighton	24-7	513
0	Duke	25-6	990	12	10	Duke	25-6	508
1	Villanova	24-7	989	14	11	Maryland	24-7	487
2	Maryland	24-7	912	9	12	Michigan St	22-9	431
3	Oregon	24-7	904	13	13	Oregon	24-7	425
!4	BYÜ	24-7	762	15	14	Louisville	24-7	421
5	Louisville	24-7	755	10	15	Seton Hall	21-9	383
6	Seton Hall	21-9	722	8	16	BYU	24-7	340
7	Virginia	23-7	560	22	17	Auburn	25-6	228
8	Wisconsin	21-10	495	24	18	Virginia	23-7	227
9	Ohio State	21-10	443	19	19	Wisconsin	21-10	225
20	Auburn	25-6	436	17	20	Ohio St.	21-10	193
21	Illinois	21-10	241	23	21	Butler	22-9	145
22	Houston	23-8	167	21	22	Illinois	21-10	131
23	West Virginia	21-10	167	NR	23	West Virginia	21-10	105
24	Butler	22-9	161	NR	24	Houston	23-8	92
25	lowa	20-11	111	18	25	lowa	20-11	79

nessee State 59, Michigan 53, Penn State 42, Utah State 40, Saint Mary's 9, Arizona 7, Liberty 6, USC 6, Richmond 5, Northern Iowa 4, UCLA 4, New Mexico State 4, Rutgers 4, Texas Tech 3, Vermont 2, LSU 2, Purdue 1, Belmont 1, Mississippi State 1, Florida 1

26: Michigan 25; Stephen F. Austin 16; St. Mary's 12; Providence 11; Utah State 8; Texas Tech 8; Colorado 7; UCLA 6; Rutgers 5; LSU 5; Arizona 4; Southern California 3: Stanford 2: Richmond 2: Northern Iowa 2: Oklahoma 1

Previous

Δ

QUICK FACTS

University Information Location: Provo, Utah 84602 Elevation: 4.553 feet Enrollment: 33,511 (Daytime) Founded: October 15, 1875 Owned: The Church of Jesus Christ of Latter-day Saints Nickname: Cougars Mascot: Cosmo Colors: Blue and White Arena (capacity): Marriott Center (18,987) Conference: West Coast Conference President: Kevin J Worthen (BYU, 1979) Athletic Director: Tom Holmoe (BYU, 1983) Athletic Website: BYUcougars.com Tickets: (801) 422-BYU1 or (800) 322-BYU1

2019-20 Preview

Lettermen Returning/Lost: 9/5 Newcomers: 6 Returning Redshirts: 2 Starters Returning/Lost: 5/3 Returning Scoring: 76.3% (1,929 of 2,527) Returning Rebounding: 72.5% (810 of 1,118) Returning Assists: 69.5% (335 of 482) Returning Blocks: 92.5% (99 of 107) Returning Minutes: 66.9% (4,334 of 6,475)

2018-19 Review

Overall Record: 19-13 H/A/N Record: 13-3/5-8/1-2 Conference Record/Finish: 11-5 (T-2nd) 2019 Postseason: None 2019 Final National Ranking: NR/NR

BYU Coaching Staff

Head Coach: Mark Pope Alma Mater (year): Kentucky (1996) Record at School (years): 24-7 (1st year) Career Division I Record (years): 101-63 (5th) Assistant Coach: Chris Burgess (Utah, 2014) Assistant Coach: Cody Fueger (Utah, 2006) Assistant Coach: Nick Robinson (Stanford, 2005) Director of Basketball Operations:

Bobby Horodyski (Central Florida, 2013)

BYU History

First Year of Basketball: 1903 All-Time On-Court Record: 1853-1102 (.626) All-Time Adjusted Record: 1806-1100 (.621) Winning Seasons: 92/90 (last 2018-19) Regular Season Conf. Championships: 29 (last 2010-11) Postseason Appearances (record): 43/41 (33-44/30-42)* Total NCAA Appearances (record): 29 (15-32) Last NCAA Appearance: 2015 First Round: L vs. No. 11 seed Ole Miss, 90-94 Total NIT Appearances (Record): 14/12 (18-12/15-10)* Last NIT Appearance: 2018 First Round: L at No. 3 seed Stanford, 86-89 *On court record/official adjusted record

Media Relations

Men's Basketball Contact: Kyle Chilton Cell Phone: 801-372-2080 Office Phone: 801-422-4909 Email: kyle_chilton@byu.edu

Media Information

Radio Station: BYU Sports Network BYU Radio – Sirius XM 143/89.1 FM HD2 KSL 102.7 FM and 1160 AM Play-By-Play Announcer: Greg Wrubell Beat Writers: Jeff Call, Deseret News Darnell Dickson, Daily Herald Norma Gonzalez, Salt Lake Tribune

2019-20 BYLL STARTING LINFUPS

Opponent	(1)	(2)	(3)	(4)	(5)
Cal State Fullerton	TJ Haws	Alex Barcello	Jake Toolson	Dalton Nixon	Kolby Lee
San Diego State	TJ Haws	Alex Barcello	Jake Toolson	Dalton Nixon	Kolby Lee
Southern Utah	TJ Haws	Alex Barcello	Jake Toolson	Dalton Nixon	Kolby Lee
at Houston	TJ Haws	Alex Barcello	Jake Toolson	Dalton Nixon	Kolby Lee
at Boise State	TJ Haws	Alex Barcello	Jake Toolson	Dalton Nixon	Kolby Lee
vs. UCLA	TJ Haws	Alex Barcello	Jake Toolson	Dalton Nixon	Kolby Lee
vs. Kansas	TJ Haws	Alex Barcello	Jake Toolson	Dalton Nixon	Kolby Lee
vs. Virginia Tech	TJ Haws	Alex Barcello	Jake Toolson	Dalton Nixon	Kolby Lee
Montana Tech	TJ Haws	Alex Barcello	Jake Toolson	Dalton Nixon	Kolby Lee
at Utah	TJ Haws	Alex Barcello	Jake Toolson	Yoeli Childs	Kolby Lee
UNLV	TJ Haws	Alex Barcello	Jake Toolson	Yoeli Childs	Kolby Lee
Nevada	TJ Haws	Alex Barcello	Jake Toolson	Yoeli Childs	Kolby Lee
Utah State	TJ Haws	Alex Barcello	Jake Toolson	Yoeli Childs	Kolby Lee
Weber State	TJ Haws	Alex Barcello	Jake Toolson	Yoeli Childs	Dalton Nixon
Oral Roberts	TJ Haws	Alex Barcello	Jake Toolson	Yoeli Childs	Dalton Nixon
Loyola Marymount	TJ Haws	Alex Barcello	Jake Toolson	Yoeli Childs	Dalton Nixon
at Saint Mary's	TJ Haws	Alex Barcello	Jake Toolson	Dalton Nixon	Kolby Lee
Portland	TJ Haws	Alex Barcello	Jake Toolson	Dalton Nixon	Kolby Lee
San Diego	TJ Haws	Alex Barcello	Jake Toolson	Dalton Nixon	Kolby Lee
at Gonzaga	TJ Haws	Alex Barcello	Jake Toolson	Dalton Nixon	Kolby Lee
at Pacific	TJ Haws	Alex Barcello	Jake Toolson	Yoeli Childs	Kolby Lee
at San Francisco	TJ Haws	Alex Barcello	Jake Toolson	Yoeli Childs	Kolby Lee
Pepperdine	TJ Haws	Alex Barcello	Jake Toolson	Yoeli Childs	Kolby Lee
Saint Mary's	TJ Haws	Alex Barcello	Jake Toolson	Yoeli Childs	Kolby Lee
at Portland	TJ Haws	Alex Barcello	Jake Toolson	Yoeli Childs	Kolby Lee
San Francisco	TJ Haws	Alex Barcello	Jake Toolson	Yoeli Childs	Kolby Lee
at Loyola Marymount	TJ Haws	Alex Barcello	Jake Toolson	Yoeli Childs	Kolby Lee
at San Diego	TJ Haws	Alex Barcello	Jake Toolson	Yoeli Childs	Kolby Lee
Santa Clara	TJ Haws	Alex Barcello	Jake Toolson	Yoeli Childs	Kolby Lee
Gonzaga	TJ Haws	Alex Barcello	Jake Toolson	Yoeli Childs	Kolby Lee
at Pepperdine	TJ Haws	Alex Barcello	Jake Toolson	Yoeli Childs	Kolby Lee
vs. Saint Mary's					
Won-Loss Records	(1)	(2)	(3)	(4)	(5)
8-5	TJ Haws	Alex Barcello	Jake Toolson	Dalton Nixon	Kolby Lee
13-2	TJ Haws	Alex Barcello	Jake Toolson	Yoeli Childs	Kolby Lee
3-0	TJ Haws	Alex Barcello	Jake Toolson	Yoeli Childs	Dalton Nixon
GAMES PLAYED (RE			IES STARTED (

TJ Haws

Yoeli Childs

Zac Seljaas Connor Harding

Dalton Nixon

Gavin Baxter

lake Toolson

Alex Barcello

Kolby Lee

GAMES PLAYED (RECORD)

On the road vs. in-state teams

On a neutral floor vs. in-state teams

	2019-20	Career							
Zac Seljaas	31 (24-7)	133 (91-42)							
TJ Haws	31 (24-7)	132 (89-43)							
Yoeli Childs	18 (16-2)	118 (80-38)							
Dalton Nixon	27 (20-7)	102 (69-33)							
Jake Toolson	31 (24-7)	67 (50-17)							
Connor Harding	31 (24-7)	63 (43-20)							
Gavin Baxter	6 (6-0)	36 (23-13)							
Evan Troy	22 (17-5)	46 (35-11)							
Kolby Lee	30 (23-7)	47 (34-13)							
Taylor Maughan	17 (16-1)	31 (25-6)							
Alex Barcello	31 (24-7)	31 (24-7)							
Trevin Knell	19 (14-5)	19 (14-5)							
Blaze Nield	17 (16-1)	17 (16-1)							
Cameron Pearson	13 (12-1)	13 (12-1)							

			,	
STREAKS			LEADS AND DEFICIT	S, BYU'S BIGGEST
Streak	2019-20	Overall	Halftime lead	27 (51-24 vs. Weber State, 12/28/19)
Current won/loss streak	9 wins	same	Halftime lead lost in defeat	8 (41-33 at Utah, 12/04/19)
At home	13 wins	same	Halftime deficit	7 (3x last 31-38 at Gonzaga, 01/18/20)
On the road	4 wins	same	Halftime deficit erased in victory	2 (35-37 vs. Virginia Tech, 11/27/19)
On a neutral floor	3 wins	same	Overall lead	38 (71-33 vs. UNLV, 12/07/19)
At home vs. Nonconference	5 wins	same	Margin of victory	35 (98-63 vs. Montana Tech, 11/30/19)
At home vs. WCC	8 wins	9 wins	Margin of defeat	23 (69-92 at Gonzaga, 01/18/20)
On the road vs. Nonconference	2 losses	same	Lead lost in defeat	16 (60-44 at Utah, 12/04/19)
On the road vs. WCC	4 wins	same	Overall deficit	25 (67-92 at Gonzaga, 01/18/20)
On a neutral floor vs. Nonconference	3 wins	same		8 (11-19 vs. San Diego, 01/16/20)
On a neutral floor vs. WCC	_	2 losses	Deficit overcome in victory	8 (0-8 at Pacific, 01/23/20
At regular season tournament	1 win	same		8 (59-67, 02/01/20)
At WCC Tournament	-	1 loss		8 (33-07, 02/01/20)
NCAA Tournament	-	3 losses		
At NIT	_	2 losses		
Games with a 3-point make	31 games	216 games		
Vs. in-state teams	2 wins	same]	
At home vs. in-state teams	2 wins	6 wins		

Career

132 (89-43)

110 (74-36) 27 (17-10)

14 (8-6)

26 (16-10) 8 (5-3)

36 (28-8)

31 (24-7)

28 (21-7)

2019-20

31 (24-7)

18 (16-2)

16 (11-5)

31 (24-7)

31 (24-7)

28 (21-7)

1 win HAWS EARNS ACADEMIC ALL-AMERICA THIRD TEAM HONORS

1 loss

BYU senior guard TJ Haws has been named to the College Sports Information Directors of America Academic All-America Third Team. Haws is the ninth player in BYU men's basketball history to earn CoSIDA Academic All-America honors and the first since Eric Mika was named to the Academic All-America Second Team in 2017.

2 losses

7 wins

ACADEMIC HONORS FOR HAWS AND HARDING

BYU guards TJ Haws and Connor Harding were named to the 2019-20 WCC Men's Basketball All-Academic Team. For Haws it is his third-straight season being named to the All-Academic squad. Haws also earned a spot on the Academic All-District 8 Team selected by CoSIDA for the second-straight year.

ALL-WCC HONOREES

Yoeli Childs, TJ Haws and Jake Toolson were named to the All-West Coast Conference First Team on March 3. Toolson was also named the WCC Newcomer of the Year.

Yoeli Childs

- All-West Coast Conference First Team A top 5 finalist for the Karl Malone Power Forward of • the Year Award
- Feb. 24 and March 2 WCC Player of the Week A finalist for the Senior CLASS Award
- In the regular season finale at Pepperdine, scored a • career-best 38 points and added 14 rebounds
- Hit 14 of 23 from the field for 32 points vs. San Francisco in Provo
- Posted 28 points, 10 rebounds and three assists in . BYU win over No. 2 Gonzaga
- Scored 26 points and added nine rebounds against Pacific after missing the previous four games due to an injury
- Shot 10 of 10 in the first half for 22 points vs. Weber State, finished with 28
- Scored 29 points at Utah
- Scored the game-winning basket, an alley-oop from TJ Haws, with 11.1 seconds to go at San Diego
- Has posted seven double-doubles Grabbed a season-best 14 rebounds against UNLV
- Has 11 20-point games •

TJ Haws

- All-West Coast Conference First Team
- Earned a spot on the 2019-20 CoSIDA Academic All-• District 8 First Team for the second-straight year
- Named to the WCC All-Academic Team for the thirdstraight season
- Owns the longest streak of consecutive starts in BYU history with 132
- Was the Dec. 2 WCC Player of the Week
- Made 29-straight free throws, the eighth-longest streak in BYU history
- Had a streak of 23-straight games with a 3-pointer
- Has hit a 3-pointer in all but four games
- Has made three-plus 3-pointers 11 times
- Has scored in double figures 24 times and 20-plus • points four times
- Scored a season-high 29 points at Saint Mary's
- Has dished out double figure assists four times, 10 against Weber State, a career-best 14 against Portland, 10 at San Diego and 13 at Pepperdine
- Has two double-doubles
- Leads the team in assists and has dished out five-plus assists 19 times
- Made the game winner at the buzzer at Houston .
- Made the game winner against Saint Mary's with 8.6 second left

Jake Toolson

- All-West Coast Conference First Team
- WCC Newcomer of the Year
- Is second on the team in scoring, rebounding and . assists
- Has scored in double figures 24 times and 20-plus • points nine times, including a season-best 28 points at Pacific, 27 points at Utah, 25 vs. Pepperdine and 24 points at Saint Mary's
- Made 9 of 13 from the field and a career-best 7 of 10 from 3-point range for 25 points against Pepperdine
- Hit 10 of 15 from the field and 6 of 8 from 3-point range for 28 points at Pacific, including 19 in the second half
- Has made a 3-pointer in all but two games and threeplus 3-pointers 14 times
- Had a streak of 17-straight games with a 3-pointer
- Has handed our four-plus assists 18 times and grabbed seven-plus rebounds six times
- Posted a season-high 8 assists four times, including most recently against Saint Mary's
- Had a near triple-double against Virginia Tech with 11 points, 7 rebounds and 8 assists

NOTES AND STORYLINES

First-year coaches

Mark Pope is the 19th head coach in BYU history. He came to Provo after four seasons at Utah Valley in Orem where he led the Wolverines to 77 wins, three-straight postseason bids and back-to-back 20-win seasons. He recently became the fifth BYU coach to record 20 wins in his opening season, joining G. Ott Romney (20-10 in 1928-29), Stan Watts (22-12 in 1949-50), Roger Reid (21-9 in 1989-90) and Dave Rose (20-9 in 2005-06). Floyd Millet had the best win percentage by a Cougar coach in his first season* at .850 (17-3 in 1941-42). BYU opened the Pope era with a 76-58 win over Cal State Fullerton. Other coaches who won their first games at the helm include C.T. Teetzel in 1905, Henry Rose in 1910, E.L. Roberts in 1911, Edwin R. Kimball in 1935, Fred 'Buck' Dixon in 1936, Floyd Millet in 1941, Stan Watts in 1949, Glenn Potter in in 1972, Roger Reid in 1989 and Steve Cleveland in 1997. *Minimum 20 games

Missions

Thirteen of BYU's players and three members of the coaching staff have served missions for The Church of Jesus Christ of Latter-day Saints. See the list below:

Players	Players	Coaches
Gavin Baxter: Washington, D.C.	Taylor Maughan: Oklahoma City, Oklahoma	Nick Robinson: Brazil
Connor Harding: Atlanta, Georgia	Blaze Nield: Washington, D.C.	Nate Austin: Texas
Richard Harward: Australia	Dalton Nixon: Boston, Massachusetts	Luke Worthington: Chile
TJ Haws: France	Cameron Pearson: Chile	
Trevin Knell: Uruguay	Zac Seljaas: Des Moines, Iowa	
Kolby Lee: Australia	Jesse Wade: France	
Wyatt Lowell: Minnesota		

Childs and Haws in the BYU record book

Seniors Yoeli Childs and TJ Haws have etched their names throughout the BYU men's basketball record book. Childs is sixth all-time in scoring (2,008 points), seventh in field goals made (793), second in rebounds (1,043) and fifth in blocks (159). Haws is seventh all-time in scoring (1,894 points), third in 3-point field goals made (241), ninth in free-throw percentage (82.4%), second in assists (599) and eighth in steals (157).

Cougars with 1,000 points

BYU has three players on its roster with 1,000 career points, including two in the top 10 on the BYU career scoring list. Yoeli Childs is sixth all-time with 2,008 points and a career average of 17.0 points per game. TJ Haws is seventh on the list with 1,894 points and a 14.3 career scoring average. Utah Valley transfer and 2019 WAC Player of the Year Jake Toolson has scored 1,481 career points, including 905 in his two seasons with the Wolverines.

Iron man streaks

Senior guard TJ Haws has not missed a game in his BYU career and has started every game he has played. His current streak of 132-consecutive starts is tied for the second-longest active streak in the country and the longest streak in BYU history (as of 3/03/20*).

Longest Current Streaks*		BYU Record	
Name, School	#	Name, Years	#
Payton Pritchard, Oregon	138	TJ Haws, 2016-20	132
Lamar Stevens, Penn State	134	Jeff Chatman, 1984-88	122
TJ Haws, BYU	132	Fred Roberts, 1978-82	119
		Mark Bigelow, 1998-99, 01-04	118
		Devin Durrant, 1978-80, 82-84	117
		Lee Cummard, 2005-09	102

100 career 3-pointers

Three Cougars have made 100 career 3-pointers, including seniors TJ Haws, Zac Seljaas and Jake Toolson. Haws, third all-time in BYU history in career 3-pointers, was the third fastest in program history to 100 career 3s in terms of games played. Seljaas became the 11th fastest to 100 career 3s in 2018-19. Toolson has made 204 career 3-pointers, including 99 while at Utah Valley.

Rk	Name	Years	Career 3FG	Games to 100
1	Chase Fischer	2014-16	215	34
2	Terrell Lyday	1999-01	127	49
3	TJ Haws	2016-20	241	50
4	Nick Sanderson	1991-93	129	51
5	Elijah Bryant	2016-18	100	53
6	Mark Bigelow	1998-99, 01-04	213	55
7	Jonathan Tavernari	2006-10	265	57
8	Matt Carlino	2011-14	157	64
9	Mike Rose	2003-07	163	69
10	Jimmer Fredette	2007-11	296	72
11	Zac Seljaas	2015-16, 17-20	171	75
12	Jackson Emery	2005-06, 08-11	230	79

CAREER RECORDS

Points Scored

	Name, Years Tyler Haws, 2009-10, 12-15	G 139	Pts	Avg
1			2,720	19.6
2 3	Jimmer Fredette, 2007-11	139	2,599	18.7
	Danny Ainge, 1977-81	118	2,467	20.9
4	Michael Smith, 1983-84, 86-89	122	2,319	19.0
5	Devin Durrant, 1978-80, 82-84	117	2,285	19.5
6	Yoeli Childs, 2016-present	118	2,008	17.0
7	TJ Haws, 2016-present	132	1,894	14.3
8	Russell Larson, 1991-95	129	1,885	14.6
9	Fred Roberts, 1978-82	119	1,841	15.5
10	Jeff Chatman, 1984-88	122	1,824	15.0
11	Mekeli Wesley, 1997-01	115	1,740	15.1
12	Mark Bigelow, 1998-99, 01-04	120	1,715	14.3
13	Kyle Collinsworth, 2010-11, 13-16	140	1,707	12.2
14	Brandon Davies, 2009-13	135	1,680	12.4
15	Ken Roberts, 1990-91, 93-96	126	1,652	13.1
16	Lee Cummard, 2005-09	131	1,569	12.0
7	Jonathan Tavernari, 2006-10	132	1,519	11.5
18	Kresimir Cosic, 1970-73	79	1,513	19.2
19	Joe Nelson, 1946-50	114	1,494	13.1
20	Jay Cheesman, 1973-77	103	1,408	13.7
21	Roland Minson, 1948-51	105	1,407	13.4
22	Andy Toolson, 1984-85, 87-90	117	1,388	11.9
23	Trent Plaisted, 2004-08	103	1,372	13.3
24	Marty Haws, 1986-90	123	1,337	10.9
25	Dick Nemelka, 1963-66	78	1,299	16.7
26	Alan Taylor, 1976-80	110	1,284	11.7
27	Jackson Emery, 2005-06, 08-11	133	1,235	9.3
28	Doug Richards, 1971-74	78	1,218	15.6
29	Gary Trost, 1987-88, 90-93	114	1,205	10.6
30	Matt Carlino, 2011-14	96	1,201	12.5
31	Eldon Brinley, 1927-31		1.195	12.5
32	Noah Hartsock, 2008-12	134	1,191	8.9
33	Joe Richey, 1950-53	89	1,177	13.2
34	Randy Reid, 1992-96	125	1,170	9.4
35	Kari Liimo, 1966-69	76	1,170	15.2
36	Elwood Romney, 1929-33	/0	1,150	13.2
37	Doug Howard, 1967-70	79	1,143	14.5
38	Mel Hutchins, 1947-48, 49-51	97	1,143	11.8
	Travis Hansen, 2000-03	86		
39			1,137	13.2
40	Steve Schreiner, 1988-91	93	1,128	12.1
41	Chase Fischer, 2014-16	71	1,121	15.8
42	John Fairchild, 1963-65	53	1,109	20.9
43	Gary Earnest, 1958-61		1,108	14.4
44	Terrell Lyday, 1999-01	66	1,105	16.7
45	Mark Handy, 1973-77	96	1,099	11.4
46	Bruce Burton, 1960-63	78	1,089	14.0
47	Eric Mika, 2013-14, 16-17	67	1,080	16.1
48	Keena Young, 2004-07	88	1,068	12.1
49	Scott Runia, 1976-80	110	1,051	9.6
50	Bernie Fryer, 1970-72	55	1,031	18.7
51	Dave Eastis, 1958-61	69	1,015	14.7

Field Goals Made

Rk	Name,	Years
----	-------	-------

1	Danny Ainge, 1977-81	98
2	Tyler Haws, 2009-10, 12-15	91
3	Michael Smith, 1983-84, 86-89	88
4	Jimmer Fredette, 2007-11	838
5	Devin Durrant, 1978-80, 82-84	832
6	Yoeli Childs, 2016-present	79
7	Jeff Chatman, 1984-88	75
8	Fred Roberts, 1978-82	68
9	Russell Larson, 1991-95	66
10	Kyle Collinsworth, 2010-11, 13-16	61

3-Point Field Goals Made

Rk Name, Years 1 Jimmer Fredette, 2007-11

Rk	Name, Years	3FG
1	Jimmer Fredette, 2007-11	296
2	Jonathan Tavernari, 2006-10	265
3	TJ Haws, 2016-present	241
4	Jackson Emery, 2005-06, 08-11	230
5	Chase Fischer, 2014-16	215
6	Mark Bigelow, 1998-99, 01-04	213
7	Zac Seljaas, 2015-16, 17-present	171
8	Mike Rose, 2003-07	163
9	Tyler Haws, 2009-10, 12-15	162
10	Matt Carlino, 2011-14	157

3-Point Field Goals Per Game

Rł	Name, Years	G	3FG	Avg
1	Chase Fischer, 2014-16	71	103	3.03
2	Jimmer Fredette, 2007-11	139	296	2.13
3	Jonathan Tavernari, 2006-10	132	265	2.01
4	Nick Sanderson, 1991-93	65	129	1.98
5	Terrell Lyday, 1999-01	66	127	1.92
6	Elijah Bryant, 2016-18	58	110	1.90
7	TJ Haws, 2016-present	132	241	1.83
8	Mark Bigelow, 1998-99, 01-04	120	213	1.78

3-Point Field Goal Percentage*

Rk	Name, Years	FT	FTA	Pct
1	Nathan Call, 1986-88, 90-92	110	241	.456
2	Jake Toolson, 2014-15, 19-20	105	233	.451
3	Mark Heslop, 1988-92	126	283	.445
4	Andy Toolson, 1984-85, 87-90	141	323	.437
5	Lee Cummard, 2005-09	153	355	.431
*M	inimum 75 3FG Made			

Free-Throw Percentage

Rk	Name, Years	FT	FTA	Pct
1	Tyler Haws, 2009-10, 12-15	724	820	.883
2	Jimmer Fredette, 2007-11	627	711	.882
3	Michael Smith, 1983-84, 86-89	431	491	.878
4	Lee Cummard, 2005-09	294	349	.842
5	Randy Reid, 1992-96	338	407	.8305
6	Elijah Bryant, 2016-18	225	271	.8302
7	Brian Taylor, 1982-84, 86-88	229	277	.827
8	Gary Batchelor, 1960-63	251	304	.8257
9	TJ Haws, 2016-19	411	499	.8236
10	Noah Hartsock, 2008-12	230	281	.819

Rebounds

Rk	Name, Years	G	Reb	Av
1	Kyle Collinsworth, 2010-11, 13-16	140	1,047	7.
2	Yoeli Childs, 2016-present	118	1,043	8.8
3	Michael Smith, 1983-84, 86-89	122	922	7.
4	Kresimir Cosic, 1970-73	79	919	11.
	Alan Taylor, 1976-80	110	919	8.4
6	Greg Kite, 1979-83	112	847	7.
7	Brandon Davies, 2009-13	135	840	6.3
8	Fred Roberts, 1978-82	119	838	7.0
9	Steve Trumbo, 1978-82	116	835	7.
10	Russell Larson, 1991-95	129	821	6.4

Rebounds Per Game

Rk	Name, Years	G	Reb	Avg
1	John Fairchild, 1963-65	53	678	12.8
2	Kresimir Cosic, 1970-73	79	919	11.6
3	John Nicoll, 1957-59	40	455	11.4
4	John Benson, 1954-57	78	803	10.3
5	Bruce Burton, 1960-63	78	776	9.94
6	Herschel Pedersen, 1953-56	73	721	9.88
7	Paul Ruffner, 1968-70	54	522	9.7
8	Rafael Araujo, 2002-04	62	589	9.5
9	Brett Applegate, 1982-84	60	566	9.4
10	Nick Mateljan, 1951-54	87	789	9.1
11	Yoeli Childs, 2016-present	118	1,043	8.8
12	Dave Eastis, 1958-61	69	597	8.652
13	Bob Skousen, 1958-59, 61-63	54	467	8.648
14	Kari Liimo, 1966-69	76	655	8.6
15	Alan Taylor, 1976-80	110	919	8.4

Assists

RI	Name, Years	G	Ast	Avg
1	Kyle Collinsworth, 2010-11, 13-16	140	703	5.0
2	TJ Haws, 2016-present	132	599	4.5
3	Matt Montague, 1996-97, 99-02	122	570	4.7
4	Danny Ainge, 1977-81	118	539	4.6
5	Nathan Call, 1986-88, 90-92	129	528	4.1
6	Jimmer Fredette, 2007-11	139	515	3.7
7	Marty Haws, 1986-90	123	502	4.1
8	Randy Reid, 1992-96	125	458	3.7
9	Matt Carlino, 2011-14	96	437	4.6
10	Scott Runia, 1976-80	110	405	3.7

Assists Per Game

FG

Rk	Name, Years	G	Ast	Avg
1	Kyle Collinsworth, 2010-11, 13-16	140	703	5.02
2	Matt Montague, 1996-97, 99-02	122	570	4.67
3	Danny Ainge, 1977-81	118	539	4.57
4	Matt Carlino, 2011-14	96	437	4.55
5	TJ Haws, 2016-present	132	599	4.54
6	Nathan Call, 1986-88, 90-92	129	528	4.09
7	Marty Haws, 1986-90	123	502	4.08
8	Jimmer Fredette, 2007-11	139	515	3.71
9	Scott Runia, 1976-80	110	405	3.68
10	Randy Reid, 1992-96	125	458	3.66

Blocks

F

Ä

Rk	Name, Years	G	Blk	Avg
l	Greg Kite, 1979-83	112	208	1.9
2	Shawn Bradley, 1990-91	34	177	5.2
	Noah Hartsock, 2008-12	134	177	1.3
ŀ	Russell Larson, 1991-95	129	166	1.3
5	Yoeli Childs, 2016-present	118	159	1.3
ò	Brandon Davies, 2009-13	135	123	0.9
1	Alan Taylor, 1976-80	110	119	1.1
3	Trent Plaisted, 2004-08	103	107	1.0
	Jeff Chatman, 1984-88	122	107	0.9
0	Lee Cummard, 2005-09	131	106	0.8

Blocks Per Game

Rk	Name, Years	G	Blk	Avg
1	Shawn Bradley, 1990-91	34	177	5.21
2	Greg Kite, 1979-83	112	208	1.86
3	Yoeli Childs, 2016-present	118	159	1.35
4	Noah Hartsock, 2008-12	134	177	1.32
5	Eric Mika, 2013-14, 16-17	67	87	1.30
6	Russell Larson, 1991-95	129	166	1.29
7	Alan Taylor, 1976-80	110	119	1.08
8	Trent Plaisted, 2004-08	103	107	1.04
9	Alan Pollard, 1984-86	60	62	1.03
10	Corbin Kaufusi, 2014-16	86	80	0.93

Steals	
Rk Name,	Years

Rk	Name, Years	G	Stl	Avg
1	Jackson Emery, 2005-06, 08-11	133	249	1.9
2	Kyle Collinsworth, 2010-11, 13-16	140	229	1.6
3	Danny Ainge, 1977-81	118	195	1.7
4	Marty Haws, 1986-90	123	182	1.5
5	Jimmer Fredette, 2007-11	139	167	1.2
6	Jonathan Tavernari, 2006-10	132	165	1.3
7	Matt Carlino, 2011-14	96	161	1.7
8	TJ Haws, 2016-present	132	157	1.2
9	Scott Sinek, 1981-85	115	140	1.2
10	Nathan Call, 1986-88, 90-92	129	138	1.1
	Tyler Haws, 2009-10, 12-15	139	138	1.0

Assist/Turnover Ratio

Rk	Name, Years	Α	то	A:TO
1	Marty Perry, 1982-85	299	117	2.56:1
2	Nathan Call, 1986-88, 90-92	528	236	2.24:1
3	Scott Runia, 1976-80	405	185	2.19:1
4	Kevin Santiago, 1988-90	193	90	2.14:1
5	Marty Haws, 1986-90	502	244	2.06:1
6	Randy Reid, 1992-96	458	232	1.97:1
7	TJ Haws, 2016-present	599	307	1.95:1
8	Kyle Collinsworth, 2010-11, 13-16	703	367	1.92:1
9	Matt Montague, 1996-97, 99-02	570	300	1.90:1
10	Matt Carlino, 2011-14	437	243	1.80:1

5 Blocks Games

RI	Name, Years	#
1	Shawn Bradley, 1990-91	22
2	Greg Kite, 1979-83	12
3	Alan Taylor, 1976-80	3
	Trent Plaisted, 2004-08	3
5	Alan Pollard, 1984-86	2
	Russell Larson, 1991-95	2
	James Anderson, 2008-11	2
	Yoeli Childs, 2016-present	2

3 Blocks Games

Rk Name, Years	#
1 Greg Kite, 1979-83	35
2 Shawn Bradley, 1990-91	28
3 Noah Hartsock, 2008-12	24
4 Russell Larson, 1991-95	21
5 Yoeli Childs, 2016-present	17

3 3-pointers Games

Rk	Name, Years	#
1	Jimmer Fredette, 2007-11	47
	TJ Haws, 2016-present	47
3	Jonathan Tavernari, 2006-10	46
4	Chase Fischer, 2014-16	39
5	Mark Bigelow, 1998-99, 01-04	34
	Jackson Emery, 2005-06, 08-11	34

5 3-pointers Games

Rk	Name, Years	#
1	Chase Fischer, 2014-16	14
2	Jonathan Tavernari, 2006-10	13
	Jimmer Fredette, 2007-11	13
4	Jackson Emery, 2005-06, 08-11	11
5	Nick Emery, 2015-17, 18-19	10
6	Matt Carlino, 2011-14	6
	Jake Toolson, 2014-16, 19-present	6

Games Started

Rk Name, Years	#
1 Tyler Haws, 2009-10, 12-15	137
2 TJ Haws, 2016-present	132
3 Kyle Collinsworth, 2010-11, 13-16	130
4 Randy Reid, 1992-96	123
5 Jeff Chatman, 1984-88	122

Consecutive Games Started

Rł	Name, Years	#
1	TJ Haws, 2016-present	132
2	Jeff Chatman, 1984-88	122
3	Fred Roberts, 1978-82	119
4	Mark Bigelow, 1998-99, 01-04	118
5	Devin Durrant, 1978-80, 82-84	117

Minutes Played

Rk Name, Years	G	Min	Avg
1 Tyler Haws, 2009-10, 12-15	139	4,427	31.8
2 Kyle Collinsworth, 2010-11, 13-16	140	4,330	30.9
3 TJ Haws, 2016-present	132	4,291	32.5
4 Danny Ainge, 1977-81	118	4,259	36.1
5 Jimmer Fredette, 2007-11	139	4,119	29.6

Double-Doubles

Rk	Name, Years	#
1	Kresimir Cosic, 1970-73	48
2	Yoeli Childs, 2016-present	44
3	John Fairchild, 1964-65	39
4	Kyle Collinsworth, 2010-11, 13-16	37
5	Alan Taylor, 1976-80	34

COUGARS IN THE BYU RECORD BOOK

20-Point Games

Rk Name, Years

111	Name, rears	- 77
1	Tyler Haws, 2009-10, 12-15	74
2	Michael Smith, 1983-84, 86-89	6
3	Danny Ainge, 1977-81	6
4	Jimmer Fredette, 2007-11	6
5	Devin Durrant, 1978-80, 82-84	5
6	Yoeli Childs, 2016-present	4
7	Kresimir Cosic, 1970-73	38
8	Jeff Chatman, 1984-88	31
9	Russell Larson, 1991-95	34
10	Fred Roberts, 1978-82	33
11	Ken Roberts, 1990-91, 93-96	3
12	John Fairchild, 1963-65	30
	Mekeli Wesley, 1997-01	3(
14	Dick Nemelka, 1963-66	2
15	Brandon Davies, 2009-13	21
	TJ Haws, 2016-present	20

30-Point Games

Rk Name, Years

1	Jimmer Fredette, 2007-11	24
2	Devin Durrant, 1978-80, 82-84	1
	Michael Smith, 1983-84, 86-89	17
4	Tyler Haws, 2009-10, 12-15	1
5	Danny Ainge, 1977-81	12
6	Kresimir Cosic, 1970-73	10
7	Dick Nemelka, 1963-66	8
8	John Fairchild, 1963-65	7
9	Yoeli Childs, 2016-present	e
10	Timo Saarelainen, 1980-85	;
11	Terry Tebbs, 1953-56	1
	Jon Nicoll, 1957-59	4
	Russell Larson, 1991-95	4
	Ken Roberts, 1990-91, 93-96	4
	Mekeli Wesley, 1997-01	1

#

Consecutive Games with a 3-Pointer

Rk Name, Years	#
1 Jimmer Fredette, 12/8/10 to 3/24/11	28
2 Chase Fischer, 12/23/15 to 3/29/16	26
3 Elijah Bryant, 11/11/7 to 2/1/18	24
4 TJ Haws, 11/25/19 to 2/15/20	23
5 Jonathan Tavernari, 11/29/08 to 2/24/09	22
6 Terrell Lyday, 11/20/00 to 2/12/01	21

SINGLE GAME RECORDS

3-Point Field Goals

Rł	k Name, Years	#
12	at Loyola Marymount, 02/13/20	18
2	vs. Chaminade, 11/25/2014	17
	at San Francisco, 02/11/2016	17
	vs. Virginia Tech, 11/27/2019	17
	vs. Pepperdine, 01/30/2020	17
6	vs. New Mexico, 12/23/2015	16
7	vs. UNLV, 02/03/2007	15
	at Air Force, 02/09/2011	15
	vs. Longwood, 11/18/2011	15
	vs. Eastern Kentucky, 11/29/2014	15
	at San Francisco, 01/03/2015	15
	vs. Santa Clara, 01/31/2015	15
	vs. Ole Miss, 03/17/2015	15
	vs. San Francisco, 01/09/2016	15
	vs. Portland, 01/11/2020	15
	at San Francisco, 01/25/2020	15
17	vs. Southern Utah, 12/28/2002	14
	vs. TCU, 01/10/2007	14
	at Arizona, 12/28/2009	14
	at UNLV, 01/05/2011	14
	at Utah, 01/11/2011	14
	at San Diego State, 02/26/2011	14
	vs. Gonzaga, 03/19/2011	14
	vs. Central Michigan, 12/18/2015	14
	vs. UNLV, 12/07/2019	14

Field Goal Percentage (first half)

Rk Name, Years	#
1 vs. Weber State, 12/21/2019	(20-25) .800
2 at Santa Clara, 01/13/2018	(19-24) .792
3 at Weber State, 01/06/1983	(17-22) .773
4 at UTEP, 03/03/1972	(15-20) .750

Field Goals Made, No Misses (either half)

 Rk Name, Years
 #

 1
 Danny Ainge (Sr.) vs.
 North Texas State, 12/12/1980 (2nd)
 10

 Yoeli Childs (Sr.) vs. Weber State, 12/12/1990 (1st)
 0
 10
 Devin Durrant (So.) vs. Hawaii, 02/28/1980 (1st)
 9

 Russell Larson (Sr.) at San Joe State, 12/29/1994 (1st)
 9
 10

Field Goals Made, No Misses

Rk Name, Years	#
 Kresimir Cosic (So.) vs. Arizona, 02/26/19 	971 12
2 Jeff Chatman (So.) vs. Fordham, 12/07/19	985 9
Jim Usevitch (Sr.) at Utah State, 12/01/19	87 9
Trent Plaisted (Jr.) at Colorado State, 02/1	3/2008 9
5 Alan Taylor (Jr.) at Baylor, 12/01/1978	8
Brock Zylstra (Jr.) vs. San Francisco, 01/0	7/2012 8
Eric Mika (So.) vs. Utah Valley, 11/26/201	6 8
Kolby Lee (So.) vs. San Diego, 01/16/202	0 8

BYU'S RECORD WHEN/MISCELLANEOUS STATS

13-19 (.684) 5-6 (.833) 2-3 (.667)

BYU'S RECORD WHE	Ν				BYU'S R
Record	19-20	Н	A	N	On television
Overall	24-7	14-1	6-5	4-1	All games or
Lead at the half/end of game	19-20	H	A	N	On BYUtv
BYU leads at the half	21-2	14-0	4-2	3-0	On ESPN
Opponent leads at the half	3-5	0-1	2-3	1-1	On ESPN2
Score tied at the half	0-0	0-0	0-0	0-0	On ESPNU
BYU leads w/5 min left	23-3	13-1	6-2	4-0	On ESPNEWS
Opponent leads w/5 min left	1-4	1-0	0-3	0-1	ESPN3
Score tied w/5 min left	0-0	0-0	0-0	0-0	ESPN+
BYU leads w/1 min left	22-1	13-0	5-1	4-0	On CBS Spor
Opponent leads w/1 min left Score tied w/1 min left	2-5	1-1	1-3	0-1	On Pac-12 N
	0-1	0-0	0-1	0-0	On Stadium/ Top 25
Game goes into overtime BYU scores	19-20	H	A	0-0 N	vs. a top 25
100-plus points	13-20	1-0	0-0	0-0	as a top 25
90-99 points	7-1	6-0	0-0	1-0	Months
80-89 points	5-2	2-0	2-2	1-0	November
70-79 points	8-1	3-1	4-0	1-0	December
60-69 points	3-2	2-0	0-2	1-0	January
60 or less points	0-1	0-0	0-0	0-1	February
Opponent scores	19-20	H	A	N	March
100-plus points	0-1	0-0	0-1	0-0	April
90-99 points	0-1	0-0	0-1	0-0	Margin of vio
80-89 points	1-2	1-0	0-2	0-0	1-4 points
70-79 points	10-3	7-1	2-1	1-1	5-9 points
60-69 points	7-0	3-0	2-0	2-0	10-15 points
50-59 points	3-0	1-0	2-0	0-0	16-19 points
50 or less points	3-0	2-0	0-0	1-0	20-29 points
BYU double figure scorers	19-20	Н	A	N	30-39 points
One player in double figures	0-0	0-0	0-0	0-0	40-49 points
Two players in double figures	5-3	2-0	2-2	1-1	50 + points
Three players in double figures	9-2	5-1	3-1	1-0	BYU points p
Four players in double figures	4-2	2-0	1-2	1-0	>1.4
Five players in double figures	2-0	2-0	0-0	0-0	1.3-1.399
Six players in double figures	4-0	3-0	0-0	1-0	1.2-1.299
Seven players in double figures	0-0	0-0	0-0	0-0	1.1-1.199
Shooting, rebounding and TOs	19-20	H	A	N	1.0-1.099
BYU shoots 50% or better	14-3	8-0	3-3	3-0	0.9-0.999
Opponent shoots 50% or better	4-3	1-0	2-3	1-0	0.8-0.899
BYU outshoots opponent	20-2	13-1	3-1	4-0	< 0.8
Opponent outshoots BYU	4-5	1-0	3-4	0-1	Opp points p
Teams shoot equal FG percentage		0-0	0-0	0-0	>1.4
BYU outrebounds opponent	11-2	8-0	2-2	1-0	1.3-1.399
Opponent outrebounds BYU BYU, opponent tie in rebounds	13-5 0-0	6-1 0-0	4-3 0-0	3-1 0-0	1.2-1.299
BYU has a positive TO margin	18-3	12-1	3-2	3-0	1.0-1.099
BYU has a negative TO margin	4-3	12-1	3-2	0-1	0.9-0.999
BYU, opponent tie in TOs	2-1	1-0	0-1	1-0	0.8-0.899
Wins, losses and rest	19-20	H	A	1-0 N	<0.8
Coming off a win	16-7	10-1	5-5	1-1	
Coming off a loss	8-0	4-0	1-0	3-0	DUNKS
Two-plus days between games	17-4	10-1	4-3	3-0	
One day between games	6-2	4-0	2-2	0-0	Yoeli Childs
Playing the next day	1-1	0-0	0-0	1-1	TJ Haws
Days	19-20	H	A	N	Dalton Nixo
Monday	1-0	0-0	0-0	1-0	Gavin Baxte
Tuesday	2-1	2-0	0-0	0-1	Connor Har
Wednesday	2-1	1-0	0-0	1-0	Zac Seljaas
Thursday	6-1	3-0	3-1	0-0	Jake Toolso
Friday	1-0	0-0	1-0	0-0	Kolby Lee
Saturday	12-3	8-1	2-2	2-0	BYU
					Opponents

BYU'S RECORD V	HEN				LATE GA
On television	19-20		A	N	Player
All games on TV	24-7	14-1	6-5	4-1	TJ Haws
On BYUtv	11-1	9-1	0-0	2-0	Yoeli Childs
On ESPN	0-1	0-0	0-0	0-1	Zac Seljaas
On ESPN2	4-2	2-0	0-2	2-0	Evan Troy
On ESPNU	3-0	1-0	2-0	0-0	Dalton Nixon
On ESPNEWS	0-0	0-0	0-0	0-0	Connor Hardin
ESPN3	0-0	0-0	0-0	0-0	Kolby Lee
ESPN+	0-0	0-0	0-0	0-0	Gavin Baxter
On CBS Sports Network	4-1	2-0	2-1	0-0	Jake Toolson
On Pac-12 Network	0-1	0-0	0-1	0-0	Blaze Nield
On Stadium/KJZZ	2-1	0-0	2-1	0-0	Alex Barcello
Top 25	19-20	Н	Α	Ν	Totals
vs. a top 25 opponent	1-2	1-0	0-1	0-1	LATE GA
as a top 25 team	2-0	2-0	0-0	0-0	-
Months	19-20	Н	Α	Ν	Player
November	6-3	3-1	1-1	2-1	TJ Haws
December	5-1	3-0	0-1	2-0	Yoeli Childs
January	5-3	4-0	1-3	0-0	Zac Seljaas
February	8-0	4-0	4-0	0-0	Dalton Nixon
March	0-0	0-0	0-0	0-0	Evan Troy
April	0-0	0-0	0-0	0-0	Gavin Baxter
Margin of victory/defeat	19-20	Н	A	Ν	Kolby Lee
1-4 points	3-3	1-0	2-3	0-0	Connor Hardin
5-9 points	3-2	2-1	0-1	1-0	Taylor Maugha
10-15 points	6-1	3-0	1-0	2-1	Jake Toolson
16-19 points	2-0	1-0	1-0	0-0	Alex Barcello
20-29 points	5-1	4-0	1-1	0-0	Blaze Nield
30-39 points	5-0	3-0	1-0	1-0	Totals
40-49 points	0-0	0-0	0-0	0-0	
50+ points	0-0	0-0	0-0	0-0	
BYU points per possession	19-20	Н	A	N	
>1.4	1-0	1-0	0-0	0-0	
1.3-1.399	4-0	2-0	0-0	2-0	
1.2-1.299	5-1	4-0	0-1	1-0	
1.1-1.199	7-1	3-0	4-1	0-0	
1.0-1.099	5-2	2-1	2-1	1-0	
0.9-0.999	2-1	2-0	0-1	0-0	
0.8-0.899	0-1	0-0	0-1	0-0	
<0.8	0-1	0-0	0-0	0-1	
Opp points per possession	19-20	H	A	N	
>1.4	0-0	0-0	0-0	0-0	
1.3-1.399	0-0	0-0	0-0	0-0	
1.2-1.299	1-2	1-0	0-2	0-0	
1.1-1.199	1-3	0-1	0-2	1-0	
1.0-1.099	8-1	5-0	2-0	1-1	
0.9-0.999	5-1	2-0	2-1	1-0	
0.8-0.899	4-0	3-0	1-0	0-0	
<0.8	5-0	3-0	1-0	1-0	<u> </u>
DUNKS					
	2	019-20)	(Career
Yoeli Childs		22			159
TJ Haws		3			5
Dalton Nixon		7			16
Gavin Baxter		0			26
Connor Harding		5			10
Zac Seljaas		1			4
Jake Toolson		2			2
Kolby Lee	1	.7	1		2
Kolby Lee BYU		2 42			2

LATE GAME FREE THROWS, 5:00-2:00						
Player	Season	Career				
TJ Haws	14-16 (.875)	60-72 (.833)				
Yoeli Childs	3-6 (.500)	35-59 (.593)				
Zac Seljaas	1-2 (.500)	7-9 (.778)				
Evan Troy	0-0 (.000)	0-1 (.000)				
Dalton Nixon	3-4 (.750)	8-12 (.667)				
Connor Harding	2-3 (.667)	7-8 (.875)				
Kolby Lee	0-1 (.000)	1-5 (.200)				
Gavin Baxter	0-0 (.000)	2-3 (.667)				
Jake Toolson	3-4 (.750)	5-6 (.833)				
Blaze Nield	1-3 (.333)	1-3 (.333)				
Alex Barcello	2-2 (1.000)	2-2 (1.000)				
Totals	29-42 (.690)					
LATE GAME	FREE THROWS,	2:00-0:00				
Player	Season	Career				
TJ Haws	9-13 (.692)	86-98 (.878)				
Yoeli Childs	1-3 (.333)	28-46 (.609)				
Zac Seljaas	6-6 (1.000)	21-26 (.808)				
Dalton Nixon	2-4 (.500)	9-15 (.600)				
Evan Troy	0-2 (.000)	4-9 (.444)				
Gavin Baxter	0-0 (.000)	2-5 (.400)				
Kolby Lee	0-0 (.000)	2-4 (.500)				
Connor Harding	1-3 (.333)	5-8 (.625)				
Taylor Maughan	0-0 (.000)	2-2 (1.000)				
Jaka Taalaan	10.10 (004)	12 10 (004)				

13-19 (.684)

5-6 (.833) 2-3 (.667) 39-59 (.661)

,
WEST COAST
CONFERENCE

2019-20 WCC Standings (as of 03/07/20)

	Overall	Pct	WCC	Pct
Gonzaga	29-2	.935	15-1	.938
BYU	24-7	.774	13-3	.813
Saint Mary's	25-7	.781	11-5	.688
Pacific	23-10	.697	11-5	.688
San Francisco	22-11	.667	9-7	.563
Pepperdine	15-15	.500	8-8	.500
Santa Clara	20-13	.606	6-10	.375
Loyola Marymount	11-21	.344	4-12	.250
San Diego	9-23	.281	2-14	.125
Portland	9-23	.281	1-15	.063

2019-20 WCC Players of the Week

March 2	Yoeli Childs, BYU
Feb. 24	Yoeli Childs, BYU
Feb. 17	Filip Petrusev, Gonzaga
Feb. 10	Jahlil Tripp, Pacific
Feb. 3	Filip Petrusev, Gonzaga
Jan. 27	Kameron Edwards, Pepperdine
Jan. 20	Corey Kispert, Gonzaga
Jan. 13	Charles Minlend, San Francisco
Jan. 6	Jahlil Tripp, Pacific
Dec. 31	Ryan Woolridge, Gonzaga
Dec. 23	Colbey Ross, Pepperdine
Dec. 16	Jordan Ford, Saint Mary's
Dec. 9	Eli Scott, LMU
Dec. 2	TJ Haws, BYU
Nov. 25	Isaiah White, Portland
Nov. 18	Filip Petrusev, Gonzaga
Nov. 11	Jordan Ford, Saint Mary's

WCC Men's Basketball Honors

Player of the Year: Filip Petrusev, Gonzaga Coach of the Year: Damon Stoudamire, Pacific Defensive Player of the Year: Jahlil Tripp, Pacific Newcomer of the Year: Jake Toolson, BYU

2019-20 All-WCC First Team

Player	Yr.	Pos.	School
Yoeli Childs	Sr.	F	BYU
Malik Fitts	Jr.	F	Saint Mary's
Jordan Ford	Sr.	G	Saint Mary's
TJ Haws	Sr.	G	BYU
Corey Kispert	Jr.	G	Gonzaga
Filip Petrusev	So.	F	Gonzaga
Colbey Ross	Jr.	G	Pepperdine
Killian Tillie	Sr.	F	Gonzaga
Jake Toolson	Sr.	G	BYU
Jahlil Tripp	Sr.	G	Pacific

2019-20 All-WCC Second Team

Player	Yr.	Pos.	School
Kameron Edwards	Sr.	F	Pepperdine
Kessler Edwards	So.	F	Pepperdine
Charles Minlend	Jr.	G	San Francisco
Eli Scott	Jr.	G/F	LMU
Josip Vrankic	Jr.	F	Santa Clara

2019-20 All-WCC Freshman Team

Player	Pos.	School
Sedrick Altman	G	Pepperdine
Jaden Bediako	F	Santa Clara
Daniss Jenkins	G	Pacific
Keli Leaupepe	F	LMU
Drew Timme	F	Gonzaga

2019-20 WCC Honorable Mention Selections

Gonzaga: Joel Ayayi, Ryan Woolridge San Diego: Braun Hartfield San Francisco: Jamaree Bouyea, Jimbo Lull Santa Clara: Trey Wertz

TEAM		
WCC Stats (as of 03/07/20)	All	Conf
Scoring Offense	2	2
Scoring Defense	6	6
Scoring Margin	2	2
FT Percentage	5	5
FG Percentage	2	2
FG Percentage Defense	6	4
3FG Percentage	1	1
3FG Percentage Defense	1	5
3-Point FG Made/Game	1	1
Rebounding Margin	6	6
Blocked Shots	8	8
Assists	1	1
Steals	6	4
Turnover Margin	3	1
Assist/Turnover Ratio	1	1
Offensive Rebounds	10	9
Defensive Rebounds	3	3
NCAA Stats (as of 03/07/20)	Rank	Actual
Won-Lost Percentage	20	77.4
Scoring Offense	10	80.6
Scoring Defense	164	68.9
Scoring Margin	13	11.6
Field-Goal Percentage	3	50.4
Field-Goal Percentage Defense	239	44
Three-Point FGs Per Game	4	10.5
Three-Point FG Percentage	1	42.3
Three-Point FG Defense	72	31.1
Free-Throw Percentage	192	70.4
Rebound Margin	199	-0.4
Assists Per Game	2	17.7
Assist Turnover Ratio	2	1.62
Blocked Shots Per Game	313	2.1
Steals Per Game	221	5.9
Turnovers Per Game	20	10.9
Turnover Margin	61	2
Personal Fouls Per Game	78	16.1
Fewest Turnovers	23	339
Offensive Rebounds Per Game	344	6.55
Defensive Rebounds Per Game	96	26.68
Turnovers Forced	208	12.9

COUGAR NOTABLES IN THE WCC

Teammates with 1,800 career points

Yoeli Childs (2016-20) has 2,008 career points and TJ Haws (2016-20) has 1,894 career points. They are just the third active group of teammates in West Coast Conference history with at least 1,800 career points apiece. See below for the others.

Name, School	Years	GP	Points	PPG
Hank Gathers, LMU	1987-90	89	2,490	28.0
Bo Kimble, LMU	1987-90	76	2,010	26.4
Jeff Fryer, LMU	1986-90	112	1,922	17.2
Keith Smith, LMU	1982-86	110	1,980	18.0
Forrest McKenzie, LMU	1981-86	110	2,060	18.7

1,700 points/1,000 rebounds

Yoeli Childs has joined an elite group in the WCC, becoming the sixth player in league history with 1,700 career points and 1,000 career rebounds.

Name, School	Years	GP	Points/PPG	Rebounds/RPG	Blocks/BPG
Bill Cartwright, San Francisco	1975-79	111	2,116/19.1	1,137/10.2	-
Edgar Jones, Nevada	1975-79	101	1,877/18.6	1,116/11.0	-
Omar Samhan, Saint Mary's	2006-10	131	1,846/14.1	1,104/8.4	258/2.0
Kurt Rambis, Santa Clara	1977-80	108	1,725/16.0	1,037/9.6	-
Jim Haderlein, Loyola Marymount	1968-71	76	1,706/22.4	1,161/15.3	-
Yoeli Childs, BYU	2016-20	115	2,008/17.0	1,043/8.8	159/1.3

Games between ranked WCC teams

When then-No. 23 BYU defeated then-No. 2 Gonzaga 91-78 in the Marriott Center on Feb. 22, it was the seventh meeting between ranked West Coast Conference teams since the 2007-08 season. The previous six were between Gonzaga and Saint Mary's with the Zags winning all six.

WEST COAST CONFERENCE AND NCAA STATS

INDIVIDUAL					
WCC (as of 03/07/20)	Top BYU player - All	Rank	Top BYU player - Co	nf	Rank
Scoring	Jake Toolson	8	Yoeli Childs		1
Rebounding	Jake Toolson	18	Yoeli Childs		2
FG Percentage	Jake Toolson	6	Yoeli Childs		3
Assists	TJ Haws	2	TJ Haws		2
FT Percentage	-	-	TJ Haws		3
Steals	TJ Haws	8	TJ Haws		3
3FG Percentage	Jake Toolson	1	Jake Toolson		1
3FG Made/Game	Jake Toolson	1	Jake Toolson		1
Blocked Shots	-	-	Yoeli Childs		T12
Assist/TO Ratio	TJ Haws	3	TJ Haws		2
Offensive Rebounds	-	-	Yoeli Childs		T3
Defensive Rebounds	Jake Toolson	11	Yoeli Childs		2
Minutes Played	Jake Toolson	6	TJ Haws		10
NCAA Stats (as of 03/07/20)	BYU Player	Rank	Actual		
3-Point Field Goals Per Game	Jake Toolson	59	2.65		
3-Point Field Goal Percentage	Jake Toolson	2	47.1		
Assists Per Game	TJ Haws	28 133	5.8 4.0		
Assist Turnover Ratio	TJ Haws Jake Toolson	45 61	2.26 2.08		

2019-20 SCOR	ING BY H	IALF (B	YU-OPP	ONENT)								
Opponent	1st half	Margin	FG %	2nd half	Margin	FG %	OT	Margin	FG %	Final	Margin	FG %
Cal State Fullerton	38-24	+14	42.3-32.1	38-34	+4	54.8-41.4	_	_	_	76-58	+18	49.1-36.
San Diego State	29-36	-7	36.4-48.3	42-40	+2	50.0-40.6	_	-	_	71-76	-5	44.6-44.
Southern Utah	36-31	+5	43.8-52.0	32-32	0	32.1-48.4	_	-	_	68-63	+5	38.3-50
	35-28	+7	39.4-36.7	37-43	-6	53.6-56.3	_	_	_	72-71	+1	45.9-46
at Houston												
at Boise State	20-27	-7	25.0-40.7	38-31	+7	48.4-35.7	10-14	-4	45.5-66.7	68-72	-4	37.8-41
vs. UCLA	36-32	+4	65.2-44.8	42-31	+11	59.3-46.2	-	-	-	78-63	+15	62.0-45
vs. Kansas	27-29	-2	38.5-41.4	29-42	-13	42.9-53.1	-	-	-	56-71	-15	40.7-47
vs. Virginia Tech	35-37	-2	43.3-55.6	55-40	+15	65.5-51.6	-	-	-	90-77	+13	54.2-53.
Vontana Tech	51 -35	+16	73.9-38.2	47-28	+19	64.3-50.0	_	-	_	98-63	+35	68.6-43
at Utah	41-33	+8	55.2-53.8	45-53	-8	53.3-56.3	9-16	-7	50.0-83.3	95-102	-7	53.8-57
JNLV	46-25	+21	60.7-35.7	37-25	+12	48.0-34.5		_		83-50	+ 33	54.7-35
							-		-			
Nevada	34-22	+12	32.4-32.3	41-20	+21	51.6-17.6	-	-	-	75-42	+ 33	41.2-24
Jtah State	35-28	+7	51.9-40.0	33-36	-3	43.8-40.0	-	-	-	68-64	+4	47.5-40
Veber State	51 -24	+27	80.0 -34.6	40-37	+3	48.4-50.0	-	-	-	91-61	+ 30	62.5-42
Dral Roberts	32-30	+2	39.4-40.0	47-43	+4	53.6-40.9	-	-	-	79-73	+6	45.9-40
.oyola Marymount	24-19	+5	32.1-33.3	39-19	+20	53.8-34.8	_	_	_	63-38	+25	42.6-34
at Saint Mary's	34-37	-3	41.4-48.3	43-40	+3	60.7-45.2	7-10	-3	30.0-50.0	84-87	-3	47.8-46
	51 -30	+21	57.6-40.6	45-40	+5	47.4-48.3				96-70	+26	52.1-44
Portland							-	-	-			
San Diego	48-36	+12	55.2-33.3	45-34	+11	54.8-39.3	-	-	-	93-70	+23	55.0-36
at Gonzaga	31-38	-7	48.3-44.1	38-54	-16	53.6-73.9	-	-	-	69-92	-23	50.9-56
it Pacific	33-29	+4	47.8-38.2	41-31	+10	59.3-41.4	-	-	-	74-60	+14	54.0-39
it San Francisco	45-38	+7	56.7-48.4	37-45	-8	46.4-62.5	_	_	_	82-83	-1	51.7-54
Pepperdine	46-38	+8	58.6-48.1	61-42	+19	63.2-50.0	_	-	-	107-80	+27	61.2-49
			60.0-55.6	38-39		55.6-51.7						
Saint Mary's	43-40	+3			-1		-	-	-	81-79	+2	57.9-53
at Portland	43-31	+12	44.4-37.5	42-23	+19	56.7-16.0	-	-	-	85-54	+31	50.9-28
San Francisco	44-25	+19	56.3-46.2	46-51	-5	54.8-48.4	-	-	-	90-76	+14	55.6-47
it Loyola Marymount	32-24	+8	37.0-55.0	45-30	+15	45.5-51.1	-	-	-	77-54	+23	41.7-51
at San Diego	32-33	-1	34.3-44.1	40-38	+2	60.9-57.7	_	_	_	72-71	+1	44.8-50
Santa Clara	40-30	+10	48.6-40.0	45-45	0	48.1-51.7	_	_	_	86-75	+10	48.4-45
	46-38	-	51.4-45.8	45-40	+5		_	_	_	91-78		53.2-41
Gonzaga		+8				56.0-38.9					+13	
at Pepperdine	32-35	-3	42.4-40.5	49-29	+20	64.5-37.9	-	-	-	81-64	+17	53.1-39
/s. Saint Mary's												
s. Junit mary 3											. 11 0	FO 4 44
	37.7-31.0	+6.7	47.8-42.5	42.0-36.6	+5.4	53.2-45.1	8.7-13.3	-4.7	40.7-71.4	80.6-68.9	+11.6	30.4-44
Totals	37.7-31.0	+6.7	47.8-42.5	42.0-36.6	+5.4	53.2-45.1	8.7-13.3	-4./	40./-/1.4	80.6-68.9	+11.0	50.4-44
Totals * Superlatives in bold					+5.4	53.2-45.1	8.7-13.3	-4./	40./-/1.4	80.6-68.9	+11.6	50.4-44
Totals * Superlatives in bold 2019-20 Offens	sive Trend	ls (BYU	-Opponer	nt)								
Totals * Superlatives in bold 2019-20 Offen s Opponent	sive Trend	l s (BYU /Paint	-Opponer Points	nt) Off TO	2nd Cha	ance Points	Fastbrea	k Points	Bench	Points	Big Run	Big Lea
Totals * Superlatives in bold 2019-20 Offen e	sive Trend	ls (BYU	-Opponer	nt)	2nd Cha 8	ance Points	Fastbreal 9	k Points 6		Points 14		
Totals * Superlatives in bold 2019-20 Offen : Opponent	sive Trend	l s (BYU /Paint	-Opponer Points	nt) Off TO	2nd Cha	ance Points	Fastbrea	k Points	Bench	Points	Big Run	Big Lea
Fotals * Superlatives in bold 2019-20 Offent Opponent Cal State Fullerton San Diego State	sive Trend Points/ 26 30	(BYU (Paint 26 22	-Opponer Points 18 16	nt) Off TO 15 10	2nd Cha 8 5	ance Points 8 14	Fastbreal 9 15	k Points 6 6	Bench 25 17	Points 14 19	Big Run 12/7 16/8	Big Lea 24/4 9/9
Fotals * Superlatives in bold 2019-20 Offen: Deponent Cal State Fullerton San Diego State Southern Utah	sive Trend Points/ 26 30 22	l s (BYU /Paint 26 22 46	-Opponer Points 18 16 15	1 t) 0ff T0 15 10 8	2nd Cha 8 5 6	ance Points 8 14 8	Fastbrea 9 15 3	k Points 6 6 11	Bench 25 17 8	Points 14 19 35	Big Run 12/7 16/8 10/8	Big Lea 24/4 9/9 10/4
Fotals * Superlatives in bold 2019-20 Offen: 2000 Offen: 2010 Of	sive Trend Points, 26 30 22 32	ls (BYU /Paint 26 22 46 36	-Opponer Points 18 16 15 17	nt) Off TO 15 10 8 14	2nd Cha 8 5 6 5	ance Points 8 14 8 12	Fastbreal 9 15 3 4	K Points 6 6 11 4	Bench 25 17 8 11	Points 14 19 35 28	Big Run 12/7 16/8 10/8 7/7	Big Lea 24/4 9/9 10/4 14/3
Totals * Superlatives in bold 2019-20 Offen: Deponent Cal State Fullerton San Diego State Southern Utah at Houston at Boise State	sive Trend Points, 26 30 22 32 32 34	ls (BYU /Paint 26 22 46 36 44	-Opponer Points 18 16 15 17 8	1t) Off TO 15 10 8 14 13	2nd Cha 8 5 6 5 4	ance Points 8 14 8 12 6	Fastbreal 9 15 3 4 11	<pre></pre>	Bench 25 17 8 11 22	Points 14 19 35 28 11	Big Run 12/7 16/8 10/8 7/7 6/8	Big Lea 24/4 9/9 10/4 14/3 3/9
Fotals * Superlatives in bold 2019-20 Offen: Deponent Cal State Fullerton San Diego State Southern Utah at Houston at Boise State <i>vs.</i> UCLA	sive Trend Points, 26 30 22 32 32 34 40	(Paint 26 22 46 36 44 32	-Opponer Points 18 16 15 17 8 16	1t) 0ff TO 15 10 8 14 13 16	2nd Cha 8 5 6 5 4 12	ance Points 8 14 8 12 6 11	Fastbrea 9 15 3 4 11 9	<pre></pre>	Bench 25 17 8 11 22 13	Points 14 19 35 28 11 18	Big Run 12/7 16/8 10/8 7/7 6/8 11/7	Big Lea 24/4 9/9 10/4 14/3 3/9 20/2
Fotals * Superlatives in bold 2019-20 Offens Deponent Cal State Fullerton San Diego State Southern Utah at Houston at Houston at Boise State <i>rs.</i> UCLA <i>rs.</i> Kansas	sive Trend Points/ 26 30 22 32 32 34 40 18	Is (BYU 26 22 46 36 44 32 42	- Opponet Points 18 16 15 17 8 8 16 4	1t) 0ff TO 15 10 8 14 13 16 17	2nd Cha 8 5 6 5 4 12 7	ance Points 8 14 8 12 6 11 7	Fastbrea 9 15 3 4 11 9 5	<pre></pre>	Bench 25 17 8 11 22 13 10	Points 14 19 35 28 11 18 10	Big Run 12/7 16/8 10/8 7/7 6/8 11/7 5/10	Big Lea 24/4 9/9 10/4 14/3 3/9 20/2 2/20
Fotals * Superlatives in bold 2019-20 Offen: Deponent Cal State Fullerton San Diego State Southern Utah at Houston at Boise State <i>vs.</i> UCLA	sive Trend Points, 26 30 22 32 32 34 40	(Paint 26 22 46 36 44 32	-Opponer Points 18 16 15 17 8 16	1t) 0ff TO 15 10 8 14 13 16	2nd Cha 8 5 6 5 4 12	ance Points 8 14 8 12 6 11	Fastbrea 9 15 3 4 11 9	<pre></pre>	Bench 25 17 8 11 22 13	Points 14 19 35 28 11 18	Big Run 12/7 16/8 10/8 7/7 6/8 11/7	Big Lea 24/4 9/9 10/4 14/3 3/9 20/2
Totals * Superlatives in bold 2019-20 Offen: Opponent Cal State Fullerton San Diego State Southern Utah at Houston at Boise State <i>is</i> . UCLA <i>is</i> . Kansas <i>is</i> . Kinsas <i>is</i> . Kinginia Tech	sive Trend Points/ 26 30 22 32 32 34 40 18	Is (BYU 26 22 46 36 44 32 42	- Opponet Points 18 16 15 17 8 8 16 4 4 4	1t) 0ff TO 15 10 8 14 13 16 17	2nd Cha 8 5 6 5 4 12 7	ance Points 8 14 8 12 6 11 7	Fastbrea 9 15 3 4 11 9 5	<pre></pre>	Bench 25 17 8 11 22 13 10	Points 14 19 35 28 11 18 10 10	Big Run 12/7 16/8 10/8 7/7 6/8 11/7 5/10 10/7	Big Lea 24/4 9/9 10/4 14/3 3/9 20/2 2/20 18/5
Totals Superlatives in bold Deponent Cal State Fullerton San Diego State Southern Utah at Houston at Boise State <i>rs.</i> UCLA <i>rs.</i> Kansas <i>rs.</i> Virginia Tech Wontana Tech	sive Trend Points, 26 30 22 32 32 34 40 18 22 20	ls (BYU /Paint 26 22 46 36 44 32 42 30 40	-Opponer Points 18 16 15 17 8 16 4 4 4 22	1t) Off TO 15 10 8 14 13 16 17 11 11	2nd Cha 8 5 6 5 4 12 7 5	ance Points 8 14 8 12 6 11 7 4 3	Fastbrea 9 15 3 4 11 9 5 14	K Points 6 6 11 4 13 6 13 2 2	Bench 25 17 8 11 22 13 10 22 37	Points 14 19 35 28 11 18 10 10 25	Big Run 12/7 16/8 10/8 7/7 6/8 11/7 5/10 10/7 12/6	Big Lea 24/4 9/9 10/4 14/3 3/9 20/2 2/20 2/20 18/5 35/0
Totals * Superlatives in bold 2019-20 Offens 2019-20 Offens	Sive Trend Points/ 26 30 22 32 34 40 18 22 20 38	s (BYU) Paint 26 22 46 36 44 32 42 30 40 62	-Opponer Points 18 16 15 17 8 16 4 4 4 22 13	1t) Off TO 15 10 8 14 13 16 17 11 11 24	2nd Cha 8 5 6 5 4 12 7 5 6 7	ance Points 8 14 8 12 6 11 7 4 3 4	Fastbrea 9 15 3 4 11 9 5 5 14 7	A Points 6 6 11 4 13 6 13 2 31	Bench 25 17 8 11 22 13 10 22 37 23	Points 14 19 35 28 11 18 10 10 25 28	Big Run 12/7 16/8 10/8 7/7 6/8 11/7 5/10 10/7 12/6 7/10	Big Lea 24/4 9/9 10/4 14/3 3/9 20/2 2/20 18/5 35/0 16/7
Totals * Superlatives in bold 2019-20 Offen: Deponent Cal State Fullerton San Diego State Southern Utah at Houston at Boise State rs. UCLA rs. Kansas rs. VICLA vs. VICLA Vontana Tech Montana Tech JNLV	Sive Trend Points, 26 30 22 32 34 40 18 22 20 38 24	s (BYU) (Paint 26 22 46 36 44 32 42 30 40 62 20	- Opponet Points 18 16 15 17 8 8 16 4 4 22 13 24	1t) Off TO 15 10 8 14 13 16 17 11 24 6	2nd Cha 8 5 6 5 4 12 7 5 6 7 0	8 14 8 12 6 11 7 4 3 4 1	Fastbreat 9 15 3 4 11 9 5 14 7 16	6 6 11 4 13 6 13 2 2 31 1	Bench 25 17 8 11 22 13 10 22 37 23 42	Points 14 19 35 28 11 18 10 10 10 25 28 12	Big Run 12/7 16/8 10/8 7/7 6/8 11/7 5/10 10/7 12/6 7/10 13/6	Big Lez 24/4 9/9 10/4 14/3 3/9 20/2 2/20 18/5 35/0 16/7 38 /0
Totals Superlatives in bold 2019-20 Offen: Deponent San Diego State Southern Utah at Houston at Boise State rs. VCLA rs. Kansas rs. Virginia Tech Montana Tech at Utah NILV Nevada	sive Trend Points, 26 30 22 32 34 40 18 22 20 38 24 28	s (BYU) Paint 26 22 46 36 44 32 42 42 42 30 40 62 20 22	- Opponer Points 18 16 15 17 8 8 16 4 4 4 22 13 24 11	nt) Off TO 15 10 8 14 13 16 17 11 14 6 6 6	2nd Cha 8 5 6 5 4 12 7 5 6 7 0 17	8 14 8 12 6 11 7 4 3 4 1 2	Fastbread 9 15 3 4 11 9 5 5 5 5 14 7 16 14	k Points 6 6 11 4 13 6 13 2 2 31 1 12	Bench 25 17 8 11 22 13 10 22 37 23 42 16	Points 14 19 35 28 11 28 12 7	Big Run 12/7 16/8 10/8 7/7 6/8 11/7 5/10 10/7 12/6 7/10 13/6 11/6	Big Lez 24/4 9/9 10/4 14/3 3/9 20/2 2/20 18/5 35/0 16/7 38 /0 34/0
otals F Superlatives in bold 2019-20 Offen: Opponent Cal State Fullerton San Diego State Southern Utah at Houston at Boise State /s. UCLA /s. UCLA /s. Kansas /s. Virginia Tech Montana Tech at Utah JNLV Vevada Jtah State	sive Trend Points, 26 30 22 32 34 40 18 22 20 38 24 28 28	s (BYU) Paint 26 22 46 36 44 32 42 30 40 62 20 22 24	- Opponer Points 18 16 15 17 8 16 4 4 22 13 24 11 12	1t) Off TO 15 10 8 14 13 16 17 11 12 6 6 5	2nd Cha 8 5 6 5 4 12 7 5 6 7 0 0 17 6	8 14 8 12 6 11 7 4 3 4 1 2 6	Fastbread 9 15 3 4 11 9 5 5 14 7 16 14 6	K Points 6 6 11 4 13 6 13 6 13 2 2 31 1 1 2 3 1 1 12 3	Bench 25 17 8 11 22 13 10 22 37 23 37 23 42 16 14	Points 14 19 35 28 11 18 10 10 25 28 12 7 13	Big Run 12/7 16/8 10/8 7/7 6/8 11/7 5/10 10/7 12/6 7/10 13/6 11/6 9/8	Big Lea 24/4 9/9 10/4 14/3 3/9 20/2 2/20 18/5 35/0 16/7 38 /0 34/0 9/3
otals F Superlatives in bold 2019-20 Offent 2019-20 Offent	sive Trend Points, 26 30 22 32 34 40 18 22 20 38 24 28 28 44	s (BYU) /Paint 26 22 46 36 44 32 42 30 40 62 20 22 24 20	- Opponer Points 18 16 15 17 8 16 4 4 4 22 13 24 24 11 12 21	1t) Off TO 15 10 8 14 13 16 17 11 11 14 6 6 5 5	2nd Cha 8 5 6 5 4 12 7 5 6 7 7 0 17 6 6 6	ance Points 8 14 8 12 6 11 7 4 3 4 1 2 6 4	Fastbread 9 15 3 4 11 9 5 14 7 16 14 6 7	k Points 6 6 11 4 13 6 13 2 2 31 1 12 3 5	Bench 25 17 8 11 22 13 10 22 37 23 37 23 42 16 14	Points 14 19 35 28 11 18 10 25 28 12 7 13 6	Big Run 12/7 16/8 10/8 7/7 6/8 11/7 5/10 10/7 12/6 7/10 13/6 11/6 9/8 10/6	Big Lea 24/4 9/9 10/4 14/3 3/9 20/2 2/20 18/5 35/0 16/7 38 /0 34/0 9/3 32/3
Totals Superlatives in bold 2019-20 Offent 2019-20 Offent	sive Trend Points, 26 30 22 32 34 40 18 22 20 38 24 28 28	s (BYU) Paint 26 22 46 36 44 32 42 30 40 62 20 22 24	- Opponer Points 18 16 15 17 8 16 4 4 22 13 24 11 12	1t) Off TO 15 10 8 14 13 16 17 11 12 6 6 5	2nd Cha 8 5 6 5 4 12 7 5 6 7 0 0 17 6	8 14 8 12 6 11 7 4 3 4 1 2 6	Fastbread 9 15 3 4 11 9 5 5 14 7 16 14 6	K Points 6 6 11 4 13 6 13 6 13 2 2 31 1 1 2 3 1 1 12 3	Bench 25 17 8 11 22 13 10 22 37 23 37 23 42 16 14	Points 14 19 35 28 11 18 10 10 25 28 12 7 13	Big Run 12/7 16/8 10/8 7/7 6/8 11/7 5/10 10/7 12/6 7/10 13/6 11/6 9/8	Big Lea 24/4 9/9 10/4 14/3 3/9 20/2 2/20 18/5 35/0 16/7 38 /0 34/0 9/3
Totals Superlatives in bold 2019-20 Offent 2019-20 Offent	sive Trend Points, 26 30 22 32 34 40 18 22 20 38 24 28 28 44 30	s (BYU) /Paint 26 22 46 36 44 32 42 30 40 62 20 22 24 20 28	- Opponer Points 18 16 15 17 8 16 4 4 22 13 24 11 12 21 16	off TO 15 10 8 14 13 16 17 11 12 6 6 5 5 6	2nd Cha 8 5 6 5 4 12 7 5 6 7 0 17 6 6 6 5	ance Points 8 14 8 12 6 11 7 4 3 4 1 2 6 4 1 2 6 4 18	Fastbread 9 15 3 4 11 9 5 5 14 7 16 14 6 7 11	<pre></pre>	Bench 25 17 8 11 22 13 10 22 37 23 42 16 14 15 15	Points 14 19 35 28 11 18 10 10 25 28 12 7 13 6 17	Big Run 12/7 16/8 10/8 7/7 6/8 11/7 5/10 10/7 12/6 7/10 13/6 11/6 9/8 10/6 10/7	Big Lez 24/4 9/9 10/4 14/3 3/9 20/2 2/20 18/5 35/0 16/7 38 /0 34/0 9/3 32/3 12/1
otals F Superlatives in bold 2019-20 Offen: 2019-20 Offen:	sive Trend Points, 26 30 22 32 34 40 18 22 20 38 24 28 24 28 44 30 24	s (BYU) Paint 26 22 46 36 44 32 42 42 30 40 62 20 22 24 20 22 24 20 22 24 20 22 24 20 22 24 20 22 24 20 22 24 25 26 26 27 27 26 27 27 27 27 27 27 27 27 27 27	- Opponer Points 18 16 15 17 8 16 4 4 22 13 24 11 12 21 16 20	nt) Off TO 15 10 8 14 13 16 17 11 24 6 5 5 6 5 6 5 6 5	2nd Cha 8 5 6 5 4 12 7 5 6 7 0 17 6 6 5 9	ance Points 8 14 8 12 6 11 7 4 3 4 1 2 6 4 1 2 6 4 1 2 6 4 8 8	Fastbread 9 15 3 4 11 9 5 5 14 7 16 14 6 7 11 9	k Points 6 6 11 4 13 6 13 2 2 31 1 12 3 5 9 5	Bench 25 17 8 11 22 13 10 22 23 23 23 42 16 14 15 15 13	Points 14 19 35 28 11 18 10 25 28 12 7 13 6 17 14	Big Run 12/7 16/8 10/8 1/7 6/8 11/7 5/10 12/6 12/6 12/6 11/6 9/8 10/6 10/7 12/5	Big Lea 24/4 9/9 10/4 14/3 3/9 20/2 2/20 18/5 35/0 16/7 38 /0 34/0 9/3 32/3 32/2 12/1
Totals Superlatives in bold Deponent Cal State Fullerton San Diego State Southern Utah at Houston at Boise State Voltana Tech Vontana Tech voltana Tech voltana Tech Utah UNLV Vevada Utah State Veber State Dral Robertsoyola Marymount at Saint Mary's	Sive Trend Points, 26 30 22 32 34 40 18 22 20 38 24 28 24 30 24 44	s (BYU) Paint 26 22 46 36 44 32 42 30 40 62 20 22 24 20 22 24 20 22 24 20 28 22 34	- Opponer Points 18 16 15 17 8 16 4 4 22 13 24 11 12 21 16 20 17	nt) Off TO 15 10 8 14 13 16 17 11 11 24 6 5 5 6 5 11	2nd Cha 8 5 6 5 4 12 7 5 6 7 0 17 6 6 6 5 9 9 12	8 14 8 12 6 11 7 4 3 4 1 2 6 4 1 2 6 4 1 2 6 4 18 8 13	Fastbread 9 15 3 4 11 9 5 5 14 6 7 116 114 9 9 9 9 9 9	k Points 6 6 11 4 13 6 13 2 2 31 1 12 3 5 9 5 7	Bench 25 17 8 11 22 13 10 22 37 23 42 16 14 15 15 13 7	Points 14 19 35 28 11 18 10 25 28 12 7 13 6 17 14 12	Big Run 12/7 16/8 10/8 7/7 6/8 11/7 5/10 10/7 12/6 11/6 9/8 10/6 10/7 12/5 6/6	Big Lea 24/4 9/9 10/4 14/3 3/9 20/2 2/20 18/5 35/0 16/7 38 /0 34/0 9/3 32/3 12/1 22/5 2/9
Totals Superlatives in bold 2019-20 Offen: Deponent Cal State Fullerton San Diego State Southern Utah at Houston at Boise State ss. Kansas rs. Virginia Tech Montana Tech at Utah JNLV Vevada Jtah State Weber State Oral Roberts Loyola Marymount at Saint Mary's Portland	sive Trend Points, 26 30 22 32 34 40 18 22 20 38 24 28 28 44 30 24 44 38	s (BYU) Paint 26 22 46 36 44 32 42 30 40 62 20 22 24 20 28 22 24 20 28 22 34 26	- Opponer Points 18 16 15 17 8 16 4 4 4 22 13 24 11 12 21 16 20 17 13	1t) Off TO 15 10 8 14 13 16 17 11 14 6 6 5 5 5 11 4	2nd Cha 8 5 6 5 4 12 7 5 6 7 0 0 17 6 6 6 5 9 9 12 7	ance Points 8 14 8 12 6 11 7 4 3 4 1 2 6 4 1 2 6 4 18 8 13 4	Fastbread 9 15 3 4 11 9 5 5 14 7 16 14 6 7 11 9 9 9 9 13	k Points 6 6 11 4 13 6 13 2 2 31 1 12 3 5 9 5 7 10	Bench 25 17 8 11 22 13 10 22 37 23 42 16 14 15 15 13 7 7 33	Points 14 19 35 28 12 7 13 6 17 14 12 24	Big Run 12/7 16/8 10/8 7/7 6/8 11/7 5/10 10/7 12/6 7/10 13/6 11/6 9/8 10/6 10/7 12/5 6/6 15/7	Big Lea 24/4 9/9 10/4 14/3 3/9 20/2 2/20 18/5 35/0 16/7 38 /0 34/0 9/3 32/3 12/1 12/1 25/5 2/9 27/0
Totals Superlatives in bold 2019-20 Offen: 2019-20 Offen:	sive Trend Points, 26 30 22 32 34 40 18 22 20 38 24 28 28 28 44 30 24 44 30 24 44 38 42	s (BYU) Paint 26 22 46 36 44 32 42 42 42 40 62 20 22 24 20 28 22 24 20 28 22 34 26 14	- Opponer Points 18 16 15 17 8 16 4 4 22 13 24 11 12 21 16 20 17 13 23	1t) Off TO 15 10 15 10 15 10 15 10 15 10 15 10 11 11 11 11 24 6 5 5 6 5 6 5 11 12	2nd Cha 8 5 6 5 4 12 7 5 6 6 7 0 17 6 6 6 5 9 9 12 7 4	ance Points 8 14 8 12 6 11 7 4 2 6 4 18 8 13 4 8 4	Fastbread 9 15 3 4 11 9 5 14 7 16 14 6 7 11 9 9 13 17	A Points 6 6 11 4 13 6 13 2 31 1 2 31 12 3 5 9 5 7 10	Bench 25 17 8 11 22 13 10 22 37 23 37 23 37 23 42 16 14 15 15 13 7 7 33 16	Points 14 19 355 28 11 18 10 25 28 12 7 13 6 17 14 12 24 11	Big Run 12/7 16/8 10/8 7/7 6/8 11/7 5/10 10/7 12/6 7/10 13/6 11/6 10/7 12/5 6/6 15/7 11/9	Big Lez 24/4 9/9 10/4 14/3 3/9 20/2 2/20 18/5 35/0 18/5 35/0 16/7 38 /0 9/3 32/3 12/1 25/5 2/9 22/9 22/9 22/8
Totals Totals Totals Totals Totals Totals Totals Totals Totals Total Tot	sive Trend Points, 26 30 22 32 34 40 18 22 20 38 24 28 28 24 28 28 24 30 24 44 30 24 44 38 42 36 38 24 38 24 30 38 24 30 38 24 38 24 38 24 30 30 38 24 30 38 24 38 24 30 30 38 24 30 38 24 30 30 38 24 30 30 30 38 24 38 38 24 30 30 30 30 30 38 24 38 30 30 30 30 30 30 30 30 30 30	s (BYU) Paint 26 22 46 36 44 32 42 42 30 40 62 20 22 24 20 22 24 20 28 22 34 26 14 44	- Opponer Points 18 16 15 17 8 16 4 4 22 13 24 11 12 21 16 20 17 13 23 15	att att 10 15 10 15 10 15 10 15 11 13 16 17 11 11 124 6 5 5 6 5 5 5 11 11 24 4 6 5 11 11 24 12 16 12	2nd Cha 8 5 6 5 4 12 7 5 6 6 7 0 17 6 6 6 5 9 9 12 7 7 4 2	ance Points 8 14 8 12 6 11 7 4 3 4 1 2 6 4 18 8 13 4 8 12	Fastbread 9 15 3 4 11 9 5 5 14 7 16 14 6 7 11 9 9 13 17 3	A Points 6 6 11 4 13 6 13 2 31 1 12 3 5 9 5 7 10 10 19	Bench 25 17 8 11 22 13 10 22 37 23 42 16 14 15 15 13 7 7 33 16 10	Points 14 19 35 28 11 18 10 25 28 12 7 13 6 17 14 12 24 11 21	Big Run 12/7 16/8 10/8 17/7 6/8 11/7 5/10 10/7 12/6 7/10 13/6 11/6 9/8 10/6 10/7 12/5 6/6 15/7 11/9 5/9	Big Lez 24/4 9/9 10/4 14/3 3/9 20/2 2/20 18/5 35/0 16/7 38 /0 9/3 32/3 32/3 12/1 25/5 2/9 27/0 27/8 4/25
Totals Totals Totals Totals Totals Totals Totals Totals Totals Total Tot	sive Trend Points, 26 30 22 32 34 40 18 22 20 38 24 28 24 28 28 24 44 30 24 44 38 42 36 34	s (BYU) Paint 26 22 46 36 44 32 42 42 42 30 40 62 20 22 24 20 22 24 20 22 24 20 22 24 20 22 24 40 40 40 40 40 40 40 40 40 4	- Opponer Points 18 16 15 17 8 16 4 4 22 13 24 11 12 21 16 20 17 13 23 15 8	off TO 15 10 15 10 8 14 13 16 17 11 24 6 5 5 6 5 11 24 6 11 24 6 5 11 24 16 11 24 16 11 24 16 11	2nd Cha 8 5 6 5 4 12 7 5 6 7 0 17 6 6 5 9 12 7 4 2 2	Ance Points 8 14 8 12 6 11 7 4 3 4 18 8 13 4 8 11	Fastbread 9 15 3 4 11 9 5 14 7 16 14 7 16 14 9 9 13 17 3 6	A Points 6 6 11 4 13 6 13 2 31 1 12 3 5 9 5 7 10 19 5	Bench 25 17 8 11 22 13 10 22 23 37 23 42 16 14 15 15 15 13 7 7 33 16 10 10 4	Points 14 19 35 28 11 18 10 25 28 12 7 13 6 17 14 12 24 11 21 23	Big Run 12/7 16/8 10/8 1/7 6/8 11/7 5/10 12/6 7/10 13/6 11/6 9/8 10/6 10/7 12/5 6/6 10/7 12/5 6/6 15/7 11/9 5/9 21 /8	Big Lea 24/4 9/9 10/4 14/3 3/9 20/2 2/20 18/5 35/0 16/7 38 /0 34/0 9/3 32/3 12/1 25/5 2/9 27/0 29/8 4/25 519/8
iotals Superlatives in bold 2019-20 Offen: 2019-20 Offen: 2019-20 Offen: 2019-20 Offen: 2019-20 Offen: 2019-20 Offen: 2019-2019 2019 2019-2019 2019 2019-2019 2019	sive Trend Points, 26 30 22 32 34 40 18 22 20 38 24 28 28 24 28 28 24 30 24 44 30 24 44 38 42 36 38 24 38 24 30 38 24 30 38 24 38 24 38 24 30 30 38 24 30 38 24 38 24 30 30 38 24 30 38 24 30 30 38 24 30 30 30 38 24 38 38 24 30 30 30 30 30 38 24 38 30 30 30 30 30 30 30 30 30 30	s (BYU) Paint 26 22 46 36 44 32 42 42 30 40 62 20 22 24 20 22 24 20 28 22 34 26 14 44	- Opponer Points 18 16 15 17 8 16 4 4 22 13 24 11 12 21 16 20 17 13 23 15	att att 10 15 10 15 10 15 10 15 11 13 16 17 11 11 124 6 5 5 6 5 5 5 11 11 24 4 6 5 11 11 24 12 16 12	2nd Cha 8 5 6 5 4 12 7 5 6 6 7 0 17 6 6 6 5 9 9 12 7 7 4 2	ance Points 8 14 8 12 6 11 7 4 3 4 1 2 6 4 18 8 13 4 8 12	Fastbread 9 15 3 4 11 9 5 5 14 7 16 14 6 7 11 9 9 13 17 3	A Points 6 6 11 4 13 6 13 2 31 1 12 3 5 9 5 7 10 10 19	Bench 25 17 8 11 22 13 10 22 37 23 42 16 14 15 15 13 7 7 33 16 10	Points 14 19 35 28 11 18 10 25 28 12 7 13 6 17 14 12 24 11 21	Big Run 12/7 16/8 10/8 17/7 6/8 11/7 5/10 10/7 12/6 7/10 13/6 11/6 9/8 10/6 10/7 12/5 6/6 15/7 11/9 5/9	Big Lea 24/4 9/9 10/4 14/3 3/9 20/2 2/20 18/5 35/0 16/7 38 /0 34/0 9/3 32/3 12/1 25/5 2/9 27/0 29/8 4/25 519/8
otals Superlatives in bold 2019-20 Offen: Supponent Sal State Fullerton San Diego State Southern Utah It Houston It Boise State s. Virginia Tech Montana Tech It ULA Sa Kansas s. Kansas	sive Trend Points, 26 30 22 32 34 40 18 22 20 38 24 28 24 28 28 24 44 30 24 44 38 42 36 34	s (BYU) Paint 26 22 46 36 44 32 42 42 30 40 62 20 22 24 20 22 24 20 22 24 20 22 24 20 28 22 34 26 14 40 28 22 24 20 22 24 20 22 24 20 20 20 20 20 20 20 20 20 20	- Opponer Points 18 16 15 17 8 16 4 4 22 13 24 11 12 21 16 20 17 13 23 15 8	off TO 15 10 15 10 8 14 13 16 17 11 24 6 5 5 6 5 11 24 6 11 24 6 5 11 24 16 11 24 16 11 24 16 11 4 12 16 11	2nd Cha 8 5 6 5 4 12 7 5 6 7 0 17 6 6 5 9 12 7 4 2 2	Ance Points 8 14 8 12 6 11 7 4 3 4 18 8 13 4 8 11	Fastbread 9 15 3 4 11 9 5 14 7 16 14 7 16 14 9 9 13 17 3 6	A Points 6 6 11 4 13 6 13 2 31 1 12 3 5 9 5 7 10 19 5	Bench 25 17 8 11 22 13 10 22 23 37 23 42 16 14 15 15 13 7 7 33 16 10 10 4 10	Points 14 19 35 28 11 18 10 25 28 12 7 13 6 17 14 12 24 11 21 23	Big Run 12/7 16/8 10/8 17/7 6/8 11/7 5/10 10/7 12/6 13/6 11/6 9/8 10/7 12/5 6/6 15/7 11/9 5/9 21/8 9/21	Big Lea 24/4 9/9 10/4 14/3 3/9 20/2 2/20 18/5 35/0 16/7 38 /0 34/0 9/3 32/3 32/3 32/3 22/5 2/9 27/0 29/8 4/25 519/8
iotals Superlatives in bold 2019-20 Offen: Jpponent Sal State Fullerton San Diego State Southern Utah It Houston It Boise State Southern Utah It Houston It Boise State S. Kansas S. Virginia Tech Aontana Tech It Utah JNLV Vever State Vever State Southand It Saint Mary's Vortland Conzaga It Pacific It San Francisco Vevperdine	sive Trend Points, 26 30 22 32 34 40 18 22 20 38 24 28 24 28 24 38 24 28 24 38 44 30 24 28 44 38 42 34 24 24 24 24 28 24 24 24 28 24 24 28 24 24 28 24 24 28 24 28 24 24 28 24 24 28 24 28 24 28 28 24 28 28 24 28 28 28 28 24 28 28 24 28 28 28 28 24 28 28 28 28 28 24 28 28 24 28 28 24 24 28 28 24 24 24 28 24 24 24 28 24 24 24 24 24 24 24 24 24 24	s (BYU) Paint 26 22 46 36 44 32 42 30 40 62 20 22 24 20 28 22 24 20 28 22 24 20 28 22 24 20 28 22 34 26 14 40 28 32 34 28 34 28 34 28 34 30 30 40 40 40 40 40 40 40 40 40 4	- Opponer Points 18 16 15 17 8 16 4 4 22 13 24 11 12 21 16 20 17 13 23 15 8 13 18	1t) Off TO 15 10 15 10 13 16 17 11 11 11 11 24 6 5 5 6 5 11 12 16 11 12 16 11 14 11	2nd Cha 8 5 6 5 4 12 7 5 6 7 5 6 7 7 6 6 6 5 9 9 12 7 4 2 7 4 2 4 10	ance Points 8 14 8 12 6 11 7 4 3 4 1 2 6 4 13 4 13 4 13 4 11 4 10	Fastbrea 9 15 3 4 11 9 5 14 7 16 14 6 7 11 9 13 17 3 6 9 9	k Points 6 6 111 4 13 6 13 2 2 31 1 12 3 5 9 5 7 10 10 19 5 14 13	Bench 25 17 8 11 22 13 10 22 37 23 42 16 16 14 15 15 15 13 7 33 16 10 0 4 10 22	Points 14 19 35 28 11 18 10 25 28 12 13 6 17 14 12 24 11 21 23 35 13	Big Run 12/7 16/8 10/8 7/7 6/8 11/7 5/10 10/7 12/6 7/10 13/6 11/6 10/7 12/6 7/10 13/6 11/6 10/7 12/6 10/8 10/7 12/6 7/10 13/6 11/7 5/9 21/8 9/21 17/16	Big Lea 24/4 9/9 10/4 14/3 3/9 20/2 2/20 18/5 35/0 16/7 38/0 38/0 9/3 32/3 12/1 25/5 2/9 27/0 29/8 4/25 19/8 14/13 27/0
iotals Superlatives in bold 2019-20 Offen: Jpponent Sal State Fullerton San Diego State Southern Utah tt Houston tt Boise State is. UCLA is. Virginia Tech Aontana Tech tt Utah ViNLV levada URLV Veber State Trai Roberts oyola Marymount tt Saint Mary's Orditand San Diego tt Gonzaga tt San Francisco Pepperdine Saint Mary's	sive Trend Points, 26 30 22 32 34 40 18 22 20 38 24 28 28 24 28 28 44 30 24 44 30 24 44 38 42 36 34 42 44 44 44	IS (BYU) (Paint 26 22 46 36 44 32 42 42 42 42 42 40 62 20 22 24 20 28 22 24 20 28 22 24 20 28 22 34 40 40 30 40 40 40 40 40 40 40 40 40 4	- Opponer Points 18 16 15 17 8 16 4 4 22 13 24 11 12 21 16 20 17 13 23 15 8 13 15 17 17 17 17 17 17 17 17 17 17	1t) Off TO 15 10 8 14 13 16 17 11 11 12 6 5 6 5 6 11 12 16 11 12 16 11 14 10	2nd Cha 8 5 6 5 4 12 7 5 6 6 7 0 17 6 6 6 5 9 9 12 7 7 4 2 2 4 4 2 2 4 10 5 5	ance Points 8 14 8 12 6 11 7 4 3 4 1 2 6 4 13 4 12 13 4 10 13	Fastbreat 9 15 3 4 11 9 5 14 7 16 14 6 7 11 9 9 13 17 3 6 9 10	A Points 6 6 11 4 13 6 13 2 31 1 12 31 12 3 5 9 5 7 10 10 19 5 14 13 3	Bench 25 17 8 11 22 13 10 22 37 23 42 16 14 15 15 13 13 7 7 33 3 16 10 4 10 22 21	Points 14 19 35 28 11 18 10 25 28 12 7 13 6 17 14 12 24 11 21 23 35 13 11	Big Run 12/7 16/8 10/8 7/7 6/8 11/7 5/10 10/7 12/6 7/10 13/6 11/6 9/8 10/6 10/7 12/5 6/6 10/7 12/5 6/5 11/9 5/9 21 /8 9/2 1 /8 9/2 1 /9 21 /8 9/2 1 /9 21 /8 9/2 1 /9 21 /8 1 /7 1 /9 1 /7 1 /9 1 /7/16 7 /9 1 /7/16 7 /9	Big Lez 24/4 9/9 10/4 14/3 3/9 20/2 2/20 18/5 35/0 16/7 38 /0 34/0 9/3 32/3 12/1 25/5 2/9 27/0 29/8 4/25 19/8 14/13 27/0 29/8 27/0 29/8
otals Superlatives in bold Superlatives in bold Superlatives in bold Supponent Sul State Fullerton Southern Utah at Houston at Boise State rs. UCLA rs. Kansas rs. Virginia Tech Montana Tech at Utah Utah Utah Utah Utah Utah Utah Utah	sive Trend Points, 26 30 22 32 34 40 18 22 20 38 24 28 24 28 28 24 28 24 24 30 24 44 30 24 44 38 42 36 34 42 36 38 42 44 30 38 44 30 38 44 30 38 44 30 38 44 30 38 44 30 38 44 30 38 44 38 44 30 38 44 38 44 38 44 30 38 44 38 44 38 38 44 30 38 38 38 38 38 38 38 38 38 38	s (BYU) Paint 26 22 46 36 44 32 42 42 30 40 62 20 22 24 20 22 24 20 22 24 20 22 24 20 22 24 40 30 40 62 20 22 24 40 30 40 62 20 20 20 21 40 40 40 40 40 40 40 40 40 40	- Opponer Points 18 16 15 17 8 16 4 4 22 13 24 11 12 21 16 20 17 13 23 15 8 13 15 17 17 17 18 15 17 17 17 17 17 17 17 17 17 17	1t) Off TO 15 10 15 10 8 14 13 16 17 11 11 24 6 5 6 5 6 5 6 5 11 12 16 11 14 11 14 11 14 11 10 15	2nd Cha 8 5 6 5 4 12 7 5 6 6 7 0 17 6 6 6 5 9 9 12 7 7 4 2 2 4 10 5 9 9	Annce Points 8 14 8 12 6 11 7 4 3 4 1 2 6 6 4 18 8 13 4 8 12 11 4 10 13 4 4	Fastbread 9 15 3 4 11 9 5 5 14 7 16 14 6 7 11 9 13 17 3 6 9 10 2	A Points 6 6 11 4 13 6 13 2 31 1 12 3 5 9 5 7 10 19 5 14 13 3 8	Bench 25 17 8 11 22 13 10 22 37 23 42 16 14 15 15 13 7 7 33 16 10 4 10 26 21 11	Points 14 19 35 28 11 18 10 25 28 12 7 13 6 17 14 12 24 11 21 23 35 13 11 16	Big Run 12/7 16/8 10/8 17/7 6/8 11/7 5/10 12/6 7/10 13/6 11/6 10/7 12/5 6/6 10/7 12/5 6/6 15/7 11/9 5/9 21 /8 9/21 17/16	Big Lea 24/4 9/9 10/4 14/3 3/9 20/2 2/20 18/5 35/0 16/7 38 /0 9/3 32/3 12/1 25/5 2/9 27/0 29/8 4/25 19/8 14/13 27/0 7/8 8 36/1
iotals Superlatives in bold 2019-20 Offen: 2019-20 Offen: 2019-20 Offen: 2019-20 Offen: 2019-20 Offen: 2019-2019 2019 2019-2019 2019	sive Trend Points, 26 30 22 32 34 40 18 22 20 38 24 28 24 28 28 24 28 24 44 30 24 44 38 42 42 36 34 24 44 30 38 42 42 38 42 44 30 38 42 44 30 38 44 30 38 44 30 38 44 30 38 44 30 38 44 30 38 44 38 44 30 38 44 38 44 30 38 44 38 44 30 38 44 38 44 30 38 44 30 38 44 30 38 44 30 38 44 30 38 44 30 38 44 30 38 44 30 38 44 30 30 38 44 30 38 44 30 38 44 30 38 44 30 38 44 44 30 38 44 44 30 38 44 44 38 36 34 44 38 44 44 38 38 44 44 38 38 44 44 38 38 44 44 38 38 44 44 38 34 42 44 38 34 44 38 34 34 38 34 34 38 34 34 38 34 34 38 34 38 34 34 38 34 38 34 38 34 34 38 34 34 38 34 38 34 38 34 38 34 38 38 38 34 38 38 38 38 38 38 38 38 38 38	s (BYU) Paint 26 22 46 36 44 32 42 42 30 40 62 20 22 24 20 22 24 20 22 24 20 22 24 20 22 24 40 40 62 20 22 24 40 40 40 62 20 22 24 40 40 40 40 40 40 40 22 20 22 24 40 40 40 20 20 20 20 20 20 20 20 20 2	- Opponer Points 18 16 15 17 8 16 4 4 4 22 13 24 11 12 21 16 20 17 13 23 15 8 13 15 17 17 17 8 15 17 8 15 17 17 17 17 17 17 17 17 17 17	1t) Off TO 15 10 15 10 8 14 13 16 17 11 24 6 5 5 6 5 11 24 6 11 24 16 11 4 12 16 11 14 11 14 15 12	2nd Cha 8 5 6 5 4 12 7 5 6 7 0 17 6 6 5 9 12 7 4 2 2 4 10 5 9 9 9 9 9 9	Ance Points 8 14 8 12 6 11 7 4 3 4 18 8 13 4 10 13 4 9	Fastbrea 9 15 3 4 11 9 5 5 14 7 16 14 7 16 14 7 13 17 3 6 9 10 2 1	K Points 6 6 6 11 4 13 6 13 2 2 31 1 12 3 5 9 5 7 10 10 19 5 14 13 3 8 18	Bench 25 17 8 11 22 13 10 22 37 23 42 16 14 15 13 7 33 16 10 26 21 11 25	Points 14 19 35 28 11 18 10 25 28 12 7 13 6 17 14 12 24 11 23 35 13 11 23 35 13 16 27	Big Run 12/7 16/8 10/8 17/7 6/8 11/7 5/10 12/6 7/10 13/6 11/6 9/8 10/6 10/7 12/5 6/6 15/7 11/9 5/9 21 /8 9/21 17/16 10/6 10/6	Big Lea 24/4 9/9 10/4 14/3 3/9 20/2 2/20 18/5 35/0 16/7 38 /0 9/3 34/0 9/3 32/3 12/1 25/5 2/9 27/0 29/8 4/25 19/8 14/13 27/0 77/0 77/8 36/1 25/2
otals Superlatives in bold 2019-20 Offen: Deponent Cal State Fullerton San Diego State Southern Utah at Houston at Boise State Southern Utah at Boise State Southern Utah at Utah Montana Tech st. UCLA vs. UCLA vs. UCLA vs. UCLA vs. UCLA vs. UCLA vs. UCLA vs. UCLA vs. UCLA vs. Virginia Tech Montana Tech at Utah JNLV Vevada Jtah State Veber State Dral Roberts Oral Roberts Oral Roberts Oral Roberts Oral Roberts Oral Adverts Portland San Diego at San Francisco Pepperdine San Francisco at Doral Marymount th Portland San Francisco at Loyola Marymount	sive Trend Points, 26 30 22 32 34 40 18 22 20 20 38 24 28 24 28 24 28 24 28 24 44 30 24 44 36 34 28 42 36 34 24 18 24 20 38 24 24 20 38 24 20 38 24 24 20 38 24 20 38 24 20 20 20 20 20 20 20 20 20 20	s (BYU) Paint 26 22 46 36 44 32 42 42 30 40 62 20 22 24 20 22 24 20 22 24 20 22 24 20 22 24 40 62 20 22 24 40 40 62 20 22 24 40 40 62 20 22 24 40 40 62 20 22 24 40 40 62 20 22 24 40 40 62 20 22 24 20 40 40 22 20 22 24 20 22 24 20 22 24 20 22 24 20 22 24 20 22 24 20 22 24 20 22 24 20 22 24 20 22 24 20 28 22 34 26 14 40 20 28 22 34 26 14 40 20 28 22 34 26 14 40 28 22 34 26 14 40 28 32 34 26 34 40 28 32 34 40 40 28 32 34 40 40 28 32 34 40 40 28 32 34 40 40 28 32 34 40 28 32 34 40 28 32 34 40 28 32 34 40 40 28 32 34 40 40 28 32 34 40 40 28 32 34 40 40 40 28 32 34 40 40 28 32 34 40 40 28 32 34 40 40 32 34 40 40 32 34 40 40 32 34 40 40 34 40 33 34 40 40 33 34 40 40 33 34 40 40 33 40 34 40 34 40 34 34 40 34 40 34 34 34 34 34 34 34 34 34 34	- Opponer Points 18 16 15 17 8 16 4 4 22 13 24 11 12 21 16 20 17 13 23 15 8 15 17 8 16 4 17 8 16 17 8 16 17 8 16 17 8 17 8 16 17 8 16 17 17 17 17 17 17 17 17 17 17	t) Off TO 15 10 8 14 13 16 17 11 12 24 6 6 5 6 5 11 4 12 14 10 15 11 14 11 14 11 14 11 12 8	2nd Cha 8 5 6 5 4 12 7 5 6 7 0 17 6 6 5 9 12 7 4 2 2 4 10 5 9 9 12 7 4 12 7 5 6 7 0 12 7 5 6 6 7 0 12 7 5 6 6 7 0 12 7 5 6 6 7 0 12 7 5 6 6 7 0 12 7 5 6 6 7 0 12 7 5 6 6 7 0 12 7 6 6 7 0 12 7 6 6 5 9 12 7 6 6 5 9 12 7 6 6 5 9 12 7 6 6 5 9 12 7 6 6 5 9 12 7 9 12 7 9 12 7 4 12 7 9 12 7 4 12 7 12 7 4 12 7 12 7 4 12 7 12 7 4 12 7 9 12 7 9 12 7 4 10 5 9 9 12 7 4 10 5 9 9 12 7 4 10 5 9 9 12 7 4 10 5 9 9 12 7 4 10 5 9 9 12 7 4 10 5 9 9 12 7 9 9 12 7 12 7 9 9 9 12 7 12 7 12 9 9 9 9 12 2 2 12 12 9 9 9 9 12 2 12 12 12 12 12 12 12 12	Ance Points 8 14 8 12 6 11 7 4 3 4 13 4 10 13 4 9 4	Fastbread 9 15 3 4 11 9 5 14 7 16 14 6 7 11 9 9 13 17 3 6 6 6 9 10 2 1 4	K Points 6 6 6 11 4 13 6 13 2 2 31 1 12 3 5 9 5 7 10 10 19 5 14 13 3 8 18 0 0	Bench 25 17 8 11 22 13 10 22 23 37 23 42 16 14 15 15 15 15 15 13 7 7 33 16 10 4 10 26 21 11 25 22	Points 14 19 35 28 11 18 10 25 28 12 7 13 6 17 14 12 24 11 23 35 13 11 16 27 10	Big Run 12/7 16/8 10/8 17/7 6/8 11/7 5/10 10/7 12/6 11/6 9/8 10/7 12/5 6/6 15/7 11/9 5/9 21 /8 9/21 17/16 7/9 11/6 10/7 12/5 10/8 10/8 10/7 11/7 10/7 11/7 10/6 10/7 10/6 10/7 10/6 10/7 10/6 10/7 10/6 10/7 10/7 10/6 10/7 10/6 10/7 10/7 10/7 10/7 10/7 10/7 10/7 10/7 10/7 10/7 10/6 10/7 10/7 10/7 10/7 10/7 10/7 10/7 10/7 10/7 10/6 10/7	Big Lea 24/4 9/9 10/4 14/3 3/9 20/2 2/20 18/5 35/0 16/7 38 /0 34/0 9/3 32/3 12/1 25/5 2/9 27/0 29/8 4/25 19/8 14/13 27/0 7/8 36/1 25/2 26/4
otals Superlatives in bold 2019-20 Offen: Deponent Cal State Fullerton San Diego State Southern Utah at Houston at Boise State Southern Utah at Boise State Southern Utah at Utah Montana Tech st. UCLA vs. UCLA vs. UCLA vs. UCLA vs. UCLA vs. UCLA vs. UCLA vs. UCLA vs. UCLA vs. Virginia Tech Montana Tech at Utah JNLV Vevada Jtah State Veber State Dral Roberts Oral Roberts Oral Roberts Oral Roberts Oral Roberts Oral Adverts Portland San Diego at San Francisco Pepperdine San Francisco at Doral Marymount th Portland San Francisco at Loyola Marymount	sive Trend Points, 26 30 22 32 34 40 18 22 20 38 24 28 24 28 28 24 28 24 44 30 24 44 38 42 42 36 34 24 44 30 38 42 42 38 42 44 30 38 42 44 30 38 44 30 38 44 30 38 44 30 38 44 30 38 44 30 38 44 38 44 30 38 44 38 44 30 38 44 38 44 30 38 44 38 44 30 38 44 30 38 44 30 38 44 30 38 44 30 38 44 30 38 44 30 38 44 30 38 44 30 30 38 44 30 38 44 30 38 44 30 38 44 30 38 44 44 30 38 44 44 30 38 44 44 38 36 34 44 38 44 44 38 38 44 44 38 38 44 44 38 38 44 44 38 38 44 44 38 34 42 44 38 34 44 38 34 34 38 34 34 38 34 34 38 34 34 38 34 38 34 34 38 34 38 34 38 34 34 38 34 34 38 34 38 34 38 34 38 34 38 38 38 34 38 38 38 38 38 38 38 38 38 38	s (BYU) Paint 26 22 46 36 44 32 42 42 30 40 62 20 22 24 20 22 24 20 22 24 20 22 24 20 22 24 40 40 62 20 22 24 40 40 40 62 20 22 24 40 40 40 40 40 40 40 22 20 22 24 40 40 40 20 20 20 20 20 20 20 20 20 2	- Opponer Points 18 16 15 17 8 16 4 4 4 22 13 24 11 12 21 16 20 17 13 23 15 8 13 15 17 17 17 8 15 17 8 15 17 17 17 17 17 17 17 17 17 17	1t) Off TO 15 10 15 10 8 14 13 16 17 11 24 6 5 5 6 5 11 24 6 11 24 16 11 4 12 16 11 14 11 14 15 12	2nd Cha 8 5 6 5 4 12 7 5 6 7 0 17 6 6 5 9 12 7 4 2 2 4 10 5 9 9 9 9 9 9	Ance Points 8 14 8 12 6 11 7 4 3 4 18 8 13 4 10 13 4 9	Fastbrea 9 15 3 4 11 9 5 5 14 7 16 14 7 16 14 7 13 17 3 6 9 10 2 1	K Points 6 6 6 11 4 13 6 13 2 2 31 1 12 3 5 9 5 7 10 10 19 5 14 13 3 8 18	Bench 25 17 8 11 22 13 10 22 37 23 42 16 14 15 13 7 33 16 10 26 21 11 25	Points 14 19 35 28 11 18 10 25 28 12 7 13 6 17 14 12 24 11 23 35 13 11 23 35 13 16 27	Big Run 12/7 16/8 10/8 17/7 6/8 11/7 5/10 12/6 7/10 13/6 11/6 9/8 10/6 10/7 12/5 6/6 15/7 11/9 5/9 21 /8 9/21 17/16 10/6 10/6	Big Lez 24/4 9/9 10/4 14/3 3/9 20/2 2/20 18/5 35/0 16/7 38 /0 9/3 34/0 9/3 32/3 12/1 25/5 2/9 27/0 29/8 4/25 19/8 14/13 27/0 7/8 36/1 25/2
iotals Superlatives in bold 2019-20 Offen: Jpponent Sal State Fullerton San Diego State Southern Utah tt Houston it Boise State is. UCLA is. Kansas s. Kansas s. Virginia Tech Aontana Tech it Utah INLV Vever State Ival Roberts oyola Marymount it Saint Mary's Portland San Francisco it Oponga San Francisco it Oponga San Francisco it Oponga San Francisco it Oponga San Francisco San	sive Trend Points, 26 30 22 32 34 40 18 22 20 38 24 28 24 28 24 28 24 38 24 28 24 38 44 30 24 28 44 30 38 42 38 42 34 38 42 38 38 42 38 38 42 38 44 30 38 38 44 30 38 38 44 30 38 38 44 30 38 38 38 38 38 38 38 38 38 38	s (BYU) Paint 26 22 46 36 44 32 42 30 40 62 20 22 24 20 28 22 24 20 28 22 24 20 28 22 24 20 28 22 24 20 28 34 26 14 40 62 20 22 24 20 22 24 20 22 24 20 22 24 20 22 24 20 22 24 20 22 24 20 22 24 20 22 24 20 22 24 20 28 22 24 20 28 22 24 20 28 22 24 20 28 22 24 20 28 22 24 20 28 22 24 20 28 22 24 20 28 22 24 20 28 22 24 20 28 22 24 20 28 22 24 20 28 22 24 20 28 22 24 20 28 22 24 26 14 44 44 44 44 44 44 44 44 44	- Opponer Points 18 16 15 17 8 16 4 4 22 13 24 11 12 21 16 20 17 13 23 15 8 13 15 8 13 15 17 23 15 17 23 15 17 17 17 17 17 17 17 17 17 17	1t) Off TO 15 10 15 10 14 13 16 17 11 11 11 11 24 6 5 5 6 5 11 12 16 11 10 15 12 8 11	2nd Cha 8 5 6 5 4 12 7 5 6 7 0 17 6 6 5 9 12 7 4 2 4 10 5 9 9 12 4	ance Points 8 14 8 12 6 11 7 4 3 4 1 2 6 4 13 4 10 13 4 9 4 5	Fastbrea 9 15 4 11 9 5 14 7 16 14 6 7 11 9 13 17 3 6 9 10 2 1 4 8	K Points 6 6 6 11 4 13 6 13 2 2 31 1 12 3 5 9 5 5 7 10 10 19 5 14 13 3 8 18 0 6 6	Bench 25 17 8 11 22 13 10 22 37 23 42 16 14 15 13 7 33 16 10 26 21 11 25 22 16	Points 14 19 28 11 18 10 25 28 12 7 13 6 17 14 22 11 23 35 13 16 27 10 40	Big Run 12/7 16/8 10/8 17/7 6/8 11/7 5/10 10/7 12/6 7/10 13/6 11/6 10/7 12/5 6/5 10/7 12/5 9/8 10/6 10/7 12/5 10/7 11/6 15/7 11/9 5/9 21/8 9/21 17/16 7/9 11/6 7/9 11/6 7/9 13/7 6/7	Big Lez 24/4 9/9 10/4 14/3 3/9 20/2 2/20 18/5 35/0 16/7 38/0 34/0 9/3 32/3 12/1 25/5 2/9 27/0 29/8 4/25 19/8 14/13 27/0 7/8 36/1 25/2 25/2 26/4 4/5/7
otals F Superlatives in bold 2019-20 Offen: Ppponent Cal State Fullerton San Diego State Southern Utah at Houston at Boise State rs. UclA rs. Kansas rs. Kinsan Kansas rs. Virginia Tech Montana Tech at Utah Utah Utah Vevada Izah State Veber State Dral Roberts Loyola Marymount at Saint Mary's Portland San Diego at Conzaga at Pacific at San Francisco Pepperdine Saint Mary's t Sant Mary's t Sant San Saint San Trancisco Pepperdine Saint Mary's t Sant Mary's Sant Mary Sait San Tencisco Santa Clara	sive Trend Points, 26 30 22 32 34 40 18 22 20 38 24 28 28 24 28 28 44 30 24 44 30 24 44 30 24 44 30 38 42 42 36 38 42 38 42 38 42 38 44 30 38 42 38 44 30 38 44 30 38 44 30 38 44 30 38 44 30 38 44 30 38 44 30 38 44 30 38 44 30 38 38 44 30 38 38 38 38 44 30 38 38 44 30 38 38 44 30 38 38 38 44 30 38 44 30 38 44 30 38 44 30 38 44 30 38 44 30 38 44 30 38 44 30 38 44 30 38 42 44 30 38 44 30 38 42 44 30 38 42 44 30 38 42 44 30 38 42 44 30 38 42 44 30 38 42 42 36 38 42 42 36 38 42 42 36 38 42 42 36 38 42 42 36 38 42 42 36 38 42 42 36 38 42 42 36 38 42 42 30 38 42 42 30 38 42 42 30 38 42 42 30 38 42 42 30 38 38 42 30 38 38 42 30 38 38 38 38 38 38 38 38 38 38	IS (BYU) (Paint 26 22 46 46 46 47 40 42 20 22 20 22 24 20 22 24 20 22 24 20 22 24 20 22 24 20 22 24 20 22 30 40 40 62 20 22 24 20 22 30 40 40 62 20 22 24 20 22 24 20 20 22 20 22 20 22 20 20 20	- Opponer Points 18 16 15 17 8 16 4 4 22 13 24 11 12 21 16 20 17 13 23 15 8 13 15 8 13 15 20 21 16 20 21 17 17 13 23 15 17 17 17 17 17 17 17 17 17 17	1t) Off TO 15 10 8 14 13 16 17 11 11 11 24 6 5 5 6 5 6 5 11 12 16 11 14 10 15 12 8 11 5	2nd Cha 8 5 6 5 4 12 7 5 6 7 0 17 6 6 5 9 12 7 4 2 2 4 9 9 9 12 4 9	ance Points 8 14 8 12 6 11 7 4 3 4 1 2 6 4 13 4 10 13 4 9 4 5 6	Fastbreat 9 15 3 4 11 9 5 14 7 16 14 7 16 7 11 9 9 13 17 3 6 6 9 10 2 1 4 8 6	K Points 6 6 6 11 4 13 6 13 2 2 31 1 2 2 31 1 12 3 5 9 5 7 10 10 19 5 14 13 3 8 18 0 6 11 12	Bench 25 17 8 11 22 13 10 22 37 23 42 16 14 15 15 13 13 16 10 4 4 10 26 21 11 25 22 16 10	Points 14 19 35 28 11 18 10 25 28 12 7 35 6 17 14 12 24 11 21 23 35 13 11 16 27 10 40 17	Big Run 12/7 16/8 10/8 7/7 6/8 11/7 5/10 10/7 12/6 7/10 13/6 11/6 10/7 12/5 6/6 10/7 12/5 6/5 10/7 12/5 9/8 21/8 9/2 1/7 1/7 6/9 21/8 9/2 1/7 6/7 1/7 6/7 9/9 9/9	Big Lez 24/4 9/9 10/4 14/3 3/9 20/2 2/20 18/5 35/0 16/7 38 /0 9/3 32/3 32/3 12/1 25/5 2/9 27/0 29/8 4/25 19/8 14/13 27/0 29/8 36/1 25/2 25/2 26/4 5/7 7 12/2
otals F Superlatives in bold 2019-20 Offen: Ppponent Cal State Fullerton San Diego State Southern Utah at Houston at Boise State rs. UCLA rs. Kansas rs. Virginia Tech Montana Tech ti Utah Utah NUV Nevada Jrah State Veber State Dral Roberts Loyola Marymount at Saint Mary's Portland San Diego at Gonzaga at Pacific at San Francisco Pepperdine Saint Mary's Portland San Francisco at San Francisco at San Francisco at Santa Clara Sonzaga	sive Trend Points, 26 30 22 32 34 40 18 22 20 38 24 28 24 28 28 24 28 28 24 30 24 44 30 24 44 30 24 44 30 24 44 30 38 42 38 42 38 44 30 38 42 38 44 30 38 44 30 38 44 30 38 44 30 38 44 30 38 44 30 38 44 30 38 44 30 38 44 30 38 44 30 38 38 44 30 38 38 44 30 38 38 44 30 38 38 44 30 38 38 38 44 30 38 44 30 38 44 30 38 44 30 38 44 30 38 44 30 38 44 30 38 44 30 38 44 30 38 44 30 38 44 30 36 34 44 30 38 44 38 44 38 42 38 44 38 44 38 44 38 44 38 44 38 44 38 44 38 44 38 44 38 44 38 44 38 44 38 42 38 44 38 44 38 42 38 44 38 42 38 42 38 44 38 42 36 38 42 42 30 38 42 42 36 38 38 42 42 30 38 38 42 42 30 38 38 42 42 30 38 38 38 38 38 38 38 38 38 38	s (BYU) Paint 26 22 46 36 44 32 42 42 30 40 62 20 22 24 20 22 24 20 22 24 20 22 24 20 22 24 20 22 24 40 61 40 62 20 20 20 21 20 40 40 40 40 40 40 40 40 40 4	- Opponer Points 18 16 15 17 8 16 4 4 22 13 24 11 12 21 16 20 17 13 23 15 8 13 15 8 13 15 17 17 23 17 17 17 17 17 17 17 17 17 17	1t) Off TO 15 10 15 10 8 14 13 16 17 11 11 24 6 5 6 5 6 5 6 5 11 14 11 14 11 14 11 14 11 14 11 12 8 11 12 8 11 12 12 12 12 12 12 12	2nd Cha 8 5 6 5 4 12 7 5 6 7 0 17 6 6 6 5 9 12 7 7 4 2 2 4 10 5 9 9 12 7 4 2 2 4 10 5 9 9 12 7 4 12 7 5 6 6 5 9 9 12 7 4 12 7 5 6 6 5 9 9 12 7 7 6 6 5 9 9 12 7 7 6 6 6 5 9 9 12 7 7 6 6 6 5 9 9 12 7 7 6 6 6 6 5 9 9 12 7 7 6 6 6 6 5 9 9 12 7 7 6 6 6 6 5 9 9 12 7 4 4 9 9 12 7 4 4 9 9 12 7 7 8 8 9 9 12 7 7 6 6 6 6 5 9 9 12 7 7 4 4 9 9 9 12 7 7 8 8 8 9 9 12 7 7 8 8 8 9 9 12 7 7 8 8 8 8 8 8 8 8 8 8 8 8 8	Annce Points 8 14 8 12 6 11 7 4 3 4 1 2 6 6 4 18 8 13 4 8 12 11 4 5 6 6 11	Fastbread 9 15 3 4 11 9 5 5 14 7 16 14 6 7 11 9 9 13 17 3 6 6 9 10 2 1 4 8 6 6 6	K Points 6 6 6 11 4 13 6 13 2 2 31 1 12 3 5 9 5 7 10 10 19 5 14 13 3 8 18 0 6 111 8	Bench 25 17 8 11 22 13 10 22 37 23 42 16 14 15 15 13 7 7 33 16 10 26 21 11 25 22 21 11 25 22 21 11 12 5 22 16 10	Points 14 19 35 28 11 18 10 25 28 12 7 13 6 17 14 12 24 14 12 23 35 13 13 11 16 27 10 40 17 21	Big Run 12/7 16/8 10/8 1/7 6/8 11/7 5/10 12/6 7/10 13/6 11/6 10/7 12/5 6/6 10/7 12/5 6/6 15/7 11/9 5/9 21 /8 9/21 17/16 10/6 13/7 7/9 11/6 10/6 13/7 6/9 9/9 9/8	Big Lez 24/4 9/9 10/4 14/3 3/9 20/2 2/20 18/5 35/0 16/7 38 /0 34/0 9/3 32/3 12/1 25/5 2/9 27/0 29/8 4/25 19/8 4/25 19/8 36/1 25/2 29/0 22/00 29/8 4/25 19/8 36/1 25/2 12/0 21/2 21/2 21/2 21/2 21/2 21/2 21
Totals Total	sive Trend Points, 26 30 22 32 34 40 18 22 20 38 24 28 28 24 28 28 44 30 24 44 30 24 44 30 24 44 30 38 42 42 36 38 42 38 42 38 42 38 44 30 38 42 38 44 30 38 44 30 38 44 30 38 44 30 38 44 30 38 44 30 38 44 30 38 44 30 38 44 30 38 38 44 30 38 38 38 38 44 30 38 38 44 30 38 38 44 30 38 38 38 44 30 38 44 30 38 44 30 38 44 30 38 44 30 38 44 30 38 44 30 38 44 30 38 44 30 38 42 44 30 38 44 30 38 42 44 30 38 42 44 30 38 42 44 30 38 42 44 30 38 42 44 30 38 42 42 36 38 42 42 36 38 42 42 36 38 42 42 36 38 42 42 36 38 42 42 36 38 42 42 36 38 42 42 36 38 42 42 30 38 42 42 30 38 42 42 30 38 42 42 30 38 42 42 30 38 38 42 30 38 38 42 30 38 38 38 38 38 38 38 38 38 38	IS (BYU) (Paint 26 22 46 46 46 47 40 42 20 22 20 22 24 20 22 24 20 22 24 20 22 24 20 22 24 20 22 24 20 22 30 40 40 62 20 22 24 20 22 30 40 40 62 20 22 24 20 22 24 20 20 22 20 22 20 22 20 20 20	- Opponer Points 18 16 15 17 8 16 4 4 22 13 24 11 12 21 16 20 17 13 23 15 8 13 15 8 13 15 20 21 16 20 21 17 17 13 23 15 17 17 17 17 17 17 17 17 17 17	1t) Off TO 15 10 8 14 13 16 17 11 11 11 24 6 5 5 6 5 6 5 11 12 16 11 14 10 15 12 8 11 5	2nd Cha 8 5 6 5 4 12 7 5 6 7 0 17 6 6 5 9 12 7 4 2 2 4 9 9 9 12 4 9	ance Points 8 14 8 12 6 11 7 4 3 4 1 2 6 4 13 4 10 13 4 9 4 5 6	Fastbreat 9 15 3 4 11 9 5 14 7 16 14 7 16 7 11 9 9 13 17 3 6 6 9 10 2 1 4 8 6	K Points 6 6 6 11 4 13 6 13 2 2 31 1 2 2 31 1 12 3 5 9 5 7 10 10 19 5 14 13 3 8 18 0 6 11 12	Bench 25 17 8 11 22 13 10 22 37 23 42 16 14 15 15 13 13 16 10 4 4 10 26 21 11 25 22 16 10	Points 14 19 35 28 11 18 10 25 28 12 7 35 6 17 14 12 24 11 21 23 35 13 11 16 27 10 40 17	Big Run 12/7 16/8 10/8 7/7 6/8 11/7 5/10 10/7 12/6 7/10 13/6 11/6 10/7 12/5 6/6 10/7 12/5 6/5 10/7 12/5 9/8 21/8 9/2 1/7 1/7 6/9 21/8 9/2 1/7 6/7 1/7 6/7 9/9 9/9	Big Lea 24/4 9/9 10/4 14/3 3/9 20/2 2/20 18/5 35/0 16/7 38 /0 9/3 32/3 12/1 25/5 2/9 27/0 22/0 29/8 4/25 19/8 14/13 27/0 29/8 4/25 19/8 14/13 27/0 29/8 4/25 19/8 12/2 27/8 27/9 27/9 27/9 27/9 27/9 27/9 27/9 27/9
otals Superlatives in bold COLOP-CO Offen: Deponent Sal State Fullerton San Diego State Southern Utah It Houston It Boise State Southern Utah It Houston It Boise State Southern Utah It Houston It Soute State Southern Utah It Houston It Gorzaga It Pacific It San Francisco It Cana Souraga It Pepperdine Souraga It Pepperdine It Soute Mary's Souraga It Pepperdine It Souraga It It Pepperdine It Souraga It It Pepperdine It Souraga It I	sive Trend Points, 26 30 22 32 34 40 18 22 20 38 24 24 28 24 28 24 24 28 24 24 30 24 44 30 24 44 38 42 36 34 24 24 24 24 28 24 24 28 24 28 24 28 24 24 28 24 28 24 28 24 28 24 28 24 28 24 28 24 28 24 28 24 28 24 28 24 28 24 28 24 28 24 28 24 28 24 28 24 24 28 24 28 24 28 24 24 28 24 24 28 24 24 28 24 24 24 28 24 24 28 24 24 28 24 24 38 38 24 24 38 36 34 24 24 38 36 34 24 28 24 28 24 24 38 38 24 24 38 36 34 24 38 36 34 28 28 28 28 28 24 28 28 24 24 38 38 32 36 34 36 38 32 36 38 34 28 28 28 28 28 28 28 28 28 28	s (BYU) Paint 26 22 46 36 44 32 40 62 20 20 22 24 20 28 22 24 20 28 22 24 20 28 22 24 20 28 22 24 40 30 40 62 20 20 22 24 40 30 40 40 40 40 40 40 40 40 40 4	- Opponer Points 18 16 15 17 8 16 4 4 22 13 24 11 12 21 16 20 17 13 23 15 8 15 17 8 16 4 17 8 16 4 17 17 8 16 17 17 8 17 17 17 17 17 17 17 17 17 17	1t) Off TO 15 10 15 10 8 14 13 16 17 11 12 6 5 6 5 11 14 12 16 11 14 12 16 11 14 15 16 11 14 15 12 8 11 5 12 8 11 5 12 6 6	2nd Cha 8 5 6 5 4 12 7 5 6 7 0 17 6 6 5 9 12 7 4 2 2 4 10 5 9 9 12 7 4 12 7 5 6 7 0 17 6 5 9 12 7 4 12 7 5 6 6 7 0 17 6 6 5 9 12 7 7 6 6 5 9 12 7 6 6 7 0 17 6 6 5 9 12 7 4 12 7 5 6 6 7 0 17 6 6 5 9 12 7 4 12 7 5 6 6 7 0 17 6 6 5 9 12 7 4 12 7 4 9 9 12 7 4 12 7 4 12 7 4 12 7 4 12 7 4 12 7 4 12 7 4 12 7 4 12 7 4 12 7 4 10 5 9 9 12 7 4 10 5 9 9 12 7 4 12 7 4 10 5 9 9 12 7 4 10 5 9 9 12 7 4 10 5 9 9 12 7 4 12 9 9 9 12 4 12 9 9 9 12 4 9 9 12 4 9 9 12 13 13 13 13 13 13 13 13 13 13	Ance Points 8 14 8 12 6 11 7 4 3 4 1 2 6 4 1 2 6 4 18 8 12 11 4 9 4 9 4 5 6 11 14	Fastbrea 9 15 4 11 9 5 14 7 16 14 6 7 11 9 13 17 3 6 9 10 2 1 4 8 6 6 6 6 6	K Points 6 6 6 11 4 13 6 13 7 10 10 19 5 14 13 3 8 18 0 6 11	Bench 25 17 8 11 22 13 10 22 23 37 23 42 16 14 15 15 15 15 15 15 15 15 15 15 15 15 15	Points 14 19 35 28 11 18 10 25 28 12 7 13 6 17 14 12 24 11 23 35 13 11 16 27 10 40 17 21 7 10 40 17 21 7	Big Run 12/7 16/8 10/8 1/7 6/8 11/7 5/10 12/6 7/10 13/6 11/6 10/7 12/5 6/6 10/7 12/5 6/6 15/7 11/9 5/9 21 /8 9/21 17/16 10/6 13/7 7/9 11/6 10/6 13/7 6/9 9/9 9/8	Big Lea 24/4 9/9 10/4 14/3 3/9 20/2 2/20 18/5 35/0 16/7 38 /0 9/3 32/3 12/1 25/5 2/9 27/0 22/0 29/8 4/25 19/8 14/13 27/0 29/8 4/25 19/8 14/13 27/0 29/8 4/25 19/8 12/2 27/8 27/9 27/9 27/9 27/9 27/9 27/9 27/9 27/9
otals Superlatives in bold 2019-20 Offen: Jpponent La State Fullerton an Digo State Jouthern Utah t Houston t Boise State s. UCLA s. Kansas s. Virginia Tech Montana Tech Montana Tech t Utah INLV Levada Itah State Veber State tral Roberts oyola Marymount t Saint Mary's tortland an Diego t Gonzaga t Pacific t San Francisco tepperdine Laint Mary's t Portland an Francisco t Loyola Marymount t San Diego anta Clara Jonzaga t Pepperdine S. Saint Mary's iotalad	sive Trend Points, 26 30 22 32 34 40 18 22 20 38 24 24 28 24 28 28 44 30 24 24 38 24 24 30 24 24 38 24 28 44 30 24 24 38 24 24 28 24 24 28 24 24 28 24 24 28 24 24 28 24 24 28 24 24 28 24 24 28 24 24 28 24 24 28 24 24 28 24 24 28 24 24 28 28 24 24 28 24 24 24 24 28 24 24 24 24 24 24 24 24 24 24	s (BYU) Paint 26 22 46 36 44 32 42 30 40 62 20 22 24 20 22 24 20 28 22 24 20 28 22 24 20 28 22 24 20 28 22 34 26 14 40 62 20 22 24 30 40 62 20 22 24 20 46 30 40 40 62 20 20 22 24 20 20 20 20 20 20 20 20 20 20	- Opponer Points 18 16 15 17 8 16 4 4 22 13 24 11 12 21 16 20 17 13 23 15 8 13 15 8 13 15 21 17 17 17 17 17 17 17 17 17 1	1t) Off TO 15 10 15 10 14 13 16 17 11 11 11 11 24 6 5 5 6 5 11 12 16 11 10 15 12 6 320	2nd Cha 8 5 6 5 4 12 7 5 6 7 0 17 6 6 6 5 9 12 7 4 2 2 4 10 5 9 9 12 4 9 9 12 4 9 9 12 2 4 10 5 9 12 7 4 12 7 5 6 7 0 12 7 12 7 12 12 12 12 12 12 12 12 12 12	ance Points 8 14 8 12 6 11 7 4 3 4 1 2 6 4 1 2 6 4 1 11 7 4 1 12 6 4 1 13 4 9 4 5 6 11 14 223 243	Fastbrea 9 15 3 4 11 9 5 14 7 16 14 7 16 14 6 7 11 9 9 13 17 3 6	K Points 6 6 6 11 4 13 6 13 2 2 31 1 12 3 5 9 5 7 10 10 19 5 14 13 3 8 18 0 6 111 8 4 265	Bench 25 17 8 11 22 13 10 22 37 23 37 23 42 16 16 14 15 15 13 16 16 14 15 15 13 33 16 10 22 21 11 10 26 21 11 10 26 21 11 10 10 10 10 10 10 10 10 10 10 10 10	Points 14 19 35 28 11 18 10 25 28 11 18 10 25 28 12 7 13 6 17 14 12 24 11 21 23 35 13 11 16 27 10 40 17 21 7 555	Big Run 12/7 16/8 10/8 1/7 6/8 11/7 5/10 12/6 7/10 13/6 11/6 10/7 12/5 6/6 10/7 12/5 6/6 15/7 11/9 5/9 21 /8 9/21 17/16 10/6 13/7 7/9 11/6 10/6 13/7 6/9 9/9 9/8	Big Lea 24/4 9/9 10/4 14/3 3/9 20/2 2/20 18/5 35/0 16/7 38 /0 9/3 32/3 12/1 25/5 2/9 27/0 22/0 29/8 4/25 19/8 14/13 27/0 29/8 4/25 19/8 14/13 27/0 29/8 4/25 19/8 12/2 27/8 27/9 27/9 27/9 27/9 27/9 27/9 27/9 27/9
otals Superlatives in bold Superlatives in bold 2019-20 Offen: pponent ial State Fullerton an Diego State iouthern Utah t Houston t Boise State s. UICLA S. Kansas s. Virginia Tech fontana Tech t Utah INLV levada ttah State Veber State tral Roberts oyola Marymount t Gainzaga t Agnarga t Pacific t San Francisco t Corpared t Agnarga t Peoperdine ain Tan Diego anta Clara ionzaga t Peoperdine s. Saint Mary's	sive Trend Points, 26 30 22 32 34 40 18 22 20 38 24 24 28 24 28 24 24 28 24 24 30 24 44 30 24 44 38 42 36 34 24 24 24 24 28 24 24 28 24 28 24 28 24 24 28 24 28 24 28 24 28 24 28 24 28 24 28 24 28 24 28 24 28 24 28 24 28 24 28 24 28 24 28 24 28 24 28 24 28 24 24 28 24 28 24 24 28 24 24 28 24 24 28 24 24 24 28 24 24 28 24 24 28 24 24 38 38 24 24 38 36 34 24 24 38 36 34 24 28 24 24 38 36 36 34 34 28 36 36 34 36 36 38 36 36 37 38 36 38 36 38 36 38 36 38 36 38 36 38 36 38 36 38 36 38 36 38 38 38 38 36 38 38 38 36 38 38 38 38 38 36 38 38 38 38 38 38 38 38 38 38	s (BYU) Paint 26 22 46 36 44 32 42 30 40 62 20 22 24 20 22 24 20 28 22 24 20 28 22 24 20 28 22 24 20 28 22 34 26 14 40 62 20 22 24 30 40 62 20 22 24 20 46 30 40 40 62 20 20 22 24 20 20 20 20 20 20 20 20 20 20	- Opponer Points 18 16 15 17 8 16 4 4 22 13 24 11 12 21 16 20 17 13 23 15 8 13 15 8 13 15 21 17 17 17 17 17 17 17 17 17 1	1t) Off TO 15 10 15 10 8 14 13 16 17 11 12 6 5 6 5 11 14 12 16 11 14 12 16 11 14 15 16 11 14 15 12 8 11 5 12 8 11 5 12 6 6	2nd Cha 8 5 6 5 4 12 7 5 6 7 0 17 6 6 6 5 9 12 7 4 2 2 4 10 5 9 9 12 4 9 9 12 4 12 2 2 4 10 5 9 12 7 12 12 12 12 12 12 12 12 12 12	Ance Points 8 14 8 12 6 11 7 4 3 4 1 2 6 4 1 2 6 4 18 8 12 11 4 9 4 9 4 5 6 11 14	Fastbrea 9 15 4 11 9 5 14 7 16 14 6 7 11 9 13 17 3 6 9 10 2 1 4 8 6 6 6 6 6	K Points 6 6 6 11 4 13 6 13 2 2 31 1 12 3 5 9 5 7 10 10 19 5 14 13 3 8 18 0 6 111 8 4 265	Bench 25 17 8 11 22 13 10 22 23 37 23 42 16 14 15 15 15 15 15 15 15 15 15 15 15 15 15	Points 14 19 35 28 11 18 10 25 28 11 18 10 25 28 12 7 13 6 17 14 12 24 11 21 23 35 13 11 16 27 10 40 17 21 7 555	Big Run 12/7 16/8 10/8 1/7 6/8 11/7 5/10 12/6 7/10 13/6 11/6 10/7 12/5 6/6 10/7 12/5 6/6 15/7 11/9 5/9 21 /8 9/21 17/16 10/6 13/7 7/9 11/6 10/6 13/7 6/9 9/9 9/8	Big Lea 24/4 9/9 10/4 14/3 3/9 20/2 2/20 18/5 35/0 16/7 38 /0 34/0 34/0 34/0 34/0 34/0 34/0 29/8 4/25 19/8 4/25 19/8 14/13 27/0 7/8 36/1 25/2 25/2 26/4 4 5/7

ROSTER AND CAREER HIGHS

No.	Name	Pos.	Ht.	Wt.	Yr.	Hometown (Previous School)
1	Wyatt Lowell	F	6-10	205	So.	Gilbert, Arizona (Utah Valley)
2	Zac Seljaas	G	6-7	215	Sr.	Bountiful, Utah (Bountiful HS)
3	Blaze Nield	G	6-1	185	So.	Lehi, Utah (USU Eastern)
4	Alex Barcello	G	6-2	180	Jr.	Chandler, Arizona (Arizona)
5	Jake Toolson	G	6-5	205	Sr.	Gilbert, Arizona (Utah Valley)
10	Jesse Wade	G	6-1	175	So.	Kaysville, Utah (Gonzaga)
13	Taylor Maughan	G	6-4	210	Sr.	Fullerton, California (BYU-Hawaii)
15	Cameron Pearson	G	6-0	175	Fr.	Lakewood, Colorado (Chatfield HS)
21	Trevin Knell	G	6-5	190	Fr.	Woods Cross, Utah (Woods Cross HS)
23	Yoeli Childs	F	6-8	225	Sr.	South Jordan, Utah (Bingham HS)
24	Evan Troy	G	6-5	180	Sr.	Longview, Washington (Mark Morris HS)
25	Gavin Baxter	F	6-9	210	So.	Provo, Utah (Timpview HS)
30	TJ Haws	G	6-4	170	Sr.	Alpine, Utah (Lone Peak HS)
33	Dalton Nixon	F	6-7	215	Sr.	Orem, Utah (Orem HS)
40	Kolby Lee	F	6-9	240	So.	Meridian, Idaho (Rocky Mountain HS)
42	Richard Harward	С	6-11	255	Jr.	Orem, Utah (Utah Valley)
44	Connor Harding	G	6-6	185	So.	Pocatello, Idaho (Highland HS)

Head Coach: Mark Pope, 1st year (Kentucky, 1996) Assistant Coaches: Chris Burgess (Utah, 2014), Cody Fueger (Utah, 2006), Nick Robinson (Stanford, 2005) Director of Basketball Operations: Bobby Horodyski (Central Florida, 2013) Video Coordinator: Keegan Brown (BYU, 2017) Graduate Assistants: Nate Austin (BYU, 2016), Luke Worthington (BYU, 2019) Athletic Trainer: Robert Ramos (BYU, 1995)

Strength and Conditioning Coach: Erick Schork (Springfield, 1995)

Pronunciation Guide

ALEX BARCELLO bar-SELL-o

YOELI CHILDS YO-lee

TAYLOR MAUGHAN mawn (rhymes with lawn)

ZAC SELJAAS SELL-yus

CODY FUEGER FEE-ger

ROBERT RAMOS RAY-mus

ERICK SCHORK SH-ork

	19-20 SEASON AND	CAREER H						
#	Player		Points		Rebounds		Assists	
2	Zac Seljaas	Season Career	21 vs. Portland 25 vs. Central Michigan (2	2015-16)	11 vs. UCLA Same		3 (3x) last at Peppero 5 (3x) last vs. Idaho	
3	Blaze Nield	Season Career	3 (3x) last vs. Portland Same		1 (2x) last at Pacific Same		3 vs. Montana Tech Same	
4	Alex Barcello	Season BYU Career D1 Career	18 (2x) last at Loyola Mar Same Same	rymount	7 (2x) last vs. Santa C Same Same	lara	5 (2x) last vs. San Fra Same 6 vs. UMBC (2017-1	
5	Jake Toolson	Season BYU Career D1 Career	28 at Pacific Same 28 at Pacific (2019-20)		10 vs. Santa Clara Same 12 at Weber State (20	18-19)	8 (4x) last vs. Saint M Same 9 vs. Weber State (20	
10	Jesse Wade	Season BYU Career D1 Career	— — 9 vs. Howard (2017-18)		— — 3 vs. Santa Clara (201	17-18)	— — 1 vs. LMU (2017-18	3)
13	Taylor Maughan	Season Career	3 (2x) last vs. Pepperdine Same		2 (2x) last vs. Montan Same	a Tech	2 vs. Montana Tech Same	
15	Cameron Pearson	Season Career			1 vs. Cal State Fullerto Same	on		
21	Trevin Knell	Season Career	9 vs. Montana Tech Same		3 vs. San Diego State Same		2 vs. San Diego State Same	2
23	Yoeli Childs	Season Career	38 at Pepperdine Same		14 (2x) last at Pepper 17 at San Francisco (2		7 at San Francisco 8 at Santa Clara (201	17-18)
24	Evan Troy	Season Career	3 (2x) last at Loyola Mary Same	mount	2 vs. Montana Tech 2 (3x) last vs. Montan	a Tech (2019-20)	2 vs. San Diego Same	
25	Gavin Baxter	Season Career	4 vs. Gonzaga 25 vs. Loyola Marymount	(2018-19)	3 (2x) last at San Dieg 10 vs. Loyola Marymo		2 at Loyola Marymou 3 vs. Pacific (2018-1	
30	TJ Haws	Season Career	29 at Saint Mary's 35 at San Diego (2018-1	9)	5 vs. Weber State 8 (2x) last at Illinois S	tate (2018-19)	14 vs. Portland Same	
33	Dalton Nixon	Season Career	17 vs. UNLV Same		11 vs. Portland Same		3 (4x) last vs. Weber 4 (3x) last vs. Housto	
40	Kolby Lee	Season Career	21 vs. San Diego Same		10 at Portland Same		4 (2x) last vs. Virginia Same	
44	Connor Harding	Season Career	12 vs. UNLV 14 vs. Utah State (2018-	19)	9 at Portland Same		4 (2x) last at Portland 4 (3x) last at Portland	
GE	OGRAPHIC BREAK	DOWN			CLASS BREAKDO	WN		
	Arizona		Alex Barcello Wyatt Lowell Jake Toolson		Seniors Yoeli Childs	Juniors Alex Barcello	Sophomores Gavin Baxter	Freshmen Trevin Knell
	California		Taylor Maughan		_	Richard Harward	Connor Harding Kolby Lee	Cameron Pearsor
	Colorado		Cameron Pearson		Dalton Nixon		Wyatt Lowell	
	Idaho		Connor Harding Kolby Lee		Zac Seljaas Jake Toolson		Blaze Nield Jesse Wade	
	Utah	Gavin B Yoeli Cl Richard H	hilds Trevin Knell	Dalton Nixon Zac Seljaas Jesse Wade	Evan Troy			



BOUNTIFUL HS

2010 20 SEASON LICUS

2019	9-20 SEAS	SON HIGH	15
PTS	21 vs. Portland	I — 01/11/20	
1st H	6 (2x) last vs. l		1/20
2nd H	15 vs. Portland	I - 01/11/20	
REB	11 vs. UCLA -	11/25/19	
AST	3 (3x) last at P	epperdine – O2	2/29/20
STL	2 (6x) last at G	onzaga – 01/1	8/20
BLK	2 (2x) last at P		6/20
FGM	8 vs. Portland -	- 01/11/20	
FGA	11 vs. Portland	I - 01/11/20	
3PM	5 vs. Portland -	- 01/11/20	
3PA	7 at Loyola Ma	rymount – 02/1	13/20
FTM	5 vs. Gonzaga ·	- 02/22/20	
FTA	6 (2x) last vs.	Gonzaga – 02/2	22/20
MIN	35 at Saint Ma	ry's – 01/09/20	0
CAR	EER HIGH	S	
PTS	25 vs. CMU - 1		
1st H	14 vs. San Frar	ncisco – 01/09,	/16
2nd H	19 vs. CMU – 1	12/18/15	
REB	11 vs. UCLA -	11/25/19	
AST	5 (3x) last vs. l	daho State – 1	2/21/17
STL	5 vs. Utah – 12,	/08/18	
BLK	3 vs. Valparais	o — 03/29/16	
FGM	9 vs. CMU – 12	2/1/8/15	
FGA	14 vs. Utah – 1	2/08/18	
3PM	7 vs. CMU – 12	2/1/8/15	
3PA	10 (2x) last vs.	San Francisco	- 01/09/16
FTM	6 at Mississipp	oi State – 12/29	9/18
FTA	6 (3x) last vs.		
MIN	37 (2x) last vs.	Utah - 12/08/2	18
MISC	CELLANEC	DUS	
		19-20	Career
Double-	Figure Points	6 (6-0)	32 (27-5)
20-plus	-	1 (1-0)	3 (3-0)
	Figure Reb	1 (1-0)	2 (2-0)
Double-	-	-	0 (0-0)

2018-19 • Junior

- · Received the Competitive Spirit Award at the end of season banquet Played in 32 games and started 15
- Posted season highs of 15 points (Alabama A&M), 10 rebounds (at Pepperdine), 4 assists (3 times), 1 block (12 times), 5 steals (vs. Utah) and 5 3-point field goals (Alabama A&M)
- Scored in double figures 9 times and had double figure rebounds once
- · Had three-plus steals twice and three plus 3-pointers three times

2017-18 • Sophomore

- Played in 35 games and started 11
- · Posted season highs of 11 points (4 times), 5 rebounds, 5 assists, 2 blocks and 2 steals (twice)
- Hit 4 of 5 from the field and 3 of 4 from 3-point range for 11 points at Princeton
- · Made 5 of 8 field goals for 11 points and added 2 assists at Santa Clara
- · Scored in double figures five times and had three-plus 3-pointers once · Led the team in assists twice

2015-16 • Freshman

- Played in 35 games and started 1
 Received the Sixth Man Award at the team banquet
- In the WCC was 2nd in 3-point field goal percentage and 11th in 3-point field goals
- Finished the 2015-16 season 2nd in 3-point field goal percentage in a season at BYU and T-13th in made 3-point field goals
- · His 7 3-point field goals against Central Michigan are tied for 8th most

in a single game in BYU history

2019-20 GAME-BY-GAME

Before BYU

- A four-year letterman for coach Mike Maxwell at Bountiful High School · Finished Bountiful career with totals of 1,704 points, 494 rebounds, 325 assists, 140 steals and 217 3-point field goals
- · Named the Utah Gatorade Player of the Year
- · Named the 4A MVP and first-team all-state by the Deseret News, received All-Tribune (top players in the state regardless of classification) honors from the Salt Lake Tribune
- Led Bountiful to a record of 22-6 overall and 14-0 in Region and the 4A state title
- · Averaged 25.4 points, 6.1 rebounds, 4.3 assists and 1.7 steals and hit 82 threes
- · Named to the 4A all-state first team by the Deseret News and the Salt Lake Tribune as a junior · Led Bountiful to a record of 26-1 overall and 14-0 in Region 6 and the
- 4A state title

Personal Wife's name is Kate

- · Parents are Gary and Carleen Seljaas
- · Has two sisters and one brother
- Sister Nancy played at BYU from 2002-05
- · Served a mission for The Church of Jesus Christ of Latter-day Saints in Iowa

BLK 2 (2)	x) last at F	Portland	- 02/06/	20			O GAM																								
	. Portland					onent		Date	_	GS Mir		FGA	Pct	3FG		Pct	FT	FTA	Pct	Off	Def	TR	Avg	PF	FO	Α	TO	Blk		Pts	Avg
FGA 11 v	s. Portlan	d — 01/1	1/20			State Full		11/05/		18	_	5	.200	1	4	.250	3	4	.750	1	7	8	8.0	3	0	2	1	0	0	6	6.0
3PM 5 vs	. Portland	- 01/11	/20			Diego Sta		11/09/2		19	_	4	.750	2	3	.667	0	0	.000	0	3	3	5.5	5	1	0	0	0	2	8	7.0
3PA 7 at	Loyola Ma	arvmount	- 02/13	/20		thern Uta	h	11/13/2		20	_	4	.250	0	2	.000	2	2	1.000	3	0	3	4.7	2	0	1	2	0	2	4	6.0
	. Gonzaga					louston		11/15/2		18		6	.333	0	4	.000	1	1	1.000	0	2	2	4.0	4	0	0	1	0	1	5	5.8
	x) last vs.			/20		Boise St.		11/20/2		20	_	10	.300	2	5	.400	1	1	1.000	2	4	6	4.4	4	0	0	0	0	2	9	6.4
MIN 35 a	t Saint Ma	arv's – O	1/09/20			UCLA		11/25/2		24	_	4	.750	1	1	1.000	2	2	1.000	3	8	11	5.5	3	0	0	1	0	0	9	6.8
CAREER		·	1			Kansas		11/26/		22		4	.000	0	4	.000	2	3	.667	0	1	1	4.9	0	0	2	0	0	0	2	6.1
						Virginia Te		11/27/2		17	_	4	.500	2	4	.500	4	4	1.000	1	5	6	5.0	1	0	2	0	1	1	10	6.6
	s. CMU –					ntana Tecl	1	11/30/	_	21		6	.833	2	3	.667			1.000	0	6	6		2	0	*	3	0	2	14	7.4
	s. San Fra			6	at L	UNLV		12/04/		27		5	.600	2	4	.500	0	0	.000	0	2	2	4.8	4	0	0	1	1	0	8	7.5 7.4
	s. CMU –					rada		12/07/		10	_	4	.400	0	3	.400	0	0	.000	0	3 1	3	4.0	0	0	0	0	0	0	0	6.8
	s. UCLA -					uaa Utah Stat	•	12/10/		8	2	2	1.000	1	3	1.000	1	1	1.000	0	1	1	4.5	1	0	0	0	0	0	6	6.7
	x) last vs.		ate – 12/	21/17		ber State	e	12/14/		25	_	4	.250	0	1	.000	2	4	.500	1	6	7	4.1	1	0	2	0	0	0	4	6.5
	. Utah – 12					I Roberts		12/21/		17	_	5	.400	2	5	.400	0	0	.000	0	2	2	4.1	0	0	0	0	0	0	6	6.5
	. Valparais					ola Maryn	nount	01/04/2		10	_	5	.200	0	4	.400	0	0	.000	0	2	2	4.1	4	0	1	0	0	1	2	6.2
	. CMU – 1					Gaint Mary		01/04/2		35	_	5	.400	1	2	.500	2	2	1.000	1	4	5	4.1	3	0	0	2	0	0	7	6.2
	rs. Utah – 1					tland	0 (01)	01/03/2		16	_	11	.727	5	5	1.000	0	0	.000	4	2	6	4.1	4	0	0	1	0		21	7.1
	. CMU – 1					Diego		01/11/2		26	_	7	.000	0	4	.000	4	6	.667	2	6	8	4.4	2	0	3	2	0	2	4	6.9
				01/09/16		Gonzaga		01/18/2	_	31		6	.333	1	4	.250	1	2	.500	0	4	4	4.4	3	0	2	4	2	2	6	6.9
	Mississip					acific		01/23/2		12		0	.000	0	0	.000	2	2	1.000	0	2	2	4.2	1	0	0	1	0	0	2	6.6
	x) last vs.					an Franci	SCO	01/25/2		11		1	1.000	1	1	1.000	0	0	.000	0	2	2	4.1	2	0	0	0	0	0	3	6.5
MIN 37 (2	2x) last vs	. Utah –	12/08/18			perdine		01/30/2	_	15	3	7	.429	1	3	.333	0	0	.000	0	4	4	4.1	2	0	2	0	0	0	7	6.5
MISCEL	LANE	DUS				nt Mary's		02/01/2		20	2	4	.500	1	2	.500	2	2	1.000	0	7	7	4.3	1	0	3	0	1	0	7	6.5
		19-	20	Career		Portland		02/06/2	20	19	0	5	.000	0	5	.000	0	0	.000	0	3	3	4.2	0	0	0	3	2	1	0	6.2
Double-Figure	Points	6 (6		32 (27-5)	San	Francisco	D	02/08/2		16	3	7	.429	2	5	.400	0	0	.000	0	1	1	4.1	3	0	0	0	0	1	8	6.3
20-plus Points		1 (1	-	3 (3-0)		.oyola Mai	ymount	02/13/2	20	17	3	9	.333	2	7	.286	0	0	.000	1	2	3	4.0	2	0	0	1	1	0	8	6.4
Double-Figure		1 (1		2 (2-0)	at S	San Diego		02/15/2	20	20	3	6	.500	3	5	.600	1	3	.333	0	1	1	3.9	0	0	1	0	0	1	10	6.5
Double-Double		- 1		0 (0-0)	San	ta Clara		02/20/2	20	23	1	2	.500	0	1	.000	0	0	.000	1	3	4	3.9	2	0	0	1	0	1	2	6.3
3-plus Steals				3 (2-1)	Gon	izaga		02/22/2	20	24	3	4	.750	1	1	1.000	5	6	.833	1	4	5	4.0	3	0	2	1	0	1	12	6.5
3-plus Blocks				1 (0-1)	at F	Pepperdine	9	02/29/2	20	30	5	8	.625	1	3	.333	1	3	.333	1	5	6	4.0	3	0	3	0	0	1	12	6.7
3-plus 3-point		2 (2		16 (14-2)	VS.	Saint Mar	y's	03/09/2	20																						
					Tota	als				0 613	67	159	.421	36	101	.356	38	50	.760	22	103	125	4.0	66	1	27	25	8	23	208	6.7
Scoring Leade Rebound Lead		1 (1		3 (3-0) 9 (7-2)	-																										
					-																										
Assist Leader		-	-	4 (3-1)																											
CAREER	R STAT	ISTIC	CS (Al	LL GAN	MES)																										
Year	GP	GS	Min	Avg	FG	FGA	Pct	3FG F	GA	Pct	FT	FT	AF	Pct	Off	Det	f 1	R	Avg	PF		FO	A		TO	B	lk	Stl	Pt	s	Avg
2015-16	35	1	698	19.9	88	178	.494		36	.500	23	33	_	97	19	81	_	00	2.9	63	_	1	41	_	21	1		21	26	_	7.6
2017-18	35	11	696	19.9	66	145	.455		78	.295	24	29	_	328	15	49	_	54	1.8	61	_	2	49		27	1		13	17	_	5.1
2018-19	32	15	723	22.6	75	177	.424		.18	.373	33	43		67	26	85	_	11	3.5	63		1	41	-	30	1		23	22	_	7.1
2019-20	31	0	613	19.8	67	159	.421		.01	.356	38	50	_	60	22	103	_	25	4.0	66	_	1	27	_	25	8		23	20	_	6.7
TOTAL	133	27	2730		296	659			133	.395	118			61	82	318		00	3.0	25	_	5	15	_	103	4	_	80	88	-	6.6
								1/1 6	.55	.555	110	113	5 .7	51	02	1.010	-	50	0.0	1 20		5	110		100	-+		00	1 00	/1	5.0
CAREER				_			_																								
Year	GP	GS	Min	Avg	FG	FGA			GA	Pct	FT	FT	_	Pct	Off	Det	_	ſR	Avg	PF	_	FO	A	_	TO	B		Stl	Pt	_	Avg
2015-16	17	0	340	20.0	39	91	.429		72	.417	8	12		67	15	48	_	53	3.7	30	_	0	29	_	11	7		6	11	_	6.8
2017-18	18	7	312	17.3	31	63	.492	6	24	.250	8	10	8. (300	10	19	2	29	1.6	28	3	1	20		10	4	1	8	76	6	4.2
2018-19	16	0	347	21.7	36	71	.507	20	46	.435	11	16	6 .6	88	11	45	Ę	56	3.5	34	1	0	17	7	14	4	1	8	10)3	6.4
2019-20	16	0	325	20.3	37	87	.425	19	52	.365	18	26	6.6	592	11	52	6	53	3.9	35	5	0	17	7	16	e	5	12	11	1	6.9
TOTAL	67	7	1324	19.8	143	312	.458	75 1	94	.387	45	64	4 .7	'03	47	164	1 2	11	3.1	12	7	1	83	3	51	2	1	34	40)6	6.1
											#	≠BYl	Jhooj	ps																	11

CAREER HIGHS

PTS

1st H 2nd H

REB

AST



3 (3x) last vs. Portland – 01/11/20

3 (3x) last vs. Portland – 01/11/20

1 (2x) last at Pacific - 01/23/20

3 vs. Montana Tech – 11/30/19

Before BYU

- Played his freshman season at Utah State Eastern
- Averaged 20.6 points, 5.2 rebounds and 4.1 assists and 1.6 steals while shooting 44.3 percent from the field, 40.7 percent from 3-point range and 75.3 percent from the free-throw line
- Posted season highs of 33 points, 11 rebounds, nine assists, five steals and five 3-point field goals
- · Prepped at Lehi High School
- 17.3 points, 3.1 assists, 2.0 rebounds and 1.6 steals per game as a senior
- Was named all-state honorable mention by the Deseret News
- Ranked the No. 2 point guard and No. 10 overall player in Utah in the 2016 recruiting class

Personal

- Mother is Marquelle Nield
- Served a mission for The Church of Jesus Christ of Latter-day Saints in Washington, D.C.

	. montana	10011 1	1/30/13		_																											
STL –					20	019-20		F-RV	-GAN	ΛF																						
BLK –						onent	Jarin	_	ate	GS	Min	FG	FGA	Pct	3EC	FGA	Pct	FT	FTA	Pct	Off	Def	TR	Avg	PF	FO	٨	TO	Blk	Stl	Pts	Avg
	k) last vs.					State Fulle	erton	_	05/19	0.5	8	1	2	.500	1	1	1.000	0	0	.000	0	0	0	0.0	1	0	0	0	0	0	3	3.0
	k) last vs.	-	1			Diego Sta		,	09/19		0	1	2		1	1 1	1.000	0	0	DN		0		0.0	1	0	0	0	0		5	5.0
	. Cal State		1.			thern Utah			13/19											DN												
	k) last vs.					louston			15/19											DN												
	k) last vs.	0		6/20		Boise State			20/19											DN												
	. Montana		1 1 .			UCLA	,		25/19											DN										_		
MIN 8 (3x	k) last vs.	UNLV - 1	.2/07/19			Kansas			26/19		2	0	0	.000	0	0	.000	0	0	.000	. 0	0	0	0.0	0	0	1	0	0	0	0	1.5
MISCELL	LANEC	DUS				Virginia Te	ch		27/19		1	0	0	.000	0	0	.000	0	0	.000	0	0	0	0.0	0	0	0	0	0	0	0	1.0
		19-2	20	Career		ntana Tech		-	30/19		8	1	1	1.000	0	0	.000	1	3	.333	0	0	0	0.0	0	0	3	0	0	0	3	1.5
Double-Figure	Points		-	_	at l	Jtah		12/	04/19											DN	P											
20-plus Points		-		_	VS.	UNLV		12/	07/19		8	1	2	.500	0	1	.000	0	0	.000	0	0	0	0.0	1	0	0	1	0	0	2	1.6
Double-Figure		-		_	Nev	/ada		12/	10/19		3	0	0	.000	0	0	.000	0	0	.000	0	1	1	0.2	0	0	0	0	0	0	0	1.3
Double-Double		-		_	VS.	Utah State	9	12/	14/19											DN	Р											
3-plus Steals		-		_	Wel	ber State		12/	21/19		7	0	0	.000	0	0	.000	0	0	.000	0	0	0	0.1	0	0	1	0	0	0	0	1.1
3-plus Blocks		-		-	Ora	l Roberts			28/19											DN	Р											
3-plus 3-point	t FC	_			Loy	ola Marym	ount		04/20		1	0	0	.000	0	0	.000	0	0	.000	0	0	0	0.1	0	0	0	0	0	0	0	1.0
Scoring Leader				_		Saint Mary	's		09/20							,,				DN												
Rebound Leade		_		_		tland			11/20		2	1	1	1.000	0	0	.000	1	1	1.000	0	0	0	0.1	0	0	0	0	0	0	3	1.2
	IEI	_		_		n Diego			16/20		3	0	1	.000	0	0	.000	1	2	.500	0	0	0	0.1	0	0	0	0	0	0	1	1.2
Assist Leader		_				Gonzaga			18/20											DN									-		- 1	
						Pacific			23/20		1	0	0	.000	0	0	.000	0	0	.000	0	1	1	0.2	0	0	0	0	0	0	0	1.1
						San Francis	SCO		25/20		0			000			000	0	0	DN					1			0			0	1.0
					<u> </u>	perdine			30/20		3	0	0	.000	0	0	.000	0	0	.000	0	0	0	0.2		0	1	0	0	0	0	1.0
						nt Mary's			01/20		0	0	0	000			000	0	0	DN					1			0			0	
						Portland 1 Francisco			06/20		3	0	0	.000	0	0	.000	0	0	.000	0	0	0	0.2	1	0	0	0	0	0	0	0.9
					_	.oyola Mar			08/20 13/20		6	0	0	.000	0	0	.000	0	0	.000	0	0	0	0.1	1	0	1	0	0	0	0	0.9
						San Diego	ymount		15/20		2		0	.000	0		.000	U	0	000 DN	-	0	0	0.1	0	U	1	0	0	0	0	0.0
						ita Clara			20/20				-							DN	·		_									
						Izaga			22/20		0	0	0	.000	0	0	.000	0	0	.000	0	0	0	0.1	0	0	0	0	0	0	0	0.8
						Pepperdine			29/20		1	0	0	.000	0	0	.000	0	0	.000	0	0	0	0.1	0	0	0	0	0	0	0	0.0
						Saint Mary			09/20		1		0	.000		0	.000	0	0	.000	0	0		0.1		0	0	0	0	0		0.7
					Tota		, ,	00/	00/20	0	59	4	7	.571	1	2	.500	3	6	.500	0	2	2	0.1	5	0	8	1	0	0	12	0.7
	OTAT		C (A)							0	00		,	1071		-	1000	0		.000		-	-	0.1				-		Ū	12	017
CAREER		<u> </u>	<u> </u>			FOA	Det	250	FOA			CT.	F - T			05	D (TD.	A	D		FO			TO			C+I			A
Year	GP	GS	Min	Avg	FG	FGA	Pct	3FG	FGA	_	ct	FT	FT		Pct	Off	Def	_	TR	Avg	PF		FO	A		TO	B		Stl	P		Avg
2019-20	17	0	59	3.5	4	7	.571	1	2	-	00	3	6		00	0	2		2	0.1	5	-	0	8		1	(_	0	1		0.7
TOTAL	17	0	59	3.5	4	7	.571	1	2	.5	00	3	6) .5	600	0	2		2	0.1	5		0	8		1	()	0	1	2	0.7
CAREER	STAT	ISTIC	S (CC	NFER	ENC	E GAM	ES)																									
Year	GP	GS	Min	Avg	FG	FGA	Pct	3FG	FGA	P	ct	FT	FT	AF	Pct	Off	Def		TR	Avg	PF		FO	A		TO	В	lk	Stl	P	ts	Avg
2019-20	10	0	22	2.2	1	2	.500	0	0	.0	00	2	3	3 .6	67	0	1		1	0.1	3		0	3		0	()	0	4	1	0.4
TOTAL	10	0	22	2.2	1	2	.500	0	0	.0	00	2	3	3 .6	67	0	1		1	0.1	3		0	3		0	()	0	4	1	0.4
										_			1		_				_			_	_	1	_					1	_	



_			_	_															
	9-20 SEA																		
PTS	18 (2x) last a	-	· ·	- 02/13/2	20														
1st H	12 at Houston				_														
2nd H	15 at Loyola	-			_														
REB	7 (2x) last vs																		
AST	5 (2x) last vs																		
STL	3 (2x) last vs		<u></u>)	20	10.2	0 gan	AE-I	RV.	GVI	ΛE							
BLK	2 vs. Cal Stat						onent	0 GAN	/11	Da		GS	M	in	FG	FGA	Pct	3FG	E
FGM	7 vs. Cal Stat						oneni State Full	orton		11/0		43 *		10 1	7	PGA 9	.778	3FG	F
FGA	12 (2x) last v	s. Virginia	i Tech – 1	11/27/19			Diego Sta			11/0	· .	*	-	8	4	9 7	.571	1	
3PM	6 at Loyola M	arymount	- 02/13/	/20			thern Uta			11/0	-	*	_	o 5	4	10	.300	0	+
3PA	8 at Loyola M	arymount	- 02/13/	/20			ouston	11		11/1	· .	*		6	6	10	.500	2	
FTM	4 at Portland						oise St.		_	11/1		*		.0	2	6	.333	0	+
FTA	4 (4x) last vs			02/08/20			UCLA			11/2	· ·	*		9	4	5	.800	1	-
MIN	40 at Boise S	tate – 11,	/20/19				Kansas			11/2	-	*	_	5	2	5	.400	1	t
CAR	EER HIGI	HS (D	1 CAB	EER)			Virginia T	ech		11/2	· .	*	-	3	5	12	.417	3	
PTS	18 (2x) last at	-		-	0		itana Tec			11/2	-	*		6	3	5	.600	1	1
1st H	12 at Houstor	· ·	<i>.</i>	02/13/2		at U				12/0	-	*	-	6	4	9	.444	0	+
2nd H	15 at Loyola I			2/20	-		UNLV			12/0	-	*	_	5	5	5	1.000	3	t
REB	7 (2x) last vs				-	Nev				12/1	-	*		9	4	7	.571	2	1
AST	6 vs. UMBC -			20/20	-	_	Utah Stat	e		12/1		*	-	7	3	9	.333	1	
STL	3 (2x) last vs			11/00/10	-	<u> </u>	er State	-		12/2	-	*	2	3	6	10	.600	4	
BLK	2 vs. Cal Stat				-	Ora	Roberts			12/2	-	*	2	3	1	8	.125	0	
FGM	7 vs. Cal Stat				-	Loyo	ola Maryn	nount		01/0		*	2	4	2	8	.250	1	
					_		aint Mary			01/0		*	3	8	3	6	.500	1	
FGA	12 (2x) last v				_	Port	land			01/1	1/20	*	2	9	4	11	.364	1	
3PM	6 at Loyola M	<i>.</i>			_	San	Diego			01/1	6/20	*	3	1	3	6	.500	3	
3PA	8 at Loyola M			20	_	at G	onzaga			01/1	8/20	*	2	9	4	7	.571	1	
FTM	7 vs. Californ				_	at P	acific			01/2	3/20	*	3	1	2	4	.500	1	
FTA	7 vs. Californ		-		_	at S	an Franci	SCO		01/2	5/20	*	3	6	4	5	.800	4	
MIN	40 at Boise S	tate – 11,	/20/19			Pep	perdine			01/3	0/20	*	2	3	5	7	.714	3	
MIS	CELLANE	ous				Sair	nt Mary's			02/0	1/20	*	3	2	3	5	.600	2	
		19-	20	Career		_	ortland			02/0	· ·	*	-	6	5	7	.714	3	
Double-	Figure Points	14 (1	2-2)	14 (12-2)			Francisc			02/0	-	*		4	1	4	.250	0	
20-plus	-			_			oyola Ma	rymount		02/1	· ·	*	-	3	6	8	.750	6	
	-Figure Reb	-	.	-			an Diego		_	02/1		*		3	3	9	.333	2	
	-Doubles	-		_			ta Clara			02/2	-	*		4	1	3	.333	0	
3-plus		2 (1		2 (1-1)			zaga			02/2	-	*	-	8	1	4	.250	1	
3-plus		_ (1	-/	_ (1 1)			epperdin			02/2		*	3	1	1	4	.250	1	
	3-point FG	9 (8	-1)	9 (8-1)	\neg		Saint Mar	y's		03/0	9/20	_		_					
Scoring		3 (3		3 (3-0)	\neg	Tota	lls					31	92	28	107	217	.493	52	1
	d Leader	3 (1		3 (1-2)	\neg														
					\neg														
Assist l		2 (2		2 (2-0)					_	_			_						_
CAR	EER STA		CS (AL	L GAN	ŃĒ	S) -	- BYU	CAR											
Year	GP	GS	Min	Avg		FG	FGA	Pct	3F	G	FGA		Pct		FT	FT	AF	Pct	(
2019	-20 31	31	928	29.9	1	07	217	.493	5		107	.4	486		29	3	3 .8	379	1
TOTA	L 31	31	928	29.9	1	07	217	.493	5	2	107		486		29	3	3.8	379	1
CAR	EER STA	ristic	s (co	NEE	۲E	NCE	GAM	IFS) -	BY	11	CAR	FE	2						
Year	GP	GS	Min	Avg		FG	FGA	Pct	3F		FGA	_	Pct		FT	FT	Δ	ct	(
2019	-	16	492	30.8	-	48	98	.490	30	_	56		536		13	14		929	C
2019	-20 10	10	492	30.8	-	40	90	.490	31	U	оc	1.	000		10	14	+ .5	29	

Before BYU

- Played his freshman and sophomore seasons at Arizona As a sophomore in 2018-19, played in 30 games and averaged 3.3 points and added 26 rebounds, 15 assists and 10 steals
- As a freshman in 2017-18, played in 21 games and averaged 2.4 points and added 22 rebounds and 20 assists
- Prepped at Corona del Sol High School
- Was the No. 2 recruit in the state of Arizona and a member of the ESPN Top 100 in the class of 2017
- Named the 2015 and 2017 Arizona Gatorade Player of the Year
- · Helped lead Corona del Sol to a pair of 6A state championships
- . In the 2015 state tournament scored 51 points on 19 of 25 shooting against Gilbert Perry
- A member of AZ Central Sports' All-Arizona Teams as a sophomore, junior and senior
- Tallied 31 points in his team's win over Christ the King HS in Hoophall Classic as a senior
- Advanced to finals of American Family Insurance National 3-Point Shooting Competition

STL 3 (2x) last vs	. San Dieg	o State ·	- 11/09/19		10.0			C A A	45																						
BLK 2 vs. Cal Stat	e Fullertor	n — 11/0)5/19		019-2	U GAIV		-																							
FGM 7 vs. Cal Stat	e Fullertor	n — 11/0)5/19	- COLOR	onent		_	ate	GS	Min	FG	FGA	Pct	3FG	FGA	Pct	FT	FTA	Pct	Off	Def	TR	Avg	PF	FO	A	TO	Blk	Stl	Pts	Avg
FGA 12 (2x) last v	s. Virginia	Tech –	11/27/19		State Full)5/19	*	31	7	9	.778	3	4	.750	0	0	.000	0	0	0	0.0	0	0	2	3	2	3	17	17.0
3PM 6 at Loyola M					ı Diego Sta)9/19	*	28	4	7	.571	1	2	.500	2	4	.500	0	2	2	1.0	0	0	0	2	0	3	11	14.0
3PA 8 at Loyola M				Sou	ithern Uta	h		13/19	*	35	3	10	.300	0	1	.000	2	2	1.000	1	4	5	2.3	1	0	3	1	0	1	8	12.0
FTM 4 at Portland	· ·		1/20	at H	louston		11/1	15/19	*	36	6	12	.500	2	3	.667	2	2	1.000	0	4	4	2.8	2	0	3	1	0	1	16	13.0
FTA 4 (4x) last vs			02/08/20	at E	Boise St.		11/2	20/19	*	40	2	6	.333	0	2	.000	0	0	.000	1	6	7	3.6	1	0	3	2	0	1	4	11.2
MIN 40 at Boise S			02/00/20	VS.	UCLA		11/2	25/19	*	29	4	5	.800	1	2	.500	0	0	.000	0	1	1	3.2	3	0	5	2	0	0	9	10.8
	, ,	., .		VS.	Kansas		11/2	26/19	*	25	2	5	.400	1	4	.250	0	0	.000	0	3	3	3.1	2	0	1	1	0	1	5	10.0
CAREER HIGH	4S (D1	LCAF	REER)	VS.	Virginia Te	ech	11/2	27/19	*	33	5	12	.417	3	6	.500	0	0	.000	0	2	2	3.0	2	0	2	1	0	0	13	10.4
PTS 18 (2x) last at	Loyola Ma	arymoun	t – 02/13/20) Mor	ntana Tecl	1	11/3	30/19	*	26	3	5	.600	1	3	.333	2	2	1.000	0	6	6	3.3	1	0	2	2	0	0	9	10.2
1st H 12 at Houstor	ı — 11/16/	'19		at L	Jtah		12/0)4/19	*	26	4	9	.444	0	3	.000	3	4	.750	1	2	3	3.3	3	0	2	2	0	1	11	10.3
2nd H 15 at Loyola M			3/20	VS.	UNLV		12/0)7/19	*	25	5	5	1.000	3	3	1.000	0	0	.000	0	2	2	3.2	2	0	3	1	0	1	13	10.5
REB 7 (2x) last vs.				Nev	/ada		12/1	10/19	*	29	4	7	.571	2	5	.400	3	3	1.000	0	1	1	3.0	1	0	2	0	0	0	13	10.8
AST 6 vs. UMBC -			120/20	VS.	Utah Stat	е	12/	14/19	*	27	3	9	.333	1	4	.250	0	0	.000	0	2	2	2.9	1	0	2	1	0	0	7	10.5
STL 3 (2x) last vs.			11/00/10	Web	ber State		12/2	21/19	*	23	6	10	.600	4	6	.667	2	2	1.000	0	1	1	2.8	3	0	2	1	0	1	18	11.0
BLK 2 vs. Cal Stat					I Roberts			28/19	*	23	1	8	.125	0	3	.000	0	0	.000	3	3	6	3.0	1	0	0	0	0	0	2	10.4
			-	Lov	ola Marym	nount	01/0)4/20	*	24	2	8	.250	1	4	.250	0	0	.000	1	3	4	3.1	1	0	1	2	0	1	5	10.1
FGM 7 vs. Cal Stat		1.	., .		Saint Mary)9/20	*	38	3	6	.500	1	3	.333	0	0	.000	0	3	3	3.1	4	0	2	1	0	2	7	9.9
FGA 12 (2x) last v					tland			1/20	*	29	4	11	.364	1	4	.250	2	2	1.000	0	1	1	2.9	2	0	1	0	0	0	11	9.9
3PM 6 at Loyola M	· ·				Diego			6/20	*	31	3	6	.500	3	3	1.000	2	2	1.000	0	1	1	2.8	1	0	2	1	0	1	11	10.0
3PA 8 at Loyola M		-	/20		Gonzaga			8/20	*	29	4	7	.571	1	3	.333	0	0	.000	0	4	4	2.9	4	0	0	0	0	0	9	10.0
FTM 7 vs. Californi	ia – 02/21	/19			Pacific			23/20	*	31	2	4	.500	1	2	.500	0	0	.000	0	4	4	3.0	1	0	2	0	0	0	5	9.7
FTA 7 vs. Californi	ia – 02/21	/19			San Franci	SCO		25/20	*	36	4	5	.800	4	4	1.000	2	2	1.000	0	3	3	3.0	2	0	1	1	0	2	14	9.9
MIN 40 at Boise S	tate – 11/	20/19			perdine			30/20	*	23	5	7	.714	3	4	.750	0	0	.000	0	5	5	3.0	4	0	4	1	1	2	13	10.0
MISCELLANE	ous				nt Mary's			01/20	*	32	3	5	.600	2	3	.667	0	0	.000	1	0	1	3.0	2	0	0	0	0	0	8	10.0
MIGOELEANE	19-2	20	Career		Portland			06/20	*	26	5	7	.714	3	5	.600	4	4	1.000	0	4	4	3.0	2	0	0	1	0	1	17	10.0
De Ha Fire e Defete	-				Francisci	n		08/20	*	34	1	4	.250	0	0	.000	3	4	.750	1	4	5	3.1	4	0	5	2	0	1	5	10.2
Double-Figure Points	14 (12		14 (12-2)		.oyola Mai			13/20	*	33	6	8	.750	6	8	.750	0	0	.000	1	3	4	3.1	1	0	3	0	0	1	18	10.3
20-plus Points	-		-		San Diego	ymount		15/20	*	33	3	9	.333	2	5	.400	0	0	.000	0	2	2	3.1	0	0	0	1	0	2	8	10.3
Double-Figure Reb	-		-		ita Clara			20/20	*	34	1	3	.333	0	1	.000	0	0	.000	1	6	7	3.2	1	0	1	0	0	2	2	10.0
Double-Doubles	-		-		ita Giara			22/20	*	28	1	4	.250	1	4	.250	0	0	.000	1	1	2	3.2	4	0	0	0	0	1	3	9.7
3-plus Steals	2 (1-	-1)	2 (1-1)					29/20	*	31	1	4	.250	1	3	.333	0	0	.000	0	2	2	3.1	2	0	1	0	0	1	3	9.5
3-plus Blocks	-		-		Pepperdine Saint Mar			29/20)9/20		51	1	4	.200	1	3	.333	0	U	.000	0	2	2	5.1	2	0	1	0	0	1	3	9.0
3-plus 3-point FG	9 (8-	-1)	9 (8-1)			y S	03/0	J9/20	21	928	107	217	.493	52	107	.486	29	33	.879	12	85	97	2.1	58	0	55	30	2	30	295	9.5
Scoring Leader	3 (3-	-0)	3 (3-0)	Tota	ais				31	928	10/	217	.493	52	10/	.480	29	33	.8/9	12	80	9/	3.1	28	U	22	30	3	30	290	9.0
Rebound Leader	3 (1-		3 (1-2)	1																											
Assist Leader	2 (2-		2 (2-0)	-																											
				_	-																_	_			_					_	
CAREER STAT		<u> </u>				CARE																									
Year GP	GS	Min		FG	FGA	Pct	ЗFG	FGA	_	oct 📗	FT	FT/		ct	Off	Det		TR	Avg	PF	_	FO	A		TO	_	lk	Stl	_	ts	Avg
2019-20 31	31	928	29.9	107	217	.493	52	107	.4	86	29	33	.8	79	12	85	9	97	3.1	58	3	0	55	5	30		3	30	2	95	9.5
TOTAL 31	31	928	29.9	107	217	.493	52	107	.4	86	29	33	8.8	79	12	85		97	3.1	58	3	0	55	5	30		3	30	2	95	9.5
CAREER STAT	LISTIC	S (C		ENC	E GAM		BYU	CAP	FFD	,	_				_		_						_			_		_			
					-				_		ET	FT.		ot	Off	Det	f -	TD	A	D		FO	A		TO			C+I	P	to	A.v.~
Year GP	GS	Min		FG	FGA	Pct	3FG	FGA 56		Pct	FT	FT/	_	ct	Off	Det	_	TR	Avg	PF		FO	A		TO	-	lk	Stl	_	ts	Avg
2019-20 16	16	492		48					_	36	13	14	_	29	6	46	_	52	3.3	35		0	23	_	10	_	1	17	_	39	8.7
TOTAL 16	16	492	30.8	48	98	.490	30	56	.5	36	13	14	9	29	6	46		52	3.3	35		0	23	3	10		1	17	1	39	8.7



UTAH VALLEY

2019	9-20 SEASON HIGHS
PTS	28 at Pacific — 01/23/20
1st H	14 vs. Pepperdine - 01/30/20
2nd H	19 at Pacific - 01/23/20
REB	10 vs. Santa Clara – 02/20/20
AST	8 (4x) last vs. Saint Mary's – 02/01/20
STL	5 vs. Loyola Marymount – 01/04/20
BLK	2 (2x) last vs. Saint Mary's – 02/01/20
FGM	10 at Pacific - 01/23/20
FGA	21 vs. Southern Utah – 11/13/19
3PM	7 vs. Pepperdine – 01/30/20
3PA	10 vs. Pepperdine – 01/30/20
FTM	6 (2x) last vs. Santa Clara – 02/20/20
FTA	10 vs. Santa Clara – 02/20/20
MIN	43 at Boise State – 11/20/19
CAR	EER HIGHS (D1 CAREER)
PTS	28 at Pacific – 01/23/20
1st H	12 vs. Montana Tech – 11/30/19*
2nd H	19 at Pacific - 01/23/20*
REB	12 at Weber State – 12/15/18
AST	9 vs. Weber State – 12/06/17
0.771	
STL	5 vs. Loyola Marymount – 01/04/20
BLK	5 vs. Loyola Marymount – 01/04/20 2 (5x) last vs. Saint Mary's – 02/01/20
-	

2019-20 Senior · Named to the All-WCC First Team

- Named the WCC Newcomer of the Year
- · Earned a spot on The Athletic Mid-Major All-America Second Team
- · A top 30 candidate for the Senior CLASS Award

At BYU (2014-16)

- Played in 26 games as a freshman in 2014-15
- · Scored 15 points and posted 7 boards, 4 assists and 4 steals vs. Southern Virginia
- · Totaled 11 points, hit 3 of 4 from 3 and added 3 boards and 1 assist at San Francisco
- Played in the first 10 games and started 5 times before sitting out the remainder of the season due to health issues
- Posted season highs of 7 points (Weber State), 3 rebounds (Utah Valley), 3 assists (Adams State), 1 steal (3 times) and 2 3-pointers (twice)

Before BYU

- Played his sophomore and junior seasons at Utah Valley
 Named the 2018-19 Western Athletic Conference Player of the Year
- Named to the NABC All-District 6 First Team
- Named to the 2018-19 NABC Honors Court
- Named the Nov. 26, 2018, WAC Player of the Week

- Was one of seven 180 shooters (FG%+3PT%+FT%=180-plus) in the country with a minimum 100 free-throw and 100 3-point field goal attempts
- Led Utah Valley to a record of 25-10 and a trip to the CBI
- As a sophomore in 2017-18, averaged 10.9 points, 4.7 rebounds and 2.9 assists while shooting 49.6 percent from the field, 35.7 percent from 3-point range and 84.6 percent from the free-throw line
- Two-time WAC Player of the Week in 2017-18 (Nov. 20, 2017, and Feb. 19, 2018)
- Named Academic All-WAC in 2017-18
- · Earned a spot on the 2017-18 WAC All-Newcomer Team
- · A four-year letterman and two-time first-team all-state honoree playing for Derrick Donaldson at Highland High School
- · Scored 2,007 career points at Highland and averaged 19.1 points per game
- Named first-team Division I All-Arizona by AZcentral.com and first-team All-Tribune by the East Valley Tribune as a junior and senior

Personal

- · Wife's name is Sarah and they have a son, Gus
- Parents are Troy and Sheila Toolson
- Has one brother and two sisters
- · Also recruited by Arizona State, Boston College, Utah State and Saint Mary's
- · Nephew of former BYU great Danny Ainge

0 (4	x) Idst vs.	Salliting	11y S = 02	/01/20																												
	. Loyola M					019-2	0.044		CAN	IE																						
2 (2	x) last vs.	Saint Ma	ary's – 02,	/01/20			U GAI					50	FOA	D.I.	050	504	D.I.	CT.	CT A	D.I.	0//	0.6	TD		DE	50	_	TO	DI	011	DI	
10 a	nt Pacific -	- 01/23/2	20			ponent			ate	GS *	Min	FG	FGA	Pct		FGA	Pct	FT	FTA	Pct	Off	Def	TR	Avg	PF	FO	A	T0	Blk		Pts	Avg
21 v	vs. Southe	rn Utah –	- 11/13/19	9		State Full			05/19	*	30	3	9	.333	1	3	.333	0	0	.000	0	5	5	5.0	1	0	4	3	0	0	7	7.0
7 vs	. Pepperdi	ine – 01/	30/20			n Diego Sta			9/19		32	7	13	.538	2	5	.400	2	2	1.000	0	4	4	4.5	2	0	4	1	0	2	18	12.5
10 v	s. Pepper	dine – 01	/30/20			uthern Uta	h		3/19	*	36	8	21	.381	2	8	.250	4	5	.800	1	1	2	3.7	0	0	3	1	0	0	22	15.7
6 (2	x) last vs.	Santa Cl	ara – 02/	20/20		Houston			.5/19	*	35	5	8	.625	4	4	1.000	0	0	.000	2	3	5	4.0	1	0	2	5	0	0	14	15.3
10 v	/s. Santa (Clara – O	2/20/20			Boise St.			20/19	*	43	7	20	.350	2	4	.500	3	4	.750	0	6	6	4.4	1	0	4	2	0	0	19	16.0
43 a	at Boise St	tate – 11,	/20/19			UCLA			25/19	*	36	8	14	.571	3	7	.429	1	1	1.000	0	3	3	4.2	2	0	2	3	1	3	20	16.7
PEE		1S (D		FFR)		Kansas Virginia T	och	-	26/19	*	33 37	3	9 10	.333	1 3	5	.200	0	0	.000	0	7	7	4.6 4.9	1	0	2	2	0	0	/ 11	15.3 14.8
	at Pacific -	-				ntana Tec			30/19	*	28	7	10	.700	3	5	.600	0	0	.000	0	4	4	4.5	4	0	0	2	1	1	11	14.0
	is. Montan)*		Utah			0/13	*	42	9	15	.600	3	3	1.000	6	6	1.000	3	6	9	5.2	2	0	6	3	2	0	27	16.2
	it Pacific -		, , .	j		UNLV)7/19	*	27	2	7	.286	0	4	.000	2	2	1.000	0	2	2	4.9	1	0	4	1	0	1	6	15.3
						vada			0/19	*	33	5	11	.455	5	9	.556	0	0	.000	1	6	7	5.1	0	0	6	2	0	0	15	15.3
	at Weber S					Utah Stat	P		4/19	*	30	2	9	.222	1	6	.167	0	1	.000	1	4	, 5	5.1	2	0	4	3	1	2	5	14.5
	. Weber St			/0.0		ber State			21/19	*	31	4	5	.800	2	2	1.000	0	1	.000	0	4	4	5.0	2	0	5	2	1	1	10	14.1
	. Loyola M					al Roberts		,	28/19	*	36	7	11	.636	4	8	.500	4	4	1.000	0	6	6	5.1	2	0	8	3	0	2	22	14.7
	x) last vs.			/01/20		ola Maryn	nount		04/20	*	37	3	7	.429	3	6	.500	4	4	1.000	1	2	3	4.9	1	0	4	2	0	5	13	14.7
	vs. Idaho S					Saint Mary			9/20	*	41	9	19	.474	1	3	.333	5	6	.833	0	4	4	4.9	3	0	2	1	0	0	24	15.1
	vs. Souther			9		tland	3 (01)		1/20	*	35	4	8	.500	2	4	.500	2	2	1.000	1	3	4	4.8	1	0	8	0	0	2	12	14.9
7 vs	. Pepperdi	ine – 01/	30/20			n Diego			6/20	*	26	4	10	.400	1	2	.500	5	5	1.000	1	3	4	4.8	3	0	7	0	0	0	14	14.9
10 v	vs. Pepper	dine – 01	/30/20			Gonzaga			8/20	*	35	6	15	.400	2	5	.400	2	3	.667	0	4	4	4.8	3	0	2	3	1	1	16	15.0
9 (2	x) last at l	UMKC – C	01/24/19			Pacific		-	23/20	*	33	10	15	.667	6	8	.750	2	3	.667	0	6	6	4.8	0	0	3	2	0	2	28	15.6
10 (2x) last vs	s. Santa (Clara – O2	/20/20		San Franci	isco		25/20	*	33	6	14	.429	3	6	.500	2	2	1.000	0	3	3	4.7	4	0	3	3	0	0	17	15.6
43 a	at Boise St	tate – 11,	/20/19			operdine	1500		30/20	*	32	9	13	.692	7	10	.700	0	0	.000	0	2	2	4.6	2	0	5	0	0	2	25	16.0
reer					Sai	nt Mary's			01/20	*	36	3	11	.273	2	6	.333	0	0	.000	0	4	4	4.6	0	0	8	2	2	0	8	15.7
SCEL	LANE	ous (BYUS	STATS		Portland			06/20	*	28	8	11	.727	6	9	.667	0	0	.000	1	2	3	4.5	1	0	1	3	0	0	22	16.0
		19-	20	Career		n Francisc	0		08/20	*	30	5	8	.625	2	5	.400	1	3	.333	1	5	6	4.6	0	0	7	2	1	1	13	15.8
e-Figure	e Points	24 (1	8-6)	26 (20-6)		Loyola Mai			3/20	*	28	3	9	.333	2	8	.250	1	2	.500	0	3	3	4.5	1	0	4	3	1	1	9	15.6
us Point	S	9 (7	-2)	9 (7-2)		San Diego	-jiiiouiic		5/20	*	33	2	9	.222	1	6	.167	1	2	.500	0	3	3	4.5	0	0	2	1	0	2	6	15.3
e-Figure	e Reb	-	-	-		nta Clara			20/20	*	36	7	14	.500	0	2	.000	6	10	.600	1	9	10	4.7	0	0	0	1	1	0	20	15.4
e-Doubl		-	-	_		nzaga			22/20	*	37	5	11	.455	5	9	.556	2	2	1.000	0	3	3	4.6	3	0	6	2	0	4	17	15.5
s Steals		2 (2		3 (3-0)		Pepperdine	e		29/20	*	30	4	9	.444	3	3	1.000	0	0	.000	1	7	8	4.7	0	0	0	2	1	1	11	15.3
Blocks		- (2		-		Saint Mar			9/20				-		-	-					_		-		-		-	_				
s 3-poin		14 (1	2-2)	16 (14-2)	Tot				., .	31	1039	168	355	.473	82	174	.471	57	72	.792	15	131	146	4.7	44	0	125	60	13	33	475	15.3
ig Leade		9 (7		10 (8-2)																												
ind Lead		5 (2	,	6 (3-3)	-																											
Leader		11 (9		11 (9-2)	-																											
			,	L GAN	156)	DVL	CARE	ED.																								
VEED	GP	GS	Min	Avg	FG	FGA	Pct	3FG	FGA	Po	-t	FT	FT/		Pct	Off	Def		TR	Avg	PF		FO	A		ТО	BI	k	Stl	Pt	c I	Avg
4-15	26	0	202	7.8	21	50	.420	16	40	.40		2	2	_	000	3	34		37	1.4	18		0	12		6			3u 7	6		2.3
4-15 5-16	10	5	138	13.8	15	33	.420	7	40	.40		2	2	_	000	2	14	_	37 16	1.4	7	_	0	12	_	7	0		3	39		3.9
	-	-			-		-		174					_				_		-		_	-	<u> </u>			-		-	-	-	
9-20	31	31	1039	33.5	168	355	.473	82		.47		57	72		92	15	131	_	46	4.7	44		0	12	-	60	13	-	33	47	-	15.3
AL	67	36	1379		204	438	.466	105	233	.45		61	76	8. 0	03	20	179	1	.99	3.0	69	1	0	14	9	73	13	5	43	57	4	8.6
REEF	R STAT		CS (CC	NFER																												
	GP	GS	Min	Avg	FG	FGA	Pct	3FG	FGA	Po	ct	FT	FTA	A F	Pct	Off	Def		TR	Avg	PF		FO	A		TO	BI	k	Stl	Pt	S	Avg
4-15	14	0	119	8.5	11	29	.379	8	25	.32	20	2	2	1.0	000	1	16		17	1.2	11		0	5		4	0)	2	32	2	2.3
9-20	16	16	530	33.1	88	183	.481	46	92	.50	00	33	44	.7	50	7	63		70	4.4	22	2	0	62	2	27	7	'	21	25	5	15.9
AL	30	16	649	21.6	99	212	.467	54	117	.46	52	35	46	5 .7	61	8	79		87	2.9	33	3	0	67	7	31	7		23	28	57	9.6
-												-				-		_					-	-		-	-					

Year

2014-15

2015-16

2019-20

2014-15

2019-20

TOTAL

TOTAL

Year

FGA 3PM

3PA

FTM

FTA

MIN

43 at Boise Stat MISCELLANEO

67 CAREER STATI

Double-Figure Points 20-plus Points Double-Figure Reb Double-Doubles 3-plus Steals 3-plus Blocks 3-plus 3-point FG Scoring Leader Rebound Leader Assist Leader CAREER STATI Averaged a team-best 15.7 points while adding 4.5 rebounds and 2.3 assists and shooting 53.7 percent from the field, 44.8 percent from 3-point range and 85.1 percent from the free-throw line in 2019-20

#13 • TAYLOR MAUGHAN 6-4 • 210 • SR • GUARD

FULLERTON, CALIFORNIA

BYU-HAWAII

3 (2x) last vs. Pepperdine - 01/30/20

3 (2x) last vs. Pepperdine - 01/30/20

2 vs. Montana Tech – 11/30/19

8 vs. Montana Tech – 11/30/1 **CAREER SEASON HIGH**

2 (2x) last vs. Montana Tech – 11/30/19

1 (2x) last vs. Loyola Marymount – 01/04/20

2019-20 SEASON HIGHS

PTS

1st H

2nd H

REB

AST

STL

BLK FGM

FGA

3PM

3PA

FTM FTA MIN

PTS

1st H

2nd H REB

AST

STL

BLK

FGM FGA

> 3PM 3PA

FTM FTA

MIN

MISCELLANEOUS

Double-Figure Points 20-plus Points Double-Figure Reb Double-Doubles 3-plus Steals 3-plus Blocks 3-plus 3-point FG Scoring Leader Rebound Leader

2018-19 • Junior · Played in 14 games

- - . Hit 2 of 2 from the free-throw line at Portland for his first career points · Had his first career rebound vs. Alabama A&M and first career assist vs. Portland State

Before BYU

- Played his freshman season at BYU-Hawaii where he appeared in 27 games
- As a freshman at BYU-Hawaii averaged 4.5 points while shooting . 39.2% from the field and 34.7% from 3
- · Prepped at Troy High School for Coach Scott Blake
- As a senior averaged 21.5 points, 6.7 rebounds and 2.3 assists while leading Troy to 22-7 overall record
- · Named to the All-County team as a senior
- . Ranked in the top-10 in Orange County in scoring
- · Holds his high school record for most 3-pointers in a single game with eight 3s
- As a junior averaged 16.7 points, 5.5 rebounds and 2.4 assists ٠
- Named to the All-League first team as a junior and senior
- · Four-year scholar athlete
- · Plaved AAU for Branch West for Bob Gotlieb
- · Lettered in track and field as a high jumper

Personal

- Wife's name is Kaylee
- · Parents are Reed and Patricia Maughan
- · Has four siblings: Jason, Melissa, Stefanie and Jessica

2019 20 CAME BY CAME

-			2019-20 GAM	E-BY-GAI	ИE																						
1 (2x) last vs.	Pepperdine – C	1/30/20	Opponent	Date	GS	Min	FG	FGA	Pct	3FG	FGA	Pct	FT	FTA	Pct	Off	Def	TR	Avg	PF	FO	Α	TO	Blk	Stl	Pts	Avg
	Tech – 11/30/		Cal State Fullerton	11/05/19		2	0	0	.000	0	0	.000	0	0	.000	0	0	0	0.0	2	0	0	0	0	0	0	0.0
	Pepperdine – C		San Diego State	11/09/19											DN	IP											
	Tech – 11/30/		Southern Utah	11/13/19											DN	IP											
Z VS. WUIILalla	1 1601 - 11/30/	15	at Houston	11/15/19		1	0	0	.000	0	0	.000	0	0	.000	0	0	0	0.0	0	0	0	0	0	0	0	0.0
-			at Boise State	11/20/19											DN	IP											
-	Tech – 11/30/	10	vs. UCLA	11/25/19											DN	IP											
8 VS. Montana	1 Tech - 11/30/	19	vs. Kansas	11/26/19		3	0	0	.000	0	0	.000	0	0	.000	0	2	2	0.7	1	0	0	1	0	0	0	0.0
REER SEAS	SON HIGH	IS	vs. Virginia Tech	11/27/19		1	0	0	.000	0	0	.000	0	0	.000	0	0	0	0.5	0	0	0	0	0	0	0	0.0
3 (2x) last vs.	Pepperdine – C	1/30/20	Montana Tech	11/30/19		8	1	2	.500	1	2	.500	0	0	.000	0	2	2	0.8	1	0	2	0	0	0	3	0.6
-			at Utah	12/04/19											DN	IP		-									
3 (2x) last vs.	Pepperdine – C	1/30/20	vs. UNLV	12/07/19		1	0	0	.000	0	0	.000	0	0	.000	0	0	0	0.7	0	0	0	0	0	0	0	0.5
	Montana Tech		Nevada	12/10/19		1	0	0	.000	0	0	.000	0	0	.000	0	0	0	0.6	0	0	0	1	0	0	0	0.4
	Tech – 11/30/	1	vs. Utah State	12/14/19											DN	IP.											
	Loyola Marymou		Weber State	12/21/19		1	0	0	.000	0	0	.000	0	0	.000	0	0	0	0.5	0	0	0	0	0	1	0	0.4
1 vs. San Dieg	, ,	IIII - 01/04/20	Oral Roberts	12/28/19											DN	IP											
	Pepperdine – 0	1/20/20	Loyola Marymount	01/04/20		0+	0	0	.000	0	0	.000	0	0	.000	0	0	0	0.4	0	0	0	0	0	1	0	0.3
	Tech – 11/30/		at Saint Mary's	01/09/20											DN	IP											
			Portland	01/11/20		1	0	0	.000	0	0	.000	0	0	.000	0	0	0	0.4	0	0	0	0	0	0	0	0.3
	Pepperdine - 0		San Diego	01/16/20		3	0	0	.000	0	0	.000	0	0	.000	0	0	0	0.4	1	0	0	0	0	0	0	0.3
2 vs. Montana	Tech – 11/30/	19	at Gonzaga	01/18/20											DN	IP.											
-			at Pacific	01/23/20		1	0	0	.000	0	0	.000	0	0	.000	0	0	0	0.3	0	0	0	0	0	0	0	0.3
-			at San Francisco	01/25/20											DN	IP.											
8 vs. Montana	1 Tech – 11/30/	19	Pepperdine	01/30/20		1	1	1	1.000	1	1	1.000	0	0	.000	0	0	0	0.3	0	0	0	0	0	0	3	0.5
SCELLANEO	DUS		at Portland	02/06/20		2	0	0	.000	0	0	.000	0	0	.000	0	1	1	0.4	0	0	0	0	0	0	0	0.4
	19-20	Career	at Portland	02/06/20											DN	IP.											
e-Figure Points	15 20	_	San Francisco	02/08/20											DN	IP											
us Points	_	_	at Lovola Marvmount	02/13/20		1	0	0	.000	0	0	.000	0	0	.000	0	0	0	0.3	0	0	0	0	0	0	0	0.4
e-Figure Reb	-	_	at San Diego	02/15/20											DN	IP											
	-		Santa Clara	02/20/20											DN	IP											
e-Doubles	-	-	Gonzaga	02/22/20		0	0	0	.000	0	0	.000	0	0	.000	0	0	0	0.3	0	0	0	0	0	0	0	0.4
s Steals	-	-	at Pepperdine	02/29/20		1	0	0	.000	0	0	.000	0	0	.000	0	1	1	0.4	0	0	0	0	0	0	0	0.4
s Blocks	-	-	vs. Saint Marv's	03/09/20							-					-					-					-	
s 3-point FG	-	-	Totals		0	28	2	3	.667	2	3	.667	0	0	.000	0	6	6	0.4	5	0	2	2	0	2	6	0.4
ıg Leader	-	-			-																	_					
ind Leader	-	-																									

Assist Leader

CAREER	R STAT	ISTIC	S (AL	l gan	/IES)																				
Year	GP	GS	Min	Avg	FG	FGA	Pct	3FG	FGA	Pct	FT	FTA	Pct	Off	Def	TR	Avg	PF	FO	A	TO	Blk	Stl	Pts	Avg
2018-19	14	0	24	1.7	0	3	.000	0	3	.000	2	2	1.000	0	2	2	0.1	3	0	1	1	0	1	2	0.1
2019-20	17	0	28	1.6	2	3	.667	2	3	.667	0	0	.000	0	6	6	0.4	5	0	2	2	0	2	6	0.4
TOTAL	31	0	52	1.7	2	6	.333	2	6	.333	2	2	1.000	0	8	8	0.3	8	0	3	3	0	3	8	0.3
CAREER	STAT	ISTIC	S (CO	NFER	ENCE	GAN	IES)																		
Year	GP	GS	Min	Avg	FG	FGA	Pct	3FG	FGA	Pct	FT	FTA	Pct	Off	Def	TR	Avg	PF	FO	A	TO	Blk	Stl	Pts	Avg
2018-19	6	0	9	1.5	0	1	.000	0	1	.000	2	2	1.000	0	0	0	0.0	1	0	0	0	0	0	2	0.3
2019-20		0	10	1 1	1	1	1.000	1	1	1.000	0	0	.000	0	2	2	0.2	1	0	0	0	0	1	3	0.3
2019-20	9	0	10	1.1	1	1	1.000	T	1	1.000	0	0	000.	0	2	2	0.2	1			0	0	1	5	0.5

- Served a Spanish speaking mission for The Church of Jesus Christ of Latter-day Saints in Columbus, Ohio and Oklahoma City, Oklahoma
- Is a certified EMT

TAYLOR MAUGHAN

#15 • CAMERON PEARSON 6-5 • 190 • FR • GUARD

 Before BYU

 • Prepped at Chatfield High School

 • Averaged 14.1 points, 3.4 rebounds, 1.8 assists and 1.4 steals per game as a senior in 2015-16

 • Helped Chatfield finish 24-3 overall and 14-0 in league play in 2015-16

16

Personal

Served a mission for The Church of Jesus Christ of Latter-day Saints in Chile

2019-20 GAME-BY-GAME

LAKEWOOD, COLORADO)
CHATFIELD HS	


CAREER HIGHS

0/111	
PTS	_
1st H	_
2nd H	_
REB	1 (2x) last at Portland – 02/06/20
AST	_
STL	_
BLK	_
FGM	_
FGA	1 vs. Montana Tech – 11/30/19
3PM	-
3PA	-
FTM	-
FTA	-
MIN	3 vs. Montana Tech – 11/30/19
MISC	ELLANEOUS

	19-20	Career
Double-Figure Points	-	
20-plus Points	-	
Double-Figure Reb	-	
Double-Doubles	-	
3-plus Steals	-	
3-plus Blocks	-	
3-plus 3-point FG	-	
Scoring Leader	-	
Rebound Leader	-	
Assist Leader	-	

BLK –							J GAIV	_																							_
FGM -						onent		Da		GS	Min	FG	FGA	Pct		FGA	Pct		FTA	Pct					PF	FO	A	TO			ts Avg
FGA 1 vs. M	Montana	Tech – 1	1/30/19			State Full		11/0	., .		1	0	0	.000	0	0	.000	0	0	.000	0	1	1	1.0	0	0	0	0	0	0 0	0.0
3PM -						Diego Sta		11/0												DN											
3PA –						thern Utal	1	11/1												DN											
FTM -						ouston		11/1												DN											
FTA –						oise State)	11/2												DN											
	Montana	Tech – 1	1/30/19			UCLA		11/2												DN											
			1/00/15			Kansas		11/2			1	0	0	.000	0	0	.000	0	0	.000	0		0	0.5	0	0	0	0	0		D 0.0
MISCELL	ANEC	JUS				Virginia Te		11/2			1	0	0	.000	0	0	.000	0	0	.000	0	-	0	0.3	0	0	0	0	0	-	0.0
		19-2	20	Career		itana Tech	1	11/3			3	0	1	.000	0	0	.000	0	0	.000	0	0	0	0.3	0	0	0	0	0	0 0	0.0
Double-Figure P	Points	-			at U	-		12/0												DN											
20-plus Points		-				UNLV		12/0	., .		1	0	0	.000	0	0	.000	0	0	.000	0	0	0	0.2	0	0	0	0	0	-	0.0
Double-Figure R	Reb	-			Nev			12/1			1	0	0	.000	0	0	.000	0	0	.000	0	0	0	0.2	0	0	0	0	0	0	0.0
Double-Doubles	3	_				Utah State	9	12/1												DN											
3-plus Steals		_				er State		12/2	/ .		1	0	0	.000	0	0	.000	0	0	.000	0	0	0	0.1	0	0	0	0	0	0	0.0
3-plus Blocks		_				Roberts		12/2												DN											
3-plus 3-point F	FC					ola Marym		01/0												DN											
Scoring Leader	i u	_			at S	aint Mary	's	01/0												DN	P										
-	-				- Port			01/1	-		1	0	0	.000	0	0	.000	0	0	.000	0	0	0	0.1	0	0	0	0	0		0.0
Rebound Leader	1	-				Diego		01/1			2	0	0	.000	0	0	.000	0	0	.000	0	0	0	0.1	0	0	0	0	0	0	0.0
Assist Leader		-				ionzaga		01/1												DN											
						acific		01/2			1	0	0	.000	0	0	.000	0	0	.000	0	0	0	0.1	0	0	0	0	0	0	0.0
						an Franci	SCO	01/2												DN											
						perdine		01/3	., .											DN	P										
					at P	ortland		02/0			2	0	0	.000	0	0	.000	0	0	.000	1	0	1	0.2	1	0	0	0	0	0	0.0
					at P	ortland		02/0												DN											
					-	Francisco		02/0												DN	P										
						oyola Mar	ymount	02/1												DN											
						an Diego		02/1												DN											
					San	ta Clara		02/2												DN											
						zaga		02/2	/ .		0	0	0	.000	0	0	.000	0	0	.000	0	0	0	0.2	0	0	0	0	0	-	0.0
						epperdine		02/2	-		1	0	0	.000	0	0	.000	0	0	.000	0	0	0	0.2	1	0	0	0	0	0	0.0
						Saint Mar	y's	03/0	9/20																						
					Tota	ıls				0	16	0	1	.000	0	0	.000	0	0	.000	1	1	2	0.2	2	0	0	0	0	0 0	0.0
CAREER	STAT	ISTIC	S (AL	L GAN	IES)																										
Year	GP	GS	Min	Avg	FG	FGA	Pct	3FG	FGA	P	ct	FT	FT/	A F	Pct	Off	Def	f 1	TR	Avg	PF	F	0	А		TO	BI	k	Stl	Pts	Avg
2019-20	13	0	16	1.2	0	1	.000	0	0	.00	00	0	0		000	1	1		2	0.2	2	()	0		0	0)	0	0	0.0
TOTAL	13	0	16	1.2	0	1	.000	0	0	.00	00	0	0	.0	000	1	1		2	0.2	2	()	0		0	0)	0	0	0.0
CAREER	STAT	ISTIC	S (CC	NFFR	FNCF	GAM	FS)																								_!
Year	GP	GS	Min	Avg	FG	FGA	Pct	3FG	FGA	P	ct	FT	FT/	A F	Pct	Off	Def		TR	Avg	PF	F	0	А		TO	BI	k	Stl	Pts	Avg
2019-20	6	0	7	1.2	0	0	.000	0	0	.00	_	0	0	_	000	1	0		1	0.2	2	_	5	0		0	0	_	0	0	0.0
TOTAL	6	0	7	1.2	0	0	.000	0	0	_	00	0	0	_	00	1	0		1	0.2	2	_)	0		0	0		0	0	0.0
TOTAL	0	0	/	1.2	0	0	.000	0	0	1.00	001	0	1 0	1.0	001	1	0		1	0.2	2		J	0		0	1 0	,	0	0	0.0





WOODS CROSS HS

CAREER HIGHS

PTS	9 vs. Montana Tech – 11/30/19
1st H	6 vs. Virginia Tech – 11/27/19
2nd H	9 vs. Montana Tech – 11/30/19
REB	3 vs. San Diego State – 11/09/19
AST	2 vs. San Diego State – 11/09/19
STL	1 (2x) last vs. Nevada — 12/10/19
BLK	1 vs. Kansas – 11/26/19
FGM	4 vs. Montana Tech – 11/30/19
FGA	6 vs. Montana Tech – 11/30/19
3PM	2 vs. Virginia Tech – 11/27/19
3PA	4 (2x) last vs. Virginia Tech – 11/27/19
FTM	-
FTA	_
MIN	13 vs. San Diego State – 11/09/19

MISCELLANEOUS

	19-20	Career
Double-Figure Points	-	-
20-plus Points	-	-
Double-Figure Reb	-	-
Double-Doubles	-	-
3-plus Steals	-	-
3-plus Blocks	-	-
3-plus 3-point FG	-	-
Scoring Leader	-	-
Rebound Leader	-	-
Assist Leader	-	-

CAREER STATISTICS (ALL

GS

0

GS

0 15

0

GΡ

19

19 0

6

6

CAREER STATISTICS (CO GP

Year

TOTAL

Year 2019-20

TOTAL

2019-20

Before BYU Prepped at Woods Cross High School

- As a senior in 2016-17, averaged 25.4 points, 6.4 rebounds, 2.0
- assists and 1.8 steals per game while leading Woods Cross to a record of 22-3 overall and 12-0 in Region 5 play Named first-team all-state by the Deseret News and Salt Lake Tribune
- · As a junior in 2015-16 averaged 21.2 points while helping the Wildcats reach the 4A semifinals and finish with a 19-5 overall record, including 10-2 in region play
- . The No. 2 recruit in Utah in the class of 2017 according to ESPN.com • Finished his high school career with 1,495 points and 225 3-point
- field goals and posted career highs of 37 points, 16 rebounds and six 3-pointers
- Also received offers from Air Force, Cal, Montana, Rice, Robert Morris, San Diego, Santa Clara, Southern Utah, Utah State, Utah Valley, Washington State, Weber State and Wyoming
- Personal • Parents are Richard and Vicki Knell
- Has three older sisters and one younger brother
 Served a mission for The Church of Jesus Christ of Latter-day Saints in Uruguav

,	., = =																												
- 12/1	0/19	20	10-20	0 GAN		GVW	IF																						
'19				U GAN		ate	GS	Min	FG	FGA	Pct	3FG	FGA	Pct	FT	FTA	Pct	Off	Def	TR	Avg	PF	FO	A	TO	Blk	Stl	Pts	Aug
11/30/			onent State Full	orton		ate 05/19	63	10	1	FGA 4	.250	1	FGA 3	.333	0	0	.000	011	1	1	Avg 1.0	2 2	0	A 0	0	DIK 0	0 0	3	Avg 3.0
11/30/			Diego Sta			09/19		10	0	4	.250	0	4	.000	0	0	.000	0	3	3	2.0	1	0	2	0	0	1	0	1.5
1/27/1	9		<u> </u>			13/19		3	0	4							.000		<u> </u>	3		1	0	2	0	0			1.5
Tech –	11/27/19		thern Utal			15/19		3	U	1	.000	0	1	.000	0	0	000 DN	0	0	0	1.3	1	U	0			0	0	1.0
			louston Boise St.			20/19		4	1	0	.500	1	2	.500	0	0	.000	r 0	0	0	1.0	0	0	0	0	0	0	2	1.5
			UCLA			25/19		4	0	2	.000	0	0	.000	0	0	.000	0	1	1	1.0	0	0	0	0	0	0	3	1.5 1.2
- 11/0)9/19		UCLA Kansas			26/19		4	0	1	.000	0	1	.000	0	0	.000	0	1	1	1.0	2	0	0	0	1	0	0	1.2
			Virginia Te			27/19	_	3	2	5	.000	2	4	.500	0	0	.000	0	0	0	0.9	2	0	0	0	0	0	6	1.0
00	0		virginia re ntana Tech			30/19		11	4	5 6	.400	1	4	.333	0	0	.000	0	1		0.9	2	0	0	0	0	0	9	2.6
-20	Career	at L		1		04/19	_	12	4	0	.000	0	3	.333	0	0	.000	0	2	1	1.0	1	0	0	1	0	0	9	2.6
-	-		UNLV			07/19		9	2	2	1.000		1	1.000	0	0	.000	0	1	1	1.0	0	0	0	0	0	0	5	2.3
-	-		rada			10/19	_	9	0	2	.000	1	2		0	0	.000	0	0	0	0.9	2	0	0	0	0		5 0	2.6
-	-					-								.000											-		1	-	
-	-		Utah State	e		14/19		4	0	1	.000	0	1	.000	0	0	.000	0	0	0	0.8	0	0	1	0	0	0	0	2.2
-	-		per State			21/19 28/19		4	0	0	.000	0	0	.000	0	0		0	1	1	0.8	0	0	0	0	0	0	0	2.0
-	-		l Roberts		,		T	4	0	0	000	0		000	0	0	DN		0	0	0.0	0	0	0	0	0	0	0	1.0
-	-		ola Maryn		-	04/20		4	0	0	.000	0	0	.000	0	0	.000	0	0	0	0.8	0	0	0	0	0	0	0	1.9
-	-		Saint Mary	rs (GA)		09/20		7		2		0	2	.000	0	0	.000	0	1	0		-	0	-	0	-	0	0	1.7
-	_		tland			11/20		/	1	2	.500	1	2	.500	0	0		-	1	1	0.8	0	U	0	0	0	U	3	1.8
_	_		Diego Gonzaga			16/20 18/20											DN DN												
			acific			23/20						_					DN								_				
						25/20											DN												
			San Franci	SCO								_								_					_	_			
			perdine			30/20											DN												
			nt Mary's			01/20											DN												
			Portland			06/20										_	DN												
			Francisco			08/20											DN												
			oyola Mar	rymount		13/20		1	0	0	000	0	0	000	0	0	DN		0	0	0.7	0	0	0	0	0	0	0	1.7
			San Diego			15/20		1	0	0	.000	0	0	.000	0	0	.000	0	0	0	0.7	0	0	0	0	0	0	0	1.7
		-	ta Clara			20/20									•		DN					•							1.0
			zaga			22/20		0	0	0	.000	0	0	.000	0	0	.000	0	0	0	0.7	0	0	0	0	0	0	0	1.6
			epperdine			29/20		1	0	0	.000	0	0	.000	0	0	.000	0	0	0	0.6	0	0	0	0	0	0	0	1.5
			Saint Mar	y's	03/0	09/20	-	100				-								10									
		Tota	als				0	109	11	33	.333	/	26	.269	0	0	.000	0	12	12	0.6	11	0	3	1	1	2	29	1.5
CS (/	ALL GAN	IES)																											
Mi	n Avg	FG	FGA	Pct	3FG	FGA	P	ct	FT	FT	A F	Pct	Off	Def		TR	Avg	PF		FO	A		TO	B	lk	Stl	P	ts	Avg
10		11	33	.333	7	26	.20	59	0	0		000	0	12		12	0.6	11		0	3		1	1		2	2	9	1.5
10	9 5.7	11	33	.333	7	26	.20	59	0	0		000	0	12		12	0.6	11		0	3		1	1		2	2	9	1.5
	CONFER								-																				
Mi		FG	FGA	Pct	3FG	FGA	P	nt	FT	FT	AF	Pct	Off	Def		TR	Avg	PF		FO	A		TO	В	lk	Stl	P	s	Avg
15		1	3	.333	1	3	.33		0	0	_	000	0	1		1	0.2	0	_	0	0		0		_	0	3		0.5
15	-	1	3	.333	1	3	.3		0	0		00	0	1		1	0.2	0		0	0		0			0	3		0.5
110	2.3	1	3	1.333		3	1.3	55	0	0	1.0	001	0	1		1	0.2	0		0	0		0		,	0)	0.5



1st H 22 vs. Weber State – 12/21/19 2nd H 21 at Pepperdine - 02/29/20 14 (2x) last at Pepperdine – 02/29/20 REB AST 7 at San Francisco – 01/25/20 STL 2 (3x) last vs. Gonzaga - 02/22/20 2 (4x) last vs. Loyola Marymount – 01/04/20 BLK 17 at Pepperdine - 02/29/20 FGM FGA 27 at Pepp 3PM 3 (2x) last 3PA 6 at San Fr FTM 5 (2x) last FTA 10 (3x) las MIN 35 vs. Loyo CAREER HIG PTS 38 at Pepp 1st H 22 vs. Web 2nd H 21 at Pepp REB 17 at San I AST 8 at Santa STL 5 vs. Utah BLK 5 (2x) last v FGM 17 at Pepp FGA 27 at Pepp 3PM 3 (7x) last 3PA 6 (2x) last a FTM 8 (3x) last FTA 13 vs. CSU MIN 45 vs. San

MISCELLAN Double-Figure Points 20-plus Points Double-Figure Reb Double-Doubles 3-plus Steals 3-plus Blocks 3-plus 3-point FG Scoring Leader Rebound Leader Assist Leader

2019-20 · Senior Named to the All-WCC First Team

- - A Top 5 Finalist for the Karl Malone Power Forward of the Year A finalist for the Senior CLASS Award
- · Named the WCC Newcomer of the Year
- Earned a spot on The Athletic Mid-Major All-America First Team
 Two-time WCC Player of the Week (Feb. 24, March 2)

2018-19 • Junior

- Named to the All-WCC First Team
- Named first-team all-district by the USBWA and NABC Named the Dec. 10 WCC Player of the Week and NCAA.com March Madness Player of the Week
- · Named the Jan. 14 WCC Player of the Week
- Named to the mid-season watch lists for the Lute Olson Player of the Year and the Lou Henson Mid-Major Player of the Year awards
- Named the Male Athlete of the Year at the Y Awards
- Received the Co-Most Outstanding Player Award at the end of season banquet
- Named to the Men Against Breast Cancer Cougar Cup All-Tournament Team Scored 31 points in three-straight games (Weber State, Utah State Utah), the first Cougar to scored 30-plus in three-straight games since
- Jimmer Fredette in the final five games of the 2010-11 season Nationally was 15th in double-doubles, 24th in rebounds per game,
- 29th in points per game and 92nd in field goal percentage In the WCC was first in scoring, rebounding and double-doubles

2017-18 • Sophomore

Opponent

Named to the All-WCC First Team

- Named to the USBWA All-District VIII Team
- Named to the NABC All-District 9 First Team

Date

2019-20 GAME-BY-GAME

- Farned a spot on the WCC All-Tournament Team
- Named to the Barclays Center Classic All-Tournament Team
- Named the Jan. 15, 2018, WCC Player of the Week
- Received the Male Crowd Pleaser Award at the 2018 Y Awards
- Received the Most Outstanding Player Award at the end of season banquet

2016-17 • Freshman

- Named to the All-WCC Freshman Team
- Nationally was 53rd in defensive rebounds per game, 85th in total rebounds, 93rd in rebounds per game, 105th in total blocks
- Nationally among freshmen was 3rd in rebounds per game, 3rd in defensive rebounds per game, 15th in blocks per game In the WCC was 2nd in defensive rebounds, 3rd in rebounding, 5th in
- field goal percentage, 5th in blocked shots, 5th in double-doubles
- · First all-time among BYU freshmen in rebounds

Before BYU

- Played for Jake Schroeder at Bingham High School
- As a senior in 2015-16 averaged 18.5 points, 10.7 rebounds and 2.4 assists and led Bingham to a record of 24-2 overall and 12-0 in district play and the 5A state title
- Named the 5A MVP by the Deseret News and first-team all-state by the Salt Lake Tribune in 2016
- As a junior named 5A first-team all-state by the Deseret News and the Salt Lake Tribune in 2015

Personal

- Wife Megan plays volleyball at Utah Valley
- · Mother is Kara Childs

GS Min FG FGA Pct 3FG FGA Pct FTA Pct 0ff Def TR Avg PF FO A TO Blk Stl Pts Avg

· Has one brother

it Peppera	IIIe - 02/	29/20							00		1.0	1 0/1	1.00	101.0	1.011	1.00				0.11	001		1.15				10	Din	04	1 00 1	
t Pepperd	ine – 02/	29/20			l State Full			05/19											DN					_							
x) last at S	San Franc	cisco – O1	/25/20		n Diego Sta			9/19											DN												
San Franc			, , ,		uthern Uta	h		.3/19											DN												
x) last at F			0		Houston			5/19											DN												
3x) last vs					Boise State	9		20/19											DN												
s. Loyola I				VS.	UCLA			25/19											DN												
		ni – 01/0	4/20	VS.	Kansas		11/2	26/19											DN	P											
R HIGH	IS			VS.	Virginia Te	ech	11/2	27/19											DN	Р											
t Pepperdi	ine – 02/2	29/20		Mo	intana Tecl	h	11/3	80/19											DN	Р											
s. Weber S	State – 12	2/21/19		at	Utah		12/0	04/19	*	25	12	16	.750	3	3	1.000	2	3	.667	1	6	7	7.0	1	0	1	5	0	2	29	29.0
t Pepperdi	ine – 02/2	29/20		VS.	UNLV		12/0)7/19	*	23	4	11	.364	1	2	.500	4	5	.800	2	12	14	10.5	0	0	2	1	2	0	13	21.0
t San Fran				Ne	vada		12/1	.0/19	*	27	5	13	.385	0	2	.000	4	10	.400	3	10	13	11.3	4	0	3	3	1	0	14	18.7
Santa Cla				VS.	Utah Stat	е	12/1	4/19	*	30	9	15	.600	2	2	1.000	0	0	.000	1	9	10	11.0	2	0	0	2	1	1	20	19.0
. Utah Sta				We	ber State		12/2	21/19	*	30	11	13	.846	1	1	1.000	5	8	.625	1	7	8	10.4	4	0	2	4	2	0	28	20.8
) last vs. L				- Ora	al Roberts		12/2	28/19	*	32	10	14	.714	0	1	.000	3	5	.600	1	6	7	9.8	3	0	3	2	2	2	23	21.2
t Pepperdi					yola Marym	nount)4/20	*	35	8	13	.615	1	1	1.000	2	3	.667	5		12	10.1	2	0	1	3	2	1	19	20.9
					Saint Mary)9/20								I			DN	<u>Р</u>											
t Pepperdi			105 100		rtland			1/20											DN	Р											
x) last at S					n Diego			6/20											DN												
x) last at S					Gonzaga			8/20											DN												
x) last vs.					Pacific			23/20	*	31	11	20	.550	1	3	.333	3	5	.600	1	8	9	10.0	3	0	1	4	1	0	26	21.5
s. CSU Ba	kersfield ·	- 12/22/2	16		San Franci	SC0		25/20	*	33	8	16	.500	3	6	.500	0	2	.000	2	5	7	9.7	0	0	7	1	0	1	19	21.2
s. San Fra	ncisco –	02/10/18			pperdine			30/20	*	28	10	15	.667	1	1	1.000	0	0	.000	3	6	9	9.6	3	0	6	3	1	0	21	21.2
LANE	วมร				int Mary's)1/20	*	22	9	12	.750	0	1	.000	1	2	.500	1	2	3	9.0	4	0	1	1	0	0	19	21.0
	19-2	20	Career		Portland			06/20	*	27	8	14	.571	1	1	1.000	5	10	.500	0	8	8	8.9	2	0	2	2	1	0	22	21.1
Datata					n Francisc	n		08/20	*	27	14	23	.609	2	4	.500	2	4	.500	0	6	6	8.7	4	0	2	1	1	1	32	21.9
Points	17 (15		94 (67-27)		Loyola Mai			3/20	*	30	3	11	.273	0	3	.000	3	5	.600	1	5	-	8.5	2	0	1	2	1	1	9	21.0
S	11 (10		14 (33-11)		San Diego	ymount		5/20	*	25	8	13	.615	0	0	.000	1	2	.500	2	5	7	8.4	4	0	1	3	1	1	17	20.7
Reb	7 (7-	-0) 5	50 (39-11)					20/20	*	23	8	20	.400	2	4	.500	4	10	.300	4	_	/ 11	8.6	4	0	2	3 0	0	1	22	20.7
es	7 (7-	-0) 4	14 (34-10)		nta Clara		-	-	*	20	12	19		1	3		3	6	.400	4	-		8.6	3	0	3	1	1	2	22	20.8
	-		4 (4-0)		nzaga			22/20	*		-		.632		-	.333		-			_						2	-			
	-		17 (14-3)		Pepperdine			29/20	~	32	17	27	.630	1	3	.333	3	3	1.000	4	10	14	8.9	3	0	0		0	1	38	22.2
t FG	2 (0-	-2)	7 (3-4)		Saint Mar	y s	03/0)9/20	10	C14	107	005	500	00	41	400	45	00	540	20	105	101	0.0	40	0	20	40	17	14	200	00.0
er	10 (9	-1) 4	5 (31-14)	101	tals				18	514	167	285	.586	20	41	.488	45	83	.542	36	125	161	8.9	48	0	38	40	17	14	399	22.2
ler	13 (12		/5 (53-22)	_																											
101	1 (0-		15 (6-9)	-																											
	1 (0-	-1)	13 (0-3)																												
R STAT	ISTIC	S (AL	L GAN	IES)																											
GP	GS	Min	Avg	FG	FGA	Pct	3FG	FGA	Po	ct	FT	FT/	1 1	Pct	Off	Def		TR	Avg	PF	F	0	А		TO	BI	k	Stl	Pt	ts	Avg
33	26	854	25.9	122	222	.550	0	2	.00	00	62	10	<u>6.5</u>	585	62	210	2	72	8.2	80		3	41		57	46	6	19	30)6	9.3
35	34	1191	34.0	246	455	.541	15	48	.31	_	117	18	_	543	70	231	_	01	8.6	79	_	3	77		76	6		30	62	_	17.8
32	32	1066		258	509	.507	32	99	-	_	131	18	_	708	66	243	_	09	9.7	84	_	4	66	_	88	3		31	67		21.2
18	18	514	28.6	167	285	.586	20	41	.48		45	83	_	542	36	125	_	61	8.9	48	_	0	38	_	40	1		14	39		22.2
118	110	3625		793	1471	.539	67	190	.40		355	55		538	234	809	_	01	8.8	291	_	.0	222	_	261	15		94	200		17.0
							67	190	1.3	55	300	55	5 .¢	၁၁၀၂	234	009	10	J43	0.0	291		.0	222	- -	201	110	9	94	1200	001	17.0
R STAT	ISTIC	:s (co	NFER	ENC	E GAN	IES)																_									
GP	GS	Min	Avg	FG	FGA	Pct	3FG	FGA	P	ct	FT	FT/	4 I	Pct	Off	Def		TR	Avg	PF	F	0	А		TO	BI	k	Stl	Pt	ts	Avg
17	16	452	26.6	68	130	.523	0	2	.00	20	34	57		596	37	103	1	40	8.2	47		3	20		26	23	3	10	17	0	10.0
18	17	613	34.1	126	224	.563	5	21	.23	_	65	97	_	570	33	126	_	59	8.8	45	_	2	50		41	29		11	32		17.9
16	16	549	34.3	118	249	.474	20	55	.36	_	75	110	_	582	31	121	_	52	9.5	41	_	2	26		45	16		18	33	-	20.7
12	12	347	28.9	116	203	.571	13	30	.43		27	52	_	519	27	75	_	02	8.5	34	_	0	27		23	9		9	27		22.7
63	61	1961	31.1	428	806	.571	38	108	.4		201	31	_	536	128	425	_	53	8.8	167	_	7	123	2	135	7		48		_	17.4
03	01	11901	31.1	420	000	1.001	30	108	1.3	12	201	1.21	5 .0	550	120	420	10	55	0.0	101		/	120		100	_ /.		40	110	50	17.4

CAREER ST Year

2016-17

2017-18

2018-19

2019-20

2017-18

2018-19

2019-20

TOTAI

18

CAREER ST

TOTAL

Year 2016-17

YOELI CHILDS

#24 • EVAN TROY 6-5 • 180 • SR • GUARD



LONGVIEW, WASHINGTON MARK MORRIS HS

2019	9-20 SEAS	ON HIGH	IS
PTS	3 (2x) last at L	oyola Marymou	nt – 02/13/20
1st H	2 vs. Gonzaga	- 01/18/20	
2nd H	3 (2x) last at L	oyola Marymou	nt – 02/13/20
REB	2 vs. Montana	Tech – 11/30/	19
AST	2 vs. San Diego	0 - 01/16/20	
STL	-		
BLK	-		
FGM	1 (5x) last at L	oyola Marymou	nt – 02/13/20
FGA	1 (9x) last at L	oyola Marymou	nt – 02/13/20
3PM	1 (2x) last at L	oyola Marymou	nt – 02/13/20
3PA	1 (4x) last at L	oyola Marymou	nt – 02/13/20
FTM	-		
FTA	2 at Utah – 12		
MIN	9 vs. Southern	Utah - 11/13/	19
CAR	EER HIGH	S	
PTS	3 (2x) last at L	oyola Marymou	nt – 02/13/20
1st H	2 vs. Gonzaga	- 01/18/20	
2nd H	3 (2x) last at L	oyola Marymou	nt – 02/13/20
REB	2 (3x) last vs. I	Nontana Tech -	- 11/30/19
AST	2 vs. San Diego	0 - 01/16/20	
STL	-		
BLK	1 vs. Loyola Ma	arymount – 01/	18/18
FGM	1 (7x) last at Lo	oyola Marymour	nt — 02/13/20
FGA	2 vs. Portland S	tate — 12/12/18	
3PM	1 (2x) last at L	oyola Marymou	nt – 02/13/20
3PA	1 (9x) last at L	oyola Marymou	nt – 02/13/20
FTM	2 (2x) last vs. I		
FTA	2 (4x) last at U	tah – 12/04/19)
MIN	9 vs. Southern	Utah – 11/13/	19
MISC	ELLANEC	OUS	
		19-20	Career
Double-	Figure Points	-	0 (0-0)
20-plus	Points	-	0 (0-0)
Double-	Figure Reb	-	0 (0-0)
D 11			a (a a)

2018-19 • Junior • Played in 12 games

· Scored 2 points and added 1 rebound vs. Oral Roberts · Had 2 rebounds and 1 assist at Portland

2017-18 · Sophomore

- Played in 12 games
- · Posted season highs of 2 points (3 times), 1 rebound (twice) and 1 assist (twice)
- · Scored his first career points on a pair of free throws vs. Idaho State · Made his first career field goal at Loyola Marymount

2016-17 • Freshman

· Was a member of the practice squad

Before BYU

- Prepped at Mark Morris High School for Bill Bakamus
- As a senior in 2015-16, was team captain and averaged 11.3 points, 7.8 rebounds, 3.6 assists and 2.6 steals per game Led Mark Morris (26-4) to a district championship and the 2A state tournament where the Monarchs won the consolation game
- •
- Named first-team all-league and first-team all-area as a senior by the Daily News
- Named Washington Interscholastic Activities Association (WIAA)
- Washington State Athlete of the Week
- Selected to play in All-Washington state game
- As a junior in 2014-15, averaged 9 points and 5.3 rebounds per game
- · Led Mark Morris (20-7) to a district championship and a sixth-place

finish at the 2A state tournament

-0.1.370 Cal State Fullerton 11/05/19 3 1 1 1000 0		2010 20 0445																								
-0/13/20 Cal State Fullerton 11/05/19 3 1 1 1000 0																										
	t – 02/13/20			GS			FGA										_									Avg
-12/13/20 -02/13/20	t – 02/13/20		1				1						-								-					
-02/13/20 Southen Utah 1/13/19 9 0	t = 02/13/20												-						0							1.0
at Houston 11/15/19 2 0 0 .000 0			1 .1 .		-	0	0		0	0		0	0		0	1	1		1	0	0	0	0	0		0.7
vs. UCLA 11/25/19 vs.	02/10/20					0							0		-	0	0		0							0.5
vs. Karsas 11/26/19 1 1 1 1000 1 1 1000 0 <td></td> <td></td> <td>1 1 1</td> <td></td> <td>6</td> <td>0</td> <td>0</td> <td>.000</td> <td>0</td> <td>0</td> <td>.000</td> <td>0</td> <td>0</td> <td></td> <td>-</td> <td>1</td> <td>1</td> <td>0.4</td> <td>1</td> <td>0</td> <td>0</td> <td>0</td> <td>0</td> <td>0</td> <td>0</td> <td>0.4</td>			1 1 1		6	0	0	.000	0	0	.000	0	0		-	1	1	0.4	1	0	0	0	0	0	0	0.4
vs. Karsas 11/26/19 1 1 1 1.000 1 1 1.000 0<	9														Р											
-02/13/20 Montana Tech 11/30/19 6 0 0 0.00 0 0 0.00 0 2 2 0.6 0	5	vs. Kansas	11/26/19		1	1	1	1.000	1	1	1.000	0	0		0	0	0		0	0	0	0	0	0	3	0.8
at Utah 12/04/19 2 0 0 000 0 2 0.00 0		vs. Virginia Tech	11/27/19		1	0	0	.000	0	0	.000	0	0		0	1	-		0	0	0	0	0	0	0	0.7
-02/13/20 vs. UNLV 12/07/19 2 0 0 000 0<	t – 02/13/20	Montana Tech	11/30/19			0	0	.000	0		.000	0	0		0	2	2		0	0	0	2	0	0	0	0.6
No.10/2011 Nevada 12/10/19 1 0 0 0.00 0 0 0.00 0 1 1 0.6 0 <th< td=""><td></td><td>at Utah</td><td>12/04/19</td><td></td><td>2</td><td>0</td><td>0</td><td>.000</td><td>0</td><td>0</td><td>.000</td><td>0</td><td>2</td><td></td><td>0</td><td>0</td><td>0</td><td></td><td>1</td><td>0</td><td>0</td><td>0</td><td>0</td><td>0</td><td>0</td><td>0.6</td></th<>		at Utah	12/04/19		2	0	0	.000	0	0	.000	0	2		0	0	0		1	0	0	0	0	0	0	0.6
117/00/10 vs. Utah State 12/14/19 12/14/19 12/14/19 <t< td=""><td>t – 02/13/20</td><td>vs. UNLV</td><td>12/07/19</td><td></td><td>2</td><td>0</td><td>0</td><td>.000</td><td>0</td><td>0</td><td>.000</td><td>0</td><td>0</td><td>.000</td><td>0</td><td>1</td><td>1</td><td>0.6</td><td>0</td><td>0</td><td>0</td><td>0</td><td>0</td><td>0</td><td>0</td><td>0.5</td></t<>	t – 02/13/20	vs. UNLV	12/07/19		2	0	0	.000	0	0	.000	0	0	.000	0	1	1	0.6	0	0	0	0	0	0	0	0.5
vs. Utah State 12/14/19 Value Value <td>11/30/19</td> <td>Nevada</td> <td>12/10/19</td> <td></td> <td>1</td> <td>0</td> <td>0</td> <td>.000</td> <td>0</td> <td>0</td> <td>.000</td> <td>0</td> <td>0</td> <td>.000</td> <td>0</td> <td>1</td> <td>1</td> <td>0.6</td> <td>0</td> <td>0</td> <td>0</td> <td>0</td> <td>0</td> <td>0</td> <td>0</td> <td>0.5</td>	11/30/19	Nevada	12/10/19		1	0	0	.000	0	0	.000	0	0	.000	0	1	1	0.6	0	0	0	0	0	0	0	0.5
Oral Roberts 12/28/19		vs. Utah State	12/14/19											DN	Р											
1/18 Ugola Marymount 01/04/20 0+ 0 0.000 0 </td <td></td> <td>Weber State</td> <td>12/21/19</td> <td></td> <td>1</td> <td>0</td> <td>1</td> <td>.000</td> <td>0</td> <td>1</td> <td>.000</td> <td>0</td> <td>0</td> <td>.000</td> <td>0</td> <td>0</td> <td>0</td> <td>0.6</td> <td>0</td> <td>0</td> <td>0</td> <td>0</td> <td>0</td> <td>0</td> <td>0</td> <td>0.4</td>		Weber State	12/21/19		1	0	1	.000	0	1	.000	0	0	.000	0	0	0	0.6	0	0	0	0	0	0	0	0.4
-02/13/20 Loyola Marymount 01/04/20 0+ 0	8/18	Oral Roberts	12/28/19											DN	Р											
at Saint Mary's 01/09/20		Loyola Marymount	01/04/20		0+	0	0	.000	0	0	.000	0	0	.000	0	0	0	0.5	0	0	0	0	0	0	0	0.4
-02/13/20 -02/13/20 at Gonzaga 01/16/20 6 0 1 .000 0 0 0.000 0 1 1 0.5 1 0 2 1 0 0 0.03 11/18 at Gonzaga 01/18/20 3 1 1 1.000 0 0 0.000 0 <td< td=""><td> 02/13/20</td><td>at Saint Mary's</td><td>01/09/20</td><td></td><td></td><td></td><td></td><td></td><td></td><td></td><td></td><td></td><td></td><td>DN</td><td>Р</td><td></td><td></td><td></td><td></td><td></td><td></td><td></td><td></td><td></td><td></td><td></td></td<>	02/13/20	at Saint Mary's	01/09/20											DN	Р											
San Diego 01/16/20 6 0 1 .000 0 0 0.000 0 1 1 0.5 1 0 2 1 0 0 0.3 11/18 at Gonzaga 01/18/20 3 1 1 1.000 0 0 0.000 0 <td>► 02/12/20</td> <td>Portland</td> <td>01/11/20</td> <td></td> <td>2</td> <td>0</td> <td>0</td> <td>.000</td> <td>0</td> <td>0</td> <td>.000</td> <td>0</td> <td>0</td> <td>.000</td> <td>0</td> <td>0</td> <td>0</td> <td></td> <td>2</td> <td>0</td> <td>0</td> <td>0</td> <td>0</td> <td>0</td> <td>0</td> <td>0.4</td>	► 02/12/20	Portland	01/11/20		2	0	0	.000	0	0	.000	0	0	.000	0	0	0		2	0	0	0	0	0	0	0.4
at Garagga 01/18/20 3 1 1 1.000 0		San Diego	01/16/20		6	0	1	.000	0	1	.000	0	0	.000	0	1	1	0.5	1	0	2	1	0	0	0	0.3
at Paratinc 01/23/20 4 0 1 .000 0	, ., .	at Gonzaga	01/18/20		3	1	1	1.000	0	0	.000	0	0	.000	0	0	0	0.5	0	0	0	0	0	0	2	0.4
Pepperdine 01/30/20 5 0 1 0.00 0	/11/18	at Pacific	01/23/20		4	0	1	.000	0	1	.000	0	0	.000	0	0	0	0.5	1	0	0	0	0	0	0	0.4
Pepperatine 01/30/20 5 0 1 .000 0		at San Francisco	01/25/20											DN	Р											
Career at Portland 02/06/20 2 1 1 0.00 0 </td <td>9</td> <td>Pepperdine</td> <td>01/30/20</td> <td></td> <td>5</td> <td>0</td> <td>1</td> <td>.000</td> <td>0</td> <td>0</td> <td>.000</td> <td>0</td> <td>0</td> <td>.000</td> <td>0</td> <td>0</td> <td>0</td> <td>0.4</td> <td>0</td> <td>0</td> <td>0</td> <td>0</td> <td>0</td> <td>0</td> <td>0</td> <td>0.4</td>	9	Pepperdine	01/30/20		5	0	1	.000	0	0	.000	0	0	.000	0	0	0	0.4	0	0	0	0	0	0	0	0.4
San Francisco 02/08/20 Image: constraint of the straint of the st		Saint Mary's	02/01/20											DN	P											
0 (0-0) San Francisco 0/20/8/20	Career	at Portland	02/06/20		2	1	1	1.000	0	0	.000	0	0	.000	0	0	0	0.4	0	0	0	0	0	0	2	0.5
0 (0-0) at Loyola Marymount 02/13/20 1 1 1.000 1 1 1.000 0 <td></td> <td>San Francisco</td> <td>02/08/20</td> <td></td> <td>DN</td> <td>Р</td> <td></td>		San Francisco	02/08/20											DN	Р											
0 (0-0) at San Diego 02/15/20 <t< td=""><td></td><td>at Loyola Marymount</td><td>02/13/20</td><td></td><td>1</td><td>1</td><td>1</td><td>1.000</td><td>1</td><td>1</td><td>1.000</td><td>0</td><td>0</td><td>.000</td><td>0</td><td>0</td><td>0</td><td>0.4</td><td>1</td><td>0</td><td>0</td><td>0</td><td>0</td><td>0</td><td>3</td><td>0.6</td></t<>		at Loyola Marymount	02/13/20		1	1	1	1.000	1	1	1.000	0	0	.000	0	0	0	0.4	1	0	0	0	0	0	3	0.6
0 (0-0) Santa Clara 02/20/20 0 0 0 0.000 0		at San Diego	02/15/20											DN	Р											
0 (0-0) Gonzaga 02/22/20 0 0 0.000														DN	P											
0 (0-0) at Pepperdine 02/29/20 1 0 0 0.00 0					0	0	0	.000	0	0	.000	0	0	.000	0	0	0	0.4	0	0	0	0	0	0	0	0.6
0 (0-0) vs. Saint Mary's 03/09/20 0 (0-0) Totals 0 66 5 9 .556 2 5 .400 0 2 .000 0 8 8 0.4 8 0 2 4 0 0 12 0.5					1		0			0			0		0										-	0.5
0 (0-0) Totals 0 66 5 9 .556 2 5 .400 0 2 .000 0 8 8 0.4 8 0 2 4 0 0 12 0.5									-													-				
0 (0-0)				0	66	5	9	.556	2	5	.400	0	2	.000	0	8	8	0.4	8	0	2	4	0	0	12	0.5
	0 (0-0)		1				5		-	,			- 1		5		5		-		-					2.0

Assist Leader 0 (0-0) CADEED CTATICTICS (ALL CAME

0 (0-0)

Double-Doubles

3-plus Steals

3-plus Blocks

3-plus 3-point FG Scoring Leader

Rebound Leader

CAREER	SIAI	12110	-2 (AL	l gai	VIES)																				
Year	GP	GS	Min	Avg	FG	FGA	Pct	3FG	FGA	Pct	FT	FTA	Pct	Off	Def	TR	Avg	PF	FO	A	TO	Blk	Stl	Pts	Avg
2017-18	12	0	18	1.5	1	4	.250	0	2	.000	4	6	.667	0	2	2	0.2	0	0	2	0	0	1	6	0.5
2018-19	12	0	24	2.0	1	7	.143	0	2	.000	0	2	.000	1	6	7	0.6	2	0	1	4	0	0	2	0.2
2019-20	22	0	66	3.0	5	9	.556	2	5	.400	0	2	.000	0	8	8	0.4	8	0	2	4	0	0	12	0.5
TOTAL	46	0	108	2.3	7	20	.350	2	9	.222	4	10	.400	1	16	17	0.4	10	0	5	8	0	1	20	0.4
CAREER	STAT	ISTIC	S (CO	NFER	ENCE	E GAN	IES)																		
Year	GP	GS	Min	Avg	FG	FGA	Pct	3FG	FGA	Pct	FT	FTA	Pct	Off	Def	TR	Avg	PF	FO	A	TO	Blk	Stl	Pts	Avg
2017-18	7	0	11	1.6	1	2	.500	0	1	.000	2	3	.667	0	1	1	0.1	0	0	1	0	0	1	4	0.6
2018-19	4	0	6	1.5	0	1	.000	0	0	.000	0	2	.000	1	2	3	0.8	1	0	1	2	0	0	0	0.0
2019-20	10	0	24	2.4	3	6	.500	1	3	.333	0	0	.000	0	1	1	0.1	5	0	2	1	0	0	7	0.7
TOTAL	21	0	41	2.0	4	9	.444	1	4	.250	2	5	.400	1	4	5	0.2	6	0	4	3	0	1	11	0.5

EVAN TROY

- Named honorable mention all-league as a junior by the Daily News
- Named a 2014 Academic State Champion · Played AAU for Roots Basketball, coached by Josh Wilson

Personal

- Parents are JD and Terri Troy
- · Has one brother and two sisters
- · Mother played college basketball and his father wrestled in college

RVII RASKETRALI

GAVIN BAXTER

#	25 • GA		AYTER	2	019.	20 SEA	SON	Р	PG· 0.	0 .	PG-	0.0	ΔP	G. O	.0.F	PG	0.0	SP	G: 0	0	FG%	<u>6.</u> 0	00	31	G%	• •	00	FT%	<u>6:</u> 0	00
	• 210 • 3					Freshr			1 0. 0.	0 1	u a.	0.0		u. u	.0 L				nore in											
0.5	210					to the Al		Fresh	nan Tear	n									g Tim											
	AC	Mathan				d the Mc					t the	end of	seaso	on bar	-			finals		prio		. 10	0, 1			i di di	ia a i		ano	
	(Ser	NOT NOT			quet														hird-te									2014	ŀ	
	T		NE			in 30 gaı season h					0.00.000.0		10 rok	- ourd	_				ur star 21 na									DNI		
	10	-				Marymo													21 II No. 5							ius i	ју ез	r IN		
	0	1				at Loyola			5 (i doine	.,, 0 5	0010	(oun i	Turriere	500) u					d by /							egon	, Oreg	gon S	tate,	UC
	12					VCC was												ah St												
	0	1000				of 14 from										• PI	ays f	or the	Utah	Pros	spect	ts AA	U tea	am c	oach	ed b	y Tin	ı Dav	ris	
	14					-throw lir) rebound						ne auui	ing a	caree	-	Pers	onal													
	New York			• 5	Scored i	in double	figures	four	times, ha	ad 20-	-plus p	points (once						Kurt a	ind A	Angel	a Bax	kter							
						e double							5					ur sib					,		01				<u> </u>	
	-			••	_ed the	team in	scoring	one a	ind reboi	unding	, twice	е						a mi: ngton.	ssion	for I	he C	hurch	101.	Jesu	3 Chr	ist o	t Latt	er-da	y Sair	its
1				Bef	fore BY	νU											uorini	5011	0.0.											
	PROV	O, UTA	u	• F	Played f	for Kevin																								
		U, UTA VIEW H				nior in 20																								
			5		ed limp game	pview to	a 21-6	, 11	record	of and	a trip	o to the	e 4A s	state t	tle															
2019	-20 SEAS	ON HI	GHS			4A first-1	eam all	-state	by the S	alt La	ke Tri	bune a	and De	eseret																
PTS	4 vs. Gonzaga -	- 02/22/20	1	1	News																									
1st H	4 vs. Gonzaga -	- 02/22/20				nior in 20							impvie	ew to	а															
2nd H	-					of 15-9, 8 4A seco							1 201	5																
	3 (2x) last at S	_			vanieu	-n selui	iu-icall	i ail-5	uc vy li	10 062	GIEL N	10112 II	1 201	5																
	2 at Loyola Mai	rymount – (J2/13/20	_																										
STL BLK	-	00/15/00		20	019-2	20 GAN	IE-BY	GAN	1E																					
	2 at San Diego 2 vs. Gonzaga -				ponent		_	ate	GS Mi	n FG	FGA	Pct	3FG	FGA	Pct	FT	FTA	Pct	Off	Def	TR	Avg	PF	FO	A	TO	Blk	Stl	Pts	A
	2 (2x) last vs. (State Fu	llerton	_	5/19										DN									_			_
3PM	_ (ZA) IdSt VS. (30112aga — 1)2/22/20	Sar	n Diego St	tate	11/0	9/19										D١	Р											
3PA	_				uthern Uta	ah		3/19										DN												
FTM	_				Houston			5/19										DN												
FTA	-				Boise Stat	te		0/19										DN												
MIN	13 at San Diego	o — 02/15/2	20		UCLA Kansas			5/19 6/19										DN DN			_									
CARF	ER HIGH	s			Virginia 1	Tech		27/19										DN												
	25 vs. Loyola Ma		02/02/19		ntana Tec			0/19										DN					_	-						_
	8 vs. Loyola Mai				Utah			4/19										DN												
	17 vs. Loyola Ma			UN	LV		12/0	7/19										DN	Р											
REB	10 vs. Loyola M	arymount –	02/02/19		vada			0/19										DN												
AST	3 vs. Pacific –	02/09/19			ah State			4/19										DN												
	5 vs. San Franc	cisco – 02/2	21/19		ber State			1/19										DN												
	2 at Loyola Mai				al Roberts vola Maryı			8/19										DN DN					_	-	_	_				_
	10 vs. Loyola M				Saint Mar			9/20					_					DN												_
	14 vs. Loyola M	-			rtland	<u>} </u>		1/20										DN												
	2 vs. Loyola Ma				n Diego			6/20										DN					_							
	3 vs. Loyola Ma			at (Gonzaga		01/1	8/20										D١	Р											
	3 (2x) last vs. L 4 vs. Loyola Ma				Pacific			3/20									_	DN												_
	32 vs. Loyola Ma				San Franc	cisco		5/20										DN												
	, í	<i>,</i>	54 04 13		pperdine			0/20										DN												_
WISC	ELLANEC				int Mary's Portland			1/20										DN DN												
Daubl C	imuro Deiel	19-20			n Francisc	C.0		18/20	3	0	0	.000	0	0	.000	0	0	.000	1	0	1	1.0	0	0	0	1	0	0	0	(
20-plus F	igure Points		4 (4-0)			arymount		3/20	9	-	2	.000	0	0	.000	0	0	.000	1	2	3	2.0	1	0	2	0	1	0	0	(
		_	1 (1-0)		San Diego	-		5/20	13		1	.000	0	0	.000	0	0	.000	1	2	3		1	0	0	1	2	0	0	0
	150101100		1 (1-0)		nta Clara			0/20	7	0	1	.000	0	0	.000	0	0	.000	0	0	0	1.8	2	0	0	1	0	0	0	0
Double-Fi	-		- 1 (1-0)		nzaga			2/20	8	_	2	1.000		0	.000	0	0	.000	1	0	1	1.6	2	0	0	2		0	4	0
Double-Fi Double-D	Doubles	_		- lat F	Pepperdin			9/20	4	0	0	.000	0	0	.000	0	0	.000	0	0	0	1.3	0	0	0	0	0	0	0	0
Double-Fi Double-D 3-plus St	Doubles teals	-	4 (2_2)		Calud Ma	ury's	03/0	9/20	0		-	6.0.0			000		-	000			0	1.0				-				
Double-Fi Double-D 3-plus St 3-plus Bl	Doubles teals locks		4 (2-2)	VS.	Saint Ma				0 44	1 2	6	.333	0	0	.000	0	0	.000	4	4	8	1.3	6	0	2	5	3	0	4	(
Double-Fi Double-D 3-plus St 3-plus Bl	Doubles teals locks -point FG	-																												
Double-Fi Double-D 3-plus St 3-plus Bl 3-plus 3-	Doubles teals locks -point FG _eader	-	-	VS.																										
Double-Fi Double-D 3-plus St 3-plus Bl 3-plus 3- Scoring L	Doubles teals locks -point FG .eader Leader	-	- 1 (1-0)	VS.																										
Double-Fi Double-D 3-plus St 3-plus Bl 3-plus 3- Scoring L Rebound Assist Le	Doubles teals locks -point FG Leader Leader eader	- - - -	1 (1-0) 2 (2-0) 	Vs. Tota																										
Double-Fi Double-D 3-plus St 3-plus Bl 3-plus 3- Scoring L Rebound Assist Le CARE	Joubles teals locks -point FG .eader Leader EER STAT			MES)	als	Det	350	FC	Dot	ET	ET	га		Off	Def	- т	R I	Δυσ	DE		FO			TO		lk	C+I		Ptc	^
Double-Fi Double-D 3-plus St 3-plus Bl 3-plus 3- Scoring L Rebound Assist Le CARE Year	Doubles teals -point FG .eader Leader eter STAT GP	- - - ISTICS	1 (1-0) 2 (2-0) - (ALL GAI Min Avg	MES)	FGA	-	3FG 2	FGA		FT 20			Pct	Off 32	Def			Avg	PF 57		FO 1	A	_	T0		3lk	Stl			_
Double-Fi Double-D 3-plus St 3-plus 3- 3-plus 3- Scoring L Rebound Assist Le CARE Year 2018-	Joubles teals locks -point FG .eader Leader aader EER STATT GP 19 30	- - - ISTICS GS [8 4		MES) FG 59	FGA 91	.648	2	6	.333	20	3	9.5	513	32	60	9	2	3.1	57		1	7		14	3	33	5	1	40	4
Double-F Double-D 3-plus St 3-plus St 3-plus 3- Scoring L Rebound Assist Le CARE Year 2018- 2019-3	Doubles teals locks -point FG .eader Leader aader EER STAT GP 19 20 6	- - - - - - - - - - - - - - - - - - -	- 1 (1-0) 2 (2-0) - (ALL GAI Min Avg 441 14.7 44 7.3	VIES) FG 59 2	FGA 91 6	.648 .333	2 0	6 0	.333 .000	20 0	3	9.5 0.0	513 000	32 4	60 4	9 8	2	3.1 1.3	57 6			7		14 5	3	33 3	5 0	1	40 4	4 C
Double-F Double-D 3-plus St 3-plus St 3-plus 3- Scoring L Rebound Assist Le CARE Year 2018- 2019-1 TOTAL	Doubles teals locks -point FG .eader Leader ader EER STAT GP 19 20 6 .36	- - - - - - - - - - - - - - - - - - -	- 1 (1-0) 2 (2-0) - (ALL GAI) Min Avg 441 14.7 444 7.3 485 13.5	VIES) FG 59 2 61	als FGA 91 6 97	.648 .333 .629	2	6	.333	20	3	9.5 0.0	513	32	60	9 8	2	3.1	57		1	7		14	3	33	5	1	40	4 C
Double-Fi Double-D 3-plus St 3-plus 3- Scoring L Rebound Assist Le CARE Year 2018- 2019- TOTAL CARE	Doubles teals locks -point FG .eader Leader ader EER STAT GP 19 20 6 36 EER STAT		I I <thi< th=""> <thi< th=""> <thi< th=""> <thi< th=""></thi<></thi<></thi<></thi<>	VIES) FG 59 2 61 RENCI	FGA 91 6 97 E GAN	.648 .333 .629	2 0 2	6 0 6	.333 .000 .333	20 0 20	3 (9.5 0.0	513 000 513	32 4 36	60 4 64	9 8 10	23	3.1 1.3 2.8	57 6 63		1 0 1	7 2 9		14 5 19	(1) (1)	33 3 36	5 0 5	1	40 4 44	4 0 4
Double-Fi Double-D 3-plus St 3-plus St 3-plus 3- Scoring L Rebound Assist Le CARE Year 2018- 2019- TOTAL CARE Year Year	Doubles teals locks -point FG .eader Leader ader EER STAT GP 19 20 6 36 EER STAT GP 19 20 6 GP 19 30 20 GER STAT GP		I (1-0) 2 (2-0) I (ALL GAI Min Avg 441 14.7 445 13.5 (CONFEE) Min Avg	MES) FG 59 2 61 RENCI	FGA 91 6 97 E GAN FGA	.648 .333 .629 WES) Pct	2 0 2 3FG	6 0 6 FGA	.333 .000 .333	20 0 20 FT	3 (3 FT	9.5 0.0 9.5 TA F	513 000 513 Pct	32 4 36 Off	60 4 64 Def	9 8 10	2 3 00 R	3.1 1.3 2.8 Avg	57 6 63 PF		1 0 1 F0	7 2 9 A		14 5 19 T0		33 3 36 31k	5 0 5 Stl	1 · · · · · · · · · · · · · · · · · · ·	40 4 44 Pts	4 0 4 A
Double-Fi Double-D 3-plus St 3-plus St 3-plus 3- Scoring L Rebound Assist Le CARE 2018- 2019-: TOTAL CARE	Doubles teals locks -point FG .eader Leader ader EER STAT GP 19 20 6 .ade 20 .ade .ade </td <td></td> <td>I <thi< th=""> <thi< th=""> <thi< th=""> <thi< th=""></thi<></thi<></thi<></thi<></td> <td>VIES) FG 59 2 61 RENCI</td> <td>FGA 91 6 97 E GAN</td> <td>.648 .333 .629</td> <td>2 0 2</td> <td>6 0 6</td> <td>.333 .000 .333</td> <td>20 0 20</td> <td>3 (3 FT</td> <td>9.5 0.0 9.5 TA F</td> <td>513 000 513</td> <td>32 4 36</td> <td>60 4 64</td> <td>9 8 10</td> <td>2 3 00 R 5</td> <td>3.1 1.3 2.8</td> <td>57 6 63</td> <td></td> <td>1 0 1</td> <td>7 2 9</td> <td></td> <td>14 5 19</td> <td>3 3 3 8 8 8 8 8 8 8 8 8 8 8 8 8 8 8 8 8</td> <td>33 3 36</td> <td>5 0 5</td> <td>1. 1. P 1</td> <td>40 4 44 Pts</td> <td>A 4 0 4 7 0</td>		I I <thi< th=""> <thi< th=""> <thi< th=""> <thi< th=""></thi<></thi<></thi<></thi<>	VIES) FG 59 2 61 RENCI	FGA 91 6 97 E GAN	.648 .333 .629	2 0 2	6 0 6	.333 .000 .333	20 0 20	3 (3 FT	9.5 0.0 9.5 TA F	513 000 513	32 4 36	60 4 64	9 8 10	2 3 00 R 5	3.1 1.3 2.8	57 6 63		1 0 1	7 2 9		14 5 19	3 3 3 8 8 8 8 8 8 8 8 8 8 8 8 8 8 8 8 8	33 3 36	5 0 5	1. 1. P 1	40 4 44 Pts	A 4 0 4 7 0

#30 • TJ HAWS 6-4 • 170 • SR • GUARD



ALPINE, UTAH LONE PEAK HS

2019-20 SEASON HIGHS 29 at Saint Mary's - 01/09/20 PTS 1st H 13 vs. Utah State - 12/14/19 18 (2x) last vs. Santa Clara – 02/20/20 2nd H REB 5 vs. Weber State - 12/21/19 AST 14 vs. Portland - 01/11/20 $\,$ STL 4 at San Francisco - 01/25/20 2 at Portland - 02/06/20 BLK 11 at Saint Mary's - 01/09/20 FGM 24 at Saint Mary's - 01/09/20 FGA 3PM 4 (4x) last at 3PA 10 vs. Utah S FTM 12 vs. Santa FTA 12 vs. Santa MIN 40 at Saint M CAREER HIGH

PTS	35 at San Diego	- 02/14/19	
1st H	18 vs. Portland S	tate – 12/12/1	8
2nd H	23 vs. Gonzaga -	- 02/02/17	
REB	8 (2x) last at Illi	nois State – 1	1/28/18
AST	14 vs. Portland	- 01/11/20	
STL	4 (3x) last at Sa	n Francisco –	01/25/20
BLK	2 (3x) last at Po	rtland – 02/06	6/20
FGM	11 (2x) last at S	aint Mary's –	01/09/20
FGA	24 at Saint Mary	/'s — 01/09/20)
3PM	6 (2x) last vs. H	ouston – 11/2	4/18
3PA	12 (2x) last vs.	Houston – 11/	24/18
FTM	18 at Pepperdine	- 01/17/19	
FTA	22 at Pepperdine	- 01/17/19	
MIN	40 (7x) last at S	aint Mary's –	01/09/20
MISC	ELLANEO	US	
		19-20	Career

Double-Figure Points 20-plus Points Double-Figure Reb **Double-Doubles** 3-plus Steals 3-plus Blocks 3-plus 3-point FG Scoring Leader Rebound Leader Assist Leader CAREER STA

Year

2016-17

2017-18

2018-19

2019-20

2017-18

2018-19

2019-20

TOTAL

CAREER STA

TOTAL

Year 2016-17 GP

34

35

32

31

132

GΡ

18

18

16

16

68

2019-20 · Senior

- Earned CoSIDA Academic All-America Third Team honors Named to the All-WCC First Team Named to the WCC All-Academic Team
- Earned CoSIDA Academic All-District 8 First Team Honors
- · Named the WCC Newcomer of the Year
- A top 30 candidate for the Senior CLASS Award
 Named the Dec. 2 WCC Player of the Week

2018-19 • Junior A team captain

- Named to the All-WCC Second Team
- · Named to the NABC All-District 9 Second Team
- · Named the Feb. 18 WCC Player of the Week Named to the WCC All-Academic Team
- Named to the Google Cloud Academic All-District 8 First Team
- Received the Academic Excellence Award and Co-Most Outstanding Player Award at the end of season banquet Named the Male Crowd Pleaser at the Y Awards
- Named to the Men Against Breast Cancer Cougar Cup All-Tournament Team • Scored 34 points vs. Pepperdine and hit 18 of 22 from the free-throw line only Jimmer Fredette has made and attempted more free throws in a single game in BYU history
 - Nationally was 27th in free-throw percentage, 38th in free throws made 59th in assists per game, 70th in assist to turnover ratio, 82nd in free throw attempts and 102nd in points per game

2017-18 · Sophomore

Opponent

Cal State Fullerton

- Received All-WCC Honorable Mention
 Named to the WCC All-Academic Team

2019-20 GAME-BY-GAME

Received the Playmaker Award at the end of season banquet · Nationally was 80th in assist/turnover ratio and 113th in total assists

*

29

7 12 .583 0 2

Date

11/05/19

- **TJ HAWS** In the WCC was fourth in assist/turnover ratio, fifth in free-throw percentage
- fifth in steals, eighth in assists and 20th in scoring
- 2016-17 Freshman Named to the All-WCC First Team
- Named to the All-WCC Freshman Team
- · Received Silver Honors on the WCC Commissioner's Honor Roll
- Received the Competitive Spirit Award at the end of season banquet
 Nationally was 135th in 3-point field goals made, 187th in 3-point field goals per game, 207th in 3-point field goal attempts and 209th in free-throw percentage
- Nationally among freshmen was 10th in 3-point field goals per game, 35th in points per game, 45th in assists per game

Before BYU

- A four-time 5A Utah state champion (2011, 2012, 2013, 2014) and a
- 2013 MaxPreps.com National Champion at Lone Peak High School · Posted career totals of 1,896 points (18.4 ppg) and 264 3s
- A three-time first-team all-state honoree by the Deseret News and the SL Tribune As a senior in 2013-14 averaged 25.2 points, 3.5 rebounds, 5.2 assists and 1.8 steals and hit 95 3s while leading Lone Peak to a 23-3, 11-1 record
- Named the 2014 Mr. Basketball by the Deseret News, the 2014 Utah Gatorade Player of the Year and the 2014 5A Tournament MVP honors

Personal

.000 3 7 .429 0

· Wife's name is Lauren and they have a son named Tyson

2

· Parents are Marty and Tiffanie Haws

<u>G</u> Min FG FGA Pct 3FG FGA Pct FT FTA Pct 0ff Def TR Avg PF F0 A TO Blk Stl Pts Avg

- Brother Tyler (2009-10, 12-15) is BYU's all-time leading scorer • His father Marty played for BYU from 1986-90 and earned All-WAC honors
- Served a mission for The Church of Jesus Christ of Latter-day Saints in France

2 2.0 0

0 3 2 0 1 17 17.0

	y 3 01			- 0	San D	Diego Sta	tο	11/0	9/19	*	32	5	14	.357	1	5	.200	2	3	.667	2	2	4	3.0	3	0	6	2	1	2	13	15.0
		· · · · · ·	- 02/13/2	201 1		nern Utah		11/0		*	26	4	14	.400	2	4	.200	2	0	.000	2	1	4	2.3		_			_		10	13.3
	te – 12/			1 1		uston		11/1		*	38	4	10	.400	1	6	.167	1	2	.500	1	3	4	2.3		-					10	12.5
	ara – 02					ise St.		11/1		*	36	5	16	.313	0	8	.000	0	0	.000	0	4	4			-			-		10	12.0
	ara – 02			1 1	vs. U			11/2		*	31	5	11	.455	2	4	.500	3	4	.750	0	1	1	2.7							15	12.5
Mar	y's — 01	/09/20				ansas		11/2		*	34	6	14	.429	3	9	.333	1	1	1.000	1	2	3	2.7		-			_		16	13.0
H	S					irginia Te	ch	11/2	-	*	27	7	11	.636	4	7	.571	2	3	.667	0	2	2	2.6				0	-		20	13.9
iego	- 02/14	/19				ana Tech			0/19	*	28	5	6	.833	4	4	1.000	1	1	1.000	1	1	2	2.6		_			0	_	15	14.0
_		2/12/18			at Uta	ah		12/0	4/19	*	26	2	7	.286	1	2	.500	0	0	.000	0	0	0	2.3	5	1	3	5 1	0	0	5	13.1
	- 02/02/				vs. U	NLV		12/0	7/19	*	29	3	5	.600	1	3	.333	0	0	.000	0	2	2	2.3	1	0	7	0 1	0	0	7	12.5
		te – 11/2	28/18	- [Neva	da		12/1	0/19	*	30	4	10	.400	3	9	.333	0	0	.000	0	4	4	2.4	1	0	5	2 1	0	0	11	12.4
	- 01/11		., .		vs. U	tah State	:	12/1	4/19	*	37	6	13	.462	4	10	.400	0	0	.000	0	0	0	2.2	2	0	5	3 (0	2	16	12.7
		isco — 01	/25/20		Webe	er State		12/2	1/19	*	31	3	8	.375	1	4	.250	2	4	.500	0	5	5	2.4	1			2 1	0		9	12.4
		02/06/2				Roberts		12/2	-	*	38	5	12	.417	1	7	.143	3	4	.750	0	1	1	2.3		_					14	12.5
		ry's – 01,				a Marym		01/0	-	*	34	3	8	.375	1	2	.500	1	2	.500	0	4	4	2.4		-		_		-	8	12.3
	/'s - 01			- I B		int Mary's	s (CA)	01/0		*	40	11	24	.458	1	6	.167	6	7	.857	0	2	2			_			_		29	13.2
_		- 11/24/1	18		Portla			01/1		*	35	5	10	.500	3	7	.429	0	0	.000	0	3	3	2.4		_					13	13.2
		- 11/24			San D			01/1		*	26	8	11	.727	3	5	.600	0	0	.000	0	3	3	2.5		-		-	-		19	13.5
	- 01/1					nzaga		01/1		*	36	7	13	.538	1	3	.333	2	3	.667	0	0	0	2.4		_					17 9	13.7
rdine	- 01/17	7/19			at Pa	n Francis	200	01/2		*	25 36	7	4	.500 .583	1	2	.500	4	4	.800	0	3	3	2.4	-	-		-		-	20	13.5 13.8
at S	aint Ma	ry's – 01	/09/20			n Francis erdine	500	01/2		*	28	3	12	.583	2	4	.750	3	4	./50	0	4	4	2.3		_		_	-		12	13.8
F٥	US					Mary's		01/3	· .	*	36	9	15	.600	3	6	.500	2	2	1.000	1	4	2	2.4	-	-		_			23	14.1
	19-2	20	Career			rtland		02/0		*	30	1	4	.250	1	3	.333	4	4	1.000	0	3	3	2.4					_		7	13.8
+	24 (18	-	9 (67-32	— t		rancisco		02/0	-	*	32	5	8	.625	3	6	.500	0	0	.000	1	2	3	2.4	-						13	13.8
-	5 (3-	-	26 (17-9)	<u> </u>		vola Mary		02/1	-	*	31	5	11	.455	4	8	.500	3	3	1.000	1	1	2	2.4	-	-		-			17	13.9
-	0 (5-	2)	20 (17-9)	'		n Diego	,	02/1	· ·	*	39	6	12	.500	2	5	.400	3	3	1.000	0	4	4	2.5		-		-			17	14.0
-	2 (2-	0)	2 (2-0)			a Clara		02/2		*	35	8	14	.571	0	3	.000	12	12	1.000	0	2	2	2.4	1	0	9	2 1	0		28	14.5
-	3 (2-		15 (8-7)	1 1	Gonza			02/2	2/20	*	36	7	16	.438	2	6	.333	0	0	.000	0	4	4	2.5	0	0	8	2 1	0	1	16	14.5
-	3 (2-	1)	10 (0-7)	- [at Pe	pperdine		02/2	9/20	*	34	3	10	.300	0	1	.000	2	4	.500	0	1	1	2.5	2	0	13	3	1	2	8	14.3
-		2) /	-		vs. Sa	aint Mary	ı's	03/0	9/20																							
-	11 (9		7 (36-11	_	Totals	S				31	1006	161	341	.472	58	154	.377	64	84	.762	8	68	76	2.5	55	1 1	181 8	80 3	7 4	42 4	444	14.3
-	9 (5-	4) 3	31 (17-14 1 (0-1)	.)																												
-	10 /16	: 4) 7																														
	19 (15)-4) /	2 (50-22	.)																												
١T	STIC	S (AL	L GAN	MES	5)																											
	GS	Min	Avg	FC	G	FGA	Pct	3FG	FGA	P	ct	FT	FT.	A F	Pct	Off	Def		TR	Avg	PF	: F	-0	A	T	0	Blk	S	tl	Pts	ŝ	Avg
	34	1040	30.6	14	17	347	.424	76	188	.4()4	100	12	7 .7	/87	9	88	9	97	2.9	77	7	2	110	8	6	4	3	4	470	0 []	13.8
	35	1179	33.7	13	39	339	.410	50	162	.30)9	82	98	3.8	337	12	84	(96	2.7	69)	1	146	6	6	10	4	3	410	0 [11.7
	32	1070	33.4	17	74	376	.463	57	162	.3	52	165	19	3. 0	368	10	102	2 1	12	3.5	69)	1	162	7	5	9	3	8	570	0 1	17.8
	31	1006		16		341	.472	58	154	.3	_	64	84	_	62	8	68	_	76	2.5	55	5	1	181	_		7	4	2	444	_	14.3
2	132		32.5	62	_	1403	.443	241	666	.3		411	49		324	39	342	_	81	2.9	27	_	5	599	_		30	_	-	189		14.3
\ Т І	STIC	s (nn	NFER	FN	CF	GVW	FS)																									
					_			250	EC A	D	at	ГТ	ст		let	Off	Def		TD	Aur			-0	٨	T		DIL	6	41	Dła		Aur
	GS	Min	Avg	FC	_	FGA	Pct	3FG	FGA	P		FT	FT	_	Pct	Off	Def		TR	Avg	PF	_	-0	A	T	-	Blk	-	_	Pts		Avg
_	18	546	30.3	84	_	189	.444	44	105	.4	_	57	73		/81	3	48	_	51	2.8	45	_	2	58	4		4	1		269		14.9
+	18	627	34.8	7:	_	177	.424	27	83	.3		38	47	_	309	8	36	_	44	2.4	34	_	0	77	3		6	2		215		11.9
+	16	536	33.5	86	-	186	.462	26	77			103	11	_	373	6	42	-	48	3.0	37	_	0	84	4		3	_	0	301		18.8
-	16	533	33.3	90	-	179	.503	30	71	-	23	46	55	_	336	3	38	_	41	2.6	27	_	0	108	_		4	_	8	256	_	16.0
	68	2242	33.0	33	55	731	.458	127	336	1.3	78	244	29	3 .E	333	20	164	+ 1	.84	2.7	14	3	2	327	11	70	17	8	9	104	1.	15.3
												#	BYL	Jhoo	ps																	21
																																-



OREM HS

2019	9-20 SEAS	SON HIGH	IS
PTS	17 vs. UNLV –	12/07/19	
1st H	10 vs. Portland	I — 01/11/20	
2nd H	14 vs. UNLV –	12/07/19	
REB	11 vs. Portland	I — 01/11/20	
AST	3 (4x) last vs.	Weber State –	12/21/19
STL	3 vs. Kansas –	11/26/19	
BLK	1 (10x) last at I	Loyola Marymou	int – 02/13/20
FGM	6 (3x) last vs.	San Diego – O	1/16/20
FGA	14 vs. Portland	I — 01/11/20	
3PM	3 vs. UNLV – 1	2/07/19	
3PA	5 vs. Kansas –	- 11/26/19	
FTM	4 vs. UNLV – 1	2/07/19	
FTA	5 vs. Southern	Utah - 11/13/	19
MIN	35 at Saint Ma	ry's – 01/09/2	0
CAR	EER HIGH	S	
PTS	17 vs. UNLV –	12/07/19	
1st H	10 vs. Portland	I — 01/11/20	
2nd H	14 vs. UNLV –	12/07/19	
REB	11 vs. Portland		
AST	4 (3x) vs. Hous	ton – 11/24/18	3
STL	3 (2x) last vs. K	ansas — 11/26	/19
BLK	2 (2x) last vs. 3	San Diego – 03,	/09/19
FGM	6 (3x) last vs. 3		
FGA	14 vs. Portland	I - 01/11/20	
3PM	3 vs. UNLV – 1	2/07/19	
3PA	5 vs. Kansas –	11/26/19	
FTM	5 (2x) last vs.	Alabama — 11/	24/17
FTA	6 (2x) last vs.	Alabama — 11/	24/17
MIN	35 at Saint Ma	ry's – 01/09/20)
MISC	ELLANEC	DUS	
		19-20	Career
Double-	Figure Points	7 (6-1)	12 (10-2)
20-plus	Points	-	0 (0-0)
Double-	Figure Reb	2 (2-0)	2 (2-0)
Double-	Doubles	1 (1-0)	1 (1-0)
3-plus S	Steals	1 (0-1)	1 (0-1)
3-plus E	Blocks	-	0 (0-0)
3-plus 3	I-point FG	1 (1-0)	1 (1-0)
Scoring	Leader	1 (1-0)	2 (1-1)
Rebound	l Leader	5 (3-2)	7 (4-3)
Assist L	eader	1 (1-0)	2 (2-0)

2018-19 • Sophomore

- Played in 25 games and started 8
 Posted season highs of 15 points (Northwestern State), 7 rebounds
 - (twice), 4 assists (Houston), 2 blocks (San Diego) and 3 steals (Utah State)
- Hit 5 of 9 from the field and 4 of 4 from the free-throw line for 15 points vs. Northwestern State
- Posted 5 points, 6 rebounds and 4 assists vs. Houston

2017-18 • Freshman

- Played in 23 games, missed 12 due to injury
- Received the Best Conditioned Post Player Award at the end of season banquet
- Posted season highs of 15 points (UT Arlington), 8 rebounds (UT Arlington), 4 assists (Saint Mary's), 1 block (5 times), 2 steals (twice) and 2 3-point field goals (at Portland)
- Hit 5 of 6 from the field and 5 of 6 from the free-throw line for a career-best 15 points vs. UT Arlington
- Made 5 of 6 field goals for 12 points vs. Santa Clara
- At Portland made $\bar{5}$ of 10 from the field and 2 of 4 from 3-point field goals for 14 points

2014-15 • Freshman

Played in 27 games and started 2

2019-20 GAME-BY-GAME

 Posted season highs of 10 points (Southern Virginia), 4 rebounds (4 times), 4 assists (San Francisco), 2 blocks (Santa Clara) and 1 steal (4 times)

Before BYU

- A four-year letterman playing for Golden Holt at Orem High School
 Orem's all-time leading scorer with 1,367 points and a three-time first-team all-state honoree
- As a senior averaged 20.2 points, 8.9 rebounds, 1.7 assists and 1.1 steals as Orem finished 18-9 overall, 10-2 in region play and advanced to the 4A state championship game
- Named first-team all-state by the Deseret News and the Salt Lake Tribune
- As a junior averaged 17.5 points, 8.2 rebounds, 1.7 assists and 1.3 steals and hit 21 threes as Orem finished 20-4 overall and 13-1 in region play
- Named first-team all-state by the Deseret News and the Salt Lake Tribune, All-Valley by the Daily Herald
- As a sophomore averaged 12.5 points and 5.5 rebounds and hit 33 threes as Orem finished 24-1 overall, 14-0 in region play and won the 4A Utah state title – named the 4A Tournament MVP as a sophomore
- Named first-team all-state by the Deseret News and the Salt Lake Tribune and All-Valley by the Daily Herald

Personal

- Parents are Kevin and Stephanie Nixon
 - Has two sisters
- His father Kevin Nixon played at BYU from 1991-93
- Also recruited by Arizona State, Creighton, Hawaii, San Diego, San Francisco, Utah, Utah State and Weber State
- Served a mission for The Church of Jesus Christ of Latter-day Saints in Boston

LUYUIA III	arymount	02/13/2										0.50	504					0.11							-		0.11		
San Dieg	o - 01/1	16/20		pponent		Date			_	_	Pct	3FG	FGA	Pct	FT	FTA	Pct	Off	Def	TR	Avg	PF	FO	A	TO	Blk	Stl	Pts	Avg
d – 01/1	1/20			al State Full		11/05/		- 20		_	.333	1	3	.333	0	0	.000	0	2	2	2.0	3	0	1	3	0	1	5	5.0
12/07/19				an Diego Sta		11/09/		20	_	_	.500	1	2	.500	0	0	.000	0	5	5	3.5	5	1	2	1	0	0	7	6.0
- 11/26/1	19			outhern Uta	h	11/13/		/			.444	2	4	.500	3	5	.600	2	5	7	4.7	4	0	3	1	1	2	13	8.3
12/07/19				t Houston		11/15/		20	_	_	.500	1	3	.333	0	2	.000	1	4	5	4.8	3	0	1	2	0	0	7	8.0
Utah – 1				t Boise St.		11/20/		11	_		.600	0	1	.000	0	0	.000	2	4	6	5.0	5	1	3	0	0	0	6	7.6
ary's — 01				s. UCLA		11/25/		02	_	_	.600	2	3	.667	0	0	.000	1	3	4	4.8	2	0	1	1	1	1	8	7.7
	,,			s. Kansas		11/26/		20	_	_	.250	1	5	.200	0	0	.000	1	3	4	4.7	3	0	2	5	0	3	5	7.3
IS				s. Virginia Te		11/27/		20		_	.857	2	2	1.000	0	0	.000	0	3	3	4.5	4	0	1	1	0	1	14	8.1
12/07/1				Nontana Tecl	1	11/30/		21			.750	0	1	.000	3	4	.750	0	5	5	4.6	1	0	2	1	0	1	9	8.2
d – 01/1				t Utah		12/04/		27	_	_	.500	2	4	.500	2	2	1.000	1	3	4	4.5	5	1	2	1	0	1	10	8.4
12/07/1				s. UNLV		12/07/		23	_	_	.714	3	3	1.000	4	4	1.000	0	3	3	4.4	0	0	2	0	0	1	17	9.2
1-01/11				levada		12/10/		19	_	_	.375	0	2	.000	0	0	.000	3	7	10	4.8	3	0	1	1	1	0	6	8.9
ston – 11				s. Utah Stat	6	12/14/		23	_		.333	0	1	.000	0	1	.000	1	3	4	4.8	3	0	3	0	1	0	2	8.4
(ansas –	11/26/19	9		Veber State		12/21/		23	_	_	.714	1	3	.333	0	0	.000	0	3	3	4.6	4	0	3	1	1	1	11	8.6
San Dieg	0 - 03/09	9/19		Iral Roberts		12/28/		23			.000	0	1	.000	3	4	.750	3	5	8	4.9	1	0	0	0	1	0	3	8.2
San Dieg	o - 01/1	6/20		oyola Maryn		01/04/		21	_		.500	1	3	.333	0	0	.000	0	3	3	4.8	4	0	2	3	0	0	5	8.0
d - 01/11	l/20			t Saint Mary	'S (CA)	01/09/		01		_	.375		2	.500	1	1 3	1.000	3	3	6 11	4.8 5.2	2	0	1 2	3	1	1	8 14	8.0 8.3
2/07/19				ortland		01/11/		_	_		.600	1	2	.000	0	3	.000	3 0	8 5	5	5.2 5.2	3	0	2	3 0	1	2	14	8.5
- 11/26/1	9			an Diego		01/18/		21			.667	1	3	.000	0	2	.000	0	3	3	5.1	3	0	0	1	1	0	9	8.6
Alabama	- 11/24	/17		t Gonzaga t Pacific		01/18/	20	20	_	_	.500	0		.000	0	2	.000	0	2	2	4.9	3	0	2	0	0	0	2	8.2
Alabama	- 11/24	/17		t San Franci	<u></u>	01/25/		13	_	_	.500	1	1	.000	0	0	.000	0	2	2	4.9	2	0	1	0	0	1	7	8.2
ıry's – 01	/09/20			epperdine	360	01/23/		20	_		.500	0	1	.000	2	2	1.000	2	3	5	4.0	2	0	1	1	0	0	6	8.1
ous				aint Mary's		02/01/		20	_	_	.667	1	2	.500	0	0	.000	0	1	1	4.6	2	0	1	0	0	0	9	8.1
	20	0		t Portland		02/01/		16		-	.500	1	3	.333	0	0	.000	1	2	3	4.0	4	0	0	0	0	0	5	8.0
19-1		Career		an Francisci	n	02/08/		18			.600	1	2	.500	2	2	1.000	1	1	2	4.5	1	0	2	0	0	0	9	8.0
7 (6-		12 (10-2)		t Loyola Mai		02/00/		22	_	_	.000	0	2	.000	2	4	.500	3	2	5	4.5	2	0	2	2	1	2	2	7.8
-		0 (0-0)		t San Diego	ymount	02/15/		22			1.000	10	2	.000	2	-	DN		2	5	4.5			2					7.0
2 (2-		2 (2-0)		anta Clara		02/20/											DN								-			-	_
1 (1-		1 (1-0)		ionzaga		02/22/		0	0	0	.000	0	0	.000	0	0	.000	0	0	0	4.3	0	0	0	0	0	0	0	7.5
1 (0-	-1)	1 (0-1)		t Pepperdine	2	02/29/	-					1 0		.000	0		DN	-		0	4.0	0							7.0
-		0 (0-0)		s. Saint Mar		03/09/																							
1 (1-	-0)	1 (1-0)		otals	<u>, , , , , , , , , , , , , , , , , , , </u>	00,00,	10	62	3 82	2 162	.506	24	64	.375	23	37	.622	28	93	121	4.3	78	3	42	28	10	18	211	7.5
1 (1-		2 (1-1)										1											-	1		1			
5 (3-	-2)	7 (4-3)																											
1 (1-	-0)	2 (2-0)																											
ISTIC	S (AI	L GAN	NFS)																									
GS	Min	Avg	FG		Pct	3FG	FGA	Pct	FT	F		Pct	Off	Def		TR	Avg	PF		FO	A		TO	BI	k	Stl	Pt	rc I	Avg
2	262	9.7	20	_	.426	3	-	167	13	_		000	12	33	_	45	1.7	32		1	21		12	4		4	5		2.1
0	399	17.3	49		.527	5		.238	36	_	-	20	27	42	_	+5 69	3.0	42	_	0	30		12	4		14	13	-	6.0
-						-									-				_	-				-			-		
8	311	12.4	29	_	.439	1		.063	28	_		78	22	44	_	66	2.6	48	_	1	19		18	6		10	8	-	3.5
16	628	22.4	82	_	.506	24	64	.375	23	_	_	522	28	93	_	21	4.3	78	_	3	42	_	28	10		18	21	_	7.5
26	1600		180		.489	33	119	.277	10	0 13	56 .7	735	89	212	2 3	01	2.9	20	0	5	112	2	77	2	2	46	49	13	4.8
ISTIC	S (CC	ONFER	EN	CE GAM	IES)																				Ĺ,			l ,	
GS	Min	Avg	FG	FGA	Pct	3FG	FGA	Pct	FT	F1	AF	Pct	Off	Def		TR	Avg	PF		FO	A		TO	BI	k	Stl	Pt	is	Avg
2	168	12.0	8	18	.444	1	8	125	10) 1	0 1.	000	5	19		24	1.7	19)	1	12		9	3	;	2	2	7	1.9
0	179	16.3	21	39	.538	5	12	.417	13	3 1	7 .7	65	6	17	1	23	2.1	16	5	0	12		8	2	:	5	6	οT	5.5
0	60	6.0	2	9	.222	0	1	.000	5	6	5	333	1	12		13	1.3	8		0	1		1	1		3	g	,	0.9
5	269	20.7	36	72	.500	8	26	308	8	1	5 .5	533	13	35	4	48	3.7	32	2	0	15		10	4	ł	6	8	8	6.8
-	070	1 4 4	6-	1 1 0 0	100		47	000					0.5			00					1.0		0.0			1.0	1		0.0

DALTON NIXON

25

83

2.3

75 1 40

28

10

16

184 3.8

108

.298

CAREER STATIST

GP GS

27 2

23

25

28

103 2

14 2

11

10

13

48

7

676

14.1

67

138

.486

14 47

CAREER STATISTYearGPGPGS

Year

2014-15

2017-18

2018-19

2019-20

2017-18

2018-19

2019-20

TOTAL

Year 2014-15



MERIDIAN, IDAHO **ROCKY MOUNTAIN HS**

2019-20 SEASON HIGHS

PTS	21 vs. San Die	go — 01/16/20	
1st H	12 vs. San Die	go — 01/16/20	
2nd H	9 vs. San Dieg	o — 01/16/20	
REB	10 at Portland	- 02/06/20	
AST	4 (2x) last vs.	Virginia Tech –	11/27/19
STL	2 vs. UCLA –	11/25/19	
BLK	1 (3x) last vs.	Santa Clara – ()2/20/20
FGM	8 vs. San Diego	0 - 01/16/20	
FGA	10 (2x) last vs.		
3PM	1 (7x) last vs.	Gonzaga – 02/2	22/20
3PA	2 (2x) last vs.	Portland – 01/1	1/20
FTM	4 (2x) last at S	an Diego — 02	/15/20
FTA	6 vs. San Dieg	o — 01/16/20	
MIN	29 at Boise Sta		
CAR	EER HIGH	S	
PTS	21 vs. San Die	go - 01/16/20	
1st H	12 vs. San Dieg	go — 01/16/20	
2nd H	9 vs. San Dieg	o — 01/16/20	
REB	10 at Portland	- 02/06/20	
AST	4 (2x) last vs. \	/irginia Tech –	11/27/19
STL	2 vs. UCLA –	11/25/19	
BLK	1 (3x) last vs.	Santa Clara – ()2/20/20
FGM	8 vs. San Diego	0 - 01/16/20	
FGA	10 (2x) last vs.		
3PM	1 (8x) last vs.	Gonzaga – 02/2	22/20
3PA	2 (2x) last vs.		
FTM	4 (2x) last at S	an Diego — 02	/15/20
FTA	6 vs. San Dieg	o — 01/16/20	
MIN	29 at Boise Sta	nte – 11/20/19	
MISC	CELLANEC	ous	
		19-20	Career
Double-	Figure Points	8 (7-1)	8 (7-1)
20-plus	Points	1 (1-0)	1 (1-0)
Double-	Figure Reb	1 (1-0)	1 (1-0)
Double-		-	-
3-plus S	Steals	-	-
3-plus E	Blocks	-	-
3-plus 3	3-point FG	-	-
<u> </u>		1 (1 0)	

1 (1-0)

3 (1-2)

CAREER STATISTICS (ALL GP GS Min

3

Scoring Leader

Rebound Leader

Assist Leader

Year

2018-19 • Freshman

Played in 17 games

- · Posted season highs of 5 points (twice), 2 rebounds (5 times) and 1 assist (Oral Roberts)
- Hit 2 of 3 from the field for 5 points against Rice
- Made 2 of 2 from the field, including his first career 3-pointer, at San Diego State for 5 points

Before BYU

- Played for Dane Roy at Rocky Mountain High School
- As a senior led Rocky Mountain High School to a record of 26-1 and the school's first state title
- Averaged 16.6 points, 9.3 rebounds and 2.6 blocks per game
- · Named the 2017 Idaho Gatorade Player of the Year
- Named the 5A Player of the Year by the Idaho Statesman As a junior led Rocky Mountain High School to a record of 19-7 and the consolation title in the 5A state tournament
- Averaged 14.8 points, 8.9 rebounds and 1.0 block as a junior
- Named to the 5A All-Idaho Second Team by the Idaho Statesman
- As a software de Rocky Mountain to a 21-6 record, a district title and the consolation title in the 5A state tournament .
- Averaged 13.7 points and 7.0 rebounds as a sophomore
 As a freshman helped Rocky Mountain to an 18-8 record and a trip to
- semifinals of 5A state tournament
- Competed in the 2016 NBPA Top 100 High School Camp at University of Virginia
- · Named a four star recruit by ESPN.com
- Named the No. 1 recruit in the state of Idaho for the class of 2017
- · Played AAU for Hoop Dreams Idaho and Team Fast

2019 20 CAME BY CAME

| pponent | | D | Date | GS

 | Min
 | FG | FGA

 | Pct

 | 3FG

 | FGA | Pct | FT | FTA | Pct

 | Off | Def
 | TR | Avg | PF
 | FO | Α | TO | Blk | Stl | Pts | A |
|------------------|---|--|---
--
--
--|--|--
--
--

--
--
--

---|--|--|--
--
--|---
--
--	--	---
---	---	---
al State Fullert	on	11/

 | 17
 | 1 | 3

 | .333

 | 0

 | 0 | | 3 | 4 | .750

 | 2 |
 | 4 | |
 | 0 | 1 | | 0 | 0 | 5 | 5 |
| an Diego State | | | | *

 | 16
 | 1 | 5

 |

 | 0

 | 1 | | 3 | 3 |

 | 0 |
 | 1 | |
 | 0 | 0 | | 0 | 0 | 5 | 5 |
| | | | | *

 |
 | |

 |

 | 1

 | 1 | | | |

 | |
 | | | 1
 | | | | | | 7 | 5 |
| t Houston | | | | *

 |
 | 6 | 10

 |

 | 0

 | 0 | | | 5 | .400

 | 3 | 4
 | 7 | | 2
 | 0 | 4 | 3 | 0 | 0 | 14 | 7 |
| t Boise St. | | | | *

 | 29
 | 3 | 9

 | .333

 | 0

 | 0 | .000 | 1 | 2 | .500

 | 3 | 4
 | 7 | 4.2 | 2
 | 0 | 2 | 2 | 0 | 0 | 7 | 7 |
| s. UCLA | | 11/ | 25/19 | *

 | 22
 | 6 | 7

 | .857

 | 0

 | 0 | .000 | 1 | 1 | 1.000

 | 2 | 0
 | 2 | 3.8 | 2
 | 0 | 0 | 1 | 0 | 2 | 13 | 8 |
| s. Kansas | | 11/ | 26/19 | *

 | 27
 | 6 | 8

 | .750

 | 1

 | 2 | .500 | 0 | 0 | .000

 | 2 | 1
 | 3 | 3.7 | 4
 | 0 | 1 | 2 | 0 | 0 | 13 | 9 |
| s. Virginia Tech | ı | 11/ | 27/19 | *

 | 22
 | 5 | 5

 | 1.000

 | 0

 | 0 | .000 | 0 | 0 | .000

 | 2 | 1
 | 3 | 3.6 | 1
 | 0 | 4 | 2 | 0 | 0 | 10 | 9 |
| lontana Tech | | 11/ | /30/19 | *

 | 19
 | 4 | 6

 | .667

 | 0

 | 0 | .000 | 3 | 4 | .750

 | 0 | 4
 | 4 | 3.7 | 3
 | 0 | 1 | 1 | 1 | 0 | 11 | 9 |
| t Utah | | 12/ | /04/19 | *

 | 9
 | 0 | 0

 | .000

 | 0

 | 0 | .000 | 0 | 0 | .000

 | 0 | 0
 | 0 | 3.3 | 4
 | 0 | 0 | 1 | 0 | 0 | 0 | 1 |
| s. UNLV | | 12/ | 07/19 | *

 | 10
 | 1 | 3

 | .333

 | 0

 | 0 | .000 | 0 | 0 | .000

 | 0 | 1
 | 1 | 3.1 | 5
 | 1 | 0 | 0 | 0 | 0 | 2 | |
| levada | | 12/ | /10/19 | *

 | 16
 | 3 | 5

 | .600

 | 0

 | 0 | .000 | 0 | 0 | .000

 | 3 | 5
 | 8 | 3.5 | 1
 | 0 | 0 | 0 | 0 | 1 | 6 | |
| s. Utah State | | 12/ | /14/19 | *

 | 17
 | 3 | 4

 | .750

 | 0

 | 0 | .000 | 0 | 0 | .000

 | 3 | 1
 | 4 | 3.5 | 2
 | 0 | 0 | 0 | 0 | 0 | 6 | |
| /eber State | | 12/ | /21/19 |

 |
 | |

 |

 |

 | | | | | DN

 | Р |
 | | | | | | | |
 | | | | | | | |
| ral Roberts | | 12/ | /28/19 |

 | 3
 | 1 | 2

 | .500

 | 1

 | 1 | 1.000 | 0 | 0 | .000

 | 0 | 0
 | 0 | 3.3 | 1
 | 0 | 0 | 1 | 0 | 0 | 3 | |
| oyola Marymou | ınt | 01/ | /04/20 |

 | 11
 | 1 | 3

 | .333

 | 0

 | 0 | .000 | 2 | 2 | 1.000

 | 2 | 0
 | 2 | 3.2 | 1
 | 0 | 0 | 1 | 0 | 0 | 4 | |
| t Saint Mary's (| (CA) | 01/ | 09/20 | *

 | 21
 | 4 | 4

 | 1.000

 | 1

 | 1 | 1.000 | 0 | 1 | .000

 | 2 | 4
 | 6 | 3.4 | 4
 | 0 | 0 | 1 | 0 | 0 | 9 | |
| ortland | | 01/ | /11/20 | *

 | 25
 | 6 | 10

 | .600

 | 0

 | 2 | .000 | 1 | 2 | .500

 | 0 | 5
 | 5 | 3.5 | 2
 | 0 | 1 | 0 | 0 | 0 | 13 | |
| an Diego | | 01/ | 16/20 | *

 | 27
 | 8 | 8

 | 1.000

 | 1

 | 1 | 1.000 | 4 | 6 | .667

 | 1 | 4
 | 5 | 3.6 | 4
 | 0 | 0 | 1 | 0 | 1 | 21 | |
| t Gonzaga | | 01/ | /18/20 | *

 | 22
 | 4 | 6

 | .667

 | 0

 | 1 | .000 | 0 | 0 | .000

 | 1 | 1
 | 2 | 3.5 | 1
 | 0 | 0 | 1 | 0 | 1 | 8 | |
| t Pacific | | 01/ | 23/20 | *

 | 13
 | 1 | 2

 | .500

 | 0

 | 0 | .000 | 0 | 0 | .000

 | 1 | 1
 | 2 | 3.4 | 2
 | 0 | 0 | 0 | 0 | 0 | 2 | |
| t San Francisco | 0 | 01/ | 25/20 | *

 | 17
 | 1 | 2

 | .500

 | 0

 | 1 | .000 | 0 | 0 | .000

 | 2 | 1
 | 3 | 3.4 | 2
 | 0 | 0 | 0 | 0 | 0 | 2 | |
| epperdine | | 01/ | 30/20 | *

 | 17
 | 4 | 5

 | .800

 | 0

 | 0 | .000 | 2 | 2 | 1.000

 | 0 | 1
 | 1 | 3.3 | 0
 | 0 | 0 | 1 | 0 | 0 | 10 | |
| aint Mary's | | 02/ | /01/20 | *

 | 10
 | 1 | 1

 | 1.000

 | 0

 | 0 | .000 | 0 | 0 | .000

 | 0 | 0
 | 0 | 3.1 | 1
 | 0 | 0 | 0 | 1 | 0 | 2 | |
| t Portland | | 02/ | /06/20 | *

 | 22
 | 2 | 6

 | .333

 | 0

 | 0 | .000 | 2 | 2 | 1.000

 | 4 | 6
 | 10 | 3.4 | 2
 | 0 | 2 | 1 | 0 | 0 | 6 | |
| an Francisco | | 02/ | /08/20 | *

 | 11
 | 1 | 2

 | .500

 | 0

 | 1 | .000 | 0 | 1 | .000

 | 0 | 0
 | 0 | 3.3 | 2
 | 0 | 0 | 1 | 0 | 0 | 2 | |
| t Loyola Marym | nount | 02/ | /13/20 | *

 | 8
 | 1 | 2

 | .500

 | 0

 | 0 | .000 | 0 | 0 | .000

 | 1 | 0
 | 1 | 3.2 | 0
 | 0 | 0 | 0 | 0 | 0 | 2 | |
| t San Diego | | 02/ | /15/20 | *

 | 14
 | 2 | 3

 | .667

 | 0

 | 0 | .000 | 4 | 4 | 1.000

 | 3 | 2
 | 5 | 3.3 | 1
 | 0 | 0 | 0 | 0 | 1 | 8 | |
| anta Clara | | 02/ | /20/20 | *

 | 13
 | 1 | 3

 | .333

 | 1

 | 1 | 1.000 | 0 | 0 | .000

 | 1 | 0
 | 1 | 3.2 | 2
 | 0 | 0 | 1 | 1 | 0 | 3 | |
| onzaga | | 02/ | /22/20 | *

 | 19
 | 3 | 3

 | 1.000

 | 1

 | 1 | 1.000 | 2 | 2 | 1.000

 | 0 | 5
 | 5 | 3.2 | 4
 | 0 | 1 | 0 | 0 | 1 | 9 | |
| t Pepperdine | | 02/ | /29/20 | *

 | 11
 | 3 | 5

 | .600

 | 0

 | 0 | .000 | 0 | 0 | .000

 | 1 | 1
 | 2 | 3.2 | 1
 | 0 | 2 | 1 | 0 | 0 | 6 | |
| s. Saint Mary's | 5 | 03/ | /09/20 |

 |
 | |

 |

 |

 | | | | |

 | |
 | | |
 | | | | | | | |
| otals | | | | 28

 | 518
 | 85 | 136

 | .625

 | 7

 | 14 | .500 | 32 | 45 | .711

 | 39 | 57
 | 96 | 3.2 | 60
 | 1 | 21 | 26 | 3 | 7 | 209 | |
| | al State Fulleri
an Diego State
outhern Utah
t Houston
t Boise St.
s. UCLA
s. NGLA
s. NGLA
s. UGLA
s. | al State Fullerton
an Diego State
outhern Utah
t Houston
t Boise St.
s. UCLA
s. Kansas
s. Virginia Tech
Iontana Tech
t Utah
s. UNLV
vevada
s. Utah State
(eber State
ral Roberts
oyola Marymount
t Saint Mary's (CA)
ortland
an Diego
t Gonzaga
t Pacific
t San Francisco
epperdine
aint Mary's
t Portland
an Francisco
t Loyola Marymount
t San Diego
anta Clara
onzaga
t Pepperdine
s. Saint Mary's | al State Fullerton 11/ an Diego State 11/ an Diego State 11/ uothern Utah 11/ t Houston 11/ t Boise St. 11/ s. UCLA 11/ s. UCLA 11/ s. Virginia Tech 11/ s. Virginia Tech 11/ s. Virginia Tech 11/ t Utah 12/ ex UNLV 12/ ex UNLV 12/ exada 12/ s. UNLV 12/ evada 12/ yola Marymount 01/ an Diego 01/ t Saint Mary's (CA) 01/ t Conzaga 01/ epperdine 01/ aint Mary's 02/ an Francisco 02/ an Francisco 02/ t Loyola Marymount 02/ t San Diego 02/ ant Gara 02/ ant Clara 02/ t San Diego | al State Fullerton 11/05/19 an Diego State 11/09/19 outhern Utah 11/13/19 t Houston 11/15/19 t Boise St. 11/12/19 s. Korsas 11/26/19 s. Virginia Tech 11/27/19 Jontana Tech 11/27/19 Jontana Tech 11/20/19 s. URLA 12/04/19 s. Virginia Tech 11/27/19 Jontana Tech 12/10/19 s. UNLV 12/01/19 s. UNLV 12/01/19 s. Utah State 12/12/19 ral Roberts 12/28/19 byola Marymount 01/04/20 t Saint Mary's (CA) 01/09/20 t Gonzaga 01/12/20 an Diego 01/12/20 ant Mary's 02/01/20 t Pacific 01/25/20 opperdine 01/21/20 ant Mary's 02/02/02 ant Kary's 02/02/02 ant Kary's 02/21/20 t Loyola Marymount 02/15/20 onzaga <td>al State Fullerton 11/05/19 an Diego State 11/09/19 an Diego State 11/09/19 an Diego State 11/13/19 au Utern Utah 11/15/19 t Houston 11/15/19 t Boise St. 11/20/19 s. UGLA 11/26/19 s. Vurginia Tech 11/27/19 s. Virginia Tech 11/30/19 t Utah 12/04/19 s. UNLV 12/07/19 vevada 12/10/19 s. Utah State 12/14/19 revada 12/21/19 ral Roberts 12/28/19 soyla Marymount 01/04/20 t Saint Mary's (CA) 01/09/20 an Diego 01/16/20 t Gonzaga 01/18/20 t Pacific 01/30/20 aint Mary's 02/01/20 t Saint Mary's 02/01/20 an Diego 01/12/20 t Conzaga 01/30/20 aint Mary's 02/01/20 t Portland 02/02/20 t Portland</td> <td>al State Fullerton 11/05/19 * 17 an Diego State 11/09/19 * 16 outhern Utah 11/13/19 * 22 t Houston 11/15/19 * 28 t Boise St. 11/20/19 * 29 s. UCLA 11/25/19 * 22 s. SulcLA 11/25/19 * 22 s. SulcLA 11/25/19 * 22 s. SulcLA 11/25/19 * 22 s. Virginia Tech 11/20/19 * 19 t Utah 12/07/19 * 10 s. UNLV 12/07/19 * 17 revada 12/14/19 * 17 rebert State 12/24/19 * 17 reberts 12/28/19 3 3 soyola Marymount 01/04/20 11 1 t Saint Mary's (CA) 01/09/20 * 22 t Pacific 01/25/20 17 7</td> <td>al State Fullerton 11/05/19 * 17 1 an Diego State 11/09/19 * 16 1 outhern Utah 11/13/19 * 22 2 t Houston 11/15/19 * 28 6 t Boise St. 11/26/19 * 29 3 s. UCLA 11/25/19 * 22 6 s. NuckA 11/26/19 * 27 6 s. Virginia Tech 11/27/19 * 22 5 fontana Tech 11/30/19 * 19 4 t Utah 12/07/19 * 10 1 s. UNLV 12/07/19 * 16 3 s. Utah State 12/10/19 * 16 3 s. Utah State 12/21/19 * 17 3 reada 12/10/19 * 17 3 veotas 12/28/19 3 1 optadand 01/10/20 * <td< td=""><td>al State Fullerton $11/05/19$ * 17 1 3 an Diego State $11/09/19$ * 16 1 5 outhern Utah $11/13/19$ * 22 2 4 t Houston $11/15/19$ * 22 2 4 t Houston $11/15/19$ * 22 2 4 t Boise St. $11/20/19$ * 22 6 7 s. NCLA $11/25/19$ * 22 6 7 s. SulcLA $11/25/19$ * 22 6 7 s. Kansas $11/27/19$ * 22 5 5 fontana Tech $11/30/19$ * 19 4 6 t Utah $12/04/19$ * 10 1 3 1 2 s. UNLV $12/07/19$ * 10 1 3 1 2 s. Utah State $12/14/19$ * 17 3 1 2 s. Utah State<!--</td--><td>Image Image <thimage< th=""> Image <th< td=""><td>al State Fullerton 11/05/19 * 17 1 3 .333 0 an Diego State 11/09/19 * 16 1 5 .200 0 outhern Utah 11/13/19 * 22 2 4 .500 1 t Houston 11/15/19 * 22 2 4 .500 1 t Houston 11/12/19 * 22 6 7 .857 0 s. UCLA 11/25/19 * 22 6 7 .857 0 s. Virginia Tech 11/27/19 * 22 5 5 1.000 0 Iontana Tech 11/30/19 * 19 4 6 .667 0 ULth 12/07/19 * 10 1 3 .333 0 evada 12/10/19 * 16 3 5 .600 0 . solt Ms State 12/21/19 3 1</td><td>a State Fullerton 11/05/19 * 17 1 3 .333 0 0 an Diego State 11/09/19 * 16 1 5 .200 0 1 outhem Utah 11/13/19 * 22 2 4 .500 1 1 t Houston 11/15/19 * 22 2 4 .500 1 1 t Houston 11/15/19 * 22 6 10 .600 0 0 s. Wignia 11/26/19 * 22 6 7 .857 0 0 s. UCLA 11/25/19 * 22 5 5 1.000 0 0 s. URL 11/27/19 * 22 5 5 1.000 0 0 s. UNLV 12/07/19 * 10 1 3 .333 0 0 s. UHA 12/14/19 * 17 3 4 .75</td><td>al State Fullerton 11/05/19 * 17 1 3 .333 0 0 .000 an Diego State 11/09/19 * 16 1 5 .200 0 1 .000 outhern Utah 11/13/19 * 22 2 4 .500 1 1 1.000 t Houston 11/15/19 * 22 6 7 .657 0 0 .000 s. NUCLA 11/25/19 * 22 6 7 .857 0 0 .000 s. Virginia Tech 11/27/19 * 22 5 5 1.000 0 .000 s. Virginia Tech 11/20/19 * 19 4 6 .667 0 0 .000 s.
UNLV 12/07/19 * 10 1 3 .333 0 0 .000 s. UNLV 12/14/19 * 17 3 4 .750 0</td><td>al State Fullerton 11/05/19 * 17 1 3 .333 0 0 .000 3 an Diego State 11/09/19 * 16 1 5 .200 0 1 .000 3 outhem Utah 11/13/19 * 22 2 4 .500 1 1 1.000 2 t Houston 11/15/19 * 22 6 10 .600 0 0.000 1 s. UCLA 11/25/19 * 22 6 7 .857 0 0 .000 1 s. UCLA 11/25/19 * 27 6 8 .750 1 2 .500 0 s. ULA 11/20/19 * 19 4 6 .667 0 0 .000 0 s. UNLV 12/07/19 * 10 1 3 .333 0 .000 0 s. UNLV 12/14/19</td><td>al State Fullerton 11/05/19 * 17 1 3 .333 0 0 .000 3 4 an Diego State 11/09/19 * 16 1 5 .200 0 1 .000 3 3 outhern Utah 11/13/19 * 22 2 4 .500 1 1 1.000 2 4 t Houston 11/15/19 * 22 2 4 .500 0 0 .000 1 2 s. UCLA 11/26/19 * 27 6 8 .750 1 2 .500 0 0 .000 1 2 .500 0 0 .000 0 .000 0 .000 0 .000 0 .000 0 .000 0 .000 0 .000 0 .000 0 .000 0 .000 0 .000 0 .000 .000 0 .000<!--</td--><td>al State Fullerton 11/05/19 * 17 1 3 .333 0 0 .000 3 4 .750 an Diego State 11/09/19 * 16 1 5 .200 0 1 .000 3 3 1.000 uthouston 11/13/19 * 22 2 4 .500 1 1 1.000 2 4 .500 t Houston 11/15/19 * 22 6 7 .857 0 0 .000 1 2 .500 s. UCLA 11/26/19 * 27 6 8 .750 1 2 .500 0 0 .000 1 1 1.000 S. Surginia Tech 11/27/19 * 22 5 5 1.000 0 .000 0 0 0.000 0 0 .000 0 0 .000 .000 0 0 .000 .000 .000 .000</td><td>al State Fullerton 11/05/19 * 17 1 3 .333 0 0 .000 3 4 .750 2 an Diego State 11/09/19 * 16 1 5 .200 0 1 .000 3 3 1.000 0 uther Uth 11/13/19 * 22 2 4 .500 1 1 1.000 2 4 .500 0 t Houston 11/15/19 * 29 3 9 .333 0 0 .000 1 1 1.000 2 5 .400 3 5 .000 1 1 1.000 2 5 .500 3 .5 .000 1 0 0 0.000 1 1 1.000 2 .5 .5 1.000 0 0.000 1 0 .000 1 0 .000 0 .000 2 .5 .100 <t< td=""><td>A State Fullerton 11/05/19 * 17 1 3 .333 0 0 .000 3 4 .750 2 2 an Diego State 11/09/19 * 16 1 5 .200 0 1 .000 3 3 1.000 0 1 outhem Utah 11/12/19 * 22 2 4 .500 1 1 1.000 2 4 .500 3 4 .500 3 4 .500 3 4 .500 3 4 .500 3 4 .500 3 4 .500 3 4 .500 3 4 .500 3 4 .500 3 4 .500 3 4 .500 3 4 .500 3 4 .500 3 4 .500 1 2 .500 0 0 0.000 0 .000 0 .000 0 <</td><td>a State Fullerton 11/05/19 * 17 1 3 .333 0 0 .000 3 4 .750 2 2 4 an Diego State 11/09/19 * 16 1 5 .200 0 1 .000 3 3 1.000 0 1 1 outhem Utah 11/15/19 * 22 2 4 .500 1 1 1.000 2 4 .500 0 .000 1 1 1.000 2 4 .500 0 .00 0 .000 1 1 1.000 2 2 5 .000 0 .000 1 1 1.000 2 2 5 .000 0 .000 1 1 1.000 2 5 .000 0</td><td>A State Fullerton 11/05/19 * 17 1 3 .333 0 0 .000 3 4 .750 2 2 4 4.0 an Diego State 11/09/19 * 16 1 5 .200 0 1 1.000 3 3 1.000 0 1 1 2.2 3 3 0 0 000 1 1 1000 2 1 3 3 3 0 0 000 0 0 0 0 0 0 0 0 0 0 0 0 0 0 0 0 <td< td=""><td>A State Fullerton 11/05/19 * 17 1 3 .333 0 0 .000 3 4 .750 2 2 4 4.0 2 an Diego State 11/09/19 * 16 1 5 200 0 1 1000 3 3 1.000 0 1 1 2.5 1 uothem Uth 11/15/19 * 28 6 10 600 0 0.000 2 5 4.003 3 4 7 3.5 2 Boise St. 11/20/19 * 22 6 7 857 0 0 0.00 1 1 1.000 2 0 2 3.8 2 3.33 0 0 0.00 1 1 1.000 2 0 2 3.8 2 5.5 1.000 0 0 0.000 2 1 3 3.7 4 3.7 4 3.7 4 3.7 4 3.7 4 3.7 4 3.7 4 3.7</td><td>A State Fullerton 11/05/19 * 17 1 3 .333 0 0 .000 3 4 .750 2 2 4 4.0 2 0 an Diego State 11/09/19 * 16 1 5 .200 0 1 1.000 3 3 1.000 0 1 1 2.5 1 0 outhem Utah 11/15/19 * 22 2 4 .500 0 0 2 2 2 2 2 0 2 0 3 3 1 1 10.00 2 2 5 5 10 0 0.00 1 1 1.00 0 0 0 0 0 0 0 0 0 0 0 0 0 0 0 0 0 0</td><td>Alstate Fullerton 11/05/19 * 17 1 3 .333 0 0 .000 3 4 .750
 2 2 4 4.0 2 0 1 an Diego State 11/09/19 * 16 1 5 .200 0 1 1.000 2 2 2 4 .500 1 1 0.000 3 3 1.000 0 1 1 2.5 1 0 0 0 0 1 1 0.00 2 2 2 3 1 0 0 000 1 1 1.000 2 4 7 4.2 2 0 2 2 3 4 7 4.2 2 0 2 3 3.7 4 0 1 1 0.000 1 1 1.000 2 1 3 3.7 4 0 1 3 3.7 4 0 1 1 3 3.7 4 0 0 0 0.00 0 0 0</td><td>Alstate Fullerton 11/05/19 * 17 1 3 .333 0 0 .000 3 4 .750 2 2 4 4.0 2 0 1 2 an Diego State 11/09/19 * 16 1 5 .200 0 1 1000 0 1 1 0.00 2 2 2 4 .500 0 1 1 0.00 2 2 2.3 1 0 0 2 2 2 3 1 0 2 2 2.3 1 0 2 2 2 2 1 3 3 0 0 000 1 1 1.00 2 2 2 2 1 3 3 1 0 2 2 2 3 1 2 5 5 1.00 0 0.00 1 1 1 3 3 1 1 2 1 3 3 1 1 2 1 3 1 1 1</td><td>State Fullerton 11/05/19 * 17 1 3 .333 0 0 .000 3 4 .750 2 2 4 4.0 2 0 1 2 0 an Diego State 11/09/19 * 16 1 5 .200 0 1 .000 3 3 1.000 2 2 4 .500 0 1 1 0 2 2 2 4 .500 0 2 2 2 1 0 2 2 2 1 0 0 0 0 0 2 2 2 2 1 0 0 0 0 0 2 2 2 1 1 0 1 2 0 1 1 0 1 0 1 2 0 1 1 1000 0<</td><td>Alstate Fullerton 11/05/19 * 17 1 3 .333 0 0 .000 3 4 .750 2 2 4 4.0 2 0 1 2 0 0 an Diego State 11/09/19 * 16 1 5 .200 0 1 .000 3 3 1.000 2 2 2 4 .500 0 1 1 2.2 2.3 1 0 2 2 0 0 0 0 0 0 2 2 2 1 1 0 2 2 2 1 1 0 0 2 2 2 1 1 0 0 2 2 2 1 1 0<</td><td>a) State Fullerton 11/05/19 * 17 1 3 .333 0 0 .000 3 4 .750 2 2 2 4 4.0 2 0 1 2 0 0 5 an Diego State 11/09/19 * 22 4 500 1 1 0.00 2 4 500 0 1 1 0.5 1 0 0 0 0 0 0 0 0 0 0 0 0 0 0 0 1 1 0.00 1 1 0.00 1 1 0.00 1 1 0.00 0 1 1 0.00 1 1 0.00 1 1 0.00 0 0 0 0 0 0 0 1 1 0 1 1 0 1 1 1 1 0 0 0 0 0 0 0 0 0 0 0 0 0 0 0 0 0</td></td<></td></t<></td></td></th<></thimage<></td></td></td<></td> | al State Fullerton 11/05/19 an Diego State 11/09/19 an Diego State 11/09/19 an Diego State 11/13/19 au Utern Utah 11/15/19 t Houston 11/15/19 t Boise St. 11/20/19 s. UGLA 11/26/19 s. Vurginia Tech 11/27/19 s. Virginia Tech 11/30/19 t Utah 12/04/19 s. UNLV 12/07/19 vevada 12/10/19 s. Utah State 12/14/19 revada 12/21/19 ral Roberts 12/28/19 soyla Marymount 01/04/20 t Saint Mary's (CA) 01/09/20 an Diego 01/16/20 t Gonzaga 01/18/20 t Pacific 01/30/20 aint Mary's 02/01/20 t Saint Mary's 02/01/20 an Diego 01/12/20 t Conzaga 01/30/20 aint Mary's 02/01/20 t Portland 02/02/20 t Portland | al State Fullerton 11/05/19 * 17 an Diego State 11/09/19 * 16 outhern Utah 11/13/19 * 22 t Houston 11/15/19 * 28 t Boise St. 11/20/19 * 29 s. UCLA 11/25/19 * 22 s. SulcLA 11/25/19 * 22 s. SulcLA 11/25/19 * 22 s. SulcLA 11/25/19 * 22 s. Virginia Tech 11/20/19 * 19 t Utah 12/07/19 * 10 s. UNLV 12/07/19 * 17 revada 12/14/19 * 17 rebert State 12/24/19 * 17 reberts 12/28/19 3 3 soyola Marymount 01/04/20 11 1 t Saint Mary's (CA) 01/09/20 * 22 t Pacific 01/25/20 17 7 | al State Fullerton 11/05/19 * 17 1 an Diego State 11/09/19 * 16 1 outhern Utah 11/13/19 * 22 2 t Houston 11/15/19 * 28 6 t Boise St. 11/26/19 * 29 3 s. UCLA 11/25/19 * 22 6 s. NuckA 11/26/19 * 27 6 s. Virginia Tech 11/27/19 * 22 5 fontana Tech 11/30/19 * 19 4 t Utah 12/07/19 * 10 1 s. UNLV 12/07/19 * 16 3 s. Utah State 12/10/19 * 16 3 s. Utah State 12/21/19 * 17 3 reada 12/10/19 * 17 3 veotas 12/28/19 3 1 optadand 01/10/20 * <td< td=""><td>al State Fullerton $11/05/19$ * 17 1 3 an Diego State $11/09/19$ * 16 1 5 outhern Utah $11/13/19$ * 22 2 4 t Houston $11/15/19$ * 22 2 4 t Houston $11/15/19$ * 22 2 4 t Boise St. $11/20/19$ * 22 6 7 s. NCLA $11/25/19$ * 22 6 7 s. SulcLA $11/25/19$ * 22 6 7 s. Kansas $11/27/19$ * 22 5 5 fontana Tech $11/30/19$ * 19 4 6 t Utah $12/04/19$ * 10 1 3 1 2 s. UNLV $12/07/19$ * 10 1 3 1 2 s. Utah State $12/14/19$ * 17 3 1 2 s. Utah State<!--</td--><td>Image Image <thimage< th=""> Image <th< td=""><td>al State Fullerton 11/05/19 * 17 1 3 .333 0 an Diego State 11/09/19 * 16 1 5 .200 0 outhern Utah 11/13/19 * 22 2 4 .500 1 t Houston 11/15/19 * 22 2 4 .500 1 t Houston 11/12/19 * 22 6 7 .857 0 s. UCLA 11/25/19 * 22 6 7 .857 0 s. Virginia Tech 11/27/19 * 22 5 5 1.000 0 Iontana Tech 11/30/19 * 19 4 6 .667 0 ULth 12/07/19 * 10 1 3 .333
 0 evada 12/10/19 * 16 3 5 .600 0 . solt Ms State 12/21/19 3 1</td><td>a State Fullerton 11/05/19 * 17 1 3 .333 0 0 an Diego State 11/09/19 * 16 1 5 .200 0 1 outhem Utah 11/13/19 * 22 2 4 .500 1 1 t Houston 11/15/19 * 22 2 4 .500 1 1 t Houston 11/15/19 * 22 6 10 .600 0 0 s. Wignia 11/26/19 * 22 6 7 .857 0 0 s. UCLA 11/25/19 * 22 5 5 1.000 0 0 s. URL 11/27/19 * 22 5 5 1.000 0 0 s. UNLV 12/07/19 * 10 1 3 .333 0 0 s. UHA 12/14/19 * 17 3 4 .75</td><td>al State Fullerton 11/05/19 * 17 1 3 .333 0 0 .000 an Diego State 11/09/19 * 16 1 5 .200 0 1 .000 outhern Utah 11/13/19 * 22 2 4 .500 1 1 1.000 t Houston 11/15/19 * 22 6 7 .657 0 0 .000 s. NUCLA 11/25/19 * 22 6 7 .857 0 0 .000 s. Virginia Tech 11/27/19 * 22 5 5 1.000 0 .000 s. Virginia Tech 11/20/19 * 19 4 6 .667 0 0 .000 s. UNLV 12/07/19 * 10 1 3 .333 0 0 .000 s. UNLV 12/14/19 * 17 3 4 .750 0</td><td>al State Fullerton 11/05/19 * 17 1 3 .333 0 0 .000 3 an Diego State 11/09/19 * 16 1 5 .200 0 1 .000 3 outhem Utah 11/13/19 * 22 2 4 .500 1 1 1.000 2 t Houston 11/15/19 * 22 6 10 .600 0 0.000 1 s. UCLA 11/25/19 * 22 6 7 .857 0 0 .000 1 s. UCLA 11/25/19 * 27 6 8 .750 1 2 .500 0 s. ULA 11/20/19 * 19 4 6 .667 0 0 .000 0 s. UNLV 12/07/19 * 10 1 3 .333 0 .000 0 s. UNLV 12/14/19</td><td>al State Fullerton 11/05/19 * 17 1 3 .333 0 0 .000 3 4 an Diego State 11/09/19 * 16 1 5 .200 0 1 .000 3 3 outhern Utah 11/13/19 * 22 2 4 .500 1 1 1.000 2 4 t Houston 11/15/19 * 22 2 4 .500 0 0 .000 1 2 s. UCLA 11/26/19 * 27 6 8 .750 1 2 .500 0 0 .000 1 2 .500 0 0 .000 0 .000 0 .000 0 .000 0 .000 0 .000 0 .000 0 .000 0 .000 0 .000 0 .000 0 .000 0 .000 .000 0 .000<!--</td--><td>al State Fullerton 11/05/19 * 17 1 3 .333 0 0 .000 3 4 .750 an Diego State 11/09/19 * 16 1 5 .200 0 1 .000 3 3 1.000 uthouston 11/13/19 * 22 2 4 .500 1 1 1.000 2 4 .500 t Houston 11/15/19 * 22 6 7 .857 0 0 .000 1 2 .500 s. UCLA 11/26/19 * 27 6 8 .750 1 2 .500 0 0 .000 1 1 1.000 S. Surginia Tech 11/27/19 * 22 5 5 1.000 0 .000 0 0 0.000 0 0 .000 0 0 .000 .000 0 0 .000 .000 .000 .000</td><td>al State Fullerton 11/05/19 * 17 1 3 .333 0 0 .000 3 4 .750 2 an Diego State 11/09/19 * 16 1 5 .200 0 1 .000 3 3 1.000 0 uther Uth 11/13/19 * 22 2 4 .500 1 1 1.000 2 4 .500 0 t Houston 11/15/19 * 29 3 9 .333 0 0 .000 1 1 1.000 2 5 .400 3 5 .000 1 1 1.000 2 5 .500 3 .5 .000 1 0 0 0.000 1 1 1.000 2 .5 .5 1.000 0 0.000 1 0 .000 1 0 .000 0 .000 2 .5 .100 <t< td=""><td>A State Fullerton 11/05/19 * 17 1 3 .333 0 0 .000 3 4 .750 2 2 an Diego State 11/09/19 * 16 1 5 .200 0 1 .000 3 3 1.000 0 1 outhem Utah 11/12/19 * 22 2 4 .500 1 1 1.000 2 4 .500 3 4 .500 3 4 .500 3 4 .500 3 4 .500 3 4 .500 3 4 .500 3 4 .500 3 4 .500 3 4 .500 3 4 .500 3 4 .500 3 4 .500 3 4 .500 3 4 .500 1 2 .500 0 0 0.000 0 .000 0 .000 0 <</td><td>a State Fullerton 11/05/19 * 17 1 3 .333 0 0 .000 3 4 .750 2 2 4 an Diego State 11/09/19 * 16 1 5 .200 0 1 .000 3 3 1.000 0 1 1 outhem Utah 11/15/19 * 22 2 4 .500 1 1 1.000 2 4 .500 0 .000 1 1 1.000 2 4 .500 0 .00 0 .000 1 1 1.000 2 2 5 .000 0 .000 1 1 1.000 2 2 5 .000 0 .000 1 1 1.000 2 5 .000 0</td><td>A State Fullerton 11/05/19 * 17 1 3 .333 0 0 .000 3 4 .750 2 2 4 4.0 an Diego State 11/09/19 * 16 1 5 .200 0 1 1.000 3 3 1.000 0 1 1 2.2 3 3 0 0 000 1 1 1000 2 1 3 3 3 0 0 000 0 0 0 0 0 0 0 0 0 0 0 0 0 0 0
 0 <td< td=""><td>A State Fullerton 11/05/19 * 17 1 3 .333 0 0 .000 3 4 .750 2 2 4 4.0 2 an Diego State 11/09/19 * 16 1 5 200 0 1 1000 3 3 1.000 0 1 1 2.5 1 uothem Uth 11/15/19 * 28 6 10 600 0 0.000 2 5 4.003 3 4 7 3.5 2 Boise St. 11/20/19 * 22 6 7 857 0 0 0.00 1 1 1.000 2 0 2 3.8 2 3.33 0 0 0.00 1 1 1.000 2 0 2 3.8 2 5.5 1.000 0 0 0.000 2 1 3 3.7 4 3.7 4 3.7 4 3.7 4 3.7 4 3.7 4 3.7 4 3.7</td><td>A State Fullerton 11/05/19 * 17 1 3 .333 0 0 .000 3 4 .750 2 2 4 4.0 2 0 an Diego State 11/09/19 * 16 1 5 .200 0 1 1.000 3 3 1.000 0 1 1 2.5 1 0 outhem Utah 11/15/19 * 22 2 4 .500 0 0 2 2 2 2 2 0 2 0 3 3 1 1 10.00 2 2 5 5 10 0 0.00 1 1 1.00 0 0 0 0 0 0 0 0 0 0 0 0 0 0 0 0 0 0</td><td>Alstate Fullerton 11/05/19 * 17 1 3 .333 0 0 .000 3 4 .750 2 2 4 4.0 2 0 1 an Diego State 11/09/19 * 16 1 5 .200 0 1 1.000 2 2 2 4 .500 1 1 0.000 3 3 1.000 0 1 1 2.5 1 0 0 0 0 1 1 0.00 2 2 2 3 1 0 0 000 1 1 1.000 2 4 7 4.2 2 0 2 2 3 4 7 4.2 2 0 2 3 3.7 4 0 1 1 0.000 1 1 1.000 2 1 3 3.7 4 0 1 3 3.7 4 0 1 1 3 3.7 4 0 0 0 0.00 0 0 0</td><td>Alstate Fullerton 11/05/19 * 17 1 3 .333 0 0 .000 3 4 .750 2 2 4 4.0 2 0 1 2 an Diego State 11/09/19 * 16 1 5 .200 0 1 1000 0 1 1 0.00 2 2 2 4 .500 0 1 1 0.00 2 2 2.3 1 0 0 2 2 2 3 1 0 2 2 2.3 1 0 2 2 2 2 1 3 3 0 0 000 1 1 1.00 2 2 2 2 1 3 3 1 0 2 2 2 3 1 2 5 5 1.00 0 0.00 1 1 1 3 3 1 1 2 1 3 3 1 1 2 1 3 1 1 1</td><td>State Fullerton 11/05/19 * 17 1 3 .333 0 0 .000 3 4 .750 2 2 4 4.0 2 0 1 2 0 an Diego State 11/09/19 * 16 1 5 .200 0 1 .000 3 3 1.000 2 2 4 .500 0 1 1 0 2 2 2 4 .500 0 2 2 2 1 0 2 2 2 1 0 0 0 0 0 2 2 2 2 1 0 0 0 0 0 2 2 2 1 1 0 1 2 0 1 1 0 1 0 1 2 0 1 1 1000 0<</td><td>Alstate Fullerton 11/05/19 * 17 1 3 .333 0 0 .000 3 4 .750 2 2 4 4.0 2 0 1 2 0 0 an Diego State 11/09/19 * 16 1 5 .200 0 1 .000 3 3 1.000 2 2 2 4 .500 0 1 1 2.2 2.3 1 0 2 2 0 0 0 0 0 0 2 2 2 1 1 0 2 2 2 1 1 0 0 2 2 2 1 1 0 0 2 2 2 1 1 0<</td><td>a) State Fullerton 11/05/19 * 17 1 3 .333 0 0 .000 3 4 .750 2 2 2 4 4.0 2 0 1 2 0 0 5 an Diego State 11/09/19 * 22 4 500 1 1 0.00 2 4 500 0 1 1 0.5 1 0 0 0 0 0 0 0 0 0 0 0 0 0 0 0 1 1 0.00 1 1 0.00 1 1 0.00 1 1 0.00 0 1 1 0.00 1 1 0.00 1 1 0.00 0 0 0 0 0 0 0 1 1 0 1 1 0 1 1 1 1 0 0 0 0 0 0 0 0 0 0 0 0 0 0 0 0 0</td></td<></td></t<></td></td></th<></thimage<></td></td></td<> | al State Fullerton $11/05/19$ * 17 1 3 an Diego State $11/09/19$ * 16 1 5 outhern Utah $11/13/19$ * 22 2 4 t Houston $11/15/19$ * 22 2 4 t Houston $11/15/19$ * 22 2 4 t Boise St. $11/20/19$ * 22 6 7 s. NCLA $11/25/19$ * 22 6 7 s. SulcLA $11/25/19$ * 22 6 7 s. Kansas $11/27/19$ * 22 5 5 fontana Tech $11/30/19$ * 19 4 6 t Utah $12/04/19$ * 10 1 3 1 2 s. UNLV $12/07/19$ * 10 1 3 1 2 s. Utah State $12/14/19$ * 17 3 1 2 s. Utah State </td <td>Image Image <thimage< th=""> Image <th< td=""><td>al State Fullerton 11/05/19 * 17 1 3 .333 0 an Diego State 11/09/19 * 16 1 5 .200 0 outhern Utah 11/13/19 * 22 2 4 .500 1 t Houston 11/15/19 * 22 2 4 .500 1 t Houston 11/12/19 * 22 6 7 .857 0 s. UCLA 11/25/19 * 22 6 7 .857 0 s. Virginia Tech 11/27/19 * 22 5 5 1.000 0 Iontana Tech 11/30/19 * 19 4 6 .667 0 ULth 12/07/19 * 10 1 3 .333 0 evada 12/10/19 * 16 3 5 .600 0 . solt Ms State 12/21/19 3 1</td><td>a State Fullerton 11/05/19 * 17 1 3 .333 0 0 an Diego State 11/09/19 * 16 1 5 .200 0 1 outhem Utah 11/13/19 * 22 2 4 .500 1 1 t Houston 11/15/19 * 22 2 4 .500 1 1 t Houston 11/15/19 * 22 6 10 .600 0 0 s. Wignia 11/26/19 * 22 6 7 .857 0 0 s. UCLA 11/25/19 * 22 5 5 1.000 0 0 s. URL 11/27/19 * 22 5 5 1.000 0 0 s. UNLV 12/07/19 * 10 1 3 .333 0 0 s. UHA 12/14/19 * 17 3 4 .75</td><td>al State Fullerton 11/05/19 * 17 1 3 .333 0 0
 .000 an Diego State 11/09/19 * 16 1 5 .200 0 1 .000 outhern Utah 11/13/19 * 22 2 4 .500 1 1 1.000 t Houston 11/15/19 * 22 6 7 .657 0 0 .000 s. NUCLA 11/25/19 * 22 6 7 .857 0 0 .000 s. Virginia Tech 11/27/19 * 22 5 5 1.000 0 .000 s. Virginia Tech 11/20/19 * 19 4 6 .667 0 0 .000 s. UNLV 12/07/19 * 10 1 3 .333 0 0 .000 s. UNLV 12/14/19 * 17 3 4 .750 0</td><td>al State Fullerton 11/05/19 * 17 1 3 .333 0 0 .000 3 an Diego State 11/09/19 * 16 1 5 .200 0 1 .000 3 outhem Utah 11/13/19 * 22 2 4 .500 1 1 1.000 2 t Houston 11/15/19 * 22 6 10 .600 0 0.000 1 s. UCLA 11/25/19 * 22 6 7 .857 0 0 .000 1 s. UCLA 11/25/19 * 27 6 8 .750 1 2 .500 0 s. ULA 11/20/19 * 19 4 6 .667 0 0 .000 0 s. UNLV 12/07/19 * 10 1 3 .333 0 .000 0 s. UNLV 12/14/19</td><td>al State Fullerton 11/05/19 * 17 1 3 .333 0 0 .000 3 4 an Diego State 11/09/19 * 16 1 5 .200 0 1 .000 3 3 outhern Utah 11/13/19 * 22 2 4 .500 1 1 1.000 2 4 t Houston 11/15/19 * 22 2 4 .500 0 0 .000 1 2 s. UCLA 11/26/19 * 27 6 8 .750 1 2 .500 0 0 .000 1 2 .500 0 0 .000 0 .000 0 .000 0 .000 0 .000 0 .000 0 .000 0 .000 0 .000 0 .000 0 .000 0 .000 0 .000 .000 0 .000<!--</td--><td>al State Fullerton 11/05/19 * 17 1 3 .333 0 0 .000 3 4 .750 an Diego State 11/09/19 * 16 1 5 .200 0 1 .000 3 3 1.000 uthouston 11/13/19 * 22 2 4 .500 1 1 1.000 2 4 .500 t Houston 11/15/19 * 22 6 7 .857 0 0 .000 1 2 .500 s. UCLA 11/26/19 * 27 6 8 .750 1 2 .500 0 0 .000 1 1 1.000 S. Surginia Tech 11/27/19 * 22 5 5 1.000 0 .000 0 0 0.000 0 0 .000 0 0 .000 .000 0 0 .000 .000 .000 .000</td><td>al State Fullerton 11/05/19 * 17 1 3 .333 0 0 .000 3 4 .750 2 an Diego State 11/09/19 * 16 1 5 .200 0 1 .000 3 3 1.000 0 uther Uth 11/13/19 * 22 2 4 .500 1 1 1.000 2 4 .500 0 t Houston 11/15/19 * 29 3 9 .333 0 0 .000 1 1 1.000 2 5 .400 3 5 .000 1 1 1.000 2 5 .500 3 .5 .000 1 0 0 0.000 1 1 1.000 2 .5 .5 1.000 0 0.000 1 0 .000 1 0 .000 0 .000 2 .5 .100 <t< td=""><td>A State Fullerton 11/05/19 * 17 1 3 .333 0 0 .000 3 4 .750 2 2 an Diego State 11/09/19 * 16 1 5 .200 0 1 .000 3 3 1.000 0 1 outhem Utah 11/12/19 * 22 2 4 .500 1 1 1.000 2 4 .500 3 4 .500 3 4 .500 3 4 .500 3 4 .500 3 4 .500 3 4 .500 3 4 .500 3 4 .500 3 4 .500 3 4 .500 3 4 .500 3 4 .500 3 4 .500 3 4 .500 1 2 .500 0 0 0.000 0 .000 0 .000 0 <</td><td>a State Fullerton 11/05/19 * 17 1 3 .333 0 0 .000 3 4 .750 2 2 4 an Diego State 11/09/19 * 16 1 5 .200 0 1 .000 3 3 1.000 0 1 1 outhem Utah 11/15/19 * 22 2 4 .500 1 1 1.000 2 4 .500 0 .000 1 1 1.000 2 4 .500 0 .00 0 .000 1 1 1.000 2 2 5 .000 0 .000 1 1 1.000 2 2 5 .000 0 .000 1 1 1.000 2 5 .000 0</td><td>A State Fullerton 11/05/19 * 17 1 3 .333 0 0 .000 3 4 .750 2 2 4 4.0 an Diego State 11/09/19 * 16 1 5 .200 0 1 1.000 3 3 1.000 0 1 1 2.2 3 3 0 0 000 1 1 1000 2 1 3 3 3 0 0 000 0 0 0 0 0 0 0 0 0 0 0 0 0 0 0 0 <td< td=""><td>A State Fullerton 11/05/19 * 17 1 3 .333 0 0 .000 3 4 .750 2 2 4 4.0 2 an Diego State 11/09/19 * 16 1 5 200 0 1 1000 3 3 1.000 0 1 1 2.5 1 uothem Uth 11/15/19 * 28 6 10 600 0 0.000 2 5 4.003 3 4 7 3.5 2 Boise St. 11/20/19 * 22 6 7 857 0 0 0.00 1 1 1.000 2 0 2 3.8 2 3.33 0 0 0.00 1 1 1.000 2 0 2 3.8 2 5.5 1.000 0 0 0.000 2 1 3 3.7 4 3.7 4 3.7 4 3.7 4 3.7 4 3.7 4 3.7 4 3.7</td><td>A State Fullerton 11/05/19 * 17 1 3 .333 0 0 .000 3 4 .750 2 2 4 4.0 2 0 an Diego State 11/09/19 * 16 1 5 .200 0 1 1.000 3 3 1.000 0 1 1 2.5
 1 0 outhem Utah 11/15/19 * 22 2 4 .500 0 0 2 2 2 2 2 0 2 0 3 3 1 1 10.00 2 2 5 5 10 0 0.00 1 1 1.00 0 0 0 0 0 0 0 0 0 0 0 0 0 0 0 0 0 0</td><td>Alstate Fullerton 11/05/19 * 17 1 3 .333 0 0 .000 3 4 .750 2 2 4 4.0 2 0 1 an Diego State 11/09/19 * 16 1 5 .200 0 1 1.000 2 2 2 4 .500 1 1 0.000 3 3 1.000 0 1 1 2.5 1 0 0 0 0 1 1 0.00 2 2 2 3 1 0 0 000 1 1 1.000 2 4 7 4.2 2 0 2 2 3 4 7 4.2 2 0 2 3 3.7 4 0 1 1 0.000 1 1 1.000 2 1 3 3.7 4 0 1 3 3.7 4 0 1 1 3 3.7 4 0 0 0 0.00 0 0 0</td><td>Alstate Fullerton 11/05/19 * 17 1 3 .333 0 0 .000 3 4 .750 2 2 4 4.0 2 0 1 2 an Diego State 11/09/19 * 16 1 5 .200 0 1 1000 0 1 1 0.00 2 2 2 4 .500 0 1 1 0.00 2 2 2.3 1 0 0 2 2 2 3 1 0 2 2 2.3 1 0 2 2 2 2 1 3 3 0 0 000 1 1 1.00 2 2 2 2 1 3 3 1 0 2 2 2 3 1 2 5 5 1.00 0 0.00 1 1 1 3 3 1 1 2 1 3 3 1 1 2 1 3 1 1 1</td><td>State Fullerton 11/05/19 * 17 1 3 .333 0 0 .000 3 4 .750 2 2 4 4.0 2 0 1 2 0 an Diego State 11/09/19 * 16 1 5 .200 0 1 .000 3 3 1.000 2 2 4 .500 0 1 1 0 2 2 2 4 .500 0 2 2 2 1 0 2 2 2 1 0 0 0 0 0 2 2 2 2 1 0 0 0 0 0 2 2 2 1 1 0 1 2 0 1 1 0 1 0 1 2 0 1 1 1000 0<</td><td>Alstate Fullerton 11/05/19 * 17 1 3 .333 0 0 .000 3 4 .750 2 2 4 4.0 2 0 1 2 0 0 an Diego State 11/09/19 * 16 1 5 .200 0 1 .000 3 3 1.000 2 2 2 4 .500 0 1 1 2.2 2.3 1 0 2 2 0 0 0 0 0 0 2 2 2 1 1 0 2 2 2 1 1 0 0 2 2 2 1 1 0 0 2 2 2 1 1 0<</td><td>a) State Fullerton 11/05/19 * 17 1 3 .333 0 0 .000 3 4 .750 2 2 2 4 4.0 2 0 1 2 0 0 5 an Diego State 11/09/19 * 22 4 500 1 1 0.00 2 4 500 0 1 1 0.5 1 0 0 0 0 0 0 0 0 0 0 0 0 0 0 0 1 1 0.00 1 1 0.00 1 1 0.00 1 1 0.00 0 1 1 0.00 1 1 0.00 1 1 0.00 0 0 0 0 0 0 0 1 1 0 1 1 0 1 1 1 1 0 0 0 0 0 0 0 0 0 0 0 0 0 0 0 0 0</td></td<></td></t<></td></td></th<></thimage<></td> | Image Image <thimage< th=""> Image <th< td=""><td>al State Fullerton 11/05/19 * 17 1 3 .333 0 an Diego State 11/09/19 * 16 1 5 .200 0 outhern Utah 11/13/19 * 22 2 4 .500 1 t Houston 11/15/19 * 22 2 4 .500 1 t Houston 11/12/19 * 22 6 7 .857 0 s. UCLA 11/25/19 * 22 6 7 .857 0 s. Virginia Tech 11/27/19 * 22 5 5 1.000 0 Iontana Tech 11/30/19 * 19 4 6 .667 0 ULth 12/07/19 * 10 1 3 .333 0 evada 12/10/19 * 16 3 5 .600 0 . solt Ms State 12/21/19 3 1</td><td>a State Fullerton 11/05/19 * 17 1 3 .333 0 0 an Diego State 11/09/19 * 16 1 5 .200 0 1 outhem Utah 11/13/19 * 22 2 4 .500 1 1 t Houston 11/15/19 * 22 2 4 .500 1 1 t Houston 11/15/19 * 22 6 10 .600 0 0 s. Wignia 11/26/19 * 22 6 7 .857 0 0 s. UCLA 11/25/19 * 22 5 5 1.000 0 0 s. URL 11/27/19 * 22 5 5 1.000 0 0 s. UNLV 12/07/19 * 10 1 3 .333 0 0 s. UHA 12/14/19 * 17 3 4 .75</td><td>al State Fullerton 11/05/19 * 17 1 3 .333 0 0 .000 an Diego State 11/09/19 * 16 1 5 .200 0 1 .000 outhern Utah 11/13/19 * 22 2 4 .500 1 1 1.000 t Houston 11/15/19 * 22 6 7 .657 0 0 .000 s. NUCLA 11/25/19 * 22 6 7 .857 0 0 .000 s. Virginia Tech 11/27/19 * 22 5 5 1.000 0 .000 s. Virginia Tech 11/20/19 * 19 4 6 .667 0 0 .000 s. UNLV 12/07/19 * 10 1 3 .333 0 0 .000 s. UNLV 12/14/19 * 17 3 4 .750 0</td><td>al State Fullerton 11/05/19 * 17 1 3 .333 0 0 .000 3 an Diego State 11/09/19 * 16 1 5 .200 0 1 .000 3 outhem Utah 11/13/19 * 22 2 4 .500 1 1 1.000 2 t Houston 11/15/19 * 22 6 10 .600 0 0.000 1 s. UCLA 11/25/19 * 22 6 7 .857 0 0 .000 1 s. UCLA 11/25/19 * 27 6 8 .750 1 2 .500 0 s. ULA 11/20/19 * 19 4 6 .667 0 0 .000 0 s. UNLV
 12/07/19 * 10 1 3 .333 0 .000 0 s. UNLV 12/14/19</td><td>al State Fullerton 11/05/19 * 17 1 3 .333 0 0 .000 3 4 an Diego State 11/09/19 * 16 1 5 .200 0 1 .000 3 3 outhern Utah 11/13/19 * 22 2 4 .500 1 1 1.000 2 4 t Houston 11/15/19 * 22 2 4 .500 0 0 .000 1 2 s. UCLA 11/26/19 * 27 6 8 .750 1 2 .500 0 0 .000 1 2 .500 0 0 .000 0 .000 0 .000 0 .000 0 .000 0 .000 0 .000 0 .000 0 .000 0 .000 0 .000 0 .000 0 .000 .000 0 .000<!--</td--><td>al State Fullerton 11/05/19 * 17 1 3 .333 0 0 .000 3 4 .750 an Diego State 11/09/19 * 16 1 5 .200 0 1 .000 3 3 1.000 uthouston 11/13/19 * 22 2 4 .500 1 1 1.000 2 4 .500 t Houston 11/15/19 * 22 6 7 .857 0 0 .000 1 2 .500 s. UCLA 11/26/19 * 27 6 8 .750 1 2 .500 0 0 .000 1 1 1.000 S. Surginia Tech 11/27/19 * 22 5 5 1.000 0 .000 0 0 0.000 0 0 .000 0 0 .000 .000 0 0 .000 .000 .000 .000</td><td>al State Fullerton 11/05/19 * 17 1 3 .333 0 0 .000 3 4 .750 2 an Diego State 11/09/19 * 16 1 5 .200 0 1 .000 3 3 1.000 0 uther Uth 11/13/19 * 22 2 4 .500 1 1 1.000 2 4 .500 0 t Houston 11/15/19 * 29 3 9 .333 0 0 .000 1 1 1.000 2 5 .400 3 5 .000 1 1 1.000 2 5 .500 3 .5 .000 1 0 0 0.000 1 1 1.000 2 .5 .5 1.000 0 0.000 1 0 .000 1 0 .000 0 .000 2 .5 .100 <t< td=""><td>A State Fullerton 11/05/19 * 17 1 3 .333 0 0 .000 3 4 .750 2 2 an Diego State 11/09/19 * 16 1 5 .200 0 1 .000 3 3 1.000 0 1 outhem Utah 11/12/19 * 22 2 4 .500 1 1 1.000 2 4 .500 3 4 .500 3 4 .500 3 4 .500 3 4 .500 3 4 .500 3 4 .500 3 4 .500 3 4 .500 3 4 .500 3 4 .500 3 4 .500 3 4 .500 3 4 .500 3 4 .500 1 2 .500 0 0 0.000 0 .000 0 .000 0 <</td><td>a State Fullerton 11/05/19 * 17 1 3 .333 0 0 .000 3 4 .750 2 2 4 an Diego State 11/09/19 * 16 1 5 .200 0 1 .000 3 3 1.000 0 1 1 outhem Utah 11/15/19 * 22 2 4 .500 1 1 1.000 2 4 .500 0 .000 1 1 1.000 2 4 .500 0 .00 0 .000 1 1 1.000 2 2 5 .000 0 .000 1 1 1.000 2 2 5 .000 0 .000 1 1 1.000 2 5 .000 0</td><td>A State Fullerton 11/05/19 * 17 1 3 .333 0 0 .000 3 4 .750 2 2 4 4.0 an Diego State 11/09/19 * 16 1 5 .200 0 1 1.000 3 3 1.000 0 1 1 2.2 3 3 0 0 000 1 1 1000 2 1 3 3 3 0 0 000 0 0 0 0 0 0 0 0 0 0 0 0 0 0 0 0 <td< td=""><td>A State Fullerton 11/05/19 * 17 1 3 .333 0 0 .000 3 4 .750 2 2 4 4.0 2 an Diego State 11/09/19 * 16 1 5 200 0 1 1000 3 3 1.000 0 1 1 2.5 1 uothem Uth 11/15/19 * 28 6 10 600 0 0.000 2 5 4.003 3 4 7 3.5 2 Boise St. 11/20/19 * 22 6 7 857 0 0 0.00 1 1 1.000 2 0 2 3.8 2 3.33 0 0 0.00 1 1 1.000 2 0 2 3.8 2 5.5 1.000 0 0 0.000 2 1 3 3.7 4 3.7 4 3.7 4 3.7 4 3.7 4 3.7 4 3.7 4 3.7</td><td>A State Fullerton 11/05/19 * 17 1 3 .333 0 0 .000 3 4 .750 2 2 4 4.0 2 0 an Diego State 11/09/19 * 16 1 5 .200 0 1 1.000 3 3 1.000 0 1 1 2.5 1 0 outhem Utah 11/15/19 * 22 2 4 .500 0 0 2 2 2 2 2 0 2 0 3 3 1 1 10.00 2 2 5 5 10 0 0.00 1 1 1.00 0 0 0 0 0 0 0 0 0 0 0 0 0 0 0 0 0 0</td><td>Alstate Fullerton 11/05/19 * 17 1 3 .333 0 0 .000 3 4 .750 2 2 4 4.0 2 0 1 an Diego State 11/09/19 * 16 1 5 .200 0 1 1.000 2 2 2 4 .500 1 1 0.000 3 3 1.000 0 1 1 2.5 1 0 0 0 0 1 1 0.00 2 2 2 3 1 0 0 000 1 1 1.000 2 4 7 4.2 2 0 2 2 3 4 7 4.2 2 0 2 3 3.7 4 0 1 1 0.000 1 1 1.000 2 1 3 3.7 4 0 1 3 3.7 4 0 1 1 3 3.7 4 0 0 0 0.00 0 0 0</td><td>Alstate Fullerton 11/05/19 * 17 1 3 .333 0 0 .000 3 4 .750 2 2 4 4.0 2 0 1 2 an Diego State 11/09/19 * 16 1 5 .200 0 1
 1000 0 1 1 0.00 2 2 2 4 .500 0 1 1 0.00 2 2 2.3 1 0 0 2 2 2 3 1 0 2 2 2.3 1 0 2 2 2 2 1 3 3 0 0 000 1 1 1.00 2 2 2 2 1 3 3 1 0 2 2 2 3 1 2 5 5 1.00 0 0.00 1 1 1 3 3 1 1 2 1 3 3 1 1 2 1 3 1 1 1</td><td>State Fullerton 11/05/19 * 17 1 3 .333 0 0 .000 3 4 .750 2 2 4 4.0 2 0 1 2 0 an Diego State 11/09/19 * 16 1 5 .200 0 1 .000 3 3 1.000 2 2 4 .500 0 1 1 0 2 2 2 4 .500 0 2 2 2 1 0 2 2 2 1 0 0 0 0 0 2 2 2 2 1 0 0 0 0 0 2 2 2 1 1 0 1 2 0 1 1 0 1 0 1 2 0 1 1 1000 0<</td><td>Alstate Fullerton 11/05/19 * 17 1 3 .333 0 0 .000 3 4 .750 2 2 4 4.0 2 0 1 2 0 0 an Diego State 11/09/19 * 16 1 5 .200 0 1 .000 3 3 1.000 2 2 2 4 .500 0 1 1 2.2 2.3 1 0 2 2 0 0 0 0 0 0 2 2 2 1 1 0 2 2 2 1 1 0 0 2 2 2 1 1 0 0 2 2 2 1 1 0<</td><td>a) State Fullerton 11/05/19 * 17 1 3 .333 0 0 .000 3 4 .750 2 2 2 4 4.0 2 0 1 2 0 0 5 an Diego State 11/09/19 * 22 4 500 1 1 0.00 2 4 500 0 1 1 0.5 1 0 0 0 0 0 0 0 0 0 0 0 0 0 0 0 1 1 0.00 1 1 0.00 1 1 0.00 1 1 0.00 0 1 1 0.00 1 1 0.00 1 1 0.00 0 0 0 0 0 0 0 1 1 0 1 1 0 1 1 1 1 0 0 0 0 0 0 0 0 0 0 0 0 0 0 0 0 0</td></td<></td></t<></td></td></th<></thimage<> | al State Fullerton 11/05/19 * 17 1 3 .333 0 an Diego State 11/09/19 * 16 1 5 .200 0 outhern Utah 11/13/19 * 22 2 4 .500 1 t Houston 11/15/19 * 22 2 4 .500 1 t Houston 11/12/19 * 22 6 7 .857 0 s. UCLA 11/25/19 * 22 6 7 .857 0 s. Virginia Tech 11/27/19 * 22 5 5 1.000 0 Iontana Tech 11/30/19 * 19 4 6 .667 0 ULth 12/07/19 * 10 1 3 .333 0 evada 12/10/19 * 16 3 5 .600 0 . solt Ms State 12/21/19 3 1 | a State Fullerton 11/05/19 * 17 1 3 .333 0 0 an Diego State 11/09/19 * 16 1 5 .200 0 1 outhem Utah 11/13/19 * 22 2 4 .500 1 1 t Houston 11/15/19 * 22 2 4 .500 1 1 t Houston 11/15/19 * 22 6 10 .600 0 0 s. Wignia 11/26/19 * 22 6 7 .857 0 0 s. UCLA 11/25/19 * 22 5 5 1.000 0 0 s. URL 11/27/19 * 22 5 5 1.000 0 0 s. UNLV 12/07/19 * 10 1 3 .333 0 0 s. UHA 12/14/19 * 17 3 4 .75 | al State Fullerton 11/05/19 * 17 1 3 .333 0 0 .000 an Diego State 11/09/19 * 16 1 5 .200 0 1 .000 outhern Utah 11/13/19 * 22 2 4 .500 1 1 1.000 t Houston 11/15/19 * 22 6 7 .657 0 0 .000 s. NUCLA 11/25/19 * 22 6 7 .857 0 0 .000 s. Virginia Tech 11/27/19 * 22 5 5 1.000 0 .000 s. Virginia Tech 11/20/19 * 19 4 6 .667 0 0 .000 s. UNLV 12/07/19 * 10 1 3 .333 0 0 .000 s. UNLV 12/14/19 * 17 3 4 .750 0 | al State Fullerton 11/05/19 * 17 1 3 .333 0 0 .000 3 an Diego State 11/09/19 * 16 1 5 .200 0 1 .000 3 outhem Utah 11/13/19 * 22 2 4 .500 1 1 1.000 2 t Houston 11/15/19 * 22 6 10 .600 0 0.000 1 s. UCLA 11/25/19 * 22 6 7 .857 0 0 .000 1 s. UCLA 11/25/19 * 27 6 8 .750 1 2 .500 0 s. ULA 11/20/19 * 19 4 6 .667 0 0 .000 0 s. UNLV 12/07/19 * 10 1 3 .333 0 .000 0 s. UNLV 12/14/19 | al State Fullerton 11/05/19 * 17 1 3 .333 0 0 .000 3 4 an Diego State 11/09/19 * 16 1 5 .200 0 1 .000 3 3 outhern Utah 11/13/19 * 22 2 4 .500 1 1 1.000 2 4 t Houston 11/15/19 * 22 2 4 .500 0 0 .000 1 2 s. UCLA 11/26/19 * 27 6 8 .750 1 2 .500 0 0 .000 1 2 .500 0 0 .000 0 .000 0 .000 0 .000 0 .000 0 .000 0 .000 0 .000 0 .000 0 .000 0 .000 0 .000 0 .000 .000 0 .000 </td <td>al State Fullerton 11/05/19 * 17 1 3 .333 0 0 .000 3 4 .750 an Diego State 11/09/19 * 16 1 5 .200 0 1 .000 3 3 1.000 uthouston 11/13/19 * 22 2 4 .500 1 1 1.000 2 4 .500 t Houston 11/15/19 * 22 6 7 .857 0 0 .000 1 2 .500 s. UCLA 11/26/19 * 27 6 8 .750 1 2 .500 0 0
.000 1 1 1.000 S. Surginia Tech 11/27/19 * 22 5 5 1.000 0 .000 0 0 0.000 0 0 .000 0 0 .000 .000 0 0 .000 .000 .000 .000</td> <td>al State Fullerton 11/05/19 * 17 1 3 .333 0 0 .000 3 4 .750 2 an Diego State 11/09/19 * 16 1 5 .200 0 1 .000 3 3 1.000 0 uther Uth 11/13/19 * 22 2 4 .500 1 1 1.000 2 4 .500 0 t Houston 11/15/19 * 29 3 9 .333 0 0 .000 1 1 1.000 2 5 .400 3 5 .000 1 1 1.000 2 5 .500 3 .5 .000 1 0 0 0.000 1 1 1.000 2 .5 .5 1.000 0 0.000 1 0 .000 1 0 .000 0 .000 2 .5 .100 <t< td=""><td>A State Fullerton 11/05/19 * 17 1 3 .333 0 0 .000 3 4 .750 2 2 an Diego State 11/09/19 * 16 1 5 .200 0 1 .000 3 3 1.000 0 1 outhem Utah 11/12/19 * 22 2 4 .500 1 1 1.000 2 4 .500 3 4 .500 3 4 .500 3 4 .500 3 4 .500 3 4 .500 3 4 .500 3 4 .500 3 4 .500 3 4 .500 3 4 .500 3 4 .500 3 4 .500 3 4 .500 3 4 .500 1 2 .500 0 0 0.000 0 .000 0 .000 0 <</td><td>a State Fullerton 11/05/19 * 17 1 3 .333 0 0 .000 3 4 .750 2 2 4 an Diego State 11/09/19 * 16 1 5 .200 0 1 .000 3 3 1.000 0 1 1 outhem Utah 11/15/19 * 22 2 4 .500 1 1 1.000 2 4 .500 0 .000 1 1 1.000 2 4 .500 0 .00 0 .000 1 1 1.000 2 2 5 .000 0 .000 1 1 1.000 2 2 5 .000 0 .000 1 1 1.000 2 5 .000 0</td><td>A State Fullerton 11/05/19 * 17 1 3 .333 0 0 .000 3 4 .750 2 2 4 4.0 an Diego State 11/09/19 * 16 1 5 .200 0 1 1.000 3 3 1.000 0 1 1 2.2 3 3 0 0 000 1 1 1000 2 1 3 3 3 0 0 000 0 0 0 0 0 0 0 0 0 0 0 0 0 0 0 0 <td< td=""><td>A State Fullerton 11/05/19 * 17 1 3 .333 0 0 .000 3 4 .750 2 2 4 4.0 2 an Diego State 11/09/19 * 16 1 5 200 0 1 1000 3 3 1.000 0 1 1 2.5 1 uothem Uth 11/15/19 * 28 6 10 600 0 0.000 2 5 4.003 3 4 7 3.5 2 Boise St. 11/20/19 * 22 6 7 857 0 0 0.00 1 1 1.000 2 0 2 3.8 2 3.33 0 0 0.00 1 1 1.000 2 0 2 3.8 2 5.5 1.000 0 0 0.000 2 1 3 3.7 4 3.7 4 3.7 4 3.7 4 3.7 4 3.7 4 3.7 4 3.7</td><td>A State Fullerton 11/05/19 * 17 1 3 .333 0 0 .000 3 4 .750 2 2 4 4.0 2 0 an Diego State 11/09/19 * 16 1 5 .200 0 1 1.000 3 3 1.000 0 1 1 2.5 1 0 outhem Utah 11/15/19 * 22 2 4 .500 0 0 2 2 2 2 2 0 2 0 3 3 1 1 10.00 2 2 5 5 10 0 0.00 1 1 1.00 0 0 0 0 0 0 0 0 0 0 0 0 0 0 0 0 0 0</td><td>Alstate Fullerton 11/05/19 * 17 1 3 .333 0 0 .000 3 4 .750 2 2 4 4.0 2 0 1 an Diego State 11/09/19 * 16 1 5 .200 0 1 1.000 2 2 2 4 .500 1 1 0.000 3 3 1.000 0 1 1 2.5 1 0 0 0 0 1 1 0.00 2 2 2 3 1 0 0 000 1 1 1.000 2 4 7 4.2 2 0 2 2 3 4 7 4.2 2 0 2 3 3.7 4 0 1 1 0.000 1 1 1.000 2 1 3 3.7 4 0 1 3 3.7 4 0 1 1 3 3.7 4 0 0 0 0.00 0 0 0</td><td>Alstate Fullerton 11/05/19 * 17 1 3 .333 0 0 .000 3 4 .750 2 2 4 4.0 2 0 1 2 an Diego State 11/09/19 * 16 1 5 .200 0 1 1000 0 1 1 0.00 2 2 2 4 .500 0 1 1 0.00 2 2 2.3 1 0 0 2 2 2 3 1 0 2 2 2.3 1 0 2 2 2 2 1 3 3 0 0 000 1 1 1.00 2 2 2 2 1 3 3 1 0 2 2 2 3 1 2 5 5 1.00 0 0.00 1 1 1 3 3 1 1 2 1 3 3 1 1 2 1 3 1 1 1</td><td>State Fullerton 11/05/19 * 17 1 3 .333 0 0 .000 3 4 .750 2 2 4 4.0 2 0 1 2 0 an Diego State 11/09/19 * 16 1 5 .200 0 1 .000 3 3 1.000 2 2 4 .500 0 1 1 0 2 2 2 4 .500 0 2 2 2 1 0 2 2 2 1 0 0 0 0 0 2 2 2 2 1 0 0 0 0 0 2 2 2 1 1 0 1 2 0 1 1 0 1 0 1 2 0 1 1 1000 0<</td><td>Alstate Fullerton 11/05/19 * 17 1 3 .333 0 0 .000 3 4 .750 2 2 4 4.0 2 0 1 2 0 0 an Diego State 11/09/19 * 16 1 5 .200 0 1 .000 3 3 1.000 2
2 2 4 .500 0 1 1 2.2 2.3 1 0 2 2 0 0 0 0 0 0 2 2 2 1 1 0 2 2 2 1 1 0 0 2 2 2 1 1 0 0 2 2 2 1 1 0<</td><td>a) State Fullerton 11/05/19 * 17 1 3 .333 0 0 .000 3 4 .750 2 2 2 4 4.0 2 0 1 2 0 0 5 an Diego State 11/09/19 * 22 4 500 1 1 0.00 2 4 500 0 1 1 0.5 1 0 0 0 0 0 0 0 0 0 0 0 0 0 0 0 1 1 0.00 1 1 0.00 1 1 0.00 1 1 0.00 0 1 1 0.00 1 1 0.00 1 1 0.00 0 0 0 0 0 0 0 1 1 0 1 1 0 1 1 1 1 0 0 0 0 0 0 0 0 0 0 0 0 0 0 0 0 0</td></td<></td></t<></td> | al State Fullerton 11/05/19 * 17 1 3 .333 0 0 .000 3 4 .750 an Diego State 11/09/19 * 16 1 5 .200 0 1 .000 3 3 1.000 uthouston 11/13/19 * 22 2 4 .500 1 1 1.000 2 4 .500 t Houston 11/15/19 * 22 6 7 .857 0 0 .000 1 2 .500 s. UCLA 11/26/19 * 27 6 8 .750 1 2 .500 0 0 .000 1 1 1.000 S. Surginia Tech 11/27/19 * 22 5 5 1.000 0 .000 0 0 0.000 0 0 .000 0 0 .000 .000 0 0 .000 .000 .000 .000 | al State Fullerton 11/05/19 * 17 1 3 .333 0 0 .000 3 4 .750 2 an Diego State 11/09/19 * 16 1 5 .200 0 1 .000 3 3 1.000 0 uther Uth 11/13/19 * 22 2 4 .500 1 1 1.000 2 4 .500 0 t Houston 11/15/19 * 29 3 9 .333 0 0 .000 1 1 1.000 2 5 .400 3 5 .000 1 1 1.000 2 5 .500 3 .5 .000 1 0 0 0.000 1 1 1.000 2 .5 .5 1.000 0 0.000 1 0 .000 1 0 .000 0 .000 2 .5 .100 <t< td=""><td>A State Fullerton 11/05/19 * 17 1 3 .333 0 0 .000 3 4 .750 2 2 an Diego State 11/09/19 * 16 1 5 .200 0 1 .000 3 3 1.000 0 1 outhem Utah 11/12/19 * 22 2 4 .500 1 1 1.000 2 4 .500 3 4 .500 3 4 .500 3 4 .500 3 4 .500 3 4 .500 3 4 .500 3 4 .500 3 4 .500 3 4 .500 3 4 .500 3 4 .500 3 4 .500 3 4 .500 3 4 .500 1 2 .500 0 0 0.000 0 .000 0 .000 0 <</td><td>a State Fullerton 11/05/19 * 17 1 3 .333 0 0 .000 3 4 .750 2 2 4 an Diego State 11/09/19 * 16 1 5 .200 0 1 .000 3 3 1.000 0 1 1 outhem Utah 11/15/19 * 22 2 4 .500 1 1 1.000 2 4 .500 0 .000 1 1 1.000 2 4 .500 0 .00 0 .000 1 1 1.000 2 2 5 .000 0 .000 1 1 1.000 2 2 5 .000 0 .000 1 1 1.000 2 5 .000 0</td><td>A State Fullerton 11/05/19 * 17 1 3 .333 0 0 .000 3 4 .750 2 2 4 4.0 an Diego State 11/09/19 * 16 1 5 .200 0 1 1.000 3 3 1.000 0 1 1 2.2 3 3 0 0 000 1 1 1000 2 1 3 3 3 0 0 000 0 0 0 0 0 0 0 0 0 0 0 0 0 0 0 0 <td< td=""><td>A State Fullerton 11/05/19 * 17 1 3 .333 0 0 .000 3 4 .750 2 2 4 4.0 2 an Diego State 11/09/19 * 16 1 5 200 0 1 1000 3 3 1.000 0 1 1 2.5 1 uothem Uth 11/15/19 * 28 6 10 600 0 0.000 2 5 4.003 3 4 7 3.5 2 Boise St. 11/20/19 * 22 6 7 857 0 0 0.00 1 1 1.000 2 0 2 3.8 2 3.33 0 0 0.00 1 1 1.000 2 0 2 3.8 2 5.5 1.000 0 0 0.000 2 1 3 3.7 4 3.7 4 3.7 4 3.7 4 3.7 4 3.7 4 3.7 4 3.7</td><td>A State Fullerton 11/05/19 * 17 1 3 .333 0 0 .000 3 4 .750 2 2 4 4.0 2 0 an Diego State 11/09/19 * 16 1 5 .200 0 1 1.000 3 3 1.000 0 1 1 2.5 1 0 outhem Utah 11/15/19 * 22 2 4 .500 0 0 2 2 2 2 2 0 2 0 3 3 1 1 10.00 2 2 5 5 10 0 0.00 1 1 1.00 0 0 0 0 0 0 0 0 0 0 0 0 0 0 0 0 0 0</td><td>Alstate Fullerton 11/05/19 * 17 1 3 .333 0 0 .000 3 4 .750 2 2 4 4.0 2 0 1 an Diego State 11/09/19 * 16 1 5 .200 0 1 1.000 2 2 2 4 .500 1 1 0.000 3 3 1.000 0 1 1 2.5 1 0 0 0 0 1 1 0.00 2 2 2 3 1 0 0 000 1 1 1.000 2 4 7 4.2 2 0 2 2 3 4 7 4.2 2 0 2 3 3.7 4 0 1 1 0.000 1 1 1.000 2 1 3 3.7 4 0 1 3 3.7 4 0 1 1 3 3.7 4
0 0 0 0.00 0 0 0</td><td>Alstate Fullerton 11/05/19 * 17 1 3 .333 0 0 .000 3 4 .750 2 2 4 4.0 2 0 1 2 an Diego State 11/09/19 * 16 1 5 .200 0 1 1000 0 1 1 0.00 2 2 2 4 .500 0 1 1 0.00 2 2 2.3 1 0 0 2 2 2 3 1 0 2 2 2.3 1 0 2 2 2 2 1 3 3 0 0 000 1 1 1.00 2 2 2 2 1 3 3 1 0 2 2 2 3 1 2 5 5 1.00 0 0.00 1 1 1 3 3 1 1 2 1 3 3 1 1 2 1 3 1 1 1</td><td>State Fullerton 11/05/19 * 17 1 3 .333 0 0 .000 3 4 .750 2 2 4 4.0 2 0 1 2 0 an Diego State 11/09/19 * 16 1 5 .200 0 1 .000 3 3 1.000 2 2 4 .500 0 1 1 0 2 2 2 4 .500 0 2 2 2 1 0 2 2 2 1 0 0 0 0 0 2 2 2 2 1 0 0 0 0 0 2 2 2 1 1 0 1 2 0 1 1 0 1 0 1 2 0 1 1 1000 0<</td><td>Alstate Fullerton 11/05/19 * 17 1 3 .333 0 0 .000 3 4 .750 2 2 4 4.0 2 0 1 2 0 0 an Diego State 11/09/19 * 16 1 5 .200 0 1 .000 3 3 1.000 2 2 2 4 .500 0 1 1 2.2 2.3 1 0 2 2 0 0 0 0 0 0 2 2 2 1 1 0 2 2 2 1 1 0 0 2 2 2 1 1 0 0 2 2 2 1 1 0<</td><td>a) State Fullerton 11/05/19 * 17 1 3 .333 0 0 .000 3 4 .750 2 2 2 4 4.0 2 0 1 2 0 0 5 an Diego State 11/09/19 * 22 4 500 1 1 0.00 2 4 500 0 1 1 0.5 1 0 0 0 0 0 0 0 0 0 0 0 0 0 0 0 1 1 0.00 1 1 0.00 1 1 0.00 1 1 0.00 0 1 1 0.00 1 1 0.00 1 1 0.00 0 0 0 0 0 0 0 1 1 0 1 1 0 1 1 1 1 0 0 0 0 0 0 0 0 0 0 0 0 0 0 0 0 0</td></td<></td></t<> | A State Fullerton 11/05/19 * 17 1 3 .333 0 0 .000 3 4 .750 2 2 an Diego State 11/09/19 * 16 1 5 .200 0 1 .000 3 3 1.000 0 1 outhem Utah 11/12/19 * 22 2 4 .500 1 1 1.000 2 4 .500 3 4 .500 3 4 .500 3 4 .500 3 4 .500 3 4 .500 3 4 .500 3 4 .500 3 4 .500 3 4 .500 3 4 .500 3 4 .500 3 4 .500 3 4 .500 3 4 .500 1 2 .500 0 0 0.000 0 .000 0 .000 0 < | a State Fullerton 11/05/19 * 17 1 3 .333 0 0 .000 3 4 .750 2 2 4 an Diego State 11/09/19 * 16 1 5 .200 0 1 .000 3 3 1.000 0 1 1 outhem Utah 11/15/19 * 22 2 4 .500 1 1 1.000 2 4 .500 0 .000 1 1 1.000 2 4 .500 0 .00 0 .000 1 1 1.000 2 2 5 .000 0 .000 1 1 1.000 2 2 5 .000 0 .000 1 1 1.000 2 5 .000 0 | A State Fullerton 11/05/19 * 17 1 3 .333 0 0 .000 3 4 .750 2 2 4 4.0 an Diego State 11/09/19 * 16 1 5 .200 0 1 1.000 3 3 1.000 0 1 1 2.2 3 3 0 0 000 1 1 1000 2 1 3 3 3 0 0 000 0 0 0 0 0 0 0 0 0 0 0 0 0 0 0 0 <td< td=""><td>A State Fullerton 11/05/19 * 17 1 3 .333 0 0 .000 3 4 .750 2 2 4 4.0 2 an Diego State 11/09/19 * 16 1 5 200 0 1 1000 3 3 1.000 0 1 1 2.5 1 uothem Uth 11/15/19 * 28 6 10 600 0 0.000 2 5 4.003 3 4 7 3.5 2 Boise St. 11/20/19 * 22 6 7 857 0 0 0.00 1 1 1.000 2 0 2 3.8 2 3.33 0 0 0.00 1 1 1.000 2 0 2 3.8 2 5.5 1.000 0 0 0.000 2 1 3 3.7 4 3.7 4 3.7 4 3.7 4 3.7 4 3.7 4 3.7 4 3.7</td><td>A State Fullerton 11/05/19 * 17 1 3 .333 0 0 .000 3 4 .750 2 2 4 4.0 2 0 an Diego State 11/09/19 * 16 1 5 .200 0 1 1.000 3 3 1.000 0 1 1 2.5 1 0 outhem Utah 11/15/19 * 22 2 4 .500 0 0 2 2 2 2 2 0 2 0 3 3 1 1 10.00 2 2 5 5 10 0 0.00 1 1 1.00 0 0 0 0 0 0 0 0 0 0 0 0 0 0 0 0 0 0</td><td>Alstate Fullerton 11/05/19 * 17 1 3 .333 0 0 .000 3 4 .750 2 2 4 4.0 2 0 1 an Diego State 11/09/19 * 16 1 5 .200 0 1 1.000 2 2 2 4 .500 1 1 0.000 3 3 1.000 0 1 1 2.5 1 0 0 0 0 1 1 0.00 2 2 2 3 1 0 0 000 1 1 1.000 2 4 7 4.2 2 0 2 2 3 4 7 4.2 2 0 2 3 3.7 4 0 1 1 0.000 1 1 1.000 2
 1 3 3.7 4 0 1 3 3.7 4 0 1 1 3 3.7 4 0 0 0 0.00 0 0 0</td><td>Alstate Fullerton 11/05/19 * 17 1 3 .333 0 0 .000 3 4 .750 2 2 4 4.0 2 0 1 2 an Diego State 11/09/19 * 16 1 5 .200 0 1 1000 0 1 1 0.00 2 2 2 4 .500 0 1 1 0.00 2 2 2.3 1 0 0 2 2 2 3 1 0 2 2 2.3 1 0 2 2 2 2 1 3 3 0 0 000 1 1 1.00 2 2 2 2 1 3 3 1 0 2 2 2 3 1 2 5 5 1.00 0 0.00 1 1 1 3 3 1 1 2 1 3 3 1 1 2 1 3 1 1 1</td><td>State Fullerton 11/05/19 * 17 1 3 .333 0 0 .000 3 4 .750 2 2 4 4.0 2 0 1 2 0 an Diego State 11/09/19 * 16 1 5 .200 0 1 .000 3 3 1.000 2 2 4 .500 0 1 1 0 2 2 2 4 .500 0 2 2 2 1 0 2 2 2 1 0 0 0 0 0 2 2 2 2 1 0 0 0 0 0 2 2 2 1 1 0 1 2 0 1 1 0 1 0 1 2 0 1 1 1000 0<</td><td>Alstate Fullerton 11/05/19 * 17 1 3 .333 0 0 .000 3 4 .750 2 2 4 4.0 2 0 1 2 0 0 an Diego State 11/09/19 * 16 1 5 .200 0 1 .000 3 3 1.000 2 2 2 4 .500 0 1 1 2.2 2.3 1 0 2 2 0 0 0 0 0 0 2 2 2 1 1 0 2 2 2 1 1 0 0 2 2 2 1 1 0 0 2 2 2 1 1 0<</td><td>a) State Fullerton 11/05/19 * 17 1 3 .333 0 0 .000 3 4 .750 2 2 2 4 4.0 2 0 1 2 0 0 5 an Diego State 11/09/19 * 22 4 500 1 1 0.00 2 4 500 0 1 1 0.5 1 0 0 0 0 0 0 0 0 0 0 0 0 0 0 0 1 1 0.00 1 1 0.00 1 1 0.00 1 1 0.00 0 1 1 0.00 1 1 0.00 1 1 0.00 0 0 0 0 0 0 0 1 1 0 1 1 0 1 1 1 1 0 0 0 0 0 0 0 0 0 0 0 0 0 0 0 0 0</td></td<> | A State Fullerton 11/05/19 * 17 1 3 .333 0 0 .000 3 4 .750 2 2 4 4.0 2 an Diego State 11/09/19 * 16 1 5 200 0 1 1000 3 3 1.000 0 1 1 2.5 1 uothem Uth 11/15/19 * 28 6 10 600 0 0.000 2 5 4.003 3 4 7 3.5 2 Boise St. 11/20/19 * 22 6 7 857 0 0 0.00 1 1 1.000 2 0 2 3.8 2 3.33 0 0 0.00 1 1 1.000 2 0 2 3.8 2 5.5 1.000 0 0 0.000 2 1 3 3.7 4 3.7 4 3.7 4 3.7 4 3.7 4 3.7 4 3.7 4 3.7 | A State Fullerton 11/05/19 * 17 1 3 .333 0 0 .000 3 4 .750 2 2 4 4.0 2 0 an Diego State 11/09/19 * 16 1 5 .200 0 1 1.000 3 3 1.000 0 1 1 2.5 1 0 outhem Utah 11/15/19 * 22 2 4 .500 0 0 2 2 2 2 2 0 2 0 3 3 1 1 10.00 2 2 5 5 10 0 0.00 1 1 1.00 0 0 0 0 0 0 0 0 0 0 0 0 0 0 0 0 0 0 | Alstate Fullerton 11/05/19 * 17 1 3 .333 0 0 .000 3 4 .750 2 2 4 4.0 2 0 1 an Diego State 11/09/19 * 16 1 5 .200 0 1 1.000 2 2 2 4 .500 1 1 0.000 3 3 1.000 0 1 1 2.5 1 0 0 0 0 1 1 0.00 2 2 2 3 1 0 0 000 1 1 1.000 2 4 7 4.2 2 0 2 2 3 4 7 4.2 2 0 2 3 3.7 4 0 1 1 0.000 1 1 1.000 2 1 3 3.7 4 0 1 3 3.7 4 0 1 1 3 3.7 4 0 0 0 0.00 0 0 0 | Alstate Fullerton 11/05/19 * 17 1 3 .333 0 0 .000 3 4 .750 2 2 4 4.0 2 0 1 2 an Diego State 11/09/19 * 16 1 5 .200 0 1 1000 0 1 1 0.00 2 2 2 4 .500 0 1 1 0.00 2 2 2.3 1 0 0 2 2 2 3 1 0 2 2 2.3 1 0 2 2 2 2 1 3 3 0 0 000 1 1 1.00 2 2 2 2 1 3 3 1 0 2 2 2 3 1 2 5 5 1.00 0 0.00 1 1 1 3 3 1 1 2 1 3 3 1 1 2 1 3 1 1 1 | State Fullerton 11/05/19 * 17 1 3 .333 0 0 .000 3 4 .750 2 2 4 4.0 2 0 1 2 0 an Diego State 11/09/19 * 16 1 5 .200 0 1 .000 3 3 1.000 2 2 4 .500 0 1 1 0 2 2 2 4 .500 0 2 2 2 1 0 2 2 2 1 0 0 0 0 0 2 2 2 2 1 0 0 0 0 0 2 2 2 1 1 0 1 2 0 1 1 0 1 0 1 2 0 1 1 1000 0< | Alstate Fullerton 11/05/19 * 17 1 3 .333 0 0 .000 3 4 .750 2 2 4 4.0 2 0 1 2 0 0 an Diego State 11/09/19 * 16 1 5 .200 0 1 .000 3 3 1.000 2 2 2 4 .500 0 1 1 2.2 2.3 1 0 2 2 0 0 0 0 0 0 2 2 2 1 1 0 2 2 2 1 1 0 0 2 2 2 1 1 0 0 2 2 2 1 1 0 0 0 0 0 0 0 0 0 0 0 0 0 0 0 0 0
 0 0 0 0 0 0 0 0 0 0 0 0 0 0 0 0< | a) State Fullerton 11/05/19 * 17 1 3 .333 0 0 .000 3 4 .750 2 2 2 4 4.0 2 0 1 2 0 0 5 an Diego State 11/09/19 * 22 4 500 1 1 0.00 2 4 500 0 1 1 0.5 1 0 0 0 0 0 0 0 0 0 0 0 0 0 0 0 1 1 0.00 1 1 0.00 1 1 0.00 1 1 0.00 0 1 1 0.00 1 1 0.00 1 1 0.00 0 0 0 0 0 0 0 1 1 0 1 1 0 1 1 1 1 0 0 0 0 0 0 0 0 0 0 0 0 0 0 0 0 0 |

2018-19	17	0	54	3.2	10	24	.417	1	4	.250	3	12	.250	6	11	17	1.0	12	0	1	2	0	0	24	1.4
2019-20	30	28	518	17.3	85	136	.625	7	14	.500	32	45	.711	39	57	96	3.2	60	1	21	26	3	7	209	7.0
TOTAL	47	28	572	12.2	95	160	.594	8	18	.444	35	57	.614	45	68	113	2.4	72	1	22	28	3	7	233	5.0
CAREER	STAT	ISTIC	S (CO	NFER	ENCE	E GAM	IES)																		
Year	GP	GS	Min	Avg	FG	FGA	Pct	3FG	FGA	Pct	FT	FTA	Pct	Off	Def	TR	Avg	PF	FO	Α	TO	Blk	Stl	Pts	Avg
2018-19	7	0	15	2.1	3	6	.500	0	0	.000	0	6	.000	3	2	5	0.7	3	0	0	1	0	0	6	0.9
2019-20	16	15	261	16.3	43	65	.662	4	9	.444	17	22	.773	19	31	50	3.1	29	0	6	9	2	4	107	6.7
TOTAL	23	15	276	12.0	46	71	.648	4	9	.444	17	28	.607	22	33	55	2.4	32	0	6	10	2	4	113	4.9

KOLBY LEE

· Also recruited by Iowa, Oregon State, Washington State, Purdue, Utah State, Boise State, Richmond, Portland, Kent State, Depaul, UC Davis

Personal

- Parents are Brian and Jill Lee
- · Has one older sister

#44 • CONNOR HARDING 6-6 • 185 • SO • GUARD



MERIDIAN, IDAHO **ROCKY MOUNTAIN HS**

2019-20 SEASON HIGHS 12 vs. UNLV - 12/07/19 PTS 1st H 11 vs. Cal State Fullerton – 11/05/19 6 (4x) last at San Diego – 02/15/20 2nd H REB 9 at Portland - 02/06/20 AST 4 (2x) last at Portland - 02/06/20 STL 2 vs. Saint Mary's - 02/01/20 BLK 1 vs. Santa Clara – 02/20/2 FGM 5 vs. Weber State – 12/21/ FGA 8 (2x) last vs. Weber State 3PM 3 (4x) last at Loyola Marym 3PA 5 (2x) last vs. Nevada – 12 FTM 4 (2x) last vs. Montana Tec FTA 5 vs. Montana Tech - 11/3 MIN 31 at Utah - 12/04/19 **CAREER HIGHS** PTS 14 vs. Utah State - 12/05/ 1st H 11 vs. Cal State Fullerton -2nd H 12 vs. San Diego – 03/09/3 REB 9 at Portland - 02/06/20 AST 4 (3x) last at Portland – 02 STL 2 (2x) last vs. Saint Mary's BLK 2 (2x) last vs. Portland - 0 FGM 5 (4x) last vs. Weber State FGA 9 vs. Portland State - 12/12 3PM 3 (5x) last at Loyola Marym 3PA 6 vs. Rice - 11/21/18 FTM 4 (4x) last vs. Montana Teo FTA 6 vs. San Diego – 03/02/19 MIN 31 at Utah - 12/04/19 MISCELLANEOUS 19-20 Double-Figure Points 8 (7-1) 20-plus Points Double-Figure Reb Double-Doubles

4 (4-0)

2 (1-1)

GS Ν

14 6

0 7

14 13

GS

9

0

9

2019-20 · Sophomore

Named to the WCC All-Academic Team

- 2018-19 Freshman
- Received Bronze Honors on the WCC Commissioner's Honor Roll • Played in 32 games and started 14
- · Posted season highs of 14 points (Utah State), 7 rebounds (twice), 4 assists (Santa Clara), 2 blocks (twice), 2 steals (Oral Roberts) and 3 3-point field goals (Pacific)
- · Scored in double figures five times and three 3-point field goals once · Led the team in rebounds once and assists once

Before BYU

- Played for Chris Frost at Highland High School • As a senior in 2015-16 averaged 18.5 points, 6.3 rebounds and 2.3 assists
- · Led Highland to a 19-6 record and the 5A state title
- Named the USA Today Idaho Player of the Year, Idaho Gatorade Player
- of the Year and 5A Idaho Statesman Player of the Year
- As a junior in 2014-15 averaged 16.6 points, 8.5 rebounds and 3.7 assists
- Named to the American Family Insurance ALL-USA Idaho Boys Basketball First Team
- A second-team all-state performer as a sophomore
- Named a four star recruit by ESPN and a three star recruit by Scout and Rivals
- · Ranked No. 27 nationally among shooting guards by ESPN
- · Named the top recruit in Idaho by ESPN

2019-20 GAME-BY-GAME

/20/20		20	019-2	o gan	IE-BY	-GAN	1E																						
2/21/19		Opp	onent		D	ate	GS	Min	FG	FGA	Pct	3FG	FGA	Pct	FT	FTA	Pct	Off	Def	TR	Avg	PF	FO	Α	TO	Blk	Stl	Pts	Avg
	12/21/19	Cal	State Full	lerton	11/0	05/19		25	4	6	.667	3	4	.750	0	0	.000	0	8	8	8.0	3	0	3	1	0	0	11	11.0
	nt – 02/13/2	n San	n Diego Sta	ate	11/0	09/19		23	2	3	.667	1	2	.500	4	4	1.000	0	3	3	5.5	1	0	2	1	0	1	9	10.0
- 12/1		Sou	ithern Uta	h	11/2	13/19		22	1	1	1.000	1	1	1.000	1	2	.500	0	6	6	5.7	1	0	1	0	0	0	4	8.0
	- 11/30/19	at H	louston		11/2	15/19		19	2	6	.333	0	2	.000	2	2	1.000	1	1	2	4.8	2	0	1	0	0	0	6	7.5
11/30/		at E	Boise St.		11/2	20/19		29	4	6	.667	2	2	1.000	0	0	.000	1	3	4	4.6	4	0	0	0	0	0	10	8.0
11/30/	15	VS.	UCLA			25/19		22	2	3	.667	0	1	.000	0	0	.000	0	2	2	4.2	2	0	1	1	0	1	4	7.3
,		VS.	Kansas			26/19		23	2	4	.500	1	2	.500	0	0	.000	1	6	7	4.6	3	0	0	3	0	0	5	7.0
			Virginia T			27/19		29	2	5	.400	1	2	.500	1	2	.500	0	3	3	4.4	1	0	1	0	0	0	6	6.9
/05/18		\neg	ntana Tec	h		30/19		20	2	4	.500	0	2	.000	4	5	.800	1	1	2	4.1	0	0	3	2	0	0	8	7.0
on – 1	1/05/19	at l				04/19		31	2	6	.333	1	4	.250	0	0	.000	0	2	2	3.9	3	0	2	1	0	0	5	6.8
/09/19			UNLV			07/19		20	4	6	.667	3	5	.600	1	2	.500	0	1	1	3.6	1	0	1	2	0	1	12	7.3
20			/ada			10/19		23	4	8	.500	2	5	.400	0	0	.000	1	2	3	3.6	3	0	0	0	0	0	10	7.5
- 02/0	6/20		Utah Stat	e		14/19		24	2	3	.667	2	3	.667	0	0	.000	0	3	3	3.5	0	0	0	0	0	0	6	7.4
ry's – (02/01/20		ber State			21/19		23	5	8	.625	0	1	.000	1	2	.500	1	3	4	3.6	1	0	2	2	0	0	11	7.6
- 01/1	LO/19		l Roberts			28/19		28	2	6	.333	1	4	.250	1	3	.333	0	4	4	3.6	2	0	4	0	0	0	6	7.5
tate –	12/21/19		ola Maryn			04/20		20	3	6	.500	1	4	.250	0	0	.000	0	2	2	3.5	1	0	1	2	0	0	7	7.5
2/12/18	3		Saint Mary	r's (CA)		09/20		14	0	0	.000	0	0	.000	0	0	.000	1	1	2	3.4	1	0	0	0	0	1	0	7.1
arymou	nt – 02/13/2		tland			16/20		26	4	6	.667	3	4	.750	0	0	.000	1	3	4	3.5	3	0	1	0	0	1	11	7.2
			Diego			16/20		26	4	6	.667	3	4	.750	0	0	.000	1	3	4	3.5	3	0	1	0	0	1	11	7.2
a Tech -	- 11/30/19		Gonzaga			18/20		18	1	3	.333	0	1	.000	0	0	.000	0	2	2	3.5	3	0	0	-	0	1	2	7.0
)2/19			Pacific			23/20 25/20		25 21	0	2	.000	0	1 2	.000	0	0	.000	0	2	2	3.4 3.4	2	0	1	0	0	0	0	6.6 6.3
			San Franci	ISCO		30/20		21	4	7	.571	2	4	.500	0	1	.000	1	2	3	3.3	3	0	2	3	0	0	10	6.5
			perdine					20	2				2	.500				-		-	3.4	0	-	1	0			5	
00	0		nt Mary's Portland			01/20 06/20		22	2	3	.667	1	2	.000	0	0	.000	0	4	4	3.4	3	0	4	1	0	2	э 4	6.4 6.3
-20	Career		i Francisc	0		08/20		23	3	6	.400	2	2	1.000	0	0	.000	0	2	2	3.5	1	0	2	0	0	0	8	6.4
'-1)	13 (11-2)		oyola Ma			13/20		18	3	4	.750	3	3	1.000	0	0	.000	0	2	2	3.5	1	0	2	0	0	1	9	6.5
-	-		San Diego	Iyiiiuuiit		15/20		22	2	5	.400	1	3	.333	1	2	.500	1	1	2	3.4	0	0	0	0	0	1	6	6.5
-	-		ita Clara			20/20		24	4	5	.400	0	1	.000	0	0	.000	0	3	3	3.4	1	0	0	1	1	0	8	6.5
-	-		Izaga			22/20		19	0	3	.000	0	3	.000	2	2	1.000	0	1	1	3.3	2	0	2	1	0	0	2	6.4
-	-		Pepperdin	p		29/20		23	1	1	1.000	1	1	1.000	0	0	.000	0	1	1	3.3	3	0	1	1	0	1	3	6.3
-	-		Saint Mar			09/20		20	1	-	1.000	1	-	1.000	0		.000	0	1	1	0.0		-	-	1		1	–	0.0
-0)	5 (5-0)	- Tota			00,1	00,20	0	707	71	137	.518	34	77	.442	18	27	.667	12	89	101	3.3	53	0	43	24	1	11	194	6.3
-	-	_					-																-			-	1		
-1)	3 (2-1)																												
-	1 (0-1)																												
:s (/	ALL GAN	(IES)																											
Mir	_	FG	FGA	Pct	3FG	FGA	P	ot	FT	FT		ct	Off	Def		TR	Avg	PF		FO	A		TO	В		Stl	P	te	Avg
62	0	68	147	.463	21	68	_	09	41	6		72	12	82	_	94	2.9	48	_	1	37	7	25	6		11	19		6.2
							_							_	-	- ·		-	_			_		-					
70		71	137	.518	34	77	.4		18	2	_	67	12	89	_	.01	3.3	53	_	0	43	_	24	1	_	11	19		6.3
132		139	284	.489	55	145	.3	/9	59	8	5 6	70	24	171	1	95	3.1	10	1	1	80)	49	7		22	39	9Z	6.2
CS (C	ONFER	ENC	E GAN	IES)																									
Min	n Avg	FG	FGA	Pct	3FG	FGA	P	ct	FT	FT	AF	ct	Off	Def		TR	Avg	PF		FO	A		TO	B	lk 🛛	Stl	P	ts	Avg
29		23	60	.383	9	29	.3	10	17	20	6.6	54	3	31		34	2.1	20		0	17	7	10	3	3	5	7	2	4.5
34		31	62	.500	16	37	.4		3	5		00	6	41	_	47	2.9	26		0	22		11	1		8	8		5.1
601	-	54	100	.000	10	607		70	~~~			45		70	_	0.1	2.5		_	0		_	0.1	-		10		50	4.0

2.5 46

0 39 21 4

13 153 4.8

CONNOR HARDING

- Also recruited by Arizona State, California, Davidson, Harvard, Idaho State, Oregon State, Stanford, Utah and Utah State
- Plays for the Utah Prospects AAU team coached by Tim Davis

Personal

- · Parents are Robert and Robyn and stepmother is Alison
- Has six siblings
- · Served a mission for The Church of Jesus Christ of Latter-day Saints in Atlanta

638 19.9 54 122 .443 25 66 .379 20 31 .645 9 72 81

3-plus Steals 3-plus Blocks

3-plus 3-point FG Scoring Leader

Rebound Leader Assist Leader

Year

2018-19

2019-20

2018-19

2019-20

TOTAL

TOTAL

Year

CAREER STATISTICS

GΡ

32

31

63

CAREER STATISTICS

GP

16

16

32

5 players scored in double figures 01/30/20 vs. Pepperdine, Toolson 25, Childs 21, Barcello 13, Haws 12, Harding 10, Lee 10

6 players scored in double figures 01/30/20 vs. Pepperdine, Toolson 25, Childs 21, Barcello 13, Haws 12, Harding 10, Lee 10

No players scored in double figures 02/21/05 at Air Force, 39-70 L

One player recorded a double-double 02/29/20 at Pepperdine Yoeli Childs 38 points, 14 rebounds

Two players recorded a double-double 02/20/20 vs. Santa Clara Yoeli Childs 22 points, 11 rebounds Jake Toolson 20 points, 10 rebounds

One player recorded a triple-double 03/16/16 vs. UAB Kyle Collinsworth, 19 points, 10 rebounds, 12 assists

Two double-digit rebounders 02/20/20 vs. Santa Clara Yoeli Childs 11, Jake Toolson 10

Six players had 5 or more rebounds 11/30/16 vs. Utah State, Childs 12, Rose 9, Mika 7, Emery 6, Guinn 6, Shaw 5

Five players had 6 or more rebounds 11/20/19 at Houston, Kolby Lee 7, Alex Barcello 7, Dalton Nixon 6, Jake Toolson 6, Zac Seljaas 6

Four players had 9 or more rebounds 12/30/06 vs. Seton Hall, Cummard 12, Plaisted 9 Young 9, Ainge 9

Two players fouled out12/29/18at Mississippi StateNick Emery, Luke Worthington

Three or more players fouled out 12/01/18 at Weber State Yoeli Childs, TJ Haws, Connor Harding

A BYU player received a technical/flagrant foul 02/13/20 at Loyola Marymount, Jake Toolson

An opponent player received a technical/flagrant foul 02/13/20 at Loyola Marymount, Eli Scott

A BYU coach received a technical foul 02/23/19 at Gonzaga, Dave Rose and BYU bench

An opponent coach received a technical foul 11/15/17 at Princeton, Mitch Henderson

A BYU player ejected from a game 02/29/20 at Pepperdine, Jake Toolson (left the bench)

An opponent player ejected from a game 01/23/20 at Pacific, Amari McCray (flagrant 2 foul)

A coach ejected from the game 11/15/17 at Princeton Princeton coach Mitch Henderson (2 technical fouls)

AT LEAST two players scored 20+ points 02/20/20 vs. Santa Clara, Haws 28, Childs 22, Toolson 20

Three players scored 20+ points 02/20/20 vs. Santa Clara, Haws 28, Childs 22, Toolson 20

Four players scored 20+ points 01/13/79 vs. New Mexico, D. Ainge-27, Scott Runia-25, Devin Durrant-20, Alan Taylor-20

Two players scored 25+ points 01/23/20 at Pacific, Jake Toolson 28, Yoeli Childs 26

A player scored 30+ points 02/29/20 at Pepperdine, Yoeli Childs 38

A player scored 40+ points 12/23/15 vs. New Mexico, Chase Fischer 41

A player attempted 20 or more field goals 02/29/20 at Pepperdine, Yoeli Childs 27

A player had 5 or more steals 01/04/20 vs. Loyola Marymount, Jake Toolson 5

A player had 5 or more blocks 02/21/19 vs. San Francisco, Gavin Baxter 5

A player had double-digit assists 02/29/20 at Pepperdine, TJ Haws 13

A player made double-digit free throws 02/20/20 vs. Santa Clara, TJ Haws (12-12)

A player shot 100% at the free throw line (min. 8 atts) 02/20/20 $\,$ vs. Santa Clara, TJ Haws (12-12) $\,$

A player shot 100% from the floor (min. 5 atts) 01/16/20 vs. San Diego, Kolby Lee (8-8)

A player shot 100% on threes (min. 3 atts) 02/29/20 at Pepperdine, Jake Toolson (3-3) Did not make a 3-point field goal 03/08/14 vs. Loyola Marymount (0-12) W

Opponent did not make a 3-point field goal 11/13/19 vs. Southern Utah (0-12) W

BYU had five or fewer turnovers 01/11/20 vs. Portland, 5 W

BYU committed 25-plus turnovers 12/15/07 vs. Pepperdine, 29 W

BYU committed 11 or less team fouls in a game 12/09/17 $\,$ vs. Weber State, 11 W

BYU scored 91 points 02/22/20 vs. Gonzaga, 91 W

BYU scored 100 points 01/30/20 vs. Pepperdine, 107 W

BYU scored 110 points 02/11/16 at San Francisco, 114 W

BYU scored less than 50 points in a game 1/15/08 at UNLV 41-70 L

Held opponent to less than 50 points in a game 01/04/20 vs. Loyola Marymount 63-38 W

BYU scored less than 40 points in a game2/21/05at Air Force39-70 L

Held opponent to less than 40 points in a game 01/04/20 vs. Loyola Marymount 63-38 W

Shot 60% from the field 01/30/20 vs. Pepperdine (.612) 41-67

Opponent shot 60% from the field 12/22/05 at Utah State (.600) 36-60

Shot 70% from the field in a half 12/21/19 vs. Weber State (.800) 20-25

Did not miss a 2-point FG attempt in a half 02/23/04 vs. Air Force, 13-13 inside the arc, (14-17, .824 overall)

Shot less than 30% from the field 02/21/05 at Air Force, (.280), 14-50

Shot 100% from the free throw line 11/26/11 vs. Wisconsin (11-11)

Shot 90% from the free throw line (at least 10 attempts) 2/17/18 at San Diego, (.905), 19-21

Shot less than 50% from the free throw line 11/16/15~ at Long Beach State, (.381), 8-21 $\,$

Shot 60% on 3-pointers 01/30/20 vs. Pepperdine (.607), 17-28

Shot 70% on 3-pointers 12/11/13 vs. Prairie View A&M (.714), 10-14

Opponent scored less than 20 points in the 1st half 01/04/20 vs. Loyola Marymount, 19 (24-19, 63-38 W)

Opponent scored less than 20 points in the 2nd half 01/04/20 vs. Loyola Marymount, 19 (39-19, 63-38 W)

BYU scored less than 20 points in the 1st half 03/09/19 vs. San Diego, 19 (BYU trailed 19-46)

BYU scored less than 20 points in the 2nd half 01/15/00 vs. Utah, 19

Opponent scored 50 or more points in a half 01/18/20 vs. Gonzaga, 54, 2nd half

BYU scored 50 or more points in the first half 01/11/20 vs. Portland, 51, 1st half

BYU scored 50 or more points in the second half 01/30/20 vs. Pepperdine, 61

BYU scored 60 or more points in the first half 11/25/14 vs. Chaminade, 66

BYU scored 60 or more points in the second half 01/30/20 vs. Pepperdine, 61

Won by 60 or more points (largest margin ever) 12/22/06 vs. W. Oregon (62) 102-40

Won by 50 or more points 02/20/16 vs. San Diego (58) 91-33

Won by 40 or more points 02/20/16 vs. San Diego (58) 91-33

Won by 30 or more points 02/06/20 at Portland (31) 85-54

Won by 25 or more points 02/06/20 at Portland (31) 85-54

Lost by 35-plus points 11/22/04 vs. North Carolina (36) 86-50

#BYUhoops

Lost by 30-plus points 02/23/19 at Gonzaga (34) 68-102

Lost by 25-plus points 02/23/19 at Gonzaga (34) 68-102

Played an overtime game 01/09/20 at Saint Mary's, 84-87 L (OT)

THE LAST TIME

Won in single overtime 02/14/19 at San Diego, 88-82 W (OT)

Lost in overtime 01/09/20 at Saint Mary's, 84-87 L (OT)

Played a double OT game 11/24/14 vs. San Diego State, 87-92 L (20T)

Played a triple OT game 01/23/14 at Portland, 114-110 L (30T)

Won 15-straight games 2009-10 (15)

Won 10-straight games 2010-11 (10)

Lost 3-straight games 2018-19 vs. vs. UNLV, @ San Diego State, @ Mississippi State

Lost 4-straight games 2013-14 @ Utah, @ Oregon, @ LMU, @ Pepperdine

Lost 5-straight games 2004-05 @ UNM, @ AFA, @ Utah, UNLV, vs. UNM (at MWC)

Lost 9-straight games 1997-98

Lost 10-straight games 1996-97 (21) - school record

Played an NCAA tournament game 03/17/15 vs. Ole Miss-NCAA 1st Round, 90-94

Won an NCAA tournament game 03/13/12 vs. Iona-NCAA 1st Round, 78-72

Won two NCAA tournament games1980-81Princeton 60-51, UCLA 78-55, Notre Dame
51-50, then lost to Virginia 60-742010-11Wofford 74-66, Gonzaga 89-67

 Won three
 NCAA tournament games

 1980-81
 Princeton 60-51, UCLA 78-55, Notre Dame

 51-50, then lost to Virginia 60-74

Played in the NIT 03/14/18 at Stanford, 83-86 L

Won two NIT games 2015-16 UAB 97-79, Virginia Tech 80-77, Creighton 88-82 (wins vacated by the NCAA)

Won three NIT games 2015-16 Advanced to NIT semifinals (appearance vacated by the NCAA) 2012-13 Advanced to NIT semifinals 1965-66 NIT CHAMPIONS 1950-51 NIT CHAMPIONS

Won a conference tournament 2000-01

Won a regular season conference title 2010-11

Won a conference regular season outright 2007-08

Defeated a ranked team 02/22/20 vs. Gonzaga (2/2), 91-78

Defeated a ranked team at home 02/22/20 vs. Gonzaga (2/2), 91-78

Defeated a ranked team on the road 02/25/17 at Gonzaga (1/1), 79-71

Was ranked in the top 25 Coaches Poll 02/29/20 Ranked T-15th

Finished season ranked in the top 25 polls 2010-11 10th (AP), 13th (Coaches)

25

Was ranked in the top 25 AP Poll 02/29/20 Ranked 15th

NC	-						Cal	St. 19 Ma	ketbal Fulle arriott C 20 Mer	erto Cente	n af	BY	U							Game Ti Game Di Attenda	ance:
Cal S	t. Fullerton - 58		Be	cord: 0-	1												Offic	ials: T	om Nally, Brady	Chelette, I	Vichae
				FG	3P	FT	Re	bou	nds	Fo	uls					Blo	cks		Shooti	ng By P	eriod
NO.	Name		Min	M-A	M-A	M-A	OR	DR	тот	PF	FD	TP	AS	то	ST	BS	BA	+/-	1 st FG%	9-28	32
5	Davon Clare	F	19:55	3-7	1-2	0-0	0	2	2	3	0	7	1	2	1	0	0	-1	3PT%	3-8	37
33	Johnny Wang	F	21:39	2-4	0-0	0-0	1	3	4	4	3	4	0	3	0	0	0	-12	FT%	3-6	. 5
2	Daniel Venzant	G	33:18	3-5	1-1	1-2	1	2	3	1	2	8	1	1	2	0	0	-14	2nd FG%	12-29	41
10	Austen Awosika	G	30:43	7-13	1-1	1-2	1	5	6	1	1	16	1	1	1	0	1	-21	3PT%	2-6	33
11	Wayne Arnold	G	32:55	3-13	1-5	2-2	0	6	6	2	2	9	0	3	2	1	1	-12	FT%	8-12	66
24	Josh Pitts		14:03	1-3	0-0	0-2	2	2	4	4	3	2	0	2	0	0	0	-1	GM FG%	21-57	36
23	Tory San Antonio		09:46	0-3	0-1	2-3	0	1	1	2	2	2	1	2	0	0	0	4	3PT%	5-14	35
1	Brandon Kamga		17:54	2-6	1-1	5-7	0	4	4	4	4	10	0	2	0	0	0	-14	FT%	11-18	61
15	Emmanuel Taban		10:03	0-2	0-2	0-0	0	0	0	0	0	0	0	0	0	0	0	-7	Dead	Ball Reb	ounds
12	Mojus Mojus		09:44	0-1	0-1	0-0	0	0	0	0	0	0	0	0	1	0	0	-12			
							4	0	4			0		0							
Tea	n																				
Tear Tota				21-57	5-14	11-18	9	25	34	21	17	58	4	16	7	1 Eoui	2	-18			
	als			cord: 1-	0							58				Fou	s::N	-18 ONE			
Tota BYU	als - 76		Re	cord: 1- FG	0 3P	FT	Re	bou	inds	Fo	uls		Te	chn	ical	Fou Blo	s::N	ONE		ng By P	
Tota BYU	nis - 76 Name		Re Min	Cord: 1- FG M-A	0 3P M-A	FT M-A	Re	bou	Inds TOT	Fo	uls FD	тр		TO	ical ST	Fou Blc BS	S::N	ONE +/-	Shooti 1 st FG%	ng By P 11-26	
Tota BYU	- 76 - Mame Dalton Nixon	F	Re Min 25:27	FG M-A 2-6	0 3P M-A 1-3	FT M-A 0-0	Re or	bou DR 2	inds TOT 2	Fo PF 3	uls FD	тр 5	Te AS 1	TO 3	ical ST	Fou Blc BS 0	s::N cks BA 0	ONE +/- 8	1 st FG% 3PT%	11-26 8-14	42 57
Tota BYU NO.	- 76 - Name Dalton Nixon Kolby Lee	F	Re Min 25:27 17:04	FG M-A 2-6 1-3	0 3P M-A 1-3 0-0	FT M-A 0-0 3-4	Re or 0 2	bou DR 2 2	inds TOT 2 4	Fo PF 3 2	FD 1 4	5 5	AS 1	TO 3 2	ical ST	Fou Blc BS 0	s::N BA 0 0	+/- 8 -4	1 st FG% 3PT% FT%	11-26	42 57
NO 33 40 4	- 76 Name Dalton Nixon Kolby Lee Alex Barcello	F	Re Min 25:27 17:04 30:51	Cord: 1- FG M-A 2-6 1-3 7-9	0 M-A 1-3 0-0 3-4	FT M-A 0-0 3-4 0-0	Re or 0 2 0	bou DR 2 2 0	inds TOT 2 4 0	Fo PF 3 2 0	uls FD 1 4 5	TP 5 5 17	AS 1 1 2	TO 3 2 3	ical ST 1 3	Fou Blc BS 0 2	s::N BA 0 0 0	+/- 8 -4 14	1 st FG% 3PT%	11-26 8-14	42 57
NO 33 40 4 5	- 76 - 76 Dalton Nixon Kolby Lee Alex Barcello Jake Toolson	F G G	Re 25:27 17:04 30:51 30:28	Cord: 1- FG M-A 2-6 1-3 7-9 3-9	0 3P M-A 1-3 0-0 3-4 1-3	FT M-A 0-0 3-4 0-0 0-0	Re or 0 2 0 0	DR 2 2 0 5	nds TOT 2 4 0 5	Fo PF 3 2 0	1 5 1	TP 5 5 17 7	AS 1 1 2 4	TO 3 2 3 3	ical ST 1 0 3 0	Fou Blc BS 0 2 0	BA 0 0 0 0	+/- 8 -4 14 22	1 st FG% 3PT% FT%	11-26 8-14 8-10	42 57 8 54
NO 33 40 4 5 30	- 76 Name Dalton Nixon Kolby Lee Alex Barcello Jake Toolson TJ Haws	F G G	Re 25:27 17:04 30:21 30:28 29:35	Cord: 1- FG M-A 2-6 1-3 7-9 3-9 7-12	0 3P M-A 1-3 0-0 3-4 1-3 0-1	FT M-A 0-0 3-4 0-0 0-0 3-7	Re 0R 0 2 0 0 0	DR 2 2 0 5 2	Inds TOT 2 4 0 5 2	Fo PF 3 2 0 1 0	1 5 5 5	TP 5 5 17 7 17	AS 1 1 2 4 3	TO 3 2 3 3 2 2	ical ST 1 0 3 0 1	Fou Blc BS 0 0 2 0 0 0	BA 0 0 0 0 1	+/- 8 -4 14 22 4	1 st FG% 3PT% FT% 2 nd FG%	11-26 8-14 8-10 17-31	42 57 8 54 33
NO 33 40 5	-76 Name Dalton Nixon Kolby Lee Alex Barcello Jake Toolson TJ Haws Zac Seljaas	F G G	Re 25:27 17:04 30:51 30:28 29:35 17:25	Cord: 1- FG M-A 2-6 1-3 7-9 3-9 7-12 1-5	0 3P M-A 1-3 0-0 3-4 1-3 0-1 1-4	FT M-A 0-0 3-4 0-0 0-0 3-7 3-4	Re or 0 2 0 0	2 2 2 5 2 7	nds ToT 2 4 0 5 2 8	Fo PF 3 2 0 1 0 3	FD 1 4 5 1 5 4	TP 5 5 17 7	AS 1 1 2 4 3 2	TO 3 2 3 3	ical ST 1 0 3 0 1 0	Fou BS 0 0 2 0 0 0 0	BA 0 0 0 0 1 0	+/- 8 -4 14 22 4 26	1 st FG% 3PT% FT% 2 nd FG% 3PT%	11-26 8-14 8-10 17-31 3-9	42 57 54 33
NO 33 40 4 5 30 2 44	15 76 Name Daton Nixon Koby Lee Alex Barcello Jake Toolson TJ Haws Zac Seljaas Connor Harding	F G G	Re 25:27 17:04 30:51 30:28 29:35 17:25 25:13	Cord: 1- FG M-A 2-6 1-3 7-9 3-9 7-12 1-5 4-6	0 3P M-A 1-3 0-0 3-4 1-3 0-1 1-4 3-4	FT M-A 0-0 3-4 0-0 0-0 3-7 3-4 0-0	Re 0 2 0 0 0 1 0	2 2 2 0 5 2 7 8	Inds TOT 2 4 0 5 2 8 8	Fo PF 3 2 0 1 0 3 3	1 5 1 5 4 0	TP 5 5 17 7 17 6 11	AS 1 1 2 4 3 2 3	TO 3 2 3 2 1 1	ical ST 1 0 3 0 1 0 0	Fou Bic BS 0 0 2 0 0 0 0 0	BA 0 0 0 0 0 1 0 0	+/- 8 -4 14 22 4 26 17	1 st FG% 3PT% FT% 2 nd FG% 3PT% FT% GM FG% 3PT%	11-26 8-14 8-10 17-31 3-9 1-5 28-57 11-23	42 57 8 54 33 1 49 47
NO 33 40 4 5 30 2 44 21	-76 Name Dalton Nixon Kolby Lee Alex Barcello Jake Toolson TJ Haws Zac Seljaas Connor Harding Trevin Knell	F G G	Re 25:27 17:04 30:51 30:28 29:35 17:25 25:13 10:07	Cord: 1- FG M-A 2-6 1-3 7-9 3-9 7-12 1-5 4-6 1-4	0 3P M-A 1-3 0-0 3-4 1-3 0-1 1-4 3-4 1-3	FT M-A 0-0 3-4 0-0 0-0 3-7 3-4 0-0 0-0	Re 0R 0 2 0 0 0 1 0 0 0	bou DR 2 2 0 5 2 7 8 1	Inds TOT 2 4 0 5 2 8 8 8 1	Fo PF 3 2 0 1 0 3 3 2	FD 1 4 5 1 5 4 0 0	TP 5 5 17 7 17 6 11 3	AS 1 1 2 4 3 2 3 0	TO 3 2 3 3 2 1 1 0	ical ST 1 0 3 0 1 0 0 0 0 0	Fou Blc BS 0 0 2 0 0 0 0 0 0 0 0 0 0	BA 0 0 0 0 1 0 0 0	+/- 8 -4 14 22 4 26 17 -3	1 st FG% 3PT% FT% 2 nd FG% 3PT% FT% GM FG%	11-26 8-14 8-10 17-31 3-9 1-5 28-57	42 57 8 54 33 1 49 47
NO 33 40 4 5 30 2 44 21 24	-76 -76 Dalton Nixon Koby Lee Alex Barcello Jake Toolson TJ Haws Zac Seljaas Connor Harding Trevin Knell Evan Troy	F G G	Re 25:27 17:04 30:51 30:28 29:35 17:25 25:13 10:07 03:13	Cord: 1- FG M-A 2-6 1-3 7-9 3-9 7-12 1-5 4-6 1-4 1-1	0 3P M-A 1-3 0-0 3-4 1-3 0-1 1-4 3-4 1-3 0-0	FT M-A 0-0 3-4 0-0 0-0 3-7 3-4 0-0 0-0 0-0 0-0	Re or 0 2 0 0 0 1 0 0 0 0 0 0 0	bou DR 2 2 2 0 5 2 7 8 1 0	nds ToT 2 4 0 5 2 8 8 8 1 0	Fo PF 3 2 0 1 0 3 3 2 0	FD 1 4 5 1 5 4 0 0 0	TP 5 5 17 7 17 6 11 3 2	Te AS 1 1 2 4 3 2 3 0 0	TO 3 2 3 3 2 1 1 0 0	ical ST 1 0 3 0 1 0 0 0 0 0 0	Fou Blc BS 0 0 2 0 0 0 0 0 0 0 0 0 0 0 0 0 0	S ::N B A 0 0 0 0 0 1 0 0 0 0 0 0 0 0 0 0 0 0 0	ONE +/- 8 -4 14 22 4 26 17 -3 -3	1 st FG% 3PT% FT% 2 nd FG% 3PT% FT% GM FG% 3PT% FT%	11-26 8-14 8-10 17-31 3-9 1-5 28-57 11-23	42 57 54 33 2 49 47 60
NO . 33 40 4 5 30 2 44 21 24 3	r6 T6 Daton Nixon Kolby Lee Alex Barcello Jake Toolson T J Haws Zac Seljaas Connor Harding Trevin Knell Evan Troy Blaze Nield	F G G	Re 25:27 17:04 30:51 30:28 29:35 17:25 25:13 10:07 03:13 07:47	Cord: 1- FG M-A 2-6 1-3 7-9 3-9 7-12 1-5 4-6 1-4 1-1 1-2	0 3P M-A 1-3 0-0 3-4 1-3 0-1 1-4 3-4 1-3 0-0 1-1	FT M-A 0-0 3-4 0-0 3-7 3-4 0-0 0-0 0-0 0-0 0-0	Re or 0 2 0 0 0 0 1 0 0 0 0 0 0 0 0	bou DR 2 2 0 5 2 7 8 1 0 0	TOT 2 4 0 5 2 8 8 8 1 0 0	Fo PF 3 2 0 1 0 3 2 0 3 2 0 1	FD 1 4 5 1 5 4 0 0 0 1	TP 5 5 17 7 17 6 11 3 2 3	Te AS 1 1 2 4 3 2 3 0 0 0 0 0	TO 3 2 3 3 2 1 1 0 0 0	ical ST 1 0 3 0 1 0 0 0 0 0 0 0 0	Fou Blc BS 0 0 2 0 0 0 0 0 0 0 0 0 0 0 0 0 0 0 0	s::N BA 0 0 0 0 0 1 0 0 0 0 0 0 0 0 0 0	+/- 8 -4 14 22 4 26 17 -3 -3 13	1 st FG% 3PT% FT% 2 nd FG% 3PT% FT% GM FG% 3PT% FT%	11-26 8-14 8-10 17-31 3-9 1-5 28-57 11-23 9-15	42 57 8 54 33 2 49 47 60
NO 33 40 4 5 30 2 44 21 24 3 13	-76 -76 Dalton Nixon Kolby Lee Alex Barcello Jake Toolson TJ Haws Zac Seljaas Connor Harding Trevin Knell Evan Troy Blaze Nield Blaze Nield	F G G	Re 25:27 17:04 30:51 30:28 29:35 17:25 25:13 10:07 03:13 07:47 01:25	согd: 1- FG M-A 2-6 1-3 7-9 3-9 7-12 1-5 4-6 1-4 1-1 1-2 0-0	0 3P M-A 1-3 0-0 3-4 1-3 0-1 1-4 3-4 1-3 0-0 1-1 0-0	FT M-A 0-0 3-4 0-0 3-7 3-4 0-0 0-0 0-0 0-0 0-0 0-0 0-0 0-0	Re or 0 2 0 0 0 0 1 0 0 0 0 0 0 0 0 0 0	bou DR 2 2 2 0 5 2 7 8 1 0 0 0 0	nnds TOT 2 4 0 5 2 2 8 8 8 8 1 0 0 0 0	Fo PF 3 2 0 1 0 3 3 2 0 1 2 0	PUIS FD 1 4 5 1 5 4 0 0 0 0 1 0	TP 5 5 17 7 17 6 11 3 2 3 0	Te AS 1 1 2 4 3 2 3 0 0 0 0 0 0 0 0	TO 3 2 3 3 2 1 1 0 0 0 0 0	ical ST 1 0 3 0 1 0 0 0 0 0 0 0 0 0 0	Fou Blc BS 0 0 2 0 0 0 0 0 0 0 0 0 0 0 0 0 0 0 0	BA O 0 0 0 0 0 0 0 0 0 0 0 0 0 0 0 0 0 0 0 0 0 0 0 0 0 0 0 0 0 0 0 0	+/- 8 -4 14 22 4 26 17 -3 -3 13 -2	1 st FG% 3PT% FT% 2 nd FG% 3PT% FT% GM FG% 3PT% FT%	11-26 8-14 8-10 17-31 3-9 1-5 28-57 11-23 9-15	42 57 54 33 2 49 47 60
NO . 33 40 4 5 30 2 44 21 24 3 13 15	rő Tő Dalton Nixon Koby Lee Akos Barcello Jake Toolson TJ Haws Zac Sejaas Connor Harding Trévin Knell Evan Troy Blaze Nield Taylor Maughan Cameron Pearson	F G G	Re 25:27 17:04 30:51 30:28 29:35 17:25 25:13 10:07 03:13 07:47	Cord: 1- FG M-A 2-6 1-3 7-9 3-9 7-12 1-5 4-6 1-4 1-1 1-2	0 3P M-A 1-3 0-0 3-4 1-3 0-1 1-4 3-4 1-3 0-0 1-1	FT M-A 0-0 3-4 0-0 3-7 3-4 0-0 0-0 0-0 0-0 0-0	Re or 0 2 0 0 0 0 1 0 0 0 0 0 0 0 0 0 0 0 0	bou pr 2 2 0 5 2 7 8 1 0 0 0 0 1	Inds TOT 2 4 0 5 2 8 8 8 1 0 0 0 0 1	Fo PF 3 2 0 1 0 3 2 0 3 2 0 1	FD 1 4 5 1 5 4 0 0 0 1	TP 5 5 17 7 17 6 11 3 2 3 0 0	Te AS 1 1 2 4 3 2 3 0 0 0 0 0	TO 3 2 3 3 2 1 1 0 0 0 0 0 0 0	ical ST 1 0 3 0 1 0 0 0 0 0 0 0 0	Fou Blc BS 0 0 2 0 0 0 0 0 0 0 0 0 0 0 0 0 0 0 0	s::N BA 0 0 0 0 0 1 0 0 0 0 0 0 0 0 0 0	+/- 8 -4 14 22 4 26 17 -3 -3 13	1 st FG% 3PT% FT% 2 nd FG% 3PT% FT% GM FG% 3PT% FT%	11-26 8-14 8-10 17-31 3-9 1-5 28-57 11-23 9-15	42 57 54 33 2 49 47 60
NO 33 40 4 5 30 2 44 21 24 3 13	rő Tő Dalton Nixon Koby Lee Akos Barcello Jake Toolson TJ Haws Zac Sejaas Connor Harding Trévin Knell Evan Troy Blaze Nield Taylor Maughan Cameron Pearson	F G G	Re 25:27 17:04 30:51 30:28 29:35 17:25 25:13 10:07 03:13 07:47 01:25	согd: 1- FG M-A 2-6 1-3 7-9 3-9 7-12 1-5 4-6 1-4 1-1 1-2 0-0	0 3P M-A 1-3 0-0 3-4 1-3 0-1 1-4 3-4 1-3 0-0 1-1 0-0	FT M-A 0-0 3-4 0-0 3-7 3-4 0-0 0-0 0-0 0-0 0-0 0-0 0-0 0-0	Re or 0 2 0 0 0 0 1 0 0 0 0 0 0 0 0 0 0	bou DR 2 2 2 0 5 2 7 8 1 0 0 0 0	nnds TOT 2 4 0 5 2 2 8 8 8 8 1 0 0 0 0	Fo PF 3 2 0 1 0 3 3 2 0 1 2 0	PUIS FD 1 4 5 1 5 4 0 0 0 0 1 0	TP 5 5 17 7 17 6 11 3 2 3 0	Te AS 1 1 2 4 3 2 3 0 0 0 0 0 0 0 0	TO 3 2 3 3 2 1 1 0 0 0 0 0	ical ST 1 0 3 0 1 0 0 0 0 0 0 0 0 0 0	Fou Blc BS 0 0 2 0 0 0 0 0 0 0 0 0 0 0 0 0 0 0 0	BA O 0 0 0 0 0 0 0 0 0 0 0 0 0 0 0 0 0 0 0 0 0 0 0 0 0 0 0 0 0 0 0 0	+/- 8 -4 14 22 4 26 17 -3 -3 13 -2	1 st FG% 3PT% FT% 2 nd FG% 3PT% FT% GM FG% 3PT% FT%	11-26 8-14 8-10 17-31 3-9 1-5 28-57 11-23 9-15	42 57 54 33 2 49 47 60

	CSF	BYU							
			Points from	CSF	BYU	Period	by P	eriod S	coring
		24 (2 nd 7:04)	Turnovers	15	18		1st	2nd	TOT
Best Scoring Run	7(2nd 3:43)	12(1st 2:53)	Paint	26	26				
Lead Changes		1	Second Chance	8	8	CSF	24	34	58
Times Tied		1	Fast Breaks	6	9	BYU	38	38	76
Time with Lead	03:24	34:30	Bench	14	25	БТО	30	36	/6

NCAA						San	Asketba Diego Marriott 19-20 Me	St.	at B	YU , Utah							Attend	uration: ance: 12
			cord: 2-											Offic	ials: R	andy McCall, Jo	ohn Higgins	s, Nate H
San Diego St 76		не	FG	3P	FT	Reh	ounds	Foi	uls	1			Blo	ocks	1	Shoot	ing By P	eriod
NO. Name		Min	M-A	M-A	M-A		R TOT	PF		P A	S TO	о ст	BS	BA	+/-	1 st FG%	14-29	48.3
5 Yanni Wetzel	F	22:55	1-5	0-1	0-0	0 1	6 6	2	0	2 2	2	2 0	1	0	5	3PT%	3-10	30.0
31 Nathan Mens		23:08	3-4	0-0	1-4		5 11	1		7 1			0	0	-7	FT%	5-6	83.3
10 KJ Feagin	G	32:49	3-8	2-4	4-4		3 5	1		12 1			ō	1	-2	and EG%	13-32	40.
20 Jordan Schal	cel G	26:04	7-9	5-7	0-0	1 4	4 5	2	0	19 0	3	3 0	0	0	1	3PT%	6-10	60.
22 Malachi Flynr	n G	37:42	6-17	2-5	3-4	0	1 1	4	3	17 5	3	3 3	0	0	6	FT%	8-12	66.
3 Aguek Arop		16:11	4-9	0-1	0-0	2 () 2	1	0	8 0	0) 1	0	0	8	GM FG%	27-61	44.3
11 Matt Mitchell		22:39	2-6	0-2	5-6	0 0	6 6	2	6	9 2	4	+ 0	0	0	13	3PT%	9-20	45.0
4 Trey Pulliam		13:32	1-3	0-0	0-0	1 1	12	1	0	2 1	1	1	0	0	4	FT%	13-18	72.3
0 Keshad John	son	05:00	0-0	0-0	0-0	0 (0 0	1	0	0 0	0	0 0	0	0	-3	Dead	Ball Reb	ounds:
Team						4	15			0	C)						
Totals			27-61	9-20	13-18	15 2	8 43	15	18	76 1	2 1	4 5	1	1	5			
BYU - 71		Re	cord: 1-		FT		ounds	Fou	ıle	-	1	nical		ls::N	ONE	Shooti	ing By P	eriod
		Re Min	cord: 1-	1		Rebo			uls -	P A	1			-		Shooti 1 st FG%	ing By P 8-22	
BYU - 71	F		cord: 1-	1 3P	FT	Rebo	ounds R TOT	Fou	JIS FD 1	-	1	о вт	Blo	cks	ONE			36.
BYU - 71 NO. Name	F	Min	Cord: 1- FG M-A	1 3P M-A	FT M-A	Rebo OR D	Dunds R TOT	Fou	IIS FD 0	PA	в то	0 ST	Blo BS	cks BA	ONE +/-	1 st FG%	8-22	36. 30.
BYU - 71 NO. Name 33 Dalton Nixon		Min 26:54	Cord: 1- FG M-A 3-6	1 3P M-A 1-2	FT M-A 0-0	Rebo OR D	Dunds R TOT 5 5 I 1	FoL PF 5 1 0	IIS FD 0 2	7 2	5 то 1	0 0 3	Blo BS 0	cks BA	ONE +/- 2	1 st FG% 3PT%	8-22 3-10	36. 30. 83.
BYU - 71 NO. Name 33 Dalton Nixon 40 Kolby Lee	F	Min 26:54 17:48	cord: 1- FG M-A 3-6 1-5	1 M-A 1-2 0-1	FT M-A 0-0 3-3	Rebo OR D 0 5 0 1 0 2 0 4	Dunds R TOT 5 5 1 1 2 2	Fou PF 5 1 0 2	IIS FD 0 2 2	7 2 5 0	5 TC	0 ST	Blo BS 0	Cks BA 0	+/- 2 -3 0 -6	1 st FG% 3PT% FT%	8-22 3-10 10-12	36. 30. 83. 50.
NO. Name 33 Dalton Nixon 40 Kolby Lee 4 Alex Barcello 5 Jake Toolson 30 TJ Haws	F	Min 26:54 17:48 28:01 31:46 32:08	cord: 1- FG M-A 3-6 1-5 4-7 7-13 5-14	1 M-A 1-2 0-1 1-2 2-5 1-5	FT M-A 0-0 3-3 2-4	Rebo OR D 0 5 0 1 0 2 0 4 2 2	Dunds R TOT 5 5 1 1 2 2 4 4 2 4	Fol PF 5 1 0 2 3	IIS FD 2 2 1 2 1 6	7 2 5 0 1 0 8 4 3 6	5 TC 1 0 2 1 2	0 0 3 2 2	Blo BS 0 0 0 0 1	Cks BA 0 0 0 1 0	+/- 2 -3 0 -6	1 st FG% 3PT% FT% 2 nd FG%	8-22 3-10 10-12 17-34	36. 30. 83. 50. 35.
BYU - 71 NO. Name 33 Dalton Nixon 40 Kolby Lee 4 Alex Barcello 5 Jake Toolson 30 TJ Haws 2 Zac Seljaas	F G G G	Min 26:54 17:48 28:01 31:46 32:08 18:35	cord: 1- FG M-A 3-6 1-5 4-7 7-13 5-14 3-4	3P M-A 1-2 0-1 1-2 2-5 1-5 2-3	FT M-A 0-0 3-3 2-4 2-2 2-3 0-0	Rebo OR D 0 5 0 1 0 2 0 4 2 2 0 3	bunds R TOT 5 5 1 1 2 2 4 4 2 4 3 3	Fol PF 5 1 0 2 3 5	IIS FD 2 2 2 1 6 1 0	P A: 7 2 5 0 1 0 8 4 3 6 8 0	5 TC 1 0 2 1 2 0	0 0 3 2 2 2	Blo BS 0 0 0 0 1 0	cks BA 0 0 0 1 0 0	ONE +/- 2 -3 0 -6 -6 5	1 st FG% 3PT% FT% 2 nd FG% 3PT%	8-22 3-10 10-12 17-34 5-14	36. 30. 83. 50. 35. 7
BYU - 71 33 Dalton Nixon 40 Kolby Lee 4 Alex Barcello 5 Jake Toolson 30 TJ Haws 2 Zac Seljaas 44 Connor Hardi	F G G G	Min 26:54 17:48 28:01 31:46 32:08 18:35 23:16	Cord: 1- FG M-A 3-6 1-5 4-7 7-13 5-14 3-4 2-3	1 3P M-A 1-2 0-1 1-2 2-5 1-5 2-3 1-2	FT M-A 0-0 3-3 2-4 2-2 2-3 0-0 4-4	Rebo OR D 0 5 0 1 0 2 0 2 2 2 0 3 0 3	Dunds R TOT 5 5 1 1 2 2 4 4 2 4 3 3 3 3	Fol PF 5 1 0 2 3 5 1	IIS FD 2 2 2 1 2 1 6 1 0 3	TP A: 7 2 5 0 1 0 8 4 3 6 8 0 9 2	6 TC 1 0 2 1 2 0 1 1	0 0 3 2 2 2 1	Blo BS 0 0 0 0 1 0 0	Cks BA 0 0 0 1 0 0 0 0	ONE +/- 2 -3 0 -6 -6 5 -12	1 st FG% 3PT% FT% 2 nd FG% 3PT% FT% GM FG% 3PT%	8-22 3-10 10-12 17-34 5-14 3-4 25-56 8-24	36. 30. 83. 50. 35. 7 44. 33.
NO. Name 33 Dalton Nixon 40 Kolby Lee 4 Alex Barcello 5 Jake Toolson 30 TJ Haws 2 Zac Sejaas 44 Connor Hardi 24 Evan Troy	F G G G	Min 26:54 17:48 28:01 31:46 32:08 18:35 23:16 08:10	cord: 1- FG M-A 3-6 1-5 4-7 7-13 5-14 3-4 2-3 0-0	1 3P M-A 1-2 0-1 1-2 2-5 1-5 2-3 1-2 0-0	FT M-A 0-0 3-3 2-4 2-2 2-3 0-0 4-4 0-0	Rebo OR D 0 5 0 1 0 2 2 2 0 3 0 3 0 0	Bunds R TOT 5 5 1 2 2 2 4 4 3 3 3 3 0 0	Fol PF 5 1 0 2 3 5 1 0	IIS FD 2 2 1 2 1 3 3 0	TP A: 7 2 5 0 1 0 8 4 3 6 8 0 9 2 0 0	5 TC 1 0 2 1 2 0 1 1 1 1 1	0 ST 0 3 2 2 2 1 0	Blo BS 0 0 0 0 1 0 0 0 0	cks BA 0 0 0 1 0 0 0 0 0 0	ONE +/- 2 -3 0 -6 -6 5 -12 -3	1 st FG% SPT% FT% 2 nd FG% 3PT% FT% GM FG% 3PT% FT%	8-22 3-10 10-12 17-34 5-14 3-4 25-56 8-24 13-16	36. 30. 83. 50. 35. 7 44. 33. 81.
BYU - 71 NO. Name 33 Dalton Nixon 40 Kolby Lee 4 Alex Barcello 5 Jake Toolson 30 TJ Haws 2 Zac Seljaas 44 Connor Hardi 24 Evan Troy 21 Trevin Knell	F G G G	Min 26:54 17:48 28:01 31:46 32:08 18:35 23:16	Cord: 1- FG M-A 3-6 1-5 4-7 7-13 5-14 3-4 2-3	1 3P M-A 1-2 0-1 1-2 2-5 1-5 2-3 1-2	FT M-A 0-0 3-3 2-4 2-2 2-3 0-0 4-4	Rebo OR D 0 5 0 1 0 2 0 2 0 2 0 2 0 3 0 3 0 3 0 3 0 3 0 3 0 3 0 3	B TOT 5 5 1 2 2 2 4 3 3 3 0 0 3 3	Fol PF 5 1 0 2 3 5 1	IIS FD 2 2 2 1 2 1 2 1 1 0 3 0 0 0	TP A: 7 2 5 0 1 0 8 4 3 6 8 0 9 2 0 0 0 2	5 TC 1 0 2 1 2 0 1 1 0 1 1 0 1 1 1 1 1 1 1 1 1 1 1 1 1	D ST 0 3 2 2 2 1 0 1	Blo BS 0 0 0 0 1 0 0	Cks BA 0 0 0 1 0 0 0 0	ONE +/- 2 -3 0 -6 -6 5 -12	1 st FG% SPT% FT% 2 nd FG% 3PT% FT% GM FG% 3PT% FT%	8-22 3-10 10-12 17-34 5-14 3-4 25-56 8-24	36. 30. 83. 50. 35. 7 44. 33. 81.
BYU - 71 33 Dalton Nixon 33 Dalton Nixon 40 Kolby Lee 5 Jake Toolson 30 To Haws 2 Zac Seljaas 44 Connor Hardi 24 Evan Troy 21 Trevin Knell Team	F G G G	Min 26:54 17:48 28:01 31:46 32:08 18:35 23:16 08:10	Cord: 1- FG M-A 3-6 1-5 4-7 7-13 5-14 3-4 2-3 0-0 0-4	1 3P M-A 1-2 0-1 1-2 2-5 1-5 2-3 1-2 0-0 0-4	FT M-A 0-0 3-3 2-4 2-2 2-3 0-0 4-4 0-0 0-0	Rebo 0 5 0 1 0 2 0 2 0 3 0 3 0 3 2 2	B TOT 5 5 1 2 2 2 4 3 3 3 0 0 3 3 0 2	Fou PF 5 1 0 2 3 5 1 0 2 3 5 1 0 1	IIS FD 2 2 2 1 2 1 6 1 0 3 0 0 0	P A: 7 2 5 0 1 0 8 4 3 6 8 0 9 2 0 0 0 2	T T T T T T T T	0 ST 0 3 2 2 1 0 1 0	Blo BS 0 0 0 0 1 0 0 0 0	cks BA 0 0 0 1 0 0 0 0 0 0	ONE +/- 2 -3 0 -6 -6 5 -12 -3 -2	1 st FG% SPT% FT% 2 nd FG% 3PT% FT% GM FG% 3PT% FT%	8-22 3-10 10-12 17-34 5-14 3-4 25-56 8-24 13-16	36. 30. 83. 50. 35. 7 44. 33. 81.
BYU - 71 NO. Name 33 Dalton Nixon 40 Kolby Lee 4 Alex Barcello 5 Jake Toolson 30 TJ Haws 2 Zac Seljaas 44 Connor Hardi 24 Evan Troy 21 Trevin Knell	F G G G	Min 26:54 17:48 28:01 31:46 32:08 18:35 23:16 08:10	cord: 1- FG M-A 3-6 1-5 4-7 7-13 5-14 3-4 2-3 0-0	1 3P M-A 1-2 0-1 1-2 2-5 1-5 2-3 1-2 0-0	FT M-A 0-0 3-3 2-4 2-2 2-3 0-0 4-4 0-0	Rebo OR D 0 5 0 1 0 2 0 2 0 2 0 2 0 3 0 3 0 3 0 3 0 3 0 3 0 3 0 3	B TOT 5 5 1 2 2 2 4 3 3 3 0 0 3 3 0 2	Fol PF 5 1 0 2 3 5 1 0	IIS FD 2 2 2 1 2 1 6 1 0 3 0 0 0	TP A: 7 2 5 0 1 0 8 4 3 6 9 2 0 0 0 2 0 1 1 1	TC 1 0 2 1 1 2 0 0 1 1 1 0 0 0 5	D ST 0 3 2 2 1 0 1 0 1	Blo BS 0 0 0 0 1 0 0 0 0 0 0	cks BA 0 0 0 0 1 0 0 0 0 0 0 0	+/- 2 -3 0 -6 -6 5 -12 -3 -2 -5	1 st FG% SPT% FT% 2 nd FG% 3PT% FT% GM FG% 3PT% FT%	8-22 3-10 10-12 17-34 5-14 3-4 25-56 8-24 13-16	36. 30. 83. 50. 35. 7 44. 33. 81.
BYU - 71 33 Dalton Nixon 33 Dalton Nixon 40 Kolby Lee 5 Jake Toolson 30 To Haws 2 Zac Seljaas 44 Connor Hardi 24 Evan Troy 21 Trevin Knell Team	rg	Min 26:54 17:48 28:01 31:46 32:08 18:35 23:16 08:10 13:22	согd: 1- FG M-A 3-6 1-5 4-7 7-13 5-14 3-4 2-3 0-0 0-4 25-56	1 3P M-A 1-2 0-1 1-2 2-5 1-5 2-3 1-2 0-0 0-4	FT M-A 0-0 3-3 2-4 2-2 2-3 0-0 4-4 0-0 0-0	Rebo 0 5 0 1 0 2 0 2 0 3 0 3 0 3 2 2	B TOT 5 5 1 2 2 2 4 3 3 3 0 0 3 3 0 2	Fou PF 5 1 0 2 3 5 1 0 2 3 5 1 0 1	IIS FD 2 2 2 1 2 1 6 1 0 3 0 0 0	TP A: 7 2 5 0 1 0 8 4 3 6 9 2 0 0 0 2 0 1 1 1	TC 1 0 2 1 1 2 0 0 1 1 1 0 0 0 5	0 ST 0 3 2 2 1 0 1 0	Blo BS 0 0 0 0 1 0 0 0 0 0 0	cks BA 0 0 0 0 1 0 0 0 0 0 0 0	+/- 2 -3 0 -6 -6 5 -12 -3 -2 -5	1 st FG% SPT% FT% 2 nd FG% 3PT% FT% GM FG% 3PT% FT%	8-22 3-10 10-12 17-34 5-14 3-4 25-56 8-24 13-16	36. 30. 83. 50. 35. 7 44. 33. 81.
BYU - 71 33 Dalton Nixon 33 Dalton Nixon 40 Kolby Lee 5 Jake Toolson 30 To Haws 2 Zac Seljaas 44 Connor Hardi 24 Evan Troy 21 Trevin Knell Team	F G G G	Min 26:54 17:48 28:01 31:46 32:08 18:35 23:16 08:10	согd: 1- FG M-A 3-6 1-5 4-7 7-13 5-14 3-4 2-3 0-0 0-4 25-56	1 3P M-A 1-2 0-1 1-2 2-5 1-5 2-3 1-2 0-0 0-4 8-24	FT M·A 0-0 3-3 2-4 2-2 2-3 0-0 4-4 0-0 0-0 13-16	Rebo OR D 0 5 0 1 0 2 2 2 0 3 0 3 0 3 0 3 0 3 0 3 0 3 0 4 2 2 2 4 0 3 0 3 0 4 2 4 2 4 2 4 0 4 2 4 2 4 0 4 2 4 2 4 0 5 0 4 1 1 0 5 0 5 0 1 0 5 0 5 0 5 0 5 0 5 0 5 0 5 0 5	B TOT 5 5 1 2 2 2 4 3 3 3 0 0 3 3 0 2 3 3 0 2 3 3 0 2 3 27	Fou PF 5 1 0 2 3 5 1 0 1 1 1 8	IIS 7 FD 0 2 2 1 2 1 2 1 6 1 0 3 0 0 0 115 7	TP A: 7 2 5 0 1 0 8 4 3 6 8 0 9 2 0 0 0 2 0 1 11 10	5 TC 1 0 2 1 2 0 1 1 0 0 5 8 8 Tech	D ST 0 3 2 2 2 2 2 1 0 1 1 0 1 1 1 0 1 1 1 0 1 1 1 0	Blo BS 0 0 0 0 1 0 0 0 0 0 0 0 5 0	CKS BA 0 0 0 1 0 0 0 0 0 0 0 0 0 1 1 S::N	+/- 2 -3 0 -6 -6 5 -12 -3 -2 -5	1 st FG% SPT% FT% 2 nd FG% 3PT% FT% GM FG% 3PT% FT%	8-22 3-10 10-12 17-34 5-14 3-4 25-56 8-24 13-16	36. 30. 83. 50. 35. 7 44. 33. 81.
BYU - 71 33 Dalton Nixon 33 Dalton Nixon 40 Kolby Lee 5 Jake Toolson 30 To Haws 2 Zac Seljaas 44 Connor Hardi 24 Evan Troy 21 Trevin Knell Team	rg	Min 26:54 17:48 28:01 31:46 32:08 18:35 23:16 08:10 13:22 BY	cord: 1- FG M-A 3-6 1-5 4-7 7-13 5-14 3-4 2-3 0-0 0-4 25-56	1 3P M-A 1-2 0-1 1-2 2-5 1-5 2-3 1-2 0-0 0-4 8-24 Poir	FT M-A 0-0 3-3 2-4 2-2 2-3 0-0 4-4 0-0 0-0	Rebo OR D 0 5 0 1 0 2 2 2 0 3 0 3 0 3 0 3 0 3 0 3 0 3 0 4 2 2 2 4 0 3 0 3 0 4 2 4 2 4 2 4 0 4 2 4 2 4 0 4 2 4 2 4 0 5 0 4 1 1 0 5 0 5 0 1 0 5 0 5 0 5 0 5 0 5 0 5 0 5 0 5	B TOT 5 5 1 2 2 2 4 3 3 3 0 0 3 3 0 2 3 3 0 2 3 3 0 2 3 27	Fol PF 5 1 0 2 3 5 1 0 1 0 1 1 8 YU	IIS 7 FD 0 2 2 1 2 1 2 1 6 1 0 3 0 0 0 115 7	P A: 7 2 5 0 1 0 8 4 3 6 8 0 9 2 0 0 01 11 11 10	5 TC 1 0 2 1 2 0 1 1 1 0 0 5 8 Fech	D ST 0 3 2 2 2 2 1 0 1 1 0 1 1 1 0 1 1 1 0 1 1 1 0 1 1 1 0 1	Blo BS 0 0 0 0 1 0 0 0 0 1 0 0 0 1 Fou	cks BA 0 0 0 1 0 0 0 0 0 0 0 1 1 s:::N	+/- 2 -3 0 -6 -6 5 -12 -3 -2 -5	1 st FG% SPT% FT% 2 nd FG% 3PT% FT% GM FG% 3PT% FT%	8-22 3-10 10-12 17-34 5-14 3-4 25-56 8-24 13-16	36. 30. 83. 50. 35. 7 44. 33. 81.
BYU - 71 NO. Name 33 Dalton Nixon 40 Kolby Lee 4 Alex Barcello 5 Jake Toolson 30 T Jahan 2 Zac Seljaas 44 Connor Hardi 2 Zac Seljaas 44 Connor Hardi 44 Connor Hardi 45 Connor Hardi 46 Connor Hardi 47 Connor Hardi Trevin Knell Team Biggest lead	F G G G 9 (2 nd 18:50)	Min 26:54 17:48 28:01 31:46 32:08 18:35 23:16 08:10 13:22 BY 9 (2 nd	cord: 1- FG M-A 3-6 1-5 4-7 7-13 5-14 3-4 2-3 0-0 0-4 25-56 U 13:47)	1 3P M-A 1-2 0-1 1-2 2-5 1-5 2-3 1-2 0-0 0-4 8-24 Poir Turr	FT M-A 0-0 3-3 2-4 2-2 2-3 0-0 4-4 0-0 0-0 13-16	Rebo OR D 0 5 0 1 0 2 2 2 0 3 0 3 0 3 0 3 0 3 0 3 0 3 0 4 2 2 2 4 0 3 0 3 0 4 2 4 2 4 2 4 0 4 2 4 2 4 0 4 2 4 2 4 0 5 0 4 1 1 0 5 0 5 0 1 0 5 0 5 0 5 0 5 0 5 0 5 0 5 0 5	Barrier Barrier <t< td=""><td>Fol PF 5 1 0 2 3 5 1 0 1 1 1 8 18 8 YU 16</td><td>IIS 7 FD 0 2 2 1 2 1 2 1 6 1 0 3 0 0 0 115 7</td><td>P A: 7 2 5 0 1 0 8 4 3 6 8 0 9 2 0 0 01 11 11 10</td><td>5 TC 1 0 2 1 2 0 1 1 0 0 5 8 8 Tech</td><td>D ST 0 3 2 2 2 2 2 1 0 1 1 0 1 1 1 0 1 1 1 0 1 1 1 0</td><td>Blo BS 0 0 0 0 1 0 0 0 0 0 0 0 5 0</td><td>cks BA 0 0 0 1 0 0 0 0 0 0 0 1 1 s:::N</td><td>+/- 2 -3 0 -6 -6 5 -12 -3 -2 -5</td><td>1st FG% SPT% FT% 2nd FG% 3PT% FT% GM FG% 3PT% FT%</td><td>8-22 3-10 10-12 17-34 5-14 3-4 25-56 8-24 13-16</td><td>36. 30. 83. 50. 35. 7 44. 33. 81.</td></t<>	Fol PF 5 1 0 2 3 5 1 0 1 1 1 8 18 8 YU 16	IIS 7 FD 0 2 2 1 2 1 2 1 6 1 0 3 0 0 0 115 7	P A: 7 2 5 0 1 0 8 4 3 6 8 0 9 2 0 0 01 11 11 10	5 TC 1 0 2 1 2 0 1 1 0 0 5 8 8 Tech	D ST 0 3 2 2 2 2 2 1 0 1 1 0 1 1 1 0 1 1 1 0 1 1 1 0	Blo BS 0 0 0 0 1 0 0 0 0 0 0 0 5 0	cks BA 0 0 0 1 0 0 0 0 0 0 0 1 1 s:::N	+/- 2 -3 0 -6 -6 5 -12 -3 -2 -5	1 st FG% SPT% FT% 2 nd FG% 3PT% FT% GM FG% 3PT% FT%	8-22 3-10 10-12 17-34 5-14 3-4 25-56 8-24 13-16	36. 30. 83. 50. 35. 7 44. 33. 81.
NO. Name 33 Dation Nixon 40 Koby Lee 4 Alex Barcello 5 Jake Toolson 30 TJ Haws 2 Zac Seljaas 44 Comor Hardi 24 Evan Troy 21 Trevin Knell Team Totals Biggest lead Best Scoring Run	F G G G 9 (2 nd 18:50)	Min 26:54 17:48 28:01 31:46 32:08 18:35 23:16 08:10 13:22 BY 9 (2 nd	cord: 1- FG M-A 3-6 1-5 4-7 7-13 5-14 3-4 2-3 0-0 0-4 25-56 U 13:47)	1 3P M-A 1-2 0-1 1-2 2-5 1-5 2-3 1-2 0-0 0-4 8-24 Poir Turr Pain	FT M-A 0-0 3-3 2-4 2-2 2-3 0-0 4-4 0-0 0-0 13-16	Rebo OR D 0 5 0 1 0 2 0 2 0 3 0 2 0 3 0 2 0 3 2 2 0 3 2 2 0 3 2 2 1 4	B TOT 5 5 1 1 2 2 4 2 3 3 0 0 3 3 0 2 3 3 3 3 3 2 3 27	Fol PF 5 1 0 2 3 5 1 0 1 0 1 1 8 YU	IIS FD 1 0 2 1 2 1 2 1 2 1 2 1 3 0 0 0 115 7 Per	P A3 7 2 5 0 1 0 8 4 3 6 9 2 0 0 0 2 0 11 11 11	5 TC 1 0 2 1 2 0 1 1 1 0 0 5 8 Fech	D ST 0 3 2 2 2 2 1 0 1 1 0 1 1 1 0 1 1 1 0 1 1 1 0 1 1 1 0 1	Blo BS 0 0 0 0 1 0 0 0 0 1 0 0 0 1 Fou	Cks BA 0 0 0 1 0 0 0 0 0 0 1 Is::N	+/- 2 -3 0 -6 -6 5 -12 -3 -2 -5	1 st FG% SPT% FT% 2 nd FG% 3PT% FT% GM FG% 3PT% FT%	8-22 3-10 10-12 17-34 5-14 3-4 25-56 8-24 13-16	36. 30. 83. 50. 35. 7 44. 33. 81.
BYU - 71 NO. Name 33 Dalton Nixon 40 Kolby Lee 4 Alex Barcello 5 Jake Toolson 30 T Jahan 2 Zac Seljaas 44 Connor Hardi 2 Zac Seljaas 44 Connor Hardi 44 Connor Hardi 45 Connor Hardi 46 Connor Hardi 47 Connor Hardi Trevin Knell Team Biggest lead	F G G G 9 (2 nd 18:50) 8(2 nd 0:51)	Min 26:54 17:48 28:01 31:46 32:08 18:35 23:16 08:10 13:22 BY 9 (2 nd) 16(2 nd)	cord: 1- FG M-A 3-6 1-5 4-7 7-13 5-14 3-4 2-3 0-0 0-4 25-56 U 13:47)	1 3P M-A 1-2 0-1 1-2 2-5 2-3 1-2 0-0 0-4 8-24 Point Turr Pain Seco	FT M-A 0-0 3-3 2-4 2-2 2-3 0-0 4-4 0-0 0-0 13-16 13-16	Rebo 0R 0 0 5 0 1 0 2 0 2 0 3 0 3 0 3 2 0 4 2 0 3 2 0 4 2 ance 3	SDUINDS R TOT 5 5 1 1 2 2 4 4 3 3 0 0 3 3 0 2 3 3 0 2 SDS I 10 22	FoL PF 5 1 0 2 3 5 1 0 1 1 8 18 8 7 U 16 30	IIs T FD 0 2 1 2 1 2 1 0 2 1 0 3 0 0 1 115 7	P A3 6 0 0 0	S TC 1 0 2 1 2 1 2 1 2 1 2 1 2 1 2 1 2 1 2 1 2 0 1 1 0 0 5 8 Tech y Pee 1st 1	D ST 0 0 3 2 2 2 2 1 0 1 1 1 1 1 1 1 1 1 1 1 1 1 1	Blo BS 0 0 0 1 0 0 0 0 0 0 0 0 0 0 0 0 0 0 0	cks BA 0 0	+/- 2 -3 0 -6 -6 5 -12 -3 -2 -5	1 st FG% SPT% FT% 2 nd FG% 3PT% FT% GM FG% 3PT% FT%	8-22 3-10 10-12 17-34 5-14 3-4 25-56 8-24 13-16	36. 30. 83. 50. 35. 7 44. 33. 81.

-	a a							2019	-20 Me	n's B	asket	ball						Offic	als: Verne H	arris, Mik	ke Ree	d, Kelly Se
outh	ern Utah - 63		Re	cord: 2-			-	bou		Foi		- 1	- 1	_	_				01.			
NO	Name		Min	FG M-A	3P M-A	FT M-A		DR		PF		ΤР	AS	то	ST	Blo BS	BA	+/-	1st FG	oting B	-	52.0%
	Dwayne Morgan	ı F	19:02	2-5	0-2	0-0	1	2	3	4	0	4	2	3	1	2	0	-7	3PT			0.0%
	Andre Adams	F	21:43	6-8	0-0	0-0	1	2	3	4	0	12	0	1	1	1	0	-5	ET%			83.3%
	Jakolby Long	G	30:33	2-4	0-0	0-1	0	4	4	0	1	4	3	1	0	0	0	2	and FG	15	.31	48.4%
	Dre Marin	G	25:15	1-7	0-5	2-2	1	3	4	1	3	4	0	2	1	0	0	-3	2 1 G			0.0%
	Cameron Oluvita	an G	26:40	2-4	0-2	0-0	0	4	4	1	1	4	1	5	0	1	0	-16	ET%		-	50%
3	John Knight III		22:00	9-14	0-0	4-5	3	3	6	4	4	22	1	3	1	0	1	-7	GM FG [®]	28-	-56	50.0%
	Maizen Fausett		18:02	1-3	0-2	0-0	0	1	1	2	1	2	3	0	2	0	0	6	3PT	% 0-'	12	0.0%
12			09:55	0-1	0-0	0-0	0	3	3	2	0	0	0	0	0	2	0	11	FT9	7-	10	70.0%
	Daouda Ndiave									-	-		1	3	0	0						
14	Daouda Ndiaye Harrison Butler		26:50	5-10	0-1	1-2	1	8	9	2	5	11					0	-6	Dr	ad Ball I	Rebo	inds: 2 0
14	Harrison Butler		26:50	5-10	0-1	1-2	1	8	9	2	5	0		0	0	U	0	-6	De	ad Ball I	Rebou	unds: 2, 0
14 15 Tearr	Harrison Butler		26:50	5-10 28-56			- ·		1		5		11	0 18	6	6	1	-5	De	ad Ball I	Rebou	unds: 2, 0
14 15 Tearr Total	Harrison Butler n Is		1	28-56	0-12	7-10	1	0 30	1 38	20	15	0	11	0 18	6	6 Fou	1 Is::N	-5				, .
14 15 Team Total	Harrison Butler		Re	28-56 cord: 2- FG	0-12 1 3P	7-10 FT	1 8 R	0 30	1 38 unds	20	15 buls	0	11	0 18 echn	6 lical	6 Fou Blo	1 Is::N	-5	Sho	oting B	By Per	riod
14 15 Team Total	Harrison Butler		Re	28-56 cord: 2- FG M-A	0-12 1 3P M-A	7-10 FT M-A	1 8 Re OR	0 30 ebor	1 38 unds TOT	20 FC	15 Duls	0 63 TP	11 Te	0 18 echn	6 lical ST	6 Fou Blo BS	1 Is::N DCks BA	-5 ONE +/-	Sho 1 st FG	oting B	By Per	r iod 43.8%
14 15 Team Total YU - NO. 33	Harrison Butler 1 68 Name Dalton Nixon	F	Re Min 26:36	28-56 cord: 2- FG M-A 4-9	0-12 1 3P M-A 2-4	7-10 FT M-A 3-5	1 8 0R 0R	0 30 ebor 2 DR 5	1 38 unds TOT 7	20 PF 4	15 Duls FD 5	0 63 TP 13	11 Te AS 3	0 18 echn TO 1	6 iical ST 2	6 Fou Blo BS	1 Is::N DCks BA 2	-5 ONE +/-	Sho 1 st FG ⁹ 3PT	oting B 5 14- % 5-	3y Pe -32 -8	riod 43.8% 62.5%
14 15 Team Total 8YU - NO. 33 40	Harrison Butler h 68 Name Dalton Nixon Kolby Lee	F	Re Min 26:36 21:59	28-56 cord: 2- FG M-A 4-9 2-4	0-12 3P M-A 2-4 1-1	7-10 FT M-A 3-5 2-4	1 8 0F 2 0	0 30 eboi 5 2	1 38 unds ToT 7 2	20 PF 4	15 FD 5 3	0 63 TP 13 7	11 Te AS 3 2	0 18 echn TO 1 2	6 iical ST 2 0	6 Fou BIC BS 1 0	1 Is::N BA 2 0	-5 ONE +/- 5 1	Sho 1 st FG9 3PT FT9	oting B 5 14- % 5- 3-	3y Pe -32 -8 -5	riod 43.8% 62.5% 60%
14 15 Team Total NO. 33 40 4	Harrison Butler 68 Name Dalton Nixon Kolby Lee Alex Barcello	F	Re Min 26:36 21:59 35:21	28-56 FG M-A 4-9 2-4 3-10	0-12 3P M-A 2-4 1-1 0-1	7-10 FT M-A 3-5 2-4 2-2	1 8 0F 2 0 1	0 30 eboo 5 2 4	1 38 unds ToT 7 2 5	20 PF 4 1	15 FD 5 3 3	0 63 TP 13 7 8	11 Te AS 3 2 3	0 18 echn 1 2 1	6 iical ST 2 0 1	6 Fou BS 1 0 0	1 Is::N DCks BA 2 0 2	-5 ONE +/- 5 1 4	Sho 1 st FG 3PT FT 2 nd FG	oting B 5 14- % 5- 3- 3- 9-1	3y Pe -32 -8 -5 28	riod 43.8% 62.5% 60% 32.1%
14 15 Team Total 8YU - 33 40 4 5	Harrison Butler h is 68 Name Dalton Nixon Kolby Lee Alex Barcello Jake Toolson	F G G	Re 26:36 21:59 35:21 36:03	28-56 FG M-A 4-9 2-4 3-10 8-21	0-12 3P M-A 2-4 1-1 0-1 2-8	7-10 FT M-A 3-5 2-4 2-2 4-5	1 8 0 7 1 1	0 30 ebor 2 4 1	1 38 unds ToT 7 2	20 FC PF 4 1 0	15 FD 5 3 3 7	0 63 TP 13 7 8 22	11 Te AS 3 2	0 18 echn 1 2 1 1 1	6 iical ST 2 0 1 0	6 Fou BS 1 0 0 0	1 Is::N BA 2 0 2 2	-5 ONE +/- 5 1 4 8	Sho 1 st FG ⁹ 3PT FT ⁹ 2 nd FG ⁹ 3PT	oting E 5 14- % 5- 3- 5 9-2 % 3-	3y Per -32 -8 -5 28 14	riod 43.8% 62.5% 60% 32.1% 21.4%
14 15 Team Total 8YU - 33 40 4 5 30	Harrison Butler 1 1 68 Mame Dalton Nixon Kolby Lee Alex Barcello Jake Toolson TJ Haws	F	Re <u>Min</u> 26:36 21:59 35:21 36:03 26:15	28-56 FG M-A 4-9 2-4 3-10 8-21 4-10	0-12 3P M-A 2-4 1-1 0-1 2-8 2-4	7-10 FT M-A 3-5 2-4 2-2 4-5 0-0	1 8 0 7 0 1 1 0	0 30 eboo 10R 5 2 4 1	1 38 unds <u>Tot</u> 7 2 5 2 1	20 FC PF 4 1 1 0 4	15 FD 5 3 3	0 63 13 7 8 22 10	11 Te AS 3 2 3 3	0 18 echn 1 2 1 1 3	6 iical 2 0 1 0 2	6 Fou BS 1 0 0 0	1 Is::N BA 2 0 2 2 0	-5 ONE +/- 5 1 4 8 3	Sho 1 st FG 3PT FT 2 nd FG 3PT FT	oting B 5 14 % 5 3 3 5 9-2 % 3-1 11-	3y Pe -32 -8 -5 28 14 -15	riod 43.8% 62.5% 60% 32.1% 21.4% 73.3%
14 15 Team Total 30 40 4 5 30 2	Harrison Butler 1 68 Mame Dalton Nixon Kolby Lee Alex Barcello Jake Toolson TJ Haws Zac Seljaas	F G G	Re 26:36 21:59 35:21 36:03 26:15 19:57	28-56 FG M-A 4-9 2-4 3-10 8-21 4-10 1-4	0-12 3P M-A 2-4 1-1 0-1 2-8 2-4 0-2	7-10 FT M-A 3-5 2-4 2-2 4-5 0-0 2-2	1 8 0F 2 0 1 1 0 3	0 30 ebou 8 DR 5 2 4 1 1 0	1 38 unds ToT 7 2 5 2 1 3	20 PF 4 1 1 0 4 2	15 FD 5 3 3 7 0 1	0 63 TP 13 7 8 22 10 4	11 Te AS 3 2 3 3 1 1	0 18 echn 1 2 1 1 3 2	6 iical ST 2 0 1 0 2 2	6 Fou Blo BS 1 0 0 0 0 0	1 Is::N BA 2 0 2 2 0 0 0	-5 ONE 5 1 4 8 3 -1	Sho 1 st FG ⁹ 3PT FT ⁹ 2 nd FG ⁹ 3PT FT ⁹ GM FG ⁹	oting B 5 14- % 5- 3- 5 9-3 % 3- 11- 5 23-	By Per -32 -8 -5 28 14 -15 -60	riod 43.8% 62.5% 60% 32.1% 21.4% 73.3% 38.3%
14 15 Team Total NO. 33 40 4 5 30 2 44	Harrison Butler 1 1 68 Mame Dalton Nixon Kolby Lee Alex Barcello Jake Toolson TJ Haws	F G G	Re 26:36 21:59 35:21 36:03 26:15 19:57 21:53	28-56 FG M-A 4-9 2-4 3-10 8-21 4-10	0-12 3P M-A 2-4 1-1 0-1 2-8 2-4 0-2 1-1	7-10 FT M-A 3-5 2-4 2-2 4-5 0-0	1 8 0 7 0 1 1 0	0 30 eboo 10R 5 2 4 1	1 38 unds <u>Tot</u> 7 2 5 2 1	20 FC PF 4 1 1 0 4	15 FD 5 3 7 0	0 63 13 7 8 22 10 4 4 4	11 Te AS 3 2 3 3 1	0 18 echn 1 2 1 1 3 2 0	6 iical 2 0 1 0 2 2 0	6 Fou BS 1 0 0 0 0 0 0	1 Is::N BA 2 0 2 2 0 0 0 0 0	-5 ONE +/- 5 1 4 8 3 -1 6	Sho 1 st FG 3PT FT 2 nd FG 3PT FT	oting E 5 14- % 5- 5 9-2 % 3- 11- 5 23- % 8-2	3y Per -32 -8 -5 28 14 -15 -60 22	riod 43.8% 62.5% 60% 32.1% 21.4% 73.3% 38.3% 36.4%
14 15 Team Total 8YU - NO. 33 40 4 5 30 2 44 21	Harrison Butler 1 5 68 Name Dalton Nixon Kolby Lee Alex Barcello Jake Toolson TJ Haws Zac Seljaas Connor Harding Trevin Knell	F G G	Re 26:36 21:59 35:21 36:03 26:15 19:57	28-56 FG M-A 4-9 2-4 3-10 8-21 4-10 1-4 1-1	0-12 3P M-A 2-4 1-1 0-1 2-8 2-4 0-2	7-10 FT M-A 3-5 2-4 2-2 4-5 0-0 2-2 1-2	1 8 0F 2 0 1 1 0 3 0 0	0 30 8 DR 5 2 4 1 1 0 6	1 38 TOT 7 2 5 2 1 3 6	20 PF 4 1 1 0 4 2 1	15 FD 5 3 3 7 0 1 1	0 63 TP 13 7 8 22 10 4	11 Te AS 3 2 3 3 1 1 1 1	0 18 echn 1 2 1 1 3 2	6 iical ST 2 0 1 0 2 2	6 Fou Blo BS 1 0 0 0 0 0	1 Is::N BA 2 0 2 2 0 0 0	-5 ONE 5 1 4 8 3 -1	Sho 1st FG 3PT FT9 2nd FG9 3PT FT9 GM FG9 3PT FT9	oting E 5 14- % 5- 3 3- 5 9-1 5 9-1 7 3- 7 11- 5 23- % 8-1 7 14-	3y Per -32 -5 28 14 -15 -60 22 -20	riod 43.8% 62.5% 60% 32.1% 73.3% 38.3% 36.4% 70.0%
14 15 Team Total 8YU - NO. 33 40 4 5 30 2 44 21	Harrison Butler 1 1 68 Name Dalton Nixon Kolby Lee Alex Barcello Jake Toolson TJ Haws Zac Seljaas Connor Harding Trevin Knell Evan Troy	F G G	Re 26:36 21:59 35:21 36:03 26:15 19:57 21:53 02:59	28-56 FG M-A 4-9 2-4 3-10 8-21 4-10 1-4 1-1 0-1	0-12 3P M-A 2-4 1-1 0-1 2-8 2-4 0-2 1-1 0-1	7-10 FT M-A 3-5 2-4 2-2 4-5 0-0 2-2 1-2 0-0	1 8 0R 0 0 1 1 1 0 3 0 0 0	0 30 eboo 8 DR 5 2 4 1 1 0 6 0	1 38 TOT 7 2 5 2 1 3 6 0	20 Fc PF 4 1 1 0 4 2 1 1	15 FD 5 3 3 7 0 1 1 0	0 63 13 7 8 22 10 4 4 0	11 Te 3 2 3 3 1 1 1 0	0 18 echn 1 2 1 1 3 2 0 0	6 iical 2 0 1 0 2 2 0 0 0	6 Fou Blc BS 1 0 0 0 0 0 0 0 0	1 ls::N BA 2 0 2 2 0 0 0 0 0 0 0	-5 ONE +/- 5 1 4 8 3 -1 6 -5	Sho 1st FG 3PT FT9 2nd FG9 3PT FT9 GM FG9 3PT FT9	oting E 5 14- % 5- 3 3- 5 9-1 5 9-1 7 3- 7 11- 5 23- % 8-1 7 14-	3y Per -32 -5 28 14 -15 -60 22 -20	riod 43.8% 62.5% 60% 32.1% 21.4% 73.3% 38.3% 36.4%

	-	Points from	SUU	BYU	Period	hy Pr	eriod S	Scoring
4 (2 nd 13:25)	10 (1 st 6:03)	Turnovers	8	15		1st	2nd	TOT
8(2nd 14:20)	10(2nd 5:30)	Paint	46	22				
5	, ,	Second Chance	8	6	SUU	31	32	63
1		Fast Breaks	11	3	BVII	26	20	68
07:15	31:59	Bench	35	8	ьто	30	32	08
	8(2 nd 14:20) 5	4 (2 nd 13:25) 10 (1 st 6:03) 8(2 nd 14:20) 10(2 nd 5:30) 5 1	4 (2 nd 13:25) 10 (1 st 6:03) 8 (2 nd 14:20) 10(2 nd 5:30) 5 Second Chance 1 Fast Breaks	4 (2 nd 13:25) 10 (1 st 6:03) Points from SUU 8(2 nd 14:20) 10(2 nd 5:30) Paint 46 5 Second Chance 8 1 Fast Breaks 11	4 (2 nd 13:25) 10 (1 st 6:03) Points from SUU BYU 10 (2 nd 13:25) 10 (1 st 6:03) Turnovers 8 15 8(2 nd 14:20) 10(2 nd 5:30) Paint 46 22 5 Second Chance 8 6 1 Fast Breaks 11 3	4 (2 rd 13:25) 10 (1 st 6:03) 8 (2 rd 14:20) 10(2 rd 5:30) 9 (2 rd 14:20) 10(2 rd 14:20) 10 (2 rd 14:20) 10(2 rd 14:20) 10 (2 rd 14:20) 10(2 rd 14:20) 10 (2 rd 14:20) 10(2 rd 14:20)	4 (2 rd 13.25) 10 (1 st 6.03) Turnovers 8 US 15 8(2 rd 14.20) 10(2 rd 5.30) Paint 46 22 SUU 31 5 5 Second Chance 8 6 1 Fast Breaks 11 3	4 (2 rd 13.25) 10 (1 rd 6.03) Found for the second seco

	таа							16/19 Fer 019-20 F				n		o	fficial	s: Chu	ck Jon	es, Randy Heim	erman, Ge	erald Wil
BYU -	- 72		Rec	cord: 3-1							_									
	Name		Min	FG M-A	3P M-A	FT M-A		DR TO	- 1-		ΤР	AS	то	ST	Blo	BA	+/-	Shooti 1 st FG%	ng By Pe 13-33	eriod 39.4
33	Dalton Nixon	F	22:35	3-6	1-3	0-2	1	4 5			7	1	2	0	0	0	-2	3PT%	6-15	40.0
40	Kolby Lee	F	27:20	6-10	0-0	2-5	3	4 7			14	4	3	0	0	2	6	FT%	3-3	10
4	Alex Barcello	G	36:31	6-12	2-3	2-2	0	4 4			16	3	1	1	0	1	-2	and EG%	15-28	53
5	Jake Toolson	G	35:37	5-8	4-4	0-0	2	3 5		2	14	2	5	0	0	2	-2	2 3PT%	2-7	28.
30	TJ Haws	G	38:03	4-13	1-6	1-2	1	3 4			10	5	3	2	0	3	3	FT%	5-11	45
2	Zac Seljaas		17:34	2-6	0-4	1-1	0	2 2		1	5	0	1	1	0	0	8	GM FG%	28-61	45.
44	Connor Harding		19:13	2-6	0-2	2-2	1	1 2	2	2	6	1	0	0	0	0	-1	3PT%	8-22	36.
13	Taylor Maughan		01:21	0-0	0-0	0-0	0	0 0	0	0	0	0	0	0	0	0	-3	FT%	8-14	57.
24	Evan Trov		01:46	0-0	0-0	0-0	0	0 0	0	0	0	0	0	0	0	0	-2	Dead	Ball Rebo	unds
Tear	n						2	3 5			0		0			-				
Tota	lls			28-61	8-22	8-14	10	24 3	1 16	6 15	72	16 Te	15 echn	4 ical	0 Foul	8 s::N	1 DNE			
	ton - 71		Rec	28-61	-	8-14		24 3		ouls		Te	echn	ical	Foul	s::N	ONE	Shooti	na By Pe	eriod
lous	-		Rec	cord: 1-1		-	Re		s F	ouls	72 TP	Te			-	s::N	· ·	Shooti 1 st FG%	ng By Pe 11-30	
lous	ton - 71	F		cord: 1-1	3P	FT	Re	bound	S F	ouls FD		Te	echn	ical	Foul	s::N	ONE		5,	36.
lous NO.	ton - 71	F	Min	FG M-A	3P M-A	FT M-A	Re	bound DR TC	s F T Pf	ouls FD	тр	T	TO	ical ST	Foul Blo BS	s::N cks BA	NE	1 st FG%	11-30	36. 18.
Hous NO. 35	ton - 71 Name Fabian White Jr		Min 24:13	FG M-A 7-11	ЗР м-а 0-0	FT M-A 0-0	Re OR 3	bound DR TC 2 5	s F T PF 2 1	ouls FD 3	TP 14	Te AS 1	TO 3	ical ST 0	Foul Blo BS 2	cks BA 0	+/-	1 st FG% 3PT%	11-30 2-11	36. 18. 5
Hous NO. 35 1	ton - 71 Name Fabian White Jr Chris Harris Jr.	C	Min 24:13 18:12	FG M-A 7-11 2-3	ЗР м-а 0-0 0-0	FT M-A 0-0 1-2	Re or 3 0	bound DR TC 2 5 4 4	s F T PF 2 1 2	FD 3	TP 14 5	AS 1 0	TO 3 0	ical ST 0 0	Foul Blo BS 2 3	s::No	+/- -6 -5	1 st FG% 3PT% FT%	11-30 2-11 4-8	36. 18. 5 56.
NO. 35 1 3	ton - 71 Name Fabian White Jr Chris Harris Jr. DeJon Jarreau	C	Min 24:13 18:12 26:58	FG M-A 7-11 2-3 4-12	3P M-A 0-0 0-0 0-4	FT M-A 0-0 1-2 2-2	Re 0R 3 0 0	bound DR TC 2 5 4 4 3 3	s F T PF 2 1 2	FD 3 1 4	TP 14 5 10	AS 1 2	TO 3 3 3	ical ST 0 0	Foul Blo BS 2 3 0	cks BA 0 0	+/- -6 -5 4	1 st FG% 3PT% FT% 2 nd FG%	11-30 2-11 4-8 18-32	36. 18. 5 56. 33.
NO. 35 1 3 11	ton - 71 Name Fabian White Jr Chris Harris Jr. DeJon Jarreau Nate Hinton	G	Min 24:13 18:12 26:58 28:41	FG M-A 7-11 2-3 4-12 1-5	3P M-A 0-0 0-0 0-4 1-2	FT M-A 0-0 1-2 2-2 1-2	Re 0R 3 0 1	bound DR TC 2 5 4 4 3 3 6 7	s F T PF 2 1 2 2	5 FD 3 1 4 1	TP 14 5 10 4	Te AS 1 2 2	TO 3 0 3 2	ical ST 0 0 3	Foul Blo BS 2 3 0 0	cks BA 0 0 0 0	+/- -6 -5 4 -2	1 st FG% 3PT% FT% 2 nd FG% 3PT%	11-30 2-11 4-8 18-32 2-6	36. 18. 56. 33. 83.
NO. 35 1 3 11 24	ton - 71 Name Fabian White Jr Chris Harris Jr. DeJon Jarreau Nate Hinton Quentin Grimes	G	Min 24:13 18:12 26:58 28:41 31:54	FG M-A 7-11 2-3 4-12 1-5 4-9	3P M-A 0-0 0-0 0-4 1-2 0-2	FT M-A 0-0 1-2 2-2 1-2 2-4	Re OR 3 0 1 0	bound DR TC 2 5 4 4 3 3 6 7 2 2	s F T PF 2 1 2 2	5 FD 3 1 4 1 2	TP 14 5 10 4 10	To AS 1 0 2 2 2	TO 3 0 3 2 2	ical ST 0 0 0 3 1	Foul Blo BS 2 3 0 0 0	cks BA 0 0 0 0 0	+/- -6 -5 4 -2 4	1 st FG% 3PT% FT% 2 nd FG% 3PT% FT%	11-30 2-11 4-8 18-32 2-6 5-6	36. 18. 5 56. 33. 83. 46.
NO. 35 1 3 11 24 4	ton - 71 Name Fabian White Jr Chris Harris Jr. DeJon Jarreau Nate Hinton Quentin Grimes Justin Gorham	G	Min 24:13 18:12 26:58 28:41 31:54 06:49	FG M-A 7-11 2-3 4-12 1-5 4-9 1-2 1-2 1-2 0-2	3P M-A 0-0 0-0 0-4 1-2 0-2 1-2	FT M-A 0-0 1-2 2-2 1-2 2-4 0-0	Re 0R 3 0 1 0 0	bound DR TC 2 5 4 4 3 3 6 7 2 2 2 2	s F T PF 2 1 2 2 2 1 1	5 FD 3 1 4 1 2 0	TP 14 5 10 4 10 3	To AS 1 2 2 2 0	TO 3 0 3 2 2 1	ical ST 0 0 0 3 1 0	Blo BS 2 3 0 0 0 0	Cks BA 0 0 0 0 0 0 0 0	+/- -6 -5 4 -2 4 -1	1 st FG% 3PT% FT% 2 nd FG% 3PT% FT% GM FG%	11-30 2-11 4-8 18-32 2-6 5-6 29-62	eriod 36. 18. 56. 33. 83. 46. 23. 64.
NO. 35 1 3 11 24 4 55	ton - 71 Name Fabian White Jr Chris Harris Jr. DeJon Jarreau Nate Hinton Quertin Grimes Justin Gorham Brison Gresham	G	Min 24:13 18:12 26:58 28:41 31:54 06:49 13:30	FG M-A 7-11 2-3 4-12 1-5 4-9 1-2 1-2	3P M-A 0-0 0-0 0-4 1-2 0-2 1-2 0-0	FT M-A 0-0 1-2 2-2 1-2 2-4 0-0 0-0	Re 0R 3 0 1 0 1 0 5	bound DR TC 2 5 4 4 3 3 6 7 2 2 2 2 0 5	s F T PF 2 1 2 2 2 1 1	5 FD 3 1 4 1 2 0 1 0	TP 14 5 10 4 10 3 2	To AS 1 0 2 2 2 0 1	TO 3 0 3 2 2 1 2	ical ST 0 0 0 3 1 0 0	Foul BIO BS 2 3 0 0 0 0 0 2	Cks BA 0 0 0 0 0 0 0 0 0	+/- -6 -5 4 -2 4 -1 2	1 st FG% 3PT% FT% 2 nd FG% 3PT% FT% GM FG% 3PT% FT%	11-30 2-11 4-8 18-32 2-6 5-6 29-62 4-17	36. 18. 56. 33. 83. 46. 23. 64.
NO. 35 1 3 11 24 4 55 0	ton - 71 Name Fabian White Jr Chris Harris Jr. DeJon Jarreau Nate Hinton Quentin Grimes Justin Gorham Brison Gresham Marcus Sasser	G	Min 24:13 18:12 26:58 28:41 31:54 06:49 13:30 07:34	FG M-A 7-11 2-3 4-12 1-5 4-9 1-2 1-2 1-2 0-2	3P M-A 0-0 0-4 1-2 0-2 1-2 0-0 0-2	FT M-A 0-0 1-2 2-2 1-2 2-4 0-0 0-0 0-0 0-0	Re OR 3 0 1 0 5 0	bound 2 5 4 4 3 3 6 7 2 2 2 2 0 5 0 0 2 2 2 3	S F P P P P P P P P	5 FD 3 1 4 1 2 0 1 0	TP 14 5 10 4 10 3 2 0 17 6	To AS 1 0 2 2 2 0 1 1	TO 3 0 3 2 2 1 2 0 0 0 0	ical ST 0 0 0 3 1 0 0 0 0 0	Blo BS 2 3 0 0 0 0 2 0 0 0 0 0 0 0 0 0 0 0 0 0	Cks BA 0 0 0 0 0 0 0 0 0 0 0 0 0 0	+/- -6 -5 4 -2 4 -1 2 -8	1 st FG% 3PT% FT% 2 nd FG% 3PT% FT% GM FG% 3PT% FT%	11-30 2-11 4-8 18-32 2-6 5-6 29-62 4-17 9-14	36. 18. 56. 33. 83. 46. 23. 64.
NO. 35 1 3 11 24 4 55 0 2	ton - 71 Name Fabian White Jr Chris Harris Jr. DeJon Jarreau Nate Hinton Quentin Grimes Justin Gorham Brison Gresham Marcus Sasser Caleb Mills Cedrick Alley Jr.	G	Min 24:13 18:12 26:58 28:41 31:54 06:49 13:30 07:34 25:36	FG M-A 7-11 2-3 4-12 1-5 4-9 1-2 1-2 1-2 0-2 7-13	3P M-A 0-0 0-0 0-4 1-2 0-2 1-2 0-0 0-2 1-3	FT M-A 0-0 1-2 2-2 1-2 2-4 0-0 0-0 0-0 2-2	Re or 3 0 0 1 0 0 5 0 0 0 0	bound 2 5 4 4 3 3 6 7 2 2 2 2 0 5 0 0 2 2	S F P P P P P P P P	Duls FD 3 1 4 1 2 0 1 0 3	TP 14 5 10 4 10 3 2 0 17	Te AS 1 0 2 2 2 0 1 1 2	TO 3 0 3 2 2 1 2 0 0	ical ST 0 0 0 3 1 0 0 0 0 0 0 0 0	Blo BS 2 3 0 0 0 2 0 0 0 0 0 0 0 0 0 0 0 0 0	Cks BA 0 0 0 0 0 0 0 0 0 0 0 0 0 0 0 0 0 0	+/- -6 -5 4 -2 4 -1 2 -8 -1	1 st FG% 3PT% FT% 2 nd FG% 3PT% FT% GM FG% 3PT% FT%	11-30 2-11 4-8 18-32 2-6 5-6 29-62 4-17 9-14	36. 18. 56. 33. 83. 46. 23. 64.

	BYU	HOU	·						
a :			Points from	BYU	HOU	Period	by Pe	eriod S	corina
Biggest lead	14 (1 st 6:24)	3 (1 st 19:05)	Turnovers	17	14		1st	2nd	TOT
Best Scoring Run	7(1st 15:52)	7(2 nd 19:27)	Paint	32	36				
Lead Changes	:	3	Second Chance	5	12	BYU	35	37	72
Times Tied		3	Fast Breaks	4	4	ноц	28	43	74
Time with Lead	35:24	03:03	Bench	11	28	HOU	28	43	/1

NC	TAA.							BYL /21/19	Jat I Extrah	Bois	Score - se St. rena, Boi sketball				Officia	ils: La	ту Ѕра	ulding, Michael G	Game Du Attend	ime: 3:00 AN uration: 2:04 dance: 6,143
BYU -	- 68		Re	ord: 3-2	2													-		
				FG	3P	FT		ooune		Foul	TP	AS	то	ST	Blo		+/-		ng By P	
NO.	. Name		Min	M-A	M-A	M-A		DR T			D			0.	BS	BA		1 st FG%	8-32	25.0%
33	Dalton Nixon	F		3-5	0-1	0-0	2				0 6	3	0	0	0	0	1	3PT%	2-10	20.0%
40	Kolby Lee	F	28:49	3-9	0-0	1-2	3				3 7	2	2	0	0	1	3	FT%	2-3	66.7%
4	Alex Barcello	G	40:48	2-6	0-2	0-0		-	·		2 4	з	2	1	0	0	-5	2 nd FG%	15-31	48.4%
5	Jake Toolson	G	42:23	7-20	2-4	3-4	0	6	6	1 :	3 19	4	2	0	0	1	1	3PT%	5-10	50.0%
30	TJ Haws	G	37:06	5-16	0-8	0-0	0				0 10	3	5	1	0	0	-16	FT%	3-4	75%
2	Zac Seljaas		20:02	3-10	2-5	1-1	2	4	6	4	1 9	0	0	2	0	0	-3	:OT FG%	5-11	45.5%
44	Connor Harding		28:51	4-6	2-2	0-0	1	3	4	4	1 10	0	0	0	0	1	5	3PT%	0-4	0.0%
21	Trevin Knell		04:18	1-2	1-2	0-0	0	0	0	0	1 3	0	0	0	0	0	-6	FT%	0-0	0%
24	Evan Troy		06:12	0-0	0-0	0-0	0	1	1	1 (0 0	0	0	0	0	0	0	GM FG%	28-74	37.8%
Tear	m						1	2	3		0		0					3PT%	7-24	29.2%
					1	r						15	11	4	0	3		FT%	5-7	71.4%
	als 9 St 72		Re	28-74		5-7				9 1			echr		Fou	ls::N	-4 ONE	Dead		ounds: 2, 1
Boise	e St 72			FG	2 3P	FT	R	ebou	nds	Fo	uls T		echr	ical	Fou	ls::N		Dead Shootin	ng By P	eriod
Boise	e St 72 . Name	F	Min	FG M-A	2 3P M-A	FT M-A	R	ebou P DR	nds тот	Fo	uls FD TI	P AS	echr	st	Fou Blo BS	IS::N DCKS BA	•/-	Dead Shootin 1 st FG%	ng By P 11-27	eriod 40.7%
Boise	e St 72 Name RJ Williams	F	Min 18:05	FG M-A 6-6	2 3P M-A 0-0	FT M-A 6-11	R OF	ebou a DR 6	nds TOT 7	Fo PF 5	uls FD 7 1	P AS B 0	echr 5 TO	st 1	Fou Blo BS 0	DCKS BA	ONE +/- 2	Dead Shootin	ng By P 11-27 1-9	eriod 40.7% 11.1%
NO. 23 00	e St 72 Name RJ Williams Marcus Dickinson	G	Min 18:05 35:43	FG M-A 0-3	2 3P M-A 0-0 0-1	FT M-A 6-11 2-4	R 0F	ebou a DR 6 4	nds TOT 7 4	For PF 5	uls FD 7 11 2 2	P AS B 0 1 0	TO	ST	Fou Blo BS 0 0	IS::N DCkS BA 0 0	+/- 2 5	Dead Shootii 1 st FG% 3PT% FT%	ng By P 11-27 1-9 4-8	eriod 40.7% 11.1% 50%
NO. 23 00 3	e St 72 Name RJ Williams Marcus Dickinson Justinian Jessup	G	Min 18:05 35:43 40:06	FG M-A 6-6 0-3 3-13	2 3P M-A 0-0 0-1 1-6	FT M-A 6-11 2-4 2-2	R/ 0F	ebou a DR 6 4 5	nds TOT 7 4 7	Fo PF 5 1	uls FD 7 11 2 2 2 9	P AS B 0 C 0 3	TO	ST 1 4	Blc BS 0 1	DCks BA 0 0 0	+/- 2 5 1	Dead Shootin 1 st FG% 3PT% FT% 2 nd FG%	ng By P 11-27 1-9 4-8 10-28	eriod 40.7% 11.1% 50% 35.7%
NO. 23 00	e St 72 Name RJ Williams Marcus Dickinson	G	Min 18:05 35:43	FG M-A 0-3	2 3P M-A 0-0 0-1	FT M-A 6-11 2-4	R/ 0F	ebou a DR 6 4	nds TOT 7 4	For PF 5	uls FD 7 11 2 2	P AS B 0 C 0 AS B 0 C 0 C 0 C 0 C 0 C 0 C 0 C 0 C	TO	ST	Fou Blo BS 0 0	IS::N DCkS BA 0 0	+/- 2 5	Dead Shootii 1 st FG% 3PT% FT%	ng By P 11-27 1-9 4-8	eriod 40.7% 11.1% 50%
NO. 23 00 3 21	e St 72 Name RJ Williams Marcus Dickinson Justinian Jessup Derrick Alston	G G G	Min 18:05 35:43 40:06 42:15	FG M-A 6-6 0-3 3-13 8-19	2 3P M-A 0-0 0-1 1-6 1-6	FT M-A 6-11 2-4 2-2 9-10	Ri OF 1 2	ebou 3 DR 6 4 5 9	nds TOT 7 4 7 11	Fo PF 5 1 1 1	uls FD 7 11 2 2 2 9 6 2	P AS B 0 C 0 C 3 6 2 6 2	TO	ST 1 4 0	Bio BS 0 1 1	Is::N BA 0 0 0 0	+/- 2 5 1 2	Dead Shootii 1 st FG% 3PT% FT% 2 nd FG% 3PT% FT%	ng By P 11-27 1-9 4-8 10-28 1-9 10-13	eriod 40.7% 11.1% 50% 35.7% 11.1% 76.9%
NO. 23 00 3 21 34	RJ Williams RJ Williams Marcus Dickinson Justinian Jessup Derrick Alston Alex Hobbs	G G G	Min 18:05 35:43 40:06 42:15 42:55	FG M-A 6-6 0-3 3-13 8-19 3-10	2 3P M-A 0-0 0-1 1-6 1-6 0-2	FT M-A 6-11 2-4 2-2 9-10 0-0	R/ 0F 1 2 2 0	ebou 8 DR 6 4 5 9 6	nds TOT 7 4 7 11 6	Fo PF 5 1 1 1 0	UIS FD 7 11 2 2 2 9 6 20 1 6	P AS B 0 C 0 C 3 C 2 C 2 C 0 C 0 C 0 C 0 C 0 C 0 C 0 C 0	TO	ST 1 1 4 0 0	Fou BS 0 1 1 0	DCks BA 0 0 0 0 0 0	+/- 2 5 1 2 7	Dead Shootii 1 st FG% 3PT% FT% 2 nd FG% 3PT%	ng By P 11-27 1-9 4-8 10-28 1-9	eriod 40.7% 11.1% 50% 35.7% 11.1% 76.9% 66.7%
NO. 23 00 3 21 34 12	2 St 72 Name RJ Williams Marcus Dickinson Justinian Jessup Derrick Alston Alex Hobbs Max Rice	G G G	Min 18:05 35:43 40:06 42:15 42:55 13:32	FG M-A 6-6 0-3 3-13 8-19 3-10 3-7	2 3P M-A 0-0 0-1 1-6 1-6 0-2 1-4	FT M-A 6-11 2-4 2-2 9-10 0-0 0-0	R/ 0F 1 2 0 2 0 0	ebou 3 DR 6 4 5 9 6 3	nds ToT 7 4 7 11 6 3	Fo PF 5 1 1 1 0 2	UIS FD 7 1/ 2 2 2 9 6 2/ 1 6 0 7	P As B 0 C 0 C 3 C 2 C 0 C 0 C 0 C 0 C 0 C 0 C 0 C 0	echr TO 1 1 1 6 0 0	ST 1 1 4 0 0 1	Fou BIC BS 0 0 1 1 1 0 0	DCks BA 0 0 0 0 0 0 0 0 0 0	+/- 2 5 1 2 7 1	Dead Shootii 1 st FG% 3PT% FT% 2 nd FG% 3PT% FT% :OT FG%	ng By P 11-27 1-9 4-8 10-28 1-9 10-13 4-6	eriod 40.7% 11.1% 50% 35.7% 11.1% 76.9%
NO. 23 00 3 21 34 12 25 10	st 72 Name RJ Williams Marcus Dickinson Justinian Jessup Derrick Alston Alex Hobbs Max Rice Robin Jorch RayJ Dennis	G G G	Min 18:05 35:43 40:06 42:15 42:55 13:32 23:07	FG M-A 6-6 0-3 3-13 8-19 3-10 3-7 2-3	2 3P M-A 0-0 0-1 1-6 0-2 1-4 0-0	FT M-A 6-11 2-4 2-2 9-10 0-0 0-0 0-0	Ri OF 1 0 2 0 0 0 0	ebou 3 DR 6 4 5 9 6 3 3	nds TOT 7 4 7 11 6 3 3	For PF 5 1 1 1 0 2 1	UIS FD 7 14 2 2 2 9 6 24 1 6 0 7 0 4	P AS B 0 C 0 C 0 C 0 C 0 C 0 C 0 C 0 C	echr TO 1 1 1 6 0 1 1	ST 1 1 4 0 0 1 0	Bio BS 0 1 1 0 0 1	BA 0 0 0 0 0 0 0 0 0 0 0	+/- 2 5 1 2 7 1 3	Dead Shootin 1 st FG% 3PT% FT% 2 nd FG% 3PT% :OT FG% 3PT%	ng By P/ 11-27 1-9 4-8 10-28 10-13 4-6 1-1	eriod 40.7% 11.1% 50% 35.7% 11.1% 76.9% 66.7% 100.0%
NO. 23 00 3 21 34 12 25 10	P St 72 Name RJ Williams Marcus Dickinson Justinian Jessup Derrick Alston Alex Hobbs Max Rice Robin Jorch RayJ Dennis m	G G G	Min 18:05 35:43 40:06 42:15 42:55 13:32 23:07	FG M-A 6-6 0-3 3-13 8-19 3-10 3-7 2-3	2 3P M-A 0-0 0-1 1-6 0-2 1-4 0-0	FT M-A 6-11 2-4 2-2 9-10 0-0 0-0 0-0	R oF 1 0 2 0 0 0 0 0 0 0 0 0 0 0 0 0	ebou a DR 6 4 5 9 6 3 3 1	nds TOT 7 4 7 11 6 3 3 3 1	For PF 5 1 1 1 0 2 1	UIS FD 7 11 2 2 2 9 6 20 1 6 0 7 0 4 1 0	P As B 0 B 0 B 0 C 0 C 0 C 0 C 0 C 0 C 0 C 0 C	echr TO 1 1 1 6 0 0 1 0 1 0	ST 1 1 4 0 0 1 0	Bio BS 0 1 1 0 0 1	BA 0 0 0 0 0 0 0 0 0 0 0	+/- 2 5 1 2 7 1 3	Dead Shootii 1 st FG% 3PT% FT% 2 nd FG% 3PT% FT% SPT% FT%	ng By P/ 11-27 1-9 4-8 10-28 1-9 10-13 4-6 1-1 5-6	eriod 40.7% 11.1% 50% 35.7% 11.1% 76.9% 66.7% 100.0% 83.3%
80ise NO. 23 00 3 21 34 12 25 10 Tear	P St 72 Name RJ Williams Marcus Dickinson Justinian Jessup Derrick Alston Alex Hobbs Max Rice Robin Jorch RayJ Dennis m	G G G	Min 18:05 35:43 40:06 42:15 42:55 13:32 23:07	Cord: 2-3 FG M-A 6-6 0-3 3-13 8-19 3-10 3-7 2-3 0-0	2 3P M-A 0-0 0-1 1-6 1-6 0-2 1-4 0-0 0-0 0-0	FT M-A 6-11 2-4 2-2 9-10 0-0 0-0 0-0 0-0 0-0	R oF 1 0 2 0 0 0 0 0 0 0 0 0 0 0 0 0	ebou a DR 6 4 5 9 6 3 3 1 0	nds TOT 7 4 7 11 6 3 3 1 0	Fo PF 5 1 1 1 1 0 2 1 0	UIS FD 7 11 2 2 2 9 6 20 1 6 0 7 0 4 1 0 0 0 0	P As B 0 1 3 36 2 1 0 1 0 1 0 2 7	TO TO TO TO TO TO TO TO TO TO TO TO TO TO TO TO TO TO TO TO TO TO TO TO TO TO TO TO TO TO TO TO TO TO TO TO TO TO TO TO TO TO TO TO TO TO TO TO TO TO TO TO TO TO TO TO TO TO TO TO TO TO TO TO TO TO TO TO TO TO TO TO TO TO TO TO TO TO TO TO TO TO TO TO TO TO TO TO TO TO TO TO TO TO TO TO TO TO TO TO TO TO TO TO TO TO TO TO TO TO TO TO TO TO TO TO TO TO TO TO TO TO TO TO TO TO TO TO TO TO TO TO TO TO TO TO TO TO TO TO TO TO TO TO TO TO TO TO TO TO TO TO TO TO TO TO TO TO TO TO TO TO TO TO TO TO TO TO TO TO TO TO TO TO TO TO TO TO TO TO TO TO TO TO TO TO TO TO TO TO TO TO TO TO TO TO TO TO TO TO TO TO TO TO TO TO TO TO TO TO TO TO TO TO TO TO TO TO TO TO TO TO TO TO TO TO TO TO TO TO TO TO TO TO TO TO TO TO TO TO TO TO TO TO TO TO TO TO TO TO TO TO TO TO TO TO TO TO TO TO TO TO TO TO TO TO TO TO TO TO TO TO TO TO TO TO TO TO TO TO TO TO TO TO TO TO TO TO TO TO TO TO TO TO TO TO TO TO TO TO TO TO TO TO TO TO TO TO TO TO TO TO TO TO TO TO TO TO TO TO TO TO TO TO TO TO TO TO TO TO TO TO TO TO TO TO TO TO TO TO	ST 1 1 1 4 0 0 1 0 0 1 0 7	Bic Bic Bic Bic Bic Bic Bic Bic Bic Bic Bic Bic Bic Bic Bic Bic Bic C D D D D D D D D	Is::N BA 0 0 0 0 0 0 0 0 0 0 0 0 0	+/- 2 5 1 2 7 1 3 -1	Dead Shootin 1 st FG% 3PT% FT% 2 nd FG% 3PT% FT% 3PT% 5T% GM FG%	ng By P 11-27 1-9 4-8 10-28 1-9 10-13 4-6 1-1 5-6 25-61	eriod 40.7% 11.1% 50% 35.7% 11.1% 76.9% 66.7% 100.0% 83.3% 41.0%
80ise NO. 23 00 3 21 34 12 25 10 Tear	y SL - 72 Name RJ Williams Marcus Dickinson Justinian Jessup Derrick Alston Alex Hobbs Max Rice Robin Jorch RayJ Dennis m Is	G G G	Min 18:05 35:43 40:06 42:15 42:55 13:32 23:07	Cord: 2-3 FG M-A 6-6 0-3 3-13 8-19 3-10 3-7 2-3 0-0	2 3P M-A 0-0 0-1 1-6 1-6 0-2 1-4 0-0 0-0 0-0	FT M-A 6-11 2-4 2-2 9-10 0-0 0-0 0-0 0-0 0-0	R oF 1 0 2 0 0 0 0 0 0 0 0 0 0 0 0 0	ebou a DR 6 4 5 9 6 3 3 1 0	nds TOT 7 4 7 11 6 3 3 1 0	Fo PF 5 1 1 1 1 0 2 1 0	UIS FD 7 11 2 2 2 9 6 20 1 6 0 7 0 4 1 0 0 0 0	P As B 0 1 3 36 2 1 0 1 0 1 0 2 7	TO TO TO TO TO TO TO TO TO TO TO TO TO TO TO TO TO TO TO TO TO TO TO TO TO TO TO TO TO TO TO TO TO TO TO TO TO TO TO TO TO TO TO TO TO TO TO TO TO TO TO TO TO TO TO TO TO TO TO TO TO TO TO TO TO TO TO TO TO TO TO TO TO TO TO TO TO TO TO TO TO TO TO TO TO TO TO TO TO TO TO TO TO TO TO TO TO TO TO TO TO TO TO TO TO TO TO TO TO TO TO TO TO TO TO TO TO TO TO TO TO TO TO TO TO TO TO TO TO TO TO TO TO TO TO TO TO TO TO TO TO TO TO TO TO TO TO TO TO TO TO TO TO TO TO TO TO TO TO TO TO TO TO TO TO TO TO TO TO TO TO TO TO TO TO TO TO TO TO TO TO TO TO TO TO TO TO TO TO TO TO TO TO TO TO TO TO TO TO TO TO TO TO TO TO TO TO TO TO TO TO TO TO TO TO TO TO TO TO TO TO TO TO TO TO TO TO TO TO TO TO TO TO TO TO TO TO TO TO TO TO TO TO TO TO TO TO TO TO TO TO TO TO TO TO TO TO TO TO TO TO TO TO TO TO TO TO TO TO TO TO TO TO TO TO TO TO TO TO TO TO TO TO TO TO TO TO TO TO TO TO TO TO TO TO TO TO TO TO TO TO TO TO TO TO TO TO TO TO TO TO TO TO TO TO TO TO TO TO TO TO TO TO TO TO TO TO TO TO TO TO TO TO TO TO TO TO TO TO TO TO 	ST 1 1 1 4 0 0 1 0 0 1 0 7	Bic Bic Bic Bic Bic Bic Bic Bic Bic Bic Bic Bic Bic Bic Bic Bic Bic C D D D D D D D D	Is::N BA 0 0 0 0 0 0 0 0 0 0 0 0 0	+/- 2 5 1 2 7 1 3 -1	Dead Shootli 1 st FG% 3PT% FT% 2 nd FG% 3PT% FT% :OT FG% 3PT% 5T% 3PT% 5T%	ng By P 11-27 1-9 4-8 10-28 1-9 10-13 4-6 1-1 5-6 25-61 3-19 19-27	eriod 40.7% 11.1% 50% 35.7% 11.1% 76.9% 66.7% 100.0% 83.3% 41.0% 15.8%
80ise NO. 23 00 3 21 34 12 25 10 Tear	P St 72 Name RJ Williams Marcus Dickinson Justinian Jessup Derrick Alston Alex Hobbs Max Rice Robin Jorch RayJ Dennis m	G G G	Min 18:05 35:43 40:06 42:15 42:55 13:32 23:07	FG M-A 6-6 0-3 3-13 8-19 3-10 3-7 2-3 0-0 25-61	3P M-A 0-0 0-1 1-6 1-6 0-2 1-4 0-0 0-0 3-19	FT M-A 6-111 2-4 2-2 9-10 0-0 0-0 0-0 0-0 0-0 19-2	Ri 0P 1 0 2 0 0 0 0 0 0 0 0 0 0 0 0 0	ebou 8 DR 6 4 5 9 6 3 3 1 0 37	nds TOT 7 4 7 11 6 3 3 1 0 42	Fo PF 5 1 1 1 0 2 1 0 1 1 0	IIIs TI FD 11 2 2 6 21 1 6 0 7 1 0 1 0 1 0 19 7	P As B 0 0 3 6 2 1 0 0 0 0 0 0 1 0 1 1 1 1 1 1 1 1 1 1 1 1 1	5 TO 1 1 1 1 1 1 1 0 0 10 10 Techr	ST 1 1 1 4 0 0 1 0 0 1 0 0 7 iical	Fou Blc BS 0 0 1 1 0 1 0 1 0 1 0 3 Fou	Is::N BA 0 0 0 0 0 0 0 0 0 0 0 0 0	+/- 2 5 1 2 7 1 3 -1	Dead Shootli 1 st FG% 3PT% FT% 2 nd FG% 3PT% FT% :OT FG% 3PT% 5T% 3PT% 5T%	ng By P 11-27 1-9 4-8 10-28 1-9 10-13 4-6 1-1 5-6 25-61 3-19 19-27	eriod 40.7% 11.1% 50% 35.7% 11.1% 76.9% 66.7% 100.0% 83.3% 41.0% 15.8% 70.4%
80ise NO. 23 00 3 21 34 12 25 10 Tear Tota	s St 72 Name RJ Williams Marcus Dickinson Justinian Jessup Derrick Alston Alex Hobbs Max Rice Robin Jorch RayJ Denris m Mas BY	G G G	Min 18:05 35:43 40:06 42:15 42:55 13:32 23:07 09:17 Boise	Cord: 2-2 FG M-A 6-6 0-3 3-13 8-19 3-10 3-7 2-3 0-0 25-61	2 3P M-A 0-0 0-1 1-6 1-6 0-2 1-4 0-0 0-0 0-0	FT M-A 6-11 2-4 2-2 9-10 0-0 0-0 0-0 0-0 0-0 19-2 rom	Ri 0P 1 0 2 0 0 0 0 0 0 0 0 0 0 0 0 0	ebou a DR 6 4 5 9 6 3 3 1 0 37 BYU	nds TOT 7 4 7 11 6 3 1 0 42 Bois	Fo PF 5 1 1 1 0 2 1 0 1 1 0	UIS FD 7 11 2 2 2 9 6 20 1 6 0 7 0 4 1 0 0 0 0	P AS B 0 C 0 B 0 C 0 C 0 C 0 C 0 C 0 C 0 C 0 C	5 TO 1 1 1 1 1 1 0 0 1 0 0 10 echr	ST 1 1 1 4 0 1 0 1 0 7 0 7 0 1 5 0	Fou Blc BS 0 0 1 1 0 0 1 0 1 0 3 Fou	BA 0 0 0 0 0 0 0 0 0 0 0 0 0 0 0 0 0 0 0	+/- 2 5 1 2 7 1 3 -1	Dead Shootli 1 st FG% 3PT% FT% 2 nd FG% 3PT% FT% :OT FG% 3PT% 5T% 3PT% 5T%	ng By P 11-27 1-9 4-8 10-28 1-9 10-13 4-6 1-1 5-6 25-61 3-19 19-27	eriod 40.7% 11.1% 50% 35.7% 11.1% 76.9% 66.7% 100.0% 83.3% 41.0% 15.8% 70.4%
80ise NO. 23 00 3 21 34 12 25 10 Tear Tota Bigg	b SL - 72 Name RJ Williams Marcus Dickinson Justinian Jessup Derrick Alston Derrick Alston Max Rice Robin Jorch RayJ Dennis m Sig Signature Robin Jorch Signature	G G G 7:59) 9	Min 18:05 35:43 40:06 42:15 42:55 13:32 23:07 09:17 Boise (1 st 4:5	2007d: 2-2 FG M-A 6-6 0-3 3-13 8-19 3-10 3-7 2-3 0-0 25-61 Pc 20 Tu	2 3P M-A 0-0 0-1 1-6 1-6 0-2 1-4 0-0 0-0 3-19 3-19 bints f	FT M-A 6-11 2-4 2-2 9-10 0-0 0-0 0-0 0-0 0-0 19-2 rom	Ri 0P 1 0 2 0 0 0 0 0 0 0 0 0 0 0 0 0	ebou 8 DR 6 4 5 9 6 3 3 1 0 37	nds TOT 7 4 7 11 6 3 3 1 0 42	Fo PF 5 1 1 1 0 2 1 0 1 1 0	uls FD TI 7 14 2 2 9 6 24 1 6 24 1 6 0 7 0 4 1 0 0 7 19 7 2 9 9 9 9 9 9 9 9 9 9 9 9 9 9 9 9 9 9	P AS B 0 B 0 B 0 B 0 B 0 B 0 C 0 C 0 C 0 C 0 C 0 C 0 C 0 C	Fechr 1 <td>st 1 1 1 1 4 0 0 1 0 0 1 0 0 7 iical</td> <td>Bic Bs 0 1 0 1 0 1 0 1 0 1 0 1 0 1 0 3 Four Dring TOT</td> <td>BA 0 0 0 0 0 0 0 0 0 0 0 0 0 0 0 0 0 0 0</td> <td>+/- 2 5 1 2 7 1 3 -1</td> <td>Dead Shootli 1st FG% 3PT% FT% 2nd FG% 3PT% FT% :OT FG% 3PT% 5T% 3PT% 5T%</td> <td>ng By P 11-27 1-9 4-8 10-28 1-9 10-13 4-6 1-1 5-6 25-61 3-19 19-27</td> <td>eriod 40.7% 11.1% 50% 35.7% 11.1% 76.9% 66.7% 100.0% 83.3% 41.0% 15.8% 70.4%</td>	st 1 1 1 1 4 0 0 1 0 0 1 0 0 7 iical	Bic Bs 0 1 0 1 0 1 0 1 0 1 0 1 0 1 0 3 Four Dring TOT	BA 0 0 0 0 0 0 0 0 0 0 0 0 0 0 0 0 0 0 0	+/- 2 5 1 2 7 1 3 -1	Dead Shootli 1 st FG% 3PT% FT% 2 nd FG% 3PT% FT% :OT FG% 3PT% 5T% 3PT% 5T%	ng By P 11-27 1-9 4-8 10-28 1-9 10-13 4-6 1-1 5-6 25-61 3-19 19-27	eriod 40.7% 11.1% 50% 35.7% 11.1% 76.9% 66.7% 100.0% 83.3% 41.0% 15.8% 70.4%
NO. 23 00 3 21 12 25 10 Tear Tota Bigg	s St 72 Name RJ Williams Marcus Dickinson Justinian Jessup Derrick Alston Alex Hobbs Max Rice Robin Jorch RayJ Denris m Mas BY	G G G 7:59) 9	Min 18:05 35:43 40:06 42:15 42:55 13:32 23:07 09:17 Boise (1 st 4:5	Cord: 2-5 FG M-A 6-6 0-3 3-13 8-19 3-10 3-7 2-3 0-0 25-61 2) FC 25-61 2) FC 25-61 2) FC 25-61 2) FC 25-61	2 3P M-A 0-0 0-1 1-6 1-6 0-2 1-4 0-0 0-0 3-19 sints f	FT M-A 6-11 2-4 2-2 9-10 0-0 0-0 0-0 0-0 0-0 0-0 0-0 19-2 19-2	R 0 1 0 2 0	ebou 8 DR 6 4 5 9 6 3 3 1 0 37 8 8	nds TOT 7 4 7 11 6 3 1 0 42 Bois 13	Fo PF 5 1 1 1 0 2 1 0 1 1 0	IIIs TI FD 11 2 2 2 9 6 21 1 6 0 7 1 0 1 0 10 7	P AS B 0 C 0 B 0 C 0 C 0 C 0 C 0 C 0 C 0 C 0 C	5 TO 1 1 1 1 1 1 0 0 10 0 10 Period	ST 1 1 1 4 0 1 0 1 0 7 0 7 0 1 5 0	Fou Blc BS 0 0 1 1 0 0 1 0 1 0 3 Fou	BA 0 0 0 0 0 0 0 0 0 0 0 0 0 0 0 0 0 0 0	+/- 2 5 1 2 7 1 3 -1	Dead Shootli 1 st FG% 3PT% FT% 2 nd FG% 3PT% FT% :OT FG% 3PT% 5T% 3PT% 5T%	ng By P 11-27 1-9 4-8 10-28 1-9 10-13 4-6 1-1 5-6 25-61 3-19 19-27	eriod 40.7% 11.1% 50% 35.7% 11.1% 76.9% 66.7% 100.0% 83.3% 41.0% 15.8% 70.4%
Boise NO. 23 00 3 21 34 12 25 10 Tear Tota Bigg Best Leace	s St 72 Name RJ Williams RJ Williams Marcus Dickinson Justinian Aesu Derrick Alston Max Hobbs Max Rice Robin Jorch RayJ Dennis m Is Soroing Run (g.2 rd 1 Scoring Run (g.2 rd 1	G G G 7:59) 9 5:51) 8	Min 18:05 35:43 40:06 42:15 42:55 13:32 23:07 09:17 Boise (1 st 4:5	20001: 2-0 FG M-A 6-6 0-3 3-13 8-19 3-10 3-7 2-3 0-0 25-61 25-61 22) Tu 22 9 25-61 22 5 61 5 9 25-61 20 25-75 20 20 25-75 20 25-75 20 25-75 20 25-75 20 25-75 20 25-75 20 25-75 20 25-75 20 25-75 20 25-75 20 25-75 20 25-75 20 25-75 20 25-75 20 25-75 20 25-75 20 25-75 20 25-75 20 25 20 25-75 20 20 25-75 20 25-75 20 20 20 20 20 20 20 20 20 20 20 20 20	2 3P M-A 0-0 0-1 1-6 1-6 0-2 1-4 0-0 0-0 3-19 sints f irnove	FT M-A 6-11 2-4 2-2 9-10 0-0 0-0 0-0 0-0 0-0 0-0 0-0 19-2 19-2 rom rs	R 0 1 0 2 0	ebou B DR 6 4 5 9 6 3 3 1 0 37 BYU 8 34	nds TOT 7 4 7 11 6 3 1 0 42 Bois 13 44	Fo PF 5 1 1 1 0 2 1 0 11	uls FD TI 7 14 2 2 9 6 24 1 6 24 1 6 0 7 0 4 1 0 0 7 19 7 2 9 9 9 9 9 9 9 9 9 9 9 9 9 9 9 9 9 9	P AS B 0 B 0 B 0 B 0 B 0 B 0 C 0 C 0 C 0 C 0 C 0 C 0 C 0 C	Fechr 1 <td>st 1 1 1 1 4 0 0 1 0 0 1 0 0 7 iical</td> <td>Bic Bs 0 1 0 1 0 1 0 1 0 1 0 1 0 1 0 3 Four Dring TOT</td> <td>BA 0 0 0 0 0 0 0 0 0 0 0 0 0 0 0 0 0 0 0</td> <td>+/- 2 5 1 2 7 1 3 -1</td> <td>Dead Shootli 1st FG% 3PT% FT% 2nd FG% 3PT% FT% :OT FG% 3PT% 5T% 3PT% 5T%</td> <td>ng By P 11-27 1-9 4-8 10-28 1-9 10-13 4-6 1-1 5-6 25-61 3-19 19-27</td> <td>eriod 40.7% 11.1% 50% 35.7% 11.1% 76.9% 66.7% 100.0% 83.3% 41.0% 15.8% 70.4%</td>	st 1 1 1 1 4 0 0 1 0 0 1 0 0 7 iical	Bic Bs 0 1 0 1 0 1 0 1 0 1 0 1 0 1 0 3 Four Dring TOT	BA 0 0 0 0 0 0 0 0 0 0 0 0 0 0 0 0 0 0 0	+/- 2 5 1 2 7 1 3 -1	Dead Shootli 1 st FG% 3PT% FT% 2 nd FG% 3PT% FT% :OT FG% 3PT% 5T% 3PT% 5T%	ng By P 11-27 1-9 4-8 10-28 1-9 10-13 4-6 1-1 5-6 25-61 3-19 19-27	eriod 40.7% 11.1% 50% 35.7% 11.1% 76.9% 66.7% 100.0% 83.3% 41.0% 15.8% 70.4%

BYU -				FG	3P	FT	Be	bou	nds	Fo	uls					Blo	cks		Shooti	ng By P	eriod
NO.	Name		Min	M-A	M-A	M-A	OR	DR	тот	PF		ΤР	AS	то	ST	BS	BA	+/-	1 st FG%	15-23	65
33	Dalton Nixon	F	32:15	3-5	2-3	0-0	1	3	4	2	2	8	1	1	1	1	0	14	3PT%	5-10	50
40	Kolby Lee	F	22:33	6-7	0-0	1-1	2	0	2	2	1	13	0	1	2	0	0	4	FT%	1-2	
4	Alex Barcello	G	29:10	4-5	1-2	0-0	0	1	1	3	2	9	5	2	0	0	0	14	2 nd FG%	16-27	59
5	Jake Toolson	G	34:56	8-14	3-7	1-1	0	3	3	2	4	20	2	3	3	1	0	13	- 3PT%	4-8	50
30	TJ Haws	G	30:47	5-11	2-4	3-4	0	1	1	2	4	15	4	4	0	0	0	11	FT%	6-6	10
44	Connor Hardin	ng	22:55	2-3	0-1	0-0	0	2	2	2	0	4	1	1	1	0	0	6	GM FG%	31-50	62
2	Zac Seljaas	-	23:34	3-4	1-1	2-2	3	8	11	3	3	9	0	1	0	0	0	15	3PT%	9-18	50
21	Trevin Knell		03:50	0-1	0-0	0-0	0	1	1	0	0	0	0	0	0	0	0	-2	FT%	7-8	87
Tear	n						0	1	1			0		0					Dead	Ball Reb	ounds
Tota	ls			31-50	9-18	7-8	6	20	26	16	16	78	13	13	7	2	0	15			
JCLA	- 63		Re	cord: 4-																	
						ET	D/	hou	ndo	Fo	ulo		1			Pla	aka		Cheat		اد م اد م
NO	Name		Min	FG M-A	3P	FT M-A			nds	Fo	uls FD	ΤР	AS	то	ST	Blo	CKS BA	+/-		ng By P	
	Name Cody Biley	F	Min 30:55	FG		FT M-A	OR	DR	nds тот 6				AS	-	ST	Blo BS			Shooti 1 st FG% 3PT%	ng By P 13-29 3-9	44
2	Name Cody Riley Jalen Hill	F	30:55	FG M-A	3P M-A	M-A			тот	PF	FD	TP 12	1	3	1	BS 0	ва	+/- -8 -7	1 st FG%	13-29	44 33
2	Cody Riley		30:55 27:16	FG M-A 6-11	3P M-A 0-0	м-а 0-2	OR 3	DR 3	тот 6	PF 2	FD 6	12	-	-	-	BS	ва 0	-8	1 st FG% 3PT%	13-29 3-9	44 33
2 24	Cody Riley Jalen Hill	C	30:55 27:16 27:17	FG M-A 6-11 4-6	3P M-A 0-0 0-0	M-A 0-2 0-0	OR 3 1	DR 3 1	тот 6 2	PF 2 1	FD 6 1	12 8	1 3	3	1	вs 0 0	ва 0 0	-8 -7	1 st FG% 3PT% FT%	13-29 3-9 3-4	44 33 46
2 24 5	Cody Riley Jalen Hill Chris Smith	C	30:55 27:16 27:17	FG M-A 6-11 4-6 1-6	3P M-A 0-0 0-2	M-A 0-2 0-0 2-2	OR 3 1 1	DR 3 1 4	тот 6 2 5	PF 2 1 0	FD 6 1	12 8 4	1 3 6	3 2 3	1 0 3	BS 0 0	ва 0 0	-8 -7 -18	1 st FG% 3PT% FT% 2 nd FG%	13-29 3-9 3-4 12-26	44 33 7 46 40
2 24 5 10	Cody Riley Jalen Hill Chris Smith Tyger Campbe	C G ell G	30:55 27:16 27:17 22:10	FG M-A 6-11 4-6 1-6 4-7	3P M-A 0-0 0-2 2-2	M-A 0-2 0-0 2-2 1-3	OR 3 1 1 0	DR 3 1 4	тот 6 2 5 1	PF 2 1 0 3	FD 6 1 1 3	12 8 4 11	1 3 6 2	3 2 3 3	1 0 3 1	BS 0 0 0	BA 0 0 1 0	-8 -7 -18 -10	1 st FG% 3PT% FT% 2 nd FG% 3PT%	13-29 3-9 3-4 12-26 2-5	44 33 7 46 40 45
2 24 5 10 23 3	Cody Riley Jalen Hill Chris Smith Tyger Campbe Prince Ali	C G ell G G	30:55 27:16 27:17 22:10 27:08	FG M-A 6-11 4-6 1-6 4-7 4-11	3P M-A 0-0 0-0 0-2 2-2 0-2	M-A 0-2 2-2 1-3 2-3	OR 3 1 1 0 3	DR 3 1 4 1	тот 6 2 5 1 4	PF 2 1 0 3 2	FD 6 1 1 3 2	12 8 4 11	1 3 6 2 1	3 2 3 3 0	1 0 3 1 2	BS 0 0 0 0 0	BA 0 0 1 0 0	-8 -7 -18 -10 -11	1 st FG% 3PT% FT% 2 nd FG% 3PT% FT%	13-29 3-9 3-4 12-26 2-5 5-11	44 33 46 40 45 45
2 24 5 10 23 3	Cody Riley Jalen Hill Chris Smith Tyger Campbe Prince Ali Jules Bernard Shareef O'Nea David Singleto	C G ell G al	30:55 27:16 27:17 22:10 27:08 29:16	FG M-A 6-11 4-6 1-6 4-7 4-11 5-11	3P M-A 0-0 0-2 2-2 0-2 3-7	M-A 0-2 2-2 1-3 2-3 3-5	OR 3 1 1 0 3 3 3	DR 3 1 4 1 1 3	тот 6 2 5 1 4 6	PF 2 1 0 3 2 3	FD 6 1 1 3 2 3	12 8 4 11 10 16	1 3 6 2 1 2	3 2 3 3 0	1 0 3 1 2 1	BS 0 0 0 0 0 0	BA 0 0 1 0 0 0 1	-8 -7 -18 -10 -11 -9	1 st FG% 3PT% FT% 2 nd FG% 3PT% FT% GM FG%	13-29 3-9 3-4 12-26 2-5 5-11 25-55	44. 33. 7 46. 40. 45. 35.
2 24 5 10 23 3 22	Cody Riley Jalen Hill Chris Smith Tyger Campbe Prince Ali Jules Bernard Shareef O'Nea	C G ell G al	30:55 27:16 27:17 22:10 27:08 29:16 02:46	FG M-A 6-11 4-6 1-6 4-7 4-11 5-11 0-0	3P M-A 0-0 0-2 2-2 0-2 3-7 0-0	M-A 0-2 0-0 2-2 1-3 2-3 3-5 0-0	OR 3 1 1 0 3 3 0	DR 3 1 4 1 1 3 0	тот 6 2 5 1 4 6 0	PF 2 1 0 3 2 3 1	FD 6 1 3 2 3 0	12 8 4 11 10 16 0	1 3 6 2 1 2 0	3 2 3 3 0 1 0	1 0 3 1 2 1 0	BS 0 0 0 0 0 0 0	BA 0 0 1 0 0 1 0 1 0	-8 -7 -18 -10 -11 -9 -6	1 st FG% 3PT% FT% 2 nd FG% 3PT% FT% GM FG% 3PT% FT%	13-29 3-9 3-4 12-26 2-5 5-11 25-55 5-14	44. 33. 7 46. 40. 45. 45. 35. 53.
2 24 5 10 23 3 22 34 00 4	Cody Riley Jalen Hill Chris Smith Tyger Campbe Prince Ali Jules Bernard Shareef O'Nea David Singleto Alex Olesinski Jaime Jaquez	C G ell G al n	30:55 27:16 27:17 22:10 27:08 29:16 02:46 12:29 09:54 10:41	FG M-A 6-11 4-6 1-6 4-7 4-11 5-11 0-0 0-1 1-1 0-1	3P M-A 0-0 0-2 2-2 0-2 3-7 0-0 0-1 0-0 0-0	M-A 0-2 2-2 1-3 2-3 3-5 0-0 0-0	OR 3 1 1 0 3 3 0 0 0	DR 3 1 4 1 1 3 0 0 1 0	TOT 6 2 5 1 4 6 0 0 2 0 2 0	PF 2 1 0 3 2 3 1 0 2 2 2 2	FD 6 1 3 2 3 0 0 0 0 0 0	12 8 4 11 10 16 0 2 0	1 3 6 2 1 2 0 0 0 0 0 0	3 2 3 3 0 1 0 1 0 0	1 0 3 1 2 1 0 0 0 2	BS 0 0 0 0 0 0 0 0 0 0 0 0 0	BA 0 0 1 0 0 1 0 0 0 0 0 0 0	-8 -7 -18 -10 -11 -9 -6 -3 2 -5	1 st FG% 3PT% FT% 2 nd FG% 3PT% FT% GM FG% 3PT% FT%	13-29 3-9 3-4 12-26 2-5 5-11 25-55 5-14 8-15	44. 33. 7 46. 40. 45. 45. 35. 53.
2 24 5 10 23 3 22 34 00 4	Cody Riley Jalen Hill Chris Smith Tyger Campbe Prince Ali Jules Bernard Shareef O'Nea David Singleto Alex Olesinski	C G ell G al n	30:55 27:16 27:17 22:10 27:08 29:16 02:46 12:29 09:54	FG M-A 6-11 4-6 1-6 4-7 4-11 5-11 0-0 0-1 1-1	3P M-A 0-0 0-2 2-2 0-2 3-7 0-0 0-1 0-0	M-A 0-2 2-2 1-3 2-3 3-5 0-0 0-0 0-0	OR 3 1 1 0 3 3 0 0 0 1 0 0 0	DR 3 1 4 1 1 3 0 0 0 1 0 0 0	TOT 6 2 5 1 4 6 0 0 2 0 0 0	PF 2 1 0 3 2 3 1 0 2	FD 6 1 3 2 3 0 0 0 0	12 8 4 11 10 16 0 2 0 0 0	1 3 6 2 1 2 0 0 0	3 2 3 3 0 1 0 1 0 0 0 0	1 0 3 1 2 1 0 0 0	BS 0 0 0 0 0 0 0 0 0 0 0	BA 0 1 0 0 1 0 0 0 0 0	-8 -7 -18 -10 -11 -9 -6 -3 2	1 st FG% 3PT% FT% 2 nd FG% 3PT% FT% GM FG% 3PT% FT%	13-29 3-9 3-4 12-26 2-5 5-11 25-55 5-14 8-15	44. 33. 7 46. 40. 45. 45. 35. 53.
2 24 5 10 23 3 22 34 00 4	Cody Riley Jalen Hill Chris Smith Tyger Campbe Prince Ali Jules Bernard Shareef O'Nea David Singleto Alex Olesinski Jaime Jaquez Jake Kyman	C G ell G al n	30:55 27:16 27:17 22:10 27:08 29:16 02:46 12:29 09:54 10:41	FG M-A 6-11 4-6 1-6 4-7 4-11 5-11 0-0 0-1 1-1 0-1 0-0	3P M-A 0-0 0-2 2-2 0-2 3-7 0-0 0-1 0-0 0-0 0-0 0-0	M-A 0-2 0-0 2-2 1-3 2-3 3-5 0-0 0-0 0-0 0-0 0-0 0-0 0-0	OR 3 1 1 0 3 3 0 0 1 0 0 1 0 0 2	DR 3 1 4 1 1 3 0 0 1 0	TOT 6 2 5 1 4 6 0 0 2 0 0 0 2 0 0	PF 2 1 0 3 2 3 1 0 2 2 0	FD 6 1 1 3 2 3 0 0 0 0 0 0 0 0	12 8 4 11 10 16 0 2 0 0 0 0 0	1 3 6 2 1 2 0 0 0 0 0 0	3 2 3 0 1 0 1 0 0 0 0	1 0 3 1 2 1 0 0 0 2	BS 0 0 0 0 0 0 0 0 0 0 0 0 0	BA 0 0 1 0 0 1 0 0 0 0 0 0 0	-8 -7 -18 -10 -11 -9 -6 -3 2 -5 0	1 st FG% 3PT% FT% 2 nd FG% 3PT% FT% GM FG% 3PT% FT%	13-29 3-9 3-4 12-26 2-5 5-11 25-55 5-14 8-15	44. 33. 7 46. 40. 45. 45. 35. 53.
2 24 5 10 23 3 22 34 00 4 13	Cody Riley Jalen Hill Chris Smith Tyger Campbo Prince Ali Jules Bernard Shareef O'Nea David Singleto Alex Olesinskii Jaime Jaquez Jake Kyman n	C G ell G al n	30:55 27:16 27:17 22:10 27:08 29:16 02:46 12:29 09:54 10:41	FG M-A 6-11 4-6 1-6 4-7 4-11 5-11 0-0 0-1 1-1 0-1	3P M-A 0-0 0-2 2-2 0-2 3-7 0-0 0-1 0-0 0-0 0-0 0-0	M-A 0-2 0-0 2-2 1-3 2-3 3-5 0-0 0-0 0-0 0-0 0-0 0-0 0-0	OR 3 1 1 0 3 3 0 0 1 0 0 1 0 0 2	DR 3 1 4 1 1 3 0 0 0 1 0 0 0	TOT 6 2 5 1 4 6 0 0 2 0 0 0	PF 2 1 0 3 2 3 1 0 2 2 0	FD 6 1 3 2 3 0 0 0 0 0 0	12 8 4 11 10 16 0 2 0 0 0	1 3 6 2 1 2 0 0 0 0 0 0	3 2 3 3 0 1 0 1 0 0 0 0	1 0 3 1 2 1 0 0 0 2	BS 0 0 0 0 0 0 0 0 0 0 0 0 0	BA 0 0 1 0 0 1 0 0 0 0 0 0 0	-8 -7 -18 -10 -11 -9 -6 -3 2 -5	1 st FG% 3PT% FT% 2 nd FG% 3PT% FT% GM FG% 3PT% FT%	13-29 3-9 3-4 12-26 2-5 5-11 25-55 5-14 8-15	44 33 46 40 45 45 35 53
2 24 5 10 23 3 22 34 00 4 13 Tear	Cody Riley Jalen Hill Chris Smith Tyger Campbo Prince Ali Jules Bernard Shareef O'Nea David Singleto Alex Olesinskii Jaime Jaquez Jake Kyman n	C G ell G al in Jr.	30:55 27:16 27:17 22:10 27:08 29:16 02:46 12:29 09:54 10:41 00:08	FG M-A 6-11 4-6 1-6 4-7 4-11 5-11 0-0 0-1 1-1 0-1 0-0 25-55	3P M-A 0-0 0-2 2-2 0-2 3-7 0-0 0-1 0-0 0-0 0-0 0-0	M-A 0-2 0-0 2-2 1-3 2-3 3-5 0-0 0-0 0-0 0-0 0-0 0-0 0-0	OR 3 1 1 0 3 3 0 0 1 0 0 1 0 0 2	DR 3 1 4 1 1 3 0 0 0 1 0 0 0 0 0 0 0	TOT 6 2 5 1 4 6 0 0 2 0 0 0 2 0 0	PF 2 1 0 3 2 3 1 0 2 2 0	FD 6 1 1 3 2 3 0 0 0 0 0 0 0 0	12 8 4 11 10 16 0 2 0 0 0 0 0	1 3 6 2 1 2 0 0 0 0 0 0 0 15	3 2 3 3 0 1 0 1 0 0 0 0 0 1 3	1 0 3 1 2 1 0 0 0 2 0 0	BS 0 0 0 0 0 0 0 0 0 0 0 0 0 0 0 0 0 0 0	BA 0 0 1 0 0 1 0 0 0 0 0 0 0 0 0 2	-8 -7 -18 -10 -11 -9 -6 -3 2 -5 0	1 st FG% 3PT% FT% 2 nd FG% 3PT% FT% GM FG% 3PT% FT%	13-29 3-9 3-4 12-26 2-5 5-11 25-55 5-14 8-15	44. 33. 7 46. 40. 45. 45. 35. 53.
2 24 5 10 23 3 22 34 00 4 13 Tear	Cody Riley Jalen Hill Chris Smith Tyger Campbo Prince Ali Jules Bernard Shareef O'Nea David Singleto Alex Olesinskii Jaime Jaquez Jake Kyman n	C G ell G al n	30:55 27:16 27:17 22:10 27:08 29:16 02:46 12:29 09:54 10:41	FG M-A 6-11 4-6 1-6 4-7 4-11 5-11 0-0 0-1 1-1 0-1 0-0 25-55	3P M-A 0-0 0-2 2-2 0-2 3-7 0-0 0-1 0-0 0-0 0-0 0-0	M-A 0-2 0-0 2-2 1-3 2-3 3-5 0-0 0-0 0-0 0-0 0-0 0-0 0-0 8-15	OR 3 1 1 0 3 3 0 0 1 0 0 1 0 0 2 14	DR 3 1 4 1 1 3 0 0 0 1 0 0 0 0 0 0 0	TOT 6 2 5 1 4 6 0 0 2 0 0 2 0 0 2 28	PF 2 1 0 3 2 3 1 0 2 2 0	FD 6 1 3 2 3 0 0 0 0 0 0 0 1 6	12 8 4 11 10 16 0 2 0 0 0 63	1 3 6 2 1 2 0 0 0 0 0 0 0 15	3 2 3 3 0 1 0 1 0 0 0 0 13 echr	1 0 3 1 2 1 0 0 0 2 0 0 10	BS 0 0 0 0 0 0 0 0 0 0 0 0 0 0 0 0 0 0 0	BA 0 0 1 0 0 0 0 0 0 0 0 0 0 0 0 0 0 0	-8 -7 -18 -10 -11 -9 -6 -3 2 -5 0 -15	1 st FG% 3PT% FT% 2 nd FG% 3PT% FT% GM FG% 3PT% FT%	13-29 3-9 3-4 12-26 2-5 5-11 25-55 5-14 8-15	44. 33. 7 46. 40. 45. 45. 35. 53.

Official Basketball Box Score - Final BYU at UCLA 11/26/19 Lahaina Civic Center, Lahaina, Maui 2019-20 Men's Basketball

NCAA

Biggest lead	on (and 4 E 4)	0 (481 40 44)				renou	Dyre	si iou a	comig
55			Turnovers	16	16		1st	2nd	TOT
Best Scoring Run	11(2 nd 1:54)	7(1 st 4:11)	Paint	40	32	-			70
Lead Changes	1	1	Second Chance	12	11	BYU	36	42	78
Times Tied	8	3	Fast Breaks	9	6	UCL	32	31	63
Time with Lead	30:44	05:37	Bench	13	18	UCL	32	31	63

vc	ад							K 6/19 L	isketba ansa ahaina 9-20 Ma	s at Ovic C	BY	'U ir, Lahi					Offi	cials:	Terry Wymer, Chr	Atte	Duration: 1:4 ndance: 2,40 er, Keith Kinto
Kans	as - 71		Re	cord: 5	1																
				FG	3P	FT			unds	Fo		ΤР	AS	то	ST		ocks	+/		ng By P	
NO.	Name		Min	M-A	M-A	M-A	OF	≀ DR	TOT	PF	FD	115	2	10	31	BS	BA		1 st FG%	12-29	41.4%
33	David McCorn	nack F	19:51	7-9	0-0	2-2	1	4	5	0	2	16	1	1	0	0	0	4	3PT%	2-9	22.2%
35	Udoka Azubuil	ke C	26:26	5-6	0-0	1-5	3	7	10	1	4	11	1	2	1	0	0	18	FT%	3-3	100%
00	Marcus Garrel	tt G	25:14	3-5	1-3	0-0	0	6	6	3	0	7	3	2	2	0	0	14	2 nd FG%	17-32	53,1%
1	Devon Dotson	ו G	37:25	5-16	0-3	3-3	1	1	2	1	5	13	8	2	2	0	0	19	3PT%	2-9	22.2%
30	Ochai Agbaji	G	30:49	6-9	2-4	0-0	1	4	5	0	2	14	3	2	1	0	1	14	FT%	6-12	50%
4	saiah Moss		29:42	2-8	1-5	0-1	1	2	3	2	2	5	1	1	2	0	0	19	GM FG%	29-61	47.5%
13	Tristan Enarur	na	16:20	0-3	0-1	3-4	1	0	1	0	2	3	1	1	1	1	0	-1	3PT%	4-18	22.2%
2	Christian Brau	ın	08:20	1-3	0-2	0-0	0	0	0	1	0	2	0	1	0	0	0	-2	FT%	9-15	60.0%
22	Silvio DeSous	a	03:34	0-2	0-0	0-0	1	1	2	1	0	0	0	0	0	0	0	-4	Dead	Ball Reb	ounds: 2, 0
20	Michael Janko	wich	01:15	0-0	0-0	0-0	0	0	0	1	0	0	0	0	0	0	0	0			
5	Elijah Eliott		00:32	0-0	0-0	0-0	0	0	0	0	0	0	0	0	0	0	0	-3			
12	Chris Teahan		00:32	0-0	0-0	0-0	0	0	0	0	0	0	0	0	0	0	0	-3			
Tea	n						0	1	1			0		0		·					
T - 4.	als			29-61	4-18	9-15	9	26	35	10	17	71	18	12	9	1	1	15			
100	a13													Tech	nica	Eou	de N				
			P	oord: 4	2								1	Tech	nica	Fou	uls: N				
			Re	cord: 4		FT	Re	hou	nds	Fou		-						IONE		na By P	erior
YU	- 56			FG	3P	FT M-A		bou	nds	Fou	s	ТР	AS	Tech TO	nica ST	Blo	icks		Shooti	ng By P 10-26	
NO.	- 56 . Name	F	Min	FG M-A	3Р м-а	M-A	OR	DR	тот	PF	ls FD		AS	то	ST	Blo BS	BA	IONE		ng By P 10-26 5-17	eriod 38.5% 29.4%
NO.	56 Name Dalton Nixon	F	Min 25:46	FG M-A 2-8	3P M-A 1-5	м-А 0-0	OR 1	DR 3	тот 4	PF 3	ls FD 2	5	AS 2	TO 5	ST 3	Blo BS 0	BA 0	10NE +/- -9	Shooti 1 st FG%	10-26	38.5%
NO. 33 40	56 Name Dalton Nixon Kolby Lee	F	Min 25:46 27:03	FG M-A 2-8 6-8	3P M-A 1-5 1-2	M-A 0-0 0-0	0R 1 2	DR 3	тот 4 3	РF 3 4	IS FD 2 0	5 13	AS 2	TO 5 2	ST 3 0	Blo BS 0	BA 0	+/- 9 9	Shooti 1 st FG% 3PT%	10-26 5-17	38.5% 29.4%
NO. 33 40 4	56 Name Dalton Nixon Kolby Lee Alex Barcello	F	Min 25:46 27:03 24:36	FG M-A 2-8 6-8 2-5	3P MA 1-5 1-2 1-4	M-A 0-0 0-0	0R 1 2 0	DR 3 1 3	TOT 4 3 3	PF 3 4 2	IS FD 2 0	5 13 5	AS 2 1 1	TO 5 2 1	ST 3 0 1	Blo BS 0 0	BA 0 0	+/ 9 9	Shooti 1 st FG% 3PT% FT%	10-26 5-17 2-3	38.5% 29.4% 66.7%
NO 33 40 4 5	56 Dalton Nixon Kolby Lee Alex Barcello Jake Toolson	F G G	Min 25:46 27:03 24:36 33:20	FG M-A 2-8 6-8 2-5 3-9	3P M-A 1-5 1-2 1-4 1-5	MA 0-0-0-0 0-0-0-0 0-0-0-0-0-0-0-0-0-0-0-	0R 1 2 0	DR 3 1 3 7	TOT 4 3 3 7	PF 3 4 2 1	Is FD 2 0 0	5 13 5 7	AS 2 1 1 2	TO 5 2 1 2	ST 3 0 1 0	Blo BS 0 0 0 0	BA 0 0 0 0	+/ 9 9 11 17	Shooti 1 st FG% 3PT% FT% 2 nd FG%	10-26 5-17 2-3 12-28	38.5% 29.4% 66.7% 42.9%
NO. 33 40 4 5 30	56 Dalton Nixon Kolby Lee Alex Barcello Jake Toolson TJ Haws	F	Min 25:46 27:03 24:36 33:20 34:02	FG M-A 2-8 6-8 2-5 3-9 6-14	3P M-A 1-5 1-2 1-4 1-5 3-9	M-A 0-0 0-0 0-0 1-1	0R 1 2 0 0	DR 3 1 3 7 2	TOT 4 3 3 7 3	PF 3 4 2 1 1	Is FD 2 0 0 4	5 13 5 7 16	AS 2 1 2 5	TO 5 2 1 2 4	ST 3 0 1 0 1	Blo BS 0 0 0 0 0	BA 0 0 0 0 1	+/ 9 9 11 17 11	Shootii 1 st FG% 3PT% FT% 2 nd FG% 3PT%	10-26 5-17 2-3 12-28 4-16	38.5% 29.4% 66.7% 42.9% 25.0%
NO 33 40 4 5 30 2	56 Dalton Nixon Kolby Lee Alex Barcello Jake Toolson TJ Haws Zac Seljaas	F G G G	Min 25:46 27:03 24:36 33:20 34:02 22:21	FG M-A 2-8 6-8 2-5 3-9 6-14 0-4	3P M-A 1-5 1-2 1-4 1-5 3-9 0-4	M-A 0-0 0-0 0-0 1-1 2-3	0R 1 2 0 0 1 0	DR 3 1 3 7 2 1	TOT 4 3 7 3 1	PF 3 4 2 1 1 0	Is FD 2 0 0 4 1	5 13 5 7 16 2	AS 2 1 1 2 5 2	TO 5 2 1 2 4 0	ST 3 0 1 0 1 0	Blo BS 0 0 0 0 0 0 0	BA 0 0 0 0 1 0	+/ 9 9 11 17 11	Shootii 1 st FG% 3PT% FT% 2 nd FG% 3PT% FT%	10-26 5-17 2-3 12-28 4-16 1-1	38.5% 29.4% 66.7% 42.9% 25.0% 100%
NO. 33 40 4 5 30 2 44	56 Name Datton Nixon Koloy Lee Alex Barcello Jake Toolson Jake Toolson Jake Toolson Zac Seljaas Connor Hardii	F G G G	Min 25:46 27:03 24:36 33:20 34:02 22:21 22:59	FG M-A 2-8 6-8 2-5 3-9 6-14 0-4 2-4	3P M-A 1-5 1-2 1-4 1-5 3-9 0-4 1-2	M-A 0-0 0-0 0-0 1-1 2-3 0-0	0R 1 2 0 0 1 0 1 0	DR 3 1 3 7 2 1 6	TOT 4 3 7 3 1 7	PF 3 4 2 1 1 0 3	Is 70 0 0 4 1	5 13 5 7 16 2 5	AS 2 1 2 5 2 0	TO 5 2 1 2 4 0 3	ST 3 0 1 0 1 0 0 0	Blo BS 0 0 0 0 0 0 0 0	BA 0 0 0 0 0 1 0 0	+/ 9 9 11 17 11 14 13	Shootii 1 st FG% 3PT% FT% 2 nd FG% 3PT% FT% GM FG%	10-26 5-17 2-3 12-28 4-16 1-1 22-54	38.5% 29.4% 66.7% 42.9% 25.0% 100% 40.7%
NO. 33 40 4 5 30 2 44 13	56 Dalton Nixon Kolby Lee Alex Barcello Jake Toolson TJ Haws Zac Seljaas Connor Hardii Taylor Maugha	F G G G	Min 25:46 27:03 24:36 33:20 34:02 22:21 22:59 03:42	FG M-A 2-8 6-8 2-5 3-9 6-14 0-4 2-4 0-0	3P M-A 1-5 1-2 1-4 1-5 3-9 0-4 1-2 0-0	M-A 0-0 0-0 0-0 1-1 2-3 0-0 0-0	0R 1 2 0 0 1 0 1 0 1 0	DR 3 1 3 7 2 1 6 2	TOT 4 3 7 3 1 7 2	PF 3 4 2 1 1 0 3 1	Is FD 2 0 0 4 1 1	5 13 5 7 16 2 5 0	AS 2 1 1 2 5 2 0 0	TO 5 2 1 2 4 0 3 1	ST 3 0 1 0 1 0 0 0 0	Blo BS 0 0 0 0 0 0 0 0 0 0 0	BA 0 0 0 0 1 0 0 0 0	+/ 9 9 11 17 11 14 13 3	Shootii 1 st FG% 3PT% FT% 2 nd FG% 3PT% FT% GM FG% 3PT% FT%	10-26 5-17 2-3 12-28 4-16 1-1 22-54 9-33 3-4	38.5% 29.4% 66.7% 42.9% 25.0% 100% 40.7% 27.3%
NO. 33 40 4 5 30 2 44 13 21	56 Name Datton Nixon Kotby Lee Alex Barcello Jake Toolson TJ Haws Zac Seljaas Connor Hardin Taylor Maugha Trevin Knell	F G G G	Min 25:46 27:03 24:36 33:20 34:02 22:21 22:59 03:42 02:43	FG M-A 2-8 6-8 2-5 3-9 6-14 0-4 2-4 0-0 0-1	3P M-A 1-5 1-2 1-4 1-5 3-9 0-4 1-2 0-0 0-1	M-A 0-0 0-0 0-0 1-1 2-3 0-0 0-0 0-0 0-0 0-0	OR 1 2 0 1 0 1 0 1 0 0 0	DR 3 1 3 7 2 1 6 2 1	TOT 4 3 7 3 1 7 2 1	PF 3 4 2 1 1 0 3 1 2	Is FD 2 0 0 4 1 1 0	5 13 5 7 16 2 5 0 0	AS 2 1 1 2 5 2 0 0 0	TO 5 2 1 2 4 0 3 1 0	ST 3 0 1 0 1 0 0 0 0 0	Blo BS 0 0 0 0 0 0 0 0 0 1	BA 0 0 0 0 1 0 0 0 0 0 0 0	+/ 9 9 11 17 11 14 13 3 2	Shootii 1 st FG% 3PT% FT% 2 nd FG% 3PT% FT% GM FG% 3PT% FT%	10-26 5-17 2-3 12-28 4-16 1-1 22-54 9-33 3-4	38,5% 29,4% 66,7% 42,9% 25,0% 100% 40,7% 27,3% 75,0%
NO. 33 40 4 5 30 2 44 13 21 3	56 Name Dalton Nixon Kolby Lee Alex Barcello Jake Toolson Jake Toolson Jake Toolson Taylor Maugha Connor Hardii Taylor Maugha Trevin Knell Blaze Nield	ng an	Min 25:46 27:03 24:36 33:20 24:36 34:02 22:21 22:59 03:42 02:43 02:24	FG M-A 2-8 6-8 2-5 3-9 6-14 0-4 2-4 0-0 0-1 0-0 0-1 0-0	3P M-A 1-5 1-2 1-4 1-5 3-9 0-4 1-2 0-0 0-1 0-0	▶ ▲ 0 0 0 0 0 0 0 0 0 0 0 0 0 0 0 0 0 0 0	0R 1 2 0 0 1 0 1 0 0 0 0 0 0	DR 3 1 3 7 2 1 6 2 1 6 2 1 0	TOT 4 3 7 3 1 7 2 1 0	PF 3 4 2 1 1 0 3 1 2 0	IS FD 2 0 0 4 1 1 0 1 1	5 13 5 7 16 2 5 0 0 0 0	AS 2 1 1 2 5 2 0 0 0 0 1	TO 5 2 1 2 4 0 3 1 0 0 0	ST 3 0 1 0 1 0 0 0 0 0 0 0	Blo BS 0 0 0 0 0 0 0 0 0 1 0 1	BA 0 0 0 0 1 0 0 0 0 0 0 0 0 0	+/ 9 9 11 17 11 14 13 3 2 2	Shootii 1 st FG% 3PT% FT% 2 nd FG% 3PT% FT% GM FG% 3PT% FT%	10-26 5-17 2-3 12-28 4-16 1-1 22-54 9-33 3-4	38,5% 29,4% 66,7% 42,9% 25,0% 100% 40,7% 27,3% 75,0%
NO. 33 40 4 5 30 2 44 13 21 3 15	56 Datton Nixon Kolby Lee Alex Barcello Jake Toolson TJ Haws Zac Seljaas Connor Hardin Taylor Maughs Trevin Knell Blaze Nield Cameron Pea	ng an	Min 25:46 27:03 24:36 33:20 24:21 22:21 22:59 03:42 02:43 02:24 00:32	FG M-A 2-8 6-8 2-5 3-9 6-14 0-4 2-4 0-0 0-1 0-0 0-0	3P M-A 1-5 1-2 1-4 1-5 3-9 0-4 1-2 0-0 0-1 0-0 0-1 0-0 0-0	M-A 0 0 0 0 0 1 1 2 0 0 0 0 0 0 0 0 0 0 0 0	0R 1 2 0 1 0 1 0 1 0 0 0 0 0 0 0	DR 3 1 3 7 2 1 6 2 1 6 2 1 0 0	TOT 4 3 7 3 1 7 2 1 0 0 0	PF 3 4 2 1 1 0 3 1 2 0 0	Is FD 2 0 0 4 1 1 1 0 1 0	5 13 5 7 16 2 5 0 0 0 0 0 0	AS 2 1 1 2 5 2 0 0 0 1 0	TO 5 2 1 2 4 0 3 1 0 0 0 0	ST 3 0 1 0 1 0 0 0 0 0 0 0 0 0	Blo BS 0 0 0 0 0 0 0 0 0 0 1 0 0 0	BA 0 0 0 0 1 0 0 0 0 0 0 0 0	+/- 9 9 11 17 14 13 3 2 2 3	Shootii 1 st FG% 3PT% FT% 2 nd FG% 3PT% FT% GM FG% 3PT% FT%	10-26 5-17 2-3 12-28 4-16 1-1 22-54 9-33 3-4	38,5% 29,4% 66,7% 42,9% 25,0% 100% 40,7% 27,3% 75,0%
NO. 33 40 4 5 30 2 44 13 21 3 15 24	56 Datton Nixon Koltoy Lee Alex Barcello Jake Toolson TJ Haws Zac Seljaas Connor Hardin Taylor Maugha Trevin Knell Blaze Nield Cameron Pea Evan Troy	ng an	Min 25:46 27:03 24:36 33:20 34:02 22:21 22:59 03:42 02:43 02:24	FG M-A 2-8 6-8 2-5 3-9 6-14 0-4 2-4 0-0 0-1 0-0 0-1 0-0	3P M-A 1-5 1-2 1-4 1-5 3-9 0-4 1-2 0-0 0-1 0-0	▶ ▲ 0 0 0 0 0 0 0 0 0 0 0 0 0 0 0 0 0 0 0	0R 1 2 0 1 0 1 0 1 0 0 0 0 0 0 0 0 0	DR 3 1 3 7 2 1 6 2 1 6 2 1 0 0 0 0 0	TOT 4 3 7 3 1 7 2 1 0 0 0 0	PF 3 4 2 1 1 0 3 1 2 0 0	IS FD 2 0 0 4 1 1 0 1 1	5 13 5 7 16 2 5 0 0 0 0 0 0 3	AS 2 1 1 2 5 2 0 0 0 0 1	TO 5 2 1 2 4 0 3 1 0 0 0 0 0 0	ST 3 0 1 0 1 0 0 0 0 0 0 0	Blo BS 0 0 0 0 0 0 0 0 0 1 0 1	BA 0 0 0 0 1 0 0 0 0 0 0 0 0 0	+/ 9 9 11 17 11 14 13 3 2 2	Shootii 1 st FG% 3PT% FT% 2 nd FG% 3PT% FT% GM FG% 3PT% FT%	10-26 5-17 2-3 12-28 4-16 1-1 22-54 9-33 3-4	38,5% 29,4% 66,7% 42,9% 25,0% 100% 40,7% 27,3% 75,0%
NO. 33 40 4 5 30 2 44 13 21 3 15 24 Tea	56 Dation Nixon Kolby Lee Alex Barcello Jake Toolson TJ Haws Zac Seljaas Connor Hardin Taylor Maugha Trevin Knell Blaze Nield Cameron Pea Evan Troy n	ng an	Min 25:46 27:03 24:36 33:20 24:21 22:21 22:59 03:42 02:43 02:24 00:32	FG M-A 2-8 6-8 2-5 3-9 6-14 0-4 2-4 0-0 0-1 0-0 0-0 1-1	3P M-A 1-5 1-2 1-4 1-5 3-9 0-4 1-2 0-0 0-1 0-0 0-1 0-0 0-1 1-1	MA 00000011200000000000000000000000000000	0R 1 2 0 1 0 1 0 1 0 0 0 0 0 0 0 0 0 0 0	DR 3 1 3 7 2 1 6 2 1 6 2 1 0 0 0 0 1	TOT 4 3 7 3 1 7 2 1 0 0 0 1	PF 3 4 2 1 1 0 3 1 2 0 0 0 0 0	Is FD 2 0 0 4 1 1 1 0 0 0 0	5 13 5 7 16 2 5 0 0 0 0 0 3 0	AS 2 1 2 5 2 0 0 0 1 0 0 0 0	TO 5 2 1 2 4 0 3 1 0 0 0 0 0 0 2	ST 3 0 1 0 1 0 1 0 0 0 0 0 0 0 0 0 0 0 0 0	Blo BS 0 0 0 0 0 0 0 0 0 0 1 0 0 0 0 0 0 0 0	BA 0 0 0 0 1 0 0 0 0 0 0 0 0	+/ 9 -9 -11 -17 -14 -13 -2 2 3 -2 -2 -3 -3 -3	Shootii 1 st FG% 3PT% FT% 2 nd FG% 3PT% FT% GM FG% 3PT% FT%	10-26 5-17 2-3 12-28 4-16 1-1 22-54 9-33 3-4	38,5% 29,4% 66,7% 42,9% 25,0% 100% 40,7% 27,3% 75,0%
NO. 33 40 4 5 30 2 44 13 21 3 15 24	56 Dation Nixon Kolby Lee Alex Barcello Jake Toolson TJ Haws Zac Seljaas Connor Hardin Taylor Maugha Trevin Knell Blaze Nield Cameron Pea Evan Troy n	ng an	Min 25:46 27:03 24:36 33:20 24:21 22:21 22:59 03:42 02:43 02:24 00:32	FG M-A 2-8 6-8 2-5 3-9 6-14 0-4 2-4 0-0 0-1 0-0 0-0	3P M-A 1-5 1-2 1-4 1-5 3-9 0-4 1-2 0-0 0-1 0-0 0-1 0-0 0-0	M-A 0 0 0 0 0 1 1 2 0 0 0 0 0 0 0 0 0 0 0 0	0R 1 2 0 1 0 1 0 1 0 0 0 0 0 0 0 0 0	DR 3 1 3 7 2 1 6 2 1 6 2 1 0 0 0 0 0	TOT 4 3 7 3 1 7 2 1 0 0 0 0	PF 3 4 2 1 1 0 3 1 2 0 0 0 0 0	Is FD 2 0 0 4 1 1 1 0 1 0	5 13 5 7 16 2 5 0 0 0 0 0 0 3	AS 2 1 1 2 5 2 0 0 0 1 0 0 1 1 1 1 2 5 2 0 0 1 1 1 2 5 2 0 0 1 1 1 1 1 2 5 2 0 0 1 1 1 1 1 1 1 1 1 1 1 1 1	TO 5 2 1 2 4 0 3 1 0 0 0 0 0 0 0 2 2 20	ST 3 0 1 0 1 0 0 0 0 0 0 0 0 0 0 0 5	Blo BS 0 0 0 0 0 0 0 0 0 0 1 0 0 0 1 1 0 0 0	ecks BA 0 0 0 1 0 0 0 0 0 0 0 0 0 0 0 1 1 1 1 1	+/ 9 9 11 17 14 13 3 2 2 3 3 15	Shooti 1 st FG% 3PT% FT% 2 nd FG% 3PT% FT% GM FG% 3PT% FT% Dead	10-26 5-17 2-3 12-28 4-16 1-1 22-54 9-33 3-4	38,5% 29,4% 66,7% 42,9% 25,0% 100% 40,7% 27,3% 75,0%
NO. 33 40 4 5 30 2 44 13 21 3 15 24 Tea	56 Dation Nixon Kolby Lee Alex Barcello Jake Toolson TJ Haws Zac Seljaas Connor Hardin Taylor Maugha Trevin Knell Blaze Nield Cameron Pea Evan Troy n	F G G an an	Min 25:46 27:03 24:36 33:20 34:02 22:21 22:59 03:42 02:43 02:24 00:32 00:32	FG M-A 2-8 6-8 2-5 3-9 6-14 0-4 2-4 0-0 0-1 0-0 0-1 1-1 22-54	3P M-A 1-5 1-2 1-4 1-5 3-9 0-4 1-2 0-0 0-1 0-0 0-1 0-0 1-1	M-A 0-0000000000000000000000000000000000	0R 1 2 0 1 0 1 0 1 0 0 0 0 0 0 0 0 0 0 0 0	DR 3 1 3 7 2 1 6 2 1 6 2 1 0 0 0 0 1	TOT 4 3 7 3 1 7 2 1 0 0 0 1	PF 3 4 2 1 1 0 3 1 2 0 0 0 0 0	Is FD 2 0 0 4 1 1 1 0 0 0 0	5 13 5 7 16 2 5 0 0 0 0 0 3 0	AS 2 1 1 2 5 2 0 0 0 1 0 0 1 1 1 1 2 5 2 0 0 1 1 1 2 5 2 0 0 1 1 1 1 1 2 5 2 0 0 1 1 1 1 1 1 1 1 1 1 1 1 1	TO 5 2 1 2 4 0 3 1 0 0 0 0 0 0 2	ST 3 0 1 0 1 0 0 0 0 0 0 0 0 0 0 0 5	Blo BS 0 0 0 0 0 0 0 0 0 0 1 0 0 0 1 1 0 0 0	ecks BA 0 0 0 1 0 0 0 0 0 0 0 0 0 0 0 1 1 1 1 1	+/ 9 9 11 17 14 13 3 2 2 3 3 15	Shooti 1 st FG% 3PT% FT% 2 nd FG% 3PT% FT% GM FG% 3PT% FT% Dead	10-26 5-17 2-3 12-28 4-16 1-1 22-54 9-33 3-4	38,5% 29,4% 66,7% 42,9% 25,0% 100% 40,7% 27,3% 75,0%
NO. 33 40 4 5 30 2 44 13 21 3 15 24 Tea Tota	56 Name Daton Nixon Koby Lee Jake Toolson TJ Havs Zac Seljaas Connor Hadi Taylor Maugh Trevin Knell Biaze Nieki Cameron Pea Evan Troy m	rg anson KU	Min 25:46 27:03 24:36 33:20 22:21 22:59 03:42 02:43 02:24 00:32 00:32 BYI	FG M-A 2-8 6-8 2-5 3-9 6-14 0-4 2-4 0-0 0-1 0-0 0-1 1-1 22-54	3P M-A 1-5 1-2 1-4 1-5 3-9 0-4 1-2 0-0 0-1 0-0 0-1 0-0 1-1	MA 0-0 0-0 0-0 0-0 0-0 0-0 0-0 0-	OR 1 2 0 1 0 1 0 1 0 0 0 0 0 0 0 5	DR 3 1 3 7 2 1 6 2 1 0 0 0 0 1 27	TOT 4 3 3 7 3 1 7 2 1 1 7 2 1 0 0 0 0 1 32 32 32 32 32 32 33 33 34 35 36 36 37 36 36 37 36 37 36 36 37 36 36 37 36 36 37 36 37 37 36 37 37 36 37 37 36 37 <th3< td=""><td>PF 3 4 2 1 1 0 3 1 2 0 0 0 0 0</td><td>Is FD 2 0 0 4 1 1 1 0 0 0 0</td><td>5 13 5 7 16 2 5 0 0 0 0 0 0 3 0 0 5 6</td><td>AS 2 1 1 2 5 2 0 0 0 1 0 0 1 1 4</td><td>TO 5 2 1 2 4 0 3 1 0 0 0 0 0 0 0 2 2 20</td><td>ST 3 0 1 0 1 0 0 0 0 0 0 0 0 0 0 5 nica</td><td>Blo BS 0 0 0 0 0 0 0 0 0 1 0 0 1 1 0 0 1 1 Fot</td><td>bcks BA 0 0 0 0 1 0 0 0 0 0 0 0 1 1 I I I I I I I I</td><td>+/ 9 9 11 17 14 13 3 2 2 3 3 15</td><td>Shooti 1st FG% 3PT% FT% 2nd FG% 3PT% FT% GM FG% 3PT% FT% Dead</td><td>10-26 5-17 2-3 12-28 4-16 1-1 22-54 9-33 3-4</td><td>38,5% 29,4% 66,7% 42,9% 25,0% 100% 40,7% 27,3% 75,0%</td></th3<>	PF 3 4 2 1 1 0 3 1 2 0 0 0 0 0	Is FD 2 0 0 4 1 1 1 0 0 0 0	5 13 5 7 16 2 5 0 0 0 0 0 0 3 0 0 5 6	AS 2 1 1 2 5 2 0 0 0 1 0 0 1 1 4	TO 5 2 1 2 4 0 3 1 0 0 0 0 0 0 0 2 2 20	ST 3 0 1 0 1 0 0 0 0 0 0 0 0 0 0 5 nica	Blo BS 0 0 0 0 0 0 0 0 0 1 0 0 1 1 0 0 1 1 Fot	bcks BA 0 0 0 0 1 0 0 0 0 0 0 0 1 1 I I I I I I I I	+/ 9 9 11 17 14 13 3 2 2 3 3 15	Shooti 1 st FG% 3PT% FT% 2 nd FG% 3PT% FT% GM FG% 3PT% FT% Dead	10-26 5-17 2-3 12-28 4-16 1-1 22-54 9-33 3-4	38,5% 29,4% 66,7% 42,9% 25,0% 100% 40,7% 27,3% 75,0%
NO. 33 40 4 5 30 2 44 13 21 3 15 24 Teal Bigg	56 Name Dation Nixon Koby Lee Alex Barcello Jake Toolson Jake Toolson Jake Toolson Jake Toolson Jake Toolson Zac Seljasz Connor Hardii Taylor Maugha Taylor Maugha Taylor Maugha Taylor Maugha Date Sellow Biaze Niekt Cameron Pee Evan Troy m Islo	F G G an arson KU 20 (2 nd 3:04)	Min 25:46 27:03 24:36 33:20 34:02 22:21 22:59 03:42 02:43 02:24 00:32 00:32 00:32 BYI 2 (1 st 1:	FG M-A 2-8 6-8 2-5 3-9 6-14 0-4 2-4 0-0 0-1 0-0 0-1 1-1 22-54	3P M-A 1-5 1-2 1-4 1-5 3-9 0-4 1-2 0-0 0-1 1-1 9-33 9-33 Point Turne	M-A 0-0 0-0 0-0 0-0 1-1 2-3 0-0 0-0 0-0 0-0 0-0 0-0 0-0 0-0 0-0 0	0R 1 2 0 1 0 1 0 1 0 0 0 0 0 0 0 0 0 5	DR 3 1 3 7 2 1 6 2 1 0 0 0 0 1 27 	TOT 4 3 7 3 1 7 2 1 0 0 1 32	PF 3 4 2 1 1 0 3 1 2 0 0 0 0 17 	Is FD 2 0 0 4 1 1 1 0 0 0 0	5 13 5 7 16 2 5 0 0 0 0 0 0 3 0 0 5 6	AS 2 1 1 2 5 2 0 0 0 1 0 0 1 1 0 0 1 1 0 0 1 1 0 0 0 1 0 0 0 0 0 0 0 0 0 0 0 0 0	TO 5 2 1 2 4 0 3 1 0 0 0 0 0 0 2 2 20 Fech	ST 3 0 1 0 1 0 0 0 0 0 0 0 0 0 0 5 nica	Blo BS 0 0 0 0 0 0 0 0 0 0 1 0 0 0 1 1 0 0 0 1 5 5 5 5	bcks BA 0 0 0 0 1 0 0 0 0 0 0 0 1 1 I I I I I I I I	+/ 9 9 11 17 14 13 3 2 2 3 3 15	Shooti 1 st FG% 3PT% FT% 2 nd FG% 3PT% FT% GM FG% 3PT% FT% Dead	10-26 5-17 2-3 12-28 4-16 1-1 22-54 9-33 3-4	38,5% 29,4% 66,7% 42,9% 25,0% 100% 40,7% 27,3% 75,0%
NO. 33 40 4 5 30 2 44 13 21 3 15 24 Teal Bigg	56 Name Daton Nixon Koby Lee Jake Toolson TJ Havs Zac Seljaas Connor Hadi Taylor Maugh Trevin Knell Biaze Nieki Cameron Pea Evan Troy m	F G G an arson KU 20 (2 nd 3:04)	Min 25:46 27:03 24:36 33:20 22:21 22:59 03:42 02:43 02:24 00:32 00:32 BYI	FG M-A 2-8 6-8 2-5 3-9 6-14 0-4 2-4 0-0 0-1 0-0 0-1 1-1 22-54	3P M-A 1-5 1-2 1-4 1-5 3-9 0-4 1-2 0-0 0-1 0-0 0-1 1-1 9-33 Point	M-A 0-0 0-0 0-0 0-0 1-1 2-3 0-0 0-0 0-0 0-0 0-0 0-0 0-0 0-0 0-0 0	0R 1 2 0 1 0 1 0 1 0 0 0 0 0 0 0 0 0 5	DR 3 1 3 7 2 1 6 2 1 0 0 0 0 1 27 	TOT 4 3 7 3 1 7 2 1 0 0 1 32	PF 3 4 2 1 1 0 3 1 2 0 0 0 0 1 1 7 BYU	Is FD 2 0 0 4 1 1 1 0 0 0 0	5 13 5 7 16 2 5 0 0 0 0 0 0 0 3 0 5 6 Perio	AS 2 1 2 5 2 0 0 0 1 0 0 1 0 0 1 0 0 1 0 0 0 1 0 0 0 0 0 0 0 0 0 0 0 0 0	TO 5 2 1 2 4 0 3 1 0 0 0 0 0 2 20 7 Cech 9 y Pe	ST 3 0 1 0 1 0 0 0 0 0 0 0 0 0 0 0 0 0	Blo BS 0 0 0 0 0 0 0 0 0 0 0 0 0 0 0 0 1 0 0 0 1 1 5 5 5 0 0 0 0	BA BA 0 0 0 0 0 0 0 0 0 0 0 0 0 0 0 0 0 0 0 0 0 0 0 0 0 0 0 0 0 0 0 0 0 0 0 0	+/ 9 9 11 17 14 13 3 2 2 3 3 15	Shooti 1 st FG% 3PT% FT% 2 nd FG% 3PT% FT% GM FG% 3PT% FT% Dead	10-26 5-17 2-3 12-28 4-16 1-1 22-54 9-33 3-4	38,5% 29,4% 66,7% 42,9% 25,0% 100% 40,7% 27,3% 75,0%
NO. 33 40 4 5 30 2 44 13 21 3 15 24 Tean Tota Bigg	56 Name Dation Nixon Koby Lee Alex Barcello Jake Toolson Jake Toolson Jake Toolson Jake Toolson Jake Toolson Zac Seljasz Connor Hardii Taylor Maugha Taylor Maugha Taylor Maugha Taylor Maugha Date Sellow Biaze Niekt Cameron Pee Evan Troy m Islo	F G G an arson KU 20 (2 nd 3:04)	Min 25:46 27:03 24:36 33:20 22:21 22:59 03:42 02:24 00:32 00:32 00:32 00:32 8YI 2 (1 st s	FG M-A 2-8 6-8 2-5 3-9 6-14 0-4 2-4 0-0 0-1 0-0 0-1 1-1 22-54	3P M-A 1-5 1-2 1-4 1-5 3-9 0-4 1-2 0-0 0-1 1-1 9-33 9-33 Point Turne	M-A 0-0 0-0 0-0 0-0 0-0 0-0 0-0 0-0 0-0 0	OR 1 2 0 1 0 1 0 1 0 1 0 0 0 0 0 0 0 5 m 5	DR 3 1 3 7 2 1 6 2 1 0 0 0 1 27	TOT 4 3 7 3 1 7 2 1 0 0 1 32	PF 3 4 2 1 1 0 3 1 2 0 0 0 0 1 1 7 BYU 4	Is FD 2 0 0 4 1 1 1 0 0 0 0	5 13 5 7 16 2 5 0 0 0 0 0 0 3 0 0 5 6	AS 2 1 2 5 2 0 0 0 1 0 0 1 0 0 1 0 0 1 0 0 0 1 0 0 0 0 0 0 0 0 0 0 0 0 0	TO 5 2 1 2 4 0 3 1 0 0 0 0 2 20 7 Cech	ST 3 0 1 0 1 0 0 0 0 0 0 0 0 0 0 0 0 0	Blo BS 0 0 0 0 0 0 0 0 0 0 0 0 0 0 0 0 1 0 0 0 1 1 5 5 5 0 0 0 0	rcks BA 0 0 0 0 1 0 0 0 0 0 0 0 0 0 0 0 0 0 0	+/ 9 9 11 17 14 13 3 2 2 3 3 15	Shooti 1 st FG% 3PT% FT% 2 nd FG% 3PT% FT% GM FG% 3PT% FT% Dead	10-26 5-17 2-3 12-28 4-16 1-1 22-54 9-33 3-4	38,5% 29,4% 66,7% 42,9% 25,0% 100% 40,7% 27,3% 75,0%
NO. 33 40 4 5 30 2 44 13 21 3 15 24 Tean Bigg Bess Lean	56 Dation Nixon Koby Lee Aex Barcello Jake Toolson TJ Haws Zac Seljaas Connor Hardir Taylor Naugh Taylor Naugh Taylor Naugh Diaze Nield Cameron Pea Evan Troy n Jis Jis Jis Set Lead t Scoring Run	F G G G an arson 20 (2 nd 3.04) 10 (2 nd 7.31)	Min 25:46 27:03 24:36 33:20 24:36 22:21 22:59 03:42 02:24 00:32 00:32 00:32 BYI 2 (1 st 1) 5 (1 st 9)	FG M-A 2-8 6-8 2-5 3-9 6-14 0-4 2-4 0-0 0-1 0-0 0-1 1-1 22-54	3P M-A 1-5 1-2 1-4 1-5 3-9 0-4 1-2 0-0 0-4 1-2 0-0 0-1 0-0 0-1 1-1 9-33 Point Turno Paint	M-A 0-0 0-0 0-0 0-0 0-0 0-0 0-0 0-0 0-0 0	0R 1 2 0 1 0 1 0 1 0 0 0 0 0 0 0 0 5 m s	DR 3 1 3 7 2 1 6 2 1 0 0 0 1 27 Ce	TOT 4 3 7 3 1 7 2 1 0 0 1 32	PF 3 4 2 1 1 0 3 1 2 0 0 0 0 0 1 7 BYU 4 18	Is FD 2 0 0 4 1 1 1 0 0 0 0	5 13 5 7 16 2 5 0 0 0 0 0 0 0 3 0 5 6 Perio	AS 2 1 1 2 5 2 0 0 0 1 0 0 1 1 0 0 1 1 0 0 1 0 0 1 0 0 0 1 0 0 0 1 0 0 0 0 0 0 0 0 0 0 0 0 0	TO 5 2 1 2 4 0 3 1 0 0 0 0 0 2 20 7 Cech 9 y Pe	ST 3 0 1 0 1 0 0 0 0 0 0 0 0 0 0 0 0 0	Blo BS 0 0 0 0 0 0 0 0 0 0 0 0 0 0 0 1 1 Fou Score 7 7	BA BA 0 0 0 0 0 0 0 0 0 0 0 0 0 0 0 0 0 0 0 0 0 0 0 0 0 0 0 0 0 0 0 0 0 0 0 0	+/ 9 9 11 17 14 13 3 2 2 3 3 15	Shooti 1 st FG% 3PT% FT% 2 nd FG% 3PT% FT% GM FG% 3PT% FT% Dead	10-26 5-17 2-3 12-28 4-16 1-1 22-54 9-33 3-4	38,5% 29,4% 66,7% 42,9% 25,0% 100% 40,7% 27,3% 75,0%

NC	таа						Vi	al Bask irgin 19 Lah 2019-:	ia Te aina C	ech Sivic C	at E	SYL , Lah	J								Game D	me: 4:30 uration: 1 dance: 2,4
lingi	nia Tech - 77			cord: 6-	•													Offici	als: T	om Eads,	Les Jones	s, Tim Co
rirgii	na recn - //		ne	FG	2 3P	FT	Re	boun	ds	Fou	ls .	ТΡ	AS	то		Blog	cks	,		Shooti	ng By P	eriod
NO.	Name		Min	M-A	M-A	M-A	OR	DR 1	тот	PF F	FD	IP	AS	10	ST	BS	ΒА	+/-	1 st	FG%	15-27	55.69
2	Landers Nolley	yll F	35:30	9-18	3-4	1-1	0	7	7	1	3	22	1	1	1	0	1	-10		3PT%	5-9	55.6
14	P.J. Horne	F	31:23	5-6	3-4	0-0	0	4	4		1	13	1	1	0	1	0	-8		FT%	2-2	100
з	Wabissa Bede	9 G	34:07	5-13	1-5	0-1	1	3	4	2	1	11	7	2	0	0	0	-3	2 nd	d FG%	16-31	51.6
4	Nahiem Alleyn	ne G	36:28	5-8	2-4	0-0	0	3	3	1	2	12	4	2	0	1	0	-10		3PT%	6-13	46.2
23	Tyrece Radfor	rd G	19:51	4-5	0-0	1-2	2	0	2	1	3	9	1	0	0	0	0	-8		FT%	2-5	40
0	Hunter Cattoor	r	21:01	1-2	1-2	0-1	0	4	4	3	4	3	0	1	0	0	0	-7	GN	IFG%	31-58	53.4
1	Isaiah Wilkins		10:51	1-1	1-1	0-0	0	1	1	1	1	3	0	0	0	0	0	-7		3PT%	11-22	50.0
15	Jalen Cone		05:53	0-3	0-2	2-2	0	0	0	1	1	2	0	0	0	0	1	-10		FT%	4-7	57.1
21	John Ojiako		04:56	1-2	0-0	0-0	1	1	2	2	0	2	0	1	0	0	0	-2	_	Dead	Ball Reb	ounds: 1
Tear	n						0	1	1			0		0								
Tota	ls			31-58	11-22	4-7	4	24	28	13 1	16	77	14	8	1	2	2	-13				
				0.00		1.5.5.1										Foul	-	ONIE				
BYU -	- 90		Re	cord: 5-		FT	B	ehou	nds	Foi	ule	-	1		1	Blo	rks		_	Shooti	na By P	ariod
	- 90 Name		Re Min	FG M-A	3 3Р м-а	FT M-A		ebou DR	nds тот	Fou		тр	AS	то	ST	Blo BS	CKS BA	+/-	1 st	Shooti FG%	ng By P 13-30	
		F	Min	FG	3P							TP	AS	TO	ST				1 st			43.3
NO.	Name	F	Min 20:46	FG M-A	3P M-A	M-A	OR	DR	тот	PF	FD		-		-	BS	ва	+/-	1 st	FG%	13-30	43.3 45.0
NO. 33	Name Dalton Nixon		Min 20:46 21:35	FG M-A 6-7	3P M-A 2-2	м-а 0-0	OR 0	DR 3	тот 3	PF 4	FD 1	14	1	1	1	BS 0	ва 0	+/-	Ĺ	FG% 3PT%	13-30 9-20	43.3 45.0 0
NO. 33 40	Name Dalton Nixon Kolby Lee	F	Min 20:46 21:35 33:01	FG M-A 6-7 5-5	3P M-A 2-2 0-0	м-а 0-0 0-0	0R 0 2	DR 3 1	тот 3 3	рғ 4 1	FD 1	14 10	1 4	1 2	1 0	вs 0 0	ВА 0 0	+/- -5 10	Ĺ	FG% 3PT% FT%	13-30 9-20 0-0	43.3 45.0 0 65.5
NO. 33 40 4 5	Name Dalton Nixon Kolby Lee Alex Barcello	F	Min 20:46 21:35 33:01 36:47	FG M-A 6-7 5-5 5-12	3P M-A 2-2 0-0 3-6	M-A 0-0 0-0 0-0	0R 0 2 0	DR 3 1 2	тот 3 3 2	PF 4 1 2	FD 1 1	14 10 13	1 4 2	1 2 1	1 0 0	BS 0 0	BA 0 0	+/- -5 10 16	Ĺ	FG% 3PT% FT% FG%	13-30 9-20 0-0 19-29	43.3 45.0 0 65.5 57.1
NO. 33 40 4 5	Name Dalton Nixon Kolby Lee Alex Barcello Jake Toolson TJ Haws	F G G	Min 20:46 21:35 33:01 36:47	FG M-A 6-7 5-5 5-12 3-10	3P M-A 2-2 0-0 3-6 3-9	M-A 0-0 0-0 0-0 2-2	0R 0 2 0 0	DR 3 1 2 7	тот 3 2 7	PF 4 1 2 4	FD 1 1 0 4	14 10 13 11	1 4 2 8	1 2 1 0	1 0 0 0	BS 0 0 0 0	BA 0 1 0	+/- -5 10 16 13	2 ^{ne}	FG% 3PT% FT% FG% 3PT%	13-30 9-20 0-0 19-29 8-14	43.3 45.0 0 65.5 57.1 81.8
NO. 33 40 4 5 30	Name Dalton Nixon Kolby Lee Alex Barcello Jake Toolson	F G G G	Min 20:46 21:35 33:01 36:47 26:52	FG M-A 6-7 5-5 5-12 3-10 7-11	3P M-A 2-2 0-0 3-6 3-9 4-7	M-A 0-0 0-0 2-2 2-3	0R 0 2 0 0 0 0	DR 3 1 2 7 2	тот 3 3 2 7 2	PF 4 1 2 4 3	FD 1 1 0 4 3	14 10 13 11 20	1 4 2 8 4	1 2 1 0 0	1 0 0 1	BS 0 0 0 0 1	BA 0 0 1 0 1	+/- -5 10 16 13 14	2 ^{ne}	FG% 3PT% FT% FG% 3PT% FT%	13-30 9-20 0-0 19-29 8-14 9-11	43.3 45.0 65.5 57.1 81.8 54.2
NO. 33 40 4 5 30 2	Name Dalton Nixon Kolby Lee Alex Barcello Jake Toolson TJ Haws Zac Seljaas	F G G G	Min 20:46 21:35 33:01 36:47 26:52 17:08	FG M-A 6-7 5-5 5-12 3-10 7-11 2-4	3P M-A 2-2 0-0 3-6 3-9 4-7 2-4	M-A 0-0 0-0 2-2 2-3 4-4	0R 0 2 0 0 0 0 1	DR 3 1 2 7 2 5	TOT 3 3 2 7 2 6	PF 4 1 2 4 3 1	FD 1 1 0 4 3 3	14 10 13 11 20 10	1 4 2 8 4 2	1 2 1 0 0 0	1 0 0 1 1	BS 0 0 0 0 1 1	BA 0 0 1 0 1 0	+/- -5 10 16 13 14 12	2 ^{ne}	FG% 3PT% FT% FG% 3PT% FT%	13-30 9-20 0-0 19-29 8-14 9-11 32-59	43.3 45.0 0 65.5 57.1 81.8 54.2 50.0
NO. 33 40 4 5 30 2 44	Name Dalton Nixon Kolby Lee Alex Barcello Jake Toolson TJ Haws Zac Seljaas Connor Hardin	F G G G	Min 20:46 21:35 33:01 36:47 26:52 17:08 29:03	FG M-A 6-7 5-5 5-12 3-10 7-11 2-4 2-5	3P M-A 2-2 0-0 3-6 3-9 4-7 2-4 1-2	M-A 0-0 0-0 2-2 2-3 4-4 1-2	0R 0 2 0 0 0 0 1 0	DR 3 1 2 7 2 5 3	TOT 3 2 7 2 6 3	PF 4 1 2 4 3 1 1 1	FD 1 1 0 4 3 3 1	14 10 13 11 20 10 6	1 4 2 8 4 2 1	1 2 1 0 0 0 0	1 0 0 1 1 0	BS 0 0 0 1 1 0	BA 0 0 1 0 1 0 0 0	+/- -5 10 16 13 14 12 20	2 ^{ne}	FG% 3PT% FT% 4 FG% 3PT% FT% 4 FG% 3PT% 5T%	13-30 9-20 0-0 19-29 8-14 9-11 32-59 17-34 9-11	43.3 45.0 0 65.5 57.1 81.8 54.2 50.0 81.8
NO. 33 40 4 5 30 2 44 21	Name Dalton Nixon Kolby Lee Alex Barcello Jake Toolson TJ Haws Zac Seljaas Connor Hardin Trevin Knell Blaze Nield	F G G G	Min 20:46 21:35 33:01 36:47 26:52 17:08 29:03 11:08	FG M-A 6-7 5-5 5-12 3-10 7-11 2-4 2-5 2-5	3P M-A 2-2 0-0 3-6 3-9 4-7 2-4 1-2 2-4	M-A 0-0 0-0 2-2 2-3 4-4 1-2 0-0	0R 0 0 0 0 0 1 0 0 0 0 0 0 0 0 0 0 0	DR 3 1 2 7 2 5 3 0	TOT 3 2 7 2 6 3 0	PF 4 1 2 4 3 1 1 0	FD 1 1 0 4 3 3 1 0	14 10 13 11 20 10 6 6	1 4 2 8 4 2 1 0	1 2 1 0 0 0 0 0 0 0	1 0 0 1 1 0 0 0	BS 0 0 0 1 1 0 0	BA 0 0 1 0 1 0 0 0 0	+/- -5 10 16 13 14 12 20 -3	2 ^{ne}	FG% 3PT% FT% 4 FG% 3PT% FT% 4 FG% 3PT% 5T%	13-30 9-20 0-0 19-29 8-14 9-11 32-59 17-34	43.3 45.0 0 65.5 57.1 81.8 54.2 50.0 81.8
NO. 33 40 4 5 30 2 44 21 3	Name Dalton Nixon Kolby Lee Alex Barcello Jake Toolson TJ Haws Zac Seljaas Connor Hardin Trevin Knell	G G G ng an	Min 20:46 21:35 33:01 36:47 26:52 17:08 29:03 11:08 00:55	FG M-A 6-7 5-5 5-12 3-10 7-11 2-4 2-5 2-5 0-0	3P M-A 2-2 0-0 3-6 3-9 4-7 2-4 1-2 2-4 0-0	M-A 0-0 0-0 2-2 2-3 4-4 1-2 0-0 0-0	0R 0 2 0 0 0 0 1 0 0 0 0 0 0 0 0 0 0	DR 3 1 2 7 2 5 3 0 0	TOT 3 2 7 2 6 3 0 0	PF 4 1 2 4 3 1 1 0 0	FD 1 1 0 4 3 3 1 0 0	14 10 13 11 20 10 6 6 0	1 4 2 8 4 2 1 0 0	1 2 1 0 0 0 0 0 0 0 0 0	1 0 0 1 1 0 0 0 0	BS 0 0 0 1 1 0 0 0 0	BA 0 0 1 0 1 0 0 0 0 0	+/- -5 10 16 13 14 12 20 -3 -3 -3	2 ^{ne}	FG% 3PT% FT% 4 FG% 3PT% FT% 4 FG% 3PT% 5T%	13-30 9-20 0-0 19-29 8-14 9-11 32-59 17-34 9-11	43.3° 45.0° 65.5° 57.1° 81.8° 54.2° 50.0° 81.8°
NO. 33 40 4 5 30 2 44 21 3 13 13	Name Dalton Nixon Kolby Lee Alex Barcello Jake Toolson TJ Haws Zac Seljaas Connor Hardin Trevin Knell Blaze Nield Taylor Maugha	G G G ng an	Min 20:46 21:35 33:01 36:47 26:52 17:08 29:03 11:08 00:55 00:55	FG M-A 6-7 5-5 5-12 3-10 7-11 2-4 2-5 2-5 0-0 0-0 0-0	3P M-A 2-2 0-0 3-6 3-9 4-7 2-4 1-2 2-4 0-0 0-0	M-A 0-0 0-0 2-2 2-3 4-4 1-2 0-0 0-0 0-0 0-0	0R 0 2 0 0 0 0 1 0 0 0 0 0 0 0 0 0 0	DR 3 1 2 7 2 5 3 0 0 0 0	TOT 3 2 7 2 6 3 0 0 0 0	PF 4 1 2 4 3 1 1 0 0 0	FD 1 1 0 4 3 3 1 0 0 0 0	14 10 13 11 20 10 6 6 0 0	1 4 2 8 4 2 1 0 0 0	1 2 1 0 0 0 0 0 0 0 0 0 0 0	1 0 0 1 1 0 0 0 0 0 0	BS 0 0 0 1 1 1 0 0 0 0 0 0	BA 0 0 1 0 1 0 0 0 0 0 0 0	+/- -5 10 16 13 14 12 20 -3 -3 -3 -3	2 ^{ne}	FG% 3PT% FT% 4 FG% 3PT% FT% 4 FG% 3PT% 5T%	13-30 9-20 0-0 19-29 8-14 9-11 32-59 17-34 9-11	43.3 45.0 0 65.5 57.1 81.8 54.2 50.0 81.8
NO. 33 40 4 5 30 2 44 21 3 13 13	Name Dalton Nixon Kolby Lee Alex Barcello Jake Toolson TJ Haws Zac Seljaas Connor Hardin Trevin Knell Blaze Nield Taylor Maugha Cameron Peau Evan Troy	G G G ng an	Min 20:46 21:35 33:01 36:47 26:52 17:08 29:03 11:08 00:55 00:55 00:55	FG M-A 6-7 5-5 5-12 3-10 7-11 2-4 2-5 2-5 0-0 0-0 0-0 0-0	3P M-A 2-2 0-0 3-6 3-9 4-7 2-4 1-2 2-4 0-0 0-0 0-0 0-0	M-A 0-0 0-0 2-2 2-3 4-4 1-2 0-0 0-0 0-0 0-0	0R 0 2 0 0 0 0 1 0 0 0 0 0 0 0 0 0 0 0 0 0	DR 3 1 2 7 2 5 3 0 0 0 0 0 0	TOT 3 2 7 2 6 3 0 0 0 0 0 0	PF 4 1 2 4 3 1 1 0 0 0 0 0	FD 1 1 0 4 3 3 1 0 0 0 0 0 0	14 10 13 11 20 10 6 6 0 0 0 0	1 4 2 8 4 2 1 0 0 0 0 0	1 2 1 0 0 0 0 0 0 0 0 0 0 0 0 0	1 0 0 1 1 0 0 0 0 0 0 0 0	BS 0 0 0 1 1 1 0 0 0 0 0 0 0	BA 0 0 1 0 1 0 0 0 0 0 0 0 0 0	+/- -5 10 16 13 14 12 20 -3 -3 -3 -3 -3	2 ^{ne}	FG% 3PT% FT% 4 FG% 3PT% FT% 4 FG% 3PT% 5T%	13-30 9-20 0-0 19-29 8-14 9-11 32-59 17-34 9-11	43.3 45.0 0 65.5 57.1 81.8 54.2 50.0 81.8
NO. 33 40 4 5 30 2 44 21 3 13 13 15 24	Name Dalton Nixon Kolby Lee Alex Barcello Jake Toolson Jake Toolson Jake Toolson TJ Haws Zac Seljaas Connor Hardin Trevin Knell Blaze Nield Taylor Maugh Cameron Peae Evan Troy	G G G ng an	Min 20:46 21:35 33:01 36:47 26:52 17:08 29:03 11:08 00:55 00:55 00:55	FG M-A 6-7 5-5 5-12 3-10 7-11 2-4 2-5 2-5 0-0 0-0 0-0 0-0	3P M-A 2-2 0-0 3-6 3-9 4-7 2-4 1-2 2-4 0-0 0-0 0-0 0-0	M-A 0-0 0-0 2-2 2-3 4-4 1-2 0-0 0-0 0-0 0-0	OR 0 2 0 0 0 1 0 0 0 0 0 0 0 0 0 0 0 0 0 0 0 0 0 1	DR 3 1 2 7 2 5 3 0 0 0 0 0 0 1	TOT 3 2 7 2 6 3 0 0 0 0 1	PF 4 1 2 4 3 1 1 0 0 0 0 0	FD 1 1 0 4 3 1 0 0 0 0 0 0 0	14 10 13 11 20 10 6 6 0 0 0 0 0	1 4 2 8 4 2 1 0 0 0 0 0	1 2 1 0 0 0 0 0 0 0 0 0 0 0 0 0 0 0	1 0 0 1 1 0 0 0 0 0 0 0 0	BS 0 0 0 1 1 1 0 0 0 0 0 0 0	BA 0 0 1 0 1 0 0 0 0 0 0 0 0 0	+/- -5 10 16 13 14 12 20 -3 -3 -3 -3 -3	2 ^{ne}	FG% 3PT% FT% 4 FG% 3PT% FT% 4 FG% 3PT% 5T%	13-30 9-20 0-0 19-29 8-14 9-11 32-59 17-34 9-11	43.3° 45.0° 65.5° 57.1° 81.8° 54.2° 50.0° 81.8°
NO. 33 40 4 5 30 2 44 21 3 13 15 24 Tear	Name Dalton Nixon Kolby Lee Alex Barcello Jake Toolson Jake Toolson Jake Toolson TJ Haws Zac Seljaas Connor Hardin Trevin Knell Blaze Nield Taylor Maugh Cameron Peae Evan Troy	G G G ng an	Min 20:46 21:35 33:01 36:47 26:52 17:08 29:03 11:08 00:55 00:55 00:55	FG M-A 6-7 5-5 5-12 3-10 7-11 2-4 2-5 2-5 0-0 0-0 0-0 0-0 0-0 0-0	3P M-A 2-2 0-0 3-6 3-9 4-7 2-4 1-2 2-4 0-0 0-0 0-0 0-0 0-0	M-A 0-0 0-0 2-2 2-3 4-4 1-2 0-0 0-0 0-0 0-0 0-0 0-0	OR 0 2 0 0 0 1 0 0 0 0 0 0 0 0 0 0 0 0 0 0 0 0 0 1	DR 3 1 2 7 2 5 3 0 0 0 0 0 0 1 1	TOT 3 2 7 2 6 3 0 0 0 0 1 2	PF 4 1 2 4 3 1 1 0 0 0 0 0 0	FD 1 1 0 4 3 1 0 0 0 0 0 0 0	14 10 13 11 20 10 6 6 0 0 0 0 0 0 0 0 0 0	1 4 2 8 4 2 1 0 0 0 0 0 0 22	1 2 1 0 0 0 0 0 0 0 0 0 0 0 0 0 0 2 2 6	1 0 0 1 1 1 0 0 0 0 0 0 0 0 0 0 3	BS 0 0 0 1 1 1 0 0 0 0 0 0 0 0	BA 0 0 1 0 1 0 1 0 0 0 0 0 0 0 0 0 0 0 2	+/- -5 10 16 13 14 12 20 -3 -3 -3 -3 -3 -3 13	2 ^{ne}	FG% 3PT% FT% 4 FG% 3PT% FT% 4 FG% 3PT% 5T%	13-30 9-20 0-0 19-29 8-14 9-11 32-59 17-34 9-11	43.3 45.0 0 65.5 57.1 81.8 54.2 50.0 81.8
NO. 33 40 4 5 30 2 44 21 3 13 15 24 Tear	Name Dalton Nixon Kolby Lee Alex Barcello Jake Toolson Jake Toolson Jake Toolson TJ Haws Zac Seljaas Connor Hardin Trevin Knell Blaze Nield Taylor Maugh Cameron Peae Evan Troy	G G G ng an	Min 20:46 21:35 33:01 36:47 26:52 17:08 29:03 11:08 00:55 00:55 00:55	FG M-A 6-7 5-5 5-12 3-10 7-11 2-4 2-5 2-5 0-0 0-0 0-0 0-0 0-0 0-0 32-59	3P M-A 2-2 0-0 3-6 3-9 4-7 2-4 1-2 2-4 0-0 0-0 0-0 0-0 17-34	M-A 0-0 0-0 2-2 2-3 4-4 1-2 0-0 0-0 0-0 0-0 0-0 0-0 9-11	OR OR 0 2 0 0 0 0 0 0 0 0 0 0 0 0 0 0 0 0 0	DR 3 1 2 7 2 5 3 0 0 0 0 0 0 0 1 1 25	TOT 3 3 2 7 2 6 3 0 0 0 0 0 1 2 29	PF 4 1 2 4 3 1 1 0 0 0 0 0 1 1 6	FD 1 1 3 3 1 0 0 0 0 0 0 1 3	14 10 13 11 20 10 6 6 0 0 0 0 0 0 90	1 4 2 8 4 2 1 0 0 0 0 0 0 0 22	1 2 1 0 0 0 0 0 0 0 0 0 0 0 0 0 0 0 0 0	1 0 0 1 1 0 0 0 0 0 0 0 0 0 0 0 0 0 0 0	BS 0 0 0 0 1 1 0 0 0 0 0 0 0 0 0 0 0 5 Foul	BA 0 0 1 0 0 1 0 0 0 0 0 0 0 0 0 0 0 0 0	+/- -5 10 16 13 14 12 20 -3 -3 -3 -3 -3 -3 13	2 ^{ne}	FG% 3PT% FT% 4 FG% 3PT% FT% 4 FG% 3PT% 5T%	13-30 9-20 0-0 19-29 8-14 9-11 32-59 17-34 9-11	43.3 45.0 0 65.5 57.1 81.8 54.2 50.0 81.8
NO. 33 40 4 5 30 2 44 21 3 13 15 24 Tear Tota	Name Dalton Nixon Kolby Lee Alex Barcello Jake Toolson TJ Haws Zac Seljaas Connor Hardin Trevin Knell Blaze Nield Taylor Maugha Cameron Peau Evan Troy m	rg an VT	Min 20:46 21:35 33:01 36:47 26:52 17:08 29:03 11:08 00:55 00:55 00:55 00:55 00:55	FG M-A 6-7 5-5 5-12 3-10 7-11 2-4 2-5 2-5 2-5 0-0 0-0 0-0 0-0 0-0 0-0 32-59	3P M-A 2-2 0-0 3-6 3-9 4-7 2-4 1-2 2-4 0-0 0-0 0-0 0-0 0-0 0-0 17-34 Points	M-A 0-0 0-0 2-2 2-3 4-4 1-2 0-0 0-0 0-0 0-0 0-0 0-0 0-0 0-0 0-0	OR OR 0 2 0 0 0 0 0 0 0 0 0 0 0 0 0 0 0 0 0	DR 3 1 2 7 2 5 3 0 0 0 0 0 1 1 25 VT	TOT 3 3 2 7 2 6 3 0 0 0 0 0 1 2 29 B	PF 4 1 2 4 3 1 1 0 0 0 0 0 1 1 6 YU	FD 1 1 3 3 1 0 0 0 0 0 0 1 3	14 10 13 11 20 10 6 6 0 0 0 0 0 0 90	1 4 2 8 4 2 1 0 0 0 0 0 0 0 0 22 Tr	1 2 1 0 0 0 0 0 0 0 0 0 0 0 0 0 0 0 0 0	1 0 0 1 1 0 0 0 0 0 0 0 0 0 0 0 0 0 0 0	BS 0 0 0 0 1 1 1 0 0 0 0 0 0 0 0 0 0 0 0	BA 0 0 1 0 1 0 0 0 0 0 0 0 0 0 0 0 0 0 0	+/- -5 10 16 13 14 12 20 -3 -3 -3 -3 -3 -3 13	2 ^{ne}	FG% 3PT% FT% 4 FG% 3PT% FT% 4 FG% 3PT% 5T%	13-30 9-20 0-0 19-29 8-14 9-11 32-59 17-34 9-11	43.3 45.0 0 65.5 57.1 81.8 54.2 50.0 81.8
NO. 33 40 4 5 30 2 44 21 3 13 15 24 Tear Tota Bigg	Name Dation Nixon Koiby Lee Alex Barcello Jake Toolson Zac Seijaas Connor Hardin Trevin Knell Blaze Nield Taylor Maught Cameron Pea Evan Troy m is sest lead	F G G an rson VT 5 (1 st 11:10)	Min 20:46 21:35 33:01 36:47 26:52 17:08 29:03 11:08 00:55 00:55 00:55 00:55 00:55 00:55 11:08 89(1) 18 (2 nd	FG M-A 6-7 5-5 5-12 3-10 7-11 2-4 2-5 2-5 2-5 0-0 0-0 0-0 0-0 0-0 0-0 32-59 J 8:08)	3P M-A 2-2 0-0 3-6 3-9 4-7 2-4 1-2 2-4 0-0 0-0 0-0 0-0 0-0 17-34 Points Turnov	M-A 0-0 0-0 2-2 2-3 4-4 1-2 0-0 0-0 0-0 0-0 0-0 0-0 0-0 0-0 0-0	OR OR 0 2 0 0 0 0 0 0 0 0 0 0 0 0 0 0 0 0 0	DR 3 1 2 7 2 5 3 0 0 0 0 0 0 1 1 25 VT 11	TOT 3 3 2 7 2 6 3 0 0 0 0 0 0 1 2 29 B	PF 4 1 2 4 3 1 1 0 0 0 0 0 0 0 16 YU 4	FD 1 1 3 3 1 0 0 0 0 0 0 1 3	14 10 13 11 20 10 6 6 0 0 0 0 0 0 90	1 4 2 8 4 2 1 0 0 0 0 0 0 0 22	1 2 1 0 0 0 0 0 0 0 0 0 0 0 0 0 0 0 0 0	1 0 0 1 1 0 0 0 0 0 0 0 0 0 0 0 0 0 0 0	BS 0 0 0 0 1 1 0 0 0 0 0 0 0 0 0 0 0 5 Foul	BA 0 0 1 0 1 0 0 0 0 0 0 0 0 0 0 0 0 0 0	+/- -5 10 16 13 14 12 20 -3 -3 -3 -3 -3 -3 13	2 ^{ne}	FG% 3PT% FT% 4 FG% 3PT% FT% 4 FG% 3PT% 5T%	13-30 9-20 0-0 19-29 8-14 9-11 32-59 17-34 9-11	43.3 45.0 0 65.5 57.1 81.8 54.2 50.0 81.8
NO. 33 40 4 5 30 2 44 21 3 13 15 24 Tear Tota Bigg	Name Dallon Nixon Kolby Lee Alex Barcello Jake Toolson TJ Haws Zac Seljaas Connor Hardin Travin Knell Blaze Nield Taylor Maught Cameron Pea Evan Troy m Is set lead Scoring Run	F G G an rson VT 5 (1 st 11:10)	Min 20:46 21:35 33:01 36:47 26:52 17:08 29:03 11:08 00:55 00:5	FG M-A 6-7 5-5 5-12 3-10 7-11 2-4 2-5 2-5 2-5 0-0 0-0 0-0 0-0 0-0 0-0 32-59 J 8:08)	3P M-A 2-2 0-0 3-6 3-9 4-7 2-4 1-2 2-4 0-0 0-0 0-0 0-0 0-0 0-0 17-34 Points	M-A 0-0 0-0 2-2 2-3 4-4 1-2 0-0 0-0 0-0 0-0 0-0 0-0 0-0 0-0 9-11 from vers	OR OR 0 2 0 0 0 0 0 0 0 0 0 0 0 0 0 0 0 0 0	DR 3 1 2 5 3 0 0 0 0 1 25 VT 11 30	TOT 3 3 2 7 2 6 3 0 0 0 0 0 1 2 29 B 2 2 2 2 2 2 2 2 2 2 2 2 2	PF 4 1 2 4 3 1 1 0 0 0 0 0 1 1 6 YU	FD 1 1 1 0 4 3 3 1 0 0 0 0 0 1 1 3 Pe	14 10 13 11 20 10 6 6 0 0 0 0 0 0 90	1 4 2 8 4 2 1 0 0 0 0 0 0 0 0 22 Tr	1 2 1 0 0 0 0 0 0 0 0 0 0 0 0 0 0 0 0 0	1 0 0 1 1 0 0 0 0 0 0 0 0 0 0 0 0 0 0 0	BS 0 0 0 0 1 1 1 0 0 0 0 0 0 0 0 0 0 0 0	BA 0 0 1 0 1 0 0 0 0 0 0 0 0 0 0 0 0 0 0	+/- -5 10 16 13 14 12 20 -3 -3 -3 -3 -3 -3 13	2 ^{ne}	FG% 3PT% FT% 4 FG% 3PT% FT% 4 FG% 3PT% 5T%	13-30 9-20 0-0 19-29 8-14 9-11 32-59 17-34 9-11	43.3 45.0 0 65.5 57.1 81.8 54.2 50.0 81.8
NO. 33 40 4 5 30 2 44 21 3 13 15 24 Tear Tota Bigg Best	Name Dation Nixon Koiby Lee Alex Barcello Jake Toolson Zac Seijaas Connor Hardin Trevin Knell Blaze Nield Taylor Maught Cameron Pea Evan Troy m is sest lead	F G G G an f S f (1 st 11:10) 7(1 st 5:22)	Min 20:46 21:35 26:52 27:08 29:03 11:08 00:55 00:55 00:55 00:55 00:55 00:55 00:55 00:55 00:55 00:55	FG M-A 6-7 5-5 5-12 3-10 7-11 2-4 2-5 2-5 2-5 0-0 0-0 0-0 0-0 0-0 0-0 32-59 J 8:08)	3P M-A 2-2 0-0 3-6 3-9 4-7 2-4 1-2 2-4 1-2 2-4 0-0 0-0 0-0 0-0 0-0 17-34 Points Turnov Paint	M-A 0-0 0-0 2-2 2-3 4-4 1-2 0-0 0-0 0-0 0-0 0-0 0-0 0-0 0-0 0-0 0	OR OR 0 2 0 0 0 0 0 0 0 0 0 0 0 0 0	DR 3 1 2 5 3 0 0 0 0 1 25 VT 11 30	TOT 3 3 2 7 2 6 3 0 0 0 0 0 1 2 29 B 2 2 2 2 3 0 0 0 0 0 0 0 0 0 0 0 0 0	PF 4 1 2 4 3 1 1 0 0 0 0 0 1 1 6 YU 4 22	FD 1 1 1 0 4 3 3 1 0 0 0 0 0 1 3 1 3 1 1 3 1 1 1 1 1	14 10 13 11 20 6 6 0 0 0 0 0 0 90	1 4 2 8 4 2 1 0 0 0 0 0 0 0 0 0 0 22 To 1 5	1 2 1 0 0 0 0 0 0 0 0 0 0 0 0 0 0 0 0 0	1 0 0 1 1 0 0 0 0 0 0 0 0 0 0 0 0 0 0 0	BS 0 0 0 0 1 0	BA 0 0 1 0 1 0 0 0 0 0 0 0 0 0 0 0 0 0 0	+/- -5 10 16 13 14 12 20 -3 -3 -3 -3 -3 -3 13	2 ^{ne}	FG% 3PT% FT% 4 FG% 3PT% FT% 4 FG% 3PT% 5T%	13-30 9-20 0-0 19-29 8-14 9-11 32-59 17-34 9-11	43.3° 45.0° 65.5° 57.1° 81.8° 54.2° 50.0° 81.8°

#BYUhoops

2019-20 BOX SCORES

Game Time: 4:30 AM Game Duration: 1:56 Attendance: 2,400

Perone

VC	744						11/	ntan 30/19 N 2019-20	arrio	tt Cente	r, Prov									Attenda	ance: 10,9
			_													Of	icials:	Deldre	e Carr, Tor	n Nally, Le	wis Garris
lont	ana Tech - 63		Re	FG	3 3P	FT	Rot	ound	0	Fouls			1		Blo	cks			Shooti	ng By Pe	ariad
NO.	Name		Min	M-A	M-A	M-A		DR TO	-	PF FE		AS	то	ST	BS	BA	+/-	151		13-34	38.2%
0	Sindou Diallo	G	27:47	4-8	1-2	0-0	1	2 3	3	3 2	9	0	2	1	0	0	-26	Ľ.	3PT%	7-14	50.0%
3	Trov Owens Jr.	G	18:11	2-12	2-6	0-0	0	2 2		1 0	6	1	1	1	0	2	-15		FT%	2-4	50%
5	Dvlan Pannabecker	G	11:19	2-3	1-1	0-0		0 0		5 0	5	1	3	0	Ō	0	-11	201	d FG%	12-24	50.0%
20	Taylor England	G	27:45	7-14	0-0	2-3	1	3 4		1 7	16	4	3	1	0	0	-21	~	3PT%	1-1	100.0%
24	Drew Huse	G	25:39	1-4	0-1	0-0	0	3 3	3	1 0	2	2	0	1	0	0	-29		FT%	3-6	50%
30	Derrius Collins		28:34	4-6	2-2	1-3	2	3 5	;	3 2	11	0	1	0	0	0	-19	GM	AFG%	25-58	43.1%
4	Christian Jones		21:21	3-4	1-2	1-2	0	1 1		0 1	8	1	0	1	1	0	-17	-	3PT%	8-15	53.3%
32	Cody Baumstarck		16:22	1-4	0-0	1-2	1	2 1		3 1	3	3	1	2	0	0	-17		FT%	5-10	50.0%
2	Connor Kieckbusch		14:21	1-2	1-1	0-0	0	0 0		2 0	3	1	0	1	õ	õ	-6		Dead	Ball Rebo	
33	William Mytty		05:34	0-1	0-0	0-0	0	1 1		2 0	0	0	0	0	0	0	-9		Deud	Dan noor	<i>Junua.</i> 0,
	Cody Liles		03:07	0-0	0-0	0-0	0	0 0		0 0	0	0	1	0	0	0	-5				
11								-			0		1								
11 Tear	n						0	0 0													
Tear				25-58	8-15	5-10		0 (17 2		21 13	-	13	13	8	1	2	-35				
				25-58	8-15	5-10				21 13	-		13	-		_	-35 ONE				
Tear	ls		Re	cord: 6-	3		5	17 2	2		63		13	-	Fou	ls::N					
Tear Tota	- 98			cord: 6-	3 3P	FT	5	17 2	2 1 1 ds	Fou	8 63	1	13 Tech	-	Fou	ls::N		Ε		ng By Pe	
Fear Fota YU	98 Name		Min	FG M-A	3 3P M-A	FT M-A	5 Ri	ebour	2 1 1 ds TOT	Fou	8 63	П Р А	13 Techi S TC	nical	Fou Blo BS	Is::N ocks BA	ONE +/-	1 st	FG%	17-23	73.9%
Fear Fota YU NO. 33	Is 98 Name Dalton Nixon	F	Min 20:57	FG M-A 3-4	3 3P M-A 0-1	FT M-A 3-4	5 8 0F	17 2 17 2 10R	2 2 10ds 10T 5	Fou PF	15 FD T 4 9	P A	13 Techi S T(1	D ST	Fou Blo BS 0	IS::N DCKS BA	ONE +/- 15	151	FG% 3PT%	17-23 5-9	73.9% 55.6%
Fear Fota NO. 33 40	Is 98 Name Dalton Nixon Kolby Lee	F	Min 20:57 18:57	FG M-A 3-4 4-6	3 3P M-A 0-1 0-0	FT M-A 3-4 3-4	5 0F	ebour 17 2 ebour 1 DR 5 4	2 10 10 10 10 10 10 10 10 10 10 10 10 10	Fou PF 1 3	15 FD 4 9 2 1	P A	13 Techi S T(1 1	D ST	Fou Blo BS 0 1	IS::N ocks BA 0 0	+/- 15 18		FG% 3PT% FT%	17-23 5-9 12-14	73.9% 55.6% 85.7%
Tear Tota NO. 33 40 4	98 98 Dalton Nixon Kolby Lee Alex Barcello	F	Min 20:57 18:57 25:45	FG M-A 3-4 4-6 3-5	3 M-A 0-1 0-0 1-3	FT M-A 3-4 3-4 2-2	5 0 0 0 0	ebour 17 2 ebour 1 DR 5 4 6	2 2 1005 1007 5 4 6	Fou PF 1 3 1	1s FD T 4 9 2 1 3 9	P A	13 Techi S TC 1 1 2 2	D ST	Fou Blo BS 0 1 0	Is::N bcks BA 0 0 0	+/- 15 18 16		FG% 3PT% FT% FG%	17-23 5-9 12-14 18-28	73.9% 55.6% 85.7% 64.3%
NO. 33 40 5	98 98 Dalton Nixon Kolby Lee Alex Barcello Jake Toolson	F G G	Min 20:57 18:57 25:45 28:35	FG M-A 3-4 4-6 3-5 7-10	3 3P M-A 0-1 0-0 1-3 3-5	FT M-A 3-4 3-4 2-2 0-0	5 0 0 0 0 0 0	ebour DR 5 4 6 4	2 2 1005 1007 5 4 6 4 4	Fou PF 1 3 1	Is FD 4 9 2 1 3 9 2 1	P A: 21 1 27 1	13 Techi S TC 1 1 2 2	nical	Fou Blo BS 0 1 0 1	DCKS BA 0 0 0 0 0	+/- 15 18 16 20		FG% 3PT% FT% FG% 3PT%	17-23 5-9 12-14 18-28 7-14	73.9% 55.6% 85.7% 64.3% 50.0%
NO. 33 40 5 30	98 Name Dalton Nixon Kolby Lee Alex Barcello Jake Toolson TJ Haws	F	Min 20:57 18:57 25:45 28:35 27:34	FG M-A 3-4 4-6 3-5 7-10 5-6	3 3P M-A 0-1 0-0 1-3 3-5 4-4	FT M-A 3-4 3-4 2-2 0-0 1-1	5 0 0 0 0 0 1	ebour DR 5 4 6 4	2 1 nds tot 5 4 6 4 2	Fou PF 1 3 1 1 2	Is FD T 4 9 2 1 3 9 2 1 3 1	P A	13 Techi 5 TC 1 1 2 2 3 3	nical 0 ST 1 0 0 1 0	Fou Bla BS 0 1 0 1 0	0 0 0 0 0 0 0 0 0 0 0 0	+/- 15 18 16 20 20	2 ⁿ	FG% 3PT% FT% FG% 3PT% FT%	17-23 5-9 12-14 18-28 7-14 4-7	73.9% 55.6% 85.7% 64.3% 50.0% 57.1%
NO. 33 40 4 5 30 2	IS 98 Name Dalton Nixon Kolby Lee Alex Barcello Jake Toolson TJ Haws Zac Seljaas	F G G	Min 20:57 18:57 25:45 28:35 27:34 20:09	FG M-A 3-4 4-6 3-5 7-10 5-6 5-6	3 3P M-A 0-1 0-0 1-3 3-5 4-4 2-3	FT M-A 3-4 2-2 0-0 1-1 2-2	5 0 0 0 0 0 0 0 1 0	ebour 17 2 bour 17 2 br 1 6 4 1 6	2 10 10 10 10 10 10 10 10 10 10 10 10 10	Fou PF 1 3 1 1 2 2	IS FD T 4 2 2 1 3 3 1 2 1 2 1	P A: 2 1 2 1 1 2 7 1 5 6 4 1	13 Tech S TC 2 1 1 2 2 3	D ST 1 0 1 0 1 0 2	Fou Bis 0 1 0 1 0 0 1 0 0	Docks BA 0 0 0 0 0 0 0	+/- 15 18 16 20 20 10	2 ⁿ	FG% 3PT% FT% FG% 3PT% FT% FT%	17-23 5-9 12-14 18-28 7-14 4-7 35-51	73.9% 55.6% 85.7% 64.3% 50.0% 57.1%
NO. 33 40 4 30 2 44	Is I	F G G	Min 20:57 18:57 25:45 28:35 27:34 20:09 20:19	FG M-A 3-4 4-6 3-5 7-10 5-6 5-6 2-4	3 3P M-A 0-1 0-0 1-3 3-5 4-4 2-3 0-2	FT M-A 3-4 2-2 0-0 1-1 2-2 4-5	5 R O O O O O O O O	ebour DR 5 4 6 4 1 6	2 10 10 10 10 10 10 10 10 10 10 10 10 10	Fou PF 1 3 1 1 2 2 0	Is T 4 9 2 1 3 9 2 1 3 1 2 1 3 1 2 1 3 1 2 1 4 8	P A: 2 1 2 1 1 2 7 1 5 6 4 1 3	13 Techi S T(1 1 2 2 3 3 2 3 4 2	D ST 1 0 1 0 1 0 2 0	Fou Blo BS 0 1 0 1 0 0 0 0	оскя ва 0 0 0 0 0 0 0 0 0 0	+/- 15 18 16 20 20 10 28	2 ⁿ	FG% 3PT% FT% FG% 3PT% FT% FG% 3PT%	17-23 5-9 12-14 18-28 7-14 4-7 35-51 12-23	73.9% 55.6% 85.7% 64.3% 50.0% 57.1% 68.6% 52.2%
NO. 33 40 4 5 30 2 44 21	Is 98 Dalton Nixon Kolby Lee Alex Barcello Jake Toolson TJ Haws Zac Seljaas Connor Harding Trevin Knell	F G G	Min 20:57 18:57 25:45 28:35 27:34 20:09 20:19 12:17	FG M -A 3-4 4-6 3-5 7-10 5-6 5-6 2-4 4-6	3 3P M-A 0-1 0-0 1-3 3-5 4-4 2-3 0-2 1-3	FT M-A 3-4 3-4 2-2 0-0 1-1 2-2 4-5 0-0	5 6 6 7 7 7 7 7 7 7 7 7 7 7 7 7	ebour DR 5 4 6 4 1 6 1 1	2 1 10 10 10 10 10 10 10 10 10 10 10 10 10	Fou PF 1 3 1 1 2 2 0 2	Is FD 4 9 2 1 3 9 2 1 3 1 2 1 4 8 0 9	P A: 2 2 1 1 2 2 1 1 1 2 2 1 1 1 2 2 1 1 1 1 1 1 1 1 1 1 1 1 1	I3 I3 Fech S TC 2 1 1 2 2 2 3 2 3 2 3 2 3 2 3 2 1 1 1 1 2 2 3 2 3 2 4 0	nical 0 S1 1 0 0 1 0 2 0 0	Fou BS 0 1 0 1 0 0 0 0 0 0	0 0 0 0 0 0 0 0 0 0 0 0 0 0 0 0 0	+/- 15 18 16 20 20 10 28 12	2 ⁿ	FG% 3PT% FT% FG% 3PT% FT% AFG% 3PT% FT%	17-23 5-9 12-14 18-28 7-14 4-7 35-51 12-23 16-21	73.9% 55.6% 85.7% 64.3% 50.0% 57.1% 68.6% 52.2% 76.2%
NO. 33 40 4 5 30 2 44 21 24	IS INTERPORT	F G G	Min 20:57 18:57 25:45 28:35 27:34 20:09 20:19 12:17 05:56	FG M-A 3-4 4-6 3-5 7-10 5-6 5-6 2-4 4-6 0-0	3 3P M-A 0-1 0-0 1-3 3-5 4-4 2-3 0-2 1-3 0-0	FT M-A 3-4 2-2 0-0 1-1 2-2 4-5 0-0 0-0	5 5 0 0 0 0 0 0 0 0 0 0 0 0 0	ebour DR 5 4 6 4 1 6 1 1 2	2 1 nds 101 5 4 6 4 2 6 2 1 2	Fou PF 1 3 1 1 2 2 0 2 0	Is T 4 9 2 1 3 9 2 1 3 1 2 1 3 9 2 1 3 9 2 1 3 9 2 1 3 9 0 9 0 9 0 0	P A: 1 2 1 1 1 2 1 1 5 6 4 1 5 0 0 0	III III III IIII IIIIIIIIIIIIIIIIIIIIIIIIIIIIIIIIIIII	nical 0 S1 1 0 0 1 0 2 0 0 0 0	Fou Bla BS 0 1 0 1 0 0 0 0 0 0 0	Is::N BA 0 0 0 0 0 0 0 0 0 0 0 0 0 0 0 0 0 0	ONE +/- 15 18 16 20 20 10 28 12 11	2 ⁿ	FG% 3PT% FT% FG% 3PT% FT% AFG% 3PT% FT%	17-23 5-9 12-14 18-28 7-14 4-7 35-51 12-23	73.9% 55.6% 85.7% 64.3% 50.0% 57.1% 68.6% 52.2% 76.2%
NO. 33 40 4 5 30 2 44 21 24 13	98 98 Dalton Nixon Kolby Lee Alex Barcello Jake Toolson TJ Haws Zac Seljaas Connor Harding Trevin Knell Evan Troy Taylor Maughan	F G G	Min 20:57 18:57 25:45 28:35 27:34 20:09 20:19 12:17 05:56 08:29	FG M-A 3-4 4-6 3-5 7-10 5-6 5-6 2-4 4-6 0-0 1-2	3 3P M-A 0-1 0-0 1-3 3-5 4-4 2-3 0-2 1-3 0-0 1-2	FT M-A 3-4 2-2 0-0 1-1 2-2 4-5 0-0 0-0 0-0 0-0	5 5 0 0 0 0 0 0 0 0 1 1 0 0 1 0 0 0 0 0	Bboun DR 5 4 6 4 1 6 1 1 2 2	2 1 10 10 10 10 10 10 10 10 10 1	Fou PF 1 3 1 1 2 2 0 2 0 1	Is T 4 9 2 1 3 9 2 1 3 9 2 1 3 9 2 1 3 9 2 1 3 9 2 1 3 9 0 0 0 0 0 0	P A: 1 2 1 1 1 2 1 1 5 6 4 1 3 3 0 0 2 2	III III III III IIII IIIIIIIIIIIIIIIIIIIIIIIIIIIIIIIIIIII	nical 0 S1 1 0 0 1 0 0 0 0 0 0 0 0	Fou Black BS 0 1 0 1 0 0 0 0 0 0 0 0 0 0	Is::N BA 0 0 0 0 0 0 0 0 0 0 0 0 0 0 0 0 0 0	+/- 15 18 16 20 20 10 28 12 11 11	2 ⁿ	FG% 3PT% FT% FG% 3PT% FT% AFG% 3PT% FT%	17-23 5-9 12-14 18-28 7-14 4-7 35-51 12-23 16-21	73.9% 55.6% 85.7% 64.3% 50.0% 57.1% 68.6% 52.2% 76.2%
NO. 33 40 4 5 30 2 44 21 24 13 3	98 Dalton Nixon Kolby Lee Alex Barcello Jake Toolson TJ Haws Zac Seljaas Connor Harding Trevin Knell Evan Troy Taylor Maughan Blaze Nield	F G G	Min 20:57 18:57 25:45 28:35 27:34 20:09 20:19 12:17 05:56 08:29 07:55	FG M-A 3-4 4-6 3-5 7-10 5-6 5-6 2-4 4-6 0-0 1-2 1-1	3 3P M-A 0-1 0-0 1-3 3-5 4-4 2-3 0-2 1-3 0-0 1-2 0-0	FT M-A 3-4 3-4 2-2 0-0 1-1 2-2 4-5 0-0 0-0 0-0 0-0 1-3	5 5 0 0 0 0 0 0 0 1 0 1 0 0 0 0 0 0 0 0 0 0 0 0 0	Eboun DR 5 4 6 4 1 6 1 1 2 2 0	2 1 nds TOT 5 4 6 4 2 6 2 1 2 2 0	Fou PF 1 3 1 1 2 2 0 2 0 1 0	Is T FD T 4 9 2 1 3 1 2 1 3 1 2 1 3 1 2 1 3 1 3 1 2 1 3 1 3 1 3 1 3 1 3 1 3 1 3 1 3 1 3 1 3 1 3 1	A 1 2 1 1 1 2 1 1 1 2 1 1 1 2 1 1 1 2 1 1 1 2 1 3 1 0 1 0 1 0 1 0 1 0 1 0	III III III IIII IIIIIIIIIIIIIIIIIIIIIIIIIIIIIIIIIIII	nical S1 1 0 1 0 0 1 0 0 0 0 0 0 0 0 0 0 0 0 0	Four Bld BS 0 1 1 0 1 1 0 0 0 0 0 0 0 0 0 0 0 0 0	Is::N DOCKS BA 0 0 0 0 0 0 0 0 0 0 0 0 0	+/- 15 18 16 20 20 10 28 12 11 11 9	2 ⁿ	FG% 3PT% FT% FG% 3PT% FT% AFG% 3PT% FT%	17-23 5-9 12-14 18-28 7-14 4-7 35-51 12-23 16-21	73.9% 55.6% 85.7% 64.3% 50.0% 57.1% 68.6% 52.2% 76.2%
NO. 33 40 4 5 30 2 44 21 24 13 3 15	98 98 Dalton Nixon Kolby Lee Alex Barcello Jake Toolson Jake Toolson Jake Toolson Connor Harding Trevin Knell Evan Troy Taylor Maughan Biaze Nield Cameron Pearson	F G G	Min 20:57 18:57 25:45 28:35 27:34 20:09 20:19 12:17 05:56 08:29	FG M-A 3-4 4-6 3-5 7-10 5-6 5-6 2-4 4-6 0-0 1-2	3 3P M-A 0-1 0-0 1-3 3-5 4-4 2-3 0-2 1-3 0-0 1-2	FT M-A 3-4 2-2 0-0 1-1 2-2 4-5 0-0 0-0 0-0 0-0	5 6 7 7 7 7 7 7 7 7 7 7 7 7 7	Bboun DR 5 4 6 4 1 6 1 1 2 2	2 2 1 nds TOT 5 4 6 4 2 6 2 1 2 2 0 0	Fou PF 1 3 1 1 2 2 0 2 0 1 0	Is T FD T 4 9 2 1 3 12 3 12 4 8 0 9 0 0 1 3 0 0 0 0	P A: 2 2 1 2 1 1 2 2 1 1 1 2 2 1 1 1 2 2 4 1 1 1 1 2 2 4 1 1 1 1 1 1 1 1 1 1 1 1 1 1 1	III III III III IIII IIIIIIIIIIIIIIIIIIIIIIIIIIIIIIIIIIII	nical 0 S1 1 0 0 1 0 0 0 0 0 0 0 0	Fou Black BS 0 1 0 1 0 0 0 0 0 0 0 0 0 0	BA 0 0 0 0 0 0 0 0 0 0 0 0 0 0 0 0 0 0 0	+/- 15 18 16 20 20 10 28 12 11 11	2 ⁿ	FG% 3PT% FT% FG% 3PT% FT% AFG% 3PT% FT%	17-23 5-9 12-14 18-28 7-14 4-7 35-51 12-23 16-21	73.99 55.69 85.79 64.39 50.09 57.19 68.69 52.29 76.29
NO. 33 40 4 5 30 2 44 21 24 13 3	Is 98 Name Dalton Nixon Kolby Lee Alex Barcello Jake Toolson TJ Haws Zac Seljaas Connor Harding Trevin Knell Evan Troy Traylor Maughan Blaze Nield Cameron Pearson n	F G G	Min 20:57 18:57 25:45 28:35 27:34 20:09 20:19 12:17 05:56 08:29 07:55	FG N-A 3-4 4-6 3-5 7-10 5-6 5-6 2-4 4-6 0-0 1-2 1-1 0-1	3 3P M-A 0-1 0-0 1-3 3-5 4-4 2-3 0-2 1-3 0-0 1-2 0-0	FT M-A 3-4 3-4 2-2 0-0 1-1 2-2 4-5 0-0 0-0 0-0 0-0 1-3	5 6 6 7 7 7 7 7 7 7 7 7 7 7 7 7	Eboun DR 5 4 6 4 1 6 1 1 2 2 0	2 1 nds TOT 5 4 6 4 2 6 2 1 2 2 0	Fou PF 1 3 1 1 2 2 0 2 0 1 0	Is T FD T 4 S 2 1 3 S 2 1 3 S 2 1 3 S 2 1 3 S 0 S 0 S 0 S 0 S 0 C	P A3	III III III IIII IIIIIIIIIIIIIIIIIIIIIIIIIIIIIIIIIIII	SI 1 0 1 0 1 0 1 0	Four Bld BS 0 1 1 0 1 1 0 0 0 0 0 0 0 0 0 0 0 0 0	Is::N DOCKS BA 0 0 0 0 0 0 0 0 0 0 0 0 0	+/- 15 18 16 20 20 10 28 12 11 11 9	2 ⁿ	FG% 3PT% FT% FG% 3PT% FT% AFG% 3PT% FT%	17-23 5-9 12-14 18-28 7-14 4-7 35-51 12-23 16-21	73.9% 55.6% 85.7% 64.3% 50.0% 57.1% 68.6% 52.2% 76.2%

	WOT	BIU	Points from	MoT	BYU				1
Biggest lead	o (481 oo oo)	35 (2 nd 1:14)		MOT		Period	by P	eriod S	scoring
55			Turnovera	11	22		1st	2nd	TOT
Best Scoring Run	6(1 st 15:16)	12(2 nd 1:14)	Paint	20	40		0.5		
Lead Changes		0	Second Chance	3	6	МоТ	35	28	63
Times Tied		1	Fast Breaks	2	14	BYU	51	47	98
Time with Lead	00:00	39:28	Bench	25	37	ьто	31	4/	30

NC	aa.						Offic		NLV	at E	BYU		inal						avid Hall. Bob S		ince: 11,3
JNLV	- 50		Rec	cord: 4-	,												Ome	nais: D	avid Hall, BOD S	tanen, Fra	nk Harvey
				FG	3P	FT	Re	boun	ds	Fou	ls _	P	AS	то	ST	Blo	cks	+/-	Shooti	ng By Pe	eriod
NO.	Name		Min	M-A	M-A	M-A	OR	DR T	от	PF F	D	P .	AS	10	SI	BS	ва	+/-	1 st FG%	10-28	35.7
2	Donnie Tillman	F	32:53	5-8	3-5	0-0	1	3	4	4	3 1	13	3	3	0	0	1	-22	3PT%	4-13	30.8
22	Vitaliy Shibel	F	17:09	1-6	1-5	0-0	0	3	3	1	0	3	0	0	0	0	0	-12	FT%	1-2	504
34	Cheikh Mbacke Diong	F	34:44	3-8	0-2	1-3	4	3	7	4	3	7	0	1	0	0	0	-26	2 nd FG%	10-29	34.5
3	Amauri Hardy	G	37:01	3-11	2-6	1-2	0	2	2	1 :	2	9	2	1	2	0	0	-25	3PT%	3-11	27.3
13	Bryce Hamilton	G	26:08	2-9	1-2	1-2	3	3	6	3	1	6	1	4	0	0	0	-25	FT%	2-6	33.3
31	Marvin Coleman		25:22	1-6	0-2	0-0	1	2	3	0	1 3	2	0	1	2	0	1	-25	GM FG%	20-57	35.1
20	Nick Blair		22:51	5-8	0-2	0-1	0	7	7	0	2 1	0	0	1	1	0	0	-21	3PT%	7-24	29.2
15	Cheickna Dembele		03:52	0-1	0-0	0-0	0	0	0	2	0	0	0	0	0	0	1	-9	FT%	3-8	37.5
Tean	n						0	0	0		1	0		0					Dead	Ball Rebo	ounds: 3
													0	11	5	0	0	00			
	-		Rec	20-57	7-24	3-8	9	23	32	15 1	12 5	50	6 Te				3 Is::N	-33 ONE			
BYU -	83			FG	4 3P	F	T I	Rebo	unds	F	ouls		Te	chn	ical	Fou	ls::N	ONE		ng By Pe	
BYU -	83 Name		Min	FG M-A	4 3P M-A	FT M-	T I	Rebo	unds TOT	FC F	ouls FD	тр	Te AS	chn	ical ST	Fou Blo BS	IS::N ocks ba	ONE +/-	Shooti 1 st FG%	ng By Pe 17-28	
NO. 23	83 Name Yoeli Childs	F	Min 23:19	FG M-A 4-11	4 3P M-A 1-2	FI M-	T A (Rebo	unds TOT	Fo PF	FD 5	TP	Те АS 2	TO 1	ical ST	Fou Blo BS 2	IS::N DCKS BA 0	ONE +/- 18	1 st FG% 3PT%	17-28 9-13	60.7 69.2
NO. 23 40	83 Name Yoeli Childs Kolby Lee	F	Min 23:19 10:04	FG M-A 4-11 1-3	4 3P M-A 1-2 0-0	F1 M- 4-	T A (0 5	Rebo DR DR 2 12 0 1	unds TOT 14	From From From From From From From From	puls FD 5 0	TP 13 2	Te AS 2 0	TO 1 0	ST 0 0	Fou Blo BS 2 0	IS::N DCKS BA 0 0	+/- 18 5	1 st FG%	17-28	60.7 69.2
NO. 23 40 4	83 Name Yoeli Childs Kolby Lee Alex Barcello	F	Min 23:19 10:04 25:09	FG M-A 4-11 1-3 5-5	4 3P M-A 1-2 0-0 3-3	F M- 4- 0-	T A (5 0	Rebo DR DR 2 12 0 1 0 2	unds TOT 14 1 2	Fr PF 0 5 2	FD 5 0 1	TP 13 2 13	Te AS 2 0 3	TO 1 1 1	ST 0 1	B la B s 2 0 0	IS::N DCKS BA 0 0 0	+/- 18 5 25	1 st FG% 3PT%	17-28 9-13	60.7 69.2 75
NO. 23 40 4 5	83 Voeli Childs Kolby Lee Alex Barcello Jake Toolson	F G G	Min 23:19 10:04 25:09 27:08	FG M-A 4-11 1-3 5-5 2-7	4 3P M-A 1-2 0-0 3-3 0-4	F1 M- 4- 0-1 0-1 2-1	T 0 5 0 0 2	Rebo DR DR 2 12 0 1 0 2 0 2	unds TOT 14 1 2 2	From PFF 0 5 2 1	5 5 1 2	TP 13 2 13 6	Te AS 2 0 3 4	TO 1 1 1 1	ical ST 0 1	Fou Blo BS 2 0 0 0	IS::N DCkS BA 0 0 0 0	+/- 18 5 25 28	1 st FG% 3PT% FT%	17-28 9-13 3-4	eriod 60.7 69.2 75 48.0 35.7
NO. 23 40 4 5 30	83 Name Yoeli Childs Kolby Lee Alex Barcello Jake Toolson TJ Haws	F	Min 23:19 10:04 25:09 27:08 28:24	FG M-A 4-11 1-3 5-5 2-7 3-5	4 3P M-A 1-2 0-0 3-3 0-4 1-3	FT M- 4-: 0-: 0-: 0-:	T 0 5 0 0 2 0 0	Rebo DR DR 2 12 0 1 0 2 0 2 0 2	unds TOT 14 1 2 2 2	Fo PF 0 5 2 1	5 0 1 2	TP 13 2 13 6 7	Te AS 2 0 3 4 7	TO 1 1 1 1 0	ical ST 0 1 1 0	Fou Bla BS 2 0 0 0 0 0	DCKS BA 0 0 0 0 0 0	+/- 18 5 25 28 20	1 st FG% 3PT% FT% 2 nd FG%	17-28 9-13 3-4 12-25	60.7 69.2 75 48.0 35.7
NO. 23 40 4 5 30 33	83 Name Yoeli Childs Kolby Lee Alex Barcello Jake Toolson TJ Haws Datton Nixon	F G G	Min 23:19 10:04 25:09 27:08 28:24 28:24 22:17	FG M-A 4-11 1-3 5-5 2-7 3-5 5-7	4 3P M·A 1-2 0-0 3-3 0-4 1-3 3-3	FT M- 4-: 0-: 0-: 2-: 0-: 4-:	T 0 5 0 2 0 4	Rebo DR DR 2 12 0 1 0 2 0 2 0 2 0 2 0 3	unds ToT 14 1 2 2 2 3	Fo PF 0 5 2 1 1 0	5 5 0 1 2 1 5	TP 13 2 13 6 7 17	AS 2 0 3 4 7 2	TO 1 1 1 1 0 0	ST 0 1 1 0 1	Fou Blo BS 2 0 0 0 0 0 0 0 0	DCKS BA 0 0 0 0 0 0 0 0 0	+/- 18 5 25 28 20 27	1 st FG% 3PT% FT% 2 nd FG% 3PT% FT% GM FG%	17-28 9-13 3-4 12-25 5-14 8-9 29-53	60.7 69.2 75 48.0 35.7 88.9 54.7
NO. 23 40 4 5 30 33 44	83 Name Yoeli Childs Kolby Lee Alex Barcello Jake Toolson TJ Haws Dalton Nixon Connor Harding	F G G	Min 23:19 10:04 25:09 27:08 28:24 22:17 19:24	FG M-A 4-11 1-3 5-5 2-7 3-5 5-7 4-6	4 3P M-A 1-2 0-0 3-3 0-4 1-3 3-3 3-3 3-5	FT M- 4- 0- 2- 0- 4- 1-	T 0 5 0 2 0 4 2	Rebo DR DR 2 12 0 1 0 2 0 2 0 2 0 2 0 3 0 1	unds Tot 14 1 2 2 2 3 1	Fo PF 0 5 2 1 1 0 1	5 0 1 2 1 5	TP 13 2 13 6 7 17 12	Te AS 2 0 3 4 7 2 1	TO 1 1 1 1 0 2	ical ST 0 1 1 0 1 1 1 1	Fou Blo BS 2 0 0 0 0 0 0 0 0 0 0	BA 0 0 0 0 0 0 0 0 0 0 0 0 0	+/- 18 5 25 28 20 27 19	1 st FG% 3PT% FT% 2 nd FG% 3PT% FT%	17-28 9-13 3-4 12-25 5-14 8-9	60.7 69.2 75 48.0 35.7 88.9 54.7 51.9
NO. 23 40 4 5 30 33 44 2	83 Name Yoeli Childs Kolby Lee Alex Barcello Jake Toolson Jake Toolson Jako Toolson Jako Toolson Jako Toolson Dalton Nixon Connor Harding Zac Selijaas	F G G	Min 23:19 10:04 25:09 27:08 28:24 22:17 19:24 22:36	FG M-A 4-11 1-3 5-5 2-7 3-5 5-7 4-6 2-5	4 3P M·A 1-2 0-0 3-3 0-4 1-3 3-3 3-5 2-5	F1 M- 4- 0- 0- 2- 0- 0- 1- 0- 0-	T 0 5 0 2 0 4 2 0 0	Rebo R DR 2 12 0 1 0 2 0 2 0 2 0 2 0 3 0 1 0 3	unds TOT 14 1 2 2 2 3 1 3	FC PF 0 5 2 1 1 1 0 1	5 0 1 2 1 5 1 0	TP 13 2 13 6 7 17 12 6	AS 2 0 3 4 7 2 1 0	TO 1 1 1 1 0 2 0	ST 0 1 1 1 1 1 1	Fou Bld BS 2 0 0 0 0 0 0 0 0 1	IS::N BA 0 0 0 0 0 0 0 0 0 0 0 0 0	+/- 18 5 25 28 20 27 19 12	1 st FG% 3PT% FT% 2 nd FG% 3PT% FT% GM FG%	17-28 9-13 3-4 12-25 5-14 8-9 29-53	60.7 69.2 75 48.0 35.7 88.9 54.7
NO. 23 40 4 5 30 33 44 2 21	83 Name Yoeli Childs Kolby Lee Alex Barcello Jake Toolson TJ Haws Dalton Nixon Connor Harding Zac Sejaas Trevin Knell	F G G	Min 23:19 10:04 25:09 27:08 28:24 22:17 19:24 22:36 09:11	FG M-A 4-11 1-3 5-5 2-7 3-5 5-7 4-6 2-5 2-2	4 3P M-A 1-2 0-0 3-3 0-4 1-3 3-3 3-5 2-5 1-1	FT 4-: 0-: 0-: 0-: 4-: 1-: 0-: 0-: 0-: 0-: 0-: 0-: 0-: 0	T 0 5 0 0 2 0 4 2 0 0 4 0 0	Rebo DR DR 2 12 0 1 0 2 0 2 0 2 0 3 0 1 0 3 0 1 0 3 0 1	unds TOT 14 1 2 2 3 1 3 1	FC PF 0 5 2 1 1 0 1 1 0 1	5 5 0 1 2 1 5 1 0 0 0 0	TP 13 2 13 6 7 17 12 6 5	AS 2 0 3 4 7 2 1 0 0	TO 1 1 0 1 1 0 2 0 0	ST 0 1 1 0 1 1 1 1 1 0	Fou Bld BS 2 0 0 0 0 0 0 0 0 0 1 0	IS::N BA 0 0 0 0 0 0 0 0 0 0 0 0 0	+/- 18 5 25 28 20 27 19 12 8	1 st FG% 3PT% FT% 2 nd FG% 3PT% FT% GM FG% 3PT% FT%	17-28 9-13 3-4 12-25 5-14 8-9 29-53 14-27	60.7 69.2 75 48.0 35.7 88.9 54.7 51.9 84.6
NO. 23 40 4 30 33 44 2 21 3	83 Name Yoeli Childs Koliby Lee Alax Barcello Jake Toolson T Haws Dalton Nixon Connor Harding Zac Seljaas Trevin Knell Blaze Nield	F G G	Min 23:19 10:04 25:09 27:08 28:24 22:17 19:24 22:36 09:11 08:28	FG M-A 4-11 1-3 5-5 2-7 3-5 5-7 4-6 2-5 2-2 2-2 1-2	4 3P M-A 1-2 0-0 3-3 0-4 1-3 3-3 3-5 2-5 1-1 0-1	F1 M 0 0 0 1 1 0 0 0 0 0	T 0 5 0 0 2 0 4 2 0 0 0 0 0 0 0	Rebo DR DR 2 12 0 1 0 2 0 2 0 2 0 3 0 1 0 3 0 1 0 3 0 1 0 0	unds <u>tot</u> 14 1 2 2 2 3 1 3 1 0	FC PF 0 5 2 1 1 1 0 1 1 0 1 1 1 0	5 5 0 1 2 1 5 1 0 0 0 0 0	TP 13 2 13 6 7 17 12 6 5 2	AS 2 0 3 4 7 2 1 0 0 0 0	TO 1 1 0 1 1 1 0 2 0 0 0 1	ST 0 1 1 1 1 1 1 0 0 0	Fou Ble BS 2 0 0 0 0 0 0 0 0 0 0 1 0 0 0	Is::N BA 0 0 0 0 0 0 0 0 0 0 0 0 0	+/- 18 5 25 28 20 27 19 12 8 -2	1 st FG% 3PT% FT% 2 nd FG% 3PT% FT% GM FG% 3PT% FT%	17-28 9-13 3-4 12-25 5-14 8-9 29-53 14-27 11-13	60.7 69.2 75 48.0 35.7 88.9 54.7 51.9 84.6
NO. 23 40 4 5 30 33 44 2 21 3 24	83 Name Yoeli Childs Kolby Lee Alex Barcello Jake Toolson TJ Haws Dalton Nixon Comor Harding Zac Seljaas Trevin Knell Biaze Nield Evan Troy	F G G	Min 23:19 10:04 25:09 27:08 28:24 22:17 19:24 22:36 09:11 08:28 02:16	FG M-A 4-11 1-3 5-5 2-7 3-5 5-7 4-6 2-5 2-2 2-2 1-2 0-0	4 3P M-A 1-2 0-0 3-3 0-4 1-3 3-3 3-5 2-5 1-1 0-1 0-0	F1 M 0+ 0+ 2-: 0+ 4 1-: 0+ 0+ 0+ 0+ 0+	T A (0) 5 0 2 0 4 2 0 0 0 0 0 0 0 0 0 0 0 0 0	Rebo 2 12 0 1 0 2 0 2 0 2 0 2 0 3 0 1 0 3 0 1 0 3 0 1 0 0 1 0 0 1 0 1 0 2 0 2 0 2 0 1 0 1 0 1 0 2 0 1 0 1 0 1 0 1 0 1 0 1 0 1 0 1	unds <u>Tot</u> 14 1 2 2 2 3 1 3 1 3 1 0 1	FC PF 0 5 2 1 1 1 0 1 1 0 1 0 1 0	Duls FD 5 0 1 2 1 5 1 0 0 0 0 0	TP 13 2 13 6 7 17 12 6 5 2 0	AS 2 0 3 4 7 2 1 0 0 0 0 0	TO 1 1 0 1 1 1 0 2 0 0 0 1 0 1 0	ST 0 0 1 1 1 1 1 1 0 0 0 0	Bid Bid Bid Bid Bid Bid Bid Bid Bid Bid Bid Bid Bid Bid Bid Bid Bid Bid Bid Bid Bid Distribution Distribution Distribution Distribution Distribution Distribution Distribution Distribution Distribution Distribution Distribution Distribution Distribution Distribution Distribution Distribution Distribution Distribution Distribution Distribution Distribution Distribution Distribution Distribution Distribution Distribution Distribution Distribution Distribution Distribution Distribution Distribution Distribution Distribution Distribution Distribution Distribution Distribution Distribution Distribution Distribution Distribution Distribution Distribution Distribution Distribution Distribution Distribution Distribution Distribution Distribution Distribution Distribution Distribution Distribution Distribution Distribution Distribution Distribution Distribution Distribution Distribution Distribution Distribution Distribution Distribution Distribution Distribution Distribution Distribution Distribution Distribution Distribution Distribution Distribution Distribution Distribution Distribution Distribution Distribution Distribution Distribution Distribution Distribution Distribution Distribution Distribution Distribution Distribution Distribution Distribution Distribution Distribution Distribution Distribution Distribution Distribution Distribution Distribution Distribution Distribution Distribution Distribution Distribution Distribution Distribution Distribution Distribution Distribution Distribution Distribution Distribution Distribution Distribution Distribution Distribution Distribution Distribution Distributi	Is::N BA 0 0 0 0 0 0 0 0 0 0 0 0 0 0 0 0 0 0	+/- 18 5 25 28 20 27 19 12 8 -2 1	1 st FG% 3PT% FT% 2 nd FG% 3PT% FT% GM FG% 3PT% FT%	17-28 9-13 3-4 12-25 5-14 8-9 29-53 14-27 11-13	60.7 69.2 75 48.0 35.7 88.9 54.7 51.9 84.6
NO. 23 40 4 5 30 33 44 2 21 3 24 13	83 Name Yoeli Childs Kolby Lee Alex Barcello Jake Toolson Tu Haws Dalton Nixon Conror Harding Zac Seljaas Trevin Knell Blaze Nield Evan Troy Taylor Maughan	F G G	Min 23:19 10:04 25:09 27:08 28:24 22:17 19:24 22:36 09:11 08:28 02:16 00:52	FG M-A 4-11 1-3 5-5 2-7 3-5 5-7 4-6 2-5 2-2 1-2 0-0 0-0	4 3P M·A 1-2 0-0 3-3 0-4 1-3 3-3 3-5 2-5 1-1 0-1 0-0 0-0 0-0	F1 M- 0+ 0+ 2-: 0+ 4- 1-: 0+ 0+ 0+ 0+ 0+ 0+ 0+	T A C 5 0 2 0 2 0 4 2 0 0 0 0 0 0 0 0 0 0 0 0 0	Rebo pr pr pr pr 2 12 0 1 0 2 0 2 0 2 0 2 0 3 0 1 0 0 0 1 0 0 0 1 0 0	unds <u>TOT</u> 14 1 2 2 3 1 3 1 0 1 0	Fr PF 0 5 2 1 1 1 0 1 1 0 1 0 0	5 0 1 2 1 5 1 0 0 0 0 0 0 0	TP 13 2 13 6 7 17 12 6 5 2 0 0	AS 2 0 3 4 7 2 1 0 0 0 0 0 0	TO 1 1 0 1 1 1 0 2 0 0 0 1 0 0 0 1 0 0	ical ST 0 0 1 1 1 1 1 0 0 0 0 0 0	Fou Bld BS 2 0 0 0 0 0 0 0 0 0 1 0 0 0 0 0 0 0 0 0	Is::N BA 0 0 0 0 0 0 0 0 0 0 0 0 0 0 0 0 0 0	+/- 18 5 25 28 20 27 19 12 8 -2 1 2	1 st FG% 3PT% FT% 2 nd FG% 3PT% FT% GM FG% 3PT% FT%	17-28 9-13 3-4 12-25 5-14 8-9 29-53 14-27 11-13	60.7 69.2 75 48.0 35.7 88.9 54.7 51.9 84.6
NO. 23 40 4 5 30 33 44 2 21 3 24 13 15	83 Name Voeli Childs Kolby Lee Alex Barcello Jake Toolson TJ Haws Dalton Nixon Connor Harding Zac Seljaas Trevin Knell Bizaz Nield Evan Troy Taylor Maughan Cameron Pearson	F G G	Min 23:19 10:04 25:09 27:08 28:24 22:17 19:24 22:36 09:11 08:28 02:16	FG M-A 4-11 1-3 5-5 2-7 3-5 5-7 4-6 2-5 2-2 2-2 1-2 0-0	4 3P M-A 1-2 0-0 3-3 0-4 1-3 3-3 3-5 2-5 1-1 0-1 0-0	F1 M 0+ 0+ 2-: 0+ 4 1-: 0+ 0+ 0+ 0+ 0+	T A C 55 0 0 2 00 2 0 4 22 0 0 0 00 0 0 0 00 0 0 0 00 0 0 0 00 0 0 0	Rebo R DR DR 2 12 0 1 0 2 0 2 0 2 0 2 0 3 0 1 0 3 0 1 0 0 0 1 0 0 0 1 0 0 0 1 0 0 0 1 0 1	unds Tot 14 1 2 2 3 1 3 1 0 1 0 0 0	FC PF 0 5 2 1 1 1 0 1 1 0 1 0 1 0	Duls FD 5 0 1 2 1 5 1 0 0 0 0 0	TP 13 2 13 6 7 17 12 6 5 2 0 0 0 0	AS 2 0 3 4 7 2 1 0 0 0 0 0	TO 1 1 0 1 1 0 0 2 0 0 0 1 0 0 0 0 0 0	ST 0 0 1 1 1 1 1 1 0 0 0 0	Fou Ble BS 2 0 0 0 0 0 0 0 0 0 1 0 0 0 0 0 0 0 0 0	Is::N BA 0 0 0 0 0 0 0 0 0 0 0 0 0 0 0 0 0 0	+/- 18 5 25 28 20 27 19 12 8 -2 1	1 st FG% 3PT% FT% 2 nd FG% 3PT% FT% GM FG% 3PT% FT%	17-28 9-13 3-4 12-25 5-14 8-9 29-53 14-27 11-13	60.7 69.2 75 48.0 35.7 88.9 54.7 51.9 84.6
NO. 23 40 4 5 30 33 44 2 21 3 24 13	83 Name Yoeli Childs Kolby Lee Alex Barcello Jake Toolson TJ Haws Dalton Nixon Connor Harding Zac Sejaas Trevin Knell Biaze Nield Evan Troy Taylor Maughan Cameron Pearson n	F G G	Min 23:19 10:04 25:09 27:08 28:24 22:17 19:24 22:36 09:11 08:28 02:16 00:52 00:52	FG M-A 4-11 1-3 5-5 2-7 3-5 5-7 4-6 2-5 2-2 1-2 0-0 0-0 0-0 0-0	4 3P M·A 1-2 0-0 3-3 0-4 1-3 3-3 3-5 2-5 1-1 0-1 0-0 0-0 0-0	F1 M- 0+ 0+ 2-: 0+ 4- 1-: 0+ 0+ 0+ 0+ 0+ 0+ 0+	T 0 5 5 0 0 2 0 0 4 2 0 0 0 0 0 0 0 0 0 0 0	Rebo pr pr pr pr 2 12 0 1 0 2 0 2 0 2 0 2 0 3 0 1 0 0 0 1 0 0 0 1 0 0	unds T01 14 1 2 2 2 3 1 3 1 0 1 0 0 1	FC PF 0 5 2 1 1 1 0 1 1 0 1 1 0 0 0 0 0 0	5 0 1 2 1 5 1 0 0 0 0 0 0 0	TP 13 2 13 6 7 17 12 6 5 2 0 0	AS 2 0 3 4 7 2 1 0 0 0 0 0 0	TO 1 1 0 1 1 1 0 2 0 0 0 1 0 0 0 1 0 0	ical ST 0 0 1 1 1 1 1 0 0 0 0 0 0	Fou Bld BS 2 0 0 0 0 0 0 0 0 0 1 0 0 0 0 0 0 0 0 0	Is::N BA 0 0 0 0 0 0 0 0 0 0 0 0 0 0 0 0 0 0	+/- 18 5 25 28 20 27 19 12 8 -2 1 2	1 st FG% 3PT% FT% 2 nd FG% 3PT% FT% GM FG% 3PT% FT%	17-28 9-13 3-4 12-25 5-14 8-9 29-53 14-27 11-13	60.7 69.2 75 48.0 35.7 88.9 54.7 51.9 84.6

	ULV	BYU		. —					
		-	Points from	ULV	BYU	Period	by D	ariad S	Coring
Biggest lead	0 (1st 20:00)	38 (2 nd 9:13)	Turnovers	6	24	renou	1st		TOT
Best Scoring Run	6(2 nd 15:14)	13(2 nd 9:13)	Paint	20	24				
Lead Changes	, ,	0	Second Chance	1	0	ULV	25	25	50
Times Tied		1	Fast Breaks	1	16	BYU	46	37	00
Time with Lead	00:00	38:18	Bench	12	42	БYU	46	3/	83

2019-20 BOX SCORES

Official Basketball Box Score - Final BYU at Utah 12/05/19 Jon M. Huntsman Center, Salt Lake City 2019-20 Utah Men's Basketbal Game Time: 1:00 AM Game Duration: 2:17 Attendance: 11,565

Officials: Greg Nixon, Mike Scyphers, Shawn Lehigh

		FG	3P	FT	1 6	ebou	unds	FC	buls					Blo	cks			Shootin	ng By Pe	riod
	Min	M-A	M-A	M-A	OR	DR	тот		FD	TP	AS	то	ST	BS	BA	+/-		FG%	16-29	55.29
F	25:27	12-16	3-3	2-3	1	6	7	1	5	29	1	5	2	0	0	2		3PT%	8-12	66.79
F	09:03	0-0	0-0	0-0	0	0	0	4	0	0	0	1	0	0	0	2		FT%	1-2	50%
G	25:57	4-9	0-3	3-4	1	2	3	3	3	11	2	2	1	0	0	-12	2nd	FG%	16-30	53.39
G	42:00	9-15	3-3	6-6	3	6	9	2	5	27	6	3	0	2	0	2	_	3PT%	4-11	36.49
G	26:43	2-7	1-2	0-0	0	0	0	5	0	5	3	5	0	0	1	11		FT%	9-9	1009
	26:46	3-6	2-4	2-2	1	3	4	5	2	10	2	1	1	0	0	2	:OT	FG%	3-6	50.0%
ng	30:16	2-6	1-4	0-0	0	2	2	3	0	5	2	1	0	0	0	-15		3PT%	0-1	0.09
	27:09	3-5	2-4	0-0	0	2	2	4	0	8	0	1	0	0	0	-17		FT%	3-6	50%
	09:26	0-1	0-1	0-0	0	2	2	1	1	0	0	1	0	0	0	-9	GM	FG%	35-65	53.89
	02:13	0-0	0-0	0-2	0	0	0	1	1	0	0	0	0	0	0	-1		3PT%	12-24	50.0%
					1	3	4			0		0						FT%	13-17	76.5%
		35-65	12-24	13-17	7	26	33	20	17	95	16	20	4	2	1	-7		Dead	Rall Rehr	sunde: 3
	Re	cord: 6-	2											Foul	-	ONE				
				FT				Fo			Te	echn	ical	Foul	s::N	ONE			ng By Pe	
	Min	Cord: 6- FG M-A	2 3P M-A	FT M-A	Rel	bou DR	nds TOT	Fo	uls FD	ТР	Te		ical	Foul Blo BS	-	ONE +/-				eriod 53.8
F	Min 42:14	cord: 6- FG M-A 12-20	2 3P M-A 0-2	FT M-A 3-5	Re	bou	nds	For PF 3	uls	TP 27	Te	echn	ical ST	Fou	cks	ONE +/- 10	1 st	Shootii FG% 3PT%	ng By Pe 14-26 1-7	eriod 53.8 14.3
F	Min 42:14 24:20	FG M-A 12-20 5-6	2 3P M-A 0-2 1-2	FT M-A 3-5 3-4	Rel or 0	bou DR 5	nds ToT 5 1	For PF 3 2	uls FD 4 4	TP 27 14	AS 5 0	TO 1 0	ical ST	Foul Blo BS 0 0	cks BA 1	ONE +/- 10 -5	1 st	Shootii FG%	ng By Pe 14-26	eriod 53.89 14.39
ion C	Min 42:14 24:20 09:53	FG M-A 12-20 5-6 1-1	2 3P M-A 0-2 1-2 0-0	FT M-A 3-5 3-4 0-0	Rel or 0 0	bou DR 5 1	nds TOT 5 1 1	For PF 3	uls FD 4	TP 27 14 2	AS 5 0 1	TO 1 2	ical ST	Foul Blo BS 0	cks BA 1 0 0	+/- 10 -5 -12	1 st	Shootii FG% 3PT%	ng By Pe 14-26 1-7	53.89 14.39 509
F	Min 42:14 24:20 09:53 32:09	Cord: 6- FG M-A 12-20 5-6 1-1 2-6	2 M-A 0-2 1-2 0-0 0-2	FT M-A 3-5 3-4 0-0 2-4	Rel 0R 0 0 0	DR 5 1 1 3	nds TOT 5 1 1 3	For PF 3 2 3 1	uls FD 4 4 0 4	TP 27 14 2 6	AS 5 0 1 3	TO 1 2 1	ical ST 1 3 0 1	Foul Blo BS 0 0	cks BA 1	ONE +/- 10 -5	1 st 2 nd	Shootin FG% 3PT% FT%	ng By Pe 14-26 1-7 4-8	53.89 14.39 56.39
ion C G	Min 42:14 24:20 09:53 32:09 41:50	FG M-A 12-20 5-6 1-1 2-6 9-15	2 3P M-A 0-2 1-2 0-0 0-2 3-7	FT M-A 3-5 3-4 0-0 2-4 4-4	Rel or 0 0	bou DR 5 1	nds TOT 5 1 1	For PF 3 2 3 1 3	uls FD 4 4 0 4 8	TP 27 14 2	AS 5 0 1 3 6	TO 1 0 2 1 3	ical ST 1 3 0	Foul Blo BS 0 1 0 0 1 0 0	cks BA 1 0 0 0	+/- 10 -5 -12 3 4	1 st 2 nd	Shootii FG% 3PT% FT% FG%	ng By Pe 14-26 1-7 4-8 18-32	53.89 14.39 509 56.39 27.39
ion C G G ley	Min 42:14 24:20 09:53 32:09 41:50 17:45	FG M-A 12-20 5-6 1-1 2-6 9-15 0-3	2 M-A 0-2 1-2 0-0 0-2	FT M-A 3-5 3-4 0-0 2-4 4-4 4-4	Rel 0R 0 0 0 0 0 0 0	DR 5 1 1 3 3 1	nds TOT 5 1 1 3 3 1	For PF 3 2 3 1	uls FD 4 4 0 4 8 2	TP 27 14 2 6 25 4	AS 5 0 1 3 6 0	TO 1 2 1 3 0	ical ST 1 3 0 1	Foul BIO BS 0 1 1 0	cks BA 1 0 0	+/- 10 -5 -12 3 4 10	1 st 2 nd	Shootii FG% 3PT% FT% FG% 3PT%	ng By Pe 14-26 1-7 4-8 18-32 3-11	53.89 14.39 509 56.39 27.39 82.49
ion C G G ley en	Min 42:14 24:20 09:53 32:09 41:50 17:45 31:11	FG M-A 12-20 5-6 1-1 2-6 9-15 0-3 5-7	2 3P M-A 0-2 1-2 0-0 0-2 3-7 0-2 0-0 0-2 0-0	FT M-A 3-5 3-4 0-0 2-4 4-4 4-4 8-8	Rel 0 0 0 0 0 0 0 2	bou DR 5 1 1 3 3 1 4	nds TOT 5 1 1 3 3 1 6	For PF 3 2 3 1 3 0 4	uls FD 4 4 4 0 4 8 2 5	TP 27 14 2 6 25 4 18	AS 5 0 1 3 6 0 0	TO 1 0 2 1 3 0 3	ical ST 1 3 0 1 3 1 0	Foul BIO BS 0 0 1 0 0 0 0 0	cks BA 1 0 0 1 0 1 0	+/- 10 -5 -12 3 4 10 19	1 st 2 nd :OT	Shootin FG% 3PT% FT% FG% 3PT% FG% 3PT%	ng By Pe 14-26 1-7 4-8 18-32 3-11 14-17 5-6 0-0	53.89 14.39 509 56.39 27.39 82.49 83.39 0.09
F Son C G ley en	Min 42:14 24:20 09:53 32:09 41:50 17:45 31:11 14:57	Cord: 6- FG M-A 12-20 5-6 1-1 2-6 9-15 0-3 5-7 2-2	2 3P M·A 0-2 1-2 0-0 0-2 3-7 0-2 0-0 0-0 0-0 0-0 0-0	FT M-A 3-5 3-4 0-0 2-4 4-4 4-4 8-8 0-2	Rei 0R 0 0 0 0 0 0 0 2 2	bou DR 5 1 1 3 3 1 4 3	nds ToT 5 1 1 3 3 1 6 5	For PF 3 2 3 1 3 0 4 1	uls FD 4 4 0 4 8 2 5 2	TP 27 14 2 6 25 4 18 4	AS 5 0 1 3 6 0 0 0 0	TO 1 0 2 1 3 0 3 1	ical ST 1 3 0 1 3 1	Foul BIO BS 0 1 0 0 0 0 0 0 0 0	cks BA 1 0 0 1 0 1 0 0 0	+/- 10 -5 -12 3 4 10 19 3	1 st 2 nd :OT	Shootin FG% 3PT% FT% FG% 3PT% FT% FG%	ng By Pe 14-26 1-7 4-8 18-32 3-11 14-17 5-6	53.89 14.39 509 56.39 27.39 82.49 83.39 0.09
ion C G G ley en	Min 42:14 24:20 09:53 32:09 41:50 17:45 31:11	FG M-A 12-20 5-6 1-1 2-6 9-15 0-3 5-7	2 3P M-A 0-2 1-2 0-0 0-2 3-7 0-2 0-0 0-2 0-0	FT M-A 3-5 3-4 0-0 2-4 4-4 4-4 8-8	Rel 0 0 0 0 0 0 0 2	bou DR 5 1 1 3 3 1 4	nds TOT 5 1 1 3 3 1 6	For PF 3 2 3 1 3 0 4	uls FD 4 4 4 0 4 8 2 5	TP 27 14 2 6 25 4 18 4 2	AS 5 0 1 3 6 0 0	TO 1 0 2 1 3 0 3	ical ST 1 3 0 1 3 1 0	Foul BIO BS 0 0 1 0 0 0 0 0	cks BA 1 0 0 1 0 1 0	+/- 10 -5 -12 3 4 10 19	1 st 2 nd :OT	Shootin FG% 3PT% FT% FG% 3PT% FG% 3PT%	ng By Pe 14-26 1-7 4-8 18-32 3-11 14-17 5-6 0-0	eriod 53.89 14.39 56.39 27.39 82.49 83.39 0.09 1009 57.89
F Son C G ley en	Min 42:14 24:20 09:53 32:09 41:50 17:45 31:11 14:57	Cord: 6- FG M-A 12-20 5-6 1-1 2-6 9-15 0-3 5-7 2-2	2 3P M·A 0-2 1-2 0-0 0-2 3-7 0-2 0-0 0-0 0-0 0-0 0-0	FT M-A 3-5 3-4 0-0 2-4 4-4 4-4 8-8 0-2	Rei 0R 0 0 0 0 0 0 0 0 2 2	bou DR 5 1 1 3 3 1 4 3	nds ToT 5 1 1 3 3 1 6 5	For PF 3 2 3 1 3 0 4 1	uls FD 4 4 0 4 8 2 5 2	TP 27 14 2 6 25 4 18 4	AS 5 0 1 3 6 0 0 0 0	TO 1 0 2 1 3 0 3 1	ical ST 1 3 0 1 3 1 0	Foul BIO BS 0 1 0 0 0 0 0 0 0 0	cks BA 1 0 0 1 0 1 0 0 0	+/- 10 -5 -12 3 4 10 19 3	1 st 2 nd :OT GM	Shootin FG% 3PT% FT% FG% 3PT% FG% 3PT% FT%	ng By Pe 14-26 1-7 4-8 18-32 3-11 14-17 5-6 0-0 6-6	eriod 53.89 14.39 509 56.39 27.39 82.49 83.39 0.09 1009
	G	G 25:57 G 42:00 G 26:43 26:46 99 30:16 27:09 09:26	G 25:57 4.9 G 42:00 9.15 G 26:43 2.7 26:46 3.6 27:09 3.5 09:26 0.1 02:13 0.0	G 25:57 4.9 0.3 G 42:00 9-15 3:3 G 26:43 2.7 1.2 26:46 3.6 2.4 30:16 2.6 1.4 27:09 3.5 2.4 09:26 0.1 0.1 02:13 0.0 0.0	G 2557 49 0.3 34 G 4200 9:15 33 66 G 26:40 9:15 34 66 G 26:43 2.7 1.2 00 Q 9:16 26 4 2.2 30:16 26 1.4 0.0 27.09 3.5 2.4 0.0 09:26 0.1 0.1 0.0 0.22:03 0.0 0.2 0.2:13 0.0 0.2 0.2	G 25:57 4.9 0.3 3.4 1 G 4200 9-15 3.6 3 6.6 3 G 26:45 2.7 1.2 0.0 0 2.8 3.6 3 g 26:45 2.7 7 2.0 0.0 0 2.2 1 g 30:16 2.6 2.4 2.2 1 0.0 0 2.0 g 27:08 3.5 2.4 0.0 0 0 0.0 0.2 0.0 0.0 0.0 0.0 0.0 0.0 0.0 0.0 0.0 0.2 0.0 0.2 0.0 0.2 0.0 0.2 1 1 1 1	G 2557 4.9 0.3 3.4 1 2 G 4200 9-15 3.3 66 3 66 G 2643 2.7 1.2 0.0 0 0 2646 3.6 2.4 2.2 1 3 30:16 2.6 1.4 0.0 0 2 27.09 3.5 2.4 0.0 0 2 0826 0.1 0.1 0.0 0 2 022.13 0.0 0.0 0.2 0 0	G 2557 4.9 0.3 3.4 1 2 G 4200 9-15 3.6 6.6 3.6 9 G 2643 2.7 1.2 0.0 0.0 3.4 2646 3.6 2.4 2.2 1 3.4 30 3.16 2.6 2.4 2.2 1 3.4 92 27.09 3.5 2.4 0.0 0.2 2 02:26 0.1 0.1 0.0 0.2 2 02:26 0.1 0.1 0.0 0.2 2 02:28 0.1 0.1 0.0 0.2 2 02:13 0.0 0.0 0.2 2 2	G 25:57 49 0.3 3.4 1 2 3 G 42:00 9:15 3.6 6.3 6.9 2 G 26:43 2.7 1.2 0.0 0 0 0 0 G 26:43 2.7 1.2 0.0 0 0 0 2 g 30:16 2.6 1.4 0.0 0 2 2 3 g 30:16 2.6 1.4 0.6 0 2 2 3 g 30:5 2.4 0.6 0 2 2 1 u 02:68 0.1 0.4 0.0 2 2 1 u 02:13 0.0 0.0 0.0 0 0 1 3 4	G 25:57 4:9 0.3 3:4 1 2 3 3 G 42:00 9:15 3:6 4:5 2:6 3:6	$ \begin{array}{cccccccccccccccccccccccccccccccccccc$	$ \begin{array}{cccccccccccccccccccccccccccccccccccc$	$ \begin{array}{cccccccccccccccccccccccccccccccccccc$	$ \begin{array}{cccccccccccccccccccccccccccccccccccc$	$ \begin{array}{c c c c c c c c c c c c c c c c c c c $	$ \begin{array}{c c c c c c c c c c c c c c c c c c c $	$ \begin{array}{c c c c c c c c c c c c c c c c c c c $	G 25:57 4:9 0:3 3:4 1 2 3:1 11 2 1 0 0 1 2 3:1 11 2 1 0 0 1 2 3:1 11 2 1 0 0 1 2 3:1 11 2 2 1 0 0 1 2 3:1 11 2 2 1 0 0 1 2 3:1 3:1 11 2 3:1 3:1 11 2:1 1 0 0 1 2:1 3:1 3:1 11 2:1 3:1 </td <td>G 25:57 4.9 0.3 3.4 1 2 3 3 11 2 2 1 0 0 1.2 2 1 0 0 1.2 2 1 0 0 1.2 2 1 0 0 0 1.2 2 1 0 0 0 0 1.2 2 1 0 0 0 0 2 2 2 0 0 0 2 2 1 0 0 1 1 1 1 2 1 1 0 0 1 <th1< th=""> <th1< th=""></th1<></th1<></td> <td>G 25:57 4.9 0.3 3.4 1 2 3 1 1 2 1 0 0 1.2 adr GO, 2 tops <thtop< th=""> tops <thtop< th=""></thtop<></thtop<></td>	G 25:57 4.9 0.3 3.4 1 2 3 3 11 2 2 1 0 0 1.2 2 1 0 0 1.2 2 1 0 0 1.2 2 1 0 0 0 1.2 2 1 0 0 0 0 1.2 2 1 0 0 0 0 2 2 2 0 0 0 2 2 1 0 0 1 1 1 1 2 1 1 0 0 1 <th1< th=""> <th1< th=""></th1<></th1<>	G 25:57 4.9 0.3 3.4 1 2 3 1 1 2 1 0 0 1.2 adr GO, 2 tops tops <thtop< th=""> tops <thtop< th=""></thtop<></thtop<>

			Points from		UTES					
Biggest lead	4.0 (481 7.00)	7 (1 ^{st OT} 0:29)	Folinta ironn	-		Period	юу	Perio	a sc	oring
	- 1 -7	()	Turnovers	13	24		1st	2nd	OT1	TOT
Best Scoring Run	7(1st 14:43)	10(1 st 4:15)	Paint	38	62					
Lead Changes		1	Second Chance	7	4	BYU	41	45	9	95
Times Tied		5	Fast Breaks	7	31	UTES	00	53	16	102
Time with Lead	37:59	04:30	Bench	23	28	UIES	33	53	10	102

NCAA

NC	'AA					c		Ne 2/11/19	ketba vada Marri -20 Me	a at ott Ce	BY inter,	U Provo								Game Du Attenda	ime: 2:05 A uration: 1:4 ance: 10,57
Neva	ia - 42		Re	cord: 7-	4												Off	icials: J	ohn Higgins, To	ny Padila,	Verne Hari
				FG	3P	FT		bou		For		ΤР	AS	то	ST		cks	+/-		ing By Pe	eriod
	Name		Min	M-A	M-A	M-A	OR		тот		FD			-	-	BS	BA		1 st FG%	10-31	32.3%
1	Robby Robins	on F	15:43	0-4	0-0	0-0	1	5	6	1	0	0	1	0	1	0	0	-22	3PT%	1-7	14.39
12	Johncarlos Re	eyes C	21:49	1-3	0-0	0-0	0	2	2	3	0	2	0	0	0	1	0	-16	FT%	1-5	209
2	Jalen Harris	G	31:07	5-20	0-3	5-8	2	5	7	0	5	15	0	2	2	0	1	-30	2 nd FG%	6-34	17.69
14	Lindsey Drew	G	26:47	4-6	2-4	0-0	0	2	2	2	2	10	1	3	0	1	0	-28	3PT%	2-16	12.5%
22	Jazz Johnson	G	31:04	3-13	1-8	1-1	1	2	3	1	3	8	0	2	0	0	0	-24	FT%	6-7	85.79
15	Zane Meeks		12:40	0-3	0-3	0-0	0	2	2	0	0	0	1	1	0	0	0	-12	GM FG%	16-65	24.6%
5	Nisré Zouzoua	1	23:18	1-7	0-2	1-2	1	2	3	3	1	3	1	1	0	0	0	-12	3PT%	3-23	13.0%
11	Kane Milling		16:47	1-5	0-3	0-0	0	6	6	1	1	2	1	0	1	0	0	-2	FT%	7-12	58.3%
42	K.J. Hymes		18:11	1-4	0-0	0-1	3	3	6	2	3	2	0	1	0	3	1	-17	Dead	Ball Rebo	ounds: 3.
10	Gabe Bansuel	lo	01:17	0-0	0-0	0-0	0	0	0	0	0	0	0	0	0	0	0	-1			
44	Zachary Willia	ms	01:17	0-0	0-0	0-0	0	0	0	0	0	0	0	0	0	0	0	-1			
Tear	n		1.	1			0	0	0	-		0		0							
Tota	le			16-65	3-23	7-12	8	29	37	13	15	42	5	10	4	5	2	-33			
BYU -	75		Be	cord: 8-	4								Te	echn	ical	Fou	ls::N	IONE			
-				FG	3P	FT	R	ebou	inds	Fo	ouls	ΤР	AS	то	ST	Blo	ocks		Shoot	ing By Pe	eriod
NO.	Name		Min	M-A	M-A	M-A	OF	DR	тот	PF	FD	IP	AS	10	51	BS	BA	+/-	1 st FG%	12-37	32.4%
23	Yoeli Childs	F	27:11	5-13	0-2	4-10	3	10	13	4	7	14	3	3	0	1	1	29	3PT%	8-21	38.19
40	Kolby Lee	F	16:22	3-5	0-0	0-0	3	5	8	1	0	6	0	0	1	0	1	14	FT%	2-4	509
4	Alex Barcello	G	29:04	4-7	2-5	3-3	0	1	1	1	3	13	2	0	0	0	1	36	2 nd FG%	16-31	51.6%
5	Jake Toolson	G	32:51	5-11	5-9	0-0	1	6	7	0	0	15	6	2	0	0	0	31	3PT%	4-16	25.0%
30	TJ Haws	G	30:04	4-10	3-9	0-0	0	4	4	1	2	11	5	2	0	0	0	21	FT%	5-9	55.69
33	Dalton Nixon		19:13	3-8	0-2	0-0	3	7	10	3	1	6	1	1	0	1	0	23	GM EG%	28-68	41.2%
44	Connor Hardin	ng	22:59	4-8	2-5	0-0	1	2	3	3	0	10	0	0	0	0	1	13	3PT%	12-37	32.4%
2	Zac Seljaas		10:09	0-4	0-3	0-0	0	1	1	0	0	0	0	0	0	0	1	3	FT%	7-13	53.8%
21	Trevin Knell		06:51	0-2	0-2	0-0	0	0	0	2	0	0	0	0	1	0	0	-1	Dead	Ball Rebo	ounds:3
3	Blaze Nield		03:04	0-0	0-0	0-0	0	1	1	0	0	0	0	0	0	0	0	-1			
13	Taylor Maugha	an	00:44	0-0	0-0	0-0	0	0	0	0	0	0	0	1	0	0	0	-1			
15	Cameron Pea		00:44	0-0	0-0	0-0	0	0	0	0	0	0	0	0	0	0	0	-1			
24	Evan Trov		00:44	0-0	0-0	0-0	0	1	1	0	0	0	õ	0	0	0	0	-1			
Tear	,		00.11	00	00	100	0	0	0	Ŭ	-	0	Ŭ	0	Ŭ	Ĭ					
Tota				28-68	12-37	7-13	÷		49	15	13	75	17	9	2	2	5	33			
TOLA	15			20.00	12-37	7-13	1	30	49	15	13	75						IONE			
	ĺ	NEV	BYL	J I	Deinte			NE			_						_				
Biac	est lead	0 (1 st 20:00)	34 (2 nd 3		Points	-		NE	_	-	Pe	riod	by F	-	<u> </u>						
	Scoring Run	/		- /	Turno	vers		6	1	<u> </u>			1st	21	nd	TO	Г				
	•	6(1st 1:59)	11(2 nd 3	5:32)	Paint			22	: 2	8	1.	EV	22	2	0	42					
Lead	I Changes	C			Secon		nce		1	<u> </u>	IN		22	2	.0	42					
Leac Time	Changes Is Tied with Lead	00:00	38:0		Secon Fast B		nce	12	1	7 4 6	-	YU	34	4	-	42 75	_				

NC	тад							Baski BYU Wint Sm 2019-2	artHor	Utal me, S	h St Salt La	ke C		sh								ince: 10,2
370 -	60			cord: 9-													Off	icials:	Randy	McCall, E	Eric Curry,	Rick Ran
310-	- 68		не	FG	4 3P	FT	Be	boun	ds	Fou	ıls					Blo	cks			Shooti	ng By Pe	eriod
NO.	Name		Min	M-A	M-A	M-A	OR	DR T	от	PF	FD	TP	AS	то	ST	BS	BA	+/-	1st	FG%	14-27	51.99
23	Yoeli Childs	F	29:58	9-15	2-2	0-0	1	9 '	10	2	1	20	0	2	1	1	2	6		3PT%	6-12	50.09
40	Kolby Lee	F	16:41	3-4	0-0	0-0	3	1	4	2	0	6	0	0	0	0	1	-7		FT%	1-1	100
4	Alex Barcello	G	27:36	3-9	1-4	0-0	0	2	2	1	1	7	2	1	0	0	0	4	2nd	FG%	14-32	43.89
5	Jake Toolson	G	29:41	2-9	1-6	0-1	1	4	5	2	3	5	4	3	2	1	1	-4	-	3PT%	5-16	31.35
30	TJ Haws	G		6-13	4-10		0					16	5	3	2	0	0	6		FT%	0-2	01.01
33	Dalton Nixon		22:57	1-3	0-1	0-1	1	3	4	3	3	2	3	0	0	1	0	15	GM	IEG%	28-59	47.5
2	Zac Seljaas		08:17	2-2	1-1	1-1	0	1	1	1	1	6	0	0	0	0	0	0		3PT%	11-28	39.39
44	Connor Hardi	na	23:50	2-3	2-3	0-0	0	3	3	0	1	6	0	0	0	0	0	-2		FT%	1-3	33.35
21	Trevin Knell		04:10	0-1	0-1	0-0	0	0	0	0	0	0	1	0	0	0	0	2	_	Dead	Ball Rebo	
Tear			01.10	0.	1 0 1	00	0		2	<u> </u>	·	0		1	•	Ŭ		-		Deau	Dall Nebu	Julius. 0
				00.50	44.04		-		_		10	68	15	10	5	3	4	4				
	IIS St 64		Re	28-59 cord: 10	_		6 B(13 For			Te	chn	ical	Foul	s::N		_	Shooti	na By Pa	ariod
Jtah 1			Re Min			5 1-3 FT M-A	R	ebour	ıds	For		TP			ical	Foul	· ·		1 st	Shooti FG%	ng By Pe 10-25	
Jtah 1	St 64	derson F	Min	cord: 10 FG)-2 3P	FT	R	ebour	ıds	For	uls		Te	chn	ical	Foul	s::N	ONE	1 st			40.0
Jtah	St 64 Name	lerson F F	Min 26:18	FG M-A)-2 ЗР м-а	FT M-A	Re	ebour DR 1	Ids TOT	Fo	uls FD	тр	Te	TO	ical ST	Foul Blo BS	IS::N	0NE +/-	1 st	FG%	10-25	40.09
NO.	St 64 Name Alphonso And		Min 26:18 21:24	Cord: 10 FG M-A 6-11	-2 3P M-A 2-5	FT M-A 0-0	Re or	ebour DR 1	ids rot 4	For PF	uls FD 0	TP 14	Te AS 1	TO 1	ical ST	Blc BS	IS::N	ONE +/- 0	Ĺ	FG% 3PT%	10-25 3-12	40.09 25.09 83.39
NO. 10 34	St 64 Name Alphonso And Justin Bean	F	Min 26:18 21:24 39:39	Cord: 10 FG M-A 6-11 3-9	-2 3P M-A 2-5 0-1	FT M-A 0-0 2-2	Re or 0 3	ebour DR 1 4 7	ids гот 4 10	For PF	uls FD 0 1	TP 14 8	Te AS 1 0	TO 1 2	ical ST 1 0	Foul BIC BS 1 2	s::N bcks BA 0 1	+/- 0 1	Ĺ	FG% 3PT% FT%	10-25 3-12 5-6	40.09 25.09 83.39 40.09
NO. 10 34 5	St 64 Name Alphonso And Justin Bean Sam Merrill	F	Min 26:18 21:24 39:39 35:36	FG M-A 6-11 3-9 2-10	3P M-A 2-5 0-1 0-4	FT M-A 0-0 2-2 7-8	Re 0R 0 3 2	ebour DR 1 4 7 6	ids гот 4 10 8	For PF 1 4 3	uls FD 0 1 5	TP 14 8 11	AS 1 3	TO 1 2 1	ST 1 0 1	Foul BIC BS 1 2 0	BA 0 1 2	+/- 0 1 -6	Ĺ	FG% 3PT% FT% FG%	10-25 3-12 5-6 12-30	40.09 25.09 83.39 40.09 33.39
NO. 10 34 5 15	St 64 Name Alphonso And Justin Bean Sam Merrill Abel Porter	F G G G	Min 26:18 21:24 39:39 35:36	6-11 3-9 2-10 5-7	3P M-A 2-5 0-1 0-4 3-4	FT M-A 0-0 2-2 7-8 0-0	Re OR 0 3 2 0	ebour DR 7 6 2	ids гот 4 10 8 2	For PF 1 4 3 1	uls FD 0 1 5 3	TP 14 8 11 13	Te AS 1 0 3 4	TO 1 2 1 1	ST 1 0 1 0	Foul BS 1 2 0 0	BA 0 1 2 0	+/- 0 1 -6 -4	2 nd	FG% 3PT% FT% FG% 3PT%	10-25 3-12 5-6 12-30 3-9	40.09 25.09 83.39 40.09 33.39 909
NO. 10 34 5 15 22	St 64 Name Alphonso And Justin Bean Sam Merrill Abel Porter Brock Miller	F G G G	Min 26:18 21:24 39:39 35:36 23:44	Cord: 10 FG M-A 6-11 3-9 2-10 5-7 2-6	-2 3P M-A 2-5 0-1 0-4 3-4 1-3	FT M-A 0-0 2-2 7-8 0-0 0-0	Re 0 3 2 0 0	ebour DR 1 4 7 6 2 0	nds not 4 10 8 2 0	For PF 1 4 3 1 2	uls FD 0 1 5 3 0	TP 14 8 11 13 5	Te AS 1 0 3 4 0	TO 1 2 1 1 2	ST 1 0 1 0 0	Foul BS 1 2 0 0 0	0 0 0 1 2 0 0 0	+/- 0 1 -6 -4 -2	2 nd	FG% 3PT% FT% FG% 3PT% FT%	10-25 3-12 5-6 12-30 3-9 9-10	40.09 25.09 83.39 40.09 33.39 909 40.09
NO. 10 34 5 15 22 23	St 64 Name Alphonso And Justin Bean Sam Merrill Abel Porter Brock Miller Neemias Que	F G G G	Min 26:18 21:24 39:39 35:36 23:44 23:00	FG M-A 6-11 3-9 2-10 5-7 2-6 4-7	3P M-A 2-5 0-1 0-4 3-4 1-3 0-0	FT M-A 0-0 2-2 7-8 0-0 0-0 3-4	Re OR 0 3 2 0 0 3 3	ebour DR 7 4 7 6 2 0 6	ids rot 4 10 8 2 0 9	For PF 1 4 3 1 2 0	uls FD 0 1 5 3 0 3	TP 14 8 11 13 5 11	AS 1 0 3 4 0 2	TO 1 2 1 2 2 2	ST 1 0 1 0 0 0	Foul BS 1 2 0 0 0 1	0 0 1 2 0 0 0 0	+/- 0 1 -6 -4 -2 -5	2 nd	FG% 3PT% FT% FG% 3PT% FT%	10-25 3-12 5-6 12-30 3-9 9-10 22-55	40.09 25.09 83.39 40.09 33.39 909 40.09 28.69
NO. 10 34 5 15 22 23 24 32	St 64 Alphonso And Justin Bean Sam Merrill Abel Porter Brock Miller Neemias Que Diogo Brito Trevin Dorius	F G G G	Min 26:18 21:24 39:39 35:36 23:44 23:00 26:07	Cord: 10 FG M-A 6-11 3-9 2-10 5-7 2-6 4-7 0-5 0-0	3P M-A 2-5 0-1 0-4 3-4 1-3 0-0 0-4	FT M-A 0-0 2-2 7-8 0-0 0-0 3-4 2-2	Re OR 0 3 2 0 0 3 1	ebour 1 DR 1 4 7 6 2 0 6 1	ids rot 4 10 8 2 0 9 2	For PF 1 4 3 1 2 0 2	uls FD 0 1 5 3 0 3 1	TP 14 8 11 13 5 11 2	AS 1 0 3 4 0 2 0	TO 1 2 1 1 2 2 1	ST 1 0 1 0 0 0 0	Foul BS 1 2 0 0 0 1 0	BA 0 1 2 0 0 0 0 0 0	ONE +/- 0 1 -6 -4 -2 -5 -6	2 nd	FG% 3PT% FT% 4 FG% 3PT% FT% 3PT% 5T%	10-25 3-12 5-6 12-30 3-9 9-10 22-55 6-21	40.09 25.09 83.39 40.09 33.39 909 40.09 28.69 87.59
Jtah : NO. 10 34 5 15 22 23 24 32 Tear	St 64 Name Alphonso And Justin Bean Sam Merrill Abel Porter Brock Miller Neemias Que Diogo Brito Trevin Dorius n	F G G G	Min 26:18 21:24 39:39 35:36 23:44 23:00 26:07	FG M-A 6-11 3-9 2-10 5-7 2-6 4-7 0-5	3P M-A 2-5 0-1 0-4 3-4 1-3 0-0 0-4	FT M-A 0-0 2-2 7-8 0-0 0-0 3-4 2-2	Re 0R 0 3 2 0 0 3 1 0	ebour a DR 4 7 6 2 0 6 1 0 1	ids rot 4 10 8 2 0 9 2 0	For PF 1 4 3 1 2 0 2	uls FD 0 1 5 3 0 3 1 0	TP 14 8 11 13 5 11 2 0	AS 1 0 3 4 0 2 0	TO 1 2 1 1 2 1 1 2 1 1	ST 1 0 1 0 0 0 0	Foul BS 1 2 0 0 0 1 0	BA 0 1 2 0 0 0 0 0 0	ONE +/- 0 1 -6 -4 -2 -5 -6	2 nd	FG% 3PT% FT% 4 FG% 3PT% FT% 3PT% 5T%	10-25 3-12 5-6 12-30 3-9 9-10 22-55 6-21 14-16	40.09 25.09 83.39 40.09 33.39 909 40.09 28.69 87.59
NO. 10 34 5 15 22 23 24 32	St 64 Name Alphonso And Justin Bean Sam Merrill Abel Porter Brock Miller Neemias Que Diogo Brito Trevin Dorius n	F G G G	Min 26:18 21:24 39:39 35:36 23:44 23:00 26:07	Cord: 10 FG M-A 6-11 3-9 2-10 5-7 2-6 4-7 0-5 0-0	-2 3P M-A 2-5 0-1 0-4 3-4 1-3 0-0 0-4 0-0	FT M-A 0-0 2-2 7-8 0-0 0-0 3-4 2-2 0-0	Re OR 0 3 2 0 0 3 1 0 0 0 3 1 0 0	ebour a DR 4 7 6 2 0 6 1 0 1	nds rot 4 10 8 2 0 9 2 0 1	For PF 1 4 3 1 2 0 2 0	uls FD 0 1 5 3 0 3 1 0	TP 14 8 11 13 5 11 2 0 0	AS 1 0 3 4 0 2 0 0 0	TO 1 2 1 1 2 2 1 1 1 0 11	ST 1 0 1 0 0 0 0 0 0 2	Bic BS 1 2 0 0 0 1 0 0 1 0 0 1 0 0 1 0 0 1 1 0 0 0 1 1 0 0 0 1 1 0 0 0 1 0 0 0 1 0 0 0 0 0 0 0 0 0 0 0 0 0	s::N bcks BA 0 1 2 0 0 0 0 0 0 0 0 0 0 0 0	+/- 0 1 -6 -4 -2 -5 -6 2 -4	2 nd	FG% 3PT% FT% 4 FG% 3PT% FT% 3PT% 5T%	10-25 3-12 5-6 12-30 3-9 9-10 22-55 6-21 14-16	40.09 25.09 83.39 40.09 33.39 909 40.09 28.69 87.59
Jtah : NO. 10 34 5 15 22 23 24 32 Tear	St 64 Name Alphonso And Justin Bean Sam Merrill Abel Porter Brock Miller Neemias Que Diogo Brito Trevin Dorius n	F G G G	Min 26:18 21:24 39:39 35:36 23:44 23:00 26:07	Cord: 10 FG M-A 6-11 3-9 2-10 5-7 2-6 4-7 0-5 0-0 22-55	3P M-A 2-5 0-1 0-4 3-4 1-3 0-0 0-4 0-0 0-4 0-0 6-21	FT M-A 0-0 2-2 7-8 0-0 0-0 3-4 2-2 0-0 14-16	Re OR 0 3 2 0 0 3 1 0 0 0 3 1 0 0	ebour DR 7 4 7 6 2 0 6 1 0 1 27	rot 4 10 8 2 0 9 2 0 1 36	For PF 1 4 3 1 2 0 2 0 13	uls FD 0 1 5 3 0 3 1 0 1 3 1 0	TP 14 8 11 13 5 11 2 0 0 64	Te AS 1 0 3 4 0 2 0 0 0 10 Te	TO 1 2 1 1 2 2 1 1 2 1 1 0 11 2 1 1 2 2 1 1 1 2 2 1 1 1 2 2 1 1 2 1 1 2 2 1 1 1 2 2 1 1 1 2 2 1	ST 1 0 1 0 0 0 0 0 0 0 1 1 0 0 0 0 0 0 0 0 0 0 0 0 0	Bio Bio Bio C Bio C C C C C C C C	BA 0 1 2 0 0 0 0 0 0 0 0 0 0 0 0 0 0 0 0 0	+/- 0 1 -6 -4 -2 -5 -6 2 -4 -4	2 nd	FG% 3PT% FT% 4 FG% 3PT% FT% 3PT% 5T%	10-25 3-12 5-6 12-30 3-9 9-10 22-55 6-21 14-16	40.09 25.09 83.39 40.09 33.39 909 40.09 28.69 87.59
NO. 10 34 5 12 23 24 32 Tear	St 64 Name Alphonso And Justin Bean Sam Merrill Abel Porter Brock Miller Neemias Que Diogo Brito Trevin Dorius n	F G G S ata	Min 26:18 21:24 39:39 35:36 23:44 23:00 26:07 04:12	Cord: 10 FG M-A 6-11 3-9 2-10 5-7 2-6 4-7 0-5 0-0 22-55 J (10)	-2 3P M-A 2-5 0-1 0-4 3-4 1-3 0-0 0-4 0-0	FT M-A 0-0 2-2 7-8 0-0 0-0 3-4 2-2 0-0 14-16	Re OR 0 3 2 0 0 3 1 0 0 0 3 1 0 0	ebour a DR 4 7 6 2 0 6 1 0 1	nds rot 4 10 8 2 0 9 2 0 1	For PF 1 4 3 1 2 0 2 0 13 U	uls FD 0 1 5 3 0 3 1 0 1 3 1 0	TP 14 8 11 13 5 11 2 0 0 64	Te AS 1 0 3 4 0 2 0 0 0 10 Te by F	TO 1 2 1 1 2 1 1 2 1 1 0 11 echn	ST 1 0 1 0 0 0 0 0 0 0 0 0 0 0 0 0	Foul Blc BS 1 2 0 0 0 1 0 0 1 0 0 4 Foul Corin	BA 0 1 2 0 0 0 0 0 0 0 0 0 0 0 0 0 0 0 0 0	+/- 0 1 -6 -4 -2 -5 -6 2 -4 -4	2 nd	FG% 3PT% FT% 4 FG% 3PT% FT% 3PT% 5T%	10-25 3-12 5-6 12-30 3-9 9-10 22-55 6-21 14-16	40.09 25.09 83.39 40.09 33.39 909 40.09 28.69 87.59
NO. 10 34 5 122 23 24 32 Tear Tota	St 64 Name Alphonso And Justin Bean Sam Merrill Brock Miller Neemias Que Diogo Brito Trevin Dorius n Is	F G G S ta 9 (2 nd 16:12)	Min 26:18 21:24 39:39 35:36 23:44 23:00 26:07 04:12 USU	Cord: 10 FG M-A 6-11 3-9 2-10 5-7 2-6 4-7 0-5 0-0 22-55 22-55 J :49)	→2 3P M-A 2-5 0-1 0-4 3-4 1-3 0-0 0-4 0-0 0-4 0-0 6-21 Points	FT M-A 0-0 2-2 7-8 0-0 0-0 3-4 2-2 0-0 14-16	Re OR 0 3 2 0 0 3 1 0 0 0 3 1 0 0	Byue	ds rot 4 10 8 2 0 9 2 0 1 36	For PF 1 4 3 1 2 0 2 0 13 U	uls FD 0 1 5 3 0 3 1 0 13	TP 14 8 11 13 5 11 2 0 64	Te AS 1 0 3 4 0 2 0 0 0 10 Te by F	TO 1 2 1 1 2 1 1 2 1 1 2 1 1 2 1 1 2 1 1 2 1 1 2 1 1 2 1 1 2 2 1 2 2 1 2 2 1 2 2 1 2 2 1 2 2 1 2 2 1 2 2 1 2 2 1 2 2 1 2 2 1 2 2 1 2 2 1 2 2 1 2 2 1 2 2 1 2 2 1 2 2 1 2 1 2 2 1 2 2 1 2 2 1 2 2 1 2 2 1 2 2 1 2 2 1 2 2 1 2 2 2 2 2 2 2 2 2 2 2 2 2	I 0 1 0 0 0 0 0 0 0 0 0 0 0 0 0 0 0 0 0	Foul BIC BS 1 2 0 0 1 0 1 0 1 0 1 0 0 1 0 </td <td>BA 0 1 2 0 0 0 0 0 0 0 0 0 0 0 0 0 0 0 0 0</td> <td>+/- 0 1 -6 -4 -2 -5 -6 2 -4 -4</td> <td>2nd</td> <td>FG% 3PT% FT% 4 FG% 3PT% FT% 3PT% 5T%</td> <td>10-25 3-12 5-6 12-30 3-9 9-10 22-55 6-21 14-16</td> <td>40.09 25.09 83.39 40.09 33.39 909 40.09 28.69 87.59</td>	BA 0 1 2 0 0 0 0 0 0 0 0 0 0 0 0 0 0 0 0 0	+/- 0 1 -6 -4 -2 -5 -6 2 -4 -4	2 nd	FG% 3PT% FT% 4 FG% 3PT% FT% 3PT% 5T%	10-25 3-12 5-6 12-30 3-9 9-10 22-55 6-21 14-16	40.09 25.09 83.39 40.09 33.39 909 40.09 28.69 87.59
Jtah 10 34 5 12 23 24 32 Tear Tota Bigg	St 64 Name Alphonso And Justin Bean Sam Merrill Abel Porter Neemias Que Diogo Brito Trevin Dorius m Is pest lead	F G G S ta 9 (2 nd 16:12)	Min 26:18 21:24 39:39 35:36 23:44 23:00 26:07 04:12 USU USU	Cord: 10 FG M-A 6-11 3-9 2-10 5-7 2-6 4-7 0-5 0-0 22-55 22-55 J 22-55	-2 3P M-A 2-5 0-1 0-4 3-4 1-3 0-0 0-4 0-0 0-4 0-0 6-21 Points Turno	FT M-A 0-0 2-2 7-8 0-0 0-0 3-4 2-2 0-0 14-16 s from vers	Re 0R 0 3 2 0 0 3 1 0 9	ebour a DR a b c a b c c c c c c c c	Ids TOT 4 10 8 2 0 9 2 0 1 36 US 5	For PF 1 4 3 1 2 0 2 0 13 U	uls FD 0 1 5 3 0 3 1 0 1 3 1 0	TP 14 8 11 13 5 11 2 0 64	Te AS 1 0 3 4 0 2 0 0 0 10 Te by F	TO 1 2 1 1 2 1 1 2 1 1 0 11 echn	I 0 1 0 0 0 0 0 0 0 0 0 0 0 0 0 0 0 0 0	Foul Blc BS 1 2 0 0 0 1 0 0 1 0 0 4 Foul Corin	BA 0 1 2 0 0 0 0 0 0 0 0 0 0 0 0 0 0 0 0 0	+/- 0 1 -6 -4 -2 -5 -6 2 -4 -4	2 nd	FG% 3PT% FT% 4 FG% 3PT% FT% 3PT% 5T%	10-25 3-12 5-6 12-30 3-9 9-10 22-55 6-21 14-16	40.09 25.09 83.39 40.09 33.39 909 40.09 28.69 87.59
Jtah NO. 10 34 5 122 23 24 32 Tear Bigg Best Leace	St 64 Name Alphonso And Justin Bean Sam Merrill Abel Porter Brock Miller Neemias Que Diogo Brito Trevin Dorius n Is Scoring Run	F G G Sta 9 (2 nd 16:12) 9(1 st 17:01)	Min 26:18 21:24 39:39 35:36 23:44 23:00 26:07 04:12 USU USU	Cord: 10 FG MA 6-11 3-9 2-10 5-7 2-6 4-7 0-5 0-0 22-55 J (49) 22:30)	-2 3P M-A 2-5 0-1 0-4 1-3 0-0 0-4 1-3 0-0 0-4 0-0 0-4 0-0 0-4 0-0 0-4 0-0 0-4 0-1 0-4 0-1 0-4 0-1 0-4 0-1 0-4 0-1 0-4 0-1 0-4 0-4 0-1 0-4 0-4 0-1 0-4 0-4 0-4 0-4 0-4 0-4 0-4 0-4	FT M-A 0-0 2-2 7-8 0-0 0-0 0-0 3-4 2-2 0-0 14-16 s from vers	Re 0R 0 3 2 0 0 3 1 0 9	ebour a DR a b c a b c c c c c c c c	Ids TOT 4 10 8 2 0 9 2 0 1 36 US 5 24	For PF 1 4 3 1 2 0 2 0 13 U 4 4 1 2 0 1 1 1 2 0 2 0 1 1 1 1 1 2 0 2 0 1 1 1 1 1 1 2 0 1 1 1 1 1 1 1 1 1 1 1 1 1	uls FD 0 1 5 3 0 3 1 0 13	TP 14 8 11 13 5 11 2 0 64 64	Te AS 1 0 3 4 0 2 0 0 0 10 Te by F	TO 1 2 1 1 2 1 1 2 1 1 2 1 1 2 1 1 2 1 1 2 1 1 2 1 1 2 1 1 2 2 1 2 1 2 1 2 2 1 2 1 1 2 2 1 2 1 1 2 2 1 2 1 1 2 2 1 2 1 1 2 2 1 2 1 1 2 2 1 1 1 2 2 1 1 1 1 1 2 2 1 1 1 1 1 1 1 1 1 1 1 1 1	ST 1 0 1 0 0 0 0 0 0 0 0 0 0 0 0 0	Foul BIC BS 1 2 0 0 1 0 1 0 1 0 1 0 0 1 0 </td <td>BA 0 1 2 0 0 0 0 0 0 0 0 0 0 0 0 0 0 0 0 0</td> <td>+/- 0 1 -6 -4 -2 -5 -6 2 -4 -4</td> <td>2nd</td> <td>FG% 3PT% FT% 4 FG% 3PT% FT% 3PT% 5T%</td> <td>10-25 3-12 5-6 12-30 3-9 9-10 22-55 6-21 14-16</td> <td>40.09 25.09 83.39 40.09 33.39 909 40.09 28.69 87.59</td>	BA 0 1 2 0 0 0 0 0 0 0 0 0 0 0 0 0 0 0 0 0	+/- 0 1 -6 -4 -2 -5 -6 2 -4 -4	2 nd	FG% 3PT% FT% 4 FG% 3PT% FT% 3PT% 5T%	10-25 3-12 5-6 12-30 3-9 9-10 22-55 6-21 14-16	40.09 25.09 83.39 40.09 33.39 909 40.09 28.69 87.59

2019-20 BOX SCORES

Official Basketball Box Score - Final Weber St. at BYU 12/22/19 Marriott Center, Provo 2019-20 Men's Basketball

NCAA

Game Time: 2:05 AM Game Duration: 1:47 Attendance: 11,662

Officials: Bob Staffen, Kelly Self, Glen Mayber

Webe	r St 61		Re	cord: 4-																	
				FG	3P	FT	Re	bou	nds	Fo	uls	тр	AS	то	ST	Blo	cks	+/-	Shooti	ng By Pe	eriod
NO.	Name		Min	M-A	M-A	M-A	OR	DR	тот	PF			-	-	-		BA	T /-	1 st FG%	9-26	34
11	Michal Kozak	F	29:49	4-9	0-3	1-4	1	2	3	3	2	9	2	0	0	0	1	-32	3PT%	2-9	22
3	KJ Cunningha	am G		3-5	1-1	0-0	1	3	4	1	2	7	0	4	1	0	0	-22	FT%	4-8	
4	Kham Davis	G		2-8	1-7	2-4	0	8	8	3	3	7	5	2	1	0	0	-20	2nd FG%	15-30	50
5	Cody John	G		2-11	0-4	1-2	0	2	2	1	2	5	1	0	1	0	0	-15	3PT%	4-13	30
10	Jerrick Hardir	ng G	38:42	10-16	4-7	3-3	0	2	2	2	4	27	3	3	1	0	0	-32	FT%	3-7	42
33	Tim Fuller		13:35	1-3	0-0	0-0	1	3	4	4	0	2	1	1	0	0	2	-11	GM FG%	24-56	42
23	Judah Jordan		10:36	1-3	0-0	0-2	1	2	3	2	2	2	1	1	1	0	1	-6	3PT%	6-22	27
12	Israel Barnes		12:30	0-0	0-0	0-0	0	0	0	0	0	0	1	1	0	0	0	-14	FT%	7-15	46
24	Dima Zdor		01:18	1-1	0-0	0-0	0	0	0	0	0	2	0	1	0	0	0	2	Dead	Ball Rebo	ound
Tear	n						0	0	0			0		0							
Tota	ls			24-56	6-22	7-15	4	22	26	16	15	61	14	13	5	0	4	-30			
												Tech	nica	I Fo	uls:F	lardi	na 1º	^t 8:58			
BYU -	01		Po	cord: 10																	
510-	. 91		ne	FG	3P	FT	D	ebou	inde	E	ouls	1		1	1	BI	ocks		Shooti	ng By Pe	arior
NO	Name		Min	M-A	M-A	M-A						TP	AS	то	ST	BS	RA	+/-	1st FG%	20-25	80
23	Yoeli Childs	F		11-13	1-1	5-8	1	7	8	4	5	28	2	4	0	2	0	28	3PT%	5-8	62
33	Dalton Nixon	F		5-7	1-3	0-0	0		3	4	0	11	3	1	1	1	0	19	FT%	6-11	54
4	Alex Barcello	G		6-10	4-6	2-2	0		1	3	2	18	2	1	1	0	0	18	and FG%	15-31	45
5	Jake Toolson	G		4-5	2-2	0-1	0	4	4	2	2	10		2	1	1	0	17	2 1 G/0 3PT%	4-11	36
30	TJ Haws		31:12	3-8	1-4	2-4	0	5	5	1	2	9	10	2	1	0	0	19	ET%	6-10	0.
2	Zac Seliaas		24:37	1-4	0-1	2-4	1	6	7	1	2	4	2	0	0	0	0	17	GM FG%	35-56	62
44	Connor Hardi	ng	22:17	5-8	0-1	1-2	1	3	4	1	2	11	2	2	0	0	0	29	3PT%	9-19	47
21	Trevin Knell		04:04	0-0	0-0	0-0	0	1	1	0	0	0	0	0	0	0	0	4	FT%	12-21	57
3	Blaze Nield		06:52	0-0	0-0	0-0	0	0	0	0	0	0	1	0	0	0	0	5	Dead	Ball Rebo	ound
13	Taylor Maugh	an	01:18	0-0	0-0	0-0	0	0	0	0	0	0	0	0	1	0	0	-2			
15	Cameron Pea	irson	01:18	0-0	0-0	0-0	0	0	0	0	0	0	0	0	0	0	0	-2			
24	Evan Troy		01:18	0-1	0-1	0-0	0	0	0	0	0	0	0	0	0	0	0	-2			
Tean	n						1	2	3			0		0							
Tota	ls			35-56	9-19	12-21	4	32	36	16	15	91	27	12	5	4	0	30			
											1	Tech	nica	I Fo	uls:+	lardi	na 1º	^{it} 8:58			
		WSU	5.4															0.00			
			BYL		Points	s from		WS	UB	YU	Pr	erior	i by F	Perio	od S	corir	na				
		3 (1 st 19:28)	32 (2 nd	1:48)	Turno	vers		5	2	21	F		15		nd	TO					
Best	Scoring Run	6(2 nd 16:10)	10(1st 7	:03)	Paint			20) 4	14	H		-		-	-	·				
Lead	Changes	1			Secor	nd Cha	ince	4	+	6	v	vsu	24	1	37	61					
	es Tied	1			Fast E	Breaks		5	+	7	F	370	51	+	40	91					

NC	ад						-	ral 1	Rob Marr	all Box erts riott Ce en's Ba	at E	Prove					01	ficials:	Ranc	ty McCall, I	Game Du Attenda	me: 2:05 A ration: 1:4 nce: 12,36 Rick Rand
)ral F	Roberts - 73		F	ecord: 7	-6																	
NO.	Name		Mir	FG M-A	3P M-A	FT M-A	Reb or I	DR 1		Fou PF		TP	AS	то	sτ	Blo BS	CKS BA	+/-	1 ⁵¹		ng By Pe 12-30	eriod 40.0%
00	Kevin Obanor		F 27:3	1 4-13	2-6	2-2	3	7	10	2	1	12	1	3	0	2	1	-8	.	3PT%	4-13	30.8%
23	Emmanuel Na	ekwesi I	F 35:3	7 10-1	6 0-1	3-4	6	11	17	2	2	23	0	1	0	0	0	-4	.	FT%	2-2	1009
2	Deondre Burn	s (G 32:3	1 2-10	0-2	0-0	0	2	2	3	0	4	8	1	0	0	0	-6	2 ⁿ	d FG%	18-44	40.99
3	Max Abmas	(G 34:4	3 4-14	1-8	0-0	0	3	3	2	2	9	2	1	1	0	2	0	. F	3PT%	4-14	28.69
10	Sam Kearns	0	3 25:3	0 3-7	2-4	0-0	0	1	1	3	1	8	1	1	1	0	0	-10		FT%	3-5	60%
1	Elijah Lufile		09:0	2 3-5	0-0	0-1	4	1	5	1	1	6	0	2	0	0	0	-6	Gr	M FG%	30-74	40.5%
13	Aidan Saunde	rs	11:0	8 1-2	0-1	0-0	0	1	1	1	0	2	1	1	1	0	0	-3	, Ľ	3PT%	8-27	29.69
21	Ty Lazenby		15:4	9 2-5	2-3	0-0	0	2	2	3	3	6	1	0	1	0	1	-2	.	FT%	5-7	71.49
22	Francis Lācis		08:0	9 1-2	1-2	0-0	0	1	1	1	0	3	0	0	0	1	0	9	, -	Dead	Ball Rebo	unds: 1.
Tear	n			1	_	-	3	1	4			0		1								
Tota	ils			30-7	4 8-27	5-7	16 3	30	46	18	10	73	14	11	4	3	4	-6				
YU -	- 79		F	ecord: 1									т	echn	nical			ONE				
-	- 79 Name		Mir	ecord: 1 FG M-A	1-4 3P M-A	FT M-A		ebou	Inds		uls FD	тр	T AS	1	1		IS::N	ONE	15		ng By Pe 13-33	
-			Mir	FG M-A	3P M-A							TP		1	1	Blo	ocks		15			39.49
NO. 23	Name		Mir 32:1	FG M-A 3 10-14	3P M-A	M-A	OR	DR	TOT	r PF	FD		AS	то	ST	Blo	BA	+/-	1 ^{s:}	t FG%	13-33	39.49 25.09
NO. 23	Name Yoeli Childs		Mir 32:1 23:1	FG M-A 3 10-14 2 0-3	3P M-A 0-1	M-A 3-5	OR 1	DR 6	тот 7	r PF	FD 5	23	AS 3	TO 2	ST	Blo BS 2	BA 0	+/- 5		t FG% 3PT%	13-33 5-20	39.49 25.09 509
NO. 23 33	Name Yoeli Childs Dalton Nixon	1	Mir 32:1 23:1 23:2	FG M-A 3 10-14 2 0-3 0 1-8	3P M-A 0-1 0-1	M-A 3-5 3-4	0R 1 3	DR 6 5	тот 7 8	r PF 3	FD 5 2	23 3	AS 3 0	TO 2 0	ST	Blo BS 2 1	BA 0	+/- 5 -3		t FG% 3PT% FT%	13-33 5-20 1-2	39.49 25.09 509 53.69
NO. 23 33 4	Name Yoeli Childs Dalton Nixon Alex Barcello	l	Mir 32:1 23:1 23:2 3 36:0	FG M-A 3 10-14 2 0-3 0 1-8 3 7-11	3P M-A 0-1 0-3	M-A 3-5 3-4 0-0	0R 1 3 3	DR 6 5 3	тот 7 8 6	7 PF 3 1	FD 5 2 2	23 3 2	AS 3 0 0	TO 2 0 0	ST 2 0 0	Blc BS 2 1 0	BA 0 1	+/- 5 -3 -5		4 FG% 3PT% FT%	13-33 5-20 1-2 15-28	39.49 25.09 509 53.69 40.09
NO. 23 33 4 5	Name Yoeli Childs Dalton Nixon Alex Barcello Jake Toolson		Mir 32:1 23:1 23:2 3 36:0	FG M-A 3 10-14 2 0-3 0 1-8 3 7-11 2 5-12	3P M-A 0-1 0-1 0-3 4-8	M-A 3-5 3-4 0-0 4-4	0R 1 3 3 0	DR 6 5 3 6	T01 7 8 6 6	T PF 3 1 1 2	FD 5 2 2 4	23 3 2 22	AS 3 0 0 8	TO 2 0 0 3	ST 2 0 0 2	Blc BS 2 1 0 0	0 BA 0 1 1 0	+/- 5 -3 -5 12	2 ⁿ	t FG% 3PT% FT% d FG% 3PT%	13-33 5-20 1-2 15-28 4-10	39.49 25.09 509 53.69 40.09 72.29
NO. 23 33 4 5 30	Name Yoeli Childs Dalton Nixon Alex Barcello Jake Toolson TJ Haws		Mir 32:1 23:1 23:2 3 23:2 3 36:0 3 37:2	FG M-A 3 10-14 2 0-3 0 1-8 3 7-11 2 5-12 3 2-5	3P M-A 0-1 0-1 0-3 4-8 1-7	M-A 3-5 3-4 0-0 4-4 3-4	0R 1 3 3 0 0	DR 6 5 3 6 1	тот 7 8 6 6	T PF 3 1 1 2 0	FD 5 2 2 4 4	23 3 2 22 14	AS 3 0 0 8 6	TO 2 0 0 3 1	ST 2 0 2 1	Blc BS 2 1 0 0 1	0 BA 0 1 1 0 0 0	+/- 5 -3 -5 12 8	2 ⁿ	⁴ FG% 3PT% FT% ⁴⁰ FG% 3PT% FT%	13-33 5-20 1-2 15-28 4-10 13-18	39.49 25.09 509 53.69 40.09 72.29 45.99
NO. 23 33 4 5 30 2	Name Yoeli Childs Dalton Nixon Alex Barcello Jake Toolson TJ Haws Zac Seljaas		Mir 32:1 23:1 23:2 36:0 36:0 37:2 16:2	FG M-A 3 10-14 2 0-3 0 1-8 3 7-11 2 5-12 3 2-5 7 1-2	3P M-A 0-1 0-3 4-8 1-7 2-5	M-A 3-5 3-4 0-0 4-4 3-4 0-0	0R 1 3 3 0 0 0 0	DR 6 5 3 6 1 2	7 8 6 1 2	r PF 3 1 1 2 0 0	FD 5 2 4 4 0	23 3 2 22 14 6	AS 3 0 0 8 6 0	TO 2 0 3 1 0	ST 2 0 2 1 0	Blc BS 2 1 0 0 1 0	0 BA 0 1 1 0 0 0 0	+/- 5 -3 -5 12 8 9	2 ⁿ	* FG% 3PT% FT% * FG% 3PT% FT% M FG%	13-33 5-20 1-2 15-28 4-10 13-18 28-61	39.49 25.09 509 53.69 40.09 72.29 45.99 30.09
NO. 23 33 4 5 30 2 40 44	Name Yoeli Childs Dalton Nixon Alex Barcello Jake Toolson TJ Haws Zac Seljaas Kolby Lee Connor Hardir		Mir 32:1 23:1 23:2 36:0 36:0 37:2 16:2 03:3	FG M-A 3 10-14 2 0-3 0 1-8 3 7-11 2 5-12 3 2-5 7 1-2	3P M-A 0-1 0-3 4-8 1-7 2-5 1-1	M-A 3-5 3-4 0-0 4-4 3-4 0-0 0-0	0R 1 3 0 0 0 0 0 0	DR 6 5 3 6 1 2 0	T01 7 8 6 6 1 2 0	r PF 3 1 1 2 0 0 1	FD 5 2 4 4 0 0	23 3 2 22 14 6 3	AS 3 0 0 8 6 0 0	TO 2 0 3 1 0 1	ST 2 0 2 1 0 0 0	Blc BS 2 1 0 0 1 0 0	DCks BA 0 1 1 0 0 0 0 1	+/- 5 -3 -5 12 8 9 5	2 ⁿ	* FG% 3PT% FT% *** 3PT% FT% M FG% 3PT% FT%	13-33 5-20 1-2 15-28 4-10 13-18 28-61 9-30	39.49 25.09 509 53.69 40.09 72.29 45.99 30.09 70.09
NO. 23 33 4 5 30 2 40 44 Tear	Name Yoeli Childs Dalton Nixon Alex Barcello Jake Toolson TJ Haws Zac Seljaas Kolby Lee Connor Hardir m		Mir 32:1 23:1 23:2 36:0 36:0 37:2 16:2 03:3	FG M-A 3 10-14 2 0-3 0 1-8 3 7-11 2 5-12 3 2-5 7 1-2	3P M-A 0-1 0-3 4-8 1-7 2-5 1-1 1-4	M-A 3-5 3-4 0-0 4-4 3-4 0-0 0-0	OR 1 3 0 0 0 0 0 0 0 1	DR 6 5 3 6 1 2 0 4	T01 7 8 6 1 2 0 4	r PF 3 1 1 2 0 0 1 2	FD 5 2 4 4 0 0	23 3 2 22 14 6 3 6	AS 3 0 0 8 6 0 0	TO 2 0 3 1 0 1 0	ST 2 0 2 1 0 0 0	Blc BS 2 1 0 0 1 0 0	DCks BA 0 1 1 0 0 0 0 1	+/- 5 -3 -5 12 8 9 5	2 ⁿ	* FG% 3PT% FT% *** 3PT% FT% M FG% 3PT% FT%	13-33 5-20 1-2 15-28 4-10 13-18 28-61 9-30 14-20	39.49 25.09 509 53.69 40.09 72.29 45.99 30.09 70.09
23 33 4 5 30 2 40	Name Yoeli Childs Dalton Nixon Alex Barcello Jake Toolson TJ Haws Zac Seljaas Kolby Lee Connor Hardir m		Mir 32:1 23:1 23:2 36:0 36:0 37:2 16:2 03:3	FG M-A 3 10-14 2 0-3 0 1-8 3 7-11 2 5-12 3 2-5 7 1-2 0 2-6	3P M-A 0-1 0-3 4-8 1-7 2-5 1-1 1-4	M-A 3-5 3-4 0-0 4-4 3-4 0-0 0-0 0-0 1-3	OR 1 3 0 0 0 0 0 0 0 1	DR 6 5 3 6 1 2 0 4 2	TOT 7 8 6 6 1 2 0 4 3	r PF 3 1 1 2 0 0 1 2	FD 5 2 2 4 4 0 0 1 1	23 3 2 22 14 6 3 6 0	AS 3 0 0 8 6 0 0 4 21	TO 2 0 3 1 0 1 0 1 0 7	ST 2 0 2 1 0 0 0 0 0 5	Blc BS 2 1 0 0 1 0 0 0 0	00000000000000000000000000000000000000	+/- 5 -3 -5 12 8 9 5 -1	2 ⁿ	* FG% 3PT% FT% *** 3PT% FT% M FG% 3PT% FT%	13-33 5-20 1-2 15-28 4-10 13-18 28-61 9-30 14-20	39.4% 25.0% 50% 53.6% 40.0% 72.2% 45.9% 30.0% 70.0%
NO. 23 33 4 5 30 2 40 44 Tear	Name Yoeli Childs Dalton Nixon Alex Barcello Jake Toolson TJ Haws Zac Seljaas Kolby Lee Connor Hardir m		Mir 32:1 23:1 23:2 36:0 36:0 37:2 16:2 03:3	FG M-A 3 10-14 2 0-3 0 1-8 3 7-11 2 5-12 3 2-5 7 1-2 0 2-6 28-61	3P M-A 0-1 0-3 4-8 1-7 2-5 1-1 1-4 9-30	M-A 3-5 3-4 0-0 4-4 3-4 0-0 0-0 1-3 14-2	0R 1 3 0 0 0 0 0 0 0 0 0 0 0 0 0	DR 6 5 3 6 1 2 0 4 2 29	T01 7 8 6 6 1 2 0 4 3 37	T PF 3 1 1 2 0 0 1 2 10 10	FD 5 2 2 4 4 0 0 1 18	23 3 2 22 14 6 3 6 0 79	AS 3 0 0 8 6 0 0 4 21 T	TO 2 0 3 1 0 1 0 0 7 echn	ST 2 0 2 1 0 0 0 0 5 5	Blc BS 2 1 0 0 1 0 0 1 0 0 0 4 Fou	BA 0 1 1 0 0 0 1 0 0 1 0 3 3	+/- 5 -3 -5 12 8 9 5 -1 6	2 ⁿ	* FG% 3PT% FT% *** 3PT% FT% M FG% 3PT% FT%	13-33 5-20 1-2 15-28 4-10 13-18 28-61 9-30 14-20	39.4% 25.0% 50% 53.6% 40.0% 72.2% 45.9% 30.0% 70.0%
NO. 23 33 4 5 30 2 40 44 Tear Tota	Name Yoeli Childs Dalton Nixon Alex Barcello Jake Toolson TJ Haws Zac Seljaas Kolby Lee Connor Hardir m Is	ig	Mir 32:1 23:2 36:0 37:2 16:2 03:3 27:4 B	FG M-A 3 10-14 2 0-3 0 1-8 3 7-11 2 5-12 3 2-5 7 1-2 0 2-6 28-61 7U	3P M-A 0-1 0-3 4-8 1-7 2-5 1-1 1-4 9-30	M-A 3-5 3-4 0-0 4-4 3-4 0-0 0-0 0-0 1-3	0R 1 3 0 0 0 0 0 0 0 0 0 0 0 0 0	DR 6 5 3 6 1 2 0 4 2	T01 7 8 6 6 6 1 2 0 4 3 37	r PF 3 1 1 2 0 0 1 2	FD 5 2 2 4 4 0 0 1 18	23 3 2 22 14 6 3 6 0 79	AS 3 0 0 8 6 0 0 4 21 T	TO 2 0 3 1 0 1 0 0 7 echn	ST 2 0 2 1 0 0 2 1 0 0 0 5 5 nical	Blc BS 2 1 0 0 1 0 0 0 0 4 Fou	BA 0 1 1 0 0 0 1 0 1 0 3 Is::N	+/- 5 -3 -5 12 8 9 5 -1 6	2 ⁿ	* FG% 3PT% FT% *** 3PT% FT% M FG% 3PT% FT%	13-33 5-20 1-2 15-28 4-10 13-18 28-61 9-30 14-20	39.49 25.09 509 53.69 40.09 72.29 45.99 30.09 70.09
NO. 23 33 4 5 30 2 40 44 Tear Tota Bigg Best	Name Yoeli Childs Dalton Nixon Alex Barcello Jake Toolson Jake Toolson Jake Toolson Jake Salipas Kolby Lee Connor Hardir m Is pest lead Scoring Run	ng ORU 1 (1 st 17:57)	Mir 32:1 23:2 36:0 37:2 16:2 03:3 27:4 B	FG M-A 3 10-14 2 0-3 0 1-8 3 7-11 2 5-12 3 2-5 7 1-2 0 2-6 28-61 7 10:31)	3P M-A 0-1 0-3 4-8 1-7 2-5 1-1 1-4 9-30 Point Turne Paint	M-A 3-5 3-4 0-0 4-4 3-4 0-0 0-0 1-3 14-2 ts from	OR OR 1 3 3 0 0 0 0 0 0 0 0 0 0 0 0 0	DR 6 5 3 6 1 2 0 4 2 29 0 F 6 6 6 0 7 8 9 0 7 9 0 7 9 0 9 0 9 0 9 0 9 0 9 0 9 0	T01 7 8 6 6 6 1 2 0 4 3 37 37 8 U E	PF PF 3 1 1 2 0 0 1 2 0 1 2 10 3 10	FD 5 2 2 4 4 4 0 0 1 1 8	23 3 2 22 14 6 3 6 0 79	AS 3 0 0 8 6 0 0 4 21 T 1s	TO 2 0 3 1 0 1 0 7 echn Period st 2	ST 2 0 2 1 0 0 0 0 0 0 0 5 5 iical	Blc BS 2 1 0 0 1 0 0 0 0 0 0 0 7 0 0 0 0 0 0 0 0	BA 0 1 1 0 0 0 1 0 0 3 Is::N	+/- 5 -3 -5 12 8 9 5 -1 6	2 ⁿ	* FG% 3PT% FT% *** 3PT% FT% M FG% 3PT% FT%	13-33 5-20 1-2 15-28 4-10 13-18 28-61 9-30 14-20	39.49 25.09 509 53.69 40.09 72.29 45.99 30.09 70.09
NO. 23 33 4 5 30 2 40 44 Tear Tota Bigg Best	Name Yoeli Childs Dalton Nixon Alex Barcello Jake Toolson TJ Haws Zac Seljaas Kolby Lee Connor Hardir m Is	ng 0RU 1 (1 st 17:57) 7(1 st 2:05)	Mir 32:1 23:2 36:0 37:2 16:2 03:3 27:4 B' 12 (1 st)	FG M-A 3 10-14 2 0-3 0 1-8 3 7-11 2 5-12 3 2-5 7 1-2 0 2-6 28-61 7 10:31)	3P M-A 0-1 0-3 4-8 1-7 2-5 1-1 1-4 9-30 Point Turne Paint	M-A 3-5 3-4 0-0 4-4 3-4 0-0 0-0 1-3 14-2 14-2	OR OR 1 3 3 0 0 0 0 0 0 0 0 0 0 0 0 0	DR 6 5 3 6 1 2 0 4 2 29 0 F 6 6 6 0 6 6 2 8 0 7 9 0 7 8 9 0 7 8 9 0 7 9 0 7 9 0 7 9 0 7 9 0 7 9 0 9 0 9	T01 7 8 6 6 6 1 2 0 4 3 37 37 8 U E	r PF 3 1 1 2 0 0 1 2 2 10 10 3YU 16	FD 5 2 2 4 4 4 0 0 1 1 8	23 3 2 22 14 6 3 6 0 79	AS 3 0 0 8 6 0 0 4 21 T	TO 2 0 3 1 0 1 0 7 echn Period st 2	ST 2 0 2 1 0 0 2 1 0 0 0 5 5 nical	Blc BS 2 1 0 0 1 0 0 0 0 4 Fou	BA 0 1 1 0 0 0 1 0 0 3 Is::N	+/- 5 -3 -5 12 8 9 5 -1 6	2 ⁿ	* FG% 3PT% FT% *** 3PT% FT% M FG% 3PT% FT%	13-33 5-20 1-2 15-28 4-10 13-18 28-61 9-30 14-20	39.49 25.09 509 53.69 40.09 72.29 45.99 30.09 70.09
NO. 23 33 4 5 30 2 40 44 Tear Tota Bigg Best Leac	Name Yoeli Childs Dalton Nixon Alex Barcello Jake Toolson Jake Toolson Jake Toolson Jake Salipas Kolby Lee Connor Hardir m Is pest lead Scoring Run	ng ORU 1 (1 st 17:57) 7(1 st 2:05)	Mir 32:1 23:2 36:0 37:2 16:2 03:3 27:4 B' 12 (1 st 10(2 nd	FG M-A 3 10-14 2 0-3 0 1-8 3 7-11 2 5-12 3 2-5 7 1-2 0 2-6 28-61 7 10:31)	3P M-A 0-1 0-3 4-8 1-7 2-5 1-1 1-4 9-30 Point Turne Paint Seco	M-A 3-5 3-4 0-0 4-4 3-4 0-0 0-0 1-3 14-2 ts from	0R 0R 1 3 3 0 0 0 0 0 0 0 0 0 0 0 0 0 0 0 0 0	DR 6 5 3 6 1 2 0 4 2 29 0 F 6 6 6 0 6 6 2 8 0 7 9 0 7 8 9 0 7 8 9 0 7 9 0 7 9 0 7 9 0 7 9 0 7 9 0 9 0 9	TOT 7 8 6 6 1 2 0 4 3 37 8 0 4 3 37 8 0 4 3 37	PF PF 3 1 1 2 0 0 1 2 0 1 2 10 3 10	FD 5 2 4 4 0 0 1 1 18	23 3 2 22 14 6 3 6 0 79	AS 3 0 0 8 6 0 0 4 21 T 1s	TO 2 0 3 1 0 1 0 7 echn echn st 2 0 0	ST 2 0 2 1 0 0 0 0 0 0 0 5 5 iical	Blc BS 2 1 0 0 1 0 0 0 0 0 0 0 7 0 0 0 0 0 0 0 0	0 0 1 1 0 0 1 0 1 0 1 0 1 0 1 1 0 1 1 0 0 1 1 0 0 1 1 0 0 1 1 0 0 1 1 1 0 0 0 1 1 1 0 0 0 1 1 1 0 0 0 1 1 0 0 0 1 1 0 0 0 1 1 0 0 0 1 1 0 0 0 1 1 0 0 0 1 0 0 0 1 0 0 0 1 0 0 0 0 0 1 0 0 0 0 0 0 0 0 0 0 0 0 0	+/- 5 -3 -5 12 8 9 5 -1 6	2 ⁿ	* FG% 3PT% FT% *** 3PT% FT% M FG% 3PT% FT%	13-33 5-20 1-2 15-28 4-10 13-18 28-61 9-30 14-20	39.49 25.09 509 53.69 40.09 72.29 45.99 30.09 70.09

NCAA						oy	ola I	ketba Aary Marri -20 Me	mou ott Cer	int a nter, F	at B	YU		c	ficial	s: Ror	n Broke	nbrough, Scott		uration: ance: 12
Loyola Marymount	- 38	Re	cord: 7-																	
			FG	3P	FT		bou		Fou	ıls .	ΤР	AS	то	ST	Blo		+/-		ing By P	eriod
NO. Name		Min	M-A	M-A	M-A			тот		FD			-	-	BS	BA		1 st FG%	8-24	33.3
0 Eli Scott			6-13	1-2	2-5	3	3	6			15	0	4	0	0	1	-20	3PT%	2-10	20.0
12 Deovaunta		28:57	2-3	0-0	0-2	0	3	3	2		4	0	3	2	0	0	-20	FT%	1-2	50
23 Jordan Bell		14:55	2-5	1-4	0-0	0	2	2	3		5	0	3	1	0	0	-14	2 nd FG%	8-23	34.8
35 Ivan Alipiev		22:07	0-7	0-6	0-0	0	3	3		1	0	2	2	0	0	0	-6	3PT%	0-5	0.0
20 Erik Johans			0-0	0-0	0-0	0	2	2	1	0	0	0	2	1	0	0	-17	FT%	3-11	27.3
34 Keli Leaupe		19:40	3-5	0-0	1-2	1	2	3	2	2	7	0	1	2	0	0	-17	GM FG%	16-47	34.0
10 Jonathan D		26:40	1-8	0-1	1-4	4	4	8	3	2	3	0	2	2	0	0	-13	3PT%	2-15	13.3
11 Parker Dort	ch	14:33	1-4	0-1	0-0	1	1	2	2	0	2	0	1	1	0	1	-11	FT%	4-13	30.8
21 Seikou Sisc	ho Jawara	11:03	1-2	0-1	0-0	0	0	0		0	2	0	1	1	0	0	-5	Dead	I Ball Reb	ounds:
3 Lazar Nekio	:	04:52	0-0	0-0	0-0	0	1	1	0	0	0	0	0	0	0	0	-2			
Team						1	2	З			0		2							
Totals			16-47	2-15	4-13	10	23	33	14	15	38	2	21	10	0	2	-25			
												Te	echr	ical	Foul	s::N				
																	ONE			
3YU - 63		Re	cord: 12																	
			FG	3P	FT		bou		Fou		тр	۵S	то	ST		cks			ing By P	
NO. Name		Min	FG M-A	3P M-A	FT M-A	OR	DR	тот	PF	FD	TP	AS	то	ST	BS	BA	+/-	Shoot 1 st FG%	ing By P 9-28	
NO. Name 23 Yoeli Childs		Min F 34:26	FG M-A 8-13	3P M-A 1-1	FT	OR 5	DR 7	тот 12	PF 2	FD 4	19	1	3	1	BS 2		+/- 21	1 st FG% 3PT%	9-28 3-14	32.1 21.4
NO. Name 23 Yoeli Childs 33 Dalton Nixo	n l	Min F 34:26 F 24:25	FG M-A 8-13 2-4	3P M-A 1-1 1-3	FT M-A 2-3 0-0	0R 5 0	DR 7 3	тот	PF 2 4	FD 4 2	19 5	1	3 3	1 0	вs 2 0	ва 0 0	+/- 21 20	1 st FG%	9-28	32.1 21.4
NO. Name 23 Yoeli Childs 33 Dalton Nixo 4 Alex Barcel	n l lo C	Min F 34:26 F 24:25 G 24:05	FG M-A 8-13 2-4 2-8	3P M-A 1-1	FT M-A 2-3	OR 5	DR 7 3 3	тот 12	PF 2	FD 4 2 1	19	1	3 3 2	1 0 1	BS 2 0 0	ва 0	+/- 21 20 12	1 st FG% 3PT%	9-28 3-14	32.1 21.4 75
NO. Name 23 Yoeli Childs 33 Dalton Nixo 4 Alex Barcel 5 Jake Toolso	n I Io C on C	Min F 34:26 F 24:25 G 24:05 G 37:03	FG M-A 8-13 2-4 2-8 3-7	3P M-A 1-1 1-3 1-4 3-6	FT M-A 2-3 0-0 0-0 4-4	OR 5 0 1	DR 7 3 3 2	12 3 4 3	PF 2 4	FD 4 2 1 3	19 5 5 13	1 2 1 4	3 3 2 2	1 0 1 5	BS 2 0 0	BA 0 0 0	+/- 21 20 12 26	1 st FG% 3PT% FT%	9-28 3-14 3-4	32.1 21.4 75 53.8
NO. Name 23 Yoeli Childs 33 Dalton Nixo 4 Alex Barcel 5 Jake Toolsi 30 TJ Haws	n l lo C	Min F 34:26 F 24:25 G 24:05 G 37:03 G 34:07	FG M-A 8-13 2-4 2-8 3-7 3-8	3P M-A 1-1 1-3 1-4 3-6 1-2	FT M-A 2-3 0-0 0-0 4-4 1-2	0R 5 0 1 1 0	DR 7 3 3 2 4	12 3 4 3 4	PF 2 4 1 1 1	FD 4 2 1 3 1	19 5 5 13 8	1 2 1 4 5	3 3 2 2 2	1 0 1 5 3	BS 2 0 0 0 0	BA 0 0 0 0 0	+/- 21 20 12 26 28	1 st FG% 3PT% FT% 2 nd FG%	9-28 3-14 3-4 14-26	32.1 21.4 75 53.8 50.0
NO. Name 23 Yoeli Childs 33 Dalton Nixo 4 Alex Barcel 5 Jake Toolsi 30 TJ Haws 2 Zac Seljaas	n I Io C on C	Min F 34:26 F 24:25 G 24:05 G 37:03 G 34:07 09:17	FG M-A 8-13 2-4 2-8 3-7 3-8 1-5	3P M-A 1-1 1-3 1-4 3-6 1-2 0-4	FT M-A 2-3 0-0 0-0 4-4 1-2 0-0	OR 5 0 1 1 0 0 0	DR 7 3 3 2 4 2	TOT 12 3 4 3 4 2	PF 2 4 1 1 1 4	FD 4 2 1 3 1 1	19 5 5 13 8 2	1 2 1 4 5 1	3 3 2 2 2 2 0	1 0 1 5 3 1	BS 2 0 0 0 0 0 0	BA 0 0 0 0 0 0 0	+/- 21 20 12 26 28 4	1 st FG% 3PT% FT% 2 nd FG% 3PT%	9-28 3-14 3-4 14-26 5-10	32.1 21.4 75 53.8 50.0 85.1
NO. Name 23 Yoeli Childs 33 Dalton Nixo 4 Alex Barcel 5 Jake Toolsi 30 TJ Haws	n I Io C on C	Min F 34:26 F 24:25 G 24:05 G 37:03 G 34:07	FG M-A 8-13 2-4 2-8 3-7 3-8	3P M-A 1-1 1-3 1-4 3-6 1-2	FT M-A 2-3 0-0 0-0 4-4 1-2	0R 5 0 1 1 0	DR 7 3 3 2 4	12 3 4 3 4	PF 2 4 1 1 1	FD 4 2 1 3 1 1 0	19 5 5 13 8	1 2 1 4 5	3 3 2 2 2	1 0 1 5 3	BS 2 0 0 0 0	BA 0 0 0 0 0	+/- 21 20 12 26 28	1 st FG% 3PT% FT% 2 nd FG% 3PT% FT%	9-28 3-14 3-4 14-26 5-10 6-7	32.1 21.4 75 53.8 50.0 85.7 42.6
NO. Name 23 Yoeli Childs 33 Dalton Nixo 4 Alex Barcel 5 Jake Toolsi 30 TJ Haws 2 Zac Seljaas	n I Io C on C	Min F 34:26 F 24:25 G 24:05 G 37:03 G 34:07 09:17	FG M-A 8-13 2-4 2-8 3-7 3-8 1-5	3P M-A 1-1 1-3 1-4 3-6 1-2 0-4	FT M-A 2-3 0-0 0-0 4-4 1-2 0-0	OR 5 0 1 1 0 0 0	DR 7 3 3 2 4 2	TOT 12 3 4 3 4 2	PF 2 4 1 1 1 4	FD 4 2 1 3 1 1	19 5 5 13 8 2	1 2 1 4 5 1	3 3 2 2 2 2 0	1 0 1 5 3 1	BS 2 0 0 0 0 0 0	BA 0 0 0 0 0 0 0	+/- 21 20 12 26 28 4	1 st FG% 3PT% FT% 2 nd FG% 3PT% FT% GM FG%	9-28 3-14 3-4 14-26 5-10 6-7 23-54	32.1 21.4 75 53.8 50.0 85.7 42.6 33.3
NO. Name 23 Yoeli Childs 33 Dalton Nixo 4 Alex Barcel 5 Jake Toolsi 30 TJ Haws 2 Zac Seljaas 44 Connor Har	n l lo C on C ding	Min F 34:26 F 24:25 G 24:05 G 37:03 G 34:07 09:17 20:23	FG M-A 8-13 2-4 2-8 3-7 3-8 1-5 3-6	3P M-A 1-1 1-3 1-4 3-6 1-2 0-4 1-4	FT M-A 2-3 0-0 0-0 4-4 1-2 0-0 0-0	0R 5 0 1 1 0 0 0 0	DR 7 3 3 2 4 2 2 2	TOT 12 3 4 3 4 2 2	PF 2 4 1 1 4 1 4 1	FD 4 2 1 3 1 1 0	19 5 5 13 8 2 7	1 2 1 4 5 1 1	3 3 2 2 2 2 0 2	1 0 1 5 3 1 0	BS 2 0 0 0 0 0 0 0	BA 0 0 0 0 0 0 0 0 0	+/- 21 20 12 26 28 4 12	1 st FG% 3PT% FT% 2 nd FG% 3PT% FT% GM FG% 3PT% FT%	9-28 3-14 3-4 14-26 5-10 6-7 23-54 8-24	32.1 21.4 75 53.8 50.0 85.7 42.6 33.3 81.8
NO. Name 23 Yoeli Childs 33 Dalton Nixo 4 Alex Barcel 5 Jake Tools 30 TJ Haws 2 Zac Seljaas 44 Connor Har 40 Kolby Lee	n l lo C on C ding	Min F 34:26 F 24:25 G 24:05 G 37:03 G 34:07 09:17 20:23 10:40	FG M-A 8-13 2-4 2-8 3-7 3-8 1-5 3-6 1-3	3P M-A 1-1 1-3 1-4 3-6 1-2 0-4 1-4 0-0	FT M-A 2-3 0-0 0-0 4-4 1-2 0-0 0-0 2-2	OR 5 0 1 1 0 0 0 0 2	DR 7 3 2 4 2 2 2 0	TOT 12 3 4 3 4 2 2 2 2	PF 2 4 1 1 1 4 1 1 1 1 1 1 1 1 1 1 1 1 1 1	FD 4 2 1 3 1 1 0 2	19 5 5 13 8 2 7 4	1 2 1 4 5 1 1 0	3 3 2 2 2 0 2 1	1 0 1 5 3 1 0 0	BS 2 0 0 0 0 0 0 0 0 0	BA 0 0 0 0 0 0 0 0 0 0 0	+/- 21 20 12 26 28 4 12 5	1 st FG% 3PT% FT% 2 nd FG% 3PT% FT% GM FG% 3PT% FT%	9-28 3-14 3-4 14-26 5-10 6-7 23-54 8-24 9-11	32.1 21.4 75 53.8 50.0 85.7 42.6 33.3 81.8
NO. Name 23 Yoeli Childs 33 Dalton Nixo 4 Alex Barcel 5 Jake Tools 30 TJ Haws 2 Zac Seljaas 44 Connor Har 40 Kolby Lee 21 Trevin Knel	n lo Con Con Con Con Con Con Con Con Con Co	Min F 34:26 F 24:25 3 24:05 3 37:03 3 34:07 09:17 20:23 10:40 03:56	FG M-A 8-13 2-4 2-8 3-7 3-8 1-5 3-6 1-3 0-0	3P M-A 1-1 1-3 1-4 3-6 1-2 0-4 1-4 0-0 0-0	FT M-A 2-3 0-0 0-0 4-4 1-2 0-0 0-0 2-2 0-0	OR 5 0 1 1 0 0 0 2 0	DR 7 3 2 4 2 2 0 0	TOT 12 3 4 3 4 2 2 2 2 0	PF 2 4 1 1 4 1 1 1 0	FD 4 2 1 3 1 1 0 2 0	19 5 5 13 8 2 7 4 0	1 2 1 4 5 1 1 0 0	3 3 2 2 2 0 2 1 0	1 0 1 5 3 1 0 0 0	BS 2 0 0 0 0 0 0 0 0 0 0 0	BA 0 0 0 0 0 0 0 0 0 0 0 0 0 0	+/- 21 20 12 26 28 4 12 5 -3	1 st FG% 3PT% FT% 2 nd FG% 3PT% FT% GM FG% 3PT% FT%	9-28 3-14 3-4 14-26 5-10 6-7 23-54 8-24 9-11	32.1 21.4 75 53.8 50.0 85.7 42.6 33.3 81.8
NO. Name 23 Yoeli Childs 33 Dalton Nixo 4 Alex Barcel 5 Jake Tools, 30 TJ Haws 2 Zac Seljaas 44 Connor Har 40 Kolby Lee 21 Trevin Knel 3 Blaze Nield	n lo Con Con Con Con Con Con Con Con Con Co	Min F 34:26 F 24:25 3 24:05 3 37:03 3 34:07 09:17 20:23 10:40 03:56 01:14	FG M-A 8-13 2-4 2-8 3-7 3-8 1-5 3-6 1-3 0-0 0-0	3P M-A 1-1 1-3 1-4 3-6 1-2 0-4 1-4 0-0 0-0 0-0 0-0	FT M-A 2-3 0-0 0-0 4-4 1-2 0-0 0-0 2-2 0-0 0-0 0-0 0-0	OR 5 0 1 1 0 0 0 2 0 0 0 0	DR 7 3 2 4 2 2 0 0 0 0	TOT 12 3 4 3 4 2 2 2 0 0 0	PF 2 4 1 1 1 4 1 1 0 0 0	FD 4 2 1 3 1 1 0 2 0 0 0	19 5 5 13 8 2 7 4 0 0	1 2 1 4 5 1 1 0 0 0	3 3 2 2 2 0 2 1 0 0 2	1 0 1 5 3 1 0 0 0 0 0	BS 2 0 0 0 0 0 0 0 0 0 0 0 0 0	BA 0 0 0 0 0 0 0 0 0 0 0 0 0 0 0	+/- 21 20 12 26 28 4 12 5 -3 0	1 st FG% 3PT% FT% 2 nd FG% 3PT% FT% GM FG% 3PT% FT%	9-28 3-14 3-4 14-26 5-10 6-7 23-54 8-24 9-11	32.1 21.4 75 53.8 50.0 85.7 42.6 33.3 81.8
NO. Name 23 Yoeli Childs 33 Dalton Nixo 4 Alex Barcel 5 Jake Toolso 30 TJ Haws 2 Zac Seljaas 44 Connor Har 40 Kolby Lee 21 Trevin Knel 3 Blaze Nield 13 Taylor Mau	n lo Con Con Con Con Con Con Con Con Con Co	Min F 34:26 F 24:25 3 24:05 3 37:03 3 34:07 09:17 20:23 10:40 03:56 01:14 00:12	FG M-A 8-13 2-4 2-8 3-7 3-8 1-5 3-6 1-3 0-0 0-0 0-0 0-0	3P M·A 1-1 1-3 1-4 3-6 1-2 0-4 1-4 0-0 0-0 0-0 0-0 0-0 0-0	FT M-A 2-3 0-0 0-0 4-4 1-2 0-0 0-0 2-2 0-0 0-0 0-0 0-0 0-0	OR 5 0 1 1 0 0 0 2 0 0 0 0 0 0	DR 7 3 2 4 2 2 0 0 0 0 0 0 0	тот 12 3 4 3 4 2 2 2 0 0 0 0 0	PF 2 4 1 1 4 1 1 0 0 0	FD 4 2 1 3 1 1 0 2 0 0 0 0	19 5 5 13 8 2 7 4 0 0 0 0	1 2 1 4 5 1 1 0 0 0 0	3 3 2 2 2 2 0 2 1 0 0 0 0	1 0 1 5 3 1 0 0 0 0 0 1	BS 2 0 0 0 0 0 0 0 0 0 0 0 0 0 0	BA 0 0 0 0 0 0 0 0 0 0 0 0 0 0 0 0	+/- 21 20 12 26 28 4 12 5 -3 0 0	1 st FG% 3PT% FT% 2 nd FG% 3PT% FT% GM FG% 3PT% FT%	9-28 3-14 3-4 14-26 5-10 6-7 23-54 8-24 9-11	32.1 21.4 75 53.8 50.0 85.7 42.6 33.3 81.8
NO. Name 23 Yoeli Childs 33 Dalton Nixo 4 Alex Barcel 5 Jake Toolsy 0 TJ Haws 2 Zac Seljaas 44 Connor Har 40 Kolby Lee 21 Trevin Knel 3 Blaze Nield 13 Taylor Mau 24 Evan Troy Team	n lo Con Con Con Con Con Con Con Con Con Co	Min F 34:26 F 24:25 3 24:05 3 37:03 3 34:07 09:17 20:23 10:40 03:56 01:14 00:12	FG M-A 8-13 2-4 2-8 3-7 3-8 1-5 3-6 1-3 0-0 0-0 0-0 0-0	3P M-A 1-1 1-3 1-4 3-6 1-2 0-4 1-4 0-0 0-0 0-0 0-0 0-0 0-0 0-0	FT M-A 2-3 0-0 0-0 4-4 1-2 0-0 0-0 2-2 0-0 0-0 0-0 0-0 0-0	08 5 0 1 1 0 0 0 0 0 0 0 0 0 0 0 0 0	DR 7 3 2 4 2 2 4 2 2 0 0 0 0 0 0 0 0 3	TOT 12 3 4 3 4 2 2 2 0 0 0 0 0 0	PF 2 4 1 1 1 4 1 1 0 0 0 0 0	FD 4 2 1 3 1 1 0 2 0 0 0 0 0 0 0	19 5 5 13 8 2 7 4 0 0 0 0 0	1 2 1 4 5 1 1 0 0 0 0	3 3 2 2 2 2 0 2 1 0 0 2 1 0 0 0 0 0	1 0 1 5 3 1 0 0 0 0 0 1	BS 2 0 0 0 0 0 0 0 0 0 0 0 0 0 0	BA 0 0 0 0 0 0 0 0 0 0 0 0 0 0 0 0	+/- 21 20 12 26 28 4 12 5 -3 0 0	1 st FG% 3PT% FT% 2 nd FG% 3PT% FT% GM FG% 3PT% FT%	9-28 3-14 3-4 14-26 5-10 6-7 23-54 8-24 9-11	32.1 21.4 75 53.8 50.0 85.7 42.6 33.3 81.8
NO. Name 23 Yoeli Childs 33 Dalton Nixo 4 Alex Barcel 5 Jake Toolsy 0 TJ Haws 2 Zac Seljaas 44 Connor Har 40 Kolby Lee 21 Trevin Knel 3 Blaze Nield 13 Taylor Mau 24 Evan Troy Team	n lo Con Con Con Con Con Con Con Con Con Co	Min F 34:26 F 24:25 3 24:05 3 37:03 3 34:07 09:17 20:23 10:40 03:56 01:14 00:12	FG M-A 8-13 2-4 2-8 3-7 3-8 1-5 3-6 1-3 0-0 0-0 0-0 0-0 0-0 0-0	3P M-A 1-1 1-3 1-4 3-6 1-2 0-4 1-4 0-0 0-0 0-0 0-0 0-0 0-0 0-0	FT M-A 2-3 0-0 0-0 4-4 1-2 0-0 0-0 2-2 0-0 0-0 0-0 0-0 0-0 0-0	08 5 0 1 1 1 0 0 0 0 0 0 0 0 0 0 1	DR 7 3 2 4 2 2 4 2 2 0 0 0 0 0 0 0 0 3	TOT 12 3 4 2 2 0 0 0 0 0 4 4	PF 2 4 1 1 1 4 1 1 0 0 0 0 0	FD 4 2 1 3 1 1 0 2 0 0 0 0 0 0 0	19 5 5 13 8 2 7 4 0 0 0 0 0 0 0	1 2 1 4 5 1 1 0 0 0 0 0 0 0 15	3 3 2 2 2 2 0 2 1 0 0 2 1 0 0 0 0 0 0 15	1 0 1 5 3 1 0 0 0 0 0 1 0 0 1 0 1 2	BS 2 0 0 0 0 0 0 0 0 0 0 0 0 0 0 0 0 2	BA 0 0 0 0 0 0 0 0 0 0 0 0 0 0 0 0 0 0 0	+/- 21 20 12 26 28 4 12 5 -3 0 0 0 0 0	1 st FG% 3PT% FT% 2 nd FG% 3PT% FT% GM FG% 3PT% FT%	9-28 3-14 3-4 14-26 5-10 6-7 23-54 8-24 9-11	32.1 21.4 75 53.8 50.0 85.7 42.6 33.3 81.8
NO. Name 23 Yoeli Childs 33 Daiton Nixe 5 Jake Tools: 30 TJ Haws 2 Zac Seljaas 44 Connor Har 40 Kolby Lee 21 Trevin Knel 3 Blaze Nield 13 Taylor Mau 24 Evan Troy Team Totals	n i lo Con Con Con Con Con Con Con Con Con Co	Min F 34:26 F 24:25 3 24:05 3 37:03 3 34:07 09:17 20:27 10:40 03:56 01:14 00:12 00:12 BYL	FG M-A 8-13 2-4 2-8 3-7 3-8 1-5 3-6 1-3 0-0 0-0 0-0 0-0 0-0 23-54	3P M-A 1-1 1-3 1-4 3-6 1-2 0-4 1-4 0-0 0-0 0-0 0-0 0-0 0-0 0-0	FT M-A 2-3 0-0 0-0 4-4 1-2 0-0 0-0 2-2 0-0 0-0 0-0 0-0 0-0 0-0 0	оя 5 0 1 1 0 0 0 0 0 0 0 0 0 0 1 1 10	DR 7 3 2 4 2 2 4 2 2 0 0 0 0 0 0 0 0 3	TOT 12 3 4 3 4 2 2 2 0 0 0 0 0 0 0 4 36	PF 2 4 1 1 1 4 1 1 0 0 0 0 15	FD 4 2 1 3 1 1 0 2 0 0 0 0 0 14	19 5 5 13 8 2 7 4 0 0 0 0 0 0 63	1 2 1 4 5 1 1 0 0 0 0 0 0 0 0 0 15	3 3 2 2 2 2 0 2 1 0 0 2 1 0 0 0 0 0 0 15	1 0 1 5 3 1 0 0 0 0 0 1 0 0 1 0 0 1 1 2	BS 2 0 0 0 0 0 0 0 0 0 0 0 0 0 0 0 0 0 0	BA 0 0 0 0 0 0 0 0 0 0 0 0 0 0 0 0 0 0 0	+/- 21 20 12 26 28 4 12 5 -3 0 0 0 0 25	1 st FG% 3PT% FT% 2 nd FG% 3PT% FT% GM FG% 3PT% FT%	9-28 3-14 3-4 14-26 5-10 6-7 23-54 8-24 9-11	32.1 21.4 75 53.8 50.0 85.7 42.6 33.3 81.8
NO. Name 23 Yoeli Childs 33 Daiton Nixe 5 Jake Tools: 30 TJ Haws 2 Zac Seljaas 44 Connor Har 40 Kolby Lee 21 Trevin Knel 3 Blaze Nield 13 Taylor Mau 24 Evan Troy Team Totals	n i lo Con Con Con Con Con Con Con Con Con Co	Min F 34:26 F 24:25 3 24:05 3 37:03 3 34:07 09:17 20:23 10:40 03:56 01:14 00:12 00:12	FG M-A 8-13 2-4 2-8 3-7 3-8 1-5 3-6 1-3 0-0 0-0 0-0 0-0 0-0 23-54	3P M-A 1-1 1-3 1-4 3-6 1-2 0-4 1-4 0-0 0-0 0-0 0-0 0-0 0-0 0-0 0	FT M-A 2-3 0-0 0-0 4-4 1-2 0-0 0-0 0-0 0-0 0-0 0-0 0-0 0-0 0-0 9-11	оя 5 0 1 1 0 0 0 0 0 0 0 0 0 0 1 1 10	DR 7 3 3 2 4 2 2 4 2 2 0 0 0 0 0 0 0 0 0 0 3 26	TOT 12 3 4 3 4 2 2 2 0 0 0 0 0 0 0 4 36 U B ³	PF 2 4 1 1 1 4 1 1 0 0 0 0 15	FD 4 2 1 3 1 1 0 2 0 0 0 0 0 14	19 5 5 13 8 2 7 4 0 0 0 0 0 0 63	1 2 1 4 5 1 1 0 0 0 0 0 0 0 15	3 3 2 2 2 2 2 0 2 1 0 0 2 1 0 0 0 0 0 15 echr	1 0 1 5 3 1 0 0 0 0 0 1 0 0 1 0 0 1 1 2	BS 2 0 0 0 0 0 0 0 0 0 0 0 0 0 0 0 0 0 0	BA 0 0 0 0 0 0 0 0 0 0 0 0 0 0 0 0 0 0 0	+/- 21 20 12 26 28 4 12 5 -3 0 0 0 0 25	1 st FG% 3PT% FT% 2 nd FG% 3PT% FT% GM FG% 3PT% FT%	9-28 3-14 3-4 14-26 5-10 6-7 23-54 8-24 9-11	32.1 21.4 75 53.8 50.0 85.7 42.6 33.3 81.8
NO. Name 23 Yoeli Childs 33 Dalton Nixo 4 Alex Barcel 5 Jake Toolsy 30 TJ Haws 2 Zac Seljaas 44 Connor Hau 2 Zac Seljaas 44 Connor Hau 3 Blaze Nield 13 Taylor Mau 24 Evan Troy Team Totals Biggest lead	n 1 lo 0 ding ghan 5 (1 st 16:49)	Min F 34:26 F 24:25 3 24:05 3 37:03 3 34:07 09:17 20:27 10:40 03:56 01:14 00:12 00:12 BYL	FG M-A 8-13 2-4 2-8 3-7 3-8 1-5 3-6 1-3 0-0 0-0 0-0 0-0 0-0 0-0 0-0 0-0 23-54 J 3:12)	3P M-A 1-1 1-3 1-4 3-6 1-2 0-4 1-4 0-0 0-0 0-0 0-0 0-0 0-0 0-0 0-0 0-0 0	FT M-A 2-3 0-0 0-0 4-4 1-2 0-0 0-0 2-2 0-0 0-0 0-0 0-0 0-0 0-0 9-11 9-11	OR 5 0 1 1 0 0 0 0 0 0 0 0 0 0 1 1 10	DR 7 3 2 4 2 2 0 0 0 0 0 0 0 0 0 0 0 0 0 0 0 2 6 LM	12 3 4 3 4 2 2 2 0 0 0 0 0 0 4 36 U B ¹ 2	PF 2 4 1 1 1 4 1 1 0 0 0 0 115	FD 4 2 1 3 1 1 0 2 0 0 0 0 0 0 1 1 4 Per	19 5 5 13 8 2 7 4 0 0 0 0 0 63 riod	1 2 1 4 5 1 1 0 0 0 0 0 0 0 0 0 0 1 15 Te	3 3 2 2 2 2 2 0 2 1 0 0 2 1 0 0 0 0 0 0 15 echr	1 0 1 5 3 1 0 0 0 0 1 0 12 incal od So nd	BS 2 0	BA 0 0 0 0 0 0 0 0 0 0 0 0 0 0 0 0 0 0 0	+/- 21 20 12 26 28 4 12 5 -3 0 0 0 0 25	1 st FG% 3PT% FT% 2 nd FG% 3PT% FT% GM FG% 3PT% FT%	9-28 3-14 3-4 14-26 5-10 6-7 23-54 8-24 9-11	32.1 21.4 75 53.8 50.0 85.7 42.6 33.3 81.8
NO. Name 23 Yoeli Childs 33 Dalton Nixo 4 Alex Barcel 5 Jake Toolsa 30 TJ Haws 2 Zac Seljaas 44 Connor Har 40 Kolby Lee 21 Trevin Knel 3 Blaze Nield 13 Taylor Mau 24 Evan Troy Team Totals Biggest lead Best Scoring Ru	n 1 lo C on C ding ghan <u>LMU</u> 5 (1 st 16:49)	Min 5 34:26 5 24:25 3 24:05 3 24:05 3 34:07 09:17 20:23 10:40 03:56 01:14 00:12 00:12 00:12 BYU 25 (2 nd ; 12(2 nd ;	FG M-A 8-13 2-4 2-8 3-7 3-8 1-5 3-6 1-3 0-0 0-0 0-0 0-0 0-0 0-0 0-0 0-0 23-54 J 3:12)	3P M-A 1-1 1-3 1-4 3-6 1-2 0-4 1-4 0-0 0-0 0-0 0-0 0-0 0-0 0-0 0-0 0-0 0	FT M-A 2-3 0-0 0-0 4-4 1-2 0-0 0-0 2-2 0-0 0-0 0-0 0-0 0-0 0-0 9-11 9-11	OR 5 0 1 1 0 0 0 0 0 0 0 0 0 0 1 1 10	DR 7 3 2 4 2 2 0 0 0 0 0 0 0 0 0 0 0 0 0 0 0 2 6 LM	12 3 4 3 4 2 2 2 0 0 0 0 0 0 4 36 U B ¹ 2 2 2 2 0 0 0 0 0 0 2 2 2 2 0 0 0 0 0 0 0 0 0 0 0 0 0	PF 2 4 1 1 1 4 1 1 0 0 0 0 15 7U 0	FD 4 2 1 3 1 1 0 2 0 0 0 0 0 0 1 1 4 Per	19 5 5 13 8 2 7 4 0 0 0 0 0 0 63	1 2 1 4 5 1 1 0 0 0 0 0 0 0 0 0 0 15	3 3 2 2 2 2 2 0 2 1 0 0 2 1 0 0 0 0 0 0 15 echr	1 0 1 5 3 1 0 0 0 0 0 1 0 0 1 1 2 0 0 1 1 2 0 0 0 1 1 0 0 0 0	BS 2 0 0 0 0 0 0 0 0 0 0 0 0 0 0 0 0 0 0	BA 0 0 0 0 0 0 0 0 0 0 0 0 0 0 0 0 0 0 0	+/- 21 20 12 26 28 4 12 5 -3 0 0 0 0 25	1 st FG% 3PT% FT% 2 nd FG% 3PT% FT% GM FG% 3PT% FT%	9-28 3-14 3-4 14-26 5-10 6-7 23-54 8-24 9-11	32.1 21.4 75 53.8 50.0 85.7 42.6 33.3 81.8
23 Yoeli Childs 33 Dalton Nixe 4 Alex Barcel 5 Jake Tools 30 TJ Haws 2 Zac Seljaas 44 Connor Hau 44 Connor Hau 40 Kolby Lee 21 Trevin Knel 3 Blaze Nield 13 Taylor Mau 24 Evan Troy Team	n o C yn C ding ghan 5 (1 st 16:49) m 5(1 st 16:49)	Min F 34:26 3 24:05 3 37:03 3 34:07 09:17 20:23 10:40 03:56 01:14 00:12 00:12 BYU 25 (2 nd 3 12(2 nd 3)	FG M-A 8-13 2-4 2-8 3-7 3-8 1-5 3-6 1-3 0-0 0-0 0-0 0-0 0-0 0-0 0-0 0-0 0-0 0	3P M-A 1-1 1-3 1-4 3-6 1-2 0-4 1-4 0-0 0-0 0-0 0-0 0-0 0-0 0-0 0-0 0-0 0	FT M-A 2-3 0-0 0-0 4-4 1-2 0-0 0-0 2-2 0-0 0-0 0-0 0-0 0-0 0-0 9-11 9-11 s from vers	OR 5 0 1 1 0 0 0 0 0 0 0 0 0 0 1 1 10	DR 7 3 2 4 2 2 0 0 0 0 0 0 0 0 0 0 0 0 0 0 0 2 6 LM	TOT 12 3 4 3 4 2 2 2 0 0 0 0 0 0 0 0 0 0 0 0 0	PF 2 4 1 1 1 4 1 1 4 1 1 0 0 0 0 1 1 5 7 U 0 4	FD 4 2 1 3 1 1 0 2 0 0 0 0 0 14 14 Per	19 5 5 13 8 2 7 4 0 0 0 0 0 63 riod	1 2 1 4 5 1 1 0 0 0 0 0 0 0 0 0 0 1 15 Te	3 3 2 2 2 2 0 2 1 0 0 0 0 0 0 0 0 0 15 echr	1 0 1 5 3 1 0 0 0 0 1 0 12 incal od So nd	BS 2 0	BA 0 0 0 0 0 0 0 0 0 0 0 0 0 0 0 0 0 0 0	+/- 21 20 12 26 28 4 12 5 -3 0 0 0 0 25	1 st FG% 3PT% FT% 2 nd FG% 3PT% FT% GM FG% 3PT% FT%	9-28 3-14 3-4 14-26 5-10 6-7 23-54 8-24 9-11	32.1 21.4 75 53.8 50.0 85.7 42.6 33.3 81.8

2019-20 BOX SCORES

Game Time: 2:35 AM
Game Duration: 1:42
Attendance: 13,048

Officials: Mark	Cook Jim	Schinner	Levon	7akarian

NCAA					01/10/	20 Un	iversi	Sain ity Cre 20 Me	dit Un	on Pa	avilion,		ga		_						iance: 3,5
3YU - 84		Pa	cord: 12		,										Offi	cials:	David	нац н	rank Harv	ey, Michae	el Greenste
10-04		ne	FG	3P	FT	Be	bou	inds	Fo	uls					Blo	cks			Shooti	ng By Pe	eriod
NO. Name		Min	M-A	M-A	M-A	OR	DR	тот	PF	FD	TP	AS	то	ST	BS	BA	+/-	15	FG%	12-29	41.4%
33 Dalton Nixon	F	34:50	3-8	1-2	1-1	3	3	6	2	1	8	1	0	1	1	0	-7		3PT%	3-8	37.5%
40 Kolby Lee	í	21:03	4-4	1-1	0-1	2	4	6	4	4	9	0	1	0	0	0	0		FT%	7-7	100%
4 Alex Barcello	0	38:43	3-6	1-3	0-0	0	3	3	4	2	7	2	1	2	0	0	4	2 ⁿ	d FG%	17-28	60.7%
5 Jake Toolson	1 0	40:23	9-19	1-3	5-6	0	4	4	3	6	24	2	1	0	0	1	2	_	3PT%	2-6	33.3%
30 TJ Haws	0	39:37	11-24	1-6	6-7	0	2	2	1	6	29	4	5	2	0	0	-7		FT%	7-10	70%
2 Zac Seljaas		34:02	2-5	1-2	2-2	1	4	5	3	0	7	0	2	0	0	0	1	:0	TFG%	3-10	30.0%
44 Connor Hard	ing	14:00	0-0	0-0	0-0	1	1	2	1	0	0	0	0	1	0	0	-4		3PT%	1-4	25.0%
21 Trevin Knell		02:22	0-1	0-1	0-0	0	0	0	0	0	0	0	0	0	0	0	-4		FT%	0-0	0%
Team						3	1	4			0		0					GM	IFG%	32-67	47.8%
				0.40	14-17	10	00	32	10	19	84	9	10	6	1		-3		3PT%	6-18	33.3%
	-	De		6-18		10	22	32	10	19	04				Foul	s::N	ONE		FT% Dead	14-17 Ball Rebo	
	7	Re	32-67 cord: 15					inds	Fo			Te	chn	ical	Foul		ONE		Dead	14-17	ounds: 1,
Saint Mary's (CA) - 8	7	Re	cord: 15	-3 (2-1 3P M-A)	Re	bou			uls FD	тр							15	Dead	14-17 Ball Rebo	ounds: 1, eriod
aint Mary's (CA) - 8	7	Min	cord: 15 FG	i-3 (2-1 3P) FT	Re	bou	inds	Fo	uls		Te	chn	ical	Blo	cks	ONE	1 st	Dead Shooti	14-17 Ball Rebo ng By Pe	eriod 48.3%
aint Mary's (CA) - 8		Min 37:38	FG M-A	-3 (2-1 3P M-A) FT M-A	Re	bou	Inds TOT	Fo	uls FD	тр	Te AS	TO	ical ST	Blo BS	CKS BA	ONE +/-	15	Dead Shootin FG%	14-17 Ball Rebo ng By Pe 14-29	eriod 48.3% 31.3%
saint Mary's (CA) - 8 NO. Name 24 Malik Fitts	8	Min 37:38 31:31	Cord: 15 FG M-A 6-14 6-8 2-8	-3 (2-1 3P M-A 1-5) FT M-A 4-5	Re or	bou DR 8	Inds TOT 9	Fo PF 2	uls FD 5	TP 17 16 10	Te AS 3	TO 2	ical ST 2	Blo BS 0	cks BA 0	ONE +/- 3	ĺ	Dead Shootin FG% 3PT%	14-17 Ball Rebo ng By Pe 14-29 5-16	eriod 48.3% 31.3% 100%
aint Mary's (CA) - 8 NO. Name 24 Malik Fitts 42 Dan Fotu	F	Min 37:38 31:31 38:31	cord: 15 FG M-A 6-14 6-8	-3 (2-1 3P M-A 1-5 0-0) FT M-A 4-5 4-6	Re or 1 2	bou DR 8	Inds TOT 9 3	F0 PF 2 4	uls FD 5 4	TP 17 16	Te AS 3 0	TO 2 3	ST 2 2	Blo BS 0	cks BA 0	+/- 3 3	ĺ	Dead Shootii FG% 3PT% FT%	14-17 Ball Rebo ng By Pe 14-29 5-16 4-4	eriod 48.3% 31.3% 100% 45.2%
aint Mary's (CA) - 8 NO. Name 24 Malik Fitts 42 Dan Fotu 00 Tanner Krebs 3 Jordan Ford 12 Tommy Kuhs	1 1 3 0	Min 37:38 31:31 38:31 43:17 34:20	cord: 15 FG M-A 6-14 6-8 2-8 8-16 2-9	-3 (2-1 3P M-A 1-5 0-0 2-7 4-8 2-6) FT M-A 4-5 4-6 4-4 4-5 2-2	Re or 1 2 2 1 0	bou DR 8 1 6 3 1	Inds TOT 9 3 8 4 1	Fo PF 2 4 4 2 4	uls FD 5 4 2 3 1	TP 17 16 10 24 8	AS 3 0 2 2 6	TO 2 3 4 2 2	ST 2 2 1 1 0	Blo BS 0 1 0 0 0	cks BA 0 0 0 1	+/- 3 3 1 3 -4	ĺ	Dead Shootin FG% 3PT% FT% d FG%	14-17 Ball Rebo ng By Pe 14-29 5-16 4-4 14-31	eriod 48.3% 31.3% 100% 45.2% 36.4%
Saint Mary's (CA) - 8 NO. Name 24 Malik Fitts 42 Dan Fotu 00 Tanner Krebs 3 Jordan Ford 12 Tommy Kuhs 14 Kyle Bowen	6 C 56 C	Min 37:38 31:31 38:31 43:17 34:20 01:30	Cord: 15 FG M-A 6-14 6-8 2-8 8-16 2-9 0-0	-3 (2-1 3P M-A 1-5 0-0 2-7 4-8 2-6 0-0) FT M·A 4-5 4-6 4-4 4-5 2-2 0-0	Re or 1 2 1 0 0	bou DR 8 1 6 3 1 0	Inds TOT 9 3 8 4 1 0	Fo PF 2 4 4 2 4 2 4 0	uls FD 5 4 2 3 1 0	TP 17 16 10 24 8 0	AS 3 0 2 6 0	TO 2 3 4 2 2 1	ST 2 2 1 1 0 0	Blo BS 0 1 0 0 0 0	cks BA 0 0 0 1 0 0	+/- 3 3 1 3 -4 0	2 ⁿ	Dead Shootin FG% 3PT% FT% d FG% 3PT%	14-17 Ball Rebo 14-29 5-16 4-4 14-31 4-11	eriod 48.3% 31.3% 100% 45.2% 36.4% 80%
Saint Mary's (CA) - 8 NO. Name 24 Malik Fitts 42 Dan Fotu 00 Tanner Krebs 3 Jordan Ford 12 Tommy Kuhs 14 Kyle Bowen 41 Aaron Menzie	6 C 56 C	Min 37:38 31:31 38:31 43:17 34:20 01:30 03:29	Cord: 15 FG M-A 6-14 6-8 2-8 8-16 2-9 0-0 1-1	-3 (2-1 3P M-A 1-5 0-0 2-7 4-8 2-6 0-0 0-0 0-0) FT M·A 4-5 4-6 4-4 4-5 2-2 0-0 0-0	Re OR 1 2 1 0 0 0	DR 8 1 6 3 1 0	Inds TOT 9 3 8 4 1 0 1	Fo PF 2 4 4 2 4 0 0	uls FD 5 4 2 3 1 0 0	TP 17 16 10 24 8 0 2	AS 3 0 2 2 6 0 0	TO 2 3 4 2 1 0	ST 2 2 1 1 0 0 0	Blo BS 0 1 0 0 0 0 0 0	cks BA 0 0 0 1 0 0 0 0	+/- 3 3 1 3 -4 0 -5	2 ⁿ	Dead Shootii FG% 3PT% FT% d FG% 3PT% FT% 3PT%	14-17 Ball Rebc 14-29 5-16 4-4 14-31 4-11 8-10 1-2 0-1	eriod 48.3% 31.3% 100% 45.2% 36.4% 80% 50.0% 0.0%
Anthe	6 C 56 C	Min 37:38 31:31 38:31 43:17 34:20 01:30 03:29 19:16	Cord: 15 FG M-A 6-14 6-8 2-8 8-16 2-9 0-0 1-1 1-3	-3 (2-1 3P M-A 1-5 0-0 2-7 4-8 2-6 0-0 0-0 0-0 0-2) FT M-A 4-5 4-6 4-4 4-5 2-2 0-0 0-0 0-0 0-0	Re OR 1 2 1 0 0 0 2	bou DR 8 1 6 3 1 0 1 2	Inds TOT 9 3 8 4 1 0 1 4	Fo PF 2 4 4 2 4 0 0 0	uls FD 5 4 2 3 1 0 0 1	TP 17 16 10 24 8 0 2 2	AS 3 0 2 2 6 0 0 0	TO 2 3 4 2 2 1	ST 2 2 1 1 0 0 0 0 0	Blo BS 0 1 0 0 0 0 0 0 0	cks BA 0 0 0 1 0 0 0 0 0	+/- 3 3 1 3 -4 0 -5 6	2 ⁿ	Dead Shootii FG% 3PT% FT% FG% 3PT% FT% FT%	14-17 Ball Rebo 14-29 5-16 4-4 14-31 4-11 8-10 1-2 0-1 8-10	eriod 48.3% 31.3% 100% 45.2% 36.4% 80% 50.0% 0.0% 80%
Antheric Carlow	6 C 6 C 60 C 80 C	Min 37:38 31:31 38:31 43:17 34:20 01:30 03:29 19:16 10:00	Cord: 15 FG M-A 6-14 6-8 2-8 8-16 2-9 0-0 1-1 1-3 3-3	3 (2-1 3 P M-A 1-5 0-0 2-7 4-8 2-6 0-0 0-0 0-2 0-0 0-2 0-0) FT 4-5 4-6 4-4 4-5 2-2 0-0 0-0 0-0 0-0 2-2	Re or 1 2 2 1 0 0 0 2 2	bou DR 8 1 6 3 1 0 1 2 3	Inds TOT 9 3 8 4 1 0 1 4 5	Fo PF 2 4 4 2 4 0 0 0 1	uls FD 5 4 2 3 1 0 0 1 2	TP 17 16 10 24 8 0 2 2 8	Te AS 3 0 2 2 6 0 0 0 0 0 0	TO 2 3 4 2 1 0	ST 2 2 1 1 0 0 0 0 0 0 0	Blo BS 0 1 0 0 0 0 0 0 0 0 0	Cks BA 0 0 0 1 0 0 0 0 0 0 0	+/- 3 3 1 3 -4 0 -5 6 5	2 ⁿ	Dead Shootin FG% 3PT% FT% d FG% 3PT% FT% 3PT% FT% FT% M FG%	14-17 Ball Rebo 14-29 5-16 4-4 14-31 4-11 8-10 1-2 0-1 8-10 29-62	eriod 48.3% 31.3% 100% 45.2% 36.4% 80% 50.0% 0.0% 80% 46.8%
Anter State	6 C 6 C 60 C 80 C	Min 37:38 31:31 38:31 43:17 34:20 01:30 03:29 19:16	Cord: 15 FG M-A 6-14 6-8 2-8 8-16 2-9 0-0 1-1 1-3	-3 (2-1 3P M-A 1-5 0-0 2-7 4-8 2-6 0-0 0-0 0-0 0-2) FT M-A 4-5 4-6 4-4 4-5 2-2 0-0 0-0 0-0 0-0	Re OR 1 2 1 0 0 0 2 2 0	bou DR 8 1 6 3 1 0 1 2 3 0	Inds TOT 9 3 8 4 1 0 1 1 4 5 0	Fo PF 2 4 4 2 4 0 0 0	uls FD 5 4 2 3 1 0 0 1	TP 17 16 10 24 8 0 2 2 8 0	AS 3 0 2 2 6 0 0 0	TO 2 3 4 2 2 1 0 0 1 1	ST 2 2 1 1 0 0 0 0 0	Blo BS 0 1 0 0 0 0 0 0 0	cks BA 0 0 0 1 0 0 0 0 0	+/- 3 3 1 3 -4 0 -5 6	2 ⁿ	Dead Shootin FG% 3PT% FT% d FG% 3PT% FT% FT% M FG% 3PT%	14-17 Ball Rebo ng By Pe 14-29 5-16 4-4 14-31 4-11 8-10 1-2 0-1 8-10 29-62 9-28	eriod 48.3% 31.3% 100% 45.2% 36.4% 80% 50.0% 0.0% 80% 46.8% 32.1%
Anter and Anter	6 C 6 C 60 C 80 C	Min 37:38 31:31 38:31 43:17 34:20 01:30 03:29 19:16 10:00	Cord: 15 FG M-A 6-14 6-8 2-8 8-16 2-9 0-0 1-1 1-3 3-3 0-0	3 (2-1 3P M-A 1-5 0-0 2-7 4-8 2-6 0-0 0-0 0-2 0-0 0-2 0-0 0-0 0-2) FT M·A 4-5 4-6 4-4 4-5 2-2 0-0 0-0 0-0 2-2 0-0	Re OR 1 2 1 0 0 0 2 2 0 1 1	bou DR 8 1 6 3 1 0 1 2 3 0 2	Inds TOT 9 3 8 4 1 0 1 4 5 0 3	Fo PF 2 4 4 2 4 0 0 0 1 2	uls FD 5 4 2 3 1 0 0 1 2 0	TP 17 16 10 24 8 0 2 2 8 0 0 0	Te AS 3 0 2 2 6 0 0 0 0 0 1	TO 2 3 4 2 2 1 0 0 1 1 1 0	ST 2 2 1 1 0 0 0 0 0 2	Blo BS 0 1 0 0 0 0 0 0 0 0 0	Cks BA 0 0 0 1 0 0 0 0 0 0 0	+/- 3 3 1 3 -4 0 -5 6 5 3	2 ⁿ	Dead Shootii FG% 3PT% FT% d FG% 3PT% FT% FT% A FG% 3PT% FT%	14-17 Ball Rebo ng By Pe 14-29 5-16 4-4 14-31 4-11 8-10 1-2 0-1 8-10 29-62 9-28 20-24	eriod 48.3% 31.3% 100% 45.2% 36.4% 80% 50.0% 0.0% 80% 46.8% 32.1% 83.3%
42 Dan Fotu 00 Tanner Krebs 3 Jordan Ford 12 Tommy Kuhs 14 Kyle Bowen 41 Aaron Menzid 44 Alex Ducas 5 Jock Perry 1 Logan Johnse	6 C 6 C 60 C 80 C	Min 37:38 31:31 38:31 43:17 34:20 01:30 03:29 19:16 10:00	Cord: 15 FG M-A 6-14 6-8 2-8 8-16 2-9 0-0 1-1 1-3 3-3 0-0	3 (2-1 3P M-A 1-5 0-0 2-7 4-8 2-6 0-0 0-0 0-2 0-0 0-2 0-0 0-0 0-2) FT 4-5 4-6 4-4 4-5 2-2 0-0 0-0 0-0 0-0 2-2	Re OR 1 2 1 0 0 0 2 2 0	bou DR 8 1 6 3 1 0 1 2 3 0	Inds TOT 9 3 8 4 1 0 1 1 4 5 0	Fo PF 2 4 4 2 4 0 0 0 1 2	uls FD 5 4 2 3 1 0 0 1 2	TP 17 16 10 24 8 0 2 2 8 0 0 0	Te AS 3 0 2 2 6 0 0 0 0 0 1 1 4	TO 2 3 4 2 2 1 0 0 1 1 1 0 0 1 1 1 0	ST 2 2 1 1 0 0 0 0 0 2 8	Blo BS 0 1 0 0 0 0 0 0 0 0 0 0 1	cks BA 0 0 0 1 0 0 0 0 0 0 0 0 0 1	+/- 3 3 1 3 -4 0 -5 6 5 3 3	2 ⁿ	Dead Shootii FG% 3PT% FT% d FG% 3PT% FT% FT% A FG% 3PT% FT%	14-17 Ball Rebo ng By Pe 14-29 5-16 4-4 14-31 4-11 8-10 1-2 0-1 8-10 29-62 9-28	eriod 48.3% 31.3% 100% 45.2% 36.4% 80% 50.0% 0.0% 80% 46.8% 32.1% 83.3%
Saint Mary's (CA) - 8 NO. Name 24 Dan Fotu 42 Dan Fotu 00 Tanner Krebs 3 Jordan Ford 12 Tommy Kuhs 14 Kyle Bowen 14 Kyle Bowen 14 Alaron Menzia 44 Alex Ducas 5 Jock Perry 1 Logan Johns Team	6 C 6 C 60 C 80 C	Min 37:38 31:31 38:31 43:17 34:20 01:30 03:29 19:16 10:00	Cord: 15 FG M-A 6-14 6-8 2-8 8-16 2-9 0-0 1-1 1-3 3-3 0-0	3 (2-1 3P M-A 1-5 0-0 2-7 4-8 2-6 0-0 0-0 0-2 0-0 0-2 0-0 0-0 0-2) FT M·A 4-5 4-6 4-4 4-5 2-2 0-0 0-0 0-0 2-2 0-0	Re OR 1 2 1 0 0 0 2 2 0 1 1	bou DR 8 1 6 3 1 0 1 2 3 0 2	Inds TOT 9 3 8 4 1 0 1 4 5 0 3	Fo PF 2 4 4 2 4 0 0 0 1 2	uls FD 5 4 2 3 1 0 0 1 2 0	TP 17 16 10 24 8 0 2 2 8 0 0 0	Te AS 3 0 2 2 6 0 0 0 0 0 1 1 4	TO 2 3 4 2 2 1 0 0 1 1 1 0 0 1 1 1 0	ST 2 2 1 1 0 0 0 0 0 2 8	Blo BS 0 1 0 0 0 0 0 0 0 0 0 0 1	cks BA 0 0 0 1 0 0 0 0 0 0 0 0 0 1	+/- 3 3 1 3 -4 0 -5 6 5 3	2 ⁿ	Dead Shootii FG% 3PT% FT% d FG% 3PT% FT% FT% A FG% 3PT% FT%	14-17 Ball Rebo ng By Pe 14-29 5-16 4-4 14-31 4-11 8-10 1-2 0-1 8-10 29-62 9-28 20-24	eriod 48.39 31.39 1009 45.29 36.49 809 50.09 0.09 809 46.89 32.19 83.39

	BYU	SMC								
D			Points from	BYU	SMC	Perio	d by	Peri	od Sc	oring
Biggest lead	2 (1 st 10:17)	9 (2 nd 4:23)	Turnovers	17	11	-	1st	2nd	OT1	TOT
Best Scoring Run	6(2nd 1:41)	6(1st 6:35)	Paint	44	34				_	
Lead Changes	4	1	Second Chance	12	13	BYU	34	43	7	84
Times Tied	¢,	۳	Fast Breaks	9	7	SMC	07	40	10	87
Time with Lead	03:20	35:26	Bench	7	12	SMC	31	40	10	6/

orua	and - 70		ne		-9 (1-2)		_		_		_	_	_	_	_		_	_	-		
				FG	3P	FT		bou		Fo		тр	AS	то	ST	Blo		+/-		ng By Pe	riod
NO.	Name		Min	M-A	M-A	M-A	OR	DR	тот	PF	FD		20	10	51	BS	BA		1 st FG%	13-32	40
14	Tahirou Diaba	te F	13:27	1-6	0-0	1-1	1	1	2	0	1	3	1	0	0	1	1	-7	3PT%	2-9	22
24	Jacob Tryon	F		4-8	2-4	2-2	0	6	6	3	2	12	8	2	0	1	0	-8	FT%	2-3	66
1	Malcolm Porte	er G	29:08	5-11	0-1	6-6	2	2	4	0	4	16	2	1	0	0	0	-14	2 nd FG%	14-29	48
3	Isaiah White	G	26:47	4-8	1-3	0-0	0	1	1	3	1	9	0	1	0	0	0	-31	3PT%	2-8	25
10	Chase Adams	s 6	20:12	3-5	0-2	0-0	0	2	2	0	0	6	1	2	1	0	0	-16	FT%	10-12	83
2	JoJo Walker		26:37	2-8	1-4	0-0	0	2	2	2	1	5	1	2	0	0	0	-14	GM FG%	27-61	44
4	Quincy Fereb	88	25:10	3-5	0-1	0-0	1	2	3	2	1	6	1	1	0	0	0	-9	3PT%	4-17	23
12	Theo Akwuba		17:53	5-8	0-0	0-1	3	7	10	2	5	10	1	1	0	4	0	-19	FT%	12-15	80
0	Lavar Harewo	od	15:18	0-2	0-2	3-5	0	1	1	1	2	3	0	0	0	0	0	-12	Dead	Ball Rebo	unds
34	Wyatt Watson	1	01:35	0-0	0-0	0-0	0	0	0	0	0	0	0	1	0	0	0	0			
Tear	n						1	1	2			0		0							
Tota	ls			27-61	4-17	12-15	8	25	33	13	17	70	15	11	1	6	1	-26			
													Te	chn	ical	Foul	e…N	ONE			
3YU -	06				3-5 (2-1)													0.12			
510.	. 90		ne	FG	3-5 (2-1) 3P	FT	De	bou	ndo	Fo	uls	_				Plo	cks	-	Chasti	ng By Pe	
	Name		Min	M-A	M-A	M-A		DR			FD	ΤР	AS	то	ST	BS	BA	+/-	1 st FG%	19-33	57
33	Dalton Nixon	F		6-14	1-2	1-3	3	8	11	3	6	14	2	3	0	0	3	10	3PT%	9-14	64
		F		6-14	0-2	1-3	0	5	5	2	1	13	2	0	0	0	1	16	SP1% FT%	9-14 4-7	64 57
40	Kolby Lee Alex Barcello	G		4-11	1-4	2-2	0	5	5	2	2	11	1	0	0	0	1	30			
5	Jake Toolson	G		4-8	2-4	2-2	1	3	4	2	3	12	8	0	2	0	1	30	2 nd FG%	18-38	47
30	TJ Haws			4-0 5-10	3-7	0-0	0	3	4	1	0	12	0 14	0	2	1	0	27	3PT%	6-16	37
2	Zac Seliaas	e	15:58	8-11	5-5	0-0	4	2	6	4	0	21	0	1	1	0	0	13	FT% GM FG%	3-3	10
44	Connor Hardin				0.0	0.0			0	4			~		0	0	0	-4	GM FG% 3PT%	37-71 15-30	52 50
			20.24	2.4	24	0.0	4	4	5	2											
	Trovin Knoll	ng	20:34	2-4	2-4	0-0	1	4	5	2	0	6	3	1							
21	Trevin Knell Blaze Nield	ng	07:09	1-2	1-2	0-0	0	1	1	0	0	3	0	0	0	0	0	4	FT%	7-10	70
21 3	Blaze Nield	ng	07:09 01:35	1-2 1-1	1-2 0-0	0-0 1-1	0	1	1 0	0 0	0	3 3	0	0	0	0	0	4	FT%		70
21 3 24	Blaze Nield Evan Troy	•	07:09 01:35 01:35	1-2 1-1 0-0	1-2 0-0 0-0	0-0 1-1 0-0	0 0 0	1 0 0	1 0 0	0 0 2	0 1 0	3 3 0	0 0 0	0 0 0	0 0	0 0 0	0 0 0	4 0 0	FT%	7-10	70
21 3 24 13	Blaze Nield Evan Troy Taylor Maugh	an	07:09 01:35 01:35 00:49	1-2 1-1 0-0 0-0	1-2 0-0 0-0 0-0	0-0 1-1 0-0 0-0	0 0 0 0	1 0 0	1 0 0	0 0 2 0	0 1 0 0	3 3 0 0	0 0 0 0	0 0 0 0	0 0 0 0	0 0 0 0 0	0 0 0 0 0	4 0 0 2	FT%	7-10	70
21 3 24 13 15	Blaze Nield Evan Troy Taylor Maugh Cameron Pea	an	07:09 01:35 01:35	1-2 1-1 0-0	1-2 0-0 0-0	0-0 1-1 0-0	0 0 0 0 0 0 0	1 0 0 0	1 0 0 0	0 0 2	0 1 0	3 3 0 0	0 0 0	0 0 0 0 0 0	0 0	0 0 0	0 0 0	4 0 0	FT%	7-10	70
21 3 24 13 15 Tear	Blaze Nield Evan Troy Taylor Maugh Cameron Pea n	an	07:09 01:35 01:35 00:49	1-2 1-1 0-0 0-0 0-0	1-2 0-0 0-0 0-0 0-0	0-0 1-1 0-0 0-0 0-0	0 0 0 0 0	1 0 0 0 0	1 0 0 0 0 2	0 2 0 0	0 1 0 0	3 0 0 0	0 0 0 0 0	0 0 0 0 0 0 0 0	0 0 0 0 0 0	0 0 0 0 0 0 0	000000000000000000000000000000000000000	4 0 2 2	FT%	7-10	70
21 3 24 13 15	Blaze Nield Evan Troy Taylor Maugh Cameron Pea n	an	07:09 01:35 01:35 00:49	1-2 1-1 0-0 0-0	1-2 0-0 0-0 0-0	0-0 1-1 0-0 0-0 0-0	0 0 0 0 0 0 0	1 0 0 0 0	1 0 0 0	0 2 0 0	0 1 0 0	3 3 0 0	0 0 0 0 0 29	0 0 0 0 0 0 5	0 0 0 0 0 5	0 0 0 0 0	0 0 0 0 0	4 0 2 2 26	FT%	7-10	70
21 3 24 13 15 Tear	Blaze Nield Evan Troy Taylor Maugh Cameron Pea n	an rson	07:09 01:35 01:35 00:49 00:49	1-2 1-1 0-0 0-0 0-0 37-71	1-2 0-0 0-0 0-0 0-0	0-0 1-1 0-0 0-0 0-0	0 0 0 0 0	1 0 0 0 0	1 0 0 0 0 2	0 2 0 0	0 1 0 0	3 0 0 0	0 0 0 0 0 29	0 0 0 0 0 0 5	0 0 0 0 0 5	0 0 0 0 0 0 0	0 0 0 0 0	4 0 2 2 26	FT%	7-10	70
21 3 24 13 15 Tear	Blaze Nield Evan Troy Taylor Maugh Cameron Pea n	an	07:09 01:35 01:35 00:49	1-2 1-1 0-0 0-0 0-0 37-71	1-2 0-0 0-0 0-0 0-0 15-30	0-0 1-1 0-0 0-0 0-0 7-10	0 0 0 0 0	1 0 0 0 1 28	1 0 0 0 2 38	0 2 0 0	0 1 0 0 0	3 3 0 0 0 0 96	0 0 0 0 29 Te	0 0 0 0 0 5 schn	0 0 0 0 5 ical	0 0 0 0 0	0 0 0 0 0 0 0 5	4 0 2 2 26	FT%	7-10	70
21 3 24 13 15 Tear Tota	Blaze Nield Evan Troy Taylor Maugh Cameron Pea n Is	an rson POR	07:09 01:35 01:35 00:49 00:49 BYL	1-2 1-1 0-0 0-0 0-0 37-71	1-2 0-0 0-0 0-0 0-0 15-30	0-0 1-1 0-0 0-0 0-0 7-10	0 0 0 0 0	1 0 0 1 28	1 0 0 2 38	0 2 0 0 17	0 1 0 0 0	3 3 0 0 0 0 96	0 0 0 29 Te	0 0 0 0 5 chn	0 0 0 5 ical	0 0 0 0 1 Foul	0 0 0 0 0 6 s::N	4 0 2 2 26	FT%	7-10	70
21 3 24 13 15 Tear Tota	Blaze Nield Evan Troy Taylor Maugh Cameron Pea n Is est lead	an rson POR 0 (1 st 20:00)	07:09 01:35 01:35 00:49 00:49 00:49	1-2 1-1 0-0 0-0 37-71 3:58)	1-2 0-0 0-0 0-0 15-30 Points Turnov	0-0 1-1 0-0 0-0 0-0 7-10	0 0 0 0 0	1 0 0 1 28 POF	1 0 0 2 38 R BY	0 2 0 0 17	0 1 0 0 0	3 3 0 0 0 0 96	0 0 0 0 29 Te	0 0 0 0 5 chn	0 0 0 0 5 ical	0 0 0 0 0	0 0 0 0 0 6 s::N	4 0 2 2 26	FT%	7-10	70
21 3 24 13 15 Tear Tota Bigg	Blaze Nield Evan Troy Taylor Maugh Cameron Pea n Is Is est lead Scoring Run	an rson 0 (1 st 20:00) 7(1 st 10:01)	07:09 01:35 01:35 00:49 00:49 00:49 00:49	1-2 1-1 0-0 0-0 37-71 3:58)	1-2 0-0 0-0 0-0 15-30 Points Turnov Paint	0-0 1-1 0-0 0-0 0-0 7-10	000000000000000000000000000000000000000	1 0 0 1 28 POF 4 26	1 0 0 2 38 3 8 1 38	0 2 0 0 17	0 1 0 0 0 13	3 3 0 0 0 0 96	0 0 0 29 Te	0 0 0 0 5 chn	0 0 0 0 0 5 ical d Sc d	0 0 0 0 1 Foul	0 0 0 0 0 6 s::N	4 0 2 2 26	FT%	7-10	70
21 3 24 13 15 Tear Tota Bigg Best	Blaze Nield Evan Troy Taylor Maugh Cameron Pea n Is est lead Scoring Run I Changes	an rson 0 (1 st 20:00) : 7(1 st 10:01)	07:09 01:35 01:35 00:49 00:49 00:49 00:49 BYL 27 (2 nd 3 15(1 st 16	1-2 1-1 0-0 0-0 37-71 3:58) 5:39)	1-2 0-0 0-0 0-0 15-30 Points Turnov Paint Second	0-0 1-1 0-0 0-0 0-0 7-10 from vers	000000000000000000000000000000000000000	1 0 0 1 28 POF 4 26 4	1 0 0 2 38 R BY 13 34 7	0 2 0 0 17	0 1 0 0 0 13	3 3 0 0 0 96	0 0 0 0 29 Te by P	0 0 0 0 5 echn erio	0 0 0 0 0 5 ical d Sc d	0 0 0 0 7 Foul	0 0 0 0 0 6 s::N	4 0 2 2 26	FT%	7-10	70
21 3 24 13 15 Tear Tota Bigg Best Leac	Blaze Nield Evan Troy Taylor Maugh Cameron Pea n Is Is est lead Scoring Run	an rson 0 (1 st 20:00) 7(1 st 10:01)	07:09 01:35 01:35 00:49 00:49 00:49 00:49 BYL 27 (2 nd 3 15(1 st 16	1-2 1-1 0-0 0-0 37-71 3:58) 5:39)	1-2 0-0 0-0 0-0 15-30 Points Turnov Paint	0-0 1-1 0-0 0-0 0-0 7-10 from vers	000000000000000000000000000000000000000	1 0 0 1 28 POF 4 26	1 0 0 2 38 3 8 1 38	0 2 0 17 17	0 1 0 0 0 13 Per	3 3 0 0 0 96	0 0 0 0 29 Te by P	0 0 0 0 5 echn erio	0 0 0 0 0 5 ical d So d	0 0 0 0 7 Foul	0 0 0 0 0 6 s::N	4 0 2 2 26	FT%	7-10	70

Official Basketball Box Score - Final **Portland at BYU** 01/12/20 Marriott Center, Provo 2019-20 Men's Basketball

NCAA

N	тал					Of	S 01/1	Baski an E 7/20 M 019-2	ieg Aarriot	o a t Cer	t BY	U Provo	nal			0	fficial	s. Verr	ne Harris, To	G	iame Du Attenda	ne: 2:05 AM ration: 1:5! nce: 11,33!
San I	Diego - 70		Re	cord: 7-	-13 (0-5)											-				.,		
				FG	3P	FT	Be	bour	nds	Fo	uls					Blo	cks		Sho	otina	By Pe	riod
NO.	Name		Min	M-A	M-A	M-A	-	DR		PF	FD	TP	AS	то	ST	BS	BA	+/-	1 st FG		9-27	33.3%
15	Alex Floresca	F	15:23	0-2	0-0	2-2	2	2	4	2	3	2	1	1	0	1	0	-26	3PT	%	6-12	50.0%
23	James Jean-N	Marie F	22:57	3-8	1-2	0-0	1	0	1	2	0	7	3	0	0	0	1	-18	FT9	5 1	12-13	92.3%
1	Braun Hartfiel	d G	30:40	6-14	5-8	4-4	1	4	5	2	4	21	1	3	0	0	0	-36	2nd FG	6 1	11-28	39.3%
2	Joey Calcater	ra G	25:51	5-12	2-4	4-5	0	5	5	3	4	16	1	1	0	0	0	-10	3PT	%	4-10	40.0%
5	Finn Sullivan	0	25:41	2-6	1-5	8-11	1	2	3	4	5	13	0	3	2	1	0	-10	ET?		8-15	53.3%
25	Yauhen Mass	alski	24:50	2-4	0-0	2-4	4	2	6	3	2	6	2	3	2	0	0	3	GM FG	6 2	20-55	36.4%
20	Jared Rodrigu	iez	17:03	1-3	0-1	0-0	0	5	5	1	0	2	0	1	1	0	0	-5	3PT	% 1	10-22	45.5%
00	Marion Humpl	hrey	24:45	1-3	1-2	0-2	0	4	4	3	1	3	1	3	1	1	0	-18	FT9	. 2	20-28	71.4%
4	Sabry Philip		07:24	0-2	0-0	0-0	1	1	2	0	0	0	0	0	0	1	0	-1	De	ad Ba	all Rebo	unds: 5.0
3	Noel Coleman	ı	02:43	0-1	0-0	0-0	0	0	0	0	0	0	0	0	0	0	0	3				
10	Mikal Gjerde		02:43	0-0	0-0	0-0	0	0	0	0	0	0	0	0	0	0	0	3				
							0	0	0			0		2								
Tea	m						U	U	0													
				20-55	10-22	20-28		25	35	20	19	70	9 Te	17	6 ical	4 Foul	1 s::N	-23 ONE				
Tota	als		Re	cord: 14	4-5 (3-1)		10	25	35					17		Foul	-		Cha		- P P-	viad
Tota BYU	als		Re			20-28	10	25 bou	35	Fo	uls			17	ical	Foul	ocks				3 By Pe	riod
Tota BYU NO.	als - 93 . Name		Min	Cord: 14 FG M-A	4-5 (3-1) 3P M-A	FT M-A	10 Re OR	25 bou	35 nds TOT	Fc	uls FD	70 TP	Te AS	17 chn TO	ical ST	Foul Blo BS	BA	ONE	1 st FG	6 1	16-29	55.2%
Tota BYU NO. 33	- 93 . Name Dalton Nixon	F	Min 24:07	cord: 14 FG M-A 6-10	4-5 (3-1) 3P M-A 0-2	FT M-A 0-1	10 Re 0R	25 bou DR 5	35 nds TOT 5	Fc PF 3	uls FD	70 70 12	Te AS 1	17 chn TO 0	ical ST 2	Foul Blc BS	BA 1	ONE +/- 20	1 st FG 3PT	6 1 %	16-29 6-13	55.2% 46.2%
Tota BYU NO. 33	als - 93 . Name	F	Min 24:07 26:30	Cord: 14 FG M-A	4-5 (3-1) 3P M-A	FT M-A	10 Re OR 0 1	25 bou	35 nds TOT	Fc	FD 1 4	70 TP	Te AS	17 chn TO	ical ST 2 1	Foul Blo BS	BA	+/- 20 10	1 st FG 3PT FT%	6 1 %	16-29 6-13 10-14	55.2% 46.2% 71.4%
NO. 33 40 4	- 93 - Name Dalton Nixon Kolby Lee	F	Min 24:07 26:30 31:22	cord: 14 FG M-A 6-10 8-8	4-5 (3-1) 3P M-A 0-2 1-1	FT M-A 0-1 4-6 2-2	10 Re 0R 0 1 0	25 bou DR 5 4 1	35 nds 101 5 5 1	Fc PF 3 4 1	FD 1 4 2	70 70 12 21 11	Te AS 1 2	17 chn TO 1 1	ical ST 2 1	Foul BIC BS 1 0 0	BA 1 0	+/- 20 10 14	1 st FG9 3PT FT9 2 nd FG9		16-29 6-13 10-14 17-31	55.2% 46.2% 71.4% 54.8%
NO. 33 40 5	- 93 - 93 Dalton Nixon Kolby Lee Alex Barcello Jake Toolson	F	Min 24:07 26:30 31:22 25:11	cord: 14 FG M-A 6-10 8-8 3-6	4-5 (3-1) 3P M-A 0-2 1-1 3-3	FT M-A 0-1 4-6	10 Re or 0 1 0 1 0 1	25 bou DR 5 4 1 3	35 nds TOT 5 5 1 4	Fc PF 3 4 1 3	FD 1 4	70 70 12 21 11 14	Te AS 1 0	17 chn TO 1 1 0	ical ST 2 1 1 0	Foul Blo BS 1 0	DCKS BA 1 0 0	+/- 20 10	1 st FG9 3PT FT9 2 nd FG9 3PT	6 1 % 1 6 1 6 1 %	16-29 6-13 10-14 17-31 5-9	55.2% 46.2% 71.4% 54.8% 55.6%
NO. 33 40 4 5 30	- 93 - 93 Dalton Nixon Kolby Lee Alex Barcello Jake Toolson TJ Haws	F C C	Min 24:07 26:30 31:22 25:11	Cord: 14 FG M-A 6-10 8-8 3-6 4-10	4-5 (3-1) 3P M-A 0-2 1-1 3-3 1-2	FT M-A 0-1 4-6 2-2 5-5	10 Re OR 0 1 0 1 0	25 bou DR 5 4 1	35 nds 101 5 5 1	Fc PF 3 4 1 3 2	FD 1 4 2 4 4 4	70 70 12 21 11	Te AS 1 0 2 7 1	17 chn 0 1 1 0 3	ical ST 2 1 1 0 1	Foul BS 1 0 0 0	0 BA 1 0 0 1	+/- 20 10 14 18	1 st FG 3PT FT 2 nd FG 3PT FT?		6-13 10-14 17-31 5-9 6-8	55.2% 46.2% 71.4% 54.8% 55.6% 75%
NO. 33 40 5	- 93 - 93 - Name Dalton Nixon Kolby Lee Alex Barcello Jake Toolson TJ Haws Zac Seljaas	1 0 0 0	Min 24:07 26:30 31:22 25:11 26:48	Cord: 14 FG M-A 6-10 8-8 3-6 4-10 8-11	4-5 (3-1) 3P M-A 0-2 1-1 3-3 1-2 3-5	FT M-A 0-1 4-6 2-2 5-5 0-0	10 Re or 0 1 0 1 0 1	25 bou DR 5 4 1 3 3	35 nds TOT 5 5 1 4 3	Fc PF 3 4 1 3	FD 1 4 2 4	70 70 12 21 11 14 19	Te AS 1 0 2 7	17 chn TO 1 1 0	ical ST 2 1 1 0	Foul BIC BS 1 0 0	BA 1 0 0 1 1	+/- 20 10 14 18 15	1 st FG9 3PT FT9 2 nd FG9 3PT	6 1 % 1 6 1 6 1 %	6-13 10-14 17-31 5-9 6-8 33-60	55.2% 46.2% 71.4% 54.8% 55.6% 75% 55.0%
NO. 33 40 4 5 30 2	- 93 - 93 Dalton Nixon Kolby Lee Alex Barcello Jake Toolson TJ Haws Zac Seljaas Connor Hardir	1 0 0 0	Min 24:07 26:30 31:22 25:11 26:48 26:35	FG M-A 6-10 8-8 3-6 4-10 8-11 0-7	4-5 (3-1) 3P M-A 0-2 1-1 3-3 1-2 3-5 0-4	FT M-A 0-1 4-6 2-2 5-5 0-0 4-6	10 Re 0 1 0 1 0 1 0 2	25 bou DR 5 4 1 3 3 6	35 nds TOT 5 5 1 4 3 8	Fc PF 3 4 1 3 2 2	FD 1 4 2 4 4 3	70 70 12 21 11 14 19 4	Te AS 1 0 2 7 1 3	17 chn 0 1 1 0 3 2	ical ST 2 1 1 0 1 2	Foul BS 1 0 0 0 0 0	DCks BA 1 0 0 1 1 1 1	+/- 20 10 14 18 15 12	1 st FG 3PT FT 2 nd FG 3PT FT GM FG		6-13 10-14 17-31 5-9 6-8	55.2% 46.2% 71.4% 54.8% 55.6% 75%
NO. 33 40 4 5 30 2 44	- 93 - 93 - Name Dalton Nixon Kolby Lee Alex Barcello Jake Toolson TJ Haws Zac Seljaas	1 0 0 0	Min 24:07 26:30 31:22 25:11 26:48 26:35 25:38	FG M-A 6-10 8-8 3-6 4-10 8-11 0-7 4-6	4-5 (3-1) 3P M-A 0-2 1-1 3-3 1-2 3-5 0-4 3-4	FT M-A 0-1 4-6 2-2 5-5 0-0 4-6 0-0	10 10 0 1 0 1 0 2 1	25 bou DR 5 4 1 3 3 6 3	335 nds <u>tot</u> 5 5 1 4 3 8 4	Fc PF 3 4 1 3 2 2 3	FD 1 4 2 4 4 3 0	70 12 21 11 14 19 4 11	Te AS 1 0 2 7 1 3 1	17 chn 0 1 1 0 3 2 0	ical ST 2 1 1 0 1 2 1	Foul BS 1 0 0 0 0 0 0 0	BA 1 0 1 1 1 1 1 0	+/- 20 10 14 18 15 12 23	1 st FG 3PT FT 2 nd FG 3PT FT GM FG 3PT FT		16-29 6-13 10-14 17-31 5-9 6-8 33-60 11-22 16-22	55.2% 46.2% 71.4% 54.8% 55.6% 75% 55.0% 50.0%
NO. 33 40 4 5 30 2 44 24	- 93 Name Dalton Nixon Kolby Lee Alex Barcello Jake Toolson TJ Haws Zac Seljaas Connor Hardi Evan Troy Blaze Nield	rg	Min 24:07 26:30 31:22 25:11 26:48 26:35 25:38 06:53	Cord: 14 FG M-A 6-10 8-8 3-6 4-10 8-11 0-7 4-6 0-1	4-5 (3-1) 3P M-A 0-2 1-1 3-3 1-2 3-5 0-4 3-4 0-1	FT M-A 0-1 4-6 2-2 5-5 0-0 4-6 0-0 0-0	10 Re OR 0 1 0 1 0 2 1 0 2 1 0	25 25 25 25 25 25 25 25 25 25 25 25 25 2	335 TOT 5 5 1 4 3 8 4 1 1	Fc PF 3 4 1 3 2 2 3 1	FD 1 4 2 4 4 3 0 1	70 12 21 11 14 19 4 11 0	Te AS 1 0 2 7 1 3 1 2	17 chn 0 1 1 0 3 2 0 1	ST 2 1 1 2 1 2 1 2 1 0	Foul BIC BS 1 0 0 0 0 0 0 0 0 0 0 0 0 0	0 BA 1 0 0 1 1 1 0 0 0 0	+/- 20 10 14 18 15 12 23 10	1 st FG 3PT FT 2 nd FG 3PT FT GM FG 3PT FT		16-29 6-13 10-14 17-31 5-9 6-8 33-60 11-22 16-22	55.2% 46.2% 71.4% 54.8% 55.6% 75% 55.0% 50.0% 72.7%
NO. 33 40 4 5 30 2 44 24 3	- 93 - 93 Dalton Nixon Kolby Lee Alex Barcello Jake Toolson TJ Haws Zac Seljaas Connor Hardir Evan Troy	ng an	Min 24:07 26:30 31:22 25:11 26:48 26:35 25:38 06:53 02:43	Cord: 14 FG M-A 6-10 8-8 3-6 4-10 8-11 0-7 4-6 0-1 0-1	4-5 (3-1) 3P M-A 0-2 1-1 3-3 1-2 3-5 0-4 3-4 0-1 0-0	FT M-A 0-1 4-6 2-2 5-5 0-0 4-6 0-0 0-0 1-2	10 Re OR 0 1 0 1 0 2 1 0 0 0 1 0 0 1 0 0 1 0 1 0 1 0 1 0 1 0 1 0 1 0 1 0 1 0 1 0 1 0 1 0 0 1 0 0 1 0 0 1 0 0 0 1 0 0 0 0 0 0 0 0 0 0 0 0 0	25 bou DR 5 4 1 3 3 6 3 1 0	35 nds <u>tot</u> 5 5 1 4 3 8 4 1 0	Fc PF 3 4 1 3 2 2 3 1 0	FD 1 4 2 4 4 3 0 1 1	70 12 21 11 14 19 4 11 0 1	Te AS 1 0 2 7 1 3 1 2 0	17 chn 0 1 1 0 3 2 0 1 0 1 0	ST 2 1 1 2 1 2 1 0 0 0	Foul BIC BS 1 0 0 0 0 0 0 0 0 0 0 0 0 0	BA 1 0 0 1 1 1 1 0 0 0 0	+/- 20 10 14 15 12 23 10 -3	1 st FG 3PT FT 2 nd FG 3PT FT GM FG 3PT FT		16-29 6-13 10-14 17-31 5-9 6-8 33-60 11-22 16-22	55.2% 46.2% 71.4% 54.8% 55.6% 75% 55.0% 50.0% 72.7%
NO. 33 40 4 5 30 2 44 24 3 13	- 93 - 93 Dalton Nixon Kolby Lee Alex Barcello Jake Toolson TJ Haws Zac Seljaas Connor Hardir Evan Troy Blaze Nield Taylor Maugh Cameron Pea	ng an	Min 24:07 26:30 31:22 25:11 26:48 26:35 25:38 06:53 02:43 02:43	Cord: 14 FG M-A 6-10 8-8 3-6 4-10 8-11 0-7 4-6 0-1 0-1 0-1 0-0	4-5 (3-1) 3P M-A 0-2 1-1 3-3 1-2 3-5 0-4 3-4 0-1 0-0 0-0	FT M-A 0-1 4-6 2-2 5-5 0-0 4-6 0-0 0-0 1-2 0-0	10 Re 0R 0 1 0 1 0 1 0 2 1 0 0 0 0 0 0 0 0 0 0 0 0 0	25 25 25 25 25 26 3 3 3 6 3 3 1 0 0 0	35 mds TOT 5 5 1 4 3 8 4 1 0 0	Fc PF 3 4 1 3 2 2 3 1 0 1	FD 1 4 2 4 4 3 0 1 1 1 0	70 12 21 11 14 19 4 11 0 1 0	Te AS 1 0 2 7 1 3 1 2 0 0 0	17 chn 0 1 1 0 3 2 0 1 0 0 1 0 0	ical ST 2 1 1 0 1 2 1 0 0 0 0	Blo Blo BS 1 0 0 0 0 0 0 0 0 0 0 0 0 0	BA 1 0 1 1 1 1 0 0 0 0 0 0 0 0	+/- 20 10 14 18 15 12 23 10 -3 -3 -3	1 st FG 3PT FT 2 nd FG 3PT FT GM FG 3PT FT		16-29 6-13 10-14 17-31 5-9 6-8 33-60 11-22 16-22	55.2% 46.2% 71.4% 54.8% 55.6% 75% 55.0% 50.0% 72.7%
NO . 33 40 4 5 30 2 44 24 30 2 44 24 313 15	- 93 - 93 - Name Dalton Nixon Kolby Lee Alex Barcello Jake Toolson Jake Toolson	ng an	Min 24:07 26:30 31:22 25:11 26:48 26:35 25:38 06:53 02:43 02:43	Cord: 14 FG M-A 6-10 8-8 3-6 4-10 8-11 0-7 4-6 0-1 0-1 0-1 0-0	4-5 (3-1) 3P M-A 0-2 1-1 3-3 1-2 3-5 0-4 3-4 0-1 0-0 0-0	FT M-A 0-1 4-6 2-2 5-5 0-0 4-6 0-0 0-0 1-2 0-0	10 Re OR 0 1 0 1 0 2 1 0 0 0 0 0 0 0 0 0 0 0 0 0	25 25 25 25 25 27 25 27 27 27 27 27 27 27 27 27 27	35 TOT 5 5 1 4 3 8 4 1 0 0 0 0	Fc PF 3 4 1 3 2 2 3 1 0 1	FD 1 4 2 4 4 3 0 1 1 1 0	70 70 12 21 11 14 19 4 11 0 1 0 0	Te AS 1 0 2 7 1 3 1 2 0 0 0	17 chn 0 1 1 0 3 2 0 1 0 0 1 0 0 0 0	ical ST 2 1 1 0 1 2 1 0 0 0 0	Blo Blo BS 1 0 0 0 0 0 0 0 0 0 0 0 0 0	BA 1 0 1 1 1 1 0 0 0 0 0 0 0 0	+/- 20 10 14 18 15 12 23 10 -3 -3 -3	1 st FG 3PT FT 2 nd FG 3PT FT GM FG 3PT FT		16-29 6-13 10-14 17-31 5-9 6-8 33-60 11-22 16-22	55.2% 46.2% 71.4% 54.8% 55.6% 75% 55.0% 50.0% 72.7%
NO. 33 40 4 5 30 2 44 24 3 13 15 Tea	- 93 - 93 - Name Dalton Nixon Kolby Lee Alex Barcello Jake Toolson Jake Toolson	ng an	Min 24:07 26:30 31:22 25:11 26:48 26:35 25:38 06:53 02:43 02:43	Cord: 14 FG M-A 6-10 8-8 3-6 4-10 8-11 0-7 4-6 0-1 0-1 0-1 0-0 0-0	4-5 (3-1) 3P M-A 0-2 1-1 3-3 1-2 3-5 0-4 3-4 0-1 0-0 0-0 0-0 0-0	FT M-A 0-1 4-6 2-2 5-5 0-0 4-6 0-0 4-6 0-0 0-0 1-2 0-0 0-0	10 Re OR 0 1 0 1 0 1 0 0 0 0 0 1 1 0 0 0 1 0 0 1 0 1 0 0 1 0 0 1 0 0 1 0 0 1 0 0 0 1 0 0 0 0 0 0 0 0 0 0 0 0 0	25 25 25 25 27 25 27 25 25 27	35 TOT 5 5 1 4 3 8 4 1 0 0 0 0 2 33	Fc PF 3 4 1 3 2 2 3 1 0 1 0 2 1	PUIS FD 1 4 2 4 4 3 0 1 1 0 0 0 20	70 70 12 21 11 14 19 4 11 0 1 0 0 93	AS 1 0 2 7 1 3 1 2 0 0 0 0 0 17	17 chn 0 1 1 0 3 2 0 1 0 0 0 2 10	ST 2 1 1 2 1 2 1 2 1 0 0 0 0 0 0 8	Foul Blc BS 1 0 0 0 0 0 0 0 0 0 0 0 1 1 1 1 1 1 1 1 1 1 1 1 1	BA 1 0 0 1 1 1 1 0 0 0 0 0 0 0 0 4	+/- 20 10 14 18 15 12 23 10 -3 -3 -1 23	1 st FG 3PT FT 2 nd FG 3PT FT GM FG 3PT FT		16-29 6-13 10-14 17-31 5-9 6-8 33-60 11-22 16-22	55.2% 46.2% 71.4% 54.8% 55.6% 75% 55.0% 50.0% 72.7%
NO. 33 40 4 5 30 2 44 24 3 13 15 Tea	- 93 - 93 - Name Dalton Nixon Kolby Lee Alex Barcello Jake Toolson Jake Toolson	ng an	Min 24:07 26:30 31:22 25:11 26:48 26:35 25:38 06:53 02:43 02:43	Cord: 14 FG M-A 6-10 8-8 3-6 4-10 8-11 0-7 4-6 0-1 0-1 0-1 0-0 0-0 33-60	4-5 (3-1) 3P M-A 0-2 1-1 3-3 1-2 3-5 0-4 3-4 0-1 0-0 0-0 0-0 11-22	FT M-A 0-1 4-6 2-2 5-5 0-0 4-6 0-0 0-0 1-2 0-0 0-0 1-2 0-0 0-0	10 Re OR 0 1 0 1 0 1 0 0 0 0 0 0 1 6	25 bbou DR 5 4 1 3 6 3 1 0 0 0 0 1 27 Te	35 TOT 5 5 1 4 3 8 4 1 0 0 0 2 33 echn	Fo PF 3 4 1 3 2 2 3 1 0 1 0 1 0 21 ical	PUIS FD 1 4 2 4 4 3 0 1 1 0 0 0 20	70 70 12 21 11 14 19 4 11 0 1 0 0 93	AS 1 0 2 7 1 3 1 2 0 0 0 0 0 17	17 chn 0 1 1 0 3 2 0 1 0 0 0 2 10	ST 2 1 1 2 1 2 1 2 1 0 0 0 0 0 0 8	Foul Blc BS 1 0 0 0 0 0 0 0 0 0 0 0 1 1 1 1 1 1 1 1 1 1 1 1 1	BA 1 0 0 1 1 1 1 0 0 0 0 0 0 0 0 4	+/- 20 10 14 18 15 12 23 10 -3 -3 -1	1 st FG 3PT FT 2 nd FG 3PT FT GM FG 3PT FT		16-29 6-13 10-14 17-31 5-9 6-8 33-60 11-22 16-22	55.2% 46.2% 71.4% 54.8% 55.6% 75% 55.0% 50.0% 72.7%
NO. 33 40 4 5 30 2 44 24 3 13 15 Teal Tota	- 93 - 93 - Name Dalton Nixon Kolby Lee Alex Barcello Jake Toolson TJ Haws Zac Seljas Connor Hardit Evan Troy Blaze Nield Taylor Maugh Cameron Pea m Ms	ng an rson	Min 24:07 26:30 31:22 25:11 26:48 26:35 25:38 06:53 02:43 02:43 01:30 BYL	Cord: 14 FG M-A 6-10 8-8 3-6 4-10 8-11 0-7 4-6 0-1 0-7 4-6 0-1 0-0 0-0 33-60	4-5 (3-1) 3P M-A 0-2 1-1 3-3 1-2 3-5 0-4 3-4 0-1 0-0 0-0 0-0 0-0	FT M-A 0-1 4-6 2-2 5-5 0-0 4-6 0-0 1-2 0-0 1-2 0-0 1-2 0-0 16-22 from	10 Re OR 0 1 0 1 0 1 0 0 0 0 0 0 1 6	25 25 25 25 27 25 27 25 25 27	35 TOT 5 5 1 4 3 8 4 1 0 0 0 0 2 33	Fo PF 3 4 1 3 2 2 3 1 0 1 0 21 ical	FD 1 4 2 4 4 3 0 1 1 0 0 0 FO FOL	70 TP 12 21 11 14 19 4 11 0 1 0 0 93 uls:	AS 1 0 2 7 1 3 1 2 0 0 0 0 0 17	17 chn 0 1 1 0 3 2 0 1 0 0 0 2 10 1 1 st 2	ST 2 1 1 0 1 2 1 0 0 0 0 0 0 8 8 518	Foul Blo BS 1 0 0 0 0 0 0 0 0 0 0 0 0 0	bocks BA 1 0 0 1 1 1 0 0 0 0 0 0 0 0 4 h 2 ^{nt}	+/- 20 10 14 18 15 12 23 10 -3 -3 -1 23	1 st FG 3PT FT 2 nd FG 3PT FT GM FG 3PT FT		16-29 6-13 10-14 17-31 5-9 6-8 33-60 11-22 16-22	55.2% 46.2% 71.4% 54.8% 55.6% 75% 55.0% 50.0% 72.7%

NC	aa.					01/19/		Carth	J at	Gon letic C	zaç	ga r, Spo		WA	,)fie-	de- LE	chael O	reenstein, Micha		aration: 1 dance: 6,
BYU -	69		Re	cord: 1	4-6 (3-2)									,	Jincie	115. WI	chaerG	reenstein, wicha	aer ii viiig, i	Jai yi Gei
				FG	3P	FT	Re	bour	nds	Fou	ıls	ΤР	AS	то	ST	Blo	cks	+/-	Shooti	ing By P	eriod
NO.	Name		Min	M-A	M-A	M-A	OR	DR	тот	PF	FD	IP	AS	10	51	BS	ва	+/-	1 st FG%	14-29	48.3
33	Dalton Nixon		F 25:07	4-6	1-3	0-2	0	3	3	3	2	9	0	1	0	1	0	-14	3PT%	1-8	12.5
40	Kolby Lee	1	F 22:24	4-6	0-1	0-0	1	1	2	1	0	8	0	1	1	0	0	-11	FT%	2-4	50
4	Alex Barcello	(G 29:12	4-7	1-3	0-0	0	4	4	4	1	9	0	0	0	0	1	-20	2 nd FG%	15-28	53.6
5	Jake Toolson	(34:37	6-15	2-5	2-3	0	4	4	3	4	16	2	3	1	1	0	-16	3PT%	5-12	41.7
30	TJ Haws	(36:23	7-13	1-3	2-3	0	0	0	4	3	17	6	4	1	0	1	-17	FT%	3-6	50'
2	Zac Seljaas		30:44	2-6	1-4	1-2	0	4	4	3	3	6	2	4	2	2	0	-22	GM FG%	29-57	50.9
44	Connor Hardin	ng	18:17	1-3	0-1	0-0	0	2	2	3	0	2	0	1	1	0	0	-10	3PT%	6-20	30.0
24	Evan Troy		03:16	1-1	0-0	0-0	0	0	0	0	0	2	0	0	0	0	0	-5	FT%	5-10	50.0
Tean	n						0	2	2			0		0					Dead	Ball Reb	ounds: 3
Tota	ls			29-57	6-20	5-10	1	20	21	21	13	69	10	14	6	4	2	-23			
Gonza	aga - 92		Re	cord: 2	0-1 (6-0)												ONE			
				FO	20	ET	D.	hou	ndo	Eo	ulo					DI	oko		Shooti	na Py D	oriod
	Name		Min	FG	3P	FT	1	ebou		Fo		ΤР	AS	то	ST		BA	+/-		15.24	
NO.	Name Filip Petrusev		Min	M-A	M-A	M-A	OR	DR	тот	PF	FD		-			BS	ва		1 st FG%	15-34	44.1
NO. 3	Filip Petrusev		F 15:01	M-A 2-4	M-A 0-0	M-A 1-2	OR 3	DR 2	тот 5	PF 1	FD 2	5	1	3	1	BS 1	ва 1	0	1 st FG% 3PT%	15-34 4-13	44.1 30.8
NO. 3 24	Filip Petrusev Corey Kispert		F 15:01 F 32:40	M-A 2-4 7-12	M-A 0-0 4-7	M-A 1-2 1-2	0R 3 1	DR 2 4	тот 5 5	PF 1 2	FD 2 3	5 19	1	3	1	BS 1 0	BA 1	0 21	1 st FG% 3PT% FT%	15-34 4-13 4-7	44.1 30.8 57.1
NO. 3 24 33	Filip Petrusev Corey Kispert Killian Tillie	: 	F 15:01 F 32:40 F 33:53	M-A 2-4 7-12 7-13	M-A 0-0 4-7 1-4	M-A 1-2 1-2 7-10	OR 3 1 2	DR 2 4 8	тот 5 5	PF 1 2 3	FD 2 3 6	5 19 22	1 2 2	3 1 1	1 1 1	BS 1 0 0	BA 1 1 0	0 21 27	1 st FG% 3PT% FT% 2 nd FG%	15-34 4-13 4-7 17-23	44.1 30.8 57.1 73.9
NO. 3 24 33 4	Filip Petrusev Corey Kispert Killian Tillie Ryan Woolridg	je C	F 15:01 F 32:40 F 33:53 G 37:14	M-A 2-4 7-12 7-13 4-8	M-A 0-0 4-7 1-4 1-4	M-A 1-2 1-2 7-10 2-2	0R 3 1 2 0	DR 2 4 8 5	тот 5 10 5	PF 1 2 3 1	FD 2 3 6 2	5 19 22 11	1 2 2 6	3 1 1 2	1 1 1	BS 1 0 0 1	BA 1 1 0 0	0 21 27 25	1 st FG% 3PT% FT% 2 nd FG% 3PT%	15-34 4-13 4-7 17-23 5-8	44.1 30.8 57.1 73.9 62.5
NO. 3 24 33	Filip Petrusev Corey Kispert Killian Tillie	: 	F 15:01 F 32:40 F 33:53 G 37:14 G 32:58	M-A 2-4 7-12 7-13	M-A 0-0 4-7 1-4 1-4 1-3	M-A 1-2 1-2 7-10	OR 3 1 2	DR 2 4 8	тот 5 5	PF 1 2 3 1 2	FD 2 3 6	5 19 22 11 14	1 2 6 6	3 1 1	1 1 1 1 4	BS 1 0 0 1 0	BA 1 1 0	0 21 27 25 21	1 st FG% 3PT% FT% 2 nd FG% 3PT% FT%	15-34 4-13 4-7 17-23 5-8 15-18	44.1 30.8 57.1 73.9 62.5 83.3
NO. 3 24 33 4 11	Filip Petrusev Corey Kispert Killian Tillie Ryan Woolridg Joel Ayayi	je C	F 15:01 F 32:40 F 33:53 G 37:14 G 32:58 27:09	M-A 2-4 7-12 7-13 4-8 4-10	M-A 0-0 4-7 1-4 1-4	M-A 1-2 1-2 7-10 2-2 5-5	OR 3 1 2 0 2	DR 2 4 8 5 4	TOT 5 5 10 5 6	PF 1 2 3 1	FD 2 3 6 2 3	5 19 22 11 14 14	1 2 2 6	3 1 1 2 2 1	1 1 1 1 4 1	BS 1 0 0 1	BA 1 1 0 0 1	0 21 27 25	1 st FG% 3PT% FT% 2 nd FG% 3PT% FT% GM FG%	15-34 4-13 4-7 17-23 5-8 15-18 32-57	44.1 30.8 57.1 73.9 62.5 83.3 56.1
NO. 3 24 33 4 11 1 2	Filip Petrusev Corey Kispert Killian Tillie Ryan Woolridg Joel Ayayi Admon Gilder Drew Timme	ge (F 15:01 F 32:40 F 33:53 G 37:14 G 32:58 27:09 17:49	M-A 2-4 7-12 7-13 4-8 4-10 5-7	M-A 0-0 4-7 1-4 1-4 1-3 2-3 0-0	M-A 1-2 1-2 7-10 2-2 5-5 2-2 1-2	0R 3 1 2 0 2 0 1	DR 2 4 8 5 4 1	TOT 5 5 10 5 6 1	PF 1 2 3 1 2 0 2	FD 2 3 6 2 3 1 4	5 19 22 11 14 14 7	1 2 6 6 2 1	3 1 1 2 2 1 3	1 1 1 1 4 1 2	BS 1 0 1 0 0 0 0	BA 1 1 0 0 1 1 1 0	0 21 27 25 21 18	1 st FG% 3PT% FT% 2 nd FG% 3PT% FT% GM FG% 3PT%	15-34 4-13 4-7 17-23 5-8 15-18	44.1 30.8 57.1 73.9 62.5 83.3 56.1 42.9
NO. 3 24 33 4 11 1	Filip Petrusev Corey Kispert Killian Tillie Ryan Woolridg Joel Ayayi Admon Gilder	ge (C	F 15:01 F 32:40 F 33:53 G 37:14 G 32:58 27:09 17:49 00:49	M-A 2-4 7-12 7-13 4-8 4-10 5-7 3-3	M-A 0-0 4-7 1-4 1-4 1-3 2-3	M-A 1-2 1-2 7-10 2-2 5-5 2-2	0R 3 1 2 0 2 0 1 0	DR 2 4 8 5 4 1 4 0	TOT 5 5 10 5 6 1 5 5	PF 1 2 3 1 2 0	FD 2 3 6 2 3 1 4 0	5 19 22 11 14 14 7 0	1 2 6 6 2 1 0	3 1 1 2 2 1 3 0	1 1 1 1 4 1 2 0	BS 1 0 1 0 0 0	BA 1 1 0 0 1 1	0 21 27 25 21 18 7	1 st FG% 3PT% FT% 2 nd FG% 3PT% FT% 3PT% FT%	15-34 4-13 4-7 17-23 5-8 15-18 32-57 9-21 19-25	44.1' 30.8' 57.1' 62.5' 83.3' 56.1' 42.9' 76.0'
NO. 3 24 33 4 11 1 2 5	Filip Petrusev Corey Kispert Killian Tillie Ryan Woolridg Joel Ayayi Admon Gilder Drew Timme Martynas Arla	ge (C uuskas ov	F 15:01 F 32:40 F 33:53 G 37:14 G 32:58 27:09 17:49	M-A 2-4 7-12 7-13 4-8 4-10 5-7 3-3 0-0	M-A 0-0 4-7 1-4 1-4 1-3 2-3 0-0 0-0	M-A 1-2 1-2 7-10 2-2 5-5 2-2 1-2 0-0	0R 3 1 2 0 2 0 1	DR 2 4 8 5 4 1 4	TOT 5 5 10 5 6 1 5 0	PF 1 2 3 1 2 0 2 0	FD 2 3 6 2 3 1 4	5 19 22 11 14 14 7	1 2 6 6 2 1	3 1 1 2 2 1 3	1 1 1 1 4 1 2	BS 1 0 1 0 0 0 0 0 0	BA 1 1 0 0 1 1 0 0 0	0 21 27 25 21 18 7 -1	1 st FG% 3PT% FT% 2 nd FG% 3PT% FT% 3PT% FT%	15-34 4-13 4-7 17-23 5-8 15-18 32-57 9-21	44.1' 30.8' 57.1' 62.5' 83.3' 56.1' 42.9' 76.0'
NO. 3 24 33 4 11 1 2 5 10 23	Filip Petrusev Corey Kispert Killian Tillie Ryan Woolridg Joel Ayayi Admon Gilder Drew Timme Martynas Arla Pavel Zakhard	ge (C uuskas ov	F 15:01 F 32:40 F 33:53 G 37:14 G 32:58 27:09 17:49 00:49 00:49	M-A 2-4 7-12 7-13 4-8 4-10 5-7 3-3 0-0 0-0	M-A 0-0 4-7 1-4 1-3 2-3 0-0 0-0 0-0 0-0	M-A 1-2 1-2 7-10 2-2 5-5 2-2 1-2 0-0 0-0 0-0	0R 3 1 2 0 2 0 1 0 0 1 0 0 0	DR 2 4 8 5 4 1 4 0 0	TOT 5 5 10 5 6 1 5 6 1 5 0 0	PF 1 2 3 1 2 0 2 0 1 1	FD 2 3 6 2 3 1 4 0 0	5 19 22 11 14 14 7 0 0	1 2 6 6 2 1 0 0	3 1 1 2 2 1 3 0 0	1 1 1 1 4 1 2 0 0	BS 1 0 1 0 0 0 0 0 0 0	BA 1 1 0 0 1 1 1 0 0 0 0	0 21 27 25 21 18 7 -1 -1	1 st FG% 3PT% FT% 2 nd FG% 3PT% FT% 3PT% FT%	15-34 4-13 4-7 17-23 5-8 15-18 32-57 9-21 19-25	44.1' 30.8' 57.1' 62.5' 83.3' 56.1' 42.9' 76.0'
NO. 3 24 33 4 11 1 2 5 10 23	Filip Petrusev Corey Kispert Killian Tillie Ryan Woolridg Joel Ayayi Admon Gilder Drew Timme Martynas Arla Pavel Zakharc Matthew Lang Will Graves	ge (C uuskas ov	F 15:01 F 32:40 F 33:53 G 37:14 G 32:58 27:09 17:49 00:49 00:49 00:49	M-A 2-4 7-12 7-13 4-8 4-10 5-7 3-3 0-0 0-0 0-0 0-0	M-A 0-0 4-7 1-4 1-3 2-3 0-0 0-0 0-0 0-0 0-0	M-A 1-2 1-2 7-10 2-2 5-5 2-2 1-2 0-0 0-0 0-0 0-0	OR 3 1 2 0 2 0 1 0 0 1 0 0 0 0 0 0	DR 2 4 8 5 4 1 4 0 0 0 0	TOT 5 5 10 5 6 1 5 6 1 5 0 0 0 0	PF 1 2 3 1 2 0 2 0 1 1 1	FD 2 3 6 2 3 1 4 0 0 0 0	5 19 22 11 14 14 7 0 0 0	1 2 6 6 2 1 0 0 0	3 1 1 2 1 3 0 0 1	1 1 1 1 4 1 2 0 0 0 0	BS 1 0 1 0 0 0 0 0 0 0 0 0 0 0	BA 1 1 0 0 1 1 1 0 0 0 0 0 0	0 21 27 25 21 18 7 -1 -1 -1	1 st FG% 3PT% FT% 2 nd FG% 3PT% FT% 3PT% FT%	15-34 4-13 4-7 17-23 5-8 15-18 32-57 9-21 19-25	44.1' 30.8' 57.1' 62.5' 83.3' 56.1' 42.9' 76.0'
NO. 3 24 33 4 11 1 2 5 10 23 35	Filip Petrusev Corey Kispert Killian Tillie Ryan Woolridg Joel Ayayi Admon Gilder Drew Timme Martynas Arla Pavel Zakharo Matthew Lang Will Graves	ge (C uuskas ov	F 15:01 F 32:40 F 33:53 G 37:14 G 32:58 27:09 17:49 00:49 00:49 00:49	M-A 2-4 7-12 7-13 4-8 4-10 5-7 3-3 0-0 0-0 0-0 0-0	M-A 0-0 4-7 1-4 1-3 2-3 0-0 0-0 0-0 0-0 0-0	M-A 1-2 1-2 7-10 2-2 5-5 2-2 1-2 0-0 0-0 0-0 0-0	0R 3 1 2 0 2 0 1 0 0 0 0 0 0 0 0	DR 2 4 8 5 4 1 4 0 0 0 0 0	TOT 5 5 10 5 6 1 5 6 1 5 0 0 0 0 0 0	PF 1 2 3 1 2 0 2 0 1 1 1	FD 2 3 6 2 3 1 4 0 0 0 0 0	5 19 22 11 14 14 7 0 0 0 0 0	1 2 6 6 2 1 0 0 0	3 1 1 2 1 3 0 0 1 0	1 1 1 1 4 1 2 0 0 0 0	BS 1 0 1 0 0 0 0 0 0 0 0 0 0 0	BA 1 1 0 0 1 1 1 0 0 0 0 0 0	0 21 27 25 21 18 7 -1 -1 -1	1 st FG% 3PT% FT% 2 nd FG% 3PT% FT% 3PT% FT%	15-34 4-13 4-7 17-23 5-8 15-18 32-57 9-21 19-25	44.1' 30.8' 57.1' 62.5' 83.3' 56.1' 42.9' 76.0'
NO. 3 24 33 4 11 1 2 5 10 23 35 Tean	Filip Petrusev Corey Kispert Killian Tillie Ryan Woolridg Joel Ayayi Admon Gilder Drew Timme Martynas Arla Pavel Zakharo Matthew Lang Will Graves	ge (C uuskas ov	F 15:01 F 32:40 F 33:53 G 37:14 G 32:58 27:09 17:49 00:49 00:49 00:49	M-A 2-4 7-12 7-13 4-8 4-10 5-7 3-3 0-0 0-0 0-0 0-0 0-0 0-0	M-A 0-0 4-7 1-4 1-4 1-3 2-3 0-0 0-0 0-0 0-0 0-0 0-0 0-0 0-0	M-A 1-2 1-2 7-10 2-2 5-5 2-2 1-2 0-0 0-0 0-0 0-0 0-0	OR 3 1 2 0 2 0 1 0 0 0 0 0 0 0 0 0 0	DR 2 4 8 5 4 1 4 0 0 0 0 0 0 0	TOT 5 5 10 5 6 1 5 6 1 5 0 0 0 0 0 0 0 0	PF 1 2 3 1 2 0 2 0 1 1 0	FD 2 3 6 2 3 1 4 0 0 0 0 0	5 19 22 11 14 14 7 0 0 0 0 0 0 0	1 2 6 6 2 1 0 0 0 0 0 20	3 1 1 2 2 1 3 0 0 1 0 0 1 0 0 1 1 4	1 1 1 1 1 1 1 1 1 1 1 2 0 0 0 0 0 0 0	BS 1 0 1 0 0 0 0 0 0 0 0 0 0 2	BA 1 1 0 0 1 1 0 0 0 0 0 0 0 0 4	0 21 27 25 21 18 7 -1 -1 -1 -1 -1	1 st FG% 3PT% FT% 2 nd FG% 3PT% FT% 3PT% FT%	15-34 4-13 4-7 17-23 5-8 15-18 32-57 9-21 19-25	44.1' 30.8' 57.1' 62.5' 83.3' 56.1' 42.9' 76.0'
NO. 3 24 33 4 11 1 2 5 10 23 35 Tean	Filip Petrusev Corey Kispert Killian Tillie Ryan Woolridg Joel Ayayi Admon Gilder Drew Timme Martynas Arla Pavel Zakharo Matthew Lang Will Graves	ge (C uuskas ov	F 15:01 F 32:40 F 33:53 3 37:14 3 32:58 27:09 17:49 00:49 00:49 00:49	M-A 2-4 7-12 7-13 4-8 4-10 5-7 3-3 0-0 0-0 0-0 0-0 0-0 0-0 32-57	M-A 0-0 4-7 1-4 1-3 2-3 0-0 0-0 0-0 0-0 0-0 0-0 0-0 9-21	M-A 1-2 1-2 7-10 2-2 5-5 2-2 1-2 0-0 0-0 0-0 0-0 19-25	OR 3 1 2 0 2 0 1 0 0 0 0 0 0 0 0 0 0	DR 2 4 8 5 4 1 4 0 0 0 0 0 0 28	TOT 5 5 10 5 6 1 5 6 1 5 0 0 0 0 0 0 0 37	PF 1 2 3 1 2 0 2 0 1 1 1 0 13	FD 2 3 6 2 3 1 4 0 0 0 0 0	5 19 22 11 14 14 7 0 0 0 0 0 0 0	1 2 6 6 2 1 0 0 0 0 0 20	3 1 1 2 2 1 3 0 0 1 0 0 1 0 0 1 4	1 1 1 1 1 1 1 1 1 1 1 2 0 0 0 0 0 0 0	BS 1 0 1 0 0 0 0 0 0 0 0 0 0 2	BA 1 1 0 0 1 1 0 0 0 0 0 0 0 0 4	0 21 27 25 21 18 7 -1 -1 -1 -1 -1 23	1 st FG% 3PT% FT% 2 nd FG% 3PT% FT% 3PT% FT%	15-34 4-13 4-7 17-23 5-8 15-18 32-57 9-21 19-25	44.1' 30.8' 57.1' 62.5' 83.3' 56.1' 42.9' 76.0'
NO. 3 24 33 4 11 1 2 5 10 23 35 Tean Tota	Filip Petrusev Corey Kispert Killian Tillie Ryan Woolridg Joel Ayayi Admon Gilder Drew Timme Martynas Arla Pavel Zakharo Matthew Lang Will Graves n	ge (C uskas by BYU	F 15:01 F 32:40 F 33:53 3 37:14 3 32:58 27:09 17:49 00:49 00:49 00:49	M-A 2-4 7-12 7-13 4-8 4-10 5-7 3-3 0-0 0-0 0-0 0-0 0-0 0-0 0-0 0-0	M-A 0-0 4-7 1-4 1-4 1-3 2-3 0-0 0-0 0-0 0-0 0-0 0-0 0-0 9-21	M-A 1-2 1-2 7-10 2-2 5-5 2-2 1-2 0-0 0-0 0-0 0-0 19-25 s from	OR 3 1 2 0 2 0 1 0 0 0 0 0 0 0 0 0 0	DR 2 4 8 5 4 1 4 0 0 0 0 0 28 BYI	TOT 5 5 10 5 6 1 5 6 1 5 0 0 0 0 0 0 37	PF 1 2 3 1 2 0 2 0 1 1 1 0 1 1 0 1 1 0	FD 2 3 6 2 3 1 4 0 0 0 0 0 2 1 2 1	5 19 22 11 14 14 7 0 0 0 0 0 92	1 2 6 6 2 1 0 0 0 0 0 20	3 1 1 2 2 1 3 0 0 1 0 0 1 0 0 1 4 echn	1 1 1 1 1 4 1 2 0 0 0 0 0 0 0 1 1 1 1 1 1 1 1 2 0 0 0 0	BS 1 0 1 0 0 0 0 0 0 0 0 0 0 2	BA 1 1 0 0 1 1 0 0 0 0 0 0 0 0 0 1 1 1 1 0 0 1 1 1 0 0 0 0 0 1 1 1 0 0 0 1 1 1 0 0 0 1 1 1 0 0 0 1 1 1 0 0 0 0 1 1 1 0 0 0 0 0 0 0 0 0 0 0 0 0	0 21 27 25 21 18 7 -1 -1 -1 -1 -1 23	1 st FG% 3PT% FT% 2 nd FG% 3PT% FT% 3PT% FT%	15-34 4-13 4-7 17-23 5-8 15-18 32-57 9-21 19-25	44.19 30.89 57.19 62.59 83.39 56.19 42.99 76.09
NO. 3 24 33 4 11 1 2 5 10 23 35 Tean Tota Bigg	Filip Petrusev Corey Kispert Killian Tillie Ryan Woolridg Joel Ayayi Admon Gilder Drew Timme Martynas Arla Pavel Zakharc Matthew Lang Will Graves n Is est lead	ge (())) () () () () () () () (F 15:01 F 32:40 F 33:53 3 37:14 3 32:58 27:09 17:49 00:49 00:49 00:49 00:49 00:49 00:49 25 (2 nd	M-A 2-4 7-12 7-13 4-8 4-10 5-7 3-3 0-0 0-0 0-0 0-0 0-0 0-0 0-0	м-А 0-0 4-7 1-4 1-4 1-3 2-3 0-0 0-0 0-0 0-0 0-0 0-0 0-0 9-21 Роіпts Тигпо	M-A 1-2 1-2 7-10 2-2 5-5 2-2 1-2 0-0 0-0 0-0 0-0 19-25 s from	OR 3 1 2 0 2 0 1 0 0 0 0 0 0 0 0 0 0	DR 2 4 8 5 4 1 4 0 0 0 0 0 0 28 BYU 15	TOT 5 5 10 5 6 1 5 6 1 5 0 0 0 0 0 0 0 0 0 0 37 7	PF 1 2 3 1 2 0 2 0 1 1 0 1 1 0 1 1 0 0 1 1 0 0 0 0	FD 2 3 6 2 3 1 4 0 0 0 0 0 2 1 21	5 19 22 11 14 14 7 0 0 0 0 0 92	1 2 6 6 2 1 0 0 0 0 0 20	3 1 1 2 2 1 3 0 0 1 3 0 0 1 1 0 0 1 1 4 echn	1 1 1 1 1 1 1 1 1 2 0 0 0 0 0 0 0 1 1 1 1	BS 1 0 1 0 0 0 0 0 0 0 0 2 Fou	BA 1 1 0 0 1 1 0 0 0 0 0 0 0 0 1 1 1 0 0 0 0 0 0 0 0 0 0 0 0 0	0 21 27 25 21 18 7 -1 -1 -1 -1 -1 23	1 st FG% 3PT% FT% 2 nd FG% 3PT% FT% 3PT% FT%	15-34 4-13 4-7 17-23 5-8 15-18 32-57 9-21 19-25	44.1' 30.8' 57.1' 62.5' 83.3' 56.1' 42.9' 76.0'
NO. 3 24 33 4 11 1 2 5 10 23 35 Tean Tota Bigg Best	Filip Petrusev Corey Kispert Kilian Tilie Ryan Woolridg Joel Ayayi Admon Gilder Drew Timme Martynas Arla Martynas Arla Pavel Zakhar Matthew Lang Will Graves n Is est lead Scoring Run	BYU 4 (1 st 17:50) 5(1 st 0:50)	F 15:01 F 32:40 F 33:53 3 37:14 3 32:58 27:09 17:49 00:49 00:49 00:49 00:49 00:49 00:49 00:49 00:49 00:49 00:49 00:49 00:49	M-A 2-4 7-12 7-13 4-8 4-10 5-7 3-3 0-0 0-0 0-0 0-0 0-0 0-0 0-0	M-A 0-0 4-7 1-4 1-3 2-3 0-0 0-0 0-0 0-0 0-0 0-0 0-0 9-21 Points Turno Paint	M-A 1-2 1-2 7-10 2-2 5-5 2-2 1-2 0-0 0-0 0-0 0-0 19-25 s from vers	08 08 1 2 0 2 0 2 0 1 0 0 0 0 0 0 0 9	DR 2 4 8 5 4 1 4 0 0 0 0 0 0 0 28 BYI 15 36	TOT 5 5 10 5 6 1 5 6 1 5 0 0 0 0 0 0 0 0 0 0 0 0 1 37 7	PF 1 2 3 1 2 0 2 0 1 1 0 1 1 0 1 0 0 1 1 0 0 0 0	FD 2 3 6 2 3 1 4 0 0 0 0 0 2 1 2 1 Pe	5 19 22 11 14 14 7 0 0 0 0 0 92	1 2 6 6 2 1 0 0 0 0 0 0 0 0 0 0 0 0 0 0 0 0 0 0	3 1 1 2 2 1 3 0 0 1 0 0 14 echn Perio	1 1 1 1 1 1 1 1 1 2 0 0 0 0 0 0 0 1 1 1 1	BS 1 0 1 0 0 0 0 0 0 0 0 0 0 0 0 0	BA 1 1 0 0 1 1 0 0 0 0 0 0 0 0 1 1 1 0 0 0 0 0 0 0 0 0 0 0 0 0	0 21 27 25 21 18 7 -1 -1 -1 -1 -1 23	1 st FG% 3PT% FT% 2 nd FG% 3PT% FT% 3PT% FT%	15-34 4-13 4-7 17-23 5-8 15-18 32-57 9-21 19-25	44.1' 30.8' 57.1' 62.5' 83.3' 56.1' 42.9' 76.0'
NO. 3 24 33 4 11 1 2 5 10 23 35 Tean Tota Bigg Best Lead	Filip Petrusev Corey Kispert Killian Tillie Ryan Woolridg Joel Ayayi Admon Gilder Drew Timme Martynas Arla Pavel Zakharc Matthew Lang Will Graves n Is est lead	ge (uskas ov BYU 4 (1 st 17:50)	F 15:01 F 32:40 F 33:53 3 37:14 3 32:58 27:09 17:49 00:49 00:49 00:49 00:49 00:49 00:49 00:49 00:49 25 (2 nd 9(2 nd 5	M-A 2-4 7-12 7-13 4-8 4-10 5-7 3-3 0-0 0-0 0-0 0-0 0-0 0-0 0-0	M-A 0-0 4-7 1-4 1-3 2-3 0-0 0-0 0-0 0-0 0-0 0-0 0-0 9-21 Points Turno Paint	M-A 1-2 1-2 7-10 2-2 5-5 2-2 1-2 0-0 0-0 0-0 0-0 19-25 s from vers	08 08 1 2 0 2 0 2 0 1 0 0 0 0 0 0 0 9	DR 2 4 8 5 4 1 4 0 0 0 0 0 0 28 BYU 15	TOT 5 5 10 5 6 1 5 6 1 5 0 0 0 0 0 0 0 0 0 37 9 9 9 9 9 9 9 9 9 9 9 9 9 9 9 9 9 9	PF 1 2 3 1 2 0 2 0 1 1 0 1 1 0 1 1 0 0 1 1 0 0 0 0	FD 2 3 6 2 3 1 4 0 0 0 0 0 2 1 2 1 Pe	5 19 22 11 14 14 7 0 0 0 0 0 92 riod	1 2 6 6 2 1 0 0 0 0 0 0 0 0 0 0 0 0 0 0 0 0 0 0	3 1 1 2 2 1 3 0 0 1 0 0 14 echn Perio	1 1 1 1 1 1 1 2 0 0 0 0 0 0 0 0 0 0 0 0	BS 1 0 1 0 1 0 0 0 0 0 0 0 0 0 0 0 0 0	BA 1 1 0 0 1 1 0 0 0 0 0 0 0 0 1 1 1 0 0 0 0 0 0 0 0 0 0 0 0 0	0 21 27 25 21 18 7 -1 -1 -1 -1 -1 23	1 st FG% 3PT% FT% 2 nd FG% 3PT% FT% 3PT% FT%	15-34 4-13 4-7 17-23 5-8 15-18 32-57 9-21 19-25	44.1' 30.8' 57.1' 62.5' 83.3' 56.1' 42.9' 76.0'

	050	БТО	Points from	USD	BYU	Period	by D	ariad S	corine
Biggest lead	8 (1 st 12:50)	29 (2 nd 6:17)	Turnovers	12	23	renou	1st	2nd	TOT
Best Scoring Run	9(1st 16:21)	11(1st 1:24)	Paint	14	42				70
Lead Changes		6	Second Chance	8	4	USD	36	34	70
Times Tied		5	Fast Breaks	10	17	BYU	48	45	93
Time with Lead	07:53	29:30	Bench	11	16	БТО	+0	40	93

NK	CAA.							BY	Uat 3. Spar	Paci nos Ce	fic nter, Sto						Offic	ials: K	evin Brill,	Game De Attend	me: 3:00 A uration: 2:0 Jance: 3,05
BYU	- 74		Re	cord: 15								-					_	_			
				FG M-A	3P M-A	FT M-A		DR	1ds	Foul PF F		AS	то	ST	Blo	CKS	+/-			ng By P	
23	. Name Yoeli Childs	F	Min 31:24	M-A 11-20	M-A 1-3	M-A 3-5	<u>Он</u>	Dн 8	9		5 26	1	4	0	8S	ВА 1	18	150	FG% 3PT%	11-23 3-7	47.8% 42.9%
								8							· ·				3PT% FT%	3-7 8-10	42.9%
40		F	12:48	1-2	0-0	0-0	1		2			0	0	0	0	1	-8				
4	Alex Barcello	G	30:53	2-4	1-2	0-0	0	4	4	1 0		2	0	0	0	0	19	2 nd	FG%	16-27	59.3%
5	Jake Toolson TJ Haws	G	33:53 24:53	10-15 2-4	6-8 1-2	2-3 4-5	0	6	6	0 :		3	2	2	0	0	22 -8		3PT%	6-11	54.5%
30		G			. –		-	-	-			4			0		-		FT%	3-5	60%
33	Dalton Nixon		22:49	1-2	0-1	0-0	0	2	2	4 :	2 2	2	0	0	0	0	6	GM	FG%	27-50	54.0%
44		g	24:02	0-2	0-1	0-0	0		2			1	0	0	0	0	18		3PT%	9-18	50.0%
2	Zac Seljaas		11:38	0-0	0-0	2-2	0	2	-	1 1		0	1	0	0	0	14		FT%	11-15	73.3%
24			03:40	0-1	0-1	0-0	0	0	0		0 0	0	0	0	0	0	-5		Dead	Ball Reb	ounds:2,0
3	Blaze Nield		01:20	0-0	0-0	0-0	0	1	1	0 (0	0	0	0	0	-2				
13			01:20	0-0	0-0	0-0	0	0	0	0 0		0	0	0	0	0	-2				
15		son	01:20	0-0	0-0	0-0	0	0	0	0 (0	0	0	0	0	-2				
	m						0	0	0		0		0								
lea												13	10	2							
Tota	als fic - 60		Re	27-50	-7 (3-3)	_		29	31	14 1	4 74				1 Foul	-	14 ONE		0		
Tota acif			Re				Reb	29 ound	ls F	ouls	4 74	T	echn			s::N			Shooti FG%	ng By P 13-34	eriod 38.2%
Tota acif	fic - 60	F		cord: 15	-7 (3-3) 3P	FT	Reb OR D	ound	IS F	ouls	1	T	echn	ical	Foul	s::N	ONE				
Fota acif	fic - 60 . Name		Min	FG M-A	-7 (3-3) 3P M-A	FT M-A	Reb or c	ound or to	IS F DT PI	Fouls	ТР	T AS	TO	st	Foul Bloc BS	s::N cks BA	ONE +/-		FG%	13-34	38.2%
rota acif	fic - 60 • Name Jahlil Tripp	C	Min 36:46	FG M-A 7-11	-7 (3-3) ЗР м-а 0-1	FT M-A 4-4	Reb or c 4	ound IR TO	IS F DT PI 0 3 2 2	F FD	TP 18	AS	TO 2	ST 3	Foul Bloc BS 0	s::N cks BA 0	+/- -10	1 st	FG% 3PT%	13-34 1-7	38.2% 14.3%
NO.	fic - 60 . Name Jahlil Tripp Amari McCray	C IIII G	Min 36:46 06:03 25:03	FG M-A 7-11 1-2	-7 (3-3) 3P M-A 0-1 0-0	FT M-A 4-4 0-0	Reb or c 4	ound IR TO 6 1	IS F DT PI 0 3 2 2 1 0	F FD 4 2 1	TP 18 2	AS 1	TO 2 1	ST 3 0	Foul Bloc BS 0 1	s::N ba 0 0	+/- -10 -3	1 st	FG% 3PT% FT%	13-34 1-7 2-2	38.2% 14.3% 100%
NO 0 2 3	fic - 60 Jahlil Tripp Amari McCray Pierre Crockre Daniss Jenkins	C IIII G	Min 36:46 06:03 25:03	FG M-A 7-11 1-2 4-8	-7 (3-3) 3P M-A 0-1 0-0 0-0	FT M-A 4-4 0-0 0-0	Reb or c 4 1 0	ound or to 6 1 1 2	Is F DT PI 0 3 2 2 1 0 0 1	F FD 3 4 2 1) 2 1 1	TP 18 2 8	AS 1 1 2	TO 2 1 1	ST 3 0 0	Foul Bloc BS 0 1 0	s::N bA 0 0 0	+/- -10 -3 -18	1 st	FG% 3PT% FT% FG%	13-34 1-7 2-2 12-29	38.2% 14.3% 100% 41.4%
NO 2 3 4	fic - 60 Jahlil Tripp Amari McCray Pierre Crockre Daniss Jenkins	C IIII G s G G	Min 36:46 06:03 25:03 32:40	FG M-A 7-11 1-2 4-8 2-15	-7 (3-3) 3P M-A 0-1 0-0 0-0 0-4	FT M-A 4-4 0-0 0-0 0-0	Reb 0R E 4 1 0 0	ound 08 TC 6 1 1 2 1 1	Is F DT PI 0 3 2 2 1 0 0 1 2 0	Fouls F FD 4 2 1 0 2 1 1 0 3	TP 18 2 8 4	AS 1 1 2 2	TO 2 1 1 0	ST 3 0 1	Foul Bloc BS 0 1 0 0	s::N BA 0 0 0 1	+/- -10 -3 -18 4	1 st 2 nd	FG% 3PT% FT% FG% 3PT%	13-34 1-7 2-2 12-29 2-6	38.2% 14.3% 100% 41.4% 33.3%
NO 2 3 4 24	fic - 60 Jahlil Tripp Amari McCray Pierre Crockre Daniss Jenkins Broc Finstuen	C IIII G s G G	Min 36:46 06:03 25:03 32:40 17:04	Cord: 15 FG M·A 7-11 1-2 4-8 2-15 1-2	-7 (3-3) 3P M-A 0-1 0-0 0-0 0-4 0-1	FT M-A 4-4 0-0 0-0 0-0 3-4	Reb 0R 0 4 1 0 0 1 2	ound or TC 6 1 1 2 1 1 0 (1 2	Is F DT PI 0 3 2 2 1 0 1 1 2 0 3 3	Fouls F FD 3 4 2 1 0 2 1 1 0 3 3 2	TP 18 2 8 4 5	AS 1 1 2 2 0	TO 2 1 1 0 0	ST 3 0 1 1	Bloc BS 0 1 0 0 0	s::N BA 0 0 0 1 0	+/- -10 -3 -18 4 1	1 st 2 nd	FG% 3PT% FT% FG% 3PT% FT%	13-34 1-7 2-2 12-29 2-6 5-6	38.2% 14.3% 100% 41.4% 33.3% 83.3%
NO . 0 2 3 4 24 33	tic - 60 Jahlil Tripp Amari McCray Pierre Crockre Daniss Jenkins Broc Finstuen James Hamps	C IIII G s G G	Min 36:46 06:03 25:03 32:40 17:04 20:54	Cord: 15 FG M-A 7-11 1-2 4-8 2-15 1-2 4-6	F7 (3-3) 3P M-A 0-1 0-0 0-0 0-4 0-1 0-1 0-0	FT M-A 4-4 0-0 0-0 0-0 3-4 0-0	Reb 0R E 4 1 0 1 2 0	ound 0R TC 6 1 1 2 1 1 0 () 1 2 7 9	Is F DT PI 0 3 2 2 1 0 0 1 2 0 3 1 0 3 1 0	F FD 3 4 2 1 1 2 1 1 3 2 3 2 0 1	TP 18 2 8 4 5 8	AS 1 1 2 0 0	TO 2 1 1 0 0	ST 3 0 1 1 0	Bloc BS 0 1 0 0 0 1 1	s::N BA 0 0 0 1 0 0	+/- -10 -3 -18 4 1 -9	1 st 2 nd	FG% 3PT% FT% FG% 3PT% FT% FG%	13-34 1-7 2-2 12-29 2-6 5-6 25-63	38.2% 14.3% 100% 41.4% 33.3% 83.3% 39.7%
NO . 0 2 3 4 24 33 1	fic - 60 Jahlil Tripp Amari McCray Pierre Crockre Daniss Jenkins Broc Finstuen James Hamps Austin Vereen	dil II G s G s G	Min 36:46 06:03 25:03 32:40 17:04 20:54 14:08	Cord: 15 FG M-A 7-11 1-2 4-8 2-15 1-2 4-6 2-3	F7 (3-3) 3P M-A 0-1 0-0 0-0 0-4 0-1 0-0 2-2	FT M-A 4-4 0-0 0-0 0-0 3-4 0-0 0-0	Reb 0R 0 1 0 1 2 0	ound IR TO 6 1 1 2 1 1 0 (0 1 2 7 9 1 1	Is F DT PI 0 3 2 2 1 0 0 1 2 0 0 3 1 0 1 3	Fouls F FD 3 4 2 1 0 2 1 1 0 3 3 2 0 1 3 0	TP 18 2 8 4 5 8 6	AS 1 1 2 2 0 0 0 0	TO 2 1 0 0 0	ST 3 0 1 1 0 0 0	Bloc BS 0 1 0 0 0 1 0 1 0 1 0	s::N BA 0 0 0 1 0 0 0 0	+/- -10 -3 -18 4 1 -9 -12	1 st 2 nd	FG% 3PT% FT% FG% 3PT% FG% 3PT% FT%	13-34 1-7 2-2 12-29 2-6 5-6 25-63 3-13 7-8	38.2% 14.3% 100% 41.4% 33.3% 83.3% 39.7% 23.1% 87.5%
NO. 0 2 3 4 24 33 1 35	fic - 60 Jahil Tripp Amari McCray Pierre Crockre Daniss Jenkins Broc Finstuen James Hamps Austin Vereen Shaquillo Fritz	an	Min 36:46 06:03 25:03 32:40 17:04 20:54 14:08 10:27	Cord: 15 FG M-A 7-11 1-2 4-8 2-15 1-2 4-6 2-3 3-3	3P M-A 0-1 0-0 0-0 0-4 0-1 0-0 2-2 0-0	FT M-A 4-4 0-0 0-0 3-4 0-0 0-0 0-0 0-0 0-0	Reb 0R 0 4 1 0 1 2 0 1 0	ound 0 R TC 6 1 1 2 1 1 0 (0 1 2 7 9 1 1 0 1	Is F DT PI 0 3 2 2 1 0 0 1 2 0 0 3 1 0 1 3 2 0 1 3 2 0	Fouls FFD 3 4 2 1 0 2 1 1 0 3 3 2 0 1 3 0 0 0	TP 18 2 8 4 5 8 6 6	AS 1 1 2 2 0 0 0 0 0 0	TO 2 1 1 0 0 0 0 1	ST 3 0 1 1 0 0 0 0	Bloc BS 0 1 0 0 0 1 0 0 0 1 0 0	s::N BA 0 0 0 1 0 0 0 0 0 0 0 0 0 0 0 0 0	+/- -10 -3 -18 4 1 -9 -12 -6	1 st 2 nd	FG% 3PT% FT% FG% 3PT% FG% 3PT% FT%	13-34 1-7 2-2 12-29 2-6 5-6 25-63 3-13 7-8	38.2% 14.3% 100% 41.4% 33.3% 83.3% 39.7% 23.1% 87.5%
Pacific 0 2 3 4 24 33 1 35 11	fic - 60 . Name Jahili Tripp Amari McCray Pierre Crockre Daniss Jenkins Broc Finstuen James Hamps Austin Vereen Shaquillo Fritz Gary Chivichy:	an	Min 36:46 06:03 25:03 32:40 17:04 20:54 14:08 10:27 13:10	Cord: 15 FG M-A 7-11 1-2 4-8 2-15 1-2 4-6 2-3 3-3 0-4	-7 (3-3) 3P M-A 0-1 0-0 0-0 0-4 0-1 0-0 2-2 0-0 0-2	FT M-A 4-4 0-0 0-0 0-0 3-4 0-0 0-0 0-0 0-0 0-0 0-0	Reb 0R 0 4 1 0 1 2 0 1 0 1 0 0	ound in To 6 1 1 2 1 1 0 (0 1 2 7 9 1 1 2 2	IS F DT P1 0 32 2 2 1 00 1 00 1 00 1 00 1 00 1 00 1 00 1 1	Fouls FFD 3 4 2 1) 2 1 1) 2 1 1) 3 3 2) 1 3 0) 0 1 0	TP 18 2 8 4 5 8 6 6 6 0	AS 1 1 2 0 0 0 0 1	TO 2 1 1 0 0 0 0 1 1	ST 3 0 1 1 0 0 0 0 1 1 0 0 0 1	Bloc BS 0 1 0 0 1 0 0 1 0 0 0 0 0 0 0 0 0 0 0 0 0	cks BA 0 0 0 1 0 0 0 0 0 0 0 0 0 0 0 0 0 0 0 0 0 0 0 0	+/- -10 -3 -18 4 1 -9 -12 -6 -5	1 st 2 nd	FG% 3PT% FT% FG% 3PT% FG% 3PT% FT%	13-34 1-7 2-2 12-29 2-6 5-6 25-63 3-13 7-8	38.2% 14.3% 100% 41.4% 33.3% 83.3% 39.7% 23.1% 87.5%
NO. 0 2 3 4 33 1 35 11 13 25	tic - 60 . Name Jahlil Tripp Amari McCray Pierre Crockre Daniss Jenkins Broc Finstuen James Hamps Austin Vereen Shaquilo Fritz Gary Chivichys Jeremiah Baile Justin Moore	an	Min 36:46 06:03 25:03 32:40 17:04 20:54 14:08 10:27 13:10 08:48	Cord: 15 FG M-A 7-11 1-2 4-8 2-15 1-2 4-6 2-3 3-3 0-4 1-3	F7 (3-3) 3P M-A 0-1 0-0 0-4 0-1 0-0 2-2 0-0 0-2 1-2	FT M-A 4-4 0-0 0-0 3-4 0-0 0-0 0-0 0-0 0-0 0-0 0-0 0	Reb 0 R C 4 1 0 1 2 0 1 1 0 1 0 1 0 1 0 1 0 1 0 1 0 1 0 1 0	ound R TC 6 1 1 2 1 1 2 7 9 1 1 2 2 2 1	Is F PT PI 0 3 2 2 1 0 1 0 1 3 2 0 1 1 3 1	Fouls F FD 3 4 2 1) 2 1 1) 2 1 1) 3 3 2) 1 3 0) 0 1 0	TP 18 2 8 4 5 8 6 6 0 3	AS 1 1 2 2 0 0 0 0 0 0 1 0	TO 2 1 1 0 0 0 0 1 1 1 1	ST 3 0 0 1 1 1 0 0 0 0 1 1 0 0	Бю Віос вз 0 1 0 0 0 1 0 0 0 0 0 0 0 0 0 0 0 0 0	Cks BA 0 0 0 0 0 1 0 0 0 0 0 0 0 0 0 0 0 0 0	+/- -10 -3 -18 4 1 -9 -12 -6 -5 -16	1 st 2 nd	FG% 3PT% FT% FG% 3PT% FG% 3PT% FT%	13-34 1-7 2-2 12-29 2-6 5-6 25-63 3-13 7-8	38.2% 14.3% 100% 41.4% 33.3% 83.3% 39.7% 23.1% 87.5%
NO. 0 2 3 4 24 33 1 35 11 13	fic - 60 . Name Jahili Tripp Amari McCray Pierre Crockre Daniss Jenkins Broc Finstuem Broc Finstuem James Hamps Austin Vereen Shaquillo Fritz Gary Chivichys Jeremiah Baile Justin Moore m	an	Min 36:46 06:03 25:03 32:40 17:04 20:54 14:08 10:27 13:10 08:48	Cord: 15 FG M-A 7-11 1-2 4-8 2-15 1-2 4-6 2-3 3-3 0-4 1-3	F7 (3-3) 3P M-A 0-1 0-0 0-4 0-1 0-0 2-2 0-0 0-2 1-2	FT M-A 4-4 0-0 0-0 0-0 3-4 0-0 0-0 0-0 0-0 0-0 0-0 0-0 0-0	Reb or 1 1 0 1 2 0 1 1 0 1 0 0 0 0 0 0	ound in to 6 1 1 2 1 1 0 (1 2 2 2 1 1 3 3	Is F pr Pl 0 3 2 2 1 0 1 0 1 2 0 3 1 0 1 3 1 0 1 1 3 1 0	Fouls F FD 3 4 2 1) 2 1 1) 2 1 1) 3 3 2) 1 3 0) 0 1 0	TP 18 2 8 4 5 8 6 0 3 0	AS 1 1 2 2 0 0 0 0 0 0 1 0	TO 2 1 1 0 0 0 1 1 1 1 1	ST 3 0 0 1 1 1 0 0 0 0 1 1 0 0	Бю Віос вз 0 1 0 0 0 1 0 0 0 0 0 0 0 0 0 0 0 0 0	Cks BA 0 0 0 0 0 1 0 0 0 0 0 0 0 0 0 0 0 0 0	+/- -10 -3 -18 4 1 -9 -12 -6 -5 -16	1 st 2 nd	FG% 3PT% FT% FG% 3PT% FG% 3PT% FT%	13-34 1-7 2-2 12-29 2-6 5-6 25-63 3-13 7-8	38.2% 14.3% 100% 41.4% 33.3% 83.3% 39.7% 23.1%
Tota acif NO. 0 2 3 4 24 33 1 35 11 13 25	fic - 60 . Name Jahili Tripp Amari McCray Pierre Crockre Daniss Jenkins Broc Finstuem Broc Finstuem James Hamps Austin Vereen Shaquillo Fritz Gary Chivichys Jeremiah Baile Justin Moore m	an	Min 36:46 06:03 25:03 32:40 17:04 20:54 14:08 10:27 13:10 08:48	Cord: 15 FG M-A 7-11 1-2 4-8 2-15 1-2 4-6 2-3 3-3 0-4 1-3 0-6	-7 (3-3) 3P M-A 0-1 0-0 0-0 0-4 0-1 0-0 2-2 0-0 0-2 1-2 0-1	FT M-A 4-4 0-0 0-0 0-0 3-4 0-0 0-0 0-0 0-0 0-0 0-0 0-0 0-0	Reb or 1 1 0 1 2 0 1 1 0 1 0 0 0 0 0 0	ound in to 6 1 1 2 1 1 2 2 1 1 2 2 1 1 3 3 0 (Is F pr Pl 0 3 2 2 1 0 0 1 2 0 3 3 1 0 1 3 1 3 1 1 3 1	F FD 3 4 2 1 0 2 1 1 3 2 0 1 0 0 1 0 1 0	TP 18 2 8 4 5 8 6 6 0 3 0 0	AS 1 1 2 2 0 0 0 0 0 1 0 3 10	TO 2 1 1 0 0 0 0 1 1 1 1 0 8	ST 3 0 0 1 1 0 0 0 1 0 0 1 0 0 1 6	Bloc BS 0 1 0 0 0 1 0 0 0 0 0 0 0 0 0 0 0 0 0	S::N BA 0 <td>+/- -10 -3 -18 4 1 -9 -12 -6 -5 -16 4 -14</td> <td>1st 2nd</td> <td>FG% 3PT% FT% FG% 3PT% FG% 3PT% FT%</td> <td>13-34 1-7 2-2 12-29 2-6 5-6 25-63 3-13 7-8</td> <td>38.2% 14.3% 100% 41.4% 33.3% 83.3% 39.7% 23.1% 87.5%</td>	+/- -10 -3 -18 4 1 -9 -12 -6 -5 -16 4 -14	1 st 2 nd	FG% 3PT% FT% FG% 3PT% FG% 3PT% FT%	13-34 1-7 2-2 12-29 2-6 5-6 25-63 3-13 7-8	38.2% 14.3% 100% 41.4% 33.3% 83.3% 39.7% 23.1% 87.5%
NO. 0 2 3 4 24 33 1 1 35 11 13 25 Team Tota	fic - 60 . Name Jahili Tripp Amari McCray Pierre Crockre Daniss Jenking Broc Finstuen James Hamps Austin Vereen Shaquillo Fritz Gary Chivichya Jeremiah Baile Justin Moore m als	IIII G s G shire an ay BYU	Min 36:46 06:03 25:03 32:40 17:04 20:54 14:08 10:27 13:10 08:48 14:57 PAC	Cord: 15 FG M-A 7-11 1-2 4-8 2-15 1-2 4-8 2-3 3-3 0-4 1-3 0-6 25-63	-7 (3-3) 3P M-A 0-1 0-0 0-0 0-4 0-1 0-0 2-2 0-0 0-2 1-2 0-1	FT M-A 4-4 0-0 0-0 0-0 0-0 0-0 0-0 0-0 0-0 0-0	Reb or 1 4 1 0 1 2 0 1 1 0 1 1 1 1 1 1 1 1 1 1 1 1 1	ound in to 6 1 1 2 1 1 2 2 1 1 2 2 1 1 3 3 0 (Is F pr Pl 0 3 2 2 1 0 0 1 2 0 3 3 1 0 1 3 1 3 1 1 3 1	Fouls F FD 3 4 2 1 0 2 1 1 0 2 1 1 0 3 3 2 0 1 3 0 0 0 1 0 1 0 4 14	TP 18 2 8 4 5 8 6 6 0 3 0 0 60	AS 1 1 2 2 0 0 0 0 0 1 0 3 10 To	TO 2 1 1 0 0 0 1 1 1 1 0 8 8	ST 3 0 0 1 1 0 0 0 1 1 0 0 0 1 0 0 1 0 0 0 1 1 0 0 0 1 1 0 0 0 1 1 0 0 0 0 1 1 0 0 0 0 0 1 1 0 0 0 0 0 0 0 0 0 0 0 0 0	Foul Bloc BS 0 1 0 0 0 0 0 0 0 0 0 0 0 0 0 0 0 7 Foul	S::No BA 0 0 0 0 0 0 0 0 0 0 0 0 0 0 0 0 0 0	+/- -10 -3 -18 4 1 -9 -12 -6 -5 -16 4 -14	1 st 2 nd	FG% 3PT% FT% FG% 3PT% FG% 3PT% FT%	13-34 1-7 2-2 12-29 2-6 5-6 25-63 3-13 7-8	38.2% 14.3% 100% 41.4% 33.3% 83.3% 39.7% 23.1% 87.5%
NO. 0 2 3 4 24 33 1 1 35 11 13 25 Team Tota	fic - 60 . Name Jahili Tripp Amari McCray Pierre Crockre Daniss Jenkins Broc Finstuen Broc Finstuen James Hamps Austin Vereen Shaquillo Fritz Gary Chvichys Jeremiah Baile Justin Moore m als	IIII G s G shire an ay BYU	Min 36:46 06:03 25:03 32:40 17:04 20:54 14:08 10:27 13:10 08:48 14:57	Cord: 15 FG M-A 7-11 1-2 4-8 2-15 1-2 4-6 2-3 3-3 0-4 1-3 0-6 25-63	-7 (3-3) 3P M-A 0-1 0-0 0-0 0-0 0-2 0-0 0-2 1-2 0-1 3-13	FT M-A 4-4 0-0 0-0 0-0 0-0 0-0 0-0 0-0 0-0 0-0	Reb or 1 4 1 0 1 2 0 1 1 0 1 1 1 1 1 1 1 1 1 1 1 1 1	ound R TO 6 1 1 2 1 1 0 (1 2 2 2 1 1 3 (0 (2 3 3 3	IS F PT PI 0 32 2 2 1 0 0 1 2 0 1 0 2 0 1 1 3 1 0 2 1-	F FD 3 4 2 1 3 2 1 1 3 2 1 1 3 2 1 1 3 2 1 1 3 0 1 0 4 14 C F	TP 18 2 8 4 5 8 6 6 0 3 0 0	AS 1 1 2 2 0 0 0 0 1 0 3 10 To by F	TO 2 1 1 0 0 0 0 1 1 1 0 8 Perio	ST 3 0 1 1 0 0 1 1 0 0 1 0 0 1 0 0 1 0 0 1 1 0 0 0 1 1 0 0 0 1 1 0 0 0 0 1 1 0 0 0 0 0 1 1 0 0 0 0 0 0 0 0 0 0 0 0 0	Bloc BS 0 1 0 0 0 0 0 0 0 0 0 0 0 0 0	2ks BA 0 0 0 0 0 0 0 0 0 0 0 0 0 0 0 0 0 0	+/- -10 -3 -18 4 1 -9 -12 -6 -5 -16 4 -14	1 st 2 nd	FG% 3PT% FT% FG% 3PT% FG% 3PT% FT%	13-34 1-7 2-2 12-29 2-6 5-6 25-63 3-13 7-8	38.2% 14.3% 100% 41.4% 33.3% 83.3% 39.7% 23.1% 87.5%
NO. 0 2 3 4 24 33 1 35 11 13 25 Teal Tota Tota <td>ike - 60 . Name Jahil Tripp Amari McGray Piere Crockre Daniss Jankika Broc Finstuen James Hamps Auslin Vereen Shaquilo Fritz Gay Chivdyn Jeremiah Baile Justin Moore m agest lead</td> <td></td> <td>Min 36:46 06:03 25:03 32:40 17:04 20:54 14:08 10:27 13:10 08:48 14:57 PAC</td> <td>cord: 15 FG MA 7-11 1-2 4-8 2-15 1-2 4-8 2-3 3-3 0-4 1-3 0-6 25-63</td> <td>-7 (3-3) 3P M-A 0-1 0-0 0-4 0-1 0-0 0-2 2-2 0-0 0-2 1-2 0-1 3-13 Points</td> <td>FT M-A 4-4 0-0 0-0 0-0 0-0 0-0 0-0 0-0 0-0 0-0</td> <td>Reb or 1 4 1 0 1 2 0 1 1 0 1 1 1 1 1 1 1 1 1 1 1 1 1</td> <td>ound R TO 6 1 1 2 1 1 2 2 1 1 3 3 0 (23 3 BYU</td> <td>IS F PT PI 0 32 2 2 1 00 1 0 2 00 1 1 2 00 1 1 3 1 0 2 1 1 2 1 1 2 1 1 2 1 1 2 1 1 2 1 1 2 1 1 2 1 1 2 1 1 2 1 2</td> <td>Fouls FFD 3 4 2 1 0 2 1 1 0 3 3 2 0 1 1 0 3 0 0 0 1 0 1 0 1 0</td> <td>TP 18 2 8 4 5 8 6 6 0 3 0 0 60 Period</td> <td>AS 1 1 2 2 0 0 0 0 1 0 3 10 To by F 1st</td> <td>TO 2 1 1 0 0 0 0 1 1 1 1 0 8 echn Perioc</td> <td>ST 3 0 0 1 1 0 0 1 0 0 1 0 0 1 0 0 1 0 0 1 1 0 0 0 1 1 0 0 0 1 1 0 0 0 1 1 0 0 0 1 1 0 0 0 0 1 1 0 0 0 0 1 0 0 0 0 1 0 0 0 0 0 0 0 0 0 0 0 0 0</td> <td>Eloc Bloc BS 0 1 0 0 0 1 0 0 0 0 0 0 0 0 0 0 0 0 0</td> <td>2ks BA 0 0 0 0 0 0 0 0 0 0 0 0 0 0 0 0 0 0</td> <td>+/- -10 -3 -18 4 1 -9 -12 -6 -5 -16 4 -14</td> <td>1st 2nd</td> <td>FG% 3PT% FT% FG% 3PT% FG% 3PT% FT%</td> <td>13-34 1-7 2-2 12-29 2-6 5-6 25-63 3-13 7-8</td> <td>38.2% 14.3% 100% 41.4% 33.3% 83.3% 39.7% 23.1% 87.5%</td>	ike - 60 . Name Jahil Tripp Amari McGray Piere Crockre Daniss Jankika Broc Finstuen James Hamps Auslin Vereen Shaquilo Fritz Gay Chivdyn Jeremiah Baile Justin Moore m agest lead		Min 36:46 06:03 25:03 32:40 17:04 20:54 14:08 10:27 13:10 08:48 14:57 PAC	cord: 15 FG MA 7-11 1-2 4-8 2-15 1-2 4-8 2-3 3-3 0-4 1-3 0-6 25-63	-7 (3-3) 3P M-A 0-1 0-0 0-4 0-1 0-0 0-2 2-2 0-0 0-2 1-2 0-1 3-13 Points	FT M-A 4-4 0-0 0-0 0-0 0-0 0-0 0-0 0-0 0-0 0-0	Reb or 1 4 1 0 1 2 0 1 1 0 1 1 1 1 1 1 1 1 1 1 1 1 1	ound R TO 6 1 1 2 1 1 2 2 1 1 3 3 0 (23 3 BYU	IS F PT PI 0 32 2 2 1 00 1 0 2 00 1 1 2 00 1 1 3 1 0 2 1 1 2 1 1 2 1 1 2 1 1 2 1 1 2 1 1 2 1 1 2 1 1 2 1 1 2 1 2	Fouls FFD 3 4 2 1 0 2 1 1 0 3 3 2 0 1 1 0 3 0 0 0 1 0 1 0 1 0	TP 18 2 8 4 5 8 6 6 0 3 0 0 60 Period	AS 1 1 2 2 0 0 0 0 1 0 3 10 To by F 1st	TO 2 1 1 0 0 0 0 1 1 1 1 0 8 echn Perioc	ST 3 0 0 1 1 0 0 1 0 0 1 0 0 1 0 0 1 0 0 1 1 0 0 0 1 1 0 0 0 1 1 0 0 0 1 1 0 0 0 1 1 0 0 0 0 1 1 0 0 0 0 1 0 0 0 0 1 0 0 0 0 0 0 0 0 0 0 0 0 0	Eloc Bloc BS 0 1 0 0 0 1 0 0 0 0 0 0 0 0 0 0 0 0 0	2ks BA 0 0 0 0 0 0 0 0 0 0 0 0 0 0 0 0 0 0	+/- -10 -3 -18 4 1 -9 -12 -6 -5 -16 4 -14	1 st 2 nd	FG% 3PT% FT% FG% 3PT% FG% 3PT% FT%	13-34 1-7 2-2 12-29 2-6 5-6 25-63 3-13 7-8	38.2% 14.3% 100% 41.4% 33.3% 83.3% 39.7% 23.1% 87.5%
NO. 0 2 3 4 24 333 11 13 25 Teau Tota Tota Tota Bigg Bi	ike - 60 . Name Jahil Tripp Amari McGray Piere Crockre Daniss Jankika Broc Finstuen James Hamps Auslin Vereen Shaquilo Fritz Gay Chivdyn Jeremiah Baile Justin Moore m agest lead		Min 36:46 06:03 25:03 32:40 17:04 20:54 14:08 10:27 13:10 08:48 14:57 PAC 8 (1 st 1)	Coord: 15 FG M-A 7-11 1-2 4-8 2-15 1-2 4-6 2-3 3-3 0-4 4-6 2-3 3-3 0-4 1-3 0-6 25-63	-7 (3-3) 3P M-A 0-1 0-0 0-4 0-1 0-0 0-2 2-2 0-0 0-2 1-2 0-1 3-13 Points Turno	FT M-A 4-4 0-0 0-0 0-0 0-0 0-0 0-0 0-0 0-0 0-0	Reb or 1 4 1 0 1 2 0 1 1 0 1 1 1 1 1 1 1 1 1 1 1 1 1	ound	Is F PI PI 00 3 2 2 1 0 2 2 1 0 1 3 1 1 2 1 1 3 1 1 1 2 1 1 1 1	Fouls F FD 3 4 2 1) 2 1 1) 3 3 2) 1 3 0) 0 1 0 1 0 1 0 1 0 1 0 1 0 1 0 1	TP 18 2 8 4 5 8 6 6 0 3 0 0 60	AS 1 1 2 2 0 0 0 0 1 0 3 10 To by F	TO 2 1 1 0 0 0 0 1 1 1 1 0 8 echn Perioc	ST 3 0 1 1 0 0 1 1 0 0 1 0 0 1 0 0 1 0 0 1 1 0 0 0 1 1 0 0 0 1 1 0 0 0 0 1 1 0 0 0 0 0 1 1 0 0 0 0 0 0 0 0 0 0 0 0 0	Bloc BS 0 1 0 0 0 0 0 0 0 0 0 0 0 0 0	2ks BA 0 0 0 0 0 0 0 0 0 0 0 0 0 0 0 0 0 0	+/- -10 -3 -18 4 1 -9 -12 -6 -5 -16 4 -14	1 st 2 nd	FG% 3PT% FT% FG% 3PT% FG% 3PT% FT%	13-34 1-7 2-2 12-29 2-6 5-6 25-63 3-13 7-8	38.2% 14.3% 100% 41.4% 33.3% 83.3% 39.7% 23.1% 87.5%
NO. 0 2 3 4 24 33 11 35 113 25 Teal Bigg Bess Lead	iic - 60 Name Jahil Tripp Amari McCray Pierro Crockro Dariss Jarkik Broc Finstuen James Hamps Mustin Vereen Shaquillo Fritz Gary Chrivichy Jeremiah Baile Justin Morre m als gest lead t Scoring Run		Min 36:46 06:03 25:03 32:40 17:04 20:54 14:08 10:27 13:10 08:48 14:57 PAC 8 (1 st 1)	Coord: 15 FG M-A 7-11 1-2 4-8 2-15 1-2 4-6 2-3 3-3 0-4 1-3 0-6 25-63 2 2-22 2 222	-7 (3-3) 3P M-A 0-1 0-0 0-0 0-0 0-0 0-0 0-2 0-0 0-2 0-1 3-13 Points Turno Paint	FT MAA 4-4 0-0 0-0 3-4 0-0 0-0 0-0 0-0 0-0 0-0 0-0 7-8 5 from vers	Reb or 1 4 1 0 1 2 0 1 0 1 0 1 0 1 0 1 0 1 0 1 0 1 0 1 0 1 0 1 0 1 0 1 0 0 1 0 0 1 0 0 0 1 0 0 0 1 0 0 0 0 1 0 0 0 0 0 0 0 0 0 0 0 0 0	ound B TO 6 1 1 2 1 1 2 2 2 2 1 1 3 3 0 (1 2 2 2 2 2 3 3 BYU 8 36	Is F por pi 00 3 2 2 1 0 2 2 1 0 1 3 1 1 1 1 1 1 1 1 40 40	F FD 3 4 2 1 0 2 1 1 3 2 0 1 0 0 0 0 0 0 0 0 0 0 0 0 0 0 0 0 0 0 0 0	TP 18 2 8 4 5 8 6 6 0 3 0 0 60 Period	AS 1 1 2 2 0 0 0 0 1 0 3 10 by F 1st	TO 2 1 1 0 0 0 0 1 1 1 1 0 8 Perice 2 4	ST 3 0 0 1 1 0 0 1 0 0 1 0 0 1 0 0 1 0 0 1 1 0 0 0 1 1 0 0 0 1 1 0 0 0 1 1 0 0 0 0 1 1 0 0 0 0 1 1 0 0 0 0 1 0 0 0 0 0 1 0 0 0 0 0 0 0 0 0 0 0 0 0	Even Series 2	2ks BA 0 0 0 0 0 0 0 0 0 0 0 0 0 0 0 0 0 0	+/- -10 -3 -18 4 1 -9 -12 -6 -5 -16 4 -14	1 st 2 nd	FG% 3PT% FT% FG% 3PT% FG% 3PT% FT%	13-34 1-7 2-2 12-29 2-6 5-6 25-63 3-13 7-8	38.2% 14.3% 100% 41.4% 33.3% 83.3% 39.7% 23.1% 87.5%

NC	гаа,				01/2	O 25/20 Wa	BY r Mer	U at norial	ketbal t Sai at the 20 Me	n Fr Sobra	and ito Co	enter,	D	rancis	co						dance: 3
BYU -	- 92		D,	cord: 1	5-7 (4-9)												Off	icials: \	/erne Harris, G	len Maybe	rry, Ken
510-	- 02		ne	FG	3P	FT	Re	boui	nds	Fo	uls					Blo	ocks		Shooti	ing By P	eriod
NO.	. Name		Min	M-A	M-A	M-A	OR	DR	тот	PF	FD	TP	AS	то	ST	BS	ва	+/-	1 st FG%	17-30	56.7
23	Yoeli Childs	F	33:46	8-16	3-6	0-2	2	5	7	0	5	19	7	1	1	0	0	1	3PT%	9-15	60.0
40	Kolby Lee	F	16:54	1-2	0-1	0-0	2	1	3	2	0	2	0	0	0	0	0	4	FT%	2-3	66.7
4	Alex Barcello	G	35:40	4-5	4-4	2-2	0	3	3	2	3	14	1	1	2	0	0	9	2 nd FG%	13-28	46.4
5	Jake Toolson	G	33:55	6-14	3-6	2-2	0	3	3	4	2	17	3	3	0	0	2	-1	3PT%	6-12	50.0
30	TJ Haws	G	35:17	7-12	3-4	3-4	0	1	1	2	5	20	4	2	4	0	0	2	FT%	5-7	71.4
33	Dalton Nixon		12:36	3-6	1-3	0-0	0	2	2	2	1	7	1	0	1	0	0	-11	GM FG%	30-58	51.7
44	Connor Hardin	ng	21:12	0-2	0-2	0-0	0	3	3	0	0	0	2	0	0	0	0	-3	3PT%	15-27	55.6
2	Zac Seljaas		10:40	1-1	1-1	0-0	0	2	2	2	0	3	0	0	0	0	0	-6	FT%	7-10	70.0
Tear	m						0	1	1			0		0					Dead	Ball Reb	ounds:
Tota	als			30-58	15-27	7-10	4	21	25	14	16	82	18	7	8	0	2	-1			
													nica	l Fou							
San F	Francisco - 83		Re	ecord: 1	5-7 (4-3)										1.3.1			12.20			
San F	Francisco - 83		Re	FG	5-7 (4-3) 3P	FT	Re	ebou	inds	Fo	uls		_				ocks		Shooti	ing By P	eriod
	Francisco - 83 . Name		Re Min			FT M-A	1	bou DR		1		TP	AS		ST			+/-	Shooti 1 st FG%	ing By Po 15-31	
NO .	. Name Josh Kunen	F	Min 20:58	FG M-A 3-8	3P M-A 2-5	M-A 0-0	OR 1	DR 4	тот 5	PF 3	uls FD 0	TP 8	AS 0	то 3	ST 0	BIC BS 0	BA 0	+/-	1 st FG% 3PT%	15-31 6-14	48.4 42.9
NO .	. Name Josh Kunen Jimbo Lull	C	Min 20:58 23:05	FG M-A 3-8 2-4	3P M-A 2-5 0-0	M-A 0-0 2-2	0R 1	DR 4 1	тот 5 2	PF 3 0	uls FD 0 4	TP 8 6	AS 0 1	TO 3 0	ST 0	BIC BS 0	BA 0 0	+/- -12 -13	1 st FG%	15-31	48.4 42.9
NO. 10 5 1	. Name Josh Kunen Jimbo Lull Jamaree Bouy	rea G	Min 20:58 23:05 36:57	FG M-A 3-8 2-4 10-15	3P M-A 2-5 0-0 3-6	M-A 0-0 2-2 0-0	0R 1 1 0	DR 4 1 4	тот 5 2 4	PF 3 0 3	uls FD 0 4 2	TP 8 6 23	AS 0 1 5	TO 3 0 1	ST 0 3	Blc BS 0 0	0 BA 0 0 0	+/- -12 -13 4	1 st FG% 3PT%	15-31 6-14	48.4 42.9 100
NO. 10 5 1 14	Name Josh Kunen Jimbo Lull Jamaree Bouy Charles Minler	c vea G nd G	Min 20:58 23:05 36:57 27:40	FG M-A 3-8 2-4 10-15 3-7	3P M-A 2-5 0-0 3-6 0-0	M-A 0-0 2-2 0-0 0-0	0R 1 1 0 2	DR 4 1 4 5	тот 5 2 4 7	PF 3 0 3 0	uls FD 0 4	TP 8 6 23 6	AS 0 1 5 3	TO 3 0 1	ST 0 3 0	BIC BS 0	0 0 0 0 0	+/- -12 -13 4 -3	1 st FG% 3PT% FT%	15-31 6-14 2-2	48.4 42.9 100 62.5
NO. 10 5 1 14	Name Josh Kunen Jimbo Lull Jamaree Bouy Charles Minler Jordan Ratinh	rea G nd G o G	Min 20:58 23:05 36:57 27:40 27:52	FG M-A 3-8 2-4 10-15 3-7 1-5	3P M-A 2-5 0-0 3-6 0-0 1-4	M-A 0-0 2-2 0-0 0-0 2-2	OR 1 1 0 2 0	DR 4 1 4 5 2	TOT 5 2 4 7 2	PF 3 0 3 0 3 3	uls FD 0 4 2 1	TP 8 6 23 6 5	AS 0 1 5 3 0	TO 3 0 1 1 2	ST 0 3 0 0	Blc BS 0 0 1 0 1	0 0 0 0 0 0 0 0 0 0 0 0 0 0 0 0 0 0 0	+/- -12 -13 4 -3 2	1 st FG% 3PT% FT% 2 nd FG%	15-31 6-14 2-2 15-24	48.4 42.9 100 62.5 63.6
NO. 10 5 1 14 25 0	Name Josh Kunen Jimbo Lull Jamaree Bouy Charles Minler Jordan Ratinh Khalil Shabaza	C vea G nd G o G	Min 20:58 23:05 36:57 27:40 27:52 25:37	FG M-A 3-8 2-4 10-15 3-7 1-5 10-10	3P M-A 2-5 0-0 3-6 0-0 1-4 6-6	M-A 0-0 2-2 0-0 0-0 2-2 6-7	0R 1 1 0 2 0 0 0	DR 4 1 4 5 2 6	TOT 5 2 4 7 2 6	PF 3 0 3 0 3 2	uls FD 0 4 2 1 1 2	TP 8 6 23 6 5 32	AS 0 1 5 3 0 1	TO 3 0 1 1 2 3	ST 0 3 0 0 1	Blc BS 0 1 0 1 0	BA 0 0 0 0 0 0 0	+/- -12 -13 4 -3 2 9	1 st FG% 3PT% FT% 2 nd FG% 3PT%	15-31 6-14 2-2 15-24 7-11	48.4 42.9 100 62.5 63.6 88.9
NO. 10 5 1 14 25 0	Name Josh Kunen Jimbo Lull Jamaree Bouy Charles Minler Jordan Ratinh Khalil Shabazz Taavi Jurkatar	c vea G nd G p G z mm	Min 20:58 23:05 36:57 27:40 27:52 25:37 16:32	FG M-A 3-8 2-4 10-15 3-7 1-5 10-10 0-2	3P M-A 2-5 0-0 3-6 0-0 1-4 6-6 0-0	M-A 0-0 2-2 0-0 0-0 2-2 6-7 0-0	0R 1 1 0 2 0 0 0 0 0	DR 4 1 4 5 2 6 2	TOT 5 2 4 7 2 6 2	PF 3 0 3 0 3 2 5	uls FD 0 4 2 1	TP 8 6 23 6 5 32 0	AS 0 1 5 3 0 1 1	TO 3 0 1 1 2 3 0	ST 0 3 0 1 0	Blc BS 0 0 1 0 1 0 0 0	0 0 0 0 0 0 0 0 0 0 0 0	+/- -12 -13 4 -3 2 9 24	1 st FG% 3PT% FT% 2 nd FG% 3PT% FT%	15-31 6-14 2-2 15-24 7-11 8-9	48.4 42.9 100 62.5 63.6 88.9 54.5
NO. 10 5 1 14 25 0	Name Josh Kunen Jimbo Lull Jamaree Bouy Charles Minle Jordan Ratinh Khali Shabazz Taavi Jurkatar Dzmitry Ryum	C vea G nd G o G z mm	Min 20:58 23:05 36:57 27:40 27:52 25:37 16:32 04:20	FG M-A 3-8 2-4 10-15 3-7 1-5 10-10 0-2 0-2	3P M-A 2-5 0-0 3-6 0-0 1-4 6-6 0-0 0-2	M-A 0-0 2-2 0-0 0-0 2-2 6-7 0-0 0-0 0-0	0R 1 1 0 2 0 0 0 0 0 1	DR 4 1 4 5 2 6 2 0	TOT 5 2 4 7 2 6	PF 3 0 3 0 3 2 5 0	uls FD 0 4 2 1 1 2 1 0	TP 8 6 23 6 5 32 0 0	AS 0 1 5 3 0 1 1 0	TO 3 0 1 1 2 3 0 1	ST 0 3 0 1 0 1 0	Bic BS 0 0 1 0 1 0 0 0 0	0 BA 0 0 0 0 0 0 0 0 0 0 0 0 0	+/- -12 -13 4 -3 2 9 24 -8	1 st FG% 3PT% FT% 2 nd FG% 3PT% FT% GM FG%	15-31 6-14 2-2 15-24 7-11 8-9 30-55	48.4 42.9 100 62.5 63.6 88.9 54.5 52.0
NO. 10 5 1 14 25 0 34	Name Josh Kunen Jimbo Lull Jamaree Bouy Charles Minler Jordan Ratinh Khalil Shabazz Taavi Jurkatar	C vea G nd G o G z mm	Min 20:58 23:05 36:57 27:40 27:52 25:37 16:32	FG M-A 3-8 2-4 10-15 3-7 1-5 10-10 0-2	3P M-A 2-5 0-0 3-6 0-0 1-4 6-6 0-0	M-A 0-0 2-2 0-0 0-0 2-2 6-7 0-0	OR 1 1 0 2 0 0 0 0 1 0 0	DR 4 1 4 5 2 6 2	TOT 5 2 4 7 2 6 2	PF 3 0 3 0 3 2 5	uls FD 0 4 2 1 1 2 1 2	TP 8 6 23 6 5 32 0 0 3	AS 0 1 5 3 0 1 1	TO 3 0 1 1 2 3 0 1 0	ST 0 3 0 1 0	Blc BS 0 0 1 0 1 0 0 0	0 0 0 0 0 0 0 0 0 0 0 0	+/- -12 -13 4 -3 2 9 24	1 st FG% 3PT% FT% 2 nd FG% 3PT% FT% 3PT% FT%	15-31 6-14 2-2 15-24 7-11 8-9 30-55 13-25	48.4 42.9 100 62.5 63.6 88.9 54.5 52.0 90.9
NO. 10 5 1 14 25 0 34 22	Name Josh Kunen Jimbo Lull Jamaree Bouy Charles Minler Jordan Ratinh Khalil Shabazz Taavi Jurkatar Dzmitry Ryun Remu Raitane	C vea G nd G o G z mm	Min 20:58 23:05 36:57 27:40 27:52 25:37 16:32 04:20	FG M-A 3-8 2-4 10-15 3-7 1-5 10-10 0-2 0-2	3P M-A 2-5 0-0 3-6 0-0 1-4 6-6 0-0 0-2	M-A 0-0 2-2 0-0 0-0 2-2 6-7 0-0 0-0 0-0	0R 1 1 0 2 0 0 0 0 0 1	DR 4 1 4 5 2 6 2 0	TOT 5 2 4 7 2 6 2 1	PF 3 0 3 0 3 2 5 0	uls FD 0 4 2 1 1 2 1 0	TP 8 6 23 6 5 32 0 0	AS 0 1 5 3 0 1 1 0	TO 3 0 1 1 2 3 0 1	ST 0 3 0 1 0 1 0	Bic BS 0 0 1 0 1 0 0 0 0	0 BA 0 0 0 0 0 0 0 0 0 0 0 0 0	+/- -12 -13 4 -3 2 9 24 -8	1 st FG% 3PT% FT% 2 nd FG% 3PT% FT% 3PT% FT%	15-31 6-14 2-2 15-24 7-11 8-9 30-55 13-25 10-11	48.4 42.9 100 62.5 63.6 88.9 54.5 52.0 90.9
NO. 10 5 1 14 25 0 34 22 11	Name Josh Kunen Jimbo Lull Jamaree Bouy Charles Minlet Jordan Ratinh Khali Shabazz Taavi Jurkatar Dzmitry Ryuny Remu Raitane m	C vea G nd G o G z mm	Min 20:58 23:05 36:57 27:40 27:52 25:37 16:32 04:20	FG M-A 3-8 2-4 10-15 3-7 1-5 10-10 0-2 0-2	3P M-A 2-5 0-0 3-6 0-0 1-4 6-6 0-0 0-2	M-A 0-0 2-2 0-0 0-0 2-2 6-7 0-0 0-0 0-0	OR 1 1 0 2 0 0 0 0 1 0 0	DR 4 1 4 5 2 6 2 0 1 1	TOT 5 2 4 7 2 6 2 1 1	PF 3 0 3 0 3 2 5 0 0 0	uls FD 0 4 2 1 1 2 1 0	TP 8 6 23 6 5 32 0 0 3	AS 0 1 5 3 0 1 1 0	TO 3 0 1 1 2 3 0 1 0	ST 0 3 0 1 0 1 0	Bic BS 0 0 1 0 1 0 0 0 0	0 BA 0 0 0 0 0 0 0 0 0 0 0 0 0	+/- -12 -13 4 -3 2 9 24 -8	1 st FG% 3PT% FT% 2 nd FG% 3PT% FT% 3PT% FT%	15-31 6-14 2-2 15-24 7-11 8-9 30-55 13-25 10-11	48.4 42.9 100 62.5 63.6 88.9 54.5 52.0 90.9
NO. 10 5 1 14 25 0 34 22 11 Tear	Name Josh Kunen Jimbo Lull Jamaree Bouy Charles Minlet Jordan Ratinh Khali Shabazz Taavi Jurkatar Dzmitry Ryuny Remu Raitane m	C vea G nd G o G z mm	Min 20:58 23:05 36:57 27:40 27:52 25:37 16:32 04:20	FG M-A 3-8 2-4 10-15 3-7 1-5 10-10 0-2 0-2 1-2	3P M-A 2-5 0-0 3-6 0-0 1-4 6-6 0-0 0-2 1-2	M-A 0-0 2-2 0-0 0-0 2-2 6-7 0-0 0-0 0-0 0-0	OR 1 1 0 2 0 0 0 0 0 1 0 0 0 0 0 0 0 0 0 0	DR 4 1 4 5 2 6 2 0 1 1	TOT 5 2 4 7 2 6 2 1 1 1	PF 3 0 3 0 3 2 5 0 0 0	uls FD 0 4 2 1 1 2 1 0 2	TP 8 6 23 6 5 32 0 0 3 0 3	AS 0 1 5 3 0 1 1 0 0 0 1 1	TO 3 0 1 1 2 3 0 1 0 0 1 1 0 1 1 1 1 1 1 1 1 1 1 1 1 1	ST 0 0 3 0 0 1 0 0 1 5	Blc BS 0 0 1 0 1 0 0 0 0 0 2	0 BA 0 0 0 0 0 0 0 0 0 0 0 0 0	+/- -12 -13 4 -3 2 9 24 -8 2 2 1	1 st FG% 3PT% FT% 2 nd FG% 3PT% FT% 3PT% FT%	15-31 6-14 2-2 15-24 7-11 8-9 30-55 13-25 10-11	48.4 42.9 100 62.5 63.6 88.9 54.5 52.0 90.9
NO. 10 5 1 14 25 0 34 22 11 Tear	Name Josh Kunen Jimbo Lull Jamaree Bouy Charles Minlet Jordan Ratinh Khali Shabazz Taavi Jurkatar Dzmitry Ryuny Remu Raitane m	C vea G nd G o G z mm	Min 20:58 23:05 36:57 27:40 27:52 25:37 16:32 04:20 16:59	FG M-A 3-8 2-4 10-15 3-7 1-5 10-10 0-2 0-2 1-2	3P M-A 2-5 0-0 3-6 0-0 1-4 6-6 0-0 0-2 1-2 13-25	M-A 0-0 2-2 0-0 0-0 2-2 6-7 0-0 0-0 0-0 0-0 10-11	0R 1 1 0 2 0 0 0 0 1 0 0 5	DR 4 1 4 5 2 6 2 0 1 1 2 6 1 1 2 6	TOT 5 2 4 7 2 6 2 1 1 1 1 31	PF 3 0 3 0 3 2 5 0 0 0 16	uls FD 0 4 2 1 1 2 1 0 2 13	TP 8 6 23 6 5 32 0 0 3 0 83	AS 0 1 5 3 0 1 1 1 0 0 1 1 1 0 0	TO 3 0 1 1 2 3 0 1 0 0 11 0 0 11 echn	ST 0 0 3 0 0 1 0 1 0 1 5 ical	Blc BS 0 0 1 0 1 0 0 0 0 0 2 Fou	00000000000000000000000000000000000000	+/- -12 -13 4 -3 2 9 24 -8 2 2 1	1 st FG% 3PT% FT% 2 nd FG% 3PT% FT% 3PT% FT%	15-31 6-14 2-2 15-24 7-11 8-9 30-55 13-25 10-11	48.4 42.9 100 62.5 63.6 88.9 54.5 52.0 90.9
NO. 10 5 1 14 25 0 34 22 11 Tear Tota	Name Josh Kunen Jimbo Lull Jamaree Bouy Charles Minler Jordan Ratinh Khall Shabazz Taavi Jurkatar Dzmitry Ryun Remu Raitane m als	C rea G o G z mm y n	Min 20:58 23:05 36:57 27:40 27:52 25:37 16:32 04:20 16:59	FG M-A 3-8 2-4 10-15 3-7 1-5 10-10 0-2 0-2 1-2 30-55 SF	3P M-A 2-5 0-0 3-6 0-0 1-4 6-6 0-0 0-2 1-2 13-25 Poin	M-A 0-0 2-2 0-0 0-0 2-2 6-7 0-0 0-0 0-0 0-0 10-11	0R 1 1 0 2 0 0 0 0 1 0 0 5	DR 4 1 4 5 2 6 2 0 1 1 26 B ¹	TOT 5 2 4 7 2 6 2 1 1 1 1 31	PF 3 0 3 2 5 0 0 0 16	uls FD 0 4 2 1 1 2 1 0 2 13	TP 8 6 23 6 5 32 0 0 3 0 83	AS 0 1 5 3 0 1 1 1 0 0 1 1 1 1 0 0 0 1 1 1 7 0 0 0 0	TO 3 0 1 2 3 0 1 0 0 11 0 0 11 echn	ST 0 0 3 0 0 1 0 1 5 ical	Blc BS 0 1 0 1 0 0 0 0 0 2 Four Sco	DCKS BA 0 0 0 0 0 0 0 0 0 0 0 0 0 0 0 0 0 0	+/- -12 -13 4 -3 2 9 24 -8 2 2 1	1 st FG% 3PT% FT% 2 nd FG% 3PT% FT% 3PT% FT%	15-31 6-14 2-2 15-24 7-11 8-9 30-55 13-25 10-11	48.4 42.9 100 62.5 63.6 88.9 54.5 52.0 90.9
NO. 10 5 1 14 25 0 34 22 11 Tear Tota Bigg	Name Josh Kunen Jimbo Lull Jamaree Bouy Charles Minlei Jordan Ratinh Khalil Shabazz Taavi Jurkatan Dzmitry Ryun Remu Raitane m als gest lead	C rea G nd G o G 2 nm y n BYU 14 (2 nd 15:56)	Min 20:58 23:05 36:57 27:40 27:52 25:37 16:32 04:20 16:59 U 13 (2 ^r	FG M-A 3-8 2-4 10-15 3-7 1-5 10-10 0-2 0-2 1-2 30-55 SF 1d 6:02)	3P M-A 2-5 0-0 3-6 0-0 1-4 6-6 0-0 0-2 1-2 13-25 Poin Turn	M-A 0-0 2-2 0-0 0-0 2-2 6-7 0-0 0-0 0-0 0-0 10-11 10-11	0R 1 1 0 2 0 0 0 0 1 0 0 5	DR 4 1 4 5 2 6 2 0 1 1 26 B ¹ 1	TOT 5 2 4 7 2 6 2 1 1 1 1 3 1 3	PF 3 0 3 0 3 2 5 0 0 16 USF	uls FD 0 4 2 1 1 2 1 0 2 13	TP 8 6 23 6 5 32 0 0 3 0 83	AS 0 1 5 3 0 1 1 1 0 0 1 1 1 1 0 0 0 1 1 1 7 0 0 0 0	TO 3 0 1 2 3 0 1 0 0 11 0 0 11 echn	ST 0 0 3 0 0 1 0 1 0 1 5 ical	Blc BS 0 1 0 1 0 0 0 0 0 2 Four Sco	00000000000000000000000000000000000000	+/- -12 -13 4 -3 2 9 24 -8 2 2 1	1 st FG% 3PT% FT% 2 nd FG% 3PT% FT% 3PT% FT%	15-31 6-14 2-2 15-24 7-11 8-9 30-55 13-25 10-11	48.4 42.9 100 62.5 63.6 88.9 54.5 52.0 90.9
NO. 10 5 1 14 25 0 34 22 11 Tear Tota Bigg Best	Name Josh Kunen Jimbo Lull Jamaree Bouy Charles Minler Jordan Ratinh Khall Shabazz Taavi Jurkatar Dzmitry Ryun Remu Raitane m als	C rea G o G z mm y m BYU	Min 20:58 23:05 36:57 27:40 27:52 25:37 16:32 04:20 16:59 U 13:(2 ^r 21(2 ⁿ	FG M-A 3-8 2-4 10-15 3-7 1-5 10-10 0-2 0-2 1-2 30-55 SF	3P M-A 2-5 0-0 3-6 0-0 1-4 6-6 0-0 1-4 6-6 0-0 1-2 1-2 13-25 13-25	M-A 0-0 2-2 0-0 0-0 2-2 6-7 0-0 0-0 0-0 0-0 10-11 10-11	0R 0R 1 1 1 0 2 0 0 0 0 1 0 0 0 1 0 0 0 5 5	DR 4 1 4 5 2 6 2 0 1 1 2 6 2 0 1 1 1 2 6 B 1 1 2 6 2 0 1 1 2 6 2 0 1 1 2 6 2 0 1 1 1 2 6 2 6 2 0 1 1 1 1 2 1 2 6 1 2 1 1 1 2 1 2 1 1 2 1 2	TOT 5 2 4 7 2 6 2 1 1 1 1 31	PF 3 0 3 2 5 0 0 0 16	UIS FD 0 4 2 1 1 2 1 0 2 13	TP 8 6 23 6 5 32 0 0 3 0 83	AS 0 1 5 3 0 1 1 0 0 1 1 1 0 0 1 1 1 1 1 1 1 1 1 1 1 1 1	TO 3 0 1 2 3 0 1 0 0 11 0 0 11 echn	ST 0 0 3 0 0 1 0 1 5 ical	Bic BS 0 1 0 1 0 0 0 0 0 0 0 5 CO Tr 1	DCKS BA 0 0 0 0 0 0 0 0 0 0 0 0 0 0 0 0 0 0	+/- -12 -13 4 -3 2 9 24 -8 2 2 1	1 st FG% 3PT% FT% 2 nd FG% 3PT% FT% 3PT% FT%	15-31 6-14 2-2 15-24 7-11 8-9 30-55 13-25 10-11	48.4 42.9 100 62.5 63.6 88.9 54.5 52.0 90.9
NO. 10 5 1 14 25 0 34 22 11 Tear Tota Bigg Best Lead	Name Josh Kunen Jimbo Lull Jamaree Bouy Charles Minlei Jordan Ratinh Khalil Shabazi Taavi Jurkatan Dzmitry Ryum Remu Raitane m als gest lead t Scoring Run	C rea G nd G o G z mm y m 14 (2 nd 15:56) 9(2 nd 17:12)	Min 20:58 23:05 36:57 27:40 27:52 25:37 16:32 04:20 16:59 13:(2 ^r 21:(2 ⁿ	FG M-A 3-8 2-4 10-15 3-7 1-5 10-10 0-2 0-2 1-2 30-55 SF 1d 6:02)	3P M-A 2-5 0-0 3-6 0-0 1-4 6-6 0-0 0-2 1-2 13-25 13-25 13-25	M-A 0-0 2-2 0-0 0-0 2-2 6-7 0-0 0-0 0-0 0-0 10-11 10-11	0R 0R 1 1 2 0 0 2 0 0 0 0 1 0 0 0 1 0 0 0 5 5	DR 4 1 4 5 2 6 2 0 1 1 26 8 1 1 26 8 1 1 26	TOT 5 2 4 7 2 6 2 1 1 1 1 3 1 3 1 3 2 8	PF 3 0 3 0 3 2 5 0 0 0 16 16 USF 14 28	UIS FD 0 4 2 1 1 2 1 0 2 13	TP 8 6 23 6 5 32 0 3 2 0 3 0 83 83	AS 0 1 5 3 0 1 1 1 0 0 1 1 1 0 0 1 1 1 1 1 1 1 1	TO 3 0 1 1 2 3 0 1 0 0 11 echn y Per st	ST 0 3 0 1 0 1 5 ical iod 2nd	Blc BS 0 0 1 0 0 0 0 0 0 0 0 0 0 0 0 0 0 0 0	Dicks BA 0 0 0 0 0 0 0 0 0 0 0 0 0 0 0 0 0 0 0 0 0 0 0 0 0 0 0 0 0 0	+/- -12 -13 4 -3 2 9 24 -8 2 2 1	1 st FG% 3PT% FT% 2 nd FG% 3PT% FT% 3PT% FT%	15-31 6-14 2-2 15-24 7-11 8-9 30-55 13-25 10-11	48.4 42.9 100 62.5 63.6 88.9 54.5 52.0 90.9

-	аа							/31/20	0 Marria -20 Me	ott Ce	nter,	Provo				Offic	ials:	Bob Sta	uffen, S	Shawn Lehi		nce: 10,93
	erdine - 80		Min	FG	-11 (4- 3P M-4	4) FT M-A		ebou DR		Fo		ΤР	AS	то	ST	Blo	CKS BA	+/-	151		1g By Pe 13-27	riod 48.1%
15	Kessler Edwards	F	28:58	6-9	1-2	2-4	1	3	4	2	4	15	0	1	1	1	0	-26		3PT%	5-10	50.0%
20	Kameron Edwards	F	27:31	6-12	2-3	6-7	1	4	5	4	3	20	1	4	1	0	0	-23		FT%	7-13	53.8%
0	Sedrick Altman	G	26:07	5-10	1-1	0-0	0	1	1	3	0	11	0	3	1	0	0	-11	2 nd	FG%	15-30	50.0%
4	Colbey Ross	G	28:07	4-9	1-4	7-8	1	3	4	4	6	16	7	3	1	0	1	-11		3PT%	1-6	16.7%
33	Skylar Chavez	G	31:56	1-6	0-3	3-4	0	1	1	0	5	5	2	1	1	1	0	-30		FT%	11-12	91.7%
2	Darryl Polk Jr.		14:12	0-1	0-1	0-2	1	1	2	0	2	0	3	0	2	0	0	-23	GN	IFG%	28-57	49.1%
34	Victor Ohia Obioha		19:42	5-5	0-0	0-0	2	5	7	2	0	10	1	1	2	0	0	6		3PT%	6-16	37.5%
11	Keith Smith		19:25	1-4	1-2	0-0	0	2	2	0	0	3	1	0	0	0	0	-7		FT%	18-25	72.0%
50	Jackson Stormo		03:18	0-1	0-0	0-0	0	0	0	0	0	0	0	0	0	0	1	-7	_	Dead I	Ball Rebo	unds: 2, 0
25	Everett Perrot		00:44	0-0	0-0	0-0	0	0	0	0	0	0	0	0	0	0	0	-3				
ear	n						0	0	0			0		0								
ota	ls			28-57	6-16	18-25	6	20	26	15	20	80	15	13	9	2	2	-27				
	107			cord: 16							٦	ech	nica	Fou	ıls:/	ltma	n 2 ⁿ	¹ 3:18				

	107			coru. 10																	
				FG	3P	FT	Re	bou	Inds	Fo	uls	ΤР	AS	TO	ст	Blo	cks		Shooti	ng By Pe	riod
NO.	Name		Min	M-A	M-A	M-A	OR	DR	тот	PF	FD	IP	AS	10	51	BS	BA	+/-	1 st FG%	17-29	58.6%
23	Yoeli Childs	F	27:23	10-15	1-1	0-0	3	6	9	3	3	21	6	3	0	1	0	22	3PT%	8-14	57.19
40	Kolby Lee	F	16:56	4-5	0-0	2-2	0	1	1	0	0	10	0	1	0	0	0	14	FT%	4-7	57.19
4	Alex Barcello	G	22:54	5-7	3-4	0-0	0	5	5	4	1	13	4	1	2	1	0	16	2 nd FG%	24-38	63.29
5	Jake Toolson	G	32:31	9-13	7-10	0-0	0	2	2	2	1	25	5	0	2	0	0	28	3PT%	9-14	64.39
30	TJ Haws	G	27:51	3-7	2-4	4-6	0	4	4	3	5	12	7	2	1	0	1	28	FT%	4-4	1009
44	Connor Harding		27:23	4-7	2-4	0-1	1	2	3	3	1	10	2	3	0	0	0	4	GM FG%	41-67	61.29
33	Dalton Nixon		20:37	2-4	0-1	2-2	2	3	5	2	3	6	1	1	0	0	1	10	3PT%	17-28	60.7%
2	Zac Seljaas		15:04	3-7	1-3	0-0	0	4	4	2	0	7	2	0	0	0	0	8	FT%	8-11	72.79
24	Evan Troy		05:22	0-1	0-0	0-0	0	0	0	0	0	0	0	0	0	0	0	-3	Dead	Ball Rebo	unds: 1,
3	Blaze Nield		02:50	0-0	0-0	0-0	0	0	0	1	0	0	1	0	0	0	0	4			
13	Taylor Maughan		01:09	1-1	1-1	0-0	0	0	0	0	0	3	0	0	0	0	0	4			
Tear	n						2	1	3			0		0							
Tota	ls			41-67	17-28	8-11	8	28	36	20	14	107	28	11	5	2	2	27			

41-67 17-28 8-11 8 28 36 20 14 107 28 11 5 2 2 27 Technical Fouls:NONE

	PEP	BYU							
		-	Points from	PEP	BYU	Period	hy P	eriod S	Scoring
Biggest lead	0 (1 st 20:00)	27 (2 nd 0:22)	Turnovers	11	18		1st	2nd	TOT
Best Scoring Run	16(1 st 3:45)	17(1st 12:18)	Paint	32	42				
Lead Changes		0	Second Chance	10	10	PEP	38	42	80
Times Tied		2	Fast Breaks	13	9	BYU	46	61	107
Time with Lead	00:00	37:39	Bench	13	26	БТО	40	01	107

_

	ад						52) Marric -20 Me									Offici	als: Mike Reed,	Kevin Brill,	, Rick B
Saint	Mary's (CA) - 79		Re	cord: 19						_											
				FG	3P	FT	1		Inds		uls	ΤР	AS	то	ST		ocks	+/-		ng By Pe	
	Name	_	Min	M-A	M-A	M-A			TOT		FD				-	BS	BA		1 st FG%	15-27	55.
24	Malik Fitts	F	32:11	11-15	4-6	3-4	0	8	8	5	2	29	1	4	2	0	0	-3	3PT%	5-10	50.
42	Dan Fotu	F	31:46	5-8	0-0	0-1	0	3	3	3	3	10	1	1	1	0	2	-3	FT%	5-5	10
3	Jordan Ford	G	40:00	7-16	4-8	0-0	0	3	3	1	1	18	4	1	1	0	0	-2	2 nd FG%	15-29	51.
12	Tommy Kuhse	G	34:09	0-5	0-1	0-0	1	3	4	2	1	0	3	2	0	0	1	-1	3PT%	5-10	50.
44	Alex Ducas	G	31:43	4-6	1-3	2-2	4	1	5	1	1	11	1	1	0	0	0	5	FT%	4-9	44.
14	Kyle Bowen		13:53	1-3	0-0	0-2	2	1	3	1	1	2	0	0	0	1	1	5	GM FG%	30-56	53.
10	Elijah Thomas		08:17	1-1	1-1	3-3	0	0	0	1	1	6	0	0	0	0	0	-7	3PT%	10-20	50.
5	Jock Perry		02:10	1-2	0-1	0-0	0	0	0	0	0	2	0	0	0	0	0	-3	FT%	9-14	64.
	Logan Johnson		05:51	0-0	0-0	1-2	0	0	0	1	1	1	0	0	0	0	0	-1	Dead	Ball Rebo	ounds:
Tea							0	2	2			0		0							
Tear Tota				30-56	10-20	9-14		2 21	2 28	15	11	0 79	10	9	4	1	4	-2			
Tota	lls		Re	cord: 17	7-7 (6-3)	-	7	21	28					9		Fou	ls::N				
Tota BYU	ıls - 81			cord: 17	-7 (6-3) 3P	FT	7 Re	21 bou	28 nds	Fo	uls			9 echn		Fou	ls::N			ng By Pe	
Tota BYU NO.	1 s - 81 - Name		Min	FG M-A	7-7 (6-3) 3P M-A	FT M-A	7 Re	21 bou DR	28 nds TOT	Fo	uls FD	79 TP	T	9 echn TO	ical ST	Fou Blo BS	IS::N ocks BA	>NE +/-	1 st FG%	18-30	60.
Tota BYU NO. 23	81 • 81 • Name • Yoeli Childs	F	Min 22:06	FG M-A 9-12	7-7 (6-3) 3P M-A 0-1	FT M-A 1-2	7 Re OR	21 bou DR 2	28 nds TOT 3	Fo PF 4	uls FD 2	79 79 19	To AS 1	9 echn TO 1	ical ST 0	Fou Blo BS 0	IS::No	>NE +/- -6	1 st FG% 3PT%	18-30 7-12	60. 58.
NO 23 40	IS 81 Name Yoeli Childs Kolby Lee	F	Min 22:06 10:27	FG M-A 9-12 1-1	7-7 (6-3) 3P M-A 0-1 0-0	FT M-A 1-2 0-0	7 7 0 1 0	21 bou DR 2 0	28 nds TOT 3 0	Fo PF 4	uls FD 2 0	79 79 19 2	AS 1 0	9 echn TO 1 0	ical ST 0 0	Fou Blo BS 0 1	Is::No bcks BA 0 0	+/- -6 0	1 st FG% 3PT% FT%	18-30 7-12 0-0	60. 58.
NO 23 40 4	81 Name Yoeli Childs Kolby Lee Alex Barcello	F	Min 22:06 10:27 32:20	FG M-A 9-12 1-1 3-5	7-7 (6-3) 3P M-A 0-1 0-0 2-3	FT M-A 1-2 0-0 0-0	7 7 0 1 0	21 bou DR 2 0 0	28 nds ToT 3 0 1	Fo PF 4 1 2	uls FD 2 0 1	79 79 19 2 8	AS 1 0 0	9 echn 1 0 0	ST 0 0	Fou Blo BS 0 1 0	Is::No BA 0 0 0	+/- -6 0 4	1 st FG% 3PT%	18-30 7-12	60. 58. 55.
NO. 23 40 4 5	81 Vaeli Childs Kolby Lee Alex Barcello Jake Toolson	F G G	Min 22:06 10:27 32:20 35:49	FG M-A 9-12 1-1 3-5 3-11	7-7 (6-3) 3P M-A 0-1 0-0 2-3 2-6	FT M-A 1-2 0-0 0-0 0-0	7 7 0 1 0 1 0	21 bou DR 2 0 0 4	28 nds ToT 3 0 1 4	Fo PF 4 1 2 0	uls FD 2 0 1	79 79 19 2 8 8	AS 1 0 8	9 echn 1 0 2	ical ST 0 0 0 0	Bio BS 0 1 0 2	DCKS BA 0 0 0 0	+/- -6 0 4	1 st FG% 3PT% FT% 2 nd FG% 3PT%	18-30 7-12 0-0 15-27 3-10	60. 58. 55. 30.
NO. 23 40 4 5 30	81 Name Yoeli Childs Kolby Lee Alex Barcello Jake Toolson TJ Haws	F G G	Min 22:06 10:27 32:20 35:49 35:32	FG M-A 9-12 1-1 3-5 3-11 9-15	-7 (6-3) 3P M-A 0-1 0-0 2-3 2-6 3-6	FT M-A 1-2 0-0 0-0 0-0 2-2	7 7 0 1 0 1 0	21 bou DR 2 0 0 4 1	28 nds TOT 3 0 1 4 2	Fo PF 4 1 2 0	uls FD 2 0 1 5	79 79 19 2 8 8 23	AS 1 0 8 5	9 echn 1 0 2 3	ical ST 0 0 0 0 1	Fou BIC BS 0 1 0 2 0	0 0 0 0 0 0 0 0 0	+/- -6 0 4 1 -7	1 st FG% 3PT% FT% 2 nd FG%	18-30 7-12 0-0 15-27	60.0 58.3 55.0 30.0
NO. 23 40 4 5	Is Name Yoeli Childs Kolby Lee Alex Barcello Jake Toolson TJ Haws Dalton Nixon	F G G	Min 22:06 10:27 32:20 35:49 35:32 21:48	FG M-A 9-12 1-1 3-5 3-11 9-15 4-6	7-7 (6-3) 3P M-A 0-1 0-0 2-3 2-6 3-6 1-2	FT M-A 1-2 0-0 0-0 0-0 2-2 0-0	7 7 0 1 0 1 0 1 0	21 bou DR 2 0 0 4 1 1	28 nds TOT 3 0 1 4 2 1	Fo PF 4 1 2 0 1 2	uls FD 2 0 1 5 2	79 79 19 2 8 8 23 9	AS 1 0 8 5 1	9 echn 1 0 2 3 0	ical ST 0 0 0 0 1 0	Bic BS 0 1 0 2 0 0	0 0 0 0 0 0 0 0 0 0	+/- -6 0 4 1 -7 2	1 st FG% 3PT% FT% 2 nd FG% 3PT%	18-30 7-12 0-0 15-27 3-10	60.0 58.3 55.0 30.0 83.3 57.9
NO. 23 40 4 5 30 33 2	81 Name Yoeli Childs Kolby Lee Alex Barcello Jake Toolson TJ Haws Dalton Nixon Zac Seljaas	F G G	Min 22:06 10:27 32:20 35:49 35:32 21:48 19:40	FG M-A 9-12 1-1 3-5 3-11 9-15 4-6 2-4	7-7 (6-3) 3P M-A 0-1 0-0 2-3 2-6 3-6 1-2 1-2 1-2	FT M-A 1-2 0-0 0-0 2-2 0-0 2-2	7 7 0 1 0 1 0 1 0 0	21 bou DR 2 0 4 1 1 7	28 nds TOT 3 0 1 4 2 1 7	Fo PF 4 1 2 0 1 2 1	uls FD 2 0 1 5 2 3	79 79 19 2 8 8 23 9 7	AS 1 0 8 5 1 3	9 echn 1 0 2 3 0 0	ical ST 0 0 0 0 1 0 0	Bic BS 0 1 0 2 0 0 1	0 0 0 0 0 0 0 0 0 0 0 0 0 0 0 0 0 0 0	+/- -6 0 4 1 -7 2 8	1 st FG% 3PT% FT% 2 nd FG% 3PT% FT% GM FG% 3PT%	18-30 7-12 0-0 15-27 3-10 5-6 33-57 10-22	60. 58. 55. 30. 83. 57. 45.
NO. 23 40 4 5 30	Is Name Yoeli Childs Kolby Lee Alex Barcello Jake Toolson TJ Haws Dalton Nixon	F G G	Min 22:06 10:27 32:20 35:49 35:32 21:48	FG M-A 9-12 1-1 3-5 3-11 9-15 4-6	7-7 (6-3) 3P M-A 0-1 0-0 2-3 2-6 3-6 1-2	FT M-A 1-2 0-0 0-0 0-0 2-2 0-0	7 7 0 1 0 1 0 1 0 0 0 0 0	21 bou DR 2 0 0 4 1 7 4	28 nds TOT 3 0 1 4 2 1 7 4	Fo PF 4 1 2 0 1 2	uls FD 2 0 1 5 2	79 79 19 2 8 8 23 9 7 5	AS 1 0 8 5 1	9 echn 1 0 2 3 0 0 0	ical ST 0 0 0 0 1 0	Bic BS 0 1 0 2 0 0	0 0 0 0 0 0 0 0 0 0	+/- -6 0 4 1 -7 2	1 st FG% 3PT% FT% 2 nd FG% 3PT% FT% GM FG%	18-30 7-12 0-0 15-27 3-10 5-6 33-57	60. 58. 55. 30. 83. 57. 45.
NO. 23 40 4 5 30 33 2	81 Name Yoeli Childs Koby Lee Alex Barcello Jake Toolson TJ Haws Dalton Nixon Zac Seljaas Conor Harding	F G G	Min 22:06 10:27 32:20 35:49 35:32 21:48 19:40	FG M-A 9-12 1-1 3-5 3-11 9-15 4-6 2-4	7-7 (6-3) 3P M-A 0-1 0-0 2-3 2-6 3-6 1-2 1-2 1-2	FT M-A 1-2 0-0 0-0 2-2 0-0 2-2	7 7 0 1 0 1 0 1 0 0	21 bou DR 2 0 4 1 1 7	28 nds TOT 3 0 1 4 2 1 7	Fo PF 4 1 2 0 1 2 1	uls FD 2 0 1 5 2 3	79 79 19 2 8 8 23 9 7	AS 1 0 8 5 1 3	9 echn 1 0 2 3 0 0	ical ST 0 0 0 0 1 0 0	Bic BS 0 1 0 2 0 0 1	0 0 0 0 0 0 0 0 0 0 0 0 0 0 0 0 0 0 0	+/- -6 0 4 1 -7 2 8	1 st FG% FT% 2 nd FG% 3PT% FT% GM FG% 3PT% FT%	18-30 7-12 0-0 15-27 3-10 5-6 33-57 10-22	60.1 58.3 55.1 30.1 83.3 57.9 45.5 83.3

SMC	BVII							
	-	Points from	SMC	BYU	Period	by Pr	ariod S	coring
	/	Turnovers	10	10		1st	2nd	TOT
9(1 st 16:06)	7(1st 18:11)	Paint	34	44				
1	0	Second Chance	13	5	SMC	40	39	79
1	3	Fast Breaks	3	10	DVU	40	00	81
20:32	12:49	Bench	11	21	БТО	43	30	01
	9(1 st 16:06) 1 1	8 (2 nd 8:37) 7 (1 st 18:11) 9(1 st 16:06) 7(1 st 18:11) 10 13	B (2nd 8:37) 7 (1 ^{\$1} 18:11) Points from Turnovers 9(1 ^{\$1} 16:06) 7(1 ^{\$1} 18:11) Paint 10 Second Chance 13 Fast Breaks	B (2 nd 8:37) 7 (1 st 18:11) Points from SMC 9(1 st 16:06) 7(1 st 18:11) Paint 34 10 5econd Chance 13 Fast Breaks 3	B (2nd 8:37) 7 (1st 18:11) Points from SMC BYU 9(1 st 16:06) 7(1 st 18:11) Paint 34 44 10 Second Chance 13 5 13 5	B (2 nd 8.37) P (1 st 1.8:11) Period Period	B (2 rd 8.37) P (rist 16:11) Foints from SMC [BYU] Period by P. 9(1 st 16:06) 7(1 st 18:11) Throwers 10 10 1st 9(1 st 16:06) 7(1 st 18:11) Paint 34 44 10 Fast Breaks 3 10 BMC 40	B (2 rd 8.37) Points from (1 st 16.06) SMC [8VU] Period by Period S (1 st 16.06) State 1 (1 st 16.06) Period by Period S (1 st 16.06)

2019-20 BOX SCORES

2019-20 BOX SCORES

Game Time: 2:30 AM Game Duration: 1:50 Attendance: 14,757

	ТАА						342		hiles Ce rtland vs							Offic	ials: D	eldre Carr, Rob	Rorke, Kiz	ius Endrissa
BYU	- 85		Re	cord: 1	8-7 (7-3)														
				FG	3P	FT	R	lebou		ouls		AS	то	ST	Blog		+/-	Shoot	ing By P	eriod
	Name		Min	M-A	M-A	M-A		RDR		F FC		-		-	BS	BA		1 st FG%	12-27	44.4%
23	Yoeli Childs	F		8-14	1-1	5-10	0			28	22	2	2	0	1	0	27	3PT%	7-13	53.8%
40	Kolby Lee	F		2-6	0-0	2-2	4			21	6	2	1	0	0	1	26	FT%	12-17	70.6%
4	Alex Barcello	G		5-7	3-5	4-4	0			22	17	0	1	1	0	0	21	2 nd FG%	17-30	56.7%
5	Jake Toolson	G		8-11	6-9	0-0	1			14	22	1	3	0	0	0	25	3PT%	5-15	33.3%
	TJ Haws	G		1-4	1-3	4-4	0			33	7	8	3	1	2	1	37	FT%	3-3	100%
2	Zac Seljaas		18:48	0-5	0-5	0-0	0			0 0	0	0	3	1	2	0	5	GM FG%	29-57	50.9%
	Connor Hardir	ng	23:08	2-5	0-2	0-0	1			31	4	4	1	0	0	1	10	3PT%	12-28	42.9%
	Dalton Nixon		16:14	2-4	1-3	0-0	1			4 0	5	0	0	0	0	0	11	FT%	15-20	75.0%
3	Blaze Nield		03:30	0-0	0-0	0-0	0			1 0	0	0	0	0	0	0	-5	Dead	Ball Reb	ounds: 2, 0
	Taylor Maugh	an	01:55	0-0	0-0	0-0	0			0 0	0	0	0	0	0	0	-1			
	Evan Troy		01:55	1-1	0-0	0-0	0		~	0 0	2	0	0	0	0	0	-1			
	Cameron Pea	rson	01:51	0-0	0-0	0-0	1			1 0	0	0	0	0	0	0	0			
Tea	n						0	2	2		0		1							
Tota	ls			29-57	12-28	15-20	8	39	47	9 19	85	17	15	3	5	3	31			
			_									Ie	cnn	Ical	Fouls	SIINO	JNE			
orti	anu - 54		1		-16 (1-9	_			4. 5				_		Dies			Cheel	na Du D	ani e d
				FG	3P	FT		boun		ouls	ΤР	AS	то	ST	Bloc		+/-		ing By P	
NO.	Name	to E	Min	FG M-A	3P M-A	FT M-A	OR	DR 1	OT P	FD				-	BS	ва		1 st FG%	12-32	37.5%
NO. 14	Name Tahirou Diaba		Min 21:06	FG M-A 1-6	3P M-A 0-0	FT M-A 4-4	оя 1	DR 1	тот рі 2 4	FD 3	6	1	2	1	BS 2	ва 0	-18	1 st FG% 3PT%	12-32 4-11	37.5% 36.4%
NO. 14 24	Name Tahirou Diaba Jacob Tryon	F	Min 21:06 34:03	FG M-A 1-6 2-7	3P M-A 0-0 0-3	FT M-A 4-4 3-3	0R 1 0	DR 1 6	тот рі 2 4 6 2	FD 3	6 7	1	2	1 0	BS 2 0	ва 0 1	-18 -36	1 st FG% 3PT% FT%	12-32 4-11 3-5	37.5% 36.4% 60%
NO. 14 24 2	Name Tahirou Diaba Jacob Tryon JoJo Walker	F	Min 21:06 34:03 31:34	FG M-A 1-6 2-7 4-13	3P M-A 0-0 0-3 3-9	FT M-A 4-4 3-3 1-2	0R 1 0	DR 1 6 4	тот рі 2 4 6 2 4 1	FD 3 3 3	6 7 12	1 2 1	2 3 0	1 0 0	BS 2 0	BA 0 1 0	-18 -36 -37	1 st FG% 3PT% FT% 2 nd FG%	12-32 4-11 3-5 4-25	37.5% 36.4% 60% 16.0%
NO. 14 24 2 3	Name Tahirou Diaba Jacob Tryon JoJo Walker Isaiah White	F G G	Min 21:06 34:03 31:34 20:28	FG M-A 1-6 2-7 4-13 3-8	3P M-A 0-0 0-3 3-9 2-4	FT M-A 4-4 3-3 1-2 2-2	0R 1 0 0	DR 1 6 4 1	тот р 2 4 6 2 4 1 1 4	FD 3 3 3 2	6 7 12 10	1 2 1 0	2 3 0 1	1 0 0	BS 2 0 0 0	ва 0 1	-18 -36 -37 -16	1 st FG% 3PT% FT% 2 nd FG% 3PT%	12-32 4-11 3-5 4-25 2-9	37.5% 36.4% 60% 16.0% 22.2%
NO. 14 24 2 3	Name Tahirou Diaba Jacob Tryon JoJo Walker Isaiah White Chase Adams	F G G S G	Min 21:06 34:03 31:34 20:28 23:51	FG M-A 1-6 2-7 4-13	3P M-A 0-0 0-3 3-9 2-4 1-1	FT M-A 4-4 3-3 1-2	0R 1 0 0 0 0	DR 1 6 4	тот р 2 4 6 2 4 1 1 4 0 2	FD 3 3 3 2 0	6 7 12 10 3	1 2 1 0 2	2 3 0 1 2	1 0 0	BS 2 0	BA 0 1 0 0	-18 -36 -37 -16 -18	1 st FG% 3PT% FT% 2 nd FG% 3PT% FT%	12-32 4-11 3-5 4-25 2-9 13-16	37.5% 36.4% 60% 16.0% 22.2% 81.3%
NO. 14 24 2 3 10 4	Name Tahirou Diaba Jacob Tryon JoJo Walker Isaiah White Chase Adams Quincy Fereb	F G G S G ee	Min 21:06 34:03 31:34 20:28 23:51 20:29	FG M-A 1-6 2-7 4-13 3-8 1-6 1-4	3P M-A 0-0 0-3 3-9 2-4	FT M-A 4-4 3-3 1-2 2-2 0-0 4-6	0R 1 0 0 0 0 0	DR 1 6 4 1 0	тот р 2 4 6 2 4 1 1 4 0 2	FD 3 3 3 2 0 4	6 7 12 10 3 6	1 2 1 0 2 3	2 3 0 1 2 2	1 0 0 0 3	BS 2 0 0 0 0	BA 0 1 0 0 1	-18 -36 -37 -16	1 st FG% 3PT% FT% 2 nd FG% 3PT%	12-32 4-11 3-5 4-25 2-9 13-16 16-57	37.5% 36.4% 60% 16.0% 22.2%
NO 14 24 2 3 10	Name Tahirou Diaba Jacob Tryon JoJo Walker Isaiah White Chase Adams Quincy Fereb	F G G G G G G G	Min 21:06 34:03 31:34 20:28 23:51	FG M-A 1-6 2-7 4-13 3-8 1-6	3P M-A 0-0 0-3 3-9 2-4 1-1 0-1	FT M-A 4-4 3-3 1-2 2-2 0-0	0R 1 0 0 0 0 0 2	DR 1 6 4 1 0 3	rot P 2 4 6 2 4 1 1 4 0 2 3 2 5 4	FD 3 3 3 2 0 4 3	6 7 12 10 3 6 5	1 2 1 0 2 3 0	2 3 0 1 2 2 0	1 0 0 3 1 0	BS 2 0 0 0 0 0 0 1	BA 0 1 0 0 1 0 1 0 1	-18 -36 -37 -16 -18 -8 -9	1 st FG% 3PT% FT% 2 nd FG% 3PT% GM FG% 3PT%	12-32 4-11 3-5 4-25 2-9 13-16	37.5% 36.4% 60% 16.0% 22.2% 81.3% 28.1% 30.0%
NO 14 24 2 3 10 4 12	Name Tahirou Diaba Jacob Tryon JoJo Walker Isaiah White Chase Adams Quincy Fereb Theo Akwuba	F G G S G ee nsohn	Min 21:06 34:03 31:34 20:28 23:51 20:29 16:49	FG M-A 1-6 2-7 4-13 3-8 1-6 1-4 2-6	3P M-A 0-0 0-3 3-9 2-4 1-1 0-1 0-0	FT M-A 4-4 3-3 1-2 2-2 0-0 4-6 1-2	0R 1 0 0 0 0 0	DR 1 1 6 4 1 0 3 3 2	rot P 2 4 6 2 4 1 1 4 0 2 3 2 5 4	FD 3 3 3 2 0 4 3 1	6 7 12 10 3 6	1 2 1 0 2 3	2 3 0 1 2 2	1 0 0 0 3 1	BS 2 0 0 0 0 0 0	BA 0 1 0 0 1 0	-18 -36 -37 -16 -18 -8	1 st FG% 3PT% FT% 2 nd FG% 3PT% FT% GM FG% 3PT% FT%	12-32 4-11 3-5 4-25 2-9 13-16 16-57 6-20 16-21	37.5% 36.4% 60% 16.0% 22.2% 81.3% 28.1% 30.0% 76.2%
NO. 14 24 2 3 10 4 12 20 0	Name Tahirou Diaba Jacob Tryon JoJo Walker Isaiah White Chase Adams Quincy Fereb Theo Akwuba Takiula Fahre Lavar Harewo	F G G S G ee nsohn bod	Min 21:06 34:03 31:34 20:28 23:51 20:29 16:49 23:58 05:51	FG M-A 1-6 2-7 4-13 3-8 1-6 1-4 2-6 2-7 0-0	3P M-A 0-0 0-3 3-9 2-4 1-1 0-1 0-0 0-2 0-0	FT M-A 4-4 3-3 1-2 2-2 0-0 4-6 1-2 1-2 0-0 0-0	0R 1 0 0 0 0 2 0 0 0 0	DR 1 6 4 1 0 3 3 2 0	TOT PI 2 4 6 2 4 1 1 4 0 2 3 2 5 4 2 0 0 0	FD 3 3 3 2 0 4 3 1 0	6 7 12 10 3 6 5 5 0	1 2 1 0 2 3 0 0 0 0	2 3 0 1 2 2 0 0 0 0	1 0 0 3 1 0 1 0	BS 2 0 0 0 0 0 0 1 0 0	BA 0 1 0 1 0 1 0 1 2 0	-18 -36 -37 -16 -18 -8 -9 -14 1	1 st FG% 3PT% FT% 2 nd FG% 3PT% FT% GM FG% 3PT% FT%	12-32 4-11 3-5 4-25 2-9 13-16 16-57 6-20 16-21	37.5% 36.4% 60% 16.0% 22.2% 81.3% 28.1% 30.0%
NO. 14 24 2 3 10 4 12 20 0 34	Name Tahirou Diaba Jacob Tryon JoJo Walker Isaiah White Chase Adams Quincy Fereb Theo Akwuba Takiula Fahre Lavar Harewu Wyatt Watson	F G G S G ee nsohn bod	Min 21:06 34:03 31:34 20:28 23:51 20:29 16:49 23:58	FG M-A 1-6 2-7 4-13 3-8 1-6 1-4 2-6 2-7	3P M-A 0-0 0-3 3-9 2-4 1-1 0-1 0-0 0-2	FT M-A 4-4 3-3 1-2 2-2 0-0 4-6 1-2 1-2	0R 1 0 0 0 0 0 2 0	DR 1 1 6 4 1 0 3 3 2	TOT P 2 4 6 2 4 1 1 4 0 2 3 2 5 4 2 0	FD 3 3 3 2 0 4 3 1 0	6 7 12 10 3 6 5 5 5 0 0	1 2 1 0 2 3 0 0	2 3 0 1 2 2 0 0 0 0 0 0	1 0 0 3 1 0 1	BS 2 0 0 0 0 0 0 1 0	BA 0 1 0 1 0 1 0 1 2	-18 -36 -37 -16 -18 -8 -9 -14	1 st FG% 3PT% FT% 2 nd FG% 3PT% FT% GM FG% 3PT% FT%	12-32 4-11 3-5 4-25 2-9 13-16 16-57 6-20 16-21	37.5% 36.4% 60% 16.0% 22.2% 81.3% 28.1% 30.0% 76.2%
NO. 14 24 2 3 10 4 12 20 0 34 Tea	Name Tahirou Diaba Jacob Tryon JoJo Walker Isaiah White Chase Adams Quincy Fereb Theo Akwuba Takiula Fahre Lavar Harewo Wyatt Watsor m	F G G S G ee nsohn bod	Min 21:06 34:03 31:34 20:28 23:51 20:29 16:49 23:58 05:51	FG M-A 1-6 2-7 4-13 3-8 1-6 1-4 2-6 2-7 0-0 0-0	3P M-A 0-0 0-3 3-9 2-4 1-1 0-1 0-1 0-0 0-2 0-0 0-0 0-0	FT M-A 4-4 3-3 1-2 2-2 0-0 4-6 1-2 1-2 0-0 0-0 0-0	0R 1 0 0 0 0 2 0 0 0 0 0 1	DR 1 1 6 4 1 0 3 3 2 0 0 0 2	TOT PI 2 4 6 2 4 1 1 4 0 2 3 2 5 4 2 0 0 0 0 0 3 2	FD 3 3 3 2 0 4 3 1 0 0 0	6 7 12 10 3 6 5 5 0 0 0	1 2 1 0 2 3 0 0 0 0 0 0	2 3 0 1 2 2 0 0 0 0 0 0 0 0	1 0 0 3 1 0 1 0 0	BS 2 0 0 0 0 0 0 1 0 0 0 0	BA 0 1 0 1 0 1 0 1 2 0 0	-18 -36 -37 -16 -18 -8 -9 -14 1 0	1 st FG% 3PT% FT% 2 nd FG% 3PT% FT% GM FG% 3PT% FT%	12-32 4-11 3-5 4-25 2-9 13-16 16-57 6-20 16-21	37.5% 36.4% 60% 16.0% 22.2% 81.3% 28.1% 30.0% 76.2%
NO 14 24 2 3 10 4 12 20 0	Name Tahirou Diaba Jacob Tryon JoJo Walker Isaiah White Chase Adams Quincy Fereb Theo Akwuba Takiula Fahre Lavar Harewo Wyatt Watsor m	F G G S G ee nsohn bod	Min 21:06 34:03 31:34 20:28 23:51 20:29 16:49 23:58 05:51	FG M-A 1-6 2-7 4-13 3-8 1-6 1-4 2-6 2-7 0-0	3P M-A 0-0 0-3 3-9 2-4 1-1 0-1 0-0 0-2 0-0	FT M-A 4-4 3-3 1-2 2-2 0-0 4-6 1-2 1-2 0-0 0-0	0R 1 0 0 0 0 0 2 0 0 0 0 0 0 0 0 0	DR 1 1 6 4 1 0 3 3 2 0 0 0 2	TOT PI 2 4 6 2 4 1 1 4 0 2 3 2 5 4 2 0 0 0 0 0 3 2	FD 3 3 3 2 0 4 3 1 0	6 7 12 10 3 6 5 5 5 0 0	1 2 1 0 2 3 0 0 0 0 0 0 9	2 3 0 1 2 2 0 0 0 0 0 0 0 0 0 10	1 0 0 3 1 0 1 0 0 0	BS 2 0 0 0 0 0 0 1 0 0 0 0 0 3	BA 0 1 0 0 1 0 1 2 0 0 0	-18 -36 -37 -16 -18 -9 -14 1 0	1 st FG% 3PT% FT% 2 nd FG% 3PT% FT% GM FG% 3PT% FT%	12-32 4-11 3-5 4-25 2-9 13-16 16-57 6-20 16-21	37.5% 36.4% 60% 16.0% 22.2% 81.3% 28.1% 30.0% 76.2%
NO. 14 24 2 3 10 4 12 20 0 34 Tea	Name Tahirou Diaba Jacob Tryon JoJo Walker Isaiah White Chase Adams Quincy Fereb Theo Akwuba Takiula Fahre Lavar Harewo Wyatt Watsor m	F G G S ee Insohn bod	Min 21:06 34:03 31:34 20:28 23:51 20:29 16:49 23:58 05:51 01:51	FG M-A 1-6 2-7 4-13 3-8 1-6 1-4 2-6 2-7 0-0 0-0 16-57	3P M-A 0-0 0-3 3-9 2-4 1-1 0-1 0-1 0-0 0-2 0-0 0-0 0-0	FT M-A 4-4 3-3 1-2 2-2 0-0 4-6 1-2 1-2 0-0 0-0 0-0	0R 1 0 0 0 0 2 0 0 0 0 0 1	DR 1 1 6 4 1 0 3 3 2 0 0 0 2	TOT PI 2 4 6 2 4 1 1 4 0 2 3 2 5 4 2 0 0 0 0 0 3 2	FD 3 3 3 2 0 4 3 1 0 0 0	6 7 12 10 3 6 5 5 0 0 0	1 2 1 0 2 3 0 0 0 0 0 0 9	2 3 0 1 2 2 0 0 0 0 0 0 0 0 0 10	1 0 0 3 1 0 1 0 0 0	BS 2 0 0 0 0 0 0 1 0 0 0 0	BA 0 1 0 0 1 0 1 2 0 0 0	-18 -36 -37 -16 -18 -9 -14 1 0	1 st FG% 3PT% FT% 2 nd FG% 3PT% FT% GM FG% 3PT% FT%	12-32 4-11 3-5 4-25 2-9 13-16 16-57 6-20 16-21	37.5% 36.4% 60% 16.0% 22.2% 81.3% 28.1% 30.0% 76.2%
NO. 14 24 2 3 10 4 12 20 0 34 Tean Tota	Name Tahirou Diaba Jacob Tryon JoJo Walker Isaiah White Chase Adams Quincy Fereb Theo Akwuba Takiula Fahre Lavar Harewo Wyatt Watson m als	F G G s G ee nsohn bod n BYU	Min 21:06 34:03 31:34 20:28 23:51 20:29 16:49 23:58 05:51 01:51	FG M-A 1-6 2-7 4-13 3-8 1-6 1-4 2-6 2-7 0-0 0-0 0-0 16-57	3P M-A 0-0 0-3 3-9 2-4 1-1 0-1 0-0 0-2 0-0 0-0 0-0 6-20	FT M-A 4-4 3-3 1-2 2-2 0-0 4-6 1-2 1-2 0-0 0-0 0-0	0R 1 0 0 0 0 2 0 0 0 0 0 1	DR 1 1 6 4 1 0 3 3 2 0 0 0 2	TOT P 2 4 6 2 4 1 1 4 0 2 3 2 5 4 2 0 0 0 0 0 3 2 2 0 0 0 2 1	FD 3 3 3 2 0 4 3 1 0 0 9 19	6 7 12 10 3 6 5 5 0 0 0 0 54	1 2 1 0 2 3 0 0 0 0 0 0 9 Te	2 3 0 1 2 2 0 0 0 0 0 0 0 0 0 0 0 0 0 0 0	1 0 0 3 1 0 1 0 0 0 0 6 ical	BS 2 0 0 0 0 0 0 1 0 0 0 0 0 3	BA 0 1 0 0 1 0 1 2 0 0 0 5 5	-18 -36 -37 -16 -18 -9 -14 1 0	1 st FG% 3PT% FT% 2 nd FG% 3PT% FT% GM FG% 3PT% FT%	12-32 4-11 3-5 4-25 2-9 13-16 16-57 6-20 16-21	37.5% 36.4% 60% 16.0% 22.2% 81.3% 28.1% 30.0% 76.2%
14 24 2 3 10 4 12 20 0 34 Teal Tota Bigg	Name Tahirou Diaba Jacob Tryon JoJo Walker Isaiah White Chase Adams Quincy Fereb Lavar Harewo Wyatt Watson m as Sest lead	F G G G ee nsohn bod n BYU 36 (2 nd 4:30)	Min 21:06 34:03 31:34 20:28 23:51 20:29 16:49 23:58 05:51 01:51	FG M-A 1-6 2-7 4-13 3-8 1-6 1-4 2-6 2-7 0-0 0-0 0-0 16-57	3P M-A 0-0 0-3 3-9 2-4 1-1 0-1 0-0 0-2 0-0 0-0 0-0 6-20	FT M-A 4-4 3-3 1-2 2-2 0-0 4-6 1-2 1-2 0-0 0-0 0-0 16-21 s from	0R 1 0 0 0 0 2 0 0 0 0 0 1	DR 1 1 6 4 1 0 3 3 2 0 0 2 2 2 2	TOT P 2 4 6 2 4 1 1 4 0 2 3 2 5 4 2 0 0 0 0 0 3 2 2 0 0 0 2 1	FD 3 3 3 2 0 4 3 1 0 0 9 19	6 7 12 10 3 6 5 5 0 0 0 0 54	1 2 1 0 2 3 0 0 0 0 0 0 9 Te	2 3 0 1 2 2 0 0 0 0 0 0 0 0 0 0 0 0 0 0 0 0	1 0 0 3 1 0 1 0 0 0 0 6 ical	BS 2 0 0 0 0 0 1 0 0 0 0 3 Fouls	BA 0 1 0 0 1 2 0 0 0 5 5 8::N0	-18 -36 -37 -16 -18 -9 -14 1 0	1 st FG% 3PT% FT% 2 nd FG% 3PT% FT% GM FG% 3PT% FT%	12-32 4-11 3-5 4-25 2-9 13-16 16-57 6-20 16-21	37.5% 36.4% 60% 16.0% 22.2% 81.3% 28.1% 30.0% 76.2%
NO. 14 24 2 3 10 4 12 20 0 34 Tear Tota Bigg	Name Tahirou Diaba Jacob Tryon JoJo Walker Isaiah White Chase Adams Quincy Fereb Theo Akwuba Takiula Fahre Lavar Harewo Wyatt Watson m als	F G G G ee nsohn bod n BYU 36 (2 nd 4:30)	Min 21:06 34:03 31:34 20:28 23:51 20:29 16:49 23:58 05:51 01:51	FG M-A 1-6 2-7 4-13 3-8 1-6 1-4 2-6 2-7 0-0 0-0 0-0 16-57 R 7:12)	3P M-A 0-0 0-3 3-9 2-4 1-1 0-1 0-0 0-2 0-0 0-0 0-0 6-20 Point:	FT M-A 4-4 3-3 1-2 2-2 0-0 4-6 1-2 1-2 0-0 0-0 0-0 16-21 s from	0R 1 0 0 0 0 2 0 0 0 0 0 1	DR 1 1 6 4 1 0 3 2 0 0 2 22 BYL	OT P 2 4 6 2 4 1 1 4 0 2 3 2 5 4 2 0 0 0 2 0 0 0 2 1	FD 3 3 3 2 0 4 3 1 0 0 19 19	6 7 12 10 3 6 5 5 5 0 0 0 5 4 eriod	1 2 1 0 2 3 0 0 0 0 0 0 0 0 9 Te by F	2 3 0 1 2 2 0 0 0 0 0 0 0 0 0 0 0 0 0	1 0 0 3 1 0 1 0 0 1 0 0 0 6 ical	BS 2 0 0 0 0 0 0 1 0 0 0 3 Fouls corin TOT	BA 0 1 0 0 1 2 0 0 0 5 5 8::N0	-18 -36 -37 -16 -18 -9 -14 1 0	1 st FG% 3PT% FT% 2 nd FG% 3PT% FT% GM FG% 3PT% FT%	12-32 4-11 3-5 4-25 2-9 13-16 16-57 6-20 16-21	37.5% 36.4% 60% 16.0% 22.2% 81.3% 28.1% 30.0% 76.2%
NO. 14 24 2 3 10 4 12 20 0 34 Teat Tota Bigg	Name Tahirou Diaba Jacob Tryon JoJo Walker Isaiah White Chase Adams Quincy Fereb Lavar Harewo Wyatt Watson m as Sest lead	F G G G ee nsohn bod n BYU 36 (2 nd 4:30)	Min 21:06 34:03 31:34 20:28 23:51 20:29 16:49 23:58 05:51 01:51 PO 1 (1 st 1 6(1 st 2	FG M-A 1-6 2-7 4-13 3-8 1-6 1-4 2-6 2-7 0-0 0-0 0-0 16-57 R 7:12)	3P M-A 0-0 0-3 3-9 2-4 1-1 0-1 0-2 0-0 0-2 0-0 0-0 0-0 0-0 0-0	FT M-A 4-4 3-3 1-2 2-2 0-0 4-6 1-2 1-2 0-0 0-0 0-0 16-21 s from	OR 1 0 0 0 0 0 0 0 0 0 1 4	DR 1 1 6 4 1 0 3 2 0 0 2 22 22 BYU 10 30 30	OT P 2 4 6 2 4 1 1 4 0 2 5 4 2 0 0 0 3 2 5 4 2 0 0 0 2 0 0 0 2 1	FD 3 3 3 2 0 4 3 1 0 0 19 19	6 7 12 10 3 6 5 5 0 0 0 0 54	1 2 1 0 2 3 0 0 0 0 0 0 0 0 0 9 Te	2 3 0 1 2 2 0 0 0 0 0 0 0 0 0 0 0 0 0	1 0 0 3 1 0 1 0 0 0 6 ical	BS 2 0 0 0 0 0 0 0 0 1 0 0 0 0 1 0 0 0 5 Fouls	BA 0 1 0 0 1 2 0 0 0 5 5 8::N0	-18 -36 -37 -16 -18 -9 -14 1 0	1 st FG% 3PT% FT% 2 nd FG% 3PT% FT% GM FG% 3PT% FT%	12-32 4-11 3-5 4-25 2-9 13-16 16-57 6-20 16-21	37.5% 36.4% 60% 16.0% 22.2% 81.3% 28.1% 30.0% 76.2%
NO. 14 24 2 3 10 4 12 20 0 34 Teal Tota Bigg Bess Lead	Name Tahirou Diaba Jacob Tryon JoJo Walker Isaiah White Chase Adams Quincy Fereb Takiula Fahre Lavar Harewc Wyatt Watsor n Is gest lead t Scoring Run	F G G G ee nsohn bod n BYU 36 (2 nd 4:30) 11 (2 nd 18:42)	Min 21:06 34:03 31:34 20:28 23:51 20:29 16:49 23:58 05:51 01:51 PO 1 (1 st 1 6(1 st 2	FG M-A 1-6 2-7 4-13 3-8 1-6 1-4 2-6 2-7 0-0 0-0 0-0 16-57 R 7:12)	3P M-A 0-0 0-3 3-9 2-4 1-1 0-1 0-2 0-0 0-0 0-0 6-20 6-20 Point Turno Paint Secon	FT M-A 4-4 3-3 1-2 2-2 0-0 4-6 1-2 1-2 0-0 0-0 0-0 16-21 s from	OR 1 0 0 0 0 0 0 0 0 0 1 4	DR 1 1 6 4 1 0 3 2 0 0 2 22 22 BYU 10 30 30	or P 2 4 6 2 4 1 1 4 0 2 3 2 5 4 2 0 0 0 2 0 0 0 2 0 0 0 2 0 0 0 2 0 0 0 2 0 0 0 2 0 0 0 2 0 0 0 2 0 0 0 2 0 15 16	FD 3 3 3 2 0 4 3 1 0 0 19 19 FD 19 FD FD FD FD FD FD FD FD FD FD	6 7 12 10 3 6 5 5 5 0 0 0 5 4 eriod	1 2 1 0 2 3 0 0 0 0 0 0 0 0 9 Te by F	2 3 0 1 2 2 0 0 0 0 0 0 0 0 0 0 0 0 0	1 0 0 3 1 0 1 0 0 1 0 0 0 6 ical	BS 2 0 0 0 0 0 0 1 0 0 0 3 Fouls corin TOT	BA 0 1 0 0 1 2 0 0 0 5 5 8::N0	-18 -36 -37 -16 -18 -9 -14 1 0	1 st FG% 3PT% FT% 2 nd FG% 3PT% FT% GM FG% 3PT% FT%	12-32 4-11 3-5 4-25 2-9 13-16 16-57 6-20 16-21	37.5% 36.4% 60% 16.0% 22.2% 81.3% 28.1% 30.0% 76.2%

San Francisco - 76		Re	cord: 16 FG	5-10 (5- 3P	5) FT	D.	ebou	a da	Fo	al a					Blo	-1		01		
NO. Name		Min	M-A	JP M-A	Г I M-A		DR		PF		ΤР	AS	то	ST	BIO	RA	+/-	1 st FG%	ng By Pe 12-26	erioa 46 :
10 Josh Kunen	F		1-1	0-0	0-0	1	2	3	3	0	2	0	2	0	0	0	-5	3PT%	1-14	7.1
5 Jimbo Lull	c		8-11	0-0	6-8	3	4	7	3	5	22	1	4	1	0	1	-4	ET%	0-0	
1 Jamaree Bouvea	G		2-5	0-2	4-4	1	5	6	1	4	8	2	4	1	0	0	-12	2nd FG%	15-31	48.4
14 Charles Minlend	G		2-8	0-3	1-2	0	4	4	0	3	5	1	2	0	0	Ō	-6	3PT%	4-10	40.0
25 Jordan Ratinho	G	30:01	5-11	2-7	0-0	0	4	4	4	0	12	0	1	0	0	0	-3	ET%	17-20	8
00 Khalil Shabazz		25:58	5-12	2-7	4-4	1	2	3	1	2	16	4	2	1	0	0	-22	GM FG%	27-57	47.
34 Taavi Jurkatamm		13:01	0-1	0-1	0-0	0	2	2	2	3	0	0	1	1	0	0	-15	3PT%	5-24	20.1
11 Remu Raitanen		13:14	1-2	1-2	0-0	0	2	2	1	0	3	2	0	0	0	0	-11	FT%	17-20	85.0
22 Dzmitry Ryuny		03:42	1-2	0-1	0-0	0	0	0	0	1	2	0	0	0	0	0	2	Dead	Ball Rebo	ounds:
12 Trevante Anderson		11:31	2-4	0-1	2-2	0	0	0	3	1	6	1	0	1	0	1	6			
Team						1	4	5			0		0							
Totals			27-57			-			_	_				-						
3YU - 90		Re	cord: 19	9-7 (8-3)		7	29	36	18 Eo		76		1	1			-14 ONE	Shooti	na By Pr	ariod
			cord: 19	9-7 (8-3) 3P	FT	R	ebou	unds	Fo	uls	76 TP		echn		Fou	s::N			ng By Pe	
NO. Name		Min	FG M-A	0-7 (8-3) 3P M-A	FT M-A	R	ebou	Inds TOT	Fo	uls	тр	T	TO	ical ST	Foul Blo BS	IS::N	•/-	1 st FG%	18-32	56.3
NO. Name 23 Yoeli Childs	F	Min 27:06	Cord: 19 FG M-A 14-23	о-7 (8-3) 3Р м-А 2-4	FT M-A 2-4	R OF	ebou DR 6	unds TOT 6	Fo PF 4	uls FD 4	TP 32	T(AS 2	TO 1	ical ST	Foul Blo BS	BA 0	ONE +/- 7	1 st FG% 3PT%	18-32 6-14	56.3 42.9
NO. Name 23 Yoeli Childs 40 Kolby Lee	F	Min 27:06 11:02	FG M-A 14-23 1-2	о-7 (8-3) ЗР м-А 2-4 0-1	FT M-A 2-4 0-1	R OF 0	ebou DR 6 0	Inds TOT 6 0	Fo PF 4 2	uls FD 4	TP 32 2	AS	TO 1	ical ST	Foul Blc BS 1 0	BA 0 0	+/- 7 9	1 st FG% 3PT% FT%	18-32 6-14 2-2	56.3 42.9 10
NO. Name 23 Yoeli Childs 40 Kolby Lee 4 Alex Barcello	F	Min 27:06 11:02 33:41	FG M-A 14-23 1-2 1-4	-7 (8-3) ЗР м-А 2-4 0-1 0-0	FT M-A 2-4 0-1 3-4	R oF 0 1	ebou DR 6 0 4	Inds тот 6 0 5	Fo PF 4 2 4	uls FD 4 1 2	TP 32 2 5	To AS 2 0 5	TO 1 2	ical ST 1 0 1	Foul Blc BS 1 0 0	BA 0 0 0	+/- 7 9 14	1 st FG% 3PT% FT% 2 nd FG%	18-32 6-14 2-2 17-31	56.3 42.9 10 54.1
NO. Name 23 Yoeli Childs 40 Kolby Lee 4 Alex Barcello 5 Jake Toolson	F G G	Min 27:06 11:02 33:41 30:41	FG M-A 14-23 1-2 1-4 5-8	-7 (8-3) 3P M-A 2-4 0-1 0-0 2-5	FT M-A 2-4 0-1 3-4 1-3	R oF 0 1	ebou 1 DR 6 0 4 5	Inds TOT 6 0 5 6	Fo PF 4 2 4 0	uls FD 4 1 2 4	TP 32 2 5 13	AS 2 0 5 7	TO 1 2 2	ical ST 1 0 1	Foul BS 1 0 1	0 0 0 0 0 0 0 0 0	+/- 7 9 14 22	1 st FG% 3PT% FT% 2 nd FG% 3PT%	18-32 6-14 2-2 17-31 6-11	56. 42.9 10 54.1 54.1
NO. Name 23 Yoeli Childs 40 Kolby Lee 4 Alex Barcello 5 Jake Toolson 30 TJ Haws	F	Min 27:06 11:02 33:41 30:41 32:21	Cord: 19 FG M-A 14-23 1-2 1-4 5-8 5-8	-7 (8-3) 3P M-A 2-4 0-1 0-0 2-5 3-6	FT M-A 2-4 0-1 3-4 1-3 0-0	R OF 0 1 1	ebou 6 0 4 5 2	Inds TOT 6 0 5 6 3	Fo PF 4 2 4 0 3	uls FD 4 1 2 4 3	TP 32 5 13 13	AS 2 0 5 7 7	TO 1 1 2 2 3	ical ST 1 0 1 1 3	Foul BS 1 0 0 1 0	0 0 0 0 0 0 0 0	+/- 7 9 14 22 11	1 st FG% 3PT% FT% 2 nd FG% 3PT% FT%	18-32 6-14 2-2 17-31 6-11 6-12	56.3 42.1 100 54.1 54.1 54.5
NO. Name 23 Yoeli Childs 40 Kolby Lee 4 Alex Barcello 5 Jake Toolson 30 TJ Haws 33 Dalton Nixon	F G G	Min 27:06 11:02 33:41 30:41 32:21 17:24	FG M-A 14-23 1-2 1-4 5-8 5-8 3-5	-7 (8-3) 3P M-A 2-4 0-1 0-0 2-5 3-6 1-2	FT M-A 2-4 0-1 3-4 1-3 0-0 2-2	R OF 0 1 1 1 1	ebou 6 0 4 5 2	Inds TOT 6 0 5 6 3 2	Fo PF 4 2 4 0 3 1	uls FD 4 1 2 4 3 2	TP 32 5 13 13 9	AS 2 0 5 7 7 2	TO 1 1 2 3 0	ical ST 1 1 1 1 3 0	Foul BS 1 0 1 0 1 0	0 0 0 0 0 0 0 0 0 0 0	+/- 7 9 14 22 11 12	1 st FG% 3PT% FT% 2 nd FG% 3PT% FT% GM FG%	18-32 6-14 2-2 17-31 6-11 6-12 35-63	56.3 42.9 10 54.1 54.1 55.0
NO. Name 23 Yoeli Childs 40 Kolby Lee 4 Alex Barcello 5 Jake Toolson 30 TJ Haws 33 Dalton Nixon 44 Connor Harding	F G G	Min 27:06 11:02 33:41 30:41 32:21 17:24 23:34	FG M-A 14-23 1-2 1-4 5-8 5-8 3-5 3-6	-7 (8-3) 3P M-A 2-4 0-1 0-0 2-5 3-6 1-2 2-2	FT M-A 2-4 0-1 3-4 1-3 0-0 2-2 0-0	R OF 0 1 1 1 1 0	ebou 0 4 5 2 1 2	Inds TOT 6 0 5 6 3 2 2 2	Fo PF 4 2 4 0 3 1	uls FD 4 1 2 4 3 2 0	TP 32 5 13 13 9 8	AS 2 0 5 7 7 2 2	TO 1 1 2 3 0 0	ical ST 1 1 1 3 0 0	Foul BS 1 0 1 0 1 0 0 0	0 0 0 0 0 0 0 0 0 0 0 0 0 0 0	+/- 7 9 14 22 11 12 1	1 st FG% 3PT% FT% 2 nd FG% 3PT% FT% GM FG% 3PT%	18-32 6-14 2-2 17-31 6-11 6-12 35-63 12-25	56.3 42.9 100 54.1 54.1 54.1 54.1 54.1 54.1 51 51 48.0
No. Name 23 Yoeli Childs 40 Kolby Lee 4 Alex Barcello 5 Jake Toolson 30 TJ Haws 33 Datton Nixon 44 Connor Harding 2 Zac Seljaas	F G G	Min 27:06 11:02 33:41 30:41 32:21 17:24 23:34 16:00	FG M-A 14-23 1-2 1-4 5-8 5-8 3-5 3-6 3-7	-7 (8-3) 3P M-A 2-4 0-1 0-0 2-5 3-6 1-2 2-2 2-5	FT M-A 2-4 0-1 3-4 1-3 0-0 2-2 0-0 0-0 0-0	R 0F 0 1 1 1 1 0 0	ebou 6 0 4 5 2 1 2	Inds TOT 6 0 5 6 3 2 2 2	Fo PF 4 2 4 0 3 1 1 3	uls FD 4 1 2 4 3 2 0 0	TP 32 5 13 13 9 8 8	AS 2 0 5 7 7 2 2 0	TO 1 1 2 3 0 0 0	ical ST 1 0 1 1 3 0 0 1	Foul BS 1 0 0 1 0 0 0 0 0 0	0 0 0 0 0 0 0 0 0 0 0 0 0 0 0 0 0 0 0	+/- 7 9 14 22 11 12 1 0	1 st FG% 3PT% FT% 2 nd FG% 3PT% FT% GM FG% 3PT% FT%	18-32 6-14 2-2 17-31 6-11 6-12 35-63 12-25 8-14	56.3 42.9 100 54.1 54.1 54.1 55.0 48.0 57.7
NO. Name 23 Yoeli Childs 40 Kolby Lee 4 Alex Barcello 5 Jake Toolson 30 TJ Haws 30 Datton Nixon 44 Connor Harding 2 Zac Seljaas 2 Gavin Baxter	F G G	Min 27:06 11:02 33:41 30:41 32:21 17:24 23:34 16:00 02:34	Cord: 19 FG M-A 14-23 1-2 1-4 5-8 5-8 3-5 3-6 3-7 0-0	-7 (8-3) 3P M-A 2-4 0-1 0-0 2-5 3-6 1-2 2-2 2-5 0-0	FT N-A 2-4 0-1 3-4 1-3 0-0 2-2 0-0 0-0 0-0 0-0	R 0F 0 1 1 1 1 0 0 1	ebou b DR 6 0 4 5 2 1 2 1 0	Inds TOT 6 0 5 6 3 2 2 2 1	Fo PF 4 2 4 0 3 1 1 3 0	uls FD 4 1 2 4 3 2 0 0 1	TP 32 2 5 13 13 9 8 8 8 0	AS 2 0 5 7 7 2 2 0 0	TO 1 1 2 3 0 0 0 1	ical ST 1 0 1 1 3 0 0 1 0 1 0	Bic Bic Bic Bic Bic Bic Bic Bic Bic Bic Bic Bic Bic Bic Bic Bic Bic Bic Bic Bic Bic Bic Bic Bic Bic Bic Bic Bic Bic Bic Bic Bic Bic Bic Bic Bic Bic Bic Bic Bic Bic Bic Bic Bic Bic Bic Bic Bic Bic Bic Bic Bic Bic Bic Bic Bic Bic Bic Bic Bic Bic Bic Bic Bic Bic Bic Bic Bic Bic Bic Bic Bic Bic Bic Bic Bic Bic Bic Bic Bic Bic Bic Bic Bic Bic Bic Bic Bic Bic Bic Bic Bic Bic Bic Bic Bic Bic Bic Bic Bic Bic Bic Bic Bic Bic Bic Bic Bic Bic Bic Bic Bic Bic Bic Bic Bic Bic Bic Bic Bic Bic Bic Bic Bic Bic Bic Bic Bic Bic Bic Bic Bic Bic Bic Bic Bic Bic Bic Bic Bic Bic Bic Bic Bic Bic Bic Bic Bic Bic Bic Bic Bic Bic Bic Bic Bic Bic Bic Bic Bic Bic Bic Bic Bic Bic Bic Bic Bic Bic Bic Bic Bic Bic Bic Bic Bic Bic Bic Bic Bic Bic Bic Bic Bic Bic Bic Bic Bic Bic Bic Bic Bic Bic Bic Bic Bic Bic Bic Bic Bic Bic Bic Bic Bic Bic Bic Bic Bic Bic Bic Bic Bic Bic Bic Bic Bic Bic Bic Bic Bic Bic Bic Bic Bic Bic Bic Bic Bic Bic Bic Bic Bic Bic Bic Bic Bic Bic Bic Bic Bic Bic Bic Bic Bic Bic Bic Bic Bic Bic Bic Bic Bic Bic Bic Bic Bic Bic Bic Bic Bic Bic Bic Bic Bic Bic Bic Bic Bic Bic Bic Bic Bic Bic Bic Bic Bic Bic Bic Bic Bic Bic Bic Bic Bic Bic Bic Bic Bic Bic Bic Bic Bic B	BA 0 0 0 0 0 0 0 0 0 0 0 0 0 0 0 0 0 0 0	+/- 7 9 14 22 11 12 1 0 0	1 st FG% 3PT% FT% 2 nd FG% 3PT% FT% GM FG% 3PT% FT%	18-32 6-14 2-2 17-31 6-11 6-12 35-63 12-25	56.3 42.9 100 54.8 54.8 55.6 48.0 57.1
NO. Name 23 Yoeli Childs 40 Kolby Lee 4 Alex Barcello 5 Jake Tockon 30 TJ Haws 33 Datton Nixon 44 Connor Harding 2 Zac Sejlaas 25 Gavin Baxter 3 Blaze Nield	F G G	Min 27:06 11:02 33:41 30:41 32:21 17:24 23:34 16:00	FG M-A 14-23 1-2 1-4 5-8 5-8 3-5 3-6 3-7	-7 (8-3) 3P M-A 2-4 0-1 0-0 2-5 3-6 1-2 2-2 2-5	FT M-A 2-4 0-1 3-4 1-3 0-0 2-2 0-0 0-0 0-0	R OF 0 1 1 1 1 0 0 1 0	ebou 1 DR 6 0 4 5 2 1 2 1 2 1 0 0	Inds TOT 6 0 5 6 3 2 2 1 1 0	Fo PF 4 2 4 0 3 1 1 3	uls FD 4 1 2 4 3 2 0 0	TP 32 2 5 13 13 9 8 8 0 0	AS 2 0 5 7 7 2 2 0	TO 1 1 2 3 0 0 0 0 1 0 0	ical ST 1 0 1 1 3 0 0 1	Foul BS 1 0 0 1 0 0 0 0 0 0	0 0 0 0 0 0 0 0 0 0 0 0 0 0 0 0 0 0 0	+/- 7 9 14 22 11 12 1 0	1 st FG% 3PT% FT% 2 nd FG% 3PT% FT% GM FG% 3PT% FT%	18-32 6-14 2-2 17-31 6-11 6-12 35-63 12-25 8-14	56.3 42.9 100 54.8 54.8 55.6 48.0 57.1
No. Name 23 Yoeli Childs 23 Yoeli Childs 40 Kolby Lee 4 Alex Barcello 5 Jake Toolson 30 TJ Haws 33 Daton Nixon 34 Oronor Harding 2 Zac Sejaas 2 Zac Sejaas 2 Zac Sejaas 25 Gavin Baxter 3 Blaze Nield Team Team Team Team	F G G	Min 27:06 11:02 33:41 30:41 32:21 17:24 23:34 16:00 02:34	Cord: 19 FG M-A 14-23 1-2 1-4 5-8 5-8 3-5 3-6 3-7 0-0 0-0	-7 (8-3) 3P M-A 2-4 0-1 0-0 2-5 3-6 1-2 2-2 2-5 0-0 0-0 0-0	FT M-A 2-4 0-1 3-4 1-3 0-0 2-2 0-0 0-0 0-0 0-0 0-0 0-0	R OF 0 1 1 1 1 1 0 0 1 0 0	ebou 1 DR 6 0 4 5 2 1 2 1 0 0 3	Inds TOT 6 0 5 6 3 2 2 1 1 0 3	Fo PF 4 2 4 0 3 1 1 3 0 1	uls FD 4 1 2 4 3 2 0 0 1 1	TP 32 5 13 13 9 8 8 0 0 0	AS 2 0 5 7 7 2 2 0 0 0 1	TO 1 1 2 3 0 0 0 0 1 0 1 0	ical ST 1 0 1 1 3 0 0 1 0 0	Bic Bic BS 1 0 0 1 0 0 0 0 0 0 0 0 0 0	BA 0 0 0 0 0 0 0 0 0 0 0 0 0 0 0 0 0 0 0	+/- 7 9 14 22 11 12 1 0 0 -6	1 st FG% 3PT% FT% 2 nd FG% 3PT% FT% GM FG% 3PT% FT%	18-32 6-14 2-2 17-31 6-11 6-12 35-63 12-25 8-14	56.3 42.9 100 54.1 54.1 54.1 55.0 48.0 57.7
NO. Name 23 Yoeli Childs 40 Kolby Lee 4 Alex Barcello 5 Jake Tockon 30 TJ Haws 33 Datton Nixon 44 Connor Harding 2 Zac Sejlaas 25 Gavin Baxter 3 Blaze Nield	F G G	Min 27:06 11:02 33:41 30:41 32:21 17:24 23:34 16:00 02:34	Cord: 19 FG M-A 14-23 1-2 1-4 5-8 5-8 3-5 3-6 3-7 0-0	-7 (8-3) 3P M-A 2-4 0-1 0-0 2-5 3-6 1-2 2-2 2-5 0-0	FT M-A 2-4 0-1 3-4 1-3 0-0 2-2 0-0 0-0 0-0 0-0 0-0 0-0	R OF 0 1 1 1 1 1 0 0 1 0 0	ebou 1 DR 6 0 4 5 2 1 2 1 2 1 0 0	Inds TOT 6 0 5 6 3 2 2 1 1 0	Fo PF 4 2 4 0 3 1 1 3 0 1	uls FD 4 1 2 4 3 2 0 0 1	TP 32 2 5 13 13 9 8 8 0 0	AS 2 0 5 7 7 2 2 0 0 1 26	TO 1 1 2 2 3 0 0 0 1 0 1 1 1 1 1	ical ST 1 0 1 1 3 0 0 1 0 0 1 0 0 7	Bic Bic Bic Bic Bic Bic Bic Bic Bic Bic Bic Bic Bic Bic Bic Bic Bic Bic Bic Bic Constant Constant Constant Constant Constant Constant Constant Constant Constant Constant Constant Constant Constant Constant Constant Constant Constant Constant Constant Constant Constant Constant Constant Constant Constant Constant Constant Constant Constant Constant Constant Constant Constant Constant Constant Constant Constant Constant Constant Constant Constant Constant Constant Constant Constant Constant Constant Constant Constant Constant Constant Constant Constant Constant Constant Constant Constant Constant Constant Constant Constant Constant Constant Constant Constant Constant Constant Constant Constant Constant Constant Constant Constant Constant Constant Constant Constant Constant Constant Constant Constant Constant Constant Constant Constant Constant Constant Constant Constant Constant Constant Constant Constant Constant Constant Constant Constant Constant Constant Constant Constant Constant Constant Constant Constant Constant Constant Constant Constant Constant Constant Constant Constant Constant Constant Constant Constant Constant Constant Constant Constant Constant Constant Constant Constant Constant Constant Constant Constant Constant Constant Constant Constant Constant Constant Constant Constant Constant Constant Constant Constant Constant Constant Constant Constant Constant Constant Constant Constant Constant Constant Constant Constant Constant Constant Constant Constant Constant Constant	Decks BA 0 0 0 0 0 0 0 0 0 0 0 0 0 0 0 0 0 0	+/- 7 9 14 22 11 12 1 0 0 -6	1 st FG% 3PT% FT% 2 nd FG% 3PT% FT% GM FG% 3PT% FT%	18-32 6-14 2-2 17-31 6-11 6-12 35-63 12-25 8-14	56.3 42.9 100 54.1 54.1 54.1 55.0 48.0 57.7
No. Name 23 Yoeli Childs 23 Yoeli Childs 40 Kolby Lee 4 Alex Barcello 5 Jake Toolson 30 TJ Haws 33 Daton Nixon 34 Oronor Harding 2 Zac Sejaas 2 Zac Sejaas 2 Zac Sejaas 25 Gavin Baxter 3 Blaze Nield Team Team Team Team	F G G	Min 27:06 11:02 33:41 30:41 32:21 17:24 23:34 16:00 02:34	Cord: 19 FG M-A 14-23 1-2 1-4 5-8 5-8 3-5 3-6 3-7 0-0 0-0	-7 (8-3) 3P M-A 2-4 0-1 0-0 2-5 3-6 1-2 2-2 2-5 0-0 0-0 0-0	FT M-A 2-4 0-1 3-4 1-3 0-0 2-2 0-0 0-0 0-0 0-0 0-0 0-0	R OF 0 1 1 1 1 1 0 0 1 0 0	ebou 1 DR 6 0 4 5 2 1 2 1 0 0 3	Inds TOT 6 0 5 6 3 2 2 1 1 0 3	Fo PF 4 2 4 0 3 1 1 3 0 1	uls FD 4 1 2 4 3 2 0 0 1 1	TP 32 5 13 13 9 8 8 0 0 0	AS 2 0 5 7 7 2 2 0 0 1 26	TO 1 1 2 2 3 0 0 0 1 0 1 1 1 1 1	ical ST 1 0 1 1 3 0 0 1 0 0 1 0 0 7	Bic Bic Bic Bic Bic Bic Bic Bic Bic Bic Bic Bic Bic Bic Bic Bic Bic C D D D D D D D D	Decks BA 0 0 0 0 0 0 0 0 0 0 0 0 0 0 0 0 0 0	+/- 7 9 14 22 11 12 1 0 0 -6	1 st FG% 3PT% FT% 2 nd FG% 3PT% FT% GM FG% 3PT% FT%	18-32 6-14 2-2 17-31 6-11 6-12 35-63 12-25 8-14	56 42 1 54 54 55 48 57
No. Name 23 Yoeli Childs 23 Yoeli Childs 40 Kolby Lee 4 Alex Barcello 5 Jake Toolson 30 TJ Haws 33 Daton Nixon 34 Oronor Harding 2 Zac Sejaas 2 Zac Sejaas 2 Zac Sejaas 25 Gavin Baxter 3 Blaze Nield Team Team Team Team	F G G	Min 27:06 11:02 33:41 30:41 32:21 17:24 23:34 16:00 02:34	Cord: 19 FG 14-23 1-2 1-4 5-8 5-8 3-5 3-6 3-7 0-0 0-0 35-63	-7 (8-3) 3P M-A 2-4 0-1 0-0 2-5 3-6 1-2 2-2 2-5 0-0 0-0 12-25 12-25 0-0 0-0 12-25	FT M-A 2-4 0-1 3-4 1-3 0-0 2-2 0-0 0-0 0-0 0-0 0-0 0-0	R OF 0 1 1 1 1 1 0 0 0 5	ebou DR 6 0 4 5 2 1 2 1 0 0 3 3 24	unds TOT 6 0 5 6 3 2 2 1 1 0 3 29	Fo PF 4 2 4 0 3 1 1 3 0 1 19	uls FD 4 1 2 4 3 2 0 0 1 1 1 18	TP 32 2 5 13 13 9 8 8 0 0 0 90	AS 2 0 5 7 2 2 0 0 1 26 Te	TO 1 1 2 3 0 0 0 1 0 1 1 1 1 2 3 0 0 1 1 1 2 3 0 0 0 1 1 1 2 3 0 0 0 1 1 1 2 3 0 0 0 1 1 1 2 3 0 0 0 1 1 1 1 2 3 0 0 0 1 1 1 1 2 3 0 0 0 1 1 1 1 1 1 1 1 1 1 1 1 1	ST 1 0 1 1 3 0 0 1 0 0 1 0 0 7 7	Foul Bic BS 1 0 0 1 0 0 0 0 0 0 0 0 0 0 0 0 0	bcks BA 0 0 0 0 0 0 0 0 0 0 0 0 0	+/- 7 9 14 22 11 12 1 0 0 -6	1 st FG% 3PT% FT% 2 nd FG% 3PT% FT% GM FG% 3PT% FT%	18-32 6-14 2-2 17-31 6-11 6-12 35-63 12-25 8-14	56.3 42.9 100 54.1 54.1 54.1 55.0 48.0 57.7
NO. Name 23 Yoeli Childs 40 Kolby Lee 4 Alex Barcello 5 Jake Toolson 30 TJ Haws 30 TJ Haws 30 TJ Haws 30 TJ Haws 30 TJ Haws 30 TJ Haws 30 TJ Haws 22 Zac Sejaas 25 Gavin Baxter 23 Blaze Nield Totals US	F G G	Min 27:06 11:02 33:41 30:41 32:21 17:24 23:34 16:00 02:34 05:37	Cord: 19 FG 14-23 1-2 1-4 5-8 5-8 3-5 3-6 3-7 0-0 0-0 35-63	-7 (8-3) 3 P M-A 2-4 0-1 2-5 3-6 1-2 2-2 2-5 0-0 0-0 12-25 0-0 0-0 12-25 0-0 0-0 Point	FT M-A 2-4 0-1 3-4 1-3 0-0 2-2 0-0 0-0 0-0 0-0 0-0 0-0	R OF 0 1 1 1 1 1 0 0 0 5	ebou DR 6 0 4 5 2 1 2 1 0 0 3 24	Inds TOT 6 0 5 6 3 2 2 2 1 1 0 3 29 SF E	Fo PF 4 2 4 0 3 1 1 3 0 1	uls FD 4 1 2 4 3 2 0 0 1 1 1 18	TP 32 2 5 13 13 9 8 8 0 0 0 90	AS 2 0 5 7 2 2 0 0 1 26 Te	TO 1 1 2 3 0 0 0 1 1 1 1 1 2 3 0 0 1 1 1 2 3 0 0 0 1 1 1 2 3 0 0 0 1 1 1 2 2 3 0 0 0 1 1 1 2 2 3 0 0 0 1 1 1 2 2 3 0 0 0 1 1 1 1 2 2 3 0 0 0 1 1 1 1 1 1 1 2 2 3 0 0 0 1 1 1 1 1 1 1 1 1 1 1 1 1	ST 1 0 1 1 3 0 0 1 0 0 1 0 0 7 7	Foul Bic BS 1 0 0 1 0 0 0 0 0 0 0 0 0 0 0 0 0	BA 0 0 0 0 0 0 0 0 0 0 0 0 0	+/- 7 9 14 22 11 12 1 0 0 -6	1 st FG% 3PT% FT% 2 nd FG% 3PT% FT% GM FG% 3PT% FT%	18-32 6-14 2-2 17-31 6-11 6-12 35-63 12-25 8-14	56.3 42.9 100 54.8 54.8 55.6 48.0 57.1

Official Basketball Box Score - Fina San Francisco at BYU

Biggest lead	0.48140.053	or conduration	i onto nom		5.0	Period	Dy Pe	erioa s	coring
		25 (2 nd 15:30)	Turnovers	12	22		1st	2nd	TOT
Best Scoring Run	6(2nd 10:22)	10(1st 10:26)	Paint	40	38		05		70
Lead Changes		2	Second Chance	9	9	USF	25	51	76
Times Tied		4	Fast Breaks	18	1	BYU	44	46	90
Time with Lead	01:24	36:28	Bench	27	25	вто		40	50
•									

_	77		Re	cord: 20	-7 (9-3)			2019-	20 Mer	's Ba	askett	all	-				Offic	ials: \	/erne Harris, To	n Nally, Ry	an McDanie
NO.	Name		Min	FG M-A	3P M-A	FT M-A			nds TOT		uls FD	ΤР	AS	то	sт	Blo	RA	+/-	Shooti	ng By Pe 10-27	ariod 37.0%
23	Yoeli Childs	F	30:25	3-11	0-3	3-5	1	5	6	2	5	9	1	2	1	1	1	19	3PT%	6-17	35.3%
40	Kolby Lee	F	08:22	1-2	0-0	0-0	1	0	1	0	0	2	0	0	0	0	0	-4	FT%	6-7	85.7%
4	Alex Barcello	G	33:53	6-8	6-8	0-0	1	3	4	1	3	18	3	0	1	0	0	23	2nd FG%	15-33	45.5%
5	Jake Toolson	G	27:21	3-9	2-8	1-2	0	3	3	1	0	9	4	3	1	1	0	25	3PT%	12-23	52.2%
30	TJ Haws	G	31:38	5-11	4-8	3-3	1	1	2	1	3	17	3	0	2	0	0	24	FT%	3-7	42.9%
33	Dalton Nixon		21:40	0-3	0-2	2-4	3	2	5	2	5	2	2	2	2	1	0	17	GM EG%	25-60	41.7%
44	Connor Harding		17:26	3-4	3-3	0-0	0	2	2	1	1	9	2	0	1	0	0	10	3PT%	18-40	45.0%
2	Zac Seljaas		17:24	3-9	2-7	0-0	1	2	3	2	1	8	0	1	0	1	0	-1	FT%	9-14	64.3%
25	Gavin Baxter		08:07	0-2	0-0	0-0	1	2	3	1	0	0	2	0	0	1	2	2	Dead	Ball Rebo	ounds: 2, 1
3	Blaze Nield		01:56	0-0	0-0	0-0	0	0	0	0	0	0	1	0	0	0	0	0			
13	Taylor Maughan		00:54	0-0	0-0	0-0	0	0	0	0	0	0	0	0	0	0	0	0			
24	Evan Troy		00:54	1-1	1-1	0-0	0	0	0	1	0	3	0	0	0	0	0	0			
Tea	n						0	0	0			0		0							
Tota	ls			25-60	18-40	9-14	9	20	29	12	18	77	18	8	8	5	3	23			
Tea Tota	n			25-60			0	0	0	12	18	0 77		0	8	5		23			
	a marymouth - 34		ne	FG	3P	FT	Rel	oour	shr	Foi	ile					Blo	rks		Shooti	ng By Pe	riod
NO	Name		Min	M-A					тот			TP	AS	то	ST		BA	+/-	1st FG%	11-20	55.0%

				FG	36	F I	ne	DUU	nus	FU	uis	-			0.7	DIU	CKS			31100011	ig by re	nou
NO.	Name		Min	M-A	M-A	M-A	OR	DR	тот	PF	FD	IP	AS	10	SI	BS	BA	+/-	15	# FG%	11-20	55.0%
0	Eli Scott	F	35:27	9-16	0-1	0-3	1	4	5	3	3	18	1	4	0	0	3	-13		3PT%	0-4	0.0%
11	Parker Dortch	F	20:04	2-4	0-1	1-1	0	6	6	3	1	5	0	0	0	0	1	-15		FT%	2-6	33.3%
34	Keli Leaupepe	F	31:51	6-8	1-2	2-2	1	4	5	1	4	15	1	2	0	1	0	-15	2	1d FG%	12-25	48.0%
20	Erik Johansson	G	20:48	0-4	0-4	2-2	0	7	7	0	0	2	1	2	2	0	0	-9		3PT%	2-6	33.3%
22	Lazar Zivanovic	G	16:03	2-4	0-0	0-1	0	0	0	3	1	4	0	2	1	0	0	-7		FT%	4-4	100%
10	Jonathan Dos Anjos		19:12	1-1	0-0	1-1	0	1	1	3	1	3	1	1	1	0	0	-18	G	M FG%	23-45	51.1%
23	Jordan Bell		17:28	1-4	0-0	0-0	1	3	4	3	0	2	0	2	1	2	0	-16		3PT%	2-10	20.0%
35	Ivan Alipiev		09:11	1-1	0-0	0-0	0	1	1	1	0	2	0	2	0	0	0	-7		FT%	6-10	60.0%
12	Deovaunta Williams		11:15	0-0	0-0	0-0	0	1	1	2	0	0	1	1	0	0	0	-10	-	Dead I	Ball Rebo	unds: 1, 0
3	Lazar Nekic		08:11	0-0	0-0	0-0	0	0	0	0	0	0	1	1	0	0	0	-4				
21	Seikou Sisoho Jawara		08:34	1-3	1-2	0-0	0	0	0	0	1	3	0	0	0	0	1	-1				
15	Reilly Seebold		01:56	0-0	0-0	0-0	0	0	0	0	0	0	0	0	0	0	0	0				
Tean	n						1	2	3			0		2								
Tota	s			23-45	2-10	6-10	4	29	33	19	11	54	6	19	5	3	5	-23				
												Tec	hnic	al Fo	ouls:	Scot	t 2 nd	14:03				

						recit	mean	i ouis.	00011 2
	BYU	LMU	Points from	DVII	LMU				
Biggest lead	26 (2 nd 1:14)	4 (4St 47.57)				Period	by Pe	eriod S	coring
Biggeot loud	20 (2 1:14)	4 (1 17:57)	Turnovers	25	8		1st	2nd	TOT
Best Scoring Run	13(2nd 12:12)	7(2 nd 9:13)	Paint	12	34				_
Lead Changes	3		Second Chance	12	4	BYU	32	45	77
Times Tied	2		Fast Breaks	4	0	LMU	24	30	54
Time with Lead	31:45	05:56	Bench	22	10	LMO	24	30	54

NC	ад							BY /20 Je	asketba UatS enny Cra 9-20 Me	San tig Pa	Die wilon,	go , San I					Offici	als: M	ke Scy	phers, Si	Game Tir Game Du Attend	ration: 1 ance: 2,
3YU -	72		Rec	cord: 21	_	· ·	_			_	_	_	_					_	_			
	Name		Min	FG M-A	3P	FT	1.1		ounds		DUIS	TP	AS	то	ST		DCKS RA	+/-	1 St		ng By Pe	riod 34.3
					M-A	M-A	-		R TOT			17	-	-	-	BS	BA		151		12-35	
	Yoeli Childs			8-13	0-0	1-2		2 5		4	-	17	1	3	1	1	0	5		3PT%	5-16	31.3
40 4	Kolby Lee Alex Barcello	F	14:03 32:40	2-3	0-0 2-5	4-4		3 2		1	2	8	0	0	1	0	0	1		FT%	3-5	60
	Jake Toolson	-	32:40	2-9	2-5	1-2	1.1) 2		0	2	6	2	1	2	0	2	0	2 nd	FG%	14-23	60.9
-		-		2-9 6-12					-	-	2	17	-		2	-	1	-2		3PT%	4-8	50.0
	TJ Haws	G	38:59	÷ · -	2-5	3-3	1.1			2		1.1.1	10	5	2	0		2		FT%	8-11	72.7
	Connor Harding		21:51	2-5 3-6	1-3 3-5	1-2			2	0	1	6	0	0	1	0	0	1	GM	IFG%	26-58	44.8
	Zac Seljaas Gavin Baxter		21:04				1.1			0	2		1	0	1			3		3PT%	9-24	37.5
	Gavin Baxter Trevin Knell		13:17	0-1	0-0	0-0				1 .		0	0	1	0	2	1	-4		FT%	11-16	68.8
			00:56	0-0	0-0	0-0			-	0	0	0	0	0	0	0	0	-1		Dead	Ball Rebo	unds: 2
Tean							(+-		0		0								
				26-58	9-24	11-1				8	11	0 72	14	11	10	3	4	1				
Tota	ls									8	11			11		÷	4 I Is: :N	· ·				
Tota		_		cord: 9-1	19 (2-11	1)	6	7 20) 27			72	Т	11 echn	nical	Fou	ils::N	ONE	_	Shooti	ng By Pa	riod
Tota San D	ls						6	7 20) 27 nds	8 Fou	uls		Т	11 echn		Fou	ils::N	· ·	151	Shooti FG%	ng By Pe 15-34	
Tota San D NO.	ls Niego - 71	F	Rec	cord: 9-1	19 (2-11 3P	1) FT	6	7 20) 27 nds	Fou	uls	72	Т	11 echn	nical	Fou	ils::N	ONE	1 st			44.1
Tota San D NO. 15	ls iego - 71 Name	F	Rec Min	Cord: 9-1 FG M-A	19 (2-11 3P M-A	1) FT M-A	6 Re OR	7 20 bou	0 27	Fou	uls FD	72 TP	T	11 echn TO	st	Fou Blo BS	IS::No	ONE +/-	1 st	FG%	15-34	44.1 18.2
Tota San D NO. 15	Nego - 71 Name Alex Floresca James Jean-Marie	-	Rec Min 19:08	Cord: 9-1 FG M-A 3-5	19 (2-11 3P M-A 0-0	1) FT M-A 0-0	6 Re OR 2	pr 20	0 27 nds тот 5	Fou PF	uls FD 0	72 72 6	AS 3	11 echn TO 1	ST 1	Fou Blo BS	DCKS BA 2	+/- 7	Ĺ	FG% 3PT%	15-34 2-11	44.1 18.2 33.3
Tota San D NO. 15 23	lis liego - 71 Name Alex Floresca	F	Rec Min 19:08 14:40	Cord: 9-1 FG M-A 3-5 2-4	19 (2-11 3P M-A 0-0 0-0	1) FT M-A 0-0 0-0	6 7 0R 2 1	7 20 bou DR 3 4	0 27 nds ToT 5 5	Foi PF 1 2	uls FD 0 1	72 72 6 4	AS 3 1	11 echn TO 1 4	ST 1 0	Blc BS 1	DCKS BA 2 1	+/- 7 -1	Ĺ	FG% 3PT% FT%	15-34 2-11 1-3	44.1 18.2 33.3 57.7
Tota San D NO. 15 23 0	liego - 71 Name Alex Floresca James Jean-Marie Marion Humphrey	F	Rec Min 19:08 14:40 27:18 35:22	Cord: 9-1 FG M-A 3-5 2-4 2-3	19 (2-11 3P M-A 0-0 0-0 0-0	1) FT M-A 0-0 0-0 1-1	6 7 0R 2 1 1	20 7 20 DR 3 4 4) 27 nds ToT 5 5 5 5	Fot PF 1 2 0	uls FD 0 1	72 72 6 4 5	AS 3 1 2	11 echn TO 1 4 2	ST 1 1 1	Blc BS 1 1	DCks BA 2 1 0	+/- 7 -1 0	Ĺ	FG% 3PT% FT% FG%	15-34 2-11 1-3 15-26	44.1 18.2 33.3 57.7 50.0
Tota San D NO. 15 23 0 1 2	iego - 71 Name Alex Floresca James Jean-Marie Marion Humphrey Braun Hartfield	F G G	Rec Min 19:08 14:40 27:18 35:22	Cord: 9-1 FG M-A 3-5 2-4 2-3 5-14	19 (2-11 3P M-A 0-0 0-0 0-0 0-0 2-7	1) FT M-A 0-0 0-0 1-1 0-1	6 7 0R 2 1 1 0	20 7 20 0R 3 4 4 2	nds ToT 5 5 5 2	Fot PF 1 2 0 2	UIS FD 0 1 1 1	72 72 6 4 5 12	AS 3 1 2 2	11 echn 1 4 2 3	ST 1 0 1 3	Bio BS 1 1 1 0	DCKS BA 2 1 0 0	+/- 7 -1 0 -1	2 nd	FG% 3PT% FT% FG% 3PT%	15-34 2-11 1-3 15-26 5-10	44.1 18.2 33.3 57.7 50.0 60
Tota San D NO. 15 23 0 1 2	iego - 71 Name Alex Floresca James Jean-Marie Marion Humphrey Braun Hartfield Joey Calcaterra	F G G	Rec 19:08 14:40 27:18 35:22 25:05	Cord: 9-1 FG M-A 3-5 2-4 2-3 5-14 2-9	19 (2-11 3P M-A 0-0 0-0 0-0 2-7 0-4	1) FT M-A 0-0 1-1 0-1 0-0	6 7 0R 2 1 1 0 0	DR 3 4 2 3	nds TOT 5 5 5 2 3	Fol PF 1 2 0 2 1	uls FD 0 1 1 1 1	72 72 6 4 5 12 4	AS 3 1 2 2 3	11 echn 1 4 2 3 1	ST 1 0 1 3 1	Bic BS 1 1 1 0 0	DCks BA 2 1 0 0 0	+/- 7 -1 0 -1 -2	2 nd	FG% 3PT% FT% FG% 3PT% FT%	15-34 2-11 1-3 15-26 5-10 3-5	44.1 18.2 33.3 57.7 50.0 60 50.0
Tota San D 15 23 0 1 2 25 5	is Name Alex Floresca James Jean-Marie Marion Humphrey Braun Hartfield Joey Calcaterra Yauhen Massalski	F G G	Rec Min 19:08 14:40 27:18 35:22 25:05 20:52	Cord: 9-1 FG M-A 3-5 2-4 2-3 5-14 2-9 5-8	19 (2-11 3P M-A 0-0 0-0 0-0 0-0 2-7 0-4 0-0	1) FT M-A 0-0 0-0 1-1 0-1 0-0 1-2	6 7 0R 2 1 1 0 0 1	7 20 bou DR 3 4 4 2 3 3	nds ToT 5 5 5 2 3 4	For PF 1 2 0 2 1 1	uls FD 0 1 1 1 1 2	72 72 6 4 5 12 4 11	AS 3 1 2 3 1 1	11 echn 1 4 2 3 1 2	ST 1 0 1 3 1 0	Bio BS 1 1 1 0 0	DCKS BA 2 1 0 0 0 0	+/- 7 -1 0 -1 -2 -8	2 nd	FG% 3PT% FT% G% 3PT% FT% FT%	15-34 2-11 1-3 15-26 5-10 3-5 30-60	44.1 ¹ 18.2 33.3 57.7 ¹ 50.0 ¹ 60 ¹ 50.0 ¹ 33.3
Tota San D 15 23 0 1 2 25 5	Is Name Alex Floresca James Jean-Marie Marion Humphrey Braun Hartfield Joey Calcaterra Yauhen Massalski Finn Sullivan Jared Rodriguez	F G G	Rec Min 19:08 14:40 27:18 35:22 25:05 20:52 32:15	Cord: 9-1 FG M-A 3-5 2-4 2-3 5-14 2-9 5-8 6-10	19 (2-11 3P M-A 0-0 0-0 0-0 2-7 0-4 0-0 3-6	1) FT M-A 0-0 0-0 1-1 0-1 0-0 1-2 1-2	6 7 0R 2 1 1 0 0 1 1 1	7 20 DR 3 4 4 2 3 3 5	nds Tot 5 5 5 2 3 4 6	For PF 1 2 0 2 1 1 2	uls FD 0 1 1 1 1 2 1	72 72 6 4 5 12 4 11 16	AS 3 1 2 3 1 5	11 echn 1 4 2 3 1 2 0	ST 1 0 1 3 1 0 2	Blc BS 1 1 1 1 0 0 1 0	DCks BA 2 1 0 0 0 0 0 0	+/- 7 -1 0 -1 -2 -8 0	2 nd	FG% 3PT% FT% 4 FG% 3PT% FT% 3PT% FT%	15-34 2-11 1-3 15-26 5-10 3-5 30-60 7-21	44.1 18.2 33.3 57.7 50.0 60 50.0 33.3 50.0

	BYU	USD							
D			Points from	BYU	USD	Period	by Pe	eriod S	corina
	5 (2 nd 8:43)	17	Turnovers	18	11		1st	2nd	TOT
Best Scoring Run	6(2 nd 11:07)	7(1 st 18:25)	Paint	30	42				
Lead Changes	1	9	Second Chance	4	5	BYU	32	40	72
Times Tied	8	3	Fast Breaks	8	6	USD	33	38	74
Time with Lead	21:49	15:25	Bench	16	40	050	33	30	/1

Time: 4:00 AM Duration: 1:59 ndance: 1,533	NCA
Duon McDonial	

	тад		_				02	20/20	a Cla Marric 20 Mer	tt Cer	nter, I	Provo						Offici	als: K	evin Brill, H	Game Du Attenda Kelly Self, Li	nce: 12,7
anta	a Clara - 75		Re	FG	-10 (5- 3P	8) FT	Ro	hou	nds	Foi	ıle					Blo	cke	1		Shooti	ng By Pe	riod
NO.	Name		Min	M-A	M-A	M-A		DR		PF		TP	AS	то	ST	BS	BA	+/-	151	FG%	12-30	40.0%
13	Josip Vrankic	F	33:54	10-19	0-4	8-13	1	10	11	2	7	28	1	4	2	1	1	-9	Γ.	3PT%	1-9	11.1%
14	Keshawn Justice	F	29:50	4-10	2-4	0-0	0	8	8	2	0	10	1	0	2	0	1	-1		FT%	5-7	71.49
12	Jaden Bediako	С	20:01	3-7	0-0	3-3	1	1	2	3	3	9	0	1	0	0	0	0	201	FG%	15-29	51.79
3	Trey Wertz	G	34:39	2-8	2-6	2-2	0	0	0	2	3	8	5	3	1	0	1	-12	Ĩ	3PT%	7-13	53.89
24	Jalen Williams	G	29:01	1-3	1-3	0-0	0	3	3	4	0	3	3	1	1	0	0	-17		FT%	8-13	61.5
0	DJ Mitchell		25:20	3-6	0-2	0-0	1	4	5	4	0	6	6	0	0	0	0	-8	GM	IFG%	27-59	45.8
2	Tahj Eaddy		20:57	4-6	3-3	0-2	1	1	2	2	0	11	2	2	0	0	0	-3		3PT%	8-22	36.49
4	Giordan Williams		06:18	0-0	0-0	0-0	0	1	1	0	0	0	0	0	0	0	0	0		FT%	13-20	65.05
ea	m						0	0	0			0		0					_	Dead	Ball Rebo	unds: 4,
ota	als			27-59	8-22	13-20	4	28	32	19	13	75	18	11	6	1	3	-10				
																		-10				
YU	- 85		Re	cord: 22	-7 (11-	3)							Τe	echn	ical	Foul		IONE				
YU	- 85		Re	cord: 22 FG	-7 (11- 3P	3) FT	Re	bou	Inds	Fo		тр						IONE			ng By Pe	riod
	. Name		Min	FG M-A	3P M-A				тот	Fo	uls	ТР	Te AS	TO			s::N		1 st		ng By Pe 17-35	riod 48.6%
10.		F		FG	ЗP	FT				-	uls	TP 22				Blo	s::N	IONE	1 st			48.69
10 . 23	. Name	F	Min	FG M-A	3P M-A	FT M-A	OR	DR	тот	PF	uls FD		AS	то	ST	Blo	S::N	+/-	ľ	FG% 3PT% FT%	17-35	48.69
10 . 23	Name Yoeli Childs	F	Min 27:55	FG M-A 8-20	3P M-A 2-4	FT M-A 4-10	OR 4	DR 7	тот 11	PF 4	uls FD 5	22	AS	то 0	ST	Blo BS 0	S::N Cks BA	+/- 6 2 13	ľ	FG% 3PT%	17-35 2-8	48.6% 25.0% 80%
10 23 40 4 5	Name Yoeli Childs Kolby Lee Alex Barcello Jake Toolson	F G G	Min 27:55 13:53 34:00 36:23	FG M-A 8-20 1-3 1-3 7-14	3P M-A 2-4 1-1 0-1 0-2	FT M-A 4-10 0-0 0-0 6-10	OR 4 1 1	DR 7 0 6 9	тот 11 1 7 10	PF 4	uls FD 5 0 1 5	22 3 2 20	AS 2 0 1 0	TO 0 1 0 1	ST 1 0 2 0	Blc BS 0	s ::N BA 1 0 0 0	+/- 6 2 13 7	ľ	FG% 3PT% FT%	17-35 2-8 4-5	48.69 25.09 809 48.19
10 23 40 4 5	Name Yoeli Childs Kolby Lee Alex Barcello Jake Toolson TJ Haws	F	Min 27:55 13:53 34:00 36:23 34:18	FG M-A 8-20 1-3 1-3 7-14 8-14	3P M-A 2-4 1-1 0-1	FT M-A 4-10 0-0 0-0 6-10 12-12	OR 4 1 1 1 0	DR 7 0 6 9 2	тот 11 1 7 10 2	PF 4 2 1 0 1	uls FD 5 0	22 3 2 20 28	AS 2 0 1 0 9	TO 0 1 0 1 2	ST 1 0 2 0 2	Blc BS 0 1 0 1 0	s::N BA 1 0 0 0 0	+/- 6 2 13 7 7	ľ	FG% 3PT% FT% FG%	17-35 2-8 4-5 13-27	48.69 25.09 809 48.19 20.09
10 23 40 4 5 30	Name Yoeli Childs Kolby Lee Alex Barcello Jake Toolson TJ Haws Zac Seljaas	F G G	Min 27:55 13:53 34:00 36:23 34:18 22:56	FG M-A 8-20 1-3 1-3 7-14 8-14 1-2	3P M-A 2-4 1-1 0-1 0-2	FT M-A 4-10 0-0 0-0 6-10	OR 4 1 1	DR 7 0 6 9 2 3	тот 11 1 7 10 2 4	PF 4 2 1 0	uls FD 5 0 1 5	22 3 2 20 28 2	AS 2 0 1 0	TO 0 1 0 1	ST 1 0 2 0	Blc BS 0 1 0	s ::N BA 1 0 0 0	+/- 6 2 13 7 7 1	2 ⁿ '	FG% 3PT% FT% FG% 3PT%	17-35 2-8 4-5 13-27 1-5	48.69 25.09 809 48.19 20.09 66.79
23 40 4 5 30 20 44	Name Yoeli Childs Kolby Lee Alex Barcello Jake Toolson TJ Haws Zac Seljaas Connor Harding	F G G	Min 27:55 13:53 34:00 36:23 34:18 22:56 23:41	FG M-A 8-20 1-3 1-3 7-14 8-14 1-2 4-5	3P M-A 2-4 1-1 0-1 0-2 0-3 0-1 0-1	FT M-A 4-10 0-0 0-0 6-10 12-12 0-0 0-0 0-0	OR 4 1 1 1 0	DR 7 0 6 9 2 3 3	тот 11 1 7 10 2 4 3	PF 4 2 1 0 1 2 1 1 2 1 1 1 1 1 1 1 1 1 1 1 1	uls FD 5 0 1 5 7 1 0	22 3 2 20 28	AS 2 0 1 0 9 0 0	TO 0 1 0 1 2 1 1	ST 1 0 2 0 2 1 0	Blc BS 0 1 0 1 0 0 1 0	s::N BA 1 0 0 0 0 0 0 0	+/- 6 2 13 7 7 1 12	2 ⁿ '	FG% 3PT% FT% FG% 3PT% FT%	17-35 2-8 4-5 13-27 1-5 18-27	48.69 25.09 809 48.19 20.09 66.79 48.49
NO 23 40 4 5 30 20 44 25	Name Yoeli Childs Kolby Lee Alex Barcello Jake Toolson TJ Haws Zac Seljaas Connor Harding Gavin Baxter	F G G	Min 27:55 13:53 34:00 36:23 34:18 22:56	FG M-A 8-20 1-3 1-3 7-14 8-14 1-2	3P M-A 2-4 1-1 0-1 0-2 0-3 0-1	FT M-A 4-10 0-0 0-0 6-10 12-12 0-0	OR 4 1 1 1 0 1 0 0 0	DR 7 0 6 9 2 3 3 0	тот 11 1 7 10 2 4 3 0	PF 4 2 1 0 1 2	uls FD 5 0 1 5 7 1	22 3 2 20 28 2 8 0	AS 2 0 1 9 0	TO 0 1 0 1 2 1 1 1 1	ST 1 0 2 0 2 1	Blc BS 0 1 0 1 0 0	s::N BA 1 0 0 0 0 0	+/- 6 2 13 7 7 1	2 ⁿ '	FG% 3PT% FT% FG% 3PT% FT%	17-35 2-8 4-5 13-27 1-5 18-27 30-62	48.69
23 40 4	Name Yoeli Childs Kolby Lee Alex Barcello Jake Toolson TJ Haws Zac Seljaas Connor Harding Gavin Baxter	F G G	Min 27:55 13:53 34:00 36:23 34:18 22:56 23:41	FG M-A 8-20 1-3 1-3 7-14 8-14 1-2 4-5	3P M-A 2-4 1-1 0-1 0-2 0-3 0-1 0-1	FT M-A 4-10 0-0 0-0 6-10 12-12 0-0 0-0 0-0	OR 4 1 1 1 0 1 0	DR 7 0 6 9 2 3 3	тот 11 1 7 10 2 4 3	PF 4 2 1 0 1 2 1 1 2 1 1 1 1 1 1 1 1 1 1 1 1	uls FD 5 0 1 5 7 1 0	22 3 2 20 28 2 8	AS 2 0 1 0 9 0 0	TO 0 1 0 1 2 1 1	ST 1 0 2 0 2 1 0	Blc BS 0 1 0 1 0 0 1 0	s::N BA 1 0 0 0 0 0 0 0	+/- 6 2 13 7 7 1 12	2 ⁿ '	FG% 3PT% FT% 3PT% FT% FG% 3PT% 5PT%	17-35 2-8 4-5 13-27 1-5 18-27 30-62 3-13	48.69 25.09 48.19 20.09 66.79 48.49 23.19 68.89

ream						~		9			0		0				
Totals		:	30-62	3-13	22-32	10	31	41	13	19	85	12	7	6	3	1	1
												Te	chni	cal	Fouls	s::N	ON
	SCU	BYU	- F	Points	from		SCU	BY	U	Dori	ind	hv D	ariod	Sc	oring	1	
Biggest lead	2 (1 st 18:56)	12 (1 st 1:5	57) 1	Turno	/ers		5	7	-	1 011		1st	2nd		TOT		
Best Scoring Run	9(2 nd 17:57)	9(1st 11:2	4)	Paint			34	38	1					-		1	
Lead Changes		5	5	Secon	d Chan	се	6	9		SC	U	30	45		75		
Times Tied	1	1	F	Fast B	reaks		11	6		вү		40	45		85	1	
Time with Lead	00:58	31:46	E	Bench			17	10		ы	0	40	40		65		

2019-20 BOX SCORES

Official Basketball Box Score - Final Gonzaga at BYU 02/22/20 Marriott Center, Provo 2019-20 Men's Basketbal

Game Time: 8:05 PM Game Duration: 2:08 Attendance: 18,987

NC	ZAA.					0	02/	Gon 22/20	etball Zaga Marriol 0 Men	a at t Cer	BY ter, F	Provo	nal				0"	iciale -	David	Hall Larro	Game Du	ince: 18,
Gonz	aga - 78		Re	cord: 27	7-2 (13-	1)											0	ciula.	Durio	nor, corry	opuoiong	
	-			FG	3P	FT	Re	bour	ıds	Fou	ıls	ΤР	AS	то	сτ	Blo	cks	+/-			ng By Pe	eriod
NO.	Name		Min	M-A	M-A	M-A	OR	DR '	тот	PF	FD		AS	10	31	BS	ва	+/-	1 st	FG%	11-24	45.8
3	Filip Petrusev	F	22:04	4-8	0-0	6-7	0	2	2	3	6	14	1	4	0	0	0	-16		3PT%	4-11	36.4
24	Corey Kispert	F	37:34	6-15	1-10	3-3	2	4	6	0	2	16	1	0	0	0	0	-10		FT%	12-14	85.7
33	Killian Tillie	F	26:01	5-10	1-4	7-8	0	3	3	5	4	18	1	2	1	0	0	-3	2nd	FG%	14-36	38.9
4	Ryan Woolridge	G	36:35	0-2	0-1	2-4	2	5	7	0	4	2	4	1	3	1	0	-11		3PT%	1-14	7.1
11	Joel Ayayi	G	28:04	2-7	0-2	3-3	3	5	8	3	2	7	4	4	1	0	0	-22		FT%	11-14	78.6
2	Drew Timme		17:26	3-4	0-0	2-3	3	5	8	2	3	8	1	2	0	1	0	2	GM	FG%	25-60	41.7
1	Admon Gilder		32:02	5-14	3-8	0-0	2	1	3	2	0	13	3	1	1	1	1	-5		3PT%	5-25	20.0
5	Martynas Arlauskas		00:14	0-0	0-0	0-0	0	0	0	0	0	0	0	0	0	0	0	0		FT%	23-28	82.1
Tear	n						2	0	2		Т	0		0						Dead	Ball Rebo	ounds:
Tota	ls			25-60	5-25	23-28	14	25	39	15	21	78	15	14	6	3	1	-13				
	-		Re	cord: 23	3-7 (12-3 3P	3) FT	R	ebou	nds	Fo	uls	тр	_				s::N	ONE		Shooti	ng By Pe	eriod
BYU -	-		Re Min		<u>`</u>	-	1	ebou			uls FD	ТР	Te AS	chni TO	st		-	0NE +/-			ng By Pe 19-37	
BYU -	- 91	F		FG	ЗP	FT	1					TP 28	_			Blo	ocks					51.4
BYU -	91 Name	F	Min	FG M-A	3P M-A	FT M-A	OR	DR	тот	PF	FD		AS	то	ST	Blo	BA	+/-		FG%	19-37	51.4 31.6
NO. 23	91 Name Yoeli Childs		Min 29:16	FG M-A 12-19	3P M-A 1-3	FT M-A 3-6	оя 4	DR 6	тот 10	PF 3	FD 5	28	AS 3	TO	ST	Blc BS	BA 0	+/- 15	1 st	FG% 3PT%	19-37 6-19	51.4 31.6 66.7
NO. 23 40 4 5	91 Yoeli Childs Kolby Lee Alex Barcello Jake Toolson	F G G	Min 29:16 18:46 27:16 36:27	FG M-A 12-19 3-3 1-4 5-11	3P M-A 1-3 1-1 1-4 5-9	FT M-A 3-6 2-2 0-0 2-2	0R 4 0 1 0	DR 6 5 1 3	тот 10 5 2 3	PF 3 4 4 3	FD 5 1 0 2	28 9 3 17	AS 3 1 0 6	TO 1 0 2	2 1 1 4	Blc BS 1 0 0	BA 0	+/- 15 15 3 13	1 st	FG% 3PT% FT%	19-37 6-19 2-3	51.4 31.6 66.7 56.0
NO. 23 40 4	91 Name Yoeli Childs Kolby Lee Alex Barcello Jake Toolson T J Haws	F	Min 29:16 18:46 27:16 36:27 36:04	FG M-A 12-19 3-3 1-4 5-11 7-16	3P M-A 1-3 1-1 1-4 5-9 2-6	FT M-A 3-6 2-2 0-0 2-2 0-0 2-2	0F 4 0 1 0 0	DR 6 5 1	тот 10 5 2	PF 3 4 4 3 0	FD 5 1 0 2 3	28 9 3 17 16	AS 3 1 0 6 8	TO 1 0 2 2	ST 2 1 1 4 1	Blc BS 1 0 0 0 0	0 0 0 0 1 1 1	+/- 15 15 3 13 23	1 st	FG% 3PT% FT% FG%	19-37 6-19 2-3 14-25	51.4 31.6 66.7 56.0 62.5
NO. 23 40 4 5 30 44	91 Name Yoeli Childs Kolby Lee Alex Barcello Jake Toolson TJ Haws Connor Harding	F G G	Min 29:16 18:46 27:16 36:27 36:04 19:22	FG M-A 12-19 3-3 1-4 5-11 7-16 0-3	3P M-A 1-3 1-1 1-4 5-9 2-6 0-3	FT M-A 3-6 2-2 0-0 2-2 0-0 2-2 0-0 2-2	0F 4 0 1 0 0 0 0	DR 6 5 1 3	TOT 10 5 2 3 4 1	PF 3 4 4 3 0 2	FD 5 1 0 2 3 1	28 9 3 17 16 2	AS 3 1 0 6 8 2	TO 1 0 2 2 1	ST 2 1 1 4 1 0	Blc BS 1 0 0 0 0 0	0 BA 0 0 0 1	+/- 15 15 3 13 23 0	1 st 2 nd	FG% 3PT% FT% FG% 3PT%	19-37 6-19 2-3 14-25 5-8	51.4 31.6 66.7 56.0 62.5 80
NO. 23 40 4 5 30 44 2	91 Name Yoeli Childs Kolby Lee Alex Barcello Jake Toolson TJ Haws Connor Harding Zac Seljaas	F G G	Min 29:16 18:46 27:16 36:27 36:04 19:22 23:28	FG M-A 12-19 3-3 1-4 5-11 7-16 0-3 3-4	3P M-A 1-3 1-1 1-4 5-9 2-6 0-3 1-1	FT M-A 3-6 2-2 0-0 2-2 0-0 2-2 0-0 2-2 5-6	0F 4 0 1 0 0 0 0 1	DR 6 5 1 3 4 1 4 1 4	тот 10 5 2 3 4 1 5	PF 3 4 4 3 0 2 3	FD 5 1 0 2 3 1 3 3	28 9 3 17 16 2 12	AS 3 1 0 6 8 2 2	TO 1 0 2 2 1 1	ST 2 1 4 1 0 1	Blc BS 1 0 0 0 0 0 0 0	0 0 0 0 1 1 0 1	+/- 15 15 3 13 23 0 5	1 st 2 nd	FG% 3PT% FT% SPT% FT% FG% 3PT%	19-37 6-19 2-3 14-25 5-8 12-15 33-62 11-27	51.4 31.6 66.7 56.0 62.5 80 53.2 40.7
NO. 23 40 4 5 30 44 25	91 Name Yoeli Childs Kołby Lee Alex Barcello Jake Toolson Jake Toolson Jake Toolson Jake Zosljaas Gawin Baxter	F G G	Min 29:16 18:46 27:16 36:27 36:04 19:22 23:28 08:03	FG M-A 12-19 3-3 1-4 5-11 7-16 0-3 3-4 2-2	3P M-A 1-3 1-1 1-4 5-9 2-6 0-3 1-1 0-0	FT M-A 3-6 2-2 0-0 2-2 0-0 2-2 5-6 0-0	OF 4 0 1 0 0 0 1 1 1	DR 6 5 1 3 4 1 4 0	TOT 10 5 2 3 4 1 5 1	PF 3 4 3 0 2 3 2 2	FD 5 1 0 2 3 1 3 0	28 9 3 17 16 2 12 4	AS 3 1 0 6 8 2 2 0	TO 1 0 2 2 1 1 2	ST 2 1 1 4 1 0 1 0	Bic BS 1 0 0 0 0 0 0 0 0	0 0 0 0 1 1 0 1 0 1 0	+/- 15 15 3 13 23 0 5 -9	1 st 2 nd	FG% 3PT% FT% FG% 3PT% FG% 3PT% FT%	19-37 6-19 2-3 14-25 5-8 12-15 33-62 11-27 14-18	51.4 31.6 66.7 56.0 62.5 80 53.2 40.7 77.8
NO. 23 40 4 5 30 44 2 25 33	91 Name Yoeli Childs Kolby Lee Alex Barcello Jake Toolson TJ Haws Connor Harding Zac Seljaas Gavin Baxter Datton Nixon	F G G	Min 29:16 18:46 27:16 36:27 36:04 19:22 23:28 08:03 00:08	FG M-A 12-19 3-3 1-4 5-11 7-16 0-3 3-4 2-2 0-0	3P M-A 1-3 1-1 1-4 5-9 2-6 0-3 1-1 0-0 0-0	FT M-A 3-6 2-2 0-0 2-2 0-0 2-2 0-0 2-2 5-6 0-0 0-0 0-0	0F 4 0 1 0 0 0 1 1 0 0 0 1 1 0	DR 6 5 1 3 4 1 4 0 0	TOT 10 5 2 3 4 1 5 1 0	PF 3 4 3 0 2 3 2 0	FD 5 1 2 3 1 3 0 0 0	28 9 3 17 16 2 12 4 0	AS 3 1 0 6 8 2 2 0 0	TO 1 0 2 2 1 1 2 0	ST 2 1 1 4 1 0 1 0 0	Blc BS 1 0 0 0 0 0 0 0 0 0 0 0	0 0 0 0 1 1 0 1 0 1 0 0 0	+/- 15 15 3 13 23 0 5 -9 0	1 st 2 nd	FG% 3PT% FT% FG% 3PT% FG% 3PT% FT%	19-37 6-19 2-3 14-25 5-8 12-15 33-62 11-27	51.4 31.6 66.7 56.0 62.5 80 53.2 40.7 77.8
NO. 23 40 4 5 30 44 2 25 33 3 3	91 Name Yoeli Childs Kolby Lee Alex Barcello Jake Toolson T J Haws Connor Harding Zac Seljaas Gavin Baxter Dalton Nixon Blaze Nield	F G G	Min 29:16 18:46 27:16 36:27 36:04 19:22 23:28 08:03 00:08 00:14	FG M-A 12-19 3-3 1-4 5-11 7-16 0-3 3-4 2-2 0-0 0-0 0-0	3P M-A 1-3 1-1 1-4 5-9 2-6 0-3 1-1 0-0 0-0 0-0 0-0	FT M-A 3-6 2-2 0-0 2-2 0-0 2-2 5-6 0-0 0-0 0-0 0-0	OF 4 0 1 0 0 0 1 1 0 0 0 0 1 1 0 0 0 0 0 1 0 0 0 0 0 0 0 0 0 0 0 0 0	DR 6 5 1 3 4 1 4 0 0 0 0	TOT 10 5 2 3 4 1 5 1 0 0	PF 3 4 4 3 0 2 3 2 0 0 0	FD 5 1 0 2 3 1 3 0 0 0 0	28 9 3 17 16 2 12 4 0 0	AS 3 1 0 6 8 2 2 0 0 0 0 0	TO 1 0 2 2 1 1 2 0 0 0	ST 2 1 1 4 1 0 1 0 0 0 0	Blc BS 1 0 0 0 0 0 0 0 0 0 0 0 0 0 0	DCks BA 0 0 1 1 1 0 1 0 0 0 0 0	+/- 15 15 3 13 23 0 5 -9 0 0	1 st 2 nd	FG% 3PT% FT% FG% 3PT% FG% 3PT% FT%	19-37 6-19 2-3 14-25 5-8 12-15 33-62 11-27 14-18	51.4 31.6 66.7 56.0 62.5 80 53.2 40.7 77.8
NO. 23 40 4 5 30 44 2 25 33 3 13	91 Name Yoeli Childs Koby Lee Alex Barcello Jake Toolson TJ Haws Connor Harding Zac Sejaas Gavin Baxter Dation Nixon Biaze Nield Taylor Maughan	F G G	Min 29:16 18:46 27:16 36:27 36:04 19:22 23:28 08:03 00:08 00:14 00:14	FG M-A 12-19 3-3 1-4 5-11 7-16 0-3 3-4 2-2 0-0 0-0 0-0 0-0	3P M-A 1-3 1-1 1-4 5-9 2-6 0-3 1-1 0-0 0-0 0-0 0-0 0-0	FT M-A 3-6 2-2 0-0 2-2 0-0 2-2 5-6 0-0 0-0 0-0 0-0 0-0 0-0	OF 4 0 1 0 0 0 1 1 0 0 0 0 0 0 0 0 0 0	DR 6 5 1 3 4 1 4 0 0 0 0 0	TOT 10 5 2 3 4 1 5 1 0 0 0	PF 3 4 4 3 0 2 3 2 0 0 0 0	FD 5 1 0 2 3 1 3 0 0 0 0 0 0 0	28 9 3 17 16 2 12 4 0 0 0	AS 3 1 0 6 8 2 2 0 0 0 0 0 0	TO 1 0 2 2 1 1 2 0 0 0 0 0	ST 2 1 1 4 1 0 1 0 0 0 0 0 0	Blc BS 1 0 0 0 0 0 0 0 0 0 0 0 0 0 0 0 0 0 0	DCks BA 0 0 0 1 1 1 0 0 0 0 0 0 0 0	+/- 15 15 3 13 23 0 5 -9 0 0 0 0	1 st 2 nd	FG% 3PT% FT% FG% 3PT% FG% 3PT% FT%	19-37 6-19 2-3 14-25 5-8 12-15 33-62 11-27 14-18	51.4 31.6 66.7 56.0 62.5 80 53.2 40.7 77.8
NO. 23 40 4 5 30 44 2 25 33 3 13 15	91 Name Vocii Childs Kolby Lee Alex Barcello Jake Toolson TJ Haws Connor Harding Zac Seljaas Gavin Baxter Dalton Nikon Biaze Nield Taylor Maughan Cameron Pearson	F G G	Min 29:16 18:46 27:16 36:27 36:04 19:22 23:28 08:03 00:08 00:14 00:14 00:14	FG M-A 12-19 3-3 1-4 5-11 7-16 0-3 3-4 2-2 0-0 0-0 0-0 0-0 0-0 0-0	3P M-A 1-3 1-1 1-4 5-9 2-6 0-3 1-1 0-0 0-0 0-0 0-0 0-0 0-0 0-0	FT M-A 3-6 2-2 0-0 2-2 0-0 2-2 5-6 0-0 0-0 0-0 0-0 0-0 0-0 0-0 0	OF 4 0 1 0 0 0 1 1 0 0 0 0 0 0 0 0 0 0 0 0 0	DR 6 5 1 3 4 1 4 0 0 0 0 0 0 0	TOT 10 5 2 3 4 1 5 1 0 0 0 0 0	PF 3 4 4 3 0 2 3 2 0 0 0 0 0 0	FD 5 1 0 2 3 1 3 0 0 0 0 0 0 0 0 0	28 9 3 17 16 2 12 4 0 0 0 0	AS 3 1 0 6 8 2 2 0 0 0 0 0 0 0 0 0	TO 1 0 2 2 1 1 2 0 0 0 0 0 0 0	ST 2 1 1 4 1 0 1 0 0 0 0 0 0 0 0	Blc BS 1 0 0 0 0 0 0 0 0 0 0 0 0 0 0 0 0 0 0	BA 0 0 0 1 0 1 0 0 0 0 0 0 0 0 0 0 0 0 0 0 0 0 0 0 0	+/- 15 15 3 13 23 0 5 -9 0 0 0 0 0 0	1 st 2 nd	FG% 3PT% FT% FG% 3PT% FG% 3PT% FT%	19-37 6-19 2-3 14-25 5-8 12-15 33-62 11-27 14-18	51.4 31.6 66.7 56.0 62.5 80 53.2 40.7 77.8
NO. 23 40 4 5 30 44 2 25 33 44 25 33 3 13 15 21	91 Name Voel Childs Koby Lee Alex Barcello Jake Toolson TJ Haws Connor Harding Zac Seljaas Gavin Baxter Dalton Nixon Blaze Nield Taylor Maughan Cameron Pearson Trevin Knell	F G G	Min 29:16 18:46 27:16 36:27 36:04 19:22 23:28 08:03 00:08 00:14 00:14 00:14 00:14	FG M-A 12-19 3-3 1-4 5-11 7-16 0-3 3-4 2-2 0-0 0-0 0-0 0-0 0-0 0-0 0-0	3P M-A 1-3 1-1 1-4 5-9 2-6 0-3 1-1 0-0 0-0 0-0 0-0 0-0 0-0 0-0	FT M-A 3-6 2-2 0-0 2-2 0-0 2-2 5-6 0-0 0-0 0-0 0-0 0-0 0-0 0-0 0	OF 4 0 1 0 0 0 1 1 0 0 0 0 0 0 0 0 0 0 0 0 0	DR 6 5 1 3 4 1 4 0 0 0 0 0 0 0 0 0 0	TOT 10 5 2 3 4 1 5 1 0 0 0 0 0 0 0 0 0	PF 3 4 4 3 0 2 3 2 0 0 0 0 0 0 0 0 0	FD 5 1 0 2 3 1 3 0 0 0 0 0 0 0 0 0 0 0 0 0	28 9 3 17 16 2 12 4 0 0 0 0 0 0	AS 3 1 0 6 8 2 2 0 0 0 0 0 0 0 0 0 0 0 0	TO 1 0 2 2 1 1 2 0 0 0 0 0 0 0	ST 2 1 1 4 1 0 1 0 0 0 0 0 0 0 0 0	Blc BS 1 0 0 0 0 0 0 0 0 0 0 0 0 0 0 0 0 0 0	bcks BA 0 0 0 1 1 0 1 0 0 0 0 0 0 0 0 0 0 0 0 0 0 0 0 0 0 0 0 0 0 0	+/- 15 15 3 13 23 0 5 -9 0 0 0 0 0 0 0 0	1 st 2 nd	FG% 3PT% FT% FG% 3PT% FG% 3PT% FT%	19-37 6-19 2-3 14-25 5-8 12-15 33-62 11-27 14-18	51.4 31.6 66.7 56.0 62.5 80 53.2 40.7 77.8
NO. 23 40 4 5 30 44 2 5 33 3 13 15 21 24	91 Name Yoeli Childs Kolby Lee Alex Barcello Jake Toolson Jake Toolson Jake Toolson Larding Zac Seljaas Gavin Baxter Dalton Nixon Blaze Nield Taylor Maughan Cameron Pearson Trevin Knell Evan Troy	F G G	Min 29:16 18:46 27:16 36:27 36:04 19:22 23:28 08:03 00:08 00:14 00:14 00:14	FG M-A 12-19 3-3 1-4 5-11 7-16 0-3 3-4 2-2 0-0 0-0 0-0 0-0 0-0 0-0	3P M-A 1-3 1-1 1-4 5-9 2-6 0-3 1-1 0-0 0-0 0-0 0-0 0-0 0-0 0-0	FT M-A 3-6 2-2 0-0 2-2 0-0 2-2 5-6 0-0 0-0 0-0 0-0 0-0 0-0 0-0 0	OF 4 0 1 0 0 0 1 1 0 0 0 0 0 0 0 0 0 0 0 0 0	DR 6 5 1 3 4 1 4 0 0 0 0 0 0 0 0 0 0 0 0 0 0	TOT 10 5 2 3 4 1 5 1 0 0 0 0 0 0 0 0 0 0 0 0	PF 3 4 4 3 0 2 3 2 0 0 0 0 0 0	FD 5 1 0 2 3 1 3 0 0 0 0 0 0 0 0 0	28 9 3 17 16 2 12 4 0 0 0 0 0 0 0	AS 3 1 0 6 8 2 2 0 0 0 0 0 0 0 0 0	TO 1 0 2 2 1 1 1 2 0 0 0 0 0 0 0 0 0	ST 2 1 1 4 1 0 1 0 0 0 0 0 0 0 0	Blc BS 1 0 0 0 0 0 0 0 0 0 0 0 0 0 0 0 0 0 0	BA 0 0 0 1 0 1 0 0 0 0 0 0 0 0 0 0 0 0 0 0 0 0 0 0 0	+/- 15 15 3 13 23 0 5 -9 0 0 0 0 0 0	1 st 2 nd	FG% 3PT% FT% FG% 3PT% FG% 3PT% FT%	19-37 6-19 2-3 14-25 5-8 12-15 33-62 11-27 14-18	51.4 31.6 66.7 56.0 62.5 80 53.2 40.7 77.8
NO. 23 40 4 5 30 44 2 25 33 40 44 2 30 44 2 5 33 13 15 21	91 Name Yoeli Childs Kolby Lee Alex Barcello Jake Toolson TJ Haws Connor Harding Zac Sejaas Gavin Baxter Dalton Nixon Blaze Nield Taylor Maughan Cameron Pearson Trevin Knell Evan Troy T	F G G	Min 29:16 18:46 27:16 36:27 36:04 19:22 23:28 08:03 00:08 00:14 00:14 00:14 00:14	FG MA 12-19 3-3 1-4 5-11 7-16 0-3 3-4 2-2 0-0 0-0 0-0 0-0 0-0 0-0 0-0 0-0 0-0	3P M-A 1-3 1-1 1-4 5-9 2-6 0-3 1-1 0-0 0-0 0-0 0-0 0-0 0-0 0-0	FT M-A 3-6 2-2 0-0 2-2 0-0 2-2 5-6 0-0 0-0 0-0 0-0 0-0 0-0 0-0 0	OF 4 0 1 0 0 0 1 1 0 0 0 0 0 0 0 0 0 0 0 0 0	DR 6 5 1 3 4 1 4 0 0 0 0 0 0 0 0 0 0	TOT 10 5 2 3 4 1 5 1 0 0 0 0 0 0 0 0 0	PF 3 4 4 3 0 2 3 2 0 0 0 0 0 0 0 0 0	FD 5 1 0 2 3 1 3 0 0 0 0 0 0 0 0 0 0 0 0 0 0 0 0 0	28 9 3 17 16 2 12 4 0 0 0 0 0 0	AS 3 1 0 6 8 2 2 0 0 0 0 0 0 0 0 0 0 0 0	TO 1 0 2 2 1 1 2 0 0 0 0 0 0 0	ST 2 1 1 4 1 0 1 0 0 0 0 0 0 0 0 0	Blc BS 1 0 0 0 0 0 0 0 0 0 0 0 0 0 0 0 0 0 0	bcks BA 0 0 0 1 1 0 1 0 0 0 0 0 0 0 0 0 0 0 0 0 0 0 0 0 0 0 0 0 0 0	+/- 15 15 3 13 23 0 5 -9 0 0 0 0 0 0 0 0	1 st 2 nd	FG% 3PT% FT% FG% 3PT% FG% 3PT% FT%	19-37 6-19 2-3 14-25 5-8 12-15 33-62 11-27 14-18	51.4 31.6 66.7 56.0 62.5 80 53.2 40.7 77.8

	GON	BYU							
n :		-	Points from	GON	BYU	Period	by Pe	eriod S	Scoring
Biggest lead		Turnovers	12	18		1st	2nd	TOT	
Best Scoring Run	8(1st 13:08)	9(2 nd 0:59)	Paint	36	36				
Lead Changes		5	Second Chance	11	8	GON	38	40	78
Times Tied		4	Fast Breaks	8	6	-	40		~
Time with Lead	05:26	30:29	Bench	21	18	BYU	46	45	91

NC	AA,						/29/20	BYU Fires	sketba at F tone F apperd	epp	bero	dine Malibu	ı, Calif				Misia	les Mai	unal Invince		Game Du Attend	me: 11:00 F aration: 1: dance: 3,1 m Spitznar
BYU -	81		Re	cord: 24	1-7 (13-	3)											Jincia	15. MICI	aer ir ving	, Dil Vi	novicii, ro	пі эріігна
				FG	3P	FT		ebou		Fo	uls FD	ΤР	AS	то	ST		CKS RA	+/-			ng By P	
	Name		Min	M-A	M-A	M-A		DR								BS		47		G%	14-33	42.4%
23 40	Yoeli Childs	F		17-27 3-5	1-3	3-3	4	10	14 2	3	4	38 6	0	2	1	0	1	17	-	PT% T%	3-8 1-3	37.5% 33.3%
40	Kolby Lee Alex Barcello	G	31:04	3-5	1-3	0-0	0	2	2	2	0	3	2	0	1	0	1	-3				
4	Jake Toolson	G		4-9	3-3	0-0	1	2	2	2	2	11	0	2	1	1	0	8	2 nd F		20-31	64.5%
30	TJ Haws	G		3-10	0-1	2-4	0	1	1	2	2	8	13	2	2	1	1	15		PT%	4-6	66.7%
2	Zac Seljaas	G	30:42	5-8	1-3	1-3	1	5	6	3	2	12	3	0	1	0	1	24		Т%	5-7	71.4%
		-	23:22	5-8 1-1	-	-		5	1	3	2	3		1		0	0	16	GM F		34-64	53.1%
44 25	Connor Harding Gavin Baxter	J	04:13	0-0	1-1	0-0	0	0	0	0	0	0	1	0	1	0	0	-2	-	РТ% Г%	7-14 6-10	50.0%
25	Blaze Nield		04:13	0-0	0-0	0-0	0	0	0	0	0	0	0	0	0	0	0	-2				60.0%
		-	00:45	0-0				1	1	0			0	0	0		0			Dead	Ball Reb	ounds: 2,
13	Taylor Maugha			0-0	0-0	0-0	0	0	0		0	0	0	0	0	0	0	-1				
15	Cameron Pears	son	00:45		0-0	0-0	0			1	0	0	· ·		~			-1				
21	Trevin Knell		00:45	0-0	0-0	0-0	0	0	0	0	0	0	0	0	0	0	0	-1				
24	Evan Troy		00:45	0-0	0-0	0-0	0	0	0	0	0	0	0	0	0	0	0	-1				
							1	3	4			0		0								
Tear					1												-	1				
Tota	ls			34-64	7-14	6-10	8	31	39	15	13	81	20 T	9 echn	7 ical	2 Fou	5 Is::N	17 ONE				
Fota			Re	34-64 cord: 15				31 bou		15 Fo			T	echn	ical		ls::N	ONE	S	hooti	ng By Pi	eriod
Tota Pepp	ls		Re	cord: 15	5-15 (8-1	3)	Re		nds			81 TP		echn	<u> </u>	Fou	ls::N		Si 1 st F		ng By Po 15-37	eriod 40.5%
Fota epp	ls erdine - 64	ds F	Min	cord: 15	5-15 (8-1 3P	3) FT	Re	bou	nds	Fo	uls		T	echn	ical	Fou Blo	ls::N cks	ONE	1 st F			40.5%
Pepp NO.	ls erdine - 64 Name		Min	FG M-A	5-15 (8-1 3P M-A	3) FT M-A	Re	bou	nds TOT	Fo	uls FD	ТР	T AS	echn TO	ical ST	Fou Blo BS	IS::N cks BA	ONE +/-	1 st Fi 3i	G%	15-37	
Pepp NO.	ls erdine - 64 Name Kessler Edward	ards F	Min 39:00	FG M-A 9-16	5-15 (8-1 3P M-A 5-8	B) FT M-A 1-2	Re or	bou DR 7	nds TOT 11	Fo PF 2	uls FD 3	TP 24	T (AS 4	TO 1	ical ST	Fou Blo BS 2	CKS BA 0	ONE +/- -17	1 st Fi 3i	G% PT% T%	15-37 4-12	40.5% 33.3% 50%
Pepp NO. 15 20	Is erdine - 64 Name Kessler Edward Kameron Edwa	ards F	Min 39:00 25:05	FG M-A 9-16 4-13	5-15 (8-1 3P M-A 5-8 0-3	B) FT M-A 1-2 1-2	Re OR 4	bou DR 7 3	nds TOT 11 4	Fo PF 2 4	uls FD 3 3	TP 24 9	T (AS 4 0	TO 1	ST 0 1	Fou Blo BS 2 0	Cks BA 0 0	+/- -17 -20	1 st F 31 F 2 nd F	G% PT% T%	15-37 4-12 1-2	40.5% 33.3% 50% 37.9%
Pepp NO. 15 20 0	Is erdine - 64 Name Kessler Edward Kameron Edward Sedrick Altman	ards F G	Min 39:00 25:05 34:47	FG M-A 9-16 4-13 2-5	5-15 (8-1 3P M-A 5-8 0-3 0-1	B) FT M-A 1-2 1-2 1-2	Re or 4 1 0	bou DR 7 3 5	nds тот 11 4 5	Fo PF 2 4 2	uls FD 3 3 1	TP 24 9 5	AS 4 0 2	TO 1 2	ical ST 0 1 0	Fou Blo BS 2 0 2	cks BA 0 0	+/- -17 -20 -17	1 st F 31 F 2 nd F 31	G% PT% T% G%	15-37 4-12 1-2 11-29	40.5% 33.3% 50% 37.9% 27.3%
Pepp NO. 15 20 0 4	Is erdine - 64 Name Kessler Edward Kameron Edward Sedrick Altman Colbey Ross	irds F G G G	Min 39:00 25:05 34:47 34:55	FG M-A 9-16 4-13 2-5 3-13	5-15 (8-1 3P M-A 5-8 0-3 0-1 1-6	FT M-A 1-2 1-2 1-2 1-2	Re or 4 1 0	DR 7 3 5 3	nds TOT 11 4 5 4	Fo PF 2 4 2 2	uls FD 3 1 6	TP 24 9 5 8	AS 4 0 2 7	TO 1 1 2 5	ST 0 1 0	Fou Blo BS 2 0 2 0	cks BA 0 0 1	+/- -17 -20 -13	1 st F 31 F 2 nd F 31	G% PT% T% G% PT% T%	15-37 4-12 1-2 11-29 3-11	40.59 33.39 509 37.99 27.39 509
Pepp NO. 15 20 0 4 33	Is erdine - 64 Name Kessler Edward Kameron Edwa Sedrick Altman Colbey Ross Skylar Chavez	irds F G G G	Min 39:00 25:05 34:47 34:55 29:33	Geord: 15 FG M-A 9-16 4-13 2-5 3-13 5-12	5-15 (8-1 3P M-A 5-8 0-3 0-1 1-6 1-4	FT M-A 1-2 1-2 1-2 1-2 1-2 0-0	Re or 4 1 0 1	bou DR 7 3 5 3 1	nds TOT 11 4 5 4 2	Fo PF 2 4 2 2 1	uls FD 3 1 6 0	TP 24 9 5 8 11	AS 4 0 2 7 2	TO 1 1 2 5 0	ST 0 1 0 1	Fou BS 2 0 2 0 0 0	cks BA 0 0 1 1	+/- -17 -20 -17 -13 -16	1 st F 31 2 nd F 31 5 31 5 5 6 6 6 7	G% PT% T% G% PT% T%	15-37 4-12 1-2 11-29 3-11 4-8	40.59 33.39 509 37.99 27.39 509 39.49
Pepp NO. 15 20 0 4 33 34	Is erdine - 64 Name Kessler Edward Kameron Edward Sedrick Altman Colbey Ross Skylar Chavez Victor Ohia Obi	irds F G G G	Min 39:00 25:05 34:47 34:55 29:33 14:59	Cord: 15 FG M-A 9-16 4-13 2-5 3-13 5-12 3-4	5-15 (8-1 3P M-A 5-8 0-3 0-1 1-6 1-4 0-0	FT M-A 1-2 1-2 1-2 1-2 0-0 0-0	Re OR 4 1 0 1 1 3	bou DR 7 3 5 3 1 2	nds TOT 11 4 5 4 2 5	Fo PF 2 4 2 2 1 2	FD 3 3 1 6 0	TP 24 9 5 8 11 6	AS 4 0 2 7 2 1	TO 1 1 2 5 0 0	ST 0 1 0 1 1 1	Fou BIO BS 2 0 2 0 0 0 1	Cks BA 0 0 1 1 0	+/- -17 -20 -17 -13 -16 3	1 st F 31 F 2 nd F 31 F GM F 31	G% PT% T% G% PT% T% G%	15-37 4-12 1-2 11-29 3-11 4-8 26-66	40.59 33.39 509 37.99 27.39 509 39.49 30.49
Pepp NO. 15 20 4 33 34 2	is erdine - 64 Name Kessler Edward Kameron Edwa Sedrick Altman Colbey Ross Skylar Chavez Victor Ohia Obi Darryl Polk Jr.	irds F G G G	Min 39:00 25:05 34:47 34:55 29:33 14:59 15:47	Cord: 15 FG 9-16 4-13 2-5 3-13 5-12 3-4 0-2	5-15 (8-4 3P M-A 5-8 0-3 0-1 1-6 1-4 0-0 0-1	FT M-A 1-2 1-2 1-2 1-2 1-2 0-0 0-0 0-0 0-0	Re OR 4 1 0 1 1 3 1	2000 DR 7 3 5 3 1 2 1	nds TOT 11 4 5 4 2 5 2	Fo PF 2 4 2 2 1 2 0	uls FD 3 3 1 6 0 1 0	TP 24 9 5 8 11 6 0	AS 4 0 2 7 2 1 3	TO 1 1 2 5 0 0 1	ST 0 1 0 1 1 1 0	Fou BIO BS 2 0 2 0 0 1 0 0 1 0	cks BA 0 0 1 1 0 0 0	<pre>ONE +/17 -20 -17 -13 -16 3 -5</pre>	1 st F ¹ 31 F 2 nd F ¹ 31 F GM F 31 F	G% PT% G% PT% F% G% PT% F%	15-37 4-12 1-2 11-29 3-11 4-8 26-66 7-23 5-10	40.59 33.39 509 37.99 27.39 509 39.49 30.49 50.09
Pepp NO. 15 20 0 4 33 34 2 11	Is ardine - 64 Name Kessler Edward Kameron Edwa Sedrick Altman Colbey Ross Skylar Chavez Victor Ohia Obi Darryl Polk Jr. Keith Smith	ards F G G G ioha	Min 39:00 25:05 34:47 34:55 29:33 14:59 15:47 03:17	FG M-A 9-16 4-13 2-5 3-13 5-12 3-4 0-2 0-1	5-15 (8-1 3P M-A 5-8 0-3 0-1 1-6 1-4 0-0 0-1 0-0	FT M-A 1-2 1-2 1-2 1-2 0-0 0-0 0-0 0-0 0-0 0-0 0-0	Re OR 4 1 0 1 1 3 1 1	2000 DR 7 3 5 3 1 2 1 0	nds TOT 11 4 5 4 2 5 2 1	Fo PF 2 4 2 2 1 2 0 0	uls FD 3 3 1 6 0 1 0	TP 24 9 5 8 11 6 0 0	AS 4 0 2 7 2 1 3 1	TO 1 1 2 5 0 0 1 0	st 0 1 1 1 1 0 0	Fou BS 2 0 2 0 0 1 0 0 0	Cks BA 0 0 1 1 0 0 0 0	+/- -17 -20 -17 -13 -16 3 -5 -1	1 st F ¹ 31 F 2 nd F ¹ 31 F GM F 31 F	G% PT% G% PT% F% G% PT% F%	15-37 4-12 1-2 11-29 3-11 4-8 26-66 7-23	40.59 33.39 509 37.99 27.39 509 39.49 30.49 50.09
Pepp NO. 15 20 0 4 33 34 2 11 1	Is erdine - 64 Name Kessler Edwarc Kameron Edwa Sedrick Altman Colbey Ross Skylar Chavez Victor Ohia Obi Darryl Polk Jr. Keith Smith Robbie Skead	ards F G G G ioha	Min 39:00 25:05 34:47 34:55 29:33 14:59 15:47 03:17 00:45	FG M-A 9-16 4-13 2-5 3-13 5-12 3-4 0-2 0-1 0-0	5-15 (8-1 3P M-A 5-8 0-3 0-1 1-6 1-4 0-0 0-1 0-0 0-0 0-0	FT M-A 1-2 1-2 1-2 1-2 1-2 0-0 0-0 0-0 0-0 0-0 0-0 1-2	Re OR 4 1 1 1 3 1 1 0	bou DR 7 3 5 3 1 2 1 0 0	nds TOT 11 4 5 4 2 5 2 1 0	Fo PF 2 4 2 2 1 2 0 0 0 0	uls FD 3 3 1 6 0 1 0 0	TP 24 9 5 8 11 6 0 1	AS 4 0 2 7 2 1 3 1 0	TO 1 1 2 5 0 0 1 0 0	st 0 1 1 1 1 0 0 0 0	Fou BIO BS 2 0 2 0 0 2 0 0 1 0 0 0 0 0 0 0	cks BA 0 0 0 1 1 0 0 0 0 0 0 0 0 0 0 0 0 0	+/- -17 -20 -17 -13 -16 3 -5 -1 1	1 st F ¹ 31 F 2 nd F ¹ 31 F GM F 31 F	G% PT% G% PT% F% G% PT% F%	15-37 4-12 1-2 11-29 3-11 4-8 26-66 7-23 5-10	40.59 33.39 509 37.99 27.39 509 39.49 30.49 50.09
Pepp NO. 15 20 0 4 33 34 2 11 1 3	Is Ardine - 64 Name Kessler Edwarc Kameron Edwa Sedrick Altman Colbey Ross Skylar Chaves Victor Ohia Obi Darryl Polk Jr. Keith Smith Robbie Skead Michael Wexler	ards F G G G ioha	Min 39:00 25:05 34:47 34:55 29:33 14:59 15:47 03:17 00:45 00:28	Cord: 15 FG M-A 9-16 4-13 2-5 3-13 5-12 3-4 0-2 0-1 0-0 0-0	5-15 (8-1 3P M-A 5-8 0-3 0-1 1-6 1-4 0-0 0-1 0-0 0-1 0-0 0-0 0-0	FT M-A 1-2 1-2 1-2 1-2 1-2 0-0 0-0 0-0 0-0 0-0 0-0 1-2 0-0	Re OR 4 1 0 1 1 3 1 1 0 0 0	2000 2007 200 200	nds TOT 11 4 5 4 2 5 2 1 0 0 0	F0 PF 2 4 2 2 1 2 0 0 0 0 0 0	uls FD 3 3 1 6 0 1 0 0 1 0	TP 24 9 5 8 11 6 0 0 1 0	AS 4 0 2 7 2 1 3 1 0 0	TO 1 1 2 5 0 0 1 0 0 1 0 0 0	ical ST 0 1 0 1 1 1 1 0 0 0 0 0	Fou Blo BS 2 0 2 0 0 0 1 0 0 0 0 0 0 0 0 0 0	cks BA 0 0 0 1 1 0 0 0 0 0 0 0 0 0 0 0 0 0	+/- -17 -20 -17 -13 -16 3 -5 -1 1 0	1 st F ¹ 31 F 2 nd F ¹ 31 F GM F 31 F	G% PT% G% PT% F% G% PT% F%	15-37 4-12 1-2 11-29 3-11 4-8 26-66 7-23 5-10	40.59 33.39 509 37.99 27.39 509 39.49 30.49 50.09
Pepp NO. 15 20 0 4 33 34 2 11 1 3 14	Is erdine - 64 Name Kessler Edward Kameron Edwa Sedrick Altman Colbey Ross Skylar Chavez Victor Ohia Obi Darryl Polk Jr. Keith Smith Robbie Skead Michael Wexler Jay Yoon	rrds F G G G G	Min 39:00 25:05 34:47 34:55 29:33 14:59 15:47 03:17 00:45 00:28 00:28	Cord: 15 FG M-A 9-16 4-13 2-5 3-13 5-12 3-4 0-2 0-1 0-0 0-0 0-0 0-0	5-15 (8-1 3P M-A 5-8 0-3 0-1 1-6 1-4 0-0 0-1 0-0 0-1 0-0 0-0 0-0 0-0 0-0	FT M-A 1-2 1-2 1-2 1-2 1-2 0-0 0-0 0-0 0-0 0-0 0-0 1-2 0-0 0-0 0-0	Re OR 4 1 1 1 3 1 1 0 0 0 0	bou <u>DR</u> 7 3 5 3 1 2 1 0 0 0 0 0	nds <u>TOT</u> 111 4 5 4 2 5 2 1 0 0 0 0	Fo PF 2 4 2 2 1 2 0 0 0 0 0 0 0 0 0	uls FD 3 3 1 6 0 1 0 0 1 0 0	TP 24 9 5 8 11 6 0 0 1 0 0	AS 4 0 2 7 2 1 3 1 0 0 0 0	TO 1 1 2 5 0 0 1 0 0 0 0 0 0 0 0 0 0	ical ST 0 1 0 1 1 1 1 0 0 0 0 0 0	Fou Blo BS 2 0 2 0 0 2 0 0 0 1 0 0 0 0 0 0 0 0 0 0	cks BA 0 0 0 0 1 1 0 0 0 0 0 0 0 0 0 0 0 0 0	+/- -17 -20 -17 -13 -16 3 -5 -1 1 0 0	1 st F ¹ 31 F 2 nd F ¹ 31 F GM F 31 F	G% PT% G% PT% F% G% PT% F%	15-37 4-12 1-2 11-29 3-11 4-8 26-66 7-23 5-10	40.59 33.39 509 37.99 27.39 509 39.49 30.49 50.09
NO. 15 20 0 4 33 34 2 11 3 14 25 50	Is ardine - 64 Name Kessler Edward Kameron Edwa Sedrick Altman Colbey Ross Skylar Chavez Victor Ohia Obi Darryl Polk Jr. Keith Smith Robbie Skead Michael Wexler Jay Yoon Everett Perrot Jackson Storm	rrds F G G G G	Min 39:00 25:05 34:47 34:55 29:33 14:59 15:47 03:17 00:45 00:28 00:28 00:28	Cord: 15 FG 9-16 4-13 2-5 3-13 5-12 3-4 0-2 0-1 0-0 0-0 0-0 0-0 0-0	5-15 (8-1 3P M-A 5-8 0-3 0-1 1-6 1-4 0-0 0-1 0-0 0-0 0-0 0-0 0-0 0-0 0-0	3) FT M-A 1-2 1-2 1-2 1-2 1-2 1-2 0-0 0-0 0-0 0-0 0-0 1-2 0-0 0-0 0-0 0-0 0-0 0-0 0-0 0	Re OR 4 1 1 1 1 1 0 0 0 0 0 0	bou <u>DR</u> 7 3 5 3 1 2 1 0 0 0 0 0 0 0	nds TOT 11 4 5 4 2 5 2 1 0 0 0 0 0 0	Fo PF 2 4 2 1 2 1 2 0 0 0 0 0 0 0 0 0 0	JUS FD 3 3 1 6 0 1 0 0 1 0 0 0 0 0	TP 24 9 5 8 11 6 0 0 1 0 0 0 0	AS 4 0 2 7 2 1 3 1 0 0 0 0 0	TO 1 1 2 5 0 0 1 0 0 0 0 0 0 0 0 0 0	ical ST 0 1 0 1 1 1 1 0 0 0 0 0 0 0 0 0	Fou Blo BS 2 0 2 0 0 2 0 0 1 0 0 0 0 0 0 0 0 0 0 0	cks BA 0 0 0 1 1 0 0 0 0 0 0 0 0 0 0 0 0 0	+/- -17 -13 -16 3 -5 -1 1 0 0 0	1 st F ¹ 31 F 2 nd F ¹ 31 F GM F 31 F	G% PT% G% PT% F% G% PT% F%	15-37 4-12 1-2 11-29 3-11 4-8 26-66 7-23 5-10	40.5% 33.3% 50% 37.9% 27.3% 50% 39.4% 30.4% 50.0%
Pepp NO. 15 20 0 4 33 34 2 11 1 3 14 25	Is rdine - 64 Kessler Edwarc Kessler Edwarc Kameron Edwa Sedrick Altman Colbey Ross Skylar Chavez Victor Ohia Obi Darryl Polk Jr. Keith Smith Robbie Skead Michael Wexler Keith Smith Robbie Skead Michael Wexler Jay Yoon Everett Perrot Jackson Storm n	rrds F G G G G	Min 39:00 25:05 34:47 34:55 29:33 14:59 15:47 03:17 00:45 00:28 00:28 00:28	Cord: 15 FG 9-16 4-13 2-5 3-13 5-12 3-4 0-2 0-1 0-0 0-0 0-0 0-0 0-0	5-15 (8-1 3P M-A 5-8 0-3 0-1 1-6 1-4 0-0 0-1 0-0 0-0 0-0 0-0 0-0 0-0 0-0	3) FT M-A 1-2 1-2 1-2 1-2 1-2 1-2 0-0 0-0 0-0 0-0 0-0 1-2 0-0 0-0 0-0 0-0 0-0 0-0 0-0 0	Re OR 4 1 1 1 1 1 0 0 0 0 0 0 0 0 0 0	bou DR 7 3 5 3 1 2 1 0 0 0 0 0 0 1	nds TOT 11 4 5 4 2 5 2 1 0 0 0 0 0 0 0 0 0	Fo PF 2 4 2 1 2 0 0 0 0 0 0 0 0 0 0 0 0 0	JUS FD 3 3 1 6 0 1 0 0 1 0 0 0 0 0	TP 24 9 5 8 11 6 0 0 1 0 0 0 0 0	AS 4 0 2 7 2 1 3 1 0 0 0 0 0	TO 1 1 2 5 0 0 1 0 0 0 0 0 0 0 0 0 0 0 0 0	ical ST 0 1 0 1 1 1 1 0 0 0 0 0 0 0 0 0	Fou Blo BS 2 0 2 0 0 2 0 0 1 0 0 0 0 0 0 0 0 0 0 0	cks BA 0 0 0 1 1 0 0 0 0 0 0 0 0 0 0 0 0 0	+/- -17 -13 -16 3 -5 -1 1 0 0 0	1 st F ¹ 31 F 2 nd F ¹ 31 F GM F 31 F	G% PT% G% PT% F% G% PT% F%	15-37 4-12 1-2 11-29 3-11 4-8 26-66 7-23 5-10	40.59 33.39 509 37.99 27.39 509 39.49 30.49 50.09
NO. 15 20 4 33 34 2 11 3 14 25 50 Tear	Is rdine - 64 Kessler Edwarc Kessler Edwarc Kameron Edwa Sedrick Altman Colbey Ross Skylar Chavez Victor Ohia Obi Darryl Polk Jr. Keith Smith Robbie Skead Michael Wexler Keith Smith Robbie Skead Michael Wexler Jay Yoon Everett Perrot Jackson Storm n	rrds F G G G G	Min 39:00 25:05 34:47 34:55 29:33 14:59 15:47 03:17 00:45 00:28 00:28 00:28	Cord: 15 FG M-A 9-16 4-13 2-5 3-13 5-12 3-4 0-2 0-1 0-0 0-0 0-0 0-0 0-0 0-0 0-0	5-15 (8-4 3P M-A 5-8 0-3 0-1 1-6 1-4 0-0 0-1 0-0 0-0 0-0 0-0 0-0 0-0	FT M-A 1-2 1-2 1-2 1-2 1-2 1-2 1-2 1-2 1-2 0-0 0-0 0-0 0-0 0-0 0-0 0-0 0-0 0-0	Re OR 4 1 1 1 1 1 0 0 0 0 0 0 0 0 0 0	bou DR 7 3 5 3 1 2 1 0 0 0 0 0 0 1	nds TOT 11 4 5 4 2 5 2 1 0 0 0 0 0 1	Fo PF 2 4 2 1 2 0 0 0 0 0 0 0 0 0 0 0 0 0	uls FD 3 3 1 6 0 1 0 0 1 0 0 0 0 0	TP 24 9 5 8 11 6 0 0 1 0 0 0 0 0 0	AS 4 0 2 7 2 1 3 1 0 0 0 0 0 20	TO 1 1 1 2 5 0 0 1 0 0 0 0 0 0 0 0 0 0 1 1 0 0 0 0 0 0 0 0 0 0 0 0 0	iical ST 0 1 0 1 1 1 1 0 0 0 0 0 0 0 0 0 0 4	Fou Blo BS 2 0 2 0 0 1 0 0 0 0 0 0 0 0 0 0 0 0 0 5	Cks BA 0 0 0 1 1 0 0 0 0 0 0 0 0 0 0 0 0 0 0	+/- -17 -20 -17 -13 -16 3 -5 -1 1 0 0 0 0 0	1 st F ¹ 31 F 2 nd F ¹ 31 F GM F 31 F	G% PT% G% PT% F% G% PT% F%	15-37 4-12 1-2 11-29 3-11 4-8 26-66 7-23 5-10	40.59 33.39 509 37.99 27.39 509 39.49 30.49 50.09
Pota Pota	Is rdine - 64 Kessler Edwarc Kessler Edwarc Kameron Edwa Sedrick Altman Colbey Ross Skylar Chavez Victor Ohia Obi Darryl Polk Jr. Keith Smith Robbie Skead Michael Wexler Keith Smith Robbie Skead Michael Wexler Jay Yoon Everett Perrot Jackson Storm n	o	Min 39:00 25:05 34:47 34:55 29:33 14:59 15:47 03:17 00:45 00:28 00:28 00:28 00:28	Cord: 15 FG M-A 9-16 4-13 2-5 3-13 2-5 3-13 2-5 3-4 0-2 0-1 0-0 0-0 0-0 0-0 0-0 0-0 0-0 0-0 0-0	5-15 (8-4) M-A 5-8 0-3 0-1 1-6 1-4 0-0 0-1 0-0 0-0 0-0 0-0 0-0 0-0	B FT M-A 1-2 1-2 1-2 1-2 1-2 1-2 0-0	Re OR 4 1 0 1 1 1 0 0 0 0 0 0 12	bou DR 7 3 5 3 1 2 1 0 0 0 0 0 0 0 1 23	nds TOT 11 4 5 4 2 5 2 1 0 0 0 0 0 0 1 35	Fo PF 2 4 2 2 1 2 2 1 2 0 0 0 0 0 0 0 0 0 13	uls FD 3 3 1 6 0 1 0 0 1 0 0 0 0 0	TP 24 9 5 8 11 6 0 0 1 0 0 0 0 0 0	AS 4 0 2 7 2 1 3 1 0 0 0 0 0 20	TO 1 1 1 2 5 0 0 1 0 0 0 0 0 0 0 0 0 0 1 1 0 0 0 0 0 0 0 0 0 0 0 0 0	iical ST 0 1 0 1 1 1 1 0 0 0 0 0 0 0 0 0 0 4	Fou Blo BS 2 0 2 0 0 1 0 0 0 0 0 0 0 0 0 0 0 0 0 5	Cks BA 0 0 0 1 1 0 0 0 0 0 0 0 0 0 0 0 0 0 0	+/- -17 -20 -17 -13 -16 3 -5 -1 1 0 0 0 0 0 -17	1 st F ¹ 31 F 2 nd F ¹ 31 F GM F 31 F	G% PT% G% PT% F% G% PT% F%	15-37 4-12 1-2 11-29 3-11 4-8 26-66 7-23 5-10	40.59 33.39 509 37.99 27.39 509 39.49 30.49 50.09
NO. 15 20 0 4 33 34 2 11 1 3 14 25 50 Tear Tota	Is ardine - 64 Name Kessier Edward Kameron Edwa Sodrick Altman Cobey Ross Stylar Chavez Victor Ohia Obi Daryl Folk X, Keith Smith Robbie Skead Michael Wexler Jay Yoon Everett Perrot Jackson Storm h	rrds F G G G G	Min 39:00 25:05 34:47 34:55 29:33 14:59 15:47 03:17 00:28 00:28 00:28 00:28 00:28	Cord: 15 FG MA 9-16 4-13 3-13 2-5 5-12 3-13 3-5-12 3-4 0-2 0-1 0-0 0-0 0-0 0-0 0-0 0-0 0-0 0-0 0-0	5-15 (8-4 3P M-A 5-8 0-3 0-1 1-6 1-4 0-0 0-1 0-0 0-0 0-0 0-0 0-0 0-0	B) FT M-A 1-2 1-2 1-2 1-2 1-2 0-0 0-0 0-0 0-0 0-0 0-0 0-0 0-0 5-10 5-10	Re OR 4 1 0 1 1 1 0 0 0 0 0 0 12	bou DR 7 3 5 3 1 2 1 0 0 0 0 0 0 1	nds TOT 11 4 5 4 2 1 0 0 0 0 0 0 0 1 35	Fo PF 2 4 2 1 2 0 0 0 0 0 0 0 0 0 0 0 0 0	FD 3 3 1 6 0 1 0 0 1 0 0 0 1 15	TP 24 9 5 8 11 6 0 0 1 0 0 0 0 0 0	AS 4 0 2 7 2 1 3 1 0 0 0 0 0 0 0 0 0 0 0 0 0	TO 1 1 2 5 0 0 1 0 0 0 0 0 0 0 0 0 0 0 0 0	st 0 1 0 1 1 1 1 1 0 0 0 0 0 0 0 0 0 0 0	Fou BIO BS 2 0 2 0 0 1 0 0 0 0 0 0 0 0 5 Fou	Is::N cks BA 0 0 0 1 0 0 1 0 1 1 1 1 1<	+/- -17 -20 -17 -13 -16 3 -5 -1 1 0 0 0 0 0 -17	1 st F ¹ 31 F 2 nd F ¹ 31 F GM F 31 F	G% PT% G% PT% F% G% PT% F%	15-37 4-12 1-2 11-29 3-11 4-8 26-66 7-23 5-10	40.59 33.39 509 37.99 27.39 509 39.49 30.49 50.09

Biggest lead	us used a use	et	Points from	BYU	PEPP	Period b	by Pe	riod S	coring
Biggest lead	18 (2.0 0:46)	5 (15118:23)	Turnovers	14	6		1st	2nd	TOT
Best Scoring Run	8(1st 16:29)	6(1st 11:10)	Paint	52	20				
Lead Changes	3	8	Second Chance	13	14	BYU	32	49	81
Times Tied	8	3	Fast Breaks	6	4	PEPP	35	29	64
Time with Lead	23:26	13:27	Bench	15	7	PEPP	35	29	64



2019-20 BYU Men's Basketball Combined Team Statistics All games

Page 1/1 as of Mar 01, 2020

Game Records					Score by Periods				
Record	Overall	Home	Away	Neutral	Team	1st	2nd	ОТ	тот
ALL GAMES	24-7	14-1	6-5	4-1	BYU	1170		26	2498
CONFERENCE	13-3	8-0	5-3	0-0	вто			-	
NON-CONFERENCE	11-4	6-1	1-2	4-1	Opponents	962	1135	40	2137

	Diawar				Tota		3-Poi	nt	F-Thro	w		Reb	ounds									
NO.	Player	GP-GS	MIN	AVG	FG-FGA	FG%	3FG-FGA	3FG%	FT-FTA	FT%	OFF	DEF	тот	AVG	PF	DQ	Α	то	BLK	STL	PTS	AVG
23	CHILDS, Yoeli	18-18	515:44	28.7	167-285	.586	20-41	.488	45-83	.542	36	125	161	8.9	48	0	38	40	17	14	399	22.2
5	TOOLSON, Jake	31-31	1039:39	33.5	168-355	.473	82-174	.471	57-72	.792	15	131	146	4.7	44	0	125	60	13	33	475	15.3
30	HAWS, TJ	31-31	1004:53	32.4	161-341	.472	58-154	.377	64-84	.762	8	68	76	2.5	55	1	181	80	7	42	444	14.3
4	BARCELLO, Alex	31-31	929:44	30.0	107-217	.493	52-107	.486	29-33	.879	12	85	97	3.1	58	0	55	30	3	30	295	9.5
33	NIXON, Dalton	28-16	625:35	22.3	82-161	.509	24-63	.381	23-37	.622	28	93	121	4.3	78	3	42	28	10	18	211	7.5
40	LEE, Kolby	30-28	519:60	17.3	85-136	.625	7-14	.500	32-45	.711	39	57	96	3.2	60	1	21	26	3	7	209	7.0
2	SELJAAS, Zac	31-0	609:56	19.7	67-159	.421	36-101	.356	38-50	.760	22	103	125	4.0	66	1	27	25	8	23	208	6.7
44	HARDING, Connor	31-0	706:20	22.8	71-137	.518	34-77	.442	18-27	.667	12	89	101	3.3	53	0	43	24	1	11	194	6.3
21	KNELL, Trevin	19-0	109:47	5.8	11-33	.333	7-26	.269	0-0	.000	0	12	12	0.6	11	0	3	1	1	2	29	1.5
3	NIELD, Blaze	17-0	59:09	3.5	4-7	.571	1-2	.500	3-6	.500	0	2	2	0.1	5	0	7	1	0	0	12	0.7
25	BAXTER, Gavin	6-0	43:08	7.2	2-6	.333	0-0	.000	0-0	.000	4	4	8	1.3	6	0	2	5	3	0	4	0.7
24	TROY, Evan	22-0	66:57	3.0	5-9	.556	2-5	.400	0-2	.000	0	8	8	0.4	8	0	3	4	0	0	12	0.5
13	MAUGHAN, Taylor	17-0	28:47	1.7	2-3	.667	2-3	.667	0-0	.000	0	6	6	0.4	5	0	2	2	0	2	6	0.4
15	PEARSON, Cameron	13-0	15:21	1.2	0-1	.000	0-0	.000	0-0	.000	1	1	2	0.2	2	0	0	0	0	0	0	0.0
Теа	am										26	43	69					13				
Tot	tal	31	6275		932-1851	.504	325-768	.423	309-439	.704	203	827	1030	33.2	499	6	549	339	66	182	2498	80.6
Op	ponents	31	6275		800-1817	.440	189-608	.311	348-503	.692	259	784	1043	33.6	487	5	373	400	75	190	2137	68.9

Team Statistics

Team Results

leam statistics			Team Results	5			
	BYU	OPP	Date	Opponent	Score	Att	
Scoring	2498	2137	11/05/2019	Cal St. Fullerton	W	76-58	11116
Points per game	80.6	68.9	11/09/2019	San Diego St.	L	71-76	12567
Scoring margin	+11.6	-	11/13/2019	Southern Utah	W	68-63	10661
Field goals-att	932-1851	800-1817	11/15/2019	at Houston	W	72-71	7035
Field goal pct	.504	.440	11/20/2019	at Boise St.	Lot	68-72	6143
3 point fg-att	325-768	189-608	11/25/2019	vs UCLA	W	78-63	2400
3-point FG pct	.423	.311	11/26/2019	vs Kansas	L	56-71	2400
3-pt FG made per game	10.5	6.1	11/27/2019	vs Virginia Tech	W	90-77	2400
Free throws-att	309-439	348-503	11/30/2019	Montana Tech	W	98-63	10990
Free throw pct	.704	.692	12/04/2019	at Utah	Lot	95-102	11565
F-Throws made per game	10.0	11.2	12/07/2019	vs UNLV	W	83-50	11356
Rebounds	1030	1043	12/10/2019	Nevada	W	75-42	10570
Rebounds per game	33.2	33.6	12/14/2019	vs Utah St.	W	68-64	10291
Rebounding margin	-0.4	-	12/21/2019	Weber St.	W	91-61	11662
Assists	549	373	12/28/2019	Oral Roberts	W	79-73	12365
Assists per game	17.7	12.0	01/04/2020	Loyola Marymount	W	63-38	12422
Turnovers	339	400	01/09/2020	at Saint Mary's (CA)	Lot	84-87	3500
Turnovers per game	10.9	12.9	01/11/2020	Portland	W	96-70	13048
Turnover margin	+2.0		01/16/2020	San Diego	W	93-70	11339
Assist/turnover ratio	1.6	0.9	01/18/2020	at Gonzaga	L	69-92	6000
Steals	182	190	01/23/2020	at Pacific	W	74-60	3097
Steals per game	5.9	6.1	01/25/2020	at San Francisco	L	82-83	3006
Blocks	66	75	01/30/2020	Pepperdine	W	107-80	10939
Blocks per game	2.1	2.4	02/01/2020	Saint Mary's (CA)	W	81-79	15212
1 5	9	2.4	02/06/2020	at Portland	W	85-54	3013
Winning streak Home win streak	13	-	02/08/2020	San Francisco	W	90-76	14757
		-	02/13/2020	at Loyola Marymount	W	77-54	1533
Attendance	189392	50707	02/15/2020	at San Diego	W	72-71	2711
Home games-Avg/Game	15-12626	11-4610	02/20/2020	Santa Clara	W	85-75	12757
Neutral site-Avg/Game	-	5-5769	02/22/2020	Gonzaga	W	91-78	18987
			02/29/2020	at Pepperdine	W	81-64	3104



2019-20 BYU Men's Basketball Combined Team Statistics In Conference games

Page 1/1 as of Mar 01, 2020

Game Records				Score by Periods					
Record	Overall	Home	Away	Neutral	Team	1st	2nd	ОТ	тот
ALL GAMES	13-3	8-0	5-3	0-0	BYU	624	600	7	1330
CONFERENCE	13-3	8-0	5-3	0-0	вто		699	/	
NON-CONFERENCE	0-0	0-0	0-0	0-0	Opponents	521	600	10	1131

	Diaman				Tota	al	3-Poi	nt	F-Thre	w		Rebo	ounds									
NO.	Player	GP-GS	MIN	AVG	FG-FGA	FG%	3FG-FGA	3FG%	FT-FTA	FT%	OFF	DEF	тот	AVG	PF	DQ	Α	то	BLK	STL	PTS	AVG
23	CHILDS, Yoeli	12-12	348:01	29.0	116-203	.571	13-30	.433	27-52	.519	27	75	102	8.5	34	0	27	23	9	9	272	22.7
30	HAWS, TJ	16-16	531:56	33.2	90-179	.503	30-71	.423	46-55	.836	3	38	41	2.6	27	0	108	42	4	28	256	16.0
5	TOOLSON, Jake	16-16	530:19	33.1	88-183	.481	46-92	.500	33-44	.750	7	63	70	4.4	22	0	62	27	7	21	255	15.9
4	BARCELLO, Alex	16-16	491:52	30.7	48-98	.490	30-56	.536	13-14	.929	6	46	52	3.3	35	0	23	10	1	17	139	8.7
2	SELJAAS, Zac	16-0	324:00	20.3	37-87	.425	19-52	.365	18-26	.692	11	52	63	3.9	35	0	17	16	6	12	111	6.9
33	NIXON, Dalton	13-5	268:15	20.6	36-71	.507	8-25	.320	8-15	.533	13	35	48	3.7	32	0	15	10	4	6	88	6.8
40	LEE, Kolby	16-15	262:56	16.4	43-65	.662	4-9	.444	17-22	.773	19	31	50	3.1	29	0	6	9	2	4	107	6.7
44	HARDING, Connor	16-0	346:11	21.6	31-62	.500	16-37	.432	3-5	.600	6	41	47	2.9	26	0	22	11	1	8	81	5.1
24	TROY, Evan	10-0	24:46	2.5	3-6	.500	1-3	.333	0-0	.000	0	1	1	0.1	5	0	3	1	0	0	7	0.7
25	BAXTER, Gavin	6-0	43:08	7.2	2-6	.333	0-0	.000	0-0	.000	4	4	8	1.3	6	0	2	5	3	0	4	0.7
21	KNELL, Trevin	6-0	15:21	2.6	1-3	.333	1-3	.333	0-0	.000	0	1	1	0.2	0	0	0	0	0	0	3	0.5
3	NIELD, Blaze	10-0	21:44	2.2	1-2	.500	0-0	.000	2-3	.667	0	1	1	0.1	3	0	2	0	0	0	4	0.4
13	MAUGHAN, Taylor	9-0	10:01	1.1	1-1	1.000	1-1	1.000	0-0	.000	0	2	2	0.2	1	0	0	0	0	1	3	0.3
15	PEARSON, Cameron	6-0	06:28	1.1	0-0	.000	0-0	.000	0-0	.000	1	0	1	0.2	2	0	0	0	0	0	0	0.0
Теа	am		-								11	21	32					5				
Tot	tal	16	3225		497-967	.514	169-380	.445	167-236	.708	108	411	519	32.4	257	0	287	159	37	106	1330	83.1
Op	ponents	16	3225		411-917	.448	106-322	.329	203-280	.725	128	402	530	33.1	253	3	202	216	39	102	1131	70.7

Team Statistics


Team Results

			Team Result	J			
	BYU	OPP	Date	Opponent	Score	Att.	
Scoring	1330	1131	01/04/2020	Loyola Marymount	W	63-38	12422
Points per game	83.1	70.7	01/09/2020	at Saint Mary's (CA)	Lot	84-87	3500
Scoring margin	+12.4	-	01/11/2020	Portland	W	96-70	13048
Field goals-att	497-967	411-917	01/16/2020	San Diego	W	93-70	11339
Field goal pct	.514	.448	01/18/2020	at Gonzaga	L	69-92	6000
3 point fg-att	169-380	106-322	01/23/2020	at Pacific	W	74-60	3097
3-point FG pct	.445	.329	01/25/2020	at San Francisco	L	82-83	3006
3-pt FG made per game	10.6	6.6	01/30/2020	Pepperdine	W	107-80	10939
Free throws-att	167-236	203-280	02/01/2020	Saint Mary's (CA)	W	81-79	15212
Free throw pct	.708	.725	02/06/2020	at Portland	W	85-54	3013
F-Throws made per game	10.4	12.7	02/08/2020	San Francisco	W	90-76	14757
Rebounds	519	530	02/13/2020	at Loyola Marymount	W	77-54	1533
Rebounds per game	32.4	33.1	02/15/2020	at San Diego	W	72-71	2711
Rebounding margin	-0.7	-	02/20/2020	Santa Clara	W	85-75	12757
Assists	287	202	02/22/2020	Gonzaga	W	91-78	18987
Assists per game	17.9	12.6	02/29/2020	at Pepperdine	W	81-64	3104
Turnovers	159	216					
Turnovers per game	9.9	13.5					
Turnover margin	+3.6	-					
Assist/turnover ratio	1.8	0.9					
Steals	106	102					
Steals per game	6.6	6.4					
Blocks	37	39					
Blocks per game	2.3	2.4					
Winning streak	9	-					
Home win streak	8	-					
Attendance	109461	25964					
Home games-Avg/Game	8-13683	8-3246					
Neutral site-Avg/Game		0-0					

BROADCAST ROSTER



#1 WYATT LOWELL 6-10 | 205 | Sophomore | Forward Gilbert, Arizona | Utah Valley



#2 ZAC SELJAAS 6-7 | 215 | Senior | Guard Bountiful, Utah |Bountiful HS



#3 BLAZE NIELD 6-1 | 185 | Sophomore | Guard Lehi, Utah | USU Eastern



#4 ALEX BARCELLO 6-2 | 180 | Junior | Guard Chandler, Arizona | Arizona



#5 JAKE TOOLSON 6-4 | 190 | Senior | Guard Gilbert, Arizona | Utah Valley



#10 JESSE WADE 6-1 | 175 | Sophomore | Guard Kaysville, Utah | Gonzaga



#13 TAYLOR MAUGHAN 6-4 | 200 | Senior | Guard Fullerton, California | BYU-Hawaii



#15 CAMERON PEARSON 6-0 | 175 | Freshman | Guard Lakewood, Colorado | Chatfield HS



#21 TREVIN KNELL 6-5 | 190 | Freshman | Guard Woods Cross, Utah | Woods Cross HS





#24 EVAN TROY 6-5 | 180 | Senior | Guard Longview, Washington | Mark Morris HS





#42 RICHARD HARWARD 6-11 | 255 | Junior | Forward Orem, Utah | Utah Valley



#44 CONNOR HARDING 6-6 | 185 | Sophomore | Guard Pocatello, Idaho | Highland HS



#30 TJ HAWS 6-4 | 170 | Senior | Guard Alpine, Utah | Lone Peak HS



#33 DALTON NIXON 6-7 | 215 | Senior | Forward Orem, Utah | Orem HS



#40 KOLBY LEE 6-9 | 240 | Sophomore | Forward Meridian, Idaho | Rocky Mountain HS



MARK POPE Head Coach (1st Season)