

BYU WOMEN'S BASKETBALL

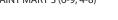
Josh Carter, BYU Athletic Communications | O: (801) 422-4908 | C: (801) 602-6384 | cougarpr@byu.edu | www. byucougars.com

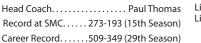
Josh Carte	r, BYU Athletic Commu	nications O:	(801) 422-49
	BYU 2020-21 S0	CHEDULE	
Date	Opponent	Time/Result	TV
NOVEMBER			
Fri. 11/27	LSU @ S.Point Shootout	W, 67-51	S. Point
Sat. 11/28	Wash. @ S. P. Shootout	L, 77-48	S. Point
DECEMBER			
Mon. 12/7	@ Utah State	W, 87-66	M. West
Thu. 12/10	Montana State	W, 72-58	BYUtv App
Fri. 12/18	Southern Utah	W, 84-74.	Pluto TV
Mon. 12/28	San Francisco*	W, 70-46	BYUtv
Wed. 12/30	Santa Clara*	W, 76-50	BYUtv
JANUARY			
Mon. 1/4	@ San Diego*	L, 58-56	WCC Net
Thu. 1/7	@ Loyola Marymount	* W, 71-57	WCC Net
Thu. 1/14	Saint Mary's*	W, 80-63	BYUtv
Thu. 1/21	@ Portland*	Postponed	WCC Net
Tues. 1/26	Pacific*	W, 81-60	BYUtv App
Sat. 1/30	San Diego*#	Postponed	BYUtv
FEBRUARY			
Tues. 2/2	Gonzaga	L, 63-56	WCC Net
Thu. 2/4	Pepperdine*	W, 75-61	BYUtv App
Sat. 2/6	Loyola Marymount*	W, 69-50	BYUtv
Tues. 2/9	@ Pepperdine	W, 57-43	WCC Net
Thu. 2/11	@ Pacific*	W, 65-52	WCC Net
Sat. 2/13	@ St. Mary's*	12 p.m. PST	WCC Net
Thu. 2/18	Gonzaga*	6 p.m. MST	BYUtv
Sat. 2/20	Portland*	2 p.m. MST	BYUtv
Thu. 2/25	@ Santa Clara*	TBA	WCC Net
Sat. 2/27	@ San Francisco*	12 p.m. PST	WCC Net
MARCH			
Th-Tu 4-9	@ WCC Champs.	TBA	TBA
Fri. 3/19	@ NCAA First Round	TBA	TBA
A A II Commenter	To		

^All times local to site

* indicates West Coast Conference game # Indicates double header with men's team

SAINT MARY'S (6-9, 4-8)





GAME INFORMATION

BYU (13-3, 9-2)



Head Coach. Jeff Judkins Career Record 424-197 (20th Season) Record at BYU Same SERIES HISTORY

2020-21 BYU STORYLINES

- The Cougars, fresh off a 65-52 road win over Pacific on Thursday, have won four straight and seven of their last eight
- BYU remains in 2nd place in the WCC standings, 2.5 games behind No. 17 Gonzaga and a game ahead of third-place San Diego
- Lauren Gustin is the nation's second-leading rebounder (12.9 rpg) and ranks 15th in the country for double-doubles with nine
- Sara Hamson is averaging 2.8 blocks per contest, good for 15th in the NCAA
- Shaylee Gonzales, the WCC's second-leading scorer, leads the team in scoring (17.9 ppg), assists (3.9 apg) and steals (2.5 spg)
- Following Gonzales, Paisley Johnson Harding (12.6 ppg), Gustin (11.9 ppg) and Tegan Graham round out BYU's top four scorers
- As a team, the Cougars rank 13th in the nation in field-goal percentage defense (.346) and 17th in assists per game (17.2)

PROBABLE STARTERS



#2 | Shaylee Gonzales Guard | 5-10 | So.R. Gilbert, AZ Mesquite HS



#5 | Maria Albiero Guard | 5-8 | Sr. Londrina, Brazil | Neuse Christian Academy



#12 | Lauren Gustin Forward | 6-1 | So. Salem, UT Salem Hills HS/SLCC



#13 | Paisley Johnson Harding Guard | 5-9 | Sr. Everett, WA | Glacier Peak HS



#22 | Sara Hamson Center | 6-7 | Sr. Lindon, UT | Pleasant Grove HS

GP/GS	MPG	Pts	Reb	Ast	Stl	FG%	3PT%	FT%
16/16	33.8	17.9	5.6	3.9	2.5	.450	.308	.766

Guard | 5-10 | So.RS Filled the stat sheet vs. Pacific with 14 points, four rebounds, four assists, one block and one steal

Notes: 2nd in the WCC in scoring ... Averaging team-highs in points (17.9), steals (2.5) and assists (3.9)

GP/GS	MPG	Pts	Reb	Ast	Stl	FG%	3PT%	FT%
16/16	30.3	6.1	3.3	3.7	0.5	.348	.298	.864

Recorded nine points, six rebounds, three assists and a block agains the Tigers Notes: Averaged 6.0 points, 3.2 assists and 2.7 rebounds per game last season ... shot 34.6% from the field and 36% from three in 2019-20

GP/	/GS	MPG	Pts	Reb	Ast	Stl	FG%	3PT%	FT%
15/	/15	31.9	11.9	12.9	1.8	0.8	.480	.000	.640

Tallied her ninth double-double of the season against Pacific with a game-high 13 rebounds and 10 points

Notes: Ranks 2nd in the country in rebounds per game (12.9) ... Named the WCC Player of the Week for Jan. 18, 2021

GP/GS	MPG	Pts	Reb	Ast	Stl	FG%	3PT%	FT%
16/16	28.3	12.6	1.8	3.1	0.7	.398	.313	.762

Scored 14 points to go along with three rebounds and two assists in 32 minutes of play vs. the Tigers

Notes: Named to 2019-20 WCC First Team ... two time Preseason All-WCC Team honoree

GP/GS	MPG	Pts	Reb	Blk	Stl	FG%	3PT%	FT%
16/16	16.1	4.9	4.1	2.8	0.9	.750	.000	.700

Posted six points, seven rebounds, three blocks, one assist and one steal against Pacific $\,$

Notes: Named to 2020-21 Lisa Leslie Award watch list ... recently passed her sister, Jennifer, as No. 2 on BYU's all-time career blocks list

20	020-21 OFF THE	BENC	H				
No	o. Name	Pos.	Ht.	Yr.	Pts.	Reb. Hometown	Last Game
<u>1</u> 1	I Kaylee Smiler	G	5-8	So.	4.1	1.1 Hamilton, New Zealand	4 ast, 1 stl, 18 mins
10	Tegan Graham	G	6-0	Gr.	8.5	2.9 Wellington, New Zealand	5 pts, 5 reb, 2 ast, 1 blk, 26 mins
15	Malli Perri	F	6-5	So.	2.5	1.8 Pleasant Grove, UT	4 pts, 1 ast, 1 blk, 12 mins
21	Tahlia White	F	6-0	Fr./RS.	2.0	1.0 Orem, UT	3 pts, 6 mins
32	Signe Glantz	F	6-1	So.	0.0	0.3 Ostersund, Sweden	DNP
34	4 Kyra Beckman	F	6-2	Fr./RS	0.8	1.6 Snohomish, WA	1 min
42	! Kayla Belles-Lee	F	6-2	Jr.	1.0	1.0 Ithaca, MI	DNP
4	Devry Millett	G	5-10	So.	0.3	0.0 Folsom, CA	DNP
3	Kate Vorwaller	G	5-9	Fr.	1.7	0.0 Salt Lake City, UT	DNP
1	Megan Stevenson	G	6-0	Fr.	0.0	0.0 Purcellville, VA	DNP

UNIVERSITY			202	20-21 NU	MERICAL	ROSTER	
Location	Provo, UT 84602	No. Name	Pos.	Ht.	CI.	Hometown/Previous School	
Elevation	4,553 feet	01 Megan Stevenson 02 Shaylee Gonzales	F G	6-0 5-10	Fr. So./RS	Purcellville, VA/Loudoun Valley HS Gilbert, AZ/Mesquite HS	
Enrollment	29,672	03 Kate Vorwaller	G	5-9	Fr.	Salt Lake City, UT/Skyline HS	
Founded	October 15, 1875	04 Devry Millett	G	5-10	So.	Folsom, CA/Folsom HS	
Owned	Church of Jesus Christ	05 Maria Albiero 10 Tegan Graham	G G	5-8 6-0	Sr. Gr.	Londrina, Brazil/Neuse Christian A. Wellington, NZ/Wellington Girls Co./Colgate	
Nickname	Cougars	11 Kaylee Smiler	G	5-8	So.	Hamilton,NZ/Melville HS	
Mascot	Cosmo the Cougar	12 Lauren Gustin	F	6-1	So./RS	Salem, UT/Salem Hills/ID/SLCC	
Colors	Dark Blue and White	- 13 Paisley Johnson Harding 15 Malli Perri	G F	5-9 6-5	Sr. Jr.	Everett, WA/Glacier Peak HS Pleasant Grove, UT/Pleasant G. HS	
Arena/Capacity	Marriott Center/19,000	21 Tahlia White	F	6-0	Fr./RS	Orem, Utah/Mountain View HS	
President	Kevin J Worthen (BYU, 1982)	22 Sara Hamson 32 Signe Glantz	C F	6-7 6-1	Sr. Jr.	Lindon, Utah/Pleasant Grove HS Ostersund, Sweden/Lulea Ggymnsasie Sk.	
Athletic Director	Tom Holmoe (BYU, 1983)	34 Kyra Beckman	F	6-2	Fr.	Snohomish, WA/Snohomish HS	
SeniorWomen's Administrator	Liz Darger (BYU, 2000, 2004)	42 Kayla Belles-Lee	F	6-2	Jr.	Ithaca, Mich. / Ithaca HS/MichiganSt.	
TEAM		Head Coach: Jeff Judkins (Utah Assistant Coaches: Rav Stewart	,		e Dav (BYU 2	2002), Lee Cummard (BYU 2009, 2018)	
Head Coach	Jeff Judkins (Utah, 1978)	Graduate Assistant: Mike Shree	,	,,	/ (,, , , , , , , , , , , , , , , , , , , ,	
Seasons	Entering 20th Year		Director of Basketball Operations: Xojian Harry Strength & Conditioning Coach: Steven Arnold				
Overall Career Becard	411 104	Strength & Conditioning Coach.	O'GAGII YI	molu			

Athletic Trainer: Jeff Hurst

TEAM	
Head Coach	Jeff Judkins (Utah, 1978)
Seasons	Entering 20th Year
Overall Career Record	411-194
Record at BYU	Same
Assistant Coach	Ray Stewart (UVU, 2000)
Assistant Coach	Melanie Day (BYU, 2002)
Assistant Coach	LeeCummard(BYU2009,2018)
2019-20 Team Record	18-11
2019-20 WCC Record/Finish	13-5/2ndT
2019-20 Post Season	Canceled, COVID-19
Starters Returning/Lost	3/1
LetterwinnersReturning/Lost	5/4
Returning Redshirts	4
Transfers	2
Newcomers	2

COMMUNICATIONS Women's Basketball Dir. Duff Tittle 801-422-4908 Direct Office Number Cell Number 801-372-4401 Email Address duff_tittle@byu.edu Women's Basketball Assistant Dir. Josh Carter Cell Number 801-602-6384 **Email Address** cougarpr@byu.edu Main Office Number 801-422-8948 Website byucougars.com Facebook facebook.com/byuwomensbasketball Twitter twitter.com/byuwbb Instagram byuwbb AthleticCommunicationsAddress 331 SAB, Provo, Utah 84602

ROSTER BREAKDOWN

J	Chautaua Datumainau (2)	KOSTERE	SKEAKDO	/V IN		
	Starters Returning: (3) 05 Maria Albiero 13 Paisley Johnson Harding 22 Sara Hamson	Sr. Sr. Sr.	6.0 ppg 15.2 ppg 7.0 ppg	2.7 rpg 3.8 rpg 7.9 rpg	3.2 apg 3.1 apg 4.7 bpg	
	Starters Lost: (1) 01 Brenna Drollinger	Sr.	12.2 ppg	4.7 rpg	4.3 apg	
	Lettewinners Returning: (5) 04 Devry Millett 11 Kaylee Smiler 15 Malli Perri 32 Signe Glantz	Sr. So. Jr. Jr.	1.0 ppg 1.8 ppg 1.8 ppg 0.8 ppg	0.0 rpg 1.6 rpg 1.2 rpg 0.9 rpg	0.0 apg .78 apg .21 apg .25 apg	
	Letterwinners Lost: (4) 03 Shalae Salmon 20 Leilani Otuafi 30 Lucy Stewart 33 Jasmine Moody	Sr. Fr. Fr. Sr.	5.0 ppg 1.9 ppg 0.7 ppg 6.7 ppg	4.6 rpg 1.1 rpg 0.3 rpg 4.3 rpg	0.59 apg 0.83 apg 0.33 apg 0.65 apg	
	Returning Redshirt: (4) 02 Shaylee Gonzales 12 Lauren Gustin 21 Tahlia White 34 Kyra Beckman	So. So. Fr. Fr.	17.0 ppg 6-1 6-0 6-2	5.6 rpg F F F	4.1 apg^	
	Transfers: (2) 10 Tegan Graham/Colgate U. 42 Kayla Belles-Lee/Mich. St.	Gr. Jr.	6-0 6-2	G F		
	Newcomers: (2) 01 Megan Stevenson 03 Kate Vorwaller	Fr. Fr.	6-0 5-9	F G		
	^ Indicates stats from 2018-19 seas	son				

2020-21 TEAM CAPTAINS

Paisley Johnson Harding
Maria Albiero
Sara Hamson

PRONUNCIATION GUIDE:

02 Shaylee Gonzales SHAY - lee
21 Tahlia White: Tah-LEE-ah
32 Signe Glantz: SIG-nay
Xojian Harry: ZO-gian

COUGARS CLOSE OUT ROAD TRIP AT SAINT MARY'S

MORAGA, Calif. — BYU women's basketball will close its three-game California road trip when it faces Saint Mary's on Saturday, Feb. 13, at the University Credit Union Pavilion. Tip-off is scheduled for 12 p.m. PST and the game will be streamed live on the WCC Network.

ABOUT BYU (13-3, 9-2)

- The Cougars, fresh off a 65-52 road win over Pacific on Thursday, have won four straight and seven of their last eight
- BYU remains in 2nd place in the WCC standings, 2.5 games behind No. 17 Gonzaga and a game ahead of third-place San Diego
- Lauren Gustin is the nation's second-leading rebounder (12.9 rpg) and ranks 15th in the country for double-doubles with nine
- Sara Hamson is averaging 2.8 blocks per contest, good for 15th in the NCAA
- Shaylee Gonzales, the WCC's second-leading scorer, leads the team in scoring (17.9 ppg), assists (3.9 apg) and steals (2.5 spg)
- Following Gonzales, Paisley Johnson Harding (12.6 ppg), Gustin (11.9 ppg) and Tegan Graham round out BYU's top four scorers
- As a team, the Cougars rank 13th in the nation in field-goal percentage defense (.346) and 17th in assists per game (17.2)

ABOUT SAINT MARY'S (5-15, 3-11)

- The Gaels, who lost 82-73 to San Diego at home on Thursday, have lost five straight and currently sit in 9th place in the WCC standings
- Junior guard Taycee Wedin (12.3 ppg) and senior guard Madeline Holland (11.9 ppg) pace Saint Mary's in scoring
- Senior guard Brianna Simonich leads the Gaels in rebounds (8.7 rpg), assists (2.7 apg) and steals (1.5 spg)
- As a team, the Gaels rank fifth in the WCC in field-goal percentage (.414) and three-point field goal percentage (.329). They also rank third in the conference in three-pointers per game (6.9)
- Last season, Saint Mary's finished 7th in the WCC regular season standings. The Gaels were picked to finish 5th in the 2020-21 WCC Preseason Poll

SERIES HISTORY

- BYU holds a 13-10 all-time series lead over the Gaels
- The Cougars are 4-6 when playing Saint Mary's in Moraga
- Earlier this season, BYU defeated the Gaels 80-63 in the Marriott Center

UP NEXT

BYU returns to the Marriott Center next week for its final homestand of the regular season, taking on No. 17 Gonzaga on Thursday, Feb. 18, at 6 p.m. MST. The contest will be broadcast live on BYUtv and on the BYUtv App.

TEAM COMPARISON

CATEGORY	BYU	SMC
W-L	13-3	5-15
Last 10	9-2	3-7
Last 5	4-1	0-5
PPG	69.6	63.7
FG%	.444	.419
3FG%	.341	.342
FT%	.727	.702
RPG	38.3	37.1
Assist/Game	17.2	12.2
TO/Game	14.6	20.1
Steals/Game	6.9	6.5
Blocks/Game	4.6	2.5

BYU STAT LEADERS

CATEGORY	PLAYER
Scoring: 17.9 ppg	#2 Shaylee Gonzales
Rebounds: 12.9 rpg	#12 Lauren Gustin
Assists: 3.9 apg	#2 Shaylee Gonzales
Steals: 2.5 spg	#2 Shaylee Gonzales
Blocks: 2.8 bpg	#22 Sara Hamson

NATIONAL RANKINGS

ASSOCIATED PRESS Top 25 Poll

	School	Record
1.	South Carolina (29)	(15-1)
	UConn	(13-1)
3.		(18-1)
	North Carolina State (1)	
	Stanford	(17-2)
	Texas A&M	(18-1)
7.	Baylor	(14-2)
8.	UCLA	(11-3)
9.	Maryland	(13-2)
10.	Arizona	(11-2)
11.	Oregon	(12-3)
T-1.	2. Michigan	(10-1)
T-1.	2. Ohio State	(12-2)
14.	South Florida	(10-1)
15.	Indiana	(11-4)
16.	Tennessee	(12-3)
17.	Gonzaga*	(16-2)
18.	Arkansas	(14-7)
19.	West Virginia	(15-2)
	Kentucky	(13-5)
	Northwestern	(11-3)
22.	DePaul	(10-4)
23.	South Dakota State	(15-2)
	Georgia	(14-4)
	Missouri State	(11-2)
25.	Wild State	(112)

Others receiving votes: Mississippi State 45, Syracuse 9, Oklahoma State 8, Georgia Tech 8, Stephen F Austin 6, Rice 2, Iowa State 1, Virginia Tech 1

*Denotes BYU opponent

SMC STAT LEADERS

CATEGORY	PLAYER
Scoring: 12.3 ppg	#4 Taycee Wedin
Rebounds: 8.7 rpg	#24 Brianna Simonich
Assists: 2.7 apg	#24 Brianna Simonich
Steals: 1.5 spg	#24 Brianna Simonich
Blocks: 0.5 bpg	#22 Ellie Croco

BYU WOMEN'S BASKETBALL COACH JUDKINS-4

CAREER HIGHLIGHTS

- ▶ Reached 400th win on Dec. 30, 2019 at Pepperdine with a 65-47 victory
- ▶ Twelve 20-plus win seasons: most recent, in 2018-19; most wins (28) 2013-14
- ▶ Nine NCAA tournament appearances: most recent, 2018-19; best finish Sweet 16 (twice, 2013-14 and 2001-02)
- ▶ Five WNIT postseason tournament appearances: most recent, 2016-17, in 2012-13 advancing to Third Round. Best finish, Quarterfinal Round (Elite Eight) 2010-11
- ▶ Four conference coach of the year awards: 2015-16 WCC, 2010-11, 2006-07, 2005-06 MWC
- ➤ Three conference regular season titles: WCC (2015-16); MWC (2005-06 and 2006-07)
 ➤ Four conference tournament crowns: WCC (2018-19); WCC (2014-15); WCC (2011-12); MWC (2001-02)
- ▶ Coached six All-Americans: Morgan Bailey, Lexi Eaton Rydalch, Jennifer Hamson, Kristen Riley, Ambrosia
- ▶ Coached seven conference players of the year: Cassie Broadhead, Lexi Eaton Rydalch, Morgan Bailey, Jennifer Hamson, Kristen Riley, Dani Kubik Wright, Ambrosia Anderson,
- ▶ Coached four conference defensive player of the year:Sara Hamson (2019-20 & 2017-18), Kalani Purcell, Jennifer Hamson, Mindy Bonham
- ▶ Coached two conference sixth player of the year: Coriann Fraughton, Kristen Riley
- ▶ Has coached 57 all-conference players
- ▶ 101 players have garnered academic citations
- ▶ Has had three player named to the All-Freshman Team: Brenna Chase, Sara Hamson, Shaylee Gonzales
- ▶ Four players have been named to the All-Defensive Team, while three others have been named Newcomer of the Year, most recently Shaylee Gonzales (2018-19)
- ▶ Eleven players have been named to respective conference championships all-tournament teas; three have picked up a tournament MVP awards, most recent, Paisley Johnson in 2019 WCC Championships
- ▶ Became BYU's women's basketball all-time winningest coach with his 220th career win when the Cougars defeated Pepperdine, 80-56 on Jan. 12, 2012

Coaching Experience

- Assistant Coach (men) University of Utah (1989-99)
- ▶ Assistant Coach (women) BYU (2000-01)

- ▶ NBA with Boston Celtics, Portland Trailblazers, Detroit Pistons, Utah Jazz. Drafted in the second round by the Boston Celtics in 1978, the same year the Celtics selected Larry Bird with the sixth pick overall
- ▶ University of Utah 1974-78 leading Utah to one conference championship and two berths in the NCAA tourna-
- ▶ While at Utah was a second team Academic All-American, a three-time District VII academic selection and a three-time First Team All-WAC honoree
- ▶ Member of the 1977 United States World Games team that captured the gold medal

Education

University of Utah - Physical and Health Education bachelor's degree, 1978

- ▶ Married to Mary Kay
- ▶ Has five children and 16 grandchildren

Jeff Judkins - BYU Coaching Career

Year	Record	Postseason
2001-02	24-9	NCAA Sweet Sixteen
2002-03	19-12	NCAA First Round
2003-04	15-14	DNC
2004-05	19-11	WNIT First Round
2005-06	26-6	NCAA Second Round
2006-07	23-10	NCAA First Round
2007-08	13-16	DNC
2008-09	18-11	DNC
2009-10	23-10	WNIT Quarterfinals
2010-11	25-9	WNIT Third Round
2011-12	26-7	NCAA First Round
2012-13	23-11	WNIT Third Round
2013-14	28-7	NCAA Sweet 16
2014-15	23-10	NCAA First Round
2015-16	26-7	NCAA Second Round
2016-17	20-12	WNIT First Round
2017-18	16-14	DNC
2018-19	26-7	Second Round
2019-20	18-11	Canceled
2020-21	13-3	
RECORD:	424-197 (.680)	



Head Coach Jeff Judkins

Years at BYU: 20th season Overall Record: 424-197 At BYU: Same

BYU WOMEN'S BASKETBALL TEAM RECORDS-5

TEAM SUPERLATIVES

CATEGORY RECORD BYU leads at the half 12-0 Opponent leads at the half 1-3 Score is tied at the half 0-0 Game goes into overtime 0-0 BYU shoots 50% or better 3-0 Opponent shoots 50% or better 0-0 BYU makes 5 or more 3-pointers 11-3 Opponent makes 5 or more 3-pointers 9-3 BYU outrebounds opponent 13-0 Opponent outrebounds BYU 2-1 Rebounds are equal 0-0 BYU has 16 or less turnovers 11-2 Opponent has 16 or less turnovers 9-3 BYUhas 17-20 turnovers 0-0 Opponent has 17-20 turnovers 4-0 BYU has 20+ turnovers 2-1 Opponent has 20+ turnovers 1-0 BYU dishes out more assists 13-1 Opponent dishes out more assists 0-1 Assists are equal 1-0 BYU has more blocks 7-1 Opponent has more blocks 3-1 Blocks are equal 3-1 BYU records more steals 6-0 Opponent records more steals 5-3 Steals are equal 2-0 Last 5 games 4-1 Longest win streak 5-0 Games played in November 1-1 Games played in December 5-0 Games played in January 3-1 Games played in February 4-1 Games played in March 0-0 Played on Monday 2-1 Played on Tuesday 2-1 Played on Wednesday 1-0 Played on Thursday 5-0 Played on Friday 2-0 Played on Saturday 1-1

2020-21 TEAM HIGHS

CATEGORY	RECORD	OPPONENT
Points	87	vs. USU, 12/7/20
Rebounds	47	vs. USF, 12/28/20
3-Pointers	14	vs. MSU, 12/10/20
Assists	21 (3x)	last vs. PEPP, 2/4/21
Blocks	11	at PEPPE, 2/9/21
Steals	14	vs. PAC, 1/26/21
Field Goal Percentage	.541	vs. SUU, 12/18/20
3-Point Field Goal Percentage	.611	vs. LSU, 11/27/20
Free-Throw Percentage	100	vs. LSU, 11/27/20

2020-21 TEAM LOWS

CATEGORY	RECORD	OPPONENT
Points	48	vs. Washington, 11/28/20
Rebounds	26	vs. Washington, 11/28/20
3-Pointers	3	vs. USF, 12/28/20
Assists	8	vs. Washington, 11/28/20
Blocks	0	vs. USU, 12/7/20
Steals	2	vs. MSU, 12/10/20
Field Goal Percentage	.273	vs. Washington, 11/28/20
3-Point Field Goal Percentage	.200	vs. USF, 12/28/20
Free-Throw Percentage	.500	at USD, 1/4/20

TEAM IN NCAA RANKINGS (as of Feb. 12)

CATEGORY	RANKING
Field-Goal Percentage Defense	13th (.346)
Assists Per Game	17th (17.2)
Total Blocks	36th (73)
Assist/Turnover Ratio	37th (1.18)
Scoring Defense	43rd (58.1)

PLAYERS IN NCAA RANKINGS (as of Feb. 12)

CATEGORY	PLAYER	RANKING
Rebounds Per Game	Lauren Gustin	2nd (12.9)
Def. Rebounds Per Game	Lauren Gustin	2nd (9.5)
Blocks Per Game	Sara Hamson	15th (2.8)
Double Doubles	Lauren Gustin	17th (9)
Total Steals	Shaylee Gonzales	39th (40)

SCHOOL PLAYER CAREER RECORDS

CATEGORY	PLAYER	BYU RECORD
1,000-point Club	Ambrosia Anderson	No. 21: 1,285
	Paisley J.Harding	No. 22: 1,250
3-Pointers	Thais Kidd	No. 10: 171
	Paisley J. Harding	No. 11: 149
Blocks	Tresa Spaulding Hamson	No. 1: 494
	Sara Hamson	No. 2: 368
Rebounds	Lauren Riley Varley	No. 12: 673
	Sara Hamson	No. 13: 659

WEST COAST CONFERENCE INFORMATION-6

2020-21 WCC STANDINGS

Place	Team	WCC	Pct.	Overall	Pct.
1	No. 17 Gonzaga	12-0	1.000	17-2	.895
2	BYU	9-2	.818	13-3	.813
3	San Diego	7-2	.778	10-4	.714
4	Santa Clara	8-5	.615	12-7	.632
5	Portland	7-5	.583	10-8	.556
6	San Francisco	7-7	.500	11-9	.550
7	LMU	4-8	.333	5-12	.294
8	Pacific	4-9	.308	6-10	.375
9	Saint Mary's	3-11	.214	5-15	.250
10	Pepperdine	0-12	.000	3-13	.188

2020-21 PRESEASON WCC COACHES' POLL

Place	Team(1stPlaceVotes)	Pts.	Overall	Conf.	2018 Finish
1	GONZAGA (7)	79	28-3	17-1	1st
2	BYU (2)	73	18-11	13-5	2ndT
3	PORTLAND (1)	64	21-11	11-7	4th
4	SAN DIEGO	53	20-11	13-5	2ndT
5	ST. MARY'S	44	12-19	6-12	7th
6	PACIFIC	42	17-14	9-9	5th
7	PEPPERDINE	28	16-15	8-10	6th
8	LMU	25	7-25	3-15	10th
9	SANTA CLARA	22	12-19	5-13	8thT
10	SAN FRANCISCO	20	12-19	5-13	8thT

2020-21 PRESEASON ALL WCC TEAM

Player	Team	Year	Position
Haylee Andrews	Portland	Jr.	Guard
Alex Fowler	Portland	So.	Forward
Shaylee Gonzales	BYU	So.	Guard
Sara Hamson	BYU	Sr.	Center
Valerie Higgins	Pacific	Sr.	Guard
Paisley Johnson Harding	BYU	Sr.	Guard
Brooklyn McDavid	Pacific	Sr.	Forward
Myah Pace	San Diego	Sr.	Guard
Sam Simons	St. Mary's	Jr.	Guard
Jill Townsend	Gonzaga	Sr.	Guard
Jenn Wirth	Gonzaga	Sr.	Forward

2020-21 WCC STATS (as of Feb. 8)

BYU Team Stats	All Games	WCC Games
SCORING OFFENSE	3rd (70.86)	2nd (70.4)
SCORING DEFENSE	3rd (59.6)	3rd (56.4)
SCORING MARGIN	2nd (+11.3)	2nd (+14.0)
FREE THROW PERCENTAGE	4th (.729)	8th (.675)
FIELD GOAL PERCENTAGE	2nd (.452)	2nd (.447)
FIELD GOAL PERCENTAGE DEFENSE	1st (.356)	1st (.338)
3-POINT FIELD GOAL PERCENTAGE	3rd (.340)	6th (.306)
3-POINT FG PERCENTAGE DEFENSE	3rd (.295)	3rd (.289)
REBOUNDING OFFENSE	3rd (37.8)	1st (40.6)
REBOUNDING DEFENSE	4th (34.3)	6th (35.7)
REBOUNDING MARGIN	2nd (+3.5)	2nd (+4.9)
BLOCKED SHOTS PER GAME	2nd (3.9)	2nd (4.6)
ASSISTS PER GAME	2nd (17.1)	1st (17.8)
STEALS PER GAME	8th (7.1)	7th (7.9)
TURNOVER MARGIN	4th (+0.8)	3rd (+1.7)
ASSIST/TURNOVER RATIO	2nd (1.18)	1st (1.3)
OFFENSIVE REBOUNDS	8th (10.3)	5th (11.2)
DEFENSIVE REBOUNDS	1st (27.5)	1st (29.3)
3-POINT FIELD GOALS MADE	2nd (7.2)	4th (6.3)

BYU Individual Stats	All Games	WCC Games
SCORING	Gonzales 2nd/18.3	4th/16.7
SCORING	Gustin 10th/12.3	13th/11.6
SCORING	Harding 12th/11.9	12th/11.7
REBOUNDING	Gustin 1st/13.2	1st/14.0
REBOUNDING	Gonzales 14thT/5.6	8th/6.3
FIELD GOAL PCT	Gustin 5th/.481	-
FIELD GOAL PCT	Gonzales 6th/.470	7th/.423
ASSISTS	Gonzales 6th/3.9	4th/4.7
ASSISTS	Albiero 7th/3.7	8th/3.7
ASSISTS	Harding 10th/3.0	10th/3.0
FREE THROW PERCENTAGE	-	Gonzales 7th/.719
STEALS	Gonzales 3rd/2.6	4th/3.1
3-POINT FG PER GAME	Graham 5th/1.8	3rd/2.1
3-POINT FG PER GAME	Gonzales 10th/1.5	-
3-POINT FG PER GAME	Harding 12thT/1.4	13th/1.1
BLOCKED SHOTS	Hamson 2nd/2.3	1st/2.8
BLOCKED SHOTS	-	Smiler 11th/0.63
BLOCKED SHOTS	-	Perri 15thT/0.50
ASSIST/TURN RATIO	Albiero 6th/1.7	7th/1.6
ASSIST/TURN RATIO	Harding 8th/1.5	10th/1.4
ASSIST/TURN RATIO	Gonzales 10th/1.1	8th/1.5
OFFENSIVE REBOUNDS	Gustin 2nd/3.38	1st/3.4
OFFENSIVE REBOUNDS	Gonzales 10th/2.1	5th/2.8
DEFENSIVE REBOUNDS	Gustin 1st/9.8	1st/10.6
MINUTES PLAYED	Gonzales 3rd/33.6	2nd/33.5
MINUTES PLAYED	Gustin 6th/32.1	6th/31.9
MINUTES PLAYED	Albiero 12th/30.2	8th/31.3

BYU WOMEN'S BASKETBALL HONORS-7

2020-21 PLAYER HONORS

PLAYERS OF THE WEEK - 2020-21

Week 1 (11/30) - Shaylee Gonzales, So. G, BYU Week 2 (12/7) - Alex Fowler, So. F, Portland Week 3 (12/14) - Ionna Krimili, Fr. G, USF Week 4 (12/21) - Valerie Higgins, Sr. G, Pacific Week 5 (12/28) - Abby Rathbun, Jr. F, USF Week 6 (1/4) - Haylee Andrews, Jr. G, Portland Week 7 (1/11) - Jenn Wirth, Sr. F, Gonzaga Week 8 (1/18) - Lauren Gustin, So. F, BYU Week 9 (1/25) - Taycee Wedin, Jr. G, SMC Week 9 (2/1) - Ioanna Krimili, Fr. G, USF Week 10 (2/8) - Valerie Higgins, Sr. G, Pacific

AWARDS & HONORS

2020-21 Preseason All-WCC Team: Shaylee Gonzales 2020-21 Preseason All-WCC Team: Paisley Johnson Harding 2020-21 Preseason All-WCC Team: Sara Hamson

2020-21 Preseason Lisa Leslie Award Watch List: Sara Hamson

BYU IN WCC TOURNAMENTS - HISTORY

2019-20: No. 3 seed; lost in the quarterfinals 2018-19: No. 2 seed; won third WCC title 2017-18: No. 3 seed; lost in quarterfinals 2016-17: No. 2 seed; advanced to the semifinals 2015-16: No. 1 seed; lost in finals 2014-15: No. 5 seed; won second WCC title 2013-14: No. 2 seed; lost in finals 2012-13: No. 4 seed; lost in semifinals 2011-12: No. 2 seed; won first WCC title

#2 | SHAYLEE GONZALES | G | 5-9 |SO./RS | GILBERT, AZ | MESQUITE HS

2019-20

▶ Injury redshirt

2018-19 Highlights

- ▶ Scring leader (17 ppg), scored 560 points, 31 games double-digit points, in nine she had 20+ points
- ▶ Averaged a team-best 4.1 assists per game, dishing out three or more in 25 games
- Nationally, ranked 2nd among freshmen in points per game with a 17.0 average & ranks 1st at BYU among freshman ppg all-time
- ▶ Ranked second in rebounding with a 5.6 average for a total of 185 boards on the year
- In the WCC, ranked 2nd in minutes played, 3rd in scoring, 6th in steals, 8th in assists & in assist/turnover ratio, 10th in 3-point FG's made, 11th in FT percentage, 14th in defensive boards, 15th in 3-point FG percentage and 17th in rebounding
- ▶ Named to the WCC All-Freshman Team and was named the 2018-19 WCC Newcomer of the Year
- ▶ Named to the 2018-19 WCC Championship All-Tournament Team
- ▶ Named to the 2018-19 WCC Women's Basketball First Team

Personal

- ▶ Born in Chandler, Arizona
- ▶ Parents are Josh and Candice Gonzales; has two brothers and two sisters
- ▶ Undecided major

GONZALES GAME BY GAME STATS (2020-21)

#2 GONZALES, Shaylee

				Tota	I	3-Pointe	ers	Free th	irows		Reba	und	3							
Opponent	Date	G5	MIN	FG-FGA	PCT	3FG-3FGA	PCT	FT-FTA	PCT	OFF	DEF	TOT	AVG	PF	A	T/O	BLK	STL	PT5	AVG
vs LSU	11/27/2020	×	40:00	11-14	.786	6-7	.857	2-2	1.000	1	3	4	4.0	1	3	10	0	3	30	30.0
vs Washington	11/28/2020		32:21	2.14	.143	1.7	.143	0.0	.000	- 2	4	- 6	5.0	- 2	. 0	2	0 ;	0	- 5	17.5
at Utah St.	12/07/2020	*	30:00	11-17	.647	3-5	.600	2-2	1.000	0	4	4	4.7	- 2	3	3	0	4	27	20.7
Montana St.	12/10/2020	×	28:47	6-9	.667	4-7	.571	2-2	1.000	0	31	- 3	4.3	4	- 3	- 2	0.1	0	18	20.0
at Southern Utah	12/18/2020	*	37:38	12-21	.571	0-3	.000	2-3	.667	2	3	- 5	4.4	0	4	3	1	2	26	21.2
San Francisco	12/28/2020	*	29:39	7-16	.438	0-3	.000	2-2	1.000	3	3	- 6	4.7	2	- 6	4	0	4	16	20.3
Santa Clara	12/30/2020	*	30:15	8 12	.667	26	.333	2.3	.667	2	6	8	5.1	3	3	3	0 ;	2	20	20.3
at San Diego	01/04/2021	*	38:50	9-20	.450	1-5	.200	2-3	.667	4	4	8	5.5	2	3	8	0	5	21	20.4
at Loyola Marymount	01/07/2021	*	34:02	7-14	-500	0-4	.000	6-8	.750	1	2	- 3	5.2	1	- 5	3	0.	2	20	20.3
Saint Mary's (CA)	01/14/2021	×	36:21	7-18	.389	3-7	.429	2-2	1.000	3	3	- 6	5.3	- 2	- 6	2	0	1	19	20.2
Pacific	01/26/2021	*	34:43	10-19	-526	0-4	.000	3-4	.750	- 2	- 5	7	5.5	0	- 6	3	0	6	23	20.5
at Gonzaga	02/02/2021	*	38:22	5-15	.333	1-5	.200	1-2	.500	1	2	3	5.3	2	3	2	0	2	12	19.8
Pepperdine	02/04/2021	*	31:34	5-20	.250	0-4	.000	1-2	.500	- 7	1	8	5.5	- 2	4	0	0	2	11	19.1
Loyola Marymount	02/06/2021	*	27:25	2-8	.250	0-2	.000	4-6	.667	2	6	8	5.6	3	- 6	4	1	4	8	18.3
at Pepperdine	02/09/2021	×	40:00	6-22	.273	1-6	.167	3-4	.750	3	4	7	5.7	- 2	3	2	1	2	16	18.1
at Pacific	02/11/2021		30:40	5.12	.417	2.3	.667	2.2	1.000	- 1	3	4	5.6	1	4	2	1;	1	14	17.9
Totals		16	540:37	113-251	.450	24-78	.308	36-47	.766	34	56	90	5.6	29	62	53	4	40	286	17.9

Games Played	Minutes/ game	Points/ game	FG Pct	3FG Pct	FT Pct	Rebounds/ game	Assists/ game	Turnovers/ game	Assist/Turnover ratio	Steals/ game	Blocks/ game
16	33.8	17.9	45.0	30.8	76.6	5.6	3.9	3.3	1.7	2.5	0.3



2020-	21 SEASON HIGHS
PTS	30, vs. LSU - 11/27/20
REB	8 (2x), last at LMU - 1/7/21
AST	6, vs. USF - 12/28/20
STL	5, at USD - 1/4/21
BLK	1, at SUU - 12/18/20
FGM	12, at SUU - 12/18/20
FGA	21, at SUU - 12/18/20
3PM	6, vs. LSU - 11/27/20
3PA	7, (3x), last vs. MSU - 12/10/20
FTM	6, at LMU - 1/7/21
FTA	8, at LMU - 1/7/21

CAR	EER HIGHS
PTS	32, at Stanford, NCAA – 3/25/19
REB	10, (3x), last vs. SCU – 03/02/19
AST	10, vs. Portland - 01/19/19
STL	5, at San Diego – 01/26/19
BLK	2, at LMU - 01/31/19
FGM	12, (3x), last at SUU - 12/18/20
FGA	22, vs. CSU – 12/15/18
3PM	6, vs. LSU - 11/27/20
3PA	8, (3x), last at Gonzaga – 02/16/19
FTM	9, vs. Portland - 01/19/19
FTA	12, vs. Portland - 01/19/19

MISCELLANE	OUS	
	2020-21	Career
Double-FigurePTS	8	39
20-plus Pts	6	15
Double-Doubles	0	4
3-plus AST	8	33
3-plus STL	4	16
3-plus3-pointFG	3	12
Scoring Leader	8	21
Rebound Leader	0	13
Assist Leader	0	11

GONZA	LES (CARE	ER S	TATIS	TICS	(ALL	GAMI	ES)																	
Year	GP	GS	Min	Avg	FG	FGA	Pct	3FG	3FGA	Pct	FT	FTA	Pct	Off	Def	TR	Avg	PF	FO	Α	TO	Blk	Stl	Pts	Avg
2018-19	33	26	1146	34.7	199	441	.451	54	154	.351	108	149	.725	53	132	185	5.6	53	1	134	89	10	63	560	17.0
2020-21	9	9	301	33.4	73	137	.533	17	47	.362	20	25	.800	15	32	47	5.2	17	0	30	38	1	22	183	20.3
TOTAL																									

GONZA	LES (CARE	ER S	TATIS	TICS	(CON	FERE	NCE	GAM	ES)															
Year	GP	GS	Min	Avg	FG	FGA	Pct	3FG	FGA	Pct	FT	FTA	Pct	Off	Def	TR	Avg	PF	FO	Α	TO	Blk	Stl	Pts	Avg
2018-19	18	18	626	34.8	92	217	.424	30	86	.349	71	94	.755	27	74	101	5.6	26	1	79	53	6	33	285	15.8
2020-21																									
TOTAL																									

#5 | MARIA ALBIERO | G | 5-8 | SR. | LONDRINA, BRAZIL | RALEIGH, NC | NEUSE CHRISTIAN AC.

2019-20 Highlights

- ▶ Started in all games while averaging 6.0 points and 2.7 rebounds
- ▶ Her scoring average placed her 4th place on the team with a total of six games with double figure points
- > Finished her junior year in 2nd place on the squad in assists with a 3.2 average while playing nearly 31 minutes of playing time
- ▶ Dished out at least three assists in 18 games and was the assists leader in seven games
- On the team, ranked 3rd in numerous categories: steals (0.9), 3-point field goal percentage (.360), 3-point field goals made (1.1) and (.720) free-throw percentage
- ▶ In the WCC, she ranked second in assist/turnover ratio (1.7), sixth in 3-point field goal percentage (.360) and ninth in assists (3.2)
- ▶ Named 2019-20 WCC Women's Basketball All-Academic Honorable Mention

Personal

- ▶ Born in Londrina, Brazil, currently lives in Raleigh, North Carolina
- ▶ Parents are Alci Albiero and Maria Cleide Lopez; has one brother and one sister
- ▶ Majoring in Exercise Science



#5 ALBIERO, Maria

				Tota	al .	3-Point	ers	Free t	hrows	R	abo	unds								
Opponent	Date	GS	MIN	FG-FGA	PCT	3FG-3FGA	PCT	FT-FTA	PCT	OFF I	DEF.	TOTA	VĢ	PF:	A	T/O B	LK	TLP	T5 /	AVG
vs LSU	11/27/2020		28:17	1-6	.167	0-2	.000	6-6	1.000	1	D	1	1.0	0	4	1	0	0	8	8.0
vs Washington	11/28/2020		23:56	1-4	.250	0-2	.000	2-2	1.000	0	1	1)	1.0	4	- 2	3	0)	0)	4	6.0
at Utah St.	12/07/2020		34:00	2.5	.400	1-3	.333	2-2	1.000	1	5	61	2.7	3	2	2	0.1	1:	7	6.3
Montana St.	12/10/2020		24:72	2.5	.400	1-3	:333	0.0	.000	0	4	4 ;	3.0	2:	4	1	0;	0;	51	6.0
at Southern Utah	12/18/2020	*	30:03	3-5	.600	2-3	.667	0-0	.000	0	1	1	2.6	2	- 7	2	0	2	В	6.4
San Francisco	12/28/2020	*	32:04	0-4	.000	0-2	.000	0-0	.000	1	5	6	3.2	1	2	0	0	1	0	5.3
Santa Clara	12/30/2020	٠	27:39	2-4	.500	1-3	.333	2-2	1.000	0	4	4	3.3	3	10	2	0	1	7	5.6
at San Diego	01/04/2021		37:31	2-8	.250	1-4	.250	0-0	.000	0	2	21	3.1	4	- 3	4	0.1	11	5	5.5
at Loyola Marymount	01/07/2021		30:08	1.4	.250	0.2	1.000	1-2	.500	0	3	3 !	3.1	3	1	2	0:	0:	3	5.2
Saint Mary's (CA)	01/14/2021		32:12	2-7	.286	1-4	.250	0.0	.000	0	1	1	2.9	2	5	1	0)	0	5	5.2
Pacific	01/26/2021	*	28:40	3-6	.500	1-4	.250	0-0	.000	0	Б	6	3.2	2	Б	3	0	1	7	5.4
at Gonzaga	02/02/2021	*	32:46	3-8	.375	1-3	.333	0-0	.000	1	1	2	3.1	0	4	7	0	0	7	5.5
Pepperdine	02/04/2021	٠	26:52	3-7	.429	0-2	.000	4-4	1.000	0	2	2	3.0	2	1	0	0	1	10	5.8
Loyola Marymount	02/06/2021		34:04	3-7	.429	2-3	.667	1-2	.500	1	2	31.	3.0	1	1	21	0.1	0 (9	6.1
at Pepperdine	02/09/2021		28:48	1.6	.167	1-3	.333	0.0	.000	0	4	4 ! :	3.1	3	4	2	0:	0:	3	5.9
at Pacific	02/11/2021		33:25	3-6	.500	2-4	.500	1-2	.500	0	6	6	3.3	0	3	3	1	0)	9	6.1
Totals		16	484:48	32-92	.348	14-47	.298	19-22	.864	5	47	52	3.3	32	59	35	1	8 9	97	6.1

Games Played	Minutes/ game	Points/ game	FG Pct	3FG Pct	FT Pct	Rebounds/ game	Assists/ game	Turnovers/ game	Assist/Turnover ratio	Steals/ game	Blocks/ game
16	30.3	6.1	34.8	29.8	85.4	3.3	3.7	7.7	1.7	0.5	0.1



2020	-21 SEASON HIGHS
PTS	8, twice, last at SUU - 12/18/20
REB	6, twice, last vs. USF - 12/28/20
AST	10, vs. SCU - 12/30/20
STL	2, at SUU - 12/18/20
BLK	-
FGM	3, at SUU - 12/18/20
FGA	8, at USD - 1/4/21
3PM	2, at SUU - 12/18/20
3PA	4, twice, last at USD - 1/4/21
FTM	6, vs. LSU - 11/27/20
FTA	6, vs. LSU - 11/27/20

CAR	EER HIGHS
PTS	16, vs. Portland – 01/19/19
REB	7, twice, last at Pacific – 01/16/20
AST	10, vs. SCU - 12/30/20
STL	3, vs. TAMK - 11/14/19
BLK	
FGM	6, vs. Portland – 01/19/19
FGA	12, twice, last at SMC – 01/18/20
3PM	4, at SMC – 01/18/20
3PA	8, at SMC – 01/18/20
FTM	6, vs. LSU - 11/27/20
FTA	6, vs. LSU - 11/27/20

MISCELLANE	ous	
	2020-21	Career
Double-FigurePTS		9
20-plus Pts		
Double-Doubles		
3-plus AST	5	31
3-plus STL		1
3-plus3-pointFG		2
Scoring Leader		1
Rebound Leader		
Assist Leader	4	12

ALBIER	O CA	REEF	STA	TISTIC	CS (A	LL G	AMES)																	
Year	GP	GS	Min	Avg	FG	FGA	Pct	3FG	FGA	Pct	FT	FTA	Pct	Off	Def	TR	Avg	PF	FO	Α	TO	Blk	Stl	Pts	Avg
2017-18	29	0	241	8.3	23	55	.418	3	12	.250	9	16	.563	2	23	25	0.9	14	0	22	23	0	9	58	2.0
2018-19	33	7	497	15.1	38	124	.306	12	43	.279	18	24	.750	10	47	57	1.7	23	0	50	26	0	15	106	3.2
2019-20	29	29	886	30.6	62	179	.346	32	89	.360	18	25	.720	4	75	79	2.7	37	1	93	54	0	25	174	6.0
2020-21	9	9	268	29.8	14	45	.311	6	24	.250	13	14	.929	3	25	28	3.1	22	0	35	17	0	6	47	5.2
TOTAL																									

ALBIERO	O CAF	REER	STAT	ISTIC	S (C	ONFE	RENC	E GA	MES)																
Year	GP	GS	Min	Avg	FG	FGA	Pct	3FG	FGA	Pct	FT	FTA	Pct	Off	Def	TR	Avg	PF	FO	Α	ТО	Blk	Stl	Pts	Avg
2017-18	17	0	137	8.1	12	31	.387	1	5	.200	4	8	.500	2	17	19	1.1	9	0	11	11	0	6	29	1.7
2018-19	18	0	256	14.2	21	59	.356	9	26	.346	7	10	.700	4	20	24	1.3	12	0	26	11	0	4	58	3.2
2019-20	18	18	566	31.4	46	110	.418	24	59	.407	7	11	.636	2	50	52	2.9	19	0	59	36	0	18	123	6.8
2020-21																									
TOTAL	53	18	962	18.2	75	200	.375	34	90	.378	18	29	.620	8	87	95	1.8	40	0	96	55	0	28	210	4.0

#10 | TEGAN GRAHAM | G | 6-0 | GR. | WELLINGTON, NZ | WELLINGTON GIRLS CO. | GOLGATE

At Golgate University

- ▶ Played four seasons at Colgate from 2016-20
- Played in a total of 98, starting in 47 while averaging 7.1 points and 2.8 rebounds per game, shot 42.6 percent from the field, recorded a 33.8 shooting percent from 3-point range and a 75.7 percent from the free-throw line
- ▶ Totaled 700 points, 272 rebounds 197 assists 53 blocked shots and 71 steals
- Finished ranked sixth all-time in 3-point field goal percentage (33.8) at Colgate
- ▶ Concluded four-year career in 12th place in blocked shots (53)
- ▶ Ended Colgate playing career in 14th place in field goal percentage
- ▶ Two-time team captain
- ▶ In 2018-19 received the Team 13 Award
- ▶ Three-time Patriot League Academic Honor Roll
- ▶ Four-time Colgate Raider Academic Honor Roll

At Wellington Girls College

- ▶ Earned College Sports Wellington Basketball Player of the Year in 2014 and 2015
- ▶ Member of New Zealand Women's National U17 Basketball team in 2013
- ▶ Earned spot on U18 team and U19-Junior Tall Ferns team in 2014
- ▶ Two-time Wellington Girls College Sportsperson of the Year
- ▶ Three-time team captain
- ▶ Three-time National Secondary Schools Basketball Tournament Team selection (2013-15)
- ▶ Three-time WGC Team MVP

Personal

- ▶ Born in Walnut Creek, California
- ▶ Parents are Steven Graham and Tamsin Ewing
- ▶ Has two brothers
- ▶ Received Bachelor's degree in Political Science from Colgate University
- ▶ Working on master's degree in Mass Communications at BYU

GRAHAM GAME BY GAME STATS (2020-21)

#10 GRAHAM, Tegan

				Tot	al	3-Point	ers	Free ti	hrows		Rebo	unds								
Opponent	Date	GS	MIN	FG-FGA	PCT	3FG-3FGA	PCT	FT-FTA	PCT	OFF	DEF	тот	AVG	PF	Α	T/O	BLK	STL	PTS	AVG
vs LSU	11/27/2020		26:57	3-3	1.000	1-1	1.000	0-0	.000	1	3	4	4.0	2	3	4	0	2	7	7.0
vs Washington	11/28/2020		26:01	3-7	.429	2-5	.400	0-0	.000	0	1	1	2.5	1	0	1	0	0	8	7.5
at Utah St.	12/07/2020		26:00	3-6	.500	1-3	.333	0-0	.000	0	1	1	2.0	2	3	2	0	0	7	7.3
Montana St.	12/10/2020		18:32	3-4	.750	1-1	1.000	2-3	.667	1	1	2	2.0	2	1	2	0	0	9	7.8
at Southern Utah	12/18/2020		31:16	1-6	.167	1-6	.167	1-2	.500	1	4	5	2.6	3	4	0	0	1	4	7.0
San Francisco	12/28/2020		23:30	2-3	.667	1-1	1.000	0-0	.000	0	3	3	2.7	3	2	2	1	0	5	6.7
Santa Clara	12/30/2020		21:24	3-5	.600	2-3	.667	0-0	.000	0	1	1	2.4	1	2	1	0	0	8	6.9
at San Diego	01/04/2021		26:01	2-4	.500	2-3	.667	1-2	.500	0	3	3	2.5	1	2	2	1	2	7	6.9
at Loyola Marymount	01/07/2021		25:23	5-7	.714	4-5	.800	0-0	.000	2	1	3	2.6	1	5	2	0	1	14	7.7
Saint Mary's (CA)	01/14/2021		23:44	3-6	.500	0-3	.000	0-0	.000	1	1	2	2.5	1	0	0	0	1	6	7.5
Pacific	01/26/2021	*	25:49	5-9	.556	3-5	.600	2-2	1.000	3	3	6	2.8	4	1	3	1	0	15	8.2
at Gonzaga	02/02/2021		25:33	3-7	.429	3-7	.429	0-0	.000	0	4	4	2.9	5	0	1	1	0	9	8.3
Pepperdine	02/04/2021		20:31	3-7	.429	1-2	.500	0-0	.000	1	1	2	2.8	1	4	0	0	1	7	8.2
Loyola Marymount	02/06/2021		20:23	5-7	.714	3-4	.750	0-0	.000	0	4	4	2.9	2	1	0	0	0	13	8.5
at Pepperdine	02/09/2021		23:55	3-9	.333	2-8	.250	0-0	.000	1	3	4	3.0	2	2	1	1	2	8	8.5
at Pacific	02/11/2021		25:22	2-8	.250	1-4	.250	0-0	.000	0	5	5	3.1	3	2	1	1	0	5	8.3
Totals		1	390:21	49-98	.500	28-61	.459	6-9	.667	11	39	50	3.1	34	32	22	6	10	132	8.3

,											
Games Played	Minutes/ game	Points/ game	FG Pct	3FG Pct	FT Pct	Rebounds/ game	Assists/ game	Turnovers/ game	Assist/Turnover ratio	Steals/ game	Blocks/ game
16	24.4	8.3	50.0	45.9	66.7	3.1	2.0	1.4	1.5	0.6	0.4



2020-	21 SEASON HIGHS
PTS	14, at LMU - 1/7/21
REB	5, at SUU - 12/18/20
AST	5, at LMU - 1/7/21
STL	2, twice, last at USD - 1/4/21
BLK	1, twice, last at USD - 1/4/21
FGM	5, at LMU - 1/7/21
FGA	7, twice, last at LMU - 1/7/21
3PM	4, at LMU - 1/7/21
3PA	6, at SUU - 12/18/20
FTM	2, vs. MSU - 12/10/20
FTA	3, vs. MSU - 12/10/20

CAR	EER HIGHS
PTS	24, Colgate vs. Army - 2/27/19
REB	8, Colgate vs. Siena - 12/4/19
AST	7, Colgate vs. Army - 1/5/20
STL	4, Colgate vs. Lehigh - 3/9/20
BLK	3, Colgate vs. Lafayette - 3/6/19
FGM	10, Colgate vs. Army - 2/27/19
FGA	18, Colgate vs. Holy Cross - 3/2/19
3PM	5, Colgate vs. Lafayette - 3/6/19
3PA	9, Colgate vs. Lafayette - 3/6/19
FTM	5, Colgate vs. Lafayette - 3/6/19
FTA	6, Colgate vs. Holy Cross - 2/1/20

MISCELLANE	OUS	
	2020-21	Career
Double-FigurePTS	1	
20-plus Pts		
Double-Doubles		
3-plus AST	4	
3-plus STL		
3-plus3-pointFG	1	
Scoring Leader		
Rebound Leader		
Assist Leader		

GRAHA	М СА	REEF	STA	TISTI	CS (A	LL G	AMES	5)																	
Year	GP	GS	Min	Avg	FG	FGA	Pct	3FG	FGA	Pct	FT	FTA	Pct	Off	Def	TR	Avg	PF	FO	Α	TO	Blk	Stl	Pts	Avg
2020-21	9	0	225	25.0	25	45	.556	15	28	.536	4	7	.571	5	18	23	2.6	16	0	22	16	2	6	69	7.7
TOTAL																									

GRAHA	M CA	KEEF	ISIA	HSH	US (U	ONFE	KEN	CE G	AMES	5)															
Year	GP	GS	Min	Avg	FG	FGA	Pct	3FG	FGA	Pct	FT	FTA	Pct	Off	Def	TR	Avg	PF	FO	Α	TO	Blk	Stl	Pts	Avg
2020-21																									
TOTAL																									

#11 | KAYLEE SMILER | G | 5-8 | SO. | HAMILTON, NEW ZEALAND | MELVILLE HS

2019-20 Highlights

- ▶ Saw action in a total of 27 games averaging 1.8 points and 1.6 rebounds while averaging nearly 10 minutes of playing time
- ▶ Out of the 27 games, 17 were conference matchups
- ▶ In first collegiate game, she played one minute at Washington State on Nov. 9
- ▶ Her season totals include a total of 48 points, 35 rebounds, 21 assists, three blocks and seven steals
- ▶ Had season bests in points with 19 at SMC on Jan. 18; in rebounds with six at SMC; in assists with three vs. SCU on Jan. 25
- ▶ Tallied one game with 10+points (19 at SMC) and
- ▶ Had three assists in two games

Personal

- ▶ Parents are Phillip and Loanna Smiler
- ▶ Has three brothers and one sister
- ▶ Undecided Major



#11 SMILER, Kaylee

				Tota	al	3-Point	ers	Free t	hrows	-	Rebo	unds								
Opponent	Date	GS	MIN	FG-FGA	PCT	3FG-3FGA	PCT	FT-FTA	PCT	OFF	DEF	тот	AVG	PF	Α	T/O	BLK	STL	PTS	AVG
vs LSU	11/27/2020		12:03	1-2	.500	1-1	1.000	0-0	.000	0	1	1	1.0	1	0	1	0	0	3	3.0
vs Washington	11/28/2020		16:40	2-3	.667	2-2	1.000	0-0	.000	0	0	0	0.5	1	0	1	0	0	6	4.5
at Utah St.	12/07/2020		19:00	0-3	.000	0-3	.000	0-0	.000	0	2	2	1.0	2	2	0	0	0	0	3.0
Montana St.	12/10/2020		21:16	3-6	.500	3-5	.600	0-0	.000	0	1	1	1.0	0	2	1	1	0	9	4.5
at Southern Utah	12/18/2020		14:46	1-3	.333	1-2	.500	0-0	.000	0	1	1	1.0	0	1	0	0	0	3	4.2
San Francisco	12/28/2020		18:32	1-2	.500	1-2	.500	2-2	1.000	0	0	0	0.8	0	1	0	1	0	5	4.3
Santa Clara	12/30/2020		16:14	1-5	.200	1-5	.200	0-0	.000	0	0	0	0.7	2	2	1	0	1	3	4.1
at San Diego	01/04/2021		13:14	2-3	.667	1-2	.500	0-0	.000	0	0	0	0.6	2	0	2	0	0	5	4.3
at Loyola Marymount	01/07/2021		16:29	3-5	.600	3-4	.750	0-0	.000	0	1	1	0.7	1	1	0	0	1	9	4.8
Pacific	01/26/2021		18:55	1-5	.200	1-2	.500	0-0	.000	0	3	3	0.9	1	0	0	1	1	3	4.6
at Gonzaga	02/02/2021		10:30	1-2	.500	1-2	.500	0-0	.000	1	1	2	1.0	1	1	2	1	0	3	4.5
Pepperdine	02/04/2021		16:25	0-1	.000	0-1	.000	0-0	.000	0	2	2	1.1	2	4	0	1	0	0	4.1
Loyola Marymount	02/06/2021		23:11	2-4	.500	0-2	.000	0-0	.000	0	1	1	1.1	1	2	2	1	1	4	4.1
at Pepperdine	02/09/2021		12:48	0-2	.000	0-2	.000	0-0	.000	1	2	3	1.2	1	2	0	0	0	0	3.8
at Pacific	02/11/2021		17:08	0-1	.000	0-1	.000	0-0	.000	0	0	0	1.1	1	4	1	0	1	0	3.5
Totals		0	247:11	18-47	.383	15-36	.417	2-2	1.000	2	15	17	1.1	16	22	11	6	5	53	3.5

Player	Averages
--------	----------

Games Played	Minutes/ game	Points/ game	FG Pct	3FG Pct	FT Pct	Rebounds/ game	Assists/ game	Turnovers/ game	Assist/Turnover ratio	Steals/ game	Blocks/ game
15	16.5	3.5	38.3	41.7	100.0	1.1	1.5	0.7	2.0	0.3	0.4



0
20

CAR	EER HIGHS
PTS	19, at SMC - 01/18/20
REB	6, twice, last at SMC - 01/18/20
AST	3, twice, last vs. SCU – 01/25/20
STL	
BLK	1, vs. MSU - 12/10/20
FGM	7, at SMC - 01/18/20
FGA	9, at SMC - 01/18/20
3PM	4, at SMC - 01/18/20
3PA	5, vs. MSU - 12/10/20
FTM	2, vs. USF - 12/28/20
FTA	2, vs. USF - 12/28/20

MISCELLANE	OUS	
	2020-21	Career
Double-FigurePTS		
20-plus Pts		
Double-Doubles		
3-plus AST		
3-plus STL		
3-plus3-pointFG	2	
Scoring Leader		
Rebound Leader		
Assist Leader		

SMILER	R CAR	EER	STATI	STIC	S (AL	L GAI	MES)																		
Year	GP	GS	Min	Avg	FG	FGA	Pct	3FG	FGA	Pct	FT	FTA	Pct	Off	Def	TR	Avg	PF	FO	Α	TO	Blk	Stl	Pts	Avg
2019-20	27	0	255	9.4	17	44	.386	11	28	.393	3	6	.500	9	35	44	1.6	23	0	21	17	3	7	48	1.8
2020-21	9	0	148	16.4	14	32	.438	13	26	.538	2	2	1.00	0	6	6	0.7	9	0	9	6	2	2	43	4.8
TOTAL																									

SMILER	CAR	EER	STATI	STIC	s (CC	NFEF	RENC	E GA	MES)																
Year	GP	GS	Min	Avg	FG	FGA	Pct	3FG	FGA	Pct	FT	FTA	Pct	Off	Def	TR	Avg	PF	FO	Α	TO	Blk	Stl	Pts	Avg
2019-20	17	0	184	10.8	11	31	.355	7	20	.350	3	6	.500	7	27	34	2.0	15	0	14	14	2	5	32	1.9
2020-21																									
TOTAL	17	0	184	10.8	11	31	.355	7	20	.350	3	6	.500	7	27	34	2.0	15	0	14	14	2	5	32	1.9

#12 | LAUREN GUSTIN | F | 6-1 | So./RS | SALEM, UT | SALEM HILLS HS | ID |SLCC

At Salt Lake Community College

- ▶ Played one season averaging 19.1 points and 13.1 rebounds per game
- ▶ Named NJCAA All-America Honorable Mention

At University of Idaho

▶ Attended one semester of school

Before BYU

- ▶ Four-year letterwinner in basketball
- ▶ Averaged a double-double all four years
- ▶ Four-time All-state
- ▶ 4A MVP
- ▶ Team was state champs in 2017 and 2018
- ▶ Named 2018 Ms. Basketball
- ▶ Named state tournament MVP in 2018
- ▶ 2018 Gatorade Player of the Year
- ▶ Ranked nationally top 100 in rebounding
- ▶ Ranked national top 20 in double doubles
- ▶ Holds state single scoring season record
- ▶ As a senior, averaged 29 points and 17 rebounds per game
- ▶ Played club ball for Team Arizona and Utah Flash

Personal

- ▶ Born in Boise, Idaho
- ▶ Parents are Scarlett and John Gustin
- ▶ Has three brothers and one sister
- ▶ Brother (Porter) plays for the New Orleans Saints in the NFL
- ▶ Father played football at Wyoming
- ▶ Mom (Scarlett Overly) played basketball at BYU (1987-89), all-conference honoree, played at Wyoming

GUSTIN GAME BY GAME STATS (2020-21)

#12 GUSTIN, Lauren

				Tota	al	3-Pointe	ers	Free ti	hrows		Rebo	ounds	5							
Opponent	Date	GS	MIN	FG-FGA	PCT	3FG-3FGA	PCT	FT-FTA	PCT	OFF	DEF	TOT	AVG	PF	Α	T/O	BLK	STL	PTS	AVG
vs LSU	11/27/2020	*	37:50	3-8	.375	0-0	.000	0-0	.000	1	13	14	14.0	3	3	3	0	3	6	6.0
vs Washington	11/28/2020	*	32:51	5-6	.833	0-0	.000	3-4	.750	2	8	10	12.0	2	3	1	0	2	13	9.5
at Utah St.	12/07/2020	*	31:00	7-15	.467	0-0	.000	7-10	.700	7	10	17	13.7	2	3	2	0	0	21	13.3
Montana St.	12/10/2020	*	23:30	3-6	.500	0-0	.000	2-2	1.000	3	2	5	11.5	2	2	2	0	0	8	12.0
at Southern Utah	12/18/2020	*	37:05	8-13	.615	0-0	.000	3-5	.600	4	9	13	11.8	2	0	1	1	0	19	13.4
San Francisco	12/28/2020	*	31:47	7-14	.500	0-0	.000	1-2	.500	3	14	17	12.7	2	2	3	1	2	15	13.7
Santa Clara	12/30/2020	*	26:18	5-9	.556	0-0	.000	2-2	1.000	1	10	11	12.4	5	1	2	1	1	12	13.4
at San Diego	01/04/2021	*	36:33	2-6	.333	0-0	.000	2-5	.400	3	15	18	13.1	1	2	2	0	0	6	12.5
at Loyola Marymount	01/07/2021	*	31:54	5-11	.455	0-1	.000	1-2	.500	6	8	14	13.2	2	2	2	0	1	11	12.3
Saint Mary's (CA)	01/14/2021	*	35:49	4-10	.400	0-0	.000	4-9	.444	5	11	16	13.5	2	3	3	0	2	12	12.3
at Gonzaga	02/02/2021	*	34:54	2-10	.200	0-1	.000	0-0	.000	1	9	10	13.2	3	1	0	0	0	4	11.5
Pepperdine	02/04/2021	*	32:38	12-17	.706	0-0	.000	3-4	.750	6	14	20	13.8	1	0	2	0	0	27	12.8
Loyola Marymount	02/06/2021	*	25:32	2-10	.200	0-0	.000	2-2	1.000	2	4	6	13.2	1	3	2	0	0	6	12.3
at Pepperdine	02/09/2021	*	34:35	4-10	.400	0-0	.000	0-0	.000	3	7	10	12.9	3	1	2	0	0	8	12.0
at Pacific	02/11/2021	*	26:24	4-7	.571	0-0	.000	2-3	.667	5	8	13	12.9	2	1	5	0	1	10	11.9
Totals		15	478:40	73-152	.480	0-2	.000	32-50	.640	52	142	194	12.9	33	27	32	3	12	178	11.9

i idyei z	trelages										
Games Played	Minutes/ game	Points/ game	FG Pct	3FG Pct	FT Pct	Rebounds/ game	Assists/ game	Turnovers/ game	Assist/Turnover ratio	Steals/ game	Blocks/ game
15	31.9	11.9	48.0	0.0	64.0	12.9	1.8	2.1	0.8	0.8	0.2



2020	21 SEASON HIGHS
2020-	21 SEASON HIGHS
PTS	21, at USU - 12/7/20
REB	18, at USD - 1/4/21
AST	3, (3x), last at USU - 12/7/20
STL	3, vs. LSU - 11/27/20
BLK	1, (3x), last vs. SCU - 12/30/20
FGM	8, at SUU - 12/18/20
FGA	15, at USU - 12/7/20
3PM	
3PA	1, at LMU 1/7/21
FTM	7, at USU - 12/7/20
FTA	10, at USU - 12/7/20

CAR	EER HIGHS
PTS	40, SLCC vs. Snow Col 1/12/19
REB	23, SLCC vs. G. Harbor - 12/28/18
AST	4, SLCC vs. USU East 1/17/19
STL	4, SLCC vs. C. Ariz 12/27/18
BLK	4, SLCC vs. S. Idaho - 2/14/19
FGM	17, SLCC vs. Snow Col 1/12/19
FGA	26, SLCC vs. Snow Col 1/12/19
3PM	1, SLCC vs. S. Idaho - 2/2/19
3PA	1, SLCC vs. S. Idaho - 2/2/19
FTM	6, SLCC vs. Snow Col 1/12/19
FTA	14, SLCC vs. C. Ariz 12/27/18

MISCELLANE	OUS	
	2020-21	Career
Double-FigurePTS	6	21
20-plus Pts	1	9
Double-Doubles	6	12
3-plus AST	3	10
3-plus STL	1	7
3-plus3-pointFG		
Scoring Leader	1	
Rebound Leader	8	
Assist Leader	1	

GUSTIN	I CAR	EER	STATI	STIC	S (AL	L GAI	MES)																		
Year	GP	GS	Min	Avg	FG	FGA	Pct	3FG	FGA	Pct	FT	FTA	Pct	Off	Def	TR	Avg	PF	FO	Α	ТО	Blk	Stl	Pts	Avg
2020-21	9	9	288	32.0	45	88	.511	0	1	.000	21	32	.656	30	89	119	13.2	21	1	18	18	3	9	111	12.3
TOTAL																									

GUSTIN	CAR	EEK :	SIAII	SHG	S (CC	NFEF	RENC	E GA	WES)																
Year	GP	GS	Min	Avg	FG	FGA	Pct	3FG	FGA	Pct	FT	FTA	Pct	Off	Def	TR	Avg	PF	FO	Α	TO	Blk	Stl	Pts	Avg
2020-21																									
TOTAL																									

#13 | PAISLEY JOHNSON HARDING | G | 5-9 | SR. | EVERETT, WA | GLACIER PEAK HS

2019-20 Highlights

- ▶ Co-Team Captain
- ▶ Was the team's scoring with a 15.2 average, that put her in 5th place in the WCC
- ▶ Tallied 22 games with at least 10+points including six with 20+points ▶ Was the scoring leader in a total of 13 games
- ▶ Had the team's best free-throw percentage (.819) and was 4th in that category in the conference
- ▶ On the team, ranked 2nd in steals (1.5) and 3rd was the assist leader in six
- In a total of six games recorded at least three steals and in eight games put up at least three 3-pointers
- ▶ Reached 1,000 points with 28 in the road game at Santa Clara on Feb. 20, ranks 27th all-time in scoring with 1,072 career
- ▶ Named to the 2020 WCC Women's Basketball First Team
- ▶ Named to the 2019-20 Preseason All-WCC Team

Personal

- ▶ Born in Washington
- ▶ Parents are Brent and Stephanie; has two brothers and one sister
- ▶ Married to Connor Harding, a member of the BYU men's basketball team
- ▶ Majoring in Sociology

JOHNSON HARDING GAME BY GAME STATS (2020-21)

#13 HARDING, Paisley

				Tota	ı	3-Pointe	ers	Free th	rows		Rebo	und	8							
Opponent	Date	GS	MIN	FG-FGA	PCT	3FG-3FGA	PCT	FT-FTA	PCT	OFF	DEF	TOT	AVG	PF	A	T/O	BLK S	STL	PTS	AVG
vs LSU	11/27/2020	ż	33:36	5-11	.455	3-5	.600	0-0	.000	1	0	1	1.0	2	1	4	0	0 }	13	13.0
vs Washington	11/28/2020	+	27:48	2-13	.154	2-8	.250	3-3	1.000	1	0	- 1	1.0	3	- 2	2	0	1	9	11.0
at Utah St.	12/07/2020	+	25:00	6-13	.462	0-3	.000	2-3	.667	- 1	3	4	2.0	0	3	0	0.	0.	14	12.0
Montana St.	12/10/2020	*	27:18	3-10	.300	3-7	.429	2-2	1.000	D	0	0	1.5	3	6	0	0	1	11	11.8
at Southern Utah	12/18/2020	ż	28:52	5-9	.556	1-3	.333	4-4	1.000	0	0	0	1.2	4	3	3	0	1	15	12.4
San Francisco	12/28/2020		21:37	6-10	.600	1-4	.250	2-5	.400	0.0	1	- 1	1.2	3 :	- 2	3	0 (1	15	12.8
Santa Clara	12/30/2020	*	27:30	3-11	.273	1-7	.143	1-1	1.000	- 0	1	1	1.1	3	3	2	0	0	8	12.1
at San Diego	01/04/2021	ż	21:13	2-7	.286	1-4	.250	0-0	.000	0	2	- 2	1.3	5	2	5	0	2	5	11.3
at Loyola Marymount	01/07/2021		30:36	4.11	.364	2.4	.500	0.0	.000	0	3	- 3	1.4	2 ;	1	1	0 ;	1;	10	11.1
Saint Mary's (CA)	01/14/2021		26:46	7-11	.636	2-5	.400	4-6	.667	D	2	2	1.5	3	5	3	0	1	20	12.0
Pacific	01/26/2021	±	26:06	3-12	.250	1-6	.167	0-0	.000	0	2	2	1.5	2	3	0	0	1	7	11.5
at Gonzaga	02/02/2021		38:21	6.12	.500	2.5	.400	3.4	.750	0.	2	- 2	1.6	5	3	4	0	0 ;	17	12.0
Pepperdine	02/04/2021	+	27:42	3-13	.231	0-5	.000	3-3	1.000	- 0	0	0	1.5	1	5	1	0	2	9	11.8
Loyola Marymount	02/06/2021	*	20:17	5-10	.500	0-1	.000	4-5	.800	0	2	2	1.5	2	3	1	0	0 (14	11.9
at Pepperdine	02/09/2021		38:24	6.14	.429	5 10	.500	3.4	.750	4	1	- 5	1.7	0	-5	1	0 (0 (20 (12.5
at Pacific	02/11/2021	+	32:02	6-14	.429	1-3	.333	1-2	.500	1	2	3	1.8	1	2	1	0	0	14	12.6
Totals		16	453:09	72-181	.398	25-80	.313	32-42	.762	8	21	29	1.8	39	49	31	0	11	201	12.6

Games Played	Minutes/ game	Points/ game	FG Pct	3FG Pct	FT Pct	Rebounds/ game	Assists/ game	Turnovers/ game	Assist/Turnover ratio	Steals/ game	Blocks/ game
16	28.3	12.6	39.8	31.3	76.2	1.8	3.1	1.9	1.6	0.7	0.0



0000000	Machine Co. Co. Co. Co.
2020-	21 SEASON HIGHS
PTS	15, twice, last vs. USF - 12/28/20
REB	4, at USU - 12/7/20
AST	6, vs. MSU - 12/10/20
STL	2, at USD - 1/4/21
BLK	
FGM	6, twice, last vs. USF 12/28/20
FGA	13, twice, last at USU - 12/7/20
3PM	3, twice, last vs. MSU - 12/10/20
3PA	8, twice, last vs. MSU - 12/10/20
FTM	4, at SUU - 12/18/20
FTA	5, vs. USF - 12/28/20

CAR	EER HIGHS
PTS	31, at Pacific- 01/16/20
REB	12, vs. UC Riverside – 11/9/18
AST	7, at Portland – 02/14/19
STL	5, twice, last at USF – 02/22/20
BLK	2, three, last at USF – 02/22/20
FGM	9, twice, last at Pacific – 01/16/20
FGA	19, twice, last at LMU - 12/28/19
3PM	5, vs. PAC – 02/15/20
3PA	11, vs. PAC – 02/15/20
FTM	9, at Pacific - 01/16/20
FTA	10, three, last at SCU – 02/20/20

MISCELLANE	OUS	
	2020-21	Career
Double-FigurePTS	6	59
20-plus Pts		12
Double-Doubles		1
3-plus AST	4	38
3-plus STL		12
3-plus3-pointFG	2	13
Scoring Leader		23
Rebound Leader		5
Assist Leader		14

HARDIN	ig ca	REE	r sta	TISTI	CS (A	ALL G	AMES	S)																	
Year	GP	GS	Min	Avg	FG	FGA	Pct	3FG	FGA	Pct	FT	FTA	Pct	Off	Def	TR	Avg	PF	FO	Α	TO	Blk	Stl	Pts	Avg
2017-18	30	0	591	19.7	54	129	.419	22	51	.431	37	57	.649	20	47	67	2.2	74	2	43	50	5	23	167	5.6
2018-19	33	33	1127	34.2	161	389	.414	51	150	.340	106	145	.731	27	116	143	4.3	84	2	98	68	3	44	479	14.5
2019-20	28	28	974	34.8	143	355	.403	54	141	.383	86	105	.819	28	78	106	3.8	69	1	87	77	11	41	426	15.2
2020-21	9	9	243	27.1	36	95	.379	14	45	.311	14	18	.778	3	10	13	1.4	25	1	23	20	0	7	100	11.1
TOTAL																									

HARDIN	NG CA	REE	R STA	TISTI	CS (C	CONF	EREN	CE G	AME	S)															
Year	GP	GS	Min	Avg	FG	FGA	Pct	3FG	FGA	Pct	FT	FTA	Pct	Off	Def	TR	Avg	PF	FO	Α	TO	Blk	Stl	Pts	Avg
2017-18	18	0	393	21.8	31	74	.419	16	32	.500	25	38	.658	16	30	46	2.6	44	1	31	32	4	18	103	5.7
2018-19	18	18	612	34.0	89	217	.410	27	82	.329	77	104	.740	11	52	63	3.5	38	0	55	34	1	25	282	15.7
2019-20	17	17	601	35.4	88	223	.395	32	89	.360	54	69	.783	13	53	66	3.9	41	0	57	49	10	32	262	15.4
2020-21																									
TOTAL	53	35	1608	30.3	208	514	.405	75	203	.369	156	211	.739	40	135	175	3.3	123	1	143	115	15	75	647	12.2

#15 | MALLI PERRI | F | 6-5 | JR. | PLEASANT GROVE, UT | PLEASANT GROVE HS

2019-20 Highlights

- ▶ Played in 24 games starting in six (all were league contests) while averaging nearly six minutes of playing time
- ▶ Averaged 1.8 points and 1.2 rebounds a contest
- ▶ In her second season on the team, finished with a total of 43 points, 45 rebounds, nine assists, eight blocks and six steals
- ▶ Had season bests in points with seven vs. SCU on Jan. 25; in rebounds with five vs. Texas A&M Kingsville on Nov. 14; in assists and steals with two vs. SMC on Feb. 13

Persona

- ▶ Born in Provo; has three sisters and one brother
- ▶ Married to Tyeler
- ▶ Majoring in Finance



2020-	21 SEASON HIGHS
PTS	5, twice, last vs. SCU - 12/30/20
REB	4, twice, last vs. SCU - 12/30/20
AST	1, vs. LSU - 11/27/20
STL	
BLK	1, (3x), last vs. USF - 12/28/20
FGM	2, twice, last vs. SCU - 12/30/20
FGA	5, twice, last vs. SCU - 12/30/20
3PM	1, (3x), last vs. SCU - 12/30/20
3PA	3, at USU - 12/7/20
FTM	
FTA	

CAR	EER HIGHS
PTS	7, twice, last vs. SCU - 01/25/20
REB	5, vs. TAMK - 11/14/19
AST	2, twice, last vs. SMC - 02/13/20
STL	2, at SMC - 02/13/20
BLK	2, vs. CAL – 11/13/18
FGM	3, vs. SCU - 01/25/20
FGA	8, vs. TAMK – 11/14/19
3PM	1, (12x), last vs. MSU - 12/10/20
3PA	3, at USU - 12/7/20
FTM	2, twice, last vs. TAMK – 11/14/19
FTA	2. four, last at SCU = 02/20/20

MISCELLANE	ous	
	2020-21	Career
Double-FigurePTS		
20-plus Pts		
Double-Doubles		
3-plus AST		
3-plus STL		
3-plus3-pointFG		
Scoring Leader		
Rebound Leader		
Assist Leader		

PERRI GAME BY GAME STATS (2020-21)

#15 PERRI, Malli

				Tot	al	3-Point	ers	Free th	rows		Rebo	unds	5							
Opponent	Date	G5	MIN	FG-FGA	PCT	3FG-3FGA	PCT	FT-FTA	PCT	OFF	DEF	тот	AVG	PF	A	T/O	BLK	STL	PTS	AVG
vs LSU	11/27/2020		05:14	0-1	.000	0-1	.000	0-0	.000	0	0	0	0.0	1	1	0	1	0	0	0.0
vs Washington	11/28/2020		12:02	0-5	.000	0-1	.000	0-0	.000	0	2	2	1.0	2	0	0	1	0	0	0.0
at Utah St.	12/07/2020		08:00	2-4	.500	1-3	.333	0-0	.000	1	2	3	1.7	2	0	0	0	0	5	1.7
Montana St.	12/10/2020		12:33	1-2	.500	1-2	.500	0-0	.000	1	3	4	2.3	2	0	2	0	0	3	2.0
at Southern Utah	12/18/2020		06:01	1-1	1.000	0-0	.000	0-0	.000	1	0	1	2.0	2	0	1	0	0	2	2.0
San Francisco	12/28/2020		10:16	0-3	.000	0-2	.000	0-0	.000	0	2	2	2.0	2	0	2	1	0	0	1.7
Santa Clara	12/30/2020		11:58	2-5	.400	1-2	.500	0-0	.000	2	2	4	2.3	4	0	0	0	0	5	2.1
at Loyola Marymount	01/07/2021		07:01	0-0	.000	0-0	.000	0-0	.000	0	0	0	2.0	2	0	1	0	0	0	1.9
Saint Mary's (CA)	01/14/2021		08:31	3-3	1.000	0-0	.000	0-0	.000	0	1	1	1.9	0	0	0	1	0	6	2.3
Pacific	01/26/2021		17:22	3-6	.500	0-1	.000	0-0	.000	1	1	2	1.9	0	0	0	0	0	6	2.7
at Gonzaga	02/02/2021		02:13	0-0	.000	0-0	.000	0-0	.000	0	0	0	1.7	1	0	0	0	1	0	2.5
Pepperdine	02/04/2021		10:51	1-5	.200	0-2	.000	0-0	.000	0	0	0	1.6	1	1	0	2	0	2	2.4
Loyola Marymount	02/06/2021		11:13	2-2	1.000	0-0	.000	0-0	.000	2	3	5	1.8	0	2	0	0	0	4	2.5
at Pacific	02/11/2021		12:07	2-3	.667	0-1	.000	0-0	.000	1	0	1	1.8	2	1	0	1	0	4	2.6
Totals		0	135:22	17-40	.425	3-15	.200	0-0	.000	9	16	25	1.8	21	5	6	7	1	37	2.6

Games Played	Minutes/ game	Points/ game	FG Pct	3FG Pct	FT Pct	Rebounds/ game	Assists/ game	Turnovers/ game	Assist/Turnover ratio	Steals/ game	Blocks/ game
14	9.7	2.6	42.5	20.0	0.0	1.8	0.4	0.4	0.8	0.1	0.5

PERRI (CARE	ER S	TATIS	TICS	(ALL	GAM	ES)																		
Year	GP	GS	Min	Avg	FG	FGA	Pct	3FG	FGA	Pct	FT	FTA	Pct	Off	Def	TR	Avg	PF	FO	Α	ТО	Blk	Stl	Pts	Avg
2018-19	19	0	85	4.5	6	29	.207	5	20	.250	2	2	1.000	6	11	17	0.9	11	0	4	6	5	1	19	1.0
2019-20	24	6	135	5.6	16	53	.302	7	23	.304	4	7	.571	7	21	28	1.2	14	0	5	5	3	5	43	1.8
2020-21	8	0	73	9.1	6	21	.286	3	11	.273	0	0	.000	5	11	16	2.0	17	0	1	6	3	0	15	1.9
TOTAL																									

PERRI (CARE	ER S	TATIS	TICS	(CON	IFERE	NCE	GAM	ES)																
Year	GP	GS	Min	Avg	FG	FGA	Pct	3FG	FGA	Pct	FT	FTA	Pct	Off	Def	TR	Avg	PF	FO	Α	TO	Blk	Stl	Pts	Avg
2018-19	8	0	36	4.5	2	13	.154	2	10	.200	2	2	1.000	2	6	8	1.0	5	0	2	4	1	0	8	1.0
2019-20	15	6	89	5.9	10	31	.323	4	15	.267	2	5	.400	3	14	17	1.1	9	0	2	4	2	5	26	1.7
2020-21																									
TOTAL	23	6	127	5.5	12	44	.273	6	25	.240	4	6	.800	5	20	25	1.9	14	0	4	8	3	5	34	1.5

#21 | TAHLIA WHITE | F | 6-0 | FR/RS. | OREM, UT | MOUNTAIN VIEW HIGH SCHOOL

2018-19

▶ Injury redshirt

Before BYU

- ▶ Four-year letterwinner in basketball
- ▶ Three-time team MVP
- ▶ Named All-Region First Team
- Named 4A MVP in 2018
- ▶ Named First Team All-State
- ▶ Named Second Team All-State
- ▶ Averaged 23.6 ppg as a senior, and had a season-high 36 points in one game
- ▶ Played on ASL Basketball Club
- Named Academic All-State in basketball and volleyball in 2018
- ▶ Lettered one year in soccer
- ▶ Three-time letterwinner in volleyball

Personal

- ▶ Born in Provo
- ▶ Parents are Rob and Behka White
- ▶ Has one brother and four sisters
- Mom (Behka Stafford) played for BYU from 1992 to 1996
- ▶ Served LDS Mission to Spokane, Washington
- ▶ Undeclared Major

WHITE GAME BY GAME STATS (2020-21)

#21 WHITE, Tahlia

				Tot	al	3-Point	ers	Free th	irows	F	Rebo	unds								
Opponent	Date	GS	MIN	FG-FGA	PCT	3FG-3FGA	PCT	FT-FTA	PCT	OFF	DEF	TOT /	٩VG	PF	A	T/O E	3LK	STL	PTS	AVG
vs LSU	11/27/2020		04:10	0-0	.000	0-0	.000	0-0	.000	0	0	0	0.0	0	0	0	0	0	0	0.0
vs Washington	11/28/2020		10:11	0-1	.000	0-0	.000	1-2	.500	1	1	2	1.0	0	1	1	0	0	1	0.5
at Utah St.	12/07/2020		06:00	0-0	.000	0-0	.000	0-0	.000	0	0	0	0.7	1	0	0	0	0	0	0.3
Montana St.	12/10/2020		12:28	1-3	.333	0-0	.000	0-0	.000	0	1	1	8.0	2	1	2	1	0	2	0.8
at Southern Utah	12/18/2020		06:24	1-2	.500	1-2	.500	2-2	1.000	0	0	0	0.6	1	0	0	0	1	5	1.6
San Francisco	12/28/2020		09:56	0-1	.000	0-1	.000	1-2	.500	0	0	0	0.5	1	0	0	0	0	1	1.5
Santa Clara	12/30/2020		06:25	0-3	.000	0-1	.000	1-2	.500	2	0	2	0.7	0	0	1	0	0	1	1.4
at Loyola Marymount	01/07/2021		06:14	0-0	.000	0-0	.000	0-0	.000	1	0	1	8.0	0	0	0	0	1	0	1.3
Saint Mary's (CA)	01/14/2021		09:45	1-1	1.000	0-0	.000	0-0	.000	0	2	2	0.9	0	2	0	0	1	2	1.3
Pacific	01/26/2021		07:52	3-3	1.000	2-2	1.000	0-0	.000	0	2	2	1.0	0	0	1	0	0	8	2.0
at Gonzaga	02/02/2021		00:18	0-0	.000	0-0	.000	0-0	.000	0	0	0	0.9	0	0	0	0	0	0	1.8
Pepperdine	02/04/2021		10:19	2-3	.667	2-2	1.000	0-0	.000	1	0	1	0.9	0	1	0	0	0	6	2.2
Loyola Marymount	02/06/2021		10:00	0-3	.000	0-1	.000	0-0	.000	0	2	2	1.0	2	0	1	0	1	0	2.0
at Pacific	02/11/2021		06:45	1-1	1.000	1-1	1.000	0-0	.000	0	0	0	0.9	3	0	2	0	0	3	2.1
Totals		0	106:47	9-21	.429	6-10	.600	5-8	.625	5	8	13	0.9	10	5	8	1	4	29	2.1

Games Played	Minutes/ game	Points/ game	FG Pct	3FG Pct	FT Pct	Rebounds/ game	Assists/ game	Turnovers/ game	Assist/Turnover ratio	Steals/ game	Blocks/ game
14	7.6	2.1	42.9	60.0	62.5	0.9	0.4	0.6	0.6	0.3	0.1



2020-	21 SEASON HIGHS
PTS	5, at USU - 12/7/20
REB	2, twice, last vs. SCU - 12/30/20
AST	1, twice, last vs. MSU - 12/10/20
STL	1, twice, last at LMU - 1/7/21
BLK	1, vs. MSU - 12/10/20
FGM	1, twice, last at SUU - 12/18/20
FGA	3, twice, last vs. SCU -12/30/20
3PM	1, at SUU - 12/18/20
3PA	2, at SUU - 12/18/20
FTM	2, at SUU - 12/18/20
FTA	2, (4x), last vs. SCU - 12/30/20

CAR	EER HIGHS
PTS	5, twice, last at USU - 12/7/20
REB	2, twice, last vs. SCU - 12/30/20
AST	1, twice, last vs. MSU - 12/10/20
STL	1, twice, last at LMU - 1/7/21
BLK	1, vs. MSU - 12/10/20
FGM	1, twice, last at SUU - 12/18/20
FGA	3, twice, last vs. SCU -12/30/20
3PM	1, at SUU - 12/18/20
3PA	2, at SUU - 12/18/20
FTM	2, at SUU - 12/18/20
FTA	2, (4x), last vs. SCU - 12/30/20

MISCELLANE	OUS	
	2020-21	Career
Double-FigurePTS		
20-plus Pts		
Double-Doubles		
3-plus AST		
3-plus STL		
3-plus3-pointFG		
Scoring Leader		
Rebound Leader		
Assist Leader		

WHITE	CARE	ER S	TATIS	TICS	(ALL	GAM	ES)																		
Year	GP	GS	Min	Avg	FG	FGA	Pct	3FG	FGA	Pct	FT	FTA	Pct	Off	Def	TR	Avg	PF	FO	Α	TO	Blk	Stl	Pts	Avg
2020-21	8	0	61	7.7	2	10	.200	1	4	.250	5	8	.625	4	2	6	0.8	5	0	2	4	1	2	10	1.3
TOTAL																									

WHILE	CARE	EK S	IAIIS	1105	(COI	NEKI	ENCE	GAM	IES)																
Year	GP	GS	Min	Avg	FG	FGA	Pct	3FG	FGA	Pct	FT	FTA	Pct	Off	Def	TR	Avg	PF	FO	Α	TO	Blk	StI	Pts	Avg
2020-21																									
TOTAL																									

#22 | SARA HAMSON | C | 6-7 | SR. | LINDON, UT | PLEASANT GROVE HS

2019-20 Highlights

- ▶ Team's rebounds (7.9) & blocks (4.72) leader, led the nation in total blocked shots (137) & in blocks per game (4.72)
- ▶ Led WCC in blocked shots & in field goal percentage (.560); ranked 4th in defensive rebounds (5.6) & 11th in offensive rebounds
- ▶ Tallied 10 games with double digits while recording four double-doubles
- ▶ On the year had a total of 202 points, 228 rebounds, 43 assists, 137 blocks and 17 steals
- Finished the year ranked 3rd all-time at BYU in career blocks with 336 (needing 4 to tie her sister Jennifer with 340 career blocks)
- ▶ Named the 2020 WCC Women's Basketball Defensive Player of the Year
- ▶ Named to the 2020 WCC Women's Basketball Second Team
- ▶ Named to the 2019-20 Preseason All-WCC Team
- Named to the 2020 Naismith Women's Basketball Defensive Player of the Year Semifinalist
- ▶ Named to the 2019-20 WCC Women's Basketball All-Academic Team

Personal

- ▶ Parents are David and Tresa Spaulding Hamson; has two brothers and two sisters
- ▶ Sister Jennifer and mother Tresa are All-Americans playing basketball at BYU
- ▶ Competed on the BYU women's volleyball team for the 2017-18 season as well as the basketball team
- ▶ Majoring in Bioinformatics

HAMSON GAME BY GAME STATS (2020-21)

#22 HAMSON, Sara

				Tot	al	3-Points	ers	Free t	hrows	1	Rebo	unds	i						
Opponent	Date	GS	MIN	FG-FGA	PCT	3FG-3FGA	PCT	FT-FTA	PCT	OFF	DEF	TOT.	AVG	PF /	\ T/O	BLK	STL	PTS	AVG
vs LSU	11/27/2020	*	09:31	0-0	.000	0-0	.000	0-0	.000	0	3	3	3.0	4 1	L) O	1	1	0	0.0
vs Washington	11/28/2020	*	07:45	0-0	.000	0-0	.000	0-0	.000	0.0	1	1	2.0	010	0 (0	0	0	01	0.0
at Utah St.	12/07/2020	*	12:00	1-2	.500	0-0	.000	0-0	.000	0	1	1	1.7	4 (1	0	0	2	0.7
Montana St.	12/10/2020	٠	15:02	2-2	1.000	0-0	.000	0-0	.000	1	6	7	3.0	3,1	1; 0	3	- 1	4	1.5
at Southern Utah	12/18/2020	٠	07:55	1-1	1.000	0-0	.000	0-0	.000	0	1	1	2.6	4 () 1	3	0	- 2	1.6
San Francisco	12/28/2020	*	13:29	4-5	.800	0-0	.000	1-2	.500	2	2	4	2.8	4 2	2 0	1	0	9	2.8
Santa Clara	12/30/2020	*	21:56	5-7	.714	0-0	.000	2-3	.667	4	4	8	3.6	2 0	0 (1	5	1	12	4.1
at San Diego	01/04/2021	*	26:36	3-3	1.000	0-0	.000	1-2	.500	4	2	6	3.9	1 1	$oldsymbol{\mathfrak{l}} ig 1$	6	0	7	4.5
at Loyola Marymount	01/07/2021	*	14:54	1-1	1.000	0-0	.000	0-0	.000	0	2 }	2	3.7	0 1	i 1	2	2	2	4.2
Saint Mary's (CA)	01/14/2021	ż:	19:41	4-5	.800	0-1	.000	0-0	.000	1	2	3	3.6	2 0	0 0	4	1	8	4.6
Pacific	01/26/2021	٠	25:46	6-9	.667	0-0	.000	0-0	.000	1	8	9	4.1	2 0) 0	5	3	12	5.3
at Gonzaga	02/02/2021	*	16:37	2-3	.667	0-0	.000	0-0	.000	1	1	2	3.9	3 (0 (0	0	- 1	4	5.2
Pepperdine	02/04/2021	٠	13:18	0-0	.000	0-0	.000	0-0	.000	1	0 (1	3.7	1 () 1	0	0	0	4.8
Loyola Marymount	02/06/2021	*	16:23	3-3	1.000	0-0	.000	3-3	1.000	2	3	5	3.8	2 1	ı; ı	2	1	9	5.1
at Pepperdine	02/09/2021	٠	21:30	1-2	.500	0.0	.000	0-0	.000	2	3	5	3.9	0 1	ı o	9	2	2	4.9
at Pacific	02/11/2021	*	15:00	3-5	.600	0-0	.000	0-0	.000	2	5	7	4.1	5 1	1 4	3	1	6	4.9
Totals		16	257:23	36-48	.750	0-1	.000	7-10	.700	21	44	65	4.1	37 9	10	44	14	79	4.9

Games Played	Minutes/ game	Points/ game	FG Pct	3FG Pct	FT Pct	Rebounds/ game	Assists/ game	Turnovers/ game	Assist/Turnover ratio	Steals/ game	Blocks/ game
16	16.1	4.9	75.0	0.0	70.0	4.1	0.6	0.6	0.9	0.9	2.8



2020-	21 SEASON HIGHS
PTS	12, vs. SCU - 12/30/20
REB	8, vs. SCU - 12/30/20
AST	2, vs. USF - 12/28/20
STL	2, at LMU - 1/7/21
BLK	6, at USD - 1/4/21
FGM	5, vs. SCU - 12/30/20
FGA	7, vs. SCU - 12/30/20
3PM	
3PA	
FTM	2, vs. SCU - 12/30/20
FTA	3, vs. SCU - 12/30/20

CAR	EER HIGHS
PTS	18, twice, last vs. Utah – 11/29/19
REB	20, at USF – 02/10/18
AST	3, vs. Gonzaga – 01/17/19
STL	2, 12, last vs. Gonzaga – 02/01/20
BLK	9, (4x), last at Portland – 01/30/20
FGM	9, vs. Utah – 11/29/19
FGA	11, at Portland – 01/30/20
3PM	
3PA	
FTM	10, vs. SCU -03/02/19
FTA	10, vs. SCU -03/02/19

MISCELLANEOUS 2020-21 Career Double-FigurePTS 1 18 20-plus Pts Double-Doubles 4 3-plus AST 1 3-plus STL												
	2020-21	Career										
Double-FigurePTS	1	18										
20-plus Pts												
Double-Doubles		4										
3-plus AST		1										
3-plus STL												
3-plus3-pointFG												
Scoring Leader		3										
Rebound Leader		26										
Assist Leader												
Blocks Leader	5	70										

HAMSO	N CA	REEF	R STA	TISTI	CS (A	LL G	AMES)																	
Year	GP	GS	Min	Avg	FG	FGA	Pct	3FG	FGA	Pct	FT	FTA	Pct	Off	Def	TR	Avg	PF	FO	Α	TO	Blk	Stl	Pts	Avg
2017-18	26	17	708	27.2	63	136	.463	0	0	.000	20	49	.408	59	142	201	7.7	83	5	13	49	112	13	146	5.6
2018-19	31	11	620	20.0	61	108	.565	0	0	.000	20	33	.606	70	113	183	5.9	74	0	24	37	87	20	142	4.6
2019-20	29	29	747	25.8	89	159	.560	0	0	.000	24	40	.600	67	161	228	7.9	74	1	15	43	137	17	202	7.0
2020-21	9	9	129	14.3	17	21	.810	0	0	.000	4	7	.571	11	22	33	3.7	22	0	6	4	21	5	38	4.2
TOTAL																									

HAMSO	N CA	REEF	R STA	TISTI	CS (C	ONFE	REN	CE G	AMES	5)															
Year	GP	GS	Min	Avg	FG	FGA	Pct	3FG	FGA	Pct	FT	FTA	Pct	Off	Def	TR	Avg	PF	FO	Α	TO	Blk	Stl	Pts	Avg
2017-18	18	16	529	29.4	52	108	.481	0	0	.000	16	32	.500	50	107	157	8.7	58	4	7	37	79	9	120	6.7
2018-19	18	7	376	20.9	41	70	.586	0	0	.000	16	27	.593	42	73	115	6.4	46	0	16	28	58	16	98	5.4
2019-20	18	18	469	26.1	55	100	.550	0	0	.000	16	24	.667	39	104	143	7.9	45	0	10	23	95	9	126	7.0
2020-21																									
TOTAL	54	41	1400	25.9	148	280	.529	0	0	.000	48	82	.585	131	284	415	7.7	149	4	33	88	232	34	344	6.4

#32 | SIGNE GLANTZ | F | 6-1 | JR. | OSTERSUND, SWEDEN | LULEA GYMNASIE SKOLA

2019-20 Highlights

- Played in a total of 20 games including 10 in WCC action
 Averaged 0.8 points, 0.9 rebounds, 0.3 assists and 0.2 steals per contest
- ▶ Averaged nearly six minutes of playing time per game
- ▶ Had season highs in points with nine and in rebounds with five vs. Texas A&M Kingsville on No. 14
- ▶ Had season bests in assists with two vs. Santa Clara on Jan. 25 and in steals with one at ASU on Dec. 6
- ▶ Concluded her sophomore campaign with a total of 16 points, 18 rebounds, five assists, four blocks and 16 steals

Personal

- ▶ Born in Ostersund, Sweden
- ▶ Parents are Katarina Paulsson and Peter Glantz; has four sisters
- ▶ Undeclared Major



#32 GLANTZ, Signe

				Tota	al	3-Pointe	Free th	rows	Reb	5									
Opponent	Date	GS	MIN	FG-FGA	PCT	3FG-3FGA	PCT	FT-FTA	PCT	OFF DE	TOT	AVG	PF	A.	T/O	BLK	STL	PTS	AVG
Pacific	01/26/2021		01:52	0-1	.000	0-0	.000	0-0	.000	0 1	. 1	1.0	0	1	0	0	1	0	0.0
Pepperdine	02/04/2021		02:04	0-0	.000	0-0	.000	0-0	.000	0 (0	0.5	0	1	0	0	0	0	0.0
Loyola Marymount	02/06/2021		03:00	0-1	.000	0-1	.000	0-0	.000	0 (0	0.3	0	1	0	0	0	0	0.0
Totals		0	06:56	0-2	.000	0-1	.000	0-0	.000	0 1	1	0.3	0	3	0	0	1	0	0.0

P	a	y	eı	r.	A	٧	е	r	а	g	е	5

Player A	averages										
Games	Minutes/	Points/	FG	3FG	FT	Rebounds/	Assists/	Turnovers/	Assist/Turnover	Steals/	Blocks/
Played	game	game	Pct	Pct	Pct	game	game	game	ratio	game	game
3	2.3	0.0	0.0	0.0	0.0	0.3	1.0	0.0	3.0	0.3	0.0



2020-	21 SEASON HIGHS
PTS	
REB	
AST	
STL	
BLK	
FGM	
FGA	
3PM	
3PA	
FTM	
FTA	

CAR	EER HIGHS
PTS	9, vs. TAMK - 11/14/19
REB	5 vs. TAMK - 11/14/19
AST	2, vs. Santa Clara - 01/25/20
STL	1, at ASU - 12/06/19
BLK	1, vs. SMC – 02/07/19
FGM	3, vs. TAMK - 11/14/19
FGA	5, vs. TAMK - 11/14/19
3РМ	
3PA	
FTM	2, vs. TAMK – 11/14/19
FTA	2, vs. TAMK - 11/14/19

MISCELLANEOUS 19-20 Career Double-FigurePTS 20-plus Pts Double-Doubles 3-plus AST											
	19-20	Career									
Double-FigurePTS											
20-plus Pts											
Double-Doubles											
3-plus AST											
3-plus STL											
3-plus 3-point FG											
Scoring Leader											
Rebound Leader											
Assist Leader											

GLANTZ	Z CAF	REER	STAT	ISTIC	S (AL	L GA	MES)																		
Year	GP	GS	Min	Avg	FG	FGA	Pct	3FG	FGA	Pct	FT	FTA	Pct	Off	Def	TR	Avg	PF	FO	Α	TO	Blk	Stl	Pts	Avg
2018-19	11	0	38	3.5	2	5	.400	0	1	.000	0	0	.000	3	3	6	0.5	8	0	1	2	1	0	4	0.4
2019-20	20	0	115	5.8	6	26	.231	2	8	.250	2	3	.667	6	12	18	0.9	8	0	5	11	0	4	16	0.8
2020-21																									
TOTAL	31	0	153	4.9	8	31	.258	2	9	.222	2	3	.667	9	15	24	0.8	16	0	6	13	1	4	20	0.6

GLANTZ	Z CAF	REER	STAT	ISTIC	S (C	ONFE	RENC	E GA	MES)																
Year	GP	GS	Min	Avg	FG	FGA	Pct	3FG	FGA	Pct	FT	FTA	Pct	Off	Def	TR	Avg	PF	FO	Α	TO	Blk	Stl	Pts	Avg
2018-19	5	0	23	4.6	1	3	.333	0	0	.000	0	0	.000	2	3	5	1.0	6	0	0	1	1	0	2	0.4
2019-20	10	0	43	4.3	1	9	.111	0	4	.000	0	1	.000	2	3	5	0.5	3	0	2	0	0	2	2	0.2
2020-21																									
TOTAL	15	0	65	4.3	1	12	.083	0	4	.000	0	1	.000	4	6	10	0.67	9	0	2	1	1	2	4	0.27

#34 | KYRA BECKMAN | F | 6-2 | FR./RS | SNOHOMISH, WA| SNOHOMISH HS

▶ Injury redshirt

Before BYU

- ▶ Three-year letterwinner in basketball

- Snohomish County 2017 Player of the Year
 2017 WESCO 3A Player of the Year
 2017 First Team, WESCO
 In 2016 team was 3A WESCO Champions
- ▶ Named Second-Team WESCO
- ▶ Named Second-Team All WIAA

- Named Second-leaft All WISCA
 In 2015 tem was 4A WESCO Champions
 In 2015 team finished Second in 4A state championships
 Averaged 16 points, 10 rebounds, 2 steals, 3 blocks and 2 assists per game
 Played club basketball for Northwest Blazers, team was second in the nation in 2017

Personal

- ▶ Born in Seattle, Washington
- ▶ Parents are Kristin and Lance Beckman
- ▶ Has one sister and two brothers
- ▶ Both parents played basketball; sister currently plays for Northwest Blazers

BECKMAN GAME BY GAME STATS (2020-21)

#34 BECKMAN, Kyra

				Tot	al	3-Point	ers	Free th	rows		Rebo	unds	5							
Opponent	Date	GS	MIN	FG-FGA	PCT	3FG-3FGA	PCT	FT-FTA	PCT	OFF	DEF	TOT	AVG	PF	Α	T/O	BLK	STL	PTS	AVG
vs Washington	11/28/2020		04:43	0-1	.000	0-0	.000	0-0	.000	0	1	1	1.0	0	0	0	0	1	0	0.0
at Utah St.	12/07/2020		03:00	0-1	.000	0-0	.000	0-0	.000	0	1	1	1.0	0	0	1	0	0	0	0.0
Montana St.	12/10/2020		05:28	1-1	1.000	1-1	1.000	0-0	.000	0	1	1	1.0	0	0	0	0	0	3	1.0
San Francisco	12/28/2020		05:20	2-3	.667	0-0	.000	0-0	.000	1	4	5	2.0	1	0	0	0	0	4	1.8
Santa Clara	12/30/2020		06:25	0-2	.000	0-2	.000	0-0	.000	0	2	2	2.0	0	0	0	0	0	0	1.4
at Loyola Marymount	01/07/2021		03:19	1-3	.333	0-1	.000	0-0	.000	0	1	1	1.8	0	0	1	0	0	2	1.5
Saint Mary's (CA)	01/14/2021		02:44	0-1	.000	0-1	.000	0-0	.000	0	0	0	1.6	0	0	0	0	0	0	1.3
Pacific	01/26/2021		07:19	0-1	.000	0-0	.000	0-0	.000	0	4	4	1.9	0	2	1	0	0	0	1.1
at Gonzaga	02/02/2021		00:24	0-0	.000	0-0	.000	0-0	.000	0	0	0	1.7	0	0	0	0	0	0	1.0
Pepperdine	02/04/2021		02:27	0-0	.000	0-0	.000	0-0	.000	0	0	0	1.5	0	0	1	0	0	0	0.9
Loyola Marymount	02/06/2021		06:57	0-2	.000	0-1	.000	0-0	.000	0	3	3	1.6	2	0	1	0	0	0	8.0
at Pacific	02/11/2021		01:07	0-0	.000	0-0	.000	0-0	.000	0	0	0	1.5	0	0	1	0	0	0	8.0
Totals		0	49:13	4-15	.267	1-6	.167	0-0	.000	1	17	18	1.5	3	2	6	0	1	9	8.0

P	lay	er	A۷	eı	a	g	е	S

	Games Played	Minutes/ game	Points/ game	FG Pct	3FG Pct	FT Pct	Rebounds/ game	Assists/ game	Turnovers/ game	Assist/Turnover ratio	Steals/ game	Blocks/ game
I	12	4.1	n o	767	16.7	^^	1 5	0.3	Λ.Ε.	0.5	Λ1	^ ^



2020-	21 SEASON HIGHS
PTS	4, vs. USF - 12/28/20
REB	5, vs. USF - 12/28/20
AST	
STL	1, vs. Washington - 11/28/20
BLK	
FGM	2, vs. USF - 12/28/20
FGA	3, twice, last at LMU - 1/7/21
3PM	1, vs. MSU - 12/10/20
3PA	2, vs. SCU - 12/30/20
FTM	
FTA	

CAR	EER HIGHS
PTS	4, vs. USF - 12/28/20
REB	5, vs. USF - 12/28/20
AST	
STL	1, vs. Washington - 11/28/20
BLK	
FGM	2, vs. USF - 12/28/20
FGA	3, twice, last at LMU - 1/7/21
3PM	1, vs. MSU - 12/10/20
3PA	2, vs. SCU - 12/30/20
FTM	
FTA	

MISCELLANE	ous	
	2020-21	Career
Double-FigurePTS		
20-plus Pts		
Double-Doubles		
3-plus AST		
3-plus STL		
3-plus 3-point FG		
Scoring Leader		
Rebound Leader		
Assist Leader		

BECKM	AN C	AREE	R ST	ATIST	ics (ALL (SAME	S)																	
Year	GP	GS	Min	Avg	FG	FGA	Pct	3FG	FGA	Pct	FT	FTA	Pct	Off	Def	TR	Avg	PF	FO	Α	TO	Blk	Stl	Pts	Avg
2019-20																									
2020-21	6	0	28	4.7	4	11	.364	1	4	.250	0	0	.000	1	10	11	1.8	1	0	0	2	0	1	9	1.5
TOTAL																									

BECKM	AN C	AREE	R ST	ATIST	ics (CONF	ERE	NCE (GAME	S)															
Year	GP	GS	Min	Avg	FG	FGA	Pct	3FG	FGA	Pct	FT	FTA	Pct	Off	Def	TR	Avg	PF	FO	Α	TO	Blk	Stl	Pts	Avg
2019-20																									
2020-21																									
TOTAL																									

#42 | KAYLA BELLES-LEE | F | 6-2 | JR. | ITHICA, MI | ITHACA HIGH SCHOOL | MICHIGAN ST.

At Michigan State

- ▶ Played two seasons at Michigan State averaging 5.3 points and 3.5 rebounds per game while playing just over 13 minutes a contest
- ▶ Played in 49 games while starting in 17
- In the two seasons with the Spartans, shot 45.4 percent from the field, 33.3 percent from 3-point range and 56.8 percent from the free-throw line
- ▶ Totaled 261 points, 170 rebounds, 39 blocks, 19 steals and 12 assists
- ▶ At MSU recorded career highs in points with 19 (at Penn St., 1/9/20), in rebounds with 13 (at Rutgers, 1/20/20), in blocks with 4 (vs. Ohio St.,1/16/20), in steals with 3 (vs. Hartford,11/24/19), in assists with 2 (at Illinois, 2/26/20)

 Had career bests in field goals made with eight (at Penn St., 1/9/20), in field goal attempts with 11 (three times, last vs.
- Penn St., 3/1/20, in free throws made with 4 (three times, last at Northwestern, 2/10/20), free throw attempts with 6 (twice, last vs. Detroit Mercy, 11/8/19)

Before BYU

- ▶ Received the Kim Archer Character Award at the 2019 banquet
- Missed senior year with an injury
 Led Ithaca to a 65-10 record over her three seasons
- $\blacktriangleright \ Averaged \ 14.5 points and \ 13.2 rebounds as a freshman and finished her junior year averaging \ 19 points, \ 13 rebounds and \ 14.5 points and \ 14.$ three blocked shots per game
- ➤ Named the MLive Saginaw News Girls Basketball Player of the Year following her junior season
 ➤ LedtheYellowjacketstothree-straightTri-ValleyConferenceWestDivisiontitles,whichincludedaruntotheClassCFinalFour her sophomore year
- ▶ Three time Lansing State Journal "Dream Team"

Personal

- ▶ Born in Michigan
 ▶ She's married to Kolby Lee, a member of BYU's men's basketball team
 ▶ Parents are Douglas and Shannon Belles
- Has six brothers and sisters
- ▶ Majoring in family studies

#42 DELLES-LE	.L, Kayla																			
				Tota	al	3-Point	ers	Free th	rows		Rebo	unds	5							
Opponent	Date	GS	MIN	FG-FGA	PCT	3FG-3FGA	PCT	FT-FTA	PCT	OFF	DEF	тот	AVG	PF	A	T/O	BLK	STL	PTS	AVG
Pepperdine	02/04/2021		01:50	0-0	.000	0-0	.000	0-0	.000	0	1	1	1.0	0	0	0	0	0	0	0.0
Loyola Marymount	02/06/2021		01:35	1-2	.500	0-0	.000	0-0	.000	1	0	1	1.0	0	0	0	0	0	2	1.0
Totals		0	03:25	1-2	.500	0-0	.000	0-0	.000	1	1	2	1.0	0	0	0	0	0	2	1.0

	Play	yer	Av	era	ges
--	------	-----	----	-----	-----

Games Played	Minutes/ game	Points/ game	FG Pct	3FG Pct	FT Pct	Rebounds/ game	Assists/ game	Turnovers/ game	Assist/Turnover ratio	Steals/ game	Blocks/ game
2	1.7	1.0	50.0	0.0	0.0	1.0	0.0	0.0	0.0	0.0	0.0



	2020-	21 SEASON HIGHS
	PTS	
	REB	
	AST	
	STL	
l	BLK	
	FGM	
	FGA	
	3PM	
	3PA	
	FTM	
	FTA	

~	
CAR	EER HIGHS
PTS	
REB	
AST	
STL	
BLK	
FGM	
FGA	
3PM	
3PA	
FTM	
FTA	

MISCELLANEOUS											
	2020-21	Career									
Double-FigurePTS											
20-plus Pts											
Double-Doubles											
3-plus AST											
3-plus STL											
3-plus3-pointFG											
Scoring Leader											
Rebound Leader											
Assist Leader											

BELLES	BELLES-LEE CAREER STATISTICS (ALL GAMES)																								
Year	GP	GS	Min	Avg	FG	FGA	Pct	3FG	FGA	Pct	FT	FTA	Pct	Off	Def	TR	Avg	PF	FO	Α	TO	Blk	Stl	Pts	Avg
2020-21																									
TOTAL																									

BELLES	S-LEE	CAR	EER S	STATI	STIC	s (CO	NFER	RENCI	E GAI	MES)															
Year	GP	GS	Min	Avg	FG	FGA	Pct	3FG	FGA	Pct	FT	FTA	Pct	Off	Def	TR	Avg	PF	FO	Α	TO	Blk	Stl	Pts	Avg
2020-21																									
TOTAL																									

#4 | DEVRY MILLETT | G | 5-10 | SO. | FOLSOM, CA | FOLSOM HS

2019-20 Highlights

- ▶ Played in a total of four games on the year, two were WCC foes San Francisco and Santa Clara
- ▶ Played the most minutes (4) at home vs. Texas A&M Kingsville
- ▶ Scored three points for season bests vs. Texas A&M Kingsville
- ▶ Averaged 2.7 minutes of playing time

Before BYU

- ▶ Three-year letterwinner in basketball
- ▶ All-league First Team, Sierra Foothill League
- ▶ Bulldog Blood Award
- ▶ CSF Lifetime member
- Member of high school student government
- ▶ Played club basketball for Cal Stars

- ▶ Born in Folsom, California
- ▶ Parents are Bret and Denise Millett



Before BYU

- ▶ Four-year letterwinner in basketball
- ▶ Member of the 2016-17 4A state championship team
- ▶ 2020 Deseret News 5A All-State second team
- 2019-20 averaged 13.0 points, 5.0 rebounds, 3.3 assists per game
 Played club basketball for Salt Lake Metro, where she was a two-time team MVP
- ▶ Skýline HS Golden Talon Recipient (Valedictorian)
- ▶ Graduated on the High Honor Roll
- ▶ Member of the National Honors Society
- ▶ Also recruited by Westminster, West Point and Southern Virginia University

- ▶ Parents are John and Tricia Vorwaller
- ▶ Has an older brother, a younger brother and a younger sister




#1 | MEGAN STEVENSON | F | 6-0 | FR. | PURCELLVILLE, VA | LOUDOUN VALLEY HS

Before BYU

- ▶ Four-year letterwinner in basketball
- ▶ Two-time First Team All-Region
- ▶ District Player of the Year 2018-10 ▶ Two-time First Team All-Conference
- ▶ Named First Team All-State 2019-20
- ▶ Named Second Team All-State 2018-19
- ▶ Broke school record in blocks in a game (11)
- ▶ Recorded a career-high in points in a game (38)
- ▶ Played for Catoctin Basketball Club

Personal

- ▶ Born in San Diego, California
- ▶ Parents are Shanadee & Christopher
- ▶ Has two sisters and four brothers





2020-21 BYU Women's Basketball Season Box Score All games

Page 1/1 as of Feb 12, 2021

Game Records

Record	Overall	Home	Away	Neutral
ALL GAMES	13-3	7-0	5-2	1-1
CONFERENCE	9-2	6-0	3-7	0-0
NON-CONFERENCE	4-1	1-0	2-0	1-1

Team Box Score

M.	Diamen				Tota	ıl	3-Poi	nt	F-Thr	ow	Rebounds											
NO.	Player	GP-G5	MIN	AVG	FG-FGA	FG%	3FG-FGA	3FG%	FT-FTA	FT%	OFF	DEF	TOT	AVG	PF	DQ	A	TO	BLK	STL	PT5	AVG
- 2	GONZALES, Shaylee	16-16	540:37	33.8	113-251	.450	74-78	-308	36-47	./66	34	56	90	5.6	29	0 !	62	53	4	40	286	17.9
13	HARDING, Paisley	16-16	453:09	28.3	77-181	-398	25-80	.313	32-42	.762	8	- 21	79	1.8	39	2 !	49	31	- 0	-11	201	12.6
12	GUSTIN, Lauren	15-15	478:40	31.9	73-152	.480	0-2	-000	32-50	.640	57	142	194	12.9	33	1	27	37	3	17	178	11.9
10	GRAHAM, Tegan	16-1	390:21	24.4	49-98	.500	28-51	.459	6-9	.667	11	39	50	3.1	34	1	32	22	- 6	10	132	8.3
5	ALBIERO, Maria	16-16	484:48	30.3	32-92	.348	14-47	.298	19-22	.864	5	47	52	3.3	32	0	59	35	1	8	97	6.1
22	HAMSON, Sara	16-16	257:23	16.L	36-48	.750	0-1	.000	7-10	.700	21	44	65	4.1	37	1	9	10	44	14	79	4.9
11	SMILER, Kaylee	15-0	247:11	16.5	18-47	.383	15-36	.417	2-2	1.000	2	15	17	1.1	16	0	22	11	- 6	- 5	53	3.5
15	PERRI, Malli	14-0	135:22	9.7	17-40	.425	3-15	.200	0-0	.000	9	16	25	1.8	21	0	5	- 6	- 7	1	37	2.6
21	WHITE, Tablia	14-0	106:47	7.6	9-21	.429	8-10	.800	5-8	.625	5	8	13	0.9	10	0 (5	8	1	4	29	2.1
3	VORWALLER, Kate	3-0	05:26	1.8	2-3	.567	1-1	1.000	0-2	.000	0	0	Ų.	0.0	2	0	0	1	0	1	5	1.7
42	BELLES-LEE, Koylo	2-0	03:25	1.7	1-2	.500	0-0	.000	0-0	.000	1	1	2	1.0	0	0.1	0	0	0	0	2	1.0
14	UGWU, Babalu	4-0	22:33	5.6	1-3	.143	0-3	.000	2-2	1.000	2	4	6	1.5	3	0	0	3	1	1	4	1.0
34	BECKMAN, Kyra	12-0	49:13	4.1	4-15	.267	1-5	.167	0-0	.000	1	17	18	1.5	3	0	- 2	- 6	0	1	9	0.8
4	MILLETT, Devry	7-0	14:47	2.1	1-6	.167	0-2	.000	0-0	.000	0	0	0	0.0	1	0	0	2	0	1	2	0.3
32	GLANTZ, Signe	3-0	06:56	2.3	0-2	.000	0-1	.000	0-0	.000	0	1	1	0.3	0	0 ;	3	0	- 0	1	0	0.0
1	STEVENSON, Megan	2-0	03:21	1.7	0-0	.000	0-0	.000	0-0	.000	0	0	0	0.0	0	0	0	4	0	0	0	0.0
Tea	im										21	79	50					10				
Tot	al	16	3200		428-965	.444	117-343	.341	141-194	.727	172	440	612	38.3	260	5	275	234	73	110	1114	69.6
Op	ponents	16	3205		316-914	.346	92-312	.295	205-270	.759	165	375	540	33.8	244	3	169	237	41	131	929	58.1

Score by Periods

Team	1st	2nd	3rd	4th	ОТ	TOT
BYU	324	284	282	224	0	1114
Opponents	207	239	230	253	0	929



2020-21 BYU Women's Basketball Overall Team Statistics All games

Page 1/1 as of Feb 12, 2021

Team Statistics

Feam Statistics		
	BYU	OPP
Scoring	1114	929
Points per game	69.6	58.1
Scoring margin	+11.6	
Field goals-att	428-965	316-914
Field goal pct	.444	.346
3 point fg-att	117-343	92-312
3-point FG pct	.341	.295
3 pt FG made per game	7.3	5.8
Free throws-att	141-194	205-270
Free throw pct	.727	.759
F-Throws made per game	8.8	12.8
Rebounds	612	540
Rebounds per game	38.3	33.8
Rebounding margin	+4.5	
Assists	275	169
Assists per game	17.2	10.6
Turnovers	234	237
Turnovers per game	14.6	14.8
Turnover margin	+0.2	_
Assist/turnover ratio	1.2	0.7
Steals	110	131
Steals per game	6.9	8.2
Blocks	73	41
Blocks per game	4.6	2.6
Winning streak	4	
Home win streak	7	_
Attendance	939	679
Home games-/wg/Game	7-134	7-97
Neutral site-Avg/Game	-	2-0

Score by Periods

Team	1st	2 nd	3rd	4th	OT	TOT
BYU	324	284	282	224	0	1114
Opponents	207	239	230	25.3	0	929

BYU WOMEN'S BASKETBALL TEAM STATS-23



2020-21 BYU Women's Basketball Season Schedule/Results & Leaders All games

Page 1/1 as of Feb 12, 2021

Game Records

Record	Overall	Home	Amay	Neutral
ALL CAVES	13-3	7-4	5-2	1-1
CONCERNO	9-7	6-0	3-2	0-0
NON-CONFERENCE	4-1	1-0	2-0	1-1

Team Results

Date Date	Opponent		Score	Att.	High Points	High Rebounds
11/27/2020	vs LSU	w	67-51		(30) GONZALES, Shaylee	(14) GUSTIN, Lauren
11/28/2020	vs Washington	L	48-77		(10) GUSTIN, Lauren	(10) GUSTIN, Lauren
12/07/2020	at Utah St.	w	87-66		(27) GONZALES, Shaylon	(17) GUSTIN, Lauren
12/10/2020	Montana 5t.	W	72-58	175	(18) GONZALPS, Shaylee	(7) HAMSON, Sara
12/18/2020	at Southern Utah	W	84-74	254	(26) GONZALES, Shaylee	(13) GUSTIN, Lauren
12/28/2020	San Francisco	W	70-46	145	(16) GONZALES, Shaylee	(17) GUSTIN, Lauren
12/30/2020	Santa Clara	W	76-50	137	(20) GONZALES, Shaylor	(11) GUSTIN, Lauren
01/04/2021	at San Diego	I	56-58	0	(21) GONZALES, Shaylee	(18) GUSTIN, Lauren
01/07/2021	at Loyola Marymount	W	71-57	0	(20) GONZALES, Shaylee	(14) GUSTIN, Lauren
01/14/2021	Saint Mary's (CA)	W	80-63	163	(20) HARDING, Paisley	(16) GUSTIN, Lauren
01/26/2021	Pacific	W	81-60	127	(23) GONZALES, Shayloo	(9) HAMSON, Sara
02/02/2021	at Gonzaga	I	56-63	0	(17) HARDING, Palsley	(10) GUSTIN, Lauren
02/04/2021	Pepperdine	W	75-61	159	(27) GUSTIN, Lauren	(20) GUSTIN, Lauren
02/06/2021	Loyola Marymount	W	69-50	83	(14) HARDING, Paisley	(8) GONZALES, Shaylee
02/09/2021	at Pepperdine	w	57-43		(20) HARDING, Paisley	(10) GUSTIN, Lauren
02/11/2021	at Pacific	W	65-52	0	(14) HARDING, Palsley	(13) GUSTIN, Lauren
					(14) GONZALES, Shaylee	

Attendance Summary

	Games	Attend	Avg/Game
Home	7	939	134
Amay	7	679	97
Neutral	Z	l!	ii ii

BYU WOMEN'S BASKETBALL TEAM STATS-24



5240

at Gora

up r

PEP

LMII

al. 151

accor

2020-21 BYU Women's Basketball Points-rebounds-assists All games

Page 1/1 as of Feb 12, 2021

	Derts	E		1	2	2	-3	5	10	11	12	1.7	14	15
Opponent	Laren	Score		STEVENSON	GUNZALES.S	VORWALLER	. MILLETT.DE	ALBIERO, MAI	ORAHAN, TES	SMILER, KAY	OUSTIN.LAU	HARDINS, PA	UUWU,BABAI	PERHUMALI
va LED	11/27/2020	67-61	100	DNP	30-4-5	DHT:	DMP	6-0-4	2-4-3	3-3-3	6-34-5	13-1-1	0-6-0	040-1
vs 0.W	11(25/2020	48.11	L	UNP	5 0 0	JEST	use	4.1.2	50	6.00	13 10 3	5.12	2.10	0.20
at USU	12/07/2020	87.66	W	DNP	27.4.3	ONP	200	7.6.2	7.1.3	0.2.2	21 17 3	14 4 3	2.2.5	530
MSL	12/10/2020	72.58	W	DNP	18 3 3	ONE	0.00	5.4.4	9.0.1	9.1.2	352	11.0.6	0.3.0	340
sh5.10	12/13/2020	04-74	W	DMP	26-5-1	DHP	DNP	0-1-7	4.5.4	5-1-1	194040	15-0-0	DMR	241-0
USF	20/25/2020	70-46		DAP	16-6-6	ORIT	04040	0-6-2	5-3-2	5-0-1	15-17-2	15-1-6	DHP	0-2-0
SUU	12/30/2020	75.50	10	DNP	20.8 5	JMF	0.00	7.4.10	5 1 2	302	12 11 1	5.1.5	DHP	540
ar 90	\$1/04/2021	56.58	11	DNP	21.83	THE	DNP	5.2.3	7.3.5	5.00	6.18.2	5.3.3	0469	70.5
at III.	\$1602/2021	71.57	W	DNP	20.3.5	Texas	DNP	3.3.1	14 3 5	9.1.1	11 14 2	10.3.1	CHR	0.00
5940	01/14/2021	00-60	W	0.0-0	19-6-6	2-0-0	9-0-0	5-1-5	0.7-0	DHZ	124547	20-2-5	DHP	6-1-0
uar	03/25/2021	83-60	W	04940	208-7-E	04040	04040	7-6-6	15-6-1	3-3-3	DMP	9 - 2 - 21	DHP	6-25-0
al Gore	02/02/202L	56.63	L	DNP	12.3 5	JRF	UNP	124	9.40	3 2 1	4 10 1	1723	DHP	0.00
PEP	52/04/2021	75.61	W	DNP	11.6.4	3.0.0	0.00	10.2.1	7.0.4	0.2.4	22,20,0	9.00	0.469	2.0.1
INU	02/03/2021	69 50	W	DAP	3.8.6	TMP	DNP	9.3.1	13 4 1	4.1.7	9.63	14.2.3	DME	457
88 2F2	02/03/2021	57-10	W	DAP	16-7-1	MIP.	DNP	5-4-4	F-1-2	0-7-7	0-10-1	20-5-5	DMP	4 P
at Jon	00/01/2020	65-55	W	DAP	1	ORIT	DMP	546-3	5.5.2	0-0-4	13-13-1	14-3-3	DHP	4-1-1
				21	22	32	34	42			•			
Opponent	Date	Store		WHITE, TANIL HAMSON, SAR GLANTY, SIG RECKMAN, KY RELLES A FE										
vs LEU	11(27/2020	67.51	10	0.00	0 5 1	UNF	UNIT	Lamin						
vs UW	11/23/2020	48.77	11	12.1	0.14	FIF. P	0.1.0	CHP						
ah591	12/02/2020	07-66	W	04040	2-1-3	DP. P	9-1-0	CHP						
MSI.	20/00/2020	72-56	W	2-1-1	4-0-1	DNP	3-1-0	CHT						
at SUU	20/18/2020	B1-74	W	5-0-0	2-3-3	28.P	DELF	CHP						
Upr	12(25)2023	(0.46)	100	100	9.4.2	UNF	450	LiMi						
SUU	12(81/2020	76.50	10	123	12.8.0	UNF	0.20	CMP						
at 90	\$1604/2021	56.58	1.	CHE	7.61	Dr. P	DME	CHP						
ah Mi.	01/02/2021	71-57	W	04140	945.1	DP. P	2-1-0	CMP						
DIAP														

0.040

0.42

0.00

0.00

6-5-6

ONE

0.00

CHT

Line: DMP 0.1.0

3 41

CHP

Li Hi

DNP

011

DI.P

0.01

0-0-1

 DNP

UNE

6-2-3

12.9.0

100

0.13

Day.

3,45.1

5.7

2-2-2

611

0-2-0

DHF

3000

00/14/88/21 03/40 W 11/25/2021 81 60 W 12/02/2021 56 63 1 02/03/2021 75 61 W

02/03/2021 69-50 W 02/03/2021 57-43 W

02/11/2021 65 53 W

2020-21 RADIO/TV ROSTER



MEGAN Stevenson Freshman, 6-0 forward



SHAYLEE Gonzales Sophomore, 5-10 Guard



KATE Vorwaller Freshman, 5-9 Guard



DEVRY
MILLETT
SOPHOMORE, 5-10 GUARD



MARIA Albiero Senior, 5-8 guard



TEGAN Graham Senior, 6-0 Guard



KAYLEE SMILER Sophomore, 5-8 Guard



LAUREN
GUSTIN
SOPHOMORE, 6-1 FORWARD



PAISLEY
JOHNSON HARDING
SENIOR, 5-9 GUARD



MALLI PERRI Junior, 6-5 Forward



TAHLIA WHITE Freshman, 6-0 Forward



SARA Hamson Senior, 6-7 center



JANE Leroy Freshman, 5-9 Guard



SIGNE GLANTZ Junior, 6-1 Forward



KYRA Beckman Freshman, 6-2 forward



KAYLA BELLES-LEE Junior, 6-3 Forward