22-4908 | C: (801) 602-6384 | joshua6436@byu.edu | www. byucougars.com

Josh Carter,	BYU Athletic Commu	nications O:	(801) 422-49
	BYU 2020-21 So	CHEDULE	
Date	Opponent	Time/Result	TV
NOVEMBER			
Fri. 11/27	LSU @ S.Point Shootout	W, 67-51	S. Point
Sat. 11/28	Wash. @ S. P. Shootout	L, 77-48	S. Point
DECEMPED			
DECEMBER Mon. 12/7	O Litels Charte	W, 87-66	MA West
	@ Utah State		M. West
Thu. 12/10	Montana State	W, 72-58	BYUtv App
Fri. 12/18	Southern Utah	W, 84-74.	Pluto TV
Mon. 12/28	San Francisco*	W, 70-46	BYUtv
Wed. 12/30	Santa Clara*	W, 76-50	BYUtv
JANUARY			
Mon. 1/4	@ San Diego*	L, 58-56	WCC Net
Thu. 1/7	@ Loyola Marymount		WCC Net
Thu. 1/14	Saint Mary's*	W, 80-63	BYUtv
Thu. 1/14	@ Portland*	Postponed	WCC Net
Tues. 1/26	@ Fortiand Pacific*	W, 81-60	BYUtv App
Sat. 1/30	San Diego*#	Postponed	BYUtv
3dl. 1/30	San Diego"#	Postponed	DIOLV
FEBRUARY			
Tues. 2/2	Gonzaga	L, 63-56	WCC Net
Thu. 2/4	Pepperdine*	W, 75-61	BYUtv App
Sat. 2/6	Loyola Marymount*	W, 69-50	BYUtv
Tues. 2/9	@ Pepperdine	W, 57-43	WCC Net
Thu. 2/11	@ Pacific*	W, 65-52	WCC Net
Sat. 2/13	@ Saint Mary's*	W, 79-61	WCC Net
Thu. 2/18	Gonzaga*	W, 61-56	BYUtv
Sat. 2/20	Portland*	W, 75-68	BYUtv
Thu. 2/25	@ Santa Clara*	6 p.m. MST	WCC Net
Sat. 2/27	@ San Francisco*	12 p.m. PST	WCC Net
MARCH			
Th-Tu 4-9	@ WCC Champs.	TBA	TBA
Fri. 3/19	@ NCAA First Round	TBA	TBA
^All times loc	al to site		

* indicates West Coast Conference game # Indicates double header with men's team

SANTA CLARA (13-9, 9-7)

GAME INFORMATION

Live Broadcast:.....WCC Network Head Coach..... Bill Carr Live Stats:.....byucougars.com Record at SCU 62-82 (5th Season) Career Record..... 210-139 (11 Seasons)

SERIES HISTORY BYU leads......21-2

BYU at H/A/N11-0/9-2/1-0

Last Meeting. . BYU won at home 76-50, 12/30/20



Head Coach.....Jeff Judkins Career Record 427-197 (20th Season) Record at BYU Same

BYU (16-3, 12-2)

2020-21 BYU STORYLINES

• The Cougars are fresh off a pair of road wins last week over No. 16 Gonzaga and Port-

land to increase their current winning streak to seven games • BYU remains in second place in the WCC standings, 1.5 games back from the Zags and 3 games ahead of third place San Diego

 Shaylee Gonzales, who was named WCC Player of the Week for Feb. 22, is the WCC's second-leading scorer (18.1 ppg) and leads the team in assists (3.9 apg) and steals (2.5 spg) • Lauren Gustin is the nation's third-leading rebounder (12.9 rpg) and ranks seventh in the country in double-doubles (12)

• Sara Hamson leads the WCC in blocks per game (2.7) and ranks 16th in the category nationally. Hamson's 387 career blocks is the most among active players in the NCAA • As a team, BYU ranks 17th nationally in assists per game (17.1) and 20th in field-goal percentage defense (35.4)

MPG

19/19 33.8 18.1

Pts

Pts

19/19 30.4 5.6 3.2

Reb

WCC Player of the Week for the second time this season on Feb. 22

Reb

5.2

GP/GS

against Portland

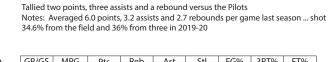
GP/GS MPG

PROBABLE STARTERS



Guard | 5-10 | So.RS Dropped a game-high 26 points on 11 of 16 shooting, three assists and a steal Gilbert, AZ Mesquite HS

#5 | Maria Albiero Londrina, Brazil | Academy



Ast

3.95

Notes: Averaging team-highs in points (18.1), steals (2.5) and assists (3.9)... Named

Ast

Stl

2.5

Stl

FG%

.469

3.6 0.7 .337 .291 .875

3PT%

.330

FG% 3PT% FT%

.724



Salem, UT

GP/GS	INIPG	Pts	кер	Ast	Sti	FG%	3P1%	F1%	
18/18	32.3	12.3	12.9	2.0	0.9	.484	.000	.672	
Notched her 12th double-double of the season against Portland with 17 points, 16									
rebounds, five assists and two steals									

Salem Hills HS/SLCC Notes: Ranks 3rd in the country in rebounds per game (12.9) ... Named the WCC Player of the Week for Jan. 18, 2021

GP/GS	MPG	Pts	Reb	Ast	Stl	FG%	3PT%	FT%
19/19	29.1	13.6	2.0	3.0	0.7	.420	.333	.736

Scored 18 points against the Pilots... also tallied six assistts, four reboundsa nd two steals

Notes: Named to 2019-20 WCC First Team ... two time Preseason All-WCC Team honoree

GP/GS	MPG	Pts	Reb	Blk	Stl	FG%	3PT%	FT%
19/19	16.3	5.2	4.1	2.7	0.95	.708	.000	.700

Recorded two points, four rebounds, one assist, one block and one steal versus Portland

Notes: Named to 2020-21 Lisa Leslie Award watch list ... recently passed her sister. Jennifer, as No. 2 on BYU's all-time career blocks list



#2 | Shaylee Gonzales

Guard | 5-8 | Sr. Neuse Christian

#12 | Lauren Gustin Forward | 6-1 | So.

alle .	#13 Paisley Johnson
1	Harding
36	Guard 5-9 Sr.
	Everett, WA Glacier
1 C	Peak HS

ardina uard | 5-9 | Sr. verett, WA | Glacier ak HS

#22 | Sara Hamson Center | 6-7 | Sr.

Pleasant Grove HS

Lindon, UT |

ROSTER INFORMATION-2

UNIVERSITY		
Location	Provo, UT 84602	No
Elevation	4,553 feet	01
Enrollment	29,672	03
Founded	October 15, 1875	04
Owned	Church of Jesus Christ	05 10
Nickname	Cougars	11
Mascot	Cosmo the Cougar	12 13
Colors	Dark Blue and White	15
Arena/Capacity	Marriott Center/19,000	21
President	Kevin J Worthen (BYU, 1982)	22 32
Athletic Director	Tom Holmoe (BYU, 1983)	34
SeniorWomen'sAdministrator	Liz Darger (BYU, 2000, 2004)	42

	2020-2	21 NUM	ERICAL F	OSTER
F	os.	Ht.	Cl.	Hometov

	2020 21 NOMENICAE NOSTEN				
No.	Name	Pos.	Ht.	Cl.	Hometown/Previous School
01	Megan Stevenson	F	6-0	Fr.	Purcellville, VA/Loudoun Valley HS
02	Shaylee Gonzales	G	5-10	So./RS	Gilbert, AZ/Mesquite HS
03	Kate Vorwaller	G	5-9	Fr.	Salt Lake City, UT/Skyline HS
04	Devry Millett	G	5-10	So.	Folsom, CA/Folsom HS
05	Maria Albiero	G	5-8	Sr.	Londrina, Brazil/Neuse Christian A.
10	Tegan Graham	G	6-0	Gr.	Wellington,NZ/Wellington Girls Co./Colgate
11	Kaylee Smiler	G	5-8	So.	Hamilton,NZ/Melville HS
12	Lauren Gustin	F	6-1	So./RS	Salem, UT/Salem Hills/ID/SLCC
13	Paisley Johnson Harding	G	5-9	Sr.	Everett, WA/Glacier Peak HS
15	Malli Perri	F	6-5	Jr.	Pleasant Grove, UT/Pleasant G. HS
21	Tahlia White	F	6-0	Fr./RS	Orem, Utah/Mountain View HS
22	Sara Hamson	С	6-7	Sr.	Lindon, Utah/Pleasant Grove HS
32	Signe Glantz	F	6-1	Jr.	Ostersund, Sweden/Lulea Ggymnsasie Sk.
34	Kyra Beckman	F	6-2	Fr.	Snohomish, WA/Snohomish HS
42	Kayla Belles-Lee	F	6-2	Jr.	Ithaca,Mich./Ithaca HS/MichiganSt.

TEAM		Head Assist
Head Coach	Jeff Judkins (Utah, 1978)	Gradu
Seasons	Entering 20th Year	Direct
Overall Career Record	411-194	Stren Athle
Record at BYU	Same	7 terric
Assistant Coach	Ray Stewart (UVU, 2000)	<i>.</i>
Assistant Coach	Melanie Day (BYU, 2002)	Starte 05 M
Assistant Coach	LeeCummard(BYU2009,2018)	13 Pa
2019-20 Team Record	18-11	22 Sa
2019-20 WCC Record/Finish	13-5/2ndT	Starte
2019-20 Post Season	Canceled, COVID-19	01 Bi
Starters Returning/Lost	3/1	Lette
LetterwinnersReturning/Lost	5/4	04 D
Returning Redshirts	4	11 Ka 15 M
Transfers	2	32 Si
Newcomers	2	Lette
COMMUNICATIONS		03 SI 20 Le
Women's Basketball Dir.	DuffTittle	30 Li
Direct Office Number	801-422-4908	33 Ja
Cell Number	801-372-4401	Retur
Email Address	duff_tittle@byu.edu	02 SI
Women's Basketball Assistant Dir.	Josh Carter	12 La 21 Ta
Cell Number	801-602-6384	34 K
Email Address	joshua6436@byu.edu	
Main Office Number	801-422-8948	Trans
Website	byucougars.com	42 Ka

byuwbb

AthleticCommunicationsAddress 331 SAB, Provo, Utah 84602

Facebook

Instagram

Twitter

11. d Coach: Jeff Judkins (Utah. 1978) 20th season

tant Coaches: Ray Stewart (UVU, 2000), Melalnie Day (BYU 2002), Lee Cummard (BYU 2009, 2018) uate Assistant: Mike Shreeve tor of Basketball Operations: Xojian Harry

igth & Conditioning Coach: Steven Arnold

etic Trainer: Jeff Hurst

ROSTER BREAKDOWN ers Returning: (3) Sr. *I*aria Albiero 6.0 ppg 2.7 rpg 3.2 apg aisley Johnson Harding Sr. 15.2 ppg 3.8 rpg 3.1 apg Sr. ara Hamson 7.0 ppg 7.9 rpg 4.7 bpg ers Lost: (1) Brenna Drollinger Sr. 12.2 ppg 4.7 rpg 4.3 apg winners Returning: (5) 0.0 rpg evry Millett Sr. 1.0 ppg 0.0 apg aylee Smiler So. 1.8 ppg 1.6 rpg .78 apg /alli Perri Jr. 1.8 ppg 1.2 rpg .21 apg ligne Glantz Jr. 0.8 ppg 0.9 rpg .25 apg erwinners Lost: (4) Sr. Shalae Salmon 5.0 ppg 4.6 rpg 0.59 apg eilani Otuafi Fr. 1.9 ppg 1.1 rpg 0.83 apg 0.3 rpg 0.33 apg ucy Stewart Fr. 0.7 ppg asmine Moody Sr. 6.7 ppg 4.3 rpg 0.65 apg rning Redshirt: (4) haylee Gonzales So. 17.0 ppg 5.6 rpg 4.1 apg^ So. F auren Gustin 6-1 F ahlia White 6-0 Fr. Kyra Beckman Fr. 6-2 F sfers: (2) egan Graham/Colgate U. Gr. 6-0 G ayla Belles-Lee/Mich. St. Jr. 6-2 F facebook.com/byuwomensbasketball Newcomers: (2) twitter.com/byuwbb 01 Megan Stevenson Fr. 6-0 F G 03 Kate Vorwaller Fr. 5-9

^ Indicates stats from 2018-19 season

2020-21 TEAM CAPTAINS	PRONUNCIATION GUIDE:	
Paisley Johnson Harding	02 Shaylee Gonzales	SHAY - lee
Maria Albiero	21 Tahlia White: 32 Signe Glantz:	Tah-LEE-ah SIG-nay
Sara Hamson	Xojian Harry:	ZO-gian

COUGARS PLAY AT SANTA CLARA THURSDAY

SANTA CLARA, Calif. — BYU women's basketball tips off its final road trip of the regular season when it faces Santa Clara on Thursday, Feb. 25, at 6 p.m. PST. The matchup will be streamed live on the WCC Network.

ABOUT BYU (16-3, 12-2)

• The Cougars are fresh off a pair of road wins last week over No. 16 Gonzaga and Portland to increase their current winning streak to seven games

• BYU remains in second place in the WCC standings, 1.5 games back from the Zags and 3 games ahead of third place San Diego

• Shaylee Gonzales, who was named WCC Player of the Week for Feb. 22, is the WCC"s second-leading scorer (18.1 ppg) and leads the team in assists (3.9 apg) and steals (2.5 spg)

• Lauren Gustin is the nation's third-leading rebounder (12.9 rpg) and ranks seventh in the country in double-doubles (12)

• Sara Hamson leads the WCC in blocks per game (2.7) and ranks 16th in the category nationally. Hamson's 387 career blocks is the most among active players in the NCAA

• As a team, BYU ranks 17th nationally in assists per game (17.1) and 20th in field-goal percentage defense (35.4)

ABOUT SANTA CLARA (13-9, 9-7)

• The Broncos split a pair of road games last week, beating LMU 79-65 on Feb. 16 before falling to San Francisco 87-64 on Feb. 20

• Santa Clara currently sits in fourth place in the conference standings

• Junior guard Lindsey VanAllen paces the Broncos in scoring with a 12.6 point-per-game average

• Senior forward Ashlyn Herlihy averages a team-best 6.8 rebounds per game while sophomore guard Ashlee Maldonado leads the team in assists (3.3 apg)

• As a team, Santa Clara ranks fourth in the WCC in 3-pointers per game (6.36) and in steals (8.86 spg)

SERIES HISTORY

• BYU leads the all-time series with the Broncos, 21-2

- The Cougars are 9-2 when playing at Santa Clara
- Earlier this season, BYU defeated the Broncos 76-50 in the Marriott Center

UP NEXT

The Cougars are slated to close out the regular season against San Francisco on Saturday, Feb. 27, at 12 p.m. PST. A live stream of the game will be available on the WCC Network.

TEAM COMPARISON

CATEGORY	BYU	SCU
W-L	16-3	13-9
Last 10	9-1	4-6
Last 5	5-0	2-3
PPG	69.9	64.8
FG%	.452	.412
3FG%	.342	.333
FT%	.721	.755
RPG	37.9	34.6
Assist/Game	17.1	12.0
TO/Game	14.7	17.1
Steals/Game	7.4	8.9
Blocks/Game	4.5	2.1

BYU STAT LEADERS

CATEGORY	PLAYER
Scoring: 18.1 ppg	#2 Shaylee Gonzales
Rebounds: 12.9 rpg	#12 Lauren Gustin
Assists: 3.9 apg	#2 Shaylee Gonzales
Steals: 2.5 spg	#2 Shaylee Gonzales
Blocks: 2.7 bpg	#22 Sara Hamson

SCU STAT LEADERS

CATEGORY	PLAYER
Scoring: 12.6 ppg	#23 Lindsey VanAllen
Rebounds: 6.8 rpg	#22 Ashlyn Herlihy
Assists: 3.3 apg	#12 Ashlee Maldonado
Steals: 1.3 spg	#3 Lexie Pritchard
Blocks: 0.5 bpg	#33 Dania Stafford

NATIONAL RANKINGS

ASSOCIATED PRESS Top 25 Poll

Ra

ank	School	Record
1.	UConn (28)	(18-1)
2.	NC State	(15-2)
3.	Texas A&M	(20-1)
4.	Stanford (1)	(20-2)
5.	South Carolina	(18-3)
6.	Louisville	(20-2)
7.	Baylor	(17-2)
8.	Maryland	(16-2)
9.	Arizona	(15-2)
10.	UCLA	(13-4)
11.	Indiana	(14-4)
12.	Michigan	(13-2)
13.	South Florida	(12-4)
14.	Oregon	(13-6)
15.	Ohio State	(13-4)
16.	Arkansas	(17-7)
17.	Georgia	(17-4)
18.	West Virginia	(17-3)
19.	Kentucky	(15-6)
20.	Tennessee	(13-6)
21.	Gonzaga*	(19-3)
22.	South Dakota State	(19-2)
23.	Missouri State	(15-2)
24.	DePaul	(13-5)
25.	Rutgers	(10-3)

Others receiving votes: Oklahoma State 16, Northwestern 11, Florida Gulf Coast 8, Stephen F. Austin 6, Virginia Tech 5, South Dakota 3, Georgia Tech 3, Marquette 1

*Denotes BYU opponent

TEAM INFORMATION-3

CAREER HIGHLIGHTS

- ▶ Reached 400th win on Dec. 30, 2019 at Pepperdine with a 65-47 victory
- ▶ Twelve 20-plus win seasons: most recent, in 2018-19; most wins (28) 2013-14
- ▶ Nine NCAA tournament appearances: most recent, 2018-19; best finish Sweet 16 (twice, 2013-14 and 2001-02)
- Five WNIT postseason tournament appearances: most recent, 2016-17, in 2012-13 advancing to Third Round. Best finish, Quarterfinal Round (Elite Eight) 2010-11
- ▶ Four conference coach of the year awards: 2015-16 WCC, 2010-11, 2006-07, 2005-06 MWC
- Three conference regular season titles: WCC (2015-16); MWC (2005-06 and 2006-07)
 Four conference tournament crowns: WCC (2018-19); WCC (2014-15); WCC (2011-12); MWC (2001-02)
- Coached six All-Americans: Morgan Bailey, Lexi Eaton Rydalch, Jennifer Hamson, Kristen Riley, Ambrosia Anderson, Erin Thorn
- > Coached seven conference players of the year: Cassie Broadhead, Lexi Eaton Rydalch, Morgan Bailey, Jennifer Hamson, Kristen Riley, Dani Kubik Wright, Ambrosia Anderson,
- Coached four conference defensive player of the year:Sara Hamson (2019-20 & 2017-18), Kalani Purcell, Jennifer Hamson, Mindy Bonham
- Coached two conference sixth player of the year: Coriann Fraughton, Kristen Riley
- Has coached 57 all-conference players
- ▶ 101 players have garnered academic citations
- Has had three player named to the All-Freshman Team: Brenna Chase, Sara Hamson, Shaylee Gonzales
- ▶ Four players have been named to the All-Defensive Team, while three others have been named Newcomer of the Year, most recently Shaylee Gonzales (2018-19)
- > Eleven players have been named to respective conference championships all-tournament teas; three have picked up a tournament MVP awards, most recent, Paisley Johnson in 2019 WCC Championships
- Became BYU's women's basketball all-time winningest coach with his 220th career win when the Cougars defeated Pepperdine, 80-56 on Jan. 12, 2012

Coaching Experience

- Assistant Coach (men) University of Utah (1989-99)
- Assistant Coach (women) BYU (2000-01)

Playing Career

- > NBA with Boston Celtics, Portland Trailblazers, Detroit Pistons, Utah Jazz. Drafted in the second round by the
- Boston Celtics in 1978, the same year the Celtics selected Larry Bird with the sixth pick overall
- ▶ University of Utah 1974-78 leading Utah to one conference championship and two berths in the NCAA tournament
- > While at Utah was a second team Academic All-American, a three-time District VII academic selection and a three-time First Team All-WAC honoree
- Member of the 1977 United States World Games team that captured the gold medal

Education

University of Utah - Physical and Health Education bachelor's degree, 1978

Personal

Married to Mary Kay

Has five children and 16 grandchildren

Jeff Judkins - BYU Coaching Career

Year	Record	Postseason
2001-02	24-9	NCAA Sweet Sixteen
2002-03	19-12	NCAA First Round
2003-04	15-14	DNC
2004-05	19-11	WNIT First Round
2005-06	26-6	NCAA Second Round
2006-07	23-10	NCAA First Round
2007-08	13-16	DNC
2008-09	18-11	DNC
2009-10	23-10	WNIT Quarterfinals
2010-11	25-9	WNIT Third Round
2011-12	26-7	NCAA First Round
2012-13	23-11	WNIT Third Round
2013-14	28-7	NCAA Sweet 16
2014-15	23-10	NCAA First Round
2015-16	26-7	NCAA Second Round
2016-17	20-12	WNIT First Round
2017-18	16-14	DNC
2018-19	26-7	Second Round
2019-20	18-11	Canceled
2020-21	16-3	
RECORD:	427-197 (.684)	



Head Coach Jeff Judkins

Years at BYU: 20th season Overall Record: 427-197 At BYU: Same

COACH JUDKINS-4

TEAM SUPERLATIVES

CATEGORY	RECORD
BYU leads at the half	14-0
Opponent leads at the half	2-3
Score is tied at the half	0-0
Game goes into overtime	0-0
BYU shoots 50% or better	4-0
Opponent shoots 50% or better	0-0
BYU makes 5 or more 3-pointers	14-3
Opponent makes 5 or more 3-pointers	11-3
BYU outrebounds opponent	15-0
Opponent outrebounds BYU	3-1
Rebounds are equal	0-0
BYU has 16 or less turnovers	14-2
Opponent has 16 or less turnovers	12-3
BYUhas17-20turnovers	0-0
Opponent has 17-20 turnovers	4-0
BYU has 20+ turnovers	2-1
Opponent has 20+ turnovers	1-0
BYU dishes out more assists	15-1
Opponent dishes out more assists	1-1
Assists are equal	1-0
BYU has more blocks	9-1
Opponent has more blocks	4-1
Blocks are equal	3-1
BYU records more steals	9-0
Opponent records more steals	5-3
Steals are equal	2-0
Last 5 games	5-0
Longest win streak	7-0
Games played in November	1-1
Games played in December	5-0
Games played in January	3-1
Games played in February	7-1
Games played in March	0-0
Played on Monday	2-1
Played on Tuesday	2-1
Played on Wednesday	1-0
Played on Thursday	6-0
Played on Friday	2-0
Played on Saturday	3-1

2020-21 TEAM HIGHS

CATEGORY	RECORD	OPPONENT
Points	87	vs. USU, 12/7/20
Rebounds	47	vs. USF, 12/28/20
3-Pointers	14	vs. MSU, 12/10/20
Assists	23	vs. PORT, 2/20/21
Blocks	11	at PEPPE, 2/9/21
Steals	14	vs. PAC, 1/26/21
Field Goal Percentage	.541	vs. SUU, 12/18/20
3-Point Field Goal Percentage	.611	vs. LSU, 11/27/20
Free-Throw Percentage	100 (x2)	last at SMC, 2/13/21

2020-21 TEAM LOWS

CATEGORY	RECORD	OPPONENT
Points	48	vs.Washington, 11/28/20
Rebounds	26	vs.Washington, 11/28/20
3-Pointers	3	vs. USF, 12/28/20
Assists	8	vs.Washington, 11/28/20
Blocks	0	vs. USU, 12/7/20
Steals	2	vs. MSU, 12/10/20
Field Goal Percentage	.273	vs. Washington, 11/28/20
3-Point Field Goal Percentage	.200	vs. USF, 12/28/20
Free-Throw Percentage	.500	at USD, 1/4/20

TEAM IN NCAA RANKINGS (as of Feb. 23)

CATEGORY	RANKING
Assists Per Game	17th (17.1)
Field-Goal Percentage Defense	20th (35.4)
Total Blocks	33rd (85)
Field-Goal Percentage	35th (45.2)
Assist/Turnover Ratio	36th (1.16)
Scoring Margin	39th (11.3)

PLAYERS IN NCAA RANKINGS (as of Feb. 23)

CATEGORY	PLAYER	RANKING
Rebounds Per Game	Lauren Gustin	3rd (12.9)
Def. Rebounds Per Game	Lauren Gustin	6th (9.1)
Double Doubles	Lauren Gustin	7th (12)
Blocks Per Game	Sara Hamson	16th (2.7)
Total Steals	Shaylee Gonzales	33rd (47)

SCHOOL PLAYER CAREER RECORDS

CATEGORY	PLAYER	BYU RECORD
1,000-point Club	Cassie Devashrayee	No. 18: 1,316
	Paisley J.Harding	No. 19: 1,308
3-Pointers	Thais Kidd	No. 10: 171
	Paisley J. Harding	No. 11: 156
Blocks	Tresa Spaulding Hamson	No. 1: 494
	Sara Hamson	No. 2: 387
Rebounds	Lauren Riley Varley	No. 12: 673
	Sara Hamson	No. 13: 671

2020-21 WCC STANDINGS

Place	Team	WCC	AWP	Overall	Pct.
1	No. 21 Gonzaga	14-1	.917	19-3	.864
2	BYU	12-2	.846	16-3	.842
3	San Diego	9-4	.617	12-7	.632
4	Santa Clara	9-7	.541	13-9	.591
5	San Francisco	9-7	.538	13-9	.591
6	Portland	7-8	.498	10-11	.476
7	Pacific	7-9	.451	10-10	.500
8	Saint Mary's	4-13	.236	6-17	.261
9	LMU	4-12	.235	5-16	.238
10	Pepperdine	2-14	.116	5-15	.250

2020-21 PRESEASON WCC COACHES' POLL

Place	Team(1stPlaceVotes)	Pts.	Overall	Conf.	2018 Finish
1	GONZAGA (7)	79	28-3	17-1	1st
2	BYU (2)	73	18-11	13-5	2ndT
3	PORTLAND (1)	64	21-11	11-7	4th
4	SAN DIEGO	53	20-11	13-5	2ndT
5	ST. MARY'S	44	12-19	6-12	7th
6	PACIFIC	42	17-14	9-9	5th
7	PEPPERDINE	28	16-15	8-10	6th
8	LMU	25	7-25	3-15	10th
9	SANTA CLARA	22	12-19	5-13	8thT
10	SAN FRANCISCO	20	12-19	5-13	8thT

2020-21 PRESEASON ALL WCC TEAM

Player	Team	Year	Position
Haylee Andrews	Portland	Jr.	Guard
Alex Fowler	Portland	So.	Forward
Shaylee Gonzales	BYU	So.	Guard
Sara Hamson	BYU	Sr.	Center
Valerie Higgins	Pacific	Sr.	Guard
Paisley Johnson Harding	BYU	Sr.	Guard
Brooklyn McDavid	Pacific	Sr.	Forward
Myah Pace	San Diego	Sr.	Guard
Sam Simons	St. Mary's	Jr.	Guard
Jill Townsend	Gonzaga	Sr.	Guard
Jenn Wirth	Gonzaga	Sr.	Forward

WEST COAST CONFERENCE INFORMATION-6

2020-21 WCC STATS (as of Feb. 23)

BYU Team Stats	All Games	WCC Games
SCORING OFFENSE	3rd (69.95)	2nd (69.4)
SCORING DEFENSE	2nd (58.6)	2nd (56.3)
SCORING MARGIN	2nd (+11.3)	2nd (+13.1)
FREE THROW PERCENTAGE	5th (.721)	9th (.681)
FIELD GOAL PERCENTAGE	2nd (.452)	2nd (.449)
FIELD GOAL PERCENTAGE DEFENSE	1st (.354)	1st (.342)
3-POINT FIELD GOAL PERCENTAGE	3rd (.342)	9th (.320)
3-POINT FG PERCENTAGE DEFENSE	1st (.292)	1st (.288)
REBOUNDING OFFENSE	2nd (37.95)	1st (39.8)
REBOUNDING DEFENSE	2nd (33.3)	2nd (33.8)
REBOUNDING MARGIN	2nd (+4.7)	2nd (+6.0)
BLOCKED SHOTS PER GAME	2nd (4.5)	2nd (5.1)
ASSISTS PER GAME	3rd (17.1)	1st (17.5)
STEALS PER GAME	8th (7.4)	6th (7.9)
TURNOVER MARGIN	4th (+0.11)	5th (+0.4)
ASSIST/TURNOVER RATIO	2nd (1.16)	1st (1.20)
OFFENSIVE REBOUNDS	8th (10.8)	3rd (11.6)
DEFENSIVE REBOUNDS	1st (27.1)	1st (28.1)
3-POINT FIELD GOALS MADE	3rd (7.1)	3rd (6.4)

BYU Individual Stats	All Games	WCC Games
SCORING	Gonzales 2nd/18.1	3rd/17.0
SCORING	Harding 7th/13.6	8th/14.1
SCORING	Gustin 12th/12.3	14th/11.9
REBOUNDING	Gustin 1st/12.9	1st/13.3
REBOUNDING	Gonzales 16th/5.2	13th/5.4
FIELD GOAL PCT	Gustin 4th/.484	6th/.464
FIELD GOAL PCT	Gonzales 7th/.469	7th/.437
FIELD GOAL PCT	-	Harding 8th/.435
ASSISTS	Gonzales 5th/3.95	4th/4.4
ASSISTS	Albiero 7th/3.58	7th/3.5
ASSISTS	Harding 9th/3.0	11th/3.0
STEALS	Gonzales 3rd/2.5	3rd/2.7
3-POINT FG PER GAME	Harding 6th/1.68	8th/1.64
3-POINT FG PER GAME	Gonzales 11thT/1.58	14th/1.14
3-POINT FG PER GAME	Graham 11thT/1.58	7th/1.71
BLOCKED SHOTS	Hamson 1st/2.7	1st/3.1
BLOCKED SHOTS	-	Graham 8th/0.64
ASSIST/TURN RATIO	Albiero 3rd/1.7	6th/1.58
ASSIST/TURN RATIO	Gonzales 9th/1.3	9th/1.55
ASSIST/TURN RATIO	-	Harding 10th/1.50
OFFENSIVE REBOUNDS	Gustin 1st/3.8	1st/3.9
OFFENSIVE REBOUNDS	Gonzales 12th/1.9	7th/2.2
DEFENSIVE REBOUNDS	Gustin 1st/9.1	1st/9.4
MINUTES PLAYED	Gonzales 3rd/33.8	2nd/33.8
MINUTES PLAYED	Gustin 5th/32.3	6th/32.2
MINUTES PLAYED	Albiero 13th/30.4	12th/31.2

2020-21 PLAYER HONORS

PLAYERS OF THE WEEK - 2020-21

Week 1 (11/30) - Shaylee Gonzales, So. G, BYU Week 2 (12/7) - Alex Fowler, So. F, Portland Week 3 (12/14) - Ionna Krimili, Fr. G, USF Week 4 (12/21) - Valerie Higgins, Sr. G, Pacific Week 5 (12/28) - Abby Rathbun, Jr. F, USF Week 6 (1/4) - Haylee Andrews, Jr. G, Portland Week 7 (1/11) - Jenn Wirth, Sr. F, Gonzaga Week 8 (1/18) - Lauren Gustin, So. F, BYU Week 9 (1/25) - Taycee Wedin, Jr. G, SMC Week 9 (2/1) - Ioanna Krimili, Fr. G, USF Week 10 (2/8) - Valerie Higgins, Sr. G, Pacific Week 11 (2/15) - Jenn Wirth, Sr. F, Gonzaga Week 12 (2/22) - Shaylee Gonzales, So. G, BYU

AWARDS & HONORS

2020-21 Preseason All-WCC Team: Shaylee Gonzales 2020-21 Preseason All-WCC Team: Paisley Johnson Harding

2020-21 Preseason All-WCC Team: Sara Hamson

2020-21 Preseason Lisa Leslie Award Watch List: Sara Hamson

BYU IN WCC TOURNAMENTS - HISTORY

2019-20: No. 3 seed; lost in the quarterfinals 2018-19: No. 2 seed; won third WCC title 2017-18: No. 3 seed; lost in quarterfinals 2016-17: No. 2 seed; advanced to the semifinals 2015-16: No. 1 seed; lost in finals 2014-15: No. 5 seed; won second WCC title 2013-14: No. 2 seed; lost in finals 2012-13: No. 4 seed; lost in semifinals 2011-12: No. 2 seed; won first WCC title

#2 | SHAYLEE GONZALES | G | 5-9 |SO./RS | GILBERT, AZ | MESQUITE HS

2019-20

Injury redshirt

2018-19 Highlights

- Scring leader (17 ppg), scored 560 points, 31 games double-digit points, in nine she had 20+ points
 Averaged a team-best 4.1 assists per game, dishing out three or more in 25 games
- > Nationally, ranked 2nd among freshmen in points per game with a 17.0 average & ranks 1st at BYU among freshman ppg all-time
- Ranked second in rebounding with a 5.6 average for a total of 185 boards on the year
- In the WCC, ranked 2nd in minutes played, 3rd in scoring, 6th in steals, 8th in assists & in assist/turnover ratio, 10th in 3-point FG's made, 11th in FT percentage, 14th in defensive boards, 15th in 3-point FG percentage and 17th in rebounding
- Named to the WCC All-Freshman Team and was named the 2018-19 WCC Newcomer of the Year
- ▶ Named to the 2018-19 WCC Championship All-Tournament Team
- Named to the 2018-19 WCC Women's Basketball First Team

Personal

Born in Chandler, Arizona

> Parents are Josh and Candice Gonzales; has two brothers and two sisters

Undecided major

GONZALES GAME BY GAME STATS (2020-21)

#2 GONZALES, Shaylee

				Tota	l I	3-Pointe	ers	Free th	rows	I	Rebo	und	5							
Opponent	Date	GS	MIN	FG-FGA	РСТ	3FG-3FGA	PCT	FT-FTA	PCT	OFF	DEF	тот	AVG	PF	A	т/о	BLK	STL	PTS	AVG
vs LSU	11/27/2020	٠	40:00	11-14	.786	6-7	.857	2-2	1.000	1	3	4	4.0	1	3	10	0	3	- 30	30.0
vs Washington	11/28/2020	٠	32:21	2-14	.143	1-7	.143	0-0	.000	2	- 4	6	5.0	2	0	2	0	0	5	17.5
at Utah St.	12/07/2020	*	30:00	11-17	.647	3-5	.600	2-2	1.000	0	4	- 4	4.7	2	3	3	0	4	27	20.7
Montana St.	12/10/2020	*	28:47	6-9	.667	4-7	.571	2-2	1.000	0	3	3	4.3	4	3	2	0	0	18	20.0
at Southern Utah	12/18/2020	*	37:38	12-21	.571	0-3	.000	2-3	.667	2	3	- 5	4.4	0	4	3	1	2	26	21.2
San Francisco	12/28/2020	٠	29:39	7-16	.438	0-3	.000	Z-2	1.000	3	3	6	4.7	2	6	- 4	0	- 4	16	20.3
Santa Clara	12/30/2020	٠	30:15	8-12	.667	2-6	.333	2-3	.667	2	6	8	5.1	3	3	3	0	2	20	20.3
at San Diego	01/04/2021	٠	38:50	9-20	.450	1-5	.200	2-3	.667	4	- 4	8	5.5	2	3	8	0	5	21	20.4
at Loyola Marymount	01/07/2021	*	34:02	7-14	.500	0-4	.000	6-8	.750	1	2	3	5.2	1	5	3	0	2	20	20.3
Saint Mary's (CA)	01/14/2021	*	36:21	7-18	.389	3-7	.429	2-2	1.000	3	3	6	5.3	2	6	2	0	1	19	20.2
Pacific	01/26/2021	٠	34:43	10-19	.526	0-4	.000	3-4	.750	2	5	7	5.5	0	6	3	0	6	23	20.5
at Gonzaga	02/02/2021	*	38:22	5-15	.333	1-5	.200	1-2	.500	1	2	3	5.3	2	3	2	0	2	12	19.8
Pepperdine	02/04/2021	*	31:34	5-20	.250	0-4	.000	1-2	.500	7	1	8	5.5	2	4	0	0	2	11	19.1
Loyola Marymount	02/06/2021	٠	27:25	2-8	.250	0-2	.000	4-6	.667	2	6	8	5.6	3	6	- 4	1	- 4	8	18.3
at Pepperdine	02/09/2021	٠	40:00	6-22	.273	1-6	.167	3-4	.750	3	- 4	7	5.7	2	3	2	1	2	16	18.1
at Pacific	02/11/2021	*	30:40	5-12	.417	2-3	.667	2-2	1.000	1	3	- 4	5.6	1	-4	2	1	1	14	17.9
at Saint Mary's (CA)	02/13/2021	*	26:47	6-11	.545	2-4	.500	2-2	1.000	0	4	- 4	5.5	2	3	1	0	3	16	17.8
Gonzaga	02/18/2021	*	39:08	6-12	.500	2-4	.500	2-5	.400	1	2	3	5.4	0	7	- 4	0	3	16	17.7
Portland	02/20/2021	٠	35:09	11-16	.688	2-5	.400	2-4	.500	1	0	1	5.2	2	3	2	0	1	26	18.1
Totals		19	641:40	136-290	.469	30-91	.330	42-58	.724	36	62	98	5.2	33	75	60	4	47	344	18.1

Player Averages

Games Played	Minutes/ game	Points/ game	FG Pct	3FG Pct	FT Pct	Rebounds/ game	Assists/ game	Turnovers/ game	Assist/Turnover ratio	Steals/ game	Blocks/ game
19	33.8	18.1	46.9	33.0	72.4	5.2	3.9	3.2	1.3	2.5	0.2



2020-	21 SEASON HIGHS
PTS	30, vs. LSU - 11/27/20
REB	8 (2x), last at LMU - 1/7/21
AST	6, vs. USF - 12/28/20
STL	5, at USD - 1/4/21
BLK	1, at SUU - 12/18/20
FGM	12, at SUU - 12/18/20
FGA	21, at SUU - 12/18/20
3PM	6, vs. LSU - 11/27/20
3PA	7, (3x), last vs. MSU - 12/10/20
FTM	6, at LMU - 1/7/21
FTA	8, at LMU - 1/7/21

CAR	EER HIGHS
PTS	32, at Stanford, NCAA – 3/25/19
REB	10, (3x), last vs. SCU - 03/02/19
AST	10, vs. Portland - 01/19/19
STL	5, at San Diego – 01/26/19
BLK	2, at LMU - 01/31/19
FGM	12, (3x), last at SUU - 12/18/20
FGA	22, vs. CSU - 12/15/18
3PM	6, vs. LSU - 11/27/20
3PA	8, (3x), last at Gonzaga – 02/16/19
FTM	9, vs. Portland - 01/19/19
FTA	12, vs. Portland - 01/19/19

MISCELLANE	OUS	
	2020-21	Career
Double-FigurePTS	8	39
20-plus Pts	6	15
Double-Doubles	0	4
3-plus AST	8	33
3-plus STL	4	16
3-plus3-pointFG	3	12
Scoring Leader	8	21
Rebound Leader	0	13
Assist Leader	0	11

LES (CARE	ER S	TATIS	TICS	(ALL	GAM	ES)																	
GP	GS	Min	Avg	FG	FGA	Pct	3FG	3FGA	Pct	FT	FTA	Pct	Off	Def	TR	Avg	PF	FO	Α	TO	Blk	Stl	Pts	Avg
33	26	1146	34.7	199	441	.451	54	154	.351	108	149	.725	53	132	185	5.6	53	1	134	89	10	63	560	17.0
9	9	301	33.4	73	137	.533	17	47	.362	20	25	.800	15	32	47	5.2	17	0	30	38	1	22	183	20.3
LES (CARE	ER SI	TATIS	TICS	(CON	FERE	NCE	GAM	ES)															
GP	GS	Min	Avg	FG	FGA	Pct	3FG	FGA	Pct	FT	FTA	Pct	Off	Def	TR	Avg	PF	FO	А	TO	Blk	Stl	Pts	Avg
18	18	626	34.8	92	217	.424	30	86	.349	71	94	.755	27	74	101	5.6	26	1	79	53	6	33	285	15.8
	GP 33 9 -ES (GP	GP GS 33 26 9 9 ES CARE GP GS	GP GS Min 33 26 1146 9 9 301 BESCAREER S GP GS Min	GP GS Min Avg 33 26 1146 34.7 9 9 301 33.4 Image: Second	GP GS Min Avg FG 33 26 1146 34.7 199 9 301 33.4 73 I 	GP GS Min Avg FG FGA 33 26 1146 34.7 199 441 9 9 301 33.4 73 137 ES CARE ER STATISTICS (CON GP	GP GS Min Avg FG FGA Pct 33 26 1146 34.7 199 441 .451 9 9 301 33.4 73 137 .533 ES CARE FATISTICS CONFERENCIAL CONFERENCIAL CONFERENCIAL GP GS Min Avg FG FGA Pct	GP GS Min Avg FG FGA Pct 3FG 33 26 1146 34.7 199 441 .451 54 9 9 301 33.4 73 137 .533 17 LES CARE ER STATISTICS (CONFERENCE GP GS Min Avg FG FGA Pct 3FG	GP GS Min Avg FG FGA Pct 3FG 3FGA 33 26 1146 34.7 199 441 .451 54 154 9 9 301 33.4 73 137 .533 17 47 LES CARE FR STATISTICS (CONFERENCE GAM GP GS Min Avg FG FGA Pct 3FG FGA	GP GS Min Avg FG FGA Pct 3FG 3FGA Pct 33 26 1146 34.7 199 441 .451 54 154 .351 9 9 301 33.4 73 137 .533 17 47 .362 LES CAREER STATISTICS (CONFERENCE GAMES) GP GS Min Avg FG FGA Pct 3FG FGA Pct	GP GS Min Avg FG FGA Pct 3FG 3FGA Pct FT 33 26 1146 34.7 199 441 .451 54 154 .351 108 9 9 301 33.4 73 137 .533 17 47 .362 20 LES CARE FR STATISTICS (CONFERENCE GAMES) GP GS Min Avg FG FGA Pct 3FG FGA Pct FT	33 26 1146 34.7 199 441 .451 54 154 .351 108 149 9 9 301 33.4 73 137 .533 17 47 .362 20 25 LES CAREER STATISTICS (CONFERENCE GAMES) GP GS Min Avg FG FGA Pct 3FG FGA Pct ST FTA	GP GS Min Avg FG FGA Pct 3FG 3FGA Pct FT FTA Pct 33 26 1146 34.7 199 441 .451 54 154 .351 108 149 .725 9 9 301 33.4 73 137 .533 17 47 .362 20 25 .800 LES CARETER STATISTICS (CONFERENCE GAMES) GP GS Min Avg FG FGA Pct 3FG FGA Pct TA Pct	GP GS Min Avg FG FGA Pct 3FG 3FGA Pct FT FTA Pct Off 33 26 1146 34.7 199 441 .451 54 154 .351 108 149 .725 53 9 9 301 3.34 73 137 .533 17 47 .362 20 25 .800 15 LESCHTER CONFERENCE GAMESI GP GS Min Avg FG FGA Pct 3FG FGA Pct FT FTA Pct Off	GP GS Min Avg FG FGA Pct 3FG 3FGA Pct FT FTA Pct Off Def 33 26 1146 34.7 199 441 .451 54 154 .351 108 149 .725 53 .132 9 9 301 3.34 73 137 .533 17 47 .362 20 25 .800 15 .32 9 9 301 3.4 73 137 .533 17 47 .362 20 .25 .800 15 .32 9 9 301 3.4 73 137 .533 17 47 .362 .20 .25 .800 15 .32 9 9 301 3.4 73 147 .47 .362 .20 .25 .800 15 .32 10 10 10 17 16<	GP GS Min Avg FG FGA Pct 3FG 3FGA Pct FT FTA Pct Off Def TR 33 26 1146 34.7 199 441 .451 54 154 .351 108 149 .725 53 132 185 9 9 301 3.34 73 137 .533 17 47 .362 20 25 .800 15 32 47 9 9 301 3.34 73 137 .533 17 47 .362 20 25 .800 15 .32 47 9 9 301 3.4 73 137 .533 17 47 .362 20 .25 .800 15 .32 47 10 14 15 15 14 14 .45 .47 .47 .46 .47 .47 .47 .46 <td>GP GS Min Avg FG FGA Pct 3FG 3FGA Pct FT FTA Pct Off Def TR Avg 33 26 1146 34.7 199 441 .451 54 154 .351 108 149 .725 53 132 185 5.6 9 9 301 3.34 73 137 .533 17 47 .362 20 25 .800 15 32 47 5.2 B 0</td> <td>GP GS Min Avg FG FGA Pct 3FG 3FGA Pct FT FTA Pct Off Def TR Avg PF 33 26 1146 34.7 199 441 .451 54 154 .351 108 149 .725 53 132 185 5.6 53 9 9 301 3.34 73 137 .533 17 47 .362 20 25 .800 15 32 47 5.2 17 LESCHART EXPENSION EXPENSION<</td> <td>GP GS Min Avg FG FGA Pct 3FG 3FGA Pct FTA Pct Off Def TR Avg PF FO 33 26 1146 34.7 199 441 .451 54 154 .351 108 149 .725 53 132 185 5.6 53 1 9 9 301 3.3.4 73 137 .533 17 47 .362 20 25 .800 15 32 47 5.2 17 0 LESCHTER VEN VEN</td> <td>GP GS Min Avg FG FGA Pct 3FG 3FGA Pct FTA Pct Off Def TR Avg PF FO A 33 26 1146 34.7 199 441 .451 54 154 .351 108 149 .725 53 132 185 5.6 53 1 134 9 9 301 3.3.4 73 137 .533 17 47 .362 20 25 .800 15 32 47 5.2 17 0 30 U</td> <td>GP GS Min Avg FG FGA Pct 3FG 3FGA Pct FTA Pct Off Def TR Avg PF FO A TO 33 26 1146 34.7 199 441 .451 54 154 .351 108 149 .725 53 132 185 5.6 53 1 134 89 9 9 301 3.3.4 73 137 .533 17 47 .362 20 25 .800 15 32 47 5.2 17 0 30 38 9 9 301 3.3.4 73 137 .533 17 47 .362 20 25 .800 15 32 47 5.2 17 0 30 38 9 9 301 3.44 73 17 47 .362 20 25 .800 15 32 47 5.2 17 0 30 38 L L <</td> <td>GP GS Min Avg FG FGA Pct 3FG 3FGA Pct FTA Pct Off Def TR Avg PF FO A TO Bik 33 26 1146 34.7 199 441 .451 54 154 .351 108 149 .725 53 132 185 5.6 53 1 134 89 10 9 9 301 33.4 73 137 .533 17 47 .362 20 25 .800 15 32 47 5.2 17 0 30 38 1 9 9 301 3.34 73 137 .533 17 47 .362 20 25 .800 15 32 47 5.2 17 0 30 38 1 9 9 10 10 10 10 10 10 10 10 10 10 10 10 10 10 10 10 10<td>GP GS Min Avg FG FGA Pct 3FG 3FGA Pct FTA Pct Off Def TR Avg PF FO A TO Blk Sti 33 26 1146 34.7 199 441 .451 54 154 .351 108 149 .725 53 132 185 5.6 53 1 134 89 10 63 9 9 301 3.3.4 73 137 .533 17 47 .362 20 25 .800 15 32 47 5.2 17 0 30 38 1 22 u <</td><td>GP GS Min Avg FG FGA Pct 3FG 3FGA Pct FT FTA Pct Off Def TR Avg PF FO A TO Blk Stl Pts 33 26 1146 34.7 199 441 .451 54 154 .351 108 149 .725 53 132 185 5.6 53 1 134 89 10 63 560 .60 .116 <td< td=""></td<></td></td>	GP GS Min Avg FG FGA Pct 3FG 3FGA Pct FT FTA Pct Off Def TR Avg 33 26 1146 34.7 199 441 .451 54 154 .351 108 149 .725 53 132 185 5.6 9 9 301 3.34 73 137 .533 17 47 .362 20 25 .800 15 32 47 5.2 B 0	GP GS Min Avg FG FGA Pct 3FG 3FGA Pct FT FTA Pct Off Def TR Avg PF 33 26 1146 34.7 199 441 .451 54 154 .351 108 149 .725 53 132 185 5.6 53 9 9 301 3.34 73 137 .533 17 47 .362 20 25 .800 15 32 47 5.2 17 LESCHART EXPENSION EXPENSION<	GP GS Min Avg FG FGA Pct 3FG 3FGA Pct FTA Pct Off Def TR Avg PF FO 33 26 1146 34.7 199 441 .451 54 154 .351 108 149 .725 53 132 185 5.6 53 1 9 9 301 3.3.4 73 137 .533 17 47 .362 20 25 .800 15 32 47 5.2 17 0 LESCHTER VEN VEN	GP GS Min Avg FG FGA Pct 3FG 3FGA Pct FTA Pct Off Def TR Avg PF FO A 33 26 1146 34.7 199 441 .451 54 154 .351 108 149 .725 53 132 185 5.6 53 1 134 9 9 301 3.3.4 73 137 .533 17 47 .362 20 25 .800 15 32 47 5.2 17 0 30 U	GP GS Min Avg FG FGA Pct 3FG 3FGA Pct FTA Pct Off Def TR Avg PF FO A TO 33 26 1146 34.7 199 441 .451 54 154 .351 108 149 .725 53 132 185 5.6 53 1 134 89 9 9 301 3.3.4 73 137 .533 17 47 .362 20 25 .800 15 32 47 5.2 17 0 30 38 9 9 301 3.3.4 73 137 .533 17 47 .362 20 25 .800 15 32 47 5.2 17 0 30 38 9 9 301 3.44 73 17 47 .362 20 25 .800 15 32 47 5.2 17 0 30 38 L L <	GP GS Min Avg FG FGA Pct 3FG 3FGA Pct FTA Pct Off Def TR Avg PF FO A TO Bik 33 26 1146 34.7 199 441 .451 54 154 .351 108 149 .725 53 132 185 5.6 53 1 134 89 10 9 9 301 33.4 73 137 .533 17 47 .362 20 25 .800 15 32 47 5.2 17 0 30 38 1 9 9 301 3.34 73 137 .533 17 47 .362 20 25 .800 15 32 47 5.2 17 0 30 38 1 9 9 10 10 10 10 10 10 10 10 10 10 10 10 10 10 10 10 10 <td>GP GS Min Avg FG FGA Pct 3FG 3FGA Pct FTA Pct Off Def TR Avg PF FO A TO Blk Sti 33 26 1146 34.7 199 441 .451 54 154 .351 108 149 .725 53 132 185 5.6 53 1 134 89 10 63 9 9 301 3.3.4 73 137 .533 17 47 .362 20 25 .800 15 32 47 5.2 17 0 30 38 1 22 u <</td> <td>GP GS Min Avg FG FGA Pct 3FG 3FGA Pct FT FTA Pct Off Def TR Avg PF FO A TO Blk Stl Pts 33 26 1146 34.7 199 441 .451 54 154 .351 108 149 .725 53 132 185 5.6 53 1 134 89 10 63 560 .60 .116 <td< td=""></td<></td>	GP GS Min Avg FG FGA Pct 3FG 3FGA Pct FTA Pct Off Def TR Avg PF FO A TO Blk Sti 33 26 1146 34.7 199 441 .451 54 154 .351 108 149 .725 53 132 185 5.6 53 1 134 89 10 63 9 9 301 3.3.4 73 137 .533 17 47 .362 20 25 .800 15 32 47 5.2 17 0 30 38 1 22 u <	GP GS Min Avg FG FGA Pct 3FG 3FGA Pct FT FTA Pct Off Def TR Avg PF FO A TO Blk Stl Pts 33 26 1146 34.7 199 441 .451 54 154 .351 108 149 .725 53 132 185 5.6 53 1 134 89 10 63 560 .60 .116 <td< td=""></td<>

#5 | MARIA ALBIERO | G | 5-8 | SR. | LONDRINA, BRAZIL | RALEIGH, NC | NEUSE CHRISTIAN AC.

2019-20 Highlights

• Started in all games while averaging 6.0 points and 2.7 rebounds

Her scoring average placed her 4th place on the team with a total of six games with double figure points
 Finished her junior year in 2nd place on the squad in assists with a 3.2 average while playing nearly 31 minutes of playing time

• Dished out at least three assists in 18 games and was the assists leader in seven games

• On the team, ranked 3rd in numerous categories: steals (0.9), 3-point field goal percentage (.360), 3-point field goals made (1.1) and (.720) free-throw percentage

▶ In the WCC, she ranked second in assist/turnover ratio (1.7), sixth in 3-point field goal percentage (.360) and ninth in assists (3.2)

Named 2019-20 WCC Women's Basketball All-Academic Honorable Mention

Personal

- Born in Londrina, Brazil, currently lives in Raleigh, North Carolina
- Parents are Alci Albiero and Maria Cleide Lopez; has one brother and one sister


▶ Majoring in Exercise Science

ALBIERO GAME BY GAME STATS (2020-21)

#5 ALBIERO, Maria

				Tota	al	3-Point	ers	Free th	nrows		Rebo	und	5							
Opponent	Date	GS	MIN	FG-FGA	PCT	3FG-3FGA	PCT	FT-FTA	PCT	OFF	DEF	тот	AVG	PF	Α	T/O	BLK	STL	PTS	AVG
vs LSU	11/27/2020	*	28:17	1-6	.167	0-2	.000	6-6	1.000	1	0	1	1.0	0	4	1	0	0	8	8.0
vs Washington	11/28/2020	*	23:56	1-4	.250	0-2	.000	2-2	1.000	0	1	1	1.0	4	2	3	0	0	- 4	6.0
at Utah St.	12/07/2020	*	34:00	2-5	.400	1-3	.333	2-2	1.000	1	5	6	2.7	3	2	2	0	1	7	6.3
Montana St.	12/10/2020	*	24:22	2-5	.400	1-3	.333	0-0	.000	0	- 4	- 4	3.0	2	- 4	1	0	0	5	6.0
at Southern Utah	12/18/2020	٠	30:03	3-5	.600	2-3	.667	0-0	.000	0	1	1	2.6	2	7	2	0	2	8	6.4
San Francisco	12/28/2020	*	32:04	0-4	.000	0-2	.000	0-0	.000	1	5	6	3.2	1	2	0	0	1	0	5.3
Santa Clara	12/30/2020	*	27:39	2-4	.500	1-3	.333	2-2	1.000	0	- 4	- 4	3.3	3	10	2	0	1	7	5.6
at San Diego	01/04/2021	*	37:31	2-8	.250	1-4	.250	0-0	.000	0	2	2	3.1	4	3	4	0	1	5	5.5
at Loyola Marymount	01/07/2021	*	30:08	1-4	.250	0-2	.000	1-2	.500	0	3	3	3.1	3	1	2	0	0	3	5.2
Saint Mary's (CA)	01/14/2021	*	32:12	2-7	.286	1-4	.250	0-0	.000	0	1	1	2.9	2	5	1	0	0	5	5.2
Pacific	01/26/2021	*	28:40	3-6	.500	1-4	.250	0-0	.000	0	6	6	3.2	2	6	3	0	1	7	5.4
at Gonzaga	02/02/2021	*	32:46	3-8	.375	1-3	.333	0-0	.000	1	1	2	3.1	0	4	- 7	0	0	7	5.5
Pepperdine	02/04/2021	*	26:52	3-7	.429	0-2	.000	4-4	1.000	0	2	2	3.0	2	1	0	0	1	10	5.8
Loyola Marymount	02/06/2021	*	34:04	3-7	.429	2-3	.667	1-2	.500	1	2	3	3.0	1	1	2	0	0	9	6.1
at Pepperdine	02/09/2021	*	28:48	1-6	.167	1-3	.333	0-0	.000	0	4	- 4	3.1	3	-4	2	0	0	3	5.9
at Pacific	02/11/2021	*	33:25	3-6	.500	2-4	.500	1-2	.500	0	6	6	3.3	0	3	3	1	0	9	6.1
at Saint Mary's (CA)	02/13/2021	*	31:40	0-3	.000	0-2	.000	2-2	1.000	0	- 5	5	3.4	0	- 4	3	0	2	2	5.8
Gonzaga	02/18/2021	*	32:23	2-5	.400	2-4	.500	0-0	.000	0	2	2	3.3	0	2	0	0	3	6	5.8
Portland	02/20/2021	*	28:46	1-4	.250	0-2	.000	0-0	.000	0	1	1	3.2	5	3	2	0	0	2	5.6
Totals		19	577:38	35-104	.337	16-55	.291	21-24	.875	5	55	60	3.2	37	68	40	1	13	107	5.6

Player /	Averages										
Games Played	Minutes/ game	Points/ game	FG Pct	3FG Pct	FT Pct	Rebounds/ game	Assists/ game	Turnovers/ game	Assist/Turnover ratio	Steals/ game	Blocks/ game
19	30.4	5.6	33.7	29.1	87.5	3.2	3.6	2.1	1.7	0.7	0.1



2020	-21 SEASON HIGHS
PTS	8, twice, last at SUU - 12/18/20
REB	6, twice, last vs. USF - 12/28/20
AST	10, vs. SCU - 12/30/20
STL	2, at SUU - 12/18/20
BLK	-
FGM	3, at SUU - 12/18/20
FGA	8, at USD - 1/4/21
3PM	2, at SUU - 12/18/20
3PA	4, twice, last at USD - 1/4/21
FTM	6, vs. LSU - 11/27/20
FTA	6, vs. LSU - 11/27/20

CAREER HIGHS

REB 7, twice, last at Pacific - 01/16/20 AST 10, vs. SCU - 12/30/20 STL 3, vs. TAMK - 11/14/19	PTS	16, vs. Portland – 01/19/19
	REB	7, twice, last at Pacific – 01/16/20
STL 3, vs. TAMK – 11/14/19	AST	10, vs. SCU - 12/30/20
	STL	3, vs. TAMK – 11/14/19
BLK	BLK	
FGM 6, vs. Portland – 01/19/19	FGM	6, vs. Portland – 01/19/19
FGA 12, twice, last at SMC – 01/18/20	FGA	12, twice, last at SMC – 01/18/20
3PM 4, at SMC – 01/18/20	3PM	4, at SMC – 01/18/20
3PA 8, at SMC – 01/18/20	3PA	8, at SMC – 01/18/20
FTM 6, vs. LSU - 11/27/20	FTM	6, vs. LSU - 11/27/20
FTA 6, vs. LSU - 11/27/20	FTA	6, vs. LSU - 11/27/20

MISCELLANE	OUS	
	2020-21	Career
Double-FigurePTS		9
20-plus Pts		
Double-Doubles		
3-plus AST	5	31
3-plus STL		1
3-plus3-pointFG		2
Scoring Leader		1
Rebound Leader		
Assist Leader	4	12

ALBIER	O CA	REER		ristic	CS (A	LL GA	MES)																	
Year	GP	GS	Min	Avg	FG	FGA	Pct	3FG	FGA	Pct	FT	FTA	Pct	Off	Def	TR	Avg	PF	FO	А	TO	Blk	Stl	Pts	Avg
2017-18	29	0	241	8.3	23	55	.418	3	12	.250	9	16	.563	2	23	25	0.9	14	0	22	23	0	9	58	2.0
2018-19	33	7	497	15.1	38	124	.306	12	43	.279	18	24	.750	10	47	57	1.7	23	0	50	26	0	15	106	3.2
2019-20	29	29	886	30.6	62	179	.346	32	89	.360	18	25	.720	4	75	79	2.7	37	1	93	54	0	25	174	6.0
2020-21	9	9	268	29.8	14	45	.311	6	24	.250	13	14	.929	3	25	28	3.1	22	0	35	17	0	6	47	5.2
TOTAL																									
ALBIER	0 0 0	DEED	OTA		0.40						-							-							
		NEER	SIA	IISTIC	;s (c	ONFE	RENG	CE G/	AMES	5)															
Year	GP	GS	Min	Avg	FG	FGA	Pct	SE G/ 3FG	_	<u>'</u>	FT	FTA	Pct	Off	Def	TR	Avg	PF	FO	A	ТО	Blk	Stl	Pts	Avg
		_	_			-			_	<u>'</u>	FT 4	FTA 8	Pct .500	Off 2	Def 17	TR 19	Avg 1.1	PF 9	FO 0	A 11	TO 11	Blk 0	Stl 6	Pts 29	Avg 1.7
Year	GP	GS	Min	Avg	FG	FGA	Pct		FGA	Pct		-			-		Avg 1.1 1.3		FO 0 0	A 11 26		Blk 0 0			
Year 2017-18	GP 17	GS 0	Min 137	Avg 8.1	FG 12	FGA 31	Pct .387	3FG 1	FGA 5	Pct .200	4	8	.500	2	17	19	1.1	9	FO 0 0 0	11		Blk 0 0 0		29	1.7
Year 2017-18 2018-19	GP 17 18	GS 0 0	Min 137 256	Avg 8.1 14.2	FG 12 21	FGA 31 59	Pct .387 .356	3FG 1 9	FGA 5 26	Pct .200 .346	4	8	.500 .700	2	17 20	19 24	1.1 1.3	9 12	FO 0 0 0	11 26	11	Blk 0 0	6 4	29 58	1.7 3.2

#10 | TEGAN GRAHAM | G | 6-0 | GR. | WELLINGTON, NZ | WELLINGTON GIRLS CO. | GOLGATE

At Golgate University

- Played four seasons at Colgate from 2016-20
- Played in a total of 98, starting in 47 while averaging 7.1 points and 2.8 rebounds per game, shot 42.6 percent from the field, recorded a 33.8 shooting percent from 3-point range and a 75.7 percent from the free-throw line
- Totaled 700 points, 272 rebounds 197 assists 53 blocked shots and 71 steals
- Finished ranked sixth all-time in 3-point field goal percentage (33.8) at Colgate
- Concluded four-year career in 12th place in blocked shots (53)
- Ended Colgate playing career in 14th place in field goal percentage
- Two-time team captain
- In 2018-19 received the Team 13 Award
- Three-time Patriot League Academic Honor Roll
- Four-time Colgate Raider Academic Honor Roll

At Wellington Girls College

- Earned College Sports Wellington Basketball Player of the Year in 2014 and 2015
- Member of New Zealand Women's National U17 Basketball team in 2013
- Earned spot on U18 team and U19-Junior Tall Ferns team in 2014
- Two-time Wellington Girls College Sportsperson of the Year
- Three-time team captain
- > Three-time National Secondary Schools Basketball Tournament Team selection (2013-15)
- Three-time WGC Team MVP

Personal

- Born in Walnut Creek, California
- ▶ Parents are Steven Graham and Tamsin Ewing
- Has two brothers
- ▶ Received Bachelor's degree in Political Science from Colgate University
- Working on master's degree in Mass Communications at BYU

GRAHAM GAME BY GAME STATS (2020-21)

#10 GRAHAM, Tegan

				Tot	al	3-Point	ers	Free tl	rows		Rebo	und	5							
Opponent	Date	GS	MIN	FG-FGA	PCT	3FG-3FGA	PCT	FT-FTA	PCT	OFF	DEF	тот	AVG	PF	А	T/O	BLK	STL	PTS	AVG
vs LSU	11/27/2020		26:57	3-3	1.000	1-1	1.000	0-0	.000	1	3	4	4.0	2	3	4	0	2	7	7.0
vs Washington	11/28/2020		26:01	3-7	.429	2-5	.400	0-0	.000	0	1	1	2.5	1	0	1	0	0	8	7.5
at Utah St.	12/07/2020		26:00	3-6	.500	1-3	.333	0-0	.000	0	1	1	2.0	2	3	2	0	0	7	7.3
Montana St.	12/10/2020		18:32	3-4	.750	1-1	1.000	2-3	.667	1	1	2	2.0	2	1	2	0	0	9	7.8
at Southern Utah	12/18/2020		31:16	1-6	.167	1-6	.167	1-2	.500	1	4	5	2.6	3	- 4	0	0	1	- 4	7.0
San Francisco	12/28/2020		23:30	2-3	.667	1-1	1.000	0-0	.000	0	3	3	2.7	3	2	2	1	0	- 5	6.7
Santa Clara	12/30/2020		21:24	3-5	.600	2-3	.667	0-0	.000	0	1	1	2.4	1	2	1	0	0	8	6.9
at San Diego	01/04/2021		26:01	2-4	.500	2-3	.667	1-2	.500	0	3	3	2.5	1	2	2	1	2	7	6.9
at Loyola Marymount	01/07/2021		25:23	5-7	.714	4-5	.800	0-0	.000	2	1	3	2.6	1	5	2	0	1	14	7.7
Saint Mary's (CA)	01/14/2021		23:44	3-6	.500	0-3	.000	0-0	.000	1	1	2	2.5	1	0	0	0	1	6	7.5
Pacific	01/26/2021	۲	25:49	5-9	.556	3-5	.600	2-2	1.000	3	3	6	2.8	4	1	3	1	0	15	8.2
at Gonzaga	02/02/2021		25:33	3-7	.429	3-7	.429	0-0	.000	0	4	- 4	2.9	5	0	1	1	0	9	8.3
Pepperdine	02/04/2021		20:31	3-7	.429	1-2	.500	0-0	.000	1	1	2	2.8	1	4	0	0	1	7	8.2
Loyola Marymount	02/06/2021		20:23	5-7	.714	3-4	.750	0-0	.000	0	4	4	2.9	2	1	0	0	0	13	8.5
at Pepperdine	02/09/2021		23:55	3-9	.333	2-8	.250	0-0	.000	1	3	- 4	3.0	2	2	1	1	2	8	8.5
at Pacific	02/11/2021		25:22	2-8	.250	1-4	.250	0-0	.000	0	5	5	3.1	3	2	1	1	0	5	8.3
at Saint Mary's (CA)	02/13/2021		23:29	3-6	.500	1-3	.333	0-0	.000	1	2	3	3.1	4	1	1	1	0	7	8.2
Gonzaga	02/18/2021		16:49	2-4	.500	1-2	.500	0-0	.000	0	1	1	3.0	5	2	- 4	0	2	5	8.0
Portland	02/20/2021		30:21	4-9	.444	0-3	.000	0-0	.000	1	3	4	3.1	0	5	2	2	2	8	8.0
Totals		1	461:00	58-117	.496	30-69	.435	6-9	.667	13	45	58	3.1	43	40	29	9	14	152	8.0

Player Averages

Games Played	Minutes/ game	Points/ game	FG Pct	3FG Pct	FT Pct	Rebounds/ game	Assists/ game	Turnovers/ game	Assist/Turnover ratio	Steals/ game	Blocks/ game
19	24.3	8.0	49.6	43.5	66.7	3.1	2.1	1.5	1.4	0.7	0.5

GRAHA	M CA	REEF	R STA	TISTI	CS (A	LL G/	AMES	5)	-												-				
Year	GP	GS	Min	Avg	FG	FGA	Pct	3FG	FGA	Pct	FT	FTA	Pct	Off	Def	TR	Avg	PF	FO	A	ТО	Blk	Stl	Pts	Avg
2020-21	9	0	225	25.0	25	45	.556	15	28	.536	4	7	.571	5	18	23	2.6	16	0	22	16	2	6	69	7.7
TOTAL																									
GRAHA	м са	REEF	R STA	TISTI	CS (C	ONFE	REN	CE G.	AMES	5)															
Year	GP	GS	Min	Avg	FG	FGA	Pct	3FG	FGA	Pct	FT	FTA	Pct	Off	Def	TR	Avg	PF	FO	А	TO	Blk	Stl	Pts	Avg
2020-21																									
TOTAL																									

RLS CO. | GOLGATE



2020-	21 SEASON HIGHS
PTS	14, at LMU - 1/7/21
REB	5, at SUU - 12/18/20
AST	5, at LMU - 1/7/21
STL	2, twice, last at USD - 1/4/21
BLK	1, twice, last at USD - 1/4/21
FGM	5, at LMU - 1/7/21
FGA	7, twice, last at LMU - 1/7/21
3PM	4, at LMU - 1/7/21
3PA	6, at SUU - 12/18/20
FTM	2, vs. MSU - 12/10/20
FTA	3, vs. MSU - 12/10/20
FTA	3, vs. MSU - 12/10/20

CAREER HIGHS

PTS	24, Colgate vs. Army - 2/27/19
REB	8, Colgate vs. Siena - 12/4/19
AST	7, Colgate vs. Army - 1/5/20
STL	4, Colgate vs. Lehigh - 3/9/20
BLK	3, Colgate vs. Lafayette - 3/6/19
FGM	10, Colgate vs. Army - 2/27/19
FGA	18, Colgate vs. Holy Cross - 3/2/19
3PM	5, Colgate vs. Lafayette - 3/6/19
3PA	9, Colgate vs. Lafayette - 3/6/19
FTM	5, Colgate vs. Lafayette - 3/6/19
FTA	6, Colgate vs. Holy Cross - 2/1/20

MISCELLANE	OUS	
	2020-21	Career
Double-FigurePTS	1	
20-plus Pts		
Double-Doubles		
3-plus AST	4	
3-plus STL		
3-plus3-pointFG	1	
Scoring Leader		
Rebound Leader		
Assist Leader		

#11 | KAYLEE SMILER | G | 5-8 | SO. | HAMILTON, NEW ZEALAND | MELVILLE HS

2019-20 Highlights

- Saw action in a total of 27 games averaging 1.8 points and 1.6 rebounds while averaging nearly 10 minutes of playing time
- Out of the 27 games, 17 were conference matchups
- In first collegiate game, she played one minute at Washington State on Nov. 9
- Her season totals include a total of 48 points, 35 rebounds, 21 assists, three blocks and seven steals
- + Had season bests in points with 19 at SMC on Jan. 18; in rebounds with six at SMC; in assists with three vs. SCU on Jan. 25
- Tallied one game with 10+points (19 at SMC) and
- Had three assists in two games

Personal

- ▶ Parents are Phillip and Loanna Smiler
- ▶ Has three brothers and one sister
- Undecided Major

SMILER GAME BY GAME STATS (2020-21)

#11 SMILER, Kaylee

				Tota	al	3-Point	ers	Free t	hrows	1	Rebo	unds								
Opponent	Date	GS	MIN	FG-FGA	РСТ	3FG-3FGA	PCT	FT-FTA	PCT	OFF	DEF	тот	AVG	PF	A	т/о	BLK	STL	PTS	AVG
vs LSU	11/27/2020		12:03	1-2	.500	1-1	1.000	0-0	.000	0	1	1	1.0	1	0	1	0	0	3	3.0
vs Washington	11/28/2020		16:40	2-3	.667	2-2	1.000	0-0	.000	0	0	0	0.5	1	0	1	0	0	6	4.5
at Utah St.	12/07/2020		19:00	0-3	.000	0-3	.000	0-0	.000	0	2	2	1.0	2	2	0	0	0	0	3.0
Montana St.	12/10/2020		21:16	3-6	.500	3-5	.600	0-0	.000	0	1	1	1.0	0	2	1	1	0	9	4.5
at Southern Utah	12/18/2020		14:46	1-3	.333	1-2	.500	0-0	.000	0	1	1	1.0	0	1	0	0	0	3	4.2
San Francisco	12/28/2020		18:32	1-2	.500	1-2	.500	2-2	1.000	0	0	0	0.8	0	1	0	1	0	5	4.3
Santa Clara	12/30/2020		16:14	1-5	.200	1-5	.200	0-0	.000	0	0	0	0.7	2	2	1	0	1	3	4.1
at San Diego	01/04/2021		13:14	2-3	.667	1-2	.500	0-0	.000	0	0	0	0.6	2	0	2	0	0	5	4.3
at Loyola Marymount	01/07/2021		16:29	3-5	.600	3-4	.750	0-0	.000	0	1	1	0.7	1	1	0	0	1	9	4.8
Pacific	01/26/2021		18:55	1-5	.200	1-2	.500	0-0	.000	0	3	3	0.9	1	0	0	1	1	3	4.6
at Gonzaga	02/02/2021		10:30	1-2	.500	1-2	.500	0-0	.000	1	1	2	1.0	1	1	2	1	0	3	4.5
Pepperdine	02/04/2021		16:25	0-1	.000	0-1	.000	0-0	.000	0	2	2	1.1	2	4	0	1	0	0	4.1
Loyola Marymount	02/06/2021		23:11	2-4	.500	0-2	.000	0-0	.000	0	1	1	1.1	1	2	2	1	1	4	4.1
at Pepperdine	02/09/2021		12:48	0-2	.000	0-2	.000	0-0	.000	1	2	3	1.2	1	2	0	0	0	0	3.8
at Pacific	02/11/2021		17:08	0-1	.000	0-1	.000	0-0	.000	0	0	0	1.1	1	4	1	0	1	0	3.5
at Saint Mary's (CA)	02/13/2021		20:17	0-1	.000	0-1	.000	0-0	.000	0	2	2	1.2	0	0	1	1	1	0	3.3
Gonzaga	02/18/2021		15:39	1-3	.333	0-2	.000	0-0	.000	0	2	2	1.2	0	0	1	0	0	2	3.2
Portland	02/20/2021		16:58	1-2	.500	0-1	.000	0-0	.000	0	0	0	1.2	3	0	1	0	1	2	3.2
Totals		0	300:05	20-53	.377	15-40	.375	2-2	1.000	2	19	21	1.2	19	22	14	7	7	57	3.2

Player Averages

Gan Play	mes yed	Minutes/ game	Points/ game	FG Pct	3FG Pct	FT Pct	Rebounds/ game	Assists/ game	Turnovers/ game	Assist/Turnover ratio	Steals/ game	Blocks/ game
	18	16.7	3.2	37.7	37.5	100.0	1.2	1.2	0.8	1.6	0.4	0.4



2020-	21 SEASON HIGHS
PTS	9, twice, last at LMU - 1/7/21
REB	2, at USU - 12/7/20
AST	2 (3x), last vs. SCU - 12/30/20
STL	1, twice, last at LMU - 1/7/21
BLK	1, twice, last vs. USF - 12/28/20
FGM	3, twice, last at LMU - 1/7/21
FGA	6, vs. MSU - 12/10/20
3PM	3, twice, last at LMU - 1/7/21
3PA	5, twice, last vs. SCU - 12/30/20
FTM	2, vs. USF - 12/28/20
FTA	2, vs. USF - 12/28/20

CAR	EER HIGHS
PTS	19, at SMC - 01/18/20
REB	6, twice, last at SMC – 01/18/20
AST	3, twice, last vs. SCU – 01/25/20
STL	
BLK	1, vs. MSU - 12/10/20
FGM	7, at SMC - 01/18/20
FGA	9, at SMC - 01/18/20
3PM	4, at SMC - 01/18/20
3PA	5, vs. MSU - 12/10/20
FTM	2, vs. USF - 12/28/20
FTA	2, vs. USF - 12/28/20

MISCELLANE	OUS	
	2020-21	Career
Double-FigurePTS		
20-plus Pts		
Double-Doubles		
3-plus AST		
3-plus STL		
3-plus3-pointFG	2	
Scoring Leader		
Rebound Leader		
Assist Leader		

SMILER			· · · · ·																						
Year	GP	GS	Min	Avg	FG	FGA	Pct	3FG	FGA	Pct	FT	FTA	Pct	Off	Def	TR	Avg	PF	FO	А	TO	Blk	Stl	Pts	Avg
2019-20	27	0	255	9.4	17	44	.386	11	28	.393	3	6	.500	9	35	44	1.6	23	0	21	17	3	7	48	1.8
2020-21	9	0	148	16.4	14	32	.438	13	26	.538	2	2	1.00	0	6	6	0.7	9	0	9	6	2	2	43	4.8
TOTAL																									
SMILER		EER	STAT	ISTIC	S (CC	NFEF	RENC	E GA	MES)																
SMILER Year	GP	GS	STAT Min	Avg	S (CC FG	NFEF FGA	RENC Pct	E GA 3FG	MES) FGA	Pct	FT	FTA	Pct	Off	Def	TR	Avg	PF	FO	A	TO	Blk	Stl	Pts	Avg
					<u> </u>				<u> </u>	Pct .350	FT 3	FTA 6	Pct .500	Off 7	Def 27	TR 34	Avg 2.0	PF 15	FO 0	A 14	TO 14	Blk 2	Stl 5	Pts 32	Avg 1.9
Year			Min	Avg	FG	FGA	Pct		FGA					Off 7					FO 0			Blk 2			

#12 | LAUREN GUSTIN | F | 6-1 | So./RS | SALEM, UT | SALEM HILLS HS | ID |SLCC

At Salt Lake Community College

- ▶ Played one season averaging 19.1 points and 13.1 rebounds per game
- ▶ Named NJCAA All-America Honorable Mention

At University of Idaho

Attended one semester of school

Before BYU

- Four-year letterwinner in basketball
- Averaged a double-double all four years
- Four-time All-state
 4A MVP
- Team was state champs in 2017 and 2018
- Named 2018 Ms. Basketball
- ▶ Named state tournament MVP in 2018
- ▶ 2018 Gatorade Player of the Year
- Ranked nationally top 100 in rebounding
- Ranked national top 20 in double doubles
- Holds state single scoring season record
- As a senior, averaged 29 points and 17 rebounds per game
- Played club ball for Team Arizona and Utah Flash

Personal

- Born in Boise, Idaho
- Parents are Scarlett and John Gustin
- Has three brothers and one sister
- Brother (Porter) plays for the New Orleans Saints in the NFL
- ▶ Father played football at Wyoming
- Mom (Scarlett Overly) played basketball at BYU (1987-89), all-conference honoree, played at Wyoming

GUSTIN GAME BY GAME STATS (2020-21)

#12 GUSTIN, Lauren

				Tota	h	3-Pointe	ers	Free t	hrows		Rebo	ounds	;							
Opponent	Date	GS	MIN	FG-FGA	PCT	3FG-3FGA	PCT	FT-FTA	PCT	OFF	DEF	тот	AVG	PF	Α	т/о	BLK	STL	PTS	AVG
vs LSU	11/27/2020	*	37:50	3-8	.375	0-0	.000	0-0	.000	1	13	14	14.0	3	3	3	0	3	6	6.0
vs Washington	11/28/2020		32:51	5-6	.833	0-0	.000	3-4	.750	2	8	10	12.0	2	3	1	0	2	13	9.5
at Utah St.	12/07/2020	٠	31:00	7-15	.467	0-0	.000	7-10	.700	7	10	17	13.7	2	3	2	0	0	21	13.3
Montana St.	12/10/2020		23:30	3-6	.500	0-0	.000	2-2	1.000	3	2	5	11.5	2	2	2	0	0	8	12.0
at Southern Utah	12/18/2020	٠	37:05	8-13	.615	0-0	.000	3-5	.600	4	9	13	11.8	2	0	1	1	0	19	13.4
San Francisco	12/28/2020	*	31:47	7-14	.500	0-0	.000	1-2	.500	3	14	17	12.7	2	2	3	1	2	15	13.7
Santa Clara	12/30/2020	*	26:18	5-9	.556	0-0	.000	2-2	1.000	1	10	11	12.4	5	1	2	1	1	12	13.4
at San Diego	01/04/2021	*	36:33	2-6	.333	0-0	.000	2-5	.400	3	15	18	13.1	1	2	2	0	0	6	12.5
at Loyola Marymount	01/07/2021	*	31:54	5-11	.455	0-1	.000	1-2	.500	6	8	14	13.2	2	2	2	0	1	11	12.3
Saint Mary's (CA)	01/14/2021		35:49	4-10	.400	0-0	.000	4-9	.444	5	11	16	13.5	2	3	3	0	2	12	12.3
at Gonzaga	02/02/2021	٠	34:54	2-10	.200	0-1	.000	0-0	.000	1	9	10	13.2	3	1	0	0	0	- 4	11.5
Pepperdine	02/04/2021	*	32:38	12-17	.706	0-0	.000	3-4	.750	6	14	20	13.8	1	0	2	0	0	27	12.8
Loyola Marymount	02/06/2021	*	25:32	2-10	.200	0-0	.000	2-2	1.000	2	- 4	6	13.2	1	3	2	0	0	6	12.3
at Pepperdine	02/09/2021	*	34:35	4-10	.400	0-0	.000	0-0	.000	3	7	10	12.9	3	1	2	0	0	8	12.0
at Pacific	02/11/2021	٠	26:24	4-7	.571	0-0	.000	2-3	.667	5	8	13	12.9	2	1	5	0	1	10	11.9
at Saint Mary's (CA)	02/13/2021		30:11	6-13	.462	0-0	.000	4-4	1.000	6	6	12	12.9	0	2	1	0	2	16	12.1
Gonzaga	02/18/2021		35:33	5-12	.417	0-0	.000	0-0	.000	4	6	10	12.7	4	Z	2	0	1	10	12.0
Portland	02/20/2021		36:30	7-11	.636	0-0	.000	3-4	.750	6	10	16	12.9	2	5	5	0	2	17	12.3
Totals		18	580:54	91-188	.484	0-2	.000	39-58	.672	68	164	232	12.9	39	36	40	3	17	221	12.3

Player Averages

Games Played	Minutes/ game	Points/ game	FG Pct	3FG Pct	FT Pct	Rebounds/ game	Assists/ game	Turnovers/ game	Assist/Turnover ratio	Steals/ game	Blocks/ game
18	32.3	12.3	48.4	0.0	67.2	12.9	2.0	2.2	0.9	0.9	0.2

GUSTIN		EER	STATI	ISTIC	S (AL	L GAI	MES)												-						
Year	GP	GS	Min	Avg	FG	FGA	Pct	3FG	FGA	Pct	FT	FTA	Pct	Off	Def	TR	Avg	PF	FO	A	TO	Blk	Stl	Pts	Avg
2020-21	9	9	288	32.0	45	88	.511	0	1	.000	21	32	.656	30	89	119	13.2	21	1	18	18	3	9	111	12.3
TOTAL																									
GUSTIN		EER	STAT	ISTIC	S (CC	NFEF	RENC	E GA	MES)			1			1					1	1		1		1
GUSTIN Year	CAR GP	GS	STAT I Min	STIC Avg	S (CC FG	FGA	RENC Pct	E GA	MES) FGA	Pct	FT	FTA	Pct	Off	Def	TR	Avg	PF	FO	A	ТО	Blk	Stl	Pts	Avg
					<u> </u>					Pct	FT	FTA	Pct	Off	Def	TR	Avg	PF	FO	A	TO	Blk	Stl	Pts	Avg



2020-	21 SEASON HIGHS
PTS	21, at USU - 12/7/20
REB	18, at USD - 1/4/21
AST	3, (3x), last at USU - 12/7/20
STL	3, vs. LSU - 11/27/20
BLK	1, (3x), last vs. SCU - 12/30/20
FGM	8, at SUU - 12/18/20
FGA	15, at USU - 12/7/20
3PM	
3PA	1, at LMU 1/7/21
FTM	7, at USU - 12/7/20
FTA	10, at USU - 12/7/20

CAR	EER HIGHS
PTS	40, SLCC vs. Snow Col 1/12/19
REB	23, SLCC vs. G. Harbor - 12/28/18
AST	4, SLCC vs. USU East 1/17/19
STL	4, SLCC vs. C. Ariz 12/27/18
BLK	4, SLCC vs. S. Idaho - 2/14/19
FGM	17, SLCC vs. Snow Col 1/12/19
FGA	26, SLCC vs. Snow Col 1/12/19
3PM	1, SLCC vs. S. Idaho - 2/2/19
3PA	1, SLCC vs. S. Idaho - 2/2/19
FTM	6, SLCC vs. Snow Col 1/12/19
FTA	14, SLCC vs. C. Ariz 12/27/18

MISCELLANE	OUS	
	2020-21	Career
Double-FigurePTS	6	21
20-plus Pts	1	9
Double-Doubles	6	12
3-plus AST	3	10
3-plus STL	1	7
3-plus3-pointFG		
Scoring Leader	1	
Rebound Leader	8	
Assist Leader	1	

#13 | PAISLEY JOHNSON HARDING | G | 5-9 | SR. | EVERETT, WA | GLACIER PEAK HS

2019-20 Highlights ▸ Co-Team Captain

- ▶ Was the team's scoring with a 15.2 average, that put her in 5th place in the WCC

- Tallied 22 games with at least 10+points including six with 20+points
 Was the scoring leader in a total of 13 games
 Had the team's best free-throw percentage (.819) and was 4th in that category in the conference
- > On the team, ranked 2nd in steals (1.5) and 3rd was the assist leader in six
- In a total of six games recorded at least three steals and in eight games put up at least three 3-pointers
- > Reached 1,000 points with 28 in the road game at Santa Clara on Feb. 20, ranks 27th all-time in scoring with 1,072 career points
- Named to the 2020 WCC Women's Basketball First Team
- Named to the 2019-20 Preseason All-WCC Team

Personal

- Born in Washington
- Parents are Brent and Stephanie; has two brothers and one sister
- Married to Connor Harding, a member of the BYU men's basketball team
- Majoring in Sociology

JOHNSON HARDING GAME BY GAME STATS (2020-21)

#13 HARDING, Paisley

				Tota	ni 👘	3-Pointe	ars	Free th	rows		Rebo	und	5							
Opponent	Date	GS	MIN	FG-FGA	PCT	3FG-3FGA	PCT	FT-FTA	PCT	OFF	DEF	тот	AVG	PF	Α	T/O	BLK	STL	PTS	AVG
vs LSU	11/27/2020	*	33:36	5-11	.455	3-5	.600	0-0	.000	1	0	1	1.0	2	1	4	0	0	13	13.0
vs Washington	11/28/2020	*	27:48	2-13	.154	2-8	.250	3-3	1.000	1	0	1	1.0	3	2	2	0	1	9	11.0
at Utah St.	12/07/2020	٠	25:00	6-13	.462	0-3	.000	2-3	.667	1	3	- 4	2.0	0	3	0	0	0	14	12.0
Montana St.	12/10/2020	*	27:18	3-10	.300	3-7	.429	2-2	1.000	0	0	0	1.5	3	6	0	0	1	11	11.8
at Southern Utah	12/18/2020	*	28:52	5-9	.556	1-3	.333	4-4	1.000	0	0	0	1.2	4	3	3	0	1	15	12.4
San Francisco	12/28/2020	۰	21:37	6-10	.600	1-4	.250	2-5	.400	0	1	1	1.2	3	2	3	0	1	15	12.8
Santa Clara	12/30/2020	۰	27:30	3-11	.273	1-7	.143	1-1	1.000	0	1	1	1.1	3	3	2	0	0	8	12.1
at San Diego	01/04/2021	*	21:13	2-7	.286	1-4	.250	0-0	.000	0	2	2	1.3	5	2	5	0	2	5	11.3
at Loyola Marymount	01/07/2021	۰	30:36	4-11	.364	2-4	.500	0-0	.000	0	3	3	1.4	2	1	1	0	1	10	11.1
Saint Mary's (CA)	01/14/2021	۰	26:46	7-11	.636	2-5	.400	4-6	.667	0	2	2	1.5	3	5	3	0	1	20	12.0
Pacific	01/26/2021	*	26:06	3-12	.250	1-6	.167	0-0	.000	0	2	2	1.5	2	3	0	0	1	7	11.5
at Gonzaga	02/02/2021	۰	38:21	6-12	.500	2-5	.400	3-4	.750	0	2	2	1.6	5	3	- 4	0	0	17	12.0
Pepperdine	02/04/2021	*	27:42	3-13	.231	0-5	.000	3-3	1.000	0	0	0	1.5	1	5	1	0	2	9	11.8
Loyola Marymount	02/06/2021	۰	20:17	5-10	.500	0-1	.000	4-5	.800	0	2	2	1.5	2	3	1	0	0	14	11.9
at Pepperdine	02/09/2021	*	38:24	6-14	.429	5-10	.500	3-4	.750	4	1	5	1.7	0	5	1	0	0	20	12.5
at Pacific	02/11/2021	*	32:02	6-14	.429	1-3	.333	1-2	.500	1	2	3	1.8	1	2	1	0	0	14	12.6
at Saint Mary's (CA)	02/13/2021	٠	32:22	12-20	.600	3-6	.500	1-1	1.000	1	2	3	1.9	3	0	4	0	0	28	13.5
Gonzaga	02/18/2021	۰	29:02	3-7	.429	1-3	.333	5-8	.625	0	2	2	1.9	3	2	0	0	0	12	13.4
Portland	02/20/2021	*	39:08	7-16	.438	3-7	.429	1-2	.500	1	3	- 4	2.0	2	6	2	0	2	18	13.6
Totals		19	553:40	94-224	.420	32-96	.333	39-53	.736	10	28	38	2.0	47	57	37	0	13	259	13.6

Player Averages

LIADDING GADEED STATISTICS (ALL

Games Played	Minutes/ game	Points/ game	FG Pct	3FG Pct	FT Pct	Rebounds/ game	Assists/ game	Turnovers/ game	Assist/Turnover ratio	Steals/ game	Blocks/ game
19	29.1	13.6	42.0	33.3	73.6	2.0	3.0	1.9	1.5	0.7	0.0

2020-21 SEASON HIGHS

2020-	21 SEASON HIGHS
PTS	15, twice, last vs. USF - 12/28/20
REB	4, at USU - 12/7/20
AST	6, vs. MSU - 12/10/20
STL	2, at USD - 1/4/21
BLK	
FGM	6, twice, last vs. USF 12/28/20
FGA	13, twice, last at USU - 12/7/20
3PM	3, twice, last vs. MSU - 12/10/20
3PA	8, twice, last vs. MSU - 12/10/20
FTM	4, at SUU - 12/18/20
FTA	5, vs. USF - 12/28/20

CAR	EER HIGHS
PTS	31, at Pacific- 01/16/20
REB	12, vs. UC Riverside – 11/9/18
AST	7, at Portland – 02/14/19
STL	5, twice, last at USF – 02/22/20
BLK	2, three, last at USF – 02/22/20
FGM	9, twice, last at Pacific – 01/16/20
FGA	19, twice, last at LMU – 12/28/19
3PM	5, vs. PAC – 02/15/20
3PA	11, vs. PAC – 02/15/20
FTM	9, at Pacific – 01/16/20
FTA	10, three, last at SCU – 02/20/20

MISCELLANE	OUS	
	2020-21	Career
Double-FigurePTS	6	59
20-plus Pts		12
Double-Doubles		1
3-plus AST	4	38
3-plus STL		12
3-plus3-pointFG	2	13
Scoring Leader		23
Rebound Leader		5
Assist Leader		14

HARDIN																									
Year	GP	GS	Min	Avg	FG	FGA	Pct	3FG	FGA	Pct	FT	FTA	Pct	Off	Def	TR	Avg	PF	FO	Α	TO	Blk	Stl	Pts	Avg
2017-18	30	0	591	19.7	54	129	.419	22	51	.431	37	57	.649	20	47	67	2.2	74	2	43	50	5	23	167	5.6
2018-19	33	33	1127	34.2	161	389	.414	51	150	.340	106	145	.731	27	116	143	4.3	84	2	98	68	3	44	479	14.5
2019-20	28	28	974	34.8	143	355	.403	54	141	.383	86	105	.819	28	78	106	3.8	69	1	87	77	11	41	426	15.2
2020-21	9	9	243	27.1	36	95	.379	14	45	.311	14	18	.778	3	10	13	1.4	25	1	23	20	0	7	100	11.1
TOTAL																									
		DEE	DOTA	тісті	00.10		EDEN			0)															
HARDIN	IG CA	REE	R STA	TISTI	cs (c	ONF	EREN	CE G	AME	S)															
HARDIN Year	I G CA GP	GS	R STA Min	TISTI Avg	CS (C FG	FGA	EREN Pct	CE G 3FG	AME FGA	S) Pct	FT	FTA	Pct	Off	Def	TR	Avg	PF	FO	A	ТО	Blk	Stl	Pts	Avg
					<u> </u>					, í	FT 25	FTA 38	Pct .658	Off 16	Def 30	TR 46	Avg 2.6	PF 44	FO 1	A 31	TO 32	Blk 4	Stl 18	Pts 103	Avg 5.7
Year	GP		Min	Avg	FG	FGA	Pct	3FG	FGA	Pct				.					FO 1 0			Blk 4 1			
Year 2017-18	GP 18	GS 0	Min 393	Avg 21.8	FG 31	FGA 74	Pct .419	3FG 16	FGA 32	Pct .500	25	38	.658	16	30	46	2.6	44	FO 1 0	31	32	Blk 4 1 10	18	103	5.7
Year 2017-18 2018-19	GP 18 18	GS 0 18	Min 393 612	Avg 21.8 34.0	FG 31 89	FGA 74 217	Pct .419 .410	3FG 16 27	FGA 32 82	Pct .500 .329	25 77	38 104	.658 .740	16 11	30 52	46 63	2.6 3.5	44 38	FO 1 0 0	31 55	32 34	4 1	18 25	103 282	5.7 15.7

#15 | MALLI PERRI | F | 6-5 | JR. | PLEASANT GROVE, UT | PLEASANT GROVE HS

2019-20 Highlights

- Played in 24 games starting in six (all were league contests) while averaging nearly six minutes of playing time
- Averaged 1.8 points and 1.2 rebounds a contest
- In her second season on the team, finished with a total of 43 points, 45 rebounds, nine assists, eight blocks and six steals
- Had season bests in points with seven vs. SCU on Jan. 25; in rebounds with five vs. Texas A&M Kingsville on Nov. 14; in assists and steals with two vs. SMC on Feb. 13

Personal

- Born in Provo; has three sisters and one brother
- Married to Tyeler
- ▶ Majoring in Finance

PERRI GAME BY GAME STATS (2020-21)

#15 PERRI, Malli

				Tot	al	3-Point	ers	Free th	rows	F	tebo	unds								
Opponent	Date	GS	MIN	FG-FGA	PCT	3FG-3FGA	PCT	FT-FTA	PCT	OFF	DEF	тот	AVG	PF	Α	T/O	BLK	STL	PTS	AVG
vs LSU	11/27/2020		05:14	0-1	.000	0-1	.000	0-0	.000	0	0	0	0.0	1	1	0	1	0	0	0.0
vs Washington	11/28/2020		12:02	0-5	.000	0-1	.000	0-0	.000	0	2	2	1.0	2	0	0	1	0	0	0.0
at Utah St.	12/07/2020		08:00	2-4	.500	1-3	.333	0-0	.000	1	2	3	1.7	2	0	0	0	0	5	1.7
Montana St.	12/10/2020		12:33	1-2	.500	1-2	.500	0-0	.000	1	3	- 4	2.3	2	0	2	0	0	3	2.0
at Southern Utah	12/18/2020		06:01	1-1	1.000	0-0	.000	0-0	.000	1	0	1	2.0	2	0	1	0	0	2	2.0
San Francisco	12/28/2020		10:16	0-3	.000	0-2	.000	0-0	.000	0	2	2	2.0	2	0	2	1	0	0	1.7
Santa Clara	12/30/2020		11:58	2-5	.400	1-2	.500	0-0	.000	2	2	4	2.3	4	0	0	0	0	5	2.1
at Loyola Marymount	01/07/2021		07:01	0-0	.000	0-0	.000	0-0	.000	0	0	0	2.0	2	0	1	0	0	0	1.9
Saint Mary's (CA)	01/14/2021		08:31	3-3	1.000	0-0	.000	0-0	.000	0	1	1	1.9	0	0	0	1	0	6	2.3
Pacific	01/26/2021		17:22	3-6	.500	0-1	.000	0-0	.000	1	1	2	1.9	0	0	0	0	0	6	2.7
at Gonzaga	02/02/2021		02:13	0-0	.000	0-0	.000	0-0	.000	0	0	0	1.7	1	0	0	0	1	0	2.5
Pepperdine	02/04/2021		10:51	1-5	.200	0-2	.000	0-0	.000	0	0	0	1.6	1	1	0	2	0	2	2.4
Loyola Marymount	02/06/2021		11:13	2-2	1.000	0-0	.000	0-0	.000	2	3	5	1.8	0	2	0	0	0	4	2.5
at Pacific	02/11/2021		12:07	2-3	.667	0-1	.000	0-0	.000	1	0	1	1.8	2	1	0	1	0	4	2.6
at Saint Mary's (CA)	02/13/2021		05:50	0-1	.000	0-0	.000	0-0	.000	1	0	1	1.7	0	1	0	0	0	0	2.5
Gonzaga	02/18/2021		02:20	0-0	.000	0-0	.000	0-0	.000	0	0	0	1.6	0	0	1	0	0	0	2.3
Portland	02/20/2021		01:32	0-0	.000	0-0	.000	0-0	.000	0	0	0	1.5	0	0	0	0	0	0	2.2
Totals		0	145:05	17-41	.415	3-15	.200	0-0	.000	10	16	26	1.5	21	6	7	7	1	37	2.2

Player Averages

Games Played	Minutes/ game	Points/ game	FG Pct	3FG Pct	FT Pct	Rebounds/ game	Assists/ game	Turnovers/ game	Assist/Turnover ratio	Steals/ game	Blocks/ game
17	8.5	2.2	41.5	20.0	0.0	1.5	0.4	0.4	0.9	0.1	0.4



2020-	21 SEASON HIGHS
PTS	5, twice, last vs. SCU - 12/30/20
REB	4, twice, last vs. SCU - 12/30/20
AST	1, vs. LSU - 11/27/20
STL	
BLK	1, (3x), last vs. USF - 12/28/20
FGM	2, twice, last vs. SCU - 12/30/20
FGA	5, twice, last vs. SCU - 12/30/20
3PM	1, (3x), last vs. SCU - 12/30/20
3PA	3, at USU - 12/7/20
FTM	
FTA	

EER HIGHS
7, twice, last vs. SCU - 01/25/20
5, vs. TAMK – 11/14/19
2, twice, last vs. SMC - 02/13/20
2, at SMC - 02/13/20
2, vs. CAL – 11/13/18
3, vs. SCU – 01/25/20
8, vs. TAMK – 11/14/19
1, (12x), last vs. MSU - 12/10/20
3, at USU - 12/7/20
2, twice, last vs. TAMK – 11/14/19
2, four, last at SCU – 02/20/20

MISCELLANE	OUS	
	2020-21	Career
Double-FigurePTS		
20-plus Pts		
Double-Doubles		
3-plus AST		
3-plus STL		
3-plus3-pointFG		
Scoring Leader		
Rebound Leader		
Assist Leader		

PERRI (JARE	ERS	IAIIS	1165	(ALL	GAM	ES)																		
Year	GP	GS	Min	Avg	FG	FGA	Pct	3FG	FGA	Pct	FT	FTA	Pct	Off	Def	TR	Avg	PF	FO	A	TO	Blk	Stl	Pts	Avg
2018-19	19	0	85	4.5	6	29	.207	5	20	.250	2	2	1.000	6	11	17	0.9	11	0	4	6	5	1	19	1.0
2019-20	24	6	135	5.6	16	53	.302	7	23	.304	4	7	.571	7	21	28	1.2	14	0	5	5	3	5	43	1.8
2020-21	8	0	73	9.1	6	21	.286	3	11	.273	0	0	.000	5	11	16	2.0	17	0	1	6	3	0	15	1.9
TOTAL																									
PERRI (CARE	ER S	TATIS	TICS	(CON	IFERE	INCE	GAM	ES)																
PERRI (Year	GP	ER S GS	TATIS Min	TICS Avg	(CON FG	FERE FGA	NCE Pct	GAM 3FG	ES) FGA	Pct	FT	FTA	Pct	Off	Def	TR	Avg	PF	FO	A	TO	Blk	Stl	Pts	Avg
					<u>`</u>					Pct .200	FT 2	FTA 2	Pct 1.000	Off 2	Def 6	TR 8	Avg 1.0	PF 5	FO 0	A 2	TO 4	Blk 1	Stl 0	Pts 8	Avg 1.0
Year	GP	GS	Min	Avg	FG	FGA	Pct	3FG	FGA					.					FO 0 0		TO 4 4	Blk 1 2			
Year 2018-19	GP 8	GS 0	Min 36	Avg 4.5	FG 2	FGA 13	Pct .154	3FG 2	FGA 10	.200	2	2	1.000	2	6	8	1.0	5	FO 0 0	2	TO 4 4	1	0	8	1.0

PLAYER PROFILES-15

#21 | TAHLIA WHITE | F | 6-0 | FR/RS. | OREM, UT | MOUNTAIN VIEW HIGH SCHOOL

2018-19 ▶ Injury redshirt

Before BYU

- ▶ Four-year letterwinner in basketball
- Three-time team MVP
- ▶ Named All-Region First Team
- Named 4A MVP in 2018
- Named First Team All-State
- ▶ Named Second Team All-State
- Averaged 23.6 ppg as a senior, and had a season-high 36 points in one game
- ▶ Played on ASL Basketball Club
- Named Academic All-State in basketball and volleyball in 2018
- Lettered one year in soccer
- > Three-time letterwinner in volleyball

Personal

- Born in Provo
- Parents are Rob and Behka White
- Has one brother and four sisters
- Mom (Behka Stafford) played for BYU from 1992 to 1996
- Served LDS Mission to Spokane, Washington
- Undeclared Major

WHITE GAME BY GAME STATS (2020-21)

#21 WHITE, Tahlia

				Tot	al	3-Poin	ters	Free th	rows	F	Rebo	unds	5							
Opponent	Date	GS	MIN	FG-FGA	PCT	3FG-3FG/	РСТ	FT-FTA	PCT	OFF	DEF	тот	AVG	PF	A 1	r/0	BLK	STL	PTS	AVG
vs LSU	11/27/2020		04:10	0-0	.000	0-0	.000	0-0	.000	0	0	0	0.0	0	0	0	0	0	0	0.0
vs Washington	11/28/2020		10:11	0-1	.000	0-0	.000	1-2	.500	1	1	2	1.0	0	1	1	0	0	1	0.5
at Utah St.	12/07/2020		06:00	0-0	.000	0-0	.000	0-0	.000	0	0	0	0.7	1	0	0	0	0	0	0.3
Montana St.	12/10/2020		12:28	1-3	.333	0-0	.000	0-0	.000	0	1	1	0.8	2	1	2	1	0	2	0.8
at Southern Utah	12/18/2020		06:24	1-2	.500	1-2	.500	2-2	1.000	0	0	0	0.6	1	0	0	0	1	5	1.6
San Francisco	12/28/2020		09:56	0-1	.000	0-1	.000	1-2	.500	0	0	0	0.5	1	0	0	0	0	1	1.5
Santa Clara	12/30/2020		06:25	0-3	.000	0-1	.000	1-2	.500	2	0	2	0.7	0	0	1	0	0	1	1.4
at Loyola Marymount	01/07/2021		06:14	0-0	.000	0-0	.000	0-0	.000	1	0	1	0.8	0	0	0	0	1	0	1.3
Saint Mary's (CA)	01/14/2021		09:45	1-1	1.000	0-0	.000	0-0	.000	0	2	2	0.9	0	2	0	0	1	2	1.3
Pacific	01/26/2021		07:52	3-3	1.000	2-2	1.000	0-0	.000	0	2	2	1.0	0	0	1	0	0	8	2.0
at Gonzaga	02/02/2021		00:18	0-0	.000	0-0	.000	0-0	.000	0	0	0	0.9	0	0	0	0	0	0	1.8
Pepperdine	02/04/2021		10:19	2-3	.667	2-2	1.000	0-0	.000	1	0	1	0.9	0	1	0	0	0	6	2.2
Loyola Marymount	02/06/2021		10:00	0-3	.000	0-1	.000	0-0	.000	0	2	2	1.0	2	0	1	0	1	0	2.0
at Pacific	02/11/2021		06:45	1-1	1.000	1-1	1.000	0-0	.000	0	0	0	0.9	3	0	2	0	0	3	2.1
at Saint Mary's (CA)	02/13/2021		04:25	0-0	.000	0-0	.000	0-0	.000	0	0	0	0.9	0	0	1	0	0	0	1.9
Gonzaga	02/18/2021		03:30	0-0	.000	0-0	.000	0-0	.000	0	0	0	0.8	0	0	0	0	1	0	1.8
Totals		0	114:43	9-21	.429	6-10	.600	5-8	.625	5	8	13	0.8	10	5	9	1	5	29	1.8

Player Averages

Games Played	Minutes/ game	Points/ game	FG Pct	3FG Pct	FT Pct	Rebounds/ game	Assists/ game	Turnovers/ game	Assist/Turnover ratio	Steals/ game	Blocks/ game
16	7.2	1.8	42.9	60.0	62.5	0.8	0.3	0.6	0.6	0.3	0.1

WHITE	CARE	ER S	TATIS	TICS	(ALL	GAM	ES)																		ļ
Year	GP	GS	Min	Avg	FG	FGA	Pct	3FG	FGA	Pct	FT	FTA	Pct	Off	Def	TR	Avg	PF	FO	A	TO	Blk	Stl	Pts	Avg
2020-21	8	0	61	7.7	2	10	.200	1	4	.250	5	8	.625	4	2	6	0.8	5	0	2	4	1	2	10	1.3
TOTAL																									
WHITE	CARE	ER S	TATIS	TICS	(COI	NFERI	ENCE	GAN	IES)						1	1				1		1	1		1
WHITE Year	CARE GP	ERS GS	TATIS Min	TICS Avg	(CON FG	IFERI FGA	ENCE Pct	GAN 3FG	I ES) FGA	Pct	FT	FTA	Pct	Off	Def	TR	Avg	PF	FO	A	ТО	Blk	Stl	Pts	Avg
					<u> </u>				<u> </u>	Pct	FT	FTA	Pct	Off	Def	TR	Avg	PF	FO	A	TO	Blk	Stl	Pts	Avg



2020-	21 SEASON HIGHS
PTS	5, at USU - 12/7/20
REB	2, twice, last vs. SCU - 12/30/20
AST	1, twice, last vs. MSU - 12/10/20
STL	1, twice, last at LMU - 1/7/21
BLK	1, vs. MSU - 12/10/20
FGM	1, twice, last at SUU - 12/18/20
FGA	3, twice, last vs. SCU -12/30/20
3PM	1, at SUU - 12/18/20
3PA	2, at SUU - 12/18/20
FTM	2, at SUU - 12/18/20
FTA	2, (4x), last vs. SCU - 12/30/20

CAREER HIGHS

PTS	5, twice, last at USU - 12/7/20
REB	2, twice, last vs. SCU - 12/30/20
AST	1, twice, last vs. MSU - 12/10/20
STL	1, twice, last at LMU - 1/7/21
BLK	1, vs. MSU - 12/10/20
FGM	1, twice, last at SUU - 12/18/20
FGA	3, twice, last vs. SCU -12/30/20
3PM	1, at SUU - 12/18/20
3PA	2, at SUU - 12/18/20
FTM	2, at SUU - 12/18/20
FTA	2, (4x), last vs. SCU - 12/30/20

MISCELLANE	OUS	
	2020-21	Career
Double-FigurePTS		
20-plus Pts		
Double-Doubles		
3-plus AST		
3-plus STL		
3-plus3-pointFG		
Scoring Leader		
Rebound Leader		
Assist Leader		

#22 | SARA HAMSON | C | 6-7 | SR. | LINDON, UT | PLEASANT GROVE HS

2019-20 Highlights

- Team's rebounds (7.9) & blocks (4.72) leader, led the nation in total blocked shots (137) & in blocks per game (4.72)
- Led WCC in blocked shots & in field goal percentage (.560); ranked 4th in defensive rebounds (5.6) & 11th in offensive rebounds
- ▶ Tallied 10 games with double digits while recording four double-doubles
- On the year had a total of 202 points, 228 rebounds, 43 assists, 137 blocks and 17 steals
- > Finished the year ranked 3rd all-time at BYU in career blocks with 336 (needing 4 to tie her sister Jennifer with 340 career blocks)
- Named the 2020 WCC Women's Basketball Defensive Player of the Year
- Named to the 2020 WCC Women's Basketball Second Team
- ▶ Named to the 2019-20 Preseason All-WCC Team
- Named to the 2020 Naismith Women's Basketball Defensive Player of the Year Semifinalist
- ▶ Named to the 2019-20 WCC Women's Basketball All-Academic Team

Personal

- > Parents are David and Tresa Spaulding Hamson; has two brothers and two sisters
- Sister Jennifer and mother Tresa are All-Americans playing basketball at BYU
- Competed on the BYU women's volleyball team for the 2017-18 season as well as the basketball team
- Majoring in Bioinformatics

HAMSON GAME BY GAME STATS (2020-21)

#22 HAMSON, Sara

				Tot	al	3-Pointe	ers	Free t	hrows	F	lebo	und	s							
Opponent	Date	GS	MIN	FG-FGA	PCT	3FG-3FGA	PCT	FT-FTA	PCT	OFF	DEF	тот	AVG	PF	Α	T/O	BLK	STL	PTS	AVG
vs LSU	11/27/2020	*	09:31	0-0	.000	0-0	.000	0-0	.000	0	3	3	3.0	4	1	0	1	1	0	0.0
vs Washington	11/28/2020	*	07:45	0-0	.000	0-0	.000	0-0	.000	0	1	1	2.0	0	0	0	0	0	0	0.0
at Utah St.	12/07/2020	*	12:00	1-2	.500	0-0	.000	0-0	.000	0	1	1	1.7	4	0	1	0	0	2	0.7
Montana St.	12/10/2020	*	15:02	2-2	1.000	0-0	.000	0-0	.000	1	6	7	3.0	3	1	0	3	1	- 4	1.5
at Southern Utah	12/18/2020	*	07:55	1-1	1.000	0-0	.000	0-0	.000	0	1	1	2.6	4	0	1	3	0	2	1.6
San Francisco	12/28/2020	٠	13:29	4-5	.800	0-0	.000	1-2	.500	2	2	- 4	2.8	4	2	0	1	0	9	2.8
Santa Clara	12/30/2020	*	21:56	5-7	.714	0-0	.000	2-3	.667	4	4	8	3.6	2	0	0	5	1	12	4.1
at San Diego	01/04/2021	*	26:36	3-3	1.000	0-0	.000	1-2	.500	4	2	6	3.9	1	1	1	6	0	7	4.5
at Loyola Marymount	01/07/2021	*	14:54	1-1	1.000	0-0	.000	0-0	.000	0	2	2	3.7	0	1	1	2	2	2	4.2
Saint Mary's (CA)	01/14/2021	*	19:41	4-5	.800	0-1	.000	0-0	.000	1	2	3	3.6	2	0	0	- 4	1	8	4.6
Pacific	01/26/2021	٠	25:46	6-9	.667	0-0	.000	0-0	.000	1	8	9	4.1	2	0	0	5	3	12	5.3
at Gonzaga	02/02/2021	*	16:37	2-3	.667	0-0	.000	0-0	.000	1	1	2	3.9	3	0	0	0	1	- 4	5.2
Pepperdine	02/04/2021	*	13:18	0-0	.000	0-0	.000	0-0	.000	1	0	1	3.7	1	0	1	0	0	0	4.8
Loyola Marymount	02/06/2021	*	16:23	3-3	1.000	0-0	.000	3-3	1.000	2	3	5	3.8	2	1	1	2	1	9	5.1
at Pepperdine	02/09/2021	*	21:30	1-2	.500	0-0	.000	0-0	.000	2	3	5	3.9	0	1	0	9	2	2	4.9
at Pacific	02/11/2021	*	15:00	3-5	.600	0-0	.000	0-0	.000	2	5	7	4.1	5	1	4	3	1	6	4.9
at Saint Mary's (CA)	02/13/2021	٠	17:21	4-7	.571	0-0	.000	0-0	.000	1	2	3	4.0	1	0	1	1	3	8	5.1
Gonzaga	02/18/2021	*	24:12	5-6	.833	0-0	.000	0-0	.000	1	- 4	5	4.1	2	0	3	5	0	10	5.4
Portland	02/20/2021	*	11:37	1-4	.250	0-0	.000	0-0	.000	2	2	- 4	4.1	2	1	0	1	1	2	5.2
Totals		19	310:33	46-65	.708	0-1	.000	7-10	.700	25	52	77	4.1	42	10	14	51	18	99	5.2

Player Averages

iames layed	Minutes/ game	Points/ game	FG Pct	3FG Pct	FT Pct	Rebounds/ game	Assists/ game	Turnovers/ game	Assist/Turnover ratio	Steals/ game	Blocks/ game
19	16.3	5.2	70.8	0.0	70.0	4.1	0.5	0.7	0.7	0.9	2.7



2020-	21 SEASON HIGHS
PTS	12, vs. SCU - 12/30/20
REB	8, vs. SCU - 12/30/20
AST	2, vs. USF - 12/28/20
STL	2, at LMU - 1/7/21
BLK	6, at USD - 1/4/21
FGM	5, vs. SCU - 12/30/20
FGA	7, vs. SCU - 12/30/20
3PM	
3PA	
FTM	2, vs. SCU - 12/30/20
FTA	3, vs. SCU - 12/30/20

CAREER HIGHS

PTS	18, twice, last vs. Utah – 11/29/19
REB	20, at USF – 02/10/18
AST	3, vs. Gonzaga – 01/17/19
STL	2, 12, last vs. Gonzaga – 02/01/20
BLK	9, (4x), last at Portland – 01/30/20
FGM	9, vs. Utah - 11/29/19
FGA	11, at Portland – 01/30/20
3PM	
3PA	
FTM	10, vs. SCU -03/02/19
FTA	10, vs. SCU -03/02/19

MISCELLANEOUS 2020-21 Career Double-FigurePTS 1 18 20-plus Pts ---Double-Doubles 4 3-plus AST 1 3-plus STL ---3-plus3-pointFG ---Scoring Leader 3 **Rebound Leader** 26

5

70

Assist Leader

Blocks Leader

HAMSO	N CA	REEF	R STA	TISTI	CS (A	LL G	AMES	5)																	
Year	GP	GS	Min	Avg	FG	FGA	Pct	3FG	FGA	Pct	FT	FTA	Pct	Off	Def	TR	Avg	PF	FO	Α	TO	Blk	Stl	Pts	Avg
2017-18	26	17	708	27.2	63	136	.463	0	0	.000	20	49	.408	59	142	201	7.7	83	5	13	49	112	13	146	5.6
2018-19	31	11	620	20.0	61	108	.565	0	0	.000	20	33	.606	70	113	183	5.9	74	0	24	37	87	20	142	4.6
2019-20	29	29	747	25.8	89	159	.560	0	0	.000	24	40	.600	67	161	228	7.9	74	1	15	43	137	17	202	7.0
2020-21	9	9	129	14.3	17	21	.810	0	0	.000	4	7	.571	11	22	33	3.7	22	0	6	4	21	5	38	4.2
TOTAL																									
		DEEL		TIOTI	00.10			0F 0																	
HAMSO		REEP	1 214	11511	LS (L	ONFE	EREN	CE G	AIVIES	<u>)</u>															
Year	GP	GS	Min	Avg	FG	FGA	Pct	3FG	FGA	Pct	FT	FTA	Pct	Off	Def	TR	Avg	PF	FO	Α	TO	Blk	Stl	Pts	Avg
2017-18	18	16	529	29.4	52	108	.481	0	0	.000	16	32	.500	50	107	157	8.7	58	4	7	37	79	9	120	6.7
2018-19	18	7	376	20.9	41	70	.586	0	0	.000	16	27	.593	42	73	115	6.4	46	0	16	28	58	16	98	5.4
2019-20	18	18	469	26.1	55	100	.550	0	0	.000	16	24	.667	39	104	143	7.9	45	0	10	23	95	9	126	7.0
2020-21																									
TOTAL	54	41	1400	25.9	148	280	.529	0	0	.000	48	82	.585	131	284	415	7.7	149	4	33	88	232	34	344	6.4

#32 | SIGNE GLANTZ | F | 6-1 | JR. | OSTERSUND, SWEDEN | LULEA GYMNASIE SKOLA

2019-20 Highlights

- ▶ Played in a total of 20 games including 10 in WCC action
- Averaged 0.8 points, 0.9 rebounds, 0.3 assists and 0.2 steals per contest
- Averaged nearly six minutes of playing time per game
- Had season highs in points with nine and in rebounds with five vs. Texas A&M Kingsville on No. 14
- + Had season bests in assists with two vs. Santa Clara on Jan. 25 and in steals with one at ASU on Dec. 6
- Concluded her sophomore campaign with a total of 16 points, 18 rebounds, five assists, four blocks and 16 steals

Personal

- Born in Ostersund, Sweden
- > Parents are Katarina Paulsson and Peter Glantz; has four sisters
- Undeclared Major



PLAYER PROFILES-17

2020-21 SEASON HIGHS PTS REB AST

STL BLK FGM

FGA 3PM 3PA

FTM

GLANTZ GAME BY GAME STATS (2019-20)

#32 GLANTZ, Signe

				Tota	al	3-Pointe	ers	Free th	rows		Rebo	und	5						
Opponent	Date	GS	MIN	FG-FGA	PCT	3FG-3FGA	PCT	FT-FTA	PCT	OFF	DEF	тот	AVG	PF	A T	O BLI	(STL	PTS	AVG
Pacific	01/26/2021		01:52	0-1	.000	0-0	.000	0-0	.000	0	1	1	1.0	0	1	0 0) 1	0	0.0
Pepperdine	02/04/2021		02:04	0-0	.000	0-0	.000	0-0	.000	0	0	0	0.5	0	1	0 0) 0	0	0.0
Loyola Marymount	02/06/2021		03:00	0-1	.000	0-1	.000	0-0	.000	0	0	0	0.3	0	1	0 0	0 (0	0.0
at Saint Mary's (CA)	02/13/2021		02:29	0-0	.000	0-0	.000	0-0	.000	0	1	1	0.5	0	0	0 0	0 (0	0.0
Totals		0	09:25	0-2	.000	0-1	.000	0-0	.000	0	2	2	0.5	0	3	0 0	1	0	0.0

Player Averages

1	layer A	werages										
	Games Played	Minutes/ game	Points/ game	FG Pct	3FG Pct		Rebounds/ game	Assists/ game	Turnovers/ game	Assist/Turnover ratio	Steals/ game	Blocks/ game
ĺ	4	2.4	0.0	0.0	0.0	0.0	0.5	0.8	0.0	3.0	0.3	0.0

FTA	
CAR	EER HIGHS
PTS	9, vs. TAMK – 11/14/19
REB	5 vs. TAMK – 11/14/19
AST	2, vs. Santa Clara – 01/25/20
STL	1, at ASU – 12/06/19
BLK	1, vs. SMC – 02/07/19
FGM	3, vs. TAMK – 11/14/19
FGA	5, vs. TAMK – 11/14/19
3PM	
3PA	
FTM	2, vs. TAMK – 11/14/19
FTA	2, vs. TAMK – 11/14/19

MISCELLANEOUS 19-20 Career Double-FigurePTS 20-plus Pts 20-plus Pts 20-plus Pts Double-Doubles 3-plus AST 3-plus STL 3-plus STL 3-plus 3-pointFG 5 Scoring Leader Rebound Leader Assist Leader 4

GLANT	Z GAF	REER	STAT	ISTIC	S (AL	_L GA	MES)																		
Year	GP	GS	Min	Avg	FG	FGA	Pct	3FG	FGA	Pct	FT	FTA	Pct	Off	Def	TR	Avg	PF	FO	A	TO	Blk	Stl	Pts	Avg
2018-19	11	0	38	3.5	2	5	.400	0	1	.000	0	0	.000	3	3	6	0.5	8	0	1	2	1	0	4	0.4
2019-20	20	0	115	5.8	6	26	.231	2	8	.250	2	3	.667	6	12	18	0.9	8	0	5	11	0	4	16	0.8
2020-21																									
TOTAL	31	0	153	4.9	8	31	.258	2	9	.222	2	3	.667	9	15	24	0.8	16	0	6	13	1	4	20	0.6
GLANT	Z CAF	REER	STAT	ISTIC	S (C	ONFE	RENC	E GA	MES)																
Year	GP	GS	Min	Avg	FG	FGA	Pct	3FG	FGA	Det															
					-	110/1	1.01	SFG	FGA	Pct	FT	FTA	Pct	Off	Def	TR	Avg	PF	FO	А	TO	Blk	Stl	Pts	Avg
2018-19	5	0	23	4.6	1	3	.333	0	PGA 0	.000	F1 0	FIA 0	Pct .000	Off 2	Def 3	TR 5	Avg 1.0	PF 6	FO 0	A 0	TO 1	Blk 1	Stl 0	Pts 2	Avg 0.4
2018-19 2019-20	5 10	0	23 43	4.6 4.3	1	-		0 0	0 4		F1 0 0	FIA 0 1			-		0		FO 0 0	A 0 2	TO 1 0	Blk 1 0	Stl 0 2	Pts 2 2	
	5 10	0	-	-	1	3	.333	0 0	0	.000	FI 0 0	FIA 0 1	.000	2	3	5	1.0	6	FO 0 0	0	TO 1 0	Blk 1 0	0	2	0.4

#34 | KYRA BECKMAN | F | 6-2 | FR./RS | SNOHOMISH, WA| SNOHOMISH HS

In 2019-20

Injury redshirt

Before BYU

- > Three-year letterwinner in basketball
- Snohomish County 2017 Player of the Year
 2017 WESCO 3A Player of the Year
 2017 First Team, WESCO
 In 2016 team was 3A WESCO Champions

- Named Second-Team WESCO
- Named Second-Team All WIAA
- In 2015 tem was 4A WESCO Champions

- In 2015 team finished Second in 4A state championships
 Averaged 16 points, 10 rebounds, 2 steals, 3 blocks and 2 assists per game
 Played club basketball for Northwest Blazers, team was second in the nation in 2017

Personal

- Born in Seattle, Washington
- Parents are Kristin and Lance Beckman
- Has one sister and two brothers
- Both parents played basketball; sister currently plays for Northwest Blazers

BECKMAN GAME BY GAME STATS (2020-21)

#34 BECKMAN, Kyra

Opponent Date				Tot	al	3-Point	ers	Free t	hrows		Rebo	unds								
Opponent	Date	GS	MIN	FG-FGA	РСТ	3FG-3FGA	PCT	FT-FTA	PCT	OFF	DEF	тот	AVG	PF	A	T/O	BLK	STL	PTS	AVG
vs Washington	11/28/2020		04:43	0-1	.000	0-0	.000	0-0	.000	0	1	1	1.0	0	0	0	0	1	0	0.0
at Utah St.	12/07/2020		03:00	0-1	.000	0-0	.000	0-0	.000	0	1	1	1.0	0	0	1	0	0	0	0.0
Montana St.	12/10/2020		05:28	1-1	1.000	1-1	1.000	0-0	.000	0	1	1	1.0	0	0	0	0	0	3	1.0
San Francisco	12/28/2020		05:20	2-3	.667	0-0	.000	0-0	.000	1	- 4	5	2.0	1	0	0	0	0	- 4	1.8
Santa Clara	12/30/2020		06:25	0-2	.000	0-2	.000	0-0	.000	0	2	2	2.0	0	0	0	0	0	0	1.4
at Loyola Marymount	01/07/2021		03:19	1-3	.333	0-1	.000	0-0	.000	0	1	1	1.8	0	0	1	0	0	2	1.5
Saint Mary's (CA)	01/14/2021		02:44	0-1	.000	0-1	.000	0-0	.000	0	0	0	1.6	0	0	0	0	0	0	1.3
Pacific	01/26/2021		07:19	0-1	.000	0-0	.000	0-0	.000	0	4	4	1.9	0	2	1	0	0	0	1.1
at Gonzaga	02/02/2021		00:24	0-0	.000	0-0	.000	0-0	.000	0	0	0	1.7	0	0	0	0	0	0	1.0
Pepperdine	02/04/2021		02:27	0-0	.000	0-0	.000	0-0	.000	0	0	0	1.5	0	0	1	0	0	0	0.9
Loyola Marymount	02/06/2021		06:57	0-2	.000	0-1	.000	0-0	.000	0	3	3	1.6	2	0	1	0	0	0	0.8
at Pacific	02/11/2021		01:07	0-0	.000	0-0	.000	0-0	.000	0	0	0	1.5	0	0	1	0	0	0	0.8
at Saint Mary's (CA)	02/13/2021		03:09	0-2	.000	0-0	.000	0-0	.000	0	2	2	1.5	3	0	1	0	0	0	0.7
Totals		0	52:22	4-17	.235	1-6	.167	0-0	.000	1	19	20	1.5	6	2	7	0	1	9	0.7
Player Averages	5																			
Games Minutes/	/ Points/			IEG ET	r D/	ebounds/	Assis	te/ 1	Turnov	orel		ssist	/Ture	-	-		Stea	e/	Bloc	kel

Game	Minutes/	Points/	FG Pct	3FG	FT	Rebounds/	Assists/	Turnovers/	Assist/Turnover	Steals/	Blocks/
Playe	game	game		Pct	Pct	game	game	game	ratio	game	game
1	3 4.0	0.7	23.5	16.7	0.0	1.5	0.2	0.5	0.3	0.1	0.0



2020-	21 SEASON HIGHS
PTS	4, vs. USF - 12/28/20
REB	5, vs. USF - 12/28/20
AST	
STL	1, vs. Washington - 11/28/20
BLK	
FGM	2, vs. USF - 12/28/20
FGA	3, twice, last at LMU - 1/7/21
3PM	1, vs. MSU - 12/10/20
3PA	2, vs. SCU - 12/30/20
FTM	
FTA	

CAREER HIGHS

PTS	4, vs. USF - 12/28/20
REB	5, vs. USF - 12/28/20
AST	
STL	1, vs. Washington - 11/28/20
BLK	
FGM	2, vs. USF - 12/28/20
FGA	3, twice, last at LMU - 1/7/21
3PM	1, vs. MSU - 12/10/20
3PA	2, vs. SCU - 12/30/20
FTM	
FTA	

MISCELLANE	OUS	
	2020-21	Career
Double-FigurePTS		
20-plus Pts		
Double-Doubles		
3-plus AST		
3-plus STL		
3-plus3-pointFG		
Scoring Leader		
Rebound Leader		
Assist Leader		

BECKM	AN C	ARE	R ST	ATIST	rics ((ALL (GAME	S)	-											-	-				
Year	GP	GS	Min	Avg	FG	FGA	Pct	3FG	FGA	Pct	FT	FTA	Pct	Off	Def	TR	Avg	PF	FO	А	TO	Blk	Stl	Pts	Avg
2019-20																									
2020-21	6	0	28	4.7	4	11	.364	1	4	.250	0	0	.000	1	10	11	1.8	1	0	0	2	0	1	9	1.5
TOTAL																									
BECKM	AN C	ARE	R ST	ATIST	rics ((CONI	FERE		GAME	ES)	-	-				-	-	-			- -		-		
Year	GP	GS	Min	Avg	FG	FGA	Pct	3FG	FGA	Pct	FT	FTA	Pct	Off	Def	TR	Avg	PF	FO	А	TO	Blk	Stl	Pts	Avg
2019-20																									
2020-21																									
TOTAL																									

#42 | KAYLA BELLES-LEE | F | 6-2 | JR. | ITHICA, MI | ITHACA HIGH SCHOOL | MICHIGAN ST.

At Michigan State

- > Played two seasons at Michigan State averaging 5.3 points and 3.5 rebounds per game while playing just over 13 minutes a contest
- Played in 49 games while starting in 17
- In the two seasons with the Spartans, shot 45.4 percent from the field, 33.3 percent from 3-point range and 56.8 percent from the free-throw line
- ▶ Totaled 261 points, 170 rebounds, 39 blocks, 19 steals and 12 assists
- At MSU recorded career highs in points with 19 (at Penn St., 1/9/20), in rebounds with 13 (at Rutgers, 1/20/20), in blocks with 4 (vs. Ohio St.,1/16/20), in steals with 3 (vs. Hartford,11/24/19), in assists with 2 (at Illinois, 2/26/20)
- ▶ Had career bests in field goals made with eight (at Penn St., 1/9/20), in field goal attempts with 11 (three times, last vs. Penn St., 3/1/20, in free throws made with 4 (three times, last at Northwestern, 2/10/20), free throw attempts with 6 (twice, last vs. Detroit Mercy, 11/8/19)

Before BYU

- Received the Kim Archer Character Award at the 2019 banguet
- Missed senior year with an injury
 Led Ithaca to a 65-10 record over her three seasons
- > Averaged 14.5 points and 13.2 rebounds as a freshman and finished her junior year averaging 19 points, 13 rebounds and three blocked shots per game
- Named the MLive Saginaw News Girls Basketball Player of the Year following her junior season
- $\verb+ Led the Yellow jackets to three-straight Tri-Valley Conference West Division titles, which included a run to the Class CF in al Fourtheorem Conference West Division titles, which included a run to the Class CF in al Fourtheorem Conference West Division titles, which included a run to the Class CF in al Fourtheorem Conference West Division titles, which included a run to the Class CF in al Fourtheorem Conference West Division titles, which included a run to the Class CF in al Fourtheorem Conference West Division titles, which included a run to the Class CF in al Fourtheorem Conference West Division titles, which included a run to the Class CF in al Fourtheorem Conference West Division titles, which included a run to the Class CF in al Fourtheorem Conference West Division titles, which included a run to the Class CF in al Fourtheorem Conference West Division titles, which included a run to the Class CF in al Fourtheorem Conference West Division titles, which included a run to the Class CF in al Fourtheorem Conference West Division titles, which included a run to the Class CF in al Fourtheorem Conference West Division titles, which included a run to the Class CF in al Fourtheorem Conference West Division titles, which included a run to the Class CF in al Fourtheorem Conference West Division titles, which included a run to the Class CF in al Fourtheorem Conference West Division titles, which included a run to the Class CF in al Fourtheorem Conference West Division titles, which included a run to the Class CF in al Fourtheorem Conference West Division titles, which included a run to the Class CF in al Fourtheorem Conference West Division titles, which included a run to the Class CF in al Fourtheorem Conference West Division titles, which included a run to the Class CF in al Fourtheorem Conference West Division titles, which included a run to the Class CF in al Fourtheorem Conference West Division titles, which included a run to the Class CF in al Fourtheorem Conference West Division titles, which included a run$ her sophomore year
- Three time Lansing State Journal "Dream Team"

Personal

- Born in Michigan
- She's married to Kolby Lee, a member of BYU's men's basketball team

Total

PCT

.000

.500

.000

.667

1.000

FG-FGA

0-0

1-2

1-1

0-0

2-3

3FG FT

Pct Pct

0.0 0.0

GS MIN

01:50

01:35

02:00

01:24

0 06:49

FG Pct

Date

02/04/2021

02/06/2021

02/13/2021

02/18/2021

Points/

game

1.0 66.7 3-Pointers

.000 0-0

.000 0-0

.000 0-0

.000 0-0

.000 0-0 .000 1 1

Assists/

game

0.0

0-0

0-0

0-0

0-0

0-0

0.5

Rebounds/

game

Free throws

3FG-3FGA PCT FT-FTA PCT OFF DEF TOT AVG PF A T/O

.000 0 1

.000 11 0

.000 0 0

.000

Turnovers/

game

0.0

Rebounds

1 1.0 0 0 0 1 1.0 0 0 0

> 1 0 0 13 0 2 1.3

2 0.5 2 0 0

0 0 0 0.5 1 0 0 0 0 0 1.0

0.0

1 0

0.0

Steals/

game

4 1.0

Blocks/

game

0.3

0 0.7

Assist/Turnover

ratio

- Parents are Douglas and Shannon Belles
- Has six brothers and sisters
- Majoring in family studies

#42 BELLES-LEE, Kayla

Opponent

Pepperdine

Gonzaga

Played

Totals

Loyola Marymount

at Saint Mary's (CA)

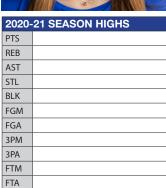
Player Averages Games

4

Minutes/

game

1.7



CAR	EER HIGHS
PTS	
REB	
AST	
STL	
BLK	
FGM	
FGA	
3PM	
3PA	
FTM	
FTA	

MISCELLANE	OUS	
	2020-21	Career
Double-FigurePTS		
20-plus Pts		
Double-Doubles		
3-plus AST		
3-plus STL		
3-plus3-pointFG		
Scoring Leader		
Rebound Leader		
Assist Leader		

BELLES	-LEE	CAR	EER S	STATI	STIC	S (ALI	_ GAN	MES)																	
Year	GP	GS	Min	Avg	FG	FGA	Pct	3FG	FGA	Pct	FT	FTA	Pct	Off	Def	TR	Avg	PF	FO	A	TO	Blk	Stl	Pts	Avg
2020-21																									
TOTAL																									
BELLES	-LEE	CAR	EER S	STATI	STIC	s (CO	NFEF	RENCI	E GAN	MES)															
BELLES Year	GP	GS	EER S Min	STATI Avg	STIC: FG	S (CO FGA	NFEF Pct	SENCI 3FG	e gai Fga	MES) Pct	FT	FTA	Pct	Off	Def	TR	Avg	PF	FO	A	TO	Blk	Stl	Pts	Avg
						<u>`</u>				<u> </u>	FT	FTA	Pct	Off	Def	TR	Avg	PF	FO	A	TO	Blk	Stl	Pts	Avg

	BLK	
	FGM	
	FGA	
BLK STL PTS AVG	3PM	
0 0 0 0.0	3PA	
0 0 2 10	CTA A	



#4 | DEVRY MILLETT | G | 5-10 | SO. | FOLSOM, CA | FOLSOM HS

2019-20 Highlights

- > Played in a total of four games on the year, two were WCC foes San Francisco and Santa Clara
- Played the most minutes (4) at home vs. Texas A&M Kingsville
- Scored three points for season bests vs. Texas A&M Kingsville
- Averaged 2.7 minutes of playing time

Before BYU

- > Three-year letterwinner in basketball
- All-league First Team, Sierra Foothill League
- Bulldog Blood Award
- CSF Lifetime member
- Member of high school student government
- Played club basketball for Cal Stars

Personal

- ▶ Born in Folsom, California Parents are Bret and Denise Millett

#3 | KATE VORWALLER | G | 5-9 | FR. | SALT LAKE CITY, UT | SKYLINE HS

Before BYU

- Four-year letterwinner in basketball
- Member of the 2016-17 4A state championship team
- > 2020 Deseret News 5A All-State second team
- 2019-20 averaged 13.0 points, 5.0 rebounds, 3.3 assists per game
 Played club basketball for Salt Lake Metro, where she was a two-time team MVP
- Skyline HS Golden Talon Recipient (Valedictorian)
- Graduated on the High Honor Roll
- Member of the National Honors Society
- Also recruited by Westminster, West Point and Southern Virginia University

Personal

- > Parents are John and Tricia Vorwaller
- Has an older brother, a younger brother and a younger sister



Before BYU

- Four-year letterwinner in basketball
- Two-time First Team All-Region
- District Player of the Year 2018-10
- Two-time First Team All-Conference
- Named First Team All-State 2019-20
- Named Second Team All-State 2018-19
- Broke school record in blocks in a game (11)
- Recorded a career-high in points in a game (38)
- Played for Catoctin Basketball Club

Personal

- Born in San Diego, California
- Parents are Shanadee & Christopher
- Has two sisters and four brothers









2020-21 BYU Women's Basketball Season Box Score All games

Page 1/1 as of Feb 20, 2021

Game Records

Record	Overall	Home	Away	Neutral
ALL GAMES	16-3	9-0	6-2	1-1
CONFERENCE	12-2	8-0	4-2	0-0
NON-CONFERENCE	4-1	1-0	2-0	1-1

Team Box Score

	Player				Tota		3-Poi	int	F-Thr	an		Rebo	unds	1								
no.	ruyer	GP-GS	MIN	AVG	FG-FGA	FG%	3FG-FGA	3FG%	FT-FTA	FT%	OFF	DEF	TOT	AVG	PF	DQ	A	то	BLK	STL	PT5	AVG
2	GONZALES, Shaylee	1919	641:40	33.8	136 290	.469	30.91	.330	42.58	.724	- 36	62	- 98	5.2	33	0	75	50	- 4	47	344	18.1
13	HARDING, Paisley	19-19	25320	29.1	94-224	-420	32-96	-335	39-53	-735	10	- 78	- 38	2.0	47	\mathbf{y}_{i}	57	- 57	0	13	259	13.6
12	GUSTIN, Lauren	18-19	180:14	32.3	91-188	.484	9-2	.000	39-58	.672	68	164	232	12.9	- 39	1	36	40	3	17	221	12.3
10	GRAHAM, Tegan	19-1	461.00	24.3	58-117	.496	30-69	.435	6-9	.667	13	45	- 58	3.1	43	2	40	29	. 9	14	152	8.0
-5	ALBIERO, María	19-19	577:58	30.4	35-104	.337	16-55	.291	21-24	.875	5	55	60	3.2	37	1	66	-40	1	13	107	5.6
23	HORSON, Seco	19-19	310:33	16.3	46-65	708	0-1	-000	7-10	.700	- 25	- 52	-11	4.1	-42	1	10	14	51	18	- 99	3.2
11	SMILER, Kaylee	18.0	300.05	16.7	20.53	.377	15 40	.375	2.2	1.000	2	19	21	1.2	19	0	22	- 14	7	7	57	3.2
15	PERRI, Malli	17-0	145.05	8.5	17-41	.415	3-15	_200	0-0	.000	10	-16	26	1.5	21	0	6	- 7	7	1	37	2.2
21	WHILE, Johlia	16-0	114:43	12	9-21	.429	6-10	.000	5-8	.625	5	8	13	0.8	10	0	- 5	- 9	- 1	- 5	Z9	1.8
3	VORWALLER, Kate	3-0	05:26	1.8	2-3	.667	1-1	1.000	0-2	.000	0	0	0	0.0	2	0	0	1	0	1	- 5	1.7
42	BELLES LEE, Kayla	4.0	06:49	1.7	2.3	.567	0.0	.000	0.0	.000	1	1	2	0.5	2	0	0	- 0	1	0	- 4	1.0
14	UGWU, Rabatu	4-0	22:33	5.6	1-6	.145	0-3	-000	9-9	1.000	- 2	- 4	6	1.5	- 3	0	- 0	- 3	1	1	- 4	1.0
31	BECKNAN, Kyra	13-0	52:22	4.0	4-17	.235	1.6	.167	0-0	.000	1	19	20	1.5	6	0	2	1	• •	1	9	0.7
-4	MILLETT, Devry	7-0	14:47	2.1	1-6	.167	0-2	.000	0-0	.000	0	0	0	0.0	1	0	0	2	0	1	2	0.3
32	CLANTZ, Signe	4-0	09:25	2.4	0-2	.000	0-1	.000	0-0	.000	0	2	2	0.5	0	0	- 3	- 0	0	1	0	0.0
1	STEVENSON, Megan	2-0	03:21	1.7	0-0	.000	0-0	.000	0-0	.000	0	0	0	0.0	D	0	0	- 4	0	D	0	0.0
Tee	m										28	40	68					12				
Tat	al	19	3800		516-1141	.452	134-392	.342	163-226	.721	206	515	721	37.9	305	7	324	279	85	140	1329	69.9
Ор	ponents	19	3805		386-1090	.354	111-380	.292	231-305	.757	198	434	632	33.3	275	з	209	281	43	153	1114	58.6

Score by Periods

Team	lst	2nd	3rd	4th	ОТ	тот
BYU	379	330	351	269	0	1329
Opponents	251	294	274	295	0	1114



2020-21 BYU Women's Basketball Overall Team Statistics All games

Page 1/1 as of Feb 20, 2021

Team Statistics

	BYU	OPP
Scoring	1329	1114
Points per game	69.9	58.6
Scoring margin	+11.3	-
Field goals-att	516-1141	386-1090
Field goal pct	.452	.354
3 point fg-att	134-392	111-380
3-point FG pct	.342	.292
3-pt FG made per game	7.1	5.8
Free throws-att	163-226	231-305
Free throw pct	.721	.757
F-Throws made per game	8.6	12.2
Rebounds	721	632
Rebounds per game	37.9	33.3
Rebounding margin	+4.7	-
Assists	324	209
Assists per game	17.1	11.0
Turnovers	279	281
Turnovers per game	14.7	14.8
Turnover margin	+0.1	-
Assist/turnover ratio	1.2	0.7
Steals	140	153
Steals per game	7.4	8.1
Blocks	85	48
Blocks per game	4.5	2.5
Winning streak	7	-
Home win streak	9	-
Attendance	1219	679
Home games-Avg/Game	9-135	8-85
Neutral site-Avg/Game	-	2-0

Score by Periods

Team						тот
BYU	379	330	351	269	0	1329
Opponents	251	294	274	295	0	1114



2020-21 BYU Women's Basketball Season Schedule/Results & Leaders All games

Page 1/1 as of Feb 20, 2021

Game Records

Record	Overall	Home	Амау	Neutral
ALL GAMES	16-3	9-0	6-2	1-1
CONFERENCE	12-2	0-8	4-2	0-0
NON-CONFERENCE	4-1	1-0	2-0	1-1

Team Results

Date	Opponent		Score	Att.	High Points	High Rebounds
11/27/2020	vs LSU	W	67-51	0	(30) GONZALES, Shaylee	(14) GUSTIN, Lauren
11/28/2020	vs Washington	L	48-77	0	(13) GUSTIN, Lauren	(10) GUSTIN, Lauren
12/07/2020	at Utah St.	W.	87-66	425	(27) GONZALES, Shaylee	(17) GUSTIN, Lauren
12/10/2020	Montana St.	W	72-58	125	(18) GONZALES, Shaylee	(7) HAMSON, Sara
12/18/2020	at Southern Utah	W	84-74	254	(26) GONZALES, Shaylee	(13) GUSTIN, Lauren
12/28/2020	San Francisco	W	70-46	145	(16) GONZALES, Shaylee	(17) GUSTIN, Lauren
12/30/2020	Santa Clara	W	76-50	137	(20) GONZALES, Shaylee	(11) GUSTIN, Lauren
01/04/2021	at San Diego	L	56-58	0	(21) GONZALES, Shaylee	(18) GUSTIN, Lauren
01/07/2021	at Loyola Marymount	W	71-57	0	(20) GONZALES, Shaylee	(14) GUSTIN, Lauren
01/14/2021	Saint Mary's (CA)	W	80-63	163	(20) HARDING. Paisley	(16) GUSTIN, Lauren
01/26/2021	Pacific	W	81-60	127	(23) GONZALES, Shaylee	(9) HAMSON, Sara
02/02/2021	at Gonzaga	L	56-63	0	(17) HARDING, Paisley	(10) GUSTIN, Lauren
02/04/2021	Pepperdine	W	75-61	159	(27) GUSTIN, Lauren	(20) GUSTIN, Lauren
02/06/2021	Loyola Marymount	W	69-50	83	(14) HARDING, Paisley	(8) GONZALES, Shaylee
02/09/2021	at Pepperdine	W	57-43	0	(20) HARDING, Paisley	(10) GUSTIN, Lauren
02/11/2021	at Pacific	W	65-52	0	(14) HARDING, Paisley	(13) GUSTIN, Lauren
					(14) GONZALES, Shaylee	
02/13/2021	at Saint Mary's (CA)	W	79-61	0	(28) HARDING, Paisley	(12) GUSTIN, Lauren
02/18/2021	Gonzaga	W	61-56	153	(16) GONZALES, Shaylee	(10) GUSTIN, Lauren
02/20/2021	Portland	W	75-68	127	(26) GONZALES, Shaylee	(16) GUSTIN, Lauren

Attendance Summary

	Games	Attend	Avg/Game
Home	9	1219	135
Away	8	679	85
Neutral	2	0	0
Total	19	1898	100

TEAM STATS-24

Construct Table Table <thtable< th=""> Table Table</thtable<>	2020-21 BYU Women's Besketball Page 1/1 Points-rebounds-assists es of Feb 20, 2021 All genes es of Feb 20, 2021								NCIA		
A.M. TORNAUM 2002 1 Perf. SEE TON 4 10 SEE SEE CON 4 10 SEE CON 4 10 SEE CON 4 10 SEE CON 4 10 SEE CON CON <thcon< th=""> <thcon< th=""> CON</thcon<></thcon<>							-		Score	e e te	Opponent
NHM Long System NHM And A COV Co	3640 6443 i 1344 i 0344	743	(- <u>]</u> +	0.01	012	()(x→)	DHE	N	62-61	11167/2000	
SEL Differed 1253 (2) Offere Differe	500 13105 012 210	5 1 S	4.1.2	24. P	104.1	5.60	DHP	11	48,32	11/18/2020	17. USA
A.S.L. 13/12/2020 0.474 0 19/2 12/2 0.57 0.417 0.417 0.457 0.52 0.512 15/2 15/2 10 10/2/2020 0.547 0.547 0.517 0.517 0.527 0.517 0.512 0.512 0.512 0.512 0.512 0.512 0.523 0.533 0.533 0.543 0.533 0.543 0.5		21.4		7 A A			INF	. •	82.0h	17,957,2500	
B Description Description Description Description Description Description Secription Secreption	552 552 1566 553	2-2-2	5-4-4	0-3-3	0 37	12-3-3 i	DHE	- M	72-53	13 (16/2003)	NEL CONTRACT
S2D DC12002 7620 7620 10 DHF D2400 1020 7620 10 DHF D2400 1020 7620 10 DHF D2400 1010 70 DFF D250 100 70 DFF D1620 100 70 DFF D1620 100 70 DFF D250 100 70 D1620 100 70 DFF D250 100 70 D1620 100 70 D250 100 70 </td <td>344 - 1942-0 i 1546 i CMP</td> <td>454</td> <td>6-1-7</td> <td>i ove</td> <td>012</td> <td>i 2684 i</td> <td>DHE</td> <td>- M</td> <td>64-34</td> <td></td> <td>-112 ks</td>	344 - 1942-0 i 1546 i CMP	454	6-1-7	i ove	012	i 2684 i	DHE	- M	64-34		-112 ks
ASC OR (ADSC) SSS) L Def 214-00 Def 114-00 114-00 Def 214-00 Def 214-00 Def 114-00 Def Def Def	5 0 1 15 13 2 15 17 15 17 15 18 19 19 19 19 19 19 19 19 19 19 19 19 19	5.5.2	0.62	0.0.0	125.1	16.6.6	DHE	84	10.45	11/18/26/20	9.9
d190 090(200) 0190 0195 029 020 021 111 <th< td=""><td>3434 12414 3454 138</td><td>0-1-3</td><td>244.00</td><td>0-3-3</td><td>012</td><td>2040</td><td>DHP</td><td>- W</td><td>76-53</td><td>LS C 10060</td><td>300</td></th<>	3434 12414 3454 138	0-1-3	244.00	0-3-3	012	2040	DHP	- W	76-53	LS C 10060	300
AC ITTAL (A) SELA AC AC <thac< th=""></thac<>	566 6656 i 588 i CM	7-3-2	5-6-0	i ove	037 /	i 214-0 i	DHE	L	58-53	00/06/2001	-4.50
107 01012021 03.0 13.6 122.4 0.00 0.33 14.6 15.6 0.36 0.77 7.82 0.57 410 0.402/07 0.66 11.7 0.00 0.73 0.40 0.41 0.42 0.41 0.42 0.41 0.42 0.42 0.41 0.41 0.41 0.42 0.41 0.41 0.41 0.41 0.42 0.41	grin (1142) nggin (1248)	14 <u>3 5</u>	331	24.P	108 P	V0.3.5	DHE	8 4	1152.	01303/2021	
A L2 are	DHE 1210 2025 000	6 Z C	5.15	- 10 a a	2.020	1946.0	201	8 4	2010-0	10,04,246	
Arr Date Date <thd< td=""><td>366 DV2 i 768 i 200</td><td>15-6-0</td><td>7-6-6</td><td></td><td>i 0-0-0 i</td><td>i 22.44 i</td><td>3-6-6</td><td>N.,</td><td>62-63</td><td>00 G 872001 -</td><td>UCP</td></thd<>	366 DV2 i 768 i 200	15-6-0	7-6-6		i 0-0-0 i	i 22.44 i	3-6-6	N.,	62-63	00 G 872001 -	UCP
d40 CXX2022 CCC CX DEF SEC DY CX SC 124/3 4/22 6/30 14/22 CX d104 CPU(2)/11/32 CHX CH EP 1011 1011 124/3 4/22 6/30 13/2 2011 124/3 4/22 6/30 13/2 2011 124/3 4/22 6/30 13/2 2011 14/2 13/2 13/2 13/2 13/2 13/2 13/2 12/2 13/2 12/2 13/2 12/2 13/2 13/2 12/2 13/2 13/2 13/2 13/2 14/2 11/2 12/2 13/2 13/2 13/2 14/2 11/2 12/2 13/2 14/2 11/2 12/2 13/2 14/2 11/2 12/2 13/2 14/2 11/2 11/2 11/2 11/2 11/2 11/2 11/2 11/2 11/2 11/2 11/2 11/2 11/2 11/2 11/2 11/2 11/2 11/2<	gian langa nabag bua	3.4.5	1.74		105.2	12.3.3	DHE	11	58.65	(0.9.2/2/2	al (Aler
d194 0.00200* 9145 0.001 10.0 <td>aze zante ean ove</td> <td>2.2.4</td> <td>81.71</td> <td>0.00</td> <td></td> <td>11.84</td> <td>INF</td> <td>84</td> <td>O.H.</td> <td>10,000,000</td> <td>44</td>	aze zante ean ove	2.2.4	81.71	0.00		11.84	INF	8 4	O.H.	10,000,000	44
All D2 D0 (24) CO 7 (4) D44 D14 (2) D24 D14 (2) D24 (2) D14 (2) D24 (2) D14 (2) D24 (2) <thd2 (2)<="" th=""> <thd2 (2)<="" th=""></thd2></thd2>	403 - 663 i 1436 i CMP -	12-4-1	9-0-1	i ove	0.57	- 56 4	DHE	- W	63-53	00 08/2001	JAU .
No.0 Xi 12001 Table L64-0 Exp L44 Sev Table L64-0 Sev Table L64-0 Sev Table L64-0 Sev Table L64-0 Sev Sev Sev L64-0 Sev Sev Sev Seve Seve <thseve< th=""> Seve Seve <</thseve<>	282 8101 1055 DVP	5 4 2	344	26.P	100 C	16.1.3	DHE	8 4	57.45	010032021	.a 1 - 1
Cone Cone <th< td=""><td>0.041 (0.151) (4.152) (566)</td><td>1.1.2</td><td>5 A 4</td><td>25.8</td><td>103-4</td><td>14.4.4</td><td>194P</td><td>84</td><td>$\{0, 5, 2\}$</td><td>10,017,250</td><td>ALCOM:</td></th<>	0.041 (0.151) (4.152) (566)	1.1.2	5 A 4	25.8	103-4	14.4.4	194P	84	$\{0, 5, 2\}$	10,017,250	ALCOM:
11 10 % 5000* 76 % 0 MI 0 (1 S) 10 % 11 S 54 % 0 (1 1 K) 12 % 14 % <th14 %<="" th=""> <th14 %<="" th=""> 14 %</th14></th14>	3636 36456 3666 188	7-1-1	22-1	148	012	10-1-0	DHF	- N	78-CL	06010061	ALC: NO
Cpp and the state SU	226 10406 1226 CMP	5 -2	5-3-3	2 M P	D 1	1635	DHE	- M	62-55	00 0 8 2001	Care
Spipenind Value	200 12165 1646 164	545	113	25.0	108.0	(13 , 13, 1	INF	82	15.65	(01/01/2/2/01)	9.2
Vertify Li GEOSGA Levit C-1-0 C-V2 C-1-0 C-H al UEL LS C72003 C-4-5 M O-D-3 C-1-0 C-H C-H C-H al UEL LS C72003 C-4-5 M O-D-3 C-1-0 C-H C-H C-H al V-L LS C72003 C-4-5 M O-H A-H D-H D-H al V-L LS C72003 C-4-5 M O-H A-H D-H D-H al V-L LS C72003 C-4-5 M O-H D-H D-H D-H al V-L LS C72003 C-4-5 M D-H D-H D-H D-H D-H al V-L LS C72003 C-4-5 M D-H D-H D-H D-H D-H al V-L D-H C-H D-H D-H D-H D-H D-H D-H al V-L D-H C-H D-H D-H D-H D-H D-H					1				tion	Date	Opportunit
VELVA LIGE CODE A 4877 L LOSI Colo CVP Colo Colo CVP Colo			5 N.	DHP	100	121	0.00	w.	62 M I	110 32 00	×191
al.UEL 12.6072003 (CA45) W 0.0-0 2.3-0 0.4-0 0.0-0 MALL 14.000407 (CA45) W 0.11 4.11 10.1 10.1 10.0 MALL 14.000407 (CA45) W 0.11 4.11 10.1 10.0 10.0 MALL 14.000407 (CA45) W 0.11 2.10 10.0 10.0 MALL 14.000407 (CA45) W 1.00 2.4-2 0.0 10.0 MALL 10.000407 (CA45) W 1.00 1.00 10.0 10.0 MALL 0.00001 (CA45) W 3.2-2 0.00 0.10 0.00 MALL 0.1040001 (CA45) W 3.2-2 0.00 0.10 0.00 MALL 0.1040001 (CA45) W 3.2-2 0.00 0.00 0.00 MALL 0.1040001 (CA45) W 3.2-2 0.00 0.00 0.00 </td <td></td> <td></td> <td>2 MF</td> <td>6-1-0</td> <td>0.52</td> <td>64-0</td> <td>1.81</td> <td>1</td> <td>18.72</td> <td>LIGEOGO</td> <td></td>			2 MF	6-1-0	0.52	64-0	1.81	1	18.72	LIGEOGO	
New 1*1*32000* 12*8 12*1 1 15*1 1 14*1 AFAL 12182040* 12*1 2*13 15*1 18*2 34* AFAL 1258200* 12*4 10*1 15*4 18*2 34* AFAL 1258200* 12*4 10*0 2*4*2 15*7 48*0 15* AFA 11*25200* 12*5 10*0 2*4*2 15*7 48*0 15*7 S00 11*05200* 14*3 12*7 12*7 12*7 12*7 12*7 S01 11*05200* 14*3 12*7 16*1 12*7 18*7 18*7 S01 11*05200* 15*5 1 12*7 18*7 18*7 18*7 S10 11*0520* 15*7 16*1 12*7 18*7 18*7 18*7 S40 11*0520* 15*8 1 12*7 18*7 14*7 18*7 S40 11*0520* 15*8 10*1 <td< td=""><td></td><td></td><td>ONE</td><td>0.1-0</td><td>032</td><td>23.0</td><td>0.0.0</td><td>Ŵ.</td><td></td><td></td><td>3-00L</td></td<>			ONE	0.1-0	032	23.0	0.0.0	Ŵ.			3-00L
LT LTSE2000 TO-45 W LD-0 S-42 CV 40-0 DH ST LTSE2000 TA-50 W LD-0 TA-50 ED-0 TA-80 ST LTSE2000 TA-50 W LD-0 TA-50 ED-0 TA-80 ST LTSE2000 TA-50 M LD-0 TA-60 TA-80 ST LTSE2000 TA-50 M LD-0 TA-60 TA-80 ST LTSE2000 TA-50 ST-1 TA-70 TA-70 CH ST-70 ST DTA-5000 ST-20 ST-70 CH CH CH ST-70 ST DTA-5000 ST-20 ST-70 CH CH TA-80 ST DTA-70 CH CH CH TA-80 CH CH ST DTA-70 CH CH CH CH CH CH ST DTA-70 CH CH CH CH CH <td></td> <td></td> <td></td> <td>210</td> <td>0.5</td> <td>4.5.1</td> <td>211</td> <td></td> <td>12.55</td> <td>111122-00</td> <td>98.L</td>				210	0.5	4.5.1	211		12.55	111122-00	98.L
LST LSG 2000 T045 W LSO S442 CVP 4600 CMP ST0 MARQUES 1663 M L20 T280 T2			ALC: NO	1012	1054	2.10	0.410	w	29, 21	1210200	ALM ST
SOU 125 (2000) 16 83 123 (2000) 16 83			DML CML	4.8-9	6 52	5-4-2		- M			17
artikli 51875751 T.S.7 A 513 334 515 344 SkR 3V0 5187501 T.S.7 M 513 334 515 344 SkR 3V1 5187501 C.63 M 552 C.00 C/1 C.640 SkR 3V2 5186201 C.643 M 523 C.00 C/1 C.43 MB arters 5380201 C.643 L O.653 HG/0 C.27 C.640 SkR V7 C.642001 C.643 M S.11 C.14 C.44 SkR M0 P.642001 C.643 M S.11 C.14 C.40 SLR art F3 C.642001 C.543 M C.54 C.14 C.15 D.16 M1 P.642001 C.543 M C.54 C.14 C.15 D.16 at E3 C.642001 C.543 M C.543 <thc.1< th=""> <thc.15< th=""> D.16</thc.15<></thc.1<>											
artikett 51423361 5123 3341 5124 3440 516 340 51442001 5048 3322 600 011 640 516 340 51442001 5048 3322 600 011 640 516 340 51442001 5148 342 600 011 640 516 340 51462001 5148 3430 511 640 516 340 51462001 5148 3430 512 660 546 341 5148 3430 512 6100 6041 546 341 5148 3430 511 640 546 546 341 5148 610 6041 640 546 546 341 5148 514 614 614 546 546 341 5148 514 614 614 514 514 341 5149 514 614			INF	DHP 1	105.5	161	135.0	1.	58.55	1000000	ar 5.5
SMC D1142001 (0000 W) SS2 CC0 D11 CC4 DMF 208 D1462001 (2000 W) S23 1233 011 C24 DMF 208 D1462001 (2000 L) S23 1233 011 C24 DMF Minered D2402001 (2000 L) D000 4G40 D12 C440 DMF Minered D2402001 (2001 L) D000 4G40 D12 C440 DMF Minered D2402001 (2001 L) D000 4G40 D12 C440 DMF Minered D2402001 (2001 L) D000 4G40 D01 C440 DMF Minered D2402001 (2014 W) D12 C410 DMF DMF DMF Minered D2402001 (2014 W) D30 C410 DMF DMF DMF Minered D2402001 (2001 (2002 (2004 W) D30 C410 DMF DMF Minered D2402001 (20				2-1-0				w	7.57		ACL NU
200 010 (2001) 21 (2001) 22 (2001) 21 (2001) 22								N.			
An factor 05/02/0501 0.000 H GAO D12 0.000 DHF YE* 05/02/0501 75/41 W 5/21 0.010 0.001 0.000 3/20 MU 05/02/051 75/41 W 0.210 7/81 0.011 0.000 3/20 MU 05/02/051 67/40 9/20 7/81 0.011 0.510 2/10 MU 05/02/051 67/40 9/20 7/81 0.011 0.510 2/10 MU/FE 05/02/051 67/40 9/20 67/41 0.17 0.000 0.01 MU/FE 05/02/051 65/21 0.17 0.000 0.01 0.000 0.01 MU/FE 05/02/051 65/21 0.17 0.000 0.01 0.010 0.010 0.010											
YE* 02.04/0001 75.61 W 60.11 60.64 60.64 50.64 MU 07.06/2001 60.73 YE1 0.01 C.10 21.0 MU 07.06/2001 60.73 YE1 0.01 C.10 21.0 MU 07.06/2001 67.43 W 0.27 YE1 0.01 C.10 Z.10 MU 05.06/2001 67.43 W 0.28 26.41 D.27 DMP DMF MU00* 05.01/2001 65.62 W 36.30 67.41 D.47 C.640 DMF MU00* 05.01/2001 65.62 W 36.30 67.41 D.47 C.640 DMF MU00* 05.01/2001 65.62 W 36.30 67.40 C.47 C.43.00			24F	0.00				1			ALC: CALLER
MU 0166/001 6010 010 010 210 MI 0568/000 6740 020 741 001 010 210 MI 0568/000 6740 052 042 042 042 042 MU 0568/000 6740 052 042 042 042 MU 0568/000 6741 042 042 042 MU 0503 6741 042 040 047 MU 0503 6741 042 040 047								Ŵ.			
er/CF 03/04/0301_07-45_W 0.04 0.02 0.04 <th0.04< th=""> 0.04<td></td><td></td><td></td><td></td><td></td><td></td><td></td><td></td><td></td><td></td><td>-</td></th0.04<>											-
alloon 001012000 6562 W 3-3-0 6741 011 040 000 allone 012132001 73 61 W 0.013 8:00 0.10 0.200 2:3.5											
ursec (undepending and and and and and and and											
			100	1002	1034	9.13	1111		11.54	1011020	sone -
17 00 00 20 20 1 2 4 3 W C 1 7 0 4 3 C 1 7 0 1 1 0 1 0 1 1 0 1											

2020-21 RADIO/TV ROSTER



MEGAN **STEVENSON** FRESHMAN, 6-0 FORWARD



SHAYLEE GONZALES SOPHOMORE, 5-10 GUARD



KATE VORWALLER FRESHMAN, 5-9 GUARD

12



DEVRY MILLETT SOPHOMORE, 5-10 GUARD

PAISLEY

JOHNSON HARDING

SENIOR, 5-9 GUARD

SIGNE

GLANTZ

JUNIOR, 6-1 FORWARD

13

32



MARIA **ALBIERO** SENIOR, 5-8 GUARD



PERRI JUNIOR, 6-5 FORWARD



KYRA BECKMAN FRESHMAN, 6-2 FORWARD



GRAHAM SENIOR, 6-0 GUARD

TAHLIA

WHITE

FRESHMAN, 6-0 FORWARD

21



KAYLEE **SMILER** SOPHOMORE, 5-8 GUARD



SARA HAMSON SENIOR, 6-7 CENTER



LAUREN

GUSTIN

JANE LEROY FRESHMAN, 5-9 GUARD



KAYLA **BELLES-LEE** JUNIOR, 6-3 FORWARD