22-4908 | C: (801) 602-6384 | joshua6436@byu.edu | www. byucougars.com

Josh Carter	. BYU Athletic Commu	nications O:	(801) 422-49
	BYU 2020-21 S		
Date	Opponent Opponent	Time/Result	TV
NOVEMBER			
Fri. 11/27	LSU @ S.Point Shootout	W, 67-51	S. Point
Sat. 11/28	Wash. @ S. P. Shootout	L, 77-48	S. Point
DECEMBER			
Mon. 12/7	@ Utah State	W, 87-66	M. West
Thu. 12/10	Montana State	W, 72-58	BYUtv App
Fri. 12/18	Southern Utah	W, 84-74.	Pluto TV
Mon. 12/28	San Francisco*	W, 70-46	BYUtv
Wed. 12/30	Santa Clara*	W, 76-50	BYUtv
JANUARY			
Mon. 1/4	@ San Diego*	L, 58-56	WCC Net
Thu. 1/7	@ Loyola Marymount		WCC Net
Thu. 1/14	Saint Mary's*	W, 80-63	BYUtv
Thu. 1/21	@ Portland*	Postponed	WCC Net
Tues. 1/26	Pacific*	W, 81-60	BYUtv App
Sat. 1/30	San Diego*#	Postponed	BYUtv
FEBRUARY			
Tues. 2/2	Gonzaga	L, 63-56	WCC Net
Thu. 2/4	Pepperdine*	W, 75-61	BYUtv App
Sat. 2/6	Loyola Marymount*	W, 69-50	BYUtv
Tues. 2/9	@ Pepperdine	W, 57-43	WCC Net
Thu. 2/11	@ Pacific*	W, 65-52	WCC Net
Sat. 2/13	@ Saint Mary's*	W, 79-61	WCC Net
Thu. 2/18	Gonzaga*	W, 61-56	BYUtv
Sat. 2/20	Portland*	W, 75-68	BYUtv
Thu. 2/25	@ Santa Clara*	W, 66-63	WCC Net
Sat. 2/27	@ San Francisco*	12 p.m. PST	WCC Net
MARCH			
Th-Tu 4-9	@ WCC Champs.	ТВА	ТВА
Fri. 3/19	@ NCAA First Round	TBA	TBA
111. 3/19		1 UA	1 DA
^All times loo	cal to site		
* indicates W	est Coast Conference g	ame	

Indicates double header with men's team

SAN FRANCISCO (13-9, 9-7)

GAME INFORMATION Live Broadcast:.....WCC Network Live Stats:.....byucougars.com

Head Coach..... Molly Goodenbour Record at USF 66-80 (5th Season) Career Record..... 239-191 (15th Season)

SERIES HISTORY BYU leads......21-6

BYU at H/A/N12-1/7-6/2-1

Last Meeting. . BYU won at home 70-46, 12/28/20

Head Coach.....Jeff Judkins Career Record 428-197 (20th Season) Record at BYU Same

BYU (17-3, 13-2)

2020-21 BYU STORYLINES

• The Cougars increased their current winning streak to eight games after coming from behind to defeat Santa Clara 66-63 on Thursday

• With Thursday's win, BYU all but locked up a spot as the No. 2 seed in the upcoming WCC Tournament based on the conference's adjusted winning percentage system this season

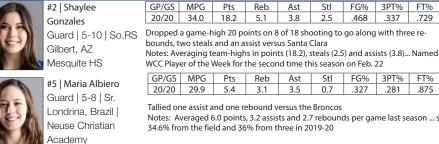
• Shaylee Gonzales scored a game-high 20 points versus the Broncos and is the WCC's second-leading scorer (18.2 ppg). Gonzales also leads the team in assists (3.8 apg) and steals (2.5 spg)

• Lauren Gustin is the nation's fourth-leading rebounder (12.9 rpg) and averages 12.4 points per contest. Gustin ranks seventh in the country in double-doubles this season with 13

• Sara Hamson leads the WCC in blocks (2.7 bpg) and is the NCAA's active career blocks leader with 390

• As a team, the Cougars rank 15th nationally in assists per game (17.2) and 20th in field-goal percentage defense (.353)

PROBABLE STARTERS



Tallied one assist and one rebound versus the Broncos Notes: Averaged 6.0 points, 3.2 assists and 2.7 rebounds per game last season ... shot 34.6% from the field and 36% from three in 2019-20

Ast

3.5

Ast

3.8

Stl

2.5

Stl

FG%

.468

3PT%

.337

FG% 3PT%

0.7 .327 .281 .875

.729

FT%

Reb

Reb

3.1

5.1





Salem, UT Salem Hills HS/SLCC

GP/GS	MPG	Pts	Reb	Ast	Stl	FG%	3PT%	FT%
19/19	32.6	12.4	12.9	2.1	1.0	.490	.000	.672
Notched her 13th double-double of the season against Santa Clara with 14 points,								
13 rebounds, three assists, two blocks and two steals								
Notes: Ra	Notes: Ranks 3rd in the country in rebounds per game (12.9) Named the WCC							

Player of the Week for Jan. 18, 2021

GP/GS	MPG	Pts	Reb	Ast	Stl	FG%	3PT%	FT%
20/20	29.7	13.6	2.2	3.4	0.7	.409	.330	.733

Dished out a career-high 10 assists against the Broncos... also had 12 points and five rebounds

Notes: Named to 2019-20 WCC First Team ... two time Preseason All-WCC Team honoree

GP/GS	MPG	Pts	Reb	Blk	Stl	FG%	3PT%	FT%
20/20	16.4	5.3	4.2	2.7	0.9	.706	.000	.643

Recorded six points, six rebounds, three blocks and an assist Thursday versus Santa Clara

Notes: Named to 2020-21 Lisa Leslie Award watch list ... recently passed her sister. Jennifer, as No. 2 on BYU's all-time career blocks list

0-21 OFF THE	BENC					
Name	Pos.	Ht.	Yr.	Pts.	Reb. Hometown	Last Game
Kaylee Smiler	G	5-8	So.	3.2	1.1 Hamilton, New Zealand	3 pts, 4 stl, 1 ast, 22 mins
Tegan Graham	G	6-0	Gr.	8.2	3.0 Wellington, New Zealand	11 pts, 3 ast, 2 blk, 1 stl, 1 reb, 22 mins
Malli Perri	F	6-5	So.	2.1	1.4 Pleasant Grove, UT	1 min
Tahlia White	F	6-0	Fr./RS.	2.0	1.0 Orem, UT	DNP
Signe Glantz	F	6-1	So.	0.0	0.3 Ostersund, Sweden	DNP
Kyra Beckman	F	6-2	Fr./RS	0.8	1.6 Snohomish, WA	DNP
Kayla Belles-Lee	F	6-2	Jr.	1.0	1.0 Ithaca, MI	DNP
Devry Millett	G	5-10	So.	0.3	0.0 Folsom, CA	DNP
Kate Vorwaller	G	5-9	Fr.	1.7	0.0 Salt Lake City, UT	DNP
Megan Stevenson	G	6-0	Fr.	0.0	0.0 Purcellville, VA	DNP
	Name Kaylee Smiler Tegan Graham Malli Perri Tahlia White Signe Glantz Kyra Beckman Kayla Belles-Lee Devry Millett Kate Vorwaller	Name Pos. Kaylee Smiler G Tegan Graham G Malli Perri F Tahlia White F Signe Glantz F Kyra Beckman F Kayla Belles-Lee F Devry Millett G Kate Vorwaller G	Kaylee Smiler G 5-8 Tegan Graham G 6-0 Malli Perri F 6-5 Tahlia White F 6-0 Signe Glantz F 6-1 Kyra Beckman F 6-2 Kayla Belles-Lee F 6-2 Devry Millett G 5-10 Kate Vorwaller G 5-9	Name Pos. Ht. Yr. Kaylee Smiler G 5-8 So. Tegan Graham G 6-0 Gr. Malli Perri F 6-5 So. Tahlia White F 6-0 Fr./RS. Signe Glantz F 6-1 So. Kyra Beckman F 6-2 Jr. Devry Millett G 5-10 So. Kate Vorwaller G 5-9 Fr.	Name Pos. Ht. Yr. Pts. Kaylee Smiler G 5-8 So. 3.2 Tegan Graham G 6-0 Gr. 8.2 Malli Perri F 6-5 So. 2.1 Tahlia White F 6-0 Fr./RS. 2.0 Signe Glantz F 6-1 So. 0.0 Kyra Beckman F 6-2 Fr./RS 0.8 Kayla Belles-Lee F 6-2 Jr. 1.0 Devry Millett G 5-10 So. 0.3 Kate Vorwaller G 5-9 Fr. 1.7	Name Pos. Ht. Yr. Pts. Reb. Hometown Kaylee Smiler G 5-8 So. 3.2 1.1 Hamilton, New Zealand Tegan Graham G 6-0 Gr. 8.2 3.0 Wellington, New Zealand Malli Perri F 6-5 So. 2.1 1.4 Pleasant Grove, UT Tahlia White F 6-0 Fr./RS. 2.0 1.0 Orem, UT Signe Glantz F 6-1 So. 0.0 0.3 Ostersund, Sweden Kyra Beckman F 6-2 Fr./RS 0.8 1.6 Snohomish, WA Kayla Belles-Lee F 6-2 Jr. 1.0 Ithaca, MI Devry Millett G 5-10 So. 0.3 0.0 Folsom, CA Kate Vorwaller G 5-9 Fr. 1.7 0.0 Salt Lake City, UT



Harding Guard | 5-9 | Sr. Everett, WA | Glacier

Peak HS #22 | Sara Hamson

Center | 6-7 | Sr. Lindon, UT | Pleasant Grove HS

ROSTER INFORMATION-2

UNIVERSITY	
Location	Provo, UT 84602
Elevation	4,553 feet
Enrollment	29,672
Founded	October 15, 1875
Owned	Church of Jesus Christ
Nickname	Cougars
Mascot	Cosmo the Cougar
Colors	Dark Blue and White
Arena/Capacity	Marriott Center/19,000
President	Kevin J Worthen (BYU, 1982)
Athletic Director	Tom Holmoe (BYU, 1983)
SeniorWomen'sAdministrator	Liz Darger (BYU, 2000, 2004)

No.	Name	Pos.	Ht.	Cl.	Hometown/Previous School
01	Megan Stevenson	F	6-0	Fr.	Purcellville, VA/Loudoun Valley HS
02	Shaylee Gonzales	G	5-10	So./RS	Gilbert, AZ/Mesquite HS
03	Kate Vorwaller	G	5-9	Fr.	Salt Lake City, UT/Skyline HS
04	Devry Millett	G	5-10	So.	Folsom, CA/Folsom HS
05	Maria Albiero	G	5-8	Sr.	Londrina, Brazil/Neuse Christian A.
10	Tegan Graham	G	6-0	Gr.	Wellington,NZ/Wellington Girls Co./Colgate
11	Kaylee Smiler	G	5-8	So.	Hamilton,NZ/Melville HS
12	Lauren Gustin	F	6-1	So./RS	Salem, UT/Salem Hills/ID/SLCC
13	Paisley Johnson Harding	G	5-9	Sr.	Everett, WA/Glacier Peak HS
15	Malli Perri	F	6-5	Jr.	Pleasant Grove, UT/Pleasant G. HS
21	Tahlia White	F	6-0	Fr./RS	Orem, Utah/Mountain View HS
22	Sara Hamson	С	6-7	Sr.	Lindon, Utah/Pleasant Grove HS
32	Signe Glantz	F	6-1	Jr.	Ostersund, Sweden/Lulea Ggymnsasie Sk.
34	Kyra Beckman	F	6-2	Fr.	Snohomish, WA/Snohomish HS
42	Kayla Belles-Lee	F	6-2	Jr.	Ithaca,Mich./Ithaca HS/MichiganSt.

2020-21 NUMERICAL ROSTER

TEAM Head Coach Jeff Judkins (Utah, 1978) Entering 20th Year Seasons Overall Career Record 411-194 Record at BYU Same Assistant Coach Ray Stewart (UVU, 2000) Assistant Coach Melanie Day (BYU, 2002) LeeCummard(BYU2009,2018) Assistant Coach 2019-20 Team Record 18-11 2019-20 WCC Record/Finish 13-5/2ndT 2019-20 Post Season Canceled, COVID-19 Starters Returning/Lost 3/1 LetterwinnersReturning/Lost 5/4 **Returning Redshirts** 4 2 Transfers 2 Newcomers COMMUNICATIONS Women's Basketball Dir. **Duff Tittle** Direct Office Number 801-422-4908 801-372-4401 Cell Number **Email Address** duff_tittle@byu.edu Women's Basketball Assistant Dir. Josh Carter Cell Number 801-602-6384

byuwbb

Email Address

Website

Twitter

Facebook

Instagram

Main Office Number

Head Coach: Jeff Judkins (Utah. 1978) 20th season

Assistant Coaches: Ray Stewart (UVU, 2000), Melalnie Day (BYU 2002), Lee Cummard (BYU 2009, 2018) Graduate Assistant: Mike Shreeve Director of Basketball Operations: Xojian Harry Strength & Conditioning Coach: Steven Arnold

Athletic Trainer: Jeff Hurst

ROSTER BREAKDOWN Starters Returning: (3) Sr. 05 Maria Albiero 6.0 ppg 2.7 rpg 3.2 apg 13 Paisley Johnson Harding Sr. 15.2 ppg 3.8 rpg 3.1 apg Sr. 22 Sara Hamson 7.0 ppg 7.9 rpg 4.7 bpg Starters Lost: (1) 01 Brenna Drollinger Sr. 12.2 ppg 4.7 rpg 4.3 apg Lettewinners Returning: (5) 04 Devry Millett Sr. 1.0 ppg 0.0 rpg 0.0 apg 11 Kaylee Smiler 1.6 rpg So. 1.8 ppg .78 apg 15 Malli Perri Jr. 1.8 ppg 1.2 rpg .21 apg 32 Signe Glantz Jr. 0.8 ppg 0.9 rpg .25 apg Letterwinners Lost: (4) Sr. 03 Shalae Salmon 5.0 ppg 4.6 rpg 0.59 apg 20 Leilani Otuafi Fr. 1.9 ppg 1.1 rpg 0.83 apg 30 Lucy Stewart Fr. 0.7 ppg 0.3 rpg 0.33 apg 33 Jasmine Moody Sr. 6.7 ppg 4.3 rpg 0.65 apg Returning Redshirt: (4) 02 Shaylee Gonzales So. 17.0 ppg 5.6 rpg 4.1 apg^ 12 Lauren Gustin So. 6-1 F F 21 Tahlia White Fr. 6-0 6-2 F 34 Kyra Beckman Fr. wbasketball_sid@byu.edu Transfers: (2) 801-422-8948 10 Tegan Graham/Colgate U. Gr. 6-0 G byucougars.com 42 Kayla Belles-Lee/Mich. St. Jr. 6-2 F facebook.com/byuwomensbasketball Newcomers: (2) twitter.com/byuwbb 01 Megan Stevenson Fr. 6-0 F G 03 Kate Vorwaller Fr. 5-9

AthleticCommunicationsAddress 331 SAB, Provo, Utah 84602 ^ Indicates stats from 2018-19 season

2020-21 TEAM CAPTAINS	PRONUNCIATION GUIDE:	
Paisley Johnson Harding	02 Shaylee Gonzales	SHAY - lee
Maria Albiero	21 Tahlia White: 32 Signe Glantz:	Tah-LEE-ah SIG-nay
Sara Hamson	Xojian Harry:	ZO-gian

COUGARS CLOSE OUT REGULAR SEASON AT SAN FRANCISCO

SAN FRANCISCO — BYU women's basketball will close out the regular season when it plays San Francisco on Saturday, Feb. 27, at 12 p.m. PST at the War Memorial Gym. The contest will be streamed live on the WCC Network.

ABOUT BYU (17-3, 13-2)

• The Cougars increased their current winning streak to eight games after coming from behind to defeat Santa Clara 66-63 on Thursday

• With Thursday's win, BYU all but locked up a spot as the No. 2 seed in the upcoming WCC Tournament based on the conference's adjusted winning percentage system this season

• Shaylee Gonzales scored a game-high 20 points versus the Broncos and is the WCC's second-leading scorer (18.2 ppg). Gonzales also leads the team in assists (3.8 apg) and steals (2.5 spg)

• Lauren Gustin is the nation's fourth-leading rebounder (12.9 rpg) and averages 12.4 points per contest. Gustin ranks seventh in the country in double-doubles this season with 13

• Paisley Johnson Harding, who scored 12 points to go along with a career-high 10 assists on Thursday, is BYU's second-leading scorer (13.6 ppg)

• Sara Hamson leads the WCC in blocks (2.7 bpg) and is the NCAA's active career blocks leader with 390 • As a team, the Cougars rank 15th nationally in assists per game (17.2) and 20th in field-goal percentage defense (.353)

ABOUT SAN FRANCISCO (13-9, 9-7)

• The Dons have won eight of their last nine games and currently sit in fifth place in the WCC standings

• Freshman guard Ioanna Krimili leads the WCC in scoring (18.3 ppg) and 3-pointers per game (3.6)

• Along with Krimili, senior guard Lucie Hoskova (13.9 ppg) and sophomore guard Amalie Langer (10.0 ppg) are also averaging double figures

Sophomore forward Lucija Kostic leads San Francisco in rebounds (5.4 rpg), assists (4.4 apg) and blocks (0.8 bpg)

• As a team, the Dons lead the WCC in 3-pointers per game (7.73) and rank second in scoring offense (71.77 ppg), 3-point percentage (.350) and 3-point field-goal percentage defense (.302)

SERIES HISTORY

- BYU holds a 21-6 all-time series advantage over San Francisco
- The Cougars are 7-6 against the Dons when playing in San Francisco
- Earlier this season, BYU defeated San Francisco 70-46 in the Marriott Center

UP NEXT

The Cougars will begin their preparations next week for the upcoming WCC Tournament, which will take place in Las Vegas March 4-9. BYU is on track to take the court as a No. 2 seed and first play on Monday, March 8, in the second semifinals matchup at 2 p.m. PST on the WCC Network.

TEAM COMPARISON

CATEGORY	BYU	USF
W-L	17-3	13-9
Last 10	9-1	8-2
Last 5	5-0	4-1
PPG	69.8	71.8
FG%	.451	.439
3FG%	.346	.350
FT%	.718	.708
RPG	37.8	34.3
Assist/Game	17.2	16.0
TO/Game	14.6	14.3
Steals/Game	7.5	8.0
Blocks/Game	4.6	2.4

BYU STAT LEADERS

CATEGORY	PLAYER
Scoring: 18.2 ppg	#2 Shaylee Gonzales
Rebounds: 12.9 rpg	#12 Lauren Gustin
Assists: 3.8 apg	#2 Shaylee Gonzales
Steals: 2.5 spg	#2 Shaylee Gonzales
Blocks: 2.7 bpg	#22 Sara Hamson

USF STAT LEADERS

CATEGORY	PLAYER
Scoring: 18.3 ppg	#21 Ioanna Krimili
Rebounds: 6.1 rpg	#24 Lucija Kostic
Assists: 4.4 apg	#24 Lucija Kostic
Steals: 1.5 spg	#5 Amalie Langer
Blocks: 0.8 bpg	#24 Lucija Kostic

NATIONAL RANKINGS

ASSOCIATED PRESS Top 25 Poll

Ra

ank	School	Record
1.	UConn (28)	(18-1)
2.	NC State	(15-2)
3.	Texas A&M	(20-1)
4.	Stanford (1)	(20-2)
5.	South Carolina	(18-3)
6.	Louisville	(20-2)
	Baylor	(17-2)
8.	Maryland	(16-2)
9.	Arizona	(15-2)
10.	UCLA	(13-4)
11.	Indiana	(14-4)
12.	Michigan	(13-2)
13.	South Florida	(12-4)
14.	Oregon	(13-6)
15.	Ohio State	(13-4)
16.	Arkansas	(17-7)
17.	Georgia	(17-4)
18.	West Virginia	(17-3)
19.	Kentucky	(15-6)
20.	Tennessee	(13-6)
21.	Gonzaga*	(19-3)
22.	South Dakota State	(19-2)
23.	Missouri State	(15-2)
24.	DePaul	(13-5)
25.	Rutgers	(10-3)

Others receiving votes: Oklahoma State 16, Northwestern 11, Florida Gulf Coast 8, Stephen F. Austin 6, Virginia Tech 5, South Dakota 3, Georgia Tech 3, Marquette 1

*Denotes BYU opponent

TEAM INFORMATION-3

CAREER HIGHLIGHTS

- ▶ Reached 400th win on Dec. 30, 2019 at Pepperdine with a 65-47 victory
- ▶ Twelve 20-plus win seasons: most recent, in 2018-19; most wins (28) 2013-14
- ▶ Nine NCAA tournament appearances: most recent, 2018-19; best finish Sweet 16 (twice, 2013-14 and 2001-02)
- Five WNIT postseason tournament appearances: most recent, 2016-17, in 2012-13 advancing to Third Round. Best finish, Quarterfinal Round (Elite Eight) 2010-11
- ▶ Four conference coach of the year awards: 2015-16 WCC, 2010-11, 2006-07, 2005-06 MWC
- Three conference regular season titles: WCC (2015-16); MWC (2005-06 and 2006-07)
 Four conference tournament crowns: WCC (2018-19); WCC (2014-15); WCC (2011-12); MWC (2001-02)
- Coached six All-Americans: Morgan Bailey, Lexi Eaton Rydalch, Jennifer Hamson, Kristen Riley, Ambrosia Anderson, Erin Thorn
- > Coached seven conference players of the year: Cassie Broadhead, Lexi Eaton Rydalch, Morgan Bailey, Jennifer Hamson, Kristen Riley, Dani Kubik Wright, Ambrosia Anderson,
- Coached four conference defensive player of the year:Sara Hamson (2019-20 & 2017-18), Kalani Purcell, Jennifer Hamson, Mindy Bonham
- Coached two conference sixth player of the year: Coriann Fraughton, Kristen Riley
- Has coached 57 all-conference players
- ▶ 101 players have garnered academic citations
- Has had three player named to the All-Freshman Team: Brenna Chase, Sara Hamson, Shaylee Gonzales
- ▶ Four players have been named to the All-Defensive Team, while three others have been named Newcomer of the Year, most recently Shaylee Gonzales (2018-19)
- > Eleven players have been named to respective conference championships all-tournament teas; three have picked up a tournament MVP awards, most recent, Paisley Johnson in 2019 WCC Championships
- Became BYU's women's basketball all-time winningest coach with his 220th career win when the Cougars defeated Pepperdine, 80-56 on Jan. 12, 2012

Coaching Experience

- Assistant Coach (men) University of Utah (1989-99)
- Assistant Coach (women) BYU (2000-01)

Playing Career

- > NBA with Boston Celtics, Portland Trailblazers, Detroit Pistons, Utah Jazz. Drafted in the second round by the
- Boston Celtics in 1978, the same year the Celtics selected Larry Bird with the sixth pick overall
- ▶ University of Utah 1974-78 leading Utah to one conference championship and two berths in the NCAA tournament
- > While at Utah was a second team Academic All-American, a three-time District VII academic selection and a three-time First Team All-WAC honoree
- Member of the 1977 United States World Games team that captured the gold medal

Education

University of Utah - Physical and Health Education bachelor's degree, 1978

Personal

Married to Mary Kay

Has five children and 16 grandchildren

Jeff Judkins - BYU Coaching Career

Year	Record	Postseason
2001-02	24-9	NCAA Sweet Sixteen
2002-03	19-12	NCAA First Round
2003-04	15-14	DNC
2004-05	19-11	WNIT First Round
2005-06	26-6	NCAA Second Round
2006-07	23-10	NCAA First Round
2007-08	13-16	DNC
2008-09	18-11	DNC
2009-10	23-10	WNIT Quarterfinals
2010-11	25-9	WNIT Third Round
2011-12	26-7	NCAA First Round
2012-13	23-11	WNIT Third Round
2013-14	28-7	NCAA Sweet 16
2014-15	23-10	NCAA First Round
2015-16	26-7	NCAA Second Round
2016-17	20-12	WNIT First Round
2017-18	16-14	DNC
2018-19	26-7	Second Round
2019-20	18-11	Canceled
2020-21	17-3	
RECORD:	428-197 (.684)	



Head Coach Jeff Judkins

Years at BYU: 20th season Overall Record: 428-197 At BYU: Same

COACH JUDKINS-4

TEAM SUPERLATIVES

CATEGORY	RECORD	
BYU leads at the half	14-0	
Opponent leads at the half	3-3	
Score is tied at the half	0-0	
Game goes into overtime	0-0	
BYU shoots 50% or better	4-0	
Opponent shoots 50% or better	0-0	
BYU makes 5 or more 3-pointers	15-3	
Opponent makes 5 or more 3-pointers	12-3	
BYU outrebounds opponent	15-0	
Opponent outrebounds BYU	4-1	
Rebounds are equal	0-0	
BYU has 16 or less turnovers	15-2	
Opponent has 16 or less turnovers	13-3	
BYUhas 17-20 turnovers	0-0	
Opponent has 17-20 turnovers	4-0	
BYU has 20+ turnovers	2-1	
Opponent has 20+ turnovers	1-0	
BYU dishes out more assists	16-1	
Opponent dishes out more assists	1-1	
Assists are equal	1-0	
BYU has more blocks	10-1	
Opponent has more blocks	4-1	
Blocks are equal	3-1	
BYU records more steals	10-0	
Opponent records more steals	5-3	
Steals are equal	2-0	
Last 5 games	5-0	
Longest win streak	8	
Games played in November	1-1	
Games played in December	5-0	
Games played in January	3-1	
Games played in February	8-1	
Games played in March	0-0	
Played on Monday	2-1	
Played on Tuesday	2-1	
Played on Wednesday	1-0	
Played on Thursday	7-0	
Played on Friday	2-0	
Played on Saturday	3-1	

2020-21 TEAM HIGHS

CATEGORY	RECORD	OPPONENT
Points	87	vs. USU, 12/7/20
Rebounds	47	vs. USF, 12/28/20
3-Pointers	14	vs. MSU, 12/10/20
Assists	23	vs. PORT, 2/20/21
Blocks	11	at PEPPE, 2/9/21
Steals	14	vs. PAC, 1/26/21
Field Goal Percentage	.541	vs. SUU, 12/18/20
3-Point Field Goal Percentage	.611	vs. LSU, 11/27/20
Free-Throw Percentage	100 (x2)	last at SMC, 2/13/21

2020-21 TEAM LOWS

CATEGORY	RECORD	OPPONENT
Points	48	vs.Washington, 11/28/20
Rebounds	26	vs.Washington, 11/28/20
3-Pointers	3	vs. USF, 12/28/20
Assists	8	vs.Washington, 11/28/20
Blocks	0	vs. USU, 12/7/20
Steals	2	vs. MSU, 12/10/20
Field Goal Percentage	.273	vs. Washington, 11/28/20
3-Point Field Goal Percentage	.200	vs. USF, 12/28/20
Free-Throw Percentage	.500	at USD, 1/4/20

TEAM IN NCAA RANKINGS (as of Feb. 26)

CATEGORY	RANKING
Assists Per Game	15th (17.2)
Field-Goal Percentage Defense	20th (.353)
Total Blocks	27th (92)
Assist/Turnover Ratio	30th (1.18)
Field-Goal Percentage	37th (.451)
Scoring Margin	44th (10.9)

PLAYERS IN NCAA RANKINGS (as of Feb. 26)

CATEGORY	PLAYER	RANKING
Rebounds Per Game	Lauren Gustin	4th (12.9)
Def. Rebounds Per Game	Lauren Gustin	6th (9.2)
Double Doubles	Lauren Gustin	7th (13)
Blocks Per Game	Sara Hamson	16th (2.7)
Total Steals	Shaylee Gonzales	31st (49)

SCHOOL PLAYER CAREER RECORDS

CATEGORY	PLAYER	BYU RECORD
1,000-point Club	Mindy Nielson	No. 17: 1,322
	Paisley J.Harding	No. 18: 1,320
3-Pointers	Thais Kidd	No. 10: 171
	Paisley J. Harding	No. 11: 157
Blocks	Tresa Spaulding Hamson	No. 1: 494
	Sara Hamson	No. 2: 390
Rebounds	Lexi Eaton	No. 11: 695
	Sara Hamson	No. 12: 677

2020-21 WCC STANDINGS

Place	Team	WCC	AWP	Overall	Pct.
1	No. 21 Gonzaga	15-1	.918	20-3	.870
2	BYU	13-2	.858	17-3	.850
3	San Diego	9-5	.564	12-7	.632
4	Santa Clara	9-8	.545	13-10	.565
5	San Francisco	9-7	.538	13-9	.591
6	Portland	8-8	.503	11-11	.500
7	Pacific	8-9	.495	10-10	.500
8	Saint Mary's	4-13	.234	6-17	.261
9	LMU	4-13	.224	5-17	.227
10	Pepperdine	2-15	.116	5-16	.238

2020-21 PRESEASON WCC COACHES' POLL

Place	Team(1stPlaceVotes)	Pts.	Overall	Conf.	2018 Finish
1	GONZAGA (7)	79	28-3	17-1	1st
2	BYU (2)	73	18-11	13-5	2ndT
3	PORTLAND (1)	64	21-11	11-7	4th
4	SAN DIEGO	53	20-11	13-5	2ndT
5	ST. MARY'S	44	12-19	6-12	7th
6	PACIFIC	42	17-14	9-9	5th
7	PEPPERDINE	28	16-15	8-10	6th
8	LMU	25	7-25	3-15	10th
9	SANTA CLARA	22	12-19	5-13	8thT
10	SAN FRANCISCO	20	12-19	5-13	8thT

2020-21 PRESEASON ALL WCC TEAM

Player	Team	Year	Position
Haylee Andrews	Portland	Jr.	Guard
Alex Fowler	Portland	So.	Forward
Shaylee Gonzales	BYU	So.	Guard
Sara Hamson	BYU	Sr.	Center
Valerie Higgins	Pacific	Sr.	Guard
Paisley Johnson Harding	BYU	Sr.	Guard
Brooklyn McDavid	Pacific	Sr.	Forward
Myah Pace	San Diego	Sr.	Guard
Sam Simons	St. Mary's	Jr.	Guard
Jill Townsend	Gonzaga	Sr.	Guard
Jenn Wirth	Gonzaga	Sr.	Forward

WEST COAST CONFERENCE INFORMATION-6

2020-21 WCC STATS (as of Feb. 26)

BYU Team Stats	All Games	WCC Games
SCORING OFFENSE	3rd (69.75)	2nd (69.1)
SCORING DEFENSE	2nd (58.9)	2nd (56.7)
SCORING MARGIN	2nd (+10.9)	2nd (+12.4)
FREE THROW PERCENTAGE	5th (.718)	9th (.680)
FIELD GOAL PERCENTAGE	2nd (.451)	2nd (.448)
FIELD GOAL PERCENTAGE DEFENSE	1st (.353)	1st (.341)
3-POINT FIELD GOAL PERCENTAGE	3rd (.346)	6th (.328)
3-POINT FG PERCENTAGE DEFENSE	1st (.300)	1st (.299)
REBOUNDING OFFENSE	2nd (37.8)	1st (39.4)
REBOUNDING DEFENSE	3rd (33.5)	2nd (34.0)
REBOUNDING MARGIN	2nd (+4.3)	2nd (+5.4)
BLOCKED SHOTS PER GAME	2nd (4.6)	2nd (5.2)
ASSISTS PER GAME	3rd (17.2)	1st (17.7)
STEALS PER GAME	7th (7.5)	6th (8.0)
TURNOVER MARGIN	5th (+0.15)	5th (+0.5)
ASSIST/TURNOVER RATIO	2nd (1.18)	1st (1.22)
OFFENSIVE REBOUNDS	8th (10.8)	3rd (11.5)
DEFENSIVE REBOUNDS	2nd (26.9)	1st (27.9)
3-POINT FIELD GOALS MADE	3rd (7.1)	3rd (6.5)

BYU Individual Stats	All Games	WCC Games
SCORING	Gonzales 2nd/18.2	3rd/17.2
SCORING	Harding 8th/13.6	7th/13.9
SCORING	Gustin 12th/12.4	14th/12.0
REBOUNDING	Gustin 1st/12.9	1st/13.3
REBOUNDING	Gonzales 17th/5.1	15th/5.3
FIELD GOAL PCT	Gustin 4th/.490	6th/.474
FIELD GOAL PCT	Gonzales 7th/.468	8th/.438
FIELD GOAL PCT	-	Harding 10th/.420
ASSISTS	Gonzales 6th/3.8	6th/4.2
ASSISTS	Albiero 7th/3.5	8th/3.3
ASSISTS	Harding 9th/3.4	7th/3.5
STEALS	Gonzales 3rd/2.5	3rd/2.7
3-POINT FG PER GAME	Harding 8thT/1.65	9th/1.60
3-POINT FG PER GAME	Gonzales 8thT/1.65	15th/1.27
3-POINT FG PER GAME	Graham 8thT/1.65	6th/1.80
BLOCKED SHOTS	Hamson 1st/2.7	1st/3.1
BLOCKED SHOTS	Graham 10th/0.6	8th/0.7
ASSIST/TURN RATIO	Albiero 4th/1.73	8th/1.61
ASSIST/TURN RATIO	Harding 5th/1.68	4thT/1.68
ASSIST/TURN RATIO	Gonzales 9th/1.21	Harding 11th/1.47
OFFENSIVE REBOUNDS	Gustin 1st/3.7	1st/3.8
OFFENSIVE REBOUNDS	Gonzales 11th/1.9	7th/2.2
DEFENSIVE REBOUNDS	Gustin 1st/9.2	1st/9.5
MINUTES PLAYED	Gonzales 3rd/33.9	2nd/34.1
MINUTES PLAYED	Gustin 5th/32.6	5th/32.6
MINUTES PLAYED	Albiero 15th/29.9	14th/30.5

2020-21 PLAYER HONORS

PLAYERS OF THE WEEK - 2020-21

Week 1 (11/30) - Shaylee Gonzales, So. G, BYU Week 2 (12/7) - Alex Fowler, So. F, Portland Week 3 (12/14) - Ionna Krimili, Fr. G, USF Week 4 (12/21) - Valerie Higgins, Sr. G, Pacific Week 5 (12/28) - Abby Rathbun, Jr. F, USF Week 6 (1/4) - Haylee Andrews, Jr. G, Portland Week 7 (1/11) - Jenn Wirth, Sr. F, Gonzaga Week 8 (1/18) - Lauren Gustin, So. F, BYU Week 9 (1/25) - Taycee Wedin, Jr. G, SMC Week 9 (2/1) - Ioanna Krimili, Fr. G, USF Week 10 (2/8) - Valerie Higgins, Sr. G, Pacific Week 11 (2/15) - Jenn Wirth, Sr. F, Gonzaga Week 12 (2/22) - Shaylee Gonzales, So. G, BYU

AWARDS & HONORS

2020-21 Preseason All-WCC Team: Shaylee Gonzales 2020-21 Preseason All-WCC Team: Paisley Johnson Harding

2020-21 Preseason All-WCC Team: Sara Hamson

2020-21 Preseason Lisa Leslie Award Watch List: Sara Hamson

BYU IN WCC TOURNAMENTS - HISTORY

2019-20: No. 3 seed; lost in the quarterfinals 2018-19: No. 2 seed; won third WCC title 2017-18: No. 3 seed; lost in quarterfinals 2016-17: No. 2 seed; advanced to the semifinals 2015-16: No. 1 seed; lost in finals 2014-15: No. 5 seed; won second WCC title 2013-14: No. 2 seed; lost in finals 2012-13: No. 4 seed; lost in semifinals 2011-12: No. 2 seed; won first WCC title

#2 | SHAYLEE GONZALES | G | 5-9 |SO./RS | GILBERT, AZ | MESQUITE HS

2019-20

Injury redshirt

2018-19 Highlights

- Scring leader (17 ppg), scored 560 points, 31 games double-digit points, in nine she had 20+ points
 Averaged a team-best 4.1 assists per game, dishing out three or more in 25 games
- > Nationally, ranked 2nd among freshmen in points per game with a 17.0 average & ranks 1st at BYU among freshman ppg all-time
- Ranked second in rebounding with a 5.6 average for a total of 185 boards on the year
- In the WCC, ranked 2nd in minutes played, 3rd in scoring, 6th in steals, 8th in assists & in assist/turnover ratio, 10th in 3-point FG's made, 11th in FT percentage, 14th in defensive boards, 15th in 3-point FG percentage and 17th in rebounding
- Named to the WCC All-Freshman Team and was named the 2018-19 WCC Newcomer of the Year
- ▶ Named to the 2018-19 WCC Championship All-Tournament Team
- Named to the 2018-19 WCC Women's Basketball First Team

Personal

Born in Chandler, Arizona

> Parents are Josh and Candice Gonzales; has two brothers and two sisters

Undecided major

GONZALES GAME BY GAME STATS (2020-21)

#2 GONZALES, Shaylee

				Tota		3-Pointe	ers	Free tl	nrows		Rebo	ounds	5							
Opponent	Date	GS	MIN	FG-FGA	PCT	3FG-3FGA	PCT	FT-FTA	РСТ	OFF	DEF	тот	AVG	PF	Α	T/O	BLK S	STL	PTS	AVG
vs LSU	11/27/2020	*	40:00	11-14	.786	6-7	.857	2-2	1.000	1	3	4	4.0	1	3	10	0	3	30	30.0
vs Washington	11/28/2020	*	32:21	2-14	.143	1-7	.143	0-0	.000	2	4	6	5.0	2	0	2	0	0	5	17.5
at Utah St.	12/07/2020	*	30:00	11-17	.647	3-5	.600	2-2	1.000	0	4	4	4.7	2	3	3	0	4	27	20.7
Montana St.	12/10/2020	*	28:47	6-9	.667	4-7	.571	2-2	1.000	0	3	3	4.3	4	3	2	0	0	18	20.0
at Southern Utah	12/18/2020	*	37:38	12-21	.571	0-3	.000	2-3	.667	2	3	5	4.4	0	4	3	1	2	26	21.2
San Francisco	12/28/2020	*	29:39	7-16	.438	0-3	.000	2-2	1.000	3	3	6	4.7	2	6	4	0	4	16	20.3
Santa Clara	12/30/2020	*	30:15	8-12	.667	2-6	.333	2-3	.667	2	6	8	5.1	3	3	3	0	2	20	20.3
at San Diego	01/04/2021	*	38:50	9-20	.450	1-5	.200	2-3	.667	4	4	8	5.5	2	3	8	0	5	21	20.4
at Loyola Marymount	01/07/2021	*	34:02	7-14	.500	0-4	.000	6-8	.750	1	2	3	5.2	1	5	3	0	2	20	20.3
Saint Mary's (CA)	01/14/2021	*	36:21	7-18	.389	3-7	.429	2-2	1.000	3	3	6	5.3	2	6	2	0	1	19	20.2
Pacific	01/26/2021	*	34:43	10-19	.526	0-4	.000	3-4	.750	2	5	7	5.5	0	6	3	0	6	23	20.5
at Gonzaga	02/02/2021	*	38:22	5-15	.333	1-5	.200	1-2	.500	1	2	3	5.3	2	3	2	0	2	12	19.8
Pepperdine	02/04/2021	*	31:34	5-20	.250	0-4	.000	1-2	.500	7	1	8	5.5	2	4	0	0	2	11	19.1
Loyola Marymount	02/06/2021	*	27:25	2-8	.250	0-2	.000	4-6	.667	2	6	8	5.6	3	6	4	1	4	8	18.3
at Pepperdine	02/09/2021	*	40:00	6-22	.273	1-6	.167	3-4	.750	3	4	7	5.7	2	3	2	1	2	16	18.1
at Pacific	02/11/2021	*	30:40	5-12	.417	2-3	.667	2-2	1.000	1	3	4	5.6	1	4	2	1	1	14	17.9
at Saint Mary's (CA)	02/13/2021	*	26:47	6-11	.545	2-4	.500	2-2	1.000	0	4	4	5.5	2	3	1	0	3	16	17.8
Gonzaga	02/18/2021	*	39:08	6-12	.500	2-4	.500	2-5	.400	1	2	3	5.4	0	7	4	0	3	16	17.7
Portland	02/20/2021	*	35:09	11-16	.688	2-5	.400	2-4	.500	1	0	1	5.2	2	3	2	0	1	26	18.1
at Santa Clara	02/25/2021	*	37:50	8-18	.444	3-7	.429	1-1	1.000	2	1	3	5.1	4	1	3	0	2	20	18.2
Totals		20	679:30	144-308	.468	33-98	.337	43-59	.729	38	63	101	5.1	37	76	63	4	49	364	18.2

Player Averages

Games Played	Minutes/ game	Points/ game	FG Pct	3FG Pct	FT Pct	Rebounds/ game	Assists/ game	Turnovers/ game	Assist/Turnover ratio	Steals/ game	Blocks/ game
20	34.0	18.2	46.8	33.7	72.9	5.1	3.8	3.2	1.2	2.5	0.2



2020-	21 SEASON HIGHS
PTS	30, vs. LSU - 11/27/20
REB	8 (2x), last at LMU - 1/7/21
AST	6, vs. USF - 12/28/20
STL	5, at USD - 1/4/21
BLK	1, at SUU - 12/18/20
FGM	12, at SUU - 12/18/20
FGA	21, at SUU - 12/18/20
3PM	6, vs. LSU - 11/27/20
3PA	7, (3x), last vs. MSU - 12/10/20
FTM	6, at LMU - 1/7/21
FTA	8, at LMU - 1/7/21

CAR	EER HIGHS
PTS	32, at Stanford, NCAA – 3/25/19
REB	10, (3x), last vs. SCU - 03/02/19
AST	10, vs. Portland - 01/19/19
STL	5, at San Diego – 01/26/19
BLK	2, at LMU - 01/31/19
FGM	12, (3x), last at SUU - 12/18/20
FGA	22, vs. CSU - 12/15/18
3PM	6, vs. LSU - 11/27/20
3PA	8, (3x), last at Gonzaga – 02/16/19
FTM	9, vs. Portland - 01/19/19
FTA	12, vs. Portland - 01/19/19

MISCELLANE	OUS	
	2020-21	Career
Double-FigurePTS	8	39
20-plus Pts	6	15
Double-Doubles	0	4
3-plus AST	8	33
3-plus STL	4	16
3-plus3-pointFG	3	12
Scoring Leader	8	21
Rebound Leader	0	13
Assist Leader	0	11

GONZA	LES (CARE	ER SI	TATIS	TICS	(ALL	GAM	ES)																	
Year	GP	GS	Min	Avg	FG	FGA	Pct	3FG	3FGA	Pct	FT	FTA	Pct	Off	Def	TR	Avg	PF	FO	Α	TO	Blk	Stl	Pts	Avg
2018-19	33	26	1146	34.7	199	441	.451	54	154	.351	108	149	.725	53	132	185	5.6	53	1	134	89	10	63	560	17.0
2020-21	9	9	301	33.4	73	137	.533	17	47	.362	20	25	.800	15	32	47	5.2	17	0	30	38	1	22	183	20.3
TOTAL																									
001174						(00)	EEDE		0.4.14								·	·	_	<u> </u>				<u> </u>	
GONZA	LES	JARE	ERS	IAIIS	ncs	(CON	IFERE	INCE	GAM	ES)															
Year	GP	GS	Min	Avg	FG	FGA	Pct	3FG	FGA	Pct	FT	FTA	Pct	Off	Def	TR	Avg	PF	FO	Α	TO	Blk	Stl	Pts	Avg
2018-19	18	18	626	34.8	92	217	.424	30	86	.349	71	94	.755	27	74	101	5.6	26	1	79	53	6	33	285	15.8
2020-21																									
TOTAL																									

#5 | MARIA ALBIERO | G | 5-8 | SR. | LONDRINA, BRAZIL | RALEIGH, NC | NEUSE CHRISTIAN AC.

2019-20 Highlights

• Started in all games while averaging 6.0 points and 2.7 rebounds

Her scoring average placed her 4th place on the team with a total of six games with double figure points
 Finished her junior year in 2nd place on the squad in assists with a 3.2 average while playing nearly 31 minutes of playing time

• Dished out at least three assists in 18 games and was the assists leader in seven games

• On the team, ranked 3rd in numerous categories: steals (0.9), 3-point field goal percentage (.360), 3-point field goals made (1.1) and (.720) free-throw percentage

▶ In the WCC, she ranked second in assist/turnover ratio (1.7), sixth in 3-point field goal percentage (.360) and ninth in assists (3.2)

Named 2019-20 WCC Women's Basketball All-Academic Honorable Mention

Personal

- Born in Londrina, Brazil, currently lives in Raleigh, North Carolina
- > Parents are Alci Albiero and Maria Cleide Lopez; has one brother and one sister

▶ Majoring in Exercise Science


ALBIERO GAME BY GAME STATS (2020-21)

#5 ALBIERO, Maria

				Tota	al	3-Pointe	ers	Free t	hrows		Rebo	unds	5							
Opponent	Date	GS	MIN	FG-FGA	РСТ	3FG-3FGA	РСТ	FT-FTA	РСТ	OFF	DEF	тот	AVG	PF	Α	T/O	BLK	STL	PTS	AVG
vs LSU	11/27/2020	*	28:17	1-6	.167	0-2	.000	6-6	1.000	1	0	1	1.0	0	4	1	0	0	8	8.0
vs Washington	11/28/2020	*	23:56	1-4	.250	0-2	.000	2-2	1.000	0	1	1	1.0	4	2	3	0	0	4	6.0
at Utah St.	12/07/2020	*	34:00	2-5	.400	1-3	.333	2-2	1.000	1	5	6	2.7	3	2	2	0	1	7	6.3
Montana St.	12/10/2020	*	24:22	2-5	.400	1-3	.333	0-0	.000	0	4	4	3.0	2	4	1	0	0	5	6.0
at Southern Utah	12/18/2020	*	30:03	3-5	.600	2-3	.667	0-0	.000	0	1	1	2.6	2	7	2	0	2	8	6.4
San Francisco	12/28/2020	*	32:04	0-4	.000	0-2	.000	0-0	.000	1	5	6	3.2	1	2	0	0	1	0	5.3
Santa Clara	12/30/2020	*	27:39	2-4	.500	1-3	.333	2-2	1.000	0	4	4	3.3	3	10	2	0	1	7	5.6
at San Diego	01/04/2021	*	37:31	2-8	.250	1-4	.250	0-0	.000	0	2	2	3.1	4	3	4	0	1	5	5.5
at Loyola Marymount	01/07/2021	*	30:08	1-4	.250	0-2	.000	1-2	.500	0	3	3	3.1	3	1	2	0	0	3	5.2
Saint Mary's (CA)	01/14/2021	*	32:12	2-7	.286	1-4	.250	0-0	.000	0	1	1	2.9	2	5	1	0	0	5	5.2
Pacific	01/26/2021	*	28:40	3-6	.500	1-4	.250	0-0	.000	0	6	6	3.2	2	6	3	0	1	7	5.4
at Gonzaga	02/02/2021	*	32:46	3-8	.375	1-3	.333	0-0	.000	1	1	2	3.1	0	4	7	0	0	7	5.5
Pepperdine	02/04/2021	*	26:52	3-7	.429	0-2	.000	4-4	1.000	0	2	2	3.0	2	1	0	0	1	10	5.8
Loyola Marymount	02/06/2021	*	34:04	3-7	.429	2-3	.667	1-2	.500	1	2	3	3.0	1	1	2	0	0	9	6.1
at Pepperdine	02/09/2021	*	28:48	1-6	.167	1-3	.333	0-0	.000	0	4	4	3.1	3	4	2	0	0	3	5.9
at Pacific	02/11/2021	*	33:25	3-6	.500	2-4	.500	1-2	.500	0	6	6	3.3	0	3	3	1	0	9	6.1
at Saint Mary's (CA)	02/13/2021	*	31:40	0-3	.000	0-2	.000	2-2	1.000	0	5	5	3.4	0	4	3	0	2	2	5.8
Gonzaga	02/18/2021	*	32:23	2-5	.400	2-4	.500	0-0	.000	0	2	2	3.3	0	2	0	0	3	6	5.8
Portland	02/20/2021	*	28:46	1-4	.250	0-2	.000	0-0	.000	0	1	1	3.2	5	3	2	0	0	2	5.6
at Santa Clara	02/25/2021	*	20:31	0-3	.000	0-2	.000	0-0	.000	0	1	1	3.1	0	1	0	0	0	0	5.4
Totals		20	598:09	35-107	.327	16-57	.281	21-24	.875	5	56	61	3.1	37	69	40	1	13	107	5.4

Player Averages

Games Played	Minutes/ game	Points/ game	FG Pct	3FG Pct	FT Pct	Rebounds/ game	Assists/ game	Turnovers/ game	Assist/Turnover ratio	Steals/ game	Blocks/ game
20	29.9	5.4	32.7	28.1	87.5	3.1	3.5	2.0	1.7	0.7	0.1



PLAYER PROFILES-9

2020	-21 SEASON HIGHS
PTS	8, twice, last at SUU - 12/18/20
REB	6, twice, last vs. USF - 12/28/20
AST	10, vs. SCU - 12/30/20
STL	2, at SUU - 12/18/20
BLK	-
FGM	3, at SUU - 12/18/20
FGA	8, at USD - 1/4/21
3PM	2, at SUU - 12/18/20
3PA	4, twice, last at USD - 1/4/21
FTM	6, vs. LSU - 11/27/20
FTA	6, vs. LSU - 11/27/20

CAREER HIGHS

PTS	16, vs. Portland – 01/19/19
REB	7, twice, last at Pacific – 01/16/20
AST	10, vs. SCU - 12/30/20
STL	3, vs. TAMK – 11/14/19
BLK	
FGM	6, vs. Portland – 01/19/19
FGA	12, twice, last at SMC – 01/18/20
3PM	4, at SMC – 01/18/20
3PA	8, at SMC – 01/18/20
FTM	6, vs. LSU - 11/27/20
FTA	6, vs. LSU - 11/27/20

MISCELLANEOUS 2020-21 Career 9 Double-FigurePTS 20-plus Pts Double-Doubles 3-plus AST 5 31 3-plus STL 1 3-plus3-pointFG 2 Scoring Leader 1 Rebound Leader Assist Leader 12 4

ALBIER	O CA	REER	STAT	ristic	S (A	LL GA	MES))																	
Year	GP	GS	Min	Avg	FG	FGA	Pct	3FG	FGA	Pct	FT	FTA	Pct	Off	Def	TR	Avg	PF	FO	Α	TO	Blk	Stl	Pts	Avg
2017-18	29	0	241	8.3	23	55	.418	3	12	.250	9	16	.563	2	23	25	0.9	14	0	22	23	0	9	58	2.0
2018-19	33	7	497	15.1	38	124	.306	12	43	.279	18	24	.750	10	47	57	1.7	23	0	50	26	0	15	106	3.2
2019-20	29	29	886	30.6	62	179	.346	32	89	.360	18	25	.720	4	75	79	2.7	37	1	93	54	0	25	174	6.0
2020-21	9	9	268	29.8	14	45	.311	6	24	.250	13	14	.929	3	25	28	3.1	22	0	35	17	0	6	47	5.2
TOTAL																									
ALBIER	O CA	REER	STAT	ristic	CS (C	ONFE	RENO	CE G/	AMES)	-														
Year	GP	GS	Min	Avg	FG	FGA	Pct	3FG	FGA	Pct	FT	FTA	Pct	Off	Def	TR	Avg	PF	FO	Α	TO	Blk	Stl	Pts	Avg
2017-18	17	0	137	8.1	12	31	.387	1	5	.200	4	8	500	-		10		0	0			0		00	
2011 10	1		1	0.1	12	01	.007			1.200	4	8	.500	2	17	19	1.1	9	0	11	11	0	6	29	1.7
2018-19	18	0	256	14.2	21	59	.356	9	26	.346	7	10	.700	2	17 20	19 24	1.1	9 12	0	11 26	11	0	6	58	1.7 3.2
	18 18	0 18	-	-				9 24	-		7 7 7	-						-	0 0 0	11 26 59	11 11 36	0 0 0			
2018-19		0 18	256	14.2	21	59	.356	-	26	.346	7 7	-	.700	4	20	24	1.3	12	0		11		4	58	3.2

#10 | TEGAN GRAHAM | G | 6-0 | GR. | WELLINGTON, NZ | WELLINGTON GIRLS CO. | GOLGATE

At Golgate University

- ▶ Played four seasons at Colgate from 2016-20
- Played in a total of 98, starting in 47 while averaging 7.1 points and 2.8 rebounds per game, shot 42.6 percent from the field, recorded a 33.8 shooting percent from 3-point range and a 75.7 percent from the free-throw line
- Totaled 700 points, 272 rebounds 197 assists 53 blocked shots and 71 steals
- Finished ranked sixth all-time in 3-point field goal percentage (33.8) at Colgate
- Concluded four-year career in 12th place in blocked shots (53)
- Ended Colgate playing career in 14th place in field goal percentage
- Two-time team captain
- In 2018-19 received the Team 13 Award
- Three-time Patriot League Academic Honor Roll
- ▶ Four-time Colgate Raider Academic Honor Roll

At Wellington Girls College

- Earned College Sports Wellington Basketball Player of the Year in 2014 and 2015
- Member of New Zealand Women's National U17 Basketball team in 2013
- Earned spot on U18 team and U19-Junior Tall Ferns team in 2014
- Two-time Wellington Girls College Sportsperson of the Year
- Three-time team captain
- > Three-time National Secondary Schools Basketball Tournament Team selection (2013-15)
- Three-time WGC Team MVP

Personal

- ▶ Born in Walnut Creek, California
- ▶ Parents are Steven Graham and Tamsin Ewing
- Has two brothers
- ▶ Received Bachelor's degree in Political Science from Colgate University
- Working on master's degree in Mass Communications at BYU

GRAHAM GAME BY GAME STATS (2020-21)

#10 GRAHAM, Tegan

				Tot	al	3-Point	ers	Free th	irows		Rebo	und	5							
Opponent	Date	GS	MIN	FG-FGA	РСТ	3FG-3FGA	PCT	FT-FTA	PCT	OFF	DEF	тот	AVG	PF	Α	T/O	BLK	STL	PTS	AVG
vs LSU	11/27/2020		26:57	3-3	1.000	1-1	1.000	0-0	.000	1	3	4	4.0	2	3	4	0	2	7	7.0
vs Washington	11/28/2020		26:01	3-7	.429	2-5	.400	0-0	.000	0	1	1	2.5	1	0	1	0	0	8	7.5
at Utah St.	12/07/2020		26:00	3-6	.500	1-3	.333	0-0	.000	0	1	1	2.0	2	3	2	0	0	7	7.3
Montana St.	12/10/2020		18:32	3-4	.750	1-1	1.000	2-3	.667	1	1	2	2.0	2	1	2	0	0	9	7.8
at Southern Utah	12/18/2020		31:16	1-6	.167	1-6	.167	1-2	.500	1	4	5	2.6	3	4	0	0	1	4	7.0
San Francisco	12/28/2020		23:30	2-3	.667	1-1	1.000	0-0	.000	0	3	3	2.7	3	2	2	1	0	5	6.7
Santa Clara	12/30/2020		21:24	3-5	.600	2-3	.667	0-0	.000	0	1	1	2.4	1	2	1	0	0	8	6.9
at San Diego	01/04/2021		26:01	2-4	.500	2-3	.667	1-2	.500	0	3	3	2.5	1	2	2	1	2	7	6.9
at Loyola Marymount	01/07/2021		25:23	5-7	.714	4-5	.800	0-0	.000	2	1	3	2.6	1	5	2	0	1	14	7.7
Saint Mary's (CA)	01/14/2021		23:44	3-6	.500	0-3	.000	0-0	.000	1	1	2	2.5	1	0	0	0	1	6	7.5
Pacific	01/26/2021	*	25:49	5-9	.556	3-5	.600	2-2	1.000	3	3	6	2.8	4	1	3	1	0	15	8.2
at Gonzaga	02/02/2021		25:33	3-7	.429	3-7	.429	0-0	.000	0	4	4	2.9	5	0	1	1	0	9	8.3
Pepperdine	02/04/2021		20:31	3-7	.429	1-2	.500	0-0	.000	1	1	2	2.8	1	4	0	0	1	7	8.2
Loyola Marymount	02/06/2021		20:23	5-7	.714	3-4	.750	0-0	.000	0	4	4	2.9	2	1	0	0	0	13	8.5
at Pepperdine	02/09/2021		23:55	3-9	.333	2-8	.250	0-0	.000	1	3	4	3.0	2	2	1	1	2	8	8.5
at Pacific	02/11/2021		25:22	2-8	.250	1-4	.250	0-0	.000	0	5	5	3.1	3	2	1	1	0	5	8.3
at Saint Mary's (CA)	02/13/2021		23:29	3-6	.500	1-3	.333	0-0	.000	1	2	3	3.1	4	1	1	1	0	7	8.2
Gonzaga	02/18/2021		16:49	2-4	.500	1-2	.500	0-0	.000	0	1	1	3.0	5	2	4	0	2	5	8.0
Portland	02/20/2021		30:21	4-9	.444	0-3	.000	0-0	.000	1	3	4	3.1	0	5	2	2	2	8	8.0
at Santa Clara	02/25/2021		22:22	3-5	.600	3-4	.750	2-3	.667	0	1	1	3.0	4	3	1	2	1	11	8.2
Totals		1	483:23	61-122	.500	33-73	.452	8-12	.667	13	46	59	3.0	47	43	30	11	15	163	8.2

Player Averages

Games Played	Minutes/ game	Points/ game	FG Pct	3FG Pct	FT Pct	Rebounds/ game	Assists/ game	Turnovers/ game	Assist/Turnover ratio	Steals/ game	Blocks/ game
20	24.2	8.2	50.0	45.2	66.7	3.0	2.2	1.5	1.4	0.8	0.6

GRAHA	GRAHAM CAREER STATISTICS (ALL GAMES)																											
Year	GP	GS	Min	Avg	FG	FGA	Pct	3FG	FGA	Pct	FT	FTA	Pct	Off	Def	TR	Avg	PF	FO	A	TO	Blk	Stl	Pts	Avg			
2020-21	9	0	225	25.0	25	45	.556	15	28	.536	4	7	.571	5	18	23	2.6	16	0	22	16	2	6	69	7.7			
TOTAL																												
																GRAHAM CAREER STATISTICS (CONFERENCE GAMES)												
GRAHA	М СА	REEF	R STA	TISTI	CS (C	ONF		CE G.	AMES	5)													·					
GRAHA Year	M CA GP	REEF GS	R STA Min	TISTI Avg	CS (C FG	ONFE FGA	Pct	CE G. 3FG	AMES FGA	5) Pct	FT	FTA	Pct	Off	Def	TR	Avg	PF	FO	A	ТО	Blk	Stl	Pts	Avg			
					<u> </u>					<u> </u>	FT	FTA	Pct	Off	Def	TR	Avg	PF	FO	A	TO	Blk	Stl	Pts	Avg			

h		9	
	-	-	
	F	5)	

21 SEASON HIGHS
14, at LMU - 1/7/21
5, at SUU - 12/18/20
5, at LMU - 1/7/21
2, twice, last at USD - 1/4/21
1, twice, last at USD - 1/4/21
5, at LMU - 1/7/21
7, twice, last at LMU - 1/7/21
4, at LMU - 1/7/21
6, at SUU - 12/18/20
2, vs. MSU - 12/10/20
3, vs. MSU - 12/10/20

CAREER HIGHS PTS 24, Colgate vs. Army - 2/27/19 REB 8, Colgate vs. Siena - 12/4/19 AST 7, Colgate vs. Army - 1/5/20 STL 4, Colgate vs. Lehigh - 3/9/20

STL	4, Colgate vs. Lehigh - 3/9/20
BLK	3, Colgate vs. Lafayette - 3/6/19
FGM	10, Colgate vs. Army - 2/27/19
FGA	18, Colgate vs. Holy Cross - 3/2/19
3PM	5, Colgate vs. Lafayette - 3/6/19
3PA	9, Colgate vs. Lafayette - 3/6/19
FTM	5, Colgate vs. Lafayette - 3/6/19
FTA	6, Colgate vs. Holy Cross - 2/1/20

MISCELLANEOUS											
	2020-21	Career									
Double-FigurePTS	1										
20-plus Pts											
Double-Doubles											
3-plus AST	4										
3-plus STL											
3-plus3-pointFG	1										
Scoring Leader											
Rebound Leader											
Assist Leader											



#11 | KAYLEE SMILER | G | 5-8 | SO. | HAMILTON, NEW ZEALAND | MELVILLE HS

2019-20 Highlights

- Saw action in a total of 27 games averaging 1.8 points and 1.6 rebounds while averaging nearly 10 minutes of playing time
- Out of the 27 games, 17 were conference matchups
- In first collegiate game, she played one minute at Washington State on Nov. 9
- + Her season totals include a total of 48 points, 35 rebounds, 21 assists, three blocks and seven steals
- + Had season bests in points with 19 at SMC on Jan. 18; in rebounds with six at SMC; in assists with three vs. SCU on Jan. 25
- Tallied one game with 10+points (19 at SMC) and
- Had three assists in two games

Personal

- ▶ Parents are Phillip and Loanna Smiler
- ▶ Has three brothers and one sister
- Undecided Major

SMILER GAME BY GAME STATS (2020-21)

#11 SMILER, Kaylee

				Tota	al	3-Pointers Free throws			Rebounds											
Opponent	Date	GS	MIN	FG-FGA	РСТ	3FG-3FGA	PCT	FT-FTA	PCT	OFF	DEF	тот	AVG	PF	Α	T/O	BLK	STL	PTS	AVG
vs LSU	11/27/2020		12:03	1-2	.500	1-1	1.000	0-0	.000	0	1	1	1.0	1	0	1	0	0	3	3.0
vs Washington	11/28/2020		16:40	2-3	.667	2-2	1.000	0-0	.000	0	0	0	0.5	1	0	1	0	0	6	4.5
at Utah St.	12/07/2020		19:00	0-3	.000	0-3	.000	0-0	.000	0	2	2	1.0	2	2	0	0	0	0	3.0
Montana St.	12/10/2020		21:16	3-6	.500	3-5	.600	0-0	.000	0	1	1	1.0	0	2	1	1	0	9	4.5
at Southern Utah	12/18/2020		14:46	1-3	.333	1-2	.500	0-0	.000	0	1	1	1.0	0	1	0	0	0	3	4.2
San Francisco	12/28/2020		18:32	1-2	.500	1-2	.500	2-2	1.000	0	0	0	0.8	0	1	0	1	0	5	4.3
Santa Clara	12/30/2020		16:14	1-5	.200	1-5	.200	0-0	.000	0	0	0	0.7	2	2	1	0	1	3	4.1
at San Diego	01/04/2021		13:14	2-3	.667	1-2	.500	0-0	.000	0	0	0	0.6	2	0	2	0	0	5	4.3
at Loyola Marymount	01/07/2021		16:29	3-5	.600	3-4	.750	0-0	.000	0	1	1	0.7	1	1	0	0	1	9	4.8
Pacific	01/26/2021		18:55	1-5	.200	1-2	.500	0-0	.000	0	3	3	0.9	1	0	0	1	1	3	4.6
at Gonzaga	02/02/2021		10:30	1-2	.500	1-2	.500	0-0	.000	1	1	2	1.0	1	1	2	1	0	3	4.5
Pepperdine	02/04/2021		16:25	0-1	.000	0-1	.000	0-0	.000	0	2	2	1.1	2	4	0	1	0	0	4.1
Loyola Marymount	02/06/2021		23:11	2-4	.500	0-2	.000	0-0	.000	0	1	1	1.1	1	2	2	1	1	4	4.1
at Pepperdine	02/09/2021		12:48	0-2	.000	0-2	.000	0-0	.000	1	2	3	1.2	1	2	0	0	0	0	3.8
at Pacific	02/11/2021		17:08	0-1	.000	0-1	.000	0-0	.000	0	0	0	1.1	1	4	1	0	1	0	3.5
at Saint Mary's (CA)	02/13/2021		20:17	0-1	.000	0-1	.000	0-0	.000	0	2	2	1.2	0	0	1	1	1	0	3.3
Gonzaga	02/18/2021		15:39	1-3	.333	0-2	.000	0-0	.000	0	2	2	1.2	0	0	1	0	0	2	3.2
Portland	02/20/2021		16:58	1-2	.500	0-1	.000	0-0	.000	0	0	0	1.2	3	0	1	0	1	2	3.2
at Santa Clara	02/25/2021		21:36	1-2	.500	1-1	1.000	0-0	.000	0	0	0	1.1	3	1	1	0	4	3	3.2
Totals		0	321:41	21-55	.382	16-41	.390	2-2	1.000	2	19	21	1.1	22	23	15	7	11	60	3.2

Player Averages

Games Played	Minutes/ game	Points/ game	FG Pct	3FG Pct	FT Pct	Rebounds/ game	Assists/ game	Turnovers/ game	Assist/Turnover ratio	Steals/ game	Blocks/ game
19	16.9	3.2	38.2	39.0	100.0	1.1	1.2	0.8	1.5	0.6	0.4



2020-	21 SEASON HIGHS
PTS	9, twice, last at LMU - 1/7/21
REB	2, at USU - 12/7/20
AST	2 (3x), last vs. SCU - 12/30/20
STL	1, twice, last at LMU - 1/7/21
BLK	1, twice, last vs. USF - 12/28/20
FGM	3, twice, last at LMU - 1/7/21
FGA	6, vs. MSU - 12/10/20
3PM	3, twice, last at LMU - 1/7/21
3PA	5, twice, last vs. SCU - 12/30/20
FTM	2, vs. USF - 12/28/20
FTA	2, vs. USF - 12/28/20

CAR	EER HIGHS
PTS	19, at SMC – 01/18/20
REB	6, twice, last at SMC – 01/18/20
AST	3, twice, last vs. SCU – 01/25/20
STL	
BLK	1, vs. MSU - 12/10/20
FGM	7, at SMC – 01/18/20
FGA	9, at SMC – 01/18/20
3PM	4, at SMC - 01/18/20
3PA	5, vs. MSU - 12/10/20
FTM	2, vs. USF - 12/28/20
FTA	2, vs. USF - 12/28/20

MISCELLANE	OUS	
	2020-21	Career
Double-FigurePTS		
20-plus Pts		
Double-Doubles		
3-plus AST		
3-plus STL		
3-plus3-pointFG	2	
Scoring Leader		
Rebound Leader		
Assist Leader		

SMILER		REER	STAT	ISTIC	S (AL	L GA	MES)																		
Year	GP	GS	Min	Avg	FG	FGA	Pct	3FG	FGA	Pct	FT	FTA	Pct	Off	Def	TR	Avg	PF	FO	Α	TO	Blk	Stl	Pts	Avg
2019-20	27	0	255	9.4	17	44	.386	11	28	.393	3	6	.500	9	35	44	1.6	23	0	21	17	3	7	48	1.8
2020-21	9	0	148	16.4	14	32	.438	13	26	.538	2	2	1.00	0	6	6	0.7	9	0	9	6	2	2	43	4.8
TOTAL																									
SMILER		REER	STAT	ISTIC	s (cc	ONFER	RENC	E GA	MES)																
Year	GP	GS	Min	Avg	FG	FGA	Pct	3FG	FGA	Pct	FT	FTA	Pct	Off	Def	TR	Avg	PF	FO	А	TO	Blk	Stl	Pts	Avg
2019-20	17	0	184	10.8	11	31	.355	7	20	.350	3	6	.500	7	27	34	2.0	15	0	14	14	2	5	32	1.9
	1																								
2020-21																									

#12 | LAUREN GUSTIN | F | 6-1 | So./RS | SALEM, UT | SALEM HILLS HS | ID |SLCC

At Salt Lake Community College

- > Played one season averaging 19.1 points and 13.1 rebounds per game
- Named NJCAA All-America Honorable Mention

At University of Idaho

Attended one semester of school

Before BYU

- Four-year letterwinner in basketball
- Averaged a double-double all four years
- ▶ Four-time All-state ► 4A MVP
- Team was state champs in 2017 and 2018
- Named 2018 Ms. Basketball
- ▶ Named state tournament MVP in 2018
- > 2018 Gatorade Player of the Year
- ▶ Ranked nationally top 100 in rebounding
- Ranked national top 20 in double doubles
- Holds state single scoring season record
- As a senior, averaged 29 points and 17 rebounds per game
- > Played club ball for Team Arizona and Utah Flash

Personal

- ▶ Born in Boise, Idaho
- Parents are Scarlett and John Gustin
- Has three brothers and one sister
- Brother (Porter) plays for the New Orleans Saints in the NFL
- ▶ Father played football at Wyoming
- Mom (Scarlett Overly) played basketball at BYU (1987-89), all-conference honoree, played at Wyoming

GUSTIN GAME BY GAME STATS (2020-21)

#12 GUSTIN, Lauren

				Tota	al	3-Point	ers	Free t	nrows		Rebo	ounds	5							
Opponent	Date	GS	MIN	FG-FGA	РСТ	3FG-3FGA	РСТ	FT-FTA	РСТ	OFF	DEF	тот	AVG	PF	Α	T/O	BLK	STL	PTS	AVG
vs LSU	11/27/2020	*	37:50	3-8	.375	0-0	.000	0-0	.000	1	13	14	14.0	3	3	3	0	3	6	6.0
vs Washington	11/28/2020	*	32:51	5-6	.833	0-0	.000	3-4	.750	2	8	10	12.0	2	3	1	0	2	13	9.5
at Utah St.	12/07/2020	*	31:00	7-15	.467	0-0	.000	7-10	.700	7	10	17	13.7	2	3	2	0	0	21	13.3
Montana St.	12/10/2020	*	23:30	3-6	.500	0-0	.000	2-2	1.000	3	2	5	11.5	2	2	2	0	0	8	12.0
at Southern Utah	12/18/2020	*	37:05	8-13	.615	0-0	.000	3-5	.600	4	9	13	11.8	2	0	1	1	0	19	13.4
San Francisco	12/28/2020	*	31:47	7-14	.500	0-0	.000	1-2	.500	3	14	17	12.7	2	2	3	1	2	15	13.7
Santa Clara	12/30/2020	*	26:18	5-9	.556	0-0	.000	2-2	1.000	1	10	11	12.4	5	1	2	1	1	12	13.4
at San Diego	01/04/2021	*	36:33	2-6	.333	0-0	.000	2-5	.400	3	15	18	13.1	1	2	2	0	0	6	12.5
at Loyola Marymount	01/07/2021	*	31:54	5-11	.455	0-1	.000	1-2	.500	6	8	14	13.2	2	2	2	0	1	11	12.3
Saint Mary's (CA)	01/14/2021	*	35:49	4-10	.400	0-0	.000	4-9	.444	5	11	16	13.5	2	3	3	0	2	12	12.3
at Gonzaga	02/02/2021	*	34:54	2-10	.200	0-1	.000	0-0	.000	1	9	10	13.2	3	1	0	0	0	4	11.5
Pepperdine	02/04/2021	*	32:38	12-17	.706	0-0	.000	3-4	.750	6	14	20	13.8	1	0	2	0	0	27	12.8
Loyola Marymount	02/06/2021	*	25:32	2-10	.200	0-0	.000	2-2	1.000	2	4	6	13.2	1	3	2	0	0	6	12.3
at Pepperdine	02/09/2021	*	34:35	4-10	.400	0-0	.000	0-0	.000	3	7	10	12.9	3	1	2	0	0	8	12.0
at Pacific	02/11/2021	*	26:24	4-7	.571	0-0	.000	2-3	.667	5	8	13	12.9	2	1	5	0	1	10	11.9
at Saint Mary's (CA)	02/13/2021	*	30:11	6-13	.462	0-0	.000	4-4	1.000	6	6	12	12.9	0	2	1	0	2	16	12.1
Gonzaga	02/18/2021	*	35:33	5-12	.417	0-0	.000	0-0	.000	4	6	10	12.7	4	2	2	0	1	10	12.0
Portland	02/20/2021	*	36:30	7-11	.636	0-0	.000	3-4	.750	6	10	16	12.9	2	5	5	0	2	17	12.3
at Santa Clara	02/25/2021	*	38:00	7-12	.583	0-0	.000	0-0	.000	2	11	13	12.9	1	3	2	2	2	14	12.4
Totals		19	618:54	98-200	.490	0-2	.000	39-58	.672	70	175	245	12.9	40	39	42	5	19	235	12.4

Player Averages

Games Played	Minutes/ game	Points/ game	FG Pct	3FG Pct	FT Pct	Rebounds/ game	Assists/ game	Turnovers/ game	Assist/Turnover ratio	Steals/ game	Blocks/ game
19	32.6	12.4	49.0	0.0	67.2	12.9	2.1	2.2	0.9	1.0	0.3

GUSTIN		EER	STATI	ISTIC	S (AL	L GAI	MES)																		
Year	GP	GS	Min	Avg	FG	FGA	Pct	3FG	FGA	Pct	FT	FTA	Pct	Off	Def	TR	Avg	PF	FO	A	TO	Blk	Stl	Pts	Avg
2020-21	9	9	288	32.0	45	88	.511	0	1	.000	21	32	.656	30	89	119	13.2	21	1	18	18	3	9	111	12.3
TOTAL																									
GUSTIN		EER	STATI	STIC	S (CC	NFER	RENC	E GA	MES)				1												
GUSTIN Year	I CAR GP	GS	STATI Min	STIC: Avg	S (CC FG	NFE FGA	RENC Pct	E GA 3FG	MES) FGA	Pct	FT	FTA	Pct	Off	Def	TR	Avg	PF	FO	A	ТО	Blk	Stl	Pts	Avg
					<u> </u>				<u> </u>		FT	FTA	Pct	Off	Def	TR	Avg	PF	FO	A	ТО	Blk	Stl	Pts	Avg



2020-	21 SEASON HIGHS
PTS	21, at USU - 12/7/20
REB	18, at USD - 1/4/21
AST	3, (3x), last at USU - 12/7/20
STL	3, vs. LSU - 11/27/20
BLK	1, (3x), last vs. SCU - 12/30/20
FGM	8, at SUU - 12/18/20
FGA	15, at USU - 12/7/20
3PM	
3PA	1, at LMU 1/7/21
FTM	7, at USU - 12/7/20
FTA	10, at USU - 12/7/20
04 D	

CAR	EER HIGHS
PTS	40, SLCC vs. Snow Col 1/12/19
REB	23, SLCC vs. G. Harbor - 12/28/18
AST	4, SLCC vs. USU East 1/17/19
STL	4, SLCC vs. C. Ariz 12/27/18
BLK	4, SLCC vs. S. Idaho - 2/14/19
FGM	17, SLCC vs. Snow Col 1/12/19
FGA	26, SLCC vs. Snow Col 1/12/19
3PM	1, SLCC vs. S. Idaho - 2/2/19
3PA	1, SLCC vs. S. Idaho - 2/2/19
FTM	6, SLCC vs. Snow Col 1/12/19
FTA	14, SLCC vs. C. Ariz 12/27/18

MISCELLANE	OUS	
	2020-21	Career
Double-FigurePTS	6	21
20-plus Pts	1	9
Double-Doubles	6	12
3-plus AST	3	10
3-plus STL	1	7
3-plus3-pointFG		
Scoring Leader	1	
Rebound Leader	8	
Assist Leader	1	

#13 | PAISLEY JOHNSON HARDING | G | 5-9 | SR. | EVERETT, WA | GLACIER PEAK HS

2019-20 Highlights ▸ Co-Team Captain

- ▶ Was the team's scoring with a 15.2 average, that put her in 5th place in the WCC

- Tallied 22 games with at least 10+points including six with 20+points
 Was the scoring leader in a total of 13 games
 Had the team's best free-throw percentage (.819) and was 4th in that category in the conference
- > On the team, ranked 2nd in steals (1.5) and 3rd was the assist leader in six
- In a total of six games recorded at least three steals and in eight games put up at least three 3-pointers
- > Reached 1,000 points with 28 in the road game at Santa Clara on Feb. 20, ranks 27th all-time in scoring with 1,072 career points
- Named to the 2020 WCC Women's Basketball First Team
- Named to the 2019-20 Preseason All-WCC Team

Personal

- Born in Washington
- Parents are Brent and Stephanie; has two brothers and one sister
- Married to Connor Harding, a member of the BYU men's basketball team
- Majoring in Sociology

JOHNSON HARDING GAME BY GAME STATS (2020-21)

#13 HARDING, Paisley

				Tota	al	3-Pointe	ers	Free th	nrows		Rebo	unds	5							
Opponent	Date	GS	MIN	FG-FGA	PCT	3FG-3FGA	PCT	FT-FTA	PCT	OFF	DEF	тот	AVG	PF	Α	T/O	BLK	STL	PTS	AVG
vs LSU	11/27/2020	*	33:36	5-11	.455	3-5	.600	0-0	.000	1	0	1	1.0	2	1	4	0	0	13	13.0
vs Washington	11/28/2020	*	27:48	2-13	.154	2-8	.250	3-3	1.000	1	0	1	1.0	3	2	2	0	1	9	11.0
at Utah St.	12/07/2020	*	25:00	6-13	.462	0-3	.000	2-3	.667	1	3	4	2.0	0	3	0	0	0	14	12.0
Montana St.	12/10/2020	*	27:18	3-10	.300	3-7	.429	2-2	1.000	0	0	0	1.5	3	6	0	0	1	11	11.8
at Southern Utah	12/18/2020	*	28:52	5-9	.556	1-3	.333	4-4	1.000	0	0	0	1.2	4	3	3	0	1	15	12.4
San Francisco	12/28/2020	*	21:37	6-10	.600	1-4	.250	2-5	.400	0	1	1	1.2	3	2	3	0	1	15	12.8
Santa Clara	12/30/2020	*	27:30	3-11	.273	1-7	.143	1-1	1.000	0	1	1	1.1	3	3	2	0	0	8	12.1
at San Diego	01/04/2021	*	21:13	2-7	.286	1-4	.250	0-0	.000	0	2	2	1.3	5	2	5	0	2	5	11.3
at Loyola Marymount	01/07/2021	*	30:36	4-11	.364	2-4	.500	0-0	.000	0	3	3	1.4	2	1	1	0	1	10	11.1
Saint Mary's (CA)	01/14/2021	*	26:46	7-11	.636	2-5	.400	4-6	.667	0	2	2	1.5	3	5	3	0	1	20	12.0
Pacific	01/26/2021	*	26:06	3-12	.250	1-6	.167	0-0	.000	0	2	2	1.5	2	3	0	0	1	7	11.5
at Gonzaga	02/02/2021	*	38:21	6-12	.500	2-5	.400	3-4	.750	0	2	2	1.6	5	3	4	0	0	17	12.0
Pepperdine	02/04/2021	*	27:42	3-13	.231	0-5	.000	3-3	1.000	0	0	0	1.5	1	5	1	0	2	9	11.8
Loyola Marymount	02/06/2021	*	20:17	5-10	.500	0-1	.000	4-5	.800	0	2	2	1.5	2	3	1	0	0	14	11.9
at Pepperdine	02/09/2021	*	38:24	6-14	.429	5-10	.500	3-4	.750	4	1	5	1.7	0	5	1	0	0	20	12.5
at Pacific	02/11/2021	*	32:02	6-14	.429	1-3	.333	1-2	.500	1	2	3	1.8	1	2	1	0	0	14	12.6
at Saint Mary's (CA)	02/13/2021	*	32:22	12-20	.600	3-6	.500	1-1	1.000	1	2	3	1.9	3	0	4	0	0	28	13.5
Gonzaga	02/18/2021	*	29:02	3-7	.429	1-3	.333	5-8	.625	0	2	2	1.9	3	2	0	0	0	12	13.4
Portland	02/20/2021	*	39:08	7-16	.438	3-7	.429	1-2	.500	1	3	4	2.0	2	6	2	0	2	18	13.6
at Santa Clara	02/25/2021	*	40:00	3-13	.231	1-4	.250	5-7	.714	0	5	5	2.2	2	10	3	0	0	12	13.6
Totals		20	593:40	97-237	.409	33-100	.330	44-60	.733	10	33	43	2.2	49	67	40	0	13	271	13.6

Plaver Averages

Games Played	Minutes/ game	Points/ game	FG Pct	3FG Pct	FT Pct	Rebounds/ game	Assists/ game	Turnovers/ game	Assist/Turnover ratio	Steals/ game	Blocks/ game
20	29.7	13.6	40.9	33.0	73.3	2.2	3.4	2.0	1.7	0.7	0.0

2020-21 SEASON HIGH

2020-	
PTS	15, twice, last vs. USF - 12/28/20
REB	4, at USU - 12/7/20
AST	6, vs. MSU - 12/10/20
STL	2, at USD - 1/4/21
BLK	
FGM	6, twice, last vs. USF 12/28/20
FGA	13, twice, last at USU - 12/7/20
3PM	3, twice, last vs. MSU - 12/10/20
3PA	8, twice, last vs. MSU - 12/10/20
FTM	4, at SUU - 12/18/20
FTA	5, vs. USF - 12/28/20

CAR	EER HIGHS
PTS	31, at Pacific- 01/16/20
REB	12, vs. UC Riverside – 11/9/18
AST	7, at Portland – 02/14/19
STL	5, twice, last at USF – 02/22/20
BLK	2, three, last at USF – 02/22/20
FGM	9, twice, last at Pacific – 01/16/20
FGA	19, twice, last at LMU – 12/28/19
3PM	5, vs. PAC – 02/15/20
3PA	11, vs. PAC – 02/15/20
FTM	9, at Pacific – 01/16/20
FTA	10, three, last at SCU – 02/20/20

MISCELLANE	OUS	
	2020-21	Career
Double-FigurePTS	6	59
20-plus Pts		12
Double-Doubles		1
3-plus AST	4	38
3-plus STL		12
3-plus3-pointFG	2	13
Scoring Leader		23
Rebound Leader		5
Assist Leader		14

HARDIN	IG CA	REE	R STA	TISTI	CS (A	LL G	AMES	5)																	
Year	GP	GS	Min	Avg	FG	FGA	Pct	3FG	FGA	Pct	FT	FTA	Pct	Off	Def	TR	Avg	PF	FO	Α	TO	Blk	Stl	Pts	Avg
2017-18	30	0	591	19.7	54	129	.419	22	51	.431	37	57	.649	20	47	67	2.2	74	2	43	50	5	23	167	5.6
2018-19	33	33	1127	34.2	161	389	.414	51	150	.340	106	145	.731	27	116	143	4.3	84	2	98	68	3	44	479	14.5
2019-20	28	28	974	34.8	143	355	.403	54	141	.383	86	105	.819	28	78	106	3.8	69	1	87	77	11	41	426	15.2
2020-21	9	9	243	27.1	36	95	.379	14	45	.311	14	18	.778	3	10	13	1.4	25	1	23	20	0	7	100	11.1
TOTAL																									
HARDIN		DEEI		тісті	00 10	ONE	EDEN			e)															
TIANDIN			1014	11011	<u> </u>					5)															
Year	GP	GS	Min			FGA	Pct	250																	
			IVIIII	Avg	FG	FGA	PGL	3FG	FGA	Pct	FT	FTA	Pct	Off	Def	TR	Avg	PF	FO	А	TO	Blk	Stl	Pts	Avg
2017-18	18	0	393	Avg 21.8	FG 31	74	.419	16	GA 32	Pct .500	FT 25	FTA 38	Pct .658	Off 16	Def 30	TR 46	Avg 2.6	PF 44	FO 1	A 31	TO 32	Blk 4	Stl 18	Pts 103	Avg 5.7
2017-18 2018-19	18 18				-	-								-	-				FO 1 0						
		0	393	21.8	31	74	.419	16	32	.500		38	.658	-	30	46	2.6	44	FO 1 0 0	31	32		18	103	5.7
2018-19	18	0 18	393 612	21.8 34.0	31 89	74 217	.419 .410	16 27	32 82	.500 .329	25 77	38 104	.658 .740	16 11	30 52	46 63	2.6 3.5	44 38	FO 1 0 0	31 55	32 34	4 1	18 25	103 282	5.7 15.7

#15 | MALLI PERRI | F | 6-5 | JR. | PLEASANT GROVE, UT | PLEASANT GROVE HS

2019-20 Highlights

- Played in 24 games starting in six (all were league contests) while averaging nearly six minutes of playing time
- Averaged 1.8 points and 1.2 rebounds a contest
- In her second season on the team, finished with a total of 43 points, 45 rebounds, nine assists, eight blocks and six steals
- Had season bests in points with seven vs. SCU on Jan. 25; in rebounds with five vs. Texas A&M Kingsville on Nov. 14; in assists and steals with two vs. SMC on Feb. 13

Personal

- Born in Provo; has three sisters and one brother
- Married to Tyeler
- ▶ Majoring in Finance

PERRI GAME BY GAME STATS (2020-21)

#15 PERRI, Malli

				Tot	al	3-Pointe	ers	Free th	rows	-	Rebo	unds	5							
Opponent	Date	GS	MIN	FG-FGA	PCT	3FG-3FGA	РСТ	FT-FTA	РСТ	OFF	DEF	тот	AVG	PF	Α	T/O	BLK	STL	PTS	AVG
vs LSU	11/27/2020		05:14	0-1	.000	0-1	.000	0-0	.000	0	0	0	0.0	1	1	0	1	0	0	0.0
vs Washington	11/28/2020		12:02	0-5	.000	0-1	.000	0-0	.000	0	2	2	1.0	2	0	0	1	0	0	0.0
at Utah St.	12/07/2020		08:00	2-4	.500	1-3	.333	0-0	.000	1	2	3	1.7	2	0	0	0	0	5	1.7
Montana St.	12/10/2020		12:33	1-2	.500	1-2	.500	0-0	.000	1	3	4	2.3	2	0	2	0	0	3	2.0
at Southern Utah	12/18/2020		06:01	1-1	1.000	0-0	.000	0-0	.000	1	0	1	2.0	2	0	1	0	0	2	2.0
San Francisco	12/28/2020		10:16	0-3	.000	0-2	.000	0-0	.000	0	2	2	2.0	2	0	2	1	0	0	1.7
Santa Clara	12/30/2020		11:58	2-5	.400	1-2	.500	0-0	.000	2	2	4	2.3	4	0	0	0	0	5	2.1
at Loyola Marymount	01/07/2021		07:01	0-0	.000	0-0	.000	0-0	.000	0	0	0	2.0	2	0	1	0	0	0	1.9
Saint Mary's (CA)	01/14/2021		08:31	3-3	1.000	0-0	.000	0-0	.000	0	1	1	1.9	0	0	0	1	0	6	2.3
Pacific	01/26/2021		17:22	3-6	.500	0-1	.000	0-0	.000	1	1	2	1.9	0	0	0	0	0	6	2.7
at Gonzaga	02/02/2021		02:13	0-0	.000	0-0	.000	0-0	.000	0	0	0	1.7	1	0	0	0	1	0	2.5
Pepperdine	02/04/2021		10:51	1-5	.200	0-2	.000	0-0	.000	0	0	0	1.6	1	1	0	2	0	2	2.4
Loyola Marymount	02/06/2021		11:13	2-2	1.000	0-0	.000	0-0	.000	2	3	5	1.8	0	2	0	0	0	4	2.5
at Pacific	02/11/2021		12:07	2-3	.667	0-1	.000	0-0	.000	1	0	1	1.8	2	1	0	1	0	4	2.6
at Saint Mary's (CA)	02/13/2021		05:50	0-1	.000	0-0	.000	0-0	.000	1	0	1	1.7	0	1	0	0	0	0	2.5
Gonzaga	02/18/2021		02:20	0-0	.000	0-0	.000	0-0	.000	0	0	0	1.6	0	0	1	0	0	0	2.3
Portland	02/20/2021		01:32	0-0	.000	0-0	.000	0-0	.000	0	0	0	1.5	0	0	0	0	0	0	2.2
at Santa Clara	02/25/2021		01:23	0-0	.000	0-0	.000	0-0	.000	0	0	0	1.4	2	0	0	0	0	0	2.1
Totals		0	146:28	17-41	.415	3-15	.200	0-0	.000	10	16	26	1.4	23	6	7	7	1	37	2.1

Player Averages

Games Played		Points/ game	FG Pct	3FG Pct	FT Pct	Rebounds/ game	Assists/ game	Turnovers/ game	Assist/Turnover ratio	Steals/ game	Blocks/ game
1	8 8.1	2.1	41.5	20.0	0.0	1.4	0.3	0.4	0.9	0.1	0.4



2020-	21 SEASON HIGHS
PTS	5, twice, last vs. SCU - 12/30/20
REB	4, twice, last vs. SCU - 12/30/20
AST	1, vs. LSU - 11/27/20
STL	
BLK	1, (3x), last vs. USF - 12/28/20
FGM	2, twice, last vs. SCU - 12/30/20
FGA	5, twice, last vs. SCU - 12/30/20
3PM	1, (3x), last vs. SCU - 12/30/20
3PA	3, at USU - 12/7/20
FTM	
FTA	

CAREER HIGHS PTS 7, twice, last vs. SCU – 01/25/20 REB 5, vs. TAMK – 11/14/19 AST 2, twice, last vs. SMC – 02/13/20 STL 2, at SMC – 02/13/20 BLK 2, vs. CAL – 11/13/18 FGM 3, vs. SCU – 01/25/20 FGA 8, vs. TAMK – 11/14/19 3PM 1, (12x), last vs. MSU - 12/10/20 3PA 3, at USU - 12/7/20 FTM 2, twice, last vs. TAMK – 11/14/19 FTA 2, four, last at SCU – 02/20/20

MISCELLANE	OUS	
	2020-21	Career
Double-FigurePTS		
20-plus Pts		
Double-Doubles		
3-plus AST		
3-plus STL		
3-plus3-pointFG		
Scoring Leader		
Rebound Leader		
Assist Leader		

PERRIC	JARE	ER 3	IAUS	1165	(ALL	GAM	ES)																		
Year	GP	GS	Min	Avg	FG	FGA	Pct	3FG	FGA	Pct	FT	FTA	Pct	Off	Def	TR	Avg	PF	FO	A	TO	Blk	Stl	Pts	Avg
2018-19	19	0	85	4.5	6	29	.207	5	20	.250	2	2	1.000	6	11	17	0.9	11	0	4	6	5	1	19	1.0
2019-20	24	6	135	5.6	16	53	.302	7	23	.304	4	7	.571	7	21	28	1.2	14	0	5	5	3	5	43	1.8
2020-21	8	0	73	9.1	6	21	.286	3	11	.273	0	0	.000	5	11	16	2.0	17	0	1	6	3	0	15	1.9
TOTAL																									
PERRI (CARE	ER S	TATIS	TICS	(CON	IFERE	INCE	GAM	ES)																
PERRI (Year	GP	ER S GS	TATIS Min	TICS Avg	(CON FG	FERE FGA	Pct	GAM 3FG	ES) FGA	Pct	FT	FTA	Pct	Off	Def	TR	Avg	PF	FO	A	TO	Blk	Stl	Pts	Avg
					<u>`</u>	1			<u> </u>	Pct .200	FT 2	FTA 2	Pct 1.000	Off 2	Def 6	TR 8	Avg 1.0	PF 5	FO 0	A 2	TO 4	Blk 1	Stl 0	Pts 8	Avg 1.0
Year	GP	GS	Min	Avg	FG	FGA	Pct	3FG	FGA									PF 5 9	FO 0 0		TO 4 4	Blk 1 2	Stl 0 5		
Year 2018-19	GP 8	GS 0	Min 36	Avg 4.5	FG 2	FGA 13	Pct .154	3FG	FGA 10	.200	2	2	1.000	2	6			5	FO 0 0	2	TO 4 4	1	0	8	1.0

PLAYER PROFILES-15

#21 | TAHLIA WHITE | F | 6-0 | FR/RS. | OREM, UT | MOUNTAIN VIEW HIGH SCHOOL

2018-19 ▶ Injury redshirt

Before BYU

- ▶ Four-year letterwinner in basketball
- Three-time team MVP
- ▶ Named All-Region First Team
- Named 4A MVP in 2018
- Named First Team All-State
- ▶ Named Second Team All-State
- Averaged 23.6 ppg as a senior, and had a season-high 36 points in one game
- ▶ Played on ASL Basketball Club
- Named Academic All-State in basketball and volleyball in 2018
- Lettered one year in soccer
- > Three-time letterwinner in volleyball

Personal

- Born in Provo
- Parents are Rob and Behka White
- Has one brother and four sisters
- Mom (Behka Stafford) played for BYU from 1992 to 1996
- Served LDS Mission to Spokane, Washington
- Undeclared Major

WHITE GAME BY GAME STATS (2020-21)

#21 WHITE, Tahlia

				Tot	al	3-Poin	ters	Free th	rows	F	Rebo	unds	5							
Opponent	Date	GS	MIN	FG-FGA	PCT	3FG-3FG/	РСТ	FT-FTA	PCT	OFF	DEF	тот	AVG	PF	A 1	r/0	BLK	STL	PTS	AVG
vs LSU	11/27/2020		04:10	0-0	.000	0-0	.000	0-0	.000	0	0	0	0.0	0	0	0	0	0	0	0.0
vs Washington	11/28/2020		10:11	0-1	.000	0-0	.000	1-2	.500	1	1	2	1.0	0	1	1	0	0	1	0.5
at Utah St.	12/07/2020		06:00	0-0	.000	0-0	.000	0-0	.000	0	0	0	0.7	1	0	0	0	0	0	0.3
Montana St.	12/10/2020		12:28	1-3	.333	0-0	.000	0-0	.000	0	1	1	0.8	2	1	2	1	0	2	0.8
at Southern Utah	12/18/2020		06:24	1-2	.500	1-2	.500	2-2	1.000	0	0	0	0.6	1	0	0	0	1	5	1.6
San Francisco	12/28/2020		09:56	0-1	.000	0-1	.000	1-2	.500	0	0	0	0.5	1	0	0	0	0	1	1.5
Santa Clara	12/30/2020		06:25	0-3	.000	0-1	.000	1-2	.500	2	0	2	0.7	0	0	1	0	0	1	1.4
at Loyola Marymount	01/07/2021		06:14	0-0	.000	0-0	.000	0-0	.000	1	0	1	0.8	0	0	0	0	1	0	1.3
Saint Mary's (CA)	01/14/2021		09:45	1-1	1.000	0-0	.000	0-0	.000	0	2	2	0.9	0	2	0	0	1	2	1.3
Pacific	01/26/2021		07:52	3-3	1.000	2-2	1.000	0-0	.000	0	2	2	1.0	0	0	1	0	0	8	2.0
at Gonzaga	02/02/2021		00:18	0-0	.000	0-0	.000	0-0	.000	0	0	0	0.9	0	0	0	0	0	0	1.8
Pepperdine	02/04/2021		10:19	2-3	.667	2-2	1.000	0-0	.000	1	0	1	0.9	0	1	0	0	0	6	2.2
Loyola Marymount	02/06/2021		10:00	0-3	.000	0-1	.000	0-0	.000	0	2	2	1.0	2	0	1	0	1	0	2.0
at Pacific	02/11/2021		06:45	1-1	1.000	1-1	1.000	0-0	.000	0	0	0	0.9	3	0	2	0	0	3	2.1
at Saint Mary's (CA)	02/13/2021		04:25	0-0	.000	0-0	.000	0-0	.000	0	0	0	0.9	0	0	1	0	0	0	1.9
Gonzaga	02/18/2021		03:30	0-0	.000	0-0	.000	0-0	.000	0	0	0	0.8	0	0	0	0	1	0	1.8
Totals		0	114:43	9-21	.429	6-10	.600	5-8	.625	5	8	13	0.8	10	5	9	1	5	29	1.8

Player Averages

Games Played	Minutes/ game	Points/ game	FG Pct	3FG Pct	FT Pct	Rebounds/ game	Assists/ game	Turnovers/ game	Assist/Turnover ratio	Steals/ game	Blocks/ game
16	7.2	1.8	42.9	60.0	62.5	0.8	0.3	0.6	0.6	0.3	0.1

WHITE	CARE	ER S	TATIS	TICS	(ALL	GAM	ES)																		ļ
Year	GP	GS	Min	Avg	FG	FGA	Pct	3FG	FGA	Pct	FT	FTA	Pct	Off	Def	TR	Avg	PF	FO	A	TO	Blk	Stl	Pts	Avg
2020-21	8	0	61	7.7	2	10	.200	1	4	.250	5	8	.625	4	2	6	0.8	5	0	2	4	1	2	10	1.3
TOTAL																									
WHITE	CARE	ER S	TATIS	TICS	(COI	NFERI	ENCE	GAN	IES)						1	1				1		1	1		1
WHITE Year	CARE GP	ERS GS	TATIS Min	TICS Avg	(CON FG	IFERI FGA	ENCE Pct	GAN 3FG	I ES) FGA	Pct	FT	FTA	Pct	Off	Def	TR	Avg	PF	FO	A	ТО	Blk	Stl	Pts	Avg
					<u> </u>				<u> </u>	Pct	FT	FTA	Pct	Off	Def	TR	Avg	PF	FO	A	TO	Blk	Stl	Pts	Avg



2020-	21 SEASON HIGHS
PTS	5, at USU - 12/7/20
REB	2, twice, last vs. SCU - 12/30/20
AST	1, twice, last vs. MSU - 12/10/20
STL	1, twice, last at LMU - 1/7/21
BLK	1, vs. MSU - 12/10/20
FGM	1, twice, last at SUU - 12/18/20
FGA	3, twice, last vs. SCU -12/30/20
3PM	1, at SUU - 12/18/20
3PA	2, at SUU - 12/18/20
FTM	2, at SUU - 12/18/20
FTA	2, (4x), last vs. SCU - 12/30/20

CAREER HIGHS

PTS	5, twice, last at USU - 12/7/20
REB	2, twice, last vs. SCU - 12/30/20
AST	1, twice, last vs. MSU - 12/10/20
STL	1, twice, last at LMU - 1/7/21
BLK	1, vs. MSU - 12/10/20
FGM	1, twice, last at SUU - 12/18/20
FGA	3, twice, last vs. SCU -12/30/20
3PM	1, at SUU - 12/18/20
3PA	2, at SUU - 12/18/20
FTM	2, at SUU - 12/18/20
FTA	2, (4x), last vs. SCU - 12/30/20

MISCELLANE	OUS	
	2020-21	Career
Double-FigurePTS		
20-plus Pts		
Double-Doubles		
3-plus AST		
3-plus STL		
3-plus3-pointFG		
Scoring Leader		
Rebound Leader		
Assist Leader		

#22 | SARA HAMSON | C | 6-7 | SR. | LINDON, UT | PLEASANT GROVE HS

2019-20 Highlights

- Team's rebounds (7.9) & blocks (4.72) leader, led the nation in total blocked shots (137) & in blocks per game (4.72)
- Led WCC in blocked shots & in field goal percentage (.560); ranked 4th in defensive rebounds (5.6) & 11th in offensive rebounds
- ▶ Tallied 10 games with double digits while recording four double-doubles
- On the year had a total of 202 points, 228 rebounds, 43 assists, 137 blocks and 17 steals
- Finished the year ranked 3rd all-time at BYU in career blocks with 336 (needing 4 to tie her sister Jennifer with 340 career blocks)
- Named the 2020 WCC Women's Basketball Defensive Player of the Year
- Named to the 2020 WCC Women's Basketball Second Team
- ▶ Named to the 2019-20 Preseason All-WCC Team
- Named to the 2020 Naismith Women's Basketball Defensive Player of the Year Semifinalist
- Named to the 2019-20 WCC Women's Basketball All-Academic Team

Personal

- > Parents are David and Tresa Spaulding Hamson; has two brothers and two sisters
- Sister Jennifer and mother Tresa are All-Americans playing basketball at BYU
- Competed on the BYU women's volleyball team for the 2017-18 season as well as the basketball team
- Majoring in Bioinformatics

HAMSON GAME BY GAME STATS (2020-21)

#22 HAMSON, Sara

				Tot	al	3-Pointe	ers	Free tl	hrows		Rebo	und	5							
Opponent	Date	GS	MIN	FG-FGA	PCT	3FG-3FGA	PCT	FT-FTA	PCT	OFF	DEF	тот	AVG	PF	Α	T/O	BLK	STL	PTS	AVG
vs LSU	11/27/2020	*	09:31	0-0	.000	0-0	.000	0-0	.000	0	3	3	3.0	4	1	0	1	1	0	0.0
vs Washington	11/28/2020	*	07:45	0-0	.000	0-0	.000	0-0	.000	0	1	1	2.0	0	0	0	0	0	0	0.0
at Utah St.	12/07/2020	*	12:00	1-2	.500	0-0	.000	0-0	.000	0	1	1	1.7	4	0	1	0	0	2	0.7
Montana St.	12/10/2020	*	15:02	2-2	1.000	0-0	.000	0-0	.000	1	6	7	3.0	3	1	0	3	1	4	1.5
at Southern Utah	12/18/2020	*	07:55	1-1	1.000	0-0	.000	0-0	.000	0	1	1	2.6	4	0	1	3	0	2	1.6
San Francisco	12/28/2020	*	13:29	4-5	.800	0-0	.000	1-2	.500	2	2	4	2.8	4	2	0	1	0	9	2.8
Santa Clara	12/30/2020	*	21:56	5-7	.714	0-0	.000	2-3	.667	4	4	8	3.6	2	0	0	5	1	12	4.1
at San Diego	01/04/2021	*	26:36	3-3	1.000	0-0	.000	1-2	.500	4	2	6	3.9	1	1	1	6	0	7	4.5
at Loyola Marymount	01/07/2021	*	14:54	1-1	1.000	0-0	.000	0-0	.000	0	2	2	3.7	0	1	1	2	2	2	4.2
Saint Mary's (CA)	01/14/2021	*	19:41	4-5	.800	0-1	.000	0-0	.000	1	2	3	3.6	2	0	0	4	1	8	4.6
Pacific	01/26/2021	*	25:46	6-9	.667	0-0	.000	0-0	.000	1	8	9	4.1	2	0	0	5	3	12	5.3
at Gonzaga	02/02/2021	*	16:37	2-3	.667	0-0	.000	0-0	.000	1	1	2	3.9	3	0	0	0	1	4	5.2
Pepperdine	02/04/2021	*	13:18	0-0	.000	0-0	.000	0-0	.000	1	0	1	3.7	1	0	1	0	0	0	4.8
Loyola Marymount	02/06/2021	*	16:23	3-3	1.000	0-0	.000	3-3	1.000	2	3	5	3.8	2	1	1	2	1	9	5.1
at Pepperdine	02/09/2021	*	21:30	1-2	.500	0-0	.000	0-0	.000	2	3	5	3.9	0	1	0	9	2	2	4.9
at Pacific	02/11/2021	*	15:00	3-5	.600	0-0	.000	0-0	.000	2	5	7	4.1	5	1	4	3	1	6	4.9
at Saint Mary's (CA)	02/13/2021	*	17:21	4-7	.571	0-0	.000	0-0	.000	1	2	3	4.0	1	0	1	1	3	8	5.1
Gonzaga	02/18/2021	*	24:12	5-6	.833	0-0	.000	0-0	.000	1	4	5	4.1	2	0	3	5	0	10	5.4
Portland	02/20/2021	*	11:37	1-4	.250	0-0	.000	0-0	.000	2	2	4	4.1	2	1	0	1	1	2	5.2
at Santa Clara	02/25/2021	*	18:17	2-3	.667	0-0	.000	2-4	.500	1	5	6	4.2	3	1	1	3	0	6	5.3
Totals		20	328:50	48-68	.706	0-1	.000	9-14	.643	26	57	83	4.2	45	11	15	54	18	105	5.3

Player Averages

Games Played	Minutes/ game	Points/ game	FG Pct	3FG Pct	FT Pct	Rebounds/ game	Assists/ game	Turnovers/ game	Assist/Turnover ratio	Steals/ game	Blocks/ game
20	16.4	5.3	70.6	0.0	64.3	4.2	0.6	0.8	0.7	0.9	2.7

2020-	21 SEASON HIGHS
PTS	12, vs. SCU - 12/30/20
REB	8, vs. SCU - 12/30/20
AST	2, vs. USF - 12/28/20
STL	2, at LMU - 1/7/21
BLK	6, at USD - 1/4/21
FGM	5, vs. SCU - 12/30/20
FGA	7, vs. SCU - 12/30/20
3PM	
3PA	
FTM	2, vs. SCU - 12/30/20
FTA	3, vs. SCU - 12/30/20

CAREER HIGHS PTS 18, twice, last vs. Utah – 11/29/19

FIJ	10, twice, last vs. Otal1 = 11/29/19
REB	20, at USF – 02/10/18
AST	3, vs. Gonzaga – 01/17/19
STL	2, 12, last vs. Gonzaga – 02/01/20
BLK	9, (4x), last at Portland – 01/30/20
FGM	9, vs. Utah - 11/29/19
FGA	11, at Portland – 01/30/20
3PM	
3PA	
FTM	10, vs. SCU -03/02/19
FTA	10, vs. SCU -03/02/19

MISCELLANEOUS 2020-21 Career Double-FigurePTS 1 18 20-plus Pts ---Double-Doubles 4 3-plus AST 1 3-plus STL ---3-plus3-pointFG ---Scoring Leader 3 **Rebound Leader** 26 Assist Leader ---

5

70

Blocks Leader

HAMSO	N CA	REEF	R STA	TISTI	CS (A	LL G	AMES	5)																	
Year	GP	GS	Min	Avg	FG	FGA	Pct	3FG	FGA	Pct	FT	FTA	Pct	Off	Def	TR	Avg	PF	FO	А	TO	Blk	Stl	Pts	Avg
2017-18	26	17	708	27.2	63	136	.463	0	0	.000	20	49	.408	59	142	201	7.7	83	5	13	49	112	13	146	5.6
2018-19	31	11	620	20.0	61	108	.565	0	0	.000	20	33	.606	70	113	183	5.9	74	0	24	37	87	20	142	4.6
2019-20	29	29	747	25.8	89	159	.560	0	0	.000	24	40	.600	67	161	228	7.9	74	1	15	43	137	17	202	7.0
2020-21	9	9	129	14.3	17	21	.810	0	0	.000	4	7	.571	11	22	33	3.7	22	0	6	4	21	5	38	4.2
TOTAL																									
HAMSO	N CA	REEF	R STA	TISTI	CS (C	ONF	EREN	CE G	AMES	5)															
Year	GP	GS	Min	Avg	FG	FGA	Pct	3FG	FGA	Pct	FT	FTA	Pct	Off	Def	TR	Avg	PF	FO	А	TO	Blk	Stl	Pts	Avg
2017-18	18	16	529	29.4	52	108	.481	0	0	.000	16	32	.500	50	107	157	8.7	58	4	7	37	79	9	120	6.7
2018-19	18	7	376	20.9	41	70	.586	0	0	.000	16	27	.593	42	73	115	6.4	46	0	16	28	58	16	98	5.4
2019-20	18	18	469	26.1	55	100	.550	0	0	.000	16	24	.667	39	104	143	7.9	45	0	10	23	95	9	126	7.0
2020-21																									
TOTAL	54	41	1400	25.9	148	280	.529	0	0	.000	48	82	.585	131	284	415	7.7	149	4	33	88	232	34	344	6.4

#32 | SIGNE GLANTZ | F | 6-1 | JR. | OSTERSUND, SWEDEN | LULEA GYMNASIE SKOLA

2019-20 Highlights

- ▶ Played in a total of 20 games including 10 in WCC action
- Averaged 0.8 points, 0.9 rebounds, 0.3 assists and 0.2 steals per contest
- Averaged nearly six minutes of playing time per game
- Had season highs in points with nine and in rebounds with five vs. Texas A&M Kingsville on No. 14
- + Had season bests in assists with two vs. Santa Clara on Jan. 25 and in steals with one at ASU on Dec. 6
- Concluded her sophomore campaign with a total of 16 points, 18 rebounds, five assists, four blocks and 16 steals

Personal

- Born in Ostersund, Sweden
- > Parents are Katarina Paulsson and Peter Glantz; has four sisters
- Undeclared Major



PLAYER PROFILES-17

2020-21 SEASON HIGHS PTS REB AST

STL BLK FGM

FGA 3PM 3PA

FTM

GLANTZ GAME BY GAME STATS (2019-20)

#32 GLANTZ, Signe

				Tota	al	3-Pointe	ers	Free th	rows		Rebo	und	5						
Opponent	Date	GS	MIN	FG-FGA	PCT	3FG-3FGA	PCT	FT-FTA	PCT	OFF	DEF	тот	AVG	PF	A T	O BLI	(STL	PTS	AVG
Pacific	01/26/2021		01:52	0-1	.000	0-0	.000	0-0	.000	0	1	1	1.0	0	1	0 0) 1	0	0.0
Pepperdine	02/04/2021		02:04	0-0	.000	0-0	.000	0-0	.000	0	0	0	0.5	0	1	0 0) 0	0	0.0
Loyola Marymount	02/06/2021		03:00	0-1	.000	0-1	.000	0-0	.000	0	0	0	0.3	0	1	0 0	0 (0	0.0
at Saint Mary's (CA)	02/13/2021		02:29	0-0	.000	0-0	.000	0-0	.000	0	1	1	0.5	0	0	0 0	0 (0	0.0
Totals		0	09:25	0-2	.000	0-1	.000	0-0	.000	0	2	2	0.5	0	3	0 0	1	0	0.0

Player Averages

2	layer A	werages										
	Games Played	Minutes/ game	Points/ game	FG Pct	3FG Pct		Rebounds/ game	Assists/ game	Turnovers/ game	Assist/Turnover ratio	Steals/ game	Blocks/ game
ĺ	4	2.4	0.0	0.0	0.0	0.0	0.5	0.8	0.0	3.0	0.3	0.0

FTA	
CAR	EER HIGHS
PTS	9, vs. TAMK – 11/14/19
REB	5 vs. TAMK – 11/14/19
AST	2, vs. Santa Clara – 01/25/20
STL	1, at ASU – 12/06/19
BLK	1, vs. SMC – 02/07/19
FGM	3, vs. TAMK – 11/14/19
FGA	5, vs. TAMK – 11/14/19
3PM	
3PA	
FTM	2, vs. TAMK – 11/14/19
FTA	2, vs. TAMK – 11/14/19

MISCELLANEOUS 19-20 Career Double-FigurePTS 20-plus Pts 20-plus Pts 20-plus Pts Double-Doubles 3-plus AST 3-plus STL 3-plus STL 3-plus 3-pointFG 5 Scoring Leader Rebound Leader Assist Leader 4

GLANT	Z GAF	REER	STAT	ISTIC	S (AL	_L GA	MES)																		
Year	GP	GS	Min	Avg	FG	FGA	Pct	3FG	FGA	Pct	FT	FTA	Pct	Off	Def	TR	Avg	PF	FO	A	TO	Blk	Stl	Pts	Avg
2018-19	11	0	38	3.5	2	5	.400	0	1	.000	0	0	.000	3	3	6	0.5	8	0	1	2	1	0	4	0.4
2019-20	20	0	115	5.8	6	26	.231	2	8	.250	2	3	.667	6	12	18	0.9	8	0	5	11	0	4	16	0.8
2020-21																									
TOTAL	31	0	153	4.9	8	31	.258	2	9	.222	2	3	.667	9	15	24	0.8	16	0	6	13	1	4	20	0.6
GLANT	Z CAF	REER	STAT	ISTIC	S (C	ONFE	RENC	E GA	MES)																
Year	GP	GS	Min	Avg	FG	FGA	Pct	3FG	FGA	Det															
					-	110/1	1.01	SFG	FGA	Pct	FT	FTA	Pct	Off	Def	TR	Avg	PF	FO	А	TO	Blk	Stl	Pts	Avg
2018-19	5	0	23	4.6	1	3	.333	0	PGA 0	.000	F1 0	FIA 0	Pct .000	Off 2	Def 3	TR 5	Avg 1.0	PF 6	FO 0	A 0	TO 1	Blk 1	Stl 0	Pts 2	Avg 0.4
2018-19 2019-20	5 10	0	23 43	4.6 4.3	1	-		0 0	0 4		F1 0 0	FIA 0 1			-		0		FO 0 0	A 0 2	TO 1 0	Blk 1 0	Stl 0 2	Pts 2 2	
	5 10	0	-	-	1	3	.333	0 0	0	.000	0 0	FIA 0 1	.000	2	3	5	1.0	6	FO 0 0	0	TO 1 0	Blk 1 0	0	2	0.4

#34 | KYRA BECKMAN | F | 6-2 | FR./RS | SNOHOMISH, WA| SNOHOMISH HS

In 2019-20

Injury redshirt

Before BYU

- > Three-year letterwinner in basketball
- Snohomish County 2017 Player of the Year
 2017 WESCO 3A Player of the Year
 2017 First Team, WESCO
 In 2016 team was 3A WESCO Champions

- Named Second-Team WESCO
- Named Second-Team All WIAA
- In 2015 tem was 4A WESCO Champions

- In 2015 team finished Second in 4A state championships
 Averaged 16 points, 10 rebounds, 2 steals, 3 blocks and 2 assists per game
 Played club basketball for Northwest Blazers, team was second in the nation in 2017

Personal

- Born in Seattle, Washington
- Parents are Kristin and Lance Beckman
- Has one sister and two brothers
- Both parents played basketball; sister currently plays for Northwest Blazers

BECKMAN GAME BY GAME STATS (2020-21)

#34 BECKMAN, Kyra

				Tot	al	3-Point	ers	Free t	hrows		Rebo	unds								
Opponent	Date	GS	MIN	FG-FGA	РСТ	3FG-3FGA	PCT	FT-FTA	PCT	OFF	DEF	тот	AVG	PF	A	T/O	BLK	STL	PTS	AVG
vs Washington	11/28/2020		04:43	0-1	.000	0-0	.000	0-0	.000	0	1	1	1.0	0	0	0	0	1	0	0.0
at Utah St.	12/07/2020		03:00	0-1	.000	0-0	.000	0-0	.000	0	1	1	1.0	0	0	1	0	0	0	0.0
Montana St.	12/10/2020		05:28	1-1	1.000	1-1	1.000	0-0	.000	0	1	1	1.0	0	0	0	0	0	3	1.0
San Francisco	12/28/2020		05:20	2-3	.667	0-0	.000	0-0	.000	1	- 4	5	2.0	1	0	0	0	0	- 4	1.8
Santa Clara	12/30/2020		06:25	0-2	.000	0-2	.000	0-0	.000	0	2	2	2.0	0	0	0	0	0	0	1.4
at Loyola Marymount	01/07/2021		03:19	1-3	.333	0-1	.000	0-0	.000	0	1	1	1.8	0	0	1	0	0	2	1.5
Saint Mary's (CA)	01/14/2021		02:44	0-1	.000	0-1	.000	0-0	.000	0	0	0	1.6	0	0	0	0	0	0	1.3
Pacific	01/26/2021		07:19	0-1	.000	0-0	.000	0-0	.000	0	4	4	1.9	0	2	1	0	0	0	1.1
at Gonzaga	02/02/2021		00:24	0-0	.000	0-0	.000	0-0	.000	0	0	0	1.7	0	0	0	0	0	0	1.0
Pepperdine	02/04/2021		02:27	0-0	.000	0-0	.000	0-0	.000	0	0	0	1.5	0	0	1	0	0	0	0.9
Loyola Marymount	02/06/2021		06:57	0-2	.000	0-1	.000	0-0	.000	0	3	3	1.6	2	0	1	0	0	0	0.8
at Pacific	02/11/2021		01:07	0-0	.000	0-0	.000	0-0	.000	0	0	0	1.5	0	0	1	0	0	0	0.8
at Saint Mary's (CA)	02/13/2021		03:09	0-2	.000	0-0	.000	0-0	.000	0	2	2	1.5	3	0	1	0	0	0	0.7
Totals		0	52:22	4-17	.235	1-6	.167	0-0	.000	1	19	20	1.5	6	2	7	0	1	9	0.7
Player Averages	5																			
Games Minutes/	/ Points/			IEG ET	r D/	ebounds/	Assis	te/ 1	Turnov	orel		ssist	/Ture	-	-		Stea	e/	Bloc	kel

Game	Minutes/	Points/	FG Pct	3FG	FT	Rebounds/	Assists/	Turnovers/	Assist/Turnover	Steals/	Blocks/
Playe	game	game		Pct	Pct	game	game	game	ratio	game	game
1	3 4.0	0.7	23.5	16.7	0.0	1.5	0.2	0.5	0.3	0.1	0.0



2020-	21 SEASON HIGHS
PTS	4, vs. USF - 12/28/20
REB	5, vs. USF - 12/28/20
AST	
STL	1, vs. Washington - 11/28/20
BLK	
FGM	2, vs. USF - 12/28/20
FGA	3, twice, last at LMU - 1/7/21
3PM	1, vs. MSU - 12/10/20
3PA	2, vs. SCU - 12/30/20
FTM	
FTA	

CAREER HIGHS

PTS	4, vs. USF - 12/28/20
REB	5, vs. USF - 12/28/20
AST	
STL	1, vs. Washington - 11/28/20
BLK	
FGM	2, vs. USF - 12/28/20
FGA	3, twice, last at LMU - 1/7/21
3PM	1, vs. MSU - 12/10/20
3PA	2, vs. SCU - 12/30/20
FTM	
FTA	

MISCELLANE	MISCELLANEOUS									
	2020-21	Career								
Double-FigurePTS										
20-plus Pts										
Double-Doubles										
3-plus AST										
3-plus STL										
3-plus3-pointFG										
Scoring Leader										
Rebound Leader										
Assist Leader										

BECKM	AN C	ARE	R ST	ATIST	rics ((ALL (GAME	S)	-											-	-				
Year	GP	GS	Min	Avg	FG	FGA	Pct	3FG	FGA	Pct	FT	FTA	Pct	Off	Def	TR	Avg	PF	FO	А	TO	Blk	Stl	Pts	Avg
2019-20																									
2020-21	6	0	28	4.7	4	11	.364	1	4	.250	0	0	.000	1	10	11	1.8	1	0	0	2	0	1	9	1.5
TOTAL																									
BECKM	AN C	ARE	R ST	ATIST	rics ((CONI	FERE		GAME	ES)	-	-				-	-	-			- -		-		
Year	GP	GS	Min	Avg	FG	FGA	Pct	3FG	FGA	Pct	FT	FTA	Pct	Off	Def	TR	Avg	PF	FO	А	TO	Blk	Stl	Pts	Avg
2019-20																									
2020-21																									
TOTAL																									

#42 | KAYLA BELLES-LEE | F | 6-2 | JR. | ITHICA, MI | ITHACA HIGH SCHOOL | MICHIGAN ST.

At Michigan State

- > Played two seasons at Michigan State averaging 5.3 points and 3.5 rebounds per game while playing just over 13 minutes a contest
- Played in 49 games while starting in 17
- In the two seasons with the Spartans, shot 45.4 percent from the field, 33.3 percent from 3-point range and 56.8 percent from the free-throw line
- ▶ Totaled 261 points, 170 rebounds, 39 blocks, 19 steals and 12 assists
- At MSU recorded career highs in points with 19 (at Penn St., 1/9/20), in rebounds with 13 (at Rutgers, 1/20/20), in blocks with 4 (vs. Ohio St.,1/16/20), in steals with 3 (vs. Hartford,11/24/19), in assists with 2 (at Illinois, 2/26/20)
- ▶ Had career bests in field goals made with eight (at Penn St., 1/9/20), in field goal attempts with 11 (three times, last vs. Penn St., 3/1/20, in free throws made with 4 (three times, last at Northwestern, 2/10/20), free throw attempts with 6 (twice, last vs. Detroit Mercy, 11/8/19)

Before BYU

- Received the Kim Archer Character Award at the 2019 banguet
- Missed senior year with an injury
 Led Ithaca to a 65-10 record over her three seasons
- > Averaged 14.5 points and 13.2 rebounds as a freshman and finished her junior year averaging 19 points, 13 rebounds and three blocked shots per game
- Named the MLive Saginaw News Girls Basketball Player of the Year following her junior season
- $\verb+ Led the Yellow jackets to three-straight Tri-Valley Conference West Division titles, which included a run to the Class CF in al Fourtheorem Conference West Division titles, which included a run to the Class CF in al Fourtheorem Conference West Division titles, which included a run to the Class CF in al Fourtheorem Conference West Division titles, which included a run to the Class CF in al Fourtheorem Conference West Division titles, which included a run to the Class CF in al Fourtheorem Conference West Division titles, which included a run to the Class CF in al Fourtheorem Conference West Division titles, which included a run to the Class CF in al Fourtheorem Conference West Division titles, which included a run to the Class CF in al Fourtheorem Conference West Division titles, which included a run to the Class CF in al Fourtheorem Conference West Division titles, which included a run to the Class CF in al Fourtheorem Conference West Division titles, which included a run to the Class CF in al Fourtheorem Conference West Division titles, which included a run to the Class CF in al Fourtheorem Conference West Division titles, which included a run to the Class CF in al Fourtheorem Conference West Division titles, which included a run to the Class CF in al Fourtheorem Conference West Division titles, which included a run to the Class CF in al Fourtheorem Conference West Division titles, which included a run to the Class CF in al Fourtheorem Conference West Division titles, which included a run to the Class CF in al Fourtheorem Conference West Division titles, which included a run to the Class CF in al Fourtheorem Conference West Division titles, which included a run to the Class CF in al Fourtheorem Conference West Division titles, which included a run to the Class CF in al Fourtheorem Conference West Division titles, which included a run to the Class CF in al Fourtheorem Conference West Division titles, which included a run to the Class CF in al Fourtheorem Conference West Division titles, which included a run$ her sophomore year
- Three time Lansing State Journal "Dream Team"

Personal

- Born in Michigan
- She's married to Kolby Lee, a member of BYU's men's basketball team

Total

PCT

.000

.500

.000

.667

1.000

FG-FGA

0-0

1-2

1-1

0-0

2-3

3FG FT

Pct Pct

0.0 0.0

GS MIN

01:50

01:35

02:00

01:24

0 06:49

FG Pct

Date

02/04/2021

02/06/2021

02/13/2021

02/18/2021

Points/

game

1.0 66.7 3-Pointers

.000 0-0

.000 0-0

.000 0-0

.000 0-0

.000 0-0 .000 1 1

Assists/

game

0.0

0-0

0-0

0-0

0-0

0-0

0.5

Rebounds/

game

Free throws

3FG-3FGA PCT FT-FTA PCT OFF DEF TOT AVG PF A T/O

.000 0 1

.000 11 0

.000 0 0

.000

Turnovers/

game

0.0

Rebounds

1 1.0 0 0 0 1 1.0 0 0 0

> 1 0 0 13 0 2 1.3

2 0.5 2 0 0

0 0 0 0.5 1 0 0 0 0 0 1.0

0.0

1 0

0.0

Steals/

game

4 1.0

Blocks/

game

0.3

0 0.7

Assist/Turnover

ratio

- Parents are Douglas and Shannon Belles
- Has six brothers and sisters
- Majoring in family studies

#42 BELLES-LEE, Kayla

Opponent

Pepperdine

Gonzaga

Played

Totals

Loyola Marymount

at Saint Mary's (CA)

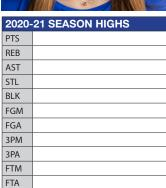
Player Averages Games

4

Minutes/

game

1.7



CAR	EER HIGHS
PTS	
REB	
AST	
STL	
BLK	
FGM	
FGA	
3PM	
3PA	
FTM	
FTA	

MISCELLANEOUS											
	2020-21	Career									
Double-FigurePTS											
20-plus Pts											
Double-Doubles											
3-plus AST											
3-plus STL											
3-plus3-pointFG											
Scoring Leader											
Rebound Leader											
Assist Leader											

BELLES	-LEE	CAR	EER S	STATI	STIC	S (ALI	_ GAN	MES)																	
Year	GP	GS	Min	Avg	FG	FGA	Pct	3FG	FGA	Pct	FT	FTA	Pct	Off	Def	TR	Avg	PF	FO	A	TO	Blk	Stl	Pts	Avg
2020-21																									
TOTAL																									
	BELLES-LEE CAREER STATISTICS (CONFERENCE GAMES)																								
BELLES	-LEE	CAR	EER S	STATI	STIC	s (CO	NFEF	RENCI	E GAN	MES)															
BELLES Year	GP	GS	EER S Min	STATI Avg	STIC: FG	S (CO FGA	NFEF Pct	SENCI 3FG	e gai Fga	MES) Pct	FT	FTA	Pct	Off	Def	TR	Avg	PF	FO	A	TO	Blk	Stl	Pts	Avg
						<u>`</u>				<u> </u>	FT	FTA	Pct	Off	Def	TR	Avg	PF	FO	A	TO	Blk	Stl	Pts	Avg

	BLK	
	FGM	
	FGA	
BLK STL PTS AVG	3PM	
0 0 0 0.0	3PA	
0 0 2 10	CTA A	



#4 | DEVRY MILLETT | G | 5-10 | SO. | FOLSOM, CA | FOLSOM HS

2019-20 Highlights

- > Played in a total of four games on the year, two were WCC foes San Francisco and Santa Clara
- Played the most minutes (4) at home vs. Texas A&M Kingsville
- Scored three points for season bests vs. Texas A&M Kingsville
- Averaged 2.7 minutes of playing time

Before BYU

- > Three-year letterwinner in basketball
- All-league First Team, Sierra Foothill League
- Bulldog Blood Award
- CSF Lifetime member
- Member of high school student government
- Played club basketball for Cal Stars

Personal

- ▶ Born in Folsom, California Parents are Bret and Denise Millett

#3 | KATE VORWALLER | G | 5-9 | FR. | SALT LAKE CITY, UT | SKYLINE HS

Before BYU

- Four-year letterwinner in basketball
- Member of the 2016-17 4A state championship team
- > 2020 Deseret News 5A All-State second team
- 2019-20 averaged 13.0 points, 5.0 rebounds, 3.3 assists per game
 Played club basketball for Salt Lake Metro, where she was a two-time team MVP
- Skyline HS Golden Talon Recipient (Valedictorian)
- Graduated on the High Honor Roll
- Member of the National Honors Society
- Also recruited by Westminster, West Point and Southern Virginia University

Personal

- > Parents are John and Tricia Vorwaller
- Has an older brother, a younger brother and a younger sister



Before BYU

- Four-year letterwinner in basketball
- Two-time First Team All-Region
- District Player of the Year 2018-10
- Two-time First Team All-Conference
- Named First Team All-State 2019-20
- Named Second Team All-State 2018-19
- Broke school record in blocks in a game (11)
- Recorded a career-high in points in a game (38)
- Played for Catoctin Basketball Club

Personal

- Born in San Diego, California
- Parents are Shanadee & Christopher
- Has two sisters and four brothers









2020-21 BYU Women's Basketball Season Box Score All games

Page 1/1 as of Feb 26, 2021

Game Records

Record	Overall	Home	Away	Neutral
ALL GAMES	17-3	9-0	7-2	1-1
CONFERENCE	13-2	8-0	5-2	0-0
NON-CONFERENCE	4-1	1-0	2-0	1-1

Team Box Score

No	Player				Tota	Total 3-Point		F-Thr	ow		Rebounds											
NO.	Player	GP-GS	MIN	AVG	FG-FGA	FG%	3FG-FGA	3FG%	FT-FTA	FT%	OFF	DEF	тот	AVG	PF	DQ	Α	то	BLK	STL	PTS	AVG
2	GONZALES, Shaylee	20-20	679:30	34.0	144-308	.468	33-98	.337	43-59	.729	38	63	101	5.1	37	0	76	63	4	49	364	18.2
13	HARDING, Paisley	20-20	593:40	29.7	97-237	.409	33-100	.330	44-60	.733	10	33	43	2.2	49	2	67	40	0	13	271	13.6
12	GUSTIN, Lauren	19-19	618:54	32.6	98-200	.490	0-2	.000	39-58	.672	70	175	245	12.9	40	1	39	42	5	19	235	12.4
10	GRAHAM, Tegan	20-1	483:23	24.2	61-122	.500	33-73	.452	8-12	.667	13	46	59	3.0	47	2	43	30	11	15	163	8.2
5	ALBIERO, Maria	20-20	598:09	29.9	35-107	.327	16-57	.281	21-24	.875	5	56	61	3.1	37	1	69	40	1	13	107	5.4
22	HAMSON, Sara	20-20	328:50	16.4	48-68	.706	0-1	.000	9-14	.643	26	57	83	4.2	45	1	11	15	54	18	105	5.3
11	SMILER, Kaylee	19-0	321:41	16.9	21-55	.382	16-41	.390	2-2	1.000	2	19	21	1.1	22	0	23	15	7	11	60	3.2
15	PERRI, Malli	18-0	146:28	8.1	17-41	.415	3-15	.200	0-0	.000	10	16	26	1.4	23	0	6	7	7	1	37	2.1
21	WHITE, Tahlia	16-0	114:43	7.2	9-21	.429	6-10	.600	5-8	.625	5	8	13	0.8	10	0	5	9	1	5	29	1.8
3	VORWALLER, Kate	3-0	05:26	1.8	2-3	.667	1-1	1.000	0-2	.000	0	0	0	0.0	2	0	0	1	0	1	5	1.7
42	BELLES-LEE, Kayla	4-0	06:49	1.7	2-3	.667	0-0	.000	0-0	.000	1	1	2	0.5	2	0	0	0	1	0	4	1.0
14	UGWU, Babalu	4-0	22:33	5.6	1-7	.143	0-3	.000	2-2	1.000	2	4	6	1.5	3	0	0	3	1	1	4	1.0
34	BECKMAN, Kyra	13-0	52:22	4.0	4-17	.235	1-6	.167	0-0	.000	1	19	20	1.5	6	0	2	7	0	1	9	0.7
4	MILLETT, Devry	7-0	14:47	2.1	1-6	.167	0-2	.000	0-0	.000	0	0	0	0.0	1	0	0	2	0	1	2	0.3
32	GLANTZ, Signe	4-0	09:25	2.4	0-2	.000	0-1	.000	0-0	.000	0	2	2	0.5	0	0	3	0	0	1	0	0.0
1	STEVENSON, Megan	2-0	03:21	1.7	0-0	.000	0-0	.000	0-0	.000	0	0	0	0.0	0	0	0	4	0	0	0	0.0
Теа	m										33	40	73					13				
Tot	al	20	4000		540-1197	.451	142-410	.346	173-241	.718	216	539	755	37.8	324	7	344	291	92	149	1395	69.8
Ор	ponents	20	4005		406-1150	.353	123-410	.300	242-321	.754	214	455	669	33.5	293	4	223	294	50	160	1177	58.9

Score by Periods

Team	1st	2nd	3rd	4th	ОТ	тот
BYU	391	342	373	289	0	1395
Opponents	268	315	285	309	0	1177



2020-21 BYU Women's Basketball Overall Team Statistics All games

Page 1/1 as of Feb 26, 2021

Team Statistics

	BYU	OPP
Scoring	1395	1177
Points per game	69.8	58.9
Scoring margin	+10.9	-
Field goals-att	540-1197	406-1150
Field goal pct	.451	.353
3 point fg-att	142-410	123-410
3-point FG pct	.346	.300
3-pt FG made per game	7.1	6.2
Free throws-att	173-241	242-321
Free throw pct	.718	.754
F-Throws made per game	8.7	12.1
Rebounds	755	669
Rebounds per game	37.8	33.5
Rebounding margin	+4.3	-
Assists	344	223
Assists per game	17.2	11.2
Turnovers	291	294
Turnovers per game	14.6	14.7
Turnover margin	+0.2	-
Assist/turnover ratio	1.2	0.8
Steals	149	160
Steals per game	7.5	8.0
Blocks	92	50
Blocks per game	4.6	2.5
Winning streak	8	-
Home win streak	9	-
Attendance	1219	679
Home games-Avg/Game	9-135	9-75
Neutral site-Avg/Game	-	2-0

Score by Periods

Team	1st	2nd	3rd	4th	ОТ	тот
BYU	391	342	373	289	0	1395
Opponents	268	315	285	309	0	1177



2020-21 BYU Women's Basketball Season Schedule/Results & Leaders All games

Page 1/1 as of Feb 26, 2021

Game Records

Record	Overall	Home	Away	Neutral
ALL GAMES	17-3	9-0	7-2	1-1
CONFERENCE	13-2	8-0	5-2	0-0
NON-CONFERENCE	4-1	1-0	2-0	1-1

Team Results

Date	Opponent	Score Att.		High Points	High Rebounds		
11/27/2020	vs LSU	W	67-51	0	(30) GONZALES, Shaylee	(14) GUSTIN, Lauren	
11/28/2020	vs Washington	L	48-77	0	(13) GUSTIN, Lauren	(10) GUSTIN, Lauren	
12/07/2020	at Utah St.	W	87-66	425	(27) GONZALES, Shaylee	(17) GUSTIN, Lauren	
12/10/2020	Montana St.	W	72-58	125	(18) GONZALES, Shaylee	(7) HAMSON, Sara	
12/18/2020	at Southern Utah	W	84-74	254	(26) GONZALES, Shaylee	(13) GUSTIN, Lauren	
12/28/2020	San Francisco	W	70-46	145	(16) GONZALES, Shaylee	(17) GUSTIN, Lauren	
12/30/2020	Santa Clara	W	76-50	137	(20) GONZALES, Shaylee	(11) GUSTIN, Lauren	
01/04/2021	at San Diego	L	56-58	0	(21) GONZALES, Shaylee	(18) GUSTIN, Lauren	
01/07/2021	at Loyola Marymount	W	71-57	0	(20) GONZALES, Shaylee	(14) GUSTIN, Lauren	
01/14/2021	Saint Mary's (CA)	W	80-63	163	(20) HARDING, Paisley	(16) GUSTIN, Lauren	
01/26/2021	Pacific	W	81-60	127	(23) GONZALES, Shaylee	(9) HAMSON, Sara	
02/02/2021	at Gonzaga	L	56-63	0	(17) HARDING, Paisley	(10) GUSTIN, Lauren	
02/04/2021	Pepperdine	W	75-61	159	(27) GUSTIN, Lauren	(20) GUSTIN, Lauren	
02/06/2021	Loyola Marymount	W	69-50	83	(14) HARDING, Paisley	(8) GONZALES, Shaylee	
02/09/2021	at Pepperdine	W	57-43	0	(20) HARDING, Paisley	(10) GUSTIN, Lauren	
02/11/2021	at Pacific	W	65-52	0	(14) HARDING, Paisley	(13) GUSTIN, Lauren	
				(14) GONZALES, Shaylee			
02/13/2021	at Saint Mary's (CA)	W	79-61	0	(28) HARDING, Paisley	(12) GUSTIN, Lauren	
02/18/2021	Gonzaga	W	61-56	153	(16) GONZALES, Shaylee	(10) GUSTIN, Lauren	
02/20/2021	Portland	W	75-68	127	(26) GONZALES, Shaylee	(16) GUSTIN, Lauren	
02/25/2021	at Santa Clara	W	66-63	0	(20) GONZALES, Shaylee	(13) GUSTIN, Lauren	

Attendance Summary

	Games	Attend	Avg/Game
Home	9	1219	135
Away	9	679	75
Neutral	2	0	0
Tabal	20	1000	05

TEAM STATS-24



2020-21 BYU Women's Basketball Points-rebounds-assists All games

Page 1/1 as of Feb 26, 2021

12/30/2020 01/04/2021 01/07/2021 01/14/2021 01/26/2021 02/02/2021 02/04/2021	48-77 87-66 72-58 84-74 70-46 76-50 56-58 71-57 80-63 81-60	L W W W W L W	1 STEVENSON, DNP DNP DNP DNP DNP DNP DNP DNP DNP ONP 0-0-0	2 GONZALES,S 30.4.3 5-6-0 27.4.3 18-3-3 26-5-4 16-6-6 20-8-3 21-8-3 20-3-5	3 VORWALLER, DNP DNP DNP DNP DNP DNP DNP DNP	DNP DNP 2-0-0 0-0-0 DNP 0-0-0 0-0-0	8-1-4 4-1-2 7-6-2 5-4-4 8-1-7 0-6-2	10 GRAHAM,TEG 7-4-3 8-1-0 7-1-3 9-2-1 4-5-4 5-3-2	11 SMILER,KAY 3-1-0 6-0-0 0-2-2 9-1-2 3-1-1 5-0-1	6-14-3 13-10-3 21-17-3 8-5-2 19-13-0	13-1-1 9-1-2 14-4-3 11-0-6 15-0-3	14 UGWU,BABAL 0-0-0 2-1-0 2-2-0 0-3-0 DNP	0-0-1 0-2-0 5-3-0 3-4-0 2-1-0
11/28/2020 12/07/2020 12/10/2020 12/18/2020 12/28/2020 01/04/2021 01/07/2021 01/07/2021 01/26/2021 02/02/2021	48-77 87-66 72-58 84-74 70-46 76-50 56-58 71-57 80-63 81-60	L W W W U U U W	DNP DNP DNP DNP DNP DNP DNP DNP DNP	30-4-3 5-6-0 27-4-3 18-3-3 26-5-4 16-6-6 20-8-3 21-8-3	DNP DNP DNP DNP DNP DNP DNP DNP	DNP DNP 2-0-0 0-0-0 DNP 0-0-0 0-0-0	8-1-4 4-1-2 7-6-2 5-4-4 8-1-7 0-6-2	7-4-3 8-1-0 7-1-3 9-2-1 4-5-4	3-1-0 6-0-0 0-2-2 9-1-2 3-1-1	6-14-3 13-10-3 21-17-3 8-5-2 19-13-0	13-1-1 9-1-2 14-4-3 11-0-6 15-0-3	0-0-0 2-1-0 2-2-0 0-3-0 DNP	0-0-1 0-2-0 5-3-0 3-4-0 2-1-0
11/28/2020 12/07/2020 12/10/2020 12/18/2020 12/28/2020 01/04/2021 01/07/2021 01/07/2021 01/26/2021 02/02/2021	48-77 87-66 72-58 84-74 70-46 76-50 56-58 71-57 80-63 81-60	L W W W U U U W	DNP DNP DNP DNP DNP DNP DNP DNP DNP	5-6-0 27-4-3 18-3-3 26-5-4 16-6-6 20-8-3 21-8-3	DNP DNP DNP DNP DNP DNP DNP	DNP 2-0-0 0-0-0 DNP 0-0-0 0-0-0	4-1-2 7-6-2 5-4-4 8-1-7 0-6-2	8-1-0 7-1-3 9-2-1 4-5-4	6-0-0 0-2-2 9-1-2 3-1-1	13-10-3 21-17-3 8-5-2 19-13-0	9-1-2 14-4-3 11-0-6 15-0-3	2-1-0 2-2-0 0-3-0 DNP	0-2-0 5-3-0 3-4-0 2-1-0
12/07/2020 12/10/2020 12/18/2020 12/28/2020 12/30/2020 01/04/2021 01/04/2021 01/24/2021 02/02/2021 02/04/2021	87-66 72-58 84-74 70-46 76-50 56-58 71-57 80-63 81-60	W W W W L W	DNP DNP DNP DNP DNP DNP DNP DNP	27-4-3 18-3-3 26-5-4 16-6-6 20-8-3 21-8-3	DNP DNP DNP DNP DNP DNP	2-0-0 0-0-0 DNP 0-0-0 0-0-0	7-6-2 5-4-4 8-1-7 0-6-2	7-1-3 9-2-1 4-5-4	0-2-2 9-1-2 3-1-1	21-17-3 8-5-2 19-13-0	14-4-3 11-0-6 15-0-3	2-2-0 0-3-0 DNP	5-3-0 3-4-0 2-1-0
12/10/2020 12/18/2020 12/28/2020 12/30/2020 01/04/2021 01/07/2021 01/14/2021 01/26/2021 02/02/2021	72-58 84-74 70-46 76-50 56-58 71-57 80-63 81-60	W W W L W W	DNP DNP DNP DNP DNP DNP DNP	18-3-3 26-5-4 16-6-6 20-8-3 21-8-3	DNP DNP DNP DNP	0-0-0 DNP 0-0-0 0-0-0	5-4-4 8-1-7 0-6-2	9-2-1 4-5-4	9-1-2 3-1-1	8-5-2 19-13-0	11-0-6 15-0-3	0-3-0 DNP	3-4-0 2-1-0
12/18/2020 12/28/2020 12/30/2020 01/04/2021 01/07/2021 01/14/2021 01/26/2021 02/02/2021 02/02/2021 02/02/2021	84-74 70-46 76-50 56-58 71-57 80-63 81-60	W W L W W	DNP DNP DNP DNP DNP DNP	26-5-4 16-6-6 20-8-3 21-8-3	DNP DNP DNP	DNP 0-0-0 0-0-0	8-1-7 0-6-2	4-5-4	3-1-1	19-13-0	15-0-3	DNP	2-1-0
12/28/2020 12/30/2020 01/04/2021 01/07/2021 01/14/2021 01/26/2021 02/02/2021 02/02/2021	70-46 76-50 56-58 71-57 80-63 81-60	W W L W W	DNP DNP DNP DNP	16-6-6 20-8-3 21-8-3	DNP DNP	0-0-0 0-0-0	0-6-2						
12/30/2020 01/04/2021 01/07/2021 01/14/2021 01/26/2021 02/02/2021 02/04/2021	76-50 56-58 71-57 80-63 81-60	W L W W	DNP DNP DNP	20-8-3 21-8-3	DNP	0-0-0				15-17-2	15-1-2	DNP	0-2-0
01/04/2021 01/07/2021 01/14/2021 01/26/2021 02/02/2021 02/04/2021	56-58 71-57 80-63 81-60	L W W	DNP DNP	21-8-3			7-4-10	8-1-2	3-0-2	12-11-1	8-1-3	DNP	5-4-0
01/07/2021 01/14/2021 01/26/2021 02/02/2021 02/04/2021	71-57 80-63 81-60	W W	DNP		DINF	DNP	5-2-3	7-3-2	5-0-2	6-18-2	5-2-2	DNP	DNP
01/14/2021 01/26/2021 02/02/2021 02/04/2021	80-63 81-60	W		20-3-5	DNP	DNP	3-3-1	14-3-5	9-1-1	11-14-2	10-3-1	DNP	0-0-0
01/26/2021 02/02/2021 02/04/2021	81-60		0-0-0	19-6-6	2-0-0	0-0-0	5-1-5	6-2-0	DNP	12-16-3	20-2-5	DNP	6-1-0
02/02/2021 02/04/2021		vv	0-0-0	23-7-6	0-0-0	0-0-0	7-6-6	15-6-1	1	DNP	7-2-3	DNP	6-1-0
02/04/2021	20-03			1 1		1		1	3-3-0	1		1	1
			DNP	12-3-3	DNP	DNP	7-2-4	9-4-0	3-2-1	4-10-1	17-2-3	DNP	0-0-0
		W	DNP	11-8-4	3-0-0	0-0-0	10-2-1	7-2-4	0-2-4	27-20-0	9-0-5	DNP	2-0-1
			DNP	8-8-6	DNP	DNP	9-3-1	13-4-1	4-1-2	6-6-3	14-2-3	DNP	4-5-2
		W	DNP	16-7-3	DNP	DNP	3-4-4	8-4-2	0-3-2	8-10-1	20-5-5	DNP	DNP
				1			1		1		1	1	4-1-1
									1	1			0-1-1
				1		1	1		1	1	1	1	0-0-0
				1 1		1	1	i	1	1		1	0-0-0
02/25/2021	66-63	W	DNP	20-3-1	DNP	DNP	0-1-1	11-1-3	3-0-1	14-13-3	12-5-10	DNP	0-0-0
Date	Score		21	22	32	34	42]					
							Y BELLES-LEE						
			0-0-0	0-3-1	DNP	DNP	DNP						
11/28/2020	48-77	L	1-2-1	0-1-0	DNP	0-1-0	DNP						
12/07/2020	87-66	W	0-0-0	2-1-0	DNP	0-1-0	DNP						
12/10/2020	72-58	W	2-1-1	4-7-1	DNP	3-1-0	DNP						
12/18/2020	84-74	W	5-0-0	2-1-0	DNP	DNP	DNP						
12/28/2020	70-46	W	1-0-0	9-4-2	DNP	4-5-0	DNP	1					
12/30/2020	76-50	W	1-2-0	12-8-0	DNP	0-2-0	DNP						
01/04/2021	56-58	L	DNP	7-6-1	DNP	DNP	DNP	1					
01/07/2021	71-57	W	0-1-0	2-2-1	DNP	2-1-0	DNP	1					
01/14/2021	80-63	W	2-2-2	8-3-0	DNP	0-0-0	DNP	1					
01/26/2021	81-60	W	8-2-0	12-9-0	0-1-1	0-4-2	DNP	1					
02/02/2021	56-63	L	0-0-0	4-2-0	DNP	0-0-0	DNP	1					
		W	6-1-1	0-1-0	0-0-1	0-0-0	0-1-0	1					
		W	0-2-0	9-5-1	0-0-1	0-3-0	2-1-0	1					
		W	DNP	2-5-1	DNP	DNP	DNP	1					
					1		DNP	1					
					1		1	1					
					1			1					
				1	1			1					
	02/11/2021 02/13/2021 02/13/2021 02/18/2021 02/25/2021 02/25/2021 11/27/2020 11/27/2020 12/10/2020 12/10/2020 12/10/2020 12/04/2020 01/04/2021 01/04/2021 01/04/2021 02/04/2021 02/04/2021 02/04/2021 02/04/2021 02/04/2021 02/04/2021 02/04/2021 02/04/2021 02/04/2021 02/04/2021 02/04/2021 02/04/2021 02/04/2021 02/04/2021 02/04/2021 02/04/2021 02/13/2021 02/13/2021 02/13/2021 02/18/2021	02/13/2021 79-61 02/13/2021 61-56 02/25/2021 75-68 02/25/2021 66-63 Date Score 11/27/2020 67-51 11/28/2020 48-77 12/07/2020 87-66 12/18/2020 70-46 12/18/2020 70-46 12/30/2020 70-56 01/04/2021 56-58 01/04/2021 56-63 02/02/2021 81-66 02/02/2021 81-66 02/02/2021 81-66 02/02/2021 56-63 02/04/2021 56-63 02/04/2021 56-63 02/04/2021 56-63 02/04/2021 56-63 02/04/2021 56-63 02/04/2021 56-63 02/04/2021 56-63 02/04/2021 56-63 02/04/2021 56-53 02/04/2021 56-53 02/11/2021 65-52 02/13/2021 75-61 <td< td=""><td>02/11/2021 65-52 W 02/13/2021 79-61 W 02/18/2021 61-56 W 02/19/2021 75-68 W 02/20/2021 75-68 W 02/25/2021 66-51 W 02/25/2021 67-51 W 11/27/2020 67-51 W 11/28/2020 48-77 L 12/10/2020 72-58 W 12/10/2020 76-50 W 12/10/2020 76-50 W 12/0/2020 76-55 L 01/04/2021 56-58 L 01/04/2021 81-60 W 02/02/2021 81-60 W 02/02/2021 81-60 W 02/02/2021 56-63 L 02/04/2021 75-61 W 02/04/2021 56-50 W 02/04/2021 57-63 W 02/04/2021 56-50 W 02/04/2021 57-54 W <td>02/11/2021 65-52 W DNP 02/13/2021 79-61 W DNP 02/13/2021 79-61 W DNP 02/12/2021 75-68 W DNP 02/22/2021 66-63 W DNP 02/25/2021 66-63 W DNP 02/25/2021 66-63 W DNP 02/25/2021 67-51 W 0-0-0 11/28/2020 67-51 W 0-0-0 12/07/2020 67-54 W 0-0-0 12/10/2020 87-66 W 0-0-0 12/10/2020 72-58 W 2-1-1 12/10/2020 70-46 W 1-0-0 12/30/2020 70-46 W 1-0-0 12/30/2020 70-55 K DNP 01/04/2021 71-57 W 0-1-0 01/04/2021 81-63 W 82-20 01/04/2021 81-63 W 82-20 02/02/2021</td><td>02/11/2021 65-52 W DNP 14-4-4 02/13/2021 79-61 W DNP 16-4-3 02/18/2021 61-56 W DNP 16-3-7 02/20/2021 75-68 W DNP 26-1-3 02/25/2021 66-63 W DNP 26-1-3 02/25/2021 66-63 W DNP 20-1-1 12/27/2020 67-51 W 0-0-0 0-3-1 11/28/2020 67-51 W 0-0-0 0-3-1 11/28/2020 67-51 W 0-0-0 0-3-1 12/07/2020 67-51 W 0-0-0 0-1-0 12/07/2020 87-64 W 0-0-0 2-1-0 12/18/2020 84-77 L 1-2-1 0-1-0 12/07/2020 70-56 W 0-1-0 2-1-0 12/30/2020 70-56 W 10-0 9-4-2 12/30/2021 71-57 W 0-1-0 2-2-1 01/04</td><td>02/11/2021 65-52 W DNP 14-4-4 DNP 02/13/2021 79-61 W DNP 16-4-3 DNP 02/13/2021 79-61 W DNP 16-3-7 DNP 02/13/2021 75-68 W DNP 26-1-3 DNP 02/20/2021 75-68 W DNP 20-1-3 DNP 02/25/2021 66-63 W DNP 20-1-3 DNP 02/25/2021 66-63 W DNP 20-1-3 DNP 02/25/2021 66-64 W DNP 20-3-1 DNP 11/27/2020 67-51 W 0-0-0 0-3-1 DNP 12/07/2020 84-77 L 1-2-1 0-1-0 DNP 12/10/2020 72-58 W 2-1-1 4-7-1 DNP 12/10/2020 72-58 W 2-1-0 21-0 DNP 12/10/2020 75-56 W 1-2-0 2-1-0 DNP 12/1</td><td>02/11/2021 65-52 W DNP 14-4-4 DNP DNP 02/13/2021 79-61 W DNP 16-4-3 DNP DNP 02/13/2021 79-61 W DNP 16-3-7 DNP DNP 02/13/2021 75-68 W DNP 26-1-3 DNP DNP 02/20/2021 75-68 W DNP 20-3-1 DNP DNP 02/25/2021 66-63 W DNP 20-3-1 DNP DNP 02/25/2021 66-63 W 0-0-0 0-3-1 DNP DNP 11/27/2020 67-51 W 0-0-0 2-1-0 DNP 0-1-0 12/07/2020 87-65 W 0-0-0 2-1-0 DNP 0-1-0 12/18/2020 84-74 W 5-0-0 2-1-0 DNP DNP 12/28/2020 70-56 W 1-0-0 9-4-2 DNP 0-0-0 12/30/2020 76-58 L DNP<td>02/11/2021 65-52 W DNP 14-4-4 DNP DNP 9-6-3 02/13/2021 79-61 W DNP 16-4-3 DNP DNP 25-4 02/13/2021 61-56 W DNP 16-3-7 DNP DNP 25-4 02/13/2021 65-63 W DNP 20-3-7 DNP DNP 21-3 02/25/2021 66-63 W DNP 20-3-1 DNP DNP 21-3 02/25/2021 66-63 W DNP 20-3-1 DNP DNP 0-1-1 02/25/2021 66-63 W 0-0-0 0-3-1 DNP DNP DNP 11/27/2020 67-51 W 0-0-0 2-1-0 DNP DNP DNP 12/07/2020 84-74 W 5-0-0 2-1-0 DNP DNP DNP 12/13/2020 70-46 W 1-0-0 9-4-2 DNP DNP DNP 12/14/2020 84-74</td><td>02/11/2021 65-52 W DNP 14.4.4 DNP DNP 9-6-3 5-5-2 02/13/2021 79-61 W DNP 16-4-3 DNP DNP 2-5-4 7-3-1 02/13/2021 61-56 W DNP 16-3-7 DNP DNP 62-22 51-2 02/20/2021 75-68 W DNP 261-3 DNP DNP 21-13 84-5 02/25/2021 66-63 W DNP 20-31 DNP DNP 0.1-1 11-1-3 0/25/2021 66-75 W 0-0-0 0-3-1 DNP DNP DNP 11/27/2020 67-51 W 0-0-0 2-1-0 DNP DNP DNP 12/07/2020 84-74 W 5-0-0 2-1-0 DNP DNP DNP 12/10/2020 72-58 W 2-1-1 4-71 DNP DNP DNP 12/13/2020 70-46 W 1-0-0 94-2 DNP</td><td>02/11/2021 65-52 W DNP 14-4-4 DNP DNP 9-6-3 5-5-2 0-0-4 02/13/2021 79-61 W DNP 16-4-3 DNP DNP 2-5-4 7-3-1 0-2-0 02/13/2021 61-56 W DNP 16-3-7 DNP DNP 62-2 5-1-2 2-2-0 02/20/2021 75-68 W DNP 26-1-3 DNP DNP 0-10 11-1-3 3-01 02/25/2021 66-5 W DNP 20-3-1 DNP DNP 0-1-1 11-1-3 3-01 02/25/2021 66-7 W 0-0-0 0-3-1 DNP DNP DNP 11/27/2020 67-51 W 0-0-0 2-1-0 DNP DNP DNP 12/17/2020 87-66 W 0-0-0 2-1-0 DNP DNP DNP 12/18/2020 74-58 W 2-1-1 4-7-1 DNP DNP DNP DNP</td><td>02/11/2021 65-52 W DNP 14-4-4 DNP DNP 9-6-3 5-5-2 0-0-4 10-13-1 02/13/2021 79-61 W DNP 16-4-3 DNP DNP 2-5-4 7-3-1 0-2-0 16-12-2 02/13/2021 15-56 W DNP 16-3-7 DNP DNP 6-2-2 5-1-2 2-2-0 10-10-2 02/20/2012 75-68 W DNP 20-31 DNP DNP 2-1-3 8-4-5 2-0-0 17-16-5 02/25/2021 66-63 W DNP 20-31 DNP DNP D-1-1 11-1-3 3-0-1 14-13-3 02/25/2021 66-75 W 0-0-0 0-3-1 DNP DNP DNP 11-1-3 3-0-1 14-13-3 12/07/202 67-51 W 0-0-0 2-1-0 DNP DNP DNP 12/13/202 8-47 U 1-2-1 0-1-0 DNP DNP DNP 12/13/202 8-47</td><td>02/11/2021 65-52 W DNP 14-4.4 DNP DNP 9-6-3 5-5-2 0-0.4 10-13-1 14-3-2 02/13/2021 76-16 W DNP 16-3-7 DNP DNP 62-2 5-1-2 2-2-0 16-12-2 28-3-0 02/13/2021 75-68 W DNP 26-13 DNP DNP 21-3 8-4-5 2-0-0 17-16-5 18-4-6 02/25/2021 66-63 W DNP 20-3-1 DNP DNP 0-1-1 11-1-3 3-0-1 14-13-3 12-5-10 Date Score 21 21 O DNP DNP DNP DNP 11/27/2020 67-51 W 0-0-0 0-3-1 DNP DNP DNP DNP 12/07/2020 87-66 W 0-0-0 2-1-0 DNP DNP DNP 12/10/2020 72-58 W 2-1-1 4-7-1 DNP DNP DNP 12/20/2020 <t< td=""><td>02/11/2021 65-52 W DNP 14-4-4 DNP DNP 9-6-3 5-5-2 0-0.4 10-13-1 14-3-2 DNP 02/13/2021 79-61 W DNP 16-3-3 DNP DNP 2.5-4 7.3-1 0-2-0 16-12-2 28-3-0 DNP 02/18/2021 61-56 W DNP 16-3-7 DNP DNP 6-2-2 5-1-2 2-2-0 10-10-2 12-2-2 DNP 02/20/2021 66-63 W DNP 20-3-1 DNP DNP 0-1-1 11-1-3 3-0-1 14-13-3 12-5-10 DNP 02/25/2021 66-63 W DNP 2-3-3 34 42 02/11/2020 67-51 W 0-0-0 0-3-1 DNP DNP DNP 11-1 11-1-3 3-0-1 14-1-3-3 12-5-10 DNP 11/27/2020 67-51 W 0-0-0 0-1-0 DNP DNP DNP 12/0 12/0 DNP 12/0<</td></t<></td></td></td></td<>	02/11/2021 65-52 W 02/13/2021 79-61 W 02/18/2021 61-56 W 02/19/2021 75-68 W 02/20/2021 75-68 W 02/25/2021 66-51 W 02/25/2021 67-51 W 11/27/2020 67-51 W 11/28/2020 48-77 L 12/10/2020 72-58 W 12/10/2020 76-50 W 12/10/2020 76-50 W 12/0/2020 76-55 L 01/04/2021 56-58 L 01/04/2021 81-60 W 02/02/2021 81-60 W 02/02/2021 81-60 W 02/02/2021 56-63 L 02/04/2021 75-61 W 02/04/2021 56-50 W 02/04/2021 57-63 W 02/04/2021 56-50 W 02/04/2021 57-54 W <td>02/11/2021 65-52 W DNP 02/13/2021 79-61 W DNP 02/13/2021 79-61 W DNP 02/12/2021 75-68 W DNP 02/22/2021 66-63 W DNP 02/25/2021 66-63 W DNP 02/25/2021 66-63 W DNP 02/25/2021 67-51 W 0-0-0 11/28/2020 67-51 W 0-0-0 12/07/2020 67-54 W 0-0-0 12/10/2020 87-66 W 0-0-0 12/10/2020 72-58 W 2-1-1 12/10/2020 70-46 W 1-0-0 12/30/2020 70-46 W 1-0-0 12/30/2020 70-55 K DNP 01/04/2021 71-57 W 0-1-0 01/04/2021 81-63 W 82-20 01/04/2021 81-63 W 82-20 02/02/2021</td> <td>02/11/2021 65-52 W DNP 14-4-4 02/13/2021 79-61 W DNP 16-4-3 02/18/2021 61-56 W DNP 16-3-7 02/20/2021 75-68 W DNP 26-1-3 02/25/2021 66-63 W DNP 26-1-3 02/25/2021 66-63 W DNP 20-1-1 12/27/2020 67-51 W 0-0-0 0-3-1 11/28/2020 67-51 W 0-0-0 0-3-1 11/28/2020 67-51 W 0-0-0 0-3-1 12/07/2020 67-51 W 0-0-0 0-1-0 12/07/2020 87-64 W 0-0-0 2-1-0 12/18/2020 84-77 L 1-2-1 0-1-0 12/07/2020 70-56 W 0-1-0 2-1-0 12/30/2020 70-56 W 10-0 9-4-2 12/30/2021 71-57 W 0-1-0 2-2-1 01/04</td> <td>02/11/2021 65-52 W DNP 14-4-4 DNP 02/13/2021 79-61 W DNP 16-4-3 DNP 02/13/2021 79-61 W DNP 16-3-7 DNP 02/13/2021 75-68 W DNP 26-1-3 DNP 02/20/2021 75-68 W DNP 20-1-3 DNP 02/25/2021 66-63 W DNP 20-1-3 DNP 02/25/2021 66-63 W DNP 20-1-3 DNP 02/25/2021 66-64 W DNP 20-3-1 DNP 11/27/2020 67-51 W 0-0-0 0-3-1 DNP 12/07/2020 84-77 L 1-2-1 0-1-0 DNP 12/10/2020 72-58 W 2-1-1 4-7-1 DNP 12/10/2020 72-58 W 2-1-0 21-0 DNP 12/10/2020 75-56 W 1-2-0 2-1-0 DNP 12/1</td> <td>02/11/2021 65-52 W DNP 14-4-4 DNP DNP 02/13/2021 79-61 W DNP 16-4-3 DNP DNP 02/13/2021 79-61 W DNP 16-3-7 DNP DNP 02/13/2021 75-68 W DNP 26-1-3 DNP DNP 02/20/2021 75-68 W DNP 20-3-1 DNP DNP 02/25/2021 66-63 W DNP 20-3-1 DNP DNP 02/25/2021 66-63 W 0-0-0 0-3-1 DNP DNP 11/27/2020 67-51 W 0-0-0 2-1-0 DNP 0-1-0 12/07/2020 87-65 W 0-0-0 2-1-0 DNP 0-1-0 12/18/2020 84-74 W 5-0-0 2-1-0 DNP DNP 12/28/2020 70-56 W 1-0-0 9-4-2 DNP 0-0-0 12/30/2020 76-58 L DNP<td>02/11/2021 65-52 W DNP 14-4-4 DNP DNP 9-6-3 02/13/2021 79-61 W DNP 16-4-3 DNP DNP 25-4 02/13/2021 61-56 W DNP 16-3-7 DNP DNP 25-4 02/13/2021 65-63 W DNP 20-3-7 DNP DNP 21-3 02/25/2021 66-63 W DNP 20-3-1 DNP DNP 21-3 02/25/2021 66-63 W DNP 20-3-1 DNP DNP 0-1-1 02/25/2021 66-63 W 0-0-0 0-3-1 DNP DNP DNP 11/27/2020 67-51 W 0-0-0 2-1-0 DNP DNP DNP 12/07/2020 84-74 W 5-0-0 2-1-0 DNP DNP DNP 12/13/2020 70-46 W 1-0-0 9-4-2 DNP DNP DNP 12/14/2020 84-74</td><td>02/11/2021 65-52 W DNP 14.4.4 DNP DNP 9-6-3 5-5-2 02/13/2021 79-61 W DNP 16-4-3 DNP DNP 2-5-4 7-3-1 02/13/2021 61-56 W DNP 16-3-7 DNP DNP 62-22 51-2 02/20/2021 75-68 W DNP 261-3 DNP DNP 21-13 84-5 02/25/2021 66-63 W DNP 20-31 DNP DNP 0.1-1 11-1-3 0/25/2021 66-75 W 0-0-0 0-3-1 DNP DNP DNP 11/27/2020 67-51 W 0-0-0 2-1-0 DNP DNP DNP 12/07/2020 84-74 W 5-0-0 2-1-0 DNP DNP DNP 12/10/2020 72-58 W 2-1-1 4-71 DNP DNP DNP 12/13/2020 70-46 W 1-0-0 94-2 DNP</td><td>02/11/2021 65-52 W DNP 14-4-4 DNP DNP 9-6-3 5-5-2 0-0-4 02/13/2021 79-61 W DNP 16-4-3 DNP DNP 2-5-4 7-3-1 0-2-0 02/13/2021 61-56 W DNP 16-3-7 DNP DNP 62-2 5-1-2 2-2-0 02/20/2021 75-68 W DNP 26-1-3 DNP DNP 0-10 11-1-3 3-01 02/25/2021 66-5 W DNP 20-3-1 DNP DNP 0-1-1 11-1-3 3-01 02/25/2021 66-7 W 0-0-0 0-3-1 DNP DNP DNP 11/27/2020 67-51 W 0-0-0 2-1-0 DNP DNP DNP 12/17/2020 87-66 W 0-0-0 2-1-0 DNP DNP DNP 12/18/2020 74-58 W 2-1-1 4-7-1 DNP DNP DNP DNP</td><td>02/11/2021 65-52 W DNP 14-4-4 DNP DNP 9-6-3 5-5-2 0-0-4 10-13-1 02/13/2021 79-61 W DNP 16-4-3 DNP DNP 2-5-4 7-3-1 0-2-0 16-12-2 02/13/2021 15-56 W DNP 16-3-7 DNP DNP 6-2-2 5-1-2 2-2-0 10-10-2 02/20/2012 75-68 W DNP 20-31 DNP DNP 2-1-3 8-4-5 2-0-0 17-16-5 02/25/2021 66-63 W DNP 20-31 DNP DNP D-1-1 11-1-3 3-0-1 14-13-3 02/25/2021 66-75 W 0-0-0 0-3-1 DNP DNP DNP 11-1-3 3-0-1 14-13-3 12/07/202 67-51 W 0-0-0 2-1-0 DNP DNP DNP 12/13/202 8-47 U 1-2-1 0-1-0 DNP DNP DNP 12/13/202 8-47</td><td>02/11/2021 65-52 W DNP 14-4.4 DNP DNP 9-6-3 5-5-2 0-0.4 10-13-1 14-3-2 02/13/2021 76-16 W DNP 16-3-7 DNP DNP 62-2 5-1-2 2-2-0 16-12-2 28-3-0 02/13/2021 75-68 W DNP 26-13 DNP DNP 21-3 8-4-5 2-0-0 17-16-5 18-4-6 02/25/2021 66-63 W DNP 20-3-1 DNP DNP 0-1-1 11-1-3 3-0-1 14-13-3 12-5-10 Date Score 21 21 O DNP DNP DNP DNP 11/27/2020 67-51 W 0-0-0 0-3-1 DNP DNP DNP DNP 12/07/2020 87-66 W 0-0-0 2-1-0 DNP DNP DNP 12/10/2020 72-58 W 2-1-1 4-7-1 DNP DNP DNP 12/20/2020 <t< td=""><td>02/11/2021 65-52 W DNP 14-4-4 DNP DNP 9-6-3 5-5-2 0-0.4 10-13-1 14-3-2 DNP 02/13/2021 79-61 W DNP 16-3-3 DNP DNP 2.5-4 7.3-1 0-2-0 16-12-2 28-3-0 DNP 02/18/2021 61-56 W DNP 16-3-7 DNP DNP 6-2-2 5-1-2 2-2-0 10-10-2 12-2-2 DNP 02/20/2021 66-63 W DNP 20-3-1 DNP DNP 0-1-1 11-1-3 3-0-1 14-13-3 12-5-10 DNP 02/25/2021 66-63 W DNP 2-3-3 34 42 02/11/2020 67-51 W 0-0-0 0-3-1 DNP DNP DNP 11-1 11-1-3 3-0-1 14-1-3-3 12-5-10 DNP 11/27/2020 67-51 W 0-0-0 0-1-0 DNP DNP DNP 12/0 12/0 DNP 12/0<</td></t<></td></td>	02/11/2021 65-52 W DNP 02/13/2021 79-61 W DNP 02/13/2021 79-61 W DNP 02/12/2021 75-68 W DNP 02/22/2021 66-63 W DNP 02/25/2021 66-63 W DNP 02/25/2021 66-63 W DNP 02/25/2021 67-51 W 0-0-0 11/28/2020 67-51 W 0-0-0 12/07/2020 67-54 W 0-0-0 12/10/2020 87-66 W 0-0-0 12/10/2020 72-58 W 2-1-1 12/10/2020 70-46 W 1-0-0 12/30/2020 70-46 W 1-0-0 12/30/2020 70-55 K DNP 01/04/2021 71-57 W 0-1-0 01/04/2021 81-63 W 82-20 01/04/2021 81-63 W 82-20 02/02/2021	02/11/2021 65-52 W DNP 14-4-4 02/13/2021 79-61 W DNP 16-4-3 02/18/2021 61-56 W DNP 16-3-7 02/20/2021 75-68 W DNP 26-1-3 02/25/2021 66-63 W DNP 26-1-3 02/25/2021 66-63 W DNP 20-1-1 12/27/2020 67-51 W 0-0-0 0-3-1 11/28/2020 67-51 W 0-0-0 0-3-1 11/28/2020 67-51 W 0-0-0 0-3-1 12/07/2020 67-51 W 0-0-0 0-1-0 12/07/2020 87-64 W 0-0-0 2-1-0 12/18/2020 84-77 L 1-2-1 0-1-0 12/07/2020 70-56 W 0-1-0 2-1-0 12/30/2020 70-56 W 10-0 9-4-2 12/30/2021 71-57 W 0-1-0 2-2-1 01/04	02/11/2021 65-52 W DNP 14-4-4 DNP 02/13/2021 79-61 W DNP 16-4-3 DNP 02/13/2021 79-61 W DNP 16-3-7 DNP 02/13/2021 75-68 W DNP 26-1-3 DNP 02/20/2021 75-68 W DNP 20-1-3 DNP 02/25/2021 66-63 W DNP 20-1-3 DNP 02/25/2021 66-63 W DNP 20-1-3 DNP 02/25/2021 66-64 W DNP 20-3-1 DNP 11/27/2020 67-51 W 0-0-0 0-3-1 DNP 12/07/2020 84-77 L 1-2-1 0-1-0 DNP 12/10/2020 72-58 W 2-1-1 4-7-1 DNP 12/10/2020 72-58 W 2-1-0 21-0 DNP 12/10/2020 75-56 W 1-2-0 2-1-0 DNP 12/1	02/11/2021 65-52 W DNP 14-4-4 DNP DNP 02/13/2021 79-61 W DNP 16-4-3 DNP DNP 02/13/2021 79-61 W DNP 16-3-7 DNP DNP 02/13/2021 75-68 W DNP 26-1-3 DNP DNP 02/20/2021 75-68 W DNP 20-3-1 DNP DNP 02/25/2021 66-63 W DNP 20-3-1 DNP DNP 02/25/2021 66-63 W 0-0-0 0-3-1 DNP DNP 11/27/2020 67-51 W 0-0-0 2-1-0 DNP 0-1-0 12/07/2020 87-65 W 0-0-0 2-1-0 DNP 0-1-0 12/18/2020 84-74 W 5-0-0 2-1-0 DNP DNP 12/28/2020 70-56 W 1-0-0 9-4-2 DNP 0-0-0 12/30/2020 76-58 L DNP <td>02/11/2021 65-52 W DNP 14-4-4 DNP DNP 9-6-3 02/13/2021 79-61 W DNP 16-4-3 DNP DNP 25-4 02/13/2021 61-56 W DNP 16-3-7 DNP DNP 25-4 02/13/2021 65-63 W DNP 20-3-7 DNP DNP 21-3 02/25/2021 66-63 W DNP 20-3-1 DNP DNP 21-3 02/25/2021 66-63 W DNP 20-3-1 DNP DNP 0-1-1 02/25/2021 66-63 W 0-0-0 0-3-1 DNP DNP DNP 11/27/2020 67-51 W 0-0-0 2-1-0 DNP DNP DNP 12/07/2020 84-74 W 5-0-0 2-1-0 DNP DNP DNP 12/13/2020 70-46 W 1-0-0 9-4-2 DNP DNP DNP 12/14/2020 84-74</td> <td>02/11/2021 65-52 W DNP 14.4.4 DNP DNP 9-6-3 5-5-2 02/13/2021 79-61 W DNP 16-4-3 DNP DNP 2-5-4 7-3-1 02/13/2021 61-56 W DNP 16-3-7 DNP DNP 62-22 51-2 02/20/2021 75-68 W DNP 261-3 DNP DNP 21-13 84-5 02/25/2021 66-63 W DNP 20-31 DNP DNP 0.1-1 11-1-3 0/25/2021 66-75 W 0-0-0 0-3-1 DNP DNP DNP 11/27/2020 67-51 W 0-0-0 2-1-0 DNP DNP DNP 12/07/2020 84-74 W 5-0-0 2-1-0 DNP DNP DNP 12/10/2020 72-58 W 2-1-1 4-71 DNP DNP DNP 12/13/2020 70-46 W 1-0-0 94-2 DNP</td> <td>02/11/2021 65-52 W DNP 14-4-4 DNP DNP 9-6-3 5-5-2 0-0-4 02/13/2021 79-61 W DNP 16-4-3 DNP DNP 2-5-4 7-3-1 0-2-0 02/13/2021 61-56 W DNP 16-3-7 DNP DNP 62-2 5-1-2 2-2-0 02/20/2021 75-68 W DNP 26-1-3 DNP DNP 0-10 11-1-3 3-01 02/25/2021 66-5 W DNP 20-3-1 DNP DNP 0-1-1 11-1-3 3-01 02/25/2021 66-7 W 0-0-0 0-3-1 DNP DNP DNP 11/27/2020 67-51 W 0-0-0 2-1-0 DNP DNP DNP 12/17/2020 87-66 W 0-0-0 2-1-0 DNP DNP DNP 12/18/2020 74-58 W 2-1-1 4-7-1 DNP DNP DNP DNP</td> <td>02/11/2021 65-52 W DNP 14-4-4 DNP DNP 9-6-3 5-5-2 0-0-4 10-13-1 02/13/2021 79-61 W DNP 16-4-3 DNP DNP 2-5-4 7-3-1 0-2-0 16-12-2 02/13/2021 15-56 W DNP 16-3-7 DNP DNP 6-2-2 5-1-2 2-2-0 10-10-2 02/20/2012 75-68 W DNP 20-31 DNP DNP 2-1-3 8-4-5 2-0-0 17-16-5 02/25/2021 66-63 W DNP 20-31 DNP DNP D-1-1 11-1-3 3-0-1 14-13-3 02/25/2021 66-75 W 0-0-0 0-3-1 DNP DNP DNP 11-1-3 3-0-1 14-13-3 12/07/202 67-51 W 0-0-0 2-1-0 DNP DNP DNP 12/13/202 8-47 U 1-2-1 0-1-0 DNP DNP DNP 12/13/202 8-47</td> <td>02/11/2021 65-52 W DNP 14-4.4 DNP DNP 9-6-3 5-5-2 0-0.4 10-13-1 14-3-2 02/13/2021 76-16 W DNP 16-3-7 DNP DNP 62-2 5-1-2 2-2-0 16-12-2 28-3-0 02/13/2021 75-68 W DNP 26-13 DNP DNP 21-3 8-4-5 2-0-0 17-16-5 18-4-6 02/25/2021 66-63 W DNP 20-3-1 DNP DNP 0-1-1 11-1-3 3-0-1 14-13-3 12-5-10 Date Score 21 21 O DNP DNP DNP DNP 11/27/2020 67-51 W 0-0-0 0-3-1 DNP DNP DNP DNP 12/07/2020 87-66 W 0-0-0 2-1-0 DNP DNP DNP 12/10/2020 72-58 W 2-1-1 4-7-1 DNP DNP DNP 12/20/2020 <t< td=""><td>02/11/2021 65-52 W DNP 14-4-4 DNP DNP 9-6-3 5-5-2 0-0.4 10-13-1 14-3-2 DNP 02/13/2021 79-61 W DNP 16-3-3 DNP DNP 2.5-4 7.3-1 0-2-0 16-12-2 28-3-0 DNP 02/18/2021 61-56 W DNP 16-3-7 DNP DNP 6-2-2 5-1-2 2-2-0 10-10-2 12-2-2 DNP 02/20/2021 66-63 W DNP 20-3-1 DNP DNP 0-1-1 11-1-3 3-0-1 14-13-3 12-5-10 DNP 02/25/2021 66-63 W DNP 2-3-3 34 42 02/11/2020 67-51 W 0-0-0 0-3-1 DNP DNP DNP 11-1 11-1-3 3-0-1 14-1-3-3 12-5-10 DNP 11/27/2020 67-51 W 0-0-0 0-1-0 DNP DNP DNP 12/0 12/0 DNP 12/0<</td></t<></td>	02/11/2021 65-52 W DNP 14-4-4 DNP DNP 9-6-3 02/13/2021 79-61 W DNP 16-4-3 DNP DNP 25-4 02/13/2021 61-56 W DNP 16-3-7 DNP DNP 25-4 02/13/2021 65-63 W DNP 20-3-7 DNP DNP 21-3 02/25/2021 66-63 W DNP 20-3-1 DNP DNP 21-3 02/25/2021 66-63 W DNP 20-3-1 DNP DNP 0-1-1 02/25/2021 66-63 W 0-0-0 0-3-1 DNP DNP DNP 11/27/2020 67-51 W 0-0-0 2-1-0 DNP DNP DNP 12/07/2020 84-74 W 5-0-0 2-1-0 DNP DNP DNP 12/13/2020 70-46 W 1-0-0 9-4-2 DNP DNP DNP 12/14/2020 84-74	02/11/2021 65-52 W DNP 14.4.4 DNP DNP 9-6-3 5-5-2 02/13/2021 79-61 W DNP 16-4-3 DNP DNP 2-5-4 7-3-1 02/13/2021 61-56 W DNP 16-3-7 DNP DNP 62-22 51-2 02/20/2021 75-68 W DNP 261-3 DNP DNP 21-13 84-5 02/25/2021 66-63 W DNP 20-31 DNP DNP 0.1-1 11-1-3 0/25/2021 66-75 W 0-0-0 0-3-1 DNP DNP DNP 11/27/2020 67-51 W 0-0-0 2-1-0 DNP DNP DNP 12/07/2020 84-74 W 5-0-0 2-1-0 DNP DNP DNP 12/10/2020 72-58 W 2-1-1 4-71 DNP DNP DNP 12/13/2020 70-46 W 1-0-0 94-2 DNP	02/11/2021 65-52 W DNP 14-4-4 DNP DNP 9-6-3 5-5-2 0-0-4 02/13/2021 79-61 W DNP 16-4-3 DNP DNP 2-5-4 7-3-1 0-2-0 02/13/2021 61-56 W DNP 16-3-7 DNP DNP 62-2 5-1-2 2-2-0 02/20/2021 75-68 W DNP 26-1-3 DNP DNP 0-10 11-1-3 3-01 02/25/2021 66-5 W DNP 20-3-1 DNP DNP 0-1-1 11-1-3 3-01 02/25/2021 66-7 W 0-0-0 0-3-1 DNP DNP DNP 11/27/2020 67-51 W 0-0-0 2-1-0 DNP DNP DNP 12/17/2020 87-66 W 0-0-0 2-1-0 DNP DNP DNP 12/18/2020 74-58 W 2-1-1 4-7-1 DNP DNP DNP DNP	02/11/2021 65-52 W DNP 14-4-4 DNP DNP 9-6-3 5-5-2 0-0-4 10-13-1 02/13/2021 79-61 W DNP 16-4-3 DNP DNP 2-5-4 7-3-1 0-2-0 16-12-2 02/13/2021 15-56 W DNP 16-3-7 DNP DNP 6-2-2 5-1-2 2-2-0 10-10-2 02/20/2012 75-68 W DNP 20-31 DNP DNP 2-1-3 8-4-5 2-0-0 17-16-5 02/25/2021 66-63 W DNP 20-31 DNP DNP D-1-1 11-1-3 3-0-1 14-13-3 02/25/2021 66-75 W 0-0-0 0-3-1 DNP DNP DNP 11-1-3 3-0-1 14-13-3 12/07/202 67-51 W 0-0-0 2-1-0 DNP DNP DNP 12/13/202 8-47 U 1-2-1 0-1-0 DNP DNP DNP 12/13/202 8-47	02/11/2021 65-52 W DNP 14-4.4 DNP DNP 9-6-3 5-5-2 0-0.4 10-13-1 14-3-2 02/13/2021 76-16 W DNP 16-3-7 DNP DNP 62-2 5-1-2 2-2-0 16-12-2 28-3-0 02/13/2021 75-68 W DNP 26-13 DNP DNP 21-3 8-4-5 2-0-0 17-16-5 18-4-6 02/25/2021 66-63 W DNP 20-3-1 DNP DNP 0-1-1 11-1-3 3-0-1 14-13-3 12-5-10 Date Score 21 21 O DNP DNP DNP DNP 11/27/2020 67-51 W 0-0-0 0-3-1 DNP DNP DNP DNP 12/07/2020 87-66 W 0-0-0 2-1-0 DNP DNP DNP 12/10/2020 72-58 W 2-1-1 4-7-1 DNP DNP DNP 12/20/2020 <t< td=""><td>02/11/2021 65-52 W DNP 14-4-4 DNP DNP 9-6-3 5-5-2 0-0.4 10-13-1 14-3-2 DNP 02/13/2021 79-61 W DNP 16-3-3 DNP DNP 2.5-4 7.3-1 0-2-0 16-12-2 28-3-0 DNP 02/18/2021 61-56 W DNP 16-3-7 DNP DNP 6-2-2 5-1-2 2-2-0 10-10-2 12-2-2 DNP 02/20/2021 66-63 W DNP 20-3-1 DNP DNP 0-1-1 11-1-3 3-0-1 14-13-3 12-5-10 DNP 02/25/2021 66-63 W DNP 2-3-3 34 42 02/11/2020 67-51 W 0-0-0 0-3-1 DNP DNP DNP 11-1 11-1-3 3-0-1 14-1-3-3 12-5-10 DNP 11/27/2020 67-51 W 0-0-0 0-1-0 DNP DNP DNP 12/0 12/0 DNP 12/0<</td></t<>	02/11/2021 65-52 W DNP 14-4-4 DNP DNP 9-6-3 5-5-2 0-0.4 10-13-1 14-3-2 DNP 02/13/2021 79-61 W DNP 16-3-3 DNP DNP 2.5-4 7.3-1 0-2-0 16-12-2 28-3-0 DNP 02/18/2021 61-56 W DNP 16-3-7 DNP DNP 6-2-2 5-1-2 2-2-0 10-10-2 12-2-2 DNP 02/20/2021 66-63 W DNP 20-3-1 DNP DNP 0-1-1 11-1-3 3-0-1 14-13-3 12-5-10 DNP 02/25/2021 66-63 W DNP 2-3-3 34 42 02/11/2020 67-51 W 0-0-0 0-3-1 DNP DNP DNP 11-1 11-1-3 3-0-1 14-1-3-3 12-5-10 DNP 11/27/2020 67-51 W 0-0-0 0-1-0 DNP DNP DNP 12/0 12/0 DNP 12/0<

2020-21 RADIO/TV ROSTER



MEGAN **STEVENSON** FRESHMAN, 6-0 FORWARD



SHAYLEE GONZALES SOPHOMORE, 5-10 GUARD



KATE VORWALLER FRESHMAN, 5-9 GUARD

12



DEVRY MILLETT SOPHOMORE, 5-10 GUARD

PAISLEY

JOHNSON HARDING

SENIOR, 5-9 GUARD

SIGNE

GLANTZ

JUNIOR, 6-1 FORWARD

13

32



MARIA **ALBIERO** SENIOR, 5-8 GUARD



PERRI JUNIOR, 6-5 FORWARD



KYRA BECKMAN FRESHMAN, 6-2 FORWARD



GRAHAM SENIOR, 6-0 GUARD

TAHLIA

WHITE

FRESHMAN, 6-0 FORWARD

21



KAYLEE **SMILER** SOPHOMORE, 5-8 GUARD



SARA HAMSON SENIOR, 6-7 CENTER



LAUREN

GUSTIN

JANE LEROY FRESHMAN, 5-9 GUARD



KAYLA **BELLES-LEE** JUNIOR, 6-3 FORWARD