13-straight 20-win seasons | 13-straight postseason appearances | 274-37 at home over last 20 seasons | 14 All-WCC First Team honors since 2012 KE.

Kyle Chilton, BYU Athletic Communications | 0: 801-422-4909 | C: 801-372-2080 | kyle_chilton@byu.edu | 30 Smith Fieldhouse | Provo, UT | 84602

BYU 2018-19 SCHEDULE

		0 _0 _0 _0	
024	Wed	Saint Martin's (Exh)	BYUtv W, 92-71
N1	Thu	Westminster (Exh)	BYUtv W, 72-43
N6	Tue	at Nevada	CBS SN L, 70-86
N9	Fri	Utah Valley%	BYUtv W, 75-65
N13	Tue	Northwestern State@	9 BYUtv W, 82-57
N15	Thu	Oral Roberts	BYUtv W, 85-65
N17	Sat	Alabama A&M@	BYUtv W, 91-60
N21	Wed	Rice@	BYUtv W, 105-78
N24	Sat	Houston@	BYUtv L, 62-76
N28	Wed	at Illinois State (OT)	ESPN+ L, 89-92
D1	Sat	at Weber State	KJZZ L, 103-113
D5	Wed	Utah State	BYUtv W, 95-80
D8	Sat	vs. Utah ^	ESPNU W, 74-59
D12	Wed	Portland State	BYUtv W, 85-66
D15	Sat	vs. UNLV (OT)#	ESPN3 L, 90-92
D22	Sat	at San Diego State	CBS SN L, 81-90
D29	Sat	at Mississippi State	ESPNU L, 81-103
J3	Thu	at Pacific*	ESPNU W, 90-87
J5	Sat	at Saint Mary's*	ESPN2 L, 66-88
J10	Thu	Portland*	BYUtv W, 79-56
J12	Sat	Santa Clara*	BYUtv W, 80-74
J17	Thu	at Pepperdine*	ESPNU W, 87-76
J19	Sat	at San Francisco*	NBC BA L, 63-82
J24	Thu	Saint Mary's*	ESPN2 W, 71-66
J31	Thu	Gonzaga*	ESPN2 L, 63-93
F2	Sat	Loyola Marymount*	BYUtv 7 pm
F7	Thu	at Portland*	ESPN2 8 pm
F9	Sat	Pacific*	BYUtv 7 pm
F14	Thu	at San Diego* S	pectrum SN 7 pm
F16	Sat	at Loyola Marymount* S	pectrum SN 1 pm
F21	Thu	San Francisco*	BYUtv 7 pm
F23	Sat	at Gonzaga* E	SPN Networks 7 pm
M2	Sat	San Diego*	BYUtv 7 pm
M7-1	2	WCC Championships	
		osstown Clash	

% UCCU Crosstown Clash

@ Men Against Breast Cancer Cougar Cup

^ Beehive Classic/Deserver Duel at Vivint Smart Home Arena

Neon Hoops Showcase at T-Mobile Arena

* WCC Game

All times local to site

OFF THE BYU BENCH

SOCIAL MEDIA



Instagram: BYUcougars Hashtags: #BYUhoops #GoCougs

Follow @BYUgamenotes on Twitter for in-game Cougar achievements, milestones and notes.





GAME INFORMATION TV..... BYUtv TV Talent.....Dave McCann (play-by-play) Blaine Fowler (analyst)Spencer Linton (courtside) Live Video.....BYUtv.org RadioBYU Sports Network . . BYU Radio - Sirius XM 143, KSL 102.7 FM/1160 AM Radio Talent Greg Wrubell (play-by-play) Mark Durrant (analyst) BYU (13-10, 5-3 WCC) Live Stats BYUcougars.com COUGARS SERIES INFORMATION Head Coach Dave Rose Alma Mater. Houston, 1983

Last Meeting. LMU won 76-69, 2/1/19

BYU STORYLINES

•BYU is 13-3 against Loyola Marymount since joining the West Coast Conference in 2011-12, including six-straight wins in Provo against the Lions. Last season, Yoeli Childs tallied a double-double and five blocks while TJ Haws and Jahshire Hardnett scored in double figures as the Cougars defeated LMU 82-67 in Provo. • After missing five-straight games due to a hand injury, Jahshire Hardnett returned to the lineup against Gonzaga. The junior guard came off the bench and totaled seven points, two rebounds and one assist in 15 minutes of playing time. Hardnett has started 15 games this season and is averaging 10.7 points.

 Yoeli Childs is making his mark on the BYU record book. The junior forward is fifth in career double-doubles with 32, tied for 11th in career 20-point games, 13th in career rebounds and 18th in career points.

BYU'S PROJ	ECTED STARTING LIN	NEUP (BA	SED ON	PREVIOL	JS GAME))				
	#30 TJ Haws Guard 6-4 170 Jr. Alpine, Utah Lone Peak HS	GP/GS 23/23 Notes: A tea a career-hig second in B' eight times t	h 34 point YU history	s at Peppel has led [.]	rdine and h the team in	it 18 of 22 assists in	from the FT all but four	line – botl games I	n FT numbe	rs are
	#24 McKay Cannon Guard 6-0 185 Sr. Shelley, Idaho Weber State	GP/GS 23/9 Notes: Has played a sea steals hit posted seas	ason-high three 3-po	36 minutes binters at S	against Po an Franciso	ortland and co has st	had 11 poi arted eight	nts, 4 reboi -straight ga	unds, 3 ass	ists and 4
	#23 Yoeli Childs Forward 6-8 225 Jr. South Jordan, Utah Bingham HS	GP/GS 23/23 Notes: Name WCC Player of bles has 1 to the Lute 0	of the Week 2 double-d	is 16th i oubles, 15	n the nation 20-point ga	in scoring, mes score	26th in rebo ed 31 points	unding, T-s in three-st	eventh in do raight game	uble-dou- s named
	#44 Connor Harding Guard 6-6 185 Fr. Pocatello, Idaho Highland HS	GP/GS 23/13 Notes: Mad highs of 14 p figures four t of the Year	points, sev	en rebound	s, four assis	sts, two blo	cks and two	steals h	as scored i	n double
	#41 Luke Worthington Forward 6-10 235 Sr. Mequon, Wisconsin Homestead HS	GP/GS 23/9 Notes: A tea rebounds an Mention and	d 2 steals	in 2017-	18 was a te	eam captain	and earne	d WCC All-A		

No. Name		Pos.	Ht.	Wt.	Yr.	Pts.	Reb.	Hometown (Previous School)	Notes
0 Jahshire H	ardnett	G	6-0	185	Jr.	10.7	2.1	Gulfport, Mississippi (Chipola College)	Had 7 points and 2 rebounds vs. Gonzaga after missing the previous 5 games due to injury
1 Rylan Berg	ersen	G	6-6	200	So.	2.8	1.1	Boise, Idaho (Link Year)	Had 7 points, 2 rebounds and 1 assist vs. Portland
2 Zac Seljaa	5	G	6-7	215	Jr.	7.5	3.6	Bountiful, Utah (Bountiful HS)	Scored 13 points, hit three 3s vs. Gonzaga has hit a 3-pointer in 20 of 23 games
4 Nick Emerged	1	G	6-2	185	Jr.	5.0	1.4	Alpine, Utah (Lone Peak HS)	Scored a season-best 13 points, hit 5 of 6 FTs at Saint Mary's
10 Jesse Wad	9	G	6-1	175	So.	-	-	Kaysville, Utah (Gonzaga)	Sitting out 2018-19 due to NCAA transfer rules
13 Taylor Mau	ghan	G	6-4	200	Jr.	0.0	0.2	Fullerton, California (BYU-Hawaii)	Saw his first action in a BYU uniform against Northwestern State
21 Evan Troy		G	6-5	180	Jr.	0.3	0.5	Longview, Washington (Mark Morris HS)	Saw game action for the first time this season against Northwestern State
25 Gavin Baxt	er	F	6-9	210	Fr.	3.0	2.1	Provo, Utah (Timpview HS)	Totaled 10 points, five rebounds, two blocks and one steal vs. Saint Mary's
33 Dalton Nix	n	F	6-7	215	Jr.	3.7	2.9	Orem, Utah (Orem HS)	Has started eight games has season highs of 15 points, 7 rebounds, 4 assists, 3 steals
40 Kolby Lee		F	6-9	260	Fr.	1.4	0.9	Meridian, Idaho (Rocky Mountain HS)	Tied his career high with 5 points at San Diego State and his first career 3

COACH DAVE ROSE

Career Highlights

- 342-132 overall record (second all-time at BYU in wins) for a BYU record .722 winning percentage
- · Ninth among active coaches in the NCAA in career winning percentage
- Ninth among active coaches in the NCAA in career winning percentage Reached 300 career victories in his 407th game as a head coach, tied for 25th fastest in NCAA history Reached 200 career victories in his 259th game as a head coach, 15th fastest in NCAA history With 329 victories through 13 seasons is sixth all-time for best career starts by wins in NCAA history With 305 victories through 12 seasons is sixth all-time for best career starts by wins in NCAA history With 283 victories through 11 seasons is tied for fifth all-time for best career starts by wins in NCAA history With 257 victories through 10 seasons is sixth all-time for best career starts by wins in NCAA history With 257 victories through 10 seasons is sixth all-time for best career starts by wins in NCAA history With 262 victories through 10 seasons is sixth all-time for best career starts by wins in NCAA history

- With 232 victories through nine seasons is fifth all-time for best career starts by wins in NCAA history
- With 209 victories through first eight seasons is fourth all-time for best career starts by wins in NCAA history
- With 185 victories through first seven seasons is fourth all-time for best career starts by wins in NCAA history
- Streak of 13-consecutive 20-win seasons is tied for sixth all-time in NCAA history and the fifth longest current streak

- Four Mountain West Conference regular season titles, a BYU record Three-time MWC Coach of the Year (2006, 2007, 2011) Two-time USBWA District VIII Coach of the Year (2006, 2011)

- No-time USBWA District VIII Coach of the Year (2006, 2011) Naismith Coach of the Year Finalist (2011) Honorable Mention for National Coach of the Year by Scout.com (2006) Eight trips to the NCAA tournament (a BYU record), including six-consecutive trips from 2007 to 2012 (a BYU record) and back-to-back appearances in 2014 and 2015 Six-consecutive 25-win seasons (2006-11), 13-consecutive 20-win seasons and 13-straight trips to the protocosecutive and USA to the art NITS we and •
- postseason (NCAA or NIT), all BYU records
- Holds top two spots for wins in a season in BYU history with 32 in 2010-11 and 30 in 2009-10 Took BYU to the Sweet 16 in 2011 for the first time since 1981 Coached Jimmer Fredette, the 2011 Consensus National Player of the Year .

- Coached five conference players of the year (Keena Young, Lee Cummard, Jimmer Fredette, Tyler Haws, Kyle Collinsworth)
- Inducted into the Dixie State Athletics Hall of Fame on Sept. 14, 2013

Coaching Experience

- BYU Head Coach (2005-present)
- BYU Associate Head Coach (2000-2005)
 BYU Associate Head Coach (2000-2005)
 BYU Assistant Coach (1997-2000)
 Dixie State Head Coach (1990-1997)
 Dixie State Assistant Coach (1987-1990)
 Assistate coach at Dira View Hirk School

- Assistant coach at Pine View High School (1986-1987)
- Head coach at Millard High School (1983-1986)

Service

- Won the 2018 ESPN INFINITI Coaches' Charity Challenge to raise more than \$100,000 for the BYU Simmons Center for Cancer Research, which created the David and Cheryl Rose Family Student Cancer Research Endowment, a fellowship for BYU students conducting cancer research

- A member of the National Coaches vs. Cancer Council NABC Game Pillar Award for Service in 2008 63rd recipient of the Dale Rex Memorial Award Honorary Chair of the Mac's Gift Children's Cancer Foundation
- Lobbied before Congress for more funding for cancer research in September 2010

Education

• Houston (1983, B.A.)

Playing Career

- Played baseball and basketball at Dixie State College Played for Houston from 1980-83 (played in 1980-81 and 82-83, redshirted in 1981-82) Co-captain on the famous "Phi Slama Jama" team that featured Hakeem (then Akeem) Olajuwon and Clyde Drexler

• Helped Houston achieve a No. 1 ranking and reach the national championship game in 1983

Mission


Manchester England (1977-79)

Personal/Family

- Wife: Cheryl
- Children: Daughter Chanell and husband Brock Reichner, son Garrett and wife Brooke, daughter Taylor and husband William
- Dave and Cheryl Rose have eight grandchildren

BOSE'S BYLL COACHINE LEDCER

RUSE	OSE'S BYD COACHING LEDGER											
Season	Overall	Pct.	Home	Pct.	Away	Pct.	Neutral	Pct.	Conf.	Pct.	Tourney	NCAA/NIT
05-06	20-9	.690	14-1	.933	5-7	.417	1-1	.500	12-4	.750	0-1	0-1 NIT
06-07	25-9	.735	17-0	1.000	6-7	.462	2-2	.500	13-3	.813	2-1	0-1 NCAA
07-08	27-8	.771	16-0	1.000	8-5	.615	3-3	.500	14-2	.875	2-1	0-1 NCAA
08-09	25-8	.758	14-2	.875	9-3	.750	2-3	.400	12-4	.750	1-1	0-1 NCAA
09-10	30-6	.833	15-1	.938	10-4	.714	5-1	.833	13-3	.813	1-1	1-1 NCAA
10-11	32-5	.865	13-1	.929	10-1	.909	9-3	.750	14-2	.875	2-1	2-1 NCAA
11-12	26-9	.743	13-3	.813	8-3	.727	5-3	.625	12-4	.750	1-1	1-1 NCAA
12-13	24-12	.667	15-3	.833	7-5	.583	2-4	.333	10-6	.625	0-1	3-1 NIT
13-14	23-12	.657	14-1	.933	5-8	.385	4-3	.571	13-5	.722	2-1	0-1 NCAA
14-15	25-10	.714	13-3	.813	8-3	.727	4-4	.500	13-5	.722	2-1	0-1 NCAA
15-16	26-11	.703	16-2	.889	6-6	.500	4-3	.571	13-5	.722	1-1	3-1 NIT
16-17	22-12	.647	14-4	.778	5-4	.556	3-4	.429	12-6	.667	1-1	0-1 NIT
17-18	24-11	.686	13-3	.813	7-6	.538	4-2	.667	11-7	.611	2-1	0-1 NIT
18-19	13-10	.565	10-2	.833	2-7	.222	1-1	.500	5-3	.625	-	-
Totals	342-132	.722	197-26	.883	96-69	.582	49-37	.570	167-59	.739	18-13	10-13



	WIN SEA			,,,,,		31014	
Coach	n, School			Y	ears	N	0.
Mike	Krzyzewski, Dı	ıke		1997	7-2018	2	2
Bill Se	elf, Tulsa, Illino	ois, Kansa	s	1999	9-2018	2	20
Mark	Few, Gonzaga			2000)-2018	1	.9
Roy W	/illiams, North	Carolina		200	5-2018	1	.4
Dave	Rose, BYU			2006	6-2018	1	.3
BES	T CAREE	R STA	RTS BY	WIN	IS, 13	SEAS	ONS
Coach	n, School		Date		W	L	Pct.
Roy W	/illiams, Kansa	IS	1989-0)1	355	89	.800
Thad I	Vatta, Butler, Xa	avier, OSU	2001-1	3	352	104	.772
Mark	Few, Gonzaga		2000-1	2	342	90	.792
Sean	Miller, Xavier,	Arizona	2005-1	7	340	113	.751
Jamie	Dixon, Pittsbu	ırgh	2004-1	6	328	123	.727
Dave	Rose, BYU		2006-1	8	329	122	.729
Evere	tt Case, NC St	ate	1947-5	59	320	81	.798
Denny	/ Crum, Louisv	ille	1972-8	34	319	89	.782
Jim B	oeheim, Syrac	use	1977-8	39	317	101	.758
Tubby S	imith, Tulsa, Georgi	a, Kentucky	1992-0)4	315	114	.734
ROS	SE'S MILI	ESTON	E VICTO	DRIE	S		
Win	Date	Op	ponent		Score	Rec	ord
25	12/06/06	San J	ose State	8	31-69	25-11	(.694)

CURRENT MOST CONSECUTIVE DIVISION

Win	Date	Opponent	Score	Record	
25	12/06/06	San Jose State	81-69	25-11 (.694)	
50	11/23/07	vs. No. 6 Louisville	78-76	50-18 (.735)	
75	11/20/08	11/20/08 North Florida 74-41		75-26 (.743)	
100	11/20/09	at Hawaii	83-65	100-34 (.746)	
125	03/06/10	at TCU	107-77	125-38 (.767)	
150	02/09/11	at Air Force	90-52	150-42 (.781)	
175	01/16/12	at San Diego	82-63	175-49 (.781)	
200	01/19/13	San Diego	74-57	200-59 (.772)	
225	02/06/14	Santa Clara	89-76	225-75 (.750)	
250	02/07/15	at Loyola Marymount	87-68	250-86 (.744)	
275	02/11/16	at San Francisco	114-89	275-96 (.741)	
300	02/04/17	Portland	73-62	300-107 (.737)	
325	02/10/18	San Francisco	75-73 (OT)	325-118 (.734)	

BYU VS. LOYOLA MARYMOUNT

- Overall Series Record: 14-5 BYU Record in Provo: 7-2 BYU Record at Loyola Marymount: 5-3
- BYU Record at Loyola Marymount: 5 BYU Record at Neutral Sites: 2-0
- BYU Record Under Dave Rose: 13-4

Last 10 games vs. Lovola Marvmount

Last IO ga	inco vo. Loyola ivialymoul		
02/01/18	Los Angeles	69-76	L
01/18/18	Provo, Utah	82-67	W
03/04/17	Las Vegas*	89-81	W
01/28/17	Provo, Utah	85-77	W
12/31/16	Los Angeles	81-76	W
01/28/16	Provo, Utah	87-62	W
01/21/16	Los Angeles	91-80	W
02/07/15	Los Angeles	87-68	W
01/10/15	Provo, Utah	85-72	W
03/08/14	Las Vegas*	85-74	W
*WCC Chai	mpionships		

Loyola Marymount's projected starting lineup

No.	Name	Pos.	Ht.	Ppg	Rpg
5	James Batemon	G	6-1	17.4	3.0
13	Dameane Douglas	G/F	6-7	7.8	5.0
14	Mattias Markusson	С	7-3	11.2	7.1
0	Eli Scott	F	6-5	8.6	4.8
25	Jeffery McClendon	G	6-2	6.2	2.3

Loyola Marymount's last game

W, 60-42 vs. Pacific, 1/31/19

BYU	CATEGORY	LMU
13-10, 5-3	W-L	16-6, 4-4
5-5	Last 10	5-5
3-2	Last 5	3-2
81.2	PPG	68.8
78.4	Opp PPG	61.7
+2.7	Margin	+7.1
.473	FG%	.457
.442	FG% Def	.414
.321	3FG%	.320
7.0	3FG/Game	5.2
.362	Opp 3FG%	.307
.734	FT%	.743
35.9	RPG	34.0
37.3	Opp RPG	28.9
-1.3	Margin	+5.1
15.4	Assist/Game	14.0
11.0	TO/Game	13.3
12.6	Opp TO/Game	14.9
+1.5	Margin	+1.6
6.0	Steals/Game	7.3
3.0	Blocks/Game	2.7

BY THE NUMBERS

BA THE NOWRE	-RS
2	Since joining the WCC in 2011, the Cougars have had two players on the All-WCC First Team each year, including Yoeli Childs and Elijah Bryant in 2017-18.
2	The number of teams in BYU history that have featured three players with 1,000-plus points each while playing together. Yoeli Childs, TJ Haws and Nick Emery have played 14 games together as 1,000-point scorers. The 1979-80 team played the final four games with Danny Ainge, Alan Taylor and Scott Runia as 1,000-point scorers.
13	The number of consecutive seasons BYU has won at least 20 games and reached the postseason. Both streaks are program records.
18/22	The number of free throws made and attempted by TJ Haws at Pepperdine. The only player who has made and attempted more free throws in a single game in BYU history is Jimmer Fredette, who hit 23 of 24 vs. TCU in the 2010 Mountain West Championships.
30	The number of career 20-point games for Yoeli Childs, including 15 this season. He is tied for 11th-most 20-point games in BYU history.
32	The number of career double-doubles for junior forward Yoeli Childs – fifth all-time in BYU history. He had five as a freshman, 15 as a sophomore in 2017-18 and has 12 in 2018-19.
	Dave Rose (2005 to present) is second all-time in BYU basketball history with 342 career victories, behind only the great Stan Watts, who coached the Courgars to 371 wins from

- **342** victories, behind only the great Stan Watts, who coached the Cougars to 371 wins from 1949 to 1972 and was inducted into the Naismith Memorial Basketball Hall of Fame in 1986. Including his record at Dixie, Rose has 505 career wins as a head coach.
- **1,102** The number of career points for junior guard Nick Emery. He became the 50th player in BYU history to reach 1,000 career points and is currently 45th all-time in program history.
- **1,284** The number of career points for junior guard TJ Haws. He became the 52nd Cougar to reach 1,000 career points when he had 22 at Illinois State. Haws is currently T-25th all-time.
- **1,433** The number of career points for junior forward Yoeli Childs. He became the 51st Cougar in program history to reach 1,000 career points when he totaled 24 vs. Oral Roberts. Childs is currently 18th all-time in BYU history.

YOELI MAKES THE LISTS

BYU junior forward Yoeli Childs is a preseason candidate for the 2019 Karl Malone Power Forward of the Year Award, presented by the Naismith Memorial Basketball Hall of Fame. He has also been named to the Mid-Season Watch Lists for the Lute Olson Award – presented annually to the top Division I men's basketball player – and the Lou Henson Award – presented annually to the top Division I mid-major player. In 2018-19 he is averaging 21.9 points and 9.6 rebounds and has 12 double-doubles. Childs earned first-team All-WCC honors in 2017-18 while averaging 17.8 points, 8.6 rebounds and 1.8 blocks. The South Jordan, Utah, native also registered 15 double-doubles and shot 54.1 percent from the field.

PLAYER OF THE WEEK HONORS

BYU junior forward Yoeli Childs was named the Dec. 10 West Coast Conference Player of the Week and the NCAA March Madness Player of the Week. Childs led BYU to a pair of wins against in-state foes while averaging 31.0 points, 9.0 rebounds and 2.5 steals. For the week, Childs shot 70.6 percent from the field and 92.3 percent from the free-throw line.

Childs earned his second WCC Player of the Week honor on Jan. 14 after he led BYU to wins over Portland (79-56) and Santa Clara (80-74) while averaging 27.5 points, 9.0 rebounds, 1.5 assists and 1.0 steals. For the week, he shot 60.0 percent from the field, 55.6 percent from 3-point range and 82.4 percent from the free-throw line.

LAST TIME VS. LMU – COUGARS COME UP SHORT AT LMU

LOS ANGELES, Calif. - BYU men's basketball fell 76-69 to Loyola Marymount Thursday night in Gersten Pavilion.

"We really struggled to take care of the ball tonight and that is a formula for disaster," BYU head coach Dave Rose said. "Out on the road, having 16 turnovers is a formula for a very tough night. We got behind and it's hard to get the game the way you want it."

Elijah Bryant led the team with 24 points, five assists and three blocks. Yoeli Childs recorded a double-double with 15 points and 13 rebounds.

LMU stayed in control the final third of the first half, taking a 42-31 lead into the locker room.

In the first half, the Lions shot 50.0 percent from the field while BYU shot 44.0 percent.

Bryant scored the Cougar first trey of the second half to bring BYU within nine, 62-53. After a flagrant foul on LMU, Dalton Nixon converted on one free-throw and Childs' three-point play brought BYU within reach, 62-57 with 6:11 on the clock.

The Lions made free-throws down the stretch to seal their second win in West Coast Conference play. The Cougars shot 46.3 percent from the field and 20.8 percent from beyond the arc. LMU finished the game shooting 44.1 percent.

Official Basketball Box Score -- Game Totals --- Final Statistics BYU vs Loyola Marymount 2/1/18 8:00 pm at Los Angeles, CA (Gersten Pavilion) BYU 69 e 18-6, 7-4

510 05 4 10 0, 7 4													
	Total	3-Ptr			ounc								
** Player	FG-FGA	FG-FGA	FT-FTA	Off I	Def 1	Tot	PF	TP	A	то	Blk	Stl	Min
23 CHILDS, Yoeli f	6-11	0-1	3-3		10	13	4	15	3	3	1	0	37
00 HARDNETT, Jahshire g	0-2	0-1	0-0	0	2	2	4	0	1	1	0	0	35
02 SELJAAS, Zac g	3-6	1-4	1-1	2	1	3	0	8	0	0	0	1	21
03 BRYANT, Elijah 0	8-14	3-7	5-6	0	3	3	1	24	5	4	3	1	34
30 HAWS, TJ 0	2-9	1-7	2-3	1	1	2	1	7	3	3	0	1	26
01 BERGERSEN, Rylan	0-0	0-0	0-0	0	0	0	0	ò	1	Ő	Ő	0	1
15 DASTRUP, Payton	2-5	0-2	0-2	1	2	3	3	4	2	3	3	õ	10
21 TROY, Evan	1-1	0-0	0-1	0	0	ö	0	2	0	Ő	0	ō	0+
24 CANNON, McKay	1-4	0-2	0-0	ō	õ	ō	2	2	ō	1	õ	õ	19
33 NIXON, Dalton	2-2	0-0	1-2	ő	ő	ŏ	3	ŝ	1	Ô	ő	1	12
41 WORTHINGTON, Luke	0-0	0-0	2-2	1	õ	1	1	2	ō	ō	õ	ō	5
Team		00		3	0	3		- 1		1		Ŭ	2
Totals	25-54	5-24	14-20				19	69	16	16	7	4	200
								0.01	10	10			200
	i half: 14			ne: 2									Deadball
	i half: 2-			ne: 5		20.						R	ebounds 5.2
FT % 1st Half: 6-7 85.7% 2nd	i half: 8-	13 61.5	5% Gar	ne: 1	4-20	70.	0%						3,2
Lovola Marymount 76 • 7-1	5 2-9												
Loyola Harymount / 0 0 / 1	Total	3-Ptr		Rob	ounc	te.							
-		FG-FGA						тр			Blk		
** Player	7-15		5-6			10		19	3				Min 35
00 SCOTT, Eli r		0-0		4			0			1	0	2	
14 MARKUSSON, Mattias c	2-2	0-0	1-2	1	3	4	5	5	0	2	0	1	27
os BATEMON, James g	9-14	3-4	7-8	0	4	4	1	28	3	2	0	3	37
12 HANEY, Steven g	2-10	1-8	0-0	0	3	3	4	5	2	0	0	3	31
20 JOHANSSON, Erik 9	0-1	0-1	0-0	0	0	0	1	0	0	1	0	1	7
01 WILLIAMS, Zafir	5-6	0-0	2-3	2	0	2	4	12	1	1	0	0	16
03 TUTU, Munis	1-6	1-2	4-4	1	1	2	1	7	2	0	1	0	18
25 McCLENDON, Jeffery	0-5	0-0	0-0	0	0	0	4	0	1	1	1	4	29
Team				3	1	4							
Totals	26-59	5-15	19-23	11	18	29	20	76	12	8	2	14	200
FG % 1st Half: 18-36 50.0% 2nd	ihalf: 8-	23 34.8	W Car	ne: 2	6 60		10/						Deadball
		-6 33 3		ne: 6		33							ehounds
	half: 16			ne: 1									5,1
Officials: Randy McCall, Bob Staffen, I													
Technical fouls: BYU-CHILDS, Yoeli. L Attendance: 1180	oyola Mar	ymount-N	lone.										
Attendance: 1180													
Score by periods 1st	2nd To	tal					In	0	rr	2nd	B	ist	
BYU 31	38 6	59			Points	2	Paint	Τ/		hanc			Bench
Lovola Marymount 42	34 7	76			BYU		40 36	2		15 13		4 .0	15 19
		-			LHU		20	2	•	13		.0	19
Last FG - BYU 2nd-00:10, LMU 2nd-02:05							Sc	ore ti	ed - :	1 time	e.		
Largest lead - BYU by 5 1st-16:37, LMU b							Le	ad ch	ange	d - 6	times		
BYU led for 02:48. LMU led for 36:22. Gat	ne was tie	a tor 00:49	ø.										

QUICK FACTS

University Information Location: Provo, Utah 84602 Elevation: 4.553 feet Enrollment: 33,517 (Daytime) Founded: October 15, 1875 Owned: The Church of Jesus Christ of Latter-day Saints Nickname: Cougars Mascot: Cosmo Colors: Blue and White Arena (capacity): Marriott Center (18,987) Conference: West Coast Conference President: Kevin J Worthen (BYU, 1979) Athletic Director: Tom Holmoe (BYU, 1983) Athletic Website: BYUcougars.com Tickets: (801) 422-BYU1 or (800) 322-BYU1

2018-19 Preview

Lettermen Returning/Lost: 10/4 Newcomers: 3 Returning Redshirts: 2 Starters Returning/Lost: 5/1 Returning Scoring: 71.2% (1,850 of 2,600) Returning Rebounding: 67.2% (769 of 1,145) Returning Assists: 82.0% (437 of 533) Returning Blocks: 75.2% (100 of 133) Returning Minutes: 78.7% (5,568 of 7,075)

2017-18 Review

Overall Record: 24-11 H/A/N Record: 13-3/7-6/4-2 Conference Record/Finish: 11-7 (3rd) 2018 Postseason: (0-1 in the NIT) First Round: at Stanford – L, 83-86 2018 Final National Ranking: NR/NR

BYU Coaching Staff

Head Coach: Dave Rose Alma Mater (year): Houston (1983) Record at School (years): 342-132 (14th year) Career Division I Record (years): same Assistant Head Coach Tim LaComb (Utah, 2006) Assistant Coach Quincy Lewis (Wagner, 1993) Assistant Coach Lee Cummard (BYU, 2009) Dir. of Basketball Operations: Andrew May (BYU, 2010)

BYU History

First Year of Basketball: 1903 All-Time Record: 1822-1093 (.625) Winning Seasons: 91 (last 2017-18) Regular Season Conf. Championships: 29 (last 2010-11) Postseason Appearances (record): 43 (33-44) Total NCAA Appearances (record): 29 (15-32) Last NCAA Appearance: 2015 First Round: L vs. No. 11 seed Ole Miss, 90-94 Total NIT Appearances (Record): 14 (18-11) Last NIT Appearance: 2018

First Round: L at No. 3 seed Stanford, 86-89

Media Relations

Men's Basketball Contact: Kyle Chilton Cell Phone: 801-372-2080 Office Phone: 801-422-4909 Email: kyle chilton@byu.edu

Media Information

Radio Station: BYU Sports Network BYU Radio – Sirius XM 143/89.1 FM HD2 KSL 102.7 FM and 1160 AM Play-By-Play Announcer: Greg Wrubell Beat Writers: Jeff Call, Deseret News Darnell Dickson, Daily Herald Jay Drew, Salt Lake Tribune

al Nevaua	Jansinie Ha	типец і ла		TUEIL CITIL
Utah Valley	Jahshire Ha	rdnett 🛛 TJ Ha	ws Zac Seljaas	Yoeli Chile
Northwestern State	Jahshire Ha	rdnett 🛛 TJ Ha	ws Zac Seljaas	Yoeli Chile
Oral Roberts	Jahshire Ha	rdnett TJ Ha	ws Zac Seljaas	Yoeli Chil
Alabama A&M	Jahshire Ha	rdnett 🛛 TJ Ha		Yoeli Chil
Rice	Jahshire Ha	rdnett 🛛 TJ Ha	ws Zac Seljaas	Yoeli Chil
Houston	Jahshire Ha	rdnett 🛛 TJ Ha	ws Zac Seljaas	Yoeli Chil
at Illinois State	Jahshire Ha	rdnett 🛛 TJ Ha	ws Zac Seljaas	Yoeli Chile
at Weber State	Jahshire Ha	rdnett 🛛 TJ Ha	ws Zac Seljaas	Yoeli Chil
Utah State	Jahshire Ha	rdnett TJ Ha	ws Zac Seljaas	McKay Can
vs. Utah	Jahshire Ha	rdnett TJ Ha	ws Zac Seljaas	Yoeli Chil
Portland State	Jahshire Ha	rdnett TJ Ha	ws Zac Seljaas	Yoeli Chil
vs. UNLV	Jahshire Ha	rdnett TJ Ha	ws Zac Seljaas	Yoeli Chil
at San Diego State	Jahshire Ha	rdnett TJ Ha	ws Zac Seljaas	Yoeli Chile
at Mississippi State	Jahshire Ha	rdnett TJ Ha	ws Zac Seljaas	Yoeli Chil
at Pacific	TJ Haw	vs McKay C	annon Connor Harding	Yoeli Chile
at Saint Mary's	TJ Haw	s McKay C	annon Connor Harding	Yoeli Chil
Portland	TJ Haw	s McKay C	annon Connor Harding	Yoeli Chile
Santa Clara	TJ Haw	vs McKay C	annon Connor Harding	Yoeli Chil
at Pepperdine	TJ Haw	vs McKay C	annon Connor Harding	Yoeli Chil
at San Francisco	TJ Haw	vs McKay C	annon Connor Harding	Yoeli Chil
Saint Mary's	TJ Haw	s McKay C	annon Connor Harding	Yoeli Chil
Gonzaga	TJ Haw	s McKay C	annon Connor Harding	Yoeli Chil
Loyola Marymount				
at Portland				
Pacific				
at San Diego				
at Loyola Marymount				
San Francisco				
at Gonzaga				
San Diego				
Won-Loss Records	(1)	(2)	(3)	(4)
4-4	Jahshire Ha	rdnett 🛛 TJ Ha	ws Zac Seljaas	Yoeli Chil
1-0	Jahshire Ha	rdnett TJ Ha	ws Zac Seljaas	McKay Can
1-0	Jahshire Ha	rdnett TJ Ha	ws Zac Seljaas	Yoeli Chil
2-3	Jahshire Ha	rdnett TJ Ha		Yoeli Chil
5-3	TJ Haw			Yoeli Chil
GAMES PLAYED (RECORD)		GAMES STARTED	(RECORD)
	2018-19	Career		2018-19
1 1 147 11 1 1	00 (10 10)	100 (00 40)		1

(1)

Jahshire Hardnett

(2)

TJ Haws

(3)

Zac Seljaas

(4)

Yoeli Childs

23 (13-10)

23 (13-10)

9 (5-4)

16 (9-7)

15 (8-7)

8 (4-4)

9 (6-3)

13 (7-6)

2018-19 BYU STARTING LINEUPS

Opponent

at Nevada

	2018-19	Career	
Luke Worthington	23 (13-10)	122 (82-40)	TJ Haws
Zac Seljaas	23 (13-10)	93 (61-32)	Nick Emery
Nick Emery	14 (8-6)	84 (55-29)	Yoeli Childs
TJ Haws	23 (13-10)	92 (59-33)	Luke Worthington
Yoeli Childs	23 (13-10)	91 (58-33)	Jahshire Hardnett
Dalton Nixon	21 (12-9)	71 (47-24)	Zac Seljaas
Jahshire Hardnett	18 (9-9)	53 (33-20)	Dalton Nixon
McKay Cannon	23 (13-10)	51 (33-19)	McKay Cannon
Rylan Bergersen	21 (12-9)	45 (27-18)	Connor Harding
Evan Troy	8 (6-2)	20 (16-4)	
Gavin Baxter	22 (12-10)	22 (12-10)	
Connor Harding	23 (13-10)	23 (13-10)	
Kolby Lee	13 (9-4)	13 (9-4)	
Taylor Maughan	10 (7-3)	10 (7-3)	

STREAKS		
Streak	2018-19	Overall
Current won/loss streak	1 loss	same
At home	1 loss	same
On the road	1 loss	same
On a neutral floor	1 loss	same
At home vs. Nonconference	2 wins	same
At home vs. WCC	1 loss	same
On the road vs. Nonconference	5 losses	6 losses
On the road vs. WCC	1 loss	same
On a neutral floor vs. Nonconference	1 loss	same
On a neutral floor vs. WCC	-	1 loss
At regular season tournament	1 loss	same
At WCC Tournament	_	2 wins
NCAA Tournament	_	3 losses
At NIT	_	3 losses
Games with a 3-point make	23 games	176 games
Vs. in-state teams	2 wins	same
At home vs. in-state teams	2 wins	4 wins
On the road vs. in-state teams	1 loss	same
On a neutral floor vs. in-state teams	1 win	6 wins

Rose vs. the state

BYU basketball coach Dave Rose has compiled a record of 43-11 vs. in-state opponents (3-1 in 2018-19) since taking over in 2005-06, good for a win percentage of 79.6. This season, the Cougars won at home against Utah Valley and Utah State, defeated Utah at Vivint Smart Home Arena and lost at Weber State.

ugumst otum v	uncy un	a otan	otate, acreated	otun u	. VIVIIIL	official control for the fill	chu unc	i iost ut
Opponent	W	L	Opponent	W	L	Opponent	W	L
Utah	14	6	Weber State	13	1	Utah Valley	3	1
Utah State	10	3	Southern Utah	3	0			

LEADS AND DEFICITS, BYU'S BIGGEST							
Halftime lead	22 (46-24 vs. Alabama A&M, 11/17/18)						
Halftime lead lost in defeat	9 (40-31 at Illinois State, 11/28/18)						
Halftime deficit	17 (vs. UNLV, vs. Gonzaga)						
Halftime deficit erased in victory	1 (25-26 vs. Utah Valley, 11/09/18)						
Overall lead	40 (89-49 vs. Alabama A&M, 11/17/18)						
Margin of victory	31 (91-60 vs. Alabama A&M, 11/17/18)						
Margin of defeat	30 (63-93 vs. Gonzaga, 01/31/19)						
Lead lost in defeat	14 (52-38 at Illinois State, 11/28/18)						
Overall deficit	36 (64-100 at Miss. State, 12/29/18)						
Deficit overcome in victory	7 (4-11 vs. Utah Valley, 11/09/18)						

(5)

Dalton Nixon

Luke Worthington

Dalton Nixon

Yoeli Childs

Connor Harding

Connor Harding

Connor Harding

Connor Harding

Connor Harding

Luke Worthington

(5)

Dalton Nixon

Yoeli Childs

Luke Worthington

Connor Harding

Luke Worthington

Career

92 (59-33)

65 (44-21)

83 (52-31)

62 (43-19)

48 (31-17)

27 (17-10)

10 (5-5)

9 (6-3)

13 (7-6)

AWARDS CANDIDATES

Yoeli Childs

- Has 12 double-doubles, 15 20-point games and three 30-point games in 2018-19
- Named the Dec. 10 WCC Player of the Week and NCAA.com March Madness Player of the Week
- Named the Jan. 14 WCC Player of the Week
- Named to the mid-season watch lists for the Lute Olson Player of the Year and the Lou Henson Mid-Major Player of the Year awards
- Named to the Men Against Breast Cancer Cougar Cup All-Tournament Team
- Named to the Preseason All-WCC Team
- A preseason candidate for the 2019 Karl Malone Power Forward of the Year Award
 Scored 31 points in three straight games (Weber
- Scored 31 points in three-straight games (Weber State, Utah State and Utah), the first Cougar to do so since Jimmer Fredette scored 30-plus in the final five games of the 2010-11 season
- Has scored in double figures in 28-straight games dating back to last season
- Has season highs of 31 points, 16 rebounds, 6 assists, 5 steals and 3 blocks

TJ Haws

- Has led BYU in assists 19 times, has scored in double figures 19 times and has totaled 20-plus points seven times in 2018-19
- Scored a career-high 34 points at Pepperdine while adding seven rebounds, eight assists and two steals
- Hit 18 of 22 from the free-throw line at Pepperdine, the second most makes and second most attempts in a single game in BYU history
- Scored 30 points on 9 of 15 shooting from the field, 5 of 10 from 3-point range vs. Portland State
- Season highs of 34 points, 8 rebounds, 8 assists, 3 steals and 2 blocks
- Has posted five-plus assists 14 times
- Received All-WCC Honorable Mention in 2017-18
- Named to the WCC All-Academic Team
 Received Bronze Honors on the WCC Commissioner's
- Honor Roll
 Received the Playmaker Award at the end of season banquet

Cougars sign three to NLIs

During the November signing period, the Cougars signed three players to National Letters of Intent: Da Silva, Nate Hansen and Shengzhe Li.

A 6-foot-9 forward from Brazil, Da Silva plays for Dave Evans at Wasatch Academy in Mount Pleasant, Utah. In 2017-18, he helped lead the Tigers to a 24-2 record, including a 12-game win streak to end the season. Da Silva also plays for the Utah Mountain Stars, coached by former Cougars Marty Haws and Kevin Nixon. During the summer of 2018, he averaged 14.8 points, 8.9 rebounds and 2.3 blocks.

Hansen hails from Provo, Utah, and plays for former Cougar Kevin Santiago at Timpview High School. In 2017-18, the 6-foot-3 guard helped lead the T-Birds to a record of 17-7 overall and 8-2 in region play while averaging 15.1 points and draining 53 3-pointers. He scored in double figures 18 times, had 20-plus points six times and registered season highs of 30 points, nine assists, eight steals and six 3-point field goals. Hansen plays for the Utah Mountain Stars and plans to serve a mission following high school.

Originally from Shanghai, China, Li plays for former BYU assistant Jeff Reinert at Santa Margarita Catholic in Santa Margarita, California. A 6-foot-10 center, Li averaged 6.8 points and 5.6 rebounds while helping Santa Margarita to a record of 20-10 in 2017-18. Prior to playing for Santa Margarita, Li played two years in Spain for the Canarias Basketball Academy in Las Palmas. He also plays for the Pump N Run club during the AAU season.

NOTES AND STORYLINES

Dave Rose

BYU head coach Dave Rose has led the Cougars to one of the most successful eras in program history since taking over in 2005. His career record of 342-132 ranks him second in BYU history in total victories and first in winning percentage (.722). Rose has been named conference coach of the year three times, led the Cougars to four conference titles, eight NCAA tournament appearances, five NIT appearances, eight 25-win seasons and 13 20-win seasons. On Nov. 6, 2018, BYU announced Rose signed a contract extension through the 2020-21 season.

Rose wins off the court

Rose won the 2018 ESPN INFINITI Coaches' Charity Challenge, raising more than \$100,000 for the BYU Simmons Center for Cancer Research. The Simmons Center in turn created the David and Cheryl Rose Family Student Cancer Research Endowment, a fellowship for BYU students conducting cancer research.

Rose among the nation's best

Dave	Dave Rose is ninth in career win percentage among active NCAA Division I head coaches (as of 1/31/19).											
Rk	Coach	Yrs.	W	L	Pct.		Rk	Coach	Yrs.	W	L	Pct.
1	Mark Few, Gonzaga	20	555	120	.8222		9	Dave Rose, BYU	14	342	132	.7215
2	Roy Williams, North Carolina	31	858	231	.7879		10	Bruce Pearl, Auburn	24	546	213	.7194
3	John Calipari, Kentucky	27	695	205	.7722		11	Tony Bennett, Virginia	13	307	120	.7190
4	Mike Krzyzewski, Duke	44	1118	340	.7668		12	Greg Marshall, Wichita State	21	489	192	.7181
5	Bill Self, Kansas	26	670	206	.7648		13	Jamie Dixon, TCU	16	388	155	.7145
6	Sean Miller, Arizona	15	381	129	.7471		14	Jim Boeheim, Syracuse	43	941	377	.7140
7	Ray Harper, Jacksonville State	19	393	149	.7251	1	15	Bob Huggins, West Virginia	37	854	353	.7075
8	Tom Izzo, Michigan State	24	592	228	.7220							

Missions

Ten of BYU's players and five members of the coaching staff have served missions for The Church of Jesus Christ of Latter-day Saints. See the list below:

Players	Players	Coaches
Gavin Baxter: Washington, D.C.	Taylor Maughan: Oklahoma	Dave Rose: England
McKay Cannon: Chile	Dalton Nixon: Massachusetts	Tim LaComb: Massachusetts
Nick Emery: Germany	Zac Seljaas: Iowa	Andrew May: Washington, D.C.
Connor Harding: Georgia	Jesse Wade: France	Lee Cummard: Tennessee
TJ Haws: France	Luke Worthington: Chile	Nate Austin: Texas

Childs star all grown up

In two years with the Cougars, Yoeli Childs has made his mark on the BYU record book. He is currently climbing the rankings in points scored, blocks per game, total blocks, field goal percentage and rebounds per game. With another strong season, he is poised to climb the charts in career points and rebounds as well. See complete rankings on page 6.

Four star additions

BYU added four players to the roster that were four star recruits coming out of high school. Gavin Baxter (class of 2016), Connor Harding (2016) and Kolby Lee (2017) are all freshmen who were all ranked four-star recruits by ESPN.com. Baxter and Harding are coming off two-year missions while Lee was a redshirt in 2017-18. The Cougars also welcome sophomore Jesse Wade, who was a four-star recruit in the class of 2015. He served a mission before playing his freshman season at Gonzaga in 2017-18. Wade will sit out this season due to NCAA transfer rules.

Cougars with 1,000 points

In 2016-17, junior guard Nick Emery became the 50th player in Cougar history to score 1,000 career points. He also joined Tyler Haws, Danny Ainge and Eric Mika as the only BYU players to reach 1,000 career points as sophomores. Junior Yoeli Childs reached the milestone on Nov. 15 in BYU's win over Oral Roberts, becoming the 51st player in BYU history and 15th under Dave Rose to reach the milestone. TJ Haws became the 52nd Cougar and 16th under Rose to reach 1,000 career points at Illinois State on Nov. 28. The 16 players who have reached 1,000 points under Rose include the all-time leading scorer in Tyler Haws and the No. 2 scorer in Jimmer Fredette.

Tyler (2,720 points) and TJ Haws (1,284) are the third set of brothers to both reach 1,000 career points, joining Jackson (1,235) and Nick Emery (1,102) and Fred (1,841) and Ken Roberts (1,652). The Haws brothers are also joined by their father Marty (1,337), who was also a 1,000-point scorer at BYU.

100 career 3-pointers

Junior guard TJ Haws reached 100 career 3-pointers in BYU's win at San Francisco last season, becoming the 23rd Cougar to reach the milestone. Junior guard Nick Emery was the 22nd Cougar to reach 100 3-pointers. Haws was fourth fastest to 100 career 3s in terms of games played while Emery is second. Junior Zac Seljaas hit a season-best five 3-pointers against Alabama A&M to reach 100 career 3s in 75 games, 12th fastest in BYU history.

Rk	Name	Years	Career 3FG	Games to 100				
1	Chase Fischer	2014-16	215	34				
2	Nick Emery	2015-17, 18-19	183	38				
3	Terrell Lyday	1999-01	127	49				
4	TJ Haws	2016-19	169	50				
5	Nick Sanderson	1991-93	129	51				
6	Elijah Bryant	2016-18	100	53				
7	Mark Bigelow	1998-99, 01-04	213	55				
8	Jonathan Tavernari	2006-10	265	57				
9	Matt Carlino	2011-14	157	64				
10	Mike Rose	2003-07	163	69				
11	Jimmer Fredette	2007-11	296	72				
12	Zac Seljaas	2015-16, 17-19	124	75				
13	Jackson Emery	2005-06, 08-11	230	79				
14	Todd Christensen	1995-96, 98-00	104	80				
15	Lee Cummard	2005-09	153	90				
#S	#Smith and Toolson played their freshman seasons (29 games) before							
the	the NCAA instituted the 3-point shot.							

CAREER RECORDS

Points Scored

Rk	Name, Years	G	Pts	Avg
1	Tyler Haws, 2009-10, 12-15	139	2,720	19.6
2 3	Jimmer Fredette, 2007-11	139	2,599	18.7
	Danny Ainge, 1977-81	118	2,467	20.9
4	Michael Smith, 1983-84, 86-89	122	2,319	19.0
5	Devin Durrant, 1978-80, 82-84	117	2,285	19.5
6	Russell Larson, 1991-95	129	1,885	14.6
7	Fred Roberts, 1978-82	119	1,841	15.5
8	Jeff Chatman, 1984-88	122	1,824	15.0
9	Mekeli Wesley, 1997-01	115	1,740	15.1 14.3 12.2
10	Mark Bigelow, 1998-99, 01-04	120	1,715	14.3
11	Kyle Collinsworth, 2010-11, 13-16	140	1,707	12.2
12	Brandon Davies, 2009-13	135	1,680	12.4
13	Ken Roberts, 1990-91, 93-96	126	1,652	13.1
14	Lee Cummard, 2005-09	131	1,569	12.0
15	Jonathan Tavernari, 2006-10	132	1,519	11.5
16	Kresimir Cosic, 1970-73	79	1,513	19.2
17	Joe Nelson, 1946-50	114	1,494	11.5 19.2 13.1
18	Yoeli Childs, 2016-present	91	1,433	15.7
19	Jay Cheesman, 1973-77	103	1,408	13.7
20	Roland Minson, 1948-51	105	1,407	13.4
21	Andy Toolson, 1984-85, 87-90	117	1,388	11 0
22	Trent Plaisted, 2004-08	103	1,372	11.9 13.3
23	Marty Haws, 1986-90	123	1,337	10.9
24	Dick Nemelka, 1963-66	78	1,299	16.7
25	Alan Taylor, 1976-80	110	1,284	11.7
20	TJ Haws, 2016-present	92	1.284	14.0
27	Jackson Emery, 2005-06, 08-11	133	1,235	9.3
28	Doug Richards, 1971-74	78	1,218	15.6
29	Gary Trost, 1987-88, 90-93	114	1,205	10.6
30	Matt Carlino, 2011-14	96	1,203	10.0
30 31	Eldon Brinley, 1927-31	30	1,201	12.0
32	Noah Hartsock, 2008-12	134	1,195	0 0
33	Joe Richey, 1950-53	89		8.9 13.2
33 34		125	1,177	
	Randy Reid, 1992-96		1,170	9.4
35	Kari Liimo, 1966-69	76	1,156	15.2
36	Elwood Romney, 1929-33		1,150	14.0
37	Doug Howard, 1967-70	79	1,143	14.5
38	Mel Hutchins, 1947-48, 49-51		1,141	11.8
39	Travis Hansen, 2000-03	86	1,137	13.2
40	Steve Schreiner, 1988-91	93	1,128	12.1
41	Chase Fischer, 2014-16	71	1,121	15.8
42	John Fairchild, 1963-65	53	1,109	20.9
43	Gary Earnest, 1958-61	77	1,108	14.4
44	Terrell Lyday, 1999-01	66	1,105	16.7
45	Nick Emery, 2015-present	83	1,102	13.1
46	Mark Handy, 1973-77	96	1,099	11.4
47	Bruce Burton, 1960-63	78	1,089	14.0
48	Eric Mika, 2013-14, 16-17	67	1,080	16.1
49	Keena Young, 2004-07	88	1,068	12.1
50	Scott Runia, 1976-80	110	1,051	9.6
51	Bernie Fryer, 1970-72	55	1,031	18.7
52	Dave Eastis, 1958-61	69	1,015	14.7

3-Point Field Goals Made

Rk	Name, Years	
1	Description Free distant	0.0

1	Jimmer Fredette, 2007-11	296
2	Jonathan Tavernari, 2006-10	265
3	Jackson Emery, 2005-06, 08-11	230
4	Chase Fischer, 2014-16	215
5	Mark Bigelow, 1998-99, 01-04	213
6	Nick Emery, 2015-present	183
7	TJ Haws, 2016-present	169
8	Mike Rose, 2003-07	163
9	Tyler Haws, 2009-10, 12-15	162
10	Matt Carlino, 2011-14	157
11	Lee Cummard, 2005-09	153
12	Andy Toolson, 1984-85, 87-90	141
13	Nick Sanderson, 1991-93	129
14	Terrell Lyday, 1999-01	127
15	Mark Heslop, 1988-92	126

3-Point Field Goals Per Game

_		-		
R	k Name, Years	G	3FG	Avg
1	Chase Fischer, 2014-16	71	103	3.03
2	Nick Emery, 2015-present	84	183	2.18
3	Jimmer Fredette, 2007-11	139	296	2.13
4	Jonathan Tavernari, 2006-10	132	265	2.01
5	Nick Sanderson, 1991-93	65	129	1.98
6	Terrell Lyday, 1999-01	66	127	1.92
7	Elijah Bryant, 2016-18	58	110	1.90
8	TJ Haws, 2016-present	92	169	1.83

Rebounds

Rk	Name, Years	G	Reb	Avg
1	Kyle Collinsworth, 2010-11, 13-16	140	1,047	
2	Michael Smith, 1983-84, 86-89	122	922	7.6
3	Kresimir Cosic, 1970-73	79	919	11.6
	Alan Taylor, 1976-80	110		8.4
5	Greg Kite, 1979-83	112		7.6
6	Brandon Davies, 2009-13	135		6.2
7	Fred Roberts, 1978-82	119	838	7.0
8	Steve Trumbo, 1978-82	116		7.2
	Russell Larson, 1991-95	129		6.4
10		78		10.3
11	Mark Handy, 1973-77	96	801	8.3
13		91	793	8.7
14	Nate Austin, 2011-16	153		5.2
15		87	789	9.1
15	Bruce Burton, 1960-63	78	776	9.9
16	Ken Roberts, 1990-91, 93-96	126	753	6.0
17	Herschel Pedersen, 1953-56	73	721	9.9
18	Jay Cheesman, 1973-77	103	712	6.9
19		122		5.7
20	Lee Cummard, 2005-09	131	686	5.2
	Trent Plaisted, 2004-08	103	686	6.7

Rebounds Per Game

Rk	Name, Years	G	Reb	Avg
1	John Fairchild, 1963-65	53	678	12.8
2	Kresimir Cosic, 1970-73	79	919	11.6
3	John Nicoll, 1957-59	40	455	11.4
4	John Benson, 1954-57	78	803	10.3
5	Bruce Burton, 1960-63	78	776	9.94
6	Herschel Pedersen, 1953-56	73	721	9.88
7	Paul Ruffner, 1968-70	54	522	9.7
8	Rafael Araujo, 2002-04	62	589	9.5
9	Brett Applegate, 1982-84	60	566	9.4
10	Nick Mateljan, 1951-54	87	789	9.1
11	Yoeli Childs, 2016-present	91	793	8.714
12	Dave Eastis, 1958-61	69	597	8.652
13	Bob Skousen, 1958-59, 61-63	54	467	8.648
14	Kari Liimo, 1966-69	76	655	8.6
15	Alan Taylor, 1976-80	110	919	8.4

Assists Per Game

Rk	Name, Years	G	Ast	Avg
l	Kyle Collinsworth, 2010-11, 13-16	140	703	5.02
2	Matt Montague, 1996-97, 99-02	122	570	4.67
3	Danny Ainge, 1977-81	118	539	4.57
1	Matt Carlino, 2011-14	96	437	4.55
5	Nathan Call, 1986-88, 90-92	129	528	4.09
6	Marty Haws, 1986-90	123	502	4.08
7	TJ Haws, 2016-present	92	372	4.04
3	Jimmer Fredette, 2007-11	139	515	3.71
)	Scott Runia, 1976-80	110	405	3.68
10	Randy Reid, 1992-96	125	458	3.66

Blocks

3FG

Rł	Name, Years	G	Blk	Avg
1	Greg Kite, 1979-83	112	208	1.9
2	Shawn Bradley, 1990-91	34	177	5.2
	Noah Hartsock, 2008-12	134	177	1.3
4	Russell Larson, 1991-95	129	166	1.3
5	Yoeli Childs, 2016-present	91	131	1.4
6	Brandon Davies, 2009-13	135	123	0.9
7	Alan Taylor, 1976-80	110	119	1.1
8	Trent Plaisted, 2004-08	103	107	1.0
	Jeff Chatman, 1984-88	122	107	0.9
10	Lee Cummard, 2005-09	131	106	0.8

Blocks Per Game

Rk	Name, Years	G	Blk	Avg
1	Shawn Bradley, 1990-91	34	177	5.21
2	Greg Kite, 1979-83	112	208	1.86
3	Yoeli Childs, 2016-present	91	131	1.44
4	Noah Hartsock, 2008-12	134	177	1.32
5	Eric Mika, 2013-14, 16-17	67	87	1.30
6	Russell Larson, 1991-95	129	166	1.29
7	Alan Taylor, 1976-80	110	119	1.08
8	Trent Plaisted, 2004-08	103	107	1.04
	Alan Pollard, 1984-86	60	62	1.03
10	Corbin Kaufusi, 2014-16	86	80	0.93

Assist/Turnover Ratio

Rk	Name, Years	Α	то	A:TO
1	Marty Perry, 1982-85	299	117	2.56:1
2	Nathan Call, 1986-88, 90-92	528	236	2.24:1
3	Scott Runia, 1976-80	405	185	2.19:1
4	Kevin Santiago, 1988-90	193	90	2.14:1
5	Marty Haws, 1986-90	502	244	2.06:1
6	Randy Reid, 1992-96	458	232	1.97:1
7	Kyle Collinsworth, 2010-11, 13-16	703	367	1.92:1
8	Matt Montague, 1996-97, 99-02	570	300	1.90:1
9	TJ Haws, 2016-present	372	201	1.85:1
10	Matt Carlino, 2011-14	437	243	1.80:1

5 Blocks Games

Rk	Name, Years	#
1	Shawn Bradley, 1990-91	22
2	Greg Kite, 1979-83	12
3	Alan Taylor, 1976-80	3
	Trent Plaisted, 2004-08	3
5	Alan Pollard, 1984-86	2
	Russell Larson, 1991-95	2
	James Anderson, 2008-11	2
	Yoeli Childs, 2016-present	2

3 Blocks Games

Rk Name, Years	#
1 Greg Kite, 1979-83	35
2 Shawn Bradley, 1990-91	28
3 Noah Hartsock, 2008-12	24
4 Russell Larson, 1991-95	21
5 Yoeli Childs, 2016-present	16

5 3-pointers Games

Rk Name, Years

1	Chase Fischer, 2014-16	14
2	Jonathan Tavernari, 2006-10	13
	Jimmer Fredette, 2007-11	13
4	Jackson Emery, 2005-06, 08-11	11
5	Nick Emery, 2015-present	9
6	Matt Carlino, 2011-14	6
7	Terrell Lyday, 1999-01	5
	Mike Rose, 2003-07	5
	Elijah Bryant, 2016-18	5

3 3-pointers Games

Rk Name, Years				
1	Jimmer Fredette, 2007-11	47		
2	Jonathan Tavernari, 2006-10	46		
3	Chase Fischer, 2014-16	39		
4	Mark Bigelow, 1998-99, 01-04	34		
	Jackson Emery, 2005-06, 08-11	34		
	Nick Emery, 2015-present	34		
7	TJ Haws, 2016-present	32		
8	Matt Carlino, 2011-14	25		
9	Mike Rose, 2003-07	24		
10	Nick Sanderson, 1991-93	22		

Consecutive Games with a 3-Pointer

Rk	Name, Years	#
1	Nick Emery, 2/22/16 to 1/28/17	32
2	Jimmer Fredette, 12/8/10 to 3/24/11	28
3	Chase Fischer, 12/23/15 to 3/29/16	20
4	Jackson Emery, 1/27/10 to 12/8/10	24
	Elijah Bryant, 11/11/17 to 2/1/18	24
6	Mark Bigelow, 2/13/99 to 1/15/02	22
	Jonathan Tavernari, 11/29/08 to 2/24/09	22
8	Nick Emery, 11/20/15 to 2/4/16	2.
	Terrell Lyday, 11/20/00 to 2/12/01	2
	TJ Haws, 1/14/17 to 11/24/17	2

Consecutive Games Started

1 Jeff Chatman, 1984-88 2 Fred Roberts, 1978-82	122
2 Fred Roberts, 1978-82	
	110
3 Mark Bigelow, 1998-99, 01-04	118
4 Devin Durrant, 1978-80, 82-84	117
5 Lee Cummard, 2005-09	102
6 TJ Haws, 2016-present	92
7 Marty Haws, 1986-90 8 Michael Smith, 1983-84, 86-89	91
8 Michael Smith, 1983-84, 86-89	90
9 Mekeli Wesley, 1997-01	71
Brandon Davies, 2009-13	71

COUGARS IN THE BYU RECORD BOOK

Double-Doubles

F	٦k	Name,	Years	5
		17	<u> </u>	107

Rk	Name, Years	#
1	Kresimir Cosic, 1970-73	48
2	John Fairchild, 1964-65	39
3	Kyle Collinsworth, 2010-11, 13-16	37
4	Alan Taylor, 1976-80	34
5	Yoeli Childs, 2016-present	32
6	Bruce Burton, 1960-63	31
7	Steve Trumbo, 1978-82	30
8	Michael Smith, 1983-84, 86-89	29
9	Brett Applegate, 1982-84	28
10	Russell Larson, 1991-95	27
11	Jay Cheesman, 1973-77	25
12	Rafael Araujo, 2002-04	24
	Brandon Davies, 2009-13	24
14	Kari Liimo, 1966-69	23
	Mark Handy, 1973-77	23

Consecutive Double-Doubles

RI	k Name, Years	#
1	Kresimir Cosic, 2/26/71 to 12/11/71	10
	Brett Applegate, 12/21/83 to 1/30/84	10
3	John Fairchild, 2/20/65 to 3/14/65	7
	Eric Mika, 12/31/16 to 01/21/17	7
5	Bruce Burton, 1/5/63 to 2/2/63	6
	Kresimir Cosic, 12/29/71 to 1/27/72	6
	Yoeli Childs, 03/14/18 to 11/17/18	6
8	Mark Miller, 2/5/60 to 2/20/60	5
	John Fairchild, 12/14/63 to 12/28/63	5
	John Fairchild, 12/30/64 to 1/16/65	5
	Jim Eakins, 2/1/68 to 2/24/68	5
	Rafael Araujo, 11/29/03 to 12/13/03	5

20-Point Games

#

Rk	Name, Years	#
1	Tyler Haws, 2009-10, 12-15	74
2	Michael Smith, 1983-84, 86-89	67
3	Danny Ainge, 1977-81	65
4	Jimmer Fredette, 2007-11	63
5	Devin Durrant, 1978-80, 82-84	57
6	Kresimir Cosic, 1970-73	38
7	Jeff Chatman, 1984-88	36
8	Russell Larson, 1991-95	34
9	Fred Roberts, 1978-82	33
10	Ken Roberts, 1990-91, 93-96	31
11	John Fairchild, 1963-65	30
	Mekeli Wesley, 1997-01	30
	Yoeli Childs, 2016-present	30
14	Dick Nemelka, 1963-66	27
15	Brandon Davies, 2009-13	26

30-Point Games

Rk	Name, Years	#
1	Jimmer Fredette, 2007-11	24
2	Devin Durrant, 1978-80, 82-84	17
	Michael Smith, 1983-84, 86-89	17
4	Tyler Haws, 2009-10, 12-15	15
5	Danny Ainge, 1977-81	12
6	Kresimir Cosic, 1970-73	10
7	Dick Nemelka, 1963-66	8
	John Fairchild, 1963-65	7
9	Timo Saarelainen, 1980-85	5
10	Terry Tebbs, 1953-56	4
	Jon Nicoll, 1957-59	4
	Russell Larson, 1991-95	4
	Ken Roberts, 1990-91, 93-96	4
	Mekeli Wesley, 1997-01	4
	Yoeli Childs, 2016-present	4

BYU'S RECORD WHEN ... Venue 18-19 H A N Under Rose Overall 13-10 10-2 2-7 1-1 342-132 10-2 197-26 Home 96-69 Away 2-7 1-1 49-37 Neutra Н Ν Lead at the half/end of game. 18-19 Α Under Rose 9-0 BYU leads at the half 12-1 2-1 1-0 281-32 Opponent leads at the half 1-8 1-2 0-5 0-1 51-93 Score tied at the half 0-1 0-0 0-1 0-0 10-7 BYU leads w/5 min left 13-0 10-0 2-0 1-0 320-10 0-9 0-2 0-6 0-1 Opponent leads w/5 min left 18-118 Score tied w/5 min left 0-1 0-0 0-1 0-0 4-4 BYU leads w/1 min left 12-1 10-0 1-0 1-1 331-3 Opponent leads w/1 min left 0-9 0-2 0-7 0-0 6-122 Score tied w/1 min left 1-0 0-0 1-0 0-0 5-7 0-2 0-0 10-11 0-1 Game goes into overtime 0-1 BYU scores. 18-19 Η Α Ν Under Rose 100-plus points 1-1 1-0 0-1 0-0 17-3 90-99 points 3-1 2-0 1-0 0-1 67-4 80-89 points 4-0 119-24 5-3 1-3 0-0 70-79 points 4-1 3-0 0-1 1-0 107-36 0-4 0-2 0-2 0-0 60-69 points 28-55 0-0 0-0 4-10 60 or less points 0-0 0-0 18-19 Opponent scores Н А Ν Inder Rose 100-plus points 0-2 0-0 0-2 0-0 2-7 90-99 points 0-4 0-1 0-2 0-1 4-18 80-89 points 2-3 1-0 0-0 25-46 1-3 70-79 points 3-1 2-1 1-0 0-0 82-50 60-69 points 5-0 5-0 0-0 0-0 137-11 50-59 points 3-0 2-0 0-0 1-0 69-0 50 or less points 0-0 0-0 0-0 0-0 23-0 BYU double figure scorers 18-19 Η Ν Jnder Rose А 0-0 0-0 One player in double figures 0-0 0-0 1-5 Two players in double figures 3-5 3-1 0-4 0-0 43-31 Three players in double figures 7-3 4-1 2-2 1-0 115-60 Four players in double figures 2-2 2-0 0-1 0-1 122-31 1-0 0-0 0-0 48-5 Five players in double figures 1-0 Six players in double figures 0-0 0-0 0-0 0-0 12-0 Seven players in double figures 0-0 0-0 0-0 0-0 1-0 18-19 Η Ν Jnder Rose Shooting, rebounding and TOs А BYU shoots 50% or better 5-3 3-0 2-2 0-1 158-13 0-2 Opponent shoots 50% or better 0-6 0-4 0-0 19-50 BYU outshoots opponent 13-4 10-0 2-3 1-1 282-25 0-6 0-2 0-4 0-0 Opponent outshoots BYU 58-104 Teams shoot equal FG percentage 0-0 0-0 0-0 0-0 1-3 259-37 BYU outrebounds opponent 10-2 7-0 2-2 1-0 Opponent outrebounds BYU 3-8 3-2 0-5 0-1 66-87 BYU, opponent tie in rebounds 0-0 0-0 0-0 0-0 16-8 BYU has a positive TO margin 8-4 7-2 209-54 1-1 0-1 BYU has a negative TO margin 4-4 2-0 2-4 0-0 101-63 BYU, opponent tie in TOs 1-2 1-0 0-2 0-0 31-15 Wins, losses and rest 18-19 Η Ν Under Rose Α 8-5 238-104 Coming off a win 6-2 1-2 1-1 Coming off a loss 5-5 4-0 1-5 0-0 104-28 10-8 7-2 2-5 1-1 Two-plus days between games 265-94 One day between games 3-2 3-0 0-2 0-0 62-23 Playing the next day 0-0 0-0 0-0 0-0 15-15 Days Η Ν 18-19 А Jnder Rose Monday 0-0 0-0 0-0 10-5 0-0 Tuesday 1-1 1-0 0-1 0-0 41-12 Wednesday 3-1 3-0 0-1 0-0 61-19 3-1 2-0 0-0 Thursday 5-1 61-28 0-0 0-0 Friday 0-0 0-0 29-8 Saturday 4-7 3-1 0-5 1-1 140-59

BYU'S RECORD W					
On television	18-19	Н	Α	Ν	Under Rose
All games on TV	13-10	10-2	2-7	1-1	304-124
On BYUtv	9-1	9-1	0-0	0-0	125-12
On ESPN	0-0	0-0	0-0	0-0	3-5
On ESPN2	1-2	1-1	0-1	0-0	19-30
On ESPNU	3-1	0-0	2-1	1-0	31-15
On ESPNEWS	0-0	0-0	0-0	0-0	1-0
ESPN3	0-0	0-0	0-0	0-1	0-1
ESPN+	0-1	0-0	0-1	0-0	0-1
On SSN/AT&T Sports	0-1	0-0	0-1	0-0	15-10
On CBS Sports Network	0-2	0-0	0-2	0-0	15-9
On KJZZ	0-1	0-0	0-1	0-0	4-1
Top 25	18-19	H	A	N	Under Rose
vs. a top 25 opponent	0-3	0-1	0-2	0-0	13-38
as a top 25 team	0-0	0-0	0-2	0-0	57-16
Months	18-19	H	0-0 A	0-0 N	Under Rose
November	5-3	5-1	0-2	0-0	68-21
December	3-4	2-0	0-3	1-1	78-30
January	5-3	3-1	2-2	0-0	84-32
February	0-0	0-0	0-0	0-0	72-22
March	0-0	0-0	0-0	0-0	40-26
April	0-0	0-0	0-0	0-0	0-1
Margin of victory/defeat	18-19	Н	A	Ν	Under Rose
1-4 points	1-2	0-0	1-1	0-1	34-33
5-9 points	2-1	2-0	0-1	0-0	61-34
10-15 points	4-1	2-0	1-1	1-0	94-37
16-19 points	1-3	1-1	0-2	0-0	37-18
20-29 points	4-2	4-0	0-2	0-0	66-8
30-39 points	1-1	1-1	0-0	0-0	33-2
40-49 points	0-0	0-0	0-0	0-0	9-0
50+ points	0-0	0-0	0-0	0-0	6-0
BYU points per possession	18-19	H	A	N	Under Rose
>1.4	0-0	п 0-0	A 0-0	0-0	7-0
			0-0		
1.3-1.399	1-0	1-0		0-0	25-0
1.2-1.299	3-1	3-0	0-1	0-0	86-1
1.1-1.199	6-1	3-0	2-0	1-1	93-13
1.0-1.099	2-3	2-1	0-2	0-0	99-51
0.9-0.999	1-4	1-1	0-3	0-0	29-47
0.8-0.899	0-1	0-0	0-1	0-0	3-18
<0.8	0-0	0-0	0-0	0-0	0-2
Opp points per possession	18-19	H	A	Ν	Under Rose
>1.4	0-0	0-0	0-0	0-0	0-0
1.3-1.399	0-2	0-1	0-1	0-0	0-6
1.2-1.299	0-6	0-1	0-4	0-1	3-27
1.1-1.199	2-0	1-0	1-0	0-0	18-49
1.0-1.099	4-2	3-0	1-2	0-0	73-43
0.9-0.999	1-0	0-0	0-0	1-0	107-6
0.8-0.899	5-0	5-0	0-0	0-0	79-1
<0.8	1-0	1-0	0-0	0-0	62-0
	1 1 0	10			02.0
DUNKS					
	2	2018-19)	(Career
Yoeli Childs		31			123
TJ Haws		0			2
Dalton Nixon		5			10
Luke Worthington		0			3
Gavin Baxter		10			10
Connor Harding		5			5
Zac Seljaas		3			3
Rylan Bergersen		1			1
DV/U			_		
BYU Opponents		54 30			

BYU'S RECORD WHEN/MISCELLANEOUS STATS

LATE GAME	FREE THROWS,	5:00-2:00
Player	Season	Career
TJ Haws	17-19 (.895)	45-54 (.833)
Yoeli Childs	5-11 (.455)	27-45 (.600)
Nick Emery	4-4 (1.000)	23-25 (.920)
Zac Seljaas	4-4 (1.000)	4-5 (.800)
Evan Troy	0-0 (.000)	0-1 (.000)
Dalton Nixon	0-2 (.000)	4-7 (.571)
Luke Worthington	4-8 (.500)	8-14 (.571)
Jahshire Hardnett	6-7 (.857)	16-21 (.762)
McKay Cannon	1-1 (1.000)	1-2 (.500)
Rylan Bergersen	4-6 (.667)	6-8 (.750)
Connor Harding	5-5 (1.000)	5-5 (1.000)
Kolby Lee	1-2 (.500)	1-2 (.500)
Gavin Baxter	0-1 (.000)	0-1 (.000)
Totals	51-70 (.729)	
Under Rose	898-1230 (.730)	
LATE GAME	FREE THROWS,	2:00-0:00
Player	Season	Career
Player TJ Haws	Season 14-16 (.875)	Career 59-67 (.881)
TJ Haws	14-16 (.875)	59-67 (.881)
TJ Haws Yoeli Childs	14-16 (.875) 9-13 (.692)	59-67 (.881) 20-31 (.645)
TJ Haws Yoeli Childs Zac Seljaas	14-16 (.875) 9-13 (.692) 3-4 (.750)	59-67 (.881) 20-31 (.645) 15-19 (.789)
TJ Haws Yoeli Childs Zac Seljaas Luke Worthington	14-16 (.875) 9-13 (.692) 3-4 (.750) 0-0 (.000)	59-67 (.881) 20-31 (.645) 15-19 (.789) 4-8 (.500)
TJ Haws Yoeli Childs Zac Seljaas Luke Worthington Jahshire Hardnett	14-16 (.875) 9-13 (.692) 3-4 (.750) 0-0 (.000) 14-18 (.778)	59-67 (.881) 20-31 (.645) 15-19 (.789) 4-8 (.500) 29-33 (.879)
TJ Haws Yoeli Childs Zac Seljaas Luke Worthington Jahshire Hardnett Nick Emery	14-16 (.875) 9-13 (.692) 3-4 (.750) 0-0 (.000) 14-18 (.778) 3-4 (.750)	59-67 (.881) 20-31 (.645) 15-19 (.789) 4-8 (.500) 29-33 (.879) 36-41 (.878)
TJ Haws Yoeli Childs Zac Seljaas Luke Worthington Jahshire Hardnett Nick Emery Dalton Nixon	14-16 (.875) 9-13 (.692) 3-4 (.750) 0-0 (.000) 14-18 (.778) 3-4 (.750) 1-2 (.500)	59-67 (.881) 20-31 (.645) 15-19 (.789) 4-8 (.500) 29-33 (.879) 36-41 (.878) 7-11 (.636)
1) Haws Yoeli Childs Zac Seljaas Luke Worthington Jahshire Hardnett Nick Emery Dalton Nixon McKay Cannon	14-16 (.875) 9-13 (.692) 3-4 (.750) 0-0 (.000) 14-18 (.778) 3-4 (.750) 1-2 (.500) 0-3 (.000)	59-67 (.881) 20-31 (.645) 15-19 (.789) 4-8 (.500) 29-33 (.879) 36-41 (.878) 7-11 (.636) 10-13 (.769)
1J Haws Yoeli Childs Zac Seljaas Luke Worthington Jahshire Hardnett Nick Emery Dalton Nixon McKay Cannon Evan Troy	14-16 (.875) 9-13 (.692) 3-4 (.750) 0-0 (.000) 14-18 (.778) 3-4 (.750) 1-2 (.500) 0-3 (.000) 0-0 (.000)	59-67 (.881) 20-31 (.645) 15-19 (.789) 4-8 (.500) 29-33 (.879) 36-41 (.878) 7-11 (.636) 10-13 (.769) 4-5 (.800)
1J Haws Yoeli Childs Zac Seljaas Luke Worthington Jahshire Hardnett Nick Emery Dalton Nixon McKay Cannon Evan Troy Gavin Baxter Kolby Lee Connor Harding	14-16 (.875) 9-13 (.692) 3-4 (.750) 0-0 (.000) 14-18 (.778) 3-4 (.750) 1-2 (.500) 0-3 (.000) 0-0 (.000) 0-1 (.000)	59-67 (.881) 20-31 (.645) 15-19 (.789) 4-8 (.500) 29-33 (.879) 36-41 (.878) 7-11 (.636) 10-13 (.769) 4-5 (.800) 0-1 (.000)
1J Haws Yoeli Childs Zac Seljaas Luke Worthington Jahshire Hardnett Nick Emery Dalton Nixon McKay Cannon Evan Troy Gavin Baxter Kolby Lee Connor Harding	14-16 (.875) 9-13 (.692) 3-4 (.750) 0-0 (.000) 14-18 (.778) 3-4 (.750) 1-2 (.500) 0-3 (.000) 0-0 (.000) 0-1 (.000) 2-4 (.500)	59-67 (.881) 20-31 (.645) 15-19 (.789) 4-8 (.500) 29-33 (.879) 36-41 (.878) 7-11 (.636) 10-13 (.769) 4-5 (.800) 0-1 (.000) 2-4 (.500)
1J Haws Yoeli Childs Zac Seljaas Luke Worthington Jahshire Hardnett Nick Emery Dalton Nixon McKay Cannon Evan Troy Gavin Baxter Kolby Lee	14-16 (.875) 9-13 (.692) 3-4 (.750) 0-0 (.000) 14-18 (.778) 3-4 (.750) 1-2 (.500) 0-3 (.000) 0-0 (.000) 0-1 (.000) 2-4 (.500) 4-5 (.800)	59-67 (.881) 20-31 (.645) 15-19 (.789) 4-8 (.500) 29-33 (.879) 36-41 (.878) 7-11 (.636) 10-13 (.769) 4-5 (.800) 0-1 (.000) 2-4 (.500) 4-5 (.800)

	VEST C	OAS enc	T
Gonzaga San Francisco BYU San Diego Saint Mary's Loyola Marymount Pepperdine Santa Clara	DverallPct20-2.90917-4.81013-10.56515-7.68213-9.591	of 1/31/1 WCC 7-0 5-2 5-3 4-3 4-3 4-4 4-4 3-5 2-6 0-8	 Pct 1.000 .714 .625 .571 .500 .500 .375 .250 .000
Nov. 19JamesNov. 26Rui HDec. 3Josh FDec. 10Yoeli (Dec. 17AnthoDec. 24Trey VDec. 31Ajare JJan. 7Jade'Jan. 14Yoeli (Jan. 21Franki	yers of the Wee achimura, Gonz Batemon, Loy achimura, Gonzag Childs, BYU ny Townes, Pac Vertz, Santa Cla Sanni, Pacific Smith, Pepperc Childs, BYU ie Ferrari, San I y Ross, Pepperc	zaga ola Maryı zaga cific ara line Francisco	
2018-19 Preseasor Player James Batemon Yoeli Childs KJ Feagin Frankie Ferrari Jordan Ford Rui Hachimura Zach Norvell Jr. Josh Perkins Isaiah Pineiro Killian Tillie	All-WCC Tear School Loyola Maryn BYU Santa Clara San Francisco Saint Mary's Gonzaga Gonzaga Gonzaga San Diego Gonzaga	Yr. nount Sr. Jr. Sr.	Pos. G G G G F G G F F
2018-19 WCC Pres Team (First Place V 1. Gonzaga (9) 2. Saint Mary's 3. BYU (1) 4. San Francisco 5. San Diego 6. Pacific 7. Loyola Marymoun 8. Pepperdine 9. Santa Clara 10. Portland	/otes)	Point 81 68 67 57 52 39 31 22 18 15	S

TEAM		
WCC Stats (as of 1/31/19)	All	Conf
Scoring Offense	2	T3
Scoring Defense	10	9
Scoring Margin	7	7
FT Percentage	7	7
FG Percentage	4	5
FG Percentage Defense	8	10
3FG Percentage	9	3
3FG Percentage Defense	9	8
3-Point FG Made/Game	7	5
Rebounding Offense	3	6
Rebounding Defense	9	9
Rebounding Margin	8	8
Blocked Shots	6	6
Assists	3	5
Steals	7	7
Turnover Margin	5	3
Assist/Turnover Ratio	2	2
Offensive Rebounds	7	7
Defensive Rebounds	3	5
Defensive Reb Pct	7	7
Offensive Reb Pct	9	7
	-	
NCAA Stats (as of 1/27/19)	Rank	Actual
NCAA Stats (as of 1/27/19) Won-Lost Percentage	-	
NCAA Stats (as of 1/27/19) Won-Lost Percentage Scoring Offense	Rank 126	Actual 59.1
NCAA Stats (as of 1/27/19) Won-Lost Percentage Scoring Offense Scoring Defense	Rank 126 33	Actual 59.1 82
NCAA Stats (as of 1/27/19) Won-Lost Percentage Scoring Offense	Rank 126 33 308	Actual 59.1 82 77.8
NCAA Stats (as of 1/27/19) Won-Lost Percentage Scoring Offense Scoring Defense Scoring Margin	Rank 126 33 308 139	Actual 59.1 82 77.8 4.2
NCAA Stats (as of 1/27/19) Won-Lost Percentage Scoring Offense Scoring Defense Scoring Margin Field-Goal Percentage	Rank 126 33 308 139 45	Actual 59.1 82 77.8 4.2 47.8
NCAA Stats (as of 1/27/19) Won-Lost Percentage Scoring Offense Scoring Defense Scoring Margin Field-Goal Percentage Field-Goal Pct Defense	Rank 126 33 308 139 45 168	Actual 59.1 82 77.8 4.2 47.8 43.5
NCAA Stats (as of 1/27/19) Won-Lost Percentage Scoring Offense Scoring Defense Scoring Margin Field-Goal Percentage Field-Goal Pct Defense 3-Point Field Goals/Game	Rank 126 33 308 139 45 168 240	Actual 59.1 82 77.8 4.2 47.8 43.5 7
NCAA Stats (as of 1/27/19) Won-Lost Percentage Scoring Offense Scoring Defense Scoring Margin Field-Goal Percentage Field-Goal Pct Defense 3-Point Field Goals/Game 3-Point Field-Goal Pct	Rank 126 33 308 139 45 168 240 270	Actual 59.1 82 77.8 4.2 47.8 43.5 7 32.2
NCAA Stats (as of 1/27/19) Won-Lost Percentage Scoring Offense Scoring Defense Scoring Margin Field-Goal Percentage Field-Goal Pct Defense 3-Point Field Goals/Game 3-Point Field-Goal Pct 3-Point FG Defense	Rank 126 33 308 139 45 168 240 270 263	Actual 59.1 82 77.8 4.2 47.8 43.5 7 32.2 35.6
NCAA Stats (as of 1/27/19) Won-Lost Percentage Scoring Offense Scoring Defense Scoring Margin Field-Goal Percentage Field-Goal Pct Defense 3-Point Field-Goals/Game 3-Point Field-Goal Pct 3-Point FG Defense Free-Throw Percentage	Rank 126 33 308 139 45 168 240 270 263 77	Actual 59.1 82 77.8 4.2 47.8 43.5 7 32.2 35.6 73.3
NCAA Stats (as of 1/27/19) Won-Lost Percentage Scoring Offense Scoring Defense Scoring Margin Field-Goal Percentage Field-Goal Pct Defense 3-Point Field-Goal Pct 3-Point Field-Goal Pct 3-Point FG Defense Free-Throw Percentage Rebound Margin	Rank 126 33 308 139 45 168 240 270 263 77 235	Actual 59.1 82 77.8 4.2 47.8 43.5 7 32.2 35.6 73.3 -1.0
NCAA Stats (as of 1/27/19) Won-Lost Percentage Scoring Offense Scoring Defense Scoring Margin Field-Goal Percentage Field-Goal Pct Defense 3-Point Field-Goal Pct 3-Point Field-Goal Pct 3-Point FG Defense Free-Throw Percentage Rebound Margin Assists Per Game	Rank 126 33 308 139 45 168 240 270 263 77 235 52	Actual 59.1 82 77.8 4.2 47.8 43.5 7 32.2 35.6 73.3 -1.0 15.6
NCAA Stats (as of 1/27/19) Won-Lost Percentage Scoring Offense Scoring Defense Scoring Margin Field-Goal Percentage Field-Goal Pct Defense 3-Point Field-Goal Pct 3-Point Field-Goal Pct 3-Point FG Defense Free-Throw Percentage Rebound Margin Assists Per Game Assist Turnover Ratio	Rank 126 33 308 139 45 168 240 270 263 77 235 52 22	Actual 59.1 82 77.8 4.2 47.8 43.5 7 32.2 35.6 73.3 -1.0 15.6 1.4
NCAA Stats (as of 1/27/19) Won-Lost Percentage Scoring Offense Scoring Defense Scoring Margin Field-Goal Percentage Field-Goal Pct Defense 3-Point Field-Goal Pct 3-Point Field-Goal Pct 3-Point FG Defense Free-Throw Percentage Rebound Margin Assists Per Game Assist Turnover Ratio Blocked Shots Per Game	Rank 126 33 308 139 45 168 240 270 263 77 235 52 22 204	Actual 59.1 82 77.8 4.2 47.8 43.5 7 32.2 35.6 73.3 -1.0 15.6 1.4 3.1
NCAA Stats (as of 1/27/19) Won-Lost Percentage Scoring Offense Scoring Defense Scoring Margin Field-Goal Percentage Field-Goal Pct Defense 3-Point Field-Goal Pct 3-Point Field-Goal Pct 3-Point FG Defense Free-Throw Percentage Rebound Margin Assists Per Game Assist Turnover Ratio Blocked Shots Per Game Steals Per Game	Rank 126 33 308 139 45 168 240 270 263 77 235 52 22 204 214	Actual 59.1 82 77.8 4.2 47.8 43.5 7 32.2 35.6 73.3 -1.0 15.6 1.4 3.1 6
NCAA Stats (as of 1/27/19) Won-Lost Percentage Scoring Offense Scoring Defense Scoring Margin Field-Goal Percentage Field-Goal Pct Defense 3-Point Field-Goal Pct 3-Point Field-Goal Pct 3-Point FG Defense Free-Throw Percentage Rebound Margin Assists Per Game Assist Turnover Ratio Blocked Shots Per Game Steals Per Game Turnovers Per Game	Rank 126 33 308 139 45 168 240 270 263 77 235 52 22 204 214 27	Actual 59.1 82 77.8 4.2 47.8 43.5 7 32.2 35.6 73.3 -1.0 15.6 1.4 3.1 6 11.2
NCAA Stats (as of 1/27/19) Won-Lost Percentage Scoring Offense Scoring Defense Scoring Margin Field-Goal Percentage Field-Goal Pct Defense 3-Point Field-Goal Pct 3-Point Field-Goal Pct 3-Point FG Defense Free-Throw Percentage Rebound Margin Assists Per Game Assist Turnover Ratio Blocked Shots Per Game Steals Per Game Turnovers Per Game Turnover Margin	Rank 126 33 308 139 45 168 240 270 263 77 235 52 22 204 214 27 109	Actual 59.1 82 77.8 4.2 47.8 43.5 7 32.2 35.6 73.3 -1.0 15.6 1.4 3.1 6 11.2 1.5
NCAA Stats (as of 1/27/19) Won-Lost Percentage Scoring Offense Scoring Defense Scoring Margin Field-Goal Percentage Field-Goal Pct Defense 3-Point Field-Goals/Game 3-Point Field-Goal Pct 3-Point FG Defense Free-Throw Percentage Rebound Margin Assists Per Game Assist Turnover Ratio Blocked Shots Per Game Steals Per Game Turnovers Per Game Turnover Margin Personal Fouls Per Game	Rank 126 33 308 139 45 168 240 270 263 77 235 52 22 204 214 27 109 301	Actual 59.1 82 77.8 4.2 47.8 43.5 7 32.2 35.6 73.3 -1.0 15.6 1.4 3.1 6 11.2 1.5 20.1
NCAA Stats (as of 1/27/19) Won-Lost Percentage Scoring Offense Scoring Defense Scoring Margin Field-Goal Percentage Field-Goal Pct Defense 3-Point Field-Goal Pct 3-Point Field-Goal Pct 3-Point FG Defense Free-Throw Percentage Rebound Margin Assists Per Game Assist Turnover Ratio Blocked Shots Per Game Steals Per Game Turnovers Per Game Turnover Margin Personal Fouls Per Game Offensive Rebounds Per Game	Rank 126 33 308 139 45 168 240 270 263 77 235 52 22 204 214 27 109 301 289	Actual 59.1 82 77.8 4.2 47.8 43.5 7 32.2 35.6 73.3 -1.0 15.6 1.4 3.1 6 11.2 1.5 20.1 8.59

WEST COAST CONFERENCE AND NCAA STATS

INDIVIDUAL					
WCC (as of 1/31/19)	Top BYU player - All	Rank	Top BYU p	ayer - Conf	Rank
Scoring	Yoeli Childs	1	Yoeli Child	1	
Rebounding	Yoeli Childs	1	Yoeli Child	ls	2
FG Percentage	Yoeli Childs	10	Yoeli Child	ls	15
Assists	TJ Haws	4	TJ Haws		4
FT Percentage	TJ Haws	4	TJ Haws		5
Steals	-	-	TJ Haws		7
3FG Percentage	Zac Seljaas	15	McKay Ca	nnon	2
3FG Made/Game	TJ Haws	9	-		-
Blocked Shots	Yoeli Childs	T7	Gavin Baxter		4
Assist/TO Ratio	TJ Haws	6	TJ Haws		4
Offensive Rebounds	Yoeli Childs	8	Yoeli Childs		T9
Defensive Rebounds	Yoeli Childs	1	Yoeli Child	2	
Minutes Played	TJ Haws	9	-		-
NCAA Stats (as of 1/27/19)	BYU Player	Rank	Actual		
Points Per Game	Yoeli Childs TJ Haws	16 115	22.3 17.6		
Field-Goal Percentage	Yoeli Childs	68	53.5		
Free-Throw Percentage	TJ Haws	64	85.1		
Rebounds Per Game	Yoeli Childs	26	9.7		
Assists Per Game	TJ Haws	59	5.2		
Assist Turnover Ratio	TJ Haws	57	2.43		
Double-Doubles	Yoeli Childs	7	12		

	ING BY H	IALF (B	YU-OPP	ONENT)								
Opponent	1st half	Margin	FG %	2nd half	Margin	FG %	0T	Margin	FG %	Final	Margin	FG %
at Nevada	34-34	0	31.4-27.0	36-52	-16	44.1-51.7	_	_	-	70-86	-16	37.7-37.9
Utah Valley	25-26	-1	31.0-22.5	50-39	+11	54.8-45.7	_	-	-	75-65	+10	43.3-33.3
Northwestern State	42-25	+17	48.4-32.3	40-32	+8	46.4-30.3	_	-	_	82-57	+25	47.5-31.3
Oral Roberts	43-31	+12	40.6-39.3	42-34	+8	41.0-41.2	-	-	-	85-65	+20	40.8-40.3
Alabama A&M	46-24	+22	50.0-25.7	45-36	+9	50.0-45.2	-	-	-	91-60	+31	50.0-34.8
Rice	54 -43	+11	58.3-54.8	51-35	+16	52.9-36.4	_	-	_	105 -78	+27	55.7-45.3
Houston	32-37	-5	38.7-50.0	30-39	-9	43.5-51.6	_	-	_	62-76	-14	40.7-50.8
at Illinois State	40-31	+9	51.5-33.3	38-47	-9	35.5-48.4	11-14	-3	12.5-36.4	89-92	-3	40.3-39.7
at Weber State	46-47	-1	55.9-41.7	57 -66	-9	62.9-64.7	_	_	_	103-113	-10	59.4 -52.9
Utah State	53-34	+19	57.6-35.3	42-46	-4	53.8-65.4	_	_	_	95-80	+15	55.9-48.3
vs. Utah	32-28	+4	37.0-38.5	42-31	+11	56.7-34.6	_	_	_	74-59	+15	47.4-36.5
Portland State	45-32	+13	53.3-38.7	40-34	+6	41.9-25.0	_	-	_	85-66	+19	47.5-31.3
vs. UNLV	30-47	-17	45.2-48.4	53-36	+17	61.3-37.5	7-9	-2	50.0-50.0	90-92	-2	52.9-44.1
at San Diego State	38-52	-14	56.0-51.4	43-38	+5	51.5-55.6	_	_	_	81-90	-9	53.4-52.8
at Mississippi State	38-48	-10	48.3-50.0	43-55	-12	38.7-59.4	_	_	_	81-103	-22	43.3-54.3
at Pacific	49-37	+12	60.0 -39.3	41-50	-9	41.7-53.8	_	_	_	90-87	+3	51.9-46.3
at Saint Mary's	32-42	-10	35.7-48.3	34-46	-12	46.2-60.6	_	_	_	66-88	-22	40.7-54.8
Portland	36-30	+6	44.4-33.3	43-26	+17	53.6-40.7	_	_	_	79-56	+23	49.1-37.3
		+7		40-41	-1		_	_	_	80-74		
Santa Clara	40-33		48.1-48.0			50.0-42.3	_			80-74	+6	49.0-45.1
at Pepperdine		+9	60.0 -41.4	43-41	+2	52.0-34.4		-	-		+11	56.0-37.7 44.2-63.6
at San Francisco	29-43	-4	35.5-65.5	34-39	-5	57.1-61.5	-	-	_	63-82	-19	
Saint Mary's	33-26	+7	46.7-41.4	38-40	-2	44.8-46.7	-	-	-	71-66	+5	45.8-44.1
Gonzaga	24-41	-17	27.3-51.4	39-52	-13	46.9-67.9	_	-	_	63-93	-30	36.9-58.7
Loyola Marymount at Portland												
Pacific												
at San Diego												
at Loyola Marymount												
San Francisco												
at Gonzaga												
San Diego												
Totals	38.5-35.9	+2.6	46.1-41.2	41.9-41.5	+0.4	49.0-47.4	9.0-11.5	-2.5	28.6-40.0	81.2-78.4	+2.7	47.3-44.2
* Superlatives in bold	00.0 00.0	12.0	10.1 11.2	TI.5 TI.5	1 10.4	F3.0 F7.F	5.0 11.5	2.5	20.0 40.0	01.2 70.4	12.7	1.5 1.2
2018-19 Offens												
		c (DVII	Oppopol	a+)								
					Ored Obs	unan Daimha	Fasthurst	Deinte	Danah	Deinte	Dire	Disclored
Opponent	Points/	/Paint	Points	Off TO		ance Points	Fastbrea			Points	Big Run	Big Lead
Opponent at Nevada	Points/ 38	/Paint 34	Points 8	0ff T0 12	10	2	17	7	20	26	8/10	4/16
Opponent at Nevada Utah Valley	Points/ 38 32	/Paint 34 32	Points 8 13	0ff T0 12 6	10 11	2 13	17 7	7 4	20 16	26 22	8/10 8/7	4/16 12/7
Opponent at Nevada Utah Valley Northwestern State	Points/ 38 32 40	/Paint 34 32 16	Points 8 13 12	0ff T0 12 6 10	10 11 10	2 13 4	17 7 13	7 4 4	20 16 20	26 22 30	8/10 8/7 18 /8	4/16 12/7 28/2
Opponent at Nevada Utah Valley Northwestern State Oral Roberts	Points/ 38 32 40 40	/Paint 34 32 16 24	Points 8 13 12 16	0ff T0 12 6 10 6	10 11 10 13	2 13 4 3	17 7 13 24	7 4 4 8	20 16 20 26	26 22 30 32	8/10 8/7 18 /8 9/3	4/16 12/7 28/2 26/2
Opponent at Nevada Utah Valley Northwestern State Oral Roberts Alabama A&M	Points/ 38 32 40 40 40 44	/Paint 34 32 16 24 18	Points 8 13 12 16 10	0ff T0 12 6 10 6 4	10 11 10 13 12	2 13 4 3 5	17 7 13 24 24	7 4 4 8 0	20 16 20 26 26	26 22 30 32 34	8/10 8/7 18 /8 9/3 11/5	4/16 12/7 28/2 26/2 40/0
Opponent at Nevada Utah Valley Northwestern State Oral Roberts Alabama A&M Rice	Points/ 38 32 40 40 40 52	/Paint 34 32 16 24 18 30	Points 8 13 12 16 10 14	0ff T0 12 6 10 6 4 4 4	10 11 10 13 12 8	2 13 4 3	17 7 13 24 24 24 14	7 4 4 8 0 6	20 16 20 26 26 30	26 22 30 32 34 34	8/10 8/7 18 /8 9/3 11/5 12/5	4/16 12/7 28/2 26/2 40/0 31/3
Opponent at Nevada Utah Valley Northwestern State Oral Roberts Alabama A&M Rice Houston	Points/ 38 32 40 40 40 44 52 18	/Paint 34 32 16 24 18 30 32	Points 8 13 12 16 10 14 16	0ff T0 12 6 10 6 4 4 4 12	10 11 10 13 12 8 8 8	2 13 4 3 5 13 7	17 7 13 24 24 14 11	7 4 8 0 6 10	20 16 20 26 26 30 8	26 22 30 32 34 34 11	8/10 8/7 18 /8 9/3 11/5 12/5 7/11	4/16 12/7 28/2 26/2 40/0 31/3 2/21
Opponent at Nevada Utah Valley Northwestern State Oral Roberts Alabama A&M Rice Houston	Points, 38 32 40 40 41 52 18 42	/Paint 34 32 16 24 18 30 32 22	Points 8 13 12 16 10 14 16 17	0ff T0 12 6 10 6 4 4 12 12 14	10 11 10 13 12 8 8 8 15	2 13 4 3 5 13 7 10	17 7 13 24 24 14 11 6	7 4 8 0 6 10 9	20 16 20 26 26 30 8 15	26 22 30 32 34 34 11 7	8/10 8/7 18 /8 9/3 11/5 12/5 7/11 6/6	4/16 12/7 28/2 26/2 40/0 31/3 2/21 14/6
Opponent at Nevada Utah Valley Northwestern State Oral Roberts Alabama A&M Rice Houston at Illinois State	Points, 38 32 40 40 44 52 18 42 62	/Paint 34 32 16 24 18 30 32 22 42	Points 8 13 12 16 10 14 16 17 5	0ff T0 12 6 10 6 4 4 12 14 16	10 11 10 13 12 8 8 8 15 4	2 13 4 3 5 13 7 10 12	17 7 13 24 24 14 11 6 6	7 4 8 0 6 10 9 6	20 16 20 26 26 30 8 15 25	26 22 30 32 34 34 11 7 30	8/10 8/7 18 /8 9/3 11/5 12/5 7/11 6/6 7/6	4/16 12/7 28/2 26/2 40/0 31/3 2/21 14/6 6/15
Opponent at Nevada Utah Valley Northwestern State Oral Roberts Alabama A&M Rice Houston at Illinois State at Weber State	Points, 38 32 40 40 41 52 18 42	/Paint 34 32 16 24 18 30 32 22	Points 8 13 12 16 10 14 16 17	0ff T0 12 6 10 6 4 4 12 14 16 9	10 11 10 13 12 8 8 8 15	2 13 4 3 5 13 7 10	17 7 13 24 24 14 11 6	7 4 8 0 6 10 9	20 16 20 26 26 30 8 15	26 22 30 32 34 34 11 7	8/10 8/7 18 /8 9/3 11/5 12/5 7/11 6/6	4/16 12/7 28/2 26/2 40/0 31/3 2/21 14/6
Opponent at Nevada Utah Valley Northwestern State Oral Roberts Alabama A&M Rice	Points, 38 32 40 40 44 52 18 42 62	/Paint 34 32 16 24 18 30 32 22 42	Points 8 13 12 16 10 14 16 17 5	0ff T0 12 6 10 6 4 4 12 14 16	10 11 10 13 12 8 8 8 15 4	2 13 4 3 5 13 7 10 12	17 7 13 24 24 14 11 6 6	7 4 8 0 6 10 9 6	20 16 20 26 26 30 8 15 25	26 22 30 32 34 34 11 7 30	8/10 8/7 18 /8 9/3 11/5 12/5 7/11 6/6 7/6	4/16 12/7 28/2 26/2 40/0 31/3 2/21 14/6 6/15 22/0 20/3
Opponent at Nevada Utah Valley Northwestern State Oral Roberts Alabama A&M Rice Houston at Illinois State at Weber State Utah State	Points, 38 32 40 40 44 52 18 42 62 36	/Paint 34 32 16 24 18 30 32 22 42 50	Points 8 13 12 16 10 14 16 17 5 22	0ff T0 12 6 10 6 4 4 12 14 16 9	10 11 10 13 12 8 8 8 15 4 5	2 13 4 3 5 13 7 10 12 12	17 7 13 24 24 14 11 6 6 6 11	7 4 8 0 6 10 9 6 5	20 16 20 26 26 30 8 15 25 31	26 22 30 32 34 34 11 7 30 33	8/10 8/7 18/8 9/3 11/5 12/5 7/11 6/6 7/6 6/8	4/16 12/7 28/2 26/2 40/0 31/3 2/21 14/6 6/15 22/0
Opponent at Nevada Utah Valley Northwestern State Oral Roberts Alabama A&M Rice Houston at Illinois State at Weber State Utah State vs. Utah	Points/ 38 32 40 40 41 52 18 42 62 36 34	/Paint 34 32 16 24 18 30 32 22 42 50 16	Points 8 13 12 16 10 14 16 17 5 22 15	Off TO 12 6 10 6 4 4 12 14 16 9 19	10 11 10 13 12 8 8 8 15 4 5 14	2 13 4 3 5 13 7 10 12 12 7	17 7 13 24 24 14 11 6 6 6 11 6	7 4 8 0 6 10 9 6 5 6	20 16 20 26 26 30 8 15 25 31 6	26 22 30 32 34 11 7 30 33 22	8/10 8/7 18 /8 9/3 11/5 12/5 7/11 6/6 7/6 6/8 13/8	4/16 12/7 28/2 26/2 40/0 31/3 2/21 14/6 6/15 22/0 20/3
Opponent at Nevada Utah Valley Oral Roberts Alabama A&M Rice Houston at Illinois State at Weber State Utah State vs. Utah Portland State vs. UNLV	Points, 38 32 40 44 52 18 42 62 36 34	34 32 16 24 18 30 32 22 42 50 16 26	Points 8 13 12 16 10 14 16 17 5 22 15 32	Off TO 12 6 10 6 4 4 12 14 16 9 19 10 10	10 11 10 13 12 8 8 8 15 4 5 14 6	2 13 4 3 5 13 7 10 12 12 12 7 23	17 7 13 24 24 14 11 6 6 6 11 6 18	7 4 8 0 6 10 9 6 5 6 5 6 9	20 16 20 26 26 30 8 15 25 31 6 14	26 22 30 32 34 34 11 7 7 30 33 22 34	8/10 8/7 18 /8 9/3 11/5 12/5 7/11 6/6 7/6 6/8 13/8 16/9	4/16 12/7 28/2 26/2 40/0 31/3 2/21 14/6 6/15 22/0 20/3 22/0
Opponent at Nevada Utah Valley Northwestern State Oral Roberts Alabama A&M Rice Houston at Illinois State at Weber State Utah State Vs. Utah Portland State vs. UtAh vs. UNLV at San Diego State	Points/ 38 32 40 40 41 52 18 42 62 36 34 44 58 36	/Paint 34 32 16 24 18 30 32 22 42 50 16 26 20	Points 8 13 12 16 10 14 16 17 5 22 15 32 21 18	Off TO 12 6 10 6 4 4 4 12 14 16 9 19 10 11 11	10 11 10 13 12 8 8 8 15 4 5 14 6 14 11	2 13 4 5 13 7 10 12 12 12 7 23 19 8	17 7 13 24 24 14 11 6 6 6 11 6 6 11 6 6 18 12 12	7 4 8 0 6 10 9 6 5 6 9 6	20 16 20 26 26 30 8 15 25 31 6 14 12	26 22 30 32 34 34 11 7 30 33 22 22 34 24 13	8/10 8/7 18 /8 9/3 11/5 12/5 7/11 6/6 7/6 6/8 13/8 16/9 5/9 8/10	4/16 12/7 28/2 26/2 40/0 31/3 2/21 14/6 6/15 22/0 20/3 22/0 4/17 2/20
Opponent at Nevada Utah Valley Northwestern State Oral Roberts Alabama A&M Rice Houston at Illinois State at Weber State Utah State Utah State Vs. Utah Portland State vs. UNLV at San Diego State at San Diego State	Points, 38 32 40 40 44 52 18 42 62 36 34 58 36 40	/Paint 34 32 16 24 18 30 32 22 42 50 16 26 20 28 54	Points 8 13 12 16 10 14 16 17 5 22 15 32 21 18 13	Off TO 12 6 6 10 6 4 12 14 16 9 19 10 11 27 24	10 11 10 13 12 8 8 8 15 4 5 14 6 14 11 13	2 13 4 5 13 7 10 12 12 7 23 19 8 29	17 7 13 24 24 14 11 6 6 11 6 12 12 2	7 4 8 0 6 10 9 6 5 6 6 9 6 6 10 12	20 16 20 26 30 8 15 25 31 6 14 12 32 14	26 22 30 32 34 11 7 30 33 22 34 22 34 24 13 30	8/10 8/7 18 /8 9/3 11/5 12/5 7/11 6/6 6/8 13/8 16/9 5/9 8/10 8/13	4/16 12/7 28/2 26/2 40/0 31/3 2/21 14/6 6/15 22/0 20/3 22/0 20/3 22/0 4/17 2/20 4/36
Opponent at Nevada Utah Valley Northwestern State Oral Roberts Alabama A&M Rice Houston at Illinois State at Weber State Utah State Vas. Utah Portland State vs. Utah Portland State vs. UNLV at San Diego State at Mississipi State at Mississipi State	Points, 38 32 40 40 44 52 18 42 62 36 34 44 58 36 40 26	/Paint 34 32 16 24 18 30 32 22 42 50 16 26 20 28 54 32	Points 8 13 12 16 10 14 16 17 5 22 15 32 21 18 13 13	Off TO 12 6 10 10 6 4 4 12 14 16 9 19 10 11 27 24 22	10 11 10 13 12 8 8 8 15 4 5 14 6 14 11 13 6	2 13 4 3 5 13 7 10 12 12 12 7 23 19 8 29 7	17 7 13 24 14 11 6 11 6 18 12 2 2 2	7 4 8 0 6 10 9 6 5 5 6 9 6 10 12 2	20 16 20 26 30 8 15 25 31 6 14 12 32 14 31	26 22 30 32 34 11 7 7 30 33 22 34 22 34 24 13 30 46	8/10 8/7 18 /8 9/3 11/5 12/5 7/11 6/6 7/6 6/8 13/8 16/9 5/9 8/10 8/13 6/7	4/16 12/7 28/2 26/2 40/0 31/3 2/21 14/6 6/15 22/0 20/3 22/0 22/0 4/17 4/17 4/17 4/12
Deponent at Nevada Utah Valley Northwestern State Oral Roberts Alabama A&M Rice Houston at Illinois State at Weber State Utah State Vath State Vath State Vath State Vath State S. Utah Portland State Vs. UNLV at San Diego State at Pacific at Pacific at Saint Mary's	Points, 38 32 40 40 52 18 42 62 36 34 58 36 36 36 36 26 24	/Paint 34 32 16 24 18 30 32 22 42 50 16 26 20 28 54 32 44	Points 8 13 12 16 16 10 14 16 17 5 22 15 32 21 18 13 13 2	Off TO 12 6 10 6 4 4 4 12 14 16 9 19 10 11 27 24 22 16 6	10 11 10 13 12 8 8 8 8 8 8 8 8 5 14 6 14 11 13 6 14	2 13 4 3 5 13 7 10 12 12 7 23 19 8 29 7 2	17 7 13 24 14 11 6 6 11 6 12 12 2 0	7 4 8 0 6 6 5 6 5 6 9 6 6 10 12 2 8	20 16 20 26 30 8 15 25 31 6 14 12 32 14 31 20	26 22 30 32 34 11 7 30 33 22 34 22 34 24 13 30 46 21	8/10 8/7 18 /8 9/3 11/5 12/5 7/11 6/6 7/6 6/8 13/8 16/9 5/9 8/10 8/13 6/7 6/8	4/16 12/7 28/2 26/2 40/0 31/3 2/21 14/6 6/15 22/0 20/3 22/0 20/3 22/0 4/17 2/20 4/16 21/1 2/26
Opponent at Nevada Utah Valley Northwestern State Oral Roberts Alabama A&M Rice Houston at Illinois State at Weber State Utah State vs. Utah Portland State vs. UNLV at San Diego State at Mississippi State at Saint Mary's Portland	Points, 38 32 40 44 52 18 42 62 36 34 44 58 36 40 26 24 26	/Paint 34 32 16 24 18 30 32 22 42 50 16 26 20 28 54 32 44 18	Points 8 13 12 16 10 14 16 17 5 22 15 32 21 18 13 13 2 22	Off TO 12 6 10 6 4 4 12 14 16 9 19 10 11 27 24 22 16 8	10 11 10 13 12 8 8 8 8 15 14 6 14 11 13 6 14 8	2 13 4 3 5 13 7 10 12 12 7 23 19 8 29 7 2 5 5	17 7 13 24 24 14 11 6 6 18 12 2 2 0 9	7 4 8 0 6 6 5 6 5 6 9 6 6 10 12 2 8 9	20 16 20 26 30 8 15 25 31 6 6 14 12 32 14 31 20 24	26 22 30 32 34 11 7 30 33 32 22 34 24 13 30 46 21 19	8/10 8/7 18 /8 9/3 11/5 12/5 7/11 6/6 7/6 6/8 13/8 16/9 5/9 8/10 8/13 8/13 6/7 6/8	4/16 12/7 28/2 26/2 40/0 31/3 2/21 14/6 6/15 22/0 20/3 22/0 4/17 2/20 4/17 2/20 4/36 21/1 2/26 25/2
Opponent at Nevada Utah Valley Northwestern State Oral Roberts Alabama A&M Rice Houston at Illinois State at Weber State Utah State Utah State vs. Utah Portland State at San Diego State at San Diego State at Saint Mary's Portland Santa Clara	Points, 38 32 40 40 44 52 18 42 62 36 34 44 58 36 40 26 26 26 26 26	/Paint 34 32 16 24 18 30 32 22 42 50 16 26 20 28 54 32 42 50 16 26 20 28 54 32 22 28 54 32 20 28 54 32 20 28 54 32 20 20 20 20 20 20 20 20 20 2	Points 8 13 12 16 10 14 16 17 5 22 15 22 15 32 21 18 13 13 2 2 22 13	Off TO 12 6 10 6 4 12 6 4 12 16 9 19 10 11 12 24 22 16 8 8	10 11 10 13 12 8 8 15 4 5 14 6 14 11 13 6 14 8 7	2 13 4 3 5 13 7 10 12 12 7 23 19 8 29 7 2 5 7	17 7 13 24 14 11 6 6 11 6 12 12 2 0 9 6	7 4 8 0 6 10 9 6 5 6 9 6 10 12 2 8 9 9 0	20 16 20 26 26 30 8 15 25 31 6 14 12 32 14 31 20 24 14	26 22 30 32 34 34 11 7 30 33 32 22 34 24 13 30 46 21 19 20	8/10 8/7 18 /8 9/3 11/5 7/11 6/6 7/6 6/8 13/8 16/9 5/9 8/10 8/13 6/7 6/7 8/8 8/10 8/13 6/7 6/7 18/8	4/16 12/7 28/2 26/2 40/0 31/3 2/21 14/6 6/15 22/0 20/3 22/0 4/17 2/20 4/36 21/1 2/26 22/2 13/0
Opponent at Nevada Utah Valley Northwestern State Oral Roberts Alabama A&M Rice Houston at Illinois State at Weber State Utah State Utah State Utah State Utah State at San Diego State at San Diego State at San there at Sairsissippi State at Sairt Mary's Portland Santa Clara at Pepperdine	Points, 38 32 40 40 44 52 18 42 62 36 34 44 58 36 40 26 26 26 42	/Paint 34 32 16 24 18 30 32 22 42 50 16 26 20 28 54 32 44 18 22 28 54 32 28 54 32 28 54 32 28 54 30 32 28 54 30 32 32 32 32 32 32 32 32 32 32	Points 8 13 12 16 10 14 16 17 5 22 15 32 21 18 13 13 2 22 13 11	Off TO 12 6 10 6 4 12 6 4 12 16 9 10 11 27 24 22 16 8 11	10 11 10 13 12 8 8 8 8 5 14 6 14 11 11 13 6 14 8 7 6	$\begin{array}{c c} 2\\ 13\\ 4\\ 3\\ 5\\ 13\\ 7\\ 10\\ 12\\ 12\\ 12\\ 7\\ 23\\ 19\\ 8\\ 29\\ 7\\ 7\\ 2\\ 5\\ 7\\ 7\\ 15\\ \end{array}$	17 7 13 24 14 11 6 6 18 12 2 2 0 9 6 14	7 4 8 0 6 10 9 6 5 6 6 9 6 6 10 112 2 8 8 9 9 0 10	20 16 20 26 30 8 15 25 31 6 14 12 32 14 31 20 24 14 26	26 22 30 32 34 34 11 7 7 30 33 22 34 24 13 30 46 21 19 19 20 9	8/10 8/7 18 /8 9/3 11/5 12/5 7/11 6/6 6/8 13/8 16/9 5/9 8/10 8/13 6/7 6/8 13/8 10/6 8/13	4/16 12/7 28/2 26/2 40/0 31/3 2/21 14/6 6/15 22/0 20/3 22/0 20/3 22/0 4/17 2/26 21/1 2/26 21/1 2/26 25/2 13/0 11/4
Opponent at Nevada Utah Valley Northwestern State Oral Roberts Alabama A&M Rice Houston at Illinois State at Weber State Utah State Vs. Utah Portland State vs. Utah Portland State at San Diego State at San Diego State at Asinit Mary's Portland Santa Clara at Pepperdine at San Francisco	Points, 38 32 40 40 44 52 18 42 62 36 34 44 58 36 40 26 26 26 42 32	/Paint 34 32 16 24 18 30 32 22 42 50 16 26 20 28 54 32 44 18 22 28 50	Points 8 13 12 16 10 14 16 17 5 22 15 32 21 18 13 13 2 22 13 11 10	Off TO 12 6 10 6 4 4 12 6 4 12 14 16 9 19 10 11 27 24 22 16 8 8 11 19	$ \begin{array}{c} 10 \\ 11 \\ 10 \\ 13 \\ 12 \\ 8 \\ 8 \\ 15 \\ 14 \\ 6 \\ 14 \\ 11 \\ 13 \\ 6 \\ 14 \\ 8 \\ 7 \\ 6 \\ 4 \\ \end{array} $	$\begin{array}{c c} 2 \\ 13 \\ 4 \\ 3 \\ 5 \\ 13 \\ 7 \\ 10 \\ 12 \\ 12 \\ 12 \\ 12 \\ 7 \\ 23 \\ 19 \\ 8 \\ 29 \\ 7 \\ 2 \\ 5 \\ 7 \\ 7 \\ 15 \\ 6 \end{array}$	17 7 13 24 14 11 6 18 12 2 2 0 9 6 14	7 4 8 0 6 10 9 6 5 5 6 9 6 10 12 2 8 9 0 0 10 6	20 16 20 26 30 8 15 25 31 6 14 12 32 14 31 20 24 14 26 10	26 22 30 32 34 11 7 7 30 33 22 34 24 13 30 46 21 19 20 9 29	8/10 8/7 18 /8 9/3 11/5 12/5 7/11 6/6 6/8 13/8 16/9 5/9 8/10 8/13 6/7 6/8 18/13 6/7 6/8 18/8 10/6 8/16	4/16 12/7 28/2 26/2 40/0 31/3 2/21 14/6 6/15 22/0 20/3 22/0 4/17 2/20 4/17 2/20 4/17 2/20 11/1 2/26 25/2 13/0 11/4 2/21
Opponent at Nevada Utah Valley Northwestern State Oral Roberts Alabama A&M Rice Houston at Illinois State at Weber State Utah State vs. Utah Portland State vs. Utah at Mississippi State at Mississippi State at Mississippi State at Saint Mary's Portland Santa Clara at Pepperdine at San Francisco Saint Mary's	Points, 38 32 40 40 44 52 18 42 62 36 34 44 58 36 40 26 24 26 42 32 38	/Paint 34 32 16 24 18 30 32 22 42 50 16 26 20 16 26 20 16 26 20 28 54 32 44 18 22 28 54 32 44 18 30 32 20 32 32 32 32 32 32 32 32 32 32	Points 8 13 12 16 16 10 14 16 17 5 5 22 15 32 21 18 13 13 2 2 22 13 11 10 17	Off TO 12 6 10 6 4 4 12 14 16 9 19 10 11 27 24 22 16 8 11 19 4	$\begin{array}{c} 10\\ 11\\ 10\\ 13\\ 12\\ 8\\ 8\\ 15\\ 4\\ 5\\ 14\\ 6\\ 14\\ 11\\ 13\\ 6\\ 14\\ 8\\ 7\\ 6\\ 14\\ 8\\ 7\\ 6\\ 4\\ 9\end{array}$	$\begin{array}{c c} 2\\ 13\\ 4\\ 3\\ 5\\ 5\\ 13\\ 7\\ 10\\ 12\\ 12\\ 12\\ 7\\ 23\\ 19\\ 8\\ 29\\ 7\\ 23\\ 19\\ 8\\ 29\\ 7\\ 2\\ 5\\ 7\\ 15\\ 6\\ 6\\ 15\\ \end{array}$	17 7 13 24 14 11 6 6 11 6 12 12 2 0 9 6 14	7 4 8 0 6 10 9 6 5 5 6 9 6 10 12 2 8 8 9 0 10 6 2	20 16 20 26 30 8 15 25 31 6 14 32 14 20 24 14 20 24 10 22	26 22 30 32 34 11 7 30 33 22 34 22 34 24 13 30 46 21 19 20 9 9 29 17	8/10 8/7 18/8 9/3 11/5 12/5 7/11 6/6 7/6 6/8 13/8 16/9 5/9 8/10 8/13 6/7 6/8 18/8 10/6 9/6 8/16 10/10	4/16 12/7 28/2 26/2 40/0 31/3 2/21 14/6 6/15 22/0 20/3 22/0 4/17 2/20 4/17 2/20 4/17 2/20 4/17 2/20 13/0 11/4 2/21 12/5
Deponent at Nevada Utah Valley Northwestern State Oral Roberts Alabama A&M Rice Houston at Illinois State at Weber State Utah State vs. Utah Portland State vs. Utah Portland State vs. UNLV at San Diego State at Pacific at Saint Mary's Portland Santa Clara at San Francisco Saint Mary's Gonzaga	Points, 38 32 40 40 44 52 18 42 62 36 34 44 58 36 40 26 26 26 42 32	/Paint 34 32 16 24 18 30 32 22 42 50 16 26 20 28 54 32 44 18 22 28 50	Points 8 13 12 16 10 14 16 17 5 22 15 32 21 18 13 13 2 22 13 11 10	Off TO 12 6 10 6 4 4 12 6 4 12 14 16 9 19 10 11 27 24 22 16 8 8 11 19	$ \begin{array}{c} 10 \\ 11 \\ 10 \\ 13 \\ 12 \\ 8 \\ 8 \\ 15 \\ 14 \\ 6 \\ 14 \\ 11 \\ 13 \\ 6 \\ 14 \\ 8 \\ 7 \\ 6 \\ 4 \\ \end{array} $	$\begin{array}{c c} 2 \\ 13 \\ 4 \\ 3 \\ 5 \\ 13 \\ 7 \\ 10 \\ 12 \\ 12 \\ 12 \\ 12 \\ 7 \\ 23 \\ 19 \\ 8 \\ 29 \\ 7 \\ 2 \\ 5 \\ 7 \\ 7 \\ 15 \\ 6 \end{array}$	17 7 13 24 14 11 6 18 12 2 2 2 0 9 6 14	7 4 8 0 6 10 9 6 5 5 6 9 6 10 12 2 8 9 0 0 10 6	20 16 20 26 30 8 15 25 31 6 14 12 32 14 31 20 24 14 26 10	26 22 30 32 34 11 7 7 30 33 22 34 24 13 30 46 21 19 20 9 29	8/10 8/7 18 /8 9/3 11/5 12/5 7/11 6/6 6/8 13/8 16/9 5/9 8/10 8/13 6/7 6/8 18/13 6/7 6/8 18/8 10/6 8/16	4/16 12/7 28/2 26/2 40/0 31/3 2/21 14/6 6/15 22/0 20/3 22/0 4/17 2/20 4/17 2/20 4/17 2/20 11/1 2/26 25/2 13/0 11/4 2/21
Opponent at Nevada Utah Valley Northwestern State Oral Roberts Alabama A&M Rice Houston at Illinois State at Weber State Utah State Utah State Utah State Utah State State Utah State at San Diego State at San Diego State at Saint Mary's Portland Santa Clara at San Francisco Saint Mary's Gonzaga Loyola Marymount	Points, 38 32 40 40 44 52 18 42 62 36 34 44 58 36 40 26 24 26 42 32 38	/Paint 34 32 16 24 18 30 32 22 42 50 16 26 20 16 26 20 16 26 20 28 54 32 44 18 22 28 54 32 44 18 30 32 20 32 32 32 32 32 32 32 32 32 32	Points 8 13 12 16 16 10 14 16 17 5 5 22 15 32 21 18 13 13 2 2 22 13 11 10 17	Off TO 12 6 10 6 4 4 12 14 16 9 19 10 11 27 24 22 16 8 11 19 4	$\begin{array}{c} 10\\ 11\\ 10\\ 13\\ 12\\ 8\\ 8\\ 15\\ 4\\ 5\\ 14\\ 6\\ 14\\ 11\\ 13\\ 6\\ 14\\ 8\\ 7\\ 6\\ 14\\ 8\\ 7\\ 6\\ 4\\ 9\end{array}$	$\begin{array}{c c} 2\\ 13\\ 4\\ 3\\ 5\\ 5\\ 13\\ 7\\ 10\\ 12\\ 12\\ 12\\ 7\\ 23\\ 19\\ 8\\ 29\\ 7\\ 23\\ 19\\ 8\\ 29\\ 7\\ 2\\ 5\\ 7\\ 15\\ 6\\ 6\\ 15\\ \end{array}$	17 7 13 24 14 11 6 6 11 6 12 12 2 0 9 6 14	7 4 8 0 6 10 9 6 5 5 6 9 6 10 12 2 8 8 9 0 10 6 2	20 16 20 26 30 8 15 25 31 6 14 32 14 20 24 14 20 24 10 22	26 22 30 32 34 11 7 30 33 22 34 22 34 24 13 30 46 21 19 20 9 9 29 17	8/10 8/7 18/8 9/3 11/5 12/5 7/11 6/6 7/6 6/8 13/8 16/9 5/9 8/10 8/13 6/7 6/8 18/8 10/6 9/6 8/16 10/10	4/16 12/7 28/2 26/2 40/0 31/3 2/21 14/6 6/15 22/0 20/3 22/0 4/17 2/20 4/17 2/20 4/17 2/20 4/17 2/20 13/0 11/4 2/21 12/5
Opponent at Nevada Utah Valley Northwestern State Oral Roberts Alabama A&M Rice Houston at Illinois State at Weber State Utah State vs. Utah Portland State vs. UNLV at San Diego State at San Diego State at Sant Mary's Portland Santa Clara at Peperdine at San Francisco Saint Mary's Gonzaga Loyola Marymount at Portland	Points, 38 32 40 40 44 52 18 42 62 36 34 44 58 36 40 26 24 26 42 32 38	/Paint 34 32 16 24 18 30 32 22 42 50 16 26 20 16 26 20 16 26 20 28 54 32 44 18 22 28 54 32 44 18 30 32 20 32 32 32 32 32 32 32 32 32 32	Points 8 13 12 16 16 10 14 16 17 5 5 22 15 32 21 18 13 13 2 2 22 13 11 10 17	Off TO 12 6 10 6 4 4 12 14 16 9 19 10 11 27 24 22 16 8 11 19 4	$\begin{array}{c} 10\\ 11\\ 10\\ 13\\ 12\\ 8\\ 8\\ 15\\ 4\\ 5\\ 14\\ 6\\ 14\\ 11\\ 13\\ 6\\ 14\\ 8\\ 7\\ 6\\ 14\\ 8\\ 7\\ 6\\ 4\\ 9\end{array}$	$\begin{array}{c c} 2\\ 13\\ 4\\ 3\\ 5\\ 5\\ 13\\ 7\\ 10\\ 12\\ 12\\ 12\\ 7\\ 23\\ 19\\ 8\\ 29\\ 7\\ 23\\ 19\\ 8\\ 29\\ 7\\ 2\\ 5\\ 7\\ 15\\ 6\\ 6\\ 15\\ \end{array}$	17 7 13 24 14 11 6 6 11 6 12 12 2 0 9 6 14	7 4 8 0 6 10 9 6 5 5 6 9 6 10 12 2 8 8 9 0 10 6 2	20 16 20 26 30 8 15 25 31 6 14 32 14 20 24 14 20 24 10 22	26 22 30 32 34 11 7 30 33 22 34 22 34 24 13 30 46 21 19 20 9 9 29 17	8/10 8/7 18/8 9/3 11/5 12/5 7/11 6/6 7/6 6/8 13/8 16/9 5/9 8/10 8/13 6/7 6/8 18/8 10/6 9/6 8/16 10/10	4/16 12/7 28/2 26/2 40/0 31/3 2/21 14/6 6/15 22/0 20/3 22/0 20/3 22/0 4/17 2/20 4/17 2/20 4/17 2/20 13/0 11/4 2/21 12/5
Opponent at Nevada Utah Valley Northwestern State Oral Roberts Alabama A&M Rice Houston at Illinois State at Weber State Utah State vs. Utah Portland State at San Diego State at San Diego State at Sansisppi State at Pacific at Peperdine at Pepperdine at Pepperdine at Portland Saint Mary's Portland Saint Alary at Peperdine at A Perperdine at Portland Saint Mary's Portland Saint Mary's Portland Pacific	Points, 38 32 40 40 44 52 18 42 62 36 34 44 58 36 40 26 24 26 42 32 38	/Paint 34 32 16 24 18 30 32 22 42 50 16 26 20 16 26 20 16 26 20 28 54 32 44 18 22 28 54 32 28 50 34 32 32 32 32 32 32 32 32 32 32	Points 8 13 12 16 16 10 14 16 17 5 5 22 15 32 21 18 13 13 2 2 22 13 11 10 17	Off TO 12 6 10 6 4 4 12 14 16 9 19 10 11 27 24 22 16 8 11 19 4	$\begin{array}{c} 10\\ 11\\ 10\\ 13\\ 12\\ 8\\ 8\\ 15\\ 4\\ 5\\ 14\\ 6\\ 14\\ 11\\ 13\\ 6\\ 14\\ 8\\ 7\\ 6\\ 14\\ 8\\ 7\\ 6\\ 4\\ 9\end{array}$	$\begin{array}{c c} 2\\ 13\\ 4\\ 3\\ 5\\ 5\\ 13\\ 7\\ 10\\ 12\\ 12\\ 12\\ 7\\ 23\\ 19\\ 8\\ 29\\ 7\\ 23\\ 19\\ 8\\ 29\\ 7\\ 2\\ 5\\ 7\\ 15\\ 6\\ 6\\ 15\\ \end{array}$	17 7 13 24 14 11 6 6 11 6 12 12 2 0 9 6 14	7 4 8 0 6 10 9 6 5 5 6 9 6 10 12 2 8 8 9 0 10 6 2	20 16 20 26 30 8 15 25 31 6 14 32 14 20 24 14 20 24 10 22	26 22 30 32 34 11 7 30 33 22 34 22 34 24 13 30 46 21 19 20 9 9 29 17	8/10 8/7 18/8 9/3 11/5 12/5 7/11 6/6 7/6 6/8 13/8 16/9 5/9 8/10 8/13 6/7 6/8 18/8 10/6 9/6 8/16 10/10	4/16 12/7 28/2 26/2 40/0 31/3 2/21 14/6 6/15 22/0 20/3 22/0 4/17 2/20 4/17 2/20 4/17 2/20 4/17 2/20 13/0 11/4 2/21 12/5
Opponent at Nevada Utah Valley Northwestern State Oral Roberts Alabama A&M Rice Houston at Illinois State at Weber State Utah State vs. Utah Portland State vs. Utah Portland State vs. Utah Santa Clara at Pepperdine at San Francisco Saint Mary's Gonzaga Loyala Marymount at Portland	Points, 38 32 40 40 44 52 18 42 62 36 34 44 58 36 40 26 24 26 32 38	/Paint 34 32 16 24 18 30 32 22 42 50 16 26 20 16 26 20 16 26 20 28 54 32 44 18 22 28 54 32 28 50 34 32 32 32 32 32 32 32 32 32 32	Points 8 13 12 16 16 10 14 16 17 5 5 22 15 32 21 18 13 13 2 2 22 13 11 10 17	Off TO 12 6 10 6 4 4 12 14 16 9 19 10 11 27 24 22 16 8 11 19 4	$\begin{array}{c} 10\\ 11\\ 10\\ 13\\ 12\\ 8\\ 8\\ 15\\ 4\\ 5\\ 14\\ 6\\ 14\\ 11\\ 13\\ 6\\ 14\\ 8\\ 7\\ 6\\ 14\\ 8\\ 7\\ 6\\ 4\\ 9\end{array}$	$\begin{array}{c c} 2\\ 13\\ 4\\ 3\\ 5\\ 5\\ 13\\ 7\\ 10\\ 12\\ 12\\ 12\\ 7\\ 23\\ 19\\ 8\\ 29\\ 7\\ 23\\ 19\\ 8\\ 29\\ 7\\ 2\\ 5\\ 7\\ 15\\ 6\\ 6\\ 15\\ \end{array}$	17 7 13 24 14 11 6 6 11 6 12 12 2 0 9 6 14	7 4 8 0 6 10 9 6 5 5 6 9 6 10 12 2 8 8 9 0 10 6 2	20 16 20 26 30 8 15 25 31 6 14 32 14 20 24 14 20 24 10 22	26 22 30 32 34 11 7 30 33 22 34 22 34 24 13 30 46 21 19 20 9 9 29 17	8/10 8/7 18/8 9/3 11/5 12/5 7/11 6/6 7/6 6/8 13/8 16/9 5/9 8/10 8/13 6/7 6/8 18/8 10/6 9/6 8/16 10/10	4/16 12/7 28/2 26/2 40/0 31/3 2/21 14/6 6/15 22/0 20/3 22/0 4/17 2/20 4/17 2/20 4/17 2/20 4/17 2/20 13/0 11/4 2/21 12/5
Opponent at Nevada Utah Valley Northwestern State Oral Roberts Alabama A&M Rice Houston at Illinois State at Weber State Utah State vs. Utah Portland State vs. UNLV at Sansispip State at Pacific at San Francisco Saint Mary's Gonzaga Loyola Marymount at San Diego at San Diego at San Francisco Saint Mary's Gonzaga Loyola Marymount at San Diego	Points, 38 32 40 40 44 52 18 42 62 36 34 44 58 36 40 26 24 26 32 38	/Paint 34 32 16 24 18 30 32 22 42 50 16 26 20 16 26 20 16 26 20 28 54 32 44 18 22 28 54 32 28 50 34 32 32 32 32 32 32 32 32 32 32	Points 8 13 12 16 16 10 14 16 17 5 5 22 15 32 21 18 13 13 2 2 22 13 11 10 17	Off TO 12 6 10 6 4 4 12 14 16 9 19 10 11 27 24 22 16 8 11 19 4	$\begin{array}{c} 10\\ 11\\ 10\\ 13\\ 12\\ 8\\ 8\\ 15\\ 4\\ 5\\ 14\\ 6\\ 14\\ 11\\ 13\\ 6\\ 14\\ 8\\ 7\\ 6\\ 14\\ 8\\ 7\\ 6\\ 4\\ 9\end{array}$	$\begin{array}{c c} 2\\ 13\\ 4\\ 3\\ 5\\ 5\\ 13\\ 7\\ 10\\ 12\\ 12\\ 12\\ 7\\ 23\\ 19\\ 8\\ 29\\ 7\\ 23\\ 19\\ 8\\ 29\\ 7\\ 2\\ 5\\ 7\\ 15\\ 6\\ 6\\ 15\\ \end{array}$	17 7 13 24 14 11 6 6 11 6 12 12 2 0 9 6 14	7 4 8 0 6 10 9 6 5 5 6 9 6 10 12 2 8 8 9 0 10 6 2	20 16 20 26 30 8 15 25 31 6 14 32 14 20 24 14 20 24 10 22	26 22 30 32 34 11 7 30 33 22 34 22 34 24 13 30 46 21 19 20 9 9 29 17	8/10 8/7 18/8 9/3 11/5 12/5 7/11 6/6 7/6 6/8 13/8 16/9 5/9 8/10 8/13 6/7 6/8 18/8 10/6 9/6 8/16 10/10	4/16 12/7 28/2 26/2 40/0 31/3 2/21 14/6 6/15 22/0 20/3 22/0 4/17 2/20 4/36 21/1 2/26 25/2 13/0 11/2 2/21
Opponent at Nevada Utah Valley Northwestern State Oral Roberts Alabama A&M Rice Houston at Illinois State at Weber State Utah State vs. Utah Portland State vs. UNLV at Sansispip State at Pacific at San Francisco Saint Mary's Gonzaga Loyola Marymount at San Diego at San Diego at San Francisco Saint Mary's Gonzaga Loyola Marymount at San Diego	Points, 38 32 40 40 44 52 18 42 62 36 34 44 58 36 40 26 24 26 32 38	/Paint 34 32 16 24 18 30 32 22 42 50 16 26 20 16 26 20 16 26 20 28 54 32 44 18 22 28 54 32 28 50 34 32 32 32 32 32 32 32 32 32 32	Points 8 13 12 16 16 10 14 16 17 5 5 22 15 32 21 18 13 13 2 2 22 13 11 10 17	Off TO 12 6 10 6 4 4 12 14 16 9 19 10 11 27 24 22 16 8 11 19 4	$\begin{array}{c} 10\\ 11\\ 10\\ 13\\ 12\\ 8\\ 8\\ 15\\ 4\\ 5\\ 14\\ 6\\ 14\\ 11\\ 13\\ 6\\ 14\\ 8\\ 7\\ 6\\ 14\\ 8\\ 7\\ 6\\ 4\\ 9\end{array}$	$\begin{array}{c c} 2 \\ 13 \\ 4 \\ 3 \\ 5 \\ 13 \\ 7 \\ 10 \\ 12 \\ 12 \\ 12 \\ 7 \\ 23 \\ 19 \\ 8 \\ 29 \\ 7 \\ 23 \\ 19 \\ 8 \\ 29 \\ 7 \\ 2 \\ 5 \\ 7 \\ 15 \\ 6 \\ 15 \end{array}$	17 7 13 24 14 11 6 6 11 6 12 12 2 0 9 6 14	7 4 8 0 6 10 9 6 5 5 6 9 6 10 12 2 8 8 9 0 10 6 2	20 16 20 26 30 8 15 25 31 6 14 32 14 20 24 14 20 24 10 22	26 22 30 32 34 11 7 30 33 22 34 22 34 24 13 30 46 21 19 20 9 9 29 17	8/10 8/7 18/8 9/3 11/5 12/5 7/11 6/6 7/6 6/8 13/8 16/9 5/9 8/10 8/13 6/7 6/8 18/8 10/6 9/6 8/16 10/10	4/16 12/7 28/2 26/2 40/0 31/3 2/21 14/6 6/15 22/0 20/3 22/0 4/17 2/20 4/17 2/20 4/17 2/20 4/17 2/20 13/0 11/4 2/21 12/5
Opponent at Nevada Utah Valley Northwestern State Oral Roberts Alabama A&M Rice Houston at Illinois State at Weber State Utah State vs. Utah Portland State	Points, 38 32 40 40 44 52 18 42 62 36 34 44 58 36 40 26 24 26 32 38	/Paint 34 32 16 24 18 30 32 22 42 50 16 26 20 16 26 20 16 26 20 28 54 32 44 18 22 28 54 32 28 50 34 32 32 32 32 32 32 32 32 32 32	Points 8 13 12 16 16 10 14 16 17 5 5 22 15 32 21 18 13 13 2 2 22 13 11 10 17	Off TO 12 6 10 6 4 4 12 14 16 9 19 10 11 27 24 22 16 8 11 19 4	$\begin{array}{c} 10\\ 11\\ 10\\ 13\\ 12\\ 8\\ 8\\ 15\\ 4\\ 5\\ 14\\ 6\\ 14\\ 11\\ 13\\ 6\\ 14\\ 8\\ 7\\ 6\\ 14\\ 8\\ 7\\ 6\\ 4\\ 9\end{array}$	$\begin{array}{c c} 2 \\ 13 \\ 4 \\ 3 \\ 5 \\ 13 \\ 7 \\ 10 \\ 12 \\ 12 \\ 12 \\ 7 \\ 23 \\ 19 \\ 8 \\ 29 \\ 7 \\ 23 \\ 19 \\ 8 \\ 29 \\ 7 \\ 2 \\ 5 \\ 7 \\ 15 \\ 6 \\ 15 \end{array}$	17 7 13 24 14 11 6 6 11 6 12 12 2 0 9 6 14	7 4 8 0 6 10 9 6 5 5 6 9 6 10 12 2 8 9 0 10 6 2	20 16 20 26 30 8 15 25 31 6 14 32 14 20 24 14 20 24 10 22	26 22 30 32 34 11 7 30 33 22 34 22 34 24 13 30 46 21 19 20 9 9 29 17	8/10 8/7 18/8 9/3 11/5 12/5 7/11 6/6 7/6 6/8 13/8 16/9 5/9 8/10 8/13 6/7 6/8 18/8 10/6 9/6 8/16 10/10	4/16 12/7 28/2 26/2 40/0 31/3 2/21 14/6 6/15 22/0 20/3 22/0 4/17 2/20 4/17 2/20 4/17 2/20 4/17 2/20 13/0 11/4 2/21 12/5
Opponent at Nevada utah Valley Northwestern State Oral Roberts Alabama A&M Rice Houston at Illinois State at Weber State Utah State vs. Utah Portland State at San Diego State at San Diego State at Saint Mary's Portland Santa Clara at San Trancisco Saint Mary's Gonzaga Loyola Marymount at Loyola Marymount San Diego at Loyola Marymount	Points, 38 32 40 40 44 52 18 42 62 36 34 44 58 36 40 26 24 26 32 38	/Paint 34 32 16 24 18 30 32 22 42 50 16 26 20 16 26 20 16 26 20 28 54 32 44 18 22 28 54 32 28 50 34 32 32 32 32 32 32 32 32 32 32	Points 8 13 12 16 16 10 14 16 17 5 5 22 15 32 21 18 13 13 2 2 22 13 11 10 17	Off TO 12 6 10 6 4 4 12 14 16 9 19 10 11 27 24 22 16 8 11 19 4	$\begin{array}{c} 10\\ 11\\ 10\\ 13\\ 12\\ 8\\ 8\\ 15\\ 4\\ 5\\ 14\\ 6\\ 14\\ 11\\ 13\\ 6\\ 14\\ 8\\ 7\\ 6\\ 14\\ 8\\ 7\\ 6\\ 4\\ 9\end{array}$	$\begin{array}{c c} 2 \\ 13 \\ 4 \\ 3 \\ 5 \\ 13 \\ 7 \\ 10 \\ 12 \\ 12 \\ 12 \\ 7 \\ 23 \\ 19 \\ 8 \\ 29 \\ 7 \\ 23 \\ 19 \\ 8 \\ 29 \\ 7 \\ 2 \\ 5 \\ 7 \\ 15 \\ 6 \\ 15 \end{array}$	17 7 13 24 14 11 6 6 11 6 12 12 2 0 9 6 14	7 4 8 0 6 10 9 6 5 5 6 9 6 10 12 2 8 9 0 10 6 2	20 16 20 26 30 8 15 25 31 6 14 32 14 20 24 14 20 24 10 22	26 22 30 32 34 11 7 30 33 22 34 22 34 24 13 30 46 21 19 20 9 9 29 17	8/10 8/7 18/8 9/3 11/5 12/5 7/11 6/6 7/6 6/8 13/8 16/9 5/9 8/10 8/13 6/7 6/8 18/8 10/6 9/6 8/16 10/10	4/16 12/7 28/2 26/2 40/0 31/3 2/21 14/6 6/15 22/0 20/3 22/0 4/17 2/20 4/17 2/20 4/17 2/20 4/17 2/20 13/0 11/4 2/21 12/5
Opponent at Nevada Utah Valley Northwestern State Oral Roberts Alabama A&M Rice Houston at Illinois State at Weber State Utah State vs. Utah Portland State vs. UNLV at San Diego State at San Diego State at Sant Clara at Peperdine at San Francisco Saint Mary's Gonzaga Loyola Marymount at Loyola Marymount at Loyola Marymount San Francisco at Loyola Marymount	Points, 38 32 40 40 44 52 18 42 62 36 34 44 58 36 40 26 24 26 32 38	/Paint 34 32 16 24 18 30 32 22 42 50 16 26 20 16 26 20 16 26 20 28 54 32 44 18 22 28 54 32 28 50 34 32 32 32 32 32 32 32 32 32 32	Points 8 13 12 16 16 10 14 16 17 5 5 22 15 32 21 18 13 13 2 2 22 13 11 10 17	Off TO 12 6 10 6 4 4 12 14 16 9 19 10 11 27 24 22 16 8 11 19 4	$\begin{array}{c} 10\\ 11\\ 10\\ 13\\ 12\\ 8\\ 8\\ 15\\ 4\\ 5\\ 14\\ 6\\ 14\\ 11\\ 13\\ 6\\ 14\\ 8\\ 7\\ 6\\ 14\\ 8\\ 7\\ 6\\ 4\\ 9\end{array}$	$\begin{array}{c c} 2 \\ 13 \\ 4 \\ 3 \\ 5 \\ 13 \\ 7 \\ 10 \\ 12 \\ 12 \\ 12 \\ 7 \\ 23 \\ 19 \\ 8 \\ 29 \\ 7 \\ 23 \\ 19 \\ 8 \\ 29 \\ 7 \\ 2 \\ 5 \\ 7 \\ 15 \\ 6 \\ 15 \end{array}$	17 7 13 24 14 11 6 6 11 6 12 12 2 0 9 6 14	7 4 8 0 6 10 9 6 5 5 6 9 6 10 12 2 8 9 0 10 6 2	20 16 20 26 30 8 15 25 31 6 14 32 14 20 24 14 20 24 10 22	26 22 30 32 34 11 7 30 33 22 34 22 34 24 13 30 46 21 19 20 9 9 29 17	8/10 8/7 18/8 9/3 11/5 12/5 7/11 6/6 7/6 6/8 13/8 16/9 5/9 8/10 8/13 6/7 6/8 18/8 10/6 9/6 8/16 10/10	4/16 12/7 28/2 26/2 40/0 31/3 2/21 14/6 6/15 22/0 20/3 22/0 20/3 22/0 4/17 2/20 4/17 2/20 4/17 2/20 13/0 11/4 2/21 12/5
Opponent at Nevada at Nevada Utah Valley Northwestern State Oral Roberts Alabama A&M Rice Houston at Illinois State at Weber State Utah State vs. Utah Portland State vs. Utah Portland State at San Diego State at Asin Mary's Portland Santa Clara at Pepperdine at San Francisco Saint Mary's Gonzaga Loyola Marymount at Portland Pacific at Loyola Marymount at Oligo at Coycla Marymount San Francisco San Francisco San Francisco at Loyola Marymount San Francisco San Francisco San Francisco San Francisco San Francisco San Diego	Points, 38 32 40 40 40 44 52 18 42 62 36 34 44 58 36 40 26 24 26 26 26 42 32 38 32 	/Paint 34 32 16 24 18 30 32 22 42 50 16 26 20 28 54 32 44 18 22 44 50 54 50 34 50 32 722	Points 8 13 12 16 10 14 16 10 14 16 17 5 22 15 32 21 15 32 21 18 13 13 13 2 22 13 11 10 17 11 10 17 11 1	Off TO 12 6 10 6 4 4 4 12 14 16 9 19 10 11 27 16 8 11 19 4 8 11 19 4 8 11 19 4 280	10 11 10 13 12 8 8 8 15 4 5 14 6 14 11 13 6 14 8 7 6 14 8 7 6 14 9 4 	2 13 4 3 5 13 7 10 12 12 12 12 7 23 19 8 299 7 2 5 7 7 15 6 15 14 	17 7 13 24 14 11 6 6 18 12 12 2 2 2 0 9 6 14 0 14 6 14 0 14 6	7 4 8 0 6 10 9 6 5 5 6 9 6 10 12 2 8 8 9 0 10 12 2 8 7 7 10 6 5 5 6 10 9 6 10 9 6 10 9 9 6 10 9 9 6 10 9 9 10 9 10	20 16 20 26 30 8 15 25 31 6 14 12 32 14 14 20 24 14 26 10 22 29 	26 22 30 32 34 34 34 11 7 7 30 33 22 34 24 13 30 46 21 19 20 9 29 17 16	8/10 8/7 18/8 9/3 11/5 12/5 7/11 6/6 7/6 6/8 13/8 16/9 5/9 8/10 8/13 6/7 6/8 18/8 10/6 9/6 8/16 10/10	4/16 12/7 28/2 26/2 40/0 31/3 2/21 14/6 6/15 22/0 20/3 22/0 20/3 22/0 4/17 2/20 4/17 2/20 4/17 2/20 13/0 11/4 2/21 12/5

No.	Name	Pos.	Ht.	Wt.	Yr.	Hometown (Previous School)
0	Jahshire Hardnett	G	6-0	185	Jr.	Gulfport, Mississippi (Chipola)
1	Rylan Bergersen	G	6-6	200	So.	Boise, Idaho (Link Year)
2	Zac Seljaas	G	6-7	215	Jr.	Bountiful, Utah (Bountiful HS)
4	Nick Emery	G	6-2	185	Jr.	Alpine, Utah (Lone Peak HS)
10	Jesse Wade	G	6-1	175	So.	Kaysville, Utah (Gonzaga)
13	Taylor Maughan	G	6-4	200	Jr.	Fullerton, California (BYU-Hawaii)
21	Evan Troy	G	6-5	180	Jr.	Longview, Washington (Mark Morris HS)
23	Yoeli Childs	F	6-8	225	Jr.	South Jordan, Utah (Bingham HS)
24	McKay Cannon	G	6-0	185	Sr.	Shelley, Idaho (Weber State)
25	Gavin Baxter	F	6-9	210	Fr.	Provo, Utah (Timpview HS)
30	TJ Haws	G	6-4	170	Jr.	Alpine, Utah (Lone Peak HS)
33	Dalton Nixon	F	6-7	215	Jr.	Orem, Utah (Orem HS)
40	Kolby Lee	F	6-9	240	Fr.	Meridian, Idaho (Rocky Mountain HS)
41	Luke Worthington	F	6-10	235	Sr.	Mequon, Wisconsin (Homestead HS)
44	Connor Harding	G	6-6	185	Fr.	Pocatello, Idaho (Highland HS)

Head Coach: Dave Rose, 14th year (Houston, 1983) Assistant Head Coach: Tim LaComb (Utah, 2006) Assistant Coach: Quincy Lewis (Wagner, 1993) Assistant Coach: Lee Cummard (BYU, 2009) Graduate Assistant: Nate Austin (BYU, 2016) Director of Basketball Operations: Andrew May (BYU, 2010) Coordinator of Player Development: Garrett Faucette (BYU, 2008) Athletic Trainer: Robert Ramos (BYU, 1995) Strength and Conditioning Coach: Erick Schork (Springfield, 1995)

Pronunciations

YOELI CHILDS YO-lee

JAHSIRE HARDNETT jaw-SHEER

TAYLOR MAUGHAN MAWN

ZAC SELJAAS SELL-yus

LEE CUMMARD cuh–MAHRD

ROBERT RAMOS RAY-mus

ERICK SCHORK SH-ork

Jahshire HardnettSeason24 at Weber State Same4 (3x) last at Weber State 8 (2x) last vs. Pacific (2017-18)4 (2x) last vs. Oral Roberts 5 (2x) last at Santa Clara (2017-18)Rylan BergersenSeasonS vs. Alabama A&M4 vs. Portland State (2x) last vs. Portland State 2 (2x) last vs. Portland State (2x) last vs. Portland State (2x) last vs. Portland State (2x) last vs. Pacific (2017-18)3 vs. Rice 3 meZac SeljaasSeason15 vs. Alabama A&M10 at Pepperdine Same4 (2x) last at Illinois State (2x) last vs. Idaho State (2017-18)Nick EmerySeason13 at Saint Mary's (2areer4 (2x) last at Pacific Same6 vs. Portland State (2x) last vs. Idaho State (2015-16)3 Taylor MaughanSeason Career1 vs. Alabama A&M Same1 at San Diego State Same4 Evan TroySeason2 vs. Cont Roberts Career2 vs. Northwestern State Career1 Evan TroySeason2 vs. Saint Mary's (2018 WCC)17 at San Francisco (2016-17) 8 at Santa Clara (2017-18)6 at Illinois State 6 at Illinois State3 Yoeli ChildsSeason11 vs. Portland Career4 vs. Portland 4 vs. Portland3 (3x) last vs. Portland 6 (2x) last at Pepperdine1 (2x) vs. Rice 3 me4McKay CannonSeason13 at Pepperdine Same6 (2x) last at Pepperdine Same1 (2x) vs. Rice 3 me5Gavin BaxterSeason13 at Pepperdine Career8 (2x) last at Pepperdine Same1 (2x) vs. Rice 3 me5Gavin BaxterSeason13 at Pepperdine Career <t< th=""><th>20</th><th>18-19 SEASON ANI</th><th>D CAREE</th><th>RHIGH</th><th></th><th></th><th></th><th></th><th></th><th></th></t<>	20	18-19 SEASON ANI	D CAREE	RHIGH							
Career Same 8 (2x) last v. s. Pacific (2017-18) 5 (2x) last v. Santa Cara (2017-18) Zac Seljaas Season 15 vs. Alabama A&M 10 at Pepperdine 4 (2x) last vs. lastan bits vs. lastan bits vs. lastan State (2017-18) Zac Seljaas Season 15 vs. Alabama A&M 10 at Pepperdine 4 (2x) last vs. lastan State (2017-18) Nick Emery Season 13 at Santt Mary's 4 (2x) last at Pacific 6 vs. Pertiand State (2017-18) Nick Emery Season - Same 5 vs. Nath Wary's (2015-16) 7 vs. Wississippi Valey State (2015-16) 7 at Vin Maughan Season - - Same Same 1 Evan Troy Season 2 vs. Northwestem State - - 2 (2x) last to Logia Marymount (2017-18) 3 (3x) last vs. Pertiand (2017-18) 6 at Illinois State 6 at Illinois State 3 Yoeli Childs Season 31 (3x) last vs. Utah 16 (2x) last at Illinois State 6 at Illinois State 4 WcKay Cannon Season 31 (3x) last vs. Utah 4 vs. Portland 4 vs. Portland 4 WcKay Cannon Season 31 (3x) last vs. Portland 4 vs. Portland 12 (2v s. Northwestem State 5 Gavin Baver Season 31 (3x) last vs. Portland 4 vs. Houtson 12 (2v last at Pepperdine 5 Gavin Baver Season	#			Points		Reb	ounds		Assists		
Career Same 4 (2x) last vs. Portland State (2018-19) Same Zac Seljaas Season 15 vs. Alabama A&M 10 at Pepperdine 4 (2x) last at Illinois State Nick Emery Season 13 at Saint Mary's 4 (2x) last at Pacific 6 vs. Portland State (2017-18) Nick Emery Season - 14 xs. Alabama A&M 1 at Saint Mary's 4 (2x) last at Pacific 3 Taylor Maughan Season - - Same 2 vs. Utab Valley (2016-17) 9 vs. San Diego (2015-16) 7 vs. Mississippi Valley State (2017-18) 3 Taylor Maughan Season - Same - 2 vs. Utab Valley (2016-17) 9 vs. San Diego (2015-16) 7 vs. Mississippi Valley State (2017-18) 3 Taylor Maughan Season - - Same 2 Vs. Utab Valley (2018 utc) 17 at San Francisco (2016-17) 8 at Santa Clara (2017-18) 4 McKay Cannon Season 31 (3x) last vs. Utah - - 3 Yuel Childs Season 31 at Pepperdine 6 (2x) last at Illinois State 6 at Unah Valley (2017-18) 5 Gavin Baxter Season 13 at Pepperdine 6 (2x) last at at San Francisco (2017-18) 6 at Unah Valley (2017-18) 5	0	Jahshire Hardnett					,				
Career 25 vs. Central Michigan (2015-16) Same 5 (3k) last vs. Idaho State (2017-18) Nick Emery Season 13 at Saint Mary's 4 (2x) last at Pacific 6 vs. Portland State 3 Taylor Maughan Season - 1 vs. Alabama A&M 1 at San Diego State 3 Taylor Maughan Season - 1 vs. Alabama A&M 1 at San Diego State 2 Gavin Baster 2 vs. Oral Roberts 2 vs. Northwestern State - - Career 2 (3x) last vs. Utah 16 (2x) last at Illinois State 6 at Illinois State 3 Yoeli Childs Season 11 vs. Portland 4 vs. Portland 3 (3k) last vs. Portland (2017-18) 4 McKay Cannon Season 13 at Pepperdine 6 (2x) last at Illinois State 6 at Illinois State 6 avin Baster Season 13 at Pepperdine 6 (2x) last at Illinois State 8 (3x) last vs. Portland 7 U Haws Season 13 at Pepperdine 8 (2x) last at Illinois State 8 (3x) last at Pepperdine 0 Tu Haws Season 15 vs. Northwestern State (2017-18) 4 at Sam Francisco (2017-18) 6 at Utah Valey (2017-18) 1 Luke Worthington Season 13 at Pepperdine 8 (2x) last at Illinois State 8 (3x) last at Pepperdine (2018-19) 3 Daton Nixon Season 15 vs. Northwestern State (2018-19)	1	Rylan Bergersen						tate (2018-19)			
Career 37 vs. Utah Valley (2016-17) 9 vs. San Diego (2015-16) 7 vs. Missispipi Valley State (2015-16) 3 Taylor Maughan Season - 1 vs. Alabama A&M 1 at Sam Diego State 2 areer - Same Same Same 1 Evan Troy Season 2 vs. Oral Roberts 2 vs. Northwestern State 2 (3x) last u Loyola Maymount (2017-18) Same 6 at Illinois State 6 at Illinois State 3 Yoeli Childs Season 31 (3x) last vs. Utah 16 (2x) last at Illinois State 6 at Illinois State 3 Career 33 vs. Saint Mary's (2018 WCC) 17 at San Francisco (2016-17) 8 at Santa Clara (2017-18) 4 McKay Cannon Season 11 vs. Portland 4 vs. Portland 3 (3k) last vs. Portland 5 Gavin Baxter Season 3 at Pepperdine 6 (2x) last at Pepperdine 1 (2v) vs. Rice 5 Gavin Baxter Season 1 Sv. Northwestern State (2018-19) 8 (2x) last at Pepperdine 8 (3x) last at Pepperdine 5 Career Same Same Same Same 2 (2x) last vs. Oral Roberts 0 TJ Haws Season 1 Sv. Northwestern State (2018-19) 8 vs. UT Atingting (1217-18)	2	Zac Seljaas			2015-16)						
Career - Same Same 1 Evan Troy Season 2 vs. Oral Roberts 2 vs. Northwestern State - 1 Evan Troy Season 2 vs. Oral Roberts 2 vs. Northwestern State - 3 Yoeli Childs Season 31 (3x) last vs. Utah 16 (2x) last at Illinois State 6 at Illinois State 4 McKay Cannon Season 11 vs. Fortland 4 vs. Fortland 3 (3x) last vs. Rorthwestern State 5 Gavin Baxter Season 11 vs. Fortland 4 vs. Fortland 3 (3x) last vs. Rorthwestern State 6 Career Same Same 3 (3x) last vs. Portland 4 vs. Fortland 3 (3x) last vs. Rorthwestern State 6 Gavin Baxter Season 11 vs. Fortland 4 vs. Fortland 3 (3x) last vs. Rorthwestern State 7 TJ Haws Season 3 4 at Pepperdine 6 (2x) last at Illinois State 8 (3x) last at Pepperdine 0 TJ Haws Season 15 vs. Northwestern State 7 (2x) last at Illinois State 4 vs. Houston 0 TJ Haws Season 5 (2x) last At San Diego State 2 (2x) last at Pepperdine (2018-19) 4 (2x) last vs. Saint Mary's (2018 WCC) 1 Luke Worthington Season 15 (2x) last da San Diego State 2 (2x	4	Nick Emery			-17)			6)		/ State (2015-16)	
Career 2 (3x) last at Lopola Marymount (2017-18) Same 1 (2x) last vs. Portland (2017-18) 3 Yoeli Childs Season 31 (3x) last vs. Utah 16 (2x) last at Illinois State 6 at Illinois State 4 McKay Cannon Season 11 vs. Portland 4 vs. Portland 3 (3x) last vs. Portland 4 McKay Cannon Season 11 vs. Portland 4 vs. Portland 3 (3x) last vs. Portland 5 Gavin Baxter Season 13 at Pepperdine 6 (2x) last at Pepperdine 1 (2x) vs. Rice 2 TJ Haws Season 34 at Pepperdine 8 (2x) last at Pepperdine 8 (3x) last at Pepperdine 0 TJ Haws Season 34 at Pepperdine 8 (2x) last at Illinois State 8 (3x) last at Pepperdine 3 Dalton Nixon Season 15 vs. Northwestern State 7 (2x) last at Illinois State 4 vs. Houston 0 TJ Haws Season 15 vs. Northwestern State 7 (2x) last at Illinois State 4 vs. Houston 0 TJ Haws Season 5 (2x) last vs. Northwestern State 7 (2x) last at Mississippi State 2 at Saint Mary's (2018 WCC) 0 Kolby Lee Season 15 vs. Northwestern State 7 (2x) last at Mississippi State 2 at Saint Mary's (2018 WCC) 0 Kolby Lee Season 14 vs. Utah State 7 (2x) last at Mississisppi State 2 at Saint Ary's Mary's (2018 WCC)	13	Taylor Maughan							0		
Career 33 vs. Saint Mary's (2018 WCC) 17 at San Francisco (2016-17) 8 at Santa Clara (2017-18) 4 McKay Cannon Season 11 vs. Portland 4 vs. Portland 3 (3x) last vs. Portland 5 Gavin Baxter Season 13 at Pepperdine 6 (2x) last at Pepperdine 1 (2x) vs. Rice 5 Gavin Baxter Season 13 at Pepperdine 6 (2x) last at Pepperdine 1 (2x) vs. Rice 0 TJ Haws Season 34 at Pepperdine 8 (3x) last vs. Portland 8 (3x) last vs. Portland 0 TJ Haws Season 14 at Pepperdine 8 (2x) last at Pepperdine 8 (3x) last vs. Portlane 17 Career Same 8 (3x) last vs. Portland 4 vs. Houston Career Same 7 (2x) last at Illinois State 4 vs. Houston Career Same 7 (2x) last vs. Oral Roberts — Career Same Same — 14 Luke Worthington Season 13 vs. Santa Clara 6 (2x) last at Mississippi State (2018-19) 3 at Santa Clara (2017-18) 14 Vel Worthington Season 13 vs. Santa Clara 6 (2x) last at Mississippi State (2018-19) 3 at Santa Clara (2017-18) 15 Vel Matha Bargersen Mick Gareer 16 at Gonzaga (2017-18) 6 (4x) last	21	Evan Troy			mount (2017-18)				 1 (2x) last vs. Portlanc	(2017-18)	
Career 17 at Utah State (2017-18) 4 at San Francisco (2017-18) 6 at Utah Valley (2017-18) 5 Gavin Baxter Season 13 at Pepperdine 6 (2x) last at Pepperdine 1 (2x) vs. Rice Same Same Same Same Same 0 TJ Haws Season 34 at Pepperdine 8 (2x) last at Pepperdine 8 (3x) last at Pepperdine 3 Dalton Nixon Season 15 vs. Northwestern State 7 (2x) last at Illinois State 4 vs. Houston 3 Dalton Nixon Season 5 (2x) last at San Diego State 2 (2x) last at Mississippi State 4 (2x) last vs. Saint Mary's (2018 WCC) 0 Kolby Lee Season 5 (2x) last at San Diego State 2 (2x) last vs. Oral Roberts	23	Yoeli Childs			3 WCC)					7-18)	
CareerSameSameSame0TJ HawsSeason34 at Pepperdine8 (2x) last at Illinois State8 (3x) last at Pepperdine3Dalton NixonSeason15 vs. Northwestern State7 (2x) last at Illinois State4 vs. Houston3Dalton NixonSeason15 vs. Northwestern State (2018-19)8 vs. UT Arlington (2017-18)4 (2x) last vs. Saint Mary's (2018 WCC)0Kolby LeeSeason5 (2x) last at San Diego State2 (2x) last vs. Oral Roberts—1Luke WorthingtonSeason13 vs. Santa Clara6 (2x) last at Mississippi State2 at Saint Mary's1Luke WorthingtonSeason13 vs. Santa Clara6 (2x) last at Mississippi State2 at Saint Mary's2Career13 vs. Santa Clara6 (2x) last at Mississippi State (2018-19)3 at Santa Clara (2017-18)4Connor HardingSeason14 vs. Utah State7 (2x) last vs. Rice4 vs. Santa Clara SameEOGRAPHIC BREAKDOWNCareerTaylor MaughanSameSophomoresFreshmenIdahoRylan Bergersen McKay Cannon Connor Harding Kolby LeeMickay Cannon 	24	McKay Cannon			8)			7-18)			
Career Same 8 (4x) last at Pepperdine (2018-19) 3 Dalton Nixon Season 15 vs. Northwestern State 7 (2x) last at Illinois State 4 vs. Houston Career 15 vs. Northwestern State (2018-19) 8 vs. UT Arlington (2017-18) 4 (2x) last vs. Saint Mary's (2018 WCC) 0 Kolby Lee Season 5 (2x) last vs. Northwestern State (2018-19) 8 vs. UT Arlington (2017-18) 4 (2x) last vs. Saint Mary's (2018 WCC) 1 Luke Worthington Season 13 vs. Santa Clara 6 (2x) last at Mississippi State 2 at Saint Mary's 1 Luke Worthington Season 13 vs. Santa Clara 6 (2x) last at Mississippi State 2 at Saint Mary's 2 Career 16 at Gonzaga (2017-18) 6 (4x) last at Mississippi State 2 at Saint Clara (2017-18) 4 Connor Harding Season 14 vs. Utah State 7 (2x) last vs. Rice 4 vs. Santa Clara California Taylor Maughan Taylor Maughan MicKay Cannon Nick Emery Jasse Wade MicKay Cannon Idaho Gavin Baxter Dalton Nixon Zac Seljaas Rylan Bergersen Jasse Wade Gavin Baxter Vultah Gavin Baxter Dalton Nixon Zac Seljaas Evan Troy Vel Childs Nick Emery Washington Evan Troy	25	Gavin Baxter									
Career 15 (2x) last vs. Northwestern State (2018-19) 8 vs. UT Arlington (2017-18) 4 (2x) last vs. Saint Mary's (2018 WCC) O Kolby Lee Season 5 (2x) last at San Diego State 2 (2x) last vs. Oral Roberts	30	TJ Haws									
CareerSame—1Luke WorthingtonSeason Career13 vs. Santa Clara 16 at Gonzaga (2017-18)6 (2x) last at Mississippi State 6 (4x) last at Mississippi State (2018-19) 3 at Santa Clara (2017-18)2 at Saint Mary's 3 at Santa Clara (2017-18)4Connor Harding CareerSeason Same14 vs. Utah State Career7 (2x) last vs. Rice Same4 vs. Santa Clara SameEOGRAPHIC BREAKDOWNCarlor CareerTaylor MaughanSeason Same1 at vs. Utah Bergersen McKay Cannon McKay Cannon McKay Cannon McKay Cannon McKay Cannon Mockay Cannon MississippiSophomoresFreshmen Gavin Baxter To Harding Kolby LeeUtahGavin Baxter To Peli Childs Nick Emery Jahshire HardnettDalton Nixon Zac Seljaas Evan TroySophomores Veil Childs Taylor MaughanWashingtonEvan TroyEvan TroyEvan TroyEvan Troy	33	Dalton Nixon									
Career16 at Gonzaga (2017-18)6 (4x) last at Mississippi State (2018-19)3 at Santa Clara (2017-18)4 Connor HardingSeason Career14 vs. Utah State Same7 (2x) last vs. Rice Same4 vs. Santa Clara SameEOGRAPHIC BREAKDOWNCaliforniaTaylor MaughanIdahoRylan Bergersen McKay Cannon Connor Harding Kolby LeeSeniorsJuniorsSophomoresMississippiAnthree Hardnett TJ HawsSeniorsJuniorsSophomores Rylan Bergersen Jahshire HardnettUtahGavin Baxter TJ HawsDalton Nixon Yoeli Childs Kolby LeeZac Seljaas Evan TroySeljaas Evan TroyWashingtonEvan TroyEvan TroyEvan Troy	40	Kolby Lee			tate			ts	_		
CareerSameSameEOGRAPHIC BREAKDOWNCaliforniaTaylor MaughanCaliforniaTaylor MaughanIdahoRylan Bergersen McKay Cannon Connor Harding Kolby LeeJuniorsSophomoresFreshmenIdahoRylan Bergersen McKay Cannon Connor Harding Kolby LeeMcKay Cannon Daton Nixon Zac SeljaasYoeli Childs Nick Emery Taylor MaughanRylan Bergersen Gavin Baxter Connor Harding Kolby LeeGavin Baxter Taylor Maughan Daton Nixon Zac Seljaas Evan TroySeniorsJuniors SophomoresGavin Baxter Connor Harding Kolby LeeUtahGavin Baxter TJ HawsDaton Nixon Jesse WadeZac Seljaas Evan TroyVoel Childs Taylor Maughan Daton Nixon Zac Seljaas Evan TroySome SophomoresGavin Baxter Freshmen Connor Harding Kolby LeeWashingtonEvan TroyEvan TroyVoelKolby Lee	41	Luke Worthington)						
CaliforniaTaylor MaughanSeniorsJuniorsSophomoresFreshmenIdahoRylan Bergersen McKay Cannon Connor Harding Kolby LeeMcKay Cannon Luke WorthingtonYoeli Childs Nick Emery Jahshire Hardnett TJ HawsRylan Bergersen Jesse WadeGavin Baxter Connor Harding Kolby LeeMississippiJahshire HardnettJahshire Hardnett Zac Seljaas Nick Emery TJ HawsDalton Nixon Zac Seljaas Evan TroyYoeli Childs Nick Emery Jesse WadeRylan Bergersen Luke WorthingtonGavin Baxter Connor Harding Kolby LeeUtahGavin Baxter Yoeli Childs Nick Emery TJ HawsDalton Nixon Zac Seljaas Evan TroySophomoresFreshmen Gavin Baxter Connor Harding Kolby LeeWashingtonEvan TroyEvan TroyFreshmen McKay Cannon Luke WorthingtonFreshmen Yoeli Childs Zac Seljaas Evan TroySophomoresFreshmen Gavin Baxter Connor Harding Kolby Lee	44	Connor Harding									
CaliforniaTaylor MaughanSeniorsJuniorsSophomoresFreshmenIdahoRylan Bergersen McKay Cannon Connor Harding Kolby LeeMcKay Cannon Luke WorthingtonYoeli Childs Nick Emery Jahshire Hardnett TJ HawsRylan Bergersen Jesse WadeGavin Baxter Connor Harding Kolby LeeMississippiJahshire HardnettJahshire Hardnett Zac Seljaas Nick Emery TJ HawsDalton Nixon Zac Seljaas Evan TroyYoeli Childs Nick Emery Jesse WadeRylan Bergersen Luke WorthingtonGavin Baxter Connor Harding Kolby LeeUtahGavin Baxter Yoeli Childs Nick Emery TJ HawsDalton Nixon Zac Seljaas Evan TroySophomoresFreshmen Gavin Baxter Connor Harding Kolby LeeWashingtonEvan TroyEvan TroyFreshmen McKay Cannon Luke WorthingtonFreshmen Yoeli Childs Zac Seljaas Evan TroySophomoresFreshmen Gavin Baxter Connor Harding Kolby Lee	GE	OGRAPHIC BREAK	DOWN				CLASS BREAKDO	WN			
Idaho Rylan Bergersen McKay Cannon Connor Harding Kolby Lee Luke Worthington Nick Emery Jahshire Hardnett TJ Haws Jesse Wade Connor Harding Kolby Lee Mississippi Jahshire Hardnett TJ Haws Taylor Maughan Dalton Nixon Jesse Wade Connor Harding Utah Gavin Baxter Yoeli Childs Dalton Nixon Zac Seljaas Evan Troy Evan Troy Washington Evan Troy Evan Troy Evan Troy Evan Troy Evan Troy		California		Taylor Mau	ghan		Seniors	Juniors	Sophomores	Freshmen	
Mississippi Jahshire Hardnett Gavin Baxter Dalton Nixon Yoeli Childs Zac Seljaas Nick Emery Jesse Wade TJ Haws Evan Troy	Idaho		Idaho Rylan Bergersen McKay Cannon Connor Harding				Nick Emery Jahshire Hardnet TJ Haws	Jesse Wade t	Connor Harding		
Washington Evan Troy				Jahshire Ha	rdnett						
		Utah Yoeli Childs Zac Se Nick Emery Jesse		Zac Seljaas			,				
Wisconsin Luke Worthington		Washington		Evan Tro	ру						
		Wisconsin		Luke Worthi	ngton						

JAHSHIRE HARDNETT



CHIPOLA COLLEGE

2018-19 SEASON HIGHS

2010			
PTS	24 at Weber St	ate – 12/01/18	}
1st H	13 vs. Rice – 1	1/21/18	
2nd H	16 at Weber St	ate – 12/01/18	3
REB	4 (3x) last at V	Veber State – 1	2/01/18
AST	4 (2x) last vs.	Oral Roberts –	11/15/18
BLK	-		
STL	4 (2x) last vs.	Portland State -	- 12/12/18
FGM	11 at Weber St	ate – 12/01/18	3
FGA	15 (2x) last at	Weber State –	12/01/18
3PM	3 vs. Rice – 11	/21/18	
3PA	6 at San Diego	State - 12/22/	/18
FTM	8 at Pacific – 0		
FTA	9 at Pacific – 0	1/03/19	
MIN	40 vs. UNLV –	12/15/18	
CAR	ER HIGH	S	
PTS	24 at Weber St	ate – 12/01/18	}
1st H	13 vs. Rice – 1	1/21/18	
2nd H	16 at Weber St	ate – 12/01/18	}
REB	8 (2x) last vs.	Pacific – 01/27	/18
AST	5 (2x) last at S	anta Clara – O	1/13/18
BLK	1 (3x) last at S	tanford – 03/1	4/18
STL	4 (2x) last vs.	Portland State -	- 12/12/18
FGM	11 at Weber St	ate – 12/01/18	3
FGA	15 (2x) last at	Weber State –	12/01/18
3PM	3 vs. Rice – 11	1/21/18	
3PA	6 at San Diego	State - 12/22/	/18
FTM	8 at Pacific – 0	1/03/19	
FTA	9 at Pacific – O	1/03/19	
MIN	40 vs. UNLV –	12/15/18	
MISC	ELLANEC	DUS	
		18-19	Career
Double-F	igure Points	8 (4-4)	15 (9-6)
20-plus	Points	2 (1-1)	2 (1-1)
Double-H	igure Reb	-	-
Double-I	Doubles	-	-
3-plus S	teals	1 (0-1)	1 (0-1)
3-plus B	llocks	-	_
3-plus 3	-point FG	-	-
Scoring	-	1 (0-1)	1 (0-1)
Rebound		-	2 (2-0)
Assist Le	eader	1 (1-0)	3 (1-2)

CAREER STATISTIC GP

> 18 15 47

53 CAREER STATISTIC GΡ

18

3 0

21

2017-18 35

2018-19

2017-18

2018-19

TOTAL

TOTAL

Year

Year

2017-18 · Sophomore • Played in 35 games and started 32-straight games to end the season · Received the Outstanding Defensive Player Award at the end of season banquet

- Posted season highs of 17 points (San Diego), 8 rebounds (twice), 5 assists (twice), 2 steals (7 times), 1 block (3 times) and 2 3-point field goals (twice)
- In a home win over San Diego, totaled 17 points, 8 rebounds, 1 block and 2 steals
- · Scored in double figures seven times
- · Led the team in rebounds twice and assists twice

Before BYU

- Played his freshman season at Chipola College in Marianna, Florida
- Averaged 13.0 points, 2.9 rebounds, 3.9 assists and 1.8 steals while shooting 56.0 percent from the field and 43.9 percent from the 3-point line
- · Posted season highs of 25 points, eight rebounds, 10 assists and four steals.
- Earned All-Panhandle Conference First Team honors and Panhandle Conference Freshman of the Year
- ٠ Helped lead the Indians to a 22-8 record
- Redshirted at Fordham before playing at Chipola Prepped at Gulfport High School in Gulfport, Mississippi, where he played for Owen Miller for three seasons
- As a junior, Hardnett averaged 22.2 points, 4.3 rebounds and 1.6 steals while leading Gulfport to the Mississippi Class 6A state title

2018-19 GAME-BY-GAME

Portland S	State – 1	2/12/18					-011																							
State – 12/	01/18			onent		_	ate	GS	Min	FG	FGA	Pct	3FG	FGA	Pct	FT	FTA	Pct	Off	Def	TR	Avg	PF	FO	A	TO	Blk		Pts	Avg
t Weber Sta	ate – 12/	/01/18		Vevada			6/18	*	27	6	15	.400	1	5	.200	4	6	.667	0	4	4	4.0	3	0	3	1	0	-	17	17.0
1/21/18		-		h Valley			9/18	*	34	3	8	.375	0	2	.000	3	4	.750	0	2	2	3.0	1	0	4	1	0	1	9	13.0
o State – 1	2/22/18			thwestern	State		.3/18	*	22	2	5	.400	1	3	.333	4	4	1.000	1	1	2	2.7	0	0	3	4	0	2	9	11.7
01/03/19				l Roberts		-	.5/18	*	29	6	11	.545	1	3	.333	3	3	1.000	1	3	4	3.0	0	0	4	1	0		16	12.8
01/03/19				bama A&N	Λ		.7/18	*	25	2	6	.333	0	1	.000	1	1	1.000	0	3	3	3.0	1	0	3	0	0	0	5	11.2
- 12/15/18	2		Ric	е			21/18	*	23	6	7	.857	3	4	.750	5	5	1.000	0	3	3	3.0	4	0	1	1	0	1	20	12.7
	,			iston			24/18	*	23	2	5	.400	0	2	.000	0	0	.000	0	3	3	3.0	1	0	0	2	0	1	4	11.4
IS			at I	llinois Sta	te	11/2	28/18	*	31	1	7	.143	0	3	.000	7	8	.875	1	2	3	3.0	3	0	2	1	0	4	9	11.1
State – 12/	01/18			Veber Stat	te)1/18	*	32	11	15	.733	0	0	.000	2	4	.500	1	3	4	3.1	3	0	1	1	0	0	24	12.6
11/21/18				h State)5/18	*	26	3	8	.375	0	2	.000	4	5	.800	0	1	1	2.9	1	0	1	2	0	1	10	12.3
State – 12/	01/18		VS.	Utah		12/0	08/18	*	22	0	3	.000	0	2	.000	0	0	.000	0	0	0	2.6	2	0	1	0	0	0	0	11.2
Pacific –	01/27/18	8	Por	tland Stat	e	12/1	2/18	*	23	3	8	.375	0	1	.000	0	0	.000	0	0	0	2.4	2	0	1	1	0	4	6	10.8
Santa Clar	a — 01/1	3/18	VS.	UNLV		12/1	5/18	*	40	7	14	.500	0	1	.000	5	6	.833	2	1	3	2.5	1	0	3	2	0		19	11.4
Stanford –	03/14/1	.8	at S	San Diego	State	12/2	22/18	*	20	5	12	.417	2	6	.333	0	0	.000	0	1	1	2.4	2	0	0	3	0	0	12	11.4
Portland S			at I	Nississipp	i State	12/2	29/18	*	28	2	7	.286	0	0	.000	4	6	.667	0	2	2	2.3	3	0	2	0	0	1	8	11.2
State – 12/		2/12/10	at F	Pacific		01/0)3/19		21	4	9	.444	1	3	.333	8	9	.889	1	0	1	2.3	3	0	0	1	0	0	17	11.6
t Weber Sta		/01/18	at S	Saint Mary	's	01/0)5/19		5	0	1	.000	0	0	.000	0	0	.000	0	0	0	2.1	0	0	0	1	0	0	0	10.9
1/21/18	ale - 12/	01/10	Por	tland		01/1	0/19											DN	P											
o State – 1	2/22/10		Sar	ita Clara		01/1	2/19											DN	Р											
	2/22/10		at F	Pepperdine)	01/1	7/19											DN	P											
01/03/19			at S	San Franci	SC0	01/1	9/19											DN	Р											
01/03/19			Sai	nt Mary's		01/2	24/19											DN	P											
- 12/15/18	5		Gor	izaga		01/3	31/19		16	3	10	.300	1	5	.200	0	0	.000	0	2	2	2.1	0	0	1	0	0	0	7	10.7
ous			Loy	ola Marym	nount	02/0	02/19																							
18-1	9	Career	at F	Portland		02/0)7/19																							
8 (4-	4)	15 (9-6)	Pac	ific		02/0	9/19																							
2 (1-		2 (1-1)	at S	San Diego		02/1	4/19																							
2 (1	1/	_	at L	.oyola Mar	ymount	02/1	6/19																							
			Sar	Francisco)	02/2	21/19																							
- 1 (0	1)	-	at (Gonzaga		02/2	23/19																							
1 (0-	1)	1 (0-1)	Sar	Diego		03/0	2/19																							
-		-	Tota	als				15	447	66	151	.437	10	43	.233	50	61	.820	7	31	38	2.1	30	0	30	22	0	19	192	10.7
-		-				_																								
1 (0-	1)	1 (0-1)																												
-		2 (2-0)																												
1 (1-	0)	3 (1-2)																												
ISTIC	S (AI		IES)																											
GS	Min	Avg	FG	FGA	Pct	3FG	FGA	D	Pct	FT	FT		ct	Off	Def		TR	Avg	PF		FO	A		TO	BI	k	Stl	Pt		Avg
		<u> </u>		-			-		_			_		-	-	_			-	_		-			-	_				-
32	945	27.0	75	164	.457	15	46	_	26	46	57		07	11	85	_	96	2.7	91	_	2	71		59	3		25	21		6.0
15	447	24.8	66	151	.437	10	43	_	33	50	61	_	20	7	31	_	38	2.1	30	_	0	30	_	22	C		19	19		10.7
47	1392	26.3	141	315	.448	25	89	.2	81	96	11	8 .8	14	18	116) 1	34	2.5	12	1	2	10	1	81	3	5	44	40	3	7.6
ISTIC	s (co	NFER	ENC	E GAN	IES)																									
GS	Min	Avg	FG	FGA	Pct	3FG	FGA	P	Pct	FT	FT	AP	ct	Off	Def		TR	Avg	PF		FO	A		TO	BI	k	Stl	Pt	s	Avg
18	524	29.1	35	76	.461	10	26	_	85	28	36	_	78	7	52	_	59	3.3	52	_	1	35	_	27	2		13	10		6.0
0	42	14.0	7	20	.350	2	8	_	50	8	9		89	1	2	_	3	1.0	3	-	0	1	+	2			0	24	-	8.0
	566	27.0	42	96			34	_	53		45			8	54	_	5 62		55		1	36		29	2		13	13		
18	000	27.0	42	96	.438	12	- 34	1.3	03	36	45	8. C	00	ŏ	54	(02	3.0	05		1	30		29	2		13	113	2	6.3

· Was named to the Sun Herald's All-South Mississippi Team and to the Clairon-Ledger's Dandy Dozen

· As a senior, played at Arlington Day School in Jacksonville, Florida, where he averaged 13 points and five rebounds

Personal

2018-19 SEASON - PPG: 10.7 RPG: 2.1 APG: 1.7 BPG: 0.0 SPG: 1.1 FG%: .437 3FG%: .233 FT%: .820

- · Parents are Monique Phillips and Michael Hardnett
- · Has two brothers

RYLAN BERGERSEN

· His father Roberto was selected in the second round of the 1999 NBA



LIN

2018-19 SEAS

st H 6 vs. Alabama A&M - 11/17/18 Ind H 6 vs. Rice - 11/21/18 VEB 4 vs. Portland State - 12/12/18 StT 3 vs. Rice - 11/21/18 StT 3 vs. Rice - 11/21/18 StT 3 vs. Rice - 11/21/18 StT 1 (3x) last at Saint Mary's - 01/05/19 TL 1 (2x) last vs. Alabama A&M - 11/17/18 GM 3 (2x) last vs. Portland - 01/10/19 GA 5 (3x) last vs. Portland - 01/10/19 FM 1 (7x) last vs. Portland - 01/10/19 FM 1 (7x) last vs. Portland - 01/10/19 FM 9 vs. Alabama A&M - 11/17/18 CAREEER HIGHS T TIS 8 vs. Alabama A&M - 11/17/18 CAREEER HIGHS T TIS 8 vs. Alabama A&M - 11/17/18 CAREER HIGHS T TIS 8 vs. Riabama A&M - 11/17/18 GM 1 (4x) last vs. Portland State - 12/12/18 REB 4 (2x) last vs. Portland State - 11/17/18 GM 3 (2x) last vs. Portland - 01/10/19 GM 3 (2x) last vs. Portland - 01/10/19 GM 3 (2x) last vs. Portland - 01/10/19 FM 1	PTS 8 vs. Alabama	A&M - 11/17/	18
Ind H 6 vs. Rice - 11/21/18 KEB 4 vs. Portland State - 12/12/18 STI 3 vs. Rice - 11/21/18 STI 1 (3x) last at Saint Mary's - 01/05/19 STI 1 (3x) last st Saint Mary's - 01/05/19 STI 1 (2x) last vs. Portland - 01/10/19 GM 3 (2x) last vs. Portland - 01/10/19 GM 3 (2x) last vs. Portland - 01/10/19 FM 1 (7x) last vs. Portland - 01/10/19 FM 1 (7x) last vs. Portland - 01/10/19 FM 4 vs. Alabama A&M - 11/17/18 TM 5 vs. Alabama A&M - 11/17/18 TM 9 vs. Alabama A&M - 11/17/18 CAREEER HIGHS Fritter - 11/21/18 REB 4 (2x) last vs. Portland State - 12/12/18 StH 6 vs. Rice - 11/21/18 REB 4 (2x) last vs. Portland State - 12/12/18 StT 3 vs. Rice - 11/21/18 REB 4 (2x) last vs. Portland - 01/10/19 GM 3 (2x) last vs. Portland - 01/10/19 GM 3 (2x) last vs. Portland - 01/10/19 FT 1 (4x) last at Saint Mary's - 01/05/19 TL 1 (4x) last at Saint Mary's - 01/05/19 TL 1 (4x) last at Saint M			
ST 3 vs. Rice - 11/21/18 SIX 1 (3x) last at Saint Mary's - 01/05/19 TIL 1 (3x) last vs. Alabama A&M - 11/17/18 GM 3 (2x) last vs. Portland - 01/10/19 GA 5 (3x) last vs. Portland - 01/10/19 GA 5 (3x) last vs. Portland - 01/10/19 GM 1 (7x) last vs. Portland - 01/10/19 PPM 1 (7x) last vs. Portland - 01/10/19 PPM 1 (7x) last vs. Portland - 01/10/19 PPM 4 vs. Alabama A&M - 11/17/18 TM 5 vs. Alabama A&M - 11/17/18 TN 5 vs. Alabama A&M - 11/17/18 CAREER HIGHS StH StH 6 vs. Rice - 11/21/18 KEB 4 (2x) last vs. Portland State - 12/12/18 StH 6 vs. Rice - 11/21/18 KEB 4 (2x) last vs. Portland - 01/10/19 STL 1 (4x) last vs. Portland - 01/10/19 GM 3 (2x) last vs. Portland - 01/10/19 FM 1 (1x) last vs. Portland - 01/10/19 FM 1 (1x) last vs. Portland - 01/10/19 FM 1 (1x) last vs. Portland - 01/10/19 FM 4 vs. Alabama A&M - 11/17/18 TM 5 vs. Alabama A&M - 11/17/18			
BLK 1 (3x) last at Saint Mary's - 01/05/19 FIL 1 (2x) last vs. Alabama A&M - 11/17/18 GM 3 (2x) last vs. Portland - 01/10/19 GA 5 (3x) last vs. Portland - 01/10/19 IPM 1 (7x) last vs. Portland - 01/10/19 IPM 1 (7x) last vs. Portland - 01/10/19 IPM 1 (7x) last vs. Portland - 01/10/19 IPM 4 vs. Alabama A&M - 11/17/18 TM 5 vs. Alabama A&M - 11/17/18 Alabama A&M - 11/17/18 Alabama A&M - 11/17/18 CAREER HIGHS TIS 8 vs. Alabama A&M - 11/17/18 CAREER HIGHS TIS 8 vs. Alabama A&M - 11/17/18 CAREER HIGHS TIS 8 vs. Alabama A&M - 11/17/18 TIS 8 vs. Alabama A&M - 11/17/18 TIS 8 vs. Alabama A&M - 11/17/18 TIS 3 vs. Rice - 11/21/18 STI 1 (4x) last vs. Portland - 01/10/19 STI 1 (4x) last vs. Portland - 01/10/19 GA 5 (3x) last vs. Portland - 01/10/19 GA 5 (3x) last vs. Portland - 01/10/19 TIA 9 vs. Alabama A&M - 11/17/18 TIM 5 vs. Alabama A&M - 11/17/18<			18
STL 1 (2x) last vs. Alabama A&M - 11/17/18 GM 3 (2x) last vs. Portland - 01/10/19 GA 5 (3x) last vs. Portland - 01/10/19 IPM 1 (7x) last vs. Portland - 01/10/19 IPM 1 (7x) last vs. Portland - 01/10/19 IPM 1 (7x) last vs. Portland - 01/10/19 IPM 4 vs. Alabama A&M - 11/17/18 TM 5 vs. Alabama A&M - 11/17/18 INN 7 vs. Alabama A&M - 11/17/18 CAREER HIGHS St TS 8 vs. Alabama A&M - 11/17/18 CAREER HIGHS St TS 8 vs. Alabama A&M - 11/17/18 CAREER HIGHS St St 6 vs. Rice - 11/21/18 KEB 4 (2x) last vs. Portland State - 12/12/18 St 3 vs. Rice - 11/21/18 KEB 4 (2x) last vs. Portland - 01/10/19 GA 5 (3x) last vs. Portland - 01/10/19 GA 5 (3x) last vs. Portland - 01/10/19 GA 5 vs. Alabama A&M - 11/17/18 TM 9 vs. Alabama A&M - 11/17/1	AST 3 vs. Rice – 1	1/21/18	
GM 3 (2x) last vs. Portland - 01/10/19 GA 5 (3x) last vs. Portland - 01/10/19 IGA 5 (3x) last vs. Portland - 01/10/19 IPM 1 (7x) last vs. Portland - 01/10/19 IPM 1 (7x) last vs. Portland - 01/10/19 IPM 4 vs. Alabama A&M - 11/17/18 TIM 5 vs. Alabama A&M - 11/17/18 TA 9 vs. Alabama A&M - 11/17/18 CAREER HIGHS C VIS 8 vs. Alabama A&M - 11/17/18 CAREER HIGHS C StB vs. Alabama A&M - 11/17/18 Ind H 6 vs. Rice - 11/21/18 CAREER HIGHS C StB vs. Alabama A&M - 11/17/18 REB 4 (2x) last vs. Portland State - 12/12/18 REB 4 (2x) last vs. Portland - 01/10/19 GM 3 (2x) last vs. Portland - 01/10/19 GA 5 (3x) last vs. Portland - 01/10/19 IGA 5 vs. Alabama A&M - 11/17/18 TM 5 vs. Alabama A&M - 11/17/1	3LK 1 (3x) last at S	Saint Mary's – O)1/05/19
GA 5 (3x) last vs. Portland - 01/10/19 IPM 1 (7x) last vs. Portland - 01/10/19 IPM 1 (7x) last vs. Portland - 01/10/19 IPM 4 vs. Alabama A&M - 11/17/18 TM 5 vs. Alabama A&M - 11/17/18 TM 9 vs. Alabama A&M - 11/17/18 TA 9 vs. Alabama A&M - 11/17/18 CAREER HIGHS CAREER HIGHS VIS 8 vs. Alabama A&M - 11/17/18 CAREER HIGHS Vs. Rice - 11/21/18 CAREER HIGHS Vs. Rice - 11/21/18 KEB 4 (2x) last vs. Portland State - 12/12/18 KEB 4 (2x) last vs. Portland State - 12/12/18 KEB 4 (2x) last vs. Portland State - 12/12/18 KEB 4 (2x) last vs. Portland Col1/05/19 TL 1 (4x) last at Saint Mary's - 01/05/19 TL 1 (4x) last vs. Portland - 01/10/19 GM 3 (2x) last vs. Portland - 01/10/19 FPA y s. Alabama A&M - 11/17/18 TM 5 vs. Alabama A&M - 11/17/18	STL 1 (2x) last vs.	Alabama A&M ·	- 11/17/18
PPM 1 (7x) last vs. Portland – 01/10/19 PPA 4 vs. Alabama A&M – 11/17/18 TM 5 vs. Alabama A&M – 11/17/18 TA 9 vs. Alabama A&M – 11/17/18 TA 9 vs. Alabama A&M – 11/17/18 CAREER HIGHS CAREER HIGHS TTS 8 vs. Alabama A&M – 11/17/18 CAREER HIGHS TS 8 vs. Alabama A&M – 11/17/18 CAREER HIGHS TS 8 vs. Alabama A&M – 11/17/18 Ind H 6 vs. Rice – 11/21/18 REB 4 (2x) last vs. Portland State – 12/12/18 StT 3 vs. Rice – 11/21/18 BLK 1 (4x) last at Saint Mary's – 01/05/19 TL 1 (4x) last vs. Portland – 01/10/19 GM 3 (2x) last vs. Portland – 01/10/19 PPA 4 vs. Alabama A&M – 11/17/18 TM 5 vs. Alabama A&M – 11/17/18 TM 5 vs. Alabama A&M – 11/17/18 TM 9 vs. Alabama A&M – 11/17/18 TM 5 vs. Alabama A&M – 11/17/18 TM 5 vs. Alabama A&M – 11/17/18 TM 5 vs. Alabama A&M – 11/17/18 Discecllancecus –	GM 3 (2x) last vs. F	Portland – 01/10	/19
PPA 4 vs. Alabama A&M - 11/17/18 TM 5 vs. Alabama A&M - 11/17/18 TA 9 vs. Alabama A&M - 11/17/18 TA 9 vs. Alabama A&M - 11/17/18 CAREER HIGHS Image: 11/17/18 StH 6 vs. Alabama A&M - 11/17/18 Ind H 6 vs. Rice - 11/21/18 EB 4 (2x) last vs. Portland State - 12/12/18 SIS 3 vs. Rice - 11/21/18 BLK 1 (4x) last vs. Alabama A&M - 11/17/18 GM 3 (2x) last vs. Portland - 01/10/19 IT 1 (4x) last vs. Portland - 01/10/19 IFA 4 vs. Alabama A&M - 11/17/18 IMN 17 vs. Alabama A&M - 11/17/18 IMN 17 vs. Alabama A&M - 11/17/18 IN 1 (1x) last vs. Portland - 01/10/19 IFA 4 vs. Alabama A&M - 11/17/18 MIN 17 vs. Alabama A&M	GA 5 (3x) last vs.	Portland – 01/1	10/19
TM 5 vs. Alabama A&M — 11/17/18 TA 9 vs. Alabama A&M — 11/17/18 TA 9 vs. Alabama A&M — 11/17/18 CAREER HIGHS • • ZYS 8 vs. Alabama A&M — 11/17/18 CAREER HIGHS • • ZYS 8 vs. Alabama A&M — 11/17/18 StH 6 vs. Rice — 11/21/18 Ind H 6 vs. Rice — 11/21/18 EB 4 (2x) last vs. Portland State — 12/12/18 SUS Sis. Rice — 11/17/18 SUS Nis. Rice — 11/17/18 GM 3 (2x) last vs. Portland — 01/05/19 TIL 1 (4x) last vs. Portland — 01/10/19 GM 3 (2x) last vs. Portland — 01/10/19 FM 4 vs. Alabama A&M — 11/17/18 TM 5 vs. Alabama A&M — 11/17/18 TM 5 vs. Alabama A&M — 11/17/18 MIN 17 vs. Alabama A&M — 11/17/18 MISCELLANEOUS — — Double-Figur	BPM 1 (7x) last vs.	Portland – 01/1	10/19
TM 5 vs. Alabama A&M — 11/17/18 TA 9 vs. Alabama A&M — 11/17/18 TA 9 vs. Alabama A&M — 11/17/18 CAREER HIGHS • • ZYS 8 vs. Alabama A&M — 11/17/18 CAREER HIGHS • • ZYS 8 vs. Alabama A&M — 11/17/18 StH 6 vs. Rice — 11/21/18 Ind H 6 vs. Rice — 11/21/18 EB 4 (2x) last vs. Portland State — 12/12/18 SUS Sis. Rice — 11/17/18 SUS Nis. Rice — 11/17/18 GM 3 (2x) last vs. Portland — 01/05/19 TIL 1 (4x) last vs. Portland — 01/10/19 GM 3 (2x) last vs. Portland — 01/10/19 FM 4 vs. Alabama A&M — 11/17/18 TM 5 vs. Alabama A&M — 11/17/18 TM 5 vs. Alabama A&M — 11/17/18 MIN 17 vs. Alabama A&M — 11/17/18 MISCELLANEOUS — — Double-Figur	3PA 4 vs. Alabama	A&M - 11/17/	18
IIIN 17 vs. Alabama A&M - 11/17/18 CAREER HIGHS VIS 8 vs. Alabama A&M - 11/17/18 St H 6 vs. Alabama A&M - 11/17/18 the formation of the second of the se			
CAREER HIGHS CAREER HIGHS TIS 8 vs. Alabama A&M $- 11/17/18$ Start	TA 9 vs. Alabama	A&M - 11/17/	18
PTS 8 vs. Alabama A&M - 11/17/18 st H 6 vs. Rice - 11/21/18 Ind H 6 vs. Rice - 11/21/18 EtB 4 (2x) last vs. Portland State - 12/12/18 StT 3 vs. Rice - 11/21/18 EtB 4 (2x) last vs. Portland State - 12/12/18 StT 3 vs. Rice - 11/21/18 EtB 4 (2x) last vs. Portland State - 12/12/18 StT 1 (4x) last at Saint Mary's - 01/05/19 FIL 1 (4x) last vs. Portland - 01/10/19 GA 5 (3x) last vs. Portland - 01/10/19 GA 5 (3x) last vs. Portland - 01/10/19 FIA 4 vs. Alabama A&M - 11/17/18 TM 5 vs. Alabama A&M - 11/17/18 TM 5 vs. Alabama A&M - 11/17/18 TM 7 vs. Alabama A&M - 11/17/18 TM 9 vs. Alabama A&M - 11/17/18 TM 17 vs. Alabama A&M - 11/17/18 TMSCELLANEOUS	MIN 17 vs. Alabam	a A&M – 11/17	/18
PTS 8 vs. Alabama A&M - 11/17/18 st H 6 vs. Rice - 11/21/18 Ind H 6 vs. Rice - 11/21/18 EtB 4 (2x) last vs. Portland State - 12/12/18 StT 3 vs. Rice - 11/21/18 EtB 4 (2x) last vs. Portland State - 12/12/18 StT 3 vs. Rice - 11/21/18 EtB 4 (2x) last vs. Portland State - 12/12/18 StT 1 (4x) last at Saint Mary's - 01/05/19 FIL 1 (4x) last vs. Portland - 01/10/19 GA 5 (3x) last vs. Portland - 01/10/19 GA 5 (3x) last vs. Portland - 01/10/19 FIA 4 vs. Alabama A&M - 11/17/18 TM 5 vs. Alabama A&M - 11/17/18 TM 5 vs. Alabama A&M - 11/17/18 TM 7 vs. Alabama A&M - 11/17/18 TM 9 vs. Alabama A&M - 11/17/18 TM 17 vs. Alabama A&M - 11/17/18 TMSCELLANEOUS	CAREER HIGH	IS	
st H 6 vs. Alabama A&M — 11/17/18 Ind H 6 vs. Rice - 11/21/18 Item H 1 (4x) last vs. Portland State - 12/12/18 Item H 1 (4x) last at Saint Mary's - 01/05/19 Item H 1 (4x) last vs. Alabama A&M - 11/17/18 GM 3 (2x) last vs. Portland - 01/10/19 GA 5 (3x) last vs. Portland - 01/10/19 GA 5 vs. Alabama A&M - 11/17/18 TM 5 vs. Alabama A&M - 11/17/18 TM 5 vs. Alabama A&M - 11/17/18 TM 9 vs. Alabama A&M - 11/17/18 TM 7 vs. Alabama A&M - 11/17/18 Obsele-Figure Points - - Obsube-Figure Reb - - obsube-Doubles - - obsube-Soubles - -			18
REB 4 (2x) last vs. Portland State $- 12/12/18$ IST 3 vs. Rice $- 11/21/18$ IST 3 vs. Rice $- 11/21/18$ II (4x) last at Saint Mary's $- 01/05/19$ TL 1 (4x) last vs. Alabama A&M $- 11/17/18$ GM 3 (2x) last vs. Portland $- 01/10/19$ GM 3 (2x) last vs. Portland $- 01/10/19$ GM 3 (2x) last vs. Portland $- 01/10/19$ PM 1 (11x) last vs. Portland $- 01/10/19$ PM 1 (11x) last vs. Portland $- 01/10/19$ PM 4 vs. Alabama A&M $- 11/17/18$ TM 5 vs. Alabama A&M $- 11/17/18$ TM 9 vs. Alabama A&M $- 11/17/18$ MIN 17 vs. Alabama A&M $- 11/17/18$ MIN 17 vs. Alabama A&M $- 11/17/18$ Double-Figure Points - - - Double-Figure Reb - - - Double-Doubles - - - Double-Doubles - - - Double-Doubles - - - Double-Doubles <			
SIT 3 vs. Rice - 11/21/18 SIX 1 (4x) last at Saint Mary's - 01/05/19 TIL 1 (4x) last at Saint Mary's - 01/05/19 TIL 1 (4x) last vs. Alabama A&M - 11/17/18 GM 3 (2x) last vs. Portland - 01/10/19 GA 5 (3x) last vs. Portland - 01/10/19 IPA 4 vs. Alabama A&M - 11/17/18 TIM 5 vs. Alabama A&M - 11/17/18 TIM 5 vs. Alabama A&M - 11/17/18 TIM 5 vs. Alabama A&M - 11/17/18 TIM 9 vs. Alabama A&M - 11/17/18 MIN 17 vs. Alabama A&M - 11/17/18 MIN 17 vs. Alabama A&M - 11/17/18 Double-Figure Points - - - 0-plus Points - plus Blocks - plus Spoint FG - plus Apoint FG - plus Apoint FG - plus Stocks - - Scoring Leader - - -	2nd H 6 vs. Rice – 1	1/21/18	
BLK 1 (4x) last at Saint Mary's - 01/05/19 ITL 1 (4x) last vs. Alabama A&M - 11/17/18 IGM 3 (2x) last vs. Portland - 01/10/19 IGA 5 (3x) last vs. Portland - 01/10/19 IGA 5 (3x) last vs. Portland - 01/10/19 IGA 5 (3x) last vs. Portland - 01/10/19 IPM 1 (11x) last vs. Portland - 01/10/19 IPM 4 vs. Alabama A&M - 11/17/18 TM 5 vs. Alabama A&M - 11/17/18 TA 9 vs. Alabama A&M - 11/17/18 INN 17 vs. Alabama A&M - 11/17/18 MIND 17 vs. Alabama A&M - 11/17/18 MIND 17 vs. Alabama A&M - 11/17/18 MISCELLANEOUS - Isouble-Figure Points - - - Opouble-Figure Reb - - - Opouble-Figure Reb - - - Opouble-Doubles - - - Opouble-Sigure Reb - - - - - - - -	REB 4 (2x) last vs.	Portland State -	- 12/12/18
I 1 (4x) last vs. Alabama A&M – 11/17/18 GM 3 (2x) last vs. Portland – 01/10/19 GA 5 (3x) last vs. Portland – 01/10/19 IPM 1 (11x) last vs. Portland – 01/10/19 IPM 1 (11x) last vs. Portland – 01/10/19 IPM 1 (11x) last vs. Portland – 01/10/19 IPM 4 vs. Alabama A&M – 11/17/18 TM 5 vs. Alabama A&M – 11/17/18 TM 9 vs. Alabama A&M – 11/17/18 MIN 17 vs. Alabama A&M – 11/17/18 MISCELLANEOUS 18-19 Career 0ouble-Figure Points - - Oouble-Figure Reb - - - - - Ouble-Figure Reb - - - - - - - - - - - Ouble-Figure Reb - - - - - - - - - Ouble-Doubles -	AST 3 vs. Rice – 1	1/21/18	
GM 3 (2x) last vs. Portland - 01/10/19 GA 5 (3x) last vs. Portland - 01/10/19 IPM 1 (11x) last vs. Portland - 01/10/19 IPM 1 (11x) last vs. Portland - 01/10/19 IPM 1 (11x) last vs. Portland - 01/10/19 IPA 4 vs. Alabama A&M - 11/17/18 TM 5 vs. Alabama A&M - 11/17/18 TA 9 vs. Alabama A&M - 11/17/18 MIN 17 vs. Alabama A&M - 11/17/18 MISCELLANEOUS 18-19 Career 0-0luble-Figure Points 0-plus Points - -0ouble-Figure Reb - plus Stals - plus Blocks - plus Stals - plus Glocks - plus Stals - plus Stals <td< td=""><td>3LK 1 (4x) last at S</td><td>Saint Mary's – (</td><td>01/05/19</td></td<>	3LK 1 (4x) last at S	Saint Mary's – (01/05/19
GA 5 (3x) last vs. Portland - 01/10/19 IIIx) last vs. Portland - 01/10/19 IIIx) last vs. Portland - 01/10/19 IPA 4 vs. Alabama A&M - 11/17/18 TM 5 vs. Alabama A&M - 11/17/18 TA 9 vs. Alabama A&M - 11/17/18 IIX 17 vs. Alabama A&M - 11/17/18 MIN 17 vs. Alabama A&M - 11/17/18 MINECELLANEOUS 18-19 Career 0ouble-Figure Points - - 0ouble-Figure Reb - - - obuble-Figure Reb - - obuble-Jus Blocks - - - - - - - - - - - - - - - -	STL 1 (4x) last vs.	Alabama A&M ·	- 11/17/18
IPPM 1 (11x) last vs. Portland - 01/10/19 IPA 4 vs. Alabama A&M - 11/17/18 TM 5 vs. Alabama A&M - 11/17/18 TA 9 vs. Alabama A&M - 11/17/18 TA 9 vs. Alabama A&M - 11/17/18 MIN 17 vs. Alabama A&M - 11/17/18 MINCELLANEOUS Career Double-Figure Points - - 00-plus Boints - - 00-plus Stals - - plus Blocks - - plus 3-point FG - - plus deder - - plus stist Leader - -	GM 3 (2x) last vs.	Portland – 01/1	10/19
PPA 4 vs. Alabama A&M - 11/17/18 TM 5 vs. Alabama A&M - 11/17/18 TA 9 vs. Alabama A&M - 11/17/18 TA 9 vs. Alabama A&M - 11/17/18 MIN 17 vs. Alabama A&M - 11/17/18 MISCELLANEOUS 18-19 Career 0ouble-Figure Points 0.0uble-Figure Reb - - 0ouble-Figure Reb - - 0ouble-Doubles - plus Steals - plus 3-point FG - plus 4eader - plusst Leader -	GA 5 (3x) last vs.	Portland – 01/1	10/19
Image: System State	3PM 1 (11x) last vs	. Portland – 01,	/10/19
TA 9 vs. Alabama A&M - 11/17/18 IIN 17 vs. Alabama A&M - 11/17/18 MISCELLANEOUS I8-19 Career Double-Figure Points - - 00-plus Points - - - Double-Figure Reb - - - Double-Doubles - - - plus Steals - - - plus Blocks - - - plus 3-point FG - - - plus Blocks - - - plus Isteader - - -	3PA 4 vs. Alabama	A&M - 11/17/	18
TA 9 vs. Alabama A&M - 11/17/18 IIN 17 vs. Alabama A&M - 11/17/18 MISCELLANEOUS I8-19 Career Double-Figure Points - - 00-plus Points - - - Double-Figure Reb - - - Double-Doubles - - - plus Steals - - - plus Blocks - - - plus 3-point FG - - - plus Blocks - - - plus Isteader - - -	TM 5 vs. Alabama	A&M - 11/17/	18
MISCELLANEOUS 18-19 Career Jouble-Figure Points - - -0-plus Points - - Jouble-Figure Reb - - Double-Figure Reb - - Double-Doubles - - t-plus Steals - - t-plus Blocks - - t-plus 3-point FG - - coring Leader - - ebound Leader - -			
18-19 Career Double-Figure Points - - 00-plus Points - - Double-Figure Reb - - Double-Doubles - - Double-Doubles - - I-plus Steals - - I-plus Blocks - - I-plus 3-point FG - - Rebound Leader - - - - -	MIN 17 vs. Alabam	a A&M – 11/17	/18
Jouble-Figure Points - - 10-plus Points - - Double-Figure Reb - - Double-Doubles - - I-plus Steals - - I-plus Blocks - - I-plus Blocks - - I-plus 3-point FG - - Coring Leader - - Rebound Leader - -	MISCELLANE	DUS	
Deplus Points Double-Figure Reb Double-Doubles I-plus Steals I-plus Blocks I-plus Blocks I-plus 3-point FG Coring Leader Rebound Leader		18-19	Career
Double-Figure Reb - - Double-Doubles - - I-plus Steals - - I-plus Blocks - - I-plus 3-point FG - - Icoring Leader - - Icader - - Icader - - Icader - -	Double-Figure Points	-	-
Jouble-Doubles I-plus Steals I-plus Blocks I-plus 3-point FG coring Leader zebound Leader ssist Leader	20-plus Points	-	-
plus Steals 1-plus Blocks 1-plus 3-point FG coring Leader zebound Leader sssist Leader	Double-Figure Reb	-	-
plus Blocks 1-plus 3-point FG icoring Leader rebound Leader ssist Leader	Double-Doubles	-	-
plus 3-point FG coring Leader Rebound Leader sssist Leader	3-plus Steals	-	_
coring Leader – – Rebound Leader – – Issist Leader – –	3-plus Blocks	-	-
Rebound Leader – – Issist Leader – –	3-plus 3-point FG	-	-
Rebound Leader – – Issist Leader – –	Scoring Leader	-	-
	Rebound Leader	-	-
	Assist Leader	-	-
		-	_

	2017-10 1103111101	
	 Played in 24 games 	Draft by the Atlanta Hawks and was inducted into the Boise State Hall
	 Received the Coaches Award at the end of season banquet 	of Fame
denne and a second	 Posted season highs of 7 points, 4 rebounds, 2 assists, 1 block and 1 	
	steal (twice)	
	 At Stanford, scored 7 points and hit 4 of 4 from the free-throw line 	
A REAL PROPERTY AND A REAL	 Scored 4 points on 2 of 2 shooting and added 1 steal at Santa Clara 	
	Before BYU	
	 Reclassified to play one year of prep school at Link Year for Antonio 	
	McKenzie in Branson, Missouri	
	 Averaged 18 points, five rebounds and three assists while shooting 42 	
all all a second and	percent from 3	
	 During the summer of 2016, played for Team Fast on the Adidas 	
	Uprising circuit where he averaged 12.9 points and shot 44 percent	
	from downtown	
	 Played at Borah High School for coach Cary Cada 	
	 As a senior in 2015-16, averaged 15.5 points, 5.7 rebounds, 3.0 	
E, IDAHO	assists, 1.4 blocks and 2.3 assists per game while shooting 53 percent	
K YEAR	from the floor and 41 percent from 3-point range	
	 Led Borah (23-3) to the semifinals of the 5A state tournament and a 	
SON HIGHS	win in the consolation game	
	 Named first-team all-state as a senior by the Idaho Statesman and USA 	
a A&M - 11/17/18	Today	
a A&M — 11/17/18	 Named second-team all-state as a junior by USA Today 	
1/01/10		

2017-18 • Freshman

Personal

 Parents are Roberto and Rhonda Bergersen 2018-19 GAME-BY-GAME Opponent Date GS Min FG FGA Pct 3FG FGA Pct FT FTA Pct Off Def TR Avg PF FO A TO Blk Stl Pts Avg 11/06/18 13 4 .250 1 3 .333 3 5 .600 0 1 1 1.0 0 0 0 0 1 at Nevada 1 6 6.0 11/09/18 0 0 .000 0 0 000 0 000 1 1.0 0 0 0 0 1 Utah Vallev 5 0 0 1 0 0 3.0 Northwestern State 11/13/18 7 1 1.000 0 0 .000 0 0 .000 0 1 1 1.0 1 0 0 1 0 0 2.7 1 2 Oral Roberts 11/15/18 3 5 .600 1 2 .500 0 0 .000 0 1 1 1 1.0 0 0 0 0 0 7 3.8 8 Alabama A&M 11/17/18 17 4 .250 4 .250 5 9 .556 0 3 3 1.4 0 0 0 1 0 1 0 0 0 8 4.6 1 1 6 4.8 .000 2 2 1.000 0 3 3 1.7 2 Rice 2 3 0 3 11/21/18 12 5 .400 0 Houston 11/24/18 7 0 2 .000 0 2 .000 0 0 .000 0 1 1 1.6 0 0 0 0 0 0 0 4.1 11/28/18 at Illinois State DN .333 1 2 .500 0 .000 0 0 0 1.4 1 0 0 0 0 0 3 4.0 at Weber State 12/01/18 6 1 3 0 Utah State 12/05/18 DNP vs. Utah 12/08/18 0 .000 0 .000 0 0 0 1.2 0 1 0 0 0 0 .000. 0 0 0 0 0 0 3.6 12/12/18 .000 0 0 4 4 1.5 1 0 2 1 1 0 2 3.4 Portland State 11 1 2 .500 0 1 1 .000 0 1 | vs. UNLV 12/15/18 7 0 1 000 0 0 000 0 0 000 0 0 1.4 3 0 0 0 0 0 3.1 at San Diego State 12/22/18 17 2 3 .667 1 1.000 1 1 1.000 0 2 2 1.4 0 0 2 0 0 0 6 1 3.3 at Mississippi State 12/29/18 13 1 1 1.000 1 1 1.000 1 2 .500 0 2 2 1.5 1 0 0 1 0 0 4 3.4 at Pacific .000 .000 01/03/19 .000 0 0 0 1.4 0 0 0 0 0 0 3.1 2 0 0 0 0 1 1 1 at Saint Mary's 01/05/19 4 0 2 000 0 0 .000 0 0 000 0 0 0 1.3 0 0 0 0 1 0 0 29 Portland 01/10/19 17 3 5 .600 1 3 .333 0 1 .000 0 2 2 1.3 1 0 1 1 0 0 7 3.2 Santa Clara 01/12/19 12 2 .500 0 .000. .500 2 1.4 0 2 0 1 1 1 2 1 1 1 0 0 3 3.2 1.000 0 0 1 1 0 1 at Pepperdine 01/17/19 12 1 1 .000 0 0 .000 0 1 1.3 4 0 0 2 3.1 at San Francisco 01/19/19 7 0 0 .000 0 0 .000 3 4 .750 0 0 0 1.3 1 0 0 1 0 0 3 3.1 Saint Mary's 01/24/19 0 0 .000. 0 .000 0 0 0 0 2 .000 0 0 0 1.2 0 0 0 0 0 3.0 1 01/31/19 4 0 .000 0 0 .000 0 0 .000 0 0 0 1.1 0 0 1 0 0 0 0 2.8 Gonzaga 1 Loyola Marymount 02/02/19 at Portland 02/07/19 02/09/19 Pacific at San Diego 02/14/19 at Loyola Marymount 02/16/19 San Francisco 02/21/19 at Gonzaga 02/23/19 San Diego 03/02/19 Totals 0 184 18 44 .409 7 24 .292 16 27 .593 1 23 24 1.1 17 0 12 7 4 2 59 2.8 Avg GP GS Min Avg FG FGA Pct 3FG FGA Pct FT FTA Pct Off Def TR Avg PF FO A TO Blk Stl Pts 0 88 3.7 10 19 .526 4 10 .400 7 8 .875 0 9 9 0.4 12 0 4 3 1 2 31 1.3

2018-19 SEASON — PPG: 2.8 RPG: 1.1 APG: 0.6 BPG: 0.2 SPG: 0.1 FG%: .409 3FG%: .292 FT%: .593

2018-19	21	0	184	8.8	18	44	.409	7	24	.292	16	27	.593	1	23	24	1.1	17	0	12	7	4	2	59	2.8
TOTAL	45	0	272	6.0	28	63	.444	11	34	.324	23	35	.657	1	32	33	0.7	29	0	16	10	5	4	90	2.0
CAREER	STAT	ISTIC	S (CO	NFER	ENCE	E GAN	IES)																		
Year	GP	GS	Min	Avg	FG	FGA	Pct	3FG	FGA	Pct	FT	FTA	Pct	Off	Def	TR	Avg	PF	FO	A	TO	Blk	Stl	Pts	Avg
2017-18	14	0	44	3.1	4	6	.667	1	2	.500	3	4	.750	0	6	6	0.4	6	0	1	2	0	1	12	0.9
2018-19	8	0	60	7.5	5	13	.385	1	5	.200	4	7	.571	1	4	5	0.6	8	0	5	2	2	0	15	1.9
TOTAL	22	0	104	4.7	9	19	.474	2	7	.286	7	11	.636	1	10	11	0.5	14	0	6	4	2	1	27	1.2

Year

2017-18 24

ZAC SELJAAS



BOU BO

201	8-19 SEAS	Son High	IS
PTS	15 vs. Alabama	a A&M – 11/17	/18
1st H	9 at Pepperdine	- 01/17/19	
2nd H	9 (2x) last at M	ississippi State	- 12/29/18
REB	10 at Pepperdir	ie – 01/17/19	
AST	4 (2x) last at III	inois State – 1	1/28/18
BLK	1 (9x) last at S	an Francisco – (01/19/19
STL	5 vs. Utah – 12	/08/18	
FGM	5 (2x) last vs. I	Jtah – 12/08/18	3
FGA	14 vs. Utah – 1	2/08/18	
3PM	5 vs. Alabama	A&M - 11/17/	18
3PA	8 (2x) last vs. U	tah — 12/08/18	
FTM	6 at Mississipp	oi State – 12/29	9/18
FTA	6 at Mississipp	oi State – 12/29	9/18
MIN	37 vs. Utah – 1	2/08/18	
CAR	EER HIGH	s	
PTS	25 vs. CMU – 1		
1st H	14 vs. San Frai	ncisco — 01/09/	/16
2nd H	19 vs. CMU – 1	12/1/8/15	
REB	10 at Pepperdin	e – 01/17/19	
AST	5 (3x) last vs. l	daho State –12	2/21/17
BLK	3 vs. Valparais	o — 03/29/16	
STL	5 vs. Utah – 12	/08/18	
FGM	9 vs. CMU – 12		
FGA	14 vs. Utah – 1	2/08/18	
3PM	7 vs. CMU – 12	2/1/8/15	
3PA	10 (2x) last vs.	San Francisco	- 01/09/16
FTM	6 at Mississipp	i State – 12/29	9/18
FTA		i State – 12/29	
MIN	37 (2x) last vs.	Utah - 12/08/2	18
MIS	CELLANEC	ous	
		18-19	Career
Double-	Figure Points	6 (3-3)	23 (18-5)
20-plus	Points	-	2 (2-0)
Double-	Figure Reb	1 (1-0)	1 (1-0)
Double-	Doubles	-	0 (0-0)
3-plus S	Steals	1 (0-1)	2 (1-1)
3-plus I	Blocks	-	1 (0-1)
3-plus 3	3-point FG	2 (1-1)	13 (11-2)
Scoring	Leader	-	2 (2-0)

			at Princeton Made 5 of 8 field Clara Scored in double f Led the team in as 2015-16 • Freshmi Played in 35 gam Received the Sixth Nationally was 22 Among freshmen I In the WCC was 2	igures five : ssists twice an es and start Man Awar 4th in 3-po nationally w	times ted 1 rd at i pint fi vas 3	the tea eld go 8th in	am ba als 3-pc	hree- anque	plus 3- et eld goa	-point	ers o		 	eceiv nonor Led B Led B A sta Avera nit 82 Name Lake Led B Led B	d the 2 ed All- s from ea MVF ountifu ate title ged 25 threes d to th Tribune ountifu ate title	Tribu the S I to a .4 pc e 4A e as a I to a	ne (te Salt L pints, all-s a juni a reco	op pl ake ord o 6.1 tate f or ord o	ayers Tribur f 22-6 rebou first te f 26-3	in th ne ar 5 ove unds eam 1 ove	he st nd na erall , 4.3 by th erall	ate reamed amed and 1 assi assi e De and 1	egard the \$ 14-0 sts ar seret 14-0	less c Stand in Re nd 1. New in Re	of clas lard E egion 7 ste s and egion	ssific Exam and als a d the 6 an	iner the nd Salt nd the
	FUL, UTA TIFUL HS	.H	 3-point field goals Finished the 2015 season at BYU an His 7 3-point field 	5-16 seasor d T-13th in	n 2nc i mac	l in 3- le 3-p	point oint f	field ield g	goal p goals	bercer	ntage		• [Salt L Led B	d to th ake Tri ountifu ate sem	bune I to a	e as a a reco	sop	homo	re		, ,					
Mabama perdine st at M epperdin	SON HIGH a A&M – 11/17 = - 01/17/19 ississippi State ne – 01/17/19 inois State – 1	2/18 2 - 12/29/18	 In the BYU freshm in a season, 2nd i game, 2nd in gam games with 5-plus Ended the season 	n BYU histo nan record l n 3-point fi nes with 3-p s 3-pointers	ory book ield g blus 3	is 1st oals, 2 3-poin	in 3- 2nd i t fielc	∙point n 3-p t goa	t field ş point fie Is and	goal p eld go T-2n	ercer bals p d mo	ntage ber	• • • 0	Has tv Sister	ts are (wo siste Nancy d a mis	ers a play	nd or red at	ne br BYL	other J from	י 1 20	02-0		st of	Latte	r-day	Sair	nts
ast at S ah — 12	an Francisco – (2/08/18	01/19/19	2018-19 GAME	-		Min	FO	FCA	Det	250	FCA	Dat	ET	ETA	Det	0"	Def	TD	Aug	DE	50		TO	DII	CH	Dia	Aug
	Utah — 12/08/18	3	Opponent at Navada	Date	GS *	Min	FG	FGA	Pct		FGA	Pct	FT	FTA	Pct	Off	Def	TR 5	Avg	PF	FO	A	TO	Blk	Stl 0	Pts	Avg
ltah — 1	2/08/18		at Nevada	11/06/18	*	24	3	6	.500	2	5	.400	0	0	.000	0	5		5.0	3	0	0	0	1	1	8	8.0
abama	A&M - 11/17/	18	Utah Valley	11/09/18	*	22	2	4	.500	2	4	.500	1	2	.500	1	3	4	4.5	2	0	2	1	1	0	7 8	7.5
st vs. U	ltah — 12/08/18		Northwestern State	11/13/18	*	22	2	5	.400	2	5	.400			1.000	0	2		3.7		0		2	1	1	5	
sissipp	oi State – 12/29	9/18	Oral Roberts Alabama A&M	11/15/18 11/17/18	*	23	2	8 11	.250	1 5	с 8	.200	0	0	.000	0	2	2	3.3	2	0	1	1	1	0	5 15	7.0 8.6
sissipp	oi State – 12/29	9/18			*			8	.455	-	8 5										0			-	1		
ltah — 1	.2/08/18		Rice	11/21/18	*	28 26	2	8	.250	1	2	.200	2	3	.667 .800	1	3	4	3.2	0	0	1	1	1	0	7	8.3
IIGH	2		Houston	11/24/18	*			10	.000	2		.000	4	2		1	3	3	3.1	0	0	4	0	0	0	9	7.9
-			at Illinois State	11/28/18	*	35	3			1	7			2	.500	0	3	4	3.3	0	0		1	0	0	7	
	12/1/8/15	11.0	at Weber State	12/01/18	*	20	3	4	.750	1	2	.500	0	0	.000	1	3	4	3.0	4	0	1	2	1	0	3	7.8
	ncisco – 01/09/	/16	Utah State vs. Utah	12/05/18 12/08/18	*	17 37	5	4	.250	2	3	.333	2	2	.000	1	3 5	4	3.1	4	0	3	2	1	5	3 14	7.9
	12/1/8/15		Portland State	12/08/18	*	22	3	8	.375	1	3	.230	4	5	.800	2	2	4	3.4	1	0	1	1	0	2	14	8.2
	ie – 01/17/19		vs. UNLV	12/12/18	*	30	4	8	.500	2	6	.333	4	0	.000	3	3	6	3.6	5	1	0	0	0	1	10	8.3
	daho State –12	2/21/17	at San Diego State	12/13/18	*	8	0	0	.000	0	1	.000	0	0	.000	1	0	1	3.4	3	0	1	1	0	0	0	7.7
	<u>o - 03/29/16</u>		at Mississippi State	12/22/18	*	15	3	5	.600	1	3	.333	6	6	1.000	3	2	5	3.5	1	0	2	2	0	3	13	8.1
ah — 12,			at Pacific	01/03/19		15	2	2	1.000	1	1	1.000	0	0	.000	0	1	1	3.4	2	0	0	1	0	0	5	7.9
	2/1/8/15		at Saint Mary's	01/05/19		10	0	2	.000	0	2	.000	0	0	.000	0	0	0	3.2	2	0	0	0	0	0	0	7.4
	2/08/18		Portland	01/10/19		18	3	5	.600	2	4	.500	0	0	.000	0	2	2	3.1	2	0	0	1	1	1	8	7.4
	2/1/8/15		Santa Clara	01/12/19		25	1	4	.250	1	3	.333	3	4	.750	3	1	4	3.2	2	0	3	0	0	0	6	7.4
	San Francisco		at Pepperdine	01/17/19		26	4	5	.800	1	2	.500	0	2	.000	1	9	10	3.5	3	0	1	3	0	1	9	7.5
	oi State – 12/29		at San Francisco	01/19/19		26	2	4	.500	1	2	.500	0	0	.000	2	5	7	3.7	1	0	0	1	1	0	5	7.3
	oi State – 12/29		Saint Mary's	01/24/19		24	2	7	.286	1	4	.250	0	0	.000	1	1	2	3.6	2	0	1	0	0	1	5	7.2
last vs.	. Utah – 12/08/	18	Gonzaga	01/24/19		24	5	7	.714	3	5	.600	0	0	.000	0	3	3	3.6	3	0	2	1	0	0	13	7.5
NEC)US		Loyola Marymount	02/02/19							-			-			-	-		-	-	-	-				
	18-19	Career	at Portland	02/07/19																							
ints	6 (3-3)	23 (18-5)	Pacific	02/09/19																							
mto	- 0 (3-3)	2 (2-0)	at San Diego	02/14/19																							
	1 (1 0)	2 (2-0)	at Lovola Marymount	02/16/19																							

blocks and 2 steals (twice) • Hit 4 of 5 from the field and 3 of 4 from 3-point range for 11 points

2017-18 · Sophomore

• Played in 35 games and started 11

at Princeton

· Posted season highs of 11 points (4 times), 5 rebounds, 5 assists, 2

- 2018-19 SEASON PPG: 7.5 RPG: 3.6 APG: 1.3 BPG: 0.4 SPG: 0.7 FG%: .425 3FG%: .367 FT%: .758 Before BYU
 - A four-year letterman for coach Mike Maxwell at Bountiful High School • Finished Bountiful career with totals of 1,704 points, 494 rebounds,
 - 325 assists, 140 steals and 217 3-point field goals Named the Utah Gatorade Player of the Year

 - Named the 4A MVP and first-team all-state by the Deseret News, e regardless of classification) ned the Standard Examiner
 - nd 14-0 in Region and the
 - ssists and 1.7 steals and
 - Deseret News and the Salt
 - nd 14-0 in Region 6 and the
 - the Deseret News and the
 - nd 10-0 in Region 6 and the

 - Christ of Latter-day Saints

MIN 37 (2			2/00/10		Con	zaga		01/3	1/19	2	4 5	7	.714 3	5	.600	0 0	.000	0	3	3 3	3.6 3	3 0	2	1	0	0	13 7.5
	2x) last vs				UUII	Laga			-/	2	+ J	/	.,	5	.000	UU	000.	U	5	9 1	0.0		2	1	U	U	10 7.0
MISCELI	LANE	DUS				ola Marym	ount	, -	2/19																		
		18-1	.9	Career		ortland			7/19																		
Double-Figure	e Points	6 (3-	3)	23 (18-5)	Pac	-			9/19																		
20-plus Points	s	-		2 (2-0)		an Diego			4/19																		
Double-Figure	e Reb	1 (1-	0)	1 (1-0)		oyola Mar	/	. ,	6/19																		
Double-Double	es	-		0 (0-0)		Francisco)		1/19		_					_			_	_		_					_
3-plus Steals		1 (0-	1)	2 (1-1)		ionzaga			3/19																		
3-plus Blocks	;	-		1 (0-1)		Diego		03/0	2/19	15 50	0 57	104	405 01	00	207	05 00	75.0	00	<u> </u>	00 /	20 4	r 1	01	00	0	17	70 7.5
3-plus 3-point	t FG	2 (1-	1)	13 (11-2)	Tota	115				15 52	0 57	134	.425 33	90	.367	25 33	.758	22	60	82 3	3.6 4	5 1	31	23	9	17	72 7.5
Scoring Leade	er	-		2 (2-0)	1																						
		2 (1-	1)	3 (2-1)	1																						
Rebound Lead	der																										
Rebound Lead Assist Leader	ler	1 (0-	1)	3 (2-1)	1																						
Assist Leader		1 (0-	,	,																							
Assist Leader	R STAT	1 (0-	S (AL	L GAN		50.4		250	50.4		ET	L CT A		011		TD		DE				TO			011	DI	
Assist Leader CAREER Year	R STAT	1 (0-	S (AL Min	L GAN Avg	FG	FGA	Pct	3FG	FGA	Pct	FT	FTA		Off	Def	TR	Avg	PF	_	0	A	TO	_	lk	Stl	Pt	
Assist Leader CAREER Year 2015-16	GP 35	1 (0- ISTIC GS 1	S (AL Min 698	L GAN Avg 19.9	FG 88	178	.494	68	136	.500	23	33	.697	19	81	100	2.9	63		1	41	21	1	6	21	26	7 7.6
Assist Leader CAREER Year 2015-16 2017-18	STAT GP 35 35	1 (0- ISTIC GS 1 11	S (AL Min 698 696	L GAN Avg 19.9 19.9	FG 88 66	178 145	.494 .455	68 23	136 78	.500 .295	23 24	33 29	.697 .828	19 15	81 49	100 64	2.9 1.8	63 61		0	41 49	21 27	1	6 0	21 13	26 17	7 7.6 9 5.1
Assist Leader CAREER Year 2015-16 2017-18 2018-19	STAT GP 35 35 23	1 (0- ISTIC GS 1 11 15	S (AL Min 698 696 520	L GAN Avg 19.9 19.9 22.6	FG 88 66 57	178 145 134	.494 .455 .425	68 23 33	136 78 90	.500 .295 .367	23 24 25	33 29 33	.697 .828 .758	19 15 22	81 49 60	100 64 82	2.9 1.8 3.6	63 61 45	4	1 2 1	41 49 31	21 27 23	1	6 0)	21 13 17	26 17 17	7 7.6 9 5.1 2 7.5
Assist Leader CAREER Year 2015-16 2017-18	STAT GP 35 35	1 (0- ISTIC GS 1 11	S (AL Min 698 696	L GAN Avg 19.9 19.9 22.6	FG 88 66	178 145	.494 .455	68 23	136 78	.500 .295	23 24 25	33 29	.697 .828	19 15	81 49	100 64	2.9 1.8	63 61	4	1 2 1	41 49	21 27	1	6 0	21 13	26 17	7 7.6 9 5.1 2 7.5
Assist Leader CAREER Year 2015-16 2017-18 2018-19	GP 35 35 23 93	1 (0- ISTIC GS 1 11 15 27	S (AL Min 698 696 520 1914	L GAN Avg 19.9 19.9 22.6 20.6	FG 88 66 57 211	178 145 134 457	.494 .455 .425 .462	68 23 33	136 78 90	.500 .295 .367	23 24 25	33 29 33	.697 .828 .758	19 15 22	81 49 60	100 64 82	2.9 1.8 3.6	63 61 45	4	1 2 1	41 49 31	21 27 23	1	6 0)	21 13 17	26 17 17	7 7.6 9 5.1 2 7.5
Assist Leader CAREER Year 2015-16 2017-18 2018-19 TOTAL	GP 35 35 23 93	1 (0- ISTIC GS 1 11 15 27	S (AL Min 698 696 520 1914	L GAN Avg 19.9 19.9 22.6 20.6	FG 88 66 57 211	178 145 134 457	.494 .455 .425 .462	68 23 33	136 78 90	.500 .295 .367	23 24 25	33 29 33	.697 .828 .758 .758	19 15 22	81 49 60	100 64 82	2.9 1.8 3.6	63 61 45		1 2 1 4	41 49 31	21 27 23	1	6 0 9 5	21 13 17	26 17 17	7 7.6 9 5.1 2 7.5 8 6.6
Assist Leader CAREER Year 2015-16 2017-18 2018-19 TOTAL CAREER	R STAT GP 35 35 23 93 R STAT	1 (0- ISTIC GS 1 11 15 27 ISTIC	S (AL Min 698 696 520 1914 S (CC	L GAN Avg 19.9 19.9 22.6 20.6 NFER	FG 88 66 57 211 ENCE	178 145 134 457 GAM	.494 .455 .425 .462 ES)	68 23 33 124	136 78 90 304	.500 .295 .367 .408	23 24 25 72	33 29 33 95	.697 .828 .758 .758	19 15 22 56	81 49 60 190	100 64 82 246	2.9 1.8 3.6 2.6	63 61 45 169) 2 F	1 2 1 4	41 49 31 121	21 27 23 71	1 1 3	6 0 5 1 1k	21 13 17 51	26 17 17 61	7 7.6 9 5.1 2 7.5 8 6.6
Assist Leader CAREER Year 2015-16 2017-18 2018-19 TOTAL CAREER Year	R STAT GP 35 35 23 93 R STAT GP	1 (0- ISTIC GS 1 11 15 27 ISTIC GS	S (AL Min 698 696 520 1914 S (CC Min	L GAN Avg 19.9 19.9 22.6 20.6 NFER Avg	FG 88 66 57 211 ENCE FG	178 145 134 457 GAM FGA	.494 .455 .425 .462 ES) Pct	68 23 33 124 3FG	136 78 90 304 FGA	.500 .295 .367 .408 Pct	23 24 25 72 FT 8	33 29 33 95 FTA	.697 .828 .758 .758	19 15 22 56 Off	81 49 60 190 Def	100 64 82 246 TR	2.9 1.8 3.6 2.6 Avg	63 61 45 169 PF) 2 F (1 2 1 4	41 49 31 121 A	21 27 23 71 TO	1 1 3 B	6 0 5 1 1k	21 13 17 51 Stl	26 17 17 61 Pt	7 7.6 9 5.1 2 7.5 8 6.6 5 Avg 6 6.8
Assist Leader CAREER Year 2015-16 2017-18 2018-19 TOTAL CAREER Year 2015-16	R STAT GP 35 35 23 93 R STAT GP 17	1 (0- ISTIC GS 1 11 15 27 ISTIC GS	S (AL Min 698 696 520 1914 S (CC Min 340	L GAM Avg 19.9 19.9 22.6 20.6 NFER Avg 20.0	FG 88 66 57 211 ENCE FG 39	178 145 134 457 GAM FGA 91	.494 .455 .425 .462 ES) Pct .429	68 23 33 124 3FG 30	136 78 90 304 FGA 72	.500 .295 .367 .408 Pct .417	23 24 25 72 FT 8 8	33 29 33 95 FTA 12	.697 .828 .758 .758 .758 .758 .758 .667	19 15 22 56 Off 15	81 49 60 190 Def 48	100 64 82 246 TR 63	2.9 1.8 3.6 2.6 Avg 3.7	63 61 45 169 PF 30) 2 F (1 2 1 4	41 49 31 121 A 29	21 27 23 71 TO 11	1 1 3 3 B	6 0 5 1k 7	21 13 17 51 Stl 6	26 17 17 61 Pt	7 7.6 9 5.1 2 7.5 8 6.6 5 Avg 6 6.8

NICK EMERY



LONE PEAK HS

2018-19 SEASON HIGHS 11 vs. Utah State - 12/05/18 PTS 1st H 6 vs. Utah State – 12/05/18 7 vs. UNLV - 12/15/18 2nd H REB 4 (2x) last at Pacific - 01/03/19 AST 6 vs. Portland State - 12/12/18 BLK STL 2 (4x) last vs. Portland - 01/10/19 FGM 4 vs. Utah State – 12/0 FGA 8 at San Diego State -3PM 3 vs. Utah State – 12/ 3PA 5 at San Diego State – FTM 5 at Saint Mary's – 01 FTA 6 at Saint Mary's – 01 MIN 26 at Saint Mary's – O CAREER HIGHS PTS 37 (2x), last vs. Utah V 1st H 20 (2x) last vs. Utah Va 2nd H 18 at Colorado – 12/1 REB 9 vs. San Diego – 02/2 AST 7 vs. MVSU - 11/25/1 BLK 2 vs. Valparaiso – 03/ STL 5 (2x) last at Saint Ma FGM 15 vs. Utah Valley – 11 28 vs. Utah Valley – 1FGA 3PM 10 at San Francisco -3PA 12 (2x) last vs. Utah V FTM 7 (2x) last vs. LMU – C FTA 8 at San Diego – 02/18 MIN 40 vs. Gonzaga – 03/0 MISCELLANEOUS 18 Double-Figure Points 2 (1 20-plus Points

Double-Figure Reb Double-Doubles 3-plus Steals 3-plus Blocks 1(3-plus 3-point FG Scoring Leader Rebound Leader 1 (Assist Leader

35

CAREER STATISTIC

GP

36 32

34

14

84 65

GP

18

18 17

8

44

CAREER STATISTIC

2018-19 SEASON - PPG: 5.0 RPG: 1.4 APG: 1.6	BPG: 0.0 SPG: 0.7 FG%: .354 3FG%: .289 FT%: .722
2016-17 • Sophomore	• Nationally was 23rd in 3-point field goal attempts, 25th in 3-point field
 Named an NSCA Strength and Conditioning All-American Athlete of the Year Received the Outstanding Defensive Player and Best Conditioned 	 goals made, 45th in field goal attempts Tied the BYU single-game record for 3-point field goals with 10 at San Francisco
Perimeter Player Awards at the end of season banquetA team captain	 Finished the 2015-16 season 4th all-time in 3-pointers in a single season at BYU, 3rd in games with 3-plus 3-pointers
 Became the fourth BYU player to reach 1,000 career points as a sophomore Set a BYU record by hitting at least one 3-point field goal in 32-straight 	 Set the BYU freshman records for points in a single game, 3-pointers in a single game, games scoring in double figures, 3-point field goals and 3-point field goals per game
	 2016-17 • Sophomore Named an NSCA Strength and Conditioning All-American Athlete of the Year Received the Outstanding Defensive Player and Best Conditioned Perimeter Player Awards at the end of season banquet A team captain Became the fourth BYU player to reach 1,000 career points as a sophomore

- · Set a BYU record by hitting at least one 3-point field goal in 32-straight games from 2/20/16 to 1/28/17
- Nationally was 93rd in total steals, 108th in steals per game, 136th in 3-point field goal attempts, 144th in 3-point field goals made and 204th in 3-point field goals per game
- In the WCC was 2nd in free-throw percentage, 2nd in steals, 5th in 3-point field goals per game, T-14th in scoring and 15th in assists Posted season highs of 37 points (Utah Valley), 8 rebounds
- (Princeton), 6 assists (Weber State), 5 steals (at Saint Mary's) and 5 3-point field goals (4 times)
- Scored in double figures 20 times and had 20-plus points 8 times · Had 3-plus steals 8 times and 3-plus 3-pointers 13 times
- · Led the team in scoring 7 times and assists 4 times

2015-16 • Freshman

- Named to the All-West Coast Conference Second Team and the All-WCC Freshman Team
- Named the WCC Player of the Week (Feb. 15)
- · Named to the WCC All-Tournament Team
- The College Sports Madness All-High Major Freshman of the Year

2018-19 GAME-BY-GAME

- A four-year starter for Quincy Lewis at Lone Peak High School · As a senior, helped lead Lone Peak to 26-1 record, the 2012-13
- MaxPreps.com National Title and the 5A Utah state title
- Averaged 17.9 points, 3.8 rebounds, 3.7 assists, 2.9 steals as a senior Named a third-team All-American by MaxPreps.com
- Named the 2012-13 Mr. Basketball by the Deseret News, the 5A MVP by the Salt Lake Tribune and the Utah Gatorade Player of the Year
- · As a junior averaged 21.6 points, 3.4 threes, 4.0 rebounds, 2.3 assists and 2.4 steals and led Lone Peak to a 22-3 record, the 5A state title

Personal

Before BYU

· Parents are Derek and Patti Emery

5

86 62 5 56 524 11.9

- · Has two brothers, Alex and Jackson, and one sister, Annie
- Brother Jackson played at BYU (2005-06, 08-11) and is the program's all-time steals leader
- Served a mission for The Church of Jesus Christ of Latter-day Saints in Germany

Portland -	- 01/10/1	19		019-1	9 GAIV	_																	_						
te – 12/0)5/18			ponent			ate	GS	Min	FG	FGA	Pct	3FG	FGA	Pct	FT	FTA	Pct		Def T	R Avg	; PF	FO	A	TO	Blk	Stl I	Pts	Avg
State –	12/22/18	3		Nevada		11/0												DN											
te – 12/0)5/18			ah Valley		11/0	-											DN											
State –	12/22/18	3		orthwestern	State	11/1												DN											
/'s — 01/				al Roberts		11/1												DN											
/'s - 01/				abama A&N	N	11/1												DN											
ry's – 0			Ric			11/2												DN											
	,, .			uston		11/2												DN											
S				Illinois Sta		11/2			_									DN						_					
	alley – 11			Weber Stat	te	12/0	-		10							-		DN											
	lley – 11,	/26/16		ah State		12/0			19	4	6	.667	3	4	.750	0	0	.000	0	0 (_	_	0	2	0	0		11	11.0
- 12/12				. Utah		12/0	-		13	0	3	.000	0	3	.000	0	0	.000	0	1 1		_	0	0	0	0		0	5.5
-02/2	0/16			rtland Stat	e	12/1	-		24	2	5	.400	1	3	.333	0	0	.000	0	1 1		-	0	6	1	0		5	5.3
11/25/15	;			. UNLV	a	12/1			20	3	6	.500	1	2	.500	2	3	.667	0	4 4	_	_	0	2	1	0		9	6.3
o — 03/2	9/16			San Diego		12/2	-		24	3	8	.375	1	5	.200	0	0	.000	0	2 2		_	0	2	2	0		7	6.4
aint Mar	y's - 01/	05/17		Mississipp	u State	12/2			13	0	2	.000	0	2	.000	0	0	.000	0	0 (_	1	0	2	0		0	5.3
lley – 11	/26/16			Pacific		01/0	-		16	2	5	.400	1	3	.333	2	2	1.000	0	4 4		_	0	2	1	0		7	5.6
lley – 11	/26/16			Saint Mary	ľS	01/0			26	3	6	.500	2	4	.500	5	6	.833	0	2 2	_	_	0	0	1	0		13	6.5
cisco – (02/11/16			rtland		01/1	-		19	2	6	.333	1	3	.333	1	2	.500	0	1 1		_	0	1	2	0		6	6.4
Utah Va	lley – 11	/26/16		nta Clara		01/1	1 .		19	0	3	.000	0	2	.000	0	0	.000		0 (_	0	0	1	0		0	5.8
LMU – O	3/04/17			Pepperdine		01/1	-		13	1	4	.250	0	2	.000	0	0	.000		1		_	0	4	2	0		2	5.5
- 02/18	/16			San Franci	ISCO	01/1	-		13	0	4	.000.	0	2	.000	0	0	.000		0 (_	0	1	1	0		0	5.0
a — 03/0				iint Mary's		01/2			18	2	3	.667	0	0	.000	3	5	.600	0	2 2	_	_	0	2	0	0		7	5.2
DUS				nzaga		01/3	-		15	1	4	.250	1	3	.333	0	0	.000	0	1 1	l 1.4	0	0	0	1	0	1	3	5.0
				yola Maryn	nount	02/0	-															-						_	
18-		Career		Portland		02/0	-															_		_			_	_	
2 (1		54 (37-17	46	cific		02/0																_						-	
-		19 (15-4)		San Diego		02/1															_			-			_	_	
-		0 (0-0)		Loyola Mai		02/1																						-	
		0 (0-0)		n Francisco	0	02/2	-															_					_	-	
-		15 (9-6)		Gonzaga		02/2					_		-							_	_			-				-	
-		0 (0-0)		n Diego tals		03/0	2/19	0	252	23	65	.354	11	38	.289	13	18	.722	0	19 1	9 1.4	35	1	22	15	0	10	70	5.0
1 (1	-0)	34 (21-13)	lais				U	232	23	00	.504	11	30	.209	15	10	.122	0	19 1	9 1.4	50	1		10		10	/0	0.0
_		18 (13-5)																											
_		2 (2-0)																											
1 (1	-0)	10 (7-3)																											
	0 (1)	1 0 1 1																											
	-	L GAN		_				_								_				_	_					į į			
GS	Min	Avg	FG	FGA	Pct	3FG	FGA	_	ct	FT	FTA		Pct	Off	Def	_	TR	Avg	PF	FC	_	4	TO	BI		Stl	Pts		Avg
32	1132	31.4	203	478	.425	97	253	.3	83	82	96	3.	354	18	108	1	26	3.5	100	6	9	1	53	4	ł	52	58	5 1	16.3
33	1024	30.1	152	366	.415	75	202	.3	71	68	82	.8	329	4	99	1	03	3.0	100	4	8	2	69	9)	55	44	7] :	13.1
0	252	18.0	23	65	.354	11	38	.2	89	13	18	.7	22	0	19		19	1.4	35	1	2	2	15	0)	10	70)	5.0
65	2408	28.7	378	909	.416	183	493	.3	71	163	196	3. ĉ	332	22	226	2	48	3.0	235	11	. 19	95	137	13	3	117	110)2 [13.1
ISTIC				E GAN																	_								
		_	-			250	EC A		ot	CT.	ET.		let	0"	D-f			Δ	DE			A	TO	D		CH	Di		Aug
GS	Min	Avg	FG	FGA	Pct	3FG	FGA	_	ct	FT	FT/	_	Pct	Off	Def	_	TR	Avg	PF 40	FC	_	A	TO	BI		Stl	Pts		Avg
18	560	31.1	103	-	.431	49	126		89	37	46	_	304	8	49		57	3.2	49	2	_	3	22	1		25	292		16.2
17	522	29.0	66	160	.413	34	94	_	62	28	37	_	'57	2	39	_	41	2.3	60	3	_	3	31	4		28	194	_	10.8
0	139	17.4	11	35	.314	5	19	_	63	11	15	_	'33	0	11		11	1.4	16	0		0	9	0		3	38		4.8
0.5	1 0 0 1		1 1 0 0	1 40 4	410	~~	000	1 0	~ ~ l	70	1 00		170	10	00	1 1	00	0 5	1 1 0 5				~ ~	-	A	E 6	1 50	4 .	110

 1221
 27.8
 180
 434
 .415
 88
 239
 .368
 76
 98
 .776
 10
 99
 109
 2.5
 125

Year

2015-16

2016-17

2018-19

2015-16

2016-17

2018-19

TOTAL

TOTAL

Year

6-4 • 200 • JR • GUARD
G-4 * 200 * JR * GUARD

#13 • TAYLOR MAUGHA

FULLERTON, CALIFORNIA BYU-HAWAII

2018-19 SEASON HIGHS

PTS	-		
1st H	-		
2nd H	-		
REB	1 (2x) last vs. I	Portland State –	12/12/18
AST	1 at San Diego	State - 12/22/	/18
BLK	-		
STL	-		
FGM	-		
FGA	1 (2x) last vs.	Alabama A&M ·	- 11/17/18
3PM	-		
3PA	1 (2x) last vs.	Alabama A&M ·	- 11/17/18
FTM	-		
FTA	-		
MIN	4 vs. Alabama	A&M - 11/17/	18
MISC	ELLANEC	ous	
		18-19	Career
Double-	Figure Points	_	_

	18-19	Career
Double-Figure Points	-	-
20-plus Points	-	-
Double-Figure Reb	-	-
Double-Doubles	-	-
3-plus Steals	-	-
3-plus Blocks	-	-
3-plus 3-point FG	-	-
Scoring Leader	-	-
Rebound Leader	-	-
Assist Leader	-	-

CAREER STATISTICS GP

10

10 0

CAREER STATISTICS

3

3

GS

0

0

0

GP GS M

Year

TOTAL

Year

TOTAL

2018-19

2018-19

					TAYLO	R MAUGHAN
٨N	2018-19 SEASON - PPG: 0.0 RPG: 0.2 APG: 0.1	BPG: 0.0	SPG: 0.0	FG%: .000	3FG%: .000	FT%: .000
	Before BYU	_				
	Played his freshman season at BYU-Hawaii where he appeared in 27 games					
	• As a freshman at BYU-Hawaii averaged 4.5 points while shooting 39.2% from the field and 34.7% from 3					
	 Prepped at Troy High School for Coach Scott Blake 					
	• As a senior averaged 21.5 points, 6.7 rebounds and 2.3 assists while					
	leading Troy to 22-7 overall record					

- I roy to / overall record Named to the All-County team as a senior
- Ranked in the top-10 in Orange County in scoring
- · Holds his high school record for most 3-pointers in a single game with eight 3s
- eign 3s
 As a junior averaged 16.7 points, 5.5 rebounds and 2.4 assists
 Named to the All-League first team as a junior and senior
 Four-year scholar athlete
 Played AAU for Branch West for Bob Gotlieb

- Lettered in track and field as a high jumper
- Personal
- · Parents are Reed and Patricia Maughan
- · Has four siblings: Jason, Melissa, Stefanie and Jessica

Is a certified EMT

/ = = / .		_																											
		20	018-1	9 GAN	IE-BY	-GAN	/IE																						
		000	onent		D	ate	GS	Min	FG	FGA	Pct	3FG	FGA	Pct	FT	FTA	Pct	0ff	Def	TR	Avg	PF	FO	A	TO	Blk	Stl	Pts	Avg
	11/17/18		levada		11/0)6/18											DN	P											
:IVI -	- 11/1//18	Uta	h Vallev)9/18											DN	P											
	11/17/10	Nor	thwestern	State	11/	13/18		2	0	1	.000	0	1	.000	0	0	.000	0	0	0	0.0	0	0	0	0	0	0	0	0.0
M -	11/17/18		Roberts			15/18		2	0	0	.000	0	0	.000	0	0	.000	0	0	0	0.0	0	0	0	0	0	0	0	0.0
		Ala	bama A&N	N		17/18		4	0	1	.000	0	1	.000	0	0	.000	0	1	1	0.3	1	0	0	0	0	0	0	0.0
		Ric	9			21/18		2	0	0	.000	0	0	.000	0	0	.000	0	0	0	0.3	0	0	0	0	0	0	0	0.0
7/1	.8	Hou	ston			24/18											DN	P											
		at I	llinois Sta	te		28/18											DN	P											
	Career	at V	Veber Stat	te	12/0)1/18											DN	P											
T	_		h State)5/18											DN	P											
+	_	vs.	Utah)8/18		0+	0	0	.000	0	0	.000	0	0	.000	0	0	0	0.2	0	0	0	1	0	0	0	0.0
+	-	Por	tland Stat	e		12/18		2	0	0	.000	0	0	.000	0	0	.000	0	1	1	0.3	1	0	0	0	0	0	0	0.0
+			UNLV			15/18											DN	P											
+		at S	San Diego	State	12/2	22/18		1	0	0	.000	0	0	.000	0	0	.000	0	0	0	0.3	0	0	1	0	0	0	0	0.0
+		at I	/ississipp	i State	12/2	29/18											DN	 Р											
+	-	at F	acific .			03/19											DN	Р											
+	-	at S	Saint Mary	ı's	01/0)5/19		3	0	0	.000	0	0	.000	0	0	.000	0	0	0	0.3	0	0	0	0	0	0	0	0.0
4	-	Por	tland		01/	10/19		1	0	1	.000	0	1	.000	0	0	.000	0	0	0	0.2	0	0	0	0	0	0	0	0.0
_	-	Sar	ita Clara		01/	12/19											DN	P											
	-	at F	Pepperdine	е	01/	17/19											DN	P											
		at S	San Franci	isco	01/	19/19											DN	Р											
		Sai	nt Mary's		01/2	24/19											DN	Р											
			izaga			31/19		1	0	0	.000	0	0	.000	0	0	.000	0	0	0	0.2	0	0	0	0	0	0	0	0.0
			ola Maryn	nount		02/19																							
			Portland			07/19																							
		Pac				09/19																							
			San Diego			14/19																							
			oyola Maı			16/19																							
		-	Francisc	0		21/19																							
			Gonzaga			23/19																							
			Diego		03/0	02/19	0	10	0	2	000		2	000	0	0	000	0	0	0	0.0	0	0	1	1	0	-		0.0
		Tota	ais				0	18	0	3	.000	0	3	.000	0	0	.000	0	2	2	0.2	2	0	1	1	0	0	0	0.0
<u>`</u>	LL GAI																												
1ir		FG	FGA	Pct	3FG	FGA	_	ct	FT	FT	_	oct 🛛	Off	Def		ΓR	Avg	PF		FO	Α		TO	В	_	Stl	P	_	Avg
8	1.8	0	3	.000	0	3	.0	00	0	0	.0	00	0	2		2	0.2	2		0	1		1	()	0	0)	0.0
18	1.8	0	3	.000	0	3	.0	00	0	0	0.	00	0	2		2	0.2	2		0	1		1	()	0	()	0.0
(C	ONFER	RENC	E GAN	IES)	_	_							_	_	_		_					_							
/lir	ı Avg	FG	FGA	Pct	3FG	FGA	P	ct	FT	FT	A F	Pct	Off	Def	1	ΓR	Avg	PF		FO	Α		TO	В	lk	Stl	P	ts	Avg
5	1.7	0	1	.000	0	1	.0	00	0	0	.0	00	0	0		0	0.0	0		0	0		0	()	0	(5	0.0
5	1.7	0	1	.000	0	1	.0	00	0	0	_	00	0	0		0	0.0	0		0	0		0	()	0	(5	0.0
-	1 2.7	, Ç	-		0		1.5		•		1.0	50	0	5		5	0.0			5						0			5.5

[·] Served a Spanish speaking mission for The Church of Jesus Christ of Latter-day Saints in Columbus, Ohio and Oklahoma City, Oklahoma



LONGVIEW, WASHINGTON MARK MORRIS HS

2018-19 SEASON HIGHS

2010	3-19 SEAS		15
PTS	2 vs. Oral Robe	erts – 11/15/18	3
1st H	-		
2nd H	2 vs. Oral Robe	erts — 11/15/18	3
REB	2 vs. Northwes	tern State – 11	/13/18
AST	-		
BLK	-		
STL	-		
FGM	1 vs. Oral Robe	erts – 11/15/18	3
FGA	2 vs. Portland S	tate – 12/12/18	3
3PM	-		
3PA	1 vs. Portland S	tate – 12/12/18	3
FTM	-		
FTA	-		
MIN	4 vs. Northwes	tern State – 11	/13/18
CAR	EER HIGH	s	
PTS	2 (4x) last vs. (Dral Roberts – 1	11/15/18
1st H	-		
2nd H	2 (4x) last vs. (Oral Roberts – 1	11/15/18
REB	2 vs. Northwest	ern State – 11/1	3/18
AST	1 (2x) last vs. I	Portland – 12/2	8/17
BLK	-		
STL	1 vs. Loyola Ma	arymount – 01/	18/18
FGM	1 (2x) last vs. (Oral Roberts – 3	11/15/18
FGA	2 vs. Portland S	tate — 12/12/18	
3PM	-		
3PA	1 (3x) last vs. F	Portland State –	12/12/18
FTM	2 (2x) last vs. I	Pepperdine – O	1/11/18
FTA	2 (2x) last vs. I	² epperdine – 0	1/11/18
MIN	4 vs. Northwes	tern State – 11	/13/18
MISC	ELLANEC	ous	
		18-19	Career

8

0

12 1.5

1

2

.500

0

.000

1

2

2018-19 SEASON - PPG: 0.3 RPG: 0.5 APG: 0.0 BPG: 0.0 SPG: 0.0 FG%: .200 3FG%: .000 FT%: .000 2017-18 · Sophomore

Played in 12 games

- · Posted season highs of 2 points (3 times), 1 rebound (twice) and 1 assist (twice)
- · Scored his first career points on a pair of free throws vs. Idaho State • Made his first career field goal at Loyola Marymount

2016-17 • Freshman

· Was a member of the practice squad

Before BYU

- Prepped at Mark Morris High School for Bill Bakamus • As a senior in 2015-16, was team captain and averaged 11.3 points, 7.8 rebounds, 3.6 assists and 2.6 steals per game
- Led Mark Morris (26-4) to a district championship and the 2A state
- tournament where the Monarchs won the consolation game · Named first-team all-league and first-team all-area as a senior by the Daily News
- Named Washington Interscholastic Activities Association (WIAA) . Washington State Athlete of the Week
- · Selected to play in All-Washington state game
- As a junior in 2014-15, averaged 9 points and 5.3 rebounds per game
- · Led Mark Morris (20-7) to a district championship and a sixth-place
- finish at the 2A state tournament
- · Named honorable mention all-league as a junior by the Daily News
- Named a 2014 Academic State Champion
- Played AAU for Roots Basketball, coached by Josh Wilson

2018-19 GAME-BY-GAME

STL	-					20	018-19	9 GAM	IE-BY	-GAN	1E																				
FGM	1 vs. (Oral Rob	erts – 11	/15/18			onent			ate	GS Mi	1 F	G FGA	Pct	3FG	FGA	Pct	FT	FTA		Off I)ef	TR	Avg	PF	FO	Α	TO	Blk	Stl Pt	s Avg
FGA	2 vs. F	Portland S	State – 12	2/12/18			levada			06/18										DN											
3PM	_			, , .			h Valley)9/18										DN											
3PA	1 vs. F	Portland S	State – 12	2/12/18			thwestern	State		13/18	4) ()	.000	0	0	.000	0	0	.000		2	2	2.0	0	0	0	0	0	0 0	
FTM	_			,,			l Roberts		-	15/18	3	_		1.000		0	.000	0	0	.000		1	1	1.5	0	0	0	0	0	0 2	
FTA	_						bama A&N	1		17/18	3	_) 1	.000	0	0	.000	0	0	.000		_	1	1.3	0	0	0	1	0	0 0	
	4 vs 1	Vorthwe	stern Stat	te – 11/	/13/18	Rice	-		-	21/18	3	() 1	.000	0	0	.000	0	0	.000		0	0	1.0	0	0	0	1	0	0 0	0.5
					10/10		iston		,	24/18										DN											
CARE							llinois Stat			28/18										DN											
	2 (4x)	last vs.	Oral Robe	erts – 1	1/15/18		Veber Stat	te		01/18	0-	- (0 0	.000	0	0	.000	0	0	.000		0	0	0.8	0	0	0	0	0	0 0	0.4
1st H	-						h State)5/18				1	1					DN											
			Oral Robe				Utah			08/18	1	_	0 (.000	0	0	.000	0	0	.000		0	0	0.7	1	0	0	0	0	0 0	
			tern State				tland State	e		12/18	2	() 2	.000	0	1	.000	0	0	.000		0	0	0.6	0	0	0	0	0	0 0	0.3
AST	1 (2x)	last vs.	Portland	- 12/28	3/17		UNLV	.		15/18										DN											
BLK	-						San Diego			22/18										DN											
STL	1 vs. l	.oyola M	arymount	t – 01/1	8/18		Aississipp	i State	-	29/18										DN											
FGM	1 (2x)	last vs.	Oral Robe	erts – 1	1/15/18		Pacific		-	03/19										DN											
FGA	2 vs. F	Portland S	State – 12	/12/18			Saint Mary	Ś	-	05/19										DN											
3PM	-						tland			10/19										DN											
3PA	1 (3x)	last vs.	Portland S	State – 1	2/12/18		ta Clara		-	12/19										DN											
FTM	2 (2x)	last vs.	Pepperdi	ne – 01,	/11/18		Pepperdine			17/19										DN		_				-					
FTA	2 (2x)	last vs.	Pepperdi	ne – 01.	/11/18		San Franci	SCO		19/19										DN											
			stern Stat				nt Mary's			24/19	1			000			000		0	DN		0	0	0.5	0	0		0	0	0 0	0.0
MISC							zaga			31/19	1		0 0	.000	0	0	.000	0	0	.000	0	0	0	0.5	0	0	0	0	0	0 0	0.3
IVIISC	,CLL	ANE					ola Marym Portland	iount)2/19)7/19		-										-									
			18-1		Career	Pac						-			-							-	_							_	_
Double-Fi	<u> </u>	oints	-		0 (0-0))9/19 L4/19		-										-									
20-plus F			-		0 (0-0)		San Diego .oyola Mar			14/19		-			-							-	_								
Double-Fi	<u> </u>		-		0 (0-0)		Francisco	<i>.</i>	-	21/19		-			-							-	_								_
Double-D	Doubles		-		0 (0-0)		Gonzaga)		23/19		-			-							-	_								
3-plus St	teals		-		0 (0-0)		Diego		-)2/19		-										-	_								
3-plus Bl	llocks		-		0 (0-0)	- Tota	-		03/0	JZ/15	0 17		1 5	.200	0	1	.000	0	0	.000	0	4	4	0.5	1	0	0	2	0	0 2	0.3
3-plus 3-	-point I	FG	-		0 (0-0)	1012	113				0 17		1] J	.200	0	1	.000		0	.000	0	4	4	0.5	1	0	0	2	0	0 2	0.5
Scoring L	Leader		-		0 (0-0)																										
Rebound	l Leade	r	-		0 (0-0)																										
Assist Lea	eader		-		0 (0-0)																										
CADE	EED	стат	ICTIC	C /A	LL GAI																										
-		-		<u> </u>	_		FOA	D	250	E0.4	D		-			011			-D	0	DE		-0			TO			011	DI	
Year	10	GP	GS	Min	0	FG	FGA	Pct	3FG	FGA	Pct	F			Pct	Off	Det	_	R	Avg	PF	_	-0	A		TO	B		Stl	Pts	Avg
2017-		12	0	18	1.5	1	4	.250	0	2	.000	4			667	0	2	_	2	0.2	0	-	0	2		0	(1	6	0.5
2018-		8	0	17	2.1	1	5	.200	0	1	.000	0			000	0	4		4	0.5	1	-	0	0		2	(0	2	0.3
TOTAL	_	20	0	35	1.8	2	9	.222	0	3	.000	4	. 1	6 .6	667	0	6	(6	0.3	1		0	2		2	()	1	8	0.4
CARE	EER	STAT	ISTIC	:S (C	ONFE	RENCE	E GAM	IES)																							
Year		GP	GS	Min	Avg	FG	FGA	Pct	3FG	FGA	Pct	F	T F	TA F	Pct	Off	Det	f T	R	Avg	PF	F	-0	A		TO	В	lk	Stl	Pts	Avg
2017-	-18	7	0	11	1.6	1	2	.500	0	1	.000	2			667	0	1			0.1	0	_	0	1		0	(1	4	0.6
2018-	-	1	0	1	1.0	0	0	.000	0	0	.000	0			000	0	0		0	0.0	0	_	0	0	+	0		-	0	0	0.0
-2010-	1.7	1	0	10		0	0	.000	0		.000					0	0	_	1	0.0	0		0	0		0			1	0	0.0

Personal

· Parents are JD and Terri Troy

· Has one brother and two sisters

· Mother played college basketball and his father wrestled in college

3

.667

0 1

0.1

1

0

0

0

0

0.5

4

TOTAL

YOELI CHILDS



BINGHAM

201	8-19 SEAS	SON HIGH	IS	Rec Rec							
PTS	31 (3x) last vs	. Utah – 12/08/3	18	ban							
1st H	16 (2x) last vs	. Santa Clara –	01/12/19	• Nati							
2nd H	20 vs. Portland	I — 01/10/19		gam							
REB	16 (2x) last at I	llinois State – 1	1/28/18	 Sco Hac 							
AST	6 at Illinois Sta	te – 11/28/18		• Led							
BLK	3 vs. Portland S	tate – 12/12/18	8								
STL	5 vs. Utah Stat	e – 12/05/18		201							
FGM	13 (3x) last vs.	Utah – 12/08/1	8	Oppone							
FGA	24 vs. Saint M			at Neva							
3PM	3 (2x) last vs.	Santa Clara – ()1/12/19	Utah Va							
3PA	5 (5x) last at S	an Francisco – (01/19/19	Northw							
FTM	8 (2x) last vs.			Oral Ro							
FTA	9 (2x) last at S			Alabam							
MIN	44 vs. UNLV -			Rice Housto							
	CAREER HIGHS										
PTS	33 vs. Saint M	-		at Web							
1st H		ary's – 03/05/1		Utah Si							
2nd H		Portland – 01/	-	vs. Uta							
REB		cisco — 02/11/2	17	Portlan							
AST	8 at Santa Clar			vs. UN							
BLK	5 (2x) last vs. L		8	at San							
STL	5 vs. Utah Stat	te – 12/05/18		at Miss							
FGM		Utah - 12/08/1		at Paci							
FGA	24 vs. Saint M	ary's – 01/24/1	9	at Sain							
3PM	3 (4x) last vs.	Santa Clara – O	1/12/19	Portlan							
3PA	5 (5x) last at S			Santa (at Pepp							
FTM	8 (3x) last vs.	Portland – 01/1	0/19								
FTA		kersfield – 12/2		at San Saint N							
MIN	45 vs. San Fra	ncisco – 02/10,	/18	Gonzag							
MIS	CELLANEC	nis		Loyola							
WIIC	JEEEAITEC	18-19	Career	at Port							
Doublo	Figure Points	23 (13-10)	69 (47-22)	Pacific							
20-plus	Figure Points	15 (9-6)	30 (21-9)	at San							
<u> </u>	Figure Reb		38 (28-10)	at Loyo							
	<u> </u>	12 (8-4)		San Fra							
	-Doubles	12 (8-4)	32 (23-9)	at Gonz							
3-plus		1 (1-0)	3 (3-0)	San Die							
3-plus		1 (1-0)	16 (13-3)	Totals							
	3-point FG	2 (1-1)	4 (2-2)	· · · · · ·							
	Leader	14 (8-6)	29 (19-10)								
Reboun	d Leader	20 (12-8)	55 (37-18)								
Annial		F (0 F)	10 (0 7)	1							

13 (6-7)

5 (0-5)

Assist Leader

L.																						YO	ELI	СНІ	LDS
I CHILDS	2018-19 SEAS	0N — P	PG:	21.9	9 R	PG:	9.6	AP	PG: 2	2.3 E	BPG	: 1.0) SP(G: 0	.9	FG%	á: .5	27	3F	G% :	.33	33 I	FT%	s: .7	20
• FORWARD	2018-19 • Junior • Scored 31 points in Utah), the first Cou- Jimmer Fredette in • Named the Dec. 1 Madness Player of • Named the Jan. 1- • Named the Han. 1- • Named to the mid- Year and the Lout H • Named to the Pres • A preseason candid Year Award • Named to the Men.	ugar to sco the final f 0 WCC Pla the Week 4 WCC Pla -season wa -lenson Mi eason All-1 date for the Against Bre	red 30 ive ga ayer of atch lis d-Maj WCC e 201	O-plus ames of f the V sts for or Pla Team 9 Kar	s in the Week Week the ayer c	Lute f the	straigh 0-11 s NCAA Olson Year a Power	t garr seaso .com Playe ward Forw	nes si n Marc er of t Is ard o	ch he f the	• [•] •] •] •] •] •] •] •]	Name Receiv Receiv Nation rebou Nation defen: defen: n the rield g rirst a rebou		e All onze Mos vas 5 3rd i mong boun was rcent e amo er gar	-WCC Hond I Imp 3rd in reb fres ds pe 2nd i age, ong B ne, b	ors or proved ound hmer er gar in del 5th in STU fr locks	n the d Play ensive s per n was ne, 1 fensiv n bloo reshm , bloo	WCC yer A gam 3rd 5th i ve rel cked nen i cks p	C Cor ward oound in e, 1 in re boun shot n reb oer ga	I at th ds per 05th ebourn ocks j nds, 3 ts, 5th pounc ame a	ne end r gam in to nds po per g Brd in h in c ds and fi	d of s ne, 85 tal blo er gan ame rebo doublo doublo d sec ield g	seaso 5th ii locks me, 3 bundii le-doi cond	n bar n tota 3rd ii ng, 5 ubles in	al n th in
AN, UTAH A HS HIGHS	2017-18 • Sophom • Named to the All-V • Named to the USB • Named to the USB • Earned a spot on t • Named to the Barc • Named the Jan. 1 • Received the Male	VCC First 1 WA All-Dist C All-Distr he WCC Al clays Cente 5, 2018, V Crowd Ple	strict \ ict 9 II-Tou r Clas VCC F easer /	First T rname ssic Al Player Award	Team ent Te I-Tou of th I at th	irnam ie We ne 20	ek)18 Y /	Awar			• / • •	As a s assist olay a Name Salt L As a j assist	d for Ja senior i s and l and the ed the ake Tr unior i s and l	in 20 ed B 5A 5A N ibune n 20 led B	15-1 ingha state VP b e in 2 14-1 ingha	6 ave am to title y the 016 5 ave am to	erage a rec Dese erageo a rec	d 18 cord eret f d 16 cord	8.5 p of 24 News .4 p of 20	oints, 4-2 o s and oints, 0-4 o	, 10. overall first- , 10.7 overall	7 reb I and team 7 rebo I	12-(all-s ound	0 in o state I Is ano	district by the d 2.4
- 12/08/18 a Clara - 01/12/19 /10/19 State - 11/28/18 1/28/18 12/12/18	Received the Most banquet Nationally was 201 game, 59th in field Scored in double fi Had 15 double-do Led the team in sco	th in doubl I-goal perc gures 33 t ubles pring 14 tin	e-dou entag imes	bles, e, 61: and h	41st st in ad 2	in de block 0-plu	efensive ed sho s poin	e rebo ots pe ts 14	ounds r gan time	ne s	<u>Pe</u> • \ • [Fribur rsona Wife I Nothe	ed 5A f ne in 2 I Megan er is Ka one bro	015 play ara C	s voll						lews	and	the S	ialt L	ake
2/05/18	2018-19 GAME			Min	FC	FCA	Det	250	FGA	Det	ET	ГТА	Det	0#	Def	TD	Aug	DE	FO	٨	TO	DIL	C+I	Dto	Aug
- 12/08/18	Opponent at Nevada	Date 11/06/18	GS *	Min 26	FG 7	FGA 15	Pct .467	3FG 0	1 1	Pct .000	FT 2	FTA 2	Pct 1.000	Off 3	Def 9	TR 12	Avg 12.0	PF 5	F0 1	A 3	T0 0	Blk 0	Stl 0	Pts 16	Avg 16.0
- 01/24/19	Utah Valley	11/09/18	*	38	7	20	.350	0	5	.000	6	7	.857	2	13		13.5	2	0	3	3	2	1	20	18.0
Clara - 01/12/19	Northwestern State	11/13/18	*	28	7	13	.538	0	1	.000	4	6	.667	5	11	16	14.3	4	0	3	2	2	1	18	18.0
ncisco - 01/19/19	Oral Roberts	11/15/18	*	31	9	19	.474	2	4	.500	4	6	.667	1	13	14	14.3	1	0	3	2	1	1	24	19.5
nd — 01/10/19 ncisco — 01/19/19	Alabama A&M	11/17/18	*	30	7	10	.700	0	0	.000	4	4	1.000	4	8	12	13.8	1	0	4	0	0	0	18	19.2
6/18	Rice	11/21/18	*	31	13	18	.722	1	2	.500	1	1	1.000	1	6	7	12.7	2	0	5	2	2	1	28	20.7
//10	Houston	11/24/18	*	34	7	15	.467	1	4	.250	1	2	.500	3	6	9	12.1	1	0	1	2	0	0	16	20.0
	at Illinois State	11/28/18	*	42	10	21	.476	3	5	.600	4	6	.667	4	12	16	12.6	3	0	6	5	2	1	27	20.9
- 03/05/18	at Weber State	12/01/18	*	36	13	23	.565	2	5	.400	3	7	.429	0	7	7	12.0	5	1	3	3	2	0	31	22.0
- 03/05/18	Utah State	12/05/18	*	33	11	18	.611	1	4	.250	8	8	1.000	1	6	7	11.5	3	0	1	3	1	5	31	22.9
and — 01/10/19	vs. Utah	12/08/18	*	37	13	16	.813	1	3	.333	4	5	.800	4	7	11	11.5	2	0	2	1	0	0	31	23.6
- 02/11/17	Portland State	12/12/18	*	24	4	8	.500	0	0	.000	5	8	.625	0	6	6	11.0	2	0	2	1	3	1	13	22.8
1/13/18	vs. UNLV	12/15/18	*	44 28	12	21	.571	0	1	.000	1	2	.500	3	8	11 6	11.0 10.6	3	0	1 2	4	0	2	25 11	22.9 22.1
01/18/18	at San Diego State at Mississippi State	12/22/18 12/29/18	*	30	11	18	.429	1	4	.250	5	2	1.000	1	4	2	10.0	4	0	1	6	1	0	25	22.3
2/05/18	at Pacific	01/03/19	*	31	5	10	.357	1	4	.250	2	4	.500	3	9	12	10.1	5	1	2	2	1	0	13	22.5
- 12/08/18	at Saint Mary's	01/05/19	*	33	8	15	.533	0	2	.000	5	7	.714	2	10	12	10.2	2	0	2	5	0	0	21	21.6
- 01/24/19	Portland	01/10/19	*	30	9	13	.692	2	4	.500	8	9	.889	3	9	12	10.4	3	0	3	3	1	0	28	22.0
Clara - 01/12/19	Santa Clara	01/12/19	*	34	9	17	.529	3	5	.600	6	8	.750	0	6	6	10.1	3	0	0	3	0	2	27	22.3
ncisco - 01/19/19	at Pepperdine	01/17/19	*	34	8	13	.615	1	2	.500	3	5	.600	0	5	5	9.9	3	0	0	1	1	1	20	22.2
nd - 01/10/19	at San Francisco	01/19/19	*	37	9	21	.429	2	5	.400	5	9	.556	0	4	4	9.6	1	0	2	2	0	1	25	22.3
ld - 12/22/16	Saint Mary's	01/24/19	*	38	10	24		1	3	.333	2	4	.500	5	6	11			-	0	1	2		23	
- 02/10/18	Gonzaga	01/31/19	*	34	3	11	.273	1	3	.333	5	6	.833	2	5	7	9.6	5	1	3	2	0	1	12	21.9
	Loyola Marymount	02/02/19																							
8-19 Career	at Portland	02/07/19																							
13-10) 69 (47-22)	Pacific	02/09/19																							
(9-6) 30 (21-9)	at San Diego	02/14/19																							
(8-4) 38 (28-10)	at Loyola Marymount	02/16/19																							
(8-4) 32 (23-9)	San Francisco	02/21/19																							
(1-0) 3 (3-0)	at Gonzaga	02/23/19																							
(1-0) 16 (13-3)	San Diego	03/02/19																							
(1 1) 10 (10 0)	Totals		23	763	195	370	.527	23	69	.333	90	125	.720	49	171	220	9.6	62	4	52	59	22	20	503	21.9

CAREER	STAT	ISTIC	S (AL	L GAN	/IES)																				
Year	GP	GS	Min	Avg	FG	FGA	Pct	3FG	FGA	Pct	FT	FTA	Pct	Off	Def	TR	Avg	PF	FO	А	TO	Blk	Stl	Pts	Avg
2016-17	33	26	854	25.9	122	222	.550	0	2	.000	62	106	.585	62	210	272	8.2	80	3	41	57	46	19	306	9.3
2017-18	35	34	1191	34.0	246	455	.541	15	48	.313	117	182	.643	70	231	301	8.6	79	3	77	76	63	30	624	17.8
2018-19	23	23	763	33.2	195	370	.527	23	69	.333	90	125	.720	49	171	220	9.6	62	4	52	59	22	20	503	21.9
TOTAL	91	83	2808	30.9	563	1047	.538	38	119	.319	269	413	.651	181	612	793	8.7	221	10	170	192	131	69	1433	15.7
CAREER	STAT	ISTIC	:S (CO	NFER	ENCE	GAM	ES)																		
Year	GP	GS	Min	Avg	FG	FGA	Pct	3FG	FGA	Pct	FT	FTA	Pct	Off	Def	TR	Avg	PF	FO	А	TO	Blk	Stl	Pts	Avg
2016-17	17	16	452	26.6	68	130	.523	0	2	.000	34	57	.596	37	103	140	8.2	47	3	20	26	23	10	170	10.0
2017-18	18	17	613	34.1	126	224	.563	5	21	.238	65	97	.670	33	126	159	8.8	45	2	50	41	29	11	322	17.9
2018-19	8	8	271	33.9	61	128	.477	11	28	.393	36	52	.692	15	54	69	8.6	22	2	12	19	5	7	169	21.1
TOTAL	43	41	1336	31.1	255	482	.529	16	51	.314	135	206	.655	85	283	368	8.6	114	7	82	86	57	28	661	15.4

23 763 195 370 .527 23 69 .333 90 125 .720 49 171 220 9.6 62 4 52 59 22 20 503 21.9

McKAY CANNON



WEBER STATE

2018-19 SEASON HIGHS

2010	5-15 SEAS		15
PTS	11 vs. Portland	I - 01/10/19	
1st H	7 vs. Portland	- 01/10/19	
2nd H	6 at San Franc	isco — 01/19/1	9
REB	4 vs. Portland	- 01/10/19	
AST	3 (3x) last vs.	Portland – 01/1	10/19
BLK	-		
STL	4 vs. Portland	- 01/10/19	
FGM	4 vs. Portland	- 01/10/19	
FGA	8 vs. Portland	- 01/10/19	
3PM	3 at San Franc	isco — 01/19/1	9
3PA	6 at Nevada –	11/06/18	
FTM	2 (2x) last at P	epperdine – 01/	'17/19
FTA	2 (5x) last vs.	Saint Mary's –	01/24/19
MIN	36 vs. Portland	I — 01/10/19	
CAR	EER HIGH	S	
PTS	17 at Utah Stat	ie – 12/02/17	
1st H	7 vs. Portland -	- 01/10/19	
2nd H	11 at Utah Stat	te — 12/02/17	
REB	4 (2x) last vs. I	Portland – 01/1	0/19
AST	6 at Utah Valley	y — 11/29/17	
BLK	1 at Utah Valley	y — 11/29/17	
STL	4 (2x) last vs. I	Portland – 01/1	0/19
FGM	4 (2x) last vs. I	Portland – 01/1	0/19
FGA	8 vs. Portland -	- 01/10/19	
3PM	3 at San Franci	isco — 01/19/19	Э
3PA	5 vs. Weber Sta	ate – 12/09/17	
FTM	8 at Utah State	- 12/02/17	
FTA	8 at Utah State	- 12/02/17	
MIN	36 vs. Portland	- 01/10/19	
MISC	ELLANEC	OUS	
		18-19	Career
Double-	Figure Points	1 (1-0)	2 (2-0)
20-plus	-	-	0 (0-0)

1 (1-0)

1 (0-1)

2 (0-2)

GS

0

9 377

9

GS Min

0

8

8

Min

536

913

306

194

500

24.3

19.2 27 66

13

24 .542

.409 16

9

18 .500

44

.364

6

14 23

CAREER STATISTICS (AL GΡ

29

23

52 **CAREER STATISTICS (CO** GΡ

18

8

26

2017-18 • Junior Played in 29 games assists and 1.7 steals

- · Received the Best Conditioned Perimeter Player Award at the end of season banquet
- Transferred from Weber State and missed the first six games before receiving a waiver from the NCAA
- · Posted season highs of 17 points (at Utah State), 4 rebounds (at San Francisco), 6 assists (at Utah Valley), 1 block (at Utah Valley), 4 steals (vs. Texas Southern) and 2 3-point field goals (3 times)
- · Scored in double figures once and had three-plus steals twice

· Led the team in scoring once and assists twice

Before BYU Played his freshman and sophomore seasons at Weber State where he appeared in 67 games and made 40 starts

- As a sophomore in 2016-17 averaged 2.6 points, 1.2 rebounds and 1.5 assists per game
- Played in 35 games and started 33 as a freshman in 2015-16 · Helped Weber State win the Big Sky regular season and tournament
- titles and earn a trip to the NCAA tournament
- Averaged 5.5 points, 2.0 rebounds and 2.7 assists and added 32 steals and 41 3-pointers
- . Scored in double figures six times, including a 10-point, five-assist and six-steal performance against Xavier in the NCAA tournament
- · Prepped at Shelley High School for coach Dave Hadley

· Is the all-time leading scorer in Shelley High School history with 1,410 points

- As a senior in 2012-13 averaged 19.8 points, 4.6 rebounds, 4.1
- Was named the Idaho State Journal Boys 3A Basketball Player of the Year and first-team all-state while leading Shelley to the 3A title game
- · Was named the Post Register All-Area Boys Player of the Year
- As a junior averaged 16.4 points, 5.0 assists and 2.5 steals
- · Earned second-team all-state honors
- Named to the Post Register All-Area First Team
- · Played wide receiver and defensive back and helped Shelley win the Idaho 3A state title

Personal

- Wife Maddie runs cross country and track at BYU · Parents are Seth and Jennifer Cannon
- Has four siblings
- · Served a two-year mission for The Church of Jesus Christ of Latter-day Saints in Chile from 2013-15

	20	10 1	9 gan		CAM	E																						
			9 GAN	_			Min	FC	FCA	Det	250	FCA	Det	ET	ETA	Det	0#	Def	TD	A	DE	FO	4	TO	DII	CH.	Die	A.,
		onent levada			ate 06/18	GS	Min 20	FG 1	FGA 6	Pct .167	3FG	FGA 6	Pct .167	FT 0	FTA 0	Pct .000	Off 0	Def 1	TR 1	Avg 1.0	PF 1	F0 0	A 2	T0 0	Blk 0	Stl 0	Pts 3	Av; 3.0
		n Vallev			09/18		11	1	3	.333	0	1	.000	1	2	.500	0	0	0	0.5	4	0	1	0	0	1	3	3.0
		thwestern	State		13/18		11	0	2	.000	0	2	.000	0	0	.000	0	2	2	1.0	4	0	1	2	0	0	0	2.0
		Roberts	State		15/18		7	1	2	.500	0	1	.000	0	0	.000	0	0	0	0.8	0	0	2	2	0	0	2	2.0
		ama A&N	1		17/18		14	0	0	.000	0	0	.000	0	0	.000	0	2	2	1.0	1	0	0	0	0	0	0	1.
19	Rice		n		21/18		12	3	3	1.000	1	1	1.000	1	1	1.000	0	1	1	1.0	4	0	1	0	0	0	8	2.
		; ston			24/18		12	2	3	.667	1	2	.500	0	0	.000	0	0	0	0.9	4	0	1	1	0	1	5	3.
		linois Sta	to		28/18		7	0	2	.000	0	1	.000	0	0	.000	0	1	1	0.9	1	0	1	1	0	0	0	2
		leber Stat			01/18		22	3	3	1.000	1	1	1.000	0	0	.000	1	2	3	1.1	1	0	3	0	0	1	7	3
		i State	le		05/18	*	16	0	3	.000	0	2	.000	0	0	.000	0	1	1	1.1	0	0	1	0	0	0	0	2
					08/18		5	0	0	.000	0	0	.000	0	0	.000	0	0	0	1.1	0	0	0	2	0	0	0	2
		Utah Iand Stat	-		12/18		5 13	1	1	1.000	0	0	.000	0	0	.000	1	0	1	1.0	0	0	1	0	0	0	2	2
			e		-		3	-			0	0		0	-		0		0			0	0		0	0	2	
		UNLV	01-1-		15/18 22/18		3	0	1	.000	1	1	.000	0	0	.000	0	0	1	0.9	1	0	1	0	0	0	3	2
		an Diego		-				-			-	-					0	-	-			0	3					_
		lississipp	State		29/18	*	20	0	2	.000	0	2	.000	0	0	.000	· ·	1	1	0.9	1			1	0	1	0	2
		acific	1.		03/19	*	22	2	2	1.000	2	2	1.000	1	2	.500	1	2	3	1.1	2	0	0	1	0	0		2
		aint Mary	S		05/19	*	18	0	1	.000	0	1	.000	0	0	.000	-	3	3	1.2	3	0	0	0	0	0	0	2
	Port				10/19	*	36	4	8	.500	1	5	.200	2	2	1.000	0	4	4	1.3	2	0	3	0	0	4	11	2
		ta Clara			12/19	*	22	1	2	.500	1	2	.500	0	2	.000	1	2	3	1.4	2	0	2	1	0	0	3	2
		epperdine			17/19	*	24	1	3	.333	1	2	.500	2	2	1.000	0	0	0	1.4	4	0	1	1	0	0	5	3
		an Franci	SCO		19/19	*	30	3	4	.750	3	3	1.000	0	0	.000	0	1	1	1.3	1	0	1	0	0	2	9	3
		nt Mary's			24/19	*	26	2	2	1.000	1	1	1.000	0	2	.000	1	1	2	1.4	2	0	1	0	0	1	5	3
		zaga			31/19	*	16	0	2	.000	0	2	.000	1	2	.500	1	1	2	1.4	1	0	1	0	0	2	1	3
		ola Maryn	lount		02/19																							
reer		ortland			07/19																						_	
2-0)	Paci			-	09/19																						_	
-0)		an Diego			14/19																						_	
-0)		oyola Mar			16/19																							
-0)		Francisco	0		21/19																							
-1)		ionzaga			23/19			-																				
-0)		Diego		03/0	02/19	0	077	00	67	45.0	14	0.0	0.00	0	15	500	0	00	0.0	1.4	0.5	0	07	10		10	7.4	
-1)	Tota	IIS				9	377	26	57	.456	14	38	.368	8	15	.533	6	26	32	1.4	35	0	27	12	0	13	74	3
-0)	1																											
-0)	-																											
-2)	-																											
_																												_
	IES)																		-			-						
/g	FG	FGA	Pct	3FG	FGA	Pc		FT	FT.	_	Pct	Off	Def		TR	Avg	PI		FO	A		TO	_	lk	Stl	_	ts	A١
.5	33	79	.418	15	46	.32		20	25		00	5	29		34	1.2	4	_	0	42		21	1		27	1(-	3.
5.4	26	57	.456	14	38	.36		8	15		33	6	26		32	1.4	35		0	27	7	12	(C	13	7	4	3
7.6	59	136	.434	29	84	.34	5	28	4() .7	00	11	55	(66	1.3	76	ŝ	0	69)	33	1	1	40	17	75	3.
ER	ENCE	GAN	IES)			_		_		_		_	_	_	_	_	_		_					_				
vg	FG	FGA	Pct	3FG	FGA	Pc	t	FT	FT	AF	Pct	Off	Def	-	TR	Avg	PI		FO	A		TO	В	lk	Stl	P	ts	A
7.0	14	42	.333	7	26	.26	_	8	11	_	27	4	15	_	19	1.1	24		0	17	7	12	_)	14	_	3	2
				, í		1.20	~			· · · /	- '		1.0	-				·	~	+ 1			+	-			-	

12 .500

.609 8

4

14

29 37

18 2.3

1.4

17

41

0

0

9

26

3

15 0

0 9

23

41 5.1

84 3.2

Double-Figure Reb Double-Doubles 3-plus Steals

3-plus Blocks

Assist Leader

2017-18

TOTAL

Year 2017-18

2018-19

2018-19

TOTAL

Year

3-plus 3-point FG Scoring Leader Rebound Leader





TIMPVIEW HS

2018-19 SEASON HIGHS

PTS	13 at Pepperdine – 01/17/19
1st H	6 at Illinois State – 11/28/18
2nd H	8 at Pepperdine - 01/17/19
REB	6 (2x) last at Pepperdine – 01/17/19
AST	1 (2x) last vs. Rice – 11/21/18
BLK	4 vs. Northwestern State – 11/13/18
STL	1 vs. Portland – 01/10/19
FGM	5 (2x) last vs. Saint Mary's – 01/24/19
FGA	6 vs. Saint Mary's – 01/24/19
3PM	-
3PA	1 (2x) last vs. Utah — 12/08/18
FTM	3 at Pepperdine - 01/17/19
FTA	3 (5x) last at Pepperdine – 01/17/19
MIN	27 vs. Saint Mary's – 01/24/19
MISC	

MISCELLANE	102	
	18-19	Career
Double-Figure Points	2 (2-0)	2 (2-0)
20-plus Points	-	-
Double-Figure Reb	-	-
Double-Doubles	-	-
3-plus Steals	-	-
3-plus Blocks	2 (2-0)	2 (2-0)
3-plus 3-point FG	-	-
Scoring Leader	-	-
Rebound Leader	-	-
Assist Leader	-	-

VARD	Before BYU	 Father Kurt Baxter played basketball for BYU
	 Played for Kevin Santiago at Timpview High School As a senior in 2015-16 averaged 15.7 points and 6.4 rebounds and led Timpview to a 21-6, 11-1 record of and a trip to the 4A state title game 	Sister Lauren Baxter ran track at BYU
	 Named 4A first-team all-state by the Salt Lake Tribune and Deseret News 	
	 As a junior in 2014-15 averaged 15.5 points and led Timpview to a record of 15-9, 8-4 and a trip to the 4A quarterfinals 	
	 Named 4A second-team all-state by the Deseret News in 2015 	
	 As a sophomore in 2013-14 averaged 11.4 points and 6.2 rebounds while helping Timpview to a 19-6, 10-2 record and a trip to the 4A quarterfinals 	
	 Named 4A third-team all-state by the Deseret News in 2014 	
	 Named a four star recruit by ESPN, Scout and Rivals 	
	 Ranked No. 21 nationally among small forwards by ESPN 	
	 Named the No. 5 recruit in Utah by ESPN 	
	 Also recruited by Arizona State, California, Oregon, Oregon State, UCLA and Utah State 	
	 Played for the Utah Prospects AAU team coached by Tim Davis 	

2018-19 SEASON - PPG: 3.0 RPG: 2.1 APG: 0.1 BPG: 0.8 SPG: 0.1 FG%: .604 3FG%: .000 FT%: .429

- Personal
- Parents are Kurt and Angela Baxter
 Has four siblings

sprinter

- · Served a mission for The Church of Jesus Christ of Latter-day Saints in Washington, D.C.
- Mother Angela Baxter ran track for BYU and was an All-American

2018-19 GAME-BY-GAME

STL 1 vs. Portland	- 01/10/19	9		20	018-19	9 GAM																									
FGM 5 (2x) last vs.	Saint Mary	's – 01	/24/19		onent			ate	GS	Min	FG	FGA	Pct	3FG	FGA	Pct	FT	FTA	Pct	0ff	Def	TR	Avg	PF	FO	A	TO	Blk	Stl	Pts	Avg
FGA 6 vs. Saint Ma	ary's – 01/2	24/19			levada)6/18		15	2	2	1.000	0	0	.000	0	1	.000	2	2	4	4.0	4	0	1	0	1	0	4	4.0
3PM –					h Valley			09/18		11	1	1	1.000	0	0	.000	0	0	.000	2	4	6	5.0	1	0	0	0	1	0	2	3.0
3PA 1 (2x) last vs.	Utah - 12/	/08/18			thwestern	State		13/18		16	1	4	.250	0	0	.000	2	3	.667	0	1	1	3.7	2	0	0	0	4	0	4	3.3
FTM 3 at Pepperdine					Roberts			15/18		14	1	2	.500	0	0	.000	2	2	1.000	2	1	3	3.5	3	0	0	0	0	0	4	3.5
FTA 3 (5x) last at F			/19		pama A&N	1	-	17/18										,	DN	P											
MIN 27 vs. Saint M			10	Rice				21/18		12	1	3	.333	0	1	.000	0	0	.000	0	2	2	3.2	1	0	1	0	0	0	2	3.2
		24/15			ston			24/18		5	0	1	.000	0	0	.000	0	0	.000	0	0	0	2.7	0	0	0	1	0	0	0	2.7
MISCELLANEO	bus				linois Stat			28/18		10	4	4	1.000	0	0	.000	0	3	.000	0	2	2	2.6	1	0	0	0	1	0	8	3.4
	18-19		Career		Veber Stat	e)1/18		5	0	0	.000	0	0	.000	0	0	.000	0	0	0	2.3	3	0	0	1	0	0	0	3.0
Double-Figure Points	2 (2-0)	2 (2-0)		h State)5/18		3	0	0	.000	0	0	.000	0	0	.000	0	0	0	2.0	1	0	0	0	0	0	0	2.7
20-plus Points	-		-		Utah			08/18		3	0	2	.000	0	1	.000	0	0	.000	0	0	0	1.8	0	0	0	0	0	0	0	2.4
Double-Figure Reb	-		-		tland State	9		12/18		2	0	0	.000	0	0	.000	0	0	.000	0	0	0	1.6	0	0	0	0	0	0	0	2.2
Double-Doubles	-		-		UNLV			15/18		2	0	0	.000	0	0	.000	0	3	.000	1	1	2	1.7	0	0	0	0	0	0	0	2.0
3-plus Steals	-		_		an Diego S			22/18		3	0	0	.000	0	0	.000	0	0	.000	0	1	1	1.6	0	0	0	0	0	0	0	1.8
3-plus Blocks	2 (2-0)	2 (2-0)		Aississippi	State	-	29/18		16	1	2	.500	0	0	.000	0	1	.000	0	1	1	1.6	3	0	0	2	1	0	2	1.9
3-plus 3-point FG	-	<u></u>	_		acific			03/19		1	0	0	.000	0	0	.000	0	0	.000	0	0	0	1.5	0	0	0	0	0	0	0	1.7
Scoring Leader	-		_		aint Mary	's		05/19		4	2	2	1.000	0	0	.000	0	0	.000	0	0	0	1.4	0	0	0	0	0	0	4	1.9
Rebound Leader	-			Port	tland			10/19		10	1	3	.333	0	0	.000	1	2	.500	1	0	1	1.4	2	0	0	1	0	1	3	1.9
	-		-		ta Clara		-	12/19		4	2	4	.500	0	0	.000	1	3	.333	3	1	4	1.5	2	0	0	0	1	0	5	2.1
Assist Leader	-		-	at P	epperdine			17/19		23	5	5	1.000	0	0	.000	3	3	1.000	0	6	6	1.7	3	0	0	0	3	0	13	2.7
					an Francis	SCO		19/19		16	1	3	.333	0	0	.000	0	0	.000	2	2	4	1.9	0	0	0	2	2	0	2	2.7
				Sain	nt Mary's			24/19		27	5	6	.833	0	1	.000	0	0	.000	3	2	5	2.0	4	0	0	0	2	1	10	3.0
					zaga			31/19		25	2	4	.500	0	0	.000	0	0	.000	1	3	4	2.1	1	0	1	0	1	0	4	3.0
				<u> </u>	ola Marym	ount)2/19																							
					ortland)7/19																							
				Paci)9/19																							
					an Diego			14/19																							
					oyola Mar	/		16/19																							
				-	Francisco)		21/19																							
				at G	lonzaga			23/19																							
					Diego		03/	02/19																	\square						
				Tota	als				0	227	29	48	.604	0	3	.000	9	21	.429	17	29	46	2.1	31	0	3	7	17	2	67	3.0
CAREER STAT	ISTICS	ξ (ΔI	I GAM	FS)																											
Year GP		Min	Avg	FG	FGA	Pct	3FG	FGA	D	ct	FT	FT		ct	Off	Def	-	TR	Avg	PF		FO	A		TO	BI		Stl	P	te	Avg
2018-19 22		227	10.3	29	48	.604	0	3	_	00	9	21	_	29	17	29	_	46	2.1	31		0	3	-	7	1		2	6		3.0
							-				-		_				_				_	-		_	7	_				·	
TOTAL 22		227	10.3	29	48	.604	0	3	0.0	00	9	21	. .4	29	17	29	4	46	2.1	31	.	0	3		/	1	/	2	6	/	3.0
CAREER STAT	ISTICS	5 (CC	NFERE	INCE	E GAM	ES)																									
Year GP	GS	Min	Avg	FG	FGA	Pct	3FG	FGA	P	ct	FT	FT.	A P	ct	Off	Def		TR	Avg	PF		FO	A		TO	BI	lk	Stl	P	ts	Avg
2018-19 8		110	13.8	18	27	.667	0	1	_	00	5	8	_	25	10	14	_	24	3.0	12	_	0	1		3	g	<i>,</i>	2	4	_	5.1
TOTAL 8	-	110	13.8	18	27	.667	0	1	_	00	5	8	_	25	10	14	_	24	3.0	12	_	0	1		3	C		2	4		5.1
		110	10.0	10	27	.007	0	1	1.00		0	0	1.0	20	10	1 1 4	2		0.0	14	-	5	1 1		5		<u> </u>	2		-	0.1

TJ HAWS

#30 • TJ HAWS 6-4 • 170 • JR • GUARD
ALPINE, UTAH

LONE PEAK HS

201	8-19 SEAS	SON HIGH	IS							
PTS	34 at Pepperdir	ne – 01/17/19								
1st H	18 vs. Portland	State - 12/12/	18							
2nd H	19 at Pepperdir	ne – 01/17/19								
REB	8 (2x) last at II	linois State – 1	1/28/18							
AST	8 (3x) last at P	epperdine – 01,	/17/19							
BLK	2 vs. Utah – 12	/08/18								
STL	3 (3x) last at N	Aississippi Stat	e – 12/29/18							
FGM	9 (3x) last vs. I	Portland State –	12/12/18							
FGA	19 vs. Houston	ı — 11/24/18								
3PM	6 vs. Houston -	- 11/24/18								
3PA	12 vs. Houston	ı — 11/24/18								
FTM	18 at Pepperdir	ne – 01/17/19								
FTA	22 at Pepperdin	ne – 01/17/19								
MIN	40 (2x) last vs.	. UNLV – 12/15	j/18							
CAR	EER HIGH	S								
PTS	34 at Pepperdin	ie – 01/17/19								
1st H	18 vs. Portland	State – 12/12/1	.8							
2nd H	23 vs. Gonzaga	- 02/02/17								
REB	8 (2x) last at II	llinois State – 11/28/18								
AST	8 (4x) last at P	epperdine – 01/	17/19							
BLK	2 (2x) last vs. l	Utah - 12/08/18								
STL	4 (2x) last vs. 5	San Diego – 01	/20/18							
FGM	10 vs. San Dieg	go — 01/20/18								
FGA	19 (2x) last vs.	Houston – 11,	/24/18							
3PM	6 (2x) last vs. I	Houston – 11/2	4/18							
3PA	12 (2x) last vs.	Houston – 11,	/24/18							
FTM	18 at Pepperdin	ie – 01/17/19								
FTA	22 at Pepperdin	ine — 01/17/19								
MIN	40 (6x) last vs.	. UNLV – 12/15	j/18							
MIS	CELLANEC	ous								
		18-19	Career							
Double-	Figure Points	19 (11-8)	68 (45-23)							
20-plus	Points	8 (5-3)	17 (11-6)							
Double-	Figure Reb	-	_							
Double-	Doubles	-	-							
3-plus S	Steals	2 (0-2)	11 (5-6)							

18 627

8

44

269 33.6

1442

34.8

32.8

75 177

42

201 456

90

2018-19 SEASON - PPG: 17.6 RPG: 3.9 APG: 5.0 BPG: 0.3 SPG: 1.2 FG%: .478 3FG%: .364 FT%: .854 2018-19 • Junior Received Silver Honors on the WCC Commissioner's Honor Roll · Received the Competitive Spirit Award at the end of season banquet A team captain . Scored a career-high 34 points ... only Jimmer Fredette has made and attempted more free throws in a single game in BYU history than the percentage 18 of 22 Haws made and attempts at Pepperdine

Named to the Men Against Breast Cancer Cougar Cup All-Tournament Team

2017-18 • Sophomore

- Received All-WCC Honorable Mention
- · Named to the WCC All-Academic Team
- Received the Playmaker Award at the end of season banquet
- Played in and started all 35 games
- · Nationally was 80th in assist/turnover ratio and 113th in total assists In the WCC was fourth in assist/turnover ratio, fifth in free-throw per-
- centage, fifth in steals, eighth in assists and 20th in scoring Posted season highs of 26 points (San Francisco), 6 rebounds (4
- times), 8 assists (UT Arlington), 2 blocks (Mississippi Valley State), 4 steals (San Diego) and 4 3-point field goals (4 times) Against Weber State hit 7 of 12 from the field, 4 of 6 from 3-point
- range and 6 of 6 from the free-throw line for 24 points
- At home against San Diego hit 10 of 14 from the field and 4 of 8 from 3-point range for 24 points
- Scored 26 points and had 7 assists vs. San Francisco

27

83

37

225

.325 38 47

.324 49 59

.369

144 179

424

.467 12

.441 83

2016-17 • Freshman

- Named to the All-WCC First Team Named to the All-WCC Freshman Team

2018-19 GAME-BY-GAME

- · Nationally was 135th in 3-point field goals made, 187th in 3-point field goals per game, 207th in 3-point field goal attempts and 209th in free-throw
- Nationally among freshmen was 10th in 3-point field goals per game, 35th in points per game, 45th in assists per game
- . In the WCC was 4th in 3-point field goals per game, 5th in free-throw per-
- centage, 7th in assists, 9th in assist/turnover ratio Finished the season second all-time among BYU freshmen in 3-point field goals, fourth in points scored, fifth in assists and sixth in scoring average

Before BYU

- A four-time 5A Utah state champion (2011, 2012, 2013, 2014) and a 2013 MaxPreps.com National Champion at Lone Peak High School
- Posted career totals of 1,896 points (18.4 ppg) and 264 3s
- A three-time first-team all-state honoree by the Deseret News and the SL Tribune • As a senior in 2013-14 averaged 25.2 points, 3.5 rebounds, 5.2 assists and
- 1.8 steals and hit 95 3s while leading Lone Peak to a 23-3, 11-1 record
- Named the 2014 Mr. Basketball by the Deseret News, the 2014 Utah Gatorade Player of the Year and the 2014 5A Tournament MVP honors

Personal · Wife's name is Lauren

- Parents are Marty and Tiffanie Haws
- Brother Tyler (2009-10, 12-15) is BYU's all-time leading scorer
- His father Marty played for BYU from 1986-90 and earned All-WAC honors
- Served a mission for The Church of Jesus Christ of Latter-day Saints in
- France

ississip	pi State –	12/29/18	3 20	J18-19	9 GAN	E-BY																								
ortland	State – 12	/12/18		onent		_		GS	Min	FG	FGA	Pct	3FG	FGA	Pct	FT	FTA	Pct	Off	Def	TR	Avg	PF	FO	Α	TO	Blk	Stl	Pts	Avg
- 11/2	4/18			Vevada			06/18	*	32	2	9	.222	1	5	.200	0	0	.000	1	3	4	4.0	2	0	5	5	0	2	5	5.0
11/24	/18			h Valley	01.1	-	9/18	*	35	8	13	.615	3	8	.375	4	6	.667	0	4	4	4.0	2	0	4	4	0	2	23	14.0
- 11/2	4/18			thwestern	State		.3/18	*	34	5	8	.625	2	4	.500	0	1	.000	0	6	6	4.7	0	0	4	1	1	0	12	13.3
e – 01/1	17/19			l Roberts			.5/18	*	31	1	7	.143	0	3	.000	6	6	1.000	1	7	8	5.5	2	0	6	0	0	1	8	12.0
e – 01/1	17/19			bama A&N -	n		.7/18	*	25	9	12 9	.750	1	2	.500	0	0	.000	0	3	3	5.0	2	0	6 8	1	1	2	19 18	13.4
UNLV -	- 12/15/18	8	Rice	e iston			21/18	*	31 35	9	9 19	.667	3	5 12	.600	3	3	1.000	0	4	4	4.8	2	0	8 3	1	0	1	25	14.2 15.7
s				llinois Stat	to		28/18	*	40	6	15	.474	1	8	.125	9	10	.900	1	7	8	4.3	4	0	6	2	0	0	23	16.5
e – 01/1	7/10			Veber Stat)1/18	*	31	1	9	.111	0	3	.000	6	7	.857	0	3	3	4.6	5	1	3	2	0	0	8	15.6
	12/12/18			h State)5/18	*	38	7	11	.636	4	6	.667	2	3	.667	1	3	4	4.5	1	0	7	5	1	0	20	16.0
– 02/02				Utah			08/18	*	37	5	10	.500	3	4	.750	5	5	1.000	0	6	6	4.6	2	0	4	2	2	0	18	16.2
	ate – 11/2	00/10		tland State	ρ		2/18	*	33	9	15	.600	5	10	.500	7	9	.778	0	3	3	4.5	2	0	5	2	0	1	30	17.3
	e — 01/17/			UNLV	0		5/18	*	40	7	10	.700	1	4	.250	4	4	1.000	0	1	1	4.2	3	0	6	1	0	3	19	17.5
	e — 01/17/ 2/08/18	19		San Diego	State		22/18	*	32	7	13	.538	0	2	.000	4	4	1.000	0	2	2	4.1	2	0	5	1	0	0	18	17.5
		/10		Nississipp			29/18	*	28	4	15	.267	1	5	.200	5	5	1.000	0	6	6	4.2	2	0	3	4	1	3	14	17.3
an Dieg o – 01/	$\frac{0}{20/18}$	/10		Pacific)3/19	*	36	6	12	.500	4	8	.500	8	11	.727	0	2	2	4.1	3	0	6	1	0	1	24	17.7
	20/18 n — 11/24,	/10	at S	Saint Mary	's	01/0)5/19	*	33	7	14	.500	3	6	.500	3	3	1.000	1	3	4	4.1	1	0	1	5	0	1	20	17.8
	-11/24 -11/24/1		Por	tland		01/1	.0/19	*	23	2	5	.400	0	3	.000	2	2	1.000	0	3	3	4.0	3	0	7	1	0	1	6	17.2
	— 11/24/1 n — 11/24,		San	ıta Clara		01/1	2/19	*	39	4	9	.444	2	4	.500	6	7	.857	0	5	5	4.1	2	0	8	1	0	2	16	17.1
nousion e – 01/1		/10	at F	Pepperdine	9	01/1	7/19	*	39	7	14	.500	2	7	.286	18	22	.818	1	6	7	4.2	2	0	8	6	0	2	34	18.0
e = 01/1 e = 01/1			at S	San Franci	SCO	01/1	9/19	*	36	5	10	.500	0	3	.000	2	2	1.000	0	1	1	4.0	3	0	2	2	0	1	12	17.7
	- 12/15/18	0	Sair	nt Mary's		01/2	24/19	*	31	4	12	.333	1	4	.250	8	10	.800	1	1	2	4.0	4	0	7	0	0	2	17	17.6
	- 12/ 13/ 10	5		izaga			81/19	*	32	7	14	.500	0	2	.000	2	2	1.000	0	3	3	3.9	3	0	2	2	0	1	16	17.6
US			_	ola Marym	nount	-)2/19																							
18-	19	Career		Portland)7/19																							
19 (1	1-8) 6	68 (45-23				-	9/19																						$ \square $	
8 (5	-3)	17 (11-6)		San Diego			4/19																						\square	
-		-		.oyola Mar	<i>,</i>	-	6/19																					<u> </u>	$ \vdash $	
-		-		Francisco	0		21/19																					<u> </u>	\vdash	
2 (0	-2)	11 (5-6)		Gonzaga 1 Diego			23/19																						$ \vdash $	
-		-	- Tota			03/0	2/15	23	771	128	268	.478	43	118	.364	105	123	.854	7	83	90	3.9	53	1	116	49	6	27	404	17.6
8 (6	-2)	32 (24-8)	100	a15				23	//1	120	200	.470	4J	110	.304	105	125	.034	/	00	50	3.5	33	1	110	43		21	404	17.0
8 (5	-3)	19 (10-9)																												
1 (0	-1)	1 (0-1)																												
19 (1	2-7) 4	7 (31-16)																											
STIC	S (AL		(IFS)					_	_		_		_	_			_			_		_	_							
GS	Min	Avg	FG	FGA	Pct	3FG	FGA	P	ot	FT	FT/		Pct	Off	Def		TR	Δνα	PF		FO	A		ТО	В		Stl		rts	Δνα
34	1040		147	347	.424	76	188	.40		гі 100	12	_	87	9	88	_	97	Avg 2.9	77		2	A 110		86			34	-		Avg 13.8
-	1179									82				12		_				_	2						43			
35			139	339	.410	50	162	.30		-	98	_	37		84 83	_	96	2.7	69	_	1	146		66	1		27			11.7
23	771	33.5	128	268	.478	43	118	.30		105	12	_	54	7		_	90	3.9	53	_	4	116		49	6	_		-		17.6
92		32.5	414	954	.434	169	468	.36	110	287	34	8. 0	25	28	255		83	3.1	199	9	4	372		201	2		104	112	284	14.0
	CO) S	NFER	-		_																									
GS	Min	Avg	FG	FGA	Pct	3FG	FGA	P	_	FT	FT/	_	oct 🛛	Off	Def	_	TR	Avg	PF	_	FO	A	_	TO	B		Stl	_	'ts	Avg
18	546	30.3	84	189	.444	44	105	.4	19	57	73	3 .7	81	3	48		51	2.8	45		2	58		48	4	ŀ	14	26	69	14.9

.809 8

.831

.804 14

3

36

24 27

108 122

44

2.4 34

3.4 21

2.8 100 0 77

0

2

41

176

37

18 0

103

6 27

10

11

52

215 11.9

145 18.1

629 14.3

3-plus Blocks

3-plus 3-point FG Scoring Leader

Rebound Leader

CAREER STATISTICS

GP

34

35

23

92 92

GP

18

18

8

44

CAREER STATISTICS

Assist Leader

2016-17

2017-18

2018-19

2016-17

2017-18

2018-19

TOTAL

TOTAL

Year

Year

DALTON NIXON

Avg

7.6

6.4

6.2

5.2

6.5

5.8

5.6

3.9

3.7

10 78 3.7

Stl

Stl

Pts

6.0

3.8

Pts

1.9

Avg

Avg

5.5

0.7

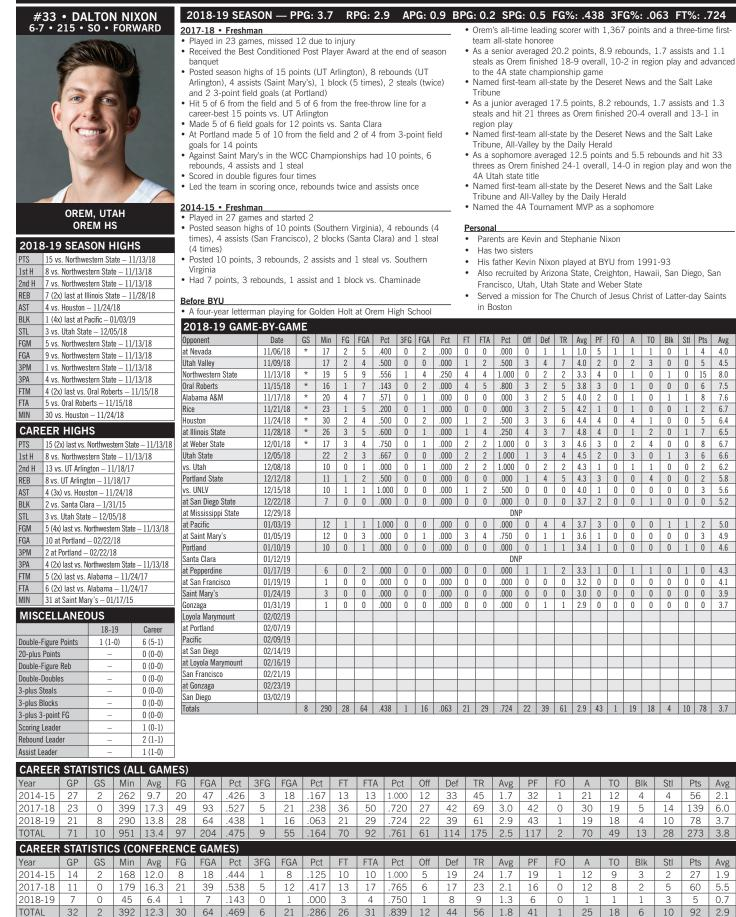
2.9


4.0

8.0

6.6

4.3





MERIDIAN, IDAHO **ROCKY MOUNTAIN HS**

2018	5-19 SEASON HIGHS
PTS	5 (2x) last at San Diego State $-$ 12/22/18
1st H	3 at San Diego State – 12/22/18
2nd H	5 vs. Rice - 11/21/18
REB	2 (3x) last at San Diego State – 12/22/18
AST	1 vs. Oral Roberts – 11/15/18
BLK	-
STL	-
FGM	2 (2x) last at San Diego State – 12/22/18
FGA	3 (3x) last vs. Rice – 11/21/18
3PM	1 at San Diego State – 12/22/18
3PA	1 (4x) last at San Diego State $-$ 12/22/18
FTM	1 (3x) last vs. Portland State – 12/12/18
FTA	2 (4x) last at Saint Mary's - 01/05/19
MIN	7 vs. Oral Roberts – 11/15/18

MICCEL	LANEOUS
NISCEL	LANEUUS

	18-19	Career
Double-Figure Points	-	-
20-plus Points	-	-
Double-Figure Reb	-	-
Double-Doubles	-	-
3-plus Steals	-	-
3-plus Blocks	-	-
3-plus 3-point FG	-	-
Scoring Leader	-	-
Rebound Leader	-	-
Assist Leader	-	-

CAREER STATISTICS (GP

13

13 0

CAREER STATISTICS (

4

4

GS Μ

0 4 4

GP GS M

0

0

2018-19 SEASON - PPG: 1.4 RPG: 0.9 APG: 0.1 BPG: 0.0 SPG: 0.0 FG%: .389 3FG%: .250 FT%: .375 Before BYU • Played for Dane Roy at Rocky Mountain High School • As a senior led Rocky Mountain High School to a record of 26-1 and the school's first state title • Averaged 16.6 points, 9.3 rebounds and 2.6 blocks per game · Named the 2017 Idaho Gatorade Player of the Year Named the 5A Player of the Year by the Idaho Statesman

- · As a junior led Rocky Mountain High School to a record of 19-7 and the consolation title in the 5A state tournament • Averaged 14.8 points, 8.9 rebounds and 1.0 block as a junior
- · Named to the 5A All-Idaho Second Team by the Idaho Statesman • As a sophomore led Rocky Mountain to a 21-6 record, a district title
- and the consolation title in the 5A state tournament Averaged 13.7 points and 7.0 rebounds as a sophomore
- As a freshman helped Rocky Mountain to an 18-8 record and a trip to semifinals of 5A state tournament
- Competed in the 2016 NBPA Top 100 High School Camp at University of Virginia
- Named a four star recruit by ESPN.com .
- Named the No. 1 recruit in the state of Idaho for the class of 2017
- · Played AAU for Hoop Dreams Idaho and Team Fast
- · Also recruited by Iowa, Oregon State, Washington State, Purdue, Utah State, Boise State, Richmond, Portland, Kent State, Depaul, UC Davis

Personal

• Parents are Brian and Jill Lee

· Has one older sister

2018-19 GAME-BY-GAME

	20	018-19	9 GAM	E-BY	-GAM	E																						
- 12/22/18	Opp	onent		_	ate	GS	Min	FG	FGA	Pct	3FG	FGA	Pct	FT	FTA	Pct	Off	Def	TR	Avg	PF	FO	A	TO	Blk	Stl	Pts	A
3		Vevada			06/18		4	1	1	1.000	0	0	.000	0	0	.000	1	1	2	2.0	0	0	0	0	0	0	2	1
.8		h Valley			09/18		1	0	2	.000	0	1	.000	0	0	.000	0	0	0	1.0	0	0	0	0	0	0	0	
- 12/22/18	Nort	thwestern	State		13/18		5	1	3	.333	0	0	.000	1	2	.500	1	0	1	1.0	1	0	0	0	0	0	3	
12/12/18	Oral	l Roberts			15/18		7	0	1	.000	0	1	.000	0	0	.000	0	2	2	1.3	2	0	1	1	0	0	0	
1/05/19	Alat	bama A&N	1		17/18		6	0	3	.000	0	1	.000	0	0	.000	0	1	1	1.2	2	0	0	0	0	0	0	
1/03/13	Rice	е			21/18		3	2	3	.667	0	0	.000	1	2	.500	1	0	1	1.2	1	0	0	0	0	0	5	
	Hou	uston			24/18											DN												
	at II	llinois Stat	e		28/18											DN												
Career	at V	Neber Stat	е		01/18											DN	Р											
-	Utal	h State		12/	05/18											DN	Р											
-	VS.	Utah		12/0	08/18		1	0	0	.000	0	0	.000	0	0	.000	0	1	1	1.1	0	0	0	0	0	0	0	
_	Port	tland State)	12/	12/18		3	0	1	.000	0	0	.000	1	2	.500	0	0	0	1.0	1	0	0	0	0	0	1	
-	VS.	UNLV		12/	15/18											DN	Р											
_	at S	San Diego S	State	12/2	22/18		5	2	2	1.000	1	1	1.000	0	0	.000	0	2	2	1.1	2	0	0	0	0	0	5	
		Vississippi		12/2	29/18											DN	Р											_
	at P	Pacific		01/0	03/19		0	0	0	.000	0	0	.000	0	0	.000	0	1	1	1.1	0	0	0	0	0	0	0	Γ
-	at S	Saint Mary'	's	01/0	05/19		2	0	0	.000	0	0	.000	0	2	.000	0	1	1	1.1	0	0	0	0	0	0	0	
-	- Port	tland		01/	10/19		3	0	1	.000	0	0	.000	0	0	.000	0	0	0	1.0	1	0	0	0	0	0	0	
-	San	nta Clara		01/	10/19											DN	Р											-
-	at P	Pepperdine		01/	17/19											DN	Р											
	at S	San Francis	SCO	01/	19/19											DN	Р											
	Sair	nt Mary's		01/2	24/19											DN	Р											
	Gon	ızaga		01/3	31/19		1	1	1	1.000	0	0	.000	0	0	.000	0	0	0	0.9	0	0	0	0	0	0	2	Γ
	Loyo	ola Marym	ount	02/	02/19																							
	at P	Portland		02/	07/19																							Γ
	Pac	cific		02/	09/19																							
	at S	San Diego		02/	14/19																							Г
	at L	Loyola Mar	ymount	02/	16/19																							F
	San	1 Francisco)		21/19																							Г
	at G	Gonzaga		02/2	23/19																							Г
	San	1 Diego		03/	02/19																							Г
	Tota					0	41	7	18	.389	1	4	.250	3	8	.375	3	9	12	0.9	10	0	1	1	0	0	18	
LL GAN												0.44							= 0			-						
n Avg	FG	FGA	Pct	3FG	FGA	Pc		FT	FT		ct	Off	Def	_	TR	Avg	PF		FO	A		TO	B		Stl		ts	F
3.2	7	18	.389	1	4	.25		3	8		75	3	9	_	12	0.9	10	_	0	1		1	C	-	0	_	8	1
3.2	7	18	.389	1	4	.25	50	3	8	.3	75	3	9		12	0.9	10)	0	1		1	C)	0	1	8	1
	_	E CAM	FS)									_								_								
ONFER	ENCE		LU)				_												FO			-						
_	ENCE FG	FGA	Pct	3FG	FGA	Pc	t	FT	FT	A P	ct	Off	Def		TR	Avg	PF	· _	FO	A		TO	B	lk	Stl	ΙP	'ts	H
ONFER	-			3FG 0	FGA O	Pc		FT 0	FT 2		ot 00	Off O	Def 2	_	IR 2	Avg 0.5	PF 1		0	A 0	+	<u>T0</u> 0			Stl 0	_	'ts 2	A C

Year

2018-19

2018-19

TOTAL

Year

TOTAL

MEQUON, WISCONSIN HOMESTEAD HS

2018-19 SEASON HIGHS PTS 13 vs Santa Clara - 01/12/19

PIS	13 vs. Santa Clara – 01/12/19
1st H	9 vs. Santa Clara – 01/12/19
2nd H	9 at San Diego State – 12/22/18
REB	6 (2x) last at Mississippi State – 12/29/18
AST	2 at Saint Mary's - 01/05/19
BLK	1 vs. Utah Valley - 11/09/18
STL	2 (2x) last at Mississippi State – 12/29/18
FGM	5 (2x) last vs. Santa Clara – 01/12/19
FGA	7 at San Diego State – 12/22/18
3PM	-
3PA	-
FTM	5 vs. Alabama A&M – 11/17/18
FTA	7 at Pacific – 01/03/19
MIN	21 at San Diego State – 12/22/18
CAR	EER HIGHS
CAR PTS	EER HIGHS 16 at Gonzaga – 02/03/18
PTS	16 at Gonzaga — 02/03/18
PTS 1st H	16 at Gonzaga – 02/03/18 9 (2x) last vs. Santa Clara – 01/12/19 9 (3x) last at San Diego State – 12/22/18
PTS 1st H 2nd H	16 at Gonzaga – 02/03/18 9 (2x) last vs. Santa Clara – 01/12/19 9 (3x) last at San Diego State – 12/22/18
PTS 1st H 2nd H REB	16 at Gonzaga – 02/03/18 9 (2x) last vs. Santa Clara – 01/12/19 9 (3x) last at San Diego State – 12/22/18 6 (4x) last at Mississippi State – 12/29/18
PTS 1st H 2nd H REB AST	16 at Gonzaga — 02/03/18 9 (2x) last vs. Santa Clara – 01/12/19 9 (3x) last at San Diego State – 12/22/18 6 (4x) last at Mississippi State – 12/29/18 3 at Santa Clara – 01/13/18 3 at Pacific – 01/06/18
PTS 1st H 2nd H REB AST BLK	16 at Gonzaga — 02/03/18 9 (2x) last vs. Santa Clara – 01/12/19 9 (3x) last at San Diego State – 12/22/18 6 (4x) last at Mississippi State – 12/29/18 3 at Santa Clara – 01/13/18 3 at Pacific – 01/06/18
PTS 1st H 2nd H REB AST BLK STL	16 at Gonzaga – 02/03/18 9 (2x) last vs. Santa Clara – 01/12/19 9 (3x) last at San Diego State – 12/22/18 6 (4x) last at Mississippi State – 12/29/18 3 at Santa Clara – 01/13/18 3 at Pacific – 01/06/18 2 (5x) last at Mississippi State – 12/29/18
PTS 1st H 2nd H REB AST BLK STL FGM	16 at Gonzaga – 02/03/18 9 (2x) last vs. Santa Clara – 01/12/19 9 (3x) last at San Diego State – 12/22/18 6 (4x) last at Mississippi State – 12/29/18 3 at Santa Clara – 01/13/18 3 at Pacific – 01/06/18 2 (5x) last at Mississippi State – 12/29/18 6 (4x) last at Mississippi State – 12/29/18
PTS 1st H 2nd H REB AST BLK STL FGM FGA	16 at Gonzaga – 02/03/18 9 (2x) last vs. Santa Clara – 01/12/19 9 (3x) last at San Diego State – 12/22/18 6 (4x) last at Mississippi State – 12/29/18 3 at Santa Clara – 01/13/18 3 at Pacific – 01/06/18 2 (5x) last at Mississippi State – 12/29/18 6 (4x) last at Mississippi State – 12/29/18
PTS 1st H 2nd H REB AST BLK STL FGM FGA 3PM	16 at Gonzaga – 02/03/18 9 (2x) last vs. Santa Clara – 01/12/19 9 (3x) last at San Diego State – 12/22/18 6 (4x) last at Mississippi State – 12/29/18 3 at Santa Clara – 01/13/18 3 at Pacific – 01/06/18 2 (5x) last at Mississippi State – 12/29/18 6 (4x) last at Mississippi State – 12/29/18
PTS 1st H 2nd H REB AST BLK STL FGM FGA 3PM 3PA	16 at Gonzaga – 02/03/18 9 (2x) last vs. Santa Clara – 01/12/19 9 (3x) last at San Diego State – 12/22/18 6 (4x) last at Mississippi State – 12/29/18 3 at Santa Clara – 01/13/18 3 at Partific – 01/06/18 2 (5x) last at Mississippi State – 12/29/18 6 (4z) last at Mississippi State – 12/29/18 6 (2x) last at Mississippi State – 12/29/18 9 (2x) last at Gonzaga – 02/03/18 9 at Portland – 02/22/18 -

MISCELLANEOUS

	18-19	Career
Double-Figure Points	2 (1-1)	5 (3-2)
20-plus Points	-	0 (0-0)
Double-Figure Reb	-	0 (0-0)
Double-Doubles	-	0 (0-0)
3-plus Steals	-	0 (0-0)
3-plus Blocks	-	1 (0-1)
3-plus 3-point FG	-	0 (0-0)
Scoring Leader	-	0 (0-0)
Rebound Leader	1 (0-1)	1 (0-1)
Assist Leader	1 (0-1)	1 (0-1)
CADEED STAT		
CAREER STAT	1311C3 (F	

GS

3

21

29

9

GS

2

9

12

8

723 12.3 53 106 .500 0 0

.000

GΡ

31

33

35

23

122 62

16

17

18

8

59 31

CAREER STATISTIC GΡ

Year

2013-14

2014-15

2017-18

2018-19

2014-15

2017-18

2018-19

TOTAL

TOTAL

Year 2013-14

2018-19 SEASON - PPG: 3.3 RPG: 2.4 APG: 0.3 BPG: 0.0 SPG: 0.4 FG%: .509 3FG%: .000 FT%: .700 #41 • LUKE WORTHINGTON 6-10 • 235 • SR • FORWARD 2018-19 · Senior A team captain

2017-18 • Junior

- · A team captain
- · Earned WCC All-Academic Honorable Mention
- · Received the Competitive Spirit Award at the end of season banquet · Played in 35 games and started 29
- · Posted season highs of 16 points (at Gonzaga), 6 rebounds (vs.
- UMass), 3 assists (at Santa Clara), 3 blocks (at Pacific) and 2 steals (twice)
- · Hit 6 of 8 from the field for a career-best 16 points at Gonzaga
- Had 11 points on 5 of 6 shooting vs. Niagara
- At Pacific had 9 points, 4 rebounds and 3 blocks
- · Scored in double figures twice and had three-plus blocks once

2014-15 · Sophomore

- Played in 33 games and started 21 Posted season highs of 12 points (Southern Virginia), 6 rebounds (Utah State), 1 assist (6 times), 2 steals (Southern Virginia) and 1 block
- (twice) Had 7 points, 4 rebounds and 1 steal vs. Arkansas-Little Rock
- Scored a career-best 12 points on 6 of 7 shooting from the field to go
- with 4 boards and 2 steals vs. Southern Virginia · Totaled 4 points and 6 boards at Utah State

2013-14 • Freshman • Received Silver Honors on the WCC Commissioner's Honor Roll 2018-19 GAME-BY-GAME

- Posted season highs of 7 points (Santa Clara), 4 rebounds (at Saint Mary's), 2 field goals made (twice), 3 free throws made (Santa Clara).
- · Hit 2 of 3 from the field and 3 of 4 from the free throw line to score 7 points against Santa Clara on Feb. 6
- Grabbed 4 rebounds, including 3 on the offensive end, and scored a point against Saint Mary's on Feb. 15

Before BYU

- Played for Kevin McKenna at Homestead High School
- · Ranked the No. 7 prospect in the class of 2013 in the state of Wisconsin and No. 43 among power forwards nationally by ESPN.com · One of seven Wisconsin players nominated for the McDonald's All-
- America Game
 - As a senior was a team captain, averaged 13.6 points, 10.0 rebounds Named Wisconsin Basketball Coaches Association Division I All-State
 - Honorable Mention Played football at Homestead, was a team captain and helped lead
 - team to the 2012 Wisconsin state title

Personal

- Wife's name is Sarah ٠ Parents are John and Kris Worthington
- · Has one brother and two sisters
- . Also recruited by Butler, Princeton, Penn, Davidson, Yale, DePaul, Lehigh, Bucknell, Utah State and Saint Louis
- Served a mission for The Church of Jesus Christ of Latter-day Saints in Chile

pr otato			Oppop	ont		D	ate	GS	Min	FG	FGA	Pct	3FG	FGA	Pct	FT	FTA	Pct	0ff	Def	TR	Δυσ	PF	FO	Α	TO	Blk	Stl	Pts	Δυσ
Clara – C		11	Oppon ot Nov			_	10 16/18	0.5	3	0	1	.000	0	0	.000	0	0	.000	011	2	2	Avg 2.0	3	0	1	0	0	0	0	Avg
- 12/22/	18	11	at Nev Utah V				9/18	*	9	0	2	.000	0	0	.000	0	0	.000	0	1	1	1.5	2	0	0	0	1	1	0	0.0
				vestern :	Ctoto		3/18		9 10	0	1	.000	0	0	.000	0	0	.000	1	2	3	2.0	0	0	0	0	0	1	0	0.0
			Oral R		State		.5/18	_	7	0	0	.000	0	0	.000	1	2	.500	0	1	3	1.8	4	0	0	0	0	0	1	0.0
11/17/1	18				1			-	15	2	4		0	0	.000	5			1	5	6	2.6	4	0	1	0	0	0	9	2.0
)		11	Rice	na A&M			.7/18	_	5	0	4	.500	0	0	.000	0	6	.833	0	0	0	2.0	2	0	0	0	0	0	0	1.7
- 12/22	2/18								9 9	0	1		0	0		2		1.000	1	0		2.2	0	0	0	0	0	2	2	1.7
			Housto	ois State			24/18	_	5	1	1	.000	0	0	.000	0	2	.000	0	2	1	2.0	1	0	0	1	0	0	2	1.7
2/10										_	5										5								2	
3/18	(10/10			ber State)1/18		14	3		.600	0	0	.000	1	2	.500	1	4		2.3	0	0	0	0	0	0		2.3
ara – 01			Utah S				05/18		5 9	0	0	.000	0	0	.000	0	0	.000	0	0	0	2.1	3	0	0	0	0	0	0	2.1
	- 12/22/1		vs. Uta				08/18		-			.667		-	.000	0	0	.000		-		2.2		0			0	-		2.3
	- 12/29/			nd State			2/18		6	0	0	.000	0	0	.000	2	2	1.000	0	0	0	2.0	3	0	0	0	0	0	2	2.3
/13/18		1 1	vs. UN		N. I.		5/18		4	0	1	.000	0	0	.000	0	0	.000	0	0	0	1.8	1	0	0	0	0	0	0	2.1
8		i		Diego S			22/18		21	5	7	.714	0	0	.000	1	1	1.000	2	3	5	2.1	2	0	0	1	0	1	11	2.7
ppi State	- 12/29/	10 }		sissippi	State		29/18	*	19	2	3	.667	0	0	.000	4	4	1.000	4	2	6	2.3	5	1	1	0	0	2	8	3.1
-02/03	/18		at Pac)3/19		20	3	3	1.000	0	0	.000	2	7	.286	2	1	3	2.4	4	0	0	2	0	0	8	3.4
/18		1 1		nt Mary':	S		05/19	*	20	0	4	.000	0	0	.000	0	0	.000	2	0	2	2.4	2	0	2	0	0	0	0	3.2
			Portlar				.0/19	*	11	1	2	.500	0	0	.000	0	0	.000	1	2	3	2.4	3	0	0	0	0	0	2	3.1
			Santa				2/19	*	20	5	6	.833	0	0	.000	3	4	.750	1	3	4	2.5	5	1	1	3	0	2	13	3.6
a A&M –	- 11/17/18	(1	<u> </u>	perdine			7/19	*	10	1	1	1.000	0	0	.000	0	0	.000	3	2	5	2.6	4	0	0	0	0	0	2	3.6
01/04/18	3	1 1		Francis	SC0		9/19	*	19	1	2	.500	0	0	.000	0	0	.000	1	1	2	2.6	2	0	1	2	0	0	2	3.5
3/18			Saint I				24/19	*	6	1	1	1.000	0	0	.000	0	0	.000	0	0	0	2.5	1	0	0	0	0	0	2	3.4
			Gonza	<u> </u>			81/19	*	9	0	5	.000	0	0	.000	0	0	.000	1	1	2	2.4	2	0	0	0	0	0	0	3.3
		}	<u> </u>	Marymo	ount	-)2/19																					\square		
-19	Caree	·	at Por				07/19																							
1-1)	5 (3-2	/	Pacific				9/19																					\square		
-	0 (0-0	/	at San				4/19																							
-	0 (0-0	/		ola Mary			6/19																					\square		
-	0 (0-0) }		rancisco			21/19																							
-	0 (0-0) }	at Gon				23/19																					\square		
_	1 (0-1) }	San Di	-		03/0	02/19	0	050	07	50	500	-	0	000	01	0.0	700	00	0.0	5.0	0.4	50	0	7	0			75	0.0
-	0 (0-0)	Totals					9	256	27	53	.509	0	0	.000	21	30	.700	23	33	56	2.4	52	2	7	9	1	9	75	3.3
_	0 (0-0)																												
0-1)	1 (0-1	·																												
0-1)	1 (0-1																													
		·																												
CS (A	LL GA	MES	S)																								Í .			
Mir	n Avg	F(G	FGA	Pct	3FG	FGA	Pc	t	FT	FT.	A P	ct	Off	Def	f	TR	Avg	PF	:	FO	A		TO	B	k	Stl	P	ts	Avg
25	1 8.1	1	2	26	.462	0	0	.00	00	8	20) .4	00	13	16		29	0.9	56	5	2	4		14	2	2	4	3	2	1.0
407	7 12.3	3 2	1	46	.457	0	0	.00	0	18	27	7 .6	67	23	32		55	1.7	93	3	4	6		14	2		10	6	0	1.8
516	_	_		119	.479	0	0	.00	_	35	59	_	93	36	62	_	98	2.8	78	_	1	16	_	20	7	_	13	14		4.3
256	_	_		53	.509	0	0	.00	_	21	30		00	23	33	_	56	2.4	52	_	2	7	_	9	1		9	7	· ·	3.3
143	_	_	_	244	.480	0	0	.00	_	82	13	_	03	95	143	_	238	2.4	27	_	9	33		57	1		36	31	_	2.6
						0	0	1.00		02	110	0.10	05	55	140	2	.50	2.0	121		9	1 30		37		~	30	1.0.	.0	2.0
	ONFE	_		GAM																										
Mir	n Avg	F	G	FGA	Pct	ЗFG	FGA	Pc	t	FT	FT.	_	ct	Off	Def	_	TR	Avg	PF	-	FO	A		TO	B		Stl	P	ts	Avg
147	7 9.2	5	5	10	.500	0	0	.00	00	7	12	2 .5	83	11	8		19	1.2	33	3	2	2		7	2	2	4	1	7	1.1
185	5 10.9	9 4	1	10	.400	0	0	.00	00	6	8	.7	50	5	13		18	1.1	50)	3	3		3	1	.	3	1	4	0.8
276	5 15.3	3 3	2	62	.516	0	0	.00	0	18	28	3 .6	43	13	26		39	2.2	41		0	9		12	5	5	4	8	2	4.6
115	_	_		24	.500	0	0	.00	-	5	1		55	11	10	_	21	2.6	23	_	1	4	_	7	0		2		9	3.6
70			-			-	0	1.00					10					2.0		-	-	1		,			1.0	15	-	0.4

40

57 97 1.6 147 6

2.4

29

8

13 142

18

LUKE WORTHINGTON





HIGHLAND HS

2018	3-19 SEAS	SON HIGH	IS
PTS	14 vs. Utah Sta	ate – 12/05/18	
1st H	10 (2x) last vs.	. Utah State – 1	12/05/18
2nd H	8 (2x) last at V	Veber State – 1	2/03/18
REB	7 (2x) last vs.	Rice – 11/21/1	8
AST	4 vs. Santa Cla	ara – 01/12/19	
BLK	2 (2x) last vs.	Portland – 01/1	10/19
STL	2 vs. Oral Robe	erts — 11/15/18	
FGM	5 (2x) last vs. I	Portland State –	12/12/18
FGA	9 vs. Portland S	State – 12/12/18	3
3PM	2 (3x) last vs. P	Portland – 01/1	0/19
3PA	6 vs. Rice – 11	1/21/18	
FTM	3 (2x) last at II	linois State – 1	1/28/18
FTA	5 at Nevada –	11/06/18	
MIN	29 at Illinois St	tate – 11/28/18	3
MISC	ELLANEC	DUS	
		18-19	Career
Double-H	Figure Points	4 (4-0)	4 (4-0)
20-plus	Points	-	-
Double-F	Figure Reb	-	-
Double-I	Doubles	-	-
3-plus S	teals	-	-

- Before BYU • Played for Chris Frost at Highland High School • As a senior in 2015-16 averaged 18.5 points, 6.3 rebounds and 2.3 assists $\bullet\,$ Led Highland to a 19-6 record and the 5A state title · Named the USA Today Idaho Player of the Year, Idaho Gatorade Player of the Year and 5A Idaho Statesman Player of the Year As a junior in 2014-15 averaged 16.6 points, 8.5 rebounds and 3.7 assists • Named to the American Family Insurance ALL-USA Idaho Boys
 - Basketball First Team
 - A second-team all-state performer as a sophomore
 - Named a four star recruit by ESPN and a three star recruit by Scout and Rivals
 - Ranked No. 27 nationally among shooting guards by ESPN
 Named the top recruit in Idaho by ESPN
 - Also recruited by Arizona State, California, Davidson, Harvard, Idaho

 - State, Oregon State, Stanford, Utah and Utah State
 Played for the Utah Prospects AAU team coached by Tim Davis

Personal

- Parents are Robert and Robyn and stepmother is Alison
- · Has six siblings · Served a mission for The Church of Jesus Christ of Latter-day Saints in Atlanta

2018 19 CAME BY CAME

STL 2 vs. Oral Robe	erts – 11/	/15/18		20	018-19	9 GAN	IE-BY	-GAN	1E																						
FGM 5 (2x) last vs.			2/12/18	Opp	onent			ate	GS	Min	FG	FGA	Pct	3FG	FGA	Pct	FT	FTA	Pct	Off	Def	TR	Avg	PF	FO	A	TO	Blk		Pts	Avg
FGA 9 vs. Portland S	State – 12	/12/18	, , .		levada			6/18		19	1	5	.200	0	4	.000	3	5	.600	0	3	3	3.0	1	0	1	0	2	0	5	5.0
3PM 2 (3x) last vs. F		, , .	19		h Valley		11/0			15	2	3	.667	1	1	1.000	1	2	.500	0	2	2	2.5	2	0	2	0	0	1	6	5.5
3PA 6 vs. Rice - 11		01/10/1		Nort	thwestern	State	11/1	3/18		19	4	7	.571	1	2	.500	2	3	.667	0	4	4	3.0	2	0	1	3	0	1	11	7.3
FTM 3 (2x) last at II	1 1 .	ite _ 11/	28/18	Oral	Roberts		11/1			22	4	8	.500	1	3	.333	1	2	.500	2	5	7	4.0	1	0	1	0	0	2	10	8.0
FTA 5 at Nevada –			20/10	Alab	oama A&N	Λ		7/18		18	3	7	.429	1	4	.250	2	3	.667	0	6	6	4.4	1	0	2	0	0	0	9	8.2
MIN 29 at Illinois Si	,,			Rice	·		11/2			16	3	8	.375	1	6	.167	2	3	.667	1	6	7	4.8	1	0	2	0	1	0	9	8.3
		/20/10			ston		11/2			18	0	2	.000	0	2	.000	1	2	.500	0	1	1	4.3	1	0	0	1	0	0	1	7.3
MISCELLANEC	pus				linois Stat			28/18		29	1	4	.250	0	3	.000	3	3	1.000	1	3	4	4.3	2	0	0	2	0	0	5	7.0
	18-1	.9	Career	at W	Veber Stat	te)1/18		17	3	3	1.000	0	0	.000	2	2	1.000	1	4	5	4.3	5	1	1	0	0	0	8	7.1
Double-Figure Points	4 (4-	0)	4 (4-0)	Utał	h State)5/18		21	5	6	.833	2	3	.667	2	3	.667	0	1	1	4.0	1	0	1	1	0	0	14	7.8
20-plus Points	-		-		Utah)8/18	*	24	2	5	.400	1	2	.500	0	0	.000	0	5	5	4.1	4	0	1	1	0	0	5	7.5
Double-Figure Reb	-		-		tland State	e		2/18	*	24	5	9	.556	0	2	.000	1	2	.500	1	2	3	4.0	1	0	3	1	0	1	11	7.8
Double-Doubles	-		_		UNLV			5/18	*	25	2	5	.400	1	2	.500	0	0	.000	0	0	0	3.7	2	0	1	2	0	1	5	7.6
3-plus Steals	-		_	at S	an Diego	State		22/18	*	26	3	3	1.000	2	2	1.000	0	0	.000	0	4	4	3.7	3	0	2	2	0	0	8	7.6
3-plus Blocks	_		_		Aississipp	i State		29/18	*	18	2	5	.400	1	3	.333	2	3	.667	0	4	4	3.7	0	0	2	1	0	0	7	7.6
3-plus 3-point FG	-		-		acific)3/19	*	24	3	5	.600	1	3	.333	0	1	.000	0	3	3	3.7	4	0	2	2	0	1	7	7.6
Scoring Leader	-		_	at S	aint Mary	's	-	05/19	*	30	2	4	.500	1	1	1.000	0	0	.000	0	4	4	3.7	1	0	2	1	1	0	5	7.4
Rebound Leader	1 (1-	0)	1 (1-0)		tland			.0/19	*	22	2	5	.400	2	3	.667	2	2	1.000	0	2	2	3.6	1	0	1	1	2	0	8	7.4
		-			ta Clara			2/19	*	25	1	2	.500	1	2	.500	4	4	1.000	1	3	4	3.6	2	0	4	0	0	0	7	7.4
Assist Leader	1 (0-	1)	1 (0-1)		epperdine			7/19	*	13	0	2	.000	0	1	.000	0	0	.000	0	0	0	3.5	2	0	1	1	0	0	0	7.1
					an Franci	SCO		9/19	*	15	2	4	.500	0	1	.000	1	1	1.000	0	0	0	3.3	2	0	1	0	0	1	5	7.0
				Sain	nt Mary's			24/19	*	25	1	3	.333	0	1	.000	0	0	.000	0	2	2	3.2	1	0	3	1	0	1	2	6.7
					zaga			31/19	*	21	2	6	.333	0	1	.000	1	2	.500	0	2	2	3.2	0	0	0	1	0	1	5	6.7
				<u> </u>	ola Marym	nount)2/19																							
					ortland)7/19																							
				Paci)9/19																					\square		
					an Diego			4/19																<u> </u>		L			\square		
					oyola Mar	<i>.</i>		6/19																							
				-	Francisco	0		21/19																<u> </u>		L			\square		
					lonzaga		02/2																						\square		
					Diego		03/0)2/19																<u> </u>					\square		
				Tota	als				13	486	53	111	.477	17	52	.327	30	43	.698	7	66	73	3.2	40	1	34	21	6	10	153	6.7
CAREER STAT	ISTIC	S (AI	I GAM	FS)																											
Year GP	GS	Min	Avg	FG	FGA	Pct	3FG	FGA	P	ct	FT	ET/		ct	Off	Def		ΓR	Avg	PF		FO	A		TO	В		Stl	P	te	Avg
2018-19 23	13	486	21.1	53	111	.477	17	52	_	27	30	43	_	98	7	66	_	73	3.2	40	_	1	34		21	6		10	15	_	6.7
TOTAL 23	13	486	21.1	53	111	.477	17	52		27	30	43		98	7	66	_	73	3.2	40	_	1	34	_	21	E			15		6.7
							1/	52	.3	27	30	43	0. 0	90	/	00		/3	3.2	40		1	34	*	21	6		10	110	10	0./
CAREER STAT	ISTIC	S (CC	NFER	ENCE	GAM	ES)																									
Year GP	GS	Min	Avg	FG	FGA	Pct	3FG	FGA	P	ct	FT	FT/	A P	'ct	Off	Def	1	ΓR	Avg	PF		FO	A		TO	В	lk	Stl	P	ts	Avg
2018-19 8	8	175	21.9	13	31	.419	5	13	.3	85	8	10) .8	00	1	16	1	17	2.1	13	3	0	14	ŧ T	7	3	3	4	3	9	4.9
TOTAL 8	8	175	21.9	13	31	.419	5	13	_	85	8	10	8. (00	1	16	1	17	2.1	13	3	0	14	i T	7	3		4	3	9	4.9
-													-												_					_	

2018-19 SEASON - PPG: 6.7 RPG: 3.2 APG: 1.5 BPG: 0.3 SPG: 0.4 FG%: .477 3FG%: .327 FT%: .698

5 players scored in double figures 12/05/18 vs. Utah State, Childs 31, Haws 20, Harding 14, Emery 11, Hardnett 10

6 players scored in double figures 02/25/16 vs. Portland, Fischer 21, Emery 18, Collinsworth 14, Chatman 13, Davis 11, Seljaas 10

No players scored in double figures 02/21/05 at Air Force, 39-70 L

One player recorded a double-double 1/24/19 vs. Saint Mary's Yoeli Childs, 23 points, 11 rebounds

Two players recorded a double-double 03/14/18 at Stanford Yoeli Childs, 11 points, 10 rebounds Elijah Bryant, 28 points, 10 rebounds

One player recorded a triple-double 03/16/16 vs. UAB Kyle Collinsworth, 19 points, 10 rebounds, 12 assists

Two double-digit rebounders 03/14/18 at Stanford Yoeli Childs 10, Elijah Bryant 10

Six players had 5 or more rebounds 11/30/16 vs. Utah State, Childs 12, Rose 9, Mika 7, Emery 6, Guinn 6, Shaw 5

Five players had 6 or more rebounds 12/29/16 vs. Santa Clara, Mika 9, Rose 9, Childs 7, Haws 6, Shaw 6

Four players had 9 or more rebounds 12/30/06 vs. Seton Hall, Cummard 12, Plaisted 9 Young 9, Ainge 9

Two players fouled out12/29/18at Mississippi StateNick Emery, Luke Worthington

Three or more players fouled out 12/01/18 at Weber State Yoeli Childs, TJ Haws, Connor Harding

A BYU player received a technical/flagrant foul 01/12/19 vs. Santa Clara, Yoeli Childs

An opponent player received a technical/flagrant foul 12/29/18 at Mississippi State

A BYU coach received a technical foul 12/29/18 at Mississippi State, Tim LaComb (assistant head coach)

An opponent coach received a technical foul 11/15/17 at Princeton, Mitch Henderson

A BYU player ejected from a game 12/02/15 at Utah, Nick Emery (flagrant 2 foul)

An opponent player ejected from a game 02/01/14 vs. Saint Mary's, Garrett Jackson (flagrant 2 foul)

A coach ejected from the game 11/15/17 at Princeton Princeton coach Mitch Henderson (2 technical fouls)

AT LEAST two players scored 20+ points 01/17/19 at Pepperdine, Haws 34, Childs 20

Three players scored 20+ points 01/09/16 vs. San Francisco, Fischer 25, Emery 21, Seljaas 20

Four players scored 20+ points 01/13/79 vs. New Mexico, D. Ainge-27, Scott Runia-25, Devin Durrant-20, Alan Taylor-20

Two players scored 25+ points 03/05/18 vs. Saint Mary's, Childs 33, Bryant 25

A player scored 30+ points 01/17/19 at Pepperdine, TJ Haws 34

A player scored 40+ points 12/23/15 vs. New Mexico, Chase Fischer 41

A player attempted 20 or more field goals 01/24/19 vs. Saint Mary's, Yoeli Childs 24

A player had 5 or more steals 12/08/18 vs. Utah, Zac Seljaas 5

A player had 5 or more blocks 01/18/18 vs. LMU, Yoeli Childs 5

A player had double-digit assists 03/18/16 vs. Virginia Tech, Kyle Collinsworth 10

A player made double-digit free throws 01/17/19 at Pepperdine, TJ Haws (18-22)

A player shot 100% at the free throw line (min. 8 atts) 12/05/18 vs. Utah State, Yoeli Childs (8-8)

A player shot 100% from the floor (min. 5 atts) 12/21/17 vs. Idaho State, Payton Dastrup (5-5)

A player shot 100% on threes (min. 3 atts) 01/19/19 at San Francisco, McKay Cannon (3-3) Did not make a 3-point field goal 03/08/14 vs. Loyola Marymount (0-12) W

BYU had six or fewer turnovers 01/24/19 vs. Saint Mary's, 2 W

BYU committed 25-plus turnovers 12/15/07 vs. Pepperdine, 29 W

BYU committed 11 or less team fouls in a game 12/09/17 vs. Weber State, 11 W

BYU scored 90 points 01/03/19 at Pacific, 90 W

BYU scored 100 points 12/01/18 at Weber State, 103 L

 BYU scored 110 points

 02/11/16
 at San Francisco, 114 W

 BYU scored less than 50 points in a game

 1/15/08
 at UNLV 41-70 L

Held opponent to less than 50 points in a game 12/28/17 vs. Portland 69-45 W

BYU scored less than 40 points in a game 2/21/05 at Air Force 39-70 L

Held opponent to less than 40 points in a game 02/20/16 $\,$ vs. San Diego 91-33 W

Shot 60% from the field 01/13/18 at Santa Clara (.615) 32-52

Opponent shot 60% from the field 12/22/05 at Utah State (.600) 36-60

Shot 70% from the field in a half 01/27/18 vs. Pacific (.750) 15-20

Did not miss a 2-point FG attempt in a half 02/23/04 vs. Air Force, 13-13 inside the arc, (14-17, .824 overall)

Shot less than 30% from the field 02/21/05 at Air Force, (.280), 14-50

Shot 100% from the free throw line 11/26/11 vs. Wisconsin (11-11)

Shot 90% from the free throw line (at least 10 attempts) 2/17/18 at San Diego, (.905), 19-21

Shot less than 50% from the free throw line 11/16/15~ at Long Beach State, (.381), 8-21 $\,$

Shot 60% on 3-pointers 02/11/16 at San Francisco (.630), 17-27

Shot 70% on 3-pointers 12/11/13 vs. Prairie View A&M (.714), 10-14

Opponent scored less than 20 points in the 1st half 02/20/16 vs. San Diego, 11 (39-11, 91-33 W)

Opponent scored less than 20 points in the 2nd half 01/10/13 vs. Pepperdine, 16 (46-16, 76-51 W)

BYU scored less than 20 points in the 1st half 02/21/05 at Air Force, 13 (BYU trailed 13-37)

BYU scored less than 20 points in the 2nd half 01/15/00 vs. Utah, 19

Opponent scored 50 or more points in a half 1/31/19 vs. Gonzaga, 52, 2nd half

BYU scored 50 or more points in the first half 12/05/18 vs. Utah State, 53

BYU scored 50 or more points in the second half 12/15/18 vs. UNLV, 53

BYU scored 60 or more points in the first half 11/25/14 vs. Chaminade, 66

BYU scored 60 or more points in the second half 11/21/17 vs. Niagara, 64

Won by 60 or more points (largest margin ever) 12/22/06 vs. W. Oregon (62) 102-40

Won by 50 or more points 02/20/16 vs. San Diego (58) 91-33

Won by 40 or more points 02/20/16 vs. San Diego (58) 91-33

Won by 30 or more points 11/17/18 vs. Alabama A&M (31) 91-60

Won by 25 or more points 11/21/18 vs. Rice (27) 105-78

Lost by 35-plus points 11/22/04 vs. North Carolina (36) 86-50

#BYUhoops

Lost by 30-plus points 01/31/19 vs. Gonzaga (30) 63-93

Lost by 25-plus points 01/15/08 at UNLV (29) 70-41

Played an overtime game 12/15/18 vs. UNLV, 90-92 L (OT)

Won in single overtime 02/15/18 at Pepperdine, 75-70 W (OT)

Lost in overtime 11/28/18 at Illinois State, 89-92 L (OT)

Played a double OT game 11/24/14 vs. San Diego State, 87-92 L (20T)

Played a triple OT game 01/23/14 at Portland, 114-110 L (30T)

Won 15-straight games 2009-10 (15)

Won 10-straight games 2010-11 (10)

Lost 3-straight games 2018-19 vs. vs. UNLV, @ San Diego State, @ Mississippi State

THE LAST TIME

Lost 4-straight games 2013-14 @ Utah, @ Oregon, @ LMU, @ Pepperdine

Lost 5-straight games 2004-05 @ UNM, @ AFA, @ Utah, UNLV, vs. UNM (at MWC)

Lost 9-straight games 1997-98

Lost 10-straight games 1996-97 (21) - school record

Played an NCAA tournament game 03/20/14 vs. Oregon-NCAA 2nd Round, 68-87

Won an NCAA tournament game 03/13/12 vs. Iona-NCAA 1st Round, 78-72

Won two NCAA tournament games1980-81Princeton 60-51, UCLA 78-55, Notre Dame
51-50, then lost to Virginia 60-742010-11Wofford 74-66, Gonzaga 89-67

Won three NCAA Tournament games 1980-81 Princeton 60-51, UCLA 78-55, Notre Dame 51-50, then lost to Virginia 60-74

Played in the NIT 03/15/17 vs. UT Arlington, 89-105 L

Won an NIT game 03/22/16 vs. Creighton, 88-82 W

Won two NIT games 2015-16 UAB 97-79, Virginia Tech 80-77, Creighton 88-82

Won three NIT games 2015-16 Advanced to NIT semifinals 2012-13 Advanced to NIT semifinals 1965-66 NIT CHAMPIONS 1950-51 NIT CHAMPIONS

Won a conference tournament 2000-01

Won a regular season conference title 2010-11

Won a conference regular season outright 2007-08

Defeated a ranked team 03/05/18 vs. Saint Mary's (20/22), 85-72

Defeated a ranked team at home 02/04/16 vs. Saint Mary's (rv/25), 70-59

Defeated a ranked team on the road 02/25/17 at Gonzaga (1/1), 79-71

Was ranked in the top 25 AP Poll 03/14/11 Ranked 10th

 Was ranked in the top 25 Coaches Poll

 03/29/11
 Ranked 13th

 Finished season ranked in the top 25 polls

 2010-11
 10th (AP), 13th (Coaches)

25

Official Basketball Box Score -- Game Totals -- Final Statistics 11/06/18 8:06 p.m. at Reno, Nevada (Lawlor Events Center)

		Total	3-Ptr		Rebo								
## Player		FG-FGA	FG-FGA	FT-FTA	Off D	ef Tot		TP	A			Stl	Min
23 Childs,Yoeli	f	7-15	0-1	2-2		9 12	5	16	3	0	0	0	26
33 Nixon,Dalton 00 Hardnett,Jashire	f	2-5 6-15	0-2	0-0		1 1 4 4	5	4	1	1	0	1	17 27
02 Seljaas,Zac	g	3-6	2-5	0-0		5 5	3	8	0	0	1	0	24
30 Haws,TJ	g	2-9	1-5	0-0	1	3 4	2	5	5	5	0	2	32
D1 Bergersen,Rylan		1-4	1-3	3-5		1 1	0	6	0	0	0	1	13
24 Cannon,McKay		1-6	1-6	0-0		1 1	1	3	2	0	0	0	20
25 Baxter,Gavin		2-2	0-0	0-1		2 4		4	1	0	1	0	15 4
40 Lee,Kolby 41 Worthington,Luke		0-1	0-0	0-0	1	1 2 2 2		0	1	0	0	0	3
44 Harding,Connor		1-5	0-4	3-5	0	3 3	1	5	1	0	2	0	19
Team					2	3 5				1			
Totals		26-69	6-31	12-19	93	5 44	27	70	17	8	4	4	200
FG % 1st Half: 11-35 31.4%		half: 15	-34 44.:		me: 26-		7.7%					De	eadba
3FG % 1st Half: 3-16 18.89 FT % 1st Half: 9-13 69.29			-15 20.0 8-6 50.0		me: 6- me: 12-		9.4% 3.2%					Re	boun 3
Nevada 86 • 1-0		Total	3-Ptr		Rebo	unds							
## Player				FT-FTA		ef Tot		TP	Α	TO		Stl	Min
00 THURMAN, Tre'Shawr		1-2	1-1	2-2	2	7 9	5	5	0	2	0	1	21
15 PORTER, Trey 24 CAROLINE, Jordan	f	3-7	0-0	3-6		4 7	1	9 25	0	1	3	0	22
24 CAROLINE, Jordan 10 MARTIN, Caleb	f	8-16 4-13	0-1 3-9	9-14		2 16 3 3	2	25	2	0	0	1	38 24
11 MARTIN, Cody	g	0-4	0-2	0-0		6 7	3	0	11	2	1	1	29
12 HENSON, Corey	5	2-6	0-3	2-2	0	0 0	3	6	2	0	0	0	25
5 ZOUZOUA, Nisré		2-7	1-5	0-0		1 1	1	5	0	1	0	0	12
BROWN, Jordan		1-2	0-0	1-2		0 0	1	3	1	1	0	0	5
22 JOHNSON, Jazz		4-9	3-7	1-1	0	22 23	0	12	1	0	0	0	24
Team Totals		25-66	8-28	28-39	-	7 48	20	86	19	8	4	4	200
FG % 1st Half: 10-37 27.0%			-29 51.3		me: 25.		7.9%	201		3			eadb
3FG % 1st Half: 1-12 8.39 FT % 1st Half: 1-12 61.99	% 2nc	I half: 7	-16 43.8	8% Gar	me: 8-	28 28	8.6%						bour 6,1
Officials: David Hall, Mike Reed	, Larry	Spauldin		Jo Gdi	me: 28-	./ رد	70						.,-
echnical fouls: BYU-None. Nev attendance: 11094	/ada-No	one.											
Score by periods	1st 34		otal 70										
Nevada	34		36										
			- .										
		e Gar	ne Tota	als Fi	nal St	atisti	cs						
Northwestern St. vs BY	U					atisti	cs						
Northwestern St. vs BY L1/13/18 7:00 pm at P	'U Provo,						cs						
Northwestern St. vs BY L1/13/18 7:00 pm at P Northwestern St. 57 • ## Player	'U Provo,	, Utah, Total FG-FGA	Marrio	tt Cente	Rebou Off De	unds ef Tot	PF	TP		то			Min
Northwestern St. vs BY L1/13/18 7:00 pm at P Northwestern St. 57 • ## Player 20 Ishmael Lane	'U Provo,	Total FG-FGA 7-18	3-Ptr FG-FGA 1-3	FT-FTA 3-4	Rebou Off De	unds ef Tot 5 7	PF 2	18	3	2	0	1	25
Northwestern St. vs BY 11/13/18 7:00 pm at P Northwestern St. 57 • ## Player 20 Ishmael Lane 23 Darian Dixon	rU Provo, 4-8 f	Total FG-FGA 7-18 1-10	3-Ptr FG-FGA 1-3 1-2	FT-FTA 3-4 0-0	Rebou Off De 1	unds ef Tot 5 7 1 2	PF 2 4	18 3	3 0	2 1	0 1	1 1	25 21
Northwestern St. vs BY L1/13/18 7:00 pm at P Northwestern St. 57 • Player 20 Ishmael Lane 23 Darian Dixon 0 C. J. Jones	4-8	Total FG-FGA 7-18 1-10 1-4	3-Ptr FG-FGA 1-3 1-2 0-2	FT-FTA 3-4 0-0 0-0	Rebou Off De 1	unds ef Tot 5 7 1 2 0 0	PF 2 4 2	18 3 2	3 0 1	2 1 0	0 1 0	1 1 2	25 21 26
Northwestern St. vs BY 11/13/18 7:00 pm at P Northwestern St. 57 • Player Ishmael Lane Ishmael Lane Darian Dixon O. C. J. Jones I LaTerrance Reed	7 U Provo, 4-8 f f g g	Total FG-FGA 7-18 1-10 1-4 1-6	3-Ptr FG-FGA 1-3 1-2 0-2 0-2	FT-FTA 3-4 0-0 0-0 2-2	Rebou Off De 1 0 1 0	unds ef Tot 5 7 1 2 0 0 1 2	PF 2 4 2 3	18 3 2 4	3 0 1	2 1 0 1	0 1 0 0	1 1 2 0	25 21 26 18
Northwestern St. vs BY L1/13/18 7:00 pm at P Northwestern St. 57 • Player Ishmael Lane Ishmael L	4-8	Total FG-FGA 7-18 1-10 1-4 1-6 0-1	3-Ptr FG-FGA 1-3 1-2 0-2 0-2 0-2 0-0	FT-FTA 3-4 0-0 0-0 2-2 0-0	Rebou Off De 1 0 1 1 1	unds f Tot 5 7 1 2 0 0 1 2 1 2	PF 2 4 2 3 1	18 3 2 4 0	3 0 1 1 1	2 1 0 1 1	0 1 0 0	1 2 0 0	25 21 26 18 19
Northwestern St. vs BY L1/13/18 7:00 pm at P Northwestern St. 57 • ## Player 20 Ishmael Lane 23 Darian Dixon 06 C. J. Jones 21 LaTerrance Reed 20 Malik Metoyer 33 Alex Comanita	7 U Provo, 4-8 f f g g	Total FG-FGA 7-18 1-10 1-4 1-6	3-Ptr FG-FGA 1-3 1-2 0-2 0-2	FT-FTA 3-4 0-0 0-0 2-2	Rebou Off De 1 0 1 1 1 1 0	unds ef Tot 5 7 1 2 0 0 1 2	PF 2 4 2 3 1 1	18 3 2 4 0 3	3 0 1	2 1 0 1	0 1 0 0 0	1 2 0 0 0	25 21 26 18
Northwestern St. vs BY L1/13/18 7:00 pm at P Northwestern St. 57 • ** Player 20 Ishmael Lane 23 Darian Dixon 20 C. J. Jones 21 LaTerrance Reed 23 Alex Comanita 21 John Norvel	7 U Provo, 4-8 f f g g	Total FG-FGA 7-18 1-10 1-4 1-6 0-1 1-2	3-Ptr FG-FGA 1-3 1-2 0-2 0-2 0-0 1-1	FT-FTA 3-4 0-0 0-0 2-2 0-0 0-0	Rebou Off De 1 0 1 1 1 1 0 1 1	11111111111111111111111111111111111111	PF 2 4 2 3 1	18 3 2 4 0	3 0 1 1 1 0	2 1 0 1 1 2	0 1 0 0	1 1 2 0 0 0 0 2 2	25 21 26 18 19 16
Northwestern St. vs BY L1/13/18 7:00 pm at P Northwestern St. 57 • ## Player 20 Ishmael Lane 23 Darlan Dixon 20 C. J. Jones 21 LaTerrance Reed 20 Malik Metoyer 23 Alex Comanita 22 John Norvel 21 Vontay Ott	7 U Provo, 4-8 f f g g	Total FG-FGA 7-18 1-10 1-4 1-6 0-1 1-2 3-9	3-Ptr FG-FGA 1-3 1-2 0-2 0-2 0-0 1-1 3-6	FT-FTA 3-4 0-0 0-0 2-2 0-0 0-0 4-5	Rebou Off De 1 0 1 1 0 1 2	unds f Tot 5 7 1 2 0 0 1 2 1 2 1 1 3 4 3 5 5 7	PF 2 4 2 3 1 1 3 1 3 3	18 3 2 4 0 3 13	3 0 1 1 1 0 0	2 1 1 1 2 0 0 4	0 1 0 0 0 0 0	1 2 0 0 0 2	25 21 26 18 19 16 25
Northwestern St. vs BY L1/13/18 7:00 pm at P Northwestern St. 57 • Player Ishmael Lane Ishmael	7 U Provo, 4-8 f f g g	Total FG-FGA 7-18 1-10 1-4 1-6 0-1 1-2 3-9 1-7	3-Ptr FG-FGA 1-3 1-2 0-2 0-2 0-0 1-1 3-6 0-3	FT-FTA 3-4 0-0 0-0 2-2 0-0 0-0 4-5 0-0	Rebou Off De 1 0 1 1 0 1 1 0 1 2 1 0 0	unds f Tot 5 7 1 2 0 0 1 2 1 2 1 1 3 4 3 5 6 7 1 1	PF 2 4 2 3 1 1 3 1	18 3 2 4 0 3 13 2	3 0 1 1 0 0 1	2 1 1 2 0 0 4 3	0 1 0 0 0 0 0 1	1 1 2 0 0 0 0 2 2	25 21 26 18 19 16 25 15
Authwestern St. vs BY 1/13/18 7:00 pm at P Northwestern St. 57 • Player Ishmael Lane Ishmael Lane C. J. Jones LaTerrance Reed Malik Metoyer Alex Comanita LaTerrance Reed Malik Metoyer John Norvel Larry Ott Larry Owens S Dalin Williams Team	4-8	Total FG-FGA 7-18 1-10 1-4 1-6 0-1 1-2 3-9 1-7 5-7 0-0	3-Ptr FG-FGA 1-3 1-2 0-2 0-2 0-0 1-1 3-6 0-3 0-0 0-0	FT-FTA 3-4 0-0 0-0 2-2 0-0 0-0 4-5 0-0 2-4 0-0	Rebou Off De 1 0 1 0 1 1 0 1 2 1 0 1 0 1 0 1 0 1 0 1 0 1 0 1 0 1 0 1 0 1 0 1 0 1 0 1 0 0 1 0 0 1 0 0 1 0 0 1 0 0 0 1 0 0 0 0 0 0 0 0 0 0 0 0 0	unds <u>ef Tot</u> 6 7 1 2 0 0 1 2 1 1 3 4 3 5 6 7 1 1 0 1	PF 2 4 2 3 1 1 3 1 3 2	18 3 2 4 0 3 13 2 12 0	3 0 1 1 0 0 1 0 0	2 1 0 1 2 0 0 4 3 1	0 1 0 0 0 0 1 0 0	1 1 2 0 0 0 2 2 0 0 0	25 21 26 18 19 16 25 15 21 14
Northwestern St. vs BY L1/13/18 7:00 pm at P Northwestern St. 57 • Player Ishmael Lane Shmael Lane Shma	4-8 f f g g	Total FG-FGA 7-18 1-10 1-4 1-6 0-1 1-2 3-9 1-7 5-7 0-0 20-64	3-Ptr FG-FGA 1-3 1-2 0-2 0-0 1-1 3-6 0-0 0-0 0-0 0-0 6-19	FT-FTA 3-4 0-0 0-2 0-0 0-0 4-5 0-0 2-4 0-0 11-15	Rebou Off De 1 0 1 1 0 1 2 1 0 1 0 1 0 1 0 1 0 0 1 0 0 1 0 0 1 0 0 1 0 0 1 0 0 0 0 1 0	Inds If Tot 5 7 1 2 0 0 1 2 1 2 1 1 3 4 3 5 5 7 1 1 0 1 3 32	PF 2 4 2 3 1 1 3 1 3 2 22	18 3 2 4 0 3 13 2 12	3 0 1 1 0 0 1 0 0	2 1 1 2 0 0 4 3	0 1 0 0 0 0 1 0	1 1 2 0 0 2 2 0 0 0 8 2	25 21 26 18 19 16 25 15 21 14
Northwestern St. vs BY L1/13/18 7:00 pm at P Northwestern St. 57 • Experimental and the second State of the second second State of the second second second State of the second second second second State of the second second second second second State of the second sec	4-8 f f g g g g 2 2 nd 6 2nd	Total <u>FG-FGA</u> 7-18 1-10 1-4 1-6 0-1 1-2 3-9 1-7 5-7 0-0 20-64 half: 10	3-Ptr FG-FGA 1-3 1-2 0-2 0-2 0-0 1-1 3-6 0-3 0-0 0-0 6-19 -33 30.3 11 27.3	FT-FTA 3-4 0-0 0-0 0-0 0-0 2-2 0-0 2-2 0-0 11-15 1% Gam % Gam	Rebot Off De 1 0 1 1 1 1 1	Inds If Tot 5 7 1 2 1 2 1 2 1 2 1 1 3 5 5 7 1 1 3 3 3 32 64 31	PF 2 4 2 3 1 1 3 1 3 2 22 .3% .6%	18 3 2 4 0 3 13 2 12 0	3 0 1 1 0 0 1 0 0	2 1 0 1 2 0 0 4 3 1	0 1 0 0 0 0 1 0 0	1 1 2 0 0 2 2 0 0 0 8 2 Deal Reb	25 21 26 18 19 16 25 15 21 14 200 adba
Austic St. vs. BY 11/13/18 7:00 pm at P Northwestern St. 57 • ## Player 20 Ishmael Lane 23 Darian Dixon 20 C. J. Jones 21 LaTerrance Reed 20 Maila Metoyer 23 Alex Comanita 22 John Norvel 21 Vontay Ott 25 Dalin Williams Team Totals FG % 1st Half: 10-31 32.3% FT % 1st Half: 2-3 66.7%	4-8 f f g g g g 2 2 nd 6 2nd	Total FG-FGA 7-18 1-10 1-4 1-6 0-1 1-2 3-9 1-7 5-7 0-0 20-64 half: 10 half: 3- half: 9-	3-Ptr FG-FGA 1-3 1-2 0-2 0-2 0-0 1-1 3-6 0-0 0-0 0-0 0-0 6-19 -33 30.3 11 27.50	FT-FTA 3-4 0-0 0-0 0-0 0-0 2-2 0-0 2-2 0-0 11-15 1% Gam % Gam	Rebou Off De 1 0 1 0 1 0 1 0 1 0 1 0 1 0 1 0	unds ff Tot 6 7 1 2 0 0 1 2 1 2 1 2 1 2 1 3 3 5 5 7 1 1 0 1 1 3 3 2 64 31 9 31 15 73	PF 2 4 2 3 1 1 3 1 3 2 22 .3% .6%	18 3 2 4 0 3 13 2 12 0	3 0 1 1 0 0 1 0 0	2 1 0 1 2 0 0 4 3 1	0 1 0 0 0 0 1 0 0	1 1 2 0 0 2 2 0 0 0 8 2 Deal Reb	25 21 26 18 19 16 25 15 21 14 200 adba
Avrthwestern St. vs BY L1/13/18 7:00 pm at P Northwestern St. 57 • Player 15 Ishmael Lane 20 Darian Dixon 20 C. J. Jones 21 LaTerrance Reed 20 Malik Metoyer 23 Alex Comanita 24 John Norvel 25 Dalin Williams Team Totals FG % 1st Half: 10-31 32.3% 37G % 1st Half: 10-31 32.5% FT % 1st Half: 2-3 66.7% BYU 82 • 8-5	4-8 f f g g g g 2 2 nd 6 2nd	Total FG-FGA 7-18 1-10 1-4 1-6 0-1 1-2 3-9 1-7 5-7 0-0 20-64 half: 10 half: 10 half: 9- Total	3-Ptr FG-FGA 1-3 1-2 0-2 0-0 1-1 3-6 0-0 6-19 -33 12 75.0 3-Ptr	FT-FTA 3-4 0-0 0-0 2-2 0-0 0-0 4-5 0-0 2-4 0-0 11-15 1% Gam	Rebou Off De 1 1 0 1 0 1 0 1 0 1 0 1 0 1 0 1 0 1 0 1 0 1 0 1 0 1 0 1 0 1 0 1 0 1 0 1 0 1 0 1 0 0 0 1 0 0 0 1 0 0 0 0 1 0 0 0 0 0 0 0 0 0 0 0 0 0	unds ff Tot f 7 1 2 0 0 1 2 1 2 1 1 1 2 1 1 1 2 1 2 1 2	PF 2 4 2 3 1 1 3 1 3 2 22 3% .6% .3%	18 3 2 4 0 3 13 2 12 0 57	3 0 1 1 1 0 0 1 0 0 7	2 1 0 1 2 0 0 4 3 1 15	0 1 0 0 0 0 1 0 0 2	1 1 2 0 0 0 2 2 2 0 0 0 0 8 2 2 0 0 0 0 0 0	25 21 26 18 19 16 25 15 21 14 200 adba aounc 4,2
Northwestern St. vs BY L1/13/18 7:00 pm at P Northwestern St. 57 • ## Player 20 Ishmael Lane 23 20 arian Dixon 00 C. J. Jones 11 LaTerrance Reed 10 Malik Metoyer 03 Alex Comanita 12 John Norvel 12 Vontay Ott 23 Larry Owens 25 Dalin Williams Totals FG % 1st Half: 10-31 32.3% FT % 1st Half: 2-3 66.7% BYU 82 • 8-5 ## Player	4-8 f f g g g g 2 2 nd 6 2nd	Total FG-FGA 7-18 1-10 1-4 1-6 0-1 1-2 3-9 1-7 5-7 0-0 20-64 half: 10 half: 3- half: 9- Total FG-FGA	Marriod 3-Ptr FG-FGA 1-3 1-2 0-2 0-2 0-2 0-2 0-1 1-3 -3 -3 0-0 0-0 6-19 -33 30.3 11 27.5 0 3-Ptr FG-FGA	FT-FTA 3-4 0-0 2-2 0-0 2-2 0-0 4-5 0-0 2-4 0-0 11-15 1% Gan % Gan % Gan	Rebot Off De 1 1 1 1 0 1 1 1 0 1 1 1 0 1 1 1 0 1 1 1 0 0 1 1 9 2 1 1 0 0 1 1 9 2 2 1 1 0 0 1 1 0 0 1 1 1 0 0 0 1 1 1 0 0 0 1 1 1 0 0 0 1 1 0 0 0 1 1 0 0 0 1 0 0 0 1 0 0 0 1 0 0 0 1 0 0 0 1 0 0 0 0	unds <u>ff Tot</u> <u>f6 7</u> 1 2 1 2 1 1 2 1 1 2 1 1 3 4 5 5 7 1 1 0 1 1 3 3 32 64 31 15 73 unds <u>ff Tot</u>	PF 2 4 2 3 1 1 3 1 3 2 22 .3% .6%	18 3 2 4 0 3 13 2 12 0 57	3 0 1 1 0 0 1 0 0 7 7	2 1 0 1 2 0 0 4 3 1	0 1 0 0 0 1 0 0 0 2 8	1 1 2 0 0 0 2 2 0 0 0 8 2 2 0 0 0 0 Exercised State of the second st	25 21 26 18 19 16 25 15 21 14 200 adbai 000ncd 4,2 Min
Jorthwestern St. vs BY L1/13/18 7:00 pm at P Northwestern St. 57 • *** Player 20 Ishmael Lane 23 Darian Dixon 20 C. J. Jones 10 LaTerrance Reed 20 Malik Metoyer 23 Alex Comanita 21 John Norvel 22 Uarry Owens 25 Dalin Williams Team Totals FG % 1st Half: 10-31 32.3% FG % 1st Half: 12-3 66.7% BYU 82 • 8-5 *** Player 23 CHILDS, Yoeli	'U 'rovo, 4-8 f f f g g g g g g g g g g g g g	Total FG-FGA 7-18 1-10 1-4 1-6 0-1 1-2 3-9 1-7 5-7 0-0 20-64 half: 10 half: 10 half: 9- Total	3-Ptr FG-FGA 1-3 1-2 0-2 0-0 1-1 3-6 0-0 6-19 -33 12 75.0 3-Ptr	FT-FTA 3-4 0-0 0-0 2-2 0-0 0-0 4-5 0-0 2-4 0-0 11-15 1% Gam	Rebot Off Dec 1 0 1 1 1 1 1 <td< td=""><td>unds <u>ff Tot</u> <u>f6 7</u> 1 2 1 2 1 1 2 1 1 2 1 1 3 4 5 5 7 1 1 0 1 1 3 3 32 64 31 15 73 unds <u>ff Tot</u></td><td>PF 2 4 2 3 1 1 3 1 3 2 22 .3% .6% .3%</td><td>18 3 2 4 0 3 13 2 12 0 57</td><td>3 0 1 1 1 0 0 1 0 0 7</td><td>2 1 0 1 1 2 0 0 4 3 1 15</td><td>0 1 0 0 0 0 1 0 0 2</td><td>1 1 2 0 0 0 2 2 2 0 0 0 0 8 2 2 0 0 0 0 0 0</td><td>25 21 26 18 19 16 25 15 21 14 200 adbaa 4,2</td></td<>	unds <u>ff Tot</u> <u>f6 7</u> 1 2 1 2 1 1 2 1 1 2 1 1 3 4 5 5 7 1 1 0 1 1 3 3 32 64 31 15 73 unds <u>ff Tot</u>	PF 2 4 2 3 1 1 3 1 3 2 22 .3% .6% .3%	18 3 2 4 0 3 13 2 12 0 57	3 0 1 1 1 0 0 1 0 0 7	2 1 0 1 1 2 0 0 4 3 1 15	0 1 0 0 0 0 1 0 0 2	1 1 2 0 0 0 2 2 2 0 0 0 0 8 2 2 0 0 0 0 0 0	25 21 26 18 19 16 25 15 21 14 200 adbaa 4,2
Jorthwestern St. vs BY L1/13/18 7:00 pm at P Northwestern St. 57 • *** 10 Ishmael Lane 12 Darian Dixon 00 12 Darian Dixon 01 12 Darian Dixon 02 12 Darian Dixon 03 12 14 12 14 12 14 12 14 12 14 14 14 15 12 15 16 17 18 18 17 18 18 18 19 10 10 11 12 13 14 14 14 15<	'U rovo , 4-8 f f g g g g g g g g g g g g g	Utah, Total <u>FG-FGA</u> 7-18 1-10 1-4 1-6 0-1 1-2 3-9 1-7 5-7 0-0 20-64 half: 10 half: 3 half: 9 Total <u>FG-FGA</u> 7-13 5-9 2-5	3-Ptr FG-FGA 1-3 1-2 0-2 0-2 0-1 3-6 0-0 6-19 -33 12 12 12 12 3-Ptr FG-FGA 0-1 1-2 3-Ptr FG-FGA 0-1 1-3	FT-FTA 3-4 0-0 2-2 0-0 0-0 2-2 0-0 0-0 2-4 0-0 2-4 0-0 11-15 1% Gam % Gam FT-FTA 4-6 4-4	Rebot Off De 1 1 1 1 1 1 1 1 1 1 1 1 1 2 1 1 0 1 1 2 1 0 9 2: ne: 20- ne: 6-1 1 0 0 1 1 0 1 0 1 1 1 1	unds <u>ff Tot</u> 5 7 1 2 1 2 1 2 1 2 1 2 1 3 3 5 5 7 1 1 1 3 3 32 64 31 1 3 3 32 64 31 1 5 73 1 1 3 32 64 31 1 5 7 1 1 2 2 1 2 1 2 1 2 1 2 1 2 1	PF 2 4 2 3 1 1 3 1 3 2 22 3% 6% .3% 9 F 4 4 0	18 3 2 4 0 3 3 2 12 0 57 57 57	3 0 1 1 1 0 0 0 1 0 0 7 7 7 8 4 3 1 3	2 1 0 1 2 0 4 3 1 15 7 7 0 2 0 4	0 1 0 0 0 0 1 0 0 2 Blk 2 1 0	1 1 2 0 0 0 2 2 0 0 0 0 0 0 0 0 0 0 0 0 0	25 21 26 18 19 16 25 15 21 14 200 adbaa 4,2 Min 28 19 22
Austhwestern St. vs BY L1/13/18 7:00 pm at P Northwestern St. 57 • *** Player 20 Ishmael Lane 23 Darian Dixon 20. C. J. Jones 21 LaTerrance Reed 20 Maik Metoyer 23 Alex Comanita 21 John Norvel 22 John Norvel 23 Ovatay Ott 25 Dalin Williams Team Totals FG % 1st Half: 10-31 76 % 1st Half: 2-3 77 % 1st Half: 2-3 78 YU 82 e 8-5 *** 78 Player 32 CHILDS, Yoeli 30 NIXON, Dalton 70 HARDNETT, Jahshire 2 SELJAKS, Zac	'U rovo , 4-8 f f g g g g g g g g g g g g g	Total FG-FGA 7-18 1-10 1-4 1-2 3-9 0-0 1-7 5-7 0-0 20-64 half: 10 5-7 half: 3-3 half: 3-3 half: 3-3 half: 3-2 half: 10 FG-FGA 5-9 2-5 2-5 2-5	3-Ptr FG-FGA 1-3 1-2 0-2 0-2 0-2 0-1 3-61 0-3 0-0 0-11 3-61 27.57 3-9tr FG-FGA 1-3 2-5	FT-FTA 3-4 0-0 0-0 0-0 0-0 0-0 0-0 11-15 1% Gan FT-FTA 4-6 4-4 2-2	Reboi 0ff De 1 1 1 1 1 1 1 1 1 1 1 0 1 1 0 1 1 0 1 1 1 1 1 1 1 1 1 1 1 1 1	Inds If Tot 5 7 2 0 0 1 2 1 1 1 1 3 4 3 5 5 7 1 1 1 1 3 4 1 1 1 1 3 3 4 1 1 1 1 3 3 4 1 1 1 1 3 3 4 1 1 1 1 3 4 1 1 1 1 3 3 4 1 1 1 1 1 1 3 3 4 1 1 1 1 1 1 3 3 4 1 1 1 1 1 1 1 1 1 1 1 1 1 1	PF 2 4 2 3 1 1 3 1 3 2 22 .3% .6% .3% PF 4 4 0 0	18 3 2 4 0 3 13 2 12 0 57 57 57	3 0 1 1 0 0 0 0 7 7 7 8 4 3 1 3 2	2 1 0 1 2 0 0 4 3 1 15 TO 2 0 4 2	0 1 0 0 0 0 1 0 0 2 Blk 2 1 0 0	1 1 2 0 0 0 2 2 0 0 0 0 0 2 2 0 0 0 0 0 0 0 0 0 0 0 0 0	25 21 26 18 19 16 25 15 21 14 200 adbaa 4,2 Min 28 19 22 22
Austhwestern St. vs BY 11/13/18 7:00 pm at P Northwestern St. 57 • ## Player 10 Ishmael Lane 23 Darian Dixon 20 C. J. Jones 21 LaTerance Reed 20 Maila Metoyer 23 Alex Comanita 22 John Norvel 21 Vontay Ott 22 Larry Owens 25 Dalin Williams Team Totals FG % 1st Half: 10-31 32.39 FT % 1st Half: 2-3 66.79 BYU 82 • 8-5 ## Player 23 MIXON, Dalton MARDNETT, Jahshire 22 SELJAAS, Zac 91 HAVS, TJ	'U 'rovo, 4-8 f f f g g g g g g g g g g g g f f f f f f f f f f f f f	Utah, Total FG-FGA 7-18 1-10 1-4 1-6 0-1 1-7 3-9 1-7 5-7 0 20-64 half: 10 1-7 5-7 0 20-64 half: 9 Total FG-FGA 7-13 5-7-3 2-5 5-8	3-Ptr FG-FGA 1-3 1-2 0-2 0-2 0-11 3-6 0-3 0-0 0-11 3-6 9-3 30.0 0-0 3-11 275.0 3-Ptr FG-FGA 0-1 1-3 2-5 2-4	FT-FTA 3-4 0-0 0-2 0-0 2-2 0-0 2-2 0-0 2-2 0-0 2-4 4-5 6 6 FT-FTA 4-6 4-7 4-4 4-4 4-4 4-4 4-4 4-2 0-1	Rebot 0 0f De 1 0 0 1 1 0 1 0 0 1 0 0 1 0 0 1 9 2: ne: 20- 0 0 0 0 0 0 0	Inds of Tot	PF 2 4 2 3 1 1 3 1 3 2 22 22 3% .3% PF 4 4 4 0 0 0	18 3 2 4 0 3 13 2 12 0 57 57 57	3 0 1 1 0 0 0 0 7 7 7 8 4	2 1 0 1 2 0 0 4 3 1 15 TO 2 0 4 2 1	0 1 0 0 0 0 1 0 0 2 Blk 2 1 0 0 1 1	1 1 2 0 0 0 2 2 0 0 0 0 2 2 0 0 0 0 0 0 0 0 0 0 0 0 0	25 21 26 18 19 16 25 21 14 200 adba bound 4,2 Min 28 19 22 22 34
Austhwestern St. vs BY L1/13/18 7:00 pm at P Northwestern St. 57 • *** Player 20 21 21 21 21 21 21 21 22 23 24 25 21 24 25 21 24 25 26 26 27 28 29 29 20 21 21 21 22 21 20 21 21 21 21 21 21 20 20 20 21 21 21 20 20 20	20 2000 2000 2000 2000 2000 2000 2000	Utah, Total FG-FGA 1-10 1-4 1-6 0-1 1-7 5-7 0-0 20-64 half: 10 half: 3- half: 9- 7-13 5-9 Total FG-FGA 5-9 7-13 5-9 5-5 5-8 1-1	Americal 3-Ptr FG-FGA 1-3 0-2 0-2 0-0 1-1 3-6 0-0 6-19 -33 30.0 0-0 6-19 -3-75tr 7-5tr 7-5tr 1-1 2-5 2-4 0-0	FT-FTA 3-4 0-0 0-0 0-2 0-0 0-0 0-0 0-0 0-1 11-15 % Gara #T-FTA % Gara #T-FTA 4-6 4-4 2-2 0-1	Rebot 0 ff De 1 0 1 1 1 0 1 1 1 0 1 1 1 0 0 1 1 0 0 9 22: Rebot 0 ff De 5 1 0 0 1 0 0 0 0 1 0 0 1 0 0 0 0	Inds If Tot 6 7 1 2 0 0 1 2 1 1 2 1 1 3 4 3 5 6 7 1 1 0 1 3 32 1 3 3 32 1 1 0 1 1 2 1 2 1 2 1 2 1 2 1 2 1 2 1	PF 2 4 2 3 1 1 3 3 2 22 22 3% 6% .6% .3% 9 F 4 4 4 0 0 0 1	18 3 2 4 0 3 13 2 12 0 57 57 57	3 0 1 1 0 0 1 0 0 7 7 7 8 4 3 1 3 2 4 0	2 1 0 1 1 2 0 4 3 1 15 TO 2 0 4 2 1 1	0 1 0 0 0 0 1 0 0 2 Blk 2 1 0 0 1 0 1 0 1 0 0 0 0 0 0 0 0 0 0 0 0 0	1 1 2 0 0 0 2 2 0 0 0 0 0 2 2 0 0 0 0 0 0 0 0 0 0 0 0 0	25 21 26 18 19 16 25 21 14 200 adba bound 4,2 Min 28 19 22 22 34 7
Northwestern St. vs BY L1/13/18 7:00 pm at P Northwestern St. 57 • *** Player 20 15hmael Lane 23 20 21 22 23 24 25 26 27 28 29 29 20 20 21 20 21 20 21 20 21 21 21 21 21 22 21 21 22 21 22 21 22 21 22 21 22 21 21 22 21 22 21 22 <	20 2000 2000 2000 2000 2000 2000 2000	Utah, Total FG-FGA 1-10 1-4 1-6 0-1 1-7 3-9 0-0 20-64 haff: 10 haff: 3-3 -7 1-7 5-7 0-0 7 1-3 -7 5-7 5-7 5-7 5-7 5-7 5-7 5-7	3-Ptr FG-FGA 1-3 0-2 0-2 0-2 0-1 3-6 0-3 0-3 0-3 3-3 12 75.0 3-Ptr FG-FGA 1-4 1-3 2-5 2-4 0-0 0-1	FT-FTA 3.4 0.0 0.0 0.22 0.0 0.0 0.22 0.0 0.0 0.0 0.0 0.0 11-15 % Gara 6.6 6.7 6.8 6.8 6.9% Gara 6.9%	Rebot 0 0 1 0 1 0 1 1 0 1 1 0 1 1 0 1 1 0 1 0 1 0 1 0 9 2 1 0 0 1 0 0 0 0 0 0	ands of Tot f Tot 0 0 1 2 1 1 2 1 1 2 1 1 3 5 6 7 1 1 3 5 6 7 1 1 9 311 15 73 ands ands af Tot 1 1 1 2 2 2 2 2 2 2 2 3 1 1 2 2 2 5 1 1 0	PF 2 4 2 3 1 1 3 1 3 1 3 2 2 22 .3% .6% .3% PF 4 4 0 0 0 1 0	18 3 2 4 0 3 13 2 12 0 57 57 57 57 8 12 2 0	3 0 1 1 0 0 1 0 0 7 7 7 8 4 3 1 3 2 4 0 0	2 1 0 1 1 2 0 4 3 1 15 7 0 4 2 0 4 2 1 1 0	0 1 0 0 0 0 1 0 0 2 Blk 2 1 0 0 1 0 0 0 1 1 0 0 0 0 0 0 0 0 0 0 0 0 0	1 1 2 0 0 2 2 0 0 0 0 0 0 0 0 0 0 0 0 0	25 21 26 18 19 16 25 15 21 14 200 adba adba 4,2 Min 28 19 22 22 34 7 2
Northwestern St. vs BY L1/13/18 7:00 pm at P Northwestern St. 57 • *** 20 Ishmael Lane 23 20 1 20 1 20 20 20 20 21 22 23 24 25 26 26 27 28 29 20 20 20 20 20 21 20 20 21 20 20 21 21 21 21 21 21 21 22 23 24 25 26 26 27 28 <td>20 2000 2000 2000 2000 2000 2000 2000</td> <td>Utah, Total FG-FGA 1-10 1-4 1-6 0-1 3-9 1-7 0-0 20-64 half: 0.0 Total FG-FGA 7-13 5-9 2-5 2-5 2-5 5-8 1-1 0-0</td> <td>3-Ptr FG-FGA 1-3 0-2 0-0 1-1 3-6 0-3 0-11 1-2 3-Ptr FG-FGA 0-1 1-3 2-5 0-1 1-3 2-5 0-1 1-3 2-5 0-1 1-3 2-5 0-1 0-1 0-2 0-1</td> <td>FT-FTA 3-4 0-0 0-0 0-2 0-0 0-2 0-0 0-1 0-2-2 0-0 0-1 0-2-4 0-0 111-15 5 6 4-6 4-4 4-2 0-1 0-0 0-0 0-0 0-0 0-0 0-0</td> <td>Reboo Off Dec 1 0 1 0 1 0 1 0 1 0 1 0 1 0 1 0 1 0 0 0 0 0 0 0 0 0 0 0</td> <td>unds if Tot 6 7 1 2 1 2 1 2 1 2 1 1 2 1 1 1 1 1 1 2 3 4 1 1 1 1 1 1 1 1 1 1 <tr tr=""></tr></td> <td>PF 2 4 2 3 1 1 3 1 3 1 3 2 2 22 .3% .6% .3% PF 4 4 0 0 0 1 0 0 0</td> <td>18 3 2 4 4 0 3 13 2 12 0 57 57 57 57</td> <td>3 0 1 1 0 0 0 7 7 7 8 4 0 0 0 0</td> <td>2 1 0 1 2 0 0 4 3 1 15 7 5 7 0 4 2 0 4 2 1 1 0 0 0</td> <td>0 1 0 0 0 0 0 1 0 0 2 Blk 2 1 0 0 1 0 0 0 0 0 0 0 0 0 0 0 0 0</td> <td>1 1 2 0 0 2 2 0 0 0 2 2 0 0 0 0 0 0 0 0 0 0 0 0 0</td> <td>25 21 26 18 19 16 25 15 21 14 200 adba adba 4,2 Min 28 19 22 22 34 7 2 4</td>	20 2000 2000 2000 2000 2000 2000 2000	Utah, Total FG-FGA 1-10 1-4 1-6 0-1 3-9 1-7 0-0 20-64 half: 0.0 Total FG-FGA 7-13 5-9 2-5 2-5 2-5 5-8 1-1 0-0	3-Ptr FG-FGA 1-3 0-2 0-0 1-1 3-6 0-3 0-11 1-2 3-Ptr FG-FGA 0-1 1-3 2-5 0-1 1-3 2-5 0-1 1-3 2-5 0-1 1-3 2-5 0-1 0-1 0-2 0-1	FT-FTA 3-4 0-0 0-0 0-2 0-0 0-2 0-0 0-1 0-2-2 0-0 0-1 0-2-4 0-0 111-15 5 6 4-6 4-4 4-2 0-1 0-0 0-0 0-0 0-0 0-0 0-0	Reboo Off Dec 1 0 1 0 1 0 1 0 1 0 1 0 1 0 1 0 1 0 0 0 0 0 0 0 0 0 0 0	unds if Tot 6 7 1 2 1 2 1 2 1 2 1 1 2 1 1 1 1 1 1 2 3 4 1 1 1 1 1 1 1 1 1 1 <tr tr=""></tr>	PF 2 4 2 3 1 1 3 1 3 1 3 2 2 22 .3% .6% .3% PF 4 4 0 0 0 1 0 0 0	18 3 2 4 4 0 3 13 2 12 0 57 57 57 57	3 0 1 1 0 0 0 7 7 7 8 4 0 0 0 0	2 1 0 1 2 0 0 4 3 1 15 7 5 7 0 4 2 0 4 2 1 1 0 0 0	0 1 0 0 0 0 0 1 0 0 2 Blk 2 1 0 0 1 0 0 0 0 0 0 0 0 0 0 0 0 0	1 1 2 0 0 2 2 0 0 0 2 2 0 0 0 0 0 0 0 0 0 0 0 0 0	25 21 26 18 19 16 25 15 21 14 200 adba adba 4,2 Min 28 19 22 22 34 7 2 4
Northwestern St. vs BY L1/13/18 7:00 pm at P Northwestern St. 57 • *** Player 20 Ishmael Lane 23 Darian Dixon 20 C. J. Jones 20 LaTerrance Reed 20 Maik Metoyer 23 Alex Comanita 21 John Norvel 22 Larry Owens 25 Dalin Williams Team Totals FG % 1st Half: 10-31 32.3% SFG % 1st Half: 2-3 66.7% BYU 82 • 8-5 ****	20 2000 2000 2000 2000 2000 2000 2000	Utah, Total FG-FGA 1-10 1-4 1-6 0-1 1-7 3-9 0-0 20-64 haff: 10 haff: 3-3 -7 1-7 5-7 0-0 7 1-3 -7 5-7 5-7 5-7 5-7 5-7 5-7 5-7	3-Ptr FG-FGA 1-3 0-2 0-2 0-2 0-1 3-6 0-3 0-3 0-3 3-3 12 75.0 3-Ptr FG-FGA 1-4 1-3 2-5 2-4 0-0 0-1	FT-FTA 3.4 0.0 0.0 0.22 0.0 0.0 0.22 0.0 0.0 0.0 0.0 0.0 11-15 % Gara 6.6 6.7 6.8 6.8 6.9% Gara 6.9%	Rebot 0 0 1 0 1 0 1 1 0 1 1 0 1 0 1 0 1 0 1 0 0 1 0 0 0 0 0 0 0 0 0 0 0 0	ands of Tot f Tot 0 0 1 2 1 1 2 1 1 2 1 1 3 5 6 7 1 1 3 5 6 7 1 1 9 311 15 73 ands ands af Tot 1 1 1 2 2 2 2 2 2 2 2 3 1 1 2 2 2 5 1 1 0	PF 2 4 2 3 1 1 3 1 3 1 3 2 2 22 .3% .6% .3% PF 4 4 0 0 0 1 0	18 3 2 4 0 3 13 2 12 0 57 57 57 57 8 12 2 0	3 0 1 1 0 0 1 0 0 7 7 7 8 4 3 1 3 2 4 0 0	2 1 0 1 1 2 0 4 3 1 15 TO 2 0 4 4 2 1 1 0	0 1 0 0 0 0 1 0 0 2 Blk 2 1 0 0 1 0 0 0 1 1 0 0 0 0 0 0 0 0 0 0 0 0 0	1 1 2 0 0 2 2 0 0 0 0 0 0 0 0 0 0 0 0 0	25 21 26 18 19 16 25 15 21 14 200 adba adba 4,2 Min 28 19 22 22 34 7 2
Northwestern St. vs BY L1/13/18 7:00 pm at P Northwestern St. 57 • ## Player 20 Ishmael Lane 23 Darlan Dixon 20. C. J. Jones 21 LaTerrance Reed 20 Maila Metoyer 23 Alex Comanita 21 John Norvel 22 Vontay Ott 23 LaTerrance Reed 20 Malik Metoyer 33 Alex Comanita 21 John Norvel 22 Vontay Ott 23 Darlan Haff: 10-31 32.39 3FG % 1st Haff: 10-31 32.39 3FG % 1st Haff: 2-3 66.79 BYU 82 e 8-5 ## Player 23 CHILDS, Yoeli 23 NIXON, Dalton 24 CHNDS, Zac 25 HAJAS, Zac 26 HAWS, TJ 20 BRGERSEN, Rylan 21 MAUGHAN, Taylor 21 TROY, Evan 24 CANNON, McKay 25 BAXTER, Gavin	20 2000 2000 2000 2000 2000 2000 2000	Utah, Total FG-FGA 1-10 1-4 1-10 0-1 1-2 3-9 1-7 5-7 0-0 20-64 half: 10 half: 3-3 half: 9- 2-5 2-5 5-8 5-8 1-1 0-1 0-2 0-2	Americal 3-Ptr FG-FGA 1-3 1-2 0-2 0-1 1-6 0-3 0-1 1-3 2-5 2-4 0-0 0-1 1-3 2-5 2-4 0-0 0-1 0-2	FT-FTA 3.4 0.0 0.0 0.22 0.0 0.0 0.24 0.0 111-15 % Gara %% Gara FT-FTA 4-6 4-4 2-2 0.0 0.0 0.0	Rebot Off De 1 0 1 0 1	unds if Toti 6 7 1 2 1 1 3 3 if Toti 1 1 1 3 3 if Toti 1 1 16 64 31 15 73 if Toti 1 2 2 2 2 1 16 64 31 2 2 2 2 1 1 5 6 1 1 0 2 2 2 1 1 0 1 1 10 1 1 1 1 1 1 1 1 1 1 1 1 1 1 1 1	PF 2 4 2 3 1 1 3 1 3 2 22 .3% .6% .3% PF 4 4 4 0 0 0 1 0 0 1	18 3 2 4 0 3 13 2 12 0 57 57 57 TP 18 5 9 8 12 0 0 0 0 0 0 4 3 13 13 12 0 12 0 12 0 12 0 12 0 12 0 12 12 0 12 12 0 12 12 0 12 12 0 12 12 0 12 12 0 12 12 0 12 12 0 12 12 0 12 12 0 12 12 0 12 12 0 12 12 0 12 12 0 12 12 0 12 12 0 12 12 0 15 15 15 15 15 15 15 15 15 15	3 0 1 1 0 0 0 7 7 7 8 4 0 0 0 1	2 1 0 1 1 2 0 0 4 3 1 1 5 7 7 0 4 2 0 4 2 1 1 0 0 2	0 1 0 0 0 0 1 0 0 0 2 Blk 2 1 0 0 0 1 0 0 0 0 0 0 0 0 0 0 0 0 0	1 1 2 0 0 2 2 0 0 0 0 2 2 0 0 0 0 0 0 0 0 0 0 0 0 0	25 21 26 18 19 16 25 15 15 14 20 00 adbaa 000nco 4,2 34 7 2 4 12 16 25 15 15 15 15 15 15 15 15 15 15 15 15 15
Northwestern St. vs BY L1/13/18 7:00 pm at P Northwestern St. 57 • *** Player 20 15hmael Lane 23 20 20 21 22 23 24 25 26 27 28 29 20 20 21 21 21 20 21 20 21 21 21 21 21 21 21 21 22 23 24 25 25 26 27 28 28 29 20 21 21 22 23 24 <	4-8 f f g g g g g h h h h h h h h h h h h h	Utah, Total FG-FGA 1-10 1-4 1-6 0-1 1-2 20-64 haif: 10 haif: 3- 0-0 20-64 haif: 3- 3-9 1-7 7-13 5-9 2-5 5-8 1-11 0-1 1-7 1-7 1-7 1-7 1-7 1-7 1-7 1	3-Ptr FG-FGA 1-3 0-2 0-2 0-2 0-1 3-60 0-3 0-3 0-3 3-3 12 75.0 3-Ptr FG-FGA 1-4 1-3 2-5 2-4 0-0 0-1 0-2 0-0 0-1 0-2 0-0 0-1 0-2 0-0 0-1 0-2 0-0 0-0	FT-FTA 3-4 0-0 0-0 0-0 0-0 0-0 0-0 0-0 2-2 0-0 0-0 2-4 0-0 111-15 % Gara 64-4 4-4 4-4 4-4 4-4 4-4 0-0 0-0 0-0 0-0 0-0 0-1	Rebot Off De 1 0 1 0 1 0 1 0 1 0 1 0 1 0 1 0 1 0 1 0 1	unds ff Tot 6 7 2 1 2 1 2 1 3 4 3 4 3 4 3 3 1 16 1 1 1 1 2 2 2 2 2 2 2 2 2 2 2 2 2 2 2 2 3	PF 2 4 2 3 1 1 3 3 1 3 3 2 2 2 2 2 2 2 2 3% 6% 3% 9 F F 4 4 4 0 0 0 1 1 0	18 3 2 4 0 3 13 2 12 0 57 57 57 57 57 57 57 57 57 57	3 0 1 1 0 0 0 0 7 7 7 7 7 7 7 7 7 7 7 7 7	2 1 0 0 4 3 1 15 7 0 4 2 0 4 2 1 1 0 0 2 0 0 0 0 0 0 0 0	0 1 0 0 0 0 0 1 0 0 2 Blk 2 1 0 0 0 1 0 0 0 0 4 0 0 0 0 0 0 0 0 0 0 0 0 0	1 1 2 0 0 2 2 0 0 0 2 2 0 0 0 0 0 2 2 0 0 0 0 0 0 0 0 0 0 0 0 0	25 21 26 18 19 16 25 21 21 21 21 20 adbaa 20 adbaa 20 4,2 Min 28 19 22 22 34 7 2 4 12 6 5 10 10 10 4,2 10 25 10 25 10 25 10 25 10 25 10 25 10 25 21 21 20 25 21 21 20 25 21 21 20 25 21 21 25 21 21 25 21 21 20 25 21 21 21 20 25 21 21 21 21 20 25 21 21 20 20 20 20 20 20 20 20 20 20 20 20 20
Northwestern St. vs BY L1/13/18 7:00 pm at P Northwestern St. 57 • *** 20 Ishmael Lane 21 20 Ishmael Lane 22 21 20 21 22 23 24 25 26 27 28 29 20 20 20 20 20 20 20 20 20 21 20 21 20 20 20 20 21 21 22 23 24 25 25 26 27 28 28 28 24	4-8 f f g g g g g h h h h h h h h h h h h h	Utah, Total FG-FGA 1-10 1-4 1-6 0-1 1-7 5-7 0-0 20-64 half: 10 half: 3- half: 3- half: 3- half: 3- 5-7 0-0 20-64 half: 3- 5-7 5-7 5-7 5-5 5-8 1-1 0-1 1-1 1-1 1-2 1-2 1-2 1-2 1-2 1	3-Ptr FG-FGA 1-3 0-2 0-2 0-3 0-0 6-19 -33 0-0 6-19 -33 30.0 0-0 6-19 -3-75tr 7-75tr 0-1 1-3 2-5 2-4 0-0 0-1 1-3 2-5 2-4 0-0 0-1 1-3 2-5 2-4 0-0 0-1 0-2 0-0 0-1 0-2 0-0 0-1 0-2 0-1 0-2 0-1	FT-FTA 3-4 0-0 0-0 0-2 0-0 0-0 0-1 11-15 % Gara %% Gara FT-FTA 4-6 4-4 2-2 0-1 0-5 0-6 Gara 6-7 0-8 0-9 0-1 0-1 0-2 0-1 0-2 0-1 0-2 0-1 0-2 0-1 0-2 0-1 0-2 0-1 0-2 0-1 0-2 0-3 1-2	Rebot 0ff De 1 0 1 0 1	Inds If Tot 5 7 1 2 1 1 2 1 1 1 1 3 4 3 10 11 3 3 11 3 3 11 3 3 11 3 3 11 3 3 11 3 3 12 13 3 14 15 15 16 17 18 19 10 11 12 12 12 13 14	PF 2 4 2 3 1 1 3 1 3 3 4 2 2 2 2 2 2 2 2 3% .3% PF 4 4 0 0 0 1 0 0 1 2 1	18 3 2 4 0 3 13 2 12 0 57 57 57 TP 18 5 9 8 12 0 0 0 0 0 0 4 3 13 13 12 0 12 0 12 0 12 0 12 0 12 0 12 12 0 12 12 0 12 12 0 12 12 0 12 12 0 12 12 0 12 12 0 12 12 0 12 12 0 12 12 0 12 12 0 12 12 0 12 12 0 12 12 0 12 12 0 12 12 0 12 12 0 15 15 15 15 15 15 15 15 15 15	3 0 1 1 0 0 0 1 0 0 7 7 7 8 4 0 0 0 0 1 0 0 0	2 1 0 1 2 0 4 3 1 1 5 7 7 0 4 2 0 4 2 1 1 1 0 0 2 0 0 0 0 0	0 1 0 0 0 0 0 1 0 0 2 Blk 2 1 0 0 1 0 0 1 0 0 0 0 1 0 0 0 0 0 0 0 0 0 0 0 0 0	1 1 2 0 0 0 2 2 0 0 0 2 2 0 0 0 0 0 0 0 0 0 0 0 0 0	25 21 26 18 19 16 25 12 1 14 200 adbaaound 4,2 Min 28 19 22 22 34 7 2 4 12 16 5
Northwestern St. vs BY L1/13/18 7:00 pm at P Northwestern St. 57 • *** Player 20 Ishmael Lane 23 Darian Dixon 20 C. J. Jones 21 LaTerrance Reed 20 Mail Metoyer 23 Alex Comanita 21 John Norvel 22 Larry Owens 25 Dalin Williams Team Totals FG % 1st Half: 10-31 32.39 3FG % 1st Half: 2-3 66.79 BYU 82 • 8-5 *** Player 22 CHILDS, Yoeli 31XIXON, Dalton 0HARDNETT, Jahshire 25 ELJAAS, Zac 20 HAKOS, Taylor 21 TROY, Evan 4CANNON, McKay 25 BAXTER, Gavin 10 LEE, Kolby 40 WORTHINGTON, Luke 41 MADUNG, Connor Team	4-8 f f g g g g g h h h h h h h h h h h h h	Utah, Total FG-FGA 1-10 1-4 1-10 1-1 1-2 0-1 1-7 5-7 1-7 5-7 1-7 5-7 1-7 5-7 1-7 5-7 1-7 5-7 1-7 5-7 5-8 2-5 5-8 1-10 0-1 1-10 1-4 1-10 1-4 1-10 1-4 1-10 1-4 1-10 1-4 1-10 1-4 1-10 1-4 1-10 1-4 1-10 1-4 1-10 1-4 1-10 1-4 1-10 1-4 1-10 1-4 1-10 1-4 1-10 1-4 1-7 1-7 1-7 1-7 1-7 1-7 1-7 1-7	3-Ptr FG-FGA 1-3 1-2 0-2 0-1 1-3 0-0 1-1 0-0 6-19 -33 3-00 6-19 -33 3-94r FG-FGA 0-1 1-2 2-5 2-4 0-0 0-1 1-2 0-0 0-1 1-2 0-1 1-2	FT-FTA 3.4 0.0 0.0 0.2 0.0 0.0 0.2 0.0 0.2 0.0 0.0 0.2 0.0 2.4 0.0 111-15 % Gara 64 4.4 2-2 0.0 0.0 0.0 0.0 0.0 0.0 0.1-15 0.6 0.7 0.8 0.9 0.0 0.0 0.0 0.0 0.1-2 0.0 0.2-3	Reboo Off De 1 0 1 0 1 0 1 0 1 0 1 0 1 0 1 0 1 0 0 0 0 0 0 0 0 0 0 0	Inds of Tot 6 7 1 1 2 1 1 1 3 5 6 7 1 1 3 5 6 7 1 1 3 3 5 6 7 1 1 3 3 3 1 1 2 2 1 1 2 2 1 1 2 2 1 1 2 2 1 1 2 2 1 1 2 2 1 1 2 2 1 1 2 2 1 1 2 2 1 1 2	PF 2 4 2 3 1 1 3 2 2 2 2 2 3 % .6% .3% PF 4 4 4 0 0 0 1 1 0 0 1 2 1 0 2	18 3 2 4 0 3 13 2 12 0 57 57 57 7 7 8 12 9 8 12 2 0 0 0 0 0 13 13 2 12 0 13 13 2 12 0 13 13 2 12 0 13 13 13 13 13 13 13 13 13 13	3 0 1 1 0 0 0 1 0 0 7 7 7 7 7 7 7 7 7 7 7	2 1 0 1 1 2 0 0 4 3 1 15 15 7 0 4 2 0 4 2 1 1 1 0 0 2 0 0 0 3 3	0 1 0 0 0 0 0 1 0 0 2 Blk 2 1 0 0 1 0 0 1 0 0 0 0 0 0 0 0 0 0 0 0 0	1 1 2 0 0 0 2 2 0 0 0 0 0 0 0 0 0 0 0 0 0	25 21 26 18 19 16 25 21 15 21 14 200 adba 25 21 14 200 adba 200 4,2 22 234 7 2 4 12 16 5 10 10 10 10 10 10 10 10 10 10 10 10 10
Northwestern St. vs BY L1/13/18 7:00 pm at P Northwestern St. 57 • ## Player 20 Ishmael Lane 21 Jafna Dixon 00 C. J. Jones 00 LaTerrance Reed 10 Malik Metoyer 03 Alex Comanita 12 John Norvel 21 John Norvel 22 Jarian Dixon 32 Larry Owens 35 Dalin Williams Team Totals FG % 1st Half: 10-31 32.3% FG % 1st Half: 10-31 32.3% FW 182 • 8-5 ## #2 CHILDS, Yoeli 31 XIXON, Dalton HARDNETT, Jahshire 23 ELJAAS, Zac 30 HAWS, TJ 101 BERGERSEN, Rylan 31 MAUGHAN, Taylor 21 TROY, Evan 24 CANNON, McKay 25 BAXTER, Gavin 40 LEE, Kolby 41 WARTHINGTON, Luke 41 HARDING, Connor Team Totals FG % 1st Half: 15-31 48.49	Y UProvo, 4-8 f f g g g g g g g g g g g g g g g g g	Utah, Total FG-FGA 1-10 1-4 -6 0-1 3-9 1-7 5-7 0-0 20-64 half: 10 7-13 5-9 2-5 5-8 1-10 0-1 0-2 0-1 1-3 0-1 1-3 0-1 28-59 4-7 28-59	3-Ptr FG-FGA 1-3 0-2 0-2 0-1 3-6 0-3 30-11 27.3 3-9tr FG-FGA 3-9tr FG-FGA 0-1 1-3 2-5 0-1 1-3 2-5 0-1 1-3 2-5 0-0 0-1 1-3 2-5 0-1 1-3 2-4 0-0 0-1 1-3 2-4 0-0 0-0 0-1 1-2 7-22 -28	FT-FTA 3-4 3-4 -0 0-0 -0 0-2 -2 0-0 -2 11-15 5 5 -0 11-15 6 4-5 6 4-6 4-4 4-2 0-1 0-0 0-0 0-0 0-0 0-0 0-0 0-1 0-0 0-2-3 1-2 11-2 2-3 119-25 % % Gam	Rebot 0ff De 1 0 1 0 1 0 1 0 1 0 1 0 1 0	Inds of Tot 5 7 1 1 3 5 5 7 1 1 3 3 5 7 1 1 3 3 15 7 1 16 64 31 15 73 inds if if Tot 2 2 1 1 2 2 1 2 1 2 1 2 1 2 2 2 2 2 2 2 2 2 2 2 2 2 2 2 2 2 3 1 1 1 1 1 2 2	PF 2 4 2 3 1 1 3 3 1 3 3 2 2 2 2 2 2 2 2 3% 6% .3% 9 F F 4 4 4 0 0 0 1 1 0	18 3 2 4 0 3 13 2 12 0 57 57 57 57 57 57 57 57 57 57	3 0 1 1 0 0 0 1 0 0 7 7 7 7 7 7 7 7 7 7 7	2 1 0 0 4 3 1 15 7 0 4 2 0 4 2 1 1 0 0 2 0 0 0 0 0 0 0 0	0 1 0 0 0 0 0 1 0 0 2 Blk 2 1 0 0 0 1 0 0 0 0 4 0 0 0 0 0 0 0 0 0 0 0 0 0	1 1 2 0 0 0 2 2 0 0 0 0 0 0 0 0 0 0 0 0 0	25 21 26 18 19 16 25 15 21 14 20 00 adbai 64,2 Min 28 19 22 22 34 7 2 4 12 16 5 10 00 00 00 00 00 4,2 10 00 00 00 00 00 00 00 00 00 00 00 00
Northwestern St. vs BY L1/13/18 7:00 pm at P Northwestern St. 57 • ## Player 20 Ishmael Lane 21 Jafna Dixon 00 C. J. Jones 00 LaTerrance Reed 10 Malik Metoyer 03 Alex Comanita 12 John Norvel 21 John Norvel 22 Jarian Dixon 32 Larry Owens 35 Dalin Williams Team Totals FG % 1st Half: 10-31 32.3% FG % 1st Half: 10-31 32.3% FW 182 • 8-5 ## #2 CHILDS, Yoeli 31 XIXON, Dalton HARDNETT, Jahshire 23 ELJAAS, Zac 30 HAWS, TJ 101 BERGERSEN, Rylan 31 MAUGHAN, Taylor 21 TROY, Evan 24 CANNON, McKay 25 BAXTER, Gavin 40 LEE, Kolby 41 WARTHINGTON, Luke 41 HARDING, Connor Team Totals FG % 1st Half: 15-31 48.49	YUProvo, 4-8 f f f g g g g g g g g g g g g g g g g g	, Utah, Total FG-FGA 1-10 1-4 1-10 1-1 1-2 2-9 1-7 5-7 0-0 20-64 half: 10 half: 3- half: 9- 7-13 5-9 2-5 5-8 2-5 5-8 2-5 5-8 1-10 0-1 1-7 7-13 5-9 2-5 1-10 0-1 1-7 1-7 1-7 1-7 1-7 1-7 1-7 1	3-Ptr FG-FGA 1-3 0-2 0-2 0-1 3-6 0-3 30-11 27.3 3-9tr FG-FGA 3-9tr FG-FGA 0-1 1-3 2-5 0-1 1-3 2-5 0-1 1-3 2-5 0-0 0-1 1-3 2-5 0-1 1-3 2-4 0-0 0-1 1-3 2-4 0-0 0-0 0-1 1-2 7-22 -28	FT-FTA 3-4 0-0 0-0 0-2-2 0-0 0-0 2-2 0-0 0-11-15 % Gara %% Gara #1-15 % Gara #-6 4-4 4-6 4-4 4-6 4-7 0-0 0-0 0-0 0-0 12-23 19-25 % Gara 19-25 % Gara	Rebot 0ff De 1 0 1 0 1 1 0 1 1 0 1 1 0 1	inds if Tot 6 7 2 0 1 2 0 1 2 1 1 3 5 6 1 1 1 3 5 6 1	PF 2 4 2 3 1 1 3 3 1 3 3 4 2 2 2 2 2 2 2 3 % 4 4 4 0 0 0 1 1 0 0 1 2 1 1 2 1 1 3 %	18 3 2 4 0 3 13 2 12 0 57 57 57 7 7 8 12 9 8 12 2 0 0 0 0 0 13 13 2 12 0 13 13 2 12 0 13 13 2 12 0 13 13 13 13 13 13 13 13 13 13	3 0 1 1 0 0 0 1 0 0 7 7 7 7 7 7 7 7 7 7 7	2 1 0 1 1 2 0 0 4 3 1 15 15 7 0 4 2 0 4 2 1 1 1 0 0 2 0 0 0 3 3	0 1 0 0 0 0 0 1 0 0 2 Blk 2 1 0 0 1 0 0 1 0 0 0 0 0 0 0 0 0 0 0 0 0	1 1 2 0 0 0 2 2 0 0 0 0 0 0 0 0 0 0 0 0 0	25 21 26 18 19 16 25 15 21 14 20 00 adbai 64,2 Min 28 19 22 22 34 7 2 4 12 16 5 10 00 00 00 00 00 4,2 10 00 00 00 00 00 00 00 00 00 00 00 00
Northwestern St. vs BY L1/13/18 7:00 pm at P Northwestern St. 57 • ## Player 20 Ishmael Lane 21 Darian Dixon 20 October 21 Darian Dixon 20 Content 21 John Norvel 21 John Norvel 21 John Norvel 21 John Norvel 22 Larry Owens 35 Dalin Williams Team Totals FG % 1st Half: 10-31 32.3% 3FG % 1st Half: 10-31 32.3% 3FG % 1st Half: 10-31 32.3% 3FG % 1st Half: 2-3 66.7% BYU 82 • 8-5 ## Player 22 CHILDS, Yoeli 31 NIXON, Dalton 20 HARDNETT, Jahshire 23 SEJJAAS, Zac 30 HAWS, TJ 30 BERGERSEN, Rylan 31 MAUGHAN, Taylor 21 TROY, Evan 22 CARLDS, Yoeli 31 MAUGHAN, Taylor 23 ELJAAS, Zac 30 HAWS, TJ 30 BERGERSEN, Rylan 31 MAUGHAN, Taylor 21 TROY, Evan 40 LEE, Kolby 41 WORTHINGTON, Luke 41 HARDING, Connor Team Totals FG % 1st Half: 15-31 48.4% 30.8% FT % 1st Half: 15-31 48.4% 30.8% FG % 1st Half: 4-13 30.8% FG % 1st Half: 4-13 48.4% 30.8% FG % 1st Half: 4-13 48.4% 30.8% FG % 1st Half: 4-13 48.4% 30.8% FG % 1st Half: 4-13 48.4% 41 MARDHERT, MARCHART, M	4-8 (2ndd 2n	Utah, Total FG-FGA 1-10 1-4 1-2 3-9 1-7 5-7 0-0 20-64 half: 13 5-9 0-0 20-64 half: 13 5-9 7-13 5-9 0-1 7-13 5-9 1-10 1-10 1-2 2-5 5-8 1-10 1-10 1-2 2-5 5-8 1-10 1-10 1-2 2-5 5-8 1-10 1-10 1-2 2-5 5-8 1-10 1-10 1-2 2-5 5-8 1-10 1-10 1-2 2-5 5-8 1-10 1-10 1-2 2-5 5-8 1-10 1-10 1-2 2-5 5-8 1-10 1-10 1-2 1-10 1-2 1-2 1-2 1-2 1-2 1-2 1-2 1-2	Marriot 3-Ptr FG-FGA 1-3 0-2 0-0 1-11 3-6 0-0 6-19 -33 30.3 12 75.0 6-19 -3-3 3-9.7 76-6-10 1-1 2-5 0-0 0-1 1-3 2-5 0-1 1-3 2-5 0-1 1-3 2-5 0-0 0-1 1-3 2-5 0-0 0-2 0-0 0-0 0-2 0-0 0-2 7-22 -28 46.4 -9 30.7 7.722	FT-FTA 3-4 0-0 0-0 0-2-2 0-0 0-0 2-2 0-0 0-11-15 % Gara %% Gara #1-15 % Gara #-6 4-4 4-6 4-4 4-6 4-7 0-0 0-0 0-0 0-0 12-23 19-25 % Gara 19-25 % Gara	Reboo Off De 1 0 1 0 1 0 1 0 1 0 1 0 1 0 1 0 1 0 8	inds if Tot 6 7 2 0 1 2 0 1 2 1 1 3 5 6 1 1 1 3 5 6 1	PF 2 4 2 3 1 1 3 3 3 3 3 3 3 3 3 2 2 2 2 2 2 3 3 % 3 % 3 % 3 % 2 9 F 4 4 0 0 0 1 1 2 2 1 1 1 3 2 2 2 2 2 2 3 %	18 3 2 4 0 3 13 2 12 0 57 57 57 7 7 8 12 9 8 12 2 0 0 0 0 0 13 13 2 12 0 13 13 2 12 0 13 13 2 12 0 13 13 13 13 13 13 13 13 13 13	3 0 1 1 0 0 0 1 0 0 7 7 7 7 7 7 7 7 7 7 7	2 1 0 1 1 2 0 0 4 3 1 15 15 7 0 4 2 0 4 2 1 1 1 0 0 2 0 0 0 3 3	0 1 0 0 0 0 0 1 0 0 2 Blk 2 1 0 0 1 0 0 1 0 0 0 0 0 0 0 0 0 0 0 0 0	1 1 2 0 0 0 2 2 0 0 0 0 0 0 0 0 0 0 0 0 0	25 21 26 18 19 16 25 15 21 14 200 adbal 5000 4,2 34 7 2 4 12 5 10 19 200 adbal 5000 10 5000 10 50000000
Northwestern St. vs BY L1/13/18 7:00 pm at P Northwestern St. 57 • ## Player 20 Ishmael Lane 23 Darian Dixon 000 C. J. Jones 01 LaTerrance Reed 10 Malik Metoyer 03 Alex Comanita 12 John Norvel 21 John Norvel 22 Larry Owens 35 Dalin Williams Team Totals FG % 1st Half: 10-31 32.39 3FG % 1st Half: 10-31 32.39 3FG % 1st Half: 2-3 66.79 BYU 82 • 8-5 ## Player 22 CHILDS, Yoeli 31 XIXON, Dalton 04 HARDNETT, Jahshire 25 ELJAAS, Zac 20 HANON, MCKay 22 BAXTER, Gavin 40 LEE, Kolby 41 WORTHINGTON, Luke 44 HARDINC, Connor Team Totals FG % 1st Half: 15-31 48.49 FG % 1st Half: 15-31 48.49 SG % 1st Half: 4-13 30.89 FG % 1st Half: 4-13 30.89 FG % 1st Half: 4-13 30.89 FG % 1st Half: 4-13 30.89	4-8 f f g g g g g g g g g g g g g	, Utah, Total FG-FGA 1-10 1-4 1-10 1-1 1-2 2-9 1-7 5-7 0-0 20-64 half: 10 half: 3- half: 9- 7-13 5-9 2-5 5-8 2-5 5-8 2-5 5-8 1-1 0-1 1-7 7-13 5-9 2-5 1-10 0-1 2-5 5-8 2-5 1-10 0-1 1-7 7-13 5-9 2-5 1-10 1-7 1-7 1-7 1-7 1-7 1-7 1-7 1-7	Marriod 3-Ptr FG-FGA 1-3 1-2 0-2 0-2 1-2 0-2 0-2 0-0 1-1 1-3 0-0 0-0 6-19 -3 3 0.0 0-0 6-19 -3 3 0.0 0-1 1-2 7-22 -2 -2 -2 -2 -2 -2 -2 -2 -2	FT-FTA 3-4 0-0 0-0 0-2-2 0-0 0-0 2-2 0-0 0-11-15 % Gara %% Gara #1-15 % Gara #-6 4-4 4-6 4-4 4-6 4-7 0-0 0-0 0-0 0-0 12-23 19-25 % Gara 19-25 % Gara	Reboo Off De 1 0 1 0 1 0 1 0 1 0 1 0 1 0 1 0 1 0 8	inds if Tot 6 7 2 0 1 2 0 1 2 1 1 3 5 6 1 1 1 3 5 6 1	PF 2 4 2 3 1 1 3 1 3 2 22 22 3.% 4 4 4 0 0 0 1 0 0 1 2 1 5.%% .0%	18 32 4 0 31 12 0 57 57 57 57 57 57 57 57 57 57 57 57 8 2 0 0 0 0 4 3 0 0 11 12 2 8 8 12 2 57 57	3 0 1 1 0 0 0 7 7 7 7 7 7 7 7 7 7 7 7 7 7	2 1 1 2 0 4 4 3 1 1 5 7 7 0 4 2 2 0 4 2 1 1 1 0 0 2 0 0 3 3 1 5	0 1 0 0 0 0 1 0 0 2 Blk 2 1 0 0 0 0 0 0 0 1 0 0 0 8	1 1 2 0 0 0 2 2 0 0 0 0 0 0 0 0 0 0 0 0 0	25 21 26 18 19 16 25 15 21 14 200 adbal 5000 4,2 34 7 2 4 12 5 10 19 200 adbal 5000 10 5000 10 50000000
20 Ishmael Lane 20 Ishmael Lane 23 Darian Dixon 0 C. J. Jones 01 LaTerrance Reed 10 Malik Metoyer 03 Alex Comanita 12 John Norvel 12 Vontay Ott 23 Larry Owens 35 Dalin Williams Totals Totals FG % 1st Half: 10-31 32.3% FG % 1st Half: 2-3 66.7% BYU B2 • 8-5 ## ## Player 23 CHILDS, Yoeli 30 NIXON, Dalton 04 HARDNETT, Jahshire 02 SELJAAS, Zac 31 MAUGHAN, Taylor 21 ROY, Evan 22 CANNON, McKay 23 BAXTER, Gavin 40 LEE, Kolby 41 WORTHINGTON, Luke 41 WORTHINGTON, Luke 41 WORTHINGTON, Luke 436 % 1st Half: 15-31 48.4% <	4-8 (1 1 1 1 1 1 1 1 1 1 1 1 1	Utah, Total FG-FCA Total 1-10 1-4 0-0 20-64 half: 10 half: 10 7-13 5-7 7-13 5-9 2-5 5-8 1-10 0-1 7-13 5-9 2-5 5-8 1-1 0-1 0-1 1-3 0-1 28-59 half: 11 half: 11 </td <td>Marriod 3-Ptr FG-FGA 1-3 0-2 0-2 0-2 0-2 0-2 0-2 0-2 0-2</td> <td>FT-FTA 3-4 0-0 0-0 0-2-2 0-0 0-0 2-2 0-0 0-11-15 % Gara %% Gara #1-15 % Gara #-6 4-4 4-6 4-4 4-6 4-7 0-0 0-0 0-0 0-0 12-23 19-25 % Gara 19-25 % Gara</td> <td>Rebot 0 0 1 1 0 1 1 1 2 1 0 1 1 2 1 1 2 1 0 0 0 1 0 1 0 1 0 1 0 0 0 0 0 0 0 0 0 1 0 0 0 1 0 0 0 1 0 0 0 1 0 0 0 1 0 1 0 1 0 1 0 1 0 1 0 1 0 1 0 1 <tr< td=""><td>$\begin{array}{c} \text{unds} \\ \text{if} \ \ \ \ \ \ \ \ \ \ \ \ \ \ \ \ \ \ \$</td><td>PF 2 4 2 3 1 1 3 1 3 2 22 3% 6% .3% PF 4 4 0 0 0 1 0 0 1 1 5.5% .0%</td><td>18 32 4 4 0 3 13 2 12 0 57 57 57 57 57 57 57 57 57 57 57 57 57</td><td>3 0 1 1 1 0 0 7 7 7 7 7 7 7 7 7 7 7 7 7 7</td><td>2 1 0 1 1 2 0 0 4 3 1 1 5 7 0 0 4 2 0 0 4 2 1 1 0 0 2 0 0 3 1 5 7 2 1 0 1 2 2 0 0 1 1 1 5 7 7 1 1 1 2 0 0 0 1 1 1 2 2 0 0 0 0 1 1 1 1</td><td>0 1 0 0 0 0 0 1 0 0 2 Blk 2 1 0 0 0 0 1 0 0 8 Fass Bree</td><td>1 1 2 0 0 0 2 2 0 0 0 0 0 2 2 0 0 0 0 0 0 0 0 0 0 0 0 0</td><td>25 21 26 18 19 16 25 21 14 200 adbal bound 4,2 22 34 7 22 4 10 5 10 19 200 adbal bound 4,2 22 34 10 10 5 21 10 20 20 20 20 20 20 20 20 20 20 20 20 20</td></tr<></td>	Marriod 3-Ptr FG-FGA 1-3 0-2 0-2 0-2 0-2 0-2 0-2 0-2 0-2	FT-FTA 3-4 0-0 0-0 0-2-2 0-0 0-0 2-2 0-0 0-11-15 % Gara %% Gara #1-15 % Gara #-6 4-4 4-6 4-4 4-6 4-7 0-0 0-0 0-0 0-0 12-23 19-25 % Gara 19-25 % Gara	Rebot 0 0 1 1 0 1 1 1 2 1 0 1 1 2 1 1 2 1 0 0 0 1 0 1 0 1 0 1 0 0 0 0 0 0 0 0 0 1 0 0 0 1 0 0 0 1 0 0 0 1 0 0 0 1 0 1 0 1 0 1 0 1 0 1 0 1 0 1 0 1 <tr< td=""><td>$\begin{array}{c} \text{unds} \\ \text{if} \ \ \ \ \ \ \ \ \ \ \ \ \ \ \ \ \ \ \$</td><td>PF 2 4 2 3 1 1 3 1 3 2 22 3% 6% .3% PF 4 4 0 0 0 1 0 0 1 1 5.5% .0%</td><td>18 32 4 4 0 3 13 2 12 0 57 57 57 57 57 57 57 57 57 57 57 57 57</td><td>3 0 1 1 1 0 0 7 7 7 7 7 7 7 7 7 7 7 7 7 7</td><td>2 1 0 1 1 2 0 0 4 3 1 1 5 7 0 0 4 2 0 0 4 2 1 1 0 0 2 0 0 3 1 5 7 2 1 0 1 2 2 0 0 1 1 1 5 7 7 1 1 1 2 0 0 0 1 1 1 2 2 0 0 0 0 1 1 1 1</td><td>0 1 0 0 0 0 0 1 0 0 2 Blk 2 1 0 0 0 0 1 0 0 8 Fass Bree</td><td>1 1 2 0 0 0 2 2 0 0 0 0 0 2 2 0 0 0 0 0 0 0 0 0 0 0 0 0</td><td>25 21 26 18 19 16 25 21 14 200 adbal bound 4,2 22 34 7 22 4 10 5 10 19 200 adbal bound 4,2 22 34 10 10 5 21 10 20 20 20 20 20 20 20 20 20 20 20 20 20</td></tr<>	$ \begin{array}{c} \text{unds} \\ \text{if} \ \ \ \ \ \ \ \ \ \ \ \ \ \ \ \ \ \ \$	PF 2 4 2 3 1 1 3 1 3 2 22 3% 6% .3% PF 4 4 0 0 0 1 0 0 1 1 5.5% .0%	18 32 4 4 0 3 13 2 12 0 57 57 57 57 57 57 57 57 57 57 57 57 57	3 0 1 1 1 0 0 7 7 7 7 7 7 7 7 7 7 7 7 7 7	2 1 0 1 1 2 0 0 4 3 1 1 5 7 0 0 4 2 0 0 4 2 1 1 0 0 2 0 0 3 1 5 7 2 1 0 1 2 2 0 0 1 1 1 5 7 7 1 1 1 2 0 0 0 1 1 1 2 2 0 0 0 0 1 1 1 1	0 1 0 0 0 0 0 1 0 0 2 Blk 2 1 0 0 0 0 1 0 0 8 Fass Bree	1 1 2 0 0 0 2 2 0 0 0 0 0 2 2 0 0 0 0 0 0 0 0 0 0 0 0 0	25 21 26 18 19 16 25 21 14 200 adbal bound 4,2 22 34 7 22 4 10 5 10 19 200 adbal bound 4,2 22 34 10 10 5 21 10 20 20 20 20 20 20 20 20 20 20 20 20 20
Northwestern St. vs BY 11/13/18 7:00 pm at P Northwestern St. 57 • ## Player 20 Ishmael Lane 20 Darian Dixon 20 C. J. Jones 20 LaTerrance Reed 21 John Norvel 21 John Norvel 21 John Norvel 21 John Norvel 22 Larry Owens 35 Dalin Williams Team Totals FG % 1st Half: 10-31 32.3% 3FG % 1st Half: 2-3 66.7% BYU 82 • 8-5 ## Player 22 CHILDS, Yoeli 31 NIXON, Dalton 20 HARDNETT, Jahshire 23 SLIJAAS, Zac 30 HAWS, TJ 31 BERGERSEN, Rylan 31 MAUGHAN, Taylor 21 TROY, Evan 22 CARLDA, Yalor 31 MAUGHAN, Taylor 21 TROY, Evan 24 CANNON, McKay 25 BAXTER, Gavin 40 LEE, Kolby 41 WORTHINGTON, Luke 44 HARDING, Connor Team Totals FG % 1st Half: 15-31 48.4% 30.8% FT % 1st Half: 15-31 48.4% 30.8% FG % 1st Half: 15-31 48.4% 50 Notwestern S 10 Notwestern S	4-8 f f g g g g g g g g g g g g g	Utah, Total FG-FGA 7-18 0-1 1-40 0-1 1-7 5-7 0-0 20-64 half: 10 half: 10 half: 11 FG-FGA 7-13 5-9 2-5 5-8 1-10 0-1 2-5 5-8 1-10 0-1 2-5 5-8 1-10 0-1 0-2 1-4 0-1 4-7 28-59 28-59 28-59 28-59 28-59 21-44 1-13 1-13 1-13 1-13 1-14-7 28-59 28-59 28-59 29-50 21-14 -13	Marriod 3-Ptr FG-FGA 1-3 1-2 0-2 0-2 1-2 0-2 0-2 0-0 1-1 1-3 0-0 0-0 6-19 -3 3 0.0 0-0 6-19 -3 3 0.0 0-1 1-2 7-22 -2 -2 -2 -2 -2 -2 -2 -2 -2	FT-FTA 3.4 0-0 0-0 0-0 0-2.2 0-0 0-111-15 % Gara %% Gara 19-25 %% % Gara 19-25 % % % % % % % % % % %	Rebot 0ff De 1 0 1 0 1 0 1 1 0 1 1 0 1 0 1 0	Inds If Tot 64 1 2 1 3 5 7 1 1 3 64 3 15 73 15 73 64 3 15 73 64 312 64 315 76 76 76 76 76 76 76 71 70 71 70 71 70 71 70 70 70 70 70 70 70 70 70 70 70 70 <t< td=""><td>PF 2 4 2 3 1 1 3 2 2 2 2 2 3% .6% .3% PF 4 4 0 0 1 1 0 0 1 2 1 5.5% .8% .0% .0% .0% .0% .0% .0% .0% .0</td><td>18 32 4 0 31 32 12 0 57 57 57 57 57 57 57 57 57 57 57 57 57</td><td>3 0 1 1 1 0 0 0 7 7 7 7 7 7 7 7 7 7 7 7 7</td><td>2 1 0 1 1 2 0 4 3 1 15 TO 2 0 4 2 1 1 5 TO 1 1 5 1 2 0 0 3 1 1 5 1 2 0 0 0 1 1 1 1 2 0 0 0 0 1 1 1 1 2 0 0 0 0 1 1 1 5 1 1 1 5 1 1 1 5 1 1 1 5 1 1 1 5 1 1 1 5 1 1 1 1 1 5 1 1 1 1 1 1 1 1 1 1 1 1 1</td><td>0 1 0 0 0 0 0 1 0 0 2 Blk 2 1 0 0 0 0 1 0 0 0 8 Fas</td><td>1 1 2 0 0 2 2 0 0 0 2 2 0 0 0 0 0 0 0 0 0 0 0 0 0</td><td>25 21 26 18 19 16 25 21 14 20 0 adball ound 4,2 Min 28 22 24 16 5 10 19 20 0 adball ound 4,2 2 16 20 20 20 20 20 20 20 20 20 20 20 20 20</td></t<>	PF 2 4 2 3 1 1 3 2 2 2 2 2 3% .6% .3% PF 4 4 0 0 1 1 0 0 1 2 1 5.5% .8% .0% .0% .0% .0% .0% .0% .0% .0	18 32 4 0 31 32 12 0 57 57 57 57 57 57 57 57 57 57 57 57 57	3 0 1 1 1 0 0 0 7 7 7 7 7 7 7 7 7 7 7 7 7	2 1 0 1 1 2 0 4 3 1 15 TO 2 0 4 2 1 1 5 TO 1 1 5 1 2 0 0 3 1 1 5 1 2 0 0 0 1 1 1 1 2 0 0 0 0 1 1 1 1 2 0 0 0 0 1 1 1 5 1 1 1 5 1 1 1 5 1 1 1 5 1 1 1 5 1 1 1 5 1 1 1 1 1 5 1 1 1 1 1 1 1 1 1 1 1 1 1	0 1 0 0 0 0 0 1 0 0 2 Blk 2 1 0 0 0 0 1 0 0 0 8 Fas	1 1 2 0 0 2 2 0 0 0 2 2 0 0 0 0 0 0 0 0 0 0 0 0 0	25 21 26 18 19 16 25 21 14 20 0 adball ound 4,2 Min 28 22 24 16 5 10 19 20 0 adball ound 4,2 2 16 20 20 20 20 20 20 20 20 20 20 20 20 20

Official Basketball Box Score -- Game Totals -- Final Statistics Utah Valley vs BYU 11/09/18 8:00 pm at Provo, Utah, Marriott Center

Utah Valley 65 • 1-1

	ah Valley 65 🛛 1-1														
			Total	3-Ptr		Reb	ooun	ds							
##	Player		FG-FGA	FG-FGA	FT-FTA	Off	Def	Tot	PF	TP	А	то	Blk	Stl	Min
44	Baylee Steele	с	0-9	0-1	2-3		12	19	1	2	1	2	0	0	24
00	Isaiah White	q	4-15	1-6	0-0	2	1	3	0	9	2	1	1	1	29
02	Jake Toolson	q	6-13	1-3	1-1	1	4	5	2	14	1	ĩ	î	Ô	37
10	Benjamin Nakwaasah	q	3-15	3-6	1-2	0	6	6	2	10	3	2	0	0	34
11	Conner Toolson	q	3-7	0-4	2-2	1	õ	1	4	8	0	1	õ	2	26
03	TJ Washington	9	1-2	0-1	1-1	0	1	1	5	3	4	3	0	0	13
15	Connor MacDougall		4-8	0-0	1-4	2	Ô	2	4	9	1	1	ŏ	õ	14
20	Drew Cotton		0-0	0-0	0-0	0	Ő	0	1	Ő	0	0	0	0	3
25	Wyatt Lowell		4-5	1-2	0-0	1	3	4	3	9	1	Ő	õ	1	18
55	Richard Harward		0-1	0-0	1-2	1	2	3	0	1	1	0	Ő	Ó	4
55	Team		01	00		1	1	2	•	-	-	0	Ŭ	0	
	Totals		25-75	6-23	9-15	16	30	46	22	65	14	11	2	4	202
		-								001			-		
	6 % 1st Half: 9-40 22.5% 6 % 1st Half: 2-13 15.4%		i half: 16 i half: 4-			ne: 2 ne: 1			.3%						Deadba Lebound
	% 1st Half: 2-13 15.4% % 1st Half: 6-9 66.7%			-10 40.0		ne: !			.1%						2
		2				i.e.	- 15	00	.0.70						
ΒY	U 75 • 1-1														
			Total	3-Ptr		Reb	ooun	ds							
##	Player		FG-FGA	FG-FGA	FT-FTA	Off	Def	Tot	PF	TP	А	то	Blk	Stl	Min
23	CHILDS, Yoeli	f	7-20	0-5	6-7	2	13	15	2	20	3	3	2	1	38
41	WORTHINGTON, Luke	f	0-2	0-0	0-0	0	1	1	2	0	0	0	1	1	9
00	HARDNETT, Jahshire	q	3-8	0-2	3-4	Ő	2	2	1	9	4	1	Ô	1	34
02	SELJAAS, Zac	q	2-4	2-4	1-2	1	3	4	2	7	2	1	1	1	22
30	HAWS, TJ	q	8-13	3-8	4-6	0	4	4	2	23	4	4	0	2	35
01	BERGERSEN, Rylan	5	0-0	0-0	0-0	0	1	1	0	0	0	0	1	0	5
24	CANNON, McKay		1-3	0-1	1-2	0	Ō	ō	4	3	1	Õ	0	1	11
25	BAXTER, Gavin		1-1	0-0	0-0	2	4	6	1	2	0	0	1	0	11
33	NIXON, Dalton		2-4	0-0	1-2	3	4	7	2	5	2	3	0	0	17
40	LEE, Kolby		0-2	0-1	0-0	0	0	0	0	0	0	0	0	0	1
44	HARDING, Connor		2-3	1-1	1-2	Ő	2	2	2	6	2	Ő	õ	1	15
	Team					1	4	5						-	
	Totals		26-60	6-22	17-25	9	38	47	18	75	18	12	6	8	198
						· · ·				1					
	6 % 1st Half: 9-29 31.0% 6 % 1st Half: 1-10 10.0%		d half: 17 d half: 5-			ne: 2 ne: 1			.3%						Deadba
	% 1st Half: 6-10 60.0%		1 half: 11			ne: 1									3
	ials:		II None												
	nnical fouls: Utah Valley-None ndance: 14628	:. вү	u-None.												
	8-19 Men's Basketball. Round	: 0.	BYU vs Ut	ah Valley	. Played a	t.									
					,										
		1st		otal			Poin	to.	In Paint	01 T/		2nd Chanc		st	Bench
Utal	h Valley	26		55			UVU		32	6		13		гак 1	22
	h Valley	26 25		55 75									÷		
Utal BYU	h Valley	25	50 7				UVU		32 32	6	3	13 11		4	22

Last FG - UVU 2nd-00:00, BYU 2nd-02:26. Largest lead - UVU by 7 1st-14:36, BYU by 12 2nd-00:22. UVU led for 15:39. BYU led for 19:33. Game was tied for 04:48.

Official Basketball Box Score -- Game Totals -- Final Statistics Oral Roberts vs BYU 11/15/18 7:00 pm at

Oral Roberts 65 • 1-4

			Total	3-Ptr		Reb	ooun	ds							
##	Player		FG-FGA	FG-FGA	FT-FTA	Off	Def	Tot	PF	TP	A	то	Blk	Stl	Min
21	Kerwin Smith	f	2-5	0-0	0-0	0	8	8	5	4	0	2	0	0	17
23	Emmanuel Nzekwesi	f	4-7	0-2	0-2	0	6	6	2	8	2	1	1	1	21
03	Kaelen Malone	g	4-9	2-4	2-2	0	2	2	4	12	7	1	0	1	31
10	Sam Kearns	g	1-6	1-4	0-0	0	1	1	2	3	3	2	1	0	23
13	Aidan Saunders	g	3-8	0-1	0-1	0	1	1	2	6	2	3	1	0	24
00	Kevin Obanor		3-8	1-4	5-7	1	4	5	3	12	0	0	1	0	14
11	Carlos Jürgens		1-2	1-2	0-0	0	0	0	0	3	1	2	0	0	25
14	D.J. Weaver		2-5	1-3	0-1	0	1	1	0	5	0	0	1	0	16
22	Francis LÄ• cis		1-4	0-3	0-1	1	3	4	0	2	0	1	0	0	8
33	Emir Ahmedic		1-1	0-0	2-4	0	3	3	1	4	0	1	0	0	10
34	Chris Miller		3-7	0-0	0-0	0	3	3	3	6	0	0	0	0	12
	Team					1	2	3							
	Totals		25-62	6-23	9-18	3	34	37	22	65	15	13	5	2	201
3FC	6 % 1st Half: 4-10 40.0%	2nc	half: 2	-34 41.2 13 15.4 11 36.4	% Gan		5-62 6-23 9-18	26	.3% .1% .0%						Deadball ebounds 3
BY	U 85 • 3-1														
			Total	3-Ptr		Reb	ooun	ds							
##	Player		FG-FGA	FG-FGA	FT-FTA	Off	Def	Tot	PF	TP	Α	то	Blk	Stl	Min

23	CHILDS, Yoeli	f	9-19	2-4	4-6	1	13	14	1	24	3	2	1	1	31
33	NIXON, Dalton	f	1-7	0-2	4-5	3	2	5	3	6	1	0	0	0	16
00	HARDNETT, Jahshire	g	6-11	1-3	3-3	1	3	4	0	16	4	1	0	2	29
02	SELJAAS, Zac	g	2-8	1-5	0-0	0	2	2	2	5	1	1	1	1	23
30	HAWS, TJ	g	1-7	0-3	6-6	1	7	8	2	8	6	0	0	1	31
01	BERGERSEN, Rylan		3-5	1-2	0-0	0	1	1	0	7	0	0	0	0	8
13	MAUGHAN, Taylor		0-0	0-0	0-0	0	0	0	0	0	0	0	0	0	2
21	TROY, Evan		1-1	0-0	0-0	0	1	1	0	2	0	0	0	0	3
24	CANNON, McKay		1-2	0-1	0-0	0	0	0	0	2	2	2	0	0	7
25	BAXTER, Gavin		1-2	0-0	2-2	2	1	3	3	4	0	0	0	0	14
40	LEE, Kolby		0-1	0-1	0-0	0	2	2	2	0	1	1	0	0	7
41	WORTHINGTON, Luke		0-0	0-0	1-2	0	1	1	4	1	0	0	0	0	7
44	HARDING, Connor		4-8	1-3	1-2	2	5	7	1	10	1	0	0	2	22
	Team					2	2	4				1			
	Totals		29-71	6-24	21-26	12	40	52	18	85	19	8	2	7	200
3FC F	6 % 1st Half: 5-15 33.3% % 1st Half: 12-13 92.3%	2nd		-39 41.0 -9 11.1 -13 69.2	% Gan	ne: 2 ne: 2 ne: 2	6-24	25	.8% .0% .8%						Deadball ebounds 1
Offi	cials:														

Umicials: Technical fouls: Oral Roberts-None. BYU-None. Attendance: 10179 2018-19 Men's Basketball. Round: 0. BYU vs Oral Roberts. Played at .

 Score by periods
 1st
 2nd
 Total

 Oral Roberts
 31
 34
 65

 BYU
 43
 42
 85
 Points ORU BYU Last FG - ORU 2nd-00:38, BYU 2nd-00:53. Largest lead - ORU by 2 1st-19:14, BYU by 26 2nd-11:15. ORU led for 03:51. BYU led for 32:01. Game was tied for 04:08.

In Off 2nd Fast Paint T/O Chance Break 24 6 3 8 40 16 13 24 Bench 32 26 Score tied - 7 times. Lead changed - 11 times.

Alabama A&M 60 • 0-4

Official Basketball Box Score -- Game Totals -- Final Statistics Alabama A&M vs BYU 11/17/18 12:00 am at

~ ~ ~			Total	3-Ptr		Pet	ooun	de							
	Player				FT-FTA		boun Def		PF	ΤР	А	то	Blk	C+1	Min
## 01	Andre Kennedy	f	1-10	0-1	0-0	2	7	9	PF 1	2	1	0	2 2	0	27
	Gerron Scissum	f	1-10	0-1	0-0	2	0	9	5	2	2	0	2	0	13
22	Jalen Reeder		5-11	1-2	0-0	1	3	4	5	11	2	1	0	0	34
00	Brandon Miller	g	2-8	1-2	0-0	0	4	4	2	5	2	3	0	1	32
)2	Walter Jones Jr.	g	2-0	1-2	1-2	0	4	4	4	6	2	3	0	0	24
34	TRE TODD	g	2-2	1-1	3-4	0	1	1	4	8	2	1	0	0	16
03	Brandon Wright		0-1	0-0	0-0	0	1	1	1	0	2	0	0	1	10
11 12	Brandon Powell		0-1	0-0	2-2	1	1	2	0	2	0	0	0	0	5
12 20	Shaquille Seville		2-3	0-1	0-3	0	3	2	3	4	0	0	0	0	11
24	Evan Wiley		7-16	3-8	1-1	3	3	6	3	18	5	1	0	0	24
30	Brandon Houston		1-2	0-0	0-0	0	0	0	0	2	0	0	0	0	- 5
30	Team		1-2	0-0	0-0	2	1	3	0	2	U	0	0	0	J
	Totals		23-66	7-17	7-12	10	27	37	21	60	14	9	2	2	200
3FC F	6% 1st Half: 9-35 25.7% 6% 1st Half: 2-8 25.0% 7% 1st Half: 4-4 100.0	2nd		-9 55.6 -8 37.5	5% Gan	ne: 2 ne: ne:	7-17	41	.8% 2% .3%						Deadbal ebound 1
			Total	3-Ptr		Rel	ooun	ds .							
##	Player		FG-FGA	FG-FGA	FT-FTA	Off	Def	Tot	PF	TP	Α	то	Blk	Stl	Min
23	CHILDS, Yoeli	f	7-10	0-0	4-4	4	8	12	1	18	4	0	0	0	30
33	NIXON, Dalton	f	4-7	0-1	0-0	3	2	5	2	8	1	0	1	1	20
00	HARDNETT, Jahshire	g	2-6	0-1	1-1	0	3	3	1	5	3	0	0	0	25
02	SELJAAS, Zac	g	5-11	5-8	0-0	0	2	2	2	15	1	1	1	0	23
30	HAWS, TJ	g	9-12	1-2	0-0	0	3	3	2	19	6	1	1	2	25
01	BERGERSEN, Rylan		1-4	1-4	5-9	0	3	3	0	8	0	1	0	1	17
13	MAUGHAN, Taylor		0-1	0-1	0-0	0	1	1	1	0	0	0	0	0	4
21	TROY, Evan		0-1	0-0	0-0	0	1	1	0	0	0	1	0	0	3
24	CANNON, McKay		0-0	0-0	0-0	0	2	2	1	0	0	0	0	0	14
40	LEE, Kolby		0-3	0-1	0-0	0	1	1	2	0	0	0	0	0	6
41	WORTHINGTON, Luke		2-4	0-0	5-6	1	5	6	2	9	1	0	0	0	15
44			3-7	1-4	2-3	0	6	6	1	9	2	0	0	0	18
	Team					2	0	2							
3FC F	Totals 5 % 1st Half: 16-32 50.0% 6 % 1st Half: 4-9 44.4% 7 % 1st Half: 10-13 76.9% cials: Rick Randall,Eric Curry, 1	2nd 2nd	33-66 half: 17 half: 4- half: 7-	13 30.8	3% Gan	10 ne: 3 ne: 1	8-22	36	15 .0% .4% .9%	91	18	4	3		200 Deadbal ebound 2
Fecl Atte 201	nnical fouls: Alabama A&M-No ndance: 12206 8-19 Men's Basketball. Round	one. I	3YU-None	A&M vs B	YU. Played	d at .				0	*	2-4	5		
		1st 24		otal 50			Point	s	In Paint	Of T/C		2nd hanc	Fa e Bre	eak	Bench
AIA BYL		24 46		91			AAM BYU		18 44	4		5 12		0	34 26
ast arg	FG - AAM 2nd-02:27, BYU 2nd-0 est lead - AAM None, BYU by 40 led for 00:00. BYU led for 38:47	16:45 2nd-l			3.		510		S	core tie ad chi	ed - 0) time	es.		20
~~~	isial Baskethall Bay S											_			

# Official Basketball Box Score -- Game Totals -- Final Statistics Houston vs BYU 11/24/18 4:00 pm at

#### Houston 76 • 4-0

			Total	3-Ptr		Reb	oun	ds							
##	Player		FG-FGA	FG-FGA	FT-FTA	Off	Def	Tot	PF	TP	Α	то	Blk	Stl	Min
23	Cedrick Alley Jr.	f	7-11	5-8	0-0	2	4	6	1	19	6	1	1	0	32
24	Breaon Brady	f	8-12	0-0	1-1	3	4	7	4	17	1	3	1	0	22
03	Armoni Brooks	g	1-8	1-5	0-0	0	3	3	4	3	2	2	0	0	38
05	Corey Davis Jr.	g	9-17	3-7	3-3	1	2	3	0	24	4	1	0	3	38
25	Galen Robinson, Jr.	g	1-3	0-2	0-0	0	2	2	4	2	6	0	0	1	23
02	Landon Goesling		0-1	0-1	0-0	0	1	1	0	0	0	0	0	0	6
11	Nate Hinton		3-6	2-3	0-0	0	6	6	3	8	1	1	0	2	23
55	Brison Gresham		1-1	0-0	1-2	2	1	3	3	3	1	0	0	0	18
	Team					3	2	5				3			
	Totals		30-59	11-26	5-6	11	25	36	19	76	21	11	2	6	200
3FG	6 % 1st Half: 5-12 41.7%	2nd	half: 6-	-31 51.6 14 42.9 -1 100	% Gan	ne: 3 ne: 1 ne:		5 42	.8% .3% .3%						Deadball ebounds 0

Rebounds

BYU 62 • 5-2

##	Player		FG-FGA	FG-FGA	FT-FTA	Off	Def	Tot	PF	TP	Α	то	Blk	Stl	Min
23	CHILDS, Yoeli	f	7-15	1-4	1-2	3	6	9	1	16	1	2	0	0	34
33	NIXON, Dalton	f	2-4	0-2	1-2	3	3	6	4	5	4	1	0	0	30
00	HARDNETT, Jahshire	g	2-5	0-2	0-0	0	3	3	1	4	0	2	0	1	23
02	SELJAAS, Zac	g	0-2	0-2	4-5	1	2	3	2	4	4	1	0	0	26
30	HAWS, TJ	g	9-19	6-12	1-1	0	1	1	1	25	3	0	0	1	35
01	BERGERSEN, Rylan		0-2	0-2	0-0	0	1	1	0	0	0	0	0	0	7
24	CANNON, McKay		2-3	1-2	0-0	0	0	0	1	5	1	1	0	1	13
25	BAXTER, Gavin		0-1	0-0	0-0	0	0	0	0	0	0	1	0	0	5
41	WORTHINGTON, Luke		0-1	0-0	2-2	1	0	1	0	2	0	0	0	2	9
44	HARDING, Connor		0-2	0-2	1-2	0	1	1	1	1	0	1	0	0	18
	Team					1	2	3							
	Totals		22-54	8-28	10-14	9	19	28	11	62	13	9	0	5	200
3FG FT	% 1st Half: 4-16 25.0% % 1st Half: 4-7 57.1%	2nd 2nd	d half: 4- d half: 6	-23 43.5 12 33.3 -7 85.7	% Gan	ne: 2 ne: 1 ne: 1	8-28	28	.7% .6% .4%						Deadball ebounds 2
Offic	ials: Rvan McDaniel, Darvl Geli	nas	.Kevin Bri												

Total 3-Ptr

Officials: Ryan McDaniel, Daryl Gelinas, Kevin Brill Technical fouls: Houston-None. BYU-None. Attendance: 10959 2018-19 Men's Basketball. Round: 0. BYU vs Houston. Played at .

e by periods	1st	2nd	Total		In	Off	2nd	
on	37	39	76	Points	Paint	T/O	Chance	1
	32	30	62	UH BYU	32 18	12 16		1

Last FG - UH 2nd-02:59, BYU 2nd-00:45. Largest lead - UH by 21 2nd-02:59, BYU by 2 1st-19:34. UH led for 35:49. BYU led for 01:12. Game was tied for 02:59.

# Official Basketball Box Score -- Game Totals -- Final Statistics Rice vs BYU 11/21/18 7:00 pm at

#### Rice 78 • 3-3

Rice BYL							BYU		52	1					30
	2	43 54		78 .05			RU	.5	Paint 30	4		.nanc 13		eak S	вencn 34
Sco	ore by periods	1st		otal			Point		In Paint	0 T/		2nd	Fa e Bre	ist	Bench
201	8-19 Men's Basketball. Roun	d: 0.	BYU vs R	ice. Played	l at .										
Fech	nnical fouls: Rice-None. BYU- ndance: 11631			ading											
)ffi	cials: Glen Mayberry,Kelly Pf	oifer I	Arry Sna	uldina											
	F % 1st Half: 5-6 83.3%			2-14 85.7		ne: 1									1
	6 % 1st Half: 21-36 58.3% 6 % 1st Half: 7-16 43.8%			3-34 52.9 -12 25.0		ne: 3 ne: 1									Deadb tebour
										102	23	6	4		
	Team Totals		39-70	10.29	17-20	0	31	38	20	105	22	6	4	5	201
44	HARDING, Connor		3-8	1-6	2-3	1	6 1	7	1	9	2	0	1	0	16
41	WORTHINGTON, Luke		0-0	0-0	0-0	0	0	0	2	0	0	0	0	0	5
40	LEE, Kolby		2-3	0-0	1-2	1	0	1	1	5	0	0	0	0	3
25	BAXTER, Gavin		1-3	0-1	0-0	0	2	2	1	2	1	0	0	0	12
24	CANNON, McKay		3-3	1-1	1-1	0	1	1	4	8	1	0	0	0	13
21	TROY, Evan		0-1	0-0	0-0	0	0	0	0	0	0	1	0	0	
13	MAUGHAN, Taylor		0-0	0-0	0-0	0	0	0	0	0	0	0	0	0	
)1	BERGERSEN, Rylan		2-5	0-3	2-2	0	3	3	2	6	3	0	0	0	12
0	HAWS, TJ	g	6-9	3-5	3-3	0	4	4	2	18	8	1	0	1	3
)2	SELJAAS, Zac	g	2-8	1-5	2-3	1	3	4	0	7	1	1	1	1	28
0	HARDNETT, Jahshire	g	6-7	3-4	5-5	0	3	3	4	20	1	1	0	1	2
33	NIXON, Dalton	f	1-5	0-1	0-0	3	2	5	1	2	1	0	0	1	2
23	CHILDS, Yoeli	f	13-18	1-2	1-1	1	6	7	2	28	5	2	2	1	3
#	Player			FG-FGA	FT-FTA				PF	TP			Blk		Mi
			Total	3-Ptr			oun								
ΒY	U 105 • 5-1														
FI	Г % 1st Half: 4-6 66.7%	2nd	d half: 8	-12 66.7	% Gan	ne: 1	2-18	66	.7%						1
	6 % 1st Half: 5-12 41.7%	2nc	i half: 3	-10 30.0		ne: 8			.4%					R	tebour 1
	5 % 1st Half: 17-31 54.8%		i half: 12			ne: 2			.3%						Deadb
	Totals		29-64	8-22	12-18	9	26	35	23	78	12	13	2	3	199
	Team					3	2	5							
35	Tim Harrison		0-1	0-1	0-0	0	0	0	0	0	0	0	0	0	2
24	Chris Mullins		3-8	1-2	0-0	1	2	3	1	7	1	2	0	1	2
10	Robert Martin		5-13	1-5	1-1	0	3	3	4	12	3	3	1	1	22
02	Trey Murphy III		2-4	2-3	0-0	1	1	2	2	6	1	0	0	0	2
00	Payton Moore	5	4-6	0-0	1-4	0	0	0	2	9	0	2	0	1	1!
23	Drew Peterson	g	4-6	1-2	2-2	0	4	4	2	11	1	1	0	0	2
)3	Ako Adams	q	5-7	3-5	4-4	0	4	4	4	17	1	1	0	0	24
01	Josh Parrish	q	2-8	0-3	3-3	2	1	3	3	7	2	2	1	Õ	2
42	Ouentin Millora-Brow	f	1-3	0-0	0-2	1	3	4	2	2	3	2	0	0	25
	Jack Williams	f	3-8	0-1	1-2	1	6	7	3	7	0	0	0	0	25
32	Player			FG-FGA									Blk		Mir

# Official Basketball Box Score -- Game Totals -- Final Statistics BYU vs Illinois State 11/28/18 7:02 pm at Doug Collins Court at Redbird Arena

BYU 89 • 5-3

			Total	3-Ptr		Rel	oour	lds							
##	Player		FG-FGA	FG-FGA	FT-FTA	Off	Def	Tot	PF	TP	Α	то	Blk	Stl	Min
23	CHILDS, Yoeli	f	10-21	3-5	4-6	4	12	16	3	27	6	5	2	1	42
33	NIXON, Dalton	f	3-5	0-1	1-4	4	3	7	4	7	1	2	0	1	26
00	HARDNETT, Jahshire	g	1-7	0-3	7-8	1	2	3	3	9	2	1	0	4	31
02	SELJAAS, Zac	g	3-10	2-7	1-2	1	3	4	0	9	4	0	0	0	35
30	HAWS, TJ	g	6-18	1-8	9-10	1	7	8	4	22	6	2	0	0	40-
24	CANNON, McKay		0-2	0-1	0-0	0	1	1	1	0	1	1	0	0	7
25	BAXTER, Gavin		4-4	0-0	0-3	0	2	2	1	8	0	0	1	0	10
41	WORTHINGTON, Luke		1-1	0-0	0-0	0	2	2	1	2	0	1	0	0	5
44	HARDING, Connor		1-4	0-3	3-3	1	3	4	2	5	0	2	0	0	29
	Team					2	1	3							
	Totals		29-72	6-28	25-36	14	36	50	19	89	20	14	3	6	225
3F0	5 % 1st Half: 17-33 51.5% 5 % 1st Half: 2-12 16.7% 7 % 1st Half: 4-7 57.1%	2nc	half: 11 half: 4- half: 12	12 33.3	% OT:	1-8 0-4 9-1	1	2.5% 0.0% 1.8%	6 0	Game: Game: Game:	6-2	28	40.3% 21.4% 69.4%	b R	Deadball ebounds 4

#### Illinois State 92 • 6-2

1111	nois State 92 • 0-2														
			Total	3-Ptr		Rel	ooun	ıds _							
##	Player		FG-FGA	FG-FGA	FT-FTA	Off	Def	Tot	PF	TP	Α	то	Blk	Stl	Min
10	Fayne, Phil	f	7-18	0-0	6-6	5	5	10	4	20	1	0	2	2	38
02	Copeland, Zach	g	5-13	2-5	2-2	0	7	7	5	14	7	3	2	0	38
03	Evans, Keyshawn	g	5-11	3-7	2-2	0	2	2	5	15	2	3	0	0	31
11	Jefferson, Josh	g	4-12	3-9	6-7	0	3	3	2	17	4	1	0	3	36
52	Yarbrough, Milik	g	7-13	4-5	1-1	1	7	8	5	19	3	3	0	1	28
00	Gassman, Isaac		0-1	0-0	0-0	1	2	3	0	0	0	0	0	0	5
13	Idowu, Rey		0-3	0-0	0-0	2	1	3	1	0	0	0	0	0	6
22	Chastain, Matt		1-1	0-0	0-0	1	3	4	3	2	1	0	0	1	17
23	Tinsley, William		2-6	1-4	0-0	1	4	5	1	5	0	3	0	0	26
	Team					0	2	2							
	Totals		31-78	13-30	17-18	11	36	47	26	92	18	13	4	7	225

 FG % 1st Half:
 12-36
 33.3%
 2nd half:
 15-31
 48.4%
 OT:
 4-11
 36.4%
 Game:
 31-78
 39.7%
 Deadball

 3FG % 1st Half:
 5-14
 35.7%
 2nd half:
 6-13
 46.2%
 OT:
 2-3
 66.7%
 Game:
 13-30
 43.3%
 Rebounds

 FT % 1st Half:
 2-2
 100.0
 2nd half:
 11-12
 91.7%
 OT:
 4-4
 100.0
 Game:
 17-18
 94.4%
 1

Officials: John Higgins, Tony Padilla, David Hall Technical fouls: BYU-None. Illinois State-None. Attendance: 6187 Fouled out: Home: #52, Yarbrough (2nd 2:18); #3, Evans (10T 4:26); #2 Copeland (10T 1:28).

1st	2nd	от	Total		In	Off	2nd	
40	38	11	89	Points	Paint	T/0	Chance	В
31	47	14	92	ILS	42	17	15	
			40 38 11	40 38 11 89	40 38 11 89 Points 31 47 14 93 BYU	40 38 11 89 Points Paint 31 47 14 93 BYU 42	40 38 11 89 21 47 14 92 BYU 42 17	40         38         11         89         Points         Paint         T/O         Chance           21         47         14         92         BYU         42         17         15

Largest lead - BYU by 14 2nd-16:34, ILS by 6 1st-17:02. BYU led for 25:36. ILS led for 11:25. Game was tied for 07:59.

	111	UII	ZIIU	rasi	
Points	Paint	T/O	Chance	Break	Bench
BYU	42	17	15	6	15
ILS	22	14	10	9	7
			- 11 time ged - 10 f		

# Official Basketball Box Score -- Game Totals -- Final Statistics BYU vs Weber State 12/01/18 7:00 p.m. at Ogden, Utah (Dee Events Center)

BYU 103 • 5-4

## Player		Total	3-Ptr		Rebo			TP					Min
					000 0						<b>D</b> 11	cul	
0 HARDNETT, Jahshire	e f	FG-FGA 11-15	0-0	FT-FTA 2-4	Off De	ef Tot 3 4	PF 3	24	A 1	<u>то</u> 1	Blk 0	Stl 0	32
<ul> <li>HARDNETT, Jahshire</li> <li>SELJAAS, Zac</li> </ul>	f f	3-4	1-2	0-0		1 1	0	7	1	1	0	0	20
23 CHILDS, Yoeli	c	13-23	2-5	3-7		7 7	5	31	3	3	2	Ő	36
BO HAWS, TJ	g	1-9	0-3	6-7	0	3 3	5	8	3	2	0	0	31
33 NIXON, Dalton	g	3-4	0-1	2-2	0	3 3	3	8	2	4	0	0	17
D1 BERGERSEN, Rylan		1-3	1-2	0-0		0 0	1	3	0	0	0	0	6
1 TROY, Evan		0-0	0-0	0-0	-	0 0	0	0	0	0	0	0	0+
24 CANNON, McKay		3-3	1-1	0-0		2 3	1	7	3	0	0	1	22
25 BAXTER, Gavin		0-0	0-0	0-0		0 0	3	0	0	1	0	0	5
41 WORTHINGTON, Luk	(e	3-5	0-0	1-2		4 5	0	7	0	0	0	0	14
44 HARDING, Connor		3-3	0-0	2-2		4 5 2 4	5	8	1	0	0	0	17
Team		41.60	5-14	16.24		2 4	26	102	14	12	2	1	200
Totals		41-69	5-14	16-24			20	103	14	12	2	1	200
FG % 1st Half: 19-34 55.9		d half: 22			ne: 41-		.4%						eadball
3FG % 1st Half: 1-6 16.7 FT % 1st Half: 7-10 70.0			1-8 50.0 -14 64.3		ne: 5- ne: 16-		.7%					ке	bounds 2
Weber State 113 • 5-	2	<b>T</b>	2.5										
Diaman		Total	3-Ptr		Rebo	1	DE	тр		то	<b>Б</b> Ш.	cul	M:
## Player		FG-FGA			Off De		PF	TP	A		Blk	Stl	Min
JOHN, Cody CHAPMAN, Brekkott	f	8-15	0-3	6-9		6 8 7 8	3	22 13	0	1	0	0	32 27
	c	3-6	0-0	4-7		7 11	4	10	0	1	0	0	22
44 BRAXTON, Zach 10 HARDING, Jerrick	q	11-17	4-6	4-4		3 4	5	30	1	2	0	2	28
12 BARNES, Israel	g	3-9	1-4	1-2		1 1	3	8	2	0	0	0	24
NERO, Caleb	9	3-5	1-1	5-8	-	0 0	Ő	12	3	Ő	Ő	3	20
2 NELSON, Ricky		1-2	0-1	2-2		0 0	1	4	4	1	0	0	19
11 KOZAK, Michal		4-7	2-3	4-4	1	2 3	2	14	1	1	3	0	26
13 KUPSAS, Donatas		0-0	0-0	0-0	0	0 0	0	0	0	0	0	0	2
Team						2 2							
Totals		37-70	11-25	28-38	92	28 37	22	113	16	6	4	8	200
FG % 1st Half: 15-36 41.7		d half: 22			ne: 37-		.9%						eadball
3FG % 1st Half: 6-16 37.5 FT % 1st Half: 11-14 78.6		d half: 5 d half: 17	5-9 55.6	5% Gar	ne: 11- ne: 28-		.0%					Re	bounds 5
FI % ISL Hdll: 11-14 /0.0	2110	u lidii: 17	-24 /0.0	5% Gdi	ne: 20-	-20 /2	. / %						5
Officials: Shawn Lehigh, Deldr echnical fouls: BYU-None. W			karian										
Attendance: 9731													
Score by periods	1st	2nd To	otal				In	Of	f	2nd	Fa	et	
BYU	46		.03			oints	Paint	Т/0	о с	hance	Bre	ak B	Bench
Weber State	47		13			YU VSU	62 42	5		4 12	6		25 30
ast FG - BYU 2nd-00:12, WSU 2 argest lead - BYU by 6 1st-04:0	10-00:38	3. 	00.10				5	core ti ead ch	ea - e	s time:	5.		
YU led for 11:38. WSU led for 2	1.38 Ga	me was ti	od for 03-4	и			10	eau ch	angeu	1-15	ume	5.	
Official Basketball Box	Scor	e Gai	me Tota	als Fi	nal St	tatisti	cs						
Official Basketball Box 3YU vs Utah	Scor	e Gai	me Tota	als Fi	nal St	tatisti	cs						
		e Gai	me Tota	als Fi	nal St	tatisti	cs						
3YU vs Utah 12/08/18 12:00 pm a		e Gai	me Tota	als Fi	nal St	tatisti	cs						
3YU vs Utah				als Fi			cs						
3YU vs Utah 12/08/18 12:00 pm a BYU 74 • 7-4		Total	3-Ptr		Rebo	ounds		тр	Δ	то	BIŁ	Stil	Min
3YU vs Utah L2/08/18 12:00 pm a BYU 74 ● 7-4 ## Player	t	Total FG-FGA	3-Ptr FG-FGA	FT-FTA	Rebo Off De	ounds ef Tot	PF	TP 31	<u>A</u>		Blk	Stl	Min 37
3YU vs Utah L2/08/18 12:00 pm a BYU 74 ● 7-4 ## Player 23 CHILDS, Yoeli	t f	Total FG-FGA 13-16	3-Ptr FG-FGA 1-3	FT-FTA 4-5	Rebo Off De	ounds ef Tot 7 11	PF 2	31	2	1	0	0	37
BYU vs Utah           12/08/18 12:00 pm a           BYU 74 • 7-4           ## Player           23 CHILDS, Yoeli           00 HARDNETT, Jahshire	t f g	Total FG-FGA	3-Ptr FG-FGA	FT-FTA	Rebo Off De 4 0	ounds <u>ef Tot</u> 7 11 0 0	PF 2 2	31 0	2 1			0 0	
3YU vs Utah L2/08/18 12:00 pm a BYU 74 ● 7-4 ## Player 23 CHILDS, Yoeli 04 HARDNETT, Jahshire 05 SELJAAS, Zac	t f g	Total FG-FGA 13-16 0-3	3-Ptr FG-FGA 1-3 0-2 2-8	FT-FTA 4-5 0-0 2-2	Rebo Off De 4 0 1	ounds ef Tot 7 11 0 0 5 6	PF 2 2 3	31 0 14	2 1 3	1 0 2	0 0 1	0 0 5	37 22 37
3YU vs Utah           12/08/18 12:00 pm a           BYU 74 • 7-4           ***           Player           23           CHILDS, Yoeli           00           HARDNETT, Jahshire           22           SELJAAS, Zac           0           HAKS, TJ	t f g	Total FG-FGA 13-16 0-3 5-14	3-Ptr FG-FGA 1-3 0-2	FT-FTA 4-5 0-0	Rebo Off De 4 0 1	ounds <u>ef Tot</u> 7 11 0 0	PF 2 2	31 0	2 1	1 0	0 0	0 0	37 22
3YU vs Utah           L2/08/18 12:00 pm a           BYU 74 • 7-4           ## Player           23 CHILDS, Yoeli           00 HARDNETT, Jahshire           22 SELJAAS, Zac           30 HAWS, TJ           41 HARDING, Connor	f g g	Total FG-FGA 13-16 0-3 5-14 5-10	3-Ptr FG-FGA 1-3 0-2 2-8 3-4 1-2 0-0	FT-FTA 4-5 0-0 2-2 5-5 0-0 0-0	Rebo Off De 4 0 1 0 0 0	er Tot 7 11 0 0 5 6 6 6 5 5 0 0	PF 2 2 3 2	31 0 14 18 5 0	2 1 3 4 1 0	1 0 2 2 1 0	0 0 1 2 0 0	0 0 5 0	37 22 37 37 24 1
3YU vs Utah           L2/08/18 12:00 pm a           BYU 74 • 7-4           ## Player           23 CHILDS, Yoeli           00 HARDNETT, Jahshire           22 SELJAAS, Zac           30 HAWS, TJ           41 HARDING, Connor           14 BRRGERSEN, Rylan           4 EMERY, Nick	f g g	Total FG-FGA 13-16 0-3 5-14 5-10 2-5 0-0 0-3	3-Ptr FG-FGA 1-3 0-2 2-8 3-4 1-2 0-0 0-3	FT-FTA 4-5 0-0 2-2 5-5 0-0 0-0 0-0 0-0	Rebo Off De 4 0 1 0 0 0 0	er Tot 7 11 0 0 5 6 6 6 5 5 0 0 1 1	PF 2 2 3 2 4 0 1	31 0 14 18 5 0 0	2 1 3 4 1 0 0	1 0 2 1 0 0	0 0 1 2 0 0 0	0 0 5 0 0 0 1	37 22 37 37 24 1 13
3YU vs Utah           L2/08/18 12:00 pm a           BYU 74 ● 7-4           ##           Player           23           CHILDS, Yoeli           00           HARDNETT, Jahshire           25 ELJAAS, Zac           20           4HARDING, Connor           10           BERGERSEN, Rylan           4           MUGHAN, Taylor	f g g	Total FG-FGA 13-16 0-3 5-14 5-10 2-5 0-0 0-3 0-0	3-Ptr FG-FGA 1-3 0-2 2-8 3-4 1-2 0-0 0-3 0-0	FT-FTA 4-5 0-0 2-2 5-5 0-0 0-0 0-0 0-0 0-0	Rebo 0ff De 4 0 1 0 0 0 0 0	ef Tot 7 11 0 0 5 6 6 6 5 5 0 0 1 1 0 0	PF 2 2 3 2 4 0 1 0	31 0 14 18 5 0 0 0	2 1 3 4 1 0 0 0	1 0 2 1 0 0 1	0 0 1 2 0 0 0 0 0	0 0 5 0 0 0 1 0	37 22 37 37 24 1 13 0+
3YU vs Utah L2/08/18 12:00 pm a BYU 74 • 7-4 ## Player 23 CHILDS, Yoeli 10 HARDNETT, Jahshire 22 SELJAAS, Zac 20 HAWS, TJ 34 HARDING, Connor 11 BERGERSEN, Rylan 4 EMERY, Nick 13 MAUGHAN, Taylor 21 TROY, Evan	f g g	Total FG-FGA 0-3 5-14 5-10 2-5 0-0 0-3 0-0 0-0	3-Ptr FG-FGA 1-3 0-2 2-8 3-4 1-2 0-0 0-3 0-0 0-0	FT-FTA 4-5 0-0 2-2 5-5 0-0 0-0 0-0 0-0 0-0 0-0	Rebo Off De 4 0 1 0 0 0 0 0 0 0 0 0	ef Tot 7 11 0 0 5 6 6 6 5 5 0 0 1 1 0 0 0 0	PF 2 2 3 2 4 0 1 0	31 0 14 18 5 0 0 0 0 0	2 1 3 4 1 0 0 0 0	1 0 2 1 0 0 1 0	0 0 1 2 0 0 0 0 0 0	0 0 5 0 0 0 1 0 0	37 22 37 37 24 1 13 0+ 1
3YU vs Utah           L2/08/18 12:00 pm a           BYU 74 ◆ 7-4           ##           Player           33           CHILDS, Yoeli           00           HARDNETT, Jahshire           25 ELJAAS, Zac           30           HARDING, Connor           12           BEGERSEN, Rylan           4           MAUGHAN, Taylor           12           TROY, Evan           4           4           TROY, Evan           4           CANNON, McKay	f g g	Total FG-FGA 13-16 0-3 5-14 5-10 2-5 0-0 0-3 0-0 0-0 0-0 0-0	3-Ptr FG-FGA 1-3 0-2 2-8 3-4 1-2 0-0 0-3 0-0 0-0 0-0	FT-FTA 4-5 0-0 2-2 5-5 0-0 0-0 0-0 0-0 0-0 0-0 0-0	Rebo Off De 4 0 1 0 0 0 0 0 0 0 0 0	ef Tot 7 11 0 0 5 6 6 6 5 5 0 0 1 1 0 0 0 0 0 0 0 0	PF 2 2 3 2 4 0 1 0 1 0	31 0 14 18 5 0 0 0 0 0 0 0	2 1 3 4 1 0 0 0 0 0 0	1 0 2 1 0 0 1 0 2	0 0 1 2 0 0 0 0 0 0 0 0 0	0 0 5 0 0 0 1 0 0 0 0	37 22 37 37 24 1 13 0+ 1 5
3YU vs Utah           L2/08/18 12:00 pm a           BYU 74 • 7-4           ##           Player           33           CHILDS, Yoeli           00           HARDNETT, Jahshire           22           SELJAAS, Zac           0           HARDING, Connor           1           BERGERSEN, Rylan           4           HAUGHAN, Taylor           1           TROY, Evan           25           BAXTER, Gavin	f g g	Total FG-FGA 13-16 0-3 5-14 5-10 2-5 0-0 0-3 0-0 0-3 0-0 0-0 0-0 0-2	3-Ptr FG-FGA 1-3 0-2 2-8 3-4 1-2 0-0 0-3 0-0 0-3 0-0 0-0 0-1	FT-FTA 4-5 0-0 2-2 5-5 0-0 0-0 0-0 0-0 0-0 0-0 0-0 0-0	Rebo Off De 4 0 1 0 0 0 0 0 0 0 0 0 0 0 0 0	ef Tot 7 11 0 0 5 6 6 6 5 5 0 0 1 1 0 0 0 0 0 0 0 0 0 0	PF 2 2 3 2 4 0 1 0 1 0 0	31 0 14 18 5 0 0 0 0 0 0 0 0 0	2 1 3 4 1 0 0 0 0 0 0 0 0	1 0 2 1 0 0 1 0 2 0	0 0 1 2 0 0 0 0 0 0 0 0 0 0	0 0 5 0 0 0 1 0 0 0 0 0 0	37 22 37 37 24 1 13 0+ 1 5 3
3YU vs Utah           L2/08/18 12:00 pm a           BYU 74 • 7-4           ##           Player           33           CHILDS, Yoeli           30           HARDNETT, Jahshire           32           34           4           4           4           10           4           4           4           4           4           4           4           4           4           4           4           4           4           4           4           4           4           4           4           4           4           4           4           4           4           4           4           4           4           4           4           4           4           4           4           4           4	f g g	Total FG-FGA 13-16 0-3 5-14 5-10 2-5 0-0 0-3 0-0 0-0 0-0 0-0 0-0 0-2 0-1	3-Ptr FG-FGA 1-3 0-2 2-8 3-4 1-2 0-0 0-3 0-0 0-0 0-0 0-0 0-1 0-1	FT-FTA 4-5 0-0 2-2 5-5 0-0 0-0 0-0 0-0 0-0 0-0 0-0 0-0 2-2	Rebo Off De 4 0 1 0 0 0 0 0 0 0 0 0 0 0 0 0 0 0 0 0	ef Tot 7 11 0 0 5 6 6 6 6 6 5 5 0 0 1 1 0 0 0 0 0 0 0 0 0 0 2 2	PF 2 2 3 2 4 0 1 0 1 0 0 1	31 0 14 18 5 0 0 0 0 0 0 0 0 0 2	2 1 3 4 1 0 0 0 0 0 0 0 1	1 0 2 1 0 0 1 0 2 0 1	0 0 1 2 0 0 0 0 0 0 0 0 0 0 0	0 0 5 0 0 0 1 0 0 0 0 0 0 0 0	37 22 37 37 24 1 13 0+ 1 5
3YU vs Utah           L2/08/18 12:00 pm al           BYU 74 • 7-4           ##           Player           33           HILDS, Yoeli           00           HARDNETT, Jahshire           22           SELJAAS, Zac           30           4           HARDING, Connor           1           BERGERSEN, Rylan           3           MAUGHAN, Taylor           21           RAV, Kay           25           BAXTER, Gavin           33<	f g g	Total FG-FGA 13-16 0-3 5-14 5-10 2-5 0-0 0-3 0-0 0-0 0-0 0-0 0-0 0-2 0-1 0-0	3-Ptr FG-FGA 1-3 0-2 2-8 3-4 1-2 2-8 3-4 0-0 0-3 0-0 0-0 0-0 0-0 0-1 0-1 0-0	FT-FTA 4-5 0-0 2-2 5-5 0-0 0-0 0-0 0-0 0-0 0-0 0-0 0-0	Rebo Off De 4 0 1 0 0 0 0 0 0 0 0 0 0 0 0 0 0 0 0 0	ef     Tot       7     11       0     0       5     6       6     6       5     5       0     0       1     1       0     0       0     0       0     0       0     0       0     0       0     0       2     2       1     1	PF 2 2 3 2 4 0 1 0 1 0 0	31 0 14 18 5 0 0 0 0 0 0 0 0 0	2 1 3 4 1 0 0 0 0 0 0 0 1 0	1 0 2 1 0 0 1 0 2 0 1 0	0 0 1 2 0 0 0 0 0 0 0 0 0 0 0 0 0 0	0 0 5 0 0 0 1 0 0 0 0 0 0 0 0	37 22 37 37 24 1 13 0+ 1 5 3 10 1
3YU vs Utah L2/08/18 12:00 pm a BYU 74 • 7-4 *** Player 23 CHILDS, Yoeli 00 HARDNETT, Jahshire 25 SELJAAS, Zac 20 HAWS, TJ 40 HAWS, TJ 40 HAWS, TJ 40 HAWS, TJ 41 BERGERSEN, Rylan 41 BERGERSEN, Rylan 42 BERCERSEN, Rylan 42 CANIYON, McKay 43 NIXON, Dalton 40 LEE, Kolby 41 WORTHINGTON, Luke Team	f g g	Total FG-FGA 13-16 0-3 5-14 5-10 2-5 0-0 0-3 0-0 0-0 0-0 0-0 0-0 0-2 0-1 0-0 2-3	3-Ptr FG-FGA 1-3 0-2 2-8 3-4 1-2 0-0 0-3 0-0 0-0 0-0 0-0 0-1 0-1 0-0 0-0	FT-FTA 4-5 0-0 2-2 5-5 0-0 0-0 0-0 0-0 0-0 0-0 0-0 0-0 2-2 0-0 0-0	Rebo Off De 4 0 1 0 0 0 0 0 0 0 0 0 0 0 0 0 0 0 0 2 3	ef     Tot       7     11       0     0       5     6       5     5       0     0       1     1       0     0       0     0       0     0       1     1       1     3       2     5	PF 2 2 3 2 4 0 1 0 0 1 0 0 1 0 1	31 0 14 18 5 0 0 0 0 0 0 0 0 0 0 2 0 4	2 1 3 4 1 0 0 0 0 0 0 0 1 0 0 0	1 0 2 1 0 0 1 0 2 0 1 0 0 1 0 0	0 0 1 2 0 0 0 0 0 0 0 0 0 0 0 0 0	0 0 5 0 0 0 1 0 0 0 0 0 0 0 0	37 22 37 37 24 1 13 0+ 1 5 3 10 1 9
3YU vs Utah L2/08/18 12:00 pm a BYU 74 • 7-4 ## Player 23 CHILDS, Yoeli 10 HARDNETT, Jahshire 22 SELJAAS, Zac 20 HAWS, TJ 21 HARDING, Connor 21 BERGERSEN, Rylan 24 HARDING, Connor 21 BRCERSEN, Rylan 24 HARDING, Connor 21 ROY, Fwan 24 CANNON, McKay 25 BAXTER, Gavin 33 NIXON, Dalton 40 LEE, Kolby 1 WORTHINGTON, Luke	f g g	Total FG-FGA 13-16 0-3 5-14 5-10 2-5 0-0 0-3 0-0 0-0 0-0 0-0 0-0 0-2 0-1 0-0	3-Ptr FG-FGA 1-3 0-2 2-8 3-4 1-2 2-8 3-4 0-0 0-3 0-0 0-0 0-0 0-0 0-1 0-1 0-0	FT-FTA 4-5 0-0 2-2 5-5 0-0 0-0 0-0 0-0 0-0 0-0 0-0 0-0 0-0	Rebo Off De 4 0 1 0 0 0 0 0 0 0 0 0 0 0 0 0 0 0 0 2 3	ef Tot 7 11 0 0 6 6 6 5 5 0 0 1 1 1 0 0 0 0 0 0 0 0 0 0 0 2 2 1 1 3	PF 2 2 3 2 4 0 1 0 0 1 0 0 1 0 1	31 0 14 18 5 0 0 0 0 0 0 0 0 0 0 2 0 4	2 1 3 4 1 0 0 0 0 0 0 0 1 0	1 0 2 1 0 0 1 0 2 0 1 0	0 0 1 2 0 0 0 0 0 0 0 0 0 0 0 0 0	0 0 5 0 0 0 1 0 0 0 0 0 0 0 0	37 22 37 37 24 1 13 0+ 1 5 3 10 1
3YU vs Utah           L2/08/18 12:00 pm a           BYU 74 ◆ 7-4           ##           Player           33           CHILDS, Yoeli           00           HARDNETT, Jahshire           22           521,ASS, Zac           30           4           4           4           13           4           21           21           22           23           4           24           25           25           26           26           27           28           29           29           20           20           21           22           23           24           24           25           26           26           27           28           29           20           20           21           20           21   21   22 <t< td=""><td>f 9 9 9</td><td>Total FG-FGA 13-16 0-3 5-14 5-10 0-3 0-0 0-3 0-0 0-0 0-0 0-0 0-</td><td>3-Ptr FG-FGA 1-3 0-2 2-8 3-4 1-2 0-0 0-0 0-0 0-0 0-0 0-1 0-1 0-0 0-0 0-0</td><td>FT-FTA 4-5 0-0 2-2 5-5 0-0 0-0 0-0 0-0 0-0 0-0 0-0 0-0 2-2 0-0 0-0</td><td>Rebo Off De 4 0 1 0 0 0 0 0 0 0 0 0 0 0 0 0</td><td>ef     Tot       7     11       0     0       5     6       6     5       0     0       1     1       0     0       0     0       0     0       2     2       1     1       2     30       40</td><td>PF 2 2 3 2 4 0 1 0 0 1 1 0 0 1 1 1 7 2.4%</td><td>31 0 14 18 5 0 0 0 0 0 0 0 0 0 0 2 0 4</td><td>2 1 3 4 1 0 0 0 0 0 0 0 1 0 0 0</td><td>1 0 2 1 0 0 1 0 2 0 1 0 0 1 0 0</td><td>0 0 1 2 0 0 0 0 0 0 0 0 0 0 0 0 0</td><td>0 0 5 0 0 0 1 0 0 0 0 0 0 0 0 0 0 0 0 0</td><td>37 22 37 37 24 1 13 0+ 1 5 3 10 1 9 200 eadball</td></t<>	f 9 9 9	Total FG-FGA 13-16 0-3 5-14 5-10 0-3 0-0 0-3 0-0 0-0 0-0 0-0 0-	3-Ptr FG-FGA 1-3 0-2 2-8 3-4 1-2 0-0 0-0 0-0 0-0 0-0 0-1 0-1 0-0 0-0 0-0	FT-FTA 4-5 0-0 2-2 5-5 0-0 0-0 0-0 0-0 0-0 0-0 0-0 0-0 2-2 0-0 0-0	Rebo Off De 4 0 1 0 0 0 0 0 0 0 0 0 0 0 0 0	ef     Tot       7     11       0     0       5     6       6     5       0     0       1     1       0     0       0     0       0     0       2     2       1     1       2     30       40	PF 2 2 3 2 4 0 1 0 0 1 1 0 0 1 1 1 7 2.4%	31 0 14 18 5 0 0 0 0 0 0 0 0 0 0 2 0 4	2 1 3 4 1 0 0 0 0 0 0 0 1 0 0 0	1 0 2 1 0 0 1 0 2 0 1 0 0 1 0 0	0 0 1 2 0 0 0 0 0 0 0 0 0 0 0 0 0	0 0 5 0 0 0 1 0 0 0 0 0 0 0 0 0 0 0 0 0	37 22 37 37 24 1 13 0+ 1 5 3 10 1 9 200 eadball
3YU vs Utah           L2/08/18 12:00 pm a           BYU 74 • 7-4           ##           Player           33           HILDS, Yoeli           00           HARDNETT, Jahshire           22           SELJAAS, Zac           30           HARDSING, Connor           10           BERGERSEN, Rylan           4           HARDING, Connor           10           BERGERSEN, Rylan           4           HAUGHAN, Taylor           21           TROY, Evan           4           CANNON, McKay           25           BAXTER, Gavin           31           DI LEE, Kolby           14           WORTHINGTON, Luke           Team           Totals           FG % Ist Half: 10-27           37.0           376 % List Half: 10-27	f	Total FG-FGA 13-16 0-3 5-14 5-10 2-5 0-0 0-3 0-0 0-0 0-0 0-0 0-2 0-1 0-0 2-3 27-57 d half: 17 d half: 17	3-Ptr FG-FGA 1-3 0-2 2-8 3-4 1-2 0-0 0-3 0-0 0-0 0-1 0-1 0-1 0-1 0-1 0-1 7-24 7-24 56.7 -14 28.6	FT-FTA 4-5 0-0 2-2 5-5 0-0 0-0 0-0 0-0 0-0 0-0 0-0 0-0 0-0	Rebo Off Da 4 0 1 0 0 0 0 0 0 0 0 0 0 0 0 0 0 0 0 0	ef         Tot           7         11           0         0           5         6           6         6           5         5           0         0           0         0           0         0           0         0           0         0           0         0           2         2           1         1           3         2           30         40           -57         47           24         29	PF 2 3 3 2 4 4 0 1 1 0 1 1 0 1 1 0 1 1 7 .2%	31 0 14 18 5 0 0 0 0 0 0 0 0 0 0 2 0 4	2 1 3 4 1 0 0 0 0 0 0 0 1 0 0 0	1 0 2 1 0 0 1 0 2 0 1 0 0 1 0 0	0 0 1 2 0 0 0 0 0 0 0 0 0 0 0 0 0	0 0 5 0 0 0 1 0 0 0 0 0 0 0 0 0 0 0 0 0	37 22 37 37 24 1 13 0+ 1 5 3 10 1 9 200 eadball
3YU vs Utah           L2/08/18 12:00 pm al           BYU 74 • 7-4           ##           Player           33           HLDS, Yoeli           00           HARDNETT, Jahshire           22           SELJAAS, Zac           30           HARDING, Connor           10           BERGERSEN, Rylan           41           MAUGHAN, Taylor           21           TROY, Evan           42           CANNON, McKay           25           BAXTER, Gavin           33           MUORTHINGTON, Luke           Team           Totals           FG % Ist Half: 10-27           FG % Ist Half: 10-27           SG % Ist Half: 9-9           100	f	Total FG-FGA 13-16 0-3 5-14 5-10 2-5 0-0 0-3 0-0 0-0 0-0 0-0 0-2 0-1 0-0 2-3 27-57 d half: 17 d half: 17	3-Ptr FG-FGA 1-3 0-2 2-8 3-4 1-2 0-0 0-0 0-0 0-0 0-0 0-1 0-1 0-0 0-0 0-0	FT-FTA 4-5 0-0 2-2 5-5 0-0 0-0 0-0 0-0 0-0 0-0 0-0 0-0 0-0	Rebo Off De 4 0 1 0 0 0 0 0 0 0 0 0 0 0 0 0	ef         Tot           7         11           0         0           5         6           6         6           5         5           0         0           0         0           0         0           0         0           0         0           0         0           2         2           1         1           3         2           30         40           -57         47           24         29	PF 2 3 3 2 4 4 0 1 1 0 1 1 0 1 1 0 1 1 7 .2%	31 0 14 18 5 0 0 0 0 0 0 0 0 0 0 2 0 4	2 1 3 4 1 0 0 0 0 0 0 0 1 0 0 0	1 0 2 1 0 0 1 0 2 0 1 0 0 1 0 0	0 0 1 2 0 0 0 0 0 0 0 0 0 0 0 0 0	0 0 5 0 0 0 1 0 0 0 0 0 0 0 0 0 0 0 0 0	37 22 37 37 24 1 13 0+ 1 5 3 10 1 9 200 eadball bounds
3YU vs Utah           L2/08/18 12:00 pm al           BYU 74 • 7-4           ##           Player           33           HLDS, Yoeli           00           HARDNETT, Jahshire           22           SELJAAS, Zac           30           HARDING, Connor           10           BERGERSEN, Rylan           41           MAUGHAN, Taylor           21           TROY, Evan           42           CANNON, McKay           25           BAXTER, Gavin           33           MUORTHINGTON, Luke           Team           Totals           FG % Ist Half: 10-27           FG % Ist Half: 10-27           SG % Ist Half: 9-9           100	f	Total FG-FGA 13-16 0-3 5-14 5-10 2-5 0-0 0-3 0-0 0-0 0-0 0-0 0-2 0-1 0-0 0-2 -3 27-57 d half: 17 d half: 4	3-Ptr FG-FGA 1-3 0-2 2-8 3-4 1-2 0-0 0-3 0-0 0-0 0-1 0-1 0-0 0-0 0-1 0-1 0-0 0-0	FT-FTA 4-5 0-0 2-2 5-5 0-0 0-0 0-0 0-0 0-0 0-0 0-0 0-0 0-0	Rebo Off De 4 0 1 1 0 0 0 0 0 0 0 0 0 0 0 0 0 0 0 0	ef         Tot           7         11           0         0           0         5           6         6           6         5           0         0           0         0           0         0           0         0           0         0           2         2           1         1           2         5           30         40           -57         47           92         -14	PF 2 3 3 2 4 4 0 1 1 0 1 1 0 1 1 0 1 1 7 .2%	31 0 14 18 5 0 0 0 0 0 0 0 0 0 0 2 0 4	2 1 3 4 1 0 0 0 0 0 0 0 1 0 0 0	1 0 2 1 0 0 1 0 2 0 1 0 0 1 0 0	0 0 1 2 0 0 0 0 0 0 0 0 0 0 0 0 0	0 0 5 0 0 0 1 0 0 0 0 0 0 0 0 0 0 0 0 0	37 22 37 37 24 1 13 0+ 1 5 3 10 1 9 200 eadball
3YU vs Utah           L2/08/18 12:00 pm al           BYU 74 • 7-4           ##           Player           33           HLDS, Yoeli           00           HARDNETT, Jahshire           22           SELJAAS, Zac           30           HARDING, Connor           10           BERGERSEN, Rylan           41           MAUGHAN, Taylor           21           TROY, Evan           42           CANNON, McKay           25           BAXTER, Gavin           33           MUORTHINGTON, Luke           Team           Totals           FG % Ist Half: 10-27           FG % Ist Half: 10-27           SG % Ist Half: 9-9           100	f	Total FG-FGA 13-16 0-3 5-14 5-10 2-5 0-0 0-3 0-0 0-0 0-0 0-0 0-0 0-0 0-1 0-0 2-3 0-1 0-0 2-3 0-1 0-0 2-3 0-1 0-1 0-3 2-5 7 d half: 14 5-10 2-5 7 d half: 14 5-10 2-5 14 5-10 2-5 14 5-10 2-5 14 5-10 2-5 14 5-10 2-5 14 5-10 2-5 14 5-10 2-5 14 5-10 2-5 14 5-10 2-5 14 5-10 2-5 14 5-10 2-5 14 5-10 2-5 14 5-10 2-5 14 5-10 2-5 14 5-10 2-5 14 5-10 2-5 14 5-10 2-5 14 15-10 0-3 0-0 0 0-0 0 0-0 0 0-1 10 2-5 14 10 2-5 14 10 2-5 14 10 2-5 14 10 2-5 14 10 2-5 14 10 2-5 14 10 2-5 14 10 2-5 14 10 2-5 14 10 2-5 10 10 2-5 10 10 2-5 10 10 10 2-5 10 10 2-5 10 10 10 10 10 10 10 10 10 10 10 10 10	3-Ptr FG-FGA 1-3 0-2 2-8 3-4 1-2 0-0 0-3 0-0 0-0 0-1 0-1 0-0 0-1 0-1 0-0 0-1 0-1	FT-FTA 4-5 0-0 2-2 5-5 0-0 0-0 0-0 0-0 0-0 0-0 0-0	Rebo Off D4 0 1 0 0 0 0 0 0 0 0 0 0 0 0 0 0 0 0 0	ef Tot 7 111 5 6 6 6 5 5 0 0 1 1 1 0 0 0 0 0 0 0 0 0 0 0 0 0 0 0	PF 2 2 3 2 4 0 1 0 0 1 1 0 1 1 0 1 1 7 .2% .9%	31 0 14 18 5 0 0 0 0 0 0 0 0 0 0 2 0 0 4 74	2 1 3 4 1 0 0 0 0 0 0 0 1 0 0 0	1 0 2 1 0 0 0 1 0 0 0 1 0 0 0 1 1 0 0	0 0 1 2 0 0 0 0 0 0 0 0 0 0 0 0 0 3	0 0 5 0 0 0 0 0 0 0 0 0 0 0 0 0 0 0 0 0	37 22 37 37 24 1 13 0+ 1 5 3 10 1 9 200 200 200
3YU vs Utah           L2/08/18 12:00 pm a           BYU 74 • 7-4           ##           Player           33           HILDS, Yoeli           00           HARDNETT, Jahshire           22           SELJAAS, Zac           30           HARDSING, Connor           10           BERGERSEN, Rylan           4           HARDING, Connor           10           BERGERSEN, Rylan           4           HAUGHAN, Taylor           21           TROY, Evan           4           CANNON, McKay           25           BAXTER, Gavin           31           DI LEE, Kolby           14           WORTHINGTON, Luke           Team           Totals           FG % Ist Half: 10-27           37.0           376 % List Half: 10-27	f	Total FG-FGA 13-16 0-3 5-14 5-10 2-5 0-0 0-3 0-0 0-0 0-0 0-0 0-0 0-0 0-1 0-0 2-3 0-1 0-0 2-3 0-1 0-0 2-3 0-1 0-1 0-3 2-5 7 d half: 14 5-10 2-5 7 d half: 14 5-10 2-5 14 5-10 2-5 14 5-10 2-5 14 5-10 2-5 14 5-10 2-5 14 5-10 2-5 14 5-10 2-5 14 5-10 2-5 14 5-10 2-5 14 5-10 2-5 14 5-10 2-5 14 5-10 2-5 14 5-10 2-5 14 5-10 2-5 14 5-10 2-5 14 5-10 2-5 14 5-10 2-5 14 15-10 0-3 0-0 0 0-0 0 0-0 0 0-1 10 2-5 14 10 2-5 14 10 2-5 14 10 2-5 14 10 2-5 14 10 2-5 14 10 2-5 14 10 2-5 14 10 2-5 14 10 2-5 14 10 2-5 10 10 2-5 10 10 2-5 10 10 10 2-5 10 10 2-5 10 10 10 10 10 10 10 10 10 10 10 10 10	3-Ptr FG-FGA 1-3 0-2 2-8 3-4 1-2 0-0 0-3 0-0 0-0 0-1 0-1 0-0 0-0 0-1 0-1 0-0 0-0	FT-FTA 4-5 0-0 2-2 5-5 0-0 0-0 0-0 0-0 0-0 0-0 0-0	Rebo Off De 4 0 1 1 0 0 0 0 0 0 0 0 0 0 0 0 0 0 0 0	ef Tot 7 111 5 6 6 6 5 5 0 0 1 1 1 0 0 0 0 0 0 0 0 0 0 0 0 0 0 0	PF 2 3 3 2 4 4 0 1 1 0 1 1 0 1 1 0 1 1 7 .2%	31 0 14 18 5 0 0 0 0 0 0 0 0 0 0 2 0 4	2 1 3 4 1 0 0 0 0 0 0 0 1 0 0 0	1 0 2 1 0 0 1 0 2 0 1 0 0 1 0 0	0 0 1 2 0 0 0 0 0 0 0 0 0 0 0 0 0 3	0 0 5 0 0 0 1 0 0 0 0 0 0 0 0 0 0 0 0 0	37 22 37 37 24 1 13 0+ 1 5 3 10 1 9 200 eadball bounds
3YU vs Utah           L2/08/18 12:00 pm a           BYU 74 • 7-4           ##           Player           33           CHILDS, Yoeli           100           HARDNETT, Jahshire           25           26           14           27           28           29           20           20           21           22           23           24           25           26           27           28           29           20           20           21           22           23           24           24           25           25           26           26           27           28           29           201           202           203           204           204           205           205           206           207           208	f	Total FG-FGA 13-16 0-3 5-14 5-10 2-5 0-0 0-3 0-0 0-0 0-0 0-0 0-0 0-0 0-1 0-0 2-3 0-1 0-0 2-3 0-1 0-0 2-3 0-1 0-1 0-3 2-5 7 d half: 14 5-10 2-5 7 d half: 14 5-10 2-5 14 5-10 2-5 14 5-10 2-5 14 5-10 2-5 14 5-10 2-5 14 5-10 2-5 14 5-10 2-5 14 5-10 2-5 14 5-10 2-5 14 5-10 2-5 14 5-10 2-5 14 5-10 2-5 14 5-10 2-5 14 5-10 2-5 14 5-10 2-5 14 5-10 2-5 14 5-10 2-5 14 15-10 0-3 0-0 0 0-0 0 0-0 0 0-1 10 2-5 14 10 2-5 14 10 2-5 14 10 2-5 14 10 2-5 14 10 2-5 14 10 2-5 14 10 2-5 14 10 2-5 14 10 2-5 14 10 2-5 10 10 2-5 10 10 2-5 10 10 10 2-5 10 10 2-5 10 10 10 10 10 10 10 10 10 10 10 10 10	3-Ptr FG-FGA 1-3 0-2 2-8 3-4 1-2 0-0 0-3 0-0 0-0 0-1 0-1 0-0 0-1 0-1 0-0 0-1 0-1	FT-FTA 4-5 0-0 2-2 5-5 0-0 0-0 0-0 0-0 0-0 0-0 0-0	Rebo Off D4 0 1 0 0 0 0 0 0 0 0 0 0 0 0 0 0 0 0 0	ef Tot 7 111 5 6 6 6 5 5 0 0 1 1 1 0 0 0 0 0 0 0 0 0 0 0 0 0 0 0	PF 2 2 3 2 4 0 1 0 0 1 1 0 1 1 0 1 1 7 .2% .9%	31 0 14 18 5 0 0 0 0 0 0 0 0 0 0 2 0 0 4 74	2 1 3 4 1 0 0 0 0 0 0 1 1 0 0 0 1 1 2 1 2	1 0 2 1 0 0 0 1 0 0 0 1 0 0 0 1 1 0 0	0 0 1 2 0 0 0 0 0 0 0 0 0 0 0 0 0 3	0 0 5 0 0 0 0 0 0 0 0 0 0 0 0 0 0 0 0 0	37 22 37 37 24 1 13 0+ 1 5 3 10 1 9 200 200 200
3YU vs Utah           L2/08/18 12:00 pm al           BYU 74 • 7-4           #**           Player           33           HLDS, Yoeli           00           HARDNETT, Jahshire           02           SELJAAS, Zac           03           04           104           104           104           105           BERGERSEN, Rylan           11           MAUGAN, Taylor           12           TROY, Evan           42           CANNON, McKay           25           BAXTER, Gavin           33           13 <maughan, taylor<="" td="">           14           BURCH, Goly           14           WORTHINGTON, Luke           Team           Totals           FG % Ist Half: 10-27           SG % Ist Half: 10-27           SG % Ist Half: 10-27           SG % Ist Half: 9-9           100           Utah 59 • 4-4           ###           ###           30           Donnie Tillman           21&lt;</maughan,>	t f g g g g g g g g g g g g g g g g g g	Total FG-FGA 13-16 0-3 5-10 2-5 0-0 0-3 0-0 0-2 0-1 0-0 2-3 27-57 d half: 17 d half: 4 Total FG-FGA 2-8 3-6	3-Ptr FG-FGA 1-3 0-2 2-8 3-4 1-2 0-0 0-3 0-0 0-1 0-1 0-1 0-0 0-0 7-24 7-30 56.7 1-4 28.6 1-5 80.0 3-Ptr FG-FGA	FT-FTA           4-5           0-0           2-2           5-5           0-0           0-0           0-0           0-0           0-0           0-0           0-0           0-0           0-0           0-0           0-0           0-0           0-0           0-0           13-14           7%           Gar           5%           Gar           5%           64           0-0	Rebo Off Du 4 0 0 0 0 0 0 0 0 0 0 0 0 0 0 0 0 0 0	unds           ef         Tot           0         0           0         0           0         0           0         0           0         0           0         0           0         0           0         0           0         0           0         0           0         0           0         0           0         0           0         0           0         0           0         0           0         0           0         0           0         0           0         0           0         0           0         0           0         0           0         0           0         0           0         0           0         0           0         0           0         0           0         0           0         0           0         0           0         0           0         0      <	PF 2 2 3 2 2 4 0 1 1 0 1 0 1 1 0 1 1 1 7 .2% .9%	31 0 14 18 5 0 0 0 0 0 0 0 0 0 0 0 0 0 0 0 0 0 0	2 1 3 4 1 0 0 0 0 0 0 1 0 0 1 1 2 1 2 8 4 1 5	1 0 2 1 0 0 0 1 0 0 0 1 0 0 0 1 1 0 0 1 1 0 0 1 1 0 0 1 1 1 1	0 0 1 2 0 0 0 0 0 0 0 0 0 0 0 0 0 3 3	0 0 5 0 0 0 0 0 0 0 0 0 0 0 0 0 0 0 0 0	37 22 37 37 24 1 13 0+ 10 5 3 10 1 9 200 200 200 Min 29 30
3YU vs Utah           L2/08/18 12:00 pm a           BYU 74 • 7-4           ## Player           23         CHILDS, Yoeli           00         HARDNETT, Jahshire           22         SELJAAS, Zac           01         HARDNETT, Jahshire           23         CHILDS, Yoeli           01         HARDSING, Connor           13         BAUGHAN, Taylor           21         TROY, Evan           4         CANNON, McKay           25         BAXTER, Gavin           31         NIXON, Dalton           10         LEE, Kolby           11         WORTHINGTON, Luke           Team         Total           76 % 1st Half: 10-27         37.0           976 % 1st Half: 3-10         0.0           F1 % 1st Half: 3-10         0.0           TF % 1st Half: 3-10         0.0           TH % 1st Half: 3-10         0.0	t f g g g g g g g g g g g g g	Total FG-FGA 13-16 0-3 5-14 5-10 2-5 0-0 0-3 0-0 0-0 0-0 0-2 0-1 2-3 27-57 d half: 17 d half: 14 d half: 4 d half: 4 Total FG-FGA 2-8 3-6 1-2	3-Ptr FG-FGA 0-2 2-8 3-4 1-2 0-0 0-3 0-0 0-1 0-1 0-1 0-1 0-1 0-1 2-2 5 80.0 7-24 7-24 7-24 2-5 80.0 7-24 7-24 7-24 7-24 80.0 2-2 6 0-2 2-2 80.0 2 2-2 80.0 2 2-2 80.0 2 2-2 80.0 2 2-2 80.0 2 2-2 80.0 2 2-2 80.0 2 2-2 80.0 2 2-2 80.0 2 2-2 80.0 2 2-2 80.0 2 2-2 80.0 2 2-2 80.0 2 2-2 80.0 2 2-2 80.0 2 2-2 80.0 2 2-2 80.0 2 2-2 80.0 2 2-2 80.0 2 2-2 80.0 2 2-2 80.0 2 2-2 80.0 2 2-2 80.0 2 2-2 80.0 2 2-2 80.0 2 2-2 80.0 2 2-2 80.0 2 2-2 80.0 2 2-2 80.0 2 2-2 80.0 2 2-2 80.0 2 2-2 80.0 2 2-2 80.0 2 2-2 80.0 2 2-2 80.0 2 2-2 80.0 2 2-2 80.0 2 2-2 80.0 2 2-2 80.0 2 2-2 80.0 2 2-2 80.0 2 2-2 80.0 2 2-2 80.0 2 2-2 80.0 2 2-2 80.0 2 2 2-2 80.0 2 2 2-2 80.0 2 2 2 2 2 2 2 2 2 2 2 2 2 2 2 2 2 2	FT-FTA           4-5           5-5           5-5           0-0           0-0           0-0           0-0           0-0           0-0           0-0           0-0           0-0           13-14           FT-FTA           4-4           0-0           0-0	Rebo Off Da 4 0 1 0 0 0 0 0 0 0 0 0 0 0 0 0 0 0 0 0	unds           ef Tot           0           0           5           6           6           5           6           6           0           0           0           0           0           0           0           0           0           0           0           0           0           0           0           0           0           0           0           0           0           0           0           0           0           0           0           0           0           0           0           0           0           1           1           4	PF 2 2 3 3 2 4 0 1 1 0 1 1 0 1 1 7 .4% .2% .9%	31 0 14 18 5 0 0 0 0 0 0 0 0 0 0 0 0 0 0 0 0 0 2 0 0 4 4 74 74	2 1 3 4 1 0 0 0 0 0 0 0 1 1 0 0 1 12 12 12	1 0 2 2 1 0 0 0 1 0 0 0 1 1 0 0 0 1 1 0 0 1 1 1 3	0 0 1 2 0 0 0 0 0 0 0 0 0 0 0 0 0 0 0 0	0 0 5 0 0 0 0 0 0 0 0 0 0 0 0 0 0 0 0 0	37 22 37 37 24 1 13 0+ 10 1 5 3 10 1 9 200 eadball bounds 0 Min 29 30 20
3YU vs Utah           L2/08/18 12:00 pm al           BYU 74 • 7-4           ##           BYU 74 • 7-4           ##           Diago and an and an angle and angle and angle and angle	t f g g g g g g g g g g g g g g	Total FG-FGA 13-16 0-3 5-10 2-5 0-0 0-0 0-0 0-0 0-0 0-2 0-1 2-7 5-10 0-2 0-1 0-0 2-3 27-57 d half: 17 d half: 17 6-FGA 2-8 3-6 1-2 6-18	3-Ptr FG-FGA 1-3 0-2 2-8 3-4 1-2 2-0 0 0-0 0-0 0-0 0-0 0-0 0-0 0-0 0-0	FT-FTA           4-5           0-0           2-2           0-0           0-0           0-0           0-0           0-0           0-0           0-0           13-14           4-4           0-0           0-0           0-1           1-7+TA           0-0           0-1-3	Rebo           Off D.           4           0           1           0           0           0           0           0           0           0           0           0           0           0           0           0           0           0           0           0           0           0           0	$\begin{array}{c} \text{unds} \\ \frac{\text{ef Tot}}{7 \ 11} \\ 0 \ 0 \\ 5 \ 6 \\ 5 \\ 5 \\ 6 \\ 5 \\ 5 \\ 6 \\ 5 \\ 5 \\ 6 \\ 5 \\ 5$	PF 2 2 3 2 4 0 1 1 0 0 1 1 0 0 1 1 0 0 1 1 7 7 8 % 9%	31 0 14 18 5 0 0 0 0 0 0 0 0 0 0 0 0 0 0 0 0 0 0	2 1 3 4 1 0 0 0 0 0 0 0 0 0 0 1 1 2 12 12 12 12 12 12 12 12 12 12 12	1 0 2 1 0 0 1 1 0 0 1 0 0 1 1 0 0 1 1 0 0 1 1 0 0 1 1 1 1 1 1 3 1	0 0 1 2 0 0 0 0 0 0 0 0 0 0 0 0 0 0 0 3 3 Blk 0 0 1 0	0 0 5 0 0 0 0 0 0 0 0 0 0 0 0 0 0 0 0 0	37 22 37 37 24 1 1 3 0+ 1 5 3 0+ 1 9 200 200 20 0 35
3YU vs Utah           L2/08/18 12:00 pm a           BYU 74 • 7-4           ##           Player           33           HLDS, Yoeli           00           HARDNETT, Jahshire           25           26           10           44           HARDING, Connor           10           BERGERSEN, Rylan           44           HARDING, Connor           10           BERGERSEN, Rylan           4           HANDING, Connor           10           12           13           AUGHAN, Taylor           12           12           12           BAYER, Gavin           33           13           14           10           UEF, Kolby           41           10           UEF, Kolby           14           10           UBAYER, Scholy           10           UEF, Kolby           11           11           12           13           1	t f g g g g g g g g g g g g g	Total FG-FGA 13-16 0-3 5-14 5-10 2-5 0-0 0-3 0-0 0-0 0-2 0-1 2-7-57 d half: 17 d half: 4 FG-FGA 7-57 d half: 4 FG-FGA 1-2 6-18 0-4 0-4 0-4 0-4 0-5 0-5 0-5 0-5 0-5 0-5 0-5 0-5	3-Ptr FG-FGA 1-3 0-2 2-8 3-4 1-2 0-0 0-3 0-0 0-0 0-1 0-1 0-1 0-1 0-0 7-24 7-24 8.0,0 -7-24 7-24 8.0,0 -7-24 7-24 8.0,0 -7-24 7-24 8.0,0 -7-24 7-24 7-24 7-24 7-24 7-24 7-24 7-2	FT-FTA           4-5           5-5           5-5           0-0           0-0           0-0           0-0           0-0           0-0           0-0           0-0           0-0           0-0           0-0           0-0           13-14           4-4           0-0           1-3           4-4           0-0           1-3	Rebo 0ff D4 4 0 1 0 0 0 0 0 0 0 0 0 0 0 0 0	unds         ef         Tot           ef         Tot         11         0         0           7         11         0         0         0         0           6         6         6         0         0         0         0         0         0         0         0         0         0         0         0         0         0         0         0         0         0         0         0         0         0         0         0         0         0         0         0         0         0         0         0         0         0         0         0         0         0         0         0         0         0         0         0         0         0         0         0         0         0         0         0         0         0         0         0         0         0         0         0         0         0         0         0         0         0         0         0         0         0         0         0         0         0         0         0         0         0         0         0         0         0         0         0         0         0 <t< td=""><td>PF 2 2 3 3 2 4 0 1 0 0 1 1 0 0 1 1 0 0 1 1 0 0 1 1 7 7 8 % 9%</td><td>31 0 14 18 5 0 0 0 0 0 0 0 0 0 0 0 0 0 0 0 0 0 0</td><td>2 1 3 4 1 0 0 0 0 0 0 0 1 1 0 0 0 1 1 2</td><td>1 0 2 1 0 0 1 0 0 1 0 0 1 0 0 1 1 0 1 1 1 1</td><td>0 0 1 2 0 0 0 0 0 0 0 0 0 0 0 0 0 0 0 0</td><td>0 0 5 0 0 0 0 0 0 0 0 0 0 0 0 0 0 0 0 0</td><td>37 22 37 37 24 1 13 0+ 15 3 10 1 9 200 eadball bounds 0 8 200 Min 29 30 20 20 20 20 20 20 20 20 20 20 20 20 20</td></t<>	PF 2 2 3 3 2 4 0 1 0 0 1 1 0 0 1 1 0 0 1 1 0 0 1 1 7 7 8 % 9%	31 0 14 18 5 0 0 0 0 0 0 0 0 0 0 0 0 0 0 0 0 0 0	2 1 3 4 1 0 0 0 0 0 0 0 1 1 0 0 0 1 1 2	1 0 2 1 0 0 1 0 0 1 0 0 1 0 0 1 1 0 1 1 1 1	0 0 1 2 0 0 0 0 0 0 0 0 0 0 0 0 0 0 0 0	0 0 5 0 0 0 0 0 0 0 0 0 0 0 0 0 0 0 0 0	37 22 37 37 24 1 13 0+ 15 3 10 1 9 200 eadball bounds 0 8 200 Min 29 30 20 20 20 20 20 20 20 20 20 20 20 20 20
3YU vs Utah           L2/08/18 12:00 pm al           BYU 74 • 7-4           ##           BYU 74 • 7-4           ##           Diago and an and an angle and angle and angle and angle	t f f g g g g g g g g g g f f f f	Total FG-FGA 13-16 0-3 5-10 2-5 0-3 0-0 0-0 0-0 0-0 0-2 0-1 0-0 2-3 2-5 0-3 0-2 0-1 0-0 2-3 2-5 0-3 0-2 0-1 0-2 0-1 0-2 0-1 0-2 0-1 0-2 0-1 0-2 0-2 0-1 0-2 0-2 0-1 0-2 0-2 0-2 0-1 0-2 0-2 0-2 0-2 0-2 0-2 0-2 0-2	3-Ptr FG-FGA 1-3 0-2 2-8 3-4 1-2 2-0 0 0-0 0-0 0-0 0-0 0-0 0-0 0-0 0-1 0-1	FT-FTA           4-5           0-0           2-2           0-0           0-0           0-0           0-0           0-0           0-0           0-0           0-0           0-0           13-14           4-4           0-0           0-13-3           0-0           0-0	Rebo Off D4 4 0 1 0 0 0 0 0 0 0 0 0 0 0 0 0 0 0 0	unds         ef         Tot           7         11         0         0           0         0         0         0           0         0         0         0           0         0         0         0           0         0         0         0           0         0         0         0           2         2         5           300         40         -           -57         47         22           -14         92         -           4         4         4           2         2         1           1         1         4           2         2         1           1         1         4           2         2         1           1         1         0	PF 2 2 3 2 4 0 1 0 0 1 0 0 1 1 0 0 1 1 7 7 8 4% .2% .9% 9 7 7 8 7 8 7 8 7 8 7 8 7 8 7 8 7 8 7 8	31 0 14 18 5 0 0 0 0 0 0 0 0 0 0 0 0 0 0 0 4 74 74	2 1 3 4 1 0 0 0 0 0 0 0 1 0 0 0 1 12 12 12 12 0	1 0 2 2 1 0 0 0 1 0 0 0 1 0 0 1 1 0 1 1 1 3 1 1 0 0 1	0 0 1 2 0 0 0 0 0 0 0 0 0 0 0 0 0 0 0 0	0 0 5 0 0 0 0 0 0 0 0 0 0 0 0 0 0 0 0 0	37 22 37 37 24 1 1 3 0+ 1 5 3 0+ 1 9 200 200 20 30 20 30 20 9 9
3YU vs Utah           L2/08/18 12:00 pm a           BYU 74 • 7-4           ##           Player           23           CHILDS, Yoeli           10           HARDNETT, Jahshire           22           SELJAAS, Zac           23           44           HARDING, Connor           13           BERGERSEN, Rylan           44           EMERY, Nick           13           14           HANDING, Connor           15           BERGERSEN, Rylan           44           EMERY, Nick           13           14           VARDHAN, Taylor           21           TROY, Evan           24           CANNON, McKay           25           BATER, Govin           31           NIXON, Dalton           10           UEE, Kolby           11           31           32           33           34           35           33           33           33	t f f g g g g g g g g g g f f f f	Total FG-FGA 13-16 0-3 5-14 5-10 0-3 0-0 0-0 0-0 0-2 0-1 2-757 d half: 17 d half: 4 FG-FGA 2-8 3-6 1-2 6-18 0-4 0-3 2-5	3-Ptr FG-FGA 1-3 0-2 2-8 3-4 1-2 0-0 0-0 0-0 0-0 0-0 0-0 0-0 0-0 7-24 -3 5 80.0 7-24 -3 5 80.0 7-24 -3 5 80.0 2-6 0-3 -1 2 -2 80.0 2 -2 0-2 2-8 80.0 2 -2 -2 -2 -2 -2 -2 -2 -2 -2 -2 -2 -2 -	FT-FTA           4-5           0-0           2-2           5-0           0-0           0-0           0-0           0-0           0-0           0-0           0-0           0-0           0-0           0-0           0-0           0-0           0-0           13-14           4-4           0-0           1-3           0-0           1-1	Rebo Off D. 4 0 0 0 0 0 0 0 0 0 0 0 0 0 0 0 0 0 0	unds         ef         Tot           7         11         0         0         0         0         0         0         0         0         0         0         0         0         0         0         0         0         0         0         0         0         0         0         0         0         0         0         0         0         0         1         1         1         3         2         2         1         1         3         2         2         1         1         3         3         1         1         1         3         1         1         1         1         1         1         1         1         1         1         1         1         1         1         1         1         1         1         1         1         1         1         1         1         1         1         1         1         1         1         1         1         1         1         1         1         1         1         1         1         1         1         1         1         1         1         1         1         1         1         1         1         1<	PF 2 2 3 3 2 4 4 0 1 0 0 1 1 0 0 1 1 7 .4% .2% .9%	31 0 14 18 5 0 0 0 0 0 0 0 0 0 0 0 0 0 0 0 0 0 0	2 1 3 4 1 0 0 0 0 0 0 0 0 1 1 0 0 1 1 2 0 3	1 0 2 1 0 0 0 2 0 0 0 1 1 0 0 1 1 1 3 1 1 1 1	0 0 1 2 0 0 0 0 0 0 0 0 0 0 0 0 0 0 0 0	0 0 5 0 0 0 0 0 0 0 0 0 0 0 0 0 0 0 0 0	37 22 37 37 24 1 13 0+ 1 5 3 0+ 1 9 200 200 0 8 200 0 8 Min 29 30 0 20 35 20 9 9 19
3YU vs Utah           L2/08/18 12:00 pm a           BYU 74 • 7-4           ## Player           23 CHILDS, Yoeli           10 HARDNETT, Jahshire           12 SELJAAS, Zac           10 HARDNETT, Jahshire           12 SELJAAS, Zac           13 HAUGHAN, Taylor           14 HARDING, Connor           14 HARDING, Konnor           14 HARDING, Konnor           15 EKERE, Roly, Nick           13 MUGHAN, Taylor           14 CANNON, McKay           15 EAXTER, Gavin           30 IXXON, Dalton           10 LEE, Kolby           Totals           FG % 1st Half: 10-27 37.0           FG % 1st Half: 10-27 37.0           3GK % 1st Half: 10-27 100           Utah 59 • 4-4           ## Player           13 Donnie Tillman           12 Riley Battin           13 Jayce Johnson           12 Sedrick Barefield           13 Parker Van Dyke           10 Charles Jones           11 Both Gach           13 Nvak Topalovic	t f f g g g g g g g g g g f f f f	Total FG-FGA 13-16 0-3 5-14 5-10 2-5 0-0 0-0 0-0 0-0 0-0 0-2 0-1 0-2 0-1 0-2 127-57 d half: 17 d half: 4 d half: 4 FG-FGA FG-FGA FG-FGA 12-5 0-3 0-2 0-1 0-2 0-3 0-2 0-3 0-0 0-2 0-1 0-2 0-1 0-2 0-1 0-2 0-3 0-2 0-1 0-2 0-2 0-1 0-2 0-2 0-1 0-2 0-1 0-2 0-1 0-2 0-1 0-2 0-1 0-2 0-1 0-2 0-1 0-2 0-1 0-2 0-1 0-2 0-1 0-2 0-1 0-2 0-1 0-2 0-1 0-2 0-1 0-2 0-1 0-2 0-1 0-2 0-1 0-2 0-1 0-2 0-1 0-2 0-1 0-2 0-1 0-2 0-1 0-2 0-1 0-2 0-1 0-2 0-1 0-2 0-1 0-2 0-1 0-2 0-1 0-2 0-1 0-2 0-1 0-2 0-1 0-2 0-1 0-2 0-1 0-2 0-1 0-2 0-1 0-2 0-1 0-2 0-1 0-2 0-1 0-2 0-1 0-2 0-1 0-2 0-1 0-2 0-1 0-2 0-1 0-2 0-1 0-2 0-1 0-2 0-1 0-2 0-1 0-2 0-1 0-2 0-1 0-2 0-1 0-2 0-2 0-1 0-2 0-2 0-1 0-2 0-2 0-1 0-2 0-2 0-1 0-2 0-2 0-2 0-1 0-2 0-2 0-2 0-2 0-2 0-2 0-2 0-2	3-Ptr FG-FGA 1-3 0-2 2-8 3-4 1-2 0-0 0-3 0-0 0-1 0-1 0-1 0-1 0-1 0-1 0-1 0-1 0-1	FT-FTA           4-5           5-5           5-5           0-0           0-0           0-0           0-0           0-0           0-0           0-0           0-0           0-0           0-0           13-14           7%           Gar           FT-FTA           4-4           0-0           1-3	Rebo 0ff Du 4 0 1 0 0 0 0 0 0 0 0 0 0 0 0 0	sunds         ef Tot           7         11           0         0           5         6           6         5           0         0           0         0           2         1           1         1           0         0           2         2           1         1           30         40           -57         47           24         29           11         4           4         4           2         2           1         1           4         4           2         2           1         1           4         4           2         2           1         1           5         6           0         0	PF 2 2 3 2 4 4 0 1 0 0 1 0 0 1 1 0 0 1 1 0 0 1 1 0 0 1 1 0 0 1 1 0 0 1 1 0 0 1 1 0 0 1 1 0 0 0 1 1 0 0 0 1 1 2 2 3 2 2 4 4 0 0 1 1 0 0 1 1 0 0 0 1 1 0 0 0 1 1 0 0 0 1 1 0 0 0 1 1 0 0 0 1 1 0 0 0 1 1 0 0 0 1 1 0 0 0 1 1 0 0 0 1 1 0 0 0 1 1 0 0 0 1 1 0 0 0 1 1 0 0 0 1 1 0 0 0 1 1 0 0 0 1 1 0 0 0 1 1 0 0 0 1 1 0 0 0 0 1 1 0 0 0 1 1 0 0 0 1 1 0 0 0 1 1 0 0 0 1 1 0 0 0 0 1 1 0 0 0 0 1 1 0 0 0 0 1 1 0 0 0 0 1 1 0 0 0 0 0 1 1 0 0 0 1 1 0 0 0 0 0 1 1 0 0 0 0 1 1 0 0 0 0 0 1 1 0 0 0 0 1 1 0 0 0 0 0 0 1 1 0 0 0 0 0 0 1 1 0 0 0 0 0 0 0 1 1 0 0 0 0 0 0 0 0 0 0 0 0 0 0 0 0 0 0 0 0	31 0 14 18 5 0 0 0 0 0 0 0 0 0 0 0 0 0 0 0 2 0 0 4 4 74 74 74 74 10 9 2 16 0 0 5 5	2 1 3 4 1 0 0 0 0 0 0 0 0 0 1 1 0 0 1 1 2 0 1 2 0 3 1	1 0 2 1 0 0 0 0 0 0 0 0 1 1 1 1 1 1 1 1	0 0 1 2 0 0 0 0 0 0 0 0 0 0 0 0 0 0 0 0	0 0 5 0 0 0 0 0 0 0 0 0 0 0 0 0 0 0 0 0	37 22 37 37 24 1 1 3 0+ 1 1 5 3 0+ 1 1 9 200 200 200 200 200 20 9 9 17
3YU vs Utah           L2/08/18 12:00 pm a           BYU 74 • 7-4           ##           Player           33           HLDS, Yoeli           00           HARDNETT, Jahshire           00           HARDNETT, Jahshire           10           ## HARDING, Connor           10           BERCERSEN, Rylan           4           10           10           11           BCRCERSEN, Rylan           4           HAUDHA, Taylor           11           CANNON, McKay           25           BAXTER, Gavin           31           NLON, Dalton           10           LEE, Kölby           11           WORTHINGTON, Luke           Team           Totals           FG % Ist Half: 10-27 37.0           376 % Ist Half: 10-27 37.0           376 % Ist Half: 9-9 100           Utah 59 • 4-4           ##           ##           2           31           32           33           33	t f f g g g g g g g g g g f f f f	Total FG-FGA 13-16 0-3 5-14 5-10 2-5 0-0 0-0 0-0 0-0 0-2 0-1 0-0 2-3 27-57 d half: 47 d half: 4 FG-FGA 2-8 3-6 1-2 6-18 0-4 0-4 0-3 2-5 0-1 4-4	3-Ptr FG-FGA 1-3 0-2 2-8 3-4 1-2 0-3 0-0 0-0 0-0 0-0 0-0 0-0 0-0 0-0 0-0	FT-FTA           4-5           0-0           2-2           5-5           0-0           0-0           0-0           0-0           0-0           0-0           0-0           0-0           0-0           0-0           0-0           0-0           0-0           0-0           0-0           13-14           4-4           0-0           0-1-1           1-3           0-0           0-1-1           1-3           4-6	Rebo Off Dr 4 0 0 0 0 0 0 0 0 0 0 0 0 0 0 0 0 0 0	unds         ef         Tot           7         11         0         5         6         6         6         5         5         0         0         0         0         0         0         0         0         0         0         0         0         0         0         0         0         0         0         0         0         0         0         0         0         0         1         1         3         3         3         3         3         3         3         3         3         3         3         3         3         3         3         3         3         3         3         3         3         3         3         3         3         3         3         3         3         3         3         3         3         3         3         3         3         3         3         3         3         3         3         3         3         3         3         3         3         3         3         3         3         3         3         3         3         3         3         3         3         3         3         3         3         3         3<	PF 2 2 3 3 2 4 4 0 1 1 0 1 1 0 1 1 7 7 8 9% 9%	31 0 14 18 5 0 0 0 0 0 0 0 0 0 2 0 0 4 4 74 74 74 74 10 9 2 2 16 0 0 5 1 13	2 1 3 4 1 0 0 0 0 0 0 0 0 1 1 0 0 1 12 12 1 2 0 3 1 0	1 0 2 1 0 0 0 1 0 0 0 1 0 0 1 1 1 1 3 1 1 0 1 1 1 2	0 0 1 2 0 0 0 0 0 0 0 0 0 0 0 0 0 0 0 0	0 0 5 0 0 0 0 0 0 0 0 0 0 0 0 0 0 0 0 0	37 22 37 37 24 1 13 0+ 15 5 3 10 1 9 200 eadball bounds 0 200 200 35 200 200 35 200 9 19 17 19
3YU vs Utah           L2/08/18 12:00 pm a           BYU 74 • 7-4           ##           Player           23           CHILDS, Yoeli           00           HARDNETT, Jahshire           22           SELJAAS, Zac           23           04           24           HARDING, Connor           25           26           27           28           29           20           20           21           22           23           24           24           24           24           25           25           25           26           27           28           29           20           20           21           22           23           24           24           27           28           29           20           20           20           20	t f f g g g g g g g g g g f f f f	Total FG-FGA 13-16 0-3 5-14 5-10 2-5 0-0 0-0 0-0 0-0 0-0 0-2 0-1 0-2 0-1 0-2 2-3 27-57 d half: 17 d half: 4-4 d half: 4-4 FG-FGA FG-FGA FG-FGA 1-2 6-18 0-4 0-3 2-5 0-1 1-2 1-2 1-2 1-2 1-2 1-2 1-2 1	3-Ptr FG-FGA 1-3 0-2 2-8 3-4 1-2 0-0 0-3 0-0 0-1 0-1 0-1 0-1 0-1 0-1 0-1 0-1 0-1	FT-FTA           4-5           5-5           5-5           0-0           0-0           0-0           0-0           0-0           0-0           0-0           0-0           0-0           0-0           0-0           0-0           13-14           7%           Gar           FT-FTA           4-4           0-0           1-3           4-4           0-0           1-1           1-3           4-6           0-0	Rebo 0ff Du 4 0 1 1 0 0 0 0 0 0 0 0 0 0 0 0 0	sunds         ef Tot           7         11           0         0           5         6           6         5           0         0           0         0           2         1           1         1           0         0           2         2           1         1           30         40           -57         47           24         29           11         4           2         2           1         1           5         6           6         2           1         1           0         0           0         0           5         0           0         0           5         0           0         0           0         0           0         0	PF 2 2 3 2 2 4 4 0 1 1 0 0 1 1 0 0 1 1 0 0 1 1 7 .2% 8 .2% 8 .2% 9% 9% 9%	31 0 14 18 5 0 0 0 0 0 0 0 0 0 0 0 0 0 0 2 2 0 0 4 7 4 7 4 7 4	2 1 3 4 1 0 0 0 0 0 0 0 0 1 0 0 0 1 2 2 0 3 1 1 2 0 0 3 1 0 0 0	1 0 2 1 0 0 1 0 0 1 0 0 1 1 0 1 1 1 1 1	0 0 1 2 0 0 0 0 0 0 0 0 0 0 0 0 0 0 0 0	0 0 5 0 0 0 0 0 0 0 0 0 0 0 0 0 0 0 0 0	37 22 37 37 24 1 13 0+ 15 5 3 10 19 9 200 200 20 200 20 35 20 20 35 20 9 19 17 19 1
3YU vs Utah           L2/08/18 12:00 pm a           BYU 74 • 7-4           #**           Player           33           HLDS, Yoeli           00           HARDNETT, Jahshire           00           HARDNETT, Jahshire           10           BERGERSEN, Rylan           13           14           HARDING, Connor           10           BERGERSEN, Rylan           12           MAUGAN, Taylor           13           MAUGHAN, Taylor           21           TROY, Evan           22           BAXTER, Gavin           33           MLXON, Dalton           10           UEE, Kölby           11           WORTHINGTON, Luke           Team           Totals           FG % Ist Half: 10-27           33           Sdörk Ist Half: 10-27           34           34           34           34           25           Charles Jones           11           12 <trr>         Charles Jone</trr>	t f f g g g g g g g g g g f f f f	Total FG-FGA 13-16 0-3 5-14 5-10 2-5 0-0 0-0 0-0 0-0 0-2 0-1 0-0 2-3 27-57 d half: 47 d half: 4 FG-FGA 2-8 3-6 1-2 6-18 0-4 0-4 0-3 2-5 0-1 4-4	3-Ptr FG-FGA 1-3 0-2 2-8 3-4 1-2 0-3 0-0 0-0 0-0 0-0 0-0 0-0 0-0 0-0 0-0	FT-FTA           4-5           0-0           2-2           5-5           0-0           0-0           0-0           0-0           0-0           0-0           0-0           0-0           0-0           0-0           0-0           0-0           0-0           0-0           0-0           13-14           4-4           0-0           0-1-1           1-3           0-0           0-1-1           1-3           4-6	Rebo 0ff Du 4 0 1 1 0 0 0 0 0 0 0 0 0 0 0 0 0	unds         ef         Tot           7         11         0         5         6         6         6         5         5         0         0         0         0         0         0         0         0         0         0         0         0         0         0         0         0         0         0         0         0         0         0         0         0         0         1         1         3         3         3         3         3         3         3         3         3         3         3         3         3         3         3         3         3         3         3         3         3         3         3         3         3         3         3         3         3         3         3         3         3         3         3         3         3         3         3         3         3         3         3         3         3         3         3         3         3         3         3         3         3         3         3         3         3         3         3         3         3         3         3         3         3         3         3<	PF 2 2 3 3 2 4 4 0 1 1 0 1 1 0 1 1 7 7 8 9% 9%	31 0 14 18 5 0 0 0 0 0 0 0 0 0 2 0 0 4 4 74 74 74 74 10 9 2 2 16 0 0 5 1 13	2 1 3 4 1 0 0 0 0 0 0 0 0 1 1 0 0 1 12 12 1 2 0 3 1 0	1 0 2 1 0 0 0 1 0 0 0 1 0 0 1 1 1 1 3 1 1 0 1 1 1 2	0 0 1 2 0 0 0 0 0 0 0 0 0 0 0 0 0 0 0 0	0 0 5 0 0 0 0 0 0 0 0 0 0 0 0 0 0 0 0 0	37 22 37 37 24 1 13 0+ 15 5 3 10 1 9 200 eadball bounds 0 8 200 200 200 200 200 200 200 200 20
3YU vs Utah           L2/08/18 12:00 pm a           BYU 74 • 7-4           ##           Player           23           CHILDS, Yoeli           00           HARDNETT, Jahshire           22           SELJAAS, Zac           23           04           24           HARDING, Connor           25           26           27           28           29           20           20           21           22           23           24           24           24           24           25           25           26           27           28           29           20           20           20           21           22           23           24           24           27           28           29           20           20           20           20	t f f g g g g g g g g g g f f f f	Total FG-FGA 13-16 0-3 5-14 5-10 2-5 0-0 0-0 0-0 0-0 0-0 0-2 0-1 0-2 0-1 0-2 2-3 27-57 d half: 17 d half: 4-4 d half: 4-4 FG-FGA FG-FGA FG-FGA 1-2 6-18 0-4 0-3 2-5 0-1 1-2 1-2 1-2 1-2 1-2 1-2 1-2 1	3-Ptr FG-FGA 1-3 0-2 2-8 3-4 1-2 0-0 0-3 0-0 0-1 0-1 0-1 0-1 0-1 0-1 0-1 0-1 0-1	FT-FTA           4-5           5-5           5-5           0-0           0-0           0-0           0-0           0-0           0-0           0-0           0-0           0-0           0-0           0-0           0-0           13-14           7%           Gar           FT-FTA           4-4           0-0           1-3           4-4           0-0           1-1           1-3           4-6           0-0	Rebo 0ff Du 4 0 1 0 0 0 0 0 0 0 0 0 0 0 0 0	unds         ef Tot           7         11           0         0           0         0           0         0           0         0           0         0           0         0           0         0           0         0           0         0           0         0           0         0           0         0           0         0           0         0           0         0           0         0           0         0           0         0           0         0           0         0           0         0           0         0           0         0           0         0           0         0	PF 2 2 3 2 2 4 4 0 1 1 0 0 1 1 0 0 1 1 0 0 1 1 7 .2% 8 .2% 8 .2% 9% 9% 9%	31 0 14 18 5 0 0 0 0 0 0 0 0 0 0 0 0 0 0 2 2 0 0 4 7 4 7 4 7 4	2 1 3 4 1 0 0 0 0 0 0 0 0 1 0 0 0 1 2 2 0 3 1 1 2 0 0 3 1 0 0 0	1 0 2 1 0 0 1 0 0 1 0 0 1 1 0 1 1 1 1 1	0 0 1 2 0 0 0 0 0 0 0 0 0 0 0 0 0 0 0 0	0 0 5 0 0 0 0 0 0 0 0 0 0 0 0 0 0 0 0 0	37 22 37 37 24 1 13 0+ 15 5 3 10 19 9 200 200 20 200 20 35 20 20 35 20 9 19 17 19 1
3YU vs Utah           L2/08/18 12:00 pm al           BYU 74 • 7-4           ##           BYU 74 • 7-4           ##           Di HARDNETT, Jahshire           10 HARDNETT, Jahshire           12 SELJAAS, Zac           13 HAUSING, Connor           14 HARDING, Connor           14 BERGERSEN, Rylan           14 MARDING, Connor           11 BERGERSEN, Rylan           12 MAUGHAN, Taylor           12 ROY, Evan           24 CANNON, McKay           13 MLORM, McKay           14 WORTHINGTON, Luke           Team           Totals           FG % 1st Half: 10-27 37.6           FG % 1st Half: 9-9 100           Utal FOS • 4-4           ##           #3 Jayce Johnson           13 Donnie Tillman           12 Riley Battin           13 Jovak Topalovic           11 Soth Gach           12 Navak Topalovic           13 Brandon Morley           Team           Team           13 Brandon Morley           Team           Totals	t f 9 9 9 9 9 9 9 9 9 9 9 9 9	Total FG-FGA 13-16 0-3 5-14 5-14 2-5 0-3 0-0 0-0 0-0 0-0 0-2 0-1 2-5 0-1 2-5 0-3 0-2 2-5 0-3 0-2 0-1 2-5 0-3 0-2 0-3 0-2 0-1 0-2 0-2 0-1 0-2 0-2 0-1 0-2 0-2 0-1 0-2 0-2 0-1 0-2 0-2 0-1 0-2 0-2 0-3 0-2 0-2 0-1 0-0 0-2 0-1 0-0 0-2 0-1 0-2 0-1 0-2 0-1 0-2 0-1 0-0 0-2 0-1 0-0 0-2 0-1 0-0 0-2 0-1 0-0 0-2 0-1 0-1 0-1 0-1 0-2 0-1 0-1 0-1 0-1 0-1 0-1 0-1 0-1	3-Ptr FG-FCA 1-3 0-2 2-8 3-4 1-2 2-8 0-0 0-0 0-0 0-0 0-0 0-0 0-0 0-0 7-24 28 80.0 7-24 7-24 88.0 3-Ptr FG-FCA 80.0 3-Ptr FG-FCA 80.0 20-2 2-3 80.0 20-2 2-8 80.0 20-2 2-8 80.0 20-2 2-8 80.0 20-2 2-8 80.0 20-2 2-8 80.0 20-2 2-8 80.0 20-2 2-8 80.0 20-2 2-8 80.0 20-2 2-8 80.0 20-2 2-8 80.0 20-2 2-8 80.0 20-2 2-8 80.0 20-2 2-8 80.0 20-2 2-8 80.0 20-2 2-8 80.0 20-2 2-8 80.0 20-2 2-8 80.0 20-2 2-8 80.0 20-2 2-8 80.0 20-2 2-8 80.0 20-2 2-7 20 5-2 20-2 2-8 80.0 20-2 2-7 20 5-2 20 5-2 20 5-2 20 5-2 20 5-2 20 5-2 20 5-2 20 5-2 20 5-2 20 5-2 20 5-2 20 5-2 20 5-2 20 5-2 20 5-2 20 5-2 20 5-2 20 5-2 20 5-2 20 5-2 20 5-2 20 5-2 20 5-2 20 5-2 20 5-2 20 5-2 20 5-2 20 5-2 20 5-2 20 5-2 20 5-2 20 5-2 20 5-2 20 5-2 20 5-2 20 5-2 20 5-2 20 5-2 20 5-2 20 5-2 20 5-2 20 5-2 20 5-2 20 5-2 20 5-2 20 5-2 20 5-2 20 5-2 20 5-2 20 5-2 20 5-2 20 5-2 20 5-2 20 5-2 20 5-2 20 5-2 20 5-2 20 5-2 20 5-2 20 5-2 20 5-2 20 5-2 20 5-2 20 5-2 20 5-2 20 5-2 20 5-2 20 5-2 20 5-2 20 5-2 20 5-2 20 5-2 20 5-2 20 5-2 20 5-2 20 5-2 20 5-2 20 5-2 20 5-2 20 5-2 20 5-2 20 5-2 20 5-2 5 20 5-2 5 5 5-2 5 5 5 5 5 5 5 5 5 5 5 5 5 5	FT-FTA           4-5           0-0           2-2           5-5           0-0           0-0           0-0           0-0           0-0           0-0           0-0           0-0           13-14           4-6           0-0           0-1           13-3           4-6           0-0           1-13           4-6           0-0           1-1-17	Rebo Off D. 4 0 1 0 0 0 0 0 0 0 0 0 0 0 0 0	$\begin{array}{c} \text{sunds} \\ \frac{\text{ef Tot}}{7 \ 11} \\ 7 \ 11 \\ 5 \ 6 \\ 5 \ 5 \\ 0 \ 0 \\ 1 \ 1 \\ 1 \\ 1 \\ 2 \\ 2 \\ 1 \\ 1 \\ 2 \\ 2 \\ 1 \\ 1$	PF 2 2 3 2 2 4 0 1 0 0 1 1 0 0 1 1 0 0 1 1 1 7 7 4% .2% .9% 9 7 8 7 9 7 9 7 9 7 9 7 9 7 9 7 9 7 9 7	31 0 14 18 5 0 0 0 0 0 0 0 0 0 4 7 4 7 4 7 4 7 4 7 4	2 1 3 4 1 0 0 0 0 0 0 0 0 0 0 0 0 0 0 0 0 0 0	1 0 2 2 1 0 0 1 0 0 0 1 1 0 0 0 1 1 1 1	0 0 1 2 0 0 0 0 0 0 0 0 0 0 0 0 0 0 0 0	0 0 5 0 0 0 0 0 0 0 0 0 0 0 0 0 0 0 0 0	37 22 37 37 24 1 13 0 + 1 5 3 10 1 9 200 eadball bounds 0 Min 29 30 20 20 20 20 20 20 20 20 20 20 20 20 20
3YU vs Utah           L2/08/18 12:00 pm al           BYU 74 • 7-4           ##           BYU 74 • 7-4           ##           Di HARDNETT, Jahshire           10 HARDNETT, Jahshire           12 SELJAAS, Zac           13 HAUSING, Connor           14 HARDING, Connor           14 BERGERSEN, Rylan           14 MARDING, Connor           11 BERGERSEN, Rylan           12 MAUGHAN, Taylor           12 BAXTER, Gavin           13 MAUGHAN, Taylor           14 CANNON, McKay           15 BAXTER, Gavin           13 MUGHAN, Taylor           10 LEE, Kolby           10 LEE, Kolby           10 LEE, Kolby           11 WORTHINGTON, Luke           Team           76 % 1st Half: 10-27 37.           76 % 1st Half: 3-10 30.0           10 Charles Jones           11 Both Gach           12 Sedrick Barefield           13 Novak Topalovic           13 Brandon Morley           Team           Totals           FG % 1st Half: 10-26 38.5           376 % 1st Half: 10-26 38.5           376 % 1st Half: 10-26 38.5	t f g g g g g g g g g g f f f f g g g g g g g g g g g g g	Total FG-FGA 13-16 0-3 5-14 5-10 2-5 0-0 0-0 0-0 0-0 0-2 0-1 0-0 2-3 27-57 d half: 17 d half: 4 Total FG-FGA 2-8 3-6 1-2 6-18 0-4 0-3 0-1 2-5 0-1 1-2 1-2 1-2 1-2 1-2 1-2 1-2 1	3-Ptr FG-FGA 1-3 0-2 2-8 3-4 1-2 2-8 0-0 0-0 0-0 0-0 0-0 0-0 0-1 0-1 0-1 7-24 2-8 80. 7-24 5-8 0.0 0-2 3-Ptr FG-FGA 2-6 0-0 2-2 80. 7-24 5-3 2-6 0-1 2-2 80. 7-2 4 2-6 0-1 2-2 80. 7-2 4 2-6 0-1 2-2 80. 7-2 7-2 80. 7-2 7-24 80. 7-2 7-24 80. 7-2 7-24 80. 7-2 7-24 80. 7-24 7-24 80. 7-24 7-24 80. 7-24 7-24 80. 7-24 7-24 80. 7-24 7-24 80. 7-24 7-24 80. 7-24 7-24 80. 7-24 7-24 80. 7-24 7-24 80. 7-24 7-24 7-24 7-24 7-24 7-24 7-24 7-24	FT-FTA           4-5           0-0           2-2           5-5           0-0           0-0           0-0           0-0           0-0           0-0           0-0           0-0           0-0           0-0           0-0           0-0           0-0           13-14           4-4           0-0           1-13           0-0           0-1-1           1-3           0-0           0-1-1           1-3           0-4-6           0-0           0-1-1           1-3           0-4-6           0-0           0-1-11-17           3%           Gar	Rebo Off Du 4 0 1 0 0 0 0 0 0 0 0 0 0 0 0 0	unds         ef Tot           7         11           0         0           5         6           6         5           0         0           0         0           0         0           0         0           0         0           1         1           1         1           2         2           30         40           2         2           1         1           2         2           2         2           1         1           0         0           0         2           1         1           1         1           0         0           0         0           0         0           0         0           0         0           0         0           0         0           0         0           0         0           0         0           0         0           0         0      0         0	PF 2 2 3 2 4 0 1 1 0 0 1 1 0 0 1 1 7 2 2 %	31 0 14 18 5 0 0 0 0 0 0 0 0 0 4 7 4 7 4 7 4 7 4 7 4	2 1 3 4 1 0 0 0 0 0 0 0 0 0 0 0 0 0 0 0 0 0 0	1 0 2 2 1 0 0 1 0 0 0 1 1 0 0 0 1 1 1 1	0 0 1 2 0 0 0 0 0 0 0 0 0 0 0 0 0 0 0 0	0 0 5 0 0 0 0 0 0 0 0 0 0 0 0 0	37 22 37 37 24 1 13 0+ 1 5 3 0+ 10 1 9 200 200 200 200 200 200 200 200 200 2
3YU vs Utah           L2/08/18 12:00 pm a           BYU 74 • 7-4           ##           Player           33           100 HARDNETT, Jahshire           101 HARDNETT, Jahshire           102 SELJAAS, Zac           103 HAWS, TJ           44 HARDING, Connor           104 ERGERSEN, Rylan           104 ERGERSEN, Rylan           104 ERGERSEN, Rylan           105 ERGERSEN, Rylan           116 ERGERSEN, Rylan           12 TROY, Evan           24 CANNON, McKay           25 BAXTER, Gavin           31 NIXON, Dalton           10 LEE, Kölby           11 WORTHINGTON, Luke           Team           Totals           FG % Ist Half: 10-27 37.0           326 % Ist Half: 10-27 37.0           33 NIXON, Dalton           12 LEI, Kölby           13 Novak Topalovic           13 Novak Topalovic           14 Riley Batin           33 Jayce Johnson           13 Novak Topalovic           13 Novak Topalovic           14 Both Gach           13 Novak Topalovic           13 Trandon Morley           Team           Totals	t f g g g g g g g g g g f f f f g g g g g g g g g g g g g	Total FG-FGA 13-16 0-3 5-14 5-10 2-5 0-3 0-0 0-0 0-0 0-2 0-1 2-5 0-1 2-5 0-1 2-5 0-2 0-1 0-0 0-2 0-1 0-0 0-2 0-1 0-2 0-1 0-2 0-3 0-0 0-2 0-1 0-2 0-2 0-1 0-2 0-2 0-1 0-2 0-2 0-1 0-2 0-2 0-1 0-2 0-2 0-2 0-2 0-2 0-2 0-2 0-2	3-Ptr FG-FGA 1-3 0-2 2-8 3-4 1-2 2-8 0-0 0-0 0-0 0-0 0-0 0-0 0-0 0-0 0-0 0	FT-FTA           4-5           0-0           2-2           5-5           0-0           0-0           0-0           0-0           0-0           0-0           0-0           0-0           0-0           0-0           0-0           0-0           0-0           13-14           4-4           0-0           1-13           0-0           0-1-1           1-3           0-0           0-1-1           1-3           0-4-6           0-0           0-1-1           1-3           0-4-6           0-0           0-1-11-17           3%           Gar	Rebo Off D. 4 0 1 0 0 0 0 0 0 0 0 0 0 0 0 0	unds         ef Tot           7         11           0         0           5         6           6         5           0         0           0         0           0         0           0         0           0         0           1         1           1         1           2         2           30         40           2         2           1         1           2         2           2         2           1         1           0         0           0         2           1         1           1         1           0         0           0         0           0         0           0         0           0         0           0         0           0         0           0         0           0         0           0         0           0         0           0         0      0         0	PF 2 2 3 2 4 0 1 1 0 0 1 1 0 0 1 1 7 2 2 %	31 0 14 18 5 0 0 0 0 0 0 0 0 0 4 7 4 7 4 7 4 7 4 7 4	2 1 3 4 1 0 0 0 0 0 0 0 0 0 0 0 0 0 0 0 0 0 0	1 0 2 2 1 0 0 1 0 0 0 1 1 0 0 0 1 1 1 1	0 0 1 2 0 0 0 0 0 0 0 0 0 0 0 0 0 0 0 0	0 0 5 0 0 0 0 0 0 0 0 0 0 0 0 0	37 22 37 37 24 1 13 0+ 1 5 3 10 0 1 9 200 20 35 20 9 9 19 17 19 200 220 35 20 9 9 19 11 1 200 20 20 20 20 20 20 20 20 20 20 20 20
3YU vs Utah           L2/08/18 12:00 pm al           BYU 74 • 7-4           ##           BYU 74 • 7-4           ##           Di HARDNETT, Jahshire           10 HARDNETT, Jahshire           12 SELJAAS, Zac           13 HAUKS, TJ           14 HARDING, Connor           11 BERGERSEN, Rylan           12 HERY, Nick           13 MAUGHAN, Taylor           14 EEK, KOIN           14 MARDING, Connor           12 BERGERSEN, Rylan           13 MAUGHAN, Taylor           14 EEK, KOIN           13 MUGHAN, Taylor           14 CANNON, McKay           15 BAXTER, Gavin           13 MUGHAN, Taylor           10 LEEK, KOIN           14 WORTHINGTON, Luke           Team           Totals           FG % 1st Half: 10-27 37.6           3 Donnie Tillman           13 Donnie Tillman           13 Davak Topalovic           13 Rovak Topalovic           13 Rovak Topalovic           13 Rovak Topalovic           13 Brandon Morley           Team	t f g g g g g g g g g g g g g	Total FG-FGA 13-16 0-3 5-14 5-10 2-5 0-3 0-0 0-0 0-2 0-1 0-0 2-3 2-5 0-1 2-5 0-1 0-0 2-3 2-5 0-1 0-0 2-3 2-5 0-1 0-0 0-2 0-1 0-0 0-2 0-1 0-0 0-2 0-1 0-0 0-2 0-1 0-0 0-2 0-1 0-0 0-2 0-1 0-0 0-2 0-1 0-0 0-2 0-1 0-0 0-2 0-1 0-0 0-2 0-1 0-0 0-2 0-1 0-0 0-2 0-1 0-0 0-2 0-1 0-0 0-2 0-1 0-0 0-2 0-1 0-0 0-2 0-1 0-0 0-2 0-1 0-0 0-2 0-1 0-0 0-2 0-1 0-0 0-2 0-1 0-0 0-2 0-1 0-0 0-2 0-1 0-0 0-2 0-1 0-1 0-0 0-2 0-1 0-0 0-2 0-1 0-0 0-2 0-1 0-0 0-2 0-1 0-0 0-2 0-1 0-0 0-2 0-1 0-0 0-2 0-1 0-0 0-2 0-1 0-0 0-2 0-1 0-0 0-2 0-1 0-0 0-2 0-1 0-0 0-2 0-1 0-0 0-2 0-1 0-0 0-2 0-1 0-0 0-2 0-1 0-0 0-2 0-1 0-0 0-2 0-1 0-0 0-2 0-1 0-0 0-2 0-1 0-1 0-1 0-1 0-1 0-1 0-1 0-1	3-Ptr FG-FGA 1-3 0-2 2-8 3-4 1-2 2-8 0-0 0-0 0-0 0-0 0-0 0-0 0-0 0-0 0-1 0-1	FT-FTA           4-5           0-0           2-2           5-5           0-0           0-0           0-0           0-0           0-0           0-0           0-0           0-0           0-0           0-0           0-0           0-0           0-0           13-14           4-4           0-0           1-13           0-0           0-1-1           1-3           0-0           0-1-1           1-3           0-4-6           0-0           0-1-1           1-3           0-4-6           0-0           0-1-11-17           3%           Gar	Rebo Off Du 4 0 1 0 0 0 0 0 0 0 0 0 0 0 0 0	unds         ef Tot           7         11           0         0           5         6           6         5           0         0           0         0           0         0           0         0           0         0           1         1           1         1           2         2           30         40           2         2           1         1           2         2           2         2           1         1           0         0           0         2           1         1           1         1           0         0           0         0           0         0           0         0           0         0           0         0           0         0           0         0           0         0           0         0           0         0           0         0      0         0	PF 2 2 3 2 4 0 1 1 0 0 1 1 0 0 1 1 7 2 2 %	31 0 14 18 5 0 0 0 0 0 0 0 0 0 4 7 4 7 4 7 4 7 4 7 4	2 1 3 4 1 0 0 0 0 0 0 0 0 0 0 0 0 0 0 0 0 0 0	1 0 2 2 1 0 0 1 0 0 0 1 1 0 0 0 1 1 1 1	0 0 1 2 0 0 0 0 0 0 0 0 0 0 0 0 0 0 0 0	0 0 5 0 0 0 0 0 0 0 0 0 0 0 0 0	37 22 37 37 24 1 13 0+ 1 5 3 0+ 10 1 9 200 200 200 200 200 200 200 200 200 2
3YU vs Utah           L2/08/18 12:00 pm al           BYU 74 • 7-4           ##           BYU 74 • 7-4           ##           Di HARDNETT, Jahshire           10 HARDNETT, Jahshire           12 SELJAAS, Zac           10 HAWS, TJ           44 HARDING, Connor           11 BERGERSEN, Rylan           12 MAUGHAN, Taylor           12 BERGERSEN, Rylan           13 MAUGHAN, Taylor           14 EK, KOBY           13 MAUGHAN, Taylor           14 CANNON, McKay           13 MAUGHAN, Taylor           14 CANNON, McKay           13 MAUGHAN, Taylor           10 LEE, KOBY           11 WORTHINGTON, Luke           Team           Totals           FG % 1st Half: 10-27 37.6           FG % 1st Half: 3-10 30.0           10 LEF, KOBY           13 Donnie Tillman           13 Jonnie Tillman           13 Novak Topalovic           13 Tornie Tillman           13 Sovak Topalovic           13 Tornals           13 Bornadon Morley           Team           Totals           FG % 1st Half: 10-26 38.5           36 % 1st Half: 5-15 33.3	t f g g g g g g g g g g g g g	Total FG-FGA 13-16 0-3 5-14 5-10 2-5 0-0 0-0 0-0 0-0 0-2 0-1 0-1 0-0 2-3 27-57 d half: 17 d half: 4 FG-FGA 2-8 3-6 1-2 6-18 0-4 0-3 2-5 0-1 1-2 1-2 1-2 1-2 1-2 1-2 1-2 1	3-Ptr FG-FGA 1-3 0-2 2-8 3-4 1-2 2-8 0-0 0-0 0-0 0-0 0-0 0-0 0-0 0-0 0-1 0-1	FT-FTA           4-5           0-0           2-2           5-5           0-0           0-0           0-0           0-0           0-0           0-0           0-0           0-0           13-14           4-4           0-0           1-1           1-3           0-0           0-1-1           1-3           0-0           0-1-1           1-3           0-0           0-1-1           1-3           0-0           0-1-1           1-3           0-0           0-1-1           3-4-6           0-0           0-0           0-1-11-17           3%           6ar	Rebo Off Du 4 0 1 0 0 0 0 0 0 0 0 0 0 0 0 0	unds         ef Tot           7         11           0         0           5         6           6         5           0         0           0         0           0         0           0         0           0         0           1         1           1         1           2         2           30         40           2         2           1         1           2         2           2         2           1         1           0         0           0         2           1         1           1         1           0         0           0         0           0         0           0         0           0         0           0         0           0         0           0         0           0         0           0         0           0         0           0         0      0         0	PF 2 2 3 2 4 0 1 1 0 0 1 1 0 0 1 1 7 2 2 %	31 0 14 18 5 0 0 0 0 0 0 0 0 0 4 7 4 7 4 7 4 7 4 7 4	2 1 3 4 1 0 0 0 0 0 0 0 0 0 0 0 0 0 0 0 0 0 0	1 0 2 2 1 0 0 1 0 0 0 1 1 0 0 0 1 1 1 1	0 0 1 2 0 0 0 0 0 0 0 0 0 0 0 0 0 0 0 0	0 0 5 0 0 0 0 0 0 0 0 0 0 0 0 0	37 22 37 37 24 1 13 0+ 1 5 3 0+ 10 1 9 200 200 200 200 200 200 200 200 200 2
3YU vs Utah           L2/08/18 12:00 pm a           BYU 74 • 7-4           ##           Player           33           100 HARDNETT, Jahshire           101 HARDNETT, Jahshire           102 SELJAAS, Zac           103 HAWS, TJ           44 HARDING, Connor           11 BERGERSEN, Rylan           12 HROY, Evan           24 CANNON, McKay           25 BAXTER, Gavin           33 NIXON, Dalton           10 LEE, Kolby           41 WORTHINGTON, Luke           Team           Totals           FG % Ist Half: 10-27 37.0           336 % Ist Half: 3-10 30.0           20 Edrick Barefield           35 Parker Van Dyke           31 Novak Topalovic           20 Timmy Allen           23 Bearch Van Dyke           33 Brandon Morley           Team           Totals           76 % Ist Half: 10-26 38.3           31 Brandon Morley           Team           Totals           76 % Ist Half: 10-26 38.3           76 % Ist Half: 10-26 38.3           31 Brandon Morley           Team           Totals           76 % Ist Half: 5-15 33	t f f g g g g g g g g g g g g g	Total FG-FGA 13-16 0-3 5-14 5-10 2-5 0-0 0-0 0-0 0-2 0-1 0-0 2-3 27-57 d half: 17 d half: 4 FG-FGA 2-8 3-6 1-2 6-18 0-4 0-3 2-5 0-1 1-2 4-4 1-2 1-2 6-18 0-4 0-3 1-2 6-18 0-4 0-3 1-2 6-18 0-4 0-3 1-2 1-2 1-2 1-2 1-2 1-2 1-2 1-2	3-Ptr FG-FGA 1-3 0-2 2-8 3-4 1-2 0-0 0-0 0-0 0-0 0-0 0-0 0-0 0	FT-FTA           4-5           0-0           2-2           0-0           0-0           0-0           0-0           0-0           0-0           0-0           0-0           0-0           0-0           0-0           0-0           0-0           13-14           4-4           0-0           0-1-3           0-0           1-1           1-3           0-0           1-1           3-4-6           0-0           0-1-1           1-3           0-0           1-1-17           3%           Gar           3%           Gar	Rebo Off Du 4 0 1 0 0 0 0 0 0 0 0 0 0 0 0 0	unds         ef Tot           7         11           0         0           5         6           6         5           0         0           0         0           0         0           0         0           0         0           1         1           1         1           2         2           30         40           2         2           1         1           2         2           2         2           1         1           0         0           0         2           1         1           1         1           0         0           0         0           0         0           0         0           0         0           0         0           0         0           0         0           0         0           0         0           0         0           0         0      0         0	PF 2 2 3 2 4 0 1 1 0 0 1 1 0 0 1 1 7 2 2 %	31 0 14 18 5 0 0 0 0 0 0 0 0 0 4 7 4 7 4 7 4 7 4 7 4	2 1 3 4 1 0 0 0 0 0 0 0 0 0 0 0 0 0 0 0 0 0 0	1 0 2 2 1 0 0 1 0 0 0 1 1 0 0 0 1 1 1 1	0 0 1 2 0 0 0 0 0 0 0 0 0 0 0 0 0 0 0 0	0 0 5 0 0 0 0 0 0 0 0 0 0 0 0 0	37 22 37 37 24 1 13 0+ 1 5 3 0+ 10 1 9 200 200 200 200 200 200 200 200 200 2
3YU vs Utah           L2/08/18 12:00 pm a           BYU 74 • 7-4           ##           Player           33           100 HARDNETT, Jahshire           101 HARDNETT, Jahshire           102 SELJAAS, Zac           103 HAWS, TJ           44 HARDING, Connor           104 BERGERSEN, Rylan           104 BERGERSEN, Rylan           104 BERGERSEN, Rylan           104 EEK, Kolby           11 TROY, Evan           24 CANNON, McKay           25 BAXTER, Gavin           33 NIXON, Dalton           10 LEE, Kolby           11 WORTHINGTON, Luke           Team           Totals           FG % Ist Half: 10-27 37.0           356 % Ist Half: 3-10 30.0           25 Batter Van Dyke           12 Riley Battin           13 Novak Topalovic           14 Both Gach           13 Novak Topalovic           13 Novak Topalovic           14 Berandon Morley           Team           Totals           76 % Ist Half: 10-26 38.3           13 Roadon Morley           Team           Totals           76 % Ist Half: 5-15 33.3           76 % Ist	t f g g g g g g g g g g g g g	Total FG-FGA 13-16 0-3 5-14 5-10 2-5 0-0 0-0 0-0 0-0 0-2 0-1 0-1 0-0 2-3 27-57 d half: 17 d half: 4 Total FG-FGA 2-8 3-6 1-2 6-18 0-4 0-3 2-5 0-1 1-2 d half: 4 1-2 6-18 0-4 0-3 1-2 6-18 0-4 0-3 1-2 6-18 0-4 0-3 1-2 6-18 0-4 1-2 6-18 0-4 0-3 1-2 6-18 1-2 6-18 1-2 6-18 0-4 1-2 6-18 1-2 6-18 1-2 6-18 0-4 0-3 1-2 6-18 1-2 6-18 0-4 0-3 1-2 6-18 1-2 6-18 0-4 0-3 1-2 6-18 0-4 0-3 1-2 6-18 1-2 6-18 1-2 6-18 1-2 6-18 1-2 6-18 0-4 0-3 1-2 6-18 0-4 0-3 1-2 6-18 0-4 0-3 1-2 6-18 1-2 6-18 1-2 6-18 1-2 6-18 1-2 6-18 1-2 6-18 1-2 6-18 1-2 6-18 1-2 6-18 1-2 6-18 1-2 6-18 1-2 6-18 1-2 6-18 1-2 6-18 1-2 6-18 1-2 6-18 1-2 6-18 1-2 6-18 1-2 6-18 1-2 6-18 1-2 6-18 1-2 6-18 1-2 6-18 1-2 6-18 1-2 6-18 1-2 6-18 1-2 6-18 1-2 6-18 1-2 6-18 1-2 6-18 1-2 6-18 1-2 6-18 1-2 6-18 1-2 6-18 1-2 1-2 1-2 1-2 1-2 1-2 1-2 1-2	3-Ptr FG-FGA 1-3 0-2 2-8 3-4 1-2 -2 -2 -2 -2 -2 -2 -2 -2 -2	FT-FTA           4-5           0-0           2-2           0-0           0-0           0-0           0-0           0-0           0-0           0-0           0-0           0-0           0-0           0-0           0-0           0-0           13-14           4-4           0-0           0-1-3           0-0           1-1           1-3           0-0           1-1           3-4-6           0-0           0-1-1           1-3           0-0           1-1-17           3%           Gar           3%           Gar	Rebo Off Du 4 0 1 0 0 0 0 0 0 0 0 0 0 0 0 0	unds         ef Tot           7         11           0         0           5         6           6         5           0         0           0         0           0         0           0         0           0         0           1         1           1         1           2         2           30         40           2         2           1         1           2         2           2         2           1         1           0         0           0         2           1         1           1         1           0         0           0         0           0         0           0         0           0         0           0         0           0         0           0         0           0         0           0         0           0         0           0         0      0         0	PF 2 2 3 3 2 4 4 0 1 1 0 0 1 1 0 1 0 1 1 0 1 1 0 1 1 0 1 1 0 1 1 0 0 1 1 0 1 1 0 0 1 1 0 0 1 1 0 0 1 1 0 0 1 1 0 0 1 1 0 0 1 1 0 0 1 1 0 0 1 1 0 0 1 1 0 0 1 1 0 0 1 1 0 0 1 1 0 0 1 1 0 0 1 1 0 0 0 1 1 0 0 0 1 1 0 0 0 0 1 1 0 0 0 0 1 1 0 0 0 0 1 1 0 0 0 0 1 1 0 0 0 0 1 1 0 0 0 0 0 1 1 0 0 0 0 0 0 1 1 0 0 0 0 0 0 0 0 0 0 1 1 0 0 0 0 0 0 0 1 1 0 0 0 0 0 0 1 1 0 0 0 0 0 0 0 0 0 0 0 0 0 0 0 0 0 0 0 0	31 0 14 18 5 0 0 0 0 0 0 0 0 0 2 0 0 0 2 2 0 0 4 7 4 7 4 7 4 7 4 7 4 5 5 9 59	2 1 3 4 1 0 0 0 0 0 0 0 0 0 0 0 0 0 0 12 12 12 0 0 3 1 1 0 0 0 0 13	1 0 2 2 0 0 1 0 0 0 1 1 0 0 0 1 1 1 1 1	0 0 1 2 0 0 0 0 0 0 0 0 0 0 0 0 0 0 0 1 0 0 0 1 2 2	0 0 5 0 0 0 0 0 0 0 0 0 0 0 0 0	37 22 37 37 24 1 13 0+ 1 5 3 0+ 10 1 9 200 200 200 200 200 200 200 200 200 2
3YU vs Utah           L2/08/18 12:00 pm al           BYU 74 • 7-4           ##           BYU 74 • 7-4           ##           Di HARDNETT, Jahshire           10 HARDNETT, Jahshire           12 SELJAAS, Zac           10 HAWS, TJ           14 HARDING, Connor           11 BERGERSEN, Rylan           12 HERY, Nick           13 MAUGHAN, Taylor           14 EEK, KOLY           13 MAUGHAN, Taylor           14 CANNON, McKay           15 BAXTER, Gavin           13 MAUGHAN, Taylor           10 LEEK, KOLY           11 WORTHINGTON, Luke           Team           Totals           FG % 1st Half: 10-27 37.6           76 % 1st Half: 3-10 30.0           10 Donnie Tillman           12 Riley Battin           13 Donnie Tillman           12 Riley Battin           13 Ovaki Foalovic           13 Toradon Morley           Team           11 Both Gach           12 Riley Battin           13 Novak Topalovic           13 Toradon Morley           Team           Totals           13 Brandon Morley           Team	t f g g g g g g g g g g g g g	Total FG-FGA 13-16 0-3 5-14 5-10 2-5 0-3 0-0 0-0 0-2 0-1 0-0 2-3 2-57 0-1 10-0 2-3 2-57 0-1 10-0 2-3 2-57 0-1 10-0 2-3 2-57 0-1 10-0 2-3 2-57 0-1 0-1 0-0 0-2 0-1 0-0 0-2 0-1 0-0 0-2 0-1 0-0 0-2 0-1 0-0 0-2 0-1 0-0 0-2 0-1 0-0 0-2 0-1 0-0 0-2 0-1 0-0 0-2 0-1 0-0 0-2 0-1 0-0 0-2 0-1 0-0 0-2 0-1 0-0 0-2 0-1 0-0 0-2 0-1 0-0 0-2 0-1 0-0 0-2 0-1 0-0 0-2 0-1 0-0 0-2 0-1 0-0 0-2 0-1 0-0 0-2 0-1 0-0 0-2 0-1 0-0 0-2 0-1 0-0 0-2 0-1 0-0 0-2 0-1 0-0 0-2 0-1 0-0 0-2 0-1 0-0 0-2 0-1 0-0 0-2 0-1 0-0 0-2 0-1 0-0 0-2 0-1 0-0 0-2 0-1 0-0 0-2 0-1 0-0 0-2 0-1 0-0 0-2 0-1 0-0 0-2 0-1 0-0 0-2 0-1 0-0 0-2 0-1 0-0 0-2 0-1 0-0 0-2 0-1 0-1 0-1 0-1 0-1 0-1 0-1 0-1	3-Ptr FG-FGA 1-3 0-2 2-8 3-4 1-2 2-8 0-0 0-0 0-0 0-0 0-0 0-0 0-1 0-1 0-1 0-0 0-0	FT-FTA           4-5           0-0           2-2           0-0           0-0           0-0           0-0           0-0           0-0           0-0           0-0           0-0           0-0           0-0           0-0           0-0           13-14           4-4           0-0           0-1-3           0-0           1-1           1-3           0-0           1-1           3-4-6           0-0           0-1-1           1-3           0-0           1-1-17           3%           Gar           3%           Gar	Rebo Off D. 4 0 1 0 0 0 0 0 0 0 0 0 0 0 0 0	$\begin{array}{c} \text{sunds} \\ \frac{\text{ef Tot}}{7 \ 11} \\ 0 \ 1 \\ 0 \ 5 \ 6 \\ 5 \ 5 \\ 0 \ 0 \\ 1 \ 1 \\ 1 \\ 1 \\ 1 \\ 1 \\ 2 \\ 2 \\ 2 \\ 2 \\ 1 \\ 1$	PF 2 2 3 3 2 4 4 0 1 1 0 0 1 1 0 1 1 0 1 1 0 1 1 0 1 1 0 0 1 1 0 0 1 1 0 0 1 1 0 0 1 1 0 0 1 1 0 0 1 1 0 0 1 1 0 0 1 1 0 0 1 1 0 0 1 1 0 0 1 1 0 0 1 1 0 0 1 1 0 0 1 1 0 0 1 1 0 0 1 1 0 0 1 1 0 0 1 1 0 0 1 1 0 0 1 1 0 0 1 1 0 0 1 1 0 0 1 1 0 0 1 1 0 0 1 1 0 0 1 1 0 0 0 1 1 0 0 0 1 1 0 0 0 1 1 0 0 0 0 1 1 0 0 0 0 1 1 0 0 0 0 0 1 1 0 0 0 0 0 1 1 0 0 0 0 0 0 1 1 0 0 0 0 0 1 1 0 0 0 0 0 0 0 0 0 0 0 0 0	31 0 14 18 5 0 0 0 0 0 0 0 0 0 0 0 0 0 0 0 0 4 4 74 74 74 74 74 74 74 74 74	2 1 3 4 1 0 0 0 0 0 0 0 0 0 0 0 0 0 0 0 0 0 0	1 0 2 2 0 0 0 1 0 0 0 1 1 0 0 0 1 1 1 1	0 0 1 2 0 0 0 0 0 0 0 0 0 0 0 0 0 0 0 0	0 0 5 0 0 0 0 0 0 0 0 0 0 0 0 0	37 22 37 37 24 1 13 0+ 10 10 1 9 200 20 20 20 20 30 20 30 20 35 20 9 9 19 11 1 200 20 20 20 20 20 20 20 20 20 20 20 20
3YU vs Utah           L2/08/18 12:00 pm a           BYU 74 • 7-4           ##           Player           23           CHILDS, Yoeli           10           HARDNETT, Jahshire           22           SELJAAS, Zac           30           41           HARDING, Connor           10           BERGERSEN, Rylan           31           MAUGHAN, Taylor           21           TROY, Evan           42           CANNON, McKay           25           BAXTER, Gavin           33           MIXON, Dalton           10           EG % Ist Half: 10-27           703           763 % Ist Half: 10-27           735           736 % Ist Half: 10-27           737.0376           738 % Ist Half: 10-27           74           74           74           75           75           76           76           76           77           74           75           74	t f g g g g g g g g g g g g g	Total FG-FGA 13-16 0-3 5-10 2-5 0-0 0-0 0-2 0-1 0-0 2-3 27-57 d half: 17 d half: 4 7 2-8 3-6 1-2 6 1-2 6 1-2 6 1-2 6 1-2 6 1-2 6 1-2 6 1-2 6 1-2 6 1-2 6 1-2 6 1-2 6 1-2 6 1-2 6 1-2 6 1-2 6 1-2 6 1-2 6 1-2 6 1-2 6 1-2 6 1-2 6 1-2 6 1-2 6 1-2 6 1-2 6 1-2 6 1-2 6 1-2 6 1-2 6 1-2 6 1-2 6 1-2 6 1-2 6 1-2 6 1-2 6 1-2 6 1-2 6 1-2 6 1-2 6 1-2 6 1-2 6 1-2 6 1-2 6 1-2 6 1-2 6 1-2 6 1-2 6 1-2 6 1-2 6 1-2 6 1-2 6 1-2 6 1-2 6 1-2 6 1-2 6 1-2 6 1-2 6 1-2 6 1-2 6 1-2 6 1-2 6 1-2 6 1-2 6 1-2 6 1-2 6 1-2 6 1-2 6 1-2 6 1-2 6 1-2 6 1-2 6 1-2 6 1-2 6 1-2 6 1-2 6 1-2 6 1-2 6 1-2 6 1-2 6 1-2 6 1-2 6 1-2 6 1-2 6 1-2 6 1-2 6 1-2 6 1-2 6 1-2 6 1-2 6 1-2 6 1-2 6 1-2 6 1-2 6 1-2 6 1-2 6 1-2 6 1-2 6 1-2 6 1-2 6 1-2 6 1-2 6 1-2 6 1-2 6 1-2 6 1-2 6 1-2 6 1-2 6 1-2 6 1-2 6 1-2 6 1-2 6 1-2 6 1-2 6 1-2 1-2 1-2 1-2 1-2 1-2 1-2 1-2	3-Ptr FG-FGA 1-3 0-2 2-8 3-4 1-2 2-8 0-0 0-0 0-0 0-1 0-1 0-1 0-1 0-1	FT-FTA           4-5           0-0           2-2           0-0           0-0           0-0           0-0           0-0           0-0           0-0           0-0           0-0           0-0           0-0           0-0           0-0           13-14           4-4           0-0           0-1-3           0-0           1-1           1-3           0-0           1-1           3-4-6           0-0           0-1-1           1-3           0-0           1-1-17           3%           Gar           3%           Gar	Rebo Off Du 4 0 1 0 0 0 0 0 0 0 0 0 0 0 0 0	unds         ef Tot           7         11           0         0           5         6           6         5           0         0           0         0           0         0           0         0           0         0           1         1           1         1           2         2           30         40           2         2           1         1           2         2           2         2           1         1           0         0           0         2           1         1           1         1           0         0           0         0           0         0           0         0           0         0           0         0           0         0           0         0           0         0           0         0           0         0           0         0      0         0	PF 2 2 3 3 2 4 4 0 1 1 0 0 1 1 0 1 0 1 1 0 1 1 0 1 1 0 1 1 0 1 1 0 0 1 1 0 1 1 0 0 1 1 0 0 1 1 0 0 1 1 0 0 1 1 0 0 1 1 0 0 1 1 0 0 1 1 0 0 1 1 0 0 1 1 0 0 1 1 0 0 1 1 0 0 1 1 0 0 1 1 0 0 1 1 0 0 0 1 1 0 0 0 1 1 0 0 0 0 1 1 0 0 0 0 1 1 0 0 0 0 1 1 0 0 0 0 1 1 0 0 0 0 1 1 0 0 0 0 0 1 1 0 0 0 0 0 0 0 0 1 1 0 0 0 0 0 0 0 0 1 1 0 0 0 0 0 0 0 1 1 0 0 0 0 0 0 1 1 0 0 0 0 0 0 0 0 0 0 0 0 0 0 0 0 0 0 0 0	31 0 14 18 5 0 0 0 0 0 0 0 0 0 0 0 0 0 0 0 0 4 4 74 74 74 74 74 74 74 74 74	2 1 3 4 1 0 0 0 0 0 0 0 0 0 0 0 0 0	1 0 2 2 0 0 1 0 0 0 1 1 0 0 0 1 1 1 1 1	0 0 1 2 0 0 0 0 0 0 0 0 0 0 0 0 0 0 0 0	0 0 5 0 0 0 0 0 0 0 0 0 0 0 0 0	37 22 37 37 24 1 13 0+ 1 5 3 0+ 1 9 200 eadball bounds 0 9 9 9 10 10 9 200 20 9 9 11 12 12 200 20 20 20 20 20 20 20 20 20 20 20 2
3YU vs Utah           L2/08/18 12:00 pm al           BYU 74 • 7-4           ##           BYU 74 • 7-4           ##           Di HARDNETT, Jahshire           10 HARDNETT, Jahshire           12 SELJAAS, Zac           10 HAWS, TJ           14 HARDING, Connor           11 BERGERSEN, Rylan           12 MAUGHAN, Taylor           12 BERGERSEN, Rylan           13 MAUGHAN, Taylor           14 EK, KOBY           13 MAUGHAN, Taylor           14 CANNON, McKay           15 BAXTER, Gavin           13 MUGHAN, Taylor           10 LEE, KOBY           11 WORTHINGTON, Luke           Team           Totals           FG % 1st Half: 10-27 37.6           FG % 1st Half: 3-10 30.0           10 Donnie Tillman           12 Riley Battin           13 Donnie Tillman           13 Novak Topalovic           13 Tornadon Morley           Team           11 Both Gach           12 Riley Battin           13 Novak Topalovic           13 Toradon Morley           Team           Totals           13 Brandon Morley           Team	t f g g g g g g g g g g g g g	Total FG-FGA 13-16 0-3 5-10 2-5 0-0 0-0 0-2 0-1 0-0 2-3 27-57 d half: 17 d half: 4 7 2-8 3-6 1-2 6 1-2 6 1-2 6 1-2 6 1-2 6 1-2 6 1-2 6 1-2 6 1-2 6 1-2 6 1-2 6 1-2 6 1-2 6 1-2 6 1-2 6 1-2 6 1-2 6 1-2 6 1-2 6 1-2 6 1-2 6 1-2 6 1-2 6 1-2 6 1-2 6 1-2 6 1-2 6 1-2 6 1-2 6 1-2 6 1-2 6 1-2 6 1-2 6 1-2 6 1-2 6 1-2 6 1-2 6 1-2 6 1-2 6 1-2 6 1-2 6 1-2 6 1-2 6 1-2 6 1-2 6 1-2 6 1-2 6 1-2 6 1-2 6 1-2 6 1-2 6 1-2 6 1-2 6 1-2 6 1-2 6 1-2 6 1-2 6 1-2 6 1-2 6 1-2 6 1-2 6 1-2 6 1-2 6 1-2 6 1-2 6 1-2 6 1-2 6 1-2 6 1-2 6 1-2 6 1-2 6 1-2 6 1-2 6 1-2 6 1-2 6 1-2 6 1-2 6 1-2 6 1-2 6 1-2 6 1-2 6 1-2 6 1-2 6 1-2 6 1-2 6 1-2 6 1-2 6 1-2 6 1-2 6 1-2 6 1-2 6 1-2 6 1-2 6 1-2 6 1-2 6 1-2 6 1-2 6 1-2 6 1-2 6 1-2 6 1-2 6 1-2 6 1-2 6 1-2 6 1-2 6 1-2 6 1-2 6 1-2 6 1-2 6 1-2 6 1-2 6 1-2 6 1-2 6 1-2 6 1-2 1-2 1-2 1-2 1-2 1-2 1-2 1-2	3-Ptr FG-FGA 1-3 0-2 2-8 3-4 1-2 2-8 0-0 0-0 0-0 0-0 0-0 0-0 0-1 0-1 0-1 0-0 0-0	FT-FTA           4-5           0-0           2-2           0-0           0-0           0-0           0-0           0-0           0-0           0-0           0-0           0-0           0-0           0-0           0-0           0-0           13-14           4-4           0-0           0-1-3           0-0           1-1           1-3           0-0           1-1           3-4-6           0-0           1-1-17           3%           Gar           3%           Gar	Rebo Off Du 4 0 1 0 0 0 0 0 0 0 0 0 0 0 0 0	sunds         ef Tot           7         11           0         0           0         0           0         0           0         0           0         0           0         0           0         0           0         0           0         0           0         0           0         0           0         0           0         0           0         0           0         0           0         0           0         0           0         0           0         0           0         0           0         0           0         0           0         0           0         0           0         0           0         0           0         0           0         0           0         0           0         0           0         0           0         0           0         0      0         0     <	PF 2 2 3 3 2 4 4 0 1 0 0 1 1 0 0 1 1 0 0 1 1 0 0 1 1 0 0 1 1 0 0 1 1 0 0 1 1 0 0 1 1 0 0 1 1 0 0 1 1 0 0 1 1 0 0 1 1 0 0 1 1 0 0 1 1 0 0 1 1 0 0 1 1 0 0 1 1 0 0 1 1 0 0 0 1 1 0 0 1 1 0 0 0 1 1 0 0 0 1 1 0 0 0 1 1 0 0 0 1 1 0 0 0 1 1 0 0 0 1 1 0 0 0 1 1 0 0 0 1 1 0 0 0 0 1 1 0 0 0 0 1 1 0 0 0 0 0 1 1 0 0 0 0 0 1 1 0 0 0 0 0 1 1 0 0 0 0 0 1 1 0 0 0 0 0 1 1 0 0 0 0 0 1 1 0 0 0 0 0 0 1 1 0 0 0 0 0 0 1 1 0 0 0 0 0 0 0 0 0 0 0 0 0 1 1 0 0 0 0 0 0 0 0 0 0 0 0 0 0 0 0 0 0 0 0	31 0 14 18 5 0 0 0 0 0 0 0 0 0 0 0 0 0 0 0 0 0 0	2 1 3 4 1 0 0 0 0 0 0 0 0 0 0 0 0 0	1 0 2 2 0 0 0 1 0 0 0 1 1 0 0 0 1 1 1 1	0 0 1 2 0 0 0 0 0 0 0 0 0 0 0 0 0 0 0 0	0 0 5 0 0 0 0 0 0 0 0 0 0 0 0 0	37 22 37 37 24 1 1 3 0+ 1 5 3 0 10 1 9 200 200 200 200 200 200 200 200 200 2

#### 2018-19 BOX SCORES

# Official Basketball Box Score -- Game Totals -- Final Statistics Utah St. vs BYU 12/05/18 7:00 pm at

#### Utah St. 80 • 7-2

Uta	h St. 80 • 7-2														
			Total	3-Ptr			oour								
##	Player		FG-FGA	FG-FGA	FT-FTA	Off	Def	Tot	PF	TP	Α	TO	Blk	Stl	Min
10		f	2-7	0-3	1-2	2	1	3	3	5	2	1	0	1	25
23		с	7-10	0-1	2-3	5	3	8	2	16	0	3	2	3	30
04	Crew Ainge	q	3-3	0-0	0-0	0	1	1	4	6	0	1	0	0	12
05		q	5-13	1-5	6-6	1	4	5	2	17	2	4	0	1	39
22		q	1-3	1-3	0-0	0	2	2	2	3	1	0	0	0	28
	Tauriawn Knight	,	0-1	0-1	4-4	0	0	0	0	4	0	0	0	1	3
02	Dwayne Brown Jr.	Т	5-9	0-2	5-6	2	4	6	3	15	0	2	Õ	1	22
03	John Knight III		5-9	0-0	1-3	1	3	4	3	11	1	3	0	1	20
15	Abel Porter	Т	0-2	0-1	0-0	0	0	0	0	0	0	1	0	0	11
	Ben Fakira		0-0	0-0	0-0	0	Ő	0	0	Ő	Ő	0	0	0	1
24	Diogo Brito		1-3	1-1	0-0	0	1	1	1	3	Ő	Ő	0	Ő	9
24	Team		15	11	00	2	2	4	-	5	0	1	0	Ŭ	
	Totals		29-60	3-17	19-24		21		20	80	6	16	2	8	200
	10(213		25 00	517	15 24	115	~1	54	20	001	0	10	~	0	200
FT			half: 3 half: 9-	-8 37.5 -11 81.8		ne: ne: 1			.6% .2%					к	ebour 3,2
			Total	3-Ptr		Rel	oour	ds							
##	Player		FG-FGA	EG-EGA	FT-FTA	Off	Def	Tot	PF	TP	Δ	то	Blk	Sti	Min
23		f	11-18	1-4	8-8	1	6	7	3	31	1	3	1	5	33
23		q	3-8	0-2	4-5	0	1	1	1	10	1	2	0	1	26
00		q	1-4	1-3	0-0	1	3	4	4	3	1	2	1	0	17
		q	0-3	0-2	0-0	0	1	1	0	0	1	0	0	0	16
30		- 1	7-11	4-6	2-3	1	3	4	1	20	7	5	1	0	38
30 04	EMERY, Nick	9	4-6	3-4	0-0	0	0	0	4	11	2	0	0	2	19
25	BAXTER, Gavin		0-0	0-0	0-0	0	0	0	1	0	0	0	0	0	3
25 33	NIXON, Dalton		2-3	0-0	2-2	1	3	4	2	6	3	0	1	3	22
	WORTHINGTON, Luke		0-0	0-0	0-0	0	0	0	2	0	0	0	0	0	- 22
41 44	HARDING, Connor		5-6	2-3	2-3	0	1	1	1	14	1	1	0	0	21
44	Team		5-0	2-3	2-5	1	1	2	1	14	1	1	0	0	21
		-	22 50	11.24	10.21				20	05	17	10		11	200
3FG	% 1st Half: 7-13 53.8% 2	nd	half: 14 half: 4-	11-24 -26 53.8 -11 36.4 -12 83.3	8% Gan 1% Gan	5 ne: 3 ne: 1 ne: 1	1-24	45	.9%	95	17	13	4		200 Deadb ebour 1,1
Tech Atter 2018	als: Frank Harvey III,Michael In nical fouls: Utah StNone. BYU ndance: 11377 -19 Men's Basketball. Round: C re by periods	)-N	one. BYU vs Ut						In	0	ff	2nd	Fi	ast	
	St. 34			30			Poin		Paint	Τ/	0 0	Chanc	e Bre	eak	Bench
BYU	53			95			USU		50	g		12		5	33
010		1	74 3				BYU		36	2	2	5	1	.1	31
arge	G - USU 2nd-01:53, BYU 2nd-02:0 st lead - USU None, BYU by 22 1st ed for 00:00. BYU led for 39:48. G	:-0:	3:46.	d for 00:1:	2.					core ti ead ch			es. times		

# Official Basketball Box Score -- Game Totals -- Final Statistics Portland St. vs BYU 12/12/18 7:00 pm at

#### Portland St. 66 • 5-4

			Total	3-Ptr		Reb	ooun	ds							
##	Player		FG-FGA	FG-FGA	FT-FTA	Off	Def	Tot	PF	TP	Α	то	Blk	Stl	Min
04	Brendan Rumel		1-2	0-0	1-2	1	3	4	3	3	0	0	0	0	10
13	Jamie Orme		3-4	0-1	0-0	2	2	4	4	6	1	3	1	1	20
00	Derek Brown		3-8	1-2	7-8	3	2	5	2	14	2	6	0	0	23
02	Michael Mayhew		1-12	0-8	0-0	4	2	6	2	2	3	0	0	0	17
03	Holland Woods		2-9	1-4	2-4	0	5	5	1	7	5	4	0	2	36
10	Robert McCoy		2-6	1-2	0-0	0	3	3	4	5	0	1	0	0	16
11	Deante Strickland		0-3	0-1	0-0	0	1	1	0	0	0	2	0	0	6
15	Vonte Carter		0-0	0-0	0-0	0	0	0	0	0	0	0	0	0	1
22	Juwan Williams		3-7	2-6	1-2	1	4	5	3	9	0	1	0	0	18
23	Rashaad Goolsby		1-1	0-0	6-11	4	0	4	0	8	0	2	0	1	22
32	Filip Fullerton		0-1	0-0	0-0	1	0	1	0	0	0	0	0	0	1
35	Sal Nuhu		5-14	0-0	2-2	3	5	8	3	12	1	0	2	2	30
	Team					9	1	10				2			
	Totals		21-67	5-24	19-29	28	28	56	22	66	12	21	3	6	200
3FC	5 % 1st Half: 3-10	30.0% 2	nd half: 2	-36 25.0 -14 14.3 -21 66.7	3% Gan	ne: 2 ne: 1 ne: 1	5-24	20	.3% .8% .5%						Deadball ebounds 4

#### BYU 85 • 8-4

			Total	3-Ptr		Reb	ooun	ds							
##	Player		FG-FGA	FG-FGA	FT-FTA	Off	Def	Tot	PF	TP	Α	то	Blk	Stl	Min
23	CHILDS, Yoeli	f	4-8	0-0	5-8	0	6	6	2	13	2	1	3	1	24
00	HARDNETT, Jahshire	g	3-8	0-1	0-0	0	0	0	2	6	1	1	0	4	23
02	SELJAAS, Zac	g	3-8	1-3	4-5	2	2	4	1	11	1	1	0	2	22
30	HAWS, TJ	g	9-15	5-10	7-9	0	3	3	2	30	5	2	0	1	33
44	HARDING, Connor	g	5-9	0-2	1-2	1	2	3	1	11	3	1	0	1	24
01	BERGERSEN, Rylan		1-2	0-1	0-1	0	4	4	1	2	2	1	1	0	11
04	EMERY, Nick		2-5	1-3	0-0	0	1	1	3	5	6	1	0	2	24
13	MAUGHAN, Taylor		0-0	0-0	0-0	0	1	1	1	0	0	0	0	0	2
21	TROY, Evan		0-2	0-1	0-0	0	0	0	0	0	0	0	0	0	2
24	CANNON, McKay		1-1	0-0	0-0	1	0	1	0	2	1	0	0	0	13
25	BAXTER, Gavin		0-0	0-0	0-0	0	0	0	0	0	0	0	0	0	2
33	NIXON, Dalton		1-2	0-0	0-0	1	4	5	3	2	0	4	0	0	11
40	LEE, Kolby		0-1	0-0	1-2	0	0	0	1	1	0	0	0	0	3
41	WORTHINGTON, Luke		0-0	0-0	2-2	0	0	0	3	2	0	0	0	0	6
	Team					3	1	4							
	Totals		29-61	7-21	20-29	8	24	32	20	85	21	12	4	11	200
3FC FT	5 % 1st Half: 3-10 30.0% % 1st Half: 10-13 76.9%	2nd 2nd	half: 10	-11 36.4 -16 62.5	W Gan	ne: 2 ne: 7 ne: 2	7-21	33	.5% .3% .0%						Deadball ebounds 5
Offic	ials: Kelly Pfeifer, Tommy Nune	z,J	ohn Higgi	ns											

Officials: Kelly Pfeifer,Tommy Nunez,John Higgins Technical fouls: Portland St.-Juwan Williams; Michael Mayhew. BYU-None. Attendance: 11563 2018-19 Men's Basketball. Round: 0. BYU vs Portland St.. Played at .

Score by periods	1st	2nd	Total	
Portland St.	32	34	66	Poin
BYU	45	40	85	PSU BYU

In Off 2nd Fast Paint T/O Chance Break Bench 26 10 23 9 34 44 36 6 18 14 Score tied - 1 time. Lead changed - 0 times.

Largest lead - PSU None, BYU by 22 2nd-04:30. PSU led for 00:00. BYU led for 39:18. Game was tied for 00:42. #BYUhoops

Official Basketball Box Score -- Game Totals -- Final Statistics BYU vs UNLV 12-15-18 5:30 PM at T-Mobile Arena (Las Vegas, Nev.)

##	U 90 • 8-5	Total	3-Ptr		Rebou	nds							
##		iotai											
	Player	FG-FGA	FG-FGA	FT-FTA	Off Def	Tot	PF	TP	A	TO I	Blk	Stl	Min
00	HARDNETT, Jahshire	* 7-14	0-1	5-6	2 1	3	1	19	3	2	0	2	40
02	SELJAAS, Zac	* 4-8	2-6	0-0	3 3	6		10	0	0	0	1	30
23	CHILDS, Yoeli	* 12-21	0-1	1-2	38	11		25	1	4	0	2	44
30	HAWS, TJ	* 7-10	1-4	4-4	0 1	1		19	6	1	0	3	40
14	HARDING, Connor	* 2-5	1-2	0-0	0 0	0	2	5	1	2	0	1	25
01	BERGERSEN, Rylan	0-1	0-0	0-0	00	0	3 4	0	0	1	0	0	7
)4	EMERY, Nick	3-6	1-2	2-3	04	0	4	0	2	1	0	0	20 3
24	CANNON, McKay					2	0	0	0	0	0	0	2
25 33	BAXTER, Gavin	0-0	0-0	0-3	1 1	0	1	3	0	0	0	0	10
33 41	NIXON, Dalton WORTHINGTON, Luke	0-1	0-0	0-0	0 0	0	1	0	0	0	0	0	4
+1	Team	01	0.0	0.0	3 5	8	1		0	0	0		-
_	Totals	36-68	5-16	13-20	12 23		24	90	13	11	0	9	225
50		nd half: 1				50.0%			36-6		2.9%		eadbal
3FG	% 1st Half: 1-4 25.0% 2		-11 36.4	1% OT:	0-1	0.0%	Gar		5-16	5 3	1.3%	R	ebound 1
UN	LV 92 • 5-4												
	Player	Total	3-Ptr		Rebour		DE	тр	•	то і		C+1	Min
*#	Player Cluburn Kris	FG-FGA * 8-13		FT-FTA				TP		<u>TO I</u>		Stl	Min
01	Clyburn,Kris	0 10	3-7 4-8	2-2	1 2	3		21 12	2 4	0 3	0	3	33 33
)5 24	Robotham,Noah	* 4-14 * 6-8	3-4	7-8	2 9	11		22	4	3	1	3 0	33
30	Ntambwe, Joel	* 1-6	0-0	1-2	2 4	6	2	3	0	2	0	2	40-
30 34	Tchamwa Tchatchoua,J Mbacke Diong,Cheikh	* 2-4	0-0	6-7	5 1	6		10	0	2	0	0	29
04 02	Coupet Jr,Ben	0-0	0-0	0-0	0 2	2	2	0	0	0	0	0	29
)2 )3	Hardy,Amauri	4-11	2-6	11-12	0 2	3		21	6	3	0	0	36
.3	Hamilton,Bryce	1-2	1-2	0-0	0 0	0	2	3	0	2	0	1	10
.5	Dembele,Cheickna	0-1	0-0	0-0	0 0	0	0	0	0	0	0	0	3
22	Woodbury, Trey	0-0	0-0	0-0	0 0	0	1	0	0	1	0	0	2
-	Team				4 2	6	-		5	-	2	-	-
	Totals	26-59	13-27	27-32	15 25		22	92	13	17	2	9	225
FG	% 1st Half: 15-31 48.4% 2	nd half: 9	-24 37.	5% OT:	2-4	50.0%	Gar	me:	26-5	0 4	4.1%		eadba
			-10 30.0		1-1	100.0		me:			8.1%		ebound
FT	% 1st Half: 8-11 72.7% 2	nd half: 1	5-17 88.2	2% OT:	4-4	100.0	Gar	me:	27-3	2 8	4.4%	b	1
ech atter Sco BYU	nical fouls: BYU-None. UNLV-N ndance: 5107 re by periods 1st 30 V 47	<b>2nd 0</b> 53 7	r Total 90 92		Poir BYL UNI	J	In Paint 58 20	Off T/O 21 11	) Ch	2nd nance 14 19	Fa Bre 1: 6	ak 2	Bench 12 24
Atter Sco BYU UNL ast I arge	Isi           re by periods         1si           3C         3C           V         47           FG - BYU OT-00:18, UNILY OT-00:03         325           FG - BYU by 4 1st-14:52, UNIL         15t-14:52, UNILY OT-00:03	2nd O 53 7 36 9 0. / by 17 1st-	90 92		BYL	J	Paint 58 20 Sco	T/O 21	) Ch	14 19 times	Bre 1. 6 s.	ak 2	12
Fech Atter Sco BYU UNL Last I	ndance: 5107  re by periods  30  V  FG - BYU OT-00:18, UNLV OT-00:0	2nd O 53 7 36 9 0. / by 17 1st-	90 92		BYL	J	Paint 58 20 Sco	T/O 21 11 ore tie	) Ch	14 19 times	Bre 1. 6 s.	ak 2	12
Fech Atter Sco BYU UNL Last I	Isi           re by periods         1si           3C         3C           V         47           FG - BYU OT-00:18, UNILY OT-00:03         325           FG - BYU by 4 1st-14:52, UNIL         15t-14:52, UNILY OT-00:03	2nd O 53 7 36 9 0. / by 17 1st-	90 92		BYL	J	Paint 58 20 Sco	T/O 21 11 ore tie	) Ch	14 19 times	Bre 1. 6 s.	ak 2	12
Fech Atter Sco BYU UNL Last I	Isi           re by periods         1si           3C         3C           V         47           FG - BYU OT-00:18, UNILY OT-00:03         325           FG - BYU by 4 1st-14:52, UNIL         15t-14:52, UNILY OT-00:03	2nd O 53 7 36 9 0. / by 17 1st-	90 92		BYL	J	Paint 58 20 Sco	T/O 21 11 ore tie	) Ch	14 19 times	Bre 1. 6 s.	ak 2	12
Fech Atter Sco BYU UNL ast I	Isi           re by periods         1si           3C         3C           V         47           FG - BYU OT-00:18, UNILY OT-00:03         325           FG - BYU by 4 1st-14:52, UNIL         15t-14:52, UNILY OT-00:03	2nd O 53 7 36 9 0. / by 17 1st-	90 92		BYL	J	Paint 58 20 Sco	T/O 21 11 ore tie	) Ch	14 19 times	Bre 1. 6 s.	ak 2	12
Tech Atter Sco BYU UNL ast I arge SYU I	Istic         Ist           re by periods         1st           re by periods         33           v         33           v         47           FG - BYU OT-00:18, UNLV 0T-00:0         14:22           st lead - BYU DY 4 1st-14:52, UNL         14:22           ed for 10:39. UNLV led for 28:28.         10:39. UNLV led for 28:28.           icial Basketball Box Sccc         10:39. UNLV 10:30.	2 2nd 0 53 7 36 9 0. / by 17 1st- Game was t	90 92 00:30. ied for 05:	53.	BYU	J.V	Paint 58 20 Sco Lea	T/O 21 11 ore tie	) Ch	14 19 times	Bre 1. 6 s.	ak 2	12
Gech Atter BYU UNL aast I aarge SYU I	Index         Store           re by periods         1st           320         320           V         47           FG - BYU 0T-00:18, UNLV 0T-00:0 st lead - BYU by 4 1st-14:52, UNL ed for 10:39, UNLV led for 28:28.	2nd 0 53 7 36 9 0. / by 17 1st- Game was t	90 92 00:30. ied for 05: me Tota	53. als Fi	BYU UNI	tistic	Paint 58 20 Sco Lea	T/O 21 11 ore tie	) Ch	14 19 times	Bre 1. 6 s.	ak 2	12
Tech Atter BYU UNL ast I arge BYU I	Ista         State           re by periods         1st           300         300           V         47           FG - BYU OT-00:18, UNLV OT-00:0 st lead - BYU by 4 1st-14:52, UNL ed for 10:39. UNLV led for 28:28.           icial Basketball Box Sco J vs Mississippi State	2nd 0 53 7 36 9 0. 7 by 17 1st- Same was t re Ga	90 92 00:30. ied for 05: me Tota Miss. (H	53. als Fi	BYL UNI nal Sta rey Colis	tistic	Paint 58 20 Sco Lea	T/O 21 11 ore tie	) Ch	14 19 times	Bre 1. 6 s.	ak 2	12
Tech Atter BYU UNL ast I arge BYU I	ndance: 5107     ist       re by periods     ist       33     35       v     47       F6 - BYU 07-00:18, UNLV 07-00:0     15:14:52, UNLV 05:00:0       ist lead - BYU by 4 1st:14:52, UNLV ded for 10:39. UNLV led for 28:28.       icial Basketball Box Scc       j vs Mississippi State       '29/18 11:01 AM at Statut Sta	2nd 0' 53 7 36 9 0. / by 17 1st- Same was t rer Ga rkville, Total	90 92 00:30. ied for 05: me Tota Miss. (H	53. als Fi lumphr	nal Sta ey Coli:	tistic seum	Paint 58 20 Sco Lea	T/O 21 11 ore tie ad cha	) Ch ed - 6 anged	nance 14 19 time: - 12	Bre 1: 6 s. times	ak 2 s.	12 24
iech atter Sco BYU JNL ast I arge YU I Dfffi BYU L2/ BYU	ndance: 5107     Ist       re by periods     Ist       33     33       V     47       FG - BYU OT-00:18, UNLV OT-00:0     1414:14:52, UNL       ed or 10:39. UNLV led for 28:28.     1415:14:52, UNL       icial Basketball Box Sccc     J vs Mississippi State       /29/18 11:01 AM at Sta     U 81 • 8-7       Player     1415:14:14:14:14:14:14:14:14:14:14:14:14:14:	2nd 0' 53 7 36 9 0. / by 17 1st- Same was t re Ga rkville, 1 Total	90 92 00:30. ied for 05: me Tota Miss. (H 3-Ptr FG-FGA	53. als Fi lumphr	nal Sta ey Coli: Rebour	tistic seum	Paint 58 20 Sco Lea	T/O 21 11 ore tie d cha	) Ch ed - 6 inged	14 19 time: - 12	Bre 11 6 s. time:	s.	12 24 Min
ech tter Sco 3YU JNL ast I arge YU I SYU SYU 22/ SYU	Index         Store           re by periods         1st           300         300           V         47           FG - BYU OT-00:18, UNLV OT-00:0 st lead - BYU by 4 1st-14:52, UNL ed for 10:39. UNLV led for 28:28.           icical Basketball Box Scc J vs Mississispipi State           '29/18 11:01 AM at Sta U 81 • 8-7           Player CHILDS, Yoeli	2nd 0' 53 7 36 9 0. / by 17 1st- Game was t rkville, FG-FGA f 11-18	90 92 00:30. ied for 05: me Tota Miss. (P 3-Ptr FG-FGA 1-4	53. als Fi lumphr FT-FTA 2-2	nal Sta ey Coli: Rebour Off Def 1 1	tistic seum	Paint 58 20 Sco Lea PF 2	T/O 21 11 Dore tie ad cha	) Ch ed - 6 nnged	TO 1 6	Bre 11 6 s. time: Blk 1	s.	12 24 Min 30
ech tter STU JNL Aast I aarge YU I STU STU STU STU STU STU	Istic         Istic           re by periods         Istic           ist         Istic           v         47           FG - BYU 07-00:18, UNLV 07-00:0         Istic           ist lead - BYU 07-00:18, UNLV 07-00:0         Istic           ist lead - BYU 07-00:19, UNLV 07-00:0         Istic           ist lead - BYU 07-00:19, UNLV 07-00:0         Istic           ist lead - BYU 07-00:19, UNLV 07-00:0         Istic           istic         Istic         Istic           ist         Ist         Ist	2nd 0' 53 7 36 9 0. / by 17 1st- Game was to re Ga rkville, 1 FG-FGA f 11-18 g 2-7	90 92 00:30. ied for 05: me Tota Miss. (H 3-Ptr FG-FGA 1-4 0-0	53. als Fi lumphr FT-FTA 2-2 4-6	nal Sta ey Colis Rebour Off Def 1 1 0 2	tistic seum	Paint 58 20 Sco Lea PF 2 3	T/O 21 11 11 11 11 11 11 11 11 11 11 11 11	O Ch ed - 6 anged	TO 1 6 0	Bre 11 6 s. times Blk 1 0	stl 0	12 24 Min 30 28
ech tter SYU JNL ast I arge YU I SYU SYU SYU SYU SYU SYU	Isia         Isia           re by periods         Isia           3C         3C           V         47           FG - BYU OT-00:18, UNLV OT-00:0 st lead - BYU by 4 1st-14:52, UNL ed for 10:39. UNLV led for 28:28.           icial Basketball Box Scc J vs Mississippi State           29/18 11:01 AM at Sta           U 81 • 8-7           Player           CHILDS, Yoeli           HARDNETT, Jahshire           SELJAAS, Zac	2nd         0'           53         7           36         9           0         /           / by 17 1st-           Same was t           rre Ga           rkville,           Total           FG-FGA           f           11-18           9           2-7           3-5	90 92 00:30. ied for 05: me Tota Miss. (H 3-Ptr FG-FGA 1-4 0-0 1-3	53. <b>als Fi</b> <b>lumphr</b> FT-FTA 2-2 4-6 6-6	nal Sta rey Colis Rebour Off Def 1 1 0 2 3 2	tistic seum	Paint 58 20 Sco Lea	T/O 21 11 11 11 11 11 11 11 11 11 11 11 11	A 1 2 2 2	TO I 6 0 2	Bre 1: 6 s. time: Blk 1 0 0	ak 2 s. Stl 0 1 3	¹² ₂₄ <u>Min</u> <u>30</u> 28 15
ech tter SYU JNL ast I arge YU SYL SYU SYL SYL SYL SYL SYL SYL SYL SYL SYL SYL	Index         State           re by periods         1st           33         33           V         47           FG - BYU OT-00:18, UNLV OT-00:0 st lead - BYU by 4 1st-14:52, UNL ed for 10:39. UNLV led for 28:28.           icial Basketball Box Sccc J vs Mississispip State           29/18 11:01 AM at State           U 81 • 8-7           Player           CHILDS, Yoeli           HARDNETT, Jahshire           SELJAAS, Zac	2nd 0' 53 7 36 9 0. / by 17 1st- Game was to re Ga rkville, 1 FG-FGA f 11-18 g 2-7	90 92 00:30. ied for 05: me Tota Miss. (H 3-Ptr FG-FGA 1-4 0-0	53. als Fi lumphr FT-FTA 2-2 4-6	nal Sta ey Colis Rebour Off Def 1 1 0 2	tistic seum	Paint 58 20 Score Lea	T/O 21 11 11 11 11 11 11 11 11 11 11 11 11	O Ch ed - 6 anged	TO 1 6 0	Bre 11 6 s. times Blk 1 0	stl 0	12 24 Min 30 28
ech ttter 600 3YU JNL ast I arge YU I Dfffi 3YU 23 00 12 30 14	Isia         Isia           re by periods         Isia           33         33           V         47           FG - BYU OT-00:18, UNLV 0T-00:0         47           FG - BYU OT-00:18, UNLV of 07:00:0         14           ist lead - BYU by 4 1st-14:52, UNL         14:52           ist lead - BYU by 4 1st-14:52, UNL         16:0           ist lead - BYU by 4 1st-14:52, UNL         16:0           ist lead - BYU by 4 1st-14:52, UNL         16:0           ist lead - BYU by 4 1st-14:52, UNL         15:0           isticial Basketball Box Sccc         J vs Mississippi State           '29/18 11:01 AM at Sta         19:0           U 81 • 8-7         Player           CHILDS, Yoeli         HARDNETT, Jahshire           SELJAAS, Zac         HAWS, TJ           HARDING, Connor         HARDING, Connor	2nd 0' 53 7 36 9 0. / by 17 1st- Same was t rkville, 1 FG-FGA f 11-18 9 2-7 9 3-5 9 4-15	90 92 00:30. ied for 05: me Tota Miss. (P 5G-FGA 1-4 0-0 1-3 1-5	53. als Fi lumphr 2-2 4-6 6-6 5-5	nal Sta ey Colis Rebour Off Def 1 1 0 2 3 2 0 6	tistic seum nds Tot 2 2 5 6	Paint 58 20 Scot Lea	T/O 21 11 11 11 11 11 11 11 11 11 11 11 11	A 1 2 3	TO 1 6 0 2 4	Bre 1: 6 s. time: Blk 1 0 0 1	ak 2 s. Stl 0 1 3 3	¹² ₂₄ <u>Min</u> <u>30</u> 28 15 28
ech ttter <b>5co</b> <b>3</b> YU JNL ast I arge YU I <b>5Co</b> <b>5Co</b> <b>5C</b> <b>1</b> <b>1</b> <b>1</b> <b>1</b> <b>1</b> <b>1</b> <b>1</b> <b>1</b>	Isi           re by periods         Isi           33         33           v         47           F6 - BYU 0T-00:18, UNLV 0T-00:0         90           stel lead - BYU by 4 1st: 41:52, usite, usite direr 10:39. UNLV led for 28:28.         100           icial Basketball Box Scc         J vs Mississippi State           /29/18 11:01 AM at State         129           U 81 • 8-7         Player           CHILDS, Yoeli         HARDNETT, Jahshire           SELJAAS, Zac         HAWS, TJ	2nd         0'           53         7           36         9           / by 17 1st- Same was t           rkville,           Total           FG-FGA           FG-FGA           9           2-7           3-5           9           2-75	90 92 00:30. ied for 05: me Tota Miss. (H 3-Ptr FG-FGA 1-4 0-0 1-3 1-5 1-3 1-1 0-2	53. als Fi lumphr 2-2 4-6 6-6 5-5 2-3	Rebour Off Def 1 1 0 2 3 2 0 6 0 4	tistic seum Tot 2 2 5 6 4	Paint 58 20 Scot Lea	T/O 21 11 11 11 11 11 11 11 11 11 11 11 11	A - 1 2 3 2	TO 1 6 0 2 4 1	Bre 1 6 s. time: Blk 1 0 0 1 0	s. Stl 0 1 3 0	¹² ₂₄ <u>Min</u> <u>30</u> 28 15 28 18
ech ttter 3YU JNL ast I arge YU I Dfffi SYU 23 00 23 00 24 01 04	Ising         Ising           re by periods         Ising           ising         Ising           V         47           FG - BYU 0T-00:18, UNLY 0T-00:0 st lead - BYU by 4 1st-14:52, UNL ed for 10:39. UNLV led for 28:28.           icial Basketball Box Sccc           J vs Mississippi State           '29/18 11:01 AM at Sta           U 81 • 8-7           Player           CHILDS, Yoeli           HARDNETT, Jahshire           SELJAAS, Zac           HAWS, TJ           HAWS, TJ           HAWS, TJ           HARDING, Connor           BERGERSEN, Rylan           EMERY, Nick	2nd         0'           53         7           36         9           0         '           y by 17 1st-           Same was to           rerer        Ga           rkville,           Total           FG-FGA           f         11-18           g         2-7           g         3-5           g         4-15           g         2-5           1-1	90 92 00:30. ied for 05: me Tota Miss. (P 3-Ptr FG-FGA 1-4 0-0 1-3 1-5 1-3 1-1	53. FT-FTA 2-2 4-6 6-6 5-5 2-3 1-2	Rebour Off Def 1 1 0 2 3 2 0 6 0 4 0 2	tistic seum nds Tot 2 2 5 6 4 2	Paint 58 20 Scot Lead	T/O 21 11 21 11 21 11 21 11 21 22 8 13 14 7 4	A 1 2 3 2 0	TO I 6 0 2 4 1 1	Bre 11 6 s. time: Blk 1 0 0 1 0 0	s. Stl 0 1 3 3 0 0	12 24 Min 30 28 15 28 18 13
Contraction of the second seco	Isi         Isi           300         300           V         47           FG - BYU 0T-00:18, UNLV 0T-00:0         47           FG - BYU 0T-00:18, UNLV 0T-00:0         141           st lead - BYU by 4 1st-14:52, UNL         161           icial Basketball Box Scot         1/2           just lead - BYU by 4 1st-14:52, UNL         161           icial Basketball Box Scot         1/2           just lead - BYU by 4 1st-14:52, UNL         161           HABS         1/2           Player         CHILDS, Yoeli           HARDNETT, Jahshire         SELJAAS, Zac           HAWD, Connor         BERGERSEN, Rylan	2nd         0'           53         7           36         9           'by 17         1st-           Same was t         9           rre Ga         7           rkville,         1           FG-FGA         1           9         2-7           9         3-5           9         2-5           1-1         0-2	90 92 00:30. ied for 05: me Tota Miss. (H 3-Ptr FG-FGA 1-4 0-0 1-3 1-5 1-3 1-1 0-2	53. <b>FT-FTA</b> <b>C-2</b> 4-6 6-6 5-5 2-3 1-2 0-0	PYL UNI Prail Sta Prey Colis Reboun Off Def 1 1 0 2 3 2 0 6 0 4 0 2 0 0 0 2	tistic seum nds Tot 2 2 5 6 4 2 0	Paint 58 20 Sco Lea PF 2 3 1 2 0 1 5	T/O 21 11 10 0 0 11 10 10 11 11 11 11 11 11 1	A 1 2 2 3 2 0 0	TO I 6 0 2 4 1 2	Bre 11 6 5. times Blk 1 0 0 1 0 0 0 0	s. Stl 0 1 3 0 0 0 0	12 24 Min 30 28 15 28 18 13 13
ech ttter 3YU JNL' ast I arge YU I 5YU 5YU 5YU 5YU 5YU 5YU 5YU 5YU	Isi           re by periods         Isi           33         33           V         47           FG - BYU OT-00:18, UNLV OT-00:0 st lead - BYU by 4 1st-14:52, UNL ed for 10:39. UNLV led for 28:28.           icial Basketball Box Scc J vs Mississispip State           29/18 11:01 AM at Sta           U 81 • 8-7           Player           CHILDS, Yoeli           HARDNETT, Jahshire           SELJAAS, Zac           HARDING, Connor           BERGERSEN, Rylan           EMERY, Nick           CANNON, MCKay	2nd         0'           53         7           36         9           0.         // by 17 1st-Game was f           // by 17 1st-Game was f         1           rre Ga         r           rrtville, f         1           FG-FGA         11-18           9         3-5           9         2-5           1-1         0-2           0-2         0-2	90 92 92 00:30. ied for 05: me Tot: Miss. (H 3-Ptr FG-Ptr A 1-3 1-5 1-3 1-1 0-2 0-2	53. <b>als Fi</b> <b>lumphr</b> <b>FT-FTA</b> <b>2-2</b> <b>4-6</b> <b>6-6</b> <b>5-5</b> <b>2-3</b> <b>1-2</b> <b>0-0</b> <b>0-0</b>	Rebour Off Def 1 1 0 2 3 2 0 6 0 4 0 2 0 0 0 1	tistic seum Tot 2 2 5 6 4 2 0 1	Paint 58 20 Score Lear PF 2 3 1 2 0 1 5 1	T/O 21 11 11 11 11 11 11 11 11 11 11 11 11	A Changed A Chan	TO I 6 0 2 4 1 1 2 1	Bre 11 6 5. times 1 0 1 0 0 0 0 0 0 0	s. Stl 0 1 3 3 0 0 0 1	12 24 Min 30 28 15 28 18 13 13 20
ech tter 3YU JNL 3YU 3YU 3YU 3YU 3YU 3YU 3YU 3YU 3YU 3YU	Isi           re by periods         Isi           33         33           v         34           st lead - BYU 07-00:18, UNLV 07-00:0         93           st lead - BYU by 4 1st: 41:52, UNLV         94           ist lead - BYU by 4 1st: 41:52, UNLV         94           ist lead - BYU by 4 1st: 41:52, UNLV         94           ist lead - BYU by 4 1st: 41:52, UNLV         94           ist lead - BYU by 4 1st: 41:52, UNLV         94           ist lead - BYU by 4 1st: 41:52, UNLV         94           ist lead - BYU by 4 1st: 41:52, UNLV         94           ist lead - BYU by 4 1st: 41:52, UNLV         95           ist lead - BYU by 4 1st: 41:52, UNLV         1st: 41:52, UNLV           ist lead - BYU by 4 1st: 41:52, UNLV         1st: 41:52, UNLV           ist lead - ByU by 5 1st lead         1st: 41:52, UNLV           U B1 • 8-7         Player           CHILDS, Yoeli         HARDNETT, Jahshire           SELJAAS, Zac         HAWS, TJ           HARDING, Connor         BERGERSEN, Rylan           EMERY, Nick         CANNON, McKay           BAXTER, Gavin         BAXTER, Gavin	2nd         0'           53         7           36         9           0         /           /y 17 1st-Game was to           rkville,           Total           FG-FGA           f           11-18           9           2-7           9           3-5           9           2-5           1-1           0-2           0-2           0-2	90 92 92 00:30. ied for 05: me Tota Miss. (F FG-FGA 1-4 0-0 1-3 1-5 1-3 1-5 1-3 1-1 0-2 0-0	53. <b>FT-FTA</b> 2-2 4-6 6-6 5-5 2-3 1-2 0-0 0-1	Rebour Off Def 1 1 0 2 3 2 0 6 0 4 0 2 0 0 0 1 0 1 0 1 0 1	tistic seum Tot 2 2 5 6 4 4 2 0 1 1	Paint 58 20 Scot Lea PF 2 3 1 2 0 1 5 1 3 5 1 3 5 1	T/O 21 11 11 11 21 11 21 25 8 13 14 7 4 0 0 2 8	A Cr A - 6 A - 6 A - 6 A - 6 A - 6 A - 2 A 2 A - 2 A	TO I 6 0 2 4 1 2 0	Bre 11 6 5. times Blk 1 0 0 1 0 0 1 0 0 1 0 1 0 0 1 1 1 1 1 1 1 1 1 1 1 1 1	s. Stl 0 1 3 3 0 0 0 1 0 0	Min 24 Min 30 28 15 28 13 13 20 16
ech ttter 3YU JNL' ast I arge YU I 5YU 5YU 5YU 5YU 5YU 5YU 5YU 5YU	Index         State           re by periods         Ist           ist         Ist           V         47           FG - BYU 0T-00:18, UNLV 0T-00:0         Ist lead - BYU by 4 1st-14:52, UNL           ist lead - BYU 0T-00:19, UNLV led for 28:28.         Ist lead - BYU by 4 1st-14:52, UNL           isticial Basketball Box Sccc         J vs Mississippi State           '29/18 11:01 AM at State         U 81 • 8-7           Player         CHILDS, Yoeli           HARDNETT, Jahshire         SELJAAS, Zac           HAWS, TJ         HARDING, Connor           BERGERSEN, Rylan         EMERY, Nick           CANNON, McKay         BAXTER, Gavin           WORTHINGTON, Luke         Term	2nd         0'           53         7           36         9           0         '           7         136           9         0           '         by 17           15-5         same was b           rerer        Ga           rkville,	90 92 92 00:30. ied for 05: me Tota Miss. (P 5G-FGA 1-4 0-0 1-3 1-5 1-5 1-1 0-2 0-2 0-0 0-0	53. <b>FT-FTA</b> 2-2 4-6 6-6 5-5 2-3 1-2 0-0 0-1	Rebour Off Def 1 1 0 2 3 2 0 6 0 4 4 0 2 0 0 1 1 0 1 1 4 2 2 0 0	tistic seum nds Tot 2 2 5 6 4 2 0 1 1 1 6 2	Paint 58 20 Score Lea PF 2 3 1 2 0 1 5 1 3 5 1 3 5 1	T/O 21 11 10 re tie dd cha 10 14 7 4 0 0 2	A Cr A - 6 A - 6 A - 6 A - 6 A - 6 A - 2 A 2 A - 2 A	TO I 6 0 2 4 1 2 0	Blk 11 6 5. times Blk 1 0 0 1 0 0 0 0 1 0 0 0 1 0 0 0 0 1 0 0 0 0 0 0 0 0 0 0 0 0 0	s. Stl 0 1 3 3 0 0 0 1 0 0	12 24 Min 30 28 15 28 13 13 20 16
Feech         Feech           Scool         33YU           JNL         33YU	Indence:         5107           re by periods         Ist           33         33           V         47           FG - BYU OT-00:18, UNLV 0T-00:0         47           FG - BYU OT-00:18, UNLV 0T-00:0         14           ist lead - BYU by 4 1st-14:52, UNL         47           ist lead - BYU by 4 1st-14:52, UNL         14           ist lead - BYU by 4 1st-14:52, UNL         15           isticial Basketball Box Sccc         J vs Mississippi State           '29/18 11:01 AM at Sta         U           U 81 • 8-7         Player           CHILDS, Yoeli         HARDNETT, Jahshire           SELJAAS, Zac         HAWS, TJ           HARDING, Connor         BERGERSEN, Rylan           BAXTER, Gavin         WORTHINGTON, Luke           Team         Totals           % 1st Half:         14-29         48.3% 2	2nd         0'           53         7           36         9           0         '/ by 17 1st-Game was to           rere Ga         Game was to           rkville,         '/           Total         FG-FGA           f         11-18           g         3-5           g         2-5           1-1         0           0-2         1-2           2-3         26-60           nd half:         1:	90 90 92 00:30. eff for 05:	53. <b>FT-FTA</b> <b>C</b> <b>2-2</b> <b>4-6</b> <b>6-6</b> <b>6-6</b> <b>6-6</b> <b>6-6</b> <b>6-5</b> <b>5-5</b> <b>2-3</b> <b>1-2</b> <b>0-0</b> <b>0-1</b> <b>1-4</b> <b>2-4-29</b> <b>7%</b> Gar	BYU UNIU Off Def 1 1 0 2 3 2 0 0 0 4 0 2 0 0 0 1 1 4 2 2 0 0 1 1 4 2 2 0 0 1 1 1 1 0 1 1 1 0 1 1 1 1 0 2 2 0 0 0 0 1 1 1 1 0 1 0 1 1 1 1 0 1 0	tistic seum Tot 2 2 5 6 4 2 0 1 1 6 2 3 1 3 1 2 0 4 3.1 2	Paint 58 58 20 Sco Lea <b>S</b> <b>S</b> <b>D</b> <b>PF</b> 2 3 1 2 0 1 1 5 1 3 5 1 2 2 4 3 3	T/O 21 11 21 21 21 25 8 13 14 7 4 0 0 2 8	A Cr A - 6 A - 6 A - 6 A - 6 A - 6 A - 2 A 2 A - 2 A	TO I 6 0 2 4 1 2 0	Blk 11 6 5. times Blk 1 0 0 1 0 0 0 0 1 0 0 0 1 0 0 0 0 1 0 0 0 0 0 0 0 0 0 0 0 0 0	ak 2 5 5 5 5 5 5 5 7 7 7 7 7 7 7 7 7 7 7 7	12 24 Min 30 28 15 28 13 13 20 16 19 200 eeadbal
ech tter 500 3YU JNL 3YU JNL 500 3YU JNL 500 3YU 500 500 500 500 500 500 500 50	Isi           isi <tdi>isi</tdi>	2nd         0'           53         7           36         9           0         /           /y171st-         Same was to           rkville,         /////           Total         FG-FGA           rkville,         ///           11-18         2-7           9         3-5           9         4-15           9         2-5           1-1         0-2           0-2         1-2           2-3         26-60           nd half: 1         1           nd half: 1         1	90 90 92 00:30. FG-FGA 1-4 0-0 1-3 1-5 1-3 1-1 0-2 0-0 0-0 0-0 5-20 8-21138.	53. FT-FTA stamphr FT-FTA 2-2 4-6 6-6 5-5 2-3 1-2 0-0 0-1 4-4 24-29 % Gar	nal Sta ey Coli: 0ff Def 1 1 2 3 2 0 6 6 0 4 0 2 0 0 0 1 1 1 0 1 1 4 2 2 0 10 21 1 1 2 1 1 1 2 1 2 1 2 1 2 1 2 1 2 1	tistic seum nds Tot 2 2 2 5 6 4 2 2 0 1 1 6 2 2 0 1 1 0 0 3 1 1 0 2 5.6 0 4 3 1 1 0 2 5.6 0 1 1 1 0 2 0 2 5 0 0 1 1 1 1 1 1 1 1 1 1 1 1 1 1 1 1 1	Paint 15 58 20 Sco Lea <b>S</b> <b>S</b> <b>S</b> <b>S</b> <b>S</b> <b>S</b> <b>S</b> <b>S</b> <b>S</b> <b>S</b>	T/O 21 11 21 21 21 25 8 13 14 7 4 0 0 2 8	A Cr A - 6 A - 6 A - 6 A - 6 A - 6 A - 2 A 2 A - 2 A	TO I 6 0 2 4 1 2 0	Blk 11 6 5. times Blk 1 0 0 1 0 0 0 0 1 0 0 0 0 1 0 0 0 0 0 0 0 0 0 0 0 0 0	ak 2 5 5 5 5 5 5 5 7 7 7 7 7 7 7 7 7 7 7 7	Min 300 288 18 13 200 16 19 200
ech ttter 5 5 5 7 1 1 1 1 1 1 1 1 1 1 1 1 1	Isi           re by periods         Isi           33         33           v         34           st lead - BYU 07-00:18, UNLV 07-00:0         93           st lead - BYU by 4 1st: 41:52, UNLV 07-00:0         93           st lead - BYU by 4 1st: 41:52, UNLV 07-00:0         93           st lead - BYU by 4 1st: 41:52, UNLV 07-00:0         93           st lead - BYU by 4 1st: 41:52, UNLV 07-00:0         94           st lead - BYU by 4 1st: 41:52, UNLV 1ed for 28:28.         94           icial Basketball Box Scc         J vs Mississippi State           '29/18 11:01 AM at Sta         U 81 • 8-7           Player         CHILDS, Yoeli           HARDNETT, Jahshire         SELJAAS, Zac           HAWS, TJ         HARDING, Connor           BERGERSEN, Rylan         EMERY, Nick           CANNON, McKay         BAXTER, Gavin           WORTHINGTON, Luke         Team           Totals         % 1st Half: 14-29         48.3% 2	2nd         0'           53         7           36         9           0         '/ by 17 1st-Game was to           rere Ga         Game was to           rkville,         '/           Total         FG-FGA           f         11-18           g         3-5           g         2-5           1-1         0           0-2         1-2           2-3         26-60           nd half:         1:	90 90 92 00:30. FG-FGA 1-4 0-0 1-3 1-5 1-3 1-1 0-2 0-0 0-0 0-0 5-20 8-21138.	53. FT-FTA stamphr FT-FTA 2-2 4-6 6-6 5-5 2-3 1-2 0-0 0-1 4-4 24-29 % Gar	BYU UNIU Off Def 1 1 0 2 3 2 0 0 0 4 0 2 0 0 0 1 1 4 2 2 0 0 1 1 4 2 2 0 0 1 1 1 1 0 1 1 1 0 2 1 0 1 1 1 0 1 0 1 1 1 1 0 1 0 1 0 1 0	tistic seum nds Tot 2 2 2 5 6 4 2 2 0 1 1 6 2 2 0 1 1 0 0 3 1 1 0 2 5.6 0 4 3 1 1 0 2 5.6 0 1 1 1 0 2 0 2 5 0 0 1 1 1 1 1 1 1 1 1 1 1 1 1 1 1 1 1	Paint 15 58 20 Sco Lea <b>S</b> <b>S</b> <b>S</b> <b>S</b> <b>S</b> <b>S</b> <b>S</b> <b>S</b> <b>S</b> <b>S</b>	T/O 21 11 21 21 21 25 8 13 14 7 4 0 0 2 8	A Cr A - 6 A - 6 A - 6 A - 6 A - 6 A - 2 A 2 A - 2 A	TO I 6 0 2 4 1 2 0	Blk 11 6 5. times Blk 1 0 0 1 0 0 0 0 1 0 0 0 0 1 0 0 0 0 0 0 0 0 0 0 0 0 0	ak 2 5 5 5 5 5 5 5 7 7 7 7 7 7 7 7 7 7 7 7	12 24 Min 30 28 15 28 13 13 20 16 19 200 eeadbal
ech ttter 3YU JNL 3YU JNL 3YU JNL 3YU JNL 3YU 3YU 3YU 3YU 3YU 3YU 3YU 3YU	Isi           isi <tdi>isi</tdi>	2nd         0           53         7           36         9           0         // by 17 1st-same was to           same was to         // by 17 1st-same was to           rkville,         // by 17 1st-same was to           g         2-5           g         2-6-60           nd half:         1           nd half:         1           g         2-6	90 90 92 00:30. FG-FGA 1-4 0-0 1-3 1-5 1-3 1-1 0-2 0-2 0-0 0-0 5-20 2-31 38. 3.25.20 80.0	53. FT-FTA stamphr FT-FTA 2-2 4-6 6-6 5-5 2-3 1-2 0-0 0-1 4-4 24-29 % Gar	nal Sta Rebound Off Def 1 1 2 3 2 3 2 0 6 6 0 4 0 2 0 0 0 4 0 2 0 0 0 1 1 4 2 2 0 6 0 4 0 2 0 0 0 1 1 1 1 2 3 2 2 3 2 3 2 3 2 4 2 1 1 1 1 2 1 2 1 1 1 2 1 2 1 2	tistic seum nds Tot 2 2 5 6 4 4 2 0 1 1 1 6 2 2 3 1 3 1 3 9 82.8	Paint 15 58 20 Sco Lea <b>S</b> <b>S</b> <b>S</b> <b>S</b> <b>S</b> <b>S</b> <b>S</b> <b>S</b> <b>S</b> <b>S</b>	T/O 21 11 21 21 21 25 8 13 14 7 4 0 0 2 8	A Cr A - 6 A - 6 A - 6 A - 6 A - 6 A - 2 A 2 A - 2 A	TO I 6 0 2 4 1 2 0	Blk 11 6 5. times Blk 1 0 0 1 0 0 0 0 1 0 0 0 0 1 0 0 0 0 0 0 0 0 0 0 0 0 0	ak 2 5 5 5 5 5 5 5 7 7 7 7 7 7 7 7 7 7 7 7	Min 300 288 18 13 200 16 19 200
ech ttter 3YU JNL aarge YU 3YU 3YU 3YU 3YU 3YU 3YU 3YU	Indence:         5107           re by periods         1st           3C         3C           V         47           FG - BYU OT-00:18, UNLV OT-00:0 st lead - BYU by 4 1st-14:52, UNL ed for 10:39. UNLV led for 28:28.           icial Basketball Box Scc J vs Mississispip State           29/18 11:01 AM at Sta           U 81 • 8-7           Player           CHILDS, Yoeli           HARDINETT, Jahshire           SELJAAS, Zac           HARDING, Connor           BERGERSEN, Rylan           EMERY, Nick           CANNON, McKay           BAXTER, Gavin           WORTHINGTON, Luke           Team           Totals           % 1st Half:           % 1st Half:           84:9           % 1st Half:           84:9           % 1st Half:	2nd         0'           53         7           36         9           0'         by 17 1st-Game was 1           same was 1         same was 1           rt ville,         1           FG-FGA         1           f         11-18           g         2-5           g         2-6           g         3-6           g         3-6	90 90 92 00:30. FG-FGA 1-4 0-0 1-3 1-5 1-3 1-1 0-2 0-0 0-0 0-0 5-20 8-21138.	53. 53. 53. 55. 55. 55. 55. 52. 54. 54. 54. 54. 54. 54. 54. 54	nal Sta ey Colis Rebours 0ff Def 1 1 1 0 2 2 0 6 0 4 4 0 2 2 0 0 1 1 0 1 1 4 2 2 0 0 1 1 0 1 4 2 2 0 0 1 1 0 2 3 2 8 0 4 4 0 2 0 0 1 1 0 2 3 2 0 6 6 0 4 0 4 0 2 0 1 1 0 2 2 0 0 1 1 0 2 2 0 0 1 1 0 2 2 0 0 0 1 1 0 0 1 1 0 0 0 0 0 0 0 0 0 0 0	tistic seum nds Tot 2 2 2 5 6 4 2 2 0 1 1 6 2 2 3 1 1 6 0 4 3 1 1 0 9 82.0	Paint 20 58 20 Score Lease 10 11 5 1 2 2 1 5 1 2 2 4 3 3 5 1 2 2 4 3 3 5 8 8 %	T/OC 21 11 11 00 ct tie dd cha 13 14 7 4 0 0 2 2 8 8 13 14 7 4 0 0 2 8 8 11 11 11 11 11 11 11 11 11 11 11 11	A 1 2 2 3 2 0 0 1 1 1 4	TO I 6 0 2 4 1 2 0	Blk 1 0 0 0 0 0 0 0 3	ak 2 5 5 5 5 5 5 5 7 7 7 7 7 7 7 7 7 7 7 7	12 24 Min 30 28 15 28 18 13 20 16 19 200 200
ech ttter 3YU 3YU JNL ast l ast ge 3YU 3YU 3YU 3YU 3YU 3YU 3YU 3YU	Indence:         5107           re by periods         1st           33         33           V         47           FG - BYU OT-00:18, UNLV 0T-00:0         47           FG - BYU OT-00:18, UNLV 0T-00:0         14           st lead - BYU by 4 1st-14:52, UNL         14           idial Basketball Box Sccc         J. vs. Mississippi State           '29/18 11:01 AM at Sta         14           U 81 • 8-7         Player           CHILDS, Yoeli         HARDNETT, Jahshire           SELJAAS, Zac         HAWS, TJ           HARDING, Connor         BERGERSEN, Rylan           EMERY, Nick         CANNON, McKay           BAXTER, Gavin         WORTHINGTON, Luke           Team         Totals           % 1st Half:         1-29         48.3% 2           % 1st Half:         1-29         48.9% 2           sissispip State         103 • 12	2nd         0'           53         7           36         9           0'         by 17 1st-Game was 1           same was 1         same was 1           rt ville,         1           FG-FGA         1           f         11-18           g         2-5           g         2-6           g         3-6           g         3-6	90 90 92 00:30. eed for 05:	53. 53. 53. 55. 55. 55. 55. 52. 54. 54. 54. 54. 54. 54. 54. 54	nal Sta ey Colis Rebours 0ff Def 1 1 1 0 2 2 0 6 0 4 4 0 2 2 0 0 1 1 0 1 1 4 2 2 0 0 1 1 0 1 4 2 2 0 0 1 1 0 2 3 2 8 0 4 4 0 2 0 0 1 1 0 2 3 2 0 6 6 0 4 0 4 0 2 0 1 1 0 2 2 0 0 1 1 0 2 2 0 0 1 1 0 2 2 0 0 0 1 1 0 0 1 1 0 0 0 0 0 0 0 0 0 0 0	tistic seum nds Tot 2 2 2 5 6 4 2 2 0 1 1 6 2 2 3 1 1 6 0 4 3 1 1 0 9 82.0	Paint 20 58 20 Score Leases 1 20 5 5 1 2 2 2 3 5 1 2 2 4 3 3 5 5 1 2 2 4 3 3 5 8 8 %	T/OC 21 11 11 pre tie dd cha dd cha dd cha dd cha dd cha 13 14 7 4 0 0 2 8 8 81	A 1 2 2 3 2 0 0 1 1 1 4	TO I 19 times - 12 6 0 2 4 1 1 2 0 19	Blk 1 0 0 0 0 0 0 0 3	s. Stl 0 1 3 3 0 0 0 1 0 2 10	Min 300 288 18 13 200 16 19 2000 ecadbalad 2
ech tter 33YU 33YU 33YU 33YU 33YU 33YU 33YU 33YU 33YU 33YU 33YU 33YU 33YU 33YU 33YU 33YU 33YU 33YU 33YU 33YU 33YU 33YU 33YU 33YU 33YU 33YU 33YU 33YU 33YU 33YU 33YU 33YU 33YU 33YU 33YU 33YU 33YU 33YU 33YU 33YU 33YU 33YU 33YU 33YU 33YU 33YU 33YU 33YU 33YU 33YU 33YU 33YU 33YU 33YU 33YU 33YU 33YU 33YU 33YU 33YU 33YU 33YU 33YU 33YU 33YU 33YU 33YU 33YU 33YU 33YU 33YU 33YU 33YU 33YU 33YU 33YU 33YU 33YU 33YU 33YU 33YU 33YU 33YU 33YU 33YU 33YU 34YU 33YU 34YU 34YU 34YU 34YU 34YU 34YU 34YU 34YU 34YU 34YU 34YU 34YU 34YU 34YU 34YU 34YU 34YU 34YU 34YU 34YU 34YU 34YU 34YU 34YU 34YU 34YU 34YU 34YU 34YU 34YU 34YU 34YU 34YU 34YU 34YU 34YU 34YU 34YU 34YU 34YU 34YU 34YU 34YU 34YU 34YU 34YU 34YU 34YU 34YU 34YU 34YU 34YU 34YU 34YU 34YU 34YU 34YU 34YU 34YU 34YU 34YU 34YU 34YU 34YU 34YU 34YU 34YU 34YU 34YU 34YU 34YU 34YU 34YU 34YU 34YU 34YU 34YU 34YU 34YU 34YU 34YU 34YU 34YU 34YU 34YU 34YU 34YU 34YU 34YU 34YU 34YU 34YU 34YU 34YU 34YU 34YU 34YU 34YU 34YU 34YU 34YU 34YU 34YU 34YU 34YU 34YU 34YU 34YU 34YU 34YU 34YU 34YU 34YU 34YU 34YU 34YU 34YU 34YU 34YU 34YU 34YU 34YU 34YU 34YU 34YU 34YU 34YU 34YU 34YU 34YU 34YU 34YU 34YU 34YU 34YU 34YU 34YU 34YU 34YU 34YU 34YU 34YU 34YU 34YU 34YU 34YU 34YU 34YU 34YU 34YU 34YU 34YU 34YU 34YU 34YU 34YU 34YU 34YU 34YU 34YU 34YU 34YU 34YU 34YU 34YU 34YU 34YU 34YU 34YU 34YU 34YU 34YU 34YU 34YU 34YU 34YU 34YU 34YU 34YU 34YU 34YU 34YU 34YU 34YU 34YU 34YU 34YU 34YU 34YU 34YU 34YU 34YU 34YU 34YU 34YU 34YU 34YU 34YU 34YU 34YU 34YU 34YU 34YU 34YU 34YU 34YU 34YU 34YU 34YU 34YU 34YU 34YU 34YU 34YU 34YU 34YU 34YU 34YU 34YU 34YU 34YU 34YU 34YU 34YU 34YU 34YU 34YU 34YU 34YU 34YU 34YU 34YU 34YU 34YU 34YU 34YU 34YU 34YU 34YU 34YU 34YU 34YU 34YU 34YU 34YU 34YU 34YU 34YU 34YU 34YU 34YU 3	Indence:         5107           re by periods         Ist           33         34           V         47           FG - BYU OT-00:18, UNLV 0T-00:0 st lead - BYU by 4 1st-14:52, UNL ed for 10:39. UNLV led for 28:28.           icial Basketball Box Sccc J vs Mississippi State           '29/18 11:01 AM at Sta           U 81 • 8-7           Player           CHILDS, Yoeli           HARDNETT, Jahshire           SELJAAS, Zac           HARDING, Connor           BERGERSEN, Rylan           EMERY, Nick           CANNON, McKay           BAXTER, Gavin           WORTHINGTON, Luke           Team           Totals           % 1st Half:         14-29           % 1st Half:         8-38.9%           Player           Abdul Ado	2nd         0'           53         7           36         9           0         0           isame         vast           rer	90 90 92 00:30. FG-FGA 1-4 0-0 1-3 1-5 1-3 1-5 1-3 1-5 1-3 0-2 0-0 0-0 5-20 80. 3-Ptr FG-FGA	53. FT-FTA State FT-FTA State State State State State State State State State State State State State State State State State State State State State State State State State State State State State State State State State State State State State State State State State State State State State State State State State State State State State State State State State State State State State State State State State State State State State State State State State State State State State State State State State State State State State State State State State State State State State State State State State State State State State State State State State State State State State State State State State State State State State State State State State State State State State State State State State State State State State State State State State State State State State State State State State State State State State State State State State State State State State State State State State State State State State State State State State State State State State State State State State State State State State State State State State State State State State State State State State State State State State State State State State State State State State State State State State State State State State State State State State State State State State State State State State State State State State State State State State State State State State State State State State State State State State State State State State State State State State State State State States States States States States States States States States States States States States States States States States States States States States States States States States States States States States States States States St	nal Sta ey Coli: Rebour Off Def 1 1 1 0 2 2 0 6 6 0 4 4 0 2 0 0 0 1 1 0 1 1 4 2 2 0 0 10 21 10 21 10 10 21 10 10 10 10 10 10 10 10 10 10 10 10 10	tistic seum Tot 2 2 2 5 6 4 2 2 5 6 4 2 2 0 1 1 1 6 2 2 31 1 2 5 5 6 4 2 0 1 1 9 82.8 m MS Tot 2 7 5 6 6 4 2 9 9 82.8 m MS Tot 1 1 1 1 1 1 1 1 1 1 1 1 1 1 1 1 1 1 1	Paint 2 58 20 Scc 20 Sc	T/OC 21 11 11 00 ct tie dd cha 13 14 7 4 0 0 2 2 8 8 13 14 7 4 0 0 2 8 8 11 11 11 11 11 11 11 11 11 11 11 11	A Changed A 1 2 3 2 0 0 1 1 14 A	TO I 14 19 times - 12 TO I 6 0 2 4 1 1 2 0 19 TO I TO I 19 TO I 19 TO I 10 10 10 10 10 10 10 10 10 10	BIK BIK BIK	s. Stl 0 1 3 0 0 1 0 1 0 1 0 1 0 1 0 1 0 1 0 1 0 1 0 1 0 1 0 1 0 1 0 1 0 1 0 0 0 0 0 0 0 0 0 0 0 0 0	Min 300 288 183 1320 166 19 200 166 19 200 eeadbal 200 eeadbal 200 200 Min
General Sector         General Sector           33YU         JNL           33YU	Indence:         5107           re by periods         1st           33         33           V         47           FG - BYU OT-00:18, UNLV 0T-00:0         18           ist lead - BYU by 4 1st-14:52, UNL         147           ist lead - BYU by 4 1st-14:52, UNL         160           ist lead - BYU by 4 1st-14:52, UNL         160           ist lead - BYU by 4 1st-14:52, UNL         160           ist lead - BYU by 4 1st-14:52, UNL         160           isticial Basketball Box Sccc         J vs Mississippi State           '29/18 11:01 AM at Sta         17           U 81 • 8-7         14           Player         CHILDS, Yoeli           HARDING, Connor         18           BERGERSEN, Rylan         EMERY, Nick           CANNON, McKay         BAXTER, Gavin           WORTHINGTON, Luke         Team           Totals         % 1st Half: 14-29         48.3% 2           % 1st Half: 14-29         48.3% 2         2           % 1st Half: 14-29         48.9% 2         2	2nd         0           53         7           36         9           0.         // by 17 1st-           Same was t	90         90           92         92           00:30.         .           me Tot:         .           Miss. (H         .           3-Ptr F         .           1-4         0-0           1-5         1-3           1-5         1-3           1-6         .           5-20         0-0           5-20         05.0           3-Ptr FG-FGA         0-0	53. FT-FTA als Fi alumphr FT-FTA 2-2 4-6 6-6 6-6 5-5 2-3 1-2 2-2 4-6 6-6 6-5-5 2-3 1-2 2-2 4-6 6-6 6-6 6-5-5 2-3 1-2 2-2 4-6 6-6 6-6 6-6 6-6 6-6 6-6 6-6	BYL         BYL           nal Sta         ey Coli:           Off Def         1           1         1           2         0           6         0           4         0           2         0           6         0           0         1           1         1           2         10           ne:         5-27           ne:         5-27           ne:         2-42           Off Def         1	tistic seum nds Tot 2 2 5 6 4 4 2 0 1 1 1 6 2 2 5 6 4 4 2 0 0 1 1 1 6 2 9 82.8 nds Tot 3 1 3 1 3 1 3 1 3 1 3 2 5 5 6 6 4 2 0 0 1 1 1 1 1 1 1 1 1 1 1 1 1 1 1 1 1	Paint 2 58 20 Score 2 20 Score 2 20 20 20 20 21 20 21 20 11 20 11 20 11 21 21 24 20 20 20 20 20 20 20 20 20 20 20 20 20	T/OC 21 11 11 pore tie dd cha dd cha dd cha dd cha 14 7 4 0 0 2 8 8 13 14 7 4 0 0 2 8 8 81 7 7	A 1 2 0 0 3 0 1 1 4 2 2 2 0 0 3 0 1 1 4	TO I 14 19 times - 12 TO I 6 0 2 4 1 2 0 19 19 TO I 4	BIK BIK BIK BIK BIK BIK 4	s. Stl 0 1 0 0 1 0 1 0 1 0 1 0 1 0 1 0 1 0 1 0 0 0 1 0 0 0 0 0 0 0 0 0 0 0 0 0	Min 30 28 15 28 13 13 200 200 200 200 200 200 200 200 200 20
ech tter 5 5 5 5 5 5 5 5 5 5 5 5 5	Isi           isi<	2nd         0           53         7           36         9           0.         // by 17 1st-Game was f           sme was f         sme was f           rere Ga         rkville, 1           FG-FGA         2-7           9         3-5           9         2-5           9         2-5           9         2-5           9         2-6           0nd half:         11           nd half:         11           rotal         FG-FGA           7         7-7           9         2-5           9         2-5           9         2-6           0-2         1-2           0-2         1-3           7         7           7         7           9         2-5           9         2-6-60           nd half:         1           1         Total           FG-FGA         7           7         7	90 90 92 00:30. eef for 05: FG-FGA 1-4 0-0 1-3 1-5 1-3 1-1 0-2 0-0 0-0 0-0 0-0 5-20 0-2 -31 38: 3-Ptr FG-FGA 0-2 3-9tr FG-FGA 0-3 3-Ptr 5-20 0-3 -6 3-Ptr 5-20 0-3 -7 2 3-Ptr 5-20 0-3 0-2 3-Ptr 5-20 0-3 0-2 0-2 0-2 0-2 0-2 0-2 0-2 0-2 0-2 0-2	53. 53. 53. 55. 55. 55. 52. 24. 66. 55. 2.3 1-2 0-0 0-1 4-4. 24-29 24. 24. 24. 24. 24. 24. 24. 24.	anal Sta rege Colision rege Colisi	tistic seum nds Tot 2 2 2 5 6 4 2 2 0 1 1 6 4 2 0 1 1 1 6 4 2 3 1 1 3 1 3 1 3 3 1 3 8	Paint 2 58 20 Score 2 20 Score 2 20 20 20 20 21 20 21 20 11 20 11 20 11 21 21 24 20 20 20 20 20 20 20 20 20 20 20 20 20	T/OC 21 21 11 10 7 25 8 13 14 7 4 0 0 2 8 8 13 7 7 7 28	A Changed A 1 2 3 2 0 0 3 0 1 1 4 4 2 3 3	TO I 14 19 times - 12 TO I 6 0 2 4 1 2 1 2 0 19 TO I 4 2 1 2 0 19 19 10 10 10 10 10 10 10 10 10 10	BIK BIK BIK BIK 4 1	s. Stl 0 1 0 0 1 0 0 1 0 1 0 1 0 1 0 1 0 1 0 1 1 0 1 1 0 1 1 0 1 1 1 1 1 1 1 1 1 1 1 1 1	Min 30 28 15 28 18 13 20 16 19 200 eadbala 2 2 2 0 16 2 2 2 0 2 0 2 0 2 4
ech         feech           ast         i           ast	Indence:         5107           re by periods         1st           33         33           V         47           FG - BYU OT-00:18, UNLV 0T-00:0 st lead - BYU by 4 1st-14:52, UNL ed for 10:39. UNLV led for 28:28.           icial Basketball Box Sccc J vs Mississippi State           '29/18 11:01 AM at Sta U 81 • 8-7           Player           CHILDS, Yoeli           HARDNETT, Jahshire           SELJAAS, Zac           HAWS, TJ           HARDNETT, Jahshire           SELJAAS, Zac           HAWS, TJ           HARDING, Connor           BATER, Gavin           WORTHINGTON, Luke           Team           Totals           % 1st Half:         1-29           % 1st Half:         2-8.9 % 2           sisissippi State 103 • 12           Player           Abdul Ado           Aric Holman           Nick Weatherspoon	2nd         0           53         7           36         9           0.         // by 17 1st-Game was f           sme was f         sme was f           rere Ga         rkville, f           Total         FG-FGA           f         11-18           g         3-5           g         2-5           g         2-5           g         2-5           g         2-5           g         2-5           g         2-6-60           nd half: 1         1-2           -2         3-6           nd half: 3         10           FG-FGA         7           Total         FG-FGA           FG-FGA         7           Total         FG-FGA           g         5-8           g         0-3	90 90 92 00-30. ed for 05: me Tot: Miss. (f 7G-FGA 1-4 0-0 1-3 1-5 1-3 1-1 0-2 0-0 0-0 5-20 0-2 3-Ptr 7G-FGA 0-2 0-2 0-0 0-0 3-Ptr 7G-FGA 0-2 0-0 0-0 0-0 5-20 0-2 3-Ptr 7G-FGA 0-2 0-2 0-0 0-0 0-0 5-20 0-2 0-2 0-2 0-2 0-2 0-2 0-2 0-2 0-2	53. FT-FTA S-55 2-3 4-6 6-6 5-5 2-3 1-2 0-0 0-1 4-4 24-29 0-0 0-1 4-4 24-29 7% Gar FT-FTA 3-4 3-4 3-1 1-1	BYL         BYL           nal Sta         ey Coli:           Off Def         1           1         1           0ff Def         0           1         1           0         0           0         0           0         1           1         2           0         6           0         2           0         1           4         2           2         0           0         1           4         2           2         0           0         1           4         2           2         0           0         1           4         2           2         0           0         1           4         2           2         0           1         2           3         5           1         2           3         5           1         1           2         3           1         1	tistic seum nds Tot 2 2 2 5 6 4 2 2 0 1 1 1 6 6 2 0 3 1 1 3 1 2 0 4 3 1 1 3 1 2 3 1 1 3 1 1 3 1 2 1 3 1 1 5 6 6 1 4 2 1 3 1 1 5 1 5 6 1 6 1 1 5 1 5 6 1 1 5 1 5 6 1 1 5 1 5	Paint 2 58 20 Score Lear 9 9 9 9 9 9 9 9 9 9 9 9 9 9 9 9 9 9 9	T/OC 21 21 11 11 pre tie dd cha 11 7 4 0 0 2 2 8 8 13 14 7 4 0 0 2 8 8 13 14 7 7 28 11 1 1 7 28 11 1 1 1 1 1 1 1 1 1 1 1 1 1 1 1 1 1	A 1 2 2 3 2 0 0 3 0 1 1 4 4 2 2 3 2 0 0 3 0 1 1 4	TO I 19 times - 12 TO I 1 2 0 19 10 10 10 10 10 10 10 10 10 10	BIK BIK 1 0 0 0 0 0 1 0 0 0 1 0 0 0 1 0 0 0 1 0 0 0 1 0 0 0 1 0 0 0 1 0 0 0 0 0 0 0 0 0 0 0 0 0	s. Stl 0 1 3 0 0 1 0 1 0 1 0 1 0 1 0 1 0 1 2 Stl 0 1 3 3 0 0 1 1 3 0 0 1 1 3 0 0 1 1 1 1 1 1 1 1 1 1 1 1 1	Min 30 28 15 28 13 13 200 16 19 200 eeadbal 200 eeadbal 200 eeadbal 200 200 200 200 200 200 200 200 200 20
Tech         Tech           SCO         BYU           JINL         ast I           JINL         BYU           JOFFI         BYU           BYU         BYU           BY	Isi	2nd         0'           53         7           36         9           0'         1115           Game was 1         1115           rkville,         1           Total         FG-FGA           f         11-13           g         2-7           g         3-5           g         2-12           g         2-5           1-1         0-2           0-2         1-2           1-2         2-3           26-60         nd half: 1           nd half: 1         1           Total         FG-FGA           f         2-5           g         5-8           g         5-8           g         5-8           g         9           g         9	90 90 92 00:30. ied for 05: i G-FGA 1-3 1-5 1-3 1-5 1-3 1-5 1-3 1-5 0-2 0-0 0-0 0-0 0-2-31 38. -20 80. i FG-FGA 0-6 3-Ptr FG-FGA 0-0 3-Ptr FG-FGA 0-0 3-Ptr FG-FGA 0-2 2-2 2-2 2-2	53. FT-FTA 2-2 4-6 5-5 2-3 1-2 0-0 0-1 4-4 24-29 7% Gar FT-FTA 3-3 1-1 0-0 7-7	anal Sta           reg Colis           Conf Def           1           1           0           2           0           0           1           1           1           1           2           0           0           10           11           2           0           0           10           11           2           0           11           2           0           11           12           10           11           11           11           11           12           13           14           14           2           11           12           13           14           15           16           17           17           17           17           17           17      17	tistic seum nds Tot 2 2 2 2 5 6 4 4 2 2 5 6 4 4 2 2 5 6 6 4 4 2 0 1 1 1 6 2 3 1 1 0 2 5 5 6 6 4 4 2 2 5 6 6 4 4 2 2 5 5 6 6 4 9 8 2 8 2 8 5 6 6 6 4 9 10 10 10 10 10 10 10 10 10 10 10 10 10	Paint 2 58 20 Scot Lea PF 2 3 1 2 2 3 5 1 2 2 3 5 1 2 2 4 5 1 3 5 5 1 2 2 4 2 2 9 % 8%	T/P 21 11 11 21 11 22 8 13 14 7 4 0 0 2 8 8 11 7 7 28 11 0 27 27 27	A 1 2 2 3 2 0 0 1 1 1 4 1 4 A 2 3 2 6 3	TO I 19 times - 12 TO I 6 0 2 4 1 2 0 19 TO I 4 2 0 19 TO I 4 2 0 19 19 19 19 19 19 19 19 19 19	BIK BIK 1 0 0 0 1 0 0 0 0 1 0 0 0 1 0 0 0 1 0 0 0 1 0 0 0 1 0 0 0 1 0 0 0 1 0 0 0 1 0 0 0 0 1 0 0 0 0 1 0 0 0 0 0 0 0 0 0 0 0 0 0 0 0 0 0 0 0 0	ak 2 5 5 5 5 5 5 5 7 7 7 7 7 7 7 7 7 7 7 7	Min 300 288 15 288 13 13 200 16 19 200 200 200 200 200 200 200 200 200 20
Tech         Tech           SCO         BYU           JINL         ast I           JINL         BYU           JINL         BYU </td <td>Interface         State           re by periods         Ist           Image: State         Image: State           V         47           FG - BYU OT-00:18, UNLV 0T-00:0 state         Image: State           Image: State         BYU by 4 1st-14:52, UNL           Image: State         State           Image: State         State      <tr< td=""><td>2nd         0           53         7           36         9           0.         // by 17 1st-           Same was t         36           rkville,         //           rkville,         //           rkville,         //           7         36           9         2-7           9         2-7           9         2-5           1-1         0-2           0-2         0-2           0-2         0-2           0-2         2-3           26-60         nd half: 1           nd half: 2         1           dhalf: 3         1           rth         7           7         2-5           1-1         0-2           0-2         2-3           26-60         1           nd half: 1         1           nd half: 3         1           0         0-3           9         9-13           4-10         1</td><td>90         90           92         92           00:30.            ced for 05:            Miss. (H            FG-FGA            1-3         1-3           1-5         1-3           1-1         1-2           0-2         0-0           0-0         0-0           5-20         02.0           3-Ptr            FG-FGA            G-GO         0-0           -12         25.5-20           80.0            3-Ptr            G-GO         0-0           3-6         0-2           0-3         0-2           0-3         0-2           0-3         0-2           0-3         0-2</td><td>53. FT-FTA S-2 4-6 6-6 6-6 6-6 6-5 5-5 2-3 1-2 0-0 0-1 4-4 24-29 7% 6 Gar FT-FTA 3-4 3-3 1-1 0-0 7-7 3-3</td><td>BYL         BYL           nal Sta         ey Coli:           Off Def         1           1         1           2         3           2         0           6         0           4         2           2         0           0         4           2         0           0         1           1         2           3         5           0         1           2         3           5         0           1         2           3         5</td><td>tistic seum nds Tot 2 2 2 2 5 6 4 2 2 5 6 4 2 2 0 1 1 1 6 2 3 1 1 1 6 2 3 1 1 1 9 8 2.5 8 8 8 5 8 8</td><td>Paint 2 58 20 Scot Lea PF 2 3 1 2 2 0 1 5 1 2 2 3 5 1 2 2 4 2 2 3 8% PF 4 2 3 3</td><td>T/OC 21 21 11 10 7 25 8 13 14 7 4 0 0 2 28 8 11 0 2 27 11</td><td>A A A 1 2 2 0 0 3 0 0 1 1 4 A A 2 3 2 6 3 1 1 4 A A A A A A A A A A A A A</td><td>TO I 19 times - 12 TO I 6 0 2 4 1 2 1 2 0 19 TO I 4 2 1 3 1 5 0 3</td><td>BIK BIK 1 0 0 0 1 0 0 1 0 0 1 0 0 1 0 0 1 0 0 1 0 0 1 0 0 1 0 0 0 1 0 0 0 1 0 0 0 0 0 1 0 0 0 0 0 0 0 0 0 0 0 0 0</td><td>ak 2 5 5 5 5 5 7 7 7 7 7 7 7 7 7 7 7 7 7 7</td><td>Min 300 288 18 13 200 200 200 200 200 200 200 200 200 20</td></tr<></td>	Interface         State           re by periods         Ist           Image: State         Image: State           V         47           FG - BYU OT-00:18, UNLV 0T-00:0 state         Image: State           Image: State         BYU by 4 1st-14:52, UNL           Image: State         State           Image: State         State <tr< td=""><td>2nd         0           53         7           36         9           0.         // by 17 1st-           Same was t         36           rkville,         //           rkville,         //           rkville,         //           7         36           9         2-7           9         2-7           9         2-5           1-1         0-2           0-2         0-2           0-2         0-2           0-2         2-3           26-60         nd half: 1           nd half: 2         1           dhalf: 3         1           rth         7           7         2-5           1-1         0-2           0-2         2-3           26-60         1           nd half: 1         1           nd half: 3         1           0         0-3           9         9-13           4-10         1</td><td>90         90           92         92           00:30.            ced for 05:            Miss. (H            FG-FGA            1-3         1-3           1-5         1-3           1-1         1-2           0-2         0-0           0-0         0-0           5-20         02.0           3-Ptr            FG-FGA            G-GO         0-0           -12         25.5-20           80.0            3-Ptr            G-GO         0-0           3-6         0-2           0-3         0-2           0-3         0-2           0-3         0-2           0-3         0-2</td><td>53. FT-FTA S-2 4-6 6-6 6-6 6-6 6-5 5-5 2-3 1-2 0-0 0-1 4-4 24-29 7% 6 Gar FT-FTA 3-4 3-3 1-1 0-0 7-7 3-3</td><td>BYL         BYL           nal Sta         ey Coli:           Off Def         1           1         1           2         3           2         0           6         0           4         2           2         0           0         4           2         0           0         1           1         2           3         5           0         1           2         3           5         0           1         2           3         5</td><td>tistic seum nds Tot 2 2 2 2 5 6 4 2 2 5 6 4 2 2 0 1 1 1 6 2 3 1 1 1 6 2 3 1 1 1 9 8 2.5 8 8 8 5 8 8</td><td>Paint 2 58 20 Scot Lea PF 2 3 1 2 2 0 1 5 1 2 2 3 5 1 2 2 4 2 2 3 8% PF 4 2 3 3</td><td>T/OC 21 21 11 10 7 25 8 13 14 7 4 0 0 2 28 8 11 0 2 27 11</td><td>A A A 1 2 2 0 0 3 0 0 1 1 4 A A 2 3 2 6 3 1 1 4 A A A A A A A A A A A A A</td><td>TO I 19 times - 12 TO I 6 0 2 4 1 2 1 2 0 19 TO I 4 2 1 3 1 5 0 3</td><td>BIK BIK 1 0 0 0 1 0 0 1 0 0 1 0 0 1 0 0 1 0 0 1 0 0 1 0 0 1 0 0 0 1 0 0 0 1 0 0 0 0 0 1 0 0 0 0 0 0 0 0 0 0 0 0 0</td><td>ak 2 5 5 5 5 5 7 7 7 7 7 7 7 7 7 7 7 7 7 7</td><td>Min 300 288 18 13 200 200 200 200 200 200 200 200 200 20</td></tr<>	2nd         0           53         7           36         9           0.         // by 17 1st-           Same was t         36           rkville,         //           rkville,         //           rkville,         //           7         36           9         2-7           9         2-7           9         2-5           1-1         0-2           0-2         0-2           0-2         0-2           0-2         2-3           26-60         nd half: 1           nd half: 2         1           dhalf: 3         1           rth         7           7         2-5           1-1         0-2           0-2         2-3           26-60         1           nd half: 1         1           nd half: 3         1           0         0-3           9         9-13           4-10         1	90         90           92         92           00:30.            ced for 05:            Miss. (H            FG-FGA            1-3         1-3           1-5         1-3           1-1         1-2           0-2         0-0           0-0         0-0           5-20         02.0           3-Ptr            FG-FGA            G-GO         0-0           -12         25.5-20           80.0            3-Ptr            G-GO         0-0           3-6         0-2           0-3         0-2           0-3         0-2           0-3         0-2           0-3         0-2	53. FT-FTA S-2 4-6 6-6 6-6 6-6 6-5 5-5 2-3 1-2 0-0 0-1 4-4 24-29 7% 6 Gar FT-FTA 3-4 3-3 1-1 0-0 7-7 3-3	BYL         BYL           nal Sta         ey Coli:           Off Def         1           1         1           2         3           2         0           6         0           4         2           2         0           0         4           2         0           0         1           1         2           3         5           0         1           2         3           5         0           1         2           3         5	tistic seum nds Tot 2 2 2 2 5 6 4 2 2 5 6 4 2 2 0 1 1 1 6 2 3 1 1 1 6 2 3 1 1 1 9 8 2.5 8 8 8 5 8 8	Paint 2 58 20 Scot Lea PF 2 3 1 2 2 0 1 5 1 2 2 3 5 1 2 2 4 2 2 3 8% PF 4 2 3 3	T/OC 21 21 11 10 7 25 8 13 14 7 4 0 0 2 28 8 11 0 2 27 11	A A A 1 2 2 0 0 3 0 0 1 1 4 A A 2 3 2 6 3 1 1 4 A A A A A A A A A A A A A	TO I 19 times - 12 TO I 6 0 2 4 1 2 1 2 0 19 TO I 4 2 1 3 1 5 0 3	BIK BIK 1 0 0 0 1 0 0 1 0 0 1 0 0 1 0 0 1 0 0 1 0 0 1 0 0 1 0 0 0 1 0 0 0 1 0 0 0 0 0 1 0 0 0 0 0 0 0 0 0 0 0 0 0	ak 2 5 5 5 5 5 7 7 7 7 7 7 7 7 7 7 7 7 7 7	Min 300 288 18 13 200 200 200 200 200 200 200 200 200 20
echetkter <b>500</b> <b>500</b> <b>500</b> <b>500</b> <b>500</b> <b>500</b> <b>500</b> <b>500</b> <b>500</b> <b>500</b> <b>500</b> <b>500</b> <b>500</b> <b>500</b> <b>500</b> <b>500</b> <b>500</b> <b>500</b> <b>500</b> <b>500</b> <b>500</b> <b>500</b> <b>500</b> <b>500</b> <b>500</b> <b>500</b> <b>500</b> <b>500</b> <b>500</b> <b>500</b> <b>500</b> <b>500</b> <b>500</b> <b>500</b> <b>500</b> <b>500</b> <b>500</b> <b>500</b> <b>500</b> <b>500</b> <b>500</b> <b>500</b> <b>500</b> <b>500</b> <b>500</b> <b>500</b> <b>500</b> <b>500</b> <b>500</b> <b>500</b> <b>500</b> <b>500</b> <b>500</b> <b>500</b> <b>500</b> <b>500</b> <b>500</b> <b>500</b> <b>500</b> <b>500</b> <b>500</b> <b>500</b> <b>500</b> <b>500</b> <b>500</b> <b>500</b> <b>500</b> <b>500</b> <b>500</b> <b>500</b> <b>500</b> <b>500</b> <b>500</b> <b>500</b> <b>500</b> <b>500</b> <b>500</b> <b>500</b> <b>500</b> <b>500</b> <b>500</b> <b>500</b> <b>500</b> <b>500</b> <b>500</b> <b>500</b> <b>500</b> <b>500</b> <b>500</b> <b>500</b> <b>500</b> <b>500</b> <b>500</b> <b>500</b> <b>500</b> <b>500</b> <b>500</b> <b>500</b> <b>500</b> <b>500</b> <b>500</b> <b>500</b> <b>500</b> <b>500</b> <b>500</b> <b>500</b> <b>500</b> <b>500</b> <b>500</b> <b>500</b> <b>500</b> <b>500</b> <b>500</b> <b>500</b> <b>500</b> <b>500</b> <b>500</b> <b>500</b> <b>500</b> <b>500</b> <b>500</b> <b>500</b> <b>500</b> <b>500</b> <b>500</b> <b>500</b> <b>500</b> <b>500</b> <b>500</b> <b>500</b> <b>500</b> <b>500</b> <b>500</b> <b>500</b> <b>500</b> <b>500</b> <b>500</b> <b>500</b> <b>500</b> <b>500</b> <b>500</b> <b>500</b> <b>500</b> <b>500</b> <b>500</b> <b>500</b> <b>500</b> <b>500</b> <b>500</b> <b>500</b> <b>500</b> <b>500</b> <b>500</b> <b>500</b> <b>500</b> <b>500</b> <b>500</b> <b>500</b> <b>500</b> <b>500</b> <b>500</b> <b>500</b> <b>500</b> <b>500</b> <b>500</b> <b>500</b> <b>500</b> <b>500</b> <b>500</b> <b>500</b> <b>500</b> <b>500</b> <b>500</b> <b>500</b> <b>500</b> <b>500</b> <b>500</b> <b>500</b> <b>500</b> <b>500</b> <b>500</b> <b>500</b> <b>500</b> <b>500</b> <b>500</b> <b>500</b> <b>500</b> <b>500</b> <b>500</b> <b>500</b> <b>500</b> <b>500</b> <b>500</b> <b>500</b> <b>500</b> <b>500</b> <b>500</b> <b>500</b> <b>500</b> <b>500</b> <b>500</b> <b>500</b> <b>500</b> <b>500</b> <b>500</b> <b>500</b> <b>500</b> <b>500</b> <b>500</b> <b>500</b> <b>500</b> <b>500</b> <b>500</b> <b>500</b> <b>500</b> <b>500</b> <b>500</b> <b>50</b> <b>500</b> <b>500</b> <b>500</b> <b>500</b> <b>500</b> <b>500</b> <b>500</b> <b>500</b> <b>500</b> <b>500</b> <b>500</b> <b>500</b> <b>500</b> <b>500</b> <b>500</b> <b>500</b> <b>500</b> <b>500</b> <b>500</b> <b>500</b> <b>500</b> <b>500</b> <b>500</b> <b>500</b> <b>500</b> <b>500</b> <b>500</b> <b>500</b> <b>500</b> <b>500</b> <b>500</b> <b>500</b> <b>500</b> <b>500</b> <b>500</b> <b>500</b> <b>500</b> <b>500</b> <b>500</b> <b>500</b> <b>500</b> <b>500</b> <b>500</b> <b>500</b> <b>500</b> <b>500</b> <b>500</b> <b>500</b> <b>500</b> <b>500</b> <b>500</b> <b>500</b> <b>500</b> <b>500</b> <b>500</b> <b>500</b> <b>500</b> <b>500</b> <b>500</b> <b>500</b> <b>500</b> <b>500</b> <b>500</b> <b>500</b> <b>500</b> <b>500</b> <b>500</b> <b>500</b> <b>500</b> <b>500</b> <b>500</b> <b>500</b> <b>500</b>	Indence:         5107           re by periods         1st           33         33           V         47           FG - BYU OT-00:18, UNLV 0T-00:0         18           ist lead - BYU by 4 1st-14:52, UNL         147           ist lead - BYU by 4 1st-14:52, UNL         16           icial Basketball Box Sccc         J vs Mississippi State           '29/18 11:01 AM at Sta         14           U 81 • 8-7         Player           CHILDS, Yoeli         HARDNETT, Jahshire           HARDNETT, Jahshire         SELJAAS, Zac           HARDING, Connor         BERGERSEN, Rylan           BATER, Gavin         WORTHINGTON, Luke           Totals         % 1st Half: 14-29         48.3% 2           % 1st Half: 14-29         48.3% 2         2           sissispipi State 103 • 12         Player         2           Player         Abdul Ado         Aric Holman         Nick Weatherspoon           Lamar Peters         Q Weatherspoon         Reggie Perry         T.J. Gray	2nd         0           53         7           36         9           // by 17 1st-Game was 1           same was 1           Total           FG-FGA           f         11-18           g         2-7           g         3-5           g         2-5           g         2-5           g         2-5           o         2-2           0-2         2-3           o         2-6-60           nd half:         1           rdtalf:         1           rtade         FG-FGA           g         2-5           g         2-5           g         2-5           f         1-12           o         2-3           o         2-5           f         11-18           g         5-8           g         0-3	90 90 92 00:30. eed for 05: FG-FGA 1-4 0-0 1-3 1-5 1-3 1-1 0-2 0-0 0-0 0-0 0-0 0-0 0-0 0-0 0-2-31 38. FG-FGA 0-2 0-2-31 38. FG-FGA 0-2 0-2 0-2 0-2 0-2 0-2 0-2 0-2 0-2 0-2	53. 53. 53. 53. 55. 55. 52. 24. 66. 55. 2.3. 1-2. 0-0. 0-1. 4-4. 24-29. 24. 24. 24. 24. 24. 24. 24. 24	BYL         BYL           nal Sta         eey Colis           eey Colis         0ff Def           1         1         0           2         0         6           0         1         0           2         0         6           0         1         0           2         0         0           0         1         0           1         2         0           0         1         0           1         2         2           0         1         0           1         2         2           0         1         0           1         2         2           3         5           0         1           1         2           3         5           0         1	tistic seum nds Tot 2 2 2 2 5 6 4 2 2 5 6 4 2 2 5 6 4 2 2 5 6 4 2 2 5 6 4 2 2 3 1 1 6 6 2 2 3 1 1 6 9 8 2 8 5 8 9 8 2 8 5 8 9 9 8 2 8 5 8 9 9 8 2 8 9 9 8 2 8 9 9 9 8 2 8 9 9 9 8 2 8 9 9 9 8 2 8 9 9 8 2 8 9 9 9 8 2 8 9 9 9 8 2 8 9 9 8 2 8 9 9 9 8 2 8 9 9 8 2 8 9 9 9 8 2 8 9 9 9 8 2 8 9 9 9 8 2 8 9 9 8 9 8	Paint 20 58 20 Scotlean PF 2 3 1 2 0 1 5 1 2 3 3 5 1 2 2 4 3 3 8% PF 4 2 2 3 0 0	T/P 21 11 11 22 25 8 13 14 7 4 0 0 2 8 81 7 7 28 81 1 0 27 1 1 1 1 1 1 1 1 1 1 1 1 1	A 1 2 3 2 0 0 1 14 A 2 3 2 6 3 1 0	TO I 14 19 time: - 12 TO I 6 0 2 4 1 1 2 0 19 TO I 4 2 1 2 0 19 TO I 6 0 2 4 1 2 0 19 TO I 6 0 2 4 1 2 0 10 10 10 10 10 10 10 10 10	BIK BIK 1 0 0 0 1 0 0 1 0 0 1 0 0 1 0 0 1 0 0 0 0 0 0 0 0 0 0 0 0 0	s. Stl 0 1 3 3 0 0 1 0 1 2 Stl 0 1 2 Stl 0 1 3 3 0 0 0 1 3 3 0 0 0 1 3 3 0 0 0 1 3 0 0 0 1 1 3 0 0 0 1 1 1 1 0 0 0 1 1 1 1 1 1 1 1 1 1 1 1 1	Min 30 28 15 28 13 13 20 16 19 200 200 200 200 200 200 200 200 200 20
echetter solution solution solution solution solution solution solution solution solution solution solution solution solution solution solution solution solution solution solution solution solution solution solution solution solution solution solution solution solution solution solution solution solution solution solution solution solution solution solution solution solution solution solution solution solution solution solution solution solution solution solution solution solution solution solution solution solution solution solution solution solution solution solution solution solution solution solution solution solution solution solution solution solution solution solution solution solution solution solution solution solution solution solution solution solution solution solution solution solution solution solution solution solution solution solution solution solution solution solution solution solution solution solution solution solution solution solution solution solution solution solution solution solution solution solution solution solution solution solution solution solution solution solution solution solution solution solution solution solution solution solution solution solution solution solution solution solution solution solution solution solution solution solution solution solution solution solution solution solution solution solution solution solution solution solution solution solution solution solution solution solution solution solution solution solution solution solution solution solution solution solution solution solution solution solution solution solution solution solution solution solution solution solution solution solution solution solution solution solution solution solution solution solution solution solution solution solution solution solution solution solution solution solution soluti	Indence:         5107           re by periods         Ist           32         32           V         47           FG - BYU 07-00:18, UNLV 07-00:0         47           FG - BYU 07-00:18, UNLV 07-00:0         415:14:52, UNL           ed for 10:39, UNLV 1et for 28:28.         15:14:52, UNL           icical Basketball Box Scc         J vs Mississippi State           29/18 11:01 AM at Sta         29/18 11:01 AM at Sta           U 81 • 8-7         Player           CHILDS, Yoeli         HARDNETT, Jahshire           SELJAAS, Zac         HAWS, TJ           HARDING, Connor         BERGERSEN, Rylan           EMERY, Nick         CANNON, McKay           BAXTER, Gavin         WORTHINGTON, Luke           Team         Totals           % 1st Half:         12-8         25:0% 2           % 1st Half:         12-8         88.9% 2           sissispipi State 103 • 12         Player           Abdul Ado         Aric Holman           Nick Weatherspoon         Reggie Perry           T.J. Gray         Mitchell Storm	2nd         0           53         7           36         9           0         0           ys         11:1:5           Game         wast           rkville,         1           Total         FG-FGA           FG-FGA         1:1:1:8           9         2-5           11         0-2           0-2         1-2           0-2         1-2           0-2         1-2           0-2         1-2           0-2         1-2           0-3         9           9         5-8           9         0-3           9         9-10           1-12         0-3           0         0-10           1-2         0-0	90           92           92           00:30.           ced for 05:           Miss. (H           FG-FGA           1-4           0-0           1-3           1-5           1-3           1-1           0-2           0-2           0-2           0-3           6           0-2           0-3           0-2           0-3           0-2           0-2           0-2           0-2           0-3           0-2           0-2           0-2           0-2           0-2           0-2           0-2           0-2           0-2           0-2           0-2           0-2           0-2           0-2           0-2           0-2           0-2           0-3           0-4           0-5	53. FT-FTA S-5 S-5 S-5 S-5 S-5 S-5 S-2 S-2 O-0 O-0 O-1 4-4 24-29 % Gar FT-FTA 3-4 3-4 3-4 3-4 3-1 1-1 O-0 O-0 O-1 7-7 3-3 O-0 O-0 O-0 O-7 7-7 3-3 O-0 O-0 O-0 O-7 7-7 3-3 O-0 O-0 O-0 O-7 7-7 3-3 O-0 O-0 O-0 O-7 7-7 7-7 3-3 O-0 O-0 O-0 O-7 7-7 7-7 7-7 7-7 7-7 7-7 7-7	BYL         BYL           nal Sta         ey Coli:           Rebound         Off Def           1         1           0ff Def         1           2         0           0         4           0         2           0         6           0         4           2         0           0         1           1         1           0         1           1         2           2         0           0         1           1         2           3         5           0         1           2         3           3         5           0         0	tistic seum nds Tot 2 2 2 2 5 6 6 4 2 2 0 1 1 1 6 2 2 5 6 6 4 2 0 0 1 1 1 6 2 2 3 1 1 0 4 3 1 1 2 5 5 6 6 4 2 2 0 1 1 1 1 6 5 5 6 6 4 2 2 5 5 6 6 4 2 2 5 5 6 6 4 2 2 5 5 6 6 4 1 2 2 5 5 6 6 4 1 2 2 5 5 6 6 4 1 2 2 5 5 6 6 4 1 2 2 5 5 6 6 4 1 2 2 5 5 6 6 4 1 2 2 5 5 6 6 4 1 2 2 5 5 6 6 4 1 2 2 5 5 6 6 4 1 2 2 5 5 6 6 4 1 2 2 5 5 6 6 4 1 2 2 5 5 6 6 4 1 2 2 2 5 5 6 6 4 1 2 2 5 5 6 6 4 1 2 2 5 5 6 6 4 1 2 5 5 6 6 4 1 2 5 5 6 6 4 1 2 5 5 6 6 4 1 2 5 5 6 6 4 1 2 5 5 6 6 4 1 2 5 5 6 6 4 1 2 5 5 6 6 4 1 2 5 5 6 6 4 1 2 5 5 6 6 6 4 1 2 5 5 6 6 4 1 2 5 5 6 6 4 1 2 5 5 6 6 1 2 5 5 6 6 1 2 5 5 6 8 2 8 2 8 2 8 2 8 2 8 2 8 2 8 2 8 2 8	Paint 220 58 200 200 200 200 200 200 200 200 200 20	T/OC 21 11 11 0re tie d cha 13 14 7 4 0 2 2 8 13 14 7 4 0 2 2 8 13 14 7 2 8 81 1 1 7 2 8 81 1 1 7 2 1 1 1 1 1 1 1 1 1 1 1 1 1 1 1	A A A A A A A A A A A A A A	TO I 14 19 times - 12 TO I 6 0 2 4 1 2 1 2 0 19 TO I 4 2 1 2 0 19 TO I 6 0 2 4 1 2 0 0 0 0 0 0 0 0 0 0 0 0 0	BIK BIK 1 0 0 0 1 0 0 1 0 0 1 0 0 1 0 0 0 1 0 0 0 0 0 0 0 0 0 0 0 0 0	s. Stl 0 1 3 3 0 0 0 1 0 2 10 2 10 2 10 2 10 2	Min 30 28 15 28 18 13 20 16 19 200 200 200 200 200 200 200 200 200 20
echettter scoord say UNL say UNL sa	Indence:         5107           re by periods         Ist           33         33           V         47           FG - BYU OT-00:18, UNLV 0T-00:0 st lead - BYU by 4 1st-14:52, UNL ed for 10:39. UNLV led for 28:28.           icial Basketball Box Sccc J vs Mississippi State           '29/18 11:01 AM at Sta           U 81 • 8-7           Player           CHILDS, Yoeli           HARDNETT, Jahshire           SELJAAS, Zac           HAWS, TJ           HARDING, Connor           BERGERSEN, Rylan           EMERY, Nick           CANNON, McKay           BAXTER, Gavin           WORTHINGTON, Luke           Team           Totals           % 1st Half: 14-29           % 1st Half: 14-29           WortHordon           Aric Holman           Nick Weatherspoon           Lamar Peters           Q Weatherspoon           Lamar Peters           Q Weatherspoon           Reggie Perry           T,J. Gray           Mitchell Storm           Tate Clayton	2nd         0           53         7           36         9           0.         // by 17 1st-Game was to           if by 17 1st-Game was to         1           rkville,         1           Total         FG-FGA           f         1-1-18           g         3-5           g         4-15           g         4-15           g         4-16           FG-FGA         1-1           nd half:         1           dh half:         1           f         2-5           1-10         0-2           2-3         2-5           1-10         12           2-5         1-1           f         1-2           0-2         1-3           26-60         nd half:           nd half:         1           f         2-5           f         11-18           g         9-13           4-10         1-2           0-0         0-0	90           92           92           92           00:30.           Bed for 05:           Miss. (f           FG-FGA           1-4           0-3           1-3           1-3           1-3           1-3           1-3           1-3           1-3           1-3           1-3           1-3           1-3           1-3           1-3           1-3           1-3           1-3           1-3           1-3           1-3           1-3           1-3           1-3           1-3           1-3           1-1           0-2           0-2           0-2           0-3           2-2           0-1           0-2           0-2           0-3           2-2           0-1           0-0	53. 53. 53. 53. 55. 55. 55. 52. 54. 54. 54. 54. 54. 54. 54. 54	BYL           unit           ey Colis           Gff Def           1           1           0           2           0           0           2           0           0           10           2           0           0           10           1           0           1           0           2           0           0           10           11           1           1           1           1           1           1           1           1           1           1           1           1           1           1           1           1           1           1           1           1           1           1           1           2           3           2	tistic seum nds Tot 2 2 2 5 5 6 4 4 2 0 0 25.6 6 4 2 0 0 25.6 6 4 2 0 0 0 43.3 1 1 6 6 2 0 2 5 5 6 6 4 2 2 5 5 6 6 4 2 5 5 6 6 4 2 5 5 6 6 4 2 5 5 6 6 4 2 5 5 6 6 4 2 5 5 6 6 4 2 5 5 6 6 4 4 2 5 5 6 6 4 4 2 5 5 6 6 4 4 2 5 5 6 6 4 4 2 5 5 6 6 4 4 2 5 5 6 6 4 4 2 5 5 6 6 4 4 2 5 5 6 6 4 4 2 5 5 6 6 4 4 2 5 5 6 6 4 4 2 5 5 6 6 4 4 2 5 5 6 6 4 4 2 5 5 6 6 6 4 4 2 5 5 6 6 6 4 2 5 5 6 6 6 4 2 5 5 6 6 6 4 2 5 5 6 6 6 7 5 7 6 7 7 7 5 5 6 6 6 4 2 5 5 6 6 7 7 7 7 7 7 7 7 7 7 7 7 7 7 7 7	Paint 22 58 20 Scot Lear 20 20 20 21 20 1 5 1 20 1 5 1 20 1 5 1 2 2 3 3 % 22 3 3 22 3 3 22 3 22 3 22	T/OC 21 11 11 0re tie d cha TP 25 8 13 14 7 4 0 0 2 8 8 11 7 28 8 11 0 0 27 11 27 11 0 0 0 0	A 1 2 3 2 0 0 1 1 4 A 0 0 0 0 0 0 0 0 0 0 0 0 0 0	TO I 14 19 time: - 12 TO I 6 0 2 4 1 2 1 2 1 2 1 2 1 2 1 2 1 3 0 0 0 0 0 0 0 0 0 0 0 0 0	BIK BIK 1 0 0 0 1 0 0 0 1 0 0 0 1 0 0 0 1 0 0 0 0 0 0 0 0 0 0 0 0 0	st 10 St 10 13 30 00 10 2 10 12 30 00 00 00 00 00 00 00 00 00	Min           30           28           15           28           131           200           200           200           200           200           200           200           33           33           33
echerktter Scool 20 Scool 20 Scoo	Isi	2nd         0           53         7           36         9           0         (b)           y11         15-           Game         was 1           rkville,         (b)           Total         FG-FGA           f         11-18           g         2-7           g         3-5           g         4-15           g         2-5           1-1         0-2           0-2         1-2           1-2         2-3           and half:         11           FG-FGA         f           f         2-5           and half:         11           G         5-8           g         5-8           g         5-8           g         9-3           g         9-13           g         9-13           g         9-12           0-2         0-3           g         9-13           g         9-13           g         9-13           g         9-12           0-0         0-0	90 90 92 92 00:30. ed for 05:	53. FT-FTA 2-2 4-6 5-5 2-3 4-4 6-6 5-5 2-3 1-2 0-0 0-1 4-4 24-29 24-29 7% Gar 1-2 0-0 0-1 4-4 24-29 7% Gar 3-3 1-1 0-0 0-0 0-1 3-3 1-1 0-0 0-0 0-0 0-1 1-2 1-2 1-2 1-2 1-2 1-2 1-2 1	BYL         BYL           unit         Unit           ey Colis         E           ey Colis         E           1         1           0         2           0         6           0         4           2         0           0         1           0         1           1         1           0         2           0         0           1         2           0         1           1         2           0         1           1         2           0         1           1         2           0         1           1         2           0         1           1         2           3         5           0         0           0         0	tistic seum nds Tot 2 2 2 5 6 6 4 2 2 0 1 1 1 6 6 4 2 2 0 1 1 1 6 6 4 2 2 0 1 1 1 6 6 4 2 2 3 1 1 2 5 5 6 6 4 2 2 5 5 6 6 4 2 2 5 5 6 6 4 2 2 5 5 6 6 4 2 2 5 5 6 6 4 2 2 5 5 6 6 4 2 2 5 5 6 6 4 2 2 5 5 6 6 4 2 2 2 5 5 6 6 4 2 2 2 5 5 6 6 4 2 2 0 9 8 2 5 5 6 6 4 2 2 2 5 5 6 6 4 2 2 0 9 8 2 5 5 6 6 4 2 2 9 9 8 2 5 9 9 8 2 5 9 9 8 2 5 9 9 9 8 2 5 9 9 9 8 2 5 9 9 9 8 2 5 9 9 9 8 2 5 9 9 9 8 2 5 9 9 8 2 5 9 9 9 8 2 5 9 9 9 8 2 5 9 9 9 8 2 5 9 9 8 2 5 9 9 9 8 2 5 9 9 9 8 2 5 9 9 9 8 2 5 9 9 9 8 2 5 9 9 8 2 5 9 9 9 8 2 5 9 9 8 2 5 9 9 9 8 2 5 9 9 9 8 2 5 9 9 9 8 2 5 9 9 9 8 2 5 9 9 9 8 2 5 9 9 8 2 5 9 9 9 8 2 5 9 9 8 2 5 9 9 9 8 2 5 9 9 9 8 2 5 9 9 9 8 2 5 9 9 9 8 2 5 9 9 9 8 2 5 9 9 9 8 2 5 9 9 9 8 2 5 9 9 9 8 2 5 9 9 9 9 8 2 5 9 9 9 9 9 9 8 2 9 9 9 9 8 9 9 9 9 9 9 9	Paint 2 58 20 Score Lear 2 2 3 3 5 1 2 2 4 3 5 1 2 2 4 2 3 5 5 1 2 2 4 2 2 3 5 5 1 2 2 4 2 0 0 5 8 %	T/OC 21 21 11 11 0re tie dd cha 7 25 8 13 14 7 4 0 2 2 8 13 14 7 28 8 13 14 7 28 8 13 14 7 28 8 13 14 7 20 2 1 11 20 21 11 20 21 11 20 21 11 20 21 11 20 21 21 21 21 21 21 21 21 21 21 21 21 21	A 1 2 2 3 0 0 1 14 A 2 3 2 0 0 1 14 A 2 3 2 0 0 0 1 1 4 0 0 0 0 0 0 0 0 0 0 0 0 0	TO I 14 19 times - 12 TO I 6 0 2 4 1 2 0 19 TO I 6 0 2 4 1 2 0 19 TO I 6 0 2 4 1 2 0 0 19 TO I 6 0 0 0 0 0 0 0 0 0 0 0 0 0	BIK 1 0 0 0 0 0 0 0 0 0 0 0 0 0	s. Stl 0 1 3 3 0 0 1 0 1 2 Stl 0 1 2 Stl 0 1 3 3 0 0 0 1 2 Stl 0 0 1 3 3 0 0 0 1 3 3 0 0 0 1 3 3 0 0 0 1 0 1 0 0 0 1 0 0 0 0 0 0 0 0 0 0 0 0 0	Min 30 28 15 28 18 13 200 eadbal 200 eadbal 200 24 24 24 33 32 0 0 33 33 55
rechttter           Scoo           scoo           astrig           astrig           scoo           astrig           scoo           scoo           astrig           scoo           scoo           astrig           scoo           scoo <td< td=""><td>Interface         State           re by periods         Ist           Image: State         Image: State           V         47           FG - BYU 0T-00:18, UNLV 0T-00:0 state         Image: State           Image: State         Image: State</td><td>2nd         0           53         7           36         9           0         // by 17 1st-           // by 17 1st-         same was to           rkville,         //           rkville,         //           rkville,         //           7         36           9         2-7           9         2-7           9         2-12           0-2         2-2           0-2         2-2           0-2         2-2           0-2         2-2           0-2         2-3           26-60         nd half: 1           nd half: 1         1           nd half: 3         1           nd half: 3         9           9         0-3           9         9-3           9         0-3           9         9-3           9         0-3           9         0-3           9         0-3           9         0-3           9         0-3           9         0-3           9         0-13           4-10         1-2      &lt;</td><td>90           92           92           00:30.           ref ref or 05:           Miss. (H           FG-FGA           1-4           0-0           1-3           1-5           1-3           1-5           1-3           1-5           1-3           1-5           1-2           0-0           5-20           2-31:38:5           7-6-FGA           0-0           3-Ptr           FG-FGA           0-0           3-Ptr           G-0           3-2           2-2           0-3           0-2           0-3           0-2           0-3           0-2           0-3           0-2           0-3           0-4           0-5           0-6           0-7           0-8           0-9           0-9           0-10</td><td>53. FT-FTA Stamphr FT-FTA 4-4 24-29 0-0 0-1 4-4 24-29 0-0 0-1 4-4 24-29 0-0 0-1 4-4 24-29 0-0 0-1 4-4 1-1 0-0 0-1 1-1 2-2 1-2 0-0 0-1 1-4 -4 3-3 1-1 0-0 0-0 0-0 0-1 1-4 -4 3-3 0-0 0-0 0-0 0-1 1-4 -4 3-3 0-0 0-0 0-1 1-4 -4 3-3 1-1 0-0 0-0 0-1 1-4 -4 3-3 1-1 0-0 0-1 0-1 1-4 -4 3-3 1-1 0-0 0-0 0-1 1-4 -4 3-3 1-1 0-0 0-0 0-1 1-4 -4 3-3 1-1 0-0 0-0 0-1 1-4 -4 3-3 1-1 0-0 0-0 0-1 1-4 -4 3-3 1-1 0-0 0-0 0-1 1-4 -4 3-3 3-3 0-0 0-0 0-0 0-1 1-4 -4 3-3 3-3 0-0 0-0 0-7 -7 -7 -7 -7 -7 -7 -7 -7 -7</td><td>BYL           unit           unit           off Def           1           1           2           0           4           2           0           4           2           0           4           2           0           1           2           0           1           2           3           5           0           1           2           3           5           0           0           1           2           3           5           0           1           2           3           5           0           0           0           0           0           1           1           2           3           5           0           0           0</td><td>tistic           seum           nds           Tot           2           5           6           4           2           5           6           31           0           43.1           0           25.6           6           31           0           43.1           1           1           6           31           3           8           1           2           5           8           0           0           25           8           0           0           2           5           8           0           0           0           0           0           0           0           0           0           0           0           0           0           0      &lt;</td><td>Paint 22 58 20 Scot Lea PF 2 3 1 2 2 0 1 5 1 2 2 0 1 5 1 2 2 0 1 5 1 2 2 0 0 1 5 1 2 2 0 0 1 5 8 % PF 2 3 3 0 % 0 % 20 % 20 % 20 % 20 % 20 %</td><td>T/P           21           11           ore ties           id cha           TP           25           8           11           7           28           81           7           28           81           0           27           111           20           0           0           0           0           0           0</td><td>A 1 2 2 0 0 1 1 4 A 2 2 0 0 1 1 4 A 2 2 0 0 1 1 4 A 2 2 0 0 0 1 0 0 0 0 0 0 0 0 0 0 0 0 0</td><td>TO I 14 19 times - 12 TO I 6 0 2 4 1 2 1 2 1 2 1 2 1 2 1 2 0 1 9 TO I 6 0 2 4 1 2 0 0 1 9 1 9 1 9 1 9 1 9 1 9 1 9 1 9 1 9 1 9 1 9 1 9 1 9 1 9 1 9 1 9 1 9 1 9 1 9 1 9 1 9 1 9 1 9 1 9 1 9 1 9 1 9 1 9 1 9 1 9 1 9 1 9 1 9 1 9 1 9 1 9 1 9 1 9 1 9 1 9 1 9 1 9 1 9 1 9 1 9 1 9 1 9 1 9 1 9 1 9 1 9 1 9 1 9 1 9 1 9 1 9 1 9 1 9 1 9 1 9 1 9 1 9 1 9 1 9 1 9 1 9 1 9 1 9 1 9 1 9 1 9 1 9 1 9 1 9 1 9 1 9 1 9 1 9 1 9 1 9 1 9 1 9 1 9 1 9 1 9 1 9 1 9 1 9 1 9 1 9 1 9 1 9 1 9 1 9 1 9 1 9 1 9 1 9 1 9 1 9 1 9 1 9 1 1 9 1 1 9 1 1 1 1 1 1 1 1 1 1 1 1 1</td><td>BIK BIK 1 0 0 0 1 0 0 1 0 0 0 1 0 0 0 1 0 0 0 1 0 0 0 1 0 0 0 1 0 0 0 1 0 0 0 0 0 1 0 0 0 0 0 0 0 0 0 0 0 0 0</td><td>s. Stl 0 1 3 3 0 0 1 0 1 0 1 0 1 2 3 0 0 0 1 2 3 0 0 0 1 2 3 0 0 0 0 0 0 0 0 0 0 0 0 0</td><td>Min 300 288 183 133 200 166 19 200 24 4 300 20 24 30 33 33 3 3 5 8</td></td<>	Interface         State           re by periods         Ist           Image: State         Image: State           V         47           FG - BYU 0T-00:18, UNLV 0T-00:0 state         Image: State           Image: State         Image: State	2nd         0           53         7           36         9           0         // by 17 1st-           // by 17 1st-         same was to           rkville,         //           rkville,         //           rkville,         //           7         36           9         2-7           9         2-7           9         2-12           0-2         2-2           0-2         2-2           0-2         2-2           0-2         2-2           0-2         2-3           26-60         nd half: 1           nd half: 1         1           nd half: 3         1           nd half: 3         9           9         0-3           9         9-3           9         0-3           9         9-3           9         0-3           9         0-3           9         0-3           9         0-3           9         0-3           9         0-3           9         0-13           4-10         1-2      <	90           92           92           00:30.           ref ref or 05:           Miss. (H           FG-FGA           1-4           0-0           1-3           1-5           1-3           1-5           1-3           1-5           1-3           1-5           1-2           0-0           5-20           2-31:38:5           7-6-FGA           0-0           3-Ptr           FG-FGA           0-0           3-Ptr           G-0           3-2           2-2           0-3           0-2           0-3           0-2           0-3           0-2           0-3           0-2           0-3           0-4           0-5           0-6           0-7           0-8           0-9           0-9           0-10	53. FT-FTA Stamphr FT-FTA 4-4 24-29 0-0 0-1 4-4 24-29 0-0 0-1 4-4 24-29 0-0 0-1 4-4 24-29 0-0 0-1 4-4 1-1 0-0 0-1 1-1 2-2 1-2 0-0 0-1 1-4 -4 3-3 1-1 0-0 0-0 0-0 0-1 1-4 -4 3-3 0-0 0-0 0-0 0-1 1-4 -4 3-3 0-0 0-0 0-1 1-4 -4 3-3 1-1 0-0 0-0 0-1 1-4 -4 3-3 1-1 0-0 0-1 0-1 1-4 -4 3-3 1-1 0-0 0-0 0-1 1-4 -4 3-3 1-1 0-0 0-0 0-1 1-4 -4 3-3 1-1 0-0 0-0 0-1 1-4 -4 3-3 1-1 0-0 0-0 0-1 1-4 -4 3-3 1-1 0-0 0-0 0-1 1-4 -4 3-3 3-3 0-0 0-0 0-0 0-1 1-4 -4 3-3 3-3 0-0 0-0 0-7 -7 -7 -7 -7 -7 -7 -7 -7 -7	BYL           unit           unit           off Def           1           1           2           0           4           2           0           4           2           0           4           2           0           1           2           0           1           2           3           5           0           1           2           3           5           0           0           1           2           3           5           0           1           2           3           5           0           0           0           0           0           1           1           2           3           5           0           0           0	tistic           seum           nds           Tot           2           5           6           4           2           5           6           31           0           43.1           0           25.6           6           31           0           43.1           1           1           6           31           3           8           1           2           5           8           0           0           25           8           0           0           2           5           8           0           0           0           0           0           0           0           0           0           0           0           0           0           0      <	Paint 22 58 20 Scot Lea PF 2 3 1 2 2 0 1 5 1 2 2 0 1 5 1 2 2 0 1 5 1 2 2 0 0 1 5 1 2 2 0 0 1 5 8 % PF 2 3 3 0 % 0 % 20 % 20 % 20 % 20 % 20 %	T/P           21           11           ore ties           id cha           TP           25           8           11           7           28           81           7           28           81           0           27           111           20           0           0           0           0           0           0	A 1 2 2 0 0 1 1 4 A 2 2 0 0 1 1 4 A 2 2 0 0 1 1 4 A 2 2 0 0 0 1 0 0 0 0 0 0 0 0 0 0 0 0 0	TO I 14 19 times - 12 TO I 6 0 2 4 1 2 1 2 1 2 1 2 1 2 1 2 0 1 9 TO I 6 0 2 4 1 2 0 0 1 9 1 9 1 9 1 9 1 9 1 9 1 9 1 9 1 9 1 9 1 9 1 9 1 9 1 9 1 9 1 9 1 9 1 9 1 9 1 9 1 9 1 9 1 9 1 9 1 9 1 9 1 9 1 9 1 9 1 9 1 9 1 9 1 9 1 9 1 9 1 9 1 9 1 9 1 9 1 9 1 9 1 9 1 9 1 9 1 9 1 9 1 9 1 9 1 9 1 9 1 9 1 9 1 9 1 9 1 9 1 9 1 9 1 9 1 9 1 9 1 9 1 9 1 9 1 9 1 9 1 9 1 9 1 9 1 9 1 9 1 9 1 9 1 9 1 9 1 9 1 9 1 9 1 9 1 9 1 9 1 9 1 9 1 9 1 9 1 9 1 9 1 9 1 9 1 9 1 9 1 9 1 9 1 9 1 9 1 9 1 9 1 9 1 9 1 9 1 9 1 9 1 9 1 1 9 1 1 9 1 1 1 1 1 1 1 1 1 1 1 1 1	BIK BIK 1 0 0 0 1 0 0 1 0 0 0 1 0 0 0 1 0 0 0 1 0 0 0 1 0 0 0 1 0 0 0 1 0 0 0 0 0 1 0 0 0 0 0 0 0 0 0 0 0 0 0	s. Stl 0 1 3 3 0 0 1 0 1 0 1 0 1 2 3 0 0 0 1 2 3 0 0 0 1 2 3 0 0 0 0 0 0 0 0 0 0 0 0 0	Min 300 288 183 133 200 166 19 200 24 4 300 20 24 30 33 33 3 3 5 8
echetkter solution solution solution solution solution solution solution solution solution solution solution solution solution solution solution solution solution solution solution solution solution solution solution solution solution solution solution solution solution solution solution solution solution solution solution solution solution solution solution solution solution solution solution solution solution solution solution solution solution solution solution solution solution solution solution solution solution solution solution solution solution solution solution solution solution solution solution solution solution solution solution solution solution solution solution solution solution solution solution solution solution solution solution solution solution solution solution solution solution solution solution solution solution solution solution solution solution solution solution solution solution solution solution solution solution solution solution solution solution solution solution solution solution solution solution solution solution solution solution solution solution solution solution solution solution solution solution solution solution solution solution solution solution solution solution solution solution solution solution solution solution solution solution solution solution solution solution solution solution solution solution solution solution solution solution solution solution solution solution solution solution solution solution solution solution solution solution solution solution solution solution solution solution solution solution solution solution solution solution solution solution solution solution solution solution solution solution solution solution solution solution solution solution solution solution solution solution solution solution solution solution solution solution solut	Interface         State           re by periods         1st           33         33           V         47           FG - BYU OT-00:18, UNLV 0T-00:0         47           FG - BYU OT-00:18, UNLV 0T-00:0         141           st lead - BYU by 4 1st-14:52, UNL         142           idicial Basketball Box Sccc         J vs Mississippi State           '29/18 11:01 AM at State         129/18           U 81 • 8-7         Player           CHILDS, Yoeli         HARDNETT, Jahshire           HARDNETT, Jahshire         SELJAAS, Zac           HARDING, Connor         BERGERSEN, Rylan           BATER, Gavin         WORTHINGTON, Luke           Team         Totals           % 1st Half: 14-29         48.3% 2	2nd         0           53         7           36         9           0.         // by 17 1st-Game was f           mre Ga         FG-FGA           rkville,         //           Total         FG-FGA           f         11-18           g         3-5           g         2-5           g         2-5           g         2-5           g         2-5           g         2-6           nd half:         1           nd half:         1           rotal         FG-FGA           g         2-5           g         2-5           g         2-6           nd half:         1           nd half:         1           g         5-8           g         0-3           g         9-13           4-10         0-0           0-0         0-0           0-0         0-0           0-0         0-0	90 90 92 92 00:30. eed for 05: FG-FGA 1-4 0-0 1-3 1-5 1-3 1-1 0-2 0-0 0-0 0-0 0-0 0-0 0-0 0-0 0-2-31 3Ptr FG-FGA 0-0 0-0 0-0 0-0 0-2-31 3Ptr FG-FGA 0-2 0-2 0-2 0-2 0-2 0-2 0-2 0-2 0-2 0-2	53. 53. 53. 53. 55. 55. 55. 52. 24. 66. 55. 2.3. 1-2. 0-0. 0-1. 4-4. 24-29. 7%. 6ar 7%. 6ar 7%. 6ar 7%. 6ar 7. 7%. 6ar 7. 7. 7. 7. 7. 7. 7. 7. 7. 7.	BYL         BYL           unit         Unit           ey         Colis           Off Def         1           1         1           0         2           0         6           0         1           0         2           0         0           10         1           11         1           2         0           0         0           10         2           0         0           01         1           11         2           2         0           01         1           14         2           2         0           01         1           12         2           3         5           0         1           2         3           3         5           0         0           0         0           0         0           0         0           0         0           0         0           0         0 <t< td=""><td>tistic seum nds Tot 2 2 2 5 6 4 2 2 5 6 4 2 2 5 6 4 2 2 0 1 1 1 6 2 2 3 1 6 4 2 2 5 5 6 4 2 2 5 5 6 4 2 2 5 5 6 4 2 2 5 5 6 4 2 2 5 5 6 6 4 2 2 5 5 6 6 4 2 2 5 5 6 4 2 2 5 5 6 4 2 2 5 5 6 6 4 2 2 5 5 6 6 4 2 2 5 5 6 6 4 2 2 5 5 6 6 4 2 5 5 6 6 4 2 2 5 5 6 6 4 2 2 5 5 6 6 4 2 5 5 6 6 4 2 5 5 6 6 4 2 5 5 6 6 4 2 5 5 6 6 4 2 5 5 6 6 4 2 5 5 6 6 4 2 5 5 6 6 4 2 5 5 6 6 4 2 5 5 6 6 4 2 5 5 6 6 4 2 5 5 6 6 4 2 5 5 6 6 4 2 5 5 6 6 4 2 5 5 6 6 4 2 5 5 6 6 4 2 5 5 6 6 4 2 5 5 6 6 4 2 5 5 6 6 4 2 5 5 6 6 4 2 5 5 6 6 4 2 5 5 5 6 6 4 2 5 5 5 6 6 4 2 5 5 5 6 6 4 2 5 5 5 5 5 5 5 5 5 5 5 5 5 5 5 5 5 5</td><td>Paint 2 58 20 Score Lear 2 3 3 5 1 2 4 5 1 2 4 5 1 2 4 2 3 5 5 1 2 4 2 2 3 3 6 0 0 0 0 0 0 0 0 3 1</td><td>T/O 0 21 11 11 11 pre tie id cha TP 25 8 13 14 7 4 0 0 2 8 8 14 7 4 0 0 2 2 8 11 11 2 2 5 8 11 11 2 5 8 11 11 2 5 8 11 11 2 5 8 11 11 2 5 8 11 11 2 5 8 11 11 2 5 8 11 11 2 5 8 11 11 11 11 11 11 11 11 11</td><td>A 1 2 2 3 2 0 0 1 14 A 2 2 3 2 0 0 1 1 4 - 6 - 6 - 6 - 6 - 6 - 6 - 6 - 7 - 7 - 7 - 7 - 7 - 7 - 7 - 7</td><td>TO I 14 19 timee - 12 TO I 6 0 2 4 1 1 2 0 19 TO I 6 0 2 4 1 1 2 0 19 19 10 10 10 10 10 10 10 10 10 10</td><td>Blk 1 0 0 1 0 0 0 0 1 0 0 0 0 0 0 0 0 0 0 0 0 0</td><td>s. Stl 0 1 3 3 0 0 1 2 Stl 0 1 2 3 0 0 0 1 2 3 0 0 0 0 1 2 5 Stl 0 1 2 5 Stl 0 1 2 3 3 0 0 0 0 1 2 1 2 1 2 1 2 1 2 1 2 1 2 1 2 1 2 1 2 1 2 1 2 1 2 1 2 1 2 1 2 1 2 1 2 1 2 1 2 1 2 1 2 1 2 1 2 1 2 1 2 1 2 1 2 1 2 1 2 1 2 1 2 1 2 1 2 1 2 1 2 1 2 1 2 1 2 1 2 1 2 1 2 1 2 1 2 1 2 1 2 1 2 1 2 1 2 1 2 1 2 1 2 1 2 1 2 1 2 1 2 1 2 1 2 1 2 1 2 1 2 1 2 1 2 2 1 2 1 2 1 2 1 2 1 2 1 2 1 2 1 2 1 2 1 2 1 2 1 2 1 2 1 2 1 2 1 2 1 2 1 2 1 2 1 2 1 2 1 2 1 2 1 2 1 2 1 2 1 2 1 2 1 2 1 2 1 2 1 2 1 2 1 2 1 2 1 2 1 2 1 2 1 2 1 2 1 2 1 2 1 2 1 2 1 2 1 2 1 2 1 2 1 2 1 2 1 2 1 2 1 2 1 2 1 2 1 2 1 2 1 2 1 2 1 2 1 2 1 2 1 2 1 2 1 2 1 2 1 2 1 2 1 2 1 2 1 2 1 2 1 2 1 2 1 2 1 2 1 2 1 2 1 2 1 2 1 2 1 2 1 2 1 2 1 2 1 2 1 2 1 2 1 2 1 2 1 2 1 2 1 2 1 2 1 2 1 2 1 2 1 2 1 2 1 2 1 2 1 2 1 2 1 2 1 2 1 2 1 2 1 2 1 2 1 2 1 2 1 2 1 2 1 2 1 2 1 2 1 2 1 2 1 2 1 2 1 2 1 2 1 2 1 2 1 2 1 2 1 2 1 2 1 2 1 2 1 2 1 2 1 2 1 2 1 2 1 2 1 2 1 2 1 2 1 2 1 2 1 2 1 2 1 2 1 2 1 2 1 2 1 2 1 2 1 2 1 2 1 2 1 2 1 2 1 2 1 2 1 2 1 2 1 2 1 2 1 2 1 2 1 2 1 2 1 2 1 2 1 2 1 2 1 2 1 2 1 2 1 2 1 2 1 1 1 2 1 1 1 1 1 1 1 1 1 1 1 1 1</td><td>Min 300 28 15 28 13 13 20 16 19 200 200 200 200 200 200 200 20</td></t<>	tistic seum nds Tot 2 2 2 5 6 4 2 2 5 6 4 2 2 5 6 4 2 2 0 1 1 1 6 2 2 3 1 6 4 2 2 5 5 6 4 2 2 5 5 6 4 2 2 5 5 6 4 2 2 5 5 6 4 2 2 5 5 6 6 4 2 2 5 5 6 6 4 2 2 5 5 6 4 2 2 5 5 6 4 2 2 5 5 6 6 4 2 2 5 5 6 6 4 2 2 5 5 6 6 4 2 2 5 5 6 6 4 2 5 5 6 6 4 2 2 5 5 6 6 4 2 2 5 5 6 6 4 2 5 5 6 6 4 2 5 5 6 6 4 2 5 5 6 6 4 2 5 5 6 6 4 2 5 5 6 6 4 2 5 5 6 6 4 2 5 5 6 6 4 2 5 5 6 6 4 2 5 5 6 6 4 2 5 5 6 6 4 2 5 5 6 6 4 2 5 5 6 6 4 2 5 5 6 6 4 2 5 5 6 6 4 2 5 5 6 6 4 2 5 5 6 6 4 2 5 5 6 6 4 2 5 5 6 6 4 2 5 5 6 6 4 2 5 5 6 6 4 2 5 5 5 6 6 4 2 5 5 5 6 6 4 2 5 5 5 6 6 4 2 5 5 5 5 5 5 5 5 5 5 5 5 5 5 5 5 5 5	Paint 2 58 20 Score Lear 2 3 3 5 1 2 4 5 1 2 4 5 1 2 4 2 3 5 5 1 2 4 2 2 3 3 6 0 0 0 0 0 0 0 0 3 1	T/O 0 21 11 11 11 pre tie id cha TP 25 8 13 14 7 4 0 0 2 8 8 14 7 4 0 0 2 2 8 11 11 2 2 5 8 11 11 2 5 8 11 11 2 5 8 11 11 2 5 8 11 11 2 5 8 11 11 2 5 8 11 11 2 5 8 11 11 2 5 8 11 11 11 11 11 11 11 11 11	A 1 2 2 3 2 0 0 1 14 A 2 2 3 2 0 0 1 1 4 - 6 - 6 - 6 - 6 - 6 - 6 - 6 - 7 - 7 - 7 - 7 - 7 - 7 - 7 - 7	TO I 14 19 timee - 12 TO I 6 0 2 4 1 1 2 0 19 TO I 6 0 2 4 1 1 2 0 19 19 10 10 10 10 10 10 10 10 10 10	Blk 1 0 0 1 0 0 0 0 1 0 0 0 0 0 0 0 0 0 0 0 0 0	s. Stl 0 1 3 3 0 0 1 2 Stl 0 1 2 3 0 0 0 1 2 3 0 0 0 0 1 2 5 Stl 0 1 2 5 Stl 0 1 2 3 3 0 0 0 0 1 2 1 2 1 2 1 2 1 2 1 2 1 2 1 2 1 2 1 2 1 2 1 2 1 2 1 2 1 2 1 2 1 2 1 2 1 2 1 2 1 2 1 2 1 2 1 2 1 2 1 2 1 2 1 2 1 2 1 2 1 2 1 2 1 2 1 2 1 2 1 2 1 2 1 2 1 2 1 2 1 2 1 2 1 2 1 2 1 2 1 2 1 2 1 2 1 2 1 2 1 2 1 2 1 2 1 2 1 2 1 2 1 2 1 2 1 2 1 2 1 2 1 2 1 2 2 1 2 1 2 1 2 1 2 1 2 1 2 1 2 1 2 1 2 1 2 1 2 1 2 1 2 1 2 1 2 1 2 1 2 1 2 1 2 1 2 1 2 1 2 1 2 1 2 1 2 1 2 1 2 1 2 1 2 1 2 1 2 1 2 1 2 1 2 1 2 1 2 1 2 1 2 1 2 1 2 1 2 1 2 1 2 1 2 1 2 1 2 1 2 1 2 1 2 1 2 1 2 1 2 1 2 1 2 1 2 1 2 1 2 1 2 1 2 1 2 1 2 1 2 1 2 1 2 1 2 1 2 1 2 1 2 1 2 1 2 1 2 1 2 1 2 1 2 1 2 1 2 1 2 1 2 1 2 1 2 1 2 1 2 1 2 1 2 1 2 1 2 1 2 1 2 1 2 1 2 1 2 1 2 1 2 1 2 1 2 1 2 1 2 1 2 1 2 1 2 1 2 1 2 1 2 1 2 1 2 1 2 1 2 1 2 1 2 1 2 1 2 1 2 1 2 1 2 1 2 1 2 1 2 1 2 1 2 1 2 1 2 1 2 1 2 1 2 1 2 1 2 1 2 1 2 1 2 1 2 1 2 1 2 1 2 1 2 1 2 1 2 1 2 1 2 1 2 1 2 1 2 1 2 1 2 1 2 1 2 1 2 1 2 1 2 1 2 1 2 1 2 1 2 1 2 1 2 1 2 1 2 1 2 1 2 1 2 1 2 1 2 1 2 1 2 1 2 1 2 1 2 1 2 1 2 1 2 1 2 1 2 1 2 1 2 1 1 1 2 1 1 1 1 1 1 1 1 1 1 1 1 1	Min 300 28 15 28 13 13 20 16 19 200 200 200 200 200 200 200 20
rechttter           Scoo           scoo           astrig           astrig           scoo           astrig           scoo           scoo           astrig           scoo           scoo           astrig           scoo           scoo <td< td=""><td>Interface         State           re by periods         Ist           Image: State         Image: State           V         47           FG - BYU 0T-00:18, UNLV 0T-00:0 state         Image: State           Image: State         Image: State</td><td>2nd         0           53         7           36         9           0         // by 17 1st-           // by 17 1st-         same was to           rkville,         //           rkville,         //           rkville,         //           7         36           9         2-7           9         2-7           9         2-12           0-2         2-2           0-2         2-2           0-2         2-2           0-2         2-2           0-2         2-3           26-60         nd half: 1           nd half: 1         1           nd half: 3         1           nd half: 3         9           9         0-3           9         9-3           9         0-3           9         9-3           9         0-3           9         0-3           9         0-3           9         0-3           9         0-3           9         0-3           9         0-13           4-10         1-2      &lt;</td><td>90           92           92           00:30.           ref ref or 05:           Miss. (H           FG-FGA           1-4           0-0           1-3           1-5           1-3           1-5           1-3           1-5           1-3           1-5           1-2           0-0           5-20           2-31:38:5           7-6-FGA           0-0           3-Ptr           FG-FGA           0-0           3-Ptr           G-0           3-2           2-2           0-3           0-2           0-3           0-2           0-3           0-2           0-3           0-2           0-3           0-4           0-5           0-6           0-7           0-8           0-9           0-9           0-10</td><td>53. FT-FTA Stamphr FT-FTA 4-4 24-29 0-0 0-1 4-4 24-29 0-0 0-1 4-4 24-29 0-0 0-1 4-4 24-29 7% Gar 1-1 0-0 0-1 1-4 -4 3-3 1-1 0-0 0-0 0-0 0-1 -4-4 3-3 0-0 0-0 0-0 0-1 -7-7 -7-7 -7-7 -7-7 -7-7 -7-7 -7-7 -7-7 -7-7 -7-7 -7-7 -7-7 -7-7 -7-7 -7-7 -7-7 -7-7 -7-7 -7-7 -7-7 -7-7 -7-7 -7-7 -7-7 -7-7 -7-7 -7-7 -7-7 -7-7 -7-7 -7-7 -7-7 -7-7 -7-7 -7-7 -7-7 -7-7 -7-7 -7-7 -7-7 -7-7 -7-7 -7-7 -7-7 -7-7 -7-7 -7-7 -7-7 -7-7 -7-7 -7-7 -7-7 -7-7 -7-7 -7-7 -7-7 -7-7 -7-7 -7-7 -7-7 -7-7 -7-7 -7-7 -7-7 -7-7 -7-7 -7-7 -7-7 -7-7 -7-7 -7-7 -7-7 -7-7 -7-7 -7-7 -7-7 -7-7 -7-7 -7-7 -7-7 -7-7 -7-7 -7-7 -7-7 -7-7 -7-7 -7-7 -7-7 -7-7 -7-7 -7-7 -7-7 -7-7 -7-7 -7-7 -7-7 -7-7 -7-7 -7-7 -7-7 -7-7 -7-7 -7-7 -7-7 -7-7 -7-7 -7-7 -7-7 -7-7 -7-7 -7-7 -7-7 -7-7 -7-7 -7-7 -7-7 -7-7 -7-7 -7-7 -7-7 -7-7 -7-7 -7-7 -7-7 -7-7 -7-7 -7-7 -7-7 -7-7 -7-7 -7-7 -7-7 -7-7 -7-7 -7-7 -7-7 -7-7 -7-7 -7-7 -7-7 -7-7 -7-7 -7-7 -7-7 -7-7 -7-7 -7-7 -7-7 -7-7 -7-7 -7-7 -7-7 -7-7 -7-7 -7-7 -7-7 -7-7 -7-7 -7-7 -7-7 -7-7 -7-7 -7-7 -7-7 -7-7 -7-7 -7-7 -7-7 -7-7 -7-7 -7-7 -7-7 -7-7 -7-7 -7-7 -7-7 -7-7 -7-7 -7-7 -7-7 -7-7 -7-7 -7-7 -7-7 -7-7 -7-7 -7-7 -7-7 -7-7 -7-7 -7-7 -7-7 -7-7 -7-7 -7-7 -7-7 -7-7 -7-7 -7-7 -7-7 -7-7 -7-7 -7-7 -7-7 -7-7 -7-7 -7-7 -7-7 -7-7 -7-7 -7-7 -7-7 -7-7 -7-7 -7-7 -7-7 -7-7 -7-7 -7-7 -7-7 -7-7 -7-7 -7-7 -7-7 -7-7 -7-7 -7-7 -7-7 -7-7 -7-7 -7-7 -7-7 -7-7 -7-7 -7-7 -7-7 -7-7 -7-7 -7-7 -7-7 -7-7 -7-7 -7-7 -7-7 -7-7 -7-7 -7-7 -7-7 -7-7 -7-7 -7-7 -7-7 -7-7 -7-7 -7-7 -7-7 -7-7 -7-7 -7-7 -7-7 -7-7 -7-7 -7-7 -7-7 -7-7 -7-7 -7-7 -7-7 -7-7 -7-7 -7-7 -7-7 -7-7 -7-7 -7-7 -7-7 -7-7 -7-7 -7-7 -7-7 -7-7 -7-7 -7-7 -7-7 -7-7 -7-7 -7-7 -7-7 -7-7 -7-7 -7-7 -7-7 -7-7 -7-7 -7-7 -7-7 -7-7 -7-7 -7-7 -7-7 -7-7 -7-7 -7-7 -7-7 -7-7 -7-7 -7-7 -7</td><td>BYL           unit           unit           off Def           1           1           2           0           4           2           0           4           2           0           4           2           0           1           2           0           1           2           3           5           0           1           2           3           5           0           0           1           2           3           5           0           1           2           3           5           0           0           0           0           1           1           2           3           5           0           0           0           0</td><td>tistic           seum           nds           Tot           2           5           6           4           2           5           6           31           0           43.1           0           25.6           6           31           0           43.1           1           1           6           31           3           8           1           2           5           8           0           0           25           8           0           0           2           5           8           0           0           0           0           0           0           0           0           0           0           0           0           0           0      &lt;</td><td>Paint 22 58 20 Scot Lea PF 2 3 1 2 2 0 1 5 1 2 2 0 1 5 1 2 2 0 1 5 1 2 2 0 0 1 5 1 2 2 0 0 1 5 8 % PF 2 3 3 0 % 0 % 20 % 20 % 20 % 20 % 20 %</td><td>T/P           21           11           ore ties           id cha           TP           25           8           11           7           28           81           7           28           81           0           27           111           20           0           0           0           0           0           0</td><td>A 1 2 2 0 0 1 1 4 A 2 2 0 0 1 1 4 A 2 2 0 0 1 1 4 A 2 2 0 0 0 1 0 0 0 0 0 0 0 0 0 0 0 0 0</td><td>TO I 14 19 times - 12 TO I 6 0 2 4 1 2 1 2 1 2 1 2 1 2 1 2 0 1 9 TO I 6 0 2 4 1 2 0 0 1 9 1 9 1 9 1 9 1 9 1 9 1 9 1 9 1 9 1 9 1 9 1 9 1 9 1 9 1 9 1 9 1 9 1 9 1 9 1 9 1 9 1 9 1 9 1 9 1 9 1 9 1 9 1 9 1 9 1 9 1 9 1 9 1 9 1 9 1 9 1 9 1 9 1 9 1 9 1 9 1 9 1 9 1 9 1 9 1 9 1 9 1 9 1 9 1 9 1 9 1 9 1 9 1 9 1 9 1 9 1 9 1 9 1 9 1 9 1 9 1 9 1 9 1 9 1 9 1 9 1 9 1 9 1 9 1 9 1 9 1 9 1 9 1 9 1 9 1 9 1 9 1 9 1 9 1 9 1 9 1 9 1 9 1 9 1 9 1 9 1 9 1 9 1 9 1 9 1 9 1 9 1 9 1 9 1 9 1 9 1 9 1 9 1 9 1 9 1 9 1 9 1 9 1 1 9 1 1 9 1 1 1 1 1 1 1 1 1 1 1 1 1</td><td>BIK BIK 1 0 0 0 1 0 0 1 0 0 0 1 0 0 0 1 0 0 0 1 0 0 0 1 0 0 0 1 0 0 0 1 0 0 0 0 0 1 0 0 0 0 0 0 0 0 0 0 0 0 0</td><td>s. Stl 0 1 3 3 0 0 1 0 1 0 1 0 1 2 3 0 0 0 1 2 3 0 0 0 1 2 3 0 0 0 0 0 0 0 0 0 0 0 0 0</td><td>Min 30 28 15 28 13 200 200 200 200 200 200 200 200 200 20</td></td<>	Interface         State           re by periods         Ist           Image: State         Image: State           V         47           FG - BYU 0T-00:18, UNLV 0T-00:0 state         Image: State           Image: State         Image: State	2nd         0           53         7           36         9           0         // by 17 1st-           // by 17 1st-         same was to           rkville,         //           rkville,         //           rkville,         //           7         36           9         2-7           9         2-7           9         2-12           0-2         2-2           0-2         2-2           0-2         2-2           0-2         2-2           0-2         2-3           26-60         nd half: 1           nd half: 1         1           nd half: 3         1           nd half: 3         9           9         0-3           9         9-3           9         0-3           9         9-3           9         0-3           9         0-3           9         0-3           9         0-3           9         0-3           9         0-3           9         0-13           4-10         1-2      <	90           92           92           00:30.           ref ref or 05:           Miss. (H           FG-FGA           1-4           0-0           1-3           1-5           1-3           1-5           1-3           1-5           1-3           1-5           1-2           0-0           5-20           2-31:38:5           7-6-FGA           0-0           3-Ptr           FG-FGA           0-0           3-Ptr           G-0           3-2           2-2           0-3           0-2           0-3           0-2           0-3           0-2           0-3           0-2           0-3           0-4           0-5           0-6           0-7           0-8           0-9           0-9           0-10	53. FT-FTA Stamphr FT-FTA 4-4 24-29 0-0 0-1 4-4 24-29 0-0 0-1 4-4 24-29 0-0 0-1 4-4 24-29 7% Gar 1-1 0-0 0-1 1-4 -4 3-3 1-1 0-0 0-0 0-0 0-1 -4-4 3-3 0-0 0-0 0-0 0-1 -7-7 -7-7 -7-7 -7-7 -7-7 -7-7 -7-7 -7-7 -7-7 -7-7 -7-7 -7-7 -7-7 -7-7 -7-7 -7-7 -7-7 -7-7 -7-7 -7-7 -7-7 -7-7 -7-7 -7-7 -7-7 -7-7 -7-7 -7-7 -7-7 -7-7 -7-7 -7-7 -7-7 -7-7 -7-7 -7-7 -7-7 -7-7 -7-7 -7-7 -7-7 -7-7 -7-7 -7-7 -7-7 -7-7 -7-7 -7-7 -7-7 -7-7 -7-7 -7-7 -7-7 -7-7 -7-7 -7-7 -7-7 -7-7 -7-7 -7-7 -7-7 -7-7 -7-7 -7-7 -7-7 -7-7 -7-7 -7-7 -7-7 -7-7 -7-7 -7-7 -7-7 -7-7 -7-7 -7-7 -7-7 -7-7 -7-7 -7-7 -7-7 -7-7 -7-7 -7-7 -7-7 -7-7 -7-7 -7-7 -7-7 -7-7 -7-7 -7-7 -7-7 -7-7 -7-7 -7-7 -7-7 -7-7 -7-7 -7-7 -7-7 -7-7 -7-7 -7-7 -7-7 -7-7 -7-7 -7-7 -7-7 -7-7 -7-7 -7-7 -7-7 -7-7 -7-7 -7-7 -7-7 -7-7 -7-7 -7-7 -7-7 -7-7 -7-7 -7-7 -7-7 -7-7 -7-7 -7-7 -7-7 -7-7 -7-7 -7-7 -7-7 -7-7 -7-7 -7-7 -7-7 -7-7 -7-7 -7-7 -7-7 -7-7 -7-7 -7-7 -7-7 -7-7 -7-7 -7-7 -7-7 -7-7 -7-7 -7-7 -7-7 -7-7 -7-7 -7-7 -7-7 -7-7 -7-7 -7-7 -7-7 -7-7 -7-7 -7-7 -7-7 -7-7 -7-7 -7-7 -7-7 -7-7 -7-7 -7-7 -7-7 -7-7 -7-7 -7-7 -7-7 -7-7 -7-7 -7-7 -7-7 -7-7 -7-7 -7-7 -7-7 -7-7 -7-7 -7-7 -7-7 -7-7 -7-7 -7-7 -7-7 -7-7 -7-7 -7-7 -7-7 -7-7 -7-7 -7-7 -7-7 -7-7 -7-7 -7-7 -7-7 -7-7 -7-7 -7-7 -7-7 -7-7 -7-7 -7-7 -7-7 -7-7 -7-7 -7-7 -7-7 -7-7 -7-7 -7-7 -7-7 -7-7 -7-7 -7-7 -7-7 -7-7 -7-7 -7-7 -7-7 -7-7 -7-7 -7-7 -7-7 -7-7 -7-7 -7-7 -7-7 -7-7 -7-7 -7-7 -7-7 -7-7 -7-7 -7-7 -7-7 -7-7 -7-7 -7-7 -7-7 -7-7 -7-7 -7-7 -7-7 -7-7 -7-7 -7-7 -7-7 -7-7 -7-7 -7-7 -7-7 -7-7 -7-7 -7-7 -7-7 -7-7 -7-7 -7-7 -7-7 -7-7 -7-7 -7-7 -7-7 -7-7 -7-7 -7-7 -7-7 -7-7 -7-7 -7-7 -7-7 -7-7 -7-7 -7-7 -7-7 -7-7 -7-7 -7-7 -7-7 -7-7 -7-7 -7-7 -7-7 -7-7 -7-7 -7-7 -7-7 -7-7 -7-7 -7-7 -7-7 -7-7 -7-7 -7-7 -7-7 -7-7 -7-7 -7	BYL           unit           unit           off Def           1           1           2           0           4           2           0           4           2           0           4           2           0           1           2           0           1           2           3           5           0           1           2           3           5           0           0           1           2           3           5           0           1           2           3           5           0           0           0           0           1           1           2           3           5           0           0           0           0	tistic           seum           nds           Tot           2           5           6           4           2           5           6           31           0           43.1           0           25.6           6           31           0           43.1           1           1           6           31           3           8           1           2           5           8           0           0           25           8           0           0           2           5           8           0           0           0           0           0           0           0           0           0           0           0           0           0           0      <	Paint 22 58 20 Scot Lea PF 2 3 1 2 2 0 1 5 1 2 2 0 1 5 1 2 2 0 1 5 1 2 2 0 0 1 5 1 2 2 0 0 1 5 8 % PF 2 3 3 0 % 0 % 20 % 20 % 20 % 20 % 20 %	T/P           21           11           ore ties           id cha           TP           25           8           11           7           28           81           7           28           81           0           27           111           20           0           0           0           0           0           0	A 1 2 2 0 0 1 1 4 A 2 2 0 0 1 1 4 A 2 2 0 0 1 1 4 A 2 2 0 0 0 1 0 0 0 0 0 0 0 0 0 0 0 0 0	TO I 14 19 times - 12 TO I 6 0 2 4 1 2 1 2 1 2 1 2 1 2 1 2 0 1 9 TO I 6 0 2 4 1 2 0 0 1 9 1 9 1 9 1 9 1 9 1 9 1 9 1 9 1 9 1 9 1 9 1 9 1 9 1 9 1 9 1 9 1 9 1 9 1 9 1 9 1 9 1 9 1 9 1 9 1 9 1 9 1 9 1 9 1 9 1 9 1 9 1 9 1 9 1 9 1 9 1 9 1 9 1 9 1 9 1 9 1 9 1 9 1 9 1 9 1 9 1 9 1 9 1 9 1 9 1 9 1 9 1 9 1 9 1 9 1 9 1 9 1 9 1 9 1 9 1 9 1 9 1 9 1 9 1 9 1 9 1 9 1 9 1 9 1 9 1 9 1 9 1 9 1 9 1 9 1 9 1 9 1 9 1 9 1 9 1 9 1 9 1 9 1 9 1 9 1 9 1 9 1 9 1 9 1 9 1 9 1 9 1 9 1 9 1 9 1 9 1 9 1 9 1 9 1 9 1 9 1 9 1 9 1 1 9 1 1 9 1 1 1 1 1 1 1 1 1 1 1 1 1	BIK BIK 1 0 0 0 1 0 0 1 0 0 0 1 0 0 0 1 0 0 0 1 0 0 0 1 0 0 0 1 0 0 0 1 0 0 0 0 0 1 0 0 0 0 0 0 0 0 0 0 0 0 0	s. Stl 0 1 3 3 0 0 1 0 1 0 1 0 1 2 3 0 0 0 1 2 3 0 0 0 1 2 3 0 0 0 0 0 0 0 0 0 0 0 0 0	Min 30 28 15 28 13 200 200 200 200 200 200 200 200 200 20

 
 FG % 1st Half:
 19-38
 50.0%
 2nd half:
 19-32
 59.4%
 Game:
 38-70
 54.3%

 3FG % 1st Half:
 3-13
 23.1%
 2nd half:
 4-8
 50.0%
 Game:
 7-21
 33.3%

 FT % 1st Half:
 7-7
 100.0
 2nd half:
 13-15
 86.7%
 Game:
 20-22
 90.9%
 Deadball Rebounds 0

Officials: Anthony Jordan, Olandis Poole, Rob Rorke Technical fouls: BVU-EMERY, Nick; HARDNETT, Jahshire; TEAM. Mississippi State-Lamar Peters. Attendance: 10202

 
 1st
 2nd
 Total

 38
 43
 81

 48
 55
 103
 Score by periods BYU Mississippi State

Last FG - BYU 2nd-00:45, MS 2nd-01:43. Largest lead - BYU by 4 1st-17:04, MS by 36 2nd-03:31. BYU led for 04:35. MS led for 32:20. Game was tied for 03:05.

Official Basketball Box Score -- Game Totals -- Final Statistics BRIGHAM YOUNG vs SAN DIEGO STATE 12-22-18 4:10 pm PT at Steve Fisher Court at Viejas Arena

BRIGHAM YOUNG 81 • 8-6 T-+-1 2 D+

BR	IGHAM YOUNG 81 •	8-6													
			Total	3-Ptr		Reb	ound	ds							
##	Player		FG-FGA	FG-FGA	FT-FTA	Off	Def ⁻	Tot	PF	TP	А	то	Blk	Stl	Min
23	CHILDS, Yoeli	f	3-7	0-2	5-7	2	4	6	4	11	2	6	1	0	28
00	HARDNETT, Jahshire	q	5-12	2-6	0-0	0	1	1	2	12	0	3	0	0	20
02	SELJAAS, Zac	q	0-1	0-1	0-0	1	0	1	3	0	1	1	Õ	Õ	8
30	HAWS, TJ	q	7-13	0-2	4-4	0	2	2	2	18	5	1	0	0	32
14	HARDING, Connor	q	3-3	2-2	0-0	0	4	4	3	8	2	2	0	0	26
01	BERGERSEN, Rylan	9	2-3	1-1	1-1	Ő	2	2	0	6	2	0	Ő	0	17
)4	EMERY, Nick		3-8	1-5	0-0	ŏ	2	2	2	7	2	2	Ő	2	24
13	MAUGHAN, Taylor		0-0	0-0	0-0	Ő	0	0	0	Ó	1	0	Ő	0	1
24	CANNON, McKay		1-2	1-1	0-0	0	1	1	2	3	1	0	0	0	8
24	BAXTER, Gavin		0-0	0-0	0-0	0	1	1	0	0	0	0	0	0	3
33	NIXON, Dalton		0-0	0-0	0-0	0	0	0	2	0	0	1	0	0	7
	LEE, Kolby		2-2	1-1	0-0	0	2	2	2	5	0	0	0	0	5
			5-7	0-0	1-1	2	2	2	2	11	0	1	0	1	21
41	WORTHINGTON, Luke		5-7	0-0	1-1	2	3	2	2	11	0		0	T	21
	Team Totals		31-58	8-21	11-13	2		29	24	81	16	1 18	1	3	200
	% 1st Half: 5-6 83.3% N DIEGO STATE 90 •			-7 85.7 3-Ptr	'% Gan	ne: 1	1-13		.6%						1,1
	DI		1							TO		то		~ 1	
##	Player			FG-FGA 0-3			Def ⁻ 2		PF 4	TP 6	<u>A</u> 3	10	Blk		Min 22
05	MCDANIELS, Jalen	f	2-8	3-4	2-4	0	2	2	2	22	2		0	1	36
11	MITCHELL, Matt	f	9-12		1-3	0	2	4				0	0	0	
00	WATSON, Devin	g	4-11	3-8	12-16	1	5	8	0	23 12	8	2	0	3	37
20	SCHAKEL, Jordan	g	4-7	4-6	0-0		5 4	5			_				
12	HEMSLEY, Jeremy	g	4-9	1-3	5-6	1			2	14	4	4	1	3	36
02	SEIKO, Adam		0-1	0-1	2-2	0	1	1	0	2	0	0	0	0	8
24	NARAIN, Nolan		2-2	1-1	0-1	2	0	2	1	5	1	1	0	0	8
31	MENSAH, Nathan		3-3	0-0	0-0	0	2		3	6	0	1	1	0	18
	Team			10.04		0	2	2						-	
	Totals		28-53	12-26	22-32	7	21	28	14	90	20	11	2	8	200
3FG FT Offic	% 1st Half: 18-35 51.4% % 1st Half: 9-17 52.9% % 1st Half: 7-11 63.6% ials: David Hall, Deldre Carr nical fouls: BRIGHAM YOUN	2nd 2nd	d half: 15 ve Olson	-9 33.3 -21 71.4	% Gan % Gan	ne: 2 ne: 1 ne: 2	2-26	46	.2%						Deadb ebour 5
\tte	ndance: 11321														
Sco	re by periods	1st	2nd To	otal					In	01		2nd		st	
	GHAM YOUNG	38	43 8	31			Point	s	Paint	T/		Chance			Bench
	DIEGO STATE	52	38	90			BYU SDSU		36 28	18		11 8		2 0	32 13
	FG - BYU 2nd-00:33, SDSU 2nd			-			JUSL	,			ed -			0	13

Last FG - BYU 2nd-00:33, SDSU 2nd-04:13. Largest lead - BYU by 2 1st-18:02, SDSU by 20 1st-11:17. BYU led for 00:21. SDSU led for 38:24. Game was tied for 01:15.

# Official Basketball Box Score -- Game Totals -- Final Statistics Brigham Young vs Pacific 01/03/19 8:00 PM at Stockton, CA

#### Brigham Young 90 • 9-7, 1-0 WCC

	J J		Total	3-Ptr		Rel	oour	ds							
##	Player		FG-FGA	FG-FGA	FT-FTA	Off	Def	Tot	PF	TP	Α	то	Blk	Stl	Min
23	CHILDS, Yoeli	f	5-14	1-4	2-4	3	9	12	5	13	2	2	1	0	31
41	WORTHINGTON, Luke	f	3-3	0-0	2-7	2	1	3	4	8	0	2	0	0	20
24	CANNON, McKay	g	2-2	2-2	1-2	1	2	3	2	7	0	1	0	0	22
30	HAWS, TJ	g	6-12	4-8	8-11	0	2	2	3	24	6	1	0	1	36
44	HARDING, Connor	g	3-5	1-3	0-1	0	3	3	4	7	2	2	0	1	24
00	HARDNETT, Jahshire		4-9	1-3	8-9	1	0	1	3	17	0	1	0	0	21
01	BERGERSEN, Rylan		0-1	0-1	0-0	0	0	0	1	0	0	0	0	0	2
02	SELJAAS, Zac		2-2	1-1	0-0	0	1	1	2	5	0	1	0	0	15
04	EMERY, Nick		2-5	1-3	2-2	0	4	4	4	7	2	1	0	0	16
25	BAXTER, Gavin		0-0	0-0	0-0	0	0	0	0	0	0	0	0	0	1
33	NIXON, Dalton		1-1	0-0	0-0	0	4	4	3	2	0	0	1	1	12
40	LEE, Kolby		0-0	0-0	0-0	0	1	1	0	0	0	0	0	0	0+
_	Team					0	1	1				1			
	Totals		28-54	11-25	23-36	7	28	35	31	90	12	12	2	3	200
3FG	6 % 1st Half:         18-30         60.0%           6 % 1st Half:         9-17         52.9%           6 % 1st Half:         4-8         50.0%	2nd	half: 2	-24 41.7 -8 25.0 -28 67.9	% Gan	ne: 2 ne: 1 ne: 2	1-25	5 44	.0%						Deadball ebounds 5

#### Pacific 87 • 10-6, 0-1 WCC

	· · · · · · · · · · · · · · · · · · ·		Total	3-Ptr		Reb	ound	ds							
##	Player		FG-FGA	FG-FGA	FT-FTA	Off I	Def '	Tot	PF	TP	А	то	Blk	Stl	Min
00	Tripp, Jahlil	f	4-8	0-1	4-4	2	5	7	5	12	1	3	0	0	25
05	Townes,Anthony	f	1-4	0-0	0-0	2	0	2	2	2	0	0	0	0	16
01	Dorsey,Lafayette	g	1-4	0-1	6-6	0	3		2		1	1	0	1	16
10	McGhee,Brandon	g	2-4	0-0	0-0	1	1	2	1	4	3	0	0	1	12
14	Sanni,Ajare	g	5-10	3-5	2-3	0	2	2	1	15	2	1	0	0	28
04	Gallinat,Roberto		5-10	1-2	11-13	0	2	2	4	22	0	1	0	0	23
13	Bailey,Jeremiah		2-4	1-3	1-1	0	1	1	4	6	0	2	1	0	18
22	Price Noel, Jahbril		2-5	1-2	2-3	0	3	3	1	7	2	2	0	0	14
25	Small,Kendall		2-3	0-0	1-2	0	1	1	5	5	0	1	0	4	24
35	Cameron,Zach		1-2	0-0	4-6	1	7	8	4	6	2	0	0	0	24
	Team					0	2	2							
	Totals		25-54	6-14	31-38	6	27	33	29	87	11	11	1	6	200
3FG FT Offic Tech	5 % 1st Half: 11-28 39.3% 5 % 1st Half: 1-6 16.7% 7 % 1st Half: 14-17 82.4% cials: Gregory Nixon, Shawn nical fouls: Brigham Young- ndance: 2490	2nd 2nd 2nd Lehig	i half: 17 h, Scott B	-8 62.5 -21 81.0	5% Gan	ne: 2 ne: 6 ne: 3	5-14	42	.3% .9% .6%						Deadball tebounds 2
Sco	re by periods	1st	2nd To	otal					In	01		2nd		st	
Brig	ham Young	49		90			Point BYU	s	Paint 26	T/ 22		Chanco 6		eak 2	Bench 31
Paci	ific	37	50 8	37			PAC		32	13		7		2	46

Last FG - BYU 2nd-01:30, PAC 2nd-01:08. Largest lead - BYU by 21 1st-03:36, PAC by 1 2nd-03:12. BYU led for 36:33. PAC led for 00:20. Game was tied for 03:07.

26 22 6 2 32 13 7 2 Score tied - 6 times. Lead changed - 2 times.

 Off
 2nd
 Fast

 T/O
 Chance
 Break
 Bench

 13
 13
 2
 14

 24
 29
 12
 30

Score tied - 6 times. Lead changed - 4 times.

In Points Paint BYU 40 MS 54

29

# Official Basketball Box Score -- Game Totals -- Final Statistics Brigham Young vs Saint Mary's (CA) 1/5/19 8:00 PM at Moraga, CA

Brigham Young 66 • 9-	8, 1-	1												
		Total	3-Ptr			ound	ds .							
## Player			FG-FGA			Def '		PF	TP	Α		Blk	Stl	Min
23 CHILDS, Yoeli	*	8-15	0-2	5-7	2	10	12	2	21	2	5	0	0	33
24 CANNON, McKay	*	0-1	0-1	0-0	0	3	3	3	0	0	0	0	0	18
HAWS, TJ WORTHINGTON, Luke	*	7-14 0-4	3-6 0-0	3-3	1	3 0	4	1	20 0	1	5 0	0	1	33 20
41 WORTHINGTON, Luke 44 HARDING, Connor	*	2-4	1-1	0-0	0	4	4	1	5	2	1	1	0	30
00 HARDNETT, Jahshire		0-1	0-0	0-0	0	0	0	0	0	0	1	0	0	5
1 BERGERSEN, Rylan		0-2	0-0	0-0	0	0	0	0	0	0	0	1	0	4
2 SELJAAS, Zac		0-2	0-2	0-0	0	0	0	2	0	0	0	0	0	10
4 EMERY, Nick	_	3-6	2-4	5-6	0	2	2	4	13	0	1	0	0	26
3 MAUGHAN, Taylor 5 BAXTER, Gavin		0-0 2-2	0-0	0-0	0	0	0	0	0	0	0	0	0	3
NIXON, Dalton		0-3	0-1	3-4	0	1	1	1	3	0	0	0	0	12
40 LEE, Kolby		0-0	0-0	0-2	0	1	1	0	0	0	0	0	0	2
Team					2	1	3							
Totals		22-54	6-17	16-22	7	25	32	16	66	7	13	2	1	200
FG % 1st Half: 10-28 35.7% 3FG % 1st Half: 5-9 55.6% FT % 1st Half: 7-11 63.6%	6 2nd 6 2nd	half: 9	2-26 46.2 8 12.5 -11 81.8	5% Gar		2-54 5-17 6-22	35	.7% .3% .7%					R	Deadbal ebound 3
Saint Mary's (CA) 88 ●	10-7		2.04-		D - 1									
		Total	3-Ptr			ound		25	TO		-		cul	
# Player			FG-FGA		Off		Tot	PF	TP	A	TO	Blk	Stl	Min
24 Fitts,Malik	f	6-14 2-5	3-6	3-4	0	9	9	3	18 4	1	0	0	4	34
1 Hunter,Jordan 0 Krebs,Tanner	c g	2-5	0-0 2-5	0-0	0	2	2	4	4	1	0	0	0	18 25
3 Ford,Jordan	g	10-17	2-5	1-1	0	2	2	4	23	4	2	0	2	35
2 Kuhse,Tommy	g	3-3	0-0	2-2	Ő	2	2	1	8	2	0	0	1	29
2 Clinton,Quinn		1-2	1-2	0-0	0	0	0	0	3	0	0	0	0	3
5 Perry, Jock		0-1	0-1	0-0	0	1	1	0	0	0	0	0	0	3
0 Thomas,Elijah 1 Tass,Matthias		2-2 2-4	0-0	3-5	1	1	2	1	7	0	1	0	2	20 19
5 Sheets,Dan		1-1	0-0	0-0	0	0	0	0	2	0	0	0	0	2
5 Mudronja,Alex		0-0	0-0	0-0	0	0	0	1	0	2	0	0	0	3
2 Fotu,Dan		1-2	1-2	2-2	0	1	1	1	5	0	1	0	0	9
Team		34-62	0.21	11 15	0	2	2	10		14	7	2	10	200
Totals FG % 1st Half: 14-29 48.3%		half: 20		11-15 5% Gar	6	28 4-62	34	19 .8%	88	14		2	10	200 Deadbal
Officials: Tony Padilla, Larry Spa	Juliung	,, i oini op												
ttendance: 3500	1st	2nd To	otal	None.		Point	s	In Paint	01 : T/		2nd		ast eak	Bench
ttendance: 3500  Score by periods  Brigham Young Baint Mary's (CA)  ast FG - BYU 2nd-00:23, SMC 2nd-	1st 32 42	2nd To 34 ( 46 8	otal 56 38	None.		Point BYU SMC	s	Paint 24 44 S	: T/ 2 10 icore ti	0 C 5 ed - 4	thanc 14 2 4 tim	e Br es.	eak D B	Bench 20 21
tttendance: 3500 Score by periods Sigham Young Saint Mary's (CA) ast FG - BYU 2nd-00:23, SMC 2nd- argest lead - BYU by 2 1st-15:54, TV led for 02:16. SMC led for 34:4 Difficial Basketball Box 5 Santa Clara vs BYU	1st 32 42 -01:11. SMC by 41. Gan	<b>2nd T</b> 34 <b>C</b> 46 <b>E</b> 7 26 2nd-0 ne was tie	<b>56</b> <b>38</b> 11:59. ed for 03:0 <b>me Tota</b>	3. <b>als Fi</b>		BYU SMC		Paint 24 44 S	T/ 2 10	0 C 5 ed - 4	thanc 14 2 4 tim	e Br es.	eak D B	20
ttendance: 3500           Score by periods           sirigham Young           Saint Mary's (CA)           ast FG - BYU 2nd-00:23, SMC 2nd- argest lead - BYU by 2 1st-15:54, YU led for 02:16. SMC led for 34:44           Official Basketball Box 5 Santa Clara vs BYU 1/12/19 7:00 pm at P           Santa Clara 74 • 10-8,	1st 32 42 -01:11. SMC by 41. Gan	2nd Tr 34 ( 46 8 726 2nd-0 726 2nd-0 r 726 2nd-0 8 726 2nd-0 8 7 26 2nd-0 8 7 26 2nd-0 8 7 26 2nd-0 8 7 26 2nd-0 8 7 26 2nd-0 8 7 26 2nd-0 8 7 26 2nd-0 8 7 26 2nd-0 8 7 7 7 7 7 7 7 7 7 7 7 7 7	btal         56           56         38           11:59,         56           ad for 03:0         30           me Tota         Marrio           3-Ptr         3-Ptr	3. als Fi tt Cento	er Ret	BYU SMC	isti	Paint 24 44 S L	: T/ 2 10 icore ti ead ch	O C 6 ed ange	14 14 2 4 tim d - 6	e Br es. times	eak D B	20 21
ttendance: 3500           Score by periods           singham Young           saint Mary's (CA)           ast FG - BYU 2nd-00:23, SMC 2nd           argest lead - BYU by 2 1st-15:54, YU led for 02:16. SMC led for 34:4           Official Basketball Box 5           Santa Clara vs BYU           11/12/19 7:00 pm at P           Santa Clara 74 • 10-8, F           # Player	1st 32 42 -01:11 SMC by 11. Gan Score rovo 2-2	2nd Tr 34 ( 46 8 726 2nd-0 726 2nd-0 re Gar , Utah, Total FG-FGA	otal         56           38         38           11:59,         36           od for 03:0         30           me Tota         Marrio           3-Ptr         FG-FGA	3. als Fi tt Cento	Rel Off	SMC Stat	i <b>sti</b> Js	Paint 24 44 S L	TP	O C 5 ed - 4 ange	thanc 14 2 4 tim d - 6	e Br es. times	eak 0 8	20 21
ttendance: 3500 Score by periods Sigham Young Saint Mary's (CA) ast FG - BYU 2nd-00:23, SMC 2nd- argest lead - BYU by 2 1st-15:54, YU led for 02:16. SMC led for 34:4 Difficial Basketball Box 25 Santa Clara vs BYU D1/12/19 7:00 pm at P Santa Clara 74 • 10-8, FF Player 3 Josip Vrankic	1st 32 42 -01:11. SMC by 41. Gan Score rovo 2-2	2nd T 34 ( 46 8 26 2nd-0 ne was tie 2 Gan , Utah, Total FG-FGA 5-12	otal         56           56         38           31:59.         56           36 for 03:0         30           me Tota         Marrio           3-Ptr         FG-FGA           FG-FGA         2-4	3. als Fi tt Cento FT-FTA 4-7	Rel Off 2	BYU SMC	isti ds Tot 10	Paint 24 44 S L CCS	TP	O C 5 ed - 4 ange	14 2 4 tim d - 6	e Br es. times Blk 0	stl	20 21 <u>Min</u> 34
ttendance: 3500 Score by periods sirigham Young Saint Mary's (CA) ast FG - BYU 2nd-00:23, SMC 2nd- argest lead - BYU by 2 1st-15:54, YU led for 02:16. SMC led for 34:4 Difficial Basketball Box 5 Santa Clara vs BYU 1)/12/19 7:00 pm at P Santa Clara 74 • 10-8, # Player .3 Josip Vrankic 22 Josh Martin	1st 32 42 -01:11. SMC by 41. Gan rovo 2-2	2nd To 34 ( 46 8 76 2nd-0 76 2nd-0 76 2nd-0 8 76 2nd-0 8 76 2nd-0 8 7 7 7 7 7 7 7 7 7 7 7 7 7	otal         56           56         38           11:59.         56           ad for 03:0         30           Marrio         3-Ptr           FG-FGA         2-4           2-2         2-2	3. als Fi tt Cento FT-FTA 4-7 0-0	Ret Off 2 0	BYU SMC	isti Is Tot 10 3	Paint 24 44 S L CS	TP 16 8	ed - 4 ange	14 14 2 4 tim d - 6 TO 4 1	e Br es. times Blk 0 0	Stl 0 0 0	20 21 Min 34 23
ttendance: 3500 Score by periods Sigham Young Saint Mary's (CA) ast FG - BYU 2nd-00:23, SMC 2nd- argest lead - BYU by 2 1at-15:54,  YU led for 02:16. SMC led for 34:4 Official Basketball Box 5 Santa Clara vs BYU 11/12/19 7:00 pm at P Santa Clara 74 • 10-8,  Player 3 Josip Vrankic 2 Josh Martin 0 Guglielmo Caruso	1st 32 42 -01:11. SSC by 41. Gam rovo 2-2 f f	<b>2nd Td</b> <b>34 (</b> <b>46 8</b> <b>26</b> 2nd-0 ne was tie <b>26  Gau</b> <b>, Utah</b> , <b>Total</b> <b>FG-FGA</b> <b>5</b> -12 <b>3</b> -3 <b>0</b> -2	Dtal           56           38           11:59,           d for 03:0           me Tota           Marrio           3-Ptr           FG-FGA           2-4           2-2           0-0	3. <b>als Fi</b> <b>tt Cent</b> <b>FT-FTA</b> <b>4-7</b> 0-0 0-0	Rel Off 2 0 2	BYU SMC	isti ^{ds} Tot 10 3 2	Paint 24 44 S L CS PF 4 4 2	TP TP T6 8 0	ed - 4 ange	TO TO TO 14 2 4 time d - 6	e Br es. times Blk 0 0	Stl 0 0 0 0 0 0	20 21 Min 34 23 9
ttendance: 3500 Score by periods Sigham Young Saint Mary's (CA) Saint Mary's (CA) ast FG - BYU 2nd-00:23, SMC 2nd- argest lead - BYU by 2 1st-15:54, YU led for 02:16. SMC led for 34:4 Difficial Basketball Box 2 Santa Clara vs BYU b)1/12/19 7:00 pm at P Santa Clara 74 • 10-8, ## Player	1st 32 42 -01:11. SSC by 41. Gam rovo 2-2 f f f g	2nd Ta 34 ( 46 8 7 26 2nd-0 ne was tie 7 26 2nd-0 ne was tie 7 26 2nd-0 16 8 7 26 2nd-0 16 8 16 9 16 9	otal         56           58         38           11:59.         56           ad for 03:0         30           me Tota         Marrio           3-Ptr         FG-FGA           2-4         2-2           0-0         3-6	3. <b>FT-FTA</b> <b>FT-FTA</b> 4-7 0-0 0-0 3-3	Ret Off 2 0 2 0	BYU SMC	isti Is 10 3 2 2	Paint 24 44 S L CCS	TP 16 8 0 20	0 C 6 ed - 4 ange A 1 2 0 5	TO TO TO 2 TO 4 1 0 2	e Br es. times 0 0 1 0	Stl 0 0 0 0 0 0 1	20 21 Min 34 23 9 39
ttendance: 3500           Score by periods           singham Young           saint Mary's (CA)           saint Mary's (CA)           saint Mary's (CA)           sate Ke - BYU 2nd-00:23, 154, 165, 204           argest taid APU by 2, 134, 154, 204           bfficial Basketball Box 5           Stanta Clara vs BYU           11/12/19 7:00 pm at P           Santa Clara 74 • 10-8, 144           ## Player           :3 Josip Vrankic           :2 Josh Martin           :0 Guglielmo Caruso           :1 Trey Wertz           :2 Tahj Eaddy	1st 32 42 -01:11. SSC by 41. Gam rovo 2-2 f f	2nd To 34 ( 46 8 7 26 2nd-0 ne was tie 7 26 2nd-0 10 2nd-0	11:59. dd for 03:0 me Tota Marrio 3-Ptr FG-FGA 2-4 2-2 0-0 3-6 1-6	3. <b>als Fi</b> <b>tt Cent</b> <b>FT-FTA</b> <b>4-7</b> 0-0 0-0	Ret Off 2 0 2 0 0	BYU SMC	ds Tot 10 3 2 2 3	Paint 24 44 S L CCS PF 4 4 2 4 2	TP 16 8 0 20 10	A 1 2 0 5 4	TO 4 10 14 2 4 4 10 2 1	Blk Blk 0 0 1 0 0	Stl 0 0 0 0 0 0 1 0	20 21 Min 34 23 9 39 38
tttendance: 3500 Score by periods Sigham Young Saint Mary's (CA) ast FG - BYU 2nd-00:23, SMC 2nd- argest lead - BYU by 2 1st-15:54, TU led for 02:16. SMC led for 34:4 Difficial Basketball Box 5 Santa Clara vs BYU D1/12/19 7:00 pm at P Santa Clara 74 • 10-8, Player I3 Josip Vrankic Josh Martin Guglielmo Caruso Da Guglielmo Caruso Da Trey Wertz Tah jEaddy Ja Henrik Jadersten	1st 32 42 -01:11. SSC by 41. Gam rovo 2-2 f f f g	2nd Ta 34 ( 46 8 7 26 2nd-0 ne was tie 2 Gar , Utah, Total FG-FGA 5-12 3-3 0-2 7-13 2-12 1-3	otal         56           58         38           11:59.         56           ad for 03:0         30           me Tota         Marrio           3-Ptr         FG-FGA           2-4         2-2           0-0         3-6	3. <b>FT-FTA</b> <b>FT-FTA</b> 4-7 0-0 0-0 3-3 5-7	Ret Off 2 0 2 0 0 0 0	BYU SMC	isti Tot 10 3 2 3 3	Paint 24 44 S L CS PF 4 4 2 4 2 4	TP 16 80 20 10 3	A A 1 2 0 5 4 0	TO 14 2 4 tim d - 6 1 0 2 1 0	Blk 0 0 1 0 0 0	Stl 0 0 0 0 0 0 0 1 0 0 0	20 21 Min 34 23 9 39 38 23
tttendance: 3500           Score by periods           Sigham Young           Saint Mary's (CA)           ast FG - BYU 2nd-00:23, SMC 2nd- argest lead - BYU by 21st-15:54, YU led for 02:16. SMC led for 34:4           Official Basketball Box S Santa Clara vs BYU b1/12/19 7:00 pm at P           Santa Clara 74 • 10-8, ## Player           13 Josip Vrankic           22 Josh Martin           03 Guglielmo Caruso 10 Trey Wertz           10 Trey Wertz           12 Horik Jadersten 14 Keshawn Justice	1st 32 42 -01:11. SSC by 41. Gam rovo 2-2 f f f g	2nd To 34 ( 46 8 7 26 2nd-0 ne was tie 7 26 2nd-0 10 2nd-0	otal         56           58         38           11:59.         36           11:59.         36           Marrio         3-Ptr           FG-FGA         2-4           2-2         0-0           3-6         1-6           0-2         2-2	3. als Fi tt Cento 4-7 0-0 0-0 3-3 5-7 1-2	Ret Off 2 0 2 0 0	BYU SMC	ds Tot 10 3 2 3 3 1	Paint 24 44 S L CCS PF 4 4 2 4 2	TP 16 8 0 20 10 3 17	A 1 2 0 5 4	TO 4 10 14 2 4 4 10 2 1	Blk Blk 0 0 1 0 0	Stl 0 0 0 0 0 0 0 0 0 0 0 0 0 0 0 0 0	20 21 Min 34 23 9 39 38
ttendance: 3500 Score by periods Sigham Young Saint Mary's (CA) Sast FG - BYU 2nd-00:23, SMC 2nd argest lead - BYU by 2 1st-15:54, Ul led for 02:16. SMC led for 34:4 Official Basketball Box S Santa Clara vs BYU 11/12/19 7:00 pm at P Santa Clara 74 • 10-8, Player 3 Josip Vrankic 2 Josh Martin 0 Guglielmo Caruso 11 Trey Wertz 2 Tahj Eaddy 13 Henrik Jadersten 4 Keshawn Justice 3 Zeke Richards	1st 32 42 -01:11. SSC by 41. Gam rovo 2-2 f f f g	2nd         Tr.           34         46         8           46         2         2           7 26 2md-0         8         8           7 26 2md-0         8         8           7 26 2md-0         9         7           7 20         7-13         0-2           7-13         2-12         1-3           5-6         6         6	otal         otal           56         38           38         38           11:59.         50 or 03:0           me Tota         Marrio           3-Ptr         FG-FGA           2-4         2-2           0-0         3-6           1-6         0-2           3-4	3. <b>FT-FTA</b> <b>FT-FTA</b> <b>4-7</b> 0-0 0-0 3-3 5-7 1-2 4-4	Ret Off 2 0 2 0 0 0 0 0 0	BYU SMC	isti Tot 10 3 2 3 3	Paint 24 44 5 L CS PF 4 4 2 4 2 4 2	TP 16 80 20 10 3	A 1 2 0 5 4 0 1	TO 4 time d - 6 TO 4 1 0 2 1 0 1	Blk 0 0 0 0 0 0 0 0 0 0 0 0 0 0 0 0 0 0	Stl 0 0 0 0 0 0 1 0 0 0 0	20 21 Min 34 23 9 9 39 39 38 23 26
ttendance: 3500           Score by periods           singham Young           saint Mary's (CA)           ast FG - BYU 2nd-00:23, SMC 2nd- argest lead - BYU by 21st-15:54, YU led for 02:16. SMC led for 34:4           Official Basketball Box S ianta Clara vs BYU bi/12/19 7:00 pm at P           Scanta Clara 74 • 10-8, get Player           13 Josip Vrankic           12 Josh Martin           0G Giglielmo Caruso 10 Trey Wertz           12 Tahj Eaddy           13 Henrik Jadersten           4 Keshawn Justice	1st 32 42 -01:11. SSC by 41. Gam rovo 2-2 f f f g	2nd Tr 34 ( 46 8 76 26 2nd-0 ne was tie c Gar , Utah, Total FG-FGA 5-12 3-3 0-2 7-13 2-12 1-3 5-6 0-0	otal         otal           56         38           38         38           11:59.         dof of 03:0           me Tota         Marrio           3-Ptr         FG-FGA           2-4         2-2           0-0         3-6           1-2         3-4           0-0         0	3. <b>FT-FTA</b> <b>FT-FTA</b> <b>4-7</b> 0-0 0-0 3-3 5-7 1-2 4-4 0-0	Ret Off 2 0 2 0 0 0 0 0 1 1	BYU SMC Stati	ds Tot 10 3 2 3 1 1 1 1	Paint 24 44 5 L CS PF 4 4 2 4 2 4 2	TP 16 8 0 20 10 3 17	A 1 2 0 5 4 0 1 0 1 0	TO 4 time d - 6 TO 4 1 0 2 1 0 1	Blk 0 0 0 0 0 0 0 0 0 0 0 0 0 0 0 0 0 0	stl 0 8 0 0 0 0 0 0 0 0 0 0 0 0 0 0 0 0 0	20 21 Min 34 23 9 39 38 23 26 8
ttendance: 3500 Score by periods Singham Young Saint Mary's (CA) Sast FG - BYU 2nd-00:23, SMC 2nd- argest lead - BYU by 2 1st-15:54, YU led for 02:16. SMC led for 34:4 Pofficial Basketball Box 25 Santa Clara vs BYU D1/12/19 7:00 pm at P Santa Clara 74 • 10-8, Player 3 Josip Vrankic 2 Josh Martin 90 Guglielmo Caruso 91 Trey Wertz 92 Tahj Eaddy 93 Henrik Jadersten 4 Keshawn Justice 93 Zeke Richards Team Totals FG % 1st Half: 12-25 48.0%	1st         32           32         42           42         -0:11           SSC protocol         -0:11	2nd         Tr           34         (4)         (4)           4         (4)         (4)           4         (4)         (4)           (2)         (2)         (2)           (2)         (2)         (4)           (2)         (2)         (4)           (2)         (2)         (2)           (2)         (2)         (2)           (2)         (2)         (2)           (2)         (2)         (2)           (2)         (2)         (2)           (2)         (2)         (2)           (2)         (2)         (2)           (2)         (2)         (2)           (2)         (2)         (2)           (2)         (2)         (2)           (2)         (2)         (2)           (2)         (2)         (2)           (2)         (2)         (2)           (3)         (2)         (2)           (3)         (2)         (2)           (3)         (2)         (2)           (3)         (2)         (2)           (3)         (2)         (2)	otal         otal           56         38           38         38           11:59.         50 or 03:0           me Tota         Marrio           3-Ptr         FG-FGA           2-4         2-2           0-0         3-6           1-6         0-2           3-4	3. <b>FT-FTA</b> <b>4-7</b> 0-0 0-0 3-3 5-7 1-2 4-4 0-0 17-23 % Gar	Ret Off 2 0 2 0 0 0 0 0 1 1	BYU SMC Stat 0 0 20 3-51 1-24	ds Tot 10 3 2 2 3 1 1 1 1 26 45 45	Paint 24 44 5 L CS CS PF 4 4 2 4 2 4 2 2 2 4 1% .8%	TP 16 8 9 10 10 3 17 0	A 1 2 0 5 4 0 1 0 1 0	TO 4 time d - 6 4 1 0 2 1 0 1 0	e Br es. times Blk 0 0 1 0 0 0 0 0 0 0 0 0 0 0	Eak 0 8 5 5 5 5 5 5 5 5 5 5 5 5 5	20 21 Min 34 23 9 39 38 23 26 8
tttendance: 3500           Score by periods           arigham Young           Saint Mary's (CA)           ast FG - BYU 2nd-00:23, SMC 2nd- argest lead - BYU by 2 1st-15:54, YU led for 02:16. SMC led for 34:4           Difficial Basketball Box 25           Santa Clara vs BYU           Di/12/19 7:00 pm at P           Santa Clara 74 • 10-8,           *** Player           13 Josip Vrankic           22 Josh Martin           30 Guglelmo Caruso           50 Guglelmo Caruso           51 Trey Wertz           23 Henrik Jadersten           44 Keshawn Justice           23 Zeke Richards           Teals           FG % 1st Half: 12-25 48.0%           FG % 1st Half: 6-10 60.0%           FT % 1st Half: 3-5 60.0%	1st         32           32         42           42         -0:11           SSC protocol         -0:11	2nd         Tr           34         (4)         2           46         2         2           46         2         2           46         2         2           46         2         2           47         3         3           0-2         7-13         3-3           0-2         7-13         5-6           0-0         2         2-12           1-3         5-6         0-0           23-51         1         half: 11           half: 11         1         half: 5	Stall         Stall           38         38           11:59.         df or 03:0           me Tota         Marrio           3-Ptr         FG-FGA           2-2         0-0           3-6         2-2           0-0         3-6           3-4         0-0           11-24         3:-4           -18         77.8	3. <b>FT-FTA</b> <b>4-7</b> 0-0 0-0 3-3 5-7 1-2 4-4 0-0 17-23 % Gar	Ret           Off           2           0           2           0           0           0           0           1           6           ne: 1           ne: 1	BYU SMC Stati Def 8 3 0 2 3 3 1 0 0 20 3 3-51 1-24 7-23	ds Tot 10 3 2 2 3 1 1 1 26 45 73	Paint 24 44 5 L CS CS PF 4 4 2 4 2 4 2 2 2 4 1% .8%	TP 16 8 9 10 10 3 17 0	A 1 2 0 5 4 0 1 0 1 0	TO 4 time d - 6 4 1 0 2 1 0 1 0	e Br es. times Blk 0 0 1 0 0 0 0 0 0 0 0 0 0 0	Eak 0 8 5 5 5 5 5 5 5 5 5 5 5 5 5	20 21 Min 34 23 9 39 38 23 26 8 200 Deadbale
tttendance: 3500           Score by periods           Sigham Young           Saint Mary's (CA)           ast FG - BYU 2nd-00:23, SMC 2nd- argest lead - BYU by 2 lat-15:54, YU led for 02:16. SMC led for 34:4           Official Basketball Box 5           Sainta Clara vs BYU           11/12/19 7:00 pm at P           Santa Clara 74 • 10-8, ** Player           33 Josip Vrankic           22 Josh Martin           10 Guglielmo Caruso           11 Trey Wertz           22 Tahj Eaddy           23 Zeke Richards           Team           Totals           FG %1 st Half: 12-25 48.0%           FG %1 st Half: 3-5 60.0%           BYU 80 • 11-8, 3-1	1st         32           42         -01:11.           5MC by         by           41. Gam         Gam           70YO         2-2           f         f           f         g           g         g           g         g           6         2nd           6         2nd           6         2nd	2nd         Tr           34         4         4           46         2         2           46         2         2         2           7         2         3         3         2           7         13         3         2         2         7           7         13         5         6         0         0         0           23         5         6         0         0         0         0         0         0         0         0         0         0         0         0         0         0         0         0         0         0         0         0         0         0         0         0         0         0         0         0         0         0         0         0         0         0         0         0         0         0         0         0         0         0         0         0         0         0         0         0         0         0         0         0         0         0         0         0         0         0         0         0         0         0         0         0         0         0	atai         atai           366         38           11:59.         dfor 03:0           me Tota         Amrrio           3-Ptr         FG-FGA           2-4         2-2           0-0         3-6           1-6         0-2           3-4         3-5           11-24         35.5           3-Ptr         3-Ptr	3. <b>FT-FTA</b> <b>4-7</b> 0-0 3-3 5-7 1-2 4-4 0-0 17-23 %6 Gar %6 Gar	Ret Off 2 0 2 0 0 0 0 0 0 0 1 1 6 ne: 2 ne: 1 ne: 1 Ret	BYU SMC Stati 0 0 20 3 3 1 0 20 3 3 1 20 3 3 1 20 3 3 5 1 1-24 7-23 500000	isti Tot 10 3 2 3 1 1 1 1 2 6 45 73 ds	Paint 24 44 S L CS CS PF 4 4 2 4 2 4 2 2 4 2 2 4 1% .8% .9%	TP 16 8 0 10 10 3 17 0 74	A 1 2 0 5 4 0 1 0 13	TO 4 time d - 6 14 4 time d - 6 4 1 0 2 1 0 1 0 1 0 9	e Br es. times Blk 0 0 1 0 0 0 1 1 0 0 1	stl 0 8 5 1 0 0 0 0 0 0 1 0 0 0 0 1 0 0 0 0 1 0 0 0 0 0 0 0 0 0 0 0 0 0 0 0 0 0 0 0 0	20 21 Min 34 23 26 8 200 200 200 200 200 200 200 20 21 20 21 20 21 20 21 21 21 21 21 21 21 21 21 21 21 21 21
ttendance: 3500  Core by periods  Frigham Young  Saint Mary's (CA)  ast FG - BYU 2nd-00:23, SMC 2nd- argest lead - BYU by 2 1st-15:54,  TU led for 02:16. SMC led for 34:4  Difficial Basketball Box S  anta Clara vs BYU  D1/12/19 7:00 pm at P  Santa Clara vs BYU  D1/12/19 7:00 pm at P  Santa Clara 74 • 10-8,  Player  Josh Martin  Guglielmo Caruso  Trey Wertz  Tahj Eaddy  S Henrik Jadersten  Keshawn Justice  J Zeke Richards  Team  Totals  FG % 1st Half: 12-25 48.0%  Ff % 1st Half: 6-10 60.0%  Ff % 1st Half: 6-10 60.0%  Ff % 1st Half: 6-10 60.0%  SYU 80 • 11-8, 3-1  Player	1st         32           32         42           -01:11.1         SMC by 34           SSCore         rovo           2-2         f           f         g           g         g           6         2ndd 6           6         2ndd 6	2nd         Tr           34         (4)         (4)           (2)         26-26-26         26-26           (2)         26-27         3-3           (3)         (2)         2-12           (2)         7-13         2-12           (2)         7-13         5-6           (2)         0-2         7-13           (2)         1-3         5-6           (2)         1-3         1-3           (2)         1-13         1-1           (3)         (4)         (1)           (4)         (1)         (1)           (4)         (1)         (1)           (4)         (1)         (1)           (4)         (1)         (1)           (4)         (1)         (1)           (4)         (1)         (1)           (4)         (1)         (1)           (4)         (1)         (1)           (4)         (1)         (1)           (4)         (1)         (1)           (4)         (1)         (1)           (4)         (1)         (1)           (4)         (1)         (1)	stal         stal           56         38           38         38           39         39           39         39           30         30           30         30           30         30           30         30           30         30           30         30           30         30           30         30           30         30           30         30           30         30           30         30           30         30           30         30	3. FT-FTA 4-7 0-0 0-0 3-3 5-7 1-2 4-4 0-0 17-23 3% Gar % Gar FT-FTA	Ret Off 2 0 2 0 0 0 0 0 0 0 1 1 6 ne: 1 ne: 1 Ret Off 0 0 0 0 0 0 0 0 0 0 0 0 0	BYU SMC Stati 0 0 2 3 3 1 0 2 0 2 0 2 0 2 0 2 0 2 0 2 0 2 0 2 0	isti Tot 10 3 2 3 1 1 1 1 26 45 73 45 73 ds Tot	Paint 24 44 5 CCS PF 4 4 2 4 2 2 4 2 2 2 2 4 .1% 8.9% PF	TP iccore ti ead ch 16 8 8 0 20 10 3 17 0 74	A 1 2 0 5 4 0 1 0 13	TO TO TO TO TO	Blk Blk Blk	Stl S S S S S S S S S S S S S S S S S S	20 21 Min 34 23 9 39 32 26 8 200 200 0 200 0 200 4 Min
ttendance: 3500  Core by periods  Figham Young  Salt FG - BYU 2nd-00:23, SMC 2nd  ast FG - BYU 2nd-00:23, SMC 2nd  rigest lead - BYU by 21st-15:54,  Ul led for 02:16. SMC led for 34:4  Fificial Basketball Box 5  Figham Clara vs BYU  1/12/19 7:00 pm at P  Santa Clara 74 • 10-8,  Player  3 Josip Vrankic  2 Josh Martin  0 Guglielmo Caruso  1 Trey Wertz  2 Tahj Eaddy  3 Henrik Jadersten  4 Keshawn Justice  3 Zeke Richards  FG % 1st Half: 12-25 48.0%  FG % 1st Half: 12-25 48.0%  FG % 1st Half: 3-5 60.0%  SYU 80 • 11-8, 3-1  # Player  3 CHILDS, Yoeli	1st           32           42           -01:11.           SSMC by SSMC by 11. Gam           Score           rovo           2-2           f           f           g           g           g           b           2ndb           f           f           f           f           f           f           f           f           f           f           f           g           g           g           g           g           g           g           g           g           g           g           g           g           g           g           g           g           g           g           g           g           g           g           g           g           g           g </td <td>2nd         Tr           34         (4)         2           46         2         26         26           2         26         26         26           a         -         Galactic         26           a         -         Galactic         26           y         Total         FG-FGA         3-3           0-2         7-13         2-6         0-0           23-51         half:         11         14           half:         11         half:         14           Total         FG-FGA         9-17         7</td> <td>stal         stal           3-Ptr         FG-FGA           7-4         2-2           0-0         3-6           0-2         3-6           0-2         3-6           1-2         3-4           0-0         11-24           11-24         3-7.8           7-18         77.8           3-FG-FGA         3-5</td> <td>3. <b>FT-FTA</b> <b>4-7</b> 0-0 0-0 3-3 5-7 1-2 4-4 0-0 17-23 3% Gar <b>FT-FTA</b> <b>6-8</b></td> <td>Ref           Off           2           0           2           0           0           0           0           0           0           0           0           0           0           0           0           0           0           0           0           0           0           0           0</td> <td>500000 500000 500000 500000 500000 500000 500000 500000 500000 500000 500000 500000 500000 500000 500000 500000 500000 500000 500000 500000 500000 500000 500000 500000 500000 500000 500000 500000 500000 500000 500000 500000 500000 500000 500000 500000 500000 500000 500000 500000 500000 500000 500000 500000 500000 500000 500000 500000 500000 500000 500000 500000 500000 500000 500000 500000 500000 500000 500000 500000 500000 5000000 5000000 5000000 5000000 5000000 5000000 5000000 5000000 5000000 50000000 50000000 50000000 50000000 50000000 500000000</td> <td>Istic Tot 10 3 2 2 3 3 1 1 1 26 45 73 45 73 5 Tot 6</td> <td>Paint 24 44 5 CCS PF 4 4 2 2 4 4 2 2 2 2 2 4 4 2 2 2 2 4 1.8% .8.9% PF 3</td> <td>TP TP TP TP TP TP TP TP TP TP</td> <td>A 1 2 0 1 1 0 1 3 4 0 1 1 0 1 3 4 0 1 0 1 3 4 0 1 0 1 0 1 0 1 0 1 0 1 0 1 0 1 0 1 0 1 0 1 0 1 0 1 0 1 0 1 0 1 0 1 0 1 0 1 0 1 0 1 0 1 0 1 0 1 0 1 0 1 0 1 0 1 0 1 0 1 0 1 0 1 0 1 0 1 0 1 0 1 0 1 0 1 0 1 0 1 0 1 0 1 0 1 0 1 0 1 0 1 0 1 0 1 0 1 0 1 0 1 0 1 0 1 0 1 0 1 0 1 0 1 0 1 0 1 0 1 0 1 0 1 0 1 0 1 0 1 0 1 0 1 0 1 0 1 0 1 0 1 0 1 0 1 0 1 0 1 0 1 0 1 0 1 0 1 0 1 0 1 0 1 0 1 0 1 0 1 0 1 0 1 0 1 0 1 0 1 0 1 0 1 0 1 0 1 0 1 0 1 0 1 0 1 0 1 0 1 0 1 0 1 0 1 0 1 0 1 0 1 0 1 1 0 1 1 1 1 1 1 1 1 1 1 1 1 1</td> <td>TO 14 2 4 time d - 6 TO 1 0 2 1 0 2 1 0 0 9 TO 3</td> <td>Blk 0 0 0 0 0 0 0 0 0 0 0 0 0 0 0 0 0 0 0</td> <td>stl Stl 0 0 0 0 0 0 0 0 0 0 0 0 0 0 0 0 0 0 0</td> <td>Min 34 23 9 38 23 26 8 200 4 Min 34</td>	2nd         Tr           34         (4)         2           46         2         26         26           2         26         26         26           a         -         Galactic         26           a         -         Galactic         26           y         Total         FG-FGA         3-3           0-2         7-13         2-6         0-0           23-51         half:         11         14           half:         11         half:         14           Total         FG-FGA         9-17         7	stal         stal           3-Ptr         FG-FGA           7-4         2-2           0-0         3-6           0-2         3-6           0-2         3-6           1-2         3-4           0-0         11-24           11-24         3-7.8           7-18         77.8           3-FG-FGA         3-5	3. <b>FT-FTA</b> <b>4-7</b> 0-0 0-0 3-3 5-7 1-2 4-4 0-0 17-23 3% Gar <b>FT-FTA</b> <b>6-8</b>	Ref           Off           2           0           2           0           0           0           0           0           0           0           0           0           0           0           0           0           0           0           0           0           0           0           0	500000 500000 500000 500000 500000 500000 500000 500000 500000 500000 500000 500000 500000 500000 500000 500000 500000 500000 500000 500000 500000 500000 500000 500000 500000 500000 500000 500000 500000 500000 500000 500000 500000 500000 500000 500000 500000 500000 500000 500000 500000 500000 500000 500000 500000 500000 500000 500000 500000 500000 500000 500000 500000 500000 500000 500000 500000 500000 500000 500000 500000 5000000 5000000 5000000 5000000 5000000 5000000 5000000 5000000 5000000 50000000 50000000 50000000 50000000 50000000 500000000	Istic Tot 10 3 2 2 3 3 1 1 1 26 45 73 45 73 5 Tot 6	Paint 24 44 5 CCS PF 4 4 2 2 4 4 2 2 2 2 2 4 4 2 2 2 2 4 1.8% .8.9% PF 3	TP TP TP TP TP TP TP TP TP TP	A 1 2 0 1 1 0 1 3 4 0 1 1 0 1 3 4 0 1 0 1 3 4 0 1 0 1 0 1 0 1 0 1 0 1 0 1 0 1 0 1 0 1 0 1 0 1 0 1 0 1 0 1 0 1 0 1 0 1 0 1 0 1 0 1 0 1 0 1 0 1 0 1 0 1 0 1 0 1 0 1 0 1 0 1 0 1 0 1 0 1 0 1 0 1 0 1 0 1 0 1 0 1 0 1 0 1 0 1 0 1 0 1 0 1 0 1 0 1 0 1 0 1 0 1 0 1 0 1 0 1 0 1 0 1 0 1 0 1 0 1 0 1 0 1 0 1 0 1 0 1 0 1 0 1 0 1 0 1 0 1 0 1 0 1 0 1 0 1 0 1 0 1 0 1 0 1 0 1 0 1 0 1 0 1 0 1 0 1 0 1 0 1 0 1 0 1 0 1 0 1 0 1 0 1 0 1 0 1 0 1 0 1 0 1 0 1 0 1 0 1 0 1 0 1 0 1 0 1 0 1 0 1 0 1 0 1 1 0 1 1 1 1 1 1 1 1 1 1 1 1 1	TO 14 2 4 time d - 6 TO 1 0 2 1 0 2 1 0 0 9 TO 3	Blk 0 0 0 0 0 0 0 0 0 0 0 0 0 0 0 0 0 0 0	stl Stl 0 0 0 0 0 0 0 0 0 0 0 0 0 0 0 0 0 0 0	Min 34 23 9 38 23 26 8 200 4 Min 34
ttendance: 3500 Score by periods Sigham Young Saint Mary's (CA) ast FG - BYU 2nd-00:23, SMC 2nd- argest lead - BYU by 2 1st-15:54, TU led for 02:16. SMC led for 34:4 Difficial Basketball Box 5 Santa Clara vs BYU D1/12/19 7:00 pm at P Santa Clara vs BYU D1/12/19 7:00 pm at P Santa Clara 74 • 10-8, FF Player 3 Josip Vrankic 2 Josh Martin 0 Guglielmo Caruso 1 Tray Wertz 2 Tray Eaddy 13 Henrik Jadersten 4 Keshawn Justice 13 Zeke Richards Team Totals FG % 1st Half: 12-25 48.0% BFG % 1st Half: 12-25 48.0% B	1st 32 42 -01:11 SMC byd 11. Gan SSCOPE rovo 2-2 f f f g g g g g f f f f f f f f f f f f f	2nd         Tr           34         (4)         4           4         (4)         2           4         (4)         2           4         (4)         2           4         (4)         2           4         (4)         2           4         (4)         2           4         (4)         2           4         (4)         2           4         (4)         2           5         (4)         0-2           7-13         2-12           1-3         5-6           0-0         0-2           23-511         1-3           half:         14           FG-FGA         9-17           Total         FG-FGA           9-17         5-6	atai         atai           38         36           me Totz         atai           Marrio         atai           3-Ptr         FG-FGA           2-4         2-2           2-4         2-2           3-6         1-6           11-24         3-6           2-26         42.2           3-0         0           3-Ptr         FG-FGA           3-Ptr         FG-FGA           3-Ptr         G-FGA           3-Ptr         G-FGA	3. <b>FT-FTA</b> <b>4-7</b> 0-0 3-3 5-7 1-2 4-4 0-0 17-23 % Gar <b>FT-FTA</b> 6-8 3-4	Ret Off 2 0 2 0 0 0 0 0 0 0 1 1 1 6 Net: 1 1 6 Net: 0 0 0 0 0 0 0 0 0 0 0 0 0	5tati 500000 510000 5100000 5100000 5100000 5100000 5100000 5100000 5100000 5100000 5100000 5100000 5100000 5100000 5100000 51000000 51000000 51000000 510000000 510000000 5100000000 5100000000 51000000000 510000000000	ds Tot 10 3 2 2 3 1 1 1 1 26 45 45 73 ds Tot 6 4	Painta 24 44 5 CCS PF 4 4 2 4 2 2 4 2 2 4 2 2 4 2 2 2 4 1% .8% .9% PF 5	TP TP 16 6 6 7 17 16 8 0 20 10 10 3 17 0 74 TP 27 13	A 1 2 0 5 4 0 1 1 3 A 0 1 1 1 1 1 1 1 1 1 1 1 1 1	TO 14 2 4 time d - 6 TO 4 1 0 2 1 0 1 0 9 9 TO 3 3 3	Blk 0 0 0 1 0 0 0 0 0 0 0 0 0 0 0 0 0 0 0	Stl 0 0 0 0 0 0 0 0 0 0 0 0 0 0 0 0 0 0 0	20 21 Min 34 23 9 39 38 23 26 6 8 200 200 200 20 4 4 Min 4 20 20 21
ttendance: 3500           Score by periods           Sigham Young           Saint Mary's (CA)           saint Clara vs BYU           1/1/12/19 7:00 pm at P           Santa Clara vs BYU           1/1/12/19 7:00 pm at P           Santa Clara 74 • 10-8, r           ** Player           :3 Josip Vrankic           :2 Josh Martin           :0 Guglielmo Caruso           :1 Trey Wertz           :2 Tahj Eaddy           :3 Henrik Jadersten           :4 Keshawn Justice           :3 Zeke Richards           Team           Totals           FG % 1st Half: 12-25 48.0%           SPG % 1st Half: 2-5 48.0%           SPG % 1st Half: 3-5 60.0%           SPG % 1st Half: 3-5 60.0%           SPW 80 • 11-8, 3-1           ** Player           :3 CHILDS, Yoeli           :4 CANNON, MCKay	1st         32           32         42           -01:11.1         SMC by 34           SSMC by 341. Gam         Gam           rovo         2-2           f         f           g         g           6         2ndd 6           6         2ndd 6           f         f           g         g	2nd         Tr           34         (4)         4           46         4         4           46         4         4           46         4         4           46         4         4           46         4         4           46         4         4           46         4         4           46         4         4           46         4         4           46         4         4           46         4         4           46         4         4           47         5-6         0-0           23-51         1         14           1         14         16           1         14         16           1         14         16           1         14         17           5-6         0-17         5-6           0-17         5-6         1-2	stal         stal           366         38           11:59.         df or 03:0           me Tota         Marrio           3-Ptr         FG-FGA           72-4         2-2           0-0         3-6           0-2         3-4           0-0         3-6           11-24         35.2           13-Ptr         FG-FGA           3-Ptr         FG-FGA           3-5         0-0	3. FT-FTA 4-7 0-0 0-0 3-3 5-7 1-22 3% Gar FT-FTA 6-8 3-4 0-2	Ret Off 2 0 0 0 0 0 0 0 0 0 1 1 6 0 0 0 1 1 0 0 1 1 0 0 0 0 0 0 0 0 0 0 0 0 0	Stati Stati Stati Stati Stati Stati Stati Stati Stati Stati Stati Stati Stati Stati Stati Stati Stati Stati Stati Stati Stati Stati Stati Stati Stati Stati Stati Stati Stati Stati Stati Stati Stati Stati Stati Stati Stati Stati Stati Stati Stati Stati Stati Stati Stati Stati Stati Stati Stati Stati Stati Stati Stati Stati Stati Stati Stati Stati Stati Stati Stati Stati Stati Stati Stati Stati Stati Stati Stati Stati Stati Stati Stati Stati Stati Stati Stati Stati Stati Stati Stati Stati Stati Stati Stati Stati Stati Stati Stati Stati Stati Stati Stati Stati Stati Stati Stati Stati Stati Stati Stati Stati Stati Stati Stati Stati Stati Stati Stati Stati Stati Stati Stati Stati Stati Stati Stati Stati Stati Stati Stati Stati Stati Stati Stati Stati Stati Stati Stati Stati Stati Stati Stati Stati Stati Stati Stati Stati Stati Stati Stati Stati Stati Stati Stati Stati Stati Stati Stati Stati Stati Stati Stati Stati Stati Stati Stati Stati Stati Stati Stati Stati Stati Stati Stati Stati Stati Stati Stati Stati Stati Stati Stati Stati Stati Stati Stati Stati Stati Stati Stati Stati Stati Stati Stati Stati Stati Stati Stati Stati Stati Stati Stati Stati Stati Stati Stati Stati Stati Stati Stati Stati Stati Stati Stati Stati Stati Stati Stati Stati Stati Stati Stati Stati Stati Stati Stati Stati Stati Stati Stati Stati Stati Stati Stati Stati Stati Stati Stati Stati Stati Stati Stati Stati Stati Stati Stati Stati Stati Stati Stati Stati Stati Stati Stati Stati Stati Stati Stati Stati Stati Stati Stati Stati Stati Stati Stati Stati Stati Stati Stati Stati Stati Stati Stati Stati Stati Stati Stati Stati Stati Stati Stati Stati Stati Stati Stati Stati Stati Stati Stati Stati Stati Stati Stati Stati Stati Stati Stati Stati Stati Stati St	ds Tot 10 3 2 3 1 1 1 2 3 3 1 1 1 2 3 3 1 1 1 2 3 3 1 1 1 2 3 3 1 1 1 2 3 3 1 1 1 2 3 3 1 1 1 2 3 3 1 1 1 2 3 3 1 1 1 2 3 3 1 1 1 2 3 3 1 1 1 2 3 3 1 1 1 2 3 3 1 1 1 1 2 3 3 1 1 1 1 1 1 1 1 1 1 1 1 1	Painta 24 24 44 5 L Cs Cs Cs Cs Cs Cs Cs Cs Cs Cs Cs Cs Cs	TP 16 80 10 17 16 8 0 10 3 17 0 0 10 3 17 74 74	A A A A A 0 13 A 0 13	TO TO TO TO TO TO TO TO TO TO	Blk 0 0 0 1 0 0 0 1 0 0 0 0 0 0 0 0 0 0 0	stl Stl 0 0 0 0 0 0 0 0 0 0 0 0 0 0 0 0 0 0 0	20 21 Min 34 23 39 39 39 39 38 23 26 8 200 0 beadbal 4 Min 34 20 0 22
tttendance: 3500           Score by periods           Sigham Young           Saint Mary's (CA)           ast FG - BYU 2nd-00:23, SMC 2nd- argest lead - BYU by 2 lat-15:54, To lead or 22:16. SMC lead for 34:4           Official Basketball Box 5           Sainta Clara vs BYU           D1/12/19 7:00 pm at P           Santa Clara vs BYU           D1/12/19 7:00 pm at P           Santa Clara vs BYU           D1/12/19 7:00 pm at P           Santa Clara 74 • 10-8, Payer           I3 Josip Vrankic           22 Josh Martin           06 Guglielmo Caruso           D1 Trey Wertz           20 Tahj Eaddy           21 Tahj Eaddy           23 Zeke Richards           Team           Totals           FG % 1st Half: 12-25 48.0%           BYU 80 • 11-8, 3-1           ## Player           23 CHEILDS, Yoeli           24 CANNON, MCKay           25 HAUSS, TJ	1st         1st           32         42           -01:11         SMC by by and the second	2nd         Tr          34         (4)         2           46         2         26 2 and-0.0           a         -         Galacian           a         -         Galacian           b         -         Galacian           y         26 2 and-0.0         Galacian           a         -         Galacian           y         26 2 - Galacian         Galacian           y         26 - Galacian         Galacian           y         26 - Galacian         Galacian           y         26 - Galacian         Galacian           y         27 - 13         S - 6           0         0         0         0           23 - 51         half: 11         half: 11           half: 11         half: 11         half: 11           half: 11         Half: 11         Half: 11           Yotal         -9 - 17         5 - 6           1 - 2         4 - 9         - 2	atai         atai           38         36           Marrio         atai           3-Ptr         FG-FGA           2-4         2-2           0-0         3-6           0-2         3-4           3-6         0-0           11-24         35.5           3-Ptr         FG-FGA           3-Ptr         3-5           0-0         1-2           3-5         0-0           12-24         2-2	3. <b>FT-FTA</b> <b>4-7</b> 0-0 3-3 5-7 1-2 4-4 0-0 17-23 % Gar <b>FT-FTA</b> 6-8 3-4	Ret Off 2 0 2 0 0 0 0 0 0 0 0 1 1 6 ne: 2 ne: 1 Ret Off 0 1 1 0 1 0 1 0 1 0 0 0 0 0 0 0 0 0 0 0 0 0	Stati Sound Def 8 3 0 20 3-51 1-24 7-23 0 0 0 0 0 20 3-51 1-24 5 0 0 0 0 0 0 0 0 0 0 0 0 0	isti Tot 10 3 2 2 3 1 1 1 2 6 4 5 5	Paintaina 244 44 5 L CS CS PF 4 4 4 2 2 4 2 2 2 2 2 2 4 8% 8% 9% PF 3 5 2 2	TP 16 8 0 20 10 74 TP 27 13 3 16	A 1 2 0 5 4 0 1 0 1 3 1 3 8	TO 14 2 4 time d - 6 TO 4 1 0 2 1 0 2 1 0 2 1 0 3 3 1 1 1	Blk 0 0 0 1 0 0 0 0 0 0 0 0 0 0 0 0 0 0 0	stl Stl 0 0 0 0 0 0 0 0 0 0 0 0 0 0 0 0 0 0 0	20 21 Min 34 23 9 39 38 8 200 200 9 eeddball 4 Min 34 200 9 4 8 8 203 20 20 21
33         Josip Vrankic           22         Josip Martin           30         Guglielmo Caruso           31         Trey Wertz           32         Tahj Eaddy           33         Henrik Jadersten           44         Keshawn Justice           32         Zeke Eichards           Team         Totals           FG % 1st Half:         12-25         48.0%           3FG % 1st Half:         12-25         60.0%           BTU 80 • 11-8, 3-1         ##         Player           32         CHILDS, Yoeli         41           44         WORTHINGTON, Luke         1000000000000000000000000000000000000	1st         32           32         42           -01:11.1         SMC by 34           SSMC by 341. Gam         Gam           rovo         2-2           f         f           g         g           6         2ndd 6           6         2ndd 6           f         f           g         g	2nd         Tr           34         (4)         4           46         4         4           46         4         4           46         4         4           46         4         4           46         4         4           46         4         4           46         4         4           46         4         4           46         4         4           46         4         4           46         4         4           46         4         4           47         5-6         0-0           23-51         1         14           1         14         16           1         14         16           1         14         16           1         14         17           5-6         0-17         5-6           0-17         5-6         1-2	stal         stal           366         38           11:59.         df or 03:0           me Tota         Marrio           3-Ptr         FG-FGA           72-4         2-2           0-0         3-6           0-2         3-4           0-0         3-6           11-24         35.2           13-Ptr         FG-FGA           3-Ptr         FG-FGA           3-5         0-0	3. <b>FT-FTA</b> <b>4-7</b> 0-0 0-0 3-3 5-7 1-2 4-4 0-0 17-23 3% Gar <b>FT-FTA</b> <b>Gar</b> <b>Gar</b> <b>Gar</b> <b>Gar</b> <b>Gar</b> <b>Gar</b> <b>Gar</b> <b>Gar</b> <b>Gar</b> <b>Gar</b> <b>Gar</b> <b>Gar</b> <b>Gar</b> <b>Gar</b> <b>Gar</b> <b>Gar</b> <b>Gar</b> <b>Gar</b> <b>Gar</b> <b>Gar</b> <b>Gar</b> <b>Gar</b> <b>Gar</b> <b>Gar</b> <b>Gar</b> <b>Gar</b> <b>Gar</b> <b>Gar</b> <b>Gar</b> <b>Gar</b> <b>Gar</b> <b>Gar</b> <b>Gar</b> <b>Gar</b> <b>Gar</b> <b>Gar</b> <b>Gar</b> <b>Gar</b> <b>Gar</b> <b>Gar</b> <b>Gar</b> <b>Gar</b> <b>Gar</b> <b>Gar</b> <b>Gar</b> <b>Gar</b> <b>Gar</b> <b>Gar</b> <b>Gar</b> <b>Gar</b> <b>Gar</b> <b>Gar</b> <b>Gar</b> <b>Gar</b> <b>Gar</b> <b>Gar</b> <b>Gar</b> <b>Gar</b> <b>Gar</b> <b>Gar</b> <b>Gar</b> <b>Gar</b> <b>Gar</b> <b>Gar</b> <b>Gar</b> <b>Gar</b> <b>Gar</b> <b>Gar</b> <b>Gar</b> <b>Gar</b> <b>Gar</b> <b>Gar</b> <b>Gar</b> <b>Gar</b> <b>Gar</b> <b>Gar</b> <b>Gar</b> <b>Gar</b> <b>Gar</b> <b>Gar</b> <b>Gar</b> <b>Gar</b> <b>Gar</b> <b>Gar</b> <b>Gar</b> <b>Gar</b> <b>Gar</b> <b>Gar</b> <b>Gar</b> <b>Gar</b> <b>Gar</b> <b>Gar</b> <b>Gar</b> <b>Gar</b> <b>Gar</b> <b>Gar</b> <b>Gar</b> <b>Gar</b> <b>Gar</b> <b>Gar</b> <b>Gar</b> <b>Gar</b> <b>Gar</b> <b>Gar</b> <b>Gar</b> <b>Gar</b> <b>Gar</b> <b>Gar</b> <b>Gar</b> <b>Gar</b> <b>Gar</b> <b>Gar</b> <b>Gar</b> <b>Gar</b> <b>Gar</b> <b>Gar</b> <b>Gar</b> <b>Gar</b> <b>Gar</b> <b>Gar</b> <b>Gar</b> <b>Gar</b> <b>Gar</b> <b>Gar</b> <b>Gar</b> <b>Gar</b> <b>Gar</b> <b>Gar</b> <b>Gar</b> <b>Gar</b> <b>Gar</b> <b>Gar</b> <b>Gar</b> <b>Gar</b> <b>Gar</b> <b>Gar</b> <b>Gar</b> <b>Gar</b> <b>Gar</b> <b>Gar</b> <b>Gar</b> <b>Gar</b> <b>Gar</b> <b>Gar</b> <b>Gar</b> <b>Gar</b> <b>Gar</b> <b>Gar</b> <b>Gar</b> <b>Gar</b> <b>Gar</b> <b>Gar</b> <b>Gar</b> <b>Gar</b> <b>Gar</b> <b>Gar</b> <b>Gar</b> <b>Gar</b> <b>Gar</b> <b>Gar</b> <b>Gar</b> <b>Gar</b> <b>Gar</b> <b>Gar</b> <b>Gar</b> <b>Gar</b> <b>Gar</b> <b>Gar</b> <b>Gar</b> <b>Gar</b> <b>Gar</b> <b>Gar</b> <b>Gar</b> <b>Gar</b> <b>Gar</b> <b>Gar</b> <b>Gar</b> <b>Gar</b> <b>Gar</b> <b>Gar</b> <b>Gar</b> <b>Gar</b> <b>Gar</b> <b>Gar</b> <b>Gar</b> <b>Gar</b> <b>Gar</b> <b>Gar</b> <b>Gar</b> <b>Gar</b> <b>Gar</b> <b>Gar</b> <b>Gar</b> <b>Gar</b> <b>Gar</b> <b>Gar</b> <b>Gar</b> <b>Gar</b> <b>Gar</b> <b>Gar</b> <b>Gar</b> <b>Gar</b> <b>Gar</b> <b>Gar</b> <b>Gar</b> <b>Gar</b> <b>Gar</b> <b>Gar</b> <b>Gar</b> <b>G</b> <b>G</b> <b>G</b> <b>G</b> <b>G</b> <b>G</b> <b>G</b> <b>G</b>	Ret Off 2 0 0 0 0 0 0 0 0 0 1 1 6 0 0 0 1 1 0 0 1 1 0 0 0 0 0 0 0 0 0 0 0 0 0	Stati Stati Stati Stati Stati Stati Stati Stati Stati Stati Stati Stati Stati Stati Stati Stati Stati Stati Stati Stati Stati Stati Stati Stati Stati Stati Stati Stati Stati Stati Stati Stati Stati Stati Stati Stati Stati Stati Stati Stati Stati Stati Stati Stati Stati Stati Stati Stati Stati Stati Stati Stati Stati Stati Stati Stati Stati Stati Stati Stati Stati Stati Stati Stati Stati Stati Stati Stati Stati Stati Stati Stati Stati Stati Stati Stati Stati Stati Stati Stati Stati Stati Stati Stati Stati Stati Stati Stati Stati Stati Stati Stati Stati Stati Stati Stati Stati Stati Stati Stati Stati Stati Stati Stati Stati Stati Stati Stati Stati Stati Stati Stati Stati Stati Stati Stati Stati Stati Stati Stati Stati Stati Stati Stati Stati Stati Stati Stati Stati Stati Stati Stati Stati Stati Stati Stati Stati Stati Stati Stati Stati Stati Stati Stati Stati Stati Stati Stati Stati Stati Stati Stati Stati Stati Stati Stati Stati Stati Stati Stati Stati Stati Stati Stati Stati Stati Stati Stati Stati Stati Stati Stati Stati Stati Stati Stati Stati Stati Stati Stati Stati Stati Stati Stati Stati Stati Stati Stati Stati Stati Stati Stati Stati Stati Stati Stati Stati Stati Stati Stati Stati Stati Stati Stati Stati Stati Stati Stati Stati Stati Stati Stati Stati Stati Stati Stati Stati Stati Stati Stati Stati Stati Stati Stati Stati Stati Stati Stati Stati Stati Stati Stati Stati Stati Stati Stati Stati Stati Stati Stati Stati Stati Stati Stati Stati Stati Stati Stati Stati Stati Stati Stati Stati Stati Stati Stati Stati Stati Stati Stati Stati Stati Stati Stati Stati Stati Stati Stati Stati Stati Stati Stati Stati Stati Stati Stati Stati Stati Stati Stati Stati Stati Stati Stati Stati Stati Stati Stati Stati Stati Stati Stati St	ds Tot 10 3 2 3 1 1 1 2 3 3 1 1 1 2 3 3 1 1 1 2 3 3 1 1 1 2 3 3 1 1 1 2 3 3 1 1 1 2 3 3 1 1 1 2 3 3 1 1 1 2 3 3 1 1 1 2 3 3 1 1 1 2 3 3 1 1 1 2 3 3 1 1 1 2 3 3 1 1 1 1 2 3 3 1 1 1 1 1 1 1 1 1 1 1 1 1	Painta 24 24 44 5 L CS PF 4 4 2 4 2 4 2 2 2 2 2 2 4 1% 8% 9% PF 3 5 2 2 2 2	TP 16 80 10 17 16 8 0 10 3 17 0 0 10 3 17 74 74	A A 1 2 0 5 4 0 1 3 1 3 A 0 1 2 8 4 4	TO TO TO TO TO TO TO TO TO TO	Blk 0 0 0 1 0 0 0 1 0 0 0 0 0 0 0 0 0 0 0	stl Stl 0 0 0 0 0 0 0 0 0 0 0 0 0 0 0 0 0 0 0	20 21 Min 34 23 9 9 9 9 9 9 38 20 20 0 22 0 0 0 20 0 0 20 20 21
state and access 3500         Score by periods         Score by periods         Saint Mary's (CA)         Saint Mary's (CA)         aast FG - BYU Jud-00:23, SMC 2nd argest lead - BYU by 2 1st 15:54, WU led for 02:16. SMC led for 34:4         Official Basketball Box 5         Santa Clara vs BYU         D1/12/19 7:00 pm at P         Santa Clara 74 • 10-8, Player         13 Josip Vrankic         22 Josh Martin         30 Guglielmo Caruso         31 Trey Wertz         32 Tahj Eddy         33 Henrik Jadersten         14 Keshawn Justice         23 Zeke Richards         Team         Totals         FG % 1st Half: 12-25 48.0%         BYU 80 • 11-8, 3-1         ## Player         23 CHILDS, Yoeli         40RTHINGTON, Luke         42 CANNON, McKay         30 HAWS, TJ         44 HARDING, Connor         15 BERGERSEIN, Rylan	1st         1st           32         42           -01:11         SMC by by and the second	2nd         Tr           34         (4)         4           4         (4)         4           4         (4)         4           4         (2)         2           4         (4)         (4)           4         (2)         2           4         (4)         (4)           4         (2)         2           5         (-1)         (-2)           1-3         5-6         (-2)           1-3         5-6         (-2)           1-3         5-6         (-2)           1-3         5-6         (-2)           1-3         5-6         (-2)           1-3         5-6         (-2)           1-3         5-6         (-2)           1-3         5-6         (-2)           1-3         (-2)         (-1)           7-0-0         (-2)         (-1)           7-13         (-2)         (-2)           1-4         (-2)         (-2)           1-2         (-2)         (-2)           1-2         (-2)         (-2)	stal         stal           3-Ptr         FG-FGA           72-4         2-2           2-4         2-2           2-6         2-2           3-6         1-6           11-24         35.5           3-Ptr         FG-FGA           3-6         1-2           3-4         0-0           11-24         35.5           3-Ptr         FG-FGA           3-9         Ptr           FG-FGA         3-5           0-0         1-2           2-4         1-2	3. <b>FT-FTA</b> <b>FT-FTA</b> <b>FT-FTA</b> <b>FT-FTA</b> <b>FT-FTA</b> <b>FT-FTA</b> <b>6</b> -8 <b>3</b> -4 <b>0</b> -0 <b>0</b> -0 <b>17</b> -23 <b>3</b> -3 <b>3</b> -3 <b>5</b> -7 <b>1</b> -2 <b>1</b> -2	Ret Off 2 0 2 0 0 0 0 0 1 1 Ret Off 0 1 1 0 1 1 0 1 1 0 1 1 0 1 0 1 0 0 0 0 0 0 0 0 0 0 0 0 0	Stati Stati Def 8 3 0 2 2 3 1 1 2 0 2 0 2 0 2 0 2 0 2 0 2 0 2 0 2 0	isti Tot 10 3 2 3 1 1 2 4 5 4 5 4	Paintaina 244 44 5 L CS CS PF 4 4 4 2 2 4 2 2 2 2 2 2 4 8% 8% 9% PF 3 5 2 2	TP 16 8 7 17 16 8 0 0 10 3 17 0 74 17 10 3 17 0 74 74 74 74	A 1 2 0 5 4 0 1 0 1 3 1 3 8	TO TO TO TO TO TO TO TO TO TO	Blk Blk 0 0 0 1 0 0 0 0 1 0 0 0 0 0 0 0 0 0 0	Stl 0 0 0 0 0 0 0 0 0 0 0 0 0 0 0 0 0 0 0	20 21 34 34 23 9 39 39 38 23 26 8 200 200 20 20 20 20 20 20 20 20 20 20 2
state and access 3500         Score by periods         Score by periods         Saint Mary's (CA)         sast FG - BYU 2nd-00:23, SMC 2nd, argest lead - BYU by 2 1st-15:54, WU led for 02:16. SMC led for 34:4         Official Basketball Box Stata Clara vs BYU         Difficial Clara vs BYU         Difficial Clara vs BYU         Difficial Basketball Box Stata Clara vs BYU         Difficial Masketball Box Stata Clara vs BYU         Difficial Basketball Box Stata Clara vs BYU         Difficial Masketball Box Stata Clara Stata Clara Stata Clara Stata Clara Stata Clara Stata Clara Stata	1st         1st           32         42           -01:11         SMC by by and the second	2nd         Tr           34         (4)         4           46         4         4           46         4         4           46         4         4           46         4         4           46         4         4           46         4         4           46         4         4           46         4         4           46         4         4           40         4         4           40         4         4           40         5         6           0         2         2           23         5         6           0         0         2           23         5         6           0         0         2           23         5         6           0         0         2           23         5         6           0         0         2           23         5         6           0         1         1           1         1         1           1         1         1 <td>stal         stal           3-Ptr         FG-FGA           2-4         2-2           0-0         3-6           0-2         3-6           0-2         3-4           0-0         3-6           11-24         37.8tr           FG-FGA         3-7.8tr           3-Ptr         FG-FGA           3-7.14         35.7           3-7.6         3-5           0-0         1-2           2-4         1-2           0-1         1-2</td> <td>3. HT-FTA 4-7 0-0 0-0 3-3 5-7 1-2 3³% Gar 17-23 3³% Gar FT-FTA 6-8 3-4 0-2 6-7 4-4 1-2</td> <td>Ret Off 2 0 2 0 0 0 0 0 0 1 1 Ret Off 0 1 1 0 0 1 1 1 0 1 1 1 0 1 1 1 1 1 1 1 1 1 1 1 1 1</td> <td>Stati Stati Stati Stati Stati Stati Stati Stati Stati Stati Stati Stati Stati Stati Stati Stati Stati Stati Stati Stati Stati Stati Stati Stati Stati Stati Stati Stati Stati Stati Stati Stati Stati Stati Stati Stati Stati Stati Stati Stati Stati Stati Stati Stati Stati Stati Stati Stati Stati Stati Stati Stati Stati Stati Stati Stati Stati Stati Stati Stati Stati Stati Stati Stati Stati Stati Stati Stati Stati Stati Stati Stati Stati Stati Stati Stati Stati Stati Stati Stati Stati Stati Stati Stati Stati Stati Stati Stati Stati Stati Stati Stati Stati Stati Stati Stati Stati Stati Stati Stati Stati Stati Stati Stati Stati Stati Stati Stati Stati Stati Stati Stati Stati Stati Stati Stati Stati Stati Stati Stati Stati Stati Stati Stati Stati Stati Stati Stati Stati Stati Stati Stati Stati Stati Stati Stati Stati Stati Stati Stati Stati Stati Stati Stati Stati Stati Stati Stati Stati Stati Stati Stati Stati Stati Stati Stati Stati Stati Stati Stati Stati Stati Stati Stati Stati Stati Stati Stati Stati Stati Stati Stati Stati Stati Stati Stati Stati Stati Stati Stati Stati Stati Stati Stati Stati Stati Stati Stati Stati Stati Stati Stati Stati Stati Stati Stati Stati Stati Stati Stati Stati Stati Stati Stati Stati Stati Stati Stati Stati Stati Stati Stati Stati Stati Stati Stati Stati Stati Stati Stati Stati Stati Stati Stati Stati Stati Stati Stati Stati Stati Stati Stati Stati Stati Stati Stati Stati Stati Stati Stati Stati Stati Stati Stati Stati Stati Stati Stati Stati Stati Stati Stati Stati Stati Stati Stati Stati Stati Stati Stati Stati Stati Stati Stati Stati Stati Stati Stati Stati Stati Stati Stati Stati Stati Stati Stati Stati Stati Stati Stati Stati Stati Stati Stati Stati Stati Stati Stati Stati Stati Stati Stati St</td> <td>ds Tot 10 3 2 2 3 3 1 1 1 1 2 6 4 5 73 ds Tot 6 4 3 5 4 2</td> <td>Painta 24 24 44 5 L CS CS CS CS CS CS CS CS CS CS CS CS CS</td> <td>TP icore ti ti ead ch icore ti ti ti ead ch icore ti ti ead ch icore ti ti icore ti ti ti ti icore ti ti ti ti icore ti ti ti i ch icore ti ti ti t</td> <td>A ange A 1 2 0 5 4 0 1 0 1 3 A 0 1 2 8 4 2 8 4 2</td> <td>TO TO TO TO TO TO TO TO TO TO</td> <td>e Br es. times 0 0 0 0 1 0 0 0 0 1 1 0 0 0 0 0 1 1 0 0 0 0 0 0 0 0 0 0 0 0 0 0 0 0 0 0 0 0</td> <td>Stl 0 0 0 0 1 1 0 0 0 0 1 1 0 0 0 0 0 0 0</td> <td>20 21 Min 34 23 29 39 38 23 26 6 8 200 20 20 20 20 20 21 20 20 21 20 21 20 21 20 21 20 21 20 21 20 21 21 20 21 21 20 21 21 20 21 20 21 20 21 20 21 20 21 20 20 21 20 20 20 20 20 20 20 20 20 20 20 20 20</td>	stal         stal           3-Ptr         FG-FGA           2-4         2-2           0-0         3-6           0-2         3-6           0-2         3-4           0-0         3-6           11-24         37.8tr           FG-FGA         3-7.8tr           3-Ptr         FG-FGA           3-7.14         35.7           3-7.6         3-5           0-0         1-2           2-4         1-2           0-1         1-2	3. HT-FTA 4-7 0-0 0-0 3-3 5-7 1-2 3 ³ % Gar 17-23 3 ³ % Gar FT-FTA 6-8 3-4 0-2 6-7 4-4 1-2	Ret Off 2 0 2 0 0 0 0 0 0 1 1 Ret Off 0 1 1 0 0 1 1 1 0 1 1 1 0 1 1 1 1 1 1 1 1 1 1 1 1 1	Stati Stati Stati Stati Stati Stati Stati Stati Stati Stati Stati Stati Stati Stati Stati Stati Stati Stati Stati Stati Stati Stati Stati Stati Stati Stati Stati Stati Stati Stati Stati Stati Stati Stati Stati Stati Stati Stati Stati Stati Stati Stati Stati Stati Stati Stati Stati Stati Stati Stati Stati Stati Stati Stati Stati Stati Stati Stati Stati Stati Stati Stati Stati Stati Stati Stati Stati Stati Stati Stati Stati Stati Stati Stati Stati Stati Stati Stati Stati Stati Stati Stati Stati Stati Stati Stati Stati Stati Stati Stati Stati Stati Stati Stati Stati Stati Stati Stati Stati Stati Stati Stati Stati Stati Stati Stati Stati Stati Stati Stati Stati Stati Stati Stati Stati Stati Stati Stati Stati Stati Stati Stati Stati Stati Stati Stati Stati Stati Stati Stati Stati Stati Stati Stati Stati Stati Stati Stati Stati Stati Stati Stati Stati Stati Stati Stati Stati Stati Stati Stati Stati Stati Stati Stati Stati Stati Stati Stati Stati Stati Stati Stati Stati Stati Stati Stati Stati Stati Stati Stati Stati Stati Stati Stati Stati Stati Stati Stati Stati Stati Stati Stati Stati Stati Stati Stati Stati Stati Stati Stati Stati Stati Stati Stati Stati Stati Stati Stati Stati Stati Stati Stati Stati Stati Stati Stati Stati Stati Stati Stati Stati Stati Stati Stati Stati Stati Stati Stati Stati Stati Stati Stati Stati Stati Stati Stati Stati Stati Stati Stati Stati Stati Stati Stati Stati Stati Stati Stati Stati Stati Stati Stati Stati Stati Stati Stati Stati Stati Stati Stati Stati Stati Stati Stati Stati Stati Stati Stati Stati Stati Stati Stati Stati Stati Stati Stati Stati Stati Stati Stati Stati Stati Stati Stati Stati Stati Stati Stati Stati Stati Stati Stati Stati Stati Stati Stati Stati Stati Stati Stati Stati Stati St	ds Tot 10 3 2 2 3 3 1 1 1 1 2 6 4 5 73 ds Tot 6 4 3 5 4 2	Painta 24 24 44 5 L CS CS CS CS CS CS CS CS CS CS CS CS CS	TP icore ti ti ead ch icore ti ti ti ead ch icore ti ti ead ch icore ti ti icore ti ti ti ti icore ti ti ti ti icore ti ti ti i ch icore ti ti ti t	A ange A 1 2 0 5 4 0 1 0 1 3 A 0 1 2 8 4 2 8 4 2	TO TO TO TO TO TO TO TO TO TO	e Br es. times 0 0 0 0 1 0 0 0 0 1 1 0 0 0 0 0 1 1 0 0 0 0 0 0 0 0 0 0 0 0 0 0 0 0 0 0 0 0	Stl 0 0 0 0 1 1 0 0 0 0 1 1 0 0 0 0 0 0 0	20 21 Min 34 23 29 39 38 23 26 6 8 200 20 20 20 20 20 21 20 20 21 20 21 20 21 20 21 20 21 20 21 20 21 21 20 21 21 20 21 21 20 21 20 21 20 21 20 21 20 21 20 20 21 20 20 20 20 20 20 20 20 20 20 20 20 20

#### 02 SELJAAS, Zac 04 EMERY, Nick 6 3 0 0 5 0 0 0 0 0 0 1 0 0 1 BAXTER, Gavin Team Totals 80 20 10 1 6 200 FG % 1st Half: 13-27 48.1% 2nd half: 11-22 50.0% Game: 24-49 49.0% 3FG % 1st Half: 6-11 54.5% 2nd half: 2-8 25.0% Game: 8-19 42.1% FT % 1st Half: 8-12 66.7% 2nd half: 16-22 72.7% Game: 24-34 70.6%

Officials: Coban Lopez,Ruben Ramos,Eric Curry Technical fouls: Santa Clara-None. BYU-CHILDS, Yoeli. Attendance: 12709

25

_

1st	2nd	Total		In	Off	2nd	Fast	
33	41	74	Points	Paint	T/O	Chance	Break	В
40	40	80	BYU	22	8 16	2	6	
	33	33 41	33 41 <b>74</b>	33 41 74 Points SCU	33 41 74 Points Paint SCU 22	33 41 74 Points Paint T/O SCU 22 8	33         41         74         Points         Paint         T/O         Chance           40         40         90         SCU         22         8         7	33         41         74         Points         Paint         T/O         Chance         Break           40         40         80         SCU         22         8         7         0

Largest lead - SCU None, BYU by 13 15-06:34. SCU led for 00:00. BYU led for 38:22. Game was tied for 01:38.

Official Basketball Box Score -- Game Totals -- Final Statistics Portland vs BYU 01/10/19 7:00 pm at Provo, Utah, Marriott Center

Deutland EC + 7 10 0 2

Portiand	50	•	/-10,	0-2	

			Total	3-Ptr		Reb	oun	ds							
##	Player		FG-FGA	FG-FGA	FT-FTA	Off	Def	Tot	PF	TP	А	то	Blk	Stl	Min
14	Tahirou Diabate	f	4-5	0-0	0-1	1	2	3	3	8	0	2	0	1	14
12	Theo Akwuba	с	1-4	0-0	0-2	3	4	7	4	2	0	0	1	0	25
02	JoJo Walker	g	3-7	2-6	2-2	1	1	2	2	10	3	3	0	0	33
10	Marcus Shaver Jr.	g	4-10	1-3	0-0	1	4	5	2	9	0	4	0	0	27
11	Josh McSwiggan	g	2-7	0-3	4-4	1	3	4	0	8	1	1	0	0	34
00	Crisshawn Clark		2-7	1-4	0-0	0	3	3	0	5	0	1	0	1	12
13	Franklin Porter		3-8	2-5	6-7	0	1	1	2	14	1	2	0	1	26
32	Hugh Hogland		0-0	0-0	0-0	0	1	1	3	0	0	2	0	1	9
33	Jacob Tryon		0-3	0-2	0-0	0	3	3	1	0	1	1	0	0	12
55	Xavier Hallinan		0-0	0-0	0-0	0	1	1	1	0	1	1	0	0	8
	Team					1	1	2							
	Totals		19-51	6-23	12-16	8	24	32	18	56	7	17	1	4	200
3FG FT	i % 1st Half: 8-24 33.3% i % 1st Half: 4-12 33.3% i % 1st Half: 10-14 71.4% U 79 • 10-8, 2-1	2nd	i half: 2- i half: 2	-2 100	% Gan	ne: 1 ne: 6 ne: 1	5-23 2-16	26 75	.1%						Deadball ebounds 1
			Total	3-Ptr			oun								
##	Player				FT-FTA	Off				TP			Blk	Stl	Min
23	CHILDS, Yoeli	f	9-13	2-4	8-9	3	9	12	3	28	3	3	1	0	30
41	WORTHINGTON, Luke	f	1-2	0-0	0-0	1	2	3	3	2	0	0	0	0	11
24	CANNON, McKay	g	4-8	1-5	2-2	0	4	4	2	11	3	0	0	4	36
30	HAWS, TJ	g	2-5	0-3	2-2	0	3	3	3	6	7	1	0	1	23
44	HARDING, Connor	g	2-5	2-3	2-2	0	2	2	1	8	1	1	2	0	22
01	BERGERSEN, Rylan		3-5	1-3	0-1	0	2	2	1	7	1	1	0	0	17
02	SELJAAS, Zac		3-5	2-4	0-0	0	2	2	2	8	0	1	1	1	18
04	EMERY, Nick		2-6	1-3	1-2	0	1	1	2	6	1	2	0	2	19
13	MAUGHAN, Taylor		0-1	0-1	0-0	0	0	0	0	0	0	0	0	0	1
25	BAXTER, Gavin		1-3	0-0	1-2	1	0	1	2	3	0	1	0	1	10
33	NIXON, Dalton		0-1	0-0	0-0	0	1	1	1	0	0	0	0	1	10
40	LEE, Kolby		0-1	0-0	0-0	0	0	0	1	0	0	0	0	0	3
	Team					2	1	3				1			
	Totals		27-55	9-26	16-20	7	27	34	21	79	16	11	4	10	200
FG % 1st Half:         12-27         44.4%         2nd half:         15-28         53.6%         Game:         27-55         49.1%         Deadball           3FG % 1st Half:         6-15         40.0%         2nd half:         31-1         27.3%         Game:         9-26         34.6%         Rebounds           FT % 1st Half:         6-9         66.7%         2nd half:         10-11         90.9%         Game:         16-20         80.0%         1           Officials:         Jimmy Casas, Breent Meaux, Tommy Nunez         Technical fouls:         Portland-None.         BYU-None.         Attendance:         10733															
				otal			Point	~	In Paint	0 T/		2nd	Fa e Bre	ist	Bench
		30		56			UP	.5	Paint 18	1/		nanc. 5		зак Э	19 Bench
BYL	I []	36	43 7	79			BYU		26	2	2	8		Э	24

26 22 8 9 24 BYU Score tied - 1 time. Lead changed - 1 time.

Score tied - 8 times. Lead changed - 10 times.

Last FG - UP 2nd-00:31, BYU 2nd-02:03. Largest lead - UP by 2 1st-19:43, BYU by 25 2nd-01:07. UP led for 01:14. BYU led for 37:31. Game was tied for 01:15.

# Official Basketball Box Score -- Game Totals -- Final Statistics BYU vs Pepperdine 01/17/19 8:00 pm at Malibu, California, Firestone Fieldhouse

BYU 87 • 12-8, 4-1

			Tabal	2.04-		Dele									
			Total	3-Ptr			ound								
##	Player				FT-FTA					TP		TO			
23	CHILDS, Yoeli	f	8-13	1-2 0-0	3-5	0	5 2	5	3	20	0	1	1	1	34
41	WORTHINGTON, Luke		1-1		0-0	3	2	0	4	2	0	0	0		10
24	CANNON, McKay	g	1-3	1-2		0	6				1	1		0	24
30	HAWS, TJ	g	7-14	2-7	18-22	1		7	2	34	8	6	0	2	39
44	HARDING, Connor	g	0-2	0-1	0-0	0	0	0	2	0	1	1	0	0	13
01	BERGERSEN, Rylan		1-1	0-0	0-0	0	1		4		1	0		0	12
02	SELJAAS, Zac		4-5	1-2 0-2	0-2	1	9 1	10	3	9 2	1	3	0	1	26 13
04	EMERY, Nick		1-4			0		6	2	13			3		
25	BAXTER, Gavin		5-5	0-0	3-3	0	6				0	0		0	23
33	NIXON, Dalton		0-2	0-0	0-0	1	1	2	1	0	1	1	0	1	6
	Team		20.50	5.46	26.24	0	1	1	20	07	47	16	5	-	200
	Totals		28-50	5-16	26-34	6	32	38	28	87	17	16	5	5	200
FO	6 % 1st Half: 15-25 60.0%	2 no	d half: 13	-25 52.0	)% Gar	ne: 2	8-50	56	.0%					[	Deadball
	6 % 1st Half: 2-8 25.0%			-8 37.5		ne: 5								R	tebounds
FT	% 1st Half: 12-18 66.7%	5 2nd	d half: 14	-16 87.5	5% Gar	ne: 2	6-34	76	.5%						3
<b>D</b> -															
Pe	pperdine 76 • 9-10, 1	2-3													
			Total	3-Ptr	I		ound								
##	Player				FT-FTA					TP		TO			
12	Darnell Dunn	f	1-4	1-3	0-1	0	2	2	3	3	1	0	0	0	27
20	Kameron Edwards	f	7-17	2-5	6-9	3	4	7	4	22	0	4	1	3	31
04	Colbey Ross	g	6-16	2-7	10-12	1	2	3	2	24	5	4	0	0	38
05	Jade' Smith	g	3-8	0-2	4-5	3	6	9	5	10	4	1	0	1	25
21	Eric Cooper Jr.	g	3-6	2-4	0-0	0	0	0	1	8	0	2	0	0	28
02	Darryl Polk Jr.		1-2	0-1	0-0	0	0	0	5	2	0	0	0	1	17
10	Andre Ball		0-2	0-0	1-5	1	0	1	3	1	1	0	0	0	7
15	Kessler Edwards		2-6	1-4	1-2	3	6	9	2	6	2	1	1	1	27
	Team					2	1	3							
	Totals		23-61	8-26	22-34	13	21	34	25	76	13	12	2	6	200
FC	6 % 1st Half: 12-29 41.4%	200	i half: 11	-32 34 4	I% Gar	ne: 2	3-61	37	7%					r	Deadball
	6 % 1st Half: 3-11 27.3%		half: 5-			ne: 8			.8%						tebounds
	% 1st Half: 8-14 57.1%		half: 14			ne: 2									5
~ ~															
	cials: Rob Rorke, Shawn Lehi nnical fouls: BYU-None. Pepp														
	ndance: 1714	Jei dill	e nolle.												
	re by periods	1st		otal					In	0		2nd		st	
BYL	I	44		37			Point BYU	s	Paint 42	T/		Chanc 6		eak 4	Bench 26
Pep	perdine	35	41 7	76			PEP		28	1		15		0	20

Last FG - BYU 2nd-01:55, PEP 2nd-03:10. Largest lead - BYU by 11 1st-04:19, PEP by 4 1st-14:33. BYU led for 31:19. PEP led for 03:47. Game was tied for 04:54.

Deadball Rebounds 5

Official Basketball Box Score Game Totals Final Statistics
BYU vs San Francisco
01/19/19 8:06 PM at War Memorial at the Sobrato Center

FT % 1st Half: 3-4       75.0%       2 de 7.%       Game: 11-16       68.8%       2         San Francisco 82 • 16-3, 4-1 WCC         Total       3-Ptr       Rebounds         FG-FGA FG-FGA FT-FTA       Off Def Tot       P       T       A       TO       0       0       0       0       0       1       C       T       T       A       TO       0       0       0       0       0       2       2       0       T       T       A       TO       0       1       1       1       1       1       0       1       2       0       1       2       0       1       2       0       0       2       2       0       2       2 <th 2"2"2"2"2"2"2"2"2"2"2"2"2"2"2"2"2"2"<="" colspan="6" th=""><th>3YU 63 • 12-9, 4-2 WCC</th><th></th><th></th><th></th><th></th></th>	<th>3YU 63 • 12-9, 4-2 WCC</th> <th></th> <th></th> <th></th> <th></th>						3YU 63 • 12-9, 4-2 WCC				
3       CHILDS, Yoeli       r       9-21       2-5       5-9       0       4       1       25       2       2       0       1       37         1       WORTHINGTON, Luke       r       1-2       0-0       0-0       1       1       2       2       1       2       0       1       37         0       MAWS, TJ       g       5-10       0-3       2-2       0       1       1       3       12       2       2       0       1       15         1       BERGERSEN, Rylan       0-0       0-0       3-4       0       0       0       1       1       0       0       7       2       5       1       0       0       0       1       1       0       0       7       2       2       0       1       1       0       0       0       0       0       1       1       0       0       0       1       1       0       0       0       1       1       0       0       0       1       1       0       0       1       1       0       0       1       1       0       0       1       1       0       0		Total 3	8-Ptr	Rebounds							
1       MORTHINGTON, Luke       f       1-2       0-0       0-0       1       1       2       2       1       2       0       0       1         4       CANNON, MCKay       g       3-4       3-3       0-0       0       1       1       1       9       1       0       0       2       30         0       HAWS, TJ       g       5-10       0-3       2-2       0       1       1       1       1       2       2       0       0       1       36         4       HARDING, Connor       g       2-4       1-1       1       0       0       0       1       1       0       0       1       1       0       0       1       1       0       0       1       1       0       0       1       1       0       0       1       1       0       0       1       0       1       1       0       0       1       1       0       0       1       1       0       0       1       1       0       0       1       1       0       1       1       0       0       1       1       0       1       1       <	# Player	FG-FGA FG	G-FGA FT-FTA	Off Def Tot PF	TP A TO Blk Stl Min						
1         WORTHINGTON, Luke         f         1-2         0-0         0-0         1         1         2         2         1         2         0         0         0         1         1         1         1         2         2         1         2         0         0         1         3         0         0         1         1         1         1         0         0         2         3         0         0         0         1         3         0         1         0         0         0         1         3         0         0         0         0         0         0         0         0         0         0         0         0         0         0         0         0         0         0         0         0         0         0         0         0         0         0         0         0         0         0         0         0         0         0         0         0         0         0         0         0         0         0         0         0         0         0         0         0         0         0         0         0         0         0         0         0         0	3 CHILDS, Yoeli	f 9-21	2-5 5-9	0 4 4 1	25 2 2 0 1 37						
HAWS, TJ       G       5-10       0-3       2-2       0       1       1       3       12       2       2       0       1       1       3       12       2       2       0       1       36         4       HARDING, Connor       9       2-4       0-1       1-1       0       0       0       1       36       1       0       0       1       36       1       0       0       0       1       1       0       0       0       1       1       0       0       1       1       0       0       0       1       1       0       0       0       1       1       0       0       0       1       1       0       0       0       0       0       0       0       0       0       1       1       0       0       1       1       0       0       1       1       0       0       1       1       0       0       1       1       0       0       1       1       0       0       1       1       1       1       1       1       1       0       1       1       0       1       1       1       1<		f 1-2	0-0 0-0	1 1 2 2	2 1 2 0 0 19						
4       HARDÍNG, Connor       9       2-4       0-1       1-1       0       0       0       2       5       1       0       0       0       1       15         1       BERGERSEN, Rylan       0-0       0-0       3-4       1       0       0       1       0       0       1       0       0       1       0       0       1       0       0       1       0       0       1       0       0       1       0       0       0       0       0       0       0       0       0       0       0       0       0       0       0       0       0       0       0       0       0       0       0       0       0       0       0       0       0       0       0       0       0       0       0       0       0       0       0       0       0       0       0       0       0       0       0       0       0       1       1       0       0       1       1       0       0       1       1       0       0       1       1       0       0       1       1       0       0       1       1 <td< td=""><td></td><td>g 3-4</td><td>3-3 0-0</td><td>0 1 1 1</td><td>9 1 0 0 2 30</td></td<>		g 3-4	3-3 0-0	0 1 1 1	9 1 0 0 2 30						
1       BERGERS EN, Rylan       0-0       3-4       0       0       0       1       3       0       1       0       0       0       7         2       SELJAAS, Zac       2-4       1-2       0-0       0       0       0       1       1       0       0       7         2       SELJAAS, Zac       0-4       0-2       0-0       0       0       1       1       1       0       26         4       EMERY, Nick       0-4       0-2       0-0       0       0       0       1       1       1       0       2       0       16         5       BAXTER, Gavin       1-3       0-0       0-0       0       0       0       0       0       0       0       0       0       0       0       0       0       0       0       0       0       0       0       0       0       0       0       0       0       0       0       0       0       0       0       0       0       0       0       0       0       0       0       0       0       0       0       0       0       0       0       0       0	HAWS, TJ	g 5-10	0-3 2-2	0 1 1 3	12 2 2 0 1 36						
2       SELJAAS, Zać       2-4       1-2       0-0       2       5       7       1       5       0       1       1       0       2       1       5       0       1       1       1       0       1       1       1       0       1       1       1       0       1       1       1       0       1       1       1       0       1       1       1       0       1       1       1       0       1       1       1       0       1       1       1       0       1       1       0       1       1       0       1       1       0       0       0       0       0       0       0       1       1       0       1       1       0       0       1       1       0       1       1       1       0       0       1       1       0       1       1       0       1       1       0       0       1       1       0       1       1       1       0       1       1       1       0       1       1       0       1       1       1       0       1       1       1       0       1       1	4 HARDING, Connor	g 2-4	0-1 1-1	0 0 0 2	5 1 0 0 1 15						
Image: second	BERGERSEN, Rylan	0-0	0-0 3-4								
BAXTER, Gavin       1-3       0-0       0-0       2       2       4       0       2       0       2       0       1       0         BAXTER, Gavin       1-3       0-0       0-0       0-0       0       0       0       0       0       0       0       0       0       0       0       0       0       0       0       0       0       0       0       0       0       0       0       0       0       0       0       0       0       0       0       0       0       0       0       0       0       0       0       0       0       0       0       0       0       0       0       0       0       0       0       0       0       0       0       0       0       0       0       0       0       0       0       0       0       0       0       0       0       0       0       0       0       0       0       0       0       0       0       0       0       0       0       0       0       0       0       0       0       0       0       0       0       0       0       0       0 </td <td></td> <td>2-4</td> <td>1-2 0-0</td> <td></td> <td></td>		2-4	1-2 0-0								
a) NIXON, Dalton         0-0         0-0         0-0         0         0         0         0         0         0         0         0         0         0         0         0         0         0         0         0         0         0         0         0         0         0         0         0         0         0         0         0         0         0         0         0         0         0         0         0         0         0         0         0         0         0         0         0         0         0         0         0         0         0         0         0         0         0         0         0         0         0         0         0         0         0         0         0         0         0         0         0         0         0         0         0         0         0         0         0         0         0         0         0         0         0         0         0         0         0         0         0         0         0         0         0         0         0         0         0         0         0         0         0         0         0<	EMERY, Nick	0-4	0-2 0-0	0 0 0 1	0 1 1 0 0 13						
Team         0         1         0         1         1         0         1         1         0         1         1         0         1         1         0         1         1         0         1         1         0         1         1         0         1         1         1         1         1         1         1         1         1         1         1         1         1         1         1         1         1         1         1         1         1         1         1         1         1         1         1         1         1         1         1         1         1         1         1         1         1         1         1         1         1         1         1         1         1         1         1         1         1         1         1         1         1         1         1         1         1         1         1         1         1         1         1         1         1         1         1         1         1         1         1         1         1         1         1         1         1         1         1         1         1         1	5 BAXTER, Gavin	1-3	0-0 0-0								
Totals         23-52         6-16         11-16         5         15         20         12         63         8         11         3         5         200           FG % 1st Half:         11-31         35.5%         2nd half:         12-21         57.1%         Game:         23-52         44.2%         Deadbal           FG % 1st Half:         3-4         75.0%         2nd half:         12-25         40.0%         Game:         16-16         37.5%         Deadbal           FT % 1st Half:         3-4         75.0%         2nd half:         8-12         66.7%         Game:         11-16         68.8%         Deadbal           an Francisco 82 • 16-3, 4-1 WCC         Total         3-Ptr         Rebounds         Total         3         0         1         0         1         0         1         0         1         0         1         0         1         0         1         0         1         0         1         1         1         1         0         1         1         1         0         1         2         1         1         1         1         1         1         1         1         1         1         1         1         1 <td>3 NIXON, Dalton</td> <td>0-0</td> <td>0-0 0-0</td> <td></td> <td>0 0 0 0 0 1</td>	3 NIXON, Dalton	0-0	0-0 0-0		0 0 0 0 0 1						
G % 1st Half: 11-31 35.5% 2nd half: 12-21 57.1%       Game: 23-52 44.2%       Deadbal         FG % 1st Half: 4-11 36.4% 2nd half: 2-5 40.0%       Game: 23-52 44.2%       Deadbal       Deadbal         FG % 1st Half: 4-11 36.4% 2nd half: 2-5 40.0%       Game: 23-52 44.2%       Deadbal         Colspan="2">Deadbal         FG -FGA FG-FGA FT-FTA       Off Def Tot PF       TP       A TO BIK StI       Min         Total 3-Ptr       Rebounds         # Player       FG-FGA FG-FGA FT-FTA       Off Def Tot PF       TP       A TO BIK StI       Min         S RENFRO, Nate       r       TOAI       3 0 1       2       D       16         S RANFRO, Nate       r       TOA       TO A TO BIK StI       Min         S RANFRO, Nate       r       TOA       0       0       0       D       S       D       D       D       D       D       D<											
FG % 1st Half:       4-11       36.4%       2nd half:       2-5       40.0%       Game:       6-16       37.5%       Rebounds         FT % 1st Half:       3-4       75.0%       2nd half:       8-12       66.7%       Game:       11-16       68.8%       2         an Francisco 82 • 16-3, 4-1 WC       Total       3-Ptr       Rebounds       F       N       TO       N       0       0       1       2       0       16         S RENFRO, Nate       f       1-3       1-2       0-0       0       0       3       0       1       2       0       16         S RENFRO, Nate       f       1-3       1-2       0-0       0       0       3       0       1       2       0       1       2       0       1       2       0       1       1       0       1       2       0       1       1       0       1       1       1       1       1       1       1       1       1       0       1       1       1       0       1       1       1       0       0       1       1       1       0       0       0       1       1       1       0       0 <td>Totals</td> <td>23-52 6</td> <td>5-16   11-16</td> <td>5 15 20 12</td> <td>63 8 11 3 5 200</td>	Totals	23-52 6	5-16   11-16	5 15 20 12	63 8 11 3 5 200						
Player         FG-FGA         FG-FGA         FT-FTA         Off         Def         TO         BIK         Stl         Min           6         RENRO, Nate         r         1-3         1-2         0-0         0         0         3         3         0         1         2         0         16           6         RENRO, Nate         r         1-3         1-2         0-0         0         0         2         2         6         0         3         1         2         0         16           1         ULUL, Jimbo         c         3-4         0-0         0         2         2         6         0         3         1         2         7         1         1         0         1         2         3         0         1         29           MINLEND, Charles         9         7-12         1-1         1         4         5         2         10         0         1         0         0         2         2         13         1         0         0         0         2         2         1         10         0         0         0         0         2         2         2         1         1	FG % 1st Half: 4-11 36.4% 2 FT % 1st Half: 3-4 75.0% 2	2nd half: 2-5 2nd half: 8-12	40.0% Gan	ne: 6-16 37.5%	Rebounds						
s         RENFRO, Nate         f         1-3         1-2         0-0         0         0         3         3         0         1         2         0         16           5         LULL Jimbo         c         3-4         0-0         0-0         0         2         2         6         0         3         1         0         12           FERRARL         Frankle         8         11         4-6         1-3         1         3         4         0         13         2         3         1         2         0         1         2         0         1         2         0         1         2         1         1         3         4         0         13         2         3         1         1         0         1         2         1         0         1         2         1         0         1         0         1         0         1         1         2         1         1         1         0         1         0         1         1         0         1         1         0         1         1         0         1         1         0         0         1         1         0	-	Total 3	B-Ptr	Rebounds							
i: LULL, Jimbo       c       3-4       0-0       0-0       0       2       2       6       0       3       1       0       12         : FERRARI, Frankie       g       8-11       4-6       1-1       0       3       1       21       7       3       0       1       29         MINLEND, Charles       g       5-12       2-6       1-3       1       3       4       0       13       2       3       1       13       3       0       1       29       3       1       1       3       0       1       29       3       1       1       1       3       0       1       2       3       1       1       1       3       0       1       2       3       1       1       1       0       0       1       2       3       1       0       0       0       1       2       3       1       0       0       0       0       0       0       0       0       0       0       0       0       0       0       0       0       0       0       0       0       0       0       0       0       0       0       0	Player	FG-FGA FG	G-FGA FT-FTA	Off Def Tot PF	TP A TO Blk Stl Min						
2:       FERARI, Frankie       9       8-11       4-6       1-1       0       3       3       1       21       7       3       0       1       29         MINLEND, Charles       9       5-12       2-6       1-3       1       3       4       0       13       2       3       0       1       20         MINLEND, Charles       9       4-7       1-2       1-1       1       4       5       2       10       0       1       0       1       20       3       0       1       29         BOUYEA, Jamaree       7-10       1-3       0-0       0       4       4       2       15       3       1       0       0       2       3       0       1       2       3       0       1       0       0       0       0       2       3       1       0       0       0       0       0       0       0       0       0       0       0       0       0       0       0       0       0       0       0       0       0       0       0       0       0       0       0       0       0       0       0       0	RENFRO, Nate	f 1-3	1-2 0-0	0 0 0 3	3 0 1 2 0 16						
MINLEND, Charles         9         5-12         2-6         1-3         1         3         4         0         13         2         3         1         1         3         4         0         13         2         3         1         1         3         4         0         13         2         3         1         1         3         4         0         13         2         3         1         1         3         4         0         13         2         3         1         1         3         4         0         13         2         3         1         1         3         4         0         13         2         3         1         1         3         4         0         1         2         3         1         7         3         14         0         1         0         0         2         3         1         1         0         0         0         0         2         3         1         1         0         0         0         0         0         0         0         0         0         0         0         0         0         0         0         0         1 <t< td=""><td>LULL, Jimbo</td><td>c 3-4</td><td>0-0 0-0</td><td>0 2 2 2</td><td>6 0 3 1 0 12</td></t<>	LULL, Jimbo	c 3-4	0-0 0-0	0 2 2 2	6 0 3 1 0 12						
i: RATINHO, Jordan       g       4-7       1-2       1-1       1       4       5       2       10       0       1       0       1       2       1         BOUYEA, Jamaree       7-10       1-3       0-0       0       4       4       2       15       3       1       0       2       31         MCCARTHY, Matt       7-8       0-0       0-0       2       7       3       1       0       0       2       31         MCARTHY, Matt       7-8       0-0       0-0       0       1       1       1       0       0       0       0       0       0       0       0       0       0       0       0       0       0       0       0       0       0       0       0       0       0       0       0       0       0       0       0       0       0       0       0       0       0       0       0       0       0       0       0       0       0       0       0       0       0       0       0       0       0       0       0       0       0       0       0       0       0       0       0       0 </td <td>FERRARI, Frankie</td> <td>g 8-11</td> <td>4-6 1-1</td> <td>0 3 3 1</td> <td>21 7 3 0 1 29</td>	FERRARI, Frankie	g 8-11	4-6 1-1	0 3 3 1	21 7 3 0 1 29						
BOUYEA, Jamaree         7-10         1-3         0-0         0         4         4         2         15         3         1         0         2         31           MCCARTHY, Matt         7-8         0-0         0-0         2         5         7         3         14         0         1         0         0         2         31           MCCARTHY, Matt         7-8         0-0         0-0         0         1         1         0         0         0         0         0         0         0         0         0         0         0         0         0         0         0         0         0         0         0         0         0         0         0         0         0         0         0         0         0         0         0         0         0         0         0         0         0         0         0         0         0         0         0         0         0         0         0         0         0         0         0         0         0         0         0         0         0         0         0         0         0         0         0         0         0         0 </td <td>MINLEND, Charles</td> <td>g 5-12</td> <td>2-6 1-3</td> <td></td> <td>13 2 3 1 1 30</td>	MINLEND, Charles	g 5-12	2-6 1-3		13 2 3 1 1 30						
IMCCARTI-Y, Matt         7-8         0-0         0-0         2         5         7         3         14         0         1         0         0         2         6           RAITANEN, Remu         0-0         0-0         0-0         0         1         1         0         0         0         0         0         0         0         0         0         0         0         0         0         0         0         0         0         0         0         0         0         0         0         0         0         0         0         0         0         0         0         0         0         0         0         0         0         0         0         0         0         0         0         0         0         0         0         0         0         0         0         0         0         0         0         0         0         0         0         0         0         0         0         0         0         0         0         0         0         0         0         0         0         0         0         0         0         0         0         0         0         0	RATINHO, Jordan	g 4-7	1-2 1-1		10 0 1 0 1 29						
RATTANEN, Remu         0-0         0-0         0-0         0-1         1         1         0         0         0         0         0         1         1         1         0         0         0         0         0         1         1         1         0         0         0         0         0         1         1         1         0         0         0         0         0         1         1         0         0         0         0         0         1         1         0         0         0         0         0         1         1         0         0         0         0         0         1         1         0         0         0         0         0         0         1         1         0         0         0         0         0         1         1         0         0         0         0         0         1         1         0         0         0         0         0         0         0         0         0         0         0         0         0         0         0         0         0         0         0         0         0         0         0         0         0	BOUYEA, Jamaree	7-10	1-3 0-0								
ANDERSON, Trevante       0-0       0-0       0-0       0-0       0       0       0       0       0       0       0       0       0       0       0       0       0       0       0       0       0       0       0       0       0       0       0       0       0       0       0       0       0       0       0       0       0       0       0       0       0       0       0       0       0       0       0       0       0       0       0       0       0       0       0       0       0       0       0       0       0       0       0       0       0       0       0       0       0       0       0       0       0       0       0       0       0       0       0       0       0       0       0       0       0       0       0       0       0       0       0       0       0       0       0       0       0       0       0       0       0       0       0       0       0       0       0       0       0       0       0       0       0       0       0       0       0											
JURKATAMM, Taavi         0-0         0-0         0-0         1         5         6         3         0         2         0         1         0         20           Team         35-55         9-19         3-5         7         27         34         18         82         14         15         5         5         200           FG % 1st Half:         19-29         65.5%         2nd half:         4-10         40.0%         Game:         35-55         63.6%         Game:         3-5         60.0%         0         0         0         0         0         0         0         0         0         0         0         0         0         0         0         0         0         0         0         0         0         0         0         0         0         0         0         0         0         0         0         0         0         0         0         0         0         0         0         0         0         0         0         0         0         0         0         0         0         0         0         0         0         0         0         0         0         0         0         0 <td></td> <td></td> <td></td> <td></td> <td></td>											
Team         35-55         9-19         3-5         7         27         34         18         82         14         15         5         200           FG % 1st Half:         19-29         65.5%         2nd half:         16-26         61.5%         Game:         35-55         63.6%         Deadbal           FG % 1st Half:         5-9         55.6%         2nd half:         3-4         75.0%         Game:         3-5         60.0%         Deadbal           FT % 1st Half:         0-1         0.0%         2nd half:         3-4         75.0%         Game:         3-5         60.0%         Deadbal           Ficials:         Randy McCall (R), Gregory Nixon, Tom Spitznagel chincial foults:         Numerical											
Totals         35-55         9-19         3-5         7         27         34         18         82         14         15         5         200           FG % 1st Half:         19-29         65.5%         2nd half:         16-26         61.5%         Game:         35-55         63.6%         Deadball           FG % 1st Half:         5-9         55.6%         2nd half:         16-26         61.5%         Game:         3-5         60.0%         Deadball           FT % 1st Half:         0-1         0.0%         2nd half:         3-4         75.0%         Game:         3-5         60.0%         Deadball           Fricals:         Randy McCall (R), Gregory Nixon, Tom Spitznagel chalf:         3-4         75.0%         Game:         3-5         60.0%         Deadball           choical fuels:         BVU-None.         San Francisco-None.         San Francisco         10         D         Fast           run         29         34         63         B2         USF         50         19         6         29           st F6 - BYU 2nd-01:20, USF Znd-00:17.         Score ted - 2 times.         Score ted - 2 times.         Score ted - 2 times.		0-0	0-0 0-0								
G % 1st Half: 19-29     65.5%     2nd half: 16-26     61.5%     Game: 35-55     63.6%     Deadbal       G % 1st Half: 5-9     55.6%     2nd half: 4-10     40.0%     Game: 9-19     47.4%     Rebound       F % 1st Half: 0-1     0.0%     2nd half: 3-4     75.0%     Game: 3-5     60.0%     0       ficials: Randy McCall (R), Gregory Nixon, Tom Spitznagel chnical fouls: BYU-None. San Francisco-None. tendance: 3005     In     Off     Cance Break Bench       Score by periods     1st 2nd     Total     Points     Paint     T/O     Chance Break Bench       U     29     34     63     BVU     30     1     6     0       In Francisco     43     39     82     USF     50     19     6     29       t FG - 8VU 2nd-01:20, USF Znd-00:17.     Score ted - 2 times.     Score ted - 2 times.     Score ted - 2 times.											
In         Off         2nd         Fast         Points         Paint         T/O         Chance         Break         Bench         Bench </td <td>lotals</td> <td>35-55</td> <td>9-19   3-5</td> <td>/ 2/ 34  18</td> <td>82 14 15 5 5 200</td>	lotals	35-55	9-19   3-5	/ 2/ 34  18	82 14 15 5 5 200						
In         Off         2nd         Total           VU         29         34         63           an Francisco         43         39         82           st FG - BYU 2nd-01:20, USF 2nd-00:17.         Score ted - 2 times.	FG % 1st Half: 5-9 55.6% 2 FT % 1st Half: 0-1 0.0% 2	2nd half: 4-10 2nd half: 3-4	40.0% Gan 75.0% Gan	ne: 9-19 47.4%	Deadball Rebounds 0						
YU         29         34         63         Points         Paint         T/O         Chance         Break         Bench           an Francisco         43         39         82         USF         30         4         0         10           st FG - BYU 2nd-01:20, USF 2nd-00:17.         Score tied - 2 times.         Score tied - 2 times.         Score tied - 2 times.	tendance: 3005										
Brrancisco         43         39         82         BYU         32         10         4         0         10           st FG - BYU 2nd-01:20, USF 2nd-00:17.         Score tied - 2 times.											
st FG - BYU 2nd-01:20, USF 2nd-00:17. Score tied - 2 times.				BYU 32	10 4 0 10						
st FG - BYU 2nd-01:20, USF 2nd-00:17. Score tied - 2 times.		5 55 02		USF 50	19 6 6 29						
rgest lead - BYU by 2 1st-19:53, USF by 21 2nd-02:33. Lead changed - 3 times. U led for 01:04. USF led for 36:59. Game was tied for 01:57.	rgest lead - BYU by 2 1st-19:53, USF	by 21 2nd-02:3		Sco Lea	re tied - 2 times. d changed - 3 times.						

# Official Basketball Box Score -- Game Totals -- Final Statistics Gonzaga vs BYU 01/31/19 9:00 pm at Provo, Utah, Marriott Center

Gonzada 93 • 19-2

Go	nzaga 93 • 19-2														
			Total	3-Ptr		Reb	ound	ls							
##	Player		FG-FGA	FG-FGA	FT-FTA	Off [	Def ⁻	Гot	PF	TP	Α	то	Blk	Stl	Min
15	Brandon Clarke	f	10-13	1-1	2-2	2	7	9	1	23	2	1	1	1	31
21	Rui Hachimura	f	8-13	0-0	4-8	1	8	9	2	20	2	3	1	1	32
24	Corey Kispert	f	6-9	4-6	0-0	1	4	5	0	16	1	0	1	1	30
13	Josh Perkins	q	2-7	1-4	1-2	2	0	2	Ő	6	10	2	0	0	32
23	Zach Norvell Jr.	q	5-10	2-6	0-0	1	6	7	2	12	4	2	Õ	Ō	33
00	Geno Crandall	9	2-4	1-1	0-0	1	0	1	2	5	0	1	0	0	17
03	Filip Petrusev		0-0	0-0	0-0	0	1	1	0	õ	0	0	1	õ	3
04	Greg Foster Jr.		1-1	0-0	0-0	0	0	0	0	2	0	0	0	0	2
11	Joel Ayayi		0-0	0-0	0-0	0	0	0	0	0	0	0	0	1	3
22	Jeremy Jones		1-3	0-1	2-2	1	3	4	1	4	0	0	0	0	5
33	Killian Tillie		2-3	1-1	0-0	0	2	2	4	5	2	0	Õ	1	12
	Team					0	1	1							
	Totals		37-63	10-20	9-14	9	32	41	12	93	21	9	4	5	200
_															
3FG FT	% 1st Half:         18-35         51.4%           % 1st Half:         4-10         40.0%           % 1st Half:         1-3         33.3%	2n	d half: 19 d half: 6 d half: 8	10 60.0	% Gan	ne: 3 ne: 1 ne: 9	0-20	50	.7% .0% .3%						Deadba eboun 0
BY	U 63 • 13-10		Total	3-Ptr		Pob	ound	lc.							
##	Player				FT-FTA				PF	тр	А	то	Blk	Stl	Min
						-	-			_					
23	CHILDS, Yoeli	f	3-11	1-3	5-6	2	5	7	5	12	3	2	0	1	34
41	WORTHINGTON, Luke	f	0-5	0-0	0-0	1	1	2	2	0	0	0	0	0	9
24	CANNON, McKay	g	0-2	0-2	1-2	1	1	2	1	1	1	0	0	2	16
30	HAWS, TJ	g	7-14	0-2	2-2	0	3	3	3	16	2	2	0	1	32
44	HARDING, Connor	g	2-6	0-1	1-2	0	2	2	0	5	0	1	0	1	21
00	HARDNETT, Jahshire		3-10	1-5	0-0	0	2		0		1	0	0	0	16
01	BERGERSEN, Rylan		0-1	0-0	0-0	0		0	0	0	1	0	0	0	4
02	SELJAAS, Zac		5-7	3-5	0-0	0	3	3	3	13	2	1	0	0	24
04	EMERY, Nick		1-4	1-3	0-0	0	1	1	0	3	0	1	0	1	15
13	MAUGHAN, Taylor		0-0	0-0	0-0	0	0	0	0	0	0	0	0	0	1
21	TROY, Evan		0-0	0-0	0-0	0	0	0	0	0	0	0	0	0	1
25	BAXTER, Gavin		2-4	0-0	0-0	1	3	4	1	4	1	0	1	0	25
33	NIXON, Dalton		0-0	0-0	0-0	0	1	1	0	0	0	0	0	0	1
40	LEE, Kolby		1-1	0-0	0-0	0	0	0	0	2	0	0	0	0	1
	Team Totals		24-65	6-21	9-12	9	22	31	15	63	11	8	1	6	200
3FG	w 1st Half:         9-33         27.3%           w 1st Half:         2-11         18.2%           w 1st Half:         4-6         66.7%	2n	d half: 15 d half: 4		9% Gan 9% Gan	ne: 2 ne: 6 ne: 9	4-65 -21	36 28		100	11	0	I		200 Deadba eboun 3
Fech Atte	ials: Deldre Carr,Larry Spau inical fouls: Gonzaga-None. I ndance: 15396 <b>re by periods</b>		None.	rving Dtal					In	01	ff	2nd	F	ast	
	zaga	41		93			Points	5	Paint	T/	0 0	Chanc	e Br	eak	Bench
BYU		24		53			GON		50	8		14		7	16
ast	FG - GON 2nd-01:04, BYU 2nd- est lead - GON by 32 2nd-00:44	00:11					BYU			1: ore ti ad ch	ed -	4 1 tim	e.	6	29

Largest lead - GON by 32 2nd-00:44, BYU by 3 1st-19:32. GON led for 38:03. BYU led for 01:02. Game was tied for 00:55.

# Official Basketball Box Score -- Game Totals -- Final Statistics Saint Mary's (CA) vs BYU 01/24/19 9:00 pm at Provo, Utah, Marriott Center

Saint Mary's (CA) 66 • 13-8

Janit	mai	y ÷	э (	-	00	•	12-0	

	int Mary's (CA) 66 •	13-8	3											
			Total	3-Ptr		Rebou	nds							
##	Player		FG-FGA	FG-FGA	FT-FTA	Off De	f Tot	PF	TP	Α	то	Blk	Stl	Min
24	Fitts,Malik	f	8-13	1-5	2-3	2 3	3 5	4	19	0	5	1	0	35
01	Hunter, Jordan	с	3-5	0-0	0-0	7 3	3 10	3	6	0	2	1	0	18
00	Krebs, Tanner	g	2-9	1-3	2-2	0 5		3	7	1	2	0	0	37
03	Ford, Jordan	g	6-15	1-5	2-3	1 2	2 3	1	15	3	3	0	0	40
12	Kuhse,Tommy	q	1-4	0-1	0-0	1 (	) 1	2	2	0	1	0	0	16
05	Perry, Jock		1-1	1-1	0-0	0 1	1	0	3	0	0	0	0	1
10	Thomas, Elijah		0-2	0-2	0-0	0 2		2	0	0	2	0	1	7
11	Tass,Matthias		2-4	0-0	0-0	5 3		1	4	1	0	0	0	21
42	Fotu,Dan		3-6	1-3	3-3	1 5		4	10	Ō	õ	ŏ	ŏ	25
42	Team		5.0	1.2	5.5			-	10	0	0	0		23
	Totals		26-59	5-20	9-11	17 25		20	66	5	15	2	1	200
	100815		20-55	J 3-20	5-11	11/2.	, 42	20	001	5	15	2	-1	200
3F0 F	5 % 1st Half: 12-29 41.4% 5 % 1st Half: 0-9 0.0% T % 1st Half: 2-3 66.7%	6 2nc	d half: 14 d half: 5 d half: 7	-30 46.3 -11 45.5 7-8 87.5	5% Gar	ne: 26-! ne: 5-2 ne: 9-1	0 25	.1% .0% .8%					De Re	eadbi bour 1
BY	'U 71 • 13-9													
			Total	3-Ptr		Rebou								
##	Player		FG-FGA		FT-FTA		<u>f Tot</u>	PF	TP	Α	то		Stl	Min
23	CHILDS, Yoeli	f	10-24	1-3	2-4	56	5 11	0	23	0	1	2	2	38
41	WORTHINGTON, Luke		1-1	0-0	0-0	0 0		1	2	0	0	0	0	6
24	CANNON, McKay	 q	2-2	1-1	0-2	1 1		2	5	1	Ő	0	1	26
30	HAWS, TJ	g	4-12	1-4	8-10			4	17	7	0	0	2	31
44	HARDING, Connor	g	1-3	0-1	0-0	0 2		1	2	3	1	0	1	25
01		g	0-1	0-0	0-0	0 0		0	0	0	0	0	0	23
	BERGERSEN, Rylan			1-4	0-0				5		0			24
02	SELJAAS, Zac		2-7					2	5	1	0	0	1	
04	EMERY, Nick		2-3	0-0	3-5			2		2		0	0	18
25	BAXTER, Gavin		5-6	0-1	0-0	3 2		4	10	0	0	2	1	27
33	NIXON, Dalton		0-0	0-0	0-0	0 0		0	0	0	0	0	0	3
	Team Totals		27-59	4-14	13-21	0 2		16	71		2	4	_	200
Atte	hnical fouls: Saint Mary's (C) Indance: 11427 Dre by periods	A)-Nor		otal				In	Of	f	2nd	Fa	ist	
	nt Mary's (CA)	26		56		Po	nts	Paint	Т/(	o c	hance	Bre	ak B	Bench
BYI		33		71		SM BY	IC U	34 38	4	7	15 11	2	2 4	17 22
arc	FG - SMC 2nd-00:05, BYU 2nd- est lead - SMC by 5 1st-05:48, led for 12:37. BYU led for 24:3	BYU b	y 12 2nd-0	17:13. ed for 02:4	8.			S	core ti ead ch	ed - 4 angeo	1 time d - 2 t	is. times		

## THE STAT CREW SYSTEM BYU Combined Team Statistics (as of Jan 31, 2019) All games

	RECO	RECORD: OVERALL		LL	HOME AWAY		,	NEUTRAL				_										
	ALL GA	AMES			1	.3-10			10-2			2-7			1	-1		_				
	CONFE	RENC	E			5-3			3-1			2-2			0	-0						
	NON-C	ONFE	RENC	Е		8-7			7-1			0-5			1	-1						
					Total		3-Poii	nt	F-Thro	w		Rebou	inds									
##	Player	gp-gs	min	avg	fg-fga	fg%	3fg-fga	3fg%	ft-fta	ft%	off	def	tot	avg	pf	dq	а	to	blk	stl	pts	avg
23	CHILDS, Yoeli	23-23	763	33.2	195-370	.527	23-69	.333	90-125	.720	49	171	220	9.6	62	4	52	59	22	20	503	21.9
30	HAWS, TJ	23-23	771	33.5	128-268	.478	43-118	.364	105-123	.854	7	83	90	3.9	53	1	116	49	6	27	404	17.6
00	HARDNETT, Jahshire	18-15	447	24.8	66-151	.437	10-43	.233	50-61	.820	7	31	38	2.1	30	0	30	22	0	19	192	10.7
02	SELJAAS, Zac	23-15	520	22.6	57-134	.425	33-90	.367	25-33	.758	22	60	82	3.6	45	1	31	23	9	17	172	7.5
44	HARDING, Connor	23-13	486	21.1	53-111	.477	17-52	.327	30-43	.698	7	66	73	3.2	40	1	34	21	6	10	153	6.7
04	EMERY, Nick	14-0	252	18.0	23-65	.354	11-38	.289	13-18	.722	0	19	19	1.4	35	1	22	15	0	10	70	5.0
33	NIXON, Dalton	21-8	290	13.8	28-64	.438	1-16	.063	21-29	.724	22	39	61	2.9	43	1	19	18	4	10	78	3.7
41	WORTHINGTON, Luke	23-9	256	11.1	27-53	.509	0-0	.000	21-30	.700	23	33	56	2.4	52	2	7	9	1	9	75	3.3
24	CANNON, McKay	23-9	377	16.4	26-57	.456	14-38	.368	8-15	.533	6	26	32	1.4	35	0	27	12	0	13	74	3.2
25	BAXTER, Gavin	22-0	227	10.3	29-48	.604	0-3	.000	9-21	.429	17	29	46	2.1	31	0	3	7	17	2	67	3.0
01	BERGERSEN, Rylan	21-0	184	8.8	18-44	.409	7-24	.292	16-27	.593	1	23	24	1.1	17	0	12	7	4	2	59	2.8
40	LEE, Kolby	13-0	41	3.2	7-18	.389	1-4	.250	3-8	.375	3	9	12	0.9	10	0	1	1	0	0	18	1.4
21	TROY, Evan	8-0	17	2.1	1-5	.200	0-1	.000	0-0	.000	0	4	4	0.5	1	0	0	2	0	0	2	0.3
13	MAUGHAN, Taylor	10-0	18	1.8	0-3	.000	0-3	.000	0-0	.000	0	2	2	0.2	2	0	1	1	0	0	0	0.0
	Team										34	33	67		1			8				
	Total	23	4649		658-1391	.473	160-499	.321	391-533	.734	198	628	826	35.9	457	11	355	254	69	139	1867	81.2
	Opponents	23	4652		628-1421	.442	190-525	.362	358-491	.729	244	613	857	37.3	476	13	316	289	63	126	1804	78.4

TEAM STATISTICS	BYU	OPP	Date	Opponent		Score	Att.
SCORING	1867	1804	11/06/18	at Nevada	L	70-86	11094
Points per game	81.2	78.4	11/09/18	UTAH VALLEY	W	75-65	14628
Scoring margin	+2.7	-	11/13/18	NORTHWESTERN ST.	W	82-57	10886
FIELD GOALS-ATT	658-1391	628-1421	11/15/18	ORAL ROBERTS	W	85-65	10179
Field goal pct	.473	.442	11/17/18	ALABAMA A&M	W	91-60	12206
3 POINT FG-ATT	160-499	190-525	11/21/18	RICE	W	105-78	11631
3-point FG pct	.321	.362	11/24/18	HOUSTON	L	62-76	10959
3-pt FG made per game	7.0	8.3	11/28/18	at Illinois State	Lot	89-92	6187
FREE THROWS-ATT	391-533	358-491	12/01/18	at Weber State	L	103-113	9731
Free throw pct	.734	.729	12/05/18	UTAH ST.	W	95-80	11377
F-Throws made per game	17.0	15.6	12/08/18	vs Utah	W	74-59	10678
REBOUNDS	826	857	12/12/18	PORTLAND ST.	W	85-66	11563
Rebounds per game	35.9	37.3	12/15/18	vs UNLV	Lot	90-92	5107
Rebounding margin	-1.3	-	12/22/18	at SAN DIEGO STATE	L	81-90	11321
ASSISTS	355	316	12/29/18	at Mississippi State	L	81-103	10202
Assists per game	15.4	13.7	* 01/03/19	at Pacific	W	90-87	2490
TURNOVERS	254	289	* 01/05/19	at Saint Mary's (CA)	L	66-88	3500
Turnovers per game	11.0	12.6	* 01/10/19	PORTLAND	W	79-56	10733
Turnover margin	+1.5	-	* 01/12/19	SANTA CLARA	W	80-74	12709
Assist/turnover ratio	1.4	1.1	* 01/17/19	at Pepperdine	W	87-76	1714
STEALS	139	126	* 01/19/19	at San Francisco	L	63-82	3005
Steals per game	6.0	5.5	* 01/24/19	SAINT MARY'S (CA)	W	71-66	11427
BLOCKS	69	63	* 01/31/19	GONZAGA	L	63-93	15396
Blocks per game	3.0	2.7					
ATTENDANCE	143694	75029	* = Conference	ame			
Home games-Avg/Game	12-11974	9-6583		5			
Neutral site-Avg/Game	-	2-7892					

Score by Periods	1st	2nd	от	Totals
BYU	885	964	18	1867
Opponents	826	955	23	1804

STEALS

BLOCKS

BYU

Opponents

Steals per game

Blocks per game ATTENDANCE

Score by Periods

Home games-Avg/Game Neutral site-Avg/Game 44

5.5

22

2.8 50265

-

599

622

4-12566

1st 2nd Totals

287 312

287 335

38

4.8

18

2.3

10709

4-2677 0-0

## THE STAT CREW SYSTEM BYU Combined Team Statistics (as of Jan 31, 2019) Conference games

RECORD:		OVERALL		HOME		AWAY		NEUTRAL				_										
	ALL GA	AMES				5-3		3-1		2-2		0-0			_							
		CONFERENCE			5-3			3-1		2-2			0-0									
	NON-C	ONFE	RENC	Е	0-0		0-0		0-0		0-0											
					Total 3-Poi				Rebounds													
##	Player	gp-gs	min	avg	fg-fga	fg%		3fg%	ft-fta	ft%	off	def	tot	avg		dq	а		blk	stl	pts	avg
23	CHILDS, Yoeli	8-8	271	33.9	61-128	.477	11-28	.393	36-52	.692	15	54	69	8.6	22	2	12	19	5	7	169	21.1
30	HAWS, TJ	8-8	269	33.6	42-90	.467	12-37	.324	49-59	.831	3	24	27	3.4	21	0	41	18	0	11	145	18.1
00	HARDNETT, Jahshire	3-0	42	14.0	7-20	.350	2-8	.250	8-9	.889	1	2	3	1.0	3	0	1	2	0	0	24	8.0
02	SELJAAS, Zac	8-0	168	21.0	19-36	.528	10-23	.435	3-6	.500	7	22	29	3.6	17	0	7	7	2	3	51	6.4
25	BAXTER, Gavin	8-0	110	13.8	18-27	.667	0-1	.000	5-8	.625	10	14	24	3.0	12	0	1	3	9	2	41	5.1
24	CANNON, McKay	8-8	194	24.3	13-24	.542	9-18	.500	6-12	.500	4	14	18	2.3	17	0	9	3	0	9	41	5.1
44	HARDING, Connor	8-8	175	21.9	13-31	.419	5-13	.385	8-10	.800	1	16	17	2.1	13	0	14	7	3	4	39	4.9
04	EMERY, Nick	8-0	139	17.4	11-35	.314	5-19	.263	11-15	.733	0	11	11	1.4	16	0	10	9	0	3	38	4.8
41	WORTHINGTON, Luke	8-8	115	14.4	12-24	.500	0-0	.000	5-11	.455	11	10	21	2.6	23	1	4	7	0	2	29	3.6
01	BERGERSEN, Rylan	8-0	60	7.5	5-13	.385	1-5	.200	4-7	.571	1	4	5	0.6	8	0	5	2	2	0	15	1.9
33	NIXON, Dalton	7-0	45	6.4	1-7	.143	0-1	.000	3-4	.750	1	8	9	1.3	6	0	1	1	1	3	5	0.7
40	LEE, Kolby	4-0	6	1.5	1-2	.500	0-0	.000	0-2	.000	0	2	2	0.5	1	0	0	0	0	0	2	0.5
13	MAUGHAN, Taylor	3-0	5	1.7	0-1	.000	0-1	.000	0-0	.000	0	0	0	0.0	0	0	0	0	0	0	0	0.0
21	TROY, Evan	1-0	1	1.0	0-0	.000	0-0	.000	0-0	.000	0	0	0	0.0	0	0	0	0	0	0	0	0.0
	Team										8	9	17					5				
	Total	8	1600		203-438	.463	55-154	.357	138-195	.708	62	190	252	31.5	159	3	105	83	22	44	599	74.9
	Opponents	8	1600		222-456	.487	64-167	.383	114-156	.731	72	204	276	34.5	165	4	98	95	18	38	622	77.8

TEAM STATISTICS	BYU	OPP	_	Date	Opponent		Score	Att.
SCORING	599	622	*	01/03/19	at Pacific	W	90-87	2490
Points per game	74.9	77.8	*	01/05/19	at Saint Mary's (CA)	L	66-88	3500
Scoring margin	-2.9	-	*	01/10/19	PORTLAND	W	79-56	10733
FIELD GOALS-ATT	203-438	222-456	*	01/12/19	SANTA CLARA	W	80-74	12709
Field goal pct	.463	.487	*	01/17/19	at Pepperdine	W	87-76	1714
3 POINT FG-ATT	55-154	64-167	*	01/19/19	at San Francisco	L	63-82	3005
3-point FG pct	.357	.383	*	01/24/19	SAINT MARY'S (CA)	W	71-66	11427
3-pt FG made per game	6.9	8.0	*	01/31/19	GONZAGA	L	63-93	15396
FREE THROWS-ATT	138-195	114-156						
Free throw pct	.708	.731	*	= Conference	e game			
F-Throws made per game	17.3	14.3			-			
REBOUNDS	252	276						
Rebounds per game	31.5	34.5						
Rebounding margin	-3.0	-						
ASSISTS	105	98						
Assists per game	13.1	12.3						
TURNOVERS	83	95						
Turnovers per game	10.4	11.9						
Turnover margin	+1.5	-						
Assist/turnover ratio	1.3	1.0						

### BROADCAST ROSTER



**#0 JAHSHIRE HARDNETT** 6-0 | 185 | Junior | Guard Gulfport, Mississippi | Chipola College



**#10 JESSE WADE** 6-1 | 175 | Sophomore | Guard Kaysville, Utah | Gonzaga



**#24 MCKAY CANNON** 6-0 | 185 | Senior | Guard Shelley, Idaho | Weber State



**#40 KOLBY LEE** 6-9 | 240 | Freshman | Forward Meridian, Idaho | Rocky Mountain HS



**#1 RYLAN BERGERSEN** 6-6 | 200 | Sophomore | Guard Boise, Idaho | Link Year



**#13 TAYLOR MAUGHAN** 6-4 | 200 | Junior | Guard Fullerton, California | BYU-Hawaii



#25 GAVIN BAXTER 6-9 | 210 | Freshman | Forward Provo, Utah | Timpview HS



**#41 LUKE WORTHINGTON** 6-10 | 235 | Senior | Forward Mequon, Wisconsin | Homestead HS



**#2 ZAC SELJAAS** 6-7 | 215 | Junior | Guard Bountiful, Utah | Bountiful HS



#21 EVAN TROY 6-5 | 180 | Junior | Guard Longview, Washington | Mark Morris HS



**#30 TJ HAWS** 6-4 | 170 | Junior | Guard Alpine, Utah | Lone Peak HS



#44 CONNOR HARDING 6-6 | 185 | Freshman | Guard Pocatello, Idaho | Highland HS



#4 NICK EMERY 6-2 | 185 | Junior | Guard Alpine, Utah | Lone Peak HS



#23 YOELI CHILDS 6-8 | 225 | Junior | Forward South Jordan, Utah | Bingham HS



#33 DALTON NIXON 6-7 | 215 | Junior | Forward Orem, Utah | Orem HS



DAVE ROSE Head Coach (13th season)