### 12-straight 20-win seasons | 12-straight postseason appearances | 251-32 at home over last 18 years | 12 All-WCC First Team honors since 2012 SKE

Kyle Chilton, BYU Athletic Communications | 0: 801-422-4909 | C: 801-372-2080 | kyle\_chilton@byu.edu | 30 Smith Fieldhouse | Provo, UT | 84602

### BYU 2017-18 SCHEDULE

		0 2017-10 50		
027	Fri	at New Mexico (Exh	) NA W	, 79-73
N1	Wed	Westminster (Exh)	BYUtv W	, 76-62
N8	Wed	Colorado College (Ex	h) BYUtv W	, 95-35
N11	Sat	Mississippi Valley St	ate BYUtv	7 p.m.
N15	Wed	at Princeton	NBCS Philadelphia	a 7 p.m.
N18	Sat	UT Arlington#	BYUtv 7:	30 p.m.
N21	Tue	Niagara#	BYUtv	7 p.m.
N24	Fri	vs. Alabama#	TBA 2:	30 p.m.
N25	Sat	vs. Massachusetts#	TBA 2:	30 p.m.
N29	Wed	at Utah Valley	BYUtv	7 p.m.
D2	Sat	at Utah State	AT&T SN RM	7 p.m.
D6	Wed	Illinois State	BYUtv	7 p.m.
D9	Sat	vs. Weber State ^	BYUtv	8 p.m.
D16	Sat	Utah	ESPN2	9 p.m.
D21	Thu	Idaho State	BYUtv	7 p.m.
D23	Sat	Texas Southern	BYUtv	7 p.m.
D28	Thu	Portland*	BYUtv	7 p.m.
D30	Sat	Saint Mary's*	ESPNU	TBA
J4	Thu	at San Francisco*	NBCS CA	8 p.m.
J6	Sat	at Pacific*	BYUtv	7 p.m.
J11	Thu	Pepperdine*	BYUtv	7 p.m.
J13	Sat	at Santa Clara*	BYUtv	7 p.m.
J18	Thu	Loyola Marymount*	ESPNU	9 p.m.
J20	Sat	San Diego*	BYUtv	7 p.m.
J25	Thu	at Saint Mary's*	ESPN Networks	8 p.m.
J27	Sat	Pacific*	BYUtv	7 p.m.
F1	Thu	at Loyola Marymoun	t*Spectrum SN	8 p.m.
F3	Sat	at Gonzaga*	ESPN or ESPN2	7 p.m.
F8	Thu	Santa Clara*	ESPNU	9 p.m.
F10	Sat	San Francisco*	BYUtv	2 p.m.
F15	Thu	at Pepperdine*	BYUtv	7 p.m.
F17	Sat	at San Diego*	BYUtv	1 p.m.
F22	Thu	at Portland*	ESPNU	8 p.m.
F24	Sat	Gonzaga*	ESPN or ESPN2	6 p.m.
M1-6		WCC Championship	s TBA	TBA
# Ba	rclays	Center Classic		

^ Beehive Classic

\* WCC Game

All times local to site

OFF THE BYU BENCH

### SOCIAL MEDIA



Website: www.BYUcougars.com Facebook: /BYUbasketball | /BYUcougars Twitter: @BYUbasketball | @BYUcougars Instagram: BYUcougars Hashtags: #BYUhoops #GoCougs

\*\*Follow @BYUgamenotes on Twitter for in-game Cougar achievements, milestones and notes.\*\*



Career Record. . . . . . . . . 260-261 (17th) Record at MVSU ..... 21-78 (4th)

### GAME INFORMATION TV..... BYUtv TV Talent.....Dave McCann (play-by-play) ..... Blaine Fowler (analyst) .....Spencer Linton (courtside) Live Video.....BYUtv.org . BYU Radio - Sirius XM 143, KSL 102.7 FM/1160 AM Radio Talent . . . . Greg Wrubell (play-by-play) ..... Mark Durrant (analyst) Live Stats . . . . . . . . . . . . . . . . . . BYUcougars.com SERIES INFORMATION Series Record . . . . . . . . . . . . . . . . . . BYU leads 2-0



### BYU (0-0, 0-0 WCC) COUGARS

Head Coach	Dave Rose
Alma Mater	Houston, 1983
Career Record	305-111 (13th)
Record at BYU	Same

### BYU STORYLINES

• BYU enters the 2017-18 season riding streaks of 12-straight 20-wins seasons and 12-straight trips to the postseason. Last season the Cougars won 22 games and received an at-large bid to the NIT. During the last 12 seasons, BYU has received eight at-large bids to the NCAA tournament and four to the NIT.

• Sophomores Yoeli Childs and TJ Haws were named to the 2017-18 All-WCC Preseason Men's Basketball Team, as voted on by the league's coaches. Both Childs and Haws were named to the All-WCC Freshman Team in 2016-17 while Haws earned All-WCC First Team honors.

• BYU coach Dave Rose welcomes the return of four players from LDS missions, including junior Luke Worthington and sophomores Ryan Andrus, Dalton Nixon and Zac Seljaas.

BYU'S PRO.	JECTED STARTING LI	NEUP
	#30   TJ Haws Guard	GP/GS         MPG         Pts         Reb         Ast         Stl         FG%         3PT%         FT%           34/34         30.6         13.8         2.9         3.2         1.0         .424         .404         .787
	6-4   170   So. Alpine, Utah Lone Peak HS	<b>Notes:</b> A candidate for the Jerry West Award named to the Preseason All-WCC team as a freshman in 2016-17 was named to the All-WCC First Team and the All-WCC Freshman Team posted season highs of 29 points, 7 rebounds, 7 assists, 4 steals and 6 3-point field goals scored in double figures 26 times and 20-plus points 4 times
- States	#3   Elijah Bryant Guard	GP/GS         MPG         Pts         Reb         Ast         Stl         FG%         3PT%         FT%           23/9         24.7         11.7         3.6         2.2         0.9         .426         .278         .796
	Guard 6-5   210   Jr. Gwinnett, Georgia Elon	Notes: A team captain played in 23 games and started 9 posted season highs of 39 points, 8 rebounds, 6 assists, 3 steals, 2 blocks and 7 3-point field goals scored in double figures 14 times, led the team in scoring twice and assists 6 times earned WCC and USBWA National Player of the Week honors in the final week of the regular season
	#2   Zac Seljaas Guard	GP/GS         MPG         Pts         Reb         Ast         Stl         FG%         3PT%         FT%           35/1         19.9         7.6         2.9         1.2         0.6         .494         .500         .697
	6-7   215   So. Bountiful, Utah Bountiful HS	Notes: As a freshman in 2014-16, was 2nd in the WCC in 3-point field goal percentage and 11th in 3-point field goals in the BYU record book finished the season 2nd in 3-point field goal percentage and T-13th in made 3-point field goals posted season highs of 25 points, 7 rebounds, 5 assists, 3 steals, 3 blocks and 7 3-point field goals
	#23   Yoeli Childs	GP/GS         MPG         Pts         Reb         Ast         Blk         FG%         3PT%         FT%           33/26         25.9         9.3         8.2         1.2         1.4         .550         .000         .585
	Forward 6-8   225   So. South Jordan, Utah Bingham HS	Notes: Named to the Preseason All-WCC team in 2016-17 was named to the All-WCC Freshman Team posted season highs of 23 points, 17 rebounds, 5 assists, 2 steals and 4 blocks scored in double figures 13 times had 5 double-doubles, 10 games with double figure rebounds and 3-plus blocks 7 times led BYU in scoring once, rebounds 12 times and assists once
	#41   Luke Worthington	GP/GS         MPG         Pts         Reb         Ast         Blk         FG%         3PT%         FT%           33/21         12.3         1.8         1.7         0.2         0.1         .457         .000         .667
120	Forward 6-10   235   Jr. Mequon, Wisconsin	Notes: A team captain played his freshman (2013-14) and sophomore (2014-15) seasons at BYU before serving an LDS mission in Chile played in 64 games and started 24 helped BYU advance to the NCAA tournament in 2014 and 2015 has career highs of 12 points, 6 rebounds,

2 steals and 1 block

Ht. Wt. Yr. No. Name Pos. Pts. Reb. Hometown (Previous School) Notes Jahshire Hardnett G 6-0 185 So. Gulfport, Mississippi (Chipola College) Earned All-Panhandle Conference first-team honors ... was the PC Freshman of the Year Rylan Bergersen 6-6 200 Fr. Boise, Idaho (Link Year) Averaged 18 points, 5 rebounds and 3 assists at Link Year in 2016-17 Averaged 13.1 points, hit 75 3-pointers and had 55 steals in 2016-17 6-2 185 3.0 Alpine, Utah (Lone Peak HS) Nick Emery Jr. 10 6-11 240 So 1.9 1.3 American Fork, Utah (American Fork HS) As a freshman in 2014-15 played in 21 games and averaged 1.9 points per game Rvan Andrus Averaged 8.8 points, 3.1 rebounds and 1.4 assists at Lee College in 2016-17 13 200 6-5 Harvey, Louisiana (Lee College) Kaion Brown Jr. Payton Dastrup 15 21 6-10 So. 1.1 1.3 Mesa, Arizona (Mountain View HS) Averaged 1.1 points and 1.3 rebounds last season as a freshman 180 Evan Troy 6-5 Longview, Washington (Mark Morris HS) Was a member of the practice squad in 2016-17 So. 24 Shelley, Idaho (Weber State) Played two seasons at Weber State, played in 67 games and made 40 starts McKay Cannon 6-0 185 lr 31 1.9 Averaged 1.4 points and 1.9 rebounds as a sophomore in 2016-17 Braiden Shaw 6-9 6-7 1.4 Eagle, Idaho (Eagle HS) Jr. So. 29 Orem, Utah (Orem HS) Averaged 2.1 points and 1.7 rebounds as a freshman in 2014-15 Dalton Nixon

Homestead HS

\*Stats from most recent season at BYU ^ Sitting out due to NCAA transfer rules

### COACH DAVE ROSE

### Career Highlights

- 305-111 overall record (second all-time at BYU in wins) for a BYU record .733 winning percentage
- · Ninth among active coaches in the NCAA in career winning percentage
- Reached 300 career victories in his 407th game as a head coach, tied for 25th fastest in NCAA history
- Reached 200 career victories in his 259th game as a head coach, 15th fastest in NCAA history
- With 305 victories through 12 seasons is sixth all-time for best career starts by wins in NCAA history
- With 283 victories through 11 seasons is tied for fifth all-time for best career starts by wins in NCAA history With 257 victories through 10 seasons is sixth all-time for best career starts by wins in NCAA history
- With 232 victories through nine seasons is fifth all-time for best career starts by wins in NCAA histor
- With 209 victories through first eight seasons is fourth all-time for best career starts by wins in NCAA history
- With 185 victories through first seven seasons is fourth all-time for best career starts by wins in NCAA history
- With 159 victories through first six seasons is tied for third all-time for best career starts by wins in NCAA history With 127 victories through five seasons is sixth all-time for best career starts by wins in NCAA history Streak of 12-consecutive 20-win seasons is tied for 11th all-time in NCAA history and tied for the sixth
- longest current streak
- Four Mountain West Conference regular season titles, a BYU record Three-time MWC Coach of the Year (2006, 2007, 2011) Two-time USBWA District VIII Coach of the Year (2006, 2011)

- Naismith Coach of the Year Finalist in 2011
- Honorable Mention for National Coach of the Year by Scout.com (2006) Eight trips to the NCAA tournament (a BYU record), including six-consecutive trips from 2007 to 2012 (a BYU record) and back-to-back appearances in 2014 and 2015 •
- Six-consecutive 25-win seasons (2006-11) and 12-consecutive 20-win seasons, both BYU records
- Holds top two spots for wins in a season in BYU history with 32 in 2010-11 and 30 in 2009-10
- Took BYU to the Sweet 16 in 2011 for the first time since 1981
- Coached Jimmer Fredette, the 2011 Consensus National Player of the Year
- Has coached five conference players of the year (Keena Young, Lee Cummard, Jimmer Fredette, Tyler Haws, Kyle Collinsworth)
- Inducted into the Dixie State Athletics Hall of Fame on Sept. 14, 2013

### **Coaching Experience**

- BYU Head Coach (2005-present)
- BYU Associate Head Coach (2000-2005)
  BYU Assistant Coach (1997-2000)

- BYD Assistant Coach (1997-2000)
  Dixie State Head Coach (1990-1997)
  Dixie State Assistant Coach (1987-1990)
  Assistant coach at Pine View High School (1986-87)
  Head coach at Millard High School (1983-86)

### Service

- · A member of the National Coaches vs. Cancer Council
- Assisting with the Hope Lodge, a facility to be constructed in Salt Lake City to house families of cancer patients NABC Game Pillar Award for Service in 2008
- 63rd recipient of the Dale Rex Memorial Award Honorary Chair of the Children with Cancer Christmas Foundation
- Was the first coach in the state of Utah to participate in the American Cancer Society's nationwide
- Coaches vs. Cancer campaign
- Lobbied before Congress for more funding for cancer research in September 2010

### Education

Houston (1983, B.A.)

### Playing Career

- Played baseball and basketball at Dixie State College
  Played for Houston from 1980-83 (played in 1980-81 and 82-83, redshirted in 1981-82)
- Co-captain on the famous "Phi Slama Jama" team that featured Hakeem (then Akeem) Olajuwon and Clyde Drexler
- Helped Houston achieve a No. 1 ranking and reach the national championship game in 1983

### Mission

• Manchester England (1977-79)

POSE'S BYLL COACHING LEDGED

### Personal/Family

- Wife: Cheryl
- Children: Daughter Chanell and husband Brock Reichner, son Garrett and wife Brooke, daughter Taylor and husband William

Neutral

Pct.

Conf.

Pct.

#BYUhoops

Tourney

NCAA/NIT

Dave and Cheryl Rose have eight grandchildren

	5 010 0					
Season	Overall	Pct.	Home	Pct.	Away	Pct.
05-06	20-9	.690	14-1	.933	5-7	.417
06-07	25-9	.735	17-0	1.000	6-7	.462

05-06	20-9	.690	14-1	.933	5-7	.417	1-1	.500	12-4	.750	0-1	0-1 NIT
06-07	25-9	.735	17-0	1.000	6-7	.462	2-2	.500	13-3	.813	2-1	0-1 NCAA
07-08	27-8	.771	16-0	1.000	8-5	.615	3-3	.500	14-2	.875	2-1	0-1 NCAA
08-09	25-8	.758	14-2	.875	9-3	.750	2-3	.400	12-4	.750	1-1	0-1 NCAA
09-10	30-6	.833	15-1	.938	10-4	.714	5-1	.833	13-3	.813	1-1	1-1 NCAA
10-11	32-5	.865	13-1	.929	10-1	.909	9-3	.750	14-2	.875	2-1	2-1 NCAA
11-12	26-9	.743	13-3	.813	8-3	.727	5-3	.625	12-4	.750	1-1	1-1 NCAA
12-13	24-12	.667	15-3	.833	7-5	.583	2-4	.333	10-6	.625	0-1	3-1 NIT
13-14	23-12	.657	14-1	.933	5-8	.385	4-3	.571	13-5	.722	2-1	0-1 NCAA
14-15	25-10	.714	13-3	.813	8-3	.727	4-4	.500	13-5	.722	2-1	0-1 NCAA
15-16	26-11	.703	16-2	.889	6-6	.500	4-3	.571	13-5	.722	1-1	3-1 NIT
16-17	22-12	.647	14-4	.778	5-4	.556	3-4	.429	12-6	.667	1-1	0-1 NIT
17-18												
Totals	305-111	.733	174-21	.892	87-56	.608	44-34	.564	151-49	.755	15-12	10-12



### CURRENT MOST CONSECUTIVE DIVISION I 20-WIN SEASONS

Coach, School	Years	No.
Mike Krzyzewski, Duke	1997-2017	21
Bill Self, Tulsa, Illinois, Kansas	1999-2017	19
Mark Few, Gonzaga	2000-2017	18
Thad Matta, Butler, Xavier, Ohio State	2001-2016	16
Rick Pitino, Louisville	2003-2017	15
Roy Williams, North Carolina	2005-2017	13
Dave Rose, BYU	2006-2017	12
Keith Dambrot, Akron	2006-2017	12
Steve Fisher, San Diego State	2006-2016	11

BEST CAREER STARTS BY WINS, 12 SEASONS						
Coach, School	Date	W	L	Pct.		
Roy Williams, Kansas	1989-00	329	82	.800		
Thad Matta, Butler, Xavier, OSU	2001-12	323	96	.771		
Mark Few, Gonzaga	2000-11	316	83	.792		
Sean Miller, Xavier, Arizona	2005-16	308	108	.740		
Jamie Dixon, Pittsburgh	2004-15	307	111	.734		
Dave Rose, BYU	2006-17	305	111	.733		
Everett Case, NC State	1947-58	298	77	.795		
Denny Crum, Louisville	1972-83	295	78	.791		
Tubby Smith, Tulsa, Georgia, Kentucky	1992-03	288	109	.725		
Jim Boeheim, Syracuse	1977-88	287	93	.755		

ROS	SE'S MILI	ESTONE VICTOR	IES	
Win	Date	Opponent	Score	Record
25	12/06/06	San Jose State	81-69	25-11 (.694)
50	11/23/07	vs. No. 6 Louisville	78-76	50-18 (.735)
75	11/20/08	North Florida	74-41	75-26 (.743)
100	11/20/09	at Hawaii	83-65	100-34 (.746)
125	03/06/10	at TCU	107-77	125-38 (.767)
150	02/09/11	at Air Force	90-52	150-42 (.781)
175	01/16/12	at San Diego	82-63	175-49 (.781)
200	01/19/13	San Diego	74-57	200-59 (.772)
225	02/06/14	Santa Clara	89-76	225-75 (.750)
250	02/07/15	at Loyola Marymount	87-68	250-86 (.744)
275	02/11/16	at San Francisco	114-89	275-96 (.741)
300	02/04/17	Portland	73-62	300-107 (.737)

### BYU VS. MISSISSIPPI VALLEY STATE

Overall Series Record: BYU leads 2-0 BYU Record in Provo: 2-0 BYU Record at MVSU: 0-0 BYU Record at Neutral Sites: 0-0 BYU Record Under Dave Rose: 2-0

### Series vs. Mississippi Valley State

	Mississippi Valley State	75-68	W
11/23/10	Mississippi Valley State	86-36	W

Mississippi Valley State's projected starting lineup No. Name Ht. Pos. Ppg Rpg N/A

### Mississippi Valley State's last game

### L, 60-63 at Alcorn State, 3/7/17

BYU	CATEGORY	MVSU
22-12, 12-6	W-L	7-25, 7-11
6-4	Last 10	4-6
3-2	Last 5	3-2
80.6	PPG	69.8
74.3	Opp PPG	83.3
+6.4	Margin	-13.5
.456	FG%	.421
.416	FG% Def	.490
.344	3FG%	.343
6.8	3FG/Game	5.4
.324	Opp 3FG%	.381
.733	FT%	.650
41.7	RPG	34.6
36.1	Opp RPG	39.1
+5.6	Margin	-4.5
15.7	Assist/Game	11.7
13.8	TO/Game	14.4
12.2	Opp TO/Game	14.3
-1.6	Margin	-0.1
6.6	Steals/Game	6.8
4.6	Blocks/Game	1.9

### BY THE NUMBERS

- **1** BYU's 79-71 win at No. 1 Gonzaga on Feb. 25 was the first win in program history against a No. 1 ranked team. Eric Mika led the way with 29 points and 11 rebounds while TJ Haws added 17 points and Elijah Bryant scored 14.
- 2 The number of first-team All-WCC honorees for BYU in TJ Haws and Eric Mika. The Cougars have had two players on the All-WCC First Team in all six seasons BYU has been in the league

Sophomore Yoeli Childs posted double-doubles in each of BYU's three exhibition games. He opened exhibition play with 17 points and 19 rebounds at New Mexico. In BYU's two home exhibition contests, he had 25 and 14 vs. Westminster and 11 and 17 vs. Colorado College. Overall he averaged 17.7 points, 16.7 rebounds and 2.3 blocks while shooting 71.0 percent from the field.

- **12** The number of consecutive seasons BYU has won at least 20 games. BYU has also reached the postseason in 12-straight seasons. Both streaks are program records.
- **25** Dave Rose reached 300 wins in his 407th career game on Feb. 4. He is tied with Bob Knight and John Thompson for 25th fastest to 300 career wins in NCAA history.

**50** Nick Emery became the 50th player in BYU history to score 1,000 career points. He reached the mark in a 89-81 win over LMU in the WCC Championships on March 4, 2017.

**305** Dave Rose (2005 to present) is second all-time in BYU basketball history with 305 career victories, behind only the great Stan Watts, who coached the Cougars to 371 wins from 1949 to 1972 and was inducted into the Naismith Memorial Basketball Hall of Fame in 1986

### THE BASKETBALL HALL OF FAME: HOOPHALL AWARDS

BYU sophomore guard TJ Haws is a preseason candidate for the 2018 Jeff West Shooting Guard of the Year Award, presented by the Naismith Memorial Basketball Hall of Fame. Haws earned first-team All-WCC honors in 2016-17 while averaging 13.8 points, 2.9 rebounds, 3.2 assists and 1.0 steal. The Alpine, Utah, native also hit a team-high 76 3-pointers, second all-time among BYU freshmen.

### LAST TIME OUT - EXHIBITION RECAPS

BYU DEFEATS NEW MEXICO IN CHARITY EXHIBITION ALBUQUERQUE, New Mexico – Led by a double-double from sophomore Yoeli Childs, BYU men's basketball earned a hard-fought 79-73 charity exhibition win against New Mexico Friday night in Dreamstyle Arena. All proceeds from the exhibition will go to the Hurricane Harvey Relief Fund to aid in the recovery from flooding in Houston and the surrounding area.

Yoeli Childs posted 17 points, 19 rebounds and four blocks while TJ Haws (14 points), Elijah Bryant (13) and Luke Worthington (12) also scored in double figures. Haws added a game-high six assists to go with seven rebounds while Bryant grabbed eight boards.

Jahshire Hardnett and Dalton Nixon provided a needed spark off the bench combining for 17 points on 6 of 9 shooting. Hardnett had nine points, three assists and two steals while Nixon totaled eight points and two rebounds.

As a team, the Cougars out-shot New Mexico 51.9 percent to 37.1. BYU also won the rebound battle, 48-33. COUGARS TOP WESTMINSTER 76-62 IN EXHIBITION PROVO, Utah – Yoeli Childs and Elijah Bryant led the BYU men's basketball team to a 76-62 win over Westminster in the second exhibition game of the season.

In the win, Childs posted another double-double with 25 points and 14 rebounds, missing only two shots on the night. Childs also had a double-double vs. New Mexico with 17 points and 19 rebounds. Bryant contributed 17 points and six rebounds while TJ Haws and Dalton Nixon combined for 16 points.

Childs led the way from the beginning, scoring the first six points of the game and giving BYU an early 12-4 lead. Ten minutes into the game Childs had 13 points and five rebounds, including two dunks.

Through a team effort where nine different players scored, the Cougars went on a 20-3 run to earn a dominant 22-point lead with 4:55 left in the half.

### **BYU DOMINATES COLORADO COLLEGE, 95-35**

PROVO, Utah – Five Cougars scored in double figures as BYU men's basketball dominated Colorado College in a 95-35 victory Wednesday night at the Marriott Center.

Zac Seljaas led all scorers with 19 points and hit 6 of 9 3-pointers. TJ Haws and Elijah Bryant added 13 and 12 points, respectively, while Yoeli Childs and Jahshire Hardnett had 11 apiece. Childs also pulled down 17 rebounds.

The Cougars out-rebounded the Tigers 55-24 while outshooting 52 percent to 24 percent from the field. After missing its first six shots, BYU scored nine unanswered points and took an early 12-3 lead on four-consecutive 3-pointers from TJ Haws, Zac Seljaas and Elijah Bryant.

Strong 3-point shooting enabled the Cougars to build a comfortable lead, taking a 34-point advantage at halftime, 48-14. BYU hit nine first-half 3-pointers, including three from both Haws and Seljaas as well as one from Bryant, Hardnett and Dalton Nixon.

### **QUICK FACTS**

University Information Location: Provo, Utah 84602 Elevation: 4,553 feet Enrollment: 33,360 (Daytime) Founded: October 15, 1875 Owned: The Church of Jesus Christ of Latter-day Saints Nickname: Cougars Mascot: Cosmo Colors: Blue and White Arena (capacity): Marriott Center (18,987) Conference: West Coast Conference President: Kevin J Worthen (BYU, 1979) Athletic Director: Tom Holmoe (BYU, 1983) Athletic Website: BYUcougars.com Tickets: (801) 422-BYU1 or (800) 322-BYU1

### 2017-18 Preview

Lettermen Returning/Lost: 10/9 Newcomers: 3 Returning Redshirts: 0 Starters Returning/Lost: 4/2 Returning Scoring: 57.0% (1,563 of 2,741 pts) Returning Rebounding: 45.5% (646 of 1,419 reb) Returning Assists: 55.1% (294 of 534 ast) Returning Blocks: 46.8% (73 of 156) Returning Minutes: 55.8% (3,793 of 6,800)

### 2016-17 Review

Overall Record: 22-12
H/A/N Record: 14-4/5-4/3-4
Conference Record/Finish: 12-6 (3rd)
2017 Postseason: (0-1 in the NIT)
First Round: UT Arlington – L, 89-105
2017 Final National Ranking: NR/NR

### **BYU Coaching Staff**

Head Coach: Dave Rose Alma Mater (year): Houston (1983) Record at School (years): 305-111 (12th year) Career Division I Record (years): same Basketball Office Fax: (801) 422-5965 Associate Head Coach (Alma Mater, year) Tim LaComb (Utah, 2006) Assistant Head Coach (Alma Mater, year) Terry Nashif (BYU, 2005) Assistant Coach (Alma Mater, year) Quincy Lewis (Wagner, 1993) Dir. of Basketball Operations: Andrew May (BYU, 2010)

### **BYU History**

First Year of Basketball: 1903 All-Time Record: 1786-1071 (.625) Winning Seasons: 90 (last 2016-17) Regular Season Conf. Championships: 29 (last 2010-11) Postseason Appearances (record): 41 (33-42) Total NCAA Appearances (record): 29 (15-32) Last NCAA Appearance: 2015

First Round: L vs. No. 11 seed Ole Miss, 90-94 Total NIT Appearances (Record): 13 (18-11) Last NIT Appearance: 2017 Result: Lost in the first round

### Media Relations

Men's Basketball Contact: Kyle Chilton Cell Phone: 801-372-2080 Office Phone: 801-422-4909 Email: kyle\_chilton@byu.edu

### Media Information

Radio Station: Cougar IMG Sports Network/KSL 102.7 FM and 1160 AM Play-By-Play Announcer: Greg Wrubell Beat Writers: Jeff Call, Deseret News Darnell Dickson, Daily Herald Jay Drew, Salt Lake Tribune

	Texas Southern		
	Portland		
1	Saint Mary's		
L	at San Francisco		
	at Pacific		
	Pepperdine		
	at Santa Clara		
	Loyola Marymount		
	San Diego		
	at Saint Mary's		
ts)	Pacific		
reb)	at Loyola Marymount		
	at Gonzaga		
	Santa Clara		
	San Francisco		
	at Pepperdine		
	at San Diego		
	at Portland		
	Gonzaga		
	Won-Loss Records	(1)	(2)

2017-18 BYU STARTING LINEUPS

Opponent

at Princeton

UT Arlington

vs. Alabama

at Utah Valley

at Utah State

Illinois State

Idaho State

vs. Weber State Utah

vs. Massachusetts

Niagara

Mississippi Valley State

(1)

(2)

(3)

(3)

Nick Emery

Yoeli Childs

Elijah Bryant

Luke Worthington

TJ Haws

**GAMES STARTED (RECORD)** 

(4)

GAMES PLAYED (I	RECORD)	
	2017-18	Career
Nick Emery	-	70 (47-23)
Luke Worthington	-	64 (45-19)
Braiden Shaw	-	50 (36-14)
Zac Seljaas	-	35 (24-11)
TJ Haws	-	34 (22-12)
Yoeli Childs	-	33 (21-12)
Dalton Nixon	-	27 (20-7)
Ryan Andrus	-	21 (17-4)
Payton Dastrup	-	24 (15-9)
Elijah Bryant	-	23 (15-8)

STREAKS		
Streak	2017-18	Overall
Current won/loss streak	_	2 losses
At home	_	2 losses
On the road	_	3 wins
On a neutral floor	_	1 loss
At home vs. Nonconference	_	1 loss
At home vs. WCC	_	1 loss
On the road vs. Nonconference	_	3 losses
On the road vs. WCC	_	3 wins
On a neutral floor vs. Nonconference	_	2 losses
On a neutral floor vs. WCC	_	1 loss
At regular season tournament	_	1 loss
At WCC Tournament	_	1 loss
NCAA Tournament	_	3 losses
At NIT	_	2 losses
Games with a 3-point make	_	118 games
Vs. in-state teams	_	2 wins
At home vs. in-state teams	_	1 win
On the road vs. in-state teams	-	1 loss
On a neutral floor vs. in-state teams	-	4 wins

## Dalton Nixon 2 (1-1) Zac Seljaas 1 (1-0) LEADS AND DEFICITS, BYU'S BIGGEST... Halftime lead Halftime deficit Halftime deficit erased in victory Overall lead

(4)

2017-18

(5)

Career

65 (44-21)

34 (22-12)

26 (16-10)

24 (17-7)

9 (5-4)

		ovoran ioau	
_	1 loss	Margin of victory	
-	1 loss	Margin of defeat	
_	3 losses		
_	3 wins	Lead lost in defeat	
_	2 losses	Overall deficit	
	1 loss	Deficit overcome in victory	
-	1 1055		
-	1 loss		
-	1 loss		
-	3 losses		
-	2 losses		
_	118 games		
	2 mino		

### Rose vs. the state

BYU basketball coach Dave Rose has compiled a record of 36-10 vs. in-state opponents since taking over in 2005-06, good for a winning percentage of 78.3 percent.

Opponent	W	L	Opponent	W	L	Opponent	W	L
Utah	12	6	Weber State	12	0	Utah Valley	1	1
Utah State	8	3	Southern Utah	3	0			

### Season and home openers under Rose

BYU is 11-1 in home openers and 9-3 in season openers under coach Dave Rose. Last year, BYU defeated Princeton 82-73 in the season/home opener. Rose lost his first home opener (also the season opener in 2005) but has since won the last 11 home openers. BYU also lost season openers in 2006 at UCLA and 2011 at Utah State.

(5)

### Elijah Bryant

- Averaged 11.7 points, 3.6 rebounds and 2.2 assists in 2016-17
- Named the WCC Player of the Week (Feb. 27)
- Named the USBWA National Player of the Week (Feb. 27)
- Received the Sixth Man Award at the end of season banquet
- Played 23 games and started 9

•

- In WCC games was 9th in assists, 11th in scoring and 15th in assists
- His career-high 39 points at Portland were the second most points scored by a WCC player in 2016-17 and his 7 3-pointers were tied for the most by a WCC player
- Made 12 of 12 free throws at Portland, the most free throws made without a miss by a WCC player in 2016-17
- Posted season highs of 39 points (at Portland), 8 rebounds (twice), 6 assists (twice), 3 steals (at Gonzaga), 2 blocks (at San Francisco) and 7 3-point field goals (at Portland)

### Yoeli Childs

- Averaged 9.3 points, 8.2 rebounds and 1.4 blocks while shooting 55.0 percent from the field in 2016-17
- Named to the All-WCC Freshman Team
   Descind Branze Upper on the WCC Commission
- Received Bronze Honors on the WCC Commissioner's Honor Roll
- Received the Most Improved Player Award at the end of season banquet
- Nationally was 53rd in defensive rebounds per game, 85th in total rebounds, 93rd in rebounds per game, 105th in total blocks, 109th in blocked shots per game and 197th in double-doubles
- Nationally among freshmen was 3rd in rebounds per game, 3rd in defensive rebounds per game, 15th in blocks per game, 33rd in field goal percentage and 36th in offensive rebounds per game
- In the WCC was 2nd in defensive rebounds, 3rd in rebounding, 5th in field goal percentage, 5th in blocked shots, 5th in double-doubles and 9th in offensive rebounds
- Posted season highs of 23 points (at San Francisco), 17 rebounds (at San Francisco), 5 assists (LMU), 2 steals (3 times) and 4 blocks (CSU Bakersfield)

### **TJ Haws**

- Averaged 13.8 points, 2.9 rebounds and 3.2 assists while hitting a team-best 76 3-point field goals in 2016-17
- Named to the All-WCC First Team
- Named to the All-WCC Freshman Team
- Received Silver Honors on the WCC Commissioner's Honor Roll
- Received the Competitive Spirit Award at the end of season banquet
- Nationally was 135th in 3-point field goals made, 187th in 3-point field goals per game, 207th in 3-point field goal attempts and 209th in free-throw percentage
- Nationally among freshmen was 10th in 3-point field goals per game, 35th in points per game, 45th in assists per game, 64th in 3-point field goal percentage and 80th in steals per game
- Posted season highs of 29 points (Gonzaga), 7 rebounds (Pacific), 7 assists (twice), 4 steals (USC), 1 block (4 times) and 6 3-point field goals (at San Diego)

### NOTES AND STORYLINES

### Freshman 3-point field goals

BYU's 2016-17 roster includes the players who hold the top three spots for 3-point field goals by a freshman. Nick Emery and Zac Seljaas both smashed the previous record of 44 in 2015-16. Emery hit 97 3-pointers for the current freshman record and fourth most in a season in BYU history, while Seljaas hit 68. Last season, Haws hit a team-high 76 3-pointers for second most by a Cougar freshman.

### Super Sophomores

BYU's 2017-18 roster includes three players who etched their names in the BYU record book during the freshman seasons. Yoeli Childs and TJ Haws were freshmen in 2016-17 while Zac Seljaas was a rookie in 2015-16. All three are back this season, looking to build on their record-setting freshman campaigns. Childs finished his freshman year first all-time among BYU freshmen in rebounds and second in rebounds per game, blocks, blocks per game and field goal percentage.

Haws concluded his first year second all-time among BYU freshmen in 3-point field goals, fourth in points scored, fifth in assists, tied for first in games started and third in double figure scoring games. Seljaas finished the 2015-16 season first all-time among BYU freshmen in 3-point field goal percentage, second in 3-point field goals, second in 3-point field goals per game, second in games with 3-plus 3-point field goals and tied for second most games with 5-plus 3-pointers.

### All-Haws Team

TJ Haws earned first-team All-WCC honors as a freshman in 2016-17, becoming the third Haws in BYU history to earn all-league honors. His father Marty Haws earned first-team All-WAC honors as a senior in 1989-90 and his brother Tyler was a four-time all-league honoree. As a freshman in 2009-10, Tyler was named to the All-Mountain West Conference Third Team. Following a two-year mission for the LDS Church, Tyler earned first-team honors as a sophomore, junior and senior. In addition to joining his father and brother as an all-conference performer, TJ became the second Cougar in program history – the other being Danny Ainge – to earn first-team all-league honors as a freshman.

### Dave Rose

BYU head coach Dave Rose has led the Cougars to one of the most successful eras in program history since taking over in 2005. His career record of 305-111 ranks him second in BYU history in total victories and first in winning percentage (.733). Rose has been named conference coach of the year three times, led the Cougars to four conference titles, eight NCAA tournament appearances, four NIT appearances, eight 25-win seasons and 12 20-win seasons.

### BYU and the Postseason

Under Dave Rose, BYU has reached the postseason in 12-straight seasons, a school record. The previous record was six-straight seasons (1989-90 to 1994-95). During that time the Cougars have earned eight bids to the NCAA tournament and four to the NIT. The Cougars' eight NCAA tournament bids in the last 12 years are more than 200-plus NCAA Division I schools have since beginning their programs.

### Rose among the nation's best

Dave Rose is eighth in career win percentage among active NCAA Division I head coaches.

	0			0	0						
Rk	Coach	Yrs.	W	L	Pct.	Rk	Coach	Yrs.	W	L	Pct.
1	Mark Few, Gonzaga	19	503	113	.8166	9	Ray Harper, Jacksonville State	18	354	130	.7314
2	Roy Williams, UNC	30	816	216	.7907	10	Greg Marshall, Wichita State	20	455	173	.7245
3	John Calipari, Kentucky	26	652	191	.7734	11	Tim Cluess, Iona	12	260	101	.7202
4	Mike Krzyzewski, Duke	43	1071	330	.7645	12	Jamie Dixon, TCU	15	352	138	.7184
5	Bill Self, Kansas	25	623	193	.7635	13	Bruce Pearl, Auburn	23	506	199	.7177
6	Sean Miller, Arizona	14	340	113	.7506	14	Jim Boeheim, Syracuse	42	903	357	.7167
7	Steve Prohm, Iowa State	7	151	52	.7438	15	Bob Huggins, West Virginia	36	819	330	.7128
8	Dave Rose, BYU	13	305	111	.7332						

### Missions

Nine of BYU's players and four members of the coaching staff have served missions for The Church of Jesus Christ of Latter-day Saints. See the list below:

Players	Players	Coaches
Ryan Andrus: Philadelphia	Dalton Nixon: Boston	Dave Rose: England
McKay Cannon: Chile	Zac Seljaas: Iowa	Tim LaComb: Boston
Payton Dastrup: Panama	Braiden Shaw: Sacramento, California	Andrew May: Washington, D.C.
Nick Emery: Germany	Luke Worthington: Chile	Lee Cummard: Tennessee
TJ Haws: France		

### Sophomores with 1,000 points

In 2016-17, Nick Emery became the 50th player in Cougar history to score 1,000 career points. He also joined Tyler Haws, Danny Ainge and Eric Mika as the only BYU players to reach 1,000 career points as sophomores.

### **ROSTER AND CAREER HIGHS**

No.	Name	Pos.	Ht.	Wt.	Yr.	Hometown (Previous School)
0	Jahshire Hardnett	G	6-0	185	So.	Gulfport, Mississippi (Chipola)
1	Rylan Bergersen	G	6-6	200	Fr.	Boise, Idaho (Link Year)
2	Zac Seljaas	G	6-7	215	So.	Bountiful, Utah (Bountiful HS)
3	Elijah Bryant	G	6-5	210	Jr.	Gwinnett, Georgia (Elon)
4	Nick Emery	G	6-2	185	Jr.	Alpine, Utah (Lone Peak HS)
10	Ryan Andrus	F	6-11	240	So.	American Fork, Utah (American Fork HS)
13	Kajon Brown	G	6-5	200	Jr.	Harvey, Louisiana (Lee College)
15	Payton Dastrup	F	6-10	250	So.	Mesa, Arizona (Mountain View HS)
21	Evan Troy	G	6-5	180	So.	Longview, Washington (Mark Morris HS)
23	Yoeli Childs	F	6-8	225	So.	South Jordan, Utah (Bingham HS)
24	McKay Cannon	G	6-0	185	Jr.	Shelley, Idaho (Weber State)
30	TJ Haws	G	6-4	170	So.	Alpine, Utah (Lone Peak HS)
31	Braiden Shaw	F	6-9	210	Jr.	Eagle, Idaho (Eagle HS)
33	Dalton Nixon	F	6-7	215	So.	Orem, Utah (Orem HS)
41	Luke Worthington	F	6-10	235	Jr.	Mequon, Wisconsin (Homestead HS)

Pronunciations

YOELI CHILDS YO-lee

JAHSIRE HARDNETT jaw-SHEER

ZAC SELJAAS SELL-yus

BRAIDEN SHAW BRAY-den

ROBERT RAMOS RAY-mus

ERICK SCHORK SH-ork

Head Coach: Dave Rose, 13th year (Houston, 1983) Associate Head Coach: Heath Schroyer (Armstrong Atlantic State, 1995) Assistant Head Coach: Tim LaComb (Utah, 2006) Assistant Coach: Quincy Lewis (Wagner, 1993) Director of Basketball Operations: Andrew May (BYU, 2010) Coordinator of Player Development: Garrett Faucette (BYU, 2008) Graduate Assistant: Lee Cummard (BYU, 2009) Team Trainer: Robert Ramos (BYU, 1995) Strength and Conditioning Coach: Erick Schork (Springfield, 1995)

### 2017-18 SEASON AND CAREER HIGH

20	17-18 SEASON AN	D CAREE	R HIGH	r											
#	Player		Points	Reb	ounds		Assists								
0	Jahshire Hardnett	Season Career													
1	Rylan Bergersen	Season Career		_			_								
2	Zac Seljaas	Season Career	 25 vs. Central Michigan (2015-16)	 7 v	s. Creighton (2015-16	6)	 5 vs. Gonzaga (2015-16)								
3	Elijah Bryant	Season Career	 39 at Portland (2016-17)	8 (	2x) last vs. San Diego	(2016-17)	6 (2x) last at Portland (2016-17)								
4	Nick Emery	Season Career		') 9 v	s. San Diego (2015-1	6)	— 7 vs. MVSU (2015-16	)							
10	Ryan Andrus	Season Career	— 8 at Portland (2014-15)	 8 v	s. Santa Clara (2014-	15)	 1 vs. Southern Virginia	(2014-15)							
13	Kajon Brown	Season Career													
15	Payton Dastrup	Season Career	— 9 vs. Coppin State (2016-17)	 5 v	s. Pepperdine (2016-	17)	 1 (5x) last vs. Pacific								
21	Evan Troy	Season Career		_											
23	Yoeli Childs	Season Career	 23 at San Francisco (2016-17)		at San Francisco (20]	16-17)	 5 vs. LMU-WCC (2016-17)								
30	TJ Haws	Season Career	 29 vs. Gonzaga (2016-17)		s. Pacific (2016-17)	· · · · ·	— 7 (2x) last vs. San Diego (2016-17)								
31	Braiden Shaw	Season Career	 10 vs. Utah State (2016-17)	—	at Portland (2016-17		 2 at Portland (2016-17)								
33	Dalton Nixon	Season Career	 10 vs. Southern Virginia (2014-15)	 4 a	t Saint Mary's (2014-	15)	4 at San Francisco (2014-15)								
41	Luke Worthington	Season Career	12 vs. Southern Virginia (2014-15)	_	t Utah State (2014-1										
GF	OGRAPHIC BREAK	DOWN			CLASS BREAKDO	WN									
	Arizona		Payton Dastrup		Seniors	Juniors	Sophomores	Freshmen							
	Georgia		Elijah Bryant		None	Kajon Brown Elijah Bryant	Ryan Andrus Yoeli Childs	Rylan Bergersen							
Idaho			Rylan Bergersen McKay Cannon Braiden Shaw			McKay Cannon Nick Emery Braiden Shaw Luke Worthington	Payton Dastrup Jahshire Hardnett TJ Haws								
	Louisiana		Kajon Brown			Luke Worthington	Zac Seljaas								
	Mississippi		Jahshire Hardnett		L			,							
	Utah		Ryan Andrus TJ Hav Yoeli Childs Dalton N Nick Emery Zac Selj	ixon											
	Wisconsin		Luke Worthington												



GULFPORT, MISSISSIPPI CHIPOLA COLLEGE

2017	-18 SEASON HIGHS
PTS	-
1st H	_
2nd H	_
REB	-
AST	-
STL	_
BLK	-
FGM	-
FGA	-
3PM	_
3PA	-
FTM	_
FTA	-
MISC	ELLANEOUS

WIGCELEANEC	/03	
	17-18	Career
Double-Figure Points	-	-
20-plus Points	-	-
Double-Figure Reb	-	-
Double-Doubles	-	-
3-plus Steals	-	-
3-plus Blocks	-	-
3-plus 3-point FG	-	-
Scoring Leader	-	-
Rebound Leader	-	-
Assist Leader	-	-

Year 2017-18 TOTAL

HARDNETT	2017-18 SEASON - PPG: 0.0 RPG: 0.0 APG: 0.0 BPG: 0.0 SPG: 0.0 FG%: .000 3FG%: .000 FT%: .000
D • GUARD	Before BYU
52 B	Played his sophomore season at Chipola College in Marianna, Florida
	Averaged 13.0 points, 2.9 rebounds, 3.9 assists and 1.8 steals while
A BANK	shooting 56.0 percent from the field and 43.9 percent from the 3-point
	line
	Posted season highs of 25 points, eight rebounds, 10 assists and four
	steals.
	Earned All-Panhandle Conference First Team honors and Panhandle
	Conference Freshman of the Year
	Helped lead the Indians to a 22-8 record
110	Redshirted at Fordham before playing at Chipola
5	Prepped at Gulfport High School in Gulfport, Mississippi, where he
111	
11	played for Owen Miller for three seasons
	As a junior, Hardnett averaged 22.2 points, 4.3 rebounds and 1.6
COLUMN TO A COLUMNT TO A	steals while leading Culfport to the Mississippi Class 6A state title

- steals while leading Gulfport to the Mississippi Class 6A state title
  Was named to the Sun Herald's All-South Mississippi Team and to the Clairon-Ledger's Dandy Dozen
- As a senior, Hardnett played at Arlington Day School in Jacksonville, Florida, where he averaged 13 points and five rebounds

### Personal

Parents are Monique Phillips and Michael Hardnett
 Has two brothers

BLK –					7-18 GA								TO 1									50					
GM –				Oppon			Date	GS M	in FG	FGA	Pct	3FG	FGA	Pct	FT F	TA Pc	: Off	Def	TR	Avg	PF	FO	A T	) BI	lk Stl	Pts	Avg
GA –					sippi Valley St		/11/17		_							_	_		-			_		_	_		
BPM –				Prince			/14/17		_							_		_									<u> </u>
PA –				UT Arli			/18/17																				
TM -				Niagar			/21/17									_		_									L
TA –				vs. Ala			/23/17											_				_			_		L
MISCELLANE					issachusetts		/24/17											_									
IISCELLANE					h Valley		/29/17											_				_			_		
	17-1	8	Career		h State		/02/17											_									
ouble-Figure Points	-		-	Illinois			/06/17															_			_		
)-plus Points	-		-		eber State		/09/17																				
ouble-Figure Reb	-		-	Utah			/16/17																				
ouble-Doubles	-		-	Idaho			/21/17																				
plus Steals	-		_		Southern		/23/17																				
plus Blocks	-		-	Portlar			/28/17																				
plus 3-point FG	- 1		_	Saint I			/30/17																				
oring Leader	-		_		Francisco		/04/18																				
bound Leader	_		_	at Pac			/06/18																				
ssist Leader	_		_	Peppe	rdine ita Clara		/11/18 /13/18																				
				Pacific at Loy at Gon Santa San Fr	nt Mary's cola Marymoun izaga Clara rancisco perdine Diego tland ga	01, 01, 02, 02, 02, 02, 02, 02, 02, 02, 02, 02	/20/18 /25/18 /27/18 /01/18 /03/18 /08/18 /08/18 /10/18 /15/18 /17/18 /22/18 /24/18																				
AREER STAT	ISTIC	S (AI															_										
						250	EQ A	Dut	E-T				04	Def	TD				FO	-		то	DII	0	41	24-	0
	GS	Min	Avg	FG	FGA Pct	3FG	FGA	Pct	FT	FTA	A P	ct	Off	Def	TR	Av	g F	PF	FO	A		TO	Blk	St		Pts	A١
017-18						_																					_
DTAL																											
AREER STAT	ISTIC	s (c <u>c</u>	NFER	ENCE	GAMES)					_	_	_	_				_	_	_	_	_			_	_	_	
ear GP	GS	Min	Avg		FGA Pct	3FG	FGA	Pct	FT	FTA	A P	ct	Off	Def	TR	Av	g F	PF	FO	A		TO	Blk	St	tl F	Pts	A١
017-18																			-			-				-	
						-	+												_								



BOISE, IDAHO LINK YEAR

### 2017-18 SEASON HIGHS

PTS	-	
1st H	-	
2nd H	-	
REB	-	
AST	-	
STL	-	
BLK	-	
FGM	-	
FGA	-	
3PM	-	
3PA	-	
FTM	-	
FTA	-	
MISC	ELLANEOUS	

	17-18	Career
Double-Figure Points	-	-
20-plus Points	-	-
Double-Figure Reb	-	-
Double-Doubles	-	-
3-plus Steals	-	-
3-plus Blocks	-	-
3-plus 3-point FG	-	-
Scoring Leader	-	-
Rebound Leader	-	-
Assist Leader	_	-

CAREER STATISTICS (AI

CAREER STATISTICS (CO

Year

Year 2017-18 TOTAL

2017-18 TOTAL

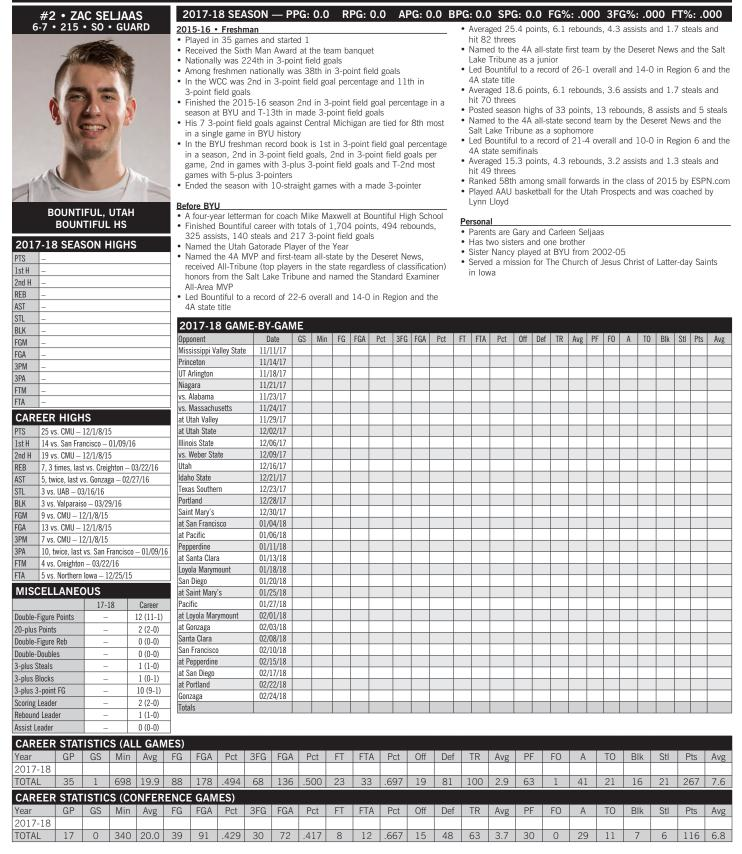
RSEN	2017-18 SEASON - PPG: 0.0 RPG: 0.0	APG: 0.0	BPG: 0.0	SPG: 0.0	FG%: .000	3FG%: .000	FT%: .000	
ARD	Before BYU		_					
)	<ul> <li>Reclassified to play one year of prep school at Link Yea McKenzie in Branson, Missouri</li> <li>Averaged 18 points, five rebounds and three assists wh percent from 3</li> <li>During the summer of 2016, played for Team Fast on 4 Uprising circuit where he averaged 12.9 points and sho from downtown</li> <li>Played at Borah High School for coach Cary Cada</li> <li>As a senior in 2015-16, averaged 15.5 points, 5.7 reb assists, 1.4 blocks and 2.3 assists per game while sho from the floor and 41 percent from 3-point range</li> </ul>	ile shooting 42 he Adidas ot 44 percent ounds, 3.0						
	<ul> <li>Led Borah (23-3) to the semifinals of the 5A state tour</li> </ul>	nament and a						

- of the 5A state tournament and a Led Borah (23-3) to the sem win in the consolation game
- Named first-team all-state as a senior by the Idaho Statesman and USA Today
- · Named second-team all-state as a junior by USA Today

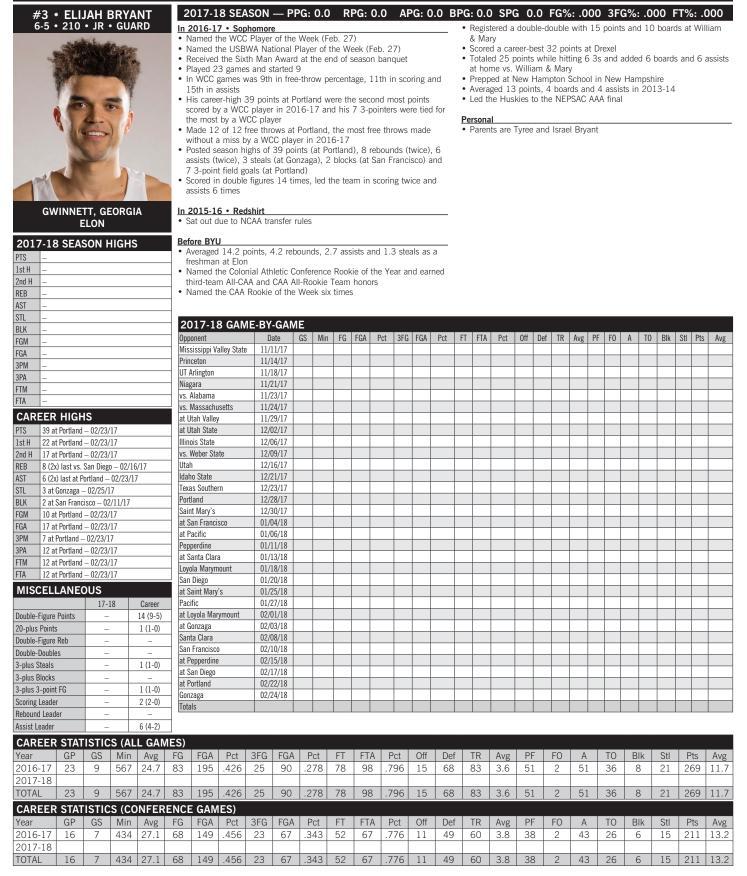
### Personal

Parents are Roberto and Rhonda Bergersen
 His father Roberto was selected in the second round of the 1999 NBA Draft by the Atlanta Hawks and was inducted into the Boise State Hall of Fame

|                |        |   |  | 3 GAIV   | _  
   
   | -   |   
   
  | Min  
  | FC   | FCA   
   
   | Det  | 250   | FCA   | Det  | ET  
  | FTA  | Det   
   | 0"   | Def  | TD   | A  
  | DE   | 50  | A 7   
   | 0  |   | Die  | ٨   |
|----------------|--------|---|--|--
--
--
--|---
--
--
--|---|--
--
--
---|--|---|---|--
--
--|--|---|--
--|--
---
--|---|---|--
---|--|---|
|                |        |   |  | llov Stato   |  
   
   |   | 63  
   
  | IVIIII   
  | гu   | FGA   
   
   | FUL  | JFG   | FGA   | FUL  | ГІ  
  | FIA  | FUL   
   | UII  | Dei  | л  | Avg  
  | rr   | FU  | A   
   |  | IK SU   | . FIS  | Avg   |
|                |        |   |  | alley State  |  
   
   |   |   
   
  |  
  |  |   
   
   |  |   |   |  |   
  |  |   
   |  |  |  | | |
  |  |   |   
   |  | -   |  |   |
|                |        |   |  |  |  
   
   |   |   
   
  |  
  |  |   
   
   |  |   |   | -  | -   
  |  |   
   |  |  |  |  
  | _  |   | _   
   | -  | _   |  |   |
|                |        |   |  |  |  
   
   |   |   
   
  |  
  |  |   
   
   |  |   |   |  |   
  |  |   
   |  |  |  | | |
  |  |   |   
   |  | -   | -  |   |
|                |        |   |  |  |  
   
   |   |   
   
  |  
  |  |   
   
   |  |   |   |  | -   
  |  | _   
   |  |  |  | | |
  |  |   |   
   |  |   | -  |   |
|                |        |   |  | sotte  |  
   
   |   |   
   
  |  
  |  |   
   
   |  |   |   |  |   
  |  |   
   |  |  |  | | |
  |  |   |   
   |  |   |  |   |
| US             |        |   |  |  |  
   
   |   |   
   
  |  
  |  |   
   
   |  |   |   |  | -   
  |  | _   
   |  |  |  | | |
  |  |   |   
   |  |   | -  |   |
|                | Career |   |  |  |  
   
   |   |   
   
  |  
  |  |   
   
   |  |   |   |  |   
  |  |   
   |  |  |  | | |
  |  |   |   
   |  |   | -  |   |
|                |        |   |  |  |  
   
   |   |   
   
  |  
  |  |   
   
   |  |   |   | _  | -   
  |  |   
   |  |  |  | | |
  | _  |   |   
   |  |   |  | -   |
|                |        |   |  | te   |  
   
   |   |   
   
  |  
  |  |   
   
   |  |   |   |  |   
  |  |   
   |  |  |  | | |
  |  |   |   
   |  |   |  |   |
|                |        |   |  | 10   |  
   
   |   |   
   
  |  
  |  |   
   
   |  |   |   |  | -   
  |  |   
   |  |  |  | | |
  |  |   |   
   |  |   |  | -   |
|                |        |   |  |  |  
   
   |   |   
   
  |  
  |  |   
   
   |  |   |   |  |   
  |  |   
   |  |  |  | | |
  |  |   |   
   |  |   |  |   |
|                |        |   |  | 'n   |  
   
   |   |   
   
  |  
  |  |   
   
   |  |   |   |  | -   
  |  |   
   |  |  |  | | |
  | _  |   |   
   |  |   | 1  | -   |
|                |        |   |  |  |  
   
   |   |   
   
  |  
  |  |   
   
   |  |   |   |  |   
  |  |   
   |  |  |  | | |
  |  |   |   
   |  |   |  |   |
|                |        |   |  |  |  
   
   |   |   
   
  |  
  |  |   
   
   |  |   |   |  |   
  |  |   
   |  |  |  | | |
  |  |   |   
   |  |   |  |   |
| -              | -      |   |  | SCO  |  
   
   |   |   
   
  |  
  |  |   
   
   |  |   |   |  |   
  |  |   
   |  |  |  | | |
  |  |   |   
   |  |   |  |   |
| -              | -      |   |  |  |  
   
   |   |   
   
  |  
  |  |   
   
   |  |   |   |  |   
  |  |   
   |  |  |  | | |
  |  |   |   
   |  |   | 1  |   |
| -              | -      | Pep   | perdine  |  |  
   
   |   |   
   
  |  
  |  |   
   
   |  |   |   |  |   
  |  |   
   |  |  |  | | |
  |  |   |   
   |  |   | -  |   |
| -              | -      |   |  | 3  |  
   
   |   |   
   
  |  
  |  |   
   
   |  |   |   |  |   
  |  |   
   |  |  |  | | |
  |  |   |   
   |  |   |  |   |
|                |        | Loyo  | ola Marym  | ount   |  
   
   |   |   
   
  |  
  |  |   
   
   |  |   |   |  |   
  |  |   
   |  |  |  | | |
  |  |   |   
   |  |   |  |   |
|                |        |   |  |  |  
   
   |   |   
   
  |  
  |  |   
   
   |  |   |   |  |   
  |  |   
   |  |  |  | |
  |  |   |   
   |  |   |  |   |
|                |        | at S  | aint Mary'   | 's   | 01/2   
   
   | 5/18  |   
   
  |  
  |  |   
   
   |  |   |   |  |   
  |  |   
   |  |  |  | |
  |  |   |   
   |  |   |  |   |
|                |        | Pac   | ific   |  | 01/2   
   
   | 7/18  |   
   
  |  
  |  |   
   
   |  |   |   |  |   
  |  |   
   |  |  |  | |
  |  |   |   
   |  |   |  |   |
|                |        | at L  | oyola Mary   | ymount   | 02/0   
   
   | 1/18  |   
   
  |  
  |  |   
   
   |  |   |   |  |   
  |  |   
   |  |  |  | |
  |  |   |   
   |  |   |  |   |
|                |        | at G  | ionzaga  |  | 02/03  
   
   | 3/18  |   
   
  |  
  |  |   
   
   |  |   |   |  |   
  |  |   
   |  |  |  | |
  |  |   |   
   |  |   |  |   |
|                |        | San   | ta Clara   |  | 02/08  
   
   | 8/18  |   
   
  |  
  |  |   
   
   |  |   |   |  |   
  |  |   
   |  |  |  | |
  |  |   |   
   |  |   |  |   |
|                |        | San   | Francisco  | )  | 02/10  
   
   | 0/18  |   
   
  |  
  |  |   
   
   |  |   |   |  |   
  |  |   
   |  |  |  | |
  |  |   |   
   |  |   |  |   |
|                |        | at P  | epperdine  |  | 02/1   
   
   | 5/18  |   
   
  |  
  |  |   
   
   |  |   |   |  |   
  |  |   
   |  |  |  | |
  |  |   |   
   |  |   |  |   |
|                |        | at S  | an Diego   |  | 02/1   
   
   | 7/18  |   
   
  |  
  |  |   
   
   |  |   |   |  |   
  |  |   
   |  |  |  | |
  |  |   |   
   |  |   |  |   |
|                |        | at P  | ortland  |  | 02/22  
   
   | 2/18  |   
   
  |  
  |  |   
   
   |  |   |   |  |   
  |  |   
   |  |  |  | |
  |  |   |   
   |  |   |  |   |
|                |        | Gon   | zaga   |  | 02/24  
   
   | 4/18  |   
   
  |  
  |  |   
   
   |  |   |   |  |   
  |  |   
   |  |  |  | | |
  |  |   |   
   |  |   |  |   |
|                |        | Tota  | als  |  |  
   
   |   |   
   
  |  
  |  |   
   
   |  |   |   |  |   
  |  |   
   |  |  |  | | |
  |  |   |   
   |  |   |  |   |
| STICS (A       |        | IFS)  |  |  |  
   
   |   |   
   
  |  
  |  |   
   
   |  |   |   |  |   
  |  |   
   | -  |  |  | |
  |  |   |   
   |  | l i   | l i  | ſ   |
|                |        |   | FGA  | Pct  | 3FG  
   
   | FGA   | P   
   
  | ct   
  | FT   | FTA   
   
   | P  | Pct   | Off   | Def  |   
  | TR   | Avg   
   | PF   |  | FO   | Α  
  |  | TO  | Blk   
   | 5  | tl  | Pts  | Av  |
| 0.0 1411       | 1.48   | 10  | 1 G/ (   | 1.00   | 510  
   
   |   |   
   
  |  
  |  | 1.1/  
   
   | -  | 51  | 011   | 001  |   
  |  |   
   |  |  |  |  
  |  |   | Dik   
   |  |   |  | 7.08  |
|                |        | _   |  |  |  
   
   |   |   
   
  |  
  |  |   
   
   |  |   |   |  |   
  |  | _   
   |  |  |  | | |
  |  |   |   
   |  |   |  |   |
|                | ONEED  | ENCE  | CAM  | ES)  |  
   
   |   |   
   
  |  
  |  |   
   
   |  |   |   | _  |   
  |  |   
   |  |  |  | | |
  |  |   |   
   |  |   |  |   |
| etire <u>m</u> |        |   |  |  |  
   
   |   |   
   
  |  
  |  |   
   
   |  |   |   |  |   
  |  |   
   |  |  |  | |
  |  |   |   
   |  |   |  |   |
| STICS (C       |        |   |  |  | 3EG  
   
   | EGA   | P   
   
  | ct   
  | FT   | FT4   
   
   | P  | Pct   | ∩ff   | Def  |   
  | TR   | Δνσ   
   | P P  | -   -  | FO   | Δ  
  |  | TO  | BIk   
   | 9  | tl  | Pts  | Δνα   |
| GS Mir         |        | FG  | FGA  | Pct  | 3FG  
   
   | FGA   | P   
   
  | ct   
  | FT   | FTA   
   
   | , P  | Pct   | Off   | Def  |   
  | TR   | Avg   
   | PF   | -  | FO   | A  
  |  | TO  | Blk   
   | S  | Stl   | Pts  | Avg   |
|                | -<br>- | 17-18         Career           -         -      -         - | Opp           Mis           Print           Will           Will     < | Opponent         Mississippi Va         Princeton         UT Arlington         Niagara         vs. Alabama         vs. Alabama         vs. Massachu         at Utah Valley         17-18       Career         –       –         Loyola Marym         San Franc | Opponent         Mississippi Valley State         Princeton         UT Arlington         Niagara         vs. Alabama         vs. Massachusetts         at Utah State         - <td>Opponent         Date           Mississippi Valley State         11/1           Princeton         11/1           UT Artington         11/1           Vis. Alabama         11/2           vs. Alabama         11/2           vs. Alabama         11/2           vs. Massachusetts         11/2           us Utah State         12/0           vs. Weber State         12/0           Utah         12/2           reas         Southern           -         -           -         -           -         -           -         -           -         -           -         -           -         -           -         -           -         -           -         -           -         -           -         -           -         -           -         -           -         -           -</td> <td>Opponent         Date           Mississippi Valley State         11/11/17           Princeton         11/14/17           UT Arlington         11/18/17           Niagara         11/21/17           vs. Mabama         11/23/17           vs. Mabama         11/23/17           vs. Massachusetts         11/24/17           at Utah Valley         11/29/17           at Utah Valley         11/29/17           at Utah State         12/06/17           -         -           UI         Utah           1/1         Udaho State         12/21/17           -         -           -         -           Utah         12/28/17           Saint Mary's         12/23/17           Portland         12/28/17           Saint Mary's         12/30/17           at Saint Mary's         12/30/17           at Saint Mary's         12/30/17           at Saint Mary's         12/30/17           at Saint Mary's         12/28/17           Saint Mary's         12/28/17           Saint Mary's         12/28/17           It Saint Mary's         12/28/17           Saint Mary's         12/28/17<td>Mississippi Valley State         11/11/17           Princeton         11/14/17           UT Arlington         11/18/17           Niagara         11/21/17           VS. Alabama         11/23/17           vs. Alabama         11/24/17           utality         11/29/17           at Utah State         12/06/17           -         -</td><td>Opponent         Date         GS         Min           Mississippi Valley State         11/11/17             Princeton         11/14/17              US         11/18/17</td><td>Opponent         Date         GS         Min         FG           Mississippi Valley State         11/11/17         -         -         -           Princeton         11/14/17         -         -         -           UT Arlington         11/12/17         -         -         -           vs. Massachusetts         11/21/17         -         -         -           -<td>Opponent         Date         CS         Min         FG         FGA           Mississipi Valley State         11/11/17               Princeton         11/14/17               US          Niagara         11/21/17              ·         ·         ·         Nagara         11/23/17              ·         ·         ·         Nagara         11/24/17              ·         ·         ·         Abbama         11/29/17              ·         ·         ·         ·         ·               ·         ·         ·         ·         ·                 ·         ·         ·         ·         ·         ·         ·</td><td>Opponent         Date         GS         Min         FG         FGA         Pct           Mississippi Valley State         11/11/17               Princeton         11/14/17               Wississippi Valley State         11/21/17               Wississippi Valley State         11/23/17                Wississippi Valley State         11/23/17                VS         Massachusetts         11/23/17                -         -         ussachusetts         11/24/17   &lt;</td><td>Opponent         Date         GS         Min         FG         FGA         Pct         3FG           Princeton         11/14/17  &lt;</td><td>Opponent         Date         GS         Min         FG         FGA         Pct         3FG         FGA           Image: State         11/11/17         Image: State         11/11/17         Image: State         Image: State</td><td>Opponent         Date         GS         Min         FG         FGA         Pct         3FG         FGA         Pct           Image: State         11/11/17         Image: State         11/11/17         Image: State         <t< td=""><td>Opponent         Date         GS         Min         FG         FCA         Pct         FG         FG         Pct         FT           Mississippi Valley State         11/11/17</td><td>Opponent         Date         GS         Min         FG         FGA         Pct         FT         FT         FTA           Image: Signification of the second of the</td><td>Opponent         Date         GS         Min         FG         FGA         Pet         FT         FTA         Pet           Mississippi Valley State         11/11/17         N</td><td>Opponent         Date         GS         Min         FG         FGA         Pct         FI         FIA         Pct         Off           Image: State         11/11/17         Image: State         11/14/17         Image: State         Image: S</td><td>Opponent         Date         GS         Min         FG         FGA         Pct         FT         FTA         Pct         Off         Def           Princeton         11/14/17         Image: Construction         11/14/17         Image:
Construction         Image</td><td>Opponent         Date         GS         Min         FG         FGA         Pct         FT         PA         Pct         Off         Def         TR           Princeton         11/14/17         I<td>Opponent         Date         GS         Min         FG         FGA         Pct         FI         FIA         Pct         Off         Def         TR         Avg.           Mississippi Valley Sate         11/1/1/17         Image: Comparison of the state         11/1/1/17         Image: Comparison of the state         Image: Comparison of the sta</td><td>Opponent         Date         GS         Min         FG         FGA         Pct         FT         FTA         Pct         Off         Def         TR         Avg         PF           Mississipi Valley State         11/14/17         Image: Construction         Image: Construction</td><td>Opponent         Date         GS         Min         FG         FGA         Pet         FT         FTA         Pet         Off         Def         TA         Avg         PF         FO           Mississipi Valley State         11/1/1/17         Image: State         11/1/1/17         Image: State         11/1/1/17         Image: State         Image: State<td>Opponent         Date         GS         Min         FG         FGA         Pct         FI         FIA         Pct         Off         Def         TR         Avg         PF         FO         A         T           Mississipi Valley State         11/14/17         III         IIII         IIII         IIII         IIII         IIII         IIII         IIII         IIII         IIII         IIIIIIIIIIIII         IIIIIIIIIIIIIIIIIIIIIIIIIIIIIIIIIIII</td><td>Opponent     Date     GS     Min     FG     FGA     Pct     FT     FTA     Pct     Off     Def     TR     Avg     PF     FO     A     TO     B       Mississipi Valley State     11/14/17  <td< td=""><td>Opponent       Date       GS       Min       FG       FGA       Pet       FT       FTA       Pet       Off       Date       A       TO       Bik       SU         Massissipi Valley State       11/14/17       I       &lt;</td><td>Opponent       Date       GS       Min       F6       F0A       Pct       F1A       Pct       Off       Det       TR       Avg       PF       D       A       TO       Bik       State       Pit         Mississipi Valley State       11/11/17       N</td></td<></td></td></td></t<></td></td></td> | Opponent         Date           Mississippi Valley State         11/1           Princeton         11/1           UT Artington         11/1           Vis. Alabama         11/2           vs. Alabama         11/2           vs. Alabama         11/2           vs. Massachusetts         11/2           us Utah State         12/0           vs. Weber State         12/0           Utah         12/2           reas         Southern           -         -           -         -           -         -           -         -           -         -           -         -           -         -           -         -           -         -           -         -           -         -           -         -           -         -           -         -           -         -           - | Opponent         Date           Mississippi Valley State         11/11/17           Princeton         11/14/17           UT Arlington         11/18/17           Niagara         11/21/17           vs. Mabama         11/23/17           vs. Mabama         11/23/17           vs. Massachusetts         11/24/17           at Utah Valley         11/29/17           at Utah Valley         11/29/17           at Utah State         12/06/17           -         -           UI         Utah           1/1         Udaho State         12/21/17           -         -           -         -           Utah         12/28/17           Saint Mary's         12/23/17           Portland         12/28/17           Saint Mary's         12/30/17           at Saint Mary's         12/30/17           at Saint Mary's         12/30/17           at Saint Mary's         12/30/17           at Saint Mary's         12/28/17           Saint Mary's         12/28/17           Saint Mary's         12/28/17           It Saint Mary's         12/28/17           Saint Mary's         12/28/17 <td>Mississippi Valley State         11/11/17           Princeton         11/14/17           UT Arlington         11/18/17           Niagara         11/21/17           VS. Alabama         11/23/17           vs. Alabama         11/24/17           utality         11/29/17           at Utah State         12/06/17           -         -</td> <td>Opponent         Date         GS         Min           Mississippi Valley State         11/11/17             Princeton         11/14/17              US         11/18/17</td> <td>Opponent         Date         GS         Min         FG           Mississippi Valley State         11/11/17         -         -         -           Princeton         11/14/17         -         -         -           UT Arlington         11/12/17         -         -         -           vs. Massachusetts         11/21/17         -         -         -           -<td>Opponent         Date         CS         Min         FG         FGA           Mississipi Valley State         11/11/17               Princeton         11/14/17               US          Niagara         11/21/17              ·         ·         ·         Nagara         11/23/17              ·         ·         ·         Nagara         11/24/17              ·         ·         ·         Abbama         11/29/17              ·         ·         ·         ·         ·               ·         ·         ·         ·         ·                 ·         ·         ·         ·         ·         ·         ·</td><td>Opponent         Date         GS         Min         FG         FGA         Pct           Mississippi Valley State         11/11/17               Princeton         11/14/17               Wississippi Valley State         11/21/17               Wississippi Valley State         11/23/17                Wississippi Valley State         11/23/17                VS         Massachusetts         11/23/17                -         -         ussachusetts         11/24/17  
&lt;</td><td>Opponent         Date         GS         Min         FG         FGA         Pct         3FG           Princeton         11/14/17  &lt;</td><td>Opponent         Date         GS         Min         FG         FGA         Pct         3FG         FGA           Image: State         11/11/17         Image: State         11/11/17         Image: State         Image: State</td><td>Opponent         Date         GS         Min         FG         FGA         Pct         3FG         FGA         Pct           Image: State         11/11/17         Image: State         11/11/17         Image: State         <t< td=""><td>Opponent         Date         GS         Min         FG         FCA         Pct         FG         FG         Pct         FT           Mississippi Valley State         11/11/17</td><td>Opponent         Date         GS         Min         FG         FGA         Pct         FT         FT         FTA           Image: Signification of the second of the</td><td>Opponent         Date         GS         Min         FG         FGA         Pet         FT         FTA         Pet           Mississippi Valley State         11/11/17         N</td><td>Opponent         Date         GS         Min         FG         FGA         Pct         FI         FIA         Pct         Off           Image: State         11/11/17         Image: State         11/14/17         Image: State         Image: S</td><td>Opponent         Date         GS         Min         FG         FGA         Pct         FT         FTA         Pct         Off         Def           Princeton         11/14/17         Image: Construction         11/14/17         Image: Construction         Image</td><td>Opponent         Date         GS         Min         FG         FGA         Pct         FT         PA         Pct         Off         Def         TR           Princeton         11/14/17         I<td>Opponent         Date         GS         Min         FG         FGA         Pct         FI         FIA         Pct         Off         Def         TR         Avg.           Mississippi Valley Sate         11/1/1/17         Image: Comparison of the state         11/1/1/17         Image: Comparison of the state         Image: Comparison of the sta</td><td>Opponent         Date         GS         Min         FG         FGA         Pct         FT         FTA         Pct         Off         Def         TR         Avg         PF           Mississipi Valley State         11/14/17         Image: Construction         Image: Construction</td><td>Opponent         Date         GS         Min         FG         FGA         Pet         FT         FTA         Pet         Off         Def         TA         Avg         PF         FO           Mississipi Valley State         11/1/1/17         Image: State         11/1/1/17         Image: State         11/1/1/17         Image: State         Image: State<td>Opponent         Date         GS         Min         FG         FGA         Pct         FI         FIA         Pct         Off         Def         TR         Avg         PF         FO         A         T           Mississipi Valley State         11/14/17         III         IIII         IIII         IIII         IIII         IIII         IIII         IIII         IIII         IIII         IIIIIIIIIIIII         IIIIIIIIIIIIIIIIIIIIIIIIIIIIIIIIIIII</td><td>Opponent     Date     GS     Min     FG     FGA     Pct     FT     FTA     Pct     Off     Def     TR     Avg     PF     FO     A     TO     B       Mississipi Valley State     11/14/17  <td< td=""><td>Opponent       Date       GS       Min       FG       FGA       Pet       FT       FTA       Pet       Off       Date       A       TO       Bik       SU         Massissipi Valley State       11/14/17       I       &lt;</td><td>Opponent       Date       GS       Min       F6       F0A       Pct       F1A       Pct       Off       Det       TR       Avg       PF       D       A       TO       Bik       State       Pit         Mississipi Valley State       11/11/17       N</td></td<></td></td></td></t<></td></td> | Mississippi Valley State         11/11/17           Princeton         11/14/17           UT Arlington         11/18/17           Niagara         11/21/17           VS. Alabama         11/23/17           vs. Alabama         11/24/17           utality         11/29/17           at Utah State         12/06/17           -         - | Opponent         Date         GS         Min           Mississippi Valley State         11/11/17             Princeton         11/14/17              US         11/18/17 | Opponent         Date         GS         Min         FG           Mississippi Valley State         11/11/17         -         -         -           Princeton         11/14/17         -         -         -           UT Arlington         11/12/17         -         -         -           vs. Massachusetts         11/21/17         -         -         -           - <td>Opponent         Date         CS         Min         FG         FGA           Mississipi Valley State         11/11/17               Princeton         11/14/17               US          Niagara         11/21/17              ·         ·         ·         Nagara         11/23/17              ·         ·         ·        
Nagara         11/24/17              ·         ·         ·         Abbama         11/29/17              ·         ·         ·         ·         ·               ·         ·         ·         ·         ·                 ·         ·         ·         ·         ·         ·         ·</td> <td>Opponent         Date         GS         Min         FG         FGA         Pct           Mississippi Valley State         11/11/17               Princeton         11/14/17               Wississippi Valley State         11/21/17               Wississippi Valley State         11/23/17                Wississippi Valley State         11/23/17                VS         Massachusetts         11/23/17                -         -         ussachusetts         11/24/17   &lt;</td> <td>Opponent         Date         GS         Min         FG         FGA         Pct         3FG           Princeton         11/14/17  &lt;</td> <td>Opponent         Date         GS         Min         FG         FGA         Pct         3FG         FGA           Image: State         11/11/17         Image: State         11/11/17         Image: State         Image: State</td> <td>Opponent         Date         GS         Min         FG         FGA         Pct         3FG         FGA         Pct           Image: State         11/11/17         Image: State         11/11/17         Image: State         <t< td=""><td>Opponent         Date         GS         Min         FG         FCA         Pct         FG         FG         Pct         FT           Mississippi Valley State         11/11/17</td><td>Opponent         Date         GS         Min         FG         FGA         Pct         FT         FT         FTA           Image: Signification of the second of the</td><td>Opponent         Date         GS         Min         FG         FGA         Pet         FT         FTA         Pet           Mississippi Valley State         11/11/17         N</td><td>Opponent         Date         GS         Min         FG         FGA         Pct         FI         FIA         Pct         Off           Image: State         11/11/17         Image: State         11/14/17         Image: State         Image: S</td><td>Opponent         Date         GS         Min         FG         FGA         Pct         FT         FTA         Pct         Off         Def           Princeton         11/14/17         Image: Construction         11/14/17         Image: Construction         Image</td><td>Opponent         Date         GS         Min         FG         FGA         Pct         FT         PA         Pct         Off         Def         TR           Princeton         11/14/17         I<td>Opponent         Date         GS         Min         FG         FGA         Pct         FI         FIA         Pct         Off         Def         TR         Avg.           Mississippi Valley Sate         11/1/1/17         Image: Comparison of the state         11/1/1/17         Image: Comparison of the state         Image: Comparison of the sta</td><td>Opponent         Date         GS         Min         FG         FGA         Pct         FT         FTA         Pct         Off         Def         TR         Avg         PF           Mississipi Valley State         11/14/17         Image: Construction         Image: Construction</td><td>Opponent         Date         GS         Min         FG         FGA         Pet         FT         FTA         Pet         Off         Def         TA         Avg         PF         FO           Mississipi Valley State         11/1/1/17         Image: State         11/1/1/17         Image: State         11/1/1/17         Image: State         Image: State<td>Opponent         Date         GS         Min         FG         FGA         Pct         FI         FIA         Pct         Off         Def         TR         Avg         PF         FO         A         T           Mississipi Valley State         11/14/17         III         IIII         IIII         IIII         IIII         IIII         IIII         IIII         IIII         IIII         IIIIIIIIIIIII         IIIIIIIIIIIIIIIIIIIIIIIIIIIIIIIIIIII</td><td>Opponent     Date     GS     Min     FG     FGA     Pct     FT     FTA     Pct     Off     Def     TR     Avg     PF     FO     A     TO     B       Mississipi Valley State     11/14/17  <td< td=""><td>Opponent       Date       GS       Min       FG       FGA       Pet       FT       FTA       Pet       Off       Date       A       TO       Bik       SU         Massissipi Valley State       11/14/17       I       &lt;</td><td>Opponent       Date       GS       Min       F6       F0A       Pct       F1A       Pct       Off       Det       TR       Avg       PF       D       A       TO       Bik       State       Pit         Mississipi Valley State       11/11/17       N</td></td<></td></td></td></t<></td> | Opponent         Date         CS         Min         FG         FGA           Mississipi Valley State         11/11/17               Princeton         11/14/17               US          Niagara         11/21/17              ·         ·         ·         Nagara         11/23/17              ·         ·         ·         Nagara         11/24/17              ·         ·         ·         Abbama         11/29/17              ·         ·         ·         ·         ·               ·         ·         ·         ·         ·                 ·         ·         ·         ·         ·         ·         · | Opponent         Date         GS         Min         FG         FGA         Pct           Mississippi Valley State         11/11/17               Princeton         11/14/17               Wississippi Valley State         11/21/17               Wississippi Valley State         11/23/17                Wississippi Valley State         11/23/17                VS         Massachusetts         11/23/17                -         -         ussachusetts         11/24/17   < | Opponent         Date         GS         Min         FG         FGA         Pct         3FG           Princeton         11/14/17  < | Opponent         Date         GS         Min         FG         FGA         Pct         3FG         FGA           Image: State         11/11/17         Image: State         11/11/17         Image: State         Image: State | Opponent         Date         GS         Min
        FG         FGA         Pct         3FG         FGA         Pct           Image: State         11/11/17         Image: State         11/11/17         Image: State         Image: State <t< td=""><td>Opponent         Date         GS         Min         FG         FCA         Pct         FG         FG         Pct         FT           Mississippi Valley State         11/11/17</td><td>Opponent         Date         GS         Min         FG         FGA         Pct         FT         FT         FTA           Image: Signification of the second of the</td><td>Opponent         Date         GS         Min         FG         FGA         Pet         FT         FTA         Pet           Mississippi Valley State         11/11/17         N</td><td>Opponent         Date         GS         Min         FG         FGA         Pct         FI         FIA         Pct         Off           Image: State         11/11/17         Image: State         11/14/17         Image: State         Image: S</td><td>Opponent         Date         GS         Min         FG         FGA         Pct         FT         FTA         Pct         Off         Def           Princeton         11/14/17         Image: Construction         11/14/17         Image: Construction         Image</td><td>Opponent         Date         GS         Min         FG         FGA         Pct         FT         PA         Pct         Off         Def         TR           Princeton         11/14/17         I<td>Opponent         Date         GS         Min         FG         FGA         Pct         FI         FIA         Pct         Off         Def         TR         Avg.           Mississippi Valley Sate         11/1/1/17         Image: Comparison of the state         11/1/1/17         Image: Comparison of the state         Image: Comparison of the sta</td><td>Opponent         Date         GS         Min         FG         FGA         Pct         FT         FTA         Pct         Off         Def         TR         Avg         PF           Mississipi Valley State         11/14/17         Image: Construction         Image: Construction</td><td>Opponent         Date         GS         Min         FG         FGA         Pet         FT         FTA         Pet         Off         Def         TA         Avg         PF         FO           Mississipi Valley State         11/1/1/17         Image: State         11/1/1/17         Image: State         11/1/1/17         Image: State         Image: State<td>Opponent         Date         GS         Min         FG         FGA         Pct         FI         FIA         Pct         Off         Def         TR         Avg         PF         FO         A         T           Mississipi Valley State         11/14/17         III         IIII         IIII         IIII         IIII         IIII         IIII         IIII         IIII         IIII         IIIIIIIIIIIII         IIIIIIIIIIIIIIIIIIIIIIIIIIIIIIIIIIII</td><td>Opponent     Date     GS     Min     FG     FGA     Pct     FT     FTA     Pct     Off     Def     TR     Avg     PF     FO     A     TO     B       Mississipi Valley State     11/14/17  <td< td=""><td>Opponent       Date       GS       Min       FG       FGA       Pet       FT       FTA       Pet       Off       Date       A       TO       Bik       SU         Massissipi Valley State       11/14/17       I       &lt;</td><td>Opponent       Date       GS       Min       F6       F0A       Pct       F1A       Pct       Off       Det       TR       Avg       PF       D       A       TO       Bik       State       Pit         Mississipi Valley State       11/11/17       N</td></td<></td></td></td></t<> | Opponent         Date         GS         Min         FG         FCA         Pct         FG         FG         Pct         FT           Mississippi Valley State         11/11/17 | Opponent         Date         GS         Min         FG         FGA         Pct         FT         FT         FTA           Image: Signification of the second of the | Opponent         Date         GS         Min         FG         FGA         Pet         FT         FTA         Pet           Mississippi Valley State         11/11/17         N | Opponent         Date         GS         Min         FG         FGA         Pct         FI         FIA         Pct         Off           Image: State         11/11/17         Image: State         11/14/17         Image: State         Image: S | Opponent         Date         GS         Min         FG         FGA         Pct         FT         FTA         Pct         Off         Def           Princeton         11/14/17         Image: Construction         11/14/17         Image: Construction         Image | Opponent         Date         GS         Min         FG         FGA         Pct         FT         PA         Pct         Off         Def         TR           Princeton         11/14/17         I       
 I         I         I         I         I <td>Opponent         Date         GS         Min         FG         FGA         Pct         FI         FIA         Pct         Off         Def         TR         Avg.           Mississippi Valley Sate         11/1/1/17         Image: Comparison of the state         11/1/1/17         Image: Comparison of the state         Image: Comparison of the sta</td> <td>Opponent         Date         GS         Min         FG         FGA         Pct         FT         FTA         Pct         Off         Def         TR         Avg         PF           Mississipi Valley State         11/14/17         Image: Construction         Image: Construction</td> <td>Opponent         Date         GS         Min         FG         FGA         Pet         FT         FTA         Pet         Off         Def         TA         Avg         PF         FO           Mississipi Valley State         11/1/1/17         Image: State         11/1/1/17         Image: State         11/1/1/17         Image: State         Image: State<td>Opponent         Date         GS         Min         FG         FGA         Pct         FI         FIA         Pct         Off         Def         TR         Avg         PF         FO         A         T           Mississipi Valley State         11/14/17         III         IIII         IIII         IIII         IIII         IIII         IIII         IIII         IIII         IIII         IIIIIIIIIIIII         IIIIIIIIIIIIIIIIIIIIIIIIIIIIIIIIIIII</td><td>Opponent     Date     GS     Min     FG     FGA     Pct     FT     FTA     Pct     Off     Def     TR     Avg     PF     FO     A     TO     B       Mississipi Valley State     11/14/17  <td< td=""><td>Opponent       Date       GS       Min       FG       FGA       Pet       FT       FTA       Pet       Off       Date       A       TO       Bik       SU         Massissipi Valley State       11/14/17       I       &lt;</td><td>Opponent       Date       GS       Min       F6       F0A       Pct       F1A       Pct       Off       Det       TR       Avg       PF       D       A       TO       Bik       State       Pit         Mississipi Valley State       11/11/17       N</td></td<></td></td> | Opponent         Date         GS         Min         FG         FGA         Pct         FI         FIA         Pct         Off         Def         TR         Avg.           Mississippi Valley Sate         11/1/1/17         Image: Comparison of the state         11/1/1/17         Image: Comparison of the state         Image: Comparison of the sta | Opponent         Date         GS         Min         FG         FGA         Pct         FT         FTA         Pct         Off         Def         TR         Avg         PF           Mississipi Valley State         11/14/17         Image: Construction         Image: Construction | Opponent         Date         GS         Min         FG         FGA         Pet         FT         FTA         Pet         Off         Def         TA         Avg         PF         FO           Mississipi Valley State         11/1/1/17         Image: State         11/1/1/17         Image: State         11/1/1/17         Image: State         Image: State <td>Opponent         Date         GS         Min         FG         FGA         Pct         FI         FIA         Pct         Off         Def         TR         Avg         PF         FO         A         T           Mississipi Valley State         11/14/17         III         IIII         IIII         IIII         IIII         IIII         IIII         IIII         IIII         IIII         IIIIIIIIIIIII         IIIIIIIIIIIIIIIIIIIIIIIIIIIIIIIIIIII</td> <td>Opponent     Date     GS     Min     FG     FGA     Pct     FT     FTA     Pct     Off     Def     TR     Avg     PF     FO     A     TO     B       Mississipi Valley State     11/14/17  <td< td=""><td>Opponent       Date       GS       Min       FG       FGA       Pet       FT       FTA       Pet       Off       Date       A       TO       Bik       SU         Massissipi Valley State       11/14/17       I       &lt;</td><td>Opponent       Date       GS       Min       F6       F0A       Pct       F1A       Pct       Off       Det       TR       Avg       PF       D       A       TO       Bik       State       Pit         Mississipi Valley State       11/11/17       N</td></td<></td> | Opponent         Date         GS         Min         FG         FGA         Pct         FI         FIA         Pct         Off         Def         TR         Avg         PF         FO         A         T           Mississipi Valley State         11/14/17         III         IIII         IIII         IIII         IIII         IIII         IIII         IIII         IIII         IIII         IIIIIIIIIIIII         IIIIIIIIIIIIIIIIIIIIIIIIIIIIIIIIIIII | Opponent     Date     GS     Min     FG     FGA     Pct     FT     FTA     Pct     Off     Def     TR     Avg     PF     FO     A     TO     B       Mississipi Valley State     11/14/17 <td< td=""><td>Opponent       Date       GS       Min       FG       FGA       Pet       FT       FTA       Pet       Off       Date       A       TO       Bik       SU         Massissipi Valley State       11/14/17       I       &lt;</td><td>Opponent       Date       GS       Min       F6       F0A       Pct       F1A       Pct       Off       Det       TR       Avg       PF       D       A       TO       Bik       State       Pit         Mississipi Valley State       11/11/17       N      
N       N</td></td<> | Opponent       Date       GS       Min       FG       FGA       Pet       FT       FTA       Pet       Off       Date       A       TO       Bik       SU         Massissipi Valley State       11/14/17       I       < | Opponent       Date       GS       Min       F6       F0A       Pct       F1A       Pct       Off       Det       TR       Avg       PF       D       A       TO       Bik       State       Pit         Mississipi Valley State       11/11/17       N |



### **ELIJAH BRYANT**



20

PTS

1st H

2nd H

REB

AST

STL BLK FGM FGA 3PM 3PA FTM FTA CAREER H PTS

1st H

2nd H

REB

AST STL

BLK

FGM

FGA

3PM

3PA

FTM

FTA

8 at San MISCELLAN

2015-16

2016-17

2017-18 TOTAL

CAREER ST Year

2015-16

2016-17

2017-18 TOTAL

Double-Figure Poin 20-plus Points Double-Figure Reb Double-Doubles 3-plus Steals 3-plus Blocks 3-plus 3-point FG Scoring Leader Rebound Leader Assist Leader CAREER S Year

### NICK EMERY



ALPINE, UTAH LONE PEAK HS	<ul> <li>a point field goals per game, T-14th in scoring and 15th in assists</li> <li>Posted season highs of 37 points (Utah Valley), 8 rebounds (Princeton), 6 assists (Weber State), 5 steals (at Saint Mary's) and 5 3-point field goals (4 times)</li> <li>Scored in double figures 20 times and had 20-plus points 8 times</li> <li>Had 3-plus steals 8 times and 3-plus 3-pointers 13 times</li> </ul>
17-18 SEASON HIGHS	Led the team in scoring 7 times and assists 4 times
-	2015-16 • Freshman
_	Named to the All-West Coast Conference Second Team and the All-
1 -	WCC Freshman Team
_	<ul> <li>Named the WCC Player of the Week (Feb. 15)</li> </ul>
-	Named to the WCC All-Tournament Team     The College Sports Madness All-High Major Freshman of the Year
-	2017-18 GAME-BY-GAME
-	
-	Opponent Date GS Min FG FGA Pct 3FG FGA P
-	Mississippi Valley State 11/11/17
	Princeton 11/14/17

2016-17 · Sophomore

games from 2/20/16 to 1/28/17

204th in 3-point field goals per game

Perimeter Player Awards at the end of season banquet

· Became the fourth BYU player to reach 1,000 career points as a

Set a BYU record by hitting at least one 3-point field goal in 32-straight

Nationally was 93rd in total steals, 108th in steals per game, 136th

in 3-point field goal attempts, 144th in 3-point field goals made and

In the WCC was 2nd in free-throw percentage, 2nd in steals, 5th in

the Year

• A team captain

sophomore

.

•

- 2017-18 SEASON PPG: 0.0 RPG: 0.0 APG: 0.0 BPG 0.0 SPG 0.0 FG%: .000 3FG%: .000 FT%: .000 Nationally was 23rd in 3-point field goal attempts, 25th in 3-point field Named an NSCA Strength and Conditioning All-American Athlete of goals made, 45th in field goal attempts Tied the BYU single-game record for 3-point field goals with 10 at San • Received the Outstanding Defensive Player and Best Conditioned
  - Francisco · Finished the 2015-16 season 4th all-time in 3-pointers in a single sea-
  - son at BYU, 3rd in games with 3-plus 3-pointers Set the BYU freshman records for points in a single game, 3-pointers in a single game, games scoring in double figures, 3-point field goals and 3-point field goals per game


### Before BYU

- A four-year starter for Quincy Lewis at Lone Peak High School
  As a senior, helped lead Lone Peak to 26-1 record, the 2012-13
- MaxPreps.com National Title and the 5A Utah state title
- Averaged 17.9 points, 3.8 rebounds, 3.7 assists, 2.9 steals as a senior
- · Named a third-team All-American by MaxPreps.com
- Named the 2012-13 Mr. Basketball by the Deseret News, the 5A MVP by the Salt Lake Tribune and the Utah Gatorade Player of the Year
- As a junior averaged 21.6 points, 3.4 threes, 4.0 rebounds, 2.3 assists and 2.4 steals and led Lone Peak to a 22-3 record, the 5A state title

### Personal

- · Parents are Derek and Patti Emery
- · Has two brothers, Alex and Jackson, and one sister, Annie
- Brother Jackson played at BYU (2005-06, 08-11) and is the program's all-time steals leader
- Served a mission for The Church of Jesus Christ of Latter-day Saints in Germany

-					20	017-18	8 GAN	IE-BY-	GAMI	2																					
-					Орр	onent		Da	ite (	GS Mir	FG	FGA	Pct	3FG	FGA	Pct	FT	FTA	Pct	Off	Def	TR	Avg	PF	FO	Α	T0	Blk	Stl	Pts	Avg
					Mis	sissippi Va	alley State	11/1	1/17																						
					Prin	ceton		11/1	4/17																						
					UT /	Arlington		11/1	8/17																						
					Niag	gara		11/2	1/17																						
					VS.	Alabama		11/2																							
						Massachu		11/2																							
	r high					ltah Valley		11/2																							
_	(2x), last v		· ·			ltah State		12/0																							
_	(2x) last vs		<u> </u>	/26/16		ois State		12/0	-																	_					
	at Colorado					Weber Sta	ite	12/0																							
	s. San Dieg				Utal			12/1	-	_	_															_			_	_	
	s. MVSU –					no State		12/2	-																						
5 (2	2x) last at S	Saint Mar	y's — 1/5	j/17		as Southe	rn	12/2	-		_															_					
2 v	s. Valparais	so — 03/2	9/16			land		12/2	-																					-	
15	vs. Utah Va	alley – 11	/26/16			nt Mary's		12/3																		_			_		
28	vs. Utah Va	illey – 11	/26/16			an Franci	SCO	01/0	-								_														
10	at San Fran	ncisco — (	02/11/16			'acific		01/0						_							_	_				_	_	_			
12	(2x) last vs	s. Utah Va	illey – 11	/26/16		perdine anta Clara		01/1	-								_				_					-	_		_	-	
7 (2	2x) last vs.	LMU – O	3/04/17			ola Marym		01/1	-																	_	_	_			
8 a	t San Diego	) — 02/18	/16			Diego	Ισαιτί	01/1	-		-						_				_					-	_				
CEL	LANE	ous				aint Mary	's	01/2	-																						
		17-	18	Career	Pac		5	01/2	-					-			-									-	_	-			
-Figur	e Points			52 (36-16)		oyola Mar	vmount	02/0	-																						
is Poin		-		19 (15-4)		ionzaga	,	02/0	-																						
e-Figur				0 (0-0)		ta Clara		02/0	8/18																						
e-Doub				0 (0-0)	San	Francisco	)	02/1	0/18																						
Steals				15 (9-6)	at P	epperdine	;	02/1	5/18																						
Block				0 (0-0)	at S	an Diego		02/1	7/18																						
3-poir				33 (20-13)	at P	ortland		02/2	2/18																						
g Lead				18 (13-5)	Gon	zaga		02/2	4/18																						
nd Leau				2 (2-0)	Tota	als																									
Leade		-		9 (6-3)	-																										
									_																						
REE	<u>r stat</u>	ISTIC	<u>:s (al</u>	L GAN	IES)																										
	GP	GS	Min	Avg	FG	FGA	Pct	3FG	FGA	Pct	FT	FTA	P(	ct	Off	Def	1	TR	Avg	PF		FO	A		TO	BI	k	Stl	Pt	s	Avg
5-16	36	32	1132	31.4	203	478	.425	97	253	.383	82	96	.85	54	18	108	1	26	3.5	10	)	6	91		53	4		52	58	5   3	16.3
6-17	34	33	1024	30.1	152	366	.415	75	202	.371	68	82	.82	29	4	99	1	03	3.0	10	)	4	82		69	9		55	44	7   1	13.1
7-18																															
AL	70	65	2156	30.8	355	844	.421	172	455	.378	150	178	.84	43	22	207	2	29	3.3	200	)	10	173	3 1	122	13	3	107	103	32 [	14.7
REE	R STAT	ISTIC	s (co	ONFER	FNCE	GAM	IFS)																								
1-1-1	GP	GS	Min	Avg	FG	FGA	Pct	3FG	FGA	Pct	FT	FTA	P	ct	Off	Def		TR	Avg	PF		FO	A		TO	BI	k	Stl	Pt		Avg
5-16	-	18	560		103	239	.431	49	126	.389	37	46	_	04	8	49	_	57	3.2	49	_	2	43		22	1		25	29	_	16.2
6-17	18	17	522	29.0	66	160	.413	34	94	.362	28	37	.75		2	39	_	41	2.3	60	_	2	33	_	31	4	_	23	19	_	10.2
7-18	10	1/	1 522	29.0	00	100	.413	54	54	.502	20	1 37	/:	57	2	33	-	7 I	2.0			5	- 33	'	11	4		20	19		10.0
7-10 AL	36	35	1000	20.1	169	399	.424	83	220	.377	65	83	70	83	10	88	(	98	2.7	10		5	76		53	5		53	48	G .	125
ΗL	30	30	1082	30.1	109	233	.424	00	220	.3//	CO	03	./2	53	10	00		90	2.1	10	2	5	/ /6		52	1 0		55	48	0.	13.5



AMERICAN FORK HS

2017	-18 SEASON HIGHS	
PTS	-	
1st H	-	
2nd H	-	
REB	-	
AST	-	
STL	-	
BLK	-	
FGM	-	
FGA	-	
3PM	-	
3PA	-	
FTM	-	
FTA	-	

- Posted season highs of 8 points (Portland), 8 rebounds (Santa Clara), 1
- assist (3 times), 2 steals (twice) and 1 block (twice)
- · Posted 3 points, 3 rebounds and 1 assist vs. Southern Virginia
- · Had 5 points and 8 rebounds, including 5 offensive boards, at Pacific • Totaled 8 points, 3 rebounds, 1 assist and 2 steals at Portland
- A four-year letterman playing for Doug Meacham at American Fork
- As a senior averaged 14.9 points, 7.7 rebounds and 1.7 assists as American Fork finished 17-9 overall and 8-4 in region play and advanced to the 5A state semifinals
- Named first-team all-state by the Deseret News and the Salt Lake
- As a junior averaged 19.4 points, 6.5 rebounds, 1.5 assists and 1.1 steals as American Fork finished 17-9 overall and 7-3 in region play and advanced to the 5A state semifinals
- Named first-team all-state by the Deseret News, second-team all-state by the Salt Lake Tribune, All-Valley by the Daily Herald
- As a sophomore averaged 5.8 points and 3.8 rebounds as American Fork finished 19-3 overall and 9-1 in region play
- · Played for DreamVision during the AAU season

7101						-																											
STL -	-					20	017-1	8 GAM	E-BY-	GAN	IE																						
BLK -	_						onent		Da	-		Min	FG	FGA	Pct 3	REG	FGA	Pct	FT	FTA	Pct	0ff	Def	TR	Avg	PF	FO	A	T0	Blk	Stl	Pts	Avg
FGM -	_							alley State			00						. art					0	001							Din	0.1		
FGA - 3PM -	_						iceton	,	11/14	-																							
	_					UT	Arlington		11/1	3/17																							
3PA -	_					Nia	gara		11/2	1/17																							
FTM -	_						Alabama		11/2																								
FTA -	-					VS.	Massachu	isetts	11/24	4/17																							
CARE	ER	HIGH	IS			at L	Jtah Valley	/	11/2	9/17																							
PTS 8	8 at Po	ortland –	- 2/26/1	5		at L	Jtah State		12/0	2/17																							
1st H 5	5, twic	ce, last v	vs. Santa	Clara –	1/31/15	Illin	ois State		12/0	6/17																							
2nd H 6	6 at Pc	ortland -	- 2/26/1	5		VS.	Weber Sta	ite	12/09	9/17																							
REB 8	8 vs. S	Santa Cla	ara – 1/3	81/15		Uta	h		12/10	6/17																							
					- 2/26/15	Idał	10 State		12/2	1/17																							
			t Portlan			Texa	as Southe	rn	12/23	3/17																							
	,				2/12/15	Port	tland		12/28	8/17																							
	,	,	- 2/26/1		2, 12, 10	Sair	nt Mary's		12/30	)/17																							
			- 2/26/1			at S	San Franci	SCO	01/04	4/18																							
			t vs. Gon		8/10/15	at P	Pacific		01/0	6/18																							
			t vs. Gon			Pep	perdine		01/1	1/18																							
			ara – 1/3		/10/13	at S	Santa Clar	а	01/13	3/18																							
			ara — 1/3 ara — 1/3			Loy	ola Marym	nount	01/18	8/18																							
				01/1J			Diego		01/20																								
MISC	ELL,	ANE	DUS			at S	Saint Mary	's	01/2																								
			17-	18	Career	Pac			01/2																								
Double-Fig	gure P	Points	-	-	0 (0-0)		oyola Mar	ymount	02/0	-																							
20-plus P	oints		-	-	0 (0-0)		Gonzaga		02/03	-																							
Double-Fig	gure R	Reb	-	-	0 (0-0)		ta Clara		02/08	-																							
Double-Do	oubles	;	-	-	0 (0-0)		Francisco		02/10	-																						$ \rightarrow$	
3-plus Ste	eals		-	-	0 (0-0)		Pepperdine	)	02/1	-																							
3-plus Blo	ocks		-		0 (0-0)		San Diego		02/1	-						_												_					
3-plus 3-p		FG	-		0 (0-0)		Portland		02/22																								
Scoring Le			-		0 (0-0)		zaga		02/24	4/18						_												_			_	$ \rightarrow$	
Rebound L		r	-		0 (0-0)	Tota	als																										
Assist Lea					0 (0-0)	-																											
		OTAT	LOTIC		LL GAN																	-											
	ER	-					FOA	Det	250	FOA	Def		CT.	ETA	Det		04	Def			A	DE		FO			TO	DI		CHI	Di		A
Year		GP	GS	Min	0	FG	FGA	Pct	3FG	FGA	Pct	_	FT	FTA		_	Off	Def			Avg	PF	_		A	_	TO	Blł	<	Stl	Pt	_	Avg
2014-1		21	0	157	7.5	12	22	.545	3	8	.37	5	13	18	.72	2	12	16	2	8	1.3	24	-	0	3		5	2		4	4(	<u> </u>	1.9
2017-1	18	_																		_							_						
TOTAL		21	0	157	7.5	12	22	.545	3	8	.37	5	13	18	.72	2	12	16	2	8	1.3	24	-	0	3		5	2		4	4(	0	1.9
CARE	ER	STAT	ISTIC	CS (C	ONFER	ENCE	E GAN	IES)																									
Year		GP	GS	Min	Avg	FG	FGA	Pct	3FG	FGA	Pct	t	FT	FTA	Pct	t	Off	Def	T	R	Avg	PF		FO	A		TO	BI	<	Stl	Pt	ts	Avg
2014-1	15	13	0	108		10	16	.625	2	6	.33	3	10	14	.71	4	10	12	2		1.7	18	3	0	2		3	2		4	32		2.5
2017-1	18																															+	$\neg$
TOTAL	-	13	0	108	8.3	10	16	.625	2	6	.33	3	10	14	.71	4	10	12	2	2	1.7	18		0	2		3	2		4	3	2	2.5
.01/12		10	0	1 100	0.0	10	1 10	.020	2	0	.00	~	10	1 1 1	1.7 1	· 1	10	1 12	2	-	1.7	1 10		5	2		0						2.0

Personal

Parents are David and Yvonne Andrus

· Also recruited by Utah and Utah State

· Has two brothers and one sister

### **KAJON BROWN**



HARV LE

2017	-18 SEASON HIGHS	•
PTS	-	
1st H	-	
2nd H	-	
REB	-	
AST	-	
STL	-	
BLK	-	
FGM	-	
FGA	-	
3PM	-	
3PA	-	
FTM	-	
FTA	-	
MICO		

MISCELLANEC	DUS	
	17-18	Career
Double-Figure Points	-	-
20-plus Points	-	-
Double-Figure Reb	-	-
Double-Doubles	-	-
3-plus Steals	-	-
3-plus Blocks	-	-
3-plus 3-point FG	-	-
Scoring Leader	-	-
Rebound Leader	-	-
Assist Leader	-	-

			<ul> <li>Posted season hig and five 3-pointers</li> <li>Scored in double f</li> <li>Played his freshma</li> <li>Prepped at Helen</li> <li>As a senior averag leading Helen Cox playoffs</li> <li>Earned all-district</li> <li>Following high sch in Dallas and India</li> </ul>	igures 11 t an season a Cox High S ed 14.0 pc to the Dist honors as a lool played	imes at Tul choo pints, rict 8 a juni for th	lsa I 7.5 ru S-5A ti or and ne Ne	eboun tle the 1 a sei w Orle	ds ai e thir nior eans	nd 3.0 d rour Elite a	) assis nd of th	ts wl ne st	nile ate															
	LOUISIA	NΛ	Personal																								
	COLLEGE	NA	<ul> <li>Parents are Cather</li> </ul>	ine and Ke	nneth	n Wrig	ht																				
	OLLLAL		<ul> <li>Father George Brow</li> </ul>	wn is dece	ased																						
SEAS	SON HIGH	łS	<ul> <li>Has five brothers a</li> </ul>	and four sis	ters																						
			2017-18 GAME	-BY-GAN	ИE																						
			Opponent	Date	GS	Min	FG	FGA	Pct	3FG	FGA	Pct	FT	FTA	Pct	Off	Def	TR	Avg	PF	FO	A	T0	Blk	Stl	Pts	Avg
			Mississippi Valley State	11/11/17																							
			Princeton	11/14/17																							
			UT Arlington	11/18/17																							
			Niagara	11/21/17																							
			vs. Alabama	11/23/17																							
			vs. Massachusetts	11/24/17																							
NEO	OUS		at Utah Valley	11/29/17		-		_																		_	
	17-18	Career	at Utah State	12/02/17																							
ints	_	_	Illinois State	12/06/17		-					_																
into	_	_	vs. Weber State	12/09/17																							
b		_	Utah	12/16/17		-					_																
J	-		Idaho State	12/21/17																							
	-	-	Texas Southern	12/23/17		-		_			_																
	-	-	Portland	12/28/17																			$ \rightarrow$				
	-	-	Saint Mary's	12/30/17				_																			_
i	-	-	at San Francisco	01/04/18																		$ \rightarrow$					
	-	-	at Pacific	01/04/18																							
	-	-	Pepperdine	01/00/18																							
	_	-	at Santa Clara	01/11/18																			$\square$		$\square$		
			Loyola Marymount	01/13/18																			$ \square$				
			San Diego	01/18/18																			H	_	$ \rightarrow$		
																										_	
			at Saint Mary's	01/25/18																							

					at S	an Diego		02/1	7/18																
					at P	ortland		02/2	2/18																
					Gon	zaga		02/2	4/18																
					Tota	lls																			
CAREER	STAT	ISTIC	S (AL	L GAN	/ES)																				
Year	GP	GS	Min	Avg	FG	FGA	Pct	3FG	FGA	Pct	FT	FTA	Pct	Off	Def	TR	Avg	PF	FO	A	TO	Blk	Stl	Pts	Avg
2017-18																									
TOTAL																									
CAREER	STAT	ISTIC	S (CO	NFER	ENCE	GAM	ES)																		
Year	GP	GS	Min	Avg	FG	FGA	Pct	3FG	FGA	Pct	FT	FTA	Pct	Off	Def	TR	Avg	PF	FO	A	TO	Blk	Stl	Pts	Avg
2017-18																									
TOTAL																									

01/27/18

02/01/18

02/03/18

02/08/18 02/10/18

02/15/18

Pacific

at Gonzaga

Santa Clara

San Francisco at Pepperdine

at Loyola Marymount

### PAYTON DASTRUP



MESA, ARIZONA MOUNTAIN VIEW HS

### 2017-18 SEASON HIGHS

PTS	_
1st H	_
2nd H	_
REB	_
AST	_
STL	_
BLK	_
FGM	_
FGA	_
3PM	_
3PA	_
FTM	_
FTA	_
CAR	EER HIGHS
PTS	9 vs. Coppin State – 11/17/16
1st H	5 at Pepperdine – 02/09/17

MISCELLANEOUS

CAREER STATISTICS

14

CAREER STATISTIC

0

69

4.9

6

20 .300 13 .154 0

2

Double-Figure Points 20-plus Points Double-Figure Reb Double-Doubles 3-plus Steals 3-plus Blocks 3-plus 3-point FG Scoring Leader Rebound Leader Assist Leader

2nd H

REB AST

STL

BLK

FGM

FGA

3PM

3PA

FTM FTA

Year

Year

2016-17

2017-18 TOTAL

2016-17

2017-18 TOTAL

- 2016-17 Freshman Played in 24 games
  - · Posted season highs of 9 points (Coppin State), 5 rebounds (Pepperdine) and 2 blocks (Pacific)
  - · Scored 9 points on 4 of 6 shooting while adding 2 rebounds against Coppin in his BYU debut
  - · Had 4 points and 3 rebounds vs. Valparaiso
  - · Posted 4 points and 5 rebounds against Pepperdine

### Before BYU

- Played for Gary Ernst at Mountain View High School • As a senior in 2013-14 led Mountain View to a 21-8 record while
- averaging 16.5 points and 13.0 rebounds as a senior Earned second-team Division I All-Arizona honors from AZcentral.com
- and first-team All-Tribune by the East Valley Tribune
- Named Mesa All-City Boys co-MVP and earned first-team honors • As a junior in 2012-13 led Mountain View to an 18-11 record while
- averaging 18.1 points, 10.9 rebounds, 3.0 assists and 2.0 blocks Named second-team Division I All-Arizona by AZcentral.com and first-
- team All-Tribune by the East Valley Tribune
- Helped Mountain View to a 21-8 record as a sophomore .
- As a sophomore in 2011-12 earned honorable mention All-Arizona Division I honors from AZcentral.com
- Named honorable mention All-Tribune by the East Valley Tribune
- · Named a four-star recruit by ESPN, Scout and Rivals
- National overall recruiting rankings: 98th by ESPN, 100th by Rivals
- · National position recruiting rankings: 12th by ESPN, 18th by Scout

### 2017-18 GAME-BY-GAME

						· · · ·	o arm	12-01-	Gran.	-																						
-					Орр	onent		Da	ite	GS	Min	FG	FGA	Pct 3	3FG	FGA	Pct	FT	FTA	Pct	Off	Def	TR	Avg	PF	FO	Α	TO	Blk	Stl	Pts	Avg
-					Mis	sissippi V	alley State	e 11/1	1/17																							
					Prin	nceton		11/1	4/17																							
-					UT	Arlington		11/1	8/17																							
-					Nia	gara		11/2	1/17																							
-					VS.	Alabama		11/2	3/17																							
-					VS.	Massachu	isetts	11/2	4/17																							
REE	r high	IS			at L	Jtah Valley	/	11/2	9/17																							
9 v	s. Coppin S	State – 11	1/17/16		at L	Jtah State		12/0	2/17																							
5 a	t Pepperdin	ie – 02/09	9/17		Illin	ois State		12/0	6/17																							
7 v	s. Coppin S	State – 11	1/17/16		VS.	Weber Sta	ite	12/0	9/17																							
5 v	s. Pepperdi	ine – 01/	'19/17		Uta	h		12/1	6/17																							
	5x) last vs.			.7	Idał	ho State		12/2	1/17																							
-	2x) last vs.				Texa	as Southe	rn	12/2																								
-	s. Pacific -		· · ·			tland		12/2																								
	s. Coppin S				Sair	nt Mary's		12/3	0/17																							
	2x) last at l			9/17		San Franci	SCO	01/0	-																							
	3x) last at l				at P	Pacific		01/0																								
_	t Pepperdin			5/1/	Pep	perdine		01/1																								
	it i opporuin	10 02/0	5/17			Santa Clar		01/1																								
						ola Marym	nount	01/1																								
						ı Diego		01/2																								
CEL		ous				Saint Mary	's	01/2																								
		17-	18	Career		ific		01/2																							$\rightarrow$	
e-Figur	re Points	-	-	0 (0-0)		.oyola Mar	ymount	02/0	-																							
is Poir	its	-	-	0 (0-0)		Gonzaga		02/0			_																				_	
e-Figur	re Reb	-	-	0 (0-0)		ita Clara		02/0																								
e-Dout	oles	-	-	0 (0-0)		Francisco		02/1																							_	
Steal	S	-	-	0 (0-0)		Pepperdine	;	02/1																								
Block	IS	-	-	0 (0-0)		San Diego		02/1		_	_							_														
3-poi	· · · · · · · · · · · · · · · · · · ·	-	-	0 (0-0)		Portland		02/2																								
g Lead		-	-	0 (0-0)		izaga		02/2	4/18	_	_							_														
nd Lea		-	-	0 (0-0)	Tota	ais																										
Leade			_	0 (0-0)	-																											
						·	·					_							_			_	_	_	_	_	_		_	_		
(EE	-		· · ·	LL GAN		FOA	Det	250	FOA				ET A	P		0"	Def	-		A	D		FO	<u>_</u>		TO			CHI	P.		A
	GP	GS	Min	Avg	FG	FGA	Pct	3FG	FGA	Pct		T	FTA	Pc		Off	Def	_	rr	Avg	PF		FO	A		TO	B		Stl	Pt		Avg
6-17		0	105	4.4	12	32	.375	3	15	.20	0	0	0	.00	0	7	24	3	31	1.3	14	+	0	5		7	5		2	2	/	1.1
7-18	_																															
۹L	24	0	105	4.4	12	32	.375	3	15	.20	0	0	0	.00	00	7	24	3	31	1.3	14	+	0	5		7	5	5	2	2	7	1.1
REE	R STAT	ISTIC	CS (C	ONFER	ENCE	E GAN	IES)																									
	GP	GS	Min	Avg	FG	FGA	Pct	3FG	FGA	Pct	t F	T	FTA	Pc	t	Off	Def	T	ΓR	Avg	PF		FO	A		TO	B	k	Stl	Pt	s	Avg
6-17	-	0	69	4.9	6	20	.300	2	13	.15	_	0	0	.00		3	12	_	15	1.1	8	_	0	3		5	E		1	1.	_	1.0
1			- 55	+	<u> </u>			-	10	1.10	·   ·	~		+.00		0				±.±	<u> </u>	_	5	<u> </u>	_	0	+		-	1 1	<u> </u>	2.0

 Also recruited by Arizona State, Arizona, Florida, Ohio State, Virginia, Kansas, Utah

Personal

2017-18 SEASON - PPG: 0.0 RPG: 0.0 APG: 0.0 BPG: 0.0 SPG: 0.0 FG%: .000 3FG%: .000 FT%: .000

- · Parents are Kristen and David Dastrup
- · Has two sisters

· Served a mission for The Church of Jesus Christ of Latter-day Saints in Panama

0 .000 12

15 1.1

3

8

0

3

5

5

14 1.0

# #21 • EVAN TROY 6-5 • 180 • SO • GUARD

LONGVIEW, WASHINGTON MARK MORRIS HS

### 2017-18 SEASON HIGHS PTS 1st H 2nd H REB AST STL BLK FGM FGA 3PM 3PA FTM FTA

MISCELLANEC	DUS	
	17-18	Career
Double-Figure Points	-	0 (0-0)
20-plus Points	-	0 (0-0)
Double-Figure Reb	-	0 (0-0)
Double-Doubles	-	0 (0-0)
3-plus Steals	-	0 (0-0)
3-plus Blocks	-	0 (0-0)
3-plus 3-point FG	-	0 (0-0)
Scoring Leader	-	0 (0-0)
Rebound Leader	-	0 (0-0)
Assist Leader	-	0 (0-0)

CAREER STATIS

CAREER STATIS GΡ

GP

Year

Year 2017-18 TOTAL

2017-18 TOTAL

	EVAN IROY
	2017-18 SEASON - PPG: 0.0 RPG: 0.0 APG: 0.0 BPG: 0.0 SPG: 0.0 FG%: .000 3FG%: .000 FT%: .000
)	2016-17 • Freshman
	• Was a member of the practice squad
	Before BYU
	Prepped at Mark Morris High School for Bill Bakamus

- As a senior in 2015-16, was team captain and averaged 11.3 points, 7.8 rebounds, 3.6 assists and 2.6 steals per game
  Led Mark Morris (26-4) to a district championship and the 2A state tournament where the Monarchs won the consolation game
  Named first-team all-league and first-team all-area as a senior by the Datik Nume
- Daily News Named Washington Interscholastic Activities Association (WIAA) Washington State Athlete of the Week
- · Selected to play in All-Washington state game
- As a junior in 2014-15, averaged 9 points and 5.3 rebounds per game • Led Mark Morris (20-7) to a district championship and a sixth-place
- finish at the 2A state tournament
- Named honorable mention all-league as a junior by the Daily News ٠
- Named a 2014 Academic State Champion
- · Played AAU for Roots Basketball, coached by Josh Wilson

### Personal [

- Parents are JD and Terri Troy
  Has one brother and two sisters
- Mother played college basketball and his father wrestled in college

		Орро	ment																									
		Mino		alley State		ate 1/17	GS I	/lin	FG	FGA	Pct 3	3FG FC	iA	Pct I	T FTA	Pct	Off	Def	TR	Avg	PF	FO	A	TO I	Blk	Stl	Pts	Avg
			eton	liey State		1/1/												-				-		-	_	-		
			rlington			14/17		_			-	_	-		-				_		_	-		-	-	-	-	
		Niag				21/17		_				_			_			_	_	_	_	-	_	-	-	-	-	
			labama			23/17	-	_				_	_		_				_			-	-		-		-	
			liabarria Aassachu:			23/17	_	_				_			_			_	_		_	_	_	_	_	_	-	
			assacriu: ah Valley:			29/17	-					_			_								-	_	-	_	-	
10	0		an valley ah State			02/17	_	_				_			_			_	_		_	_	_	_	_	_	-	
18	Career						-					_			_								-		-	_		
	0 (0-0)						_	_				_			_			_	_			_	_	_	_	_	_	
				te			_																	_			_	
							_	_				_			_				_			_	_	_	_		_	
	0 (0-0)																								_			
	0 (0-0)			n			_	_				_			_			_				_	_	_	_	_	_	
	0 (0-0)																											
																		_										
				600																								
												_													_			
															_									_				
	0 (0-0)																											
				ount																								
												_												_	_			
				S																								
				/mount																								
		Sant	a Clara																									
		San	Francisco		02/1	10/18																						
		at Pe	epperdine																									
		at Sa	an Diego		02/1	17/18																						
		at Po	ortland		02/2	22/18																						
		Gonz	aga		02/2	24/18																						
		Tota	S																									
S (AI		IFS)	_		_	_	_					_		_		_	_						_					
	_		FGA	Pct	3FG	FGA	Pct		FT	FTA	Pc	t O	ff	Def	TR	Avg	PF	F	0	A		ТО	Blk	5	Stl	Pt	s	Avg
					5. 0						1.0			20.				1	-				- Cint				-	
S (C	ONFER	ENCE	GAM	ES)	_							_		_		_												
Min		FG	FGA	Pct	3FG	FGA	Pct		FT	FTA	Pc	t C	ff	Def	TR	Avg	PF	F	0	А		TO	Blk		Stl	Pt	s	Avg
	S (A Min	0 (0-0)           0 (0-0)	0 (0 -0)         vs. V           0 (0 -0)         Utah           0 (0 -0)         Idah           Idah         Idah           0 (0 -0)         Idah           Idah         Idah           I	0 (0-0)       vs. Weber Stai         0 (0-0)       Utah         0 (0-0)       Idaho State         0 (0-0)       Texas Souther         0 (0-0)       Saint Mary's         at San Francisa       at Pacific         0 (0-0)       Saint Mary's         at San Francisa       at Santa Clara         Loyola Mary       stath Mary'         at Conzaga       Santa Clara         San Teancisco       at Pepperdine         at San Trancisa       San Teancisco         at Portland       Gonzaga         San Teancisco       at Portland         Gonzaga       Totals         St (ALL GAMES)       FG       FGA         Min       Avg       FG       FGA         S (CONFERENCE GAM       Santa       Santa	0 (0-0)       vs. Weber State         0 (0-0)       Utah         0 (0-0)       Idaho State         0 (0-0)       Texas Southern         0 (0-0)       Saint Mary's         3 Saint Mary's       Sait San Francisco         at San Francisco       at Pacific         0 (0-0)       O (0-0)         0 (0-0)       Saint Mary's         at Saint Clara       Loyola Marymount         San Francisco       at Santa Clara         Loyola Marymount       San Francisco         at Saint Mary's       Pacific         at Loyola Marymount       San Francisco         at Saint Clara       San Francisco         at Saint Clara       San Francisco         at Saint Clara       San Francisco         at Pepperdine       at San Telara         San Francisco       at Pepperdine         at San Diego       at Peptand         Gonzaga       Totals         State       Min         Avg       FG       FGA       Pct         State       State       State       State	0 (0-0)         vs. Weber State         12//           0 (0-0)         vs. Weber State         12//           0 (0-0)         Utah         12//           0 (0-0)         Idaho State         12//           0 (0-0)         Iexas Southern         12//           0 (0-0)         Iexas Southern         12//           0 (0-0)         Garage         12//           0 (0-0)         Garage         01//           0 (0-0)         Garage         01//           0 (0-0)         Garage         01//           0 (0-0)         Garage         01//           10 (0-0)         Garage         01//           10 (0-0)         Garage         01//           11         Loyala Marymount         01//           2 Santa Clara         01//         2           at Saint Mary's         01//           at Saint Mary's         01//           at Saint Clara         02//           at Saint Clara         02//           at San Trancisco         02//           at San Trancisco         02//           at San Trancisco         02//           at San Trancisco         02//           at San Diego         02//	0 (0-0)         vs. Weber State         12/09/17           0 (0-0)         Utah         12/16/17           0 (0-0)         Utah         12/16/17           0 (0-0)         Utah         12/21/17           0 (0-0)         Texas Southern         12/23/17           0 (0-0)         O (0-0)         Saint Mary's         12/30/17           0 (0-0)         d San Francisco         01/04/18         at Pacific         01/04/18           0 (0-0)         d San Francisco         01/17/18         at Santa Clara         01/12/18           0 (0-0)         d San francisco         01/20/18         at Saint Mary's         01/25/18           A Santa Clara         01/25/18         At Santa Clara         02/01/18         at Gonzaga         02/01/18           at Conzaga         02/03/18         Santa Clara         02/01/18         at Perperdine         02/15/18           at Pepperdine         02/15/18         at Portland         02/22/18         Santa Clara         02/17/18           at Portland         02/22/18         Gonzaga         02/22/18         Gonzaga         02/22/18           Gonzaga         02/22/18         Gonzaga         02/22/18         Gonzaga         02/22/18           Gonzaga         02/22	0 (0-0)         vs. Weber State         12/09/17           0 (0-0)         Utah         12/16/17           0 (0-0)         Utah         12/16/17           0 (0-0)         Idaho State         12/21/17           0 (0-0)         Texas Southern         12/23/17           0 (0-0)         O (0-0)         Saint Mary's         12/30/17           0 (0-0)         0 (0-0)         D (0-0)         D (0-0)           0 (0-0)         0 (0-0)         Saint Mary's         12/30/17           at San transicso         01/06/18         D           at San transicso         01/11/18         D           at Saint Mary's         01/25/18         D           at Loyola Marymount         02/01/18         D           at Conzaga         02/03/18         D           Santa Clara         02/03/18         D           Santa Clara         02/03/18         D           at San Diego         02/17/18         D           at Porperdine	0 (0-0)         vs. Weber State         12/09/17           0 (0-0)         Utah         12/16/17           0 (0-0)         Utah         12/16/17           0 (0-0)         Utah         12/16/17           0 (0-0)         Texas Southern         12/23/17           0 (0-0)         O (0-0)         Saint Mary's         12/30/17           0 (0-0)         0 (0-0)         Saint Mary's         12/30/17           0 (0-0)         0 (0-0)         at San Francisco         01/04/18           0 (0-0)         0 (0-0)         at Sant Clara         01/13/18           Loyola Marymount         01/11/18         20           at Santa Clara         01/25/18         Pacific           12/25/18         Pacific         01/27/18           at Loyola Marymount         02/01/18         20           at Conzaga         02/03/18         20           Santa Clara         02/03/18         20           Santa Clara         02/03/18         20           at Son Diego         02/17/18         20           at Conzaga         02/21/18         20           Santa Clara         02/03/18         20           Santa Clara         02/17/18         21	0 (0-0)       vs. Weber State       12/09/17         0 (0-0)       Utah       12/16/17         0 (0-0)       Utah       12/21/17         0 (0-0)       0 (0-0)         0 (0-0)       Texas Southern       12/23/17         0 (0-0)       0 (0-0)       12/28/17         0 (0-0)       0 (0-0)       3 San Francisco       01/04/18         0 (0-0)       0 (0-0)       4 San Francisco       01/04/18         0 (0-0)       0 (0-0)       at Pacific       01/04/18         0 (0-0)       0 (0-0)       at San francisco       01/04/18         10 (0-0)       0 (0-0)       at San francisco       01/04/18         11 (11/18)       12/30/17       14         12 (0-0)       at San francisco       01/13/18         12 (0-0)       12/25/18       14         12 (0-0)       11/18/18       14         12 (0-0)       11/18/18       14         13 (0-0)       11/27/18       14         14 San francisco       02/01/18       14         14 Coparaga       02/03/18       14         14 San Francisco       02/10/18       14         14 San Francisco       02/10/18       14         14 Pe	0 (0-0)       vs. Weber State       12/09/17       Image: Constraint of the state of the s	0 (0.0)       vs. Weber State       12/09/17       Image: Constraint of the state         0 (0.0)       0 (0.0)       Utah       12/16/17       Image: Constraint of the state         0 (0.0)       0 (0.0)       12/23/17       Image: Constraint of the state       12/23/17       Image: Constraint of the state         0 (0.0)       0 (0.0)       0 (0.0)       Constraint of the state       12/23/17       Image: Constraint of the state         0 (0.0)       0 (0.0)       Constraint of the state       12/23/17       Image: Constraint of the state       Image: Constraint of the state         0 (0.0)       0 (0.0)       Constraint of the state       12/23/17       Image: Constraint of the state       Image: Constraint of the state         0 (0.0)       Constraint of the state       12/23/17       Image: Constraint of the state       Image: Constate       Image: Constrainto of	0 (0-0)       vs. Weber State       12/09/17       Image: Constraint of the state         0 (0-0)       0 (0-0)       Utah       12/16/17       Image: Constraint of the state         0 (0-0)       0 (0-0)       Texas Southern       12/23/17       Image: Constraint of the state         0 (0-0)       0 (0-0)       0 (0-0)       Image: Constraint of the state       12/23/17       Image: Constraint of the state         0 (0-0)       0 (0-0)       0 (0-0)       Image: Constraint of the state       12/23/17       Image: Constraint of the state         0 (0-0)       0 (0-0)       Image: Constraint of the state       12/23/17       Image: Constraint of the state       Image: Constraint of the state         0 (0-0)       0 (0-0)       Image: Constraint of the state       12/20/17       Image: Constraint of the state       Image: Constraint of the state         0 (0-0)       0 (0-0)       Image: Constraint of the state       12/20/17       Image: Constraint of the state       Image: Constraint of the state       Image: Constraint of the state         0 (0-0)       0 (0-0)       Image: Constraint of the state       10/13/18       Image: Constraint of the state       Image: Constraintof the state       Image: Constraint of the s	0 (0.0)       vs. Weber State       12/09/17       Image: Constraint of the state         0 (0.0)       0 (0.0)       Utah       12/16/17       Image: Constraint of the state       Image: Constraint of the state         0 (0.0)       0 (0.0)       0 (0.0)       Image: Constraint of the state       12/21/17       Image: Constraint of the state       Image: Constraint of the state         0 (0.0)       0 (0.0)       0 (0.0)       Image: Constraint of the state       12/22/17       Image: Constraint of the state       Image: Constraint of the state         0 (0.0)       0 (0.0)       Image: Constraint of the state       12/20/17       Image: Constraint of the state       Image: Constraint of the state         0 (0.0)       0 (0.0)       Image: Constraint of the state       12/20/17       Image: Constraint of the state       Image: Constraint of the state         0 (0.0)       0 (0.0)       Image: Constraint of the state       12/20/17       Image: Constraint of the state       Ima	0 (0-0)       vs. Weber State       12/09/17       Image: Constraint of the state       12/1/17         0 (0-0)       0 (0-0)       Utah       12/1/17       Image: Constraint of the state       12/2/1/17         0 (0-0)       0 (0-0)       Texas Southern       12/23/17       Image: Constraint of the state       Image: Constraint of the state         0 (0-0)       0 (0-0)       0 (0-0)       Texas Southern       12/28/17       Image: Constraint of the state       Image: Constraint of the state         0 (0-0)       0 (0-0)       0 (0-0)       Texas Southern       12/28/17       Image: Constraint of the state       Image: Constraint of the state       Image: Constraint of the state         0 (0-0)       0 (0-0)       0 (0-0)       Texas Southern       01/04/18       Image: Constraint of the state       Image: Constraint of the state         1 (0-0)       0 (0-0)       0 (0-0)       Texas Southern       01/11/18       Image: Constraint of the state       Image: Constrainton state       Image: Constrainton state	0 (0-0)       vs. Weber State       12/09/17       Image: Constraint of the state       12/16/17         0 (0-0)       0 (0-0)       Utah       12/16/17       Image: Constraint of the state       12/21/17         0 (0-0)       0 (0-0)       0 (0-0)       Texas Southern       12/23/17       Image: Constraint of the state       Image: Constraint of the state         0 (0-0)       0 (0-0)       0 (0-0)       Saint Mary's       12/30/17       Image: Constraint of the state       Image: Constraint of the state         0 (0-0)       0 (0-0)       0 (0-0)       at San Francisco       01/06/18       Image: Constraint of the state       Image: Constraint of the state         0 (0-0)       0 (0-0)       0 (0-0)       at Santa Clara       01/13/18       Image: Constraint of the state       Image: Constraint of the state         0 (0-0)       0 (0-0)       0 (0-0)       0 (0-0)       0 (0-0)       Image: Constraint of the state       Image: Constate       Image: Constate       Imag	0 (0-0)       vs. Weber State       12/09/17       Image: Constraint of the state       12/09/17         0 (0-0)       0 (0-0)       Utah       12/16/17       Image: Constraint of the state       12/21/17         0 (0-0)       0 (0-0)       0 (0-0)       Texas Southern       12/23/17       Image: Constraint of the state       Image: Constraint of the state       Image: Constraint of the state         0 (0-0)       0 (0-0)       0 (0-0)       Saint Mary's       12/23/17       Image: Constraint of the state       Image: Constraint of the state       Image: Constraint of the state         0 (0-0)       0 (0-0)       0 (0-0)       Saint Mary's       12/23/17       Image: Constraint of the state         0 (0-0)       0 (0-0)       0 (0-0)       Texe Southern       01/04/18       Image: Constraint of the state       Image: Constate       Image: Constate       Image	0 (0-0)       vs. Weber State       12/09/17       Image: Constraint of the state       12/11/17         0 (0-0)       0 (0-0)       12/12/11/17       Image: Constraint of the state       12/21/17         0 (0-0)       0 (0-0)       12/23/17       Image: Constraint of the state       12/23/17         0 (0-0)       0 (0-0)       0 (0-0)       Image: Constraint of the state       12/23/17       Image: Constraint of the state       Image: Constraint of the state         0 (0-0)       0 (0-0)       0 (0-0)       Image: Constraint of the state       12/28/17       Image: Constraint of the state       Image: Constraint of the state         0 (0-0)       0 (0-0)       0 (0-0)       Image: Constraint of the state       12/28/17       Image: Constraint of the state       Image: Constraint of the state       Image: Constraint of the state         0 (0-0)       0 (0-0)       0 (0-0)       Image: Constraint of the state       Image: Constate       Image: Constate       Im	0 (0-0)       vs. Weber State       12/09/17  <	0 (0-0)       vs. Weber State       12/09/17       vs. Weber State       12/16/17         0 (0-0)       0 (0-0)       12/16/17       vs. Weber State       12/21/17         0 (0-0)       0 (0-0)       12/23/17       vs. Weber State       12/23/17         0 (0-0)       0 (0-0)       12/23/17       vs. Weber State       12/23/17         0 (0-0)       0 (0-0)       12/23/17       vs. Weber State       12/23/17         1 0 (0-0)       0 (0-0)       at San Francisco       01/04/18       vs. Weber State       12/23/17         1 0 (0-0)       0 (0-0)       at San Francisco       01/04/18       vs. Weber State       12/23/17         1 1 0 (0-0)       at San Francisco       01/04/18       vs. Weber State       vs. Weber State       12/23/17         1 1 0 (0-0)       at San Francisco       01/04/18       vs. Weber State       vs. Weber State       vs. Weber State       vs. Weber State         1 0 (0-0)       at Santa Clara       01/13/18       vs. Weber State       vs. Weber State       vs. Weber State       vs. Weber State         2 1 0 0 0 -0       10 0 0 0 0 0 0 0 0 0 0 0 0 0 0 0 0 0 0	0 (0-0)       vs. Weber State       12/09/17       Image: Constraint of the state       12/09/17         0 (0-0)       Utah       12/16/17       Image: Constraint of the state       12/16/17       Image: Constraint of the state       12/16/17         0 (0-0)       0 (0-0)       Image: Constraint of the state       12/28/17       Image: Constraint of the state       Image: Constraie       Image: Constraint of the state       Im	0 (0-0)       vs. Weber State       12/09/17       Image: Constraint of the state       12/09/17       Image: Constraint of the state       12/06/17       Image: Constraint of the state       1       1       1       1       Image: Constraint of the state       1       1       1       1       1       1       1       1       1       1       1       1       1       1       1       1 <th1< td=""><td>0 (0 -0)       vs. Weber State       12/09/17       vs. Weber State       12/09/17       vs. Weber State       12/16/17       vs. Weber State       12/16/17       vs. Weber State       12/16/17       vs. Weber State       12/17       vs. Weber State       12/17</td><td>0 (0.0)       vs. Weber State       12/09/17  &lt;</td><td>0 (0-0)       vs. Weber State       12/09/17       vs. Weber State       vs. Weber State       12/09/17       vs. Weber State       vs. Weber State       vs. Weber State       12/09/17       vs. Weber State       vs. We</td><td>0 (0-0)       vs. Weber State       12/09/17       v       <td< td=""><td>0 (0.0)       vs. Weber State       1209/17       1</td><td>0 (0.0)       vs. Weber State       12/09/17  &lt;</td></td<></td></th1<>	0 (0 -0)       vs. Weber State       12/09/17       vs. Weber State       12/09/17       vs. Weber State       12/16/17       vs. Weber State       12/16/17       vs. Weber State       12/16/17       vs. Weber State       12/17       vs. Weber State       12/17	0 (0.0)       vs. Weber State       12/09/17  <	0 (0-0)       vs. Weber State       12/09/17       vs. Weber State       vs. Weber State       12/09/17       vs. Weber State       vs. Weber State       vs. Weber State       12/09/17       vs. Weber State       vs. We	0 (0-0)       vs. Weber State       12/09/17       v <td< td=""><td>0 (0.0)       vs. Weber State       1209/17       1</td><td>0 (0.0)       vs. Weber State       12/09/17  &lt;</td></td<>	0 (0.0)       vs. Weber State       1209/17       1	0 (0.0)       vs. Weber State       12/09/17  <

BYU	BAS	KETE	BALL																							Y	DELI	CHI	LDS
			DELI			2	017-1	8 SEA	SON	— PF	PG: 0.	0 R	PG: (	0.0	AP	G: 0	.0 BI	PG: 0.	0 SP(	G: 0.0	FG	%: .0	000	3FG	i%: .(	000	FT%	6: .0	00
	sou	TH JC BING	ORDAI	N, UT		N R R P P N N N N N N N N N N N N N	lamed ti eccived eccived uet uet attionall bounds b	• Freshm o the All Bronze the Mo y was 5 s, 93rd i shots pe y among e rebound entage a CC was l percent fensive r the seas and in re eason hi cissco), § eld) n double pouble-dc locks 7 f in scorr	I-WCC Honor st Impr 3rd in n rebo r game g freshi ds per and 3d6 2nd in tage, 5 rebound: at Sar 7 ghs of 5 assis figure: ubles, times	s on the oved P defensi and 1 nen wa game, th in ol defens t all-tim s per ga Franci 23 poili s (LML 3 13 tin 10 gan	e WCC layer Av ve reboo er game 97th in is 3rd ii 15th in fensive vive rebdoocked s ive rebdoocked s ne amou me, blo sco we this (at { 1), 2 sto nes nes with	Commi vard at 1, 105ti doublelot blocks rebour blocks, b blocks, blocks, blo	the er gan h in to -doub unds pe g per g ands pee 3rd in th in o l freshi locks p second uncisco times)	nd of si he, 85t tal bloc les er game rebour double- men in noer gam i most l nost l nost l and 4	easor h in f cks, 1 e, 3rd 33rd i , nding doub rebou bloc bloc unds	n ban total LO9th d in in fiel g, 5th les a d fiel WCC wCC unds (C and	in d nd d at	<ul> <li>As a assis play</li> <li>Nam Salt</li> <li>Playe</li> <li>As a a assis play</li> <li>Nam Tribu</li> <li>As a a while</li> <li>Nam and</li> <li>Rank</li> <li>Nam Also</li> <li>Playe</li> <li>Playe</li> </ul>	ed for Ja senior i ts and I and the ed the 9 Lake Tri ed in the junior i ts and 1 and a ti ed 5A f ine in 2 sophon ed 5A f ine in 2 sophon ine ine ine 2 sophon ine ine ine ine ine ine ine ine ine ine	n 2015 ed Bing, 5A stat 5A stat 5A mVF bbune ir e Ballisis n 2014 ed Bing ip to th irst-tear 015 53 in F ur star r 16 nat No. 4 rr d by Or ie Utah	5-16 a sham 1 te titlel by th 1 2010 if c All if c	verage o a rev c Deso Ameri verage o a rev quarter tate by 14 avv the 5, state b top 1 by ESI amon n Utal State, (	ed 18 cord eret I ican d 16 cord rfinal y the erage A qu by the OO f PN a ng ce h by Orege	3.5 poi of 24 News Game i.4 poi of 20- s Deser ed 11. arterfin e Dese or the end a t ESPN on and	ints, 1 -2 over and fir -4 over -4 over -4 over -4 over -4 over -4 over -4 over -2 ove	0.7 re rall ar st-tea 0.7 re rall ar vs an vs an vs an uts an uts an uts an in of 20 tar rea	nd 12- im all- ebound nd 9-1 id the id 5.3 n 2014 16 cruit b	0 in d state ds and in di Salt L rebou 4	district by the d 2.4 istrict .ake unds
AST	-																	1103		thei									
STL	-					20	17-1	8 GAM	E-BY	-GAM	E																		
BLK FGM	-						onent	o artiv				n FG	FGA	Pct 3	3FG	FGA	Pct	FT FTA	Pct	Off D	ef TR	Avg	PF	FO	A T	0 BI	lk Stl	Pts	Avg
FGA	-							alley State		1/17																			
3PM	-						ceton Arlington			.4/17	_	_				_		_			_	-							
3PA	-						ara			21/17																			
FTM FTA	-					VS.	Alabama		11/2	23/17																			
CARE	FP	нісн	10				Massachu			24/17																	_		
PTS		-	ncisco — (	12/11/1	7		tah Valley tah State			29/17							_										-		
			icisco – I				ois State			06/17												-					-		
2nd H	12 (2)	k) last vs	. Pacific	- 01/07	/17		Neber Sta	ite		9/17																			
REB			ncisco — (	02/11/1	7	Utal				.6/17		_				_	_				_	-					_		
AST		LMU – 0		00/04	(17		io State is Southei	rn		21/17							-									_			
STL BLK			Portland ersfield -		-		land	111		28/17																	-		
FGM			ncisco — (				t Mary's			80/17																			
FGA			ncisco – I				an Franci	SCO	-	04/18																			
3PM	-						acific			06/18		_					_					_					_		
3PA			San Franc				perdine anta Clara	a		3/18												-				-	-		
			ersfield -	, ,	· · · · · · · · · · · · · · · · · · ·		la Marym			8/18																			
			kersfield	- 12/22	2/10	San	Diego			20/18																			
MISC	ELL	ANE(		10			aint Mary	'S		25/18											_	-				_		$\square$	
Double	imer 1	Dointe	17-		Career	Pac	fic ovola Mar	vmount		27/18																	+		
Double-F 20-plus	-				13 (11-2)		onzaga	JIIIJUIIL		)3/18												1							
Double-F			-		10 (9-1)	San	ta Clara		02/0	08/18																			
Double-D	-		-		5 (4-0)	San	Francisco		_	0/18																	_		
3-plus S			-		-		epperdine an Diego	)		.5/18																	+-	H	
3-plus B			-		7 (6-1)		ari Diego ortland			22/18																	+		
3-plus 3	-		-		-		zaga			24/18																			
Scoring I Rebound			-		1 (1-0) 12 (9-3)	Tota	ls																						
Assist Le					12 (9-3)	-																							
		STAT	_																										
Year		GP	GS	,5 (A Min		FG	FGA	Pct	3FG	FGA	Pct	FT	FTA	A Pc	t	Off	Def	TR	Avg	PF	FO	A		TO	Blk	St	1 5	Pts	Avg
2016-	17	33	26	854		122	222	.550	0	2	.000	62	106	_		62	210	272	8.2	80	3	4	_	57	46	19		06	9.3
2017-									~				1.00		-				5.2			- ··	·	- /	.0				
TOTAL		33	26	854	25.9	122	222	.550	0	2	.000	62	106	6 .58	35	62	210	272	8.2	80	3	4	1	57	46	19	Э З	06	9.3
CAR	ER	STAT	ISTIC	:s (c	ONFER	RENCE	GAM	IES)																					
Year		GP	GS	Min	_	FG	FGA	Pct	3FG	FGA	Pct	FT	FTA	A Pc	t	Off	Def	TR	Avg	PF	FO	A		TO	Blk	St	:1 F	Pts	Avg
2016-		17	16	452		68	130	.523	0	2	.000	34	57	.59	6	37	103	140	8.2	47	3	20	)	26	23	10	) 1	70	10.0
2017-		17	16	150	26.6	60	120	500	0	0	000	2.4	E 7	EO	6	27	100	1.40	0.0	47	2		2	26	22	1.0		70	10.0
TOTAL	-	17	16	452	26.6	68	130	.523	0	2	.000	34	57	.59	0	37	103	140	8.2	47	3	20		26	23	10		70	10.0

Has four siblings: Carter, Stockton, Austin, Brinley
 Served a two-year mission for The Church of Jesus Christ of Latter-day

Saints in Chile from 2013-15



SHELLEY, IDAHO WEBER STATE

### 2017-18 SEASON HIGHS

### PTS

1st H

2nd H REB AST STL BLK FGM FGA

3PM 3PA FTM FTA

MISCELLANEOUS

Double-Figure Points

20-plus Points Double-Figure Reb

Double-Doubles 3-plus Steals

3-plus Blocks 3-plus 3-point FG

Scoring Leader Rebound Leader Assist Leader

Year

TOTAL

Year

2017-18

2017-18 TOTAL

**CAREER STATISTICS (ALL (** 

**CAREER STATISTICS (CONF** GP

GS Min

GS Min A

A

GΡ

17-18

Ca

- steals and 41 3-pointers six-steal performance against Xavier in the NCAA tournament Prepped at Shelley High School for coach Dave Hadley
  - points
  - assists and 1.7 steals

  - Was named the Post Register All-Area Boys Player of the Year
  - As a junior averaged 16.4 points, 5.0 assists and 2.5 steals
  - ٠

Before BYU

Played his f

- Earned second-team all-state honors Named to the Post Register All-Area First Team

	Personal
freshman and sophomore seasons at Weber State where he	Married former Weber State track athlete Maddie Ball in September
n 67 games and made 40 starts	2016
pmore in 2016-17 averaged 2.6 points, 1.2 rebounds and	<ul> <li>Parents are Seth and Jennifer Cannon</li> </ul>

2017-18 SEASON - PPG: 0.0 RPG: 0.0 APG: 0.0 BPG: 0.0 SPG: 0.0 FG%: .000 3FG%: .000 FT%: .000

- appeared in · As a sophomore in 2016-17 averaged 2.6 points, 1.2 rebounds and 1.5 assists per game
- Played in 35 games and started 33 as a freshman in 2015-16
- Helped Weber State win the Big Sky regular season and tournament titles and earn a trip to the NCAA tournament
- · Averaged 5.5 points, 2.0 rebounds and 2.7 assists and added 32
- · Scored in double figures six times, including a 10-point, five-assist and
- Is the all-time leading scorer in Shelley High School history with 1,410
- As a senior in 2012-13 averaged 19.8 points, 4.6 rebounds, 4.1
- Was named the Idaho State Journal Boys 3A Basketball Player of the
- Year and first-team all-state while leading Shelley to the 3A title game

- Played wide receiver and defensive back and helped Shelley win the Idaho 3A state title

Department         Devalue	_	2017-1 Opponent			ate	GS	Min	FG	FGA	Pct	3FG	FGA	Pct	FT	FTA	Pct	Off	Def	TR	Avg	PF	FO	А	T0	Blk	Stl	Pts	Av
Princeton       11/14/17       Image: Second	_		Vallev Stat			00		10	1 G/T	100	010	TON	1 00			100	011	001		1115		10		10	Dire	ou	1.00	7.00
Uf Arlington       11/18/17       Image a model of the second of	_		runoj otat																									
Niagara         11/21/17         Image: Constraint of the second s	_																											
vs. Alabama         11/23/17         Image: state in the state in th	_																											
vs. Massachusetts       11/24/17	_		1																									
at Utah Yaley       11/29/17		vs. Massac	nusetts																									
at Utah State       12/02/17		at Utah Vall	ev																									_
Illinois State         12/06/17         Instant         Instant <thinstant< th="">         Instant         <thinstant< th=""></thinstant<></thinstant<>																												
vs. Weber State         12/09/17         Image: Constraint of the state of the st	٦	Illinois State	;																									_
Utah         12/16/17         Image: Constraint of the second seco	۲																											
Idaho State       12/21/17       Image: Southern in 12/23/17       Image: Southern in 12/23/17 </td <td>-</td> <td></td> <td>_</td>	-																											_
Texas Southern       12/23/17       Image: Southern       12/23/17       Image: Southern	$\neg$																											
Portland       12/28/17       Image: Section of the sectin of the section of the section of the sectin of the section of t	-		ern																									
Saint Mary's       12/30/17       Image: Saint Mary's       12/30/17       Image: Saint Mary's       Image: Saint M	_																											
at San Francisco       01/04/18	_		;										_															_
at Pacific       01/06/18  <																												
Pepperdine       01/11/18       0       0       0       0         at Santa Clara       01/13/18       0       0       0       0       0         Loyola Marymount       01/18/18       0       0       0       0       0       0         San Diego       01/20/18       0       0       0       0       0       0       0         at Saint Mary's       01/25/18       0       0       0       0       0       0       0       0         pacific       01/27/18       0																												_
at Santa Clara       01/13/18       0																												
Loyola Marymount       01/18/18       0 <td></td> <td></td> <td>ira</td> <td></td>			ira																									
San Diego       01/20/18       0																												
at Saint Mary's       01/25/18       0 <td></td> <td>San Diego</td> <td></td> <td>01/2</td> <td>20/18</td> <td></td>		San Diego		01/2	20/18																							
Pacific       01/27/18       01/27/27/18       01/27/27/28       01/27/27/28       01/27/27/28       01/27/27/28       01/27/27/28       01/27/27/28       01/27/27/28       01/27/27/28       01/27/27/28       01/27/27/28       01/27/27/28 <td></td> <td></td> <td>ry's</td> <td>01/2</td> <td>25/18</td> <td></td>			ry's	01/2	25/18																							
at Gonzaga       02/03/18  <																												
at Gonzaga       02/03/18       0		at Loyola M	arymount	02/0	01/18																							
Santa Clara       02/08/18       Image: Clara       02/08/18       Image: Clara       Image: Clara <thimage: clara<="" th="">       Image: Clara       Image: Cl</thimage:>			,																									_
San Francisco       02/10/18       Image: Constraint of the second secon																												
at Pepperdine       02/15/18       0		San Francis	C0																									_
at San Diego     02/17/18     0																												
at Portland       02/22/18       0																												_
Gonzaga         02/24/18         Image: Constraint of the con																												
Totals Tota Totals Totals Tota																												
	/ 6	S)			_	_	_		_	_						_		_		_								
			Pct	3EG	EGA	P	ct	FT	ET/		Pct	Off	Def	Т	R	Ανσ	PF		FΟ	Δ		TO	B	lk	Stl	Pt	s	A١
			101	510	1 Ur				1 1/	. 1	UL I	011	Der	1	1.	1118				~		10			Oti			73
	Ē.	NCF GAI	MES)			_				_		_		_				_	_			_	_					Ī
ENCE GAMES)		FG FGA		3FG	FOA			FT	FT/		Pct	Off	Def	Т		Avg	PF		FO	A		TO	B		Stl	Pt		A

### TJ HAWS

	#30 • '	TJ H	AWS		2	017-1	8 SEA	SON -	— PP	G: 0	.0	RP	PG: 0	0.0	APG:	0.0	BPG	: 0.0	SPO	à: 0.0	) FG	:%:	: .00	00	3FG	<b>i%:</b>	.00	)0 F	Т%:	.000
6-4	• 170 •	SO •	GUA	RD			Freshma													2013-										
	AR						the All-\ the All-\													d hit 95 014 Mi										
	11 m				• R	eceived	Silver Ho	onors on	the WO	CC Cor	nmiss									er of th			an by	unc i	Deser		w3 u		201	- Otai
	f la		94				the Com									Id				-team a	II-state	e ho	nors f	rom	the C	)esere	et Ne	ews an	d the	Salt La
	1.18				e N	oals per	/ was 13 game, 20	07th in	-point i 3-point	field g	zoal a	ttemp	to / u ots and	d 209t	n in free	e-throw		Tribun		5A Toi	irpom	ont I								
		10			p	ercentag	je			-	-	-					• )			2012-						. 3.4	rebo	unds,	4.6 a	ssists,
		1 - 1	S				/ among <sup>-</sup> r game, 4											1.9 ste	eals an	d hit 64										
	*3 (G						30th in st			Jei gai	ne, o	401 0	n 5-pc		u guai i	ercent-		region		)12-13	- A A A			D	NI		C			
	A.A.						CC was 4													une and										e Dy uit
	1						7th in as: eld goal p						, 10th	i in sco	ring, 10	n in	• /	As a si	ophom	ore in 2	011-1	l2 a	verage	ed 1	7.4 p	points,	, 4.6	rebou	unds a	
					• F	inished t	the seaso						YU his	story in	3-poin	field				t 59 3s eam all										
- M	11					oal perce	entage the seaso	n secon	d all_tin	no am	ong B	XVI I fi	rochm	on in S	-noint	iold				012 5A					. New	's anu	1 the	Salt L	ake i	IIDUIIE
					g	oals, fou	irth in po	ints scor	ed, fifth	n in as	sists a	and s	sixth ir	n scorir	g avera	ge				the NB										3
		e 117					ason hig										•	Nation	al over	all recru	uiting r	ranki	ings: (	67th	ı by E	.SPN,	57tł	h by S	cout	
	ALPIN					wice), 4 liego)	steals (L	JSC), I	DIOCK (4	4 ume	s) and	uos	-point	. neid g	uais (at	Sall	Pe	rsonal												
	LUNE	FEAN	пэ		• S	cored in	double f													s Laure	n									
2017-1	18 SEAS	ON H	IIGHS		• N	lade 3-p	olus 3-poi	int field	goals 1	6 time	es and	d had	3-plu	s steal	s 4 time	S				larty ar										
PTS –					Bef	ore BYU													r Tyler points	(2009-	10, 12	2-15	o) is E	SYU's	s all-t	ime le	eadır	ng sco	rer wi	th 2,7
1st H 🛛 –	-						ne 5A Uta	ah state	champi	ion (20	011,	2012	2, 201	3, 201	4) and	а				rty Hav	vs play	yed f	for BY	'U fr	om 1	986-9	90 a	nd ear	med A	AII-WAG
2nd H –							xPreps.co		onal Ch	ampio	n pla	ying f	for Qu	incy Le	wis at I	one	1	nonors		-										
REB –							h School ireer total		96 noir	nte (10	2 A nr	າດ) ຈະ	nd DE	1 30						sion for	The C	huro	ch of .	Jesu	s Chr	ist of	Latte	er-day	Saints	s in
AST –						usieu Ca	ICCI LUIdI	13 UI 1,0	20 holi	113 (10	r.+ hŀ	ne) ai	iu 204	- JS			1	France												
STL –					20	)17-18	8 GAM	IE-BY-	GAM	Ξ																				
BLK – FGM –						onent		Da	<u> </u>	GS I	Min	FG	FGA	Pct	BFG FG	A Pct	FT	FTA	Pct	Off [	Def T	R	Avg	PF	FO	A	TO	Blk	Stl I	Pts A
FGA –							alley State						_												_					
3PM -					Prin	ceton		11/1	4/17																					
3PA –					UT	Arlington		11/1	-																					
FTM -						gara		11/2													_	_				_				
FTA –						Alabama Massachu	a atta	11/2			_	_			_		-			_	_	-	_	_	_	-	_			_
CAREE	ER HIGHS	s				viassacriu tah Valley		11/2							-		-					-				-+	-			
	9 vs. Gonzaga -		17			tah State		12/0														+								
	2 (2x) last vs. I			7		ois State		12/0									-													
	3 vs. Gonzaga -				vs.	Weber Sta	ite	12/0	9/17																					
REB 7	vs. Pacific – O	01/07/17			Utal			12/1	-																					
	(2x) last vs. Sa	an Diego	- 02/16	/17		io State		12/2													_					_				
	vs. USC - 12/					as Souther	'n	12/2			_	_			_					_	_	_	_	_		_	_			
	(4x) last vs. Sa					land it Mary's		12/2	-			-										-	-			-				
	(3x) last vs. G			/		an Francis	SCO	01/0	· .																					
	9 vs. Gonzaga - at San Diego -					acific		01/0																						
	2 at San Diego -				Pep	perdine		01/1	1/18																					
	vs. Gonzaga –					anta Clara		01/1																						
	0 (2x) last vs. L					ola Marym	ount	01/1																		_				
10			,, <b>.</b> ,			Diego	10	01/2																	$\rightarrow$	_				
MISCE			0	Career	at S Pac	aint Mary ific	2	01/2	-			-	-			-					-		-		+	+				-
MISCE		17 1		Udieel	1 Liau		vmount		1/18																					
		17-1			at I	ovola Mar					_														$\neg$					
Double-Figu	ure Points	17-1		6 (16-10)		oyola Mar onzaga	ymount	02/0	3/18																					
Double-Figu 20-plus Poi Double-Figu	ure Points ints	-			at G																				_		- T	- T		
Double-Figu 20-plus Poi Double-Figu	ure Points ints ure Reb	-		6 (16-10) 4 (2-2)	at G San San	onzaga ta Clara Francisco	)	02/0 02/0 02/1	8/18 D/18																					
Double-Figu 20-plus Poi Double-Figu Double-Dou	ure Points ints ure Reb ubles	-		6 (16-10) 4 (2-2) -	at G San San at P	onzaga ta Clara Francisco epperdine	)	02/0 02/0 02/1 02/1	B/18 D/18 5/18																					
Double-Figu 20-plus Poi Double-Figu Double-Dou 3-plus Stea	ure Points ints ure Reb ubles als	-		6 (16-10) 4 (2-2) - -	at G San San at P at S	ionzaga ta Clara Francisco epperdine an Diego	)	02/0 02/0 02/1 02/1 02/1	8/18 0/18 5/18 7/18																					
Double-Figu 20-plus Poi Double-Figu Double-Dou 3-plus Stea 3-plus Bloc	ure Points ints ure Reb ubles als cks	-	2	6 (16-10) 4 (2-2) - -	at G San San at P at S at P	onzaga ta Clara Francisco epperdine an Diego ortland	)	02/0 02/0 02/1 02/1 02/1 02/1 02/2	8/18 D/18 5/18 7/18 2/18																					
Double-Figu 20-plus Poi Double-Figu Double-Dou 3-plus Stea 3-plus Bloc 3-plus 3-po Scoring Lea	ure Points ints ure Reb ubles als cks oint FG ader		2	6 (16-10) 4 (2-2) - 5 (3-2) -	at G San San at P at S at P at S	ionzaga ta Clara Francisco epperdine an Diego ortland zaga	)	02/0 02/0 02/1 02/1 02/1	8/18 D/18 5/18 7/18 2/18																					
Double-Figu 20-plus Poi Double-Figu Double-Dou 3-plus Stea 3-plus Bloc 3-plus 3-po Scoring Lea Rebound Le	ure Points ints ure Reb ubles als cks oint FG ader eader		2	6 (16-10) 4 (2-2) - 5 (3-2) - 16 (12-4) 4 (1-3) -	at G San San at P at S at P	ionzaga ta Clara Francisco epperdine an Diego ortland zaga	)	02/0 02/0 02/1 02/1 02/1 02/1 02/2	8/18 D/18 5/18 7/18 2/18																					
Double-Figu 20-plus Poi Double-Figu Double-Dou 3-plus Stea 3-plus Bloc 3-plus 3-pc Scoring Lea Rebound Le Assist Lead	ure Points ints ure Reb ubles als cks oint FG ader eader eader der			6 (16-10) 4 (2-2) - - 5 (3-2) - 16 (12-4) 4 (1-3) - 8 (7-1)	at G San At P At S At P Gon Tota	ionzaga ta Clara Francisco epperdine an Diego ortland zaga	)	02/0 02/0 02/1 02/1 02/1 02/1 02/2	8/18 D/18 5/18 7/18 2/18																					
Double-Figu 20-plus Poi Double-Figu Double-Dou 3-plus Stea 3-plus Bloc 3-plus 3-pc Scoring Lea Rebound Le Assist Lead	ure Points ints ure Reb ubles als cks oint FG ader eader			6 (16-10) 4 (2-2) - - 5 (3-2) - 16 (12-4) 4 (1-3) - 8 (7-1)	at G San At P At S At P Gon Tota	ionzaga ta Clara Francisco epperdine an Diego ortland zaga	)	02/0 02/0 02/1 02/1 02/1 02/1 02/2	8/18 D/18 5/18 7/18 2/18																					
Double-Figu 20-plus Poi Double-Figu Double-Dou 3-plus Stea 3-plus Bloc 3-plus 3-pos Scoring Lea Rebound Le Assist Lead CAREE	ure Points ints ure Reb ubles als cks oint FG ader eader eader der			6 (16-10) 4 (2-2) - - 5 (3-2) - 16 (12-4) 4 (1-3) - 8 (7-1)	at G San At P At S At P Gon Tota	ionzaga ta Clara Francisco epperdine an Diego ortland zaga	)	02/0 02/0 02/1 02/1 02/1 02/1 02/2	8/18 D/18 5/18 7/18 2/18	Pct	F	-T	FTA	. Pc	t O	if De	ef	TR	Avg	PF			A		TO	BIk		Stl	Pts	6 A
Double-Figu 20-plus Poi Double-Figu Double-Dou 3-plus Stea 3-plus Bloc 3-plus 3-po Scoring Lea Rebound Le Assist Lead <b>CAREE</b> Year	ure Points ints ure Reb ubles als cks oint FG ader eader der ER STATI GP	- - - - - - - - - - - - - - - - - - -	5 (AL	6 (16-10) 4 (2-2) - 5 (3-2) - 16 (12-4) 4 (1-3) - 8 (7-1) L GAM Avg	at G San San at P at S Gon Tota	onzaga ta Clara Francisco epperdine an Diego ortland zaga Ils	)	02/0. 02/0. 02/1. 02/1. 02/1. 02/2. 02/2.	8/18           0/18           5/18           7/18           2/18           4/18	Pct		-T 00	FTA 127	_				TR 97	Avg 2.9	PF 77	FC 2	_	A 110	_	TO 86	Blk	_	Stl 34	Pts 47(	
Double-Fig. 20-plus Poi Double-Fig. Double-Dou 3-plus Stea 3-plus Bloc 3-plus 3-pc Scoring Lea Rebound Le Assist Lead <b>CAREE</b> Year 2016-1 2017-18	ure Points ints ure Reb ubles als cks cks oint FG ader eader der ER STATI GP 7 34	- - - - - - - - - - - - - - - - - - -	2 5 (AL Min 1040	6 (16-10) 4 (2-2) - - 5 (3-2) - 16 (12-4) 4 (1-3) - 8 (7-1) L GAM Avg 30.6	at G San San at P at S at P Gon Tota FG 147	ionzaga ta Clara Francisco epperdine an Diego ortland zaga Ils FGA 347	Pct .424	02/0 02/0 02/1 02/1 02/1 02/2 02/2 02/2	8/18 D/18 D/18 7/18 2/18 4/18 FGA 188	.404	4 1	00	127	.78	7 9	8	3	97	2.9	77	2		110	1	86			34	47(	) 13
Double-Fig. 20-plus Poi Double-Fig. Double-Dou 3-plus Stea 3-plus Bloc 3-plus 3-pc Scoring Lea Rebound Le Assist Lead <b>CAREE</b> Year 2016-1 2017-18	ure Points ints ure Reb ubles als cks oint FG oint	- - - - - - - - - - - - - - - - - - -	2 5 (AL Min 1040	6 (16-10) 4 (2-2) - - 5 (3-2) - 16 (12-4) 4 (1-3) - 8 (7-1) L GAM Avg 30.6	at G San San at P at S Gon Tota	onzaga ta Clara Francisco epperdine an Diego ortland zaga Ils FGA	Pct	02/0 02/1 02/1 02/1 02/1 02/2 02/2 02/2	8/18 0/18 5/18 7/18 2/18 4/18 FGA		4 1			.78	7 9	8	3							1						) 13
Double-Figu 20-plus Poi Double-Figu Double-Dou 3-plus Stea 3-plus 3-poc Scoring Lea Rebound Le Assist Lead <b>CAREE</b> Year 2016-1 2017-18 TOTAL	ure Points ints ure Reb ubles als cks cks oint FG ader eader der ER STATI GP 7 34		2 5 (AL Min 1040	6 (16-10) 4 (2-2) - 5 (3-2) - 16 (12-4) 4 (1-3) - 8 (7-1) L GAM Avg 30.6 30.6	at G San at P at S at P Gon Tota FG 147	ionzaga ta Clara Francisco epperdine an Diego ortland zaga ils FGA 347 347	Pct .424 .424	02/0 02/0 02/1 02/1 02/1 02/2 02/2 02/2	8/18 D/18 D/18 7/18 2/18 4/18 FGA 188	.404	4 1	00	127	.78	7 9	8	3	97	2.9	77	2		110	1	86	4		34	47(	) 13
Double-Figu 20-plus Poi Double-Figu 3-plus Stea 3-plus Stea 3-plus 3-por Scoring Lea Rebound Le Assist Lead <b>CAREE</b> Year 2016-1 2017-18 TOTAL	ure Points ints ure Reb ubles als cks oint FG adder eader eader ER STATI GP 7 34 8 34		2 5 (AL Min 1040	6 (16-10) 4 (2-2) - 5 (3-2) - 16 (12-4) 4 (1-3) - 8 (7-1) L GAM Avg 30.6 30.6	at G San at P at S at P Gon Tota FG 147	ionzaga ta Clara Francisco epperdine an Diego ortland zaga ils FGA 347 347	Pct .424 .424	02/0 02/0 02/1 02/1 02/1 02/2 02/2 02/2	8/18 D/18 D/18 7/18 2/18 4/18 FGA 188	.404	4 1	00	127	7 .78 7 .78	7 S 7 S	8	3 ( 3 (	97	2.9	77	2		110		86	4		34	47(	0 13 0 13
Double-Figu 20-plus Poi Double-Figu Double-Dou 3-plus Stea 3-plus Bloc 3-plus 3-poi Scoring Lea Rebound Le Assist Lead <b>CAREE</b> Year 2016-17 2017-18 TOTAL <b>CAREE</b> Year 2016-17	ure Points ints ure Reb ubles als cks ⊂ 0 oint FG adder ⊂ 0 dedr ⊂ 0	- - - - - - - - - - - - - - - - - - -	2 5 (AL Min 1040 5 (CC	6 (16-10) 4 (2-2) - 5 (3-2) - 16 (12-4) 4 (1-3) - 8 (7-1) L GAM Avg 30.6 30.6 NFERE	end of the second secon	ionzaga ta Clara Francisco epperdine an Diego ortland zaga ils FGA 347 347 GAM	Pct .424 .424	02/0 02/0 02/1 02/1 02/1 02/2 02/2 02/2	8/18 0/18 5/18 7/18 2/18 4/18 FGA 188 188	.404	4 1 4 1	00	127 127	7 .78 7 .78	7 g 7 g t 0	88 88 100 100	B ·	97 97	2.9	77	2	)	110		86 86	4	<	34 34	470	0 13 0 13
Double-Figu 20-plus Poi Double-Figu 3-plus Stea 3-plus Stea 3-plus Bloc 3-plus 3-pc Scoring Lea Rebound Le Assist Lead <b>CAREE</b> Year 2016-11 2017-18 TOTAL <b>CAREE</b> Year	ure Points ints ure Reb ubles als cks ⊂ 0 oint FG adder ⊂ 0 dedr ⊂ 0	- - - - - - - - - - - - - - - - - - -	<b>S (AL</b> Min 1040 <b>S (CC</b> Min	6 (16-10) 4 (2-2) - 5 (3-2) - 16 (12-4) 4 (1-3) - 8 (7-1) L GAM Avg 30.6 30.6 NFERE Avg	at G San San at P Gon Tota ES) FG 147 147	ionzaga ta Clara Francisco epperdine an Diego ortland zaga ils FGA 347 347 <b>GAM</b> FGA	Pct .424 .424 ES) Pct	02/0 02/0 02/1 02/1 02/1 02/2 02/2 02/2	8/18 0/18 5/18 7/18 2/18 4/18 FGA 188 FGA	.404 .404 Pct	4 10 4 10 F 9 5	00 00	127 127 FTA	. 78 . 78 . Pc . 78	7 9 7 9 7 9 t 0 1 3	88 88 16 De 48	3 1 3 1 2 1 3 1 3 1	97 97 TR	2.9 2.9 Avg	77 77 PF	2 2 FC	)	110 110 A		86 86 TO	4 4 Blk	<	34 34 Stl	47( 47( Pts 269	0 13 0 13 6 Av

### **BRAIDEN SHAW**



			E, IDA GLE H			Bet	ore BYL																						
				-					Seifert a	at Eagle	e High S	chool																	
2017	<u>′-18</u>	SEAS	SON F	HIGHS	5						outhern I		by the I	daho St	atesma	n as													
PTS	-						senior																						
1st H	-										nds, 4 a																		
2nd H	-						SPN.co		ecruit i	n the s	tate of lo	iaho ir	n the cl	ass of 2	013 by	/													
REB	-								A A II C+	ata Sac	cond Tea	m hv t	ho Idal	ao Stato	cman														
AST	-						vanieu i	o the Si	A AII-SU	ale Sec		шыу	ine iuai	IU State	SIIIdII														
STL	-																												
BLK	-						017-18	S GAN																					
FGM	-						onent			ate	GS Mir	ı FG	FGA	Pct 3F	G FGA	Pct	FT F	TA Pct	Off	Def	TR	Avg	PF	FO	A	TO	Blk	Stl P	rts Avg
FGA	-						sissippi V	alley State		11/17		_			_		_	_						_					_
3PM	-						nceton			14/17		_			_														_
3PA	-						Arlington			18/17	_	_		_	_		_	_	_	_				_		_		_	
FTM	-						gara			21/17		_			_									_				_	_
FTA	-						Alabama			23/17		-		_	_		_	_						_		_		_	_
CARE	FP	нісь	19				Massachu			24/17		-			-									_					
			ate – 11/	/20/10			Jtah Valley Jtah State			29/17																			_
							ois State			D2/17 D6/17																		_	
			te — 11/3		7		ols State Weber Sta	to		09/17																		_	-
				01/19/1	/	Uta		110		16/17																		_	
			- 02/23/				ho State			21/17																			
			- 02/23/1		7		as Souther	rn		23/17					-													_	
				01/21/17			tland			28/17																			_
				01/07/1	/		nt Mary's			30/17					-													_	
			te – 11/3				San Franci	0.02		04/18																			
	4 (2x)	last vs.	Idaho Sta	ate – 12/	20/16		Pacific	500		06/18					-														
3PM	-						perdine			11/18																			
3PA	-						Santa Clara	a		13/18																			
		MU - 12					ola Marym			18/18																			
FTA	6 at L	MU – 12	/31/16			Sar	1 Diego		01/2	20/18																			
MISC	ELL	ANE(	DUS				Saint Mary	's	01/2	25/18																			
			17-	18	Career	Pac	ific		01/2	27/18																			
Double-F	igure F	Points	-		1 (1-0)	at L	.oyola Mar	ymount	02/0	)1/18																			
20-plus I	Points		-		_	at (	Gonzaga		02/0	)3/18																			
Double-F		Reb	-		1 (1-0)	Sar	ita Clara		02/0	08/18																			
Double-D	-		-			Sar	Francisco	)	02/2	10/18																			
3-plus St			-		-	at F	Pepperdine		02/2	15/18																			
3-plus Bl			-		_		San Diego		02/2	17/18																			
3-plus 3-		FG	_				Portland			22/18																			
Scoring L		i u	-		_		izaga		02/2	24/18																			
Rebound		ır	-		1 (1-0)	Tota	als																						
Assist Le		1			1 (1-0)	-																							
		-															_				_		_	_		_			_
	ER				L GAN	<u> </u>																							
Year		GP	GS	Min	Avg	FG	FGA	Pct	3FG	FGA	_	FT	FTA	_	Off	Def	_	0			FO	A		TO	BI	<	Stl	Pts	0
2015-		19	0	56	2.9	3	6	.500	0	0	.000	6	12	.500		10	15		9	_	0	3		3	1		4	12	
2016-		31	2	203	6.5	18	31	.581	0	0	.000	8	20	.400	24	36	60	) 1.9	31		0	5		11	1		10	44	1.4
2017-	18																												
TOTAL	-	50	2	259	5.2	21	37	.568	0	0	.000	14	32	.438	29	46	75	5 1.5	40	)	0	8		14	2		14	56	1.1
CARE	ER	STAT	ISTIC	:S (CC	ONFER	ENC	E GAM	ES)																					
Year		GP	GS	Min	Avg	FG	FGA	Pct	3FG	FGA	Pct	FT	FTA	Pct	Off	Def	TF	R Avg	PF		FO	A		TO	BI	<	Stl	Pts	Avg
2015-	16	12	0	30	2.5	2	3	.667	0	0	.000	3	6	.500	5	5	10		7		0	2		3	1		3	7	0.6
2016-		16	1	114	7.1	7	14	.500	0	0	.000	4	13	.308	_	25			20	_	0	3		2	1		5	18	
	-	-	-		1				-	-			1	1	1				+-`		-						-		
TOTAL		28	1	144	5.1	9	17	.529	0	0	.000	7	19	.368	18	30	48	3 1.7	27	7	0	5		5	2		8	25	0.9
CARE Year 2015- 2016- 2017-	-16 -17 -18	<b>STAT</b> GP 12 16	GS 0 1	S (CC Min 30 114	Avg           2.5           7.1	FG 2 7	E GAM FGA 3 14	ES) Pct .667 .500	3FG 0 0	FGA 0 0	Pct .000 .000	FT 3 4	FTA 6 13	Pct .500 .308	Off 5 13	Def 5 25	TF 10 38	Avg 0 0.8 3 2.4	PF 7 20	)	FO 0 0	A 2 3		TO 3 2	BII 1	<	Stl 3 5	Pts 7 18	Avg 0.6 1.1
TOTAL	-	28	1	144	5.1	9	17	.529	0	0	.000	7	19	.368	18	30	48	3   1.7	27		0	5		5	2		8	25	0.9

- · Played in 31 games and started twice
- · Posted season highs of 10 points (Utah State), 11 rebounds (at Portland), 2 assists (at Portland), 2 steals (twice) and 1 block (Pacific)
- · Scored in double figures once and had double figures rebounds once · Led the team in rebounds once
- Against Utah State in Salt Lake hit 4 of 4 from the field for 10 points and added 5 rebounds and 1 assist
- · In his first career start had 4 points, 11 rebounds and 2 assists at Portland

### 2015-16 • Freshman • Played in 19 games

• Posted season highs of 3 points (Adams State), 3 rebounds (twice), 1 assist (3 times), 2 steals (San Diego) and 1 block (San Diego) Shot 50.0 percent from the field

· Earned All-Southern Idaho Conference and SIC All-Academic Team honors

- Averaged 14 points and 9 rebounds as a junior at Eagle High School
- · Also recruited by Boise State, Utah State and Utah
- Played for Hoop Dreams Idaho travel team coached by Ed Boyce

### Personal

2016-17 SEASON - PPG: 0.0 RPG: 0.0 APG: 0.0 BPG: 0.0 SPG: 0.0 FG%: .000 3FG%: .000 FT%: .000

- Wife's name is Morgan .
- Parents are Kelly and Launette Shaw
- · Has two brothers and two sisters
- Served a mission for The Church of Jesus Christ of Latter-day Saints in Sacramento
- · Father Kelly Shaw played for BYU's junior varsity squad in the 1980s

19

### DALTON NIXON



OREM HS

2017	-18 SEASON HIGHS
PTS	-
1st H	-
2nd H	-
REB	-
AST	-
STL	-
BLK	-
FGM	-
FGA	-
3PM	-
3PA	-
FTM	-
FTA	-
CAR	

PTS

1st H

2nd H REB

AST

STL

BLK

FGM

FGA 3PM

3PA

FTM

FTA

Year

Year

2014-15

2017-18 TOTAL

2014-15

2017-18

TOTAL

27 CAREER STATIS

MISCELLANEOU

Double-Figure Points 20-plus Points Double-Figure Reb Double-Doubles 3-plus Steals 3-plus Blocks 3-plus 3-point FG Scoring Leader Rebound Leader Assist Leader CAREER STATIS

- 2014-15 Freshman
  - Played in 27 games and started 2
    - · Posted season highs of 10 points (Southern Virginia), 4 rebounds (4 times), 4 assists (San Francisco), 2 blocks (Santa Clara) and 1 steal (4 times)
    - · Posted 10 points, 3 rebounds, 2 assists and 1 steal vs. Southern Virginia
    - · Had 7 points, 3 rebounds, 1 assist and 1 block vs. Chaminade
    - Totaled 5 points and 4 boards at Weber State
  - Hit 4 of 4 from the field for 8 points and added 3 rebounds and 1 steal at San Diego

### Before BYU

- A four-year letterman playing for Golden Holt at Orem High School • Orem's all-time leading scorer with 1,367 points and a three-time firstteam all-state honoree
- As a senior averaged 20.2 points, 8.9 rebounds, 1.7 assists and 1.1 steals as Orem finished 18-9 overall, 10-2 in region play and advanced to the 4A state championship game
- Named first-team all-state by the Deseret News and the Salt Lake Tribune
- As a junior averaged 17.5 points, 8.2 rebounds, 1.7 assists and 1.3 steals and hit 21 threes as Orem finished 20-4 overall and 13-1 in region play
- · Named first-team all-state by the Deseret News and the Salt Lake Tribune, All-Valley by the Daily Herald

2017-18 SEASON - PPG: 0.0 RPG: 0.0	APG: 0.0 BPG: 0.0 SPG: 0.0 FG%: .000 3FG%: .000 FT%: .000
2014-15 • Freshman	As a sophomore averaged 12.5 points and 5.5 rebounds and hit 33
<ul> <li>Played in 27 games and started 2</li> </ul>	threes as Orem finished 24-1 overall, 14-0 in region play and won the

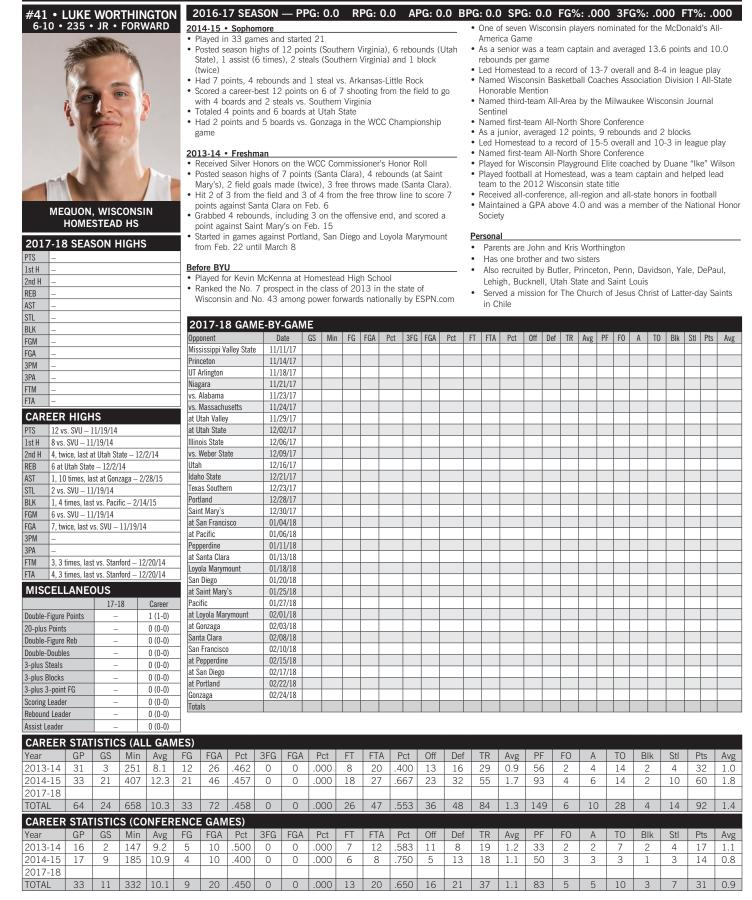
- 4A Utah state title · Named first-team all-state by the Deseret News and the Salt Lake Tribune and All-Valley by the Daily Herald
- Named the 4A Tournament MVP as a sophomore
- National position recruiting rankings: 51st by ESPN
- · Played for the Utah Prospects during the AAU season

### Personal

- Parents are Kevin and Stephanie Nixon .
- Has two sisters
- . His father Kevin Nixon played at BYU from 1991-93 Also recruited by Arizona State, Creighton, Hawaii, San Diego, San Francisco, Utah, Utah State and Weber State
- Served a mission for The Church of Jesus Christ of Latter-day Saints in Boston

-					20	17-1	8 gan	IF-RY	.GAM	F																					
-						onent	o araiv		ate		Ain FG	FGA	Pct	3EC	FGA	Pct	FT	FTA	Pct	Off	Def	TR	Avg	PF	FO	A	T0	Blk	Stl	Pts	Avg
-							alley State			00 1		TUN	101	510	Tun	100		ПА	100	UII	DOI		Avg		10	-	10	DIK	00	113	nvs
-						ceton	unoy otate	11/1	-								_														
-						Arlington		11/1									_					_		_		-					
-						gara		11/2	-								_				_										
-						Alabama		11/2									_				_	_		_		-					
-						Massachi	isetts	11/2																							
REE	r higi	IS				Itah Valley		11/2									_							-							
	vs. SVU –					Itah State		12/0									_														
	t San Dieg		15			ois State		12/0									_							-		-			_		
	s. SVU – 1		10			Weber Sta	ite		9/17																						
	times, las		Janu's 1	/17/15	Uta			12/1									_				-			-							
- ·	t San Fran			/1//15		no State			1/17																						
			., .	2/12/1E		as Southe	rn		3/17								_				-			-							
_	l times, las s. Santa C		<u> </u>	<i>L/ 1L/ </i> 1J		land			8/17																						
				A /1 E		nt Mary's		12/3																							
_	wice, last		:g0 — 1/2	4/10		an Franci	SCO	01/0	-																						
	s. SVU – 1			1/17/15		acific		01/0	-																						
	3 times, las				Pep	perdine		01/1	-																						
	3 times, last			- 1/3/15		anta Clar	а		3/18																						
	t Santa Cla				Loy	ola Marym	nount	01/1	8/18																						
4 a	t Santa Cla	ra — 1/1/1	5			Diego			0/18																						
SCEL	LANE	ous				aint Mary	's	01/2																							
		17-	18	Career	Pac	ific		01/2	7/18																						
e-Figur	re Points	-		1 (1-0)	at L	oyola Mar	ymount	02/0	1/18																						
us Poin		-		0 (0-0)	at G	lonzaga		02/0	3/18																						
e-Figur		-		0 (0-0)	San	ta Clara		02/0	8/18																						
e-Doub		-		0 (0-0)	San	Francisco	)	02/1	0/18																						
s Steals				0 (0-0)	at P	epperdine	;	02/1	5/18																						
s Block				0 (0-0)	at S	an Diego		02/1	7/18																						
				0 (0-0)	at P	ortland		02/2	2/18																						
s 3-poi		-			Gon	zaga		02/2	4/18																						
ig Lead		-		0 (0-0)	Tota	als																									
ind Lea		-		0 (0-0)																											
Leade	r	-		0 (0-0)																											
REE	R STAT	гізтіс	S (AL	L GAN	IES)																										
	GP	GS	Min	Avg	FG	FGA	Pct	3FG	FGA	Pct	FT	FT	A P	ct	Off	Def	1	TR	Avg	PF		FO	A		TO	BI	k 🗌	Stl	Pt	S	Avg
4-15	27	2	262	9.7	20	47	.426	3	18	.167	/ 13	13	3 1.0	000	12	33	2	45	1.7	32		1	21		12	4		4	56		2.1
7-18		<u> </u>			-			-	-	1	+	+			-	1	+	-							-	<u> </u>			<u> </u>		
AL	27	2	262	9.7	20	47	.426	3	18	.167	/ 13	13	3 1.0	000	12	33	4	45	1.7	32	)	1	21		12	4		4	56	6	2.1
						.,	-		10	1.107	1 10	1 10	, 110		12				1.7	02	-	-			12						2.1
REE				ONFER				250	EC A	Det				ot	0"	Def			A	DE		FO			TO	D		CH	D		A
4.15	GP	GS	Min	Avg	FG	FGA	Pct	3FG	FGA	Pct	_	FT.	_	_	Off	Def	_	TR	Avg	PF	_	FO	A	_	TO	BI		Stl	Pt		Avg
4-15	_	2	168	12.0	8	18	.444	1	8	.125	5 10	10	)   1.0	000	5	19	2	24	1.7	19	<i>'</i>	1	12	-	9	3		2	27	/	1.9
7-18	_				_				-						_		-								-			-	-		
AL	14	2	168	12.0	8	18	.444	1	8	.125	5 10	10	)   1.0	000	5	19	2	24	1.7	19	)	1	12		9	3		2	27	7	1.9

### DALTON NIXON



Att.

4902

10951

11294

**Score** 79-73

76-62

95-35

W

W

W

### BYU Combined Team Statistics (as of Nov 08, 2017) All games

RECORD:	OVERALL	HOME	AWAY	NEUTRAL
ALL GAMES	3-0	2-0	1-0	0-0
CONFERENCE	0-0	0-0	0-0	0-0
NON-CONFERENCE	3-0	2-0	1-0	0-0

					Tota		3-Poi	nt	F-Thre	w	Rebounds											
##	Player	gp-gs	min	avg	fg-fga	fg%	3fg-fga	3fg%	ft-fta	ft%	off	def	tot	avg	pf	dq	а	to	blk	stl	pts	avg
23	CHILDS, Yoeli	3-3	77	25.7	22-31	.710	2-2	1.000	7-9	.778	13	37	50	16.7	7	0	8	5	7	0	53	17.7
03	BRYANT, Elijah	3-3	89	29.7	13-26	.500	6-17	.353	10-12	.833	2	21	23	7.7	8	0	6	9	2	3	42	14.0
30	HAWS, TJ	3-3	90	30.0	10-25	.400	6-16	.375	10-14	.714	1	14	15	5.0	8	0	16	10	0	1	36	12.0
02	SELJAAS, Zac	3-1	47	15.7	9-19	.474	8-15	.533	1-5	.200	1	0	1	0.3	5	0	7	1	1	2	27	9.0
00	HARDNETT, Jahshire	3-0	72	24.0	8-15	.533	1-5	.200	8-11	.727	0	5	5	1.7	4	0	5	3	0	5	25	8.3
33	NIXON, Dalton	3-0	42	14.0	6-7	.857	1-1	1.000	11-14	.786	2	3	5	1.7	9	0	1	3	0	1	24	8.0
41	WORTHINGTON, Luke	3-3	61	20.3	9-15	.600	0-0	.000	5-7	.714	7	7	14	4.7	6	0	5	2	0	1	23	7.7
21	TROY, Evan	2-0	7	3.5	1-1	1.000	1-1	1.000	1-3	.333	0	3	3	1.5	0	0	0	1	0	0	4	2.0
15	DASTRUP, Payton	3-0	21	7.0	2-6	.333	0-2	.000	2-2	1.000	0	7	7	2.3	1	0	2	3	0	0	6	2.0
31	SHAW, Braiden	1-0	8	8.0	1-1	1.000	0-0	.000	0-0	.000	0	1	1	1.0	4	0	1	1	0	1	2	2.0
13	BROWN, Kajon	3-0	34	11.3	2-6	.333	0-3	.000	0-0	.000	0	5	5	1.7	2	0	2	1	0	1	4	1.3
04	EMERY, Nick	2-2	22	11.0	1-5	.200	0-3	.000	0-0	.000	1	0	1	0.5	4	0	0	2	0	0	2	1.0
01	BERGERSEN, Rylan	3-0	30	10.0	0-7	.000	0-7	.000	2-3	.667	0	3	3	1.0	3	0	1	1	0	0	2	0.7
	Team										0	8	8									
	Total	3	600		84-164	.512	25-72	.347	57-80	.713	27	114	141	47.0	61	0	54	42	10	15	250	83.3
	Opponents	3	600		62-184	.337	13-58	.224	33-51	.647	23	67	90	30.0	68	3	24	37	4	20	170	56.7

TEAM STATISTICS	BYU	OPP	Date	Opponent
SCORING	250	170	10-27-17	at New Mexico
Points per game	83.3	56.7	11/01/17	WESTMINSTER
Scoring margin	+26.7	-	11/08/17	COLORADO COLLEGE
FIELD GOALS-ATT	84-164	62-184		
Field goal pct	.512	.337	* - Conference	game
3 POINT FG-ATT	25-72	13-58		
3-point FG pct	.347	.224		
3-pt FG made per game	8.3	4.3		
FREE THROWS-ATT	57-80	33-51		
Free throw pct	.713	.647		
F-Throws made per game	19.0	11.0		
REBOUNDS	141	90		
Rebounds per game	47.0	30.0		
Rebounding margin	+17.0	-		
ASSISTS	54	24		
Assists per game	18.0	8.0		
TURNOVERŠ	42	37		
Turnovers per game	14.0	12.3		
Turnover margin	-1.7	-		
Assist/turnover ratio	1.3	0.6		
STEALS	15	20		
Steals per game	5.0	6.7		
BLOCKS	10	4		
Blocks per game	3.3	1.3		
ATTENDANCE	22245	4902		
Home games-Avg/Game	2-11122	1-4902		
Neutral site-Avg/Game	-	0-0		
Score by Periods 1st	2nd Totals			
BYU 123	127 250			
Opponents 71	99 170			