13-straight 20-win seasons | 13-straight postseason appearances | 264-35 at home over last 19 seasons | 14 All-WCC First Team honors since 2012 Ε

Kyle Chilton, BYU Athletic Communications | 0: 801-422-4909 | C: 801-372-2080 | kyle_chilton@byu.edu | 30 Smith Fieldhouse | Provo, UT | 84602

BYU 2018-19 SCHEDULE

	DI	0 2010-19 3	CHEDULE	
019	Fri	Cougar Tipoff (Exh)	BYUtv.org	7 pm
024	Wed	Saint Martin's (Exh) BYUtv	7 pm
N1	Thu	Westminster (Exh)	BYUtv	7 pm
N6	Tue	at Nevada	CBS Sports	8 pm
N9	Fri	Utah Valley%	BYUtv	8 pm
N13	Tue	Northwestern State	@ BYUtv	7 pm
N15	Thu	Oral Roberts	BYUtv	7 pm
N17	Sat	Alabama A&M@	TBD	TBD
N21	Wed	Rice@	BYUtv	7 pm
N24	Sat	Houston@	TBD	TBD
N28	Wed	at Illinois State Th	e Valley on ESPN	V 7 pm
D1	Sat	at Weber State	TBD	7 pm
D5	Wed	Utah State	BYUtv	7 pm
D8	Sat	vs. Utah ^	ESPNU	12 pm
D12	Wed	Portland State	BYUtv	7 pm
D15	Sat	vs. UNLV#	ESPN Networks 5	:30 pm
D22	Sat	at San Diego State	CBS Sports	4 pm
D29	Sat	at Mississippi State	e ESPNU	TBD
J3	Thu	at Pacific*	ESPNU	8 pm
J5	Sat	at Saint Mary's*	ESPN2	8 pm
J10	Thu	Portland*	BYUtv	7 pm
J12	Sat	Santa Clara*	BYUtv	7 pm
J17	Thu	at Pepperdine*	ESPNU	8 pm
J19	Sat	at San Francisco*	NBC Bay Area	8 pm
J24	Thu	Saint Mary's*	ESPN Networks	9 pm
J31	Thu	Gonzaga*	ESPN Networks	9 pm
F2	Sat	Loyola Marymount	* BYUtv	7 pm
F7	Thu	at Portland*	ESPN Networks	8 pm
F9	Sat	Pacific*	BYUtv	7 pm
F14	Thu	at San Diego*	Spectrum SN	7 pm
F16	Sat	at Loyola Marymount*		1 pm
F21	Thu	San Francisco*	BYUtv	7 pm
F23	Sat	at Gonzaga*	ESPN Networks	7 pm
M2	Sat	San Diego*	BYUtv	7 pm
M7-1		WCC Championshi	ps BYUtv/ESPN	
		osstown Clash		
-	-	inst Breast Cancer C	Cougar Cup	
^ Be	ehive	Classic		

- ^ Beehive Classic
- # at T-Mobile Arena
- * WCC Game
- All times local to site

OFF THE BYU BENCH

SOCIAL MEDIA

Website: www.BYUcougars.com Facebook: /BYUbasketball | /BYUcougars Twitter: @BYUbasketball | @BYUcougars (O Instagram: BYUcougars Hashtags: #BYUhoops #GoCougs

Follow @BYUgamenotes on Twitter for in-game Cougar achievements, milestones and notes,





Head Coach Eric Musselman
Alma Mater
Division I Career Record 81-29 (4th)
Record at Nevada

GAME INFORMATION	
TV CBS Sports Network	
TV Talent Carter Blackburn (play-by-play)	
Pete Gillen (analyst)	
Live Video N/A	
RadioBYU Sports Network	
BYU Radio - Sirius XM 143/89.1 FM HD2, FM 100.3	
Radio Talent Greg Wrubell (play-by-play)	
Mark Durrant (analyst)	
Live Stats BYUcougars.com	BYU (0-0, 0-
	COUGARS

ר ר



Head Coach Dave Rose Alma Mater. Houston, 1983

BYU STORYLINES

• Dave Rose enters his 14th season at the helm of BYU men's basketball. Rose has led the Cougars to 20-plus wins and a postseason appearance (NCAA or NIT) in each of his 13 seasons and is currently second all-time in BYU history in wins and first in winning percentage. Rose is also seventh nationally among active head coaches in winning percentage.

Last Meeting. BYU won 76-55, 11/25/11

- Yoeli Childs was named to the All-WCC Preseason Team after earning first-team All-WCC honors last season. Nick
- Emery (second team in 2015-16) and TJ Haws (first team in 2017-18) have also earned all-league recognition.
- The BYU roster features 10 players with experience in a Cougar uniform and six players who have started for BYU. TJ Haws has started all 69 games played in his career while Childs has 60 career starts in 68 games played.

#30 TJ Haws Guard 6-4 170 Jr. Alpine, Utah Lone Peak HS #0 Jahshire Har	IG LINEUP (STATISTICS FROM 2017-18) GP/GS MPG Pts Reb Ast Sti FG% 3PT% FT% 35/35 33.7 11.7 2.7 4.2 1.2 .410 .309 .837 Notes: A team captain is 120 points shy of 1,000 for his career in 2017-18 received All-WC Honorable Mention and was named to the WCC All-Academic Team received Bronze Honors on the WCC Commissioner's Honor Roll posted season highs of 26 points, 6 rebounds, 8 assists, 1 blocks and 4 steals
Guard 6-4 170 Jr. Alpine, Utah Lone Peak HS	35/35 33.7 11.7 2.7 4.2 1.2 .410 .309 .837 Notes: A team captain is 120 points shy of 1,000 for his career in 2017-18 received All-WC Honorable Mention and was named to the WCC All-Academic Team received Bronze Honors on the WCC Commissioner's Honor Roll posted season highs of 26 points, 6 rebounds, 8 assists,
6-4 170 Jr. Alpine, Utah Lone Peak HS	Honorable Mention and was named to the WCC All-Academic Team received Bronze Honors on the WCC Commissioner's Honor Roll posted season highs of 26 points, 6 rebounds, 8 assists,
#0 Jahshire Har	
	rdnett GP/GS MPG Pts Reb Ast Stl FG% 3PT% FT% 35/32 26.8 6.0 2.7 2.0 0.7 .457 .326 .807
Guard 6-0 185 Jr. Gulfport, Mississip Chipola College	Notes: In 2017-18 started the last 32 games of the season received the Outstanding Defensive Player Award at the end of season banquet posted season highs of 17 points, 8 rebounds, 5 as
#2 Zac Seljaas	GP/GS MPG Pts Reb Ast Sti FG% 3PT% FT% 35/1 19.9 15.1 1.8 1.4 0.4 .455 .295 .828
Guard 6-7 215 Jr. Bountiful, Utah Bountiful HS	Notes: In 2017-18 posted season highs of 11 points, 5 rebounds, 5 assists, 2 blocks and 2 steals scored in double figures five times and led the team in assists twice owns the BYU record for 3-point field goal percentage by a Cougar freshman when he hit 50.0 percent (68-136) from long range averaged 7.6 points as a freshman
#23 Yoeli Childs	GP/GS MPG Pts Reb Ast Blk FG% 3PT% FT% 35/34 34.0 17.8 8.6 2.2 1.8 .541 .313 .643
Forward 6-8 225 Jr. South Jordan, Utal Bingham HS	Notes: A candidate for the Karl Malone Award named to the 2018-19 All-WCC Preseason Team is 70 points shy of 1,000 for his career in 2017-18 was named to the All-WCC First Team, the
#41 Luke Worthin	GP/GS MPG Pts Reb Ast Stl FG% 3PT% FT% 35/29 14.7 4.3 2.8 0.5 0.4 .479 .000 .593
Forward 6-10 235 Sr. Mequon, Wisconsin Homestead HS	Notes: A team captain in 2017-18 earned WCC All-Academic Honorable Mention and received Bronze Honors on the WCC Commissioner's Honor Roll was named to the NABC Honors Court
Pob Homotown (Provious	

No. Name	Pos.	Ht.	Wt.	Yr.	Pts.	Reb.	Hometown (Previous School)	Notes
1 Rylan Bergersen	G	6-6	200	So.	1.3	0.4	Boise, Idaho (Link Year)	Shot 52.6% from the field, 40.0% from 3 and 87.5% from the FT in 2017-18
4 Nick Emery	G	6-2	185	Jr.	13.1	3.0	Alpine, Utah (Lone Peak HS)	Will miss the first nine games due to suspension
10 Jesse Wade	G	6-1	175	So.	1.3	0.4	Kaysville, Utah (Gonzaga)	Will sit out 2018-19 due to NCAA transfer rules
13 Taylor Maughan	G	6-4	200	Jr.	4.5	-	Fullerton, California (BYU-Hawaii)	Played his freshman season at BYU-Hawaii was on the practice squad in 2017-18
21 Evan Troy	G	6-5	180	Jr.	0.5	0.2	Longview, Washington (Mark Morris HS)	Appeared in 12 games in 2017-18
24 McKay Cannon	G	6-0	185	Sr.	3.5	1.2	Shelley, Idaho (Weber State)	Had season highs of 17 points, 6 assists and 4 steals in 2017-18
25 Gavin Baxter	F	6-9	210	Fr.	15.7	6.4	Provo, Utah (Timpview HS)	Named first team all-state by the SL Tribune and Deseret News as a senior
33 Dalton Nixon	F	6-7	215	Jr.	6.0	3.0	Orem, Utah (Orem HS)	Was BYU's leader off the bench in points and rebounds per game
40 Kolby Lee	F	6-9	260	Fr.	16.6	9.3	Meridian, Idaho (Rocky Mountain HS)	Redshirted in 2017-18 was the 2017 Idaho Gatorade Player of the Year
44 Connor Harding	G	6-6	185	Fr.	18.5	6.3	Pocatello, Idaho (Highland HS)	In 2015-16 was USA Today, Idaho Gatorade and 5A Idaho Statesman Player of the Year

COACH DAVE ROSE

Career Highlights

- 329-122 overall record (second all-time at BYU in wins) for a BYU record .729 winning percentage
- Seventh among active coaches in the NCAA in career winning percentage
- Reached 300 career victories in his 407th game as a head coach, tied for 25th fastest in NCAA history Reached 200 career victories in his 259th game as a head coach, tied for 25th fastest in NCAA history With 329 victories through 13 seasons is sixth all-time for best career starts by wins in NCAA history With 305 victories through 12 seasons is sixth all-time for best career starts by wins in NCAA history With 305 victories through 12 seasons is sixth all-time for best career starts by wins in NCAA history With 305 victories through 12 seasons is sixth all-time for best career starts by wins in NCAA history NCAA history

- With 253 victories through 12 seasons is sixed or fifth all-time for best career starts by wins in NCAA history With 257 victories through 10 seasons is sixth all-time for best career starts by wins in NCAA history
- With 232 victories through nine seasons is fifth all-time for best career starts by wins in NCAA history
- With 209 victories through first eight seasons is fourth all-time for best career starts by wins in NCAA history
- With 185 victories through first seven seasons is fourth all-time for best career starts by wins in NCAA history
- Streak of 13-consecutive 20-win seasons is tied for sixth all-time in NCAA history and the fifth longest current streak
- Four Mountain West Conference regular season titles, a BYU record Three-time MWC Coach of the Year (2006, 2007, 2011) Two-time USBWA District VIII Coach of the Year (2006, 2011)

- •
- No-time OSBWA District VIII Coach of the Year (2006, 2011) Naismith Coach of the Year Finalist (2011) Honorable Mention for National Coach of the Year by Scout.com (2006) Eight trips to the NCAA tournament (a BYU record), including six-consecutive trips from 2007 to 2012 (a BYU record) and back-to-back appearances in 2014 and 2015 Six-consecutive 25-win seasons (2006-11), 13-consecutive 20-win seasons and 13-straight trips to the protocology (NCAA or NUT), and DVL record).
- postseason (NCAA or NIT), all BYU records
- Holds top two spots for wins in a season in BYU history with 32 in 2010-11 and 30 in 2009-10 Took BYU to the Sweet 16 in 2011 for the first time since 1981 Coached Jimmer Fredette, the 2011 Consensus National Player of the Year .
- Coached five conference players of the year (Keena Young, Lee Cummard, Jimmer Fredette, Tyler Haws,
- Kyle Collinsworth)
- Inducted into the Dixie State Athletics Hall of Fame on Sept. 14, 2013

Coaching Experience

- BYU Head Coach (2005-present)
- BYU Associate Head Coach (2000-2005)
 BYU Associate Head Coach (2000-2005)
 BYU Assistant Coach (1997-2000)
 Dixie State Head Coach (1990-1997)
 Dixie State Assistant Coach (1987-1990)
 Assistate coach at Dipa (Divu High School

- Assistant coach at Pine View High School (1986-1987)
- Head coach at Millard High School (1983-1986)

Service

- Won the 2018 ESPN INFINITI Coaches' Charity Challenge to raise more than \$100,000 for the BYU Simmons Center for Cancer Research, which created the David and Cheryl Rose Family Student Cancer Research Endowment, a fellowship for BYU students conducting cancer research

- A member of the National Coaches vs. Cancer Council NABC Game Pillar Award for Service in 2008 63rd recipient of the Dale Rex Memorial Award Honorary Chair of the Mac's Gift Children's Cancer Foundation
- Lobbied before Congress for more funding for cancer research in September 2010

Education

Houston (1983, B.A.)

Playing Career

- Played baseball and basketball at Dixie State College Played for Houston from 1980-83 (played in 1980-81 and 82-83, redshirted in 1981-82) Co-captain on the famous "Phi Slama Jama" team that featured Hakeem (then Akeem) Olajuwon and Clyde Drexler

Helped Houston achieve a No. 1 ranking and reach the national championship game in 1983

Mission

2

Manchester England (1977-79)

Personal/Family

- Wife: Cheryl
- Children: Daughter Chanell and husband Brock Reichner, son Garrett and wife Brooke, daughter Taylor and husband William
- Dave and Cheryl Rose have eight grandchildren

OSE'S BYLL COACHING LEDCER

RUSE	SBIUC	JUACHI	NG LED	GER								
Season	Overall	Pct.	Home	Pct.	Away	Pct.	Neutral	Pct.	Conf.	Pct.	Tourney	NCAA/NIT
05-06	20-9	.690	14-1	.933	5-7	.417	1-1	.500	12-4	.750	0-1	0-1 NIT
06-07	25-9	.735	17-0	1.000	6-7	.462	2-2	.500	13-3	.813	2-1	0-1 NCAA
07-08	27-8	.771	16-0	1.000	8-5	.615	3-3	.500	14-2	.875	2-1	0-1 NCAA
08-09	25-8	.758	14-2	.875	9-3	.750	2-3	.400	12-4	.750	1-1	0-1 NCAA
09-10	30-6	.833	15-1	.938	10-4	.714	5-1	.833	13-3	.813	1-1	1-1 NCAA
10-11	32-5	.865	13-1	.929	10-1	.909	9-3	.750	14-2	.875	2-1	2-1 NCAA
11-12	26-9	.743	13-3	.813	8-3	.727	5-3	.625	12-4	.750	1-1	1-1 NCAA
12-13	24-12	.667	15-3	.833	7-5	.583	2-4	.333	10-6	.625	0-1	3-1 NIT
13-14	23-12	.657	14-1	.933	5-8	.385	4-3	.571	13-5	.722	2-1	0-1 NCAA
14-15	25-10	.714	13-3	.813	8-3	.727	4-4	.500	13-5	.722	2-1	0-1 NCAA
15-16	26-11	.703	16-2	.889	6-6	.500	4-3	.571	13-5	.722	1-1	3-1 NIT
16-17	22-12	.647	14-4	.778	5-4	.556	3-4	.429	12-6	.667	1-1	0-1 NIT
17-18	24-11	.686	13-3	.813	7-6	.538	4-2	.667	11-7	.611	2-1	0-1 NIT
18-19												
Totals	329-122	.729	187-24	.886	94-62	.603	48-36	.571	162-56	.743	18-13	10-13



CURRENT MOST CONSECUTIVE DIVISION I 20-WIN SEASONS							
Coach	ı, School			Years		No.	
Mike	Krzyzewski, Dı	ıke		1997	-2018	22	
Bill Se	elf, Tulsa, Illino	ois, Kansa	s	1999	-2018	2	0
Mark	Few, Gonzaga			2000	-2018	1	9
Roy W	/illiams, North	Carolina		2005	i-2018	1	4
Dave	Rose, BYU			2006	5-2018	1	3
BES	T CAREE	R STA	RTS BY	WIN	IS, 13	SEAS	ONS
Coach	ı, School		Date		W	L	Pct.
Roy W	/illiams, Kansa	IS	1989-0)1	355	89	.800
Thad I	Natta, Butler, Xa	avier, OSU	2001-13		352	104	.772
Mark	Few, Gonzaga		2000-12		342	90	.792
Sean	Miller, Xavier,	Arizona	2005-17		340	113	.751
Jamie	Jamie Dixon, Pittsburgh			.6	328	123	.727
Dave	Rose, BYU		2006-1	.8	329	122	.729
Evere	tt Case, NC St	ate	1947-5	i9	320	81	.798
Denny	rum, Louisv	ille	1972-84		319	89	.782
Jim B	oeheim, Syrac	use	1977-8	9	317	101	.758
Tubby S	mith, Tulsa, Georgi	a, Kentucky	1992-0)4	315	114	.734
ROS	SE'S MILI	ESTON	E VICTO	DRIE	S		
Win	Date	Op	ponent	5	Score	Rec	ord
25	12/06/06	San J	ose State	8	1-69	25-11 (.694)	
50	11/23/07	vs. No.	6 Louisville	7	8-76	50-18	(.735)
75	11/20/08	Nort	h Florida	7	4-41	75-26 (.743)	
100	11/20/09	at	Hawaii	8	3-65	100-34 (.746)	
125	03/06/10	a	t TCU	1	07-77	125-38 (.767)	

at Air Force

at San Diego

San Diego

Santa Clara

at Loyola Marymount

at San Francisco

Portland

San Francisco

90-52

82-63

74-57

89-76

87-68

114-89

73-62

75-73 (OT)

150-42 (.781)

175-49 (.781)

200-59 (.772)

225-75 (.750)

250-86 (.744)

275-96 (.741)

300-107 (.737)

325-118 (.734)

150

175

200

225

250

275

300

325

02/09/11

01/16/12

01/19/13

02/06/14

02/07/15

02/11/16

02/04/17

02/10/18

CURRENT MOST CONSECUTIVE DIVISION

BYU VS. NEVADA

- Overall Series Record: BYU leads 13-6 BYU Record in Provo: 5-1
- BYU Record at Nevada: 2-5
- BYU Record at Neutral Sites: 6-0
- BYU Record Under Dave Rose: 2-0

Series vs. Nevada (Last 10 Games)

11/25/11	Hoffman Estates, Illinois*	76-55	W	
12/22/09	Las Vegas, Nevada	110-104	W	
11/28/95	Reno, Nevada	77-79	L	
12/03/94	Provo, Utah	96-80	W	
11/29/77	Reno, Nevada	66-100	L	
12/19/75	Provo, Utah	85-76	W	
01/04/49	Los Angeles+	61-57	W	
01/03/49	Los Angeles+	59-56	W	
01/03/48	Reno, Nevada	57-64	L	
01/02/48	Reno, Nevada	44-45	L	
*Chicago Invitational Challenge				
+Los Ange	les Invitational			

Nevada's projected starting lineup

No.	Name	Ăt.	Pos.	Ppg	Rpg
24	Jordan Caroline	6-7	G/F	17.7	8.6
11	Cody Martin	6-7	F	14.0	6.3
10	Caleb Martin	6-7	F	18.9	5.4
21	Jordan Brown*	6-11	F	23.5	13.1
15	Trey Porter+	6-11	F	13.2	6.2
*Sta	its from high school				

+Stats from Old Dominion

Nevada's last game

W, 85-60 vs. San Francisco State, 10/26/18 (Exh)

BYU		
	CATEGORY*	NEVADA
24-11, 11-7	W-L	29-8, 15-3
6-4	Last 10	7-3
2-3	Last 5	3-2
74.3	PPG	82.6
67.8	Opp PPG	73.1
+6.5	Margin	+9.5
.482	FG%	.469
.449	FG% Def	.433
.347	3FG%	.392
6.4	3FG/Game	9.6
.336	Opp 3FG%	.317
.750	FT%	.743
32.7	RPG	35.6
31.5	Opp RPG	36.4
+1.3	Margin	-0.8
15.2	Assist/Game	16.2
11.5	TO/Game	9.6
12.7	Opp TO/Game	12.8
+1.2	Margin	+3.2
6.4	Steals/Game	6.2
3.8	Blocks/Game	4.1

*Stats from 2017-18

BY THE NUMBERS

1

	Since joining the WCC in 2011, the Cougars have had two players on the All-WCC First Feam each year, including Yoeli Childs and Elijah Bryant in 2017-18.
	The number of consecutive seasons BYU has won at least 20 games and reached the postseason. Both streaks are program records.
14	The number of 20-point games for Yoeli Childs in 2017-18.
	The number of career double-doubles for junior forward Yoeli Childs. He had five as a reshman and 15 as a sophomore in 2017-18.
329	Dave Rose (2005 to present) is second all-time in BYU basketball history with 329 career victories, behind only the great Stan Watts, who coached the Cougars to 371 wins from 1949 to 1972 and was inducted into the Naismith Memorial Basketball Hall of Fame in 1986.
	The number of career points for junior guard TJ Haws. He is on pace to become the 52nd player in BYU history to reach 1,000 career points.
	The number of career points for junior forward Yoeli Childs. He is on pace to become the 51st player in BYU history to reach 1,000 career points.
	The number of career points for junior guard Nick Emery. He became the 50th player in BYU history to reach 1,000 career points and is currently 48th all-time in program history.
F BASKETBAL	L HALL OF FAME: HOOPHALL AWARDS

THE BASKETBALL HALL OF FAME: HOOPHALL AWARDS

BYU junior forward Yoeli Childs is a preseason candidate for the 2019 Karl Malone Power Forward of the Year Award, presented by the Naismith Memorial Basketball Hall of Fame. Childs earned first-team All-WCC honors in 2017-18 while averaging 17.8 points, 8.6 rebounds and 1.8 blocks. The South Jordan, Utah, native also registered 15 double-doubles and shot 54.1 percent from the field.

LAST TIME VS. NEVADA - ABOUO AND HARTSOCK LEAD BYU TO 76-55 WIN, 11/25/2011

HOFFMAN ESTATES, Illinois – Seniors Charles Abouo and Noah Hartsock led the BYU men's basketball team to a 76-55 victory over the Nevada Wolfpack on Friday to move on to the Chicago Invitational Challenge championship game.

"That's a good win," head coach Dave Rose said. "Trying to get your first win out of your building every year is always a real challenge so I am really proud of our guys."

Abouo led the Cougars with 22 points and eight rebounds while tying his career high with four three-pointers. He shooting 8 of 12 from the field, including 4 of 5 from three, and did not miss a shot in the second half. Hart-sock tied his career high with 21 points and hit 9 of his 12 shots in the game.

"I thought Noah did a great job calling for the ball and making some big shots for us," Rose said. "All you need is a basket every once in a while to give you some confidence and keep attacking."

Junior Brandon Davies scored 10 points to make it three Cougars in double figures. The win is the fourth consecutive 20-point win for BYU since losing the season opening game at Utah State and pushes its record to 4-1.

Official Basketball Box Score -- Game Totals -- Final Statistics Nevada Wolf Pack vs BYU Cougars 11-25-11 5:00 pm at Sears Centre Hoffman Estates, IL

		Total	3-Ptr		Rel	pound:	5						
==	Player	FG-FGA	FG-FGA	FT-FTA	Off	Def T	ot Pi	F TP	A	то	Blk	Stl	Min
01	Nveko, Patrick	0-0	0-0	0-0	0	1	1 (0 0	1	2	0	1	14
02	Evans Jr., Jerry	4-7	1-3	2-3	0	2	2 2	2 11	1	1	0	2	26
04	Elliott, Devonte	0-1	0-0	0-0	0	0	0 1		0	1	1	1	10
12	Fuetsch, Keith	0-0	0-0	0-0	0	0	0 0	0 (0	1	0	0	2
15	Finn, Jordan	0-0	0-0	0-0	0	0	0 0		0	0	0	0	2
20	Burris, Jordan	1-2	0-1	0-0	0	0	0 0	2	1	0	0	1	10
24	Burton, Deonte	2-14	1-5	2-2	2	3	5 1	1 7	8	1	0	1	36
31	Czvz, Olek	5-7	0-0	1-3	2		9 1	11	0	4	0	0	34
33	Panzer, Kevin	1-3	0-1	1-1	1	1	2 0		0	2	0	ō	8
34		4-14	3-10	0-0	0	1	1 3		0	4	Ő	1	30
44	Hunt, Dario	4-8	0-0	2-4	2	4	6 4		1	2	2	2	28
	Team				3	3	6		-			-	
_	Totals	21-56	5-20	8-13	10		2 12	55	12	18	3	9	200
	5 % 1st Half: 10-29 34 5% 2n	d balf- 11					37 59		,		-		Deadball
FT		d half: 3	-15 20.0 I-7 42.9		ne:		25.09 61.59					F	2 2
		Total	3-Ptr			pound:							
22	Player	FG-FGA	FG-FGA	FT-FTA	Off	Def T	ot Pl	F TP	A	TO	Blk	Stl	Min
0	DAVIES, Brandon f	4-8	0-0	2-2	0	3	3 5	5 10	4	0	1	0	25
34	Hartsock, Noah f	9-12	2-2	1-2	0	6	6 4		2	2	1	1	33
1	ABOUO, Charles q	8-12	4-5	2-2	2	6	8 2		4	5	0	3	38
13		3-7	2-5	0-0	1	1	2 1	L 8	2	0	0	1	30
20	Winder, Anson q	4-9	0-4	1-2	0	4	4 2	2 9	4	3	0	4	38
12		0-0	0-0	0-0	0	1	1 1	L O	0	2	0	0	10
14	Martineau, Nick	0-1	0-0	0-0	0	õ	0 0		0	0	0	ō	1
2	CUSICK, Craig	0-0	0-0	0-1	0	Ő	0 0	0	0	0	0	1	2
21	Rogers, Stephen	1-4	0-1	0-0	ő	4	4 0			2	ő	ô	11
24	Harrison, Damarcus	2-4	0-1	0-0	1	1	2 1			1	0	0	8
33	Austin, Nate	0-0	0-0	0-0	0	õ	0 1	0	0	ō	1	1	4
	Team	00	00		2	2	4		Ĭ		-		
-	Totals	31-57	8-18	6-9	6		4 17	7 76	18	15	3	11	200
16 1.1 1.2													
Tech Atte	nical fouls: Nevada Wolf Pack-No ndance: 1 CHICAGO INVITATIONAL CHALL	ine. BYU C	ougars-N	one.			,	n 0	orr	Znd	Б	ıst	
	ada Wolf Pack 27		55			Points	Pa	int T	/0 0	Thank	e Br	eak	Bench
	Cougars 34		76			NEVAD BYU			10	7		2	44 6
	FG - NEVADA 2nd-00:48, BYU 2nd-0 est lead - NEVADA by 2 1st-19:25, B		nd-01:07.			2.0		Score I Lead c	tied -	2 tim	es	-	-

QUICK FACTS

University Information Location: Provo, Utah 84602 Elevation: 4,553 feet Enrollment: 33,517 (Daytime) Founded: October 15, 1875 Owned: The Church of Jesus Christ of Latter-day Saints Nickname: Cougars Mascot: Cosmo Colors: Blue and White Arena (capacity): Marriott Center (18,987) Conference: West Coast Conference President: Kevin J Worthen (BYU, 1979) Athletic Director: Tom Holmoe (BYU, 1983) Athletic Website: BYUcougars.com Tickets: (801) 422-BYU1 or (800) 322-BYU1

2018-19 Preview

Lettermen Returning/Lost: 10/4 Newcomers: 3 Returning Redshirts: 2 Starters Returning/Lost: 5/1 Returning Scoring: 71.2% (1,850 of 2,600) Returning Rebounding: 67.2% (769 of 1,145) Returning Assists: 82.0% (437 of 533) Returning Blocks: 75.2% (100 of 133) Returning Minutes: 78.7% (5,568 of 7,075)

2017-18 Review

Overall Record: 24-11 H/A/N Record: 13-3/7-6/4-2 Conference Record/Finish: 11-7 (3rd) 2018 Postseason: (0-1 in the NIT) First Round: at Stanford – L, 83-86 2018 Final National Ranking: NR/NR

BYU Coaching Staff

Head Coach: Dave Rose Alma Mater (year): Houston (1983) Record at School (years): 329-122 (14th year) Career Division I Record (years): same Assistant Head Coach Tim LaComb (Utah, 2006) Assistant Coach Quincy Lewis (Wagner, 1993) Assistant Coach Lee Cummard (BYU, 2009) Dir. of Basketball Operations: Andrew May (BYU, 2010)

BYU History

First Year of Basketball: 1903 All-Time Record: 1810-1082 (.626) Winning Seasons: 91 (last 2017-18) Regular Season Conf. Championships: 29 (last 2010-11) Postseason Appearances (record): 43 (33-44) Total NCAA Appearances (record): 29 (15-32) Last NCAA Appearance: 2015 First Round: L vs. No. 11 seed Ole Miss, 90-94

Total NIT Appearances (Record): 14 (18-11) Last NIT Appearance: 2018

First Round: L at No. 3 seed Stanford, 86-89

Media Relations

Men's Basketball Contact: Kyle Chilton Cell Phone: 801-372-2080 Office Phone: 801-422-4909 Email: kyle chilton@byu.edu

Media Information

Radio Station: BYU Sports Network BYU Radio - Sirius XM 143/89.1 FM HD2 KSL 102.7 FM and 1160 AM Play-By-Play Announcer: Greg Wrubell Beat Writers: Jeff Call, Deseret News Darnell Dickson, Daily Herald Jay Drew, Salt Lake Tribune

Alabama A&M		
Rice		
Houston		
at Illinois State		
at Weber State		
Utah State		
vs. Utah		
Portland State		
vs. UNLV		
at San Diego State		
at Mississippi State		
at Pacific		
at Saint Mary's		
Portland		
Santa Clara		
at Pepperdine		
at San Francisco		
Saint Mary's		
Gonzaga		
Loyola Marymount		
at Portland		

(1)

(2)

(3)

(4)

2018-19 BYU STARTING LINEUPS

Opponent

at Nevada

Utah Vallev

Oral Roberts

Pacific

at San Diego

at Gonzaga

San Diego

Zac Seljaas

Nick Emery

Yoeli Childs

Dalton Nixon

McKay Cannon

Evan Troy

TJ Haws

at Loyola Marymount San Francisco

Northwestern State

Won-Loss Records (2) (3) (4) (5) GAMES PLAYED (RECORD) **GAMES STARTED (RECORD)** 2018-19 Career 2018-19 Career Luke Worthington 99 (69-30) TJ Haws 69 (46-23) 70 (48-22) Nick Emery 65 (44-21) 70 (47-23) Yoeli Childs 60 (39-21) Luke Worthington 69 (46-23) 53 (37-16) 68 (45-23) Dalton Nixon 2(1-1)50 (35-15) Zac Seljaas 12 (9-3) Jahshire Hardnett 35 (24-11) Jahshire Hardnett 32 (22-10) 29 (20-9) Rylan Bergersen 24 (15-9) 12 (10-2)

STREAKS			LE
Streak	2018-19	Overall	Half
Current won/loss streak	-	2 losses	Half
At home	-	1 loss	Half
On the road	-	1 loss	Halft
On a neutral floor	-	1 loss	19v0
At home vs. Nonconference	-	5 wins	Marg
At home vs. WCC	-	1 loss	Marg
On the road vs. Nonconference	-	1 loss	Lead
On the road vs. WCC	-	2 wins	19v0
On a neutral floor vs. Nonconference	-	2 wins	Defi
On a neutral floor vs. WCC	-	1 loss	
At regular season tournament	-	1 win	
At WCC Tournament	-	2 wins	
NCAA Tournament	-	3 losses	
At NIT	-	3 losses	1
Games with a 3-point make	-	153 games	
Vs. in-state teams	-	6 wins	1
At home vs. in-state teams	-	2 wins	1
On the road vs. in-state teams	-	2 wins	
On a neutral floor vs. in-state teams	-	5 wins	

ADS AND DEFICITS, BYU'S BIGGEST... ftime lead lost in defeat ftime deficit time deficit erased in victory rall lead gin of victory gin of defeat d lost in defeat rall deficit icit overcome in victory

Rose vs. the state

BYU basketball coach Dave Rose has compiled a record of 40-10 vs. in-state opponents since taking over in 2005-06, good for a winning percentage of 80.0 percent. The Cougars were 4-0 vs. in-state teams in 2017-18 with wins against Utah. Weber State. Utah State and Utah Valley.

Opponent	W	L	Opponent	W	L	Opponent	W	L
Utah	13	6	Weber State	13	0	Utah Valley	2	1
Utah State	9	3	Southern Utah	3	0			

Season and home openers under Rose

BYU is 12-1 in home openers and 10-3 in season openers under coach Dave Rose. Last year, BYU defeated Mississippi Valley State 91-61 in the season/home opener. Rose lost his first home opener (also the season opener in 2005) but has since won the last 11 home openers. BYU also lost season openers in 2006 at No. 5 UCLA (the last time BYU opened vs. a ranked team) and 2011 at Utah State (the last time a Rose coached team opened a season away from home).

(5)

AWARDS CANDIDATES

Yoeli Childs

- Named to the All-WCC First Team in 2017-18 Named to the USBWA All-District VIII Team and •
- NABC All-District 9 First Team in 2017-18 Earned a spot on the WCC All-Tournament Team
- Named to the Barclays Center Classic All-Tournament • Team
- Named the Jan. 15, 2018, WCC Player of the Week
- Received the Male Crowd Pleaser Award at the 2018 Y Awards
- Received the Most Outstanding Player Award at the end of season banquet
- Posted season highs of 33 points (Saint Mary's), 13 rebounds (4 times), 8 assists (at Santa Clara), 5 blocks (twice), 4 steals (Idaho State) and 3 3-point field goals (twice)
- · Nationally was 20th in double-doubles, 41st in defensive rebounds per game, 59th in field-goal percentage, 61st in blocked shots per game, 62nd in rebounds per game and 116th in points per game
- In the WCC was second in rebounding, second in defensive rebounds, tied for second in double-doubles, third in scoring, third in blocked shots, seventh in field goal percentage and eighth in offensive rebounds
- Scored in double figures 33 times and had 20-plus points 14 times
- Had 15 double-doubles, three-plus blocks eight times, three-plus steals twice and three-plus 3-point field goals twice

Nick Emery

- A team captain in 2016-17 Named an NSCA Strength and Conditioning All-
- American Athlete of the Year Received the Outstanding Defensive Player and Best
- Conditioned Perimeter Player Awards at the end of season banquet Nationally was 93rd in total steals, 108th in steals
- per game, 136th in 3-point field goal attempts, 144th in 3-point field goals made and 204th in 3-point field goals per game
- In the WCC was second in free-throw percentage, second in steals, fifth in 3-point field goals per game, T-14th in scoring and 15th in assists
- Posted season highs of 37 points (Utah Valley), 8 rebounds (Princeton), 6 assists (Weber State), 5 steals (at Saint Mary's) and 5 3-point field goals (4 times)
- Scored in double figures 20 times and had 20-plus points 8 times
- As a freshman in 2015-16 was named to the All-WCC Second Team and set the BYU freshman record for 3-point field goals in a single season

TJ Haws

- Received All-WCC Honorable Mention •
- Named to the WCC All-Academic Team
- . Received Bronze Honors on the WCC Commissioner's Honor Roll
- Received the Playmaker Award at the end of season banquet
- Played in and started all 35 games
- Nationally was 80th in assist to turnover ratio and 113th in total assists
- In the WCC was fourth in assist/turnover ratio, fifth in free-throw percentage, fifth in steals, eighth in assists and 20th in scoring
- Posted season highs of 26 points (San Francisco), 6 rebounds (4 times), 8 assists (UT Arlington), 2 blocks (Mississippi Valley State), 4 steals (San Diego) and 4 3-point field goals (4 times)
- Against Weber State hit 7 of 12 from the field, 4 of 6 from 3-point range and 6 of 6 from the free-throw line for 24 points
- At home against San Diego hit 10 of 14 from the field and 4 of 8 from 3-point range for 24 points Scored 26 points and had 7 assists vs. San Francisco
- Scored in double figures 23 times and had 20-plus
- points five times As a freshman in 2016-17 was named to the All-WCC
- First Team and was second all-time in BYU history in 3-point field goals by a freshman

NOTES AND STORYLINES

Dave Rose

BYU head coach Dave Rose has led the Cougars to one of the most successful eras in program history since taking over in 2005. His career record of 329-122 ranks him second in BYU history in total victories and first in winning percentage (.729). Rose has been named conference coach of the year three times, led the Cougars to four conference titles, eight NCAA tournament appearances, five NIT appearances, eight 25-win seasons and 13 20-win seasons.

Rose wins off the court

Rose won the 2018 ESPN INFINITI Coaches' Charity Challenge, raising more than \$100,000 for the BYU Simmons Center for Cancer Research. The Simmons Center in turn created the David and Cheryl Rose Family Student Cancer Research Endowment, a fellowship for BYU students conducting cancer research.

Rose among the nation's best

Dave Rose is seventh in career win percentage among active NCAA Division I head coaches.

Rk	Coach	Yrs.	W	L	Pct.	Rk	Coach	Yrs.	W	L	Pct.
1	Mark Few, Gonzaga	19	535	118	.8193	9	Ray Harper, Jacksonville State	18	377	143	.7250
2	Roy Williams, North Carolina	30	842	227	.7877	10	Bruce Pearl, Auburn	23	532	207	.7199
3	John Calipari, Kentucky	26	678	202	.7705	11	Tom Izzo, Michigan State	23	574	225	.7184
4	Mike Krzyzewski, Duke	43	1100	338	.7650	12	Jim Boeheim, Syracuse	42	926	371	.7140
5	Bill Self, Kansas	25	654	201	.7649	13	Jamie Dixon, TCU	15	373	150	.7132
6	Sean Miller, Arizona	14	367	121	.7520	14	Bob Huggins, West Virginia	36	845	341	.7125
7	Dave Rose, BYU	13	329	122	.7295	15	Tim Cluess, Iona	12	280	115	.7089
8	Greg Marshall, Wichita State	20	480	181	.7262						

BYU and the Postseason

Under Dave Rose, BYU has reached the postseason in 13-straight seasons, a school record. The previous record was six-straight seasons (1989-90 to 1994-95). During that time the Cougars have earned eight bids to the NCAA tournament and five to the NIT.

Missions

Ten of BYU's players and five members of the coaching staff have served missions for The Church of Jesus Christ of Latter-day Saints. See the list below:

Players	Players	Coaches
Gavin Baxter: Washington, D.C.	Taylor Maughan: Oklahoma	Dave Rose: England
McKay Cannon: Chile	Dalton Nixon: Massachusetts	Tim LaComb: Massachusetts
Nick Emery: Germany	Zac Seljaas: Iowa	Andrew May: Washington, D.C.
Connor Harding: Georgia	Jesse Wade: France	Lee Cummard: Tennessee
TJ Haws: France	Luke Worthington: Chile	Nate Austin: Texas

Childs star all grown up

In two years with the Cougars, Yoeli Childs has made his mark on the BYU record book. He is currently third in blocks per game (1.6), seventh in blocks (109), 12th in field goal percentage at 54.4 and 14th in rebounds per game (8.4). With another strong season, he is poised to climb the charts in career points and rebounds as well.

Four star additions

BYU added four players to the roster that were four star recruits coming out of high school. Gavin Baxter (class of 2016), Connor Harding (2016) and Kolby Lee (2017) are all freshmen who were all ranked four-star recruits by ESPN.com. Baxter and Harding are coming off two-year missions while Lee was a redshirt in 2017-18. The Cougars also welcome sophomore Jesse Wade, who was a four-star recruit in the class of 2015. He served a mission before playing his freshman season at Gonzaga in 2017-18. Wade will sit out this season due to NCAA transfer rules.

Cougars with 1,000 points

In 2016-17, junior guard Nick Emery became the 50th player in Cougar history to score 1,000 career points. He also joined Tyler Haws, Danny Ainge and Eric Mika as the only BYU players to reach 1,000 career points as sophomores. Juniors Yoeli Childs and TJ Haws enter the 2018-19 season within striking distance of 1,000 career points. Childs has 930 career points while Haws has 880. Of the 50 players who had scored 1,000-plus entering this season, 14 were coached by current head coach Dave Rose, including the all-time leading scorer Tyler Haws and the No. 2 scorer in Jimmer Fredette.

100 career 3-pointers

Junior guard TJ Haws reached 100 career 3-pointers in BYU's win at San Francisco last season, becoming the 23rd Cougar to reach the milestone. Junior guard Nick Emery was the 22nd Cougar to reach 100 3-pointers. Haws was fourth fastest to 100 career 3s in terms of games played while Emery is second. Junior Zac Seljaas is poised to become the next Cougar to make 100 career 3s as he enters the 2018-19 season with 91 in 70 games played.

Rk	Name	Years	Career 3FG	Games to 100			
1	Chase Fischer	2014-16	215	34			
2	Nick Emery	2015-17	172	38			
3	Terrell Lyday	1999-01	127	49			
4	TJ Haws	2016-18	126	50			
5	Nick Sanderson	1991-93	129	51			
6	Elijah Bryant	2016-18	100	53			
7	Mark Bigelow	1998-99, 01-04	213	55			
8	Jonathan Tavernari	2006-10	265	57			
9	Matt Carlino	2011-14	157	64			
10	Mike Rose	2003-07	163	69			
11	Jimmer Fredette	2007-11	296	72			
12	Jackson Emery	2005-06, 08-11	230	79			
13	Todd Christensen	1995-96, 98-00	104	80			
14	Lee Cummard	2005-09	153	90			
15	Tyler Haws	2009-10, 12-15	162	93			
#S	#Smith and Toolson played their freshman seasons (29 games) before						
the	the NCAA instituted the 3-point shot.						

CAREER RECORDS

Points Scored

Rk 1	Name, Years Tyler Haws, 2009-10, 12-15	G 139	Pts 2,720	Avg 19.6
2	Jimmer Fredette, 2007-11	139	2,599	18.7
3	Danny Ainge, 1977-81	118	2,355	20.9
4	Michael Smith, 1983-84, 86-89	122	2,319	19.0
5	Devin Durrant, 1978-80, 82-84	117	2,285	19.5
6	Russell Larson, 1991-95	129	1,885	14.6
, 7	Fred Roberts, 1978-82	119	1,841	15.5
8 B	Jeff Chatman, 1984-88	122	1,824	15.0
9	Mekeli Wesley, 1997-01	115	1,740	15.1
9 10	Mark Bigelow, 1998-99, 01-04	120	1,740	14.3
10	Kyle Collinsworth, 2010-11, 13-16	140	1,707	12.2
12	Brandon Davies, 2009-13	135	1.680	12.4
13	Ken Roberts, 1990-91, 93-96	126	1,652	13.1
13	Lee Cummard, 2005-09	120	1,569	12.0
15	Jonathan Tavernari, 2005-09	131	1,509	11.5
15	Kresimir Cosic, 1970-73	79	1,519	11.5
10	Niesinin Cosic, 1970-73	114		
18	Joe Nelson, 1946-50	103	1,494	13.1
	Jay Cheesman, 1973-77		1,408	13.7
19	Roland Minson, 1948-51	105		13.4
20	Andy Toolson, 1984-85, 87-90	117	1,388	11.9
21 22	Trent Plaisted, 2004-08	103 123	1,372	13.3
23	Marty Haws, 1986-90		1,337	10.9
	Dick Nemelka, 1963-66	78	1,299	16.7
24	Alan Taylor, 1976-80	110	1,284	11.7
25	Jackson Emery, 2005-06, 08-11	133	1,235	9.3
26 27	Doug Richards, 1971-74	78	1,218	15.6
	Gary Trost, 1987-88, 90-93	114	1,205	10.6
28	Matt Carlino, 2011-14	96	1,201	12.5
29	Eldon Brinley, 1927-31	104	1,195	
30	Noah Hartsock, 2008-12	134	1,191	8.9
31	Joe Richey, 1950-53	89	1,177	13.2
32 33	Randy Reid, 1992-96	125	1,170	9.4
	Kari Liimo, 1966-69	76	1,156	15.2
34	Elwood Romney, 1929-33		1,150	14.5
35	Doug Howard, 1967-70	79	1,143	14.5
36	Mel Hutchins, 1947-48, 49-51		1,141	11.8
37	Travis Hansen, 2000-03	86	1,137	13.2
38	Steve Schreiner, 1988-91	93	1,128	12.1
39	Chase Fischer, 2014-16	71	1,121	15.8
40	John Fairchild, 1963-65	53	1,109	20.9
41	Gary Earnest, 1958-61		1,108	14.4
42	Terrell Lyday, 1999-01	66	1,105	16.7
43	Mark Handy, 1973-77	96	1,099	11.4
44	Bruce Burton, 1960-63	78	1,089	14.0
45	Eric Mika, 2013-14, 16-17	67	1,080	16.1
46	Keena Young, 2004-07	88	1,068	12.1
47	Scott Runia, 1976-80	110	1,051	9.6
48	Nick Emery, 2015-present	70	1,032	14.7
49	Bernie Fryer, 1970-72	55	1,031	18.7
50	Dave Eastis, 1958-61	69	1,015	14.7
	Yoeli Childs, 2016-present	68	930	13.7
_	TJ Haws, 2016-present	69	880	12.8

3-Point Field Goals Made

Rk	Name, Years	3FG
1	Jimmer Fredette, 2007-11	296
2	Jonathan Tavernari, 2006-10	265
3	Jackson Emery, 2005-06, 08-11	230
4	Chase Fischer, 2014-16	215
5	Mark Bigelow, 1998-99, 01-04	213
6	Nick Emery, 2015-present	172
7	Mike Rose, 2003-07	163
8	Tyler Haws, 2009-10, 12-15	162
9	Matt Carlino, 2011-14	157
10	Lee Cummard, 2005-09	153
11	Andy Toolson, 1984-85, 87-90	141
12	Nick Sanderson, 1991-93	129
13	Terrell Lyday, 1999-01	127
14	Mark Heslop, 1988-92	126
	TJ Haws, 2016-present	126

3-Point Field Goals Per Game

Rł	Name, Years	G	3FG	Avg
1	Chase Fischer, 2014-16	71	103	3.03
2	Nick Emery, 2015-present	70	172	2.46
3	Jimmer Fredette, 2007-11	139	296	2.13
4	Jonathan Tavernari, 2006-10	132	265	2.01
5	Nick Sanderson, 1991-93	65	129	1.98
6	Terrell Lyday, 1999-01	66	127	1.92
7	Elijah Bryant, 2016-18	58	110	1.90
8	TJ Haws, 2016-present	69	126	1.83

Rebounds Per Game

R

۲k	Name, Years	G	Reb	Avg
	John Fairchild, 1963-65	53	678	12.8
	Kresimir Cosic, 1970-73	79	919	11.6
	John Nicoll, 1957-59	40	455	11.4
	John Benson, 1954-57	78	803	10.3
	Bruce Burton, 1960-63	78	776	9.94
	Herschel Pedersen, 1953-56	73	721	9.88
	Paul Ruffner, 1968-70	54	522	9.7
	Rafael Araujo, 2002-04	62	589	9.
	Brett Applegate, 1982-84	60	566	9.4
0	Nick Mateljan, 1951-54	87	789	9.
1	Dave Eastis, 1958-61	69	597	8.7
2	Bob Skousen, 1958-59, 61-63	54	467	8.6
3	Kari Liimo, 1966-69	76	655	8.6
4	Yoeli Childs, 2016-present	68	573	8.4
5	Alan Taylor, 1976-80	110	919	8.3

Assists Per Game

Rk	Name, Years	G	Ast	Avg
1	Kyle Collinsworth, 2010-11, 13-16	140	703	5.02
2	Matt Montague, 1996-97, 99-02	122	570	4.67
3	Danny Ainge, 1977-81	118	539	4.57
4	Matt Carlino, 2011-14	96	437	4.55
5	Nathan Call, 1986-88, 90-92	129	528	4.09
6	Marty Haws, 1986-90	123	502	4.08
7	TJ Haws, 2016-present	69	256	3.710
8	Jimmer Fredette, 2007-11	139	515	3.705
9	Scott Runia, 1976-80	110	405	3.68
10	Randy Reid, 1992-96	125	458	3.66

Blocks

Rk	Name, Years	G	Blk	Avg
1	Greg Kite, 1979-83	112	208	1.9
2	Shawn Bradley, 1990-91	34	177	5.2
	Noah Hartsock, 2008-12	134	177	1.3
4	Russell Larson, 1991-95	129	166	1.3
5	Brandon Davies, 2009-13	135	123	0.9
6	Alan Taylor, 1976-80	110	119	1.1
7	Yoeli Childs, 2016-present	68	109	1.6
8	Trent Plaisted, 2004-08	103	107	1.0
	Jeff Chatman, 1984-88	122	107	0.9
10	Lee Cummard, 2005-09	131	106	0.8

Blocks Per Game

Rk	Name, Years	G	Blk	Avg
1	Shawn Bradley, 1990-91	34	177	5.21
2	Greg Kite, 1979-83	112	208	1.86
3	Yoeli Childs, 2016-present	68	109	1.6
4	Noah Hartsock, 2008-12	134	177	1.32
5	Eric Mika, 2013-14, 16-17	67	87	1.299
6	Russell Larson, 1991-95	129	166	1.287
7	Alan Taylor, 1976-80	110	119	1.08
8	Trent Plaisted, 2004-08	103	107	1.04
9	Alan Pollard, 1984-86	60	62	1.03
10	Corbin Kaufusi, 2014-16	86	80	0.93

Assist/Turnover Ratio

Rk	Name, Years	Α	то	A:TO
1	Marty Perry, 1982-85	299	117	2.56:1
2	Nathan Call, 1986-88, 90-92	528	236	2.24:1
3	Scott Runia, 1976-80	405	185	2.19:1
4	Kevin Santiago, 1988-90	193	90	2.14:1
5	Marty Haws, 1986-90	502	244	2.06:1
6	Randy Reid, 1992-96	458	232	1.97:1
7	Kyle Collinsworth, 2010-11, 13-16	703	367	1.92:1
8	Matt Montague, 1996-97, 99-02	570	300	1.90:1
9	Matt Carlino, 2011-14	437	243	1.80:1
10	TJ Haws, 2016-present	256	152	1.68:1

5 Blocks Games

R	k Name, Years	#
1	Shawn Bradley, 1990-91	22
2	Greg Kite, 1979-83	12
3	Alan Taylor, 1976-80	3
	Trent Plaisted, 2004-08	3
5	Alan Pollard, 1984-86	2
	Russell Larson, 1991-95	2
	James Anderson, 2008-11	2
	Yoeli Childs, 2016-present	2

3 Blocks Games

R١	Name, Years	#
1	Greg Kite, 1979-83	35
2	Shawn Bradley, 1990-91	28
3	Noah Hartsock, 2008-12	24
4	Russell Larson, 1991-95	21
5	Yoeli Childs, 2016-present	15

COUGARS IN THE BYU RECORD BOOK

5 3-pointers Games

Rł	Name, Years	#
1	Chase Fischer, 2014-16	14
2	Jonathan Tavernari, 2006-10	13
	Jimmer Fredette, 2007-11	13
4	Jackson Emery, 2005-06, 08-11	11
5	Nick Emery, 2015-present	9
6	Matt Carlino, 2011-14	6
7	Terrell Lyday, 1999-01	5
	Mike Rose, 2003-07	5
	Elijah Bryant, 2016-18	5

3 3-pointers Games

Name, Years	#
Jimmer Fredette, 2007-11	47
Jonathan Tavernari, 2006-10	46
Chase Fischer, 2014-16	39
Mark Bigelow, 1998-99, 01-04	34
Jackson Emery, 2005-06, 08-11	34
Nick Emery, 2015-present	33
Matt Carlino, 2011-14	25
Mike Rose, 2003-07	24
TJ Haws, 2016-present	24
Nick Sanderson, 1991-93	22
	Jimmer Fredette, 2007-11 Jonathan Tavernari, 2006-10 Chase Fischer, 2014-16 Mark Bigelow, 1998-99, 01-04 Jackson Emery, 2005-06, 08-11 <i>Nick Emery, 2015-present</i> Matt Carlino, 2011-14 Mike Rose, 2003-07 <i>T1 Haws, 2016-present</i>

Consecutive Games with a 3-Pointer

Rk	Name, Years	#
1	Nick Emery, 2/22/16 to 1/28/17	32
2	Jimmer Fredette, 12/8/10 to 3/24/11	28
3	Chase Fischer, 12/23/15 to 3/29/16	26
4	Jackson Emery, 1/27/10 to 12/8/10	24
	Elijah Bryant, 11/11/17 to 2/1/18	24
6	Mark Bigelow, 2/13/99 to 1/15/02	22
	Jonathan Tavernari, 11/29/08 to 2/24/09	22
8	Nick Emery, 11/20/15 to 2/4/16	2
	Terrell Lyday, 11/20/00 to 2/12/01	21
	TJ Haws, 1/14/17 to 11/24/17	21

Consecutive Games Started

Rk	Name, Years	#
1	Jeff Chatman, 1984-88	122
2	Fred Roberts, 1978-82	119
3	Mark Bigelow, 1998-99, 01-04	118
4	Devin Durrant, 1978-80, 82-84	117
5	Lee Cummard, 2005-09	102
6	Marty Haws, 1986-90	91
7	Michael Smith, 1983-84, 86-89	90
8	Mekeli Wesley, 1997-01	71
	Brandon Davies, 2009-13	71
10	TI Haws, 2016-present	69

No.	Name	Pos.	Ht.	Wt.	Yr.	Hometown (Previous School)
0	Jahshire Hardnett	G	6-0	185	Jr.	Gulfport, Mississippi (Chipola)
1	Rylan Bergersen	G	6-6	200	So.	Boise, Idaho (Link Year)
2	Zac Seljaas	G	6-7	215	Jr.	Bountiful, Utah (Bountiful HS)
4	Nick Emery	G	6-2	185	Jr.	Alpine, Utah (Lone Peak HS)
10	Jesse Wade	G	6-1	175	So.	Kaysville, Utah (Gonzaga)
13	Taylor Maughan	G	6-4	200	Jr.	Fullerton, California (BYU-Hawaii)
21	Evan Troy	G	6-5	180	Jr.	Longview, Washington (Mark Morris HS)
23	Yoeli Childs	F	6-8	225	Jr.	South Jordan, Utah (Bingham HS)
24	McKay Cannon	G	6-0	185	Sr.	Shelley, Idaho (Weber State)
25	Gavin Baxter	F	6-9	210	Fr.	Provo, Utah (Timpview HS)
30	TJ Haws	G	6-4	170	Jr.	Alpine, Utah (Lone Peak HS)
33	Dalton Nixon	F	6-7	215	Jr.	Orem, Utah (Orem HS)
40	Kolby Lee	F	6-9	240	Fr.	Meridian, Idaho (Rocky Mountain HS)
41	Luke Worthington	F	6-10	235	Sr.	Mequon, Wisconsin (Homestead HS)
44	Connor Harding	G	6-6	185	Fr.	Pocatello, Idaho (Highland HS)

Pronunciations

YOELI CHILDS YO-lee

JAHSIRE HARDNETT jaw-SHEER

ZAC SELJAAS SELL-yus

ROBERT RAMOS RAY-mus

ERICK SCHORK SH-ork

Head Coach: Dave Rose, 14th year (Houston, 1983) Assistant Head Coach: Tim LaComb (Utah, 2006) Assistant Coach: Quincy Lewis (Wagner, 1993) Assistant Coach: Lee Cummard (BYU, 2009) Graduate Assistant: Nate Austin (BYU, 2016) Director of Basketball Operations: Andrew May (BYU, 2010) Coordinator of Player Development: Garrett Faucette (BYU, 2008) Athletic Trainer: Robert Ramos (BYU, 1995) Strength and Conditioning Coach: Erick Schork (Springfield, 1995)

20	18-19 SEASON AN	D CAREE	RHIGH		
#	Player		Points	Rebounds	Assists
0	Jahshire Hardnett	Season	—	—	—
		Career	17 vs. San Diego (2017-18)	8 (2x) last vs. Pacific (2017-18)	5 (2x) last at Santa Clara (2017-18)
1	Rylan Bergersen	Season	—	—	—
	-	Career	7 at Stanford (2017-18)	4 vs. Pepperdine (2017-18)	2 at Stanford (2017-18)
2	Zac Seljaas	Season	—	—	—
		Career	25 vs. Central Michigan (2015-16)	7 (3x) last vs. Creighton (2015-16)	5 (3x) last vs. Idaho State (2017-18)
4	Nick Emery	Season	—	—	—
		Career	7 at Stanford (2017-18)	4 vs. Pepperdine (2017-18)	2 at Stanford (2017-18)
13	Taylor Maughan	Season	—	—	—
		Career		—	
21	Evan Troy	Season	— —	— 1 (0)	
		Career	2 (3x) last at Loyola Marymount (2017-18)	1 (2x) last vs. Pepperdine (2017-18)	1 (2x) last vs. Portland (2017-18)
23	Yoeli Childs	Season			
0.4		Career	33 vs. Saint Mary's (2018 WCC)	17 at San Francisco (2016-17)	8 at Santa Clara (2017-18)
24	McKay Cannon	Season			
05		Career	17 at Utah State (2017-18)	4 at San Francisco (2017-18)	6 at Utah Valley (2017-18)
25	Gavin Baxter	Season	—	—	—
20	T.J Haws	Career Season		—	
30	IJ Haws	Career	— 29 vs. Gonzaga (2016-17)	— 7 vs. Pacific (2016-17)	— 8 vs. UT Arlington (2017-18)
33	Dalton Nixon	Season		/ vs. Facilie (2010-17)	6 VS. 01 Annigun (2017-10)
55	Dailon Mixon	Career	— 15 vs. UT Arlington (2017-18)	— 8 vs. UT Arlington (2017-18)	— 4 (2x) last vs. Saint Mary's (2018 WCC)
40	Kolby Lee	Season		0 V3. 01 Annigton (2017-10)	
40	NULLEE	Career			_
41	Luke Worthington	Season	_	_	_
-1	Earce worthington	Career	16 at Gonzaga (2017-18)	6 (2x) last vs. UMass (2017-18)	3 at Santa Clara (2017-18)
44	Connor Harding	Season			
	oonnor narunig	Career		_	_
		Surcor			

GEOGRAPHIC BREAKDOWN			CLASS BREAKDOWN			
California	Taylor N	laughan	Seniors	Juniors	Sophomores	Freshmen
Idaho	Rylan Bergersen McKay Cannon Connor Harding Kolby Lee		McKay Cannon Luke Worthington	Yoeli Childs Nick Emery Jahshire Hardnett TJ Haws Taylor Maughan Dalton Nixon	Rylan Bergersen Jesse Wade	Gavin Baxter Connor Harding Kolby Lee
Mississippi	Jahshire	Jahshire Hardnett				
Utah	Gavin Baxter Yoeli Childs Nick Emery TJ Haws	Dalton Nixon Zac Seljaas Jesse Wade		Zac Seljaas Evan Troy		
Washington	Evan Troy Luke Worthington					
Wisconsin						

JAHSHIRE HARDNETT



CHIPOLA COLLEGE

2018-19 SEASON HIGHS

PTS	-		
1st H	-		
2nd H	-		
REB	-		
AST	-		
STL	-		
BLK	-		
FGM	-		
FGA	-		
3PM	-		
3PA	-		
FTM	-		
FTA	-		
MIN	-		
CAR	EER HIGH	S	
PTS	17 vs. San Die	go — 01/20/18	
1st H	8 (2x) last vs.	San Diego – 01	/20/18
2nd H	9 vs. San Diego	o — 01/20/18	
REB	8 (2x) last vs.	Pacific – 01/27	/18
AST	5 (2x) last at S	anta Clara – O	1/13/18
STL	2 (7x) last at S	tanford – 03/1	4/18
BLK	1 (3x) last at S	tanford – 03/1	4/18
FGM	5 vs. San Diego	o — 01/20/18	
FGA	9 vs. Gonzaga	- 02/25/18	
3PM	2 (2x) last vs.	Gonzaga – 02/2	24/18
3PA	3 (3x) last vs.	Gonzaga – 02/2	24/18
FTM	6 vs. San Dieg	o — 01/20/18	
FTA	7 vs. San Dieg	o — 01/20/18	
MIN	35 at Loyola M	arymount – 02,	/02/18
MISC	ELLANEC	OUS	
		18-19	Career
Double-	Figure Points	-	7 (5-2)

2018-19 TOTAL

Year 2017-18

18

18

18 524 29.1

18 524 29.1 35 76

35

76

.461 10

.461 10 26

26

.385 28

.385 28

2017-18 · Sophomore Played in 35 games and started 32-straight games to end the season · Received the Outstanding Defensive Player Award at the end of season banquet Posted season highs of 17 points (San Diego), 8 rebounds (twice), 5 assists (twice), 2 steals (7 times), 1 block (3 times) and 2 3-point field Personal goals (twice)

- In a home win over San Diego, totaled 17 points, 8 rebounds, 1 block and 2 steals
- · Scored in double figures seven times
- · Led the team in rebounds twice and assists twice

Before BYU

- Played his freshman season at Chipola College in Marianna, Florida
- Averaged 13.0 points, 2.9 rebounds, 3.9 assists and 1.8 steals while shooting 56.0 percent from the field and 43.9 percent from the 3-point line
- · Posted season highs of 25 points, eight rebounds, 10 assists and four steals.
- Earned All-Panhandle Conference First Team honors and Panhandle Conference Freshman of the Year
- Helped lead the Indians to a 22-8 record ٠
- Redshirde at Fordham before playing at Chipola Prepped at Gulfport High School in Gulfport, Mississippi, where he played for Owen Miller for three seasons
- As a junior, Hardnett averaged 22.2 points, 4.3 rebounds and 1.6 steals while leading Gulfport to the Mississippi Class 6A state title

2018-19 GAME-BY-GAME

BLK –																																
FGM -					Op	ponent		D	ate	GS	Min	FG	FGA	Pct	3FG	FGA	Pct	FT F	TA	Pct	0ff	Def	TR	Avg	PF	FO	Α	TO	Blk	Stl	Pts	Avg
FGA –					at	Nevada		11/0)6/18																					\square		
3PM -					Uta	ih Valley		11/0)9/18																							
3PA –					No	rthwestern	State	11/2	13/18																							
FTM -					Ora	l Roberts		11/2	15/18																							
FTA –					Ala	bama A&I	Λ	11/2	17/18																							
					Ric	е		11/2	21/18																							
MIN –					Ho	uston		11/2	24/18																							
CAREE	R HIGI	HS			at I	Illinois Sta	te	11/2	28/18																							
PTS 17	⁷ vs. San Di	ego — 01/	20/18		at	Neber Sta	te		01/18																							
1st H 8	(2x) last vs	. San Dieg	go — 01/2	0/18	Uta	ih State)5/18																							
2nd H 9	vs. San Die	go — 01/2	0/18			Utah			08/18																							
REB 8	(2x) last vs	. Pacific -	01/27/1	8	Por	tland Stat	е		12/18																							
AST 5	(2x) last at	Santa Cla	ra – 01/1	13/18	VS.	UNLV			15/18																							
	(7x) last at					San Diego			22/18																							
	(3x) last at					Mississipp	i State		29/18																					\square		
	vs. San Die					Pacific			03/19																							
	vs. Gonzaga	<u> </u>			at	Saint Mary	's)5/19																							
	(2x) last vs			/18		tland			10/19																							
	(3x) last vs				Sai	nta Clara			12/19																							
	vs. San Die			10		Pepperdin			17/19																							
	vs. San Die	-				San Franci	SC0		19/19																							
	i at Loyola I			2/18		nt Mary's			24/19																					\vdash		
			11 - 02/02	2/10		izaga			31/19																							
MISCE	LLANE	ous				rola Maryn	nount		02/19																					$ \square $		
		18-	19	Career		Portland			07/19																					\square	$ \rightarrow $	
Double-Figu	ire Points		.	7 (5-2)		cific			09/19																					$ \vdash $		
20-plus Poi	nts	-		-		San Diego			14/19																					\square	\rightarrow	
Double-Figu	ıre Reb	-		-		Loyola Ma			16/19																					\square		
Double-Dou	ibles	-		_		n Francisc	0		21/19													_								\square		
3-plus Stea	ls	-		-		Gonzaga			23/19																					\square		
3-plus Bloc		_		_		n Diego		03/0	02/19													_								\square		
3-plus 3-pd		-		_	Tot	als																										
Scoring Lea				_	-																											
Rebound Le		-		2 (2-0)	-																											
Assist Lead				2 (0-2)	-																											
CAREE			<u> </u>											_				_				_										
Year	GP	GS	Min	Avg	FG	FGA	Pct	3FG	FGA	P		FT	FTA			Off	Def		_	Avg	PF	_	0	Α	_	TO	BI	_	Stl	Pt		Avg
2017-18		32	945	27.0	75	164	.457	15	46	.32	26	46	57	.80)7	11	85	96	5 1	2.7	91		2	71		59	3	;	25	21	.1	6.0
2018-19	9																						T								Γ	
TOTAL	35	32	945	27.0	75	164	.457	15	46	.32	26	46	57	.80)7	11	85	96	5 1	2.7	91		2	71		59	3	;	25	21	1	6.0
CAREE	R STA	LISTIC	:s (cc	NFE	FNC	F GAN	IFS)_		_									_														
Year	GP	GS	Min	Avg	FG	FGA	Pct	3FG	FGA	P	>t	FT	FTA	Pc	nt l	Off	Def	TR		Avg	PF	F	0	А		TO	BI	k	Stl	Pt	TS 1	Avg
icai	u	43	TVIIII	L VA	TU	TUA	101	510	TUA	1.0	-		117		~	UII	Der	11		1.148	11	1	0	7		10		TX .	Ju			1vg

- Was named to the Sun Herald's All-South Mississippi Team and to the Clairon-Ledger's Dandy Dozen
- As a senior, played at Arlington Day School in Jacksonville, Florida, where he averaged 13 points and five rebounds
- Parents are Monique Phillips and Michael Hardnett
- · Has two brothers

2018-19 SEASON - PPG: 0.0 RPG: 0.0 APG: 0.0 BPG: 0.0 SPG: 0.0 FG%: .000 3FG%: .000 FT%: .000

36

36

.778 7

.778

52

52 59

59

3.3 52

3.3 52 35 27

35 27

1

2

2

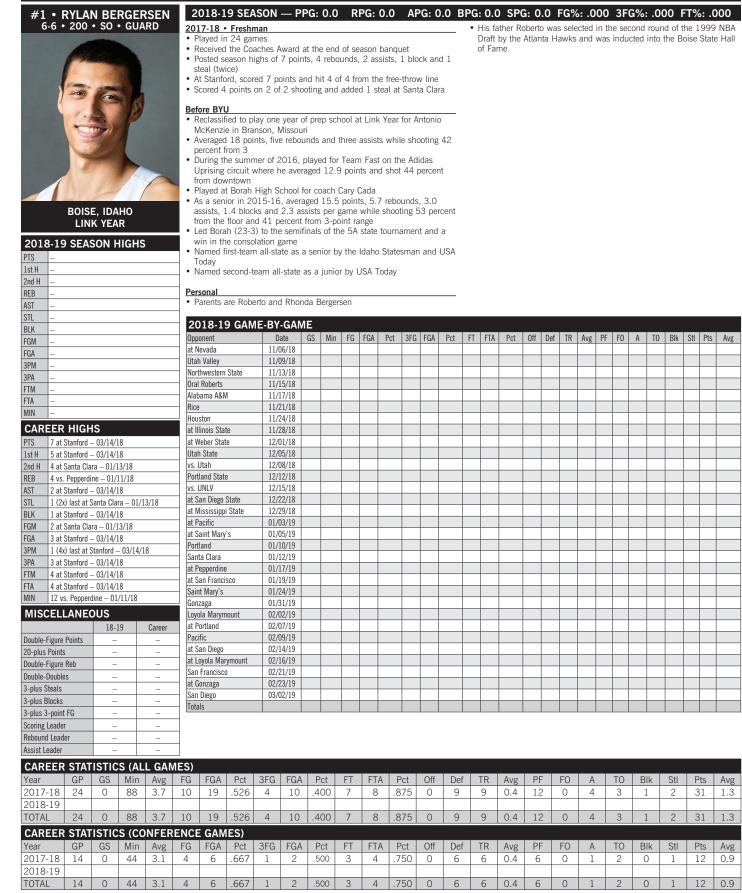
13

13

108 6.0

108 6.0

RYLAN BERGERSEN



ZAC SELJAAS



· Led the team in assists twice

Played in 35 games and started 1
Received the Sixth Man Award at the team banquet

· Among freshmen nationally was 38th in 3-point field goals

season at BYU and T-13th in made 3-point field goals

• In the WCC was 2nd in 3-point field goal percentage and 11th in

Finished the 2015-16 season 2nd in 3-point field goal percentage in a

His 7 3-point field goals against Central Michigan are tied for 8th most

. In the BYU freshman record book is 1st in 3-point field goal percentage

in a season, 2nd in 3-point field goals, 2nd in 3-point field goals per

game, 2nd in games with 3-plus 3-point field goals and T-2nd most

· Ended the season with 10-straight games with a made 3-pointer

· Nationally was 224th in 3-point field goals

in a single game in BYU history

games with 5-plus 3-pointers

2015-16 • Freshman

3-point field goals

BOUNTIFUL, UTAH BOUNTIFUL HS

2018-19 SEASON HIGHS

PTS	-		
1st H	-		
2nd H	-		
REB	-		
AST	-		
STL	-		
BLK	-		
FGM	-		
FGA	-		
3PM	-		
3PA	-		
FTM	-		
FTA	-		
MIN	-		
CAR	EER HIGH	S	
PTS	25 vs. CMU – 1	12/1/8/15	
1st H	14 vs. San Fran	ncisco — 01/09,	/16
2nd H	19 vs. CMU – 1	12/1/8/15	
REB	7 (3x) last vs. (Creighton – 03/	22/16
AST	5 (3x) last vs. l	daho State –12	2/21/17
STL	3 vs. UAB – 03	/16/16	
BLK	3 vs. Valparais	o — 03/29/16	
FGM	9 vs. CMU – 12	2/1/8/15	
FGA	13 vs. CMU - 1	12/1/8/15	
3PM	7 vs. CMU – 12	2/1/8/15	
3PA	10 (2x) last vs.	San Francisco	- 01/09/16
FTM	4 (3x) last vs. 5	San Diego – 01,	/20/18
FTA	5 vs. Northern	lowa – 12/25/1	5
MIN	37 vs. Creighto	n — 03/22/16	
MIS	CELLANEC	OUS	
		18-19	Career
Double-	Figure Points	-	17 (15-2)

2017-18

2018-19 TOTAL

18

35

312

652

17.3

18.6

31

70

63

154 .455 36

.492

6

24

96

7

2018-19 SEASON - PPG: 0.0 RPG: 0.0 APG: 0.0 BPG: 0.0 SPG: 0.0 FG%: .000 3FG%: .000 FT%: .000 2017-18 • Sophomore Before BYU • Played in 35 games and started 11 • A four-year letterman for coach Mike Maxwell at Bountiful High School · Posted season highs of 11 points (4 times), 5 rebounds, 5 assists, 2 · Finished Bountiful career with totals of 1,704 points, 494 rebounds, blocks and 2 steals (twice) 325 assists, 140 steals and 217 3-point field goals Named the Utah Gatorade Player of the Year • Hit 4 of 5 from the field and 3 of 4 from 3-point range for 11 points Named the 4A MVP and first-team all-state by the Deseret News. at Princeton received All-Tribune (top players in the state regardless of classification) · Made 5 of 8 field goals for 11 points and added 2 assists at Santa honors from the Salt Lake Tribune and named the Standard Examiner Clara All-Area MVP · Scored in double figures five times and had three-plus 3-pointers once

- Led Bountiful to a record of 22-6 overall and 14-0 in Region and the 4A state title
- Averaged 25.4 points, 6.1 rebounds, 4.3 assists and 1.7 steals and hit 82 threes
- · Named to the 4A all-state first team by the Deseret News and the Salt Lake Tribune as a junior
- Led Bountiful to a record of 26-1 overall and 14-0 in Region 6 and the 4A state title
- · Named to the 4A all-state second team by the Deseret News and the Salt Lake Tribune as a sophomore
- · Led Bountiful to a record of 21-4 overall and 10-0 in Region 6 and the 4A state semifinals

Personal

- Parents are Gary and Carleen Seljaas
- · Has two sisters and one brother
- Sister Nancy played at BYU from 2002-05 · Served a mission for The Church of Jesus Christ of Latter-day Saints in Iowa

STL –				20	18-19	GAN	IE-BY	-GAN	F																					
BLK –					onent			ate	GS Mi	n FG	FGA	Pct	250	FGA	Pct	FT	FTA	Pct	Off [ef	TR	Δυσ	PF	FO	A	T0	Blk	Stl F	Pts	Avg
FGM –					evada)6/18	0.5 111		TUA	T UL	51.0	TUA	T GL	TI I		T UL		ei	IN	Avg	TT	TU	A	10	DIK	ou r	15	Avg
FGA –					i Valley)9/18												-			_					_	-	_
3PM –					hwestern	State		13/18		-							-		-	-	-	-							-	_
3PA –					Roberts	State		15/18												-		-	_					_	-	
FTM –					ama A&N	1		7/18		-							-				-	-								
FTA –				- Rice		1	,	21/18		_							-		_	-	-	_	_					_	-	
MIN –				Hou			,	24/18		-							-		-		-									_
CAREER HIGH	IS				linois Stat	0		28/18		-							-					_	_					_	-	
PTS 25 vs. CMU –		;			leber Stat		-)1/18		-			-						-					_				_		
					i State	e)5/18												-			_					_	-	
1st H 14 vs. San Fra 2nd H 19 vs. CMU –				vs. l)8/18		-			-						-					_				_		
	1 1 1 1		/10		land State			12/18									-											_	-	
REB 7 (3x) last vs.					JNLV	,		12/10		-			-						-									_		_
AST 5 (3x) last vs.		te –12/2.	1/1/		an Diego	State		22/18																					-	
STL 3 vs. UAB – 03					lississippi			29/18		-			-						-											
BLK 3 vs. Valparais		9/16			acific	otato)3/19																					-	
FGM 9 vs. CMU – 1					aint Mary	'c)5/19															_							
FGA 13 vs. CMU –		j		Port	-	3		10/19												+									-	
3PM 7 vs. CMU – 1					ta Clara			12/19													-		_							
3PA 10 (2x) last vs					epperdine			17/19																					-	
FTM 4 (3x) last vs.	San Diego	-01/20	/18		an Franci			19/19		-		-																		
FTA 5 vs. Northern	lowa – 12	2/25/15			t Mary's	500		24/19												+										
MIN 37 vs. Creight	on – 03/2	2/16			zaga			31/19															_							
MISCELLANE	DUS				ola Marym	ount)2/19																						
	18-1	9	Career		ortland)7/19															_							
Double-Figure Points			17 (15-2)	Paci	fic		02/0)9/19																						
20-plus Points	-		2 (2-0)	at S	an Diego		02/1	4/19																						
Double-Figure Reb	-		0 (0-0)	at L	oyola Mar	ymount	02/1	16/19																						
Double-Doubles	_		0 (0-0)	San	Francisco)	02/2	21/19																						
3-plus Steals	_		1 (1-0)	at G	onzaga		02/2	23/19																						
· ·				San	Diego		03/0)2/19																						
3-plus Blocks	-		1 (0-1)	Tota	ls																									
3-plus 3-point FG	-		11 (10-1)	-																										
Scoring Leader	-		2 (2-0)	_																										
Rebound Leader	-		1 (1-0)	_																										
Assist Leader	-		2 (2-0)																											
CAREER STAT	ISTIC	S (AL	L GAN	IES)																										
Year GP	GS	Min	Avg	FG	FGA	Pct	3FG	FGA	Pct	FT	FTA	N Po	ct	Off	Def	TI	R	Avg	PF	F	0	A		TO	В	lk	Stl	Pts	;]]	Avg
2015-16 35	1	698	19.9	88	178	.494	68	136	.500	23	33	.69	97	19	81	10	00	2.9	63		1	41		21	1	6	21	267	7	7.6
2017-18 35	11	696	19.9	66	145	.455	23	78	.295	24	29	.82	28	15	49	6	4	1.8	61	1	2	49		27	1	0	13	179) !	5.1
2018-19																														
TOTAL 70	12	1394	19.9	154	323	.477	91	214	.425	47	62	.75	58	34	130) 16	64	2.3	124	1	3	90		48	2	6	34	446	5 (6.4
CAREER STAT	ISTIC	s (CO	NFER	ENCE		ES)			_			_												_	_		_			
Year GP	GS	Min	Avg	FG	FGA	Pct	3FG	FGA	Pct	FT	FTA	Po	rt	Off	Def	TI	R	Avg	PF	F	0	A		TO	В	lk	Stl	Pts		Avg
2015-16 17	0	340	20.0	39	91	.429	30	72	.417	8	12			15	48	_		3.7	30	-	0	29		11			6	116		6.8
2010-10 1/	U	540	20.0	55	1 21	.469	50	14	1.41/	0	1 12	1.00	57	тJ	+0	0.	- L	5.7	_ 50	1	<i>_</i>	23		τī	1 /		U	τ τ (~ _ (0.0

10

22 .727 25

.800 10 19 29

92

67

28

1.6

2.6 58 20

49 21

10

4

11

8

14

.250 8

.375 16 76 4.2

192 5.5

NICK EMERY



ALPINE, UTAH LONE PEAK HS

2018 10 SEASON LICUS

2018	3-19 SEASON HIGHS
PTS	_
1st H	-
2nd H	-
REB	-
AST	-
STL	-
BLK	-
FGM	-
FGA	-
3PM	-
3PA	-
FTM	-
FTA	-
MIN	-
CAR	EER HIGHS
PTS	37 (2x), last vs. Utah Valley – 11/26/16
1st H	20 (2x) last vs. Utah Valley – 11/26/16
2nd H	18 at Colorado — 12/12/15
REB	9 vs. San Diego – 02/20/16
AST	7 vs. MVSU - 11/25/15
STL	5 (2x) last at Saint Mary's – 1/5/17
BLK	2 vs. Valparaiso – 03/29/16
FGM	15 vs. Utah Valley – 11/26/16
FGA	28 vs. Utah Valley – 11/26/16
3PM	10 at San Francisco – 02/11/16
3PA	12 (2x) last vs. Utah Valley – 11/26/16
FTM	7 (2x) last vs. LMU – 03/04/17
FTA	8 at San Diego – 02/18/16
MIN	
MISC	CELLANEOUS

18-19 Career Double-Figure Points 52 (36-16) 20-plus Points 19 (15-4) Double-Figure Reb 0 (0-0) Double-Doubles 0 (0-0) 3-plus Steals 15 (9-6) 3-plus Blocks 0 (0-0) 33 (20-13) 3-plus 3-point FG Scoring Leader 18 (13-5) Rebound Leader 2 (2-0) 0 (6 21

Assist Leader		-		9 (6-3)																					
CAREER	STAT	ISTIC	S (AL	L GAN	/IES)																				
Year	GP	GS	Min	Avg	FG	FGA	Pct	3FG	FGA	Pct	FT	FTA	Pct	Off	Def	TR	Avg	PF	FO	Α	TO	Blk	Stl	Pts	Avg
2015-16	36	32	1132	31.4	203	478	.425	97	253	.383	82	96	.854	18	108	126	3.5	100	6	91	53	4	52	585	16.3
2016-17	34	33	1024	30.1	152	366	.415	75	202	.371	68	82	.829	4	99	103	3.0	100	4	82	69	9	55	447	13.1
2018-19																									
TOTAL	70	65	2156	30.8	355	844	.421	172	455	.378	150	178	.843	22	207	229	3.3	200	10	173	122	13	107	1032	14.7
CAREER	STAT	ISTIC	S (CO	NFER	ENCE	GAM	ES)																		
Year	GP	GS	Min	Avg	FG	FGA	Pct	3FG	FGA	Pct	FT	FTA	Pct	Off	Def	TR	Avg	PF	FO	A	TO	Blk	Stl	Pts	Avg
2015-16	18	18	560	31.1	103	239	.431	49	126	.389	37	46	.804	8	49	57	3.2	49	2	43	22	1	25	292	16.2
2016-17	18	17	522	29.0	66	160	.413	34	94	.362	28	37	.757	2	39	41	2.3	60	3	33	31	4	28	194	10.8
2018-19																									
TOTAL	36	35	1082	30.1	169	399	.424	83	220	.377	65	83	.783	10	88	98	2.7	109	5	76	53	5	53	486	13.5

- · Received the Outstanding Defensive Player and Best Conditioned Perimeter Player Awards at the end of season banquet
- A team captain
- · Became the fourth BYU player to reach 1,000 career points as a sophomore
- Set a BYU record by hitting at least one 3-point field goal in 32-straight games from 2/20/16 to 1/28/17
- Nationally was 93rd in total steals, 108th in steals per game, 136th in 3-point field goal attempts, 144th in 3-point field goals made and 204th in 3-point field goals per game
- In the WCC was 2nd in free-throw percentage, 2nd in steals, 5th in 3-point field goals per game, T-14th in scoring and 15th in assists
- Posted season highs of 37 points (Utah Valley), 8 rebounds (Princeton), 6 assists (Weber State), 5 steals (at Saint Mary's) and 5 3-point field goals (4 times)
- Scored in double figures 20 times and had 20-plus points 8 times · Had 3-plus steals 8 times and 3-plus 3-pointers 13 times
- Led the team in scoring 7 times and assists 4 times

2015-16 • Freshman

Opponent

at Nevada

Utah Vallev Northwestern State

Oral Roberts

Rice

Houston

Alabama A&M

at Illinois State

at Weber State

Portland State

at San Diego State

at Mississippi State

at Saint Mary's

Utah State

vs. Utah

vs. UNLV

at Pacific

Portland

Santa Clara

at Pepperdine

Saint Mary's

at Portland

at San Diego

San Francisco

at Gonzaga

San Diego

Totals

at Loyola Marymount

Pacific

Gonzaga Loyola Marymount

at San Francisco

- Named to the All-West Coast Conference Second Team and the All-WCC Freshman Team
- · Named the WCC Player of the Week (Feb. 15)

Date

11/06/18

11/09/18

11/13/18

11/15/18

11/17/18

11/21/18

11/24/18

11/28/18

12/01/18

12/05/18

12/08/18

12/12/18

12/15/18

12/22/18

12/29/18

01/03/19

01/05/19

01/10/19

01/12/19

01/17/19

01/19/19

01/24/19 01/31/19

02/02/19

02/07/19

02/09/19

02/14/19

02/16/19

02/21/19

02/23/19

03/02/19

· Named to the WCC All-Tournament Team

2018-19 GAME-BY-GAME

The College Sports Madness All-High Major Freshman of the Year

- 2018-19 SEASON PPG: 0.0 RPG: 0.0 APG: 0.0 BPG: 0.0 SPG: 0.0 FG%: .000 3FG%: .000 FT%: .000 Nationally was 23rd in 3-point field goal attempts, 25th in 3-point field goals made, 45th in field goal attempts
 - Tied the BYU single-game record for 3-point field goals with 10 at San Francisco
 - · Finished the 2015-16 season 4th all-time in 3-pointers in a single season at BYU, 3rd in games with 3-plus 3-pointers
 - Set the BYU freshman records for points in a single game, 3-pointers in a single game, games scoring in double figures, 3-point field goals and 3-point field goals per game

Before BYU

- A four-year starter for Quincy Lewis at Lone Peak High School
- · As a senior, helped lead Lone Peak to 26-1 record, the 2012-13 MaxPreps.com National Title and the 5A Utah state title
- Averaged 17.9 points, 3.8 rebounds, 3.7 assists, 2.9 steals as a senior
- · Named a third-team All-American by MaxPreps.com
- Named the 2012-13 Mr. Basketball by the Deseret News, the 5A MVP by the Salt Lake Tribune and the Utah Gatorade Player of the Year
- · As a junior averaged 21.6 points, 3.4 threes, 4.0 rebounds, 2.3 assists and 2.4 steals and led Lone Peak to a 22-3 record, the 5A state title

Personal

GS Min FG FGA Pct 3FG FGA Pct FT FTA Pct 0ff Def TR Avg PF F0 A TO Blk Stl Pts Avg

- · Parents are Derek and Patti Emery
- · Has two brothers, Alex and Jackson, and one sister, Annie
- · Brother Jackson played at BYU (2005-06, 08-11) and is the program's all-time steals leader
- Served a mission for The Church of Jesus Christ of Latter-day Saints in Germany



GONZ

2018-19 SEASO

2010	2-19 2EA3		13
PTS	-		
1st H	-		
2nd H	-		
REB	-		
AST	-		
STL	-		
BLK	-		
FGM	-		
FGA	-		
3PM	-		
3PA	-		
FTM	-		
FTA	-		
MIN	-		
MISC	ELLANEC	DUS	
		18-19	Career
Double-	Figure Points	-	-
20-plus	Points	-	-
Double-	Figure Reb	-	-
Double-	Doubles	-	-

3-plus Steals 3-plus Blocks

3-plus 3-point FG Scoring Leader

Rebound Leader Assist Leader

CAREER STATIS

CAREER STATIS GP G

GP G

Year

2018-19

TOTAL

Year

2018-19 TOTAL

50 • G	UAR	D	• P		n 20 ga	mes as									• /	Also i	receive	d offer	s from	Utah	State,	San	Fran	icisco	and	UC F	River	side
•			a; • P	gainst S repped	Santa Cl at Davi	i-best 9 ara and s High	i had tv School	vo steals and plag	s at Pe yed for	pperd Jay V	ine Velk a	and C	had S	ims														
1 Dec						1 recru in the c			of Utah	by bo	oth ES	SPN.C	com ar	nd														
~		E.	• A	s a sen	ior in 2	014-15	averag	ed 26.8					3.5															
3.1	R					steals v 5 Dese							n all-st	ate														
	B					Tribun																						
						aged 17 ssists a								to a														
			2	1-3 rec	ord and	l a trip t	to the 5	A state	semifi	nals																		
		~				n all-cou angos Al								was														
	17		• A	s a sop	homore	led Da	vis HS	to a 17-	6 reco	rd an	d a be	erth ir	n the s															
.e, uta	٩H			uarterfir ebounds		d averag	ged 14.	8 points	5, 2.4 a	assists	5, 2.0	steal	s and	2.4														
ZAGA			• E	arned th	hird-tea	m all-st				omore																		
N HIG	HS		• P	layed fo	or Lynn	Lloyd fo	or the L	Itah Pro	spects																			
in the	110		Per	sonal																								
			• 0	Vife's na																								
						and An n for Th			sus Ch	rist of	Latte	r-dav	Saint	c														
				i France			e onun		505 011	1151 01	Latte	i-uay	Jann	5														
			- • s	ister Oli	via Wa	de plays	s socce	at BYL	I																			
			20)18-19	9 gan	∕IE-BY	-GAM	E																				
				onent				GS Mir	1 FG	FGA	Pct	3FG	FGA	Pct	FT	FTA	Pct	Off	Def T	R Avg	S PF	FO	A	TO	Blk	Stl	Pts	Avg
				levada 1 Valley			06/18 09/18		_												-					$ \vdash $		
				thwestern	State		13/18																					
				Roberts			15/18																					
				ama A&N	1		17/18																					
			Rice				21/18		_											_	_			<u> </u>				
JS				ston linois Stat	te		24/18 28/18																			$ \vdash $		
18-19		Career		leber Stat			01/18									_												
-		-		1 State)5/18																					
-		-		Utah			08/18		_										_		_					$ \models \downarrow$		
-	_	-		land State UNLV	9		12/18 15/18																	-				
_		-		an Diego	State		22/18																					
_		_		lississippi			29/18																					
-		-		acific			03/19																					
-		-		aint Mary Iand	Ś		05/19 10/19													_	-					\mid		
-		-		ta Clara			12/19														-							
-		-		epperdine)		17/19																					
				an Franci	SCO		19/19																			\square		
				it Mary's zaga			24/19 31/19													_	-			<u> </u>				
				ola Marym	nount		02/19																			$ \square$		
				ortland			07/19																					
			Paci				09/19																					
				an Diego oyola Mar	umount		14/19 16/19		_												-					$ \vdash $		
				Francisco			21/19									_												
				onzaga	_		23/19																					
				Diego		03/0	02/19																					
			Tota	IIS																								
TICS (_																											
GS M	in	Avg	FG	FGA	Pct	3FG	FGA	Pct	FT	FT.	A F	Pct	Off	Def		TR	Avg	PF	FC		4	TO	В	lk	Stl	P	ts	Avg
																										\vdash		
TICE (CON	IEED	ENCE	CAN	IEC)																							
GS M		Avg	FG	FGA	Pct	3FG	FGA	Pct	FT	FT	ΔΓ	Pct	Off	Def		TR	Avg	PF	FC		A	TO	P	lk	Stl	P	te	Avg
		, wg	10	TUA	101	Joru	TUR	101				σι	011	Der		111	7.08				•	10		IIX	ou	-		, 198
										1				1									1			_		_

2018-19 SEASON — PPG: 0.0 RPG: 0.0 APG: 0.0 BPG: 0.0 SPG: 0.0 FG%: .000 3FG%: .000 FT%: .000

TAYLOR MAUGHAN

6-4 • 200 • JR • GUARD
Sec

#13 • TAYLOR MAUGHAN

Before BYU

games

eight 3s

FULLERTON, CALIFORNIA BYU-HAWAII

2018-19 SEASON HIGHS

Ρ	ersonal
•	Parents are Reed and Patricia Maughan
٠	Has four siblings: Jason, Melissa, Stefanie and Jessica

• Played his freshman season at BYU-Hawaii where he appeared in 27

• As a senior averaged 21.5 points, 6.7 rebounds and 2.3 assists while

· Holds his high school record for most 3-pointers in a single game with

As a junior averaged 16.7 points, 5.5 rebounds and 2.4 assists
Named to the All-League first team as a junior and senior
Four-year scholar athlete

· As a freshman at BYU-Hawaii averaged 4.5 points while shooting

39.2% from the field and 34.7% from 3 Prepped at Troy High School for Coach Scott Blake

· Played AAU for Branch West for Bob Gotlieb · Lettered in track and field as a high jumper

leading Troy to 22-7 overall record Named to the All-County team as a senior Ranked in the top-10 in Orange County in scoring

Served a Spanish speaking mission for The Church of Jesus Christ of Latter-day Saints in Columbus, Ohio and Oklahoma City, Oklahoma

PIS	-		
1st H	-		
2nd H	-		
REB	-		
AST	-		
STL	-		
BLK	-		
FGM	-		
FGA	-		
3PM	-		
3PA	-		
FTM	-		
FTA	-		
MIN	-		
MISC	ELLANEC	DUS	
		18-19	Career
Double-F	igure Points	-	-
20-plus	Points	_	_
Double-F	igure Reb	-	-
Double-D	Doubles	_	-
3-plus S	teals	-	-
3-plus B	locks	-	-

3-plus 3-point FG Scoring Leader Rebound Leader Assist Leader

CAREER STATIST GΡ

CAREER STATIST

GP GS

GS

Year

Year

2018-19 TOTAL

2018-19 TOTAL

		-																											
		20	018-1	9 gan	IE-BY	-GAM	Ε																						
		Opp	onent		Da	ate	GS	Min	FG	FGA	Pct	3FG	FGA	Pct	FT	FTA	Pct	Off	Def	TR	Avg	PF	FO	A	T0	Blk	Stl	Pts	Avg
			evada		11/0	06/18																							
		Utal	1 Valley		11/0	9/18																							
		Nort	thwestern	State		3/18																							
		Oral	Roberts		11/1	5/18																							
		Alat	ama A&N	Λ		7/18																							
		Rice	:		11/2	21/18																							
		Hou	ston			24/18																							
S			linois Sta	te		28/18																							
18-19	Career	at V	/eber Stat	te)1/18																							
_	_		1 State			05/18																							
_	_		Utah			8/18																							
_	_		land State	e		2/18																							
_			UNLV	-		5/18																							
			an Diego	State		2/18																							
-	-		lississipp			9/18																							
-	-		acific)3/19																							
-	-		aint Mary	r's		05/19																							
-	-		land			0/19																							
-	-		ta Clara			2/19																							
-	_		epperdine	9		7/19																							
			an Franci			9/19																							
			t Mary's			24/19																							
			zaga			1/19																							
			ola Marym	nount	02/0	02/19																							
		at P	ortland			07/19																							
		Pac				9/19																							
		at S	an Diego		02/1	4/19																							
			oyola Mar	rymount		6/19																							
			Francisco			21/19																							
			onzaga			23/19																							
			Diego			2/19																							
		Tota																											
								_		_																			
	ALL GAN		50.4	D.L	050	50.4		_		ET A			0.11	D (DE		0			TO			0.11	D		
S Mir	n Avg	FG	FGA	Pct	ЗFG	FGA	Pct		FT	FTA	P	ct	Off	Def		R	Avg	PF		0	A		TO	BI	K	Stl	P	IS	Avg
	_															_													_
TICS (C	ONFER	ENCE	GAN	IES)																									
S Mir	n Avg	FG	FGA	Pct	3FG	FGA	Pct	t I	FT	FTA	P	ct	Off	Def	Т	R	Avg	PF	F	0	Α		TO	BI	k	Stl	P	ts	Avg
																							_						
															_									1					

2018-19 SEASON - PPG: 0.0 RPG: 0.0 APG: 0.0 BPG: 0.0 SPG: 0.0 FG%: .000 3FG%: .000 FT%: .000

2nd H

REB

AST

STL BLK FGM FGA

> 3PM 3PA

FTM

FTA MIN

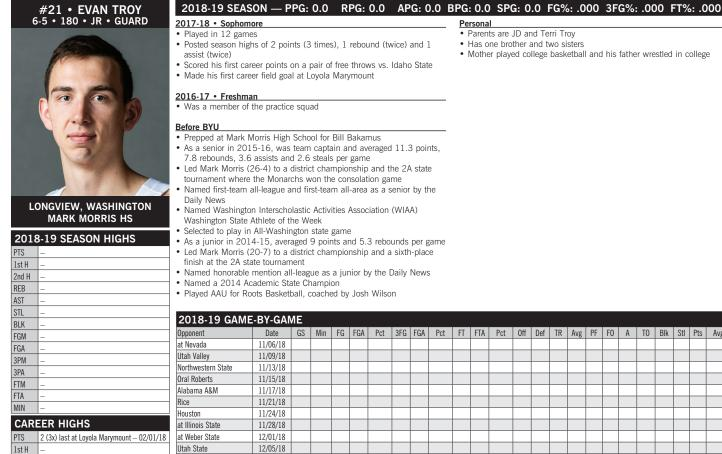
Year

2017-18

MISCELLANEOUS

CAREER STATISTICS (A

Double-Figure Points 20-plus Points Double-Figure Reb Double-Doubles 3-plus Steals 3-plus Blocks 3-plus 3-point FG Scoring Leader Rebound Leader Assist Leader



- Prepped at Mark Morris High School for Bill Bakamus • As a senior in 2015-16, was team captain and averaged 11.3 points,
- · Led Mark Morris (26-4) to a district championship and the 2A state
- tournament where the Monarchs won the consolation game Named first-team all-league and first-team all-area as a senior by the
- Named Washington Interscholastic Activities Association (WIAA) Washington State Athlete of the Week
- Selected to play in All-Washington state game
- As a junior in 2014-15, averaged 9 points and 5.3 rebounds per game
- Led Mark Morris (20-7) to a district championship and a sixth-place
- finish at the 2A state tournament
- · Named honorable mention all-league as a junior by the Daily News
- Named a 2014 Academic State Champion
- · Played AAU for Roots Basketball, coached by Josh Wilson

-					20	010 10		IE-BY-	CVW	F																						
-							9 GAIV				M	50	FOA	Dul	250	504	Dut	ET	ETA	Dui	0((Def	TD		DE	FO		TO	DII	011	DL	
-						ponent		Da		GS	Min	FG	FGA	Pct	316	FGA	Pct	FT	FTA	Pct	Off	Def	TR	Avg	PF	FO	A	TO	Blk	Stl	PTS	Avg
-						Nevada		11/06	· .	_																					_	
-						ih Valley	01.1.	11/09																								
-						rthwestern	State	11/13	· .	_																				_		
-						al Roberts		11/15		_																						
-						bama A&N	1	11/17		_																				_	_	
-					Ric			11/2		_																						
	HIGH	10				uston		11/24		_																				_	_	
_	-	-				llinois Sta		11/28																								
2 (3)	:) last at L	.oyola Ma	rymoun	t — 02/01/18		Neber Stat	e	12/01		_																						
-						ih State		12/05																								
2 (3)) last at L	oyola Ma	rymoun	t – 02/01/18		Utah		12/08																								
1 (2)) last vs. I	Pepperdir	ne – 01,	/11/18		tland Stat	е	12/12																								
1 (2)) last vs. l	Portland -	- 12/28	/17		UNLV		12/15																								
-						San Diego		12/22																								
-						Mississipp	i State	12/29																								
-						Pacific		01/03																								
1 (4)) last at l	ovola Ma	rymoun	t - 02/01/18	at S	Saint Mary	's	01/05																								
-	, lust ut L	ojola ma	- ynnoun	02/01/10	Por	tland		01/10																								
1 (2)) last vs. I	Doppordir	01	/11/10	Sar	nta Clara		01/12	2/19																							
) last vs. 1				at F	Pepperdine	;	01/17	//19																							
					at S	San Franci	SC0	01/19	9/19																							
) last vs. l				Sai	nt Mary's		01/24	I/19																							
) last vs. S		ira – 02	/08/18	Gor	ızaga		01/31	/19																							
CEL	LANEC	DUS			Loy	ola Marym	nount	02/02	2/19																							
		18-1	9	Career	at F	Portland		02/07	//19																							
-Figure	Points	-		0 (0-0)	Pac	cific		02/09	9/19																							
s Points		-		0 (0-0)	at S	San Diego		02/14	I/19																							
-Figure		-		0 (0-0)	at L	Loyola Mar	ymount	02/16	6/19																							
		_		0 (0-0)	Sar	1 Francisco)	02/21	/19																							
-Double	:5	-			at (Gonzaga		02/23	3/19																							
Steals		-		0 (0-0)		1 Diego		03/02	2/19																							
Blocks		-		0 (0-0)	Tota	als																										
3-point		-		0 (0-0)																												
g Leade		-		0 (0-0)	_																											
nd Lead	er	-		0 (0-0)																												
Leader		-		0 (0-0)																												
EER	STAT	ISTI <u>C</u>	S (A	LL GAN	IES)					_		_	_	_		_		_	_	_		_	_	_	_		_	_	_	_		
	GP	GS	Min	Avg	FG	FGA	Pct	3FG	FGA	Pc	t	FT	FTA	P	ct	Off	Def		TR	Avg	PF		FO	A		TO	В	lk	Stl	Pt	s	Avg
7-18	12	0	18	1.5	1	4	.250	0	2	.00	00	4	6	.6	67	0	2	_	2	0.2	0		0	2		0	()	1	6		0.5
3-19																	1															
۱L	12	0	18	1.5	1	4	.250	0	2	.00	0	4	6	6	67	0	2		2	0.2	0		0	2		0	()	1	6		0.5

Personal

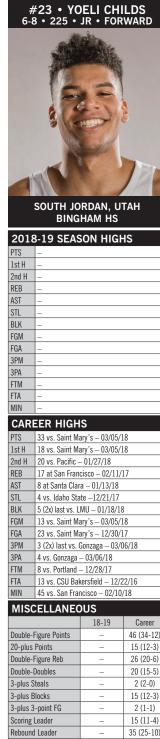
Parents are JD and Terri Troy

· Has one brother and two sisters

· Mother played college basketball and his father wrestled in college

		-			-			-	_			-		-	-	-		-	-		-	-	-	-	
2018-19																									
TOTAL	12	0	18	1.5	1	4	.250	0	2	.000	4	6	.667	0	2	2	0.2	0	0	2	0	0	1	6	0.5
CAREER	STAT	ISTIC	S (CO	NFER	ENCE	GAM	IES)																		
Year	GP	GS	Min	Avg	FG	FGA	Pct	3FG	FGA	Pct	FT	FTA	Pct	Off	Def	TR	Avg	PF	FO	A	TO	Blk	Stl	Pts	Avg
2017-18	7	0	11	1.6	1	2	.500	0	1	.000	2	3	.667	0	1	1	0.1	0	0	1	0	0	1	4	0.6
2018-19																									
TOTAL	7	0	11	1.6	1	2	.500	0	1	.000	2	3	.667	0	1	1	0.1	0	0	1	0	0	1	4	0.6

YOELI CHILDS

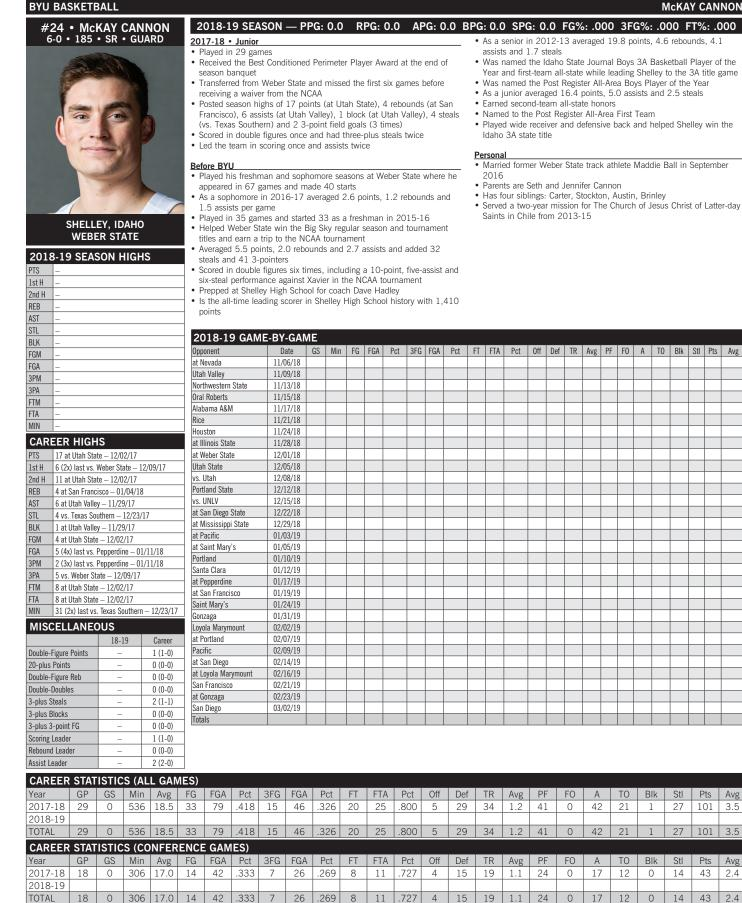


2018-19 SEAS	SON — F	PG:	0.0	R	PG:	0.0	AF	G: C).O E	PG	0.0) SP(G: 0	.0	FG%	5: .0	00	3F	G%:	.00	00 F	•Т%	: .0	00
 Named to the All- Named to the USI Named to the USI Named to the NA Earned a spot on Named the Jan. 1 Received the Male Received the Mos banquet Nationally was 2C game, 59th in fiel 62nd in rebounds In the WCC was s tied for second in shots, seventh in Posted season hig times), 8 assists (State) and 3 3-po Scored in double to Had 15 double-do twice and three-pl 	WCC First BWA All-Di BC All-Dist the WCC A clays Cente 5, 2018, ' e Crowd Ple t Outstandi th in doub d-goal perc econd in rt double-dou field goal p fixed goal p	strict \ li-Toui er Class WCC F easer / ng Pla le-dou eentag and 1 bebounc ubles, ercent sbles, ercent slas (tw times e-plus field g	First 1 rrname ssic A Player Awarc ayer A ubles, e, 61 16th ding, third ding, third ding, third ding, s bloc vice) and F s bloc goals	Team ent Tou of the d at the ward 41st st in in pc secor in secor in secor in secor ks (the mad 2 ks 8 twice	irnam ie We at th in de block block ints p d in oring, ghth ('s), 1 wice) 0-plu times	ek 18 Y e end fensive ed sho ber gar defens third in offe 3 rebu , 4 ste s poin , three	Award of sea e rebo ts pe ne sive re in blo ensive ounds als (I ts 14 e-plus	ason ounds er gam ocked rebo s (4 daho times steal	ne, Ids, unds s s	r r • f • f • f • f • f • f • f • f • f • f	eboui Vatior lefens in the ield g First a eboui Postec Gan F Playec Saker Playec Sats Sissist vame Galt L Sa a j sssist	nds, 9 hally a sive re WCC yoal pe bill-time nds pe d seas rancisk sfield) BYU d for J. senior s and tho d tho ake Tr unior i s and the ake Tr s and the ake Tr s and the the ake Tr s and the the the the the the the the the the	3rd ir mong bound was : rrcenta a amoo rr gan on hig co), 5 ake S in 20 ake S in 20 in 20 SA M ibune n 20 led Bi rip to	n rebo response	ound nmen r gan n def 5th in YU fr locks f 23 sts (L eder a 6 ave m to 5 ave m to 55 ave m to 5 ave	s per was ne, 1 fensiv bloc eshm , bloc point .MU) at Bir erage a rec Dese eraged a rec uarter	gam 3rd 5th i te rel cked hen i ks p s (at cks p s (at 18 cord 18 cord 16 cord 16 cord 16 cord 16 cord 18 cord 1	e, 10 in rec ooun shot n reb er ga San teals m Hig .5 pp of 24 News .4 pc of 20 s	D5th bound ocks ds, 3 s, 5th ounc ime a Fran (3 ti -2 o and bints, -4 o	in too inds piper g rd in in or ds and find in ciscoo mes) chool , 10.7 verall first- 10.7 verall	al block r gar rebo loublid sec eld g l), 17 and 7 rebo and team ' rebo and	ocks me, 3 undir e-dou ond i oal p i rebo 4 blo 12-0 all-s ound 9-1	Brd ir ng, 5 ubles n ercer ounds ocks s and tate l s and in di	n htage s (at (CSU d 2.4 distric by the strict
2016-17 • Freshm • Named to the All- • Received Bronze I • Received the Most	an WCC Fresh Honors on t Improved	man T the W Player	Team CC Co	ommi	ssion	er's Ho	onor l	Roll		<u>Pe</u> • ∖ • ſ	ribur r <u>sona</u> Vife 1 Nothe	ne in 2 <u>I</u> Megan er is Ka	2015 plays ara Cl	s volle		-				News		ine s		аке
2018-19 GAM	E-BY-GA	ME																						
Opponent	Date	GS	Min	FG	FGA	Pct	3FG	FGA	Pct	FT	FTA	Pct	Off	Def	TR	Avg	PF	FO	Α	TO	Blk	Stl	Pts	Avg
																							_	
at Weber State	, . , .																							
Utah State	12/05/18																							
vs. Utah	12/08/18																							
Portland State	12/12/18																							
vs. UNLV	12/15/18																							
	2017-18 • Sophom • Named to the All- Named to the USI • Named to the USI • Named to the Bar • Named the Jan. 1 • Received the Male • Nationally was 2C game, 59th in fiel 62nd in rebounds • In the WCC was site tied for second in shots, seventh in in • Posted season hig times), 8 assists (State) and 3 3-po • Scored in double - twice and three-pi • Led the team in scc 2016-17 • Freshm • Named to the All- • Received Bronze I • Received Bronze I • Received the Most 2018-19 GAMI 0pponent at Nevada Utah Valley Northwestern State Oral Roberts Alabama A&M Rice Houston at Illinois State utah State vs. Utah	2017-18 • Sophomore • Named to the All-WCC First • Named to the USBWA All-Di • Named to the NABC All-Dist • Earned a spot on the WCC A • Named to the Barclays Center • Named the Jan. 15, 2018, V • Received the Most Outstandi banquet • Nationally was 20th in doub game, 59th in field-goal percer 62nd in rebounds per game • In the WCC was second in retide for second in double-dou shots, seventh in field goal percer 62nd in rebounds per game • Posted season highs of 33 p • Times), 8 assists (at Santa Cl State) and 3 3-point field goal • Had 15 double-doubles, three twice and three-plus 3-point • Led the team in scoring 14 tim 2016-17 • Freshman • Named to the All-WCC Fresh • Received Bronze Honors on 1 • Received Bronze Honors on 1 <	2017-18 · Sophomore Named to the All-WCC First Team Named to the USBWA All-District 1 Named to the NABC All-District 9 Earned a spot on the WCC All-Tou Named to the Barclays Center Clast Named to the Barclays Center Clast Named the Jan. 15, 2018, WCC 1 Received the Male Crowd Pleaser. Received the Most Outstanding Pleaser. Nationally was 20th in double-dou game, 59th in field-goal percentag 62nd in rebounds per game and 1 In the WCC was second in reboun times), 8 assists (at Santa Clara), state) and 3 3-point field goals (tw Scored in double-doubles, three-plus twice and three-plus 3-point field g Led the team in scoring 14 times, re 2016-17 - Freshman Named to the All-WCC Freshman in Received Bronze Honors on the W Received The Most Improved Player 2018-19 GAME-BY-GAME Opponent Date at Nevada 11/06/18 Utah Valley 11/09/18 Northwestern State 11/13/18 Oral Roberts 11/12/18 Alabama A&M 11/12/18 Rice 11/20/18	2017-18 • Sophomore • Named to the All-WCC First Team • Named to the USBWA All-District VIII T • Named to the NABC All-District 9 First * • Earned a spot on the WCC All-Tournam • Named to the Barclays Center Classic A • Named the Jan. 15, 2018, WCC Player • Received the Male Crowd Pleaser Award • Received the Most Outstanding Player A banquet • Nationally was 20th in double-doubles, game, 59th in field-goal percentage, 61 • Card in rebounds per game and 116th • In the WCC was second in rebounding, tied for second in double-doubles, third shots, seventh in field goal percentage a • Posted season highs of 33 points (Saint times), 8 assists (at Santa Clara), 5 bloc State) and 3 3-point field goals (twice) • Scored in double-doubles, three-plus bloc twice and three-plus 3-point field goals • Led the team in scoring 14 times, reboun 2016-17 - Freshman • Named to the All-WCC Freshman Team • Received Bronze Honors on the WCC C. • Received Bronze Honors on the WCC C C. • Received Bronze Honors on the WCC C.	2017-18 · Sophomore • Named to the All-WCC First Team • Named to the USBWA All-District VIII Team • Named to the NABC All-District 9 First Team • Named to the Barclays Center Classic All-Tournament To • Named the Barclays Center Classic All-Tournament Ti • Named the Jan. 15, 2018, WCC Player of th • Received the Male Crowd Pleaser Award at th • Received the Most Outstanding Player Award banquet • Nationally was 20th in double-doubles, 41st game, 59th in field-goal percentage, 61st in 62nd in rebounds per game and 116th in potential for second in double-doubles, third in scottie for second in double figures 33 times and had 2 • Posted season highs of 33 points (Saint Mary times), 8 assists (at Santa Clara), 5 blocks (the State) and 3 3-point field goals twice) • Scored in double-figures 33 times and had 2 • Had 15 double-doubles, three-plus blocks 8 twice and three-plus 3-point field goals twice • Led the team in scoring 14 times, rebounds 23 2016-17 • Freshman • Named to the All-WCC Freshman Team • Received Bronze Honors on the WCC Commi • Received Bronze Honors on the WCC Commi • Received Bronze Honors on the WCC Commi • Received Bronze Honors on the WCC Commi	2017-18 • Sophomore • Named to the All-WCC First Team • Named to the USBWA All-District VIII Team • Named to the NABC All-District VIII Team • Named to the NABC All-District 9 First Team • Earned a spot on the WCC All-Tournament Team • Named to the Barclays Center Classic All-Tournam • Named the Jan. 15, 2018, WCC Player of the We • Received the Most Outstanding Player Award at the 20 • Received the Most Outstanding Player Award at the 20 • Received the Most Outstanding Player Award at the 20 • Nationally was 20th in double-doubles, 41st in de game, 59th in field-goal percentage, 61st in block 62nd in rebounds per game and 116th in points provide for second in double-doubles, third in scoring, shots, seventh in field goal percentage and eighth • Posted season highs of 33 points (Saint Mary's), 1 times), 8 assists (at Santa Clara), 5 blocks (twice), State) and 3 3-point field goals (twice) • Scored in double-doubles, three-plus blocks 8 times twice and three-plus 3-point field goals twice • Led the team in scoring 14 times, rebounds 23 times • Named to the All-WCC Freshman Team • Received Bronze Honors on the WCC Commission • Received Bronze Honors on the WCC Commission	2017-18 • Sophomore • Named to the All-WCC First Team • Named to the USBWA All-District VIII Team • Named to the USBWA All-District 9 First Team • Ramed a spot on the WCC All-Tournament Team • Named to the Barclays Center Classic All-Tournament Team • Named the Jan. 15, 2018, WCC Player of the Week • Received the Male Crowd Pleaser Award at the 2018 Y. • Received the Male Crowd Pleaser Award at the end banquet • Nationally was 20th in double-doubles, 41st in blocked sho 62nd in rebounds per game and 116th in points per game, 59th in field-goal percentage, 61st in blocked sho 62nd in rebounds per game and 116th in points per game and 16th in scoring, third shots, seventh in field goal percentage and eighth in offe • Posted season highs of 33 points (Saint Mary's), 13 rebutimes), 8 assists (at Santa Clara), 5 blocks (twice), 4 ste State) and 3 3-point field goals (twice) • Scored in double-figures 33 times and had 20-plus point • Had 15 double-doubles, three-plus blocks 8 times, three twice and three-plus 3-point field goals twice • Led the team in scoring 14 times, rebounds 23 times, assi 2016-17 • Freshman • Named to the All-WCC Freshman Team • Received Bronze Honors on the WCC Commissioner's Hi • Received Bronze Honors on the WCC Commissioner's Hi • Received Bronze Honors on the WCC Commissioner's Hi • Received Bronze Honors on the WCC Commission	2017-18 • Sophomere • Named to the All-WCC First Team • Named to the USBWA All-District VIII Team • Named to the NABC All-District VIII Team • Named to the NABC All-District 9 First Team • Earned a spot on the WCC All-Tournament Team • Named the Jan. 15, 2018, WCC Player of the Week • Received the Male Crowd Pleaser Award at the 2018 Y Award • Received the Most Outstanding Player Award at the end of se banquet • Nationally was 20th in double-doubles, 41st in defensive reb game, 59th in field-goal percentage, 61st in blocked shots pe 62nd in rebounds per game and 116th in points per game • In the WCC was second in rebounding, second in defensive rebid for second in double-doubles, third in scoring, third in blocks, seventh in field goal percentage and eighth in offensive • Posted season highs of 33 points (Saint Mary's), 13 rebounds times), 8 assists (at Santa Clara), 5 blocks (twice), 4 steals (1 State) and 3 3-point field goals (twice) • Scored in double-foubles, three-plus blocks 8 times, three-plus twice and three-plus 3-point field goals twice • Led the team in scoring 14 times, rebounds 23 times, assists set 2016-17 • Freshman • Named to the All-WCC Freshman Team • Received Bronz et Honors on the WCC Commissioner's Honor 1 • Received Bronz et Honors on the WCC Commissioner's Honor 1 • Received Bronz then 11/13/18 1 Oral Roberts	2017-18 • Sophomore • Named to the All-WCC First Team • Named to the USBWA All-District VIII Team • Named to the NABC All-District 9 First Team • Earned a spot on the WCC All-Tournament Team • Named to the Barclays Center Classic All-Tournament Team • Named the Jan. 15, 2018, WCC Player of the Week • Received the Male Crowd Pleaser Award at the end of season banquet • Nationally was 20th in double-doubles, 41st in defensive rebounds game, 59th in field-goal percentage, 61st in blocked shots per game 62nd in rebounds per game and 116th in points per game • In the WCC was second in rebounding, second in defensive rebourd tied for second in double-doubles, third in scoring, third in blocked shots, seventh in field goal percentage and eighth in offensive rebourd times), 8 assists (at Santa Clara), 5 blocks (twice), 4 steals (Idaho State) and 3 3-point field goals (twice) • Scored in double figures 33 times and had 20-plus points 14 time • Had 15 double-doubles, three-plus blocks 8 times, three-plus steal twice and three-plus 3-point field goals twice • Led the team in scoring 14 times, rebounds 23 times, assists seven ti 2016-17 • Freshman • Named to the All-WCC Freshman Team • Received Bronze Honors on the WCC Commissioner's Honor Roll • Received Bronze Honors on the WCC Commissioner's Honor Roll • Received Bronze Honors on the WCC Commissioner's Honor Roll • Received Bronze Honors o	2017-18 - Sophomore • Named to the All-WCC First Team • Named to the USBWA All-District VIII Team • Named to the NABC All-District 9 First Team • Earned a spot on the WCC All-Tournament Team • Named to the Barclays Center Classic All-Tournament Team • Named the Jan. 15, 2018, WCC Player of the Week • Received the Male Crowd Pleaser Award at the 2018 Y Awards • Received the Most Outstanding Player Award at the end of season banquet • Nationally was 20th in double-doubles, 41st in defensive rebounds per game, 59th in field-goal percentage, 61st in blocked shots per game, 62nd in rebounds per game and 116th in points per game • In the WCC was second in rebounding, second in defensive rebounds, tied for second in double-doubles, third in scoring, third in blocked shots, seventh in field goal percentage and eighth in offensive rebounds (4 times), 8 assists (at Santa Clara), 5 blocks (twice) • Scored in double figures 33 times and had 20-plus points 14 times • Had 15 double-doubles, three-plus blocks 8 times, three-plus steals twice and three-plus 3-point field goals twice • Led the team in scoring 14 times, rebounds 23 times, assists seven times 2016-17 - Freshman • Named to the All-WCC Freshman Team • Received Bronze Honors on the WCC Commissioner's Honor Roll • Received Bronze Honors on the WCC Commissioner's Honor Roll • Received the Most Improved Player Award at the end of season b	2017-18 · Sophomore • Named to the All-WCC First Team • Named to the USBWA All-District VIII Team • N • Named to the NACA CAll-District VIII Team • N • Named to the NACA CAll-District VIII Team • N • Reading to the WACA CAll-District VIII Team • N • Named to the Barclays Center Classic All-Tournament Team • N • Named to the Mack Call-District VIII Team • N • Named to the Mack Call-District VIII Team • N • Named to the Barclays Center Classic All-Tournament Team • N • Named to the Mack Call-District VIII Team • N • Named to the Mack Call-District VIII Team • N • Named to the Barclays Center Classic All-Tournament Team • N • Nationally was 20th in double-doubles, 41st in defensive rebounds per game, 62nd in double-doubles, 41st in blocked shots per game, 62nd in double figures 33 times (Sait Mary's), 13 rebounds (A primes), 8 assists (at Santa Clara), 5 blocks (twice), 4 steals (Idaho • Posted season highs of 33 points (Sait Mary's), 13 rebounds (A primes), 8 assists (at Santa Clara), 5 blocks (twice), 4 steals (Idaho • N • Scored in double figures 33 times and had 20-plus points 14 times • A • Had 15 double-doubles, three-plus blocks 8 times, three-plus steals • N • Vice and three-plus 3-point field goals twice •	2017-18 · Sophomore • Nation • Named to the All-WCC First Team • Nation • Named to the USBWA All-District VIII Team • Nation • Named to the NABC All-District VIII Team • Nation • Named to the NABC All-District VIII Team • Nation • Named to the MaCA All-District VIII Team • Nation • Named to the MaCA All-District VIII Team • Nation • Named to the MacK All-District VIII Team • Nation • Named to the MacK All-District VIII Team • Nation • Named to the MacK All-District VIII Team • Nation • Named to the Barclays Center Classic All-Tournament Team • In the • Nationally was 20th in double-doubles, 41st in defensive rebounds, per game, 59th in field-goal percentage and eighth in offensive rebounds, tied for second in double-doubles, third in scoring, third in blocked shots, seventh in field goal percentage and eighth in offensive rebounds • Name • Note asson highs of 33 point (Saint Mary's), 13 rebounds (4 • Name • Name • Scored in double figures 33 times and had 20-plus points 14 times • Name • Name • Named to the All-WCC Freshman Team • Wife I • Name • Received Bronze Honors on the WCC Commissioner's Honor Roll • Mare • Name • Received Bronze Honors on the WC	2017-18 • Sophomore • Named to the All-WCC First Team • Nationally we rebounds, 9 • Named to the All-WCC All-Tournament Team • Nationally a defensive re • Named to the Barclays Center Classic All-Tournament Team • Nationally a defensive re • Named to the Barclays Center Classic All-Tournament Team • Nationally we defensive re • Named to the All-WCC All-Tournament Team • Nationally we defensive rebounds per game, 62rd in rebounds per game and 116th in points per game • Posted season banquet • Nationally was 20th in double-doubles, third in scoring, third in blocked shots per game, 62rd in rebounds per game and 116th in points per game • Posted season san francis • Posted season highs of 33 points (Saint Mary's), 13 rebounds (4 times), 8 assists (at Santa Clara), 5 blocks (twice), 4 steals (Idaho State) and 3 3-point field goals twice • Named the Male Crows per game and 120-plus points 14 times • Led the team in scoring 14 times, rebounds paramet the and in scoring 14 times, rebounds 23 times, assists seven times • Named the Most Improved Player Award at the end of season banquet • Named to the All-WCC Freshman Team • Named the Most Improved Player Award at the end of season banquet • Named the sa iunior i assist and play and the tribune in 22 • Colle-17 - Freshman • Named the Most Improved Player Award at the end of season banquet • Named the Most Improved Player Award at the end of season banquet • Named to the All-WCC Freshman Team	2017-18 - Sophomere • Nationally was 5: • Named to the All-WCC First Team • Nationally was 5: • Named to the USBWA All-District VIII Team • Nationally was 5: • Named to the SABC All-District Y First Team • Nationally was 5: • Named to the Barclays Center Classic All-Tournament Team • Nationally was 5: • Named the Barclays Center Classic All-Tournament Team • In the WCC was: • Nationally was 20th in Bidube-doubles, 41st in defensive rebounds per game, 62nd in rebounding Player Award at the end of season banquet • Nationally was 20th in double-doubles, 41st in defensive rebounds, 93rd ii me ann fractisco), 5 • Nationally was 20th in Bidube-doubles, 41st in defensive rebounds, 93rd ii me ann scoring 14 times, fairet furging, find in blocked shots per game, 62nd in rebounding, second in double-doubles, three plus blocks 8 times, three-plus steals (tdaho State) and 3 -point field goals twice) • As a senior in 20 assists and 16aB iplay and the 5A M Satt Lake Tribune • Named to the All-WCC Freshman Team • Named to the MI-WCC Freshman Team • Named to the All-WCC Freshman Team • Named to the All-WCC Freshman Team • Named to the All-WCC Freshman Team • Named to the All-WCC Freshman Team • Received Bronze Honors on the WCC Commissioner's Honor Roll • Named S first-te Tribune in 2015 2016-17 - Freshman • Wife Megan plays • Wife Megan plays • Named to the All-WCC Freshma	2017-18 - Sophomore • Named to the All-WCC First Team • Nationally was 53rd in rebounds, 93rd in rebounds per centage, All-Tournament Team • Nationally was 53rd in rebounds, 93rd in rebounds, 11 field goal precentage, 11 in blocked shots per game, 52th in field-goal percentage, 61 st in blocked shots per game, 51 in in field goal percentage, 61 st in blocked shots, seventh in field goal percentage, 61 st in blocked shots, seventh in field goal percentage and eighth in offensive rebounds, 44 times), 8 assists (at Santa Clara), 5 blocks (twice), 4 steals (Idaho State) and 3 -3point field goals twice • Played for Jake Schroe • As a senior in 2015-11 assists and led Bingha play and the 5A state 2016-17 - Freshman • Named to the All-WCC Freshman Team • Named to the All-WCC Freshman Team • Named to the All-WCC Freshman Team • Wife Megan plays voll • Received Bronze Honors on the WCC Commissioner's Honor Roll • Wife Megan plays voll • Received the Most Improved Player Award at the end of season banguet • Wife Megan plays voll • Named to the All-WCC Freshman Team • Wife Megan plays voll • Received Bronze Honors on the WCC Commissioner's Honor Roll • Wife Megan plays v	2017-18 - Sophomore • Named to the All-WCC First Team • Nationally was 53rd in defer rebounds, 93rd in rebounds in rebounds per game • Named to the USBWA All-District VIII Team • Nationally was 53rd in defer rebounds, 93rd in rebounds per game • Named to the Barclays Center Classic All-Tournament Team • Nationally was 20th in chuble-doubles, 41st in defensive rebounds per game, 59th in field-goal percentage, 61st in blocked shots per game • In the WCC was 2nd in dependence of the Week • Nationally was 20th in double-doubles, 41st in blocked shots per game, 59th in field-goal percentage, 61st in blocked shots per game • In the WCC was 2nd in gales reliable, 50 stasts (18 makersfield) • Noted season highs of 33 point (Saint Mary's), 13 rebounds (4 times), a sasista (Lara), 51 blocks (twice) • Posted season highs of 33 point (Saint Mary's), 13 rebounds (4 times), three-plus 3-point field goals (twice) • Cored in double-foubles, three-plus 3-boints (Saint Mary's), 13 rebounds (4 times), three-plus 3-point field goals (twice) • Named to the All-WCC Freshman Team • Named to the All-WCC Freshman Team • Named to the All-WCC Freshman Team • Named to the All-WCC Freshman Team • Wife Magan plays volleybal • Named to the All-WCC Freshman Team • Wife Magan plays volleybal • Named to the All-WCC Freshman Team • Wife Magan plays volleybal • Named to the All-WCC Freshman Team • Wife Magan plays volleybal • Named to the All-WCC Freshman Te	2017-18 - Sophemore • Named to the Al-WCC First Team • Nationally was 53rd in defensive rebounds, 93rd in rebounds per amere to the USBWA Al-District VIII Team • Named to the NABC All-District 9 First Team • Nationally was 53rd in defensive rebounds per game, 1 • Named to the Barclays Center Classic All-Tournament Team • Nationally was 20th in double-doubles, 41st in defensive rebounds per game, 59th in field-goal percentage, 61st in blocked shots per game, 59th in field-goal percentage, 61st in blocked shots per game, 59th in field-goal percentage, 61st in blocked shots per game, 1 • In the WCC was 2 and in defensive rebounds per game, 10 and 10	2017-18 - Sophemore • Named to the All-WCC First Team • Named to the USBWA All-District VIII Team • Nationally was 53rd in defensive rebounds per game, 15th in 510cked • Named to the NBC All-District 9 First Team • Nationally among freshmen was 3rd defensive rebounds per game, 15th in blocked • Named to the Barclays Center Classic All-Tournament Team • Named to the Male Crowd Pleaser Award at the 2018 Y Awards • Received the Most Outstanding Player Award at the end of season banguet • Nationally was 20th in double-doubles, 41st in defensive rebounds per game, 59th in field-goal percentage, 61st in blocked shots per game, 62nd in rebounding, second in duble-doubles, 11td in scoring, 1st rebounds, scored in duble-doubles, 1st in defensive rebounds, 12 As a senior in 2015-16 averaged 18 assists and Pad 20-plus points 14 times, 8 assists (at Santa Clara), 5 blocks (twice). • Scored in double figures 33 times and had 20-plus points 14 times. • Named there-plus 3 blocks (twice). • Scored in double figures 33 times and had 20-plus points 14 times. • As a juinor in 2016 • Received the Most Improved Player Award at the end of season banguet • Named to the All-WCC Freshman Team • Named to the All-WCC Freshman Team • Named there-plus 3-point field goals twice • Coted the Most Improved Player Award at the end of season banguet • Nationally and the 5A subte 12/05/18 • Named to the All-WCC Freshman Team • Mamed 5A first-team all-state by the Tribune in 2015 • Otter	2017-13 - Sophomore • Nationally was 53rd in defensive rebounds, Payafin in blocked shots, seventh in Barclays Center Classic All-Tournament Team • Nationally was 20 in in blocked shots, where the Male Crow Pleaser Award at the 2018 Y Awards • Nationally was 20 in in blocked shots, per game, 59th in field-goal percentage, 61st in blocked shots, per game, 59th in field-goal percentage, 61st in blocked shots, per game, 62nd in rebounds per game and 116h in points per game, 62nd in rebounds per game and 16h in blocked shots, seventh in field goal percentage, 61st in blocked shots, seventh in field goal percentage and eighth in offensive rebounds, there brounds in 3 apoint field goal percentage and eighth in offensive rebounds, state) and 3 apoint field goals (twice) • Pasted season highs of 23 points (43 times), 8 assists (4 Sarta Clara), 5 blocks (twice), 4 steals (Idaho State) and 3 apoint field goals twice • Named to the All-WCC Freshman • Named to the All-WCC Freshman Team • Named to the All-WCC Freshman Team • Received the Most Improved Player Award at the end of season banguet • Named to the All-WCC Freshman Team • Received the Most Improved Player Award at the end of season banguet • Named to the All-WCC Freshman Team • Received the Most Improved Playe	2017-18 · Sophomore • Nationally was 53rd in defensive rebounds per game, 105th • Named to the USBWA All-District YIII Team • Nationally among freshmen was 3rd in rebourds, 9rd game, 105th • Named to the USBWA All-District P First Team • Named to the Barclays Center Classic All-Tournament Team • Named to the Male Crowd Pleaser Award at the 2018 Y Awards • Nationally was 20th in double-doubles, 41st in defensive rebounds, 9rd game, 105th, in blocks • Received the Male Crowd Pleaser Award at the end of season banquet • Nationally was 20th in double-doubles, 41st in defensive rebounds, 2rd in rebourd game, 105th, in blocks, blocks, per game, 2rd in rebourds, 2rd in rebourds per game, 105th in blocks, blocks, per game, 2rd in defensive rebounds, 2rd in rebourds per game, 105th in Polocks, 104x, 104x, 2rd	2017-18 · Sophomore • Nationally was 53rd in defensive rebounds per game • Named to the USBWA All-District 9 First Team • Nationally among freshmen was 3rd in rebounds per game, 105th in tol bucks por game, 105th in tol use spot on the WCC All-Tournament Team • Named to the Barclays Center Classic All-Tournament Team • Named to the Male Crowd Pleaser Award at the eol 9 Favorabandy was 20th in double-doubles, 41st in defensive rebounds per game, 105th in blocked shots, 5th in or binding per centage, 61st in blocked hots per game, 62and in rebounding per centage, 61st in blocked hots per game, 62and in rebounds per game and 116th in points per game • In the WCC was second in deuble-doubles, third in scoring, third in blocked shots, seventh in field goal percentage, 61st in offect shore rebounds for game and 3 spoint field goal second in densive rebounds for game and 3 spoint field goals (twice). • Posted season highs of 3 spoints field function for the week transition in 2015-16 averaged 18.5 points, 10.7 assists and led Bingham to a record of 24-2 overall pay and the 5A state title • Named to the All-WCC Freshman • Named to the All-WCC Freshman Team • Received Bronze Honors on the WCC commissioner's Honor Roll • Received Bronze Honors on the WCC commissioner's Honor Roll • Received Bronze Honors on the WCC Commissioner's Honor Roll • Received Bronze Honors on the WCC Commissioner's Honor Roll • Received Bronze Honors on the WCC Commissioner's Honor Roll • Matter 11/107/18 • Matter 11/107/18 <td> 2017-18 - Sophomore Named to the All-WCC first Team Named to the USBWA All-District YIII Team Named to the Barcel app to the Wcek Received the Mast Ocustanding Player Award at the 2018 Y Awards Received the Most Outstanding Player Award at the end of season hanquet Nationally was 20th in double-doubles, 41st in defensive rebounds per game, 52nd in rebounding ser game and 116th in points per game, 62nd in rebounding ser game and 116th in points per game, 61st in blocked shols per game, 61st</td> <td> 2017-18 - Sophemore Named to the All-WCC First Team Named to the USBWA All-District YIII Team Named to the NASC All-District 9 First Team Named to the Barclays Center Classic All-Tournament Team Named to the Barclays Center Classic All-Tournament Team Named to the Most Outstanding Player Award at the end of season hanquet Nationally was 20th in double-doubles, 41st in defensive rebounds per game, 51st in blocked shots per game and 116th in points per game, 62rd in rebounding sergame, 61st in blocked shots per game, 61st in blocked</td> <td> Named to the AII-WCC First Team Named to the USBWA AII-District III Team Named to the USBWA AII-District III Team Named to the USBWA AII-District III Team Named to the Barclays Center Classic AII-Tournament Team Named to the Male Crowd Pleaser Award at the end of season banquet Received the Male Crowd Pleaser Award at the end of season banquet Nationally was 20th in double-doubles, 41st in defensive rebounds per game, BUC fischmen in rebounds and second in rebounds per game and Field goal percentage, 61st in blocks ber game, 62nd in rebounds, per game, social to the second in defensive rebounds per game, BUC fischmen and Field goal percentage, 61st in blocks bots per game, BUC fischmen and Field goal percentage, 61st in blocks bots per game, BUC fischmen and Field goal percentage, 61st in blocks bots per game, BUC fischmen and Field goal percentage, 61st in blocks bots per game, BUC fischmen and Field goal percentage, 61st in blocks bots per game, BUC fischmen and Field goal percentage, 61st in blocks bots per game, BUC fischmen and Field goal percentage, 61st in blocks bots per game, BUC fischmen and Field goal percentage, 61st in blocks bots per game, 62nd in rebounds, per game, Stati in defensive rebounds, per game, BUC fischmen and Field goal percentage, 61st in blocks bots per game, 62nd in rebounds, per game, 51st in double-doubles, third in scoring 1, third in blocks ber game, 62nd in rebounds, per game, 51st in double doubles, 10 percentage and eighth in offensive rebounds, Per game, 10 bits, 10 7 rebounds and assist and 3 3 points (61 goal twice) Scored in double foruse Horson the WCC Commissioner's Honor Roll Named to the AI-WCC Freshman Team Named to the AI-WCC Freshman Team Named to the AI-WCC Freshman Team Received the Most Improved Player Award at the end of season banquet Postend 10 for 18 Min F6 F6A Pet 36 F6A Pet FF</td>	 2017-18 - Sophomore Named to the All-WCC first Team Named to the USBWA All-District YIII Team Named to the Barcel app to the Wcek Received the Mast Ocustanding Player Award at the 2018 Y Awards Received the Most Outstanding Player Award at the end of season hanquet Nationally was 20th in double-doubles, 41st in defensive rebounds per game, 52nd in rebounding ser game and 116th in points per game, 62nd in rebounding ser game and 116th in points per game, 61st in blocked shols per game, 61st	 2017-18 - Sophemore Named to the All-WCC First Team Named to the USBWA All-District YIII Team Named to the NASC All-District 9 First Team Named to the Barclays Center Classic All-Tournament Team Named to the Barclays Center Classic All-Tournament Team Named to the Most Outstanding Player Award at the end of season hanquet Nationally was 20th in double-doubles, 41st in defensive rebounds per game, 51st in blocked shots per game and 116th in points per game, 62rd in rebounding sergame, 61st in blocked shots per game, 61st in blocked	 Named to the AII-WCC First Team Named to the USBWA AII-District III Team Named to the USBWA AII-District III Team Named to the USBWA AII-District III Team Named to the Barclays Center Classic AII-Tournament Team Named to the Male Crowd Pleaser Award at the end of season banquet Received the Male Crowd Pleaser Award at the end of season banquet Nationally was 20th in double-doubles, 41st in defensive rebounds per game, BUC fischmen in rebounds and second in rebounds per game and Field goal percentage, 61st in blocks ber game, 62nd in rebounds, per game, social to the second in defensive rebounds per game, BUC fischmen and Field goal percentage, 61st in blocks bots per game, BUC fischmen and Field goal percentage, 61st in blocks bots per game, BUC fischmen and Field goal percentage, 61st in blocks bots per game, BUC fischmen and Field goal percentage, 61st in blocks bots per game, BUC fischmen and Field goal percentage, 61st in blocks bots per game, BUC fischmen and Field goal percentage, 61st in blocks bots per game, BUC fischmen and Field goal percentage, 61st in blocks bots per game, BUC fischmen and Field goal percentage, 61st in blocks bots per game, 62nd in rebounds, per game, Stati in defensive rebounds, per game, BUC fischmen and Field goal percentage, 61st in blocks bots per game, 62nd in rebounds, per game, 51st in double-doubles, third in scoring 1, third in blocks ber game, 62nd in rebounds, per game, 51st in double doubles, 10 percentage and eighth in offensive rebounds, Per game, 10 bits, 10 7 rebounds and assist and 3 3 points (61 goal twice) Scored in double foruse Horson the WCC Commissioner's Honor Roll Named to the AI-WCC Freshman Team Named to the AI-WCC Freshman Team Named to the AI-WCC Freshman Team Received the Most Improved Player Award at the end of season banquet Postend 10 for 18 Min F6 F6A Pet 36 F6A Pet FF

3PM	_					n valley			J9/18										_						
3PA	_					thwestern	State		13/18																
FTM					Ora	l Roberts			15/18																
FTA					Ala	bama A&N	1		17/18																
MIN	_				Rice	е		11/2	21/18																
	-				Hou	iston		11/2	24/18																
CARE	ER HI	GHS			at I	llinois Sta	te	11/2	28/18																
PTS	33 vs. Sair	t Mary's –	03/05/1	8	at V	Veber Stat	e	12/0	01/18																
1st H	18 vs. Sair	t Mary's –	03/05/1	8	Uta	h State		12/0	05/18																
2nd H	20 vs. Pac	fic – 01/27	//18		VS.	Utah		12/0	08/18																
REB	17 at San I	rancisco –	02/11/1	7	Por	tland Stat	е	12/1	12/18																
	8 at Santa			-	VS.	UNLV		12/1	15/18																
	4 vs. Idaho				at S	San Diego	State	12/2	22/18																
	5 (2x) last v				at N	Aississipp	i State	12/2	29/18																
	13 vs. Sair		, , ,		at F	Pacific		01/0	03/19																
	23 vs. Sair				at S	Saint Mary	's	01/0)5/19																
	3 (2x) last				Por	tland		01/1	10/19																
	4 vs. Gonza			0/10	San	ita Clara		01/1	12/19																
		<u> </u>			at F	Pepperdine	;	01/1	17/19																
	8 vs. Portla			0.01.0	at S	San Franci	SCO	01/1	19/19																
	13 vs. CSU		· /	1.	Sair	nt Mary's		01/2	24/19																
	45 vs. San		- 02/10/	18	Gon	izaga		01/3	31/19																
MISC	ELLAN	EOUS			Loy	ola Marym	nount	02/0)2/19																
		18	-19	Career		Portland		02/0)7/19																
Double-F	igure Points		_	46 (34-12) Pac	ific		02/0	09/19																
20-plus I	-		_	15 (12-3)		San Diego		02/1	14/19																
	igure Reb		_	26 (20-6)	- L. L. L.	.oyola Mar	ymount	02/1	16/19																
Double-D	<u> </u>		_	20 (15-5)		Francisco)	02/2	21/19																
3-plus St				2 (2-0)	at 0	Gonzaga		02/2	23/19																
3-plus B			_	15 (12-3)	San	ı Diego		03/0	02/19																
			-		Tota	als																			
3-plus 3-	·		-	2 (1-1)	_																				
Scoring L			-	15 (11-4)	_																				
Rebound			-	35 (25-10	<u>/</u>																				
Assist Le	ader		-	8 (6-2)																					
CARE	ER ST	ATISTI	CS (A	LL GAN	MES)																				
Year	GF	_	Mir		FG	FGA	Pct	3FG	FGA	Pct	FT	FTA	Pct	Off	Def	TR	Avg	PF	FO	A	TO	Blk	Stl	Pts	Avg
2016-			854		122	222	.550	0	2	.000	62	106	.585	62	210	272	8.2	80	3	41	57	46	19	306	
2010-			119		246		.541	15	48	.313	117	182	.643	70	231	301	8.6	79	3	77	76	63	30	624	
2017-	10 30	54	1113	1 34.0	240	400	.341	10	40	.313	11/	102	.043	10	231	301	0.0	/9	3	//	10	03		024	0.11

2016-17	33	26	854	25.9	122	222	.550	0	2	.000	62	106	.585	62	210	272	8.2	80	3	41	57	46	19	306	9.3
2017-18	35	34	1191	34.0	246	455	.541	15	48	.313	117	182	.643	70	231	301	8.6	79	3	77	76	63	30	624	17.8
2018-19																									
TOTAL	68	60	2045	30.1	368	677	.544	15	50	.300	179	288	.622	132	441	573	8.4	159	6	118	133	109	49	930	13.7
CAREER	STAT	ISTIC	S (CO	NFER	ENCE	GAN	IES)																		
Year	GP	GS	Min	Avg	FG	FGA	Pct	3FG	FGA	Pct	FT	FTA	Pct	Off	Def	TR	Avg	PF	FO	A	TO	Blk	Stl	Pts	Avg
2016-17	17	16	452	26.6	68	130	.523	0	2	.000	34	57	.596	37	103	140	8.2	47	3	20	26	23	10	170	10.0
2017-18	18	17	613	34.1	126	224	.563	5	21	.238	65	97	.670	33	126	159	8.8	45	2	50	41	29	11	322	17.9
2018-19																									
TOTAL	35	33	1065	30.4	194	354	.548	5	23	217	99	154	.643	70	229	299	8.5	92	5	70	67	52	21	492	14.1

McKAY CANNON



Pts Avg

Pts Avg

43

35

35

2.4

43 2.4

PTS

1st H

2nd H

REB AST STL

GAVIN BAXTER

· Mother Angela Baxter ran track for BYU and was an All-

· Father Kurt Baxter played basketball for BYU

Sister Lauren Baxter ran track at BYU

American sprinter



Named 4A third-team all-state by the Deseret News in 2014 • Named a four star recruit by ESPN, Scout and Rivals

- Also recruited by Arizona State, California, Oregon, Oregon State, UCLA
- Played for the Utah Prospects AAU team coached by Tim Davis

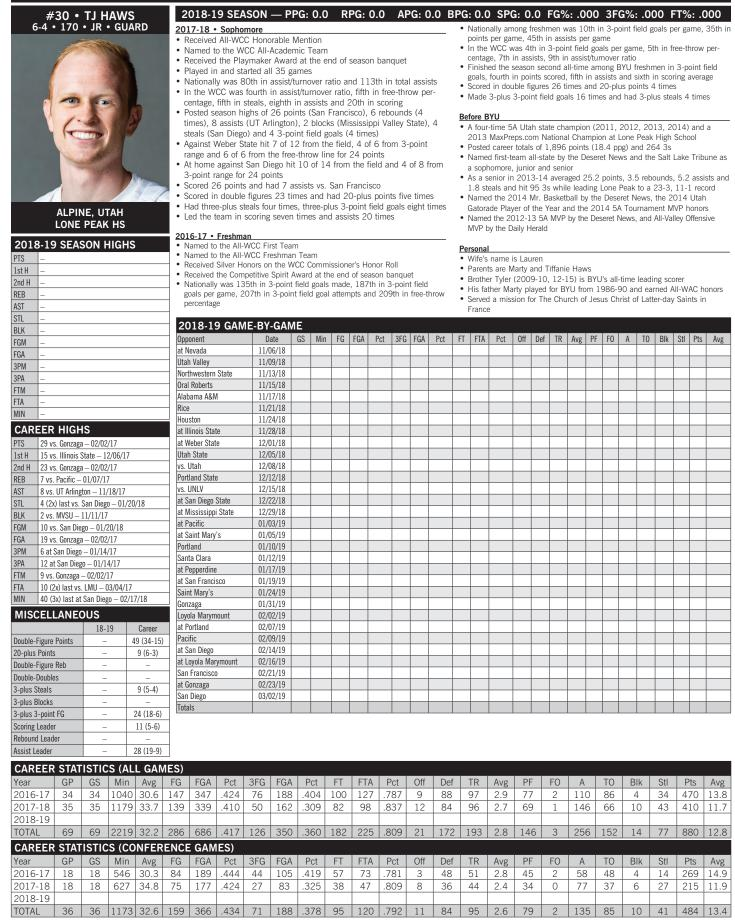
Personal

- · Parents are Kurt and Angela Baxter
- Has four siblings
- · Served a mission for The Church of Jesus Christ of Latter-day Saints in Washington, D.C.

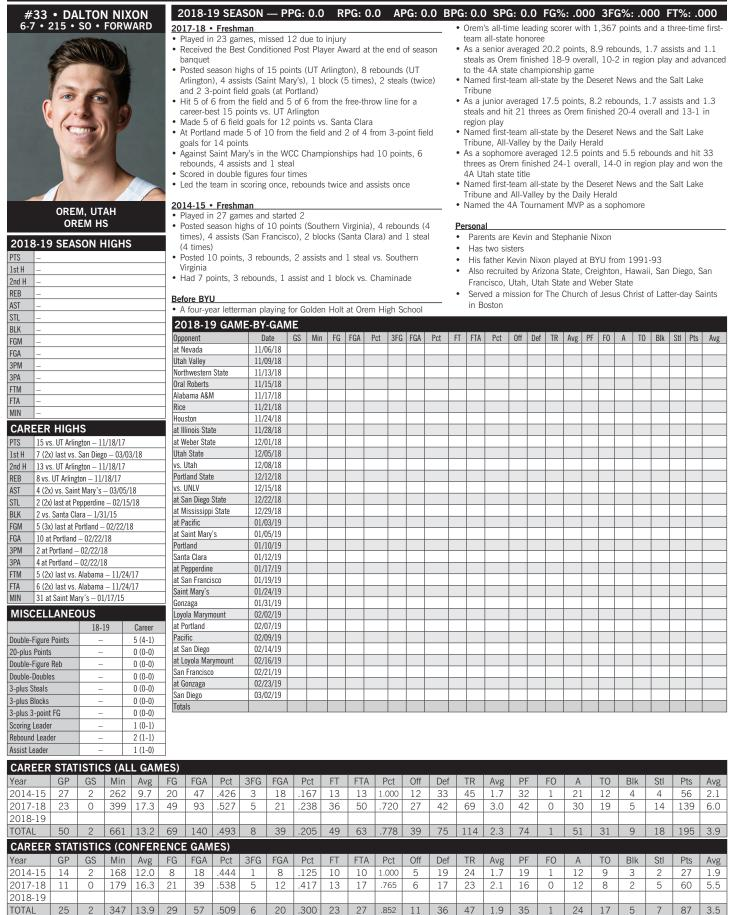
2018-19 GAME-BY-GAME

BLK –				20	18-19	9 GAN	IE-BY-	GAN	IE																						
FGM –					onent		Da		GS	Min	FG	FGA	Pct	3FG	FGA	Pct	FT	FTA	Pct	Off	Def	TR	Avg	PF	FO	Α	TO	Blk	Stl	Pts	Avg
FGA –					evada		11/0																								
3PM -					ı Valley		11/0																								
3PA –					hwestern	State	11/1																								
FTM -					Roberts		11/1																								
FTA -					ama A&N		11/1																								
MIN -				Rice			11/2																								
				Hous			11/2																								
MISCELLANE					inois Stat		11/2																								
	18-19		Career		leber Stat	e	12/0																								
Double-Figure Points	-		-		ı State		12/0																								
20-plus Points	-		-	vs. l			12/0																								
Double-Figure Reb	-		-		land State)	12/1																								
Double-Doubles	-		-	vs. L			12/1																								
3-plus Steals	-		-		an Diego S		12/2																								
3-plus Blocks	-		-		lississippi	State	12/2																								
3-plus 3-point FG	-		_	at Pa			01/0																								
Scoring Leader	-		-		aint Mary	S	01/0																								
Rebound Leader	-		_	Portl			01/1																								
Assist Leader	-		_		a Clara		01/1																								
ASSIST ECOUCI					epperdine		01/1																								
					an Francis	SCO	01/1								_														_		
					t Mary's		01/2																								
				Gonz			01/3																						_	_	_
				<u> </u>	la Marym	ount																									
					ortland		02/0																						_	_	
				Pacif			02/0																						_		_
					an Diego										_														_		
					oyola Mar Francisco		02/1																						_		
				-	onzaga)	02/2								_												_		_	_	_
					Diego		02/2								_		_					_					_				_
				Total			03/0	2/19							_						_						_		_	_	_
					15																										
CAREER STAT	ISTICS	(AL	L GAM	ES)																											
Year GP	GS	Min	Avg	FG	FGA	Pct	3FG	FGA	Po	ct	FT	FT/	A P	ct	Off	Det	f 7	ΓR	Avg	PF		FO	A		TO	B	k	Stl	Pts	S I	Avg
2018-19																															
TOTAL																															
-		100	NEEDE		CAM	EC)	1											- 1		1											
CAREER STAT							250	50.1			CT.				011			ED.	0	DE		50			TO	E.		011	E:		
Year GP	GS	Min	Avg	FG	FGA	Pct	3FG	FGA	Po	CT	FT	FT/	A P	ct	Off	Det		ΓR	Avg	PF		FO	A		TO	B	K	Stl	Pts	S I	Avg
2018-19																													<u> </u>		
TOTAL																															

TJ HAWS



DALTON NIXON





MERIDIAN, IDAHO **ROCKY MOUNTAIN HS**

2018-19 SEASON HIGHS

PTS	-		
1st H	-		
2nd H	-		
REB	-		
AST	-		
STL	-		
BLK	-		
FGM	-		
FGA	-		
3PM	-		
3PA	-		
FTM	-		
FTA	-		
MIN	-		
MISC	ELLANEC	OUS	
		18-19	Career
Double-	Figure Points	-	-
20-plus	Points	-	-

	10-19	Galeel
Double-Figure Points	-	-
20-plus Points	-	-
Double-Figure Reb	-	-
Double-Doubles	-	-
3-plus Steals	-	-
3-plus Blocks	-	-
3-plus 3-point FG	-	-
Scoring Leader	-	-
Rebound Leader	-	-
Assist Leader	-	-
100101 200001		

	KOLDT LEL
	2018-19 SEASON — PPG: 0.0 RPG: 0.0 APG: 0.0 BPG: 0.0 SPG: 0.0 FG%: .000 3FG%: .000 FT%: .000
RD	Before BYU
	Played for Dane Roy at Rocky Mountain High School
	As a senior led Rocky Mountain High School to a record of 26-1 and
	the school's first state title
	Averaged 16.6 points, 9.3 rebounds and 2.6 blocks per game
	Named the 2017 Idaho Gatorade Player of the Year
	Named the 5A Player of the Year by the Idaho Statesman
	As a junior led Rocky Mountain High School to a record of 19-7 and
	the consolation title in the 5A state tournament
	Averaged 14.8 points, 8.9 rebounds and 1.0 block as a junior
	A Named to the EA All Idehe Coord Team by the Idehe Ostermen

- Averaged 14.6 points, 6.3 rebounds and 1.0 block as a julior
 Named to the 5A All-Idaho Second Team by the Idaho Statesman
 As a sophomore led Rocky Mountain to a 21-6 record, a district title and the consolation title in the 5A state tournament
 Averaged 13.7 points and 7.0 rebounds as a sophomore
 As a freshman helped Rocky Mountain to an 18-8 record and a trip to semifinals of 5A state tournament

- Competed in the 2016 NBPA Top 100 High School Camp at University of Virginia
- Named a four star recruit by ESPN.com
- Named the No. 1 recruit in the state of Idaho for the class of 2017
- · Played AAU for Hoop Dreams Idaho and Team Fast
- Also recruited by Iowa, Oregon State, Washington State, Purdue, Utah State, Boise State, Richmond, Portland, Kent State, Depaul, UC Davis

Personal

• Parents are Brian and Jill Lee

Has one older sister

2018-19 GAME-BY-GAME

BLK –			20	18-19	9 GAN	IE-BY-	GAM	<u>E</u>																						
FGM -			Oppo			Da		GS	Min	FG	FGA	Pct	3FG	FGA	Pct	FT	FTA	Pct	0ff	Def	TR	Avg	PF	FO	Α	TO	Blk	Stl	Pts	Avg
FGA –				evada		11/0																								
3PM -				ı Valley		11/0																								
3PA –				hwestern	State	11/1																								
FTM -				Roberts		11/1																								
FTA -				ama A&N	1	11/1																								
MIN -			Rice			11/2																								
			Hous			11/2																								
MISCELLANEO	pus			inois Stat		11/2																								
	18-19	Career		leber Stat	e	12/0																								
Double-Figure Points	-	-		ı State		12/0																								
20-plus Points	-	-	vs. U			12/0																								
Double-Figure Reb	-	-		land State	;	12/1																								
Double-Doubles	-	-	vs. U	-		12/1																								
3-plus Steals	-	-		an Diego S		12/2																								
3-plus Blocks	_	-		lississippi	State	12/2																								
3-plus 3-point FG	_	_	at Pa			01/0																								
Scoring Leader	-	_		aint Mary'	s	01/0																								
Rebound Leader	_	_	Portl			01/1																								
Assist Leader	_	_		a Clara		01/1																								
ASSIST LEGUEL	-	-		epperdine		01/1																								
				an Francis	SCO	01/1																								
				t Mary's		01/2																								
			Gonz			01/3	-																					_		
			<u> </u>	la Marym	ount	02/0																								
				ortland		02/0		_	_															_				\rightarrow	_	
			Pacif	-		02/0																								
				an Diego		02/1																						_		
				oyola Mar		02/1																						_		
				Francisco)	02/2																						_		
				onzaga		02/2																								
				Diego		03/0	2/19	_	_															_				_	_	
			Total	ls																										
CAREER STAT	ISTICS (ALL GAN	IES)																											
Year GP	GS Mi		FG	FGA	Pct	3FG	FGA	Pc	t	FT	FT/	A P	ct	Off	Def	F T	R	Avg	PF		FO	A		TO	BI	k	Stl	Pt	s	Avg
2018-19						0.0	1 0.7 1		-					0													01.		-	
TOTAL																														
-																														
CAREER STAT																														
Year GP	GS Mi	n Avg	FG	FGA	Pct	3FG	FGA	Pc	t	FT	FT/	A P	ct	Off	Def	f T	R	Avg	PF		FO	A		TO	BI	k	Stl	Pts	s	Avg
2018-19																														
TOTAL																														

LUKE WORTHINGTON

6-10 • 235 • SR • FORWARD
20
MEDIJON WISCONSIN

QUON, WISCONSIN HOMESTEAD HS

2018	3-19 SEAS	SON HIGH	IS
PTS	_		
1st H	-		
2nd H	-		
REB	-		
AST	-		
STL	-		
BLK	-		
FGM	-		
FGA	-		
3PM	-		
3PA	-		
FTM	-		
FTA	-		
MIN	-		
CAR	EER HIGH	S	
PTS	16 at Gonzaga	- 02/03/18	
1st H	8 vs. SVU – 11	/19/14	
2nd H	9 (2x) last at G	onzaga – 02/03	3/18
REB	6 (2x) last vs. l	UMass — 11/25	/17
AST	3 at Santa Clar	ra — 01/13/18	
STL	2 (3x) last vs. 3	San Diego – 01,	/20/18
BLK	3 at Pacific – C)1/06/18	
FGM		onzaga – 02/03	3/18
FGA	9 at Portland –	02/22/18	
3PM	-		
3PA	-		
FTM	5 at San Franci		
FTA	8 at San Franci	isco – 01/04/18	8
MIN	32 at Gonzaga	- 02/03/18	
MISC	ELLANEC	DUS	
		18-19	Career
Double-	Figure Points	-	3 (2-1)
20-plus		-	0 (0-0)
Double-	Figure Reb	-	0 (0-0)
Double-	Doubles	-	0 (0-0)
3-plus S	Steals	-	0 (0-0)
3-plus E	Blocks	-	1 (0-1)
3-plus 3	I-point FG	-	0 (0-0)
Scoring	Leader	-	0 (0-0)

2018-19 SEASON - PPG: 0.0 RPG: 0.0 APG: 0.0 BPG: 0.0 SPG: 0.0 FG%: .000 3FG%: .000 FT%: .000 2017-18 • Junior Hit 2 of 3 from the field and 3 of 4 from the free throw line to score 7 points against Santa Clara on Feb. 6 · A team captain Earned WCC All-Academic Honorable Mention . Grabbed 4 rebounds, including 3 on the offensive end, and scored a . Received the Competitive Spirit Award at the end of season banquet point against Saint Mary's on Feb. 15 • Played in 35 games and started 29 . Posted season highs of 16 points (at Gonzaga), 6 rebounds (vs. Before BYU UMass), 3 assists (at Santa Clara), 3 blocks (at Pacific) and 2 steals Played for Kevin McKenna at Homestead High School (twice) · Ranked the No. 7 prospect in the class of 2013 in the state of · Hit 6 of 8 from the field for a career-best 16 points at Gonzaga Wisconsin and No. 43 among power forwards nationally by ESPN.com

- Had 11 points on 5 of 6 shooting vs. Niagara
- At Pacific had 9 points, 4 rebounds and 3 blocks
- · Scored in double figures twice and had three-plus blocks once

2014-15 · Sophomore Played in 33 games and started 21

- · Posted season highs of 12 points (Southern Virginia), 6 rebounds (Utah State), 1 assist (6 times), 2 steals (Southern Virginia) and 1 block (twice)
- Had 7 points, 4 rebounds and 1 steal vs. Arkansas-Little Rock
- Scored a career-best 12 points on 6 of 7 shooting from the field to go with 4 boards and 2 steals vs. Southern Virginia
- Totaled 4 points and 6 boards at Utah State

2013-14 • Freshman

· Received Silver Honors on the WCC Commissioner's Honor Roll · Posted season highs of 7 points (Santa Clara), 4 rebounds (at Saint Mary's), 2 field goals made (twice), 3 free throws made (Santa Clara).

2018-19 GAME-BY-GAME

- One of seven Wisconsin players nominated for the McDonald's All-America Game
- As a senior was a team captain and averaged 13.6 points and 10.0 rebounds per game
- Led Homestead to a record of 13-7 overall and 8-4 in league play Named Wisconsin Basketball Coaches Association Division I All-State
- Honorable Mention Named first-team All-North Shore Conference
- · Played football at Homestead, was a team captain and helped lead team to the 2012 Wisconsin state title

Personal

- Parents are John and Kris Worthington
- Has one brother and two sisters
- Also recruited by Butler, Princeton, Penn, Davidson, Yale, DePaul, ٠ Lehigh, Bucknell, Utah State and Saint Louis
- Served a mission for The Church of Jesus Christ of Latter-day Saints in Chile

			Орр	onent		Da	ate (GS Mir	n FG	FGA	Pct 3F	G FGA	Pct	FT	FTA	Pct	Off	Def	TR	Avg	PF	FO	Α	TO	Blk	Stl	Pts	Avg
				levada		11/0	06/18																					
			Uta	h Valley		11/0	9/18																					
			Nor	thwestern	State	11/1	3/18																					
				l Roberts			5/18																					
			Alat	bama A&N	1		7/18																					
			Rice	9		11/2	21/18																					
			Hou	iston		11/2	24/18																					
IS			at II	llinois Stat	te	11/2	28/18																					
ı — 02/03/	'18		at V	Veber Stat	e	12/0	01/18																					
1/19/14			Uta	h State		12/0	05/18																					
Gonzaga –	02/03/18	8	VS.	Utah		12/0	08/18																					
UMass -			Port	tland State	Э	12/1	2/18																					
ra – 01/1			VS.	vs. UNLV		12/1	5/18																					
San Diego		/18	at S	San Diego	State	12/2	2/18																					
01/06/18		/	at N	Aississippi	State	12/2	29/18																					
Gonzaga –	02/03/1	8	at P	Pacific		01/0	03/19																					
- 02/22/1		0	at S	Saint Mary	's	01/0	05/19																					
52/22/1	•		Port	tland		01/1	.0/19																					
			San	ta Clara			2/19																					
cisco – 01	/0///10		at P	Pepperdine		01/1	7/19																					
			at S	San Franci	SCO	01/1	9/19																					
cisco — 01 a — 02/03/			Sair	nt Mary's		01/2	24/19																					
	18		Gon	zaga		01/3	31/19																					
ous			Loy	ola Marym	iount	02/0	02/19																					
18-1	9	Career	at P	ortland		02/0	07/19																					
-		3 (2-1)	Pac	ific		02/0	9/19																					
-		0 (0-0)	at S	San Diego		02/1	.4/19																					
-		0 (0-0)		oyola Mar.			.6/19																					
-		0 (0-0)	San	Francisco)	02/2	21/19																					
-		0 (0-0)	at G	Gonzaga			23/19																					
-		1 (0-1)	San	Diego		03/0	02/19																					
-		0 (0-0)	Tota	als																								
		0 (0-0)	-																									
-		0 (0-0)	-																									
			-																									
-		0 (0-0)																										
ISTIC	S (AL	L GAN	/IES)																									
GS	Min	Avg	FG	FGA	Pct	3FG	FGA	Pct	FT	FTA	Pct	Off	Def	TI	R	Avg	PF		FO	A		TO	BI	k	Stl	Pt	s	Avg
3	251	8.1	12	26	.462	0	0	.000	8	20	.400	13	16	2	_	0.9	56	_	2	4	_	14	2	_	4	32		1.0
21	407	12.3	21	46	.457	0	0	.000	18	27	.667	23	32	5	_	1.7	93	_	4	6	_	14	2		10	60	-	1.8
29	516	14.7	57	119	.479	0	0	.000	35	59	.593	36	62	9	-	2.8	78	_	1	16	_	20	7		13	14	_	4.3
25	510	17.7	57	115	. 47 5	0		.000	- 55	- 55		1 30	02			2.0	/0	<u></u>	1	10	-	20			10	1-1	-	4.5
52	1174	11.0	90	191	.471	0	0	.000	61	106	.575	72	110) 18	22	1.8	22	7	7	26		48	1	1	27	24	1	2.4
53						0	0	.000	01	100	1.575	12		110	02	1.0	22	/	/	20		40			27	24	1	2.4
ISTIC	<u>s (co</u>	NFER	ENCE	E GAM	ES)																							
GS	Min	Avg	FG	FGA	Pct	3FG	FGA	Pct	FT	FTA	Pct	Off	Def	TI	R	Avg	PF	:	FO	A		TO	BI	k	Stl	Pt	s	Avg
2	147	9.2	5	10	.500	0	0	.000	7	12	.583	11	8	19	9	1.2	33	;	2	2		7	2	2	4	17	7	1.1
9	185	10.9	4	10	.400	0	0	.000	6	8	.750	5	13	1	8	1.1	50)	3	3		3	1		3	14	1	0.8
12	276	15.3	32	62	.516	0	0	.000	18	28	.643	13	26	3	_	2.2	41	_	0	9		12	5	-	4	82	-	4.6
						-	-				1.2.70				-		1				+						+	
23	608	11.9	41	82	.500	0	0	.000	31	48	.646	29	47	7	6	1.5	124	4	5	14		22	8	3	11	11	3	2.2
25	000	11.5	41	1 02		0	0	.000	51	1 40	1.040	29	4/	/		1.0	1 1 2 4		5	14		22			11	1 1 1		L.L

Rebound Leader Assist Leader

Year

Year

2013-14

2014-15

2017-18

2018-19 TOTAL

2013-14

2014-15

2017-18

2018-19

CAREER STATIST GΡ

> 31 3

35 29

99 5

GΡ GS

16 2

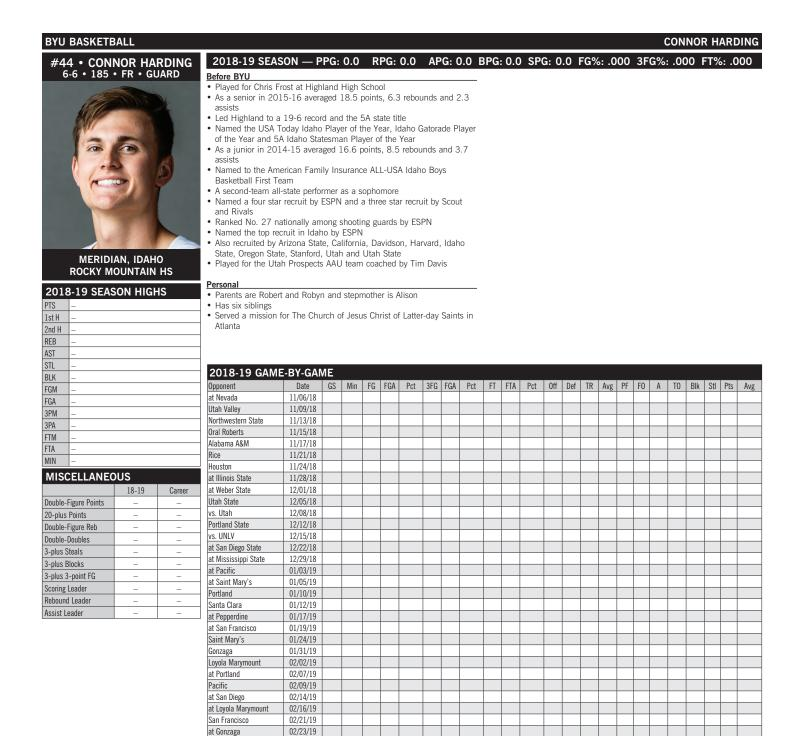
17

18

51

CAREER STATIST

2 33



San Diego							03/0	02/19																	
Totals																									
CAREER	CAREER STATISTICS (ALL GAMES)																								
Year	GP	GS	Min	Avg	FG	FGA	Pct	3FG	FGA	Pct	FT	FTA	Pct	Off	Def	TR	Avg	PF	FO	Α	TO	Blk	Stl	Pts	Avg
2018-19																									
TOTAL																									
CAREER	CAREER STATISTICS (CONFERENCE GAMES)																								
Year	GP	GS	Min	Avg	FG	FGA	Pct	3FG	FGA	Pct	FT	FTA	Pct	Off	Def	TR	Avg	PF	FO	Α	TO	Blk	Stl	Pts	Avg
2018-19																									
TOTAL																									

THE STAT CREW SYSTEM BYU Combined Team Statistics (as of Oct 23, 2018) All games

Overall record: 24-11 Conf: 11-7 Home: 13-3 Away: 7-6 Neutral: 4-2

		Total 3-Point F-Throw					Rebou	inds														
##	Player	gp-gs	min	avg	fg-fga	fg%	3fg-fga	3fg%	ft-fta	ft%	off	def	tot	avg	pf	dq	а	to	blk	stl	pts	avg
03	BRYANT, Elijah	35-34	1215	34.7	202-409	.494	85-205	.415	147-173	.850	16	206	222	6.3	83	3	81	80	19	44	636	18.2
23	CHILDS, Yoeli	35-34	1191	34.0	246-455	.541	15-48	.313	117-182	.643	70	231	301	8.6	79	3	77	76	63	30	624	17.8
30	HAWS, TJ	35-35	1179	33.7	139-339	.410	50-162	.309	82-98	.837	12	84	96	2.7	69	1	146	66	10	43	410	11.7
33	NIXON, Dalton	23-0	399	17.3	49-93	.527	5-21	.238	36-50	.720	27	42	69	3.0	42	0	30	19	5	14	139	6.0
00	HARDNETT, Jahshire	35-32	945	27.0	75-164	.457	15-46	.326	46-57	.807	11	85	96	2.7	91	2	71	59	3	25	211	6.0
02	SELJAAS, Zac	35-11	696	19.9	66-145	.455	23-78	.295	24-29	.828	15	49	64	1.8	61	2	49	27	10	13	179	5.1
41	WORTHINGTON, Luke	35-29	516	14.7	57-119	.479	0-0	.000	35-59	.593	36	62	98	2.8	78	1	16	20	7	13	149	4.3
24	CANNON, McKay	29-0	536	18.5	33-79	.418	15-46	.326	20-25	.800	5	29	34	1.2	41	0	42	21	1	27	101	3.5
15	DASTRUP, Payton	32-0	252	7.9	39-75	.520	13-30	.433	16-24	.667	10	48	58	1.8	31	0	14	20	14	10	107	3.3
01	BERGERSEN, Rylan	24-0	88	3.7	10-19	.526	4-10	.400	7-8	.875	0	9	9	0.4	12	0	4	3	1	2	31	1.3
13	BROWN, Kajon	9-0	39	4.3	2-4	.500	0-1	.000	3-5	.600	1	0	1	0.1	8	0	1	4	0	2	7	0.8
21	TROY, Evan	12-0	18	1.5	1-4	.250	0-2	.000	4-6	.667	0	2	2	0.2	0	0	2	0	0	1	6	0.5
31	SHAW, Braiden	1-0	1	1.0	0-0	.000	0-0	.000	0-0	.000	0	0	0	0.0	1	0	0	0	0	0	0	0.0
	Team										39	56	95					8				
	Total	35	7075		919-1905	.482	225-649	.347	537-716	.750	242	903	1145	32.7	596	12	533	403	133	224	2600	74.3
	Opponents	35	7075		878-1955	.449	251-746	.336	365-556	.656	267	834	1101	31.5	639	18	454	444	101	212	2372	67.8

TEAM STATISTICS		OPP	Date	Opponent	Score	Att.
SCORING	2600 2	2372	11/11/17	MISS. VALLEY STATE	v 91-61	14019
Points per game		67.8	11/15/17	at Princeton	v 65-56	1842
Scoring margin	+6.5	-	11/18/17	UT ARLINGTON	L 75-89	13636
	1905 878- ⁻		11/21/17	NIAGARA	v 95-88	10791
Field goal pct	.482	.449	11/24/17	vs Alabama	L 59-71	1240
		-746	11/25/17	vs UMass	v 68-66	3469
3-point FG pct	.347	.336	11/29/17	at Utah Valley	v 85-58	7574
3-pt FG made per game	6.4	7.2	12/02/17	at Utah State	v 75-66	10206
		5-556	12/06/17	ILLINOIS STATE	v 80-68	12250
Free throw pct		.656	12/09/17	vs WSU	v 74-68	7729
F-Throws made per game		10.4	12/16/17	UTAH	v 77-65	16272
		1101	12/21/17	IDAHO STATE	v 85-71	14660
Rebounds per game		31.5	12/23/17	TEXAS SOUTHERN	v 73-52	14583
Rebounding margin	+1.3	- *	12/28/17	PORTLAND	v 69-45	16592
ASSISTS	533	454 *	12/30/17	SAINT MARY'S	Lot 64-74	16212
Assists per game		13.0 *	01/04/18	at San Francisco	v 69-59	1837
TURNOVERS	403	444 *	01/06/18	at Pacific	L 66-67	2897
Turnovers per game		12.7 *	01/11/18	PEPPERDINE	v 83-63	13223
Turnover margin	+1.2	- *	01/13/18	at Santa Clara	v 84-50	3369
Assist/turnover ratio	1.3	1.0 *	01/18/18	LOYOLA MARYMOUNT	v 82-67	12109
STEALS	224	212 *	01/20/18	SAN DIEGO	v 74-58	13449
Steals per game	6.4	6.1 *	01/25/18	at Saint Mary's (CA)	L 62-75	3500
BLOCKS	133	101 *	01/27/18	PACIFIC	v 80-65	16456
Blocks per game	3.8	2.9 *	02/01/18	at Loyola Marymount	L 69-76	1180
		2836 *	02/03/18	at Gonzaga	L 60-68	
Home games-Avg/Game 16-1		3610 *	02/08/18	SANTA CLARA	v 80-58	11638
Neutral site-Avg/Game	- 6-8	5984 *	02/10/18	SAN FRANCISCO	Vot 75-73	12815
		×	02/15/18	at Pepperdine	Vot 75-70	1504
		tals*	02/17/18	at San Diego	L 62-75	2179
		600 ×	02/22/18	at Portland	v 72-60	3003
Opponents 1100 1193	54 25 23	372 *	02/24/18	GONZAGA	L 65-79	18987
			03/03/18	vs San Diego	v 85-79	7142
			03/05/18	vs Saint Marys	v 85-72	8296
			03/06/18	vs Gonzaga	L 54-74	8030
			03/14/18	at STANFORD	L 83-86	1839

* = Conference game

THE STAT CREW SYSTEM BYU Combined Team Statistics (as of Oct 23, 2018) Conference games

pts avg 332 18.4 322 17.9 215 11.9 108 6.0 60 5.5 82 4.6 76 4.2 43 2.4 37 2.2
332 18.4 322 17.9 215 11.9 108 6.0 60 5.5 82 4.6 76 4.2 43 2.4
332 18.4 322 17.9 215 11.9 108 6.0 60 5.5 82 4.6 76 4.2 43 2.4
332 18.4 322 17.9 215 11.9 108 6.0 60 5.5 82 4.6 76 4.2 43 2.4
332 18.4 322 17.9 215 11.9 108 6.0 60 5.5 82 4.6 76 4.2 43 2.4
32217.921511.91086.0605.5824.6764.2432.4
21511.91086.0605.5824.6764.2432.4
108 6.0 60 5.5 82 4.6 76 4.2 43 2.4
605.5824.6764.2432.4
605.5824.6764.2432.4
824.6764.2432.4
76 4.2 43 2.4
43 2.4
12 0.9
4 0.6
0 0.0
1291 71.7
1182 65.7
• · ·
Att.
16592
16212 1837
2897
13223
3369
12109
13449
3500
16456
1180
6000 11638
12815
1504
2179
3003
18987

Score by Periods	1st	2nd	3rd	Totals
BYU	617	649	25	1291
Opponents	580	574	28	1182

BROADCAST ROSTER



#0 JAHSHIRE HARDNETT 6-0 | 185 | Junior | Guard Gulfport, Mississippi | Chipola College



#10 JESSE WADE 6-1 | 175 | Sophomore | Guard Kaysville, Utah | Gonzaga



#24 MCKAY CANNON 6-0 | 185 | Senior | Guard Shelley, Idaho | Weber State



#40 KOLBY LEE 6-9 | 240 | Freshman | Forward Meridian, Idaho | Rocky Mountain HS



#1 RYLAN BERGERSEN 6-6 | 200 | Sophomore | Guard Boise, Idaho | Link Year



#13 TAYLOR MAUGHAN 6-4 | 200 | Junior | Guard Fullerton, California | BYU-Hawaii



#25 GAVIN BAXTER 6-9 | 210 | Freshman | Forward Provo, Utah | Timpview HS



#41 LUKE WORTHINGTON 6-10 | 235 | Senior | Forward Mequon, Wisconsin | Homestead HS



#2 ZAC SELJAAS 6-7 | 215 | Junior | Guard Bountiful, Utah | Bountiful HS



#21 EVAN TROY 6-5 | 180 | Junior | Guard Longview, Washington | Mark Morris HS



#30 TJ HAWS 6-4 | 170 | Junior | Guard Alpine, Utah | Lone Peak HS



#44 CONNOR HARDING 6-6 | 185 | Freshman | Guard Pocatello, Idaho | Highland HS



#4 NICK EMERY 6-2 | 185 | Junior | Guard Alpine, Utah | Lone Peak HS



#23 YOELI CHILDS 6-8 | 225 | Junior | Forward South Jordan, Utah | Bingham HS



#33 DALTON NIXON 6-7 | 215 | Junior | Forward Orem, Utah | Orem HS



DAVE ROSE Head Coach (13th season)