12-straight 20-win seasons | 12-straight postseason appearances | 253-33 at home over last 19 seasons | 12 All-WCC First Team honors since 2012 ASKE'

Kyle Chilton, BYU Athletic Communications | 0: 801-422-4909 | C: 801-372-2080 | kyle_chilton@byu.edu | 30 Smith Fieldhouse | Provo, UT | 84602

BYU 2017-18 SCHEDULE

		0 2017 10 00		
027	Fri	at New Mexico (Exh)	NA W	, 79-73
N1	Wed	Westminster (Exh)	BYUtv W	, 76-62
N8	Wed	Colorado College (Exh	i) BYUtv W	, 95-35
N11	Sat	Mississippi Valley Sta	te BYUtv W	, 91-61
N15	Wed	at Princeton	NBCS Philly W	, 65-56
N18	Sat	UT Arlington#		, 75-89
N21	Tue	Niagara#	BYUtv W	, 95-88
N24	Fri	vs. Alabama#	Stadium L	, 59-71
N25	Sat	vs. UMass#	Stadium W	, 68-66
N29	Wed	at Utah Valley%	BYUtv W	, 85-58
D2	Sat	at Utah State	AT&T SN W	, 75-66
D6	Wed	Illinois State	BYUtv W	, 80-68
D9	Sat	vs. Weber State ^	BYUtv W	, 74-68
D16	Sat	Utah+	ESPN2 W	, 77-65
D21	Thu	Idaho State	BYUtv W	, 85-71
D23	Sat	Texas Southern	BYUtv W	, 73-52
D28	Thu	Portland*	BYUtv W	, 69-45
D30	Sat	Saint Mary's* (OT)	ESPNU L	, 64-74
J4	Thu	at San Francisco*	AT&T SN RM W	, 69-59
J6	Sat	at Pacific*	BYUtv L	, 66-67
J11	Thu	Pepperdine*	BYUtv	7 p.m.
J13	Sat	at Santa Clara*	BYUtv	7 p.m.
J18	Thu	Loyola Marymount*	ESPNU	9 p.m.
J20	Sat	San Diego*	BYUtv	7 p.m.
J25	Thu	at Saint Mary's*	ESPN Networks	8 p.m.
J27	Sat	Pacific*	BYUtv	7 p.m.
F1	Thu	at Loyola Marymount	*Spectrum SN	8 p.m.
F3	Sat	at Gonzaga* E	ESPN or ESPN2	7 p.m.
F8	Thu	Santa Clara*	ESPNU	9 p.m.
F10	Sat	San Francisco*	BYUtv	2 p.m.
F15	Thu	at Pepperdine*	BYUtv	7 p.m.
F17	Sat	at San Diego*	BYUtv	1 p.m.
F22	Thu	at Portland*	ESPNU	8 p.m.
F24	Sat	Gonzaga* E	ESPN or ESPN2	6 p.m.
M1-6		WCC Championships	TBA	TBA
# Ba	rclays	Center Classic		

% Crosstown Clash

^ Beehive Classic at Vivint Smart Home Arena

+ Deseret First Duel

* WCC Game

All times local to site


SOCIAL MEDIA



Website: www.BYUcougars.com Facebook: /BYUbasketball | /BYUcougars Twitter: @BYUbasketball | @BYUcougars Instagram: BYUcougars Hashtags: #BYUhoops #GoCougs

OFF THE BYU BENCH

Follow @BYUgamenotes on Twitter for in-game Cougar achievements, milestones and notes.



GAME INFORMATION TV..... BYUtv TV Talent.....Dave McCann (play-by-play) Blaine Fowler (analyst)Spencer Linton (courtside) Live Video.....BYUtv.org . . BYU Radio - Sirius XM 143, KSL 102.7 FM/1160 AM Radio Talent Greg Wrubell (play-by-play) Mark Durrant (analyst) Live Stats BYUcougars.com SERIES INFORMATION

Series Record BYU leads 11-9 Last Meeting. . Pepperdine won 83-99, 2/9/17 H/A/N 8-2/3-5/0-2



Head Coach Dave Rose Alma Mater. Houston, 1983

BYU STORYLINES

Record at Pepperdine Same

- Elijah Bryant tied his season high with 29 points at Pacific. He hit 10 of 15 from the field. 3 of 8 from downtown and 6 of 6 from the free-throw line. Bryant previously set his season high against Utah and has scored 20-plus points six times this season.
- •Through 50 career games, Yoeli Childs has recorded 79 blocks, good for 16th all-time in BYU history. He is one block from tying Corbin Kaufusi for 15th all-time in career blocks.
- Luke Worthington had one of his best weeks as a Cougar when BYU played at San Francisco and at Pacific. The junior forward averaged 9.0 points on 83.3 percent shooting from the field and 66.7 percent shooting from the free-throw line. He also averaged 3.0 rebounds and 2.0 blocks.

BYU'S PROJ	ECTED STARTING LIN	IEUP								
File	#30 TJ Haws	GP/GS	MPG	Pts	Reb	Ast	Stl	FG%	3PT%	FT%
	Guard	17/17	32.9	10.9	3.4	4.0	1.0	.369	.320	.863
9238	6-4 170 So.	Last Game		,	,	,				
1	Alpine, Utah	vs. Illinois							ck 20-point med to the l	
The second	Lone Peak HS	All-WCC te								
	#0 Jahshire Hardnett	GP/GS	MPG	Pts	Reb	Ast	Stl	FG%	3PT%	FT%
And the	Guard	17/14	26.5	6.1	2.4	2.1	0.8	.469	.300	.778
	6-0 185 So. Gulfport, Mississippi Chipola College	Notes: Ass College in 1	Last Game: Had 6 points, 5 rebounds, 2 assists and 2 steals at Pacific Notes: Assisted the game-winning basket against UMass played his freshman season at Chipola College in Marianna, Florida, where he averaged 13.0 points, 2.9 rebounds, 3.9 assists was the Panhandle Conference Freshman of the Year in 2016-17							
. Statistics	#3 Elijah Bryant	GP/GS 17/16	MPG 33.9	Pts 17.5	Reb 6.2	Ast 2.3	Stl	FG%	3PT% .433	FT% .877
E.	Guard 6-5 210 Jr. Gwinnett, Georgia Elon		eam captaiı record for F	n has hit G percenta	a 3-pointei ge in a sea:	r in every ga son opener,	ame this se hitting 10	ason, mult of 11 vs. M	ic iple 3s 13 t VSU has	
al line	#23 Yoeli Childs	GP/GS	MPG	Pts	Reb	Ast	Blk	FG%	3PT%	FT%
	Forward	17/17	33.9	17.5	8.6	1.7	1.9	.520	.286	.602
	6-8 225 So. South Jordan, Utah Bingham HS		seven dou plus points /CC Freshm	ole-doubles six times	has bloc	cked at leas	t two shots	team in :	is season 2016-17 wa	
- College	#41 Luke Worthington		MPG	Pts	Reb	Ast	Stl	FG%	3PT%	FT%
	Forward	17/17	14.9	4.7	3.5	0.4	0.3	.518	.000	.564
1251	6-10 235 Jr.	Last Game							at Pacific Ies this sea	son
	Mequon, Wisconsin								efore servin	
	Homestead HS	mission in								<u> </u>

No. Name	Pos.	Ht.	Wt.	Yr.	Pts.	Reb.	Hometown (Previous School)	Notes
1 Rylan Bergersen	G	6-6	200	Fr.	1.0	0.2	Boise, Idaho (Link Year)	Hit a 3-pointer vs. Texas Southern
2 Zac Seljaas	G	6-7	215	So.	6.1	1.9	Bountiful, Utah (Bountiful HS)	Had 9 points, 3 rebounds and 4 assists vs. Texas Southern
10 Ryan Andrus	F	6-11	240	So.	-	-	American Fork, Utah (American Fork HS)	Out with a knee injury
15 Payton Dastrup	F	6-10	250	So.	3.8	2.3	Mesa, Arizona (Mountain View HS)	Had 7 points, 3 rebounds, 1 assist and 2 steals at San Francisco
21 Evan Troy	G	6-5	180	So.	0.3	0.2	Longview, Washington (Mark Morris HS)	Scored his first career points on a pair of free throws vs. Idaho State
24 McKay Cannon	G	6-0	185	Jr.	5.8	2.0	Shelley, Idaho (Weber State)	Totaled 7 points, 3 rebounds, 1 assist and 2 steals vs. Portland
31 Braiden Shaw	F	6-9	210	Jr.	0.0	0.0	Eagle, Idaho (Eagle HS)	Out with an ankle injury
33 Dalton Nixon	F	6-7	215	So.	6.7	3.7	Orem, Utah (Orem HS)	Out with a foot injury
Kolby Lee	F	6-9	260	Fr.	-	-	Meridian, Idaho (Rocky Mountain HS)	Added to the roster in December 2017 Idaho Gatorade Player of the Year

COACH DAVE ROSE

Career Highlights

- 318-115 overall record (second all-time at BYU in wins) for a BYU record .734 winning percentage
- · Eighth among active coaches in the NCAA in career winning percentage
- Reached 300 career victories in his 407th game as a head coach, tied for 25th fastest in NCAA history
- Reached 200 career victories in his 259th game as a head coach, 15th fastest in NCAA history •
- With 305 victories through 12 seasons is sixth all-time for best career starts by wins in NCAA history
- With 283 victories through 11 seasons is tied for fifth all-time for best career starts by wins in NCAA history With 257 victories through 10 seasons is sixth all-time for best career starts by wins in NCAA history
- With 232 victories through nine seasons is fifth all-time for best career starts by wins in NCAA history
- With 209 victories through first eight seasons is fourth all-time for best career starts by wins in NCAA history
- With 185 victories through first seven seasons is fourth all-time for best career starts by wins in NCAA history
- With 159 victories through first six seasons is tied for third all-time for best career starts by wins in NCAA history
- With 127 victories through five seasons is sixth all-time for best career starts by wins in NCAA history
- Streak of 12-consecutive 20-win seasons is tied for 11th all-time in NCAA history and tied for the sixth longest current streak
- Four Mountain West Conference regular season titles, a BYU record Three-time MWC Coach of the Year (2006, 2007, 2011) Two-time USBWA District VIII Coach of the Year (2006, 2011)

- .
- Naismith Coach of the Year Finalist in 2011 Honorable Mention for National Coach of the Year by Scout.com (2006) Eight trips to the NCAA tournament (a BYU record), including six-consecutive trips from 2007 to 2012 (a BYU record) and back-to-back appearances in 2014 and 2015 •
- Six-consecutive 25-win seasons (2006-11) and 12-consecutive 20-win seasons, both BYU records .
- Holds top two spots for wins in a season in BYU history with 32 in 2010-11 and 30 in 2009-10
- Took BYU to the Sweet 16 in 2011 for the first time since 1981
- Coached Jimmer Fredette, the 2011 Consensus National Player of the Year
- Has coached five conference players of the year (Keena Young, Lee Cummard, Jimmer Fredette, Tyler Haws, Kyle Collinsworth)
- Inducted into the Dixie State Athletics Hall of Fame on Sept. 14, 2013

Coaching Experience

- BYU Head Coach (2005-present)
- BYU Associate Head Coach (2000-2005)
- BYU Assistant Coach (1997-2000)
- Dixie State Head Coach (1990-1997) •
- Dixie State Assistant Coach (1987-1990)
- Assistant coach at Pine View High School (1986-87)
- Head coach at Millard High School (1983-86) •

Service

- · A member of the National Coaches vs. Cancer Council
- NABC Game Pillar Award for Service in 2008
- 63rd recipient of the Dale Rex Memorial Award
- Honorary Chair of the Children with Cancer Christmas Foundation
- Lobbied before Congress for more funding for cancer research in September 2010

Education

• Houston (1983, B.A.)

Playing Career

- Played baseball and basketball at Dixie State College
- Played for Houston from 1980-83 (played in 1980-81 and 82-83, redshirted in 1981-82) Co-captain on the famous "Phi Slama Jama" team that featured Hakeem (then Akeem) Olajuwon and Clyde Drexler
- Helped Houston achieve a No. 1 ranking and reach the national championship game in 1983

Mission

Manchester England (1977-79)

Personal/Family

Wife: Cheryl

- Children: Daughter Chanell and husband Brock Reichner, son Garrett and wife Brooke, daughter Taylor and husband William
- Dave and Cheryl Rose have eight grandchildren

POSE'S BVIL COACHING LEDGER

RUSE	SBIUC	UACHI	NG LED	GER								
Season	Overall	Pct.	Home	Pct.	Away	Pct.	Neutral	Pct.	Conf.	Pct.	Tourney	NCAA/NIT
05-06	20-9	.690	14-1	.933	5-7	.417	1-1	.500	12-4	.750	0-1	0-1 NIT
06-07	25-9	.735	17-0	1.000	6-7	.462	2-2	.500	13-3	.813	2-1	0-1 NCAA
07-08	27-8	.771	16-0	1.000	8-5	.615	3-3	.500	14-2	.875	2-1	0-1 NCAA
08-09	25-8	.758	14-2	.875	9-3	.750	2-3	.400	12-4	.750	1-1	0-1 NCAA
09-10	30-6	.833	15-1	.938	10-4	.714	5-1	.833	13-3	.813	1-1	1-1 NCAA
10-11	32-5	.865	13-1	.929	10-1	.909	9-3	.750	14-2	.875	2-1	2-1 NCAA
11-12	26-9	.743	13-3	.813	8-3	.727	5-3	.625	12-4	.750	1-1	1-1 NCAA
12-13	24-12	.667	15-3	.833	7-5	.583	2-4	.333	10-6	.625	0-1	3-1 NIT
13-14	23-12	.657	14-1	.933	5-8	.385	4-3	.571	13-5	.722	2-1	0-1 NCAA
14-15	25-10	.714	13-3	.813	8-3	.727	4-4	.500	13-5	.722	2-1	0-1 NCAA
15-16	26-11	.703	16-2	.889	6-6	.500	4-3	.571	13-5	.722	1-1	3-1 NIT
16-17	22-12	.647	14-4	.778	5-4	.556	3-4	.429	12-6	.667	1-1	0-1 NIT
17-18	13-4	.765	7-2	.778	4-1	.800	2-1	.667	2-2	.500	0-0	0-0
Totals	318-115	.734	181-23	.887	91-57	.615	46-35	.568	153-51	.750	15-12	10-12



CURRENT MOST CONSECUTIVE DIVISION I 20-WIN SEASONS

20-WIN SEASONS		
Coach, School	Years	No.
Mike Krzyzewski, Duke	1997-2017	21
Bill Self, Tulsa, Illinois, Kansas	1999-2017	19
Mark Few, Gonzaga	2000-2017	18
Thad Matta, Butler, Xavier, Ohio State	2001-2016	16
Rick Pitino, Louisville	2003-2017	15
Roy Williams, North Carolina	2005-2017	13
Dave Rose, BYU	2006-2017	12
Keith Dambrot, Akron	2006-2017	12
Steve Fisher, San Diego State	2006-2016	11

BEST CAREER STARTS BY WINS, 12 SEASONS								
Coach, School	Date	W	L	Pct.				
Roy Williams, Kansas	1989-00	329	82	.800				
Thad Matta, Butler, Xavier, OSU	2001-12	323	96	.771				
Mark Few, Gonzaga	2000-11	316	83	.792				
Sean Miller, Xavier, Arizona	2005-16	308	108	.740				
Jamie Dixon, Pittsburgh	2004-15	307	111	.734				
Dave Rose, BYU	2006-17	305	111	.733				
Everett Case, NC State	1947-58	298	77	.795				
Denny Crum, Louisville	1972-83	295	78	.791				
Tubby Smith, Tulsa, Georgia, Kentucky	1992-03	288	109	.725				
Jim Boeheim, Syracuse	1977-88	287	93	.755				

ROS	SE'S MILI	ESTONE VICTOR	IES	
Win	Date	Opponent	Score	Record
25	12/06/06	San Jose State	81-69	25-11 (.694)
50	11/23/07	vs. No. 6 Louisville	78-76	50-18 (.735)
75	11/20/08	North Florida	74-41	75-26 (.743)
100	11/20/09	at Hawaii	83-65	100-34 (.746)
125	03/06/10	at TCU	107-77	125-38 (.767)
150	02/09/11	at Air Force	90-52	150-42 (.781)
175	01/16/12	at San Diego	82-63	175-49 (.781)
200	01/19/13	San Diego	74-57	200-59 (.772)
225	02/06/14	Santa Clara	89-76	225-75 (.750)
250	02/07/15	at Loyola Marymount	87-68	250-86 (.744)
275	02/11/16	at San Francisco	114-89	275-96 (.741)
300	02/04/17	Portland	73-62	300-107 (.737)

BYU VS. PEPPERDINE

- Overall Series Record: BYU leads 11-9 BYU Record in Provo: 8-2
- BYU Record at Pepperdine: 3-5 BYU Record at Neutral Sites: 0-2
- BYU Record Under Dave Rose: 9-5

Last 10 games vs. Pennerdine

EUSCIO SU	mes vs. i epperante		
1-10-13	Pepperdine	76-51	W
1-31-13	at Pepperdine	63-61	W
12-30-13	at Pepperdine	74-80	L
1-9-14	Pepperdine	84-72	W
1-8-15	Pepperdine	61-67	L
2-5-15	at Pepperdine	74-80	L
1-23-16	at Pepperdine	65-71	L
1-30-16	Pepperdine	88-77	W
1-19-17	Pepperdine	99-70	W
2-9-17	at Pepperdine	83-99	L

Pepperdine's projected starting lineup

No.	Name	Ht. Č	Pos.	Ppg	Rpg
12	Darnell Dunn	6-6	F	5.6	2.2
22	Harrison Meads	6-7	F	3.7	2.6
2	Eric Cooper Jr.	6-3	G	12.9	2.3
4	Colbey Ross	6-1	G	14.7	3.1
11	Trae Berhow	6-5	G	9.7	5.6

Pepperdine's last game

L, 67-80 vs. San Francisco, 1/6/18

BYU	CATEGORY	PEPPERDINE
13-4, 2-2	W-L	3-13, 0-4
8-2	Last 10	1-9
3-2	Last 5	0-5
74.7	PPG	72.2
66.1	Opp PPG	79.7
+8.6	Margin	-7.5
.479	FG%	.458
.446	FG% Def	.483
.365	3FG%	.314
6.8	3FG/Game	5.1
.321	Opp 3FG%	.384
.741	FT%	.687
33.8	RPG	35.8
30.9	Opp RPG	31.6
+2.9	Margin	+4.3
15.5	Assist/Game	14.1
12.1	TO/Game	13.2
12.6	Opp TO/Game	10.5
+0.5	Margin	-2.7
6.6	Steals/Game	4.4
4.2	Blocks/Game	2.1

BY THE NUMBERS

The number of preseason All-WCC honorees for BYU in TJ Haws and Yoeli Childs. Last season, Haws and Childs were both All-WCC Freshman Team honorees and Haws was named to the All-WCC First Team. Since joining the WCC in 2011, the Cougars have had two players on the All-WCC First Team each year.

The number of 20-point games for Elijah Bryant and Yoeli Childs the season. Bryant has netted 20-plus points against Mississippi Valley State (27), Princeton (22), Niagara (22), Utah (29), Portland (22) and at Pacific (29). Childs has scored 20-plus against Niagara (21), Alabama (21), Utah Valley (24), Idaho State (20), Portland (26) and Saint Mary's (29).

The amount of time remaining against UMass when BYU trailed by double figures for the 4:44 final time, 61-51. It was the latest in a game the Cougars have trailed by double figures and comeback to win in the Rose era. BYU won by a final score of 68-66.

The number of steals BYU recorded against UMass, a season high and the most by the Cougars since Dec. 20. 2016 when BYU had 13 vs. Idaho State. Elijah Brvant had a 10 team-best three while Yoeli Childs and Jahshire Hardnett had two apiece and TJ Haws, Rylan Bergersen and Payton Dastrup had one each.

The number of career double-doubles for sophomore forward Yoeli Childs. He had five as a freshman and has seven this season. His double-doubles this season have come against Mississippi Valley State (13 points, 10 rebounds), Alabama (21 and 11), UMass (19 and 11), Utah Valley (24 and 11), Utah State (10 and 10), Portland (26 and 13) and Saint Mary's (29 and 10).

The number of 3-point field goals made by BYU in the season opener vs. Mississippi State, tied for the most by a Cougar team in a season opener. BYU also made 12 in the 2003-04 season opener vs. Southern Utah. Twelve 3-point field goals is also a 2017-18 season high and it was matched at Utah Valley.

- The number of consecutive seasons BYU has won at least 20 games. BYU has also reached the postseason in 12-straight seasons. Both streaks are program records.
- BYU posted a season-best 25 assists on 30 made field goals at Utah Valley. Four different 25 players had four-plus assists, including McKay Cannon (6), Yoeli Childs (4), Elijah Bryant (4) and TJ Haws (4).

The number of consecutive free throws BYU made between the end of the Princeton game through the first half of the UT Arlington game. The Cougars made their final 17 attempts 25 to finish at Princeton and all eight of their attempts in the first half of the UT Arlington game. Between the two games, BYU hit 44 of 49 (89.8 percent).

Dave Rose reached 300 wins in his 407th career game on Feb. 4, 2017. He is tied with 25 Bob Knight and John Thompson for 25th fastest to 300 career wins in NCAA history.

Dave Rose (2005 to present) is second all-time in BYU basketball history with 318 career victories, behind only the great Stan Watts, who coached the Cougars to 371 wins from 318 1949 to 1972 and was inducted into the Naismith Memorial Basketball Hall of Fame in 1986.

THE BASKETBALL HALL OF FAME: HOOPHALL AWARDS

BYU sophomore guard TJ Haws is a preseason candidate for the 2018 Jeff West Shooting Guard of the Year Award, presented by the Naismith Memorial Basketball Hall of Fame. Haws earned first-team All-WCC honors in 2016-17 while averaging 13.8 points, 2.9 rebounds, 3.2 assists and 1.0 steal. The Alpine, Utah, native also hit a team-high 76 3-pointers, second all-time among BYU freshmen.

LAST TIME OUT - COUGARS COME UP SHORT AT PACIFIC

STOCKTON, Calif. - The BYU men's basketball team fell 67-66 in a heartbreaker against Pacific on Saturday night at the Alex G. Spanos Center.

"We were really stagnant and stale in the first half tonight and that surprises me because that's not something we've really seen from this team," BYU head coach Dave Rose said. "This is a team that's been successful when we play as a team. It's disappointing. We have got to find a way to be better at executing down the stretch and win the close ones.'

Bryant tied his season-high 29 points while grabbing seven rebounds. Yoeli Childs contributed 13 points and six boards. Luke Worthington added nine points and a career-best three blocks while TJ Haws had seven points and Jahshire Hardnett had six.

Hardnett scored the first bucket of the contest, giving the Cougars their first lead of the night. The Tigers answered with five consecutive points before a Bryant basket tied the game at 5-all. With just under 14 minutes remaining in the first half, Haws converted once at the line to give BYU a 15-9 advantage

After BYU started the game 6 of 7 from the field. Pacific answered with a 4-0 run before Bryant grabbed a steal for a dunk, keeping the Cougar lead, 17-13. After the Tigers evened the game at 19, they continued on to take a 23-19 advantage with six minutes remaining before halftime.

As the clock dropped to under two minutes, Pacific gained control and took a 34-26 lead. A pair of free-throws by Bryant and another by Childs cut the deficit, but the Tigers went into the locker room on top, 36-29.

At halftime, Bryant led the Cougar offense with 15 points on 6 of 8 shooting. BYU shot 45.5 percent from the field compared to Pacific's 55.6 percent.

In the first four minutes of the second half, three different BYU players put points on the board, including a 3-pointer by Childs to even the score at 40-all.

A second trey by Childs gave BYU a 47-44 advantage with 13:32 remaining. Free-throws by Cannon and another 3-pointer by Bryant kept the Cougars on top by four points, 53-49. With 5:20 remaining and the score tied at 56, the Tigers converted on two points from the line, while on the other end Childs finished under the basket to keep the game even at 58-58.

The two teams continued to exchange the lead throughout the final minutes of the game and with 1:30 remaining, Pacific scored a pair of free-throws to take a three-point lead. 64-61. Haws cut the score down to one-point on a reverse layup with under a minute to go.

With the Cougars down by four and 23 seconds remaining, Bryant hit one from beyond the arc to make it a one possession game. After the Tigers missed two free-throws, a baseline shot by Zac Seljaas after a scramble for a loose ball came just after the clock expired and Pacific held on to win.

The Cougars finished the game shooting 46.8 percent from the field, while Pacific shot 52.0 percent.

QUICK FACTS

University Information Location: Provo, Utah 84602 Elevation: 4,553 feet Enrollment: 33,360 (Daytime) Founded: October 15, 1875 Owned: The Church of Jesus Christ of Latter-day Saints Nickname: Cougars Mascot: Cosmo Colors: Blue and White Arena (capacity): Marriott Center (18,987) Conference: West Coast Conference President: Kevin J Worthen (BYU, 1979) Athletic Director: Tom Holmoe (BYU, 1983) Athletic Website: BYUcougars.com Tickets: (801) 422-BYU1 or (800) 322-BYU1

2017-18 Preview

Lettermen Returning/Lost: 9/10 Newcomers: 3 Returning Redshirts: 0 Starters Returning/Lost: 3/3 Returning Scoring: 40.7% (1,116 of 2,741 pts) Returning Rebounding: 38.3% (543 of 1,419 reb) Returning Assists: 39.7% (212 of 534 ast) Returning Blocks: 41.0% (64 of 156) Returning Minutes: 40.7% (2,769 of 6,800)

2016-17 Review

Overall Record: 22-12 H/A/N Record: 14-4/5-4/3-4 Conference Record/Finish: 12-6 (3rd) 2017 Postseason: (0-1 in the NIT) First Round: UT Arlington - L, 89-105 2017 Final National Ranking: NR/NR

BYU Coaching Staff

Head Coach: Dave Rose Alma Mater (year): Houston (1983) Record at School (years): 318-115 (13th year) Career Division I Record (years): same Associate Head Coach (Alma Mater, year) Heath Schroyer (Armstrong Atlantic State, 1995 Assistant Head Coach Tim LaComb (Utah, 2006) Assistant Coach (Alma Mater, year) Quincy Lewis (Wagner, 1993) Dir. of Basketball Operations: Andrew May (BYU, 2010)

BYU History

First Year of Basketball: 1903 All-Time Record: 1799-1075 (.626) Winning Seasons: 90 (last 2016-17) Regular Season Conf. Championships: 29 (last 2010-11) Postseason Appearances (record): 41 (33-42) Total NCAA Appearances (record): 29 (15-32) Last NCAA Appearance: 2015 First Round: L vs. No. 11 seed Ole Miss, 90-94 Total NIT Appearances (Record): 13 (18-11) Last NIT Appearance: 2017

Result: Lost in the first round

Media Relations

Men's Basketball Contact: Kyle Chilton Cell Phone: 801-372-2080 Office Phone: 801-422-4909 Email: kyle_chilton@byu.edu

Media Information

Radio Station: BYU Sports Network BYU Radio – Sirius XM 143 KSL 102.7 FM and 1160 AM Play-By-Play Announcer: Greg Wrubell Beat Writers: Jeff Call, Deseret News Darnell Dickson, Daily Herald Jay Drew, Salt Lake Tribune

Opponent	(1)	(2)	(3)	(4)	(5)
Mississippi Valley State	TJ Haw	s Elijah E	Bryant	Zac Seljaas	Yoeli Childs	Luke Worthington
at Princeton	TJ Haw		Bryant	Zac Seljaas	Yoeli Childs	Luke Worthington
JT Arlington	TJ Haw	s Elijah E	Bryant	Zac Seljaas	Yoeli Childs	Luke Worthington
liagara	TJ Haw	s Jahshire	Hardnett	Zac Seljaas	Yoeli Childs	Luke Worthington
rs. Alabama	TJ Haw	s Jahshire	Hardnett	Elijah Bryant	Yoeli Childs	Luke Worthington
vs. UMass	TJ Haw		Hardnett	Elijah Bryant	Yoeli Childs	Luke Worthington
it Utah Valley	TJ Haw	s Jahshire	Hardnett	Elijah Bryant	Yoeli Childs	Luke Worthington
at Utah State	TJ Haw	s Jahshire	Hardnett	Elijah Bryant	Yoeli Childs	Luke Worthington
llinois State	TJ Haw	s Jahshire	Hardnett	Elijah Bryant	Yoeli Childs	Luke Worthington
vs. Weber State	TJ Haw	s Jahshire	Hardnett	Elijah Bryant	Yoeli Childs	Luke Worthington
Jtah	TJ Haw	s Jahshire	Hardnett	Elijah Bryant	Yoeli Childs	Luke Worthington
daho State	TJ Haw	s Jahshire	Hardnett	Elijah Bryant	Yoeli Childs	Luke Worthington
Texas Southern	TJ Haw	s Jahshire	Hardnett	Elijah Bryant	Yoeli Childs	Luke Worthington
Portland	TJ Haw	s Jahshire	Hardnett	Elijah Bryant	Yoeli Childs	Luke Worthington
Saint Mary's	TJ Haw	s Jahshire	Hardnett	Elijah Bryant	Yoeli Childs	Luke Worthington
at San Francisco	TJ Haw	s Jahshire	Hardnett	Elijah Bryant	Yoeli Childs	Luke Worthington
at Pacific	TJ Haw	s Jahshire	Hardnett	Elijah Bryant	Yoeli Childs	Luke Worthington
Pepperdine						
at Santa Clara						
Loyola Marymount						
San Diego						
at Saint Mary's						
Pacific						
at Loyola Marymount						
at Gonzaga						
Santa Clara						
San Francisco						
at Pepperdine						
at San Diego						
at Portland						
Gonzaga						
Won-Loss Records	(1)	(2		(3)	(4)	(5)
2-1	TJ Haw		Bryant	Zac Seljaas	Yoeli Childs	Luke Worthington
1-0	TJ Haw	s Jahshire	Hardnett	Zac Seljaas	Yoeli Childs	Luke Worthington
10-3	TJ Haw	s Jahshire	Hardnett	Elijah Bryant	Yoeli Childs	Luke Worthington
GAMES PLAYED	(RECORD)		GAN	IES STARTED (RECORD)	
	2017-18	Career			2017-18	Career
Luke Worthington	17 (13-4)	81 (58-23)	TJ Haw	s	17 (13-4)	51 (35-16)
Braiden Shaw	1 (1-0)	51 (37-14)	Yoeli Cl		17 (13-4)	43 (29-14)
Zac Seljaas	17 (13-4)	52 (37-15)		orthington	17 (13-4)	41 (30-11)
TJ Haws	17 (13-4)	51 (35-16)	Elijah B		16 (12-4)	25 (17-8)
Yoeli Childs	17 (13-4)	50 (34-16)	Dalton		10 (12-4/	2 (1-1)
Dalton Nixon	9 (7-2)	36 (27-9)	Zac Sel		4 (3-1)	5 (5-1)
	16 (12-4)	40 (27-13)				
Payton Dastrup			Janshir	e Hardnett	14 (11-3)	14 (11-3)
Elijah Bryant	17 (13-4)	40 (28-12)	_			
Ryan Andrus	-	21 (17-4)	_			
Jahshire Hardnett	17 (13-4)	17 (13-4)				
Rylan Bergersen	10 (7-3)	10 (7-3)				
Evan Troy	6 (5-1)	6 (5-1)				
Makay Connon	11 (0.2)	11 (0 2)				

11 (9-2)

2017-18 BYU STARTING LINEUPS

STREAKS			LEADS AND DEFICIT	S, BYU'S BIGGEST
Streak	2017-18	Overall	Halftime lead	24 (47-23 vs. MVSU, 11/1
Current won/loss streak	1 loss	same	Halftime lead lost in defeat	2 (29-31 vs. Saint Mary's, 12
At home	1 loss	same	Halftime deficit	15 (28-43 vs. UT Arlington, 11
On the road	1 loss	same	Halftime deficit erased in victory	10 (28-38 vs. UMass, 11/2
On a neutral floor	2 wins	same	Overall lead	41 (81-40 vs. MVSU, 11/1
At home vs. Nonconference	5 wins	same	Margin of victory	30 (91-61 vs. MVSU, 11/1
At home vs. WCC	1 loss	same	Margin of defeat	14 (75-89 vs. UT Arlington, 11
On the road vs. Nonconference	3 wins	same	Lead lost in defeat	8 (40-32 vs. Saint Mary's, 12
On the road vs. WCC	1 loss	same		
On a neutral floor vs. Nonconference	2 wins	same	Overall deficit	25 (50-75 vs. UT Arlington, 11
On a neutral floor vs. WCC	_	1 loss	Deficit overcome in victory	12 (21-33 vs. UMass, 11/2
At regular season tournament	1 win	same]	
At WCC Tournament	_	1 loss]	
NCAA Tournament	_	3 losses]	
At NIT	_	2 losses]	
Games with a 3-point make	17	135 games]	
Vs. in-state teams	4 wins	6 wins		
At home vs. in-state teams	1 win	2 wins]	
On the road vs. in-state teams	2 wins	same		
On a neutral floor vs. in-state teams	1 win	5 wins		

11 (9-2)

Rose vs. the state

McKay Cannon

BYU basketball coach Dave Rose has compiled a record of 40-10 vs. in-state opponents since taking over in 2005-06, good for a winning percentage of 80.0 percent. Rose and the Cougars are 4-0 vs. in-state teams this season with an 85-58 victory at Utah Valley, a 75-66 win at Utah State, a 74-68 win vs. Weber State and a 77-65 home win vs. Utah.

Opponent	W	L	Opponent	W	L	Opponent	W	L
Utah	13	6	Weber State	13	0	Utah Valley	2	1
Utah State	9	3	Southern Utah	3	0			

(5)

24 (47-23 vs. MVSU, 11/12/17)

2 (29-31 vs. Saint Mary's, 12/30/17)

15 (28-43 vs. UT Arlington, 11/18/17)

10 (28-38 vs. UMass. 11/25/17)

41 (81-40 vs. MVSU, 11/12/17)

30 (91-61 vs. MVSU, 11/12/17)

14 (75-89 vs. UT Arlington, 11/18/17)

8 (40-32 vs. Saint Mary's, 12/30/17)

25 (50-75 vs. UT Arlington, 11/18/17)

12 (21-33 vs. UMass, 11/25/17)

A team captain

- Tied his season high with 29 points on 10 of 15 shooting at Pacific
- Posted his first career double-double with 22 points and a career-high 15 rebounds vs. Portland ... hit 10 of 16 from the field
- Scored a season-high 29 points against Utah ... hit 5 of 7 from 3, 8 of 8 from the free-throw line and added 9 rebounds, 4 assists, 1 block and 3 steals
- Had a near triple-double with 17 points, 9 rebounds, 9 assists and 3 steals vs. Illinois State
- Totaled 22 points, 7 rebounds, 2 assists, 1 block and 2 steals at Princeton
- Scored 27 points in the season opener on 10 of 11 shooting from the field and 6 of 7 from 3

Yoeli Childs

- Named Preseason All-WCC
 Has posted multiple blocks in 11 games, including threealso block for times.
- plus blocks five timesHas seven double-doubles on the season
- Had three-straight double-doubles vs. Alabama, vs.
- UMass and at Utah Valley
- Had a double-double with a career-high 29 points and 10 rebounds vs. Saint Mary's
- Scored 26 points and added a season-best 13 rebounds and 2 blocks vs. Portland
- Scored 24 points and added 11 boards, four assists and three blocks at Utah Valley
- Had back-to-back 21-point games against Niagara and Alabama
- In the opener vs. Mississippi Valley State had 13 points, 10 rebounds and career highs of 6 assists and 5 blocks

TJ Haws

- Named Preseason All-WCC
- Totaled 24 points, 3 rebounds, 5 assists and 3 steals vs. Weber State
- Scored 20 points and hit four 3-pointers vs. Illinois State
 Scored 18 points and added 6 rebounds and 6 assists vs. Niagara
- Named to the Jerry West Award Watch List
- Totaled 14 points, 4 rebounds, 5 assists, 2 blocks and 1 steal vs. Mississippi Valley State

NOTES AND STORYLINES

Super Sophomores

BYU's 2017-18 roster includes three players who etched their names in the BYU record book during their freshman seasons. Yoeli Childs and TJ Haws were freshmen in 2016-17 while Zac Seljaas was a rookie in 2015-16. All three are back this season, looking to build on their record-setting freshman campaigns. Childs finished his freshman year first all-time among BYU freshmen in rebounds and second in rebounds per game, blocks, blocks per game and field goal percentage.

Haws concluded his first year second all-time among BYU freshmen in 3-point field goals, fourth in points scored, fifth in assists, tied for first in games started and third in double figure scoring games. Seljaas finished the 2015-16 season first all-time among BYU freshmen in 3-point field goal percentage, second in 3-point field goals, second in 3-point field goals per game, second in games with 3-plus 3-point field goals and tied for second most games with 5-plus 3-pointers.

All-Haws Team

TJ Haws earned first-team All-WCC honors as a freshman in 2016-17, becoming the third Haws in BYU history to earn all-league honors. His father Marty Haws earned first-team All-WAC honors as a senior in 1989-90 and his brother Tyler was a four-time all-league honoree. As a freshman in 2009-10, Tyler was named to the All-Mountain West Conference Third Team. Following a two-year mission for the LDS Church, Tyler earned first-team honors as a sophomore, junior and senior. In addition to joining his father and brother as an all-conference performer, TJ became the second Cougar in program history – the other being Danny Ainge – to earn first-team all-league honors as a freshman.

Dave Rose

BYU head coach Dave Rose has led the Cougars to one of the most successful eras in program history since taking over in 2005. His career record of 318-115 ranks him second in BYU history in total victories and first in winning percentage (.734). Rose has been named conference coach of the year three times, led the Cougars to four conference titles, eight NCAA tournament appearances, four NIT appearances, eight 25-win seasons and 12 20-win seasons.

BYU and the Postseason

Under Dave Rose, BYU has reached the postseason in 12-straight seasons, a school record. The previous record was six-straight seasons (1989-90 to 1994-95). During that time the Cougars have earned eight bids to the NCAA tournament and four to the NIT. The Cougars' eight NCAA tournament bids in the last 12 years are more than 200-plus NCAA Division I schools have since beginning their programs.

Rose among the nation's best

Dave Rose is eighth in career win percentage among active NCAA Division I head coaches (as of Jan. 7, 2018).

Rk	Coach	Yrs.	W	L	Pct.	Rk	Coach	Yrs.	W	L	Pct.
1	Mark Few, Gonzaga	19	517	116	.8167	9	Ray Harper, Jacksonville State	18	366	135	.7305
2	Roy Williams, UNC	30	828	220	.7901	10	Greg Marshall, Wichita State	20	468	175	.7278
3	John Calipari, Kentucky	26	664	194	.7739	12	Jamie Dixon, TCU	15	365	140	.7228
4	Mike Krzyzewski, Duke	43	1084	332	.7655	11	Bruce Pearl, Auburn	23	520	200	.7222
5	Bill Self, Kansas	25	635	196	.7641	13	Jim Boeheim, Syracuse	42	915	361	.7171
6	Sean Miller, Arizona	14	352	117	.7505	14	Tom Izzo, Michigan State	23	559	222	.7157
7	Steve Prohm, Iowa State	7	160	57	.7373	15	Bob Huggins, West Virginia	36	833	331	.7156
8	Dave Rose, BYU	13	318	115	.7344						

Missions

Eight of BYU's players and four members of the coaching staff have served missions for The Church of Jesus Christ of Latter-day Saints. See the list below:

Players	Players	Coaches
Ryan Andrus: Philadelphia	Dalton Nixon: Boston	Dave Rose: England
McKay Cannon: Chile	Zac Seljaas: Iowa	Tim LaComb: Boston
Payton Dastrup: Panama	Braiden Shaw: Sacramento, California	Andrew May: Washington, D.C.
TJ Haws: France	Luke Worthington: Chile	Lee Cummard: Tennessee

Cannonized

Junior McKay Cannon transferred to BYU from Weber State where he played from 2015-17. The NCAA granted him a waiver to play this season the afternoon of the Utah Valley game. He made his debut that night and helped the Cougars to an 85-58 win by posting eight points, two rebounds, six assists, one block and one steal in 20 minutes. He followed that with a career-best 17 points at Utah State.

BYU'S RECORD WHEN ... Venue 17-18 H A N Under Rose Overall 13-4 7-2 4-1 2-1 318-115 7-2 181-23 Home 4-1 91-57 Away 2-1 46-35 Neutra Ν Lead at the half/end of game. 17-18 Η А Under Rose BYU leads at the half 10-1 6-1 3-0 1-0 261-30 Opponent leads at the half 2-3 1-1 0-1 1-1 47-79 Score tied at the half 1-0 0-0 1-0 0-0 10-6 BYU leads w/5 min left 12-1 7-1 4-0 1-0 297-10 1-2 0-1 0-0 1-1 18-102 Opponent leads w/5 min left Score tied w/5 min left 0-0 0-1 0-0 0-1 3-3 BYU leads w/1 min left 12-0 7-0 4-0 1-0 310-2 Opponent leads w/1 min left 1-3 0-1 0-1 1-1 4-106 Score tied w/1 min left 0-1 0-1 0-0 0-0 4-7 0-1 8-9 0-1 0-0 Game goes into overtime 0-0 BYU scores. 17-18 Η Α Ν Under Rose 100-plus points 0-0 0-0 0-0 0-0 16-2 90-99 points 2-0 2-0 0-0 0-0 64-3 2-0 107-20 80-89 points 3-0 1-0 0-0 70-79 points 4-1 2-1 1-0 1-0 99-35 4-2 1-1 1-0 28-46 60-69 points 2-1 0-1 0-0 0-0 0-1 4-9 60 or less points 17-18 Н Opponent scores А Ν Inder Rose 100-plus points 0-0 0-0 0-0 0-0 2-5 90-99 points 0-0 0-0 0-0 0-0 4-14 80-89 points 23-42 1-1 1-1 0-0 0-0 70-79 points 1-2 1-1 0-0 0-1 75-44 60-69 points 6-1 3-0 1-1 2-0 128-10 50-59 points 3-0 0-0 4-0 1-0 63-0 50 or less points 1-0 1-0 0-0 0-0 23-0 BYU double figure scorers 17-18 Η Ν Under Rose Α 0-1 0-0 One player in double figures 0-0 0-1 1-5 Two players in double figures 4-2 3-1 1-1 0-0 38-25 Three players in double figures 4-0 1-0 2-0 1-0 105-52 Four players in double figures 4-1 3-1 1-0 0-0 114-28 0-0 47-5 Five players in double figures 1-0 0-0 1-0 0-0 0-0 0-0 0-0 12-0 Six players in double figures Seven players in double figures 0-0 0-0 0-0 0-0 1-0 17-18 Η Ν Jnder Rose Shooting, rebounding and TOs А BYU shoots 50% or better 9-0 6-0 2-0 1-0 146-10 1-2 Opponent shoots 50% or better 2-3 0-1 1-0 18-41 BYU outshoots opponent 12-0 7-0 4-0 1-0 258-19 1-4 0-2 0-1 1-1 58-93 Opponent outshoots BYU Teams shoot equal FG percentage 0-0 0-0 0-0 0-0 1-3 243-34 BYU outrebounds opponent 9-1 5-0 2-1 2-0 Opponent outrebounds BYU 3-2 2-2 1-0 0-0 58-73 BYU, opponent tie in rebounds 1-1 0-0 1-0 0-1 16-8 BYU has a positive TO margin 7-1 3-1 1-0 3-0 195-45 BYU has a negative TO margin 5-3 4-1 0-1 1-1 92-57 BYU, opponent tie in TOs 1-0 0-0 1-0 0-0 30-13 Wins, losses and rest 17-18 Н Ν Under Rose Α 9-4 Coming off a win 5-2 3-1 1-1 224-94 Coming off a loss 4-0 2-0 1-0 1-0 94-21 4-0 1-1 249-83 Two-plus days between games 11-2 6-1 One day between games 0-1 0-0 55-18 1-2 1-1 Playing the next day 1-0 0-0 0-0 1-0 14-14 Days Η Ν 17-18 Α Inder Rose Monday 0-0 0-0 0-0 0-0 9-5 Tuesday 1-0 1-0 0-0 0-0 40-10 Wednesday 3-0 1-0 2-0 0-0 58-17 2-0 1-0 0-0 Thursday 3-0 51-25 Friday 0-1 0-0 0-0 0-1 29-8 Saturday 6-3 3-2 1-1 2-0 131-50

BYU'S RECORD W	7HEN				
On television	17-18		А	Ν	Under Rose
All games on TV	12-3	7-2	4-1	1-0	279-107
On BYUtv	8-2	6-1	1-1	1-0	109-10
On ESPN	0-0	0-0	0-0	0-0	3-4
On ESPN2	1-0	1-0	0-0	0-0	17-25
On ESPNU	0-1	0-1	0-0	0-0	25-13
On ESPNEWS	0-0	0-0	0-0	0-0	1-0
On SSN/AT&T Sports	2-0	0-0	2-0	0-0	14-8
On truTV	0-0	0-0	0-0	0-0	1-4
On CBS	0-0	0-0	0-0	0-0	4-5
On Pac-12 Network	0-0	0-0	0-0	0-0	0-4
On NBC Sports Philadelphia	1-0	0-0	1-0	0-0	1-0
Top 25	17-18	H	A	N	Under Rose
vs. a top 25 opponent	0-0	0-0	0-0	0-0	12-31
as a top 25 team	0-0	0-0	0-0	0-0	57-16
Months	17-18	H	A	N	Under Rose
November	5-2	2-1	2-0	1-1	63-18
December	5-2 7-1	5-1	1-0	1-1	75-26
	1-1	0-0	1-0	1-0 0-0	
January February	0-0	0-0	0-0	0-0	74-28 68-18
					38-24
March April	0-0	0-0	0-0	0-0	38-24
April Marcin of vistan/defect	0-0		0-0		
Margin of victory/defeat	1/-18	H	A	N	Under Rose
1-4 points		0-0	0-1	1-0	32-30
5-9 points	4-0	1-0	2-0	1-0	57-31
10-15 points	4-3	3-2	1-0	0-1	86-33
16-19 points	0-0	0-0	0-0	0-0	35-15
20-29 points	3-0	2-0	1-0	0-0	60-5
30-39 points	1-0	1-0	0-0	0-0	31-1
40-49 points	0-0	0-0	0-0	0-0	9-0
50+ points	0-0	0-0	0-0	0-0	6-0
BYU points per possession	17-18	H	A	N	Under Rose
>1.4	1-0	1-0	0-0	0-0	7-0
1.3-1.399	0-0	0-0	0-0	0-0	23-0
1.2-1.299	2-0	1-0	1-0	0-0	79-0
1.1-1.199	3-0	3-0	0-0	0-0	84-12
1.0-1.099	7-2	2-1	3-1	2-0	95-47
0.9-0.999	0-2	0-1	0-0	0-1	27-38
0.8-0.899	0-0	0-0	0-0	0-0	3-17
<0.8	0-0	0-0	0-0	0-0	0-1
Opp points per possession	17-18	Н	Α	Ν	Under Rose
>1.4	0-0	0-0	0-0	0-0	0-0
1.3-1.399	0-0	0-0	0-0	0-0	0-4
1.2-1.299	0-1	0-1	0-0	0-0	3-21
1.1-1.199	1-0	1-0	0-0	0-0	14-45
1.0-1.099	2-3	1-1	0-1	1-1	69-38
0.9-0.999	6-0	3-0	2-0	1-0	102-6
0.8-0.899	2-0	0-0	2-0	0-0	70-1
<0.8	2-0	2-0	0-0	0-0	60-0
DUNKS					
BONNS	-	017 14	2		Correct
	2	017-18	5		Career
Yoeli Childs		33			68
TJ Haws		2			2
Payton Dastrup		1			1
Braiden Shaw		0			4
Elijah Bryant		1			1
BYU		37			
Opponents		23			

BYU'S RECORD WHEN/MISCELLANEOUS STATS

LATE GAME	FREE THROWS,	5:00-2:00
Player	Season	Career
Braiden Shaw	0-0 (.000)	2-6 (.333)
TJ Haws	9-9 (1.000)	23-27 (.852)
Yoeli Childs	12-19 (.632)	17-28 (.607)
Elijah Bryant	7-7 (1.000)	21-25 (.840)
Zac Seljaas	0-1 (.000)	0-1 (.000)
Evan Troy	0-1 (.000)	0-1 (.000)
Ryan Andrus	0-0 (.000)	2-2 (1.000)
Dalton Nixon	4-5 (.800)	4-5 (.800)
Luke Worthington	0-0 (.000)	1-2 (.500)
Jahshire Hardnett	6-9 (.667)	6-9 (.667)
McKay Cannon	0-1 (.000)	0-1 (.000)
Totals	38-52 (.731)	
Under Rose	819-1122 (.730)	
LATE GAME	FREE THROWS,	2:00-0:00
Player	Season	Career
Braiden Shaw	0-0 (.000)	1-5 (.200)
Braiden Shaw Elijah Bryant	0-0 (.000) 6-6 (1.000)	
		1-5 (.200)
Elijah Bryant	6-6 (1.000)	1-5 (.200) 13-17 (.765)
Elijah Bryant TJ Haws	6-6 (1.000) 15-18 (.833)	1-5 (.200) 13-17 (.765) 33-39 (.846)
Elijah Bryant TJ Haws Yoeli Childs	6-6 (1.000) 15-18 (.833) 4-7 (.571)	1-5 (.200) 13-17 (.765) 33-39 (.846) 7-13 (.538)
Elijah Bryant TJ Haws Yoeli Childs Payton Dastrup	6-6 (1.000) 15-18 (.833) 4-7 (.571) 1-2 (.500)	1-5 (.200) 13-17 (.765) 33-39 (.846) 7-13 (.538) 1-2 (.500)
Elijah Bryant TJ Haws Yoeli Childs Payton Dastrup Zac Seljaas	6-6 (1.000) 15-18 (.833) 4-7 (.571) 1-2 (.500) 2-2 (1.000)	1-5 (.200) 13-17 (.765) 33-39 (.846) 7-13 (.538) 1-2 (.500) 10-12 (.833)
Elijah Bryant TJ Haws Yoeli Childs Payton Dastrup Zac Seljaas Ryan Andrus	6-6 (1.000) 15-18 (.833) 4-7 (.571) 1-2 (.500) 2-2 (1.000) 0-0 (.000)	1-5 (.200) 13-17 (.765) 33-39 (.846) 7-13 (.538) 1-2 (.500) 10-12 (.833) 2-2 (1.000)
Elijah Bryant TJ Haws Yoeli Childs Payton Dastrup Zac Seljaas Ryan Andrus Luke Worthington	6-6 (1.000) 15-18 (.833) 4-7 (.571) 1-2 (.500) 2-2 (1.000) 0-0 (.000) 1-2 (.500)	1-5 (.200) 13-17 (.765) 33-39 (.846) 7-13 (.538) 1-2 (.500) 10-12 (.833) 2-2 (1.000) 3-6 (.500)
Elijah Bryant TJ Haws Yoeli Childs Payton Dastrup Zac Seljaas Ryan Andrus Luke Worthington Jahshire Hardnett	6-6 (1.000) 15-18 (.833) 4-7 (.571) 1-2 (.500) 2-2 (1.000) 0-0 (.000) 1-2 (.500) 4-4 (1.000)	1-5 (.200) 13-17 (.765) 33-39 (.846) 7-13 (.538) 1-2 (.500) 10-12 (.833) 2-2 (1.000) 3-6 (.500) 4-4 (1.000)
Elijah Bryant TJ Haws Yoeli Childs Payton Dastrup Zac Seljaas Ryan Andrus Luke Worthington Jahshire Hardnett Dalton Nixon	6-6 (1.000) 15-18 (.833) 4-7 (.571) 1-2 (.500) 2-2 (1.000) 0-0 (.000) 1-2 (.500) 4-4 (1.000) 3-5 (.600)	1-5 (.200) 13-17 (.765) 33-39 (.846) 7-13 (.538) 1-2 (.500) 10-12 (.833) 2-2 (1.000) 3-6 (.500) 4-4 (1.000) 6-8 (.750)
Elijah Bryant TJ Haws Yoeli Childs Payton Dastrup Zac Seljaas Ryan Andrus Luke Worthington Jahshire Hardnett Dalton Nixon McKay Cannon	6-6 (1.000) 15-18 (.833) 4-7 (.571) 1-2 (.500) 2-2 (1.000) 0-0 (.000) 1-2 (.500) 1-2 (.500) 1-2 (.500) 3-5 (.600) 10-10 (1.000)	1-5 (.200) 13-17 (.765) 33-39 (.846) 7-13 (.538) 1-2 (.500) 10-12 (.833) 2-2 (1.000) 3-6 (.500) 4-4 (1.000) 6-8 (.750) 10-10 (1.000)
Elijah Bryant TJ Haws Yoeli Childs Payton Dastrup Zac Seljaas Ryan Andrus Luke Worthington Jahshire Hardnett Dalton Nixon McKay Cannon Evan Troy	6-6 (1.000) 15-18 (.833) 4-7 (.571) 1-2 (.500) 2-2 (1.000) 0-0 (.000) 1-2 (.500) 4-4 (1.000) 3-5 (.600) 10-10 (1.000) 2-2 (1.000)	1-5 (.200) 13-17 (.765) 33-39 (.846) 7-13 (.538) 1-2 (.500) 10-12 (.833) 2-2 (1.000) 3-6 (.500) 4-4 (1.000) 6-8 (.750) 10-10 (1.000) 2-2 (1.000)

2017-18 SCORI	NG <u>BY H</u>	IALF (D		JNENT)								
Opponent	1st half	Margin	FG %	2nd half	Margin	FG %	OT	Margin	FG %	Final	Margin	FG %
Mississippi Valley State	47 -23	+24	55.6-31.4	44-38	+6	62.1 -44.8	_		-	91-61	+ 30	58.9-37.5
at Princeton	29-29	0	42.9-35.7	36-27	+9	44.4-40.0	_	-	_	65-56	+9	43.6-37.7
UT Arlington	28-43	-15	33.3-51.5	47-46	+1	51.6-57.1	_	_	_	75-89	+14	43.1-54.1
Niagara	31-34	-3	46.4-43.3	64 -54	+10	60.7-47.2	-	-	-	95 -88	+7	53.6-45.5
vs. Alabama	31-42	-11	42.9-60.0	28-29	-1	32.3-36.0	_	_	_	59-71	-12	37.3-49.1
vs. UMass	28-38	-10	36.7-56.5	40-28	+12	36.1-34.5	_	_	_	68-66	+2	36.4-44.2
at Utah Valley	42-26	+16	53.1-42.1	43-32	+11	54.2-44.4	_	_	_	85-58	+27	53.6-43.5
at Utah State	28-24	+4	37.0-27.6	47-42	+5	52.0-61.5	-	-	_	75-66	+9	44.2-43.6
Illinois State	39-17	+22	50.0-23.3	41-51	-10	57.1-64.5	-	_	_	80-68	+12	53.4-44.3
vs. Weber State	36-32	+4	58.3-46.4	38-36	+2	47.8-50.0	_	_	_	74-68	+6	53.2-48.1
Utah	37-28	+4	55.6-44.4	40-37	+3	48.0-48.3	_		_	77-65	+12	51.9-46.4
								-				
Idaho State	41-30	+11	60.0 -50.0	44-41	+3	56.5-51.6	-	-	-	85-71	+14	58.3-50.9
Texas Southern	31-28	+3	38.7-40.9	42-24	+18	46.9-32.1	-	-	-	73-52	+21	42.9-36.0
Portland	31-24	+7	51.9-33.3	38-21	+17	48.0-25.8	-	-	-	69-45	+24	50.0-29.3
Saint Mary's	31-29	+2	46.2-48.1	29-31	-2	41.7-50.0	4-14	-10	22.2-75.0	64-74	-10	40.7-50.9
at San Francisco	33-26	+7	47.8-39.3	36-33	+3	54.5-52.0	-	-	-	69-59	+10	51.1-45.3
at Pacific	29-36	-7	45.5-55.6	37-31	+6	48.0-47.8	-	-	_	66-67	-1	46.8-52.0
Pepperdine												
at Santa Clara												
Loyola Marymount												
San Diego												
at Saint Mary's												
Pacific												
at Loyola Marymount												
at Gonzaga												
Santa Clara												
San Francisco												
at Pepperdine												
at Pepperdine at San Diego												
at Portland												
Gonzaga									00 0 75 0	747.001		47.9-44.6
						10 0 10 0						
Totals	33.6-29.9	+3.7	47.0-42.6	40.8-35.4	+5.5	49.2-46.3	4.0-14.0	-10.0	22.2-75.0	74.7-66.1	+8.6	47.9-44.6
Totals * Superlatives in bold					+5.5	49.2-46.3	4.0-14.0	-10.0	22.2-75.0	/4./-66.1	+8.b	47.9-44.0
Totals * Superlatives in bold					+5.5	49.2-46.3	4.0-14.0	-10.0	22.2-75.0	/4./-66.1	+8.6	47.9-44.0
Totals * Superlatives in bold 2017-18 Offens Opponent		ls (BYU	-Opponer			49.2-46.3	4.0-14.0 Fastbrea			Points	+ 8.6 Big Run	Big Lead
Totals * Superlatives in bold 2017-18 Offens	ive Trend	ls (BYU	-Opponer	nt)								
Totals * Superlatives in bold 2017-18 Offens Opponent Mississippi Valley State	ive Trend Points, 39	I s (BYU /Paint 18	-Opponer Points 7	n t) Off TO 11	2nd Cha 18	ince Points	Fastbreal 7	k Points O	Bench	Points 12	Big Run	Big Lead 41 /0
Totals * Superlatives in bold 2017-18 Offens Opponent Mississippi Valley State at Princeton	ive Trend Points, 39 22	Is (BYU /Paint 18 24	-Opponer Points 7 16	1 t) Off TO 11 22	2nd Cha 18 0	ince Points 8 11	Fastbreal 7 5	k Points 0 3	Bench 20 12	Points 12 14	Big Run 11-0/9-0 10-0/6-0	Big Lead 41/0 11/3
Totals * Superlatives in bold 2017-18 Offens Opponent Mississippi Valley State at Princeton UT Arlington	ive Trenc Points, 39 22 30	Is (BYU /Paint 18 24 36	- Opponer Points 7 16 10	1 t) 0ff T0 11 22 16	2nd Cha 18 0 12	nce Points 8 11 13	Fastbreal 7 5 0	k Points 0 3 5	Bench 20 12 25	Points 12 14 14 14	Big Run 11-0/9-0 10-0/6-0 8-0/13-0	Big Lead 41/0 11/3 6/25
Totals * Superlatives in bold 2017-18 Offens Opponent Mississippi Valley State at Princeton UT Arlington Niagara	ive Trend Points, 39 22 30 44	Is (BYU /Paint 18 24 36 30	- Opponer Points 7 16 10 14	1 t) 0ff TO 11 22 16 12	2nd Cha 18 0 12 9	nce Points 8 11 13 12	Fastbreal 7 5 0 4	k Points 0 3 5 6	Bench 20 12 25 31	Points 12 14 14 14 11	Big Run 11-0/9-0 10-0/6-0 8-0/13-0 8-0/8-0	Big Lead 41/0 11/3 6/25 12/6
Totals * Superlatives in bold 2017-18 Offens Opponent Mississippi Valley State at Princeton UT Arlington Niagara vs. Alabama	ive Trend Points, 39 22 30 44 34	Is (BYU /Paint 18 24 36 30 42	- Opponer Points 7 16 10 14 13	1t) Off TO 11 22 16 12 13	2nd Cha 18 0 12 9 7	nce Points 8 11 13 12 10	Fastbreal 7 5 0 4 2	<pre></pre>	Bench 20 12 25 31 14	Points 12 14 14 11 10	Big Run 11-0/9-0 10-0/6-0 8-0/13-0 8-0/8-0 6-0/8-0	Big Lead 41/0 11/3 6/25 12/6 3/15
Totals * Superlatives in bold 2017-18 Offens Opponent Mississippi Valley State at Princeton UT Arlington Niagara vs. Alabama vs. UMass	ive Trend Points, 39 22 30 44 34 40	Is (BYU) /Paint 18 24 36 30 42 34	- Opponer Points 7 16 10 14 13 13	1t) Off TO 11 22 16 12 13	2nd Cha 18 0 12 9 7 12	8 11 13 12 10	Fastbrea 7 5 0 4 2 4 2 4	k Points 0 3 5 6 6 2	Bench 20 12 25 31 14 13	Points 12 14 14 14 11 10 25	Big Run 11-0/9-0 10-0/6-0 8-0/13-0 8-0/8-0 6-0/8-0 11-0/9-0	Big Lead 41/0 11/3 6/25 12/6 3/15 9/12
Totals * Superlatives in bold 2017-18 Offens Opponent Mississippi Valley State at Princeton UT Arlington Niagara vs. Alabama vs. UMass at Utah Valley	ive Trend Points, 39 22 30 44 34 40 34	Is (BYU) /Paint 18 24 36 30 42 34 34	- Opponet Points 7 16 10 14 13 13 20	1t) Off TO 11 22 16 12 13 10	2nd Cha 18 0 12 9 7 12 12 12	Ince Points 8 11 13 12 10 10 7	Fastbrea 7 5 0 4 2 4 2 4 2 4 2	<u>k Points</u> 0 3 5 6 6 6 2 4	Bench 20 12 25 31 14 13 27	Points 12 14 14 14 11 10 25 6	Big Run 11-0/9-0 10-0/6-0 8-0/13-0 8-0/8-0 6-0/8-0 11-0/9-0 10-0/4-0	Big Lead 41/0 11/3 6/25 12/6 3/15 9/12 29/1
Totals * Superlatives in bold 2017-18 Offens Opponent Mississippi Valley State at Princeton UT Arlington Niagara vs. Alabama vs. UMass at Utah Valley at Utah State	ive Trend Points, 39 22 30 44 34 40 34 34 36	Is (BYU) (Paint 18 24 36 30 42 34 34 30	- Opponet Points 7 16 10 14 13 13 20 10	1t) Off TO 11 22 16 12 13 13 10 15	2nd Cha 18 0 12 9 7 12 12 12 12 4	Ince Points	Fastbreal 7 5 0 4 2 4 2 2 2	k Points 0 3 5 6 6 2 4	Bench 20 12 25 31 14 13 27 26	Points 12 14 14 11 10 25 6 13	Big Run 11-0/9-0 10-0/6-0 8-0/13-0 8-0/8-0 6-0/8-0 11-0/9-0 10-0/4-0 7-0/9-0	Big Lead 41/0 11/3 6/25 12/6 3/15 9/12 29/1 11/8
Totals * Superlatives in bold 2017-18 Offens Opponent Mississippi Valley State at Princeton UT Arlington Niagara vs. Alabama vs. UMass at Utah Valley at Utah State Illinois State	ive Trence Points, 39 22 30 44 34 40 34 34 36 46	Is (BYU) (Paint 18 24 36 30 42 34 34 30 34	- Opponer Points 7 16 10 14 13 13 20 10 13	1t) Off TO 11 22 16 12 13 10 15 4	2nd Cha 18 0 12 9 7 12 12 12 4 5	8 11 13 12 10 10 10 10 10 10 10 10 10 10	Fastbrea 7 5 0 4 2 4 2 4 2 4 2 4 2 4	k Points 0 3 5 6 6 6 2 4 4 4 2	Bench 20 12 25 31 14 13 27 26 16	Points 12 14 14 11 10 25 6 13 22	Big Run 11-0/9-0 10-0/6-0 8-0/13-0 8-0/8-0 6-0/8-0 11-0/9-0 10-0/4-0 7-0/9-0 11-0/8-0	Big Lead 41/0 11/3 6/25 12/6 3/15 9/12 29/1 11/8 28/0
Totals * Superlatives in bold 2017-18 Offens Opponent Missispipi Valley State at Princeton UT Arlington Niagara vs. Alabama vs. UMass at Utah Valley at Utah State Illinois State vs. Weber State	ive Trenc Points, 39 22 30 44 34 34 34 34 36 46 26	Is (BYU) (Paint 18 24 36 30 42 34 34 30 34 30 34 36	- Opponer Points 7 16 10 14 13 13 20 10 13 11	1t) Off TO 11 22 16 12 13 10 15 4 12	2nd Cha 18 0 12 9 7 12 12 12 4 5 4	8 11 13 12 10 7 13 10 7 13 10 7 13 10 7	Fastbrea 7 5 0 4 2 4 2 2 4 2 4 6	k Points 0 3 5 6 6 6 2 4 4 4 2 6	Bench 20 12 25 31 14 13 27 26 16 16	Points 12 14 14 14 11 10 25 6 13 22 6	Big Run 11-0/9-0 10-0/6-0 8-0/13-0 6-0/8-0 6-0/8-0 11-0/9-0 10-0/4-0 7-0/9-0 11-0/8-0 11-0/9-0	Big Lead 41/0 11/3 6/25 12/6 3/15 9/12 29/1 11/8 28/0 9/6
Totals * Superlatives in bold 2017-18 Offens Opponent Mississippi Valley State at Princeton UT Arlington Niagara vs. Alabama vs. UMass at Utah Valley at Utah State Ulinois State vs. Weber State Utah	ive Trenc Points, 39 22 30 44 34 34 34 36 46 26 30	Is (BYU) (Paint 18 24 36 30 42 34 34 30 34 36 40	- Opponet Points 7 16 10 14 13 13 20 10 10 13 11 13	1t) Off TO 11 22 16 12 13 10 15 4 12 19	2nd Cha 18 0 12 9 7 12 12 12 4 5 4 6	Number of the second	Fastbreat 7 5 0 4 2 4 2 4 2 4 6 0	<pre></pre>	Bench 20 12 25 31 14 13 27 26 16 16 22	Points 12 14 14 11 10 25 6 13 22 6 8	Big Run 11-0/9-0 10-0/6-0 8-0/13-0 8-0/8-0 6-0/8-0 11-0/9-0 10-0/4-0 7-0/9-0 11-0/8-0 11-0/8-0 11-0/9-0 10-0/6-0	Big Lead 41/0 11/3 6/25 12/6 3/15 9/12 29/1 29/1 11/8 28/0 9/6 16/1
Totals * Superlatives in bold 2017-18 Offens Opponent Mississippi Valley State at Princeton UT Arlington Niagara vs. Alabama vs. UMass at Utah Valley at Utah State Illinois State vs. Weber State Utah Idaho State	ive Trenc Points, 39 22 30 44 34 40 34 40 34 36 46 26 30 38	IS (BYU) /Paint 18 24 36 30 42 34 34 30 34 36 40 38	-Oppone: Points 7 16 10 14 13 13 20 10 13 11 13 11	1t) Off TO 11 22 16 12 13 13 10 15 4 12 19 17	2nd Cha 18 0 12 9 7 12 12 12 12 4 5 4 6 8	Number Network 8 11 13 12 10 10 7 13 10 7 7 3 3	Fastbread 7 5 0 4 2 2 4 2 2 4 6 0 5	<pre></pre>	Bench 20 12 25 31 14 13 27 26 16 16 22 31	Points 12 14 11 10 25 6 13 22 6 8 25	Big Run 11-0/9-0 10-0/6-0 8-0/13-0 8-0/8-0 6-0/8-0 11-0/9-0 10-0/4-0 7-0/9-0 11-0/8-0 11-0/8-0 10-0/6-0 9-0/6-0	Big Lead 41/0 11/3 6/25 12/6 3/15 9/12 29/1 11/8 28/0 9/6 16/1 20/2
Totals * Superlatives in bold 2017-18 Offens Opponent Mississippi Valley State at Princeton UT Arlington Niagara vs. Alabama vs. UMass at Utah Valley at Utah State Illinois State Utah Ildaho State Texas Southern	ive Trenc Points, 39 22 30 44 34 40 34 40 34 40 34 46 26 30 30 38 32	s (BYU) /Paint 18 24 36 30 42 34 34 34 30 34 36 40 38 8	-Oppone: Points 7 16 10 14 13 13 20 10 13 11 13 11 13 11 18	1t) Off TO 11 22 16 12 13 13 10 15 4 12 19 17 3	2nd Cha 18 0 12 9 7 12 12 12 4 5 4 6 8 13	8 11 13 12 10 10 7 13 10 7 3 5	Fastbread 7 5 0 4 2 4 2 4 2 4 0 5 12	K Points 0 3 5 6 6 6 6 2 4 4 2 6 6 6 6 4 0	Bench 20 12 25 31 14 13 27 26 16 22 31 22 31	Points 12 14 11 10 25 6 13 22 6 8 25 16	Big Run 11-0/9-0 10-0/6-0 8-0/13-0 8-0/8-0 6-0/8-0 11-0/9-0 10-0/4-0 7-0/9-0 11-0/8-0 11-0/9-0 10-0/6-0 9-0/6-0 10-0/8-0	Big Lead 41/0 11/3 6/25 12/6 3/15 9/12 29/1 11/8 28/0 9/6 16/1 16/1 20/2 22/4
Totals * Superlatives in bold 2017-18 Offens Opponent Mississippi Valley State at Princeton UT Arlington Niagara vs. Alabama vs. Alabama vs. Alabama at Utah Valley at Utah Valley at Utah State Illinois State vs. Weber State Utah Idaho State Texas Southern Portland	ive Trence Points, 39 22 20 34 44 34 34 40 34 36 46 26 30 38 32 32 40	Is (BYU) (Paint 18 24 36 30 42 34 34 30 34 36 40 38 8 18	-Opponen Points 7 16 10 10 14 13 13 20 10 13 11 13 11 13 11 13 8 10	1t) Off TO 11 22 16 12 13 10 15 4 12 19 17 3 4	2nd Cha 18 0 12 9 7 12 12 12 12 4 5 4 6 8 13 9	nce Points 8 11 13 12 10 7 13 10 7 13 10 7 3 5 0	Fastbread 7 5 0 4 2 4 2 4 6 0 5 10	k Points 0 3 5 6 6 2 4 4 2 6 6 4 0 6 6 4 0 6	Bench 20 12 25 31 14 13 27 26 16 22 31 24 9	Points 12 14 11 10 25 6 8 25 16 14	Big Run 11-0/9-0 10-0/6-0 8-0/13-0 8-0/8-0 6-0/8-0 11-0/9-0 11-0/9-0 11-0/9-0 11-0/9-0 10-0/6-0 9-0/6-0 10-0/8-0 12-0 /5-0	Big Lead 41/0 11/3 6/25 12/6 3/15 9/12 29/1 11/8 28/0 9/6 16/1 20/2 22/4 25/2
Totals * Superlatives in bold 2017-18 Offens Opponent Mississippi Valley State at Princeton UT Arlington Niagara vs. Alabama vs. UMass at Utah Valley at Utah State Illinois State Utah Ildaho State Texas Southern	ive Trenc Points, 39 22 30 44 44 34 40 34 40 36 46 26 30 38 32 26 30 38 32 40 30	Is (BYU) (Paint 18 24 36 30 42 34 34 30 34 36 40 38 8 8 18 30	- Oppone Points 7 16 10 10 14 13 13 20 10 13 11 13 11 13 11 13 11 13 11 13 11 13 11 13	1t) Off TO 11 22 16 12 13 13 10 15 4 12 19 17 3	2nd Cha 18 0 12 9 7 12 12 12 4 5 4 6 8 13 9 1	nce Points 8 11 13 12 10 10 7 13 10 7 3 5 0 9	Fastbread 7 5 0 4 2 4 2 4 6 0 5 10 4	K Points 0 3 5 6 6 6 6 2 4 4 2 6 6 6 6 4 0	Bench 20 12 25 31 14 13 27 26 16 16 22 31 24 9 5	Points 12 14 11 10 25 6 13 22 6 8 25 16 14 12	Big Run 11-0/9-0 10-0/6-0 8-0/13-0 6-0/8-0 11-0/9-0 11-0/9-0 11-0/8-0 11-0/8-0 11-0/8-0 10-0/6-0 9-0/6-0 10-0/8-0 12-0/7-0	Big Lead 41/0 11/3 6/25 12/6 3/15 9/12 29/1 11/8 28/0 9/6 16/1 20/2 22/4 25/2 8/10
Totals * Superlatives in bold 2017-18 Offens Opponent Mississippi Valley State at Princeton UT Arlington Niagara vs. Alabama vs. Alabama vs. UMass at Utah Valley at Utah State Illinois State Vs. Weber State Utah Idaho State Texas Southern Portland Saint Mary's	ive Trence Points, 39 22 20 34 44 34 40 34 36 46 26 30 38 32 32 40	Is (BYU) (Paint 18 24 36 30 42 34 34 30 34 36 40 38 8 18	-Opponen Points 7 16 10 10 14 13 13 20 10 13 11 13 11 13 11 13 8 10	1t) Off TO 11 22 16 12 13 10 15 4 12 19 17 3 4	2nd Cha 18 0 12 9 7 12 12 12 12 4 5 4 6 8 13 9	nce Points 8 11 13 12 10 7 13 10 7 13 10 7 3 5 0	Fastbread 7 5 0 4 2 4 2 4 6 0 5 10	k Points 0 3 5 6 6 2 4 4 2 6 6 4 0 6 6 4 0 6	Bench 20 12 25 31 14 13 27 26 16 22 31 24 9	Points 12 14 11 10 25 6 8 25 16 14	Big Run 11-0/9-0 10-0/6-0 8-0/13-0 8-0/8-0 6-0/8-0 11-0/9-0 11-0/9-0 11-0/9-0 11-0/9-0 10-0/6-0 9-0/6-0 10-0/8-0 12-0 /5-0	Big Lead 41/0 11/3 6/25 12/6 3/15 9/12 29/1 11/8 28/0 9/6 16/1 20/2 22/4 25/2
Totals * Superlatives in bold 2017-18 Offens Opponent Mississippi Valley State at Princeton UT Arlington Niagara vs. Alabama vs. Alabama vs. Utah Valley at Utah State Illinois State vs. Weber State Utah Idaho State Texas Southern Portland	ive Trenc Points, 39 22 30 44 44 34 40 34 40 36 46 26 30 38 32 26 30 38 32 40 30	Is (BYU) (Paint 18 24 36 30 42 34 34 30 34 36 40 38 8 8 18 30	- Oppone Points 7 16 10 10 14 13 13 20 10 13 11 13 11 13 11 13 11 13 11 13 11 13 11 13	11 0ff T0 11 22 16 12 13 10 15 4 12 19 17 3 4 11	2nd Cha 18 0 12 9 7 12 12 12 4 5 4 6 8 13 9 1	nce Points 8 11 13 12 10 10 7 13 10 7 3 5 0 9	Fastbread 7 5 0 4 2 4 2 4 6 0 5 10 4	k Points 0 3 5 6 2 4 2 6 6 6 6 6 6 6 6 6 6 6 0 6 0 6 0 0	Bench 20 12 25 31 14 13 27 26 16 16 22 31 24 9 5	Points 12 14 11 10 25 6 13 22 6 8 25 16 14 12	Big Run 11-0/9-0 10-0/6-0 8-0/13-0 6-0/8-0 11-0/9-0 11-0/9-0 11-0/8-0 11-0/8-0 11-0/8-0 10-0/6-0 9-0/6-0 10-0/8-0 12-0/7-0	Big Lead 41/0 11/3 6/25 12/6 3/15 9/12 29/1 11/8 28/0 9/6 16/1 20/2 22/4 25/2 8/10
Totals * Superlatives in bold 2017-18 Offens Opponent Mississippi Valley State at Princeton UT Arlington Niagara vs. Alabama vs. UMass at Utah Valley at Utah State Illinois State vs. Weber State Utah Idaho State Texas Southern Portland Saint Mary's at San Francisco at Pacific	ive Trenc Points. 39 22 30 44 40 34 40 34 46 26 30 38 32 40 30 36	Is (BYU) (Paint 18 24 36 30 42 34 34 34 36 40 38 8 18 30 26	-Opponer Points 7 16 10 10 14 13 13 20 10 13 11 13 11 13 11 13 11 13 11 12	nt) Off TO 11 22 16 12 13 10 15 4 12 19 17 3 4 11 16	2nd Cha 18 0 12 9 7 12 12 12 12 4 5 4 6 8 13 9 1 12 12 12 12 12 12 12 12 12	nce Points 8 11 13 12 10 10 7 13 10 7 3 5 0 9 6	Fastbread 7 5 0 4 2 4 2 4 6 0 5 10 4 2	A Points 0 3 5 6 6 2 4 4 2 6 6 6 6 6 6 6 6 6 6 6 0 6 0 4	Bench 20 12 25 31 14 13 27 26 16 16 22 31 24 9 5 12	Points 12 14 11 10 25 6 13 22 6 8 25 16 14 12 25	Big Run 11-0/9-0 10-0/6-0 8-0/13-0 8-0/8-0 11-0/9-0 11-0/9-0 11-0/8-0 11-0/8-0 10-0/6-0 9-0/6-0 12-0/7-0 7-0/7-0	Big Lead 41/0 11/3 6/25 12/6 3/15 9/12 29/1 11/8 29/1 11/8 29/1 11/8 29/1 21/2 29/1 16/1 20/2 22/4 22/4 25/2 8/10 13/2
Totals * Superlatives in bold 2017-18 Offens Opponent Mississippi Valley State at Princeton UT Arlington Niagara vs. Alabama vs. UMass at Utah Valley at Utah Valley at Utah State Illinois State vs. Weber State Utah Ildaho State Texas Southern Portland Saint Mary's at San Francisco at Pacific Pepperdine	ive Trenc Points. 39 22 30 44 40 34 40 34 46 26 30 38 32 40 30 36	Is (BYU) (Paint 18 24 36 30 42 34 34 34 36 40 38 8 18 30 26	-Opponer Points 7 16 10 10 14 13 13 20 10 13 11 13 11 13 11 13 11 13 11 12	nt) Off TO 11 22 16 12 13 10 15 4 12 19 17 3 4 11 16	2nd Cha 18 0 12 9 7 12 12 12 12 4 5 4 6 8 13 9 1 12 12 12 12 12 12 12 12 12	nce Points 8 11 13 12 10 10 7 13 10 7 3 5 0 9 6	Fastbread 7 5 0 4 2 4 2 4 6 0 5 10 4 2	A Points 0 3 5 6 6 2 4 4 2 6 6 6 6 6 6 6 6 6 6 6 0 6 0 4	Bench 20 12 25 31 14 13 27 26 16 16 22 31 24 9 5 12	Points 12 14 11 10 25 6 13 22 6 8 25 16 14 12 25	Big Run 11-0/9-0 10-0/6-0 8-0/13-0 8-0/8-0 11-0/9-0 11-0/9-0 11-0/8-0 11-0/8-0 10-0/6-0 9-0/6-0 12-0/7-0 7-0/7-0	Big Lead 41/0 11/3 6/25 12/6 3/15 9/12 29/1 11/8 29/1 11/8 29/1 11/8 29/1 21/2 29/1 16/1 20/2 22/4 22/4 25/2 8/10 13/2
Totals * Superlatives in bold 2017-18 Offens Opponent Mississippi Valley State at Princeton Viagara vs. Alabama vs. Alabama vs. Alabama vs. Utah Valley at Utah Valley at Utah State Utah Idaho State Texas Southern Portland Saint Many's at San Francisco at Papperdine at Santa Clara	ive Trenc Points. 39 22 30 44 40 34 40 34 46 26 30 38 32 40 30 36	Is (BYU) (Paint 18 24 36 30 42 34 34 34 36 40 38 8 18 30 26	-Opponer Points 7 16 10 10 14 13 13 20 10 13 11 13 11 13 11 13 11 13 11 12	nt) Off TO 11 22 16 12 13 10 15 4 12 19 17 3 4 11 16	2nd Cha 18 0 12 9 7 12 12 12 12 4 5 4 6 8 13 9 1 12 12 12 12 12 12 12 12 12	nce Points 8 11 13 12 10 10 7 13 10 7 3 5 0 9 6	Fastbread 7 5 0 4 2 4 2 4 6 0 5 10 4 2	A Points 0 3 5 6 6 2 4 4 2 6 6 6 6 6 6 6 6 6 6 6 0 6 0 4	Bench 20 12 25 31 14 13 27 26 16 16 22 31 24 9 5 12	Points 12 14 11 10 25 6 13 22 6 8 25 16 14 12 25	Big Run 11-0/9-0 10-0/6-0 8-0/13-0 8-0/8-0 11-0/9-0 11-0/9-0 11-0/8-0 11-0/8-0 10-0/6-0 9-0/6-0 12-0/7-0 7-0/7-0	Big Lead 41/0 11/3 6/25 12/6 3/15 9/12 29/1 11/8 29/1 11/8 29/1 11/8 29/1 21/2 29/1 16/1 20/2 22/4 22/4 25/2 8/10 13/2
Totals * Superlatives in bold 2017-18 Offens Opponent Mississippi Valley State at Princeton Viagara vs. Alabama vs. UMass at Utah Valley at Utah State Utah Idaho State Texas Southern Portland Saint Mary's at Sant Francisco at Santa Clara Loyola Marymount	ive Trenc Points. 39 22 30 44 40 34 40 34 46 26 30 38 32 40 30 36	Is (BYU) (Paint 18 24 36 30 42 34 34 34 36 40 38 8 18 30 26	-Opponer Points 7 16 10 10 14 13 13 20 10 13 11 13 11 13 11 13 11 13 11 12	nt) Off TO 11 22 16 12 13 10 15 4 12 19 17 3 4 11 16	2nd Cha 18 0 12 9 7 12 12 12 12 4 5 4 6 8 13 9 1 12 12 12 12 12 12 12 12 12	nce Points 8 11 13 12 10 10 7 13 10 7 3 5 0 9 6	Fastbread 7 5 0 4 2 4 2 4 6 0 5 10 4 2	A Points 0 3 5 6 6 2 4 4 2 6 6 6 6 6 6 6 6 6 6 6 0 6 0 4	Bench 20 12 25 31 14 13 27 26 16 16 22 31 24 9 5 12	Points 12 14 11 10 25 6 13 22 6 8 25 16 14 12 25	Big Run 11-0/9-0 10-0/6-0 8-0/13-0 8-0/8-0 11-0/9-0 11-0/9-0 11-0/8-0 11-0/8-0 10-0/6-0 9-0/6-0 12-0/7-0 7-0/7-0	Big Lead 41/0 11/3 6/25 12/6 3/15 9/12 29/1 11/8 29/1 11/8 29/1 11/8 29/1 21/2 29/1 16/1 20/2 22/4 22/4 25/2 8/10 13/2
Totals * Superlatives in bold 2017-18 Offens Opponent Mississippi Valley State at Princeton UT Arlington Niagara vs. Alabama vs. Alabama vs. Alabama vs. UMass at Utah Valley at Utah State Utah Idaho State Utah Idaho State Utah Idaho State Texas Southern Portland Saint Mary's at San Francisco at Pacific Pepperdine at Santa Clara Loyola Marymount San Diego	ive Trenc Points. 39 22 30 44 40 34 40 34 46 26 30 38 32 40 30 36	Is (BYU) (Paint 18 24 36 30 42 34 34 34 36 40 38 8 18 30 26	-Opponer Points 7 16 10 10 14 13 13 20 10 13 11 13 11 13 11 13 11 13 11 12	nt) Off TO 11 22 16 12 13 10 15 4 12 19 17 3 4 11 16	2nd Cha 18 0 12 9 7 12 12 12 12 4 5 4 6 8 13 9 1 12 12 12 12 12 12 12 12 12	nce Points 8 11 13 12 10 10 7 13 10 7 3 5 0 9 6	Fastbread 7 5 0 4 2 4 2 4 6 0 5 10 4 2	A Points 0 3 5 6 6 2 4 4 2 6 6 6 6 6 6 6 6 6 6 6 0 6 0 4	Bench 20 12 25 31 14 13 27 26 16 16 22 31 24 9 5 12	Points 12 14 11 10 25 6 13 22 6 8 25 16 14 12 25	Big Run 11-0/9-0 10-0/6-0 8-0/13-0 8-0/8-0 11-0/9-0 11-0/9-0 11-0/8-0 11-0/8-0 10-0/6-0 9-0/6-0 12-0/7-0 7-0/7-0	Big Lead 41/0 11/3 6/25 12/6 3/15 9/12 29/1 11/8 29/1 11/8 29/1 11/8 29/1 21/2 29/1 16/1 20/2 22/4 22/4 25/2 8/10 13/2
Totals * Superlatives in bold 2017-18 Offens Opponent Mississippi Valley State at Princeton UT Arlington Niagara vs. UAass at Utah Valley at Utah Valley at Utah Valley at Utah State Illinois State vs. Weber State Utah Idaho State Texas Southern Portland Saint Mary's at San Francisco at Pacific Pepperdine at Santa Clara Loyola Marymount San Diggo at Saint Mary's	ive Trenc Points. 39 22 30 44 40 34 40 34 46 26 30 38 32 40 30 36	Is (BYU) (Paint 18 24 36 30 42 34 34 34 36 40 38 8 18 30 26	-Opponer Points 7 16 10 10 14 13 13 20 10 13 11 13 11 13 11 13 11 13 11 12	nt) Off TO 11 22 16 12 13 10 15 4 12 19 17 3 4 11 16	2nd Cha 18 0 12 9 7 12 12 12 12 4 5 4 6 8 13 9 1 12 12 12 12 12 12 12 12 12	nce Points 8 11 13 12 10 10 7 13 10 7 3 5 0 9 6	Fastbread 7 5 0 4 2 4 2 4 6 0 5 10 4 2	A Points 0 3 5 6 6 2 4 4 2 6 6 6 6 6 6 6 6 6 6 6 0 6 0 4	Bench 20 12 25 31 14 13 27 26 16 16 22 31 24 9 5 12	Points 12 14 11 10 25 6 13 22 6 8 25 16 14 12 25	Big Run 11-0/9-0 10-0/6-0 8-0/13-0 8-0/8-0 11-0/9-0 11-0/9-0 11-0/8-0 11-0/8-0 10-0/6-0 9-0/6-0 12-0/7-0 7-0/7-0	Big Lead 41/0 11/3 6/25 12/6 3/15 9/12 29/1 11/8 29/1 11/8 29/1 11/8 29/1 21/2 21/4 20/2 22/4 22/4 25/2 8/10 13/2
Totals * Superlatives in bold 2017-18 Offens Opponent Mississippi Valley State at Princeton UT Arlington Niagara vs. Alabama vs. Alabama vs. Alabama vs. Alabama ut Utah Valley at Utah State Illinois State Utah Ildaho State Texas Southern Portland Saint Mary's at San Francisco at Pacific Pepperdine at Santa Clara Loyola Marymount San Diego at Saint Mary's Pacific	ive Trenc Points. 39 22 30 44 40 34 40 34 46 26 30 38 32 40 30 36	Is (BYU) (Paint 18 24 36 30 42 34 34 34 36 40 38 8 18 30 26	-Opponer Points 7 16 10 10 14 13 13 20 10 13 11 13 11 13 11 13 11 13 11 12	nt) Off TO 11 22 16 12 13 10 15 4 12 19 17 3 4 11 16	2nd Cha 18 0 12 9 7 12 12 12 4 5 4 6 8 13 9 1 12 12 12 12 12 12 12 12 12	nce Points 8 11 13 12 10 10 7 13 10 7 3 5 0 9 6	Fastbread 7 5 0 4 2 4 2 4 6 0 5 10 4 2	A Points 0 3 5 6 6 2 4 4 2 6 6 6 6 6 6 6 6 6 6 6 0 6 0 4	Bench 20 12 25 31 14 13 27 26 16 16 22 31 24 9 5 12	Points 12 14 11 10 25 6 13 22 6 8 25 16 14 12 25	Big Run 11-0/9-0 10-0/6-0 8-0/13-0 8-0/8-0 11-0/9-0 11-0/9-0 11-0/8-0 11-0/8-0 10-0/6-0 9-0/6-0 12-0/7-0 7-0/7-0	Big Lead 41/0 11/3 6/25 12/6 3/15 9/12 29/1 11/8 9/6 16/1 20/2 22/4 25/2 8/10 13/2
Totals * Superlatives in bold 2017-18 Offens Opponent Mississippi Valley State at Princeton UT Arlington Niagara vs. Alabama vs. Alabama vs. Alabama vs. Alabama ut Utah Valley at Utah Valley at Utah State Illinois State Utah Idaho State Texas Southern Portland Saint Mary's at Sant Clara Loyola Marymount San Diego at Saint Mary's Pacific Pacific Pacific	ive Trenc Points. 39 22 30 44 40 34 40 34 46 26 30 38 32 40 30 36	Is (BYU) (Paint 18 24 36 30 42 34 34 34 36 40 38 8 18 30 26	-Opponer Points 7 16 10 10 14 13 13 20 10 13 11 13 11 13 11 13 11 13 11 12	nt) Off TO 11 22 16 12 13 10 15 4 12 19 17 3 4 11 16	2nd Cha 18 0 12 9 7 12 12 12 4 5 4 6 8 13 9 1 12 12 12 12 12 12 12 12 12	nce Points 8 11 13 12 10 10 7 13 10 7 3 5 0 9 6	Fastbread 7 5 0 4 2 4 2 4 6 0 5 10 4 2	A Points 0 3 5 6 6 2 4 4 2 6 6 6 6 6 6 6 6 6 6 6 0 6 0 4	Bench 20 12 25 31 14 13 27 26 16 16 22 31 24 9 5 12	Points 12 14 11 10 25 6 13 22 6 8 25 16 14 12 25	Big Run 11-0/9-0 10-0/6-0 8-0/13-0 8-0/8-0 11-0/9-0 11-0/9-0 11-0/8-0 11-0/8-0 10-0/6-0 9-0/6-0 12-0/7-0 7-0/7-0	Big Lead 41/0 11/3 6/25 12/6 3/15 9/12 29/1 11/8 29/1 11/8 29/1 11/8 29/1 21/2 21/4 20/2 22/4 22/4 25/2 8/10 13/2
Totals * Superlatives in bold 2017-18 Offens Opponent Mississippi Valley State at Princeton Viagara vs. Alabama vs. Alabama vs. Alabama vs. Utah Valley at Utah State Illinois State Vs. Weber State Utah Idaho State Texas Southern Portland Saint Mary's at Santa Clara Loyola Marymount San Diego at Loyola Marymount at Loyola Marymount at Conzaga	ive Trenc Points. 39 22 30 44 40 34 40 34 46 26 30 38 32 40 30 36	Is (BYU) (Paint 18 24 36 30 42 34 34 34 36 40 38 8 18 30 26	-Opponer Points 7 16 10 10 14 13 13 20 10 13 11 13 11 13 11 13 11 13 11 12	nt) Off TO 11 22 16 12 13 10 15 4 12 19 17 3 4 11 16	2nd Cha 18 0 12 9 7 12 12 12 4 5 4 6 8 13 9 1 12 12 12 12 12 12 12 12 12	nce Points 8 11 13 12 10 10 7 13 10 7 3 5 0 9 6	Fastbread 7 5 0 4 2 4 2 4 6 0 5 10 4 2	A Points 0 3 5 6 6 2 4 4 2 6 6 6 6 6 6 6 6 6 6 6 0 6 0 4	Bench 20 12 25 31 14 13 27 26 16 16 22 31 24 9 5 12	Points 12 14 11 10 25 6 13 22 6 8 25 16 14 12 25	Big Run 11-0/9-0 10-0/6-0 8-0/13-0 8-0/8-0 11-0/9-0 11-0/9-0 11-0/8-0 11-0/8-0 10-0/6-0 9-0/6-0 12-0/7-0 7-0/7-0	Big Lead 41/0 11/3 6/25 12/6 3/15 9/12 29/1 11/8 29/1 11/8 29/1 11/8 29/1 21/2 21/4 20/2 22/4 22/4 25/2 8/10 13/2
Totals * Superlatives in bold 2017-18 Offens Opponent Mississippi Valley State at Princeton Viagara vs. Alabama vs. Alabama vs. Alabama vs. UMass at Utah Valley at Utah State Illinois State vs. Weber State Utah Idaho State Texas Southern Portland Saint Mary's at Santa Clara Loyola Marymount San Diego at Loyola Marymount Sant Gonzaga Santa Clara	ive Trenc Points. 39 22 30 44 40 34 40 34 46 26 30 38 32 40 30 36	Is (BYU) (Paint 18 24 36 30 42 34 34 34 36 40 38 8 18 30 26	-Opponer Points 7 16 10 10 14 13 13 20 10 13 11 13 11 13 11 13 11 13 11 12	nt) Off TO 11 22 16 12 13 10 15 4 12 19 17 3 4 11 16	2nd Cha 18 0 12 9 7 12 12 12 4 5 4 6 8 13 9 1 12 12 12 12 12 12 12 12 12	nce Points 8 11 13 12 10 10 7 13 10 7 3 5 0 9 6	Fastbread 7 5 0 4 2 4 2 4 6 0 5 10 4 2	A Points 0 3 5 6 6 2 4 4 2 6 6 6 6 6 6 6 6 6 6 6 0 6 0 4	Bench 20 12 25 31 14 13 27 26 16 16 22 31 24 9 5 12	Points 12 14 11 10 25 6 13 22 6 8 25 16 14 12 25	Big Run 11-0/9-0 10-0/6-0 8-0/13-0 8-0/8-0 11-0/9-0 11-0/9-0 11-0/8-0 11-0/8-0 10-0/6-0 9-0/6-0 12-0/7-0 7-0/7-0	Big Lead 41/0 11/3 6/25 12/6 3/15 9/12 29/1 11/8 29/1 11/8 29/0 9/6 16/1 20/2 22/4 22/4 22/2 8/10 13/2
Totals * Superlatives in bold 2017-18 Offens Opponent Mississippi Valley State at Princeton UT Arlington Niagara vs. Ulaasa at Utah Valley at Utah Valley at Utah Valley at Utah State Utah Idaho State Texas Southern Portland Saint Mary's at San Francisco at Pacific Pepperdine at Saint Clara Loyola Marymount at Gonzaga Sant Fancisco	ive Trenc Points. 39 22 30 44 40 34 40 34 46 26 30 38 32 40 30 36	Is (BYU) (Paint 18 24 36 30 42 34 34 34 36 40 38 8 18 30 26	-Opponer Points 7 16 10 10 14 13 13 20 10 13 11 13 11 13 11 13 11 13 11 12	nt) Off TO 11 22 16 12 13 10 15 4 12 19 17 3 4 11 16	2nd Cha 18 0 12 9 7 12 12 12 4 5 4 6 8 13 9 1 12 12 12 12 12 12 12 12 12	nce Points 8 11 13 12 10 10 7 13 10 7 3 5 0 9 6	Fastbread 7 5 0 4 2 4 2 4 6 0 5 10 4 2	A Points 0 3 5 6 6 2 4 4 2 6 6 6 6 6 6 6 6 6 6 6 0 6 0 4	Bench 20 12 25 31 14 13 27 26 16 16 22 31 24 9 5 12	Points 12 14 11 10 25 6 13 22 6 8 25 16 14 12 25	Big Run 11-0/9-0 10-0/6-0 8-0/13-0 8-0/8-0 11-0/9-0 11-0/9-0 11-0/8-0 11-0/8-0 10-0/6-0 9-0/6-0 12-0/7-0 7-0/7-0	Big Lead 41/0 11/3 6/25 12/6 3/15 9/12 29/1 11/8 29/1 11/8 29/0 9/6 16/1 20/2 22/4 22/4 22/2 8/10 13/2
Totals * Superlatives in bold 2017-18 Offens Opponent Mississippi Valley State at Princeton UT Arlington Niagara vs. Ulaasa at Utah Valley at Utah Valley at Utah Valley at Utah State Utah Idaho State Texas Southern Portland Saint Mary's at San Francisco at Pacific Pepperdine at Saint Clara Loyola Marymount at Gonzaga Sant Fancisco	ive Trenc Points. 39 22 30 44 40 34 40 34 46 26 30 38 32 40 30 36	Is (BYU) (Paint 18 24 36 30 42 34 34 34 36 40 38 8 18 30 26	-Opponer Points 7 16 10 10 14 13 13 20 10 13 11 13 11 13 11 13 11 13 11 12	nt) Off TO 11 22 16 12 13 10 15 4 12 19 17 3 4 11 16	2nd Cha 18 0 12 9 7 12 12 12 4 5 4 6 8 13 9 1 12 12 12 12 12 12 12 12 12	nce Points 8 11 13 12 10 10 7 13 10 7 3 5 0 9 6	Fastbread 7 5 0 4 2 4 2 4 6 0 5 10 4 2	A Points 0 3 5 6 6 2 4 4 2 6 6 6 6 6 6 6 6 6 6 6 0 6 0 4	Bench 20 12 25 31 14 13 27 26 16 16 22 31 24 9 5 12	Points 12 14 11 10 25 6 13 22 6 8 25 16 14 12 25	Big Run 11-0/9-0 10-0/6-0 8-0/13-0 8-0/8-0 11-0/9-0 11-0/9-0 11-0/8-0 11-0/8-0 10-0/6-0 9-0/6-0 12-0/7-0 7-0/7-0	Big Lead 41/0 11/3 6/25 12/6 3/15 9/12 29/1 11/8 29/1 11/8 29/0 9/6 16/1 20/2 22/4 22/4 22/2 8/10 13/2
Totals * Superlatives in bold 2017-18 Offens Opponent Mississippi Valley State at Princeton UT Arlington Niagara vs. Alabama vs. UMass at Utah Valley at Utah Valley at Utah State Illinois State Utah Ildaho State Texas Southern Portland Saint Mary's at San Francisco at Saint Mary's Pacific at Santa Clara San Francisco at Clara San Francisco at Pepperdine	ive Trenc Points. 39 22 30 44 40 34 40 34 46 26 30 38 32 40 30 36	Is (BYU) (Paint 18 24 36 30 42 34 34 34 36 40 38 8 18 30 26	-Opponer Points 7 16 10 10 14 13 13 20 10 13 11 13 11 13 11 13 11 13 11 12	nt) Off TO 11 22 16 12 13 10 15 4 12 19 17 3 4 11 16	2nd Cha 18 0 12 9 7 12 12 12 4 5 4 6 8 13 9 1 12 12 12 12 12 12 12 12 12	nce Points 8 11 13 12 10 10 7 13 10 7 3 5 0 9 6	Fastbread 7 5 0 4 2 4 2 4 6 0 5 10 4 2	A Points 0 3 5 6 6 2 4 4 2 6 6 6 6 6 6 6 6 6 6 6 0 6 0 4	Bench 20 12 25 31 14 13 27 26 16 16 22 31 24 9 5 12	Points 12 14 11 10 25 6 13 22 6 8 25 16 14 12 25	Big Run 11-0/9-0 10-0/6-0 8-0/13-0 8-0/8-0 11-0/9-0 11-0/9-0 11-0/8-0 11-0/8-0 10-0/6-0 9-0/6-0 12-0/7-0 7-0/7-0	Big Lead 41/0 11/3 6/25 12/6 3/15 9/12 29/1 11/8 29/1 11/8 29/0 9/6 16/1 20/2 22/4 22/4 22/2 8/10 13/2
Totals * Superlatives in bold 2017-18 Offens Opponent Mississippi Valley State at Princeton Viagara vs. Alabama vs. Alabama vs. Alabama vs. Alabama vs. Alabama vs. Utah Valley at Utah Valley at Utah State Illinois State Vs. Weber State Utah Idaho State Texas Southern Portland Saint Mary's at San Francisco at Santa Clara Loyola Marymount San If Mary's Pacific at Loyola Marymount at Gonzaga Santa Clara San Francisco at Peoperdine at San Diego	ive Trenc Points. 39 22 30 44 40 34 40 34 46 26 30 38 32 40 30 36	Is (BYU) (Paint 18 24 36 30 42 34 34 34 36 40 38 8 18 30 26	-Opponer Points 7 16 10 10 14 13 13 20 10 13 11 13 11 13 11 13 11 13 11 12	nt) Off TO 11 22 16 12 13 10 15 4 12 19 17 3 4 11 16	2nd Cha 18 0 12 9 7 12 12 12 4 5 4 6 8 13 9 1 12 12 12 12 12 12 12 12 12	nce Points 8 11 13 12 10 10 7 13 10 7 3 5 0 9 6	Fastbread 7 5 0 4 2 4 2 4 6 0 5 10 4 2	A Points 0 3 5 6 6 2 4 4 2 6 6 6 6 6 6 6 6 6 6 6 0 6 0 4	Bench 20 12 25 31 14 13 27 26 16 16 22 31 24 9 5 12	Points 12 14 11 10 25 6 13 22 6 8 25 16 14 12 25	Big Run 11-0/9-0 10-0/6-0 8-0/13-0 8-0/8-0 11-0/9-0 11-0/9-0 11-0/8-0 11-0/8-0 10-0/6-0 9-0/6-0 12-0/7-0 7-0/7-0	Big Lead 41/0 11/3 6/25 12/6 3/15 9/12 29/1 11/8 29/1 11/8 29/0 9/6 16/1 20/2 22/4 22/4 22/2 8/10 13/2
Totals * Superlatives in bold 2017-18 Offens Opponent Mississippi Valley State at Princeton UT Arlington Niagara vs. Alabama vs. Alabama vs. Alabama vs. UMass at Utah Valley at Utah State UItah Idaho State Texas Southern Portland Saint Mary's at Sant Francisco at Saint Mary's Pepperdine at Saint Mary's Pacific Pepperdine at Saint Mary's Pacific at Loyola Marymount at Loyola Marymount at Clara San Francisco at Pepperdine at Saint Clara San Francisco at Pepperdine at Saint Clara San Francisco at Pepperdine at Saint Mary's Pacific at Clara San Francisco at Pepperdine at Saint Mary's Pacific at Loyola Marymount at Saint Clara San Francisco at Pepperdine at Saint Clara Sai	ive Trenc Points. 39 22 30 44 40 34 40 34 46 26 30 38 32 40 30 36	Is (BYU) (Paint 18 24 36 30 42 34 34 34 36 40 38 8 18 30 26	-Opponer Points 7 16 10 10 14 13 13 20 10 13 11 13 11 13 11 13 11 13 11 12	nt) Off TO 11 22 16 12 13 10 15 4 12 19 17 3 4 11 16	2nd Cha 18 0 12 9 7 12 12 12 4 5 4 6 8 13 9 1 12 12 12 12 12 12 12 12 12	nce Points 8 11 13 12 10 10 7 13 10 7 3 5 0 9 6	Fastbread 7 5 0 4 2 4 2 4 6 0 5 10 4 2	A Points 0 3 5 6 6 2 4 4 2 6 6 6 6 6 6 6 6 6 6 6 0 6 0 4	Bench 20 12 25 31 14 13 27 26 16 16 22 31 24 9 5 12	Points 12 14 11 10 25 6 13 22 6 8 25 16 14 12 25	Big Run 11-0/9-0 10-0/6-0 8-0/13-0 8-0/8-0 11-0/9-0 11-0/9-0 11-0/8-0 11-0/8-0 10-0/6-0 9-0/6-0 12-0/7-0 7-0/7-0	Big Lead 41/0 11/3 6/25 12/6 3/15 9/12 29/1 11/8 9/6 16/1 20/2 22/4 25/2 8/10 13/2
Totals * Superlatives in bold 2017-18 Offens Opponent Mississippi Valley State at Princeton VI Arlington Niagara vs. Alabama vs. UMass at Utah Valley at Utah State UItah Idaho State Texas Southern Portland Saint Mary's at Santa Clara Loyola Marymount San Diego at Loyola Marymount at Gonzaga Santa Clara San Francisco at Pepperdine at Santa Clara San Francisco at Pepperdine at Santa Clara San Terancisco at Pepperdine at Santa Clara San Terancisco at Pepperdine at Santa Clara Sant Mary's Pacific At Doyla Marymount at Gonzaga Santa Clara San Francisco at Pepperdine at Santa Clara San Francisco at Pepperdine at Santa Clara San Francisco at Pepperdine at Santa Clara San At Clara San Terancisco at Pepperdine at Santa Clara San At	ive Trenc Points, 39 22 30 44 34 40 34 36 46 26 30 38 32 40 30 36 24 40 30 36 24	Is (BYU) (Paint 18 24 36 30 42 34 34 36 40 38 8 18 30 26 32 	-Opponer Points 7 16 10 14 13 13 20 10 13 11 13 11 13 11 13 11 12 12 12 12 12 12 12 12 12	1t) Off TO 11 22 16 12 13 10 15 4 12 19 17 3 4 11 16 8	2nd Cha 18 0 12 9 7 12 12 12 4 5 4 6 8 13 9 1 12 9 	nce Points 8 11 13 12 10 10 7 13 10 7 3 5 0 9 6 4	Fastbreal 7 5 0 4 2 4 2 4 6 0 5 10 4 2 2 10 4 2 2 10 4 2 3 3 4 5 4 6 10 4 10 4 10	A Points 0 3 5 6 2 4 2 6 6 6 6 6 6 6 6 6 0	Bench 20 12 25 31 14 13 27 26 16 16 22 31 24 9 5 12 2	Points 12 14 14 14 11 10 25 6 13 22 6 8 25 16 14 12 25 16 14 12 25 16	Big Run 11-0/9-0 10-0/6-0 8-0/13-0 8-0/8-0 11-0/9-0 11-0/9-0 11-0/8-0 11-0/8-0 10-0/6-0 9-0/6-0 12-0/7-0 7-0/7-0	Big Lead 41/0 11/3 6/25 12/6 3/15 9/12 29/1 11/8 9/6 16/1 20/2 22/4 25/2 8/10 13/2
Totals * Superlatives in bold 2017-18 Offens Opponent Mississippi Valley State at Princeton UT Arlington Niagara vs. Alabama vs. UMass at Utah Valley at Utah Valley at Utah State Utah Illinois State vs. Weber State Utah Idaho State Texas Southern Portland Saint Mary's at San Francisco at Pacific At Santa Clara Loyola Marymount at San Francisco at Sant Clara San Francisco at Pepperdine at Sant Clara San Francisco at Pepperdine at San Diego at Portland Gonzaga Totals	ive Trenc Points. 39 22 30 44 34 40 34 36 26 30 38 32 40 30 38 32 40 30 36 24 40 	Is (BYU) (Paint 18 24 36 30 42 34 34 36 40 38 8 18 30 26 32 	-Opponer Points 7 16 10 14 13 13 20 10 13 11 13 11 13 11 13 11 13 11 13 11 13 11 12 12 12 12	nt) Off TO 11 22 16 12 13 10 15 4 12 13 10 15 4 12 19 17 3 4 11 16 8	2nd Cha 18 0 12 9 7 12 4 5 4 6 8 13 9 1 12 9 1 2 4 5 4 6 8 13 9 1 2 4 5 4 6 8 13 9 12 9 7 12 12 4 5 4 6 8 13 9 12 12 12 12 12 12 12 12 12 12	nce Points 8 11 13 12 10 10 7 13 10 7 7 3 5 0 9 6 4	Fastbreal 7 5 0 4 2 4 2 4 2 4 6 0 5 12 10 4 2 2 1 10 1 1 1 1 1 1 1 1 1 1 1 1 1 1 1	K Points O 0 3 5 6 6 6 2 4 4 2 6 6 4 0 0 0	Bench 20 12 25 31 14 13 27 26 16 16 16 16 22 31 24 9 5 12 2 4 9 5 12 2 4 9 5 12 2 4 9 5 12 2 6 16 16 16 16 16 16 16 16 16	Points 12 14 14 11 10 25 6 13 22 6 8 8 25 16 14 12 12 25 16 14 12 16 14 12 25 16 14 12 16 14 12 16 14 12 16 14 12 16 14 12 16 14 12 16 16 14 12 16 16 14 16 16 16 14 16 16 16 16 16 16 16 16 16 16 16 16 16	Big Run 11-0/9-0 10-0/6-0 8-0/13-0 8-0/8-0 11-0/9-0 11-0/9-0 11-0/8-0 11-0/8-0 10-0/6-0 9-0/6-0 12-0/7-0 7-0/7-0	Big Lead 41/0 11/3 6/25 12/6 3/15 9/12 29/1 11/8 9/6 16/1 20/2 22/4 25/2 8/10 13/2
Totals * Superlatives in bold 2017-18 Offens Opponent Mississippi Valley State at Princeton UT Arlington Niagara vs. Alabama vs. UMass at Utah Valley at Utah State Illinois State vs. Weber State Utah Idaho State Texas Southern Portland Saint Mary's at Sant Clara Loyola Marymount San Diego at Santa Clara San Francisco at Pacific Pacherdine at Gonzaga Sant Clara San Francisco at Peperdine at Sana Clara San Francisco at Pacific at Clara San Francisco at Pacific at Clara San Francisco at Pacific at Sana Clara San Francisco at Pacific at Sana Clara San Francisco at Peperdine at Sana Clara San Francisco at Peperdine at San Diego at Sant Clara San Francisco at Pacific	ive Trenc Points, 39 22 30 44 34 40 34 36 46 26 30 38 32 40 30 36 24 40 30 36 24	Is (BYU) (Paint 18 24 36 30 42 34 34 30 42 34 30 34 36 40 38 8 8 18 30 26 32 	-Opponen Points 7 16 10 10 14 13 13 10 13 11 13 11 13 11 13 11 13 11 13 11 13 11 13 11 13 11 13 11 13 11 13 11 13 11 13 11 13 11 13 11 13 11 13 11 13 11 12 12 12 12 12 12 12 12 12	1t) Off TO 11 22 16 12 13 10 15 4 12 19 17 3 4 11 16 8	2nd Cha 18 0 12 9 7 12 12 4 5 4 6 8 13 9 1 12 9 - - - - - - - - - - - - -	nce Points 8 11 13 12 10 10 7 13 10 7 3 5 0 9 6 4	Fastbreal 7 5 0 4 2 4 2 4 6 0 5 10 4 2 2 10 4 2 2 10 4 2 3 3 4 5 4 6 10 4 10 4 10	A Points 0 0 3 5 6 6 2 4 2 6 6 4 2 6 6 0 6 0 6 0 6 0 6 0 6 0 6 0 6 0 6 0 6 0 6 0 6 0 6 52 2/1-0	Bench 20 12 25 31 14 13 27 26 16 16 16 22 31 24 9 5 12 2 4 9 5 12 2 4 9 5 12 2 4 9 5 12 2 4 9 5 12 2 6 16 16 16 16 22 22 31 24 9 5 12 26 16 16 16 22 22 31 24 9 5 12 24 9 5 12 24 9 5 12 24 9 5 12 24 9 5 12 24 9 5 12 24 9 5 12 24 9 5 12 24 9 5 12 24 9 5 12 24 9 5 12 24 9 5 12 24 9 5 12 22 24 9 5 12 22 24 9 5 12 22 24 9 5 12 22 24 9 5 12 22 24 9 5 12 22 24 8 22 24 9 5 12 22 24 8 22 24 8 22 24 8 22 24 8 22 24 24 24 24 22 22 24 24 24	Points 12 14 14 14 11 10 25 6 13 22 6 8 25 16 14 12 25 16 14 12 25 16	Big Run 11-0/9-0 10-0/6-0 8-0/13-0 8-0/8-0 11-0/9-0 11-0/9-0 11-0/8-0 11-0/8-0 10-0/6-0 9-0/6-0 12-0/7-0 7-0/7-0	Big Lead 41/0 11/3 6/25 12/6 3/15 9/12 29/1 11/8 9/6 16/1 20/2 22/4 25/2 8/10 13/2

ROSTER A	ND CAREER	HIGHS
----------	-----------	-------

No	Name	Pos.	Ht.	Wt.	Yr.	Hometown (Previous School)
0	Jahshire Hardnett	G	6-0	185	So.	Gulfport, Mississippi (Chipola)
1	Rylan Bergersen	G	6-6	200	Fr.	Boise, Idaho (Link Year)
2	Zac Seljaas	G	6-7	215	So.	Bountiful, Utah (Bountiful HS)
3	Elijah Bryant	G	6-5	210	Jr.	Gwinnett, Georgia (Elon)
10	Ryan Andrus	F	6-11	240	So.	American Fork, Utah (American Fork HS)
15	Payton Dastrup	F	6-10	250	So.	Mesa, Arizona (Mountain View HS)
21	Evan Troy	G	6-5	180	So.	Longview, Washington (Mark Morris HS)
23	Yoeli Childs	F	6-8	225	So.	South Jordan, Utah (Bingham HS)
24	McKay Cannon	G	6-0	185	Jr.	Shelley, Idaho (Weber State)
30	TJ Haws	G	6-4	170	So.	Alpine, Utah (Lone Peak HS)
31	Braiden Shaw	F	6-9	210	Jr.	Eagle, Idaho (Eagle HS)
33	Dalton Nixon	F	6-7	215	So.	Orem, Utah (Orem HS)
41	Luke Worthington	F	6-10	235	Jr.	Mequon, Wisconsin (Homestead HS)
	Kolby Lee	F	6-9	260	Fr.	Meridian, Idaho (Rocky Mountain HS)

Head Coach: Dave Rose, 13th year (Houston, 1983) Associate Head Coach: Heath Schroyer (Armstrong Atlantic State, 1995) Assistant Head Coach: Tim LaComb (Utah, 2006) Assistant Coach: Quincy Lewis (Wagner, 1993) Director of Basketball Operations: Andrew May (BYLL 2010)

Pronunciations

YOELI CHILDS YO-lee

JAHSIRE HARDNETT jaw-SHEER

ZAC SELJAAS SELL-yus

BRAIDEN SHAW BRAY-den

ROBERT RAMOS RAY-mus

ERICK SCHORK SH-ork

Graduate Assistant: Lee Cummard (BYU, 2009) Team Trainer: Robert Ramos (BYU, 1995)	Director of Basketball Operations: Andrew May (BYU, 2010)
Team Trainer: Robert Ramos (BYU, 1995)	Coordinator of Player Development: Garrett Faucette (BYU, 2008)
	Graduate Assistant: Lee Cummard (BYU, 2009)
Strength and Conditioning Coach: Erick Schork (Springfield, 1995)	Team Trainer: Robert Ramos (BYU, 1995)
	Strength and Conditioning Coach: Erick Schork (Springfield, 1995)

#	Player		Points	Rebounds	Assists
0	Jahshire Hardnett	Season	11 (2x) last at San Francisco	5 at Pacific	5 vs. Alabama
		Career	Same	Same	Same
1	Rylan Bergersen	Season	3 (2x) last vs. Texas Southern	2 at Utah Valley	1 at Utah Valley
		Career	Same	Same	Same
2	Zac Seljaas	Season	11 (2x) last at Princeton	4 (2x) last vs. Utah	5 vs. Idaho State
		Career	25 vs. Central Michigan (2015-16)	7 vs. Creighton (2015-16)	5 (2x) last vs. Idaho State (2017-18)
3	Elijah Bryant	Season	29 (2x) last at Pacific	15 vs. Portland	9 vs. Illinois State
		Career	39 at Portland (2016-17)	Same	Same
10	Ryan Andrus	Season	_	_	_
	-	Career	8 at Portland (2014-15)	8 vs. Santa Clara (2014-15)	1 vs. Southern Virginia (2014-15)
15	Payton Dastrup	Season	14 vs. Idaho State	6 vs. Texas Southern	2 (2x) last vs. Texas Southern
		Career	Same	Same	Same
21	Evan Troy	Season	2 vs. Idaho State	1 vs. Texas Southern	1 (2x) last vs. Portland
		Career	Same	Same	Same
23	Yoeli Childs	Season	29 vs. Saint Mary's	13 vs. Portland	6 vs. MVSU
		Career	Same	17 at San Francisco (2016-17)	Same
24	McKay Cannon	Season	17 at Utah State	4 at San Francisco	6 at Utah Valley
		Career	Same	Same	Same
30	TJ Haws	Season	24 vs. Weber State	6 (3x) last at Utah State	8 vs. UT Arlington
		Career	29 vs. Gonzaga (2016-17)	7 vs. Pacific (2016-17)	Same
31	Braiden Shaw	Season	_	_	_
		Career	10 vs. Utah State (2016-17)	11 at Portland (2016-17)	2 at Portland (2016-17)
33	Dalton Nixon	Season	15 vs. UT Arlington	8 vs. UT Arlington	3 (2x) last at Utah State
		Career	Same	Same	4 at San Francisco (2014-15)
41	Luke Worthington	Season	11 vs. Niagara	6 vs. UMass	2 vs. Niagara
	0	Career	12 vs. Southern Virginia (2014-15)	6 (2x) last vs. UMass	Same

GEOGRAPHIC BREAKDOWN			CLASS BREAKDC)WN		
Arizona	Payton Dastrup		Seniors	Juniors	Sophomores	Freshmen
Georgia	Elijah Bryant Rylan Bergersen McKay Cannon Braiden Shaw Jahshire Hardnett		None	Elijah Bryant McKay Cannon	Ryan Andrus Yoeli Childs	Rylan Bergersen
ldaho				Braiden Shaw Luke Worthington	Payton Dastrup Jahshire Hardnett TJ Haws Dalton Nixon	
Mississippi					Zac Seljaas	
Utah	Ryan Andrus Yoeli Childs TJ Haws	Dalton Nixon Zac Seljaas				

Luke Worthington

Wisconsin





GULFPORT, MISSISSIPPI CHIPOLA COLLEGE

2017	7-18 SEASON HIGHS
PTS	11 (2x) last at San Francisco — 01/04/18
1st H	8 vs. Princeton – 11/15/17
2nd H	8 (2x) last at Utah Valley — 11/29/17
REB	5 at Pacific - 01/06/18
AST	5 vs. Alabama – 11/24/17
STL	2 (5x) last at Pacific - 01/06/18
BLK	-
FGM	4 (3x) last at San Francisco – 01/04/18
FGA	7 (2x) last vs. Idaho State –12/21/17
3PM	2 at Utah Valley — 11/29/17
3PA	3 vs. Illinois State – 12/06/17
FTM	3 (3x) last at San Francisco – 01/04/18
FTA	4 (2x) last at San Francisco – 01/04/18
MIN	34 at San Francisco – 01/04/18
MISC	CELLANEOUS
	17-18 Career

	17-18	Career
Double-Figure Points	3 (3-0)	3 (3-0)
20-plus Points	-	-
Double-Figure Reb	-	-
Double-Doubles	-	-
3-plus Steals	-	-
3-plus Blocks	-	-
3-plus 3-point FG	-	-
Scoring Leader	-	-
Rebound Leader	-	-
Assist Leader	-	-

2017-18 SEASON - PPG: 6.1 RPG: 2.4 APG: 2.1 BPG: 0.0 SPG: 0.8 FG%: .469 3FG%: .300 FT%: .778 Before BYU • Played his freshman season at Chipola College in Marianna, Florida • Averaged 13.0 points, 2.9 rebounds, 3.9 assists and 1.8 steals while shooting 56.0 percent from the field and 43.9 percent from the 3-point line · Posted season highs of 25 points, eight rebounds, 10 assists and four steals Earned All-Panhandle Conference First Team honors and Panhandle . Conference Freshman of the Year · Helped lead the Indians to a 22-8 record


- · Redshirted at Fordham before playing at Chipola
- Prepped at Gulfport High School in Gulfport, Mississippi, where he played for Owen Miller for three seasons
 As a junior, Hardnett averaged 22.2 points, 4.3 rebounds and 1.6 steals while leading Gulfport to the Mississippi Class 6A state title
 Was named to the Sun Herald's All-South Mississippi Team and to the Claimer Leaderd Depart Departs
- Clairon-Ledger's Dandy Dozen
- · As a senior, Hardnett played at Arlington Day School in Jacksonville, Florida, where he averaged 13 points and five rebounds

Personal

· Parents are Monique Phillips and Michael Hardnett · Has two brothers

2017-18 GAME-BY-GAME

Find Gale at 3m Franceso - 01/04/18 Operation Depart East Find F	FGA 7 (2x) last vs. Ida 3PM 2 at Utah Valley – 3PA 3 vs. Illinois State FTM 3 (3x) last at San FTA 4 (2x) last at San FTA 4 (2x) last at San MIN 34 at San Francis MISCELLLANEOU Double-Figure Points Double-Figure Points Double-Figure Reb Double-States 3-plus Steals 3-plus Blocks 3-plus 3-point FG Scoring Leader Rebound Leader		01/0	1/10	Oppon	ont		D-																								
Image 11/11/17 23 2 5 400 1	3PM 2 at Utah Valley - 3PA 3 vs. Illinois State FTM 3 (3x) last at San FTA 4 (2x) last at San FTA 4 (2x) last at San MIN 34 at San Francis MISCELLANEOU Double-Figure Points Double-Figure Reb Double-Doubles 3-plus Steals 3-plus 3Locks 3-plus 3-point FG Scoring Leader Rebound Leader		01/0	14/18						63	_		FGA			_																<u> </u>
add addd add add	3PA 3 vs. Illinois State FTM 3 (3x) last at San FTA 4 (2x) last at San FTA 4 (2x) last at San MIN 34 at San Francis MISCELLANEOU Double-Figure Points Double-Figure Reb Double-Figure Reb Double-Steals 3-plus Steals 3-plus Steals 3-plus Steader Rebound Leader	laho State –1	e —12/21/	17			ley State		-			-	-					-													-	
BM BM <t< td=""><td>3PA 3 vs. Illinois State FTM 3 (3x) last at San FTA 4 (2x) last at San FTA 4 (2x) last at San MIN 34 at San Francis MISCELLANEOU Double-Figure Points Double-Figure Reb Double-Figure Reb Double-Steals 3-plus Steals 3-plus Steals 3-plus Steader Rebound Leader</td><td>- 11/29/17</td><td>/17</td><td>-</td><td></td><td></td><td></td><td></td><td></td><td></td><td></td><td></td><td>_</td><td></td><td></td><td></td><td></td><td></td><td></td><td></td><td></td><td></td><td></td><td></td><td></td><td>-</td><td></td><td></td><td></td><td></td><td>_</td><td></td></t<>	3PA 3 vs. Illinois State FTM 3 (3x) last at San FTA 4 (2x) last at San FTA 4 (2x) last at San MIN 34 at San Francis MISCELLANEOU Double-Figure Points Double-Figure Reb Double-Figure Reb Double-Steals 3-plus Steals 3-plus Steals 3-plus Steader Rebound Leader	- 11/29/17	/17	-									_													-					_	
TM 3 (a) ustat 3m Tancoso - 01/V13 Magar 11/21/3 * 21 3 6 500 0 1 0	FTM 3 (3x) last at San FTA 4 (2x) last at San FTA 4 (2x) last at San MIN 34 at San Francis MISCELLANEOU Double-Figure Points Double-Figure Reb Double-Figure Reb Double-Figure Reb Jouble-Steals 3-plus Steals 3-plus Steals 3-plus Blocks 3-plus Hocks Scoring Leader Rebound Leader				UT Arli	ington			-							0										-	2	3		-		
TA 1 (2) ust 1 3m Francisco - 0.00/18 10/201 * 2 3 6 500 0	FTA 4 (2x) last at San MIN 34 at San Francis MISCELLANEOU Double-Figure Points Double-Figure Reb Double-Figure Reb Double-Steals 3-plus Steals 3-plus Blocks 3-plus Gorint FG Scoring Leader Rebound Leader		-	4/18	- 0			-								1												-				
MIN 34 at San Francisco - 01/04/18 vs. UMass 11/25/17 * 30 4 7 7/1 0 0 2 2 2 3 0 0 2 3 0 2 3 0 2 3 0 0 2 2 1 1000 2 2 1 000 1 1 2 2 0 0 3 3 0 1 1 20 0 <td>IMIN 34 at San Francis MISCELLANEOU </td> <td></td> <td>6</td> <td></td> <td>-</td> <td>0</td> <td></td> <td></td> <td>-</td> <td></td> <td></td> <td></td> <td>-</td> <td></td> <td></td> <td>-</td> <td></td> <td></td> <td></td> <td>-</td> <td></td> <td></td>	IMIN 34 at San Francis MISCELLANEOU												6		-	0			-				-			-				-		
al dan Valagy 11/2/11 2 2 2 4 3/00 2 2 1/00 2 2 1/00 2 2 1/00 2 2 1/00 3 3 1/00 1 <	MISCELLANEOU Double-Figure Points 20-plus Points Double-Figure Reb Double-Doubles 3-plus Steals 3-plus Blocks 3-plus 3-point FG Scoring Leader Rebound Leader			1,10				-					7			1										-						
Interview Interview <t< td=""><td>Double-Figure Points 20-plus Points Double-Figure Reb Double-Doubles 3-plus Steals 3-plus Blocks 3-plus Steader Rebound Leader</td><td></td><td>/04/10</td><td></td><td></td><td></td><td></td><td></td><td>-</td><td></td><td></td><td></td><td></td><td></td><td></td><td></td><td></td><td></td><td></td><td></td><td>-</td><td></td><td></td><td></td><td></td><td>Ů</td><td></td><td></td><td></td><td></td><td></td><td></td></t<>	Double-Figure Points 20-plus Points Double-Figure Reb Double-Doubles 3-plus Steals 3-plus Blocks 3-plus Steader Rebound Leader		/04/10						-												-					Ů						
Double-Figure Points Image: Control into a control interval into a control into a con	20-plus Points Double-Figure Reb Double-Doubles 3-plus Steals 3-plus Blocks 3-plus 3-point FG Scoring Leader Rebound Leader							_					_													-				-		
2-plus Point - <	20-plus Points Double-Figure Reb Double-Doubles 3-plus Steals 3-plus Blocks 3-plus 3-point FG Scoring Leader Rebound Leader	17-18		Career									-			-					-					-					-	
data n	Double-Figure Reb Double-Doubles 3-plus Steals 3-plus Blocks 3-plus 3-point FG Scoring Leader Rebound Leader	3 (3-0)) 3	(3-0)		ber State	9						-		-	-					-		-		-	-		-	-	-		
Jobule - Logic Network -	Double-Doubles 3-plus Steals 3-plus Blocks 3-plus 3-point FG Scoring Leader Rebound Leader	-		-					-				-													-				-	-	
Double books - <	3-plus Steals 3-plus Blocks 3-plus 3-point FG Scoring Leader Rebound Leader	-		-											0	_										-		3		1		
3-plus Steals -	3-plus Blocks 3-plus 3-point FG Scoring Leader Rebound Leader	-		-								2			1													1		1		
3-plus Blocks -	3-plus Blocks 3-plus 3-point FG Scoring Leader Rebound Leader	_		-							_	1	_			_												_			_	
3-plix 3-point FG -	3-plus 3-point FG Scoring Leader Rebound Leader	_		-							· ·	1													_	-				-		
Scoring Leader -	Scoring Leader Rebound Leader	_		_			0		-									-			-				-	-		0			-	
Rebound Leader -	Rebound Leader							-	-	*	29	2	5	.400	1	1	1.000	1	2	.500	1	4	5	2.4	4	0	2	1	0	2	6	6.1
Assist Leader - <																																
Sam Diggo Ol/20/18 Olive	Applot Fearer																															
at Saint Mary's 01/25/18 0 <td></td> <td>-</td> <td></td> <td>-</td> <td></td> <td></td> <td>unt</td> <td></td>		-		-			unt																									
Pacific 01/27/18 0						<u> </u>																										
at Loyola Marymount 02/01/18 I																																
at Gonzaga 02/03/18 0									-																							
Santa Clara 02/08/18 0					<u> </u>		nount	-	-																							
San Francisco 0/0/10/18 0												_																				
at Pepperdine 02/15/18 o </td <td></td> <td></td> <td></td> <td></td> <td></td> <td></td> <td></td> <td></td> <td>-</td> <td></td>									-																							
at San Diego 02/17/18 Image: Colspan="12" operation oper					-			. ,			_	_	_																		_	
At Portland OUZ2/18 OUZ2/18 <td></td>																																
Gonzaga OZ/24/18									-		_	_	_																		_	
Totals Id 450 38 81 469 6 20 .00 21 27 .778 4 37 41 2.4 39 1 36 32 0 14 103 6.1 CAREER STATISTICS (ALL GAMES) Year GP GS Min Avg FG FGA Pct 35G FGA Pct FT FTA Pct Off Def TR Avg PF FO A TO Blk St1 Pts Avg 2017-18 17 14 450 26.5 38 81 .469 6 20 .300 21 27 .778 4 37 41 2.4 39 1 36 32 0 14 103 6.1 2017-18 17 14 450 26.5 38 81 .469 6 20 .300 21 27 .778 4 37 <																																
CAREER STATISTICS (ALL GAMES) Year GP GS Min Avg FG FGA Pct 3FG FGA Pct FT FTA Pct Off Def TR Avg PF FO A TO Blk Stl Pts Avg 2017-18 17 14 450 26.5 38 81 .469 6 20 .300 21 27 .778 4 37 41 2.4 39 1 36 32 0 14 103 6.1 TOTAL 17 14 450 26.5 38 81 .469 6 20 .300 21 27 .778 4 37 41 2.4 39 1 36 32 0 14 103 6.1 CAREER STATISTICS (CONFERENCE GAMES) Year GP GS Min Avg FG FGA Pct 3FG FTA Pct Off Def TR Avg PF FO A TO B						-		02/24	4/18	1.4	450	20	01	400	0	00	200	01	07	770	4	07	41	0.4	20	1	20	20	0	1.4	100	0.1
Year GP GS Min Avg FG FGA Pct 3FG FGA Pct FT FTA Pct Off Def TR Avg PF FO A TO Blk Stl Pts Avg 2017-18 17 14 450 26.5 38 81 .469 6 20 .300 21 27 .778 4 37 41 2.4 39 1 36 32 0 14 103 6.1 TOTAL 17 14 450 26.5 38 81 .469 6 20 .300 21 27 .778 4 37 41 2.4 39 1 36 32 0 14 103 6.1 TOTAL 17 14 450 26.5 38 81 .469 6 20 .300 21 27 .778 4 37 41 2.4					Iotais					14	450	38	81	.469	6	20	.300	21	27	.//8	4	3/	41	Z.4	39	1	36	32	U	14	103	b.1
2017-18 17 14 450 26.5 38 81 .469 6 20 .300 21 27 .778 4 37 41 2.4 39 1 36 32 0 14 103 6.1 TOTAL 17 14 450 26.5 38 81 .469 6 20 .300 21 27 .778 4 37 41 2.4 39 1 36 32 0 14 103 6.1 CAREER STATISTICS (CONFERENCE GAMES) Year GP GS Min Avg FG FGA Pct 3FG FGA Pct FT FTA Pct Off Def TR Avg PF FO A TO Bik Sti Pts Avg	CAREER STATIS	STICS (/	S (ALL	GAME	S)																											
2017-18 17 14 450 26.5 38 81 .469 6 20 .300 21 27 .778 4 37 41 2.4 39 1 36 32 0 14 103 6.1 TOTAL 17 14 450 26.5 38 81 .469 6 20 .300 21 27 .778 4 37 41 2.4 39 1 36 32 0 14 103 6.1 CAREER STATISTICS (CONFERENCE GAMES) Year GP GS Min Avg FG FGA Pct 3FG FGA Pct FT FTA Pct Off Def TR Avg PF FO A TO Bik Sti Pts Avg	Year GP (GS Mi	Min	Avg F	FG I	FGA	Pct	3FG	FGA	Pc	t	FT	FTA	A P	ct	Off	Def	f T	TR	Avg	PF		FO	A		TO	BI	lk 🛛	Stl	Pt	ts	Avg
TOTAL 17 14 450 26.5 38 81 .469 6 20 .300 21 27 .778 4 37 41 2.4 39 1 36 32 0 14 103 6.1 CAREER STATISTICS (CONFERENCE GAMES) Year GP GS Min Avg FG FGA Pct 3FG FGA Pct STA Pct Off Def TR Avg PF FO A TO Blk Stil Pts Avg	2017-18 17	14 45			38	81	.469	6	20	.30	0	21	27	.7	78	4	37	4	41		39		1	36	;	32	C)	14	10)3	
CAREER STATISTICS (CONFERENCE GAMES) Year GP GS Min Avg FG FG Pct 3FG FGA Pct Std FTA Pct Off Def TR Avg PF FO A TO Blk Std Pts Avg											· ·											_	1			-	-				-	-
Year GP GS Min Avg FG FGA Pct 3FG FGA Pct FT FTA Pct Off Def TR Avg PF FO A TO Blk Stl Pts Avg									20				/				07							,								
						<u> </u>		050	50.1							0.11			T.D.				50			TO			0.11			<u>, </u>
					-	-			-	-	_			_		-										-	-				_	
2017-18 4 4 122 30.5 8 14 .571 1 3 .333 7 10 .700 1 11 12 3.0 9 0 9 6 0 5 24 6.0					-							7											-			-						
TOTAL 4 4 122 30.5 8 14 .571 1 3 .333 7 10 .700 1 11 12 3.0 9 0 9 6 0 5 24 6.0	TOTAL 4	4 12	122 3	30.5	8	14	.571	1	3	.33	33	7	10	.70	00	1	11]	12	3.0	9		0	9		6	C)	5	2	4	6.0



BOISE, IDAHO LINK YEAR

2017-18 SEASON HIGHS PTS 3 (2x) last vs. Texas Southern – 12/23/17 1st H 3 vs. Texas Southern – 12/23/17 2nd H 3 vs. MVSU - 11/11/17 2 at Utah Valley — 11/29/17 REB AST 1 at Utah Valley – 11/29/17 STL 1 vs. UMass - 11/25/17 BLK FGM 1 (4x) last vs. Texas Southerr FGA 2 (3x) last vs. Texas Souther 3PM 1 (2x) last vs. Texas Souther 3PA 2 vs. MVSU - 11/11/17 FTM FTA 8 vs. Texas Southern – 12/23 MIN MISCELLANEOUS 17-18

	17 10	041001
Double-Figure Points	-	-
20-plus Points	-	-
Double-Figure Reb	-	-
Double-Doubles	-	-
3-plus Steals	-	-
3-plus Blocks	-	-
3-plus 3-point FG	-	-
Scoring Leader	-	-
Rebound Leader	-	-
Assist Leader	-	-

CAREER STATISTICS (

10

10

CAREER STATISTICS (YearGPGSM

3

3 0 8

GP GS M

0 3

0 3

0 8

- Uprising circuit where he averaged 12.9 points and shot 44 percent from downtown
- Played at Borah High School for coach Cary Cada
- As a senior in 2015-16, averaged 15.5 points, 5.7 rebounds, 3.0 assists, 1.4 blocks and 2.3 assists per game while shooting 53 percent from the floor and 41 percent from 3-point range
- Led Borah (23-3) to the semifinals of the 5A state tournament and a win in the consolation game
- Named first-team all-state as a senior by the Idaho Statesman and USA Today
- Named second-team all-state as a junior by USA Today
- Personal

 Parents are Roberto and Rhonda Bergersen
- His father Roberto was selected in the second round of the 1999 NBA Draft by the Atlanta Hawks and was inducted into the Boise State Hall of Fame

		_																											
		20	17-18	8 GAN	IE-BY	-GAN	IE																						
	10/02/17		onent			ate	GS	Min	FG	FGA	Pct	3FG	FGA	Pct	FT	FTA	Pct	Off	Def	TR	Avg	PF	FO	А	TO	Blk	Stl	Pts	Avg
	12/23/17			alley State		11/17		7	1	2	.500	1	2	.500	0	0	.000	0	0	0	0.0	3	0	0	1	0	0	3	3.0
	12/23/17		rinceton			15/17			-				- 1		-	-	DN	IP	-			-	-	-	-	-	-	- 1	
ern –	12/23/17		Arlington			18/17		2	0	0	.000	0	0	.000	0	0	.000	0	0	0	0.0	0	0	0	0	0	0	0	1.5
		Nia				21/17			-	-			- 1		-	-	DN		-				-	-		-	-	- 1	
			Alabama			24/17		1	0	0	.000	0	0	.000	0	0	.000	0	0	0	0.0	0	0	0	0	0	0	0	1.0
			JMass			25/17		6	1	2	.500	0	1	.000	0	0	.000	0	0	0	0.0	0	0	0	0	0	1	2	1.3
23/17	7	at U	tah Valley	,		29/17		3	0	0	.000	0	0	.000	0	0	.000	0	2	2	0.4	0	0	1	0	0	0	0	1.0
			tah State			02/17		-	-	-			- 1		-	-	DN						-	-		-	-	- 1	
	Career	Illin	ois State			06/17											DN	IP											
	_		Neber Sta	ite		09/17											DN												
-	_	Uta				16/17											DN												
-			o State			21/17		2	1	1	1.000	0	0	.000	0	0	.000	0	0	0	0.3	0	0	0	0	0	0	2	1.2
+			is Southe	rn		23/17		8	1	2	.500	1	1	1.000	0	0	.000	0	0	0	0.3	2	0	0	0	0	0	3	1.4
_	-	Port				28/17		2	0	0	.000	0	0	.000	0	0	.000	0	0	0	0.3	0	0	0	0	0	0	0	1.3
	-		it Mary's			30/17			-				1 - 1		-	-	DN	IP	-	-				-		-	-		
	-		an Franci	SCO	-	04/18		3	0	0	.000	0	0	.000	0	0	.000	0	0	0	0.2	1	0	0	0	0	0	0	1.1
	-		acific			06/18		3	0	1	.000	0	0	.000	0	0	.000	0	0	0	0.2	0	0	0	0	0	0	0	1.0
	-		perdine			11/18		-	-	_		-	-		-	-				-		-	-			-	-		
	-		anta Clar	а		13/18																							
	-		la Marym			18/18																							
		<u> </u>	Diego		-	20/18																							
			aint Mary	's		25/18																							
		Pac		-		27/18																							
		at L	oyola Mar	vmount		01/18																							
			onzaga	,	02/	03/18																							
			ta Clara		02/0	08/18																							
		San	Francisco)	02/	10/18																							
		at P	epperdine		02/	15/18																							
		at S	an Diego		02/	17/18																							
		at P	ortland		02/2	22/18																							
		Gon	zaga		02/2	24/18																							
		Tota	ls				0	37	4	8	.500	2	4	.500	0	0	.000	0	2	2	0.2	6	0	1	1	0	1	10	1.0
(AL	L GAN	IES)																											
Лin	Avg	FG	FGA	Pct	3FG	FGA	Р	ct	FT	FT	AF	Pct	Off	Def		TR	Avg	PF		FO	A		TO	B	k	Stl	Р	ts	Avg
37	3.7	4	8	.500	2	4	_	00	0	0		000	0	2		2	0.2	6		0	1		1	0	_	1	1	_	1.0
37	3.7	4	8	.500	2	4		00	0	0		00	0	2		2	0.2	6	_	0	1		1			1	_	0	1.0
-	ONFER				-		1.0				1.0					_	0.2	. 0	_		1 1		-			-	. 1	~	1.0
/in	Avg	FG	FGA	Pct	3FG	FGA	P	ct	FT	FT	ΔΓ	Pct	Off	Def		TR	Avg	PF		FO	A		TO	B	k	Stl	P	ts	Avg
8	2.7	0	104	.000	0	0	-	00	0			000	0	0	_	0	0.0	1		0	0		0			0		_	0.0
8	2.7	0	1	.000	0	0		00	0			000	0	0		0	0.0			0	0		0			0			0.0
0	2.1	0	1	.000	0	0	1.0	001	0	1 0	1.0	000	0	0		0	0.0			0	0		0		,	0		,	0.0

#BYUhoops

Year

TOTAL

Year 2017-18

TOTAL

2017-18

Avg

8.4

82

72

7.5

6.5

11 11.0

0 11 110

1 5 9.0

0

0

1 8 8.1

1 4 7.6

0

0

0 7 7.4

0 9 75

0

0 2 6.8

0

0 0 6.1

7

7

4

2 7.1

2

3 104 6.1

Pts Avg

371 7.1

Pts

116

6

267 76

104 6.1

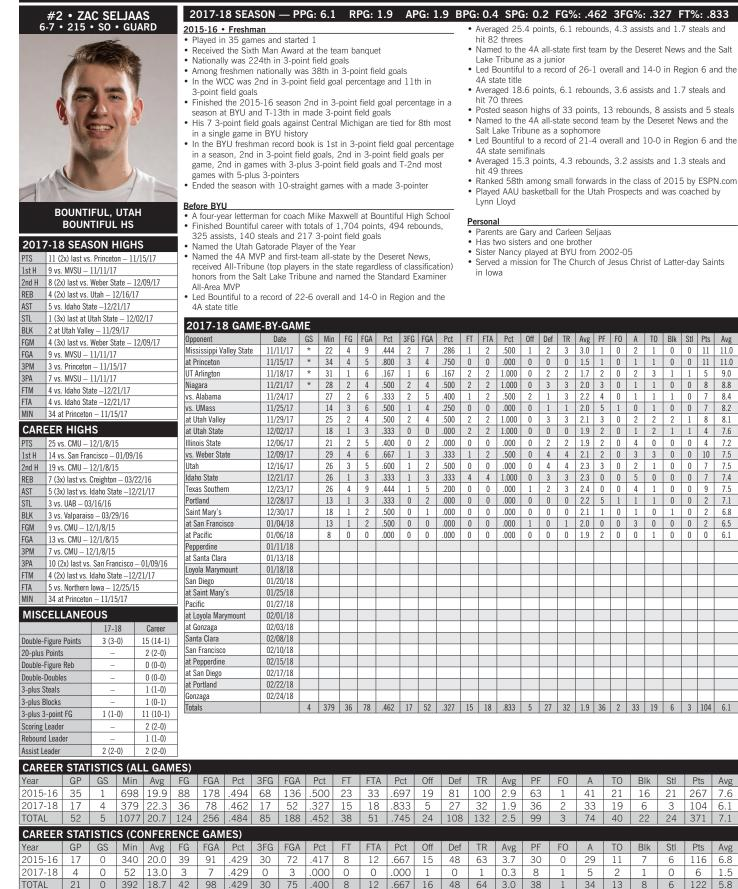
Avg

6.8

15

122 5.8

0 10 7.5



• ELIJAH BRYANT • 210 • JR • GUARD #3



GWINNETT, GEORGIA ELÓN

2017	7-18	SEAS	SON H	HIGH	IS		
PTS	_	x) last at				}	
1st H		s. MVSU -			, 10	,	
2nd H		s. Niagara					
REB		s. Portlan					
AST		Illinois S					
STL) last vs.					
BLK		Texas So			_		
FGM		x) last at				3	
FGA	16 v:	s. Portlan	d – 12/28	8/17			
3PM		MVSU -					
3PA		UT Arling					
FTM	13 v:	s. Niagara	- 11/21	/17			
FTA	14 v:	s. Niagara	- 11/21	/17			
MIN	45 v:	s. Saint M	ary's – 1	2/30/1	7		
CAR	EER	HIGH	IS				
PTS	_	Portland		/17			
1st H		Portland					
2nd H	20 v:	s. Niagara	- 11/21	/17			
REB		s. Portland					
AST		Illinois St					
STL) last vs.			7		
BLK	2 (2x) last vs.	Texas So	uthern	- 1	2/23/17	
FGM		x) last at					
FGA	17 at	Portland	- 02/23/	/17			
3PM	7 at	Portland –	- 02/23/1	.7			
3PA	12 at	Portland	- 02/23/	/17			
FTM	13 v	s. Niagara	- 11/21	/17			
FTA		s. Niagara					
MIN	45 v:	s. Saint M	ary's – 1	2/30/1	7		
MISC	ELI	ANE	DUS				
			17-	18		Career	
Double-	Figure	Points	13 (1	0-3)	2	7 (19-8)	
20-plus	Points	;	6 (5-	-1)		7 (6-1)	
Double-	Figure	Reb	1 (1-	-0)		1 (1-0)	
Double-	Double	!S	1 (1-	-0)		1 (1-0)	
3-plus S	Steals		4 (4	-0)		5 (5-0)	
3-plus E	Blocks		-			-	
3-plus 3	-point	FG	7 (6	-1)		8 (7-1)	
Scoring	Leade	r	7 (5	-2)		9 (7-2)	
Rebound	d Lead	er	5 (4			5 (4-1)	
Assist L	eader		4 (3-	-1)		10 (7-3)	
CAR	EER	STAT	ISTIC	:S (A	۱L	L GAN	N.
Year		GP		Mir		Avg	

2017-18 SEASON - PPG: 17.5 RPG: 6.2 APG: 2.3 BPG: 0.7 SPG 1.4 FG%: .492 3FG%: .433 FT%: .877 · Scored in double figures 14 times, led the team in scoring twice and

In 2017-18 • Junior A team captain

- · Tied his season high with 29 points at Pacific on 10 of 15 shooting
- Had 22 points and a career-best 15 rebounds vs. Portland
- Scored a season-best 29 points and added 9 rebounds, 4 assists, 1 block and 3 steals vs. Utah ... was the Dec. 18 WCC Player of the Week
- Totaled 17 points, 9 rebounds, 9 assists, 1 block and 3 steals vs. Illinois State
- . Posted 27 points and set a BYU record for field goal percentage in a season opener (10 of 11, 90.9 percent) against Mississippi Valley State

- In 2016-17 Sophomore Named the WCC Player of the Week (Feb. 27)
- Named the USBWA National Player of the Week (Feb. 27)
- Received the Sixth Man Award at the end of season banquet
- . Played 23 games and started 9 •

2017 18 CAME BY CAME

- In WCC games was 9th in free-throw percentage, 11th in scoring and 15th in assists
- His career-high 39 points at Portland were the second most points scored by a WCC player in 2016-17 and his 7 3-pointers were tied for
- the most by a WCC player Made 12 of 12 free throws at Portland, the most free throws made without a miss by a WCC player in 2016-17
- Posted season highs of 39 points (at Portland), 8 rebounds (twice), 6 assists (twice), 3 steals (at Gonzaga), 2 blocks (at San Francisco) and 7 3-point field goals (at Portland)

Before BYU Averaged 14.2 points, 4.2 rebounds, 2.7 assists and 1.3 steals as a freshman at Elon

In 2015-16 · Redshirt • Sat out due to NCAA transfer rules

assists 6 times

- Named the Colonial Athletic Conference Rookie of the Year and earned third-team All-CAA and CAA All-Rookie Team honors
- Named the CAA Rookie of the Week six times
- Registered a double-double with 15 points and 10 boards at William & Marv
- Scored a career-best 32 points at Drexel
- Totaled 25 points while hitting 6 3s and added 6 boards and 6 assists at home vs. William & Mary
- · Prepped at New Hampton School in New Hampshire
- Averaged 13 points, 4 boards and 4 assists in 2013-14
 Led the Huskies to the NEPSAC AAA final

Personal

Parents are Tyree and Israel Bryant

	Alegana 1	0/00/17	7	- 20	017-18	B GAM	IE-BY	-GAN	1E																						
	thern – 1 Pacific –				onent		_	ate	GS	Min	FG	FGA	Pct	3FG	FGA	Pct	FT	FTA	Pct	0ff	Def	TR	Avg	PF	FO	A	TO	Blk	Stl	Pts	Avg
_	- 12/28/		0	1 1 1 1 1	sissippi Va	alley State	_	11/17	*	27	10	11	.909	6	7	.857	1	2	.500	1	5	6	6.0	0	0	1	0	1	0	27	27.0
_	- 12/26/ 1/11/17	1/		at F	Princeton		11/1	15/17	*	36	6	12	.500	1	5	.200	9	10	.900	1	6	7	6.5	3	0	2	0	1	2	22	24.5
	on – 11/.	18/17		UT	Arlington		11/1	18/17	*	29	3	14	.214	1	9	.111	8	9	.889	0	2	2	5.0	3	0	0	1	1	2	15	21.3
<u> </u>	– 11/21/			Nia	gara		11/2	21/17		28	3	7	.429	3	4	.750	13	14	.929	0	7	7	5.5	3	0	0	3	1	0	22	21.5
	- 11/21/ - 11/21/			VS.	Alabama			24/17	*	33	2	12	.167	1	4	.250	0	0	.000	0	4	4	5.2	1	0	1	3	0	1	5	18.2
_	- 11/21/ ry's – 12				UMass		-	25/17	*	39	5	12	.417	2	6	.333	6	6	1.000	2	1	3	4.8	2	0	3	0	0	3	18	18.2
		,30/17			Jtah Valley	1		29/17	*	32	3	8	.375	2	5	.400	0	0	.000	0	9	9	5.4	4	0	4	4	0	3	8	16.7
H				at l	Jtah State		-	02/17	*	26	5	9	.556	3	7	.429	2	3	.667	0	6	6	5.5	5	1	1	1	0	0	15	16.5
_	02/23/1				iois State			06/17	*	39	6	11	.545	3	7	.429	2	3	.667	1	8	9	5.9	2	0	9	3	1	3	17	16.6
_	02/23/1				Weber Sta	ite		09/17	*	33	4	6	.667	2	3	.667	3	4	.750	1	4	5	5.8	4	0	1	3	0	0	13	16.2
a -	- 11/21/	17		Uta				16/17	*	40	8	13	.615	5	7	.714	8	8	1.000	2	7	9	6.1	2	0	4	2	1	3	29	17.4
nd	- 12/28/	17			ho State			21/17	*	32	3	4	.750	2	2	1.000	6	6	1.000	0	4	4	5.9	3	0	0	2	1	0	14	17.1
Sta	te – 12/0	06/17			as Souther	rn		23/17	*	28	3	9	.333	1	6	.167	1	2	.500	0	3	3	5.7	2	0	5	2	2	0	8	16.4
. U	tah – 12	/16/17			tland			28/17	*	34	10	16	.625	2	6	.333	0	0	.000	0	15	15	6.4	2	0	2	3	1	2	22	16.8
. T	exas Sou	thern –	12/23/17		nt Mary's			30/17	*	45	6	14	.429	2	4	.500	2	2	1.000	0	3	3	6.1	1	0	5	4	0	2	16	16.7
t P	acific – (01/06/18	3		San Francis	SCO		04/18	*	35	5	14	.357	3	7	.429	4	6	.667	0	7	7	6.2	0	0	0	3	1	1	17	16.8
d –	- 02/23/1	7			Pacific			06/18	*	40	10	15	.667	3	8	.375	6	6	1.000	2	5	1	6.2	3	0	1	2	0	1	29	17.5
_	02/23/17	,			operdine			11/18																							
d –	02/23/1	7			Santa Clara			13/18	_																_		\vdash	$ \longrightarrow $		_	
a -	- 11/21/	17			ola Marym	iount		18/18																							
_	- 11/21/				1 Diego Coint Monri	'e		20/18																	_		\vdash			_	
	ry's – 12				Saint Mary	2		25/18 27/18																							
0	US				cific Loyola Mar	vmount		01/18																							
	17-1	0	Career		Gonzaga	yniount		03/18																							
+	13 (10		27 (19-8)		ita Clara			08/18																							
+		-			n Francisco)		10/18	_																	-					
-	6 (5-1		7 (6-1)		Pepperdine			15/18																							
+	1 (1-0		1 (1-0)		San Diego			17/18																		-					
+	1 (1-0		1 (1-0)		Portland			22/18																							
-	4 (4-()	5 (5-0)		izaga			24/18																							
-	7 (0		-	Tota					16	576	92	187	.492	42	97	.433	71	81	.877	10	96	106	6.2	40	1	39	36	11	23	297	17.5
	7 (6-1		8 (7-1)																												
-	7 (5-2		9 (7-2)	4																											
1	5 (4-1		5 (4-1)	-																											
	4 (3-	l)	10 (7-3)																												
τı	STIC	S (AL	L GAN	IES)																											
	GS	Min	Avg	FG	FGA	Pct	3FG	FGA	P	ct	FT	FT	AF	Pct	Off	Def	f i	TR	Avg	PF		FO	A		TO	В	lk	Stl	P	ts	Avg
	9	567	24.7	83	195	.426	25	90	_	78	78	98	_	96	15	68	_	83	3.6	51		2	51		36	8	3	21	26	_	11.7
1	16	576	33.9	92	187	.492	42	97	_	33	71	81	_	77	10	96	_	.06	6.2	40	_	1	39	_	36	1	_	23	29		17.5
t		1143		175	382	.458	67	187	_		149	17		32	25	164	_	.89	4.7	91	_	3	90	_	72	1		44			14.2
T L							0,	107	1.0		1.15	1 1/	0 1.0	52	25	1 10-		33	1.7	1 31		5	, 50		, _	1 1					- 1.6
П			NFER				0.50	50			-				0.55			TD				EC			TC			0.11			
	GS	Min	Avg	FG	FGA	Pct	3FG	FGA	_	ct	FT	FT.	_	Pct	Off	Def	_	TR	Avg	PF	_	FO	A		TO	B		Stl	P	_	Avg
	7	434	27.1	68	149	.456	23	67	-	43	52	67	_	76	11	49	_	60	3.8	38	_	2	43		26	6	-	15	2		13.2
	4	154	38.5	31	59	.525	10	25	_	00	12	14	_	57	2	30	_	32	8.0	6	_	0	8		12	2		6	8		21.0
	11	588	29.4	99	208	.476	33	92	.3	59	64	81	1 .7	90	13	79	(92	4.6	44	ł	2	51		38	8	3	21	29	95	14.8

2016-17 23 2017-18

TOTAL CAREER STAT GΡ

Year 2016-17

2017-18

TOTAL

17 40

16

4

20

ELIJAH BRYANT

Avg



AMERICAN

2017-18 SEASO

PTS 1st H 2nd H REB AST STL BLK FGM FGA 3PM 3PA FTM FTA MIN **CAREER HIGHS** PTS 8 at Portland – 02/ 1st H 5, twice, last vs. Sa 2nd H 6 at Portland – 02/ REB 8 vs. Santa Clara -AST 1, three times, last STL 2, twice, last at Por BLK 1, twice, last vs. Sa FGM 3 at Portland – 02/ FGA 4 at Portland – 02/ 1, 3 times, last vs. 3PM 3PA 1, 8 times, last vs. FTM 5 vs. Santa Clara – FTA 6 vs. Santa Clara -MIN 20 at Portland – 02 MISCELLANEOU Double-Figure Points 20-plus Points Double-Figure Reb Double-Doubles 3-plus Steals 3-plus Blocks 3-plus 3-point FG Scoring Leader Rebound Leader

FORK, U N FORK DN HIGH	HS	 Posted 3 points, 3 Had 5 points and Totaled 8 points, 3 Before BYU A four-year letterm High School As a senior average as American Fork advanced to the 5 Named first-team Tribune As a junior average steals as American and advanced to t Named first-team by the Salt Lake T As a sophomore a Fork finished 19-5 Played for Dream 	8 rebounds 3 rebounds an playing ged 14.9 pc finished 17 A state sem all-state by red 19.4 pc he 5A state he 5A state all-state by ribune, All- veraged 5.8 8 overall an	s, inc, 1 a for C bints, 7-9 or hifina the I vints, 1 hed 1 e sem the I Valle 8 poi d 9-1	Coug N 7.7 r Verall Is Desere 17-9 c Difinals Desere 29 by t nts an 1 in re	g 5 of and 2 Weach rebour and 8 et New rebour s s et New s et New a d 3.8 egion	ifensiv steal nam a nds a 3-4 in ws an nds, 1 I and Ws, se aily H 3 rebc play	ve boa s at Po at Ame nd 1.7 n region d the 5 ass 7-3 ir econd- erald	rrds, a ortland erican 7 assis n play Salt L sists a n regio -team	It Pao d Fork sts / and _ake and 1 pn pl: all-si	.1 ay														
		2017-18 GAM																							
			_		Min	FO	FCA	Det	250	FCA	Det	ET	ETA	Det	0"	Def	TD	A	DE	FO		TO	DII	04	Die
		Opponent Mississiani Valley State	Date 11/11/17	65	ININ	FG	FGA	PCt	316	FGA	Pct	†	FIA			Det		AVg	PF	FU	A	10	BIK	Stl	pts
		Mississippi Valley State												DI	_										
		at Princeton	11/15/17											DI											
		UT Arlington	11/18/17											DI											
		Niagara	11/21/17											DI											
		vs. Alabama	11/24/17											DI											
		vs. UMass	11/25/17											DI											
		at Utah Valley	11/29/17											DI	NP										
;		at Utah State	12/02/17											DI	NP										
2/26/15		Illinois State	12/06/17											DI	NP										
Santa Clara -	- 01/31/15	vs. Weber State	12/09/17											DI	VP										
2/26/15	01/01/10	Utah	12/16/17											DI											
- 01/31/15		Idaho State	12/21/17											DI	_										
		Texas Southern	12/23/17											DI											
	d — 02/26/15	Portland	12/23/17											DI											
Portland – 02,		Saint Mary's	12/20/17											DI											
Saint Mary's	- 02/12/15		-								-														
2/26/15		at San Francisco	01/04/18		_						-			DI				-							
2/26/15		at Pacific	01/06/18				1			1		1	1	DI	NP	1			1						_
s. Gonzaga –	- 03/10/15	Pepperdine	01/11/18		-																				_
s. Gonzaga –	03/10/15	at Santa Clara	01/13/18		<u> </u>																				
- 01/31/15		Loyola Marymount	01/18/18																						
- 01/31/15		San Diego	01/20/18																						
		at Saint Mary's	01/25/18																						
02/26/15		Pacific	01/27/18																						
JS		at Loyola Marymount	02/01/18																						
17-18	Career	at Gonzaga	02/03/18																						
1, 10	0 (0-0)	Santa Clara	02/08/18																						
_		San Francisco	02/10/18		1		1					1			1					_		_			
-	0 (0-0)	at Pepperdine	02/15/18																						
-	0 (0-0)	at San Diego	02/17/18		1																			-	
-	0 (0-0)	at Portland	02/17/18		-																			-	
-	0 (0-0)	Gonzaga	02/22/18		+																				
-	0 (0-0)		02/24/10		+																				
_	0 (0-0)	Totals																							
-	0 (0-0)	1																							
_	0 (0-0)	1																							
	0 (0 0)																								

Assist Leader		-		0 (0-0)																					
CAREER	STAT	ISTIC	S (AL	L GAN	/IES)																				
Year	GP	GS	Min	Avg	FG	FGA	Pct	3FG	FGA	Pct	FT	FTA	Pct	Off	Def	TR	Avg	PF	FO	А	TO	Blk	Stl	Pts	Avg
2014-15	21	0	157	7.5	12	22	.545	3	8	.375	13	18	.722	12	16	28	1.3	24	0	3	5	2	4	40	1.9
2017-18																									
TOTAL	21	0	157	7.5	12	22	.545	3	8	.375	13	18	.722	12	16	28	1.3	24	0	3	5	2	4	40	1.9
CAREER	STAT	ISTIC	S (CO	NFER	ENCE	E GAN	IES)																		
Year	GP	GS	Min	Avg	FG	FGA	Pct	3FG	FGA	Pct	FT	FTA	Pct	Off	Def	TR	Avg	PF	FO	А	TO	Blk	Stl	Pts	Avg
2014-15	13	0	108	8.3	10	16	.625	2	6	.333	10	14	.714	10	12	22	1.7	18	0	2	3	2	4	32	2.5
2017-18																									
TOTAL	13	0	108	8.3	10	16	.625	2	6	.333	10	14	.714	10	12	22	1.7	18	0	2	3	2	4	32	2.5

- Personal • Parents are David and Yvonne Andrus • Posted season highs of 8 points (Portland), 8 rebounds (Santa Clara), 1 · Has two brothers and one sister assist (3 times), 2 steals (twice) and 1 block (twice) • Also recruited by Utah and Utah State
- Posted 3 points, 3 rebounds and 1 assist vs. Southern Virginia

PAYTON DASTRUP



MESA, ARIZONA MOUNTAIN VIEW HS

2017-18 SEASON HIGHS

PTS	14 vs. Idaho State –12/21/17
1st H	7 vs. Idaho State -12/21/17
2nd H	8 vs. Utah - 12/16/17
REB	6 vs. Texas Southern – 12/23/17
AST	2 (2x) last vs. Texas Southern – 12/23/17
STL	2 at San Francisco – 01/04/18
BLK	2 (3x) last vs. Saint Mary's – 12/30/17
FGM	5 vs. Idaho State -12/21/17
FGA	5 (2x) last at San Francisco – 01/04/18
3PM	2 (3x) last vs. Idaho State –12/21/17
3PA	3 at San Francisco – 01/04/18
FTM	3 at San Francisco – 01/04/18
FTA	3 (2x) last at San Francisco – 01/04/18
MIN	17 at San Francisco – 01/04/18
CAR	EER HIGHS
PTS	14 vs. Idaho State –12/21/17
1st H	7 vs. Idaho State –12/21/17
2nd H	8 vs. Utah - 12/16/17
REB	6 vs. Texas Southern - 12/23/17
AST	2 (2x) last vs. Texas Southern – 12/23/17
STL	1 (5x) last vs. UMass – 11/25/17
BLK	2 (4x) last vs. Saint Mary's – 12/30/17
FGM	5 vs. Idaho State –12/21/17
FGA	6 (2x) last at Pepperdine – 02/09/17
3PM	2 (3x) last vs. Idaho State –12/21/17
3PA	5 at Pepperdine – 02/09/17
FTM	3 at San Francisco – 01/04/18
FTA	3 (2x) last at San Francisco – 01/04/18
MIN	17 at San Francisco – 01/04/18
MIS	CELLANEOUS
	17-18 Career

Scoring Leader

Rebound Leader

Assist Leader

2016-17

2017-18

2017-18

TOTAL

TOTAL

Year 2016-17

Year

Double-Figure Points	1 (1-0)	1 (1-0)
20-plus Points	-	0 (0-0)
Double-Figure Reb	-	0 (0-0)
Double-Doubles	-	0 (0-0)
3-plus Steals	-	0 (0-0)
3-plus Blocks	-	0 (0-0)
3-plus 3-point FG	-	0 (0-0)

CAREER STATISTICS (ALL G

CAREER STATISTICS (CONF GP

GS

0

0

GS

0 47

0

GP

24

16

40 0

14 0

4

18

4.9

11.8

6

3

9

20

10

30

300 2

.300

.300

1

3

13

5

18

.154 0

.200 3

.167 3 0

4

4

Min Av

105 4.4

135

240 6.0

Min Avg

69

116 6.4

2016-17 • Freshman Also recruited by Arizona State, Arizona, Florida, Ohio State, Virginia,

· Played in 24 games

- · Posted season highs of 9 points (Coppin State), 5 rebounds (Pepperdine) and 2 blocks (Pacific)
- · Scored 9 points on 4 of 6 shooting while adding 2 rebounds against Coppin in his BYU debut
- · Had 4 points and 3 rebounds vs. Valparaiso
- · Posted 4 points and 5 rebounds against Pepperdine

Before BYU

.

- Played for Gary Ernst at Mountain View High School • As a senior in 2013-14 led Mountain View to a 21-8 record while
- averaging 16.5 points and 13.0 rebounds as a senior Earned second-team Division I All-Arizona honors from AZcentral.com and first-team All-Tribune by the East Valley Tribune
- Named Mesa All-City Boys co-MVP and earned first-team honors • As a junior in 2012-13 led Mountain View to an 18-11 record while
- averaging 18.1 points, 10.9 rebounds, 3.0 assists and 2.0 blocks Named second-team Division I All-Arizona by AZcentral.com and firstteam All-Tribune by the East Valley Tribune
- Helped Mountain View to a 21-8 record as a sophomore
- As a sophomore in 2011-12 earned honorable mention All-Arizona Division I honors from AZcentral.com
- Named honorable mention All-Tribune by the East Valley Tribune
- · Named a four-star recruit by ESPN, Scout and Rivals
- National overall recruiting rankings: 98th by ESPN, 100th by Rivals
- · National position recruiting rankings: 12th by ESPN, 18th by Scout

2017-18 GAME-BY-GAME

/30/17			J GAN		Gr.u																							
/ 50/ 17	Opp	onent		D	late	GS	Min	FG	FGA	Pct	3FG	FGA	Pct	FT	FTA	Pct	0ff	Def	TR	Avg	PF	FO	A	TO	Blk	Stl	Pts	Avg
/04/18	Miss	sissippi Va	alley State	e 11/	11/17		10	2	2	1.000	0	0	.000	1	2	.500	1	1	2	2.0	1	0	0	0	2	1	5	5.0
1/17		rinceton	,		15/17		3	0	0	.000	0	0	.000	0	0	.000	0	0	0	1.0	0	0	0	0	0	0	0	2.5
1/1/	UTA	rlington		11/	18/17		10	2	2	1.000	2	2	1.000	2	2	1.000	0	0	0	0.7	1	0	1	1	1	1	8	4.3
	Niag	ara		11/	21/17		4	1	1	1.000	0	0	.000	0	0	.000	0	2	2	1.0	0	0	1	2	0	0	2	3.8
/04/10	- vs. /	Alabama		11/	24/17		3	0	2	.000	0	1	.000	0	0	.000	0	1	1	1.0	0	0	0	0	0	0	0	3.0
/04/18	vs. l	JMass		11/	25/17		11	2	3	.667	0	1	.000	0	0	.000	1	4	5	1.7	3	0	2	0	2	1	4	3.2
	at U	tah Valley	r	11/	29/17		4	1	2	.500	0	1	.000	0	0	.000	0	0	0	1.4	3	0	1	0	0	0	2	3.0
	at U	tah State		12/	02/17		3	0	0	.000	0	0	.000	0	0	.000	0	1	1	1.4	0	0	0	1	0	0	0	2.6
	Illino	ois State		12/	06/17		3	0	0	.000	0	0	.000	0	0	.000	0	0	0	1.2	0	0	0	0	0	0	0	2.3
	vs. V	Veber Sta	te	12/	09/17											DN	P			·								
	Utał	1		12/	16/17		10	3	4	.750	2	2	1.000	0	0	.000	1	3	4	1.5	0	0	0	0	0	0	8	2.9
	Idah	o State		12/	21/17		14	5	5	1.000	2	2	1.000	2	3	.667	2	2	4	1.7	2	0	1	0	0	0	14	3.9
12/23/17	Texa	is Souther	m	12/	23/17		13	2	4	.500	1	1	1.000	2	2	1.000	1	5	6	2.1	2	0	2	2	0	0	7	4.2
7	Port	land		12/	28/17		14	0	1	.000	0	0	.000	0	1	.000	0	2	2	2.1	0	0	0	1	1	0	0	3.8
/30/17	Sain	t Mary's		12/	30/17		11	1	4	.250	1	2	.500	0	0	.000	0	5	5	2.3	1	0	1	1	2	0	3	3.8
00/17	at S	an Francis	SCO	01/	04/18		17	2	5	.400	0	3	.000	3	3	1.000	0	3	3	2.3	1	0	1	1	0	2	7	4.0
/17	at P	acific		01/	06/18		5	0	0	.000	0	0	.000	0	0	.000	0	1	1	2.3	0	0	1	0	0	0	0	3.8
1/17	Pepp	perdine		01/	11/18																							
1/1/	at S	anta Clara	3	01/	13/18																							
	Loyo	la Marym	ount	01/	18/18																							
/0.4./1.0	San	Diego		01/2	20/18																							
/04/18	at S	aint Mary'	's	01/2	25/18																							
	Paci	fic		01/2	27/18																							
	at L	oyola Mar	ymount	02/	01/18																							
Career	at G	onzaga		02/	03/18																							
1 (1-0)	Sant	a Clara		02/	08/18																							
0 (0-0)	San	Francisco)	02/	10/18																							
0 (0-0)	at P	epperdine		02/	15/18																							
0 (0-0)	at S	an Diego		02/	17/18																							
0 (0-0)	at P	ortland		02/2	22/18																							
0 (0-0)	Gonz	zaga		02/2	24/18																							
0 (0-0)	Tota	ls				0	135	21	35	.600	8	15	.533	10	13	.769	6	30	36	2.3	14	0	11	9	8	5	60	3.8
0 (0-0)	-																											
	-																											
0 (0-0)	-																											
0 (0-0)																												
L GAN	IES)																											
Avg	FG	FGA	Pct	3FG	FGA	Р	ct	FT	FT	A F	ct	Off	Def		TR	Avg	PF		FO	A		TO	B	k	Stl	P	ts	Avg
4.4	12	32	.375	3	15	_	00	0	0	_	00	7	24		31	1.3	14	_	0	5		7	5		2	2		1.1
8.4	21	35	.600	8	15	_	33	10	13		69	6	30		36	2.3	14		0	11	+	9	8		5	6	-	3.8
6.0	33	67	.493	11	30		67	10	13		69	13	54		67	1.7	28	_	0	16		16	1		7	8		2.2
				11	00	1.0	57	10	1 1		55	15	- 54			1./			0	1 10		10	1 1		/	1 0	/	2.2
NFER																			-			-			0.11			
Avg	FG	FGA	Pct	3FG	FGA	P	ct	FT	FT	A F	'ct	Off	Def		TR	Avg	PF	•	FO	A		TO	B	lk	Stl	P	ts	Avg

- Kansas, Utah

Personal

- Parents are Kristen and David Dastrup
- · Has two sisters

· Served a mission for The Church of Jesus Christ of Latter-day Saints in Panama

.000 3

.750 0

.750

3

12

11

23

15

11

26

1.1 8

2.8 2 0

1.4

10 0

0

3 5

3 3

6 8 5 1

3 2

8

3

24 1.3

10 2.5

14 1.0

#21 • EVAN TROY 6-5 • 180 • SO • GUARD

LONGVIEW, WASHINGTON

MARK MORRIS HS

2017 19 SEASON LICH

2017	-18 SEAS	ON HIGH	15
PTS	2 vs. Idaho Stat	te —12/21/17	
1st H	-		
2nd H	2 vs. Idaho Stat	te —12/21/17	
REB	1 vs. Texas Sou	thern – 12/23/	'17
AST	1 (2x) last vs. P	Portland – 12/2	8/17
STL	-		
BLK	-		
FGM	-		
FGA	1 (2x) last vs. T	'exas Southern	- 12/23/17
3PM	-		
3PA	1 vs. MVSU – 1	1/11/17	
FTM	2 vs. Idaho Stat	te —12/21/17	
FTA	2 vs. Idaho Stat	te —12/21/17	
MIN	3 vs. Mississipp	pi Valley State -	- 11/11/17
MISC	ELLANEO	US	
		17-18	Career

	17-18	Career
Double-Figure Points	-	0 (0-0)
20-plus Points	-	0 (0-0)
Double-Figure Reb	-	0 (0-0)
Double-Doubles	-	0 (0-0)
3-plus Steals	-	0 (0-0)
3-plus Blocks	-	0 (0-0)
3-plus 3-point FG	-	0 (0-0)
Scoring Leader	-	0 (0-0)
Rebound Leader	-	0 (0-0)
Assist Leader	-	0 (0-0)

1

0

1

TOTAL

2017-18 SEASON - PPG: 0.3 RPG: 0.2 APG: 0.3 BPG: 0.0 SPG: 0.0 FG%: .000 3FG%: .000 FT%: .667 2016-17 • Freshman · Was a member of the practice squad Before BYU

- Prepped at Mark Morris High School for Bill Bakamus • As a senior in 2015-16, was team captain and averaged 11.3 points,
- 7.8 rebounds, 3.6 assists and 2.6 steals per game
 Led Mark Morris (26-4) to a district championship and the 2A state tournament where the Monarchs won the consolation game
- Named first-team all-league and first-team all-area as a senior by the
- Daily News Named Washington Interscholastic Activities Association (WIAA)
 Washington State Athlete of the Week
- · Selected to play in All-Washington state game
- As a junior in 2014-15, averaged 9 points and 5.3 rebounds per game • Led Mark Morris (20-7) to a district championship and a sixth-place
- finish at the 2A state tournament
- Named honorable mention all-league as a junior by the Daily News •
- Named a 2014 Academic State Champion
- · Played AAU for Roots Basketball, coached by Josh Wilson

Personal [

- Parents are JD and Terri Troy
- Has one brother and two sisters
- · Mother played college basketball and his father wrestled in college

BLK -					20	17-18	3 GAME	E-BY-	GAN	E																						
FGM –					Oppo	onent		Da	te	GS I	Min	FG	FGA	Pct	3FG	FGA	Pct	FT	FTA	Pct	Off	Def	TR	Avg	PF	FO	Α	TO	Blk	Stl	Pts	Avg
	ast vs. Texa	o South	orn 1	2/22/17	Miss	issippi Va	Illey State	11/1	1/17		3	0	1.	000	0	1	.000	0	1	.000	0	0	0	0.0	0	0	0	0	0	0	0	0.0
3PM –	151 VS. 1888	5 30UUI	enn – 1	2/23/17	at Pr	rinceton		11/1	5/17											DN	P											
	/SU - 11/1	1/17			UT A	rlington		11/18	8/17		0	0	0.	000	0	0	.000	0	0	.000	0	0	0	0.0	0	0	1	0	0	0	0	0.0
	vSU – 11/1 aho State –		17		Niag	ara		11/2	1/17											DN	P											
	ano State – aho State –	, ,			vs. A	labama		11/24	4/17											DN	Р											
	ano state – ississippi Va			/11/17	vs. L	JMass		11/2	5/17											DN	Р											
			nie – 11	/11/1/	at Ut	tah Valley		11/2	9/17		1	0	0.	000	0	0	.000	0	0	.000	0	0	0	0.0	0	0	0	0	0	0	0	0.0
MISCELLA	NEOU	S			at Ut	tah State		12/0												DN												
		17-18		Career	Illino	is State		12/0	6/17											DN	Р											
Double-Figure Poi	ints	-		0 (0-0)	vs. V	Veber Sta	te	12/09												DN												
20-plus Points		_		0 (0-0)	Utah			12/1												DN	P											
Double-Figure Rel	b	-		0 (0-0)		o State		12/2				0		000	0	0	.000	2	2	1.000	0	0	0	0.0	0	0	0	0	0		2	0.5
Double-Doubles		_		0 (0-0)		s Souther	n	12/2				0		000	0	0	.000	0	0	.000	0	1	1	0.2	0	0	0	0	0		0	0.4
3-plus Steals		_	_	0 (0-0)	Portl			12/2	-		1	0	0.	000	0	0	.000	0	0	.000	0	0	0	0.2	0	0	1	0	0	0	0	0.3
3-plus Blocks		-		0 (0-0)		t Mary's		12/3												DN												
3-plus 3-point FG	;	_	_	0 (0-0)		an Francis	6C0	01/04												DN												
Scoring Leader	-	_		0 (0-0)	at Pa			01/0												DN	P											
Rebound Leader		_	_	0 (0-0)		oerdine		01/1	/ .																\vdash					\vdash		
Assist Leader		_	_	0 (0-0)		anta Clara		01/1				_		_				_							<u> </u>			\square		$ \rightarrow $	_	
ASSIST LEGUEI				0 (0-0)		la Marym	ount	01/1																	<u> </u>	$\left \right $		$ \longrightarrow $			_	
						Diego		01/2			_		_	_											⊢			\square	\vdash		_	
						aint Mary'	S	01/2																	-			\mid		$ \rightarrow $		
					Pacit	-		01/2				_	_	_				_							⊢			\vdash	\vdash		_	
						oyola Marj	/mount	02/0			_														<u> </u>			┝──┦			-	
						onzaga :a Clara		02/03			_	_	_	_				_							-			\vdash	$ \vdash $		-	
						a ciara Francisco		02/0				_		_											<u> </u>			$ \vdash $			-	
					-	epperdine		02/1						-				-							-			\vdash	<u> </u>			
						an Diego		02/1	-					-				-							-			$ \vdash $			-	_
						ortland		02/1						-	_			_	_									\vdash	\vdash		-	
					Gonz			02/2	-		-							-							<u> </u>							
					Total			02/2	4/10	0	8	0	2 .	000	0	1	.000	2	3	.667	0	1	1	0.2	0	0	2	0	0	0	2	0.3
			(_					5			0	-	.000	-	U	.007	•	1	-	0.2			-					0.0
CAREER S			<u>`</u>						= 0.4														= 0									
	GP G		Min	Avg	FG	FGA		3FG	FGA	Pct		T	FTA	Po		Off	Def	T	_	Avg	PF		FO	A		TO	B		Stl	Pt	_	Avg
)	8	1.3	0	2	.000	0	1	.00	_	2	3	.66		0	1		1	0.2	0		0	2	_	0	C	-	0	2	_	0.3
TOTAL	6 ()	8	1.3	0	2	.000	0	1	.000	0 2	2	3	.66	67	0	1		1	0.2	0		0	2		0	C)	0	2		0.3
CAREER S	TATIS	TICS	(CO)	NFER	ENCE	GAM	ES)																									
Year (GP G	is I	Min	Avg	FG	FGA	Pct 3	3FG	FGA	Pct	F	Т	FTA	Po	ct	Off	Def	Т	R	Avg	PF		FO	A		TO	B	lk	Stl	Pt	s	Avg
2017-18	1 ()	1	1.0	0	0	.000	0	0	.00	0 0)	0	.00	20	0	0	() C	0.0	0		0	1		0	0)	0	0		0.0
			-		-	-		-	-	1.20				+ 50		-	-	-	-			_	-	-	-		<u>+</u>	\rightarrow	<u> </u>	+	\rightarrow	



BINGHAM HS

2017-18 SEASON HIGHS

PTS	29 vs. Saint Ma	ary's — 12/30/1	.7
1st H	18 at Utah Vall	ey – 11/29/17	
2nd H	18 vs. Saint Ma	ary's — 12/30/1	.7
REB	13 vs. Portland	- 12/28/17	
AST	6 vs. MVSU - 1	1/11/17	
STL	4 vs. Idaho Sta	te –12/21/17	
BLK	5 vs. MVSU – 1	1/11/17	
FGM	11 vs. Saint Ma	ary's — 12/30/1	.7
FGA	23 vs. Saint Ma	ary's — 12/30/1	.7
3PM	2 at Utah Valley	y — 11/29/17	
3PA	2 (4x) last vs. 3	Saint Mary's –	12/30/17
FTM	8 vs. Portland -	- 12/28/17	
FTA	12 vs. Portland	- 12/28/17	
MIN	41 vs. Saint Ma	ary's — 12/30/1	.7
CAR	EER HIGH	S	
PTS	29 vs. Saint Ma	ary's — 12/30/1	.7
1st H	18 at Utah Vall	ey – 11/29/17	
2nd H	18 vs. Saint Ma	ary's — 12/30/1	.7
REB	17 at San Fran	cisco – 02/11/2	17
AST	6 vs. MVSU - 1	1/11/17	
STL	4 vs. Idaho Sta	te –12/21/17	
BLK	5 vs. MVSU – 1	1/11/17	
FGM	11 vs. Saint Ma	ary's — 12/30/1	.7
FGA	23 vs. Saint Ma	ary's — 12/30/1	.7
3PM	2 at Utah Valley	y — 11/29/17	
3PA	2 (4x) last vs. 3	Saint Mary's –	12/30/17
FTM	8 vs. Portland -	- 12/28/17	
FTA	13 vs. CSU Bal	kersfield – 12/2	2/16
MIN	41 vs. Saint Ma	ary's — 12/30/1	.7
MIS	CELLANEC	DUS	
		17-18	Career
Double-	-Figure Points	15 (12-3)	28 (23-5)
20-plus	Points	6 (4-2)	7 (5-2)

2017-18 SEASON - PPG: 17.5 RPG: 8.6 APG: 1.6 BPG: 1.9 SPG: 1.1 FG%: .520 3FG%: .286 FT%: .602 2017-18 • Sophomore Before BYU Named to the All-WCC Preseason team Played for Jake Schroeder at Bingham High School · Set a new career high with 29 points vs. Saint Mary's · As a senior in 2015-16 averaged 18.5 points, 10.7 rebounds and 2.4 · Posted 26 points and 13 rebounds vs. Portland

- · Totaled 24 points, 11 rebounds and 3 blocks vs. Utah Valley
- · Has six double-doubles and five 20-point games this season

2016-17 • Freshman • Named to the All-WCC Freshman Team

- Received Bronze Honors on the WCC Commissioner's Honor Roll
- · Received the Most Improved Player Award at the end of season banquet
- Nationally was 53rd in defensive rebounds per game, 85th in total rebounds, 93rd in rebounds per game, 105th in total blocks, 109th in blocked shots per game and 197th in double-doubles
- Nationally among freshmen was 3rd in rebounds per game, 3rd in defensive rebounds per game, 15th in blocks per game, 33rd in field goal percentage and 36th in offensive rebounds per game,
- In the WCC was 2nd in defensive rebounds, 3rd in rebounding, 5th in field goal percentage, 5th in blocked shots, 5th in double-doubles and 9th in offensive rebounds
- Finished the season first all-time among BYU freshmen in rebounds and second in rebounds per game, blocks, blocks per game and field goal percentage.
- Posted season highs of 23 points (at San Francisco), 17 rebounds (at San Francisco), 5 assists (LMU), 2 steals (3 times) and 4 blocks (CSU Bakersfield)

2017-18 GAME-BY-GAME

- assists and led Bingham to a record of 24-2 overall and 12-0 in district play and the 5A state title
- Named the 5A MVP by the Deseret News and first-team all-state by the Salt Lake Tribune in 2016
- Played in the Ballislife All-American Game
- As a junior in 2014-15 averaged 16.4 points, 10.7 rebounds and 2.4 assists and led Bingham to a record of 20-4 overall and 9-1 in district play and a trip to the 5A quarterfinals
- Named 5A first-team all-state by the Deseret News and the Salt Lake Tribune in 2015
- As a sophomore in 2013-14 averaged 11.1 points and 5.3 rebounds while helping Bingham to the 5A quarterfinals
- Named 5A third-team all-state by the Deseret News in 2014
- Ranked No. 53 in ESPN's top 100 for the class of 2016
- Named a four star recruit by ESPN and a three-star recruit by Scout and Rivals
- · Ranked No. 16 nationally among centers by ESPN
- · Named the No. 4 recruit in Utah by ESPN

Personal

- Mother is Kara Childs · Has one brother
- Date GS Min FG FGA Pct 3FG FGA Pct FT FTA Pct Off Def TR Avg PF FO A TO Blk Stl Pts Avg Opponent * Mississippi Valley State 11/11/17 31 11 .455 0 2 .000 3 1.000 0 10 10 10.0 1 0 6 2 5 0 5 3 13 13.0 * 39 000 6 1 000 11 11 10.5 1 at Princeton 11/15/17 1 4 250 0 1 6 0 0 0 5 3 0 8 10.5 * ĩ 11/18/17 32 6 13 .462 0 2 .000 0 .000. 3 5 8.7 1 0 1 3 11.0 UT Arlington 0 2 2 12 * 35 3 5 7.8 4 0 1 2 1 2 21 13.5 11/21/17 10 17 .588 0 0 .000 1 3 .333 2 Niagara vs. Alabama 11/24/17 * 36 9 16 .563 0 .000 3 9 .333 6 5 11 8.4 2 0 0 3 2 0 21 15.0 1 * 8 37 7 5 0 2 vs UMass 11/25/17 15 467 1 1 1 000 4 6 667 3 11 88 1 0 4 19 15.7 at Utah Valley 11/29/17 * 37 9 13 .692 2 2 1.000 4 6 .667 6 5 11 9.1 2 0 4 3 3 1 24 16.9 * at Utah State 12/02/17 35 7 14 .500 0 .000. 3 5 .600 2 6 8 9.0 1 0 1 2 2 0 17 16.9 1 * 26 3 6 0 1 7 714 1 6 7 88 0 0 3 0 1 17 Illinois State 12/06/17 10 600 000 5 16.9 * vs. Weber State 12/09/17 34 4 .364 0 .000. 2 .333 0 10 10 8.9 0 0 2 11 1 6 3 2 1 10 16.2 * 28 4 Utah 12/16/17 7 13 538 0 1 .000 1 4 .250 5 8.5 1 0 0 4 1 15 16.1 * Idaho State 12/21/17 29 8 13 .615 0 .000 4 7 .571 2 6 8 8.5 4 0 1 2 2 4 20 16.4 1 * Texas Southern 12/23/17 33 7 16 438 0 0 000 5 8 625 5 3 8 85 2 0 0 1 0 2 19 16.6 * 12/28/17 35 9 .600 0 .000 8 12 4 9 13 8.8 1 0 1 1 1 Portland 15 1 .667 2 26 17.3 Saint Mary's 12/30/17 * 41 11 23 .478 1 2 .500 6 7 .857 4 6 10 8.9 4 0 0 2 1 2 29 18.1 * .500 01/04/18 30 .000 8.8 at San Francisco 9 .667 0 6 8 3 0 1 5 0 13 17.8 6 1 1 2 2 1 * 3 at Pacific 01/06/18 39 4 10 .400 2 3 .667 3 7 .429 0 6 6 8.6 0 4 3 0 0 13 17.5 Pepperdine 01/11/18 at Santa Clara 01/13/18 Loyola Marymount 01/18/18 San Diego 01/20/18 at Saint Mary's 01/25/18 01/27/18 Pacific at Loyola Marymount 02/01/18 02/03/18 at Gonzaga Santa Clara 02/08/18 02/10/18 San Francisco at Pepperdine 02/15/18 18 (15-3) 8 (6-2) 02/17/18 at San Diego 7 (5-2) 12 (10-2) at Portland 02/22/18 1 (1-0) 1 (1-0) 02/24/18 Gonzaga 5 (5-0) 12 (11-1) Totals 17 577 116 223 21 .286 59 98 .602 40 107 147 8.6 33 44 .520 6 0 28 33 18 297 17.5 7 (5-2) 8 (6-2) 22 (17-5) 10 (8-2) 4 (3-1) 3 (2-1) **CAREER STATISTICS (ALL GAMES)** Min Avg FG FGA Pct 3FG FGA Pct FT FTA Pct Off Def TR Avg PF FO Α TO Blk StL Pts Avg 854 25.9 122 222 .550 0 2 .000 62 106 .585 62 210 272 8.2 80 3 41 57 46 19 306 9.3 577 33.9 116 223 520 6 21 286 59 98 .602 40 107 147 86 33 0 28 44 33 18 297 175 1431 28.6 238 445 535 6 23 261 121 204 593 102 317 419 8.4 113 3 69 101 79 37 603 12.1 CAREER STATISTICS (CONFERENCE GAMES) Pts Min FG FGA Pct 3FG FGA Pct FT FTA Pct Off Def TR PF TO Blk Stl Avg Avg FO Α Avg 26.6 523 0 2 .000 34 57 .596 37 140 8.2 47 20 23 170 10.0 452 68 130 103 3 26 10 36.2 30 57 .526 3 7 429 18 28 .643 27 37 9.3 11 0 6 4 3 20.3 145 10 11 81 597 28.4 98 187 .524 3 9 .333 52 85 .612 47 130 177 8.4 58 3 26 37 27 13 251 12.0

Double-Figure Reb

Double-Doubles

3-plus Steals

3-plus Blocks

3-plus 3-point FG Scoring Leader

Rebound Leader

GP

33

17

50

GP

17

4

21

GS

26

17

43

GS

16

4

20

Assist Leader

2016-17

2017-18

2016-17

2017-18

TOTAL

TOTAL

Year

Year

McKAY CANNON



SHELLEY, IDAHO WEBER STATE

2017-18 SEASON HIGHS

2017	
PTS	17 at Utah State — 12/02/17
1st H	6 (2x) last vs. Weber State – 12/09/17
2nd H	11 at Utah State – 12/02/17
REB	4 at San Francisco – 01/04/18
AST	6 at Utah Valley – 11/29/17
STL	4 vs. Texas Southern – 12/23/17
BLK	1 at Utah Valley – 11/29/17
FGM	4 at Utah State – 12/02/17
FGA	5 (3x) last vs. Texas Southern $-12/23/17$
3PM	2 (2x) last vs. Weber State – 12/09/17
3PA	5 vs. Weber State – 12/09/17
FTM	8 at Utah State — 12/02/17
FTA	8 at Utah State – 12/02/17
MIN	31 (2x) last vs. Texas Southern – 12/23/17
MISC	

MISCELLANEC	JUS	
	17-18	Career
Double-Figure Points	1 (1-0)	1 (1-0)
20-plus Points	-	0 (0-0)
Double-Figure Reb	-	0 (0-0)
Double-Doubles	-	0 (0-0)
3-plus Steals	2 (1-1)	2 (1-1)
3-plus Blocks	-	0 (0-0)
3-plus 3-point FG	-	0 (0-0)
Scoring Leader	1 (1-0)	1 (1-0)
Rebound Leader	-	0 (0-0)
Assist Leader	1 (1-0)	1 (1-0)

CAREER STATISTICS (ALL (GP

CAREER STATISTICS (CONF GP GS

11

11

4

4

Year 2017-18

TOTAL

Year

TOTAL

2017-18

GS

0

0

Min A

253 0

> 253 23

Min

79 10

79

2017-18 SEASON - PPG: 5.8 RPG: 2.0 APG: 2.2 BPG: 0.1 SPG: 1.6 FG%: .475 3FG%: .417 FT%: .842 2017-18 • Junior

• Received a waiver from the NCAA on Nov. 30 and made his BYU debut against Utah Valley ... totaled 8 points, 2 rebounds and 6 assists

Before BYU

- Played his freshman and sophomore seasons at Weber State where he appeared in 67 games and made 40 starts
- As a sophomore in 2016-17 averaged 2.6 points, 1.2 rebounds and 1.5 assists per game
- Played in 35 games and started 33 as a freshman in 2015-16 Helped Weber State win the Big Sky regular season and tournament titles and earn a trip to the NCAA tournament
- Averaged 5.5 points, 2.0 rebounds and 2.7 assists and added 32
- steals and 41 3-pointers . Scored in double figures six times, including a 10-point, five-assist and six-steal performance against Xavier in the NCAA tournament
- · Prepped at Shelley High School for coach Dave Hadley
- Is the all-time leading scorer in Shelley High School history with 1,410 points
- As a senior in 2012-13 averaged 19.8 points, 4.6 rebounds, 4.1 assists and 1.7 steals
- Was named the Idaho State Journal Boys 3A Basketball Player of the Year and first-team all-state while leading Shelley to the 3A title game
- · Was named the Post Register All-Area Boys Player of the Year
- As a junior averaged 16.4 points, 5.0 assists and 2.5 steals
- Earned second-team all-state honors
- Named to the Post Register All-Area First Team

· Played wide receiver and defensive back and helped Shelley win the Idaho 3A state title

Personal

- Married former Weber State track athlete Maddie Ball in September 2016
- Parents are Seth and Jennifer Cannon
- · Has four siblings: Carter, Stockton, Austin, Brinley
- · Served a two-year mission for The Church of Jesus Christ of Latter-day Saints in Chile from 2013-15

20)17-18	3 GAM	E-BY	-GAN	1E																						
	onent		D	ate	GS	Min	FG	FGA	Pct	3FG	FGA	Pct	FT	FTA	Pct	0ff	Def	TR	Avg	PF	FO	A	T0	Blk	Stl	Pts	Av
Mis	sissippi Va	Illey State	11/2	11/17											DN	Р											
at P	rinceton		11/	15/17											DN	Р											
UT /	Arlington		11/	18/17											DN	P											
Niag	gara		11/2	21/17											DN	P											
VS.	Alabama		11/2	24/17											DN	P											
vs.	UMass		11/2	25/17											DN	P											
at U	tah Valley		11/2	29/17		20	2	4	.500	2	3	.667	2	2	1.000	0	2	2	2.0	2	0	6	1	1	1	8	8.
at U	tah State		12/0)2/17		31	4	5	.800	1	1	1.000	8	8	1.000	0	3	3	2.5	4	0	2	1	0	0	17	12
Illin	ois State		12/0	06/17		24	2	4	.500	0	2	.000	0	0	.000	0	3	3	2.7	0	0	2	2	0	2	4	9.
vs.	Weber Sta	te	12/	09/17		28	2	5	.400	2	5	.400	0	0	.000	0	1	1	2.3	2	0	2	1	0	0	6	8.
Utal	1			16/17		17	2	3	.667	1	2	.500	2	2	1.000	0	1	1	2.0	4	0	0	1	0	2	7	8
Idah	10 State			21/17		23	2	3	.667	1	2	.500	0	0	.000	0	1	1	1.8	0	0	3	2	0	1	5	7.
Texa	as Souther	n	12/2	23/17		31	2	5	.400	1	2	.500	0	1	.000	0	1	1	1.7	1	0	2	0	0	4	5	7
	land			28/17		25	2	4	.500	1	3	.333	2	2	1.000	0	3	3	1.9	1	0	1	0	0	2	7	7
	nt Mary's			30/17		19	0	2	.000	0	1	.000	0	2	.000	1	0	1	1.8	3	0	3	0	0	3	0	6
	an Francis	SC0		04/18		18	1	2	.500	1	2	.500	0	0	.000	1	3	4	2.0	1	0	2	1	0	2	3	6
	acific			06/18		17	0	3	.000	0	1	.000	2	2	1.000	1	1	2	2.0	2	0	1	1	0	1	2	5
Pep	perdine			11/18																							
	anta Clara	1		13/18																						_	_
	ola Marym			18/18																							
	Diego			20/18																						_	
	aint Mary'	s		25/18																							
Pac		-		27/18																						_	_
at L	oyola Mar	/mount		01/18																							
	ionzaga)3/18																						_	_
	ta Clara			08/18																							
	Francisco			10/18																						_	_
-	epperdine			15/18																							
	an Diego			17/18																							
	ortland			22/18																							
Gon	zaga		02/2	24/18																						_	
Tota	-				0	253	19	40	.475	10	24	.417	16	19	.842	3	19	22	2.0	20	0	24	10	1	18	64	5
ES)	_				_	_	_	_			_	_			_		_		_		_	_					
FG	FGA	Pct	3FG	FGA	_	ct	FT	FT.	_	ct	Off	Def		TR	Avg	PF	_	FO	A		TO	В	lk	Stl	_	ts	A١
19	40	.475	10	24	_	17	16	19		42	3	19		22	2.0	20		0	24		10]	1	18	-	4	5
19	40	.475	10	24	.4	17	16	19	8. 6	42	3	19		22	2.0	20		0	24		10	1	1	18	6	4	5
	GAM																										
FG	FGA	Pct	3FG	FGA	_	ct	FT	FT.	_	'ct	Off	Def	_	TR	Avg	PF		FO	A		TO	-	lk	Stl	_	ts	A١
3	11	.273	2	7	_	86	4	6		67	3	7	_	10	2.5	7		0	7		2	(8	1		3.
3	11	.273	2	7	2	86	4	6	.6	67	3	7		10	2.5	7		0	7		2	(8	1	2	3.

TJ HAWS



LONE PEAK HS

percentage

goal percentage

Before BYU

age and 80th in steals per game

3-point field goal percentage and T-10th in steals

In the WCC was 4th in 3-point field goals per game, 5th in free-throw per-

centage, 7th in assists, 9th in assist/turnover ratio, 10th in scoring, 10th in

Finished the season fifth all-time in a season in BYU history in 3-point field

Finished the season second all-time among BYU freshmen in 3-point field

goals, fourth in points scored, fifth in assists and sixth in scoring average

· Made 3-plus 3-point field goals 16 times and had 3-plus steals 4 times

Scored in double figures 26 times and 20-plus points 4 times

2017	7-18 SEAS	SON HIGH	IS
PTS	24 vs. Weber S	tate – 12/09/1	7
1st H	15 vs. Illinois S	State – 12/06/1	.7
2nd H	16 vs. Weber S	tate – 12/09/1	7
REB	6 (3x) last at U	tah State – 12,	/02/17
AST	8 vs. UT Arling	ton – 11/18/17	
STL	3 vs. Weber St	ate – 12/09/17	
BLK	2 vs. MVSU –	11/11/17	
FGM	8 vs. Illinois St		
FGA	16 vs. Illinois S	State – 12/06/1	.7
3PM	4 (2x) last vs.	Weber State –	12/09/17
3PA	9 (2x) last vs.	Illinois State –	12/06/17
FTM	8 vs. Niagara -	- 11/21/17	
FTA	9 vs. Niagara -	- 11/21/17	
MIN	40 vs. Saint Ma	ary's – 12/30/1	7
CAR	EER HIGH	S	
PTS	29 vs. Gonzaga	- 02/02/17	
1st H	15 vs. Illinois S	tate – 12/06/1	7
2nd H	23 vs. Gonzaga	- 02/02/17	
REB	7 vs. Pacific –	01/07/17	
AST	8 vs. UT Arlingt	ion — 11/18/17	
STL	4 vs. USC - 12	/03/16	
BLK	2 vs. MVSU – 1	1/11/17	
FGM	8 (3x) last vs. (Gonzaga – 02/0	2/17
FGA	19 vs. Gonzaga	- 02/02/17	
3PM	6 at San Diego	- 01/14/17	
3PA	12 at San Dieg	o — 01/14/17	
FTM	9 vs. Gonzaga -	- 02/02/17	
FTA	10 (2x) last vs.	LMU - 03/04/	17
MIN	40 vs. Saint Ma	ary's – 12/30/1	.7
MISC	ELLANEC	DUS	
		17-18	Career
Double-	Figure Points	10 (9-1)	36 (25-11)
20-plus	Points	2 (2-0)	6 (4-2)

1 (1-0)

3 (3-0)

2 (2-0)

8 (5-3)

GS

34

17

51

GS

4

684 31.1 94 222 423 46 114

.404 64 81

2017-18 SEASON - PPG: 10.9 RPG: 3.4 APG: 4.0 BPG: 0.2 SPG: 1.0 FG%: .369 3FG%: .320 FT%: .863 2017-18 • Sophomore A four-time 5A Utah state champion (2011, 2012, 2013, 2014) and a Named to the All-WCC Preseason team 2013 MaxPreps.com National Champion at Lone Peak High School • Totaled 24 points, 3 rebounds, 5 assists and 3 steals vs. Weber State Posted career totals of 1,896 points (18.4 ppg) and 264 3s · Scored 20 points vs. Illinois State Named first-team all-state by the Deseret News and the Salt Lake Tribune as a sophomore, junior and senior · One of 20 on the watch list for the Jerry West Shooting Guard of the As a senior in 2013-14 averaged 25.2 points, 3.5 rebounds, 5.2 assists and Year Award 1.8 steals and hit 95 3s while leading Lone Peak to a 23-3, 11-1 record Named the 2014 Mr. Basketball by the Deseret News and the 2014 Utah 2016-17 • Freshman Named to the All-WCC First Team Gatorade Player of the Year • Named to the All-WCC Freshman Team Earned 2014 5A Tournament MVP honors Received Silver Honors on the WCC Commissioner's Honor Roll As a junior in 2012-13 averaged 17.1 points, 3.4 rebounds, 4.6 assists, Received the Competitive Spirit Award at the end of season banquet 1.9 steals and hit 64 3s as Lone Peak finished 26-1 overall and 10-0 in . Nationally was 135th in 3-point field goals made, 187th in 3-point field region play goals per game, 207th in 3-point field goal attempts and 209th in free-throw

- Named the 2012-13 5A MVP by the Deseret News, and All-Valley Offensive MVP by the Daily Herald
- Nationally among freshmen was 10th in 3-point field goals per game, 35th in As a sophomore in 2011-12 averaged 17.4 points, 4.6 rebounds and 1.9 points per game, 45th in assists per game, 64th in 3-point field goal percentassists and hit 59 3s as Lone Peak finished 22-3 overall, 9-1 in region play Named the 2012 5A Tournament MVP
 - · Competed in the NBPA Top 100 camp during the summer of 2013

Personal

- Wife's name is Lauren · Parents are Marty and Tiffanie Haws
- Brother Tyler (2009-10, 12-15) is BYU's all-time leading scorer
- · His father Marty Haws played for BYU from 1986-90 and earned All-WAC honors
- · Served a mission for The Church of Jesus Christ of Latter-day Saints in France

2017-18 GAME-BY-GAME Date GS Min FG FGA Pct 3FG FGA Pct FT FTA Pct Off Def TR Avg PF FO A TO Blk Stl Pts Avg Opponent * 11/11/17 29 .571 3 4 .750 3 1.000 0 4 4 4.0 2 0 5 2 2 14 14.0 Mississippi Valley State 4 7 3 1 * 26 2 4 250 5 1 000 1 25 1 at Princeton 11/15/17 7 286 1 5 0 1 4 0 1 0 0 10 12.0 * 11.7 11/18/17 37 4 10 .400 2 7 .286 2 .500 0 6 6 3.7 3 0 8 3 0 0 UT Arlington 1 11 * 36 4 3 6 6 4.3 2 6 2 0 0 18 13.3 Niagara 11/21/17 8 .500 2 .667 8 9 .889 0 0 vs. Alabama 11/24/17 * 35 4 .364 6 .167 0 0 .000. 3 4 4.2 0 6 0 0 9 12.4 1 1 1 1 * 1 2 2 vs. UMass 11/25/17 28 0 10 000 0 3 000 1 2 500 1 38 0 3 3 0 1 1 10.5 at Utah Valley 11/29/17 * 34 4 13 .308 2 9 .222 1.000 0 1 1 3.4 2 0 4 1 0 1 11 1 1 10.6 * at Utah State 12/02/17 33 2 9 .222 1 6 .167 5 6 .833 0 6 6 3.8 3 0 1 3 2 10 10.5 1 * 2 2 1 34 8 500 4 9 444 0 0 0 36 1 0 3 0 0 Illinois State 12/06/17 16 000 20 116 * vs. Weber State 12/09/17 37 7 .583 4 6 .667 6 1.000 2 3 3.5 0 0 5 3 24 12.8 12 6 1 2 0 * 34 Utah 12/16/17 1 143 1 4 .250 1 .500 0 3 3 3.5 2 0 6 2 0 2 4 12.0 * .333 2 2 0 3 0 0 Idaho State 12/21/17 34 5 9 .556 3 3 3 1.000 0 3.3 0 0 14 12.2 1 * Texas Southern 12/23/17 24 4 8 500 0 2 000 3 4 750 0 4 4 34 3 0 3 0 0 1 11 121 * 12/28/17 35 2 .286 0 2 .000 4 4 1.000 6 6 3.6 3 0 4 2 Portland 7 0 0 1 8 11.8 Saint Mary's 12/30/17 * 40 3 10 .300 1 2 .500 0 0 .000. 0 2 2 3.5 0 0 5 1 0 2 7 11.5 * 33 1.000 01/04/18 .333 .500 3.4 at San Francisco 2 2 2 4 0 3 11.2 6 1 2 1 1 2 2 0 1 7 * 2 7 at Pacific 01/06/18 30 3 10 .300 0 3 .000 1 2 .500 0 3 3 3.4 3 0 0 1 1 10.9 Pepperdine 01/11/18 at Santa Clara 01/13/18 01/18/18 Loyola Marymount San Diego 01/20/18 at Saint Mary's 01/25/18 01/27/18 Pacific at Loyola Marymount 02/01/18 02/03/18 at Gonzaga Santa Clara 02/08/18 02/10/18 San Francisco 6 (4-2) at Pepperdine 02/15/18 02/17/18 at San Diego at Portland 02/22/18 6(4-2)02/24/18 Gonzaga Totals 17 559 59 160 .369 24 75 .320 44 51 .863 4 53 57 3.4 35 0 68 25 4 17 186 10.9 19 (15-4) 6 (3-3) 16 (12-4) **CAREER STATISTICS (ALL GAMES)** Min Avg FG FGA Pct 3FG FGA Pct FT FTA Pct Off Def TR Avg PF FO Α TO Blk StL Pts Avg 1040 30.6 147 347 424 76 188 .404 100 127 787 9 88 97 2.9 77 2 110 86 4 34 470 13.8 559 32.9 59 160 369 24 75 320 44 51 .863 4 53 57 34 35 0 68 25 4 17 186 109 1599 31.4 206 507 406 100 263 380 144 178 .809 13 141 154 3.0 112 2 178 111 8 51 656 12.9 CAREER STATISTICS (CONFERENCE GAMES) FGA Pts Min FG FGA Pct 3FG Pct FT FTA Pct Off Def TR PF TO Blk Stl Avg Avg Α Avg 30.3 444 44 105 419 57 73 .781 3 48 51 2.8 45 2 58 48 4 14.9 546 84 189 14 269 138 34.5 33 .303 2 9 .222 7 8 .875 12 3.3 10 0 14 5 5 29 7.3 10 13 1 1

.790 4 60

64

2.9 55 2

72 53 5

19

298 13.5

Double-Figure Reb

Double-Doubles

3-plus Steals

3-plus Blocks

3-plus 3-point FG Scoring Leader

Rebound Leader

GP

34

17

51

GP

18 18

4

22 22

Assist Leader

2016-17

2017-18

2016-17

2017-18

TOTAL

TOTAL

Year

Year

BRAIDEN SHAW



016-1 017-1 0TAL		0	1 153	1.0 5.1	10	19	.526	0	0	.000	7	19	.368	20	30) 5	0	1.7	29	0	5		10	2	9	27	
		0	1	1.0	0									· · ·					-		1 0	1					
	7 17	2	122		8 0	16 0	.500	0	0	.000	4	13	.308	_	25			2.4 0.0	21 1	0	3	_	7 0	1	6	20	
)15-1		0	30		2	3	.667	0	0	.000	3	6	.500		5			0.8	7	0	2		3	1	3	7	1
ar	GP	GS	Min	Avg	FG	FGA	Pct	3FG	FGA	Pct	FT	FTA	Pct	Off	_			Avg	PF	FO	A	_	TO	Blk	Stl	Pts	_
				ONFER																							
)TAL	51	2	260		21	37	.568	0	0	.000	14	32	.438					1.5	41	0	8	_	14	2	14	56	
)16-1)17-1		2	203	6.5 1.0	18 0	31 0	.581	0	0	.000	8	20	.400	_	36			1.9 0.0	31 1	0	5	_	11 0	1	10 0	44	_
)15-1		0	56		3	6	.500	0	0	.000	6	12	.500		10			0.8	9	0	3	_	3	1	4	12	_
				Avg		FGA	Pct	3FG	FGA	Pct	FT	FTA	Pct	Off	De	f T	R	Avg	PF	FO	A	-	TO	Blk	Stl	Pts	
ARE	ER <u>STA</u>	TISTIC	CS (A	LL GAN	IES)																						
sist Lea		-																									
oring Lea bound L				1 (1-0)	-																						
olus 3-p		-		-	-																						
olus Blo		-		-	- Tota	-		02/	24/10	0 1	0	0.	000 () 0	.000	0	0	.000	0 0	0	0.0	1	0	0 0	0	0 (0
olus Ste	als	-	-	-		Portland 1zaga			22/18														-				
uble-Do	,	-		-		San Diego			/17/18														-				
-plus Po uble-Fig	ure Reb	-		1 (1-0)		Pepperdine		_	15/18																		
	gure Points	-		1 (1-0)		nta Clara n Francisc	0		08/18														+	_			
		17-	18	Career		Gonzaga			03/18																		
ISCE	ELLANE	OUS				Loyola Mai	rymount		01/18																		
	6 at Portlan	<u> </u>	/17			Saint Mary cific	S		25/18														+	_			
	at LINU – 1 6 at LMU – 1					n Diego			20/18														_				
А — И З	- at LMU – 1	2/31/16			Loy	ola Maryn		01/	/18/18																		
M -	-					Santa Clar	а		11/18																		
A 4	(2x) last vs			/20/16		Pacific operdine			06/18									DNI									
	vs. Utah St					San Franci	isco		04/18									DN									
	(3x) last at (2x) last vs				Saii	nt Mary's		12/	'30/17								-	DN	P		0.0	-	-				-
	at Portland			17		as Soutne tland	rn		23/17	1	0	0.	000 0) 0	.000	0	0	.000		0	0.0	1	0	0 0	0	0 (0
	1 at Portlan					ho State as Southe	rn		21/17									DNI DNI									
	(2x) vs. Pe			17	Uta				/16/17									DN									_
	vs. Utah St					Weber State	ate		09/17									DNI									
_	ER HIG .0 vs. Utah S		/30/16			Jtah State iois State			02/17									DNI DNI									
			/1/			Jtah Valle	-		29/17									DN									
4 – N 1	vs. Portlan	d 10/00	/17		VS.	UMass			25/17									DNI									
- N	-					gara Alabama			21/17									DNI DNI									_
A –	-					Arlington			/18/17									DN									_
A – M –	-					Princeton	ancy oldle		11/17									DNI									
M -	-					onent sissioni V	alley State	_)ate /11/17	GS Mi	1 FG	FGA	Pct 31	'G FGA	Pct	FT	FTA	Pct DNI		ef TR	Avg	PF	FO	A TC	Blk	Stl P	rts
- K –	-						8 GAN		-																		
F –	-				-																		_	_			
B –	-							A All-St	tate Sec	ond Tea	ım by t	he Idah	io State	sman													
H -	-					Named t ESPN.co		ecruit	in the st	tate of lo	daho in	the cla	iss of 2	013 b	/												
	-				• A	Averaged				nds, 4 a																	
S -	18 SEA	120M	пісп	3		Named s a senior	second-t	eam 5	A All-So	outhern	daho b	by the lo	daho St	atesma	in as												
017		-		<u> </u>	• F	Played for	or Tom S			High S																	
		GLE F			Rof	fore BYI																					
	EAC	LE, ID/	AHO-		• 3	501 50.	o perce	nt from	n the fie	ld																	

2016-17 · Sophomore Received WCC All-Academic Honorable Mention · Received Gold Honors on the WCC Commissioner's Honor Roll · Played in 31 games and started twice

- · Posted season highs of 10 points (Utah State), 11 rebounds (at Portland), 2 assists (at Portland), 2 steals (twice) and 1 block (Pacific) .
- Scored in double figures once and had double figures rebounds once · Led the team in rebounds once
- Against Utah State in Salt Lake hit 4 of 4 from the field for 10 points and added 5 rebounds and 1 assist
- · In his first career start had 4 points, 11 rebounds and 2 assists at Portland

• Played in 19 games

- · Posted season highs of 3 points (Adams State), 3 rebounds (twice), 1 assist (3 times), 2 steals (San Diego) and 1 block (San Diego)
- Before BYU

- · Earned All-Southern Idaho Conference and SIC All-Academic Team honors
- Averaged 14 points and 9 rebounds as a junior at Eagle High School
- · Also recruited by Boise State, Utah State and Utah
- · Played for Hoop Dreams Idaho travel team coached by Ed Boyce

Personal

2017-18 SEASON - PPG: 0.0 RPG: 0.0 APG: 0.0 BPG: 0.0 SPG: 0.0 FG%: .000 3FG%: .000 FT%: .000

- Wife's name is Morgan .
- Parents are Kelly and Launette Shaw •
- Has two brothers and two sisters
- . Served a mission for The Church of Jesus Christ of Latter-day Saints in Sacramento
- · Father Kelly Shaw played for BYU's junior varsity squad in the 1980s

DALTON NIXON



OREM HS

2017-18 SEASON HIGHS

PTS	15 vs. UT Arlin	gton – 11/18/1	7
1st H	5 (2x) last at U	tah State – 12,	/02/17
2nd H	13 vs. UT Arlin	gton – 11/18/1	7
REB	8 vs. UT Arlingt	ion — 11/18/17	
AST	3 (2x) last at U		/02/17
STL	2 vs. Princeton	- 11/15/17	
BLK	1 (3x) last vs. I	llinois State –	12/06/17
FGM	5 vs. UT Arlingt	ion – 11/18/17	
FGA	7 (2x) last vs. l	Niagara — 11/2	1/17
3PM	-		
3PA	2 vs. MVSU – 1	1/11/17	
FTM	5 vs. UT Arlingt	ion – 11/18/17	
FTA	6 vs. UT Arlingt	ion — 11/18/17	
MIN	22 at Princeton	- 11/15/17	
CAR	EER HIGH	S	
PTS	15 vs. UT Arling	gton — 11/18/1	7
1st H	6 at San Diego	- 1/24/15	
2nd H	13 vs. UT Arling	gton — 11/18/1	7
REB	8 vs. UT Arlingt	on – 11/18/17	
AST	4 at San Franci	sco – 1/3/15	
STL	2 vs. Princeton	- 11/15/17	
BLK	2 vs. Santa Cla	ra — 1/31/15	
FGM	5 vs. UT Arlingt	on – 11/18/17	
FGA	9 vs. SVU – 11,	/19/14	
3PM	1, 3 times, last	at Saint Mary's	- 1/17/15
3PA	2 (4x) last vs. M	VSU - 11/11/1	7
FTM	5 vs. UT Arlingt	on – 11/18/17	
FTA	6 vs. UT Arlingt	on – 11/18/17	
MIN	31 at Saint Mai	ry's — 01/17/15	5
MISC	ELLANEC	US	
		17-18	Career
Double-I	Figure Points	1 (0-1)	2 (1-1)
20-plus	Points	-	0 (0-0)
Double-I	Figure Reb	-	0 (0-0)
Double-I	Doubles	-	0 (0-0)

1 (0-1 (0-

1 (1-

GS

2

0 2

GS

2

2

2017-18 SEASON - PPG: 6.7 RPG: 3.7 APG: 1.6 BPG: 0.3 SPG: 0.7 FG%: .538 3FG%: .000 FT%: .720 2014-15 • Freshman As a sophomore averaged 12.5 points and 5.5 rebounds and hit 33 • Played in 27 games and started 2 threes as Orem finished 24-1 overall, 14-0 in region play and won the · Posted season highs of 10 points (Southern Virginia), 4 rebounds (4 4A Utah state title times), 4 assists (San Francisco), 2 blocks (Santa Clara) and 1 steal · Named first-team all-state by the Deseret News and the Salt Lake (4 times) Tribune and All-Valley by the Daily Herald

- · Posted 10 points, 3 rebounds, 2 assists and 1 steal vs. Southern Virginia
- · Had 7 points, 3 rebounds, 1 assist and 1 block vs. Chaminade
- Totaled 5 points and 4 boards at Weber State
- Hit 4 of 4 from the field for 8 points and added 3 rebounds and 1 steal at San Diego

Before BYU

- A four-year letterman playing for Golden Holt at Orem High School • Orem's all-time leading scorer with 1,367 points and a three-time firstteam all-state honoree
- As a senior averaged 20.2 points, 8.9 rebounds, 1.7 assists and 1.1 steals as Orem finished 18-9 overall, 10-2 in region play and advanced to the 4A state championship game
- Named first-team all-state by the Deseret News and the Salt Lake Tribune
- As a junior averaged 17.5 points, 8.2 rebounds, 1.7 assists and 1.3 steals and hit 21 threes as Orem finished 20-4 overall and 13-1 in region play
- Named first-team all-state by the Deseret News and the Salt Lake Tribune, All-Valley by the Daily Herald

- Named the 4A Tournament MVP as a sophomore
- National position recruiting rankings: 51st by ESPN
- · Played for the Utah Prospects during the AAU season

Personal

- Parents are Kevin and Stephanie Nixon
- . Has two sisters
- . His father Kevin Nixon played at BYU from 1991-93 Also recruited by Arizona State, Creighton, Hawaii, San Diego, San Francisco, Utah, Utah State and Weber State
- Served a mission for The Church of Jesus Christ of Latter-day Saints in Boston

10/			20	17-1	8 GAN	/F-RV	GAN	/F																						
	ite – 12	2/06/17		onent	o an		ate		Min	FG	FGA	Pct	3FG	FGA	Pct	FT	FTA	Pct	Off	Def	TR	Avg	PF	FO	A	TO	Blk	Stl	Pts	Avg
	18/17				alley State		11/17	0.5	19	4	7	.571	0	2	.000	0	0	.000	6	0	6	6.0	2	0	3	2	1	0	8	8.0
a –	11/21/	17		rinceton	ancy state		15/17		22	1	1	1.000	0	0	.000	2	2	1.000	0	2	2	4.0	4	0	0	3	1	2	4	6.0
				Arlington			18/17		19	5	6	.833	0	1	.000	5	6	.833	4	4	8	5.3	3	0	1	0	0	1	15	9.0
17				gara			21/17		20	2	7	.286	0	0	.000	3	5	.600	1	3	4	5.0	1	0	2	2	0	1	7	8.5
	18/17			Alabama			24/17		18	1	1	1.000	0	0	.000	5	6	.833	0	2	2	4.4	4	0	2	0	0	0	7	8.2
	18/17			UMass			25/17		11	0	5	.000	0	1	.000	0	0	.000	1	3	4	4.3	0	0	1	1	0	0	0	6.8
/15/	/17			Itah Valle	V		29/17		14	3	3	1.000	0	0	.000	0	0	.000	1	1	2	4.0	0	0	0	1	0	1	6	6.7
				Itah State			02/17		21	2	5	.400	0	1	.000	1	1	1.000	1	2	3	3.9	2	0	3	0	0	1	5	6.5
11/	/18/17		Illin	ois State		12/	06/17		14	3	4	.750	0	0	.000	2	5	.400	2	0	2	3.7	3	0	2	0	1	0	8	6.7
4/15			VS.	Weber Sta	ate	12/0	09/17											DN	IP											
<u> </u>	/18/17		Uta				16/17											DN	IP											
	8/17		Idal	10 State			21/17											DN	IP											
	/15			as Southe	ern		23/17											DN	IP											
15/			Por	tland		12/2	28/17											DN	IP											
	/15		Sair	nt Mary's		12/3	30/17											DN	IP											
	.8/17		at S	an Franc	isco	01/0	04/18											DN	IP											
1/1	.0/1/		at F	acific		01/0	06/18											DN	IP											
r nt M	larv's _	1/17/15	Pep	perdine		01/	11/18																							
	/11/17	1/1//10	at S	lanta Clar	ra		13/18																							
	.8/17		Loy	ola Maryn	nount	01/	18/18																							
	.8/17			Diego			20/18																							
	17/15			aint Mary	y's		25/18																							
01/	17/15		Pac				27/18																							
				oyola Ma	rymount		01/18																							
7-18	3	Career		lonzaga			03/18																							
(0-1)	2 (1-1)		ta Clara			08/18																							
-		0 (0-0)		Francisc			10/18																						_	
-		0 (0-0)		epperdin			15/18																							
-		0 (0-0)		an Diego			17/18																					_	_	
-		0 (0-0)		ortland			22/18																						_	
-		0 (0-0)		zaga		02//	24/18	0	158	21	39	.538	0	5	.000	18	25	.720	16	17	33	3.7	19	0	14	9	3	6	60	6.7
-		0 (0-0)	Tota	115				0	100	21	29	.000	0	5	.000	10	20	./20	10	1/	33	3.7	19	U	14	9	3	0	00	0./
(0-1)	1 (0-1)																												
(0-1)	1 (0-1)																												
(1-0))	1 (1-0)																												
<u> </u>	2 (1	L GAN																												
	Min	Avg	FG	FGA	Pct	3FG	FGA	Pc	+	FT	FT		ct	Off	Det		TR	Avg	PF		FO	A		TO	В		Stl	P	te	Avg
+	262	9.7	20	47	.426	3	18	.16	_	13	13	_	000	12	33	_	45	1.7	32	_	1	21		12	2		4	5	_	2.1
+	-		20	39	-		-	-			-	_			-	_	45 33		-	_		-	_		_			-		
-	158 420	17.6	41	- 39 - 86	.538	0	5 23	.00		18 31	25	_	20	16	17	_		3.7	19	_	0	14		9 21	3		6	6		6.7
						3	23	.13	0	31	38	5 .ð	16	28	50		78	2.2	01		1	35		21	/		10	11	.6	3.2
C	<u>s (C</u>	ONFER			IES)																									
	Min	Avg	FG	FGA	Pct	3FG	FGA	Pc	t	FT	FT.	A P	ct	Off	Det	f	TR	Avg	PF		FO	A		TO	В	lk	Stl	P	ts	Avg
	168	12.0	8	18	.444	1	8	.12	5	10	10) 1.0	000	5	19		24	1.7	19)	1	12	2	9	3	3	2	2	7	1.9
	168	12.0	8	18	.444	1	8	.12	5	10	10) 1.0	000	5	19		24	1.7	19)	1	12	2	9	3	3	2	2	7	1.9
		-	-			-														_		_					_			

3-plus Steals 3-plus Blocks 3-plus 3-point FG Scoring Leader

Rebound Leader Assist Leader

2014-15

2017-18

2014-15

2017-18

TOTAL

TOTAL

Year

Year

CAREER STATISTIC

GP

27

9

36 CAREER STATISTIC GP

14

14

DALTON NIXON

#41 • LUKE WORTHINGTON 6-10 • 235 • JR • FORWARD

(twice)

game

2013-14 • Freshman

· Had 7 points, 4 rebounds and 1 steal vs. Arkansas-Little Rock

with 4 boards and 2 steals vs. Southern Virginia

Totaled 4 points and 6 boards at Utah State

points against Santa Clara on Feb. 6

point against Saint Mary's on Feb. 15

· Played for Kevin McKenna at Homestead High School

from Feb. 22 until March 8

2017-18 GAME-BY-GAME

· Scored a career-best 12 points on 6 of 7 shooting from the field to go

· Had 2 points and 5 boards vs. Gonzaga in the WCC Championship

• Received Silver Honors on the WCC Commissioner's Honor Roll

Posted season highs of 7 points (Santa Clara), 4 rebounds (at Saint

Mary's), 2 field goals made (twice), 3 free throws made (Santa Clara).

Hit 2 of 3 from the field and 3 of 4 from the free throw line to score 7

Grabbed 4 rebounds, including 3 on the offensive end, and scored a

Started in games against Portland, San Diego and Loyola Marymount

MEQUON, WISCONSIN HOMESTEAD HS

201	7-18 SEAS	SON HIGH	IS	Grabbed 4
PTS	11 vs. Niagara	- 11/21/17		point again
1st H	-	isco – 01/04/1	8	• Started in §
2nd H	9 vs. Niagara -	- 11/21/17		from Feb. 2
REB	6 vs. UMass -			
AST	2 vs. Niagara -	- 11/21/17		Before BYU Played for
STL	2 vs. Alabama	- 11/25/17		
BLK	3 at Pacific – (01/06/18		2017-18
FGM	5 vs. Niagara -	- 11/21/17		Opponent
FGA	6 (2x) last vs.		j/17	Mississippi Valle
3PM	-		, .	at Princeton
3PA	-			UT Arlington
FTM	5 at San Franc	isco – 01/04/1	8	Niagara
FTA	8 at San Franc			vs. Alabama
MIN	29 at Pacific -		•	vs. UMass
				at Utah Valley
CAR	EER HIGH			at Utah State
PTS	12 vs. SVU – 1			Illinois State
1st H	8 vs. SVU - 11	/19/14		vs. Weber State
2nd H	9 vs. Niagara -	- 11/21/17		Utah
REB	6 (2x) last vs.	UMass – 11/25	/17	Idaho State
AST	2 vs. Niagara -	- 11/21/17		Texas Southern
STL	2 (2x) last vs.	Alabama – 11/2	25/17	Portland
BLK	3 at Pacific – (Saint Mary's
FGM	6 vs. SVU - 11			at San Francisco
FGA	7 (2x) last vs.		1	at Pacific
3PM	_			Pepperdine
3PA	_			at Santa Clara
FTM	5 at San Franc	isco _ 01/0//1	2	Loyola Marymou
FTA	8 at San Franc			San Diego
MIN	29 at Pacific -		,	at Saint Mary's
				Pacific
MIS	CELLANEC	DUS		at Loyola Marym
		17-18	Career	at Gonzaga
Double	-Figure Points	1 (1-0)	2 (2-0)	Santa Clara
20-plus	s Points	-	0 (0-0)	San Francisco
Double	-Figure Reb	-	0 (0-0)	at Pepperdine
Double	-Doubles	-	0 (0-0)	at San Diego
3-plus	Steals	-	0 (0-0)	at Portland
3-plus		1 (0-1)	1 (0-1)	Gonzaga
	3-point FG		0 (0-0)	Totals
o pius	o ponici u		0 (0 0)	4

Scoring Leader Rebound Leader Assist Leader

2013-14

2014-15

2017-18

2013-14

2014-15

2017-18

TOTAL

TOTAL

Year

Year

CAREER STATISTICS

GP

31

33 21

17 17

81

GΡ

16

17

4

37

CAREER STATISTICS

GS

3

41

GS

2

9

4

15 410

78 195

11.1

7

16 31

11

.636 0

.516 0 0 .000 8

0

.000

2017-18 SEASON - PPG: 4.7 RPG: 3.5 APG: 0.4 BPG: 0.4 SPG: 0.3 FG%: .518 3FG%: .000 FT%: .564 2017-18 • Junior Ranked the No. 7 prospect in the class of 2013 in the state of Wisconsin and No. 43 among power forwards nationally by ESPN.com · A team captain One of seven Wisconsin players nominated for the McDonald's All-America Game 2014-15 · Sophomore · Played in 33 games and started 21 As a senior was a team captain and averaged 13.6 points and 10.0 · Posted season highs of 12 points (Southern Virginia), 6 rebounds (Utah rebounds per game State), 1 assist (6 times), 2 steals (Southern Virginia) and 1 block

- Led Homestead to a record of 13-7 overall and 8-4 in league play Named Wisconsin Basketball Coaches Association Division I All-State Honorable Mention
- Named third-team All-Area by the Milwaukee Wisconsin Journal Sentinel
- Named first-team All-North Shore Conference
- · As a junior, averaged 12 points, 9 rebounds and 2 blocks
- · Led Homestead to a record of 15-5 overall and 10-3 in league play
- Named first-team All-North Shore Conference

0 1

5

6

5

15

Δ

0

22

53

- Played for Wisconsin Playground Elite coached by Duane "Ike" Wilson · Played football at Homestead, was a team captain and helped lead
- team to the 2012 Wisconsin state title • Received all-conference, all-region and all-state honors in football

Personal

- Parents are John and Kris Worthington
- Has one brother and two sisters
- ٠ Also recruited by Butler, Princeton, Penn, Davidson, Yale, DePaul, Lehigh, Bucknell, Utah State and Saint Louis
- Served a mission for The Church of Jesus Christ of Latter-day Saints in Chile

1 - 1		20	017-1	8 gan	/IE-BY	-GAN	1E																						
, 17		Opp	onent		D	ate	GS	Min	FG	FGA	Pct	3FG	FGA	Pct	FT	FTA	Pct	Off	Def	TR	Avg	PF	FO	Α	T0	Blk	Stl	Pts	Avg
- 11/25/	/17	Mis	sissippi V	alley State	e 11/2	11/17	*	18	2	3	.667	0	0	.000	2	5	.400	1	3	4	4.0	2	0	1	0	0	0	6	6.0
11/20/	17	at F	Princeton		11/2	15/17	*	12	1	4	.250	0	0	.000	0	1	.000	0	1	1	2.5	2	0	0	1	0	1	2	4.0
		UT	Arlington		11/2	18/17	*	16	3	3	1.000	0	0	.000	1	1	1.000	2	1	3	2.7	0	0	0	1	0	0	7	5.0
1/04/18)	Nia	gara		11/2	21/17	*	21	5	6	.833	0	0	.000	1	4	.250	2	2	4	3.0	3	0	2	0	1	1	11	6.5
1/04/18		VS.	Alabama		11/2	24/17	*	16	1	5	.200	0	0	.000	2	4	.500	1	4	5	3.4	3	0	0	0	0	2	4	6.0
.8	,	VS.	UMass		11/2	25/17	*	19	2	6	.333	0	0	.000	3	4	.750	4	2	6	3.8	3	0	1	1	0	0	7	6.2
.0		at l	Jtah Valley	y		29/17	*	5	3	4	.750	0	0	.000	1	2	.500	2	0	2	3.6	3	0	0	0	0	0	7	6.3
		at l	Jtah State		12/0	02/17	*	7	0	1	.000	0	0	.000	0	0	.000	1	3	4	3.6	2	0	0	1	0	0	0	5.5
		Illin	ois State			06/17	*	11	2	2	1.000	0	0	.000	2	2	1.000	0	2	2	3.4	0	0	0	1	0	0	6	5.6
		VS.	Weber Sta	ate	12/0	09/17	*	14	0	2	.000	0	0	.000	0	0	.000	0	1	1	3.2	2	0	0	1	0	1	0	5.0
17		Uta	h			16/17	*	16	1	2	.500	0	0	.000	0	0	.000	2	3	5	3.4	3	0	0	1	1	0	2	4.7
11/25/	'17	Ida	ho State		12/2	21/17	*	11	0	3	.000	0	0	.000	0	2	.000	1	2	3	3.3	0	0	0	0	0	0	0	4.3
17		Tex	as Southe	rn		23/17	*	9	2	4	.500	0	0	.000	2	2	1.000	3	2	5	3.5	0	0	1	0	0	0	6	4.5
- 11/2	5/17	Por	tland		12/2	28/17	*	13	1	3	.333	0	0	.000	0	0	.000	2	3	5	3.6	0	0	0	1	0	0	2	4.3
, -		Sai	nt Mary's		12/3	30/17	*	19	1	2	.500	0	0	.000	0	0	.000	1	2	3	3.5	2	0	0	0	0	0	2	4.1
		at S	San Franci	SCO		04/18	*	17	2	3	.667	0	0	.000	5	8	.625	2	0	2	3.4	3	0	1	2	1	0	9	4.4
/19/14		at F	Pacific			06/18	*	29	3	3	1.000	0	0	.000	3	4	.750	0	4	4	3.5	4	0	0	2	3	0	9	4.7
, 10, 11			perdine			11/18																							
			Santa Clar			13/18																							
1/04/18		Loy	ola Marym	nount		18/18																							
L/04/18			ı Diego			20/18																							
.8			Saint Mary	's		25/18																							
.0			ific			27/18																							
			.oyola Mar	rymount		01/18																							
18	Career		Gonzaga			03/18																					\square		
-0)	2 (2-0)		ita Clara			08/18																							
	0 (0-0)		Francisco			10/18	_																						
	0 (0-0)		Pepperdine	9		15/18																							
	0 (0-0)		San Diego			17/18																							
	0 (0-0)		Portland			22/18																							
-1)	1 (0-1)		izaga		02/2	24/18	17	0.5.0															-	-	10				
	0 (0-0)	Tota	als				17	253	29	56	.518	0	0	.000	22	39	.564	24	35	59	3.5	32	0	6	12	6	5	80	4.7
	0 (0-0)																												
	0 (0-0)																												
	0 (0-0)																												
C /A	LL GAN																												
<u> </u>	_		FGA	Pct	3FG	FGA	Po	ot	FT	FT		ct	Off	Def		TD	Aug	Pf		FO	A		ТО	В	k	Stl	P	te	A.v.a
Min 251		FG 12	26	.462	0	FGA 0	.00	_		20		00	13	Def 16	_	TR 29	Avg 0.9	56		2	A		14	-	_	4	_	2	Avg 1.0
-	-					-			8				-		_									2			-		
407	_	21	46	.457	0	0	.00		18	27		67	23	32		55	1.7	93		4	6		14	2		10	6		1.8
253		29	56	.518	0	0	.00		22	39		64	24	35		59	3.5	32	_	0	6		12	6		5		0	4.7
911	. 11.2	62	128	.484	0	0	.00	101	48	86	o .5	58	60	83	1	.43	1.8	18	1	6	16		40	1	0	19	17	/2	2.1
:S (C	ONFER	ENC	E GAN	IES)																									
Min	ı Avg	FG	FGA	Pct	3FG	FGA	Po	ct	FT	FT.	AF	ct	Off	Def	f '	TR	Avg	PF		FO	A		TO	B	lk 🛛	Stl	P	ts	Avg
147	/ 9.2	5	10	.500	0	0	.00	00	7	12	2 .5	83	11	8		19	1.2	33	3	2	2		7	2	2	4	1	7	1.1
185		4	10	.400	0	0	.00		6	8		50	5	13		18	1.1	50	_	3	3		3	1		3	_	4	0.8
100	10.5	-	110			- č	1.00		~			00		1.0	_	1.4		+	· -	~			-		-	~			5.5

#BYUhoops

12 667 5

32

.656 21 9

30 51

14

3.5 9

1.4 92 5.5

1.4

5 players scored in double figures 12/09/17 vs. Weber State, Haws 24, Bryant 13, Hardnett 11, Childs 10, Seljaas 10

6 players scored in double figures 02/25/16 vs. Portland, Fischer 21, Emery 18, Collinsworth 14, Chatman 13, Davis 11, Seljaas 10

No players scored in double figures 02/21/05 at Air Force, 39-70 L

One player recorded a double-double 12/28/17 vs. Portland Yoeli Childs and Elijah Bryant

Two players recorded a double-double 12/28/17 vs. Portland Yoeli Childs, 26 points, 13 rebounds Elijah Bryant, 22 points, 15 rebounds

One player recorded a triple-double 03/16/16 vs. UAB Kyle Collinsworth, 19 points, 10 rebounds, 12 assists

Two double-digit rebounders 12/28/17 vs. Portland Elijah Bryant 15, Yoeli Childs 13

Six players had 5 or more rebounds 11/30/16 vs. Utah State, Childs 12, Rose 9, Mika 7, Emery 6, Guinn 6, Shaw 5

Five players had 6 or more rebounds 12/29/16 vs. Santa Clara, Mika 9, Rose 9, Childs 7, Haws 6, Shaw 6

Four players had 9 or more rebounds 12/30/06 vs. Seton Hall, Cummard 12, Plaisted 9 Young 9, Ainge 9

Two players fouled out 02/23/17 at Portland TJ Haws, Davin Guinn

Three or more players fouled out 01/03/09 vs. Wake Forest Chris Miles, Gavin MacGregor, Charles Abouo

A BYU player received a technical foul 12/28/17 vs. Portland, TJ Haws

An opponent player received a technical foul 03/04/17 vs. LMU, Brandon Brown

A BYU coach received a technical foul 03/10/15 vs. Gonzaga, Dave Rose

An opponent coach received a technical foul 11/15/17 at Princeton, Mitch Henderson

A BYU player ejected from a game 12/02/15 at Utah, Nick Emery (flagrant 2 foul)

An opponent player ejected from a game 02/01/14 vs. Saint Mary's, Garrett Jackson (flagrant 2 foul)

A coach ejected from the game 11/15/17 at Princeton Princeton coach Mitch Henderson (2 technical fouls)

AT LEAST two players scored 20+ points 12/28/17 vs. Portland, Childs 26, Bryant 22

Three players scored 20+ points 01/09/16 vs. San Francisco, Fischer 25, Emery 21, Seljaas 20

Four players scored 20+ points 01/13/79 vs. New Mexico, D. Ainge-27, Scott Runia-25, Devin Durrant-20, Alan Taylor-20

Two players scored 25+ points 11/28/15 vs. Belmont, Emery 27, Collinsworth 26

A player scored 30+ points 02/23/17 at Portland, Elijah Bryant 39

A player scored 40+ points 12/23/15 vs. New Mexico, Chase Fischer 41

A player attempted 20 or more field goals 11/26/16 vs. Utah Valley, Nick Emery 28

A player had 5 or more steals 01/05/17 at Saint Mary's, Nick Emery 5

A player had double-digit assists 03/18/16 vs. Virginia Tech, Kyle Collinsworth 10

A player made double-digit free throws 11/21/17 vs. Niagara, Elijah Bryant (13-14)

A player shot 100% at the free throw line (min. 8 atts) 12/16/17 vs. Utah, Elijah Bryant (8-8)

A player shot 100% from the floor (min. 5 atts) 12/21/17 vs. Idaho State, Payton Dastrup (5-5)

A player shot 100% on threes (min. 3 atts) 11/23/16 vs. Valparaiso, Davin Guinn (3-3)

22

Did not make a 3-point field goal 03/08/14 vs. Loyola Marymount (0-12) W

Last time opponent did not make a 3-point field goal 02/20/16 vs. San Diego (0-20) W

BYU had six or fewer turnovers 01/05/17 $\,$ at Saint Mary's, 3 L $\,$

BYU committed 25-plus turnovers 12/15/07 vs. Pepperdine, 29 W

BYU committed 11 or less team fouls in a game 12/09/17 vs. Weber State, 11 W

BYU scored 90 points 11/21/17 vs. Niagara, 95 W

BYU scored 100 points 11/26/16 vs. Utah Valley, 101 L

BYU scored 110 points 02/11/16 at San Francisco, 114 W

BYU scored less than 50 points in a game 1/15/08 at UNLV 41-70 L

Held opponent to less than 50 points in a game 12/28/17 vs. Portland 69-45 W

BYU scored less than 40 points in a game 2/21/05 at Air Force 39-70 L

Held opponent to less than 40 points in a game 02/20/16 $\,$ vs. San Diego 91-33 W

Shot 60% from the field 01/03/15 at San Francisco (.600) 33-55

Opponent shot 60% from the field 12/22/05 at Utah State (.600) 36-60

Shot 70% from the field in a half 02/20/16 vs. San Diego (.714) 20-28

Did not miss a 2-point FG attempt in a half 02/23/04 vs. Air Force, 13-13 inside the arc, (14-17, .824 overall)

Shot less than 30% from the field 02/21/05 at Air Force, (.280), 14-50

Shot 100% from the free throw line 11/26/11 vs. Wisconsin (11-11)

Shot 90% from the free throw line (at least 10 attempts) 11/15/17 $\,$ at Princeton, (.926), 25-27 $\,$

Shot less than 50% from the free throw line 11/16/15 at Long Beach State, (.381), 8-21

Shot 60% on 3-pointers 02/11/16 at San Francisco (.630), 17-27

Shot 70% on 3-pointers 12/11/13 vs. Prairie View A&M (.714), 10-14

Opponent scored less than 20 points in the 1st half 02/20/16 vs. San Diego, 11 (39-11, 91-33 W)

Opponent scored less than 20 points in the 2nd half 01/10/13 vs. Pepperdine, 16 (46-16, 76-51 W)

BYU scored less than 20 points in the 1st half 02/21/05 at Air Force, 13 (BYU trailed 13-37)

BYU scored less than 20 points in the 2nd half 01/15/00 vs. Utah, 19

Opponent scored 50 or more points in a half 12/06/17 vs. Illinois State, 51 2nd half

BYU scored 50 or more points in the first half 03/15/17 vs. UT Arlington, 55

BYU scored 50 or more points in the second half 11/21/17 vs. Niagara, 64

BYU scored 60 or more points in the first half 11/25/14 vs. Chaminade, 66

BYU scored 60 or more points in the second half 11/21/17 vs. Niagara, 64

Won by 60 or more points (largest margin ever) 12/22/06 vs. W. Oregon (62) 102-40

Won by 50 or more points 02/20/16 vs. San Diego (58) 91-33

Won by 40 or more points 02/20/16 vs. San Diego (58) 91-33

Won by 30 or more points 11/11/17 vs. Mississippi Valley State (30) 91-61

#BYUhoops

Won by 25 or more points 01/19/17 vs. Pepperdine (29) 99-70

Lost by 35-plus points 11/22/04 vs. North Carolina (36) 86-50 Lost by 30-plus points 3/04/17 vs. Saint Mary's (31) 50-81 THE LAST TIME

Lost by 25-plus points 01/15/08 at UNLV (29) 70-41

Played an overtime game 12/22/15 vs. Harvard, 82-85 L (OT)

Won in single overtime 12/23/14 vs. UMass, 77-71 W (OT)

Lost in overtime 12/22/15 vs. Harvard, 82-85 L (OT)

Played a double OT game 11/24/14 vs. San Diego State, 87-92 L (20T)

Played a triple OT game 01/23/14 at Portland, 114-110 L (30T)

Won 15-straight games 2009-10 (15)

Won 10-straight games 2010-11 (10)

Lost 3-straight games 2013-14 @ Oregon, @ LMU, @ Pepperdine

Lost 4-straight games 2013-14 @ Utah, @ Oregon, @ LMU, @ Pepperdine

Lost 5-straight games 2004-05 @ UNM, @ AFA, @ Utah, UNLV, vs. UNM (at MWC)

Lost 9-straight games 1997-98

Lost 10-straight games 1996-97 (21) - school record

Played an NCAA tournament game 03/20/14 vs. Oregon-NCAA 2nd Round, 68-87

Won an NCAA tournament game 03/13/12 vs. Iona-NCAA 1st Round, 78-72

Won two NCAA tournament games1980-81Princeton 60-51, UCLA 78-55, Notre Dame
51-50, then lost to Virginia 60-742010-11Wofford 74-66, Gonzaga 89-67

Won three NCAA Tournament games 1980-81 Princeton 60-51, UCLA 78-55, Notre Dame 51-50, then lost to Virginia 60-74

Played in the NIT 03/15/17 vs. UT Arlington, 89-105 L

Won an NIT game 03/22/16 vs. Creighton, 88-82 W

Won two NIT games 2015-16 UAB 97-79, Virginia Tech 80-77, Creighton 88-82

Won three NIT games 2015-16 Advanced to NIT semifinals 2012-13 Advanced to NIT semifinals 1965-66 NIT CHAMPIONS 1950-51 NIT CHAMPIONS

Won a conference tournament 2000-01

Won a regular season conference title 2010-11

Won a conference regular season outright 2007-08

Defeated a ranked team 02/25/17 at Gonzaga (1/1), 79-71

Defeated a ranked team at home 02/04/16 vs. Saint Mary's (rv/25), 70-59

Defeated a ranked team on the road 02/25/17 at Gonzaga (1/1), 79-71

Was ranked in the top 25 AP Poll 03/14/11 Ranked 10th

Was ranked in the top 25 Coaches Poll 03/29/11 Ranked 13th

Finished season ranked in the top 25 polls 2010-11 10th (AP), 13th (Coaches)

Official Basketball Box Score -- Game Totals -- Final Statistics Miss. Valley State vs BYU 11/11/17 7:05 pm at Provo, Utah, Marriott Center

Miss. Valley State 61 • 0-1 Total 3-Ptr Rebounds
 FG-FGA
 FG-FGA
 FT-FTA
 Off
 Def
 Tot

 5-11
 3-3
 0-0
 3
 3
 6

 0-8
 0-3
 2-4
 1
 2
 3
 ##Player01SCOTT, Dante03EVANS, Jordan PF TP A TO Blk Stl Min 2 4 13 2 4 1 0 0 21 21 0 6 3 5 0 1 0 1 2 1 1 2 0 1 2 5-12 3-7 6-7 16 6 12 05 21 ECKWOOD, Tereke ANAKWENZE, Arinze 2-4 0-0 4-4 0-0 0 0 5 0 3 3 2 0 2 1 1 0 0 0 0 30 10 3 0 0 33 WATSON, Jamal 0-0 0-0 1 0 28 LEWIS, Jeffery EJEH, Emmanuel 1-4 1-1 0-0 1-5 2-6 0-1 0-0 1-4 0-0 0-0 0-0 0 0 0 2 0000 1 0 0 0 1 0 12 13 00 3 2 3 4 0 0 0 10 1 0 2 0 12 HUNT, Lorenzo 0-0 0-0 0 0 9 0 1 0 15 DAVIS, Gemaal NAHIMY, Nate 0-0 0-3 1-2 0-0 0 1 1 0 0 1 0 0 0 0 15 15 22 ALLEN, LaCurtis TAYLOR, Henry ALLISON, Kaleb 0-0 0-0 0-0 0-0 0-0 1 0 0 23 1 0 1 0 2 0 0 16 24 0 0 4 32 0-2 0-0 1 0 0 0 6 Team Totals 2 24-64 6-17 7-10 19 28 19 61 11 6 0 3 200
 FG % 1st Half:
 11-35
 31.4%
 2nd half:
 13-29
 44.8%

 3FG % 1st Half:
 0-8
 0.0%
 2nd half:
 6-9
 66.7%

 FT % 1st Half:
 1-2
 50.0%
 2nd half:
 6-8
 75.0%
 Game: 24-64 37.5% Deadball Rebounds Game: 6-17 35.3% Game: 7-10 70.0% BYU 91 • 1-0 Total 3-Ptr Rebounds ## Player 02 SELJAAS, Zac PF TP A TO Blk Stl Min
 A
 IO
 Blk

 2
 1
 0

 1
 0
 1

 6
 2
 5

 5
 2
 2

 1
 0
 0
 1 0 1 2 2 11 27 13 14 22 27 0 3 BRYANT, Elijah
3 CHILDS, Yoeli
30 HAWS, TJ
41 WORTHINGTON, Luke 0 31 29 18 0 1 0 6 HARDNETT, Jahshire BERGERSEN, Rylan 2 00 0 0 0 25 1 0 1 0 0 2 0 0 2 1 0 1 1 0 01 0 0 0 0 3 7 3 3 5 0 8 13 BROWN, Kaion DASTRUP, Payton 10 15 21 TROY, Evan 33 NIXON, Dalton 3 19 0 Team Totals 91 20 9 11 3 200
 FG %
 1st Half:
 15-27
 55.6%
 2nd half:
 18-29
 62.1%

 3FG %
 1st Half:
 7-14
 50.0%
 2nd half:
 5-12
 41.7%

 FT %
 1st Half:
 10-14
 71.4%
 2nd half:
 3-8
 37.5%
 Game: 33-56 58.9% Game: 12-26 46.2% Game: 13-22 59.1% Deadball Rebounds 2 Officials: Tommy Nunez, Larry Spaulding, Brad Ferrie Technical fouls: Miss. Valley State-None. BYU-None. Attendance: 14019 Score by periods 1st 2nd Total In Paint 18 39 Off2ndFastT/OChanceBreak11807187 Points DELTA BYU Bench 12 20
 23
 38
 61

 47
 44
 91
 Miss. Valley State BYU Score tied - 0 times. Lead changed - 0 times.

Last FG - DELTA 2nd-00:00, BYU 2nd-00:30. Largest lead - DELTA None, BYU by 41 2nd-07:44. DELTA led for 00:00. BYU led for 39:39. Game was tied for 00:21.

Official Basketball Box Score -- Game Totals -- Final Statistics UT Arlington vs BYU 11/18/17 7:35 pm at Provo, Utah, Marriott Center

UT Arlington 89 • 2-0

•••															
			Total	3-Ptr		Reb	oun	ds							
##	Player		FG-FGA	FG-FGA	FT-FTA	Off	Def	Tot	PF	TP	Α	то	Blk	Stl	Min
01	Neal,Erick	*	7-14	3-7	4-5	0	3	3	2	21	10	2	0	2	32
03	Hawkins, Nathan	*	4-7	3-4	0-0	0	1	1	3	11	0	1	0	3	31
05	Wilson,Kaelon	*	4-8	1-1	1-2	0	1	1	2	10	2	1	0	0	32
13	Hamilton, Johnny	*	4-6	0-0	2-2	2	3	5	5	10	0	3	3	1	22
25	Hervey, Kevin	*	9-20	3-6	2-2	2	7	9	2	23	3	1	0	1	30
02	BRYANT, DJ		0-0	0-0	0-0	0	2	2	1	0	1	0	0	0	12
04	TURNER, Davion		1-2	1-1	0-0	0	1	1	0	3	1	0	0	0	11
15	MUIRHEAD, Scott		1-1	1-1	0-0	0	0	0	0	3	0	0	0	0	0+
22	Kabadyundi,Link		3-3	0-0	1-2	0	3	3	2	7	0	0	0	1	16
23	CLARKE, Mairega		0-0	0-0	1-2	0	2	2	1	1	0	2	1	1	14
	Team					4	2	6							
	Totals		33-61	12-20	11-15	8	25	33	18	89	17	10	4	9	200
3FG % 1st Half: 6-11 54.5% 2nd half: 6-9 66.7% Game: 12-20 60.0% Rebo									Deadball ebounds 3						

BYU 75 • 2-1

	0,0,0,0,1														
			Total	3-Ptr		Reb	ooun	lds							
##	Player		FG-FGA	FG-FGA	FT-FTA	Off	Def	Tot	PF	TP	Α	то	Blk	Stl	Min
02	SELJAAS, Zac	*	1-6	1-6	2-2	0	2	2	2	5	2	3	1	1	31
03	BRYANT, Elijah	*	3-14	1-9	8-9	0	2	2	3	15	0	1	1	2	29
23	CHILDS, Yoeli	*	6-13	0-2	0-0	2	3	5	1	12	1	3	2	1	32
30	HAWS, TJ	*	4-10	2-7	1-2	0	6	6	3	11	8	3	0	0	37
41	WORTHINGTON, Luke	*	3-3	0-0	1-1	2	1	3	0	7	0	1	0	0	16
00	HARDNETT, Jahshire		1-4	0-0	0-0	2	2	4	1	2	2	3	0	0	22
01	BERGERSEN, Rylan		0-0	0-0	0-0	0	0	0	0	0	0	0	0	0	2
13	BROWN, Kajon		0-0	0-0	0-0	0	0	0	0	0	0	0	0	0	2
15	DASTRUP, Payton		2-2	2-2	2-2	0	0	0	1	8	1	1	1	1	10
21	TROY, Evan		0-0	0-0	0-0	0	0	0	0	0	1	0	0	0	0+
33	NIXON, Dalton		5-6	0-1	5-6	4	4	8	3	15	1	0	0	1	19
	Team					0	1	1							
	Totals		25-58	6-27	19-22	10	21	31	14	75	16	15	5	6	200
3FG	5 % 1st Half: 9-27 33.3% 5 % 1st Half: 2-15 13.3% 7 % 1st Half: 8-8 100.0	2nd	half: 4-	-31 51.6 12 33.3 -14 78.6	3% Gan	ne: 2 ne: 0 ne: 1	6-27	22	.1% .2% .4%						Deadball ebounds 1

Officials: Randy McCall, Kevin Brill, Ryan Holmes

Technical for	uls: UT	Arlington-Hamilton, Johnny.	BYU-Non
Attendance:	13636		

Score by periods	1st	2nd	Total
UT Arlington	43	46	89
BYU	28	47	75

Largest lead - ULA by 25 200-12:33, BYU by 6 1st-16:51. UTA led for 32:01. BYU led for 04:36. Game was tied for 03:23.

2017-18 BOX SCORES

Official Basketball Box Score -- Game Totals -- Final Statistics **BYU vs Princeton** 11/15/17 7:05 p.m. at Princeton, N.J. (Jadwin Gym)

BYU 65 • 2-0

	U 65 • 2-0														
			Total	3-Ptr		Reb	ooun	ds							
##	Player		FG-FGA	FG-FGA	FT-FTA	Off	Def	Tot	PF	TP	Α	то	Blk	Stl	Min
23	CHILDS, Yoeli	f	1-4	0-1	6-6	0	11	11	0	8	1	5	3	0	39
41	WORTHINGTON, Luke	f	1-4	0-0	0-1	0	1	1	2	2	0	1	0	1	12
02	SELJAAS, Zac	q	4-5	3-4	0-0	0	0	0	1	11	1	1	0	0	34
03	BRYANT, Elijah	q	6-12	1-5	9-10	1	6	7	3	22	2	0	1	2	36
30	HAWS, TJ	q	2-7	1-4	5-5	0	1	1	4	10	1	1	0	0	26
00	HARDNETT, Jahshire	5	2-5	1-2	3-3	0	1	1	5	8	1	4	0	2	23
13	BROWN, Kajon		0-1	0-0	0-0	0	0	0	0	0	0	0	0	1	5
15	DASTRUP, Payton		0-0	0-0	0-0	0	0	0	0	0	0	0	0	0	3
33	NIXON, Dalton		1-1	0-0	2-2	0	2	2	4	4	0	3	1	2	22
	Team					Ō	0	0				1		_	
	Totals		17-39	6-16	25-27	1	22	23	19	65	6	16	5	8	200
				-18 44.4											
FT	6 % 1st Half: 3-10 30.0% 6 % 1st Half: 8-8 100.0 Inceton 56 • 0-2 0 0		i half: 17	-6 50.0 -19 89.5		ne: 0 ne: 2	5-27	92	.5% .6%						ebounds 1
			Total	3-Ptr			ooun								
##	Player			FG-FGA	FT-FTA	Off	Def	Tot	PF	TP		TO	Blk	Stl	Min
04	LeBlanc, Mike	f	3-6	2-4	0-0	1	2	3	3	8	0	0	0	0	24
12	Stephens, Myles	f	4-14	0-3	2-3	3	5	8	4	10	2	3	0	1	35
35	Brennan, Alec	f	1-4	1-2	0-0	0	2	2	1	3	1	0	0	0	22
03	Cannady, Devin	g	6-13	1-4	6-7	1	0	1	1	19	3	1	0	4	40
05	Bell, Amir	g	1-9	0-1	0-0	2	2	4	3	2	3	3	1	2	39
00	Young, Aaron		0-0	0-0	0-0	0	0	0	0	0	0	0	0	0	3
02	Morales, Jose		1-1	1-1	0-0	0	0	0	1	3	0	1	0	0	4
15	Schwieger, Ryan		2-3	1-2	0-0	1	3	4	3	5	0	3	0	0	17
22	Desrosiers, Jerome		0-0	0-0	0-0	1	1	2	0	0	0	2	0	0	3
33	Much, Sebastian		2-3	1-2	1-2	1	3	4	1	6	2	4	0	0	10
34	Aririguzoh, Richmond		0-0	0-0	0-0	0	0	0	1	0	0	1	0	0	3
	Team					4	4	8				1			
	Totals		20-53	7-19	9-12	14	22	36	18	56	11	19	1	7	200
FG	6 % 1st Half: 10-28 35.7%		half: 10			ne: 2			.7%						Deadball ebounds
3FG FT Offic Tech Atte	i % 1st Half: 5-10 50.0% i % 1st Half: 4-5 80.0% cials: Tim Kelly, Sean Hull, Ro mical fouls: BYU-HARDNETT, ndance: 1842 UKC Headerson signted 6:20	2nd bert Jahs	l half: 5 Riley hire. Princ	-9 22.2 -7 71.4 ceton-TEA	% Gan	ne: ne:			.8% .0%					ĸ	0
3FG FT Offic Tech Atte	6 % 1st Half: 4-5 80.0% cials: Tim Kelly, Sean Hull, Ro nnical fouls: BYU-HARDNETT,	2nd bert Jahs	half: 5 Riley hire. Princ	-7 71.4	% Gan									ĸ	
3FG FT Offic Tech Atte PRIM	 % 1st Half: 4-5 80.0% cials: Tim Kelly, Sean Hull, Rounical fouls: BYU-HARDNETT, ndance: 1842 N-HC Henderson ejected 6:39 re by periods 	2nd bert Jahs (2nd 1st	I half: 5 Riley hire. Princ I half) 2nd To	eton-TEA	% Gan		9-12	75	.0% In	0		2nd		ast	0
3FG FT Offic Tech Atte PRIM	1st Half: 4-5 80.0% stals: Tim Kelly, Sean Hull, Rc nnical fouls: BYU-HARDNETT, ndance: 1842 V-HC Henderson ejected 6:35 ree by periods	2nd bert Jahs (2nd	I half: 5 Riley hire. Prind d half) 2nd To 36	eton-TEA	% Gan			75	.0%	0 T/ 1	0 0		e Bre	ast	

Score by periods	1st	2nd	Total		In	Off	2nd	F
BYU	29	36	65	Points	Paint	T/O	Chance	Br
Princeton	29	27	56	BYU PRIN	22 24	16 22	11	
Last FG - BYU 2nd-01:10, PRIN 2nd Largest lead - BYU by 11 2nd-01:0 BYU led for 19:57. PRIN led for 10:	O, PRI	V by 3					l - 11 time Iged - 17	

Official Basketball Box Score -- Game Totals -- Final Statistics Niagara vs BYU 11/21/17 7:05 pm at Provo, Utah, Marriott Center

Total 3-Ptr Rebounds															
			Total	3-Ptr		Rel	boun	ds .							
##	Player		FG-FGA	FG-FGA	FT-FTA	Off	Def	Tot	PF	TP	Α	то	Blk	Stl	Min
00	Barton, Chris	*	2-5	0-1	6-6	0	2	2	5	10	2	1	0	1	29
0	Dukes, Kahlil	*	7-19	4-12	2-2	0	2	2	3	20	3	2	0	1	31
1	Prochet, Marvin	*	2-6	0-3	0-0	4	4	8	4	4	2	1	2	1	36
3	Scott, Matt	*	13-24	5-12	5-9	3	4	7	4	36	1	4	0	3	38
32	Robb, Dominic	*	2-5	0-0	3-6	2	5	7	3	7	1	0	0	0	26
04	Tate, Keleaf		1-2	1-1	0-0	0	2	2	0	3	0	1	0	0	4
05	Towns, James		0-1	0-1	2-2	0	1	1	1	2	3	1	0	0	15
24	King, Greg		1-2	0-0	0-0	0	2	2	4	2	0	1	3	0	14
30	Kuakumensah, Greg		2-2	0-0	0-0	0	1	1	2	4	1	0	0	1	7
	Team					1	2	3							
	Totals		30-66	10-30	18-25	10	25	35	26	88	13	11	5	7	200
3FG	i % 1st Half: 13-30 43.3% i % 1st Half: 3-13 23.1% i % 1st Half: 5-7 71.4%	2nc	l half: 17 l half: 7- l half: 13	17 41.2	9% Gan	ne: 1 ne: 1 ne: 1	10-30	33	.5% .3% .0%						Deadball ebounds 3

BYU 95 • 3-1

Ningara 99 e 1-2

			Total	3-Ptr		Reb	oun	ds							
##	Player		FG-FGA	FG-FGA	FT-FTA	Off I	Def	Tot	PF	TP	Α	то	Blk	Stl	Min
00	HARDNETT, Jahshire	*	3-6	0-1	0-0	1	2	3	3	6	1	1	0	0	21
02	SELJAAS, Zac	*	2-4	2-4	2-2	0	3	3	3	8	1	1	0	0	28
23	CHILDS, Yoeli	*	10-17	0-0	1-3	2	3	5	4	21	1	2	1	2	35
30	HAWS, TJ	*	4-8	2-3	8-9	0	6	6	2	18	6	2	0	0	36
41	WORTHINGTON, Luke	*	5-6	0-0	1-4	2	2	4	3	11	2	0	1	1	21
03	BRYANT, Elijah		3-7	3-4	13-14	0	7	7	3	22	0	3	1	0	28
13	BROWN, Kajon		0-0	0-0	0-0	0	0	0	0	0	0	1	0	0	7
15	DASTRUP, Payton		1-1	0-0	0-0	0	2	2	0	2	1	2	0	0	4
33	NIXON, Dalton		2-7	0-0	3-5	1	3	4	1	7	2	2	0	1	20
	Team					1	2	3							
	Totals		30-56	7-12	28-37	7	30	37	19	95	14	14	3	4	200
									Deadball tebounds 3						

Officials: Gregory Nixon, Tommy Nunez, Kelly Pfeifer Technical fouls: Niagara-None. BYU-None. Attendance: 10791

Score by periods	1st	2nd	Total		
Niagara	34	54	88	Points	Ρ
BYU	31	64	95	NIA BYU	

Largest lead - NIA by 6 2nd-15:52, BYU by 12 2nd-01:03. NIA led for 12:36. BYU led for 23:07. Game was tied for 04:17.

	In	Off	2nd	Fast	
Points	Paint	T/O	Chance	Break	Bench
NIA	30	12	12	6	11
BYU	44	14	9	4	31
			- 4 times ged - 10		

Official Basketball Box Score -- Game Totals -- Final Statistics Alabama vs BYU 11/24/17 2:30 PM at Steinberg Wellness Center - Brooklyn, NY

Alabama 71 • 5-0

Ala	ibama 71 • 5-0														
			Total	3-Ptr		Reb	ound	ds .							
##	Player		FG-FGA	FG-FGA	FT-FTA	Off	Def [·]	Tot	PF	TP	Α	то	Blk	Stl	Min
00	Hall, Donta	f	6-8	0-0	2-2	2	7	9	3	14	0	0	1	0	27
04	Giddens, Daniel	f	3-4	0-0	2-2	0	2	2	1	8	1	0	3	1	21
)2	Sexton, Collin	q	3-11	0-1	4-6	3	4	7	2	10	3	3	0	1	30
12	Ingram, Dazon	q	5-9	0-2	3-4	1	2	3	2	13	3	1	0	0	31
23	Petty, John	q	6-12	4-7	0-0	0	1	1	1	16	1	1	1	2	34
01	Norris, Riley	5	2-5	0-2	0-0	1	2	3	2	4	1	1	0	1	15
13	Reese, Alex		0-0	0-0	0-0	0	2	2	0	0	0	0	0	0	4
)5	Johnson Jr, Avery		1-3	1-1	0-0	0	0	0	4	3	0	0	0	0	10
0	Jones, Herbert		1-3	0-0	1-2	1	3	4	2	3	3	3	1	1	22
30	Smith, Galin		0-0	0-0	0-0	0	0	0	2	0	0	0	0	0	e
	Team					Ő	3	3	-	Ŭ	0	0	0	0	
	Totals		27-55	5-13	12-16	8		34	19	71	12	9	6	6	200
	% 1st Half: 18-30 60.0%		1 half: 9	-25 36.0		ne: 2			.1%	/ ±	12		0	0	200
	[•] % 1st Half: 2-3 66.7% U 59 ● 3-2	2nd	d half: 10		9% Gar	ne: 1			.0%						1,2
			Total	3-Ptr			ouno								
#	Player			FG-FGA			Def '			TP	A		Blk		
3	CHILDS, Yoeli	f	9-16	0-1	3-9	6		11	2	21	0	3	2	0	36
1	WORTHINGTON, Luke	f	1-5	0-0	2-4	1	4	5	3	4	0	0	0	2	16
00	HARDNETT, Jahshire	g	3-6	0-0	0-0	0	0	0	4	6	5	2	0	0	27
)3	BRYANT, Elijah	g	2-12	1-4	0-0	0	4	4	1	5	1	3	0	1	33
30	HAWS, TJ	g	4-11	1-6	0-0	1	3	4	1	9	6	1	0	0	35
01	BERGERSEN, Rylan		0-0	0-0	0-0	0	0	0	0	0	0	0	0	0	1
)2	SELJAAS, Zac		2-6	2-5	1-2	2	1	3	4	7	1	1	1	0	27
13	BROWN, Kajon		0-0	0-0	0-0	0	0	0	2	0	0	1	0	0	4
15	DASTRUP, Payton		0-2	0-1	0-0	0	1	1	0	0	0	0	0	0	3
33	NIXON, Dalton		1-1	0-0	5-6	0	2	2	4	7	2	0	0	0	18
	Team					3	1	4							
	Totals		22-59	4-17	11-21	13	21	34	21	59	15	11	3	3	200
3FG	% 1st Half: 12-28 42.9% % 1st Half: 1-7 14.3% % 1st Half: 6-11 54.5%	2nd	d half: 10 d half: 3- d half: 5-	10 30.0	0% Gar	ne: 2 ne: 4 ne: 1	4-17	23	.5%						Deadb ebour 6,2
ech tte 01	ials: Marques Pettigrew, Bill inical fouls: Alabama-None. ndance: 1240 7 Barclays Center Classic		None.												
	re by periods	1st		otal					In	0		2nd		ast	
	ama	42		71			Point UA	s	Paint 42	T/ 1		Chanc 10	e Br	eak 6	Bench 10
BYU		31	28	59			BYU		34	1		7		2	14
Last FG - UA 2nd-01:13, BYU 2nd-03:51. Score tied - 0 times. Largest lead - UA by 15 2nd-10:39, BYU by 3 1st-19:46. Lead changed - 1 time. JA led for 38:08. BYU led for 01:07. Game was tied for 00:14. Lead changed - 1 time.															

Official Basketball Box Score -- Game Totals -- Final Statistics Brigham Young vs Utah Valley 11/29/17 7 p.m. at Orem, Utah (UCCU Center)

Total 3-Ptr

Brigham Young 85 • 5-2

			Total	3-PLF		, kei	Jour	ius .							
##	Player		FG-FGA	FG-FGA	FT-FTA	Off	Def	Tot	PF	TP	Α	то	Blk	Stl	Min
23	CHILDS, Yoeli	f	9-13	2-2	4-6	6	5	11	2	24	4	3	3	1	37
41	WORTHINGTON, Luke	f	3-4	0-0	1-2	2	0	2	3	7	0	0	0	0	5
00	HARDNETT, Jahshire	g	2-4	2-2	2-2	0	1	1	2	8	2	3	0	0	21
03	BRYANT, Elijah	g	3-8	2-5	0-0	0	9	9	4	8	4	4	0	3	32
30	HAWS, TJ	g	4-13	2-9	1-1	0	1	1	2	11	4	1	0	1	34
01	BERGERSEN, Rylan		0-0	0-0	0-0	0	2	2	0	0	1	0	0	0	3
02	SELJAAS, Zac		2-4	2-4	2-2	0	3	3	3	8	2	2	2	1	25
13	BROWN, Kajon		1-1	0-0	1-1	0	0	0	1	3	1	0	0	0	4
15	DASTRUP, Payton		1-2	0-1	0-0	0	0	0	3	2	1	0	0	0	4
21	TROY, Evan		0-0	0-0	0-0	0	0	0	0	0	0	0	0	0	1
24	CANNON, McKay		2-4	2-3	2-2	0	2	2	2	8	6	1	1	1	20
33	NIXON, Dalton		3-3	0-0	0-0	1	1	2	0	6	0	1	0	1	14
	Team					0	0	0				1			
	Totals		30-56	12-26	13-16	9	24	33	22	85	25	16	6	8	200
3FC	6 % 1st Half: 17-32 53.1% 6 % 1st Half: 5-13 38.5% 7 % 1st Half: 3-3 100.0	2nc	l half: 13 l half: 7- l half: 10	-13 53.8	3% Gar	ne: 3 ne: 1 ne: 1	2-26	5 46	.2%						Deadball ebounds 3

Rehounds

Utah Valley 58 • 4-3

			Total	3-Ptr		Reb	oun	ds							
##	Player		FG-FGA	FG-FGA	FT-FTA	Off I	Def	Tot	PF	TP	Α	то	Blk	Stl	Min
00	Manyang, Akolda	с	4-6	0-0	3-6	2	3	5	3	11	0	3	2	1	26
02	Toolson, Jake	g	5-10	0-1	4-4	1	3	4	0	14	1	3	0	1	32
03	Randolph, Brandon	g	7-13	1-1	1-1	0	4	4	1	16	2	4	0	2	38
11	Toolson, Conner	g	1-6	0-3	0-0	0	2	2	4	2	1	2	0	1	35
25	Ogbe, Kenneth	g	2-9	0-3	5-10	0	3	3	2	9	1	2	0	2	37
10	Nakwaasah, Ben		0-1	0-0	2-2	2	0	2	0	2	0	1	0	0	12
21	Nelson, Zach		1-1	0-0	0-0	0	0	0	1	2	1	0	0	0	5
22	Neilson, Isaac		0-0	0-0	2-4	1	2	3	2	2	0	1	0	0	15
	Team					1	0	1				1			
	Totals		20-46	1-8	17-27	7	17	24	13	58	6	17	2	7	200
3FC	6 % 1st Half: 8-19 42.1% 6 % 1st Half: 1-3 33.3% 7 % 1st Half: 9-14 64.3%	2nc		-27 44.4 -5 0.0 -13 61.5	% Gan	ne: 2 ne: ne: 1	1-8	12	.5% .5% .0%						Deadball ebounds 5

Officials: Gregory Nixon, Bob Staffen, Mike Scyphers Technical fouls: Brigham Young-None. Utah Valley-None.

Attendance:	/5/4	

		In Un	In Off 2nd	In Off 2nd Fast
	Points			
	Points BYU			
BY U\			'U 34 20 12	11 34 20 12 2

Last FG - BYU 2nd-00:28, UVU 2nd-00:19. Largest lead - BYU by 29 2nd-00:28, UVU by 1 1st-18:27. BYU led for 37:29. UVU led for 01:35. Game was tied for 00:56.

Official Basketball Box Score -- Game Totals -- Final Statistics BYU vs UMass 11/25/17 2:35 pm at Barclays Center (Brooklyn, N.Y.)

BYU 68 • 4-2

BY	0 68 • 4-2														
			Total	3-Ptr			ooun								
##	Player		FG-FGA	FG-FGA	FT-FTA	Off	Def	Tot	PF	TP	Α	TO	Blk	Stl	Min
23	CHILDS, Yoeli	f	7-15	1-1	4-6	3	8	11	1	19	5	0	4	2	37
41	WORTHINGTON, Luke	f	2-6	0-0	3-4	4	2	6	3	7	1	1	0	0	19
00	HARDNETT, Jahshire	g	4-7	0-1	2-2	0	2	2	3	10	2	3	0	2	30
03	BRYANT, Elijah	g	5-12	2-6	6-6	2	1	3	2	18	3	0	0	3	39
30	HAWS, TJ	g	0-10	0-3	1-2	1	1	2	2	1	3	3	0	1	28
01	BERGERSEN, Rylan		1-2	0-1	0-0	0	0	0	0	2	0	0	0	1	6
02	SELJAAS, Zac		3-6	1-4	0-0	0	1	1	5	7	0	1	0	0	14
13	BROWN, Kajon		0-0	0-0	0-0	1	0	1	0	0	0	1	0	0	5
15	DASTRUP, Payton		2-3	0-1	0-0	1	4	5	3	4	2	0	2	1	11
33	NIXON, Dalton		0-5	0-1	0-0	1	3	4	0	0	1	1	0	0	11
	Team					6	2	8				1			
	Totals		24-66	4-18	16-20	19	24	43	19	68	17	11	6	10	200
FG	5 % 1st Half: 11-30 36.7%	200	d half: 13	-36 36.1	% Gan	ne: 2	4-66	36	.4%						Deadball
	% 1st Half: 2-8 25.0%		half: 2			ne: 4			.2%						tebounds
FT	% 1st Half: 4-6 66.7%	5 2nd	half: 12	-14 85.7	% Gan	ne: 1	6-20	80	.0%						1
UM	lass 66 • 3-3														
			Total	3-Ptr			ooun								
##	Player			FG-FGA		Off				TP	A		Blk		
00	HINES, Malik	f	4-5	0-0	2-2	0	3	3	4	10	0	3	2	2	25
45	HOLLOWAY, Rashaan	с	6-8	0-0	4-6	2	6	8	3	16	2	1	3	0	16
02	PIPKINS, Luwane	g	1-12	0-5	7-10	0	0	0	1	9	1	1	0	1	36
23	ANDERSON, C.J.	g	3-7	0-0	0-0	0	5	5	4	6	7	6	0	0	35
42	MILLER, Rayshawn	g	0-0	0-0	0-0	0	0	0	0	0	1	0	0	0	14
04	McLEAN, Unique		3-6	0-0	2-2	1	1	2	2	8	2	1	1	1	25
05	BALDWIN, Chris		3-7	2-4	0-0	1	7	8	3	8	1	2	2	0	21
12			3-7	3-5	0-0	0	0	0	0	9	1	0	0	0	23
14	TURNER-MORRIS, Kha	le	0-0	0-0	0-0	0	2	2	1	0	0	0	0	0	5
	Team			_		2	1	3					-		
	Totals		23-52	5-14	15-20	6	25	31	18	66	15	14	8	4	200
EG	% 1st Half: 13-23 56.5%	200	half: 10	-29 34.5	% Gan	ne: 2	3-52	44	2%						Deadball
	% 1st Half: 4-7 57.1%			-7 14.3		ne:			.7%						lebounds
FT	% 1st Half: 8-12 66.7%	5 2nd	d half: 7	-8 87.5	% Gan	ne: 1	5-20	75	.0%						3,2
Offic	ials: Ed Corbett, Bert Smith	Tom	Endor												
	inical fouls: BYU-None. UMa			Rashaan.											
	ndance:														
Barc	lays Center Classic														
Sco	re by periods	1st	2nd Te	otal					In	0	ff	2nd	Fa	ast	
BYU		28		58			Point	ts	Paint	Τ/	o o	Chanc	e Bri	eak	Bench
UMa		38		56			BYU	~~	40	1		12		4	13
	133	50	201				UMA	55	34	1	ک	10		2	25

Score by periods	1st	2nd	Total
BYU	28	40	68
UMass	38	28	66

Last FG - BYU 2nd-00:04, UMASS 2nd-00:13. Largest lead - BYU by 9 1st-16:52, UMASS by 12 1st-04:34. BYU led for 09:14. UMASS led for 29:07. Game was tied for 01:27.

Official Basketball Box Score -- Game Totals -- Final Statistics BYU vs Utah State 12/02/17 7:00 pm at Logan, Utah (Dee Glen Smith Spectrum)

BYU 75 • 6-2

	0 /5 • 0-2														
			Total	3-Ptr		Reb	oun	ds							
##	Player		FG-FGA	FG-FGA	FT-FTA	Off	Def	Tot	PF	TP	Α	то	Blk	Stl	Min
3	CHILDS, Yoeli	f	7-14	0-1	3-5	2	6	8	1	17	1	2	2	0	35
1	WORTHINGTON, Luke	f	0-1	0-0	0-0	1	3	4	2	0	0	1	0	0	7
0	HARDNETT, Jahshire	q	2-6	0-2	3-3	0	3	3	2	7	2	2	0	0	25
3	BRYANT, Elijah	q	5-9	3-7	2-3	0	6	6	5	15	1	1	0	0	26
0	HAWS, TJ	q	2-9	1-6	5-6	0	6	6	3	10	1	3	1	2	33
2	SELJAAS, Zac		1-3	0-0	2-2	0	0	0	2	4	1	2	1	1	18
3	BROWN, Kajon		0-0	0-0	0-0	0	0	0	1	0	0	0	0	0	1
5	DASTRUP, Payton		0-0	0-0	0-0	0	1	1	0	0	0	1	0	0	3
4	CANNON, McKay		4-5	1-1	8-8	0	3	3	4	17	2	1	0	0	31
3	NIXON, Dalton		2-5	0-1	1-1	1	2	3	2	5	3	0	0	1	21
	Team					1	0	1							
	Totals		23-52	5-18	24-28	5	30	35	22	75	11	13	4	4	200
	Г % 1st Half: 8-9 88.9% ah State 66 • 4-5	2nd	i half: 16		2% Gan	ne: 2			.7%						3
			Total	3-Ptr			oun								
#	Player		FG-FGA	FG-FGA	FT-FTA		Def		PF	TP	Α		Blk		Min
1	DARGENTON, Alex	f	4-6	0-0	2-5	3	4	7	4	10	1	3	1	0	23
5	BROWN JR., Dwayne	f	4-10	1-4	0-1	2	6	8	3	9	0	2	0	1	26
)1	McEWEN, Koby	g	6-13	5-9	3-9	0	3	3	2	20	3	3	0	2	35
3	MERRILL, Sam	g	5-10	1-6	3-6	0	4	4	5	14	2	3	0	2	34
15	PEARRE, Julion	g	0-2	0-1	0-0	0	0	0	3	0	1	2	0	0	17
00	ISBY, DeAngelo		3-5	0-1	2-2	1	1	2	2	8	2	1	0	1	21
2	STALL, Klay		0-1	0-0	0-0	0	3	3	4	0	0	0	1	0	10
0	TAYLOR, Quinn		1-3	1-1	0-0	3	0	3	2	3	0	1	0	0	13
3	HENSON, Daron		0-3	0-3	0-0	0	2	2	0	0	0	0	0	0	9
4	BRITO, Diogo		1-2	0-0	0-0	0	2	2	2	2	1	0	0	0	12
	Team					1	0	1							
	Totals		24-55	8-25	10-23	10	25	35	27	66	10	15	2	6	200
FC	5 % 1st Half: 8-29 27.6%	200	i half: 16	-26 61.5	5% Gan	ne: 2	4-55	43	.6%					ſ	Deadball
	6 % 1st Half: 6-15 40.0%	2nd	half: 2-	10 20.0	0% Gan	ne:			.0%						ebound
F	Г % 1st Half: 2-9 22.2%	2nc	d half: 8-	14 57.1	.% Gan	ne: 1	0-23	43	.5%						4
ec	cials: R-Randy McCall, U1-La nnical fouls: BYU-None. Utah ndance: 10206			J2-Shawr	1 Lehigh										

Largest lead - BYU by 11 2nd-02:30, USU by 8 1st-08:42. BYU led for 15:09. USU led for 18:01. Game was tied for 06:50.

Points BYU USU	In Paint 36 30	Off T/O 10 15	2nd Chance 4 13	Fast Break 2 4	Bench 26 13
			- 7 times ged - 7 ti		

Score tied - 4 times. Lead changed - 4 times.

Official Basketball Box Score -- Game Totals -- Final Statistics Illinois State vs BYU 12/06/17 7:05 pm at Provo, Utah, Marriott Center

Illinois State 68 • 4 Player Evans, Keyshawn Fayne, Phil Tinsley, William Swilliams, Madison Yarbrough, Milik	-5	Total	3-Ptr							
 Evans, Keyshawn Fayne, Phil Tinsley, William Williams, Madison Yarbrough, Milik 					Rebound	ls				
 Evans, Keyshawn Fayne, Phil Tinsley, William Williams, Madison Yarbrough, Milik 		FG-FGA	FG-FGA	FT-FTA		Tot PF	TP	Α ΤΟ	Blk :	Stl Min
 Tinsley, William Williams, Madison Yarbrough, Milik 	*	6-11	2-5	0-0	1 2	3 1	14	6 2	0	0 31
5 Williams, Madison 52 Yarbrough, Milik	*	9-15	0-0	1-2	2 3	5 3	19	1 3	0	0 32
2 Yarbrough, Milik	*	0-5	0-4	0-0	0 2	2 0	0	0 1	0	1 14 2 22
	*	0-4 4-8	0-1	0-0 5-6	0227	2 3 9 2	0 13	1 1 5 5	0	2 22 1 26
0 Gassman, Isaac		0-3	0-1	0-0	0 2	2 0	0	0 0	Ō	0 11
5 Hein, Matt		0-2	0-1	0-0	0 1	1 2	0	0 1	0	0 28
4 Martin, Jerron		1-3	0-1	0-0	0 0	0 0	2	1 0	0	0 7
0 Litwiller, Luke		0-0	0-0	0-0	0 0	0 1	0	0 0	0	0 2
Bruninga, Taylor Team		7-10	5-8	1-1	1 4 2 2	5 5 4	20	0 0	0	0 27
Totals		27-61	7-24	7-9	8 25	33 17	68	14 13	1	4 200
		d half: 20 d half: 7	-31 64.5 '-9 77.8			44.3% 29.2%				Deadball Rebounds
FT % 1st Half: 3-4 7	5.0% 2nd	d half: 4	-5 80.0	% Gan	ne: 7-9	77.8%				1
# Player		Total	3-Ptr FG-FGA	FT-FTA	Rebound	is Tot PF	тр	Α ΤΟ	Blk !	Stl Min
HARDNETT, Jahsh	ire *	2-6	0-3	0-0	0 4	4 2	4	2 0	0	0 28
3 BRYANT, Elijah	*	6-11	3-7	2-3	1 8	9 2	17	9 3	1	3 39
3 CHILDS, Yoeli	*	6-10	0-1	5-7	1 6	7 3	17	0 3	0	1 26
0 HAWS, TJ	*	8-16	4-9	0-0	0 2	2 1	20	3 0	0	1 34
1 WORTHINGTON, L SELIAAS, Zas	_uke *	2-2	0-0	2-2	0 2	2 0	6	0 1	0	0 11
 SELJAAS, Zac DASTRUP, Pavton 		2-5 0-0	0-2	0-0 0-0	02	2 2 0 0	4	4 0 0 0	0	0 21 0 3
5 DASTRUP, Payton 4 CANNON, McKay		2-4	0-0	0-0	0 3	3 0	4	2 2	0	2 24
3 NIXON, Dalton		3-4	0-0	2-5	2 0	2 3	8	2 0	1	0 14
Team					1 0	1				
Totals		31-58	7-24	11-17	5 27	32 13	80 2	22 9	2	7 200
FG % 1st Half: 6-15 4	0.0% 2nd		-9 11.1	% Gan		53.4% 29.2%				Deadball Rebounds 3
FT % 1st Half: 3-3 1 ficials: Tom Eades, Paul J echnical fouls: Illinois Stat	Janssen, Ri	ay Natilli	-14 57.1	-% Gdi	ne: 11-17	64.7%				5
tendance: 12250	te None. D	ro none.								
Score by periods	1st		otal		Point	In s Paint	0ff : T/0	2nd Chanc	Fas e Brea	t ik Bench
linois State YU	39		58 30		ILS	34	4	10	2	22
					BYU	46	13	5	4	16
JTAH vs BYU .2/16/17 9:05 pm a						istics				
JTAH vs BYU .2/16/17 9:05 pm a JTAH 65 • 7-3		, Utah,	Marrio	tt Cento	er Rebound	ds _				
TAH vs BYU 2/16/17 9:05 pm a JTAH 65 • 7-3 # Player	at Provo	, Utah, Total FG-FGA	3-Ptr FG-FGA	FT-FTA	Rebound	ds Tot PF	TP			Stl Min
TAH vs BYU 2/16/17 9:05 pm a ITAH 65 • 7-3 # Player D Barefield, Sedrick	at Provo	Total FG-FGA 5-12	3-Ptr FG-FGA 1-6	FT-FTA 0-0	Rebound Off Def	ds Tot PF 0 1	11	1 2	0	0 32
TAH vs BYU 2/16/17 9:05 pm a ITAH 65 • 7-3 # Player 0 Barefield, Sedrick 1 Bibbins, Justin	at Provo	Total FG-FGA 5-12 2-4	3-Ptr FG-FGA 1-6 1-3	FT-FTA 0-0 1-2	Rebound Off Def 0 0 1 0	ds Tot PF 0 1 1 5	11 6	1 2 2 2	0 0	0 32 1 34
TAH vs BYU 2/16/17 9:05 pm a ITAH 65 • 7-3 # Player 0 Barefield, Sedrick Bibbins, Justin 3 Collette, David	at Provo	Total FG-FGA 5-12	3-Ptr FG-FGA 1-6	FT-FTA 0-0	Rebound Off Def 0 0 1 0 1 5	ds Tot PF 0 1	11	1 2	0	0 32
TAH vs BYU 2/16/17 9:05 pm a TAH 65 • 7-3 # Player D Barefield, Sedrick Bibbins, Justin Collette, David Rawson, Tyler	at Provo	Total FG-FGA 5-12 2-4 6-11	3-Ptr FG-FGA 1-6 1-3 0-1	FT-FTA 0-0 1-2 0-1	Rebound Off Def 0 0 1 0 1 5	ds Tot PF 0 1 1 5 6 2	11 6 12	1 2 2 2 1 2	0 0 0	0 32 1 34 2 22
TAH vs BYU 2/16/17 9:05 pm a ITAH 65 • 7-3 Player Darefield, Sedrick Bibbins, Justin Collette, David Rawson, Tyler Dealer, Gabe	at Provo	Total FG-FGA 5-12 2-4 6-11 5-10 6-9 0-2	3-Ptr FG-FGA 1-6 1-3 0-1 2-6 1-4 0-0	FT-FTA 0-0 1-2 0-1 3-4 0-1 2-2	Rebound Off Def 0 0 1 0 1 5 3 7 1 4 0 2	ds <u>Tot</u> PF 0 1 1 5 6 2 10 3 5 3 2 2	11 6 12 15 13 2	1 2 2 2 1 2 8 3 1 1 0 0	0 0 0 0 0	0 32 1 34 2 22 1 38 1 29 1 18
TAH vs BYU 2/16/17 9:05 pm a ITAH 65 • 7-3 Player Barefield, Sedrick Bibbins, Justin Collette, David Rawson, Tyler Bealer, Gabe Caldwell, Kolbe Van Dyke, Parker	at Provo	Total FG-FGA 5-12 2-4 6-11 5-10 6-9 0-2 0-4	3-Ptr FG-FGA 1-6 1-3 0-1 2-6 1-4 0-0 0-2	FT-FTA 0-0 1-2 0-1 3-4 0-1 2-2 0-0	Rebound Off Def 0 0 1 0 1 0 1 0 3 7 1 4 0 2 0 0	ds Tot PF 0 1 1 5 6 2 10 3 5 3 2 2 0 0	11 6 12 15 13 2 0	1 2 2 2 1 2 8 3 1 1 0 0 1 0	0 0 0 0 0 0 0	0 32 1 34 2 22 1 38 1 29 1 18 0 7
TAH vs BYU 2/16/17 9:05 pm a ITAH 65 • 7-3 Player Barefield, Sedrick Bibbins, Justin Collette, David Collette, David Bealer, Gabe Caldwell, Kolbe Van Dyke, Parker Connor, Jake	at Provo	Total FG-FGA 5-12 2-4 6-11 5-10 6-9 0-2 0-4 0-0	3-Ptr FG-FGA 1-6 1-3 0-1 2-6 1-4 0-0 0-2 0-0	FT-FTA 0-0 1-2 0-1 3-4 0-1 2-2 0-0 0-0	Rebound Off Def 0 0 1 0 1 5 3 7 1 4 0 2 0 0 0 0	tot PF 0 1 1 5 6 2 10 3 5 3 2 2 0 0 0 0 0 0	11 6 12 15 13 2 0 0	1 2 2 2 1 2 8 3 1 1 0 0 1 0 0 0	0 0 0 0 0 0 0	0 32 1 34 2 22 1 38 1 29 1 18 0 7 0 1
TAH vs BYU 2/16/17 9:05 pm a TTAH 65 • 7-3 Player Barefield, Sedrick Bibbins, Justin Collette, David Rawson, Tyler Bealer, Gabe Caldwell, Kolbe Caldwell, Kolbe Canor, Jake Johnson, Jayce	at Provo	Total FG-FGA 5-12 2-4 6-11 5-10 6-9 0-2 0-4 0-0 2-3	3-Ptr FG-FGA 1-6 1-3 0-1 2-6 1-4 0-0 0-0 0-0 0-0 0-0	FT-FTA 0-0 1-2 0-1 3-4 0-1 2-2 0-0 0-0 2-3	Rebound Off Def 0 0 1 0 1 5 3 7 1 4 0 2 0 0 0 0 0 0 1 2	tot PF 0 1 1 5 6 2 10 3 5 3 2 2 0 0 0 0 3 2	11 6 12 15 13 2 0 0 0 6	1 2 2 2 1 2 8 3 1 1 0 0 1 0 0 0 0 3	0 0 0 0 0 0 0 0 0	0 32 1 34 2 22 1 38 1 29 1 18 0 7 0 1 0 17
TAH vs BYU 2/16/17 9:05 pm a TTAH 65 • 7-3 Player Barefield, Sedrick Bibbins, Justin Collette, David Rawson, Tyler Bealer, Gabe Caldwell, Kolbe Canor, Jake Johnson, Jayce	at Provo	Total FG-FGA 5-12 2-4 6-11 5-10 6-9 0-2 0-4 0-0	3-Ptr FG-FGA 1-6 1-3 0-1 2-6 1-4 0-0 0-2 0-0	FT-FTA 0-0 1-2 0-1 3-4 0-1 2-2 0-0 0-0	Rebound Off Def 0 0 1 0 1 5 3 7 1 4 0 2 0 0 0 0	tot PF 0 1 1 5 6 2 10 3 5 3 2 2 0 0 0 0 0 0	11 6 12 15 13 2 0 0	1 2 2 2 1 2 8 3 1 1 0 0 1 0 0 0	0 0 0 0 0 0 0	0 32 1 34 2 22 1 38 1 29 1 18 0 7 0 1 0 17 0 2
TAH vs BYU 2/16/17 9:05 pm a DTAH 65 • 7-3 Player Barefield, Sedrick Bibbins, Justin Collette, David Rawson, Tyler Bealer, Gabe Caldwell, Kolbe Candwell, Kolbe Van Dyke, Parker Connor, Jake Johnson, Jayce Popoola, Christian Team Totals	at Provo * * *	Total FG-FGA 5-12 2-4 6-11 5-10 6-9 0-2 0-4 0-0 2-3 0-1 26-56	3-Ptr FG-FGA 1-6 1-3 0-1 2-6 1-4 0-0 0-2 0-0 0-0 0-0 0-0 0-0 0-0	FT-FTA 0-0 1-2 0-1 3-4 0-1 2-2 0-0 0-0 2-3 0-0 2-3 0-0 8-13	Rebound Off Def 0 1 5 3 7 1 0 2 0 0 1 2 0 0 1 0 0 0 0 0 0 0 0 0 0 0 1 7 21	ds Tot PF 0 1 1 5 6 2 10 3 5 3 2 2 0 0 0 0 3 2 0 0 1 	11 6 12 15 13 2 0 0 0 6	1 2 2 2 1 2 8 3 1 1 0 0 1 0 0 0 0 3 0 0	0 0 0 0 0 0 0 0 0	0 32 1 34 2 22 1 38 1 29 1 18 0 7 0 1 0 17 0 2 6 200
ITAH vs BYU 2/16/17 9:05 pm a 2/16/17 9:05 pm a JTAH 65 • 7-3 # Player 0 Barefield, Sedrick 1 Bibbins, Justin 3 Collette, David 1 Rawson, Tyler 0 Bealer, Gabe 2 Caldwell, Kolbe 5 Van Dyke, Parker 0 Connor, Jake 4 Johnson, Jayce 0 Popoola, Christian Team Totals FG % ist Half: 12-27 4 FG % ist Half: 2-12 4	* * * * * * * * * * * * * * * * * * *	Total FG-FGA 5-12 2-4 6-11 5-10 6-9 0-2 0-4 0-0 2-3 0-1 26-56 half: 14	3-Ptr FG-FGA 1-6 1-3 0-1 2-6 1-4 0-0 0-2 0-0 0-0 0-0	FT-FTA 0-0 1-2 0-1 3-4 0-1 2-2 0-0 0-0 0-0 2-3 0-0 8-13 % Gar	Rebound Off Def 0 0 1 0 3 7 1 4 0 2 0 0 1 2 0 0 1 2 0 0 1 2 0 0 1 7 21 ne:	ds Tot PF 0 1 1 5 6 22 10 3 5 3 2 2 0 0 0 0 3 2 0 0 1 28 18 46.4% 22.7%	11 6 12 15 13 2 0 0 6 0	1 2 2 2 1 2 8 3 1 1 0 0 1 0 0 0 0 3 0 0	0 0 0 0 0 0 0 0 0	0 32 1 34 2 22 1 38 1 29 1 18 0 7 0 1 0 17 0 2
ITAH vs BYU 2/16/17 9:05 pm a 2/16/17 9:05 pm a JTAH 65 • 7-3 # Player 0 Barefield, Sedrick 1 1 Bibbins, Justin 3 Collette, David 1 Rawson, Tyler 0 Bealer, Gabe 2 Caldwell, Kolbe 5 Van Dyke, Parker 0 Connor, Jake 4 Johnson, Jayce 0 Popoola, Christian Team Totals FG % 1st Half: 12-27 FG % 1st Half: 2-21 FG % 1st Half: 2-22	* * * * * * * * * * * * * * * * * * *	Total FG-FGA 5-12 2-4 6-11 5-10 6-9 0-2 0-4 0-0 2-3 0-1 26-56 half: 14 half: 14 half: 6	3-Ptr FG-FGA 1-6 1-3 0-1 2-6 1-4 0-0 0-2 0-0 0-0 5-22 1-29 1-29 1-29 1-29 1-29 1-30 1-10 30-5	FT-FTA 0-0 1-2 0-1 3-4 0-1 2-2 0-0 0-0 0-0 2-3 0-0 8-13 % Gar	Rebound Off Def 0 1 3 1 4 0 0 1 4 0 0 0 0 0 0 0 0 0 0 0 0 0 0 0 0 1 2 0 0 0 0 0 1 2 0 0 1 2 0 1 2 0 0 1 2 0 2 0 1 2 1 <	Instruct PF 0 1 5 1 5 3 2 2 0 0 3 2 2 0 0 0 0 0 2 3 2 0 0 0 0 1 1 28 18 46.4% 22.7% 61.5%	11 6 12 15 13 2 0 0 6 0	1 2 2 2 1 2 8 3 1 1 0 0 1 0 0 0 0 3 0 0	0 0 0 0 0 0 0 0 0	0 32 1 34 2 22 1 38 1 29 1 18 0 7 0 1 0 17 0 2 6 200 Deadball Rebounds
ITAH vs BYU 2/16/17 9:05 pm a 2/16/17 9:05 pm a JTAH 65 • 7-3 # Player 0 Barefield, Sedrick Bibbins, Justin 3 Collette, David 1 Rawson, Tyler 0 Bealer, Gabe 2 Caldwell, Kolbe 5 Van Dyke, Parker 0 Connor, Jake 4 Johnson, Jayce 0 Popoola, Christian Team Totals FG % 1st Half: 12-27 4 FG % 1st Half: 2-2 3 SYU 77 • 9-2	* * * * * * * * * * * * * * * * * * *	Total FG-FGA 5-12 2-4 6-11 5-10 6-9 0-2 0-4 0-0 2-3 0-1 26-56 d half: 14 d half: 3 d half: 6	3-Ptr FG-FGA 1-6 1-3 0-1 2-6 1-4 0-0 0-2 0-0 0-0 0-0 0-0 0-0 5-22	FT-FTA 0-0 1-2 0-1 3-4 0-1 2-2 0-0 0-0 2-3 0-0 2-3 0-0 8-13 % Gan % Gan	Rebound Off Def 0 1 5 3 7 1 0 0 1 5 3 7 1 0 0 0 0 0 1 2 0 0 1 2 0 1 2 0 0 1 2 0 1 2 0 1 1 2 0 1 2 0 1 1 1 1 1 1 1 1 2 <	ds Tot PF 0 1 1 5 6 2 10 3 5 3 2 2 0 0 0 0 3 2 0 0 0 0 3 2 0 0 1 28 18 46.4% 22.7% 61.5%	11 6 12 15 13 2 0 0 6 0	1 2 2 2 1 2 8 3 1 1 0 0 1 0 0 0 0 3 0 0 14 13		0 32 1 34 2 22 1 38 1 29 1 18 0 7 0 1 0 17 0 2 6 200 Deadball Rebounds
TTAH vs BYU 2/16/17 9:05 pm a JTAH 65 • 7-3 # Player 0 Barefield, Sedrick 1 Bibbins, Justin 3 Collette, David 1 Rawson, Tyler 0 Bealer, Gabe 2 Caldwell, Kolbe 5 Van Dyke, Parker 0 Connor, Jake 0 Popoola, Christian Team Totals FG % 1st Half: 12-27 FG % 1st Half: 2-2 SYU 77 • 9-2 # Player	4.4% 2nd 6.7% 2nd	Total FG-FGA 5-12 2-4 6-11 5-10 6-9 0-2 0-4 0-0 2-3 0-1 26-56 d half: 14 d half: 3 d half: 6	3-Ptr FG-FGA 1-6 1-3 0-1 2-6 1-4 0-0 0-0 0-0 0-0 5-22 1-29 48.3 -10 30.0 -11 54.5	FT-FTA 0-0 1-2 0-1 3-4 0-1 2-2 0-0 0-0 2-3 0-0 2-3 0-0 8-13 % Gan % Gan	Rebound Off Def 0 1 5 3 7 1 0 0 0 0 0 0 0 0 0 0 0 0 1 2 0 0 1 2 0 1 2 0 1 2 0 1 2 0 1 2 1 2 0 1 2 0 1 2 0 1 2 1 2 1 2 <	ds Tot PF 0 1 1 5 6 2 10 3 5 3 2 2 0 0 0 0 3 2 0 0 0 0 3 2 0 0 1 28 18 46.4% 22.7% 61.5%	11 6 12 15 13 2 0 0 6 6 6 5	1 2 2 2 1 2 8 3 1 1 0 0 1 0 0 0 0 3 0 0 14 13		0 32 1 34 2 22 1 38 1 29 1 18 0 7 0 1 0 1 0 1 Control 17 0 2 Deadball Rebounds
TTAH vs BYU 2/16/17 9:05 pm a JTAH 65 • 7-3 # Player 0 Barefield, Sedrick Bibbins, Justin 3 Collette, David 1 Rawson, Tyler 0 Bealer, Gabe 2 Caldwell, Kolbe 5 Van Dyke, Parker 0 Johnson, Jayce 4 Johnson, Jayce FG % 1st Half: 12-27 FG % 1st Half: 12-27 FG % 1st Half: 12-27 SYU 77 • 9-2 # # Player 0 0 0 10 ARDNETT, Jahsh	4.4% 2nd 6.7% 2nd	Total FG-FGA 5-12 2-4 6-11 5-10 6-9 0-2 0-4 0-0 2-3 0-1 26-56 thalf: 14 thalf: 3 thalf: 6 Total FG-FGA 2-5 8-13	Married 3-Ptr FG-FGA 1-6 1-3 0-1 2-6 1-4 0-0 0-2 0-0 5-22 1-29 48.3 1-54.5 3-Ptr FG-FGA	FT-FTA 0-0 1-2 0-1 3-4 0-1 2-2 0-0 2-3 0-0 2-3 0-0 8-13 % Gan % Gan FT-FTA 1-1 8-8	Rebound Off Def 0 0 1 0 1 0 1 5 3 7 1 4 0 2 0 0 0 1 7 21 0 0 0 1 7 21 8-13 Rebound Off Def 0 1 2 7 0 1 0 0 1 2 0 0 0 1 0 0 0 1 0 2 0 0 0 1 0 0 0 1 0 0 0 1 0 0 0 1 0 0 0 0	ds Tot PF 0 1 1 5 6 2 10 3 5 3 2 2 0 0 0 1 2 2 0 0 0 0 3 2 2 2 0 0 0 1 4 22.7% 61.5% ds Tot PF 1 3 9 2	11 6 12 15 13 0 0 6 0 6 5	1 2 2 2 8 3 1 1 0 0 1 0 0 0 0 0 0 0 0 0 0 0 0 0 14 13 14 13 14 13 14 13	0 0 0 0 0 0 0 0 0 0 8 1k	0 32 1 34 2 22 38 1 29 1 18 0 7 0 1 0 17 0 2 6 200 Deadball Rebounds 1 Sttl Min
ITAH vs BYU 2/16/17 9:05 pm a 2/16/17 9:05 pm a JTAH 65 • 7-3 # Player 0 Barefield, Sedrick Bibbins, Justin 3 Collette, David 1 Rawson, Tyler 0 Bealer, Gabe 2 Caldwell, Kolbe 5 Van Dyke, Parker 0 Connor, Jake 4 Johnson, Jayce 0 Popoola, Christian Team Totals FG % 1st Half: 12-27 4 FG % 1st Half: 2-21 3 StyU 77 • 9-2 # Player 0 HARDNETT, Jahsh 3 3 BRYANT, Elijah	* * * * * * * * * * * * * * * * * * *	Total FG-FGA 5-12 2-4 6-11 5-10 6-9 0-2 0-4 0-0 2-3 0-1 26-56 d half: 14 d half: 6 d half: 3 d half: 5 Total FG-FGA 2-5	Marriod 3-Ptr FG-FGA 1-6 1-3 0-1 2-6 1-2 0-0 0-0 0-0 0-0 5-22 48.3 -10 30.0 -11 54.5 3-Ptr FG-FGA 0-2 5-7 0-1	FT-FTA 0-0 1-2 0-1 3-4 0-1 2-2 0-0 0-0 2-3 0-0 0-0 8-13 % Gan % Gan % Gan % Gan % Gan % Gan	Rebound Off Def 0 1 3 7 1 4 0 3 7 1 4 0 0 0 1 7 1 4 0 0 0 1 7 1 4 0 0 0 1 2 0 1 1 2 1	Ist PF 0 1 1 5 6 2 10 3 5 3 2 2 0 0 0 0 1 1 2 2 0 0 0 0 1 1 28 18 46.4% 22.7% 61.5% 5 5 1 3 9 2 1	11 6 12 15 13 2 0 0 6 0 6 5 29 15	1 2 2 2 1 2 8 3 1 1 0 0 0 3 0 0 14 13	0 0 0 0 0 0 0 0 0 0 0 0 0 0 0 0 0 0 0	0 32 1 34 2 22 1 38 1 29 1 18 0 7 0 17 0 2 6 200 Deadball Rebounds 1 Deadball Rebounds 1 2 5 5 1 29 3 40 2 2 2 2 2 2 2 2 2 2 2 2 2
TTAH vs BYU 2/16/17 9:05 pm a 2/16/17 9:05 pm a JTAH 65 • 7-3 * Player 0 Barefield, Sedrick Bibbins, Justin Bibbins, Justin 1 Bibbins, Justin 2 Caldwell, Kolbe 5 Van Dyke, Parker 0 Popola, Christian Team Totals FG % 1st Half: 12-27 4 FG % 1st Half: 2-12 1 TT % 1st Half: 2-12 1 FT % 1st Half: 2-12 1 BYU 77 • 9-2 * * Player 0 HARDNETT, Jansha 3 CHILDS, Yoeli 0 HAWNT, Elijah 3 CHILDS, TO	4.4% 2nd 6.7% 2nd 100.0 2nd ire *	Total FG-FGA 5-12 2-4 6-11 5-10 6-9 0-2 0-4 0-0 2-3 0-1 26-56 1 half: 14 1 half: 3 1 half: 6 Total FG-FGA 2-5 8-13 7-13 1-7	Marrio 3-Ptr FG-FGA 1-6 1-3 0-1 2-6 1-4 0-0 0-0 0-0 0-0 5-22 1-29 48.3 -10 30.0 -11 5-4.5 3-Ptr FG-FGA 0-2 0-0 0-0 0-2 -29 48.3 -11 5-7 0-1 1-5 -15 -15 -16 -16 -16 -16 -16 -16 -16 -16	FT-FTA 0-0 1-2 0-1 3-4 0-1 2-2 0-0 2-3 0-0 8-13 % Gar FT-FTA 8-8 1-4 1-2	Rebound Off Def 0 0 1 0 1 5 3 7 1 4 0 2 0 0 0 1 2 0 0 0 1 2 0 0 0 1 2 2 0 0 1 7 2 1 0 1 0 1 0 1 0 1 0 1 0 1 0 1 0	is PF 0 1 1 5 2 2 10 3 5 3 2 2 0 0 1 2 0 0 128 18 46.4% 6.5% 61.5% 5 5 1 3 2 5 1 3 2	11 6 12 15 13 2 0 0 0 6 6 0 6 5 5 29 15 4	1 2 2 2 1 2 8 3 1 1 0 0 0 0 0 3 0 0 14 13 A TO 4 3 4 2 0 4 6 2	0 0 0 0 0 0 0 0 0 0 0 0 0 1 3 3 0	0 32 1 34 2 22 1 38 1 29 1 18 0 7 0 1 6 200
TAH vs BYU 2/16/17 9:05 pm a 2/16/17 9:05 pm a ITAH 65 • 7-3 # Player 0 Barefield, Sedrick 1 Bibbins, Justin 3 Collette, David 1 Rawson, Tyler 0 Bealer, Gabe 2 Caldwell, Kolbe 5 Van Dyke, Parker 0 Connor, Jake 4 Johnson, Jayce 0 Popoola, Christian Team Totals FG % 1st Half: 12-27 4 FG % 1st Half: 12-27 4 FG % 1st Half: 2-22 1 YU 77 • 9-2 2 # Player 0 0 HARDNETT, Jahsh 3 CHLDS, Yoeli 0 HAWS, TJ 1 WORTHINGTON, L	4.4% 2nd 6.7% 2nd 100.0 2nd ire *	, Utah, Total FG-FGA 5-12 2-4 6-9 0-2 0-4 0-1 2-3 0-1 2-3 0-1 2-3 0-1 2-5 0-2 0-4 bhaff: 14 bhaff: 14 bhaff: 14 bhaff: 8-13 bhaff: 15 1-2 1-2 1-2 1-2 1-2 1-2 1-2 1-2	Marrio 3-Ptr FG-FGA 1-6 1-3 0-1 1-3 0-1 1-4 0-0 0-0 0-0 0-0 0-0 5-22 -29 48.2 9 48.2 5-7 0-1 1-5 5-7 0-1 1-5 5-7 0-1 1-5 5-7 0-1 1-5 1-5 1-5 1-5 1-5 1-5 1-5 1	FT-FTA 0-0 1-2 0-1 3-4 0-1 2-2 0-1 2-2 0-1 2-3 0-0 8-13 % Gar FT-FTA 1-1 8-8 1-4 1-2 0-0 0-1	Rebound Off Def 0 0 0 1 0 0 1 5 3 7 1 4 0 2 0 0 0 0 1 2 0 0 0 1 7 21 re: 8-13 Rebound Off Def 0 1 2 7 1 4 0 3 2 3	Js PF 0 1 1 1 1 6 2 10 3 2 2 0 0 0 3 2 0 0 0 3 2 0 1 1 2 2 6 1.5% For the second seco	11 6 12 15 13 2 0 0 6 6 0 6 5 5 29 15 4 4 2	1 2 2 2 1 2 2 1 1 2 8 1 1 1 0 0 1 0 0 0 3 0 0 0 14 13 A TO 4 3 4 2 0 4 2 0 1	0 0 0 0 0 0 0 0 0 0 0 0 0 0 1 1 3 0 1	0 32 1 34 2 22 1 38 1 29 1 18 0 7 0 17 0 2 6 200 Deadball Rebounds 1 Sett Min 1 28 2 34 0 16 2 34 0 17 0 2 1 1 1 1 1 1 1 1 1 1 1 1 1
TAH vs BYU 2/16/17 9:05 pm a 2/16/17 9:05 pm a ITAH 65 • 7-3 # Player 0 Barefield, Sedrick Bibbins, Justin 3 Collette, David 1 Rawson, Tyler 0 Bealer, Gabe 2 Caldwell, Kolbe 5 Van Dyke, Parker 0 Connor, Jake 4 Johnson, Jayce 0 Popoola, Christian Team Totals FG % 1st Half: 12-27 FG % 1st Half: 2-22 BYUT 7 • 9-2 # Player 0 HARDNETT, Jahsh 3 CHILDS, Yoeli 10 HORTH, Elighal 3 CHILDS, Yoeli 2 SELJAAS, Zac	4.4% 2nd 6.7% 2nd 100.0 2nd ire *	, Utah, Total FG-FGA 5-12 2-4 6-11 5-10 6-9 0-2 0-2 0-2 0-2 0-2 0-2 0-2 0-2	Marriot 3-Ptr FG-FGA 1-6 1-3 0-1 1-2-6 1-4 0-2 0-2 0-0 0-0 0-0 0-0 0-0 0-0	FT-FTA 0-0 1-2 0-1 2-2 0-1 2-2 0-1 2-2 0-1 2-3 0-0 8-13 % Gar FT-FTA 1-1 8-8 1-2 0-0 0-1	Rebound Off Def 0 1 0 1 3 7 1 4 0 0 0 0 0 0 0 0 0 0 0 0 0 0 0 0 1 2 3 0 0 0 0 0 1 2 3 3 3 3 4	ds PF Tot PF 0 1 1 1 6 2 2 2 0 0 10 3 2 2 0 0 0 0 1 3 2 2 0 0 0 0 1 3 2 1 3 2 46.4% 5 3 9 2 5 3 2 5 3 2 4 3	11 6 12 15 13 2 0 0 6 0 6 0 6 5 2 9 15 5 29 15 5 4 2 7	1 2 2 2 1 2 2 1 2 2 1 1 2 1 1 2 1 1 1 0 0 0 0 0 0 0 0 0 0 0 0 0 0 0 0 0	0 0 0 0 0 0 0 0 0 0 0 0 0 0 0 0 0 1 1 3 0 0 1 1 0	0 32 1 34 2 22 1 38 1 29 1 8 0 7 0 1 0 17 0 2 6 200 Deadball Rebounds 1 29 3 40 1 20 1 29 3 40 1 20 1 29 3 40 1 20 1
TAH vs BYU 2/16/17 9:05 pm a 2/16/17 9:05 pm a ITAH 65 • 7-3 * Player 0 Barefield, Sedrick 1 Bibbins, Justin 3 Collette, David 1 Rawson, Tyler 0 Bealer, Gabe 2 Caldwell, Kolbe 5 Van Dyke, Parker 0 Connor, Jake 4 Johnson, Jayce 0 Popoola, Christian Team Totals FG % 1st Half: 12-27 4 FG % 1st Half: 2-12 1 FT % 1st Half: 2-27 3 StyU 77 • 9-2 3 * Player 0 0 HARDNETT, Jahsh 3 BRYANT, Elijah 3 CHLDS, Yoeli HAWS, TJ 1 1 WORTHINGTON, L 2 SELJAAS, Zac 5 DASTRUP, Payton	4.4% 2nd 6.7% 2nd 100.0 2nd ire *	, Utah, Total FG-FGA 5-12 2-4 6-9 0-2 0-2 0-2 0-2 0-1 26-566 braff: 14 braff: 14 braff: 3 braff: 6 8-13 7-13 7-13 7-13 3-4 3-4	Marrior FG-FGA 1-6 1-3 0-1 1-3 0-1 1-4 0-0 0-0 0-0 0-0 5-22 5-22 43.3 0-1 1-54.5 3-Ptr FG-FGA 0-2 0-2 3-Ptr 1-5 5-22 43.3 2-5 5-7 1-1 1-3 0-1 1-3 0-1 1-3 0-1 1-4 0-0 0-0 0-0 0-0 0-0 0-0 0-0 0	FT-FTA 0-0 1-2 0-1 2-2 0-1 2-3 0-1 2-2 0-1 2-2 0-0 2-3 0-0 2-3 % Gan FT-FTA % Gan FT-FTA 8-8 1-1 8-8 1-4 0-0 0-0 0-0	Rebound Off Def 0 0 1 0 1 5 3 7 1 4 0 2 0 0 1 2 0 0 0 1 0 0 0 1 0 0 0 1 0 1 0 1 2 7 1 4 0 3 2 3 0 4 1 3	ds PF 0 1 1 6 2 5 3 2 10 3 2 2 0 0 0 1 1 5 1 3 2 2 0 0 0 0 0 0 0 1 1 4 3 4 1 3 4 0 0 0 1 1 3 4 0 0 0 1 1 3 4 1 1 3 4 1 1 3 4 1 1 3 4 1 1 3 4 4 0 1	111 6 12 15 13 2 0 0 0 6 6 0 0 6 5 5 29 15 4 4 29 15 4 7 8	1 2 2 1 2 2 2 1 2 2 1 2 2 2 3 1 1 1 0 0 0 0 3 0 0 0 3 0 0 0 3 0 0 0 4 1 1 3 4 2 2 0 4 6 2 0 1 2 0 4 0 0 0 0 0 0 0 0 0 0 0 0 0 0 0 0 0 0	0 0 0 0 0 0 0 0 0 0 0 0 0 1 3 0 1 1 0 0 0	0 32 1 34 2 22 1 38 1 29 1 18 0 7 0 1 1 0 17 0 2 6 200 Deadball Rebounds 1 29 1 29
TAH vs BYU 2/16/17 9:05 pm a 2/16/17 9:05 pm a ITAH 65 • 7-3 # Player 0 Barefield, Sedrick 1 Bibbins, Justin 3 Collette, David 1 Rawson, Tyler 0 Barefield, Sedrick 1 Rawson, Tyler 0 Bealer, Gabe 2 Caldwell, Kolbe 5 Van Dyke, Parker 0 Connor, Jake 4 Johnson, Jayce 0 Popoola, Christian Team Totals FG % 1st Half: 2-27 BRYOT & 9-2 # Player 0 0 HARDNETT, Jahsh 3 C	4.4% 2nd 6.7% 2nd 100.0 2nd ire *	, Utah, Total FG-FGA 5-12 2-4 6-11 5-10 6-9 0-2 0-2 0-2 0-2 0-2 0-2 0-2 0-2	Marriot 3-Ptr FG-FGA 1-6 1-3 0-1 1-2-6 1-4 0-2 0-2 0-0 0-0 0-0 0-0 0-0 0-0	FT-FTA 0-0 1-2 0-1 2-2 0-1 2-2 0-1 2-2 0-1 2-3 0-0 8-13 % Gar FT-FTA 1-1 8-8 1-2 0-0 0-1	Rebound Off Def 0 1 3 7 1 4 0 0 1 4 0 0 1 4 0 0 1 2 0 0 1 2 0 1 2 3 0 1 2 3 0 1 3 0 4 1 3 0 1	is PF 0 1 1 5 6 2 2 0 0 0 0 3 2 0 0 0 1 1 2 2 0 0 1 1 2 2.7% 61.5% 1 3 2 5 3 4 4.4 4 3 4 3 4 3 4 3 4 3 4 3 4 3 4 3 4 3 4 3 4 3	11 6 12 15 13 2 0 0 6 0 6 0 6 5 2 9 15 5 29 15 5 4 2 7	1 2 2 2 1 2 2 1 2 2 1 1 2 1 1 2 1 1 1 0	0 0 0 0 0 0 0 0 0 0 0 0 0 0 0 0 0 1 1 3 0 0 1 1 0	0 32 1 34 2 22 1 38 1 29 1 8 0 7 0 1 0 17 0 2 6 200 Deadball Rebounds 1 29 3 40 1 20 1 29 3 40 1 20 1 29 3 40 1 20 1
ITAH vs BYU 2/16/17 9:05 pm a 2/16/17 9:05 pm a JTAH 65 • 7-3 # Player 0 Barefield, Sedrick 1 Bibbins, Justin 3 Collette, David 1 Rawson, Tyler 0 Bealer, Gabe 2 Caldwell, Kolbe 5 Van Dyke, Parker 0 Connor, Jake 4 Johnson, Jayce 0 Popoola, Christian Team Totals FG % 1st Half: 12-27 4 FG % 1st Half: 12-27 1 SYU 77 • 9-2 3 # Player 0 0 HARDNETT, Jahsh 3 BRYANT, Elijah 3 CHLDS, Yoeli 0 HAWS, TJ 1 WORTHINGTON, L 2 SELJAAS, Zac 5 DASTRUP, Payton	4.4% 2nd 6.7% 2nd 100.0 2nd ire *	, Utah, Total FG-FGA 5-12 2-4 6-11 5-10 2-3 0-2 0-4 0-0 2-3 0-1 26-56 5-12 2-4 6-9 0-2 0-4 0-0 2-3 1-4 1-4 5-10 2-3 1-4 1-4 5-10 2-5 8-13 1-7 1-7 1-7 1-7 1-7 1-7 1-7 1-7	Marrior FG-FGA 1-6 1-3 0-1 1-3 0-1 1-4 0-0 0-0 0-0 0-0 5-22 5-22 43.3 0-1 1-54.5 3-Ptr FG-FGA 0-2 0-2 3-Ptr 1-5 5-22 43.3 2-5 5-7 1-1 1-3 0-1 1-3 0-1 1-3 0-1 1-4 0-0 0-0 0-0 0-0 0-0 0-0 0-0 0	FT-FTA 0-0 1-2 0-1 2-2 0-1 3-4 0-0 2-3 0-0 8-13 % Gara % Gara % Gara 1-1 8-8 1-2 0-0 0-0 0-0 0-0 2-2	Rebound Off Def 0 0 1 0 1 5 3 7 1 4 0 2 0 0 0 1 2 0 0 0 1 2 0 0 0 1 2 2 0 0 0 1 7 21 me: 26-56 ne: 5-22 ne: 8-13 Rebound Off Def 0 1 2 7 1 4 0 3 7 21 1 2 0 0 0 1 2 0 0 1 0 1 2 0 0 1 2 7 1 4 0 3 2 7 1 4 0 3 2 7 1 4 0 3 0 1 2 7 1 4 0 3 2 7 1 4 0 3 2 7 1 4 0 3 0 4 0 3 0 1 2 7 1 4 0 3 2 7 1 4 0 3 0 4 0 3 0 1 2 7 1 4 0 3 0 3 0 4 0 3 0 4 0 3 0 4 0 1 2 7 1 4 0 3 0 4 1 3 0 1 0 1 0 1 0 1 0 4 0 3 0 4 0 1 0 1 0 1 0 4 0 1 0 1 0 1 0 1 0 1 0 1 0 1 0 1	ds PF 0 1 1 6 2 5 3 2 10 3 2 2 0 0 0 1 1 5 1 3 2 2 0 0 0 0 0 0 0 1 1 4 3 4 1 3 4 0 0 0 1 1 3 4 0 0 0 1 1 3 4 1 1 3 4 1 1 3 4 1 1 3 4 1 1 3 4 4 0 1	111 6 12 15 13 2 0 0 0 6 6 0 0 6 5 5 29 15 4 4 29 15 4 7 8	1 2 2 2 2 2 2 1 2 2 8 3 1 1 1 0 0 0 0 0 3 0 0 14 13 A TO 4 4 2 0 4 4 2 0 4 6 2 1 2 1 2 1 2 1 2 1 2 2 2 2 2 2 2 2 2 2	0 0 0 0 0 0 0 0 0 0 0 0 0 1 3 0 1 1 0 0 0	0 32 1 34 2 22 1 38 1 29 1 18 0 7 0 1 1 0 17 0 2 6 200 Deadball Rebounds 1 29 1 29
Barefield, Sedrick Bibbins, Justin 3 Collette, David 13 Collette, David 14 Rawson, Tyler 10 Bealer, Gabe 12 Caldwell, Kolbe 14 Rawson, Jayce 10 Connor, Jake 14 Johnson, Jayce 15 Popoola, Christian Team Totals FG % 1st Half: 12-27 FG % 1st Half: 12-22 StyU 77 • 9-2 ** Player 10 HARDNETT, Jahsh 13 CHILDS, Yoeli 10 HARS, Zac 12 SELJAAS, Zac 13 CANNON, KcKay 14 CANNON, KcKay	4.4% 2nc 6.7% 2nc 100.0 2nc ire * * *	, Utah, Total FG-FGA 2-4 6-11 5-10 2-4 6-9 0-2 2-4 6-9 0-2 0-2 0-2 0-2 0-2 0-2 0-2 0-2	Marriot 3-Ptr FG-FGA 1-6 1-3 0-1 1-2-6 1-3 0-1 1-4 0-2 0-0 0-0 0-0 0-0 0-0 5-22 2-29 48.3 	FT-FTA 0-0 1-2 0-1 2-2 0-1 2-3 0-1 2-2 0-1 8-13 % 6-1 % 6-1 % 6-1 % 6-1 % 6-1 % 6-1 % 6-1 % 6-1 % 6-1 % 6-1 % 6-1 % 6-1 % 6-1 % 6-1 1-1 8-8 1-1 8-8 1-1 1-1 1-2 0-0 0-0 0-0 1-2 1-1 1-1 <td>Rebound Off Def 0 0 1 0 1 5 3 7 1 4 0 2 0 0 0 1 2 0 0 0 1 2 0 0 0 1 2 2 0 0 0 1 7 21 me: 26-56 ne: 5-22 ne: 8-13 Rebound Off Def 0 1 2 7 1 4 0 3 7 21 1 2 0 0 0 1 2 0 0 1 0 1 2 0 0 1 2 7 1 4 0 3 2 7 1 4 0 3 2 7 1 4 0 3 0 1 2 7 1 4 0 3 2 7 1 4 0 3 2 7 1 4 0 3 0 4 0 3 0 1 2 7 1 4 0 3 2 7 1 4 0 3 0 4 0 3 0 1 2 7 1 4 0 3 0 3 0 4 0 3 0 4 0 3 0 4 0 1 2 7 1 4 0 3 0 4 1 3 0 1 0 1 0 1 0 1 0 4 0 3 0 4 0 1 0 1 0 1 0 4 0 1 0 1 0 1 0 1 0 1 0 1 0 1 0 1</td> <td>is PF Tott PF 0 1 1 5 6 2 0 0 1 3 2 2 0 0 0 0 1 3 2 2 0 0 0 0 1 3 2 2 0 0 1 3 1 3 1 3 33 18 51.9%</td> <td>11 6 12 15 13 2 0 0 6 6 0 6 5 2 9 15 5 29 15 4 2 7 8 7 7</td> <td>1 2 2 2 2 2 2 1 2 2 8 3 1 1 1 0 0 0 0 0 3 0 0 14 13 A TO 4 4 2 0 4 4 2 0 4 6 2 1 2 1 2 1 2 1 2 1 2 2 2 2 2 2 2 2 2 2</td> <td>0 0 0 0 0 0 0 0 0 0 0 0 0 1 1 0 0 1 0 0 0</td> <td>0 32 1 32 1 29 2 22 1 38 1 29 1 18 0 7 0 2 0 2 0 2 Deadball Rebounds 1 29 3 40 1 29 3 40 1 29 1 38 1 29 1 29 1 29 2 20 1 29 1 29 1</td>	Rebound Off Def 0 0 1 0 1 5 3 7 1 4 0 2 0 0 0 1 2 0 0 0 1 2 0 0 0 1 2 2 0 0 0 1 7 21 me: 26-56 ne: 5-22 ne: 8-13 Rebound Off Def 0 1 2 7 1 4 0 3 7 21 1 2 0 0 0 1 2 0 0 1 0 1 2 0 0 1 2 7 1 4 0 3 2 7 1 4 0 3 2 7 1 4 0 3 0 1 2 7 1 4 0 3 2 7 1 4 0 3 2 7 1 4 0 3 0 4 0 3 0 1 2 7 1 4 0 3 2 7 1 4 0 3 0 4 0 3 0 1 2 7 1 4 0 3 0 3 0 4 0 3 0 4 0 3 0 4 0 1 2 7 1 4 0 3 0 4 1 3 0 1 0 1 0 1 0 1 0 4 0 3 0 4 0 1 0 1 0 1 0 4 0 1 0 1 0 1 0 1 0 1 0 1 0 1 0 1	is PF Tott PF 0 1 1 5 6 2 0 0 1 3 2 2 0 0 0 0 1 3 2 2 0 0 0 0 1 3 2 2 0 0 1 3 1 3 1 3 33 18 51.9%	11 6 12 15 13 2 0 0 6 6 0 6 5 2 9 15 5 29 15 4 2 7 8 7 7	1 2 2 2 2 2 2 1 2 2 8 3 1 1 1 0 0 0 0 0 3 0 0 14 13 A TO 4 4 2 0 4 4 2 0 4 6 2 1 2 1 2 1 2 1 2 1 2 2 2 2 2 2 2 2 2 2	0 0 0 0 0 0 0 0 0 0 0 0 0 1 1 0 0 1 0 0 0	0 32 1 32 1 29 2 22 1 38 1 29 1 18 0 7 0 2 0 2 0 2 Deadball Rebounds 1 29 3 40 1 29 3 40 1 29 1 38 1 29 1 29 1 29 2 20 1 29 1

Officials: Tony Padilla, Gerry Pollard, Bob Staffen Technical fouls: UTAH-None. BYU-None. Attendance: 16272

core by periods	1st	2nd	Total		In	Off	2nd	Fast	
ITAH	28	37	65	Points	Paint	T/O	Chance	Break	Ben
BYU	37	40	77	UTAH BYU	40 30	19 13	6	0	8 22
Last FG - UTAH 2nd-00:29, B Largest lead - UTAH by 1 1st-			2nd-00:52.				- 0 times ged - 8 ti		

Last FG - UTAH 2nd-00:29, BYU 2nd-00:52. Largest lead - UTAH by 1 1st-19:14, BYU by 16 2nd-00:52. UTAH led for 01:12. BYU led for 38:19. Game was tied for 00:29.

Official Basketball Box Score -- Game Totals -- Final Statistics WSU vs BYU 12/09/17 8:13 PM at VIVINT SMART HOME ARENA

WSU 68 • 4-5

ws	SU 68 • 4-5														
			Total	3-Ptr		Reb	ooun	ds							
##	Player		FG-FGA	FG-FGA	FT-FTA	Off	Def	Tot	PF	TP	Α	то	Blk	Stl	Min
11	KOZAK, Michal	f	1-4	0-2	5-6	3	5	8	2	7	3	2	0	1	34
03	DALLAS, Jordan	с	1-2	1-1	0-0	0	1	1	3	3	1	1	0	0	17
10	HARDING, Jerrick	g	12-20	1-5	4-4	1	3	4	2	29	2	3	0	0	38
22	RICHARDSON, Ryan	g	4-11	2-8	0-0	0	4	4	3	10	3	0	1	3	34
25	BAKER, Dusty	g	6-13	1-5	0-0	0	7	7	4	13	3	4	0	4	38
02			0-0	0-0	1-2	0	1	1	1	1	1		0	1	16
04	COURT, Riley		0-0	0-0	0-0	0	0	0	0	0	0	0	0	0	1
21	ARY-TURNER, Trevon		2-4	1-3	0-0	0	1	1	2	5	0	1	0	0	22
	Team					0	0	0							
	Totals		26-54	6-24	10-12	4	22	26	17	68	13	12	1	9	200
3FG FT	6 % 1st Half: 13-28 46.4% 6 % 1st Half: 3-14 21.4% 7 % 1st Half: 3-4 75.0% U 74 • 8-2	2nd	d half: 13 d half: 3- d half: 7		0% Gar	ne: 2 ne: 1 ne: 1	6-24	25	.0%						Deadba eboun 2
			Total	3-Ptr		Reh	ooun	ds							
##	Player		FG-FGA	FG-FGA	FT-FTA		Def		PF	TP	A	то	Blk	Stl	Min
23	CHILDS, Yoeli	f	4-11	0-1	2-6	0	10	10	0	10	2	3	2	1	34
41	WORTHINGTON, Luke	f	0-2	0-0	0-0	0	1	1	2	0	0	1	0	1	14
00	HARDNETT, Jahshire	q	4-5	1-1	2-2	0	1	1	1	11	0	1	ŏ	2	25
03	BRYANT, Elijah	a	4-6	2-3	3-4	1	4	5	4	13	1	3	Ő	0	33
30	HAWS, TJ	a	7-12	4-6	6-6	1	2	3	0	24	5	2		3	37
02		5	4-6	1-3	1-2	0	4	4	2	10	3	3	0	0	29
24	CANNON, McKay		2-5	2-5	0-0	0	1	1	2	6	2	1	õ	Ő	28
	Team		2.5	2.5		1	1	2	-	0	~	-	Ŭ	Ŭ	20
	Totals		25-47	10-19	14-20	3	24	27	11	74	13	14	2	7	200
3FG FT Offic Tech	% 1st Half: 14-24 58.3% % 1st Half: 6-10 60.0% % 1st Half: 2-4 50.0% cials: Brad Frerrie, Deldre Car nical fouls: mincal fouls: WSU-None. BYU- milance: 729 State	2nd 2nd 7r, Ry	i half: 12 van Holme	-9 44.4 -16 75.0	I% Gar	ne: 2 ne: 1 ne: 1	0-19	52	.6%						Deadba eboun 3
		1st	2nd To	otal					In	0	"	2nd	E .	ast	
WS		32		58			Poin	ts	Paint				e Br		Bench
BYL		36		74			WSL		36	í	2	7		6	6
	,	50	30	-			BYU		26	1	1	4		6	16
Larg	FG - WSU 2nd-01:24, BYU 2nd- est lead - WSU by 6 1st-19:10, E led for 07:02. BYU led for 32:4:	BYU b	y 9 1st-03		6.					core t ead ch				i.	

Official Basketball Box Score -- Game Totals -- Final Statistics Idaho State vs BYU 12/21/17 7:05 pm at Provo, Utah, Marriott Center

			Total	3-Ptr		Rel	boun	nds .							
#	Player		FG-FGA	FG-FGA	FT-FTA	Off	Def	Tot	PF	TP	Α	то	Blk	Stl	Mir
L	LUZCANDO, Geno	*	5-8	1-1	4-6	0	1	1	3	15	10	2	0	0	3
;	TOPALOVIC, Novak	*	8-12	0-0	0-1	0	2	2	2	16	1	2	0	0	2
)	MOCSAN, Balint	*	2-8	0-6	0-0	1	3	4	3	4	0	3	1	1	3
	STUTZMAN, Jared	*	4-9	2-4	1-2	0	1	1	2	11	1	1	0	2	3
	INGRAM, Kyle	*	0-1	0-0	0-0	0	3	3	5	0	3	0	1	0	1
	DOWD, Sam		0-0	0-0	0-0	0	0	0	1	0	1	0	0	0	
)	SUTTON, Lyle		0-0	0-0	0-0	0	0	0	0	0	0	0	0	0	0-
1	NAKKEN, Erik		1-1	1-1	0-0	0	1	1	1	3	0	0	0	0	
5	BOYD, Brandon		3-8	1-5	0-0	1	1	2	1	7	2	1	0	1	2
2	MCCORD, Jacob		1-3	0-1	0-0	2	2	4	3	2	0	1	0	0	1
3	WAHLEN, Houston		0-0	0-0	0-0	0	0	0	0	0	0	0	0	0	0-
1	TRUMAN, Blake		3-5	1-3	0-0	0	3	3	1	7	1	2	0	0	18
5	CHIVICHYAN, Gary		2-2	2-2	0-0	0	0	0	0	6	0	0	0	0	
	Team					2	3	5							
	Totals		29-57	8-23	5-9	6	20	26	22	71	19	12	2	4	20
FG	% 1st Half: 1-11 9.1%	2nd		-31 51.6 12 58.3 -5 40.0	% Gan		29-57 8-23 5-9	34	.9% .8% .6%						Deadt Lebou 2

BYU 85 • 10-2

			Total	3-Ptr		Reb	oun	ds							
##	Player		FG-FGA	FG-FGA	FT-FTA	Off	Def	Tot	PF	TP	Α	то	Blk	Stl	Min
00	HARDNETT, Jahshire	*	3-7	0-1	0-0	0	3	3	1	6	2	3	0	1	26
03	BRYANT, Elijah	*	3-4	2-2	6-6	0	4	4	3	14	0	2	1	0	32
23	CHILDS, Yoeli	*	8-13	0-1	4-7	2	6	8	4	20	1	2	2	4	29
30	HAWS, TJ	*	5-9	1-3	3-3	0	2	2	0	14	3	0	0	0	34
41	WORTHINGTON, Luke	*	0-3	0-0	0-2	1	2	3	0	0	0	0	0	0	11
01	BERGERSEN, Rylan		1-1	0-0	0-0	0	0	0	0	2	0	0	0	0	2
02	SELJAAS, Zac		1-3	1-3	4-4	0	3	3	0	7	5	0	0	0	26
13	BROWN, Kajon		0-0	0-0	1-2	0	0	0	0	1	0	0	0	0	2
15	DASTRUP, Payton		5-5	2-2	2-3	2	2	4	2	14	1	0	0	0	14
21	TROY, Evan		0-0	0-0	2-2	0	0	0	0	2	0	0	0	0	1
24	CANNON, McKay		2-3	1-2	0-0	0	1	1	0	5	3	2	0	1	23
	Team					0	1	1							
	Totals		28-48	7-14	22-29	5	24	29	10	85	15	9	3	6	200
3FG	6 % 1st Half: 2-4 50.0%	2nd	l half: 13 l half: 5 l half: 13	10 50.0	0% Gan	ne: 2 ne: 3 ne: 2	-14	50	.3% .0% .9%						Deadball Lebounds 2

Officials: Rick Randall, Bert Smith, Rob Rorke Technical fouls: Idaho State-None. BYU-None. Attendance: 14660

Score by periods	1st	2nd	Total
Idaho State	30	41	71
BYU	41	44	85

In Off 2nd Fast Points Paint T/O Chance Break Bench ISU 38 17 3 4 25 BYU 38 11 8 5 31 Score tied - 8 times. Lead changed - 6 times.

Last FG - ISU 2nd-00:05, BYU 2nd-00:44. Largest lead - ISU by 2 1st-18:49, BYU by 20 2nd-15:11. ISU led for 03:10. BYU led for 34:05. Game was tied for 02:45.

Te	xas Southern 52 • 0-	13													
			Total	3-Ptr		Ret	oound	ls							
##	Plaver		FG-FGA	FG-FGA	FT-FTA	Off	Def -	Fot	PF	TP	А	то	Blk	Stl	Min
01	CLARK, Donte	*	5-17	1-5	4-6	0	4	4	5	15	1	6	0	0	34
05	REED, Trayvon	*	1-6	0-0	3-4	2	6	8	4	5	2	3	4	3	35
11	CAREY, Brian	*	3-9	0-1	0-2	1	3	4	1	6	4	3	0	2	29
15	SALMON, Marguis	*	4-6	1-2	1-1	3	4	7	5	10	0	1	Ő	0	31
20	McCLELLAND, Cainan	*	0-2	0-1	0-0	0	1	1	1	0	0	3	ŏ	0	26
.4	WALKER, Lamont		5-10	3-6	3-4	2	6	8	3	16	0	0	0	0	32
23	LUMPKIN, Divonte		0-0	0-0	0-2	0	2	2	0	0	0	1	0	0	10
25	GRANGER Jr., Kevin		0-0	0-0	0-0	0	0	0	0	0	0	0	0	0	3
20	Team		0-0	0-0	0-0	1	4	5	0	0	0	0	0	0	5
	Totals		18-50	5-15	11-19	9		39	19	52	7	17	4	5	200
	Totals		10-30	5-15	11-19	9	30	291	19	521		1/	4	5	200
F	5 % 1st Half: 9-22 40.9% 5 % 1st Half: 1-7 14.3% 7 % 1st Half: 9-13 69.2% 7 ₩ 73 ● 11-2	2n	d half: 4	-28 32.1 -8 50.0 -6 33.3)% Gan	ne:	.8-50 5-15 .1-19	33	.3%						Deadba ebound 6
5 1	073 • 11-2		Total	3-Ptr			oound	ls .							
#	Player		FG-FGA	FG-FGA	FT-FTA	Off	Def 7	Гot	PF	TP	Α	то	Blk	Stl	Min
0	HARDNETT, Jahshire	*	2-5	1-2	0-2	0	3	3	3	5	2	1	0	1	26
3	BRYANT, Elijah	*	3-9	1-6	1-2	0	3	3	2	8	5	2	2	0	28
3	CHILDS, Yoeli	*	7-16	0-0	5-8	5	3	8	2	19	0	1	0	2	33
0	HAWS, TJ	*	4-8	0-2	3-4	0	4	4	3	11	3	0	0	1	24
1	WORTHINGTON, Luke	*	2-4	0-0	2-2	3	2	5	0	6	1	Ő	õ	Ô	9
1	BERGERSEN, Rylan		1-2	1-1	0-0	0	0	0	2	3	0	0	0	0	8
2	SELJAAS, Zac		4-9	1-5	0-0	1	2	3	0	9	4	1	ŏ	õ	26
5	DASTRUP, Payton		2-4	1-1	2-2	1	5	6	2	7	2	2	Ő	Ő	13
1	TROY, Evan		0-1	0-0	0-0	0	1	1	0	ó	0	0	ŏ	ŏ	2
4	CANNON, McKay		2-5	1-2	0-1	0	1	1	1	5	2	0	0	4	31
	Team		2 3	1 2	01	2	1	3	1	5	2	0	0	-	51
	Totals		27-63	6-19	13-21	12		37	15	73	10	7	2	8	200
BFG	5 % 1st Half: 12-31 38.7% 5 % 1st Half: 4-10 40.0% 7 % 1st Half: 3-6 50.0%	2n	d half: 15	-32 46.9 -9 22.2	9% Gan 2% Gan	ne: 2 ne: 1	27-63 6-19 .3-21	42	.9% .6%	, 91	1,	,	2		Deadba eboun 2
ech	cials: Mike Scyphers, Tommy nnical fouls: Texas Southern ndance: 14583		. BYU-No						In	0	ff	2nd	Fi	ast	
	as Southern	28		52			Points	5	Paint	Τ/			e Br	eak	Bench
BYL		31		73			TSU BYU		8 32	3		5 13) .2	16 24
ast arg	FG - TSU 2nd-02:33, BYU 2nd- est lead - TSU by 4 1st-02:05, l led for 07:14. BYU led for 29:3	BYU b	/ 22 2nd-0	2:59.			5.0		Sc	core ti ad ch	ed -	7 tim	es.		24

TSU led for 07:14. BYU led for 29:33. Game was tied for 03:07.

Official Basketball Box Score -- Game Totals -- Final Statistics

Total 3-Ptr

3-10 0-4 13-15

0-1 3-7

2-3

Total 3-Ptr

1-2

6-14 11-23

3-10 1-2 1-2 1-2 0-0 0-1

1-4

0-2

 1st
 2nd
 OT
 Total

 29
 31
 14
 74

 31
 29
 4
 64

2-6 0-4 0-0 0-0 2-2 5-9

0-0 1-3

1-2

0-1 2-4 1-2 3-4 2-2 6-7

1-2 0-1

Rebounds

0 4 4 0 0 0 3 10 13

0 5 1

1 0

3-4 2-3 6-7 75.0% 66.7% 85.7%

Rebounds

4 3 6

5 0 1 3

Points SMC BYU Paint 30 30

2-9 0-0 0-0 22.2% 0.0% 0.0%

4

10

TP A TO Blk Stl Min

0 1 3

2

4 8 225

A TO Blk Stl Min

2 0 0

0 11 19

4 10 225

2 0 1 0

2nd Fast Chance Break 9 0 1 4

40

19 18

Deadball Rebounds 2

Bench

4 0 4 0 2 1 1 2 2 32 45 41

0 0

Game: 28-55 50.9% Deadball Game: 9-27 33.3% Rebounds Game: 9-14 64.3% 3

1 1 45

43 23 44

1 22

13

3 9 1 1 1 3 12 10 6 0

1 0

0

74 13 15

 4
 51
 0
 5
 2
 2

 0
 0
 0
 0
 0
 0

 1
 7
 1
 1
 0
 1

 1
 5
 0
 3
 0
 1

8 2 31

ΤР

5 16 29

2 5 0

5 1 0

0

1

64 17 12

Off T/O 11 17 In

Score tied - 7 times. Lead changed - 5 times.

Game: 24-59 40.7% Game: 5-13 38.5% Game: 11-15 73.3%

2 1 4

0 2 1

1 2 4

 FG-FGA
 FG-FGA
 FT-FTA
 Off Def Tot
 PF

 3-9
 3-9
 0-0
 0
 5
 3

 4-6
 2-3
 2-3
 0
 3
 3

0-0 0-0 0

0-0

28-55 9-27 9-14 6 30 36 15

FG-FGA FG-FGA FT-FTA Off Def Tot PF

0-0 0-0 0-0

0-0 0-2

 1
 1
 2

 24-59
 5-13
 11-15
 7
 23
 30
 14

Saint Mary's vs BYU 12/30/17 2:05 pm at Provo, Utah, Marriott Center

 FG % 1st Half:
 13-27
 48.1%
 2nd half:
 12-24
 50.0%
 OT:

 3FG % 1st Half:
 3-13
 23.1%
 2nd half:
 4-11
 36.4%
 OT:

 FT % 1st Half:
 0-2
 0.0%
 2nd half:
 3-5
 60.0%
 OT:

Saint Mary's 74 • 13-2, 2-0

Hermanson,Calvin Ford,Jordan

Landale, Jock

Fitzner, Evan

BYU 64 • 12-3, 1-1

 ##
 Player

 00
 HARDNETT, Jahshire

 03
 BRYANT, Elijah

 23
 CHILDS, Yoeli

 30
 HAWS, TJ

HAWS, IJ
WORTHINGTON, Luke
SELJAAS, Zac
DASTRUP, Payton
CANNON, McKay

Team Totals

Score by periods

Saint Mary's BYU

44 Neal,Cullen

Team Totals

Hunter, Jordan

##___Player 00 Krebs,Tanner 03 Naar,Emmett

24 30

34

01

21

Official Basketball Box Score -- Game Totals -- Final Statistics

Portland vs BYU 12/28/17 7:05 pm at Provo, Utah, Marriott Center

Portland 45 • 6-8, 0-1

FU	rtianu 45 • 6-8, 0-1														
			Total	3-Ptr			ooun								
##	Player		FG-FGA	FG-FGA	FT-FTA	Off	Def	Tot	PF	TP	Α	TO	Blk	Stl	Min
02	WALKER, JoJo	*	4-6	3-5	0-0	0	0	0	1	11	1	2	0	1	25
10	SHAVER JR, Marcus	*	1-10	0-4	0-0	0	3	3	2	2	2	0	0	1	35
11	McSWIGGAN, Josh	*	3-9	2-4	1-2	0	4	4	1	9	0	1	1	1	32
13	PORTER, Franklin	*	4-14	1-5	0-0	1	5	6	3	9	2	1	0	2	28
15	HARTWICH, Philipp	*	0-0	0-0	0-2	1	4	5	4	0	1	0	5	0	30
01	PORTER, Malcolm		3-6	0-1	2-4	0	2	2	0	8	2	3	0	0	20
03	JACKSON, Rashad		0-4	0-2	0-0	0	0	0	1	0	0	0	0	0	3
05	TYSON, D'Marques		1-6	1-6	0-0	0	2	2	2	3	0	2	0	0	17
14	DIABATE, Tahirou		1-3	0-0	1-5	2	1	3	1	3	0	0	1	1	10
	Team					2	1	3							
	Totals		17-58	7-27	4-13	6	22	28	15	45	8	9	7	6	200
3FG FT	i % 1st Half: 9-27 33.3% i % 1st Half: 5-12 41.7% i % 1st Half: 1-7 14.3% U 69 • 12-2, 1-0	2ni	d half: 2	-31 25.8 -15 13.3 -6 50.0	3% Gar	ne: 1 ne: ne:	7-27	25	.3% .9% .8%						Deadbal ebound 4
	0 09 0 12-2, 1-0		Total	3-Ptr		Rol	ooun	de							
##	Player				FT-FTA		Def		PF	ΤР	А	то	Blk	Stl	Min
## 00	HARDNETT, Jahshire	*	1-3	0-1	0-0	0	1	1	2	2	3	1	0	0	27
00	BRYANT, Elijah	*	10-16	2-6	0-0	0	15	15	2	22	2	3	1	2	34
23	CHILDS, Yoeli	*	9-15	0-1	8-12	4	9	13	1	26	1	1	2	2	35
23 30	HAWS, TJ	*	2-7	0-2	4-4	0	6	6	3	20	4	2	0	1	35
41	WORTHINGTON, Luke	*	1-3	0-0	0-0	2	3	5	0	2	0	1	Ő	0	13
01	BERGERSEN, Rylan		0-0	0-0	0-0	0	0	0	0	0	0	0	0	0	2
02	SELJAAS, Zac		1-3	0-2	0-0	0	õ	0	5	2	1	1	õ	Ő	13
15	DASTRUP, Payton		0-1	0-0	0-1	Ő	2	2	0	0	0	1	1	Ő	14
21	TROY, Evan		0-0	0-0	0-0	0	0	0	0	0	1	0	0	0	1
24	CANNON, McKay		2-4	1-3	2-2	Ō	3	3	1	7	1	0	0	2	25
31	SHAW, Braiden		0-0	0-0	0-0	0	0	0	1	0	0	0	0	0	1
	Team					0	1	1							
	Totals		26-52	3-15	14-19	6	40	46	15	69	13	10	4	6	200
FG	i % 1st Half: 14-27 51.9%	20	d half: 12	-25 48 0	1% Gar	ne: 2	6-52	50	0%						Deadbal
	% 1st Half: 1-9 11.1%			-6 33.3		ne: 2			.0%						ebound
FT	% 1st Half: 2-2 100.0	2 no	d half: 12	-17 70.6	5% Gar	ne: 1	4-19	73	.7%						3
Tech	tials: John Higgins, Tony Pac Inical fouls: Portland-None. Indance: 16592														
	re by periods	1st		otal					In	01		2nd		ast	
	land	24		45			Point	ts	Paint 18	T/ 4		Chanc 0	e Br	eak 6	Bench 14
BYU		31	38 (59			BYU		40	10		9		.0	9
Large	FG - POR 2nd-01:45, BYU 2nd- est lead - POR by 2 1st-15:06, led for 00:21. BYU led for 37:0	BYU b	y 25 2nd-0							ore ti ad ch					

POR led for 00:21. BYU led for 37:03. Game was tied for 02:36.

Official Basketball Box Score -- Game Totals -- Final Statistics BYU vs San Francisco

01/04/18 8:00 p.m. at War Memorial at the Sobrato Center

BYU 69 • 14-3, 2-1 WCC

			Total	3-Ptr		Reb	ooun	nds							
##	Player		FG-FGA	FG-FGA	FT-FTA	Off	Def	Tot	PF	TP	Α	то	Blk	Stl	Min
23	CHILDS, Yoeli	f	6-9	0-1	1-2	2	6	8	3	13	1	5	1	0	30
41	WORTHINGTON, Luke	f	2-3	0-0	5-8	2	0	2	3	9	1	2	1	0	17
00	HARDNETT, Jahshire	g	4-4	0-0	3-4	0	2	2	1	11	2	0	0	2	34
03	BRYANT, Elijah	g	5-14	3-7	4-6	0	7	7	0	17	0	3	1	1	35
30	HAWS, TJ	g	2-6	1-2	2-2	1	1	2	4	7	3	2	0	1	33
01	BERGERSEN, Rylan		0-0	0-0	0-0	0	0	0	1	0	0	0	0	0	3
02	SELJAAS, Zac		1-2	0-0	0-0	1	0	1	0	2	3	0	0	0	13
15	DASTRUP, Payton		2-5	0-3	3-3	0	3	3	1	7	1	1	0	2	17
24	CANNON, McKay		1-2	1-2	0-0	1	3	4	1	3	2	1	0	2	18
	Team					1	1	2				1			
	Totals		23-45	5-15	18-25	8	23	31	14	69	13	15	3	8	200
3FG	6 % 1st Half: 11-23 47.8% 6 % 1st Half: 2-8 25.0% 7 % 1st Half: 9-12 75.0%	2nd		-22 54.5 -7 42.9 13 69.2	% Gan	ne: 2 ne: 1 ne: 1	5-15	33	.3%						Deadball ebounds 4

San Francisco 59 • 9-7, 1-2 WCC Total

##	Player		FG-FGA	FG-FGA	FT-FTA	Off	Def	Tot	PF	TP	А	то	Blk	Stl	Min
10	McCARTHY, Matt	f	7-11	1-2	1-2	1	1	2	2	16	4	2	0	2	31
34	JURKATAMM, Taavi	f	0-0	0-0	0-0	0	0	0	3	0	0	0	0	0	11
00	BOUM, Souley	g	3-7	1-2	0-0	0	2	2	1	7	0	4	1	1	21
02	FERRARI, Frankie	g	3-7	1-4	0-0	0	2	2	3	7	2	0	0	2	27
25	RATINHO, Jordan	g	1-4	1-3	1-3	0	2	2	1	4	1	3	1	1	27
01	BOUYEA, Jamaree		1-2	0-1	0-0	0	3	3	1	2	2	0	0	0	20
15	RENFRO, Nate		3-7	1-2	0-1	3	6	9	4	7	1	2	1	0	26
22	FOSTER, Chase		5-11	3-8	1-2	1	1	2	2	14	1	2	0	0	28
31	POULSEN, Erik		1-4	0-3	0-0	1	0	1	1	2	1	2	0	0	9
	Team					2	0	2							
	Totals		24-53	8-25	3-8	8	17	25	18	59	12	15	3	6	200
3FG	6 % 1st Half: 11-28 39.3% 6 % 1st Half: 4-14 28.6% Γ % 1st Half: 0-1 0.0%	2nd		-25 52.0 -11 36.4 -7 42.9	% Gan		4-53 8-25 3-8	32	.3% .0% .5%						Deadball ebounds 3

Rebounds

3-Ptr

Officials: Larry Spaulding, Randy Heimerman, Brad Ferrie Technical fouls: BYU-None. San Francisco-None. Attendance: 1837

Score by periods

San Francisco 26 33 59

1st 2nd Total

Last FG - BYU 2nd-01:41, USF 2nd-02:41. Largest lead - BYU by 13 1st-09:06, USF by 2 2nd-08:35. BYU led for 36:38. USF led for 00:58. Game was tied for 02:24.

Po BY US	υ	In Paint 36 26	Off T/O 12 16	2nd Chance 12 6	Fast Break 2 4	Bench 12 25
				- 3 times. ed - 2 tir		

2017-18 BOX SCORES

 FG % 1st Half:
 12-26
 46.2%
 2nd half:
 10-24
 41.7%
 OT:

 3FG % 1st Half:
 4-9
 44.4%
 2nd half:
 1-4
 25.0%
 OT:

 FT % 1st Half:
 3-4
 75.0%
 2nd half:
 8-11
 72.7%
 OT:

Last FG - SMC OT-01:08, BYU OT-00:47. Largest lead - SMC by 10 OT-00:26, BYU by 8 1st-04:01. SMC led for 11:33. BYU led for 28:38. Game was tied for 04:49.

Officials: Randy McCall, Mike Reed, Kipp Kissinger Technical fouls: Saint Mary's-None. BYU-None. Attendance: 16212

Official Basketball Box Score -- Game Totals -- Final Statistics Brigham Young vs Pacific 01/06/18 7:00 PM at Stockton, Calif.

	,											
Brigham Young 66 • 13-4,	2-2 WC	с										
	Total	3-Ptr		Reb	ounds							
## Player	FG-FGA	FG-FGA	FT-FTA	Off I	Def Tot	PF	TP	Α	то	Blk	Stl	Min
23 CHILDS, Yoeli	4-10	2-3	3-7	0	6 6	3	13	4	3	0	0	39
41 WORTHINGTON, Luke	3-3	0-0	3-4	0	4 4		9	0	2	3	0	29
00 HARDNETT, Jahshire	2-5	1-1	1-2	1	4 5		6	2	1	0	2	29
03 BRYANT, Elijah	10-15	3-8	6-6	2	5 7		29	1	2	0	1	40
30 HAWS, TJ	3-10	0-3	1-2	0	3 3		7	2	0	1	1	30
01 BERGERSEN, Rylan	0-1	0-0	0-0	0	0 0		0	0	0	0	0	3
02 SELJAAS, Zac	0-0	0-0	0-0	0	0 0		0	0	1	0	0	8
15 DASTRUP, Payton	0-0	0-0	0-0	0	1 1		0	1	0	0	0	5
24 CANNON, McKay	0-3	0-1	2-2	1	1 2		2	1	1	0	1	17
Team				2	1 3				1			
Totals	22-47	6-16	16-23	6	25 31	21	66	11	11	4	5	200
FG % 1st Half: 10-22 45.5% 2r	d half: 12	-25 48 0	1% Gan	ne 2	2-47 4	6.8%						Deadball
		-8 50.0		ne: é		7.5%						ebounds
FT % 1st Half: 7-10 70.0% 2r	d half: 9	13 69.2	2% Gan	ne: 1	6-23 6	9.6%						2
Pacific 67 • 7-10, 2-2 WCC	T	2.0										
	Total	3-Ptr			ounds							
## Player		FG-FGA			Def Tot		TP			Blk		
00 Tripp,Jahlil		1-4	5-6	2	3 5		22	2	1	0	0	33
32 Williams, Jack		1-4	0-2	0	2 2		3	1	0	0	1	35
24 Okonkwo,Namdi d		0-0	0-2	1	5 6		4	0	0	5	0	27
03 Reynolds, Miles		0-1	6-7	1	3 4		16	2	2	0	0	39
04 Gallinat,Roberto		0-4	0-2	1	2 3	3	6	0	2	0	0	24
05 Townes,Anthony	3-4	0-0	0-0	0	5 5	4	6	0	1	0	1	17
25 Small,Kendall	4-6	0-0	2-4	0	3 3		10	5	2	0	1	25
Team				0	1 1						-	
Totals	26-50	2-13	13-23	5	24 29	19	67	10	8	5	3	200
FG % 1st Half: 15-27 55.6% 2r	d half: 11	-23 47.8	3% Gan	ne: 2	6-50 5	2.0%						Deadball
		-7 14.			2-13 1						R	ebounds 4
FT % 1st Half: 5-7 71.4% 2r	d half: 8	-16 50.0	J% Gan	ne: 1	3-23 5	6.5%						4
Officials: Tommy Nunez, Jimmy Casa	s, Tom Sp	itznagel										
Technical fouls: Brigham Young-Non	e. Pacific-N	one.										
Attendance: 2897												
Score by periods 1st	2nd T	otal				In	0	ff	2nd	Fa	ist	
Brigham Young 29		56			Points	Paint	Τ/	o c	Chanc	e Bre	eak	Bench
Pacific 36		57			BYU PAC	24 32	1		9 4		2	2 16
					FAC	32	· ·	>	4	'	J	10
Last FG - BYU 2nd-00:17, PAC 2nd-02:5							core t					
Largest lead - BYU by 7 1st-14:52, PAC b BYU led for 16:35. PAC led for 14:38. Ga	iy & ist-01: me was tie	49. d for 08:34	ŧ.			Le	ead ch	nange	a - 9	times		

Largest lead - BYU by 7 1st-14:52, PAC by 8 1st-01:49. BYU led for 16:35. PAC led for 14:38. Game was tied for 08:34.

Official Basketball Box Score -- Game Totals -- Final Statistics Pepperdine vs BYU 01/19/17 7:05 pm at Provo, Utah, Marriott Center

Pepperdine 70 • 5-14, 1-6

Fel	perunie 70 • 5-14,	1-0	Total	3-Ptr		Ro	boun	de							
##	Plaver				FT-FTA				PF	тр	^	то	Blk	C+1	Min
												-			
01	LEE, Elijah	*	3-9	1-3	1-2	0	2	2	1	8	3	1	1	3	32
03	MAJOR, Jeremy	*	1-7	0-2	2-5	0	0	0	2	4	4	4	0	2	33
14	REYES, Chris		6-18	0-0	3-4	5	6	11	2	15	3	1	0	0	33
30	MURRAY JR., Lamond	*	10-17	0-2	3-3	0	3	3	0	23	1	3	0	3	33
31	TAYLOR, Nolan	*	2-5	0-0	0-0	0	1	1	3	4	0	0	0	0	10
12	GEHRING, Nate		2-3	0-0	0-1	0	1	1	2	4	0	0	0	1	11
15	MARTIN, Caleb		0-0	0-0	0-0	0	1	1	0	0	0	0	0	0	1
21	HELLUMS, Knox		1-4	1-3	0-0	1	1	2	1	3	0	1	0	0	14
23	ALLEN, Jonathan		0-0	0-0	0-0	0	0	0	1	0	0	0	0	0	7
24	LeCESNE, Craig		2-3	0-0	2-4	0	2	2	4	6	0	1	0	1	11
34	HEMPY, Kevin		1-3	0-1	0-0	1	1	2	1	2	0	0	0	0	8
44	KEENAN, Ryan		0-0	0-0	1-4	0	0	0	2	1	0	0	1	0	7
	Team					2	5	7							
	Totals		28-69	2-11	12-23	9	23	32	19	70	11	11	2	10	200
3FG FT	% 1st Half: 15-35 42.9% % 1st Half: 1-4 25.0% % 1st Half: 4-6 66.7% U 99 • 14-6, 5-2	2nc	i half: 13 i half: 1 i half: 8-	-7 14.3	3% Gan	ne:	28-69 2-11 12-23	18	.2%						Deadball tebounds 5
DI	99 • 14-6, 5-2		T	2.0											
			Total	3-Ptr	I	1	boun								
##	Player				FT-FTA	Off	Def			TP			Blk		
04	EMERY, Nick	*	4-7	2-4	0-0	0	1	1	3	10	2	1	1	1	22
05	ROSE, L.J.	*	3-4	2-3	2-2	0	5	5	0	10	3	3	0	1	20
12	MIKA, Eric	*	9-16	0-0	4-4	3	7	10	3	22	1	0	2	0	23
23	CHILDS, Yoeli	*	3-8	0-1	2-4	5	9	14	1	8	1	0	2	0	23
30	HAWS, TJ	*	3-7	1-3	1-2	0	1	1	4	8	6	2	1	1	20
02	FRAMPTON, Zach		0-0	0-0	0-0	Ō	1	1	0	Ō	0	0	0	0	4
03	BRYANT, Elijah		5-8	2-2	3-3	1	2	3	1	15	1	1	1	1	20
10	BEO, Steven		0-3	0-2	2-4	0	1	1	3	2	3	0	0	0	20
13	LEIFSON, Colby		1-4	1-3	0-0	0	1	1	0	3	1	Ō	Ō	0	8
15	DASTRUP, Payton		2-4	0-1	0-0	2	3	5	2	4	0	2	0	0	9
24	GUINN, Davin		1-1	0-0	0-0	1	Ō	1	1	2	1	1	Ō	1	6
31	SHAW, Braiden		2-3	0-0	0-0	2	3	5	1	4	0	0	0	1	8
40	AYTES, Jamal		3-5	0-0	0-1	2	2	4	2	6	Ō	3	Ō	0	11
44	KAUFUSI, Corbin		2-3	0-0	1-4	1	1	2	1	5	0	0	0	1	6
	Team		-			0	1	1	_	-	-		-	-	
	Totals		38-73	8-19	15-24	17	38	55	22	99	19	13	7	7	200
3FG	% 1st Half: 21-36 58.3% % 1st Half: 4-6 66.7% % 1st Half: 5-7 71.4%	2nc	i half: 17 i half: 4 i half: 10	13 30.8	3% Gan	ne:	38-73 8-19 15-24	42	.1%						Deadball tebounds 4
Tech Atter	ials: Frank Harvey III, Tom nical fouls: Pepperdine-Non ndance: 13410	ie. BYI	J-None.												
	re by periods	1st		otal					In	01		2nd		ast	
	perdine	35		70			Point	s	Paint 38	T/ 19		hanc. 5	e Bre	eak 8	Bench 16
BYU		51	48 9	99			BYU		57	1		16		.7	41
Large	G - PEP 2nd-01:58, BYU 2nd- st lead - PEP by 3 1st-16:00, f ed for 04:28. BYU led for 32:4-	BYU by			l.					core ti ead ch					

Official Basketball Box Score -- Game Totals -- Final Statistics BYU vs Pepperdine 02/09/17 7:05 p.m. at Malibu, Calif. (Firestone Fieldhouse)

BYU 83 • 17-9, 8-5 WCC

BYU 83 • 17-9, 8-5 WC	C													
		Total	3-Ptr		Reb	oun	ds							
## Player		FG-FGA	FG-FGA	FT-FTA	Off I	Def	Tot	PF	TP	А	то	Blk	Stl	Min
12 MIKA, Eric	f	6-10	0-0	6-9	2	3	5	5	18	0	3	4	0	22
23 CHILDS, Yoeli	f	2-4	0-0	2-2	2	5	7	5	6	1	2	0	1	16
03 BRYANT, Elijah	g	5-10	2-7	3-4	0	1	1	1	15	6	3	1	2	34
04 EMERY, Nick	g	8-12	3-6	0-0	0	2	2	4	19	3	4	0	1	33
30 HAWS, TJ	g	3-10	1-6	7-8	1	0	1	3	14	3	3	0	0	26
02 FRAMPTON, Zach		0-0	0-0	0-0	0	0	0	0	0	0	0	0	0	1
10 BEO, Steven		0-2	0-1	1-2	0	1	1	0	1	2	1	0	1	11
13 LEIFSON, Colby		0-0	0-0	0-0	0	0	0	0	0	0	0	0	0	2
15 DASTRUP, Payton		2-6	1-5	0-0	0	1	1	1	5	0	0	0	1	12
24 GUINN, Davin		2-5	1-3	0-0	4	4	8	3	5	3	2	1	2	31
31 SHAW, Braiden		0-0	0-0	0-0	1	0	1	0	0	0	0	0	0	9
40 AYTES, Jamal		0-0	0-0	0-0	0	0	0	0	0	0	0	0	0	3
Team					2	0	2							
Totals		28-59	8-28	19-25	12	17	29	22	83	18	18	6	8	200
FG % 1st Half: 16-34 47.19	6 2nd	half: 12	-25 48 0	1% Gan	ne: 2	8-50	47	5%						Deadball
3FG % 1st Half: 5-16 31.3%			12 25.0		ne: 8			.6%						ebounds
FT % 1st Half: 6-7 85.7%	6 2nd	i half: 13	-18 72.2	% Gan	ne: 1	9-25	76	.0%						2
Bannandina 00 a 0 17														
Pepperdine 99 • 8-17,	4-9 1													
		Total	3-Ptr			oun							ايرم	
## Player			FG-FGA						TP			Blk		Min
14 REYES, Chris	f	7-9	0-0	2-3	5	8	13	2	16	4	0	2	1	35
31 TAYLOR, Nolan	f	7-12	0-1	1-2	0	5	5	3	15	0	0		1	28
03 MAJOR, Jeremy	g	5-10	4-6	0-0						-	-			22
23 ALLEN, Jonathan	q				2	2	4	3	14	7	3	0	1	33
30 MURRAY JR., Lamond		1-2	1-1	0-0	0	3	3	4	3	2	0	0	0	24
	g	10-20	0-3	0-0 10-10	0	3 2	3	4	3 30	2	0	0 0 0	0	24 37
01 LEE, Elijah	g	10-20 5-7	0-3 3-3	0-0 10-10 3-4	0 1 0	3 2 2	3 3 2	4 2 2	3 30 16	2 1 6	0 3 8	0 0 0	0 1 3	24 37 23
01 LEE, Elijah 12 GEHRING, Nate	g	10-20 5-7 2-3	0-3 3-3 0-0	0-0 10-10 3-4 1-1	0 1 0 3	3 2 2 0	3 3 2 3	4 2 2 0	3 30 16 5	2 1 6 1	0 3 8 1	0 0 0 0	0 1 3 1	24 37 23 14
 LEE, Elijah GEHRING, Nate HELLUMS, Knox 	g	10-20 5-7	0-3 3-3	0-0 10-10 3-4	0 1 0 3 0	3 2 2 0	3 3 2 3 1	4 2 2	3 30 16	2 1 6	0 3 8 1 0	0 0 0	0 1 3	24 37 23
01 LEE, Elijah 12 GEHRING, Nate 21 HELLUMS, Knox Team	g	10-20 5-7 2-3 0-1	0-3 3-3 0-0 0-1	0-0 10-10 3-4 1-1 0-0	0 1 0 3 0 0	3 2 0 1 0	3 3 2 3 1 0	4 2 2 0 2	3 30 16 5 0	2 1 6 1 0	0 3 8 1 0 2	0 0 0 1 0	0 1 3 1 0	24 37 23 14 6
 LEE, Elijah GEHRING, Nate HELLUMS, Knox 	g	10-20 5-7 2-3	0-3 3-3 0-0	0-0 10-10 3-4 1-1	0 1 0 3 0 0	3 2 0 1 0	3 3 2 3 1	4 2 2 0 2	3 30 16 5	2 1 6 1 0	0 3 8 1 0	0 0 0 0	0 1 3 1 0	24 37 23 14
01 LEE, Elijah 12 GEHRING, Nate 21 HELLUMS, Knox Team Totals FG % 1st Half: 19-32 59.4%	6 2nd	10-20 5-7 2-3 0-1 37-64	0-3 3-3 0-0 0-1 8-15 -32 56.3	0-0 10-10 3-4 1-1 0-0 17-20	0 1 0 3 0 0 11 ne: 3	3 2 0 1 0 23 7-64	3 2 3 1 0 34 57	4 2 0 2 18 .8%	3 30 16 5 0	2 1 6 1 0	0 3 8 1 0 2	0 0 0 1 0	0 1 3 1 0 8	24 37 23 14 6 200
01 LEE, Elijah 12 GEHRING, Nate 21 HELLUMS, Knox Team Totals FG % 1st Half: 19-32 59.49 3FG % 1st Half: 5-10 50.09	6 2nd	10-20 5-7 2-3 0-1 37-64 half: 18 half: 3	0-3 3-3 0-0 0-1 8-15 -32 56.3 -5 60.0	0-0 10-10 3-4 1-1 0-0 17-20 % Gan	0 1 0 3 0 0 11 ne: 3 ne: 8	3 2 0 1 0 23 7-64 3-15	3 3 2 3 1 0 34 57 53	4 2 0 2 18 .8% .3%	3 30 16 5 0	2 1 6 1 0	0 3 8 1 0 2	0 0 0 1 0	0 1 3 1 0 8	24 37 23 14 6 200 Deadball ebounds
01 LEE, Elijah 12 GEHRING, Nate 21 HELLUMS, Knox Team Totals FG % 1st Half: 19-32 59.4%	6 2nd	10-20 5-7 2-3 0-1 37-64 half: 18 half: 3	0-3 3-3 0-0 0-1 8-15 -32 56.3	0-0 10-10 3-4 1-1 0-0 17-20 % Gan	0 1 0 3 0 0 11 ne: 3	3 2 0 1 0 23 7-64 3-15	3 3 2 3 1 0 34 57 53	4 2 0 2 18 .8% .3%	3 30 16 5 0	2 1 6 1 0	0 3 8 1 0 2	0 0 0 1 0	0 1 3 1 0 8	24 37 23 14 6 200
01 LEF, Elijah 12 GEHRING, Nate 21 HELLUMS, Knox Team Totals FG % 1st Half: 19-32 59.49 FG % 1st Half: 5-10 50.09 FT % 1st Half: 9-9 100.	6 2nd 6 2nd 0 2nd	10-20 5-7 2-3 0-1 37-64 half: 18 half: 3 half: 8	0-3 3-3 0-0 0-1 8-15 -32 56.3 -5 60.0 -11 72.7	0-0 10-10 3-4 1-1 0-0 17-20 % Gan	0 1 0 3 0 0 11 ne: 3 ne: 8	3 2 0 1 0 23 7-64 3-15	3 3 2 3 1 0 34 57 53	4 2 0 2 18 .8% .3%	3 30 16 5 0	2 1 6 1 0	0 3 8 1 0 2	0 0 0 1 0	0 1 3 1 0 8	24 37 23 14 6 200 Deadball ebounds
01 LEF, Elijah 12 GEHRING, Nate 21 HELLUMS, Knox Team Totals FG % 1st Half: 19-32 59.4% 3FG % 1st Half: 5-10 50.0% FT % 1st Half: 9-9 100. Officials: Mike Scyphers, Mike F Technical fouls: BYU-None. Pep	6 2nd 6 2nd 0 2nd	10-20 5-7 2-3 0-1 37-64 half: 18 half: 3 half: 8- Deldre Car	0-3 3-3 0-0 0-1 8-15 -32 56.3 -5 60.0 -11 72.7	0-0 10-10 3-4 1-1 0-0 17-20 % Gan	0 1 0 3 0 0 11 ne: 3 ne: 8	3 2 0 1 0 23 7-64 3-15	3 3 2 3 1 0 34 57 53	4 2 0 2 18 .8% .3%	3 30 16 5 0	2 1 6 1 0	0 3 8 1 0 2	0 0 0 1 0	0 1 3 1 0 8	24 37 23 14 6 200 Deadball ebounds
01 LEE, Elijah 12 GEHRING, Nate 21 HELLUMS, Knox Team Totals FG % 1st Half: 19-32 59.4% 3FG % 1st Half: 5-10 50.0% FT % 1st Half: 9-9 100. Officials: Mike Scyphers, Mike F	6 2nd 6 2nd 0 2nd	10-20 5-7 2-3 0-1 37-64 half: 18 half: 3 half: 8- Deldre Car	0-3 3-3 0-0 0-1 8-15 -32 56.3 -5 60.0 -11 72.7	0-0 10-10 3-4 1-1 0-0 17-20 % Gan	0 1 0 3 0 0 11 ne: 3 ne: 8	3 2 0 1 0 23 7-64 3-15	3 3 2 3 1 0 34 57 53	4 2 0 2 18 .8% .3%	3 30 16 5 0	2 1 6 1 0	0 3 8 1 0 2	0 0 0 1 0	0 1 3 1 0 8	24 37 23 14 6 200 Deadball ebounds
01 LEF, Elijah 12 GEHRING, Nate 21 HELLUMS, Knox Team Totals FG % 1st Half: 19-32 59.49 3FG % 1st Half: 5-10 50.09 FT % 1st Half: 9-9 100. Officials: Mike Scyphers, Mike F Technical fouls: BYU-None. Pep Attendance: 2375	6 2nd 6 2nd 0 2nd Deed, D perdin	10-20 5-7 2-3 0-1 37-64 half: 18 half: 3 half: 8- Deldre Car e-None.	0-3 3-3 0-0 0-1 8-15 -32 56.3 -5 60.0 11 72.7	0-0 10-10 3-4 1-1 0-0 17-20 % Gan	0 1 0 3 0 0 11 ne: 3 ne: 8	3 2 0 1 0 23 7-64 3-15	3 3 2 3 1 0 34 57 53	4 2 0 2 18 .8% .3%	3 30 16 5 0 99	2 1 6 1 0	0 3 8 1 0 2 17	0 0 0 1 0	0 1 3 1 0 8	24 37 23 14 6 200 Deadball ebounds
01 LEE, Elijah 12 GEHRING, Nate 21 HELLUMS, Knox Team Totals FG % 1st Half: 19-32 59.49 3FG % 1st Half: 5-10 50.00 FT % 1st Half: 9-9 100. Officials: Mike Scyphers, Mike R Technical fouls: BYU-None. Pep Attendance: 2375 Score by periods	6 2nd 6 2nd 0 2nd	10-20 5-7 2-3 0-1 37-64 thalf: 18 thalf: 3 thalf: 3 thalf: 8 beldre Car e-None. 2nd T	0-3 3-3 0-0 0-1 8-15 -32 56.3 -5 60.0 -11 72.7 r	0-0 10-10 3-4 1-1 0-0 17-20 % Gan	0 1 0 3 0 0 11 ne: 3 ne: 8	3 2 0 1 0 23 7-64 3-15 7-20	3 3 2 3 1 0 34 57 53 85	4 2 0 2 18 .8% .3% .0%	3 30 16 5 0 99	2 1 6 1 0 21	0 3 8 1 0 2 17	0 0 0 1 0 3	0 1 3 1 0 8 8	24 37 23 14 6 200 Deadball ebounds 2 Bench
01 LEF, Elijah 12 GEHRING, Nate 21 HELLUMS, Knox Team Totals FG % 1st Half: 19-32 59.49 3FG % 1st Half: 5-10 50.09 FT % 1st Half: 9-9 100. Officials: Mike Scyphers, Mike F Technical fouls: BYU-None. Pep Attendance: 2375	6 2nd 6 2nd 0 2nd eed, E perdin 1st	10-20 5-7 2-3 0-1 37-64 thalf: 18 thalf: 18 thalf: 3 thalf: 3 thalf: 8- beldre Car e-None. 2nd Tc 40 £	0-3 3-3 0-0 0-1 8-15 -32 56.3 -5 60.0 11 72.7	0-0 10-10 3-4 1-1 0-0 17-20 % Gan	0 1 0 3 0 0 11 ne: 3 ne: 8	3 2 0 1 0 23 7-64 3-15 7-20	3 3 2 3 1 0 34 57 53 85	4 2 0 2 18 .8% .3% .0%	3 30 16 5 0 99	2 1 6 1 0 21	0 3 8 1 0 2 17	0 0 0 1 0 3	0 1 3 1 0 8 8	24 37 23 14 6 200 Deadball ebounds 2

Last FG - BYU 2nd-02:17, PEP 2nd-00:38. Largest lead - BYU by 3 1st-19:07, PEP by 17 2nd-10:57. BYU led for 02:18. PEP led for 35:39. Game was tied for 02:03. Score tied - 3 times. Lead changed - 1 time.

THE STAT CREW SYSTEM BYU Combined Team Statistics (as of Jan 07, 2018) All games

	RECO		ov	/ERA	LL		ΟΜΕ		A	WAY	,		NEU	TR/	۹L	_						
	ALL GA	AMES				13-4			7-2			4-1			2	-1						
	CONFE					2-2			1-1			1-1				-0						
	NON-C	CONFE	RENC	Έ		11-2			6-1			3-0			2	-1						
					Total		3-Poi	nt	F-Thro	w		Rebou	inds									
##	Player	gp-gs	min	avg	fg-fga	fg%	3fg-fga	3fg%	ft-fta	ft%	off	def	tot	avg	pf	dq	а	to	blk	stl	pts	avg
23	CHILDS, Yoeli	17-17	577	33.9	116-223	.520	6-21	.286	59-98	.602	40	107	147	8.6	33	0	28	44	33	18	297	17.5
03	BRYANT, Elijah	17-16	576	33.9	92-187	.492	42-97	.433	71-81	.877	10	96	106	6.2	40	1	39	36	11	23	297	17.5
30	HAWS, TJ	17-17			59-160	.369	24-75	.320	44-51	.863	4	53	57	3.4	35	0	68	25	4	17	186	10.9
33	NIXON, Dalton	9-0		17.6		.538	0-5	.000	18-25	.720	16	17	33	3.7	19	0	14	9	3	6	60	6.7
02	SELJAAS, Zac	17-4		22.3	36-78	.462	17-52	.327	15-18	.833	5	27	32	1.9	36	2	33	19	6	3	104	6.1
00	HARDNETT, Jahshire	17-14		26.5		.469	6-20	.300	21-27	.778	4	37	41	2.4	39	1	36	32	0	14	103	6.1
24	CANNON, McKay	11-0		23.0	19-40	.475	10-24	.417	16-19	.842	3	19	22	2.0	20	0	24	10	1	18	64	5.8
	WORTHINGTON, Luke			14.9		.518	0-0	.000	22-39	.564	24	35	59	3.5	32	0	6	12	6	5	80	4.7
41														2.3		-	11			5		
15	DASTRUP, Payton	16-0	135	8.4		.600	8-15	.533	10-13	.769	6	30	36		14	0		9	8	-	60	3.8
01	BERGERSEN, Rylan	10-0	37	3.7	4-8	.500	2-4	.500	0-0	.000	0	2	2	0.2	6	0	1	1	0	1	10	1.0
13	BROWN, Kajon	9-0	39	4.3		.500	0-1	.000	3-5	.600	1	0	1	0.1	8	0	1	4	0	2	7	0.8
21	TROY, Evan	6-0	8	1.3	0-2	.000	0-1	.000	2-3	.667	0	1	1	0.2	0	0	2	0	0	0	2	0.3
31	SHAW, Braiden	1-0	1	1.0	0-0	.000	0-0	.000	0-0	.000	0	0	0	0.0	1	0	0	0	0	0	0	0.0
	Team										20	18	38					5				
	Total	17	3425		437-913	.479	115-315	.365	281-379	.741	133	442	575	33.8	283	4	263	206	72	112	1270	74.7
	Opponents	17	3425		422-946	.446	111-346	.321	169-268	.631	131	395	526	30.9	318	8	205	215	55	100	1124	66.1
TE	AM STATISTICS		В	YU	OF	P			Date	0	ppone	ent							Scol	re		Att.
	ORING			270	112				11/11/17	Μ	ISS. V	ALLE	Y STA	ATE			W		91-6	1	14	019
	oints per game			4.7	66	.1			11/15/17	at	Princ	eton					W		65-5	6		842
	coring margin			-8.6		-			11/18/17			INGT	ON				L		75-8			636
	ELD GOALS-ATT		437-9		422-94				11/21/17		AGAF						W		95-8			791
	ield goal pct			479	.44				11/24/17		Alaba						L		59-7			240
	POINT FG-ATT		115-		111-34				11/25/17		UMa						W		68-6			469
	-point FG pct			365	.32				11/29/17			Valley	,				W		85-5			574
	-pt FG made per game REE THROWS-ATT		281-3	6.8 370	ט 169-26	.5			12/02/17		Utah		TE				W		75-6			206
	ree throw pct			579 741	.63				12/06/17			S STA	1E				W		80-6	-		250
	-Throws made per game			6.5		.9			12/09/17		WSU						W		74-6			729
	BOUNDS			575		.5 26			12/16/17 12/21/17	-		STAT	_				W W		77-6 85-7			272 660
				220	20				12/21/11	10		SIAI					VV		00-7	1	14	000

F-Throws made per gar	ne		16.	5	9.9	
REBOUNDS			57	5	526	
Rebounds per game			33.	8	30.9	
Rebounding margin			+2.	9	-	
ASSISTS			26	3	205	
Assists per game			15.	5	12.1	
TURNOVERS			20	6	215	
Turnovers per game			12.	1	12.6	
Turnover margin			+0.	5	-	
Assist/turnover ratio			1.	3	1.0	
STEALS			11	2	100	
Steals per game			6.	6	5.9	
BLOCKS			7	2	55	
Blocks per game			4.	2	3.2	
ATTENDANCE			12901	5	36794	
Home games-Avg/Gam	ę	9-1433	5	5-4871		
Neutral site-Avg/Game				-	3-4146	
Seara by Pariada	1st	2nd	ОТ	Totals		
Score by Periods			-			
BYU	572	694	4	1270		
Opponents	509	601	14	1124		

* = Conference game

12/23/17

* 12/28/17

* 12/30/17

* 01/04/18

01/06/18

*

TEXAS SOUTHERN

PORTLAND

at Pacific

SAINT MARY'S

at San Francisco

73-52

69-45

64-74

69-59

66-67

W

W

Lot

W

L

14583

16592

16212

1837 2897

THE STAT CREW SYSTEM BYU Combined Team Statistics (as of Jan 07, 2018) Conference games

	RECOR	RD:			ov	ERA	LL	н	OME		A	WAY			NEU	TRA	L	_				
	ALL GA	MES				2-2			1-1			1-1				-0		-				
	CONFE					2-2			1-1			1-1				-0						
	NON-C	ONFE	RENC	E		0-0			0-0		(0-0			0.	-0						
					Total 3		3-Poi	-Point F-Throw		w	Rebounds											
<u>##</u>	Player	gp-gs	min	avg	fg-fga	fg%	3fg-fga	3fg%	ft-fta	ft%	off	def	tot	avg	pf	dq	а	to	blk	stl	pts	avg
03	BRYANT, Elijah	4-4	154	38.5	31-59	.525	10-25	.400	12-14	.857	2	30	32	8.0	6	0	8	12	2	6	84	21.0
23	CHILDS, Yoeli	4-4	145	36.2	30-57	.526	3-7	.429	18-28	.643	10	27	37	9.3	11	0	6	11	4	3	81	20.3
30	HAWS, TJ	4-4	138	34.5	10-33	.303	2-9	.222	7-8	.875	1	12	13	3.3	10	0	14	5	1	5	29	7.3
00	HARDNETT, Jahshire	4-4	122	30.5	8-14	.571	1-3	.333	7-10	.700	1	11	12	3.0	9	0	9	6	0	5	24	6.0
41	WORTHINGTON, Luke	4-4	78	19.5	7-11	.636	0-0	.000	8-12	.667	5	9	14	3.5	9	0	1	5	4	0	22	5.5
24	CANNON, McKay	4-0		19.8	3-11	.273	2-7	.286	4-6	.667	3	7	10	2.5	7	0	7	2	0	8	12	3.0
15	DASTRUP, Payton	4-0		11.8	3-10	.300	1-5	.200	3-4	.750	0	11	11	2.8	2	0	3	3	3	2	10	2.5
02	SELJAAS, Zac	4-0		13.0	3-7	.429	0-3	.000	0-0	.000	1	0	1	0.3	8	1	5	2	1	0	6	1.5
	SHAW, Braiden	4-0 1-0	1		0-0	.000	0-0	.000	0-0	.000	0	0	0	0.0	1	0	0	0	0	0	0	0.0
31			1				0-0		0-0				0	0.0						0		
21	TROY, Evan	1-0			0-0	.000		.000		.000	0	0			0	0	1	0	0		0	0.0
01	BERGERSEN, Rylan	3-0	8	2.7	0-1	.000	0-0	.000	0-0	.000	0	0	0	0.0	1	0	0	0	0	0	0	0.0
	Team										4	4	8					2				
	Total	4	825		95-203	.468	19-59	.322		.720	27	111		34.5	64	1	54	48	15		268	67.0
	Opponents	4	825		95-216	.440	26-92	.283	29-58	.500	25	93	118	29.5	67	0	43	47	19	23	245	61.2
TE	AM STATISTICS		P	BYU	OF	D			Date	Or	pone	nt							Scor	~ 0		Att.
	ORING			268		<u>15</u>		*	12/28/17		RTL/						W		69-4			592
	oints per game			57.0	61			*	12/30/17			AND //ARY	'S				vv Lot		64-7			212
	coring margin			+5.8		-		*	01/04/18	-		rancis	-				W		69-5			837
FIELD GOALS-ATT 95-203			95-2 ⁻	-216 * 01/06/18 at Pacific L							66-6			897								
F	ield goal pct			468	.44																	
	POINT FG-ATT			9-59	26-9			* =	Conferen	ce gam	е											
	-point FG pct			322	.28																	
	-pt FG made per game			4.8		.5																
	EE THROWS-ATT			9-82 720	29-5 .5(
	-Throws made per game			14.8		.3																
	BOUNDS			138		.5 18																
	ebounds per game			34.5	29																	
	ebounding margin			+5.0		-																
	SISTS			54	4	13																
	ssists per game		1	13.5	10																	
	RNOVERS			48		17																
	urnovers per game			12.0	11	.8																
	urnover margin		-	-0.2	0	.9																
	ssist/turnover ratio EALS			1.1 29		.9 23																
-	teals per game			7.3		.8																
	OCKS			15		.0 19																
	locks per game			3.8		.8																
	TENDANCE		32	804	473																	
Н	ome games-Avg/Game		2-16	402	2-236	67																
Ν	eutral site-Avg/Game			-	0	-0																
Sco	ore by Periods 1	st 2nd	1 0	T To	otals																	
BY				4	268																	
		15 116		4	245																	