13-straight 20-win seasons | 13-straight postseason appearances | 273-36 at home over last 20 seasons | 14 All-WCC First Team honors since 2012 ASKE.

Kyle Chilton, BYU Athletic Communications | 0: 801-422-4909 | C: 801-372-2080 | kyle_chilton@byu.edu | 30 Smith Fieldhouse | Provo, UT | 84602

BYU 2018-19 SCHEDULE

004	\//ad	Calint Mantin's (Eula)	DVUL	
024	Wed	Saint Martin's (Exh)	BYUtv	W, 92-71
N1	Thu	Westminster (Exh)	BYUtv	W, 72-43
N6	Tue	at Nevada	CBS SN	L, 70-86
N9	Fri	Utah Valley%	BYUtv	W, 75-65
N13	Tue	Northwestern State@		W, 82-57
N15	Thu	Oral Roberts	BYUtv	W, 85-65
N17	Sat	Alabama A&M@	BYUtv	W, 91-60
N21	Wed	Rice@	BYUtv	W, 105-78
N24	Sat	Houston@	BYUtv	L, 62-76
N28	Wed	at Illinois State (OT)	ESPN+	L, 89-92
D1	Sat	at Weber State	KJZZ L	., 103-113
D5	Wed	Utah State	BYUtv	W, 95-80
D8	Sat	vs. Utah ^	ESPNU	W, 74-59
D12	Wed	Portland State	BYUtv	W, 85-66
D15	Sat	vs. UNLV (OT)#	ESPN3	L, 90-92
D22	Sat	at San Diego State	CBS SN	L, 81-90
D29	Sat	at Mississippi State	ESPNU	L, 81-103
J3	Thu	at Pacific*	ESPNU	W, 90-87
J5	Sat	at Saint Mary's*	ESPN2	L, 66-88
J10	Thu	Portland*	BYUtv	W, 79-56
J12	Sat	Santa Clara*	BYUtv	W, 80-74
J17	Thu	at Pepperdine*	ESPNU	W, 87-76
J19	Sat	at San Francisco*	NBC BA	L, 63-82
J24	Thu	Saint Mary's*	ESPN2	9 pm
J31	Thu	Gonzaga*	ESPN2	9 pm
F2	Sat	Loyola Marymount*	BYUtv	7 pm
F7	Thu	at Portland* E	SPN Networ	
F9	Sat	Pacific*	BYUtv	7 pm
F14	Thu	at San Diego* S	pectrum S	
F16	Sat	at Loyola Marymount* S	, pectrum S	
F21	Thu	San Francisco*	BYUtv	7 pm
F23	Sat	at Gonzaga* E	SPN Networ	
M2	Sat	San Diego*	BYUtv	7 pm
M7-1		WCC Championships		
		osstown Clash		

% UCCU Crosstown Clash

@ Men Against Breast Cancer Cougar Cup

> Beehive Classic/Deseret Duel at Vivint Smart Home Arena

Neon Hoops Showcase at T-Mobile Arena

* WCC Game

All times local to site

OFF THE BYU BENCH

SOCIAL MEDIA



Instagram: BYUcougars Hashtags: #BYUhoops #GoCougs

Follow @BYUgamenotes on Twitter for in-game Cougar achievements, milestones and notes.





GAME INFORMATION TV.....ESPN2 TV Talent...... Steve Quis (play-by-play)Dan Dickau (analyst) Live Video. WatchESPN.com RadioBYU Sports Network . BYU Radio - Sirius XM 143, KSL 102.7 FM/1160 AM Radio Talent Greg Wrubell (play-by-play) Mark Durrant (analyst) Live Stats BYUcougars.com

SERIES INFORMATIO	N
Series Record	13-14
Last Meeting SMC won 88-66, 01,	/05/19
H/A/N	-8/2-1



Head Coach Da	ave Rose
Alma Mater Houst	on, 1983
Career Record	31 (14th)
Record at BYU	Same

BYU STORYLINES

Record at Saint Mary's Same

- Yoeli Childs averaged 22.5 points at Pepperdine and San Francisco. Childs has also hit a 3-pointer in each of the last four games, a total of 8 of 16. It is the second-longest streak of consecutive games with a 3 in his career and the most 3s he's made in a four-game stretch.
- McKay Cannon hit 3 of 3 from 3-point range at San Francisco, his best game in a Cougar uniform shooting from deep. Over the last six games the senior has hit 8 of 15 from distance.
- Gavin Baxter emerged as a rim protector last week with three blocks at Pepperdine and two at San Francisco. The freshman forward from Provo, Utah, had his best week as a Cougar, averaging 7.5 points, 5.0 rebounds and 2.5 blocks while shooting 75.0 percent from the field and 100.0 percent from the free-throw line.

BYU'S PROJECTED STARTING LINEUP (BASED ON PREVIOUS GAME)												
	#30 TJ Haws	GP/GS 21/21	MPG 33.7	Pts 17.7	Reb 4.0	Ast 5.1	Stl 1.1	FG%	3PT% .375	FT% .856		
E.	Guard 6-4 170 Jr. Alpine, Utah Lone Peak HS	Notes: A te FT percent both FT nu	21/21 3.7 17.7 4.0 3.1 1.1 .403 .373 .306 Notes: A team captain leads the team in assists, 3-point field goals, 3-point FG percentage and FT percentage scored a career-high 34 points at Pepperdine and hit 18 of 22 from the FT line – both FT numbers are second in BYU history has led the team in assists in all but three games has hit three-plus 3s eight times this season reached 1,000 career points at Illinois State									
	#24 McKay Cannon	GP/GS	MPG	Pts	Reb	Ast	Stl	FG%	3PT%	FT%		
	Guard 6-0 185 Sr. Shelley, Idaho Weber State	played a se 4 steals	eason-high hit three 3-	, 36 minutes pointers at	<u>1.3</u> oints, 4 reb s against Po t San Franci s, 4 rebound	rtland and isco has	had 11 poi started six-	nts, 4 rebou -straight ga	unds, 3 ass	ists and		
	#23 Yoeli Childs Forward 6-8 225 Jr.				Reb 9.6 nd NCAA Mar in the nation							
No.	South Jordan, Utah Bingham HS	bles has	11 double-o	oubles, 14	20-point gar Mid-Season	mes score	ed 31 points	in three-st	raight game:	s named		
	#44 Connor Harding Guard	21/11	MPG 21.0	Pts 7.0	Reb 3.3	Ast 1.5	Stl 0.4	FG% .490	3PT% .340	FT% .707		
	6-6 185 Fr. Pocatello, Idaho Highland HS	highs of 14	points, sev	en rebound	tart against Is, four assis 5-16 USA To	sts, two bloo	cks and two	steals h	as scored ir	1 double		
	#41 Luke Worthington	GP/GS 21/7	MPG 11.5	Pts 3.5	Reb 2.6	Ast 0.3	Stl 0.4	FG% .553	3PT% .000	FT% .700		
	6-10 235 Sr. Mequon, Wisconsin Homestead HS	shooting 64 points, 6 re	1.3 percent 1 bounds and	rom the fie 2 steals	last eight g ld has sta . in 2017-18 Bronze Hono	arted the las 3 was a tear	st six game: n captain a	s has sea nd earned \	ison highs o NCC All-Aca	f 13		

No	. Name	Pos.	Ht.	Wt.	Yr.	Pts.	Reb.	Hometown (Previous School)	Notes
0	Jahshire Hardnett	G	6-0	185	Jr.	10.9	2.1	Gulfport, Mississippi (Chipola College)	Has missed the last four games due to a hand injury
1	Rylan Bergersen	G	6-6	200	So.	3.1	1.3	Boise, Idaho (Link Year)	Had 7 points, 2 rebounds and 1 assist vs. Portland
2	Zac Seljaas	G	6-7	215	Jr.	7.3	3.7	Bountiful, Utah (Bountiful HS)	Averaging 8.5 rebounds over the last two games has hit a 3-pointer in 18 of 21 games
4	Nick Emery	G	6-2	185	Jr.	5.0	1.3	Alpine, Utah (Lone Peak HS)	Scored a season-best 13 points, hit 5 of 6 FTs at Saint Mary's
10	Jesse Wade	G	6-1	175	So.	-	-	Kaysville, Utah (Gonzaga)	Sitting out 2018-19 due to NCAA transfer rules
13	Taylor Maughan	G	6-4	200	Jr.	0.0	0.2	Fullerton, California (BYU-Hawaii)	Saw his first action in a BYU uniform against Northwestern State
21	Evan Troy	G	6-5	180	Jr.	0.3	0.6	Longview, Washington (Mark Morris HS)	Saw game action for the first time this season against Northwestern State
25	Gavin Baxter	F	6-9	210	Fr.	2.7	1.9	Provo, Utah (Timpview HS)	Shot 5 of 5 from the field, 3 of 3 FTs for a career-best 13 points at Pepperdine
33	Dalton Nixon	F	6-7	215	Jr.	4.1	3.2	Orem, Utah (Orem HS)	Has started eight games has season highs of 15 points, 7 rebounds, 4 assists, 3 steals
40	Kolby Lee	F	6-9	260	Fr.	1.3	1.0	Meridian, Idaho (Rocky Mountain HS)	Tied his career high with 5 points at San Diego State and his first career 3

COACH DAVE ROSE

Career Highlights

- 341-131 overall record (second all-time at BYU in wins) for a BYU record .722 winning percentage
- · Ninth among active coaches in the NCAA in career winning percentage

- Ninth among active coaches in the NCAA in career winning percentage Reached 300 career victories in his 407th game as a head coach, tied for 25th fastest in NCAA history Reached 200 career victories in his 259th game as a head coach, 15th fastest in NCAA history With 329 victories through 13 seasons is sixth all-time for best career starts by wins in NCAA history With 305 victories through 12 seasons is sixth all-time for best career starts by wins in NCAA history With 283 victories through 11 seasons is tied for fifth all-time for best career starts by wins in NCAA history With 257 victories through 10 seasons is sixth all-time for best career starts by wins in NCAA history With 257 victories through 10 seasons is sixth all-time for best career starts by wins in NCAA history With 262 victories through 10 seasons is sixth all-time for best career starts by wins in NCAA history
- With 232 victories through nine seasons is fifth all-time for best career starts by wins in NCAA history
- With 209 victories through first eight seasons is fourth all-time for best career starts by wins in NCAA history
- With 185 victories through first seven seasons is fourth all-time for best career starts by wins in NCAA history
- Streak of 13-consecutive 20-win seasons is tied for sixth all-time in NCAA history and the fifth longest current streak
- Four Mountain West Conference regular season titles, a BYU record Three-time MWC Coach of the Year (2006, 2007, 2011) Two-time USBWA District VIII Coach of the Year (2006, 2011)

- No-time USBWA District VIII Coach of the Year (2006, 2011) Naismith Coach of the Year Finalist (2011) Honorable Mention for National Coach of the Year by Scout.com (2006) Eight trips to the NCAA tournament (a BYU record), including six-consecutive trips from 2007 to 2012 (a BYU record) and back-to-back appearances in 2014 and 2015 Six-consecutive 25-win seasons (2006-11), 13-consecutive 20-win seasons and 13-straight trips to the protocosecutive and USA to the art NITS we and •
- postseason (NCAA or NIT), all BYU records
- Holds top two spots for wins in a season in BYU history with 32 in 2010-11 and 30 in 2009-10 Took BYU to the Sweet 16 in 2011 for the first time since 1981 Coached Jimmer Fredette, the 2011 Consensus National Player of the Year •

- Coached five conference players of the year (Keena Young, Lee Cummard, Jimmer Fredette, Tyler Haws, Kyle Collinsworth)
- Inducted into the Dixie State Athletics Hall of Fame on Sept. 14, 2013

Coaching Experience

- BYU Head Coach (2005-present)
- BYU Associate Head Coach (2000-2005)
 BYU Associate Head Coach (2000-2005)
 BYU Assistant Coach (1997-2000)
 Dixie State Head Coach (1990-1997)
 Dixie State Assistant Coach (1987-1990)
 Assistate coach at Dira View Hirk School

- Assistant coach at Pine View High School (1986-1987)
- Head coach at Millard High School (1983-1986)

Service

- Won the 2018 ESPN INFINITI Coaches' Charity Challenge to raise more than \$100,000 for the BYU Simmons Center for Cancer Research, which created the David and Cheryl Rose Family Student Cancer Research Endowment, a fellowship for BYU students conducting cancer research
- A member of the National Coaches vs. Cancer Council NABC Game Pillar Award for Service in 2008 63rd recipient of the Dale Rex Memorial Award Honorary Chair of the Mac's Gift Children's Cancer Foundation

- Lobbied before Congress for more funding for cancer research in September 2010

Education

• Houston (1983, B.A.)

Playing Career

- Played baseball and basketball at Dixie State College Played for Houston from 1980-83 (played in 1980-81 and 82-83, redshirted in 1981-82) Co-captain on the famous "Phi Slama Jama" team that featured Hakeem (then Akeem) Olajuwon and Clyde Drexler

• Helped Houston achieve a No. 1 ranking and reach the national championship game in 1983

Mission

Manchester England (1977-79)

Personal/Family

- Wife: Cheryl
- Children: Daughter Chanell and husband Brock Reichner, son Garrett and wife Brooke, daughter Taylor and husband William
- Dave and Cheryl Rose have eight grandchildren

BOSE'S BYLL COACHINE LEDCER

RUSE	SBIUC	JUACHI	NG LED	GER								
Season	Overall	Pct.	Home	Pct.	Away	Pct.	Neutral	Pct.	Conf.	Pct.	Tourney	NCAA/NIT
05-06	20-9	.690	14-1	.933	5-7	.417	1-1	.500	12-4	.750	0-1	0-1 NIT
06-07	25-9	.735	17-0	1.000	6-7	.462	2-2	.500	13-3	.813	2-1	0-1 NCAA
07-08	27-8	.771	16-0	1.000	8-5	.615	3-3	.500	14-2	.875	2-1	0-1 NCAA
08-09	25-8	.758	14-2	.875	9-3	.750	2-3	.400	12-4	.750	1-1	0-1 NCAA
09-10	30-6	.833	15-1	.938	10-4	.714	5-1	.833	13-3	.813	1-1	1-1 NCAA
10-11	32-5	.865	13-1	.929	10-1	.909	9-3	.750	14-2	.875	2-1	2-1 NCAA
11-12	26-9	.743	13-3	.813	8-3	.727	5-3	.625	12-4	.750	1-1	1-1 NCAA
12-13	24-12	.667	15-3	.833	7-5	.583	2-4	.333	10-6	.625	0-1	3-1 NIT
13-14	23-12	.657	14-1	.933	5-8	.385	4-3	.571	13-5	.722	2-1	0-1 NCAA
14-15	25-10	.714	13-3	.813	8-3	.727	4-4	.500	13-5	.722	2-1	0-1 NCAA
15-16	26-11	.703	16-2	.889	6-6	.500	4-3	.571	13-5	.722	1-1	3-1 NIT
16-17	22-12	.647	14-4	.778	5-4	.556	3-4	.429	12-6	.667	1-1	0-1 NIT
17-18	24-11	.686	13-3	.813	7-6	.538	4-2	.667	11-7	.611	2-1	0-1 NIT
18-19	12-9	.571	9-1	.900	2-7	.222	1-1	.500	4-2	.667	-	-
Totals	341-131	.722	196-25	.887	96-69	.582	49-37	.570	166-58	.741	18-13	10-13



Coach, School		Ye	ears	No.		
Mike Krzyzewski, Duke		1997	-2018	2	2	
Bill Self, Tulsa, Illinois, Kansas	5	1999	-2018	2	0	
Mark Few, Gonzaga		2000)-2018	1	9	
Roy Williams, North Carolina		2005	i-2018	1	4	
Dave Rose, BYU		2006	5-2018	1	3	
BEST CAREER STA	RTS BY	WIN	IS, 13	SEAS	ONS	
Coach, School	Date	9	W	L	Pct.	
Roy Williams, Kansas	1989-	01	355	89	.800	
Thad Matta, Butler, Xavier, OSU	ad Matta, Butler, Xavier, OSU 2001-		352	104	.772	
Mark Few, Gonzaga	2000-	12	342	90	.792	
Sean Miller, Xavier, Arizona	2005-	17	340	113	.751	
Jamie Dixon, Pittsburgh	2004-	16	328	123	.727	
Dave Rose, BYU	2006-	18	329	122	.729	
Everett Case, NC State	Everett Case, NC State 1947-		320	81	.798	
Denny Crum, Louisville 1972-		84	319	89	.782	
Jim Boeheim, Syracuse 1977-		89	317	101	.758	
Tubby Smith, Tulsa, Georgia, Kentucky	04	315	114	.734		

CURRENT MOST CONSECUTIVE DIVISION

ROS	se's mili	ESTONE VICTO	RIES	
Win	Date	Opponent	Score	Record
25	12/06/06	San Jose State	81-69	25-11 (.694)
50	11/23/07	vs. No. 6 Louisville	78-76	50-18 (.735)
75	11/20/08	North Florida	74-41	75-26 (.743)
100	11/20/09	at Hawaii	83-65	100-34 (.746)
125	03/06/10	at TCU	107-77	125-38 (.767)
150	02/09/11	at Air Force	90-52	150-42 (.781)
175	01/16/12	at San Diego	82-63	175-49 (.781)
200	01/19/13	San Diego	74-57	200-59 (.772)
225	02/06/14	Santa Clara	89-76	225-75 (.750)
250	02/07/15	at Loyola Marymount	87-68	250-86 (.744)
275	02/11/16	at San Francisco	114-89	275-96 (.741)
300	02/04/17	Portland	73-62	300-107 (.737)
325	02/10/18	San Francisco	75-73 (OT)	325-118 (.734)

BYU VS. SAINT MARY'S

- Overall Series Record: 13-14
- BYU Record in Provo: 9-5 BYU Record at Saint Mary's: 2-8 BYU Record at Neutral Sites: 2-1
- BYU Record Under Dave Rose: 6-11

Last 10 games vs. Saint Marv's

Lust to guines vs. ounit mary s						
01/05/19	Moraga, California	66-88 I	L			
03/05/18	Las Vegas*	85-72	W			
01/25/17	Moraga, California	62-75 I	L			
12/30/17	Provo, Utah (OT)	64-74 I	L			
03/06/17	Las Vegas*	50-81 I	L			
02/18/17	Provo, Utah	57-70 I	L			
01/05/17	Moraga, California	68-81 I	L			
02/04/16	Provo, Utah	70-59	W			
12/31/15	Moraga, California	74-85 I	L			
02/12/15	Provo, Utah	82-60	W			
*WCC Chai	mpionships					
	01/05/19 03/05/18 01/25/17 12/30/17 03/06/17 02/18/17 01/05/17 02/04/16 12/31/15 02/12/15	01/05/19 Moraga, California 03/05/18 Las Vegas* 01/25/17 Moraga, California 12/30/17 Provo, Utah 03/06/17 Las Vegas* 02/18/17 Provo, Utah 01/05/17 Moraga, California 02/18/17 Provo, Utah 01/05/17 Moraga, California 02/04/16 Provo, Utah 12/31/15 Moraga, California	01/05/19 Moraga, California 66-88 03/05/18 Las Vegas* 85-72 01/25/17 Moraga, California 62-75 12/30/17 Provo, Utah (OT) 64-74 03/06/17 Las Vegas* 50-81 02/18/17 Provo, Utah 57-70 01/05/17 Moraga, California 68-81 02/18/17 Provo, Utah 57-70 01/05/17 Moraga, California 68-81 02/04/16 Provo, Utah 70-59 12/31/15 Moraga, California 74-85 02/12/15 Provo, Utah 82-60			

Saint Mary's projected starting lineup

No.	Name	Ht.	Pos.	Ppg	Rpg
24	Malik Fitts	F	6-8	15.0	7.9
00	Tanner Krebs	G	6-6	9.1	4.2
1	Jordan Hunter	С	6-10	9.6	5.7
3	Jordan Ford	G	6-1	22.3	2.4
12	Tommv Kuhse	G	6-2	4.9	2.2

Saint Mary's last game

W, 76-59 vs. San Diego, 01/19/19

BYU	CATEGORY	SMC
12-8, 4-1	W-L	13-7, 4-1
5-5	Last 10	7-3
3-2	Last 5	4-1
82.5	PPG	77.1
78.3	Opp PPG	65.3
+4.2	Margin	+11.8
.479	FG%	.489
.435	FG% Def	.438
.323	3FG%	.395
7.1	3FG/Game	8.0
.361	Opp 3FG%	.300
.738	FT%	.758
36.5	RPG	34.4
36.9	Opp RPG	29.7
-0.3	Margin	+4.7
15.7	Assist/Game	11.8
11.6	TO/Game	10.4
12.6	Opp TO/Game	11.6
+1.0	Margin	+1.2
6.0	Steals/Game	6.8
3.0	Blocks/Game	1.9

BY THE NUMBERS

BY THE NUMB	ERS
2	Since joining the WCC in 2011, the Cougars have had two players on the All-WCC First Team each year, including Yoeli Childs and Elijah Bryant in 2017-18.
2	The number of teams in BYU history that have featured three players with 1,000-plus points each while playing together. Yoeli Childs, TJ Haws and Nick Emery have played 12 games together as 1,000-point scorers. The 1979-80 team played the final four games with Danny Ainge, Alan Taylor and Scott Runia as 1,000-point scorers.
13	The number of consecutive seasons BYU has won at least 20 games and reached the postseason. Both streaks are program records.
18/22	The number of free throws made and attempted by TJ Haws at Pepperdine. The only player who has made and attempted more free throws in a single game in BYU history is Jimmer Fredette, who hit 23 of 24 vs. TCU in the 2010 Mountain West Championships.
28	The number of career 20-point games for Yoeli Childs, including 14 this season.
31	The number of career double-doubles for junior forward Yoeli Childs. He had five as a freshman, 15 as a sophomore in 2017-18 and has 11 in 2018-19.
341	Dave Rose (2005 to present) is second all-time in BYU basketball history with 341 career victories, behind only the great Stan Watts, who coached the Cougars to 371 wins from 1949 to 1972 and was inducted into the Naismith Memorial Basketball Hall of Fame in 1986. Including his record at Dixie, Rose has 505 career wins as a head coach.
1,092	The number of career points for junior guard Nick Emery. He became the 50th player in BYU history to reach 1,000 career points and is currently 46th all-time in program history.
1,251	The number of career points for junior guard TJ Haws. He became the 52nd Cougar to reach 1,000 career points when he had 22 at Illinois State. Haws is currently T-28th all-time.
1,398	The number of career points for junior forward Yoeli Childs. He became the 51st Cougar in program history to reach 1,000 career points when he totaled 24 vs. Oral Roberts. Childs is currently 20th all-time in BYU history.

YOELI MAKES THE LISTS

BYU junior forward Yoeli Childs is a preseason candidate for the 2019 Karl Malone Power Forward of the Year Award, presented by the Naismith Memorial Basketball Hall of Fame. He has also been named to the Mid-Season Watch Lists for the Lute Olson Award - presented annually to the top Division I men's basketball player - and the Lou Henson Award - presented annually to the top Division I mid-major player. In 2018-19 he is averaging 22.3 points and 9.6 rebounds and has 11 double-doubles. Childs earned first-team All-WCC honors in 2017-18 while averaging 17.8 points, 8.6 rebounds and 1.8 blocks. The South Jordan, Utah, native also registered 15 double-doubles and shot 54.1 percent from the field.

PLAYER OF THE WEEK HONORS

BYU junior forward Yoeli Childs was named the Dec. 10 West Coast Conference Player of the Week and the NCAA March Madness Player of the Week. Childs led BYU to a pair of wins against in-state foes while averaging 31.0 points, 9.0 rebounds and 2.5 steals. For the week, Childs shot 70.6 percent from the field and 92.3 percent from the freethrow line.

Childs earned his second WCC Player of the Week honor on Jan. 14 after he led BYU to wins over Portland (79-56) and Santa Clara (80-74) while averaging 27.5 points, 9.0 rebounds, 1.5 assists and 1.0 steals. For the week, he shot 60.0 percent from the field, 55.6 percent from 3-point range and 82.4 percent from the free-throw line.

LAST TIME VS. SAINT MARY'S - COUGARS FALL AT SAINT MARY'S

MORAGA, Calif. – The BYU men's basketball team fell 88-66 to Saint Mary's in West Coast Conference action Saturday night at McKeon Pavilion. The Cougars are now 9-8 overall and 1-1 in league play.

"I think that they (Saint Mary's) played well but we had a lot to do with it," BYU head coach Dave Rose said. "The way that we played in this game needs to be turned around. We need to find a real core to our group that we can rely on every game and then build from there."

Yoeli Childs led the team with a double-double after scoring 21 points and grabbing 12 rebounds. TJ Haws contributed 20 points while recording four rebounds, one assist and one steal. Nick Emery tallied a season-best 13 points and two rebounds.

On the game, the Cougars shot 40.7 percent from the field, 35.3 percent from 3 and 72.7 percent from the free throw line. The Gaels recorded 54.8 percent from the field, 42.9 percent from beyond the arc and 73.3 percent from the charity stripe.

Brigham Young 66 • 9-8, 1-1

			Total	3-Ptr		Rel	ooun	ds							
	Player		FG-FGA	FG-FGA	FT-FTA	off	Def	Tot	PF	TP	A	то	Blk	Stl	Min
23	CHILDS, Yoeli	×	8-15	0-2	5-7	2	10	12	2	21	2	5	0	0	33
24	CANNON, McKay	×	0-1	0-1	0-0	0	3	3	3	0	0	Ö	Ö	Ő	18
30	HAWS, TJ	*	7-14	3-6	3-3	1	3	4	1	20	1	5	0	1	33
41	WORTHINGTON, Luke	×	0-4	0-0	0-0	2	0	2	2	0	2	0	0	0	20
44	HARDING, Connor	×	2-4	1-1	0-0	0	4	4	1	5	2	1	1	0	30
00	HARDNETT, Jahshire		0-1	0-0	0-0	0	0	0	0	0	0	1	0	0	5
01	BERGERSEN, Rylan		0-2	0-0	0-0	0	0	0	0	0	0	0	1	0	4
02	SELJAAS, Zac		0-2	0-2	0-0	0	0	0	2	0	0	0	0	0	10
04	EMERY, Nick		3-6	2-4	5-6	0	2	2	4	13	0	1	0	0	26
13	MAUGHAN, Taylor		0-0	0-0	0-0	0	0	0	0	0	0	0	0	0	3
25	BAXTER, Gavin		2-2	0-0	0-0	0	0	0	0	4	0	0	0	0	4
33	NIXON, Dalton		0-3	0-1	3-4	0	1	1	1	3	0	0	0	0	12
40	LEE, Kolby		0-0	0-0	0-2	0	1	1	0	0	0	0	0	0	2
	Team					2	1	3							
	Totals		22-54	6-17	16-22	7	25	32	16	66	7	13	2	1	200
	6 % 1st Half: 10-28 35.7%		i half: 12 i half: 1	-26 46.2		ne: 2	22-54		.7%						Deadball
	% 1st Half: 5-9 55.6%		i half: 1				6-17 16-22								3
	10 Int Hunt. 7 II 05.070	2.110													
Sa	int Mary's (CA) 88 • 1	0-7	. 1-1												
			Total	3-Ptr		Rol	ooun	de.							
				FG-FGA											
**	Player						Def			TP			Blk		Min
24	Fitts,Malik	f	6-14	3-6	3-4	0	9	9	3	18	1	0	0	- 4	34
01	Hunter, Jordan	с	2-5	0-0	0-0	0	2	2	4	- 4	1	0	0	0	18
00	Krebs,Tanner	9	6-11	2-5	0-0	3	- 4	7	1	14	1	2	0	0	25
03	Ford, Jordan	9	10-17	2-5	1-1	0	2	2	4	23	4	2	0	2	35
12	Kuhse,Tommy	g	3-3	0-0	2-2	0	2	2	1	8	2	0	0	1	29
02	Clinton,Quinn		1-2	1-2	0-0	0	0	0	0	3	0	0	0	0	3
05	Perry, Jock		0-1	0-1	0-0	0	1	1	0	0	0	0	0	0	3
10	Thomas, Elijah		2-2	0-0	3-5	1	1	2	1	7	0	1	0	2	20
11	Tass,Matthias		2-4	0-0	0-1	2	- 4	6	3	- 4	3	1	2	1	19
15	Sheets,Dan		1-1	0-0	0-0	0	0	0	0	2	0	0	0	0	2
35	Mudronja, Alex		0-0	0-0	0-0	0	0	0	1	0	2	0	0	0	3
42			1-2	1-2	2-2	0	1	1	1	5	0	1	0	0	9
	Team					0	2	2							
	Totals		34-62	9-21	11-15	6	28	34	19	88	14	7	2	10	200
	6 % 1st Half: 14-29 48.3%	2	ibalf 20	-33 60 6			14-62	5.4	8%						Deadhall
	6 % 1st Half: 14-29 48.3%			-33 60.6		ne: : ne:			.8%						ebounds
	% 1st Half: 9-13 69.2%			-2 100			1-15								1
		A110		× 100	Gai		15	/3							
	ials: Tony Padilla, Larry Spau														
	nical fouls: Brigham Young-N	lone.	Saint Ma	ry's (CA)-	None.										
Atte	ndance: 3500														
			1 -												
		Lst		otal			Point		In Paint	0 T/		2nd	Fi a Br	ast	Bench
		32		56			BYU	-	24	- '3		14		еак 0	20
Sair	nt Mary's (CA) 4	42	46 8	38			SMC		44	1		2		8	21
Last FG - BYU 2nd-00:23, SMC 2nd-01:11. Score tied - 4 times. Largest lead - BYU by 2 1st-15:54, SMC by 26 2nd-01:59. Lead changed - 6 times.															
BYII	est lead - BYU by 2 1st-15:54, 5P led for 02:16. SMC led for 34:41	71L D GM	y ∠o 2nd-U ne was tie	1:39. d for 03:0	3				Le	neu cr	iange	u - 6	umes	÷ .	
0,0	NU TO 02.10. SPIC R0 107 34:41	. 04	ine was be	u .u. 03:0	<i>.</i>										

QUICK FACTS

University Information Location: Provo, Utah 84602 Elevation: 4.553 feet Enrollment: 33,517 (Daytime) Founded: October 15, 1875 Owned: The Church of Jesus Christ of Latter-day Sain Nickname: Cougars Mascot: Cosmo Colors: Blue and White Arena (capacity): Marriott Center (18,987) Conference: West Coast Conference President: Kevin J Worthen (BYU, 1979) Athletic Director: Tom Holmoe (BYU, 1983) Athletic Website: BYUcougars.com Tickets: (801) 422-BYU1 or (800) 322-BYU1

2018-19 Preview

Lettermen Returning/Lost: 10/4 Newcomers: 3 Returning Redshirts: 2 Starters Returning/Lost: 5/1 Returning Scoring: 71.2% (1,850 of 2,600) Returning Rebounding: 67.2% (769 of 1,145) Returning Assists: 82.0% (437 of 533) Returning Blocks: 75.2% (100 of 133) Returning Minutes: 78.7% (5,568 of 7,075)

2017-18 Review

Overall Record: 24-11 H/A/N Record: 13-3/7-6/4-2 Conference Record/Finish: 11-7 (3rd) 2018 Postseason: (0-1 in the NIT) First Round: at Stanford – L, 83-86 2018 Final National Ranking: NR/NR

BYU Coaching Staff

Head Coach: Dave Rose Alma Mater (year): Houston (1983) Record at School (years): 341-131 (14th year) Career Division I Record (years): same Assistant Head Coach Tim LaComb (Utah, 2006) Assistant Coach Quincy Lewis (Wagner, 1993) Assistant Coach Lee Cummard (BYU, 2009) Dir. of Basketball Operations: Andrew May (BYU, 2010)

BYU History

First Year of Basketball: 1903 All-Time Record: 1821-1092 (.625) Winning Seasons: 91 (last 2017-18) Regular Season Conf. Championships: 29 (last 2010-11) Postseason Appearances (record): 43 (33-44) Total NCAA Appearances (record): 29 (15-32) Last NCAA Appearance: 2015 First Round: L vs. No. 11 seed Ole Miss, 90-94 Total NIT Appearances (Record): 14 (18-11) Last NIT Appearance: 2018

First Round: L at No. 3 seed Stanford, 86-89

Media Relations

Men's Basketball Contact: Kyle Chilton Cell Phone: 801-372-2080 Office Phone: 801-422-4909 Email: kyle chilton@byu.edu

Media Information

Radio Station: BYU Sports Network BYU Radio – Sirius XM 143/89.1 FM HD2 KSL 102.7 FM and 1160 AM Play-By-Play Announcer: Greg Wrubell Beat Writers: Jeff Call, Deseret News Darnell Dickson, Daily Herald Jay Drew, Salt Lake Tribune

Oral Roberts	Jahshire Hardnett	TJ Haws	Zac Seljaas	Yoeli Chil
Alabama A&M	Jahshire Hardnett	TJ Haws	Zac Seljaas	Yoeli Chil
Rice	Jahshire Hardnett	TJ Haws	Zac Seljaas	Yoeli Chil
Houston	Jahshire Hardnett	TJ Haws	Zac Seljaas	Yoeli Chil
at Illinois State	Jahshire Hardnett	TJ Haws	Zac Seljaas	Yoeli Chil
at Weber State	Jahshire Hardnett	TJ Haws	Zac Seljaas	Yoeli Chil
Utah State	Jahshire Hardnett	TJ Haws	Zac Seljaas	McKay Can
vs. Utah	Jahshire Hardnett	TJ Haws	Zac Seljaas	Yoeli Chil
Portland State	Jahshire Hardnett	TJ Haws	Zac Seljaas	Yoeli Chil
vs. UNLV	Jahshire Hardnett	TJ Haws	Zac Seljaas	Yoeli Chil
at San Diego State	Jahshire Hardnett	TJ Haws	Zac Seljaas	Yoeli Chil
at Mississippi State	Jahshire Hardnett	TJ Haws	Zac Seljaas	Yoeli Chil
at Pacific	TJ Haws	McKay Cannon	Connor Harding	Yoeli Chil
at Saint Mary's	TJ Haws	McKay Cannon	Connor Harding	Yoeli Chil
Portland	TJ Haws	McKay Cannon	Connor Harding	Yoeli Chil
Santa Clara	TJ Haws	McKay Cannon	Connor Harding	Yoeli Chil
at Pepperdine	TJ Haws	McKay Cannon	Connor Harding	Yoeli Chil
at San Francisco	TJ Haws	McKay Cannon	Connor Harding	Yoeli Chil
Saint Mary's				
Gonzaga				
Loyola Marymount				
at Portland				
Pacific				
at San Diego				
at Loyola Marymount				
San Francisco				
at Gonzaga				
San Diego				
Won-Loss Records	(1)	(2)	(3)	(4)
4-4	Jahshire Hardnett	TJ Haws	Zac Seljaas	Yoeli Chil
1-0	Jahshire Hardnett	TJ Haws	Zac Seljaas	McKay Can
1-0	Jahshire Hardnett	TJ Haws	Zac Seljaas	Yoeli Chil
2-3	Jahshire Hardnett	TJ Haws	Zac Seljaas	Yoeli Chil
4-2	TJ Haws	McKay Cannon	Connor Harding	Yoeli Chil
GAMES PLAYED (RE		CAN	IES STARTED (
GAMES PLATED (REG		GAN	IES STARTED (RECORD)

(1)

Jahshire Hardnett

Jahshire Hardnett

Jahshire Hardnett

(2)

TJ Haws

TJ Haws

TJ Haws

TJ Haws

Nick Emery

Yoeli Childs

Zac Seljaas

Dalton Nixon

McKay Cannon

Connor Harding

Luke Worthington

Jahshire Hardnett

(3)

Zac Seljaas

Zac Seljaas

Zac Seljaas

(4)

Yoeli Childs

McKay Cannon

Yoeli Childs

McKay Cannon

Yoeli Childs

Yoeli Childs

Yoeli Childs

2018-19

21 (12-9)

21 (12-9)

7 (4-3)

16 (9-7)

15 (8-7)

8 (4-4)

7 (5-2)

11 (6-5)

2018-19 BYU STARTING LINEUPS

Opponent

at Nevada

Utah Vallev

Northwestern State

GAMES PLAYED (RECORD)	
	2018-19	Career
Luke Worthington	21 (12-9)	120 (81-39)
Zac Seljaas	21 (12-9)	91 (60-31)
Nick Emery	12 (7-5)	82 (54-28)
TJ Haws	21 (12-9)	90 (58-32)
Yoeli Childs	21 (12-9)	89 (57-32)
Dalton Nixon	19 (11-8)	69 (46-23)
Jahshire Hardnett	17 (9-8)	52 (33-19)
McKay Cannon	21 (12-9)	49 (32-18)
Rylan Bergersen	19 (11-8)	43 (26-17)
Evan Troy	7 (6-1)	19 (16-3)
Gavin Baxter	20 (11-9)	20 (11-9)
Connor Harding	21 (12-9)	21 (12-9)
Kolby Lee	12 (9-3)	12 (9-3)
Taylor Maughan	9 (7-2)	9 (7-2)

STREAKS			LEADS AND DEFICIT	S, BYU'S BIGGEST
Streak	2018-19	Overall	Halftime lead	22 (46-24 vs. Alabama A&M, 1
Current won/loss streak	1 loss	same	Halftime lead lost in defeat	9 (40-31 at Illinois State, 1
At home	4 wins	same	Halftime deficit	17 (30-47 vs. UNLV, 12/1
On the road	1 loss	same	Halftime deficit erased in victory	1 (25-26 vs. Utah Valley, 11
On a neutral floor	1 loss	same	Overall lead	40 (89-49 vs. Alabama A&M,
At home vs. Nonconference	2 wins	same	Margin of victory	31 (91-60 vs. Alabama A&M,
At home vs. WCC	2 wins	same	Margin of defeat	22 (at Mississippi State, at Sa
On the road vs. Nonconference	5 losses	6 losses	Lead lost in defeat	14 (52-38 at Illinois State, 1
On the road vs. WCC	1 loss	same	Overall deficit	36 (64-100 at Miss. State, 1
On a neutral floor vs. Nonconference	1 loss	same	Deficit overcome in victory	7 (4-11 vs. Utah Valley, 11
On a neutral floor vs. WCC	_	1 loss		
At regular season tournament	1 loss	same		
At WCC Tournament	_	2 wins]	
NCAA Tournament	_	3 losses]	
At NIT	_	3 losses]	
Games with a 3-point make	21 games	174 games]	
Vs. in-state teams	2 wins	same]	
At home vs. in-state teams	2 wins	4 wins]	
On the road vs. in-state teams	1 loss	same]	
On a neutral floor vs. in-state teams	1 win	6 wins		

Rose vs. the state

BYU basketball coach Dave Rose has compiled a record of 43-11 vs. in-state opponents (3-1 in 2018-19) since taking over in 2005-06, good for a win percentage of 79.6. This season, the Cougars won at home against Utah Valley and Utah State, defeated Utah at Vivint Smart Home Arena and lost at Weber State.

ugumst otum	vancy am	a otan	otate, acreated	otun ut	VIVIIIL	official chorne A	i chu unc	i iost ui	
Opponent	W	L	Opponent	W	L	Opponent	W	L	
Utah	14	6	Weber State	13	1	Utah Valley	3	1	
Utah State	10	3	Southern Utah	3	0				

LEADS AND DEFICIT	3, DIO 3 DIGGESI
Halftime lead	22 (46-24 vs. Alabama A&M, 11/17/18)
Halftime lead lost in defeat	9 (40-31 at Illinois State, 11/28/18)
Halftime deficit	17 (30-47 vs. UNLV, 12/15/18)
Halftime deficit erased in victory	1 (25-26 vs. Utah Valley, 11/09/18)
Overall lead	40 (89-49 vs. Alabama A&M, 11/17/18)
Margin of victory	31 (91-60 vs. Alabama A&M, 11/17/18)
Margin of defeat	22 (at Mississippi State, at Saint Mary's)
Lead lost in defeat	14 (52-38 at Illinois State, 11/28/18)
Overall deficit	36 (64-100 at Miss. State, 12/29/18)
Deficit overcome in victory	7 (4-11 vs. Utah Valley, 11/09/18)

(5)

Dalton Nixon

Luke Worthington

Dalton Nixon

Yoeli Childs

Connor Harding

Connor Harding

Connor Harding

Connor Harding

Connor Harding

Luke Worthington

Luke Worthington

Luke Worthington

Luke Worthington

Luke Worthington

Luke Worthington

(5)

Dalton Nixon

Yoeli Childs

Luke Worthington

Connor Harding

Luke Worthington

Career

90 (58-32)

65 (44-21)

81 (51-30)

60 (42-18)

48 (31-17)

27 (17-10)

10 (5-5)

7 (5-2)

11 (6-5)

AWARDS CANDIDATES

Yoeli Childs

- Has 11 double-doubles, 14 20-point games and three 30-point games in 2018-19
- Named the Dec. 10 WCC Player of the Week and NCAA.com March Madness Player of the Week
- Named the Jan. 14 WCC Player of the Week
- Named to the mid-season watch lists for the Lute Olson Player of the Year and the Lou Henson Mid-Major Player of the Year awards
- Named to the Men Against Breast Cancer Cougar Cup All-Tournament Team
- Named to the Preseason All-WCC Team
- A preseason candidate for the 2019 Karl Malone
 Power Forward of the Year Award
- Scored 31 points in three-straight games (Weber State, Utah State and Utah), the first Cougar to do so since Jimmer Fredette scored 30-plus in the final five games of the 2010-11 season
- Has scored in double figures in 27-straight games dating back to last season
- Has season highs of 31 points, 16 rebounds, 6 assists, 5 steals and 3 blocks

TJ Haws

- Has led BYU in assists 18 times, has scored in double figures 17 times and has totaled 20-plus points seven times in 2018-19
- Scored a career-high 34 points at Pepperdine while adding seven rebounds, eight assists and two steals
- Hit 18 of 22 from the free-throw line at Pepperdine, the second most makes and second most attempts in a single game in BYU history
- Scored 30 points on 9 of 15 shooting from the field, 5 of 10 from 3-point range vs. Portland State
- Season highs of 34 points, 8 rebounds, 8 assists, 3 steals and 2 blocks
- Has posted five-plus assists 13 times
- Received All-WCC Honorable Mention in 2017-18
- Named to the WCC All-Academic Team
 Received Bronze Honors on the WCC Commissioner's
- Honor Roll
 Received the Playmaker Award at the end of season banquet

Cougars sign three to NLIs

During the November signing period, the Cougars signed three players to National Letters of Intent: Da Silva, Nate Hansen and Shengzhe Li.

A 6-foot-9 forward from Brazil, Da Silva plays for Dave Evans at Wasatch Academy in Mount Pleasant, Utah. In 2017-18, he helped lead the Tigers to a 24-2 record, including a 12-game win streak to end the season. Da Silva also plays for the Utah Mountain Stars, coached by former Cougars Marty Haws and Kevin Nixon. During the summer of 2018, he averaged 14.8 points, 8.9 rebounds and 2.3 blocks.

Hansen hails from Provo, Utah, and plays for former Cougar Kevin Santiago at Timpview High School. In 2017-18, the 6-foot-3 guard helped lead the T-Birds to a record of 17-7 overall and 8-2 in region play while averaging 15.1 points and draining 53 3-pointers. He scored in double figures 18 times, had 20-plus points six times and registered season highs of 30 points, nine assists, eight steals and six 3-point field goals. Hansen plays for the Utah Mountain Stars and plans to serve a mission following high school.

Originally from Shanghai, China, Li plays for former BYU assistant Jeff Reinert at Santa Margarita Catholic in Santa Margarita, California. A 6-foot-10 center, Li averaged 6.8 points and 5.6 rebounds while helping Santa Margarita to a record of 20-10 in 2017-18. Prior to playing for Santa Margarita, Li played two years in Spain for the Canarias Basketball Academy in Las Palmas. He also plays for the Pump N Run club during the AAU season.

NOTES AND STORYLINES

Dave Rose

BYU head coach Dave Rose has led the Cougars to one of the most successful eras in program history since taking over in 2005. His career record of 341-131 ranks him second in BYU history in total victories and first in winning percentage (.722). Rose has been named conference coach of the year three times, led the Cougars to four conference titles, eight NCAA tournament appearances, five NIT appearances, eight 25-win seasons and 13 20-win seasons. On Nov. 6, 2018, BYU announced Rose signed a contract extension through the 2020-21 season.

Rose wins off the court

Rose won the 2018 ESPN INFINITI Coaches' Charity Challenge, raising more than \$100,000 for the BYU Simmons Center for Cancer Research. The Simmons Center in turn created the David and Cheryl Rose Family Student Cancer Research Endowment, a fellowship for BYU students conducting cancer research.

Rose among the nation's best

Dave	Dave Rose is ninth in career win percentage among active NCAA Division I head coaches (as of $1/21/19$).											
Rk	Coach	Yrs.	W	L	Pct.		Rk	Coach	Yrs.	W	L	Pct.
1	Mark Few, Gonzaga	20	553	120	.8217		9	Dave Rose, BYU	14	341	131	.7225
2	Roy Williams, North Carolina	31	857	231	.7877		10	Bruce Pearl, Auburn	24	545	211	.7209
3	John Calipari, Kentucky	27	692	205	.7715] [11	Greg Marshall, Wichita State	21	488	190	.7198
4	Bill Self, Kansas	26	670	204	.7666] [12	Tony Bennett, Virginia	13	304	120	.7170
5	Mike Krzyzewski, Duke	44	1115	340	.7663] [13	Jamie Dixon, TCU	16	386	154	.7148
6	Sean Miller, Arizona	15	381	126	.7515] [14	Jim Boeheim, Syracuse	43	939	376	.7141
7	Ray Harper, Jacksonville State	19	391	148	.7254] [15	Bob Huggins, West Virginia	37	854	351	.7087
8	Tom Izzo, Michigan State	24	591	227	.7225] [

Missions

Ten of BYU's players and five members of the coaching staff have served missions for The Church of Jesus Christ of Latter-day Saints. See the list below:

Players	Players	Coaches
Gavin Baxter: Washington, D.C.	Taylor Maughan: Oklahoma	Dave Rose: England
McKay Cannon: Chile	Dalton Nixon: Massachusetts	Tim LaComb: Massachusetts
Nick Emery: Germany	Zac Seljaas: Iowa	Andrew May: Washington, D.C.
Connor Harding: Georgia	Jesse Wade: France	Lee Cummard: Tennessee
TJ Haws: France	Luke Worthington: Chile	Nate Austin: Texas

Childs star all grown up

In two years with the Cougars, Yoeli Childs has made his mark on the BYU record book. He is currently climbing the rankings in points scored, blocks per game, total blocks, field goal percentage and rebounds per game. With another strong season, he is poised to climb the charts in career points and rebounds as well. See complete rankings on page 6.

Four star additions

BYU added four players to the roster that were four star recruits coming out of high school. Gavin Baxter (class of 2016), Connor Harding (2016) and Kolby Lee (2017) are all freshmen who were all ranked four-star recruits by ESPN.com. Baxter and Harding are coming off two-year missions while Lee was a redshirt in 2017-18. The Cougars also welcome sophomore Jesse Wade, who was a four-star recruit in the class of 2015. He served a mission before playing his freshman season at Gonzaga in 2017-18. Wade will sit out this season due to NCAA transfer rules.

Cougars with 1,000 points

In 2016-17, junior guard Nick Emery became the 50th player in Cougar history to score 1,000 career points. He also joined Tyler Haws, Danny Ainge and Eric Mika as the only BYU players to reach 1,000 career points as sophomores. Junior Yoeli Childs reached the milestone on Nov. 15 in BYU's win over Oral Roberts, becoming the 51st player in BYU history and 15th under Dave Rose to reach the milestone. TJ Haws became the 52nd Cougar and 16th under Rose to reach 1,000 career points at Illinois State on Nov. 28. The 16 players who have reached 1,000 points under Rose include the all-time leading scorer in Tyler Haws and the No. 2 scorer in Jimmer Fredette.

Tyler (2,720 points) and TJ Haws (1,251) are the third set of brothers to both reach 1,000 career points, joining Jackson (1,235) and Nick Emery (1,092) and Fred (1,841) and Ken Roberts (1,652). The Haws brothers are also joined by their father Marty (1,337), who was also a 1,000-point scorer at BYU.

100 career 3-pointers

Junior guard TJ Haws reached 100 career 3-pointers in BYU's win at San Francisco last season, becoming the 23rd Cougar to reach the milestone. Junior guard Nick Emery was the 22nd Cougar to reach 100 3-pointers. Haws was fourth fastest to 100 career 3s in terms of games played while Emery is second. Junior Zac Seljaas hit a season-best five 3-pointers against Alabama A&M to reach 100 career 3s in 75 games, 12th fastest in BYU history.

Rk	Name	Years	Career 3FG	Games to 100			
1	Chase Fischer	2014-16	215	34			
2	Nick Emery	2015-17, 18-19	182	38			
3	Terrell Lyday	1999-01	127	49			
4	TJ Haws	2016-19	168	50			
5	Nick Sanderson	1991-93	129	51			
6	Elijah Bryant	2016-18	100	53			
7	Mark Bigelow	1998-99, 01-04	213	55			
8	Jonathan Tavernari	2006-10	265	57			
9	Matt Carlino	2011-14	157	64			
10	Mike Rose	2003-07	163	69			
11	Jimmer Fredette	2007-11	296	72			
12	Zac Seljaas	2015-16, 17-19	120	75			
13	Jackson Emery	2005-06, 08-11	230	79			
14	Todd Christensen	1995-96, 98-00	104	80			
15 Lee Cummard 2005-09 153 90							
#S	#Smith and Toolson played their freshman seasons (29 games) before						
the	the NCAA instituted the 3-point shot.						

CAREER RECORDS

Points Scored

	Name, Years	G	Pts	Avg
1 2 3 4	Tyler Haws, 2009-10, 12-15 Jimmer Fredette, 2007-11	139 139	2,720 2,599	19.6 18.7
2	Danny Ainge, 1977-81	139	2,399	20.9
3	Michael Smith, 1983-84, 86-89	122	2,319	19.0
4	Devin Durrant, 1978-80, 82-84	117	2,285	19.0
5 6	Russell Larson, 1991-95	129	1,885	14.6
7	Fred Roberts, 1978-82	119	1,841	15.5
8	Jeff Chatman, 1984-88	122	1,824	15.0
9	Mekeli Wesley, 1997-01	115	1,740	15.1
10	Mark Bigelow, 1998-99, 01-04	120	1,740	14.3
11	Kyle Collinsworth, 2010-11, 13-16	140	1,707	12.2
12	Brandon Davies, 2009-13	135	1.680	12.4
13	Ken Roberts, 1990-91, 93-96	126	1,652	13.1
14	Lee Cummard, 2005-09	131	1,569	12.0
15	Jonathan Tavernari, 2005-05	131	1,519	11.5
16	Kresimir Cosic, 1970-73	79	1,513	19.2
17	Joe Nelson, 1946-50	114	1,494	13.1
18	Jay Cheesman, 1973-77	103	1,408	13.7
19	Roland Minson, 1948-51	105	1,407	13.4
20	Yoeli Childs, 2016-present	89	1,398	15.7
20	Andy Toolson, 1984-85, 87-90	117	1,388	11.9
22	Trent Plaisted, 2004-08	103		13.3
23	Marty Haws, 1986-90	123	1,372 1,337	10.9
24	Dick Nemelka, 1963-66	78	1,299	16.7
25	Alan Taylor, 1976-80	110	1,235	11.7
26	TJ Haws, 2016-present	90	1,251	13.9
27	Jackson Emery, 2005-06, 08-11	133	1,235	9.3
28	Doug Richards, 1971-74	78	1,218	15.6
29	Gary Trost, 1987-88, 90-93	114	1,205	10.6
30	Matt Carlino, 2011-14	96	1,201	12.5
31	Eldon Brinley, 1927-31		1,195	
32	Noah Hartsock, 2008-12	134	1,191	8.9
33	Joe Richey, 1950-53	89	1,177	13.2
34	Randy Reid, 1992-96	125	1,170	9.4
35	Kari Liimo, 1966-69	76	1,156	15.2
36	Elwood Romney, 1929-33		1,150	
37	Doug Howard, 1967-70	79	1.143	14.5
38	Mel Hutchins, 1947-48, 49-51	97	1,141	11.8
39	Travis Hansen, 2000-03	86	1,137	13.2
40	Steve Schreiner, 1988-91	93	1,128	12.1
41	Chase Fischer, 2014-16	71	1,121	15.8
42	John Fairchild, 1963-65	53	1,109	20.9
43	Gary Earnest, 1958-61	77	1,108	14.4
44	Terrell Lyday, 1999-01	66	1,105	16.7
45	Mark Handy, 1973-77	96	1,099	11.4
46	Nick Emery, 2015-present	82	1,092	13.3
47	Bruce Burton, 1960-63	78	1.089	14.0
48	Eric Mika, 2013-14, 16-17	67	1.080	16.1
49	Keena Young, 2004-07	88	1,068	12.1
50	Scott Runia, 1976-80	110	1,051	9.6
51	Bernie Fryer, 1970-72	55	1,031	18.7
52	Dave Eastis, 1958-61	69	1,015	14.7

3-Point Field Goals Made

Rk	Name, Years	
4	. <u>.</u>	~

1	Jimmer Fredette, 2007-11	296
2	Jonathan Tavernari, 2006-10	265
3	Jackson Emery, 2005-06, 08-11	230
4	Chase Fischer, 2014-16	215
5	Mark Bigelow, 1998-99, 01-04	213
6	Nick Emery, 2015-present	182
7	TJ Haws, 2016-present	168
8	Mike Rose, 2003-07	163
9	Tyler Haws, 2009-10, 12-15	162
10	Matt Carlino, 2011-14	157
11	Lee Cummard, 2005-09	153
12	Andy Toolson, 1984-85, 87-90	141
13	Nick Sanderson, 1991-93	129
14	Terrell Lyday, 1999-01	127
15	Mark Heslop, 1988-92	126

3-Point Field Goals Per Game

Rk	Name, Years	G	3FG	Avg
1	Chase Fischer, 2014-16	71	103	3.03
2	Nick Emery, 2015-present	82	182	2.22
3	Jimmer Fredette, 2007-11	139	296	2.13
4	Jonathan Tavernari, 2006-10	132	265	2.01
5	Nick Sanderson, 1991-93	65	129	1.98
6	Terrell Lyday, 1999-01	66	127	1.92
7	Elijah Bryant, 2016-18	58	110	1.90
8	TJ Haws, 2016-present	90	168	1.87

Rebounds

Rk	Name, Years	G	Reb	Avg
1	Kyle Collinsworth, 2010-11, 13-16	140	1,047	7.5
2 3	Michael Smith, 1983-84, 86-89	122	922	7.6
3	Kresimir Cosic, 1970-73	79	919	11.6
	Alan Taylor, 1976-80	110		8.4
5	Greg Kite, 1979-83	112		7.6
6	Brandon Davies, 2009-13	135	840	6.2
7	Fred Roberts, 1978-82	119	838	7.0
8	Steve Trumbo, 1978-82	116	835	7.2
	Russell Larson, 1991-95	129	821	6.4
10		78		10.3
11	Mark Handy, 1973-77	96	801	8.3
12	Nate Austin, 2011-16	153	792	5.2
13	Nick Mateljan, 1951-55	87	789	9.1
14	Bruce Burton, 1960-63	78	776	9.9
15	Yoeli Childs, 2016-present	89	775	8.7
16	Ken Roberts, 1990-91, 93-96	126	753	6.0
17	Herschel Pedersen, 1953-56	73	721	9.9
18	Jay Cheesman, 1973-77	103	712	6.9
19	Jeff Chatman, 1984-88	122	696	5.7
20	Lee Cummard, 2005-09	131	686	5.2
	Trent Plaisted, 2004-08	103	686	6.7

Rebounds Per Game

Rk	Name, Years	G	Reb	Avg
1	John Fairchild, 1963-65	53	678	12.8
2	Kresimir Cosic, 1970-73	79	919	11.6
3	John Nicoll, 1957-59	40	455	11.4
4	John Benson, 1954-57	78	803	10.3
5	Bruce Burton, 1960-63	78	776	9.94
6	Herschel Pedersen, 1953-56	73	721	9.88
7	Paul Ruffner, 1968-70	54	522	9.7
8	Rafael Araujo, 2002-04	62	589	9.5
9	Brett Applegate, 1982-84	60	566	9.4
10	Nick Mateljan, 1951-54	87	789	9.1
11	Yoeli Childs, 2016-present	89	775	8.708
12	Dave Eastis, 1958-61	69	597	8.652
13	Bob Skousen, 1958-59, 61-63	54	467	8.648
14	Kari Liimo, 1966-69	76	655	8.6
15	Alan Taylor, 1976-80	110	919	8.4

Assists Per Game

Rk	Name, Years	G	Ast	Avg
l	Kyle Collinsworth, 2010-11, 13-16	140	703	5.02
2	Matt Montague, 1996-97, 99-02	122	570	4.67
3	Danny Ainge, 1977-81	118	539	4.57
1	Matt Carlino, 2011-14	96	437	4.55
5	Nathan Call, 1986-88, 90-92	129	528	4.09
6	Marty Haws, 1986-90	123	502	4.08
7	TJ Haws, 2016-present	90	363	4.03
3	Jimmer Fredette, 2007-11	139	515	3.71
9	Scott Runia, 1976-80	110	405	3.68
10	Randy Reid, 1992-96	125	458	3.66

Blocks

F

3FG

Rł	Name, Years	G	Blk	Avg
1	Greg Kite, 1979-83	112	208	1.9
2	Shawn Bradley, 1990-91	34	177	5.2
	Noah Hartsock, 2008-12	134	177	1.3
4	Russell Larson, 1991-95	129	166	1.3
5	Yoeli Childs, 2016-present	89	129	1.4
6	Brandon Davies, 2009-13	135	123	0.9
7	Alan Taylor, 1976-80	110	119	1.1
8	Trent Plaisted, 2004-08	103	107	1.0
	Jeff Chatman, 1984-88	122	107	0.9
10	Lee Cummard, 2005-09	131	106	0.8

Blocks Per Game

۲k	Name, Years	G	Blk	Avg
	Shawn Bradley, 1990-91	34	177	5.21
	Greg Kite, 1979-83	112	208	1.86
	Yoeli Childs, 2016-present	89	129	1.45
	Noah Hartsock, 2008-12	134	177	1.32
	Eric Mika, 2013-14, 16-17	67	87	1.30
	Russell Larson, 1991-95	129	166	1.29
	Alan Taylor, 1976-80	110	119	1.08
	Trent Plaisted, 2004-08	103	107	1.04
	Alan Pollard, 1984-86	60	62	1.03
0	Corbin Kaufusi, 2014-16	86	80	0.93

Assist/Turnover Ratio

Rk	Name, Years	Α	то	A:TO
1	Marty Perry, 1982-85	299	117	2.56:1
2	Nathan Call, 1986-88, 90-92	528	236	2.24:1
3	Scott Runia, 1976-80	405	185	2.19:1
4	Kevin Santiago, 1988-90	193	90	2.14:1
5	Marty Haws, 1986-90	502	244	2.06:1
6	Randy Reid, 1992-96	458	232	1.97:1
7	Kyle Collinsworth, 2010-11, 13-16	703	367	1.92:1
8	Matt Montague, 1996-97, 99-02	570	300	1.90:1
9	TJ Haws, 2016-present	363	199	1.82:1
10	Matt Carlino, 2011-14	437	243	1.80:1

5 Blocks Games

Rł	Name, Years	#
1	Shawn Bradley, 1990-91	22
2	Greg Kite, 1979-83	12
3	Alan Taylor, 1976-80	3
	Trent Plaisted, 2004-08	3
5	Alan Pollard, 1984-86	2
	Russell Larson, 1991-95	2
	James Anderson, 2008-11	2
	Yoeli Childs, 2016-present	2

3 Blocks Games

Rk	K Name, Years	#
1	Greg Kite, 1979-83	35
2	Shawn Bradley, 1990-91	28
3	Noah Hartsock, 2008-12	24
4	Russell Larson, 1991-95	21
5	Yoeli Childs, 2016-present	16

5 3-pointers Games

Rk Name, Years

RI	Name, Years	#
1	Chase Fischer, 2014-16	14
2	Jonathan Tavernari, 2006-10	13
	Jimmer Fredette, 2007-11	13
4	Jackson Emery, 2005-06, 08-11	11
5	Nick Emery, 2015-present	9
6	Matt Carlino, 2011-14	6
7	Terrell Lyday, 1999-01	5
	Mike Rose, 2003-07	5
	Elijah Bryant, 2016-18	5

3 3-pointers Games

Rk	Name, Years	#
1	Jimmer Fredette, 2007-11	47
2	Jonathan Tavernari, 2006-10	46
3	Chase Fischer, 2014-16	39
4	Mark Bigelow, 1998-99, 01-04	34
	Jackson Emery, 2005-06, 08-11	34
	Nick Emery, 2015-present	34
7	TJ Haws, 2016-present	32
8	Matt Carlino, 2011-14	25
9	Mike Rose, 2003-07	24
10	Nick Sanderson, 1991-93	22

Consecutive Games with a 3-Pointer

Rk	Name, Years	#
1	Nick Emery, 2/22/16 to 1/28/17	32
2	Jimmer Fredette, 12/8/10 to 3/24/11	28
3	Chase Fischer, 12/23/15 to 3/29/16	26
4	Jackson Emery, 1/27/10 to 12/8/10	24
	Elijah Bryant, 11/11/17 to 2/1/18	24
6	Mark Bigelow, 2/13/99 to 1/15/02	22
	Jonathan Tavernari, 11/29/08 to 2/24/09	22
8	Nick Emery, 11/20/15 to 2/4/16	21
	Terrell Lyday, 11/20/00 to 2/12/01	21
	TJ Haws, 1/14/17 to 11/24/17	21

Consecutive Games Started

Name, Years	#
Jeff Chatman, 1984-88	122
Fred Roberts, 1978-82	119
Mark Bigelow, 1998-99, 01-04	11
Devin Durrant, 1978-80, 82-84	11
Lee Cummard, 2005-09	10
Marty Haws, 1986-90	9
Michael Smith, 1983-84, 86-89	9
TJ Haws, 2016-present	9
Mekeli Wesley, 1997-01	7
Brandon Davies, 2009-13	7
	Jeff Chatman, 1984-88 Fred Roberts, 1978-82 Mark Bigelow, 1998-99, 01-04 Devin Durrant, 1978-80, 82-84 Lee Cummard, 2005-09 Michael Smith, 1983-84, 86-89 <i>IJ Haws, 2016-present</i> Mekeli Wesley, 1997-01

COUGARS IN THE BYU RECORD BOOK

Double-Doubles

R

k	Name,	Years
	17 1 1	0 107

Rk	Name, Years	#
1	Kresimir Cosic, 1970-73	48
2	John Fairchild, 1964-65	39
3	Kyle Collinsworth, 2010-11, 13-16	37
4	Alan Taylor, 1976-80	34
5	Bruce Burton, 1960-63	31
	Yoeli Childs, 2016-present	31
7	Steve Trumbo, 1978-82	30
8	Michael Smith, 1983-84, 86-89	29
9	Brett Applegate, 1982-84	28
10	Russell Larson, 1991-95	27
11	Jay Cheesman, 1973-77	25
12	Rafael Araujo, 2002-04	24
	Brandon Davies, 2009-13	24
14	Kari Liimo, 1966-69	23
	Mark Handy, 1973-77	23

Consecutive Double-Doubles

R	k Name, Years	#
1	Kresimir Cosic, 2/26/71 to 12/11/71	10
	Brett Applegate, 12/21/83 to 1/30/84	10
3	John Fairchild, 2/20/65 to 3/14/65	7
	Eric Mika, 12/31/16 to 01/21/17	7
5	Bruce Burton, 1/5/63 to 2/2/63	6
	Kresimir Cosic, 12/29/71 to 1/27/72	6
	Yoeli Childs, 03/14/18 to 11/17/18	6
8	Mark Miller, 2/5/60 to 2/20/60	5
	John Fairchild, 12/14/63 to 12/28/63	5
	John Fairchild, 12/30/64 to 1/16/65	5
	Jim Eakins, 2/1/68 to 2/24/68	5
	Rafael Araujo, 11/29/03 to 12/13/03	5

20-Point Games

Rk	Name, Years	#
1	Tyler Haws, 2009-10, 12-15	74
2	Michael Smith, 1983-84, 86-89	67
3	Danny Ainge, 1977-81	65
4	Jimmer Fredette, 2007-11	63
5	Devin Durrant, 1978-80, 82-84	57
6	Kresimir Cosic, 1970-73	38
7	Jeff Chatman, 1984-88	36
8	Russell Larson, 1991-95	34
9	Fred Roberts, 1978-82	33
10	Ken Roberts, 1990-91, 93-96	31
11	John Fairchild, 1963-65	30
	Mekeli Wesley, 1997-01	30
13	Yoeli Childs, 2016-present	29
14	Dick Nemelka, 1963-66	27
15	Brandon Davies, 2009-13	26

30-Point Games

Rk	Name, Years	#
1	Jimmer Fredette, 2007-11	24
2	Devin Durrant, 1978-80, 82-84	17
	Michael Smith, 1983-84, 86-89	17
4	Tyler Haws, 2009-10, 12-15	15
5	Danny Ainge, 1977-81	12
6	Kresimir Cosic, 1970-73	10
	Dick Nemelka, 1963-66	8
	John Fairchild, 1963-65	7
9	Timo Saarelainen, 1980-85	5
10	Terry Tebbs, 1953-56	4
	Jon Nicoll, 1957-59	4
	Russell Larson, 1991-95	4
	Ken Roberts, 1990-91, 93-96	4
	Mekeli Wesley, 1997-01	4
	Yoeli Childs, 2016-present	4

BYU'S RECORD WHEN ... Venue 18-19 H A N Under Rose Overall 12-9 9-1 2-7 1-1 341-131 9-1 196-25 Home 96-69 Away 2-7 1-1 49-37 Neutra Н Ν Lead at the half/end of game. 18-19 Α Under Rose 8-0 BYU leads at the half 11-1 2-1 1-0 280-32 Opponent leads at the half 1-7 1-1 0-5 0-1 51-92 Score tied at the half 0-1 0-0 0-1 0-0 10-7 BYU leads w/5 min left 12-0 9-0 2-0 1-0 319-10 0-8 0-1 0-6 0-1 18-117 Opponent leads w/5 min left Score tied w/5 min left 0-1 0-0 0-1 0-0 4-4 BYU leads w/1 min left 11-1 9-0 1-0 1-1 330-3 Opponent leads w/1 min left 0-8 0-1 0-7 0-0 6-121 Score tied w/1 min left 1-0 0-0 1-0 0-0 5-7 0-2 0-0 10-11 0-1 Game goes into overtime 0-1 BYU scores. 18-19 Η Α Ν Under Rose 100-plus points 1-1 1-0 0-1 0-0 17-3 90-99 points 3-1 2-0 1-0 0-1 67-4 80-89 points 4-0 119-24 5-3 1-3 0-0 70-79 points 3-1 2-0 0-1 1-0 106-36 0-3 0-1 0-2 0-0 60-69 points 28-54 0-0 0-0 0-0 4-10 60 or less points 0-0 18-19 Н Opponent scores А Ν nder Rose 100-plus points 0-2 0-0 0-2 0-0 2-7 90-99 points 0-3 0-0 0-2 0-1 4-17 80-89 points 0-0 25-46 2-3 1-0 1-3 70-79 points 3-1 2-1 1-0 0-0 82-50 60-69 points 4-0 4-0 0-0 0-0 136-11 50-59 points 3-0 2-0 0-0 1-0 69-0 50 or less points 0-0 0-0 0-0 0-0 23-0 BYU double figure scorers 18-19 Η Ν Jnder Rose Α 0-0 0-0 One player in double figures 0-0 0-0 1-5 Two players in double figures 3-5 3-1 0-4 0-0 43-31 Three players in double figures 6-2 3-0 2-2 1-0 114-59 Four players in double figures 2-2 2-0 0-1 0-1 122-31 1-0 0-0 0-0 48-5 Five players in double figures 1-0 Six players in double figures 0-0 0-0 0-0 0-0 12-0 Seven players in double figures 0-0 0-0 0-0 0-0 1-0 Shooting, rebounding and TOs 18-19 Η Ν Jnder Rose А BYU shoots 50% or better 5-3 3-0 2-2 0-1 158-13 Opponent shoots 50% or better 0-5 0-1 0-4 0-0 19-49 BYU outshoots opponent 12-4 9-0 2-3 1-1 281-25 0-5 0-1 0-4 0-0 58-103 Opponent outshoots BYU Teams shoot equal FG percentage 0-0 0-0 0-0 0-0 1-3 259-37 BYU outrebounds opponent 10-2 7-0 2-2 1-0 Opponent outrebounds BYU 2-7 2-1 0-5 0-1 65-86 BYU, opponent tie in rebounds 0-0 0-0 0-0 0-0 16-8 BYU has a positive TO margin 7-3 6-1 208-53 1-1 0-1 BYU has a negative TO margin 4-4 2-0 2-4 0-0 101-63 BYU, opponent tie in TOs 1-2 1-0 0-2 0-0 31-15 Wins, losses and rest 18-19 Η Ν Under Rose Α 8-4 238-103 Coming off a win 6-1 1-2 1-1 Coming off a loss 4-5 3-0 1-5 0-0 103-28 2-5 1-1 Two-plus days between games 9-7 6-1 264-93 3-0 One day between games 3-2 0-2 0-0 62-23 Playing the next day 0-0 0-0 0-0 0-0 15-15 Days Η Ν 18-19 Α Inder Rose Monday 0-0 0-0 0-0 10-5 0-0 Tuesday 1-1 1-0 0-1 0-0 41-12 Wednesday 3-1 3-0 0-1 0-0 61-19 4-0 2-0 2-0 0-0 60-27 Thursday Friday 0-0 0-0 0-0 0-0 29-8 Saturday 4-7 3-1 0-5 1-1 140-59

BYU'S RECORD W		•••			
On television	18-19	Н	A	Ν	Under Rose
All games on TV	12-9	9-1	2-7	1-1	303-123
On BYUtv	9-1	9-1	0-0	0-0	125-12
On ESPN	0-0	0-0	0-0	0-0	3-5
On ESPN2	0-1	0-0	0-1	0-0	18-29
On ESPNU	3-1	0-0	2-1	1-0	31-15
On ESPNEWS	0-0	0-0	0-0	0-0	1-0
ESPN3	0-0	0-0	0-0	0-1	0-1
ESPN+	0-1	0-0	0-1	0-0	0-1
On SSN/AT&T Sports	0-1	0-0	0-1	0-0	15-10
On CBS Sports Network	0-1	0-0	0-1	0-0	15-10
On KJZZ	0-2	0-0	0-2	0-0	4-1
Top 25	18-19	<u>U-U</u> H		0-0 N	Under Rose
		<u>п</u> 0-0	A		
vs. a top 25 opponent	0-2		0-2	0-0	13-37
as a top 25 team	0-0	0-0	0-0	0-0	57-16
Months	18-19	H	A	N	Under Rose
November	5-3	5-1	0-2	0-0	68-21
December	3-4	2-0	0-3	1-1	78-30
January	4-2	2-0	2-2	0-0	83-31
February	0-0	0-0	0-0	0-0	72-22
March	0-0	0-0	0-0	0-0	40-26
April	0-0	0-0	0-0	0-0	0-1
Margin of victory/defeat	18-19	Н	A	Ν	Under Rose
1-4 points	1-2	0-0	1-1	0-1	34-33
5-9 points	1-1	1-0	0-1	0-0	60-34
10-15 points	4-1	2-0	1-1	1-0	94-37
16-19 points	1-3	1-1	0-2	0-0	37-18
20-29 points	4-2	4-0	0-2	0-0	66-8
30-39 points	1-0	1-0	0-0	0-0	33-1
40-49 points	0-0	0-0	0-0	0-0	9-0
50 + points	0-0	0-0	0-0	0-0	6-0
BYU points per possession	18-19	<u> </u>	A	N	Under Rose
>1.4	0-0	0-0	0-0	0-0	7-0
1.3-1.399	1-0	1-0	0-0	0-0	25-0
1.2-1.299	3-1	3-0	0-0	0-0	25-0 86-1
1.1-1.199	<u>3-1</u> 5-1	2-0	2-0	1-1	92-13
1.0-1.099	2-3	2-1	0-2	0-0	99-51
0.9-0.999	1-3	1-0	0-3	0-0	29-46
0.8-0.899	0-1	0-0	0-1	0-0	3-18
< 0.8	0-0	0-0	0-0	0-0	0-2
Opp points per possession	18-19	H	A	N	Under Rose
>1.4	0-0	0-0	0-0	0-0	0-0
1.3-1.399	0-1	0-0	0-1	0-0	0-5
1.2-1.299	0-6	0-1	0-4	0-1	3-27
1.1-1.199	2-0	1-0	1-0	0-0	18-49
1.0-1.099	3-2	2-0	1-2	0-0	72-43
0.9-0.999	1-0	0-0	0-0	1-0	107-6
0.8-0.899	5-0	5-0	0-0	0-0	79-1
<0.8	1-0	1-0	0-0	0-0	62-0
		-			
DUNKS					
	2	018-19	9	(Career
Yoeli Childs		29			121
TJ Haws		0			2
Dalton Nixon		5			10
Luke Worthington		0			3
Gavin Baxter		8			8
Connor Harding		4			4
Zac Seljaas		2			2
Rylan Bergersen		1			1
	1	1			1
		10			
BYU Opponents		48 28			

BYU'S RECORD WHEN/MISCELLANEOUS STATS

LATE GAME	FREE THROWS,	5:00-2:00
Player	Season	Career
TJ Haws	15-17 (.882)	43-52 (.827)
Yoeli Childs	5-11 (.455)	27-45 (.600)
Nick Emery	4-4 (1.000)	23-25 (.920)
Zac Seljaas	4-4 (1.000)	4-5 (.800)
Evan Troy	0-0 (.000)	0-1 (.000)
Dalton Nixon	0-2 (.000)	4-7 (.571)
Luke Worthington	4-8 (.500)	8-14 (.571)
Jahshire Hardnett	6-7 (.857)	16-21 (.762)
McKay Cannon	1-1 (1.000)	1-2 (.500)
Rylan Bergersen	4-6 (.667)	6-8 (.750)
Connor Harding	5-5 (1.000)	5-5 (1.000)
Kolby Lee	1-2 (.500)	1-2 (.500)
Gavin Baxter	0-1 (.000)	0-1 (.000)
Totals	49-68 (.721)	
Under Rose	896-1228 (.730)	
LATE GAME	FREE THROWS,	2:00-0:00
Player	Season	Career
TJ Haws	11-12 (917)	56-63 (.889)
TJ Haws Yoeli Childs	11-12 (917) 9-13 (.692)	56-63 (.889) 20-31 (.645)
Yoeli Childs	9-13 (.692)	20-31 (.645)
Yoeli Childs Zac Seljaas	9-13 (.692) 3-4 (.750)	20-31 (.645) 15-19 (.789)
Yoeli Childs Zac Seljaas Luke Worthington	9-13 (.692) 3-4 (.750) 0-0 (.000)	20-31 (.645) 15-19 (.789) 4-8 (.500)
Yoeli Childs Zac Seljaas Luke Worthington Jahshire Hardnett	9-13 (.692) 3-4 (.750) 0-0 (.000) 14-18 (.778)	20-31 (.645) 15-19 (.789) 4-8 (.500) 29-33 (.879)
Yoeli Childs Zac Seljaas Luke Worthington Jahshire Hardnett Nick Emery	9-13 (.692) 3-4 (.750) 0-0 (.000) 14-18 (.778) 2-2 (1.000)	20-31 (.645) 15-19 (.789) 4-8 (.500) 29-33 (.879) 35-39 (.897)
Yoeli Childs Zac Seljaas Luke Worthington Jahshire Hardnett Nick Emery Dalton Nixon	9-13 (.692) 3-4 (.750) 0-0 (.000) 14-18 (.778) 2-2 (1.000) 1-2 (.500)	20-31 (.645) 15-19 (.789) 4-8 (.500) 29-33 (.879) 35-39 (.897) 7-11 (.636)
Yoeli Childs Zac Seljaas Luke Worthington Jahshire Hardnett Nick Emery Dalton Nixon McKay Cannon	9-13 (.692) 3-4 (.750) 0-0 (.000) 14-18 (.778) 2-2 (1.000) 1-2 (.500) 0-2 (.000)	20-31 (.645) 15-19 (.789) 4-8 (.500) 29-33 (.879) 35-39 (.897) 7-11 (.636) 10-12 (.833)
Yoeli Childs Zac Seljaas Luke Worthington Jahshire Hardnett Nick Emery Dalton Nixon McKay Cannon Evan Troy	9-13 (.692) 3-4 (.750) 0-0 (.000) 14-18 (.778) 2-2 (1.000) 1-2 (.500) 0-2 (.000) 0-0 (.000)	20-31 (.645) 15-19 (.789) 4-8 (.500) 29-33 (.879) 35-39 (.897) 7-11 (.636) 10-12 (.833) 4-5 (.800)
Yoeli Childs Zac Seljaas Luke Worthington Jahshire Hardnett Nick Emery Dalton Nixon McKay Cannon Evan Troy Gavin Baxter	9-13 (.692) 3-4 (.750) 0-0 (.000) 14-18 (.778) 2-2 (1.000) 1-2 (.500) 0-2 (.000) 0-0 (.000) 0-1 (.000)	20-31 (.645) 15-19 (.789) 4-8 (.500) 29-33 (.879) 35-39 (.897) 7-11 (.636) 10-12 (.833) 4-5 (.800) 0-1 (.000)
Yoeli Childs Zac Seljaas Luke Worthington Jahshire Hardnett Nick Emery Dalton Nixon McKay Cannon Evan Troy Gavin Baxter Kolby Lee	9-13 (.692) 3-4 (.750) 0-0 (.000) 14-18 (.778) 2-2 (1.000) 1-2 (.500) 0-2 (.000) 0-0 (.000) 0-1 (.000) 2-4 (.500)	20-31 (.645) 15-19 (.789) 4-8 (.500) 29-33 (.879) 35-39 (.897) 7-11 (.636) 10-12 (.833) 4-5 (.800) 0-1 (.000) 2-4 (.500)
Yoeli Childs Zac Seljaas Luke Worthington Jahshire Hardnett Nick Emery Dalton Nixon McKay Cannon Evan Troy Gavin Baxter Kolby Lee Connor Harding	9-13 (.692) 3-4 (.750) 0-0 (.000) 14-18 (.778) 2-2 (1.000) 1-2 (.500) 0-2 (.000) 0-0 (.000) 0-1 (.000) 2-4 (.500) 4-5 (.800)	20-31 (.645) 15-19 (.789) 4-8 (.500) 29-33 (.879) 35-39 (.897) 7-11 (.636) 10-12 (.833) 4-5 (.800) 0-1 (.000) 2-4 (.500) 4-5 (.800)

	VES CON	ST C	OAS Enc	T
Gonzaga San Francisco Saint Mary's BYU Santa Clara Loyola Marymount	Dverall 18-2 16-3 13-7 12-9 11-9 14-5	Pct .900 .842 .650 .571 .550 .737	WCC 5-0 4-1 4-1 4-2 3-3 2-3	Pct 1.000 .800 .800 .667 .500 .400
San Diego Pepperdine Pacific Portland	13-7 9-11 11-10 7-13	.650 .450 .524 .350	2-3 2-4 1-5 0-5	.400 .333 .167 .000
Nov. 19JamesNov. 26Rui HDec. 3JoshDec. 10YoeliDec. 17AnthoDec. 24Trey MDec. 31AjareJan. 7Jade'Jan. 14Yoeli	achimu s Baten achimu Perkins <i>Childs,</i> ony Tow Vertz, S Sanni, Smith, <i>Childs,</i>	ira, Gonz ira, Gonz , Gonzag <i>BYU</i> (nes, Pac Santa Cla Pacific Pepperd	aga bla Maryi aga sific ara ine	
2018-19 Preseaso Player James Batemon Yoeli Childs KJ Feagin Frankie Ferrari Jordan Ford Rui Hachimura Zach Norvell Jr. Josh Perkins Isaiah Pineiro Killian Tillie	Scho Loyol BYU Santa San I Saint Gonz Gonz Gonz	ol la Marym a Clara Francisco : Mary's aga aga aga Diego	Yr. nount Sr. Jr. Sr.	Pos. G F G G F G G F F F
2018-19 WCC Pre Team (First Place V 1. Gonzaga (9) 2. Saint Mary's 3. BYU (1) 4. San Francisco 5. San Diego 6. Pacific 7. Loyola Marymou 8. Pepperdine 9. Santa Clara 10. Portland	/otes)	Poll	Point 81 68 67 57 52 39 31 22 18 15	S

TEAM WCC Stats (as of 1/20/19)	All	Conf
Scoring Offense	2	2
Scoring Defense	10	10
Scoring Margin	6	4
FT Percentage	6	9
FG Percentage	3	2
FG Percentage Defense	7	8
3FG Percentage	9	2
3FG Percentage Defense	9	9
3-Point FG Made/Game	7	3
Rebounding Offense	3	5
Rebounding Defense	8	6
Rebounding Margin	8	T6
Blocked Shots	6	6
Assists	3	5
Steals	7	9
Turnover Margin	6	5
Assist/Turnover Ratio	2	4
Offensive Rebounds	7	T7
Defensive Rebounds	3	3
Defensive Reb Pct	6	3
Offensive Reb Pct	9	9
NCAA Stats (as of 1/21/19)	Rank	Actual
Won-Lost Percentage	155	57.1
Scoring Offense	28	82.5
Scoring Defense	316	78.3
Scoring Defense Scoring Margin	316 148	78.3 4.2
-		
Scoring Margin	148	4.2
Scoring Margin Field-Goal Percentage	148 47	4.2 47.9
Scoring Margin Field-Goal Percentage Field-Goal Pct Defense	148 47 175	4.2 47.9 43.5
Scoring Margin Field-Goal Percentage Field-Goal Pct Defense 3-Point Field Goals/Game	148 47 175 235	4.2 47.9 43.5 7.1
Scoring Margin Field-Goal Percentage Field-Goal Pct Defense 3-Point Field Goals/Game 3-Point Field-Goal Pct	148 47 175 235 270	4.2 47.9 43.5 7.1 32.3
Scoring Margin Field-Goal Percentage Field-Goal Pct Defense 3-Point Field Goals/Game 3-Point Field-Goal Pct 3-Point FG Defense	148 47 175 235 270 282	4.2 47.9 43.5 7.1 32.3 36.1
Scoring Margin Field-Goal Percentage Field-Goal Pct Defense 3-Point Field Goals/Game 3-Point Field-Goal Pct 3-Point FG Defense Free-Throw Percentage	148 47 175 235 270 282 71	4.2 47.9 43.5 7.1 32.3 36.1 73.8
Scoring Margin Field-Goal Percentage Field-Goal Pct Defense 3-Point Field Goals/Game 3-Point Field-Goal Pct 3-Point FG Defense Free-Throw Percentage Rebound Margin	148 47 175 235 270 282 71 214	4.2 47.9 43.5 7.1 32.3 36.1 73.8 -0.3
Scoring Margin Field-Goal Percentage Field-Goal Pct Defense 3-Point Field Goals/Game 3-Point Field-Goal Pct 3-Point FG Defense Free-Throw Percentage Rebound Margin Assists Per Game	148 47 175 235 270 282 71 214 53	4.2 47.9 43.5 7.1 32.3 36.1 73.8 -0.3 15.7
Scoring Margin Field-Goal Percentage Field-Goal Pct Defense 3-Point Field Goals/Game 3-Point Field-Goal Pct 3-Point FG Defense Free-Throw Percentage Rebound Margin Assists Per Game Assist Turnover Ratio	148 47 175 235 270 282 71 214 53 36	4.2 47.9 43.5 7.1 32.3 36.1 73.8 -0.3 15.7 1.35
Scoring Margin Field-Goal Percentage Field-Goal Pct Defense 3-Point Field Goals/Game 3-Point Field-Goal Pct 3-Point FG Defense Free-Throw Percentage Rebound Margin Assists Per Game Assist Turnover Ratio Blocked Shots Per Game	148 47 175 235 270 282 71 214 53 36 209	4.2 47.9 43.5 7.1 32.3 36.1 73.8 -0.3 15.7 1.35 3
Scoring Margin Field-Goal Percentage Field-Goal Pct Defense 3-Point Field Goals/Game 3-Point Field-Goal Pct 3-Point FG Defense Free-Throw Percentage Rebound Margin Assists Per Game Assist Turnover Ratio Blocked Shots Per Game Steals Per Game	148 47 175 235 270 282 71 214 53 36 209 226	4.2 47.9 43.5 7.1 32.3 36.1 73.8 -0.3 15.7 1.35 3 6
Scoring Margin Field-Goal Percentage Field-Goal Pct Defense 3-Point Field Goals/Game 3-Point Field-Goal Pct 3-Point FG Defense Free-Throw Percentage Rebound Margin Assists Per Game Assist Turnover Ratio Blocked Shots Per Game Steals Per Game Turnovers Per Game	148 47 175 235 270 282 71 214 53 36 209 226 48	4.2 47.9 43.5 7.1 32.3 36.1 73.8 -0.3 15.7 1.35 3 6 11.6
Scoring Margin Field-Goal Percentage Field-Goal Pct Defense 3-Point Field Goals/Game 3-Point Field-Goal Pct 3-Point FG Defense Free-Throw Percentage Rebound Margin Assists Per Game Assist Turnover Ratio Blocked Shots Per Game Steals Per Game Turnovers Per Game Turnover Margin	148 47 175 235 270 282 71 214 53 36 209 226 48 133	4.2 47.9 43.5 7.1 32.3 36.1 73.8 -0.3 15.7 1.35 3 6 11.6 1
Scoring Margin Field-Goal Percentage Field-Goal Pct Defense 3-Point Field Goals/Game 3-Point Field-Goal Pct 3-Point FG Defense Free-Throw Percentage Rebound Margin Assists Per Game Assist Turnover Ratio Blocked Shots Per Game Steals Per Game Turnovers Per Game Turnover Margin Personal Fouls Per Game	148 47 175 235 270 282 71 214 53 36 209 226 48 133 301	4.2 47.9 43.5 7.1 32.3 36.1 73.8 -0.3 15.7 1.35 3 6 11.6 1 20.3
Scoring Margin Field-Goal Percentage Field-Goal Pct Defense 3-Point Field Goals/Game 3-Point Field-Goal Pct 3-Point FG Defense Free-Throw Percentage Rebound Margin Assists Per Game Assist Turnover Ratio Blocked Shots Per Game Steals Per Game Turnovers Per Game Turnover Margin Personal Fouls Per Game Offensive Rebounds Per Game	148 47 175 235 270 282 71 214 53 36 209 226 48 133 301 298	4.2 47.9 43.5 7.1 32.3 36.1 73.8 -0.3 15.7 1.35 3 6 11.6 1 20.3 8.48

WEST COAST CONFERENCE AND NCAA STATS

INDIVIDUAL					
WCC (as of 1/20/19)	Top BYU player - All	Rank	Top BYU player -	Conf	Rank
Scoring	Yoeli Childs	1	Yoeli Childs		1
Rebounding	Yoeli Childs	1	Yoeli Childs		2
FG Percentage	Yoeli Childs	10	Yoeli Childs		10
Assists	TJ Haws	4	TJ Haws		2
FT Percentage	TJ Haws	5	TJ Haws		8
Steals	-	-	TJ Haws		T8
3FG Percentage	TJ Haws	T13	Connor Harding	ŗ	2
3FG Made/Game	TJ Haws	7	TJ Haws		T9
Blocked Shots	Yoeli Childs	7	Gavin Baxter		T4
Assist/TO Ratio	TJ Haws	6	TJ Haws		5
Offensive Rebounds	Yoeli Childs	9	Luke Worthingt	on	15
Defensive Rebounds	Yoeli Childs	1	Yoeli Childs		2
Minutes Played	TJ Haws	9	TJ Haws		6
NCAA Stats (as of 1/21/19)	BYU Player	Rank	Actual		
Points Per Game	Yoeli Childs TJ Haws	15 118	22.3 17.7		
Field-Goal Percentage	Yoeli Childs	63	54.3		
Free-Throw Percentage	TJ Haws	60	85.6		
Rebounds Per Game	Yoeli Childs	28	9.6		
Assists Per Game	TJ Haws	63	5.1		
Assist Turnover Ratio	TJ Haws	69	2.28		
Double-Doubles	Yoeli Childs	7	11		

2018-19 SCORI	NG BY H	IALF (B	YU-OPPO	DNENT)								
Opponent	1st half	Margin	FG %	2nd half	Margin	FG %	OT	Margin	FG %	Final	Margin	FG %
at Nevada	34-34	0	31.4-27.0	36-52	-16	44.1-51.7	_	-	-	70-86	-16	37.7-37.9
Utah Valley	25-26	-1	31.0-22.5	50-39	+11	54.8-45.7	-	_	_	75-65	+10	43.3-33.3
Northwestern State	42-25	+17	48.4-32.3	40-32	+8	46.4-30.3	_	_	_	82-57	+25	47.5-31.3
Oral Roberts	43-31	+12	40.6-39.3	42-34	+8	41.0-41.2	_	-	-	85-65	+20	40.8-40.3
Alabama A&M	46-24	+22	50.0-25.7	45-36	+9	50.0-45.2	-	-	_	91-60	+31	50.0-34.8
Rice	54 -43	+11	58.3-54.8	51-35	+16	52.9-36.4	-	-	-	105 -78	+27	55.7-45.3
Houston	32-37	-5	38.7-50.0	30-39	-9	43.5-51.6	-	-	-	62-76	-14	40.7-50.8
at Illinois State	40-31	+9	51.5-33.3	38-47	-9	35.5-48.4	11-14	-3	12.5-36.4	89-92	-3	40.3-39.7
at Weber State	46-47	-1	55.9-41.7	57 -66	-9	62.9-64.7	-	-	-	103-113	-10	59.4-52.9
Utah State	53-34	+19	57.6-35.3	42-46	-4	53.8-65.4	-	-	-	95-80	+15	55.9-48.3
vs. Utah	32-28	+4	37.0-38.5	42-31	+11	56.7-34.6	-	-	-	74-59	+15	47.4-36.5
Portland State	45-32	+13	53.3-38.7	40-34	+6	41.9-25.0	-	-	-	85-66	+19	47.5-31.3
vs. UNLV	30-47	-17	45.2-48.4	53-36	+17	61.3-37.5	7-9	-2	50.0-50.0	90-92	-2	52.9-44.1
at San Diego State	38-52	-14	56.0-51.4	43-38	+5	51.5-55.6	-	-	-	81-90	-9	53.4-52.8
at Mississippi State	38-48	-10	48.3-50.0	43-55	-12	38.7-59.4	-	-	-	81-103	-22	43.3-54.3
at Pacific	49-37	+12	60.0-39.3	41-50	-9	41.7-53.8	-	-	-	90-87	+3	51.9-46.3
at Saint Mary's	32-42	-10	35.7-48.3	34-46	-12	46.2-60.6	-	-	-	66-88	-22	40.7-54.8
Portland	36-30	+6	44.4-33.3	43-26	+17	53.6-40.7	-	-	-	79-56	+23	49.1-37.3
Santa Clara	40-33	+7	48.1-48.0	40-41	-1	50.0-42.3	-	-	_	80-74	+6	49.0-45.1
at Pepperdine	44-35	+9	60.0 -41.4	43-41	+2	52.0-34.4	_	-	_	87-76	+11	56.0-37.7
at San Francisco	29-43	-4	35.5-65.5	34-39	-5	57.1-61.5	-	-	-	63-82	-19	44.2-63.6
Saint Mary's												
Gonzaga												
Loyola Marymount												
at Portland												
Pacific												
at San Diego												
at Loyola Marymount												
San Francisco												
at Gonzaga												
San Diego												
Totals	39.4-36.1	+3.3	47.0-40.7	42.1-41.1	+1.1	49.3-46.5	9.0-11.5	-2.5	28.6-40.0	82.5-78.3	+4.2	47.9-43.5
	35.4-50.1	1 0.0 1										
* Superlatives in bold	35.4-30.1	1 0.0										
			-Opponer	nt)								
* Superlatives in bold 2018-19 Offens		ls (BYU		n t) Off TO	2nd Cha	ance Points	Fastbreal	k Points	Bench	Points	Big Run	Big Lead
* Superlatives in bold 2018-19 Offens	ive Trend	ls (BYU			2nd Cha		Fastbreal 17	k Points 7	Bench	Points 26	Big Run 8/10	Big Lead 4/16
* Superlatives in bold 2018-19 Offens Opponent	ive Trend Points/	ls (BYU /Paint	Points	Off TO		ance Points						
* Superlatives in bold 2018-19 Offens Opponent at Nevada	ive Trend Points/ 38	Is (BYU /Paint 34	Points 8	0ff T0 12	10	ance Points	17	7	20	26	8/10	4/16
* Superlatives in bold 2018-19 Offens Opponent at Nevada Utah Valley	ive Trend Points/ 38 32	Is (BYU /Paint 34 32	Points 8 13	0ff T0 12 6	10 11	ance Points 2 13	17 7	7 4	20 16	26 22	8/10 8/7	4/16 12/7
* Superlatives in bold 2018-19 Offens Opponent at Nevada Utah Valley Northwestern State	ive Trend Points/ 38 32 40 40 40 44	Is (BYU /Paint 34 32 16	Points 8 13 12	0ff T0 12 6 10	10 11 10	ance Points 2 13 4	17 7 13	7 4 4	20 16 20	26 22 30	8/10 8/7 18 /8	4/16 12/7 28/2
* Superlatives in bold 2018-19 Offens Opponent at Nevada Utah Valley Northwestern State Oral Roberts	ive Trend Points/ 38 32 40 40	Is (BYU /Paint 34 32 16 24	Points 8 13 12 16	0ff T0 12 6 10 6	10 11 10 13	ance Points 2 13 4 3	17 7 13 24	7 4 4 8	20 16 20 26	26 22 30 32	8/10 8/7 18 /8 9/3	4/16 12/7 28/2 26/2
* Superlatives in bold 2018-19 Offens Opponent at Nevada Utah Valley Northwestern State Oral Roberts Alabama A&M	ive Trend Points/ 38 32 40 40 40 44 52 18	Is (BYU /Paint 34 32 16 24 18 30 32	Points 8 13 12 16 10 14 16	0ff T0 12 6 10 6 4	10 11 10 13 12 8 8 8	ance Points 2 13 4 3 5 13 7	17 7 13 24 24 14 11	7 4 8 0 6 10	20 16 20 26 26 30 8	26 22 30 32 34 34 11	8/10 8/7 18 /8 9/3 11/5	4/16 12/7 28/2 26/2 40/0
* Superlatives in bold 2018-19 Offens Opponent at Nevada Utah Valley Northwestern State Oral Roberts Alabama A&M Rice	ive Trend Points/ 38 32 40 40 40 44 52	Is (BYU /Paint 34 32 16 24 18 30	Points 8 13 12 16 10 14	0ff T0 12 6 10 6 4 4 4	10 11 10 13 12 8	ance Points 2 13 4 3 5 13	17 7 13 24 24 14	7 4 4 8 0 6	20 16 20 26 26 30	26 22 30 32 34 34	8/10 8/7 18 /8 9/3 11/5 12/5	4/16 12/7 28/2 26/2 40/0 31/3
* Superlatives in bold 2018-19 Offens Opponent at Nevada Utah Valley Northwestern State Oral Roberts Alabama A&M Rice Houston	ive Trend Points/ 38 32 40 40 40 44 52 18	Is (BYU /Paint 34 32 16 24 18 30 32	Points 8 13 12 16 10 14 16	0ff T0 12 6 10 6 4 4 12 12	10 11 10 13 12 8 8 8	ance Points 2 13 4 3 5 13 7	17 7 13 24 24 14 11	7 4 8 0 6 10	20 16 20 26 26 30 8	26 22 30 32 34 34 11	8/10 8/7 18 /8 9/3 11/5 12/5 7/11	4/16 12/7 28/2 26/2 40/0 31/3 2/21
* Superlatives in bold 2018-19 Offens Opponent at Nevada Utah Valley Northwestern State Oral Roberts Alabama A&M Rice Houston at Illinois State	ive Trend Points/ 38 32 40 40 40 44 52 18 42	Is (BYU) (Paint 34 32 16 24 18 30 32 22	Points 8 13 12 16 10 14 16 17 5 22	0ff T0 12 6 10 6 4 4 12 14 16 9	10 11 10 13 12 8 8 8 15 4 5	ance Points 2 13 4 3 5 13 7 10 12 12	17 7 13 24 24 14 11 6	7 4 8 0 6 10 9	20 16 20 26 26 30 8 15	26 22 30 32 34 34 11 7 30 33	8/10 8/7 18 /8 9/3 11/5 12/5 7/11 6/6	4/16 12/7 28/2 26/2 40/0 31/3 2/21 14/6
* Superlatives in bold 2018-19 Offens Opponent at Nevada Utah Valley Northwestern State Oral Roberts Alabama A&M Rice Houston at Illinois State at Weber State	ive Trend Points/ 38 32 40 40 44 52 18 42 62	Is (BYU) (Paint 34 32 16 24 18 30 32 22 42	Points 8 13 12 16 10 14 16 17 5	0ff T0 12 6 10 6 4 4 12 14 16	10 11 10 13 12 8 8 8 15 4	ance Points 2 13 4 3 5 13 7 10 12 12 7	17 7 13 24 24 14 11 6 6	7 4 8 0 6 10 9 6	20 16 20 26 26 30 8 15 25	26 22 30 32 34 34 11 7 30	8/10 8/7 18 /8 9/3 11/5 12/5 7/11 6/6 7/6	4/16 12/7 28/2 26/2 40/0 31/3 2/21 14/6 6/15
* Superlatives in bold 2018-19 Offens Opponent at Nevada Utah Valley Northwestern State Oral Roberts Alabama A&M Rice Houston at Illinois State dt Weber State Utah State	ive Trend Points/ 38 32 40 40 40 44 52 18 42 62 36	Is (BYU) (Paint 34 32 16 24 18 30 32 22 42 50	Points 8 13 12 16 10 14 16 17 5 22	0ff T0 12 6 10 6 4 4 12 14 16 9	10 11 10 13 12 8 8 8 15 4 5	ance Points 2 13 4 3 5 13 7 10 12 12	17 7 13 24 24 14 11 6 6 6 11	7 4 8 0 6 10 9 6 5	20 16 20 26 26 30 8 15 25 31	26 22 30 32 34 34 11 7 30 33	8/10 8/7 18 /8 9/3 11/5 12/5 7/11 6/6 7/6 6/8	4/16 12/7 28/2 26/2 40/0 31/3 2/21 14/6 6/15 22/0
* Superlatives in bold 2018-19 Offens Opponent at Nevada Utah Valley Northwestern State Oral Roberts Alabarna A&M Rice Houston at Illinois State at Weber State Utah State vs. Utah	ive Trend Points/ 38 32 40 40 44 52 18 42 62 36 34	Is (BYU) (Paint 34 32 16 24 18 30 32 22 42 50 16	Points 8 13 12 16 10 14 16 17 5 22 15	Off TO 12 6 10 6 4 4 12 14 16 9 19	10 11 10 13 12 8 8 8 15 4 5 14	ance Points 2 13 4 3 5 13 7 10 12 12 7	17 7 13 24 24 14 11 6 6 6 11 6	7 4 8 0 6 10 9 6 5 6	20 16 20 26 26 30 8 15 25 31 6	26 22 30 32 34 34 11 7 30 33 22	8/10 8/7 18 /8 9/3 11/5 12/5 7/11 6/6 7/6 6/8 13/8	4/16 12/7 28/2 26/2 40/0 31/3 2/21 14/6 6/15 22/0 20/3
* Superlatives in bold 2018-19 Offens Opponent at Nevada Utah Valley Northwestern State Oral Roberts Alabama A&M Rice Houston at Illinois State at Weber State Utah State vs. Utah Portland State vs. UNLV	ive Trend Points, 38 32 40 40 44 52 18 42 52 18 42 62 36 34 44	Is (BYU) /Paint 34 32 16 24 18 30 32 22 42 50 16 26	Points 8 13 12 16 10 14 16 17 5 22 15 32	Off TO 12 6 10 6 4 4 12 14 16 9 19 10 10	10 11 10 13 12 8 8 8 15 4 5 14 6	ance Points 2 13 4 3 5 13 7 10 12 12 7 23	17 7 13 24 24 14 11 6 6 6 11 6 18	7 4 8 0 6 10 9 6 5 6 5 6 9	20 16 20 26 26 30 8 15 25 31 6 14	26 22 30 32 34 34 11 7 7 30 33 22 34	8/10 8/7 18 /8 9/3 11/5 12/5 7/11 6/6 7/6 6/8 13/8 16/9	4/16 12/7 28/2 26/2 40/0 31/3 2/21 14/6 6/15 22/0 20/3 22/0
* Superlatives in bold 2018-19 Offens Opponent at Nevada Utah Valley Northwestern State Oral Roberts Alabama A&M Rice Houston at Illinois State at Weber State Utah State vs. Utah Portland State vs. UNLV at San Diego State	ive Trend Points, 38 32 40 40 40 44 52 18 42 62 36 34 34 44 58	Is (BYU) (Paint 34 32 16 24 18 30 32 22 42 50 16 26 20	Points 8 13 12 16 10 14 16 17 5 22 15 32 21	Off TO 12 6 10 6 4 4 4 12 14 16 9 19 10 11 11	10 11 10 13 12 8 8 8 15 4 5 14 6 14	ance Points 2 13 4 3 5 13 7 10 12 12 7 7 23 19	17 7 13 24 24 14 11 6 6 11 6 11 6 18 12	7 4 8 0 6 10 9 6 5 6 9 6	20 16 20 26 26 30 8 15 25 31 6 14 12	26 22 30 32 34 34 11 7 7 30 33 22 34 24	8/10 8/7 18 /8 9/3 11/5 12/5 7/11 6/6 7/6 6/8 13/8 16/9 5/9	4/16 12/7 28/2 26/2 40/0 31/3 2/21 14/6 6/15 22/0 20/3 22/0 20/3 22/0 4/17
* Superlatives in bold 2018-19 Offens Opponent at Nevada Utah Valley Northwestern State Oral Roberts Alabama A&M Rice Houston at Illinois State at Weber State Utah State vs. Utah Portland State vs. UNLV at San Diego State at San Diego State	ive Trend Points/ 38 32 40 40 40 44 52 18 42 62 36 34 42 62 36 34 44 58 36	Is (BYU) /Paint 34 32 16 24 18 30 32 22 42 50 16 26 20 28	Points 8 13 12 16 10 14 16 17 5 22 15 32 21 18	Off TO 12 6 10 6 4 12 14 16 9 19 10 10 11 27 27	10 11 10 13 12 8 8 8 15 4 5 14 6 14 11	ance Points 2 13 4 3 5 13 7 10 12 12 7 23 19 8	17 7 13 24 24 14 11 6 6 6 11 6 6 11 6 6 18 12 12	7 4 8 0 6 10 9 6 5 6 9 6 10	20 16 20 26 26 30 8 15 25 31 6 14 12 32	26 22 30 32 34 34 11 7 30 33 22 34 24 13	8/10 8/7 18 /8 9/3 11/5 12/5 7/11 6/6 7/6 6/8 13/8 16/9 5/9 8/10	4/16 12/7 28/2 26/2 40/0 31/3 2/21 14/6 6/15 2/10 20/3 22/0 20/3 22/0 4/17 2/20
* Superlatives in bold 2018-19 Offens Opponent at Nevada Utah Valley Northwestern State Oral Roberts Alabama A&M Rice Houston at Illinois State at Weber State Utah State vs. Utah Portland State vs. UNLV at San Diego State at Mississippi State at Mississippi State	ive Trend Points/ 38 32 40 40 44 52 18 42 62 36 34 44 58 36 36 40	Is (BYU) (Paint 34 32 16 24 18 30 32 22 42 50 16 26 20 28 54	Points 8 13 12 16 10 14 16 17 5 22 15 32 21 18 13	Off TO 12 6 10 6 4 12 14 14 16 9 19 10 11 12	10 11 10 13 12 8 8 8 15 4 5 14 6 14 11 13	ance Points 2 13 4 3 5 13 7 10 12 12 7 23 19 8 29	17 7 13 24 24 14 11 6 6 11 6 12 12 2	7 4 8 0 6 10 9 6 5 6 9 6 6 9 6 10 12	20 16 20 26 30 8 15 25 31 6 14 12 32 14	26 22 30 32 34 11 7 30 33 22 34 22 34 24 13 30	8/10 8/7 18 /8 9/3 11/5 12/5 7/11 6/6 6/8 13/8 16/9 5/9 8/10 8/13	4/16 12/7 28/2 26/2 40/0 31/3 2/21 14/6 6/15 22/0 20/3 22/0 20/3 22/0 4/17 2/20 4/36
* Superlatives in bold 2018-19 Offens Opponent at Nevada Utah Valley Northwestern State Oral Roberts Alabama A&M Rice Houston at Illinois State at Weber State Utah State vs. Utah Portland State vs. UNLV at San Diego State at Mississippi State at Mississippi State	ive Trend Points/ 38 32 40 40 44 52 18 42 62 36 34 44 58 36 40 26	Is (BYU) /Paint 34 32 16 24 18 30 32 22 42 50 16 26 20 28 54 32	Points 8 13 12 16 10 14 16 17 5 22 15 32 21 18 13 13	Off TO 12 6 10 10 6 4 4 12 14 16 9 19 10 11 27 24 22	10 11 10 13 12 8 8 8 15 4 5 14 6 14 11 13 6	ance Points 2 13 4 3 5 13 7 10 12 12 12 7 23 19 8 29 7	17 7 13 24 14 11 6 11 6 18 12 2 2 2	7 4 8 0 6 10 9 6 5 5 6 9 6 10 12 2	20 16 20 26 30 8 15 25 31 6 14 12 32 14 31	26 22 30 32 34 11 7 7 30 33 22 34 22 34 24 13 30 46	8/10 8/7 18 /8 9/3 11/5 12/5 7/11 6/6 7/6 6/8 13/8 16/9 5/9 8/10 8/13 6/7	4/16 12/7 28/2 26/2 40/0 31/3 2/21 14/6 6/15 22/0 20/3 22/0 20/3 22/0 4/17 2/20 4/36 21/1 2/26
* Superlatives in bold 2018-19 Offens Opponent at Nevada Utah Valley Northwestern State Oral Roberts Alabama A&M Rice Houston at Illinois State at Weber State Utah State vs. Utah Portland State vs. UNLV at San Diego State at Pacific at Pacific at Saint Mary's	ive Trend Points/ 38 32 40 40 44 52 18 42 52 18 42 52 36 34 44 58 36 34 44 40 26 24	Is (BYU) (Paint 34 32 16 24 18 30 32 22 42 50 16 26 20 28 54 32 44	Points 8 13 12 16 16 10 14 16 17 5 22 15 32 21 18 13 13 2	Off TO 12 6 10 6 4 4 4 12 14 16 9 19 10 11 27 24 22 16 6	10 11 10 13 12 8 8 8 8 8 8 8 8 5 14 6 14 11 13 6 14	ance Points 2 13 4 3 5 13 7 10 12 12 12 7 23 19 8 29 7 2	17 7 13 24 14 11 6 11 6 18 12 12 2 0	7 4 8 0 6 6 5 6 5 6 9 6 6 10 12 2 8	20 16 20 26 30 8 15 25 31 6 14 12 32 14 31 20	26 22 30 32 34 11 7 30 33 22 34 22 34 24 13 30 46 21	8/10 8/7 18 /8 9/3 11/5 12/5 7/11 6/6 7/6 6/8 13/8 16/9 5/9 8/10 8/13 8/13	4/16 12/7 28/2 26/2 40/0 31/3 2/21 14/6 6/15 22/0 20/3 22/0 20/3 22/0 4/17 4/7 2/20 4/36 21/1
* Superlatives in bold 2018-19 Offens Opponent at Nevada Utah Valley Northwestern State Oral Roberts Alabama A&M Rice Houston at Illinois State at Weber State Utah State vs. Utah Portland State vs. UNLV at San Diego State at Massissippi State at Saint Mary's Portland Santa Clara	ive Trend Points/ 38 32 40 40 44 52 18 42 62 36 34 44 58 36 34 44 58 36 34 44 26 26 24 26	Is (BYU) (Paint 34 32 16 24 18 30 32 22 42 50 16 26 20 28 54 32 44 18	Points 8 13 12 16 10 14 16 17 5 22 15 32 21 18 13 13 2 22	Off TO 12 6 10 6 4 4 12 14 16 9 19 10 11 27 24 22 16 8	10 11 10 13 12 8 8 8 8 15 4 5 14 6 14 11 13 6 14 8	Ance Points 2 13 4 3 5 13 7 10 12 12 7 23 19 8 29 7 2 5	17 7 13 24 14 11 6 6 18 12 2 2 0 9	7 4 8 0 6 6 5 6 5 6 9 6 6 10 12 2 8 9	20 16 20 26 26 30 8 15 25 31 6 14 12 32 14 31 20 24 14	26 22 30 32 34 11 7 30 33 32 22 34 24 13 30 46 21 19	8/10 8/7 18 /8 9/3 11/5 12/5 7/11 6/6 7/6 6/8 13/8 16/9 5/9 8/10 8/13 6/7 6/8 18/8	4/16 12/7 28/2 26/2 40/0 31/3 2/21 14/6 6/15 22/0 20/3 22/0 4/17 2/20 4/17 2/20 4/16 22/0 2/3 22/0 2/3 22/0 2/3 22/0 2/3 22/0 2/3 22/0 2/3 22/0 2/3 2/3 2/3 2/3 2/3 2/3 2/3 2/3 2/3 2/3
* Superlatives in bold 2018-19 Offens Opponent at Nevada Utah Valley Northwestern State Oral Roberts Alabama A&M Rice Houston at Illinois State at Weber State Utah State Vs. Utah Portland State at San Diego State at San Diego State at Asissispi State at San Diego State at San Diego State at San Int Mary's Portland Santa Clara at Pepperdine	ive Trend Points/ 38 32 40 40 44 52 18 42 62 36 34 42 62 36 34 44 58 36 40 26 26 26 26 26 42	Is (BYU) /Paint 34 32 16 24 18 30 32 22 42 50 16 26 20 28 54 32 20 28 54 32 44 18 20 28 54 32 20 28 54 20 28 54 24 20 28 54 20 20 20 20 20 20 20 20 20 20	Points 8 13 12 16 10 14 16 17 5 22 15 32 21 18 13 13 2 22 13 11	Off TO 12 6 10 6 4 12 6 4 12 16 9 10 11 27 24 22 16 8 11	10 11 10 13 12 8 8 15 4 5 14 6 14 11 13 6 14 8 7	ance Points 2 13 3 13 3 5 13 7 10 12 12 12 7 23 19 8 29 7 2 5 7 15	17 7 13 24 14 11 6 6 11 6 12 12 2 0 9 6	7 4 8 0 6 10 9 6 5 6 5 6 9 9 6 6 10 112 2 8 8 9 9 0 10	20 16 20 26 30 8 15 25 31 6 14 12 32 14 31 20 24 14 26	26 22 30 34 34 11 7 7 30 33 22 34 24 24 13 30 46 21 19 20 9	8/10 8/7 18/8 9/3 11/5 12/5 7/11 6/6 6/8 13/8 16/9 5/9 8/10 8/13 6/7 6/8 13/8 10/6 8/13	4/16 12/7 28/2 26/2 40/0 31/3 2/21 14/6 6/15 22/0 20/3 22/0 20/3 22/0 4/17 2/20 4/36 21/1 2/26 25/2 13/0 11/4
* Superlatives in bold 2018-19 Offens Opponent at Nevada Utah Valley Northwestern State Oral Roberts Alabama A&M Rice Houston at Illinois State Utah State Vs. Utah Portland State Utah State Vs. Utah Portland State Vs. Utah Portland State at Mississippi State at Mississippi State at Asint Mary's Portland Santa Clara at Pepperdine at San Francisco	ive Trend Points/ 38 32 40 40 44 52 18 42 62 36 34 42 62 36 34 44 45 58 36 40 26 26 26 26 26	Is (BYU) /Paint 34 32 16 24 18 30 32 22 42 50 16 26 20 28 54 32 24 18 20 28 54 32 44 18 22 22 42 50 16 26 26 27 27 27 27 27 27 27 27 27 27	Points 8 13 12 16 10 14 16 10 14 16 5 22 15 32 15 32 21 18 13 13 2 22 13	Off TO 12 6 10 6 4 4 12 16 9 19 10 11 12 27 24 22 16 8 8	10 11 10 13 12 8 8 8 8 5 14 6 14 11 11 13 6 14 8 7 6	ance Points 2 13 4 3 5 13 7 10 12 12 12 7 23 19 8 29 7 2 5 7 7	17 7 13 24 14 11 6 11 6 18 12 2 2 0 9 6 14	7 4 8 0 6 10 9 6 5 6 9 6 5 6 9 6 10 12 2 8 8 9 0	20 16 20 26 26 30 8 15 25 31 6 14 12 32 14 31 20 24 14	26 22 30 32 34 34 11 7 30 33 32 22 34 24 13 30 46 21 19 20	8/10 8/7 18 /8 9/3 11/5 7/11 6/6 7/6 6/8 13/8 16/9 5/9 8/10 8/13 6/7 6/7 8/8 8/10 8/13 6/7 6/7 18/8	4/16 12/7 28/2 26/2 40/0 31/3 2/21 14/6 6/15 22/0 22/3 22/0 4/17 2/20 4/36 21/1 2/20 4/36 21/1 2/20 4/36
* Superlatives in bold 2018-19 Offens Opponent at Nevada Utah Valley Northwestern State Oral Roberts Alabama A&M Rice Houston at Illinois State At Weber State Utah State vs. Utah Portland State vs. Utah Portland State vs. Utah Portland State at Mississippi State at Mississippi State at Am Sissippi State at Asaint Mary's Portland Santa Clara at Pepperdine at San Francisco Saint Mary's	ive Trend Points/ 38 32 40 40 44 52 18 42 62 36 34 42 62 36 34 44 58 36 40 26 26 26 26 26 42	Is (BYU) /Paint 34 32 16 24 18 30 32 22 42 50 16 26 20 28 54 32 20 28 54 32 44 18 20 28 54 32 20 28 54 20 28 54 24 20 28 54 20 20 20 20 20 20 20 20 20 20	Points 8 13 12 16 10 14 16 17 5 22 15 32 21 18 13 13 2 22 13 11	Off TO 12 6 10 6 4 12 6 4 12 16 9 10 11 27 24 22 16 8 11	10 11 10 13 12 8 8 8 8 5 14 6 14 11 11 13 6 14 8 7 6	ance Points 2 13 3 13 3 5 13 7 10 12 12 12 7 23 19 8 29 7 2 5 7 15	17 7 13 24 14 11 6 11 6 18 12 2 2 0 9 6 14	7 4 8 0 6 10 9 6 5 6 5 6 9 9 6 6 10 112 2 8 8 9 9 0 10	20 16 20 26 30 8 15 25 31 6 14 12 32 14 31 20 24 14 26	26 22 30 34 34 11 7 7 30 33 22 34 24 24 13 30 46 21 19 20 9	8/10 8/7 18/8 9/3 11/5 12/5 7/11 6/6 6/8 13/8 16/9 5/9 8/10 8/13 6/7 6/8 13/8 10/6 8/13	4/16 12/7 28/2 26/2 40/0 31/3 2/21 14/6 6/15 22/0 20/3 22/0 20/3 22/0 4/17 2/20 4/36 21/1 2/26 25/2 13/0 11/4
* Superlatives in bold 2018-19 Offens Opponent at Nevada Utah Valley Northwestern State Oral Roberts Alabama A&M Rice Houston at Illinois State at Weber State Utah State vs. Utah Portland State vs. UNLV at San Diego State at Saint Mary's Portland Santa Clara at Saint State Saint Mary's Gonzaga	ive Trend Points/ 38 32 40 40 44 52 18 42 62 36 34 42 62 36 34 44 58 36 40 26 26 26 26 26 42	Is (BYU) /Paint 34 32 16 24 18 30 32 22 42 50 16 26 20 28 54 32 20 28 54 32 44 18 20 28 54 32 20 28 54 20 28 54 24 20 28 54 20 20 20 20 20 20 20 20 20 20	Points 8 13 12 16 10 14 16 17 5 22 15 32 21 18 13 13 2 22 13 11	Off TO 12 6 10 6 4 12 6 4 12 16 9 10 11 27 24 22 16 8 11	10 11 10 13 12 8 8 8 8 5 14 6 14 11 11 13 6 14 8 7 6	ance Points 2 13 3 13 3 5 13 7 10 12 12 12 7 23 19 8 29 7 2 5 7 15	17 7 13 24 14 11 6 11 6 18 12 2 2 0 9 6 14	7 4 8 0 6 10 9 6 5 6 5 6 9 9 6 6 10 112 2 8 8 9 9 0 10	20 16 20 26 30 8 15 25 31 6 14 12 32 14 31 20 24 14 26	26 22 30 34 34 11 7 7 30 33 22 34 24 24 13 30 46 21 19 20 9	8/10 8/7 18/8 9/3 11/5 12/5 7/11 6/6 6/8 13/8 16/9 5/9 8/10 8/13 6/7 6/8 13/8 10/6 8/13	4/16 12/7 28/2 26/2 40/0 31/3 2/21 14/6 6/15 22/0 20/3 22/0 20/3 22/0 4/17 2/20 4/36 21/1 2/26 25/2 13/0 11/4
* Superlatives in bold 2018-19 Offens Opponent at Nevada Utah Valley Northwestern State Oral Roberts Alabama A&M Rice Houston at Illinois State at Weber State Utah State vs. Utah Portland State vs. Uth Portland State vs. Uth Portland State vs. UNLV at San Diego State at Massissippi State at Saint Mary's Portland Santa Clara at Saint Francisco Saint Mary's Gonzaga Loyola Marymount	ive Trend Points/ 38 32 40 40 44 52 18 42 62 36 34 42 62 36 34 44 58 36 40 26 26 26 26 26 42	Is (BYU) /Paint 34 32 16 24 18 30 32 22 42 50 16 26 20 28 54 32 20 28 54 32 44 18 20 28 54 32 20 28 54 20 28 54 24 20 28 54 20 20 20 20 20 20 20 20 20 20	Points 8 13 12 16 10 14 16 17 5 22 15 32 21 18 13 13 2 22 13 11	Off TO 12 6 10 6 4 12 6 4 12 16 9 10 11 27 24 22 16 8 11	10 11 10 13 12 8 8 8 8 5 14 6 14 11 11 13 6 14 8 7 6	ance Points 2 13 3 13 3 5 13 7 10 12 12 12 7 23 19 8 29 7 2 5 7 15	17 7 13 24 14 11 6 11 6 18 12 2 2 0 9 6 14	7 4 8 0 6 10 9 6 5 6 5 6 9 9 6 6 10 112 2 8 8 9 9 0 10	20 16 20 26 30 8 15 25 31 6 14 12 32 14 31 20 24 14 26	26 22 30 34 34 11 7 7 30 33 22 34 24 24 13 30 46 21 19 20 9	8/10 8/7 18/8 9/3 11/5 12/5 7/11 6/6 6/8 13/8 16/9 5/9 8/10 8/13 6/7 6/8 13/8 10/6 8/13	4/16 12/7 28/2 26/2 40/0 31/3 2/21 14/6 6/15 22/0 20/3 22/0 20/3 22/0 4/17 2/20 4/36 21/1 2/26 25/2 13/0 11/4
* Superlatives in bold 2018-19 Offens Opponent at Nevada Utah Valley Northwestern State Oral Roberts Alabama A&M Rice Houston at Illinois State at Weber State Utah State vs. Utah Portland State vs. UNLV at San Diego State at San Jiego State at Asin Mary's Portland Santa Clara at Pepperdine at San Francisco Saint Mary's Gonzaga Loyola Marymount at Portland	ive Trend Points/ 38 32 40 40 44 52 18 42 62 36 34 42 62 36 34 44 58 36 40 26 26 26 26 26 42	Is (BYU) /Paint 34 32 16 24 18 30 32 22 42 50 16 26 20 28 54 32 20 28 54 32 44 18 20 28 54 32 20 28 54 20 28 54 24 20 28 54 20 20 20 20 20 20 20 20 20 20	Points 8 13 12 16 10 14 16 17 5 22 15 32 21 18 13 13 2 22 13 11	Off TO 12 6 10 6 4 12 6 4 12 16 9 10 11 27 24 22 16 8 11	10 11 10 13 12 8 8 8 8 5 14 6 14 11 11 13 6 14 8 7 6	ance Points 2 13 3 13 3 5 13 7 10 12 12 12 7 23 19 8 29 7 2 5 7 15	17 7 13 24 14 11 6 11 6 18 12 2 2 0 9 6 14	7 4 8 0 6 10 9 6 5 6 5 6 9 9 6 6 10 112 2 8 8 9 9 0 10	20 16 20 26 30 8 15 25 31 6 14 12 32 14 31 20 24 14 26	26 22 30 34 34 11 7 7 30 33 22 34 24 24 13 30 46 21 19 20 9	8/10 8/7 18/8 9/3 11/5 12/5 7/11 6/6 6/8 13/8 16/9 5/9 8/10 8/13 6/7 6/8 13/8 10/6 8/13	4/16 12/7 28/2 26/2 40/0 31/3 2/21 14/6 6/15 22/0 20/3 22/0 20/3 22/0 4/17 2/20 4/36 21/1 2/26 25/2 13/0 11/4
* Superlatives in bold 2018-19 Offens Opponent at Nevada Utah Valley Northwestern State Oral Roberts Alabama A&M Rice Houston at Illinois State at Weber State Utah State vs. Utah Portland State vs. Utah Portland State vs. UNV at San Diego State at Mississippi State at Assint Mary's Portland Santa Clara at Peperdine at San Francisco Saint Mary's Gonzaga Loyola Marymount at Portland Pacific	ive Trend Points/ 38 32 40 40 44 52 18 42 62 36 34 42 62 36 34 44 58 36 40 26 26 26 26 26 42	Is (BYU) /Paint 34 32 16 24 18 30 32 22 42 50 16 26 20 28 54 32 20 28 54 32 44 18 20 28 54 32 20 28 54 20 28 54 24 20 28 54 20 20 20 20 20 20 20 20 20 20	Points 8 13 12 16 10 14 16 17 5 22 15 32 21 18 13 13 2 22 13 11	Off TO 12 6 10 6 4 12 6 4 12 16 9 10 11 27 24 22 16 8 11	10 11 10 13 12 8 8 8 8 5 14 6 14 11 11 13 6 14 8 7 6	ance Points 2 13 3 13 3 5 13 7 10 12 12 12 7 23 19 8 29 7 2 5 7 15	17 7 13 24 14 11 6 11 6 18 12 2 2 0 9 6 14	7 4 8 0 6 10 9 6 5 6 5 6 9 9 6 6 10 112 2 8 8 9 9 0 10	20 16 20 26 30 8 15 25 31 6 14 12 32 14 31 20 24 14 26	26 22 30 34 34 11 7 7 30 33 22 34 24 24 13 30 46 21 19 20 9	8/10 8/7 18/8 9/3 11/5 12/5 7/11 6/6 6/8 13/8 16/9 5/9 8/10 8/13 6/7 6/8 13/8 10/6 8/13	4/16 12/7 28/2 26/2 40/0 31/3 2/21 14/6 6/15 22/0 20/3 22/0 20/3 22/0 4/17 2/20 4/36 21/1 2/26 25/2 13/0 11/4
* Superlatives in bold 2018-19 Offens Opponent at Nevada Utah Valley Northwestern State Oral Roberts Alabarna A&M Rice Houston at Illinois State Houston at Illinois State Utah State Vs. Utah Portland State vs. Utah Portland State vs. Utah Portland State vs. Ulty at San Diego State at Mississippi State at Am Sissispi State at Saint Mary's Portland Santa Clara at Sap Francisco Saint Mary's Gonzaga Loyda Marymount at Poptentine at San Findand Pacific at San Diego	ive Trend Points/ 38 32 40 40 44 52 18 42 62 36 34 42 62 36 34 44 58 36 40 26 26 26 26 26 42	Is (BYU) /Paint 34 32 16 24 18 30 32 22 42 50 16 26 20 28 54 32 20 28 54 32 44 18 20 28 54 32 20 28 54 20 28 54 24 20 28 54 20 20 20 20 20 20 20 20 20 20	Points 8 13 12 16 10 14 16 17 5 22 15 32 21 18 13 13 2 22 13 11	Off TO 12 6 10 6 4 12 6 4 12 16 9 10 11 27 24 22 16 8 11	10 11 10 13 12 8 8 8 8 5 14 6 14 11 11 13 6 14 8 7 6	ance Points 2 13 3 13 3 5 13 7 10 12 12 12 7 23 19 8 29 7 2 5 7 15	17 7 13 24 14 11 6 11 6 18 12 2 2 0 9 6 14	7 4 8 0 6 10 9 6 5 6 5 6 9 9 6 6 10 112 2 8 8 9 9 0 10	20 16 20 26 30 8 15 25 31 6 14 12 32 14 31 20 24 14 26	26 22 30 34 34 11 7 7 30 33 22 34 24 24 13 30 46 21 19 20 9	8/10 8/7 18/8 9/3 11/5 12/5 7/11 6/6 6/8 13/8 16/9 5/9 8/10 8/13 6/7 6/8 13/8 10/6 8/13	4/16 12/7 28/2 26/2 40/0 31/3 2/21 14/6 6/15 22/0 20/3 22/0 20/3 22/0 4/17 2/20 4/36 21/1 2/26 25/2 13/0 11/4
* Superlatives in bold 2018-19 Offens Opponent at Nevada Utah Valley Northwestern State Oral Roberts Alabama A&M Rice Houston at Illinois State at Weber State Utah State vs. Utah Portland State vs. Uth Portland State vs. Uth Portland State vs. UNLV at San Diego State at Saint Mary's Portland Santa Clara at Saint Mary's Gonzaga Loyola Marymount at San Diego at Loyola Marymount	ive Trend Points/ 38 32 40 40 44 52 18 42 62 36 34 42 62 36 34 44 58 36 40 26 26 26 26 26 42	Is (BYU) /Paint 34 32 16 24 18 30 32 22 42 50 16 26 20 28 54 32 20 28 54 32 44 18 20 28 54 32 20 28 54 20 28 54 24 20 28 54 20 20 20 20 20 20 20 20 20 20	Points 8 13 12 16 10 14 16 17 5 22 15 32 21 18 13 13 2 22 13 11	Off TO 12 6 10 6 4 12 6 4 12 16 9 10 11 27 24 22 16 8 11	10 11 10 13 12 8 8 8 15 14 6 14 11 13 6 14 8 7 6	ance Points 2 13 3 13 3 5 13 7 10 12 12 12 7 23 19 8 29 7 2 5 7 15	17 7 13 24 14 11 6 11 6 18 12 2 2 0 9 6 14	7 4 8 0 6 10 9 6 5 6 5 6 9 9 6 6 10 112 2 8 8 9 9 0 10	20 16 20 26 30 8 15 25 31 6 14 12 32 14 31 20 24 14 26	26 22 30 34 34 11 7 7 30 33 22 34 24 24 13 30 46 21 19 20 9	8/10 8/7 18/8 9/3 11/5 12/5 7/11 6/6 6/8 13/8 16/9 5/9 8/10 8/13 6/7 6/8 13/8 10/6 8/13	4/16 12/7 28/2 26/2 40/0 31/3 2/21 14/6 6/15 22/0 20/3 22/0 20/3 22/0 4/17 4/20 21/1 2/26 25/2 13/0 11/4
* Superlatives in bold 2018-19 Offens Opponent at Nevada Utah Valley Northwestern State Oral Roberts Alabama A&M Rice Houston at Illinois State at Weber State Utah State vs. Utah Portland State vs. Utah Portland State vs. Uth Portland State vs. UNLV at San Diego State at Saint Mary's Portland Santa Clara at Saint Mary's Gonzaga Loyola Marymount at Loyola Marymount San Francisco	ive Trend Points/ 38 32 40 40 44 52 18 42 62 36 34 42 62 36 34 44 58 36 40 26 26 26 26 26 42	Is (BYU) /Paint 34 32 16 24 18 30 32 22 42 50 16 26 20 28 54 32 20 28 54 32 44 18 20 28 54 32 20 28 54 20 28 54 24 20 28 54 20 20 20 20 20 20 20 20 20 20	Points 8 13 12 16 10 14 16 17 5 22 15 32 21 18 13 13 2 22 13 11	Off TO 12 6 10 6 4 12 6 4 12 16 9 10 11 27 24 22 16 8 11	10 11 10 13 12 8 8 8 15 14 6 14 11 13 6 14 8 7 6	ance Points 2 13 3 13 3 5 13 7 10 12 12 12 7 23 19 8 29 7 2 5 7 15	17 7 13 24 14 11 6 11 6 18 12 2 2 0 9 6 14	7 4 8 0 6 10 9 6 5 6 5 6 9 9 6 6 10 112 2 8 8 9 9 0 10	20 16 20 26 30 8 15 25 31 6 14 12 32 14 31 20 24 14 26	26 22 30 34 34 11 7 7 30 33 22 34 24 24 13 30 46 21 19 20 9	8/10 8/7 18/8 9/3 11/5 12/5 7/11 6/6 6/8 13/8 16/9 5/9 8/10 8/13 6/7 6/8 13/8 10/6 8/13	4/16 12/7 28/2 26/2 40/0 31/3 2/21 14/6 6/15 22/0 20/3 22/0 20/3 22/0 4/17 4/20 21/1 2/26 25/2 13/0 11/4
* Superlatives in bold 2018-19 Offens Opponent at Nevada Utah Valley Northwestern State Oral Roberts Alabama A&M Rice Houston at Illinois State at Weber State Utah State at Weber State Utah State vs. Utah Portland State vs. UNLV at San Diego State at San Jiego State at Asin Mary's Portland Santa Clara at Pepperdine at San Francisco Saint Mary's Gonzaga Loyola Marymount at Portland Pacific at Loyola Marymount San Francisco at Loyola Marymount	ive Trend Points/ 38 32 40 40 44 52 18 42 62 36 34 42 62 36 34 44 58 36 40 26 26 26 26 26 42	Is (BYU) /Paint 34 32 16 24 18 30 32 22 42 50 16 26 20 28 54 32 20 28 54 32 44 18 20 28 54 32 20 28 54 20 28 54 24 20 28 54 20 20 20 20 20 20 20 20 20 20	Points 8 13 12 16 10 14 16 17 5 22 15 32 21 18 13 13 2 22 13 11	Off TO 12 6 10 6 4 12 6 4 12 16 9 10 11 27 24 22 16 8 11	10 11 10 13 12 8 8 8 15 14 6 14 11 13 6 14 8 7 6	ance Points 2 13 3 13 3 5 13 7 10 12 12 12 7 23 19 8 29 7 2 5 7 15	17 7 13 24 14 11 6 11 6 18 12 2 2 0 9 6 14	7 4 8 0 6 10 9 6 5 6 5 6 9 9 6 6 10 112 2 8 8 9 9 0 10	20 16 20 26 30 8 15 25 31 6 14 12 32 14 31 20 24 14 26	26 22 30 34 34 11 7 7 30 33 22 34 24 24 13 30 46 21 19 20 9	8/10 8/7 18/8 9/3 11/5 12/5 7/11 6/6 6/8 13/8 16/9 5/9 8/10 8/13 6/7 6/8 13/8 10/6 8/13	4/16 12/7 28/2 26/2 40/0 31/3 2/21 14/6 6/15 22/0 20/3 22/0 20/3 22/0 4/17 2/20 4/36 21/1 2/26 25/2 13/0 11/4
* Superlatives in bold 2018-19 Offens Opponent at Nevada Utah Valley Northwestern State Oral Roberts Alabama A&M Rice Houston at Illinois State at Weber State Utah State Vs. Utah Portland State vs. Utah Portland State vs. UNLV at San Diego State at San Diego State at Asinit Mary's Portland Santa Clara at Pepperdine at San Francisco Saint Mary's Gonzaga Loyola Marymount at Portland Pacific at San Diego at Conzaga San Diego	ive Trend Points/ 38 32 40 40 44 52 18 62 36 34 44 58 36 34 44 58 36 34 40 26 26 26 26 26 26 42 32	Is (BYU) (Paint 34 32 16 24 18 30 32 22 42 50 16 26 20 28 54 32 44 18 22 28 50 	Points 8 13 12 16 10 14 16 17 5 22 15 32 21 15 32 21 18 13 13 13 2 22 13 11 10	Off TO 12 6 10 6 4 4 12 6 4 4 12 16 9 19 10 11 27 24 22 16 8 11 19	10 11 10 13 12 8 8 8 15 14 6 14 6 14 11 13 6 14 8 7 6 4 4 11 12 12 12 12 12 12 12 12 12	ance Points 2 13 4 3 5 13 7 10 12 12 7 23 19 8 29 7 2 5 7 15 6	17 7 13 24 14 11 6 6 18 12 2 2 2 2 0 9 6 14 0 0 0 0 0 0 0	7 4 8 0 6 10 9 6 5 6 9 6 10 12 2 8 9 0 10 12 2 8 9 0 10 6	20 16 20 26 30 8 15 25 31 6 14 12 32 14 31 20 24 14 26 10 	26 22 30 32 34 11 7 30 33 22 34 11 7 30 33 22 34 13 30 46 21 19 20 9 29	8/10 8/7 18/8 9/3 11/5 12/5 7/11 6/6 6/8 13/8 16/9 5/9 8/10 8/13 6/7 6/8 13/8 10/6 8/13	4/16 12/7 28/2 26/2 40/0 31/3 2/21 14/6 6/15 22/0 20/3 22/0 20/3 22/0 4/17 2/20 4/36 21/1 2/26 21/1 2/26 21/1 2/26 21/2 3/0 11/4
* Superlatives in bold 2018-19 Offens Opponent at Nevada Utah Valley Northwestern State Oral Roberts Alabama A&M Rice Houston at Illinois State at Weber State Utah State vs. Utah Portland State vs. Utah Portland State vs. Utah Portland State at Mississippi State at Mississippi State at Asinit Mary's Portland Santa Clara at Pepperdine at San Francisco Saint Mary's Gonzaga Loyola Marymount at Portland Pacific at San Diego Totals	ive Trend Points/ 38 32 40 40 44 52 18 42 62 36 34 42 62 36 34 44 58 36 40 26 26 42 26 26 42 32 	Is (BYU) (Paint 34 32 16 24 18 30 32 22 42 50 16 26 20 28 54 32 26 20 28 54 32 28 50 	Points 8 13 12 16 16 10 14 16 17 5 5 22 15 32 21 18 13 13 2 22 13 10 10 10 10 10 10 10 10 10 10 10 10 10	Off TO 12 6 10 6 4 4 4 9 19 10 11 27 16 8 11 19 10 11 27 16 8 11 19	10 11 10 13 12 8 8 8 15 4 5 14 6 14 11 13 6 14 8 7 6 14 8 7 6 14 8 7 6 14 8 7 6 12 12 12 12 12 12 12 12 12 12	ance Points 2 13 4 3 5 13 7 10 12 12 12 7 23 19 8 29 7 23 5 7 15 6 6	17 7 13 24 14 11 6 11 6 11 6 12 2 2 0 9 6 14 0 0	7 4 8 0 6 10 9 6 5 5 6 9 6 10 12 2 8 8 9 0 10 10 2 2 8 9 0 10 6 6	20 16 20 26 30 8 15 25 31 6 14 12 32 14 14 20 24 14 26 10 	26 22 30 32 34 11 7 30 33 22 34 13 30 46 21 19 20 9 29 29 20 9 29 20 9 20 9 20 9 2526	8/10 8/7 18/8 9/3 11/5 12/5 7/11 6/6 6/8 13/8 16/9 5/9 8/10 8/13 6/7 6/8 13/8 10/6 8/13	4/16 12/7 28/2 26/2 40/0 31/3 2/21 14/6 6/15 22/0 20/3 22/0 20/3 22/0 4/17 2/20 4/36 21/1 2/26 21/1 2/26 21/1 2/26 21/2 3/0 11/4
* Superlatives in bold 2018-19 Offens Opponent at Nevada Utah Valley Northwestern State Oral Roberts Alabama A&M Rice Houston at Illinois State at Weber State Utah State Utah State Vs. Utah Portland State vs. Utah Portland State vs. UNLV at San Diego State at San Diego State at San Trancisco Saint Mary's Gonzaga Loyola Marymount at Portland Pacific at San Francisco Saint Mary's Gonzaga Loyola Marymount at Portland Pacific at San Francisco Saint Clara	ive Trend Points/ 38 32 40 40 44 52 18 62 36 34 44 58 36 34 44 58 36 34 40 26 26 26 26 26 26 42 32	Is (BYU) (Paint 34 32 16 24 18 30 32 22 42 50 16 26 20 28 54 32 26 20 28 54 32 44 18 22 28 50 	Points 8 13 12 16 16 10 14 16 17 5 5 22 15 32 21 18 13 13 2 22 13 10 10 10 10 10 10 10 10 10 10 10 10 10	Off TO 12 6 10 6 4 4 12 6 4 4 12 14 4 12 14 16 9 19 10 11 27 24 22 16 8 8 11 19	10 11 10 13 12 8 8 8 15 14 6 14 11 13 6 14 8 7 6 14 8 7 6 14 8 7 6 14 8 7 6 14 8 7 6 14 8 7 6 14 8 8 8 15 14 14 15 14 16 16 16 16 16 16 16 16 16 16	ance Points 2 13 4 3 5 13 7 10 12 12 7 23 19 8 29 7 2 5 7 15 6	17 7 13 24 14 11 6 6 18 12 2 2 2 2 0 9 6 14 0 0 0 0 0 0 0	7 4 4 8 0 6 5 5 6 9 6 6 9 6 6 10 12 2 8 9 0 10 12 2 8 9 0 0 10 6 	20 16 20 26 26 30 8 15 25 31 6 14 12 32 14 31 20 24 14 10 	26 22 30 32 34 11 7 30 33 22 34 11 7 30 33 22 34 13 30 46 21 19 20 9 29	8/10 8/7 18/8 9/3 11/5 12/5 7/11 6/6 6/8 13/8 16/9 5/9 8/10 8/13 6/7 6/8 13/8 10/6 8/13	4/16 12/7 28/2 26/2 40/0 31/3 2/21 14/6 6/15 22/0 20/3 22/0 4/17 22/20 4/36 21/1 2/26 25/2 13/0 11/4

No.	Name	Pos.	Ht.	Wt.	Yr.	Hometown (Previous School)
0	Jahshire Hardnett	G	6-0	185	Jr.	Gulfport, Mississippi (Chipola)
1	Rylan Bergersen	G	6-6	200	So.	Boise, Idaho (Link Year)
2	Zac Seljaas	G	6-7	215	Jr.	Bountiful, Utah (Bountiful HS)
4	Nick Emery	G	6-2	185	Jr.	Alpine, Utah (Lone Peak HS)
10	Jesse Wade	G	6-1	175	So.	Kaysville, Utah (Gonzaga)
13	Taylor Maughan	G	6-4	200	Jr.	Fullerton, California (BYU-Hawaii)
21	Evan Troy	G	6-5	180	Jr.	Longview, Washington (Mark Morris HS)
23	Yoeli Childs	F	6-8	225	Jr.	South Jordan, Utah (Bingham HS)
24	McKay Cannon	G	6-0	185	Sr.	Shelley, Idaho (Weber State)
25	Gavin Baxter	F	6-9	210	Fr.	Provo, Utah (Timpview HS)
30	TJ Haws	G	6-4	170	Jr.	Alpine, Utah (Lone Peak HS)
33	Dalton Nixon	F	6-7	215	Jr.	Orem, Utah (Orem HS)
40	Kolby Lee	F	6-9	240	Fr.	Meridian, Idaho (Rocky Mountain HS)
41	Luke Worthington	F	6-10	235	Sr.	Mequon, Wisconsin (Homestead HS)
44	Connor Harding	G	6-6	185	Fr.	Pocatello, Idaho (Highland HS)

Head Coach: Dave Rose, 14th year (Houston, 1983) Assistant Head Coach: Tim LaComb (Utah, 2006) Assistant Coach: Quincy Lewis (Wagner, 1993) Assistant Coach: Lee Cummard (BYU, 2009) Graduate Assistant: Nate Austin (BYU, 2016) Director of Basketball Operations: Andrew May (BYU, 2010) Coordinator of Player Development: Garrett Faucette (BYU, 2008) Athletic Trainer: Robert Ramos (BYU, 1995) Strength and Conditioning Coach: Erick Schork (Springfield, 1995)

Pronunciations

YOELI CHILDS YO-lee

JAHSIRE HARDNETT jaw-SHEER

TAYLOR MAUGHAN MAWN

ZAC SELJAAS SELL-yus

LEE CUMMARD cuh–MAHRD

ROBERT RAMOS RAY-mus

ERICK SCHORK SH-ork

Jahshire HardnettSeason24 at Weber State Same4 (3x) last at Weber State 8 (2x) last vs. Pacific (2017-18)4 (2x) last vs. Oral Roberts 5 (2x) last at Santa Clara (2017-18)Rylan BergersenSeasonS vs. Alabama A&M4 vs. Portland State (2x) last vs. Portland State 2 (2x) last vs. Portland State (2x) last vs. Portland State (2x) last vs. Portland State (2x) last vs. Pacific (2017-18)3 vs. Rice 3 meZac SeljaasSeason15 vs. Alabama A&M10 at Pepperdine Same4 (2x) last at Illinois State (2x) last vs. Idaho State (2017-18)Nick EmerySeason13 at Saint Mary's (2areer4 (2x) last at Pacific Same6 vs. Portland State (2x) last vs. Idaho State (2015-16)3 Taylor MaughanSeason Career1 vs. Alabama A&M Same1 at San Diego State Same4 Evan TroySeason2 vs. Cont Roberts Career2 vs. Northwestern State Career (2x) last at Loyola Marymount (2017-18)3 Yoeli ChildsSeason31 (3x) last vs. Utah Career16 (2x) last at Illinois State Same6 at Illinois State (2x) last vs. Portland (2017-18)4 McKay CannonSeason11 vs. Portland Career4 vs. Portland Same3 (3x) last vs. Portland (2017-18)5 Gavin BaxterSeason13 at Pepperdine Same6 (2x) last at Pepperdine Same1 (2x) vs. Rice Same0 TJ HawsSeason13 at Pepperdine Career8 (2x) last at Pepperdine Same4 (2x) last at Pepperdine Same0 TJ HawsSeason15 vs. Northwestern State Career7 (2x) last at Illinois St	20	18-19 SEASON ANI	D CAREE	RHIGH						
Career Same 8 (2x) last v. s. Pacific (2017-18) 5 (2x) last v. Santa Cara (2017-18) Zac Seljaas Season 15 vs. Alabama A&M 10 at Pepperdine 4 (2x) last vs. lastan bits vs. lastan bits vs. lastan State (2017-18) Zac Seljaas Season 15 vs. Alabama A&M 10 at Pepperdine 4 (2x) last vs. lastan State (2017-18) Nick Emery Season 13 at Santt Mary's 4 (2x) last at Pacific 6 vs. Pertiand State (2017-18) Nick Emery Season - Same 5 vs. Nath Wary's (2015-16) 7 vs. Wississippi Valey State (2015-16) 7 at Vin Maughan Season - - Same Same 1 Evan Troy Season 2 vs. Northwestem State - - 2 (2x) last to Logia Marymount (2017-18) 3 (3x) last vs. Pertiand (2017-18) 6 at Illinois State 6 at Illinois State 3 Yoeli Childs Season 31 (3x) last vs. Utah 16 (2x) last at Illinois State 6 at Illinois State 4 WcKay Cannon Season 31 (3x) last vs. Utah 4 vs. Portland 4 vs. Portland 4 WcKay Cannon Season 31 (3x) last vs. Portland 4 vs. Portland 12 (2v s. Northwestem State 5 Gavin Baver Season 31 (3x) last vs. Portland 4 vs. Houtson 12 (2v last at Pepperdine 5 Gavin Baver Season	#			Points		Reb	ounds		Assists	
Career Same 4 (2x) last vs. Portland State (2018-19) Same Zac Seljaas Season 15 vs. Alabama A&M 10 at Pepperdine 4 (2x) last at Illinois State Nick Emery Season 13 at Saint Mary's 4 (2x) last at Pacific 6 vs. Portland State (2017-18) Nick Emery Season - 14 xs. Alabama A&M 1 at Saint Mary's 4 (2x) last at Pacific 3 Taylor Maughan Season - - Same 2 vs. Utab Valley (2016-17) 9 vs. San Diego (2015-16) 7 vs. Mississippi Valley State (2017-18) 3 Taylor Maughan Season - Same - 2 vs. Utab Valley (2016-17) 9 vs. San Diego (2015-16) 7 vs. Mississippi Valley State (2017-18) 3 Taylor Maughan Season - - Same 2 Vs. Utab Valley (2018 utc) 17 at San Francisco (2016-17) 8 at Santa Clara (2017-18) 4 McKay Cannon Season 31 (3x) last vs. Utah - - 3 Yuel Childs Season 31 at Pepperdine 6 (2x) last at Illinois State 6 at Unah Valley (2017-18) 5 Gavin Baxter Season 13 at Pepperdine 6 (2x) last at at San Francisco (2017-18) 6 at Unah Valley (2017-18) 5	0	Jahshire Hardnett					,			
Career 25 vs. Central Michigan (2015-16) Same 5 (3k) last vs. Idaho State (2017-18) Nick Emery Season 13 at Saint Mary's 4 (2x) last at Pacific 6 vs. Portland State 3 Taylor Maughan Season - 1 vs. Alabama A&M 1 at San Diego State 3 Taylor Maughan Season - 1 vs. Alabama A&M 1 at San Diego State 2 Gavin Baster 2 vs. Oral Roberts 2 vs. Northwestern State - - Career 2 (3x) last vs. Utah 16 (2x) last at Illinois State 6 at Illinois State 3 Yoeli Childs Season 11 vs. Portland 4 vs. Portland 3 (3k) last vs. Portland (2017-18) 4 McKay Cannon Season 13 at Pepperdine 6 (2x) last at Illinois State 6 at Illinois State 6 avin Baster Season 13 at Pepperdine 6 (2x) last at Illinois State 8 (3x) last vs. Portland 7 U Haws Season 13 at Pepperdine 8 (2x) last at Illinois State 8 (3x) last at Pepperdine 0 Tu Haws Season 15 vs. Northwestern State (2017-18) 4 at Sam Francisco (2017-18) 6 at Utah Valey (2017-18) 1 Luke Worthington Season 13 at Pepperdine 8 (2x) last at Illinois State 8 (3x) last at Pepperdine 2 (2x) last vs. State 1 Luke Worthington Season 15 vs	1	Rylan Bergersen						tate (2018-19)		
Career 37 vs. Utah Valley (2016-17) 9 vs. San Diego (2015-16) 7 vs. Missispipi Valley State (2015-16) 3 Taylor Maughan Season - 1 vs. Alabama A&M 1 at Sam Diego State 2 areer - Same Same Same 1 Evan Troy Season 2 vs. Oral Roberts 2 vs. Northwestern State 2 (3x) last u Loyola Maymount (2017-18) Same 6 at Illinois State 6 at Illinois State 3 Yoeli Childs Season 31 (3x) last vs. Utah 16 (2x) last at Illinois State 6 at Illinois State 3 Career 33 vs. Saint Mary's (2018 WCC) 17 at San Francisco (2016-17) 8 at Santa Clara (2017-18) 4 McKay Cannon Season 11 vs. Portland 4 vs. Portland 3 (3k) last vs. Portland 5 Gavin Baxter Season 3 at Pepperdine 6 (2x) last at Pepperdine 1 (2v) vs. Rice 5 Gavin Baxter Season 1 Sv. Northwestern State (2018-19) 8 (2x) last at Pepperdine 8 (3x) last at Pepperdine 5 Career Same Same Same Same 2 (2x) last vs. Oral Roberts 0 TJ Haws Season 1 Sv. Northwestern State (2018-19) 8 vs. UT Atingting (1217-18)	2	Zac Seljaas			2015-16)					
Career - Same Same 1 Evan Troy Season 2 vs. Oral Roberts 2 vs. Northwestern State - 1 Evan Troy Season 2 vs. Oral Roberts 2 vs. Northwestern State - 3 Yoeli Childs Season 31 (3x) last vs. Utah 16 (2x) last at Illinois State 6 at Illinois State 4 McKay Cannon Season 11 vs. Fortland 4 vs. Fortland 3 (3x) last vs. Rorthwestern State 5 Gavin Baxter Season 11 vs. Fortland 4 vs. Fortland 3 (3x) last vs. Rorthwestern State 6 Career Same Same 3 (3x) last vs. Portland 4 vs. Fortland 3 (3x) last vs. Rorthwestern State 6 Gavin Baxter Season 11 vs. Fortland 4 vs. Fortland 3 (3x) last vs. Rorthwestern State 7 TJ Haws Season 3 4 at Pepperdine 6 (2x) last at Illinois State 8 (3x) last at Pepperdine 0 TJ Haws Season 15 vs. Northwestern State 7 (2x) last at Illinois State 4 vs. Houston 0 TJ Haws Season 5 (2x) last At San Diego State 2 (2x) last at Pepperdine 2 (2x) last vs. Oral Roberts 1 Luke Worthington Season 15 (2x) last At San Diego State 2 (2x) last at Mississispi	4	Nick Emery			-17)			6)		/ State (2015-16)
Career 2 (3x) last at Lopola Marymount (2017-18) Same 1 (2x) last vs. Portland (2017-18) 3 Yoeli Childs Season 31 (3x) last vs. Utah 16 (2x) last at Illinois State 6 at Illinois State 4 McKay Cannon Season 11 vs. Portland 4 vs. Portland 3 (3x) last vs. Portland 4 McKay Cannon Season 11 vs. Portland 4 vs. Portland 3 (3x) last vs. Portland 5 Gavin Baxter Season 13 at Pepperdine 6 (2x) last at Pepperdine 1 (2x) vs. Rice 2 TJ Haws Season 34 at Pepperdine 8 (2x) last at Pepperdine 8 (3x) last at Pepperdine 0 TJ Haws Season 34 at Pepperdine 8 (2x) last at Illinois State 8 (3x) last at Pepperdine 3 Dalton Nixon Season 15 vs. Northwestern State 7 (2x) last at Illinois State 4 vs. Houston 0 TJ Haws Season 15 vs. Northwestern State 7 (2x) last at Illinois State 4 vs. Houston 0 TJ Haws Season 5 (2x) last vs. Northwestern State 7 (2x) last at Mississippi State 2 at Saint Mary's (2018 WCC) 0 Kolby Lee Season 15 vs. Northwestern State 7 (2x) last at Mississippi State 2 at Saint Mary's (2018 WCC) 0 Kolby Lee Season 14 vs. Utah State 7 (2x) last at Mississisppi State 2 at Saint Ary's Mary's (2018 WCC)	13	Taylor Maughan							0	
Career 33 vs. Saint Mary's (2018 WCC) 17 at San Francisco (2016-17) 8 at Santa Clara (2017-18) 4 McKay Cannon Season 11 vs. Portland 4 vs. Portland 3 (3x) last vs. Portland 5 Gavin Baxter Season 13 at Pepperdine 6 (2x) last at Pepperdine 1 (2x) vs. Rice 5 Gavin Baxter Season 13 at Pepperdine 6 (2x) last at Pepperdine 1 (2x) vs. Rice 0 TJ Haws Season 34 at Pepperdine 8 (3x) last vs. Portland 8 (3x) last vs. Portland 0 TJ Haws Season 14 at Pepperdine 8 (2x) last at Pepperdine 8 (3x) last vs. Portlane 17 Career Same 8 (3x) last vs. Portland 4 vs. Houston Career Same 7 (2x) last at Illinois State 4 vs. Houston Career Same 7 (2x) last vs. Oral Roberts	21	Evan Troy			mount (2017-18)				 1 (2x) last vs. Portlanc	(2017-18)
Career 17 at Utah State (2017-18) 4 at San Francisco (2017-18) 6 at Utah Valley (2017-18) 5 Gavin Baxter Season 13 at Pepperdine 6 (2x) last at Pepperdine 1 (2x) vs. Rice Same Same Same Same Same 0 TJ Haws Season 34 at Pepperdine 8 (2x) last at Pepperdine 8 (3x) last at Pepperdine 3 Dalton Nixon Season 15 vs. Northwestern State 7 (2x) last at Illinois State 4 vs. Houston 3 Dalton Nixon Season 5 (2x) last at San Diego State 2 (2x) last at Mississippi State 4 (2x) last vs. Saint Mary's (2018 WCC) 0 Kolby Lee Season 5 (2x) last at San Diego State 2 (2x) last vs. Oral Roberts	23	Yoeli Childs			3 WCC)					7-18)
CareerSameSameSame0TJ HawsSeason34 at Pepperdine8 (2x) last at Illinois State8 (3x) last at Pepperdine3Dalton NixonSeason15 vs. Northwestern State7 (2x) last at Illinois State4 vs. Houston3Dalton NixonSeason15 vs. Northwestern State (2018-19)8 vs. UT Arlington (2017-18)4 (2x) last vs. Saint Mary's (2018 WCC)0Kolby LeeSeason5 (2x) last at San Diego State2 (2x) last vs. Oral Roberts—1Luke WorthingtonSeason13 vs. Santa Clara6 (2x) last at Mississippi State2 at Saint Mary's1Luke WorthingtonSeason13 vs. Santa Clara6 (2x) last at Mississippi State2 at Saint Mary's2Career13 vs. Santa Clara6 (2x) last at Mississippi State (2018-19)3 at Santa Clara (2017-18)4Connor HardingSeason14 vs. Utah State7 (2x) last vs. Rice4 vs. Santa Clara SameEOGRAPHIC BREAKDOWNCareerTaylor MaughanSameSophomoresFreshmenIdahoRylan Bergersen McKay Cannon Connor Harding Kolby LeeMickay Cannon 	24	McKay Cannon			8)			7-18)		
Career Same 8 (4x) last at Pepperdine (2018-19) 3 Dalton Nixon Season 15 vs. Northwestern State 7 (2x) last at Illinois State 4 vs. Houston Career 15 vs. Northwestern State (2018-19) 8 vs. UT Arlington (2017-18) 4 (2x) last vs. Saint Mary's (2018 WCC) 0 Kolby Lee Season 5 (2x) last vs. Northwestern State (2018-19) 8 vs. UT Arlington (2017-18) 4 (2x) last vs. Saint Mary's (2018 WCC) 1 Luke Worthington Season 13 vs. Santa Clara 6 (2x) last at Mississippi State 2 at Saint Mary's 1 Luke Worthington Season 13 vs. Santa Clara 6 (2x) last at Mississippi State 2 at Saint Mary's 2 Career 16 at Gonzaga (2017-18) 6 (4x) last at Mississippi State 2 at Saint Clara (2017-18) 4 Connor Harding Season 14 vs. Utah State 7 (2x) last vs. Rice 4 vs. Santa Clara California Taylor Maughan Taylor Maughan MicKay Cannon Nick Emery Jasse Wade MicKay Cannon Idaho Gavin Baxter Dalton Nixon Zac Seljaas Rylan Bergersen Jasse Wade Gavin Baxter Vultah Gavin Baxter Dalton Nixon Zac Seljaas Evan Troy Vel Childs Nick Emery Washington Evan Troy	25	Gavin Baxter								
Career 15 (2x) last vs. Northwestern State (2018-19) 8 vs. UT Arlington (2017-18) 4 (2x) last vs. Saint Mary's (2018 WCC) O Kolby Lee Season 5 (2x) last at San Diego State 2 (2x) last vs. Oral Roberts	30	TJ Haws						9		
CareerSame—1Luke WorthingtonSeason Career13 vs. Santa Clara 16 at Gonzaga (2017-18)6 (2x) last at Mississippi State 6 (4x) last at Mississippi State (2018-19) 3 at Santa Clara (2017-18)2 at Saint Mary's 3 at Santa Clara (2017-18)4Connor Harding CareerSeason Same14 vs. Utah State Career7 (2x) last vs. Rice Same4 vs. Santa Clara SameEOGRAPHIC BREAKDOWNCarlor CareerTaylor MaughanSeason Same1 at vs. Utah Bergersen McKay Cannon McKay Cannon McKay Cannon McKay Cannon McKay Cannon Mockay Cannon MississippiSophomoresFreshmen Gavin Baxter To Harding Kolby LeeUtahGavin Baxter To Peli Childs Nick Emery Jahshire HardnettDalton Nixon Zac Seljaas Evan TroySophomores Veil Childs Taylor MaughanWashingtonEvan TroyEvan TroyEvan TroyEvan Troy	33	Dalton Nixon								ary's (2018 WCC)
Career16 at Gonzaga (2017-18)6 (4x) last at Mississippi State (2018-19)3 at Santa Clara (2017-18)4 Connor HardingSeason Career14 vs. Utah State Same7 (2x) last vs. Rice Same4 vs. Santa Clara SameEOGRAPHIC BREAKDOWNCaliforniaTaylor MaughanIdahoRylan Bergersen McKay Cannon Connor Harding Kolby LeeSeniorsJuniorsSophomoresMississippiAnthree Hardnett TJ HawsSeniorsJuniorsSophomores Rylan Bergersen Jahshire HardnettUtahGavin Baxter TJ HawsDalton Nixon Yoeli Childs Kolby LeeZac Seljaas Evan TroySeljaas Evan TroyWashingtonEvan TroyEvan TroyEvan Troy	40	Kolby Lee			tate			ts		
CareerSameSameEOGRAPHIC BREAKDOWNCaliforniaTaylor MaughanCaliforniaTaylor MaughanIdahoRylan Bergersen McKay Cannon Connor Harding Kolby LeeJuniorsSophomoresFreshmenIdahoRylan Bergersen McKay Cannon Connor Harding Kolby LeeMcKay Cannon Daton Nixon Zac SeljaasYoeli Childs Nick Emery Taylor MaughanRylan Bergersen Gavin Baxter Connor Harding Kolby LeeGavin Baxter Taylor Maughan Daton Nixon Zac Seljaas Evan TroySeniorsJuniors SophomoresGavin Baxter Connor Harding Kolby LeeUtahGavin Baxter TJ HawsDaton Nixon Jesse WadeZac Seljaas Evan TroyVoel Childs Taylor Maughan Daton Nixon Zac Seljaas Evan TroySome SophomoresGavin Baxter Freshmen Connor Harding Kolby LeeWashingtonEvan TroyEvan TroyVoelKolby Lee	41	Luke Worthington)					7-18)
CaliforniaTaylor MaughanSeniorsJuniorsSophomoresFreshmenIdahoRylan Bergersen McKay Cannon Connor Harding Kolby LeeMcKay Cannon Luke WorthingtonYoeli Childs Nick Emery Jahshire Hardnett TJ HawsRylan Bergersen Jesse WadeGavin Baxter Connor Harding Kolby LeeMississippiJahshire HardnettJahshire Hardnett Zac Seljaas Nick Emery TJ HawsDalton Nixon Zac Seljaas Evan TroyYoeli Childs Nick Emery Jesse WadeRylan Bergersen Luke WorthingtonGavin Baxter Connor Harding Kolby LeeUtahGavin Baxter Yoeli Childs Nick Emery TJ HawsDalton Nixon Zac Seljaas Evan TroySophomoresFreshmen Gavin Baxter Connor Harding Kolby LeeWashingtonEvan TroyEvan TroyFreshmen McKay Cannon Luke WorthingtonFreshmen Yoeli Childs Zac Seljaas Evan TroySophomoresFreshmen Gavin Baxter Connor Harding Kolby Lee	44	Connor Harding								
CaliforniaTaylor MaughanSeniorsJuniorsSophomoresFreshmenIdahoRylan Bergersen McKay Cannon Connor Harding Kolby LeeMcKay Cannon Luke WorthingtonYoeli Childs Nick Emery Jahshire Hardnett TJ HawsRylan Bergersen Jesse WadeGavin Baxter Connor Harding Kolby LeeMississippiJahshire HardnettJahshire Hardnett Zac Seljaas Nick Emery TJ HawsDalton Nixon Zac Seljaas Evan TroyYoeli Childs Nick Emery Jesse WadeRylan Bergersen Luke WorthingtonGavin Baxter Connor Harding Kolby LeeUtahGavin Baxter Yoeli Childs Nick Emery TJ HawsDalton Nixon Zac Seljaas Evan TroySophomoresFreshmen Gavin Baxter Connor Harding Kolby LeeWashingtonEvan TroyEvan TroyFreshmen McKay Cannon Luke WorthingtonFreshmen Yoeli Childs Zac Seljaas Evan TroySophomoresFreshmen Gavin Baxter Connor Harding Kolby Lee	GE	OGRAPHIC BREAK	DOWN				CLASS BREAKDO	WN		
Idaho Rylan Bergersen McKay Cannon Connor Harding Kolby Lee Luke Worthington Nick Emery Jahshire Hardnett TJ Haws Jesse Wade Connor Harding Kolby Lee Mississippi Jahshire Hardnett TJ Haws Taylor Maughan Dalton Nixon Jesse Wade Connor Harding Utah Gavin Baxter Yoeli Childs Dalton Nixon Zac Seljaas Evan Troy Evan Troy Washington Evan Troy Evan Troy Evan Troy Evan Troy Evan Troy		California		Taylor Mau	ghan		Seniors	Juniors	Sophomores	Freshmen
Mississippi Jahshire Hardnett Gavin Baxter Dalton Nixon Yoeli Childs Zac Seljaas Nick Emery Jesse Wade TJ Haws Evan Troy	Idaho Rylan Bergersen McKay Cannon Connor Harding							Nick Emery Jahshire Hardnet TJ Haws	Jesse Wade t	Connor Harding
Washington Evan Troy		Mississippi		Jahshire Ha	rdnett					
		Utah		Yoeli Childs Nick Emery	Zac Seljaas			,		
Wisconsin Luke Worthington		Washington		Evan Tro	ру					
		Wisconsin		Luke Worthi	ngton					

JAHSHIRE HARDNETT



CHIPOLA COLLEGE

2018-19 SEASON HIGHS

201	0-13 3LAC		
PTS		ate – 12/01/18	3
1st H	13 vs. Rice – 1	1/21/18	
2nd H		ate – 12/01/18	
REB	4 (3x) last at V	Veber State – 1	2/01/18
AST		Oral Roberts –	
BLK	-		
STL	4 (2x) last vs.	Portland State	- 12/12/18
FGM	11 at Weber St	ate – 12/01/18	3
FGA	15 (2x) last at	Weber State –	12/01/18
3PM	3 vs. Rice – 11	/21/18	
3PA	6 at San Diego	State - 12/22,	/18
FTM	8 at Pacific – 0		
FTA	9 at Pacific – 0	1/03/19	
MIN	40 vs. UNLV –	12/15/18	
CAR	EER HIGH	S	
PTS	24 at Weber St	ate – 12/01/18	3
1st H	13 vs. Rice – 1	1/21/18	
2nd H	16 at Weber St	ate – 12/01/18	3
REB	8 (2x) last vs.	Pacific – 01/27	//18
AST	5 (2x) last at S	anta Clara – O	1/13/18
BLK	1 (3x) last at S	tanford – 03/1	4/18
STL	4 (2x) last vs.	Portland State	- 12/12/18
FGM	11 at Weber St	ate – 12/01/18	3
FGA	15 (2x) last at	Weber State –	12/01/18
3PM	3 vs. Rice – 11	1/21/18	
3PA		State - 12/22,	/18
FTM	8 at Pacific – 0	1/03/19	
FTA	9 at Pacific – 0	1/03/19	
MIN	40 vs. UNLV –	12/15/18	
MIS	CELLANEC	DUS	
		18-19	Career
Double-	Figure Points	8 (4-4)	15 (9-6)
20-plus	Points	2 (1-1)	2 (1-1)
Double-	Figure Reb	-	-
Double-	Doubles	-	_
3-plus	Steals	1 (0-1)	1 (0-1)
3-plus	Blocks	-	-
3-plus	3-point FG	-	_
Scoring	Leader	1 (0-1)	1 (0-1)
Reboun	d Leader	-	2 (2-0)

Assist Leader

2017-18

2018-19

2018-19

TOTAL

TOTAL

Year 2017-18

Year

CAREER STATISTICS GP

35

17

52 **CAREER STATISTICS** GΡ

18

2 0

20

2018-19 SEASON - PPG: 10.9 RPG: 2.1 APG: 1.7 BPG: 0.0 SPG: 1.1 FG%: .447 3FG%: .237 FT%: .820 2017-18 · Sophomore · Was named to the Sun Herald's All-South Mississippi Team and to the • Played in 35 games and started 32-straight games to end the season Clairon-Ledger's Dandy Dozen · Received the Outstanding Defensive Player Award at the end of season · As a senior, played at Arlington Day School in Jacksonville, Florida, banquet where he averaged 13 points and five rebounds Posted season highs of 17 points (San Diego), 8 rebounds (twice), 5 assists (twice), 2 steals (7 times), 1 block (3 times) and 2 3-point field Personal · Parents are Monique Phillips and Michael Hardnett goals (twice) · Has two brothers • In a home win over San Diego, totaled 17 points, 8 rebounds, 1 block and 2 steals

· Posted season highs of 25 points, eight rebounds, 10 assists and four steals. • Earned All-Panhandle Conference First Team honors and Panhandle

• Played his freshman season at Chipola College in Marianna, Florida • Averaged 13.0 points, 2.9 rebounds, 3.9 assists and 1.8 steals while shooting 56.0 percent from the field and 43.9 percent from the 3-point

Conference Freshman of the Year

· Scored in double figures seven times · Led the team in rebounds twice and assists twice

Before BYU

line

- Helped lead the Indians to a 22-8 record ٠
- Redshirted at Fordham before playing at Chipola Prepped at Gulfport High School in Gulfport, Mississippi, where he
- played for Owen Miller for three seasons
- As a junior, Hardnett averaged 22.2 points, 4.3 rebounds and 1.6 steals while leading Gulfport to the Mississippi Class 6A state title

2018-19 GAME-BY-GAME

Portland S		2/12/18	0			D		00	Min	FC	FCA	Det	250	FCA	Det	ET.	FTA	Det	04	Def	TD	A	DE	FO	٨	TO	DII	CH	Die	A
tate – 12/	01/18			onent			ate	GS *	Min	FG	FGA	Pct	3FG		Pct	FT	FTA	Pct	Off	Def	TR	Avg	PF	FO	A	T0	Blk	Stl	Pts	Avg
t Weber Sta	ate – 12/	/01/18		Vevada			06/18	*	27	6	15	.400	1	5	.200	4	6	.667	0	4	4	4.0	3	0	3	1	0	0	17	17.0
1/21/18				h Valley	01.1		9/18	*	34	3	8	.375	0	2	.000	3	4	.750	0	2	2	3.0	1	0	4	1	0	1	9	13.0
o State – 1	2/22/18			thwestern	State		3/18	*	22	2	5	.400	1	3	.333	4	4	1.000	1	1	2	2.7	0	0	3	4	0	2	9	11.7
01/03/19				I Roberts			5/18	*	29	6	11	.545	1	3	.333	3	3	1.000	1	3	4	3.0	0	0	4	1	0	2	16	12.8
01/03/19				bama A&N	/		7/18	*	25	2	6	.333	0	1	.000	1	1	1.000	0	3	3	3.0	1	0	3	0	0	0	5	11.2
- 12/15/18	}		Ric				21/18	*	23	6	/	.857	3	4	.750	5	5	1.000	0	3	3	3.0	4	0	1	1	0	1	20	12.7
IS				iston	1		24/18	*	23	2	5	.400	0	2	.000	0	0	.000	0	3	3	3.0	1	0	0	2	0	1	4	11.4
	01/10			llinois Sta			28/18	*	31		/	.143	0	3	.000	7	8	.875	1	2	3	3.0	3	0	2	1	0	4	9	11.1
tate – 12/	01/18			Veber Stat	.e)1/18	*	32	11	15	.733	0	0	.000	2	4	.500	1	3	4	3.1	3	0	1	1	0	0	24	12.6
11/21/18				h State)5/18	*	26	3	8	.375	0	2	.000	4	5	.800	0	1	1	2.9	1	0	1	2	0	1	10	12.3
tate – 12/				Utah			08/18	*	22	0	3	.000	0	2	.000	0	0	.000	0	0	0	2.6	2	0	1	0	0	0	0	11.2
Pacific –				tland Stat	e		2/18		23	3	8	.375	0	1	.000	0	0	.000	0	0	0	2.4	2	0	1	1	0	4	6	10.8
Santa Clar	a – 01/1	3/18		UNLV	o		5/18	*	40	7	14	.500	0	1	.000	5	6	.833	2	1	3	2.5	1	0	3	2	0	2	19	11.4
Stanford –	03/14/1	.8		San Diego			22/18	*	20	5	12	.417	2	6	.333	0	0	.000	0	1	1	2.4	2	0	0	3	0	0	12	11.4
Portland S	State – 1	2/12/18		Aississipp	i State		29/18	*	28	2	7	.286	0	0	.000	4	6	.667	0	2	2	2.3	3	0	2	0	0	1	8	11.2
tate – 12/	01/18			Pacific)3/19		21	4	9	.444	1	3	.333	8	9	.889	1	0	1	2.3	3	0	0	1	0	0	17	11.6
t Weber Sta	ate – 12/	/01/18		Saint Mary	Ś		05/19		5	0	1	.000	0	0	.000	0	0	.000	0	0	0	2.1	0	0	0	1	0	0	0	10.9
1/21/18				tland			.0/19											DN												
o State – 1	2/22/18			ita Clara			2/19											DN												
01/03/19				Pepperdine			.7/19											DN												
01/03/19				San Franci	SCO		9/19											DN	P											
- 12/15/18	}			nt Mary's			24/19																							
				izaga			1/19																							
ous				ola Maryn	iount		02/19																							
18-1	-	Career		Portland			07/19																							
8 (4-	4)	15 (9-6)	Pac			-	9/19																							
2 (1-	1)	2 (1-1)		San Diego			4/19																							
- 1		-		oyola Mar			.6/19																							
-		-		Francisco)		21/19														_									
1 (0-	1)	1 (0-1)		Gonzaga			23/19																							
-		-		i Diego		03/0	02/19	15	401	00	1.41	4.47	0	00	007	50	0.1	000	7	00	0.0	0.1	0.0	0	00	00	0	10	105	10.0
-		-	Tota	ais				15	431	63	141	.447	9	38	.237	50	61	.820	7	29	36	2.1	30	0	29	22	0	19	185	10.9
1 (0-	1)	1 (0-1)																												
	-,	2 (2-0)																												
1 (1-	0)	3 (1-2)	-																											
ISTIC								_							_	_									_			_		
GS	Min	Avg	FG	FGA	Pct	3FG	FGA	P		FT	FT/	A P	'ct	Off	Def	-	TR	Avg	PF		FO	A		TO	BI	k	Stl	P	S	Avg
32	945	27.0	75	164	.457	15	46		26	46	57	_	07	11	85	9	96	2.7	91		2	71		59	3	3	25	21	1	6.0
15	431	25.4	63	141	.447	9	38	.2	37	50	61	8	20	7	29		36	2.1	30		0	29		22	C)	19	18	35 [10.9
47	1376	26.5	138	305	.452	24	84	.28	36	96	11	8.8	14	18	114	1 1	32	2.5	12	1	2	100	C	81	3	3	44	39	6	7.6
ISTIC	s (ro	NEER	FNC	E GAM	IFS)	_	_							_	_					_					_		_	_		
GS	Min		FG	FGA	Pct	3FG	FGA	P	ot	FT	FT/		ct	Off	Def		TR	Aur	PF		FO	Δ.		TO	BI		Stl	P		Aug
		Avg						_	_			_			_	_		Avg		_		A	_					_	_	Avg
18	524	29.1	35	76	.461	10	26	_	35	28	36		78	7	52	_	59	3.3	52	_	1	35		27	2		13	10	-	6.0
0	26	13.0	4	10	.400	1	3	_	33	8	9		89	1	0	_	1	0.5	3	_	0	0		2	C		0	1		8.5
18	550	27.5	39	86	.453	11	29	.3	79	36	45	8. 0	00	8	52	(60	3.0	55		1	35		29	2	-	13	12	25	6.3

RYLAN BERGERSEN

His father Roberto was selected in the second round of the 1999 NBA

.593



2017-18 • Freshman

LINK YEAR

2018-19 SEASON HIGHS

PTS	8 vs. Alabama		
1st H	6 vs. Alabama		18
2nd H	6 vs. Rice – 11		
REB	4 vs. Portland		18
AST	3 vs. Rice – 11		
BLK	1 (3x) last at S	aint Mary's – ()1/05/19
STL	1 (2x) last vs.	Alabama A&M ·	- 11/17/18
FGM	3 (2x) last vs. P	ortland – 01/10	/19
FGA	5 (3x) last vs.		
3PM	1 (7x) last vs.	Portland – 01/1	10/19
3PA	4 vs. Alabama	A&M - 11/17/	18
FTM	5 vs. Alabama		
FTA	9 vs. Alabama	A&M - 11/17/	18
MIN	17 vs. Alabama		
CAR	EER HIGH	s	
PTS	8 vs. Alabama		18
1st H	6 vs. Alabama		
2nd H	6 vs. Rice – 11		10
REB	4 (2x) last vs.		_ 12/12/18
AST	3 vs. Rice – 11		12/12/10
BLK	1 (4x) last at S		1/05/19
STL	1 (4x) last vs.		
FGM	3 (2x) last vs.		
FGA	5 (3x) last vs.		
3PM	1 (11x) last vs.		
3PA	4 vs. Alabama		
FTM	5 vs. Alabama		
FTA			
MIN	9 vs. Alabama 17 vs. Alabama		
			/10
MIS	ELLANEC		
		18-19	Career
	Figure Points	-	-
20-plus		-	-
	Figure Reb	-	-
Double-	Doubles	-	-
3-plus S	Steals	-	-
0 1 1	Blocks	-	_
3-pius E			
<u> </u>	-point FG	-	-
<u> </u>	-point FG	-	-
3-plus 3	I-point FG Leader		

Played in 24 games Draft by the Atlanta Hawks and was inducted into the Boise State Hall · Received the Coaches Award at the end of season banquet of Fame · Posted season highs of 7 points, 4 rebounds, 2 assists, 1 block and 1 steal (twice) At Stanford, scored 7 points and hit 4 of 4 from the free-throw line · Scored 4 points on 2 of 2 shooting and added 1 steal at Santa Clara Before BYU Reclassified to play one year of prep school at Link Year for Antonio McKenzie in Branson, Missouri · Averaged 18 points, five rebounds and three assists while shooting 42 percent from 3 During the summer of 2016, played for Team Fast on the Adidas Uprising circuit where he averaged 12.9 points and shot 44 percent from downtown Played at Borah High School for coach Cary Cada As a senior in 2015-16, averaged 15.5 points, 5.7 rebounds, 3.0 assists, 1.4 blocks and 2.3 assists per game while shooting 53 percent from the floor and 41 percent from 3-point range Led Borah (23-3) to the semifinals of the 5A state tournament and a win in the consolation game Named first-team all-state as a senior by the Idaho Statesman and USA Today · Named second-team all-state as a junior by USA Today

Personal Parents are Roberto and Rhonda Bergersen 2018-19 GAME-BY-GAME Avg Opponent Date GS Min FG FGA Pct 3FG FGA Pct FT FT FTA Pct 0ff Def TR Avg PF F0 A TO Blk Stl Pts 11/06/18 13 4 .250 1 3 .333 3 .600 0 1 1 1.0 0 0 0 0 1 at Nevada 1 5 6 6.0 11/09/18 000 0 000 0 000 1.0 0 0 0 Utah Vallev 5 0 0 0 0 0 1 1 0 1 0 0 3.0 Northwestern State 11/13/18 1 1.000 0 0 .000 0 0 .000. 0 1 1.0 1 0 0 1 0 0 2.7 7 1 1 2 Oral Roberts .500 0 0 .000 0 1 1 1.0 0 0 0 0 0 0 7 3.8 11/15/18 8 3 5 .600 1 2 Alabama A&M 11/17/18 17 4 .250 4 .250 5 9 .556 0 3 1.4 0 0 0 0 8 4.6 1 1 3 1 1 3 3 1.7 2 6 4.8 2 3 2 2 0 0 0 Rice 11/21/18 12 5 .400 0 000 1 000 0 0 3 Houston 11/24/18 7 0 2 .000 0 2 .000 0 000. .000 0 1 1 1.6 0 0 0 0 0 0 0 4.1 at Illinois State 11/28/18 DN 0 0 1.4 1 0 0 0 0 0 3 4.0 at Weber State 12/01/18 6 3 333 2 .500 000 0 1 1 0 0 Utah State 12/05/18 DNP vs. Utah 12/08/18 1 0 0 .000. 0 0 .000 0 0 .000. 0 0 0 1.2 0 0 0 0 0 0 0 3.6 .000 0 4 4 1.5 1 0 2 Portland State 12/12/18 11 1 2 .500 0 1 1 .000 0 1 0 2 3.4 1 vs. UNLV 12/15/18 7 0 1 000 0 0 000 0 0 000 0 0 0 1.4 3 0 0 1 0 0 0 3.1 at San Diego State 12/22/18 17 2 .667 1.000 1 1 1.000 0 2 2 1.4 0 0 2 0 0 3 1 1 0 6 3.3 at Mississippi State 12/29/18 13 1 1 1.000 1 1 1.000 1 2 .500 0 2 2 1.5 1 0 0 1 0 0 4 3.4 .000 .000 at Pacific 01/03/19 .000 0 0 0 2 0 0 0 0 0 0 1.4 1 0 0 0 0 3.1 1 1 at Saint Mary's 01/05/19 4 0 2 000 0 0 000 0 0 000 0 0 0 1.3 0 0 0 0 1 0 0 29 Portland 01/10/19 17 3 5 .600 1 3 .333 0 1 .000. 0 2 2 1.3 1 0 1 1 0 0 7 3.2 Santa Clara 01/12/19 12 .500 0 .000. .500 1.4 0 2 0 1 2 1 1 2 1 1 2 1 0 0 3 3.2 1 0 1 at Pepperdine 01/17/19 12 1 1.000 0 0 .000 0 0 .000 0 1 1.3 4 0 0 2 3.1 1 1 at San Francisco 01/19/19 7 0 0 .000 0 0 .000 3 4 .750 0 0 0 1.3 1 0 0 1 0 0 3 3.1 01/24/19 Saint Mary's 01/31/19 Gonzaga Loyola Marymount 02/02/19 at Portland 02/07/19 Pacific 02/09/19 02/14/19 at San Diego at Loyola Marymount 02/16/19 San Francisco 02/21/19 at Gonzaga 02/23/19 San Diego 03/02/19 Totals 178 18 42 .429 24 .292 16 27 .593 23 24 1.3 17 2 59 0 7 1 0 4 3.1 CAREER STATISTICS (ALL GAMES)

2018-19 SEASON - PPG: 3.1 RPG: 1.3 APG: 0.6 BPG: 0.2 SPG: 0.1 FG%: .429 3FG%: .292 FT%:

Year	GP	GS	Min	Avg	FG	FGA	Pct	3FG	FGA	Pct	FT	FTA	Pct	Off	Def	TR	Avg	PF	FO	A	TO TO	Blk	Stl	Pts	Avg
2017-18	24	0	88	3.7	10	19	.526	4	10	.400	7	8	.875	0	9	9	0.4	12	0	4	3	1	2	31	1.3
2018-19	19	0	178	9.4	18	42	.429	7	24	.292	16	27	.593	1	23	24	1.3	17	0	11	7	4	2	59	3.1
TOTAL	43	0	266	6.2	28	61	.459	11	34	.324	23	35	.657	1	32	33	0.8	29	0	15	10	5	4	90	2.1
CAREER	STAT	ISTIC	S (CO	NFER	ENCE	GAM	IES)																		
Year	GP	GS	Min	Avg	FG	FGA	Pct	3FG	FGA	Pct	FT	FTA	Pct	Off	Def	TR	Avg	PF	FO	Α	TO	Blk	Stl	Pts	Avg
2017-18	14	0	44	3.1	4	6	.667	1	2	.500	3	4	.750	0	6	6	0.4	6	0	1	2	0	1	12	0.9
2018-19	6	0	54	9.0	5	11	.455	1	5	.200	4	7	.571	1	4	5	0.8	8	0	4	2	2	0	15	2.5
TOTAL	20	0	98	4.9	9	17	.529	2	7	.286	7	11	.636	1	10	11	0.6	14	0	5	4	2	1	27	1.4

ZAC SELJAAS



BOUNTIFUL, UTAH BOUNTIFUL HS

2018	3-19 SEAS	SON HIGH	IS							
PTS		a A&M – 11/17								
1st H	9 at Pepperdine	- 01/17/19								
2nd H	9 (2x) last at M	ississippi State	- 12/29/18							
REB	10 at Pepperdir	ie – 01/17/19								
AST	4 (2x) last at III	inois State – 1	1/28/18							
BLK	1 (9x) last at S	an Francisco – (01/19/19							
STL	5 vs. Utah – 12	/08/18								
FGM	5 (2x) last vs. I	Jtah — 12/08/18	3							
FGA	14 vs. Utah – 1	2/08/18								
3PM	5 vs. Alabama	A&M - 11/17/	18							
3PA	8 (2x) last vs. U	tah — 12/08/18								
FTM	6 at Mississipp	i State – 12/29	9/18							
FTA	6 at Mississipp	oi State – 12/29	9/18							
MIN	37 vs. Utah – 1	2/08/18								
CAR	EER HIGH	s								
PTS	25 vs. CMU – 1	12/1/8/15								
1st H	14 vs. San Frai	ncisco — 01/09/	/16							
2nd H	19 vs. CMU – 1	12/1/8/15								
REB	10 at Pepperdin	e – 01/17/19								
AST	5 (3x) last vs. I		2/21/17							
BLK	3 vs. Valparais	o — 03/29/16								
STL	5 vs. Utah – 12	/08/18								
FGM	9 vs. CMU – 12	2/1/8/15								
FGA	14 vs. Utah – 1	2/08/18								
3PM	7 vs. CMU – 12	2/1/8/15								
3PA	10 (2x) last vs.	San Francisco	- 01/09/16							
FTM	6 at Mississipp	oi State – 12/29	9/18							
FTA	6 at Mississipp	i State – 12/29	9/18							
MIN	37 (2x) last vs.	Utah - 12/08/2	18							
MISC	ELLANEC	OUS								
		18-19	Career							
Double-	Figure Points	5 (3-2)	22 (18-4)							
20-plus	-	_	2 (2-0)							
	Figure Reb	1 (1-0)	1 (1-0)							
Double-	-	=	0 (0-0)							
3-plus S		1 (0-1)	2 (1-1)							
3-plus Blocks – 1 (0-1)										
	Provint FG	1 (1-0)	12 (11-1)							
Scoring		_	2 (2-0)							
Sooning	200301		2 (2 0/							

Rebound Leader Assist Leader

Year

2015-16

2017-18

2018-19

2015-16

2017-18

2018-19

TOTAL

TOTAL

Year

CAREER STATISTIC

GΡ

35

35

21

91 27

GP

17

18

6

41

CAREER STATISTIC

2017-18 • Sophomore Before BYU • Played in 35 games and started 11 • A four-year letterman for coach Mike Maxwell at Bountiful High School · Posted season highs of 11 points (4 times), 5 rebounds, 5 assists, 2 · Finished Bountiful career with totals of 1,704 points, 494 rebounds, blocks and 2 steals (twice) 325 assists, 140 steals and 217 3-point field goals · Named the Utah Gatorade Player of the Year • Hit 4 of 5 from the field and 3 of 4 from 3-point range for 11 points • Named the 4A MVP and first-team all-state by the Deseret News, at Princeton received All-Tribune (top players in the state regardless of classification) · Made 5 of 8 field goals for 11 points and added 2 assists at Santa Clara All-Area MVP · Scored in double figures five times and had three-plus 3-pointers once · Led the team in assists twice 4A state title 2015-16 • Freshman hit 82 threes Played in 35 games and started 1 Received the Sixth Man Award at the team banguet

- · Nationally was 224th in 3-point field goals
- · Among freshmen nationally was 38th in 3-point field goals • In the WCC was 2nd in 3-point field goal percentage and 11th in 3-point field goals
- Finished the 2015-16 season 2nd in 3-point field goal percentage in a . season at BYU and T-13th in made 3-point field goals
- His 7 3-point field goals against Central Michigan are tied for 8th most
- in a single game in BYU history
- . In the BYU freshman record book is 1st in 3-point field goal percentage in a season, 2nd in 3-point field goals, 2nd in 3-point field goals per game, 2nd in games with 3-plus 3-point field goals and T-2nd most games with 5-plus 3-pointers
- · Ended the season with 10-straight games with a made 3-pointer

2018-19 GAME-BY-GAME

- honors from the Salt Lake Tribune and named the Standard Examiner Led Bountiful to a record of 22-6 overall and 14-0 in Region and the
- Averaged 25.4 points, 6.1 rebounds, 4.3 assists and 1.7 steals and
- · Named to the 4A all-state first team by the Deseret News and the Salt
- Lake Tribune as a junior · Led Bountiful to a record of 26-1 overall and 14-0 in Region 6 and the
- 4A state title · Named to the 4A all-state second team by the Deseret News and the Salt Lake Tribune as a sophomore
- · Led Bountiful to a record of 21-4 overall and 10-0 in Region 6 and the 4A state semifinals

Personal

- Parents are Gary and Carleen Seljaas
- · Has two sisters and one brother
- Sister Nancy played at BYU from 2002-05
- · Served a mission for The Church of Jesus Christ of Latter-day Saints in Iowa

Lab Lab Lab Co Mather FIA PE FIA PE FIA PE FIA PE FIA PE	/Uŏ/1ŏ						D 1	00		50	FOA	D 1	050	FOA	D 1	ET.	CT A	D 1	0//	D (TD		DE	50		TO	DII	0.1	DI		
OUNDIS DUBDIS	Jtah – 12	2/08/18					Date	GS	Min	FG	FGA	Pct	3FG		Pct	FT	FTA	Pct	Off	Def	TR	Avg	PF	FO	A	T0	Blk	Stl	Pts	Avg	
Add JUNI28 Max JUNI28 JUNI28 JUNI28 JUNI28 JUNI28 JUNI28 JUNI28 <	2/08/18																			-											
min Loop Loop <thloop< th=""> <thloop< th=""> <thloop< th=""> Lo</thloop<></thloop<></thloop<>	A&M - 1	1/17/18				Ctoto			-																	_			-		
State 129/15 Notationa AdV 11/17/18 * 2 5 1 45 5 8 05 0 0 0 2 0 0 1 1 0 1 1 0 15 6 6 0 0 0 2 0 0 1	tah – 12	/08/18				SIGTE			_																				_		
State 112/118 * 26 2 8 270 1 5 200 2 3 67 1	i State -	12/29/1	.8			1			_																	-	-	-			
Odd Na Image: Note of the state Image: Note of the state Image: Note of the state	i State -	12/29/1	.8			1	1 . 1		_										<u> </u>												
S Image B 3 10 30 2 7 2.86 1 2 500 0 4 0 <	2/08/18								-																	_					
21/R15 at Weber State 12/0/18 * 20 3 4 750 1 2 500 0 0 0 1 1 0 0 1 1 0 0 1 1 0 0 1 1 0 0 1 1 0 0 1 1 0 0 1 1 0 0 1 1 0 0 1 1 0 0 1 1 0 0 1 1 0 0 1 1 0 0 0 1 1 0 0 0 0 0 0 0 0 0 0 0 0 0 1 1 0 0 0 1 1 0 0 0 1 1 0 0 1 1 0 0 1 1 0 0 1 1 0 0 0 0 0 0 0 0 0 0 0 1 1 0 0	s					0			_																				-		
U30-00-00/04/16 U40-50-00/04/16 1 1 4 21 1 4 220 1 3 333 0 0 0 1 <th1< th=""> 1 <th1< th=""></th1<></th1<>		5						_	_															_				_	_		
D1/R1/5 Stuh 120/R1/8 * 37 5 1 373 2 8 270 2 2 2 1 5 6 3 3 1 1 3 3 1 3 3 3 6 1 <td></td> <td></td> <td></td> <td></td> <td></td> <td>e</td> <td></td> <td></td> <td>_</td> <td></td> <td></td> <td></td> <td>-</td> <td></td> <td></td> <td></td> <td></td> <td></td> <td></td> <td>-</td> <td>-</td> <td></td> <td></td> <td>-</td> <td>-</td> <td>-</td> <td>-</td> <td></td> <td></td> <td></td>						e			_				-							-	-			-	-	-	-				
Drofting)						_		-																-		_		
						2							-													_					
Bissin Disp. Table in Disp.<			1/17			,			_																				_		
- JU/2V10 - 1000 1			1/1/		· · · · · · · · · · · · · · · · · · ·	State		_		· ·														-		· ·		-			
UNRIS UNRIS <th< td=""><td></td><td>9/16</td><td></td><td></td><td></td><td></td><td></td><td></td><td>-</td><td>_</td><td></td><td></td><td></td><td></td><td></td><td></td><td></td><td></td><td></td><td>-</td><td>-</td><td></td><td></td><td>_</td><td></td><td>_</td><td></td><td></td><td></td><td></td></th<>		9/16							-	_										-	-			_		_					
Marking OUNDING Isami Mary's OUNDING In <						otato		_	-																						
V00/10/15 V00/16/15 V00/16/16 V00/16/16 <t< td=""><td></td><td></td><td></td><td></td><td></td><td>'s</td><td>-</td><td></td><td>_</td><td></td><td></td><td></td><td></td><td></td><td></td><td></td><td></td><td></td><td></td><td></td><td></td><td></td><td></td><td></td><td></td><td></td><td></td><td></td><td>_</td><td></td></t<>						's	-		_																				_		
MARIANS Santa Clara OUL2013 25 1 4 250 1 3 333 3 4 750 3 1 4 32 2 0 3 0 0 0 6 7.4 State - 1229/18 Santa Clara OUL/19/19 26 4 5 800 1 2 500 0 2 0.00 2 5 7 3.7 1 0 1						-			_	_														_		_					
State - 12/29/18 State - 12/29/18 <th< td=""><td></td><td></td><td></td><td></td><td></td><td></td><td></td><td></td><td></td><td></td><td></td><td></td><td></td><td></td><td></td><td></td><td></td><td></td><td></td><td></td><td></td><td></td><td></td><td></td><td></td><td></td><td>-</td><td></td><td>-</td><td></td></th<>																											-		-		
Skate 1229/18 12 12 5 10 0 1 1 0 5 7 37 1 0 0 1 1 0 5 7 37 1 0 0 1 1 0 5 7 37 1 0 0 1 1 0 5 7 37 1 0 0 1 1 0 5 7 37 1 0 0 1 1 0 5 7 37 1 0 0 1 1 0 5 7 37 1 0 0 1 1 0 0 7 37 1 0 0 1 1 0 0 1 0 0 1 1 0 0 1 1 0 0 1 1 0 0 1 0 0 1 1 0 0 1 1 0 0 1 1 0 0 1 1 0 1 1 <td></td> <td></td> <td></td> <td></td> <td></td> <td></td> <td></td> <td>_</td> <td>_</td> <td>-</td> <td></td> <td></td> <td>-</td> <td></td> <td>_</td> <td></td> <td></td> <td>-</td> <td></td> <td>-</td> <td></td>								_	_	-			-											_			-		-		
Sale Di/Z4/19 Di									_																				_		
Ubble - 12/08/18 Caracer Gonzaga 01/31/19 Image Image 01/31/19 Image I			.8				-			-			-	_		-	-		_	-			-	-	-	-	-	-	-		
DUS Loyal Marymount 02/02/19 Image: 02/07/19 Image: 02/07/19 <td>Utah – 1</td> <td>12/08/18</td> <td></td> <td>-</td> <td></td>	Utah – 1	12/08/18															-														
18-19 Career a 1 a <th< td=""><td>US</td><td></td><td></td><td></td><td></td><td>ount</td><td></td><td></td><td></td><td></td><td></td><td></td><td></td><td></td><td></td><td></td><td></td><td></td><td></td><td></td><td></td><td></td><td></td><td></td><td></td><td></td><td></td><td></td><td></td><td></td></th<>	US					ount																									
Si3-2 22 (18-4) - 2 (2-0) 1 (1-0) 1 (1-0) - 0 (0-0) 1 (1-0) 2 (1-1) - 1 (0-1) - 1 (0-1) 1 (1-0) 1 (1-1) - 0 (0-0) 1 (0-1) 2 (1-1) - 1 (0-1) 1 (1-1) 1 (1-1) 1 (1-1) 2 (2-1) - 1 (0-1) 2 (1-1) - - 1 (0-1) 1 (1-1) 2 (1-1) - 2 (2-0) 2 (1-1) - - 2 (2-0) 2 (1-1) - - 2 (2-0) 2 (1-1) - - 2 (2-0) 2 (1-1) 3 (2-1) 1 (1-0-1) 3 (2-1) 5 (2-1) 5 (2-1) 5 (2-1) 5 (2-1) 5 (2-1) 5 (2-1) 5 (2-1) 5 (2-1) 5 (2-1) 5 (2-1)		19	Career																												
b b								_																							
1 (1-0) 1 (1-0)																															
11 (1-0) 1 (1-1) 2 (1-1)						ymount		_																							
- 0 (0.0) 1 (0.1) 2 (11) 3 (2.0) 4 (0.2) 3 (2.0)						/																									
Image: 10-10-10-10-10-10-10-10-10-10-10-10-10-1																															
- 1 (u-1)					-		_																								
1(1-0) 12 (1-1) - 2 (2-0) 2 (1-1) 3 (2-1) 1 (0-1) 3 (2-1) 1 (0-1) 3 (2-1) Stricts (ALL GAMES) GS Min Avg FG FGA Pct STG FT FTA Pct Off Def TR Avg PF FO A TO Blk Stl Pts Avg 1 6 98 19.9 88 178 494 68 136 500 23 33 .697 19 81 100 2.9 63 1 41 21 16 21 267 7.6 1 1 696 19.9 86 145 .455 23 78 .295 24 29 .828 15 49 64 1.8 61 2 49 27 10 13 179 5.1 15 472 2.5 50 120 .417 29 81 .358 25 33 .758 25 186 241 2.6 14				Tot	-				472	50	120	.417	29	81	.358	25	33	.758	21	56	77	3.7	40	1	28	22	9	16	154	7.3	
2(1-1) 3(2-1) 1(0-1) 3(2-1) ISTICS (ALL GAMES) ISTICS (ALL GAMES) ISTIC (ALL GAMES) GS Min Avg FG FGA Pct 3FG FGA Pct FT FTA Pct Off Def TR Avg PF FO A TO Blk Sti Pts Avg 1 698 19.9 66 145 .455 23 78 .295 24 29 .828 15 49 64 1.8 61 2 49 27 10 1.3 179 5.1 15 472 22.5 50 120 .417 29 81 .358 25 33 .758 21 56 77 3.7 40 1 28 22 9 16 154 7.3 ISTIC SUPERIES GS Min Avg FG FGA Pct 3FG FGA Pct Arg Avg PF FO <td></td>																															
I(0-1) 3(2-1) ISTICS (ALL GAMES) GS Min Avg FG FGA Pct 3FG FAA Pct FT FTA Pct Off Def TR Avg PF FO A TO Blk Stl Pts Avg 1 698 19.9 88 178 .494 68 136 .500 23 33 .697 19 81 100 2.9 63 1 41 21 16 21 267 7.6 11 696 19.9 66 145 .455 23 78 .295 24 29 .828 15 49 64 1.8 61 2 49 27 10 13 179 5.1 15 472 22.5 50 120 .417 29 81 .358 25 33 .758 55 186 241 2.6 164 4 118 70 35 50 600 6.6 <th col<="" td=""><td></td><td></td><td></td><td></td><td></td><td></td><td></td><td></td><td></td><td></td><td></td><td></td><td></td><td></td><td></td><td></td><td></td><td></td><td></td><td></td><td></td><td></td><td></td><td></td><td></td><td></td><td></td><td></td><td></td><td></td></th>	<td></td>																														
ISTICS (ALL GAMES) GS Min Avg FG FGA Pct 3FG FGA Pct FT FTA Pct Off Def TR Avg PF FO A TO Blk Stl Pts Avg 1 698 19.9 88 178 .494 68 136 .500 23 33 .697 19 81 100 2.9 63 1 41 21 16 21 267 7.6 11 696 19.9 66 145 .455 23 78 .295 24 29 .828 15 49 64 1.8 61 2 49 27 10 13 179 5.1 15 472 22.5 50 120 .417 29 81 .358 25 33 .758 21 56 77 3.7 40 1 28 22 9 16 154 7.3 27 1866 20.5 204 443 .460 120 295 .407 72 95 .758 55 186 241 2.6 164 4 118 70 35 50 600 6.6 ISTICS (CONFERENCE GAMES) GS Min Avg FG FGA Pct SFG FT FTA Net Off Def TR Avg PF FO A TO Blk Stl FG GS Min Avg FG FGA Pct SFG FT FTA Pct Off Def TR Avg PF FO A TO Blk Stl Pts Avg																															
GS Min Avg FG FG FG PC 3FG FG PC TF FT FT PC Off Def TR Avg PF FO A TO Blk Stl Pts Avg 1 698 19.9 88 178 .494 68 136 .500 23 33 .697 19 81 100 2.9 63 1 41 21 16 21 267 7.6 11 696 19.9 66 145 .455 23 78 .295 24 29 .828 15 49 64 1.8 61 2 49 27 10 13 179 5.1 15 472 22.5 50 120 .417 29 81 .358 25 33 .758 51 16 241 2.6 164 4 118 70 35 50 600 6.6 BIL EU SU 70 50 77 3.7 <t< td=""><td>1 (0-</td><td>-1)</td><td>3 (2-1)</td><td></td><td></td><td></td><td></td><td></td><td></td><td></td><td></td><td></td><td></td><td></td><td></td><td></td><td></td><td></td><td></td><td></td><td></td><td></td><td></td><td></td><td></td><td></td><td></td><td></td><td></td><td></td></t<>	1 (0-	-1)	3 (2-1)																												
GS Min Avg FG FG FG PC 3FG FG PC TF FT FT PC Off Def TR Avg PF FO A TO Blk Stl Pts Avg 1 698 19.9 88 178 .494 68 136 .500 23 33 .697 19 81 100 2.9 63 1 41 21 16 21 267 7.6 11 696 19.9 66 145 .455 23 78 .295 24 29 .828 15 49 64 1.8 61 2 49 27 10 13 179 5.1 15 472 22.5 50 120 .417 29 81 .358 25 33 .758 51 16 241 2.6 164 4 118 70 35 50 600 6.6 BIL EU SU 70 50 77 3.7 <t< td=""><td>ISTIC</td><td>S (AL</td><td>I GAN</td><td>MES)</td><td></td><td></td><td></td><td></td><td></td><td></td><td>_</td><td>_</td><td>_</td><td></td><td></td><td>_</td><td>_</td><td></td><td>_</td><td></td><td>_</td><td></td><td>_</td><td>_</td><td></td><td></td><td></td><td>_</td><td>_</td><td></td></t<>	ISTIC	S (AL	I GAN	MES)							_	_	_			_	_		_		_		_	_				_	_		
1 698 19.9 88 178 .494 68 136 .500 23 33 .697 19 81 100 2.9 63 1 41 21 16 21 267 7.6 11 696 19.9 66 145 .455 23 78 .295 24 29 .828 15 49 64 1.8 61 2 49 27 10 13 179 5.1 15 472 22.5 50 120 .417 29 81 .358 25 33 .758 21 56 77 3.7 40 1 28 22 9 16 154 7.3 27 1866 20.5 204 443 .460 120 295 .407 72 95 .758 55 186 241 2.6 164 4 118 70 35 50 600 6.6 ISTICE CONFERENCE GAMESI GS Min Avg FG FGA		<u> </u>	_		FGA	Pet	3EC 5	GA	Pot	FT	ET		Pot	Off	Def		TD	Ave	DE		ΕO			TO	PI	k	S+I	Di	~	Δνα	
11 696 19.9 66 145 .455 23 78 .295 24 29 .828 15 49 64 1.8 61 2 49 27 10 13 179 5.1 15 472 22.5 50 120 .417 29 81 .358 25 33 .758 21 56 77 3.7 40 1 28 22 9 16 154 7.3 27 1866 20.5 204 443 .460 120 295 .407 72 95 .758 55 186 241 2.6 164 4 118 70 35 50 600 6.6 ISTICE CONFERENCE GAMEST GS Min Avg FG FGA Pct 3FG FGA Pct SFG FT FTA Pct Off Def TR Avg PF FO A TO Blk Stl Pts Avg 0 340 20.0 39					_							_			-	_				_					-			_	_	-	
15 472 22.5 50 120 .417 29 81 .358 25 33 .758 21 56 77 3.7 40 1 28 22 9 16 154 7.3 27 1866 20.5 204 443 .460 120 295 .407 72 95 .758 55 186 241 2.6 164 4 118 70 35 50 600 6.6 STETE SUME SUME SUMMERS FG FG FG FG A TO Blk Stl Pls Avg 0 340 20.0 39 91 .429 30 72 .417 8 12 .667 15 48 63 3.7 30 0 29 11 7 6 116 6.8 7 312 17.3 31 63 .492 6 24 .500 6 18 24 4.0 12 0 4 6 2 2 33 5.5																_			<u> </u>	_					-				_		
27 1866 20.5 204 443 .460 120 295 .407 72 95 .758 55 186 241 2.6 164 4 118 70 35 50 600 6.6 ISTIC= VEVENE EVENE EVENE EVENE EVENE EVENE EVENE FO A T0 Blk Still Pts Avg 0 340 20.0 39 91 .429 30 72 .417 8 12 .667 15 48 63 3.7 30 0 29 11 7 6 116 6.8 7 312 17.3 31 63 .492 6 24 .200 16 28 1 20 10 4 8 76 4.2 0 120 20.0 12 22 .545 6 14 .429 3 6 .500 6 18 24 4.0 12 0 4 6 2 2 33 5.5												_			-	-	-		<u> </u>	_					-	-			_		
ISTICS (CONFERENCE GAMES) GS Min Avg FG FGA Pct ST FTA Pct Off Def TR Avg PF FO A TO Blk Stl Pts Avg 0 340 20.0 39 91 .429 30 72 .417 8 12 .667 15 48 63 3.7 30 0 29 11 7 6 116 6.8 3.7 312 17.3 31 63 .492 6 24 .250 8 10 .800 10 19 29 1.6 28 1 20 10 4 8 76 4.2 0 120 20.0 12 22 .545 6 14 .429 3 6 .500 6 18 24 4.0 12 0 4 6 2 2 33 5.5	-									-						_			-		_	-		_	-		-		-		
GS Min Avg FG FG FG PC 3FG PG PC FT FT PC Off Def TR Avg PF FO A TO Blk Stl Pts Avg 0 340 20.0 39 91 .429 30 72 .417 8 12 .667 15 48 63 3.7 30 0 29 11 7 6 116 6.8 7 312 17.3 31 63 .492 6 24 .250 8 10 .800 10 19 29 1.6 28 1 20 10 4 8 76 4.2 0 120 20.0 12 22 .545 6 14 .429 3 6 .500 6 18 24 4.0 12 0 4 6 2 2 33 5.5 <td>27</td> <td>1866</td> <td>20.5</td> <td>204</td> <td>443</td> <td>.460</td> <td>120 2</td> <td>. 95</td> <td>407</td> <td>72</td> <td>95</td> <td>5 .7</td> <td>58</td> <td>55</td> <td>186</td> <td>5 2</td> <td>241</td> <td>2.6</td> <td> 16</td> <td>4</td> <td>4</td> <td> 118</td> <td>3</td> <td>70</td> <td>3</td> <td>5</td> <td>50</td> <td> 60</td> <td>0</td> <td>6.6</td>	27	1866	20.5	204	443	.460	120 2	. 95	407	72	95	5 .7	58	55	186	5 2	241	2.6	16	4	4	118	3	70	3	5	50	60	0	6.6	
GS Min Avg FG FG FG PC 3FG PG PC FT FT PC Off Def TR Avg PF FO A TO Blk Stl Pts Avg 0 340 20.0 39 91 .429 30 72 .417 8 12 .667 15 48 63 3.7 30 0 29 11 7 6 116 6.8 7 312 17.3 31 63 .492 6 24 .250 8 10 .800 10 19 29 1.6 28 1 20 10 4 8 76 4.2 0 120 20.0 12 22 .545 6 14 .429 3 6 .500 6 18 24 4.0 12 0 4 6 2 2 33 5.5 <td>ISTIC</td> <td>S (CC</td> <td>NFER</td> <td>RENC</td> <td>E GAM</td> <td>ES)</td> <td></td> <td></td> <td>_</td> <td>_</td> <td>_</td> <td>_</td> <td>_</td> <td></td> <td>_</td> <td>_</td> <td>_</td> <td>_</td> <td>_</td> <td></td> <td></td> <td>_</td> <td>_</td> <td></td> <td>_</td> <td>_</td> <td></td> <td>_</td> <td>_</td> <td></td>	ISTIC	S (CC	NFER	RENC	E GAM	ES)			_	_	_	_	_		_	_	_	_	_			_	_		_	_		_	_		
0 340 20.0 39 91 .429 30 72 .417 8 12 .667 15 48 63 3.7 30 0 29 11 7 6 116 6.8 7 312 17.3 31 63 .492 6 24 .250 8 10 .800 10 19 29 1.6 28 1 20 10 4 8 76 4.2 0 120 20.0 12 22 .545 6 14 .429 3 6 .500 6 18 24 4.0 12 0 4 6 2 2 33 5.5							3FG F	GA	Pct	FT	FT	AP	ct	Off	Def		TR	Avg	PF		FO	A		TO	BI	k	Stl	Pt	s	Avg	
7 312 17.3 31 63 .492 6 24 .250 8 10 .800 10 19 29 1.6 28 1 20 10 4 8 76 4.2 0 120 20.0 12 22 .545 6 14 .429 3 6 .500 6 18 24 4.0 12 0 4 6 2 2 33 5.5			~									_			-	_				_					-	_		-		-	
0 120 20.0 12 22 .545 6 14 .429 3 6 .500 6 18 24 4.0 12 0 4 6 2 2 33 5.5										-				-	-	_				_	-						-		-		
	,				-						-	_		-	-	_				_			-				-		-		
/ ///2 100, 02 1/0 .400 42 110 .302 13 20 .0/3 31 33 110 2.8 /0 1 33 2/ 13 16 225 5.5					_							_			_	_					-				-						
	/	112	10.8	82	1/0	.466	42	.10	002	19	28	0. .0	79	31	60		10	2.8	170		1	53		27	1.	5	16	22	5	0.0	

NICK EMERY



sophomore

games from 2/20/16 to 1/28/17

3-point field goals (4 times)

2015-16 • Freshman

WCC Freshman Team

204th in 3-point field goals per game

Nationally was 93rd in total steals, 108th in steals per game, 136th

in 3-point field goal attempts, 144th in 3-point field goals made and

In the WCC was 2nd in free-throw percentage, 2nd in steals, 5th in 3-point field goals per game, T-14th in scoring and 15th in assists

(Princeton), 6 assists (Weber State), 5 steals (at Saint Mary's) and 5

Scored in double figures 20 times and had 20-plus points 8 times

Named to the All-West Coast Conference Second Team and the All-

• The College Sports Madness All-High Major Freshman of the Year

Posted season highs of 37 points (Utah Valley), 8 rebounds

· Had 3-plus steals 8 times and 3-plus 3-pointers 13 times

Led the team in scoring 7 times and assists 4 times

Named the WCC Player of the Week (Feb. 15)

· Named to the WCC All-Tournament Team

2018 10 CAME BY CAME

LONE PEAK HS

2018-19 SEASON HIGHS 11 vs. Utah State - 12/05/18 PTS 1st H 6 vs. Utah State – 12/05/18 7 vs. UNLV - 12/15/18 2nd H REB 4 (2x) last at Pacific - 01/03/19 AST 6 vs. Portland State - 12/12/18 BLK STL 2 (4x) last vs. Portland – FGM 4 vs. Utah State – 12/05, FGA 8 at San Diego State – 12 3PM 3 vs. Utah State - 12/05, 3PA 5 at San Diego State – 12 FTM 5 at Saint Mary's – 01/05 FTA 6 at Saint Mary's – 01/05 MIN 26 at Saint Mary's – 01/0 CAREER HIGHS PTS 37 (2x), last vs. Utah Vall 1st H 20 (2x) last vs. Utah Valle 2nd H 18 at Colorado – 12/12/1 REB 9 vs. San Diego – 02/20/ AST 7 vs. MVSU - 11/25/15 BLK 2 vs. Valparaiso – 03/29/ STL 5 (2x) last at Saint Mary's FGM 15 vs. Utah Valley – 11/2 FGA 28 vs. Utah Valley – 11/23PM 10 at San Francisco – 02 3PA 12 (2x) last vs. Utah Valle FTM 7 (2x) last vs. LMU - 03/ FTA 8 at San Diego – 02/18/1 MIN 40 vs. Gonzaga – 03/07/ MISCELLANEOUS 18-19 Double-Figure Points 2 (1-1 20-plus Points

Double-Figure Reb Double-Doubles 3-plus Steals 3-plus Blocks 1 (1-0 3-plus 3-point FG Scoring Leader Rebound Leader 1 (1-0 Assist Leader

GS

33

65

GS

18 17

0

35

106 17.7

.415 87

4

16 .250 8

236

.369

73 93

8 28 .286

1188 28.3 177 427

CAREER STATISTICS

GP

36 32

34

12 0

82

GP

18

18

6

42

CAREER STATISTICS

	2018-19 SEASON - PPG: 5.0 RPG: 1.3 APG: 1.7	BPG: 0.0 SPG: 0.8 FG%: .345 3FG%: .286 FT%: .769
)	2016-17 • Sophomore	• Nationally was 23rd in 3-point field goal attempts, 25th in 3-point field
	 Named an NSCA Strength and Conditioning All-American Athlete of the Year Received the Outstanding Defensive Player and Best Conditioned Perimeter Player Awards at the end of season banquet A team captain Became the fourth BYU player to reach 1,000 career points as a 	 goals made, 45th in field goal attempts Tied the BYU single-game record for 3-point field goals with 10 at San Francisco Finished the 2015-16 season 4th all-time in 3-pointers in a single season at BYU, 3rd in games with 3-plus 3-pointers Set the BYU freshman records for points in a single game, 3-pointers in

e BYU freshman records for points in a single game, 3-pointers in a single game, games scoring in double figures, 3-point field goals and Set a BYU record by hitting at least one 3-point field goal in 32-straight 3-point field goals per game

Before BYU

- A four-year starter for Quincy Lewis at Lone Peak High School
 As a senior, helped lead Lone Peak to 26-1 record, the 2012-13
- MaxPreps.com National Title and the 5A Utah state title
- Averaged 17.9 points, 3.8 rebounds, 3.7 assists, 2.9 steals as a senior
- Named a third-team All-American by MaxPreps.com
- Named the 2012-13 Mr. Basketball by the Deseret News, the 5A MVP by the Salt Lake Tribune and the Utah Gatorade Player of the Year
- · As a junior averaged 21.6 points, 3.4 threes, 4.0 rebounds, 2.3 assists and 2.4 steals and led Lone Peak to a 22-3 record, the 5A state title

Personal

- · Parents are Derek and Patti Emery
- · Has two brothers, Alex and Jackson, and one sister, Annie
- Brother Jackson played at BYU (2005-06, 08-11) and is the program's all-time steals leader
- Served a mission for The Church of Jesus Christ of Latter-day Saints in Germany

- 01/1	0/19	20	018-19	9 GAN	/E-BY	-GAM	E																						
5/18	-,		ponent				GS	Min	FG	FGA	Pct	3FG	FGA	Pct	FT	FTA	Pct	Off	Def	TR	Avg	PF	FO	A	TO	Blk	Stl	Pts	Avg
12/22	/18		Nevada			06/18											DN												
5/18			ih Valley			09/18											DN												
12/22	/18		rthwestern	State		13/18											DN												
)5/19			l Roberts			15/18											DN												
05/19			bama A&N	1		17/18											DN												
/05/1	9	Ric				21/18											DN												
	•		uston			24/18											DN												
			Illinois Stat			28/18											DN												
	11/26/16		Neber Stat	e		01/18		4.0							•		DN		•										
	11/26/16		ih State			05/18		19	4	6	.667	3	4	.750	0	0	.000	0	0	0	0.0	4	0	2	0	0	2	11	11.0
15			Utah			08/18		13	0	3	.000	0	3	.000	0	0	.000	0	1	1	0.5	1	0	0	0	0	1	0	5.5
/16			tland State	8		12/18		24	2	5	.400	1	3	.333	0	0	.000	0	1	1	0.7	3	0	6	1	0	2	5	5.3
			UNLV	01.1.		15/18		20	3	6	.500	1	2	.500	2	3	.667	0	4	4	1.5	4	0	2	1	0	0	9	6.3
/16			San Diego			22/18		24	3	8	.375	1	5	.200	0	0	.000	0	2	2	1.6	2	0	2	2	0	2	7	6.4
s – C	1/05/17		Mississippi	i State		29/18		13	0	2	.000	0	2	.000	0	0	.000	0	0	0	1.3	5	1	0	2	0	0	0	5.3
26/16			Pacific Soint Mond	20		03/19		16	2	5	.400	1	3	.333	2	2	1.000	0	4	4	1.7	4	0	2	1	0	0	7	5.6
26/16			Saint Mary tland	5		05/19 10/19		26 19	3	6	.500	2	4	.500 .333	5	6	.833 .500	0	2	1	1.8 1.7	4	0	0	1	0	0	13 6	6.5 6.4
2/11/			nta Clara			12/19		19	0	3	.000	0	2	.000	0	0	.000	0	0	0	1.7	1	0	0	1	0	2	0	5.8
ey —	11/26/16		na Ciara Pepperdine			12/19		19	1	3	.250	0	2	.000	0	0	.000	0	1	1	1.5	2	0	4	2	0	0	2	5.5
/04/1	7		San Franci			19/19		13	0	4	.000	0	2	.000	0	0	.000	0	0	0	1.3	1	0	4	1	0	0	0	5.0
6			nt Mary's	500		24/19		15	0	4	.000	0	2	.000	0	0	.000	0	0	0	1.5	1	0				0		J.U
16			nc mary s nzaga			31/19																							
			izaga iola Marym	nount		02/19																							
9	Career		Portland	iount		07/19																							
)	54 (37-17)		cific			09/19																							
.)	19 (15-4)		San Diego			14/19																							
	0 (0-0)		Loyola Mar	vmount		16/19																							
			1 Francisco			21/19																							
	0 (0-0)	at (Gonzaga		02/2	23/19																							
	15 (9-6)	Sar	n Diego		03/0	02/19																							
	0 (0-0)	Tot	als				0	219	20	58	.345	10	35	.286	10	13	.769	0	16	16	1.3	33	1	20	14	0	9	60	5.0
))	34 (21-13)	4 -																											
	18 (13-5)	_																											
	2 (2-0)	-																											
)	10 (7-3)																												
S (#	ALL GAN	/IES)																											
Mi	n Avg	FG	FGA	Pct	3FG	FGA	Pc	t	FT	FT/	A F	Pct	Off	Def		TR	Avg	PF		FO	A		TO	B	lk	Stl	P	ts	Avg
113	32 31.4	203	478	.425	97	253	.38	3	82	96	.8	54	18	108	1	26	3.5	10	2 🗌	6	91		53	4	1	52	58	35	16.3
102	24 30.1	152	366	.415	75	202	.37	1	68	82	8	29	4	99	1	.03	3.0	10	зT	4	82		69	ç)	55	44	17	13.
21	9 18.3	20	58	.345	10	35	.28	6	10	13	.7	69	0	16		16	1.3	33	;	1	20)	14	C)	9	6	0	5.0
237	'5 29.0	375	902	.416	182	490	.37	1	160	19	1 .8	38	22	223	2	245	3.0	23	3	11	193	3	136	1	3	116	10	92	13.
S (0	ONFER	ENC	E GAM	ES)			_				_		_			_					_								_
Mi		FG	FGA	Pct	3FG	FGA	Pc	t	FT	FT/	A F	Pct	Off	Def		TR	Avg	PF		FO	A		TO	В	lk	Stl	P	ts	Av
56		103	239	.431	49	126	.38	_	37	46	_	04	8	49		57	3.2	49	_	2	43		22	1		25	29	_	16.
52		66	160	.413	34	94	.36		28	37	-	57	2	39	_	41	2.3	60	_	3	33	_	31	4		28	19	_	10.
10		00	100	.415	4	10			20	10	_	00		- 55		0	1.0	1 1	_	0	- 55	-	0				- 1.	_	10.0

8

96

8

106

1.3 14

2.5 123 5

0

8

84 61

8

0

5

2

55

28 4.7

514 12.2

10

.800 0

.785 10

Year

2015-16

2016-17

2018-19

2015-16

2016-17

2018-19

TOTAL

TOTAL

Year

#13 • TAYLOR MAUGH

6-4 • 200 • JR • GUARD
G-4 * 200 * JR * GUARD

FULLERTON, CALIFORNIA BYU-HAWAII

2018-19 SEASON HIGHS

PTS	-		
1st H	-		
2nd H	-		
REB	1 (2x) last vs. I	Portland State –	12/12/18
AST	1 at San Diego	State - 12/22/	/18
BLK	-		
STL	-		
FGM	-		
FGA	1 (2x) last vs.	Alabama A&M -	- 11/17/18
3PM	-		
3PA	1 (2x) last vs.	Alabama A&M ·	- 11/17/18
FTM	-		
FTA	-		
MIN	4 vs. Alabama	A&M - 11/17/	18
MISC	ELLANEC	DUS	
		18-19	Career
Double-I	Figure Points	_	-

	18-19	Career
Double-Figure Points	-	-
20-plus Points	-	-
Double-Figure Reb	-	-
Double-Doubles	-	-
3-plus Steals	-	-
3-plus Blocks	-	-
3-plus 3-point FG	-	-
Scoring Leader	-	_
Rebound Leader	-	-
Assist Leader	-	-

2

2

0 4

0

TOTAL

2018-19

4

2.0 0

2.0

0 1

					TAYLO	R MAUGHAN
HAN	2018-19 SEASON - PPG: 0.0 RPG: 0.2 APG: 0.1	BPG: 0.0	SPG: 0.0	FG%: .000	3FG%: .000	FT%: .000
RD	Before BYU	_				
	• Played his freshman season at BYU-Hawaii where he appeared in 27					
	games					
	 As a freshman at BYU-Hawaii averaged 4.5 points while shooting 					
	39.2% from the field and 34.7% from 3					
	 Prepped at Troy High School for Coach Scott Blake 					
	As a senior averaged 21.5 points, 6.7 rebounds and 2.3 assists while					
	leading Troy to 22-7 overall record					
	 Named to the All-County team as a senior 					

- Named to the All-County team as a seniorRanked in the top-10 in Orange County in scoring
- · Holds his high school record for most 3-pointers in a single game with eight 3s
- eign 3s
 As a junior averaged 16.7 points, 5.5 rebounds and 2.4 assists
 Named to the All-League first team as a junior and senior
 Four-year scholar athlete
 Played AAU for Branch West for Bob Gotlieb

- Lettered in track and field as a high jumper
- Personal

.000

.000 0 1

1

0

1

.000

.000 0

0

- · Parents are Reed and Patricia Maughan
- · Has four siblings: Jason, Melissa, Stefanie and Jessica

Is a certified EMT

	State - 12	/22/10	1	-																										
BLK – STL –				201	8-19 GA	ME	-BY-G	AMI	Ξ																					
				Oppone			Date		GS Min	FG	FGA	Pct	3FG	FGA	Pct	FT	FTA	Pct	0ff	Def	TR	Avg	PF	FO	A	TO	Blk	Stl	Pts	A
GM -				at Neva			11/06/1	_		110	110/	1 100	1010	1 art	100		1 174	DN		001		1115		110				lou	1 10	
GA 1 (2x) last vs.	Alabama Að	&M — 1	1/1//18	Utah V			11/09/1	-										DN						-		_				
PM –					estern State		11/13/1		2	0	1	.000	0	1	.000	0	0	.000	0	0	0	0.0	0	0	0	0	0	0	0	
PA 1 (2x) last vs.	Alabama A&	&M — 1	1/17/18	Oral Ro		_	11/15/1		2	0	0	.000		0	.000	0	0	.000	0	0	0	0.0	0	0	0	0	0	0	0	0
TM –				Alaban		_	11/17/1		4	0	1	.000		1	.000	0	0	.000	0	1	1	0.3	1	0	0	0	0	0	0	
ΓA –				Rice			11/21/1		2	0	0	.000		0	.000	0	0	.000	0	0	0	0.3	0	0	0	0	0	0	0	
IN 4 vs. Alabama	A&M - 11/	/17/18		Housto	n	_	11/24/1		2	0	0	1.000		0	.000	0	0	DN		0	0	0.5	0	0	0					
MISCELLANE	ous				is State		11/28/1											DN								_		-	_	
	18-19		Career		er State	_	12/01/1	_										DN						_	_	_	_		_	_
ouble-Figure Points				Utah S			12/01/1											DN						_					_	
	-	_	-	vs. Uta			12/03/1		0+	0	0	.000	0	0	.000	0	0	.000		0	0	0.2	0	0	0	1	0	0	0	0
D-plus Points	-		-	Portlan			12/06/1	_	2	0	0	.000		0	.000	0	0	.000	0	1	1	0.2	1	0	0	0	0	0	0	0
ouble-Figure Reb	-	_	-	vs. UN			12/12/1	-	2	0	1 0	000.		U	.000	U	U	<u>000. </u> DN		1	1	0.3	1	U	0				U	
ouble-Doubles	-		-		Lv Diego State		12/13/1		1	0	0	.000	0	0	.000	0	0	.000		0	0	0.3	0	0	1	0	0	0	0	
-plus Steals	-		-		issippi State	_	12/22/1			0	0	000.		0	.000	0	0	DN		0		0.5	0	U	1		0			
-plus Blocks	-		-	at Miss			01/03/1											DN											_	
-plus 3-point FG	-		-		t Mary's		01/05/1		3	0	0	.000	0	0	.000	0	0	.000												
coring Leader	-		-	- Portlan			01/03/1		1	0	1	.000		1	.000	0	0	.000	0	0	0	0.3	0	0	0	0	0	0	0	-
ebound Leader	-		-	Santa			01/10/1			0	1	000.		1	.000	0	U		<u>.000 0 0 0 0.2 0 0 0 0 0 0 0 0 0 0 0 0</u>											
ssist Leader	-		_	at Pep			01/12/1											DNP												
					Francisco		01/19/1															-		_		_				
				Saint N			01/13/1												DNP											
				Gonzag			01/24/1		-							_														
					a Marymount		02/02/1	_								_									-	-	-	+		+
				at Port			02/02/1																	-	-	+	+	+	<u> </u>	+
				Pacific			02/09/1																			-	-	-	-	+
				at San			02/09/1						-											H	-	-	-	+	-	-
					la Marymoun	ł	02/14/1	_																		-	-	-		-
				San Fra			02/10/1						-											+	-	-	-	1	-	-
				at Gon:			02/21/1																		-	-	-	-	-	-
				San Di			02/23/1			-		-												+		-	+	+	-	+
				Totals	;go		05/02/1	_	0 17	0	3	.000	0	3	.000	0	0	.000	0	2	2	0.2	2	0	1	1	0	0	0	(
									0 17	0	10	000.	0	3	.000	U	U	.000	U	2	Ζ	0.2	2	U	1	1	U	U	U	
AREER STAT	ISTICS	i (AL	L GAN	MES)																										
ear GP	GS I	Min	Avg	FG F	GA Pct	3	BFG F	GA	Pct	FT	F	TA	Pct	Off	Def		ΓR	Avg	PF		FO	A		TO	B	ßlk	Stl	P	rts	A
018-19 9	0	17	1.9	0	3 .00			3	.000	0	_		000	0	2	_	2	0.2	2		0	1		1	1	0	0	_	0	0
OTAL 9	-	17	1.9	0	3 .00	-		3	.000	0	_		000	0	2	_	2	0.2	2		0	1	+	1	-	0	0	_	0	0
				-	0 1.00		U	0	.000	5			0001	5	2		-	0.2	2		0	1 1		-						
CAREER STAT																														
'ear GP	GS	Min	Avg	FG F	GA Pct	_	BFG F	GA	Pct	FT	F		Pct	Off	Def	1	ΓR	Avg	PF	-	FO	A		TO	B	Blk	Stl	P	'ts	A
001010 0	0	1	20		1 000	- I -	0	1	000	0			000	0	0		0	0.0	0		0	0		0	1 1	0	0			0

.000 0

.000 0

0

0

0

0

0 0.0 0

0

0.0 0 0 0

0

0

0

0 0

0

0

0

0 0.0

0 0.0

[·] Served a Spanish speaking mission for The Church of Jesus Christ of Latter-day Saints in Columbus, Ohio and Oklahoma City, Oklahoma



LONGVIEW, WASHINGTON MARK MORRIS HS

2018-19 SEASON HIGHS

201	8-19 SEAS	SON HIGH	IS
PTS	2 vs. Oral Robe	erts – 11/15/18	3
1st H	-		
2nd H	2 vs. Oral Robe	erts – 11/15/18	3
REB	2 vs. Northwes	tern State – 11	/13/18
AST	-		
BLK	-		
STL	-		
FGM	1 vs. Oral Robe	erts – 11/15/18	3
FGA	2 vs. Portland S	State – 12/12/18	3
3PM	-		
3PA	1 vs. Portland S	State – 12/12/18	3
FTM	-		
FTA	-		
MIN	4 vs. Northwes	tern State – 11	/13/18
CAR	EER HIGH	S	
PTS	2 (4x) last vs.	Oral Roberts – 1	11/15/18
1st H	-		
2nd H	2 (4x) last vs.	Oral Roberts – 1	11/15/18
REB	2 vs. Northwest	ern State – 11/1	3/18
AST	1 (2x) last vs.	Portland – 12/2	8/17
BLK	-		
STL	1 vs. Loyola Ma	arymount – 01/	18/18
FGM	1 (2x) last vs.	Oral Roberts – 3	11/15/18
FGA	2 vs. Portland S	tate — 12/12/18	
3PM	-		
3PA	1 (3x) last vs. F	Portland State –	12/12/18
FTM	2 (2x) last vs.	Pepperdine – O	1/11/18
FTA	2 (2x) last vs.	Pepperdine – O	1/11/18
MIN	4 vs. Northwes	tern State – 11	/13/18
MIS	CELLANEC	DUS	
		18-19	Career

2018-19 SEASON - PPG: 0.3 RPG: 0.6 APG: 0.0 BPG: 0.0 SPG: 0.0 FG%: .200 3FG%: .000 FT%: .000 2017-18 · Sophomore Played in 12 games

- · Posted season highs of 2 points (3 times), 1 rebound (twice) and 1 assist (twice)
- · Scored his first career points on a pair of free throws vs. Idaho State · Made his first career field goal at Loyola Marymount

2016-17 • Freshman

· Was a member of the practice squad

Before BYU

- Prepped at Mark Morris High School for Bill Bakamus • As a senior in 2015-16, was team captain and averaged 11.3 points, 7.8 rebounds, 3.6 assists and 2.6 steals per game
- Led Mark Morris (26-4) to a district championship and the 2A state
- tournament where the Monarchs won the consolation game · Named first-team all-league and first-team all-area as a senior by the Daily News
- Named Washington Interscholastic Activities Association (WIAA) Washington State Athlete of the Week
- . Selected to play in All-Washington state game
- As a junior in 2014-15, averaged 9 points and 5.3 rebounds per game
- · Led Mark Morris (20-7) to a district championship and a sixth-place
- finish at the 2A state tournament
- · Named honorable mention all-league as a junior by the Daily News
- Named a 2014 Academic State Champion
- · Played AAU for Roots Basketball, coached by Josh Wilson

2018-19 GAME-BY-GAME

STL	_							9 GAIV				_																				
FGM	1 vs. ()ral Robe	erts – 11	/15/18			onent			ate	GS M	in F	GF	GA Po	t 3FG	i FGA	A Pct	FT	FTA			Def	TR	Avg	PF	F0	A	T0	Blk	Stl F	Pts	Avg
FGA	2 vs. P	ortland S	State – 12	2/12/18			evada			6/18										DN												
3PM	_						n Valley		11/0	-1 -										DN												
-	1 vs P	ortland S	State – 12	2/12/18			thwestern	State	11/1	-				0 .00		0	.000	0	0	.000	0	2	2	2.0	0	0	0	0	0	-	0	0.0
FTM	-	ordana e	1010 11	, 12, 10			Roberts		11/1			_	_	1 1.0		0	.000	0	0	.000	0	1	1	1.5	0	0	0	0	0		2	1.0
FTA	_						ama A&N	1	11/1					1 .00		0	.000	0	0	.000	0	1	1	1.3	0	0	0	1	0		0	0.7
	Ave N	lorthwas	torn Stat	e — 11/1	3/18	Rice				1/18		3 (0	1 .00	0 0	0	.000	0	0	.000	0	0	0	1.0	0	0	0	1	0	0	0	0.5
				c - 11/1	5/10	Hou			11/2							_				DN												
CARE	.ER	HIGH	S				linois Stat			8/18										DN												
PTS	2 (4x)	last vs. I	Oral Robe	erts – 11/	15/18		leber Stat	e		1/18	0	+ (0	0 .00	0 0	0	.000	0	0	.000	0	0	0	0.8	0	0	0	0	0	0	0	0.4
1st H	-						1 State			5/18							_			DN												
2nd H	2 (4x)	last vs. I	Oral Robe	erts – 11/	15/18	vs. l				8/18				0 .00		0	.000	0	0	.000	0	0	0	0.7	1	0	0	0	0	-	0	0.3
REB	2 vs. N	lorthwest	ern State	- 11/13/	18		land State	9		2/18		2 (0	2 .00	0 0	1	.000	0	0	.000	0	0	0	0.6	0	0	0	0	0	0	0	0.3
AST	1 (2x)	last vs. I	Portland	- 12/28/	17		UNLV		-	5/18										DN	P											
BLK	_					at S	an Diego	State	12/2	2/18										DN	P											
STL	1 vs. L	oyola Ma	arymount	1-01/18	/18		lississipp	i State		9/18										DN												
		· ·	· ·	erts – 11/		at P	acific		01/0	3/19										DN	P											
			tate – 12			at S	aint Mary	's	01/0	15/19										DN	P											
3PM	-	ordana o	1010 12	/12/10		Port	land		01/1	0/19										DN	IP											
	1 (3v)	lact ve l	Portland 9	State – 12	/12/18	Sant	ta Clara		01/1	2/19										DN	IP											
-				ne – 01/1		at P	epperdine		01/1	7/19										DN	IP											
				ne – 01/1 ne – 01/1		at S	an Francisco 01/19/19 DNP																									
				10 - 01/1 10 - 11/1		Sain	nt Mary's 01/24/19																									
				e - 11/1	3/18	Gon	zaga		01/3	1/19																						
MISC	ELL	ANEC	DUS				ola Marym	iount		2/19																						
			18-	19	Career		ortland			7/19																						
Double-Fi	igure P	oints	-		0 (0-0)	Paci			-	9/19																						
20-plus F	Points		-		0 (0-0)	at S	an Diego		02/1	4/19																						
Double-Fi	igure R	eb	-		0 (0-0)	at Lo	oyola Mar	ymount		6/19																						
Double-D	-		_		0 (0-0)	San	Francisco)	-	1/19																						
3-plus St			_		0 (0-0)		onzaga			3/19																						
3-plus Bl			_		0 (0-0)	San	Diego		03/0	2/19																						
3-plus 3-		C	_	-	0 (0-0)	Tota	ıls				0 1	6	1	5 .20	0 0	1	.000	0	0	.000	0	4	4	0.6	1	0	0	2	0	0	2	0.3
Scoring L		u			0 (0-0)	-																										
Rebound			_		0 (0-0)	-																										
Assist Lea					0 (0-0)	-																										
-	ER	-		<u> </u>	L GAM																				,							
Year		GP	GS	Min	Avg	FG	FGA	Pct	3FG	FGA	_	F		FTA	Pct	Of			TR	Avg	PF		FO	A		TO	BI		Stl	Pts	_	Avg
2017-	18	12	0	18	1.5	1	4	.250	0	2	.000	4	-	6	.667	0	2		2	0.2	0		0	2		0	0		1	6		0.5
2018-	19	7	0	16	2.3	1	5	.200	0	1	.000	C)	0	.000	0	4		4	0.6	1		0	0		2	0		0	2		0.3
TOTAL		19	0	34	1.8	2	9	.222	0	3	.000	4	ł	6	.667	0	6		6	0.3	1		0	2		2	0		1	8		0.4
CARE	FR	STAT	ISTIC	S (CC	NFER		GAM	FS)														_										
Year		GP	GS	Min	Avg	FG	FGA	Pct	3FG	FGA	Pct	F	тΙ	FTA	Pct	Of	f De	f	TR	Avg	PF		FO	A		TO	BI	k	Stl	Pts	s I	Avg
2017-1	18	7	0	11	1.6	1	2	.500	0	1	.000	2		3	.667	0			1	0.1	0		0	1		0	0	_	1	4		0.6
2017-		/	0	11	1.0	T			0	1	1.000	+ - 4		5	.007				T	0.1	+	+	U	+ ¹	+	0	+		Ŧ	+ 4	-	0.0
		7	0	11	1.6	1	2	FOO	0	1	000	0	,	3	667	0	1		1	0.1	0		0	1		0	-		1	4		0.6
TOTAL		/	0	11	1.6	1	2	.500	0	1	.000	2		3	.667	0	1		1	0.1	0		0			0	0		1	4		0.6

Personal

Parents are JD and Terri Troy

· Has one brother and two sisters

· Mother played college basketball and his father wrestled in college

YOELI CHILDS



BINGHAM HS

banquet

· Had 15 double-doubles

Nationally was 20th in double-doubles, 41st in defensive rebounds per game, 59th in field-goal percentage, 61st in blocked shots per game

Scored in double figures 33 times and had 20-plus points 14 times

Led the team in scoring 14 times, rebounds 23 times, assists seven times

2018-19 SEASON HIGHS											
PTS	31 (3x) last vs.	. Utah – 12/08/	18								
1st H	16 (2x) last vs.	. Santa Clara –	01/12/19								
2nd H	20 vs. Portland	i — 01/10/19									
REB	16 (2x) last at II	llinois State – 1	1/28/18								
AST	6 at Illinois Sta	te – 11/28/18									
BLK	3 vs. Portland S	tate – 12/12/18	3								
STL	5 vs. Utah Stat	e – 12/05/18									
FGM	13 (3x) last vs.	Utah – 12/08/1	8								
FGA	23 at Weber St	ate – 12/03/18	3								
3PM	3 (2x) last vs.	Santa Clara – (01/12/19								
3PA	5 (5x) last at S	an Francisco –	01/19/19								
FTM	8 (2x) last vs.	Portland – 01/	10/19								
FTA	9 (2x) last at S	an Francisco –	01/19/19								
MIN	44 vs. UNLV -	12/15/18									
CAR	EER HIGH	S									
PTS	33 vs. Saint Ma	ary's – 03/05/1	18								
1st H	18 vs. Saint Ma	ary's – 03/05/1	18								
2nd H	20 (2x) last vs.	Portland – 01,	/10/19								
REB	17 at San Fran	cisco – 02/11/	17								
AST	8 at Santa Clar	ra — 01/13/18									
BLK	5 (2x) last vs. L		3								
STL	5 vs. Utah Stat	ie – 12/05/18									
FGM	13 (4x) last vs.	Utah - 12/08/1	.8								
FGA	23 (2x) last vs.										
3PM	3 (4x) last vs. S	Santa Clara – C	1/12/19								
3PA	5 (5x) last at Sa										
FTM	8 (3x) last vs. I										
FTA	13 vs. CSU Bal										
MIN	45 vs. San Fran	ncisco — 02/10,	/18								
MIS	CELLANEC	DUS									
		18-19	Career								
Double-	Figure Points	21 (12-9)	67 (46-21)								
20-plus	Points	14 (8-6)	29 (20-9)								
Double-	Figure Reb	11 (7-4)	37 (27-10)								
Double-	Doubles	11 (7-4)	31 (22-9)								
3-plus 3	Steals	1 (1-0)	3 (3-0)								
3-plus I	Blocks	1 (1-0)	16 (13-3)								
3-plus 3	3-point FG	2 (1-1)	4 (2-2)								

13 (7-6

18 (11-4 (0-4

GS

26

34

GS

16

6

39

199 33.2

1264 30.8

48 93

242 447

.516 9

.541

14 45

22

.409 29

.311

Scoring Leader

Rebound Leader

CAREER STATISTICS

GP

33

35

21 21

17

18 17

6

41

89 81 CAREER STATISTICS GP

Assist Leader

2016-17

2017-18

2018-19

2017-18

2018-19

TOTAL

TOTAL

Year 2016-17

Year

2018-19 SEASON - PPG: 22.3 RPG: 9.6 APG: 2.3 BPG: 1.0 SPG: 0.8 FG%: .543 3FG%: .333 FT%: .722 2018-19 • Junior 2016-17 • Freshman Scored 31 points in three-straight games (Weber State, Utah State Named to the All-WCC Freshman Team Utah), the first Cougar to scored 30-plus in three-straight games since · Received Bronze Honors on the WCC Commissioner's Honor Roll Received the Most Improved Player Award at the end of season banquet Nationally was 53rd in defensive rebounds per game, 85th in total Jimmer Fredette in the final five games of the 2010-11 season Named the Dec. 10 WCC Player of the Week and NCAA.com March Madness Player of the Week rebounds, 93rd in rebounds per game, 105th in total blocks Named the Jan. 14 WCC Player of the Week Nationally among freshmen was 3rd in rebounds per game, 3rd in • Named to the mid-season watch lists for the Lute Olson Player of the defensive rebounds per game, 15th in blocks per game Year and the Lou Henson Mid-Major Player of the Year awards • In the WCC was 2nd in defensive rebounds, 3rd in rebounding, 5th in Named to the Preseason All-WCC Team field goal percentage, 5th in blocked shots, 5th in double-doubles • First all-time among BYU freshmen in rebounds and second in · A preseason candidate for the 2019 Karl Malone Power Forward of the rebounds per game, blocks, blocks per game and field goal percentage. Year Award Named to the Men Against Breast Cancer Cougar Cup All-Tournament Team Before BYU 2017-18 • Sophomore Played for Jake Schroeder at Bingham High School Named to the All-WCC First Team Named to the USBWA All-District VIII Team As a senior in 2015-16 averaged 18.5 points, 10.7 rebounds and 2.4 assists and led Bingham to a record of 24-2 overall and 12-0 in district Named to the NABC All-District 9 First Team play and the 5A state title Earned a spot on the WCC All-Tournament Team Named the 5A MVP by the Deseret News and first-team all-state by the Named to the Barclays Center Classic All-Tournament Team Salt Lake Tribune in 2016 Named the Jan. 15, 2018, WCC Player of the Week As a junior in 2014-15 averaged 16.4 points, 10.7 rebounds and 2.4 Received the Male Crowd Pleaser Award at the 2018 Y Awards assists and led Bingham to a record of 20-4 overall Received the Most Outstanding Player Award at the end of season

Named 5A first-team all-state by the Deseret News and the Salt Lake Tribune in 2015

Personal

- Wife Megan plays volleyball at Utah Valley
- · Mother is Kara Childs
- · Has one brother

		* L	eu ine i		SCOULIE	1 + UIII	ະວ, ເປ	มานแ	ມລັບປ	unne	3, d331	ა.ა ა೮	VCILUI	1103		ເມລັບ	סומ שות	เมษา											
2/12/18	8		018-19								.,	2 50					2 210				_								
5/18				9 GAN	_	ate		Min	FG	FGA	Det	3FG	FGA	Det	FT	FTA	Det	Off	Def	TD	Aug	PF	FO	A	TO	Blk	C+I	Dto	Aug
2/08/1			oonent Vevada			D6/18	GS *	Min 26	7	15	Pct .467	0	1	Pct .000	2	2	Pct 1.000	3	9	TR 12	Avg 12.0	5	1	A 3	0	0 0	Stl 0	Pts 16	Avg 16.0
/03/18			h Valley			09/18	*	38	7	20	.407	0	5	.000	6	7	.857	2	13	12	13.5	2	0	3	3	2	1	20	18.0
	01/12/19		thwestern	State		13/18	*	28	7	13	.538	0	1	.000	4	6	.667	5	11	16	14.3	4	0	3	2	2	1	18	18.0
	01/19/19		I Roberts	otato		15/18	*	31	9	19	.474	2	4	.500	4	6	.667	1	13	14	14.3	1	0	3	2	1	1	24	19.5
	10/19		bama A&N	4	-	17/18	*	30	7	10	.700	0	0	.000	4	4	1.000	4	8	12	13.8	1	0	4	0	0	0	18	19.2
	01/19/19	- Ric				21/18	*	31	13	18	.722	1	2	.500	1	1	1.000	1	6	7	12.7	2	0	5	2	2	1	28	20.7
8			- uston			24/18	*	34	7	15	.467	1	4	.250	1	2	.500	3	6	9	12.1	1	0	1	2	0	0	16	20.0
			llinois Stat	te		28/18	*	42	10	21	.476	3	5	.600	4	6	.667	4	12	16	12.6	3	0	6	5	2	1	27	20.9
3/05/:	18	at \	Neber Stat	te	12/	01/18	*	36	13	23	.565	2	5	.400	3	7	.429	0	7	7	12.0	5	1	3	3	2	0	31	22.0
3/05/		Uta	h State			05/18	*	33	11	18	.611	1	4	.250	8	8	1.000	1	6	7	11.5	3	0	1	3	1	5	31	22.9
	/10/19	VS.	Utah		12/	08/18	*	37	13	16	.813	1	3	.333	4	5	.800	4	7	11	11.5	2	0	2	1	0	0	31	23.6
2/11/		Por	tland State	е	12/2	12/18	*	24	4	8	.500	0	0	.000	5	8	.625	0	6	6	11.0	2	0	2	1	3	1	13	22.8
3/18		VS.	UNLV		12/	15/18	*	44	12	21	.571	0	1	.000	1	2	.500	3	8	11	11.0	3	0	1	4	0	2	25	22.9
/18/18	8	at S	San Diego	State	12/2	22/18	*	28	3	7	.429	0	2	.000	5	7	.714	2	4	6	10.6	4	0	2	6	1	0	11	22.1
5/18	0	at I	Vississipp	i State	12/2	29/18	*	30	11	18	.611	1	4	.250	2	2	1.000	1	1	2	10.1	2	0	1	6	1	0	25	22.3
2/08/1	18	at I	Pacific		01/0	03/19	*	31	5	14	.357	1	4	.250	2	4	.500	3	9	12	10.2	5	1	2	2	1	0	13	21.7
	- 12/01/18	at S	Saint Mary	's	01/0	05/19	*	33	8	15	.533	0	2	.000	5	7	.714	2	10	12	10.3	2	0	2	5	0	0	21	21.6
)1/12/19	Por	tland		01/2	10/19	*	30	9	13	.692	2	4	.500	8	9	.889	3	9	12	10.4	3	0	3	3	1	0	28	22.0
	01/19/19	Sar	nta Clara		01/2	12/19	*	34	9	17	.529	3	5	.600	6	8	.750	0	6	6	10.2	3	0	0	3	0	2	27	22.3
	10/19	at I	Pepperdine	;		17/19	*	34	8	13	.615	1	2	.500	3	5	.600	0	5	5	9.9	3	0	0	1	1	1	20	22.2
- 12/2		at S	San Franci	SCO	01/2	19/19	*	37	9	21	.429	2	5	.400	5	9	.556	0	4	4	9.6	1	0	2	2	0	1	25	22.3
02/10		Sai	nt Mary's			24/19																							
02/10	/10		izaga			31/19																					\square		
			ola Marym	nount		02/19																							
19	Career		Portland			07/19																							
2-9)	67 (46-21					09/19																			<u> </u>	\square			
-6)	29 (20-9)		San Diego			14/19																			'				
-4)	37 (27-10		_oyola Mar	<i>.</i>		16/19																			<u> </u>		<u> </u>		
-4)	31 (22-9)		1 Francisco	0		21/19						_															\square		
-0)	3 (3-0)		Gonzaga			23/19																				\square			
-0)	16 (13-3)		n Diego		03/0	02/19	01	C01	100	225	E 4 2	01	C2	.333	0.2	115	.722	42	160	202	0.0	57	2	49	FC	20	17	400	22.3
1)	4 (2-2)	Tot	ais				21	691	182	335	.543	21	63	.333	83	115	.122	42	100	202	9.6	5/	3	49	56	20	1/	468	22.3
-6)	28 (18-10)																											
1-7)	53 (36-17)																											
-4)	12 (6-6)																												
s.u	ALL GAN	/FS)																											
Mi	-	FG	FGA	Pct	3FG	FGA	P	ct	FT	FT		Pct	Off	Def		TR	Avg	PF		FO	A		TO	В		Stl	P	te	Avg
85		122	222	.550	0	2	_	00	62	10		85	62	210	_	272	8.2	80	_	3	41	_	57	4		19	_	26	9.3
			455	.541		48	-	_		18	_				_			<u> </u>	_	3	77		76	_					
119		246			15	-	.3		117			643	70	231	_	301	8.6	79	_					6		30	-		17.8
69		182	335	.543	21	63	-	33	83	11		22	42	160	_	202	9.6	57		3	49		56	_	0	17			22.3
273		550	1012	.543	36	113	1.3	19	262	40	3 .6	50	174	601	. /	775	8.7	21	6	9	16	/	189	12	9	66	113	98	15.7
S ((CONFER	ENC	E GAM	ES)																									
Mi	n Avg	FG	FGA	Pct	3FG	FGA	P	ct 🛛	FT	FT	AF	Pct	Off	Def		TR	Avg	PF		FO	A		TO	В	lk	Stl	P	ts	Avg
45	2 26.6	68	130	.523	0	2	.00	00	34	57	7 .5	696	37	103	3 1	40	8.2	47	7	3	20)	26	2	3	10	17	70	10.0
61	3 34.1	126	224	.563	5	21	.2	38	65	97	7 .6	570	33	126	5 1	59	8.8	45	5	2	50)	41	2	9	11	32	22	17.9

42

128 196

.690 8

.653 78 43 51

272

350

8.5 17

8.5 109 9

79 83

6

16 3

55

4

25

134 22.3

626 15.3

McKAY CANNON



WEBER STATE

2018-19 SEASON HIGHS

2010	5-19 SEAS		15									
PTS	11 vs. Portland	I - 01/10/19										
1st H	7 vs. Portland	- 01/10/19										
2nd H	6 at San Franc	isco — 01/19/1	9									
REB	4 vs. Portland	- 01/10/19										
AST	3 (3x) last vs.	Portland – 01/1	10/19									
BLK	-											
STL	4 vs. Portland	- 01/10/19										
FGM	4 vs. Portland	- 01/10/19										
FGA	8 vs. Portland	- 01/10/19										
3PM	3 at San Franc	isco – 01/19/1	9									
3PA	6 at Nevada –	11/06/18										
FTM	2 (2x) last at P	epperdine – 01/	17/19									
FTA	2 (4x) last at P	epperdine – 01/	17/19									
MIN	36 vs. Portland	I - 01/10/19										
CAR	CAREER HIGHS											
PTS	PTS 17 at Utah State – 12/02/17											
1st H												
2nd H	11 at Utah Stat	ie – 12/02/17										
REB	4 (2x) last vs. I	Portland – 01/1	0/19									
AST	6 at Utah Valley	y — 11/29/17										
BLK	1 at Utah Valley	y — 11/29/17										
STL	4 (2x) last vs. I	Portland – 01/1	0/19									
FGM	4 (2x) last vs. I	Portland – 01/1	0/19									
FGA	8 vs. Portland -	- 01/10/19										
3PM	3 at San Franci	isco — 01/19/19	9									
3PA	5 vs. Weber Sta	ate – 12/09/17										
FTM	8 at Utah State	- 12/02/17										
FTA	8 at Utah State	- 12/02/17										
MIN	36 vs. Portland	- 01/10/19										
MISC	CELLANEC	OUS										
		18-19	Career									
Double-	Figure Points	1 (1-0)	2 (2-0)									
	-											

1

1

2

GS

0

7 7

0

6

2018-19 SEASON - PPG: 3.2 RPG: 1.3 APG: 1.2 BPG: 0.0 SPG: 0.5 FG%: .453 3FG%: .371 FT%: .636 2017-18 • Junior Played in 29 games

- · Received the Best Conditioned Perimeter Player Award at the end of season banquet
- Transferred from Weber State and missed the first six games before receiving a waiver from the NCAA
- · Posted season highs of 17 points (at Utah State), 4 rebounds (at San Francisco), 6 assists (at Utah Valley), 1 block (at Utah Valley), 4 steals (vs. Texas Southern) and 2 3-point field goals (3 times)
- · Scored in double figures once and had three-plus steals twice

· Led the team in scoring once and assists twice

Before BYU Played his freshman and sophomore seasons at Weber State where he

- appeared in 67 games and made 40 starts As a sophomore in 2016-17 averaged 2.6 points, 1.2 rebounds and
- 1.5 assists per game
- Played in 35 games and started 33 as a freshman in 2015-16 Helped Weber State win the Big Sky regular season and tournament titles and earn a trip to the NCAA tournament
- Averaged 5.5 points, 2.0 rebounds and 2.7 assists and added 32
- steals and 41 3-pointers Scored in double figures six times, including a 10-point, five-assist and six-steal performance against Xavier in the NCAA tournament
- · Prepped at Shelley High School for coach Dave Hadley

Data

· Is the all-time leading scorer in Shelley High School history with 1,410 points

2018-19 GAME-BY-GAME GS Min FG FGA Pct 3FG FGA Pct FT FTA Pct 0ff Def TR Avg PF F0 A TO Blk Sti Pts Avg

- As a senior in 2012-13 averaged 19.8 points, 4.6 rebounds, 4.1 assists and 1.7 steals
- Was named the Idaho State Journal Boys 3A Basketball Player of the Year and first-team all-state while leading Shelley to the 3A title game
- · Was named the Post Register All-Area Boys Player of the Year
- As a junior averaged 16.4 points, 5.0 assists and 2.5 steals
- · Earned second-team all-state honors
- Named to the Post Register All-Area First Team
- · Played wide receiver and defensive back and helped Shelley win the Idaho 3A state title

Personal

- Wife Maddie runs cross country and track at BYU
- · Parents are Seth and Jennifer Cannon Has four siblings
- · Served a two-year mission for The Church of Jesus Christ of Latter-day Saints in Chile from 2013-15

/10/1	19		Opp	onent				GS	Min	FG	FGA	Pct	3FG	FGA	Pct	FT	FTA	Pct	Off	Def	TR	Avg	PF	FO	A	TO	Blk	Stl	Pts	Avg
/10/1	19			Vevada			06/18	_	20	1	6	.167	1	6	.167	0	0	.000	0	1	1	1.0	1	0	2	0	0	0	3	3.0
- 01	/19/19			h Valley			9/18		11	1	3	.333	0	1	.000	1	2	.500	0	0	0	0.5	4	0	1	0	0	1	3	3.0
)6/18	3			thwestern	State		.3/18	_	12	0	2	.000	0	2	.000	0	0	.000	0	2	2	1.0	1	0	1	2	0	0	0	2.0
rdine	- 01/17	/19		l Roberts			5/18		7	1	2	.500	0	1	.000	0	0	.000	0	0	0	0.8	0	0	2	2	0	0	2	2.0
rdine	- 01/17	/19		bama A&N	1		.7/18	_	14	0	0	.000	0	0	.000	0	0	.000	0	2	2	1.0	1	0	0	0	0	0	0	1.6
1/10	/19		Rice				21/18	_	12	3	3	1.000	1	1	1.000	1	1	1.000	0	1	1	1.0	4	0	1	0	0	0	8	2.7
				iston			24/18	_	13	2	3	.667	1	2	.500	0	0	.000	0	0	0	0.9	1	0	1	1	0	1	5	3.0
10/0/	0 /1 7			llinois Sta			28/18	-	7	0	2	.000	0	1	.000	0	0	.000	0	1	1	0.9	1	0	1	1	0	0	0	2.6
12/02				Veber Stat	ie)1/18	*	22	3	3	1.000	1	1	1.000	0	0	.000	1	2	3	1.1	1	0	3	0	0	1	7	3.1
/10/1				h State Utah)5/18	^	16 5	0	3	.000	0	2	.000	0	0	.000	0	1	1	1.1	0	0	1	0	0	0	0	2.8
12/02				tland Stat	•		08/18	-	5 13	1	1	.000	0	0	.000	0	0	.000 .000	1	0	0	1.0	0	0	1	0	0	0	2	2.5 2.5
	- 01/10/	19		UNLV	e		12/10	-	3	0	1	.000	0	0	.000	0	0	.000	0	0	0	0.9	1	0	0	0	0	0	0	2.3
1/29				San Diego	Stata		22/18	-	8	1	2	.500	1	1	1.000	0	0	.000	0	1	1	0.9	2	0	1	0	0	0	3	2.3
1/29				Mississipp			29/18	-	20	0	2	.000	0	2	.000	0	0	.000	0	1	1	0.9	1	0	3	1	0	1	0	2.4
	- 01/10/			Pacific	Jale		-	*	20	2	2	1.000	2	2	1.000	1	2	.500	1	2	3	1.1	2	0	0	1	0	0	7	2.5
	- 01/10/	19		Saint Mary	'e		05/19	*	18	0	1	.000	0	1	.000	0	0	.000	0	3	3	1.2	3	0	0	0	0	0	0	2.4
/10/1				tland	5			*	36	4	8	.500	1	5	.200	2	2	1.000	0	4	4	1.3	2	0	3	0	0	4	11	2.8
	/19/19			ita Clara				*	22	1	2	.500	1	2	.500	0	2	.000	1	2	3	1.4	2	0	2	1	0	0	3	2.8
	09/17			Pepperdine	;			*	24	1	3	.333	1	2	.500	2	2	1.000	0	0	0	1.4	4	0	1	1	0	0	5	3.0
2/02/				San Franci			9/19	*	30	3	4	.750	3	3	1.000	0	0	.000	0	1	1	1.3	1	0	1	0	0	2	9	3.2
2/02/				nt Mary's			24/19																						-	
1/10/	/19		Gor	izaga		01/3	31/19																							
S			Loy	ola Maryn	nount	02/0)2/19																							
18-1	9	Career	at F	Portland		02/0)7/19																							
1 (1-	0)	2 (2-0)	Pac	ific		02/0)9/19																							
	.,	0 (0-0)	at S	San Diego		02/1	4/19																							
_		0 (0-0)	at L	.oyola Mai	ymount	02/1	6/19																							
_		0 (0-0)		rancisco	00		21/19																							
1 (1-	0)	3 (2-1)	at 0	Gonzaga			23/19																							
_	-,	0 (0-0)		ı Diego		03/0	02/19	_																						
1 (0-	1)	1 (0-1)	Tota	als				7	335	24	53	.453	13	35	.371	7	11	.636	4	24	28	1.3	32	0	25	12	0	10	68	3.2
_	-/	1 (1-0)	-																											
_		0 (0-0)	-																											
2 (0-2	2)	4 (2-2)	-																											
	S (AL	L GAN	IES)													_									_					
S	Min	Avg	FG	FGA	Pct	ЗFG	FGA	Pc		FT	FT/	4 P	ct	Off	Def	-	TR	Avg	PF	:	FO	A		TO	BI	k	Stl	P	ts	Avg
)	536	18.5	33	79	.418	15	46	.32	26	20	25	.8	00	5	29	1	34	1.2	41		0	42		21	1		27	10	01	3.5
'	335	16.0	24	53	.453	13	35	.37		7	11	.6	36	4	24	4	28	1.3	32	2	0	25	_	12	C)	10	6	8	3.2
7	871	17.4	57	132	.432	28	81	.34	6	27	36	5 .7	50	9	53	(62	1.2	73	3	0	67	'	33	1		37	16	59	3.4
	s (cc	NFER	ENCE	E GAN	IES)																									
s I	Min	Avg	FG	FGA	Pct	3FG	FGA	Po	t	FT	FT/	A P	ct	Off	Def		TR	Avg	PF		FO	A		TO	BI	k	Stl	P	ts	Avg
)	306	17.0	14	42	.333	7	26	.26	_	8	11	_	27	4	15		19	1.1	24	_	0	17		12	C		14	4	_	2.4
	152	25.3	11	20	.550	8	15	.53		5	8	_	25	2	12	_	14	2.3	14	_	0	7		3	0		6	3		5.8
;	458	19.1	25	62	.403	15	41	.36		13	10		84	6	27	_	33	1.4	38	_	0	24		15			20	7		3.3
,	408	19.1	25	02	.403	15	41	1.50		10	1 13	0.1	04	0	21		55	1.4	1 30		0	24		10			20	/	0	5.5

20-plus Points Double-Figure Reb Double-Doubles 3-plus Steals

3-plus Blocks

Assist Leader

2017-18

TOTAL

Year 2017-18

2018-19

2018-19

TOTAL

Year

CAREER STATIST GΡ

29

21

50 CAREER STATISTI GΡ GS

18

6 6

24

3-plus 3-point FG Scoring Leader Rebound Leader





TIMPVIEW HS

2018-19 SEASON HIGHS PTS 13 at Pepperdine – 01/17/19

F13	15 at repperuitie – 01/17/19									
1st H	6 at Illinois State – 11/28/18									
2nd H	8 at Pepperdine - 01/17/19									
REB	6 (2x) last at Pepperdine – 01/17/19									
AST	1 (2x) last vs. Rice – 11/21/18									
BLK	4 vs. Northwestern State – 11/13/18									
STL	STL 1 vs. Portland – 01/10/19									
FGM	5 at Pepperdine – 01/17/19									
FGA										
3PM										
3PA	1 (2x) last vs. Utah — 12/08/18									
FTM	3 at Pepperdine – 01/17/19									
FTA										
MIN	MIN 23 at Pepperdine – 01/17/19									
14100										

MISCELLANEC	ous

	18-19	Career
Double-Figure Points	1 (1-0)	1 (1-0)
20-plus Points	-	-
Double-Figure Reb	-	-
Double-Doubles	-	-
3-plus Steals	-	-
3-plus Blocks	2 (2-0)	2 (2-0)
3-plus 3-point FG	-	-
Scoring Leader	-	-
Rebound Leader	-	-
Assist Leader	-	_

CAREER STATISTICS (ALL GAMES)

GS

0

0

GS

0

0

GP

20

20

GΡ

6

6

Year

2018-19

2018-19

TOTAL

Year

TOTAL

at San Diego State

at Mississippi State

at Pacific

Portland

Santa Clara

at Pepperdine

Saint Mary's

at Portland

San Francisco

FGA

38

38

FGA

17

17

Pct

.579 0 2

.579

Pct

.647 0

.647 0

at Gonzaga San Diego

Totals

FG

22

22

FG

11

11

Avg

Min

175 8.8

175 8.8

CAREER STATISTICS (CONFERENCE GAMES)

58

58 9.7

Min | Avg |

9.7

at Loyola Marymount

Gonzaga Loyola Marymount

Pacific at San Diego

at San Francisco

at Saint Mary's

12/22/18

12/29/18

01/03/19

01/05/19

01/10/19

01/12/19

01/17/19

01/19/19

01/24/19 01/31/19

02/02/19

02/07/19 02/09/19

02/14/19

02/16/19

02/21/19 02/23/19

03/02/19

3FG

0

FGA

2

0

0

3FG FGA

Pct FT

.000 9

.000 9

Pct

.000

.000 5

3 0 0

16 1 2 .500 0 0 .000 0 1 .000 0 1 1 1.6 3 0

1

4 2 2 1.000 0 0 0 0 0 0 0 0 0 0

10 1 3 .333 0 0 .000 1 2 .500 1 0 1

4 2 4

23

16 1 3

0

5

0

5

FTA

21

21

8

8

FT | FTA |

5

Pct Off

.429 13

.429

.625

.625 6 9

13

6

Pct Off

.000 0

0

0 0 .000 1

.000

.500

1.000 0

.333 0

0 .000 0 0 .000 0 1

0

0 .000 3

0 .000 0 0 .000 2 2

.000

0

0 175 22 38 .579 0 2 .000 9 21 .429 13 24 37 1.9 26 0

TR

37

15

15

Def

24

24 37

Def

9

0

3

1.6 0 0 0 0 0 0 0 1.8

0

0

1.4 2 0

0

0 0 0 0

0

0

TO Blk

7

TO

3 6 1

3

0 2 1 0 2 1.9

0 1 0

0 0 3

0 2 2

0

0

1

0 0 1.7

0 4 1.9

0 5 2.1

0 2 2.7

2 7 14 1 53 2.7

Stl

1

Stl

14 1

14

Blk

6 1

Pts Avg

53 2.7

Pts Avg

4.5

53 2.7

27

27 4.5

1 3 1.9

0 13 2.7

0

1

0 1.4

6 1.7 3

4 1.9 0

0 0 1.5

0

6

0

3 1 4 1.5 2 0 0 0

0

PF

PF

Avg

1.9 26

1.9 26

2.5 7

2.5 7 0

TR Avg

FO

0

0

FO

0

А

2 7

2

А

0

0

.000

.333

3 1.000

	TER	2018-19 SEAS	0N — P	PG:	2.7	R	PG:	1.9	AP	'G: ().1 I			7 SP								.00	00	FT%	5: .4	29
FOR	WARD	Before BYU												r Kurt							BYU					
AH		 Before BYU Played for Kevin Santiago at Timpview High School As a senior in 2015-16 averaged 15.7 points and 6.4 rebounds and led Timpview to a 21-6, 11-1 record of and a trip to the 4A state title game Named 4A first-team all-state by the Salt Lake Tribune and Deseret News As a junior in 2014-15 averaged 15.5 points and led Timpview to a record of 15-9, 8-4 and a trip to the 4A quarterfinals Named 4A second-team all-state by the Deseret News in 2015 As a sophomore in 2013-14 averaged 11.4 points and 6.2 rebounds while helping Timpview to a 19-6, 10-2 record and a trip to the 4A quarterfinals Named 4A third-team all-state by the Deseret News in 2014 Named 4A third-team all-state by the Deseret News in 2014 Named 4A four star recruit by ESPN, Scout and Rivals Ranked No. 21 nationally among small forwards by ESPN Also recruited by Arizona State, California, Oregon, Oregon State, UCI and Utah State 												r Kurt Laure							ŝYU					
HS		 Played for the Utah 	Prospects	s AAU	team	coa	ched	by Tim	ı Dav	ris																
IIGH	IS Personal																									
/19	.0	Parents are Kurt an	d Angela	Raytor																						
8/18		 Has four siblings 	iu Aligeia	Dartei																						
19		 Served a mission for 	or The Chu	urch of	f Jesu	is Ch	rist o	of Latter	-day	Saint	s in															
- 01/	17/10	Washington, D.C.																								
		 Mother Angela Bax 	ter ran tra	ck for	BYU	and	was	an All-A	Ameri	ican																
/21/1		sprinter																								
	/13/18	2018-19 GAME	-BY-GA	ИF																						
19		Opponent	Date	GS	Min	FG	FGA	Pct	3EG	FGA	Pct	FT	FTA	Pct	Off	Def	TR	Avg	PF	FO	A	TO	Blk	Stl	Pts	Avg
19		at Nevada	11/06/18	00	15	2	2	1.000	0	0	.000	0	1	.000	2	2	4	4.0	4	0	1	0	1	0	4	4.0
19		Utah Valley	11/09/18		11	1	1	1.000	0	0	.000	0	0	.000	2	4	6	5.0	1	0	0	0	1	0	2	3.0
		Northwestern State	11/13/18		16	1	4	.250	0	0	.000	2	3	.667	0	1	1	3.7	2	0	0	0	4	0	4	3.3
2/08/1	8	Oral Roberts	11/15/18		10	1	2	.500	0	0	.000	2	2	1.000	2	1	3	3.5	3	0	0	0	0	0	4	3.5
19		Alabama A&M	11/13/18		17	1	2		0	0	.000	1 4	12	DN		1		0.0	5	0	0	U	0	0	Ŧ	0.0
-01/	17/19	Rice	11/21/18		12	1	3	.333	0	1	.000	0	0	.000		2	2	3.2	1	0	1	0	0	0	2	3.2
7/19		Houston	11/24/18		5	0	1	.000	0	0	.000	0	0	.000	0	0	0	2.7	0	0	0	1	0	0	0	2.7
		at Illinois State	11/24/18		10	4	4	1.000	0	0	.000	0	3	.000	0	2	2	2.7	1	0	0	0	1	0	8	3.4
0	Comon	at Weber State	12/01/18		5	4	4	.000	0	0	.000	0	0	.000	0	2	2	2.0	3	0	0	1	0	0	。 0	3.0
9	Career	at weder State Utah State			5	0	0					0	0	.000	0	0	-	2.3	-	0	-	0			0	3.0
0)	1 (1-0)	vs. Utah	12/05/18 12/08/18		3	0	2	.000	0	0	.000	0	0	.000	0	0	0	2.0	1	0	0	0	0	0	0	2.7
	-		12/08/18		3	0	0		0	1		0	0	.000	0	0	0	1.8	0	0	0	0	0	0	0	2.4
	-	Portland State			2		0	.000	0	0	.000	0	3	.000	1		-	1.6								2.2
	-	vs. UNLV	12/15/18		2	0	0	.000	0	0	.000	0	3	.000	1	1	2	1./	0	0	0	0	0	0	0	2.0

#BYUhoops

TJ HAWS

#30 • TJ HAWS 6-4 • 170 • JR • GUARD
ALPINE, UTAH

· Named to the WCC All-Academic Team

Played in and started all 35 games

Received the Playmaker Award at the end of season banquet

centage, fifth in steals, eighth in assists and 20th in scoring

steals (San Diego) and 4 3-point field goals (4 times)

range and 6 of 6 from the free-throw line for 24 points

· Nationally was 80th in assist/turnover ratio and 113th in total assists

In the WCC was fourth in assist/turnover ratio, fifth in free-throw per-

Posted season highs of 26 points (San Francisco), 6 rebounds (4 times), 8 assists (UT Arlington), 2 blocks (Mississippi Valley State), 4

Against Weber State hit 7 of 12 from the field, 4 of 6 from 3-point

At home against San Diego hit 10 of 14 from the field and 4 of 8 from

LONE PEAK HS

201	8-19 SEAS	SON HIGH	IS	At home against S	San Diego h	it 10	of 14	from	i the t	field
PTS	34 at Pepperdir	ne – 01/17/19		3-point range for						
1st H	18 vs. Portland	State - 12/12/1	8	Scored 26 points	and had 7	assist	s vs.	San F	ranci	isco
2nd H	19 at Pepperdir	ne – 01/17/19		2016-17 • Freshma	n					
REB	8 (2x) last at II	llinois State – 1	1/28/18	Named to the All-W		m				
AST	8 (3x) last at P	epperdine – 01/	17/19	 Named to the All-W 			m			
BLK	2 vs. Utah – 12	2/08/18								
STL	3 (3x) last at N	Aississippi Stat	e — 12/29/18	2018-19 GAM	_	<u>NE</u>				
FGM	9 (3x) last vs.	Portland State –	12/12/18	Opponent	Date	GS	Min	FG	FGA	Pct
FGA	19 vs. Houstor	n — 11/24/18		at Nevada	11/06/18	*	32	2	9	.222
3PM	6 vs. Houston			Utah Valley	11/09/18	*	35	8	13	.615
3PA	12 vs. Houston			Northwestern State	11/13/18	*	34	5	8	.625
FTM	18 at Pepperdir			Oral Roberts	11/15/18	*	31	1	7	.143
FTA	22 at Pepperdir			Alabama A&M	11/17/18	*	25	9	12	.750
MIN		. UNLV - 12/15	/18	Rice	11/21/18	*	31	6	9	.667
				Houston	11/24/18	*	35	9	19	.474
-	EER HIGH			at Illinois State	11/28/18	*	40	6	18	.333
PTS	34 at Pepperdir	ne – 01/17/19		at Weber State	12/01/18	*	31	1	9	.111
1st H	18 vs. Portland	State - 12/12/1	8	Utah State	12/05/18	*	38	7	11	.636
2nd H	23 vs. Gonzaga	n — 02/02/17		vs. Utah	12/08/18	*	37	5	10	.500
REB	8 (2x) last at II	linois State – 1	1/28/18	Portland State	12/12/18	*	33	9	15	.600
AST	8 (4x) last at P	epperdine – 01/	17/19	vs. UNLV	12/15/18	*	40	7	10	.700
BLK	2 (2x) last vs. l	Jtah — 12/08/18		at San Diego State	12/22/18	*	32	7	13	.538
STL	4 (2x) last vs.	San Diego – 01,	/20/18	at Mississippi State	12/29/18	*	28	4	15	.267
FGM	10 vs. San Die	go — 01/20/18		at Pacific	01/03/19	*	36	6	12	.500
FGA		. Houston – 11/	24/18	at Saint Mary's	01/05/19	*	33	7	14	.500
3PM		Houston – 11/2		Portland	01/10/19	*	23	2	5	.400
3PA		. Houston – 11/		Santa Clara	01/12/19	*	39	4	9	.444
FTM	18 at Pepperdir		., ==	at Pepperdine	01/17/19	*	39	7	14	.500
FTA	22 at Pepperdir			at San Francisco	01/19/19	*	36	5	10	.500
MIN		. UNLV – 12/15	/18	Saint Mary's	01/24/19					
				Gonzaga	01/31/19					
WIS	CELLANEC			Loyola Marymount	02/02/19					
		18-19	Career	at Portland	02/07/19					
	-Figure Points	17 (10-7)	66 (44-22)	Pacific	02/09/19					
20-plus	s Points	8 (5-3)	17 (11-6)	at San Diego	02/14/19				<u> </u>	
Double-	-Figure Reb	-	-	at Loyola Marymount	02/16/19					
Double-	-Doubles	-	-	San Francisco	02/21/19					
3-plus	Steals	2 (0-2)	11 (5-6)	at Gonzaga	02/23/19					
			· · · · ·	San Diego	03/02/19			1	1	

6

42

206 34.3

31 64

1379 32.8 190 430

.484 11

.442 82 31 .355

219

.374

2018-19 SEASON --- PPG: 17.7 RPG: 4.0 APG: 5.1 BPG: 0.3 SPG: 1.1 FG%: .483 3FG%: .375 FT%: .856 2018-19 • Junior Received Silver Honors on the WCC Commissioner's Honor Roll · Received the Competitive Spirit Award at the end of season banquet A team captain Nationally was 135th in 3-point field goals made, 187th in 3-point field . Scored a career-high 34 points ... only Jimmer Fredette has made and goals per game, 207th in 3-point field goal attempts and 209th in free-throw attempted more free throws in a single game in BYU history than the percentage 18 of 22 Haws made and attempts at Pepperdine Nationally among freshmen was 10th in 3-point field goals per game, 35th in Named to the Men Against Breast Cancer Cougar Cup All-Tournament points per game, 45th in assists per game Team . In the WCC was 4th in 3-point field goals per game, 5th in free-throw percentage, 7th in assists, 9th in assist/turnover ratio Finished the season second all-time among BYU freshmen in 3-point field 2017-18 • Sophomore Received All-WCC Honorable Mention

goals, fourth in points scored, fifth in assists and sixth in scoring average

Before BYU

- A four-time 5A Utah state champion (2011, 2012, 2013, 2014) and a 2013 MaxPreps.com National Champion at Lone Peak High School
- Posted career totals of 1,896 points (18.4 ppg) and 264 3s
- A three-time first-team all-state honoree by the Deseret News and the SL Tribune As a senior in 2013-14 averaged 25.2 points, 3.5 rebounds, 5.2 assists and
- 1.8 steals and hit 95 3s while leading Lone Peak to a 23-3, 11-1 record
- Named the 2014 Mr. Basketball by the Deseret News, the 2014 Utah Gatorade Player of the Year and the 2014 5A Tournament MVP honors

Personal

- · Wife's name is Lauren • Parents are Marty and Tiffanie Haws
- Brother Tyler (2009-10, 12-15) is BYU's all-time leading scorer • His father Marty played for BYU from 1986-90 and earned All-WAC honors
- Served a mission for The Church of Jesus Christ of Latter-day Saints in
- France

	2 VS. Utall -	1			20	018-19	9 GAN	F-BY	-GAN	١F																						
	3 (3x) last at					onent	5 Grif		ate	GS	Min	FG	FGA	Pct	3FG	FGA	Pct	FT	FTA	Pct	Off	Def	TR	Avg	PF	FO	A	TO	Blk	Stl	Pts	Avg
	9 (3x) last vs			2/12/18		levada			06/18	*	32	2	9	.222	1	5	.200	0	0	.000	1	3	4	4.0	2	0	5	5	0	2	5	5.0
	19 vs. Houst					h Valley			9/18	*	35	8	13	.615	3	8	.375	4	6	.667	0	4	4	4.0	2	0	4	4	0	2	23	14.0
	6 vs. Housto					thwestern	State		3/18	*	34	5	8	.625	2	4	.500	0	1	.000	0	6	6	4.7	0	0	4	1	1	0	12	13.3
	12 vs. Houst					l Roberts			5/18	*	31	1	7	.143	0	3	.000	6	6	1.000	1	7	8	5.5	2	0	6	0	0	1	8	12.0
	18 at Pepper					bama A&N	1		7/18	*	25	9	12	.750	1	2	.500	0	0	.000	0	3	3	5.0	2	0	6	1	1	2	19	13.4
	22 at Pepper			0	Ric	9		11/2	21/18	*	31	6	9	.667	3	5	.600	3	3	1.000	0	4	4	4.8	2	0	8	1	0	1	18	14.2
MIN	40 (2x) last v	/s. UNLV –	- 12/15/1	18	Hou	iston			24/18	*	35	9	19	.474	6	12	.500	1	1	1.000	0	1	1	4.3	1	0	3	0	0	1	25	15.7
CARE	ER HIG	HS				llinois Sta	te		28/18	*	40	6	18	.333	1	8	.125	9	10	.900	1	7	8	4.8	4	0	6	2	0	0	22	16.5
PTS	34 at Peppero	line – 01/1	7/19		at V	Veber Stat	te	12/0)1/18	*	31	1	9	.111	0	3	.000	6	7	.857	0	3	3	4.6	5	1	3	2	0	0	8	15.6
1st H	18 vs. Portlar	id State – 1	2/12/18		Uta	h State		12/0)5/18	*	38	7	11	.636	4	6	.667	2	3	.667	1	3	4	4.5	1	0	7	5	1	0	20	16.0
	23 vs. Gonza				VS.	Utah		12/0)8/18	*	37	5	10	.500	3	4	.750	5	5	1.000	0	6	6	4.6	2	0	4	2	2	0	18	16.2
REB	8 (2x) last at	Illinois Sta	ate – 11/	28/18	Por	tland Stat	е	12/1	2/18	*	33	9	15	.600	5	10	.500	7	9	.778	0	3	3	4.5	2	0	5	2	0	1	30	17.3
	8 (4x) last at				VS.	UNLV		12/1	5/18	*	40	7	10	.700	1	4	.250	4	4	1.000	0	1	1	4.2	3	0	6	1	0	3	19	17.5
	2 (2x) last vs				at S	San Diego	State	12/2	22/18	*	32	7	13	.538	0	2	.000	4	4	1.000	0	2	2	4.1	2	0	5	1	0	0	18	17.5
	4 (2x) last vs			0/18	at I	Aississipp	i State	12/2	29/18	*	28	4	15	.267	1	5	.200	5	5	1.000	0	6	6	4.2	2	0	3	4	1	3	14	17.3
	10 vs. San D			-, 10	at F	Pacific		01/0)3/19	*	36	6	12	.500	4	8	.500	8	11	.727	0	2	2	4.1	3	0	6	1	0	1	24	17.7
	19 (2x) last v	-		1/18	at S	Saint Mary	's	01/0)5/19	*	33	7	14	.500	3	6	.500	3	3	1.000	1	3	4	4.1	1	0	1	5	0	1	20	17.8
	6 (2x) last vs				Por	tland		01/1	.0/19	*	23	2	5	.400	0	3	.000	2	2	1.000	0	3	3	4.0	3	0	7	1	0	1	6	17.2
	12 (2x) last v				Sar	ta Clara		01/1	2/19	*	39	4	9	.444	2	4	.500	6	7	.857	0	5	5	4.1	2	0	8	1	0	2	16	17.1
	18 at Peppero			+/10	at F	Pepperdine)	01/1	7/19	*	39	7	14	.500	2	7	.286	18	22	.818	1	6	7	4.2	2	0	8	6	0	2	34	18.0
	22 at Pepper		at S	San Franci	SC0	01/1	9/19	*	36	5	10	.500	0	3	.000	2	2	1.000	0	1	1	4.0	3	0	2	2	0	1	12	17.7		
	40 (6x) last v		· · · · · · · · · · · · · · · · · · ·	0	Sai	nt Mary's		01/2	24/19																							
			12/13/1	10	Gor	zaga			81/19																		L					
MISC	ELLANE			ola Maryn	nount)2/19																		<u> </u>	<u> </u>						
		18-	19	Career		Portland)7/19																<u> </u>		<u> </u>	_	<u> </u>			
Double-Fi	igure Points	17 (1	0-7)	66 (44-22)		ific			9/19																\vdash		<u> </u>	-				
20-plus P	Points	8 (5-	-3)	17 (11-6)		San Diego			4/19																<u> </u>		<u> </u>		-			
Double-Fi	igure Reb	-		-		oyola Mai			6/19																—		<u> </u>	-				
Double-Do	oubles	-		-		Francisc	0		21/19			_													-			-	_			
3-plus Ste	eals	2 (0	-2)	11 (5-6)		Gonzaga			23/19																-		<u> </u>		-			
3-plus Blo	ocks	-		-		Diego		03/0	02/19	01	700	117	040	.483	42	112	.375	95	111	.856	6	79	05	4.0	46	1	107	47	6	24	371	17.7
3-plus 3-	point FG	8 (6	-2)	32 (24-8)	Tota	415				21	708	117	242	.483	42	112	.3/3	95		.800	0	/9	85	4.0	40		107	47	0	24	3/1	1/./
Scoring Le	eader	7 (5	-2)	18 (10-8)																												
Rebound	Leader	1 (0-	-1)	1 (0-1)	7																											
Assist Lea	ader	18 (1	1-7)	46 (30-16)																												
CADE	ER STA	TISTIC	C (A)																							((
	GP	GS		_		FGA	Pct	3FG	FGA		Pct	FT	ET		Pot	Off	De	f .	TD	Ave	D		FO	A		TO		Blk	Stl		to	Aug
Year			Min	Avg	FG	_			FGA 188		_		FT/		Pct		_		TR	Avg	PF		FO	_	_		-			47	ts	Avg
2016-1		34	1040		147	347	.424	76		_		100	-	_	87	9	88		97	2.9	77	_	2	11	_	86	_	4	34	_		13.8
2017-1		35	1179		139	339	.410	50	162	_	09	82	98		37	12	84		96	2.7	69		1	14	_	66	-	.0	43	_		11.7
2018-1		21	708	33.7	117	242	.483	42	112	_	75	95	11	_	56	6	79		85	4.0	46	_	1	10	-	47	-	6	24	37		17.7
TOTAL	90	90	2927	32.5	403			462	.3	64	277	33	6 .8	24	27	25	1 2	278	3.1	19	2	4	36	3	199	2	20	101	12	51	13.9	
CARE	ER STA	TISTIC	S (CO	ONFER	ENC	E GAN	IES)																									
Year	GP	GS	Min	Avg	FG	FGA	Pct	3FG	FGA	P	Pct	FT	FT/	A F	Pct	Off	De	f	TR	Avg	PF		FO	A		TO	В	ßlk	Stl	P	ts	Avg
2016-1	17 18	18	546	30.3	84	189	.444	44	105	.4	19	57	73	3 .7	81	3	48	; !	51	2.8	45	5	2	58	3	48	1	4	14	26	59	14.9
2017-1		18	627	34.8	75	177	.424	27	83	_	25	38	47	_	09	8	36	_	44	2.4	34	_	0	77	_	37	_	6	27	_		11.9
										+			+			-		_			1	. +	-	1	\pm		\pm	-		+		10.7

47 .830

.802

2

13

20 22

104 117 3.7 14 0

2.8 93 32 16

167

101

2

0

10

8

49

112 18.7

596 14.2

39

134 167

6

42

2018-19

TOTAL

DALTON NIXON

Avg

7.6

6.4

6.2

5.2

1 0

5.8

3 0

1 0 0 0 6 7.5

4.0

8.0

6.6

10 78 4.1

Pts

6.0

4.0

Pts

Avg

Avg

1.9

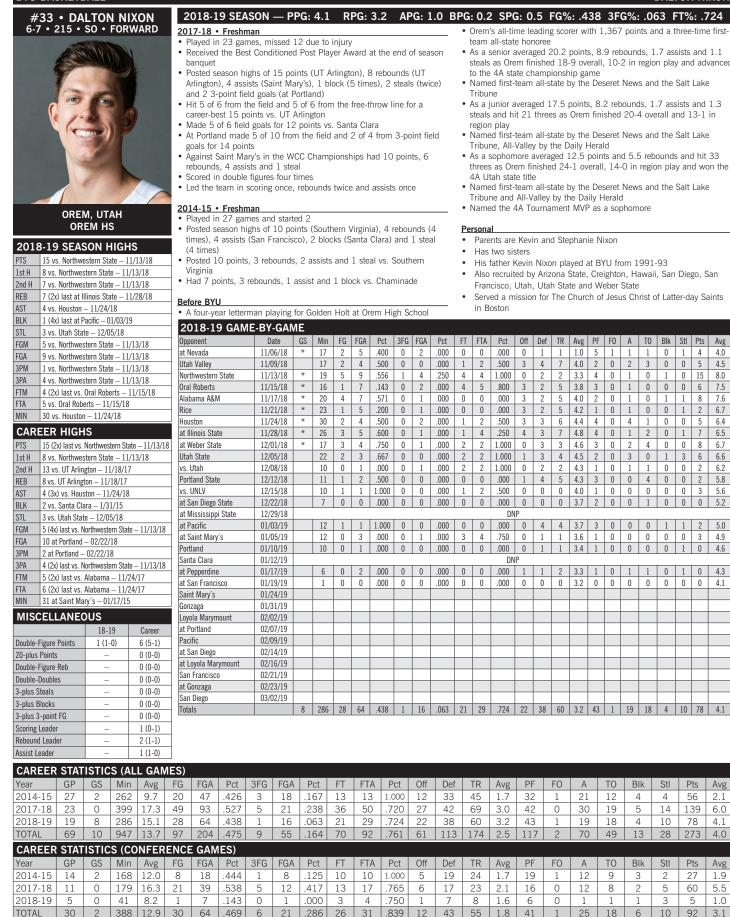
5.5

1.0

3.1

Stl

Stl



- Orem's all-time leading scorer with 1,367 points and a three-time first-
- As a senior averaged 20.2 points, 8.9 rebounds, 1.7 assists and 1.1 steals as Orem finished 18-9 overall, 10-2 in region play and advanced
- Named first-team all-state by the Deseret News and the Salt Lake
- As a junior averaged 17.5 points, 8.2 rebounds, 1.7 assists and 1.3 steals and hit 21 threes as Orem finished 20-4 overall and 13-1 in
- Named first-team all-state by the Deseret News and the Salt Lake
- As a sophomore averaged 12.5 points and 5.5 rebounds and hit 33 threes as Orem finished 24-1 overall, 14-0 in region play and won the
- · Named first-team all-state by the Deseret News and the Salt Lake Tribune and All-Valley by the Daily Herald
- Named the 4A Tournament MVP as a sophomore
- His father Kevin Nixon played at BYU from 1991-93
- Also recruited by Arizona State, Creighton, Hawaii, San Diego, San Francisco, Utah, Utah State and Weber State
- Served a mission for The Church of Jesus Christ of Latter-day Saints

6.5


5.6

ΤO Blk

TO

Blk

#BYUhoops	



MERIDIAN, IDAHO **ROCKY MOUNTAIN HS**

2018-19 SEASON HIGHS

S-19 SEASON HIGHS
5 (2x) last at San Diego State – 12/22/18
3 at San Diego State – 12/22/18
5 vs. Rice – 11/21/18
2 (3x) last at San Diego State – 12/22/18
1 vs. Oral Roberts – 11/15/18
_
_
2 (2x) last at San Diego State – 12/22/18
3 (3x) last vs. Rice – 11/21/18
1 at San Diego State – 12/22/18
1 (4x) last at San Diego State – 12/22/18
1 (3x) last vs. Portland State – 12/12/18
2 (4x) last at Saint Mary's – 01/05/19
7 vs. Oral Roberts – 11/15/18

MISCELLANEC	US

	18-19	Career
Double-Figure Points	-	-
20-plus Points	-	-
Double-Figure Reb	-	-
Double-Doubles	-	-
3-plus Steals	-	-
3-plus Blocks	-	-
3-plus 3-point FG	-	-
Scoring Leader	-	-
Rebound Leader	-	-
Assist Leader	-	-

CAREER STATISTICS (A

GP

12

12

CAREER STATISTICS (

3

3

GS

0 4(

0

GP GS Mi

0 5

0

2018-19 SEASON - PPG: 1.3 RPG: 1.0 APG: 0.1 BPG: 0.0 SPG: 0.0 FG%: .353 3FG%: .250 FT%: .375 Before BYU • Played for Dane Roy at Rocky Mountain High School • As a senior led Rocky Mountain High School to a record of 26-1 and the school's first state title • Averaged 16.6 points, 9.3 rebounds and 2.6 blocks per game · Named the 2017 Idaho Gatorade Player of the Year Named the 5A Player of the Year by the Idaho Statesman

- · As a junior led Rocky Mountain High School to a record of 19-7 and the consolation title in the 5A state tournament • Averaged 14.8 points, 8.9 rebounds and 1.0 block as a junior
- · Named to the 5A All-Idaho Second Team by the Idaho Statesman • As a sophomore led Rocky Mountain to a 21-6 record, a district title
- and the consolation title in the 5A state tournament Averaged 13.7 points and 7.0 rebounds as a sophomore
- As a freshman helped Rocky Mountain to an 18-8 record and a trip to semifinals of 5A state tournament
- Competed in the 2016 NBPA Top 100 High School Camp at University of Virginia
- Named a four star recruit by ESPN.com .
- Named the No. 1 recruit in the state of Idaho for the class of 2017
- · Played AAU for Hoop Dreams Idaho and Team Fast
- · Also recruited by Iowa, Oregon State, Washington State, Purdue, Utah State, Boise State, Richmond, Portland, Kent State, Depaul, UC Davis

Personal

• Parents are Brian and Jill Lee

· Has one older sister

2018-19 GAME-BY-GAME

		20	118-13	9 GAN	IE-BY	-GAIV	E																					L,	
State –	12/22/18		onent			ate	GS	Min	FG	FGA	Pct	3FG		Pct	FT	FTA	Pct	Off	Def	TR	Avg	PF	FO	Α	TO	Blk	Stl	Pts	Avg
1/21/18	, , , ,		levada			06/18		4	1	1	1.000	0	0	.000	0	0	.000	1	1	2	2.0	0	0	0	0	0	0	2	2.0
12/22/1	8		h Valley			09/18		1	0	2	.000	0	1	.000	0	0	.000	0	0	0	1.0	0	0	0	0	0	0	0	1.0
	12/22/18	Nort	thwestern	State		13/18		5	1	3	.333	0	0	.000	1	2	.500	1	0	1	1.0	1	0	0	0	0	0	3	1.7
State – 1		Oral	Roberts			15/18		7	0	1	.000	0	1	.000	0	0	.000	0	2	2	1.3	2	0	1	1	0	0	0	1.3
y's – 01,		Alat	oama A&N	1		17/18		6	0	3	.000	0	1	.000	0	0	.000	0	1	1	1.2	2	0	0	0	0	0	0	1.0
/15/18	00/10	Rice)			21/18		3	2	3	.667	0	0	.000	1	2	.500	1	0	1	1.2	1	0	0	0	0	0	5	1.7
/1J/10			ston			24/18											DN												
		at II	linois Stat	te	11/2	28/18											DN	IP											
19	Career		Veber Stat	te		01/18											DN	P											
	-	-	h State)5/18											DN	P											
	-	VS.	Utah		12/	08/18		1	0	0	.000	0	0	.000	0	0	.000	0	1	1	1.1	0	0	0	0	0	0	0	1.4
	-	Port	tland State	е	12/	12/18		3	0	1	.000	0	0	.000	1	2	.500	0	0	0	1.0	1	0	0	0	0	0	1	1.4
	_	VS.	UNLV		12/	15/18											DN	IP											
		at S	an Diego	State	12/2	22/18		5	2	2	1.000	1	1	1.000	0	0	.000	0	2	2	1.1	2	0	0	0	0	0	5	1.8
	_	at N	Aississipp	i State	12/2	29/18											DN	P											
		at P	acific		01/0	03/19		0	0	0	.000	0	0	.000	0	0	.000	0	1	1	1.1	0	0	0	0	0	0	0	1.6
-	-	at S	aint Mary	's	01/0)5/19		2	0	0	.000	0	0	.000	0	2	.000	0	1	1	1.1	0	0	0	0	0	0	0	1.5
	-	Port	tland		10/19		3	0	1	.000	0	0	.000	0	0	.000	0	0	0	1.0	1	0	0	0	0	0	0	1.3	
	-	San	ta Clara		01/	10/19											DN	IP			· · · · ·					· · · · ·			
	-	at P	epperdine	9	01/17/19 DNP 01/19/19 DNP																								
		at S	an Franci	SC0	01/	D1/19/19 DNP																							
		Sair	nt Mary's		01/2	24/19																							
		Gon	zaga		01/3	31/19																							
		Loyo	ola Marym	nount	02/0	02/19																							
		at P	ortland		02/0	07/19																							
		Pac	ific		02/0)9/19																							
		at S	an Diego		02/	14/19																							
		at L	oyola Mar	ymount	02/	16/19																							
		San	Francisco	D	02/2	21/19																							
		at G	lonzaga		02/2	23/19																							
		San	Diego		03/)2/19																							
		Tota	als				0	40	6	17	.353	1	4	.250	3	8	.375	3	9	12	1.0	10	0	1	1	0	0	16	1.3
C (A)																													
<u> </u>	L GAN					E G A			-				0.44		_					= 0			-			.			
Min	Avg	FG	FGA	Pct	3FG	FGA	Pc		FT	FT		ct	Off	Def	_	TR	Avg	PF		FO	A		TO	В		Stl	P		Avg
40	3.3	6	17	.353	1	4	.25		3	8		75	3	9	_	12	1.0	10		0	1		1	0		0	1	-	1.3
40	3.3	6	17	.353	1	4	.25	50	3	8	.3	75	3	9		12	1.0	10)	0	1		1	0)	0	1	6	1.3
S (C	ONFER	FNCE	GAM	IFS)																									
Min	Avg	FG	FGA	Pct	3FG	FGA	Pc	+	FT	FT		ct	Off	Def		TR	Avg	PF		FO	A		TO	В		Stl	P	tc	Avg
5	Avg 1.7			.000	0	0	.00	_	0	2	_	_	0	2				1		0		-	0	-		0 0			
-		0	1		-	-			-			00	-	_		2	0.7			-	0		-	(-	0		0.0
5	1.7	0	1	.000	0	0	.00	101	0	2	0.	00	0	2		2	0.7	1		0	0		0)	0	0		0.0

Year 2018-19

TOTAL

Year

TOTAL

2018-19

#41 • LUKE WORTHINGTON 6-10 • 235 • SR • FORWARD

MEQUON, WISCONSIN HOMESTEAD HS

2018-19 SEASON HIGHS 13 vs Santa Clara 01/12/10

1st H 9 vs. Santa Clara – 01/12/19	 Scored
	with 4
2nd H 9 at San Diego State – 12/22/18	 Totaled
REB 6 (2x) last at Mississippi State – 12/29/18	2013-14
AST 2 at Saint Mary's - 01/05/19	 Receiv
BLK 1 vs. Utah Valley – 11/09/18	_
STL 2 (2x) last at Mississippi State – 12/29/18	2018-
FGM 5 (2x) last vs. Santa Clara – 01/12/19	Opponent
FGA 7 at San Diego State – 12/22/18	at Nevada
3PM –	Utah Valley
3PA –	Northweste Oral Rober
FTM 5 vs. Alabama A&M - 11/17/18	Alabama A
FTA 7 at Pacific - 01/03/19	Rice
MIN 21 at San Diego State – 12/22/18	Houston
CAREER HIGHS	at Illinois S
PTS 16 at Gonzaga – 02/03/18	at Weber S
1st H 9 (2x) last vs. Santa Clara – 01/12/19	Utah State
2nd H 9 (3x) last at San Diego State – 12/22/18	vs. Utah
REB 6 (4x) last at Mississippi State – 12/29/18	Portland St
	vs. UNLV
AST 3 at Santa Clara – 01/13/18	
AST 3 at Santa Clara – 01/13/18 BLK 3 at Pacific – 01/06/18	at San Die
	at Mississi
BLK 3 at Pacific - 01/06/18	at Mississi at Pacific
BLK 3 at Pacific - 01/06/18 STL 2 (5x) last at Mississippi State - 12/29/18	at Mississi at Pacific at Saint Ma
BLK 3 at Pacific - 01/06/18 STL 2 (5x) last at Mississippi State - 12/29/18 FGM 6 (2x) last at Gonzaga - 02/03/18	at Mississi at Pacific at Saint Ma Portland
BLK 3 at Pacific - 01/06/18 STL 2 (5x) last at Mississippi State - 12/29/18 FGM 6 (2x) last at Gonzaga - 02/03/18 FGA 9 at Portland - 02/22/18	at Mississi at Pacific at Saint Ma Portland Santa Clar
BLK 3 at Pacific - 01/06/18 STL 2 (5x) last at Mississippi State - 12/29/18 FGM 6 (2x) last at Gonzaga - 02/03/18 FGA 9 at Portland - 02/22/18 3PM -	at Mississi at Pacific at Saint Ma Portland Santa Clar at Pepperd
BLK 3 at Pacific - 01/06/18 STL 2 (5x) last at Mississippi State - 12/29/18 FGM 6 (2x) last at Gonzaga - 02/03/18 FGA 9 at Portland - 02/22/18 3PM - 3PA -	at Mississi at Pacific at Saint Mi Portland Santa Clarr at Pepperd at San Fra
BLK 3 at Pacific - 01/06/18 STL 2 (5x) last at Mississippi State - 12/29/18 FGM 6 (2x) last at Gonzaga - 02/03/18 FGA 9 at Portland - 02/22/18 3PM - 3PA - FTM 5 (2x) last vs. Alabama A&M - 11/17/18	at Mississi at Pacific at Saint Ma Portland Santa Clar at Pepperd

MISCELLANEOUS

Year

2013-14

2014-15

2017-18

2018-19

2014-15

2017-18

2018-19

TOTAL

TOTAL

Year 2013-14

18-19	Career
2 (1-1)	5 (3-2)
-	0 (0-0)
-	0 (0-0)
-	0 (0-0)
-	0 (0-0)
-	1 (0-1)
-	0 (0-0)
-	0 (0-0)
1 (0-1)	1 (0-1)
1 (0-1)	1 (0-1)
ISTICS (A	LL GAM

GS

3

21

7

GS

2

9

12

6

29

GP

31

33

35 29

21

120 60

16

17

18

6

57

CAREER STATISTIC GΡ

2018-19 SEASON - PPG: 3.5 RPG: 2.6 APG: 0.3 BPG: 0.0 SPG: 0.4 FG%: .553 3FG%: .000 FT%: .700 2018-19 · Senior A team captain 2017-18 • Junior

· A team captain

- · Earned WCC All-Academic Honorable Mention
- · Received the Competitive Spirit Award at the end of season banquet · Played in 35 games and started 29
- · Posted season highs of 16 points (at Gonzaga), 6 rebounds (vs.
- UMass), 3 assists (at Santa Clara), 3 blocks (at Pacific) and 2 steals (twice)
- · Hit 6 of 8 from the field for a career-best 16 points at Gonzaga
- Had 11 points on 5 of 6 shooting vs. Niagara
- At Pacific had 9 points, 4 rebounds and 3 blocks

2014-15 · Sophomore

- Posted season highs of 12 points (Southern Virginia), 6 rebounds (Utah State), 1 assist (6 times), 2 steals (Southern Virginia) and 1 block (twice)
- Had 7 points, 4 rebounds and 1 steal vs. Arkansas-Little Rock
- · Totaled 4 points and 6 boards at Utah State

• Received Silver Honors on the WCC Commissioner's Honor Roll

- Posted season highs of 7 points (Santa Clara), 4 rebounds (at Saint Mary's), 2 field goals made (twice), 3 free throws made (Santa Clara).
- · Hit 2 of 3 from the field and 3 of 4 from the free throw line to score 7 points against Santa Clara on Feb. 6
- Grabbed 4 rebounds, including 3 on the offensive end, and scored a point against Saint Mary's on Feb. 15

Before BYU

America Game

Honorable Mention

- Played for Kevin McKenna at Homestead High School
- · Ranked the No. 7 prospect in the class of 2013 in the state of Wisconsin and No. 43 among power forwards nationally by ESPN.com One of seven Wisconsin players nominated for the McDonald's All-

• As a senior was a team captain, averaged 13.6 points, 10.0 rebounds

Named Wisconsin Basketball Coaches Association Division I All-State

Played football at Homestead, was a team captain and helped lead

- Scored in double figures twice and had three-plus blocks once

- Played in 33 games and started 21
- Scored a career-best 12 points on 6 of 7 shooting from the field to go with 4 boards and 2 steals vs. Southern Virginia

Date

2013-14 • Freshman

2018-19 GAME-BY-GAME

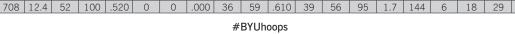
- Personal Wife's name is Sarah Parents are John and Kris Worthington ٠
- · Has one brother and two sisters

GS Min FG FGA Pct 3FG FGA Pct FT FTA Pct Off Def TR Avg PF FO A TO Blk Stl Pts Avg

team to the 2012 Wisconsin state title

- Also recruited by Butler, Princeton, Penn, Davidson, Yale, DePaul, Lehigh, Bucknell, Utah State and Saint Louis
- Served a mission for The Church of Jesus Christ of Latter-day Saints in Chile

lara	a – 01/	12/19	Opp	onent			ate	GS	Min	FG	FGA	Pct	3FG	FGA	Pct	FI	FIA	Pct	Uff	Def	IK	Avg	۲ŀ	FO	A	10	RIK	Stl	Pts	Avg
	2/22/18		at N	levada		11/0)6/18		3	0	1	.000	0	0	.000	0	0	.000	0	2	2	2.0	3	0	1	0	0	0	0	0.0
	,,		Utal	h Valley		11/0	09/18	*	9	0	2	.000	0	0	.000	0	0	.000	0	1	1	1.5	2	0	0	0	1	1	0	0.0
			Nort	thwestern	State		13/18		10	0	1	.000	0	0	.000	0	0	.000	1	2	3	2.0	0	0	0	0	0	1	0	0.0
11	/17/18		Oral	Roberts			15/18		7	0	0	.000	0	0	.000	1	2	.500	0	1	1	1.8	4	0	0	0	0	0	1	0.3
11,	/1//10		Alat	oama A&N	Λ	11/1	17/18		15	2	4	.500	0	0	.000	5	6	.833	1	5	6	2.6	2	0	1	0	0	0	9	2.0
1	2/22/1	0	Rice	;		11/2	21/18		5	0	0	.000	0	0	.000	0	0	.000	0	0	0	2.2	2	0	0	0	0	0	0	1.7
- 1	12/22/1	5	Hou	ston		11/2	24/18		9	0	1	.000	0	0	.000	2	2	1.000	1	0	1	2.0	0	0	0	0	0	2	2	1.7
			at II	linois Stat	te	11/2	28/18		5	1	1	1.000	0	0	.000	0	0	.000	0	2	2	2.0	1	0	0	1	0	0	2	1.8
3/18	8		at V	Veber Stat	te	12/0	01/18		14	3	5	.600	0	0	.000	1	2	.500	1	4	5	2.3	0	0	0	0	0	0	7	2.3
ara	-01/1	2/19	Utal	h State		12/0)5/18		5	0	0	.000	0	0	.000	0	0	.000	0	0	0	2.1	3	0	0	0	0	0	0	2.1
o S ⁱ	tate – 1	2/22/18	VS.	Utah		12/0	08/18		9	2	3	.667	0	0	.000	0	0	.000	2	1	3	2.2	1	0	0	0	0	0	4	2.3
) ja	State –	12/29/18	Port	tland State	е	12/1	12/18		6	0	0	.000	0	0	.000	2	2	1.000	0	0	0	2.0	3	0	0	0	0	0	2	2.3
<u> </u>	/18			UNLV		12/1	15/18		4	0	1	.000	0	0	.000	0	0	.000	0	0	0	1.8	1	0	0	0	0	0	0	2.1
8			at S	an Diego	State	12/2	22/18		21	5	7	.714	0	0	.000	1	1	1.000	2	3	5	2.1	2	0	0	1	0	1	11	2.7
-	State –	12/29/18	at N	Aississipp	i State	12/2	29/18		19	2	3	.667	0	0	.000	4	4	1.000	4	2	6	2.3	5	1	1	0	0	2	8	3.1
<u> </u>	02/03/1		at P	acific		01/0	03/19	*	20	3	3	1.000	0	0	.000	2	7	.286	2	1	3	2.4	4	0	0	2	0	0	8	3.4
18	<u> </u>	5	at S	aint Mary	's	01/0)5/19	*	20	0	4	.000	0	0	.000	0	0	.000	2	0	2	2.4	2	0	2	0	0	0	0	3.2
10			Port	land		01/1	10/19	*	11	1	2	.500	0	0	.000	0	0	.000	1	2	3	2.4	3	0	0	0	0	0	2	3.1
			San	ta Clara		01/1	12/19	*	20	5	6	.833	0	0	.000	3	4	.750	1	3	4	2.5	5	1	1	3	0	2	13	3.6
	0.8.4 1	1/17/10	at P	epperdine)	01/1	17/19	*	10	1	1	1.000	0	0	.000	0	0	.000	3	2	5	2.6	4	0	0	0	0	0	2	3.6
	&M - 1	1/1//18	at S	an Franci	SC0	01/1	19/19	*	19	1	2	.500	0	0	.000	0	0	.000	1	1	2	2.6	2	0	1	2	0	0	2	3.5
	04/18		— Sair	nt Mary's		01/2	24/19																							
3/1	ð		Gon	zaga		01/3	31/19																							
			Loyo	ola Marym	nount	02/0)2/19																							
-19		Career	at P	ortland		02/0)7/19																							
-1))	5 (3-2)	Pac	ific		02/0)9/19																							
-		0 (0-0)	at S	an Diego		02/1	14/19																							
-		0 (0-0)	at L	oyola Mar	ymount	02/1	16/19																							
_		0 (0-0)	San	Francisco	D	02/2	21/19																							
-		0 (0-0)	at G	ionzaga		02/2	23/19																							
-		1 (0-1)	San	Diego		03/0	02/19																							
-		0 (0-0)	- Tota	als				7 2	241	26	47	.553	0	0	.000	21	30	.700	22	32	54	2.6	49	2	7	9	1	9	73	3.5
-	_		-																											
-		0 (0-0)	_																											
)-1)	_	1 (0-1)	_																											
)-1))	1 (0-1)																												
CS	i (AL	L GAN	MES)																											
	Min	Avg	FG	FGA	Pct	3FG	FGA	Pct		FT	FT	A P	ct	Off	Def	-	TR	Avg	PF		FO	A		TO	B	k	Stl	P	'ts	Avg
	251	8.1	12	26	.462	0	0	.00		8	20	_	00	13	16	_	29	0.9	56		2	4	_	14	2		4	3	_	1.0
-	407	12.3	21	46	.457	0	0	.000		18	27	_	67	23	32		55	1.7	93	_	4	6		14	2		10	6		1.8
-	516	14.7	57	119	.479	0	0	.000	_	35	59	_	93	36	62	_	98	2.8	78	_	1	16	_	20	7	_	13		49	4.3
-							-		-			_			32					_		7	·			_		-	-	
_	241	11.5	26	47	.553	0	0	.000	_	21	30		00	22	_	_	54	2.6	49	_	2	· ·		9	1	-	9	7		3.5
	1415	11.8	116	238	.487	0	0	.00	0	82	13	6 .6	03	94	142	2 2	236	2.0	27	b	9	33		57	1	2	36	3.	14	2.6
CS	6 (CO	NFER	ENCE	e gam	IES)																									
	Min	Avg	FG	FGA	Pct	3FG	FGA	Pct		FT	FT.	A P	'ct	Off	Def	f	TR	Avg	PF		FO	A		TO	B	lk 🛛	Stl	P	ts	Avg
T	147	9.2	5	10	.500	0	0	.00	0	7	12	2 .5	83	11	8		19	1.2	33	;	2	2		7	2	2	4	1	7	1.1
t	185	10.9	4	10	.400	0	0	.000	0	6	8		50	5	13		18	1.1	50	_	3	3		3	1		3	1		0.8
-	276	15.3	32	62	.516	0	0	.00		18	28		43	13	26	_	39	2.2	41	_	0	9	+	12	5		4	8		4.6
-	100	16.7	11	18	.611	0	0	.00		5	11		55	10	9	_	19	3.2	20	_	1	4	+	7			2	-	27	4.5
_	700	10.7	11	10	.011	0	0	.000		5			10	10	5		15	3.2	20		1	4		/			2	_	./	4.5



23

8 13 140 2.5

LUKE WORTHINGTON



.707



HIGHLAND HS

2018	3-19 SEAS	ON HIGH	IS
PTS	14 vs. Utah Sta	ate – 12/05/18	
1st H	10 (2x) last vs.	. Utah State – 1	12/05/18
2nd H	8 (2x) last at V	/eber State – 1	2/03/18
REB	7 (2x) last vs.	Rice – 11/21/1	8
AST	4 vs. Santa Cla	ıra — 01/12/19	
BLK	2 (2x) last vs.	Portland – 01/1	10/19
STL	2 vs. Oral Robe	erts — 11/15/18	
FGM	5 (2x) last vs. I	Portland State –	12/12/18
FGA	9 vs. Portland S	tate – 12/12/18	}
3PM	2 (3x) last vs. P	ortland – 01/1	0/19
3PA	6 vs. Rice – 11	/21/18	
FTM	3 (2x) last at II	linois State – 1	1/28/18
FTA	5 at Nevada –	11/06/18	
MIN	29 at Illinois St	ate – 11/28/18	3
MISC	ELLANEC	OUS	
		18-19	Career
Double-H	igure Points	4 (4-0)	4 (4-0)
20-plus	Points	-	-
Double-I	Figure Reb	-	_
Double-I	Doubles	-	-
3-plus S	teals	-	_
3-plus B	locks	-	-
0 1 0			

1 (1-0)

1 (0-1)

GS

11

11

GP GS Min

6

6

CAREER STATISTICS (A GP

21

21

CAREER STATISTICS (C

6

6

3-plus 3-point FG Scoring Leader Rebound Leader

Assist Leader

Year

TOTAL

Year

TOTAL

2018-19

2018-19

RDING	2018-19 SEASON - PPG: 7.0 RPG: 3.3 APG: 1.5	BPG: 0.3	SPG: 0.4	FG%: .490	3FG%: .340	FT%:
JARD	Before BYU					
	 Played for Chris Frost at Highland High School 					
	 As a senior in 2015-16 averaged 18.5 points, 6.3 rebounds and 2.3 assists Led Highland to a 19-6 record and the 5A state title Named the USA Today Idaho Player of the Year, Idaho Gatorade Player of the Year and 5A Idaho Statesman Player of the Year As a junior in 2014-15 averaged 16.6 points, 8.5 rebounds and 3.7 assists 	۲				
D	Named to the American Family Insurance ALL-USA Idaho Boys Device the Insurance ALL-USA Idaho Boys					

- Basketball First Team
- A second-team all-state performer as a sophomore Named a four star recruit by ESPN and a three star recruit by Scout and Rivals
- Ranked No. 27 nationally among shooting guards by ESPN
 Named the top recruit in Idaho by ESPN
 Also recruited by Arizona State, California, Davidson, Harvard, Idaho

- State, Oregon State, Stanford, Utah and Utah State
 Played for the Utah Prospects AAU team coached by Tim Davis

Personal

• Parents are Robert and Robyn and stepmother is Alison

Has six siblings

· Served a mission for The Church of Jesus Christ of Latter-day Saints in Atlanta

2018 19 CAME BY CAME

11/1	5/18		20	018-1	9 GAN	IE-BY	-GAN	1E																						
	ite – 12,	/12/18	Opp	onent			ate	GS	Min	FG	FGA	Pct	3FG	FGA	Pct	FT	FTA	Pct	Off	Def	TR	Avg	PF	FO	Α	TO	Blk	Stl	Pts	Avg
	2/18		at N	levada			06/18		19	1	5	.200	0	4	.000	3	5	.600	0	3	3	3.0	1	0	1	0	2	0	5	5.0
)1/10/1	9	Uta	h Valley			09/18		15	2	3	.667	1	1	1.000	1	2	.500	0	2	2	2.5	2	0	2	0	0	1	6	5.5
8		-		thwestern	ı State	-	13/18		19	4	7	.571	1	2	.500	2	3	.667	0	4	4	3.0	2	0	1	3	0	1	11	7.3
state	- 11/2	8/18	-	Roberts			15/18		22	4	8	.500	1	3	.333	1	2	.500	2	5	7	4.0	1	0	1	0	0	2	10	8.0
/18	11/2	.0/10		oama A&N	M		17/18		18	3	7	.429	1	4	.250	2	3	.667	0	6	6	4.4	1	0	2	0	0	0	9	8.2
	8/18		Rice				21/18		16	3	8	.375	1	6	.167	2	3	.667	1	6	7	4.8	1	0	2	0	1	0	9	8.3
11/2	0/10			ston		-	24/18		18	0	2	.000	0	2	.000	1	2	.500	0	1	1	4.3	1	0	0	1	0	0	1	7.3
				linois Sta			28/18		29	1	4	.250	0	3	.000	3	3	1.000	1	3	4	4.3	2	0	0	2	0	0	5	7.0
3-19		Career		Veber Sta	te		01/18		17	3	3	1.000	0	0	.000	2	2	1.000	1	4	5	4.3	5	1	1	0	0	0	8	7.1
(4-0)		4 (4-0)		h State			05/18		21	5	6	.833	2	3	.667	2	3	.667	0	1	1	4.0	1	0	1	1	0	0	14	7.8
-		-		Utah			08/18	*	24	2	5	.400	1	2	.500	0	0	.000	0	5	5	4.1	4	0	1	1	0	0	5	7.5
-		-		tland Stat	te		12/18	*	24	5	9	.556	0	2	.000	1	2	.500	1	2	3	4.0	1	0	3	1	0	1	11	7.8
-		-		UNLV		-	15/18	*	25	2	5	.400	1	2	.500	0	0	.000	0	0	0	3.7	2	0	1	2	0	1	5	7.6
_		-		an Diego			22/18	*	26	3	3	1.000	2	2	1.000	0	0	.000	0	4	4	3.7	3	0	2	2	0	0	8	7.6
_		_		Aississipp	oi State		29/18	*	18	2	5	.400	1	3	.333	2	3	.667	0	4	4	3.7	0	0	2	1	0	0	7	7.6
_		-		acific		-	03/19	*	24	3	5	.600	1	3	.333	0	1	.000	0	3	3	3.7	4	0	2	2	0	1	7	7.6
_		_		aint Mary	/'s	-	05/19	*	30	2	4	.500	1	1	1.000	0	0	.000	0	4	4	3.7	1	0	2	1	1	0	5	7.4
(1-0)		1 (1-0)		tland			10/19	*	22	2	5	.400	2	3	.667	2	2	1.000	0	2	2	3.6	1	0	1	1	2	0	8	7.4
(0-1)		1 (0-1)		ta Clara			12/19	*	25	1	2	.500	1	2	.500	4	4	1.000	1	3	4	3.6	2	0	4	0	0	0	7	7.4
(0-1)		1 (0-1)		epperdine		-	17/19	*	13	0	2	.000	0	1	.000	0	0	.000	0	0	0	3.5	2	0	1	1	0	0	0	7.1
				an Franci			19/19	*	15	2	4	.500	0	1	.000	1	1	1.000	0	0	0	3.3	2	0	1	0	0	1	5	7.0
				nt Mary's			24/19																							
				zaga			31/19																					 		
				ola Maryn	nount		02/19																							
				ortland			07/19																							
			Pac				09/19																							
				an Diego		-	14/19																							
				oyola Ma	<u> </u>		16/19																							
				Francisc	0		21/19	_																					 	
				ionzaga			23/19																					<u> </u>		
				Diego		03/0	02/19	11	440	50	100	400	17	50	240	00	41	707	7	00	<u> </u>	2.2	20	1	01	10	0		140	7.0
			Tota	ais				11	440	50	102	.490	17	50	.340	29	41	.707	7	62	69	3.3	39	1	31	19	6	8	146	7.0
CS	(AL	l gan	IES)																											
	Min	Avg	FG	FGA	Pct	3FG	FGA	P	ct	FT	FT.	A P	ct	Off	Def		TR	Avg	PF	-	FO	A		TO	BI	lk	Stl	P	'ts	Avg
	440	21.0	50	102	.490	17	50	.34	40	29	41	7	07	7	62	(69	3.3	39)	1	31		19	6	5	8	14	46	7.0
	440	21.0	50	102	.490	17	50	.34	40	29	41	7	07	7	62		69	3.3	39)	1	31		19	6	5	8	14	46	7.0
CS	(CO	NFER	ENCE	GAN	1ES)																									
	Min	Avg	FG	FGA	Pct	3FG	FGA	P	ct	FT	FT	A P	ct	Off	Def		TR	Avg	PF		FO	A		TO	BI	k	Stl	P	ts	Avg
	129	21.5	10	22	.455	5	11	.45	55	7	8	.8	75	1	12		13	2.2	12	2	0	11		5	3	3	2	3	2	5.3
_	129	21.5	10	22	.455	5	11	.45		7	8	_	75	1	12	_	13	2.2	12	_	0	11	_	5	3		2	-	2	5.3
			10		1.00	•				,		1.0		-							-		_	0			_			0.0

5 players scored in double figures 12/05/18 vs. Utah State, Childs 31, Haws 20, Harding 14, Emery 11, Hardnett 10

6 players scored in double figures 02/25/16 vs. Portland, Fischer 21, Emery 18, Collinsworth 14, Chatman 13, Davis 11, Seljaas 10

No players scored in double figures 02/21/05 at Air Force, 39-70 L

One player recorded a double-double 1/10/19 vs. Portland Yoeli Childs, 28 points, 12 rebounds

Two players recorded a double-double 03/14/18 at Stanford Yoeli Childs, 11 points, 10 rebounds Elijah Bryant, 28 points, 10 rebounds

One player recorded a triple-double 03/16/16 vs. UAB Kyle Collinsworth, 19 points, 10 rebounds, 12 assists

Two double-digit rebounders 03/14/18 at Stanford Yoeli Childs 10, Elijah Bryant 10

Six players had 5 or more rebounds 11/30/16 vs. Utah State, Childs 12, Rose 9, Mika 7, Emery 6, Guinn 6, Shaw 5

Five players had 6 or more rebounds 12/29/16 vs. Santa Clara, Mika 9, Rose 9, Childs 7, Haws 6, Shaw 6

Four players had 9 or more rebounds 12/30/06 vs. Seton Hall, Cummard 12, Plaisted 9 Young 9, Ainge 9

Two players fouled out12/29/18at Mississippi StateNick Emery, Luke Worthington

Three or more players fouled out 12/01/18 at Weber State Yoeli Childs, TJ Haws, Connor Harding

A BYU player received a technical/flagrant foul 01/12/19 vs. Santa Clara, Yoeli Childs

An opponent player received a technical/flagrant foul 12/29/18 at Mississippi State

A BYU coach received a technical foul 12/29/18 at Mississippi State, Tim LaComb (assistant head coach)

An opponent coach received a technical foul 11/15/17 at Princeton, Mitch Henderson

A BYU player ejected from a game 12/02/15 at Utah, Nick Emery (flagrant 2 foul)

An opponent player ejected from a game 02/01/14 vs. Saint Mary's, Garrett Jackson (flagrant 2 foul)

A coach ejected from the game 11/15/17 at Princeton Princeton coach Mitch Henderson (2 technical fouls)

AT LEAST two players scored 20+ points 01/17/19 at Pepperdine, Haws 34, Childs 20

Three players scored 20+ points 01/09/16 vs. San Francisco, Fischer 25, Emery 21, Seljaas 20

Four players scored 20+ points 01/13/79 vs. New Mexico, D. Ainge-27, Scott Runia-25, Devin Durrant-20, Alan Taylor-20

Two players scored 25+ points 03/05/18 vs. Saint Mary's, Childs 33, Bryant 25

A player scored 30+ points 01/17/19 at Pepperdine, TJ Haws 34

A player scored 40+ points 12/23/15 vs. New Mexico, Chase Fischer 41

A player attempted 20 or more field goals 01/19/19 at San Francisco, Yoeli Childs 21

A player had 5 or more steals 12/08/18 vs. Utah, Zac Seljaas 5

A player had 5 or more blocks 01/18/18 vs. LMU, Yoeli Childs 5

A player had double-digit assists 03/18/16 vs. Virginia Tech, Kyle Collinsworth 10

A player made double-digit free throws 01/17/19 at Pepperdine, TJ Haws (18-22)

A player shot 100% at the free throw line (min. 8 atts) 12/05/18 vs. Utah State, Yoeli Childs (8-8)

A player shot 100% from the floor (min. 5 atts) 12/21/17 vs. Idaho State, Payton Dastrup (5-5)

A player shot 100% on threes (min. 3 atts) 01/19/19 at San Francisco, McKay Cannon (3-3) Did not make a 3-point field goal 03/08/14 vs. Loyola Marymount (0-12) W

Last time opponent did not make a 3-point field goal 02/20/16 vs. San Diego (0-20) W

BYU had six or fewer turnovers 11/21/18 vs. Rice, 6 W

BYU committed 25-plus turnovers 12/15/07 vs. Pepperdine, 29 W

BYU committed 11 or less team fouls in a game 12/09/17 vs. Weber State, 11 W

BYU scored 90 points 01/03/19 at Pacific, 90 W

BYU scored 100 points 12/01/18 at Weber State, 103 L

BYU scored 110 points 02/11/16 at San Francisco, 114 W

BYU scored less than 50 points in a game 1/15/08 at UNLV 41-70 L

Held opponent to less than 50 points in a game 12/28/17 vs. Portland 69-45 W

BYU scored less than 40 points in a game2/21/05at Air Force39-70L

Held opponent to less than 40 points in a game 02/20/16 vs. San Diego 91-33 W

Shot 60% from the field 01/13/18 at Santa Clara (.615) 32-52

Opponent shot 60% from the field 12/22/05 at Utah State (.600) 36-60

Shot 70% from the field in a half 01/27/18 vs. Pacific (.750) 15-20

Did not miss a 2-point FG attempt in a half 02/23/04 vs. Air Force, 13-13 inside the arc, (14-17, .824 overall)

Shot less than 30% from the field 02/21/05 at Air Force, (.280), 14-50

Shot 100% from the free throw line 11/26/11 vs. Wisconsin (11-11)

Shot 90% from the free throw line (at least 10 attempts) 2/17/18 at San Diego, (.905), 19-21

Shot less than 50% from the free throw line 11/16/15~ at Long Beach State, (.381), 8-21 $\,$

Shot 60% on 3-pointers 02/11/16 at San Francisco (.630), 17-27

Shot 70% on 3-pointers 12/11/13 vs. Prairie View A&M (.714), 10-14

Opponent scored less than 20 points in the 1st half 02/20/16 vs. San Diego, 11 (39-11, 91-33 W)

Opponent scored less than 20 points in the 2nd half 01/10/13 vs. Pepperdine, 16 (46-16, 76-51 W)

BYU scored less than 20 points in the 1st half 02/21/05 at Air Force, 13 (BYU trailed 13-37)

BYU scored less than 20 points in the 2nd half 01/15/00 vs. Utah, 19

Opponent scored 50 or more points in a half 1/3/19 at Pacific, 50, 2nd half

BYU scored 50 or more points in the first half 12/05/18 vs. Utah State, 53

BYU scored 50 or more points in the second half 12/15/18 vs. UNLV, 53

BYU scored 60 or more points in the first half 11/25/14 vs. Chaminade, 66

BYU scored 60 or more points in the second half 11/21/17 vs. Niagara, 64

Won by 60 or more points (largest margin ever) 12/22/06 vs. W. Oregon (62) 102-40

Won by 50 or more points 02/20/16 vs. San Diego (58) 91-33

Won by 40 or more points 02/20/16 vs. San Diego (58) 91-33

Won by 30 or more points 11/17/18 vs. Alabama A&M (31) 91-60

Won by 25 or more points 11/21/18 vs. Rice (27) 105-78

Lost by 35-plus points 11/22/04 vs. North Carolina (36) 86-50

#BYUhoops

Lost by 30-plus points 3/04/17 vs. Saint Mary's (31) 50-81 THE LAST TIME

Lost by 25-plus points 01/15/08 at UNLV (29) 70-41

Played an overtime game 12/15/18 vs. UNLV, 90-92 L (OT)

Won in single overtime 02/15/18 at Pepperdine, 75-70 W (OT)

Lost in overtime 11/28/18 at Illinois State, 89-92 L (OT)

Played a double OT game 11/24/14 vs. San Diego State, 87-92 L (20T)

Played a triple OT game 01/23/14 at Portland, 114-110 L (30T)

Won 15-straight games 2009-10 (15)

Won 10-straight games 2010-11 (10)

Lost 3-straight games 2018-19 vs. vs. UNLV, @ San Diego State, @ Mississippi State

Lost 4-straight games 2013-14 @ Utah, @ Oregon, @ LMU, @ Pepperdine

Lost 5-straight games 2004-05 @ UNM, @ AFA, @ Utah, UNLV, vs. UNM (at MWC)

Lost 9-straight games 1997-98

Lost 10-straight games 1996-97 (21) - school record

Played an NCAA tournament game 03/20/14 vs. Oregon-NCAA 2nd Round, 68-87

Won an NCAA tournament game 03/13/12 vs. Iona-NCAA 1st Round, 78-72

Won two NCAA tournament games1980-81Princeton 60-51, UCLA 78-55, Notre Dame
51-50, then lost to Virginia 60-742010-11Wofford 74-66, Gonzaga 89-67

Won three NCAA Tournament games 1980-81 Princeton 60-51, UCLA 78-55, Notre Dame 51-50, then lost to Virginia 60-74

Played in the NIT 03/15/17 vs. UT Arlington, 89-105 L

Won an NIT game 03/22/16 vs. Creighton, 88-82 W

Won two NIT games 2015-16 UAB 97-79, Virginia Tech 80-77, Creighton 88-82

Won three NIT games 2015-16 Advanced to NIT semifinals 2012-13 Advanced to NIT semifinals 1965-66 NIT CHAMPIONS 1950-51 NIT CHAMPIONS

Won a conference tournament 2000-01

Won a regular season conference title 2010-11

Won a conference regular season outright 2007-08

Defeated a ranked team 03/05/18 vs. Saint Mary's (20/22), 85-72

Defeated a ranked team at home 02/04/16 vs. Saint Mary's (rv/25), 70-59

Defeated a ranked team on the road 02/25/17 at Gonzaga (1/1), 79-71

Was ranked in the top 25 Coaches Poll 03/29/11 Ranked 13th

Finished season ranked in the top 25 polls 2010-11 10th (AP), 13th (Coaches)

25

Was ranked in the top 25 AP Poll 03/14/11 Ranked 10th

Official Basketball Box Score -- Game Totals -- Final Statistics 11/06/18 8:06 p.m. at Reno, Nevada (Lawlor Events Center)

		Total	3-Ptr		Rebo								
## Player		FG-FGA	FG-FGA	FT-FTA	Off D	ef Tot		TP	A			Stl	Min
23 Childs,Yoeli	f	7-15	0-1	2-2		9 12	5	16	3	0	0	0	26
33 Nixon,Dalton 00 Hardnett,Jashire	f	2-5 6-15	0-2	0-0		1 1 4 4	5	4	1	1	0	1	17 27
02 Seljaas,Zac	g	3-6	2-5	0-0		5 5	3	8	0	0	1	0	24
30 Haws,TJ	g	2-9	1-5	0-0	1	3 4	2	5	5	5	0	2	32
D1 Bergersen,Rylan		1-4	1-3	3-5		1 1	0	6	0	0	0	1	13
24 Cannon,McKay		1-6	1-6	0-0		1 1	1	3	2	0	0	0	20
25 Baxter,Gavin		2-2	0-0	0-1		2 4		4	1	0	1	0	15 4
40 Lee,Kolby 41 Worthington,Luke		0-1	0-0	0-0	1	1 2 2 2		0	1	0	0	0	3
44 Harding,Connor		1-5	0-4	3-5	0	3 3	1	5	1	0	2	0	19
Team					2	3 5				1			
Totals		26-69	6-31	12-19	93	5 44	27	70	17	8	4	4	200
FG % 1st Half: 11-35 31.4%		half: 15	-34 44.:		me: 26-		7.7%					De	eadba
3FG % 1st Half: 3-16 18.89 FT % 1st Half: 9-13 69.29			-15 20.0 8-6 50.0		me: 6- me: 12-		9.4% 3.2%					Re	boun 3
Nevada 86 • 1-0		Total	3-Ptr		Rebo	unds							
## Player				FT-FTA		ef Tot		TP	Α	TO		Stl	Min
00 THURMAN, Tre'Shawr		1-2	1-1	2-2	2	7 9	5	5	0	2	0	1	21
15 PORTER, Trey 24 CAROLINE, Jordan	f	3-7	0-0	3-6		4 7	1	9 25	0	1	3	0	22
24 CAROLINE, Jordan 10 MARTIN, Caleb	f	8-16 4-13	0-1 3-9	9-14		2 16 3 3	2	25	2	0	0	1	38 24
11 MARTIN, Cody	g	0-4	0-2	0-0		6 7	3	0	11	2	1	1	29
12 HENSON, Corey	5	2-6	0-3	2-2	0	0 0	3	6	2	0	0	0	25
5 ZOUZOUA, Nisré		2-7	1-5	0-0		1 1	1	5	0	1	0	0	12
BROWN, Jordan		1-2	0-0	1-2		0 0	1	3	1	1	0	0	5
22 JOHNSON, Jazz		4-9	3-7	1-1	0	2 2 2 3	0	12	1	0	0	0	24
Team Totals		25-66	8-28	28-39	-	7 48	20	86	19	8	4	4	200
FG % 1st Half: 10-37 27.0%			-29 51.3		me: 25.		7.9%	201		3			eadb
3FG % 1st Half: 1-12 8.39 FT % 1st Half: 1-12 61.99	% 2nc	I half: 7	-16 43.8	8% Gar	me: 8-	28 28	8.6%						bour 6,1
Officials: David Hall, Mike Reed	, Larry	Spauldin		Jo Gdi	me: 28-	./ رد	70						.,-
echnical fouls: BYU-None. Nev attendance: 11094	/ada-No	one.											
Score by periods	1st 34		otal 70										
Nevada	34		36										
			- .										
		e Gar	ne Tota	als Fi	nal St	atisti	cs						
Northwestern St. vs BY	U					atisti	cs						
Northwestern St. vs BY L1/13/18 7:00 pm at P	'U Provo,						cs						
Northwestern St. vs BY L1/13/18 7:00 pm at P Northwestern St. 57 • ## Player	'U Provo,	, Utah, Total FG-FGA	Marrio	tt Cente	Rebou Off De	unds ef Tot	PF	TP		то			Min
Northwestern St. vs BY L1/13/18 7:00 pm at P Northwestern St. 57 • ## Player 20 Ishmael Lane	'U Provo,	Total FG-FGA 7-18	3-Ptr FG-FGA 1-3	FT-FTA 3-4	Rebou Off De	unds ef Tot 5 7	PF 2	18	3	2	0	1	25
Northwestern St. vs BY 11/13/18 7:00 pm at P Northwestern St. 57 • ## Player 20 Ishmael Lane 23 Darian Dixon	rU Provo, 4-8 f	Total FG-FGA 7-18 1-10	3-Ptr FG-FGA 1-3 1-2	FT-FTA 3-4 0-0	Rebou Off De 1	unds ef Tot 5 7 1 2	PF 2 4	18 3	3 0	2 1	0 1	1 1	25 21
Northwestern St. vs BY L1/13/18 7:00 pm at P Northwestern St. 57 • Player Ishmael Lane Ishmael Lane Ishmael Lane Ishmael Lane Ishmael Lane	4-8	Total FG-FGA 7-18 1-10 1-4	3-Ptr FG-FGA 1-3 1-2 0-2	FT-FTA 3-4 0-0 0-0	Rebou Off De 1	unds ef Tot 5 7 1 2 0 0	PF 2 4 2	18 3 2	3 0 1	2 1 0	0 1 0	1 1 2	25 21 26
Northwestern St. vs BY 11/13/18 7:00 pm at P Northwestern St. 57 • Player Ishmael Lane Ishmael Lane Darian Dixon O. C. J. Jones I LaTerrance Reed	7 U Provo, 4-8 f f g g	Total FG-FGA 7-18 1-10 1-4 1-6	3-Ptr FG-FGA 1-3 1-2 0-2 0-2	FT-FTA 3-4 0-0 0-0 2-2	Rebou Off De 1 0 1 0	unds ef Tot 5 7 1 2 0 0 1 2	PF 2 4 2 3	18 3 2 4	3 0 1	2 1 0 1	0 1 0 0	1 1 2 0	25 21 26 18
Northwestern St. vs BY L1/13/18 7:00 pm at P Northwestern St. 57 • Player Ishmael Lane Ishmael L	4-8	Total FG-FGA 7-18 1-10 1-4 1-6 0-1	3-Ptr FG-FGA 1-3 1-2 0-2 0-2 0-2 0-0	FT-FTA 3-4 0-0 0-0 2-2 0-0	Rebou Off De 1 0 1 1 1	unds f Tot 5 7 1 2 0 0 1 2 1 2	PF 2 4 2 3 1	18 3 2 4 0	3 0 1 1 1	2 1 0 1 1	0 1 0 0	1 2 0 0	25 21 26 18 19
Northwestern St. vs BY L1/13/18 7:00 pm at P Northwestern St. 57 • ## Player 20 Ishmael Lane 23 Darian Dixon 06 C. J. Jones 21 LaTerrance Reed 20 Malik Metoyer 33 Alex Comanita	7 U Provo, 4-8 f f g g	Total FG-FGA 7-18 1-10 1-4 1-6	3-Ptr FG-FGA 1-3 1-2 0-2 0-2	FT-FTA 3-4 0-0 0-0 2-2	Rebou Off De 1 0 1 1 1 1 0	unds ef Tot 5 7 1 2 0 0 1 2	PF 2 4 2 3 1 1	18 3 2 4 0 3	3 0 1	2 1 0 1	0 1 0 0 0	1 2 0 0 0	25 21 26 18
Northwestern St. vs BY L1/13/18 7:00 pm at P Northwestern St. 57 • ** Player 20 Ishmael Lane 23 Darian Dixon 20 C. J. Jones 21 LaTerrance Reed 23 Alex Comanita 21 John Norvel	7 U Provo, 4-8 f f g g	Total FG-FGA 7-18 1-10 1-4 1-6 0-1 1-2	3-Ptr FG-FGA 1-3 1-2 0-2 0-2 0-0 1-1	FT-FTA 3-4 0-0 0-0 2-2 0-0 0-0	Rebou Off De 1 0 1 1 1 1 0 1 1	Inds 1 Tot 5 7 1 2 0 0 1 2 1 2 1 2 1 1 3 4 3 5	PF 2 4 2 3 1	18 3 2 4 0	3 0 1 1 1 0	2 1 0 1 1 2	0 1 0 0	1 1 2 0 0 0 0 2 2	25 21 26 18 19 16
Northwestern St. vs BY L1/13/18 7:00 pm at P Northwestern St. 57 • ## Player 20 Ishmael Lane 20 Darlan Dixon 20 C. J. Jones 21 LaTerrance Reed 20 Malik Metoyer 23 Alex Comanita 22 John Norvel 21 Vontay Ott	7 U Provo, 4-8 f f g g	Total FG-FGA 7-18 1-10 1-4 1-6 0-1 1-2 3-9	3-Ptr FG-FGA 1-3 1-2 0-2 0-2 0-0 1-1 3-6	FT-FTA 3-4 0-0 0-0 2-2 0-0 0-0 4-5	Rebou Off De 1 0 1 1 0 1 2	unds f Tot 5 7 1 2 0 0 1 2 1 2 1 1 3 4 3 5 5 7	PF 2 4 2 3 1 1 3 1 3 3	18 3 2 4 0 3 13	3 0 1 1 1 0 0	2 1 1 1 2 0 0 4	0 1 0 0 0 0 0	1 2 0 0 0 2	25 21 26 18 19 16 25
Northwestern St. vs BY L1/13/18 7:00 pm at P Northwestern St. 57 • Player Ishmael Lane Ishmael	7 U Provo, 4-8 f f g g	Total FG-FGA 7-18 1-10 1-4 1-6 0-1 1-2 3-9 1-7	3-Ptr FG-FGA 1-3 1-2 0-2 0-2 0-0 1-1 3-6 0-3	FT-FTA 3-4 0-0 0-0 2-2 0-0 0-0 4-5 0-0	Rebou Off De 1 0 1 1 0 1 1 0 1 2 1 0 0	unds f Tot 5 7 1 2 0 0 1 2 1 2 1 1 3 4 3 5 6 7 1 1	PF 2 4 2 3 1 1 3 1	18 3 2 4 0 3 13 2	3 0 1 1 0 0 1	2 1 1 2 0 0 4 3	0 1 0 0 0 0 0 1	1 1 2 0 0 0 0 2 2	25 21 26 18 19 16 25 15
Authwestern St. vs BY 1/13/18 7:00 pm at P Northwestern St. 57 • Player Ishmael Lane Ishmael Lane C. J. Jones LaTerrance Reed Malik Metoyer Alex Comanita LaTerrance Reed Malik Metoyer John Norvel Larry Ott Larry Owens S Dalin Williams Team	4-8	Total FG-FGA 7-18 1-10 1-4 1-6 0-1 1-2 3-9 1-7 5-7 0-0	3-Ptr FG-FGA 1-3 1-2 0-2 0-2 0-0 1-1 3-6 0-3 0-0 0-0	FT-FTA 3-4 0-0 0-0 2-2 0-0 0-0 4-5 0-0 2-4 0-0	Rebou Off De 1 0 1 0 1 1 0 1 2 1 0 1 0 1 0 1 0 1 0 1 0 1 0 1 0 1 0 1 0 1 0 1 0 1 0 1 0 0 1 0 0 1 0 0 1 0 0 1 0 0 0 1 0 0 0 0 0 0 0 0 0 0 0 0 0	unds <u>ef Tot</u> 6 7 1 2 0 0 1 2 1 1 3 4 3 5 6 7 1 1 0 1	PF 2 4 2 3 1 1 3 1 3 2	18 3 2 4 0 3 13 2 12 0	3 0 1 1 0 0 1 0 0	2 1 0 1 2 0 0 4 3 1	0 1 0 0 0 0 1 0 0	1 1 2 0 0 0 2 2 0 0 0	25 21 26 18 19 16 25 15 21 14
Northwestern St. vs BY L1/13/18 7:00 pm at P Northwestern St. 57 • Player Ishmael Lane Shmael Lane Shma	4-8 f f g g	Total FG-FGA 7-18 1-10 1-4 1-6 0-1 1-2 3-9 1-7 5-7 0-0 20-64	3-Ptr FG-FGA 1-3 1-2 0-2 0-0 1-1 3-6 0-0 0-0 0-0 0-0 6-19	FT-FTA 3-4 0-0 0-2 0-0 0-0 4-5 0-0 2-4 0-0 11-15	Rebou Off De 1 0 1 1 0 1 2 1 0 1 0 1 0 1 0 1 0 0 1 0 0 1 0 0 1 0 0 1 0 0 1 0 0 0 0 1 0	Inds If Tot 5 7 1 2 0 0 1 2 1 2 1 1 3 4 3 5 5 7 1 1 0 1 3 32	PF 2 4 2 3 1 1 3 1 3 2 22	18 3 2 4 0 3 13 2 12	3 0 1 1 0 0 1 0 0	2 1 1 2 0 0 4 3	0 1 0 0 0 0 1 0	1 1 2 0 0 2 2 0 0 0 8 2	25 21 26 18 19 16 25 15 21 14
Northwestern St. vs BY L1/13/18 7:00 pm at P Northwestern St. 57 • Experimental and the second State of the second second second State of the second second second second State of the second second second second second State of the second se	4-8 f f g g g g 2 2 nd 6 2nd	Total <u>FG-FGA</u> 7-18 1-10 1-4 1-6 0-1 1-2 3-9 1-7 5-7 0-0 20-64 half: 10	3-Ptr FG-FGA 1-3 1-2 0-2 0-2 0-0 1-1 3-6 0-3 0-0 0-0 6-19 -33 30.3 11 27.3	FT-FTA 3-4 0-0 0-0 0-0 0-0 2-2 0-0 2-2 0-0 11-15 1% Gam % Gam	Rebot Off De 1 0 1 1 1 1 1	Inds If Tot 5 7 1 2 1 2 1 2 1 2 1 1 3 5 5 7 1 1 3 3 3 32 64 31	PF 2 4 2 3 1 1 3 1 3 2 22 .3% .6%	18 3 2 4 0 3 13 2 12 0	3 0 1 1 0 0 1 0 0	2 1 0 1 2 0 0 4 3 1	0 1 0 0 0 0 1 0 0	1 1 2 0 0 2 2 0 0 0 8 2 Deal Reb	25 21 26 18 19 16 25 15 21 14 200 adba
Austic St. vs. BY 11/13/18 7:00 pm at P Northwestern St. 57 • ## Player 20 Ishmael Lane 23 Darian Dixon 20 C. J. Jones 21 LaTerrance Reed 20 Maila Metoyer 23 Alex Comanita 22 John Norvel 21 Vontay Ott 25 Dalin Williams Team Totals FG % 1st Half: 10-31 32.3% FT % 1st Half: 2-3 66.7%	4-8 f f g g g g 2 2 nd 6 2nd	Total FG-FGA 7-18 1-10 1-4 1-6 0-1 1-2 3-9 1-7 5-7 0-0 20-64 half: 10 half: 3- half: 9-	3-Ptr FG-FGA 1-3 1-2 0-2 0-2 0-0 1-1 3-6 0-0 0-0 0-0 0-0 6-19 -33 30.3 11 27.50	FT-FTA 3-4 0-0 0-0 0-0 0-0 2-2 0-0 2-2 0-0 11-15 1% Gam % Gam	Rebou Off De 1 0 1 0 1 0 1 0 1 0 1 0 1 0 1 0	unds ff Tot 6 7 1 2 0 0 1 2 1 2 1 2 1 2 1 3 3 5 5 7 1 1 0 1 1 3 3 2 64 31 9 31 15 73	PF 2 4 2 3 1 1 3 1 3 2 22 .3% .6%	18 3 2 4 0 3 13 2 12 0	3 0 1 1 0 0 1 0 0	2 1 0 1 2 0 0 4 3 1	0 1 0 0 0 0 1 0 0	1 1 2 0 0 2 2 0 0 0 8 2 Deal Reb	25 21 26 18 19 16 25 15 21 14 200 adba
Avrthwestern St. vs BY L1/13/18 7:00 pm at P Northwestern St. 57 • Player 15 Ishmael Lane 20 Darian Dixon 20 C. J. Jones 21 LaTerrance Reed 20 Malik Metoyer 23 Alex Comanita 24 John Norvel 25 Dalin Williams Team Totals FG % 1st Half: 10-31 32.3% 37G % 1st Half: 10-31 32.5% FT % 1st Half: 2-3 66.7% BYU 82 • 8-5	4-8 f f g g g g 2 2 nd 6 2nd	Total FG-FGA 7-18 1-10 1-4 1-6 0-1 1-2 3-9 1-7 5-7 0-0 20-64 half: 10 half: 10 half: 9- Total	3-Ptr FG-FGA 1-3 1-2 0-2 0-0 1-1 3-6 0-0 6-19 -33 12 75.0 3-Ptr	FT-FTA 3-4 0-0 0-0 2-2 0-0 0-0 4-5 0-0 2-4 0-0 11-15 1% Gam	Rebou Off De 1 1 0 1 0 1 0 1 0 1 0 1 0 1 0 1 0 1 0 1 0 1 0 1 0 1 0 1 0 1 0 1 0 1 0 1 0 1 0 0 0 1 0 0 0 1 0 0 0 1 0 0 0 0 1 0 0 0 0 0 0 0 0 0 0 0 0 0	unds f Tot 5 7 1 2 0 0 1 2 1 2 1 1 1 2 1 1 1 2 1 2 1 2	PF 2 4 2 3 1 1 3 1 3 2 22 3% .6% .3%	18 3 2 4 0 3 13 2 12 0 57	3 0 1 1 1 0 0 1 0 0 7	2 1 0 1 2 0 0 4 3 1 15	0 1 0 0 0 0 1 0 0 0 2	1 1 2 0 0 0 2 2 2 0 0 0 0 8 2 2 0 0 0 0 0 0	25 21 26 18 19 16 25 15 21 14 200 adba acounc 4,2
Northwestern St. vs BY L1/13/18 7:00 pm at P Northwestern St. 57 • ## Player 20 Ishmael Lane 23 20 arian Dixon 00 C. J. Jones 11 LaTerrance Reed 10 Malik Metoyer 03 Alex Comanita 12 John Norvel 12 Vontay Ott 23 Larry Owens 25 Dalin Williams Totals FG % 1st Half: 10-31 32.3% FT % 1st Half: 2-3 66.7% BYU 82 • 8-5 ## Player	4-8 f f g g g g 2 2 nd 6 2nd	Total FG-FGA 7-18 1-10 1-4 1-6 0-1 1-2 3-9 1-7 5-7 0-0 20-64 half: 10 half: 3- half: 9- Total FG-FGA	Marriod 3-Ptr FG-FGA 1-3 1-2 0-2 0-2 0-2 0-2 0-1 1-3 -3 -3 0-0 0-0 6-19 -33 30.3 11 27.5 0 3-Ptr FG-FGA	FT-FTA 3-4 0-0 2-2 0-0 2-2 0-0 4-5 0-0 2-4 0-0 11-15 1% Gan % Gan % Gan	Rebot Off De 1 1 1 1 0 1 1 1 0 1 1 1 0 1 1 1 0 1 1 1 0 0 1 1 9 2 1 1 0 0 1 1 9 2 2 1 1 0 0 1 1 0 0 1 1 1 0 0 0 1 1 1 1 0 0 1 1 1 1	unds <u>ff Tot</u> <u>f6 7</u> 1 2 1 2 1 1 2 1 1 2 1 1 3 4 5 5 7 1 1 0 1 1 3 3 32 64 31 15 73 unds <u>ff Tot</u>	PF 2 4 2 3 1 1 3 1 3 2 22 .3% .6%	18 3 2 4 0 3 13 2 12 0 57	3 0 1 1 0 0 1 0 0 7 7	2 1 0 1 2 0 0 4 3 1	0 1 0 0 0 1 0 0 0 2 8	1 1 2 0 0 0 2 2 0 0 0 8 2 2 0 0 0 0 Exercised State of the second st	25 21 26 18 19 16 25 15 21 14 200 adbai 000ncd 4,2 Min
Jorthwestern St. vs BY L1/13/18 7:00 pm at P Northwestern St. 57 • *** Player 20 Ishmael Lane 23 Darian Dixon 20 C. J. Jones 10 LaTerrance Reed 20 Malik Metoyer 23 Alex Comanita 21 John Norvel 22 Uarry Owens 25 Dalin Williams Team Totals FG % 1st Half: 10-31 32.3% FG % 1st Half: 12-3 66.7% BYU 82 • 8-5 *** Player 23 CHILDS, Yoeli	'U 'rovo, 4-8 f f f f g g g g g g g	Total FG-FGA 7-18 1-10 1-4 1-6 0-1 1-2 3-9 1-7 5-7 0-0 20-64 half: 10 half: 10 half: 9- Total	3-Ptr FG-FGA 1-3 1-2 0-2 0-0 1-1 3-6 0-0 6-19 -33 12 75.0 3-Ptr	FT-FTA 3-4 0-0 0-0 2-2 0-0 0-0 4-5 0-0 2-4 0-0 11-15 1% Gam	Rebot Off Dec 1 0 1 1 1 1 1 <td< td=""><td>unds <u>ff Tot</u> <u>f6 7</u> 1 2 1 2 1 1 2 1 1 2 1 1 3 4 5 5 7 1 1 0 1 1 3 3 32 64 31 15 73 unds <u>ff Tot</u></td><td>PF 2 4 2 3 1 1 3 1 3 2 22 .3% .6% .3%</td><td>18 3 2 4 0 3 13 2 12 0 57</td><td>3 0 1 1 1 0 0 1 0 0 7</td><td>2 1 0 1 1 2 0 0 4 3 1 15</td><td>0 1 0 0 0 0 1 0 0 0 2</td><td>1 1 2 0 0 0 2 2 2 0 0 0 0 8 2 2 0 0 0 0 0 0</td><td>25 21 26 18 19 16 25 15 21 14 200 adbaa 4,2</td></td<>	unds <u>ff Tot</u> <u>f6 7</u> 1 2 1 2 1 1 2 1 1 2 1 1 3 4 5 5 7 1 1 0 1 1 3 3 32 64 31 15 73 unds <u>ff Tot</u>	PF 2 4 2 3 1 1 3 1 3 2 22 .3% .6% .3%	18 3 2 4 0 3 13 2 12 0 57	3 0 1 1 1 0 0 1 0 0 7	2 1 0 1 1 2 0 0 4 3 1 15	0 1 0 0 0 0 1 0 0 0 2	1 1 2 0 0 0 2 2 2 0 0 0 0 8 2 2 0 0 0 0 0 0	25 21 26 18 19 16 25 15 21 14 200 adbaa 4,2
Jorthwestern St. vs BY L1/13/18 7:00 pm at P Northwestern St. 57 • *** 10 Ishmael Lane 12 Darian Dixon 00 12 Darian Dixon 01 02 12 13 14 14 14 14 14 15 14 14 14 14 14 14 14 14 14 15 15 16 15 15 16 16 17 18 18 17 18 18 18 19 19 10 10 111 111	'U rovo , 4-8 f f g g g g g g g g g g g g g	Utah, Total <u>FG-FGA</u> 7-18 1-10 1-4 1-6 0-1 1-2 3-9 1-7 5-7 0-0 20-64 half: 10 half: 3 half: 9 Total <u>FG-FGA</u> 7-13 5-9 2-5	3-Ptr FG-FGA 1-3 1-2 0-2 0-2 0-1 3-6 0-0 6-19 -33 12 12 12 12 3-Ptr FG-FGA 0-1 1-2 3-Ptr FG-FGA 0-1 1-3	FT-FTA 3-4 0-0 2-2 0-0 0-0 2-2 0-0 0-0 2-4 0-0 2-4 0-0 11-15 1% Gam % Gam FT-FTA 4-6 4-4	Rebot Off De 1 1 1 1 1 1 1 1 1 1 1 1 1 2 1 1 0 1 1 2 1 0 9 2: ne: 20- ne: 6-1 1 0 0 1 1 0 1 0 1 1 1 0 1 1 1 0 1 1 1 0 1 1 1 0 1 1 1 1	unds <u>ff Tot</u> 5 7 1 2 1 2 1 2 1 2 1 2 1 3 3 5 5 7 1 1 1 3 3 32 64 31 1 3 3 32 64 31 1 5 73 unds <u>ff Tot</u> 1 1 2 2 2 2 1 2 1 2 1 2 1 2 1 2	PF 2 4 2 3 1 1 3 1 3 2 22 3% 6% .3% 9 FF 4 4 0	18 3 2 4 0 3 3 2 12 0 57 57 57	3 0 1 1 1 0 0 0 1 0 0 7 7 7 8 4 3 1 3	2 1 0 1 2 0 4 3 1 15 7 7 0 2 0 4	0 1 0 0 0 1 0 0 0 2 2 Blk 2 1 0	1 1 2 0 0 0 2 2 0 0 0 0 0 0 0 0 0 0 0 0 0	25 21 26 18 19 16 25 15 21 14 200 adbaa 4,2 Min 28 19 22
Austhwestern St. vs BY L1/13/18 7:00 pm at P Northwestern St. 57 • *** Player 20 Ishmael Lane 23 Darian Dixon 20. C. J. Jones 21 LaTerrance Reed 20 Maik Metoyer 23 Alex Comanita 21 John Norvel 22 John Norvel 23 Ovatay Ott 25 Dalin Williams Team Totals FG % 1st Half: 10-31 32.3% FG % 1st Half: 2-3 66.7% BYU 82 e 8-5 *** Player 23 CHLDS, Yoeli 31 NIXON, Dalton 90 HARDNETT, Jahshire 22 SELJAKS, Zac	'U rovo , 4-8 f f g g g g g g g g g g g g g	Total FG-FGA 7-18 1-10 1-4 1-2 3-9 0-0 1-7 5-7 0-0 20-64 half: 1-7 5-7 0-0 20-64 half: 3-3 half: 3-3 half: 3-3 half: 3-2 half: 1-7 half: 3-2 half: 1-7 half: 3-2 half: 3-2 half: 2-5 2-5 2-5 2-5	3-Ptr FG-FGA 1-3 1-2 0-2 0-2 0-2 0-2 0-3 0-11 3-61 0-33 0-31 12 75.0 0-0 0-1 12 3-9tr FG-FGA 1-3 1-4 2-5	FT-FTA 3-4 0-0 0-0 0-0 0-0 0-0 0-0 11-15 1% Gan FT-FTA 4-6 4-4 2-2	Reboi 0ff De 1 1 1 1 1 1 1 1 1 1 1 0 1 1 0 1 1 0 1 1 1 1 1 1 1 1 1 1 1 1 1	Inds If Tot 5 7 2 0 0 1 2 1 1 1 1 3 4 3 5 5 7 1 1 1 1 3 4 1 1 1 1 3 3 4 1 1 1 1 3 3 4 1 1 1 1 3 3 4 1 1 1 1 3 4 1 1 1 1 3 3 4 1 1 1 1 1 1 3 3 4 1 1 1 1 1 1 3 3 4 1 1 1 1 1 1 1 1 1 1 1 1 1 1	PF 2 4 2 3 1 1 3 1 3 2 22 .3% .6% .3% PF 4 4 0 0	18 3 2 4 0 3 13 2 12 0 57 57 57	3 0 1 1 0 0 0 0 7 7 7 8 4 3 1 3 2	2 1 0 1 2 0 0 4 3 1 15 TO 2 0 4 2	0 1 0 0 0 0 1 0 0 2 Blk 2 1 0 0	1 1 2 0 0 0 2 2 0 0 0 0 0 2 2 0 0 0 0 0 0 0 0 0 0 0 0 0	25 21 26 18 19 16 25 15 21 14 200 adbaa 4,2 Min 28 19 22 22
Aborthwestern St. vs BY 11/13/18 7:00 pm at P Northwestern St. 57 • ## Player 20 Ishmael Lane 23 Darian Dixon 20 C. J. Jones 21 LaTerance Reed 20 Maila Metoyer 23 Alex Comanita 22 John Norvel 21 Vontay Ott 22 Larry Owens 25 Dalin Williams Team Totals FG % 1st Half: 10-31 32.39 FT % 1st Half: 2-3 66.79 BYU 82 • 8-5 ## Player 23 MIXON, Dalton MARDNETT, Jahshire 22 SELJAAS, Zac 91 HAVS, TJ	'U 'rovo, 4-8 f f f g g g g g g g g g g g g f f f f f f f f f f f f f	Utah, Total FG-FGA 7-18 1-10 1-4 1-6 0-1 1-7 3-9 1-7 5-7 0 20-64 half: 10 1-7 5-7 0 20-64 half: 9 Total FG-FGA 7-13 5-7-3 2-5 5-8	3-Ptr FG-FGA 1-3 1-2 0-2 0-2 0-11 3-6 0-3 0-0 0-11 3-6 9-3 30-0 0-3 3-75.0 <td>FT-FTA 3-4 0-0 0-2 0-0 2-2 0-0 2-2 0-0 2-2 0-0 2-4 4-5 6 6 FT-FTA 4-6 4-7 4-4 4-4 4-4 4-4 4-4 4-2 0-1</td> <td>Rebot 0 0f De 1 0 0 1 1 0 1 0 0 1 0 0 1 0 0 1 9 2: ne: 20- 0 0 0 0 0 0 0</td> <td>Inds of Tot of Tot</td> <td>PF 2 4 2 3 1 1 3 1 3 2 22 22 3% .3% PF 4 4 4 0 0 0</td> <td>18 3 2 4 0 3 13 2 12 0 57 57 57</td> <td>3 0 1 1 0 0 0 0 7 7 7 8 4</td> <td>2 1 0 1 2 0 0 4 3 1 15 TO 2 0 4 2 1</td> <td>0 1 0 0 0 0 1 0 0 2 Blk 2 1 0 0 1 1</td> <td>1 1 2 0 0 0 2 2 0 0 0 0 2 2 0 0 0 0 0 0 0 0 0 0 0 0 0</td> <td>25 21 26 18 19 16 25 21 14 200 adba bound 4,2 Min 28 19 22 22 34</td>	FT-FTA 3-4 0-0 0-2 0-0 2-2 0-0 2-2 0-0 2-2 0-0 2-4 4-5 6 6 FT-FTA 4-6 4-7 4-4 4-4 4-4 4-4 4-4 4-2 0-1	Rebot 0 0f De 1 0 0 1 1 0 1 0 0 1 0 0 1 0 0 1 9 2: ne: 20- 0 0 0 0 0 0 0	Inds of Tot	PF 2 4 2 3 1 1 3 1 3 2 22 22 3% .3% PF 4 4 4 0 0 0	18 3 2 4 0 3 13 2 12 0 57 57 57	3 0 1 1 0 0 0 0 7 7 7 8 4	2 1 0 1 2 0 0 4 3 1 15 TO 2 0 4 2 1	0 1 0 0 0 0 1 0 0 2 Blk 2 1 0 0 1 1	1 1 2 0 0 0 2 2 0 0 0 0 2 2 0 0 0 0 0 0 0 0 0 0 0 0 0	25 21 26 18 19 16 25 21 14 200 adba bound 4,2 Min 28 19 22 22 34
Austhwestern St. vs BY L1/13/18 7:00 pm at P Northwestern St. 57 • *** Player 20 21 21 21 21 21 21 21 22 23 24 25 21 24 25 21 24 25 26 26 27 28 29 29 20 21 21 21 22 21 20 21 21 21 21 21 21 20 20 20 21 21 21 20 20 20	20 2000 2000 2000 2000 2000 2000 2000	Utah, Total FG-FGA 1-10 1-4 1-6 0-1 1-7 5-7 0-0 20-64 half: 10 half: 3- half: 9- 7-13 5-9 Total FG-FGA 5-9 2-5 2-5 5-8 1-1	Americal 3-Ptr FG-FGA 1-3 0-2 0-2 0-0 1-1 3-6 0-0 6-19 -33 30.0 0-0 6-19 -3-75tr 7-5tr 7-5tr 1-1 2-5 2-4 0-0	FT-FTA 3-4 0-0 0-0 0-2 0-0 0-0 0-0 0-0 0-1 11-15 % Gara #T-FTA % Gara #T-FTA 4-6 4-4 2-2 0-1	Rebot 0 ff De 1 0 1 1 1 0 1 1 1 0 1 1 1 0 0 1 1 0 0 9 22: Rebot 0 ff De 5 1 0 0 1 0 0 0 0 1 0 0 1 0 0 0 0	Inds If Tot 6 7 1 2 0 0 1 2 1 1 2 1 1 3 4 3 5 6 7 1 1 0 1 3 32 1 3 3 32 1 1 1 2 1 2 1 2 1 1 1 3 3 4 3 5 1 1 2 1 1 2 1 2 1 2 1 2 1 2 1 2	PF 2 4 2 3 1 1 3 3 2 22 22 3% 6% .6% .3% 9 F 4 4 4 0 0 0 1	18 3 2 4 0 3 13 2 12 0 57 57 57	3 0 1 1 0 0 1 0 0 7 7 7 8 4 3 1 3 2 4 0	2 1 0 1 1 2 0 4 3 1 15 TO 2 0 4 2 1 1	0 1 0 0 0 0 1 0 0 2 Blk 2 1 0 0 1 0 1 0 1 0 0 0 0 0 0 0 0 0 0 0 0 0	1 1 2 0 0 0 2 2 0 0 0 0 0 2 2 0 0 0 0 0 0 0 0 0 0 0 0 0	25 21 26 18 19 16 25 21 14 200 adba bound 4,2 Min 28 19 22 22 34 7
Northwestern St. vs BY L1/13/18 7:00 pm at P Northwestern St. 57 • *** Player 20 15hmael Lane 23 20 21 22 23 24 25 26 27 28 29 29 20 20 21 20 21 20 21 21 22 23 24 25 24 25 25 25 25 25 25 26 27 28 29 20 21 21 21 22 21 21 21 22 <	20 2000 2000 2000 2000 2000 2000 2000	Utah, Total FG-FGA 7-18 1-10 1-4 1-6 0-1 1-7 3-9 0-0 20-64 haff: 10 haff: 3-3 -7 1-7 5-7 0-0 7 1-3 -7 5-7 5-7 5-7 5-7 5-7 5-7 5-7	3-Ptr FG-FGA 1-3 0-2 0-2 0-2 0-1 3-6 0-3 0-3 0-3 3-3 12 75.0 3-Ptr FG-FGA 1-4 1-3 2-5 2-4 0-0 0-1	FT-FTA 3.4 0.0 0.0 0.22 0.0 0.0 0.22 0.0 0.0 0.0 0.0 0.0 11-15 % Gara 6.6 6.7 6.8 6.8 6.9% Gara 6.9%	Rebot 0 0 1 0 1 0 1 1 0 1 1 0 1 1 0 1 1 0 1 0 1 0 1 0 9 2 1 0 0 1 0 0 0 0 0 0	ands of Tot f Tot 0 0 1 2 1 1 2 1 1 2 1 1 3 5 6 7 1 1 3 5 6 7 1 1 9 311 15 73 ands ands af Tot 1 1 1 2 2 2 2 2 2 2 2 3 1 1 2 2 2 5 6 1 1 2 2 5 6 1 1 2 2 5 6 1 1 1 1 <td>PF 2 4 2 3 1 1 3 1 3 1 3 2 2 22 .3% .6% .3% PF 4 4 0 0 0 1 0</td> <td>18 3 2 4 0 3 13 2 12 0 57 57 57 57 18 15 9 8 12 2 0</td> <td>3 0 1 1 0 0 1 0 0 7 7 7 8 4 3 1 3 2 4 0 0</td> <td>2 1 0 1 1 2 0 4 3 1 15 TO 2 0 4 4 2 1 1 0</td> <td>0 1 0 0 0 0 1 0 0 2 Blk 2 1 0 0 1 0 0 0 1 1 0 0 0 0 0 0 0 0 0 0 0 0 0</td> <td>1 1 2 0 0 2 2 0 0 0 0 0 0 0 0 0 0 0 0 0</td> <td>25 21 26 18 19 16 25 15 21 14 200 adba adba 4,2 Min 28 19 22 22 34 7 2</td>	PF 2 4 2 3 1 1 3 1 3 1 3 2 2 22 .3% .6% .3% PF 4 4 0 0 0 1 0	18 3 2 4 0 3 13 2 12 0 57 57 57 57 18 15 9 8 12 2 0	3 0 1 1 0 0 1 0 0 7 7 7 8 4 3 1 3 2 4 0 0	2 1 0 1 1 2 0 4 3 1 15 TO 2 0 4 4 2 1 1 0	0 1 0 0 0 0 1 0 0 2 Blk 2 1 0 0 1 0 0 0 1 1 0 0 0 0 0 0 0 0 0 0 0 0 0	1 1 2 0 0 2 2 0 0 0 0 0 0 0 0 0 0 0 0 0	25 21 26 18 19 16 25 15 21 14 200 adba adba 4,2 Min 28 19 22 22 34 7 2
Northwestern St. vs BY L1/13/18 7:00 pm at P Northwestern St. 57 • *** 20 Ishmael Lane 23 20 1 20 1 20 20 20 21 20 22 23 24 25 26 26 27 28 29 20 20 20 20 20 21 20 20 21 20 20 21 21 21 21 21 21 21 22 23 24 25 26 26 27 28 <td>20 2000 2000 2000 2000 2000 2000 2000</td> <td>Utah, Total FG-FGA 1-10 1-4 1-6 0-1 3-9 1-7 0-0 20-64 half: 0-1 1-37 0-0 20-64 half: 3-3 half: 9-3 7-13 5-9 2-5</td> <td>3-Ptr FG-FGA 1-3 0-2 0-0 1-1 3-6 0-3 0-11 1-2 3-Ptr FG-FGA 0-1 1-3 2-5 0-1 1-3 2-5 0-1 1-3 2-5 0-1 1-3 2-5 0-1 0-1 0-2 0-1</td> <td>FT-FTA 3-4 0-0 0-0 0-2 0-0 0-2 0-0 0-1 0-2-2 0-0 0-1 0-2-4 0-0 111-15 5 6 4-6 4-4 4-2 0-1 0-0 0-0 0-0 0-0 0-0 0-0</td> <td>Reboo Off Dec 1 0 1 0 1 0 1 0 1 0 1 0 1 0 1 0 1 0 0 0 0 0 0 0 0 0 0 0</td> <td>unds if Tot 6 7 1 2 1 2 1 2 1 2 1 2 1 1 2 1 1 1 2 2 2 2 2 2 2 2 2 2 2 2 2 2 2 2 2 2 2 3 4 1 1 1 1 1 1 1 1 1 1 1 1 1</td> <td>PF 2 4 2 3 1 1 3 1 3 1 3 2 2 22 .3% .6% .3% PF 4 4 0 0 0 1 0 0 0</td> <td>18 3 2 4 4 0 3 13 2 12 0 57 57 57 57</td> <td>3 0 1 1 0 0 0 7 7 7 8 4 0 0 0 0</td> <td>2 1 0 1 2 0 0 4 3 1 15 7 5 7 0 4 2 0 4 2 1 1 0 0 0</td> <td>0 1 0 0 0 0 1 0 0 2 Blk 2 1 0 0 1 0 0 0 0 0 0 0 0 0 0 0 0 0</td> <td>1 1 2 0 0 2 2 0 0 0 2 2 0 0 0 0 0 0 0 0 0 0 0 0 0</td> <td>25 21 26 18 19 16 25 15 21 14 200 adba adba 4,2 Min 28 19 22 22 34 7 2 4</td>	20 2000 2000 2000 2000 2000 2000 2000	Utah, Total FG-FGA 1-10 1-4 1-6 0-1 3-9 1-7 0-0 20-64 half: 0-1 1-37 0-0 20-64 half: 3-3 half: 9-3 7-13 5-9 2-5	3-Ptr FG-FGA 1-3 0-2 0-0 1-1 3-6 0-3 0-11 1-2 3-Ptr FG-FGA 0-1 1-3 2-5 0-1 1-3 2-5 0-1 1-3 2-5 0-1 1-3 2-5 0-1 0-1 0-2 0-1	FT-FTA 3-4 0-0 0-0 0-2 0-0 0-2 0-0 0-1 0-2-2 0-0 0-1 0-2-4 0-0 111-15 5 6 4-6 4-4 4-2 0-1 0-0 0-0 0-0 0-0 0-0 0-0	Reboo Off Dec 1 0 1 0 1 0 1 0 1 0 1 0 1 0 1 0 1 0 0 0 0 0 0 0 0 0 0 0	unds if Tot 6 7 1 2 1 2 1 2 1 2 1 2 1 1 2 1 1 1 2 2 2 2 2 2 2 2 2 2 2 2 2 2 2 2 2 2 2 3 4 1 1 1 1 1 1 1 1 1 1 1 1 1	PF 2 4 2 3 1 1 3 1 3 1 3 2 2 22 .3% .6% .3% PF 4 4 0 0 0 1 0 0 0	18 3 2 4 4 0 3 13 2 12 0 57 57 57 57	3 0 1 1 0 0 0 7 7 7 8 4 0 0 0 0	2 1 0 1 2 0 0 4 3 1 15 7 5 7 0 4 2 0 4 2 1 1 0 0 0	0 1 0 0 0 0 1 0 0 2 Blk 2 1 0 0 1 0 0 0 0 0 0 0 0 0 0 0 0 0	1 1 2 0 0 2 2 0 0 0 2 2 0 0 0 0 0 0 0 0 0 0 0 0 0	25 21 26 18 19 16 25 15 21 14 200 adba adba 4,2 Min 28 19 22 22 34 7 2 4
Northwestern St. vs BY L1/13/18 7:00 pm at P Northwestern St. 57 • *** Player 20 Ishmael Lane 23 Darian Dixon 20 C. J. Jones 20 LaTerrance Reed 20 Maik Metoyer 23 Alex Comanita 21 John Norvel 22 Larry Owens 25 Dalin Williams Team Totals FG % 1st Half: 10-31 32.3% SFG % 1st Half: 2-3 66.7% BYU 82 • 8-5 ****	20 2000 2000 2000 2000 2000 2000 2000	Utah, Total FG-FGA 7-18 1-10 1-4 1-6 0-1 1-7 3-9 0-0 20-64 haff: 10 haff: 3-3 -7 1-7 5-7 0-0 7 1-3 -7 5-7 5-7 5-7 5-7 5-7 5-7 5-7	3-Ptr FG-FGA 1-3 0-2 0-2 0-2 0-1 3-6 0-3 0-3 0-3 3-3 12 75.0 3-Ptr FG-FGA 1-4 1-3 2-5 2-4 0-0 0-1	FT-FTA 3.4 0.0 0.0 0.22 0.0 0.0 0.22 0.0 0.0 0.0 0.0 0.0 11-15 % Gara 6.6 6.7 6.8 6.8 6.9% Gara 6.9%	Rebot 0 0 1 0 1 0 1 1 0 1 1 0 1 0 1 0 1 0 1 0 0 1 0 0 0 0 0 0 0 0 0 0 0 0	ands of Tot f Tot 0 0 1 2 1 1 2 1 1 2 1 1 3 5 6 7 1 1 3 5 6 7 1 1 9 311 15 73 ands ands af Tot 1 1 1 2 2 2 2 2 2 2 2 3 1 1 2 2 2 5 6 1 1 2 2 5 6 1 1 2 2 5 6 1 1 1 1 <td>PF 2 4 2 3 1 1 3 1 3 1 3 2 2 22 .3% .6% .3% PF 4 4 0 0 0 1 0</td> <td>18 3 2 4 0 3 13 2 12 0 57 57 57 57 18 15 9 8 12 2 0</td> <td>3 0 1 1 0 0 1 0 0 7 7 7 8 4 3 1 3 2 4 0 0</td> <td>2 1 0 1 1 2 0 4 3 1 15 TO 2 0 4 4 2 1 1 0</td> <td>0 1 0 0 0 0 1 0 0 2 Blk 2 1 0 0 1 0 0 0 1 1 0 0 0 0 0 0 0 0 0 0 0 0 0</td> <td>1 1 2 0 0 2 2 0 0 0 0 0 0 0 0 0 0 0 0 0</td> <td>25 21 26 18 19 16 25 15 21 14 200 adba adba 4,2 Min 28 19 22 22 34 7 2</td>	PF 2 4 2 3 1 1 3 1 3 1 3 2 2 22 .3% .6% .3% PF 4 4 0 0 0 1 0	18 3 2 4 0 3 13 2 12 0 57 57 57 57 18 15 9 8 12 2 0	3 0 1 1 0 0 1 0 0 7 7 7 8 4 3 1 3 2 4 0 0	2 1 0 1 1 2 0 4 3 1 15 TO 2 0 4 4 2 1 1 0	0 1 0 0 0 0 1 0 0 2 Blk 2 1 0 0 1 0 0 0 1 1 0 0 0 0 0 0 0 0 0 0 0 0 0	1 1 2 0 0 2 2 0 0 0 0 0 0 0 0 0 0 0 0 0	25 21 26 18 19 16 25 15 21 14 200 adba adba 4,2 Min 28 19 22 22 34 7 2
Northwestern St. vs BY L1/13/18 7:00 pm at P Northwestern St. 57 • ## Player 20 Ishmael Lane 23 Darlan Dixon 20. C. J. Jones 21 LaTerrance Reed 20 Maila Metoyer 23 Alex Comanita 21 John Norvel 22 Vontay Ott 23 LaTerrance Reed 20 Malik Metoyer 33 Alex Comanita 21 John Norvel 22 Vontay Ott 23 Darlan Haff: 10-31 32.39 3FG % 1st Haff: 10-31 32.39 3FG % 1st Haff: 2-3 66.79 BYU 82 e 8-5 ### Player 23 CHILDS, Yoeli 24 CHILDS, Yoeli 30 NIXON, Dalton 30 HAWS, TJ 31 BERGERSEN, Rylan 31 MAUGHAN, Taylor 24 CANNON, McKay 25 BAXTER, Gavin	20 2000 2000 2000 2000 2000 2000 2000	Utah, Total FG-FGA 1-10 1-4 1-10 0-1 1-2 3-9 1-7 5-7 0-0 20-64 half: 10 half: 3-3 half: 9- 2-5 2-5 5-8 5-8 1-1 0-1 0-2 0-2	Americal 3-Ptr FG-FGA 1-3 1-2 0-2 0-1 1-6 0-3 0-1 1-3 2-5 2-4 0-0 0-1 1-3 2-5 2-4 0-0 0-1 0-2	FT-FTA 3.4 0.0 0.0 0.22 0.0 0.0 0.24 0.0 111-15 % Gara %% Gara FT-FTA 4-6 4-4 2-2 0.0 0.0 0.0	Rebot Off De 1 0 1 0 1	unds if Toti 6 7 1 2 1 1 3 3 if Toti 1 1 1 3 3 if Toti 1 1 16 64 31 15 73 if Toti 1 2 2 2 2 1 16 64 31 2 2 2 2 1 16 0 2 2 2 1 1 0 1 1 16 1 1 1 1 1 1 1 1 1 1 1 1 1 1 1 1 1 1 1 1	PF 2 4 2 3 1 1 3 1 3 2 22 .3% .6% .3% PF 4 4 4 0 0 0 1 0 0 1	18 3 2 4 0 3 13 2 12 0 57 57 57 TP 18 5 9 8 12 0 0 0 0 0 0 4 3 13 13 12 0 12 0 12 0 12 0 12 0 12 0 12 12 0 12 12 0 12 12 0 12 12 0 12 12 0 12 12 0 12 12 0 12 12 0 12 12 0 12 12 0 12 12 0 12 12 0 12 12 0 12 12 0 12 12 0 12 12 0 12 12 0 15 15 15 15 15 15 15 15 15 15	3 0 1 1 0 0 0 7 7 7 8 4 0 0 0 1	2 1 0 1 1 2 0 0 4 3 1 1 5 7 7 0 4 2 0 4 2 1 1 0 0 2	0 1 0 0 0 0 1 0 0 0 2 Blk 2 1 0 0 0 0 0 0 0 0 0 0 0 0 0	1 1 2 0 0 2 2 0 0 0 0 2 2 0 0 0 0 0 0 0 0 0 0 0 0 0	25 21 26 18 19 16 25 15 15 14 20 00 adbaa 000nco 4,2 34 7 2 4 12 16 25 15 15 15 15 15 15 15 15 15 15 15 15 15
Northwestern St. vs BY L1/13/18 7:00 pm at P Northwestern St. 57 • *** Player 20 Ishmael Lane 23 Darian Dixon 20 C. J. Jones 21 LaTerrance Reed 20 Mail Metoyer 23 Alex Comanita 21 John Norvel 22 Vontay Ott 23 Darian Williams Team Totals FG % 1st Half: 10-31 32.3% FG % 1st Half: 2-3 66.7% BYU 82 e 8-5 *** Player 23 CHILDS, Yoeli 31 NIXON, Dalton 04 HARDNETT, Jahshire 25 ELJAAS, Zac 20 BERGERSEN, Rylan 31 MAUGHAN, Taylor 21 CARDN, McKay 23 MAUGHAN, Taylor 24 CANNON, McKay 25 BAYTER, Gavin 40 LEE, Kolby 40 WORTHINGTON, Luke	4-8 f f g g g g g g h h h h h h h h h h h h h	Utah, Total FG-FGA 1-10 1-4 1-6 0-1 1-2 20-64 haif: 10 haif: 3- 0-0 20-64 haif: 3- 3-9 1-7 7-13 5-9 2-5 5-8 1-11 0-1 1-7 1-7 1-7 1-7 1-7 1-7 1-7 1	3-Ptr FG-FGA 1-3 0-2 0-2 0-2 0-1 3-60 0-3 0-3 0-3 3-3 12 75.0 3-Ptr FG-FGA 1-4 1-3 2-5 2-4 0-0 0-1 0-2 0-0 0-1 0-2 0-0 0-1 0-2 0-0 0-1 0-1 0-2 0-0 0-1 0-2 0-0 0-0	FT-FTA 3-4 0-0 0-0 0-0 0-0 0-0 0-0 0-0 2-2 0-0 0-0 2-4 0-0 111-15 % Gara 64-4 4-4 4-4 4-4 4-4 4-4 0-0 0-0 0-0 0-0 0-0 0-1	Rebot Off De 1 0 1 0 1 0 1 0 1 0 1 0 1 0 1 0 1 0 1 0 1 0 1	unds ff Tot 6 7 1 2 1 2 1 2 1 3 3 3 4 3 3 3 1 16 1 16 1 12 2 2 2 2 2 2 2 2 2 2 2 2 2 2 2 2 3 3 1 16 2 2 2 2 2 2 3 3 2 2 3 1 1 1 1 1 1 1 1 1 1 1 1 1 1 1 <	PF 2 4 2 3 1 1 3 3 1 3 3 2 2 2 2 2 2 2 2 3% 6% 3% 9 F F 4 4 4 0 0 0 1 1 0	18 3 2 4 0 3 13 2 12 0 57 57 57 57 57 57 57 57 57 57	3 0 1 1 0 0 0 0 7 7 7 7 7 7 7 7 7 7 7 7 7	2 1 0 0 4 3 1 15 7 0 4 2 0 4 2 1 1 0 0 2 0 0 0 0 0 0 0 0	0 1 0 0 0 0 0 1 0 0 2 Blk 2 1 0 0 0 0 0 0 0 0 0 0 0 0 0	1 1 2 0 0 2 2 0 0 0 2 2 0 0 0 0 0 2 2 0 0 0 0 0 0 0 0 0 0 0 0 0	25 21 26 18 19 16 25 21 21 21 21 20 adbaa 20 adbaa 20 4,2 Min 28 19 22 22 34 7 2 4 12 6 5 10 10 10 4,2 10 25 10 25 10 25 10 25 10 25 10 25 21 21 20 25 21 21 20 25 21 21 20 25 21 21 20 25 21 21 25 21 21 20 25 21 21 20 25 21 21 21 21 20 25 21 21 20 20 20 20 20 20 20 20 20 20 20 20 20
Northwestern St. vs BY L1/13/18 7:00 pm at P Northwestern St. 57 • *** 20 Ishmael Lane 21 20 Ishmael Lane 22 21 20 21 22 23 24 25 26 27 28 29 20 20 20 20 20 20 20 20 20 21 20 21 20 20 20 20 21 21 22 23 24 25 25 26 27 28 28 28 24	4-8 f f g g g g g g h h h h h h h h h h h h h	Utah, Total FG-FGA 1-10 1-4 1-6 0-1 1-7 5-7 0-0 20-64 half: 10 half: 3- half: 3- half: 3- half: 3- 5-7 0-0 20-64 half: 3- 5-7 5-7 5-7 5-5 5-8 1-1 0-1 1-1 1-1 1-2 1-2 1-2 1-2 1-2 1	3-Ptr FG-FGA 1-3 0-2 0-2 0-3 0-0 6-19 -33 0-0 6-19 -33 30.0 0-0 6-19 -3-75tr 7-75tr 0-1 1-3 2-5 2-4 0-0 0-1 1-3 2-5 2-4 0-0 0-1 1-3 2-5 2-4 0-0 0-1 0-2 0-0 0-1 0-2 0-0 0-1 0-2 0-1 0-2 0-1	FT-FTA 3-4 0-0 0-0 0-2 0-0 0-0 0-1 11-15 % Gara %% Gara FT-FTA 4-6 4-4 2-2 0-1 0-5 0-6 Gara 6-7 0-8 0-9 0-1 0-1 0-2 0-1 0-2 0-1 0-2 0-1 0-2 0-1 0-2 0-1 0-2 0-1 0-2 0-3 1-2	Rebot 0ff De 1 0 1 0 1	Inds If Tot 5 7 1 2 1 1 2 1 1 1 1 3 4 3 10 11 3 3 11 3 3 11 3 3 11 3 3 11 3 3 11 3 3 12 13 3 14 15 15 16 17 18 18 19 10 11 12 12 13 14	PF 2 4 2 3 1 1 3 1 3 3 4 2 2 2 2 2 2 2 2 3% .3% PF 4 4 0 0 0 1 0 0 1 2 1	18 3 2 4 0 3 13 2 12 0 57 57 57 TP 18 5 9 8 12 0 0 0 0 0 0 4 3 13 13 12 0 12 0 12 0 12 0 12 0 12 0 12 12 0 12 12 0 12 12 0 12 12 0 12 12 0 12 12 0 12 12 0 12 12 0 12 12 0 12 12 0 12 12 0 12 12 0 12 12 0 12 12 0 12 12 0 12 12 0 12 12 0 15 15 15 15 15 15 15 15 15 15	3 0 1 1 0 0 0 0 7 7 7 8 4 0 0 0 0 1 0 0 0	2 1 0 1 2 0 4 3 1 1 5 7 7 0 4 2 0 4 2 1 1 1 0 0 2 0 0 0 0 0	0 1 0 0 0 0 0 1 0 0 2 Blk 2 1 0 0 1 0 0 1 0 0 0 0 1 0 0 0 0 0 0 0 0 0 0 0 0 0	1 1 2 0 0 0 2 2 0 0 0 2 2 0 0 0 0 0 0 0 0 0 0 0 0 0	25 21 26 18 19 16 25 15 21 14 200 adbaaound 4,2 Min 28 19 22 22 34 7 2 4 12 16 5
Northwestern St. vs BY L1/13/18 7:00 pm at P Northwestern St. 57 • *** Player 20 Ishmael Lane 23 Darian Dixon 20 C. J. Jones 21 LaTerrance Reed 20 Mail Metoyer 23 Alex Comanita 21 John Norvel 22 Larry Owens 25 Dalin Williams Team Totals FG % 1st Half: 10-31 32.3% SFG % 1st Half: 2-3 66.7% BYU 82 • 8-5 *** Player 23 CHILDS, Yoeli 31XIXON, Dalton MAQGHAN, Taylor 21 TROY, Evan 42 CANNON, McKay 25 BAXTER, Gavin 41 WORTHINGTON, Luke 41 WORTHINGTON, Luke 41 HADDING, Connor Team	4-8 f f g g g g g g h h h h h h h h h h h h h	Utah, Total FG-FGA 1-10 1-4 1-10 1-1 1-2 0-1 1-7 5-7 1-7 5-7 1-7 5-7 1-7 5-7 1-7 5-7 1-7 5-7 1-7 5-7 5-8 2-5 5-8 1-10 0-1 1-10 1-4 1-10 1-4 1-10 1-4 1-10 1-4 1-10 1-4 1-10 1-4 1-10 1-4 1-10 1-4 1-10 1-4 1-10 1-4 1-10 1-4 1-10 1-4 1-10 1-4 1-10 1-4 1-10 1-4 1-7 1-7 1-7 1-7 1-7 1-7 1-7 1-7	3-Ptr FG-FGA 1-3 1-2 0-2 0-1 1-3 0-0 1-1 0-0 6-19 -33 3-00 6-19 -33 3-9tr FG-FGA 0-1 1-2 2-5 2-4 0-0 0-1 1-2 0-0 0-1 1-2 0-1 1-2	FT-FTA 3.4 0.0 0.0 0.2 0.0 0.0 0.2 0.0 0.0 0.1115 % Gara %% Gara %% Gara #1-15 %% Gara #6 4.4 2-2 0.0 0.0 0.0 0.0 0.0 0.0 0.11-15 % Gara #.6 4.4 2.2 0.0 0.0 0.0 0.0 0.0 1.2 0.0 0.2	Reboo Off De 1 0 1 0 1 0 1 0 1 0 1 0 1 0 1 0 1 0 0 0 0 0 0 0 0 0 0 0	Inds of Tot 6 7 1 1 2 1 1 1 3 5 6 7 1 1 3 5 6 7 1 1 3 3 5 6 7 1 1 3 3 3 1 1 2 2 1 1 2 2 1 1 2 2 1 1 2 2 1 1 2 2 1 1 2 2 1 1 2 2 1 1 2 2 2 2 1 1 2 2 1	PF 2 4 2 3 1 1 3 2 2 2 2 2 3 % .6% .3% PF 4 4 4 0 0 0 1 1 0 0 1 2 1 0 2	18 3 2 4 0 3 13 2 12 0 57 57 57 7 7 8 12 9 8 12 2 0 0 0 0 0 13 13 2 12 0 13 13 2 12 0 13 13 2 12 0 13 13 13 13 13 13 13 13 13 13	3 0 1 1 0 0 0 1 0 0 7 7 7 7 7 7 7 7 7 7 7	2 1 0 1 1 2 0 0 4 3 1 15 15 2 0 4 2 1 1 1 0 0 2 0 0 0 0 3 3	0 1 0 0 0 0 0 1 0 0 2 Blk 2 1 0 0 1 0 0 1 0 0 0 0 0 0 0 0 0 0 0 0 0	1 1 2 0 0 0 2 2 0 0 0 0 0 0 0 0 0 0 0 0 0	25 21 26 18 19 16 25 21 15 21 14 200 adba 25 21 14 200 adba 200 4,2 22 234 7 2 4 12 16 5 10 10 10 10 10 10 10 10 10 10 10 10 10
Northwestern St. vs BY L1/13/18 7:00 pm at P Northwestern St. 57 • ## Player 20 Ishmael Lane 23 Darian Dixon 00 C. J. Jones 01 LaTerrance Reed 10 Malik Metoyer 03 Alex Comanita 12 John Norvel 21 John Norvel 22 Jorians 23 Larry Owens 35 Dalin Williams Totals FG % 1st Half: 10-31 32.3% FG % 1st Half: 10-31 32.3% FG % 1st Half: 10-31 32.3% FG % 1st Half: 2-3 66.7% BYU 82 • 8-5 ## Player 23 CHILDS, Yoeli 31 NIXON, Dalton MAKS, TJ 01 BERGERSEN, Rylan 13 MAUGHAN, Taylor 21 TROY, Evan 24 CANNON, McKay 25 BAXTER, Gavin 40 LEE, Kolby 41 MADING, Connor Team Totals FG % 1st Half: 15-31 48.49	Y UProvo, 4-8 f f g g g g g g g g g g g g g g g g g	Utah, Total FG-FGA 1-10 1-4 -6 0-1 3-9 1-7 5-7 0-0 20-64 half: 10 7-13 5-9 2-5 5-8 1-10 0-1 0-2 0-1 1-3 0-1 1-3 0-1 28-59 Abril: 13	3-Ptr FG-FGA 1-3 0-2 0-2 0-1 3-6 0-3 30-11 27.3 3-9tr FG-FGA 3-9tr FG-FGA 0-1 1-3 2-5 0-1 1-3 2-5 0-1 1-3 2-5 0-0 0-1 1-3 2-5 0-1 1-3 2-4 0-0 0-1 1-3 2-4 0-0 0-0 0-1 1-2 7-22 -28	FT-FTA 3-4 3-4 -0 0-0 -0 0-2 -2 0-0 -2 11-15 5 5 -0 11-15 6 4-5 6 4-6 4-4 4-2 0-1 0-0 0-0 0-0 0-0 0-0 0-0 0-1 0-0 0-2-3 1-2 11-2 2-3 119-25 % % Gam	Rebot 0ff De 1 0 1 0 1 0 1 1 0 1 1 0 1 0	Inds of Tot 5 7 1 1 3 5 5 7 1 1 3 3 5 7 1 1 3 3 15 7 1 16 64 31 15 73 inds if if Tot 2 2 1 1 2 2 1 2 1 2 1 2 1 2 1 2 1 2 2 2 2 2 2 2 2 2 2 2 2 2 3 1 1 1 1 1 2 2	PF 2 4 2 3 1 1 3 3 1 3 3 2 2 2 2 2 2 2 2 3% 6% 3% 9 F F 4 4 4 0 0 0 1 1 0	18 3 2 4 0 3 13 2 12 0 57 57 57 TP 18 5 9 8 12 2 0 0 0 0 4 3 0 0 0 0 13 13 2 12 0 0 0 0 0 0 0 0 0 0 0 0 0	3 0 1 1 0 0 0 1 0 0 7 7 7 7 7 7 7 7 7 7 7	2 1 0 0 4 3 1 15 7 0 4 2 0 4 2 1 1 0 0 2 0 0 0 0 0 0 0 0	0 1 0 0 0 0 0 1 0 0 2 Blk 2 1 0 0 0 0 0 0 0 0 0 0 0 0 0	1 1 2 0 0 0 2 2 0 0 0 0 0 0 0 0 0 0 0 0 0	25 21 26 18 19 16 25 15 21 14 20 00 adbaa 20 4,2 Min 28 19 22 22 34 7 2 4 12 16 5 10 00 00 4,2 20 10 20 00 4,2 20 10 20 20 20 20 20 20 20 20 20 20 20 20 20
Northwestern St. vs BY L1/13/18 7:00 pm at P Northwestern St. 57 • ## Player 20 Ishmael Lane 23 Darian Dixon 00 C. J. Jones 01 LaTerrance Reed 10 Malik Metoyer 03 Alex Comanita 12 John Norvel 21 John Norvel 22 Jorians 23 Larry Owens 35 Dalin Williams Totals FG % 1st Half: 10-31 32.3% FG % 1st Half: 10-31 32.3% FG % 1st Half: 10-31 32.3% FG % 1st Half: 2-3 66.7% BYU 82 • 8-5 ## Player 23 CHILDS, Yoeli 31 NIXON, Dalton MAKS, TJ 01 BERGERSEN, Rylan 13 MAUGHAN, Taylor 21 TROY, Evan 24 CANNON, McKay 25 BAXTER, Gavin 40 LEE, Kolby 41 MADING, Connor Team Totals FG % 1st Half: 15-31 48.49	YUProvo, 4-8 f f f g g g g g g g g g g g g g g g g g	, Utah, Total FG-FGA 1-10 1-4 1-10 1-1 1-2 2-9 1-7 5-7 0-0 20-64 half: 10 half: 3- half: 9- 7-13 5-9 2-5 5-8 2-5 5-8 2-5 5-8 1-10 0-1 1-7 7-13 5-9 2-5 1-10 0-1 1-7 1-7 1-7 1-7 1-7 1-7 1-7 1	3-Ptr FG-FGA 1-3 0-2 0-2 0-1 3-6 0-3 30-11 27.3 3-9tr FG-FGA 3-9tr FG-FGA 0-1 1-3 2-5 0-1 1-3 2-5 0-1 1-3 2-5 0-0 0-1 1-3 2-5 0-1 1-3 2-4 0-0 0-1 1-3 2-4 0-0 0-0 0-1 1-2 7-22 -28	FT-FTA 3-4 0-0 0-0 0-2-2 0-0 0-0 2-2 0-0 0-11-15 % Gara %% Gara FT-FTA 4-6 4-4 4-6 4-4 4-6 1-2 0-0 0-0 0-0 0-12 0-0 19-25 % Gara 19-25 % Gara	Rebot 0ff De 1 0 1 0 1 1 0 1	inds if Tot 6 7 2 0 0 1 1 1 3 5 6 7 1 1 3 5 6 7 1 1 1 2 1 1 1 3 5 7 3 1 1 1 1 1 3 5 6 7 1 1 1 1 1 1 1 1 1 1 1 1 1 1 1 1 1 2 2 2 1 1 1 2 2 2 1 1 2 2 1	PF 2 4 2 3 1 1 3 3 1 3 3 4 2 2 2 2 2 2 2 3 % 4 4 0 0 0 1 1 0 0 1 2 1 1 0 2 2 1 1 5	18 3 2 4 0 3 13 2 12 0 57 57 57 57 57 57 57 18 5 9 8 12 2 0 0 0 0 4 3 0 0 11	3 0 1 1 0 0 0 1 0 0 7 7 7 7 7 7 7 7 7 7 7	2 1 0 1 1 2 0 0 4 3 1 15 15 2 0 4 2 1 1 1 0 0 2 0 0 0 0 3 3	0 1 0 0 0 0 0 1 0 0 2 Blk 2 1 0 0 1 0 0 1 0 0 0 0 0 0 0 0 0 0 0 0 0	1 1 2 0 0 0 2 2 0 0 0 0 0 0 0 0 0 0 0 0 0	25 21 26 18 19 16 25 15 21 14 20 00 adbaa 20 4,2 Min 28 19 22 22 34 7 2 4 12 16 5 10 00 00 4,2 20 10 20 00 4,2 20 10 20 20 20 20 20 20 20 20 20 20 20 20 20
Northwestern St. vs BY L1/13/18 7:00 pm at P Northwestern St. 57 • ## Player 20 Ishmael Lane 21 Darian Dixon 20 October 21 Darian Dixon 20 Content 21 John Norvel 21 John Norvel 21 John Norvel 21 John Norvel 22 Larry Owens 35 Dalin Williams Team Totals FG %1 st Half: 10-31 32.3% 3FG %1 st Half: 10-31 32.3% 3FG %1 st Half: 10-31 32.3% 3FG %1 st Half: 2-3 66.7% BYU 82 • 8-5 ## Player 22 CHILDS, Yoeli 31 NIXON, Dalton 20 HARDNETT, Jahshire 23 SEJJAAS, Zac 30 HAWS, TJ 30 BERGERSEN, Rylan 31 MAUGHAN, Taylor 21 TROY, Evan 22 CARLDS, Yoeli 31 MAUGHAN, Taylor 23 ELJAAS, Zac 30 HAWS, TJ 30 BERGERSEN, Rylan 31 MAUGHAN, Taylor 21 TROY, Evan 42 CANNON, McKay 25 BAXTER, Gavin 40 LEE, Kolby 41 WORTHINGTON, Luke 41 HARDING, Connor Team Totals FG %1 st Half: 15-31 48.4% 30.8% FT %1 st Half: 15-31 48.4% 30.8% FG %1 st Half: 15-31 48.4% 50.9% FG %1 st Half: 15-31 48.4% 50.9	4-8 (2ndd 2n	Utah, Total FG-FGA 1-10 1-4 1-2 3-9 1-7 5-7 0-0 20-64 half: 13 5-9 0-0 20-64 half: 13 5-9 7-13 5-9 0-1 7-13 5-9 1-10 1-10 1-2 2-5 5-8 1-10 1-10 1-2 2-5 5-8 1-10 1-10 1-2 2-5 5-8 1-10 1-10 1-2 2-5 5-8 1-10 1-10 1-2 2-5 5-8 1-10 1-10 1-2 2-5 5-8 1-10 1-10 1-2 2-5 5-8 1-10 1-10 1-2 2-5 5-8 1-10 1-10 1-2 1-10 1-2 1-2 1-2 1-2 1-2 1-2 1-2 1-2	Marriot 3-Ptr FG-FGA 1-3 0-2 0-0 1-11 3-6 0-0 6-19 -33 30.3 12 75.0 6-19 -3-3 3-9.7 76-6-10 1-1 2-5 0-0 0-1 1-3 2-5 0-1 1-3 2-5 0-1 1-3 2-5 0-0 0-1 1-3 2-5 0-0 0-2 0-0 0-0 0-2 0-0 0-2 7-22 -28 46.4 -9 30.7 7.722	FT-FTA 3-4 0-0 0-0 0-2-2 0-0 0-0 2-2 0-0 0-11-15 % Gara %% Gara FT-FTA 4-6 4-4 4-6 4-4 4-6 1-2 0-0 0-0 0-0 0-12 0-0 19-25 % Gara 19-25 % Gara	Reboo Off De 1 0 1 0 1 0 1 0 1 0 1 0 1 0 1 0 1 0 8	inds if Tot 6 7 2 0 0 1 1 1 3 5 6 7 1 1 3 5 6 7 1 1 1 2 1 1 1 3 5 7 3 1 1 1 1 1 3 5 6 7 1 1 1 1 1 1 1 1 1 1 1 1 1 1 1 1 1 2 2 2 1 1 1 2 2 2 1 1 2 2 1	PF 2 4 2 3 1 1 3 3 3 3 3 3 3 3 2 2 2 2 2 2 3 % 3 % 3 % 3 % 2 9 F 4 4 4 0 0 0 1 1 2 2 1 1 1 3 3 %	18 3 2 4 0 3 13 2 12 0 57 57 57 57 57 57 57 18 5 9 8 12 2 0 0 0 0 4 3 0 0 11	3 0 1 1 0 0 0 1 0 0 7 7 7 7 7 7 7 7 7 7 7	2 1 0 1 1 2 0 0 4 3 1 15 15 2 0 4 2 1 1 1 0 0 2 0 0 0 0 3 3	0 1 0 0 0 0 0 1 0 0 2 Blk 2 1 0 0 1 0 0 1 0 0 0 0 0 0 0 0 0 0 0 0 0	1 1 2 0 0 0 2 2 0 0 0 0 0 0 0 0 0 0 0 0 0	25 21 26 18 19 16 25 15 21 14 200 adbal 5000 4,2 34 7 2 4 12 5 10 19 200 adbal 5000 10 5000 10 50000000
Northwestern St. vs BY L1/13/18 7:00 pm at P Northwestern St. 57 • ## Player 20 Ishmael Lane 23 Darian Dixon 000 C. J. Jones 01 LaTerrance Reed 10 Malik Metoyer 03 Alex Comanita 12 John Norvel 21 John Norvel 22 Larry Owens 35 Dalin Williams Team Totals FG % 1st Half: 10-31 32.39 3FG % 1st Half: 10-31 32.39 3FG % 1st Half: 2-3 66.79 BYU 82 • 8-5 ## Player 22 CHILDS, Yoeli 31 XIXON, Dalton 04 HARDNETT, Jahshire 25 ELJAAS, Zac 20 HANON, MCKay 22 BAXTER, Gavin 40 LEE, Kolby 41 WORTHINGTON, Luke 44 HARDINC, Connor Team Totals FG % 1st Half: 15-31 48.49 FG % 1st Half: 15-31 48.49 SG % 1st Half: 4-13 30.89 FG % 1st Half: 4-13 30.89 FG % 1st Half: 4-13 30.89 FG % 1st Half: 4-13 30.89	U Provo, 4-8 f f f g g g g g g g g g g g g g g g g g	, Utah, Total FG-FGA 1-10 1-4 1-10 1-1 1-2 2-9 1-7 5-7 0-0 20-64 half: 10 half: 3- half: 9- 7-13 5-9 2-5 5-8 2-5 5-8 2-5 5-8 1-1 0-1 1-7 7-13 5-9 2-5 1-10 0-1 2-5 5-8 2-5 1-10 0-1 1-7 7-13 5-9 2-5 1-10 1-7 1-7 1-7 1-7 1-7 1-7 1-7 1-7	Marriod 3-Ptr FG-FGA 1-3 1-2 0-2 0-2 1-2 0-2 0-2 0-0 1-1 1-3 0-0 0-0 6-19 -3 3 0.0 0-0 6-19 -3 3 0.0 0-1 1-2 7-22 -2 -2 -2 -2 -2 -2 -2 -2 -2	FT-FTA 3-4 0-0 0-0 0-2-2 0-0 0-0 2-2 0-0 0-11-15 % Gara %% Gara FT-FTA 4-6 4-4 4-6 4-4 4-6 1-2 0-0 0-0 0-0 0-12 0-0 19-25 % Gara 19-25 % Gara	Reboo Off De 1 0 1 0 1 0 1 0 1 0 1 0 1 0 1 0 1 0 8	inds if Tot 6 7 2 0 0 1 1 1 3 5 6 7 1 1 3 5 6 7 1 1 1 2 1 1 1 3 5 7 3 1 1 1 1 1 3 5 6 7 1 1 1 1 1 1 1 1 1 1 1 1 1 1 1 1 1 2 2 2 1 1 1 2 2 2 1 1 2 2 1	PF 2 4 2 3 1 1 3 1 3 2 22 22 3.% 4 4 4 0 0 0 1 0 0 1 2 1 5.%% .0%	18 32 4 0 31 12 0 57 57 57 57 57 57 57 57 57 57 57 57 8 2 0 0 0 0 4 3 0 0 11 12 2 8 8 12 2 57 57	3 0 1 1 0 0 0 7 7 7 7 7 7 7 7 7 7 7 7 7 7	2 1 1 2 0 4 3 1 1 5 7 7 0 4 2 2 0 4 2 1 1 1 0 0 2 0 0 3 3 1 5	0 1 0 0 0 0 1 0 0 2 Blk 2 1 0 0 0 0 0 0 0 1 0 0 0 8	1 1 2 0 0 0 2 2 0 0 0 0 0 0 0 0 0 0 0 0 0	25 21 26 18 19 16 25 15 21 14 200 adbal 5000 4,2 34 7 2 4 12 5 10 19 200 adbal 5000 10 5000 10 50000000
20 Ishmael Lane 20 Jarian Dixon 21 Darian Dixon 22 Jarian Dixon 23 Darian Dixon 24 Jones 21 LaTerrance Reed 21 Malik Metoyer 23 Alex Comanita 21 Vontay Ott 22 Larry Owens 35 Dalin Williams Team Totals FG % 1st Half: 3.3.37.59 FT % 1st Half: 2.3 SUXON, Dalton HARDNETT, Jahshire 23 ELJAAS, Zac 31 <mxon, dalton<="" td=""> HARDNETT, Jahshire 25 BATER, Gavin 24 CANNON, McKay 25 BATER, Gavin 24 CANNON, Luke 4 HARDING, Connor Team Totals FG % 1st Half: 15-31 FG % 1st Half: 15-31 MStendardis 8 Officials: Randy Heimerman, Kel Centuel fouls: Northwestern St</mxon,>	4-8 (1 1 1 1 1 1 1 1 1 1 1 1 1	Utah, Total FG-FCA Total 1-10 1-4 0-0 20-64 half: 10 half: 10 7-13 5-7 7-13 5-9 2-5 5-8 1-10 0-1 7-13 5-9 2-5 5-8 1-1 0-1 0-1 1-3 0-1 28-59 half: 11 half: 11 </td <td>Marriod 3-Ptr FG-FGA 1-3 0-2 0-2 0-2 0-2 0-2 0-2 0-2 0-2</td> <td>FT-FTA 3-4 0-0 0-0 0-2-2 0-0 0-0 2-2 0-0 0-11-15 % Gara %% Gara FT-FTA 4-6 4-4 4-6 4-4 4-6 1-2 0-0 0-0 0-0 0-12 0-0 19-25 % Gara 19-25 % Gara</td> <td>Rebot 0 0 1 1 0 1 1 1 2 1 0 1 1 2 1 1 2 1 0 0 0 1 0 1 0 1 0 1 0 1 0 0 0 0 0 1 0 0 0 1 0 0 0 1 0 1 0 1 0 1 0 1 0 1 0 1 0 1 0 1 0 1 0 1 1 1 1 1 1 1 <tr< td=""><td>$\begin{array}{c} \text{unds} \\ \text{if} \ \ \ \ \ \ \ \ \ \ \ \ \ \ \ \ \ \ \$</td><td>PF 2 4 2 3 1 1 3 1 3 2 22 3% 6% .3% PF 4 4 0 0 0 1 0 0 1 1 5.5% .0%</td><td>18 32 4 4 0 3 13 2 12 0 57 57 57 57 57 57 57 57 57 57 57 57 57</td><td>3 0 1 1 1 0 0 0 7 7 7 7 7 7 7 7 7 7 7 7 7</td><td>2 1 0 1 1 2 0 0 4 3 1 1 5 7 0 0 4 2 0 0 4 2 1 1 0 0 2 0 0 3 1 5 7 2 1 0 1 2 2 0 0 1 1 1 5 7 7 1 1 1 2 0 0 0 1 1 1 2 2 0 0 0 0 1 1 1 1</td><td>0 1 0 0 0 0 1 0 0 1 0 0 2 Blk 2 1 0 0 0 0 4 0 0 0 8 Fass Brei</td><td>1 1 2 0 0 0 2 2 0 0 0 0 0 2 2 0 0 0 0 0 0 0 0 0 0 0 0 0</td><td>25 21 26 18 19 16 25 21 14 200 adbal bound 4,2 22 34 7 22 4 10 5 10 19 200 adbal bound 4,2 22 34 10 10 5 21 10 20 20 20 20 20 20 20 20 20 20 20 20 20</td></tr<></td>	Marriod 3-Ptr FG-FGA 1-3 0-2 0-2 0-2 0-2 0-2 0-2 0-2 0-2	FT-FTA 3-4 0-0 0-0 0-2-2 0-0 0-0 2-2 0-0 0-11-15 % Gara %% Gara FT-FTA 4-6 4-4 4-6 4-4 4-6 1-2 0-0 0-0 0-0 0-12 0-0 19-25 % Gara 19-25 % Gara	Rebot 0 0 1 1 0 1 1 1 2 1 0 1 1 2 1 1 2 1 0 0 0 1 0 1 0 1 0 1 0 1 0 0 0 0 0 1 0 0 0 1 0 0 0 1 0 1 0 1 0 1 0 1 0 1 0 1 0 1 0 1 0 1 0 1 1 1 1 1 1 1 <tr< td=""><td>$\begin{array}{c} \text{unds} \\ \text{if} \ \ \ \ \ \ \ \ \ \ \ \ \ \ \ \ \ \ \$</td><td>PF 2 4 2 3 1 1 3 1 3 2 22 3% 6% .3% PF 4 4 0 0 0 1 0 0 1 1 5.5% .0%</td><td>18 32 4 4 0 3 13 2 12 0 57 57 57 57 57 57 57 57 57 57 57 57 57</td><td>3 0 1 1 1 0 0 0 7 7 7 7 7 7 7 7 7 7 7 7 7</td><td>2 1 0 1 1 2 0 0 4 3 1 1 5 7 0 0 4 2 0 0 4 2 1 1 0 0 2 0 0 3 1 5 7 2 1 0 1 2 2 0 0 1 1 1 5 7 7 1 1 1 2 0 0 0 1 1 1 2 2 0 0 0 0 1 1 1 1</td><td>0 1 0 0 0 0 1 0 0 1 0 0 2 Blk 2 1 0 0 0 0 4 0 0 0 8 Fass Brei</td><td>1 1 2 0 0 0 2 2 0 0 0 0 0 2 2 0 0 0 0 0 0 0 0 0 0 0 0 0</td><td>25 21 26 18 19 16 25 21 14 200 adbal bound 4,2 22 34 7 22 4 10 5 10 19 200 adbal bound 4,2 22 34 10 10 5 21 10 20 20 20 20 20 20 20 20 20 20 20 20 20</td></tr<>	$ \begin{array}{c} \text{unds} \\ \text{if} \ \ \ \ \ \ \ \ \ \ \ \ \ \ \ \ \ \ \$	PF 2 4 2 3 1 1 3 1 3 2 22 3% 6% .3% PF 4 4 0 0 0 1 0 0 1 1 5.5% .0%	18 32 4 4 0 3 13 2 12 0 57 57 57 57 57 57 57 57 57 57 57 57 57	3 0 1 1 1 0 0 0 7 7 7 7 7 7 7 7 7 7 7 7 7	2 1 0 1 1 2 0 0 4 3 1 1 5 7 0 0 4 2 0 0 4 2 1 1 0 0 2 0 0 3 1 5 7 2 1 0 1 2 2 0 0 1 1 1 5 7 7 1 1 1 2 0 0 0 1 1 1 2 2 0 0 0 0 1 1 1 1	0 1 0 0 0 0 1 0 0 1 0 0 2 Blk 2 1 0 0 0 0 4 0 0 0 8 Fass Brei	1 1 2 0 0 0 2 2 0 0 0 0 0 2 2 0 0 0 0 0 0 0 0 0 0 0 0 0	25 21 26 18 19 16 25 21 14 200 adbal bound 4,2 22 34 7 22 4 10 5 10 19 200 adbal bound 4,2 22 34 10 10 5 21 10 20 20 20 20 20 20 20 20 20 20 20 20 20
Northwestern St. vs BY 11/13/18 7:00 pm at P Northwestern St. 57 • ## Player 20 Ishmael Lane 20 Darian Dixon 20 C. J. Jones 20 LaTerrance Reed 10 Malik Metoyer 20 Alex Comanita 21 John Norvel 21 John Norvel 21 John Norvel 22 Larry Owens 35 Dalin Williams Team Totals FG % 1st Half: 10-31 32.3% 3FG % 1st Half: 10-31 32.3% 3FG % 1st Half: 10-31 32.3% 3FG % 1st Half: 2-3 66.7% BYU 82 • 8-5 ## Player 22 CHILDS, Yoeli 31 NIXON, Dalton 20 HARDNETT, Jahshire 23 SLJAAS, Zac 30 HAWS, TJ 31 BERGERSEN, Rylan 31 MAUGHAN, Taylor 21 TROY, Evan 22 CARLDS, Yoeli 31 MAUGHAN, Taylor 21 TROY, Evan 24 CANNON, McKay 25 BAXTER, Gavin 40 LEE, Kolby 41 WORTHINGTON, Luke 44 HARDING, Connor Team Totals FG % 1st Half: 15-31 48.4% 30.8% FT % 1st Half: 15-31 48.4% 30.8% FG % 1st Half: 15-31 48.4% 30.8%	4-8 f f g g g g g g g g g g g g g	Utah, Total FG-FGA 7-18 0-1 1-40 0-1 1-7 5-7 0-0 20-64 half: 10 half: 10 half: 11 FG-FGA 7-13 5-9 2-5 5-8 1-10 0-1 2-5 5-8 1-10 0-1 2-5 5-8 1-10 0-1 0-2 1-4 0-1 4-7 28-59 ahalf: 11 erMike S ewov ewov athif: 11 2md Total Total 1-10 0-1 2-2 2-3 2-4 2mal Te 2mal <t< td=""><td>Marriod 3-Ptr FG-FGA 1-3 1-2 0-2 0-2 1-2 0-2 0-2 0-0 1-1 1-3 0-0 0-0 6-19 -3 3 0.0 0-0 6-19 -3 3 0.0 0-1 1-2 7-22 -2 -2 -2 -2 -2 -2 -2 -2 -2</td><td>FT-FTA 3-4 0-0 0-0 0-2-2 0-0 0-0 2-2 0-0 0-11-15 % Gara %% Gara FT-FTA 4-6 4-4 4-6 4-4 4-6 1-2 0-0 0-0 0-0 0-12 0-0 19-25 % Gara 19-25 % Gara</td><td>Rebot 0ff De 1 0 1 0 1 0 1 1 0 1 1 0 1 0 1 0</td><td>Inds If Tot 64 1 2 1 3 5 7 1 1 3 64 3 15 73 15 73 64 3 15 73 64 312 64 2 2 2 2 2 2 2 2 2 2 2 2 2 2 2 2 3 4 5 5 6 1 2 3 4 2 3 4 1</td><td>PF 2 4 2 3 1 1 3 2 2 2 2 2 3% .6% .3% PF 4 4 0 0 1 1 0 0 1 1 2 .5% .8% .0% .0% .0% .0% .0% .0% .0% .0</td><td>18 32 4 0 31 32 12 0 57 57 57 57 57 57 57 57 57 57 57 57 57</td><td>3 0 1 1 1 0 0 0 7 7 7 7 7 7 7 7 7 7 7 7 7</td><td>2 1 0 1 1 2 0 4 3 1 15 TO 2 0 4 2 1 1 5 TO 1 1 5 1 2 0 0 3 1 1 5 2 0 0 1 1 1 5 1 5 1 1 1 5 1 1 1 1 1 5 1 5 1 1 1 5 1 1 5 1 1 1 1 1 1 1 1 1 1 1 1 1</td><td>0 1 0 0 0 0 0 1 0 0 2 Blk 2 1 0 0 0 0 1 0 0 0 8 Fas</td><td>1 1 2 0 0 2 2 0 0 0 2 2 0 0 0 0 0 0 0 0 0 0 0 0 0</td><td>25 21 26 18 19 16 25 21 14 20 0 addala 20 10 20 20 22 24 12 5 10 19 20 20 20 20 20 20 20 20 20 20 20 20 20</td></t<>	Marriod 3-Ptr FG-FGA 1-3 1-2 0-2 0-2 1-2 0-2 0-2 0-0 1-1 1-3 0-0 0-0 6-19 -3 3 0.0 0-0 6-19 -3 3 0.0 0-1 1-2 7-22 -2 -2 -2 -2 -2 -2 -2 -2 -2	FT-FTA 3-4 0-0 0-0 0-2-2 0-0 0-0 2-2 0-0 0-11-15 % Gara %% Gara FT-FTA 4-6 4-4 4-6 4-4 4-6 1-2 0-0 0-0 0-0 0-12 0-0 19-25 % Gara 19-25 % Gara	Rebot 0ff De 1 0 1 0 1 0 1 1 0 1 1 0 1 0 1 0	Inds If Tot 64 1 2 1 3 5 7 1 1 3 64 3 15 73 15 73 64 3 15 73 64 312 64 2 2 2 2 2 2 2 2 2 2 2 2 2 2 2 2 3 4 5 5 6 1 2 3 4 2 3 4 1	PF 2 4 2 3 1 1 3 2 2 2 2 2 3% .6% .3% PF 4 4 0 0 1 1 0 0 1 1 2 .5% .8% .0% .0% .0% .0% .0% .0% .0% .0	18 32 4 0 31 32 12 0 57 57 57 57 57 57 57 57 57 57 57 57 57	3 0 1 1 1 0 0 0 7 7 7 7 7 7 7 7 7 7 7 7 7	2 1 0 1 1 2 0 4 3 1 15 TO 2 0 4 2 1 1 5 TO 1 1 5 1 2 0 0 3 1 1 5 2 0 0 1 1 1 5 1 5 1 1 1 5 1 1 1 1 1 5 1 5 1 1 1 5 1 1 5 1 1 1 1 1 1 1 1 1 1 1 1 1	0 1 0 0 0 0 0 1 0 0 2 Blk 2 1 0 0 0 0 1 0 0 0 8 Fas	1 1 2 0 0 2 2 0 0 0 2 2 0 0 0 0 0 0 0 0 0 0 0 0 0	25 21 26 18 19 16 25 21 14 20 0 addala 20 10 20 20 22 24 12 5 10 19 20 20 20 20 20 20 20 20 20 20 20 20 20

Official Basketball Box Score -- Game Totals -- Final Statistics Utah Valley vs BYU 11/09/18 8:00 pm at Provo, Utah, Marriott Center

Utah Valley 65 • 1-1

	ah Valley 65 🛛 1-1														
			Total	3-Ptr		Reb	ooun	ds							
##	Player		FG-FGA	FG-FGA	FT-FTA	Off	Def	Tot	PF	TP	А	то	Blk	Stl	Min
44	Baylee Steele	с	0-9	0-1	2-3		12	19	1	2	1	2	0	0	24
00	Isaiah White	q	4-15	1-6	0-0	2	1	3	0	9	2	1	1	1	29
02	Jake Toolson	q	6-13	1-3	1-1	1	4	5	2	14	1	ĩ	î	Ô	37
10	Benjamin Nakwaasah	q	3-15	3-6	1-2	0	6	6	2	10	3	2	0	0	34
11	Conner Toolson	q	3-7	0-4	2-2	1	õ	1	4	8	0	1	õ	2	26
03	TJ Washington	9	1-2	0-1	1-1	0	1	1	5	3	4	3	0	0	13
15	Connor MacDougall		4-8	0-0	1-4	2	Ô	2	4	9	1	1	ŏ	õ	14
20	Drew Cotton		0-0	0-0	0-0	0	Ő	0	1	Ő	0	0	0	0	3
25	Wyatt Lowell		4-5	1-2	0-0	1	3	4	3	9	1	Ő	õ	1	18
55	Richard Harward		0-1	0-0	1-2	1	2	3	0	1	1	0	Ő	Ó	4
55	Team		01	00		1	1	2	•	-	-	0	Ŭ	0	
	Totals		25-75	6-23	9-15	16	30	46	22	65	14	11	2	4	202
		-								001			-		
	6 % 1st Half: 9-40 22.5% 6 % 1st Half: 2-13 15.4%		i half: 16 i half: 4-			ne: 2 ne: 1			.3%						Deadba Lebound
	% 1st Half: 2-13 15.4% % 1st Half: 6-9 66.7%			-10 40.0		ne: !			.1%						2
		2				i.e.	- 15	00	.0.70						
ΒY	U 75 • 1-1														
			Total	3-Ptr		Reb	ooun	ds							
##	Player		FG-FGA	FG-FGA	FT-FTA	Off	Def	Tot	PF	TP	А	то	Blk	Stl	Min
23	CHILDS, Yoeli	f	7-20	0-5	6-7	2	13	15	2	20	3	3	2	1	38
41	WORTHINGTON, Luke	f	0-2	0-0	0-0	0	1	1	2	0	0	0	1	1	9
00	HARDNETT, Jahshire	q	3-8	0-2	3-4	Ő	2	2	1	9	4	1	Ô	1	34
02	SELJAAS, Zac	q	2-4	2-4	1-2	1	3	4	2	7	2	1	1	1	22
30	HAWS, TJ	q	8-13	3-8	4-6	0	4	4	2	23	4	4	0	2	35
01	BERGERSEN, Rylan	5	0-0	0-0	0-0	0	1	1	0	0	0	0	1	0	5
24	CANNON, McKay		1-3	0-1	1-2	0	0	ō	4	3	1	Õ	0	1	11
25	BAXTER, Gavin		1-1	0-0	0-0	2	4	6	1	2	0	0	1	0	11
33	NIXON, Dalton		2-4	0-0	1-2	3	4	7	2	5	2	3	0	0	17
40	LEE, Kolby		0-2	0-1	0-0	0	0	0	0	0	0	0	0	0	1
44	HARDING, Connor		2-3	1-1	1-2	Ő	2	2	2	6	2	Ő	õ	1	15
	Team					1	4	5						-	
	Totals		26-60	6-22	17-25	9	38	47	18	75	18	12	6	8	198
						· · ·				1					
	6 % 1st Half: 9-29 31.0% 6 % 1st Half: 1-10 10.0%		d half: 17 d half: 5-			ne: 2 ne: 1			.3%						Deadba
	% 1st Half: 6-10 60.0%		1 half: 11			ne: 1									3
	ials:		II None												
	nnical fouls: Utah Valley-None ndance: 14628	:. вү	u-None.												
	8-19 Men's Basketball. Round	: 0.	BYU vs Ut	ah Valley	. Played a	t.									
					,										
		1st		otal			Poin	to.	In Paint	01 T/		2nd Chanc		st	Bench
Utal	h Valley	26		55			UVU		32	6		13		гак 1	22
	h Valley	26 25		55 75									÷		
Utal BYU	h Valley	25	50 7				UVU		32 32	6	3	13 11		4	22

Last FG - UVU 2nd-00:00, BYU 2nd-02:26. Largest lead - UVU by 7 1st-14:36, BYU by 12 2nd-00:22. UVU led for 15:39. BYU led for 19:33. Game was tied for 04:48.

Official Basketball Box Score -- Game Totals -- Final Statistics Oral Roberts vs BYU 11/15/18 7:00 pm at

Oral Roberts 65 • 1-4

			Total	3-Ptr		Reb	ooun	ds							
##	Player		FG-FGA	FG-FGA	FT-FTA	Off	Def	Tot	PF	TP	A	то	Blk	Stl	Min
21	Kerwin Smith	f	2-5	0-0	0-0	0	8	8	5	4	0	2	0	0	17
23	Emmanuel Nzekwesi	f	4-7	0-2	0-2	0	6	6	2	8	2	1	1	1	21
03	Kaelen Malone	g	4-9	2-4	2-2	0	2	2	4	12	7	1	0	1	31
10	Sam Kearns	g	1-6	1-4	0-0	0	1	1	2	3	3	2	1	0	23
13	Aidan Saunders	g	3-8	0-1	0-1	0	1	1	2	6	2	3	1	0	24
00	Kevin Obanor		3-8	1-4	5-7	1	4	5	3	12	0	0	1	0	14
11	Carlos Jürgens		1-2	1-2	0-0	0	0	0	0	3	1	2	0	0	25
14	D.J. Weaver		2-5	1-3	0-1	0	1	1	0	5	0	0	1	0	16
22	Francis LÄ• cis		1-4	0-3	0-1	1	3	4	0	2	0	1	0	0	8
33	Emir Ahmedic		1-1	0-0	2-4	0	3	3	1	4	0	1	0	0	10
34	Chris Miller		3-7	0-0	0-0	0	3	3	3	6	0	0	0	0	12
	Team					1	2	3							
	Totals		25-62	6-23	9-18	3	34	37	22	65	15	13	5	2	201
3FC	6 % 1st Half: 4-10 40.0%	2nc	half: 2	-34 41.2 13 15.4 11 36.4	% Gan		5-62 6-23 9-18	26	.3% .1% .0%						Deadball ebounds 3
BY	U 85 • 3-1														
			Total	3-Ptr		Reb	ooun	ds							
##	Player		FG-FGA	FG-FGA	FT-FTA	Off	Def	Tot	PF	TP	Α	то	Blk	Stl	Min

23	CHILDS, Yoeli	f	9-19	2-4	4-6	1	13	14	1	24	3	2	1	1	31
33	NIXON, Dalton	f	1-7	0-2	4-5	3	2	5	3	6	1	0	0	0	16
00	HARDNETT, Jahshire	g	6-11	1-3	3-3	1	3	4	0	16	4	1	0	2	29
02	SELJAAS, Zac	g	2-8	1-5	0-0	0	2	2	2	5	1	1	1	1	23
30	HAWS, TJ	g	1-7	0-3	6-6	1	7	8	2	8	6	0	0	1	31
01	BERGERSEN, Rylan		3-5	1-2	0-0	0	1	1	0	7	0	0	0	0	8
13	MAUGHAN, Taylor		0-0	0-0	0-0	0	0	0	0	0	0	0	0	0	2
21	TROY, Evan		1-1	0-0	0-0	0	1	1	0	2	0	0	0	0	3
24	CANNON, McKay		1-2	0-1	0-0	0	0	0	0	2	2	2	0	0	7
25	BAXTER, Gavin		1-2	0-0	2-2	2	1	3	3	4	0	0	0	0	14
40	LEE, Kolby		0-1	0-1	0-0	0	2	2	2	0	1	1	0	0	7
41	WORTHINGTON, Luke		0-0	0-0	1-2	0	1	1	4	1	0	0	0	0	7
44	HARDING, Connor		4-8	1-3	1-2	2	5	7	1	10	1	0	0	2	22
	Team					2	2	4				1			
	Totals		29-71	6-24	21-26	12	40	52	18	85	19	8	2	7	200
3FC F	6 % 1st Half: 5-15 33.3% % 1st Half: 12-13 92.3%	2nd		-39 41.0 -9 11.1 -13 69.2	% Gan	ne: 2 ne: 2 ne: 2	6-24	25	.8% .0% .8%						Deadball ebounds 1
Offi	cials:														

Umicials: Technical fouls: Oral Roberts-None. BYU-None. Attendance: 10179 2018-19 Men's Basketball. Round: 0. BYU vs Oral Roberts. Played at .

 Score by periods
 1st
 2nd
 Total

 Oral Roberts
 31
 34
 65

 BYU
 43
 42
 85
 Points ORU BYU Last FG - ORU 2nd-00:38, BYU 2nd-00:53. Largest lead - ORU by 2 1st-19:14, BYU by 26 2nd-11:15. ORU led for 03:51. BYU led for 32:01. Game was tied for 04:08.

In Off 2nd Fast Paint T/O Chance Break 24 6 3 8 40 16 13 24 Bench 32 26 Score tied - 7 times. Lead changed - 11 times.

Alabama A&M 60 • 0-4

Official Basketball Box Score -- Game Totals -- Final Statistics Alabama A&M vs BYU 11/17/18 12:00 am at

~ ~ ~			Total	3-Ptr		Pet	ooun	de							
	Player				FT-FTA		boun Def		PF	ΤР	А	то	Blk	C+1	Min
## 01	Andre Kennedy	f	1-10	0-1	0-0	2	7	9	PF 1	2	1	0	2 2	0	27
	Gerron Scissum	f	1-10	0-1	0-0	2	0	9	5	2	2	0	2	0	13
22	Jalen Reeder		5-11	1-2	0-0	1	3	4	5	11	2	1	0	0	34
00	Brandon Miller	g	2-8	1-2	0-0	0	4	4	2	5	2	3	0	1	32
)2	Walter Jones Jr.	g	2-0	1-2	1-2	0	4	4	4	6	2	3	0	0	24
34	TRE TODD	g	2-2	1-1	3-4	0	1	1	4	8	2	1	0	0	16
03	Brandon Wright		0-1	0-0	0-0	0	1	1	1	0	2	0	0	1	10
11 12	Brandon Powell		0-1	0-0	2-2	1	1	2	0	2	0	0	0	0	5
12 20	Shaquille Seville		2-3	0-1	0-3	0	3	2	3	4	0	0	0	0	11
24	Evan Wiley		7-16	3-8	1-1	3	3	6	3	18	5	1	0	0	24
30	Brandon Houston		1-2	0-0	0-0	0	0	0	0	2	0	0	0	0	- 5
30	Team		1-2	0-0	0-0	2	1	3	0	2	U	0	0	0	J
	Totals		23-66	7-17	7-12	10	27	37	21	60	14	9	2	2	200
3FC F	6% 1st Half: 9-35 25.7% 6% 1st Half: 2-8 25.0% 7% 1st Half: 4-4 100.0	2nd		-9 55.6 -8 37.5	5% Gan	ne: 2 ne: ne:	7-17	41	.8% 2% .3%						Deadbal ebound 1
			Total	3-Ptr		Rel	ooun	ds .							
##	Player		FG-FGA	FG-FGA	FT-FTA	Off	Def	Tot	PF	TP	Α	то	Blk	Stl	Min
23	CHILDS, Yoeli	f	7-10	0-0	4-4	4	8	12	1	18	4	0	0	0	30
33	NIXON, Dalton	f	4-7	0-1	0-0	3	2	5	2	8	1	0	1	1	20
00	HARDNETT, Jahshire	g	2-6	0-1	1-1	0	3	3	1	5	3	0	0	0	25
02	SELJAAS, Zac	g	5-11	5-8	0-0	0	2	2	2	15	1	1	1	0	23
30	HAWS, TJ	g	9-12	1-2	0-0	0	3	3	2	19	6	1	1	2	25
01	BERGERSEN, Rylan		1-4	1-4	5-9	0	3	3	0	8	0	1	0	1	17
13	MAUGHAN, Taylor		0-1	0-1	0-0	0	1	1	1	0	0	0	0	0	4
21	TROY, Evan		0-1	0-0	0-0	0	1	1	0	0	0	1	0	0	3
24	CANNON, McKay		0-0	0-0	0-0	0	2	2	1	0	0	0	0	0	14
40	LEE, Kolby		0-3	0-1	0-0	0	1	1	2	0	0	0	0	0	6
41	WORTHINGTON, Luke		2-4	0-0	5-6	1	5	6	2	9	1	0	0	0	15
44			3-7	1-4	2-3	0	6	6	1	9	2	0	0	0	18
	Team					2	0	2							
3FC F	Totals 5 % 1st Half: 16-32 50.0% 6 % 1st Half: 4-9 44.4% 7 % 1st Half: 10-13 76.9% cials: Rick Randall,Eric Curry, 1	2nd 2nd	33-66 half: 17 half: 4- half: 7-	13 30.8	3% Gan	10 ne: 3 ne: 1	8-22	36	15 .0% .4% .9%	91	18	4	3		200 Deadbal ebound 2
Fecl Atte 201	nnical fouls: Alabama A&M-No ndance: 12206 8-19 Men's Basketball. Round	one. I	3YU-None	A&M vs B	YU. Played	d at .				0	*	2-4	5		
		1st 24		otal 50			Point	s	In Paint	Of T/C		2nd hanc	Fa e Bre	eak	Bench
AIA BYL		24 46		91			AAM BYU		18 44	4		5 12		0	34 26
ast arg	FG - AAM 2nd-02:27, BYU 2nd-0 est lead - AAM None, BYU by 40 led for 00:00. BYU led for 38:47	16:45 2nd-l			3.		510		S	core tie ad chi	ed - 0) time	es.		20
~~~	isial Baskethall Bay S										_	_			

## Official Basketball Box Score -- Game Totals -- Final Statistics Houston vs BYU 11/24/18 4:00 pm at

#### Houston 76 • 4-0

			Total	3-Ptr		Reb	oun	ds							
##	Player		FG-FGA	FG-FGA	FT-FTA	Off	Def	Tot	PF	TP	Α	то	Blk	Stl	Min
23	Cedrick Alley Jr.	f	7-11	5-8	0-0	2	4	6	1	19	6	1	1	0	32
24	Breaon Brady	f	8-12	0-0	1-1	3	4	7	4	17	1	3	1	0	22
03	Armoni Brooks	g	1-8	1-5	0-0	0	3	3	4	3	2	2	0	0	38
05	Corey Davis Jr.	g	9-17	3-7	3-3	1	2	3	0	24	4	1	0	3	38
25	Galen Robinson, Jr.	g	1-3	0-2	0-0	0	2	2	4	2	6	0	0	1	23
02	Landon Goesling		0-1	0-1	0-0	0	1	1	0	0	0	0	0	0	6
11	Nate Hinton		3-6	2-3	0-0	0	6	6	3	8	1	1	0	2	23
55	Brison Gresham		1-1	0-0	1-2	2	1	3	3	3	1	0	0	0	18
	Team					3	2	5				3			
	Totals		30-59	11-26	5-6	11	25	36	19	76	21	11	2	6	200
3FG	6 % 1st Half: 5-12 41.7%	2nd	half: 6-	-31 51.6 14 42.9 -1 100	% Gan	ne: 3 ne: 1 ne:		5 42	.8% .3% .3%						Deadball ebounds 0

Rebounds

BYU 62 • 5-2

##	Player		FG-FGA	FG-FGA	FT-FTA	Off	Def	Tot	PF	TP	Α	то	Blk	Stl	Min
23	CHILDS, Yoeli	f	7-15	1-4	1-2	3	6	9	1	16	1	2	0	0	34
33	NIXON, Dalton	f	2-4	0-2	1-2	3	3	6	4	5	4	1	0	0	30
00	HARDNETT, Jahshire	g	2-5	0-2	0-0	0	3	3	1	4	0	2	0	1	23
02	SELJAAS, Zac	g	0-2	0-2	4-5	1	2	3	2	4	4	1	0	0	26
30	HAWS, TJ	g	9-19	6-12	1-1	0	1	1	1	25	3	0	0	1	35
01	BERGERSEN, Rylan		0-2	0-2	0-0	0	1	1	0	0	0	0	0	0	7
24	CANNON, McKay		2-3	1-2	0-0	0	0	0	1	5	1	1	0	1	13
25	BAXTER, Gavin		0-1	0-0	0-0	0	0	0	0	0	0	1	0	0	5
41	WORTHINGTON, Luke		0-1	0-0	2-2	1	0	1	0	2	0	0	0	2	9
44	HARDING, Connor		0-2	0-2	1-2	0	1	1	1	1	0	1	0	0	18
	Team					1	2	3							
	Totals		22-54	8-28	10-14	9	19	28	11	62	13	9	0	5	200
3FG FT	% 1st Half: 4-16 25.0% % 1st Half: 4-7 57.1%	2nd 2nd	d half: 4- d half: 6	-23 43.5 12 33.3 -7 85.7	% Gan	ne: 2 ne: 1 ne: 1	8-28	28	.7% .6% .4%						Deadball ebounds 2
Offic	ials: Rvan McDaniel, Darvl Geli	nas	.Kevin Bri												

Total 3-Ptr

Officials: Ryan McDaniel, Daryl Gelinas, Kevin Brill Technical fouls: Houston-None. BYU-None. Attendance: 10959 2018-19 Men's Basketball. Round: 0. BYU vs Houston. Played at .

e by periods	1st	2nd	Total		In	Off	2nd	
on	37	39	76	Points	Paint	T/O	Chance	1
	32	30	62	UH BYU	32 18	12 16		1

Last FG - UH 2nd-02:59, BYU 2nd-00:45. Largest lead - UH by 21 2nd-02:59, BYU by 2 1st-19:34. UH led for 35:49. BYU led for 01:12. Game was tied for 02:59.

# Official Basketball Box Score -- Game Totals -- Final Statistics Rice vs BYU 11/21/18 7:00 pm at

#### Rice 78 • 3-3

Rice BYL							BYU		52	1					30
	2	43 54		78 .05			RU	.5	Paint 30	4		.nanc 13		eak S	вencn 34
Sco	ore by periods	1st		otal			Point		In Paint	0 T/		2nd	Fa e Bre	ist	Bench
201	8-19 Men's Basketball. Roun	d: 0.	BYU vs R	ice. Played	l at .										
Fech	nnical fouls: Rice-None. BYU- ndance: 11631			ading											
)ffi	cials: Glen Mayberry,Kelly Pf	oifer I	Arry Sna	uldina											
	F % 1st Half: 5-6 83.3%			2-14 85.7		ne: 1									1
	6 % 1st Half: 21-36 58.3% 6 % 1st Half: 7-16 43.8%			3-34 52.9 -12 25.0		ne: 3 ne: 1									Deadb tebour
										102	23	6	4		
	Team Totals		39-70	10.29	17-20	0	31	38	20	105	22	6	4	5	201
44	HARDING, Connor		3-8	1-6	2-3	1	6 1	7	1	9	2	0	1	0	16
41	WORTHINGTON, Luke		0-0	0-0	0-0	0	0	0	2	0	0	0	0	0	5
40	LEE, Kolby		2-3	0-0	1-2	1	0	1	1	5	0	0	0	0	3
25	BAXTER, Gavin		1-3	0-1	0-0	0	2	2	1	2	1	0	0	0	12
24	CANNON, McKay		3-3	1-1	1-1	0	1	1	4	8	1	0	0	0	13
21	TROY, Evan		0-1	0-0	0-0	0	0	0	0	0	0	1	0	0	
13	MAUGHAN, Taylor		0-0	0-0	0-0	0	0	0	0	0	0	0	0	0	
)1	BERGERSEN, Rylan		2-5	0-3	2-2	0	3	3	2	6	3	0	0	0	12
0	HAWS, TJ	g	6-9	3-5	3-3	0	4	4	2	18	8	1	0	1	3
)2	SELJAAS, Zac	g	2-8	1-5	2-3	1	3	4	0	7	1	1	1	1	28
0	HARDNETT, Jahshire	g	6-7	3-4	5-5	0	3	3	4	20	1	1	0	1	2
33	NIXON, Dalton	f	1-5	0-1	0-0	3	2	5	1	2	1	0	0	1	2
23	CHILDS, Yoeli	f	13-18	1-2	1-1	1	6	7	2	28	5	2	2	1	3
#	Player			FG-FGA	FT-FTA				PF	TP			Blk		Mi
			Total	3-Ptr			oun								
ΒY	U 105 • 5-1														
FI	Г % 1st Half: 4-6 66.7%	2nd	d half: 8	-12 66.7	% Gan	ne: 1	2-18	66	.7%						1
	6 % 1st Half: 5-12 41.7%	2nc	i half: 3	-10 30.0		ne: 8			.4%					R	tebour 1
	5 % 1st Half: 17-31 54.8%		i half: 12			ne: 2			.3%						Deadb
	Totals		29-64	8-22	12-18	9	26	35	23	78	12	13	2	3	199
	Team					3	2	5							
35	Tim Harrison		0-1	0-1	0-0	0	0	0	0	0	0	0	0	0	2
24	Chris Mullins		3-8	1-2	0-0	1	2	3	1	7	1	2	0	1	2
10	Robert Martin		5-13	1-5	1-1	0	3	3	4	12	3	3	1	1	22
02	Trey Murphy III		2-4	2-3	0-0	1	1	2	2	6	1	0	0	0	2
00	Payton Moore	5	4-6	0-0	1-4	0	0	0	2	9	0	2	0	1	1!
23	Drew Peterson	g	4-6	1-2	2-2	0	4	4	2	11	1	1	0	0	2
)3	Ako Adams	q	5-7	3-5	4-4	0	4	4	4	17	1	1	0	0	24
01	Josh Parrish	q	2-8	0-3	3-3	2	1	3	3	7	2	2	1	Õ	2
42	Ouentin Millora-Brow	f	1-3	0-0	0-2	1	3	4	2	2	3	2	0	0	25
	Jack Williams	f	3-8	0-1	1-2	1	6	7	3	7	0	0	0	0	25
32	Player			FG-FGA									Blk		Mir

# Official Basketball Box Score -- Game Totals -- Final Statistics BYU vs Illinois State 11/28/18 7:02 pm at Doug Collins Court at Redbird Arena

BYU 89 • 5-3

			Total	3-Ptr		Rel	oour	lds							
##	Player		FG-FGA	FG-FGA	FT-FTA	Off	Def	Tot	PF	TP	Α	то	Blk	Stl	Min
23	CHILDS, Yoeli	f	10-21	3-5	4-6	4	12	16	3	27	6	5	2	1	42
33	NIXON, Dalton	f	3-5	0-1	1-4	4	3	7	4	7	1	2	0	1	26
00	HARDNETT, Jahshire	g	1-7	0-3	7-8	1	2	3	3	9	2	1	0	4	31
02	SELJAAS, Zac	g	3-10	2-7	1-2	1	3	4	0	9	4	0	0	0	35
30	HAWS, TJ	g	6-18	1-8	9-10	1	7	8	4	22	6	2	0	0	40-
24	CANNON, McKay		0-2	0-1	0-0	0	1	1	1	0	1	1	0	0	7
25	BAXTER, Gavin		4-4	0-0	0-3	0	2	2	1	8	0	0	1	0	10
41	WORTHINGTON, Luke		1-1	0-0	0-0	0	2	2	1	2	0	1	0	0	5
44	HARDING, Connor		1-4	0-3	3-3	1	3	4	2	5	0	2	0	0	29
	Team					2	1	3							
	Totals		29-72	6-28	25-36	14	36	50	19	89	20	14	3	6	225
3F0	5 % 1st Half: 17-33 51.5% 5 % 1st Half: 2-12 16.7% 7 % 1st Half: 4-7 57.1%	2nc	half: 11 half: 4- half: 12	12 33.3	% OT:	1-8 0-4 9-1	1	2.5% 0.0% 1.8%	6 0	Game: Game: Game:	6-2	28	40.3% 21.4% 69.4%	b R	Deadball ebounds 4

#### Illinois State 92 • 6-2

1111	nois State 92 • 0-2														
			Total	3-Ptr		Rel	ooun	ıds _							
##	Player		FG-FGA	FG-FGA	FT-FTA	Off	Def	Tot	PF	TP	Α	то	Blk	Stl	Min
10	Fayne, Phil	f	7-18	0-0	6-6	5	5	10	4	20	1	0	2	2	38
02	Copeland, Zach	g	5-13	2-5	2-2	0	7	7	5	14	7	3	2	0	38
03	Evans, Keyshawn	g	5-11	3-7	2-2	0	2	2	5	15	2	3	0	0	31
11	Jefferson, Josh	g	4-12	3-9	6-7	0	3	3	2	17	4	1	0	3	36
52	Yarbrough, Milik	g	7-13	4-5	1-1	1	7	8	5	19	3	3	0	1	28
00	Gassman, Isaac		0-1	0-0	0-0	1	2	3	0	0	0	0	0	0	5
13	Idowu, Rey		0-3	0-0	0-0	2	1	3	1	0	0	0	0	0	6
22	Chastain, Matt		1-1	0-0	0-0	1	3	4	3	2	1	0	0	1	17
23	Tinsley, William		2-6	1-4	0-0	1	4	5	1	5	0	3	0	0	26
	Team					0	2	2							
	Totals		31-78	13-30	17-18	11	36	47	26	92	18	13	4	7	225

 FG % 1st Half:
 12-36
 33.3%
 2nd half:
 15-31
 48.4%
 OT:
 4-11
 36.4%
 Game:
 31-78
 39.7%
 Deadball

 3FG % 1st Half:
 5-14
 35.7%
 2nd half:
 6-13
 46.2%
 OT:
 2-3
 66.7%
 Game:
 13-30
 43.3%
 Rebounds

 FT % 1st Half:
 2-2
 100.0
 2nd half:
 11-12
 91.7%
 OT:
 4-4
 100.0
 Game:
 17-18
 94.4%
 1

Officials: John Higgins, Tony Padilla, David Hall Technical fouls: BYU-None. Illinois State-None. Attendance: 6187 Fouled out: Home: #52, Yarbrough (2nd 2:18); #3, Evans (10T 4:26); #2 Copeland (10T 1:28).

1st	2nd	от	Total		In	Off	2nd	
40	38	11	89	Points	Paint	T/0	Chance	В
31	47	14	92	ILS	42	17	15	
			40 38 11	40 38 11 89	40 38 11 89 Points 31 47 14 93 BYU	40 38 11 89 Points Paint 31 47 14 93 BYU 42	40 38 11 89 21 47 14 92 BYU 42 17	40         38         11         89         Points         Paint         T/O         Chance           21         47         14         92         BYU         42         17         15

Largest lead - BYU by 14 2nd-16:34, ILS by 6 1st-17:02. BYU led for 25:36. ILS led for 11:25. Game was tied for 07:59.

	111	UII	ZIIU	rasi	
Points	Paint	T/O	Chance	Break	Bench
BYU	42	17	15	6	15
ILS	22	14	10	9	7
			- 11 time ged - 10 f		

# Official Basketball Box Score -- Game Totals -- Final Statistics BYU vs Weber State 12/01/18 7:00 p.m. at Ogden, Utah (Dee Events Center)

BYU 103 • 5-4

## Player		Total	3-Ptr		Rebo			TP					Min
					000 0						<b>D</b> 11	cul	
0 HARDNETT, Jahshire	e f	FG-FGA 11-15	0-0	FT-FTA 2-4	Off De	ef Tot 3 4	PF 3	24	A 1	<u>то</u> 1	Blk 0	Stl 0	32
<ul> <li>HARDNETT, Jahshire</li> <li>SELJAAS, Zac</li> </ul>	f f	3-4	1-2	0-0		1 1	0	7	1	1	0	0	20
23 CHILDS, Yoeli	c	13-23	2-5	3-7		7 7	5	31	3	3	2	Ő	36
BO HAWS, TJ	g	1-9	0-3	6-7	0	3 3	5	8	3	2	0	0	31
33 NIXON, Dalton	g	3-4	0-1	2-2	0	3 3	3	8	2	4	0	0	17
D1 BERGERSEN, Rylan		1-3	1-2	0-0		0 0	1	3	0	0	0	0	6
1 TROY, Evan		0-0	0-0	0-0	-	0 0	0	0	0	0	0	0	0+
24 CANNON, McKay		3-3	1-1	0-0		2 3	1	7	3	0	0	1	22
25 BAXTER, Gavin		0-0	0-0	0-0		0 0	3	0	0	1	0	0	5
41 WORTHINGTON, Luk	(e	3-5	0-0	1-2		4 5	0	7	0	0	0	0	14
44 HARDING, Connor		3-3	0-0	2-2		4 5 2 4	5	8	1	0	0	0	17
Team		41.60	5-14	16.24		2 4	26	102	14	12	2	1	200
Totals		41-69	5-14	16-24			20	103	14	12	2	1	200
FG % 1st Half: 19-34 55.9		d half: 22			ne: 41-		.4%						eadball
3FG % 1st Half: 1-6 16.7 FT % 1st Half: 7-10 70.0			1-8 50.0 -14 64.3		ne: 5- ne: 16-		.7%					ке	bounds 2
Weber State 113 • 5-	2	<b>T</b>	2.5										
Diaman		Total	3-Ptr		Rebo	1	DE	тр		то	<b>Б</b> Ш.	cul	M:
## Player		FG-FGA			Off De		PF	TP	A		Blk	Stl	Min
JOHN, Cody CHAPMAN, Brekkott	f	8-15	0-3	6-9		6 8 7 8	3	22 13	0	1	0	0	32 27
	c	3-6	0-0	4-7		7 11	4	10	0	1	0	0	22
44 BRAXTON, Zach 10 HARDING, Jerrick	q	11-17	4-6	4-4		3 4	5	30	1	2	0	2	28
12 BARNES, Israel	g	3-9	1-4	1-2		1 1	3	8	2	0	0	0	24
NERO, Caleb	9	3-5	1-1	5-8	-	0 0	Ő	12	3	Ő	Ő	3	20
2 NELSON, Ricky		1-2	0-1	2-2		0 0	1	4	4	1	0	0	19
11 KOZAK, Michal		4-7	2-3	4-4	1	2 3	2	14	1	1	3	0	26
13 KUPSAS, Donatas		0-0	0-0	0-0	0	0 0	0	0	0	0	0	0	2
Team						2 2							
Totals		37-70	11-25	28-38	92	28 37	22	113	16	6	4	8	200
FG % 1st Half: 15-36 41.7		d half: 22			ne: 37-		.9%						eadball
3FG % 1st Half: 6-16 37.5 FT % 1st Half: 11-14 78.6		d half: 5 d half: 17	5-9 55.6	5% Gar	ne: 11- ne: 28-		.0%					Re	bounds 5
FI % ISL Hdll: 11-14 /0.0	2110	u lidii: 17	-24 /0.0	5% Gdi	ne: 20-	-20 /2	. / %						5
Officials: Shawn Lehigh, Deldr echnical fouls: BYU-None. W			karian										
Attendance: 9731													
Score by periods	1st	2nd To	otal				In	Of	f	2nd	Fa	et	
BYU	46		.03			oints	Paint	Т/0	о с	hance	Bre	ak B	Bench
Weber State	47		13			YU VSU	62 42	5		4 12	6		25 30
ast FG - BYU 2nd-00:12, WSU 2 argest lead - BYU by 6 1st-04:0	10-00:38	3. 	00.10				5	core ti ead ch	ea - e	s time:	5.		
YU led for 11:38. WSU led for 2	1.38 Ga	me was ti	od for 03-4	и			10	eau ch	angeu	1-15	ume	5.	
Official Basketball Box	Scor	e Gai	me Tota	als Fi	nal St	tatisti	cs						
Official Basketball Box 3YU vs Utah	Scor	e Gai	me Tota	als Fi	nal St	tatisti	cs						
		e Gai	me Tota	als Fi	nal St	tatisti	cs						
3YU vs Utah 12/08/18 12:00 pm a		e Gai	me Tota	als Fi	nal St	tatisti	cs						
3YU vs Utah				als Fi			cs						
3YU vs Utah 12/08/18 12:00 pm a BYU 74 • 7-4		Total	3-Ptr		Rebo	ounds		тр	Δ	то	BIŁ	Stil	Min
3YU vs Utah L2/08/18 12:00 pm a BYU 74 ● 7-4 ## Player	t	Total FG-FGA	3-Ptr FG-FGA	FT-FTA	Rebo Off De	unds ef Tot	PF	TP 31	<u>A</u>		Blk	Stl	Min 37
3YU vs Utah L2/08/18 12:00 pm a BYU 74 ● 7-4 ## Player 23 CHILDS, Yoeli	t f	Total FG-FGA 13-16	3-Ptr FG-FGA 1-3	FT-FTA 4-5	Rebo Off De	ounds ef Tot 7 11	PF 2	31	2	1	0	0	37
BYU vs Utah           12/08/18 12:00 pm a           BYU 74 • 7-4           ## Player           23 CHILDS, Yoeli           00 HARDNETT, Jahshire	t f g	Total FG-FGA	3-Ptr FG-FGA	FT-FTA	Rebo Off De 4 0	ounds <u>ef Tot</u> 7 11 0 0	PF 2 2	31 0	2 1			0 0	
3YU vs Utah L2/08/18 12:00 pm a BYU 74 ● 7-4 ## Player 23 CHILDS, Yoeli 04 HARDNETT, Jahshire 05 SELJAAS, Zac	t f g	Total FG-FGA 13-16 0-3	3-Ptr FG-FGA 1-3 0-2 2-8	FT-FTA 4-5 0-0 2-2	Rebo Off De 4 0 1	ounds ef Tot 7 11 0 0 5 6	PF 2 2 3	31 0 14	2 1 3	1 0 2	0 0 1	0 0 5	37 22 37
3YU vs Utah           12/08/18 12:00 pm a           BYU 74 • 7-4           ***           Player           23           CHILDS, Yoeli           00           HARDNETT, Jahshire           22           SELJAAS, Zac           0           HAKS, TJ	t f g	Total FG-FGA 13-16 0-3 5-14	3-Ptr FG-FGA 1-3 0-2	FT-FTA 4-5 0-0	Rebo Off De 4 0 1	ounds <u>ef Tot</u> 7 11 0 0	PF 2 2	31 0	2 1	1 0	0 0	0 0	37 22
3YU vs Utah           L2/08/18 12:00 pm a           BYU 74 • 7-4           ## Player           23 CHILDS, Yoeli           00 HARDNETT, Jahshire           22 SELJAAS, Zac           30 HAWS, TJ           41 HARDING, Connor	f g g	Total FG-FGA 13-16 0-3 5-14 5-10	3-Ptr FG-FGA 1-3 0-2 2-8 3-4 1-2 0-0	FT-FTA 4-5 0-0 2-2 5-5 0-0 0-0	Rebo Off De 4 0 1 0 0 0	er Tot 7 11 0 0 5 6 6 6 5 5 0 0	PF 2 2 3 2	31 0 14 18 5 0	2 1 3 4 1 0	1 0 2 2 1 0	0 0 1 2 0 0	0 0 5 0	37 22 37 37 24 1
3YU vs Utah           L2/08/18 12:00 pm a           BYU 74 • 7-4           ## Player           23 CHILDS, Yoeli           00 HARDNETT, Jahshire           22 SELJAAS, Zac           30 HAWS, TJ           41 HARDING, Connor           14 BRRGERSEN, Rylan           4 EMERY, Nick	f g g	Total FG-FGA 13-16 0-3 5-14 5-10 2-5 0-0 0-3	3-Ptr FG-FGA 1-3 0-2 2-8 3-4 1-2 0-0 0-3	FT-FTA 4-5 0-0 2-2 5-5 0-0 0-0 0-0 0-0	Rebo Off De 4 0 1 0 0 0 0	er Tot 7 11 0 0 5 6 6 6 5 5 0 0 1 1	PF 2 2 3 2 4 0 1	31 0 14 18 5 0 0	2 1 3 4 1 0 0	1 0 2 1 0 0	0 0 1 2 0 0 0	0 0 5 0 0 0 1	37 22 37 37 24 1 13
3YU vs Utah           L2/08/18 12:00 pm a           BYU 74 ● 7-4           ##           Player           23           CHILDS, Yoeli           00           HARDNETT, Jahshire           25 ELJAAS, Zac           30           HAKDING, Connor           10           BERGERSEN, Rylan           4           MUGHAN, Taylor	f g g	Total FG-FGA 13-16 0-3 5-14 5-10 2-5 0-0 0-3 0-0	3-Ptr FG-FGA 1-3 0-2 2-8 3-4 1-2 0-0 0-3 0-0	FT-FTA 4-5 0-0 2-2 5-5 0-0 0-0 0-0 0-0 0-0	Rebo 0ff De 4 0 1 0 0 0 0 0	ef Tot 7 11 0 0 5 6 6 6 5 5 0 0 1 1 0 0	PF 2 2 3 2 4 0 1 0	31 0 14 18 5 0 0 0	2 1 3 4 1 0 0 0	1 0 2 1 0 0 1	0 0 1 2 0 0 0 0 0	0 0 5 0 0 0 1 0	37 22 37 37 24 1 13 0+
3YU vs Utah L2/08/18 12:00 pm a BYU 74 • 7-4 ## Player 23 CHILDS, Yoeli 10 HARDNETT, Jahshire 22 SELJAAS, Zac 20 HAWS, TJ 34 HARDING, Connor 11 BERGERSEN, Rylan 4 EMERY, Nick 13 MAUGHAN, Taylor 21 TROY, Evan	f g g	Total FG-FGA 0-3 5-14 5-10 2-5 0-0 0-3 0-0 0-0	3-Ptr FG-FGA 1-3 0-2 2-8 3-4 1-2 0-0 0-3 0-0 0-0	FT-FTA 4-5 0-0 2-2 5-5 0-0 0-0 0-0 0-0 0-0 0-0	Rebo Off De 4 0 1 0 0 0 0 0 0 0 0 0 0	ef Tot 7 11 0 0 5 6 6 6 5 5 0 0 1 1 0 0 0 0	PF 2 2 3 2 4 0 1 0	31 0 14 18 5 0 0 0 0 0	2 1 3 4 1 0 0 0 0	1 0 2 1 0 0 1 0	0 0 1 2 0 0 0 0 0 0	0 0 5 0 0 0 1 0 0	37 22 37 37 24 1 13 0+ 1
3YU vs Utah           L2/08/18 12:00 pm a           BYU 74 ◆ 7-4           ##           Player           33           CHILDS, Yoeli           00           HARDNETT, Jahshire           25 ELJAAS, Zac           30           HARDING, Connor           12           BEGERSEN, Rylan           4           MAUGHAN, Taylor           12           TROY, Evan           4           4           TROY, Evan           4           CANNON, McKay	f g g	Total FG-FGA 13-16 0-3 5-14 5-10 2-5 0-0 0-3 0-0 0-0 0-0 0-0	3-Ptr FG-FGA 1-3 0-2 2-8 3-4 1-2 0-0 0-3 0-0 0-0 0-0	FT-FTA 4-5 0-0 2-2 5-5 0-0 0-0 0-0 0-0 0-0 0-0 0-0	Rebo Off De 4 0 1 0 0 0 0 0 0 0 0 0	ef Tot 7 11 0 0 5 6 6 6 5 5 0 0 1 1 0 0 0 0 0 0 0 0	PF 2 2 3 2 4 0 1 0 1 0	31 0 14 18 5 0 0 0 0 0 0 0	2 1 3 4 1 0 0 0 0 0 0	1 0 2 1 0 0 1 0 2	0 0 1 2 0 0 0 0 0 0 0 0 0	0 0 5 0 0 0 1 0 0 0 0	37 22 37 37 24 1 13 0+ 1 5
3YU vs Utah           L2/08/18 12:00 pm a           BYU 74 • 7-4           ##           Player           33           CHILDS, Yoeli           00           HARDNETT, Jahshire           22           SELJAAS, Zac           0           HARDING, Connor           1           BERGERSEN, Rylan           4           HAUGHAN, Taylor           1           1           AUGHAN, Taylor           1           25           BAXTER, Gavin	f g g	Total FG-FGA 13-16 0-3 5-14 5-10 2-5 0-0 0-3 0-0 0-3 0-0 0-0 0-0 0-2	3-Ptr FG-FGA 1-3 0-2 2-8 3-4 1-2 0-0 0-3 0-0 0-3 0-0 0-0 0-1	FT-FTA 4-5 0-0 2-2 5-5 0-0 0-0 0-0 0-0 0-0 0-0 0-0 0-0	Rebo Off De 4 0 1 0 0 0 0 0 0 0 0 0 0 0 0 0	ef Tot 7 11 0 0 5 6 6 6 5 5 0 0 1 1 0 0 0 0 0 0 0 0 0 0	PF 2 2 3 2 4 0 1 0 1 0 0	31 0 14 18 5 0 0 0 0 0 0 0 0 0	2 1 3 4 1 0 0 0 0 0 0 0 0	1 0 2 1 0 0 1 0 2 0	0 0 1 2 0 0 0 0 0 0 0 0 0 0	0 0 5 0 0 0 1 0 0 0 0 0 0	37 22 37 37 24 1 13 0+ 1 5 3
3YU vs Utah           L2/08/18 12:00 pm a           BYU 74 • 7-4           ##           Player           33           CHILDS, Yoeli           30           HARDNETT, Jahshire           32           34           4           4           4           10           4           4           4           4           4           4           4           4           4           4           4           4           4           4           4           4           4           4           4           4           4           4           4           4           4           4           4           4           4           4           4           4           4           4           4           4           4	f g g	Total FG-FGA 13-16 0-3 5-14 5-10 2-5 0-0 0-3 0-0 0-0 0-0 0-0 0-0 0-2 0-1	3-Ptr FG-FGA 1-3 0-2 2-8 3-4 1-2 0-0 0-3 0-0 0-0 0-0 0-0 0-1 0-1	FT-FTA 4-5 0-0 2-2 5-5 0-0 0-0 0-0 0-0 0-0 0-0 0-0 0-0 2-2	Rebo Off De 4 0 1 0 0 0 0 0 0 0 0 0 0 0 0 0 0 0 0 0	ef Tot 7 11 0 0 5 6 6 6 6 6 5 5 0 0 1 1 0 0 0 0 0 0 0 0 0 0 2 2	PF 2 2 3 2 4 0 1 0 1 0 0 1	31 0 14 18 5 0 0 0 0 0 0 0 0 0 2	2 1 3 4 1 0 0 0 0 0 0 0 1	1 0 2 1 0 0 1 0 2 0 1	0 0 1 2 0 0 0 0 0 0 0 0 0 0 0	0 0 5 0 0 0 1 0 0 0 0 0 0 0 0	37 22 37 37 24 1 13 0+ 1 5
3YU vs Utah           L2/08/18 12:00 pm al           BYU 74 • 7-4           ##           Player           33           HILDS, Yoeli           00           HARDNETT, Jahshire           22           SELJAAS, Zac           30           44           HARDING, Connor           18           BERGERSEN, Rylan           19           MAUGHAN, Taylor           12           TROY, Evan           24           CANNON, McKay           25           BAXTER, Gavin           33<	f g g	Total FG-FGA 13-16 0-3 5-14 5-10 2-5 0-0 0-3 0-0 0-0 0-0 0-0 0-0 0-2 0-1 0-0	3-Ptr FG-FGA 1-3 0-2 2-8 3-4 1-2 2-8 3-4 0-0 0-3 0-0 0-0 0-0 0-0 0-1 0-1 0-0	FT-FTA 4-5 0-0 2-2 5-5 0-0 0-0 0-0 0-0 0-0 0-0 0-0 0-0	Rebo Off De 4 0 1 0 0 0 0 0 0 0 0 0 0 0 0 0 0 0 0 0	ef Tot           7 11           0 0           5 6           6 5 5           0 0           1 1           0 0           0 1           0 0           0 1           0 0           0 0           0 2           1 1	PF 2 2 3 2 4 0 1 0 1 0 0	31 0 14 18 5 0 0 0 0 0 0 0 0 0	2 1 3 4 1 0 0 0 0 0 0 0 1 0	1 0 2 1 0 0 1 0 2 0 1 0	0 0 1 2 0 0 0 0 0 0 0 0 0 0 0 0 0 0	0 0 5 0 0 0 1 0 0 0 0 0 0 0 0	37 22 37 37 24 1 13 0+ 1 5 3 10 1
3YU vs Utah L2/08/18 12:00 pm a BYU 74 • 7-4 *** Player 23 CHILDS, Yoeli 00 HARDNETT, Jahshire 25 SELJAAS, Zac 20 HAWS, TJ 44 HARDING, Connor 10 BERGERSEN, Rylan 14 BERGERSEN, Rylan 14 BERGERSEN, Rylan 14 BERGERSEN, Rylan 21 ROY, Evan 24 CANIYON, McKay 25 BAXTER, Gavin 33 NIXON, Dalton 0 LEE, Kolby 10 WCTHINGTON, Luke Team	f g g	Total FG-FGA 13-16 0-3 5-14 5-10 2-5 0-0 0-3 0-0 0-0 0-0 0-0 0-0 0-2 0-1 0-0 2-3	3-Ptr FG-FGA 1-3 0-2 2-8 3-4 1-2 0-0 0-3 0-0 0-0 0-0 0-0 0-1 0-1 0-0 0-0	FT-FTA 4-5 0-0 2-2 5-5 0-0 0-0 0-0 0-0 0-0 0-0 0-0 0-0 2-2 0-0 0-0	Rebo Off De 4 0 1 0 0 0 0 0 0 0 0 0 0 0 0 0 0 0 0 2 3	ef     Tot       7     11       0     0       5     6       5     5       0     0       1     1       0     0       0     0       0     0       1     1       1     3       2     5	PF 2 2 3 2 4 0 1 0 0 1 0 0 1 0 1	31 0 14 18 5 0 0 0 0 0 0 0 0 0 0 2 0 4	2 1 3 4 1 0 0 0 0 0 0 0 1 0 0 0	1 0 2 1 0 0 1 0 2 0 1 0 0 1 0 0	0 0 1 2 0 0 0 0 0 0 0 0 0 0 0 0 0	0 0 5 0 0 0 1 0 0 0 0 0 0 0 0	37 22 37 37 24 1 13 0+ 1 5 3 10 1 9
3YU vs Utah L2/08/18 12:00 pm a BYU 74 • 7-4 ## Player 23 CHILDS, Yoeli 10 HARDNETT, Jahshire 22 SELJAAS, Zac 20 HAWS, TJ 21 HARDING, Connor 21 BERGERSEN, Rylan 24 HARDING, Connor 21 BERGERSEN, Rylan 24 HARDING, Connor 21 ROY, Fwan 24 CANNON, McKay 25 BAXTER, Gavin 33 NIXON, Dalton 40 LEE, Kolby 1 WORTHINGTON, Luke	f g g	Total FG-FGA 13-16 0-3 5-14 5-10 2-5 0-0 0-3 0-0 0-0 0-0 0-0 0-0 0-2 0-1 0-0	3-Ptr FG-FGA 1-3 0-2 2-8 3-4 1-2 2-8 3-4 0-0 0-3 0-0 0-0 0-0 0-0 0-1 0-1 0-0	FT-FTA 4-5 0-0 2-2 5-5 0-0 0-0 0-0 0-0 0-0 0-0 0-0 0-0 0-0	Rebo Off De 4 0 1 0 0 0 0 0 0 0 0 0 0 0 0 0 0 0 0 2 3	ef Tot 7 11 0 0 6 6 6 5 5 0 0 1 1 1 0 0 0 0 0 0 0 0 0 0 0 2 2 1 1 3	PF 2 2 3 2 4 0 1 0 0 1 0 0 1 0 1	31 0 14 18 5 0 0 0 0 0 0 0 0 0 0 2 0 4	2 1 3 4 1 0 0 0 0 0 0 0 1 0	1 0 2 1 0 0 1 0 2 0 1 0	0 0 1 2 0 0 0 0 0 0 0 0 0 0 0 0 0	0 0 5 0 0 0 1 0 0 0 0 0 0 0 0	37 22 37 37 24 1 13 0+ 1 5 3 10 1
3YU vs Utah           L2/08/18 12:00 pm a           BYU 74 ◆ 7-4           ##           Player           33           CHILDS, Yoeli           10           HARDNETT, Jahshire           22           24           HARDNETT, Jahshire           25           26           27           28           29           29           20           20           21           22           23           24           25           26           26           27           28           29           20           20           21           21           22           23           24           24           25           26           26           27           28           29           20           20           21           21           22           23	f 9 9 9	Total FG-FGA 13-16 0-3 5-14 5-10 0-3 0-0 0-3 0-0 0-0 0-0 0-0 0-	3-Ptr FG-FGA 1-3 0-2 2-8 3-4 1-2 0-0 0-0 0-0 0-0 0-0 0-1 0-1 0-0 0-0 0-0	FT-FTA 4-5 0-0 2-2 5-5 0-0 0-0 0-0 0-0 0-0 0-0 0-0 0-0 2-2 0-0 0-0	Rebo Off De 4 0 1 0 0 0 0 0 0 0 0 0 0 0 0 0	ef     Tot       7     11       0     0       5     6       6     5       0     0       1     1       0     0       0     0       0     0       2     2       1     1       2     30       40	PF 2 2 3 2 4 0 1 0 0 1 1 0 0 1 1 1 7 2.4%	31 0 14 18 5 0 0 0 0 0 0 0 0 0 0 2 0 4	2 1 3 4 1 0 0 0 0 0 0 0 1 0 0 0	1 0 2 1 0 0 1 0 2 0 1 0 0 1 0 0	0 0 1 2 0 0 0 0 0 0 0 0 0 0 0 0 0	0 0 5 0 0 0 1 0 0 0 0 0 0 0 0 0 0 0 0 0	37 22 37 37 24 1 13 0+ 1 5 3 10 1 9 200 eadball
3YU vs Utah           L2/08/18 12:00 pm a           BYU 74 • 7-4           ##           Player           33           HILDS, Yoeli           00           HARDNETT, Jahshire           22           SELJAAS, Zac           30           HARDSING, Connor           10           BERGERSEN, Rylan           4           HARDING, Connor           10           BERGERSEN, Rylan           4           HAUGHAN, Taylor           11           25           BAXTER, Gavin           33           MUGN, Dalton           10           LEE, Kölby           14           Totals           FG % Ist Half: 10-27           37.0           376 % Ist Half: 10-27	f	Total FG-FGA 13-16 0-3 5-14 5-10 2-5 0-0 0-3 0-0 0-0 0-0 0-0 0-2 0-1 0-0 2-3 27-57 d half: 17 d half: 17	3-Ptr FG-FGA 1-3 0-2 2-8 3-4 1-2 0-0 0-3 0-0 0-0 0-1 0-1 0-1 0-1 0-1 0-1 7-24 7-24 56.7 -14 28.6	FT-FTA 4-5 0-0 2-2 5-5 0-0 0-0 0-0 0-0 0-0 0-0 0-0 0-0 0-0	Rebo Off Da 4 0 1 0 0 0 0 0 0 0 0 0 0 0 0 0 0 0 0 0	ef         Tot           7         11           0         0           5         6           6         6           5         5           0         0           0         0           0         0           0         0           0         0           0         0           2         2           1         1           3         2           30         40           -57         47           24         29	PF 2 3 3 2 4 4 0 1 1 0 1 1 0 1 1 0 1 1 7 .2%	31 0 14 18 5 0 0 0 0 0 0 0 0 0 0 2 0 4	2 1 3 4 1 0 0 0 0 0 0 0 1 0 0 0	1 0 2 1 0 0 1 0 2 0 1 0 0 1 0 0	0 0 1 2 0 0 0 0 0 0 0 0 0 0 0 0 0	0 0 5 0 0 0 1 0 0 0 0 0 0 0 0 0 0 0 0 0	37 22 37 37 24 1 13 0+ 1 5 3 10 1 9 200 eadball
3YU vs Utah           L2/08/18 12:00 pm al           BYU 74 • 7-4           ##           Player           33           HILDS, Yoeli           00           HARDNETT, Jahshire           22           SELJAAS, Zac           30           4           HARDING, Connor           10           BERGERSEN, Rylan           31           MAUGHAN, Taylor           21           TROY, Evan           44           CANNON, McKay           25           BAXTER, Gavin           33           MUORTHINGTON, Luke           Team           Totals           FG % Ist Half: 10-27           FG % Ist Half: 10-27           SG % Ist Half: 9-9           100	f	Total FG-FGA 13-16 0-3 5-14 5-10 2-5 0-0 0-3 0-0 0-0 0-0 0-0 0-2 0-1 0-0 2-3 27-57 d half: 17 d half: 17	3-Ptr FG-FGA 1-3 0-2 2-8 3-4 1-2 0-0 0-0 0-0 0-0 0-0 0-1 0-1 0-0 0-0 0-0	FT-FTA 4-5 0-0 2-2 5-5 0-0 0-0 0-0 0-0 0-0 0-0 0-0 0-0 0-0	Rebo Off De 4 0 1 0 0 0 0 0 0 0 0 0 0 0 0 0	ef         Tot           7         11           0         0           5         6           6         6           5         5           0         0           0         0           0         0           0         0           0         0           0         0           2         2           1         1           3         2           30         40           -57         47           24         29	PF 2 3 3 2 4 4 0 1 1 0 1 1 0 1 1 0 1 1 7 .2%	31 0 14 18 5 0 0 0 0 0 0 0 0 0 0 2 0 4	2 1 3 4 1 0 0 0 0 0 0 0 1 0 0 0	1 0 2 1 0 0 1 0 2 0 1 0 0 1 0 0	0 0 1 2 0 0 0 0 0 0 0 0 0 0 0 0 0	0 0 5 0 0 0 1 0 0 0 0 0 0 0 0 0 0 0 0 0	37 22 37 37 24 1 13 0+ 1 5 3 10 1 9 200 eadball bounds
3YU vs Utah           L2/08/18 12:00 pm al           BYU 74 • 7-4           ##           Player           33           HILDS, Yoeli           00           HARDNETT, Jahshire           22           SELJAAS, Zac           30           4           HARDING, Connor           10           BERGERSEN, Rylan           31           MAUGHAN, Taylor           21           TROY, Evan           44           CANNON, McKay           25           BAXTER, Gavin           33           MUORTHINGTON, Luke           Team           Totals           FG % Ist Half: 10-27           FG % Ist Half: 10-27           SG % Ist Half: 9-9           100	f	Total FG-FGA 13-16 0-3 5-14 5-10 2-5 0-0 0-3 0-0 0-0 0-0 0-0 0-2 0-1 0-0 0-2 -3 27-57 d half: 17 d half: 4	3-Ptr FG-FGA 1-3 0-2 2-8 3-4 1-2 0-0 0-3 0-0 0-0 0-1 0-1 0-0 0-0 0-1 0-1 0-0 0-0	FT-FTA 4-5 0-0 2-2 5-5 0-0 0-0 0-0 0-0 0-0 0-0 0-0 0-0 0-0	Rebo Off De 4 0 1 1 0 0 0 0 0 0 0 0 0 0 0 0 0 0 0 0	ef         Tot           7         11           0         0           0         5           6         6           6         5           0         0           0         0           0         0           0         0           0         0           2         2           1         1           2         5           30         40           -57         47           -14         92	PF 2 3 3 2 4 4 0 1 1 0 1 1 0 1 1 0 1 1 7 .2%	31 0 14 18 5 0 0 0 0 0 0 0 0 0 0 2 0 4	2 1 3 4 1 0 0 0 0 0 0 0 1 0 0 0	1 0 2 1 0 0 1 0 2 0 1 0 0 1 0 0	0 0 1 2 0 0 0 0 0 0 0 0 0 0 0 0 0	0 0 5 0 0 0 1 0 0 0 0 0 0 0 0 0 0 0 0 0	37 22 37 37 24 1 13 0+ 1 5 3 10 1 9 200 eadball
3YU vs Utah           L2/08/18 12:00 pm al           BYU 74 • 7-4           ##           Player           33           HILDS, Yoeli           00           HARDNETT, Jahshire           22           SELJAAS, Zac           30           4           HARDING, Connor           10           BERGERSEN, Rylan           31           MAUGHAN, Taylor           21           TROY, Evan           44           CANNON, McKay           25           BAXTER, Gavin           33           MUORTHINGTON, Luke           Team           Totals           FG % Ist Half: 10-27           FG % Ist Half: 10-27           SG % Ist Half: 9-9           100	f	Total FG-FGA 13-16 0-3 5-14 5-10 2-5 0-0 0-3 0-0 0-0 0-0 0-0 0-0 0-0 0-1 0-0 2-3 0-1 0-0 2-3 0-1 0-0 2-3 0-1 0-1 0-3 2-5 7 d half: 14 5-10 2-5 7 d half: 14 5-10 2-5 1 4 4 4 4 4 4 4 4 4 4 4 4 4 4 4 4 4 4	3-Ptr FG-FGA 1-3 0-2 2-8 3-4 1-2 0-0 0-3 0-0 0-0 0-1 0-1 0-0 0-1 0-1 0-0 0-1 0-1	FT-FTA 4-5 0-0 2-2 5-5 0-0 0-0 0-0 0-0 0-0 0-0 0-0 0-0 0-0	Rebo Off D4 0 1 0 0 0 0 0 0 0 0 0 0 0 0 0 0 0 0 0	ef Tot 7 111 5 6 6 6 5 5 0 0 1 1 1 0 0 0 0 0 0 0 0 0 0 0 0 0 0 0	PF 2 2 3 2 4 0 1 0 0 1 1 0 1 1 0 1 1 7 .2% .9%	31 0 14 18 5 0 0 0 0 0 0 0 0 0 0 2 0 0 4 74	2 1 3 4 1 0 0 0 0 0 0 0 1 0 0 0	1 0 2 1 0 0 0 1 0 0 0 1 0 0 0 1 1 0 0	0 0 1 2 0 0 0 0 0 0 0 0 0 0 0 0 0 3	0 0 5 0 0 0 0 0 0 0 0 0 0 0 0 0 0 0 0 0	37 22 37 37 24 1 13 0+ 1 5 3 10 1 9 200 200 200
3YU vs Utah           L2/08/18 12:00 pm a           BYU 74 • 7-4           ##           Player           33           HILDS, Yoeli           00           HARDNETT, Jahshire           22           SELJAAS, Zac           30           HARDSING, Connor           10           BERGERSEN, Rylan           4           HARDING, Connor           10           BERGERSEN, Rylan           4           HAUGHAN, Taylor           11           25           BAXTER, Gavin           33           MUGN, Dalton           10           LEE, Kölby           14           Totals           FG % Ist Half: 10-27           37.0           376 % Ist Half: 10-27	f	Total FG-FGA 13-16 0-3 5-14 5-10 2-5 0-0 0-3 0-0 0-0 0-0 0-0 0-0 0-0 0-1 0-0 2-3 0-1 0-0 2-3 0-1 0-0 2-3 0-1 0-1 0-3 2-5 7 d half: 14 5-10 2-5 7 d half: 14 5-10 2-5 1 4 4 4 4 4 4 4 4 4 4 4 4 4 4 4 4 4 4	3-Ptr FG-FGA 1-3 0-2 2-8 3-4 1-2 0-0 0-3 0-0 0-0 0-1 0-1 0-0 0-0 0-1 0-1 0-0 0-0	FT-FTA 4-5 0-0 2-2 5-5 0-0 0-0 0-0 0-0 0-0 0-0 0-0 0-0 0-0	Rebo Off De 4 0 1 1 0 0 0 0 0 0 0 0 0 0 0 0 0 0 0 0	ef Tot 7 111 5 6 6 6 5 5 0 0 1 1 1 0 0 0 0 0 0 0 0 0 0 0 0 0 0 0	PF 2 3 3 2 4 4 0 1 1 0 1 1 0 1 1 0 1 1 7 .2%	31 0 14 18 5 0 0 0 0 0 0 0 0 0 0 2 0 4	2 1 3 4 1 0 0 0 0 0 0 0 1 0 0 0	1 0 2 1 0 0 1 0 2 0 1 0 0 1 0 0	0 0 1 2 0 0 0 0 0 0 0 0 0 0 0 0 0 3	0 0 5 0 0 0 1 0 0 0 0 0 0 0 0 0 0 0 0 0	37 22 37 37 24 1 13 0+ 1 5 3 10 1 9 200 eadball bounds
3YU vs Utah           L2/08/18 12:00 pm a           BYU 74 • 7-4           ##           Player           33           CHILDS, Yoeli           10           HARDNETT, Jahshire           25           26           14           14           14           14           12           27           28           29           20           14           13           MAUGHAN, Taylor           21           28           29           20           20           21           22           23           24           24           25           25           26           26           27           28           29           20           20           21           21           22           21           21           21           21           22	f	Total FG-FGA 13-16 0-3 5-14 5-10 2-5 0-0 0-3 0-0 0-0 0-0 0-0 0-0 0-0 0-1 0-0 2-3 0-1 0-0 2-3 0-1 0-0 2-3 0-1 0-1 0-3 2-5 7 d half: 14 5-10 2-5 7 d half: 14 5-10 2-5 1 4 4 4 4 4 4 4 4 4 4 4 4 4 4 4 4 4 4	3-Ptr FG-FGA 1-3 0-2 2-8 3-4 1-2 0-0 0-3 0-0 0-0 0-1 0-1 0-0 0-1 0-1 0-0 0-1 0-1	FT-FTA 4-5 0-0 2-2 5-5 0-0 0-0 0-0 0-0 0-0 0-0 0-0 0-0 0-0	Rebo Off D4 0 1 0 0 0 0 0 0 0 0 0 0 0 0 0 0 0 0 0	ef Tot 7 111 5 6 6 6 5 5 0 0 1 1 1 0 0 0 0 0 0 0 0 0 0 0 0 0 0 0	PF 2 2 3 2 4 0 1 0 0 1 1 0 1 1 0 1 1 7 .2% .9%	31 0 14 18 5 0 0 0 0 0 0 0 0 0 0 2 0 0 4 74	2 1 3 4 1 0 0 0 0 0 0 1 1 0 0 0 1 1 2 1 2	1 0 2 1 0 0 0 1 0 0 0 1 0 0 0 1 1 0 0	0 0 1 2 0 0 0 0 0 0 0 0 0 0 0 0 0 3	0 0 5 0 0 0 0 0 0 0 0 0 0 0 0 0 0 0 0 0	37 22 37 37 24 1 13 0+ 1 5 3 10 1 9 200 200 200
3YU vs Utah           L2/08/18 12:00 pm al           BYU 74 • 7-4           #**           Player           33           HLDS, Yoeli           00           HARDNETT, Jahshire           02           SELJAAS, Zac           03           04           MARDING, Connor           10           BERGERSEN, Rylan           13           MAUGHAN, Taylor           12           TROY, Evan           44           ARANDIN, McKay           25           BAXTER, Gavin           31 <maughan, taylor<="" td="">           13           AVORTHINGTON, Luke           Team           Totals           FG % Ist Half: 10-27           765 % Ist Half: 10-27           765 % Ist Half: 9-9           100           Utah 59 e 4-4           ###           ###           20 Donnie Tillman           21           21           22           23           23           24           25           26           <td< td=""><td>t f g g g g g g g g g g g g g g g g g g</td><td>Total FG-FGA 13-16 0-3 5-10 2-5 0-0 0-3 0-0 0-2 0-1 0-0 2-3 27-57 d half: 17 d half: 4 Total FG-FGA 2-8 3-6</td><td>3-Ptr FG-FGA 1-3 0-2 2-8 3-4 1-2 0-0 0-3 0-0 0-1 0-1 0-1 0-0 0-0 7-24 7-30 56.7 1-4 28.6 1-5 80.0 3-Ptr FG-FGA</td><td>FT-FTA           4-5           0-0           2-2           5-5           0-0           0-0           0-0           0-0           0-0           0-0           0-0           0-0           0-0           0-0           0-0           0-0           0-0           0-0           13-14           7%           Gar           5%           Gar           5%           64           0-0</td><td>Rebo Off Du 4 0 0 0 0 0 0 0 0 0 0 0 0 0 0 0 0 0 0</td><td>unds           ef         Tot           0         0           0         0           0         0           0         0           0         0           0         0           0         0           0         0           0         0           0         0           0         0           0         0           0         0           0         0           0         0           0         0           0         0           0         0           0         0           0         0           0         0           0         0           0         0           0         0           0         0           0         0           0         0           0         0           0         0           0         0           0         0           0         0           0         0           0         0      &lt;</td><td>PF 2 2 3 2 2 4 0 1 1 0 1 0 1 1 0 1 1 1 7 .2% .9%</td><td>31 0 14 18 5 0 0 0 0 0 0 0 0 0 0 0 0 0 0 0 0 0 0</td><td>2 1 3 4 1 0 0 0 0 0 0 1 0 0 1 1 2 12</td><td>1 0 2 1 0 0 0 1 0 0 0 1 0 0 0 1 1 0 0 1 1 0 0 1 1 0 0 1 1 1 1</td><td>0 0 1 2 0 0 0 0 0 0 0 0 0 0 0 0 0 3 3</td><td>0 0 5 0 0 0 0 0 0 0 0 0 0 0 0 0 0 0 0 0</td><td>37 22 37 37 24 1 13 0+ 10 5 3 10 1 9 200 200 200 Min 29 30</td></td<></maughan,>	t f g g g g g g g g g g g g g g g g g g	Total FG-FGA 13-16 0-3 5-10 2-5 0-0 0-3 0-0 0-2 0-1 0-0 2-3 27-57 d half: 17 d half: 4 Total FG-FGA 2-8 3-6	3-Ptr FG-FGA 1-3 0-2 2-8 3-4 1-2 0-0 0-3 0-0 0-1 0-1 0-1 0-0 0-0 7-24 7-30 56.7 1-4 28.6 1-5 80.0 3-Ptr FG-FGA	FT-FTA           4-5           0-0           2-2           5-5           0-0           0-0           0-0           0-0           0-0           0-0           0-0           0-0           0-0           0-0           0-0           0-0           0-0           0-0           13-14           7%           Gar           5%           Gar           5%           64           0-0	Rebo Off Du 4 0 0 0 0 0 0 0 0 0 0 0 0 0 0 0 0 0 0	unds           ef         Tot           0         0           0         0           0         0           0         0           0         0           0         0           0         0           0         0           0         0           0         0           0         0           0         0           0         0           0         0           0         0           0         0           0         0           0         0           0         0           0         0           0         0           0         0           0         0           0         0           0         0           0         0           0         0           0         0           0         0           0         0           0         0           0         0           0         0           0         0      <	PF 2 2 3 2 2 4 0 1 1 0 1 0 1 1 0 1 1 1 7 .2% .9%	31 0 14 18 5 0 0 0 0 0 0 0 0 0 0 0 0 0 0 0 0 0 0	2 1 3 4 1 0 0 0 0 0 0 1 0 0 1 1 2 12	1 0 2 1 0 0 0 1 0 0 0 1 0 0 0 1 1 0 0 1 1 0 0 1 1 0 0 1 1 1 1	0 0 1 2 0 0 0 0 0 0 0 0 0 0 0 0 0 3 3	0 0 5 0 0 0 0 0 0 0 0 0 0 0 0 0 0 0 0 0	37 22 37 37 24 1 13 0+ 10 5 3 10 1 9 200 200 200 Min 29 30
3YU vs Utah           L2/08/18 12:00 pm a           BYU 74 • 7-4           ## Player           23         CHILDS, Yoeli           00         HARDNETT, Jahshire           22         SELJAAS, Zac           01         HARDNETT, Jahshire           23         CHILDS, Yoeli           01         HARDSING, Connor           13         BAUGHAN, Taylor           21         TROY, Evan           4         CANNON, McKay           25         BAXTER, Gavin           31         NIXON, Dalton           10         LEE, Kolby           11         WORTHINGTON, Luke           Team         Total           76 % 1st Half: 10-27         37.0           976 % 1st Half: 3-10         30.0           17 % 1st Half: 3-10         100           Utah 59 • 4-4         ###           ###         Player           32         Donnie Tillman           21         Riley Battin           4         Jayce Johnson	t f g g g g g g g g g g g g g	Total FG-FGA 13-16 0-3 5-14 5-10 2-5 0-0 0-3 0-0 0-0 0-0 0-2 0-1 2-3 27-57 d half: 17 d half: 14 d half: 4 d half: 4 Total FG-FGA 2-8 3-6 1-2	3-Ptr FG-FGA 0-2 2-8 3-4 1-2 0-0 0-3 0-0 0-1 0-1 0-1 0-1 0-1 0-1 2-2 5 80.0 7-24 7-24 7-24 2-5 80.0 7-24 7-24 7-24 7-24 80.0 2-2 6 0-2 2-2 80.0 2 2-2 80.0 2 2-2 80.0 2 2-2 80.0 2 2-2 80.0 2 2-2 80.0 2 2-2 80.0 2 2-2 80.0 2 2-2 80.0 2 2-2 80.0 2 2-2 80.0 2 2-2 80.0 2 2-2 80.0 2 2-2 80.0 2 2-2 80.0 2 2-2 80.0 2 2-2 80.0 2 2-2 80.0 2 2-2 80.0 2 2-2 80.0 2 2-2 80.0 2 2-2 80.0 2 2-2 80.0 2 2-2 80.0 2 2-2 80.0 2 2-2 80.0 2 2-2 80.0 2 2-2 80.0 2 2-2 80.0 2 2-2 80.0 2 2-2 80.0 2 2-2 80.0 2 2-2 80.0 2 2-2 80.0 2 2-2 80.0 2 2-2 80.0 2 2-2 80.0 2 2-2 80.0 2 2-2 80.0 2 2-2 80.0 2 2-2 80.0 2 2-2 80.0 2 2-2 80.0 2 2-2 80.0 2 2-2 80.0 2 2 2-2 80.0 2 2 2-2 80.0 2 2 2 2 2 2 2 2 2 2 2 2 2 2 2 2 2 2	FT-FTA           4-5           5-5           5-5           0-0           0-0           0-0           0-0           0-0           0-0           0-0           0-0           0-0           13-14           FT-FTA           4-4           0-0           0-0	Rebo Off Da 4 0 1 0 0 0 0 0 0 0 0 0 0 0 0 0 0 0 0 0	unds           ef Tot           0           0           5           6           6           5           6           6           0           0           1           0           0           0           0           0           0           0           0           0           0           0           0           0           0           0           0           0           0           0           0           0           0           0           0           0           0           0           0           0           0           0           0           0           0           0           0           0           0           0           0           0	PF 2 2 3 3 2 4 0 1 1 0 1 1 0 1 1 7 .4% .2% .9%	31 0 14 18 5 0 0 0 0 0 0 0 0 0 0 0 0 0 0 0 0 0 2 0 0 4 4 74 74	2 1 3 4 1 0 0 0 0 0 0 0 1 1 0 0 1 12 12	1 0 2 2 1 0 0 0 1 0 0 0 1 1 0 0 0 1 1 0 0 1 1 1 3	0 0 1 2 0 0 0 0 0 0 0 0 0 0 0 0 0 0 0 0	0 0 5 0 0 0 0 0 0 0 0 0 0 0 0 0 0 0 0 0	37 22 37 37 24 1 13 0+ 10 1 5 3 10 1 9 200 eadball bounds 0 Min 29 30 20
3YU vs Utah           L2/08/18 12:00 pm al           BYU 74 • 7-4           ##           BYU 74 • 7-4           ##           DittlDS, Yoeli           00 HARDNETT, Jahshire           02 SELJAAS, Zac           03 HAWS, TJ           44 HARDING, Connor           19 ERGERSEN, Rylan           19 MAUGHAN, Taylor           10 ERGERSEN, Rylan           11 MAUGHAN, Taylor           12 TROY, Evan           42 CANION, McKay           13 MLON, Dalton           0 LEE, Kolby           10 UETA SOLO           FG % 1st Half: 10-27 37.0           FG % 1st Half: 10-27 37.0           FG % 1st Half: 3-10 30.0           FG % 1st Half: 9-9 100           Utah 59 • 4-4           ## Player           30 Donnie Tillman           21 Riley Battin           34 Jayce Johnson           2 Sedrick Barefield	t f g g g g g g g g g g g g g g	Total FG-FGA 13-16 0-3 5-10 2-5 0-0 0-0 0-0 0-0 0-0 0-2 0-1 2-7 5-10 0-2 0-1 0-2 0-1 0-2 0-3 0-2 0-2 0-3 0-2 0-3 0-2 0-3 0-2 0-3 0-2 0-3 0-2 0-3 0-2 0-3 0-2 0-3 0-2 0-3 0-2 0-3 0-2 0-3 0-2 0-3 0-2 0-3 0-2 0-3 0-2 0-3 0-2 0-3 0-2 0-3 0-2 0-3 0-2 0-3 0-2 0-3 0-2 0-3 0-2 0-3 0-2 0-3 0-2 0-3 0-2 0-3 0-2 0-3 0-2 0-3 0-2 0-1 0-2 10-2 10-2 10-2 10-2 10-2 10-2 10-2 10-2 10-2 10-2 10-2 10-2 10-1 10-2 10-1 10-1 10-1 10-1 10-1 10-1 10-1 10-1 10-1 10-1 10-1 10-1 10-1 10-1 10-1 10-1 10-1 10-1 10-1 10-1 10-1 10-1 10-1 10-1 10-1 10-1 10-1 10-1 10-1 10-1 10-1 10-1 10-1 10-1 10-1 10-1 10-1 10-1 10-1 10-1 10-1 10-1 10-1 10-1 10-1 10-1 10-1 10-1 10-1 10-1 10-1 10-1 10-1 10-1 10-1 10-1 10-1 10-1 10-1 10-1 10-1 10-1 10-1 10-1 10-1 10-1 10-1 10-1 10-1 10-1 10-1 10-1 10-1 10-1 10-1 10-1 10-1 10-1 10-1 10-1 10-1 10-1 10-1 10-1 10-1 10-1 10-1 10-1 10-1 10-1 10-1 10-1 10-1 10-1 10-1 10-1 10-1 10-1 10-1 10-1 10-1 10-1 10-1 10-1 10-1 10-1 10-1 10-1 10-1 10-1 10-1 10-1 10-1 10-1 10-1 10-1 10-1 10-1 10-1 10-1 10-1 10-1 10-1 10-1 10-1 10-1 10-1 10-1 10-1 10-1 10-1 10-1 10-1 10-1 10-1 10-1 10-1 10-1 10-1 10-1 10-1 10-1 10-1 10-1 10-1 10-1 10-1 10-1 10-1 10-1 10-1 10-1 10-1 10-1 10-1 10-1 10-1 10-1 10-1 10-1 10-1 10-1 10-1 10-1 10-1 10-1 10-1 10-1 10-1 10-1 10-1 10-1 10-1 10-1 10-1 10-1 10-1 10-1 10-1 10-1 10-1 10-1 10-1 10-1 10-1 10-1 10-1 10-1 10-1 10-1 10-1 10-1 10-1 10-1 10-1 10-1 10-1 10-1 10-1 10-1 10-1 10-1 10-1 10-1 10-1 10-1 10-1 10-1 10-1 10-1 10-1 10-1 10-1 10-1 10-1 10-1 10-1 10-1 10-1 10-1 10-1 10-1 10-1 10-1 10-1 10-1 10-1 10-1 10-1 10-1 10-1 10-1 10-1 10-1 10-1 10-1 10-1 10-1 10-1 10-1 10-1 10-1 10-1 10-1 10-1 10-1 10-1 10-1 10-1 10-1 10-1 10-1 10-1 10-1 10-1 10-1 10-1 10-1 10-1 10-1	3-Ptr FG-FGA 1-3 0-2 2-8 3-4 1-2 2-0 0 0-0 0-0 0-0 0-0 0-0 0-0 0-0 0-0	FT-FTA           4-5           0-0           2-2           0-0           0-0           0-0           0-0           0-0           0-0           0-0           13-14           4-4           0-0           0-0           0-1           1-7+TA           0-0           0-1-3	Rebo           Off D.           4           0           1           0           0           0           0           0           0           0           0           0           0           0           0           0           0           0           0           0           0           0           0	$\begin{array}{c} \text{unds} \\ \frac{\text{ef Tot}}{7 \ 11} \\ 0 \ 0 \\ 5 \ 6 \\ 5 \\ 5 \\ 6 \\ 5 \\ 5 \\ 6 \\ 5 \\ 5 \\ 6 \\ 5 \\ 7 \\ 1 \\ 1 \\ 1 \\ 2 \\ 2 \\ 5 \\ 7 \\ 7 \\ 7 \\ 7 \\ 7 \\ 7 \\ 7 \\ 7 \\ 7$	PF 2 2 3 2 4 0 1 1 0 0 1 1 0 0 1 1 0 0 1 1 7 7 8 % 9%	31 0 14 18 5 0 0 0 0 0 0 0 0 0 0 0 0 0 0 0 0 0 0	2 1 3 4 1 0 0 0 0 0 0 0 0 0 0 1 1 2 12 12 12 12 12 12 12 12 12 12 12	1 0 2 1 0 0 1 1 0 0 1 0 0 1 1 0 0 1 1 0 0 1 1 0 0 1 1 0 0 1 1 1 0 0 0 1 1 1 0 0 0 1 1 1 0 0 0 1 1 1 0 0 0 0 1 1 1 0 0 0 0 1 1 1 0 0 0 0 0 1 1 1 0 0 0 0 0 0 0 0 1 1 1 0 0 0 0 0 1 1 1 0 0 0 0 0 1 1 1 0 0 0 0 0 1 1 1 0 0 0 0 0 1 1 1 0 0 0 0 1 1 1 0 0 0 0 1 1 1 0 0 0 0 1 1 0 0 0 0 1 1 0 0 0 0 1 1 0 0 0 0 0 0 0 0 0 0 0 0 0 0 0 0 0 0 0 0	0 0 1 2 0 0 0 0 0 0 0 0 0 0 0 0 0 0 0 3 3 Blk 0 0 1 0	0 0 5 0 0 0 0 0 0 0 0 0 0 0 0 0 0 0 0 0	37 22 37 37 24 1 1 3 0+ 1 5 3 0+ 1 9 200 200 20 0 35
3YU vs Utah           L2/08/18 12:00 pm a           BYU 74 • 7-4           ##           Player           33           HLDS, Yoeli           00           HARDNETT, Jahshire           22           SELJAAS, Zac           30           HAWS, TJ           44           HARDING, Connor           13           BERGERSEN, Rylan           4           HARDING, Connor           13           MUGHAN, Taylor           21           TROY, Evan           42           CANNON, McKay           25           BAXTER, Gavin           31           NIXON, Dalton           14           HARGIN           100           UEF, Kolby           41           11           12           13           14           14           14           14           15           16           16           17           18           18 <tr td=""></tr>	t f g g g g g g g g g g g g g	Total FG-FGA 13-16 0-3 5-14 5-10 2-5 0-0 0-3 0-0 0-0 0-2 0-1 2-7-57 d half: 17 d half: 4 FG-FGA 7-57 d half: 4 FG-FGA 1-2 6-18 0-4 0-4 0-4 0-4 0-5 0-5 0-5 0-5 0-5 0-5 0-5 0-5	3-Ptr FG-FGA 1-3 0-2 2-8 3-4 1-2 0-0 0-3 0-0 0-0 0-0 0-0 1-1 2-2 8-0 -1 4 2-8 8-0 -1 4 2-2 8-0 -0 -0 -0 -0 -0 -2 -2 -2 -2 -2 -2 -2 -2 -2 -2 -2 -2 -2	FT-FTA           4-5           5-5           5-5           0-0           0-0           0-0           0-0           0-0           0-0           0-0           0-0           0-0           0-0           0-0           0-0           13-14           4-4           0-0           1-3           4-4           0-0           1-3	Rebo 0ff D4 4 0 1 0 0 0 0 0 0 0 0 0 0 0 0 0	unds         ef         Tot           ef         Tot         11         0         0           7         11         0         0         0         0           6         6         6         0         0         0         0         0         0         0         0         0         0         0         0         0         0         0         0         0         0         0         0         0         0         0         0         0         0         0         0         0         0         0         0         0         0         0         0         0         0         0         0         0         0         0         0         0         0         0         0         0         0         0         0         0         0         0         0         0         0         0         0         0         0         0         0         0         0         0         0         0         0         0         0         0         0         0         0         0         0         0         0         0         0         0         0         0         0 <t< td=""><td>PF 2 2 3 3 2 4 0 1 0 0 1 1 0 0 1 1 0 0 1 1 0 0 1 1 7 7 8 % 9%</td><td>31 0 14 18 5 0 0 0 0 0 0 0 0 0 0 0 0 0 0 0 0 0 0</td><td>2 1 3 4 1 0 0 0 0 0 0 0 1 1 0 0 0 1 1 2</td><td>1 0 2 1 0 0 1 0 0 1 0 0 1 0 0 1 1 0 1 1 1 1</td><td>0 0 1 2 0 0 0 0 0 0 0 0 0 0 0 0 0 0 0 0</td><td>0 0 5 0 0 0 0 0 0 0 0 0 0 0 0 0 0 0 0 0</td><td>37 22 37 37 24 1 13 0+ 15 3 10 1 9 200 eadball bounds 0 8 200 Min 29 30 20 20 20 20 20 20 20 20 20 20 20 20 20</td></t<>	PF 2 2 3 3 2 4 0 1 0 0 1 1 0 0 1 1 0 0 1 1 0 0 1 1 7 7 8 % 9%	31 0 14 18 5 0 0 0 0 0 0 0 0 0 0 0 0 0 0 0 0 0 0	2 1 3 4 1 0 0 0 0 0 0 0 1 1 0 0 0 1 1 2	1 0 2 1 0 0 1 0 0 1 0 0 1 0 0 1 1 0 1 1 1 1	0 0 1 2 0 0 0 0 0 0 0 0 0 0 0 0 0 0 0 0	0 0 5 0 0 0 0 0 0 0 0 0 0 0 0 0 0 0 0 0	37 22 37 37 24 1 13 0+ 15 3 10 1 9 200 eadball bounds 0 8 200 Min 29 30 20 20 20 20 20 20 20 20 20 20 20 20 20
3YU vs Utah           L2/08/18 12:00 pm al           BYU 74 • 7-4           ##           BYU 74 • 7-4           ##           DillDS, Yoeli           00 HARDNETT, Jahshire           01 HARDNETT, Jahshire           02 SELJAAS, Zac           03 HAWS, TJ           44 HARDING, Connor           19 ERGERSEN, Rylan           10 HARD, Yick           11 MAUGHAN, Taylor           12 TROY, Evan           42 CANION, McKay           13 MLORM, McKay           14 CANION, McKay           14 CANION, McKay           15 BAXTER, Gavin           13 MLOR, Dalton           0 LEE, Kolby           10 LEE, Kolby           10 LEE, Kolby           11 WORTHINGTON, Luke           Team           Totals           FG % 1st Half: 10-27 37.0           FG % 1st Half: 9-9 100           Utah 59 • 4-4           ##           13 Jayce Johnson           13 Jayce Johnson           13 Sedrick Barefield           13 Charles Jones	t f f g g g g g g g g g g f f f f	Total FG-FGA 13-16 0-3 5-10 2-5 0-3 0-0 0-0 0-0 0-0 0-2 0-1 0-0 2-3 2-5 0-3 0-2 0-1 0-0 2-3 2-5 0-3 0-2 0-1 0-2 0-1 0-2 0-1 0-2 0-1 0-2 0-1 0-2 0-2 0-1 0-2 0-2 0-1 0-2 0-2 0-2 0-1 0-2 0-2 0-2 0-2 0-2 0-2 0-2 0-2	3-Ptr FG-FGA 1-3 0-2 2-8 3-4 1-2 2-0 0 0-0 0-0 0-0 0-0 0-0 0-0 0-0 0-1 0-1	FT-FTA           4-5           0-0           2-2           0-0           0-0           0-0           0-0           0-0           0-0           0-0           0-0           0-0           13-14           4-4           0-0           0-13-3           0-0           0-0	Rebo Off D4 4 0 1 0 0 0 0 0 0 0 0 0 0 0 0 0 0 0 0	unds         ef Tot           7         11           0         0           6         6           0         0           0         0           0         0           0         0           0         0           0         0           0         0           0         0           0         0           0         0           0         0           0         0           0         0           0         0           2         5           30         40           2         5           30         40           2         5           30         40           5         6           6         Tot           1         1           4         4           2         2           1         1           4         4           2         2           1         1           0         0	PF 2 2 3 2 4 0 1 0 0 1 0 0 1 1 0 0 1 1 7 7 8 4% .2% .9% PF 1 2 3 0 0 3 1	31 0 14 18 5 0 0 0 0 0 0 0 0 0 0 0 0 0 0 0 4 74 74	2 1 3 4 1 0 0 0 0 0 0 0 1 0 0 0 1 12 12 12 12 0	1 0 2 2 1 0 0 0 1 0 0 0 1 0 0 1 1 0 1 1 1 3 1 1 0 1	0 0 1 2 0 0 0 0 0 0 0 0 0 0 0 0 0 0 0 0	0 0 5 0 0 0 0 0 0 0 0 0 0 0 0 0 0 0 0 0	37 22 37 37 24 1 1 3 0+ 1 5 3 0+ 1 9 200 200 20 30 20 35 20 9 9
3YU vs Utah           L2/08/18 12:00 pm a           BYU 74 • 7-4           ##           Player           33           HLDS, Yoeli           00           HARDNETT, Jahshire           20           BELJAAS, Zac           30           HAWS, TJ           44           HARDING, Connor           13           BERGERSEN, Rylan           44           EMERY, Nick           13           AUGHAN, Taylor           21           TROY, Evan           42           CANNON, McKay           25           BAXTER, Gavin           31 <nixon, dalton<="" td="">           10           UEE, Kolby           41           WORTHINGTON, Luke           Team           Totals           35           36           31           32           33           34           35           35           36           36           370           370           376      <t< td=""><td>t f f g g g g g g g g g g f f f f</td><td>Total FG-FGA 13-16 0-3 5-14 5-10 0-3 0-0 0-0 0-0 0-2 0-1 2-757 d half: 17 d half: 4 FG-FGA 2-8 3-6 1-2 6-18 0-4 0-3 2-5</td><td>3-Ptr FG-FGA 1-3 0-2 2-8 3-4 1-2 0-0 0-0 0-0 0-0 0-0 0-0 0-0 0-0 7-24 -3 5 80.0 7-24 -3 5 80.0 7-24 -3 5 80.0 2-6 0-3 -1 2 -2 80.0 2 -2 0-2 2-8 80.0 2 -2 -2 -2 -2 -2 -2 -2 -2 -2 -2 -2 -2 -</td><td>FT-FTA           4-5           0-0           2-2           5-0           0-0           0-0           0-0           0-0           0-0           0-0           0-0           0-0           0-0           0-0           0-0           0-0           0-0           13-14           4-4           0-0           1-3           0-0           1-1</td><td>Rebo Off Dr 4 0 0 0 0 0 0 0 0 0 0 0 0 0 0 0 0 0 0</td><td>unds         ef         Tot           7         11         0         0         0         0         0         0         0         0         0         0         0         0         0         0         0         0         0         0         0         0         0         0         0         0         0         0         0         0         1         1         1         3         2         2         1         1         3         2         2         1         1         3         3         1         1         1         3         1         1         1         3         1         1         1         3         1         1         1         3         1         1         1         1         1         1         3         1         1         1         1         1         1         1         1         1         1         1         1         1         1         1         1         1         1         1         1         1         1         1         1         1         1         1         1         1         1         1         1         1         1         1&lt;</td><td>PF 2 2 3 3 2 4 4 0 1 0 0 1 1 0 0 1 1 7 .4% .2% .9%</td><td>31 0 14 18 5 0 0 0 0 0 0 0 0 0 0 0 0 0 0 0 0 0 0</td><td>2 1 3 4 1 0 0 0 0 0 0 0 0 1 1 0 0 1 1 2 0 3</td><td>1 0 2 1 0 0 0 2 0 0 0 1 1 0 0 1 1 1 3 1 1 1 1</td><td>0 0 1 2 0 0 0 0 0 0 0 0 0 0 0 0 0 0 0 0</td><td>0 0 5 0 0 0 0 0 0 0 0 0 0 0 0 0 0 0 0 0</td><td>37 22 37 37 24 1 13 0+ 1 5 3 0+ 1 9 200 200 0 8 200 0 8 Min 29 30 0 20 35 20 9 9 19</td></t<></nixon,>	t f f g g g g g g g g g g f f f f	Total FG-FGA 13-16 0-3 5-14 5-10 0-3 0-0 0-0 0-0 0-2 0-1 2-757 d half: 17 d half: 4 FG-FGA 2-8 3-6 1-2 6-18 0-4 0-3 2-5	3-Ptr FG-FGA 1-3 0-2 2-8 3-4 1-2 0-0 0-0 0-0 0-0 0-0 0-0 0-0 0-0 7-24 -3 5 80.0 7-24 -3 5 80.0 7-24 -3 5 80.0 2-6 0-3 -1 2 -2 80.0 2 -2 0-2 2-8 80.0 2 -2 -2 -2 -2 -2 -2 -2 -2 -2 -2 -2 -2 -	FT-FTA           4-5           0-0           2-2           5-0           0-0           0-0           0-0           0-0           0-0           0-0           0-0           0-0           0-0           0-0           0-0           0-0           0-0           13-14           4-4           0-0           1-3           0-0           1-1	Rebo Off Dr 4 0 0 0 0 0 0 0 0 0 0 0 0 0 0 0 0 0 0	unds         ef         Tot           7         11         0         0         0         0         0         0         0         0         0         0         0         0         0         0         0         0         0         0         0         0         0         0         0         0         0         0         0         0         1         1         1         3         2         2         1         1         3         2         2         1         1         3         3         1         1         1         3         1         1         1         3         1         1         1         3         1         1         1         3         1         1         1         1         1         1         3         1         1         1         1         1         1         1         1         1         1         1         1         1         1         1         1         1         1         1         1         1         1         1         1         1         1         1         1         1         1         1         1         1         1         1<	PF 2 2 3 3 2 4 4 0 1 0 0 1 1 0 0 1 1 7 .4% .2% .9%	31 0 14 18 5 0 0 0 0 0 0 0 0 0 0 0 0 0 0 0 0 0 0	2 1 3 4 1 0 0 0 0 0 0 0 0 1 1 0 0 1 1 2 0 3	1 0 2 1 0 0 0 2 0 0 0 1 1 0 0 1 1 1 3 1 1 1 1	0 0 1 2 0 0 0 0 0 0 0 0 0 0 0 0 0 0 0 0	0 0 5 0 0 0 0 0 0 0 0 0 0 0 0 0 0 0 0 0	37 22 37 37 24 1 13 0+ 1 5 3 0+ 1 9 200 200 0 8 200 0 8 Min 29 30 0 20 35 20 9 9 19
3YU vs Utah           L2/08/18 12:00 pm a           BYU 74 • 7-4           ## Player           23         CHILDS, Yoeli           10         HARDNETT, Jahshire           29         SELJAAS, Zac           10         HARDNETT, Jahshire           20         HAWS, NJ           4         HARDING, Connor           44         CANNON, McKay           25         BATER, Gavin           30         HUGHAN, Taylor           21         TROY, Evan           42         CANNON, McKay           25         BATER, Gavin           30         NUXON, Dalton           40         LEE, Kolby           Totals         FG % 1st Half: 10-27           FG % 1st Half: 10-27         31.0           FG % 1st Half: 10-27         31.0           Totals         Sedrick Barefield           59         Parker Van Dyke           30/Colonson         Sedrick Barefield           39/Colonson <td>t f f g g g g g g g g g g f f f f</td> <td>Total FG-FGA 13-16 0-3 5-14 5-10 2-5 0-0 0-0 0-0 0-0 0-0 0-2 0-1 0-2 0-1 0-2 0-1 0-2 127-57 d half: 17 d half: 4 d half: 4 FG-FGA FG-FGA FG-FGA 12-5 0-3 0-2 0-1 0-3 0-2 0-1 0-2 0-1 0-2 0-1 0-2 0-1 0-2 0-2 0-1 0-2 0-2 0-1 0-2 0-2 0-1 0-2 0-2 0-1 0-2 0-2 0-1 0-2 0-1 0-2 0-2 0-1 0-2 0-1 0-2 0-1 0-2 0-1 0-2 0-1 0-2 0-1 0-2 0-1 0-2 0-1 0-2 0-1 0-2 0-1 0-2 0-1 0-2 0-1 0-2 0-1 0-2 0-1 0-2 0-1 0-2 0-1 0-2 0-1 0-2 0-1 0-2 0-1 0-2 0-1 0-2 0-1 0-2 0-1 0-2 0-1 0-2 0-1 0-2 0-1 0-2 0-1 0-2 0-1 0-2 0-1 0-2 0-1 0-2 0-1 0-2 0-1 0-2 0-1 0-2 0-1 0-2 0-1 0-2 0-1 0-2 0-1 0-2 0-1 0-2 0-1 0-2 0-1 0-2 0-1 0-2 0-1 0-2 0-1 0-2 0-1 0-2 0-1 0-2 0-2 0-1 0-2 0-2 0-1 0-2 0-2 0-1 0-2 0-2 0-1 0-2 0-2 0-2 0-1 0-2 0-2 0-2 0-2 0-2 0-2 0-2 0-2</td> <td>3-Ptr FG-FGA 1-3 0-2 2-8 3-4 1-2 0-0 0-3 0-0 0-1 0-1 0-1 0-1 0-1 0-1 0-1 0-1 0-1</td> <td>FT-FTA           4-5           5-5           5-5           0-0           0-0           0-0           0-0           0-0           0-0           0-0           0-0           0-0           0-0           13-14           7%           Gar           FT-FTA           4-4           0-0           1-3</td> <td>Rebo 0ff Du 4 0 1 0 0 0 0 0 0 0 0 0 0 0 0 0</td> <td>sunds         ef Tot           7         11           0         0           5         6           6         5           0         0           0         0           2         1           1         1           0         0           2         2           1         1           30         40           -57         47           24         29           11         4           5         6           4         4           2         2           1         1           4         4           2         2           1         1           5         6           0         0           0         0</td> <td>PF 2 2 3 2 4 4 0 1 0 0 1 0 0 1 1 0 0 1 1 0 0 1 1 0 0 1 1 0 0 1 1 0 0 1 1 0 0 1 1 0 0 1 1 0 0 0 1 1 0 0 0 1 1 2 2 3 2 2 4 4 0 0 1 1 0 0 1 1 0 0 0 1 1 0 0 0 1 1 0 0 0 1 1 0 0 0 1 1 0 0 0 1 1 0 0 0 1 1 0 0 0 1 1 0 0 0 1 1 0 0 0 1 1 0 0 0 1 1 0 0 0 1 1 0 0 0 1 1 0 0 0 1 1 0 0 0 1 1 0 0 0 1 1 0 0 0 1 1 0 0 0 1 1 0 0 0 0 1 1 0 0 0 0 1 1 0 0 0 1 1 0 0 0 1 1 0 0 0 0 1 1 0 0 0 0 1 1 0 0 0 0 1 1 0 0 0 0 1 1 0 0 0 0 1 1 0 0 0 0 0 1 1 0 0 0 0 0 1 1 0 0 0 0 1 1 0 0 0 0 0 1 1 0 0 0 0 0 0 0 1 1 0 0 0 0 0 0 0 0 0 0 0 0 0 0 0 0 0 0 0 0</td> <td>31 0 14 18 5 0 0 0 0 0 0 0 0 0 0 0 0 0 0 0 2 0 0 4 4 74 74 74 74 10 9 2 16 0 0 5 1</td> <td>2 1 3 4 1 0 0 0 0 0 0 0 0 0 1 1 0 0 1 1 2 0 1 2 0 3 1</td> <td>1 0 2 1 0 0 0 0 0 0 0 0 1 1 1 1 1 1 1 1</td> <td>0 0 1 2 0 0 0 0 0 0 0 0 0 0 0 0 0 0 0 0</td> <td>0 0 5 0 0 0 0 0 0 0 0 0 0 0 0 0 0 0 0 0</td> <td>37 22 37 37 24 1 1 3 0+ 1 1 5 3 0+ 1 1 9 200 200 200 200 200 20 9 9 17</td>	t f f g g g g g g g g g g f f f f	Total FG-FGA 13-16 0-3 5-14 5-10 2-5 0-0 0-0 0-0 0-0 0-0 0-2 0-1 0-2 0-1 0-2 0-1 0-2 127-57 d half: 17 d half: 4 d half: 4 FG-FGA FG-FGA FG-FGA 12-5 0-3 0-2 0-1 0-3 0-2 0-1 0-2 0-1 0-2 0-1 0-2 0-1 0-2 0-2 0-1 0-2 0-2 0-1 0-2 0-2 0-1 0-2 0-2 0-1 0-2 0-2 0-1 0-2 0-1 0-2 0-2 0-1 0-2 0-1 0-2 0-1 0-2 0-1 0-2 0-1 0-2 0-1 0-2 0-1 0-2 0-1 0-2 0-1 0-2 0-1 0-2 0-1 0-2 0-1 0-2 0-1 0-2 0-1 0-2 0-1 0-2 0-1 0-2 0-1 0-2 0-1 0-2 0-1 0-2 0-1 0-2 0-1 0-2 0-1 0-2 0-1 0-2 0-1 0-2 0-1 0-2 0-1 0-2 0-1 0-2 0-1 0-2 0-1 0-2 0-1 0-2 0-1 0-2 0-1 0-2 0-1 0-2 0-1 0-2 0-1 0-2 0-1 0-2 0-1 0-2 0-1 0-2 0-1 0-2 0-1 0-2 0-1 0-2 0-1 0-2 0-1 0-2 0-1 0-2 0-2 0-1 0-2 0-2 0-1 0-2 0-2 0-1 0-2 0-2 0-1 0-2 0-2 0-2 0-1 0-2 0-2 0-2 0-2 0-2 0-2 0-2 0-2	3-Ptr FG-FGA 1-3 0-2 2-8 3-4 1-2 0-0 0-3 0-0 0-1 0-1 0-1 0-1 0-1 0-1 0-1 0-1 0-1	FT-FTA           4-5           5-5           5-5           0-0           0-0           0-0           0-0           0-0           0-0           0-0           0-0           0-0           0-0           13-14           7%           Gar           FT-FTA           4-4           0-0           1-3	Rebo 0ff Du 4 0 1 0 0 0 0 0 0 0 0 0 0 0 0 0	sunds         ef Tot           7         11           0         0           5         6           6         5           0         0           0         0           2         1           1         1           0         0           2         2           1         1           30         40           -57         47           24         29           11         4           5         6           4         4           2         2           1         1           4         4           2         2           1         1           5         6           0         0           0         0	PF 2 2 3 2 4 4 0 1 0 0 1 0 0 1 1 0 0 1 1 0 0 1 1 0 0 1 1 0 0 1 1 0 0 1 1 0 0 1 1 0 0 1 1 0 0 0 1 1 0 0 0 1 1 2 2 3 2 2 4 4 0 0 1 1 0 0 1 1 0 0 0 1 1 0 0 0 1 1 0 0 0 1 1 0 0 0 1 1 0 0 0 1 1 0 0 0 1 1 0 0 0 1 1 0 0 0 1 1 0 0 0 1 1 0 0 0 1 1 0 0 0 1 1 0 0 0 1 1 0 0 0 1 1 0 0 0 1 1 0 0 0 1 1 0 0 0 1 1 0 0 0 1 1 0 0 0 0 1 1 0 0 0 0 1 1 0 0 0 1 1 0 0 0 1 1 0 0 0 0 1 1 0 0 0 0 1 1 0 0 0 0 1 1 0 0 0 0 1 1 0 0 0 0 1 1 0 0 0 0 0 1 1 0 0 0 0 0 1 1 0 0 0 0 1 1 0 0 0 0 0 1 1 0 0 0 0 0 0 0 1 1 0 0 0 0 0 0 0 0 0 0 0 0 0 0 0 0 0 0 0 0	31 0 14 18 5 0 0 0 0 0 0 0 0 0 0 0 0 0 0 0 2 0 0 4 4 74 74 74 74 10 9 2 16 0 0 5 1	2 1 3 4 1 0 0 0 0 0 0 0 0 0 1 1 0 0 1 1 2 0 1 2 0 3 1	1 0 2 1 0 0 0 0 0 0 0 0 1 1 1 1 1 1 1 1	0 0 1 2 0 0 0 0 0 0 0 0 0 0 0 0 0 0 0 0	0 0 5 0 0 0 0 0 0 0 0 0 0 0 0 0 0 0 0 0	37 22 37 37 24 1 1 3 0+ 1 1 5 3 0+ 1 1 9 200 200 200 200 200 20 9 9 17
3YU vs Utah           L2/08/18 12:00 pm a           BYU 74 • 7-4           ##           Player           33           HLDS, Yoeli           00           HARDNETT, Jahshire           00           HARDNETT, Jahshire           10           ## HARDING, Connor           10           BERCERSEN, Rylan           4           10           10           11           BCRCERSEN, Rylan           4           HAUDHA, Taylor           11           CANNON, McKay           25           BAXTER, Gavin           31           NLON, Dalton           10           LEE, Kölby           11           WORTHINGTON, Luke           Team           Totals           FG % Ist Half: 10-27 37.0           376 % Ist Half: 10-27 37.0           376 % Ist Half: 9-9 100           Utah 59 • 4-4           ##           ##           2           31           32           33           33	t f f g g g g g g g g g g f f f f	Total FG-FGA 13-16 0-3 5-14 5-10 2-5 0-0 0-0 0-0 0-0 0-2 0-1 0-0 2-3 27-57 d half: 47 d half: 4 FG-FGA 2-8 3-6 1-2 6-18 0-4 0-4 0-3 2-5 0-1 4-4	3-Ptr FG-FGA 1-3 0-2 2-8 3-4 1-2 0-3 0-0 0-0 0-0 0-0 0-0 0-0 0-0 0-0 0-0	FT-FTA           4-5           0-0           2-2           5-5           0-0           0-0           0-0           0-0           0-0           0-0           0-0           0-0           0-0           0-0           0-0           0-0           0-0           0-0           0-0           13-14           4-4           0-0           0-1-1           1-3           0-0           0-1-1           1-3           4-6	Rebo Off Dr 4 0 0 0 0 0 0 0 0 0 0 0 0 0 0 0 0 0 0	unds         ef         Tot           7         11         0         5         6         6         6         5         5         0         0         0         0         0         0         0         0         0         0         0         0         0         0         0         0         0         0         0         0         0         0         0         0         0         1         1         3         3         3         3         3         3         3         3         3         3         3         3         3         3         3         3         3         3         3         3         3         3         3         3         3         3         3         3         3         3         3         3         3         3         3         3         3         3         3         3         3         3         3         3         3         3         3         3         3         3         3         3         3         3         3         3         3         3         3         3         3         3         3         3         3         3         3<	PF 2 2 3 3 2 4 4 0 1 1 0 1 1 0 1 1 7 7 8 9% 9%	31 0 14 18 5 0 0 0 0 0 0 0 0 0 2 0 0 4 4 74 74 74 74 10 9 2 2 16 0 0 5 1 13	2 1 3 4 1 0 0 0 0 0 0 0 0 1 1 0 0 1 12 12 1 2 0 3 1 0	1 0 2 1 0 0 0 1 0 0 0 1 0 0 1 1 1 1 3 1 1 0 1 1 1 2	0 0 1 2 0 0 0 0 0 0 0 0 0 0 0 0 0 0 0 0	0 0 5 0 0 0 0 0 0 0 0 0 0 0 0 0 0 0 0 0	37 22 37 37 24 1 13 0+ 15 5 3 10 1 9 200 eadball bounds 0 200 200 35 20 200 200 200 21 9 19 17 19
3YU vs Utah           L2/08/18 12:00 pm a           BYU 74 • 7-4           ##           Player           23           CHILDS, Yoeli           00           HARDNETT, Jahshire           22           SELJAAS, Zac           23           04           24           HARDING, Connor           25           26           27           28           29           20           20           21           22           23           24           24           24           24           25           25           25           26           27           28           29           20           20           21           22           23           24           24           27           28           29           20           20           20           20	t f f g g g g g g g g g g f f f f	Total FG-FGA 13-16 0-3 5-14 5-10 2-5 0-0 0-0 0-0 0-0 0-0 0-2 0-1 0-2 0-1 0-2 2-3 27-57 d half: 17 d half: 4-4 d half: 4-4 FG-FGA FG-FGA FG-FGA 1-2 6-18 0-4 0-3 2-5 0-1 1-2 1-2 1-2 1-2 1-2 1-2 1-2 1	3-Ptr FG-FGA 1-3 0-2 2-8 3-4 1-2 0-0 0-3 0-0 0-1 0-1 0-1 0-1 0-1 0-1 0-1 0-1 0-1	FT-FTA           4-5           5-5           5-5           0-0           0-0           0-0           0-0           0-0           0-0           0-0           0-0           0-0           0-0           0-0           0-0           13-14           7%           Gar           FT-FTA           4-4           0-0           1-3           4-4           0-0           1-1           1-3           4-6           0-0	Rebo 0ff Du 4 0 1 1 0 0 0 0 0 0 0 0 0 0 0 0 0	sunds         ef Tot           7         11           0         0           5         6           6         5           0         0           0         0           2         1           1         1           0         0           2         2           1         1           30         40           -57         47           24         29           11         4           2         2           1         1           5         6           6         2           1         1           0         0           0         0           5         0           0         0           5         0           0         0           0         0           0         0	PF 2 2 3 2 2 4 4 0 1 1 0 0 1 1 0 0 1 1 0 0 1 1 7 .2% 8 .2% 8 .2% 9% 9% 9%	31 0 14 18 5 0 0 0 0 0 0 0 0 0 0 0 0 0 0 2 2 0 0 4 7 4 7 4 7 4	2 1 3 4 1 0 0 0 0 0 0 0 0 1 1 2 0 3 1 1 2 0 3 1 1 0 0 0 0	1 0 2 1 0 0 1 0 0 1 0 0 1 1 0 1 1 1 1 1	0 0 1 2 0 0 0 0 0 0 0 0 0 0 0 0 0 0 0 0	0 0 5 0 0 0 0 0 0 0 0 0 0 0 0 0 0 0 0 0	37 22 37 37 24 1 13 0+ 15 5 3 10 19 9 200 200 20 200 20 35 20 20 35 20 9 19 17 19 1
3YU vs Utah           L2/08/18 12:00 pm a           BYU 74 • 7-4           #**           Player           33           HLDS, Yoeli           00           HARDNETT, Jahshire           00           HARDNETT, Jahshire           01           BERGERSEN, Rylan           13           MAUGAN, Taylor           14           HARDING, Connor           10           BERGERSEN, Rylan           13           MAUGAN, Taylor           14           CANNON, McKay           25           BAXTER, Gavin           31           MUGN, McKay           25           BAXTER, Gavin           31           NUCN, Dalton           04           EG           Totals           FG % Ist Half: 10-27           32           Sedrick Barefield           33           34           34           32           Charles Jones           13           13           14           15	t f f g g g g g g g g g g f f f f	Total FG-FGA 13-16 0-3 5-14 5-10 2-5 0-0 0-0 0-0 0-0 0-2 0-1 0-0 2-3 27-57 d half: 47 d half: 4 FG-FGA 2-8 3-6 1-2 6-18 0-4 0-4 0-3 2-5 0-1 4-4	3-Ptr FG-FGA 1-3 0-2 2-8 3-4 1-2 0-3 0-0 0-0 0-0 0-0 0-0 0-0 0-0 0-0 0-0	FT-FTA           4-5           0-0           2-2           5-5           0-0           0-0           0-0           0-0           0-0           0-0           0-0           0-0           0-0           0-0           0-0           0-0           0-0           0-0           0-0           13-14           4-4           0-0           0-1-1           1-3           0-0           0-1-1           1-3           4-6	Rebo 0ff Du 4 0 1 1 0 0 0 0 0 0 0 0 0 0 0 0 0	unds         ef         Tot           7         11         0         5         6         6         6         5         5         0         0         0         0         0         0         0         0         0         0         0         0         0         0         0         0         0         0         0         0         0         0         0         0         0         1         1         3         3         3         3         3         3         3         3         3         3         3         3         3         3         3         3         3         3         3         3         3         3         3         3         3         3         3         3         3         3         3         3         3         3         3         3         3         3         3         3         3         3         3         3         3         3         3         3         3         3         3         3         3         3         3         3         3         3         3         3         3         3         3         3         3         3         3<	PF 2 2 3 3 2 4 4 0 1 1 0 1 1 0 1 1 7 7 8 9% 9%	31 0 14 18 5 0 0 0 0 0 0 0 0 0 2 0 0 4 4 74 74 74 74 10 9 2 2 16 0 0 5 1 13	2 1 3 4 1 0 0 0 0 0 0 0 0 1 1 0 0 1 12 12 1 2 0 3 1 0	1 0 2 1 0 0 0 1 0 0 0 1 0 0 1 1 1 1 3 1 1 0 1 1 1 2	0 0 1 2 0 0 0 0 0 0 0 0 0 0 0 0 0 0 0 0	0 0 5 0 0 0 0 0 0 0 0 0 0 0 0 0 0 0 0 0	37 22 37 37 24 1 13 0+ 15 5 3 10 1 9 200 eadball bounds 0 8 200 200 200 200 200 200 200 200 20
3YU vs Utah           L2/08/18 12:00 pm a           BYU 74 • 7-4           ##           Player           23           CHILDS, Yoeli           00           HARDNETT, Jahshire           22           SELJAAS, Zac           23           04           24           HARDING, Connor           25           26           27           28           29           20           20           21           22           23           24           24           24           24           25           25           25           26           27           28           29           20           20           21           22           23           24           24           27           28           29           20           20           20           20	t f f g g g g g g g g g g f f f f	Total FG-FGA 13-16 0-3 5-14 5-10 2-5 0-0 0-0 0-0 0-0 0-0 0-2 0-1 0-2 0-1 0-2 2-3 27-57 d half: 17 d half: 4-4 d half: 4-4 FG-FGA FG-FGA FG-FGA 1-2 6-18 0-4 0-3 2-5 0-1 1-2 1-2 1-2 1-2 1-2 1-2 1-2 1	3-Ptr FG-FGA 1-3 0-2 2-8 3-4 1-2 0-0 0-3 0-0 0-1 0-1 0-1 0-1 0-1 0-1 0-1 0-1 0-1	FT-FTA           4-5           5-5           5-5           0-0           0-0           0-0           0-0           0-0           0-0           0-0           0-0           0-0           0-0           0-0           0-0           13-14           7%           Gar           FT-FTA           4-4           0-0           1-3           4-4           0-0           1-1           1-3           4-6           0-0	Rebo 0ff Du 4 0 1 0 0 0 0 0 0 0 0 0 0 0 0 0	unds         ef Tot           7         11           0         0           0         0           0         0           0         0           0         0           0         0           0         0           0         0           0         0           0         0           0         0           0         0           0         0           0         0           0         0           0         0           0         0           0         0           0         0           0         0           0         0           0         0           0         0           0         0           0         0	PF 2 2 3 2 2 4 4 0 1 1 0 0 1 1 0 0 1 1 0 0 1 1 7 .2% 8 .2% 8 .2% 9% 9% 9%	31 0 14 18 5 0 0 0 0 0 0 0 0 0 0 0 0 0 0 2 2 0 0 4 7 4 7 4 7 4	2 1 3 4 1 0 0 0 0 0 0 0 0 1 1 2 0 3 1 1 2 0 3 1 1 0 0 0 0	1 0 2 1 0 0 1 0 0 1 0 0 1 1 0 1 1 1 1 1	0 0 1 2 0 0 0 0 0 0 0 0 0 0 0 0 0 0 0 0	0 0 5 0 0 0 0 0 0 0 0 0 0 0 0 0 0 0 0 0	37 22 37 37 24 1 13 0+ 15 5 3 10 19 9 200 200 20 200 20 35 20 20 35 20 9 19 17 19 1
3YU vs Utah           L2/08/18 12:00 pm al           BYU 74 • 7-4           ##           BYU 74 • 7-4           ##           Di HARDNETT, Jahshire           10 HARDNETT, Jahshire           12 SELJAAS, Zac           13 HAUSING, Connor           14 HARDING, Connor           14 BERGERSEN, Rylan           14 MARDING, Connor           11 BERGERSEN, Rylan           12 MAUGHAN, Taylor           12 ROY, Evan           24 CANNON, McKay           13 MLORM, McKay           14 WORTHINGTON, Luke           Team           Totals           FG % 1st Half: 10-27 37.6           FG % 1st Half: 9-9 100           Utal FOS • 4-4           ##           #3 Jayce Johnson           13 Donnie Tillman           12 Riley Battin           13 Jovak Topalovic           11 Both Gach           12 Sedrick Barefield           13 Raved Topalovic           13 Raydalch           13 Brandon Morley           Team           Teals	t f 9 9 9 9 9 9 9 9 9 9 9 9 9	Total FG-FGA 13-16 0-3 5-14 5-14 2-5 0-3 0-0 0-0 0-0 0-0 0-2 0-1 2-5 0-1 2-5 0-3 0-2 2-5 0-3 0-2 0-1 2-5 0-3 0-2 0-3 0-2 0-1 0-2 0-2 0-1 0-2 0-2 0-1 0-2 0-2 0-1 0-2 0-2 0-1 0-2 0-2 0-1 0-2 0-2 0-3 0-2 0-2 0-1 0-0 0-2 0-1 0-0 0-2 0-1 0-2 0-1 0-2 0-1 0-2 0-1 0-0 0-2 0-1 0-0 0-2 0-1 0-0 0-2 0-1 0-0 0-2 0-1 0-1 0-1 0-1 0-2 0-1 0-1 0-1 0-1 0-1 0-1 0-1 0-1	3-Ptr FG-FCA 1-3 0-2 2-8 3-4 1-2 2-8 0-0 0-0 0-0 0-0 0-0 0-0 0-0 0-0 7-24 28 80.0 7-24 7-24 88.0 3-Ptr FG-FCA 80.0 3-Ptr FG-FCA 80.0 20-2 2-3 80.0 20-2 2-8 80.0 20-2 2-8 80.0 20-2 2-8 80.0 20-2 2-8 80.0 20-2 2-8 80.0 20-2 2-8 80.0 20-2 2-8 80.0 20-2 2-8 80.0 20-2 2-8 80.0 20-2 2-8 80.0 20-2 2-8 80.0 20-2 2-8 80.0 20-2 2-8 80.0 20-2 2-8 80.0 20-2 2-8 80.0 20-2 2-8 80.0 20-2 2-8 80.0 20-2 2-8 80.0 20-2 2-8 80.0 20-2 2-8 80.0 20-2 2-7 20 5-2 20-2 2-8 80.0 20-2 2-7 20 5-2 20 5-2 20 5-2 20 5-2 20 5-2 20 5-2 20 5-2 20 5-2 20 5-2 20 5-2 20 5-2 20 5-2 20 5-2 20 5-2 20 5-2 20 5-2 20 5-2 20 5-2 20 5-2 20 5-2 20 5-2 20 5-2 20 5-2 20 5-2 20 5-2 20 5-2 20 5-2 20 5-2 20 5-2 20 5-2 20 5-2 20 5-2 20 5-2 20 5-2 20 5-2 20 5-2 20 5-2 20 5-2 20 5-2 20 5-2 20 5-2 20 5-2 20 5-2 20 5-2 20 5-2 20 5-2 20 5-2 20 5-2 20 5-2 20 5-2 20 5-2 20 5-2 20 5-2 20 5-2 20 5-2 20 5-2 20 5-2 20 5-2 20 5-2 20 5-2 20 5-2 20 5-2 20 5-2 20 5-2 20 5-2 20 5-2 20 5-2 20 5-2 20 5-2 20 5-2 20 5-2 20 5-2 20 5-2 20 5-2 20 5-2 20 5-2 20 5-2 20 5-2 20 5-2 20 5-2 20 5-2 20 5-2 20 5-2 20 5-2 5 5-2 5-2 5-2 5 5-2 5-2 5-2 5-2 5-2	FT-FTA           4-5           0-0           2-2           5-5           0-0           0-0           0-0           0-0           0-0           0-0           0-0           0-0           13-14           4-6           0-0           0-1           13-3           4-6           0-0           1-13           4-6           0-0           1-1-17	Rebo Off D. 4 0 1 0 0 0 0 0 0 0 0 0 0 0 0 0	$\begin{array}{c} \text{sunds} \\ \frac{\text{ef Tot}}{7 \ 11} \\ 7 \ 11 \\ 5 \ 6 \\ 5 \ 5 \\ 0 \ 0 \\ 1 \ 1 \\ 1 \\ 1 \\ 2 \\ 2 \\ 1 \\ 1 \\ 2 \\ 2 \\ 1 \\ 1$	PF 2 2 3 2 2 4 0 1 0 0 1 1 0 0 1 1 0 0 1 1 1 7 7 4% .2% .9% 9 7 8 7 9 7 9 7 9 7 9 7 9 7 9 7 9 7 9 7	31 0 14 18 5 0 0 0 0 0 0 0 0 0 4 7 4 7 4 7 4 7 4 7 4	2 1 3 4 1 0 0 0 0 0 0 0 0 0 0 0 0 0 0 0 0 0 0	1 0 2 2 1 0 0 1 0 0 0 1 1 0 0 0 1 1 1 1	0 0 1 2 0 0 0 0 0 0 0 0 0 0 0 0 0 0 0 0	0 0 5 0 0 0 0 0 0 0 0 0 0 0 0 0 0 0 0 0	37 22 37 37 24 1 13 0 + 1 5 3 10 1 9 200 eadball bounds 0 Min 29 30 20 20 20 20 20 20 20 20 20 20 20 20 20
3YU vs Utah           L2/08/18 12:00 pm al           BYU 74 • 7-4           ##           BYU 74 • 7-4           ##           Di HARDNETT, Jahshire           10 HARDNETT, Jahshire           12 SELJAAS, Zac           10 HAKDNETT, Jahshire           11 BERGERSEN, Rylan           12 HERGERSEN, Rylan           13 MAUGHAN, Taylor           14 BERGERSEN, Rylan           13 MAUGHAN, Taylor           14 EEK, Köls           13 MAUGHAN, Taylor           14 CANNON, McKay           15 BAXTER, Gavin           13 MUGHAN, Taylor           10 LEEK, Köls           11 WORTHINGTON, Luke           Team           Totals           FG % 1st Half: 10-27 37.           FG % 1st Half: 3-10 30.0           10 LEEK, Köls           Totals           FG % 1st Half: 9-9 100           Utal 59 • 4-4           ##           Bayez Johnson           13 Donnie Tillman           13 Novak Topalovic           13 Tornadon Morley           Team           Totals           FG % 1st Half: 10-26 38.5           36G % 1st Half: 10-26 38.5           <	t f g g g g g g g g g g f f f f g g g g g g g g g g g g g	Total FG-FGA 13-16 0-3 5-14 5-10 2-5 0-0 0-0 0-0 0-0 0-2 0-1 0-0 2-3 27-57 d half: 17 d half: 4 Total FG-FGA 2-8 3-6 1-2 6-18 0-4 0-3 0-1 2-5 0-1 1-2 1-2 1-2 1-2 1-2 1-2 1-2 1	3-Ptr FG-FGA 1-3 0-2 2-8 3-4 1-2 2-8 0-0 0-0 0-0 0-0 0-0 0-0 0-1 0-1 0-1 7-24 2-8 80. 7-24 5-8 0.0 0-2 3-Ptr FG-FGA 2-6 0-0 2-2 80. 7-24 5-3 2-6 0-1 2-2 80. 7-2 4 2-6 0-1 2-2 80. 7-2 4 7-2 4 5-2 2-8 80. 7-2 7-2 4 7-2 4 7-2 4 7-2 4 7-2 7-2 80. 7-2 7-2 80. 7-2 7-2 80. 7-2 7-2 80. 7-2 7-2 80. 7-2 7-2 80. 7-2 7-2 80. 7-2 7-2 80. 7-2 7-2 80. 7-2 7-2 80. 7-2 7-2 80. 7-2 7-2 80. 7-2 7-2 80. 7-2 7-2 80. 7-2 7-2 7-2 7-2 7-2 7-2 7-2 7-2 7-2 7-2	FT-FTA           4-5           0-0           2-2           5-5           0-0           0-0           0-0           0-0           0-0           0-0           0-0           0-0           0-0           0-0           0-0           0-0           0-0           13-14           4-4           0-0           1-13           0-0           0-1-1           1-3           0-0           0-1-1           1-3           0-4-6           0-0           0-1-1           1-3           0-4-6           0-0           0-1-11-17           3%           Gar	Rebo Off Du 4 0 1 0 0 0 0 0 0 0 0 0 0 0 0 0	unds         ef Tot           7         11           0         0           5         6           6         5           0         0           0         0           0         0           0         0           0         0           1         1           1         1           2         2           30         40           2         2           1         1           2         2           2         2           1         1           0         0           0         2           1         1           1         1           0         0           0         0           0         0           0         0           0         0           0         0           0         0           0         0           0         0           0         0           0         0           0         0      0         0	PF 2 2 3 2 4 0 1 1 0 0 1 1 0 0 1 1 7 2 2 %	31 0 14 18 5 0 0 0 0 0 0 0 0 0 4 7 4 7 4 7 4 7 4 7 4	2 1 3 4 1 0 0 0 0 0 0 0 0 0 0 0 0 0 0 0 0 0 0	1 0 2 2 1 0 0 1 0 0 0 1 1 0 0 0 1 1 1 1	0 0 1 2 0 0 0 0 0 0 0 0 0 0 0 0 0 0 0 0	0 0 5 0 0 0 0 0 0 0 0 0 0 0 0 0	37 22 37 37 24 1 13 0+ 1 5 3 0+ 10 1 9 200 200 200 200 200 200 200 200 200 2
3YU vs Utah           L2/08/18 12:00 pm a           BYU 74 • 7-4           ##           Player           33           100 HARDNETT, Jahshire           101 HARDNETT, Jahshire           102 SELJAAS, Zac           103 HAWS, TJ           44 HARDING, Connor           104 ERGERSEN, Rylan           104 ERGERSEN, Rylan           104 ERGERSEN, Rylan           105 ERGERSEN, Rylan           116 ERGERSEN, Rylan           12 TROY, Evan           24 CANNON, McKay           25 BAXTER, Gavin           31 NIXON, Dalton           10 LEE, Kölby           11 WORTHINGTON, Luke           Team           Totals           FG % Ist Half: 10-27 37.0           326 % Ist Half: 10-27 37.0           33 NIXON, Dalton           12 LEI, Kölby           13 Novak Topalovic           13 Novak Topalovic           14 Riley Batin           33 Jayce Johnson           13 Novak Topalovic           13 Novak Topalovic           14 Both Gach           13 Novak Topalovic           13 Trandon Morley           Team           Totals	t f g g g g g g g g g g f f f f g g g g g g g g g g g g g	Total FG-FGA 13-16 0-3 5-14 5-10 2-5 0-3 0-0 0-0 0-0 0-2 0-1 2-5 0-1 2-5 0-1 2-5 0-2 0-1 0-0 0-2 0-1 0-0 0-2 0-1 0-2 0-1 0-2 0-3 0-0 0-2 0-1 0-2 0-2 0-1 0-2 0-2 0-1 0-2 0-2 0-2 0-1 0-2 0-2 0-2 0-2 0-2 0-2 0-2 0-2	3-Ptr FG-FGA 1-3 0-2 2-8 3-4 1-2 2-8 0-0 0-0 0-0 0-0 0-0 0-0 0-0 0-0 0-0 0	FT-FTA           4-5           0-0           2-2           5-5           0-0           0-0           0-0           0-0           0-0           0-0           0-0           0-0           0-0           0-0           0-0           0-0           0-0           13-14           4-4           0-0           1-13           0-0           0-1-1           1-3           0-0           0-1-1           1-3           0-4-6           0-0           0-1-1           1-3           0-4-6           0-0           0-1-11-17           3%           Gar	Rebo Off D. 4 0 1 0 0 0 0 0 0 0 0 0 0 0 0 0	unds         ef Tot           7         11           0         0           5         6           6         5           0         0           0         0           0         0           0         0           0         0           1         1           1         1           2         2           30         40           2         2           1         1           2         2           2         2           1         1           0         0           0         2           1         1           1         1           0         0           0         0           0         0           0         0           0         0           0         0           0         0           0         0           0         0           0         0           0         0           0         0      0         0	PF 2 2 3 2 4 0 1 1 0 0 1 1 0 0 1 1 7 2 2 %	31 0 14 18 5 0 0 0 0 0 0 0 0 0 4 7 4 7 4 7 4 7 4 7 4	2 1 3 4 1 0 0 0 0 0 0 0 0 0 0 0 0 0 0 0 0 0 0	1 0 2 2 1 0 0 1 0 0 0 1 1 0 0 0 1 1 1 1	0 0 1 2 0 0 0 0 0 0 0 0 0 0 0 0 0 0 0 0	0 0 5 0 0 0 0 0 0 0 0 0 0 0 0 0	37 22 37 37 24 1 13 0+ 1 5 3 10 0 1 9 200 20 35 20 9 9 19 17 19 200 220 35 20 9 9 19 11 1 200 20 20 20 20 20 20 20 20 20 20 20 20
3YU vs Utah           L2/08/18 12:00 pm al           BYU 74 • 7-4           ##           BYU 74 • 7-4           ##           Di HARDNETT, Jahshire           10 HARDNETT, Jahshire           12 SELJAAS, Zac           13 HAUKS, TJ           14 HARDING, Connor           11 BERGERSEN, Rylan           12 HERY, Nick           13 MAUGHAN, Taylor           14 EEK, KOLY           13 MAUGHAN, Taylor           14 EEK, KOLY           13 MAUGHAN, Taylor           14 CANNON, McKay           15 BAXTER, Gavin           13 MLON, McKay           14 CANNON, McKay           14 WORTHINGTON, Luke           Team           Totals           FG % 1st Half: 10-27 37.6           FG % 1st Half: 3-10 30.0           10 Donnie Tillman           13 Donnie Tillman           13 Donnie Tillman           13 Novak Topalovic           13 Tomay Allen           14 Bayce Johnson           15 Beau Rydalch           13 Novak Topalovic           13 Tomay Allen           13 Brandon Morley           Team           Totals           FG % 1st H	t f g g g g g g g g g g g g g	Total FG-FGA 13-16 0-3 5-14 5-10 2-5 0-3 0-0 0-0 0-2 0-1 0-0 2-3 2-5 0-1 2-5 0-1 0-0 2-3 2-5 0-1 0-0 2-3 2-5 0-1 0-0 0-2 0-1 0-0 0-2 0-1 0-0 0-2 0-1 0-0 0-2 0-1 0-0 0-2 0-1 0-0 0-2 0-1 0-0 0-2 0-1 0-0 0-2 0-1 0-0 0-2 0-1 0-0 0-2 0-1 0-0 0-2 0-1 0-0 0-2 0-1 0-0 0-2 0-1 0-0 0-2 0-1 0-0 0-2 0-1 0-0 0-2 0-1 0-0 0-2 0-1 0-0 0-2 0-1 0-0 0-2 0-1 0-0 0-2 0-1 0-0 0-2 0-1 0-0 0-2 0-1 0-0 0-2 0-1 0-1 0-0 0-2 0-1 0-0 0-2 0-1 0-0 0-2 0-1 0-0 0-2 0-1 0-0 0-2 0-1 0-0 0-2 0-1 0-0 0-2 0-1 0-0 0-2 0-1 0-0 0-2 0-1 0-0 0-2 0-1 0-0 0-2 0-1 0-0 0-2 0-1 0-0 0-2 0-1 0-0 0-2 0-1 0-0 0-2 0-1 0-0 0-2 0-1 0-0 0-2 0-1 0-0 0-2 0-1 0-0 0-2 0-1 0-1 0-1 0-1 0-1 0-1 0-1 0-1	3-Ptr FG-FGA 1-3 0-2 2-8 3-4 1-2 2-8 0-0 0-0 0-0 0-0 0-0 0-0 0-0 0-0 0-1 0-1	FT-FTA           4-5           0-0           2-2           5-5           0-0           0-0           0-0           0-0           0-0           0-0           0-0           0-0           0-0           0-0           0-0           0-0           0-0           13-14           4-4           0-0           1-13           0-0           0-1-1           1-3           0-0           0-1-1           1-3           0-4-6           0-0           0-1-1           1-3           0-4-6           0-0           0-1-11-17           3%           Gar	Rebo Off Du 4 0 1 0 0 0 0 0 0 0 0 0 0 0 0 0	unds         ef Tot           7         11           0         0           5         6           6         5           0         0           0         0           0         0           0         0           0         0           1         1           1         1           2         2           30         40           2         2           1         1           2         2           2         2           1         1           0         0           0         2           1         1           1         1           0         0           0         0           0         0           0         0           0         0           0         0           0         0           0         0           0         0           0         0           0         0           0         0      0         0	PF 2 2 3 2 4 0 1 1 0 0 1 1 0 0 1 1 7 2 2 %	31 0 14 18 5 0 0 0 0 0 0 0 0 0 4 7 4 7 4 7 4 7 4 7 4	2 1 3 4 1 0 0 0 0 0 0 0 0 0 0 0 0 0 0 0 0 0 0	1 0 2 2 1 0 0 1 0 0 0 1 1 0 0 0 1 1 1 1	0 0 1 2 0 0 0 0 0 0 0 0 0 0 0 0 0 0 0 0	0 0 5 0 0 0 0 0 0 0 0 0 0 0 0 0	37 22 37 37 24 1 13 0+ 1 5 3 0+ 10 1 9 200 200 200 200 200 200 200 200 200 2
3YU vs Utah           L2/08/18 12:00 pm al           BYU 74 • 7-4           ##           BYU 74 • 7-4           ##           Di HARDNETT, Jahshire           10 HARDNETT, Jahshire           12 SELJAAS, Zac           10 HAWS, TJ           44 HARDING, Connor           11 BERGERSEN, Rylan           12 MAUGHAN, Taylor           12 BERGERSEN, Rylan           13 MAUGHAN, Taylor           14 EK, Köls           14 MARDING, Connor           12 BERGERSEN, Rylan           13 MAUGHAN, Taylor           14 EK, Köls           13 MUGHAN, Taylor           14 CANION, McKay           15 BAXTER, Gavin           13 MUGN, McKay           14 WORTHINGTON, Luke           Team           Totals           FG % 1st Half: 10-27 37.6           FG % 1st Half: 3-10 30.0           13 Donnie Tillman           13 Donnie Tillman           13 Novak Topalovic           13 Torads           13 Boradon Morley           Team           Totals           13 Brandon Morley           Team           Totals           FG % 1st Half: 10-26 38.5 </td <td>t f g g g g g g g g g g g g g</td> <td>Total FG-FGA 13-16 0-3 5-14 5-10 2-5 0-0 0-0 0-0 0-0 0-2 0-1 0-1 0-0 2-3 27-57 d half: 17 d half: 4 FG-FGA 2-8 3-6 1-2 6-18 0-4 0-3 2-5 0-1 1-2 1-2 1-2 1-2 1-2 1-2 1-2 1</td> <td>3-Ptr FG-FGA 1-3 0-2 2-8 3-4 1-2 2-8 0-0 0-0 0-0 0-0 0-0 0-0 0-0 0-0 0-1 0-1</td> <td>FT-FTA           4-5           0-0           2-2           5-5           0-0           0-0           0-0           0-0           0-0           0-0           0-0           0-0           13-14           4-4           0-0           1-1           1-3           0-0           0-1-1           1-3           0-0           0-1-1           1-3           0-0           0-1-1           1-3           0-0           0-1-1           1-3           0-0           0-1-1           3-4-6           0-0           0-0           0-1-11-17           3%           6ar</td> <td>Rebo Off Du 4 0 1 0 0 0 0 0 0 0 0 0 0 0 0 0</td> <td>unds         ef Tot           7         11           0         0           5         6           6         5           0         0           0         0           0         0           0         0           0         0           1         1           1         1           2         2           30         40           2         2           1         1           2         2           2         2           1         1           0         0           0         2           1         1           1         1           0         0           0         0           0         0           0         0           0         0           0         0           0         0           0         0           0         0           0         0           0         0           0         0      0         0</td> <td>PF 2 2 3 2 4 0 1 1 0 0 1 1 0 0 1 1 7 2 2 %</td> <td>31 0 14 18 5 0 0 0 0 0 0 0 0 0 4 7 4 7 4 7 4 7 4 7 4</td> <td>2 1 3 4 1 0 0 0 0 0 0 0 0 0 0 0 0 0 0 0 0 0 0</td> <td>1 0 2 2 1 0 0 1 0 0 0 1 1 0 0 0 1 1 1 1</td> <td>0 0 1 2 0 0 0 0 0 0 0 0 0 0 0 0 0 0 0 0</td> <td>0 0 5 0 0 0 0 0 0 0 0 0 0 0 0 0</td> <td>37 22 37 37 24 1 13 0+ 1 5 3 0+ 10 1 9 200 200 200 200 200 200 200 200 200 2</td>	t f g g g g g g g g g g g g g	Total FG-FGA 13-16 0-3 5-14 5-10 2-5 0-0 0-0 0-0 0-0 0-2 0-1 0-1 0-0 2-3 27-57 d half: 17 d half: 4 FG-FGA 2-8 3-6 1-2 6-18 0-4 0-3 2-5 0-1 1-2 1-2 1-2 1-2 1-2 1-2 1-2 1	3-Ptr FG-FGA 1-3 0-2 2-8 3-4 1-2 2-8 0-0 0-0 0-0 0-0 0-0 0-0 0-0 0-0 0-1 0-1	FT-FTA           4-5           0-0           2-2           5-5           0-0           0-0           0-0           0-0           0-0           0-0           0-0           0-0           13-14           4-4           0-0           1-1           1-3           0-0           0-1-1           1-3           0-0           0-1-1           1-3           0-0           0-1-1           1-3           0-0           0-1-1           1-3           0-0           0-1-1           3-4-6           0-0           0-0           0-1-11-17           3%           6ar	Rebo Off Du 4 0 1 0 0 0 0 0 0 0 0 0 0 0 0 0	unds         ef Tot           7         11           0         0           5         6           6         5           0         0           0         0           0         0           0         0           0         0           1         1           1         1           2         2           30         40           2         2           1         1           2         2           2         2           1         1           0         0           0         2           1         1           1         1           0         0           0         0           0         0           0         0           0         0           0         0           0         0           0         0           0         0           0         0           0         0           0         0      0         0	PF 2 2 3 2 4 0 1 1 0 0 1 1 0 0 1 1 7 2 2 %	31 0 14 18 5 0 0 0 0 0 0 0 0 0 4 7 4 7 4 7 4 7 4 7 4	2 1 3 4 1 0 0 0 0 0 0 0 0 0 0 0 0 0 0 0 0 0 0	1 0 2 2 1 0 0 1 0 0 0 1 1 0 0 0 1 1 1 1	0 0 1 2 0 0 0 0 0 0 0 0 0 0 0 0 0 0 0 0	0 0 5 0 0 0 0 0 0 0 0 0 0 0 0 0	37 22 37 37 24 1 13 0+ 1 5 3 0+ 10 1 9 200 200 200 200 200 200 200 200 200 2
3YU vs Utah           L2/08/18 12:00 pm a           BYU 74 • 7-4           ##           Player           33           100 HARDNETT, Jahshire           101 HARDNETT, Jahshire           102 SELJAAS, Zac           103 HAWS, TJ           44 HARDING, Connor           11 BERGERSEN, Rylan           12 HROY, Evan           24 CANNON, McKay           25 BAXTER, Gavin           33 NIXON, Dalton           10 LEE, Kolby           41 WORTHINGTON, Luke           Team           Totals           FG % Ist Half: 10-27 37.0           376 % Ist Half: 3-10 30.0           20 Sedrick Barefield           35 Parker Van Dyke           31 Brandon Morley           13 Boradon Morley           Team           Totals           76 % Ist Half: 10-26 38.3           31 Brandon Morley           13 Brandon Morley           Team           Totals           FG % Ist Half: 10-26 38.3           376 % Ist Half: 5-15 33.3           75 % Ist Half: 5-26 38.5           76 % Ist Half: 5-15 33.3           75 % Ist Half: 5-26 38.5           76 % Ist Half: 5-26 38.5	t f f g g g g g g g g g g g g g	Total FG-FGA 13-16 0-3 5-14 5-10 2-5 0-0 0-0 0-0 0-2 0-1 0-0 2-3 27-57 d half: 17 d half: 4 FG-FGA 2-8 3-6 1-2 6-18 0-4 0-3 2-5 0-1 1-2 4-4 1-2 1-2 6-18 0-4 0-3 1-2 6-18 0-4 0-3 1-2 6-18 0-4 0-3 1-2 1-2 1-2 1-2 1-2 1-2 1-2 1-2	3-Ptr FG-FGA 1-3 0-2 2-8 3-4 1-2 0-0 0-0 0-0 0-0 0-0 0-0 0-0 0	FT-FTA           4-5           0-0           2-2           0-0           0-0           0-0           0-0           0-0           0-0           0-0           0-0           0-0           0-0           0-0           0-0           0-0           13-14           4-4           0-0           0-1-3           0-0           1-1           1-3           0-0           1-1           3-4-6           0-0           0-1-1           1-3           0-0           1-1-17           3%           Gar           3%           Gar	Rebo Off Du 4 0 1 0 0 0 0 0 0 0 0 0 0 0 0 0	unds         ef Tot           7         11           0         0           5         6           6         5           0         0           0         0           0         0           0         0           0         0           1         1           1         1           2         2           30         40           2         2           1         1           2         2           2         2           1         1           0         0           0         2           1         1           1         1           0         0           0         0           0         0           0         0           0         0           0         0           0         0           0         0           0         0           0         0           0         0           0         0      0         0	PF 2 2 3 2 4 0 1 1 0 0 1 1 0 0 1 1 7 2 2 %	31 0 14 18 5 0 0 0 0 0 0 0 0 0 4 7 4 7 4 7 4 7 4 7 4	2 1 3 4 1 0 0 0 0 0 0 0 0 0 0 0 0 0 0 0 0 0 0	1 0 2 2 1 0 0 1 0 0 0 1 1 0 0 0 1 1 1 1	0 0 1 2 0 0 0 0 0 0 0 0 0 0 0 0 0 0 0 0	0 0 5 0 0 0 0 0 0 0 0 0 0 0 0 0	37 22 37 37 24 1 13 0+ 1 5 3 0+ 10 1 9 200 200 200 200 200 200 200 200 200 2
3YU vs Utah           L2/08/18 12:00 pm a           BYU 74 • 7-4           ##           Player           33           100 HARDNETT, Jahshire           101 HARDNETT, Jahshire           102 SELJAAS, Zac           103 HAWS, TJ           44 HARDING, Connor           104 BERGERSEN, Rylan           104 BERGERSEN, Rylan           104 BERGERSEN, Rylan           104 EE, Kolby           11 TROY, Evan           24 CANNON, McKay           25 BAXTER, Gavin           33 NIXON, Dalton           10 LEE, Kolby           11 WORTHINGTON, Luke           Team           Totals           FG % 1st Half: 10-27 37.0           356 % 1st Half: 3-10 30.0           25 Beatric Barefield           35 Parker Van Dyke           31 Bordon Morley           12 Riley Batin           32 Novak Topalovic           33 In Fandon Morley           13 Boradon Morley           Team           Totals           FG % 1st Half: 10-26 38.3           326 % 1st Half: 5-15 33.3           FG % 1st Half: 5-5 33.3           FG % 1st Half: 5-5 33.3           FG % 1st Half: 5-5 3	t f g g g g g g g g g g g g g	Total FG-FGA 13-16 0-3 5-14 5-10 2-5 0-0 0-0 0-0 0-0 0-2 0-1 0-1 0-0 2-3 27-57 d half: 17 d half: 4 Total FG-FGA 2-8 3-6 1-2 6-18 0-4 0-3 2-5 0-1 1-2 d half: 4 1-2 6-18 0-4 0-3 2-5 0-1 1-2 1-2 1-2 1-2 1-2 1-2 1-2 1	3-Ptr FG-FGA 1-3 0-2 2-8 3-4 1-2 -2 -2 -2 -2 -2 -2 -2 -2 -2	FT-FTA           4-5           0-0           2-2           0-0           0-0           0-0           0-0           0-0           0-0           0-0           0-0           0-0           0-0           0-0           0-0           0-0           13-14           4-4           0-0           0-1-3           0-0           1-1           1-3           0-0           1-1           3-4-6           0-0           0-1-1           1-3           0-0           1-1-17           3%           Gar           3%           Gar	Rebo Off Du 4 0 1 0 0 0 0 0 0 0 0 0 0 0 0 0	unds         ef Tot           7         11           0         0           5         6           6         5           0         0           0         0           0         0           0         0           0         0           1         1           1         1           2         2           30         40           2         2           1         1           2         2           2         2           1         1           0         0           0         2           1         1           1         1           0         0           0         0           0         0           0         0           0         0           0         0           0         0           0         0           0         0           0         0           0         0           0         0      0         0	PF 2 2 3 3 2 4 4 0 1 1 0 0 1 1 0 1 0 1 1 0 1 1 0 1 1 0 1 1 0 1 1 0 0 1 1 0 1 1 0 0 1 1 0 0 1 1 0 0 1 1 0 0 1 1 0 0 1 1 0 0 1 1 0 0 1 1 0 0 1 1 0 0 1 1 0 0 1 1 0 0 1 1 0 0 1 1 0 0 1 1 0 0 1 1 0 0 0 1 1 0 0 0 1 1 0 0 0 0 1 1 0 0 0 0 1 1 0 0 0 0 1 1 0 0 0 0 1 1 0 0 0 0 1 1 0 0 0 0 0 1 1 0 0 0 0 0 0 0 0 1 1 0 0 0 0 0 0 0 0 1 1 0 0 0 0 0 0 0 1 1 0 0 0 0 0 0 1 1 0 0 0 0 0 0 0 0 0 0 0 0 0 0 0 0 0 0 0 0	31 0 14 18 5 0 0 0 0 0 0 0 0 0 2 0 0 0 2 2 0 0 4 7 4 7 4 7 4 7 4 7 4 7 5 9 2 2 59	2 1 3 4 1 0 0 0 0 0 0 0 0 0 0 0 0 0 1 2 0 0 3 1 1 0 0 0 0 1 2 0 0 0 0 0 0 0 0 0 0 0 0	1 0 2 2 0 0 1 0 0 0 1 1 0 0 0 1 1 1 1 1	0 0 1 2 0 0 0 0 0 0 0 0 0 0 0 0 0 0 0 1 0 0 0 1 2 2	0 0 5 0 0 0 0 0 0 0 0 0 0 0 0 0	37 22 37 37 24 1 13 0+ 1 5 3 0+ 10 1 9 200 200 200 200 200 200 200 200 200 2
3YU vs Utah           L2/08/18 12:00 pm al           BYU 74 • 7-4           ##           BYU 74 • 7-4           ##           Di HARDNETT, Jahshire           10 HARDNETT, Jahshire           12 SELJAAS, Zac           10 HARDNETT, Jahshire           11 BERGERSEN, Rylan           12 HERCERSEN, Rylan           13 MAUGHAN, Taylor           14 EEK, KOLS           13 MAUGHAN, Taylor           14 EEK, KOLY           13 MAUGHAN, Taylor           14 CANNON, McKay           15 BAXTER, Gavin           13 MUGHAN, Taylor           10 LEEK, KOLY           11 WORTHINGTON, Luke           Team           Totals           FG % 1st Half: 10-27 37.6           FG % 1st Half: 3-10 30.0           10 Donnie Tillman           12 Novak Topalovic           13 Donnie Tillman           13 Novak Topalovic           13 Torndon Morley           Team           13 Boradon Morley           Team           Totals           13 Brandon Morley           Team           Totals           FG % 1st Half: 10-26 38.1           108.19 Men's Bas	t f g g g g g g g g g g g g g	Total FG-FGA 13-16 0-3 5-14 5-10 2-5 0-3 0-0 0-0 0-2 0-1 0-0 2-3 2-57 0-1 10-0 2-3 2-57 0-1 10-0 2-3 2-57 0-1 10-0 2-3 2-57 0-1 10-0 2-3 2-57 0-1 0-1 0-0 0-2 0-1 0-0 0-2 0-1 0-0 0-2 0-1 0-0 0-2 0-1 0-0 0-2 0-1 0-0 0-2 0-1 0-0 0-2 0-1 0-0 0-2 0-1 0-0 0-2 0-1 0-0 0-2 0-1 0-0 0-2 0-1 0-0 0-2 0-1 0-0 0-2 0-1 0-0 0-2 0-1 0-0 0-2 0-1 0-0 0-2 0-1 0-0 0-2 0-1 0-0 0-2 0-1 0-0 0-2 0-1 0-0 0-2 0-1 0-0 0-2 0-1 0-0 0-2 0-0 0-2 0-1 0-0 0-2 0-1 0-0 0-2 0-1 0-0 0-2 0-1 0-0 0-2 0-1 0-0 0-2 0-1 0-0 0-2 0-1 0-0 0-2 0-1 0-0 0-2 0-1 0-0 0-2 0-1 0-0 0-2 0-1 0-0 0-2 0-1 0-0 0-2 0-1 0-0 0-2 0-1 0-0 0-2 0-1 0-0 0-2 0-1 0-0 0-2 0-1 0-0 0-2 0-1 0-1 0-1 0-1 0-1 0-1 0-1 0-1	3-Ptr FG-FGA 1-3 0-2 2-8 3-4 1-2 2-8 0-0 0-0 0-0 0-0 0-0 0-0 0-1 0-1 0-1 0-0 0-0	FT-FTA           4-5           0-0           2-2           0-0           0-0           0-0           0-0           0-0           0-0           0-0           0-0           0-0           0-0           0-0           0-0           0-0           13-14           4-4           0-0           0-1-3           0-0           1-1           1-3           0-0           1-1           3-4-6           0-0           0-1-1           1-3           0-0           1-1-17           3%           Gar           3%           Gar	Rebo Off D. 4 0 1 0 0 0 0 0 0 0 0 0 0 0 0 0	$\begin{array}{c} \text{sunds} \\ \frac{\text{ef Tot}}{7 \ 11} \\ 0 \ 1 \\ 0 \ 5 \ 6 \\ 5 \ 5 \\ 0 \ 0 \\ 1 \ 1 \\ 1 \\ 1 \\ 1 \\ 1 \\ 2 \\ 2 \\ 2 \\ 2 \\ 1 \\ 1$	PF 2 2 3 3 2 4 4 0 1 1 0 0 1 1 0 1 1 0 1 1 0 1 1 0 1 1 0 1 1 0 0 1 1 0 0 1 1 0 0 1 1 0 0 1 1 0 0 1 1 0 0 1 1 0 0 1 1 0 0 1 1 0 0 1 1 0 0 1 1 0 0 1 1 0 0 1 1 0 0 1 1 0 0 1 1 0 0 1 1 0 0 1 1 0 0 1 1 0 0 1 1 0 0 1 1 0 0 1 1 0 0 1 1 0 0 1 1 0 0 1 1 0 0 1 1 0 0 1 1 0 0 0 1 1 0 0 0 1 1 0 0 0 1 1 0 0 0 0 1 1 0 0 0 1 1 0 0 0 0 0 1 1 0 0 0 0 0 0 1 1 0 0 0 0 0 0 1 1 0 0 0 0 0 0 1 1 0 0 0 0 0 0 0 0 0 0 0 0 0	31 0 14 18 5 0 0 0 0 0 0 0 0 0 0 0 0 0 0 0 0 4 4 74 74 74 74 74 74 74 74 74 74	2 1 3 4 1 0 0 0 0 0 0 0 0 0 0 0 0 0 0 0 0 0 0	1 0 2 2 0 0 0 1 0 0 0 1 1 0 0 0 1 1 1 1	0 0 1 2 0 0 0 0 0 0 0 0 0 0 0 0 0 0 0 0	0 0 5 0 0 0 0 0 0 0 0 0 0 0 0 0	37 22 37 37 24 1 13 0+ 10 10 1 9 200 20 20 20 20 30 20 30 20 35 20 9 9 19 11 1 200 20 20 20 20 20 20 20 20 20 20 20 20
3YU vs Utah           L2/08/18 12:00 pm a           BYU 74 • 7-4           ##           Player           23           OHLDS, Yoeli           00           HARDNETT, Jahshire           22           SELJAAS, Zac           30           31           MAUGHAN, Taylor           12           TROY, Evan           4           44           MAUGHAN, Taylor           13           14           MAUGHAN, Taylor           12           13           MAUGHAN, Taylor           21           14           MARDING, Connor           13           BATER, Gavin           33           13           04           EE, Kölby           14           WORTHINGTON, Luke           Team           Totals           FG % Ist Half: 10-27           32         Nonnie Tillman           21         Riley Battin           33         Naves Topalovic           20         Timmy Allen           25 <t< td=""><td>t f g g g g g g g g g g g g g</td><td>Total FG-FGA 13-16 0-3 5-10 2-5 0-0 0-0 0-2 0-1 0-0 2-3 27-57 d half: 17 d half: 4 7 2-8 3-6 1-2 6 1-2 6 1-2 6 1-2 6 1-2 6 1-2 6 1-2 6 1-2 6 1-2 6 1-2 6 1-2 6 1-2 6 1-2 6 1-2 6 1-2 6 1-2 6 1-2 6 1-2 6 1-2 6 1-2 6 1-2 6 1-2 6 1-2 6 1-2 6 1-2 6 1-2 6 1-2 6 1-2 6 1-2 6 1-2 6 1-2 6 1-2 6 1-2 6 1-2 6 1-2 6 1-2 6 1-2 6 1-2 6 1-2 6 1-2 6 1-2 6 1-2 6 1-2 6 1-2 6 1-2 6 1-2 6 1-2 6 1-2 6 1-2 6 1-2 6 1-2 6 1-2 6 1-2 6 1-2 6 1-2 6 1-2 6 1-2 6 1-2 6 1-2 6 1-2 6 1-2 6 1-2 6 1-2 6 1-2 6 1-2 6 1-2 6 1-2 6 1-2 6 1-2 6 1-2 6 1-2 6 1-2 6 1-2 6 1-2 6 1-2 6 1-2 6 1-2 6 1-2 6 1-2 6 1-2 6 1-2 6 1-2 6 1-2 6 1-2 6 1-2 6 1-2 6 1-2 6 1-2 6 1-2 6 1-2 6 1-2 6 1-2 6 1-2 6 1-2 6 1-2 6 1-2 6 1-2 6 1-2 6 1-2 6 1-2 6 1-2 6 1-2 6 1-2 6 1-2 6 1-2 6 1-2 6 1-2 6 1-2 6 1-2 6 1-2 6 1-2 6 1-2 6 1-2 6 1-2 6 1-2 1-2 1-2 1-2 1-2 1-2 1-2 1-2</td><td>3-Ptr FG-FGA 1-3 0-2 2-8 3-4 1-2 2-8 0-0 0-0 0-0 0-1 0-1 0-1 0-1 0-1</td><td>FT-FTA           4-5           0-0           2-2           0-0           0-0           0-0           0-0           0-0           0-0           0-0           0-0           0-0           0-0           0-0           0-0           0-0           13-14           4-4           0-0           0-1-3           0-0           1-1           1-3           0-0           1-1           3-4-6           0-0           0-1-1           1-3           0-0           1-1-17           3%           Gar           3%           Gar</td><td>Rebo Off Du 4 0 1 0 0 0 0 0 0 0 0 0 0 0 0 0</td><td>unds         ef Tot           7         11           0         0           5         6           6         5           0         0           0         0           0         0           0         0           0         0           1         1           1         1           2         2           30         40           2         2           1         1           2         2           2         2           1         1           0         0           0         2           1         1           1         1           0         0           0         0           0         0           0         0           0         0           0         0           0         0           0         0           0         0           0         0           0         0           0         0      0         0</td><td>PF 2 2 3 3 2 4 4 0 1 1 0 0 1 1 0 1 0 1 1 0 1 1 0 1 1 0 1 1 0 1 1 0 0 1 1 0 1 1 0 0 1 1 0 0 1 1 0 0 1 1 0 0 1 1 0 0 1 1 0 0 1 1 0 0 1 1 0 0 1 1 0 0 1 1 0 0 1 1 0 0 1 1 0 0 1 1 0 0 1 1 0 0 1 1 0 0 0 1 1 0 0 0 1 1 0 0 0 0 1 1 0 0 0 0 1 1 0 0 0 0 1 1 0 0 0 0 1 1 0 0 0 0 1 1 0 0 0 0 0 1 1 0 0 0 0 0 0 0 0 1 1 0 0 0 0 0 0 0 0 1 1 0 0 0 0 0 0 0 1 1 0 0 0 0 0 0 1 1 0 0 0 0 0 0 0 0 0 0 0 0 0 0 0 0 0 0 0 0</td><td>31 0 14 18 5 0 0 0 0 0 0 0 0 0 0 0 0 0 0 0 0 4 4 74 74 74 74 74 74 74 74 74 74</td><td>2 1 3 4 1 0 0 0 0 0 0 0 0 0 0 0 0 0</td><td>1 0 2 2 0 0 1 0 0 0 1 1 0 0 0 1 1 1 1 1</td><td>0 0 1 2 0 0 0 0 0 0 0 0 0 0 0 0 0 0 0 0</td><td>0 0 5 0 0 0 0 0 0 0 0 0 0 0 0 0</td><td>37 22 37 37 24 1 13 0+ 1 5 3 0+ 1 9 200 eadball bounds 0 9 9 9 10 10 9 200 20 9 9 11 12 12 200 20 20 20 20 20 20 20 20 20 20 20 2</td></t<>	t f g g g g g g g g g g g g g	Total FG-FGA 13-16 0-3 5-10 2-5 0-0 0-0 0-2 0-1 0-0 2-3 27-57 d half: 17 d half: 4 7 2-8 3-6 1-2 6 1-2 6 1-2 6 1-2 6 1-2 6 1-2 6 1-2 6 1-2 6 1-2 6 1-2 6 1-2 6 1-2 6 1-2 6 1-2 6 1-2 6 1-2 6 1-2 6 1-2 6 1-2 6 1-2 6 1-2 6 1-2 6 1-2 6 1-2 6 1-2 6 1-2 6 1-2 6 1-2 6 1-2 6 1-2 6 1-2 6 1-2 6 1-2 6 1-2 6 1-2 6 1-2 6 1-2 6 1-2 6 1-2 6 1-2 6 1-2 6 1-2 6 1-2 6 1-2 6 1-2 6 1-2 6 1-2 6 1-2 6 1-2 6 1-2 6 1-2 6 1-2 6 1-2 6 1-2 6 1-2 6 1-2 6 1-2 6 1-2 6 1-2 6 1-2 6 1-2 6 1-2 6 1-2 6 1-2 6 1-2 6 1-2 6 1-2 6 1-2 6 1-2 6 1-2 6 1-2 6 1-2 6 1-2 6 1-2 6 1-2 6 1-2 6 1-2 6 1-2 6 1-2 6 1-2 6 1-2 6 1-2 6 1-2 6 1-2 6 1-2 6 1-2 6 1-2 6 1-2 6 1-2 6 1-2 6 1-2 6 1-2 6 1-2 6 1-2 6 1-2 6 1-2 6 1-2 6 1-2 6 1-2 6 1-2 6 1-2 6 1-2 6 1-2 6 1-2 6 1-2 6 1-2 6 1-2 6 1-2 6 1-2 6 1-2 6 1-2 6 1-2 6 1-2 6 1-2 6 1-2 1-2 1-2 1-2 1-2 1-2 1-2 1-2	3-Ptr FG-FGA 1-3 0-2 2-8 3-4 1-2 2-8 0-0 0-0 0-0 0-1 0-1 0-1 0-1 0-1	FT-FTA           4-5           0-0           2-2           0-0           0-0           0-0           0-0           0-0           0-0           0-0           0-0           0-0           0-0           0-0           0-0           0-0           13-14           4-4           0-0           0-1-3           0-0           1-1           1-3           0-0           1-1           3-4-6           0-0           0-1-1           1-3           0-0           1-1-17           3%           Gar           3%           Gar	Rebo Off Du 4 0 1 0 0 0 0 0 0 0 0 0 0 0 0 0	unds         ef Tot           7         11           0         0           5         6           6         5           0         0           0         0           0         0           0         0           0         0           1         1           1         1           2         2           30         40           2         2           1         1           2         2           2         2           1         1           0         0           0         2           1         1           1         1           0         0           0         0           0         0           0         0           0         0           0         0           0         0           0         0           0         0           0         0           0         0           0         0      0         0	PF 2 2 3 3 2 4 4 0 1 1 0 0 1 1 0 1 0 1 1 0 1 1 0 1 1 0 1 1 0 1 1 0 0 1 1 0 1 1 0 0 1 1 0 0 1 1 0 0 1 1 0 0 1 1 0 0 1 1 0 0 1 1 0 0 1 1 0 0 1 1 0 0 1 1 0 0 1 1 0 0 1 1 0 0 1 1 0 0 1 1 0 0 1 1 0 0 0 1 1 0 0 0 1 1 0 0 0 0 1 1 0 0 0 0 1 1 0 0 0 0 1 1 0 0 0 0 1 1 0 0 0 0 1 1 0 0 0 0 0 1 1 0 0 0 0 0 0 0 0 1 1 0 0 0 0 0 0 0 0 1 1 0 0 0 0 0 0 0 1 1 0 0 0 0 0 0 1 1 0 0 0 0 0 0 0 0 0 0 0 0 0 0 0 0 0 0 0 0	31 0 14 18 5 0 0 0 0 0 0 0 0 0 0 0 0 0 0 0 0 4 4 74 74 74 74 74 74 74 74 74 74	2 1 3 4 1 0 0 0 0 0 0 0 0 0 0 0 0 0	1 0 2 2 0 0 1 0 0 0 1 1 0 0 0 1 1 1 1 1	0 0 1 2 0 0 0 0 0 0 0 0 0 0 0 0 0 0 0 0	0 0 5 0 0 0 0 0 0 0 0 0 0 0 0 0	37 22 37 37 24 1 13 0+ 1 5 3 0+ 1 9 200 eadball bounds 0 9 9 9 10 10 9 200 20 9 9 11 12 12 200 20 20 20 20 20 20 20 20 20 20 20 2
3YU vs Utah           L2/08/18 12:00 pm al           BYU 74 • 7-4           ##           BYU 74 • 7-4           ##           Di HARDNETT, Jahshire           10 HARDNETT, Jahshire           12 SELJAAS, Zac           10 HARDNETT, Jahshire           11 BERGERSEN, Rylan           12 HERCERSEN, Rylan           13 MAUGHAN, Taylor           14 EEK, KOLS           13 MAUGHAN, Taylor           14 EEK, KOLY           13 MAUGHAN, Taylor           14 CANNON, McKay           15 BAXTER, Gavin           13 MUGHAN, Taylor           10 LEEK, KOLY           11 WORTHINGTON, Luke           Team           Totals           FG % 1st Half: 10-27 37.6           FG % 1st Half: 3-10 30.0           10 Donnie Tillman           12 Novak Topalovic           13 Donnie Tillman           13 Novak Topalovic           13 Torndon Morley           Team           13 Boradon Morley           Team           Totals           13 Brandon Morley           Team           Totals           FG % 1st Half: 10-26 38.1           108.19 Men's Bas	t f g g g g g g g g g g g g g	Total FG-FGA 13-16 0-3 5-10 2-5 0-0 0-0 0-2 0-1 0-0 2-3 27-57 d half: 17 d half: 4 7 4 d half: 4 FG-FGA 2-8 3-6 1-2 6 1-2 6 1-2 6 1-2 6 1-2 6 1-2 6 1-2 6 1-2 6 1-2 1-2 1-2 1-2 1-2 1-2 1-2 1-2	3-Ptr FG-FGA 1-3 0-2 2-8 3-4 1-2 2-8 0-0 0-0 0-0 0-0 0-0 0-0 0-1 0-1 0-1 0-0 0-0	FT-FTA           4-5           0-0           2-2           0-0           0-0           0-0           0-0           0-0           0-0           0-0           0-0           0-0           0-0           0-0           0-0           0-0           13-14           4-4           0-0           0-1-3           0-0           1-1           1-3           0-0           1-1           3-4-6           0-0           1-1-17           3%           Gar           3%           Gar	Rebo Off Du 4 0 1 0 0 0 0 0 0 0 0 0 0 0 0 0	sunds         ef Tot           7         11           0         0           0         0           0         0           0         0           0         0           0         0           0         0           0         0           0         0           0         0           0         0           0         0           0         0           0         0           0         0           0         0           0         0           0         0           0         0           0         0           0         0           0         0           0         0           0         0           0         0           0         0           0         0           0         0           0         0           0         0           0         0           0         0           0         0      0         0     <	PF 2 2 3 3 2 4 4 0 1 0 0 1 1 0 0 1 1 0 0 1 1 0 0 1 1 0 0 1 1 0 0 1 1 0 0 1 1 0 0 1 1 0 0 1 1 0 0 1 1 0 0 1 1 0 0 1 1 0 0 1 1 0 0 1 1 0 0 1 1 0 0 1 1 0 0 1 1 0 0 1 1 0 0 0 1 1 0 0 1 1 0 0 0 1 1 0 0 0 1 1 0 0 0 1 1 0 0 0 1 1 0 0 0 1 1 0 0 0 1 1 0 0 0 0 1 1 0 0 0 1 1 0 0 0 0 1 1 0 0 0 0 1 1 0 0 0 0 1 1 0 0 0 0 0 1 1 0 0 0 0 0 1 1 0 0 0 0 0 1 1 0 0 0 0 0 1 1 0 0 0 0 0 1 1 0 0 0 0 0 1 1 0 0 0 0 0 0 1 1 0 0 0 0 0 0 0 0 0 0 0 0 0 0 1 1 0 0 0 0 0 0 0 0 0 0 0 0 0 0 0 0 0 0 0 0	31 0 14 18 5 0 0 0 0 0 0 0 0 0 0 0 0 0 0 0 0 0 0	2 1 3 4 1 0 0 0 0 0 0 0 0 0 0 0 0 0	1 0 2 2 0 0 0 1 0 0 0 1 1 0 0 0 1 1 1 1	0 0 1 2 0 0 0 0 0 0 0 0 0 0 0 0 0 0 0 0	0 0 5 0 0 0 0 0 0 0 0 0 0 0 0 0	37 22 37 37 24 1 1 3 0+ 1 5 3 0 10 1 9 200 200 200 200 200 200 200 200 200 2

#### 2018-19 BOX SCORES

# Official Basketball Box Score -- Game Totals -- Final Statistics Utah St. vs BYU 12/05/18 7:00 pm at

#### Utah St. 80 • 7-2

Uta	h St. 80 • 7-2														
			Total	3-Ptr			oour								
##	Player		FG-FGA	FG-FGA	FT-FTA	Off	Def	Tot	PF	TP	Α	TO	Blk	Stl	Min
10		f	2-7	0-3	1-2	2	1	3	3	5	2	1	0	1	25
23		с	7-10	0-1	2-3	5	3	8	2	16	0	3	2	3	30
04	Crew Ainge	q	3-3	0-0	0-0	0	1	1	4	6	0	1	0	0	12
05		q	5-13	1-5	6-6	1	4	5	2	17	2	4	0	1	39
22		q	1-3	1-3	0-0	0	2	2	2	3	1	0	0	0	28
	Tauriawn Knight	,	0-1	0-1	4-4	0	0	0	0	4	0	0	0	1	3
02	Dwayne Brown Jr.	Т	5-9	0-2	5-6	2	4	6	3	15	0	2	Õ	1	22
03	John Knight III		5-9	0-0	1-3	1	3	4	3	11	1	3	0	1	20
15	Abel Porter	Т	0-2	0-1	0-0	0	0	0	0	0	0	1	0	0	11
	Ben Fakira		0-0	0-0	0-0	0	Ő	0	0	Ő	Ő	0	0	0	1
24	Diogo Brito		1-3	1-1	0-0	0	1	1	1	3	Ő	Ő	0	Ő	9
24	Team		15	11	00	2	2	4	-	5	0	1	0	Ŭ	
	Totals		29-60	3-17	19-24		21		20	80	6	16	2	8	200
	10(213		25 00	517	15 24	115	~1	54	20	001	0	10	~	0	200
FT			half: 3 half: 9-	-8 37.5 -11 81.8		ne: ne: 1			.6% .2%					к	ebour 3,2
			Total	3-Ptr		Rel	oour	ds							
##	Player		FG-FGA	EG-EGA	FT-FTA	Off	Def	Tot	PF	TP	Δ	то	Blk	Sti	Min
23		f	11-18	1-4	8-8	1	6	7	3	31	1	3	1	5	33
23		q	3-8	0-2	4-5	0	1	1	1	10	1	2	0	1	26
00		q	1-4	1-3	0-0	1	3	4	4	3	1	2	1	0	17
		q	0-3	0-2	0-0	0	1	1	0	0	1	0	0	0	16
30		- 1	7-11	4-6	2-3	1	3	4	1	20	7	5	1	0	38
30 04	EMERY, Nick	9	4-6	3-4	0-0	0	0	0	4	11	2	0	0	2	19
25	BAXTER, Gavin		0-0	0-0	0-0	0	0	0	1	0	0	0	0	0	3
25 33	NIXON, Dalton		2-3	0-0	2-2	1	3	4	2	6	3	0	1	3	22
	WORTHINGTON, Luke		0-0	0-0	0-0	0	0	0	2	0	0	0	0	0	- 22
41 44	HARDING, Connor		5-6	2-3	2-3	0	1	1	1	14	1	1	0	0	21
44	Team		5-0	2-3	2-5	1	1	2	1	14	1	1	0	0	21
		-	22 50	11.24	10.21				20	05	17	10		11	200
3FG	% 1st Half: 7-13 53.8% 2	nd	half: 14 half: 4-	11-24 -26 53.8 -11 36.4 -12 83.3	8% Gan 1% Gan	5 ne: 3 ne: 1 ne: 1	1-24	45	.9%	95	17	13	4		200 Deadb ebour 1,1
Tech Atter 2018	als: Frank Harvey III,Michael In nical fouls: Utah StNone. BYU ndance: 11377 -19 Men's Basketball. Round: C re by periods	)-N	one. BYU vs Ut						In	0	ff	2nd	Fi	ast	
	St. 34			30			Poin		Paint	Τ/	0 0	Chanc	e Bre	eak	Bench
BYU	53			95			USU		50	g		12		5	33
010		1	74 3				BYU		36	2	2	5	1	.1	31
arge	G - USU 2nd-01:53, BYU 2nd-02:0 st lead - USU None, BYU by 22 1st ed for 00:00. BYU led for 39:48. G	:-0:	3:46.	d for 00:1:	2.					core ti ead ch			es. times		

# Official Basketball Box Score -- Game Totals -- Final Statistics Portland St. vs BYU 12/12/18 7:00 pm at

#### Portland St. 66 • 5-4

			Total	3-Ptr		Reb	ooun	ds							
##	Player		FG-FGA	FG-FGA	FT-FTA	Off	Def	Tot	PF	TP	Α	то	Blk	Stl	Min
04	Brendan Rumel		1-2	0-0	1-2	1	3	4	3	3	0	0	0	0	10
13	Jamie Orme		3-4	0-1	0-0	2	2	4	4	6	1	3	1	1	20
00	Derek Brown		3-8	1-2	7-8	3	2	5	2	14	2	6	0	0	23
02	Michael Mayhew		1-12	0-8	0-0	4	2	6	2	2	3	0	0	0	17
03	Holland Woods		2-9	1-4	2-4	0	5	5	1	7	5	4	0	2	36
10	Robert McCoy		2-6	1-2	0-0	0	3	3	4	5	0	1	0	0	16
11	Deante Strickland		0-3	0-1	0-0	0	1	1	0	0	0	2	0	0	6
15	Vonte Carter		0-0	0-0	0-0	0	0	0	0	0	0	0	0	0	1
22	Juwan Williams		3-7	2-6	1-2	1	4	5	3	9	0	1	0	0	18
23	Rashaad Goolsby		1-1	0-0	6-11	4	0	4	0	8	0	2	0	1	22
32	Filip Fullerton		0-1	0-0	0-0	1	0	1	0	0	0	0	0	0	1
35	Sal Nuhu		5-14	0-0	2-2	3	5	8	3	12	1	0	2	2	30
	Team					9	1	10				2			
	Totals		21-67	5-24	19-29	28	28	56	22	66	12	21	3	6	200
3FC	5 % 1st Half: 3-10	30.0% 2	nd half: 2	-36 25.0 -14 14.3 -21 66.7	3% Gan	ne: 2 ne: 1 ne: 1	5-24	20	.3% .8% .5%						Deadball ebounds 4

#### BYU 85 • 8-4

			Total	3-Ptr		Reb	ooun	ds							
##	Player		FG-FGA	FG-FGA	FT-FTA	Off	Def	Tot	PF	TP	Α	то	Blk	Stl	Min
23	CHILDS, Yoeli	f	4-8	0-0	5-8	0	6	6	2	13	2	1	3	1	24
00	HARDNETT, Jahshire	g	3-8	0-1	0-0	0	0	0	2	6	1	1	0	4	23
02	SELJAAS, Zac	g	3-8	1-3	4-5	2	2	4	1	11	1	1	0	2	22
30	HAWS, TJ	g	9-15	5-10	7-9	0	3	3	2	30	5	2	0	1	33
44	HARDING, Connor	g	5-9	0-2	1-2	1	2	3	1	11	3	1	0	1	24
01	BERGERSEN, Rylan		1-2	0-1	0-1	0	4	4	1	2	2	1	1	0	11
04	EMERY, Nick		2-5	1-3	0-0	0	1	1	3	5	6	1	0	2	24
13	MAUGHAN, Taylor		0-0	0-0	0-0	0	1	1	1	0	0	0	0	0	2
21	TROY, Evan		0-2	0-1	0-0	0	0	0	0	0	0	0	0	0	2
24	CANNON, McKay		1-1	0-0	0-0	1	0	1	0	2	1	0	0	0	13
25	BAXTER, Gavin		0-0	0-0	0-0	0	0	0	0	0	0	0	0	0	2
33	NIXON, Dalton		1-2	0-0	0-0	1	4	5	3	2	0	4	0	0	11
40	LEE, Kolby		0-1	0-0	1-2	0	0	0	1	1	0	0	0	0	3
41	WORTHINGTON, Luke		0-0	0-0	2-2	0	0	0	3	2	0	0	0	0	6
	Team					3	1	4							
	Totals		29-61	7-21	20-29	8	24	32	20	85	21	12	4	11	200
3FC FT	5 % 1st Half: 3-10 30.0% % 1st Half: 10-13 76.9%	2nd 2nd	half: 10	-11 36.4 -16 62.5	W Gan	ne: 2 ne: 7 ne: 2	7-21	33	.5% .3% .0%						Deadball ebounds 5
Offic	ials: Kelly Pfeifer, Tommy Nune	z,J	ohn Higgi	ns											

Officials: Kelly Pfeifer,Tommy Nunez,John Higgins Technical fouls: Portland St.-Juwan Williams; Michael Mayhew. BYU-None. Attendance: 11563 2018-19 Men's Basketball. Round: 0. BYU vs Portland St.. Played at .

Score by periods	1st	2nd	Total	
Portland St.	32	34	66	Poin
BYU	45	40	85	PSU BYU

In Off 2nd Fast Paint T/O Chance Break Bench 26 10 23 9 34 44 36 6 18 14 Score tied - 1 time. Lead changed - 0 times.

Largest lead - PSU None, BYU by 22 2nd-04:30. PSU led for 00:00. BYU led for 39:18. Game was tied for 00:42. #BYUhoops

Official Basketball Box Score -- Game Totals -- Final Statistics BYU vs UNLV 12-15-18 5:30 PM at T-Mobile Arena (Las Vegas, Nev.)

##	U 90 • 8-5	Total	3-Ptr		Rebou	nds							
##		iotai											
	Player	FG-FGA	FG-FGA	FT-FTA	Off Def	Tot	PF	TP	A	TO I	Blk	Stl	Min
00	HARDNETT, Jahshire	* 7-14	0-1	5-6	2 1	3	1	19	3	2	0	2	40
02	SELJAAS, Zac	* 4-8	2-6	0-0	3 3	6		10	0	0	0	1	30
23	CHILDS, Yoeli	* 12-21	0-1	1-2	3 8	11		25	1	4	0	2	44
30	HAWS, TJ	* 7-10	1-4	4-4	0 1	1		19	6	1	0	3	40
14	HARDING, Connor	* 2-5	1-2	0-0	0 0	0	2	5	1	2	0	1	25
01	BERGERSEN, Rylan	0-1	0-0	0-0	00	0	3 4	0	0	1	0	0	7
)4	EMERY, Nick	3-6	1-2	2-3	04	0	4	0	2	1	0	0	20 3
24	CANNON, McKay					2	0	0	0	0	0	0	2
25 33	BAXTER, Gavin	0-0	0-0	0-3	1 1	0	1	3	0	0	0	0	10
33 41	NIXON, Dalton WORTHINGTON, Luke	0-1	0-0	0-0	0 0	0	1	0	0	0	0	0	4
+1	Team	01	0.0	0.0	3 5	8	1		0	0	0		-
_	Totals	36-68	5-16	13-20	12 23		24	90	13	11	0	9	225
50		nd half: 1				50.0%			36-6		2.9%		eadbal
3FG	% 1st Half: 1-4 25.0% 2		-11 36.4	1% OT:	0-1	0.0%	Gar		5-16	5 3	1.3%	R	ebound 1
UN	LV 92 • 5-4												
	Player	Total	3-Ptr		Rebour		DE	тр	•	то і		C+1	Min
*#	Player Cluburn Kris	FG-FGA * 8-13		FT-FTA				TP		<u>TO I</u>		Stl	Min
01	Clyburn,Kris	0 10	3-7 4-8	2-2	1 2	3		21 12	2 4	0 3	0	3	33 33
)5 24	Robotham,Noah	* 4-14 * 6-8	3-4	7-8	2 9	11		22	4	3	1	3 0	33
30	Ntambwe, Joel	* 1-6	0-0	1-2	2 4	6	2	3	0	2	0	2	40-
30 34	Tchamwa Tchatchoua,J Mbacke Diong,Cheikh	* 2-4	0-0	6-7	5 1	6		10	0	2	0	0	29
04 02	Coupet Jr,Ben	0-0	0-0	0-0	0 2	2	2	0	0	0	0	0	29
)2 )3	Hardy,Amauri	4-11	2-6	11-12	0 2	3		21	6	3	0	0	36
.3	Hamilton,Bryce	1-2	1-2	0-0	0 0	0	2	3	0	2	0	1	10
.5	Dembele,Cheickna	0-1	0-0	0-0	0 0	0	0	0	0	0	0	0	3
22	Woodbury, Trey	0-0	0-0	0-0	0 0	0	1	0	0	1	0	0	2
-	Team				4 2	6	-		5	-	2		-
	Totals	26-59	13-27	27-32	15 25		22	92	13	17	2	9	225
FG	% 1st Half: 15-31 48.4% 2	nd half: 9	-24 37.	5% OT:	2-4	50.0%	Gar	me:	26-5	0 4	4.1%		eadba
			-10 30.0		1-1	100.0		me:			8.1%		ebound
FT	% 1st Half: 8-11 72.7% 2	nd half: 1	5-17 88.2	2% OT:	4-4	100.0	Gar	me:	27-3	2 8	4.4%	b	1
ech atter Sco BYU	nical fouls: BYU-None. UNLV-N ndance: 5107 re by periods 1st 30 V 47	<b>2nd 0</b> 53 7	r Total 90 92		Poir BYL UNI	1	In Paint 58 20	Off T/O 21 11	) Ch	2nd nance 14 19	Fa Bre 1: 6	ak 2	Bench 12 24
Atter Sco BYU UNL ast I arge	Isi           re by periods         1si           3C         3C           V         47           FG - BYU OT-00:18, UNILY OT-00:0         351           Stat lead - BYU by 4 1st-14:52, UNIL         351	2nd O 53 7 36 9 0. / by 17 1st-	90 92		BYL	1	Paint 58 20 Sco	T/O 21	) Ch	14 19 times	Bre 1. 6 s.	ak 2	12
Fech Atter Sco BYU UNL Last I	ndance: 5107  re by periods  30  V  FG - BYU OT-00:18, UNLV OT-00:0	2nd O 53 7 36 9 0. / by 17 1st-	90 92		BYL	1	Paint 58 20 Sco	T/O 21 11 ore tie	) Ch	14 19 times	Bre 1. 6 s.	ak 2	12
Fech Atter Sco BYU UNL Last I	Isi           re by periods         1si           3C         3C           V         47           FG - BYU OT-00:18, UNILY OT-00:0         351           Stat lead - BYU by 4 1st-14:52, UNIL         351	2nd O 53 7 36 9 0. / by 17 1st-	90 92		BYL	1	Paint 58 20 Sco	T/O 21 11 ore tie	) Ch	14 19 times	Bre 1. 6 s.	ak 2	12
Fech Atter Sco BYU UNL Last I	Isi           re by periods         1si           3C         3C           V         47           FG - BYU OT-00:18, UNILY OT-00:0         351           Stat lead - BYU by 4 1st-14:52, UNIL         351	2nd O 53 7 36 9 0. / by 17 1st-	90 92		BYL	1	Paint 58 20 Sco	T/O 21 11 ore tie	) Ch	14 19 times	Bre 1. 6 s.	ak 2	12
Fech Atter Sco BYU UNL ast I	Isi           re by periods         1si           3C         3C           V         47           FG - BYU OT-00:18, UNILY OT-00:0         351           Stat lead - BYU by 4 1st-14:52, UNIL         351	2nd O 53 7 36 9 0. / by 17 1st-	90 92		BYL	1	Paint 58 20 Sco	T/O 21 11 ore tie	) Ch	14 19 times	Bre 1. 6 s.	ak 2	12
Tech Atter Sco BYU UNL ast I arge SYU I	Istic         Istic           re by periods         1st           re by periods         33           v         33           v         47           FG - BYU OT-00:18, UNLV 0T-00:0         14:14:52, UNL           st lead - BYU 0T-00:19, UNLV ot color 28:28.         14:12:14:12; UNL           icial Basketball Box Sccc         15:14:12:14:12; UNL	2 2nd 0 53 7 36 9 0. / by 17 1st- Game was t	90 92 00:30. ied for 05:	53.	BYU		Paint 58 20 Sco Lea	T/O 21 11 ore tie	) Ch	14 19 times	Bre 1. 6 s.	ak 2	12
Gech Atter BYU UNL aast I aarge SYU I	Index         Store           re by periods         1st           320         320           V         47           FG - BYU 0T-00:18, UNLV 0T-00:0         54           read - BYU 0T-00:18, UNLV 0T-00:0         52           st lead - BYU 0T-01:0         52           st lead - BYU 0T-01:0         52           st lead - BYU 0T-01:0         52	2nd 0 53 7 36 9 0. / by 17 1st- Game was t	90 92 00:30. ied for 05: me Tota	53. als Fi	BYU UNI	tistic	Paint 58 20 Sco Lea	T/O 21 11 ore tie	) Ch	14 19 times	Bre 1. 6 s.	ak 2	12
Tech Atter BYU UNL ast I arge BYU I	Ista         State           re by periods         1st           300         300           V         47           FG - BYU OT-00:18, UNLV OT-00:0 st lead - BYU by 4 1st-14:52, UNL ed for 10:39. UNLV led for 28:28.           icial Basketball Box Scot J vs Mississippi State	2nd 0 53 7 36 9 0. 7 by 17 1st- Game was t re Ga	90 92 00:30. ied for 05: me Tota Miss. (H	53. als Fi	BYL UNI nal Sta rey Colis	tistic	Paint 58 20 Sco Lea	T/O 21 11 ore tie	) Ch	14 19 times	Bre 1. 6 s.	ak 2	12
Tech Atter BYU UNL ast I arge BYU I	ndance: 5107     ist       re by periods     ist       33     35       v     47       F6 - BYU 07-00:18, UNLV 07-00:0     15:14:52, UNLV 05:00:0       ist lead - BYU by 4 1st:14:52, UNLV ded for 10:39. UNLV led for 28:28.       icial Basketball Box Scc       j vs Mississippi State       '29/18 11:01 AM at Statut Sta	2nd 0' 53 7 36 9 0. / by 17 1st- Same was t rer Ga rkville, Total	90 92 00:30. ied for 05: me Tota Miss. (H	53. als Fi lumphr	nal Sta ey Coli:	tistic seum	Paint 58 20 Sco Lea	T/O 21 11 ore tie ad cha	) Ch ed - 6 anged	nance 14 19 time: - 12	Bre 1: 6 s. times	ak 2 s.	12 24
iech atter Sco BYU JNL ast I arge YU I Dfffi BYU L2/ BYU	Istic         Istic           re by periods         Istic           re by periods         Istic           33         33           V         47           FG - BYU OT-00:18, UNLV OT-00:0         1414:14:12, UNL           st lead - BYU by 4 1st-14:52, UNL         145:23           ist lead - BYU by 4 1st-14:52, UNL         15:28           icial Basketball Box Sccc         J vs Mississispip I State           '29/18 11:01 AM at Sta         U 81 • 8-7           Player         14:00 - 100 - 100 - 100 - 100 - 100 - 100 - 100 - 100 - 100 - 100 - 100 - 100 - 100 - 100 - 100 - 100 - 100 - 100 - 100 - 100 - 100 - 100 - 100 - 100 - 100 - 100 - 100 - 100 - 100 - 100 - 100 - 100 - 100 - 100 - 100 - 100 - 100 - 100 - 100 - 100 - 100 - 100 - 100 - 100 - 100 - 100 - 100 - 100 - 100 - 100 - 100 - 100 - 100 - 100 - 100 - 100 - 100 - 100 - 100 - 100 - 100 - 100 - 100 - 100 - 100 - 100 - 100 - 100 - 100 - 100 - 100 - 100 - 100 - 100 - 100 - 100 - 100 - 100 - 100 - 100 - 100 - 100 - 100 - 100 - 100 - 100 - 100 - 100 - 100 - 100 - 100 - 100 - 100 - 100 - 100 - 100 - 100 - 100 - 100 - 100 - 100 - 100 - 100 - 100 - 100 - 100 - 100 - 100 - 100 - 100 - 100 - 100 - 100 - 100 - 100 - 100 - 100 - 100 - 100 - 100 - 100 - 100 - 100 - 100 - 100 - 100 - 100 - 100 - 100 - 100 - 100 - 100 - 100 - 100 - 100 - 100 - 100 - 100 - 100 - 100 - 100 - 100 - 100 - 100 - 100 - 100 - 100 - 100 - 100 - 100 - 100 - 100 - 100 - 100 - 100 - 100 - 100 - 100 - 100 - 100 - 100 - 100 - 100 - 100 - 100 - 100 - 100 - 100 - 100 - 100 - 100 - 100 - 100 - 100 - 100 - 100 - 100 - 100 - 100 - 100 - 100 - 100 - 100 - 100 - 100 - 100 - 100 - 100 - 100 - 100 - 100 - 100 - 100 - 100 - 100 - 100 - 100 -	2nd 0' 53 7 36 9 0. / by 17 1st- Game was t re Ga rkville, 1 Total	90 92 00:30. ied for 05: me Tota Miss. (H 3-Ptr FG-FGA	53. als Fi lumphr	nal Sta ey Coli: Rebour	tistic seum	Paint 58 20 Sco Lea	T/O 21 11 ore tie d cha	) Ch ed - 6 inged	14 19 time: - 12	Bre 11 6 s. time:	s.	12 24 Min
ech tter Sco 3YU JNL ast I arge YU I SYU SYU 22/ SYU	Index         Store           re by periods         1st           300         300           V         47           FG - BYU OT-00:18, UNLV OT-00:0 st lead - BYU by 4 1st-14:52, UNL ed for 10:39. UNLV led for 28:28.           icical Basketball Box Scc J vs Mississispipi State           '29/18 11:01 AM at Sta U 81 • 8-7           Player CHILDS, Yoeli	2nd 0' 53 7 36 9 0. / by 17 1st- Game was t rkville, FG-FGA f 11-18	90 92 00:30. ied for 05: me Tota Miss. (P 3-Ptr FG-FGA 1-4	53. als Fi lumphr FT-FTA 2-2	nal Sta ey Coli: Rebour Off Def 1 1	tistic seum	Paint 58 20 Sco Lea PF 2	T/O 21 11 Dore tie ad cha	) Ch ed - 6 nnged	TO 1 6	Bre 11 6 s. time: Blk 1	s.	12 24 Min 30
ech tter STU JNL Aast I aarge YU I STU STU STU STU STU STU	Istic         Istic           re by periods         Istic           ist         Istic           v         47           FG - BYU 07-00:18, UNLV 07-00:0         Istic           ist lead - BYU 07-00:18, UNLV 07-00:0         Istic           ist lead - BYU 07-00:19, UNLV 07-00:0         Istic           ist lead - BYU 07-00:19, UNLV 07-00:0         Istic           ist lead - BYU 07-00:19, UNLV 07-00:0         Istic           istic         Istic         Istic           ist         Ist         Ist	2nd 0' 53 7 36 9 0. / by 17 1st- Game was to re Ga rkville, 1 FG-FGA f 11-18 g 2-7	90 92 00:30. ied for 05: me Tota Miss. (H 3-Ptr FG-FGA 1-4 0-0	53. als Fi lumphr FT-FTA 2-2 4-6	nal Sta ey Colis Rebour Off Def 1 1 0 2	tistic seum	Paint 58 20 Sco Lea PF 2 3	T/O 21 11 11 11 11 11 11 11 11 11 11 11 11	O Ch ed - 6 anged	TO 1 6 0	Bre 11 6 s. times Blk 1 0	s. Stl 0	12 24 Min 30 28
ech tter SYU JNL ast I arge YU I SYU SYU SYU SYU SYU SYU	Isia         Isia           re by periods         Isia           3C         3C           V         47           FG - BYU OT-00:18, UNLV OT-00:0 st lead - BYU by 4 1st-14:52, UNL ed for 10:39. UNLV led for 28:28.           icial Basketball Box Scc J vs Mississippi State           29/18 11:01 AM at Sta           U 81 • 8-7           Player           CHILDS, Yoeli           HARDNETT, Jahshire           SELJAAS, Zac	2nd         0'           53         7           36         9           0         /           / by 17 1st-           Same was t           rre Ga           rkville,           Total           FG-FGA           f           11-18           9           2-7           3-5	90 92 00:30. ied for 05: me Tota Miss. (H 3-Ptr FG-FGA 1-4 0-0 1-3	53. <b>als Fi</b> <b>lumphr</b> FT-FTA 2-2 4-6 6-6	nal Sta rey Colis Rebour Off Def 1 1 0 2 3 2	tistic seum	Paint 58 20 Sco Lea	T/O 21 11 11 11 11 11 11 11 11 11 11 11 11	A 1 2 2 2	TO I 6 0 2	Bre 1: 6 s. time: Blk 1 0 0	ak 2 s. Stl 0 1 3	¹² ₂₄ <u>Min</u> <u>30</u> 28 15
ech tter SYU JNL ast I arge YU SYL SYU SYL SYL SYL SYL SYL SYL SYL SYL SYL SYL	Index         State           re by periods         1st           33         33           V         47           FG - BYU OT-00:18, UNLV OT-00:0 st lead - BYU by 4 1st-14:52, UNL ed for 10:39. UNLV led for 28:28.           icial Basketball Box Sccc J vs Mississispip State           29/18 11:01 AM at State           U 81 • 8-7           Player           CHILDS, Yoeli           HARDNETT, Jahshire           SELJAAS, Zac	2nd 0' 53 7 36 9 0. / by 17 1st- Game was to re Ga rkville, 1 FG-FGA f 11-18 g 2-7	90 92 00:30. ied for 05: me Tota Miss. (H 3-Ptr FG-FGA 1-4 0-0	53. als Fi lumphr FT-FTA 2-2 4-6	nal Sta ey Colis Rebour Off Def 1 1 0 2	tistic seum	Paint 58 20 Score Lea	T/O 21 11 11 11 11 11 11 11 11 11 11 11 11	O Ch ed - 6 anged	TO 1 6 0	Bre 11 6 s. times Blk 1 0	s. Stl 0	12 24 Min 30 28
ech ttter 600 3YU JNL ast I arge YU I Dfffi 3YU 23 00 12 30 14	Isia         Isia           re by periods         Isia           33         33           V         47           FG - BYU OT-00:18, UNLV 0T-00:0         47           FG - BYU OT-00:18, UNLV of -00:0         14           ist lead - BYU by 4 1st-14:52, UNL         14:52           ist lead - BYU by 4 1st-14:52, UNL         16:10           ist lead - BYU by 4 1st-14:52, UNL         16:10           ist lead - BYU by 4 1st-14:52, UNL         16:10           ist lead - BYU by 4 1st-14:52, UNL         15:10           ist lead - BYU by 4 1st-14:52, UNL         16:10           ist lead - Byt by 5:10         14:10           J V S Mississippi State         12:9/18 11:01 AM at Sta           U 81 • 8-7         Player           CHILDS, Yoeli         HARDNET, Jahshire           SELJAAS, Zac         HAWS, TJ           HARDING, Connor         HARDING, Connor	2nd 0' 53 7 36 9 0. / by 17 1st- Same was t rkville, 1 FG-FGA f 11-18 9 2-7 9 3-5 9 4-15	90 92 00:30. ied for 05: me Tota Miss. (P 5G-FGA 1-4 0-0 1-3 1-5	53. als Fi lumphr FT-FTA 2-2 4-6 6-6 5-5	nal Sta ey Colis Rebour Off Def 1 1 0 2 3 2 0 6	tistic seum nds Tot 2 2 5 6	Paint 58 20 Scot Lea	T/O 21 11 11 11 11 11 11 11 11 11 11 11 11	A 1 2 3	TO 1 6 0 2 4	Bre 1: 6 s. time: Blk 1 0 0 1	ak 2 s. Stl 0 1 3 3	¹² ₂₄ <u>Min</u> <u>30</u> 28 15 28
ech ttter <b>5co</b> <b>3</b> YU JNL ast I arge YU I <b>5Co</b> <b>5Co</b> <b>5C</b> <b>1</b> <b>1</b> <b>1</b> <b>1</b> <b>1</b> <b>1</b> <b>1</b> <b>1</b>	Isi           re by periods         Isi           33         33           v         47           F6 - BYU 0T-00:18, UNLV 0T-00:0         90           stel lead - BYU by 4 1st: 41:52, usits, usits         1st: 41:52, usits, usits           icial Basketball Box Scc         J vs Mississippi State           '29/18 11:01 AM at State         '29/18 11:01 AM at State           U 81 • 8-7         Player           CHILDS, Yoeli         HARDNETT, Jahshire           SELJAAS, Zac         HAWS, TJ	2nd         0'           53         7           36         9           / by 17 1st- Same was t           rkville,           Total           FG-FGA           FG-FGA           9           2-7           3-5           9           9           2-7	90 92 00:30. ied for 05: me Tota Miss. (H 3-Ptr FG-FGA 1-4 0-0 1-3 1-5 1-3 1-1 0-2	53. als Fi lumphr 2-2 4-6 6-6 5-5 2-3	Rebour Off Def 1 1 0 2 3 2 0 6 0 4	tistic seum Tot 2 2 5 6 4	Paint 58 20 Scot Lea	T/O 21 11 11 11 11 11 11 11 11 11 11 11 11	A - 1 2 3 2	TO I 6 0 2 4 1	Bre 1 6 s. time: Blk 1 0 0 1 0	s. Stl 0 1 3 0	¹² ₂₄ <u>Min</u> <u>30</u> 28 15 28 18
ech ttter 3YU JNL ast I arge YU I Dfffi SYU 23 00 23 00 24 01 04	Ising         Ising           re by periods         Ising           ising         Ising           V         47           FG - BYU 0T-00:18, UNLV 0T-00:0 st lead - BYU by 4 1st-14:52, UNL ed for 10:39. UNLV led for 28:28.           icial Basketball Box Sccc           J vs Mississippi State           '29/18 11:01 AM at Sta           U 81 • 8-7           Player           CHILDS, Yoeli           HARDNETT, Jahshire           SELJAAS, Zac           HAWS, TJ           HAWS, TJ           HAWS, TJ           HARDING, Connor           BERGERSEN, Rylan           EMERY, Nick	2nd         0'           53         7           36         9           0         '           y by 17 1st-           Same was to           rere Ga           rkville,           Total           FG-FGA           f           11-18           g           2-7           3-3-5           g           2-7           3-5-5           g           2-5           1-1	90 92 00:30. ied for 05: me Tota Miss. (P 3-Ptr FG-FGA 1-4 0-0 1-3 1-5 1-3 1-1	53. FT-FTA 2-2 4-6 6-6 5-5 2-3 1-2	Rebour Off Def 1 1 0 2 3 2 0 6 0 4 0 2	tistic seum nds Tot 2 2 5 6 4 2	Paint 58 20 Scot Lead	T/O 21 11 21 11 21 11 21 11 21 22 8 13 14 7 4	A 1 2 3 2 0	TO I 6 0 2 4 1 1	Bre 11 6 s. time: Blk 1 0 0 1 0 0	s. Stl 0 1 3 3 0 0	12 24 Min 30 28 15 28 18 13
Contraction of the second seco	Isi         Isi           300         300           V         47           FG - BYU 0T-00:18, UNLV 0T-00:0         47           FG - BYU 0T-00:18, UNLV 0T-00:0         141           st lead - BYU by 4 1st-14:52, UNL         161           icial Basketball Box Scot         1/2           icial Basketball Box Scot         1/2           J vs Mississippi State         29/18 11:01 AM at State           29/18 11:01 AM at State         1/2           HARDNETT, Jahshire         SELJAAS, Zac           HARDING, Connor         BERGERSEN, Rylan	2nd         0'           53         7           36         9           'by 17         1st-           Same was t         9           rre Ga         7           rkville,         1           FG-FGA         1           9         2-7           9         3-5           9         2-5           1-1         0-2	90 92 00:30. ied for 05: me Tota Miss. (H 3-Ptr FG-FGA 1-4 0-0 1-3 1-5 1-3 1-1 0-2	53. <b>FT-FTA</b> <b>C-2</b> 4-6 6-6 5-5 2-3 1-2 0-0	PYL UNI Prail Sta Prey Colis Reboun Off Def 1 1 0 2 3 2 0 6 0 4 0 2 0 0 0 2	tistic seum nds Tot 2 2 5 6 4 2 0	Paint 58 20 Sco Lea PF 2 3 1 2 0 1 5	T/O 21 11 10 0 0 11 10 10 11 11 11 11 11 11 1	A 1 2 2 3 2 0 0	TO I 6 0 2 4 1 2	Bre 11 6 5. time: Blk 1 0 0 1 0 0 0 0	s. Stl 0 1 3 0 0 0 0	12 24 Min 30 28 15 28 18 13 13
ech ttter 3YU JNL' ast I arge YU I 5YU 5YU 5YU 5YU 5YU 5YU 5YU 5YU	Isi           re by periods         Isi           33         33           V         47           FG - BYU OT-00:18, UNLV OT-00:0 st lead - BYU by 4 1st-14:52, UNL ed for 10:39. UNLV led for 28:28.           icial Basketball Box Scc J vs Mississispip State           29/18 11:01 AM at Sta           U 81 • 8-7           Player           CHILDS, Yoeli           HARDNETT, Jahshire           SELJAAS, Zac           HARDING, Connor           BERGERSEN, Rylan           EMERY, Nick           CANNON, MCKay	2nd         0'           53         7           36         9           0.         // by 17 1st-Game was f           // by 17 1st-Game was f         1           rre Ga         r           rrkville, f         1           FG-FGA         11-18           9         3-5           9         2-5           1-1         0-2           0-2         0-2	90 92 92 00:30. ied for 05: me Tot: Miss. (H 3-Ptr FG-Ptr A 1-3 1-5 1-3 1-1 0-2 0-2	53. <b>als Fi</b> <b>lumphr</b> <b>FT-FTA</b> <b>2-2</b> <b>4-6</b> <b>6-6</b> <b>5-5</b> <b>2-3</b> <b>1-2</b> <b>0-0</b> <b>0-0</b>	Rebour Off Def 1 1 0 2 3 2 0 6 0 4 0 2 0 0 0 1	tistic seum Tot 2 2 5 6 4 2 0 1	Paint 58 20 Score Lear PF 2 3 1 2 0 1 5 5 1	T/O 21 11 11 11 11 11 11 11 11 11 11 11 11	A Changed A Chan	TO I 6 0 2 4 1 1 2 1	Bre 11 6 5. times 1 0 1 0 0 0 0 0 0 0	s. Stl 0 1 3 3 0 0 0 1	12 24 Min 30 28 15 28 18 13 13 20
ech tter 3YU JNL 3YU 3YU 3YU 3YU 3YU 3YU 3YU 3YU 3YU 3YU	Isi           re by periods         Isi           33         33           v         34           st lead - BYU 07-00:18, UNLV 07-00:0         93           st lead - BYU by 4 1st: 41:52, UNLV         94           ist lead - BYU by 4 1st: 41:52, UNLV         94           ist lead - BYU by 4 1st: 41:52, UNLV         94           ist lead - BYU by 4 1st: 41:52, UNLV         94           ist lead - BYU by 4 1st: 41:52, UNLV         94           ist lead - BYU by 4 1st: 41:52, UNLV         94           ist lead - BYU by 4 1st: 41:52, UNLV         94           ist lead - BYU by 4 1st: 41:52, UNLV         95           ist lead - BYU by 4 1st: 41:52, UNLV         1st: 41:52, UNLV           ist lead - BYU by 4 1st: 41:52, UNLV         1st: 41:52, UNLV           ist lead - ByU by 5 1st lead         1st: 41:52, UNLV           U B1 • 8-7         Player           CHILDS, Yoeli         HARDNETT, Jahshire           SELJAAS, Zac         HAWS, TJ           HARDING, Connor         BERGERSEN, Rylan           EMERY, Nick         CANNON, McKay           BAXTER, Gavin         BAXTER, Gavin	2nd         0'           53         7           36         9           0         /           /y 17 1st-Game was to           rkville,           Total           FG-FGA           f           11-18           9           2-7           9           3-5           9           2-5           1-1           0-2           0-2           0-2	90 92 92 00:30. ied for 05: me Tota Miss. (F FG-FGA 1-4 0-0 1-3 1-5 1-3 1-5 1-3 1-1 0-2 0-0	53. <b>FT-FTA</b> 2-2 4-6 6-6 5-5 2-3 1-2 0-0 0-1	Rebour Off Def 1 1 0 2 3 2 0 6 0 4 0 2 0 0 0 1 0 1 0 1 0 1	tistic seum Tot 2 2 5 6 4 4 2 0 1 1	Paint 58 20 Scot Lea PF 2 3 1 2 0 1 5 1 3 5 1 3 5 1	T/O 21 11 11 11 21 11 21 25 8 13 14 7 4 0 0 2 8	A Cr A - 6 A - 6 A - 6 A - 6 A - 6 A - 2 A 2 A - 2 A	TO I 6 0 2 4 1 2 0	Bre 11 6 5. times Blk 1 0 0 1 0 0 1 0 0 1 0 1 0 0 1 1 1 1 1 1 1 1 1 1 1 1 1	s. Stl 0 1 3 3 0 0 0 1 0 0	Min 24 Min 30 28 15 28 13 13 20 16
ech ttter 3YU JNL' ast I arge YU I 5YU 5YU 5YU 5YU 5YU 5YU 5YU 5YU	Index         State           re by periods         Ist           ist         Ist           V         47           FG - BYU 0T-00:18, UNLV 0T-00:0         Ist lead - BYU by 4 1st-14:52, UNL           ist lead - BYU 0T-00:19, UNLV led for 28:28.         Ist lead - BYU by 4 1st-14:52, UNL           isticial Basketball Box Scct         J vs Mississippi State           '29/18 11:01 AM at State         U 81 • 8-7           Player         CHILDS, Yoeli           HARDNETT, Jahshire         SELJAAS, Zac           HAWS, TJ         HARDING, Connor           BERGERSEN, Rylan         EMERY, Nick           CANNON, McKay         BAXTER, Gavin           WORTHINGTON, Luke         Term	2nd         0'           53         7           36         9           'by 17 1st-Game was 1           'rkville,           Total           FG-FGA           f           11-18           9           2-7           3-5-5           1-1           0-2           0-2           1-1           0-2           1-2           2-3	90 92 92 00:30. ied for 05: me Tota Miss. (P 5G-FGA 1-4 0-0 1-3 1-5 1-5 1-1 0-2 0-2 0-0 0-0	53. <b>FT-FTA</b> 2-2 4-6 6-6 5-5 2-3 1-2 0-0 0-1	Rebour Off Def 1 1 0 2 3 2 0 6 0 4 4 0 2 0 0 0 1 1 4 2 2 0 0	tistic seum nds Tot 2 2 5 6 4 2 0 1 1 1 6 2	Paint 58 20 Score Lea PF 2 3 1 2 0 1 5 1 3 5 1 3 5 1	T/O 21 11 10 re tie dd cha 10 14 7 4 0 0 2	A Cr A - 6 A - 6 A - 6 A - 6 A - 6 A - 2 A 2 A - 2 A	TO I 6 0 2 4 1 2 0	Blk 11 6 5. times Blk 1 0 0 1 0 0 0 0 1 0 0 0 0 1 0 0 0 0 0 0 0 0 0 0 0 0 0	s. Stl 0 1 3 3 0 0 0 1 0 0	12 24 Min 30 28 15 28 13 13 20 16
Feech         Feech           Scool         33YU           JNL         33YU	Indence:         5107           re by periods         Ist           33         33           V         47           FG - BYU OT-00:18, UNLV 0T-00:0         47           FG - BYU OT-00:18, UNLV 0T-00:0         14           ist lead - BYU by 4 1st-14:52, UNL         47           ist lead - BYU by 4 1st-14:52, UNL         14           ist lead - BYU by 4 1st-14:52, UNL         15           isticial Basketball Box Sccc         J vs Mississippi State           '29/18 11:01 AM at Sta         U           U 81 • 8-7         Player           CHILDS, Yoeli         HARDNETT, Jahshire           SELJAAS, Zac         HAWS, TJ           HARDING, Connor         BERGERSEN, Rylan           BAXTER, Gavin         WORTHINGTON, Luke           Team         Totals           % 1st Half:         14-29         48.3% 2	2nd         0'           53         7           36         9           0         '/ by 17 1st-Game was to           rere Ga         Game was to           rkville,         '/           Total         FG-FGA           f         11-18           g         3-5           g         2-5           1-1         0           0-2         1-2           2-3         26-60           nd half:         1:	90 90 92 00:30. eff for 05:	53. FT-FTA als Fi alumphr FT-FTA 2-2 4-6 6-6 6-6 6-5-5 2-3 1-2 0-0 0-1 4-4 24-29 7% Gar	BYL UNI Off Def 1 1 0 2 3 2 0 0 0 4 0 2 0 0 0 1 1 4 2 2 0 0 1 1 4 2 2 0 0 1 1 1 1 0 1 1 1 0 2 2 1 0 1 1 1 1 0 2 3 2 3 2 1 0 1 1 1 1 0 1 0 1 1 1 1 0 1 0 1 1 1 1 0 1 0 1 1 1 1 0 1 0 1 0 1 1 1 1 0 1 0 1 1 1 1 0 1 0 1 1 1 1 0 1 0 1 1 1 1 0 1 0 1 1 1 1 0 1 0 1 1 1 1 0 1 0 1 1 1 1 0 1 0 1 1 1 1 0 1 0 1 1 1 1 0 2 2 0 0 10 2 1 1 0 1 1 1 1	tistic seum Tot 2 2 5 6 4 2 0 1 1 6 2 3 1 3 1 2 0 4 3.1 2	Paint 58 58 20 Sco Lea <b>S</b> <b>PF</b> 2 3 1 2 0 1 1 5 1 3 5 1 2 2 4 3 3 5 1 3 3 5	T/O 21 11 11 11 21 11 21 25 8 13 14 7 4 0 0 2 8	A Cr A - 6 A - 6 A - 6 A - 6 A - 6 A - 2 A 2 A - 2 A	TO I 6 0 2 4 1 2 0	Blk 11 6 5. times Blk 1 0 0 1 0 0 0 0 1 0 0 0 0 1 0 0 0 0 0 0 0 0 0 0 0 0 0	ak 2 5 5 5 5 5 5 5 5 7 7 7 7 7 7 7 7 7 7 7	12 24 Min 30 28 15 28 13 13 20 16 19 200 eeadbal
ech tter 500 3YU JNL 3YU JNL 500 3YU JNL 500 3YU 500 500 500 500 500 500 500 50	Isi           isi <tdi>isi</tdi>	2nd         0'           53         7           36         9           0         /           /y171st-         Same was to           rkville,         /////           Total         FG-FGA           rkville,         ///           11-18         2-7           9         3-5           9         4-15           9         2-5           1-1         0-2           0-2         1-2           2-3         26-60           nd half: 1         1           nd half: 1         1	90 90 92 00:30. FG-FGA 1-4 0-0 1-3 1-5 1-3 1-1 0-2 0-0 0-0 0-0 5-20 8-21138.	53. FT-FTA stamphr FT-FTA 2-2 4-6 6-6 5-5 2-3 1-2 0-0 0-1 4-4 24-29 % Gar	nal Sta ey Coli: 0ff Def 1 1 2 3 2 0 6 4 0 4 0 2 0 0 4 1 0 1 1 4 1 2 2 0 1 0 21 1 1 21 1 1 2 1 2 1 2 2 1 2 2 2 1 2 2 2 2 2 2 2 2 2	tistic seum nds Tot 2 2 2 5 6 4 2 2 0 1 1 6 2 2 0 1 1 0 0 1 1 0 0 2 3 1 1 0 2 2 6 4 2 0 1 1 0 1 0 1 0 1 0 1 0 1 0 1 0 1 0 1	Paint 15 58 20 Sco Lea <b>S</b> <b>S</b> <b>S</b> <b>S</b> <b>S</b> <b>S</b> <b>S</b> <b>S</b> <b>S</b> <b>S</b>	T/O 21 11 11 11 21 11 21 25 8 13 14 7 4 0 0 2 8	A Cr A - 6 A - 6 A - 6 A - 6 A - 6 A - 2 A 2 A - 2 A	TO I 6 0 2 4 1 2 0	Blk 11 6 5. times Blk 1 0 0 1 0 0 0 0 1 0 0 0 0 1 0 0 0 0 0 0 0 0 0 0 0 0 0	ak 2 5 5 5 5 5 5 5 5 7 7 7 7 7 7 7 7 7 7 7	Min 300 288 18 13 200 16 19 200
ech ttter 5 5 5 7 1 1 1 1 1 1 1 1 1 1 1 1 1	Isi           re by periods         Isi           33         33           v         34           st lead - BYU 07-00:18, UNLV 07-00:0         93           st lead - BYU by 4 1st: 41:52, UNLV 07-00:0         93           st lead - BYU by 4 1st: 41:52, UNLV 07-00:0         93           st lead - BYU by 4 1st: 41:52, UNLV 07-00:0         93           st lead - BYU by 4 1st: 41:52, UNLV 07-00:0         94           st lead - BYU by 4 1st: 41:52, UNLV 1ed for 28:28.         94           icial Basketball Box Scc         J vs Mississippi State           '29/18 11:01 AM at Sta         U 81 • 8-7           Player         CHILDS, Yoeli           HARDNETT, Jahshire         SELJAAS, Zac           HAWS, TJ         HARDING, Connor           BERGERSEN, Rylan         EMERY, Nick           CANNON, McKay         BAXTER, Gavin           WORTHINGTON, Luke         Team           Totals         % 1st Half: 14-29         48.3% 2	2nd         0'           53         7           36         9           0         '/ by 17 1st-Game was to           rere Ga         Game was to           rkville,         '/           Total         FG-FGA           f         11-18           g         3-5           g         2-5           1-1         0           0-2         1-2           2-3         26-60           nd half:         1:	90 90 92 00:30. FG-FGA 1-4 0-0 1-3 1-5 1-3 1-1 0-2 0-0 0-0 0-0 5-20 8-21138.	53. FT-FTA stamphr FT-FTA 2-2 4-6 6-6 5-5 2-3 1-2 0-0 0-1 4-4 24-29 % Gar	BYL UNI Off Def 1 1 0 2 3 2 0 0 0 4 0 2 0 0 0 1 1 4 2 2 0 0 1 1 4 2 2 0 0 1 1 1 1 0 1 1 1 0 2 2 1 0 1 1 1 1 0 2 3 2 3 2 1 0 1 1 1 1 0 1 0 1 1 1 1 0 1 0 1 1 1 1 0 1 0 1 1 1 1 0 1 0 1 0 1 1 1 1 0 1 0 1 1 1 1 0 1 0 1 1 1 1 0 1 0 1 1 1 1 0 1 0 1 1 1 1 0 1 0 1 1 1 1 0 1 0 1 1 1 1 0 1 0 1 1 1 1 0 1 0 1 1 1 1 0 2 2 0 0 10 2 1 1 0 1 1 1 1	tistic seum nds Tot 2 2 2 5 6 4 2 2 0 1 1 6 2 2 0 1 1 0 0 3 1 1 0 2 5.6 0 4 3 1 1 0 2 5.6 0 1 1 1 0 2 0 2 5 0 0 1 1 1 1 1 1 1 1 1 1 1 1 1 1 1 1 1	Paint 15 58 20 Sco Lea <b>S</b> <b>S</b> <b>S</b> <b>S</b> <b>S</b> <b>S</b> <b>S</b> <b>S</b> <b>S</b> <b>S</b>	T/O 21 11 11 11 21 11 21 25 8 13 14 7 4 0 0 2 8	A Cr A - 6 A - 6 A - 6 A - 6 A - 6 A - 2 A 2 A - 2 A	TO I 6 0 2 4 1 2 0	Blk 11 6 5. times Blk 1 0 0 1 0 0 0 0 1 0 0 0 0 1 0 0 0 0 0 0 0 0 0 0 0 0 0	ak 2 5 5 5 5 5 5 5 5 7 7 7 7 7 7 7 7 7 7 7	12 24 Min 30 28 15 28 13 13 20 16 19 200 eeadbal
ech ttter 3YU JNL 3YU JNL 3YU JNL 3YU 3YU 3YU 3YU 3YU 3YU 3YU 3YU	Isi           isi <tdi>isi</tdi>	2nd         0           53         7           36         9           0         // by 17 1st-same was to           same was to         // by 17 1st-same was to           rkville,         // by 17 1st-same was to           g         2-5           g         2-6-60           nd half:         1           g         2-6           nd half:         1	90 90 92 00:30. FG-FGA 1-4 0-0 1-3 1-5 1-3 1-1 0-2 0-2 0-0 0-0 5-20 2-31 38. 3.25.20 80.0	53. FT-FTA stamphr FT-FTA 2-2 4-6 6-6 5-5 2-3 1-2 0-0 0-1 4-4 24-29 % Gar	nal Sta Rebound Off Def 1 1 2 3 2 3 2 0 6 6 0 4 0 2 0 0 0 4 0 2 0 0 0 1 1 4 2 2 0 6 0 4 0 2 0 0 0 1 1 1 1 2 3 2 2 3 2 3 2 3 2 4 2 1 1 1 1 2 1 2 1 2 1 2 1 2 1 2	tistic seum nds Tot 2 2 2 5 6 4 4 2 0 1 1 1 6 2 2 3 1 3 1 3 9 82.8	Paint 15 58 20 Sco Lea <b>S</b> <b>S</b> <b>S</b> <b>S</b> <b>S</b> <b>S</b> <b>S</b> <b>S</b> <b>S</b> <b>S</b>	T/O 21 11 11 11 21 11 21 25 8 13 14 7 4 0 0 2 8	A Cr A - 6 A - 6 A - 6 A - 6 A - 6 A - 2 A 2 A - 2 A	TO 1 14 19 times - 12 TO 1 6 0 2 4 1 2 1 2 0	Blk 11 6 5. times Blk 1 0 0 1 0 0 0 0 1 0 0 0 0 1 0 0 0 0 0 0 0 0 0 0 0 0 0	ak 2 5 5 5 5 5 5 5 5 7 7 7 7 7 7 7 7 7 7 7	Min 300 288 18 13 200 16 19 200
ech ttter 3YU JNL aarge YU 3YU 3YU 3YU 3YU 3YU 3YU 3YU	Indence:         5107           re by periods         1st           3C         3C           V         47           FG - BYU OT-00:18, UNLV OT-00:0 st lead - BYU by 4 1st-14:52, UNL ed for 10:39. UNLV led for 28:28.           icial Basketball Box Scc J vs Mississispip State           29/18 11:01 AM at Sta           U 81 • 8-7           Player           CHILDS, Yoeli           HARDINETT, Jahshire           SELJAAS, Zac           HARDING, Connor           BERGERSEN, Rylan           EMERY, Nick           CANNON, McKay           BAXTER, Gavin           WORTHINGTON, Luke           Team           Totals           % 1st Half: 14-29           % 1st Half: 12-8           Sel.39% 2	2nd         0'           53         7           36         9           0'         by 17 1st-Game was 1           same was 1         same was 1           rt ville,         1           FG-FGA         1           f         11-18           g         2-5           g         2-6           g         3-6           g         3-6	90 90 92 00:30. FG-FGA 1-4 0-0 1-3 1-5 1-3 1-1 0-2 0-0 0-0 0-0 5-20 8-21138.	53. 53. 53. 55. 55. 55. 55. 52. 54. 54. 54. 54. 54. 54. 54. 54	nal Sta ey Colis Rebours 0ff Def 1 1 1 0 2 2 0 6 0 4 4 0 2 2 0 0 1 1 0 1 1 4 2 2 0 0 1 1 0 1 4 2 2 0 0 1 1 0 2 3 2 8 0 4 4 0 2 0 0 1 1 0 2 3 2 0 6 6 0 4 0 4 0 2 0 1 1 0 2 2 0 0 1 1 0 2 2 0 0 1 1 0 2 2 0 0 0 1 1 0 0 1 1 0 0 0 0 0 0 0 0 0 0 0	tistic seum nds Tot 2 2 2 5 6 4 2 2 0 1 1 6 2 2 3 1 1 6 0 4 3 1 1 0 9 82.0	Paint 20 58 20 Score Leases 1 20 5 1 2 3 5 1 2 2 4 3 3 5 1 2 2 4 3 3 5 8 8 8 8	T/OC 21 11 11 00 ct tie dd cha 13 14 7 4 0 0 2 2 8 8 13 14 7 4 0 0 2 8 8 11 11 11 11 11 11 11 11 11 11 11 11	A 1 2 2 3 2 0 0 1 1 1 4	TO 1 14 19 times - 12 TO 1 6 0 2 4 1 2 1 2 0	Blk 1 0 0 0 0 0 0 0 3	ak 2 5 5 5 5 5 5 5 5 7 7 7 7 7 7 7 7 7 7 7	12 24 Min 30 28 15 28 18 13 20 16 19 200 200
ech ttter 3YU 3YU JNL ast l ast ge 3YU 3YU 3YU 3YU 3YU 3YU 3YU 3YU	Indence:         5107           re by periods         1st           33         33           V         47           FG - BYU OT-00:18, UNLV 0T-00:0         47           FG - BYU OT-00:18, UNLV 0T-00:0         141           st lead - BYU by 4 1st-14:52, UNL         147           idicial Basketball Box Sccc         J vs Mississippi State           '29/18 11:01 AM at Sta         148           U 81 • 8-7         Player           CHILDS, Yoeli         HARDNETT, Jahshire           SELJAAS, Zac         HAWS, TJ           HARDING, Connor         BERGERSEN, Rylan           EMERY, Nick         CANNON, McKay           BAXTER, Gavin         WORTHINGTON, Luke           Team         Totals           % 1st Half:         1-29         48.3%         2           % 1st Half:         1-29         48.9%         2           % 1st Half:         8-9         88.9%         2           sissispipi State         103         12	2nd         0'           53         7           36         9           0'         by 17 1st-Game was 1           same was 1         same was 1           rt ville,         1           FG-FGA         1           f         11-18           g         2-5           g         2-6           g         3-6           g         3-6	90 90 92 00:30. eed for 05:	53. 53. 53. 55. 55. 55. 55. 52. 54. 54. 54. 54. 54. 54. 54. 54	nal Sta ey Colis Rebours 0ff Def 1 1 1 0 2 2 0 6 0 4 4 0 2 2 0 0 1 1 0 1 1 4 2 2 0 0 1 1 0 1 4 2 2 0 0 1 1 0 2 3 2 8 0 4 4 0 2 0 0 1 1 0 2 3 2 0 6 6 0 4 0 4 0 2 0 1 1 0 2 2 0 0 1 1 0 2 2 0 0 1 1 0 2 2 0 0 0 1 1 0 0 1 1 0 0 0 0 0 0 0 0 0 0 0	tistic seum nds Tot 2 2 2 5 6 4 2 2 0 1 1 6 2 2 3 1 1 6 0 4 3 1 1 0 9 82.0	Paint 20 58 20 Score Leases 1 20 5 1 2 3 5 1 2 2 4 3 3 5 1 2 2 4 3 3 5 8 8 8 8	T/OC 21 11 11 pre tie dd cha dd cha dd cha dd cha dd cha 13 14 7 4 0 0 2 8 8 81	A 1 2 2 3 2 0 0 1 1 1 4	TO I 19 times - 12 6 0 2 4 1 1 2 0 19	Blk 1 0 0 0 0 0 0 0 3	s. Stl 0 1 3 3 0 0 0 1 0 2 10	Min 300 288 18 13 200 16 19 2000 ecadbalad 2
ech tter 33YU 33YU 33YU 33YU 33YU 33YU 33YU 33YU 33YU 33YU 33YU 33YU 33YU 33YU 33YU 33YU 33YU 33YU 33YU 33YU 33YU 33YU 33YU 33YU 33YU 33YU 33YU 33YU 33YU 33YU 33YU 33YU 33YU 33YU 33YU 33YU 33YU 33YU 33YU 33YU 33YU 33YU 33YU 33YU 33YU 33YU 33YU 33YU 33YU 33YU 33YU 33YU 33YU 33YU 33YU 33YU 33YU 33YU 33YU 33YU 33YU 33YU 33YU 33YU 33YU 33YU 33YU 33YU 33YU 33YU 33YU 33YU 33YU 33YU 33YU 33YU 33YU 33YU 33YU 33YU 33YU 33YU 33YU 33YU 33YU 33YU 33YU 34YU 34YU 34YU 34YU 34YU 34YU 34YU 34YU 34YU 34YU 34YU 34YU 34YU 34YU 34YU 34YU 34YU 34YU 34YU 34YU 34YU 34YU 34YU 34YU 34YU 34YU 34YU 34YU 34YU 34YU 34YU 34YU 34YU 34YU 34YU 34YU 34YU 34YU 34YU 34YU 34YU 34YU 34YU 34YU 34YU 34YU 34YU 34YU 34YU 34YU 34YU 34YU 34YU 34YU 34YU 34YU 34YU 34YU 34YU 34YU 34YU 34YU 34YU 34YU 34YU 34YU 34YU 34YU 34YU 34YU 34YU 34YU 34YU 34YU 34YU 34YU 34YU 34YU 34YU 34YU 34YU 34YU 34YU 34YU 34YU 34YU 34YU 34YU 34YU 34YU 34YU 34YU 34YU 34YU 34YU 34YU 34YU 34YU 34YU 34YU 34YU 34YU 34YU 34YU 34YU 34YU 34YU 34YU 34YU 34YU 34YU 34YU 34YU 34YU 34YU 34YU 34YU 34YU 34YU 34YU 34YU 34YU 34YU 34YU 34YU 34YU 34YU 34YU 34YU 34YU 34YU 34YU 34YU 34YU 34YU 34YU 34YU 34YU 34YU 34YU 34YU 34YU 34YU 34YU 34YU 34YU 34YU 34YU 34YU 34YU 34YU 34YU 34YU 34YU 34YU 34YU 34YU 34YU 34YU 34YU 34YU 34YU 34YU 34YU 34YU 34YU 34YU 34YU 34YU 34YU 34YU 34YU 34YU 34YU 34YU 34YU 34YU 34YU 34YU 34YU 34YU 34YU 34YU 34YU 34YU 34YU 34YU 34YU 34YU 34YU 34YU 34YU 34YU 34YU 34YU 34YU 34YU 34YU 34YU 34YU 34YU 34YU 34YU 34YU 34YU 34YU 34YU 34YU 34YU 34YU 34YU 34YU 34YU 34YU 34YU 34YU 34YU 34YU 34YU 34YU 34YU 34YU 34YU 34YU 34YU 34YU 34YU 34YU 34YU 34YU 34YU 34YU 34YU 34YU 34YU 34YU 34YU 34YU 34YU 34YU 34YU 34YU 34YU 34YU 34YU 34YU 34YU 34YU 34YU 34YU 34YU 34YU 3	Indence:         5107           re by periods         Ist           33         34           V         47           FG - BYU OT-00:18, UNLV 0T-00:0 st lead - BYU by 4 1st-14:52, UNL ed for 10:39. UNLV led for 28:28.           icial Basketball Box Sccc J vs Mississippi State           '29/18 11:01 AM at Sta           U 81 • 8-7           Player           CHILDS, Yoeli           HARDNETT, Jahshire           SELJAAS, Zac           HARDING, Connor           BERGERSEN, Rylan           EMERY, Nick           CANNON, McKay           BAXTER, Gavin           WORTHINGTON, Luke           Team           Totals           % 1st Half:         14-29           % 1st Half:         8-38.9%           Player           Abdul Ado	2nd         0'           53         7           36         9           0         0           isame         vast           rer	90 90 92 00:30. FG-FGA 1-4 0-0 1-3 1-5 1-3 1-5 1-3 1-5 1-3 0-2 0-0 0-0 5-20 80. 3-Ptr FG-FGA	53. FT-FTA State FT-FTA State State State State State State State State State State State State State State State State State State State State State State State State State State State State State State State State State State State State State State State State State State State State State State State State State State State State State State State State State State State State State State State State State State State State State State State State State State State State State State State State State State State State State State State State State State State State State State State State State State State State State State State State State State State State State State State State State State State State State State State State State State State State State State State State State State State State State State State State State State State State State State State State State State State State State State State State State State State State State State State State State State State State State State State State State State State State State State State State State State State State State State State State State State State State State State State State State State State State State State State State State State State State State State State State State State State State State State State State State State State State State State State State State State State State State State State State State State State State State State State State State State State State State State State State State State State State State State State States States States States States States States States States States States States States States States States States States States States States States States States States States States States States States States States States	nal Sta ey Coli: Rebour Off Def 1 1 1 0 2 2 0 6 6 0 4 4 0 2 0 0 0 1 1 0 1 1 4 2 2 0 0 10 21 10 21 10 10 10 21 10 10 10 10 10 10 10 10 10 10 10 10 10	tistic seum Tot 2 2 2 5 6 4 2 2 5 6 4 2 2 0 1 1 1 6 2 2 31 1 2 5 5 6 4 2 0 1 1 9 82.8 m MS Tot 2 7 5 6 6 4 2 9 9 82.8 m MS Tot 1 1 1 1 1 1 1 1 1 1 1 1 1 1 1 1 1 1 1	Paint 2 58 20 Scc 20 Sc	T/OC 21 11 11 00 ct tie dd cha 13 14 7 4 0 0 2 2 8 8 13 14 7 4 0 0 2 8 8 11 11 11 11 11 11 11 11 11 11 11 11	A Changed A 1 2 3 2 0 0 1 1 14	TO I 14 19 times - 12 TO I 6 0 2 4 1 1 2 0 19 TO I TO I 19 TO I 19 TO I 10 10 10 10 10 10 10 10 10 10	BIK BIK BIK	s. Stl 0 1 3 0 0 1 0 2 10 C R Stl	Min 300 288 183 1320 166 19 200 166 19 200 eeadbal 200 eeadbal 200 200 Min
General         General <t< td=""><td>Indence:         5107           re by periods         1st           33         33           V         47           FG - BYU OT-00:18, UNLV 0T-00:0         18           ist lead - BYU by 4 1st-14:52, UNL         147           ist lead - BYU by 4 1st-14:52, UNL         16           icial Basketball Box Sccc         J vs Mississippi State           '29/18 11:01 AM at Sta         14           U 81 • 8-7         Player           CHILDS, Yoeli         HARDNETT, Jahshire           SELJAAS, Zac         HAWS, TJ           HARDING, Connor         BERGERSEN, Rylan           EMERY, Nick         CANNON, McKay           BAXTER, Gavin         Yootals           % 1st Half: 14-29         48.3% 2           % 1st Half: 14-29         48.9% 2           % 1st Half         14-29         48.</td><td>2nd         0           53         7           36         9           0.         // by 17 1st-           Same was t         same was t           rere Ga         rkville, I           rkville, g         2-7           g         2-7           g         2-7           g         2-7           g         2-5           1-10         0           9         4-15           9         2-5           1-2         2-2           2-2         2-2           2-3         26-60           nd half:         1           dhalf:         1           FG-FGA         FG-FGA           FG-FGA         FG-FGA           FG-FGA         FG-FGA           FG-FGA         FG-FGA</td><td>90         90           92         92           00:30.         .           me Tot:         .           Miss. (H         .           3-Ptr F         .           1-4         0-0           1-5         1-3           1-5         1-3           1-6         .           5-20         0-0           5-20         05.0           3-Ptr FG-FGA         0-0</td><td>53. FT-FTA als Fi alumphr FT-FTA 2-2 4-6 6-6 6-6 5-5 2-3 1-2 2-2 4-6 6-6 6-5-5 2-3 1-2 2-2 4-6 6-6 6-6 6-5-5 2-3 1-2 2-2 4-6 6-6 6-6 6-6 6-6 6-6 6-6 6-6</td><td>BYL         BYL           nal Sta         ey Coli:           Off Def         1           1         1           2         0           6         0           4         0           2         0           6         0           0         1           1         1           2         0           6         0           0         1           2         0           6         6           0         1</td><td>tistic seum nds Tot 2 2 5 6 4 4 2 0 1 1 1 6 2 2 5 6 4 4 2 0 0 1 1 1 6 2 9 82.8 nds Tot 3 1 3 1 3 1 3 1 3 1 3 2 5 5 6 6 4 2 0 0 1 1 1 1 1 1 1 1 1 1 1 1 1 1 1 1 1</td><td>Paint 2 58 20 Score 2 20 Score 2 20 20 20 20 21 20 21 20 11 20 11 20 11 21 21 24 20 20 20 20 20 20 20 20 20 20 20 20 20</td><td>T/OC 21 11 11 pore tie dd cha dd cha</td><td>A 1 2 0 0 3 0 1 1 4 2 2 2 0 0 3 0 1 1 4</td><td>TO I 14 19 times - 12 TO I 6 0 2 4 1 2 0 19 19 TO I 4</td><td>BIK BIK BIK BIK BIK BIK 4</td><td>s. Stl 0 1 0 0 1 0 1 0 1 0 1 0 1 0 1 0 1 0 1 0 0 0 1 0 0 0 0 0 0 0 0 0 0 0 0 0</td><td>Min 30 28 15 28 13 13 200 200 200 200 200 200 200 200 200 20</td></t<>	Indence:         5107           re by periods         1st           33         33           V         47           FG - BYU OT-00:18, UNLV 0T-00:0         18           ist lead - BYU by 4 1st-14:52, UNL         147           ist lead - BYU by 4 1st-14:52, UNL         16           icial Basketball Box Sccc         J vs Mississippi State           '29/18 11:01 AM at Sta         14           U 81 • 8-7         Player           CHILDS, Yoeli         HARDNETT, Jahshire           SELJAAS, Zac         HAWS, TJ           HARDING, Connor         BERGERSEN, Rylan           EMERY, Nick         CANNON, McKay           BAXTER, Gavin         Yootals           % 1st Half: 14-29         48.3% 2           % 1st Half: 14-29         48.9% 2           % 1st Half         14-29         48.	2nd         0           53         7           36         9           0.         // by 17 1st-           Same was t         same was t           rere Ga         rkville, I           rkville, g         2-7           g         2-7           g         2-7           g         2-7           g         2-5           1-10         0           9         4-15           9         2-5           1-2         2-2           2-2         2-2           2-3         26-60           nd half:         1           dhalf:         1           FG-FGA         FG-FGA           FG-FGA         FG-FGA           FG-FGA         FG-FGA           FG-FGA         FG-FGA	90         90           92         92           00:30.         .           me Tot:         .           Miss. (H         .           3-Ptr F         .           1-4         0-0           1-5         1-3           1-5         1-3           1-6         .           5-20         0-0           5-20         05.0           3-Ptr FG-FGA         0-0	53. FT-FTA als Fi alumphr FT-FTA 2-2 4-6 6-6 6-6 5-5 2-3 1-2 2-2 4-6 6-6 6-5-5 2-3 1-2 2-2 4-6 6-6 6-6 6-5-5 2-3 1-2 2-2 4-6 6-6 6-6 6-6 6-6 6-6 6-6 6-6	BYL         BYL           nal Sta         ey Coli:           Off Def         1           1         1           2         0           6         0           4         0           2         0           6         0           0         1           1         1           2         0           6         0           0         1           2         0           6         6           0         1	tistic seum nds Tot 2 2 5 6 4 4 2 0 1 1 1 6 2 2 5 6 4 4 2 0 0 1 1 1 6 2 9 82.8 nds Tot 3 1 3 1 3 1 3 1 3 1 3 2 5 5 6 6 4 2 0 0 1 1 1 1 1 1 1 1 1 1 1 1 1 1 1 1 1	Paint 2 58 20 Score 2 20 Score 2 20 20 20 20 21 20 21 20 11 20 11 20 11 21 21 24 20 20 20 20 20 20 20 20 20 20 20 20 20	T/OC 21 11 11 pore tie dd cha dd cha	A 1 2 0 0 3 0 1 1 4 2 2 2 0 0 3 0 1 1 4	TO I 14 19 times - 12 TO I 6 0 2 4 1 2 0 19 19 TO I 4	BIK BIK BIK BIK BIK BIK 4	s. Stl 0 1 0 0 1 0 1 0 1 0 1 0 1 0 1 0 1 0 1 0 0 0 1 0 0 0 0 0 0 0 0 0 0 0 0 0	Min 30 28 15 28 13 13 200 200 200 200 200 200 200 200 200 20
ech tter 5 5 5 5 5 5 5 5 5 5 5 5 5	Isi           isi<	2nd         0           53         7           36         9           0.         // by 17 1st-Game was f           sme was f         sme was f           rere Ga         rkville, 1           FG-FGA         2-7           9         3-5           9         2-5           9         2-5           9         2-5           9         2-6           0nd half:         11           nd half:         11           rotal         FG-FGA           7         7-7           9         2-5           9         2-5           9         2-6           0-2         1-2           0-2         1-3           7         7           7         7           9         2-5           9         2-6-60           nd half:         1           7         7           7         7           7         7           7         7           7         7           7         7           7         7           7	90 90 92 00:30. eef for 05: FG-FGA 1-4 0-0 1-3 1-5 1-3 1-1 0-2 0-0 0-0 0-0 0-0 5-20 0-2 -31 38: 3-Ptr FG-FGA 0-2 3-9tr FG-FGA 0-3 3-Ptr 5-20 0-3 -6 3-Ptr 5-20 0-3 -7 20 -7 20 -7 20 -7 20 -7 20 -7 20 -7 20 -7 20 -7 20 -7 20 -7 20 -7 20 -7 20 -7 20 -7 20 -7 20 -7 20 -7 20 -7 20 -7 20 -7 20 -7 20 -7 20 -7 20 -7 20 -7 20 -7 20 -7 20 -7 20 -7 20 -7 20 -7 20 -7 20 -7 20 -7 20 -7 20 -7 20 -7 20 -7 20 -7 20 -7 20 -7 20 -7 20 -7 20 -7 20 -7 20 -7 20 -7 20 -7 20 -7 20 -7 20 -7 20 -7 20 -7 20 -7 20 -7 20 -7 20 -7 20 -7 20 -7 20 -7 20 -7 20 -7 20 -7 20 -7 20 -7 20 -7 20 -7 20 -7 20 -7 20 -7 20 -7 20 -7 20 -7 20 -7 20 -7 20 -7 20 -7 20 -7 20 -7 20 -7 20 -7 20 -7 20 -7 20 -7 20 -7 20 -7 20 -7 20 -7 20 -7 20 -7 20 -7 20 -7 20 -7 20 -7 20 -7 20 -7 20 -7 20 -7 20 -7 20 -7 20 -7 20 -7 -7 20 -7 -7 -7 -7 -7 -7 -7 -7 -7 -7 -7 -7 -7	53. 53. 53. 55. 55. 55. 52. 24. 66. 55. 2.3 1-2 0-0 0-1 4-4. 24-29 24. 24. 24. 24. 2.3 1-2 0-0 0-1 4-4. 24. 24. 24. 2.3 3.4 3.3 3.4 3.3	BYL         BYL           nal Sta         Rebound           ey Colis         Gff Def           1         1           0         2           0         6           0         4           2         0           0         1           10         1           2         0           0         1           1         2           0         1           2         2           0         1           1         2           0ff Def         2           0ff Def         3	tistic seum nds Tot 2 2 2 5 6 4 2 2 0 1 1 6 4 2 0 1 1 1 6 4 2 3 1 1 3 1 3 1 3 3 1 3 8	Paint 2 58 20 Score 2 20 Score 2 20 20 20 20 21 20 21 20 11 20 11 20 11 21 21 24 20 20 20 20 20 20 20 20 20 20 20 20 20	T/OC 21 21 11 10 7 25 8 13 14 7 4 0 0 2 8 8 13 7 7 7 28	A Changed A 1 2 3 2 0 0 3 0 1 1 4 4 2 3	TO I 14 19 times - 12 TO I 6 0 2 4 1 2 1 2 0 19 TO I 4 2 1 2 0 19 19 10 10 10 10 10 10 10 10 10 10	BIK BIK BIK BIK 4 1	s. Stl 0 1 0 0 1 0 0 1 0 1 0 1 0 1 0 1 0 1 0 1 1 0 1 1 0 1 1 0 1 1 1 1 1 1 1 1 1 1 1 1 1	Min 30 28 15 28 18 13 20 16 19 200 eadbala 2 2 2 0 16 2 2 2 0 2 0 2 0 2 4
ech         feech           ast         i           ast	Indence:         5107           re by periods         1st           33         33           V         47           FG - BYU OT-00:18, UNLV 0T-00:0 st lead - BYU by 4 1st-14:52, UNL ed for 10:39. UNLV led for 28:28.           icial Basketball Box Sccc J vs Mississippi State           '29/18 11:01 AM at Sta U 81 • 8-7           Player           CHILDS, Yoeli           HARDNETT, Jahshire           SELJAAS, Zac           HAWS, TJ           HARDNETT, Jahshire           SELJAAS, Zac           HAWS, TJ           HARDING, Connor           BATER, Gavin           WORTHINGTON, Luke           Team           Totals           % 1st Half:         1-29           % 1st Half:         2-8.9 % 2           sisissippi State 103 • 12           Player           Abdul Ado           Aric Holman           Nick Weatherspoon	2nd         0           53         7           36         9           0.         // by 17 1st-Game was f           sme was f         sme was f           rere Ga         rkville, f           Total         FG-FGA           f         11-18           g         2-5           g         2-5           g         2-5           g         2-60-2           1-2         2-2           0-2         1-2           0-2         1-3           rotal         FG-FGA           rotal         FG-FGA           g         5-6           g         5-7           g         6-5           f         11-18           g         5-8           g         0-3	90 90 92 00-30. ed for 05: me Tot: Miss. (f 7G-FGA 1-4 0-0 1-3 1-5 1-3 1-1 0-2 0-0 0-0 5-20 0-2 3-Ptr 7G-FGA 0-2 0-2 0-0 0-0 3-Ptr 7G-FGA 0-2 0-0 0-0 0-0 5-20 0-2 3-Ptr 7G-FGA 0-2 0-2 0-0 0-0 0-0 5-20 0-2 0-2 0-0 0-0 0-0 5-20 0-2 0-0 0-0 5-20 0-2 0-0 0-0 0-0 0-0 0-0 5-20 0-2 0-0 5-20 0-2 0-0 5-20 0-2 0-0 5-20 0-2 0-0 5-20 0-0 5-20 0-0 5-20 0-0 5-20 0-0 5-20 0-0 5-20 0-0 5-20 0-0 5-20 0-0 5-20 0-0 5-20 0-0 5-20 0-0 5-20 0-0 5-20 0-0 5-20 0-0 5-20 0-0 5-20 0-0 5-20 0-0 5-20 0-0 5-20 0-0 5-20 0-0 5-20 0-0 5-20 0-0 5-20 0-0 5-20 0-0 5-20 0-0 5-20 0-0 5-20 0-0 5-20 0-0 5-20 0-0 5-20 0-0 5-20 0-0 5-20 0-0 5-20 0-0 5-20 0-0 5-20 0-0 5-20 0-0 5-20 0-0 5-20 0-0 5-20 0-0 5-20 0-0 5-20 0-0 5-20 0-0 5-20 0-0 5-20 0-0 5-20 0-0 5-20 0-0 5-20 0-0 5-20 0-0 5-20 0-0 5-20 0-0 5-20 0-0 5-20 0-0 5-20 0-0 5-20 0-0 5-20 0-0 5-20 0-0 5-20 0-0 5-20 0-0 5-20 0-0 5-20 0-0 5-20 0-0 5-20 0-0 5-20 0-0 5-20 0-0 5-20 0-0 5-20 0-0 5-20 0-0 5-20 0-0 5-20 0-0 5-20 0-0 5-20 0-0 5-20 0-0 5-20 0-0 5-20 0-0 5-20 0-0 5-20 0-0 5-20 0-0 5-20 0-0 5-20 0-0 5-20 0-0 5-20 0-0 5-20 0-0 5-20 0-0 5-20 0-0 5-20 0-0 5-20 0-0 5-20 0-0 5-20 0-0 5-20 0-0 5-20 0-0 5-20 0-0 5-20 0-0 5-20 0-0 5-20 0-0 5-20 0-0 5-20 0-0 5-20 0-0 5-20 0-0 5-20 0-0 5-20 0-0 5-20 0-0 5-20 0-0 5-20 0-0 5-20 0-0 5-20 0-0 5-20 0-0 5-20 0-0 5-20 0-0 5-20 0-0 5-20 0-0 5-20 0-0 5-20 0-0 5-20 0 5-20 0 5-20 0 5-20 0 5-20 0 5-20 0 5-20 0 5-20 0 5-20 0 5-20 0 5-20 0 5-20 0 5-20 0 5-20 0 5-20 0 5-20 0 5-20 0 5-20 0 5-20 0 5-20 0 5-20 0 5-20 0 5-20 0 5-20 0 5-20 0 5-20 0 5-20 0 5-20 0 5-20 0 5-20 0 5-20 0 5-20 0 5-20 0 0 5-20 0 5-20 0 5-20 0 5-20 5-2	53. FT-FTA S-55 2-3 4-6 6-6 5-5 2-3 1-2 0-0 0-1 4-4 24-29 0-0 0-1 4-4 24-29 7% Gar FT-FTA 3-4 3-4 3-1 1-1	BYL         BYL           nal Sta         ey Coli:           Off Def         1           1         1           0ff Def         0           1         1           0         0           0         0           0         1           1         2           0         6           0         2           0         1           4         2           2         0           0         1           4         2           2         0           0         1           4         2           2         0           0         1           4         2           2         0           0         1           4         2           2         0           1         2           3         5           1         2           3         5           1         1           2         3           1         1	tistic seum nds Tot 2 2 2 5 6 4 2 2 0 1 1 1 6 6 2 0 3 1 1 3 1 2 0 4 3 1 1 3 1 2 3 1 1 3 1 1 3 1 2 1 3 1 1 5 6 6 1 4 2 1 3 1 1 5 5 6 6 1 1 1 1 5 1 1 5 6 1 1 1 1 1	Paint 2 58 20 Score Lear 9 9 9 9 9 9 9 9 9 9 9 9 9 9 9 9 9 9 9	T/OC 21 21 11 11 pre tie dd cha 11 7 4 0 0 2 2 8 8 13 14 7 4 0 0 2 8 8 13 14 7 7 28 11 1 1 7 28 11 1 1 1 1 1 1 1 1 1 1 1 1 1 1 1 1 1	A 1 2 2 3 2 0 0 3 0 1 1 4 4 2 2 3 2 0 0 3 0 1 1 4	TO I 19 times - 12 TO I 1 2 0 19 10 10 10 10 10 10 10 10 10 10	BIK BIK 1 0 0 0 0 0 1 0 0 0 1 0 0 0 1 0 0 0 1 0 0 0 1 0 0 0 1 0 0 0 1 0 0 0 0 0 0 0 0 0 0 0 0 0	s. Stl 0 1 3 0 0 1 0 2 Stl 0 1 0 2 Stl 0 1 3 3 0 0 1 1 3 3 0 0 1 1 3 3 0 0 1 1 3 1 0 0 1 1 1 1 1 1 1 1 1 1 1 1 1	Min 30 28 15 28 13 13 200 16 19 200 eeadbal 200 eeadbal 200 eeadbal 200 200 200 200 200 200 200 200 200 20
Tech           SCO           BYU           JINL           ast I           STO           BYU           STO	Isi	2nd         0'           53         7           36         9           0         /y 17 1st-Game was to           Game was to         ////////////////////////////////////	90 90 92 00:30. ied for 05: i G-FGA 1-3 1-5 1-3 1-5 1-3 1-5 1-3 1-5 0-2 0-0 0-0 0-0 0-2-31 38. -20 80. i FG-FGA 0-6 3-Ptr FG-FGA 0-0 3-Ptr FG-FGA 0-0 3-Ptr FG-FGA 0-2 2-2 2-2 2-2	53. FT-FTA 2-2 4-6 5-5 2-3 1-2 0-0 0-1 4-4 24-29 7% Gar FT-FTA 3-3 1-1 0-0 7-7	anal Sta           reg Colis           Conf Def           1           1           0           2           0           0           1           1           1           1           2           0           0           10           11           2           0           0           10           11           2           0           11           2           0           11           11           11           11           11           11           11           12           13           14           14           2           11           12           13           14           15           16           17           17           17           17           17           17      17	tistic seum nds Tot 2 2 2 2 5 6 4 4 2 2 5 6 4 4 2 2 5 6 6 4 4 2 0 1 1 1 6 2 3 1 1 0 2 5 5 6 6 4 4 2 2 5 6 6 4 4 2 2 5 5 6 6 4 9 8 2 8 2 8 5 6 6 6 4 9 10 10 10 10 10 10 10 10 10 10 10 10 10	Paint 2 58 20 Scot Lea PF 2 3 1 2 2 3 5 1 2 2 3 5 1 2 2 4 5 1 3 5 5 1 2 2 4 2 2 9 % 8%	T/P 21 11 11 21 11 22 8 13 14 7 4 0 0 2 8 8 11 7 7 28 11 0 27 27	A 1 2 2 3 2 0 0 1 1 1 4 1 4 A 2 3 2 6 3	TO I 19 times - 12 TO I 6 0 2 4 1 2 0 19 TO I 4 2 0 19 TO I 4 2 0 19 19 10 10 10 10 10 10 10 10 10 10	BIK BIK 1 0 0 0 1 0 0 0 0 1 0 0 0 1 0 0 0 1 0 0 0 1 0 0 0 1 0 0 0 1 0 0 0 1 0 0 0 1 0 0 0 1 0 0 0 0 1 0 0 0 0 0 0 0 0 0 0 0 0 0 0 0 0 0 0 0 0	ak 2 5 5 5 5 5 5 5 7 7 7 7 7 7 7 7 7 7 7 7	Min 300 288 15 288 13 13 200 16 19 200 200 200 200 200 200 200 200 200 20
Tech         Tech           SCO         BYU           JINL         ast I           JINL         BYU           JINL         BYU </td <td>Interface         State           re by periods         Ist           State         State           Y         47           FG - BYU OT-00:18, UNLV 0T-00:0         State           Ist lead - BYU by 4 1st-14:52, UNL         General State           ist lead - BYU by 4 1st-14:52, UNL         General State           ist lead - BYU by 4 1st-14:52, UNL         General State           ist lead - BYU by 4 1st-14:52, UNL         General State           ist lead - BYU by 4 1st-14:52, UNL         General State           istiget         State           ist lead - BYU by 4 1st-14:52, UNL         General State           istiget         State      <t< td=""><td>2nd         0           53         7           36         9           0.         // by 17 1st-           Same was t         36           rkville,         //           rkville,         //           rkville,         //           7         36           9         2-7           9         2-7           9         2-5           1-1         0-2           0-2         0-2           0-2         0-2           0-2         2-3           26-60         nd half: 1           nd half: 2         1           dhalf: 3         5           9         5-8           9         0-3           9         9-13           4-10         3-10</td><td>90         90           92         92           00:30.            ced for 05:            Miss. (H            FG-FGA            1-3         1-3           1-5         1-3           1-1         1-2           0-2         0-0           0-0         0-0           5-20         02.0           3-Ptr            FG-FGA            G-GO         0-0           -12         25.5-20           80.0            3-Ptr            G-GO         0-0           3-6         0-2           0-3         0-2           0-3         0-2           0-3         0-2           0-3         0-2</td><td>53. FT-FTA S-2 4-6 6-6 6-6 6-6 6-5 5-5 2-3 1-2 0-0 0-1 4-4 24-29 7% 6 Gar FT-FTA 3-4 3-3 1-1 0-0 7-7 3-3</td><td>BYL         BYL           nal Sta         ey Coli:           Off Def         1           1         1           2         3           2         0           6         0           4         2           2         0           0         4           2         0           0         1           1         2           3         5           0         1           2         3           5         0           1         2           3         5</td><td>tistic seum nds Tot 2 2 2 2 5 6 4 2 2 5 6 4 2 2 0 1 1 1 6 2 3 1 1 1 6 2 3 1 1 1 9 8 2.5 8 8 8 5 8 8</td><td>Paint 2 58 20 Scot Lea PF 2 3 1 2 2 0 1 5 1 2 2 3 5 1 2 2 4 2 2 3 8% PF 4 2 2 3 3</td><td>T/OC 21 21 11 10 7 25 8 13 14 7 4 0 0 2 28 8 11 0 2 27 11</td><td>A A A 1 2 2 0 0 3 0 0 1 1 4 A A 2 3 2 6 3 1 1 4 A A A A A A A A A A A A A</td><td>TO I 19 times - 12 TO I 6 0 2 4 1 2 1 2 0 19 TO I 4 2 1 3 1 5 0 3</td><td>BIK BIK 1 0 0 0 1 0 0 1 0 0 1 0 0 1 0 0 1 0 0 1 0 0 1 0 0 1 0 0 0 1 0 0 0 1 0 0 0 0 0 1 0 0 0 0 0 0 0 0 0 0 0 0 0</td><td>ak 2 5 5 5 5 5 7 7 7 7 7 7 7 7 7 7 7 7 7 7</td><td>Min 300 288 18 13 200 200 200 200 200 200 200 200 200 20</td></t<></td>	Interface         State           re by periods         Ist           State         State           Y         47           FG - BYU OT-00:18, UNLV 0T-00:0         State           Ist lead - BYU by 4 1st-14:52, UNL         General State           ist lead - BYU by 4 1st-14:52, UNL         General State           ist lead - BYU by 4 1st-14:52, UNL         General State           ist lead - BYU by 4 1st-14:52, UNL         General State           ist lead - BYU by 4 1st-14:52, UNL         General State           istiget         State           ist lead - BYU by 4 1st-14:52, UNL         General State           istiget         State <t< td=""><td>2nd         0           53         7           36         9           0.         // by 17 1st-           Same was t         36           rkville,         //           rkville,         //           rkville,         //           7         36           9         2-7           9         2-7           9         2-5           1-1         0-2           0-2         0-2           0-2         0-2           0-2         2-3           26-60         nd half: 1           nd half: 2         1           dhalf: 3         5           9         5-8           9         0-3           9         9-13           4-10         3-10</td><td>90         90           92         92           00:30.            ced for 05:            Miss. (H            FG-FGA            1-3         1-3           1-5         1-3           1-1         1-2           0-2         0-0           0-0         0-0           5-20         02.0           3-Ptr            FG-FGA            G-GO         0-0           -12         25.5-20           80.0            3-Ptr            G-GO         0-0           3-6         0-2           0-3         0-2           0-3         0-2           0-3         0-2           0-3         0-2</td><td>53. FT-FTA S-2 4-6 6-6 6-6 6-6 6-5 5-5 2-3 1-2 0-0 0-1 4-4 24-29 7% 6 Gar FT-FTA 3-4 3-3 1-1 0-0 7-7 3-3</td><td>BYL         BYL           nal Sta         ey Coli:           Off Def         1           1         1           2         3           2         0           6         0           4         2           2         0           0         4           2         0           0         1           1         2           3         5           0         1           2         3           5         0           1         2           3         5</td><td>tistic seum nds Tot 2 2 2 2 5 6 4 2 2 5 6 4 2 2 0 1 1 1 6 2 3 1 1 1 6 2 3 1 1 1 9 8 2.5 8 8 8 5 8 8</td><td>Paint 2 58 20 Scot Lea PF 2 3 1 2 2 0 1 5 1 2 2 3 5 1 2 2 4 2 2 3 8% PF 4 2 2 3 3</td><td>T/OC 21 21 11 10 7 25 8 13 14 7 4 0 0 2 28 8 11 0 2 27 11</td><td>A A A 1 2 2 0 0 3 0 0 1 1 4 A A 2 3 2 6 3 1 1 4 A A A A A A A A A A A A A</td><td>TO I 19 times - 12 TO I 6 0 2 4 1 2 1 2 0 19 TO I 4 2 1 3 1 5 0 3</td><td>BIK BIK 1 0 0 0 1 0 0 1 0 0 1 0 0 1 0 0 1 0 0 1 0 0 1 0 0 1 0 0 0 1 0 0 0 1 0 0 0 0 0 1 0 0 0 0 0 0 0 0 0 0 0 0 0</td><td>ak 2 5 5 5 5 5 7 7 7 7 7 7 7 7 7 7 7 7 7 7</td><td>Min 300 288 18 13 200 200 200 200 200 200 200 200 200 20</td></t<>	2nd         0           53         7           36         9           0.         // by 17 1st-           Same was t         36           rkville,         //           rkville,         //           rkville,         //           7         36           9         2-7           9         2-7           9         2-5           1-1         0-2           0-2         0-2           0-2         0-2           0-2         2-3           26-60         nd half: 1           nd half: 2         1           dhalf: 3         5           9         5-8           9         0-3           9         9-13           4-10         3-10	90         90           92         92           00:30.            ced for 05:            Miss. (H            FG-FGA            1-3         1-3           1-5         1-3           1-1         1-2           0-2         0-0           0-0         0-0           5-20         02.0           3-Ptr            FG-FGA            G-GO         0-0           -12         25.5-20           80.0            3-Ptr            G-GO         0-0           3-6         0-2           0-3         0-2           0-3         0-2           0-3         0-2           0-3         0-2	53. FT-FTA S-2 4-6 6-6 6-6 6-6 6-5 5-5 2-3 1-2 0-0 0-1 4-4 24-29 7% 6 Gar FT-FTA 3-4 3-3 1-1 0-0 7-7 3-3	BYL         BYL           nal Sta         ey Coli:           Off Def         1           1         1           2         3           2         0           6         0           4         2           2         0           0         4           2         0           0         1           1         2           3         5           0         1           2         3           5         0           1         2           3         5	tistic seum nds Tot 2 2 2 2 5 6 4 2 2 5 6 4 2 2 0 1 1 1 6 2 3 1 1 1 6 2 3 1 1 1 9 8 2.5 8 8 8 5 8 8	Paint 2 58 20 Scot Lea PF 2 3 1 2 2 0 1 5 1 2 2 3 5 1 2 2 4 2 2 3 8% PF 4 2 2 3 3	T/OC 21 21 11 10 7 25 8 13 14 7 4 0 0 2 28 8 11 0 2 27 11	A A A 1 2 2 0 0 3 0 0 1 1 4 A A 2 3 2 6 3 1 1 4 A A A A A A A A A A A A A	TO I 19 times - 12 TO I 6 0 2 4 1 2 1 2 0 19 TO I 4 2 1 3 1 5 0 3	BIK BIK 1 0 0 0 1 0 0 1 0 0 1 0 0 1 0 0 1 0 0 1 0 0 1 0 0 1 0 0 0 1 0 0 0 1 0 0 0 0 0 1 0 0 0 0 0 0 0 0 0 0 0 0 0	ak 2 5 5 5 5 5 7 7 7 7 7 7 7 7 7 7 7 7 7 7	Min 300 288 18 13 200 200 200 200 200 200 200 200 200 20
echetkter <b>500</b> <b>500</b> <b>500</b> <b>500</b> <b>500</b> <b>500</b> <b>500</b> <b>500</b> <b>500</b> <b>500</b> <b>500</b> <b>500</b> <b>500</b> <b>500</b> <b>500</b> <b>500</b> <b>500</b> <b>500</b> <b>500</b> <b>500</b> <b>500</b> <b>500</b> <b>500</b> <b>500</b> <b>500</b> <b>500</b> <b>500</b> <b>500</b> <b>500</b> <b>500</b> <b>500</b> <b>500</b> <b>500</b> <b>500</b> <b>500</b> <b>500</b> <b>500</b> <b>500</b> <b>500</b> <b>500</b> <b>500</b> <b>500</b> <b>500</b> <b>500</b> <b>500</b> <b>500</b> <b>500</b> <b>500</b> <b>500</b> <b>500</b> <b>500</b> <b>500</b> <b>500</b> <b>500</b> <b>500</b> <b>500</b> <b>500</b> <b>500</b> <b>500</b> <b>500</b> <b>500</b> <b>500</b> <b>500</b> <b>500</b> <b>500</b> <b>500</b> <b>500</b> <b>500</b> <b>500</b> <b>500</b> <b>500</b> <b>500</b> <b>500</b> <b>500</b> <b>500</b> <b>500</b> <b>500</b> <b>500</b> <b>500</b> <b>500</b> <b>500</b> <b>500</b> <b>500</b> <b>500</b> <b>500</b> <b>500</b> <b>500</b> <b>500</b> <b>500</b> <b>500</b> <b>500</b> <b>500</b> <b>500</b> <b>500</b> <b>500</b> <b>500</b> <b>500</b> <b>500</b> <b>500</b> <b>500</b> <b>500</b> <b>500</b> <b>500</b> <b>500</b> <b>500</b> <b>500</b> <b>500</b> <b>500</b> <b>500</b> <b>500</b> <b>500</b> <b>500</b> <b>500</b> <b>500</b> <b>500</b> <b>500</b> <b>500</b> <b>500</b> <b>500</b> <b>500</b> <b>500</b> <b>500</b> <b>500</b> <b>500</b> <b>500</b> <b>500</b> <b>500</b> <b>500</b> <b>500</b> <b>500</b> <b>500</b> <b>500</b> <b>500</b> <b>500</b> <b>500</b> <b>500</b> <b>500</b> <b>500</b> <b>500</b> <b>500</b> <b>500</b> <b>500</b> <b>500</b> <b>500</b> <b>500</b> <b>500</b> <b>500</b> <b>500</b> <b>500</b> <b>500</b> <b>500</b> <b>500</b> <b>500</b> <b>500</b> <b>500</b> <b>500</b> <b>500</b> <b>500</b> <b>500</b> <b>500</b> <b>500</b> <b>500</b> <b>500</b> <b>500</b> <b>500</b> <b>500</b> <b>500</b> <b>500</b> <b>500</b> <b>500</b> <b>500</b> <b>500</b> <b>500</b> <b>500</b> <b>500</b> <b>500</b> <b>500</b> <b>500</b> <b>500</b> <b>500</b> <b>500</b> <b>500</b> <b>500</b> <b>500</b> <b>500</b> <b>500</b> <b>500</b> <b>500</b> <b>500</b> <b>500</b> <b>500</b> <b>500</b> <b>500</b> <b>500</b> <b>500</b> <b>500</b> <b>500</b> <b>500</b> <b>500</b> <b>500</b> <b>500</b> <b>500</b> <b>500</b> <b>500</b> <b>500</b> <b>500</b> <b>500</b> <b>500</b> <b>500</b> <b>500</b> <b>500</b> <b>500</b> <b>500</b> <b>500</b> <b>500</b> <b>500</b> <b>500</b> <b>50</b> <b>500</b> <b>500</b> <b>500</b> <b>500</b> <b>500</b> <b>500</b> <b>500</b> <b>500</b> <b>500</b> <b>500</b> <b>500</b> <b>500</b> <b>500</b> <b>500</b> <b>500</b> <b>500</b> <b>500</b> <b>500</b> <b>500</b> <b>500</b> <b>500</b> <b>500</b> <b>500</b> <b>500</b> <b>500</b> <b>500</b> <b>500</b> <b>500</b> <b>500</b> <b>500</b> <b>500</b> <b>500</b> <b>500</b> <b>500</b> <b>500</b> <b>500</b> <b>500</b> <b>500</b> <b>500</b> <b>500</b> <b>500</b> <b>500</b> <b>500</b> <b>500</b> <b>500</b> <b>500</b> <b>500</b> <b>500</b> <b>500</b> <b>500</b> <b>500</b> <b>500</b> <b>500</b> <b>500</b> <b>500</b> <b>500</b> <b>500</b> <b>500</b> <b>500</b> <b>500</b> <b>500</b> <b>500</b> <b>500</b> <b>500</b> <b>500</b> <b>500</b> <b>500</b> <b>500</b> <b>500</b> <b>500</b> <b>500</b> <b>500</b> <b>500</b>	Indence:         5107           re by periods         1st           33         33           V         47           FG - BYU OT-00:18, UNLV 0T-00:0         18           ist lead - BYU by 4 1st-14:52, UNL         147           ist lead - BYU by 4 1st-14:52, UNL         16           icial Basketball Box Sccc         J vs Mississippi State           '29/18 11:01 AM at Sta         14           U 81 • 8-7         Player           CHILDS, Yoeli         HARDNETT, Jahshire           HARDNETT, Jahshire         SELJAAS, Zac           HARDING, Connor         BERGERSEN, Rylan           BATER, Gavin         WORTHINGTON, Luke           Totals         % 1st Half: 14-29         48.3% 2           % 1st Half: 14-29         48.3% 2         2           sissispipi State 103 • 12         Player         2           Player         Abdul Ado         Aric Holman         Nick Weatherspoon           Lamar Peters         Q Weatherspoon         Reggie Perry         T.J. Gray	2nd         0           53         7           36         9           // by 17 1st-Game was 1           same was 1           Total           FG-FGA           f         11-18           g         2-7           g         3-5           g         2-5           g         2-5           g         2-60-02           1-2         2-2           0-2         1-2           0-2         2-3           and half:         1           rotal         FG-FGA           r         Total           FG-FGA         5           g         2-5           g         2-5           g         2-5           f         1-10           o         3           g         3-6           g         2-75           f         11-18           g         0-3           g         0-3           g         0-3           g         0-3           g         0-3           g         0-12	90 90 92 00:30. eed for 05: FG-FGA 1-4 0-0 1-3 1-5 1-3 1-1 0-2 0-0 0-0 0-0 0-0 0-0 0-0 0-0 0-2-31 38. FG-FGA 0-2 0-2 3-Ptr FG-FGA 0-2 0-2 0-2 0-2 0-2 0-2 0-2 0-2 0-2 0-2	53. 53. 53. 53. 55. 55. 52. 24. 66. 55. 2.3. 1-2. 0-0. 0-1. 4-4. 24-29. 7% Gar 57. 6. 6. 6. 6. 6. 6. 6. 6. 6. 6	BYL         BYL           nal Sta         eey Colis           eey Colis         0ff Def           1         1         0           2         0         6           0         1         0           2         0         6           0         1         0           2         0         0           0         1         0           1         2         0           0         1         0           1         2         2           0         1         0           1         2         2           0         1         0           1         2         2           3         5           0         1           1         2           3         5           0         1	tistic seum nds Tot 2 2 2 2 5 6 4 2 2 5 6 4 2 2 5 6 4 2 2 5 6 4 2 2 5 6 4 2 2 3 1 1 6 6 2 2 3 1 1 6 9 8 2,8 2 8 5 9 8 2,8 5 8 9 9 8 2,8 9 9 9 8 2,8 1 9 9 9 8 2,8 1 9 9 9 8 2,8 1 9 9 9 8 2,8 1 9 9 9 8 2,8 1 9 9 9 8 2,8 1 9 9 9 8 2,8 1 9 9 9 8 2,8 1 9 9 9 8 2,8 1 9 9 9 9 8 2,8 1 9 9 9 9 8 2,8 1 9 9 9 8 2,8 1 9 9 9 9 8 2,8 1 9 9 9 9 8 2,8 1 9 9 9 9 8 2,8 1 9 9 9 9 9 8 2,8 1 9 9 9 9 8 2,8 1 9 9 9 9 8 2,8 1 9 9 9 9 9 8 2,8 1 9 9 9 9 9 8 2,8 1 9 9 9 8 2,8 1 9 9 9 8 2,8 1 9 9 9 8 2,8 1 9 9 8 2,8 1 9 9 8 2,8 1 9 9 8 2,8 1 9 9 8 2,8 1 9 9 8 2,8 1 9 9 8 2,8 1 9 9 8 2,8 1 9 9 8 2,8 1 9 9 8 2,8 1 9 9 8 2,8 1 9 9 8 2,8 1 9 9 8 2,8 1 9 9 8 2,8 1 9 9 8 2,8 1 9 9 8 2,8 1 9 9 8 2,8 1 9 9 8 2,8 1 9 9 8 2,8 1 9 9 8 2,8 1 9 9 8 2 8 1 9 9 9 8 2 8 1 9 9 9 8 1 9 9 9 8 1 9 9 9 9 8 1 9 9 9 8 1 9 9 9 8 1 9 9 8 1 9 9 9 8 1 9 9 8 1 9 9 8 9 9 9 8 9 9 9 8 1 9 9 9 8 1 9 9 9 8 1 9 9 9 8 1 9 9 9 8 1 9 9 8 9 9 9 9	Paint 22 58 20 50 Lea 51 1 2 0 1 5 1 2 3 0 1 5 1 2 3 3 5 1 2 2 4 3 3 8% 8%	T/P 21 11 11 22 25 8 13 14 7 4 0 0 2 8 81 7 7 28 81 1 0 27 1 1 1 1 1 1 1 1 1 1 1 1 1	A 1 2 3 2 0 0 1 14 A 2 3 2 6 3 1 0	TO I 14 19 time: - 12 TO I 6 0 2 4 1 1 2 0 19 TO I 4 2 1 2 0 19 TO I 6 0 2 4 1 2 0 19 TO I 6 0 2 4 1 2 0 10 10 10 10 10 10 10 10 10	BIK BIK 1 0 0 0 1 0 0 1 0 0 1 0 0 1 0 0 1 0 0 0 0 0 0 0 0 0 0 0 0 0	s. Stl 0 1 3 3 0 0 1 0 1 2 Stl 0 1 2 Stl 0 1 3 3 0 0 0 1 1 3 3 0 0 0 1 3 0 0 1 1 3 0 0 0 1 1 3 0 0 0 1 1 1 1 1 1 1 1 1 1 1 1 1	Min 30 28 15 28 13 13 20 16 19 200 200 200 200 200 200 200 200 200 20
echetter solution solution solution solution solution solution solution solution solution solution solution solution solution solution solution solution solution solution solution solution solution solution solution solution solution solution solution solution solution solution solution solution solution solution solution solution solution solution solution solution solution solution solution solution solution solution solution solution solution solution solution solution solution solution solution solution solution solution solution solution solution solution solution solution solution solution solution solution solution solution solution solution solution solution solution solution solution solution solution solution solution solution solution solution solution solution solution solution solution solution solution solution solution solution solution solution solution solution solution solution solution solution solution solution solution solution solution solution solution solution solution solution solution solution solution solution solution solution solution solution solution solution solution solution solution solution solution solution solution solution solution solution solution solution solution solution solution solution solution solution solution solution solution solution solution solution solution solution solution solution solution solution solution solution solution solution solution solution solution solution solution solution solution solution solution solution solution solution solution solution solution solution solution solution solution solution solution solution solution solution solution solution solution solution solution solution solution solution solution solution solution solution solution solution solution solution solution solution solution solution solution solution solution soluti	Indence:         5107           re by periods         Ist           32         32           V         47           FG - BYU 07-00:18, UNLV 07-00:0         47           FG - BYU 07-00:18, UNLV 07-00:0         415:14:52, UNL           ed for 10:39, UNLV 1et for 28:28.         15:14:52, UNL           icical Basketball Box Scc         J vs Mississippi State           29/18 11:01 AM at Sta         29/18 11:01 AM at Sta           U 81 • 8-7         Player           CHILDS, Yoeli         HARDNETT, Jahshire           SELJAAS, Zac         HAWS, TJ           HARDING, Connor         BERGERSEN, Rylan           EMERY, Nick         CANNON, McKay           BAXTER, Gavin         WORTHINGTON, Luke           Team         Totals           % 1st Half:         12-8         25:0% 2           % 1st Half:         12-8         88.9% 2           sissispipi State 103 • 12         Player           Abdul Ado         Aric Holman           Nick Weatherspoon         Reggie Perry           T.J. Gray         Mitchell Storm	2nd         0           53         7           36         9           0         /           /         /           /         /           /         /           /         /           /         /           /         /           /         /           /         /           /         /           /         /           /         /           /         /           /         /           /         /           /         /           /         /           /         /           /         /           /         /           /         /           /         /           /         /           /         /           /         /           /         /           /         /           /         /           /         /           /         /           /         /           /         /           /         / <td>90           92           92           00:30.           ced for 05:           Miss. (H           FG-FGA           1-4           0-0           1-3           1-5           1-3           1-1           0-2           0-2           0-2           0-3           6           0-2           0-3           0-2           0-3           0-2           0-2           0-2           0-2           0-3           0-2           0-2           0-2           0-2           0-2           0-2           0-2           0-2           0-2           0-2           0-2           0-2           0-2           0-2           0-2           0-2           0-2           0-3           0-4           0-5</td> <td>53. FT-FTA S-5 S-5 S-5 S-5 S-5 S-5 S-2 S-2 O-0 O-0 O-1 4-4 24-29 % Gar FT-FTA 3-4 3-4 3-4 3-4 3-1 1-1 O-0 O-0 O-1 7-7 3-3 O-0 O-0 O-0 O-7 7-7 3-3 O-0 O-0 O-0 O-7 7-7 3-3 O-0 O-0 O-0 O-7 7-7 3-3 O-0 O-0 O-0 O-7 7-7 7-7 3-3 O-0 O-0 O-0 O-7 7-7 7-7 7-7 7-7 7-7 7-7 7-7</td> <td>BYL         BYL           nal Sta         ey Coli:           Rebound         Off Def           1         1           0ff Def         1           1         2           0         6           0         4           0         2           0         0           1         1           0         1           1         2           0         0           0         1           4         2           2         0           0         1           4         2           2         0           0         1           4         2           2         0           0         1           1         2           3         5           0         0</td> <td>tistic seum nds Tot 2 2 2 2 5 6 6 4 2 2 0 1 1 1 6 2 2 5 6 6 4 2 0 0 1 1 1 6 2 2 3 1 1 0 4 3 1 1 2 5 5 6 6 4 2 2 0 1 1 1 1 6 5 5 6 6 4 2 2 5 5 6 6 4 2 2 5 5 6 6 4 2 2 5 5 6 6 4 1 2 2 5 5 6 6 4 9 9 82.8 5 1 9 9 82.8 1 9 9 82.8 1 9 9 82.8 1 9 9 9 82.8 1 9 9 9 82.8 1 9 9 9 82.8 1 9 9 9 82.8 1 9 9 9 82.8 1 9 9 9 82.8 1 9 9 9 82.8 1 9 9 9 82.8 1 9 9 9 82.8 1 9 9 9 82.8 1 9 9 9 82.8 1 9 9 9 82.8 1 9 9 9 82.8 1 9 9 9 9 82.8 1 9 9 9 9 82.8 1 9 9 9 9 82.8 1 9 9 9 82.8 1 9 9 9 82.8 1 9 9 82.8 1 9 9 82.8 1 9 9 82.8 1 9 9 82.8 1 9 9 82.8 1 9 9 82.8 1 9 9 82.8 1 9 9 82.8 1 9 9 82.8 1 9 9 82.8 1 9 9 82.8 1 9 9 82.8 1 9 9 82.8 1 9 9 82.8 10 9 9 82.8 10 9 9 82.8 10 9 9 82.8 10 9 9 82.8 10 9 9 82.8 10 9 9 82.8 10 9 9 82.8 10 9 9 82.8 10 9 9 82.8 10 9 9 82.8 10 9 9 82.8 10 9 9 9 82.8 10 9 9 9 82.8 10 9 9 82.8 10 9 9 82.8 10 9 9 9 82.8 10 9 9 8 9 8 9 9 9 8 9 8 9 9 9 9 9 9 9 9</td> <td>Paint 220 58 200 200 200 200 200 200 200 200 200 20</td> <td>T/OC 21 11 11 0re tie d cha 13 14 7 4 0 2 2 8 13 14 7 4 0 2 2 8 13 14 7 2 8 81 1 1 7 2 8 81 1 1 7 2 1 1 1 1 1 1 1 1 1 1 1 1 1 1 1</td> <td>A A A A A A A A A A A A A A</td> <td>TO I 14 19 times - 12 TO I 6 0 2 4 1 2 1 2 0 19 TO I 4 2 1 2 0 19 TO I 6 0 2 4 1 2 0 0 0 0 0 0 0 0 0 0 0 0 0</td> <td>BIK BIK 1 0 0 0 1 0 0 1 0 0 1 0 0 1 0 0 0 1 0 0 0 0 0 0 0 0 0 0 0 0 0</td> <td>s. Stl 0 1 3 3 0 0 0 1 0 2 10 2 10 2 10 2 10 2</td> <td>Min 30 28 15 28 18 13 20 16 19 200 200 200 200 200 200 200 200 200 20</td>	90           92           92           00:30.           ced for 05:           Miss. (H           FG-FGA           1-4           0-0           1-3           1-5           1-3           1-1           0-2           0-2           0-2           0-3           6           0-2           0-3           0-2           0-3           0-2           0-2           0-2           0-2           0-3           0-2           0-2           0-2           0-2           0-2           0-2           0-2           0-2           0-2           0-2           0-2           0-2           0-2           0-2           0-2           0-2           0-2           0-3           0-4           0-5	53. FT-FTA S-5 S-5 S-5 S-5 S-5 S-5 S-2 S-2 O-0 O-0 O-1 4-4 24-29 % Gar FT-FTA 3-4 3-4 3-4 3-4 3-1 1-1 O-0 O-0 O-1 7-7 3-3 O-0 O-0 O-0 O-7 7-7 3-3 O-0 O-0 O-0 O-7 7-7 3-3 O-0 O-0 O-0 O-7 7-7 3-3 O-0 O-0 O-0 O-7 7-7 7-7 3-3 O-0 O-0 O-0 O-7 7-7 7-7 7-7 7-7 7-7 7-7 7-7	BYL         BYL           nal Sta         ey Coli:           Rebound         Off Def           1         1           0ff Def         1           1         2           0         6           0         4           0         2           0         0           1         1           0         1           1         2           0         0           0         1           4         2           2         0           0         1           4         2           2         0           0         1           4         2           2         0           0         1           1         2           3         5           0         0	tistic seum nds Tot 2 2 2 2 5 6 6 4 2 2 0 1 1 1 6 2 2 5 6 6 4 2 0 0 1 1 1 6 2 2 3 1 1 0 4 3 1 1 2 5 5 6 6 4 2 2 0 1 1 1 1 6 5 5 6 6 4 2 2 5 5 6 6 4 2 2 5 5 6 6 4 2 2 5 5 6 6 4 1 2 2 5 5 6 6 4 9 9 82.8 5 1 9 9 82.8 1 9 9 82.8 1 9 9 82.8 1 9 9 9 82.8 1 9 9 9 82.8 1 9 9 9 82.8 1 9 9 9 82.8 1 9 9 9 82.8 1 9 9 9 82.8 1 9 9 9 82.8 1 9 9 9 82.8 1 9 9 9 82.8 1 9 9 9 82.8 1 9 9 9 82.8 1 9 9 9 82.8 1 9 9 9 82.8 1 9 9 9 9 82.8 1 9 9 9 9 82.8 1 9 9 9 9 82.8 1 9 9 9 82.8 1 9 9 9 82.8 1 9 9 82.8 1 9 9 82.8 1 9 9 82.8 1 9 9 82.8 1 9 9 82.8 1 9 9 82.8 1 9 9 82.8 1 9 9 82.8 1 9 9 82.8 1 9 9 82.8 1 9 9 82.8 1 9 9 82.8 1 9 9 82.8 1 9 9 82.8 10 9 9 82.8 10 9 9 82.8 10 9 9 82.8 10 9 9 82.8 10 9 9 82.8 10 9 9 82.8 10 9 9 82.8 10 9 9 82.8 10 9 9 82.8 10 9 9 82.8 10 9 9 82.8 10 9 9 9 82.8 10 9 9 9 82.8 10 9 9 82.8 10 9 9 82.8 10 9 9 9 82.8 10 9 9 8 9 8 9 9 9 8 9 8 9 9 9 9 9 9 9 9	Paint 220 58 200 200 200 200 200 200 200 200 200 20	T/OC 21 11 11 0re tie d cha 13 14 7 4 0 2 2 8 13 14 7 4 0 2 2 8 13 14 7 2 8 81 1 1 7 2 8 81 1 1 7 2 1 1 1 1 1 1 1 1 1 1 1 1 1 1 1	A A A A A A A A A A A A A A	TO I 14 19 times - 12 TO I 6 0 2 4 1 2 1 2 0 19 TO I 4 2 1 2 0 19 TO I 6 0 2 4 1 2 0 0 0 0 0 0 0 0 0 0 0 0 0	BIK BIK 1 0 0 0 1 0 0 1 0 0 1 0 0 1 0 0 0 1 0 0 0 0 0 0 0 0 0 0 0 0 0	s. Stl 0 1 3 3 0 0 0 1 0 2 10 2 10 2 10 2 10 2	Min 30 28 15 28 18 13 20 16 19 200 200 200 200 200 200 200 200 200 20
echettter scoord say UNL say UNL sa	Indence:         5107           re by periods         Ist           33         33           V         47           FG - BYU OT-00:18, UNLV 0T-00:0 st lead - BYU by 4 1st-14:52, UNL ed for 10:39. UNLV led for 28:28.           icial Basketball Box Sccc J vs Mississippi State           '29/18 11:01 AM at Sta           U 81 • 8-7           Player           CHILDS, Yoeli           HARDNETT, Jahshire           SELJAAS, Zac           HAWS, TJ           HARDING, Connor           BERGERSEN, Rylan           EMERY, Nick           CANNON, McKay           BAXTER, Gavin           WORTHINGTON, Luke           Team           Totals           % 1st Half: 14-29           % 1st Half: 14-29           WortHordon           Aric Holman           Nick Weatherspoon           Lamar Peters           Q Weatherspoon           Lamar Peters           Q Weatherspoon           Reggie Perry           T,J. Gray           Mitchell Storm           Tate Clayton	2nd         0           53         7           36         9           0.         // by 17 1st-Game was to           if by 17 1st-Game was to         1           rkville,         1           Total         FG-FGA           f         1-1-18           g         3-5           g         4-15           g         4-15           g         4-16           Ze-60         11-18           g         0-3           g         9-13           4-10         1-2           0-3         9           g         9-13           4-10         1-2           0-0         0-0	90           92           92           92           00:30.           Bissed for 05:           Missel for 05:           FG-FGA           1-4           0-3           1-3           1-3           1-3           1-3           1-3           1-3           1-3           1-3           1-3           1-3           1-3           1-3           1-3           1-3           1-3           1-3           1-3           1-3           1-3           1-3           1-3           1-3           1-3           1-3           1-4           0-2           0-2           0-2           0-3           2-2           0-1           0-2           0-2           0-2           0-2           0-3           2-2           0-1           0-0	53. 53. 53. 53. 55. 55. 55. 52. 54. 54. 54. 54. 54. 54. 54. 54	BYL           unit           ey Colis           Gff Def           1           1           0           2           0           0           2           0           0           10           2           0           0           10           1           0           1           0           2           0           0           10           11           1           1           1           1           1           1           1           1           1           1           1           1           1           1           1           1           1           1           1           1           1           1           1           2           3           2	tistic seum nds Tot 2 2 2 5 5 6 4 4 2 0 0 25.6 6 4 2 0 0 25.6 6 4 2 0 0 0 43.3 1 1 6 6 2 0 2 5 5 6 6 4 2 2 5 5 6 6 4 2 5 5 6 6 4 2 5 5 6 6 4 2 5 5 6 6 4 2 5 5 6 6 4 2 5 5 6 6 4 2 5 5 6 6 4 4 2 5 5 6 6 4 4 2 5 5 6 6 4 4 2 5 5 6 6 4 4 2 5 5 6 6 4 4 2 5 5 6 6 4 4 2 5 5 6 6 4 4 2 5 5 6 6 4 4 2 5 5 6 6 4 4 2 5 5 6 6 4 4 2 5 5 6 6 4 4 2 5 5 6 6 4 4 2 5 5 6 6 6 4 4 2 5 5 6 6 6 4 2 5 5 6 6 6 4 2 5 5 6 6 6 4 2 5 5 6 6 6 7 5 7 6 7 7 7 5 5 6 6 6 4 2 5 5 6 6 7 7 7 7 7 7 7 7 7 7 7 7 7 7 7 7	Paint 22 58 20 Scot Lear 20 20 20 21 20 1 5 1 20 1 5 1 20 1 5 1 2 2 3 3 % 22 3 3 22 3 3 22 3 22 3 22	T/OC 21 11 11 0re tie d cha TP 25 8 13 14 7 4 0 0 2 8 8 11 7 28 8 11 0 0 27 11 27 11 0 0 0 0	A 1 2 3 2 0 0 1 1 4 A 0 0 0 0 0 0 0 0 0 0 0 0 0 0	TO I 14 19 time: - 12 TO I 6 0 2 4 1 2 1 2 1 2 1 2 1 2 1 2 1 2 0 1 4 2 1 3 0 0 0 0 0 0 0 0 0 0 0 0 0	BIK BIK 1 0 0 0 1 0 0 0 1 0 0 0 1 0 0 0 1 0 0 0 0 0 0 0 0 0 0 0 0 0	st 10 St 10 10 10 10 10 10 10 10 10 10	Min           30           28           15           28           131           200           200           200           200           200           200           200           33           33           33
echerktter Scool 20 Scool 20 Scoo	Isi	2nd         0           53         7           36         9           0         (b)           y11         15-           Game         was 1           rkville,            Total         FG-FGA           f         11-18           g         2-7           g         3-5           g         4-15           g         2-5           1-1         0-2           0-2         1-2           0-2         0-2           1-2         2-3           and half:         1           FG-FGA         f           f         2-5           and half:         1           FG-FGA         5-8           g         5-8           g         5-8           g         9-3           g         9-13           g         9-14           2         0-0           0-0         0-0	90 90 92 92 00:30. ed for 05:	53. FT-FTA 2-2 4-6 5-5 2-3 4-4 6-6 5-5 2-3 1-2 0-0 0-1 4-4 24-29 24-29 7% Gar 1-2 0-0 0-1 4-4 24-29 7% Gar 3-3 1-1 0-0 0-0 0-1 3-3 1-1 0-0 0-0 0-0 0-1 1-2 1-2 1-2 1-2 1-2 1-2 1-2 1	BYL         BYL           unit         Unit           ey Colis         E           ey Colis         E           1         1           0         2           0         6           0         4           2         0           0         1           0         1           1         1           0         2           0         0           1         2           0         1           1         2           0         1           1         2           0         1           1         2           0         1           1         2           0         1           1         2           3         5           0         0           0         0	tistic seum nds Tot 2 2 2 5 6 6 4 2 2 0 1 1 1 6 6 4 2 2 0 1 1 1 6 6 4 2 2 0 1 1 1 6 6 4 2 2 3 1 1 2 5 5 6 6 4 2 2 5 5 6 6 4 2 2 5 5 6 6 4 2 2 5 5 6 6 4 2 2 5 5 6 6 4 2 2 5 5 6 6 4 2 2 5 5 6 6 4 2 2 5 5 6 6 4 2 2 2 5 5 6 6 4 2 2 2 5 5 6 6 4 2 2 0 9 8 2 5 5 6 6 4 2 2 9 9 8 2 5 5 6 6 4 9 9 8 2 5 5 6 6 4 1 1 1 1 6 1 1 1 1 1 1 1 1 1 1 1 1	Paint 2 58 20 Score Lear 20 20 20 20 20 20 20 20 20 20 20 20 20	T/OC 21 21 11 11 0re tie dd cha 7 25 8 13 14 7 4 0 2 2 8 13 14 7 28 8 13 14 7 28 8 13 14 7 28 8 13 14 7 20 2 1 11 20 21 11 20 21 11 20 21 11 20 21 11 20 21 21 21 21 21 21 21 21 21 21 21 21 21	A 1 2 2 3 0 0 1 14 A 2 3 2 0 0 1 14 A 2 3 2 0 0 0 1 1 4 0 0 0 0 0 0 0 0 0 0 0 0 0	TO I 14 19 times - 12 TO I 6 0 2 4 1 2 0 19 TO I 6 0 2 4 1 2 0 19 TO I 6 0 2 4 1 2 0 0 19 TO I 6 0 0 0 0 0 0 0 0 0 0 0 0 0	BIK 1 0 0 0 0 0 0 0 0 0 0 0 0 0	s. Stl 0 1 3 3 0 0 1 0 1 2 Stl 0 1 2 Stl 0 1 3 3 0 0 0 1 2 Stl 0 0 1 3 3 0 0 0 1 3 3 0 0 0 1 3 3 0 0 0 1 0 1 0 0 0 1 0 0 0 0 0 0 0 0 0 0 0 0 0	Min 30 28 15 28 18 13 200 eadbal 200 eadbal 200 24 24 24 33 32 0 0 33 33 55
rechttter           Scoo           scoo           astrig           astrig           scoo           astrig           scoo           scoo           astrig           scoo           scoo           astrig           scoo           scoo <td< td=""><td>Interface         State           re by periods         Ist           State         State           V         47           FG - BYU 0T-00:18, UNLV 0T-00:0 state         Head - BYU by 4 1st-14:52, UNL ed for 10:39. UNLV led for 28:28.           Interface         State           Variation         State           Variation</td><td>2nd         0           53         7           36         9           0         // by 17 1st-           // by 17 1st-         same was to           rkville,         //           rkville,         //           rkville,         //           7         36           9         2-7           9         2-7           9         2-12           0-2         2-2           0-2         2-2           0-2         2-2           0-2         2-2           0-2         2-3           26-60         nd half: 1           nd half: 1         1           nd half: 3         1           nd half: 3         9           9         0-3           9         9-3           9         9-3           9         9-3           9         9-3           9         0-3           9         9-3           9         9-3           9         9-3           9         9-3           9         0-3           9         0-3      1</td><td>90           92           92           00:30.           ref ref or 05:           Miss. (H           FG-FGA           1-4           0-0           1-3           1-5           1-3           1-5           1-3           1-1           0-2           0-0           5-20           2-31:38:5           7-6-FGA           0-0           3-Ptr           FG-FGA           0-0           3-7tr           FG-FGA           0-0           3-Ptr           0-0           3-Ptr           0-0           3-Ptr           0-0           3-2:2           0-1           0-2           0-3-6           0-2           0-1           0-2           0-3           0-2           0-1           0-2           0-3           0-4           0-5           0-6           0-7      <trr>         0-7</trr></td><td>53. FT-FTA Stamphr FT-FTA 4-4 24-29 0-0 0-1 4-4 24-29 0-0 0-1 4-4 24-29 0-0 0-1 4-4 24-29 0-0 0-1 4-4 1-1 0-0 0-1 1-1 2-2 1-2 0-0 0-1 1-4 -4 3-3 1-1 0-0 0-0 0-0 0-1 1-4 -4 3-3 0-0 0-0 0-0 0-1 1-4 -4 3-3 0-0 0-0 0-1 1-4 -4 3-3 1-1 0-0 0-0 0-1 1-4 -4 3-3 1-1 0-0 0-1 0-1 1-4 -4 3-3 1-1 0-0 0-0 0-1 1-4 -4 3-3 1-1 0-0 0-0 0-1 1-4 -4 3-3 1-1 0-0 0-0 0-1 1-4 -4 3-3 1-1 0-0 0-0 0-1 1-4 -4 3-3 1-1 0-0 0-0 0-1 1-4 -4 3-3 3-3 0-0 0-0 0-0 0-1 1-4 -4 3-3 3-3 0-0 0-0 0-7 -7 -7 -7 -7 -7 -7 -7 -7 -7</td><td>BYL         BYL           unit         Unit           Unit         Eebourn           Off Def         1           1         1           2         2           0         6           0         4           2         2           0         0           0         1           2         0           0         1           2         3           5         0           1         2           3         5           0         1           2         3           3         5           0         0           0         0           0         0</td><td>tistic           seum           nds           Tot           2           5           6           4           2           5           6           31           0           43.1           0           25.6           6           31           0           43.1           1           1           6           31           3           8           1           2           5           8           0           0           25           8           0           0           2           5           8           0           0           0           0           0           0           0           0           0           0           0           0           0           0      &lt;</td><td>Paint 22 58 20 Scot Lea PF 2 3 1 2 2 0 1 5 1 2 2 0 1 5 1 2 2 0 1 5 1 2 2 0 0 1 5 1 2 2 0 0 1 5 8 % PF 2 3 3 0 % 0 % 20 % 20 % 20 % 20 % 20 %</td><td>T/P         21           11         11           ore ties         d chain           TP         25           8         11           7         28           11         0           27         11           20         0           00         0</td><td>A 1 2 2 0 0 1 1 4 A 2 2 0 0 1 1 4 A 2 2 0 0 1 1 4 A 2 2 0 0 0 1 0 0 0 0 0 0 0 0 0 0 0 0 0</td><td>TO I 14 19 times - 12 TO I 6 0 2 4 1 2 1 2 1 2 1 2 1 2 1 2 0 1 9 TO I 6 0 2 4 1 2 0 0 1 9 1 9 1 9 1 9 1 9 1 9 1 9 1 9 1 9 1 9 1 9 1 9 1 9 1 9 1 9 1 9 1 9 1 9 1 9 1 9 1 9 1 9 1 9 1 9 1 9 1 9 1 9 1 9 1 9 1 9 1 9 1 9 1 9 1 9 1 9 1 9 1 9 1 9 1 9 1 9 1 9 1 9 1 9 1 9 1 9 1 9 1 9 1 9 1 9 1 9 1 9 1 9 1 9 1 9 1 9 1 9 1 9 1 9 1 9 1 9 1 9 1 9 1 9 1 9 1 9 1 9 1 9 1 9 1 9 1 9 1 9 1 9 1 9 1 9 1 9 1 9 1 9 1 9 1 9 1 9 1 9 1 9 1 9 1 9 1 9 1 9 1 9 1 9 1 9 1 9 1 9 1 9 1 9 1 9 1 9 1 9 1 9 1 9 1 9 1 9 1 9 1 9 1 1 9 1 1 9 1 1 1 1 1 1 1 1 1 1 1 1 1</td><td>BIK BIK 1 0 0 0 1 0 0 1 0 0 0 1 0 0 0 1 0 0 0 1 0 0 0 1 0 0 0 1 0 0 0 1 0 0 0 0 0 1 0 0 0 0 0 0 0 0 0 0 0 0 0</td><td>s. Stl 0 1 3 3 0 0 1 0 1 0 1 0 1 2 3 0 0 0 1 2 3 0 0 0 1 2 3 0 0 0 0 0 0 0 0 0 0 0 0 0</td><td>Min 300 288 183 133 200 166 19 200 24 4 300 20 24 30 33 33 3 3 5 8</td></td<>	Interface         State           re by periods         Ist           State         State           V         47           FG - BYU 0T-00:18, UNLV 0T-00:0 state         Head - BYU by 4 1st-14:52, UNL ed for 10:39. UNLV led for 28:28.           Interface         State           Variation	2nd         0           53         7           36         9           0         // by 17 1st-           // by 17 1st-         same was to           rkville,         //           rkville,         //           rkville,         //           7         36           9         2-7           9         2-7           9         2-12           0-2         2-2           0-2         2-2           0-2         2-2           0-2         2-2           0-2         2-3           26-60         nd half: 1           nd half: 1         1           nd half: 3         1           nd half: 3         9           9         0-3           9         9-3           9         9-3           9         9-3           9         9-3           9         0-3           9         9-3           9         9-3           9         9-3           9         9-3           9         0-3           9         0-3      1	90           92           92           00:30.           ref ref or 05:           Miss. (H           FG-FGA           1-4           0-0           1-3           1-5           1-3           1-5           1-3           1-1           0-2           0-0           5-20           2-31:38:5           7-6-FGA           0-0           3-Ptr           FG-FGA           0-0           3-7tr           FG-FGA           0-0           3-Ptr           0-0           3-Ptr           0-0           3-Ptr           0-0           3-2:2           0-1           0-2           0-3-6           0-2           0-1           0-2           0-3           0-2           0-1           0-2           0-3           0-4           0-5           0-6           0-7 <trr>         0-7</trr>	53. FT-FTA Stamphr FT-FTA 4-4 24-29 0-0 0-1 4-4 24-29 0-0 0-1 4-4 24-29 0-0 0-1 4-4 24-29 0-0 0-1 4-4 1-1 0-0 0-1 1-1 2-2 1-2 0-0 0-1 1-4 -4 3-3 1-1 0-0 0-0 0-0 0-1 1-4 -4 3-3 0-0 0-0 0-0 0-1 1-4 -4 3-3 0-0 0-0 0-1 1-4 -4 3-3 1-1 0-0 0-0 0-1 1-4 -4 3-3 1-1 0-0 0-1 0-1 1-4 -4 3-3 1-1 0-0 0-0 0-1 1-4 -4 3-3 1-1 0-0 0-0 0-1 1-4 -4 3-3 1-1 0-0 0-0 0-1 1-4 -4 3-3 1-1 0-0 0-0 0-1 1-4 -4 3-3 1-1 0-0 0-0 0-1 1-4 -4 3-3 3-3 0-0 0-0 0-0 0-1 1-4 -4 3-3 3-3 0-0 0-0 0-7 -7 -7 -7 -7 -7 -7 -7 -7 -7	BYL         BYL           unit         Unit           Unit         Eebourn           Off Def         1           1         1           2         2           0         6           0         4           2         2           0         0           0         1           2         0           0         1           2         3           5         0           1         2           3         5           0         1           2         3           3         5           0         0           0         0           0         0	tistic           seum           nds           Tot           2           5           6           4           2           5           6           31           0           43.1           0           25.6           6           31           0           43.1           1           1           6           31           3           8           1           2           5           8           0           0           25           8           0           0           2           5           8           0           0           0           0           0           0           0           0           0           0           0           0           0           0      <	Paint 22 58 20 Scot Lea PF 2 3 1 2 2 0 1 5 1 2 2 0 1 5 1 2 2 0 1 5 1 2 2 0 0 1 5 1 2 2 0 0 1 5 8 % PF 2 3 3 0 % 0 % 20 % 20 % 20 % 20 % 20 %	T/P         21           11         11           ore ties         d chain           TP         25           8         11           7         28           11         0           27         11           20         0           00         0	A 1 2 2 0 0 1 1 4 A 2 2 0 0 1 1 4 A 2 2 0 0 1 1 4 A 2 2 0 0 0 1 0 0 0 0 0 0 0 0 0 0 0 0 0	TO I 14 19 times - 12 TO I 6 0 2 4 1 2 1 2 1 2 1 2 1 2 1 2 0 1 9 TO I 6 0 2 4 1 2 0 0 1 9 1 9 1 9 1 9 1 9 1 9 1 9 1 9 1 9 1 9 1 9 1 9 1 9 1 9 1 9 1 9 1 9 1 9 1 9 1 9 1 9 1 9 1 9 1 9 1 9 1 9 1 9 1 9 1 9 1 9 1 9 1 9 1 9 1 9 1 9 1 9 1 9 1 9 1 9 1 9 1 9 1 9 1 9 1 9 1 9 1 9 1 9 1 9 1 9 1 9 1 9 1 9 1 9 1 9 1 9 1 9 1 9 1 9 1 9 1 9 1 9 1 9 1 9 1 9 1 9 1 9 1 9 1 9 1 9 1 9 1 9 1 9 1 9 1 9 1 9 1 9 1 9 1 9 1 9 1 9 1 9 1 9 1 9 1 9 1 9 1 9 1 9 1 9 1 9 1 9 1 9 1 9 1 9 1 9 1 9 1 9 1 9 1 9 1 9 1 9 1 9 1 9 1 1 9 1 1 9 1 1 1 1 1 1 1 1 1 1 1 1 1	BIK BIK 1 0 0 0 1 0 0 1 0 0 0 1 0 0 0 1 0 0 0 1 0 0 0 1 0 0 0 1 0 0 0 1 0 0 0 0 0 1 0 0 0 0 0 0 0 0 0 0 0 0 0	s. Stl 0 1 3 3 0 0 1 0 1 0 1 0 1 2 3 0 0 0 1 2 3 0 0 0 1 2 3 0 0 0 0 0 0 0 0 0 0 0 0 0	Min 300 288 183 133 200 166 19 200 24 4 300 20 24 30 33 33 3 3 5 8
echetkter solution solution solution solution solution solution solution solution solution solution solution solution solution solution solution solution solution solution solution solution solution solution solution solution solution solution solution solution solution solution solution solution solution solution solution solution solution solution solution solution solution solution solution solution solution solution solution solution solution solution solution solution solution solution solution solution solution solution solution solution solution solution solution solution solution solution solution solution solution solution solution solution solution solution solution solution solution solution solution solution solution solution solution solution solution solution solution solution solution solution solution solution solution solution solution solution solution solution solution solution solution solution solution solution solution solution solution solution solution solution solution solution solution solution solution solution solution solution solution solution solution solution solution solution solution solution solution solution solution solution solution solution solution solution solution solution solution solution solution solution solution solution solution solution solution solution solution solution solution solution solution solution solution solution solution solution solution solution solution solution solution solution solution solution solution solution solution solution solution solution solution solution solution solution solution solution solution solution solution solution solution solution solution solution solution solution solution solution solution solution solution solution solution solution solution solution solution solution solution solution solution solution solution solut	Indence:         5107           re by periods         1st           33         33           V         47           FG - BYU OT-00:18, UNLV 0T-00:0         18           ist lead - BYU by 4 1st-14:52, UNL         47           re by by 4 1st-14:52, UNL         14:2           icial Basketball Box Scc         J. vs. Mississippi State           '29/18 11:01 AM at Sta         14:3           U 81 • 8-7         Player           CHILDS, Yoeli         HARDNETT, Jahshire           HARDNETT, Jahshire         SELJAAS, Zac           HARDING, Connor         BERGERSEN, Rylan           BATER, Gavin         WORTHINGTON, Luke           Team         Totals           % 1st Half: 14-29         48.3% 2           % 1st Half: 8-9         88.9% 2           sissisipi State 103 • 12         Player           Abdul Ado         Aric Holman           Nick Weatherspoon         Lamar Peters           Q Weatherspoon         Reggie Perry           T.J. Gray         Mitchell Storm	2nd         0           53         7           36         9           0.         // by 17 1st-Game was f           mre	90 90 92 00:30. eed for 05: FG-FGA 1-4 0-0 1-3 1-5 1-3 1-1 0-2 0-0 0-0 0-0 0-0 0-0 0-0 0-0 0-0 0-2-31 38. FG-FGA 0-0 0-0 0-0 0-0 0-2-31 3Ptr FG-FGA 0-2 0-2 0-2 0-2 0-2 0-2 0-2 0-2 0-2 0-2	53. 53. 53. 53. 55. 55. 55. 52. 24. 66. 55. 2.3. 1-2. 0-0. 0-1. 4-4. 24-29. 7%. 6ar 7%. 6ar 7%. 6ar 7%. 6ar 7%. 6ar 7%. 6ar 7%. 6ar 7%. 6ar 7%. 6ar 7%. 6ar 7%. 6ar 7%. 6ar 7%. 6ar 7%. 6ar 7%. 6ar 7%. 6ar 7%. 6ar 7%. 6ar 7%. 6ar 7%. 6ar 7%. 6ar 7%. 6ar 7%. 6ar 7%. 6ar 7%. 6ar 7%. 6ar 7%. 6ar 7%. 6ar 7%. 6ar 7%. 6ar 7%. 6ar 7%. 6ar 7%. 6ar 7%. 6ar 7%. 6ar 7%. 6ar 7%. 6ar 7%. 6ar 7%. 6ar 7%. 6ar 7%. 6ar 7%. 6ar 7%. 6ar 7%. 6ar 7%. 6ar 7%. 6ar 7%. 6ar 7%. 6ar 7%. 6ar 7%. 6ar 7%. 6ar 7%. 7%. 7%. 7%. 7%. 7%. 7%. 7%.	BYL         BYL           unit         Unit           ey         Colis           Off Def         1           1         1           0         2           0         6           0         1           0         2           0         0           10         1           11         1           2         0           0         0           10         2           0         0           01         1           11         2           2         0           01         1           14         2           2         0           01         1           14         2           2         0           01         1           12         3           3         5           0         0           0         0           0         0           0         0           0         0           0         0           0         0	tistic seum nds Tot 2 2 2 5 6 4 2 2 5 6 4 2 2 5 6 4 2 2 0 1 1 1 6 2 2 3 1 6 4 2 2 5 5 6 4 2 2 5 5 6 4 2 2 5 5 6 4 2 2 5 5 6 4 2 2 5 5 6 6 4 2 2 5 5 6 6 4 2 2 5 5 6 4 2 2 5 5 6 4 2 2 5 5 6 6 4 2 2 5 5 6 6 4 2 2 5 5 6 6 4 2 2 5 5 6 6 4 2 5 5 6 6 4 2 2 5 5 6 6 4 2 2 5 5 6 6 4 2 5 5 6 6 4 2 5 5 6 6 4 2 5 5 6 6 4 2 5 5 6 6 4 2 5 5 6 6 4 2 5 5 6 6 4 2 5 5 6 6 4 2 5 5 6 6 4 2 5 5 6 6 4 2 5 5 6 6 4 2 5 5 6 6 4 2 5 5 6 6 4 2 5 5 6 6 4 2 5 5 6 6 4 2 5 5 6 6 4 2 5 5 6 6 4 2 5 5 6 6 4 2 5 5 6 6 4 2 5 5 6 6 4 2 5 5 6 6 4 2 5 5 5 6 6 4 2 5 5 5 6 6 4 2 5 5 5 6 6 4 2 5 5 5 5 5 5 5 5 5 5 5 5 5 5 5 5 5 5	Paint 2 58 20 Score Lear 2 3 3 5 1 2 4 5 1 2 4 5 1 2 4 5 1 2 4 2 3 3 5 5 1 2 4 2 3 5 1 2 4 5 2 3 5 1 2 4 5 1 2 0 5 8 20 5 8 20 5 8 20 5 8 20 5 8 20 5 8 20 5 8 20 5 8 20 5 8 20 5 8 20 5 8 20 5 8 20 5 8 20 5 20 5	T/O 0 21 11 11 11 pre tie id cha TP 25 8 13 14 7 4 0 0 2 8 8 14 7 4 0 0 2 2 8 11 11 2 2 5 8 11 11 2 5 8 11 11 2 5 8 11 11 2 5 8 11 11 2 5 8 11 11 2 5 8 11 11 2 5 8 11 11 2 5 8 11 11 11 11 11 11 11 11 11	A 1 2 2 3 2 0 0 1 14 A 2 2 3 2 0 0 1 1 4 - 6 - 6 - 6 - 6 - 6 - 6 - 6 - 7 - 7 - 7 - 7 - 7 - 7 - 7 - 7	TO I 14 19 timee - 12 TO I 6 0 2 4 1 1 2 0 19 TO I 6 0 2 4 1 1 2 0 19 19 10 10 10 10 10 10 10 10 10 10	Blk 1 0 0 1 0 0 0 0 1 0 0 0 0 0 0 0 0 0 0 0 0 0	s. Stl 0 1 3 3 0 0 1 2 Stl 0 1 2 3 0 0 0 1 2 3 0 0 0 0 1 2 5 Stl 0 1 2 5 Stl 0 1 2 3 3 0 0 0 0 1 2 1 2 1 2 1 2 1 2 1 2 1 2 1 2 1 2 1 2 1 2 1 2 1 2 1 2 1 2 1 2 1 2 1 2 1 2 1 2 1 2 1 2 1 2 1 2 1 2 1 2 1 2 1 2 1 2 1 2 1 2 1 2 1 2 1 2 1 2 1 2 1 2 1 2 1 2 1 2 1 2 1 2 1 2 1 2 1 2 1 2 1 2 1 2 1 2 1 2 1 2 1 2 1 2 1 2 1 2 1 2 1 2 1 2 1 2 1 2 1 2 1 2 1 2 1 2 1 2 1 2 1 2 1 2 1 2 1 2 1 2 1 2 1 2 1 2 1 2 1 2 1 2 1 2 1 2 1 2 1 2 1 2 1 2 1 2 1 2 1 2 1 2 1 2 1 2 1 2 1 2 1 2 1 2 1 2 1 2 1 2 1 2 1 2 1 2 1 2 1 2 1 2 1 2 1 2 1 2 1 2 1 2 1 2 1 2 1 2 1 2 1 2 1 2 1 2 1 2 1 2 1 2 1 2 1 2 1 2 1 2 1 2 1 2 1 2 1 2 1 2 1 2 1 2 1 2 1 2 1 2 1 2 1 2 1 2 1 2 1 2 1 2 1 2 1 2 1 2 1 2 1 2 1 2 1 2 1 2 1 2 1 2 1 2 1 2 1 2 1 2 1 2 1 2 1 2 1 2 1 2 1 2 1 2 1 2 1 2 1 2 1 2 1 2 1 2 1 2 1 2 1 2 1 2 1 2 1 2 1 2 1 2 1 2 1 2 1 2 1 2 1 2 1 2 1 2 1 2 1 2 1 2 1 2 1 2 1 2 1 2 1 2 1 2 1 2 1 2 1 2 1 2 1 2 1 2 1 2 1 2 1 2 1 2 1 2 1 2 1 2 1 2 1 2 1 2 1 2 1 2 1 2 1 2 1 2 1 2 1 2 1 2 1 2 1 2 1 2 1 2 1 2 1 1 2 1 1 1 1 1 1 1 1 1 1 1 1 1	Min 300 28 15 28 13 13 20 16 19 200 200 200 200 200 200 200 20
rechttter           Scoo           scoo           astrig           astrig           scoo           astrig           scoo           scoo           astrig           scoo           scoo           astrig           scoo           scoo <td< td=""><td>Interface         State           re by periods         Ist           State         State           V         47           FG - BYU 0T-00:18, UNLV 0T-00:0 state         Head - BYU by 4 1st-14:52, UNL ed for 10:39. UNLV led for 28:28.           Interface         State           Variation         State           Variation</td><td>2nd         0           53         7           36         9           0         // by 17 1st-           // by 17 1st-         same was to           rkville,         //           rkville,         //           rkville,         //           7         36           9         2-7           9         2-7           9         2-12           0-2         2-2           0-2         2-2           0-2         2-2           0-2         2-2           0-2         2-3           26-60         nd half: 1           nd half: 1         1           nd half: 3         1           nd half: 3         9           9         0-3           9         9-3           9         9-3           9         9-3           9         9-3           9         0-3           9         9-3           9         9-3           9         9-3           9         9-3           9         0-3           9         0-3      1</td><td>90           92           92           00:30.           ref ref or 05:           Miss. (H           FG-FGA           1-4           0-0           1-3           1-5           1-3           1-5           1-3           1-1           0-2           0-0           5-20           2-31:38:5           7-6-FGA           0-0           3-Ptr           FG-FGA           0-0           3-7tr           FG-FGA           0-0           3-Ptr           0-0           3-Ptr           0-0           3-Ptr           0-0           3-2:2           0-1           0-2           0-3-6           0-2           0-1           0-2           0-3           0-2           0-1           0-2           0-3           0-4           0-5           0-6           0-7      <trr>         0-7</trr></td><td>53. FT-FTA Stamphr FT-FTA 4-4 24-29 0-0 0-1 4-4 24-29 0-0 0-1 4-4 24-29 0-0 0-1 4-4 24-29 0-0 0-1 4-4 1-1 0-0 0-1 1-1 2-2 1-2 0-0 0-1 1-4 -4 3-3 1-1 0-0 0-0 0-0 0-1 1-4 -4 3-3 0-0 0-0 0-0 0-1 1-4 -4 3-3 0-0 0-0 0-1 1-4 -4 3-3 1-1 0-0 0-0 0-1 1-4 -4 3-3 1-1 0-0 0-1 0-1 1-4 -4 3-3 1-1 0-0 0-0 0-1 1-4 -4 3-3 1-1 0-0 0-0 0-1 1-4 -4 3-3 1-1 0-0 0-0 0-1 1-4 -4 3-3 1-1 0-0 0-0 0-1 1-4 -4 3-3 1-1 0-0 0-0 0-1 1-4 -4 3-3 3-3 0-0 0-0 0-0 0-1 1-4 -4 3-3 3-3 0-0 0-0 0-7 -7 -7 -7 -7 -7 -7 -7 -7 -7</td><td>BYL         BYL           unit         Unit           Unit         Eebourn           Off Def         1           1         1           2         2           0         6           0         4           2         2           0         0           0         1           2         0           0         1           2         3           5         0           1         2           3         5           0         1           2         3           3         5           0         0           0         0           0         0</td><td>tistic           seum           nds           Tot           2           5           6           4           2           5           6           31           0           43.1           0           25.6           6           31           0           43.1           1           1           6           31           3           8           1           2           5           8           0           0           25           8           0           0           2           5           8           0           0           0           0           0           0           0           0           0           0           0           0           0           0      &lt;</td><td>Paint 22 58 20 Scot Lea PF 2 3 1 2 2 0 1 5 1 2 2 0 1 5 1 2 2 0 1 5 1 2 2 0 0 1 5 1 2 2 0 0 1 5 8 % PF 2 3 3 0 % 0 % 20 % 20 % 20 % 20 % 20 %</td><td>T/P         21           11         11           ore ties         d chain           TP         25           8         11           7         28           11         0           27         11           20         0           00         0</td><td>A 1 2 2 0 0 1 1 4 A 2 2 0 0 1 1 4 A 2 2 0 0 1 1 4 A 2 2 0 0 0 1 0 0 0 0 0 0 0 0 0 0 0 0 0</td><td>TO I 14 19 times - 12 TO I 6 0 2 4 1 2 1 2 1 2 1 2 1 2 1 3 0 0 1 1 9 TO I 6 0 2 4 1 2 0 0 1 9 1 9 1 9 1 9 1 9 1 9 1 9 1 9 1 9 1 9 1 9 1 9 1 9 1 9 1 9 1 9 1 9 1 9 1 9 1 9 1 9 1 9 1 9 1 9 1 9 1 9 1 9 1 9 1 9 1 9 1 9 1 9 1 9 1 9 1 9 1 9 1 9 1 9 1 9 1 9 1 9 1 9 1 9 1 9 1 9 1 9 1 9 1 9 1 9 1 9 1 9 1 9 1 9 1 9 1 9 1 9 1 9 1 9 1 9 1 9 1 9 1 9 1 9 1 9 1 9 1 9 1 9 1 9 1 9 1 9 1 9 1 9 1 9 1 9 1 9 1 9 1 9 1 9 1 9 1 9 1 9 1 9 1 9 1 9 1 9 1 9 1 9 1 9 1 9 1 9 1 9 1 9 1 9 1 9 1 9 1 9 1 1 9 1 9 1 9 1 1 9 1 1 9 1 1 1 1 1 1 1 1 1 1 1 1 1</td><td>BIK BIK 1 0 0 0 1 0 0 1 0 0 0 1 0 0 0 1 0 0 0 1 0 0 0 1 0 0 0 1 0 0 0 1 0 0 0 0 0 1 0 0 0 0 0 0 0 0 0 0 0 0 0</td><td>s. Stl 0 1 3 3 0 0 1 0 1 0 1 0 1 2 3 0 0 0 1 2 3 0 0 0 1 2 3 0 0 0 0 0 0 0 0 0 0 0 0 0</td><td>Min 30 28 15 28 13 200 200 200 200 200 200 200 200 200 20</td></td<>	Interface         State           re by periods         Ist           State         State           V         47           FG - BYU 0T-00:18, UNLV 0T-00:0 state         Head - BYU by 4 1st-14:52, UNL ed for 10:39. UNLV led for 28:28.           Interface         State           Variation	2nd         0           53         7           36         9           0         // by 17 1st-           // by 17 1st-         same was to           rkville,         //           rkville,         //           rkville,         //           7         36           9         2-7           9         2-7           9         2-12           0-2         2-2           0-2         2-2           0-2         2-2           0-2         2-2           0-2         2-3           26-60         nd half: 1           nd half: 1         1           nd half: 3         1           nd half: 3         9           9         0-3           9         9-3           9         9-3           9         9-3           9         9-3           9         0-3           9         9-3           9         9-3           9         9-3           9         9-3           9         0-3           9         0-3      1	90           92           92           00:30.           ref ref or 05:           Miss. (H           FG-FGA           1-4           0-0           1-3           1-5           1-3           1-5           1-3           1-1           0-2           0-0           5-20           2-31:38:5           7-6-FGA           0-0           3-Ptr           FG-FGA           0-0           3-7tr           FG-FGA           0-0           3-Ptr           0-0           3-Ptr           0-0           3-Ptr           0-0           3-2:2           0-1           0-2           0-3-6           0-2           0-1           0-2           0-3           0-2           0-1           0-2           0-3           0-4           0-5           0-6           0-7 <trr>         0-7</trr>	53. FT-FTA Stamphr FT-FTA 4-4 24-29 0-0 0-1 4-4 24-29 0-0 0-1 4-4 24-29 0-0 0-1 4-4 24-29 0-0 0-1 4-4 1-1 0-0 0-1 1-1 2-2 1-2 0-0 0-1 1-4 -4 3-3 1-1 0-0 0-0 0-0 0-1 1-4 -4 3-3 0-0 0-0 0-0 0-1 1-4 -4 3-3 0-0 0-0 0-1 1-4 -4 3-3 1-1 0-0 0-0 0-1 1-4 -4 3-3 1-1 0-0 0-1 0-1 1-4 -4 3-3 1-1 0-0 0-0 0-1 1-4 -4 3-3 1-1 0-0 0-0 0-1 1-4 -4 3-3 1-1 0-0 0-0 0-1 1-4 -4 3-3 1-1 0-0 0-0 0-1 1-4 -4 3-3 1-1 0-0 0-0 0-1 1-4 -4 3-3 3-3 0-0 0-0 0-0 0-1 1-4 -4 3-3 3-3 0-0 0-0 0-7 -7 -7 -7 -7 -7 -7 -7 -7 -7	BYL         BYL           unit         Unit           Unit         Eebourn           Off Def         1           1         1           2         2           0         6           0         4           2         2           0         0           0         1           2         0           0         1           2         3           5         0           1         2           3         5           0         1           2         3           3         5           0         0           0         0           0         0	tistic           seum           nds           Tot           2           5           6           4           2           5           6           31           0           43.1           0           25.6           6           31           0           43.1           1           1           6           31           3           8           1           2           5           8           0           0           25           8           0           0           2           5           8           0           0           0           0           0           0           0           0           0           0           0           0           0           0      <	Paint 22 58 20 Scot Lea PF 2 3 1 2 2 0 1 5 1 2 2 0 1 5 1 2 2 0 1 5 1 2 2 0 0 1 5 1 2 2 0 0 1 5 8 % PF 2 3 3 0 % 0 % 20 % 20 % 20 % 20 % 20 %	T/P         21           11         11           ore ties         d chain           TP         25           8         11           7         28           11         0           27         11           20         0           00         0	A 1 2 2 0 0 1 1 4 A 2 2 0 0 1 1 4 A 2 2 0 0 1 1 4 A 2 2 0 0 0 1 0 0 0 0 0 0 0 0 0 0 0 0 0	TO I 14 19 times - 12 TO I 6 0 2 4 1 2 1 2 1 2 1 2 1 2 1 3 0 0 1 1 9 TO I 6 0 2 4 1 2 0 0 1 9 1 9 1 9 1 9 1 9 1 9 1 9 1 9 1 9 1 9 1 9 1 9 1 9 1 9 1 9 1 9 1 9 1 9 1 9 1 9 1 9 1 9 1 9 1 9 1 9 1 9 1 9 1 9 1 9 1 9 1 9 1 9 1 9 1 9 1 9 1 9 1 9 1 9 1 9 1 9 1 9 1 9 1 9 1 9 1 9 1 9 1 9 1 9 1 9 1 9 1 9 1 9 1 9 1 9 1 9 1 9 1 9 1 9 1 9 1 9 1 9 1 9 1 9 1 9 1 9 1 9 1 9 1 9 1 9 1 9 1 9 1 9 1 9 1 9 1 9 1 9 1 9 1 9 1 9 1 9 1 9 1 9 1 9 1 9 1 9 1 9 1 9 1 9 1 9 1 9 1 9 1 9 1 9 1 9 1 9 1 9 1 1 9 1 9 1 9 1 1 9 1 1 9 1 1 1 1 1 1 1 1 1 1 1 1 1	BIK BIK 1 0 0 0 1 0 0 1 0 0 0 1 0 0 0 1 0 0 0 1 0 0 0 1 0 0 0 1 0 0 0 1 0 0 0 0 0 1 0 0 0 0 0 0 0 0 0 0 0 0 0	s. Stl 0 1 3 3 0 0 1 0 1 0 1 0 1 2 3 0 0 0 1 2 3 0 0 0 1 2 3 0 0 0 0 0 0 0 0 0 0 0 0 0	Min 30 28 15 28 13 200 200 200 200 200 200 200 200 200 20

 
 FG % 1st Half:
 19-38
 50.0%
 2nd half:
 19-32
 59.4%
 Game:
 38-70
 54.3%

 3FG % 1st Half:
 3-13
 23.1%
 2nd half:
 4-8
 50.0%
 Game:
 7-21
 33.3%

 FT % 1st Half:
 7-7
 100.0
 2nd half:
 13-15
 86.7%
 Game:
 20-22
 90.9%
 Deadball Rebounds 0

Officials: Anthony Jordan, Olandis Poole, Rob Rorke Technical fouls: BVU-EMERY, Nick; HARDNETT, Jahshire; TEAM. Mississippi State-Lamar Peters. Attendance: 10202

 
 1st
 2nd
 Total

 38
 43
 81

 48
 55
 103
 Score by periods BYU Mississippi State

Last FG - BYU 2nd-00:45, MS 2nd-01:43. Largest lead - BYU by 4 1st-17:04, MS by 36 2nd-03:31. BYU led for 04:35. MS led for 32:20. Game was tied for 03:05.

Official Basketball Box Score -- Game Totals -- Final Statistics BRIGHAM YOUNG vs SAN DIEGO STATE 12-22-18 4:10 pm PT at Steve Fisher Court at Viejas Arena

BRIGHAM YOUNG 81 • 8-6 T-+-1 2 D+

BR	IGHAM YOUNG 81 •	8-6													
			Total	3-Ptr		Reb	ound	ds							
##	Player		FG-FGA	FG-FGA	FT-FTA	Off	Def ⁻	Tot	PF	TP	А	то	Blk	Stl	Min
23	CHILDS, Yoeli	f	3-7	0-2	5-7	2	4	6	4	11	2	6	1	0	28
00	HARDNETT, Jahshire	q	5-12	2-6	0-0	0	1	1	2	12	0	3	0	0	20
02	SELJAAS, Zac	q	0-1	0-1	0-0	1	0	1	3	0	1	1	Õ	Õ	8
30	HAWS, TJ	q	7-13	0-2	4-4	0	2	2	2	18	5	1	0	0	32
14	HARDING, Connor	q	3-3	2-2	0-0	0	4	4	3	8	2	2	0	0	26
01	BERGERSEN, Rylan	9	2-3	1-1	1-1	Ő	2	2	0	6	2	0	Ő	0	17
)4	EMERY, Nick		3-8	1-5	0-0	ŏ	2	2	2	7	2	2	Ő	2	24
13	MAUGHAN, Taylor		0-0	0-0	0-0	Ő	0	0	0	Ó	1	0	Ő	0	1
24	CANNON, McKay		1-2	1-1	0-0	0	1	1	2	3	1	0	0	0	8
24	BAXTER, Gavin		0-0	0-0	0-0	0	1	1	0	0	0	0	0	0	3
33	NIXON, Dalton		0-0	0-0	0-0	0	0	0	2	0	0	1	0	0	7
	LEE, Kolby		2-2	1-1	0-0	0	2	2	2	5	0	0	0	0	5
			5-7	0-0	1-1	2	2	2	2	11	0	1	0	1	21
41	WORTHINGTON, Luke		5-7	0-0	1-1	2	3	2	2	11	0		0	T	21
	Team Totals		31-58	8-21	11-13	2		29	24	81	16	1 18	1	3	200
	% 1st Half: 5-6 83.3% N DIEGO STATE 90 •			-7 85.7 3-Ptr	'% Gan	ne: 1	1-13		.6%						1,1
	D		1							TO		то		~ 1	
##	Player			FG-FGA 0-3			Def ⁻ 2		PF 4	TP 6	<u>A</u> 3	10	Blk		Min 22
05	MCDANIELS, Jalen	f	2-8	3-4	2-4	0	2	2	2	22	2		0	1	36
11	MITCHELL, Matt	f	9-12		1-3	0	2	4				0	0	0	
00	WATSON, Devin	g	4-11	3-8	12-16	1	5	8	0	23 12	8	2	0	3	37
20	SCHAKEL, Jordan	g	4-7	4-6	0-0		5 4	5			_				
12	HEMSLEY, Jeremy	g	4-9	1-3	5-6	1			2	14	4	4	1	3	36
02	SEIKO, Adam		0-1	0-1	2-2	0	1	1	0	2	0	0	0	0	8
24	NARAIN, Nolan		2-2	1-1	0-1	2	0	2	1	5	1	1	0	0	8
31	MENSAH, Nathan		3-3	0-0	0-0	0	2		3	6	0	1	1	0	18
	Team			10.04		0	2	2						-	
	Totals		28-53	12-26	22-32	7	21	28	14	90	20	11	2	8	200
3FG FT Offic	% 1st Half: 18-35 51.4% % 1st Half: 9-17 52.9% % 1st Half: 7-11 63.6% ials: David Hall, Deldre Carr nical fouls: BRIGHAM YOUN	2nd 2nd	d half: 15 ve Olson	-9 33.3 -21 71.4	% Gan % Gan	ne: 2 ne: 1 ne: 2	2-26	46	.2%						Deadb ebour 5
\tte	ndance: 11321														
Sco	re by periods	1st	2nd To	otal					In	01		2nd		st	
	GHAM YOUNG	38	43 8	31			Point	s	Paint	T/		Chance			Bench
	DIEGO STATE	52	38	90			BYU SDSU		36 28	18		11 8		2 0	32 13
	FG - BYU 2nd-00:33, SDSU 2nd			-			JUSL	,			ed -			0	13

Last FG - BYU 2nd-00:33, SDSU 2nd-04:13. Largest lead - BYU by 2 1st-18:02, SDSU by 20 1st-11:17. BYU led for 00:21. SDSU led for 38:24. Game was tied for 01:15.

# Official Basketball Box Score -- Game Totals -- Final Statistics Brigham Young vs Pacific 01/03/19 8:00 PM at Stockton, CA

#### Brigham Young 90 • 9-7, 1-0 WCC

	J J		Total	3-Ptr		Rel	oour	ds							
##	Player		FG-FGA	FG-FGA	FT-FTA	Off	Def	Tot	PF	TP	Α	то	Blk	Stl	Min
23	CHILDS, Yoeli	f	5-14	1-4	2-4	3	9	12	5	13	2	2	1	0	31
41	WORTHINGTON, Luke	f	3-3	0-0	2-7	2	1	3	4	8	0	2	0	0	20
24	CANNON, McKay	g	2-2	2-2	1-2	1	2	3	2	7	0	1	0	0	22
30	HAWS, TJ	g	6-12	4-8	8-11	0	2	2	3	24	6	1	0	1	36
44	HARDING, Connor	g	3-5	1-3	0-1	0	3	3	4	7	2	2	0	1	24
00	HARDNETT, Jahshire		4-9	1-3	8-9	1	0	1	3	17	0	1	0	0	21
01	BERGERSEN, Rylan		0-1	0-1	0-0	0	0	0	1	0	0	0	0	0	2
02	SELJAAS, Zac		2-2	1-1	0-0	0	1	1	2	5	0	1	0	0	15
04	EMERY, Nick		2-5	1-3	2-2	0	4	4	4	7	2	1	0	0	16
25	BAXTER, Gavin		0-0	0-0	0-0	0	0	0	0	0	0	0	0	0	1
33	NIXON, Dalton		1-1	0-0	0-0	0	4	4	3	2	0	0	1	1	12
40	LEE, Kolby		0-0	0-0	0-0	0	1	1	0	0	0	0	0	0	0+
	Team					0	1	1				1			
	Totals		28-54	11-25	23-36	7	28	35	31	90	12	12	2	3	200
3FG	6 % 1st Half:         18-30         60.0%           6 % 1st Half:         9-17         52.9%           6 % 1st Half:         4-8         50.0%	2nd	half: 2	-24 41.7 -8 25.0 -28 67.9	% Gan	ne: 2 ne: 1 ne: 2	1-25	5 44	.0%						Deadball ebounds 5

#### Pacific 87 • 10-6, 0-1 WCC

	Total 3-Ptr Rebounds														
##	Player		FG-FGA	FG-FGA	FT-FTA	Off	Def	Tot	PF	TP	А	то	Blk	Stl	Min
00	Tripp, Jahlil	f	4-8	0-1	4-4	2	5	7	5	12	1	3	0	0	25
05	Townes,Anthony	f	1-4	0-0	0-0	2	0	2	2	2	0	0	0	0	16
01	Dorsey,Lafayette	g	1-4	0-1	6-6	0	3		2		1	1	0	1	16
10	McGhee,Brandon	g	2-4	0-0	0-0	1	1	2	1	4	3	0	0	1	12
14	Sanni,Ajare	g	5-10	3-5	2-3	0	2	2	1	15	2	1	0	0	28
04	Gallinat,Roberto		5-10	1-2	11-13	0	2	2	4	22	0	1	0	0	23
13	Bailey,Jeremiah		2-4	1-3	1-1	0	1	1	4	6	0	2	1	0	18
22	Price Noel, Jahbril		2-5	1-2	2-3	0	3	3	1	7	2	2	0	0	14
25	Small,Kendall		2-3	0-0	1-2	0	1	1	5	5	0	1	0	4	24
35	Cameron,Zach		1-2	0-0	4-6	1	7	8	4	6	2	0	0	0	24
	Team					0	2	2							
	Totals		25-54	6-14	31-38	6	27	33	29	87	11	11	1	6	200
3FG FT Offic Tech	5 % 1st Half: 11-28 39.3% 5 % 1st Half: 1-6 16.7% 7 % 1st Half: 14-17 82.4% cials: Gregory Nixon, Shawn nical fouls: Brigham Young- ndance: 2490	2nd 2nd 2nd Lehig	i half: 17 h, Scott B	-8 62.5 -21 81.0	5% Gan	ne: 2 ne: 6 ne: 3	5-14	42	.3% .9% .6%						Deadball tebounds 2
Sco	re by periods	1st	2nd To	otal					In	01		2nd		st	
Brig	ham Young	49		90			Point	s	Paint 26	T/ 22		Chanc 6		eak 2	Bench 31
Pacific 37 50 87							PAC		32	13		7		2	46

Last FG - BYU 2nd-01:30, PAC 2nd-01:08. Largest lead - BYU by 21 1st-03:36, PAC by 1 2nd-03:12. BYU led for 36:33. PAC led for 00:20. Game was tied for 03:07.

26 22 6 2 32 13 7 2 Score tied - 6 times. Lead changed - 2 times.

 Off
 2nd
 Fast

 T/O
 Chance
 Break
 Bench

 13
 13
 2
 14

 24
 29
 12
 30

Score tied - 6 times. Lead changed - 4 times.

In Points Paint BYU 40 MS 54

29

# Official Basketball Box Score -- Game Totals -- Final Statistics Brigham Young vs Saint Mary's (CA) 1/5/19 8:00 PM at Moraga, CA

Brigham Young 66 • 9-	8, 1-	1												
	-	Total	3-Ptr			oound	ds .							
## Player			FG-FGA			Def '		PF	TP	Α		Blk	Stl	Min
23 CHILDS, Yoeli	*	8-15	0-2	5-7	2	10	12	2	21	2	5	0	0	33
24 CANNON, McKay	*	0-1	0-1	0-0	0	3	3	3	0	0	0	0	0	18
BO HAWS, TJ	*	7-14 0-4	3-6	3-3 0-0	1	3 0	4	1	20	1	5	0	1	33
41 WORTHINGTON, Luke 44 HARDING, Connor	*	2-4	0-0	0-0	0	4	4	1	0	2	0	0	0	20 30
00 HARDNETT, Jahshire		0-1	0-0	0-0	0	0	0	0	0	0	1	0	Ő	5
D1 BERGERSEN, Rylan		0-2	0-0	0-0	0	0	0	0	0	0	0	1	0	4
2 SELJAAS, Zac		0-2	0-2	0-0	0	0	0	2	0	0	0	0	0	10
04 EMERY, Nick		3-6	2-4	5-6	0	2	2	4	13	0	1	0	0	26
13 MAUGHAN, Taylor		0-0	0-0	0-0	0	0	0	0	0	0	0	0	0	3
25 BAXTER, Gavin 33 NIXON, Dalton		2-2 0-3	0-0	0-0 3-4	0	0	0	0	4	0	0	0	0	4 12
40 LEE, Kolby		0-0	0-0	0-2	0	1	1	Ō	0	0	0	0	0	2
Team					2	1	3		-					
Totals		22-54	6-17	16-22	7	25	32	16	66	7	13	2	1	200
FG % 1st Half: 10-28 35.7% 3FG % 1st Half: 5-9 55.6% FT % 1st Half: 7-11 63.6%	6 2nc 6 2nc	half: 9	2-26 46.2 -8 12.5 -11 81.8	6% Gan		2-54 6-17 .6-22	35	.7% .3% .7%					R	Deadbal ebound 3
Saint Mary's (CA) 88 •	10-7		2.5											
		Total	3-Ptr			ound		25	TO		-		cul	
## Player			FG-FGA				Tot	PF	TP	A	TO	Blk	Stl	Min
24 Fitts,Malik	f	6-14	3-6	3-4	0	9	9	3	18	1	0	0	4	34
1 Hunter,Jordan 0 Krebs,Tanner	c	2-5 6-11	0-0 2-5	0-0 0-0	0	2	2	4	4 14	1	0	0	0	18 25
0 Krebs,Tanner 3 Ford,Jordan	g	10-17	2-5	1-1	0	4	2	4	23	4	2	0	2	35
2 Kuhse,Tommy	g	3-3	0-0	2-2	0	2	2	1	8	2	0	0	1	29
2 Clinton,Quinn	3	1-2	1-2	0-0	0	0	0	0	3	0	0	0	0	3
5 Perry,Jock		0-1	0-1	0-0	0	1	1	0	0	0	0	0	0	3
0 Thomas,Elijah		2-2	0-0	3-5	1	1	2	1	7	0	1	0	2	20
1 Tass,Matthias		2-4	0-0	0-1	2	4	6	3	4	3	1	2	1	19
5 Sheets,Dan 5 Mudronja,Alex		1-1 0-0	0-0	0-0	0	0	0	0	2	0	0	0	0	2
2 Fotu,Dan		1-2	1-2	2-2	0	1	1	1	5	0	1	0	0	9
Team					0	2	2	-	-	-	-	-	-	-
Totals		34-62	9-21	11-15	6	28	34	19	88	14	7	2	10	200
FT % 1st Half: 9-13 69.2% Officials: Tony Padilla, Larry Spa echnical fouls: Brigham Young-	aulding	, Tom Sp	e-2 100 htznagel		ne: 1									
Score by periods Brigham Young	<b>1st</b> 32	2nd To 34 6	otal 56			Point	s	In Paint 24	01 : T/ 2	o c	2nd Chanc	e Br	ast eak 0	Bench 20
Attendance: 3500 Score by periods Brigham Young Saint Mary's (CA)	1st	2nd To 34 6	otal			Point: BYU SMC	s		: T/	0 0		e Br	eak	Bench 20 21
Score by periods 3righam Young Saint Mary's (CA) ast FG - BYU 2nd-00:23, SMC 2nd argest lead - BYU by 2 1st-15:54,	1st 32 42 -01:11 SMC b	<b>2nd T</b> 34 <b>C</b> 46 <b>E</b> 26 2nd-0	<b>56</b> 38			BYU	s	Paint 24 44 S	T/	0 C 5 ed - 4	thanc 14 2 4 tim	e Br es.	eak D B	20
Score by periods           Brigham Young           Saint Mary's (CA)           aargest lead - BYU by 2 1st-15:54, YU led for 02:16. SWC led for 34:4           Official Basketball Box 5           Santa Clara vs BYU 11/12/19 7:00 pm at P           Santa Clara 74 • 10-8, ;	1st 32 42 -01:11 SMC b 41. Gar	2nd Tr 34 ( 46 8 726 2nd-0 726 2nd-0 re Gar , Utah, Total FG-FGA	<b>56</b> <b>38</b> 11:59. ed for 03:0 <b>me Tota</b>	3. als Fi tt Cento	er	SMC Stat	isti	Paint 24 44 S	: T/ 2 10 icore ti	0 C 5 ed - 4	thanc 14 2 4 tim	e Br es.	eak D B	20
Score by periods           Brigham Young           Saint Mary's (CA)           ast FG - BYU 2nd-00:23, SMC 2nd- argest lead - BYU by 2 1st-15:54, YU led for 02:16. SMC led for 34:4           Official Basketball Box S           Sainta Clara vs BYU D1/12/19 7:00 pm at P           Santa Clara 74 • 10-8, Import           Import	1st 32 42 -01:11 SMC b 41. Gar	2nd Tr 34 ( 46 8 726 2nd-0 726 2nd-0 r 726 2nd-0 8 726 2nd-0 8 7 26 2nd-0 8 7 26 2nd-0 8 7 26 2nd-0 8 7 26 2nd-0 8 7 26 2nd-0 8 7 26 2nd-0 8 7 26 2nd-0 8 7 26 2nd-0 8 7 7 7 7 7 7 7 7 7 7 7 7 7	btal         56           56         38           11:59,         56           ad for 03:0         30           me Tota         Marrio           3-Ptr         3-Ptr	3. als Fi tt Cento	er Ret	SMC Stat	isti	Paint 24 44 S L	: T/ 2 10 icore ti ead ch	O C 6 ed ange	14 14 2 4 tim d - 6	e Br es. times	eak D B	20 21
Score by periods           krigham Young           krigham Young           saint Mary's (CA)           ast FG - BYU 2nd-00:23, SMC 2nd- riggest lead - BYU by 2 1st-15:54, YU led for 02:16. SMC led for 34:4           Official Basketball Box Stanta Clara vs BYU 11/12/19 7:00 pm at P           Santa Clara 74 • 10-8, ** Player           3 Josip Vrankic           2 Josh Martin	1st 32 42 -01:11 SMC b 1. Gar SCOR rovo 2-2	2nd Tr 34 ( 46 8 726 2nd-0 726 2nd-0 re Gar , Utah, Total FG-FGA	otal         56           38         38           11:59,         36           od for 03:0         30           me Tota         Marrio           3-Ptr         FG-FGA	3. Ils Fi It Cento	Rel Off	SMC Stat	i <b>sti</b> Js	Paint 24 44 S L CS	TP	O C 5 ed - 4 ange	Chanc 14 2 4 tim d - 6	e Br es. times	eak 0 8	20 21 Min 34 23
Score by periods           Brigham Young           Sight Mary's (CA)           Saint Mary's (CA)           sast FG - BYU 2nd-00:23, SMC 2nd- argest lead - BYU by 2 1st-15:54, YU led for 02:16. SMC led for 34:44           Official Basketball Box S           Santa Clara vs BYU           11/12/19 7:00 pm at P           Santa Clara 74 • 10-8, Yer           23 Josip Vrankic           23 Josip Martin           06 Guglielmo Caruso	1st 32 42 -01:11 SMC b ¹ 41. Gar Score rovo 2-2	<b>2nd Td</b> <b>34 (</b> <b>46 8</b> <b>7</b> 26 2nd-0 ne was tie <b>6  Gar</b> <b>, Utah</b> , <b>Total</b> <b>FG-FGA</b> <b>5</b> -12 <b>3</b> -3 <b>0</b> -2	Dtal           56           38           11:59,           d for 03:0           me Tota           Marrio           3-Ptr           FG-FGA           2-4           2-2           0-0	3. als Fi tt Cento FT-FTA 4-7 0-0 0-0	Rel Off 2 0 2	BYU SMC	isti Is Tot 10 3 2	Paint 24 44 S L CS PF 4 4 2	TP TP T6 8 0	ed - 4 ange	TO TO TO 14 2 4 time d - 6	e Br es. times Blk 0 0	Stl 0 0 0 0 0 0	20 21 Min 34 23 9
Score by periods           Srigham Young           Saint Mary's (CA)           ast FG - BYU 2nd-00:23, SMC 2nd mgest lead - BYU by 2 1st-15:54, YU led for 02:16. SMC led for 34:4           Official Basketball Box 5 Santa Clara vs BYU 11/12/19 7:00 pm at P           Santa Clara 74 • 10-8, :           ** Player           :3 Josip Vrankic           :2 Josh Martin           :0 Guglielmo Caruso           :1 Trey Wertz	1st 32 42 -01:11 SMC b sMC b 41. Gar rovo 2-2	2nd Ta 34 ( 46 8 7 26 2nd-0 ne was tie 7 26 2nd-0 ne was tie 7 26 2nd-0 16 8 7 26 2nd-0 16 8 16 8 16 9 16 9	otal         56           58         38           11:59.         56           ad for 03:0         30           me Tota         Marrio           3-Ptr         FG-FGA           2-4         2-2           0-0         3-6	3. <b>Is Fi</b> <b>tt Cento</b> <b>FT-FTA</b> <b>4</b> -7 0-0 0-0 3-3	Ret Off 2 0 2 0	BYU SMC	ds Tot 10 3 2 2	Paint 24 44 S L CCS	TP 16 8 0 20	0 C 6 ed - 4 ange A 1 2 0 5	TO TO TO 2 TO 4 1 0 2	e Br es. times 0 0 1 0	Stl 0 0 0 0 0 0 1	20 21 Min 34 23 9 39
Score by periods           Srigham Young           Saint Mary's (CA)           ast FG - BYU 2nd-00:23, SMC 2nd mgest lead - BYU by 2 1st-15:54, YU led for 02:16. SMC led for 34:4           Official Basketball Box 5 Santa Clara vs BYU 11/12/19 7:00 pm at P           Santa Clara 74 • 10-8, :           ** Player           :3 Josip Vrankic           :2 Josh Martin Io           Guglielmo Caruso in Trey Wertz	1st 32 42 -01:11 SSC brown rovo 2-2 f f	2nd To 34 ( 46 8 7 26 2nd-0 ne was tie 7 26 2nd-0 10 2nd	Dtal           56           38           11:59,           d for 03:0           me Tota           Marrio           3-Ptr           FG-FGA           2-4           2-2           0-0	3. als Fi tt Cento FT-FTA 4-7 0-0 0-0	Ret Off 2 0 2 0 0	BYU SMC	ds Tot 10 3 2 2 3	Paint 24 44 S L CCS PF 4 4 2 4 2	TP 16 8 0 20 10	A 1 2 0 5 4	TO 14 2 4 tim d - 6 TO 4 1 0 2 1	Blk Blk 0 0 1 0 0	Stl 0 0 0 0 0 0 1 0	20 21 Min 34 23 9 39 38
Score by periods           Brigham Young           Brigham Young           Saint Mary's (CA)           ast FG - BYU 2nd-00:23, SMC 2nd- argest lead - BYU by 2 1st-15:54, WU led for 02:16. SMC led for 34:4           Official Basketball Box S           Santa Clara vs BYU           D1/12/19 7:00 pm at P           Santa Clara 74 • 10-8,           ## Player           13 Josip Vrankic           22 Josh Martin           30 Guglielmo Caruso           10 Trey Wertz           20 Tahj Eaddy	1st 32 42 -01:11 SSC brown rovo 2-2 f f f g	2nd Ta 34 ( 46 8 7 26 2nd-0 ne was tie 2 Gar , Utah, Total FG-FGA 5-12 3-3 0-2 7-13 2-12 1-3	otal         56           58         38           11:59.         50           ad for 03:0         30           me Tota         Marrio           3-Ptr         FG-FGA           2-4         2-2           0-0         3-6	3. <b>Is Fi</b> <b>tt Cento</b> <b>FT-FTA</b> <b>4</b> -7 0-0 0-0 3-3	Ret Off 2 0 2 0	BYU SMC	ds Tot 10 3 2 2	Paint 24 44 S L CCS	TP 16 8 0 20	0 C 6 ed - 4 ange A 1 2 0 5	TO TO TO 2 TO 4 1 0 2	e Br es. times 0 0 1 0	Stl 0 0 0 0 0 0 1	20 21 Min 34 23 9 39
Score by periods           Brigham Young           Brigham Young           Saint Mary's (CA)           ast FG - BYU 2nd-00:23, SMC 2nd- ast FG - BYU by 2 1st-15:54, TU led for 02:16. SMC led for 34:4           Difficial Basketball Box 5           Saint AClara vs BYU 201/12/19 7:00 pm at P           Santa Clara 74 • 10-8, Smc led for 31:4           Term Player           13 Josip Vrankic           20 Josh Martin           30 Guglielmo Caruso           10 Trey Wertz           12 Tahj Eaddy           31 Henrik Jadersten           44 Keshawn Justice	1st 32 42 -01:11 SSC brown rovo 2-2 f f f g	2nd         Tr.           34         46         8           46         2         2           7 26 2md-0         8         8           7 26 2md-0         8         8           7 26 2md-0         9         7           7 20         7-13         0-2           7-13         2-12         1-3           5-6         6         6	otal         otal           56         38           38         38           11:59.         50 or 03:0           me Tota         Marrio           3-Ptr         FG-FGA           2-4         2-2           0-0         3-6           1-6         0-2           3-4	3. FT-FTA 4-7 0-0 0-0 3-3 5-7 1-2 4-4	Ret Off 2 0 2 0 0 0 0 0 0 0	BYU SMC Stati	ds Tot 10 3 2 3 3 1	Paint 24 44 5 L CS PF 4 4 2 4 2 4 2	TP 16 8 0 20 10 3 17	A 1 2 0 5 4 0 1	TO 14 2 4 time d - 6 1 0 2 1 0 1	Blk 0 0 0 0 0 0 0 0 0 0 0 0 0 0 0 0 0 0 0	Stl 0 0 0 0 0 0 0 0 0 0 0 0 0 0 0 0 0	20 21 Min 34 23 9 39 39 38 23 26
Score by periods           Brigham Young           Brigham Young           Saint Mary's (CA)           ast FG - BYU 2nd-00:23, SMC 2nd- argest lead - BYU by 2 1st-15:54, TU led for 02:16. SMC led for 34:4           Opficial Basketball Box 5           Sainta Clara vs BYU           D1/12/19 7:00 pm at P           Santa Clara 74 • 10-8, 1           ## Player           13 Josip Vrankic           22 Josh Martin           90 Guglielmo Caruso           10 Trey Wertz           12 Tahj Eaddy           31 Horik Jadersten           14 Keshawn Justice	1st 32 42 -01:11 SSC brown rovo 2-2 f f f g	2nd Ta 34 ( 46 8 7 26 2nd-0 ne was tie 2 Gar , Utah, Total FG-FGA 5-12 3-3 0-2 7-13 2-12 1-3	otal         56           58         38           11:59.         36           11:59.         36           Marrio         3-Ptr           FG-FGA         2-4           2-2         0-0           3-6         1-6           0-2         2-2	3. <b>FT-FTA</b> <b>FT-FTA</b> <b>4-7</b> 0-0 0-0 3-3 5-7 1-2	Ret Off 2 0 2 0 0 0 0	BYU SMC Stat	isti Tot 10 3 2 3 3	Paint 24 44 S L CS PF 4 4 2 4 2 4	TP 16 80 20 10 3	A A 1 2 0 5 4 0	TO TO TO 4 1 0 2 1 0	Blk 0 0 1 0 0 0	Stl 0 0 0 0 0 0 0 1 0 0 0	20 21 Min 34 23 9 39 38 23
Score by periods           Srigham Young           Saint Mary's (CA)           ast FG - BYU 2nd-00:23, SMC 2nd mgest lead - BYU by 2 1st-15:54, YU led for 02:16. SMC led for 34:4           Official Basketball Box 5 Santa Clara vs BYU 11/12/19 7:00 pm at P           Santa Clara 74 • 10-8, :           **           Player           :3         Josip Vrankic           :20 Josh Martin           :0         Guglielmo Caruso           :1         Trey Wertz           :2         Tahj Eaddy           :3         Henrik Jadersten           :4         Keshawn Justice           :3         Zeke Richards           :4         Keshawn Justice           :3         Zeke Richards	1st 32 42 -01:11 SSC brown rovo 2-2 f f f g	2nd Tr 34 ( 46 8 76 26 2nd-0 ne was tie c Gar , Utah, Total FG-FGA 5-12 3-3 0-2 7-13 2-12 1-3 5-6 0-0	otal         otal           56         38           38         38           11:59.         dof of 03:0           me Tota         Marrio           3-Ptr         FG-FGA           2-4         2-2           0-0         3-6           1-2         3-4           0-0         0	3. <b>FT-FTA</b> <b>FT-FTA</b> <b>4-7</b> 0-0 0-0 3-3 5-7 1-2 4-4 0-0	Ret Off 2 0 2 0 0 0 0 0 1 1	BYU SMC Stati	ds Tot 10 3 2 3 1 1 1 1	Paint 24 44 5 L CS CS	TP 16 8 9 10 10 3 17 0	A 1 2 0 5 4 0 1 0 1 0	TO 4 tim d - 6 4 1 0 2 1 0 1 0	e Br es. times Blk 0 0 1 0 0 0 0 0 0 0 0 0 0 0	stl 0 8 0 0 0 0 0 0 0 0 0 0 0 0 0 0 0 0 0	20 21 Min 34 23 39 38 23 26 8
Score by periods           Brigham Young           Saint Mary's (CA)           ast FG - BYU 2nd-00:23, SMC 2nd- argest tead - BYU by 2 1st-15:54, YU led for 02:16. SMC led for 34:4           Difficial Basketball Box S           Santa Clara vs BYU           D1/12/19 7:00 pm at P           Santa Clara 74 • 10-8,           ## Player           13         Josip Vrankic           22         Josh Martin           30         Guglielmo Caruso           31         Tery Wertz           32         Tabl Faddy           34         Henrik Jadersten           44         Keshawn Justice           32         Zeke Richards	1st 32 42 -01:11 SSC brown rovo 2-2 f f f g	2nd Tr 34 ( 46 8 76 26 2nd-0 ne was tie c Gar , Utah, Total FG-FGA 5-12 3-3 0-2 7-13 2-12 1-3 5-6 0-0	otal         otal           56         38           38         38           11:59.         50 or 03:0           me Tota         Marrio           3-Ptr         FG-FGA           2-4         2-2           0-0         3-6           1-6         0-2           3-4	3. <b>FT-FTA</b> <b>FT-FTA</b> <b>4-7</b> 0-0 0-0 3-3 5-7 1-2 4-4 0-0	Ret Off 2 0 2 0 0 0 0 0 1 1	BYU SMC Stati	ds Tot 10 3 2 2 3 1 1	Paint 24 44 5 L CS PF 4 4 2 4 2 4 2	TP 16 8 0 20 10 3 17	A 1 2 0 5 4 0 1 0 1 0	TO 14 2 4 time d - 6 1 0 2 1 0 1	Blk 0 0 0 0 0 0 0 0 0 0 0 0 0 0 0 0 0 0	Stl 0 0 0 0 0 0 0 0 0 0 0 0 0 0 0 0 0	20 21 Min 34 23 9 39 38 23 26 8
Score by periods           Brigham Young           Saint Mary's (CA)           ast FG - BYU 2nd-00:23, SMC 2nd- argest lead - BYU by 2 1st-15:54, YU led for 02:16. SMC led for 34:4           Opficial Basketball Box S Santa Clara vs BYU 10/12/19 7:00 pm at P           Santa Clara vs BYU 10/12/19 7:00 pm at P           Santa Clara 74 • 10-8, 1           ** Player           13 Josip Vrankic           22 Josh Martin           30 Gujlielmo Caruso           10 Trey Wertz           10 Trey Wertz           10 Hanrik Jadersten           14 Keshawn Justice           13 Henrik Jadersten           14 Keshawn Justice           13 Henrik Jadersten           14 Keshawn Justice           13 Ge's ist Half: 6-10 60.0%	1st 32 42 -01:11 SMC b' 11. Gar rovo 2-2 f f f g g 6 2nc 6 2nc 6 2nc	2nd         Tr           34         (4)         (4)           4         (4)         (4)           4         (4)         (4)           (2)         (2)         (2)           (2)         (2)         (4)           (2)         (2)         (4)           (2)         (2)         (2)           (2)         (2)         (2)           (2)         (2)         (2)           (2)         (2)         (2)           (2)         (2)         (2)           (2)         (2)         (2)           (2)         (2)         (2)           (2)         (2)         (2)           (2)         (2)         (2)           (2)         (2)         (2)           (2)         (2)         (2)           (2)         (2)         (2)           (2)         (2)         (2)           (3)         (2)         (2)           (3)         (2)         (2)           (3)         (2)         (2)           (3)         (2)         (2)           (3)         (2)         (2)	otal         otal           56         38           38         38           11:59.         dof of 03:0           me Tota         Marrio           3-Ptr         FG-FGA           2-4         2-2           0-0         3-6           1-2         3-4           0-0         0	3. <b>FT-FTA</b> <b>4-7</b> 0-0 0-0 3-3 5-7 1-2 4-4 0-0 17-23 % Gar	Ret Off 2 0 2 0 0 0 0 0 1 1	BYU SMC Stat 0 0 2 3 3 1 0 0 20 3 3-51 1-24	ds Tot 10 3 2 2 3 1 1 1 1 26 45 45	Paint 24 44 5 L CS CS PF 4 4 2 4 2 4 2 2 2 4 1% .8%	TP 16 8 9 10 10 3 17 0	A 1 2 0 5 4 0 1 0 1 0	TO 4 tim d - 6 4 1 0 2 1 0 1 0	e Br es. times Blk 0 0 1 0 0 0 0 0 0 0 0 0 0 0	Eak 0 8 5 5 5 5 5 5 5 5 5 5 5 5 5	20 21 Min 34 23 9 39 38 23 26 8
Score by periods           Srigham Young           Saint Mary's (CA)           ast FG - BYU 2nd-00:23, SMC 2nd- migest lead - BYU by 2 1st-15:54, YU led for 02:16. SMC led for 34:4           Official Basketball Box Stanta Clara vs BYU 10/12/19 7:00 pm at P           Santa Clara vs BYU 10/12/19 7:00 pm at P           Santa Clara 74 • 10-8, 1           := Player           :3 Josip Vrankic           :2 Josh Martin           :0 Guglielmo Caruso           :1 Trey Wertz           :2 Tahj Eaddy           :3 Henrik Jadersten           :4 Keshawn Justice           :3 Zeke Richards           Team           Totals           FG % 1st Half: 12-25 48.0%           :5 48.0%           :5 48.1% FG % 1st Half: 6-10 60.0%           :5 49.1% Half: 3-5 60.0%	1st 32 42 -01:11 SMC b' 11. Gar rovo 2-2 f f f g g 6 2nc 6 2nc 6 2nc	2nd         Tr           34         (4)         2           46         2         2           46         2         2           46         2         2           46         2         2           47         3         3           0-2         7-13         3-3           0-2         7-13         5-6           0-0         2         2-12           1-3         5-6         0-0           23-51         1         half: 11           half: 11         1         half: 5	Stall         Stall           38         38           11:59.         4d for 03:0           me Tota         Marrio           3-Ptr         FG-FGA           2-2         0-0           3-6         2-2           0-0         3-6           3-24         3-4           0-0         11-24           11-24         35.7           1-18         77.8	3. <b>FT-FTA</b> <b>4-7</b> 0-0 0-0 3-3 5-7 1-2 4-4 0-0 17-23 % Gar	Ret Off 2 0 0 2 0 0 0 0 0 0 1 1 1 6 me: 2 me: 1	BYU SMC Stat 0 0 2 3 3 1 0 0 20 3 3-51 1-24	ds Tot 10 3 2 2 3 1 1 1 1 26 45 45	Paint 24 44 5 L CS CS PF 4 4 2 4 2 4 2 2 2 4 1% .8%	TP 16 8 9 10 10 3 17 0	A 1 2 0 5 4 0 1 0 1 0	TO 4 tim d - 6 4 1 0 2 1 0 1 0	e Br es. times Blk 0 0 1 0 0 0 0 0 0 0 0 0 0 0	Eak 0 8 5 5 5 5 5 5 5 5 5 5 5 5 5	20 21 Min 34 23 9 39 38 23 26 8 200 Deadbale
Score by periods           Brigham Young           Saint Mary's (CA)           ast FG - BYU 2nd-00:23, SMC 2nd- argest lead - BYU by 2 1st-15:54, YU led for 02:16. SMC led for 34:4           Opficial Basketball Box 5 Santa Clara vs BYU 10/12/19 7:00 pm at P           Santa Clara vs BYU 10/12/19 7:00 pm at P           Santa Clara 74 • 10-8, 19           22 Josh Martin           30 Gujlielmo Caruso           10 Trey Wertz           12 Tahj Eaddy           31 Henrik Jadersten           14 Keshawn Justice           13 Zeke Richards Team           Totals           FG % 1st Half: 12-25 48.0% FT % 1st Half: 6-10 60.0%	1st 32 42 -01:11 SMC b' 11. Gar rovo 2-2 f f f g g 6 2nc 6 2nc 6 2nc	2nd         Tr           34         4         4           46         2         2           46         2         2         2           7         2         3         3         2           7         13         3         2         2         7           7         13         5         6         0         0         0           23         5         6         0         0         0         0         0         0         0         0         0         0         0         0         0         0         0         0         0         0         0         0         0         0         0         0         0         0         0         0         0         0         0         0         0         0         0         0         0         0         0         0         0         0         0         0         0         0         0         0         0         0         0         0         0         0         0         0         0         0         0         0         0         0         0         0         0         0	atai         atai           356         38           11:59.         dfor 03:0           me Tota         Amrrio           3-Ptr         FG-FGA           2-4         2-2           0-0         3-6           1-6         0-2           3-4         3-5           11-24         35.5           3-Ptr         3-Ptr	3. <b>FT-FTA</b> <b>4-7</b> 0-0 3-3 5-7 1-2 4-4 0-0 17-23 % Gar	Ret Off 2 0 2 0 0 0 0 0 0 0 1 1 6 ne: 2 ne: 1 ne: 1 Ret	BYU SMC Stati Def 8 3 0 2 3 3 1 0 2 2 0 2 2 0 2 3 5 1 1 2 4 7 -23 5 0 0 2 0 5 5 5 5 5 5 5 5 5 5 5 5 5 5 5	isti Tot 10 3 2 3 1 1 1 1 2 6 45 73 ds	Paint 24 44 S L CS CS PF 4 4 2 4 2 4 2 2 4 2 2 4 1% .8% .9%	TP 16 8 0 10 10 3 17 0 10 3 17 74	A 1 2 0 5 4 0 1 0 13	TO 4 time d - 6 4 1 0 2 1 0 1 0 9	e Br es. times Blk 0 0 1 0 0 0 1 1 0 0 1	stl 0 8 5 1 0 0 0 0 0 0 1 0 0 0 0 1 0 0 0 0 1 0 0 0 0 0 0 0 0 0 0 0 0 0 0 0 0 0 0 0 0	20 21 Min 34 23 26 8 200 200 200 200 200 200 200 20 21 20 21 20 21 20 21 21 21 21 21 21 21 21 21 21 21 21 21
Score by periods           Brigham Young           Brigham Young           Sigham Young           Saint Mary's (CA)           ast FG - BYU 2nd-00:23, SMC 2nd- orgest lead - BYU by 2 1st-15:54, YU led for 02:16. SMC led for 34:4           Official Basketball Box Sister SWD Dir/12/19 7:00 pm at P           Santa Clara vs BYU Dir/12/19 7:00 pm at P           Santa Clara 74 • 10-8, respectively           12 Josh Martin           00 Guglielmo Caruso           11 Trey Wertz           12 Tahj Eaddy           13 Leddy           13 Leddy           14 Keshawn Justice           13 Zeke Richards           Team           Totals           FG % 1st Half: 12-25 48.0%           FG % 1st Half: 3-5 60.0%           STW 80 • 11-8, 3-1	1st 32 42 -01:11 SMC b' 11. Gar rovo 2-2 f f f g g 6 2nc 6 2nc 6 2nc	2nd         Tr           34         4         4           46         2         2           46         2         2         2           7         2         3         3         2           7         13         3         2         2         7           7         13         5         6         0         0         0           23         5         6         0         0         0         0         0         0         0         0         0         0         0         0         0         0         0         0         0         0         0         0         0         0         0         0         0         0         0         0         0         0         0         0         0         0         0         0         0         0         0         0         0         0         0         0         0         0         0         0         0         0         0         0         0         0         0         0         0         0         0         0         0         0         0         0         0         0	stal         stal           56         38           38         38           39         39           39         39           30         30           30         30           30         30           30         30           30         30           30         30           30         30           30         30           30         30           30         30           30         30           30         30           30         30           30         30	3. <b>FT-FTA</b> <b>4-7</b> 0-0 3-3 5-7 1-2 4-4 0-0 17-23 % Gar	Ret Off 2 0 2 0 0 0 0 0 0 0 1 1 6 ne: 2 ne: 1 ne: 1 Ret	BYU SMC Stati Def 8 3 0 2 3 3 1 0 2 2 0 2 2 0 2 3 5 1 1 2 4 7 -23 5 0 0 2 0 5 5 5 5 5 5 5 5 5 5 5 5 5 5 5	isti Tot 10 3 2 3 1 1 1 1 2 6 45 73 ds	Paint 24 44 5 L CS CS PF 4 4 2 4 2 4 2 2 2 4 1% .8%	TP 16 8 9 10 10 3 17 0	A 1 2 0 5 4 0 1 0 13	TO 4 time d - 6 4 1 0 2 1 0 1 0 9	e Br es. times Blk 0 0 1 0 0 0 0 0 0 0 0 0 0 0	Eak 0 8 5 5 5 5 5 5 5 5 5 5 5 5 5	20 21 Min 34 23 9 39 38 23 26 8 200 Deadbale
Score by periods           Brigham Young           Brigham Young           Sigham Young           Saint Mary's (CA)           ast FG - BYU 2nd-00:23, SMC 2nd- migrast lead - BYU by 2 1st-15:54, YU led for 02:16. SMC led for 34:4           Opficial Basketball Box Sisanta Clara vs BYU 10/12/19 7:00 pm at P           Santa Clara vs BYU 10/12/19 7:00 pm at P           Santa Clara 74 • 10-8, // Fig. Player           3 Josip Vrankic           2 Josh Martin           10 Guglielmo Caruso           10 Trey Wertz           12 Tahj Eaddy           3 Zeke Richards           Team           Totals           FG % 1st Half: 12-25 48.0%           FG % 1st Half: 13-5 60.0%           STW 80 • 11-8, 3-1           *** Player           3 CHILDS, Yoeli	1st           32           42           -01:11           SSMC b: bit           SSCORD           rovo           2-2           f           f           g           g           6           2ncc           6           2ncc           f	2nd         Tr           34         (4)         2           46         2         2         2           4         0         2         2           4         0         2         2         2           4         0         2         2         2         2           4         0         2         2         2         2         2         2         2         3         2         3         3         0         2         7         1         3         5         6         0         0         2         2         1         1         3         5         6         0         0         2         2         3         1         1         1         1         1         1         1         1         1         1         1         1         1         1         1         1         1         1         1         1         1         1         1         1         1         1         1         1         1         1         1         1         1         1         1         1         1         1         1         1         1         1         1<	stal         stal           3-Ptr         FG-FGA           7-4         2-2           0-0         3-6           0-2         3-6           0-2         3-6           0-2         3-4           0-0         11-24           11-24         3-7.8           7-18         77.8           3-FG-FGA         3-5	3. <b>FT-FTA</b> <b>4-7</b> 0-0 3-3 5-7 1-2 4-4 0-0 17-23 % Gar % Gar <b>FT-FTA</b> <b>FT-FTA</b>	Ret Off 2 0 2 0 0 0 0 0 0 0 1 1 6 ne: 2 ne: 1 ne: 1 Ret	5000000 5000000 500000 500000 5000000 5000000 5000000 5000000 5000000 5000000 5000000 5000000 5000000 5000000 5000000 5000000 5000000 5000000 5000000 5000000 5000000 5000000 5000000 5000000 5000000 5000000 5000000 5000000 5000000 5000000 50000000 50000000 50000000 50000000 50000000 50000000 50000000 50000000 500000000	Istic Tot 10 3 2 2 3 3 1 1 1 26 45 73 45 73 5 Tot 6	Paint 24 44 5 CCS PF 4 4 2 2 4 4 2 2 2 2 2 4 4 2 2 2 2 4 1.8% .8.9% PF 3	TP TP TP TP TP TP TP TP TP TP	A 1 2 0 5 4 0 1 0 13	TO TO TO TO TO TO TO 3	Blk 0 0 0 0 0 0 0 0 0 0 0 0 0 0 0 0 0 0 0	stl Stl 0 0 0 0 0 0 0 0 0 0 0 0 0 0 0 0 0 0 0	Min 34 23 9 38 23 26 8 200 4 Min 34
Score by periods           Srigham Young           Saint Mary's (CA)           ast FG - BYU 2nd-00:23, SMC 2nd mgest lead - BYU by 2 1st-15:4, YU led for 02:16. SMC led for 34:4           Official Basketball Box 5 Santa Clara vs BYU 11/12/19 7:00 pm at P           Santa Clara 74 • 10-8, :           ** Player           3 Josip Vrankic           20 Josh Martin           90 Guglielmo Caruso           10 Trey Wertz           21 The Jaddersten           4. Keshawn Justice           23 Zeke Richards           Team           Totals           FG % 1st Half: 6-10 60.0%           FT % 1st Half: 0.00%           Sat Half: 0.00%           Sat ChiLDS, Yoeli           10 WORTHINGTON, Luke	1st           32           42           -01:11           SSMC b: bit           SSCORD           rovo           2-2           f           f           g           g           6           2ncc           6           2ncc           f	2nd         Tr           34         (4)         4           4         (4)         2           4         (4)         2           4         (4)         2           4         (4)         2           4         (4)         2           4         (4)         2           4         (4)         2           4         (4)         2           4         (4)         2           5         (4)         0-2           7-13         2-12           1-3         5-6           0-0         0-2           23-511         1-3           half:         14           FG-FGA         9-17           Total         FG-FGA           9-17         5-6	atai         atai           38         36           me Totz         atai           Marrio         atai           3-Ptr         FG-FGA           2-4         2-2           2-4         2-2           3-6         1-6           11-24         3-6           2-26         42.2           3-0         0           3-Ptr         FG-FGA           3-Ptr         FG-FGA           3-Ptr         G-FGA           3-Ptr         G-FGA	3. <b>IIS Fi</b> <b>IT -FTA</b> <b>4-7</b> 0-0 3-3 5-7 5-7 1-2 4-4 0-0 0-0 17-23 <b>Gar</b> <b>FT -FTA</b> <b>Gar</b> <b>FT -FTA</b> <b>Gar</b> <b>Gar</b> <b>Gar</b> <b>Gar</b> <b>Gar</b> <b>Gar</b> <b>Gar</b> <b>Gar</b> <b>Gar</b> <b>Gar</b> <b>Gar</b> <b>Gar</b> <b>Gar</b> <b>Gar</b> <b>Gar</b> <b>Gar</b> <b>Gar</b> <b>Gar</b> <b>Gar</b> <b>Gar</b> <b>Gar</b> <b>Gar</b> <b>Gar</b> <b>Gar</b> <b>Gar</b> <b>Gar</b> <b>Gar</b> <b>Gar</b> <b>Gar</b> <b>Gar</b> <b>Gar</b> <b>Gar</b> <b>Gar</b> <b>Gar</b> <b>Gar</b> <b>Gar</b> <b>Gar</b> <b>Gar</b> <b>Gar</b> <b>Gar</b> <b>Gar</b> <b>Gar</b> <b>Gar</b> <b>Gar</b> <b>Gar</b> <b>Gar</b> <b>Gar</b> <b>Gar</b> <b>Gar</b> <b>Gar</b> <b>Gar</b> <b>Gar</b> <b>Gar</b> <b>Gar</b> <b>Gar</b> <b>Gar</b> <b>Gar</b> <b>Gar</b> <b>Gar</b> <b>Gar</b> <b>Gar</b> <b>Gar</b> <b>Gar</b> <b>Gar</b> <b>Gar</b> <b>Gar</b> <b>Gar</b> <b>Gar</b> <b>Gar</b> <b>Gar</b> <b>Gar</b> <b>Gar</b> <b>Gar</b> <b>Gar</b> <b>Gar</b> <b>Gar</b> <b>Gar</b> <b>Gar</b> <b>Gar</b> <b>Gar</b> <b>Gar</b> <b>Gar</b> <b>Gar</b> <b>Gar</b> <b>Gar</b> <b>Gar</b> <b>Gar</b> <b>Gar</b> <b>Gar</b> <b>Gar</b> <b>Gar</b> <b>Gar</b> <b>Gar</b> <b>Gar</b> <b>Gar</b> <b>Gar</b> <b>Gar</b> <b>Gar</b> <b>Gar</b> <b>Gar</b> <b>Gar</b> <b>Gar</b> <b>Gar</b> <b>Gar</b> <b>Gar</b> <b>Gar</b> <b>Gar</b> <b>Gar</b> <b>Gar</b> <b>Gar</b> <b>Gar</b> <b>Gar</b> <b>Gar</b> <b>Gar</b> <b>Gar</b> <b>Gar</b> <b>Gar</b> <b>Gar</b> <b>Gar</b> <b>Gar</b> <b>Gar</b> <b>Gar</b> <b>Gar</b> <b>Gar</b> <b>Gar</b> <b>Gar</b> <b>Gar</b> <b>Gar</b> <b>Gar</b> <b>Gar</b> <b>Gar</b> <b>Gar</b> <b>Gar</b> <b>Gar</b> <b>Gar</b> <b>Gar</b> <b>Gar</b> <b>Gar</b> <b>Gar</b> <b>Gar</b> <b>Gar</b> <b>Gar</b> <b>Gar</b> <b>Gar</b> <b>Gar</b> <b>Gar</b> <b>Gar</b> <b>Gar</b> <b>Gar</b> <b>Gar</b> <b>Gar</b> <b>Gar</b> <b>Gar</b> <b>Gar</b> <b>Gar</b> <b>Gar</b> <b>Gar</b> <b>Gar</b> <b>Gar</b> <b>Gar</b> <b>Gar</b> <b>Gar</b> <b>Gar</b> <b>Gar</b> <b>Gar</b> <b>Gar</b> <b>Gar</b> <b>Gar</b> <b>Gar</b> <b>Gar</b> <b>Gar</b> <b>Gar</b> <b>Gar</b> <b>Gar</b> <b>Gar</b> <b>Gar</b> <b>Gar</b> <b>Gar</b> <b>Gar</b> <b>Gar</b> <b>Gar</b> <b>Gar</b> <b>Gar</b> <b>Gar</b> <b>Gar</b> <b>Gar</b> <b>Gar</b> <b>Gar</b> <b>Gar</b> <b>Gar</b> <b>Gar</b> <b>Gar</b> <b>Gar</b> <b>Gar</b> <b>Gar</b> <b>Gar</b> <b>Gar</b> <b>Gar</b> <b>Gar</b> <b>Gar</b> <b>Gar</b> <b>Gar</b> <b>Gar</b> <b>Gar</b> <b>Gar</b> <b>Gar</b> <b>Gar</b> <b>Gar</b> <b>Gar</b> <b>Gar</b> <b>Gar</b> <b>Gar</b> <b>Gar</b> <b>Gar</b> <b>Gar</b> <b>Gar</b> <b>Gar</b> <b>Gar</b> <b>Gar</b> <b>Gar</b> <b>Gar</b> <b>Gar</b> <b>Gar</b> <b>Gar</b> <b>Gar</b> <b>Gar</b> <b>Gar</b> <b>Gar</b> <b>Gar</b> <b>Gar</b> <b>Gar</b> <b>Gar</b> <b>Gar</b> <b>Gar</b> <b>Gar</b> <b>Gar</b> <b>Gar</b> <b>Gar</b> <b>Gar</b> <b>Gar</b> <b>Gar</b> <b>Gar</b> <b>Gar</b> <b>Gar</b> <b>Gar</b> <b>Gar</b> <b>Gar</b> <b>Gar</b> <b>Gar</b> <b>Gar</b> <b>Gar</b> <b>Gar</b> <b>Gar</b> <b>Gar</b> <b>Gar</b> <b>Gar</b> <b>Gar</b> <b>Gar</b> <b>Gar</b> <b>Gar</b> <b>Gar</b> <b>Gar</b> <b>Gar</b> <b>Gar</b> <b>Gar</b> <b>Gar</b> <b>Gar</b> <b>Gar</b> <b>Gar</b> <b>Gar</b> <b>Gar</b> <b>Gar</b> <b>Gar</b> <b>Gar</b> <b>Gar</b> <b>Ga</b>	Ret Off 2 0 2 0 0 0 0 0 0 0 1 1 6 ne: 1 ne: 1 Ret Off 0 0 0 0 0 0 0 0 0 0 0 0 0	Stati Stati Def 8 3 0 2 3 3 1 0 0 20 2 3 - 51 1 - 24 - 7-23 - 50 0 - 6 3	ds Tot 10 3 2 2 3 1 1 1 1 26 45 45 73 ds Tot 6 4	Painta 24 44 5 L CS PF 4 4 2 4 2 2 4 2 2 4 2 2 4 2 2 2 4 .1% .8% .9%	TP TP 16 6 6 7 17 16 8 0 20 10 10 3 17 0 74 TP 27 13	A 1 2 0 5 4 0 1 0 13	TO TO TO TO TO	Blk Blk Blk	Stl 0 0 0 0 0 0 0 0 0 0 0 0 0 0 0 0 0 0 0	20 21 Min 34 23 9 39 32 26 8 200 200 0 200 0 200 4 Min
Score by periods           Srigham Young           Saint Mary's (CA)           ast FG - BYU 2nd-00:23, SMC 2nd ong yest lead - BYU by 2 1st-15:54, YU led for 02:16. SMC led for 34:4           Official Basketball Box 5 Santa Clara vs BYU 1/12/19 7:00 pm at P           Santa Clara vs BYU 1/12/19 7:00 pm at P           Santa Clara 74 • 10-8, Y           ** Player           13 Josip Vrankic           20 Say Dash Martin           06 Guglielmo Caruso           11 Trey Wertz           23 Jeke Richards           Team           Totals           FG % 1st Half: 6-10 60.0%           FT % 1st Half: 6-10 60.0%           FT % 1st Half: 6-10 60.0%           FT % 1st Half: 3-5 60.0%           BYU 80 • 11-8, 3-1           *** Player           23 CHILDS, Yoeli           11 WORTHINGTON, Luke	1st           32           42           -01:11           SSMC b: bit           SSCORD           rovo           2-2           f           f           g           g           6           2ncc           6           2ncc           f	2nd         Tr           34         (4)         2           46         2         26         26           2         26         26         26           a         -         Galactic         26           a         -         Galactic         26           y         Total         FG-FGA         3-3           0-2         7-13         2-6         0-0           23-51         half:         11         14           half:         11         half:         14           Total         FG-FGA         9-17         7	stal         stal           3-Ptr         FG-FGA           7-4         2-2           0-0         3-6           0-2         3-6           0-2         3-6           0-2         3-4           0-0         11-24           11-24         3-7.8           7-18         77.8           3-FG-FGA         3-5	3. <b>FT-FTA</b> <b>4-7</b> 0-0 3-3 5-7 1-2 4-4 0-0 17-23 % Gar % Gar <b>FT-FTA</b> <b>FT-FTA</b>	Ref           Off           2           0           2           0           0           0           0           0           0           0           0           0           0           0           0           0           0           0           0           0           0           0           0	Stati Stati Stati Stati Stati Stati Stati Stati Stati Stati Stati Stati Stati Stati Stati Stati Stati Stati Stati Stati Stati Stati Stati Stati Stati Stati Stati Stati Stati Stati Stati Stati Stati Stati Stati Stati Stati Stati Stati Stati Stati Stati Stati Stati Stati Stati Stati Stati Stati Stati Stati Stati Stati Stati Stati Stati Stati Stati Stati Stati Stati Stati Stati Stati Stati Stati Stati Stati Stati Stati Stati Stati Stati Stati Stati Stati Stati Stati Stati Stati Stati Stati Stati Stati Stati Stati Stati Stati Stati Stati Stati Stati Stati Stati Stati Stati Stati Stati Stati Stati Stati Stati Stati Stati Stati Stati Stati Stati Stati Stati Stati Stati Stati Stati Stati Stati Stati Stati Stati Stati Stati Stati Stati Stati Stati Stati Stati Stati Stati Stati Stati Stati Stati Stati Stati Stati Stati Stati Stati Stati Stati Stati Stati Stati Stati Stati Stati Stati Stati Stati Stati Stati Stati Stati Stati Stati Stati Stati Stati Stati Stati Stati Stati Stati Stati Stati Stati Stati Stati Stati Stati Stati Stati Stati Stati Stati Stati Stati Stati Stati Stati Stati Stati Stati Stati Stati Stati Stati Stati Stati Stati Stati Stati Stati Stati Stati Stati Stati Stati Stati Stati Stati Stati Stati Stati Stati Stati Stati Stati Stati Stati Stati Stati Stati Stati Stati Stati Stati Stati Stati Stati Stati Stati Stati Stati Stati Stati Stati Stati Stati Stati Stati Stati Stati Stati Stati Stati Stati Stati Stati Stati Stati Stati Stati Stati Stati Stati Stati Stati Stati Stati Stati Stati Stati Stati Stati Stati Stati Stati Stati Stati Stati Stati Stati Stati Stati Stati Stati Stati Stati Stati Stati Stati Stati Stati Stati Stati Stati Stati Stati Stati Stati Stati Stati Stati Stati Stati Stati Stati Stati Stati Stati St	Istic Tot 10 3 2 2 3 3 1 1 1 26 45 73 45 73 5 Tot 6	Painta 24 24 44 5 L Cs Cs Cs Cs Cs Cs Cs Cs Cs Cs Cs Cs Cs	TP TP TP TP TP TP TP TP TP TP	A 1 2 0 1 1 0 1 3 4 0 1 1 0 1 3 4 0 1 0 1 3 4 0 1 0 1 1 0 1 1 0 1 0 1 0 1 0 1 0 1 0 1 0 1 0 1 0 1 0 1 0 1 0 1 0 1 0 1 0 1 0 1 0 1 0 1 0 1 0 1 0 1 0 1 0 1 0 1 0 1 0 1 0 1 0 1 0 1 0 1 0 1 0 1 0 1 0 1 0 1 0 1 0 1 0 1 0 1 0 1 0 1 0 1 0 1 0 1 0 1 0 1 0 1 0 1 0 1 0 1 0 1 0 1 0 1 0 1 0 1 0 1 0 1 0 1 0 1 0 1 0 1 0 1 0 1 0 1 0 1 0 1 0 1 0 1 0 1 0 1 0 1 0 1 0 1 0 1 0 1 0 1 0 1 0 1 0 1 0 1 0 1 0 1 0 1 0 1 0 1 0 1 0 1 0 1 0 1 0 1 0 1 0 1 0 1 0 1 0 1 0 1 0 1 0 1 0 1 0 1 0 1 0 1 0 1 0 1 1 0 1 1 1 1 1 1 1 1 1 1 1 1 1	TO 14 2 4 tim d - 6 TO 4 1 0 2 1 0 1 0 9 TO 3	Blk 0 0 0 0 0 0 0 0 0 0 0 0 0 0 0 0 0 0 0	stl Stl 0 0 0 0 0 0 0 0 0 0 0 0 0 0 0 0 0 0 0	Min 34 23 9 38 23 26 8 200 4 Min 34
Score by periods           Srigham Young           Saint Mary's (CA)           saint Mary's (CA)           aurgest lead - BYU by 2 1 at: 15:54, YU led for 02:16. SMC led for 34:4           Difficial Basketball Box 1 Santa Clara vs BYU D1/12/19 7:00 pm at P           Santa Clara 74 • 10-8, Y           *** Player           13 Josip Vrankic           20 Sonta Clara 74 • 10-8, Y           *** Player           13 Josip Vrankic           20 Sup Martin           30 Guglelmo Caruso           31 Henrik Jadersten           14 Keshawn Justice           23 Zeke Richards           Team           Totals           FG % 1st Half: 12-25 48.0%           STG % 1st Half: 12-25 48.0%	1st           32           32           42           -01:11           SSCORD           rovo           2-2           f           f           g           g           g           g           g           g           g           g           g           g           g           g           g           f           f           f           f           f           f           f           f           g           g           g           g           g           g           g           g           g           g           g           g           g           g           g           g           g           g           g           g           g           g	2nd         Tr          34         (4)         2           46         2         26 2 and-0.0           a         -         Galacian           a         -         Galacian           b         -         Galacian           y         26 2 and-0.0         Galacian           a         -         Galacian           y         26 2 - Galacian         Galacian           y         26 - Galacian         Galacian           y         26 - Galacian         Galacian           y         26 - Galacian         Galacian           y         27 - 13         S - 6           0         0         0         0           23 - 51         half: 11         half: 11           half: 11         half: 11         half: 11           half: 11         Half: 11         Half: 11           Yotal         -9 - 17         5 - 6           1 - 2         4 - 9         - 2	atai         atai           3-8         3-8           Marrio         atai           3-Ptr         FG-FGA           2-4         2-2           0-0         3-6           0-2         3-4           3-6         0-0           11-24         35.5           3-Ptr         FG-FGA           3-Ptr         3-5           0-0         1-2           3-5         0-0           1-2         2-4	3. <b>FT-FTA</b> <b>FT-FTA</b> <b>FT-FTA</b> <b>Gar</b> <b>FT-FTA</b> <b>Gar</b> <b>Gar</b> <b>Gar</b> <b>Gar</b> <b>Gar</b> <b>Gar</b> <b>Gar</b> <b>Gar</b> <b>Gar</b> <b>Gar</b> <b>Gar</b> <b>Gar</b> <b>Gar</b> <b>Gar</b> <b>Gar</b> <b>Gar</b> <b>Gar</b> <b>Gar</b> <b>Gar</b> <b>Gar</b> <b>Gar</b> <b>Gar</b> <b>Gar</b> <b>Gar</b> <b>Gar</b> <b>Gar</b> <b>Gar</b> <b>Gar</b> <b>Gar</b> <b>Gar</b> <b>Gar</b> <b>Gar</b> <b>Gar</b> <b>Gar</b> <b>Gar</b> <b>Gar</b> <b>Gar</b> <b>Gar</b> <b>Gar</b> <b>Gar</b> <b>Gar</b> <b>Gar</b> <b>Gar</b> <b>Gar</b> <b>Gar</b> <b>Gar</b> <b>Gar</b> <b>Gar</b> <b>Gar</b> <b>Gar</b> <b>Gar</b> <b>Gar</b> <b>Gar</b> <b>Gar</b> <b>Gar</b> <b>Gar</b> <b>Gar</b> <b>Gar</b> <b>Gar</b> <b>Gar</b> <b>Gar</b> <b>Gar</b> <b>Gar</b> <b>Gar</b> <b>Gar</b> <b>Gar</b> <b>Gar</b> <b>Gar</b> <b>Gar</b> <b>Gar</b> <b>Gar</b> <b>Gar</b> <b>Gar</b> <b>Gar</b> <b>Gar</b> <b>Gar</b> <b>Gar</b> <b>Gar</b> <b>Gar</b> <b>Gar</b> <b>Gar</b> <b>Gar</b> <b>Gar</b> <b>Gar</b> <b>Gar</b> <b>Gar</b> <b>Gar</b> <b>Gar</b> <b>Gar</b> <b>Gar</b> <b>Gar</b> <b>Gar</b> <b>Gar</b> <b>Gar</b> <b>Gar</b> <b>Gar</b> <b>Gar</b> <b>Gar</b> <b>Gar</b> <b>Gar</b> <b>Gar</b> <b>Gar</b> <b>Gar</b> <b>Gar</b> <b>Gar</b> <b>Gar</b> <b>Gar</b> <b>Gar</b> <b>Gar</b> <b>Gar</b> <b>Gar</b> <b>Gar</b> <b>Gar</b> <b>Gar</b> <b>Gar</b> <b>Gar</b> <b>Gar</b> <b>Gar</b> <b>Gar</b> <b>Gar</b> <b>Gar</b> <b>Gar</b> <b>Gar</b> <b>Gar</b> <b>Gar</b> <b>Gar</b> <b>Gar</b> <b>Gar</b> <b>Gar</b> <b>Gar</b> <b>Gar</b> <b>Gar</b> <b>Gar</b> <b>Gar</b> <b>Gar</b> <b>Gar</b> <b>Gar</b> <b>Gar</b> <b>Gar</b> <b>Gar</b> <b>Gar</b> <b>Gar</b> <b>Gar</b> <b>Gar</b> <b>Gar</b> <b>Gar</b> <b>Gar</b> <b>Gar</b> <b>Gar</b> <b>Gar</b> <b>Gar</b> <b>Gar</b> <b>Gar</b> <b>Gar</b> <b>Gar</b> <b>Gar</b> <b>Gar</b> <b>Gar</b> <b>Gar</b> <b>Gar</b> <b>Gar</b> <b>Gar</b> <b>Gar</b> <b>Gar</b> <b>Gar</b> <b>Gar</b> <b>Gar</b> <b>Gar</b> <b>Gar</b> <b>Gar</b> <b>Gar</b> <b>Gar</b> <b>Gar</b> <b>Gar</b> <b>Gar</b> <b>Gar</b> <b>Gar</b> <b>Gar</b> <b>Gar</b> <b>Gar</b> <b>Gar</b> <b>Gar</b> <b>Gar</b> <b>Gar</b> <b>Gar</b> <b>Gar</b> <b>Gar</b> <b>Gar</b> <b>Gar</b> <b>Gar</b> <b>Gar</b> <b>Gar</b> <b>Gar</b> <b>Gar</b> <b>Gar</b> <b>Gar</b> <b>Gar</b> <b>Gar</b> <b>Gar</b> <b>Gar</b> <b>Gar</b> <b>Gar</b> <b>Gar</b> <b>Gar</b> <b>Gar</b> <b>Gar</b> <b>Gar</b> <b>Gar</b> <b>Gar</b> <b>Gar</b> <b>Gar</b> <b>Gar</b> <b>Gar</b> <b>Gar</b> <b>Gar</b> <b>Gar</b> <b>Gar</b> <b>Gar</b> <b>Gar</b> <b>Gar</b> <b>Gar</b> <b>Gar</b> <b>Gar</b> <b>Gar</b> <b>Gar</b> <b>Gar</b> <b>Gar</b> <b>Gar</b> <b>Gar</b> <b>Gar</b> <b>Gar</b> <b>Gar</b> <b>Gar</b> <b>Gar</b> <b>Gar</b> <b>Gar</b> <b>Gar</b> <b>Gar</b> <b>Gar</b> <b>Gar</b> <b>Gar</b> <b>Gar</b> <b>Gar</b> <b>Gar</b> <b>Gar</b> <b>Gar</b> <b>Gar</b> <b>Gar</b> <b>Gar</b> <b>Gar</b> <b>Gar</b> <b>Gar</b> <b>Gar</b> <b>Gar</b> <b>Gar</b> <b>Gar</b> <b>Gar</b> <b>Gar</b> <b>Gar</b> <b>Gar</b> <b>Gar</b> <b>Gar</b> <b>Gar</b> <b>Gar</b> <b>Gar</b> <b>Gar</b> <b>Gar</b> <b>Gar</b> <b>Gar</b> <b>Gar</b> <b>Gar</b> <b>Gar</b> <b>Gar</b> <b>Gar</b> <b>Gar</b> <b>Gar</b> <b>Gar</b> <b>Gar</b> <b>Gar</b> <b>Gar</b> <b>Gar</b> <b>Gar</b> <b>Gar</b> <b>Gar</b> <b>Gar</b>	Ret Off 2 0 2 0 0 0 0 0 0 0 1 1 1 6 Net: 1 1 6 Net: 0 0 0 0 0 0 0 0 0 0 0 0 0	5 Stati 5 Stati 5 Stati 5 Stati 5 Stati 6 3 2 5	isti Tot 10 3 2 2 3 1 1 1 2 6 4 5 5	Paintaina 244 44 5 L CS CS PF 4 4 4 2 2 4 2 2 2 2 2 2 4 8% 8% 9% PF 3 5 2 2	TP TP 16 6 6 7 17 16 8 0 20 10 10 3 17 0 74 TP 27 13	A 1 2 0 5 4 0 1 0 1 3 1 3 8	TO TO TO TO TO TO TO 3 3	Blk 0 0 0 1 0 0 0 0 0 0 0 0 0 0 0 0 0 0 0	stl Stl 0 0 0 0 0 0 0 0 0 0 0 0 0 0 0 0 0 0 0	20 21 Min 34 23 9 39 38 8 200 200 9 eeddbal 4 Min 34 200 9 4 Min 4 39 39 38 39 39 38 39 39 38 39 39 39 39 39 39 39 39 39 39 39 39 39
Score by periods           Brigham Young           Saint Mary's (CA)           ast FG - BYU 2nd-00:23, SMC 2nd- argest lead - BYU by 2 1 st-15:44, YU led for 02:16. SMC led for 34:4           Difficial Basketball Box Sisanta Clara vs BYU DD1/12/19 7:00 pm at P           Santa Clara vs BYU DD1/12/19 7:00 pm at P           Santa Clara 74 • 10-8, *** Player           13 Josip Vrankic           22 Josh Martin           30 Guglielmo Caruso           10 Trey Wertz           21 Tahj Eaddy           23 Tahj Eaddy           24k Richards           Team           Totals           FG % 1st Half: 12-25 48.0%           SFG % 1st Half: 3-5 60.0%           BYU 80 • 11-8, 3-1           *** Player           23 CHILDS, Yoeli           40 WORTHINSTON, Luke           42 CANNON, McKay           90 HAWS, TJ	1st           32           42           -01:11           SSMC bb           SSMC bb           rovo           2-2           f           f           g           g           6           2ncc           f           f           g           f           g           f           g           f           g	2nd         Tr           34         (4)         4           46         4         4           46         4         4           46         4         4           46         4         4           46         4         4           46         4         4           46         4         4           46         4         4           46         4         4           46         4         4           46         4         4           46         4         4           47         5-6         0-0           23-51         1         14           1         14         16           1         14         16           1         14         16           1         14         17           5-6         0-17         5-6           0-17         5-6         1-2	stal         stal           366         38           11:59.         df or 03:0           me Tota         Marrio           3-Ptr         FG-FGA           72-4         2-2           0-0         3-6           0-2         3-4           0-0         3-6           11-24         35.2           13-Ptr         FG-FGA           3-Ptr         FG-FGA           3-5         0-0	3. FT-FTA 4-7 	Ret Off 2 0 0 0 0 0 0 0 0 0 1 1 6 0 0 0 1 1 0 0 1 1 0 0 0 0 0 0 0 0 0 0 0 0 0	Stati Stati Stati Stati Stati Stati Stati Stati Stati Stati Stati Stati Stati Stati Stati Stati Stati Stati Stati Stati Stati Stati Stati Stati Stati Stati Stati Stati Stati Stati Stati Stati Stati Stati Stati Stati Stati Stati Stati Stati Stati Stati Stati Stati Stati Stati Stati Stati Stati Stati Stati Stati Stati Stati Stati Stati Stati Stati Stati Stati Stati Stati Stati Stati Stati Stati Stati Stati Stati Stati Stati Stati Stati Stati Stati Stati Stati Stati Stati Stati Stati Stati Stati Stati Stati Stati Stati Stati Stati Stati Stati Stati Stati Stati Stati Stati Stati Stati Stati Stati Stati Stati Stati Stati Stati Stati Stati Stati Stati Stati Stati Stati Stati Stati Stati Stati Stati Stati Stati Stati Stati Stati Stati Stati Stati Stati Stati Stati Stati Stati Stati Stati Stati Stati Stati Stati Stati Stati Stati Stati Stati Stati Stati Stati Stati Stati Stati Stati Stati Stati Stati Stati Stati Stati Stati Stati Stati Stati Stati Stati Stati Stati Stati Stati Stati Stati Stati Stati Stati Stati Stati Stati Stati Stati Stati Stati Stati Stati Stati Stati Stati Stati Stati Stati Stati Stati Stati Stati Stati Stati Stati Stati Stati Stati Stati Stati Stati Stati Stati Stati Stati Stati Stati Stati Stati Stati Stati Stati Stati Stati Stati Stati Stati Stati Stati Stati Stati Stati Stati Stati Stati Stati Stati Stati Stati Stati Stati Stati Stati Stati Stati Stati Stati Stati Stati Stati Stati Stati Stati Stati Stati Stati Stati Stati Stati Stati Stati Stati Stati Stati Stati Stati Stati Stati Stati Stati Stati Stati Stati Stati Stati Stati Stati Stati Stati Stati Stati Stati Stati Stati Stati Stati Stati Stati Stati Stati Stati Stati Stati Stati Stati Stati Stati Stati Stati Stati Stati Stati Stati Stati Stati Stati St	ds Tot 10 3 2 3 1 1 1 2 3 3 1 1 1 2 3 3 1 1 1 2 3 3 1 1 1 2 3 3 1 1 1 2 3 3 1 1 1 2 3 3 1 1 1 2 3 3 1 1 1 2 3 3 1 1 1 2 3 3 1 1 1 2 3 3 1 1 1 2 3 3 1 1 1 2 3 3 1 1 1 1 2 3 3 1 1 1 1 1 1 1 1 1 1 1 1 1	Painta 24 24 44 5 L Cs Cs Cs Cs Cs Cs Cs Cs Cs Cs Cs Cs Cs	TP 16 80 10 17 16 8 0 10 3 17 0 0 10 3 17 74 74	A A A A A 0 13 A 0 13	TO TO TO TO TO TO TO TO TO TO	Blk 0 0 0 1 0 0 0 1 0 0 0 0 0 0 0 0 0 0 0	stl Stl 0 0 0 0 0 0 0 0 0 0 0 0 0 0 0 0 0 0 0	20 21 Min 34 23 9 9 9 9 9 9 38 20 20 20 0 beadbal ebound 4 Min 34 20 22
Score by periods           Brigham Young           Saint Mary's (CA)           ast FG - BYU 2nd-00:23, SMC 2nd- arget lead - BYU by 2 1st-15:54, YU led for 02:16. SMC led for 34:4           Official Basketball Box 5 Santa Clara vs BYU D1/12/19 7:00 pm at P           Santa Clara vs BYU D1/12/19 7:00 pm at P           Santa Clara 74 • 10-8, / ## Player           13 Josip Vrankic           22 Josh Martin           30 Guglielmo Caruso           31 Trey Wertz           32 Tahj Eaddy           33 Henrik Jadersten           14 Keshawn Justice           23 Zeke Richards           Totals           FG % 1st Half: 12-25 48.0%           SFG % 1st Half: 3-5 60.0%           BYU 80 • 11-8, 3-1           ## Player           23 CHILDS, Yoeli           40 WORTHINGTON, Luke 24 CANNON, McKay           30 HAWS, TJ           44 HARDING, Connor           30 BERGERSEN, Rylan	1st         32           32         42           -01:11         SMC bb state           SSMC bb state         SMC bb state           rovo         2-2           f         f           g         g           g         g           f         f           f         f           f         f           g         g           g         g           g         g           g         g           f         f           g         g           g         g	2nd         Tr           34         (4)         4           46         4         4           46         4         4           46         4         4           46         4         4           46         4         4           46         4         4           46         4         4           46         4         4           46         4         4           40         4         4           40         4         4           40         5         6           0         2         2           23         5         6           0         0         2           23         5         6           0         0         2           23         5         6           0         0         2           23         5         6           0         0         2           23         5         6           0         1         1           1         1         1           1         1         1 <td>stal         stal           3-Ptr         FG-FGA           2-4         2-2           0-0         3-6           0-2         3-6           0-2         3-4           0-0         3-6           11-24         37.8tr           FG-FGA         3-7.8tr           3-Ptr         FG-FGA           3-7.14         35.7           3-7.6tr         3-5           0-0         1-2           2-4         1-2           0-1         1-2</td> <td>3. FT-FTA 4-7 0-0 3-3 5-7 1-2 5-7 1-2 4-4 0-0 17-23 % Gar % Gar FT-FTA % Gar 5-7 1-7 4-4 1-7 2-7 1-7 2-7 1-7 1-7 1-7 1-7 1-7 1-7 1-7 1</td> <td>Ret Off 2 0 2 0 0 0 0 0 0 1 1 Ret Off 0 1 1 0 0 1 1 1 0 1 1 1 0 1 1 1 1 1 1 1 1 1 1 1 1 1</td> <td>Stati Stati Stati Stati Stati Stati Stati Stati Stati Stati Stati Stati Stati Stati Stati Stati Stati Stati Stati Stati Stati Stati Stati Stati Stati Stati Stati Stati Stati Stati Stati Stati Stati Stati Stati Stati Stati Stati Stati Stati Stati Stati Stati Stati Stati Stati Stati Stati Stati Stati Stati Stati Stati Stati Stati Stati Stati Stati Stati Stati Stati Stati Stati Stati Stati Stati Stati Stati Stati Stati Stati Stati Stati Stati Stati Stati Stati Stati Stati Stati Stati Stati Stati Stati Stati Stati Stati Stati Stati Stati Stati Stati Stati Stati Stati Stati Stati Stati Stati Stati Stati Stati Stati Stati Stati Stati Stati Stati Stati Stati Stati Stati Stati Stati Stati Stati Stati Stati Stati Stati Stati Stati Stati Stati Stati Stati Stati Stati Stati Stati Stati Stati Stati Stati Stati Stati Stati Stati Stati Stati Stati Stati Stati Stati Stati Stati Stati Stati Stati Stati Stati Stati Stati Stati Stati Stati Stati Stati Stati Stati Stati Stati Stati Stati Stati Stati Stati Stati Stati Stati Stati Stati Stati Stati Stati Stati Stati Stati Stati Stati Stati Stati Stati Stati Stati Stati Stati Stati Stati Stati Stati Stati Stati Stati Stati Stati Stati Stati Stati Stati Stati Stati Stati Stati Stati Stati Stati Stati Stati Stati Stati Stati Stati Stati Stati Stati Stati Stati Stati Stati Stati Stati Stati Stati Stati Stati Stati Stati Stati Stati Stati Stati Stati Stati Stati Stati Stati Stati Stati Stati Stati Stati Stati Stati Stati Stati Stati Stati Stati Stati Stati Stati Stati Stati Stati Stati Stati Stati Stati Stati Stati Stati Stati Stati Stati Stati Stati Stati Stati Stati Stati Stati Stati Stati Stati Stati Stati Stati Stati Stati Stati Stati Stati Stati Stati Stati Stati Stati Stati Stati Stati Stati St</td> <td>ds Tot 10 3 2 2 3 3 1 1 1 1 2 6 4 5 73 ds Tot 6 4 3 5 4 2</td> <td>Painta 24 24 44 5 L CS CS CS CS CS CS CS CS CS CS CS CS CS</td> <td>TP icore ti ti ead ch icore ti ti ti ead ch icore ti ti ead ch icore ti ti icore ti ti icore ti ti ti icore ti ti icore ti ti ti icore ti ti ti icore ti ti icore ti ti icore ti ti ti icore ti icore ti icore ti ti icore ti</td> <td>A ange A 1 2 0 5 4 0 1 0 1 3 A 0 1 2 8 4 2 8 4 2</td> <td>TO 4 time d - 6 TO 4 time d - 6 TO 4 1 0 1 0 1 0 3 3 1 1 0 0 0 0</td> <td>e Br es. times 0 0 0 0 1 0 0 0 0 1 1 0 0 0 0 0 1 1 0 0 0 0 0 0 0 0 0 0 0 0 0 0 0 0 0 0 0 0</td> <td>Stl 0 0 0 0 1 1 0 0 0 0 1 1 0 0 0 0 0 0 0</td> <td>20 21 Min 34 23 9 39 38 23 26 6 8 200 20 20 20 4 Min 4 Min 4 20 20 21 20 21 20 21 20 21 20 21 20 21 20 21 20 21 20 21 20 21 20 21 20 20 21 20 20 20 20 20 20 20 20 20 20 20 20 20</td>	stal         stal           3-Ptr         FG-FGA           2-4         2-2           0-0         3-6           0-2         3-6           0-2         3-4           0-0         3-6           11-24         37.8tr           FG-FGA         3-7.8tr           3-Ptr         FG-FGA           3-7.14         35.7           3-7.6tr         3-5           0-0         1-2           2-4         1-2           0-1         1-2	3. FT-FTA 4-7 0-0 3-3 5-7 1-2 5-7 1-2 4-4 0-0 17-23 % Gar % Gar FT-FTA % Gar 5-7 1-7 4-4 1-7 2-7 1-7 2-7 1-7 1-7 1-7 1-7 1-7 1-7 1-7 1	Ret Off 2 0 2 0 0 0 0 0 0 1 1 Ret Off 0 1 1 0 0 1 1 1 0 1 1 1 0 1 1 1 1 1 1 1 1 1 1 1 1 1	Stati Stati Stati Stati Stati Stati Stati Stati Stati Stati Stati Stati Stati Stati Stati Stati Stati Stati Stati Stati Stati Stati Stati Stati Stati Stati Stati Stati Stati Stati Stati Stati Stati Stati Stati Stati Stati Stati Stati Stati Stati Stati Stati Stati Stati Stati Stati Stati Stati Stati Stati Stati Stati Stati Stati Stati Stati Stati Stati Stati Stati Stati Stati Stati Stati Stati Stati Stati Stati Stati Stati Stati Stati Stati Stati Stati Stati Stati Stati Stati Stati Stati Stati Stati Stati Stati Stati Stati Stati Stati Stati Stati Stati Stati Stati Stati Stati Stati Stati Stati Stati Stati Stati Stati Stati Stati Stati Stati Stati Stati Stati Stati Stati Stati Stati Stati Stati Stati Stati Stati Stati Stati Stati Stati Stati Stati Stati Stati Stati Stati Stati Stati Stati Stati Stati Stati Stati Stati Stati Stati Stati Stati Stati Stati Stati Stati Stati Stati Stati Stati Stati Stati Stati Stati Stati Stati Stati Stati Stati Stati Stati Stati Stati Stati Stati Stati Stati Stati Stati Stati Stati Stati Stati Stati Stati Stati Stati Stati Stati Stati Stati Stati Stati Stati Stati Stati Stati Stati Stati Stati Stati Stati Stati Stati Stati Stati Stati Stati Stati Stati Stati Stati Stati Stati Stati Stati Stati Stati Stati Stati Stati Stati Stati Stati Stati Stati Stati Stati Stati Stati Stati Stati Stati Stati Stati Stati Stati Stati Stati Stati Stati Stati Stati Stati Stati Stati Stati Stati Stati Stati Stati Stati Stati Stati Stati Stati Stati Stati Stati Stati Stati Stati Stati Stati Stati Stati Stati Stati Stati Stati Stati Stati Stati Stati Stati Stati Stati Stati Stati Stati Stati Stati Stati Stati Stati Stati Stati Stati Stati Stati Stati Stati Stati Stati Stati Stati Stati Stati Stati Stati Stati Stati St	ds Tot 10 3 2 2 3 3 1 1 1 1 2 6 4 5 73 ds Tot 6 4 3 5 4 2	Painta 24 24 44 5 L CS CS CS CS CS CS CS CS CS CS CS CS CS	TP icore ti ti ead ch icore ti ti ti ead ch icore ti ti ead ch icore ti ti icore ti ti icore ti ti ti icore ti ti icore ti ti ti icore ti ti ti icore ti ti icore ti ti icore ti ti ti icore ti icore ti icore ti ti icore ti	A ange A 1 2 0 5 4 0 1 0 1 3 A 0 1 2 8 4 2 8 4 2	TO 4 time d - 6 TO 4 time d - 6 TO 4 1 0 1 0 1 0 3 3 1 1 0 0 0 0	e Br es. times 0 0 0 0 1 0 0 0 0 1 1 0 0 0 0 0 1 1 0 0 0 0 0 0 0 0 0 0 0 0 0 0 0 0 0 0 0 0	Stl 0 0 0 0 1 1 0 0 0 0 1 1 0 0 0 0 0 0 0	20 21 Min 34 23 9 39 38 23 26 6 8 200 20 20 20 4 Min 4 Min 4 20 20 21 20 21 20 21 20 21 20 21 20 21 20 21 20 21 20 21 20 21 20 21 20 20 21 20 20 20 20 20 20 20 20 20 20 20 20 20
Score by periods           Srigham Young           Saint Mary's (CA)           ast FG - BYU 2nd-00:23, SMC 2nd ong upset lead - BYU by 2 1st-15:54, TU led for 02:16. SMC led for 34:4           Official Basketball Box Stanta Clara vs BYU           Sainta Clara vs BYU           D1/12/19 7:00 pm at P           Santa Clara 74 • 10-8, F           ## Player           13 Josip Vrankic           20 Sub Martin           06 Guglielmo Caruso           11 Trey Wertz           21 Thj Eaddy           23 Henrik Jadersten           14 Keshawn Justice           23 Zeke Richards           Team           Totals           FG % 1st Half: 6-10 60.0%           FT % 1st Half: 6-10 60.0%           FT % 1st Half: 3-5 60.0%           BYU 80 • 11-8, 3-1           *** Player           23 CHILDS, Yoeli           11 WORTHINGTON, Luke           24 CANNON, TO           14 MARDING, Connor           14 BARGERSEN, Rylan           25 ELJAAS, Zac	1st         32           32         42           -01:11         SMC bb state           SSMC bb state         SMC bb state           rovo         2-2           f         f           g         g           g         g           f         f           f         f           f         f           g         g           g         g           g         g           g         g           f         f           g         g           g         g	2nd         Tr         3d         4         4         2           446         2         2         2         2         2         2         2         2         2         2         2         2         2         2         2         3         3         4         4         4         4         4         4         4         4         4         4         4         4         4         4         4         4         4         4         4         4         4         4         4         4         4         4         4         4         5         5         1         3         3         0         2         7         7         1         3         3         0         0         0         0         0         0         0         0         0         0         0         0         0         0         0         1         1         1         1         1         1         1         1         1         1         1         1         1         1         1         1         1         1         1         1         1         1         1         1         1         1         1 </td <td>atai         atai           356         38           11:59.         df or 03:0           me Tota         Arrio           3-Ptr         FG-FGA           2-4         2-2           0-0         3-6           1-6         0-2           3-4         3-5           3-Ptr         FG-FGA           3-Ftr         FG-FGA           3-Ftr         77.8           3-Ptr         1-2           2-2         4           1-2         2-2           1-18         77.8           3-Ftr         1-2           2-2         1-1           1-2         2-2           1-1         1-3</td> <td>3. <b>FT-FTA</b> <b>4-7</b> 0-0 3-3 5-7 1-2 4-4 0-0 <b>7</b> 17-23 % Gar <b>FT-FTA</b> <b>6</b>-8 3-4 0-2 <b>6</b>-8 3-4 1-2 <b>6</b>-8 <b>7</b> <b>7</b> <b>7</b> <b>8</b> <b>7</b> <b>7</b> <b>7</b> <b>7</b> <b>7</b> <b>7</b> <b>7</b> <b>7</b></td> <td>Ret Off 2 0 0 0 0 0 0 0 0 0 0 0 1 1 1 0 0 1 1 0 1 1 0 0 1 1 1 0 0 0 0 0 0 0 0 0 0 0 0 0</td> <td>Stati Stati Def 8 3 0 20 23-511 1-24 7-23 00 02 23-511 1-24 6 3 2 5 3 1 1 1 1 2 1 1 1 2 1 1 2 1 1 2 1 1 1 1 1 1 1 1 1 1 1 1 1</td> <td>ds Tot 10 3 2 2 3 3 1 1 1 2 6 4 5 7 7 ds Tot 6 4 3 5 4 5 7 4 5 7 4 5 7 3 4 5 4 5 7 7 4 5 7 4 5 4 5 7 7 4 5 7 7 4 5 7 7 7 7 7 7 7 7 7 7 7 7 7</td> <td>Painta 24 24 44 5 L Cs PF 4 4 2 2 4 4 2 2 4 4 2 2 2 4 4 2 2 2 2</td> <td>TP Corret ti corret ti ead ch TP 16 8 0 20 10 3 17 74 TP 27 13 3 16 7 3 6</td> <td>A ange A 11 2 0 5 4 0 1 0 13 13 A 0 1 2 8 8 4 2 3</td> <td>TO 4 time d - 6 TO 4 time d - 6 TO 4 1 0 2 1 0 0 3 3 1 1 0 0 0 0 0 0</td> <td>e Br es. times Blk 0 0 0 0 0 0 0 0 0 0 0 0 0 0 0 0 0 0 0</td> <td>stl 00 00 11 00 00 00 11 00 00 00 11 00 00</td> <td>20 21 Min 34 23 9 39 39 39 32 6 8 200 20 20 20 20 20 20 20 20 20 20 20 20</td>	atai         atai           356         38           11:59.         df or 03:0           me Tota         Arrio           3-Ptr         FG-FGA           2-4         2-2           0-0         3-6           1-6         0-2           3-4         3-5           3-Ptr         FG-FGA           3-Ftr         FG-FGA           3-Ftr         77.8           3-Ptr         1-2           2-2         4           1-2         2-2           1-18         77.8           3-Ftr         1-2           2-2         1-1           1-2         2-2           1-1         1-3	3. <b>FT-FTA</b> <b>4-7</b> 0-0 3-3 5-7 1-2 4-4 0-0 <b>7</b> 17-23 % Gar <b>FT-FTA</b> <b>6</b> -8 3-4 0-2 <b>6</b> -8 3-4 1-2 <b>6</b> -8 <b>7</b> <b>7</b> <b>7</b> <b>8</b> <b>7</b> <b>7</b> <b>7</b> <b>7</b> <b>7</b> <b>7</b> <b>7</b> <b>7</b>	Ret Off 2 0 0 0 0 0 0 0 0 0 0 0 1 1 1 0 0 1 1 0 1 1 0 0 1 1 1 0 0 0 0 0 0 0 0 0 0 0 0 0	Stati Stati Def 8 3 0 20 23-511 1-24 7-23 00 02 23-511 1-24 6 3 2 5 3 1 1 1 1 2 1 1 1 2 1 1 2 1 1 2 1 1 1 1 1 1 1 1 1 1 1 1 1	ds Tot 10 3 2 2 3 3 1 1 1 2 6 4 5 7 7 ds Tot 6 4 3 5 4 5 7 4 5 7 4 5 7 3 4 5 4 5 7 7 4 5 7 4 5 4 5 7 7 4 5 7 7 4 5 7 7 7 7 7 7 7 7 7 7 7 7 7	Painta 24 24 44 5 L Cs PF 4 4 2 2 4 4 2 2 4 4 2 2 2 4 4 2 2 2 2	TP Corret ti corret ti ead ch TP 16 8 0 20 10 3 17 74 TP 27 13 3 16 7 3 6	A ange A 11 2 0 5 4 0 1 0 13 13 A 0 1 2 8 8 4 2 3	TO 4 time d - 6 TO 4 time d - 6 TO 4 1 0 2 1 0 0 3 3 1 1 0 0 0 0 0 0	e Br es. times Blk 0 0 0 0 0 0 0 0 0 0 0 0 0 0 0 0 0 0 0	stl 00 00 11 00 00 00 11 00 00 00 11 00 00	20 21 Min 34 23 9 39 39 39 32 6 8 200 20 20 20 20 20 20 20 20 20 20 20 20
Score by periods           Brigham Young           Saint Mary's (CA)           ast FG - BYU 2nd-00:23, SMC 2nd- argest lead - BYU by 2 1st-15:54, YYU led for 02:16. SMC led for 34:4           Difficial Basketball Box S           Santa Clara vs BYU           DD1/12/19 7:00 pm at P           Santa Clara 74 • 10-8,           ## Player           13 Josip Vrankic           22 Josh Martin           30 Guglielmo Caruso           01 Trey Wertz           02 Tahj Eaddy           03 Henrik Jadersten           14 Keshawn Justice           23 Zeke Richards           Totals           FG % 1st Half: 12-25 48.0%           BYU 80 • 11-8, 3-1           ## Player           22 CHILDS, Yoeli           41 WORTHINGTON, Luke           24 CANNON, McKay           30 HAWS, TJ           44 HARDING, Connor           30 BERGERSEN, Rylan	1st         32           32         42           -01:11         SMC bb state           SSMC bb state         SMC bb state           rovo         2-2           f         f           g         g           g         g           f         f           f         f           f         f           g         g           g         g           g         g           g         g           f         f           g         g           g         g	2nd         Tr           34         (4)         4           46         4         4           46         4         4           46         4         4           46         4         4           46         4         4           46         4         4           46         4         4           46         4         4           46         4         4           40         4         4           40         4         4           40         5         6           0         2         2           23         5         6           0         0         2           23         5         6           0         0         2           23         5         6           0         0         2           23         5         6           0         0         2           23         5         6           0         1         1           1         1         1           1         1         1 <td>stal         stal           3-Ptr         FG-FGA           2-4         2-2           0-0         3-6           0-2         3-6           0-2         3-4           0-0         3-6           11-24         37.8tr           FG-FGA         3-7.8tr           3-Ptr         FG-FGA           3-7.14         35.7           3-7.6tr         3-5           0-0         1-2           2-4         1-2           0-1         1-2</td> <td>3. FT-FTA 4-7 0-0 3-3 5-7 1-2 5-7 1-2 4-4 0-0 17-23 % Gar % Gar FT-FTA % Gar 5-7 1-7 4-4 1-7 2-7 1-7 2-7 1-7 1-7 1-7 1-7 1-7 1-7 1-7 1</td> <td>Ret Off 2 0 2 0 0 0 0 0 0 1 1 Ret Off 0 1 1 0 0 1 1 1 0 1 1 1 0 1 1 1 1 1 1 1 1 1 1 1 1 1</td> <td>Stati Stati Stati Stati Stati Stati Stati Stati Stati Stati Stati Stati Stati Stati Stati Stati Stati Stati Stati Stati Stati Stati Stati Stati Stati Stati Stati Stati Stati Stati Stati Stati Stati Stati Stati Stati Stati Stati Stati Stati Stati Stati Stati Stati Stati Stati Stati Stati Stati Stati Stati Stati Stati Stati Stati Stati Stati Stati Stati Stati Stati Stati Stati Stati Stati Stati Stati Stati Stati Stati Stati Stati Stati Stati Stati Stati Stati Stati Stati Stati Stati Stati Stati Stati Stati Stati Stati Stati Stati Stati Stati Stati Stati Stati Stati Stati Stati Stati Stati Stati Stati Stati Stati Stati Stati Stati Stati Stati Stati Stati Stati Stati Stati Stati Stati Stati Stati Stati Stati Stati Stati Stati Stati Stati Stati Stati Stati Stati Stati Stati Stati Stati Stati Stati Stati Stati Stati Stati Stati Stati Stati Stati Stati Stati Stati Stati Stati Stati Stati Stati Stati Stati Stati Stati Stati Stati Stati Stati Stati Stati Stati Stati Stati Stati Stati Stati Stati Stati Stati Stati Stati Stati Stati Stati Stati Stati Stati Stati Stati Stati Stati Stati Stati Stati Stati Stati Stati Stati Stati Stati Stati Stati Stati Stati Stati Stati Stati Stati Stati Stati Stati Stati Stati Stati Stati Stati Stati Stati Stati Stati Stati Stati Stati Stati Stati Stati Stati Stati Stati Stati Stati Stati Stati Stati Stati Stati Stati Stati Stati Stati Stati Stati Stati Stati Stati Stati Stati Stati Stati Stati Stati Stati Stati Stati Stati Stati Stati Stati Stati Stati Stati Stati Stati Stati Stati Stati Stati Stati Stati Stati Stati Stati Stati Stati Stati Stati Stati Stati Stati Stati Stati Stati Stati Stati Stati Stati Stati Stati Stati Stati Stati Stati Stati Stati Stati Stati Stati Stati Stati Stati Stati Stati St</td> <td>ds Tot 10 3 2 2 3 3 1 1 1 1 2 6 4 5 73 ds Tot 6 4 3 5 4 2</td> <td>Painta 24 24 44 5 L CS CS CS CS CS CS CS CS CS CS CS CS CS</td> <td>TP icore ti ti ead ch icore ti ti ti ead ch icore ti ti ead ch icore ti ti icore ti ti icore ti ti ti icore ti ti icore ti ti ti icore ti ti ti icore ti ti icore ti ti icore ti ti ti icore ti icore ti icore ti ti icore ti</td> <td>A ange A 1 2 0 5 4 0 1 0 1 3 A 0 1 2 8 4 2 8 4 2</td> <td>TO 4 time d - 6 TO 4 time d - 6 TO 4 1 0 1 0 1 0 3 3 1 1 0 0 0 0</td> <td>e Br es. times 0 0 0 0 1 0 0 0 0 1 1 0 0 0 0 0 1 1 0 0 0 0 0 0 0 0 0 0 0 0 0 0 0 0 0 0 0 0</td> <td>Stl 0 0 0 0 1 1 0 0 0 0 1 1 0 0 0 0 0 0 0</td> <td>20 21 Min 34 23 29 39 38 23 26 6 8 200 20 20 20 20 20 21 20 20 21 20 21 20 21 20 21 20 21 20 21 20 21 21 20 21 21 20 21 21 20 21 20 21 20 21 20 21 20 21 20 20 21 20 20 20 20 20 20 20 20 20 20 20 20 20</td>	stal         stal           3-Ptr         FG-FGA           2-4         2-2           0-0         3-6           0-2         3-6           0-2         3-4           0-0         3-6           11-24         37.8tr           FG-FGA         3-7.8tr           3-Ptr         FG-FGA           3-7.14         35.7           3-7.6tr         3-5           0-0         1-2           2-4         1-2           0-1         1-2	3. FT-FTA 4-7 0-0 3-3 5-7 1-2 5-7 1-2 4-4 0-0 17-23 % Gar % Gar FT-FTA % Gar 5-7 1-7 4-4 1-7 2-7 1-7 2-7 1-7 1-7 1-7 1-7 1-7 1-7 1-7 1	Ret Off 2 0 2 0 0 0 0 0 0 1 1 Ret Off 0 1 1 0 0 1 1 1 0 1 1 1 0 1 1 1 1 1 1 1 1 1 1 1 1 1	Stati Stati Stati Stati Stati Stati Stati Stati Stati Stati Stati Stati Stati Stati Stati Stati Stati Stati Stati Stati Stati Stati Stati Stati Stati Stati Stati Stati Stati Stati Stati Stati Stati Stati Stati Stati Stati Stati Stati Stati Stati Stati Stati Stati Stati Stati Stati Stati Stati Stati Stati Stati Stati Stati Stati Stati Stati Stati Stati Stati Stati Stati Stati Stati Stati Stati Stati Stati Stati Stati Stati Stati Stati Stati Stati Stati Stati Stati Stati Stati Stati Stati Stati Stati Stati Stati Stati Stati Stati Stati Stati Stati Stati Stati Stati Stati Stati Stati Stati Stati Stati Stati Stati Stati Stati Stati Stati Stati Stati Stati Stati Stati Stati Stati Stati Stati Stati Stati Stati Stati Stati Stati Stati Stati Stati Stati Stati Stati Stati Stati Stati Stati Stati Stati Stati Stati Stati Stati Stati Stati Stati Stati Stati Stati Stati Stati Stati Stati Stati Stati Stati Stati Stati Stati Stati Stati Stati Stati Stati Stati Stati Stati Stati Stati Stati Stati Stati Stati Stati Stati Stati Stati Stati Stati Stati Stati Stati Stati Stati Stati Stati Stati Stati Stati Stati Stati Stati Stati Stati Stati Stati Stati Stati Stati Stati Stati Stati Stati Stati Stati Stati Stati Stati Stati Stati Stati Stati Stati Stati Stati Stati Stati Stati Stati Stati Stati Stati Stati Stati Stati Stati Stati Stati Stati Stati Stati Stati Stati Stati Stati Stati Stati Stati Stati Stati Stati Stati Stati Stati Stati Stati Stati Stati Stati Stati Stati Stati Stati Stati Stati Stati Stati Stati Stati Stati Stati Stati Stati Stati Stati Stati Stati Stati Stati Stati Stati Stati Stati Stati Stati Stati Stati Stati Stati Stati Stati Stati Stati Stati Stati Stati Stati Stati Stati Stati Stati Stati Stati Stati Stati Stati Stati St	ds Tot 10 3 2 2 3 3 1 1 1 1 2 6 4 5 73 ds Tot 6 4 3 5 4 2	Painta 24 24 44 5 L CS CS CS CS CS CS CS CS CS CS CS CS CS	TP icore ti ti ead ch icore ti ti ti ead ch icore ti ti ead ch icore ti ti icore ti ti icore ti ti ti icore ti ti icore ti ti ti icore ti ti ti icore ti ti icore ti ti icore ti ti ti icore ti icore ti icore ti ti icore ti	A ange A 1 2 0 5 4 0 1 0 1 3 A 0 1 2 8 4 2 8 4 2	TO 4 time d - 6 TO 4 time d - 6 TO 4 1 0 1 0 1 0 3 3 1 1 0 0 0 0	e Br es. times 0 0 0 0 1 0 0 0 0 1 1 0 0 0 0 0 1 1 0 0 0 0 0 0 0 0 0 0 0 0 0 0 0 0 0 0 0 0	Stl 0 0 0 0 1 1 0 0 0 0 1 1 0 0 0 0 0 0 0	20 21 Min 34 23 29 39 38 23 26 6 8 200 20 20 20 20 20 21 20 20 21 20 21 20 21 20 21 20 21 20 21 20 21 21 20 21 21 20 21 21 20 21 20 21 20 21 20 21 20 21 20 20 21 20 20 20 20 20 20 20 20 20 20 20 20 20

#### 02 SELJAAS, Zac 04 EMERY, Nick 6 3 0 0 5 0 0 0 0 0 0 1 0 0 1 BAXTER, Gavin Team Totals 80 20 10 1 6 200 FG % 1st Half: 13-27 48.1% 2nd half: 11-22 50.0% Game: 24-49 49.0% 3FG % 1st Half: 6-11 54.5% 2nd half: 2-8 25.0% Game: 8-19 42.1% FT % 1st Half: 8-12 66.7% 2nd half: 16-22 72.7% Game: 24-34 70.6%

Officials: Coban Lopez,Ruben Ramos,Eric Curry Technical fouls: Santa Clara-None. BYU-CHILDS, Yoeli. Attendance: 12709

25

_

1st	2nd	Total		In	Off	2nd	Fast	
33	41	74	Points	Paint	T/O	Chance	Break	В
40	40	80	BYU	22	8 16	2	6	
	33	33 41	33 41 <b>74</b>	33 41 74 Points SCU	33 41 74 Points Paint SCU 22	33 41 74 Points Paint T/O SCU 22 8	33         41         74         Points         Paint         T/O         Chance           40         40         90         SCU         22         8         7	33         41         74         Points         Paint         T/O         Chance         Break           40         40         80         SCU         22         8         7         0

Largest lead - SCU None, BYU by 13 15-06:34. SCU led for 00:00. BYU led for 38:22. Game was tied for 01:38.

Official Basketball Box Score -- Game Totals -- Final Statistics Portland vs BYU 01/10/19 7:00 pm at Provo, Utah, Marriott Center

Deutland EC + 7 10 0 2

Portiand	50	•	/-10,	0-2	

			Total	3-Ptr		Reb	oun	ds							
##	Player		FG-FGA	FG-FGA	FT-FTA	Off	Def	Tot	PF	TP	А	то	Blk	Stl	Min
14	Tahirou Diabate	f	4-5	0-0	0-1	1	2	3	3	8	0	2	0	1	14
12	Theo Akwuba	с	1-4	0-0	0-2	3	4	7	4	2	0	0	1	0	25
02	JoJo Walker	g	3-7	2-6	2-2	1	1	2	2	10	3	3	0	0	33
10	Marcus Shaver Jr.	g	4-10	1-3	0-0	1	4	5	2	9	0	4	0	0	27
11	Josh McSwiggan	g	2-7	0-3	4-4	1	3	4	0	8	1	1	0	0	34
00	Crisshawn Clark		2-7	1-4	0-0	0	3	3	0	5	0	1	0	1	12
13	Franklin Porter		3-8	2-5	6-7	0	1	1	2	14	1	2	0	1	26
32	Hugh Hogland		0-0	0-0	0-0	0	1	1	3	0	0	2	0	1	9
33	Jacob Tryon		0-3	0-2	0-0	0	3	3	1	0	1	1	0	0	12
55	Xavier Hallinan		0-0	0-0	0-0	0	1	1	1	0	1	1	0	0	8
	Team					1	1	2							
	Totals		19-51	6-23	12-16	8	24	32	18	56	7	17	1	4	200
3FG FT	i % 1st Half: 8-24 33.3% i % 1st Half: 4-12 33.3% i % 1st Half: 10-14 71.4% U 79 • 10-8, 2-1	2nd	i half: 2- i half: 2	-2 100	% Gan	ne: 1 ne: 6 ne: 1	5-23 2-16	26 75	.1%						Deadball ebounds 1
			Total	3-Ptr			oun								
##	Player				FT-FTA	Off				TP			Blk	Stl	Min
23	CHILDS, Yoeli	f	9-13	2-4	8-9	3	9	12	3	28	3	3	1	0	30
41	WORTHINGTON, Luke	f	1-2	0-0	0-0	1	2	3	3	2	0	0	0	0	11
24	CANNON, McKay	g	4-8	1-5	2-2	0	4	4	2	11	3	0	0	4	36
30	HAWS, TJ	g	2-5	0-3	2-2	0	3	3	3	6	7	1	0	1	23
44	HARDING, Connor	g	2-5	2-3	2-2	0	2	2	1	8	1	1	2	0	22
01	BERGERSEN, Rylan		3-5	1-3	0-1	0	2	2	1	7	1	1	0	0	17
02	SELJAAS, Zac		3-5	2-4	0-0	0	2	2	2	8	0	1	1	1	18
04	EMERY, Nick		2-6	1-3	1-2	0	1	1	2	6	1	2	0	2	19
13	MAUGHAN, Taylor		0-1	0-1	0-0	0	0	0	0	0	0	0	0	0	1
25	BAXTER, Gavin		1-3	0-0	1-2	1	0	1	2	3	0	1	0	1	10
33	NIXON, Dalton		0-1	0-0	0-0	0	1	1	1	0	0	0	0	1	10
40	LEE, Kolby		0-1	0-0	0-0	0	0	0	1	0	0	0	0	0	3
	Team					2	1	3				1			
	Totals		27-55	9-26	16-20	7	27	34	21	79	16	11	4	10	200
3FG FT Offic Tech	i % 1st Half: 12-27 44.4% i % 1st Half: 6-15 40.0% % 1st Half: 6-9 66.7% ials: Jimmy Casas,Brent Mea nical fouls: Portland-None. B ndance: 10733	2nd 2nd ux,To	i half: 3- i half: 10 ommy Nu	-28 53.6 -11 27.3 -11 90.9 nez	% Gan	ne: 2 ne: 9 ne: 1	9-26	34	.6%						Deadball ebounds 1
				otal			Point		In Paint	0 T/		2nd	Fa e Bre	st	Bench
		30		56			UP	.5	Paint 18	1/		nanc. 5		зак Э	19 Bench
BYL	I []	36	43 7	79			BYU		26	2	2	8		Э	24

26 22 8 9 24 BYU Score tied - 1 time. Lead changed - 1 time.

Score tied - 8 times. Lead changed - 10 times.

Last FG - UP 2nd-00:31, BYU 2nd-02:03. Largest lead - UP by 2 1st-19:43, BYU by 25 2nd-01:07. UP led for 01:14. BYU led for 37:31. Game was tied for 01:15.

# Official Basketball Box Score -- Game Totals -- Final Statistics BYU vs Pepperdine 01/17/19 8:00 pm at Malibu, California, Firestone Fieldhouse

BYU 87 • 12-8, 4-1

			Tabal	2.04-		Dele									
	-		Total	3-Ptr			oun							-	
##	Player				FT-FTA					TP		TO			
23	CHILDS, Yoeli	f	8-13	1-2 0-0	3-5	0	5 2	5	3	20	0	1	1	1	34
41	WORTHINGTON, Luke	f	1-1		0-0	3	2	0	4	2	0	0	0		10
24	CANNON, McKay	g	1-3	1-2		0	6				1	1		0	24
30	HAWS, TJ	g	7-14	2-7	18-22	1		7	2	34	8	6	0	2	39
44	HARDING, Connor	g	0-2	0-1	0-0	0	0	0	4	0	1	1	0	0	13
01	BERGERSEN, Rylan		1-1	0-0	0-0	0	1		4		1	0		0	12
02	SELJAAS, Zac		4-5	1-2	0-2	1	9	10	3	9	1	3	0	1	26
04	EMERY, Nick		1-4	0-2	0-0	0	1	1	2	2 13			0	0	13
25	BAXTER, Gavin		5-5	0-0	3-3	0	6				0	0		0	23
33	NIXON, Dalton		0-2	0-0	0-0	1	1	2	1	0	1	1	0	1	6
	Team		20.50	5.46	26.24	0	1	1	20	07	47	16	5	-	200
	Totals		28-50	5-16	26-34	6	32	38	28	87	17	16	5	5	200
FC	6 % 1st Half: 15-25 60.0%	2nd	d half: 13	-25 52.0	)% Gar	ne: 2	8-50	56	.0%					[	Deadball
	6 % 1st Half: 2-8 25.0%			-8 37.5		ne: 5								R	tebounds
F	Г % 1st Half: 12-18 66.7%	2nd	d half: 14	-16 87.5	5% Gar	ne: 2	6-34	76	.5%						3
<b>D</b> -		• •													
че	pperdine 76 • 9-10, 2	2-3													
			Total	3-Ptr	I		ouno			1					
##	Player				FT-FTA					TP		TO			
12	Darnell Dunn	f	1-4	1-3	0-1	0	2	2	3	3	1	0	0	0	27
20	Kameron Edwards	f	7-17	2-5	6-9	3	4	7	4	22	0	4	1	3	31
04	Colbey Ross	g	6-16	2-7	10-12	1	2	3	2	24	5	4	0	0	38
05	Jade' Smith	g	3-8	0-2	4-5	3	6	9	5	10	4	1	0	1	25
21	Eric Cooper Jr.	g	3-6	2-4	0-0	0	0	0	1	8	0	2	0	0	28
02	Darryl Polk Jr.		1-2	0-1	0-0	0	0	0	5	2	0	0	0	1	17
10	Andre Ball		0-2	0-0	1-5	1	0	1	3	1	1	0	0	0	7
15	Kessler Edwards		2-6	1-4	1-2	3	6	9	2	6	2	1	1	1	27
	Team					2	1	3							
	Totals		23-61	8-26	22-34	13	21	34	25	76	13	12	2	6	200
F	6 % 1st Half: 12-29 41.4%	200	d half: 11	-32 34 4	I% Gar	ne: 2	3-61	37	7%					r	Deadball
	6 % 1st Half: 3-11 27.3%		i half: 5-			ne: 2			.8%						lebounds
	Г % 1st Half: 8-14 57.1%		d half: 14			ne: 2									5
	cials: Rob Rorke, Shawn Lehi														
	nnical fouls: BYU-None. Pepp ndance: 1714	erdin	e-wone.												
,,,,,,,,,,,,,,,,,,,,,,,,,,,,,,,,,,,,,,,															
Sco	ore by periods	1st		otal					In	0		2nd		st	
BYL	J	44		37			Point BYU	s	Paint 42	T/		Chanc 6		eak 4	Bench 26
Pep	perdine	35	41 7	76			PEP		42 28	1		15		.4	26 9
_										1	-		-	-	-

Last FG - BYU 2nd-01:55, PEP 2nd-03:10. Largest lead - BYU by 11 1st-04:19, PEP by 4 1st-14:33. BYU led for 31:19. PEP led for 03:47. Game was tied for 04:54.

Deadball Rebounds 5

#### THE STAT CREW SYSTEM BYU Combined Team Statistics (as of Jan 19, 2019) All games

	RECO	RD:			ov	'ERA	LL	н	ΟΜΕ		A	WAY	,		NEU	TR/	۸L	_				
	ALL GA	AMES				12-9			9-1			2-7			1	-1		_				
	CONFE	RENC	E			4-2			2-0			2-2			0	-0						
	NON-C	ONFE	RENC	Е		8-7			7-1			0-5			1	-1						
					Total		3-Poir	nt	F-Thro	w		Rebou	inds									
##	Player	gp-gs	min	avg	fg-fga	fg%	3fg-fga	3fg%	ft-fta	ft%	off	def	tot	avg	pf	dq	а	to	blk	stl	pts	avg
23	CHILDS, Yoeli	21-21	691	32.9	182-335	.543	21-63	.333	83-115	.722	42	160	202	9.6	57	3	49	56	20	17	468	22.3
30	HAWS, TJ	21-21	708	33.7	117-242	.483	42-112	.375	95-111	.856	6	79	85	4.0	46	1	107	47	6	24	371	17.7
00	HARDNETT, Jahshire	17-15	431	25.4	63-141	.447	9-38	.237	50-61	.820	7	29	36	2.1	30	0	29	22	0	19	185	10.9
02	SELJAAS, Zac	21-15	472	22.5	50-120	.417	29-81	.358	25-33	.758	21	56	77	3.7	40	1	28	22	9	16	154	7.3
44	HARDING, Connor	21-11	440	21.0	50-102	.490	17-50	.340	29-41	.707	7	62	69	3.3	39	1	31	19	6	8	146	7.0
04	EMERY, Nick	12-0	219	18.3	20-58	.345	10-35	.286	10-13	.769	0	16	16	1.3	33	1	20	14	0	9	60	5.0
33	NIXON, Dalton	19-8	286	15.1	28-64	.438	1-16	.063	21-29	.724	22	38	60	3.2	43	1	19	18	4	10	78	4.1
41	WORTHINGTON, Luke	21-7	241	11.5	26-47	.553	0-0	.000	21-30	.700	22	32	54	2.6	49	2	7	9	1	9	73	3.5
24	CANNON, McKay	21-7	335	16.0	24-53	.453	13-35	.371	7-11	.636	4	24	28	1.3	32	0	25	12	0	10	68	3.2
01	BERGERSEN, Rylan	19-0	178	9.4	18-42	.429	7-24	.292	16-27	.593	1	23	24	1.3	17	0	11	7	4	2	59	3.1
25	BAXTER, Gavin	20-0	175	8.8	22-38	.579	0-2	.000	9-21	.429	13	24	37	1.9	26	0	2	7	14	1	53	2.7
40	LEE, Kolby	12-0	40	3.3	6-17	.353	1-4	.250	3-8	.375	3	9	12	1.0	10	0	1	1	0	0	16	1.3
21	TROY, Evan	7-0	16	2.3	1-5	.200	0-1	.000	0-0	.000	0	4	4	0.6	1	0	0	2	0	0	2	0.3
13	MAUGHAN, Taylor	9-0	17	1.9	0-3	.000	0-3	.000	0-0	.000	0	2	2	0.2	2	0	1	1	0	0	0	0.0
	Team										30	31	61		1			7				
	Total	21	4249		607-1267	.479	150-464	.323	369-500	.738	178	589	767	36.5	426	10	330	244	64	125	1733	82.5
	Opponents	21	4252		565-1299	.435	175-485	.361	340-466	.730	218	556	774	36.9	444	13	290	265	57	120	1645	78.3

TEAM STATISTICS	BYU	OPP	Date	Opponent		Score	Att.
SCORING	1733	1645	11/06/18	at Nevada	L	70-86	11094
Points per game	82.5	78.3	11/09/18	UTAH VALLEY	W	75-65	14628
Scoring margin	+4.2	-	11/13/18	NORTHWESTERN ST.	W	82-57	10886
FIELD GOALS-ATT	607-1267	565-1299	11/15/18	ORAL ROBERTS	W	85-65	10179
Field goal pct	.479	.435	11/17/18	ALABAMA A&M	W	91-60	12206
3 POINT FG-ATT	150-464	175-485	11/21/18	RICE	W	105-78	11631
3-point FG pct	.323	.361	11/24/18	HOUSTON	L	62-76	10959
3-pt FG made per game	7.1	8.3	11/28/18	at Illinois State	Lot	89-92	6187
FREE THROWS-ATT	369-500	340-466	12/01/18	at Weber State	L	103-113	9731
Free throw pct	.738	.730	12/05/18	UTAH ST.	W	95-80	11377
F-Throws made per game	17.6	16.2	12/08/18	vs Utah	W	74-59	10678
REBOUNDS	767	774	12/12/18	PORTLAND ST.	W	85-66	11563
Rebounds per game	36.5	36.9	12/15/18	vs UNLV	Lot	90-92	5107
Rebounding margin	-0.3	-	12/22/18	at SAN DIEGO STATE	L	81-90	11321
ASSISTS	330	290	12/29/18	at Mississippi State	L	81-103	10202
Assists per game	15.7	13.8	* 01/03/19	at Pacific	W	90-87	2490
TURNOVERS	244	265	* 01/05/19	at Saint Mary's (CA)	L	66-88	3500
Turnovers per game	11.6	12.6	* 01/10/19	PORTLAND	W	79-56	10733
Turnover margin	+1.0	-	* 01/12/19	SANTA CLARA	W	80-74	12709
Assist/turnover ratio	1.4	1.1	* 01/17/19	at Pepperdine	W	87-76	1714
STEALS	125	120	* 01/19/19	at San Francisco	L	63-82	3005
Steals per game	6.0	5.7					
BLOCKS	64	57	* = Conferenc	e game			
Blocks per game	3.0	2.7		-			
ATTENDANCE	116871	75029					

Score by Periods	1st	2nd	ОТ	Totals
BYU	828	887	18	1733
Opponents	759	863	23	1645

10-11687

-

9-6583 2-7892

Home games-Avg/Game Neutral site-Avg/Game

#### THE STAT CREW SYSTEM BYU Combined Team Statistics (as of Jan 19, 2019) **Conference games**

	RECORD:			OVERALL HOME					A	WAY	,		NEU	TRA	L							
	ALL GA	MES				4-2			2-0			2-2			0	-0		-				
	CONFE	RENC	E			4-2			2-0			2-2			0	-0						
	NON-C	ONFE	RENC	E		0-0			0-0			0-0			0	-0						
					Total		3-Poi	nt	F-Thro	w		Rebou	inds									
##	Player	gp-gs	min	avg	fg-fga	fg%	3fg-fga	3fg%	ft-fta	ft%	off	def	tot	avg	pf	dq	а	to	blk	stl	pts	avg
23	CHILDS, Yoeli	6-6	199	33.2		.516	9-22	.409		.690	8	43	51	8.5	17	1	9	16	3	4	134	22.3
30	HAWS, TJ	6-6	206	34.3	31-64	.484	11-31	.355		.830	2	20	22	3.7	14	0	32	16	0	8	112	18.7
00	HARDNETT, Jahshire	2-0		13.0	4-10	.400	1-3	.333	8-9	.889	1	0	1	0.5	3	0	0	2	0	0	17	8.5
24	CANNON, McKay	6-6		25.3	11-20	.550	8-15	.533	5-8	.625	2	12	14	2.3	14	0	7	3	0	6	35	5.8
02	SELJAAS, Zac	6-0		20.0	12-22	.545	6-14	.429	3-6	.500	6	18	24	4.0	12	0	4	6	2	2	33	5.5
44	HARDING, Connor	6-6		21.5	10-22	.455	5-11	.455	7-8	.875	1	12	13	2.2	12	0	11	5	3	2	32	5.3
04	EMERY, Nick	6-0		17.7	8-28	.286	4-16	.250	8-10	.800	0	8	8	1.3	14	0	8	8	0	2	28	4.7
25	BAXTER, Gavin	6-0	58	9.7		.647	0-0	.000	5-8	.625	6	9	15	2.5	7	0	0	3	6	1	27	4.5
			100		11-17	.611	0-0	.000	5-0 5-11	.025	10		19	3.2	20	1	4	7	0	2	27	4.5
41	WORTHINGTON, Luke										10	9										
01	BERGERSEN, Rylan	6-0	54	9.0	5-11	.455	1-5	.200	4-7	.571	-	4	5	0.8	8	0	4	2	2	0	15	2.5
33	NIXON, Dalton	5-0	41	8.2	1-7	.143	0-1	.000	3-4	.750	1	7	8	1.6	6	0	1	1	1	3	5	1.0
13	MAUGHAN, Taylor	2-0	4	2.0	0-1	.000	0-1	.000	0-0	.000	0	0	0	0.0	0	0	0	0	0	0	0	0.0
40	LEE, Kolby	3-0	5	1.7	0-1	.000	0-0	.000	0-2	.000	0	2	2	0.7	1	0	0	0	0	0	0	0.0
	Team										4	7	11					4				
	Total	6	1200		152-314		45-119		116-162	.716	42	151		32.2		2	80	73	17		465	77.5
	Opponents	6	1200		159-334	.476	49-127	.386	96-131	.733	46	147	193	32.2	133	4	72	71	12	32	463	77.2
					01				Data	•								1	• • • •			
	AM STATISTICS			465	OF 46			-	Date		opone								Scor			Att.
	oints per game			405 7.5	77				01/03/19 01/05/19		Pacifi		~ (C A)				w		90-8 66-8			490 500
	coring margin			-0.3		-		*	01/05/19		DRTL	Mary'	S (CA)	)			L W		00-0 79-5			500 733
	ELD GOALS-ATT		152-3		159-33	34		*	01/12/19				Δ				W		80-7			709
	ield goal pct			484	.4			*	01/17/19	-		erdine					Ŵ		87-7	-		714
	POINT FĠ-ATT		45-	119	49-12	27		*	01/19/19			Francis					L		63-8			005
3	-point FG pct			378	.38				0.11.07.10								-			-	•	
	-pt FG made per game			7.5		.2		* =	Conferen	ce gan	ne											
	REE THROWS-ATT		116-		96-13					•												
	ree throw pct			716	.73																	
	Throws made per game			9.3	16																	
	BOUNDS			193	19																	
	Rebounds per game 32.2 32.2																					
	Rebounding margin +0.0			.0 -																		

72

12.0

71

11.8

-

1.0

32 5.3

12

2.0

0-0

10709

4-2677

80

13.3

73

12.2

-0.3

1.1

30

5.0

17

2.8

-

23442

2-11721

Score by Periods	1st	2nd	Totals
BYU	230	235	465
Opponents	220	243	463

ASSISTS

BLOCKS

Assists per game

Turnover margin

STEALS Steals per game

Blocks per game

Home games-Avg/Game

Neutral site-Avg/Game

ATTENDANČE

Turnovers per game

Assist/turnover ratio

TURNOVERS

#### BROADCAST ROSTER



**#0 JAHSHIRE HARDNETT** 6-0 | 185 | Junior | Guard Gulfport, Mississippi | Chipola College



**#10 JESSE WADE** 6-1 | 175 | Sophomore | Guard Kaysville, Utah | Gonzaga



**#24 MCKAY CANNON** 6-0 | 185 | Senior | Guard Shelley, Idaho | Weber State



**#40 KOLBY LEE** 6-9 | 240 | Freshman | Forward Meridian, Idaho | Rocky Mountain HS



**#1 RYLAN BERGERSEN** 6-6 | 200 | Sophomore | Guard Boise, Idaho | Link Year



**#13 TAYLOR MAUGHAN** 6-4 | 200 | Junior | Guard Fullerton, California | BYU-Hawaii



#25 GAVIN BAXTER 6-9 | 210 | Freshman | Forward Provo, Utah | Timpview HS



#41 LUKE WORTHINGTON 6-10 | 235 | Senior | Forward Mequon, Wisconsin | Homestead HS




**#2 ZAC SELJAAS** 6-7 | 215 | Junior | Guard Bountiful, Utah | Bountiful HS



#21 EVAN TROY 6-5 | 180 | Junior | Guard Longview, Washington | Mark Morris HS



**#30 TJ HAWS** 6-4 | 170 | Junior | Guard Alpine, Utah | Lone Peak HS



**#44 CONNOR HARDING** 6-6 | 185 | Freshman | Guard Pocatello, Idaho | Highland HS



#4 NICK EMERY 6-2 | 185 | Junior | Guard Alpine, Utah | Lone Peak HS



#23 YOELI CHILDS 6-8 | 225 | Junior | Forward South Jordan, Utah | Bingham HS



#33 DALTON NIXON 6-7 | 215 | Junior | Forward Orem, Utah | Orem HS



DAVE ROSE Head Coach (13th season)