GAMES 14-19 | SAN DIEGO CLASSIC | STATS: BYUCOUGARS.COM

MWC. MWC: MWC MWC Champions Champions Champions Champions Champions Champions Champions Champions Champions 2001 2005 2007 2009 **BYU 2019 SCHEDULE** Puerto Vallarta College Challenge (Puerto Vallarta, Mexico) 2/7 Thu No. 9 South Carolina L. 4-3 2/7 No. 18 Baylor W, 4-3 Thu 2/8 Fri Liberty L, 13-3 2/9 Sat North Carolina 1 5-4 Boyd Gaming Rebel Classic (Las Vegas, Nev.) 2/14 Thu Hawai'i Cancelled 2/15 Fri UC Davis L, 4-2 2/15 Fri Ŵ, 3-1 Georgetown 2/16 Sat UTEP W. 19-4 W, 11-3 2/16 Thu Fordham Mary Nutter Collegiate Classic (Cathedral City, Calif.) 2/21 Thu Nebraska L, 5-4 2/21 Thu Missouri W. 7-3 Fri 2/22 Northwestern L. 1-0 No. 4 Oklahoma 2/22 L, 0-5 2/23 Sat UCSB W, 3-2 San Diego Classic (San Diego, Calif.) 5 pm PST 2/28 Thu San Diego State 3/1 Fri San Jose State 9 am PST 3/1 Fri Florida Gulf Coast 2 pm PST 11:30 am PST 3/2 Sat ICU 3/2 UC Davis 2 pm PST Sat UCLA/Long Beach State Invitational (Los Angeles, Calif.) 3/7 Robert Morris 9 am PST Thu 3/7 Thu Long Beach State 11:30 am PST 3/8 Fri Ohio 11:30 am PST Fri 2 pm PST 3/8 Boston UCLA 3 pm PST 3/9 Sat Tennessee Invite (Knoxville, Tenn.) 3/14 Thurs 3/15 Fri TRA Tennessee Texas TBA 3/16 Fri Tennessee ТВА 3/16 Sat TBA Texas 4 pm MDT 3/26 Tue Utah Vallev 3/28 Thu UTSA 3 pm CDT 5:30 pm CDT 3/28 Thu UTSA 3/29 Fri Texas A&M 6 pm CDT 3/29 Fri Texas A&M 2 pm CDT 4/2 Tue Southern Utah 3 pm MDT 4/5 Loyola Marymount* 2 pm PDT Fri Loyola Marymount* Loyola Marymount* 12 pm PDT 4/6 Sat 4/6 2:30 PDT Sat 4/9 Utah State 4 pm MDT Tue 4/12 Fri Pacific* 5 pm MDT BYUtv 7 pm MDT 4/12 Fri Pacific³ 4/13 Sat Pacific' 1 pm MDT TheW.tv UCCU Crosstown Clash Utah Valley 6 pm MDT BYUtv 4/16 Tue 4/17 Wed Washington 6 pm MDT BYUtv 4/24 Wed Southern Utah 6 pm MDT BYUty 5 pm MDT BYUtv 4/26 Fri San Diego* San Diego' 4/26 Fri 7 pm MDT San Diego' 1 pm MDT BYUtv 4/27 Sat Deseret First Duel 6 pm MDT BYUtv 5/1 Wed Utah 5/3 Fri Saint Marv's* 3 pm PDT 12 pm PDT 5/4 Saint Mary's Sat Saint Mary's* 5/4 Sat 2 pm PDT 5/6 Mon **Colorado State** 2:30 pm MDT BYUty Utah State 6 pm MDT BYUTy



WCC

WCC

WCC

Champions Champions Champions

WCC

NCAA Regionals

15 appearances

BYU STORYLINES

ARI DAVIS, BYU Athletic Communications | O: (801) 422-9768 | C: (801) 243-8265 | softball_sid@byu.edu | twitter: @byusoftball

WAC

PCSC

WCC

MWC

MWC

2010

- FIVE GAME TOURNAMENT. The San Diego Classic is the third of four straight tournaments where BYU will play five games in a weekend. The other tournaments include the Boyd Gaming Rebel Classic, Mary Nutter Classic and the UCLA/Long Beach State Invitational.
- POWER AT THE PLATE. BYU captain Libby Sugg returns for her final season at BYU. The two-time captain has been named to the USA Softball College Softball Player of the Year watch list and was named NFCA All-American Third Team after the 2018 season.
- CALIFORNIA CONNECTIONS. The Cougars last went to the San Diego Classic in 2018 coming away with a 4-1 record. every season since 2008. This is the second weekend in a row that BYU will travel to California and will again make the trip next week for the UCLA and Long Beach State Invitational

• WCC WEEKLY AWARDS. Rylee Jensen received WCC Player of the week for the second consecutive time. She tallied her fourth homer of the season as well as two RBI against Nebraska while going 2 for 4 at the plate. Against No. 4 Oklahoma, the Idaho native recorded a double and scored a run in BYU's win against UCSB. Jensen and Autumn Moffat were named West Coast Conference Softball Player and Pitcher of the Week the previous week after their performance in Las Vegas.

BYU NUMERICAL ROSTER

BYUtv

BYUtv

4 pm PDT 6 pm PDT

11 am PDT

1 2 3 5 6 7 8 10 11 13 16 17 20 21 24 26 27 33 55 77	Name Brooke Vander Heide Rylee Jensen Marissa Chavez Taylei Williams Ashley Godfrey Alyssa Podhurcak Emilee Erickson Arissa Paulson Morgan Bevell Bridget Fleener Brooke Hill Erin Miklus Autumn Moffat Libby Sugg Olivia Sanchez Lexi Tarrow Allie Hancock Kerisa Viramontes Martha Epenesa Reggie Kanagawa	OF INF U/INF 3B P/1B C C 1B 2B RHP C 1B/P OF 1B RHP INF P/1B	HT 5-7 5-8 5-6 5-6 5-6 5-10 5-10 5-10 5-10 5-10 5-10 5-10 5-10	L/L L/L R/R R/R R/R R/R R/R R/R R/R R/R	SO SR. Fr. RS J.R. RS SO SO SO SO SO SO SO SR SR SR SR J.R RS FR FR	Payson, AZ (Payson HS) Issaquah, WA (Issaquah HS) Camarillo, CA (Camarillo HS) Lexington, KY (Paul Laurence Dunbar HS) Attoona, IA (Southeast Polk HS) Eagle, ID (Eagle HS) Franklin, TN (Franklin HS) Murrieta, CA (Murrieta Valley HS) Olympia, WA (A.G. West Black Hills HS) Gilbert AZ (Basha HS) Norco, CA (Norco HS) Moreno Valley, CA (Valley View HS) Blue Springs, MI (Blue Springs HS)	
	1	P/1B OF	6-2 5-4	R/R L/R	FR FR		
00		0.	0 1	<u>ц</u> п			

Head Coach: Gordon Eakin (17th year) Assistant Coach: Pete Meredith (6th year) Assistant Coach: AJ Tauali'i (2nd year)

Volunteer Assistant Coach: Ginn Barnes (1st year) Athletic Trainer: Kenzi Booth (2nd year) Softball Operations: Bridget Bergstrom (2nd year)

5/11 Sat Bold = at home WCC game

Santa Clara*

Santa Clara

Santa Clara

5/7 Tue

5/10 Fri

5/10 Fri

All times local to site

QUICK FACTS/BY THE NUMBERS/ROSTER BY POSITION-2

2019 QUICK FACTS

BRIGHAM YOUNG UNIVERSITY SCHOOL INFORMATION

Name of School: Brigham Young University City/Zip: Provo, Utah 84602 Founded: 1875 Enrollment 33,395 Nickname: Cougars School colors: Blue and White Home Field/Capacity: Gail Miller Field/2,100 Surface: Grass Affiliation: Division I Conference: West Coast Conference President: Kevin J Worthen, J.D. Alma Mater, Year: BYU, 1982 Athletic Director: Tom Holmoe Alma Mater, Year: BYU, 1983 Athletic Department Phone: (801) 422-2096 Ticket Office Phone: (801) 378-2465 Athletic Website: byucougars.com

BYU COACHING STAFF

Head Coach: Gordon Eakin Record at School (years): 647-298 Career Div. I Record (years): Same Assistant Coach/Pitching Coach: Pete Meredith (6th vear) Assistant Coach: AJ Tauali'i (2nd year) Volunteer Assistant Coach: Ginn Barns (1st year) Softball Operations: Bridget Bergstrom (2nd year) Athletic Trainer: Kenzi Booth (2nd year)

BYU HISTORY

First Year of Softball: 2000 (20th season) Overall All-Time Record: 692-354 (.664) Home Record: 222-51 (.813) Winning Seasons: 18 (last 2018) Conference Championships: 13 (last 2018) Total NCAA Appearances (record): 14 (19-28) Last NCAA Appearance: 2018 Result: Loss vs. Drake, Win vs. UAlbany, Loss vs. Drake In-State Opponent Record: 160-33 (.829) Record vs. WCC Opponents: 51-8 (.864)

BYU TEAM INFORMATION

2018 Overall Record: 36-22 Conference Record/Finish: 13-1 / 1st 2018 Postseason: NCAA Eugene Regional, 1-2 record 2018 Final RPI Ranking: 51 Starters Returning/Lost: 4/4 Lettermen Returning/Lost: 15/5 Newcomers: 4

SOFTBALL CONTACTS

Ari Davis Softball Media Relations Director Office: (801) 422-8999 Cell: (801) 243-8265 Email: softball _sid@byu.edu

Kenny Cox Assistant Softball Media Relations Office: (801) 422-5202; Cell: (801) 420-7703 Email: kenny_cox@byu.edu

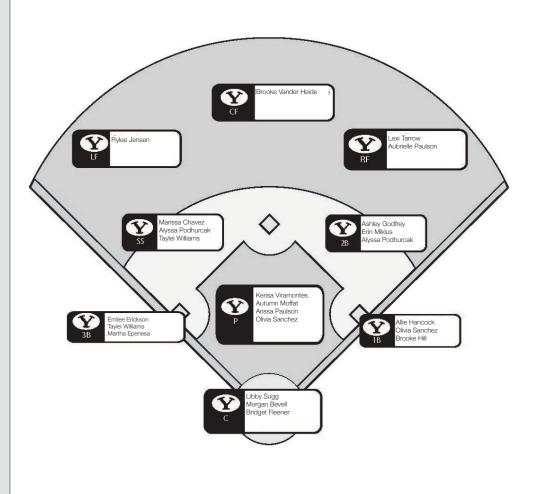
Duff Tittle Associate AD/Communications Office: (801) 422-8948; Cell: (801) 372-4401 Email: duff_tittle@byu.edu

Athletic Communications Fax: (801) 422-0633 Mailing Address: 30 SFH, Provo, UT 84602-2239

BYU SOFTBALL BY THE NUMBERS In the game against UTEP, sophomore Erin Miklus went a perfect 3 for 3 at the plate while 3 also scoring three runs. She also hit her first BYU double and tallied two RBI and one walk. In three games, Rylee Jensen hit four home runs including two against Fordham to total eight RBI. She currently ranks No. 15 nationally in RBI per game with 1.67 and No. 20 in runs per game at 1.33. Against UTEP, Olivia Sanchez hit a grand slam. She also tallied another dinger later in the 0 game finishing the game with six RBI. The Cougars will play 13 teams from all of the Power 5 conferences in 2018 including four from the SEC, three from both the Big 12 and Pac-12 and one from the ACC and Big Ten. BYU currently ranks nationally an No. 16 in home runs per game with 1.31. Nine different 16 BYU currently ranks nationally an INO. TO IT HOLDE FOR Some with the lange of game with the lange of the second to be a sec Libby Sugg, Ashley Godfrey, Marissa Chavez and Allie Hancock, Taylei Williams, Bridget Fleener) and four with more than one (Jensen, Sanchez, Erickson and Godfrey). Against UTEP, the Cougars scored 19 runs, doubling their season scoring in one game. Rylee Jensen had the most with a correct birth of the score birth of the score birth. Rylee Jensen had the most with a career-high of four, while Erin Miklus, Emilee Erickson and Libby Sugg added three each. Olivia Sanchez tacked on two more runs with one run coming from four other players. Finishing the 2018 season, BYU ranked No. 23 nationally in slugging percentage at 0.476. The team was led by senior Libby Sugg with a slugging percentage of 0.707 ranking No.

ROSTER BY POSITION

58 nationally.



NATIONAL RANKINGS

ι	JSA Today/NFCA	Coaches	Preseason Poll
14 15 16 17 18 19 20 21 22 23	UCLA (4) Florida Oklahoma Washington Alabama Tennessee Georgia Texas LSU Louisiana Arizona South Carolina Arkansas Arizona State Indiana Kentucky Texas Tech James Madison Oregon Oklahoma State Auburn	2/26/19) 264 771 772 689 681 648 582 568 528 501 449 417 344 367 348 308 2267 238 2267 238 2267 238 2267 238 2267 238 2267 238 249 170 145 84 75 65 84 75 84 75 84 75 84 75 84 75 84 75 84 75 84 75 84 75 84 75 84 75 84 75 84 75 75 75 75 75 75 75 75 75 75	$\begin{array}{c} 17-01\\ 14-02\\ 18-03\\ 13-24\\ 14-15\\ 15-06\\ 11-27\\ 14-18\\ 12-111\\ 13-39\\ 14-210\\ 9-514\\ 11-215\\ 12-312\\ 12-413\\ 14-019\\ 9-716\\ 5-218\\ 5-218\\ 5-218\\ 5-218\\ 11-417\\ 10-520\\ 13-322\\ 7-524\\ 9-721\\ 12-2\mathrm{NR} \end{array}$

Receiving Votes: Illinois (49), Northwestern (41), Mississippi State (24), Wisconsin (14), Ohio State (13), Boise State (12), Texas A&M (11), Stanford (10), Drake (9), Louisiana Tech (5), Notre Dame (4), Michigan (2), Southern Illinois (2), North Texas (1).

ESPN.com/USA Softball

	(0	2/26/19)	
#	Team (1st place)	Points	2017 Rnk.
1	Florida State (12)	11-0	2
2	UCLA (8) Florida	9-0	1
3	Florida	11-0	4
4	Oklahoma	9-1	3
5	Washington	8-1	5
#123456789 <i>1</i> 0	Alabama	10-0	2 1 4 3 5 8 7 6 9 2
(LSU	9-2	(
ğ	Tennessee	8-2	6
10	Georgia <i>Texas</i>	9-1 <i>7-1</i>	10
11	Louioiono	11-0	13
12	Louisiana Arkansas Arizona South Carolina	8-1	11
13	Arizona	6-4	9
14	South Carolina	7-2	14
15	Arizona State	8-2	16
16	Oklahoma State	7-2 8-2 7-3	17
17	Oregon	7-2	22
18	James Madison	3-2	25
19	South Carolina Arizona State Oklahoma State Oregon James Madison Indiana	9-0	NR
20	Kentucky	6-5	21 20
21	Auburn	7-3	20
22	Baylor	7-4	18
23	Texas A&M	8-3	19
24	Kentucky Auburn Baylor Texas A&M Illinois Texas Tech	7-2	NR
25	lexas lech	10-0	NR

Others Receiving Votes: Virginia Tech; Michigan; Oregon State; North Carolina; Northwestern; Ole Miss; Texas State; Mississippi State; Ohio State; Minnesota; Wisconsin; Cal State Fullerton; Notre Dame; Coastal Carolina; Missouri; New Mexico; California; Nebraska.

Bold: BYU Italics: 2019 opponent

BYU NOTABLES

Strength of schedule

The 2019 BYU schedule features face 10 NCAA Regional teams, four Super Regional teams and three Women's College World Series teams from last season. The Cougars will play six teams that finished in the top 15 of the final 2018 rankings in the ESPN.com/USA Softball and USA Today/NFCA Coaches polls including top-five teams UCLA, Oklahoma and Washington. BYU is slated to face teams in all of the Power Five conferences including four from the Southeastern (SEC), three from both the Big 12 and Pac-12 and one from the Atlantic Coast Conference (ACC) and Big Ten.

WCC: Year six

BYU enters the sixth season in the West Coast Conference after jumping around following its departure from the Mountain West. The Cougars played in the Western Athletic Conference in 2012 and the Pacific Coast Softball Conference in 2013 before softball was added in the WCC beginning in the 2014 season. Spanning the four conferences, BYU has won 10 conference titles in a row.

Team captains

Seniors Libby Sugg and Allie Hancock were voted captains by their teammates for the 2019 season. The Cougars have played without captains for years, but the coaching staff believes the captains' presence will help the team play decisively and freely, as well as create a more player-driven team.

All-WCC 2018

After winning its fifth WCC title in 2018, BYU earned most of the top conference awards, along with earning four spots on the All-WCC First Team, three on the second team and two honorable mentions.

Player of the Year: Rylee Jensen Co-Pitcher of the Year: Kerisa Viramontes Freshman of the Year: Bridget Fleener

All-WCC First Team: Bridget Fleener, Rylee Jensen, Libby Sugg, Lexi Tarrow All-WCC Second Team: Autumn Moffat, Alexa Strid, Kerisa Viramontes Honorable Mention: Briielle Breland, Madison Merrell

Postseason consistency

For the past 15 seasons, BYU has advanced to the NCAA regionals. The Cougars have gone to 16 NCAA regionals overall, advancing to super regionals just once in 2010.

NFCA All-Region

Along with receiving honors in conference play, Libby Sugg and Bridget Fleener received NFCA Division I All-Pacific Region Second Team accolades with Rylee Jensen and Kerisa Viramontes making the third team.

Student athletes

On and off the field, BYU softball players are making their mark. Brielle Breland, Libby Sugg and Brooke Vander Heide all earned 2018 WCC Softball All-Academic Team after earning at least a 3.20 cumulative GPA while also being significant contributors to the team.

Sisters in softball

Arissa and Aubrielle Paulson are the the third set of sisters to play together on a BYU softball team. In the inaugural softball season (2000), twins Jamie and Bryn Kreipl were on the roster. Sisters Anna and Alexandra Hudson played together from 2012-13. Arissa is a redshirt sophomore pitcher and Aubrielle is a freshman outfielder. Their older sister Arianna was a pitcher on the team last year before graduating.

Gail Miller Field

BYU's field is part of Miller Park, a unique, combined baseball-softball facility. Baseball plays on Larry H. Miller field, while softball calls Gail Miller Field, a back-to-back mirror image of the pre-existing baseball field, home. It was the first combined facility of its kind when it opened in April 2001. BYU has a home record of 206-51 (.802) at the field.

Gail Miller Field has 2,100 chair seats all in the lower bowl, making it the fourth-largest on-campus NCAA softball facility at the time of it's creation. The field dimensions are 2,010 feet down the left-and right-field lines and 220 in center field.

BYU IN THE NCAA

TEAM STAT RANKINGS (as of 02/25/19)

(83 01 02/23/13)				
Category	Value (ranking)			
Batting Average	0.259 (164)			
Double Plays Per Game	0.36 (59)			
Doubles Per Game	1.23 (133)			
Earned Run Average	2.57 (128)			
Fielding Percentage	0.976 (26)			
Home Runs Per Game	1.31 (16)			
Scoring	4.85 (107)			
Slugging Percentage	0.456 (69)			
Stolen Bases Per Game	0.38 (248)			
Triples Per Game	NA			
WL Percentage	0.462 (148)			

INDIVIDUAL STAT RANKINGS (as of 02/25/19)

(43 01 02/20/10)				
me, value (ranking)				
ee Jensen 0.36 (41)				
Rylee Jensen 4 (47)				
nilee Erickson 3 (48)				
e Jensen 0.609 (42)				
ee Jensen 1.67 (15)				
ee Jensen 1.33 (20)				
Libby Sugg, 2 (516)				
ei Williams 0.25 (88)				
a Viramontes 1 (29)				
e Jensen 0.857 (52)				

BYU SERIES RECORDS

SAN DIEGO STATE

Overall series record: 28-24 Home vs. SDSU: 9-11 Away at SDSU: 17-11 Neutral sites: 2-2 Under Coach Eakin: 25-15 Longest win streak: 6 Last win: 5-1, 3/2/17 Longest losing streak: 4 Last loss: 3-2, 3/18/16

SAN JOSE STATE

Overall series record: 8-3 Home vs. SJSU: 3-0 Away at SJSU: 1-1 Neutral sites: 4-2 Under Coach Eakin: 6-2 Longest win streak: 5 Last win: 8-0, 2/11/16 Longest losing streak: 1 Last loss: 9-8, 2/5/15

FLORIDA GULF COAST

Overall series record: 0-1 Home vs. FGCU: 0-0 Away at FGCU: 0-0 Neutral sites: 0-1 Under Coach Eakin: 0-1 Longest win streak: --Last win: --Longest losing streak: 1 Last loss: 5-4, 3/14/09

ILLINOIS CHICAGO

Overall series record: 3-0 Home vs. UIC: 0-0 Away at UIC: 0-0 Neutral sites: 3-0 Under Coach Eakin: 3-0 Longest win streak: 3 Last win: 3-1, 2/20/10 Longest losing streak: --Last loss: --

UC DAVIS

Overall series record: 2-2 Home vs. UC Davis: 0-0 Away at UC Davis: 0-0 Neutral sites: 2-2 Under Coach Eakin: 2-2 Longest win streak: 1 Last win: 9-0, 03/16/12 Longest losing streak: 1 Last loss: 4-2, 2/15/19

BYU softball heads back to California for San Diego Classic

PROVO, Utah – The BYU softball team continues on the road this week to participate in the San Diego Classic co-hosted by the University of San Diego and San Diego State University.

In 2017, the Cougars went 4-1 at this tournament beating San Diego State, Miami (Ohio), Detroit Mercy and Boston University and falling to McNeese State.

BYU's tournament slate will begin with one game on Thursday, Feb. 28 against San Diego State at 5 p.m. PT. The Cougars continue on Friday, March 1 against San Jose State and Florida Gulf Coast at 9 a.m. and 2 p.m. PT, respectively. All three games will be played at the San Diego State University Softball Stadium.

BYU concludes with two games on Saturday, March 2 against Illinois Chicago at 11:30 a.m. and UC Davis at 2 p.m. This will be the second meeting between BYU and UC Davis this season, with the Cougars losing 4-2 at the Boyd Gaming Rebel Classic. The final two games will be played at San Diego Stadium.

Live stats will be available on the BYU schedule page.

OPPONENTS OUTLOOK

San Diego State | Thursday, Feb. 28 | 5 p.m. PT |

• The Aztecs have compiled a 8-6 record so far this season. They also competed at the Mary Nutter Classic last week finishing with a 2-2 record.

•This is the 53rd meeting between the two teams with BYU having the advantage 28-24.

•Head Coach Kathy Van Wyk enters into her 23th season compiling a 736-504-1 record

San Jose State | Friday, March 1 | 9 a.m. PT |

• In 2019, the Flames have a 9-5 overall record. They competed in the Silicon Valley Classic I this past weekend going 4-0.

- BYU holds the series with a 8-3 record
- Peter Turner is in his 11th season as head coach of the Spartans holding a 323-391 overal record.

Florida Gulf Coast | Friday, March 1 | 2:00 p.m. PT |

• The Eagles currently have a 7-5 overall record during the 2019 season, including going 1-2 last weekend at the FAU Strike Out Cancer Tournament.

- This will be the second meeting between the two teams, with the Eagles holding the advance 1-0.
- David Deiros starts his 16th season with the Eagles after building it team from the ground up recording a 612-314-3 overall record.

Illinois Chicago | Saturday, March 2 | 11:30 a.m. PT |

•During the 2019 season, the Flames are currently 2-8. Last weekend, UIC went 0-5 at the Hillenbrand Invitational

- UIC went to the NCAA Regionals last season but lost to Kentucky and Michigan
- This will be the fourth meeting between the two teams as BYU holds the series 3-0.
- Lynn Curylo enters her 3rd season leading the Flames compiling an overall record of 74-31

UC Davis | Saturday, March 2 | 2:00 p.m. PT |

• The Aggies posted a 27-24 overall record during the 2018 season, including going 9-12 in the Big West

• The game in San Diego will be the fivth time the two teams have met and the second of the season.

The Aggies beat the Cougars at the Boyd Gaming Rebel Classic two weeks ago 4-2 to tie the series 2-2

• Erin Thorpe starts the 5th season with the Aggies recording a 306-413 overall record.

BYU HITTING STREAKSPLAYERSEASONCURRENTCAREERMorgan Bevell4-4Marissa Chavez2-2Maritha Epenesa---Emilee Erickson727Bridget Fleener111 (2018)Ashley Godfrey312 (twice)Allie Hancock1-1 (twice)Rylee Jensen101015 (2018)Erin Miklus212Autumn Moffat--Arisas Paulson111 (twice)Alysas Podurcak--Olivia Sanchez5-2Libby Sugg3-10 (2017)Brooke Vander Heide3-5 (2017)Taylei Williams2-2

BYU ON-BASE STREAKS

PLAYER	SEASON	CURRENT	CAREER
Morgan Bevell	4	-	4
Marissa Chavez	5	-	5
Martha Epenesa	1	1	1
Emilee Erickson	10	10	10
Bridget Fleener	2	1	12 (2018)
Ashley Godfrey	3	1	3
Allie Hancock	2	1	4 (2018)
Rylee Jensen	10	10	22 (2018)
Erin Miklus	6	6	6
Autumn Moffat	-	-	-
Arissa Paulson	1	-	1 (twice)
Aubrielle Paulson	2	2	2
Alyssa Podurcak	1	-	1
Olivia Sanchez	6	6	6
Libby Sugg	3	-	19 (2018)
Lexi Tarrow	4	-	13 (2017)
Brooke Vander Heid	le 3	-	5 (2017)
Taylei Williams	6	6	6

HOW MANY GAMES WITH ... 2019 CAREER

PERFECT HITTING %

(MIN. 3 AB)		
Ashley Godfrey	-	1
Rylee Jensen	-	2
Frin Miklus	1	1
Olivia Sanchez	-	1
Libby Sugg	-	8
Lexi Tarrow	-	1
3+ HITS		
Bridget Fleener	-	1
Ashley Godfrey	1	2
Rylee Jensen	-	5
Erin Miklus	1	1
Olivia Sanchez	1	2
Libby Sugg	-	11
Lexi Tarrow	-	6
3+ RBI		
Bridget Fleener	-	2
Ashley Godfrey	1	2
Rylee Jensen	1	4
Olivia Sanchez	1	1
Libby Sugg	1	29
Lexi Tarrow	-	9
Taylei Williams	1	1
2+ STOLEN BASES		
Allie Hancock		1
	-	
Lexi Tarrow Brooke Vander Heide	-	4
brooke vanuer melde	-	3

LAST TIME BYU...

Recorded 15-19 hits in a game Recorded 20+ hits in a game Scored 10-14 runs Scored 15+ runs Scored 10+ runs in an inning Drew eight or more walks	
	. Hofstedt, Broderick, St. Clair vs. Idaho St. (03/29/14)
	4-3 vs. No. 18 Baylor (02/07/19
8	
9	
	Loss vs. Nebraska (02/22/19)
	vs. Oklahoma (03/12/16)
•	
	vs. San Jose State (02/11/16)
	Alexa Strid and Madison Merrell vs. LMU (05/12/18)
	Fitu, Atagi, Hudson-Shamo vs. UNLV (05/05/11)
Had 3+ players with 3+ RBIs	Merrell, Sugg, Thompson @ Santa Clara (05/06/17)

LAST TIME A BYU PLAYER...

Recorded five or more hits
Recorded 3 or more hits
Hit 1.000 (min. 3 AB) (05/01/18) Libby Sugg (3/3) vs. Utah Valley (05/01/18)
Scored four or more runs
Batted in five or more runs
Had a multi-home run game
Hit for the cycle Never Happened
Hit a grand slamOlivia Sanchez vs. UTEP (02/16/19)
Hit a grand slam in back-to-back games Caitlyn Alldredge vs. SMC, @ SUU (04/28/18, 04/30/18)
Drew 4+ walks in a game
Stole 3+ bases in a game
Had a walk-off home run

LAST TIME A BYU PITCHER...

Struck out 10+ batters	. 10, Arianna Paulson @ Southern Utah (04/30/18)
No walks (min. 4 IP)	Autumn Moffat @ San Diego (05/05/18)
Threw a no-hitter	Kerisa Viramontes vs. Nevada (02/17/17)
Threw a perfect game	

HITTING STREAKS/RECORDS/LAST TIME-5

2019 RECORD WHEN...

Overall	4
Conference	С
Non-Conference	4
Home	
Away	
Neutral	
Day games	
Night games1-0	
One Run Games1-2	
Two Run Games1-	
Five or more run games	1
Extra Inning games	С
Shutouts	0
Scoring 0-2 runs	
Scoring 3-5 runs	
Scoring 6-9 runs	
Scoring 10+ runs	
Opponent scores 0-2 runs	
Opponent scores 3-5 runs	
Opponent scores 6-9 runs	
Opponent scores 10+ runs	1
BYU scores 1st inning2-	1
Opponent scores 1st inning	
BYU scores first	
Opponent scores first	2
BYU out-hits opponent	1
Opponent out-hits BYU	ו ס
Equal number of hits0-0	5
BYU hits zero home runs1-0	
BYU hits one home run1-4	
BYU hits 2+ home runs	С
Opponent hits zero home runs	С
Opponent hits one home run	
Opponent hits 2+ home runs	1
BYU has no errors	
BYU has one error	
BYU has 2+ errors	
Opponent has no errors	
Opponent has one error	
Opponent has 2+ errors	
Game tied after fifth inning	1
BYU leads after fifth inning	С
BYU trails after fifth inning	3
Game tied after sixth inning1-0	0
BYU leads after sixth inning1-	
BYU trails after sixth inning	1
Mercy rule games	
In March	
In April	
In May	С
On Monday	С
On Tuesday	
On Wednesday	
On Thursday	
On Friday	
On Saturday	
vs. left-handed starter	
vs. right-handed starter4-4	4

2019 TEAM GAME HIGHS

At Bats	a. UTEP a. UTEP b. UTEP c. UTEP c. UTEP getown c. UTEP c. UTEP
Assists	-
Strikeouts	getown

BYU IN THE NCAA

TEAM STAT RANKINGS (as of 02/25/19)

Category	Value (ranking)
Batting Average	0.259 (164)
Double Plays Per Game	0.36 (59)
Doubles Per Game	1.23 (133)
Earned Run Average	2.57 (128)
Fielding Percentage	0.976 (26)
Home Runs Per Game	1.31 (16)
Scoring	4.85 (107)
Slugging Percentage	0.456 (69)
Stolen Bases Per Game	0.38 (248)
Triples Per Game	NA
WL Percentage	0.462 (148)

INDIVIDUAL STAT RANKINGS (as of 02/25/19)

Category	Name, value (ranking)
Home Runs Per Game	. Rylee Jensen 0.36 (41)
Home Runs	Rylee Jensen 4 (47)
	Emilee Erickson 3 (48)
On Base Percentage	Rylee Jensen 0.609 (42)
Runs Batted in Per Game	. Rylee Jensen 1.67 (15)
Runs Per Game	. Rylee Jensen 1.33 (20)
Sacrifice Flies	Libby Sugg, 2 (516)
Sacrifice Hits	Taylei Williams 0.25 (88)
Saves	Kerisa Viramontes 1 (29)
Slugging Percentage	Rylee Jensen 0.857 (52)

OPPONENTS IN THE NCAA

NEBRASKA STAT RANKINGS (as of 02/19/19)

(as of 02/19/19)			
Category	Value (ranking)		
Batting Average	0.321 (51)		
Double Plays Per Game	0.56 (41)		
Doubles Per Game	2.56 (4)		
Earned Run Average	3.19 (100)		
Fielding Percentage	0.942 (199)		
Home Runs Per Game	1.33 (23)		
Scoring	8.67 (8)		
Slugging Percentage	0.585 (16)		
Stolen Bases Per Game	1.89 (34)		
Strikeout-to-Walk Ratio	3.04 (34)		
Triples Per Game	0.33 (34)		
WL Percentage	0.778 (36)		

NORTHWESTERN STAT RANKINGS (as of 02/19/19)

Category	Value (ranking)
Batting Average	0.259 (156)
Double Plays Per Game	0.11 (239)
Doubles Per Game	1.78 (39)
Earned Run Average	1.79 (32)
Fielding Percentage	0.962 (91)
Home Runs Per Game	0.89 (66)
Scoring	5.67 (71)
Slugging Percentage	0.440 (88)
Stolen Bases Per Game	1.22 (86)
Strikeout-to-Walk Ratio	4.13 (15)
Triples Per Game	0.22 (84)
WL Percentage	0.778 (36)

MISSOURI STAT RANKINGS (as of 02/19/19)

Category	<u>Value (ranking)</u>
Batting Average	0.325 (45)
Double Plays Per Game	0.60 (24)
Doubles Per Game	1.50 (73)
Earned Run Average	0.86 (8)
Fielding Percentage	0.976 (26)
Home Runs Per Game	1.40 (18)
Scoring	6.30 (49)
Slugging Percentage	0.557 (26)
Stolen Bases Per Game	2.00 (26)
Strikeout-to-Walk Ratio	1.78 (100)
Triples Per Game	0.30 (60)
WL Percentage	0.800 (27)

OKLAHOMA STAT RANKINGS (as of 02/19/19)

Category	Value (ranking)
Batting Average	0.385 (4)
Double Plays Per Game	0.50 (50)
Doubles Per Game	1.90 (25)
Earned Run Average	1.72 (28)
Fielding Percentage	0.973 (36)
Home Runs Per Game	1.70 (8)
Scoring	8.40 (11)
Slugging Percentage	0.664 (2)
Stolen Bases Per Game	1.20 (94)
Strikeout-to-Walk Ratio	5.31 (7)
Triples Per Game	0.20 (97)
WL Percentage	0.900 (12)

UCSB STAT RANKINGS (as of 02/19/19)

	,
Category	Value (ranking)
Batting Average	0.308 (66)
Double Plays Per Game	0.25 (155)
Doubles Per Game	1.25 (116)
Earned Run Average	3.34 (107)
Fielding Percentage	0.950 (167)
Home Runs Per Game	NA
Scoring	4.00 (152)
Slugging Percentage	0.380 (150)
Stolen Bases Per Game	0.25 (233)
Strikeout-to-Walk Ratio	3.23 (28)
Triples Per Game	0.38 (37)
WL Percentage	0.375 (171)



2019 WCC STANDINGS WCC Overall

LMU	0-0	6-5
BYU	0-0	6-7
San Diego	0-0	5-9
Pacific	0-0	3-9
Saint Mary's	0-0	2-9
Santa Clara	0-0	2-10

2019 WCC PLAYERS OF THE WEEK Week 1: Bailey Lotz, Saint Mary's

Week 2: Rylee Jensen, BYU Week 3: Rylee Jensen, BYU

2019 WCC PITCHERS OF THE WEEK

Week 1: Kenya Lindstrom, Pacific Week 2: Autumn Moffat, BYU Week 3: Delaney Heller, San Diego

FINAL 2018 WCC STANDINGS

	WCC	Overall	
BYU	13-1	36-22	
Loyola Marymount	11-3	35-23-1	
Pacific	9-6	21-27	
San Diego	4-11	25-27	
Santa Clara	4-11	9-37	
Saint Marv's	3-12	15-34	

2018 WCC Player of the Year Rylee Jensen

2018 Co-Pitcher of the Year Kerisa Viramontes

2018 WCC Freshman of the Year Bridget Fleener

2018 WCC PRESEASON POLL

2019 WCC Softball Preseason Poll

Team (First Place Votes)	Points
1. BYU (4)	24
2. Loyola Marymount (2)	22
3. San Diego	15
4. Pacific	14
5. Santa Clara	8
6. Saint Mary's	7

2019 All-WCC Preseaso Name Position Players	n Softball Team Institution	Year	Postition
Lindsay Clare	San Diego	Jr.	INF
Bridget Fleener	Brigham Young	••••	С
Andrea Gonzalez	Loyola Marymour		INF
Rylee Jensen	Brigham Young		OF
Hailey Reed	Pacific	Jr.	OF
Hannah Russell	Santa Clara	Jr.	С
Talli Shepard	Pacific	So.	INF
Taylor Spence	San Diego	Sr.	OF
Libby Sugg	Brigham Young	Sr.	С
Lexi Tarrow	Brigham Young	Sr.	OF
Kamika Zapantana	Saint Mary's	So.	OF
Pitchers			
Hannah Bandimere	Loyola Marymour	ntSr.	Р
Autumn Moffat	Brigham Young	So.	Р

Brigham Young Jr.

WCC TEAM STAT RANKINGS (as of 02/25/19)

Kerisa Viramontes

Category	Value (ranking)
Batting Average	0.259 (4)
Double Plays Per Game	0.36 (2)
Doubles Per Game	1.23 (4)
Earned Run Average	2.57 (2)
Fielding Percentage	0.976 (1)
Home Runs Per Game	1.31 (1)
Scoring	4.85 (1)
Slugging Percentage	0.456 (1)
Stolen Bases Per Game	0.38 (6)
Triples Per Game	NA
WL Percentage	0.462 (2)

WCC INDIVIDUAL STAT RANKINGS (as of 02/25/19)

Ρ

Category	Name, value (ranking)
Home Runs Per Game	. Rylee Jensen 0.36 (1)
Emilee Erickson, A	Ashley Godfrey, 0.27 (2)
Home Runs	Rylee Jensen 4 (1)
Runs Batted in Per Game	. Rylee Jensen 1.67 (1)
Sacrifice Flies	Libby Sugg, 2 (2)
Saves	Kerisa Viramontes 1 (2)
Slugging Percentage	Rylee Jensen 0.857 (1)
Er	nilee Erickson 0.742 (3)
Strikeouts	. Autumn Moffat, 29 (4)
Strikeouts Per Seven Innings	Autumn Moffat, 6.8 (5)
Total Bases	Rylee Jensen, 30 (1)

GORDON EAKIN BYU HEAD COACH 2003-PRESENT

Eakin is entering his 17th season as the Cougars' head coach and his 20th season at BYU overall.

He was named head coach in July 2002 after working as an assistant coach since the softball program's inception in 2000. Since that time he has led the Cougars to five Mountain West Conference championships, one Western Athletic Conference tournament championship. three West Coast Conference championship and 12 NCAA tournament appearances.

The 2017 WCC Coach of the Year (fourth-consecutive year) has coached 13 All-Americans, 12 conference players of the year, six conference freshmen of the year, and six conference pitchers of the year during his tenure.

In 2010. Eakin guided the Cougars to 46 wins, the most in school history, as BYU advanced to the NCAA Super Regionals for the first time ever with wins over East Carolina and host Texas before ending its season at national runner-up Arizona. The Cougars finished second in the country in batting average, seventh in scoring and ninth in slugging percentage as a team.

Known as one of the best hitting coaches in the country,

Eakin has helped BYU finish in the top-ten nationally seven times in slugging percentage, six times in home runs per game, four times in batting average and four times in scoring.

In addition to his duties at BYU, Eakin was also an assistant coach and hitting coach for the USA National Team in 2009. In the summer of 2010, Eakin helped guide the National Team to a 17-2 record as USA won the World Championship in Venezuela, the World Cup in Oklahoma and the Japan Cup championship in Sendai, Japan.

Before entering the coaching ranks, Eakin was a successful baseball and softball player. After playing collegiate baseball at the University of Utah, Eakin signed with the Oakland Athletics organization where he played for three years.

Eakin went on to join the United States All-Star team, playing in three U.S. Olympic sports festivals in 1986, 1993 and 1994, winning bronze, silver and gold, respectively. While on the team, Eakin was honored on the ISC All-World First Team and was an ASA All-American. He would later go on to play shortstop on the internationally ranked Larry H. Miller Toyota Fast Pitch team, eventually earning induction into the Utah Fast Pitch Hall of Fame in 1998

Eakin is a native of Holladay, Utah, and graduated from Granite High. He currently resides in Sandy, Utah, and is married to Barbi. They are the parents of three children (Alicia, Ryan & Parker) and have five grandsons.



PETE MEREDITH BYU ASSISTANT COACH 2014-PRESENT

Coaching Experience

The Pitching Academy

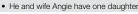
Playing Career Played professional men's fastpitch for Sportsman Enterprises, Dave Frye Plastering, Farm Tavern, Trans Aire International and Larry Miller Toyota

 Meredith pitched in a record 23-consecutive International Softball Congress World Tournaments Set records for most tournament wins (61), no hitters (8), strikeouts in a tournament (100) and strikeouts in a

- game (21) Named to the All-World Team seven times
- Inducted into the ASA/USA National Softball Hall of Fame in 2016 and into the International Softball Congress Hall of Fame in 2007
- Holds the record for most wins in ASA national championship play, compiling a 55-27 record before retiring from Major competition in 2002
- Tied for most wins in one Men's Major National Championship with eight in 1988 for Trans-Aire of Elkhart, Ind. and is the record holder for most IP in one national tourney (88) in that same national championship.

Personal

Native of Dunedin, New Zealand





2017-PRESENT

Coaching Experience

• Hitting coach at the Girls of Garciaparra Baseball Group Training Academy in Southern California . Has coached private lessons for 10 years

Playing Career

Played first base for Hawai'i from 2007-10

• One of four team captains in 2010 as Hawai'i advanced to the Women's College World Series

- Hit 18 of the team's 158 home runs in 2010, a national record, and finished the season batting .298
- · Received All-Western Athletic First and Second Team honors in 2009 and 2010, respectively Named to the National Fastpitch Coaches Association All-West Region Team in 2009

Education

- · Bachelor of Science in Sociology, University of Hawai'i (2011)
- Personal
- Native of Torrance, California
- Served an LDS mission in Eugene, Oregon
- Younger sister Coco Tauali'i Bond played softball for BYU from 2013-16
 Younger sister Brooke Soon played volleyball for BYU from 2007-10



EAKIN AT A GLANCE

- Record of 647-298 (.685) in his 17 years as head coach
- Former USA National Team hitting coach
- · Eight-time conference coach of the year (WCC: 2014-
- 2017, PCSC 2013 and MWC: 2009, 2010 & 2011) · Led BYU to WCC championships in 2014-2018, the 2013 PCSC championship and the WAC tournament
- championship in 2012 Guided Cougars to five Mountain West Conference championships (2005, 2007, 2009, 2010, 2011) while
- never finishing lower than third in the conference Led BYU to first-ever NCAA Super Regional appearance
- in 2010 and 13-straight NCAA tournament appearances overall
- Coached 13 All-Americans
- · Coached 12 conference players of the year, six conference freshmen of the year and six conference pitchers of the year
- Coached 28 All-Region performers, 46 all-conference performers
- Guided BYU to top-10 national finishes in slugging percentage seven times, home runs per game six times, batting average four times and scoring four times
- Coached two players who would go on to play professionally, including MWC Player of the Year Angeline Quiocho who finished first in the nation in home runs per game and RBI per game in 2010

EAKIN COACHING RECORD

YEAR	OVERALL	CONF.	CONF. FINISH	NCAA
2003	36-17	10-7	3rd/MWC	-
2004	34-18	11-8	3rd/MWC	-
2005	45-14	16-2	1st/MWC	1-2
2006	43-22	16-7	2nd/MWC	1-2
2007	43-20	17-4	1st /MWC	2-2
2008	44-20	14-6	2nd/MWC	1-2
2009	40-18	12-2	1st/MWC	2-2
2010	46-13	12-3	1st/MWC	3-2
2011	40-18	11-2	1st/MWC	2-2
2012	45-15	15-4	1st/WAC	2-2
2013	33-25	19-5	1st/PCSC	0-2
2014	34-23	12-2	1st/WCC	1-2
2015	40-14	13-2	1st/WCC	1-2
2016	36-21	12-3	1st/WCC	1-2
2017	46-13	14-1	1st/WCC	2-2
2018	35-20	13-1	1st/WCC	1-2
2019	6-7	0-0	-	-
TOTAL	647-298 (.685)	217-59	-	19-26

ALPHABETICAL ROSTER-9

No.	Name	POS	Ht.	B/T	Yr.	Hometown (Previous School)
11	Morgan Bevell	С	5-10	R/R	SO	Issaquah, WA (Issaquah HS)
З	Marissa Chavez	INF	5-6	R/R	SO.	Covina, CA (Charter Oaks HS)
55	Martha Epenesa	INF	5-9	R/R	RS FR	Moreno Valley, CA (Valley View HS)
8	Emilee Erickson	3B	5-10	R/R	RS JR.	Phoenix, AZ (Sandra Day O'Connor HS)
13	Bridget Fleener	С	5-6	L/R	SO	Camarillo, CA (Camarillo HS)
6	Ashley Godfrey	UTL/INF	5-6	R/R	SR.	Buckeye, AZ (Estrella Foothills HS)
27	Allie Hancock	1B	5-10	R/R	SR	Gilbert AZ (Basha HS)
16	Brooke Hill	1B	6-0	R/R	FR	Lexington, KY (Paul Laurence Dunbar HS)
2	Rylee Jensen	OF	5-8	L/L	JR	Idaho Fall, ID (Skyline HS)
77	Reggie Kanagawa	RHP/1B	6-2	R/R	FR	Blue Springs, MI (Blue Springs HS)
17	Erin Miklus	2B	5-2	L/R	SO	Altoona, IA (Southeast Polk HS)
20	Autumn Moffat	RHP	5-7	R/R	SO	Eagle, ID (Eagle HS)
10	Arissa Paulson	P/1B	5-10	R/R	RS SO	Payson, AZ (Payson HS)
99	Aubrielle Paulson	OF	5-4	L/R	FR	Payson, AZ (Payson HS)
7	Alyssa Podhurcak	UTL/INF	5-8	R/R	Fr.	Torrance, CA (South Torrance HS)
24	Olivia Sanchez	1B/P	5-7	R/R	Sr.	Murrieta, CA (Murrieta Valley HS)
21	Libby Sugg	С	5-7	R/R	SR	Franklin, TN (Franklin HS)
26	Lexi Tarrow	OF	5-8	F/R	SR	Olympia, WA (A.G. West Black Hills HS)
1	Brooke Vander Heide	OF	5-7	L/L	JR	Sandy, UT (Alta HS)
33	Kerisa Viramontes	RHP	5-5	R/R	JR	Norco, CA (Norco HS)
5	Taylei Williams	UTL/INF	5-6	R/R	SO	Mona, UT (Southern Utah University)

Head Coach: Gordon Eakin (17th year) Assistant Coach: Pete Meredith (6th year) Assistant Coach: AJ Tauali'i (2nd year) Assistant Coach: Gin Barnes (1st year) Athletic Trainer: Kenzi Booth (2nd year) Softball Operations: Bridget Bergstrom (2nd year)

SENIORS (5)

Ashley Godfrey Allie Hancock Olivia Sanchez Libby Sugg Lexi Tarrow

JUNIORS (4)

Emilee Erickson Rylee Jensen Brooke Vander Heide Kerisa Viramontes

SOPHOMORES (7)

Morgan Bevell Marissa Chavez Bridget Fleener Erin Miklus Autumn Moffat Arissa Paulson Taylei Williams

FRESHMEN (5)

Martha Epenesa Brooke Hill Reggie Kanagawa Aubrielle Paulson Alyssa Podhurcak

MARRIED (2)

Allie Hancock Libby Sugg

Pronunciation Guide:

PITCHERS (5)

Autumn Moffat

Olivia Sanchez

CATCHERS (3)

Morgan Bevell

Bridget Fleener

INFIELDERS (13)

Marissa Chavez

Martha Epenesa

Emilee Erickson

Ashley Godfrey

Reggie Kanagawa

Allie Hancock

Brooke Hill

Erin Miklus

Autumn Moffat

Arissa Paulson

Olivia Sanchez

Taylei Williams

OUTFIELDERS (6)

Ashley Godfrey Rylee Jensen

Aubrielle Paulson

Brooke Vander Heide

Lexi Tarrow

Taylei Williams

Alyssa Podhurcak

Libby Sugg

Arianna Paulson

Reggie Kanagawa

Kerisa Viramontes

Morgan Bevell	like devil bu	it with a b
Lexi Tarrow	tehr-oh	
Brooke Vander He	ide H	ide
Kerisa Viramontes	Kerr-issa Ve	er-a-mont-es
Taylei Williams	Tay-LEE	
Gordon Eakin	EE-kin	AJ Tau

Marissa Chavez Chaw-vehz Martha Epenesa Epp-eh-neh-suh Erin Miklus Mick-lus Alyssa Podhurcak Pud-or-a-check

Tauali'i

Tau-AH-lee-EE

ARIZONA (5)

Emilee Erickson Ashlev Godfrev Allie Hancock Arissa Paulson Aubrielle Paulson

CALIFORNIA (5)

Marissa Chavez Martha Epenesa Bridget Fleener Alyssa Podhurcak Olivia Sanchez Kerisa Viramontes

IDAHO (2)

Rylee Jensen Autumn Moffat

IOWA (1)

Erin Miklus

KENTUCKY (1)

Brooke Hill

MISSOURI (1)

Reggie Kanagawa

TENNESSEE (1)

Libby Sugg

UTAH (2)

Brooke Vander Heide Taylei Williams

WASHINGTON (2)

Morgan Bevell Lexi Tarrow

Brooke Vander Heide • 1

5-7 • Junior • OF • L/L • Sandy, Utah • Alta HS Career Stats

At Bats 4 three times, last vs. Mizzou

Runs 1 four times, last vs. Mizzou

Stolen Bases 1 vs. Mizzou (2/21)

Batting Average (min. 3 AB) .667

Slugging Percentage (min. 3 AB)

vs. North Carolina (2/9)

Hits 2 vs. North Carolina (2/9)

Season	GP	GS	AB	R	H	2B	3B	HR	RBI	BB	S0	SB	CS	SF	SH	НВР	AVG	SLG	OBP	PO	Α	E	FLD
2017	48	40	94	25	32	3	1	0	14	12	17	10	1	0	3	1	.340	.394	.421	25	2	0	1.000
2018	50	42	106	18	27	1	2	0	7	5	17	9	1	1	7	1	.255	.302	.292	45	3	1	.980
2019	9	7	24	4	5	0	0	0	0	0	5	1	1	0	0	0	.208	.208	.208	7	1	0	1.000
TOTALS:	107	89	224	47	64	4	3	0	21	17	39	20	3	1	10	2	.286	.330	.340	77	6	1	.988

Notable

• 2018 WCC All-Academic Team Named to 2017 WCC

Commissioner's Silver Honor Roll

 2017 NFCA All-America Scholar-Athlete • Hit .714 during her senior season in high school • Her 214 career hits is a Utah high school record · Lettered in softball (4),

volleyball (3) and track (1)

CAREER HIGHS

At Bats 4 seven times, last vs. Mizzou (2/21/19) Runs 2 four times, last vs. PSU (3/2/18) Hits 2 nine times, last vs. UNC (2/9/19)

RBI 2 four times, last vs. PSU (3/2/18) Walks 3 vs. Detroit Mercy (3/3/17) Stolen Bases 2 twice, last @ SD (5/4/18)

Batting Average (min. 3 AB) .667 seven times, last vs. UNC (2/9/19) Slugging Percentage (min. 3 AB) 1.333 @ SUU (4/11/17)

Season Highlights

- Went 2 for 3 against North Carolina (2/9) •
- Scored first run of the season against UTEP (2/16) Stole first base of the season against Mizzou (2/21)

1	<u>A</u>	Q
	25	
		5

Rvlee Jensen • 2

vs. North Carolina (2/9)

Records

(2/21)

RBI ---

.677

Records

(2/21)

(2/21)

(2/9)

SEASON HIGHS

Runs 4 vs. UTEP (2/16)

RBI 5 vs. Fordham (2/16)

Batting Average (min. 3 AB) .667 vs

Slugging Percentage (min. 3 AB)

Marissa Chavez • 3

GP GS

14 2 16

13 13 31

27 15 47

At Bats 5 vs. UTEP (2/16)

Hits 2 vs. UTEP (2/16)

Stolen Bases

vs. UTEP (2/16)

1.20 vs. UTEP (2/16)

Runs 1 three times last vs. Fordham

RBI 1 twice, last vs. Nebraska (2/21)

Batting Average (min. 3 AB) .400

Slugging Percentage (min. 3 AB)

Walks 2 vs. Georgetown (2/15)

AB

Walks 3 vs. UTEP (2/16)

Fordham (2/16)

Career Stats

Season

2018

2019

TOTALS

(2/16)

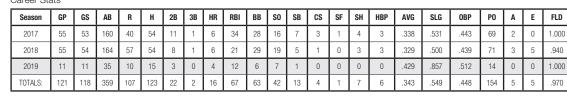
Records SEASON HIGHS

2.670 vs. Fordham

Walks

SEASON HIGHS

5-8 • Junior • OF • L/L • Idaho Falls, Idaho • Skyline HS Career Stats



SB CS SF SH HBP

0

0 2 2

S0

5 0 0 0 0

3 8 0 0 0 2

4 13 0

Notable • 2018 WCC Player of

the Year • 2018 and 2017 All-WCC

First Team

 Three-time WCC Player of the Week

- 2017 NFCA All-Pacific
- Region Third Team
- 2017 WCC Co-Freshman of the Year
- · 2016 Skyline Player of
- the Year Four-year letterwinner in

basketball

Hits 4 vs. Nebraska (2/9/17) RBI 5 twice vs. Fordham (2/16/19) Walks 3 vs. UTEP (2/16/19) Stolen Bases 1 ten times, last vs. UNC (2/9/19) Batting Average (min. 3 AB) 1.000 three times, last vs. SMC (4/27/18) Slugging Percentage (min. 3 AB) 2.670 vs. Fordham (2/16/19)

Season Highlights

- Went 2 for 4 against both No. 18 Baylor and North Carolina
- Posted a slugging percentage of .750 against No. 18 Baylor including two hits and RBI as well as one hit (2/7)
- Hit three homers in two games, including two against Fordham
- Went 4 for 5 in two games
- Had a career-high four runs against UTEP .

SLG

0

323

.213

- Tied career-high of five RBI and had a career-high slugging percentage of 2.670 against Fordham Named back-to-back WCC Player of the Week (2/19 &
- 2/25
- Went 2 for 4 against Nebraska with a homer and two RBI

OBP

.111 3 5 0 1.000

286 24 26

.226 27 31

PO

Α Е FLD

980

.983

1



Notable

· Four-year varsity starter Won the Silver Slugger Award

CAREER HIGHS

At Bats 5 vs. UTEP (2/16/19) Runs 1 three times last vs. Fordham (2/16/19) Hits 2 vs. UTEP (2/16/19)

RBI 1 twice, last vs. Nebraska (2/21/19 Walks 2 vs. Georgetown (2/15/19) Stolen Bases

Batting Average (min. 3 AB) .400 vs. UTEP (2/16/19)

Slugging Percentage (min. 3 AB) 1.20 vs. UTEP (2/16/19)

Season Highlights

AVG

0

.194

.128

1

1

- Scored first career run against North Carolina (2/9) Had four putouts against No. 9 South Carolina and UNC Recorded two hits including a double, one run and one RBI against UTEP (2/16)
- Tallied one RBI against Nebraska (2/21)

CAREER HIGHS At Bats 5 vs. JMU (3/10/18) Runs 4 vs. UTEP (2/16/19) At Bats 4 four times, last vs. Mizzou Hits 2 five times, last vs. Nebraska Stolen Bases 1 vs. North Carolina

> HR RBI R Н 2B 3B BB 0 0 0 0 0 0 3 6 0 2 1 1 3 6 1 0 2

5-6 • Sophomore • SS, 2B • R/R • Covina, California • Charter Oaks HS

Notable

 Utah Softball Gatorade Player of the Year and Salt Lake Tribune Player of the Year in 2016

 Holds the Utah state record for career home runs (31), batting average (.578), strikeouts (645) and RBI in a season (65) Transfer from Southern

Utah University

Taylei Williams • 5

5-6 • Sophomore • UTL, INF • R/R • Mona, Utah • Southern Utah University/Juab HS Career Stats

Season	GP	GS	AB	R	H	2B	3B	HR	RBI	BB	S0	SB	CS	SF	SH	HBP	AVG	SLG	OBP	PO	Α	Е	FLD
2019	11	9	23	5	7	1	0	1	3	6	8	1	0	0	1	0	.304	.478	.448	5	7	0	1.000
TOTALS:	11	9	23	5	7	1	0	1	3	6	8	1	0	0	1	0	.304	.478	.448	5	7	0	1

CS SF

0

0 0 0

Records SEASON HIGHS

At Bats 3 five times, last vs. No. 4 Oklahoma (2/22) Runs 1 five times, last vs. UCSB (2/23)Hits 2 three times, last vs. Fordham (2/16)RBI 3 vs. Mizzou (2/21) Walks 3 vs. UCSB (2/23) Stolen Bases 1 vs. UCSB (2/23) Batting Average (min. 3 AB) .667

three times, last vs. Fordham (2/16) Slugging Percentage (min. 3 AB) 1.000 vs. North Carolina (2/9)

Ashley Godfrey • 6

GP GS AB R н 2B 3B

CAREER HIGHS

At Bats 3 five times, last vs. No. 4 Oklahoma (2/22/19) Runs 1 five times, last vs. UCSB (2/23/19)Hits 2 three times, last vs. Fordham (2/16/19) RBI 3 vs. Mizzou (2/21) Walks 3 vs. UCSB (2/23) Stolen Bases 1 vs. UCSB (2/23) Batting Average (min. 3 AB) .667 three times, last vs. Fordham (2/16/19) Slugging Percentage (min. 3 AB) 1.000 vs. North Carolina (2/9/19)

Season Highlights

- Hit first double and went 2 for 3 with one run against UNC (2/9)
- Went 2 for 3 against Fordham tallying one run Hit first BYU career home run against Mizzou while also tallying three RBI (2/22)
- Drew three walks against UCSB and one stolen base (2/23)



Notable

 Maioring in exercise and wellness

 Arizona Interscholastic Association All-State First

Team 2010-12 Lettered in vollevball and soccer. All-Section Second

0

HR

0

2 8 3

3

RBI BB S0 SB

0

8

0

0

8

7 0 0 0

5-6 • Senior • INF, UTL • R/R • Buckeye, Arizona • Estrella Foothills HS

1 0

5-8 • Freshman • UTL, INF • R/R • Torrance, California • South Torrance HS

0 0 0

3

10 3 4 0 0 0 2 1 0 1 0 0 0

31 11 7

26 4 8

74 21 22 2 0 5 18 4 16 2 0 0 2 2

3 0 0

> **CAREER HIGHS** At Bats 4 twice, last vs. Mizzou (2/22/19)

Runs 2 vs. Texas A&M (2/20/15) Hits 3 vs. Detroit Mercy (3/3/17) RBI 3 twice, last vs. Liberty (2/9/19) Walks 1 four times, last vs. ECU (3/9) Stolen Bases 1 three times, last vs. UNC (2/9/19)

Batting Average (min. 3 AB)1.000 vs. Detroit Mercy (3/3/17)

Slugging Percentage (min. 3 AB) 1.000 twice, last vs. Georgetown (2/15/19)

Season Highlights

AVG

429

400

.226

.308

.297

SLG

.429

400

.452

.692

.527

OBP PO Α Ε

429

500 19 Л 0 1 000

.314 15 10 2 .930

.308 7 4 0 1.000

.350 42 18

0 0 1.000

HBP

1

1

0

SH

0 0

0

Hit first homer of the season against Liberty totaling three RBI (2/8)

FLD

.968 2

- Hit a walk-off two-run homer against Georgetown (2/15) Tied career-high slugging percentage of 1.000 against Georgetown
- Went 3 for 4 against Mizzou with one run, one RBI and a slugging percentage of .750 (2/21)



Notable

Records

SEASON HIGHS At Bats -3 vs. South Carolina (2/7)

 Named All-League in Runs 1 vs. Mizzou (2/21) 2016 2017 and 2018 Hits -- CIF Champions in 2017 RBI -with South Torrance High Walks 1 vs. Liberty (2/8) School Stolen Bases -- Played volleyball in high Batting Average (min. 3 AB) -Slugging Percentage (min. 3 AB) -school

CAREER HIGHS

0 0

At Bats -3 vs. South Carolina (2/7/19) Runs --Hits --RBI --Walks 1 vs. Liberty (2/8/19) Stolen Bases --Batting Average (min. 3 AB) -Slugging Percentage (min. 3 AB) --

0 0 0 0 0

Season Highlights

0

0

AVG

0.000

0

SLG

0.000

Had three putouts and two assists against Liberty (2/8) Recorded first run of her BYU career against Mizzou (2/21)

OBP

0.000

0

PO Α Ε FLD

3

3

0 1.000

0

2015 9 0 2017 15 1 32 2018 8 9 2019 11

Career Stats

Seasor

TOTALS: 67 18

Records SEASON HIGHS

At Bats 4 twice, last vs. Mizzou (2/22)

Runs 1 four times, last vs. UCSB

Team in soccer in 2013-14 Hits 3 vs. Mizzou (2/21) RBI 3 vs. Liberty (2/8) Walks Stolen Bases --

Career Stats Season

2019

TOTALS:

Batting Average (min. 3 AB) .750 vs. Mizzou (2/21) Slugging Percentage (min. 3 AB) 1.000 vs. Georgetown (2/15)

Alyssa Podhurcak• 7

4

GP GS AB R н 2B 3B HR RBI BB S0 SB CS SF SH HBP

3 1 4 1 0 0 0 0 0 0 0 0 0 0 0 0

3 1



Emilee Erickson • 8

5-10 • Rs. Junior • 3B • R/R • Phoenix, Arizona • Sandra Day O'Connor HS

Career Stats

Records

(2/15)

SEASON HIGHS

Runs 3 vs. UTEP (2/15)

	Season	GP	GS	AB	R	н	2B	3B	HR	RBI	BB	S0	SB	CS	SF	SH	HBP	AVG	SLG	OBP	PO	Α	E	FLD
	2016	31	25	75	11	21	4	0	3	12	4	20	0	1	0	3	3	.280	.453	.341	116	15	2	.985
	2017	10	5	16	3	1	0	0	0	0	1	3	0	0	0	0	2	.063	.063	.211	36	1	0	1.000
	2018	2	13	36	3	5	0	0	1	3	6	8	1	0	0	0	2	.139	.222	.295	64	5	0	1.00
	2019	11	11	32	7	11	3	0	3	6	4	4	0	0	0	0	0	.344	.719	.417	1	17	2	.900
ily	TOTALS:	73	54	159	24	38	7	0	7	21	15	35	1	1	0	3	7	.239	.415	.332	217	38	4	.985

Notable

21st member of her famil to attend BYU
Brother Brendon played baseball for BYU in 2013
Captain of her team that won the 2015 Division I State Championship
Voted Female Athlete of

the Year at her high school

Hits 2 twice, last vs. UC Davis (2/16) RBI 2 vs. UTEP (2/16) Walks 2 vs. UTEP (2/16) Stolen Bases --Batting Average (min. 3 AB) .667

At Bats 4 twice, last vs. Georgetown

twice, last vs. UC Davis (2/15) Slugging Percentage (min. 3 AB) 2.000 vs. UC Davis 2/15

CAREER HIGHS

At Bats 4 five times, last vs. Georgetown (2/15/19)

Runs 3 vs. UTEP (2/15/19) Hits 2 seven times, last vs. UC Davis (2/15/19) RBI 2 twice, last vs. UTEP (2/16/19) Walks 3 vs. Oregon St. (2/10/18) Stolen Bases 1 @ ASU (3/31/18) Batting Average (min. 3 AB) .667 five times, last vs. UC Davis (2/15/19) Slugging Percentage (min. 3 AB) 2.000 vs. UC Davis (2/15)

Season Highlights

- Went 2 for 3 and hit a double against No. 9 South Carolina (2/7)
- Had six assists against No. 18 Baylor (2/7)
- Hit first season homer against North Carolina (2/9)
 Went 2 for 3 including a double and a homer against UC Davis (2/15)
- Recorded a career-high slugging percentage of 2.000 against UC Davis
- Hit a double against No. 4 Oklahoma (2/22)
- Tallied one RBI against UCSB (2/23)



Arissa Paulson • 10

5-10 • Rs. Sophomore • P, 1B • R/R • Payson, Arizona • Brightmont Academy Career Stats

					_			í	_					_	_					
Season	GP	GS	w	L	CG	SHO	SV	IP	н	R	ER	BB	S0	2B	3B	HR	AB	HBP	AVG	ERA
2017	25	20	11	3	9	2	1	102.0	82	43	41	59	97	17	3	3	363	4	.226	3.72
2018	17	15	7	6	7	3	0	76.0	68	39	32	39	63	8	1	4	292	7	.233	2.95
2019	7	7	2	2	2	0	0	31.1	42	23	20	19	19	5	1	4	127	2	.331	4.47
TOTALS:	49	42	20	11	18	5	1	209.1	192	105	93	117	179	30	5	11	782	13	.246	3.11
Records	5																			

Notable

 Little sister Aubrielle is on the team

 Brother Sterling played rugby at BYU from 2012-14
 Great-grandfather

played for the Washington Redskins

• Arizona Gatorade Softball Player of the Year for

2014-15

 Also played soccer and basketball Fordham (2/16) Walks (min. 4 IP) 2 vs. No. 18 Baylor At Bats 26 vs. No. 4 Oklahoma (2/22)

Hits (min. 4 IP) 4 twice, last vs.

SEASON HIGHS

Baylor (2/7)

last vs. Liberty

Records

Mizzou (2/21)

Stolen Bases -

RBI 1 vs. Fordham (2/16) **Walks** 1 twice, last vs. Fordham

Batting Average (min. 3 AB) .667

Slugging Percentage (min. 3 AB)

twice, last vs. Georgetown (2/15)

1.000 vs. No. 18 Baylor (2/7)

(2/16)

(2/16)

Strikeouts 9 vs. UC Davis (2/15)

ERA (min. 4 IP) 2.21 vs. No. 18

Innings Pitched 6.1 vs. No. 18

Opponent Batting Average (min. 4 IP) 0.211 vs. Fordham (2/16)

Earned Runs (min. 4 IP) 2 twice,

CAREER HIGHS

Strikeouts 9 twice, last vs. UC Davis (2/15/18) ERA (min. 4 IP) .00 six times, last vs. NU (3/3) Innings Pitched 8.0, vs. CSUN (2/23/18) Opponent Batting Average (min. 4 IP) .087 vs. Pacific (4/14/17) Earned Runs 0 three times, last vs. NU (3/3) Hits 1 vs. SUU (4/19/17) Walks 0 @ Hawai'i (3/8/18) At Bats 30 vs. CSUN (2/23/18)

Season Highlights

- Had three strikeouts against Liberty Pitched 6.1 innings with only two earned runs while also
- Pitched 6.1 innings with only two earned runs while also going 2 for 3 with one RBI against No. 18 Baylor



Morgan Bevell • 11

5-10 • Šophomore • C • R/R • Issaquah, Washington • Issaquah HS Career Stats

Season	GP	GS	AB	R	н	2B	3B	HR	RBI	BB	S0	SB	CS	SF	SH	HBP	AVG	SLG	OBP	PO	Α	E	FLD
2018	10	0	9	1	0	0	0	0	0	2	5	0	0	0	0	0	0	0	.182	3	0	0	1.000
2019	6	5	14	4	6	1	0	0	1	2	2	0	0	0	0	0	.429	.500	.500	13	1	0	1.000
TOTALS:	16	5	23	5	6	1	0	0	1	4	7	0	0	0	0	0	.261	.304	.370	16	1	0	1

Notable

Four-year starter on varsity SEASON HIGHS
Team captain and overall At Bats 3 three times, last vs.

MVP in 2016

• Three-year scholar athlet Honse to pursue a decree

Hopes to pursue a degree
in the medical field

CAREER HIGHS

At Bats 3 three times, last vs. Mizzou (2/21/19)

Runs 2 vs. Fordham (2/16/19) Hits 2 twice, last vs. Georgetown (2/16/19)

RBI 1 vs. Fordham (2/16/19) **Walks** 1 three times, last vs. Fordham (2/16/19)

Stolen Bases --

Batting Average (min. 3 AB) .667 twice, last vs. Georgetown (2/15/19) Slugging Percentage (min. 3 AB) 1.000 vs. No. 18 Baylor (2/7/19)

Season Highlights

- Had first two career hits including a double against No. 18 Baylor (2/7)
- Had three putouts against No. 18 Baylor (2/9)
- Went 2 for 3 against Georgetown with one run (2/15)

.000 0



Bridget Fleener • 13

5-6 • Sophomore • C • L/R • Camarillo, California • Camarillo HS Career Stats

Season	GP	GS	AB	R	H	2B	3B	HR	RBI	BB	S0	SB	CS	SF	SH	HBP	AVG	SLG	OBP	PO	Α	E	FLD
2018	48	42	119	14	45	7	2	4	30	10	12	1	0	1	4	4	.378	.571	.440	1	0	0	1.000
2019	6	2	9	2	2	1	0	1	2	2	2	0	0	0	0	0	.222	.667	.364	0	0	0	0
TOTALS:	54	45	128	16	47	8	2	5	32	12	14	1	0	1	4	4	.367	.578	.434	1	0	0	1

Notable

 2018 WCC Freshman of SEASON HIGHS

the Yea • 2018 All-WCC First Team Runs 2 vs. Mizzou (2/21) Named ACHS Offensive

Player of the Year in 2014. 2015 and 2016 · Plans to major in exercise

science

At Bats 3 vs. Mizzou (2/21) Four-year starter on varsity Hits 1 twice, last vs. UCSB (2/23) RBI 1 twice, last vs. UCSB (2/23)

Walks 1 twice, last vs. UCSB (2/23) Stolen Bases Batting Average (min. 3 AB) .333 vs. Mizzou (2/23) Slugging Percentage (min. 3 AB)

1.330 vs. Mizzou (2/23)

Brooke Hill • 16

GP GS AB R Н 2B 3B HR RRI BB S0 SB CS SF SH HRP AVG SLG ORP PO А Ε FLD

0 0 0 0 0 0 0 0 0 0 0 0 0 0 0 0 .000 .000 .000 0 0

0 0 0 0 0 0

CAREER HIGHS

At Bats 5 vs. LSU (3/22/18) Runs 2 twice, last vs. Mizzou (2/21/19) Hits 2 nine times times, last @ SD (5/5/18) **RBI** 3 at Utah (4/18/18) Walks 1 seven times, last vs. UTEP (2/16/19)Stolen Bases 1 vs. SMC (4/28/18) Batting Average (min. 3 AB) .750 at Utah (4/18/18) Slugging Percentage (min. 3 AB) 1.25 vs. Hawai'i (2/15/18)

Season Highlights

Drew one walk against UTEP (2/16)

- Hit first homer of the season against Mizzou, while also recording two runs and one RBI (2/21)
- Doubled against UCSB and recorded on RBI (2/23)



Records

Career Stats Season

2019

CAREER

Records

Notable

· Her mom was All-American softball player at Arizona At Bats Runs -and her dad played football at Iowa Wesleyan Her grandpa Bruce Dalton Walks was a pitcher for the BYU baseball team and also wore No. 16

 Set the Dunbar High School record for home runs

with 35

 Named Dunbar High School Student Athlete of the Year in 2018



Notable

- 2017 Iowa GSCA All-State SEASON HIGHS First Team as a senior • Two of her brothers wrestle for Mizzou · Has cousins that played softball at Drake, Iowa and Hartburg College
- National Honor Society
- All-Academic Award

SEASON HIGHS Hits -RBI Stolen Bases --Batting Average (min. 3 AB) -Slugging Percentage (min. 3 AB) --

CAREER HIGHS

0 0 0 0 0 0 0 0 0 .000 .000 .000 0 0 0 .000.

0

At Bats Runs --Hits --RBI --Walks Stolen Bases --Batting Average (min. 3 AB) Slugging Percentage (min. 3 AB) --

Season Highlights Has not played yet

Erin Miklus • 17 5-2 • Sophomore • 2B • L/R • Altoona, Iowa • Southeast Polk HS Career Stats

6-0 • Freshman • 1B • R/R • Lexington, Kentucky • Paul Laurence Dunbar HS

Season	GP	GS	AB	R	H	2B	3B	HR	RBI	BB	S0	SB	CS	SF	SH	HBP	AVG	SLG	OBP	PO	Α	E	FLD
2018	36	3	14	19	4	2	0	0	3	3	5	2	0	0	0	0	.286	.429	.412	5	7	0	1.000
2019	11	9	25	4	5	1	0	0	2	5	5	1	1	0	1	0	.200	.240	.333	15	25	1	.980
TOTALS:	47	12	39	23	9	3	0	0	5	8	10	3	1	0	1	0	.231	.308	.362	20	32	1	.981

Records

At Bats 4 vs. Fordham (2/16) Runs 3 vs. UTEP (2/16) Hits 3 vs. UTEP (2/16) **RBI** 2 vs. UTEP (2/16) **Walks** 1 five times, last vs. Nebraska (2/21) Stolen Bases 1 vs. No. 18 Baylor

Batting Average (min. 3 AB) 1.000 vs. UTEP (2/16) • Plans to study psychology VS. UTEP (2/10) Slugging Percentage (min. 3 AB) 1.33 vs. UTEP (2/16)

CAREER HIGHS

At Bats 4 vs. Fordham (2/16) Runs 3 vs. UTEP (2/16) Hits 3 vs. UTEP (2/16) RBI 2 twice, last vs. UTEP (2/16/19) Walks 1 seven times, last vs. Nebraska (2/21/19)Stolen Bases 1 three times, last vs. No. 18 Baylor (2/7/19) Batting Average (min. 3 AB) 1.000 vs. UTEP (2/16) Slugging Percentage (min. 3 AB) 1.33 vs. UTEP (2/16)

Season Highlights

- Stole a base against No. 18 Baylor (2/7)
- Went a perfect 3 for 3 against UTEP with three runs and two RBI and a 1.33 slugging percentage (2/16)
- Hit first career double against UTEP

FRA

3.48

2.12

3.18



Autumn Moffat • 20

GP GS

31 16 9

7 4 3 3 2 0 0 29.2 25 13 9 16 29 6 0 1 113

38 20

Strikeouts 8 vs UTEP (2/16) ERA (min. 4 IP) 0.00 vs. UTEP

Innings Pitched 7.0 twice, last vs.

Opponent Batting Average (min. 4

IP) 0.043 vs. Georgetown (2/15) Earned Runs (min. 4 IP) 0 vs. UTEP

SEASON HIGHS

Northwestern (2/22)

Records

(2/16)

(2/16)

5-10 • Sophomore • P, 1B • R/R • Eagle, Idaho • Eagle HS areer Stats W

> 12 11

Т CG SHO SV IP н R FR RR S0 2R 3B HR AR HRP

8

9 2

Career S
Season
2018
2019
TOTALS:

Notable

• 2018 All-WCC Second Team

Her dad played football

at BYU while her brother was a cheerleader here

Three-time state champi-

on pitcher

• Two-time 5A pitcher of the vear

• Wants to study nursing

Walks (min. 4 IP) 1 vs. UTEP (2/16) At Bats 27 vs. Northwestern (2/22)

Hits (min. 4 IP) 1 vs. Georgetown

CAREER HIGHS

2

104.2 119 69

134.1

Strikeouts 8 vs. UTEP (2/16/19) ERA (min. 4 IP) 0.0 five times, last vs. UTEP (2/16/19) Innings Pitched 7.0 five times, llast vs. Northwestern (2/22/19) **Opponent Batting Average (min. 4** IP) 0.043 vs. Georgetown (2/15/19) Earned Runs (min. 4 IP) 0 five times, last vs. UTEP (2/16/19) Hits (min. 4 IP) 1 vs. Georgetown Walks (min. 4 IP) 0 four times, last @ SD (5/5/18) At Bats 28 vs. UAPB (3/10/18)

144

82

Season Highlights

12 434

13 547

2

- Had three strikeouts against Liberty (2/8)
- Pitched a complete game against Georgetown

12

13

Recorded only one hit with an opponent batting average of .043 against Georgetown (2/15) Career-high strike outs and no earned runs against UTEP

AVG

.274

.221

.263

- (2/16)
- Named WCC Pitcher of the Week (2/19)

1	35

Named to 2018 USA

• 2017 NFCA All-Pacific

2017 All-WCC Second

· Won two ASA/USA Na-

tional Championships with

· Hit a grand slam against Saint Marv's in 2016

Year Watch List

Region First Team

Tennessee Fury 97

Team

Team

Notable

 Cousin of former BYU softball outfielder Monica Gonzales (2006-09) · High school team was

pions in 2013 and 2014

Scholar athlete in 2012.

Southwestern League

MVP in 2013 and 2015

2013, 2015

Libby Sugg • 21 5-7 • Senior • C • R/R • Franklin, Tennessee • Franklin HS Career Stats

1 Cast	Season	GP	GS	AB	R	H	2B	3B	HR	RBI	BB	S0	SB	CS	SF	SH	HBP	AVG	SLG	OBP	PO	Α	E	FLD
	2016	57	57	163	30	52	10	1	18	58	37	33	0	1	1	0	1	.319	.724	.446	288	15	4	.987
	2017	58	57	163	30	58	12	0	13	56	18	22	4	0	4	5	2	.356	.669	.417	315	16	2	.994
CO CO	2018	58	58	157	32	65	13	0	11	67	33	16	2	0	6	3	0	.414	.707	.276	27	9	9	.970
Netekie	2019	13	11	29	5	6	2	0	1	8	5	7	0	0	2	1	1	.207	.379	.324	51	4	1	.980
NotableTwo-time team captain	TOTALS:	186	183	512	97	181	37	1	43	189	93	78	6	1	13	9	4	.354	.682	.447	930	62	16	.984

40

75 11 2

52

61 56 104 17

• 2018 All-WCC First Team Records • 2018 WCC All-Academic

SEASON HIGHS

At Bats 3 seven times, last vs. No. Oklahoma (2/22) Softball College Player of the Runs 3 vs. UTEP (2/16) Hits 2 twice, last vs. Fordham (2/16) RBI 5 vs. UTEP (2/16) Walks 1 five times, last vs. Nebraska Stolen Bases --Batting Average (min. 3 AB) .667 twice last vs. Fordham (2/16) Slugging Percentage (min. 3 AB) 2.00 vs. UTEP (2/16)

CAREER HIGHS

At Bats 4 32 times, last vs. Santa Clara (4/6/18)

Huns 3 twice, last vs. UTEP (2/16/19) Hits 3 five times, last vs. New Mexico (2/16/18) RBI 5 three times, last vs. UTEP

Walks 3 vs. Santa Clara (5/7/16) Stolen Bases 1 five times, last vs PSU (3/2/18)

Batting Average (min. 3 AB) 1.000 six times last @ SUU (4/30) Slugging Percentage (min. 3 AB) 2.667 twice, last vs. NDSU (3/30/18)

Season Highlights

- Had one RBI against North Carolina (2/9)
- Tallied five putouts and two assists against Liberty (2/8) Went 2 for 3 with three runs including a homer and five
- RBI against UTEP (2/16) Recorded a .667 batting average and two runs against
- Fordham (2/16)
- Doubled against Nebraska (2/21)

Olivia Sanchez • 24

5-7 • Senior • P, 1B • R/R • Murrieta, California • Murrieta Valley HS Career Stats

Season (Pitcher)	GP	GS	w	L	CG	SHO	sv	IP		н	R	ER	BB	S0	2B	3B	HR	AB	HBP	AVG	ERA			
2016	23	14	7	8	5	2	0	91		107	61	44	40	49	27	1	11	370	7	.289	3.38			
2017	7	0	0	0	0	0	0	9		12	11	10	4	1	1	0	3	40	0	.300	7.78			
CAREER	55	28	7	9	5	2	0	111	.2	138	91	72	53	54	33	2	19	462	10	.299	4.51			
Season (Batting)	GP	GS	AB	R	н	2B	3B	HR	RBI	BB	SO	SB	CS	SF	SH	HBP	AV	GS	SLG	OBP	PO	Α	E	FLD
2018	23	13	37	4	8	1	0	1	6	1	2	0	0	1	1	3	0.2	16 0.	324	0.286	66	4	2	0.97
2019	9	8	24	2	9	1	0	2	10	1	3	0	0	1	0	1	0.3	75 0.	667	0.407	57	1	1	0.98
TOTALS:	62	35	64	6	17	2	0	3	16	2	7	0	0	2	1	11	.26	6	438	.38	128	15	4	.973

Records back-to-back league cham-SEASON HIGHS

At Bats 4 twice, last vs. Nebraska (2/21)Runs 2 vs. UTEP (2/16)

Hits 3 twice vs. UTEP (2/16) RBI 6 vs. UTEP (2/16) Walks 1 vs. No. 18 Baylor (2/7) Stolen Bases -Batting Average (min. 3 AB) .750 vs. UTEP (2/16) Slugging Percentage (min. 3 AB) 2.25 vs. UTEP (2/16)

CAREER HIGHS

At Bats 4 twice, last vs. Nebraska (2/21) Runs 2 vs. UTEP (2/16) Hits 3 twice vs. UTEP (2/16) RBI 6 vs. UTEP (2/16) Walks 1 vs. No. 18 Baylor (2/7) Stolen Bases Batting Average (min. 3 AB) .750 vs. UTEP (2/16) Slugging Percentage (min. 3 AB) 2.25 vs. UTEP (2/16)

Season Highlights

Recorded first RBI of the season against No. 18 Baylor (2/7)

Hit a grand slam against UTEP as well as another homer, six RBI and two runs while going 3 for 4 at the plate (2/16)

Doubled against Fordham while going 2 for 3 at the plate with two RBI (2/16)



Lexi Tarrow • 26

5-8 • Senior • OF • L/R • Olympia, Washington • A.G. West Black Hills HS Career Stats

Season	GP	GS	AB	R	H	2B	3B	HR	RBI	BB	S0	SB	CS	SF	SH	HBP	AVG	SLG	OBP	PO	Α	Е	FLD
2016	42	31	89	22	23	3	1	0	6	7	20	5	0	0	3	2	.258	.315	.327	12	2	1	.933
2017	57	56	157	42	62	4	3	3	30	29	30	7	2	0	3	2	.395	.516	.495	18	1	0	1.000
2018	57	56	171	42	59	9	1	4	34	26	37	18	1	1	3	2	.345	.480	.435	51	4	3	.950
2019	11	10	29	4	4	0	0	0	4	2	6	1	0	0	1	1	.138	.138	.219	10	1	0	1.000
TOTALS:	167	153	446	110	148	16	5	7	74	64	93	31	3	1	10	7	.332	.437	.423	91	8	4	.961

Notable

the Week

- Full name is Alexi
- 2018 All-WCC First Team Records
- 2017 All-WCC Honorable SEASON HIGHS
- Mention

• Two-time WCC Player of (2/21)

CAREER HIGHS

At Bats 4 three times, last vs. Nebraska (2/21) Runs 1 four times, last vs. Mizzou Hits 2 vs. Fordham (2/16) **RBI** 2 vs. Fordham (2/16) **Walks** 2 vs. Georgetown (2/15)

Stolen Bases 1 vs. Georgetown (2/15)Batting Average (min. 3 AB) .250

vs. Nebraska (2/2 Slugging Percentage (min. 3 AB)

.250 vs. Nebraska (2/22

At Bats 5 twice, last SD (5/4/18)

Runs 3 vs. UVU (4/26/17) Hits 4 vs. UVU (4/26/17) RBI 3 seven times, last vs. SUU (3/16) Walks 3 vs. Alabama (3/2/18) Stolen Bases 2 three times, last vs. ECU (3/9) Batting Average (min. 3 AB) 1.000 vs. PSU (3/2/18) Slugging Percentage (min. 3 AB) 2.000 twice, last vs. PSU (3/2)



Allie Hancock • 27 5-10 • Senior • 1B • R/R • Gilbert, Arizona • Basha HS Career Stats

AB FLD Season GP GS R Н 2B 3B HR RBI BB S0 SB CS SF SH HBP AVG SLG OBP PO Α Е 0 2016 18 2 10 6 0 0 0 3 4 3 0 0 0 .100 100 .308 3 0 0 1.000 2017 20 7 18 2 2 0 0 1 3 4 5 1 1 1 0 4 .111 .278 .370 6 0 1.000 2018 49 24 58 9 9 1 3 8 10 19 4 0 0 5 .155 .362 .329 3 .980 1 189 2019 8 5 14 2 0 0 1 1 6 0 0 0 0 2 .071 286 235 41 2 0 1.000 38 34 TOTALS: 95 100 19 13 1 1 5 13 18 8 1 1 11 .130 .310 323 239 10 3 988 1

Notable

the Year

in 2012

 Hit first career home run vs. Nevada

Set the home run record

home runs (3rd in state)

• 2015 District Player of

Division L state runner-up

· Won back-to-back nation-

al titles in 2012 and 2013

with the Lady Cats

Records

SEASON HIGHS

at Basha HS in 2015 with 14 At Bats 4 vs. Georgetown (2/15) Runs 1 twice last vs. Nebraska 2/21) Hits 1 vs. No. 9 South Carolina (2/7) RBI 1 vs. No. 9 South Carolina (2/7) Walks 1 vs. North Carolina Stolen Bases -

Batting Average (min. 3 AB) --Slugging Percentage (min. 3 AB)

CAREER HIGHS

At Bats 4 five times, last vs. Georgetown (2/15/19) Runs 2 vs. Hawai'i (2/15/18) Hits 2 vs. Hawai'i (2/15/18) RBI 2 twice, last vs. Stanford (2/8/18) Walks 2 twice, last vs. FIU (2/16/18) Stolen Bases 2 vs. Robert Morris (2/20/16) Batting Average (min. 3 AB) .500 vs. Hawai'i (2/15) Slugging Percentage (min. 3 AB) 1.25 vs. Hawai'i (2/15)

Season Highlights

Season Highlights

Had one RBI against North Carolina (2/9)

Went 2 for 2 against Fordham with two RBI (2/16)

- Hit a two-run homer in the season opener against No. 9 South Carolina (2/9)
- Recorded one run against Nebraska (2/21)



Notable

 2018 WCC Co-Pitcher of Records the Year

2018 All-WCC Second

Team selection

 Threw a no-hitter in her collegiate debut vs. Nevada • First freshman to start

the CIF Southern Section Division I Title game since 2006

• All-Inland First Team as a freshman

Kerisa Viramontes • 33

5-5 • Junior • P • R/R • Norco, California • Norco HS Career Stats

Season	GP	GS	W	L	CG	SHO	SV	IP	Η	R	ER	BB	S0	2B	3B	HR	AB	HBP	AVG	ERA
2017	11	4	2	2	1	1	0	21.1	28	18	17	8	13	3	0	2	88	3	.318	7.25
2018	36	27	19	6	14	3	1	155.2	143	59	47	71	124	17	0	15	589	6	.243	2.11
2019	9	4	1	2	1	0	1	22.1	23	16	13	10	12	2	0	5	88	1	.261	4.07
TOTALS:	56	35	22	10	16	4	2	199.1	194	93	77	89	149	22	0	22	765	10	.254	2.70

SEASON HIGHS Strikeouts 4 vs. Mizzou (2/21) ERA (min. 4 IP) 3.00 vs. Mizzou

(2/21)Innings Pitched 7.0 vs. Mizzou (2/21) **Opponent Batting Average (min. 4** IP) .222 vs. Mizzou (2/21) Earned Runs (min. 4 IP) 2 vs. UCSB (2/23)

Hits (min. 4 IP) 4 vs. UCSB (2/23) Walks (min. 4 IP) 1 vs. UCSB (2/23) At Bats (min. 4 IP) 27 vs. Mizzou (2/21)

CAREER HIGHS

Strikeouts 11 twice, last vs. James Madison (3/10/18) ERA (min. 4 IP) .00 five times, last @ UVU (4/10/18) Innings Pitched 11.1 at LSU (3/22/18) **Opponent Batting Average (min. 4** IP) .000 vs. Nevada (2/17/17) Earned Runs 0 seven times, last @ Pacific (4/14/18) Hits (min. 4 IP) 0 vs. Nevada Walks (min. 4 IP) 1 four times, last vs. UCSB (2/23/18) At Bats (min. 4 IP) 38 at LSU (3/22/18)

Season Highlights

Had two strikeouts against North Carolina (2/9) Pitched a complete game against Mizzou recording four strikeouts (2/21)



Martha Epenesa • 55

5-9 • Rs. Freshman • 3B • R/R • Moreno Valley, California • Valley View HS Career Stats

Season	GP	GS	AB	R	н	2B	3B	HR	RBI	BB	S0	SB	CS	SF	SH	HBP	AVG	SLG	OBP	PO	A	E	FLD
2019	7	1	5	2	0	0	0	0	0	2	2	0	0	0	0	1	0.000	0.000	.375	1	2	0	1.00
TOTALS:	7	1	5	2	0	0	0	0	0	2	2	0	0	0	0	1	0	0	.375	1	2	0	1

ER BB S0 2B 3B HR

0

0 0

Notable

 Played for California Cruisers (18 gold) High school team took first in the 2016 Vallev View Inland Championship I eague and qualified for CIF playoffs

 Also a standout high school volleyball player and was the All-CIF MVP in 2016

CAREER HIGHS

At Bats 3 vs. UTEP (2/16) Runs 1 twice last vs. UTEP (2/16) Hits RBI -Walks 1 twice, last vs. UTEP (2/16) Stolen Bases Batting Average (min. 3 AB) ---Slugging Percentage (min. 3 AB) --

At Bats 3 vs. UTEP (2/16) Runs 1 twice last vs. UTEP (2/16) Hits -RBI --Walks 1 twice, last vs. UTEP (2/16) Stolen Bases Batting Average (min. 3 AB) -Slugging Percentage (min. 3 AB) --

Season Highlights

Scored one run as a pinch runner against No. 9 South Carolina (2/7)

> AVG ERA

Reggie Kanagawa• 77

GS W L CG SHO SV

GP

0 0 0 0 0

0 0 0 0 0 0 0 0 0 0 0 0 0 0 0

Named All-Conference.

All-District, All-Region and

All-State Pitcher in 2016

Named an All-American

All-Area in high school

sophomore and senior

season in high school

Notable

6-2 • Freshman • P, 1B • R/R • Blue Springs, Missouri • Blue Springs HS

Career Stats

Records

Season

2019

CAREER

Records

SEASON HIGHS

SEASON HIGHS At Bats -Runs --Hits --RBI --Walks Stolen Bases --Batting Average (min. 3 AB) -Slugging Percentage (min. 3 AB) --

Aubrielle Paulson • 99

CAREER HIGHS

IP Н R

0

0 0 0 0 0 0

At Bats Runs --Hits ---RBI --Walks Stolen Bases --Batting Average (min. 3 AB) -Slugging Percentage (min. 3 AB) --

Season Highlights

0

0

Redshirting the 2019 season

AB HBP

0 0 0 0

0

0 0 0



5-4 • Freshman • OF • L/R • Payson, Arizona • Payson HS Career Stats

Season	GP	GS	AB	R	Н	2B	3B	HR	RBI	BB	S0	SB	CS	SF	SH	HBP	AVG	SLG	OBP	PO	Α	E	FLD
2019	5	0	0	4	0	0	0	0	0	3	0	0	0	0	0	0	0	0	1.000	0	0	0	0
TOTALS:	5	0	0	4	0	0	0	0	0	3	0	0	0	0	0	0	0	0	1	0	0	0	0

Notable

 Sister Arissa currently plays softball at BYU All-Valley Softball Team in 2017 and 2018 Named to the 2018 PGF Mountain All-American Team

Records SEASON HIGHS

At Bats Runs 1 four times, last vs. Fordham (2/16) Hits RBI --Walks 2 vs. UTEP (2/16) Stolen Bases -Batting Average (min. 3 AB) ---Slugging Percentage (min. 3 AB) --

CAREER HIGHS

At Bats Runs 1 four times, last vs. Fordham (2/16/19) Hits --RBI --Walks 2 vs. UTEP (2/16/19 Stolen Bases Batting Average (min. 3 AB) --Slugging Percentage (min. 3 AB) --

Season Highlights

Scored first career run as a pinch runner against No. 18 Baylor (2/7)

2019 BYU SOFTBALL Individual Game Records At Bats No. Name Date Kate Walker vs. Colorado State 04/05/02 8 Brooke Cadiente vs. Colorado State 04/05/02 7 7 Lauren Watson-Perry vs. Colorado State 04/05/02 Gordy Bravo at San Diego 05/13/16 6 Lauren Bell at San Diego 05/13/16 6 Seven more players with 6 Hits Date No. Name Ashley Thompson vs. Pacific 04/10/15 5 Jessica Purcell-Fitu vs. Cal State Northridge 02/19/11 5 4 Lauren Bell vs. Sacramento State 03/11/17 4 Rylee Jensen vs. Nebraska 02/09/17 4 Ashley Thompson vs. Saint Mary's 04/22/16 29 more players with 4 Doubles Name Date No 02/17/17 3 Rylee Jensen vs. Nevada З Ashlee Robinson vs. Portland State 02/14/14 3 Katie Manuma vs. Seattle 02/13/14 3 JC Clayton vs. Utah 04/10/10 Jessica Purcell-Fitu vs. Sacramento State З 03/19/09 3 Andrea Ramirez vs. DePaul 03/23/06 Home Runs Date No. Name Angeline Quiocho at UNLV З Two more players with 3 RBI Date No. Name Daniela Urincho-Snow at UVU 04/16/08 8 Katie Manuma vs. Seattle 02/13/14 Jessica Purcell-Fitu vs. UNLV 04/29/11 Jessica Purcell-Fitu at Utah 04/11/09 Jessica Purcell-Fitu vs. SUU 04/14/09 7 laneta Le'i vs. Utah 04/24/04 6 Ashley Thompson vs. Pacific 04/10/15 12 more players with 6 Walks No Name Date Oli Keohohou vs. Utah 05/12/01 6 Jessica Dugas at UVU 4 05/02/12 Four more players with 4 Runs Date No. Name Daniela Urincho-Snow at UVU 04/16/08 5 Lauren Bell vs. Santa Clara 05/06/16 4 4 Lauren Bell vs. UC Santa Barbara 02/19/15 16 more players with 4 Stolen Bases Name Date No. JC Clayton vs. San Diego 03/23/13 4 З Ashley Thompson vs. Miami (Ohio) 03/03/17 3 Krystle Chamberlain vs. New Mexico 04/16/05 З Debbie Dodds vs. New Mexico 04/30/04 З Lindsey Hodgen-Kelly at Utah State 03/21/01 2 Ashley Thompson vs. Mount St. Mary's 03/03/16 60 more players with 2 Strikeouts No Name Date McKenna Bull vs. Wisconsin 02/12/16 14 McKenna Bull at Saint Mary's 04/03/15 14 14 McKenna Bull vs. Marvland 02/19/15 03/14/14 McKenna Bull vs. Valparaiso 14 Christina Gwvn-Trice vs. Campbell 05/16/08 14 Christina Gwyn-Trice vs. UNLV 04/26/08 14 14 Summer Tobias vs. New Mexico 05/13/05 13 Tori Almond vs. Seattle 02/08/13 13 Paige Affleck at Hawaii 03/17/11 Christina Gwyn-Trice vs. SUU 02/07/08 13 Innings Pitched Name Date No.

16.0	Niki Andersen vs. Colorado	04/05/02
12.0	McKenna Bull at San Diego	05/13/16
12.0	Maryon DeWitt-Wallentine at Utah	05/06/00
10.0	Christie Zinanti vs. Ball State	03/14/09
10.0	Summer Tobias vs. New Mexico	05/13/05

No-Hitters Name Date Kerisa Viramontes vs. Nevada 02/17/17 McKenna Bull vs. UC Santa Barbara 03/19/16 McKenna Bull vs. San Jose State 02/11/16 16 other no-hitters Perfect Game Date Name Hannah Howell vs. Loyola Marymount 04/13/13 Summer Tobias vs. UVU 03/30/05 Triple Plays Name Date Coco Tauali'i/McKenzie St. Clair/Katie Manuma 02/20/14 Ashlee Robinson/Stacie Toney/Katie Manuma 05/17/12 Individual Single Season В Ν .4 .4 .4 Α Ν 201 JC Clayton 2013 Cortney Nix Clark 2007 199 Runs Name Year No. Angeline Quiocho 76 2010 70 Oli Keohohou 2001 58 Oli Keohohou 2003 Hits No. Name Year 85 laneta Le'i 2006 82 Jennifer Whiteley 2007 80 JC Clayton 2010 Home Runs Name Year No. Angeline Quiocho 28 2010 23 Jodi Norton 2007 Oli Keohohou 21 2001 20 laneta Le'i 2006 Oli Keohohou 2003 20 19 Andrea Ramirez 2010 18 Four players, most recently Libby Sugg 2016 RBI Year No. Name Angeline Quiocho 90 2010 Delaney Willard 88 2012 Jessica Purcell Fitu 83 2009 82 laneta Le'i 2006 66 Andrea Ramirez 2010 66 Daniela Urincho-Snow 2008 Jessica Purcell Fitu 64 2011 60 Oli Keohohou 2001 Jodi Norton 59 2007 58 Libby Sugg 2016 Stolen Bases

	riddai eiligie eedeeli	
Batti	ng Average	
lo.	Name	Year
458	Oli Keohohou	2001
444	Gordy Bravo	2015
435	Lacy Hofstedt	2015
t Ba	ats	
ю.	Name	Year
06	laneta Le'i	2006

3101	ell Dases	
No.	Name	Year
25	Lacey Hofstedt	2013
25	Lacey Hofstedt	2015
20	Lindsey Hodgen Kelly	2001
20	Lindsey Hodgen Kelly	2000
17	JC Clayton	2013
16	Monica Gonzales	2008
15	Angeline Quiocho	2007
14	Lacey Hofstedt	2011
14	Liz Smith Vander Linden	2002
13	Five players, last Ashley Thompson	2015
Walk	s	

No.	Name	Year
73	Oli Keohohou	2001
67	Oli Keohohou	2002
60	Oli Keohohou	2003
50	Ashlyn Russell	2006
45	Kristin Delahoussaye	2008
42	Kristin Delahoussaye	2011
37	Libby Sugg	2016
37	Ashley Thompson	2014

INDIVIDUAL GAME AND SEASON RECORDS-17

	Base Percentage	
	Name	Year
.636	Oli Keohohou Oli Keohohou	2001 2002
	Oli Keohohou	2002
	Gordy Bravo	2015
	Kristin Delahoussaye	2008
	Delaney Willard	2012
.498	0	2010
.490	Ashley Thompson	2016
Slug	ging Percentage	
No.	Name	Year
	S Oli Keohohou	2003
	Oli Keohohou	2001
.956 891	Angeline Quiocho Oli Keohohou	2010 2002
	Delaney Willard	2012
.807		2009
	laneta Le'i	2006
	Daniela Urincho Snow	2008
.766	Jodi Norton Ashley Thompson	2007 2016
	Libby Sugg	2010 2016
Wins No.	Name	Year
34	McKenna Bull	2015
32	Paige Affleck	2010
29	McKenna Bull	2017
Loss	~	
	Name	Year
16	Maryon DeWitt Wallentine	2001
14	Hannah Howell	2013
14	Meghann Pricer	2000
13	McKenna Bull	2016
Com	plete Games	
	Name	Year
31	McKenna Bull	2016
29 24	McKenna Bull Paige Affleck	2015 2011
	Leader: 23, McKenna Bull	2011
Shut	outs Name	Year
11	McKenna Bull	2017
10	McKenna Bull	2016
8	McKenna Bull	2015
8	Summer Tobias	2008
Save	s	
	Name	Year
7	McKenna Bull	2014
4	Katie Manuma	2013
4 4	Hannah Howell Paige Affleck	2010 2009
3	Four players, most recently McKenna Bull	2016
	l gs Pitched	Voor
<u>No.</u> 263.2	Name 2 McKenna Bull	<u>Year</u> 2016
257.1		2015
247.1	Paige Affleck	2010
Ctril	oouto	
	eouts Name	Year
286	McKenna Bull	2016
256	McKenna Bull	2015
245	Christina Gwyn Trice	2008
234 226	Paige Affleck	2011
226 222	McKenna Bull Paige Affleck	2017 2010
213	Paige Affleck	2009
207	Christie Zinanti	2009
206	McKenna Bull	2014

Individu Batting A	al Career Records	
-	-	
No.	Name	Years Played
.436	Oli Keohohou	2001-03
.398	JC Clayton	2010-13
.382	Angeline Quiocho	2007-10
.368	Gordy Bravo	2013-16
At Bats No.	Name	Veere Dleved
		Years Played 2010-13
759	JC Clayton	
706	Kristin Delahoussaye	2008-11
704	Jessica Purcell Fitu	2008-11
Runs No.	Name	Years Played
215	Angeline Quiocho	2007-10
198	Kristin Delahoussaye	2007-10
191	JC Clayton	2010-13
Hits		
No.	Name	Years Played
302	JC Clayton	2010-13
265	Angeline Quiocho	2007-10
250	Jessica Purcell Fitu	2008-11
Doubles		
No.	Name	Years Played
51	Andrea Ramirez	2006-10
45	Kristin Delahoussaye	2008-11
45	laneta Le'i	2003-06
Triples No.	Name	Veere Dleved
13	Jennifer Whiteley	Years Played 2004-07
10	Lauren Watson Perry	2004-07
9	JC Clayton	2002-05
		2010-13
Home Ru		Veero Dlavad
No.	Name Angeline Quiocho	Years Played 2007-10
66 59	Oli Keohohou	2007-10
	Jessica Purcell Fitu	
50	Jessica Purceii Filu	2008-11
RBI		
No.	Name	Years Played
235	Jessica Purcell Fitu	2008-11
206	laneta Le'i	2003-06
201	Angeline Quiocho	2007-10
Stolen Ba		
<u>No.</u>	Name	Years Played
79	Lacey Hofstedt	2011-15
47	JC Clayton	2010-13
45	Angeline Quiocho	2007-10
43	Ashley Thompson	2014-17
Walks	N I a second	
<u>No.</u>	Name Oli Kaababau	Years Played
200 144	Oli Keohohou	2001-03
	Kristin Delahoussaye	2008-11
121	Ashley Thompson	2014-17
On-Base %	Percentage Name	Years Played
.622	Oli Keohohou	2001-03
.454	JC Clayton	2010-13
.454	Angeline Quiocho	2007-10
Slugging	Percentage	
<u>%</u>	Name	Years Played
.968	Oli Keohohou	2001-03
.747	Angeline Quiocho	2007-10
.654	laneta Le'i	2003-06
Wins		
No.	Name	Years Played
106	McKenna Bull	2014-17
91	Paige Affleck	2008-11
63	Christie Zinanti	2007-10
Losses		
No.	Name	Years Played
36	McKenna Bull	2014-17
34	Paige Affleck	2008-11
27	Christie Zinanti	2007-10

20	Games	Maria Di Stati
	Name	Years Played
93	McKenna Bull	2014-17
74	Paige Affleck	2008-11
43	Christie Zinanti	2007-10
Shutouts		
No.	Name	Years Played
32	McKenna Bull	2014-17
20	Paige Affleck	2008-11
15	Christie Zinanti	2007-10
Saves		
No.	Name	Years Played
13	McKenna Bull	2014-pres.
8	Hannah Howell	2010-13
7	Paige Affleck	2008-11
	1. h - 1	
Innings P No.	Name	Years Played
894.0	McKenna Bull	2014-pres.
803.1	Paige Affleck	2008-11
572.2	Christie Zinanti	2007-10
Strikeout : No.		Vooro Dlavad
<u>1NO.</u> 974	Mame McKenna Bull	Years Played 2014-17
974 803	Paige Affleck	2014-17 2008-11
803 524	Christie Zinanti	2008-11
024		2007-10
Team Si	ngle Game	
At Bats	-	
No.	Game	Date
58	vs. Colorado State	04/05/02
44	at Utah	05/06/00
42	at San Diego	05/13/16
42	at Utah	04/24/04
Hits		
No.	Game	Date
26	at Utah Valley	04/16/08
21	vs. Cal State Fullerton	02/20/10
21	Southern Utah	04/19/05
20	at Southern Utah	05/04/10
20	vs. Illinois	03/18/05
Doubl		
Doubles No.	Game	Date
7	Southern Utah	04/05/16
7	at Sacramento State	03/19/09
6	at Southern Utah	03/25/08
6	at Utah	04/02/05
5	vs. Cal State Fullerton	02/20/10
o Nine more		,_0,10
Triples		
No.	Game	Date
3	vs. Central Connecticut State	03/19/04
3	at UNLV	04/19/03
3	Utah State	03/15/03
	vs. Northern Iowa	03/09/01
3	=	
2	vs. Fresno State	03/18/16
2		03/18/16
2 20 more w	ith 2	03/18/16
2 20 more w Home Ru i	ith 2 15	03/18/16 Date
2 20 more w Home Ru No.	ith 2 15	
2 20 more w Home Ru No. 10	ith 2 1 s Game	Date
2 20 more w Home Ru No. 10 5	ith 2 15 <u>Game</u> at Utah Valley Southern Utah	<u>Date</u> 04/16/08
2 20 more w Home Ru No. 10 5	ith 2 15 <u>Game</u> at Utah Valley Southern Utah	<u>Date</u> 04/16/08
2 20 more w Home Rui No. 10 5 Four more Walks	ith 2 75 <u>Game</u> at Utah Valley Southern Utah with 5	Date 04/16/08 04/07/10
2 20 more w No. 10 5 Four more Walks No.	ith 2 15 <u>Game</u> at Utah Valley Southern Utah with 5 <u>Game</u>	Date 04/16/08 04/07/10 Date
2 20 more w No. 10 5 Four more Walks No. 13	ith 2	Date 04/16/08 04/07/10 Date 01/31/03
2 20 more w No. 10 5 Four more Walks No. 13 12	ith 2	Date 04/16/08 04/07/10 Date 01/31/03 04/13/12
2 20 more w No. 10 5 Four more Walks No. 13 12 12	ith 2	Date 04/16/08 04/07/10 Date 01/31/03
2 20 more w No. 10 5 Four more Walks No. 13 12 12	ith 2	Date 04/16/08 04/07/10 Date 01/31/03 04/13/12
2 20 more w Home Rui No. 5 Four more Walks No. 13 13 13 13 13 13 13 13 13 13 13 13 13	ith 2 75 <u>Game</u> at Utah Valley Southern Utah with 5 <u>Game</u> vs. Southern Utah vs. Utah State vs. Detroit Mercy e games with 11	Date 04/16/08 04/07/10 Date 01/31/03 04/13/12 03/03/17
2 20 more w Home Rui No. 10 5 Four more Walks No. 13 13 13 13 13 13 13 13 13 13 13 13 13	ith 2	Date 04/16/08 04/07/10
2 20 more w No. 10 5 Four more Walks No. 13 12 11 Three more Runs No. 22	ith 2	Date 04/16/08 04/07/10 Date 01/31/03 04/13/12 03/03/17 Date 04/16/08
2 20 more w No. 10 5 Four more Walks No. 13 13 13 11 Three more Runs No. 22 21	ith 2	Date 04/16/08 04/07/10 Date 01/31/03 04/13/12 03/03/17 Date 04/16/08 02/04/05
Runs No. 22 21 20	ith 2 Game at Utah Valley Southern Utah with 5 Game vs. Southern Utah vs. Utah State vs. Detroit Mercy e games with 11 Game at Utah Valley vs. Utah Valley at Southern Utah	Date 04/16/08 04/07/10 Date 01/31/03 04/13/12 03/03/17 Date 04/16/08 02/04/05 05/04/10
2 20 more w No. 10 5 Four more Walks No. 13 12 11 Three more Runs No. 22 21	ith 2	Date 04/16/08 04/07/10 Date 01/31/03 04/13/12 03/03/17 Date 04/16/08 02/04/05

INDIVIDUAL CAREER, SING

Runs in a	Single Inning		
No.	Game		[
12	at Southern Ut		03/25
11	vs. Saint Mary		05/03
11	vs. Cal State N	lorthridge	02/17
10	New Mexico		04/29
10	vs. Utah Valley		02/04
10	at San Diego		03/10
9 Five more	at UNLV games with 9		04/14
Stolen Ba			
<u>No.</u> 7	Game at Santa Clara		03/24
6	vs. Robert Mo		03/24
6	at San Diego		02/20
5	vs. Southern II	linois	02/2
	james with 5		02/2
Strikeout			
No.	Game]
15	at Fresno State	e	03/05
14	vs. Wisconsin		02/1
14	at Saint Mary's	3	04/03
14	vs. Maryland		02/19
14	vs. Campbell		05/16
14	vs. UNLV		04/20
14	vs. New Mexic	0	05/13
13	at Utah Valley		04/06
Four more	games with 13		
Team Si Batting Av	ngle Season	Walks No.	Year
No.	Year	235	2012
.338	2010	233	2006
.328	2015	225	2011
.325	2008	211	2003
.320	2009	209	2014
.315	2012	D	
		Runs	Voor
At Bats	Veer	<u>No.</u> 406	<u>Year</u> 2010
No.	Year	375	2010
1705	2000		
	2006		
1735 1718 1705	2008	368	2006
1718 1705	2008 2007		
1718 1705 1633	2008	368 360 356	2006 2007 2011
1718 1705 1633 1620	2008 2007 2010	368 360 356 <i>Slugging</i>	2006 2007 2011 Percentage
1718 1705 1633 1620 Hits	2008 2007 2010 2012	368 360 356 Slugging No.	2006 2007 2011 Percentage Year
1718 1705 1633 1620 Hits No.	2008 2007 2010 2012 Year	368 360 356 <i>Slugging</i>	2006 2007 2011 Percentage <u>Year</u> 2010
1718 1705 1633 1620 Hits No. 558	2008 2007 2010 2012 <u>Year</u> 2008	368 360 356 Slugging <u>No.</u> .559	2006 2007 2011 Percentage Year
1718 1705 1633 1620 Hits No. 558 538	2008 2007 2010 2012 <u>Year</u> 2008 2006	368 360 356 Slugging <u>No.</u> .559 .542	2006 2007 2011 Percentage Year 2010 2008
1718 1705 1633 1620 Hits No. 558 538 538 534 522	2008 2007 2010 2012 <u>Year</u> 2008 2006 2007 2010	368 360 356 Slugging <u>No.</u> .559 .542 .527	2006 2007 2011 Percentage Year 2010 2008 2007
1718 1705 1633 1620 Hits No. 558 538 538 534 552 515	2008 2007 2010 2012 2008 2008 2006 2007 2010 2009	368 360 356 <u>Slugging</u> <u>No.</u> .59 .542 .527 .510 .507 Stolen Ba	2006 2007 2011 Percentage Year 2010 2008 2007 2005 2003 Sees
1718 1705 1633 1620 Hits No. 558 538 538 534 522 515 Home Run	2008 2007 2010 2012 <u>Year</u> 2008 2006 2007 2010 2009 s	368 360 356 No. .559 .542 .527 .510 .507 Stolen Ba No.	2006 2007 2011 Percentage Year 2010 2008 2007 2005 2003 sees Year
1718 1705 1633 1620 Hits No. 558 538 538 534 522 515 Home Run No.	2008 2007 2010 2012 <u>Year</u> 2008 2006 2007 2010 2009 s Year	368 360 356 Slugging No. .559 .542 .527 .510 .507 Stolen Ba No. 89	2006 2007 2011 Percentage <u>Year</u> 2010 2008 2007 2005 2003 Nses <u>Year</u> 2013
1718 1705 1633 1620 Hits <u>No.</u> 558 538 538 534 534 552 515 Home Run No. 37	2008 2007 2010 2012 <u>Year</u> 2008 2006 2007 2010 2009 s <u>Year</u> 2009	368 360 356 Slugging No. .559 .542 .527 .510 .507 Stolen Ba No. 89 89 976	2006 2007 2011 Percentage Year 2010 2008 2007 2005 2003 sees Year 2013 2011
1718 1705 1633 1620 Hits No. 558 538 538 534 522 515 Home Run No. 87 84	2008 2007 2010 2012 2008 2006 2007 2010 2009 s <u>Year</u> 2007 2010	368 360 356 No. .559 .542 .527 .510 .507 Stolen Ba No. 89 76 69	2006 2007 2011 Percentage Year 2010 2008 2007 2005 2003 sees Year 2013 2013 2013 2014 2008
1718 1705 1633 1620 Hits No. 558 538 538 538 538 534 522 515 Home Run No. 87 84 82	2008 2007 2010 2012 <u>Year</u> 2008 2006 2007 2010 2009 s <u>Year</u> 2007 2010 2010 2010 2010	368 360 356 <i>Slugging</i> No. .559 .542 .527 .510 .507 <i>Stolen Ba</i> No. 89 76 69 67	2006 2007 2011 Percentage Year 2010 2008 2007 2005 2003 Sees Year 2013 2011 2018 2011 2008 2015
1718 1705 1633 1620 Hits No. 558 538 538 534 522 515 Home Run No. 87 84	2008 2007 2010 2012 2008 2006 2007 2010 2009 s <u>Year</u> 2007 2010	368 360 356 No. .559 .542 .527 .510 .507 Stolen Ba No. 89 76 69	2006 2007 2011 Percentage Year 2010 2008 2007 2005 2003 sees Year 2013 2013 2013
1718 1705 1633 1620 Hits No. 558 538 538 534 522 515 Home Run No. 37 34 32 33 33 34 53 35 35 35	2008 2007 2010 2012 <u>Year</u> 2008 2006 2007 2010 2009 s <u>Year</u> 2007 2010 2009 s 2007 2010 2008 2007	368 360 356 Slugging No. .559 .542 .527 .510 .507 Stolen Ba No. 89 76 69 67 65	2006 2007 2011 Percentage Year 2010 2008 2007 2005 2003 ISES Year 2013 2011 2008 2015 2017 2012
1718 1705 1633 1620 Hits 558 534 534 534 535 515 Home Run No. 37 84 84 82 88 83 83 88	2008 2007 2010 2012 <u>Year</u> 2008 2006 2007 2010 2009 s <u>Year</u> 2007 2010 2009 s 2007 2010 2008 2007	368 360 356 Slugging No. .559 .542 .527 .510 .507 Stolen Ba No. 89 76 69 67 65 59	2006 2007 2011 Percentage Year 2010 2008 2007 2005 2003 ISES Year 2013 2011 2008 2015 2017 2012
1718 1705 1633 1620 Hits No. 558 538 5334 522 515 515 Home Run No. 84 83 83 83 83 83 83 84 84 83 83 83 84 83 83 84 84 83 84 83 83 84 83 84 83 84 83 84 83 84 83 84 83 84 83 84 83 84 83 84 83 84 84 84 84 84 84 84 84 84 84 84 84 84	2008 2007 2010 2012 Year 2008 2006 2007 2010 2009 s <u>Year</u> 2007 2010 2009 s 2007 2010 2008 2006 2006 2006	368 360 356 <i>Slugging</i> No. 559 .542 .527 .510 .507 <i>Stolen Ba</i> No. 89 76 69 67 65 59 <i>Strikeout</i>	2006 2007 2011 Percentage Year 2010 2008 2007 2005 2003 NSES Year 2013 2011 2013 2011 2015 2017 2015 2017 2012
1718 1705 1633 1620 Hits No. 558 538 538 534 522 515 515 Home Run No. 38 33 RBJ No. 385	2008 2007 2010 2012 2012 2008 2006 2007 2010 2009 s Year 2007 2010 2009 s 2007 2010 2008 2005 2006	368 360 356 <i>Slugging</i> No. .559 .542 .527 .510 .507 <i>Stolen Ba</i> No. 89 76 69 67 65 59 <i>Strikeout</i> : No. 488 420	2006 2007 2011 Percentage Year 2010 2008 2007 2005 2003 NSES Year 2013 2011 2013 2011 2013 2011 2015 2017 2012 2012 s Year 2012
1718 1705 1633 1620 Hits No. 558 534 534 534 515 Home Run No. 87 84 82 82 88	2008 2007 2010 2012 2008 2006 2007 2010 2009 s Year 2007 2010 2008 2005 2006 2005 2006	368 360 356 No. .559 .542 .527 .510 .507 Stolen Ba No. 89 76 69 67 65 59 Strikeout: No. 488 420 386	2006 2007 2011 Percentage Year 2010 2008 2007 2005 2003 2005 2003 2005 2003 2013 2011 2013 2011 2018 2015 2017 2012 2017 2012 s Year 2008 2017 2012
1718 1705 1705 1705 1705 1620 Hits 558 538 538 534 522 515 515 Home Run No. 387 34 32 38 33 RBJ No. 385 554 345 342	2008 2007 2010 2012 2008 2006 2007 2010 2009 s Year 2007 2010 2008 2005 2006 2005 2006	368 360 356 <i>Slugging</i> No. .559 .542 .527 .510 .507 <i>Stolen Ba</i> No. 89 76 69 67 65 59 <i>Strikeout</i> : No. 488 420	2006 2007 2011 Percentage Year 2010 2008 2007 2005 2003 NSES Year 2013 2011 2013 2011 2013 2011 2015 2017 2012 2012 s Year 2012
1718 1705 1633 1620 Hits No. 558 534 552 515 Home Run No. 37 84 32 88 83 33 RBI No. 3885 354 345 354 342 327	2008 2007 2010 2012 2012 2008 2006 2007 2010 2009 s <u>Year</u> 2007 2010 2008 2005 2006 2005 2006 2004 2004 2004 2008 2006 2007	368 360 356 <i>Slugging</i> No. 559 .542 .527 .510 .507 <i>Stolen Ba</i> No. 89 76 69 69 67 65 59 <i>Strikeout</i> No. 488 420 386 379	2006 2007 2011 Percentage Year 2010 2008 2007 2005 2003 NSES Year 2013 2015 2017 2012 S Year 2012 S
1718 1705 16833 1620 Hits No. 558 538 534 522 515 Home Run No. 87 84 82 88 63 84 83 84 83 84 83 85 354 342 327 Total Base: No.	2008 2007 2010 2012 2008 2006 2007 2010 2009 s Year 2007 2010 2008 2005 2006 2005 2006 2005 2006 2006 2004 2008 2006 2007 s	368 360 356 559 .542 .557 .510 .507 Stolen Ba No. 89 76 69 67 65 59 Strikeout No. 488 420 386 379 365	2006 2007 2011 Percentage Year 2010 2008 2007 2005 2003 NSES Year 2013 2015 2017 2012 S Year 2008 2015 2017 2012 S
1718 1705 1633 1620 Hits No. 558 538 538 555 Home Run No. 37 34 32 38 385 354 345 354 345 354 345 354 345 354 345 354 345 354 345 354 345 354 345 354 345 354 345 355 35	2008 2007 2010 2012 Year 2008 2006 2007 2010 2009 s Year 2010 2008 2005 2006 2005 2006 2006 2006 2007 s Year 2010 2010 2010 2010 2010 2010 2010 2009 s Year 2010 2010 2010 2010 2009 s Year 2010 2010 2007 2010 2007 2010 2009 s Year 2010 2007 2010 2007 2010 2009 s Year 2010 2008 2007 2010 2008 2007 2010 2008 2007 2010 2008 2007 2010 2008 2007 2010 2008 2007 2010 2008 2007 2010 2008 2007 2010 2008 2006 2007 2010 2008 2006 2007 2010 2008 2006 2007 2010 2008 2006 2007 2010 2008 2006 2006 2007 2010 2008 2006 2007 2010 2006 2006 2007 2010 2006 2007 2010 2008 2006 2007 2010 2008 2006 2007 2010 2008 2007 2007 2010 2006 2007 2008 2006 2007 2008 2006 2006 2006 2006 2006 2006 2006 2006 2006 2006 2006 2006 2006 2006 2006 2006 2006 2006 2006 2007 2006 2006 2006 2007 2006 2006 2007 2008 2007 2008 2008 2007 2008 2007 2008 2007 2008 2007 2008 2007 2008 2007 2008 2007 2008 2007 2008 2007 2008 2007 2008 2007 2008 2007 2008 2007 2008 2008 2008 2008 2008 2008 2008 2008 2008 2008 2008 2008 2008 2008 2008 2008	368 360 356 <i>Slugging</i> No. .559 .542 .527 .510 .507 <i>Stolen Ba</i> No. 89 76 69 67 65 59 <i>Strikeout</i> : No. 488 420 386 379 365 Bold : on t	2006 2007 2011 Percentage Year 2010 2008 2007 2005 2003 ISES Year 2013 2011 2013 2011 2012 S Year 2015 2017 2012 S Year 2008 2017 2012 S 2009 2011 2014 2016 his year's roster
1718 1705 1705 1705 1705 1705 1705 1705 1705	2008 2007 2010 2012 2008 2006 2007 2010 2009 s <u>Year</u> 2010 2009 s <u>Year</u> 2010 2008 2006 2006 2006 2006 2006 2006 200	368 360 356 Slugging No. .559 .542 .577 Stolen Ba No. 89 76 69 67 559 Strikeout: No. 488 420 386 379 365 Bold: on t More reco	2006 2007 2011 Percentage Year 2010 2008 2007 2005 2003 sees Year 2013 2013 2013 2014 2015 2017 2012 s Year 2008 2015 2017 2012 s
1718 1705 1633 1620 Hits No. 558 538 538 555 Home Run No. 37 34 32 38 385 354 345 354 345 354 345 354 345 354 345 354 345 354 345 354 345 354 345 354 345 354 345 355 35	2008 2007 2010 2012 Year 2008 2006 2007 2010 2009 s Year 2010 2008 2005 2006 2005 2006 2006 2006 2007 s Year 2010 2010 2010 2010 2010 2010 2010 2009 s Year 2010 2010 2010 2010 2009 s Year 2010 2010 2007 2010 2007 2010 2009 s Year 2010 2007 2010 2007 2010 2009 s Year 2010 2008 2007 2010 2008 2007 2010 2008 2007 2010 2008 2007 2010 2008 2007 2010 2008 2007 2010 2008 2007 2010 2008 2007 2010 2008 2006 2007 2010 2008 2006 2007 2010 2008 2006 2007 2010 2008 2006 2007 2010 2008 2006 2006 2007 2010 2008 2006 2007 2010 2006 2006 2007 2010 2006 2007 2010 2008 2006 2007 2010 2008 2006 2007 2010 2008 2007 2007 2010 2006 2007 2008 2006 2007 2008 2006 2006 2006 2006 2006 2006 2006 2006 2006 2006 2006 2006 2006 2006 2006 2006 2006 2006 2006 2007 2006 2006 2006 2007 2006 2006 2007 2008 2007 2008 2008 2007 2008 2007 2008 2007 2008 2007 2008 2007 2008 2007 2008 2007 2008 2007 2008 2007 2008 2007 2008 2007 2008 2007 2008 2007 2008 2008 2008 2008 2008 2008 2008 2008 2008 2008 2008 2008 2008 2008 2008 2008	368 360 356 Slugging No. .559 .542 .577 Stolen Ba No. 89 76 69 67 559 Strikeout: No. 488 420 386 379 365 Bold: on t More reco	2006 2007 2011 Percentage Year 2010 2008 2007 2005 2003 sees Year 2013 2011 2008 2015 2011 2012 s Year 2008 2015 2017 2012 s Year 2008 2009 2011 2014 2014 2014 2016 his year's roster

2019 BYU SOFTBALL ROSTER



#1 • Brooke Vander Heide Jr. • OF



#2 • Rylee Jensen Jr. • OF



#3 • Marissa Chavez So. • 2B/SS



#5 • Taylei Wiliams So. • Utl./3B



#6 • Ashley Godfrey Sr. • Utl./INF





#8 • Emilee Erickson Rs. Jr. • 3B



#10 • Arissa Paulson Rs. So. • P/1B



#11 • Morgan Bevell So. • C



#13 • Bridget Fleener So. • C



#16 • Brooke Hill Fr. • 1B



#17 • Erin Miklus Fr. • 2B



So. • P

Fr. • Ult./INF

#21 • Libby Sugg Sr. • C



#24 • Olivia Sanchez Sr. • 1B/P



#26 • Lexi Tarrow Sr. • OF



#27 • Allie Hancock Sr. • 1B





#33 • Kerisa Viramontes Jr. • P



#55 • Martha Epenesa Rs. Fr. • 3B/INF



Fr. • P/1B



#99 • Aubrielle Paulson Fr. • OF



