Kyle Chilton, BYU Athletic Communications | 0: 801-422-4909 | C: 801-372-2080 | kyle_chilton@byu.edu | 30 Smith Fieldhouse | Provo, UT | 84602

BYU 2019-20 SCHEDULE

N1	Fri	UT Tyler (Exhibition)	BYUtv 7	pm
N5	Tue	Cal State Fullerton		pm
N9	Sat	San Diego State		BD
N13	Wed	Southern Utah+		pm
N15	Fri	at Houston		pm
N20	Wed	at Boise State		pm
N25	Mon	UCLA+	ESPN2 6:30	
N26	Tue	Kansas or Chaminade		BD
N27	Wed	TBD+		BD
N30	Sat	Montana Tech		pm
D4	Wed	at Utah		pm
D7	Sat	UNLV#		pm
D10	Tue	Nevada		pm
D14	Sat	Utah State ^	BYUtv 5	pm
D21	Sat	Weber State	BYUtv 7	, pm
D28	Sat	Oral Roberts	BYUtv 7	pm
J4	Sat	Loyola Marymount*	BYUtv 7	pm
J9	Thu	at Saint Mary's*	ESPN2 or ESPNU 8	pm
J11	Sat	Portland*	BYUtv 7	pm
J16	Thu	San Diego*	BYUtv 7	pm
J18	Sat	at Gonzaga*	ESPN2 or ESPNU 7	pm
J23	Thu	at Pacific*	TBD T	BD
J25	Sat	at San Francisco*	TBD T	BD
J30	Thu	Pepperdine*	CBS SN 6:30	pm
F1	Sat	Saint Mary's*	$ESPN2 \text{ or } ESPNU \ 8$	pm
F6	Thu	at Portland*	TBD T	BD
F8	Sat	San Francisco*	BYUtv 7	pm
F13	Thu	at Loyola Marymount	*ESPN2 or ESPNU 8	pm
F15	Sat	at San Diego*	CBS SN 7	pm
F20	Thu	Santa Clara*		pm
F22	Sat	Gonzaga*	ESPN Networks 8	pm
F29	Sat	at Pepperdine*	CBS SN 3	pm
M5-1	0	WCC Championships		

+Maui Jim Maui Invitational

at Vivint Smart Home Arena

^ Beehive Classic at Vivint Smart Home Arena

* WCC Game

All times local to site

0

SOCIAL MEDIA

Website: www.BYUcougars.com

Facebook: /BYUbasketball | /BYUcougars

Twitter: @BYUbasketball | @BYUcougars

Instagram: BYUcougars

Hashtags: #BYUhoops #GoCougs

Follow @BYUgamenotes on Twitter for in-game Cougar achievements, milestones and notes.

SEASON PREVIEW

The 2019-20 season will be a mix of new and familiar for BYU men's basketball. New for the Cougars this season will be the coaching staff as the program enters year one of the Mark Pope era. The familiar is an experienced roster that features 10 returning lettermen from last season, seven seniors and seven players with significant experience as starters.

Pope comes to BYU after a successful four-year run at Utah Valley, where he led the Wolverines to back-to-back 20-win seasons – including a program-record 25 in 2018-19 – and three-straight trips to the postseason. A former BYU assistant under Dave Rose, Pope brings a relentless, high-intensity style of play to Provo.

The roster is highlighted by three players who have earned first-team all-conference honors, including Yoeli Childs (All-WCC First Team in 2018 and 2019), TJ Haws (All-WCC First Team in 2017, Second Team in 2019) and Jake Toolson (WAC Player of the Year and All-WAC First Team in 2019).

Returning Lettermen

Three-year starter and senior forward Yoeli Childs (South Jordan, Utah) is BYU's leading returning scorer and rebounder. Childs averaged 21.2 points and 9.7 rebounds while posting 17 double-doubles last year. He was named to the All-WCC First Team and the NABC and USBWA all-district first teams. Entering the 2019-20 season, Childs' name is scattered throughout the BYU career record book. He is currently 14th all-time in scoring (1,609 points), ninth in field goals made (626), fifth in rebounds (882) and fifth in blocks (142).

Fellow senior and three-year starter TJ Haws (Alpine, Utah) returns to run the point for BYU. Last season Haws averaged 17.8 points and 3.5 rebounds while leading the team in assists (5.1) and steals (1.2) per game. Haws earned All-WCC Second Team accolades and a spot on the NABC All-District 9 Second Team. Haws has also made his mark on the BYU record book as he is 19th all-time in scoring (1,450 points), sixth in 3-point field goals made (183), 16th in made free throws (347), fifth in free-throw percentage (83.6%), ninth in assists (418) and 18th in steals (115).

Dalton Nixon (Orem, Utah) and Zac Seljaas (Bountiful, Utah) are seniors with ample experience. Nixon, a 6-foot-7 forward, is a willing defender and rebounder who brings energy to the court on every play. He posted averages of 3.5 points and 2.8 rebounds last season and has played in 75 games and made 10 starts in his career. Seljaas, a 6-foot-7 guard, was BYU's best 3-point shooter in 2018-19 as he hit 37.3 percent from long range. He posted averages of 7.1 points and 3.5 rebounds. For his career, Seljaas has played in 102 games, made 27 starts and hit 135 3-point field goals.

The senior class is rounded out by Taylor Maughan (Fullerton, California), Evan Troy (Longview, Washington) and Jake Toolson (see Newcomers). Troy and Maughan started their BYU careers as practice players before earning roster spots. They play a key role on the scout team and have 38 career games played combined.

Sophomores Gavin Baxter (Provo, Utah) and Connor Harding (Pocatello, Idaho) enter their sophomore seasons after promising freshman campaigns in 2018-19. Harding, a 6-foot-6 guard, appeared in all 32 games and started 14. A versatile player on both ends of the court, Harding averaged 6.2 points, 2.9 rebounds and 1.2 assists. Baxter, a 6-foot-9 forward, played in 30 games and started eight. The athletic big man came on strong during WCC play and averaged 7.3 points, 4.3 rebounds and 1.6 blocks while shooting 68.1 percent. Following the season, Baxter was named to the WCC All-Freshman Team. Baxter will likely miss the 2019-20 season due to a shoulder injury.

Kolby Lee (Meridian, Idaho) returns to give BYU a big presence in the middle. The 6-foot-9 forward played in 17 games as a freshman in 2018-19. Lee demonstrated improved fitness and post play during the offseason. Jesse Wade (Kaysville, Utah), a 6-foot-1 guard enters his first season eligible to play for the Cougars. The former Mr. Basketball for the state of Utah played his freshman campaign at Gonzaga and sat out last season due to NCAA transfer rules.

Newcomers

Senior guard Jake Toolson (Gilbert, Arizona) returns to BYU after successful sophomore and junior seasons playing for Pope at Utah Valley. Last season, Toolson earned WAC Player of the Year honors after leading Utah Valley to 25 wins and averaging a team-best 15.7 points while adding 4.5 rebounds and 2.3 assists. Toolson shot 53.7 percent from the field, 44.8 percent from 3-point range and 85.1 percent from the free-throw line to become one of seven 180 shooters (FG%+3PT%+FT%=180-plus) in the country with a minimum 100 free-throw and 100 3-point field goal attempts. Prior to playing at Utah Valley, Toolson played in 36 games over two seasons (2013-15) at BYU.

Richard Harward (Orem, Utah) and Wyatt Lowell (Gilbert, Arizona) come to BYU from Utah Valley as well. Harward, a 6-foot-11 center, emerged as one of UVU's best post players during the second half of 2018-19 and averaged 6.9 points and 4.9 rebounds while shooting 63.8 percent from the field. Lowell, a 6-foot-10 forward, comes to BYU after being named the 2018-19 WAC Freshman of the Year. He led all WAC freshmen in scoring (5.4), rebounding (3.0) and steals (0.5) during league play. Lowell and Harward will sit out the 2019-20 season due to NCAA transfer rules.

Alex Barcello (Chandler, Arizona) and Blaze Nield (Lehi, Utah) give BYU a boost in the backcourt as transfers from Arizona and Utah State Eastern, respectively. Barcello played the first two seasons of his collegiate career for the Wildcats where he appeared in 51 games and averaged 2.9 points. Coming out of high school, Barcello was the No. 2 recruit in the state of Arizona and a member of the ESPN Top 100. Barcello will sit out 2019-20 due to NCAA transfer rules.

A 6-foot-1 guard, Nield played his freshman season at Utah State Eastern in 2018-19 and averaged 20.6 points, 5.2 rebounds and 4.1 assists and 1.6 steals. He posted season highs of 33 points, 11 rebounds, nine assists, five steals and five 3-point field goals. Nield is eligible to play immediately. Trevin Knell (Woods Cross, Utah) is the lone freshman on the roster. Knell prepped at Woods Cross High School where he was a two-time first-team all-state honoree. He averaged 25.4 points, 6.4 rebounds, 2.0 assists and 1.8 steals per game as a senior in 2016-17. Knell served a mission in Uruguay after graduating from high school.

Cameron Pearson, a practice player last season, has earned a roster spot. Pearson hails from Lakewood, Colorado, and prepped at Chatfield High School.

COACH MARK POPE

Career Highlights

- As head coach of Utah Valley from 2015-19, led the Wolverines to a record of 77-56
- As head coach of Utah Valley from 2015-19, led the Wolverines to a record of 77-56
 Led Utah Valley to three-straight bids to the College Basketball Invitational (2017, 2018, 2019), including a trip to the semifinals in 2017
 Coached the Wolverines to 23 and 25 wins in 2017-18 and 2018-19, the first back-to-back 20-win seasons in Utah Valley history
 Utah Valley's 25 wins in 2018-19 are a school record
 Coached the 2019 Western Athletic Conference Player of the Year and Freshman of the Year
 Utah Valley was 30-2 at home from 2017-19
 Led the Wolverines to 22-straight home wins from 2017-19, the nation's second-longest active home win streak at the time and the longest home win streak in school history

- win streak at the time and the longest home win streak in school history In 2018-19 led Utah Valley to its first-ever preseason tournament title as the Wolverines won the MGM .
- Main Event Middleweight Championship in Las Vegas Helped create and organize the #Toughest24 as Utah Valley opened the 2017-18 season playing at No. 4 Kentucky and at No. 1 Duke on back-to-back nights As an assistant to Dave Rose at BYU from 2011-15, helped BYU to at record of 98-43, three NCAA tournament appearances and a trip to the semifinals of the NIT

- Coaching Experience

 BYU Head Coach (2019-present)
 Utah Valley Head Coach (2015-19)
 - BYU Assistant Coach (2011-2015)
 - Wake Forest Assistant Coach (2010-11)
 - Georgia Director of Basketball Operations (2009-10)

Education

- Kentucky (1996, B.A. in English)
 Completed two years of medical school at Columbia University in New York
 Newport HS in Bellevue, Wash. (1991)

Playing Career

- Played freshman and sophomore seasons at Washington (1991-93)

- Played freshman and sophomore seasons at Washington (1991-93)
 Earned Pac-10 All-Academic honors as a sophomore
 Played junior and senior seasons at Kentucky (1994-96)
 Helped Kentucky to SEC title and Elite Eight run while earning Academic All-SEC honors in 1995
 Helped Kentucky to SEC title and NCAA National Championship as a team captain in 1996
 Drafted in the second round of the 1996 NBA Draft by the Indiana Pacers
 Played for the Indiana Pacers under Larry Bird from 1997-99 and helped the Pacers to the 1998 Eastern Conference Finals
- Played for the La Crosse Bobcats of the CBA and Ulkerspor in Turkey in 1999-00 Played for the Milwaukee Bucks under coach George Karl from 2000-02 and helped the Bucks to the • Eastern Conference Finals in 2001
- Spent the 2002-03 season on injured reserve with the New York Knicks
 Played for the Denver Nuggets from 2003-05

Personal/Family

- Wife: Lee Anne
- · Daughters: Ella, Avery, Layla and Shay

POPE'S	POPE'S DIVISION I HEAD COACHING RECORD												
Season	School	Overall	Pct.	Home	Pct.	Away	Pct.	Neutral	Pct.	Conf.	Pct.	Tourney	NCAA/NIT
2015-16	Utah Valley	12-18	.400	7-8	.467	5-9	.357	0-1	.000	6-8	.429	0-1	N/A
2016-17	Utah Valley	17-17	.500	8-5	.615	8-11	.421	1-1	.500	6-8	.429	1-1	2-1 CBI
2017-18	Utah Valley	23-11	.676	16-1	.941	6-9	.400	1-1	.500	10-4	.714	1-1	1-1 CBI
2018-19	Utah Valley	25-10	.714	14-1	.933	8-8	.500	3-1	.750	12-4	.750	1-1	1-1 CBI
	Totals	77-56	.579	45-15	.750	27-37	.422	5-4	.556	34-24	.586	3-4	4-3



QUICK FACTS

University Information Location: Provo, Utah 84602 Elevation: 4,553 feet Enrollment: 33,511 (Daytime) Founded: October 15, 1875 Owned: The Church of Jesus Christ of Latter-day Saints Nickname: Cougars Mascot: Cosmo Colors: Blue and White Arena (capacity): Marriott Center (18,987) Conference: West Coast Conference President: Kevin J Worthen (BYU, 1979) Athletic Director: Tom Holmoe (BYU, 1983) Athletic Website: BYUcougars.com Tickets: (801) 422-BYU1 or (800) 322-BYU1

2019-20 Preview

Lettermen Returning/Lost: 9/5 Newcomers: 6 Returning Redshirts: 2 Starters Returning/Lost: 5/3 Returning Scoring: 76.3% (1,929 of 2,527) Returning Rebounding: 72.5% (810 of 1,118) Returning Assists: 69.5% (335 of 482) Returning Blocks: 92.5% (99 of 107) Returning Minutes: 66.9% (4,334 of 6,475)

2018-19 Review

Overall Record: 19-13 H/A/N Record: 13-3/5-8/1-2 Conference Record/Finish: 11-5 (T-2nd) 2019 Postseason: None 2019 Final National Ranking: NR/NR

BYU Coaching Staff

Head Coach: Mark Pope Alma Mater (year): Kentucky (1996) Record at School (years): 0-0 (1st year) Career Division I Record (years): 77-56 (5th) Assistant Coach: Chris Burgess (Utah, 2014) Assistant Coach: Cody Fueger (Utah, 2006) Assistant Coach: Nick Robinson (Stanford, 2005) Director of Basketball Operations:

Bobby Horodyski (Central Florida, 2013)

BYU History

First Year of Basketball: 1903 All-Time On-Court Record: 1829-1095 (.626) All-Time Adjusted Record: 1782-1093 (.620) Winning Seasons: 92/90 (last 2018-19) Regular Season Conf. Championships: 29 (last 2010-11) Postseason Appearances (record): 43/41 (33-44/30-42)* Total NCAA Appearances (record): 29 (15-32) Last NCAA Appearance: 2015 First Round: L vs. No. 11 seed Ole Miss, 90-94 Total NIT Appearances (Record): 14/12 (18-12/15-10)* Last NIT Appearance: 2018 First Round: L at No. 3 seed Stanford, 86-89 *On court record/official adjusted record

Media Relations

Men's Basketball Contact: Kyle Chilton Cell Phone: 801-372-2080 Office Phone: 801-422-4909 Email: kyle_chilton@byu.edu

Media Information

Radio Station: BYU Sports Network BYU Radio – Sirius XM 143/89.1 FM HD2 KSL 102.7 FM and 1160 AM Play-By-Play Announcer: Greg Wrubell Beat Writers: Jeff Call, Deseret News Darnell Dickson, Daily Herald Norma Gonzalez, Salt Lake Tribune

NUMERICAL ROSTER

No.	Name	Pos.	Ht.	Wt.	Yr.	Pts.	Reb.	Hometown (Previous School)	Notes
1	Wyatt Lowell ^	F	6-10	205	So.	5.4*	3.0*	Gilbert, Arizona (Utah Valley)	2018-19 WAC Freshman of the Year at UVU
2	Zac Seljaas	G	6-7	215	Sr.	7.1	3.5	Bountiful, Utah (Bountiful HS)	Started 15 games, shot 37.3% from 3 in 2018-19
3	Blaze Nield	G	6-1	185	So.	20.6*	5.2*	Lehi, Utah (USU Eastern)	Shot 40.7% from 3 at USU Eastern in 2018-19
4	Alex Barcello ^	G	6-2	180	Jr.	3.3*	0.9*	Chandler, Arizona (Arizona)	Played two seasons at Arizona
5	Jake Toolson	G	6-5	205	Sr.	15.7*	4.5*	Gilbert, Arizona (Utah Valley)	2018-19 WAC Player of the Year at UVU
10	Jesse Wade	G	6-1	175	So.	1.3*	0.4*	Kaysville, Utah (Gonzaga)	Eligible to play after sitting out 2018-19
13	Taylor Maughan	G	6-4	210	Sr.	0.1	0.1	Fullerton, California (BYU-Hawaii)	Played in 14 games in 2018-19
15	Cameron Pearson	۱G	6-0	175	Fr.	14.1*	3.4*	Lakewood, Colorado (Chatfield HS)	A member of the practice squad in 2018-19
21	Trevin Knell	G	6-5	190	Fr.	25.4*	6.4*	Woods Cross, Utah (Woods Cross HS)	Returned in the spring from a mission in Uruguay
23	Yoeli Childs	F	6-8	225	Sr.	21.2	9.7	South Jordan, Utah (Bingham HS)	Named first-team All-WCC the last two seasons
24	Evan Troy	G	6-5	180	Sr.	0.2	0.6	Longview, Washington (Mark Morris HS)	Appeared in 12 games in 2018-19
25	Gavin Baxter	F	6-9	210	So.	4.7	3.1	Provo, Utah (Timpview HS)	Named to the 2018-19 All-WCC Freshman Team
30	TJ Haws	G	6-4	170	Sr.	17.8	3.5	Alpine, Utah (Lone Peak HS)	Named second-team All-WCC in 2018-19
33	Dalton Nixon	F	6-7	215	Sr.	3.5	2.6	Orem, Utah (Orem HS)	Played in 25 games, started 8 in 2018-19
40	Kolby Lee	F	6-9	240	So.	1.4	1.0	Meridian, Idaho (Rocky Mountain HS)	Appeared in 17 games in 2018-19
42	Richard Harward	^ C	6-11	255	Jr.	6.9*	4.9*	Orem, Utah (Utah Valley)	Shot 63.8 percent from the field at UVU in 2018-19
44	Connor Harding	G	6-6	185	So.	6.2	2.9	Pocatello, Idaho (Highland HS)	Played in 32 games, started 14 in 2018-19

^ Sitting out due to NCAA transfer rules

*Stats from previous school

#Stats from 2016-17

BREAKDOWN BY POSITION

				ι				
Point Guard			Wing			Post		
Alex Barcello	6-2	Jr.	Connor Harding	6-6	So.	Gavin Baxter	6-9	So.
TJ Haws	6-4	Sr.	Trevin Knell	6-5	Fr.	Yoeli Childs	6-8	Sr.
Blaze Nield	6-1	So.	Wyatt Lowell	6-10	So.	Richard Harward	6-11	Jr.
Cameron Pearson	6-0	Fr.	Taylor Maughan	6-4	Sr.	Kolby Lee	6-9	So.
Jesse Wade	6-1	So.	Blaze Nield	6-1	So.	Wyatt Lowell	6-10	So.
			Zac Seljaas	6-7	Sr.	Dalton Nixon	6-7	Sr.
			Jake Toolson	6-5	Sr.			
			Evan Troy	6-5	Sr.			

BY THE NUMBERS

- BYU has posted a winning on-court record in 14-straight seasons (officially 12 all but one win in 2015-16 and 2016-17 were vacated). The Cougars have won 20-plus games in 13 of those seasons and 19 in the other.
- **37** The number of career double-doubles for Yoeli Childs tied for third all-time in BYU history. He had five as a freshman, 15 as a sophomore in 2017-18 and 17 as a junior in 2018-19.
- **64.8** Gavin Baxter's field goals percentage as a freshman in 2018-19, the highest single-season percentage in BYU history (minimum 50 made field goals).
 - **101** TJ Haws has started every game of his BYU career, giving him 101-consecutive starts, the sixth-longest streak in BYU history. Jeff Chatman holds the school record at 122.
- **882** Yoeli Childs is fifth all-time in career rebounds at BYU. The record of 1,047 is held by Kyle Collinsworth.
- **1,450** The number of career points for senior guard TJ Haws. Haws is currently 19th all-time in BYU history.

1,609 The number of career points for senior forward Yoeli Childs. Childs is currently 14th alltime in BYU history.

AWARDS CANDIDATES

Yoeli Childs (2018-19 Highlights)

- Named to the All-WCC First Team
- Named to the USBWA All-District VIII Team
- Named to the NABC All-District 9 First Team
 Named the Dec. 10 WCC Player of the Week and
- Named the Dec. 10 WCC Player of the Week and NCAA.com March Madness Player of the Week
- Named the Jan. 14 WCC Player of the Week
- Scored 31 points in three-straight games (Weber State, Utah State Utah), the first Cougar to scored 30-plus in three-straight games since Jimmer Fredette in the final five games of the 2010-11 season
- Posted season highs of 31 points (3 times), 16 rebounds (twice), 6 assists (at Illinois State), 4 blocks (San Diego) and 5 steals (Utah State)
- Nationally was 15th in double-doubles, 24th in rebounds per game, 29th in points per game and 92nd in field goal percentage
- In the WCC was first in scoring, first in rebounding, first in double-doubles, first in defensive rebounds, sixth in blocked shots, sixth in offensive rebounds and 10th in field goal percentage
- Scored in double figures 31 times, had 20-plus points and 30-plus points three times
- Had 17 double-doubles, three-plus blocks twice, three-plus steals twice and three-plus 3-pointers three times
- Led the team in scoring 20 times, rebounding 27 times and assists six times

TJ Haws (2018-19 Highlights)

- Named to the All-WCC Second Team
- Named to the NABC All-District 9 Second Team
 Named the Feb. 18 WCC Player of the Week
- Named the Feb. 18 WCC Player of the
 Named to the WCC All-Academic Team
- Named to the WCC All-Academic Team
 Received Bronze Honors on the WCC Commissioner's Honor Roll
- Named to the Google Cloud Academic All-District 8
 First Team
- Scored 34 points vs. Pepperdine and hit 18 of 22 from the free-throw line – only Jimmer Fredette has made and attempted more free throws in a single game in BYU history
- Posted season highs of 35 points (at San Diego), 8 rebounds (twice), 8 assists (4 times), 2 blocks (Utah), 3 steals (3 times) and 6 3-point field goals (Houston)
- Nationally was 27th in free-throw percentage, 38th in free throws made, 59th in assists per game, 70th in assist to turnover ratio, 82nd in free throw attempts and 102nd in points per game
- In the WCC was first in free-throw percentage, fourth in assists, fourth in assist to turnover ratio, sixth in scoring, 10th in minutes played, 12th in 3-point field goals made and 14th in steals
- Scored in double figures 26 times and 20-plus points 12 times
- Had three-plus steals three times and three-plus 3-point field goals 12 times
- Led the team in scoring 11 times, rebounds once and assists 25 times

Jake Toolson (2018-19 Highlights)

- Named the 2018-19 WAC Player of the Year while playing for Utah Valley
- Named to the NABC All-District 6 First Team
- Named to the NABC Honors Court
- Named the Nov. 26, 2018, WAC Player of the Week
- Averaged a team-best 15.7 points while adding 4.5 rebounds and 2.3 assists
- Shot 53.7 percent from the field, 44.8 percent from 3-point range and 85.1 percent from the free-throw line
- Was one of seven 180 shooters (FG%+3PT%+FT%=180-plus) in the country with a minimum 100 free-throw and 100 3-point field goal attempts
- Scored in double figures 26 times and 20-plus points 10 times
- Made three-plus 3-pointers eight times
- Led Utah Valley to a record of 25-10 and a trip to the CBI

NOTES AND STORYLINES

First year coaches

Mark Pope is the 19th head coach in BYU history. He comes to Provo after four seasons at Utah Valley in Orem where he led the Wolverines to 77 wins, three-straight postseason bids and back-to-back 20-win seasons. Of the previous 18 head coaches, four opened their BYU coaching tenure with 20-plus wins in their first season, including G. Ott Romney (20-10 in 1928-29), Stan Watts (22-12 in 1949-50), Roger Reid (21-9 in 1989-90) and Dave Rose (20-9 in 2005-06). Floyd Millet had the best win percentage by a Cougar coach in his first season* at .850 (17-3 in 1941-42).

*Minimum 20 games

Missions

Thirteen of BYU's players and three members of the coaching staff have served missions for The Church of Jesus Christ of Latter-day Saints. See the list below:

Players	Players	Coaches
Gavin Baxter: Washington, D.C.	Taylor Maughan: Oklahoma City, Oklahoma	Nick Robinson: Brazil
Connor Harding: Atlanta, Georgia	Blaze Nield: Washington, D.C.	Nate Austin: Texas
Richard Harward: Australia	Dalton Nixon: Boston, Massachusetts	Luke Worthington: Chile
TJ Haws: France	Cameron Pearson: Chile	
Trevin Knell: Uruguay	Zac Seljaas: Des Moines, Iowa	
Kolby Lee: Australia	Jesse Wade: France	
Wyatt Lowell: Minnesota		

Childs makes the list

For the second-straight season, the Naismith Memorial Basketball Hall of Fame has named BYU forward Yoeli Childs to its preseason watch list for the Karl Malone Power Forward of the Year Award. Named after Class of 2010 Hall of Famer and two-time NBA Most Valuable Player Karl Malone, the annual honor in its sixth year recognizes the top power forwards in Division I men's college basketball. A national committee of top college basketball personnel determined the watch list of 20 candidates.

Childs and Haws in the BYU record book

Seniors Yoeli Childs and TJ Haws have etched their names throughout the BYU men's basketball record book. Childs is 14th all-time in scoring (1,609 points), ninth in field goals made (626), fifth in rebounds (882) and fifth in blocks (142). Haws is 19th all-time in scoring (1,450 points), sixth in 3-point field goals made (183), 16th in made free throws (347), fifth in free-throw percentage (83.6%), ninth in assists (418) and 18th in steals (115).

Jake Toolson 180 shooter

The addition of senior Jake Toolson, the 2018-19 WAC Player of the Year, gives BYU one of the most efficient shooters in the country. Last season, he was one of only seven players in the country per Ken Pomeroy who was a 180 shooter (FG%+3PT%+FT%=180-plus) with a minimum 100 free-throw and 100 3-point field goal attempts. Toolson shot 53.7 percent from the field, 44.8 percent from 3-point range and 85.1 percent from the free-throw line. See below for a list of all seven 180 shooters from 2018-19.

Name, School	FG%	3PT%	FT%	Total	PPG
Davide Moretti, Texas Tech	49.8	45.9	92.4	188.1	11.5
Kyle Leufroy, Lehigh	46.7	50.0	91.0	187.7	13.8
Schadrac Casimir, Florida Gulf Coast	48.0	47.7	87.9	183.6	14.1
Darnell Edge, Fairleigh Dickinson	47.3	46.9	89.4	183.6	16.6
Jake Toolson, Utah Valley	53.7	44.8	85.1	183.6	15.7
Dylan Windler, Belmont	54.0	42.9	84.7	181.6	21.3
Matt Morgan, Cornell	51.3	43.1	86.0	180.4	22.2

Cougars with 1,000 points

BYU has three players on its roster with 1,000 career points, including two in the top 20 on the BYU career scoring list. Yoeli Childs enters the 2019-20 season at 14th all-time with 1,609 points and a career average of 16.1 points per game. Last season he led the team in scoring at 21.2 points per game. TJ Haws is 19th on the list with 1,450 points and a 14.4 career scoring average. He posted 17.8 points per game last season. Utah Valley transfer and 2019 WAC Player of the Year Jake Toolson has scored 1,004 career points, including 905 in his two seasons with the Wolverines. Last season he led UVU in scoring at 15.7 points per game.

100 career 3-pointers

Three Cougars have made 100 career 3-pointers, including seniors TJ Haws, Zac Seljaas and Jake Toolson. Haws, sixth all-time in BYU history with 183 3-pointers, was the fourth fastest in program history to 100 career 3s in terms of games played. Seljaas (135 career 3s) became the 11th fastest to 100 career 3s last season. Toolson comes to BYU with 122 career 3-pointers.

Rk	Name	Years	Career 3FG	Games to 100
1	Chase Fischer	2014-16	215	34
2	Terrell Lyday	1999-01	127	49
3	TJ Haws	2016-19	183	50
4	Nick Sanderson	1991-93	129	51
5	Elijah Bryant	2016-18	100	53
6	Mark Bigelow	1998-99, 01-04	213	55
7	Jonathan Tavernari	2006-10	265	57
8	Matt Carlino	2011-14	157	64
9	Mike Rose	2003-07	163	69
10	Jimmer Fredette	2007-11	296	72
11	Zac Seljaas	2015-16, 17-19	135	75
12	Jackson Emery	2005-06, 08-11	230	79
13	Todd Christensen	1995-96, 98-00	104	80

CAREER RECORDS

Points Scored

	Name, Years Tyler Haws, 2009-10, 12-15	G 139	Pts 2,720	
1 2 3	Jimmer Fredette, 2007-11	139		19.6
2	Danny Ainge, 1977-81	139	2,599 2,467	20.9
4	Michael Smith, 1983-84, 86-89	122	2,407	19.0
4 5	Devin Durrant, 1978-80, 82-84	117	2,285	19.0
6	Russell Larson, 1991-95	129	1,885	19.0
, 7	Fred Roberts, 1978-82	119	1,841	14.0
8 B	Jeff Chatman, 1984-88	122	1,824	15.0
)	Mekeli Wesley, 1997-01	115	1,740	15.1
10	Mark Bigelow, 1998-99, 01-04	120	1,740	1/1
1	Kyle Collinsworth, 2010-11, 13-16	140	1,707	14.3 12.2
2	Brandon Davies, 2009-13	135	1.680	12.4
13	Ken Roberts, 1990-91, 93-96	126	1,652	13.1
4	Yoeli Childs, 2016-present	100	1,609	16.1
15	Lee Cummard, 2005-09	131	1,569	12.0
		131		11.0
6	Jonathan Tavernari, 2006-10 Kresimir Cosic, 1970-73	79	1,519 1,513	11.5 19.2
8		114		13.1
9	Joe Nelson, 1946-50	101	1,494	13.1
20	TJ Haws, 2016-present	101	1,450	13.7
21	Jay Cheesman, 1973-77			
2	Roland Minson, 1948-51	105	1,407	13.4
3	Andy Toolson, 1984-85, 87-90 Trent Plaisted, 2004-08	117 103	1,388	11.9 13.3
4		103	1,372	10.0
25	Marty Haws, 1986-90		1,337	10.9
0	Dick Nemelka, 1963-66	78	1,299	16.7
6 7	Alan Taylor, 1976-80		1,284	11.7 9.3
8	Jackson Emery, 2005-06, 08-11	133 78	1,235 1,218	15.6
	Doug Richards, 1971-74	114		
9	Gary Trost, 1987-88, 90-93		1,205	10.6
0	Matt Carlino, 2011-14	96	1,201	12.5
1	Eldon Brinley, 1927-31	134	1,195	0.0
2 3	Noah Hartsock, 2008-12		1,191	8.9
	Joe Richey, 1950-53	89	1,177	13.2
4	Randy Reid, 1992-96	125	1,170	9.4
5	Kari Liimo, 1966-69	76	1,156	15.2
6	Elwood Romney, 1929-33	79	1,150	14.5
87	Doug Howard, 1967-70		1,143	14.3
8	Mel Hutchins, 1947-48, 49-51	97	1,141	11.8
9	Travis Hansen, 2000-03	86	1,137	13.2
0	Steve Schreiner, 1988-91	93	1,128	12.1
1	Chase Fischer, 2014-16	71	1,121	15.8
2	John Fairchild, 1963-65	53	1,109	20.9
3	Gary Earnest, 1958-61		1,108	14.4
4	Terrell Lyday, 1999-01	66	1,105	16.7
5	Mark Handy, 1973-77	96	1,099	11.4
6	Bruce Burton, 1960-63	78	1,089	14.0
7	Eric Mika, 2013-14, 16-17	67	1,080	16.1
8	Keena Young, 2004-07	88	1,068	12.1
9	Scott Runia, 1976-80	110	1,051	9.6
0	Bernie Fryer, 1970-72	55	1,031	18.7
51	Dave Eastis, 1958-61	69	1,015	14.7

3-Point Field Goals Made

Rk	Name, Years	3FG
1	Jimmer Fredette, 2007-11	296
2	Jonathan Tavernari, 2006-10	265
3	Jackson Emery, 2005-06, 08-11	230
4	Chase Fischer, 2014-16	215
5	Mark Bigelow, 1998-99, 01-04	213
6	TJ Haws, 2016-present	183
7	Mike Rose, 2003-07	163
8	Tyler Haws, 2009-10, 12-15	162
9	Matt Carlino, 2011-14	157
10	Lee Cummard, 2005-09	153
11	Andy Toolson, 1984-85, 87-90	141
12	Zac Seljaas, 2015-16, 17-present	135
13	Nick Sanderson, 1991-93	129
14	Terrell Lyday, 1999-01	127
15	Mark Heslop, 1988-92	126

3-Point Field Goals Per Game

Rk I	Name, Years	G	3FG	Avg
1 (Chase Fischer, 2014-16	71	103	3.03
2	limmer Fredette, 2007-11	139	296	2.13
3	lonathan Tavernari, 2006-10	132	265	2.01
4 1	Nick Sanderson, 1991-93	65	129	1.98
5 1	ferrell Lyday, 1999-01	66	127	1.92
6 1	Elijah Bryant, 2016-18	58	110	1.90
7 1	TJ Haws, 2016-present	101	183	1.81
8 1	Mark Bigelow, 1998-99, 01-04	120	213	1.78
	ounds	•	D.I.	
	Name, Years	G	Reb	Avg
1	Kyle Collinsworth, 2010-11, 13-16	140	1,047	7.5

2	Michael Smith, 1983-84, 86-89	122	922	7.6
3	Kresimir Cosic, 1970-73	79	919	11.6
	Alan Taylor, 1976-80	110	919	8.4
5	Yoeli Childs, 2016-present	100	882	8.8
6	Greg Kite, 1979-83	112	847	7.6
7	Brandon Davies, 2009-13	135	840	6.2
8	Fred Roberts, 1978-82	119	838	7.0
9	Steve Trumbo, 1978-82	116	835	7.2
10	Russell Larson, 1991-95	129	821	6.4

Rebounds Per Game

Rk	Name, Years	G	Reb	Avg
1	John Fairchild, 1963-65	53	678	12.8
2	Kresimir Cosic, 1970-73	79	919	11.6
	John Nicoll, 1957-59	40	455	11.4
4	John Benson, 1954-57	78	803	10.3
5	Bruce Burton, 1960-63	78	776	9.94
6	Herschel Pedersen, 1953-56	73	721	9.88
7	Paul Ruffner, 1968-70	54	522	9.7
8	Rafael Araujo, 2002-04	62	589	9.5
9	Brett Applegate, 1982-84	60	566	9.4
10	Nick Mateljan, 1951-54	87	789	9.1
11	Yoeli Childs, 2016-present	100	882	8.8
12	Dave Eastis, 1958-61	69	597	8.652
13	Bob Skousen, 1958-59, 61-63	54	467	8.648
14	Kari Liimo, 1966-69	76	655	8.6
15	Alan Taylor, 1976-80	110	919	8.4

Assists Per Game

Rk	Name, Years	G	Ast	Avg
l	Kyle Collinsworth, 2010-11, 13-16	140	703	5.02
2	Matt Montague, 1996-97, 99-02	122	570	4.67
3	Danny Ainge, 1977-81	118	539	4.57
1	Matt Carlino, 2011-14	96	437	4.55
5	TJ Haws, 2016-present	101	418	4.14
3	Nathan Call, 1986-88, 90-92	129	528	4.09
7	Marty Haws, 1986-90	123	502	4.08
3	Jimmer Fredette, 2007-11	139	515	3.71
)	Scott Runia, 1976-80	110	405	3.68
10	Randy Reid, 1992-96	125	458	3.66

Blocks

Rk	Name, Years	G	Blk	Avg
1	Greg Kite, 1979-83	112	208	1.9
2	Shawn Bradley, 1990-91	34	177	5.2
	Noah Hartsock, 2008-12	134	177	1.3
4	Russell Larson, 1991-95	129	166	1.3
5	Yoeli Childs, 2016-present	100	142	1.4
6	Brandon Davies, 2009-13	135	123	0.9
7	Alan Taylor, 1976-80	110	119	1.1
8	Trent Plaisted, 2004-08	103	107	1.0
	Jeff Chatman, 1984-88	122	107	0.9
10	Lee Cummard, 2005-09	131	106	0.8

Blocks Per Game

DI.	Name Varia	~	D II.	A
ĸĸ	Name, Years	G	Blk	Avg
1	Shawn Bradley, 1990-91	34	177	5.21
2	Greg Kite, 1979-83	112	208	1.86
3	Yoeli Childs, 2016-present	100	142	1.42
4	Noah Hartsock, 2008-12	134	177	1.32
5	Eric Mika, 2013-14, 16-17	67	87	1.30
6	Russell Larson, 1991-95	129	166	1.29
7	Alan Taylor, 1976-80	110	119	1.08
8	Trent Plaisted, 2004-08	103	107	1.04
9	Alan Pollard, 1984-86	60	62	1.03
10	Corbin Kaufusi, 2014-16	86	80	0.93

Assist/Turnover Ratio

Rk	Name, Years	Α	то	A:TO
1	Marty Perry, 1982-85	299	117	2.56:1
2	Nathan Call, 1986-88, 90-92	528	236	2.24:1
3	Scott Runia, 1976-80	405	185	2.19:1
4	Kevin Santiago, 1988-90	193	90	2.14:1
5	Marty Haws, 1986-90	502	244	2.06:1
6	Randy Reid, 1992-96	458	232	1.97:1
7	Kyle Collinsworth, 2010-11, 13-16	703	367	1.92:1
8	Matt Montague, 1996-97, 99-02	570	300	1.90:1
9	TJ Haws, 2016-present	418	227	1.84:1
10	Matt Carlino, 2011-14	437	243	1.80:1

5 Blocks Games

Name, Years	#
Shawn Bradley, 1990-91	22
Greg Kite, 1979-83	12
Alan Taylor, 1976-80	3
Trent Plaisted, 2004-08	3
Alan Pollard, 1984-86	2
Russell Larson, 1991-95	2
James Anderson, 2008-11	2
Yoeli Childs, 2016-present	2
	Shawn Bradley, 1990-91 Greg Kite, 1979-83 Alan Taylor, 1976-80 Trent Plaisted, 2004-08 Alan Pollard, 1984-86 Russell Larson, 1991-95 James Anderson, 2008-11

3 Blocks Games

Rł	Name, Years	#
1	Greg Kite, 1979-83	35
2	Shawn Bradley, 1990-91	28
3	Noah Hartsock, 2008-12	24
4	Russell Larson, 1991-95	21
5	Yoeli Childs, 2016-present	17

3 3-pointers Games

Rk Name, Years	#
1 Jimmer Fredette, 2007-11	47
2 Jonathan Tavernari, 2006-10	46
3 Chase Fischer, 2014-16	39
4 TJ Haws, 2016-present	36
5 Mark Bigelow, 1998-99, 01-04	34
Jackson Emery, 2005-06, 08-11	34

Consecutive Games Started

Rk	Name, Years	#
1	Jeff Chatman, 1984-88	122
2	Fred Roberts, 1978-82	119
3	Mark Bigelow, 1998-99, 01-04	118
4	Devin Durrant, 1978-80, 82-84	117
5	Lee Cummard, 2005-09	102
6	TJ Haws, 2016-present	101
7	Marty Haws, 1986-90	91
8	Michael Smith, 1983-84, 86-89	90
9	Mekeli Wesley, 1997-01	71
	Brandon Davies, 2009-13	71

COUGARS IN THE BYU RECORD BOOK

Double-Doubles

Rk Name, Years 1 Kresimir Cosic, 1970-73

Rk	Name, Years	#
1	Kresimir Cosic, 1970-73	48
2	John Fairchild, 1964-65	39
3	Kyle Collinsworth, 2010-11, 13-16	37
	Yoeli Childs, 2016-present	37
5	Alan Taylor, 1976-80	34
6	Bruce Burton, 1960-63	31
7	Steve Trumbo, 1978-82	30
8	Michael Smith, 1983-84, 86-89	29
9	Brett Applegate, 1982-84	28
10	Russell Larson, 1991-95	27

20-Point Games

Rk	Name, Years	#
1	Tyler Haws, 2009-10, 12-15	74
2	Michael Smith, 1983-84, 86-89	67
3	Danny Ainge, 1977-81	65
4	Jimmer Fredette, 2007-11	63
5	Devin Durrant, 1978-80, 82-84	57
6 7	Kresimir Cosic, 1970-73	38
7	Jeff Chatman, 1984-88	36
8	Russell Larson, 1991-95	34
9	Fred Roberts, 1978-82	33
	Yoeli Childs, 2016-present	33
11	Ken Roberts, 1990-91, 93-96	31
12	John Fairchild, 1963-65	30
	Mekeli Wesley, 1997-01	30
14	Dick Nemelka, 1963-66	27
15	Brandon Davies, 2009-13	26

30-Point Games

Rk	Name, Years	#
1	Jimmer Fredette, 2007-11	24
2	Devin Durrant, 1978-80, 82-84	17
	Michael Smith, 1983-84, 86-89	17
4	Tyler Haws, 2009-10, 12-15	15
5	Danny Ainge, 1977-81	12
6	Kresimir Cosic, 1970-73	10
7	Dick Nemelka, 1963-66	8
8	John Fairchild, 1963-65	7
9	Timo Saarelainen, 1980-85	5
10	Terry Tebbs, 1953-56	4
	Jon Nicoll, 1957-59	4
	Russell Larson, 1991-95	4
	Ken Roberts, 1990-91, 93-96	4
	Mekeli Wesley, 1997-01	4
	Yoeli Childs, 2016-present	4

ROSTER AND CAREER HIGHS

No.	Name	Pos.	Ht.	Wt.	Yr.	Hometown (Previous School)	P
1	Wyatt Lowell	F	6-10	205	So.	Gilbert, Arizona (Utah Valley)	
2	Zac Seljaas	G	6-7	215	Sr.	Bountiful, Utah (Bountiful HS)	- Y
3	Blaze Nield	G	6-1	185	So.	Lehi, Utah (USU Eastern)	- Y
4	Alex Barcello	G	6-2	180	Jr.	Chandler, Arizona (Arizona)	
5	Jake Toolson	G	6-5	205	Sr.	Gilbert, Arizona (Utah Valley)	— J <i>i</i>
10	Jesse Wade	G	6-1	175	So.	Kaysville, Utah (Gonzaga)	— ja
13	Taylor Maughan	G	6-4	210	Sr.	Fullerton, California (BYU-Hawaii)	
15	Cameron Pearson	G	6-0	175	Fr.	Lakewood, Colorado (Chatfield HS)	– Z – S
21	Trevin Knell	G	6-5	190	Fr.	Woods Cross, Utah (Woods Cross HS)	- 3
23	Yoeli Childs	F	6-8	225	Sr.	South Jordan, Utah (Bingham HS)	– – R
24	Evan Troy	G	6-5	180	Sr.	Longview, Washington (Mark Morris HS)	– r. – R
25	Gavin Baxter	F	6-9	210	So.	Provo, Utah (Timpview HS)	— п
30	TJ Haws	G	6-4	170	Sr.	Alpine, Utah (Lone Peak HS)	_ Е
33	Dalton Nixon	F	6-7	215	Sr.	Orem, Utah (Orem HS)	_ L _ S
40	Kolby Lee	F	6-9	240	So.	Meridian, Idaho (Rocky Mountain HS)	_ 0
42	Richard Harward	С	6-11	255	Jr.	Orem, Utah (Utah Valley)	
44	Connor Harding	G	6-6	185	So.	Pocatello, Idaho (Highland HS)	
30 33 40 42	Dalton Nixon Kolby Lee	F F C	6-7 6-9 6-11	215 240 255	Sr. Sr. So. Jr.	Alpine, Utah (Lone Peak HS) Orem, Utah (Orem HS) Meridian, Idaho (Rocky Mountain HS) Orem, Utah (Utah Valley)	

Pronunciations

YOELI CHILDS YO-lee

JAHSIRE HARDNETT jaw-SHEER

ZAC SELJAAS SELL-yus

ROBERT RAMOS RAY–mus

ERICK SCHORK SH-ork

Head Coach: Mark Pope, 1st year (Kentucky, 1996)

Assistant Coaches: Chris Burgess (Utah, 2014), Cody Fueger (Utah, 2006), Nick Robinson (Stanford, 2005) Director of Basketball Operations: Bobby Horodyski (Central Florida, 2013)

Director of Strategy and Analytics: Nathan Bubes (Boston College, 2016)

Graduate Assistants: Nate Austin (BYU, 2016), Luke Worthington (BYU, 2019)

Athletic Trainer: Robert Ramos (BYU, 1995)

Strength and Conditioning Coach: Erick Schork (Springfield, 1995)

2019-20 SEASON AND CAREER HIGH

#	Player		Points	Rebounds	Assists
2	Zac Seljaas	Season Career	 25 vs. Central Michigan (2015-16)	10 at Pepperdine	— 5 (3x) last vs. Idaho State (2017-18)
3	Blaze Nield	Season Career			— —
5	Jake Toolson	Season BYU Career D1 Career	— 15 vs. Southern Virginia (2013-14) 27 vs. Idaho State (2017-18)	— 7 vs. Southern Virginia (2013-14) 12 at Weber State (2018-19)	– 4 vs. Southern Virginia (2013-14) 9 vs. Weber State (2016-17)
10	Jesse Wade	Season BYU Career D1 Career	— — 9 vs. Howard (2017-18)	— — 3 vs. Santa Clara (2017-18)	— — 1 vs. LMU (2017-18)
13	Taylor Maughan	Season Career	2 at Portland	1 (2x) last vs. Portland State	 1 at San Diego State
15	Cameron Pearson	Season Career			
21	Trevin Knell	Season Career			
23	Yoeli Childs	Season Career	 33 vs. Saint Mary's (2018 WCC)	 17 at San Francisco (2016-17)	— 8 at Santa Clara (2017-18)
24	Evan Troy	Season Career	 2 (4x) last vs. Oral Roberts (2018-19)	 2 (2x) last at Portland (2018-19)	— 1 (3x) last at Portland (2018-19)
25	Gavin Baxter	Season Career	 25 vs. Loyola Marymount (2018-19)	— 10 vs. Loyola Marymount (2018-19)	 3 vs. Pacific (2018-19)
30	TJ Haws	Season Career	 35 at San Diego (2018-19)	— 8 (2x) last at Illinois State (2018-19)	— 8 (5x) last at LMU (2018-19)
33	Dalton Nixon	Season Career		— 8 vs. UT Arlington (2017-18)	— 4 (3x) last vs. Houston (2018-19)
40	Kolby Lee	Season Career	 5 (2x) last at San Diego State (2018-19)	 2 (3x) last at San Diego State (2018-19)	— 1 vs. Oral Roberts (2018-19)
44	Connor Harding	Season Career	— 14 vs. Utah State (2018-19)	— 7 (2x) last vs. Rice (2018-19)	— 4 vs. Santa Clara (2018-19)

GEOGRAPHIC BREAKDO	WN		
Arizona		Alex Barcello Wyatt Lowell Jake Toolson	
California		Taylor Maughan	
Colorado		Cameron Pearson	
Idaho		Connor Harding Kolby Lee	
Utah	Gavin Baxter Yoeli Childs Richard Harward	TJ Haws Trevin Knell Blaze Nield	Dalton Nixon Zac Seljaas Jesse Wade
Washington		Evan Troy	

CLASS BREAKDOWN

Seniors	Juniors	Sophomores	Freshmen
Yoeli Childs TJ Haws Taylor Maughan	Alex Barcello Richard Harward	Gavin Baxter Connor Harding Kolby Lee	Trevin Knell Cameron Pearson
Dalton Nixon Zac Seljaas Jake Toolson Evan Troy		Wyatt Lowell Blaze Nield Jesse Wade	

#1 • WYATT LOWELL 6-10 • 205 • SO • FORWARD	2019-20 SEA Before BYU	50N —	PPG: 0.	0 R	PG: 0.	0 AI	PG: 0).O B	PG: 0	.0 SP	G: 0.0	FG	6: .0	00 3	3FG'	%: .0	00 F	Т%	: .00	00
GILBERT, ARIZONA	 Played his freshn Played his freshn Was named the 2 the Year as the V steals (0.5) durin For the season, a cent from 3-point Posted season hi steals and hit fou ing against New Prepped at Willia As a senior in 20 assists and 2.0 b arc Was a four-star rr Rivals.com and E Rated the No. 1 ward in the west Personal	2018-19 V VAC freshm g league p weraged 4. t range ghs of 14 µ r 3-point fi Mexico Sta ms Field H 115-16, avu locks while ecruit by Sc SPN.com power forw by Scout.c	/estern Atil en in scor lay 6 points, 2 ooints, six eld goals fit te igh Schoo eraged 24 e shooting cout.com a ard in Ariz om	eletic C ing (5. 2.6 reb reboun our tim 3 poin 40.0 p and a th ona an	4), rebo ounds a ds, two es, inclu ts, 10.4 ercent f nree-star d the fif	unding (nd shot blocks a uding a reboun- rom bey prospec th-best	3.0) a 37.6 g and thr 4 of 4 ds, 2.3 ond th ct by b power	nd per- ree out- s e oth for-												
CAREER HIGHS	Minnesota																			
PTS – 1st H –																				
2nd H -																				
REB – AST –																				
STL –																				
BLK –	2019-20 GAM	_		50	FOA	250	504	Dut	ET ET	Dut	0((D			DE	50	TO	DI	011	Die	A
FGM -	Opponent Cal State Fullerton	Date 11/05/19	GS Mi	n FG	FGA F	Pot 3FG	FGA	PCt	FI FI	A Pct	Off D	et IR	AVg	PF	FU	A 10	BIK	Sti	Pts	Avg
FGA – 3PM –	San Diego State	11/09/19																		
3PA –	Southern Utah	11/13/19		_		_				-		_				_				
FTM -	at Houston at Boise State	11/15/19 11/20/19																		
FTA – MIN –	UCLA	11/25/19																		
MISCELLANEOUS	Kansas or Chaminade	11/26/19		-		_				-		_				_				
19-20 Career	TBD Montana Tech	11/27/19 11/30/19	_	-																
Double-Figure Points – –	at Utah	12/04/19																		
20-plus Points – –	UNLV	12/07/19		_		_				-		_				_				
Double-Figure Reb	Nevada Utah State	12/10/19 12/14/19		-		-				-		_								
Double-Doubles - - 3-plus Steals - - -	Weber State	12/21/19	1 1																	
3-plus Blocks – –	Oral Roberts	12/28/19																		
3-plus 3-point FG – –	Loyola Marymount at Saint Mary's	01/04/20		-		_				-		_		_				_	_	
Scoring Leader – –	Portland	01/03/20	_																	
Rebound Leader – –	San Diego	01/16/20																		
Assist Leader – –	at Gonzaga	01/18/20								_		_								
	at Pacific	01/23/20		1	1 I	1				-										
	at San Francisco	01/25/20														_				
	at San Francisco Pepperdine	01/25/20																		
	Pepperdine Saint Mary's	01/30/20																		
	Pepperdine Saint Mary's at Portland	01/30/20 02/01/20 02/06/20																		
	Pepperdine Saint Mary's at Portland San Francisco	01/30/20 02/01/20 02/06/20 02/08/20																		
	Pepperdine Saint Mary's at Portland	01/30/20 02/01/20 02/06/20																		
	Pepperdine Saint Mary's at Portland San Francisco at Loyola Marymount at San Diego Santa Clara	01/30/20 02/01/20 02/06/20 02/08/20 02/13/20 02/15/20 02/20/20																		
	Pepperdine Saint Mary's at Portland San Francisco at Loyola Marymount at San Diego Santa Clara Gonzaga	01/30/20 02/01/20 02/06/20 02/08/20 02/13/20 02/15/20 02/20/20 02/22/20																		
	Pepperdine Saint Mary's at Portland San Francisco at Loyola Marymount at San Diego Santa Clara	01/30/20 02/01/20 02/06/20 02/08/20 02/13/20 02/15/20 02/20/20																		
CAREER STATISTICS (ALL GAM)	Pepperdine Saint Mary's at Portland San Francisco at Loyola Marymount at San Diego Santa Clara Gonzaga at Pepperdine Totals	01/30/20 02/01/20 02/06/20 02/08/20 02/13/20 02/15/20 02/20/20 02/22/20																		
CAREER STATISTICS (ALL GAMI) Year GP GS Min Avg	Pepperdine Saint Mary's at Portland San Francisco at Loyola Marymount at San Diego Santa Clara Gonzaga at Pepperdine Totals	01/30/20 02/01/20 02/06/20 02/08/20 02/13/20 02/15/20 02/20/20 02/22/20		FT	FTA	Pct	Off	Def		Avg	PF	FO	A			Blk	Stl	Pt	S /	Avg
YearGPGSMinAvg2019-20	Pepperdine Saint Mary's at Portland San Francisco at Loyola Marymount at San Diego Santa Clara Gonzaga at Pepperdine Totals ES)	01/30/20 02/01/20 02/06/20 02/08/20 02/13/20 02/15/20 02/20/20 02/22/20 02/29/20		FT	FTA	Pct	Off	Def		Avg	PF	FO	A			Blk	Stl	Pt	S /	Avg
YearGPGSMinAvg2019-20 </td <td>Pepperdine Saint Mary's at Portland San Francisco at Loyola Marymount at San Diego Santa Clara Gonzaga at Pepperdine Totals FG FGA PCt</td> <td>01/30/20 02/01/20 02/06/20 02/08/20 02/13/20 02/15/20 02/20/20 02/22/20 02/29/20</td> <td></td> <td>FT</td> <td>FTA</td> <td>Pct</td> <td>Off</td> <td>Det</td> <td></td> <td>Avg</td> <td>PF</td> <td>FO</td> <td>A</td> <td></td> <td></td> <td>Blk</td> <td>Stl</td> <td>Pt</td> <td>S /</td> <td>Avg</td>	Pepperdine Saint Mary's at Portland San Francisco at Loyola Marymount at San Diego Santa Clara Gonzaga at Pepperdine Totals FG FGA PCt	01/30/20 02/01/20 02/06/20 02/08/20 02/13/20 02/15/20 02/20/20 02/22/20 02/29/20		FT	FTA	Pct	Off	Det		Avg	PF	FO	A			Blk	Stl	Pt	S /	Avg
Year GP GS Min Avg 2019-20 Image: Comparison of the second s	Pepperdine Saint Mary's at Portland San Francisco at Loyola Marymount at San Diego Santa Clara Gonzaga at Pepperdine Totals ES) FG FGA Pct NCE GAMES)	01/30/20 02/01/20 02/06/20 02/13/20 02/13/20 02/13/20 02/15/20 02/20/20 02/29/20 02/29/20 02/29/20	A Pct																	
YearGPGSMinAvg2019-20 </td <td>Pepperdine Saint Mary's at Portland San Francisco at Loyola Marymount at San Diego Santa Clara Gonzaga at Pepperdine Totals FG FGA PCt</td> <td>01/30/20 02/01/20 02/06/20 02/08/20 02/13/20 02/15/20 02/20/20 02/22/20 02/29/20</td> <td>A Pct</td> <td>FT</td> <td>FTA</td> <td>Pct</td> <td>Off</td> <td>Def</td> <td></td> <td>Avg</td> <td>PF</td> <td>FO</td> <td>A</td> <td></td> <td></td> <td>Blk</td> <td>Stl</td> <td>Pt</td> <td></td> <td>Avg</td>	Pepperdine Saint Mary's at Portland San Francisco at Loyola Marymount at San Diego Santa Clara Gonzaga at Pepperdine Totals FG FGA PCt	01/30/20 02/01/20 02/06/20 02/08/20 02/13/20 02/15/20 02/20/20 02/22/20 02/29/20	A Pct	FT	FTA	Pct	Off	Def		Avg	PF	FO	A			Blk	Stl	Pt		Avg

Avg

76

7.1

6.6

Avg

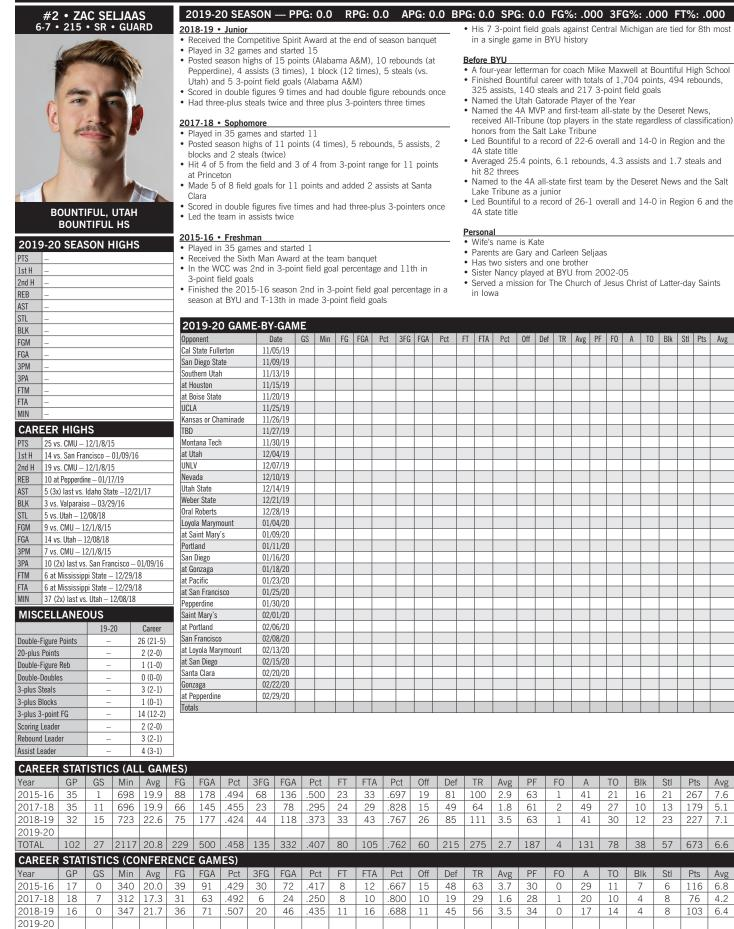
6.8

4.2

6.4

5.8

295



.711

36

112 148 2.9 92 1

66

35

15 22

TOTAI

51

7

999

19.6

106

225

.471 56 142 .394 27



CAR	EER HIGH	S	
PTS	-		
1st H	-		
2nd H	-		
REB	-		
AST	-		
STL	-		
BLK	-		
FGM	-		
FGA	-		
3PM	-		
3PA	-		
FTM	-		
FTA	-		
MIN	-		
MISC	ELLANEC	OUS	
		19-20	Career
Double-I	igure Points	-	-
20-plus	Points	_	-
Double-F	igure Reh	_	_

	19-20	Career
Double-Figure Points	-	-
20-plus Points	-	-
Double-Figure Reb	-	-
Double-Doubles	_	_
3-plus Steals	-	-
3-plus Blocks	-	-
3-plus 3-point FG	-	-
Scoring Leader	-	-
Rebound Leader	-	-
Assist Leader	-	_

CAREER STATISTICS

CAREER STATISTICS

GP GS

GΡ GS

Year

Year

2019-20 TOTAL

2019-20 TOTAL

				B	LAZE NIELD
2019-20 SEASON — PPG: 0.0 RPG: 0.0 APG: 0.0	BPG: 0.0	SPG: 0.0	FG%: .000	3FG%: .000	FT%: .000
Before BYU					
Played his freshman season at Utah State Eastern					
Averaged 20.6 points, 5.2 rebounds and 4.1 assists and 1.6 steals					
while shooting 44.3 percent from the field, 40.7 percent from 3-point					
range and 75.3 percent from the free-throw line					
Destad sesses highs of 22 points 11 rehounds nine sesists five stable					


- · Posted season highs of 33 points, 11 rebounds, nine assists, five steals and five 3-point field goals
- Prepped at Lehi High School
 17.3 points, 3.1 assists, 2.0 rebounds and 1.6 steals per game as a
- Y is points, our dealer, and senior senior
 Was named all-state honorable mention by the Deseret News
 Ranked the No. 2 point guard and No. 10 overall player in Utah in the 2016 recruiting class

- Personal

 Mother is Marquelle Nield
 Served a mission for The Church of Jesus Christ of Latter-day Saints in Washington, D.C.

			ponent				GS Mi	1 FG	FGA	Pct	3FG	FGA	Pct	FT	FTA	Pct	Off	Def	TR	Avg	PF	FO	Α	TO	Blk	Stl	Pts	Avg
			State Full)5/19																						
			n Diego Sta			9/19																						
			uthern Utal	1		.3/19																						
			Houston			5/19																						
			Boise State			20/19																						
-		UC				25/19																						
_			nsas or Ch	aminade		26/19																						
		TB				27/19																						
	Career		ntana Tech	1		80/19																						
	-		Utah			04/19																						
	-	UN	LV			07/19																						
	-		vada			.0/19																						
	_		ah State			4/19																						
	_		ber State			21/19																						
	-		al Roberts			28/19																						
	_		ola Marym			04/20																						
			Saint Mary	's		9/20																						
_	-	- Po	rtland			1/20																						
	-	Sa	n Diego			.6/20																						
	-		Gonzaga			.8/20																						
			Pacific			23/20																						
			San Francis	SCO		25/20																						
			pperdine			80/20																						
			int Mary's			01/20																						
		at	Portland			06/20																						
		Sa	n Francisco)	02/0	08/20																						
		at	Loyola Mar	ymount	02/1	3/20																						
		at	San Diego		02/1	5/20																						
		Sa	nta Clara		02/2	20/20																						
		Go	nzaga		02/2	22/20																						
		at	Pepperdine		02/2	29/20																						
		To	als																									
ł	L GAN																											
-			FOA	Det	3FG	FOA	Det	ET.	I I I I I		Pct	Off	Def	-	TD	A	PF		FO			TO	DI		041	D		٥.
	Avg	FG	FGA	Pct	3FG	FGA	Pct	FT	FT		Ct	UIT	Def		TR	Avg	Pr	-	FO	A		TO	B	K	Stl	P	ts	Av
															_						-					-	_	_
Ö	ONFER Avg		E GAM																									
÷		FG	FGA	Pct	3FG	FGA	Pct	FT	FT		Pct	Off	Def		TR	Avg	PF	-	FO	A		TO	B		Stl	1 0	ts	Αv

ALEX BARCELLO



CHANDLER, ARIZONA ARIZONA

CAREER HIGHS

1st H	-		
2nd H	-		
REB	-		
AST	-		
STL	-		
BLK	-		
FGM	-		
FGA	-		
3PM	-		
3PA	-		
FTM	-		
FTA	-		
MIN	-		
MISC	ELLANEC	OUS	
		19-20	Career
Double-I	igure Points	-	-

	19-20	Career
Double-Figure Points	-	-
20-plus Points	-	-
Double-Figure Reb	-	-
Double-Doubles	-	-
3-plus Steals	-	-
3-plus Blocks	-	-
3-plus 3-point FG	-	-
Scoring Leader	-	-
Rebound Leader	-	-
Assist Leader	-	-

CAREER STATISTICS

CAREER STATISTICS

GP GS

GP GS

Year

Year

2019-20 TOTAL

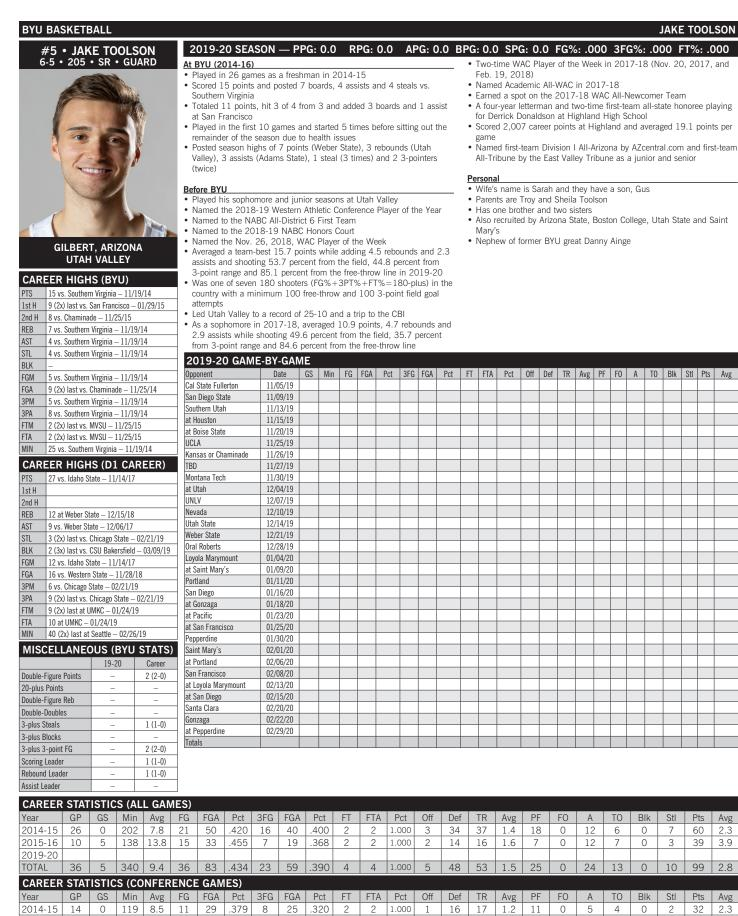
2019-20 TOTAL

ELLO	2019-20 SEASON — PPG: 0.0 RPG: 0.0 APG: 0.0 BPG: 0.0 SPG: 0.0 FG%: .000 3FG%: .000 FT%: .000
JARD	Before BYU
	Played his freshman and sophomore seasons at Arizona
	 As a sophomore in 2018-19, played in 30 games and averaged 3.3 points and added 26 rebounds, 15 assists and 10 steals
	As a freshman in 2017-18, played in 21 games and averaged 2.4 points and added 22 rebounds and 20 assists
	Prepped at Corona del Sol High School
5	Was the No. 2 recruit in the state of Arizona and a member of the ESPN Top 100 in the class of 2017
	Named the 2015 and 2017 Arizona Gatorade Player of the Year
	Helped lead Corona del Sol to a pair of 6A state championships
	In the 2015 state tournament scored 51 points on 19 of 25 shooting

- against Gilbert Perry • A member of AZ Central Sports' All-Arizona Teams as a sophomore, junior and senior
- Tallied 31 points in his team's win over Christ the King HS in Hoophall Classic as a senior
- Advanced to finals of American Family Insurance National 3-Point Shooting Competition

		Opp	onent		Da	ate	GS N	/lin	FG	FGA	Pct	3FG	FGA	Pct	FT	FTA	Pct	0ff	Def	TR	Avg	PF	FO	Α	TO	Blk	Stl	Pts	Av
		Cal	State Full	erton	11/0)5/19																							
		San	Diego Sta	ite	11/0	09/19																							
		Sou	thern Utał	1	11/1	13/19																							
			louston			15/19																							
		at E	Boise State			20/19																							
		UCL	A.			25/19																							
			sas or Ch	aminade		26/19																							
		TBD				27/19																							
	Career	Mor	ntana Tech	1		30/19																							
	-		Jtah			04/19																							
	-	UNI				07/19																							
	-		ada			10/19																							
	_		h State			14/19																							
	_		oer State			21/19																							
	_		l Roberts			28/19																							
_	-		ola Marym)4/20																							
	_		Saint Mary	s)9/20																							
-	_		tland			1/20																							
			Diego			16/20																							
-	_		Gonzaga			18/20																							
			Pacific			23/20	_	_	_																				
			San Francis	SCO		25/20																							
			perdine			30/20		_																					
			nt Mary's			01/20																							
			Portland)6/20	_	_	_																				
			Francisco			08/20		_																					
			oyola Mar	ymount		13/20		_																					
			San Diego			15/20		_																					
			ta Clara			20/20		_																					
			zaga			22/20																							
			epperdine		02/2	29/20		_	_																				
		Tota	als																										
L	L GAN	AES)																											
1	Avg	FG	FGA	Pct	3FG	FGA	Pct	F	ΞŢ	FTA	F	Pct	Off	Def		TR	Avg	PF		FO	A		TO	В	lk	Stl	P	s	A
	7.08	1 G	1 G/ (1.00	ora	1 G/ (1.00			1.17		01	011	001			/ 18			10			10			ou	· ·		
																							_						
6	ONFER	ENC		E6) -									_				_	_					_						
	Avg	FG	FGA	ES) Pct	3FG	FGA	Pct		T	FTA		Pct	Off	Def		TR	Avg	PF		FO	A		ТО	В		Stl	P	- -	A
1																													

JAKE TOOLSON



2

1.000

16

1.2

0

5 4 0

2

32

2019-20 TOTAL

14

0

119 8.5 29

11

.379 8 25

.320

2

Avg

2.3

3.9

2.8

Avg

2.3

2.3

19-20 TAL				. u		. 00										501											00			
REER ST		(AL Min	L GAN Avg	IES) FG	FGA	Pct	3FG	FGA	P	ct	FT	FT		Pct	Off	Def	Т	rr I	Avg	PF	F	2	А	TC		3lk	Stl	P	rs I	Avg
				Tota																										
					zaga 'epperdine			'22/20 '29/20																						
				-	ta Clara			20/20																					[
					an Diego	ymount		15/20																						
					Francisco oyola Mar			'08/20 '13/20		_															-				-	
				at P	ortland		02/	06/20																						
					perdine nt Mary's			'30/20 '01/20																						
				at S	an Franci	SC0	01/	25/20																						
					ionzaga 'acific			'18/20 '23/20																					-	
ound Leader st Leader	-	_	-		Diego			16/20																						_
ing Leader	-		-		land	5		/11/20																						
us 3-point FG	-		_		ola Marym aint Mary			'04/20 '09/20																						
us Steals us Blocks	-	_	_	Oral	Roberts		12/	28/19																						
ble-Doubles	-		-		h State ber State			'14/19 '21/19																						
ble-Figure Reb	-		_	Nev	ada		12/	/10/19																						
ble-Figure Points plus Points	<u> </u>	_	-	at U UNL				04/19 07/19		-														-	-	-			-	
	19-20		Career		itana Tech			30/19																						
SCELLAN	EOUS			TBD		anniduë		20/19																						
-				UCL	.A sas or Chi	minode		25/19 26/19															-	-	-					
-				at B	loise State		11/	20/19																						
-					thern Utal louston	1		'13/19 '15/19																						
-				San	Diego Sta	te	11/	09/19																						
-				The second se	onent State Full	erton		Date 105/19	GS	wiin	FG	FGA	PCI	3FG	FGA	Pct	71	FTA	Pct	UΠ	Def	FR A	vg P	r f() A	10	BIK	১টা	ris	Av
-					019-20 onent) gai				Min	FC	FGA	Det	250	ECA	Po+	ET	ETA	Det	0#	Def			E F4		TO	DIL	Stl	Pto	۸۰.
-					ister Oli					BYU																				
-				— ir	erved a n France	:					us Uni	iist of	Latte	i-uay	Saint	•														
Н —				- P	arents a	ire Eric	and A				in Ch	rict of	Latte	r dav	Coint															
– H –					sonal Vife's na	me is .	Jade																							
)19-20 SE	ASON HI	GHS			,	. <u>-</u> juii	Lioyu	51 010	Jun	03	2000																			
	GONZAGA				arned th layed fo							more																		
	VILLE, U			re	uarterfir ebounds	per ga	me	-						steal	s and	2.4														
				• A	s a sop	nomore	e led Da	avis HS	to a	17-6	reco	rd an	d a be	rth ir	the s															
1	1				arned fi nvited to											was														
				2	1-3 rec	ord and	d a trip	to the	5A st	ate s	emifin	nals		-																
					s a juni ebounds											to a														
96	THE REAL	F		b	y the Sa	lt Lake	rribur	ie								10														
k o	-3				ssists ar Jamed tl										all-ct	ate														
1 a				• A	47sport s a seni	or in 2	014-1	5 avera	ged 2	26.8					3.5															
6				• R	anked t	he No.	1 recri	uit in tl	ne sta	te of																				
1	and the second	The second			gainst S 'repped									ind C	had S	ms														
A 100	A set	Sta.					n-best S							ree re	eboun	as														
, Al	(S))	-			layed in																									

TAYLOR MAUGHAN

																							-01		
#13 • TAYLOR MAU			-20 SEA	son —	· PP	G: 0.0) R	PG:	0.0	AF	PG: C).0 BI													
6-4 • 210 • SR • GU	ARD) • Junior I in 14 gam	165										/ed a Sp er-day S											
ANAL			of 2 from th		row li	ine at P	ortlan	d for I	nis fir	st care	er po	ints		certified			num	Ju3, (51110	ana	Oniai	101110	i Oity	, 011	anoma
Constanting of the second			is first care rtland State		d vs.	Alabar	na A&	M and	d first	caree	r assi	st													
		VS. P0	nianu siale																						
6		Before B	<u>YU</u>																						
		 Played games 	l his freshm	ian seaso	n at I	BAO-H	awaii y	where	he a	ppear	ed in 1	27													
		• As a fr	reshman at					points	s whil	le sho	oting														
			6 from the f ed at Troy H					Blake	2																
		• As a s	enior avera	ged 21.5	poin	ts, 6.7				3 assi	sts wl	nile													
			g Troy to 22 d to the All-				nior																		
			d in the top					oring																	
			his high sc	hool reco	rd for	r most 3	3-poin	ters ir	n a sii	ngle g	ame v	vith													
FULLERTON, CALIFOR	INIA	eight 3 • As a ju	unior averag	ged 16.7	point	ts, 5.5	reboui	nds ar	nd 2.4	4 assi	sts														
BYU-HAWAII			d to the All-		irst te	eam as	a juni	or and	l seni	or															
2019-20 SEASON HIGH	S		ear scholar I AAU for B		est foi	r Bob G	otlieb																		
TS –			ed in track a																						
st H _		Personal																							
nd H EB		Wife's	name is Ka																						
ST –			s are Reed our siblings:					nd lor	sica																
LK –			20 GAM					iu Jes	sica																
TL –		Opponent		Date			FG	FGA	Pct	3FG	FGA	Pct	FT F	A Pct	0ff	Def	TR	Avg	PF	FO	A	TO	Blk	Stl	Pts A
GM — GA —		Cal State F		11/05/1																					
PM –		San Diego		11/09/1																					
PA –		Southern L at Houston		11/13/1	_									-											
TM –		at Boise St		11/10/1																					
TA – IIN –		UCLA		11/25/1																					
CAREER SEASON HIGHS	:	Kansas or TBD	Chaminade	11/26/1										_											_
TS 2 at Portland – 02/07/19		Montana T	ech	11/2//1								-		-								-			
st H —		at Utah		12/04/1																					
nd H 2 at Portland – 02/07/19		UNLV Nevada		12/07/1	_	_	_							-											_
EB 1 (2x) last vs. Portland State – 1 ST 1 at San Diego State – 12/22/1		Utah State	;	12/10/1													_					_			
TL –	0	Weber Stat		12/21/1	.9																				
3LK 1 vs. San Diego – 03/09/19		Oral Rober Loyola Mai		12/28/1	_	_				_				_											
GM -	11/17/10	at Saint M		01/04/2													_					_			
GA 1 (2x) last vs. Alabama A&M –	11/1//18	Portland		01/11/2	20																				
PA 1 (2x) last vs. Alabama A&M –	11/17/18	San Diego		01/16/2	_		_							_											
TM -		at Gonzaga at Pacific	8	01/18/2	_	_								-											
TA – AIN A vo. Alohomo A&M 11/17/19	,	at San Fra		01/25/2	_																				
MIN 4 vs. Alabama A&M – 11/17/18) 	Pepperdine		01/30/2	_	_								_											
MISCELLANEOUS	Career	Saint Mary at Portland		02/01/2	_					-															
	- Career	San Franci		02/08/2																					
oudie-Figure Points –		at Lovola !	Varymount	02/13/2	_																				
	-				20																				
O-plus Points Double-Figure Reb	-	at San Die	-	02/15/2	0						1 I														
10-plus Points – Double-Figure Reb – Double-Doubles –	-		-	02/13/2 02/20/2 02/22/2	_																				
O-plus Points – louble-Figure Reb – louble-Doubles – -plus Steals –	-	at San Die, Santa Clar Gonzaga at Pepperd	a	02/20/2	20																				
0-plus Points – louble-Figure Reb – louble-Doubles – -plus Steals – -plus Blocks –	-	at San Die Santa Clar Gonzaga	a	02/20/2	20																				
10-plus Points - Double-Figure Reb - Double-Doubles - I-plus Steals - I-plus Blocks - I-plus 3-point FG - icoring Leader -	- - -	at San Die, Santa Clar Gonzaga at Pepperd	a	02/20/2	20																				
0-plus Points	- - - - -	at San Die, Santa Clar Gonzaga at Pepperd	a	02/20/2	20																				
0-plus Points – ouble-Figure Reb – ouble-Doubles – -plus Steals – -plus Blocks – -plus 3-point FG – coring Leader – ebound Leader – ssist Leader –	-	at San Die, Santa Clar Gonzaga at Pepperd Totals	a	02/20/2	20																				
0-plus Points – ouble-Figure Reb – ouble-Doubles – -plus Steals – -plus Blocks – -plus 3-point FG – coring Leader – ebound Leader – ssist Leader – CAREER STATISTICS (AI	- - - - - - - - - -	at San Die, Santa Clar Gonzaga at Pepperd Totals	a dine	02/20/2 02/22/2 02/29/2	20											_							0:1		
0-plus Points – ouble-Figure Reb – ouble-Doubles – -plus Steals – -plus Blocks – -plus 3-point FG – coring Leader – ebound Leader – ssist Leader – CAREER STATISTICS (AI GP GS Min		at San Die, Santa Clar Gonzaga at Pepperd Totals ES) FG FG/	a dine	02/20/2 02/22/2 02/29/2 3FG F	GA	Pct	FT 2	FT		Pct	Off	Def	TR	Avg	PI		FO	A	_	 TO 1	BI	_	Stl	P	
0-plus Points – ouble-Figure Reb – -plus Steals – -plus Steals – -plus 3-point FG – coring Leader – ebound Leader – Ssist Leader – CAREER STATISTICS (AI 2018-19 14 0 24	- - - - - - - - -	at San Die, Santa Clar Gonzaga at Pepperd Totals	a dine	02/20/2 02/22/2 02/29/2 3FG F	20	Pct .000	FT 2	FT 2		Pct .000	Off 0	Def 2	TR 2	Avg 0.1	PI 3		FO 0	A	_	TO 1	BI	_	Stl 1	Pt 2	
0-plus Points – houble-Figure Reb – -plus Steals – -plus Steals – -plus 3-point FG – coring Leader – tebound Leader – Ssist Leader – CAREER STATISTICS (AI Year GP GS Min 2018-19 14 0 24 2019-20		at San Die, Santa Clar Gonzaga at Pepperd Totals ES) FG FG/	a line A Pct .000	3FG F 0	GA				1			-	-						_		_)		_	2 0
0-plus Points – houble-Figure Reb – -plus Steals – -plus Steals – -plus 3-point FG – coring Leader – tebound Leader – Ssist Leader – CAREER STATISTICS (AI Year GP GS Min 2018-19 14 0 24 2019-20	- - - - - - - - - - - - - - - - - - -	at San Die, Santa Clar Gonzaga at Pepperd Totals FG FG/ 0 3 0 3	A Pct 0.000	3FG F 0	GA 3	.000	2	2	1	.000	0	2	2	0.1	3		0	1	_	1	С)	1	2	2 0
0-plus Points – houble-Figure Reb – ouble-Doubles – -plus Steals – -plus Blocks – -plus 3-point FG – coring Leader – ssist Leader – CAREER STATISTICS (All 24) 2018-19 14 0 2019-20 – COTAL 14 0 CAREER STATISTICS (CC 24) CAREER STATISTICS (CC 24)	- - - - - - - - - - - - - - - - - - -	at San Die, Santa Clar Gonzaga at Pepperd Totals FG FG/ 0 3 0 3	A Pct .000 .000 MES) A Pct	02/20/2 02/22/2 02/29/2 02/2 02	GA 3	.000 .000 Pct	2 2 FT	2 2 FT	A 1	.000 .000 Pct	0	2	2	0.1	3		0 0 F0	1		1	С)	1	2	2 0
0-plus Points – houble-Figure Reb – ouble-Doubles – -plus Steals – -plus Blocks – -plus 3-point FG – coring Leader – ebound Leader – CAREER STATISTICS (AI (ear GP 2018-19 14 0 2019-20 – TOTAL 14 0 CAREER STATISTICS (CC	- - - - - - - - - - - - - - - - - - -	at San Die, Santa Clar Gonzaga at Pepperd Totals FG FG/ 0 3 0 3 ENCE GA	A Pct .000 .000	02/20/2 02/22/2 02/29/2 02/2 02	GA 3 3	.000	2	2	A 1	.000	0	2	2	0.1	3		0	1		1	C)) k	1	2	2 0 2 0 ts A

CAMERON PEARSON



LAKEWOOD, COLORADO CHATFIELD HS

CAREER HIGHS

PTS	-		
1st H	-		
2nd H	-		
REB	-		
AST	-		
STL	-		
BLK	-		
FGM	-		
FGA	-		
3PM	-		
3PA	-		
FTM	-		
FTA	-		
MIN			
mint	-		
	ELLANEC	OUS	
	ELLANEC	DUS 19-20	Career
MISC	ELLANEC		Career
MISC	Figure Points		Career
MISC Double-I 20-plus	Figure Points		Career
MISC Double-I 20-plus	Figure Points Points Figure Reb		Career
MISC Double-I 20-plus Double-I	Figure Points Points Figure Reb Doubles		Career
MISC Double- 20-plus Double- Double-	Figure Points Points Figure Reb Doubles iteals		Career
MISC Double-I 20-plus Double-I Double-I 3-plus S 3-plus E	Figure Points Points Figure Reb Doubles iteals		Career
MISC Double-I 20-plus Double-I Double-I 3-plus S 3-plus E	Figure Points Points Figure Reb Doubles iteals Ilocks -point FG		Career

Ν	2019-20 SEASON — PPG: 0.0	RPG: 0.0	APG: 0.0 BPG: 0.0 S	SPG: 0.0 FG%:	.000 3FG%:	.000 FT%: .000
	Refore BYU					

Before BYU
Prepped at Chatfield High School
Averaged 14.1 points, 3.4 rebounds, 1.8 assists and 1.4 steals per game as a senior in 2015-16
Helped Chatfield finish 24-3 overall and 14-0 in league play in 2015-12 16

Personal

Served a mission for The Church of Jesus Christ of Latter-day Saints in Chile

SIL - C019-20 GAME-BY-GAME PGM - C019-20 GAME-BY-GAME Some the state function of	-																									
Dubl - Date GS Min FGA Pct FTA Pct Off Def A TO Bk St FGA - - Same 11/65/19 - <td>-</td> <td></td> <td></td> <td>2010.2</td> <td>0 0 0</td> <td></td> <td>~ ^ М</td> <td>F</td> <td></td> <td>l i</td>	-			2010.2	0 0 0		~ ^ М	F																		l i
Control Cal State Fulletion 11/05/19 N	-				U GAN		-		50	FOA				ET	ETA	D	0//			DE	50		TO	DI	011	
TAM	-							GS MI	1 FG	FGA	Pct 3	SFG FG	iA Pci		FIA	Pct	Uff	Def	K A	ig PF	FO	A	10	BIK	Stl F	Pts Av
3rm - Southern Utah 11/13/19 Image: Constraint of the second seco	-								_				_		-			_	_	_						_
3/A -	-														-					_						
HM -	-				h				_				_	_						_	_					_
TA	-																									
MN	-				e				_				_	_						_	_					
MISCELLANEOUS IBD 11/20/19 IC IC <thic< th=""> IC <thic< th=""> IC</thic<></thic<>	-																			_						
19-20 Career Montana Tech 11/30/19 Image: Constraint of the const					aminade				_												_					
Double-Figure Points at Utah 12/04/19 -															_					_	_					
20-plus Points - UNLV 12/07/19 Image: State of the state		9-20	Career		h			_																		
Log plot offing Nevada 12/10/19 Image: Constraint of the second se	-Figure Points	-													-											
00001e-guie Red -	s Points	-						_																		
Dubber Doubles <td>-Figure Reb</td> <td>-</td> <td></td> <td>_</td> <td></td> <td></td> <td></td> <td></td> <td>_</td> <td></td> <td></td> <td></td> <td></td> <td></td> <td></td>	-Figure Reb	-													_					_						
3-plus Stears - <	-Doubles	-											_	_							_					
3-plus Blocks - <		-																								
3-plus 3-point FG -		_																								
at Saint Mary's 01/09/20 0 <td></td>																										
Rebound Leader -					ı's																					
Assist Leader - <																										
at Outraga 01/10/20 at Pacific 01/23/20 at Pacific 01/23/20 at San Francisco 01/25/20 at San Francisco 01/25/20 at San Francisco 01/20/20 at San Francisco 01/20/20 at San Francisco 01/20/20 at Pacific 01/20/20 at Loyla Marymount 02/13/20 at Loyla Marymount 02/13/20 at San Diego 02/20/20 at San Diego 02/20/20 at San Diego 02/20/20 at Pacific 01/20/20 at Pacific at Pacific 01/20/20 at Pacific at Pacific 01/20/20 at Pacific at Pacific at Pacific at Pacific																										
at San Francisco 01/25/20 Image: Constraint of the constrai	Leader	-																								
Pepperdine 01/30/20 Image: Constraint of the system o																										
Saint Mary's 02/01/20 Image: Constraint of the system					isco																					
at Portland 02/06/20 Image: Constraint of the constraint of																										
San Francisco 02/08/20 Image: Constraint of the system of the syste				Saint Mary's		02/01	/20																			
at Loyola Marymount 02/13/20 Image: Constraint of the second				at Portland		02/06	/20																			
at San Diego 02/15/20 0				San Francisc	0	02/08	/20																			
Santa Clara 02/20/20 Image: Clara 02/20/20 Image: Clara Image: C				at Loyola Ma	rymount	02/13	/20																			
Gonzaga 02/22/20 Image: Constraint of the second s				at San Diego		02/15	/20																			
at Pepperdine 02/29/20 000000000000000000000000000000				Santa Clara		02/20	/20																			
				Gonzaga		02/22	/20																			
Totals				at Pepperdin	е	02/29	/20																			
				Totals																						
		~~ / · ·																								
CAREER STATISTICS (ALL GAMES)																										
		Min	Avg	FG FGA	Pct	3FG	FGA	Pct	FT	FTA	A Pct	t O	ff D	Def	TR	Avg	PF	F		A	TO	B	lk	Stl	Pts	Av
2019-20) -20																			T						
TOTAL							_														_					
CAREER STATISTICS (CONFERENCE GAMES)	EED STATIST	CS (CC	NEEDE	NCECAN			_											-			_					
						250	FOA	Det	ET.				<i>(</i>	1-6	TD	A	DE			0	TO			CHI	D	
		IVIIN	Avg	FG FGA	PCt	3FG	FGA	PCt	FI	FIA	V PCI		ΠL	Pet	IK	Avg	PF	F(A	10	B	IK	Sti	Pts	Av
2019-20		_																							\vdash	_
TOTAL																										

TREVIN KNELL



WOODS CROSS, UTAH

WOODS CROSS HS

CARE	EER HIGHS
PTS	-
1st H	-
2nd H	-

100111			
2nd H	-		
REB	-		
AST	-		
STL	-		
BLK	-		
FGM	-		
FGA	-		
3PM	-		
3PA	-		
FTM	-		
FTA	-		
MIN	-		
MISC	ELLANEC	ous	
		19-20	Career
Double-I	igure Points	-	-
20-plus	Points	_	_

-	-
-	-
-	-
-	-
-	-
-	-
-	-
-	-
-	-
-	-
	- - - - - - - - - - - - - -

2019-20 SEASON - PPG: 0.0 RPG: 0.0 APG: 0.0 BPG: 0.0 SPG: 0.0 FG%: .000 3FG%: .000 FT%: .000 Before BYU Prepped at Woods Cross High School

- As a senior in 2016-17, averaged 25.4 points, 6.4 rebounds, 2.0 assists and 1.8 steals per game while leading Woods Cross to a record of 22-3 overall and 12-0 in Region 5 play
- Named first-team all-state by the Deseret News and Salt Lake Tribune • As a junior in 2015-16 averaged 21.2 points while helping the Wildcats reach the 4A semifinals and finish with a 19-5 overall record,
 - including 10-2 in region play
- The No. 2 recruit in Utah in the class of 2017 according to ESPN.com
 Finished his high school career with 1,495 points and 225 3-point field goals and posted career highs of 37 points, 16 rebounds and six 3-pointers
- Also received offers from Air Force, Cal, Montana, Rice, Robert Morris, San Diego, Santa Clara, Southern Utah, Utah State, Utah Valley, Washington State, Weber State and Wyoming

Personal

- Parents are Richard and Vicki Knell
- · Has three older sisters and one younger brother
- Served a mission for The Church of Jesus Christ of Latter-day Saints in Uruguay

STL – BLK – FGM –																												
GM –					20)19-20		IF.RV	-GAM	F																		
						onent	5 GAN		ate	GS Mi	n FG	FGA	Pct 3	FG FG	A Pct	FT	FTA	Pct	Off I)ef T	R Av		FO	A T	D BII	(C+I	Pts	Av
						State Fulle	orton)5/19	US IVI		FUA	TUL V		A FUL		TIA	T UL			IN AV	g rr	TU	A I		N SU	F LS	AV
GA –						Diego Sta)9/19																-			
PM –						thern Utah			13/19				-	-								-		-	-	-	-	
PA –						louston	1		15/19						_										-			
TM –						lousion loise State			20/19						-										-			-
TA –							;		25/19						-										-			
IIN –						.A sas or Cha	minodo		26/19						-										-			-
MISCELL		alle			TBD		ammaue		27/19						-									_	-			
MISCLLL			0	Correct		itana Tech			30/19						-										-			-
	Defails	19-2	.0	Career	at U		1)4/19						_							-		_	-			
ouble-Figure		-		-)7/19																			-
0-plus Points		-		-	Nev				10/19																			
ouble-Figure		-		-		aua h State			10/19		-				_							-						-
ouble-Double	es	-		-		oer State			21/19				_		_									_	-	_		-
-plus Steals		-		-		Roberts			28/19				-		-													-
-plus Blocks				-		ola Marym	ount		04/20				_		_					_				_	-	_	-	-
-plus 3-point	t FG	-		-		aint Mary'			09/20				-		-	-										_		-
coring Leader	r	-		_		ant wary land	S		1/20				_	_	_							_		_	-	-	-	
ebound Leade		-		-		Diego			1/20					_								_	-		_	_	-	-
ssist Leader	-	-		_		lonzaga			18/20				_	_	_					_		_		_	_	_		
						acific			23/20				-	_	_	-								-		_		-
						an Francis			25/20		_		_	_	_							_			-	_	_	-
							SCU		30/20		-			_	_					_		_			_	_	-	-
						perdine					_			_	_	-				_		-		_	_			-
						nt Mary's			01/20													_			_			-
						ortland)6/20		_		_	_	_	-				_	_	_		_	_	_		
						Francisco			08/20													_		_	_			
						oyola Mar	ymount		13/20		_			_	_					_	_	_			_	_		
						an Diego			15/20																_	_		
						ta Clara			20/20		_			_	_					_	_	_			_	_		
						zaga			22/20						_					_		_						
						epperdine		02/2	29/20					_	_					_				_	_	_		
					Tota	als																						
	STAT	ISTIC	S (AI		(IFS)																							
ARFER	GP	GS	Min	Avg	FG	FGA	Pct	3FG	FGA	Pct	FT	FTA	Pc	t 0	ff De	of	TR	Avg	PF	F		A	TO	Blk	St		Pts	A١
	u	45	IVIIII	Avg	Tu	TGA	TU	310	TGA	TU		TIA			II De	21		Avg	11				10	DIK	31		1.5	A
'ear																												
'ear 2019-20																												
éar 2019-20 OTAL																												
'ear 2019-20 TOTAL	STAT	ISTIC	s (C <u>0</u>	NFER	ENCE	E GAM	ES)				_		_															
Year 2019-20 TOTAL CAREER	STAT GP	ISTIC GS	S (CO Min	NFER Avg	ENCE FG	E GAM	ES) Pct	3FG	FGA	Pct	FT	FTA	Pc	t O	ff De	ef -	TR	Avg	PF	FC		A	TO	Blk	St	I F	Pts	Av
CAREER Year 2019-20 TOTAL CAREER Year 2019-20								3FG	FGA	Pct	FT	FTA	Pc	t O	ff De	ef ⁻	TR	Avg	PF	FC		A	TO	Blk	St	I F	Pts	Av

YOELI CHILDS

Blk

46 19

63

33 31

142

Blk

23

29

16 18

Stl

30

80

Stl

10

11

39

Pts Avg

306

624

679

Pts Avg

331 20.7

1609 16 1

170 10.0

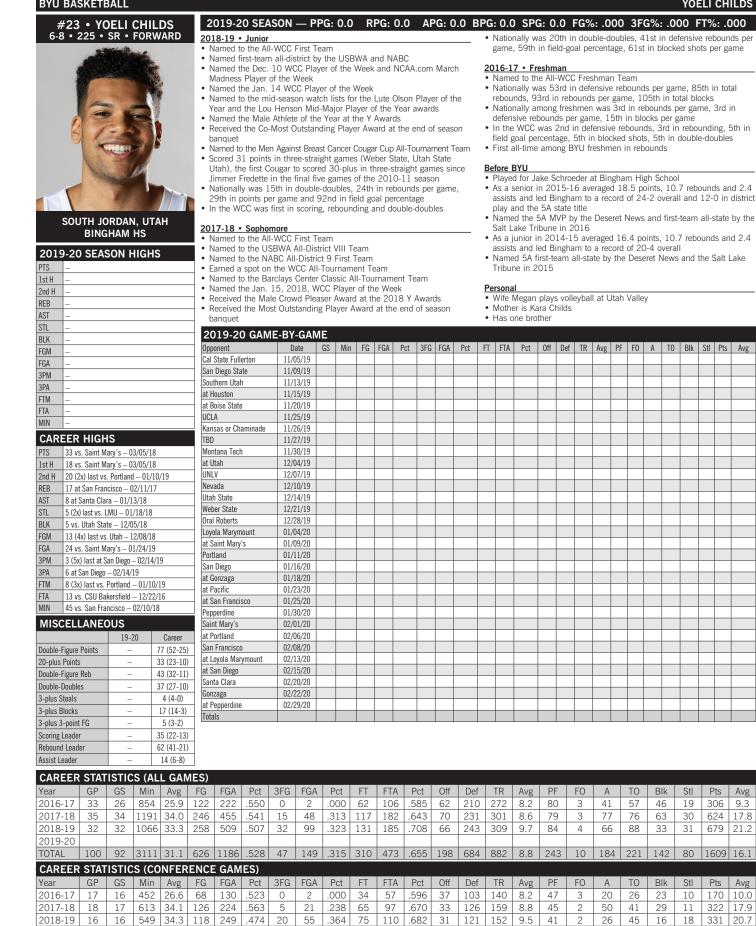
322 17.9

823 16.1

93

17.8

21.2



.659 101 350 451 8.8 133 7

96

112 68

174 264

2019-20

51

49

1614 31.6

312 603 .517 25 78

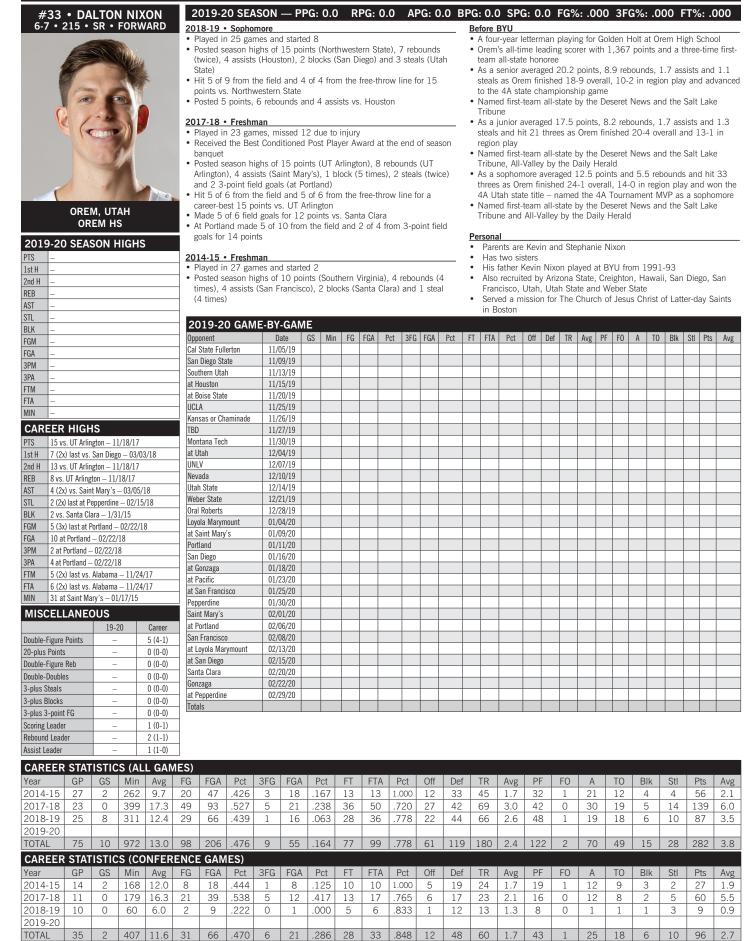
.321

		EVAN					O SEA		— PI	PG: C	0.0	RF	PG: 0.	0 A	PG: C	.0 BI													
6-5	• 180) • SR	• GU.	ARD			Junior 12 gar											Mark N 1 at the						:ham	pionsł	hip aı	nd a	sixth-j	place
	É				• 9	cored 2	points abounds	and ad				Ora	I Rober	ts			NamNam	ied hon ied a 20	orable 014 A	men cade	ntion a mic S	all-lea State	ague Char	mpior	ı I	-		-	lews
	1	-		<u>k</u>			Sopho											ed AAU		JUIS	DdSKt	luan	, COa	cheu	Dy JC	1211 1	VIISOI	1	
ſ	1 1				• F	Posted se	n 12 gar eason hi		2 poin	ts (3 t	imes)	, 1 r	rebound	(twice)	and 1			nts are											
V V	4	1.2		7	• 5		is first c							vs. Idah	o Stat	е		one bro ner play					and	his f	ather	wres	stled i	in colle	ege
	1.	K			• N	/lade his	s first ca	reer fie	ld goal	at Loy	yola N	/laryı	mount																
		S. C. P.					Freshn ember c		ractice	sauad	3																		
		1				ore BYL																							
P		1			🖣 • F	repped	at Mark ior in 20								2														
		V, WAS MORF			7	.8 rebo	unds, 3.	.6 assis	sts and	2.6 s	teals	per g	game	0		,													
					t	ourname	< Morris ent whe	re the N	Nonarc	hs wo	n the	cons	, solatior	game															
2019-2 IS –	20 SE/	ASON	HIGH	5		lamed f Daily Ne	irst-tearr ws	n all-lea	igue ar	nd first	t-team	n all-	area as	a senic	r by th	ie													
it H 🛛 —							Vashing ton State					ies A	ssociat	ion (WI)	AA)														
id H — :B —					- • s	elected	to play i or in 20	in All-V	Vashin	gton st	tate ga			obour-'	. por -	2000													
ST –					- • [#]	is a juni	or in 20)14-15	, avera	gea 9	point	s an	a 5.3 r	epound	s per g	ame													
'L – .K –							0 GAM																						
M – A –						onent State Full	erton	_	ate)5/19	GS	Min	FG	FGA F	Pct 3FG	FGA	Pct	FT FTA	Pct	Off	Def	TR	Avg	PF	FO	A	TO I	Blk	Stl Pt	s Av
A –					San	Diego Sta	ite)9/19																—				
A – M –						thern Utal Iouston	1		13/19 15/19																				
A –					at E	Boise State)		20/19		_	_	_	_			_			_				_	_	_	_	_	
					Kan	sas or Ch	aminade	11/2	26/19																			_	
AREE	-	i HS s. Oral Rot	nerts — 1	1/15/18	TBD) 1tana Tech	1		27/19		-	+	-	-			-							\rightarrow	+	+	+	_	
tH –					at l	Jtah	-	12/0	04/19																				
		s. Oral Rot t Portland -			UNI Nev	ada		-	07/19 10/19																				
ST 1 (3	,	t Portland -	. , ,			h State oer State			14/19 21/19			_											_						
Ъ – .К 1 v	rs. Lovola	Marymour	nt — 01/1	8/18	Ora	l Roberts		12/2	28/19																				
GM 1(2	2x) last v	s. Oral Rot	erts – 11	-		ola Marym Saint Mary)4/20)9/20		_	_													-	-	-		_
SA 2.v PM –	rs. Portlan	d State – 1	2/12/18		Por	tland		01/1	1/20																				
		s. San Die				Diego Gonzaga			16/20 18/20			-	-	-										_	-	-	_	-	
		s. Pepperd t Portland -			— at F	Pacific San Franci	003	01/2	23/20																	_	\square		
IN 4 v	vs. Northv	vestern Sta			Pep	perdine	360	01/3	30/20																				
IISCEL	LLAN	EOUS	20	Career		nt Mary's Portland			01/20 06/20			-												-	-	4	4	-	-
uble-Figur	re Points		-20	0 (0-0)	San	Francisco		02/0)8/20															_	—	#	=		
I-plus Poin Juble-Figur			-	0 (0-0)		oyola Mar San Diego	ymount		13/20 15/20																				
uble-Doub	bles		-	0 (0-0)	San	ta Clara izaga			20/20															_	_	_	_		
plus Steal: plus Block		-	-	0 (0-0)	at F	Pepperdine		_	29/20																				
plus 3-poi	int FG	-		0 (0-0)	Tota	als																							
oring Lead bound Lea		-	-	0 (0-0)	_																								
sist Leade		-	-	0 (0-0)																									
ADEE	_	_		LL GAN		FO ·		050	50.1						0.11	D (70				FC I			TO	P.V.		0/1		
	GP 3 12	GS 0	Min 18	Avg 1.5	FG 1	FGA 4	Pct .250	3FG 0	FGA 2	Pct .00		-т 4	FTA 6	Pct .667	Off O	Def 2	TR 2	Avg 0.2	PF 0	_	FO O	A 2	_	ТО 0	Blk 0	_	Stl 1	Pts 6	Av 0.
ear		_	24	2.0	1	7	.143	0	2	.00	_	0	2	.000	1	6	7	0.6	2	_	0	1		4	0		0	2	0.
ear 017-18 018-19		1	10	1.8	2	11	.182	0	4	.00	0	4	8	.500	1	8	9	0.4	2		0	3		4	0	+	1	8	0.
ear 017-18 018-19 019-20)	0	42			**		-					5		-				-		-								
ear 017-18 018-19 019-20 0TAL	24	0 TISTIC	42 CS (C	ONFER	ENCE	E GAM	ES)																						
ear 017-18 018-19 019-20 0TAL CAREE ear	24 R ST/ GP	GS	CS (C Min	ONFER Avg	FG	FGA	Pct	3FG	FGA	Pct		TT	FTA	Pct	Off	Def	TR	Avg	PF	_	FO	A		TO	Blk	_	Stl	Pts	Av
ear 017-18 018-19 019-20 0TAL AREE	24 R ST/ GP 3 7	TISTIC	CS (C	ONFER				3FG 0 0	FGA 1 0	Pct .00	0	-T 2 0	FTA 3 2	Pct .667 .000	Off 0 1	Def 1 2	TR 1 3	Avg 0.1 0.8	PF 0		FO 0 0	A 1 1		TO 0 2	Blk 0 0		Stl 1 0	Pts 4 0	Av 0.

GAVIN BAXTER

				BAXT FORW			019-2			— PF	PG:	0.0	R	PG: 0	.0	APO	G: 0.			0 SP(sophor											
	21			PORM	AND		18-19 • Named to			reshm	ian 1	Feam								sophon helpin											
		A ST	Maria	A			Received						rd at	the en	d of se	asor	ı ban-	-		erfinals		1011	10 4	15 0	, 10	210	cora a	nu u	uip io	/ 110	
	6	-	00 100			q	luet				-									ed 4A t									2014	1	
	T						Played in Posted se							n/mour	nt) 1∩	rehr	unde			ed a fou ed No.									PN		
		game.	2	1			Loyola N													ed the I								Dy LC			
	1	-				S	teals (at	: Loyola	Marym	ount)										recruite		rizon	a Stat	te, C	alifor	nia, I	Oregor	ı, Ore	gon S	State,	UC
	R	1	- 2				n the W						2	int ron		2 of	1 fro			Utah Sta s for the		Droor	ooto		toor		oobod	by Ti			
	P	-					Hit 10 of he free-t												• Flays	s for the	Utan	FIUSL	Jects	AAU	lean	.1 COa	Iched	Jy III	II Dav	/15	
						h	nigh 10 i	rebound	ls, two l	blocks	and	one s	steal						Person												
		1					Scored in Had one									се				nts are l four sib		ıd An	gela	Baxt	er						
							ed the t								iiies					ed a mis		or Th	e Chu	ırch	of Je	sus (Christ (of Lat	ter-da	y Sai	ints
	1		1						-										Wasł	nington,	D.C.									-	
1				Sec. 8			fore BYL Played fo		Santian	io at T	impy	iow -	Jich (School																	
			0, UT				As a seni								5.4 reb	ounc	ls and	ł													
	Т	IMPV	/IEW	HS			ed Timp																								
019	-20 \$	SFAS	ON F	IIGHS	:		game	1 4 6					4 _l.	а. Т.::h																	
TS	_	2110		in an re			Vamed 4 Vews	III III A III SL-L	eam an	-state	by tr	ie sai	l Lak	e indu	ne and	Des	seret														
st H	_					• A	s a juni									oviev	v to a														
nd H	_						ecord of									01-															
EB	_					_ • ∿	Vamed 4	+A Secor	iu-team	all-sta	ale p	y the	Dese	ret Nev	ws in 2	.015	1														
ST	-					_																									
TL	-					- 20)19-2() GAN	IE-BY-	GAM	IE.																				
LK GM	-						onent		Da		GS	Min	FG	FGA	Pct 3	FG	FGA	Pct	FT FTA	Pct	Off I	Def	TR A	vg	PF I	FO	A T() BII	k Stl	Pts	A
aivi GA	_						State Fulle	erton	11/0	5/19																					
PM	_						ı Diego Sta		11/0																						
PA	-						thern Utah	1	11/1						_				_							_		_	_		_
ГM	-						louston		11/1						_										_	+		_	+-		+
TA	-						Boise State	7	11/2																	+		+	-		-
IN	-						isas or Cha	aminade	11/2																						t
CARE	ER H	IIGH	S			TBD			11/2	-																					
		-	-	- 02/02/			ntana Tech	1	11/3													T		T	_				\perp		
			-	- 02/02/1		at U			12/0								-					-			4	4		+	4		
		-	-	- 02/02/		UNL	LV vada		12/0	-															+	+	_	+-	+-		-
	10 vs. Lo 3 vs. Pa	-		: <u> </u>	/19		h State		12/1	-												-	-		-	+			-		1
				2/21/19			ber State		12/2																						
				- 02/16/			l Roberts		12/2																						
GM	10 vs. Lo	oyola Ma	arymoun	: — 02/02,	/19		ola Marym		01/0																			_	_		-
GA	14 vs. Lo	oyola Ma	arymoun	- 02/02	/19		Saint Mary' tland	S	01/0		_				-	-	_		_			_			_	_	_	+	+		-
			<u> </u>	- 02/02/1			i Diego		01/1																	-		-	-		1
			<u> </u>	- 02/02/1		at G	Gonzaga		01/1																						
			<u> </u>	rymount - - 02/02/1	- 02/02/19		Pacific		01/2																						
			,	- 02/02/1 : 02/02/			San Francis	SCO	01/2																			4	4		
_		<i>,</i>	<i>`</i>	. 02/02/	1.5		perdine		01/3																_			_	+-		-
vinsc	ELLA			20	Corres		nt Mary's Portland		02/0								-								+	+		+	+		-
oublo E	igure Poi	inte	19-2		Career 4 (4-0)		Francisco)	02/0																			+	+		-
)-plus f	-	IIILS			4 (4-0)		.oyola Mar		02/0																						
	igure Rel	b		+	1 (1-0)	at S	San Diego		02/1	5/20																					
ouble-D	-		-		1 (1-0)		ita Clara		02/2																			\perp	\perp		-
-plus St	eals		-		-		IZaga Ponnordino		02/2								-								4	+		+	+		-
-plus Bl			-		4 (2-2)	- Tota	Pepperdine als		02/2	J/2U																+		+			
	point FG	ì	-		-																										
coring L			-		1 (1-0)	_																									
	Leader		-		2 (2-0)	-																									
ssist Le				0.44																											
					L GAN	-											2.4														
ear		GP	GS	Min	Avg	FG	FGA	Pct	3FG	FGA		ct	FT	FTA	Pct		Off	Def	TR	Avg	PF	F		A	_	0	Blk	Stl		Pts	A
		30	8	441	14.7	59	91	.648	2	6	.3	33	20	39	.51	3	32	60	92	3.1	57	1	-	7	+ ¹	4	33	5	+ ¹	40	4
018-		20	0	111	147	FO	01	640	2	E	2	22	20	20	E 1 -	2	22	60	0.2	2.1	E7	-		7	1	1	22	5	1	10	Λ
018- 019-		30	8	441	14.7	59	91	.648	2	6	1.3	33	20	39	.51	<u> </u>	32	60	92	3.1	57]]		/		4	33	5		40	4
018- 019- OTAL				51(0(0	NFER	ENCE	- GAM	ES)																							
018- 019- OTAL	ER S					50	L 50 1	D	050				F	and the second s												0	DV	-	-	21	
018- 019- 0TAL CARE ear	ER S	GP	GS	Min	Avg	FG	FGA	Pct	3FG	FGA		ct	FT	FTA	Pct		Off	Def	TR	Avg	PF 24	F		A	_	0	Blk	Stl		Pts	A
018- 019- OTAL	ER S (19				Avg 20.3	FG 47	FGA 69	Pct .681	3FG 2	FGA 4		ct 00	FT 14	FTA 24	Pct .58		Off 24	Def 41	1R 65	Avg 4.3	9F 34	F 1		A 5	_	0 8	Blk 24	Stl 5		Pts 10	A' 7

	#30)•1	TJ H	AW	S	2	2019-2	0 SEA	SON	— P	PG: (0.0	RP	G: 0.	0 A	PG: (0.0 E	BPG:	0.0 S	PG: 0.	0 F	G%:	.00	03	FG%	6: .00	00 F	Т%:	.000
			SR			20	18-19 •	Junior										<u>201</u>	6-17 •	reshmar	ı								
		A	Contraction of the				A team ca Named to		WCC Se	cond 1	Гeam									the All-W the All-W				am					
	Ø			N.			Named to Named th													Silver Hor he Comp									
						• 1	Named to	the WC	C All-Ac	ademi	c Tean	1			_			• N	ationally	was 135	th in 3	3-poir	nt field	goals	mad	e, 187	th in 3	3-point 1	
	L						Named to Received									ing Play	/er		pals per ; ercentage	game, 20 :	7th in	1 З-ро	int fiel	d goa	l atter	npts ar	nd 209	9th in fr	ee-thro
	A	-					Award at Named th					V Auro	vrde							among fi					-point	field g	goals p	er game	e, 35th
		1	- 2		y	• 1	Named to	the Me	n Agains	st Brea	st Can	cer Co	ugar (po	oints per	game, 4	otn in	assis	ts per ;	game					
		T	Lane -				Scored 34 only Jimr												re BYU	e 5A Utal				(001)	1 00	10.00	10.00	21.42	-l -
						ş	game in l	3YU hist	ory								-			Preps.co									uа
	1						Nationally 59th in a													eer totals e first-tea								d tho SI	Tribu
-1							attempts In the W0						- four	th in a	cciete f	ourth ir				r in 2013									
						á	assist to t	urnover	ratio, six	kth in s	scoring	, 10th								and hit 9 e 2014 N									
			E, UT			3	3-point fi	eld goals	made a	and 14	th in s	teals								Player of t									
	LO	NE F	PEAK	HS			17-18 •											Porc	onal										
2019-2	20 S	EAS	ON F	IIGH	S		Received Named to					ı						• W	'ife's nar	ne is Lau									
TS –						•	Received	the Play	maker A	ward a	at the e		seaso	n banc	luet					e Marty a ler (2009					all. tim	0 1000	ing cor	vror	
stH – ndH –						- • I	Played in Nationally	/ was 80)th in as	sist/tur	rnover									Marty pla									hono
EB –							In the WO								e-throw	percent	tage,			nission fo	r The	Chur	ch of J	esus (Christ	of Latt	ter-day	Saints	in
ST –] '	fifth in ste	ais, eigr	iuri in as	515(5 8	nu 201	.11 IN \$(coring					Fr	ance										
[L –						2	019-2	O GAM	IF-BY	-GAN	1F																		
<u>K –</u>							ponent	o ciativ		ate		Min	FG F	GAF	Pct 3F	G FGA	Pct	FT	FTA P	t Off	Def	TR	Avg F	PF FC	A	TO	Blk	Stl Pt	s Av
iM – iA –						Ca	l State Full		_)5/19																			
PM –							n Diego Sta)9/19																			
PA –							uthern Utal Houston	h		13/19 15/19		_		_					_		_	_		-	-				_
M -							Boise State	9		20/19																			
A – IN –						- UC	:LA		11/2	25/19																			
AREE	ъц	CLIA	2				nsas or Ch	aminade		26/19		_																	
			S - 02/14/	/10		TB	D ontana Tecl	1		27/19 30/19		-		-				\square			-			-	-				-
			– 02/14/ itate – 1		}		Utah)4/19																			
			- 02/02/			UN			12/0)7/19																			
			nois Sta				vada ah State			LO/19 L4/19		-		-		-								-	-			_	-
			nzaga — tah — 12		19		an State eber State			21/19																			
			tan – 12 an Diego		20/18	Ora	al Roberts		12/2	28/19																			
			– 02/14/				yola Marym		-)4/20		_																	
GA 19) (2x) la	ist vs. I	Houston	- 11/2			Saint Mary rtland	'S)9/20 L1/20																			
			ouston -				n Diego			1/20															-				
			Houston - 01/17		4/18	at	Gonzaga		01/1	18/20																			
			- 01/17				Pacific Son Franci	<u></u>		23/20																			
			UNLV –		18		San Franci pperdine	200		25/20 30/20		-												-	-				-
IISCE	LLA	NEO	US				int Mary's)1/20																			
			19-2	20	Career		Portland)6/20																			
uble-Figu		ts	-		75 (49-26)		n Francisco Loyola Mar)8/20 13/20														-	-				
I-plus Poir Juble-Figu				_	21 (14-7)		San Diego	ymount		15/20																			
iuble-Figu iuble-Dou			_	-	_	Sa	nta Clara		02/2	20/20																			
plus Stea			-		12 (6-6)		nzaga Doppording			22/20		-		-		-								-	-				-
plus Blocl			-		-	Tot	Pepperdine tals	;	02/2	29/20																			
plus 3-po			-		36 (27-9)																								
oring Lea bound Le			-	-+	22 (12-10)	4																							
sist Lead			_	-+	53 (35-18)																								
				S.(A	LL GAN																								
ear	_	P	GS	S (A Min	_	FG	FGA	Pct	3FG	FGA	Pc	t F	FT	FTA	Pct	Off	Det	f T	R A	g PF	F	0	А	TC		Blk	Stl	Pts	A
016-17	_	4	34	1040			347	.424	76	188	_		_	127	.787	9	88						110	86		4	34	470	
017-18	_	5	35		9 33.7			.410	50	162	.30	9 8	32	98	.837	12	84		6 2.	7 69	_	1	146	66	_	10	43	410	11
018-19	_	2	32	1070	33.4	174	376	.463	57	162	.35	2 1	65	190	.868	10	102	2 11	12 3.	5 69		1	162	75	5	9	38	570	17
019-20	_	21	101	200		400	1000	400	100	E.1.C		7 0	47	415	0.000	0.1	07	4		0 01	_	4	410	0.0	7	00	115	1.45	
DTAL					9 32.6				183	512	.35	/ 3	47	415	.836	31	274	4 30)5 3.	0 215		4	418	22	/	23	115	1450	14
	_				ONFER				050	501	~							- L				0					<u></u>		
ear		P	GS	Min	Avg	FG	FGA	Pct	3FG	FGA	Pc	TIF	FT	FTA	Pct	Off	Det		R A	g PF	E F	0	А	TC	1	Blk	Stl	Pts	A



1

KOLBY LEE

6-9	#40 • 24)			20 SE		N — F	PC	i: 0.0	R	PG:	0.0	AF	'G: 0	0.0 B			SPC AAU										1%:	.00	00
0-3	24					, 	• P	layed ii	• Fresh	mes										• A	so re	ecruited	d by I	owa,	Oreg	gon S	state,	Was	hingt	on St	tate,			
	P		17/ici		N		a: • H • N	ssist (O lit 2 of 1ade 2	eason ł ral Rob 3 from of 2 fro	erts) the fie m the	ld for 5 field, i	5 po	ints ag	ainst	Rice					<u>Pers</u> • Pa	onal arent	is are E	Brian	and			ortlan	id, Ke	ent St	:ate,	Depa	iul, U	C Da	111
		1		3	6			ore BY	ate for	5 poin	ts									• H	as or	ne olde	er sist	er										
	3	1	1		R		• P • A	layed fo s a sen	or Dane ior led ol's firs	Rocky	Mount						d of 20	6-1 ar	nd															
			_>	1	in a		• A • N	verageo lamed t	1 16.6 he 201 he 5A	points, 7 Idał	, 9.3 re no Gato	orad	e Playe	er of th	ne Yea	ir '	0	Э																
T			- 1				tŀ	ne cons	ior led I olation	title in	the 54	A sta	ate tou	rname	nt				ıd															
	MEF ROCK		AN, I OUN1				• N	lamed t	l 14.8 to the 5 homore	A All-I	daho S	eco	nd Tea	m by	the Id	aho	States	man	е															
	9-20 S	EAS	SON H	HIGH	IS		a • A	nd the veraged	consola I 13.7	tion til points	tle in th and 7.	ne 5 .0 re	A state bound	tourn s as a	amen soph	t omo	re																	
S : H	-						se	emifina	hman I Is of 5A d in the	, state	tourna	mer	nt																					
d H B	-						to t	f Virgin						-	001100	51 00	inp at	Onive	Jioney															
Г 	-								he No. 0 GAI					Idaho	for th	ne cl	ass of	2017																
(//	-						Орр	onent State Ful			Date 1/05/19	G		FG	FGA	Pct	3FG	FGA	Pct	FT	FTA	Pct	Off	Def	TR	Avg	PF	FO	A	TO	Blk	Stl F	Pts	A
1	-						San	Diego St thern Uta	ate	11	L/09/19 L/09/19 L/13/19																			—				
1	-						at H	ouston oise Stat		11	L/15/19 L/20/19																	-	_	4		_	+	
	-						UCL			11	L/25/19 L/26/19																	-	_	4		_	+	
	EER H 5 (2x) la:			State	- 12/22/	18	TBD			11	L/27/19 L/30/19																	_		4		_	+	
H	3 at San 5 vs. Ric	Diego	State –				at U UNL	tah		12	2/04/19																	_				—	-	
3	2 (5x) la: 1 vs. Ora	st vs.	San Dieg				Neva Utah	ada 1 State		12	2/10/19 2/14/19																	_	_	_			-	
(-		/13 11	./ 13/ 10	,			er State Roberts			2/21/19 2/28/19																							
Λ	2 (2x) las 3 (3x) la:				- 12/22/1 8	8		ola Maryn aint Mary			L/04/20 L/09/20																							
<u>/</u> /	1 at San	Diego	State –	12/22/		10		land Diego			l/11/20 l/16/20																							_
1		st vs. I	Portland	State –	12/12/18			onzaga acific			l/18/20 l/23/20																							
N	7 vs. Ora	al Robe	erts – 11				Pepp	an Franci perdine	SCO	01	L/25/20 L/30/20																			_			+	_
ISC	ELLA	NEC	DUS 19-	20	Caree	r	at P	nt Mary's ortland		02	2/01/20 2/06/20						_												_					
	Figure Poir Points	nts			-		at Lo	Francisc oyola Ma		02	2/08/20 2/13/20																		_	_			_	
	Figure Reb Doubles)			-		Sant	an Diego ta Clara		02	2/15/20 2/20/20																	_	_	_			+	
lus S	iteals llocks				-		at P	zaga epperdin	9		2/22/20 2/29/20					_																		_
lus 3	-point FG Leader		-		-		- Tota	IIS																										-
bound	l Leader eader		-		-																													
	EER S															_																		
	-19 1	àР L7	GS O	Mir 54			FG 10	FGA 24	Pct .417	3FG	6 FG/	_	Pct .250	FT 3	FT/ 12		Pct 250	Off 6	Def 11	T	_	Avg 1.0	PF 12		FO 0	A 1		ТО 2	Blk 0	_	Stl 0	Pts 24	_	۸۱ 1.
)19-)TAI	_ 1	17	0	54	_		10	24	.417	1	4		.250	3	12	2	250	6	11	1	7	1.0	12		0	1		2	0		0	24		1.
AR ar	EER S	TAT GP	ISTIC GS	S (0	_		FG	GAN FGA	ES) Pct	3FG	FG/	A	Pct	FT	FT/	A	Pct	Off	Def	T	R	Avg	PF		FO	A		TO	Blk	<	Stl	Pts	5 /	A١
)18-)19-	-19	7	0	15	_		3	6	.500	0	0	_	.000	0	6		000	3	2	5		0.7	3		0	0	Ŧ	1	0		0	6		0.
		7	0	15	5 2.1		3	6	.500	0	0		.000	0	6		000	3	2	5	5	0.7	3		0	0		1	0		0	6	(0.



OREM, UTAH UTAH VALLEY

CAREER HIGHS

ris -	-		
1st H	-		
2nd H	-		
REB	-		
AST	-		
STL	-		
BLK	-		
FGM	-		
FGA	-		
3PM	-		
3PA	-		
FTM	-		
FTA	-		
MIN	-		
MISC	ELLANEC	DUS	
		19-20	Career
Double-	Figure Points	-	-
20-plus	Points	-	-
Double-	Figure Reb	-	-
Double-	Doubles	-	-

3-plus Steals 3-plus Blocks 3-plus 3-point FG Scoring Leader Rebound Leader Assist Leader

CAREER STATISTICS

CAREER STATISTICS

GΡ

GΡ

GS

GS

Year

Year

2019-20 TOTAL

2019-20 TOTAL

	RICHARD HARWARD
ARD	2019-20 SEASON - PPG: 0.0 RPG: 0.0 APG: 0.0 BPG: 0.0 SPG: 0.0 FG%: .000 3FG%: .000 FT%: .000
RD	Before BYU
	Played his freshman and sophomore seasons at Utah Valley
	 As a sophomore in 2018-19 averaged 10.8 points, 7.1 rebounds and shot 67.9 percent from the field in 20.5 minutes of action during the last 18 games of the season
	 For the season, averaged 6.9 points, 4.9 rebounds and shot 63.8 per- cent from the field while posting three double-doubles and season highs of 19 points, 16 rebounds and five blocks
	 As a freshman, appeared in 14 games and averaged 1.3 points per game and 1.9 rebounds per game
	Prepped at Orem High School where
	• As a senior in 2014-15, earned first-team all-state honors while leading

- As a senior in 2014-15, earned first-team all-state honors while leading the Tigers to a 20-6 record and run to the semifinals of the 2015 4A Utah State Championships • Averaged 13.6 points, 8.9 rebounds, 2.0 assists and 2.6 blocks as a
- senior

- Personal

 Parents are Bradley and Alice Harward
- Has four sisters and one brother Ian who played basketball at BYU and BYU-Hawaii
- Served a mission for The Church of Jesus Christ of Latter-day Saints in • Australia

					IE-BY			Min	FG	FGA	Det	3FG	FGA	Det	ET.	ET A	Dat	04	Def	TD	A	DE	FO	٨	TO	Blk	041	Dła	
		Oppon	ent ate Fulle			ate)5/19	63 1	viin	FG	FGA	Pct	316	FGA	Pct	FT	FTA	Pct	Off	Def	TR	Avg	PF	FO	A	TO	BIK	Stl	PTS	-
							_	_																					┝
			ego Sta			9/19	-																						╀
			rn Utah			3/19	_	_																					╞
		at Hou				.5/19 20/19	-																						╀
			e State				_	_																					╞
		UCLA	0			25/19	-																						₽
		TBD	s or Una	iminade		26/19	_	_																					╀
_			T. I.			27/19																							╀
	Career		na Tech			80/19	_																						╞
	-	at Utał	1			04/19																							₽
	-	UNLV				07/19	_																						╞
	-	Nevada				.0/19		_																					₽
	-	Utah S				.4/19	_	_																					╞
	-	Weber				21/19																							Ļ
	_	Oral Ro				28/19	_	_																					ł
	_		Marym			04/20																							Ļ
	_		nt Mary'	S		9/20	_	_																					Ļ
-	_	Portlar				.1/20																							Ļ
		San Di				.6/20	_																						Ļ
-	_	at Gon	-			.8/20																							Ļ
		at Paci				23/20	_	_																					Ļ
			Francis	C0		25/20																							Ļ
		Pepper				80/20	_																						Ļ
		Saint N				01/20																							Ļ
		at Port				06/20																							L
			ancisco			08/20																							ļ
			ola Mary	mount		.3/20																							
		at San				.5/20																							
		Santa				20/20																							
		Gonzag				2/20																							
		at Pep	perdine		02/2	29/20																							
		Totals																											1
L	. GAM	ES)					•																						ſ
	Avg		FGA	Pct	3FG	FGA	Pct		FT	FTA	V F	Pct	Off	Def		TR	Avg	PF		FO	A		TO	В	lk	Stl	P	ts	
I		NCE (ļ
ſ	Avg	FG I	FGA	Pct	ЗFG	FGA	Pct		FT	FTA	F	Pct	Off	Def		TR	Avg	PF		FO	A		TO	В	lk	Stl	P	ts	

			2010		CON			~	DDG		<u> </u>				0.00			0/	00		/	00-1			~
#44 • CONNOR H 6-6 • 185 • S0 •				20 SEA		— P	PG: 0	.0	RPG	a: 0.	0 A	PG: (J.O B			G: 0.	JFG	%:.0	00	3FG%	6: .0	00	-1%:	.00	0
0-0 • 185 • 50 •	aoARD			 Freshr d Bronze 		on th	ne WCC	Com	missi	oner's	s Honor	Roll		Person Pare	nal ents are	Robert	and R	obvn a	nd ste	pmoth	ier is 4	Alison			
	2.			in 32 gai				COULU	111331	oners	5 1 101101	Non			six sibli			obyn a	nu sto	prilotii	101 13 7	013011			
	Ng Le			season h											ed a mi	ssion f	or The	Churcl	n of Je	sus Cł	nrist o	f Latte	er-day	Saints	; in
	1			(Santa Cl field goa			(twice), 2 st	eals	(Oral	Roberts	s) and	3	Atla	nta										
				in double			imes ar	id thre	e 3-i	point	field go	als on	се												
				team in																					
() ee			(
C (MILLIN)	r		Played f	for Chris	Frost at	Highl	and Hi	th Sch																	
				nior in 20						5.3 re	bounds	s and 2	2.3												
	/		assists					· 																	
				hland to the USA							no Gato	rado P	lavor												
				ear and								laue i	ayei												
F.		•	As a jur	nior in 20								and 3	.7												
MERIDIAN, IDA	НО		assists	to the Ar	morioon	Famil	u Inour				daha D	0.10													
ROCKY MOUNTA				all First		ганн	y msur	ance /	۹LL-U	J3A 1	UATIO DI	oys													
0010 00 CEACON U	2110	•	A secon	id-team a	all-state																				
2019-20 SEASON HI	GHS			a four st	ar recrui	t by E	SPN a	nd a tl	nree	star re	ecruit b	y Scol	t												
PTS -			and Riv	als No. 27	national	ly am	ong she	oting	auar	de by	FSDN														
1st H — 2nd H —				the top r					Suar	us uy	LULIN														
REB –		•	Also rec	ruited by	/ Arizona	a State	e, Califo	rnia,			Harvar	d, Idah	10												
AST –				regon St																					
STL –			,	r the Uta				rn coa	icned	ı by T	ım Dav	'IS													
BLK –			<u> </u>	20 GAN																					
FGM –			ponent	llant	Da		GS N	lin F	G FC	GA F	Pot 3FC	G FGA	Pct	FT FT	A Pct	Off	Def TI	R Avg	PF I	-0 A	TO	Blk	Stl	Pts /	Avg
FGA –			il State Fu in Diego Si		11/0	· .																			
3PM -			uthern Uta		11/0					-					-			-		-	_			_	_
3PA –			Houston		11/1	· .																			
FTM – FTA –		at	Boise Sta	te	11/2	0/19																			
MIN –			CLA		11/2																				
				haminade	11/2							_			-		_	_		_					
CAREER HIGHS	10	TB		- 4	11/2					_					-		_	-		-	_				
PTS 14 vs. Utah State – 12/05, 1st H 10 (2x) last vs. Utah State			ontana Teo Utah	CU	11/3																				
2nd H 12 vs. San Diego – 03/09/			VLV		12/0	-						-			-			-		-					_
REB 7 (2x) last vs. Rice – 11/2			evada		12/10	-																			
AST 4 vs. Santa Clara – 01/12			ah State		12/14																				
BLK 2 (2x) last vs. Portland – 0	01/10/19		eber State		12/2	-									_		_	_		_		_			
STL 2 vs. Oral Roberts – 11/15			al Roberts		12/2				_	_					-		_	_		_	_				
FGM 5 (3x) last vs. San Diego –			yola Mary Saint Mar		01/04				_	_		_			-		-	-		-		-			_
FGA 9 vs. Portland State – 12/12	2/18		rtland	y 3	01/0													-		-					_
3PM 3 vs. Pacific – 02/09/19			in Diego		01/1	-																			
3PA 6 vs. Rice - 11/21/18 FTM 4 (2x) last vs. San Diego -	03/02/10	at	Gonzaga		01/18																				
FTA 6 vs. San Diego – 03/02/1			Pacific		01/2																				
MIN 30 at Saint Mary's – 01/5/			San Franc	CISCO	01/2												_	-	\vdash						
MISCELLANEOUS			pperdine int Mary's	:	01/3												_								
19-20	Caree		Portland		02/0																				
Double-Figure Points –	5 (4-1		in Franciso	CO	02/08																				
20-plus Points –	-	/ at	Loyola Ma	arymount	02/13	3/20																			
Double-Figure Reb –	-		San Diego		02/1																				
Double-Doubles –	-		inta Clara		02/2																				
3-plus Steals –	-		nzaga Pepperdir	10	02/2															-					
3-plus Blocks –	-	T0	Pepperdir tals	IC	02/2	J/ 2U																			
3-plus 3-point FG –	1 (1-0)																							
Scoring Leader –	-																								
Rebound Leader -	1 (1-0																								
Assist Leader –	1 (0-1																								
CAREER STATISTICS	•																								
	Min Avg		FGA	-	3FG	FGA		FT		FTA	Pct	Off	Def	TR	Avg	PF	FO				Blk	Stl	Pts		vg
	521 19.4	1 68	147	.463	21	68	.309	41		61	.672	12	82	94	2.9	48	1	37	7 2	5	6	11	19	8 6	5.2
2019-20	01 10	1	1 4 7	4.00	01	60	0.00			C1	670	1.0	0.0	0.4	0.0	40	1		7 ^		C	11	1.0		
	521 19.		147	.463	21	68	.309	41		61	.672	12	82	94	2.9	48	1	3	/ 2	5	6	11	19	8 6	5.2
CAREER STATISTICS	·	_	_		0.5.5																				
	Min Avg	_	FGA	-	3FG	FGA	_	F1	_	FTA	Pct	Off	Def	TR	Avg	PF	FO	_			Blk	Stl	Pts		vg
	292 18.3	3 23	60	.383	9	29	.310	17	<u> </u>	26	.654	3	31	34	2.1	20	0	17	/ 1	0	3	5	72	2 4	1.5
2019-20 TOTAL 16 9 2	02 10	2 00	60	202	0	20	210	1-	7	26	CE 4	2	21	2.4	0.1	00	-	1.	7 1	0	2	F	7.0		E
TOTAL 16 9 2	292 18.	3 23	60	.383	9	29	.310	17		26	.654	3	31	34	2.1	20	0	1	/ 1	0	3	5	72	4	1.5

THE STAT CREW SYSTEM BYU Combined Team Statistics (as of Mar 10, 2019) All games

	RECO	RD:			ov	ERA	LL	н	OME		A	WAY	,		NEU	TRA	L	_				
	ALL GA	MES			1	.9-13			13-3			5-8			1	-2		_				
	CONFE					11-5			6-2			5-3			0	-0						
	NON-C	ONFE	RENC	E		8-8			7-1			0-5			1	-2						
												. .										
					Total		3-Poii		F-Thro			Rebou	nds									
##	Player	gp-gs	min	avg	fg-fga	fg%		3fg%	ft-fta	ft%	off	def	tot	avg		dq	а		blk	stl	pts	avg
23	CHILDS, Yoeli	32-32	1066	33.3	258-509	.507	32-99	.323	131-185	.708	66	243	309	9.7	84	4	66	88	33	31	679	21.2
30	HAWS, TJ	32-32	1070	33.4	174-376	.463	57-162	.352	165-190	.868	10	102	112	3.5	69	1	162	75	9	38	570	17.8
00	HARDNETT, Jahshire	20-15	475	23.8	67-157	.427	10-45	.222	50-61	.820	7	33	40	2.0	34	0	34	24	0	19	194	9.7
02	SELJAAS, Zac	32-15	723	22.6	75-177	.424	44-118	.373	33-43	.767	26	85	111	3.5	63	1	41	30	12	23	227	7.1
44	HARDING, Connor	32-14	621	19.4	68-147	.463	21-68	.309	41-61	.672	12	82	94	2.9	48	1	37	25	6	11	198	6.2
04	EMERY, Nick	23-8	485	21.1	46-118	.390	27-76	.355	22-33	.667	4	35	39	1.7	64	2	41	23	1	25	141	6.1
25	BAXTER, Gavin	30-8	441	14.7	59-91	.648	2-6	.333	20-39	.513	32	60	92	3.1	57	1	7	14	33	5	140	4.7
33	NIXON, Dalton	25-8	311	12.4	29-66	.439	1-16	.063	28-36	.778	22	44	66	2.6	48	1	19	18	6	10	87	3.5
24	CANNON, McKay	32-18	638	19.9	38-86	.442	23-58	.397	9-17	.529	9	41	50	1.6	48	0	50	19	1	25	108	3.4
41	WORTHINGTON, Luke	32-10	341	10.7	33-67	.493	0-0	.000	24-40	.600	29	44	73	2.3	75	2	10	13	2	11	90	2.8
01	BERGERSEN, Rylan	26-0	201	7.7	20-50	.400	8-27	.296	17-29	.586	1	25	26	1.0	18	0	12	9	4	4	65	2.5
40	LEE, Kolby	17-0	54	3.2	10-24	.417	1-4	.250	3-12	.250	6	11	17	1.0	12	0	1	2	0	0	24	1.4
21	TROY, Evan	12-0	24	2.0	1-7	.143	0-2	.000	0-2	.000	1	6	7	0.6	2	0	1	4	0	0	2	0.2
13	MAUGHAN, Taylor	14-0	24	1.7	0-3	.000	0-3	.000	2-2	1.000	0	2	2	0.1	3	0	1	1	0	1	2	0.1
	Team										40	40	80		1			10				
	Total	32	6474		878-1878	.468	226-684	.330	545-750	.727	265	853	1118	34.9	626	13	482	355	107	203	2527	79.0
	Opponents	32	6477		841-1912	.440	256-700	.366	498-677	.736	315	850	1165	36.4	658	18	430	410	87	183	2436	76.1

TEAM STATISTICS	BYU	OPP	Date	Opponent		Score	Att.
SCORING	2527	2436	11/06/18	at Nevada	L	70-86	11094
Points per game	79.0	76.1	11/09/18	UTAH VALLEY	W	75-65	14628
Scoring margin	+2.8	-	11/13/18	NORTHWESTERN ST.	W	82-57	10886
FIELD GOALS-ATT	878-1878	841-1912	11/15/18	ORAL ROBERTS	W	85-65	10179
Field goal pct	.468	.440	11/17/18	ALABAMA A&M	W	91-60	12206
3 POINT FG-ATT	226-684	256-700	11/21/18	RICE	W	105-78	11631
3-point FG pct	.330	.366	11/24/18	HOUSTON	L	62-76	10959
3-pt FG made per game	7.1	8.0	11/28/18	at Illinois State	Lot	89-92	6187
FREE THROWS-ATT	545-750	498-677	12/01/18	at Weber State	L	103-113	9731
Free throw pct	.727	.736	12/05/18	UTAH ST.	W	95-80	11377
F-Throws made per game	17.0	15.6	12/08/18	vs Utah	W	74-59	10678
REBOUNDS	1118	1165	12/12/18	PORTLAND ST.	W	85-66	11563
Rebounds per game	34.9	36.4	12/15/18	vs UNLV	Lot	90-92	5107
Rebounding margin	-1.5	-	12/22/18	at SAN DIEGO STATE	L	81-90	11321
ASSISTS	482	430	12/29/18	at Mississippi State	L	81-103	10202
Assists per game	15.1	13.4	* 01/03/19	at Pacific	W	90-87	2490
TURNOVERS	355	410	* 01/05/19	at Saint Mary's (CA)	L	66-88	3500
Turnovers per game	11.1	12.8	* 01/10/19	PORTLAND	W	79-56	10733
Turnover margin	+1.7	-	* 01/12/19	SANTA CLARA	W	80-74	12709
Assist/turnover ratio	1.4	1.0	* 01/17/19	at Pepperdine	W	87-76	1714
STEALS	203	183	* 01/19/19	at San Francisco	L	63-82	3005
Steals per game	6.3	5.7	* 01/24/19	SAINT MARY'S (CA)	W	71-66	11427
BLOCKS	107	87	* 01/31/19	GONZAGA	L	63-93	15396
Blocks per game	3.3	2.7	* 02/02/19	LOYOLA MARYMOUNT	W	67-49	11643
ATTENDANCE	191322	96035	* 02/07/19	at Portland	W	83-48	2581
Home games-Avg/Game	16-11958	13-5644	* 02/09/19	PACIFIC	W	69-59	11406
Neutral site-Avg/Game	-	3-7556	* 02/14/19	at San Diego	Wot	88-82	1851
			* 02/16/19	at Loyola Marymount	W	70-62	3692
		otals	* 02/21/19	SAN FRANCISCO	L	71-77	11484
BYU 1177		2527	* 02/23/19	at Gonzaga	L	68-102	6000
Opponents 1141	1 1265 30 2	2436	* 03/02/19	SAN DIEGO	W	87-73	13095
			03-09-19	vs SAN DIEGO	L	57-80	6882

STEALS

BLOCKS

BYU

Opponents

Steals per game

Blocks per game ATTENDANCE

Score by Periods

Home games-Avg/Game Neutral site-Avg/Game 101

6.3

55

3.4 97893

-

1202

1174

8-12237

1st 2nd OT Totals

13

7

560 629

556 611

92

5.8

36

2.3

24833

8-3104 0-0

THE STAT CREW SYSTEM BYU Combined Team Statistics (as of Mar 02, 2019) Conference games


	RECO	RD:			ov	'ERA	LL	н	ОМЕ		A	WAY	,		NEU	TR/	۱L	_				
	ALL GA	MES				11-5			6-2			5-3			0	-0		_				
	CONFE	RENC	E			11-5			6-2			5-3			0	-0						
	NON-C	ONFE	RENC	Е		0-0			0-0		(0-0			0	-0						
					Total		3-Poir		F-Thro			Rebou										
##	Player	gp-gs	min	avg	fg-fga	fg%	3fg-fga	3fg%		ft%	off	def	tot	avg		dq	а		blk		pts	avg
23	CHILDS, Yoeli	16-16	549	34.3	118-249	.474	20-55	.364	75-110	.682	31	121	152	9.5	41	2	26	45	16	18	331	20.7
30	HAWS, TJ	16-16	536	33.5	86-186	.462	26-77	.338	103-118	.873	6	42	48	3.0	37	0	84	43	3	20	301	18.8
25	BAXTER, Gavin	15-7	305	20.3	47-69	.681	2-4	.500	14-24	.583	24	41	65	4.3	34	1	5	8	24	5	110	7.3
04	EMERY, Nick	16-7	343	21.4	33-84	.393	21-55	.382	19-26	.731	3	26	29	1.8	41	1	27	16	1	16	106	6.6
02	SELJAAS, Zac	16-0	347	21.7	36-71	.507	20-46	.435	11-16	.688	11	45	56	3.5	34	0	17	14	4	8	103	6.4
00	HARDNETT, Jahshire	5-0	70	14.0	8-26	.308	2-10	.200	8-9	.889	1	4	5	1.0	7	0	5	4	0	0	26	5.2
24	CANNON, McKay	16-16	429	26.8	24-51	.471	18-38	.474	7-14	.500	6	27	33	2.1	29	0	32	10	1	21	73	4.6
44	HARDING, Connor	16-9	292	18.3	23-60	.383	9-29	.310	17-26	.654	3	31	34	2.1	20	0	17	10	3	5	72	4.5
41	WORTHINGTON, Luke	16-9	196	12.3	18-38	.474	0-0	.000	7-17	.412	17	18	35	2.2	42	1	7	8	0	4	43	2.7
01	BERGERSEN, Rylan	12-0	68	5.7	7-16	.438	2-6	.333	4-7	.571	1	5	6	0.5	9	0	5	4	2	1	20	1.7
33	NIXON, Dalton	10-0	60	6.0	2-9	.222	0-1	.000	5-6	.833	1	12	13	1.3	8	0	1	1	1	3	9	0.9
40	LEE, Kolby	7-0	15	2.1	3-6	.500	0-0	.000	0-6	.000	3	2	5	0.7	3	0	0	1	0	0	6	0.9
13	MAUGHAN, Taylor	6-0	9	1.5	0-1	.000	0-1	.000	2-2	1.000	0	0	0	0.0	1	0	0	0	0	0	2	0.3
21	TROY, Evan	4-0	6	1.5	0-1	.000	0-0	.000	0-2	.000	1	2	3	0.8	1	0	1	2	0	0	0	0.0
	Team										13	15	28					7				
	Total	16	3225		405-867	.467	120-322	.373	272-383	.710	121	391	512	32.0	307	5	227	173	55	101	1202	75.1
	Opponents	16	3225		410-896	.458	123-325	.378	231-316	.731	141	403	544	34.0	320	7	203	199	36	92	1174	73.4

TEAM STATISTICS	BYU	OPP		Date	Opponent		Score	Att.
SCORING	1202	1174	*	01/03/19	at Pacific	W	90-87	2490
Points per game	75.1	73.4	*	01/05/19	at Saint Mary's (CA)	L	66-88	3500
Scoring margin	+1.8	-	*	01/10/19	PORTLAND	W	79-56	10733
FIELD GOALS-ATT	405-867	410-896	*	01/12/19	SANTA CLARA	W	80-74	12709
Field goal pct	.467	.458	*	01/17/19	at Pepperdine	W	87-76	1714
3 POINT FG-ATT	120-322	123-325	*	01/19/19	at San Francisco	L	63-82	3005
3-point FG pct	.373	.378	*	01/24/19	SAINT MARY'S (CA)	W	71-66	11427
3-pt FG made per game	7.5	7.7	*	01/31/19	GONZAGA	L	63-93	15396
FREE THROWS-ATT	272-383	231-316	*	02/02/19	LOYOLA MARYMOUNT	W	67-49	11643
Free throw pct	.710	.731	*	02/07/19	at Portland	W	83-48	2581
F-Throws made per game	17.0	14.4	*	02/09/19	PACIFIC	W	69-59	11406
REBOUNDS	512	544	*	02/14/19	at San Diego	Wot	88-82	1851
Rebounds per game	32.0	34.0	*	02/16/19	at Loyola Marymount	W	70-62	3692
Rebounding margin	-2.0	-	*	02/21/19	SAN FRANCISCO	L	71-77	11484
ASSISTS	227	203	*	02/23/19	at Gonzaga	L	68-102	6000
Assists per game	14.2	12.7	*	03/02/19	SAN DIEGO	W	87-73	13095
TURNOVERS	173	199						
Turnovers per game	10.8	12.4	*	= Conference	e game			
Turnover margin	+1.6	-			-			
Assist/turnover ratio	1.3	1.0						

BROADCAST ROSTER



#1 WYATT LOWELL 6-10 | 205 | Sophomore | Forward Gilbert, Arizona | Utah Valley



#2 ZAC SELJAAS 6-7 | 215 | Senior | Guard Bountiful, Utah | Bountiful HS



#3 BLAZE NIELD 6-1 | 185 | Sophomore | Guard Lehi, Utah | USU Eastern



#4 ALEX BARCELLO 6-2 | 180 | Junior | Guard Chandler, Arizona | Arizona



#5 JAKE TOOLSON 6-4 | 190 | Senior | Guard Gilbert, Arizona | Utah Valley



#10 JESSE WADE 6-1 | 175 | Sophomore | Guard Kaysville, Utah | Gonzaga



#13 TAYLOR MAUGHAN 6-4 | 200 | Senior | Guard Fullerton, California | BYU-Hawaii



#15 CAMERON PEARSON 6-0 | 175 | Freshman | Guard Lakewood, Colorado | Chatfield HS



#21 TREVIN KNELL 6-5 | 190 | Freshman | Guard Woods Cross, Utah | Woods Cross HS





#24 EVAN TROY 6-5 | 180 | Senior | Guard Longview, Washington | Mark Morris HS





#42 RICHARD HARWARD 6-11 | 255 | Junior | Forward Orem, Utah | Utah Valley





6-6 | 185 | Sophomore | Guard Pocatello, Idaho | Highland HS



#30 TJ HAWS 6-4 | 170 | Senior | Guard Alpine, Utah | Lone Peak HS



#33 DALTON NIXON 6-7 | 215 | Senior | Forward Orem, Utah | Orem HS



#40 KOLBY LEE 6-9 | 240 | Sophomore | Forward Meridian, Idaho | Rocky Mountain HS



MARK POPE Head Coach (1st Season)

