Kyle Chilton, BYU Athletic Communications | O: 801-422-4909 | C: 801-372-2080 | kyle_chilton@byu.edu | 30 Smith Fieldhouse | Provo, UT | 84602

BYU 2018-19 SCHEDULE

	וט	0 2010-13 30	IILDULL
024	Wed	Saint Martin's (Exh)	BYUtv W, 92-71
N1	Thu	Westminster (Exh)	BYUtv W, 72-43
N6	Tue	at No. 7/9 Nevada	CBS SN L, 70-86
N9	Fri	Utah Valley%	BYUtv W, 75-65
N13	Tue	Northwestern State@	BYUtv W, 82-57
N15	Thu	Oral Roberts	BYUtv W, 85-65
N17	Sat	Alabama A&M@	BYUtv W, 91-60
N21	Wed	Rice@	BYUtv W, 105-78
N24	Sat	Houston@	BYUtv L, 62-76
N28	Wed	at Illinois State (OT)	ESPN+ L, 89-92
D1	Sat	at Weber State	KJZZ L, 103-113
D5	Wed	Utah State	BYUtv W, 95-80
D8	Sat	vs. Utah ^	ESPNU W, 74-59
D12	Wed	Portland State	BYUtv W, 85-66
D15	Sat	vs. UNLV (OT)#	ESPN3 L, 90-92
D22	Sat	at San Diego State	CBS SN L, 81-90
D29	Sat	at No. 17/19 Mississippi S	t. ESPNU L, 81-103
J3	Thu	at Pacific*	ESPNU W, 90-87
J5	Sat	at Saint Mary's*	ESPN2 L, 66-88
J10	Thu	Portland*	BYUtv W, 79-56
J12	Sat	Santa Clara*	BYUtv W, 80-74
J17	Thu	at Pepperdine*	ESPNU W, 87-76
J19	Sat	at San Francisco*	NBC BA L, 63-82
J24	Thu	Saint Mary's*	ESPN2 W, 71-66
J31	Thu	No. 4/4 Gonzaga*	ESPN2 L, 63-93
F2	Sat	Loyola Marymount*	BYUtv W, 67-49
F7	Thu	at Portland*	ESPN2 W, 83-48
F9	Sat	Pacific*	BYUtv W, 69-59
F14	Thu	at San Diego (OT)*	ATT RM W, 88-82
F16	Sat	at Loyola Marymount*	ROOT NW W, 70-62
F21	Thu	San Francisco*	BYUtv L, 71-77
F23	Sat	at No. 2/2 Gonzaga*	ESPN L, 68-102
M2	Sat	San Diego*	BYUtv W, 87-73
M9	Sat	San Diego+	ESPN2 L, 57-80
% UC	CU Cr	osstown Clash	

- % UCCU Crosstown Clash
- @ Men Against Breast Cancer Cougar Cup
- ${}^{\smallfrown}$ Beehive Classic/Deseret Duel at Vivint Smart Home Arena
- # Neon Hoops Showcase at T-Mobile Arena
- * WCC Game
- + WCC Championships

All times local to site



SEASON REVIEW

BYU men's basketball finished the 2018-19 season with a record of 19-13 overall and tied for second in the West Coast Conference at 11-5. Following the season, Dave Rose retired as one of the most successful coaches in program history.

Over the past 14 years, Rose guided the Cougars to a record of 348-135, including eight trips to the NCAA Tournament and five bids to the National Invitational Tournament (NIT). Rose also won four conference titles, was named conference coach of the year three times and led BYU to 13 20-win seasons and eight 25-win seasons. He retired as BYU's all-time leader in winning percentage at 72.0 and second all-time in victories at 348.

In addition to the team success, Rose and the Cougars achieved, his players collected numerous accolades. Jimmer Fredette was the nation's scoring leader and the 2011 Consensus National Player of the Year and he and five other players received All-America recognition under Rose. Five players were named conference player of the year under Rose and 13 players collected 22 first-team all-conference honors.

Junior forward Yoeli Childs led the Cougars throughout the 2018-19 season, averaging team highs of 21.2 points and 9.7 rebounds while posting 17 double-doubles and 18 games with 20-plus points. He was named to the All-WCC First Team and the NABC and USBWA all-district first teams. Childs had a streak of three-straight games scoring 31 points against Weber State, Utah State and Utah, after which he was named the NCAA.com March Madness Player of the Week.

Junior guard TJ Haws started all 32 games in 2018-19, giving him a start in all 101 games played in his BYU career. Haws has also not missed a single game during his time as a Cougar. Haws averaged 17.8 points and 3.5 rebounds while leading the team in assists (5.1) and steals (1.2) per game. The 6-foot-4 guard was a team captain and earned All-WCC Second Team accolades and a spot on the NABC All-District 9 Second Team. Haws was also recognized for his success in the classroom as he earned Google Cloud Academic All-District 9 First Team and WCC All-Academic Team honors.

The 2018-19 roster featured a pair of seniors in Luke Worthington and McKay Cannon. Worthington was a four-year letterwinner for BYU and a team captain his junior and senior seasons. He appeared in 131 career games and started 63. As a senior, he averaged 2.8 points, 2.3 rebounds and shot 49.3 percent from the field. Worthington also earned a spot on the WCC All-Academic Team.

Cannon was a two-year letterwinner at BYU after transferring from Weber State. In 2018-19, he started 18 games, including the last 17 of the season. He averaged 3.4 points, 1.6 rebounds and 1.6 assists. In league play, he shot 47.4 percent from 3-point range.

Key contributions from upperclassmen also came from juniors Zac Seljaas and Nick Emery. Seljaas contributed 7.1 points and 3.5 rebounds while shooting 37.3 percent from 3-point range. He was second on the team with 44 makes from downtown. Emery returned after missing the 2017-18 season and pitched in 6.1 points, 1.7 rebounds and 1.8 assists per game.

The Cougars opened the season at No. 7/9 Nevada. BYU played even with the top 10 Wolfpack in the first half before falling behind in the second. The Cougars won their next five at home before suffering through a three-game losing streak. BYU bounced back with three-straight wins, including a home victory against Utah State before defeating Utah at Vivint Smart Home Arena in the Beehive Classic. BYU finished the nonconference season with an 8-7 record.

The Cougars won at Pacific to open WCC play and jumped out to a 4-1 record. After losing two of three, BYU won five-straight games, capped with comeback wins at San Diego and LMU. The Cougars trailed by as many as 14 at San Diego before coming back to win 88-82 in overtime. BYU trailed by 12 at LMU before rallying to win 70-62. The Cougars won at home against San Diego in the final game of the season to claim a tie for second in the WCC standings.

As the No. 3 seed, BYU fell to San Diego in the guarterfinals of the WCC Championships.

2018-19 BYU CO	DUGARS							
No. Name	Pos.	Ht.	Wt.	Yr.	Pts.	Reb.	Hometown (Previous School)	Notes
0 Jahshire Hardnett	G	6-0	185	Jr.	9.7	2.0	Gulfport, Mississippi (Chipola College)	Played in 20 games and started 15 posted a season-high 24 points at Weber State
1 Rylan Bergersen	G	6-6	200	So.	2.5	1.0	Boise, Idaho (Link Year)	Played in 26 games posted season highs of 8 points, 4 rebounds, 3 assists
2 Zac Seljaas	G	6-7	215	Jr.	7.1	3.5	Bountiful, Utah (Bountiful HS)	Hit a 3-pointer in 26 games shot 37.3 percent from behind the arc
10 Jesse Wade	G	6-1	175	So.	-	-	Kaysville, Utah (Gonzaga)	Sat out 2018-19 due to NCAA transfer rules
13 Taylor Maughan	G	6-4	200	Jr.	0.1	0.1	Fullerton, California (BYU-Hawaii)	Scored his first points as a Cougar on a pair of free throws at Portland
21 Evan Troy	G	6-5	180	Jr.	0.2	0.6	Longview, Washington (Mark Morris HS)	Played in 12 games scored 2 points vs. Oral Roberts
23 Yoeli Childs	F	6-8	225	Jr.	21.2	9.7	South Jordan, Utah (Bingham HS)	Named to All-WCC First Team earned all-district honors from the NABC and USBWA
24 McKay Cannon	G	6-0	185	Sr.	3.4	1.6	Shelley, Idaho (Weber State)	Played in all 32 games and started 18 shot 47.4 percent from 3 in WCC play
25 Gavin Baxter	F	6-9	210	Fr.	4.7	3.1	Provo, Utah (Timpview HS)	Named to All-WCC Freshman Team averaged 7.3 points, shot 68.1 percent in WCC play
30 TJ Haws	G	6-4	170	Jr.	17.8	3.5	Alpine, Utah (Long Peak HS)	A team captain earned All-WCC Second Team and NABC All-District Second Team honors
33 Dalton Nixon	F	6-7	215	Jr.	3.5	2.6	Orem, Utah (Orem HS)	Started eight games had season highs of 15 points, 7 rebounds, 4 assists, 3 steals
40 Kolby Lee	F	6-9	260	Fr.	1.4	1.0	Meridian, Idaho (Rocky Mountain HS)	Had season highs of 5 points, 2 rebounds and 1 assist played in 17 games
41 Luke Worthington	F	6-10	235	Sr.	2.8	2.3	Mequon, Wisconsin (Homestead HS)	A team captain named to the WCC All-Academic Team started 10 games
44 Connor Harding	G	6-6	185	Fr.	6.2	2.9	Pocatello, Idaho (Highland HS)	Started 14 games had season highs of 14 points, 7 rebounds, 4 assists, 2 blocks, 2 steals

BYU BASKETBALL COACH DAVE ROSE

Career Highlights

348-135 overall record (second all-time at BYU in wins) for a BYU record .720 winning percentage

· Eleventh among active coaches in the NCAA in career winning percentage

Eleventh among active coaches in the NCAA in career winning percentage Reached 300 career victories in his 407th game as a head coach, tied for 25th fastest in NCAA history Reached 200 career victories in his 259th game as a head coach, 15th fastest in NCAA history With 348 victories is sixth for most wins with through 14 seasons in NCAA history With 329 victories is sixth for most wins through 13 seasons in NCAA history With 305 victories is sixth for most wins through 12 seasons in NCAA history With 283 victories is sixth for most wins through 11 seasons in NCAA history With 257 victories is sixth for most wins through 10 seasons in NCAA history

With 232 victories is fifth for most wins through nine seasons in NCAA history

With 209 victories is fifth for most wins through eight seasons in NCAA history
Streak of 13-consecutive 20-win seasons (2005-06 to 2017-18) is tied for sixth all-time in NCAA history

Streak of 13-consective 20-with seasons (2005-06 to 2017-18) is tied for sixth all-time in NCAA histofour Mountain West Conference regular season titles, a BYU record
Three-time MWC Coach of the Year (2006, 2007, 2011)
Two-time USBWA District VIII Coach of the Year (2006, 2011)
Naismith Coach of the Year Finalist (2011)
Honorable Mention for National Coach of the Year by Scout.com (2006)
Eight trips to the NCAA tournament (a BYU record), including six-consecutive trips from 2007 to 2012
(a BYU record) and back-to-back appearances in 2014 and 2015

Six-consecutive 25-win seasons (2006-11), 13-consecutive 20-win seasons and 13-straight trips to the postseason (NCAA or NIT), all BYU records

Holds top two spots for wins in a season in BYU history with 32 in 2010-11 and 30 in 2009-10

Took BYU to the Sweet 16 in 2011 for the first time since 1981 Coached Jimmer Fredette, the 2011 Consensus National Player of the Year

Coached five conference players of the year (Keena Young, Lee Cummard, Jimmer Fredette, Tyler Haws, Kyle Collinsworth)

Inducted into the Dixie State Athletics Hall of Fame on Sept. 14, 2013

Coaching Experience

BYU Head Coach (2005-present)

BYU Associate Head Coach (2000-2005)

BYU Assistant Coach (1997-2000)

Dixie State Head Coach (1990-1997)
Dixie State Assistant Coach (1987-1990)
Assistant coach at Pine View High School (1986-1987)
Head coach at Millard High School (1983-1986)

Service

Won the 2018 ESPN INFINITI Coaches' Charity Challenge to raise more than \$100,000 for the BYU Simmons Center for Cancer Research, which created the David and Cheryl Rose Family Student Cancer Research Endowment, a fellowship for BYU students conducting cancer research

A member of the National Coaches vs. Cancer Council

NABC Game Pillar Award for Service in 2008 63rd recipient of the Dale Rex Memorial Award

Honorary Chair of the Mac's Gift Children's Cancer Foundation Lobbied before Congress for more funding for cancer research in September 2010

Education

Houston (1983, B.A.)

Playing Career

Played baseball and basketball at Dixie State College
Played for Houston from 1980-83 (played in 1980-81 and 82-83, redshirted in 1981-82)
Co-captain on the famous "Phi Slama Jama" team that featured Hakeem (then Akeem) Olajuwon and Clyde

Helped Houston achieve a No. 1 ranking and reach the national championship game in 1983

Manchester England (1977-79)


Personal/Family

Wife: Cheryl

Children: Daughter Chanell and husband Brock Reichner, son Garrett and wife Brooke, daughter Taylor and husband William

· Dave and Cheryl Rose have eight grandchildren

ROSE'	ROSE'S BYU COACHING LEDGER											
Season	Overall	Pct.	Home	Pct.	Away	Pct.	Neutral	Pct.	Conf.	Pct.	Tourney	NCAA/NIT
05-06	20-9	.690	14-1	.933	5-7	.417	1-1	.500	12-4	.750	0-1	0-1 NIT
06-07	25-9	.735	17-0	1.000	6-7	.462	2-2	.500	13-3	.813	2-1	0-1 NCAA
07-08	27-8	.771	16-0	1.000	8-5	.615	3-3	.500	14-2	.875	2-1	0-1 NCAA
08-09	25-8	.758	14-2	.875	9-3	.750	2-3	.400	12-4	.750	1-1	0-1 NCAA
09-10	30-6	.833	15-1	.938	10-4	.714	5-1	.833	13-3	.813	1-1	1-1 NCAA
10-11	32-5	.865	13-1	.929	10-1	.909	9-3	.750	14-2	.875	2-1	2-1 NCAA
11-12	26-9	.743	13-3	.813	8-3	.727	5-3	.625	12-4	.750	1-1	1-1 NCAA
12-13	24-12	.667	15-3	.833	7-5	.583	2-4	.333	10-6	.625	0-1	3-1 NIT
13-14	23-12	.657	14-1	.933	5-8	.385	4-3	.571	13-5	.722	2-1	0-1 NCAA
14-15	25-10	.714	13-3	.813	8-3	.727	4-4	.500	13-5	.722	2-1	0-1 NCAA
15-16	26-11	.703	16-2	.889	6-6	.500	4-3	.571	13-5	.722	1-1	3-1 NIT
16-17	22-12	.647	14-4	.778	5-4	.556	3-4	.429	12-6	.667	1-1	0-1 NIT
17-18	24-11	.686	13-3	.813	7-6	.538	4-2	.667	11-7	.611	2-1	0-1 NIT
18-19	19-13	.594	13-3	.813	5-8	.385	1-2	.333	11-5	.688	0-1	_
Totals	348-135	.720	200-27	.881	99-70	.586	49-38	.563	173-61	.739	17-14	10-13



CURRENT MOST CONSEC 20-WIN SEASONS	UTIVE DIVI	SION I
Coach, School	Years	No.
Mike Krzyzewski, Duke	1997-2018	22
Bill Self, Tulsa, Illinois, Kansas	1999-2018	20
Mark Few, Gonzaga	2000-2018	19
Roy Williams North Carolina	2005_2018	14

2006-2018

13

Dave Rose, BYU

BEST CAREER STARTS BY WINS, 13 SEASONS						
Coach, School	Date	W	L	Pct.		
Roy Williams, Kansas	1989-01	355	89	.800		
Thad Matta, Butler, Xavier, OSU	2001-13	352	104	.772		
Mark Few, Gonzaga	2000-12	342	90	.792		
Sean Miller, Xavier, Arizona	2005-17	340	113	.751		
Jamie Dixon, Pittsburgh	2004-16	328	123	.727		
Dave Rose, BYU	2006-18	329	122	.729		
Everett Case, NC State	1947-59	320	81	.798		
Denny Crum, Louisville	1972-84	319	89	.782		
Jim Boeheim, Syracuse	1977-89	317	101	.758		
Tubby Smith, Tulsa, Georgia, Kentucky	1992-04	315	114	.734		

ROS	ROSE'S MILESTONE VICTORIES						
Win	Date	Opponent	Score	Record			
25	12/06/06	San Jose State	81-69	25-11 (.694)			
50	11/23/07	vs. No. 6 Louisville	78-76	50-18 (.735)			
75	11/20/08	North Florida	74-41	75-26 (.743)			
100	11/20/09	at Hawaii	83-65	100-34 (.746)			
125	03/06/10	at TCU	107-77	125-38 (.767)			
150	02/09/11	at Air Force	90-52	150-42 (.781)			
175	01/16/12	at San Diego	82-63	175-49 (.781)			
200	01/19/13	San Diego	74-57	200-59 (.772)			
225	02/06/14	Santa Clara	89-76	225-75 (.750)			
250	02/07/15	at Loyola Marymount	87-68	250-86 (.744)			
275	02/11/16	at San Francisco	114-89	275-96 (.741)			
300	02/04/17	Portland	73-62	300-107 (.737)			
325	02/10/18	San Francisco	75-73 (OT)	325-118 (.734)			

BYU BASKETBALL NOTES



BY THE NUMBERS

This season marks the first time BYU men's basketball has had two players score 30-plus points three times each in the same season. Yoeli Childs eclipsed 30-plus against Weber State, Utah State and Utah and TJ Haws has scored 30-plus against Portland State, Pepperdine and San Diego (stat courtesy of Greg Wrubell, BYU Sports Network).

The number of teams in BYU history that have featured three players with 1,000-plus points each while playing together. Yoeli Childs, TJ Haws and Nick Emery played 23 games together in 2018-19 as 1,000-point scorers. The 1979-80 team played the final four games with Danny Ainge, Alan Taylor and Scott Runia as 1,000-point scorers.

The number of free throws made and attempted by TJ Haws at Pepperdine. The only 18/22 player who has made and attempted more free throws in a single game in BYU history is Jimmer Fredette, who hit 23 of 24 vs. TCU in the 2010 Mountain West Championships.

The number of career double-doubles for Yoeli Childs – tied for third all-time in BYU history. He had five as a freshman, 15 as a sophomore in 2017-18 and 17 as a junior in 2018-19.

Dave Rose (2005 to present) finished his career second all-time in BYU basketball history with 348 career victories, behind only the great Stan Watts, who coached the Cougars to 371 wins from 1949 to 1972 and was inducted into the Naismith Memorial Basketball Hall of Fame in 1986. Including his record at Dixie, Rose had 515 career wins as a head

The number of career points for junior guard Nick Emery. He became the 50th player in BYU 1,173 history to reach 1,000 career points and is currently 34th all-time in program history.

The number of career points for junior guard TJ Haws. He became the 52nd Cougar to reach 1.450 1,000 career points when he had 22 at Illinois State. Haws is currently 19th all-time.

The number of career points for junior forward Yoeli Childs. He became the 51st Cougar in 1,609 program history to reach 1,000 career points when he totaled 24 vs. Oral Roberts. Childs finished the season 14th all-time in BYU history.

AWARDS AND HONORS

Gavin Baxter

All-WCC Freshman Team WCC Commissioner's Honor Roll - Bronze Most Improved Player Award, Team Banquet

McKay Cannon

Best Conditioned Player, Team Banquet Coaches Award, Team Banquet

Yoeli Childs

All-WCC First Team USBWA All-District VIII Team NABC All-District 9 First Team NCAA.com March Madness Player of the Week (12/10/18) WCC Player of the Week (12/10/18, 1/14/19) Male Athlete of the Year, Y Awards Co-Most Outstanding Player Award, Team Banquet

Men Against Breast Cancer Cougar Cup All-Tournament

TJ Haws

Team Captain

All-WCC Second Team NABC All-District 9 Second Team WCC Player of the Week (2/18/19) WCC All-Academic Team Google Cloud Academic All-District 8 First Team NABC Honors Court WCC Commissioner's Honor Roll — Bronze Academic Excellence Award, Team Banquet Co-Most Outstanding Player Award, Team Banquet Male Crowd Pleaser, Y Awards Men Against Breast Cancer Cougar Cup All-Tournament

Connor Harding

WCC Commissioner's Honor Roll - Bronze

Kolby Lee

WCC Commissioner's Honor Roll - Bronze

Taylor Maughan

NABC Honors Court WCC Commissioner's Honor Roll - Bronze

Competitive Spirit Award, Team Banquet

Luke Worthington

Team Cantain WCC All-Academic Team NABC Honors Court WCC Commissioner's Honor Roll - Bronze Inspirational Teammate Award, Team Banquet

BYU'S CONFERENCE TOURNAMENT HISTORY

	COM EMENDE FOOTH	/ IIII E I I I I I I I I I I I I I I I I		
3/9/84 3/04/85 3/06/86 3/05/87 3/06/87 3/10/88 3/11/88 3/11/89 3/8/90 3/7/91 3/8/91 3/9/91 3/9/92 3/13/92	v. New Mexico (El Paso) Air Force (Provo) v. New Mexico v. Air Force (Albuquerque) at New Mexico Hawaii (Provo) UTEP v. Hawaii (Salt Lake City) v. Utah (El Paso) v. CSU (Laramie) v. Hawaii v. Air Force (Fort Collins) v. Utah	55-64 L 79-82 L 68-79 L 82-79 (OT) W 86-93 L 76-74 W 63-66 L 69-72 L 61-62 (OT) L 69-56 W 73-71 (OT) W 51-49 (OT) W 72-51 W 75-62 W	3/11/04 3/12/04 3/10/05 3/9/06 3/9/07 3/9/07 3/13/08 3/14/08 3/15/08 3/12/09 3/13/09 3/11/10 3/12/10	
3/14/92	v. UTEP	73-71 W	3/12/10	vs. TCU (Las Vegas)
3/11/93 3/12/93	v. Hawaii (Salt Lake City) v. New Mexico	85-71 W 59-68 L	3/11/11 3/12/11	vs. New Mexico vs. San Diego State
3/10/94	v. Utah (Salt Lake City)	96-65 W	3/2/12	vs. San Diego (Las Vegas)
3/11/94	v. Fresno State	87-72 W	3/3/12	vs. Gonzaga
3/12/94	v. Hawaii	66-73 L	3/8/13	vs. San Diego
3/9/95	v. CSU (Albuquerque)	73-75 L	3/8/14	vs. Loyola Marymount (Las Vegas)
3/7/96	v. CSU (Albuquerque)	84-100 L	3/10/14	vs. San Francisco (OT)
3/3/98	v. Tulsa (Las Vegas)	56-59 L	3/11/14	vs. Gonzaga
3/2/99	v. TCU (Las Vegas)	90-74 W	3/7/15	vs. Santa Clara (Las Vegas)
3/4/99	v. Utah	62-81 L	3/9/15	vs. Portland
3/9/00	v. New Mexico (Las Vegas)	55-43 W	3/10/15	vs. Gonzaga
3/10/00	v. Utah at UNLV	58-54 W 56-79 L	3/5/16	vs. Santa Clara (Las Vegas)
3/11/00 3/8/01	v. Air Force (Las Vegas)	69-54 W	3/7/16 3/4/17	vs. Gonzaga vs. Loyola Marymount (Las Vegas)
3/9/01	v. Wyoming	77-66 W	3/6/17	vs. Saint Mary's
3/5/01	v. New Mexico	69-65 W	3/3/18	vs. San Diego (Las Vegas)
3/7/02	v. San Diego State (Las Vegas)	51-62 L	3/5/18	vs. Saint Mary's
3/13/03	v. New Mexico (Las Vegas)	71-56 W	3/6/18	vs. Gonzaga
3/14/03	v. Colorado State (OT)	80-86 L	3/9/19	vs. San Diego (Las Vegas)
J, 1 7, UJ	v. Oololado otate (O1)	00-00 L	0/0/10	vs. ouii biogo (Lus vegas)

79-74 W 51-54 L 71-85 L BYU CONFERENCE TOURNAMENT BREAKDOWN Conference Tournament Record... First Round Record First Round Record Second Round Record Championship Finals Record WAC Tournament Record (1984-1999) 70-74 L 77-64 W 96-84 W 70-78 L 89-62 W 63-54 W 61-76 L 80-69 W MWC Tournament Record (2000-2011) WCC Tournament Record (2012-present). Tournament Record (NEUTRAL) Tournament Record (HOME) Tournament Record (AWAY) . 62-64 L 95-85 W 66-70 L 64-58 W ALL-TOURNAMENT HONOREES (SINCE 2000) 64-58 W 87-76 W 54-72 L 73-68 W 58-77 L 69-72 L 85-74 W 79-77 W 64-75 L

78-76 W 84-70 W

84-88 L

2000	Terrell Lyday, Jr., Guard
2001	Mekeli Wesley, Sr. Forward - MVP
	Terrell Lyday, Sr., Guard
2004	Rafael Araujo, Sr., Center
2007	Lee Cummard, So., Guard
	Trent Plaisted, So., Forward/Center
	Keena Young, Sr., Forward
2008	Lee Cummard, Jr., Guard
2009	Jimmer Fredette, So., Guard
2010	Jimmer Fredette, Jr., Guard
2011	Jimmer Fredette, Sr., Guard - MVP
2014	Tyler Haws, Jr., Guard
	Kyle Collinsworth, So., Guard
2015	Tyler Haws, Sr., Guard
	Kyle Collinsworth, Jr., Guard
2016	Nick Emery, Fr., Guard
2018	Yoeli Childs, So., Forward
2010	rocii oriilas, co., rorwara

BYU BASKETBALL NOTES

QUICK FACTS

University Information

Location: Provo, Utah 84602 Elevation: 4,553 feet Enrollment: 33,517 (Daytime) Founded: October 15, 1875

Owned: The Church of Jesus Christ of Latter-day Saints

Nickname: Cougars Mascot: Cosmo Colors: Blue and White

Arena (capacity): Marriott Center (18,987) Conference: West Coast Conference President: Kevin J Worthen (BYU, 1979) Athletic Director: Tom Holmoe (BYU, 1983) Athletic Website: BYUcougars.com

Tickets: (801) 422-BYU1 or (800) 322-BYU1

2018-19 Preview

Lettermen Returning/Lost: 10/4

Newcomers: 3 Returning Redshirts: 2 Starters Returning/Lost: 5/1 Returning Scoring: 71.2% (1,850 of 2,600)

Returning Rebounding: 67.2% (769 of 1,145) Returning Assists: 82.0% (437 of 533) Returning Blocks: 75.2% (100 of 133) Returning Minutes: 78.7% (5,568 of 7,075)

2017-18 Review

Overall Record: 24-11 H/A/N Record: 13-3/7-6/4-2 Conference Record/Finish: 11-7 (3rd) 2018 Postseason: (0-1 in the NIT) First Round: at Stanford – L, 83-86 2018 Final National Ranking: NR/NR

BYU Coaching Staff

Head Coach: Dave Rose

Alma Mater (year): Houston (1983)

Record at School (years): 348-135 (14th year)

Career Division I Record (years): same

Assistant Head Coach

Tim LaComb (Utah, 2006)

Assistant Coach

Quincy Lewis (Wagner, 1993)

Assistant Coach

Lee Cummard (BYU, 2009)

Dir. of Basketball Operations: Andrew May (BYU, 2010)

BYU History

First Year of Basketball: 1903 All-Time Record: 1828-1096 (.625) Winning Seasons: 92 (last 2018-19)

Regular Season Conf. Championships: 29 (last 2010-11) Postseason Appearances (record): 43 (33-44) Total NCAA Appearances (record): 29 (15-32)

Last NCAA Appearance: 2015

First Round: L vs. No. 11 seed Ole Miss, 90-94 Total NIT Appearances (Record): 14 (18-11)

Last NIT Appearance: 2018

First Round: L at No. 3 seed Stanford, 86-89

Media Relations

Men's Basketball Contact: Kyle Chilton Cell Phone: 801-372-2080 Office Phone: 801-422-4909 Email: kyle chilton@byu.edu

Media Information

Radio Station: BYU Sports Network

BYU Radio – Sirius XM 143/89.1 FM HD2 KSL 102.7 FM and 1160 AM

Play-By-Play Announcer: Greg Wrubell Beat Writers: Jeff Call, Deseret News Darnell Dickson, Daily Herald Jay Drew, Salt Lake Tribune

2018-19 BYU STARTII	NG LINEUPS				
Opponent	(1)	(2)	(3)	(4)	(5)
at Nevada	Jahshire Hardnett	TJ Haws	Zac Seljaas	Yoeli Childs	Dalton Nixon
Utah Valley	Jahshire Hardnett	TJ Haws	Zac Seljaas	Yoeli Childs	Luke Worthington
Northwestern State	Jahshire Hardnett	TJ Haws	Zac Seljaas	Yoeli Childs	Dalton Nixon
Oral Roberts	Jahshire Hardnett	TJ Haws	Zac Seljaas	Yoeli Childs	Dalton Nixon
Alabama A&M	Jahshire Hardnett	TJ Haws	Zac Seljaas	Yoeli Childs	Dalton Nixon
Rice	Jahshire Hardnett	TJ Haws	Zac Seljaas	Yoeli Childs	Dalton Nixon
Houston	Jahshire Hardnett	TJ Haws	Zac Seljaas	Yoeli Childs	Dalton Nixon
at Illinois State	Jahshire Hardnett	TJ Haws	Zac Seljaas	Yoeli Childs	Dalton Nixon
at Weber State	Jahshire Hardnett	TJ Haws	Zac Seljaas	Yoeli Childs	Dalton Nixon
Utah State	Jahshire Hardnett	TJ Haws	Zac Seljaas	McKay Cannon	Yoeli Childs
vs. Utah	Jahshire Hardnett	TJ Haws	Zac Seljaas	Yoeli Childs	Connor Harding
Portland State	Jahshire Hardnett	TJ Haws	Zac Seljaas	Yoeli Childs	Connor Harding
vs. UNLV	Jahshire Hardnett	TJ Haws	Zac Seljaas	Yoeli Childs	Connor Harding
at San Diego State	Jahshire Hardnett	TJ Haws	Zac Seljaas	Yoeli Childs	Connor Harding
at Mississippi State	Jahshire Hardnett	TJ Haws	Zac Seljaas	Yoeli Childs	Connor Harding
at Pacific	TJ Haws	McKay Cannon	Connor Harding	Yoeli Childs	Luke Worthington
at Saint Mary's	TJ Haws	McKay Cannon	Connor Harding	Yoeli Childs	Luke Worthington
Portland	TJ Haws	McKay Cannon	Connor Harding	Yoeli Childs	Luke Worthington
Santa Clara	TJ Haws	McKay Cannon	Connor Harding	Yoeli Childs	Luke Worthington
at Pepperdine	TJ Haws	McKay Cannon	Connor Harding	Yoeli Childs	Luke Worthington
at San Francisco	TJ Haws	McKay Cannon	Connor Harding	Yoeli Childs	Luke Worthington
Saint Mary's	TJ Haws	McKay Cannon	Connor Harding	Yoeli Childs	Luke Worthington
Gonzaga	TJ Haws	McKay Cannon	Connor Harding	Yoeli Childs	Luke Worthington
Loyola Marymount	TJ Haws	McKay Cannon	Connor Harding	Yoeli Childs	Gavin Baxter
at Portland	TJ Haws	McKay Cannon	Nick Emery	Yoeli Childs	Gavin Baxter
Pacific	TJ Haws	McKay Cannon	Nick Emery	Yoeli Childs	Gavin Baxter
at San Diego	TJ Haws	McKay Cannon	Nick Emery	Yoeli Childs	Gavin Baxter
at Loyola Marymount	TJ Haws	McKay Cannon	Nick Emery	Yoeli Childs	Gavin Baxter
San Francisco	TJ Haws	McKay Cannon	Nick Emery	Yoeli Childs	Gavin Baxter
at Gonzaga	TJ Haws	McKay Cannon	Nick Emery	Yoeli Childs	Gavin Baxter
San Diego	TJ Haws	McKay Cannon	Nick Emery	Yoeli Childs	Luke Worthington
vs. San Diego	TJ Haws	McKay Cannon	Nick Emery	Yoeli Childs	Gavin Baxter
Won-Loss Records	(1)	(2)	(3)	(4)	(5)
4-4	Jahshire Hardnett	TJ Haws	Zac Seljaas	Yoeli Childs	Dalton Nixon
1-0	Jahshire Hardnett	TJ Haws	Zac Seljaas	McKay Cannon	Yoeli Childs
1-0	Jahshire Hardnett	TJ Haws	Zac Seljaas	Yoeli Childs	Luke Worthington
2-3	Jahshire Hardnett	TJ Haws	Zac Seljaas	Yoeli Childs	Connor Harding
5-3	TJ Haws	McKay Cannon	Connor Harding	Yoeli Childs	Luke Worthington
1-0	TJ Haws	McKay Cannon	Connor Harding	Yoeli Childs	Gavin Baxter
4-3	TJ Haws	McKay Cannon	Nick Emery	Yoeli Childs	Gavin Baxter
1-0	TJ Haws	McKay Cannon	Nick Emery	Yoeli Childs	Luke Worthington

GAMES PLAYED (RECORD)				
	2018-19	Career		
Luke Worthington	32 (19-13)	131 (88-43)		
Zac Seljaas	32 (19-13)	102 (67-35)		
Nick Emery	23 (14-9)	93 (61-32)		
TJ Haws	32 (19-13)	101 (65-36)		
Yoeli Childs	32 (19-13)	100 (64-36)		
Dalton Nixon	25 (14-11)	75 (49-26)		
Jahshire Hardnett	20 (11-9)	55 (35-20)		
McKay Cannon	32 (19-13)	61 (39-22)		
Rylan Bergersen	26 (15-11)	50 (30-20)		
Evan Troy	12 (8-4)	24 (18-6)		
Gavin Baxter	30 (17-13)	30 (17-13)		
Connor Harding	32 (19-13)	32 (19-13)		
Kolby Lee	17 (11-6)	17 (11-6)		
Taylor Maughan	14 (9-5)	14 (9-5)		

GAMES STARTED	(RECORD)	
	2018-19	Career
TJ Haws	32 (19-13)	101 (65-36)
Nick Emery	8 (5-3)	73 (49-24)
Yoeli Childs	32 (19-13)	92 (58-34)
Luke Worthington	10 (6-4)	63 (44-19)
Jahshire Hardnett	15 (8-7)	47 (30-17)
Zac Seljaas	15 (8-7)	27 (17-10)
Dalton Nixon	8 (4-4)	10 (5-5)
McKay Cannon	18 (12-6)	18 (12-6)
Connor Harding	14 (8-6)	14 (8-6)
Gavin Baxter	8 (5-3)	8 (5-3)

STREAKS		
Streak	2018-19	Overall
Current won/loss streak	1 loss	same
At home	1 win	same
On the road	1 loss	same
On a neutral floor	2 loss	same
At home vs. Nonconference	2 wins	same
At home vs. WCC	1 win	same
On the road vs. Nonconference	5 losses	6 losses
On the road vs. WCC	1 loss	same
On a neutral floor vs. Nonconference	1 loss	same
On a neutral floor vs. WCC	1 loss	2 losses
At regular season tournament	1 loss	same
At WCC Tournament	1 loss	2 losses
NCAA Tournament	_	3 losses
At NIT	_	3 losses
Games with a 3-point make	32 games	185 games
Vs. in-state teams	2 wins	same
At home vs. in-state teams	2 wins	4 wins
On the road vs. in-state teams	1 loss	same
On a neutral floor vs. in-state teams	1 win	6 wins

	LEADS AND DEFICIT	S, BYU'S BIGGEST
	Halftime lead	22 (46-24 vs. Alabama A&M, 11/17/18)
	Halftime lead lost in defeat	9 (40-31 at Illinois State, 11/28/18)
	Halftime deficit	27 (19-46 vs. San Diego, 03/09/19)
	Halftime deficit erased in victory	9 (30-39 at San Diego, 02/14/19)
	Overall lead	40 (89-49 vs. Alabama A&M, 11/17/18)
	Margin of victory	35 (83-48 at Portland, 02/09/19)
	Margin of defeat	34 (68-102 at Gonzaga, 02/23/19)
	Lead lost in defeat	14 (at ISU, 11/28/18, vs. USF, 02/21/19)
	Overall deficit	44 (25-69 vs. San Diego, 03/09/19)
]	Deficit overcome in victory	14 (37-51 at San Diego, 02/14/19)
ı		

Rose vs. the state

BYU basketball coach Dave Rose has compiled a record of 43-11 vs. in-state opponents (3-1 in 2018-19) since taking over in 2005-06, good for a win percentage of 79.6. This season, the Cougars won at home against Utah Valley and Utah State, defeated Utah at Vivint Smart Home Arena and lost at Weber State.

Opponent	l W	L	Opponent	W	L	Opponent	W	L
Utah	14	6	Weber State	13	1	Utah Valley	3	1
Utah State	10	3	Southern Utah	3	0	,		

BYU BASKETBALL NOTES

WCC HONOREES

Yoeli Childs

- Named to the All-WCC First Team
- Named the Dec. 10 WCC Player of the Week and NCAA.com March Madness Player of the Week
- Named the Jan. 14 WCC Player of the Week
- Named to the mid-season watch lists for the Lute Olson Player of the Year and the Lou Henson Mid-Major Player of the Year awards
- Was one of 10 candidates for the 2019 Karl Malone Power Forward of the Year Award
- Named to the Men Against Breast Cancer Cougar Cup All-Tournament Team
- Had 17 double-doubles, 18 20-point games and three 30-point games in 2018-19
- Scored 31 points in three-straight games (Weber State, Utah State and Utah), the first Cougar to do so since Jimmer Fredette scored 30-plus in the final five games of the 2010-11 season

TJ Haws

- Named to the All-WCC Second Team
- Named Google Cloud Academic All-District
- Named WCC All-Academic for the second-straight season
- Named the Feb. 18 WCC Player of the Week
- Led BYU in assists 25 times, scored in double figures 26 times, totaled 20-plus points 12 times and 30plus points three times in 2018-19
- Scored a career-best 35 points and seven assists at San Diego, hit 10 of 11 from the free-throw line
- Hit 18 of 22 from the free-throw line at Pepperdine, the second most makes and second most attempts in a single game in BYU history
- Season highs of 35 points, 8 rebounds, 8 assists, 3 steals and 2 blocks

Gavin Baxter

- Named to the All-WCC Freshman Team
- Averaged 7.3 points, 4.3 rebounds and 1.6 blocks while shooting 68.1 percent from the field during league play
- Fifth all-time for blocks in a season and fourth for blocks per game by a BYU freshman
- Posted season highs of 25 points, 10 rebounds and

Cougars sign three to NLIs

During the November signing period, the Cougars signed three players to National Letters of Intent: Bernardo Da Silva, Nate Hansen and Shengzhe Li.

A 6-foot-9 forward from Brazil, Da Silva plays for Dave Evans at Wasatch Academy in Mount Pleasant, Utah. In 2017-18, he helped lead the Tigers to a 24-2 record, including a 12-game win streak to end the season. Da Silva also plays for the Utah Mountain Stars, coached by former Cougars Marty Haws and Kevin Nixon. During the summer of 2018, he averaged 14.8 points, 8.9 rebounds and 2.3 blocks.

Hansen hails from Provo, Utah, and plays for former Cougar Kevin Santiago at Timpview High School. In 2017-18, the 6-foot-3 guard helped lead the T-Birds to a record of 17-7 overall and 8-2 in region play while averaging 15.1 points and draining 53 3-pointers. He scored in double figures 18 times, had 20-plus points six times and registered season highs of 30 points, nine assists, eight steals and six 3-point field goals.

Originally from Shanghai, China, Li plays for former BYU assistant Jeff Reinert at Santa Margarita Catholic in Santa Margarita, California. A 6-foot-10 center, Li averaged 6.8 points and 5.6 rebounds while helping Santa Margarita to a record of 20-10 in 2017-18. Prior to playing for Santa Margarita, Li played two years in Spain for the Canarias Basketball Academy in Las Palmas. He also plays for the Pump N Run club during the AAU season.

NOTES AND STORYLINES

Dave Rose

BYU head coach Dave Rose led the Cougars to one of the most successful eras in program history from 2005-19. His career record of 348-135 ranks him second in BYU history in total victories and first in winning percentage (.720). Rose was named conference coach of the year three times, led the Cougars to four conference titles, eight NCAA tournament appearances, five NIT appearances, eight 25-win seasons and 13 20-win seasons.

Rose wins off the court

Rose won the 2018 ESPN INFINITI Coaches' Charity Challenge, raising more than \$100,000 for the BYU Simmons Center for Cancer Research. The Simmons Center in turn created the David and Cheryl Rose Family Student Cancer Research Endowment, a fellowship for BYU students conducting cancer research.

Rose among the nation's best

Dave Rose finished the 2018-19 season 11th in career win percentage among active NCAA Division I head coaches.

Rk	Coach	Yrs.	W	L	Pct.		Rk	Coach	Yrs.	W	L	Pct.
1	Mark Few, Gonzaga	20	568	122	.8232		9	Tom Izzo, Michigan State	24	606	232	.7232
2	Roy Williams, North Carolina	31	871	234	.7882		10	Bruce Pearl, Auburn	24	562	217	.7214
3	John Calipari, Kentucky	27	708	209	.7721		11	Dave Rose, BYU	14	348	135	.7205
4	Mike Krzyzewski, Duke	44	1132	344	.7669		12	Greg Marshall, Wichita State	21	502	196	.7192
5	Bill Self, Kansas	26	680	211	.7632		13	Jim Boeheim, Syracuse	43	946	385	.7107
6	Sean Miller, Arizona	15	384	136	.7385		14	Jamie Dixon, TCU	16	396	164	.7071
7	Tony Bennett, Virginia	13	323	122	.7258		15	Randy Bennett, Saint Mary's	18	414	174	.7041
8	Ray Harper, Jacksonville State	19	401	152	.7251	П						

Missions

Eleven of BYU's players and five members of the coaching staff have served missions for The Church of Jesus Christ of Latter-day Saints. See the list below:

Players	Players	Coaches
Gavin Baxter: Washington, D.C.	Taylor Maughan: Oklahoma	Dave Rose: England
McKay Cannon: Chile	Dalton Nixon: Massachusetts	Tim LaComb: Massachusetts
Nick Emery: Germany	Zac Seljaas: Iowa	Andrew May: Washington, D.C.
Connor Harding: Georgia	Jesse Wade: France	Lee Cummard: Tennessee
TJ Haws: France	Luke Worthington: Chile	Nate Austin: Texas
Kolby Lee: Australia		

It's Academic

Team captains TJ Haws and Luke Worthington collected academic honors the week of Feb. 18. Both players were named to the WCC All-Academic Team – Haws a repeat honoree while Worthington was an honorable mention selection last season – and Haws was also named to the Google Cloud Academic All-District 8 Team.

Four star additions

Gavin Baxter (class of 2016), Connor Harding (2016) and Kolby Lee (2017) are all freshmen who were all ranked four-star recruits by ESPN.com. The Cougars also welcomed sophomore Jesse Wade, who was a four-star recruit in 2015 and a Gonzaga transfer.

Cougars with 1,000 points

In 2016-17, junior guard Nick Emery became the 50th player in Cougar history to score 1,000 career points and joined Tyler Haws, Danny Ainge and Eric Mika as the only BYU players to reach 1,000 career points as sophomores. Junior Yoeli Childs (Nov. 15) TJ Haws (Nov. 28) became the 51st and 52nd Cougars all-time and 15th and 16th under Rose to reach the milestone. The 16 players who have reached 1,000 points under Rose include the all-time leading scorer in Tyler Haws and the No. 2 scorer in Jimmer Fredette.

Tyler (2,720 points) and TJ Haws (1,440) are the third set of brothers to both reach 1,000 career points, joining Jackson (1,235) and Nick Emery (1,170) and Fred (1,841) and Ken Roberts (1,652). The Haws brothers are joined by their father Marty (1,337), who was also a 1,000-point scorer at BYU.

100 career 3-pointers

Junior guard TJ Haws reached 100 career 3-pointers in BYU's win at San Francisco last season, becoming the 23rd Cougar to reach the milestone. Junior guard Nick Emery was the 22nd Cougar to reach 100 3-pointers. Haws was fourth fastest to 100 career 3s in terms of games played while Emery is second. Junior Zac Seljaas hit a season-best five 3-pointers against Alabama A&M to reach 100 career 3s in 75 games, 12th fastest in BYU history.

Rk	Name	Years	Career 3FG	Games to 100			
1	Chase Fischer	2014-16	215	34			
2	Nick Emery	2015-17, 18-19	199	38			
3	Terrell Lyday	1999-01	127	49			
4	TJ Haws	2016-19	183	50			
5	Nick Sanderson	1991-93	129	51			
6	Elijah Bryant	2016-18	100	53			
7	Mark Bigelow	1998-99, 01-04	213	55			
8	Jonathan Tavernari	2006-10	265	57			
9	Matt Carlino	2011-14	157	64			
10	Mike Rose	2003-07	163	69			
11	Jimmer Fredette	2007-11	296	72			
12	Zac Seljaas	2015-16, 17-19	135	<i>75</i>			
13	Jackson Emery	2005-06, 08-11	230	79			
14	Todd Christensen	1995-96, 98-00	104	80			
15	Lee Cummard	2005-09	153	90			
	mith and Toolson play		seasons (29	games) before			
the	the NCAA instituted the 3-point shot.						

BYU BASKETBALL

CAREER RECORDS

Points Scored						
Rk Name, Years	G	Pts	Avg			
1 Tyler Haws, 2009-10, 12-15	139	2,720	19.6			
2 Jimmer Fredette, 2007-11 3 Danny Ainge, 1977-81	139	2,599	18.7			
	118	2,467	20.9			
4 Michael Smith, 1983-84, 86-89	122	2,319	19.0			
5 Devin Durrant, 1978-80, 82-84	117	2,285	19.5			
6 Russell Larson, 1991-95	129	1,885	14.6			
7 Fred Roberts, 1978-82	119	1,841	15.5			
8 Jeff Chatman, 1984-88	122	1,824	15.0			
9 Mekeli Wesley, 1997-01	115	1,740	15.1			
10 Mark Bigelow, 1998-99, 01-04	120	1,715	14.3			
11 Kyle Collinsworth, 2010-11, 13-16	140	1,707	12.2			
12 Brandon Davies, 2009-13	135	1,680	12.4			
13 Ken Roberts, 1990-91, 93-96	126	1,652	13.1			
14 Yoeli Childs, 2016-present	100	1,609	16.1			
15 Lee Cummard, 2005-09	131	1,569	12.0			
16 Jonathan Tavernari, 2006-10	132	1,519	11.5			
17 Kresimir Cosic, 1970-73	79	1,513	19.2			
18 Joe Nelson, 1946-50	114	1,494	13.1			
19 TJ Haws, 2016-present	101	1,450	14.4			
20 Jay Cheesman, 1973-77	103	1,408	13.7			
21 Roland Minson, 1948-51	105	1,407	13.4			
22 Andy Toolson, 1984-85, 87-90	117	1,388	11.9			
23 Trent Plaisted, 2004-08	103	1,372	13.3			
24 Marty Haws, 1986-90	123	1,337	10.9			
25 Dick Nemelka, 1963-66	78	1,299	16.7			
26 Alan Taylor, 1976-80	110	1,284	11.7			
27 Jackson Emery, 2005-06, 08-11	133	1,235	9.3			
28 Doug Richards, 1971-74	78	1,218	15.6			
29 Gary Trost, 1987-88, 90-93	114	1,205	10.6			
30 Matt Carlino, 2011-14	96	1,201	12.5			
31 Eldon Brinley, 1927-31	_	1,195	_			
32 Noah Hartsock, 2008-12	134	1,191	8.9			
33 Joe Richey, 1950-53	89	1,177	13.2			
34 Nick Emery, 2015-present	93	1,173	12.6			
35 Randy Reid, 1992-96	125	1,170	9.4			
36 Kari Liimo, 1966-69	76	1,156	15.2			
37 Elwood Romney, 1929-33	_	1,150	_			
38 Doug Howard, 1967-70	79	1,143	14.5			
39 Mel Hutchins, 1947-48, 49-51	97	1,141	11.8			
40 Travis Hansen, 2000-03	86	1,137	13.2			
41 Steve Schreiner, 1988-91	93	1,128	12.1			
42 Chase Fischer, 2014-16	71	1,121	15.8			
43 John Fairchild, 1963-65	53	1,109	20.9			
44 Gary Earnest, 1958-61	77	1,108	14.4			
45 Terrell Lyday, 1999-01	66	1,105	16.7			
46 Mark Handy, 1973-77	96	1,099	11.4			
47 Bruce Burton, 1960-63	78	1,089	14.0			
48 Eric Mika, 2013-14, 16-17	67	1,080	16.1			
49 Keena Young, 2004-07	88	1,068	12.1			
50 Scott Runia, 1976-80	110	1,051	9.6			
51 Bernie Fryer, 1970-72	55	1,031	18.7			
52 Dave Eastis, 1958-61	69	1,015	14.7			

3-Point Field Goals Made

Rk	Name, Years	3FG
1	Jimmer Fredette, 2007-11	296
2	Jonathan Tavernari, 2006-10	265
3	Jackson Emery, 2005-06, 08-11	230
4	Chase Fischer, 2014-16	215
5	Mark Bigelow, 1998-99, 01-04	213
5 7	Nick Emery, 2015-present	199
7	TJ Haws, 2016-present	183
3	Mike Rose, 2003-07	163
9	Tyler Haws, 2009-10, 12-15	162
10	Matt Carlino, 2011-14	157
11	Lee Cummard, 2005-09	153
12	Andy Toolson, 1984-85, 87-90	141
13	Zac Seljaas, 2015-16, 17-present	135
14	Nick Sanderson, 1991-93	129
15	Terrell Lyday, 1999-01	127

3-Point Field Goals Per Game

R	Name, Years	G	3FG	Avg
1	Chase Fischer, 2014-16	71	103	3.03
2	Nick Emery, 2015-present	93	199	2.14
3	Jimmer Fredette, 2007-11	139	296	2.13
4	Jonathan Tavernari, 2006-10	132	265	2.01
5	Nick Sanderson, 1991-93	65	129	1.98
6	Terrell Lyday, 1999-01	66	127	1.92
7	Elijah Bryant, 2016-18	58	110	1.90
8	TJ Haws, 2016-present	101	183	1.81

Rebounds

Rk	Name, Years	G	Reb	Avg
1	Kyle Collinsworth, 2010-11, 13-16	140	1,047	7.5
2	Michael Smith, 1983-84, 86-89	122	922	7.6
3	Kresimir Cosic, 1970-73	79	919	11.6
	Alan Taylor, 1976-80	110	919	8.4
5	Yoeli Childs, 2016-present	100	882	8.8
6	Greg Kite, 1979-83	112	847	7.6
7	Brandon Davies, 2009-13	135	840	6.2
8	Fred Roberts, 1978-82	119	838	7.0
9	Steve Trumbo, 1978-82	116	835	7.2
10	Russell Larson, 1991-95	129	821	6.4

Rebounds Per Game

Rk	Name, Years	G	Reb	Avg
1	John Fairchild, 1963-65	53	678	12.8
2	Kresimir Cosic, 1970-73	79	919	11.6
3	John Nicoll, 1957-59	40	455	11.4
4	John Benson, 1954-57	78	803	10.3
5	Bruce Burton, 1960-63	78	776	9.94
6	Herschel Pedersen, 1953-56	73	721	9.88
7	Paul Ruffner, 1968-70	54	522	9.7
8	Rafael Araujo, 2002-04	62	589	9.5
9	Brett Applegate, 1982-84	60	566	9.4
10	Nick Mateljan, 1951-54	87	789	9.1
11	Yoeli Childs, 2016-present	100	882	8.8
12	Dave Eastis, 1958-61	69	597	8.652
13	Bob Skousen, 1958-59, 61-63	54	467	8.648
14	Kari Liimo, 1966-69	76	655	8.6
15	Alan Taylor, 1976-80	110	919	8.4

Assists Per Game

RI	Name. Years	G	Ast	Avg
1	Kyle Collinsworth, 2010-11, 13-16	140	703	5.02
2	Matt Montague, 1996-97, 99-02	122	570	4.67
3	Danny Ainge, 1977-81	118	539	4.57
4	Matt Carlino, 2011-14	96	437	4.55
5	TJ Haws, 2016-present	101	418	4.14
6	Nathan Call, 1986-88, 90-92	129	528	4.09
7	Marty Haws, 1986-90	123	502	4.08
8	Jimmer Fredette, 2007-11	139	515	3.71
9	Scott Runia, 1976-80	110	405	3.68
10	Randy Reid. 1992-96	125	458	3.66

Blocks

Rk	Name, Years	G	Blk	Avg
1	Greg Kite, 1979-83	112	208	1.9
2	Shawn Bradley, 1990-91	34	177	5.2
	Noah Hartsock, 2008-12	134	177	1.3
4	Russell Larson, 1991-95	129	166	1.3
5	Yoeli Childs, 2016-present	100	142	1.4
6	Brandon Davies, 2009-13	135	123	0.9
7	Alan Taylor, 1976-80	110	119	1.1
8	Trent Plaisted, 2004-08	103	107	1.0
	Jeff Chatman, 1984-88	122	107	0.9
10	Lee Cummard, 2005-09	131	106	3.0

Blocks Per Game

Rk	Name, Years	G	Blk	Avg
1	Shawn Bradley, 1990-91	34	177	5.21
2	Greg Kite, 1979-83	112	208	1.86
3	Yoeli Childs, 2016-present	100	142	1.42
4	Noah Hartsock, 2008-12	134	177	1.32
5	Eric Mika, 2013-14, 16-17	67	87	1.30
6	Russell Larson, 1991-95	129	166	1.29
7	Alan Taylor, 1976-80	110	119	1.08
8	Trent Plaisted, 2004-08	103	107	1.04
9	Alan Pollard, 1984-86	60	62	1.03
10	Corbin Kaufusi 2014-16	86	80	0.03

Assist/Turnover Ratio

Rk	Name, Years	Α	TO	A:TO
1	Marty Perry, 1982-85	299	117	2.56:1
2	Nathan Call, 1986-88, 90-92	528	236	2.24:1
3	Scott Runia, 1976-80	405	185	2.19:1
4	Kevin Santiago, 1988-90	193	90	2.14:1
5	Marty Haws, 1986-90	502	244	2.06:1
6	Randy Reid, 1992-96	458	232	1.97:1
7	Kyle Collinsworth, 2010-11, 13-16	703	367	1.92:1
8	Matt Montague, 1996-97, 99-02	570	300	1.90:1
9	TJ Haws, 2016-present	418	227	1.84:1
10	Matt Carlino, 2011-14	437	243	1.80:1

5 Blocks Games

Rk	Name, Years	#
1	Shawn Bradley, 1990-91	22
2	Greg Kite, 1979-83	12
3	Alan Taylor, 1976-80	3
	Trent Plaisted, 2004-08	3
5	Alan Pollard, 1984-86	2
	Russell Larson, 1991-95	2
	James Anderson, 2008-11	2
	Yoeli Childs, 2016-present	2

3 Blocks Games

Rk	Name, Years	#
1	Greg Kite, 1979-83	35
2	Shawn Bradley, 1990-91	28
3	Noah Hartsock, 2008-12	24
4	Russell Larson, 1991-95	21
5	Yoeli Childs, 2016-present	17

5 3-pointers Games

R	k Name, Years	#
1	Chase Fischer, 2014-16	14
2	Jonathan Tavernari, 2006-10	13
	Jimmer Fredette, 2007-11	13
4	Jackson Emery, 2005-06, 08-11	11
5	Nick Emery, 2015-present	9
6	Matt Carlino, 2011-14	6
7	Terrell Lyday, 1999-01	5
	Mike Rose, 2003-07	5
	Elijah Bryant, 2016-18	5

3 3-pointers Games

Rk	Name, Years	#
1	Jimmer Fredette, 2007-11	47
2	Jonathan Tavernari, 2006-10	46
3	Chase Fischer, 2014-16	39
4	Nick Emery, 2015-present	36
	TJ Haws, 2016-present	36
6	Mark Bigelow, 1998-99, 01-04	34
	Jackson Emery, 2005-06, 08-11	34
8	Matt Carlino, 2011-14	25
9	Mike Rose, 2003-07	24
10	Nick Sanderson, 1991-93	22

Consecutive Games with a 3-Pointer

Rk	Name, Years	#
1	Nick Emery, 2/22/16 to 1/28/17	32
2	Jimmer Fredette, 12/8/10 to 3/24/11	28
3	Chase Fischer, 12/23/15 to 3/29/16	26
4	Jackson Emery, 1/27/10 to 12/8/10	24
	Elijah Bryant, 11/11/17 to 2/1/18	24
6	Mark Bigelow, 2/13/99 to 1/15/02	22
	Jonathan Tavernari, 11/29/08 to 2/24/09	22
8	Nick Emery, 11/20/15 to 2/4/16	21
	Terrell Lyday, 11/20/00 to 2/12/01	21
	TJ Haws, 1/14/17 to 11/24/17	21

Consecutive Games Started

RI	Name, Years	#
1	Jeff Chatman, 1984-88	122
2	Fred Roberts, 1978-82	119
3	Mark Bigelow, 1998-99, 01-04	118
4	Devin Durrant, 1978-80, 82-84	117
5	Lee Cummard, 2005-09	102
6	TJ Haws, 2016-present	101
7	Marty Haws, 1986-90	91
8	Michael Smith, 1983-84, 86-89	90
9	Mekeli Wesley, 1997-01	71
	Brandon Davies, 2009-13	71

Double-Doubles

Rk	Name, Years	#
1	Kresimir Cosic, 1970-73	48
2	John Fairchild, 1964-65	39
3	Kyle Collinsworth, 2010-11, 13-16	37
	Yoeli Childs, 2016-present	37
5	Alan Taylor, 1976-80	34
6	Bruce Burton, 1960-63	31
7	Steve Trumbo, 1978-82	30
8	Michael Smith, 1983-84, 86-89	29
9	Brett Applegate, 1982-84	28
10	Russell Larson, 1991-95	27

Consecutive Double-Doubles

RI	Name, Years	#
1	Kresimir Cosic, 2/26/71 to 12/11/71	10
	Brett Applegate, 12/21/83 to 1/30/84	10
3	John Fairchild, 2/20/65 to 3/14/65	7
	Eric Mika, 12/31/16 to 01/21/17	7
5	Bruce Burton, 1/5/63 to 2/2/63	6
	Kresimir Cosic, 12/29/71 to 1/27/72	6
	Yoeli Childs, 03/14/18 to 11/17/18	6
8	Mark Miller, 2/5/60 to 2/20/60	5
	John Fairchild, 12/14/63 to 12/28/63	5
	John Fairchild, 12/30/64 to 1/16/65	5
	Jim Eakins, 2/1/68 to 2/24/68	5
	Rafael Araujo, 11/29/03 to 12/13/03	

20-Point Games

Rk	Name, Years	#
1	Tyler Haws, 2009-10, 12-15	74
2	Michael Smith, 1983-84, 86-89	67
3	Danny Ainge, 1977-81	65
4	Jimmer Fredette, 2007-11	63
5	Devin Durrant, 1978-80, 82-84	57
6	Kresimir Cosic, 1970-73	38
7	Jeff Chatman, 1984-88	36
8	Russell Larson, 1991-95	34
9	Fred Roberts, 1978-82	33
	Yoeli Childs, 2016-present	33
11	Ken Roberts, 1990-91, 93-96	31
12	John Fairchild, 1963-65	30
	Mekeli Wesley, 1997-01	30
14	Dick Nemelka, 1963-66	27
15	Brandon Davies, 2009-13	26

30-Point Games

Rk	Name, Years	#
1	Jimmer Fredette, 2007-11	24
2	Devin Durrant, 1978-80, 82-84	17
	Michael Smith, 1983-84, 86-89	17
4	Tyler Haws, 2009-10, 12-15	15
5	Danny Ainge, 1977-81	12
6	Kresimir Cosic, 1970-73	10
7	Dick Nemelka, 1963-66	8
8	John Fairchild, 1963-65	7
9	Timo Saarelainen, 1980-85	5
10	Terry Tebbs, 1953-56	4
	Jon Nicoll, 1957-59	4
	Russell Larson, 1991-95	4
	Ken Roberts, 1990-91, 93-96	4
	Mekeli Wesley, 1997-01	4
	Yoeli Childs, 2016-present	4

SEASON RECORDS

Double-Doubles

Rk	Name, Years	#
1	John Fairchild, 1964-65	2
2	Brett Applegate, 1983-84	2
3	Kresimir Cosic, 1971-72	2
4	Steve Trumbo, 1981-82	1
5	John Fairchild, 1963-64	1
	Eric Mika, 2016-17	1
	Yoeli Childs, 2018-19	1
8	Russell Larson, 1993-94	1
	Rafael Araujo, 2003-04	1
10	Bruce Burton, 1962-63	1
	Kresimir Cosic, 1970-71	1
	Kyle Collinsworth, 2015-16	1
	Yoeli Childs, 2017-18	1

FRESHMAN SEASON RECORDS

Blocks

Rk	Name, Years	G	Blk	Avg
1	Shawn Bradley, 1990-91	34	177	5.2
2	Yoeli Childs, 2016-17	33	46	1.4
3	Russell Larson, 1991-92	32	41	1.3
4	Corbin Kaufusi, 2014-15	34	34	1.0
5	Gavin Baxter, 2018-19	29	32	1.1
6	Alan Pollard, 1984-85	29	30	1.0
	Chris Miles, 2004-05	28	30	1.1
8	Trent Plaisted, 2005-06	29	27	0.9
9	Eric Mika, 2013-14	33	24	0.7
10	Fred Roberts, 1978-79	28	23	0.8

Blocks Per Game

RI	k Name, Years	G	Blk	Avg
1	Shawn Bradley, 1990-91	34	177	5.2
2	Yoeli Childs, 2016-17	33	46	1.4
3	Russell Larson, 1991-92	32	41	1.3
4	Gavin Baxter, 2018-19	30	33	1.1
5	Chris Miles, 2004-05	28	30	1.07
6	Alan Pollard, 1984-85	29	30	1.03
7	Corbin Kaufusi, 2014-15	34	34	1.00
8	Trent Plaisted, 2005-06	29	27	0.9
9	Fred Roberts, 1978-79	28	23	0.8
10	Eric Nielsen, 1996-97	26	19	0.731

SINGLE GAME RECORDS

3-Point Field Goal Percentage

Rk Name, Years	Avg
 Nathan Call (Jr.) vs. Utah, 03/02/1991 	1.000 (6-6)
Brock Zylstra (Jr.) vs. San Francisco, 01/07/2013	2 1.000 (6-6)
3 Danny Bower (Jr.) vs. Wyoming, 01/15/1998	1.000 (5-5)
Jonathan Tavernari (Jr.) vs. CSU, 02/11/2009	1.000 (5-5)
Nick Emery (Jr.) vs. LMU, 02/02/2019	1.000 (5-5)
6 Jonathan Tavernari (Fr.) vs. TCU, 01/10/2007	.857 (6-7)
Anson Winder (Fr.) vs. Buffalo, 12/20/2011	.857 (6-7)
Elijah Bryant (Jr.) vs. MVSU, 11/11/2017	.857 (6-7)

Points-to-Field Goal Attempts Radio

.83:1
.43:1
.33:1
.33:1
.25:1
.14:1
.14:1
.13:1
3.11

BYU'S RECORD WHE					
Venue	18-19	Н	Α	N	Under Rose
Overall	19-13	13-3	5-8	1-2	348-135
Home	13-3	_	_	_	200-27
Away	5-8				99-70
Neutral	1-2		_	_	49-38
Lead at the half/end of game	18-19	H	A	N	Under Rose
BYU leads at the half	15-2	11-1	3-1	1-0	284-33
Opponent leads at the half	4-10 0-1	2-2	2-6 0-1	0-2	54-95
Score tied at the half BYU leads w/5 min left	17-1	0-0 13-1	3-0	1-0	10-7 324-11
Opponent leads w/5 min left	1-11	0-2	1-7	0-2	19-120
Score tied w/5 min left	1-11	0-0	1-1	0-2	5-4
BYU leads w/1 min left	17-1	13-0	3-0	1-1	336-3
Opponent leads w/1 min left	1-12	0-3	1-8	0-1	7-125
Score tied w/1 min left	1-0	0-0	1-0	0-0	5-7
Game goes into overtime	1-2	0-0	1-1	0-1	11-11
BYU scores	18-19	Н	Α	N	Under Rose
100-plus points	1-1	1-0	0-1	0-0	17-3
90-99 points	3-1	2-0	1-0	0-1	67-4
80-89 points	8-3	5-0	3-3	0-0	122-24
70-79 points	5-2	3-1	1-1	1-0	108-37
60-69 points	2-5	2-2	0-3	0-0	30-56
60 or less points	0-1	0-0	0-0	0-1	4-11
Opponent scores	18-19	Н	Α	N	Under Rose
100-plus points	0-3	0-0	0-3	0-0	2-8
90-99 points	0-4	0-1	0-2	0-1	4-18
80-89 points	3-4	1-0	2-3	0-1	26-47
70-79 points	4-2	3-2	1-0	0-0	83-51
60-69 points	6-0	5-0	1-0	0-0	138-11
50-59 points	4-0	3-0	0-0	1-0	70-0
50 or less points BYU double figure scorers	2-0 18-19	1-0 H	1-0 A	0-0 N	25-0 Under Rose
One player in double figures	0-0	0-0	0-0	0-0	1-5
Two players in double figures	5-7	5-2	0-5	0-0	45-33
Three players in double figures	9-4	4-1	4-2	1-1	117-61
Four players in double figures	4-2	3-0	1-1	0-1	124-31
Five players in double figures	1-0	1-0	0-0	0-0	48-5
Six players in double figures	0-0	0-0	0-0	0-0	12-0
Seven players in double figures	0-0	0-0	0-0	0-0	1-0
Shooting, rebounding and TOs	18-19	Н	Α	N	Under Rose
BYU shoots 50% or better	6-3	4-0	2-2	0-1	159-13
Opponent shoots 50% or better	1-7	0-2	1-5	0-0	20-51
BYU outshoots opponent	18-5	13-1	4-3	1-1	287-26
Opponent outshoots BYU	1-8	0-2	1-5	0-1	59-106
Teams shoot equal FG percentage	0-0	0-0	0-0	0-0	1-3
BYU outrebounds opponent	12-3	7-1	4-2	1-0	261-38
Opponent outrebounds BYU	7-10	6-2	1-6	0-2	70-89
BYU, opponent tie in rebounds	0-0	0-0	0-0	0-0	16-8
BYU has a positive TO margin	13-5	10-2	2-1	1-2	214-55
BYU has a negative TO margin	5-6	2-1	3-5	0-0	102-65
BYU, opponent tie in TOs	1-2	1-0	0-2	0-0	31-15
Wins, losses and rest	18-19	H	A	N 1.0	Under Rose
Coming off a win Coming off a loss	12-7	7-3	4-2	1-2	242-106
Coming on a loss	7-6	6-0 8-3	1-6	0-0	106-29
	12 10		4-5	1-2	268-96
Two-plus days between games	13-10 6-3		1.3	በ በ በ	
Two-plus days between games One day between games	6-3	5-0	1-3	0-0	65-24 15-15
Two-plus days between games One day between games Playing the next day	6-3 0-0	5-0 0-0	0-0	0-0	15-15
Two-plus days between games One day between games Playing the next day Days	6-3 0-0 18-19	5-0 0-0 H	0-0 A	0-0 N	15-15 Under Rose
Two-plus days between games One day between games Playing the next day Days Monday	6-3 0-0 18-19 0-0	5-0 0-0 H 0-0	0-0 A 0-0	0-0 N 0-0	15-15 Under Rose 10-5
Two-plus days between games One day between games Playing the next day Days Monday Tuesday	6-3 0-0 18-19 0-0 1-1	5-0 0-0 H 0-0 1-0	0-0 A 0-0 0-1	0-0 N 0-0 0-0	15-15 Under Rose 10-5 41-12
Two-plus days between games One day between games Playing the next day Days Monday Tuesday Wednesday	6-3 0-0 18-19 0-0	5-0 0-0 H 0-0 1-0 3-0	0-0 A 0-0 0-1 0-1	0-0 N 0-0 0-0 0-0	15-15 Under Rose 10-5 41-12 61-19
Two-plus days between games One day between games Playing the next day Days Monday Tuesday	6-3 0-0 18-19 0-0 1-1 3-1	5-0 0-0 H 0-0 1-0	0-0 A 0-0 0-1	0-0 N 0-0 0-0	15-15 Under Rose 10-5 41-12

BYU'S RECORD V	VHEN				
On television	18-19		Α	N	Under Rose
All games on TV	19-13	13-3	5-8	1-2	310-127
On BYUtv	12-2	12-2	0-0	0-0	128-13
On ESPN	0-1	0-0	0-1	0-0	3-6
On ESPN2	2-3	1-1	1-1	0-1	20-31
On ESPNU	3-1	0-0	2-1	1-0	31-15
On ESPNEWS	0-0	0-0	0-0	0-0	1-0
ESPN3	0-0	0-0	0-0	0-1	0-1
ESPN+	0-1	0-0	0-1	0-0	0-1
On SSN/AT&T Sports	2-1	0-0	2-1	0-0	18-10
On CBS Sports Network	0-2	0-0	0-2	0-0	15-9
On KJZZ	0-1	0-0	0-1	0-0	4-1
Top 25	18-19	Н	Α	N	Under Rose
vs. a top 25 opponent	0-4	0-1	0-3	0-0	13-39
as a top 25 team	0-0	0-0	0-0	0-0	57-16
Months	18-19	H	A	N	Under Rose
November	5-3	5-1	0-2	0-0	68-21
December	3-4	2-0	0-3	1-1	78-30
January	5-3	3-1	2-2	0-0	84-32
February	5-2	2-1	3-1	0-0	77-24
March	1-1	1-0	0-0	0-0	41-27
April	0-0	0-0	0-0	0-0	0-1
Margin of victory/defeat	18-19	H	Α	N	Under Rose
1-4 points	1-2	0-0	1-1	0-1	34-33
5-9 points	4-2	2-1	2-1	0-1	63-35
10-15 points	6-1	4-0	1-1	1-0	96-37
16-19 points	2-3	2-1	0-2	0-0	38-18
20-29 points	4-3	4-0	0-2	0-0	66-9
20-29 poiiits	_				
30-39 points 40-49 points	2-2	1-1	1-1	0-0	34-3
	0-0	0-0	0-0	0-0	9-0
50 + points	0-0	0-0	0-0	0-0	6-0
BYU points per possession	18-19	Н	A	N	Under Rose
>1.4	0-0	0-0	0-0	0-0	7-0
1.3-1.399	1-0	1-0	0-0	0-0	25-0
1.2-1.299	5-1	4-0	1-1	0-0	88-1
1.1-1.199	10-1	5-0	4-0	1-1	97-13
1.0-1.099	2-4	2-2	0-2	0-0	99-52
0.9-0.999	1-4	1-1	0-3	0-0	29-47
0.8-0.899	0-2	0-0	0-2	0-0	3-19
< 0.8	0-1	0-0	0-0	0-1	0-3
Opp points per possession	18-19	Н	Α	N	Under Rose
>1.4	0-0	0-0	0-0	0-0	0-0
1.3-1.399	0-3	0-1	0-2	0-0	0-7
1.2-1.299	0-6	0-1	0-4	0-1	3-27
1.1-1.199	2-1	1-1	1-0	0-0	18-50
1.0-1.099	6-3	4-0	2-2	0-1	75-44
0.9-0.999	3-0	1-0	1-0	1-0	109-6
0.8-0.899	6-0	6-0	0-0	0-0	80-1
	2-0	1-0	1-0	0-0	63-0

DUNKS		
	2018-19	Career
Yoeli Childs	45	137
TJ Haws	0	2
Dalton Nixon	5	10
Luke Worthington	0	3
Gavin Baxter	26	26
Connor Harding	5	5
Zac Seljaas	3	3
Rylan Bergersen	2	2
BYU	84	
Opponents	46	

LATE GAME FREE THROWS, 5:00-2:00					
Player	Season	Career			
TJ Haws	18-21 (.857)	46-56 (.821)			
Yoeli Childs	10-19 (.526)	32-53 (.604)			
Nick Emery	6-6 (1.000)	25-27 (.926)			
Zac Seljaas	6-6 (1.000)	6-7 (.857)			
Evan Troy	0-0 (.000)	0-1 (.000)			
Dalton Nixon	1-3 (.333)	5-8 (.625)			
Luke Worthington	4-10 (.400)	8-16 (.500)			
Jahshire Hardnett	6-7 (.857)	16-21 (.762)			
McKay Cannon	1-1 (1.000)	1-2 (.500)			
Rylan Bergersen	5-8 (.625)	7-10 (.700)			
Connor Harding	6-7 (.857)	6-7 (.857)			
Kolby Lee	1-4 (.250)	1-4 (.250)			
Gavin Baxter	2-3 (.667)	2-3 (.667)			
Totals	66-95 (.695)				
Under Rose	913-1255 (.727)				

LATE GAME	FREE THROWS,	2:00-0:00
Player	Season	Career
TJ Haws	32-34 (.941)	77-85 (.906)
Yoeli Childs	16-24 (.640)	27-43 (.628)
Zac Seljaas	3-5 (.600)	15-20 (.750)
Luke Worthington	0-0 (.000)	4-8 (.500)
Jahshire Hardnett	14-18 (.778)	29-33 (.879)
Nick Emery	5-8 (.625)	38-45 (.844)
Dalton Nixon	1-2 (.500)	7-11 (.636)
McKay Cannon	0-3 (.000)	10-13 (.769)
Evan Troy	0-2 (.000)	4-7 (.571)
Gavin Baxter	2-5 (.400)	2-5 (.400)
Kolby Lee	2-4 (.500)	2-4 (.500)
Connor Harding	4-5 (.800)	4-5 (.800)
Rylan Bergersen	3-4 (.750)	3-4 (.750)
Taylor Maughan	2-2 (1.000)	2-2 (1.000)
Totals	84-116 (.724)	
Under Rose	1189-1581 (.752)	



2018-19	WCC	Standings	(Final)

	Overall	Pct	WCC	Pct
Gonzaga	33-3	.917	16-0	1.000
Saint Mary's	22-12	.647	11-5	.688
BYU	19-13	.594	11-5	.688
San Francisco	21-10	.677	9-7	.562
Loyola Marymount	22-12	.647	8-8	.500
Santa Clara	16-15	.516	8-8	.500
San Diego	21-15	.583	7-9	.438
Pepperdine	16-18	.471	6-10	.375
Pacific	14-18	.438	4-12	.250
Portland	7-25	.219	0-16	.000

2018-19 WCC Players of the Week

Nov. 12	Rui Hachimura, Gonzaga
Nov. 19	James Batemon, Loyola Marymount
Nov. 26	Rui Hachimura, Gonzaga
Dec. 3	Josh Perkins, Gonzaga
Dec. 10	Yoeli Childs, BYU
Dec. 17	Anthony Townes, Pacific
Dec. 24	Trey Wertz, Santa Clara
Dec. 31	Ajare Sanni, Pacific
Jan. 7	Jade' Smith, Pepperdine
Jan. 14	Yoeli Childs, BYU
Jan. 21	Frankie Ferrari, San Francisco
Jan. 28	Colbey Ross, Pepperdine
Feb. 4	Rui Hachimura, Gonzaga
Feb. 11	Brandon Clarke, Gonzaga
Feb. 18	TJ Haws, BYU
Feb. 25	Josh Perkins, Gonzaga
March 4	Brandon Clarke, Gonzaga

WCC Honors

Player of the Year: Rui Hachimura, Gonzaga Coach of the Year: Mark Few, Gonzaga

Defensive Player of the Year: Brandon Clarke, Gonzaga Newcomer of the Year: Brandon Clarke, Gonzaga

2018-19 All-WCC First Team

2010 13 All WOO I list I calli								
Player	School	Yr.	Pos.					
James Batemon	LMU	Sr.	G					
Yoeli Childs	BYU	Jr.	F					
Brandon Clarke	Gonzaga	Jr.	F					
Frankie Ferrari	San Francisco	Sr.	G					
Jordan Ford	Saint Mary's	Jr.	G					
Rui Hachimura	Gonzaga	Jr.	F					
Zach Norvell Jr.	Gonzaga	So.	G					
Josh Perkins	Gonzaga	Sr.	G					
Isaiah Pineiro	San Diego	Sr.	F					
Colbey Ross	Pepperdine	So.	G					

2018-19 All-WCC Second Team

Player	School	Yr.	Pos.
Tahj Eaddy	Santa Clara	So.	G
Malik Fitts	Saint Mary's	So.	F
TJ Haws	BYU	Jr.	G
Charles Minlend	San Francisco	So.	G
Olin Carter III	San Diego	Sr.	G

2018-19 WCC All-Freshman Team

Player	School	Pos.
Gavin Baxter	BYU	F
Dameane Douglas	LMU	G/F
Kessler Edwards	Pepperdine	F
Filip Petrusev	Gonzaga	F
Trey Wertz	Santa Clara	G

2018-19 WCC Honorable Mention Selections

Kameron Edwards, Pepperdine; Roberto Gallinat, Pacific; Mattias Markusson, LMU; Marcus Shaver, Portland; Jalil Tripp, Pacific; Josip Vrankic, Santa Clara; Isaiah Wright, San Diego

TEAM		
WCC Stats (Final)	All	Conf
Scoring Offense	2	2
Scoring Defense	10	T7
Scoring Margin	6	3
FT Percentage	7	8
FG Percentage	3	2
FG Percentage Defense	7	6
3FG Percentage	8	3
3FG Percentage Defense	9	9
3-Point FG Made/Game	7	3
Rebounding Offense	3	5
Rebounding Defense	9	8
Rebounding Margin	8	7
Blocked Shots	5	4
Assists	2	2
Steals	4	T3
Turnover Margin	4	2
Assist/Turnover Ratio	3	3
Offensive Rebounds	7	8
Defensive Rebounds	2	T3
Defensive Reb Pct	7	5
Offensive Reb Pct	9	7
NCAA Stats (Final)	Rank	Actual
NCAA Stats (Final) Won-Lost Percentage	Rank 110	Actual 59.4
Won-Lost Percentage	110	59.4
Won-Lost Percentage Scoring Offense	110 39	59.4 79
Won-Lost Percentage Scoring Offense Scoring Defense	110 39 286	59.4 79 76.1
Won-Lost Percentage Scoring Offense Scoring Defense Scoring Margin	110 39 286 132	59.4 79 76.1 2.8
Won-Lost Percentage Scoring Offense Scoring Defense Scoring Margin Field-Goal Percentage	110 39 286 132 53	59.4 79 76.1 2.8 46.8
Won-Lost Percentage Scoring Offense Scoring Defense Scoring Margin Field-Goal Percentage Field-Goal Percentage Defense	110 39 286 132 53 192	59.4 79 76.1 2.8 46.8
Won-Lost Percentage Scoring Offense Scoring Defense Scoring Margin Field-Goal Percentage Field-Goal Percentage Defense Three-Point FGs Per Game	110 39 286 132 53 192 243	59.4 79 76.1 2.8 46.8 44 7.1
Won-Lost Percentage Scoring Offense Scoring Defense Scoring Margin Field-Goal Percentage Field-Goal Percentage Defense Three-Point FGs Per Game Three-Point FG Percentage	110 39 286 132 53 192 243 249	59.4 79 76.1 2.8 46.8 44 7.1 33
Won-Lost Percentage Scoring Offense Scoring Defense Scoring Margin Field-Goal Percentage Field-Goal Percentage Defense Three-Point FGS Per Game Three-Point FG Percentage Three-Point FG Defense	110 39 286 132 53 192 243 249 298	59.4 79 76.1 2.8 46.8 44 7.1 33 36.6
Won-Lost Percentage Scoring Offense Scoring Defense Scoring Margin Field-Goal Percentage Field-Goal Percentage Defense Three-Point FGs Per Game Three-Point FG Percentage Three-Point FG Defense Free-Throw Percentage	110 39 286 132 53 192 243 249 298	59.4 79 76.1 2.8 46.8 44 7.1 33 36.6 72.7
Won-Lost Percentage Scoring Offense Scoring Defense Scoring Margin Field-Goal Percentage Field-Goal Percentage Defense Three-Point FGS Per Game Three-Point FG Defense Free-Throw Percentage Rebound Margin	110 39 286 132 53 192 243 249 298 105 239	59.4 79 76.1 2.8 46.8 44 7.1 33 36.6 72.7 -1.5
Won-Lost Percentage Scoring Offense Scoring Defense Scoring Margin Field-Goal Percentage Field-Goal Percentage Defense Three-Point FGS Per Game Three-Point FG Defense Free-Throw Percentage Rebound Margin Assists Per Game	110 39 286 132 53 192 243 249 298 105 239 51	59.4 79 76.1 2.8 46.8 44 7.1 33 36.6 72.7 -1.5 15.1
Won-Lost Percentage Scoring Offense Scoring Defense Scoring Margin Field-Goal Percentage Field-Goal Percentage Defense Three-Point FGs Per Game Three-Point FG Defense Free-Throw Percentage Rebound Margin Assists Per Game Assist Turnover Ratio	110 39 286 132 53 192 243 249 298 105 239 51 22	59.4 79 76.1 2.8 46.8 44 7.1 33 36.6 72.7 -1.5 15.1 1.36
Won-Lost Percentage Scoring Offense Scoring Defense Scoring Margin Field-Goal Percentage Field-Goal Percentage Defense Three-Point FGs Per Game Three-Point FG Percentage Three-Point FG Defense Free-Throw Percentage Rebound Margin Assists Per Game Assist Turnover Ratio Blocked Shots Per Game	110 39 286 132 53 192 243 249 298 105 239 51 22 167	59.4 79 76.1 2.8 46.8 44 7.1 33 36.6 72.7 -1.5 15.1 1.36 3.3
Won-Lost Percentage Scoring Offense Scoring Defense Scoring Margin Field-Goal Percentage Field-Goal Percentage Defense Three-Point FGs Per Game Three-Point FG Percentage Three-Point FG Defense Free-Throw Percentage Rebound Margin Assists Per Game Assist Turnover Ratio Blocked Shots Per Game Steals Per Game	110 39 286 132 53 192 243 249 298 105 239 51 22 167 158	59.4 79 76.1 2.8 46.8 44 7.1 33 36.6 72.7 -1.5 15.1 1.36 3.3 6.3
Won-Lost Percentage Scoring Offense Scoring Defense Scoring Margin Field-Goal Percentage Field-Goal Percentage Defense Three-Point FGs Per Game Three-Point FG Defense Free-Throw Percentage Rebound Margin Assists Per Game Assist Turnover Ratio Blocked Shots Per Game Steals Per Game Turnovers Per Game	110 39 286 132 53 192 243 249 298 105 239 51 22 167 158 36	59.4 79 76.1 2.8 46.8 44 7.1 33 36.6 72.7 -1.5 15.1 1.36 3.3 6.3 11.1
Won-Lost Percentage Scoring Offense Scoring Defense Scoring Margin Field-Goal Percentage Field-Goal Percentage Defense Three-Point FGs Per Game Three-Point FG Defense Free-Throw Percentage Rebound Margin Assists Per Game Assist Turnover Ratio Blocked Shots Per Game Steals Per Game Turnovers Per Game Turnover Margin	110 39 286 132 53 192 243 249 298 105 239 51 22 167 158 36 74	59.4 79 76.1 2.8 46.8 44 7.1 33 36.6 72.7 -1.5 15.1 1.36 3.3 6.3 11.1
Won-Lost Percentage Scoring Offense Scoring Defense Scoring Margin Field-Goal Percentage Field-Goal Percentage Defense Three-Point FGs Per Game Three-Point FG Defense Free-Throw Percentage Rebound Margin Assists Per Game Assist Turnover Ratio Blocked Shots Per Game Steals Per Game Turnovers Per Game Turnover Margin Personal Fouls Per Game	110 39 286 132 53 192 243 249 298 105 239 51 22 167 158 36 74 306	59.4 79 76.1 2.8 46.8 44 7.1 33 36.6 72.7 -1.5 15.1 1.36 3.3 6.3 11.1 1.7
Won-Lost Percentage Scoring Offense Scoring Defense Scoring Margin Field-Goal Percentage Field-Goal Percentage Defense Three-Point FGs Per Game Three-Point FG Defense Free-Throw Percentage Rebound Margin Assists Per Game Assist Turnover Ratio Blocked Shots Per Game Steals Per Game Turnovers Per Game Turnover Margin Personal Fouls Per Game Fewest Turnovers	110 39 286 132 53 192 243 249 298 105 239 51 22 167 158 36 74 306 25	59.4 79 76.1 2.8 46.8 44 7.1 33 36.6 72.7 -1.5 15.1 1.36 3.3 6.3 11.1 1.7 19.6 355

Turnovers Forced

12.81

192

INDIVIDUAL				
WCC (Final)	Top BYU player - All	Rank	Top BYU player - Conf	Rank
Scoring	Yoeli Childs	1	Yoeli Childs	1
Rebounding	Yoeli Childs	1	Yoeli Childs	2
FG Percentage	Yoeli Childs	10	Gavin Baxter	2
Assists	TJ Haws	4	TJ Haws	4
FT Percentage	TJ Haws	1	TJ Haws	2
Steals	TJ Haws	14	McKay Cannon	T10
3FG Percentage	-	-	McKay Cannon	1
3FG Made/Game	TJ Haws	12	TJ Haws	T12
Blocked Shots	Gavin Baxter	5	Gavin Baxter	4
Assist/TO Ratio	TJ Haws	4	TJ Haws	3
Offensive Rebounds	Yoeli Childs	6	Yoeli Childs	T6
Defensive Rebounds	Yoeli Childs	1	Yoeli Childs	2
Minutes Played	Yoeli Childs	10	Yoeli Childs	10

NCAA Stats (Final)	BYU Player	Rank	Actual
Points Per Game	Yoeli Childs TJ Haws	29 102	21.2 17.8
Field-Goal Percentage	Yoeli Childs	92	50.7
Free-Throw Percentage	TJ Haws	27	86.8
Rebounds Per Game	Yoeli Childs	24	9.7
Assists Per Game	TJ Haws	59	5.1
Assist Turnover Ratio	TJ Haws	70	2.16
Double-Doubles	Yoeli Childs	15	17

2018-19 SCOR	2018-19 SCORING BY HALF (BYU-OPPONENT)											
Opponent	1st half	Margin	FG %	2nd half	Margin	FG %	OT	Margin	FG %	Final	Margin	FG %
at Nevada	34-34	0	31.4-27.0	36-52	-16	44.1-51.7	_	_	_	70-86	-16	37.7-37.9
Utah Valley	25-26	-1	31.0-22.5	50-39	+11	54.8-45.7	-	_	-	75-65	+10	43.3-33.3
Northwestern State	42-25	+17	48.4-32.3	40-32	+8	46.4-30.3	-	_	-	82-57	+25	47.5-31.3
Oral Roberts	43-31	+12	40.6-39.3	42-34	+8	41.0-41.2	-	-	-	85-65	+20	40.8-40.3
Alabama A&M	46-24	+22	50.0-25.7	45-36	+9	50.0-45.2	-	-	-	91-60	+31	50.0-34.8
Rice	54 -43	+11	58.3-54.8	51-35	+16	52.9-36.4	-	_	-	105 -78	+27	55.7-45.3
Houston	32-37	-5	38.7-50.0	30-39	-9	43.5-51.6	-	_	-	62-76	-14	40.7-50.8
at Illinois State	40-31	+9	51.5-33.3	38-47	-9	35.5-48.4	11-14	-3	12.5-36.4	89-92	-3	40.3-39.7
at Weber State	46-47	-1	55.9-41.7	57 -66	-9	62.9-64.7	-	_	-	103-113	-10	59.4 -52.9
Utah State	53-34	+19	57.6-35.3	42-46	-4	53.8-65.4	-	_	-	95-80	+15	55.9-48.3
vs. Utah	32-28	+4	37.0-38.5	42-31	+11	56.7-34.6	-	_	-	74-59	+15	47.4-36.5
Portland State	45-32	+13	53.3-38.7	40-34	+6	41.9-25.0	-	_	-	85-66	+19	47.5-31.3
vs. UNLV	30-47	-17	45.2-48.4	53-36	+17	61.3-37.5	7-9	-2	50.0-50.0	90-92	-2	52.9-44.1
at San Diego State	38-52	-14	56.0-51.4	43-38	+5	51.5-55.6	-	-	-	81-90	-9	53.4-52.8
at Mississippi State	38-48	-10	48.3-50.0	43-55	-12	38.7-59.4	-	-	-	81-103	-22	43.3-54.3
at Pacific	49-37	+12	60.0 -39.3	41-50	-9	41.7-53.8	-	_	-	90-87	+3	51.9-46.3
at Saint Mary's	32-42	-10	35.7-48.3	34-46	-12	46.2-60.6	-	_	-	66-88	-22	40.7-54.8
Portland	36-30	+6	44.4-33.3	43-26	+17	53.6-40.7	-	_	-	79-56	+23	49.1-37.3
Santa Clara	40-33	+7	48.1-48.0	40-41	-1	50.0-42.3	-	_	_	80-74	+6	49.0-45.1
at Pepperdine	44-35	+9	60.0 -41.4	43-41	+2	52.0-34.4	-	_	-	87-76	+11	56.0-37.7
at San Francisco	29-43	-4	35.5-65.5	34-39	-5	57.1-61.5	-	_	-	63-82	-19	44.2-63.6
Saint Mary's	33-26	+7	46.7-41.4	38-40	-2	44.8-46.7	-	_	_	71-66	+5	45.8-44.1
Gonzaga	24-41	-17	27.3-51.4	39-52	-13	46.9-67.9	-	_	_	63-93	-30	36.9-58.7
Loyola Marymount	23-26	-3	35.7-42.9	44-23	+21	64.0 -36.0	-	_	-	67-49	+18	49.1-39.1
at Portland	40-21	+19	45.7-33.3	43-27	+16	52.2-30.4	-	_	_	83-48	+35	48.3-31.9
Pacific	33-30	+3	46.2-34.6	36-29	+7	40.7-37.9	-	_	-	69-59	+10	43.4-36.4
at San Diego	30-39	-9	40.7-54.2	45-36	+9	50.0-56.5	13-7	+6	80.0-00.0	88-82	+6	48.4-52.0
at Loyola Marymount	30-36	-6	54.5-48.3	40-26	+14	43.5-40.9	-	-	-	70-62	+8	48.9-45.1
San Francisco	38-34	+4	56.5-34.3	33-43	-10	38.5-53.6	-	_	_	71-77	-6	46.9-42.9
at Gonzaga	38-51	-13	44.1-57.1	30-51	-21	39.3-51.6	-	-	-	68-102	-34	41.9-54.5
San Diego	41-32	+9	50.0-28.6	46-41	+5	52.2-48.1	-	-	_	87-73	+14	51.1-37.1
vs. San Diego	19-46	-27	25.0-53.0	38-34	+4	35.0-43.0	-	-	-	57-80	-23	31.0-49.0
Totals	36.8-35.7	+1.1	45.5-41.7	41.2-39.5	+1.7	48.1-46.7	10.3-10.0	+0.3	42.1-33.3	79.0-76.1	+2.8	46.8-44.0

* Superlatives in bold

2018-19 Offens	2018-19 Offensive Trends (BYU-Opponent)											
Opponent	Points		Points		2nd Char	nce Points	Fastbrea	ak Points	Bench	Points	Big Run	Big Lead
at Nevada	38	34	8	12	10	2	17	7	20	26	8/10	4/16
Utah Valley	32	32	13	6	11	13	7	4	16	22	8/7	12/7
Northwestern State	40	16	12	10	10	4	13	4	20	30	18/8	28/2
Oral Roberts	40	24	16	6	13	3	24	8	26	32	9/3	26/2
Alabama A&M	44	18	10	4	12	5	24	0	26	34	11/5	40 /0
Rice	52	30	14	4	8	13	14	6	30	34	12/5	31/3
Houston	18	32	16	12	8	7	11	10	8	11	7/11	2/21
at Illinois State	42	22	17	14	15	10	6	9	15	7	6/6	14/6
at Weber State	62	42	5	16	4	12	6	6	25	30	7/6	6/15
Utah State	36	50	22	9	5	12	11	5	31	33	6/8	22/0
vs. Utah	34	16	15	19	14	7	6	6	6	22	13/8	20/3
Portland State	44	26	32	10	6	23	18	9	14	34	16/9	22/0
vs. UNLV	58	20	21	11	14	19	12	6	12	24	5/9	4/17
at San Diego State	36	28	18	27	11	8	12	10	32	13	8/10	2/20
at Mississippi State	40	54	13	24	13	29	2	12	14	30	8/13	4/36
at Pacific	26	32	13	22	6	7	2	2	31	46	6/7	21/1
at Saint Mary's	24	44	2	16	14	2	0	8	20	21	6/8	2/26
Portland	26	18	22	8	8	5	9	9	24	19	18 /8	25/2
Santa Clara	26	22	13	8	7	7	6	0	14	20	10/6	13/0
at Pepperdine	42	28	11	11	6	15	14	10	26	9	9/6	11/4
at San Francisco	32	50	10	19	4	6	0	6	10	29	8/16	2/21
Saint Mary's	38	34	17	4	9	15	14	2	22	17	10/10	12/5
Gonzaga	32	50	11	8	4	14	6	17	29	16	6/10	3/32
Loyola Marymount	36	20	18	10	7	11	10	5	23	23	18/7	20/6
at Portland	36	18	31	7	13	7	17	4	28	26	9/5	37/2
Pacific	28	24	12	11	12	13	2	4	22	9	11/6	10/6
at San Diego	30	26	18	9	6	5	2	3	8	12	8/7	6/14
at Loyola Marymount	24	32	12	19	10	9	0	4	17	22	14/9	8/12
San Francisco	28	24	6	18	6	11	15	16	10	24	8/10	14/6
at Gonzaga	30	46	4	19	2	5	4	8	9	43	7/15	0/39
San Diego	26	26	18	12	3	9	10	7	14	11	10/7	20/0
vs. San Diego	26	28	15	10	11	0	4	4	24	26	7/13	0/44
Totals	1,126	966	469	395	285	308	298	211	626	755		
Times Led, Record (W/L/T)	14-6/3		15-5/3			1-7/0-0	13-4/3			-10/1-0		
Under Rose (W/L/T)	232-50/93	3-82/23-3	266-52/7	1-76/11-7	211-62/11	2-68/25-5	244-63/67	-52/37-20	191-48/1	48-83/9-4		

^{*} Superlatives in bold

BYU BASKETBALL ROSTER AND CAREER HIGHS

> **Pronunciations** YOELI CHILDS YO-lee

JAHSIRE HARDNETT jaw-SHEER

TAYLOR MAUGHAN

MAWN

ZAC SELJAAS SELL-yus

LEE CUMMARD cuh-MAHRD ROBERT RAMOS

RAY-mus

No.	Name	Pos.	Ht.	Wt.	Yr.	Hometown (Previous School)
0	Jahshire Hardnett	G	6-0	185	Jr.	Gulfport, Mississippi (Chipola)
1	Rylan Bergersen	G	6-6	200	So.	Boise, Idaho (Link Year)
2	Zac Seljaas	G	6-7	215	Jr.	Bountiful, Utah (Bountiful HS)
4	Nick Emery	G	6-2	185	Jr.	Alpine, Utah (Lone Peak HS)
10	Jesse Wade	G	6-1	175	So.	Kaysville, Utah (Gonzaga)
13	Taylor Maughan	G	6-4	200	Jr.	Fullerton, California (BYU-Hawaii)
21	Evan Troy	G	6-5	180	Jr.	Longview, Washington (Mark Morris HS)
23	Yoeli Childs	F	6-8	225	Jr.	South Jordan, Utah (Bingham HS)
24	McKay Cannon	G	6-0	185	Sr.	Shelley, Idaho (Weber State)
25	Gavin Baxter	F	6-9	210	Fr.	Provo, Utah (Timpview HS)
30	TJ Haws	G	6-4	170	Jr.	Alpine, Utah (Lone Peak HS)
33	Dalton Nixon	F	6-7	215	Jr.	Orem, Utah (Orem HS)
40	Kolby Lee	F	6-9	240	Fr.	Meridian, Idaho (Rocky Mountain HS)
41	Luke Worthington	F	6-10	235	Sr.	Mequon, Wisconsin (Homestead HS)
44	Connor Harding	G	6-6	185	Fr.	Pocatello, Idaho (Highland HS)

Head Coach: Dave Rose, 14th year (Houston, 1983) Assistant Head Coach: Tim LaComb (Utah, 2006)

Coordinator of Player Development: Garrett Faucette (BYU, 2008) Athletic Trainer: Robert Ramos (BYU, 1995) Strength and Conditioning Coach: Erick Schork (Springfield, 1995)

Assistant Coach: Quincy Lewis (Wagner, 1993) **ERICK SCHORK** Assistant Coach: Lee Cummard (BYU, 2009) SH-ork Graduate Assistant: Nate Austin (BYU, 2016) Director of Basketball Operations: Andrew May (BYU, 2010)

#	Player		Points	Rebounds	Assists
0	Jahshire Hardnett	Season Career	24 at Weber State Same	4 (3x) last at Weber State 8 (2x) last vs. Pacific (2017-18)	4 (2x) last vs. Oral Roberts 5 (2x) last at Santa Clara (2017-18)
1	Rylan Bergersen	Season Career	8 vs. Alabama A&M Same	4 vs. Portland State 4 (2x) last vs. Portland State (2018-19)	3 vs. Rice Same
2	Zac Seljaas	Season Career	15 vs. Alabama A&M 25 vs. Central Michigan (2015-16)	10 at Pepperdine Same	4 (2x) last at Illinois State 5 (3x) last vs. Idaho State (2017-18)
4	Nick Emery	Season Career	17 vs. Loyola Marymount 37 vs. Utah Valley (2016-17)	4 (3x) last at Portland 9 vs. San Diego (2015-16)	6 vs. Portland State 7 vs. Mississippi Valley State (2015-16)
13	Taylor Maughan	Season Career	2 at Portland —	1 (2x) last vs. Portland State Same	1 at San Diego State Same
21	Evan Troy	Season Career	2 vs. Oral Roberts 2 (4x) last vs. Oral Roberts (2018-19)	2 (2x) last at Portland Same	1 at Portland 1 (3x) last at Portland (2018-19)
23	Yoeli Childs	Season Career	31 (3x) last vs. Utah 33 vs. Saint Mary's (2018 WCC)	16 (2x) last at Illinois State 17 at San Francisco (2016-17)	6 at Illinois State 8 at Santa Clara (2017-18)
24	McKay Cannon	Season Career	11 vs. Portland 17 at Utah State (2017-18)	5 vs. San Diego Same	7 vs. Loyola Marymount Same
25	Gavin Baxter	Season Career	25 vs. Loyola Marymount Same	10 vs. Loyola Marymount Same	3 vs. Pacific Same
30	TJ Haws	Season Career	35 at San Diego Same	8 (2x) last at Illinois State Same	8 (4x) last at Loyola Marymount 8 (5x) last at Loyola Marymount (2018-19)
33	Dalton Nixon	Season Career	15 vs. Northwestern State 15 (2x) last vs. Northwestern State (2018-19)	7 (2x) last at Illinois State 8 vs. UT Arlington (2017-18)	4 vs. Houston 4 (3x) last vs. Houston (2018-19)
40	Kolby Lee	Season Career	5 (2x) last at San Diego State Same	2 (3x) last at San Diego State Same	1 vs. Oral Roberts —
41	Luke Worthington	Season Career	13 vs. Santa Clara 16 at Gonzaga (2017-18)	6 (2x) last at Mississippi State 6 (4x) last at Mississippi State (2018-19)	2 at Saint Mary's 3 at Santa Clara (2017-18)
44	Connor Harding	Season Career	14 vs. Utah State Same	7 (2x) last vs. Rice Same	4 vs. Santa Clara Same

GEOGRAPHIC BREAKDOWN					
California	Taylor Maughan				
ldaho	Rylan Bergersen McKay Cannon Connor Harding Kolby Lee				
Mississippi	Jahshire Hardnett				
Utah	Gavin Baxter Yoeli Childs Nick Emery TJ Haws	Dalton Nixon Zac Seljaas Jesse Wade			
Washington	Evan Troy				
Wisconsin	Luke Worthington				

CLASS BREAKDO	VVIN		
Seniors	Juniors	Sophomores	Freshmen
McKay Cannon Luke Worthington	Yoeli Childs Nick Emery Jahshire Hardnett TJ Haws Taylor Maughan Dalton Nixon Zac Seljaas Evan Troy	Rylan Bergersen Jesse Wade	Gavin Baxter Connor Harding Kolby Lee

BYU BASKETBALL JAHSHIRE HARDNETT

#0 • JAHSHIRE HARDNETT 6-0 • 185 • JR • GUARD



GULFPORT, MISSISSIPPI CHIPOLA COLLEGE

2018-19 SEASON HIGHS

13 vs. Rice - 11/21/18

1st H

2nd H

REB

AST

BLK STL

FGM

FGA

3PM

3PA

FTM FTA

MIN

1st H

2nd H REB

AST

BLK

STL

FGM

FGA 3PM

3PA

FTM

FTA

MIN

Double-Figure Points

20-plus Points

TOTAL

Double-Figure Reb Double-Doubles 3-plus Steals

24 at Weber State - 12/01/18

16 at Weber State - 12/01/18

11 at Weber State – 12/01/18

6 at San Diego State - 12/22/18 8 at Pacific - 01/03/19

3 vs. Rice - 11/21/18

9 at Pacific - 01/03/19

CAREER HIGHS

40 vs. UNLV - 12/15/18

13 vs. Rice - 11/21/18 16 at Weber State <u>12/01/18</u>

3 vs. Rice - 11/21/18

8 at Pacific - 01/03/19

9 at Pacific - 01/03/19

40 vs. UNLV - 12/15/18 **MISCELLANEOUS**

24 at Weber State - 12/01/18

8 (2x) last vs. Pacific - 01/27/18

1 (3x) last at Stanford - 03/14/18

5 (2x) last at Santa Clara - 01/13/18

4 (2x) last vs. Portland State -12/12/1811 at Weber State — 12/01/18

15 (2x) last at Weber State - 12/01/18

18-19

8 (4-4)

2 (1-1)

2 (1-1)

47

Career

15 (9-6)

2 (1-1)

2 (1-1)

1420 25.8

142

321

.442 25

6 at San Diego State - 12/22/18

4 (3x) last at Weber State - 12/01/18

4 (2x) last vs. Oral Roberts -11/15/18

4 (2x) last vs. Portland State - 12/12/18

15 (2x) last at Weber State - 12/01/18

2018-19 SEASON — PPG: 9.7 RPG: 2.0 APG: 1.7 BPG: 0.0 SPG: 1.0 FG%: .427 3FG%: .222 FT%: .820

2018-19 • Junior

- Played in in 20 games and started 15 times
- Posted season highs of 24 points (at Weber State), 4 rebounds (3 times), 4 assists (twice), 4 steals (twice) and 3 3-point field goals
- Scored in double figures eight times and 20-plus points twice
- · Posted three-plus steals twice
- Led the team in scoring once and assists once

2017-18 • Sophomore

- Played in 35 games and started 32-straight games to end the season Received the Outstanding Defensive Player Award at the end of season banquet
- Posted season highs of 17 points (San Diego), 8 rebounds (twice), 5 assists (twice), 2 steals (7 times), 1 block (3 times) and 2 3-point field goals (twice)
- In a home win over San Diego, totaled 17 points, 8 rebounds, 1 block and 2 steals
- Scored in double figures seven times
- · Led the team in rebounds twice and assists twice

- Played his freshman season at Chipola College in Marianna, Florida Averaged 13.0 points, 2.9 rebounds, 3.9 assists and 1.8 steals while shooting 56.0 percent from the field and 43.9 percent from the 3-point
- · Posted season highs of 25 points, eight rebounds, 10 assists and four steals

- Earned All-Panhandle Conference First Team honors and Panhandle Conference Freshman of the Year
- Helped lead the Indians to a 22-8 record
- Redshirted at Fordham before playing at Chipola
- Prepped at Gulfport High School in Gulfport, Mississippi, where he played for Owen Miller for three seasons
- As a junior, Hardnett averaged 22.2 points, 4.3 rebounds and 1.6 steals while leading Gulfport to the Mississippi Class 6A state title
- · Was named to the Sun Herald's All-South Mississippi Team and to the Clairon-Ledger's Dandy Dozen
- · As a senior, played at Arlington Day School in Jacksonville, Florida, where he averaged 13 points and five rebounds

Personal

- Parents are Monique Phillips and Michael Hardnett

steats.																								
2018-19 GAM	E-BY-GAI	ИE																						
Opponent	Date	GS	Min	FG	FGA	Pct	3FG	FGA	Pct	FT	FTA	Pct	Off	Def	TR	Avg	PF	F0	Α	T0	Blk	Stl	Pts	Avg
at Nevada	11/06/18	*	27	6	15	.400	1	5	.200	4	6	.667	0	4	4	4.0	3	0	3	1	0	0	17	17.0
Utah Valley	11/09/18	*	34	3	8	.375	0	2	.000	3	4	.750	0	2	2	3.0	1	0	4	1	0	1	9	13.0
Northwestern State	11/13/18	*	22	2	5	.400	1	3	.333	4	4	1.000	1	1	2	2.7	0	0	3	4	0	2	9	11.7
Oral Roberts	11/15/18	*	29	6	11	.545	1	3	.333	3	3	1.000	1	3	4	3.0	0	0	4	1	0	2	16	12.8
Alabama A&M	11/17/18	*	25	2	6	.333	0	1	.000	1	1	1.000	0	3	3	3.0	1	0	3	0	0	0	5	11.2
Rice	11/21/18	*	23	6	7	.857	3	4	.750	5	5	1.000	0	3	3	3.0	4	0	1	1	0	1	20	12.7
Houston	11/24/18	*	23	2	5	.400	0	2	.000	0	0	.000	0	3	3	3.0	1	0	0	2	0	1	4	11.4
at Illinois State	11/28/18	*	31	1	7	.143	0	3	.000	7	8	.875	1	2	3	3.0	3	0	2	1	0	4	9	11.1
at Weber State	12/01/18	*	32	11	15	.733	0	0	.000	2	4	.500	1	3	4	3.1	3	0	1	1	0	0	24	12.6
Utah State	12/05/18	*	26	3	8	.375	0	2	.000	4	5	.800	0	1	1	2.9	1	0	1	2	0	1	10	12.3
vs. Utah	12/08/18	*	22	0	3	.000	0	2	.000	0	0	.000	0	0	0	2.6	2	0	1	0	0	0	0	11.2
Portland State	12/12/18	*	23	3	8	.375	0	1	.000	0	0	.000	0	0	0	2.4	2	0	1	1	0	4	6	10.8
vs. UNLV	12/15/18	*	40	7	14	.500	0	1	.000	5	6	.833	2	1	3	2.5	1	0	3	2	0	2	19	11.4
at San Diego State	12/22/18	*	20	5	12	.417	2	6	.333	0	0	.000	0	1	1	2.4	2	0	0	3	0	0	12	11.4
at Mississippi State	12/29/18	*	28	2	7	.286	0	0	.000	4	6	.667	0	2	2	2.3	3	0	2	0	0	1	8	11.2
at Pacific	01/03/19		21	4	9	.444	1	3	.333	8	9	.889	1	0	1	2.3	3	0	0	1	0	0	17	11.6
at Saint Mary's	01/05/19		5	0	1	.000	0	0	.000	0	0	.000	0	0	0	2.1	0	0	0	1	0	0	0	10.9
Portland	01/10/19											DN	Р											
Santa Clara	01/12/19											DN	Р											
at Pepperdine	01/17/19											DN	Р											
at San Francisco	01/19/19											DN	Р											
Saint Mary's	01/24/19											DN	Р											
Gonzaga	01/31/19		16	3	10	.300	1	5	.200	0	0	.000	0	2	2	2.1	0	0	1	0	0	0	7	10.7
Loyola Marymount	02/02/19		12	0	2	.000	0	1	.000	0	0	.000	0	1	1	2.1	2	0	1	1	0	0	0	10.1
at Portland	02/07/19		16	1	4	.250	0	1	.000	0	0	.000	0	1	1	2.0	2	0	3	1	0	0	2	9.7
Pacific	02/09/19											DN	IP.											
at San Diego	02/14/19											DN	IP											
at Loyola Marymount	02/16/19											DN	IP											
San Francisco	02/21/19											DN	IP.											
at Gonzaga	02/23/19											DN												
San Diego	03/02/19											DN	IP											
vs. San Diego	03/09/19											DN												
Totals	.,,,,,,,,,,,,,,,,,,,,,,,,,,,,,,,,,,,,,,	15	175	67	157	127	10	15	222	50	61	820	7	33	40	2.0	3/1	n	3/1	2/	n	19	19/	9.7

3-plus Blocks 1 (1-0) 1 (1-0) 3-plus 3-point FG 15 475 67 157 .427 10 45 .222 50 61 .820 7 33 40 2.0 34 0 34 24 0 19 194 9.7 Scoring Leader 1 (0-1) 1 (0-1) 2 (2-0) Rebound Leader 1 (1-0) 3 (1-2) Assist Leader **CAREER STATISTICS (ALL GAMES)** Year GP GS Min Avg FG FGA Pct 3FG FGA Pct FT FTA Pct Off Def TR Avg PF FO Α 2017-18 35 32 945 27.0 75 164 457 15 46 .326 46 57 .807 11 85 96 2.7 91 2 71 40 34 2018-19 20 15 475 23.8 67 157 427 10 45 222 50 61 820 33 20 0 34

.275

96

91

CAREER	STAT	ISTIC	S (CO	NFER	ENCE	GAM	ES)																		
Year	GP	GS	Min	Avg	FG	FGA	Pct	3FG	FGA	Pct	FT	FTA	Pct	Off	Def	TR	Avg	PF	FO	Α	TO	Blk	Stl	Pts	Avg
2017-18	18	18	524	29.1	35	76	.461	10	26	.385	28	36	.778	7	52	59	3.3	52	1	35	27	2	13	108	6.0
2018-19	5	0	70	14.0	8	26	.308	2	10	.200	8	9	.889	1	4	5	1.0	7	0	5	4	0	0	26	5.2
TOTAL	23	18	594	25.8	43	102	.422	12	36	.333	36	45	.800	8	56	64	2.8	59	1	40	31	2	13	134	5.8

118

.814 18 118 136 2.5 125

#BYUhoops 11

TO

59

24

105 83 Blk

3

0

Stl

25

19

44

Pts Avg

194 97

211 6.0

405 7.4

BYU BASKETBALL RYLAN BERGERSEN

#1 • RYLAN BERGERSEN 6-6 • 200 • SO • GUARD



BOISE, IDAHO LINK YEAR

2018-19 SEASON HIGHS

PTS	8 vs. Alabama A&M — 11/17/18
1st H	6 vs. Alabama A&M — 11/17/18
2nd H	6 vs. Rice - 11/21/18
REB	4 vs. Portland State – 12/12/18
AST	3 vs. Rice — 11/21/18
BLK	1 (4x) last at Pepperdine - 01/17/19
STL	1 (4x) last vs. San Diego — 03/09/19
FGM	3 (2x) last vs. Portland – 01/10/19
FGA	5 (3x) last vs. Portland – 01/10/19
3PM	1 (8x) last at Gonzaga — 02/23/19
3PA	4 vs. Alabama A&M — 11/17/18
FTM	5 vs. Alabama A&M — 11/17/18
FTA	9 vs. Alabama A&M — 11/17/18
MIN	17 (3x) last vs. Portland — 01/10/19

CAREER HIGHS

PTS	8 vs. Alabama A&M — 11/17/18
1st H	6 vs. Alabama A&M — 11/17/18
2nd H	6 vs. Rice – 11/21/18
REB	4 (2x) last vs. Portland State – 12/12/18
AST	3 vs. Rice – 11/21/18
BLK	1 (5x) last at Pepperdine — 01/17/19
STL	1 (6x) last vs. San Diego — 03/09/19
FGM	3 (2x) last vs. Portland – 01/10/19
FGA	5 (3x) last vs. Portland – 01/10/19
3PM	1 (11x) last vs. Portland – 01/10/19
3PA	4 vs. Alabama A&M — 11/17/18
FTM	5 vs. Alabama A&M — 11/17/18
FTA	9 vs. Alabama A&M — 11/17/18
MIN	17 (3x) last vs. Portland – 01/10/19

MISCELLANEOUS

	18-19	Career
Double-Figure Points	-	-
20-plus Points	-	-
Double-Figure Reb	-	-
Double-Doubles	-	-
3-plus Steals	-	-
3-plus Blocks	-	-
3-plus 3-point FG	-	-
Scoring Leader	-	-
Rebound Leader	-	_
Assist Leader	-	_

2018-19 SEASON — PPG: 2.5 RPG: 1.0 APG: 0.5 BPG: 0.2 SPG: 0.2 FG%: .400 3FG%: .296 FT%: .586

2018-19 · Sophomore

- Played in 26 games
- Posted season highs of 8 points (Alabama A&M), 4 rebounds (Portland State), 3 assists (Rice), 1 block (4 times), and 1 steal (4 times)
- State), 3 assists (Rice), 1 block (4 times) and 1 steal (4 times)

 Against Alabama A&M had 8 points, hit 5 free throws and added 3 rebounds and 1 steal
- Hit 3 of 5 from the field for 7 points against Portland

2017-18 • Freshman

- Played in 24 games
- · Received the Coaches Award at the end of season banquet
- Posted season highs of 7 points, 4 rebounds, 2 assists, 1 block and 1 steal (twice)
- At Stanford, scored 7 points and hit 4 of 4 from the free-throw line
 Scored 4 points on 2 of 2 shooting and added 1 steal at Santa Clara

Before BYU

- Reclassified to play one year of prep school at Link Year for Antonio McKenzie in Branson, Missouri
- Averaged 18 points, five rebounds and three assists while shooting 42 percent from 3
- During the summer of 2016, played for Team Fast on the Adidas
 Uprising circuit where he averaged 12.9 points and shot 44 percent from downtown
- Played at Borah High School for coach Cary Cada
- As a senior in 2015-16, averaged 15.5 points, 5.7 rebounds, 3.0 assists, 1.4 blocks and 2.3 assists per game while shooting 53 percent from the floor and 41 percent from 3-point range

- Led Borah (23-3) to the semifinals of the 5A state tournament and a win in the consolation game
- Named first-team all-state as a senior by the Idaho Statesman and USA Today
- Named second-team all-state as a junior by USA Today

Personal

- Parents are Roberto and Rhonda Bergersen
- His father Roberto was selected in the second round of the 1999 NBA Draft by the Atlanta Hawks and was inducted into the Boise State Hall of Earne

2018-19 GAME																		_						
Opponent	Date	GS	Min	FG	FGA	Pct	3FG	FGA	Pct	FT	FTA	Pct	Off	Def	TR	Avg	PF	F0	Α	T0	Blk	Stl	Pts	Avg
at Nevada	11/06/18		13	1	4	.250	1	3	.333	3	5	.600	0	1	1	1.0	0	0	0	0	0	1	6	6.0
Utah Valley	11/09/18		5	0	0	.000	0	0	.000	0	0	.000	0	1	1	1.0	0	0	0	0	1	0	0	3.0
Northwestern State	11/13/18		7	1	1	1.000	0	0	.000	0	0	.000	0	1	1	1.0	1	0	0	1	0	0	2	2.7
Oral Roberts	11/15/18		8	3	5	.600	1	2	.500	0	0	.000	0	1	1	1.0	0	0	0	0	0	0	7	3.8
Alabama A&M	11/17/18		17	1	4	.250	1	4	.250	5	9	.556	0	3	3	1.4	0	0	0	1	0	1	8	4.6
Rice	11/21/18		12	2	5	.400	0	3	.000	2	2	1.000	0	3	3	1.7	2	0	3	0	0	0	6	4.8
Houston	11/24/18		7	0	2	.000	0	2	.000	0	0	.000	0	1	1	1.6	0	0	0	0	0	0	0	4.1
at Illinois State	11/28/18											DN	IP											
at Weber State	12/01/18		6	1	3	.333	1	2	.500	0	0	.000	0	0	0	1.4	1	0	0	0	0	0	3	4.0
Utah State	12/05/18											DN	IP											
vs. Utah	12/08/18		1	0	0	.000	0	0	.000	0	0	.000	0	0	0	1.2	0	0	0	0	0	0	0	3.6
Portland State	12/12/18		11	1	2	.500	0	1	.000	0	1	.000	0	4	4	1.5	1	0	2	1	1	0	2	3.4
vs. UNLV	12/15/18		7	0	1	.000	0	0	.000	0	0	.000	0	0	0	1.4	3	0	0	1	0	0	0	3.1
at San Diego State	12/22/18		17	2	3	.667	1	1	1.000	1	1	1.000	0	2	2	1.4	0	0	2	0	0	0	6	3.3
at Mississippi State	12/29/18		13	1	1	1.000	1	1	1.000	1	2	.500	0	2	2	1.5	1	0	0	1	0	0	4	3.4
at Pacific	01/03/19		2	0	1	.000	0	1	.000	0	0	.000	0	0	0	1.4	1	0	0	0	0	0	0	3.1
at Saint Mary's	01/05/19		4	0	2	.000	0	0	.000	0	0	.000	0	0	0	1.3	0	0	0	0	1	0	0	2.9
Portland	01/10/19		17	3	5	.600	1	3	.333	0	1	.000	0	2	2	1.3	1	0	1	1	0	0	7	3.2
Santa Clara	01/12/19		12	1	2	.500	0	1	.000	1	2	.500	1	1	2	1.4	1	0	2	0	0	0	3	3.2
at Pepperdine	01/17/19		12	1	1	1.000	0	0	.000	0	0	.000	0	1	1	1.3	4	0	1	0	1	0	2	3.1
at San Francisco	01/19/19		7	0	0	.000	0	0	.000	3	4	.750	0	0	0	1.3	1	0	0	1	0	0	3	3.1
Saint Mary's	01/24/19		2	0	1	.000	0	0	.000	0	0	.000	0	0	0	1.2	0	0	0	0	0	0	0	3.0
Gonzaga	01/31/19		4	0	1	.000	0	0	.000	0	0	.000	0	0	0	1.1	0	0	1	0	0	0	0	2.8
Loyola Marymount	02/02/19		0+	0	0	.000	0	0	.000	0	0	.000	0	0	0	1.1	0	0	0	0	0	0	0	2.7
at Portland	02/07/19		4	0	1	.000	0	0	.000	0	0	.000	0	1	1	1.1	1	0	0	2	0	0	0	2.6
Pacific	02/09/19		0	0	0	.000	0	0	.000	0	0	.000	0	0	0	1.0	0	0	0	0	0	0	0	2.5
at San Diego	02/14/19											DN	IP											
at Loyola Marymount	02/16/19											DN	IP											
San Francisco	02/21/19											DN	IP											
at Gonzaga	02/23/19		4	2	2	1.000	1	1	1.000	0	0	.000	0	0	0	1.0	0	0	0	0	0	1	5	2.6
San Diego	03/02/19											DN	IP											
vs. San Diego	03/09/19		9	0	3	.000	0	2	.000	1	2	.500	0	1	1	1.0	0	0	0	0	0	1	1	2.5
Totals		0	201	20	50	.400	8	27	.296	17	29	.586	1	25	26	1.0	18	0	12	9	4	4	65	2.5

CAREER	STAT	ISTIC	S (AL	L GAN	/IES)																				
Year	GP	GS	Min	Avg	FG	FGA	Pct	3FG	FGA	Pct	FT	FTA	Pct	Off	Def	TR	Avg	PF	FO	Α	TO	Blk	Stl	Pts	Avg
2017-18	24	0	88	3.7	10	19	.526	4	10	.400	7	8	.875	0	9	9	0.4	12	0	4	3	1	2	31	1.3
2018-19	26	0	201	7.7	20	50	.400	8	27	.296	17	29	.586	1	25	26	1.0	18	0	12	9	4	4	65	2.5
TOTAL	50	0	289	5.8	30	69	.435	12	37	.324	24	37	.649	1	34	35	0.7	30	0	16	12	5	6	96	1.9
CAREER	STAT	ISTIC	S (CO	NFER	ENCE	GAN	IES)																		

CAREER	SIAI	ISTIC	:S (CO	NFER	RENCE	: GAN	IES)																		
Year	GP	GS	Min	Avg	FG	FGA	Pct	3FG	FGA	Pct	FT	FTA	Pct	Off	Def	TR	Avg	PF	FO	Α	TO	Blk	Stl	Pts	Avg
2017-18	14	0	44	3.1	4	6	.667	1	2	.500	3	4	.750	0	6	6	0.4	6	0	1	2	0	1	12	0.9
2018-19	12	0	68	5.7	7	16	.438	2	6	.333	4	7	.571	1	5	6	0.5	9	0	5	4	2	1	20	1.7
TOTAL	26	0	112	4.3	11	22	.500	3	8	.375	7	11	.636	1	11	12	0.5	15	0	6	6	2	2	32	1.2

BYU BASKETBALL ZAC SELJAAS

#2 • ZAC SELJAAS 6-7 • 215 • JR • GUARD



BOUNTIFUL, UTAH BOUNTIFUL HS

15 vs. Alabama A&M - 11/17/18

9 (2x) last at Mississippi State - 12/29/18

4 (2x) last at Illinois State — 11/28/18

2018-19 SEASON HIGHS

9 at Pepperdine – 01/17/19

10 at Pepperdine - 01/17/19

1st H

2nd H

REB

AST

2017-18 • Sophomore • Played in 35 games a

Played in 35 games and started 11
Posted season highs of 11 points (4 times), 5 rebounds, 5 assists, 2 blocks and 2 steals (twice)

· Received the Competitive Spirit Award at the end of season banquet

• Posted season highs of 15 points (Alabama A&M), 10 rebounds (at

Pepperdine), 4 assists (3 times), 1 block (12 times), 5 steals (vs.

· Had three-plus steals twice and three plus 3-pointers three times

Scored in double figures 9 times and had double figure rebounds once

- Hit 4 of 5 from the field and 3 of 4 from 3-point range for 11 points at Princeton
- Made 5 of 8 field goals for 11 points and added 2 assists at Santa Clara

2015-16 • Freshman

2018-19 • Junior

• Played in 32 games and started 15

Utah) and 5 3-point field goals (Alabama A&M)

· Led the team in rebounds twice and assists twice

- Played in 35 games and started 1
- Among freshmen nationally was 38th in 3-point field goals
- In the WCC was 2nd in 3-point field goal percentage and 11th in 3-point field goals
- Finished the 2015-16 season 2nd in 3-point field goal percentage in a season at BYU and T-13th in made 3-point field goals
- His 7 3-point field goals against Central Michigan are tied for 8th most in a single game in BYU history

In the BYU freshman record book is 1st in 3-point field goal percentage in a season, 2nd in 3-point field goals, 2nd in 3-point field goals per game

Before BYU

2018-19 SEASON — PPG: 7.1 RPG: 3.5 APG: 1.3 BPG: 0.4 SPG: 0.7 FG%: .424 3FG%: .373 FT%: .767

- A four-year letterman for coach Mike Maxwell at Bountiful High School
- Finished Bountiful career with totals of 1,704 points, 494 rebounds, 325 assists, 140 steals and 217 3-point field goals
- Named the Utah Gatorade Player of the Year
- Named the 4A MVP and first-team all-state by the Deseret News, received All-Tribune (top players in the state regardless of classification) honors from the Salt Lake Tribune
- Led Bountiful to a record of 22-6 overall and 14-0 in Region and the 4A state title
- Averaged 25.4 points, 6.1 rebounds, 4.3 assists and 1.7 steals and hit 82 threes
- Named to the 4A all-state first team by the Deseret News and the Salt Lake Tribune as a junior
- Led Bountiful to a record of 26-1 overall and 14-0 in Region 6 and the 4A state title

Personal

- Wife's name is Kate
- · Parents are Gary and Carleen Seljaas and has two sisters, one brother
- Sister Nancy played at BYU from 2002-05
- Served a mission for The Church of Jesus Christ of Latter-day Saints

BLK	1 (12x) last vs.	San Diego — 03	3/09/19
STL	5 vs. Utah – 12	/08/18	
FGM	5 (4x) last vs.	San Diego – 03	/02/19
FGA	14 vs. Utah – 1	2/08/18	
3PM	5 vs. Alabama	A&M - 11/17/	18
3PA	8 (2x) last vs. U	tah – 12/08/18	
FTM	6 at Mississipp	oi State – 12/29	9/18
FTA	6 at Mississipp		9/18
MIN	37 vs. Utah – 1	2/08/18	
CARI	EER HIGH	S	
PTS	25 vs. CMU – 1	12/1/8/15	
1st H	14 vs. San Frai	ncisco — 01/09,	/16
2nd H	19 vs. CMU – 1	12/1/8/15	
REB	10 at Pepperdin	e – 01/17/19	
AST	5 (3x) last vs. I	daho State –12	2/21/17
BLK	3 vs. Valparais	0 - 03/29/16	
STL	5 vs. Utah – 12	/08/18	
FGM	9 vs. CMU – 12	2/1/8/15	
FGA	14 vs. Utah – 1		
3PM	7 vs. CMU – 12	2/1/8/15	
3PA	10 (2x) last vs.	San Francisco	- 01/09/16
FTM	6 at Mississipp		•
FTA	6 at Mississipp		
MIN	37 (2x) last vs.	Utah — 12/08/	18
MISC	ELLANEC	US	
		18-19	Career
Double-I	Figure Points	9 (6-3)	26 (21-5)
20-plus	Points	-	2 (2-0)
Double-I	Figure Reb	1 (1-0)	1 (1-0)
Double-l	Doubles		0 (0-0)
3-plus S	teals	2 (1-1)	3 (2-1)
3-plus E	Blocks	-	1 (0-1)

3 (2-1)

2 (1-1)

2 (1-1)

14 (12-2)

2 (2-0)

3(2-1)

4 (3-1)

3-plus 3-point FG

Scoring Leader

Rebound Leader

Assist Leader

2018-19 GAME	-BY-GAN	ΛE																						
Opponent	Date	GS	Min	FG	FGA	Pct	3FG	FGA	Pct	FT	FTA	Pct	Off	Def	TR	Avg	PF	F0	Α	T0	Blk	Stl	Pts	Avg
at Nevada	11/06/18	*	24	3	6	.500	2	5	.400	0	0	.000	0	5	5	5.0	3	0	0	0	1	0	8	8.0
Utah Valley	11/09/18	*	22	2	4	.500	2	4	.500	1	2	.500	1	3	4	4.5	2	0	2	1	1	1	7	7.5
Northwestern State	11/13/18	*	22	2	5	.400	2	5	.400	2	2	1.000	0	2	2	3.7	0	0	2	2	0	0	8	7.7
Oral Roberts	11/15/18	*	23	2	8	.250	1	5	.200	0	0	.000	0	2	2	3.3	2	0	1	1	1	1	5	7.0
Alabama A&M	11/17/18	*	23	5	11	.455	5	8	.625	0	0	.000	0	2	2	3.0	2	0	1	1	1	0	15	8.6
Rice	11/21/18	*	28	2	8	.250	1	5	.200	2	3	.667	1	3	4	3.2	0	0	1	1	1	1	7	8.3
Houston	11/24/18	*	26	0	2	.000	0	2	.000	4	5	.800	1	2	3	3.1	2	0	4	1	0	0	4	7.7
at Illinois State	11/28/18	*	35	3	10	.300	2	7	.286	1	2	.500	1	3	4	3.3	0	0	4	0	0	0	9	7.9
at Weber State	12/01/18	*	20	3	4	.750	1	2	.500	0	0	.000	0	1	1	3.0	0	0	1	1	0	0	7	7.8
Utah State	12/05/18	*	17	1	4	.250	1	3	.333	0	0	.000	1	3	4	3.1	4	0	1	2	1	0	3	7.3
vs. Utah	12/08/18	*	37	5	14	.357	2	8	.250	2	2	1.000	1	5	6	3.4	3	0	3	2	1	5	14	7.9
Portland State	12/12/18	*	22	3	8	.375	1	3	.333	4	5	.800	2	2	4	3.4	1	0	1	1	0	2	11	8.2
vs. UNLV	12/15/18	*	30	4	8	.500	2	6	.333	0	0	.000	3	3	6	3.6	5	1	0	0	0	1	10	8.3
at San Diego State	12/22/18	*	8	0	1	.000	0	1	.000	0	0	.000	1	0	1	3.4	3	0	1	1	0	0	0	7.7
at Mississippi State	12/29/18	*	15	3	5	.600	1	3	.333	6	6	1.000	3	2	5	3.5	1	0	2	2	0	3	13	8.1
at Pacific	01/03/19		15	2	2	1.000	1	1	1.000	0	0	.000	0	1	1	3.4	2	0	0	1	0	0	5	7.9
at Saint Mary's	01/05/19		10	0	2	.000	0	2	.000	0	0	.000	0	0	0	3.2	2	0	0	0	0	0	0	7.4
Portland	01/10/19		18	3	5	.600	2	4	.500	0	0	.000	0	2	2	3.1	2	0	0	1	1	1	8	7.4
Santa Clara	01/12/19		25	1	4	.250	1	3	.333	3	4	.750	3	1	4	3.2	2	0	3	0	0	0	6	7.4
at Pepperdine	01/17/19		26	4	5	.800	1	2	.500	0	2	.000	1	9	10	3.5	3	0	1	3	0	1	9	7.5
at San Francisco	01/19/19		26	2	4	.500	1	2	.500	0	0	.000	2	5	7	3.7	1	0	0	1	1	0	5	7.3
Saint Mary's	01/24/19		24	2	7	.286	1	4	.250	0	0	.000	1	1	2	3.6	2	0	1	0	0	1	5	7.2
Gonzaga	01/31/19		24	5	7	.714	3	5	.600	0	0	.000	0	3	3	3.6	3	0	2	1	0	0	13	7.5
Loyola Marymount	02/02/19		9	1	4	.250	0	3	.000	0	0	.000	0	0	0	3.4	1	0	0	0	0	0	2	7.3
at Portland	02/07/19		20	3	5	.600	2	4	.500	4	4	1.000	1	2	3	3.4	1	0	2	0	1	2	12	7.4
Pacific	02/09/19		17	1	5	.200	1	3	.333	2	3	.667	2	3	5	3.5	2	0	0	1	1	0	5	7.3
at San Diego	02/14/19		21	1	3	.333	1	3	.333	0	1	.000	0	3	3	3.4	3	0	2	0	0	1	3	7.2
at Loyola Marymount	02/16/19		27	4	4	1.000	4	4	1.000	0	0	.000	1	5	6	3.5	2	0	2	1	0	0	12	7.4
San Francisco	02/21/19		31	2	5	.400	2	4	.500	2	2	1.000	0	3	3	3.5	1	0	0	1	0	1	8	7.4
at Gonzaga	02/23/19		19	0	3	.000	0	1	.000	0	0	.000	0	4	4	3.5	4	0	0	3	0	0	0	7.1
San Diego	03/02/19		35	5	6	.833	0	1	.000	0	0	.000	0	3	3	3.5	3	0	4	1	0	1	10	7.2
vs. San Diego	03/09/19		24	1	8	.125	1	5	.200	0	0	.000	0	2	2	3.5	1	0	0	0	1	1	3	7.1
Totals		15	723	75	177	.424	44	118	.373	33	43	.767	26	85	111	3.5	63	1	41	30	12	23	227	7.1

CAREER	STAT	ISTIC	S (AL	L GAN	/IES)																				
Year	GP	GS	Min	Avg	FG	FGA	Pct	3FG	FGA	Pct	FT	FTA	Pct	Off	Def	TR	Avg	PF	FO	А	TO	Blk	Stl	Pts	Avg
2015-16	35	1	698	19.9	88	178	.494	68	136	.500	23	33	.697	19	81	100	2.9	63	1	41	21	16	21	267	7.6
2017-18	35	11	696	19.9	66	145	.455	23	78	.295	24	29	.828	15	49	64	1.8	61	2	49	27	10	13	179	5.1
2018-19	32	15	723	22.6	75	177	.424	44	118	.373	33	43	.767	26	85	111	3.5	63	1	41	30	12	23	227	7.1
TOTAL	102	27	2117	20.8	229	500	.458	135	332	.407	80	105	.762	60	215	275	2.7	187	4	131	78	38	57	673	6.6
CAREER	STAT	ISTIC	CS (CO	NFER	ENCE	GAM	ES)																		
Year	GP	GS	Min	Avg	FG	FGA	Pct	3FG	FGA	Pct	FT	FTA	Pct	Off	Def	TR	Avg	PF	FO	А	TO	Blk	Stl	Pts	Avg
2015-16	17	0	340	20.0	39	91	.429	30	72	.417	8	12	.667	15	48	63	3.7	30	0	29	11	7	6	116	6.8
2017-18	18	7	312	17.3	31	63	.492	6	24	.250	8	10	.800	10	19	29	1.6	28	1	20	10	4	8	76	4.2
2018-19	16	0	347	21.7	36	71	.507	20	46	.435	11	16	.688	11	45	56	3.5	34	0	17	14	4	8	103	6.4
TOTAL	51	7	999	19.6	106	225	.471	56	142	.394	27	38	.711	36	112	148	2.9	92	1	66	35	15	22	295	5.8

BYU BASKETBALL NICK EMERY

#4 • NICK EMERY 6-2 • 185 • JR • GUARD



ALPINE, UTAH LONE PEAK HS

2018-19 SEASON HIGHS

PTS	17 vs. Loyola Marymount – 02/02/19
1st H	6 (2x) last vs. San Diego — 03/02/19
2nd H	14 vs. Loyola Marymount – 02/02/19
REB	4 (2x) last at Pacific - 01/03/19
AST	6 vs. Portland State – 12/12/18
BLK	_
STL	4 vs. Loyola Marymount – 02/02/19
FGM	6 vs. Loyola Marymount – 02/02/19
FGA	10 vs. Loyola Marymount – 02/02/19
3PM	5 vs. Loyola Marymount – 02/02/19
3PA	6 (2x) last at Gonzaga — 02/23/19
FTM	5 at Saint Mary's - 01/05/19
FTA	6 at Saint Mary's - 01/05/19
MIN	31 vs. San Diego — 03/02/19

CAREER HIGHS

-	
PTS	37 (2x), last vs. Utah Valley – 11/26/16
1st H	20 (2x) last vs. Utah Valley — 11/26/16
2nd H	18 at Colorado — 12/12/15
REB	9 vs. San Diego — 02/20/16
AST	7 vs. MVSU — 11/25/15
BLK	2 vs. Valparaiso — 03/29/16
STL	5 (2x) last at Saint Mary's - 01/05/17
FGM	15 vs. Utah Valley — 11/26/16
FGA	28 vs. Utah Valley — 11/26/16
3PM	10 at San Francisco — 02/11/16
3PA	12 (2x) last vs. Utah Valley — 11/26/16
FTM	7 (2x) last vs. LMU - 03/04/17
FTA	8 at San Diego — 02/18/16
MIN	40 vs. Gonzaga — 03/07/16

MISCELLANEOUS

	18-19	Career
Double-Figure Points	4 (3-1)	56 (39-17)
20-plus Points	-	19 (15-4)
Double-Figure Reb	-	0 (0-0)
Double-Doubles	-	0 (0-0)
3-plus Steals	2 (2-0)	17 (11-6)
3-plus Blocks	-	0 (0-0)
3-plus 3-point FG	3 (3-0)	36 (23-13)
Scoring Leader	-	18 (13-5)
Rebound Leader	-	2 (2-0)
Assist Leader	3 (2-1)	12 (8-4)

2018-19 SEASON — PPG: 6.1 RPG: 1.7 APG: 1.8 BPG: 0.0 SPG: 1.1 FG%: .390 3FG%: .355 FT%: .667

2018-19 • Junior

- · Played in 23 games and made eight starts
- · Posted season highs of 17 points (Loyola Marymount), 4 rebounds (3 times), 6 assists (Portland State), 1 block (at San Diego), 4 steals (Loyola Marymount) and 5 3-point field goals (Loyola Marymount)
- · Scored in double figures four times, three-plus steals twice and threeplus 3-point field goals three times

2016-17 • Sophomore

- · Named an NSCA Strength and Conditioning All-American Athlete of the Year
- · A team captain
- Became the fourth BYU player to reach 1,000 career points as a sophomore
- Set a BYU record by hitting at least one 3-point field goal in 32-straight games from 2/20/16 to 1/28/17
- Nationally was 93rd in total steals, 108th in steals per game, 136th in 3-point field goal attempts, 144th in 3-point field goals made and 204th in 3-point field goals per game
- In the WCC was 2nd in free-throw percentage, 2nd in steals, 5th in 3-point field goals per game, T-14th in scoring and 15th in assists
- Posted season highs of 37 points (Utah Valley), 8 rebounds (Princeton), 6 assists (Weber State), 5 steals (at Saint Mary's) and 5 3-point field goals (4 times)

2015-16 • Freshman

· Named to the All-West Coast Conference Second Team and the All-WCC Freshman Team

- Named the WCC Player of the Week (Feb. 15)
- · Named to the WCC All-Tournament Team
- The College Sports Madness All-High Major Freshman of the Year
- Nationally was 23rd in 3-point field goal attempts, 25th in 3-point field goals made, 45th in field goal attempts
- Tied the BYU single-game record for 3s with 10 at San Francisco
- Finished the 2015-16 season 4th all-time in 3-pointers in a single season at BYU, 3rd in games with 3-plus 3-pointers
- Set the BYU freshman records for points in a single game, 3-pointers in a single game, games scoring in double figures, 3-point field goals and 3-point field goals per game

Before BYU

- A four-year starter for Quincy Lewis at Lone Peak High School
 As a senior, helped lead Lone Peak to 26-1 record, the 2012-13 MaxPreps.com National Title and the 5A Utah state title
- · Averaged 17.9 points, 3.8 rebounds, 3.7 assists, 2.9 steals as a senior
- Named a third-team All-American by MaxPreps.com
- Named the 2012-13 Mr. Basketball by the Deseret News, the 5A MVP by the Salt Lake Tribune and the Utah Gatorade Player of the Year

Personal

- · Parents are Derek and Patti Emery
- · Has two brothers, Alex and Jackson, and one sister, Annie
- Brother Jackson played at BYU (2005-06, 08-11) and is the program's all-time steals leader
- Served a mission for The Church of Jesus Christ of Latter-day Saints in Germany

2018-19 GAME	-BY-GAN	ΛE																						
Opponent	Date	GS	Min	FG	FGA	Pct	3FG	FGA	Pct	FT	FTA	Pct	Off	Def	TR	Avg	PF	F0	Α	T0	Blk	Stl	Pts	Avg
at Nevada	11/06/18											DN	Р											
Utah Valley	11/09/18											DN	Р											
Northwestern State	11/13/18											DN	Р											
Oral Roberts	11/15/18											DN	Р											
Alabama A&M	11/17/18											DN	Р											
Rice	11/21/18											DN	Р											
Houston	11/24/18											DN	Р											
at Illinois State	11/28/18											DN	Р											
at Weber State	12/01/18											DN	Р											
Utah State	12/05/18		19	4	6	.667	3	4	.750	0	0	.000	0	0	0	0.0	4	0	2	0	0	2	11	11.0
vs. Utah	12/08/18		13	0	3	.000	0	3	.000	0	0	.000	0	1	1	0.5	1	0	0	0	0	1	0	5.5
Portland State	12/12/18		24	2	5	.400	1	3	.333	0	0	.000	0	1	1	0.7	3	0	6	1	0	2	5	5.3
vs. UNLV	12/15/18		20	3	6	.500	1	2	.500	2	3	.667	0	4	4	1.5	4	0	2	1	0	0	9	6.3
at San Diego State	12/22/18		24	3	8	.375	1	5	.200	0	0	.000	0	2	2	1.6	2	0	2	2	0	2	7	6.4
at Mississippi State	12/29/18		13	0	2	.000	0	2	.000	0	0	.000	0	0	0	1.3	5	1	0	2	0	0	0	5.3
at Pacific	01/03/19		16	2	5	.400	1	3	.333	2	2	1.000	0	4	4	1.7	4	0	2	1	0	0	7	5.6
at Saint Mary's	01/05/19		26	3	6	.500	2	4	.500	5	6	.833	0	2	2	1.8	4	0	0	1	0	0	13	6.5
Portland	01/10/19		19	2	6	.333	1	3	.333	1	2	.500	0	1	1	1.7	2	0	1	2	0	2	6	6.4
Santa Clara	01/12/19		19	0	3	.000	0	2	.000	0	0	.000	0	0	0	1.5	1	0	0	1	0	0	0	5.8
at Pepperdine	01/17/19		13	1	4	.250	0	2	.000	0	0	.000	0	1	1	1.5	2	0	4	2	0	0	2	5.5
at San Francisco	01/19/19		13	0	4	.000	0	2	.000	0	0	.000	0	0	0	1.3	1	0	1	1	0	0	0	5.0
Saint Mary's	01/24/19		18	2	3	.667	0	0	.000	3	5	.600	0	2	2	1.4	2	0	2	0	0	0	7	5.2
Gonzaga	01/31/19		15	1	4	.250	1	3	.333	0	0	.000	0	1	1	1.4	0	0	0	1	0	1	3	5.0
Loyola Marymount	02/02/19		27	6	10	.600	5	5	1.000	0	0	.000	1	1	2	1.4	2	0	2	0	0	4	17	5.8
at Portland	02/07/19	*	24	3	8	.375	2	6	.333	0	0	.000	1	3	4	1.6	1	0	5	0	0	1	8	5.9
Pacific	02/09/19	*	22	2	6	.333	2	5	.400	2	2	1.000	0	1	1	1.5	5	1	0	0	0	2	8	6.1
at San Diego	02/14/19	*	36	3	4	.750	1	2	.500	1	2	.500	0	1	1	1.5	3	0	2	0	1	3	8	6.2
at Loyola Marymount	02/16/19	*	20	1	5	.200	1	5	.200	0	0	.000	1	1	2	1.5	4	0	0	1	0	2	3	6.0
San Francisco	02/21/19	*	19	0	4	.000	0	3	.000	0	0	.000	0	3	3	1.6	4	0	3	2	0	0	0	5.7
at Gonzaga	02/23/19	*	25	2	6	.333	2	6	.333	3	4	.750	0	3	3	1.7	2	0	3	1	0	0	9	5.9
San Diego	03/02/19	*	31	5	6	.833	3	4	.750	2	3	.667	0	2	2	1.7	4	0	2	3	0	1	15	6.3
vs. San Diego	03/09/19	*	29	1	4	.250	0	2	.000	1	4	.250	1	1	2	1.7	4	0	2	1	0	2	3	6.1
Totals		8	485	46	118	.390	27	76	.355	22	33	.667	4	35	39	1.7	64	2	41	23	1	25	141	6.1

CAREER	STAT	ISTIC	S (AL	L GAN	MES)																				
Year	GP	GS	Min	Avg	FG	FGA	Pct	3FG	FGA	Pct	FT	FTA	Pct	Off	Def	TR	Avg	PF	FO	А	TO	Blk	Stl	Pts	Avg
2015-16	36	32	1132	31.4	203	478	.425	97	253	.383	82	96	.854	18	108	126	3.5	100	6	91	53	4	52	585	16.3
2016-17	34	33	1024	30.1	152	366	.415	75	202	.371	68	82	.829	4	99	103	3.0	100	4	82	69	9	55	447	13.1
2018-19	23	8	485	21.1	46	118	.390	27	76	.355	22	33	.667	4	35	39	1.7	64	2	41	23	1	25	141	6.1
TOTAL	93	73	2641	28.4	401	962	.417	199	531	.375	172	211	.815	26	242	268	2.9	264	12	214	145	14	132	1173	12.6
CAREER	CTAT	TETIC	e (co	MEED	ENCE	CAN	IEC)																		

CAREER	SIAI	12110	.S (LU	NEER	ENCE	GAIV	E9)																		
Year	GP	GS	Min	Avg	FG	FGA	Pct	3FG	FGA	Pct	FT	FTA	Pct	Off	Def	TR	Avg	PF	FO	Α	TO	Blk	Stl	Pts	Avg
2015-16	18	18	560	31.1	103	239	.431	49	126	.389	37	46	.804	8	49	57	3.2	49	2	43	22	1	25	292	16.2
2016-17	18	17	522	29.0	66	160	.413	34	94	.362	28	37	.757	2	39	41	2.3	60	3	33	31	4	28	194	10.8
2018-19	16	7	343	21.4	33	84	.393	21	55	.382	19	26	.731	3	26	29	1.8	41	1	27	16	1	16	106	6.6
TOTAL	52	42	1425	27.4	202	483	.418	104	275	.378	84	109	.771	13	114	127	2.4	150	6	103	69	6	69	592	11.4

BYU BASKETBALL TAYLOR MAUGHAN

#13 • TAYLOR MAUGHAN 6-4 • 200 • JR • GUARD



FULLERTON, CALIFORNIA BYU-HAWAII

2018-19 SEASON HIGHS

2010	5-19 SEASON HIGHS
PTS	2 at Portland – 02/07/19
1st H	_
2nd H	2 at Portland – 02/07/19
REB	1 (2x) last vs. Portland State – 12/12/18
AST	1 at San Diego State — 12/22/18
BLK	_
STL	1 vs. San Diego — 03/09/19
FGM	_
FGA	1 (2x) last vs. Alabama A&M — 11/17/18
3PM	_
3PA	1 (2x) last vs. Alabama A&M — 11/17/18
FTM	_
FTA	_
MIN	4 vs. Alabama A&M — 11/17/18

MISCELLANEC	บบร	
	18-19	Career
Double-Figure Points	-	-
20-plus Points	-	-
Double-Figure Reb	-	-
Double-Doubles	-	-
3-plus Steals	-	-
3-plus Blocks	-	-
3-plus 3-point FG	-	-
Scoring Leader	-	-
Rebound Leader	-	-
Assist Leader	-	-

GP GS

0

Year

ΤΩΤΔΙ

2018-19 14

Min Avg FG

1.7

0

24

14 0 24 17 0

FGA

3

.000

Pct | 3FG | FGA | Pct |

0

3 .000

2018-19 SEASON — PPG: 0.1 RPG: 0.1 APG: 0.1 BPG: 0.0 SPG: 0.1 FG%: .000 3FG%: .000 FT%: 1.000

2018-19 • Junior

- Played in 14 games
- . Hit 2 of 2 from the free-throw line at Portland for his first career points Had his first career rebound vs. Alabama A&M and first career assist vs. Portland State

Before BYU

- Played his freshman season at BYU-Hawaii where he appeared in 27 games
- As a freshman at BYU-Hawaii averaged 4.5 points while shooting 39.2% from the field and 34.7% from 3
- Prepped at Troy High School for Coach Scott Blake
- As a senior averaged 21.5 points, 6.7 rebounds and 2.3 assists while leading Troy to 22-7 overall record
 Named to the All-County team as a senior
- Ranked in the top-10 in Orange County in scoring
- Holds his high school record for most 3-pointers in a single game with eight 3s
- As a junior averaged 16.7 points, 5.5 rebounds and 2.4 assists
- Named to the All-League first team as a junior and senior
- Four-year scholar athlete
- Played AAU for Branch West for Bob Gotlieb
- · Lettered in track and field as a high jumper

<u>Personal</u>

- Parents are Reed and Patricia Maughan
- · Has four siblings: Jason, Melissa, Stefanie and Jessica

- · Served a Spanish speaking mission for The Church of Jesus Christ of Latter-day Saints in Columbus, Ohio and Oklahoma City, Oklahoma
- · Is a certified EMT

BLK –			2018-19 GAM	F.RV.GAN	ΛF																							
STL 1 vs. San Diego	- 03/09/19		Opponent	Date	GS	Min	EC	FGA	Pct	3FG	ECA	Pct	ET	FTA	Dot	Off	Def	TD	Δν.	DE	E	2	Λ	T0	DII	Stl	Dic	Avg
-GM –			at Nevada	11/06/18	นง	IVIIII	Гu	FUA	ru	วาน	FUA	ru	П	FIA	l LCr DI		Dei	П	AV	g rr	F	U	А	10	DIK	SII	ris	Avg
FGA 1 (2x) last vs. A	llabama A&M –	- 11/17/18														NP NP								_				
3PM -			Utah Valley Northwestern State	11/09/18			0		000	_	1	000		_		_	_		Ι ο σ							Τ_	Τ.	100
3PA 1 (2x) last vs. A	llabama A&M –	11/17/18		11/13/18		2	0	1	.000	0	1	.000	0	0	.000	0	0	0	0.0		0	_	0	0	0	0	0	0.0
FTM -			Oral Roberts Alabama A&M	11/15/18		2	0	0	.000	0	0	.000	0	0	.000	0	0	0	0.0		_	_	0	0	0	0	0	
FTA –				11/17/18		4	0	1	.000	0	1	.000	0	0	.000	0	1	1	0.3		0	_	0	0	0	0	0	
MIN 4 vs. Alabama A	A&M — 11/17/1	8	Rice	11/21/18		2	0	0	.000	0	0	.000	0	0	.000	0	0	0	0.3	0	0	<u> </u>	0	0	0	0	0	0.0
MISCELLANEO	He		Houston	11/24/18												NP NP							_					
WIISCELLAINEO			at Illinois State	11/28/18																								
	18-19	Career	at Weber State	12/01/18											DI								_	_				
Double-Figure Points	-	-	Utah State	12/05/18			_		000			000				NP			100		Τ.		$\overline{}$			Τ.	Τ.	100
20-plus Points	-	-	vs. Utah	12/08/18		0+	0	0	.000	0	0	.000	0	0	.000	0	0	0	0.2				0	1	0	0	0	
Double-Figure Reb	-	-	Portland State	12/12/18		2	0	0	.000	0	0	.000	0	0	.000	0	1	1	0.3	1	0)	0	0	0	0	0	0.0
Double-Doubles	-	-	vs. UNLV	12/15/18												NP										Τ.		
3-plus Steals	-	-	at San Diego State	12/22/18		1	0	0	.000	0	0	.000	0	0	.000	0	0	0	0.3	0	0)	1	0	0	0	0	0.0
3-plus Blocks	-	_	at Mississippi State	12/29/18												NP												
3-plus 3-point FG	-	_	at Pacific	01/03/19			_							-		NP				1.								1
Scoring Leader	_		at Saint Mary's	01/05/19		3	0	0	.000	0	0	.000	0	0	.000	0	0	0	0.3				0	0	0	0	0	
Rebound Leader	_		Portland	01/10/19		1	0	1	.000	0	1	.000	0	0	.000	0	0	0	0.2	. 0	0)	0	0	0	0	0	0.0
Assist Leader	_		Santa Clara	01/12/19												NP							_					
133131 LEduci			at Pepperdine	01/17/19												NP												
			at San Francisco	01/19/19											DI								_					
			Saint Mary's	01/24/19			_							_		NP				1.					_			
			Gonzaga	01/31/19		1	0	0	.000	0	0	.000	0	0	.000	0	0	0	0.2		0		0	0	0	0	0	
			Loyola Marymount	02/02/19		0+	0	0	.000	0	0	.000	0	0	.000	0	0	0	0.2		_		0	0	0	0	0	
			at Portland	02/07/19		3	0	0	.000	0	0	.000	2	2	1.000		0	0	0.2	1	0)	0	0	0	0	2	0.2
			Pacific	02/09/19												NP												
			at San Diego	02/14/19											D								_					
			at Loyola Marymount	02/16/19												NP												
			San Francisco	02/21/19												NP					_	_	_					
			at Gonzaga	02/23/19		1	0	0	.000	0	0	.000	0	0	.000		0	0	0.2	0	0)	0	0	0	0	0	0.2
			San Diego	03/02/19												NP					_	_						
			C Di	03/09/19		2	0	0	.000	0	0	.000	0	0	.000	0	0	0	0.1	. 0	0)	0	0	0	1	0	0.1
			vs. San Diego	00/03/13																	_	_	\rightarrow	_	_	+	_	
			Totals	00/03/13	0	24	0	3	.000	0	3	.000	2	2	1.000	0	2	2	0.1	. 3	0		1	1	0	1	2	0.1

Def TR

2

2

Avg PF

0.1 3 FO Α

0

1 1 Blk Stl

0

1

Pts Avg

2 0.1

TO

TOTAL	14	0	24	1./			.000	0	5	.000			1.000	U			0.1		0	1	1	U	1		0.1
CAREER	STAT	ISTIC	S (CO	NFER	ENCE	GAN	IES)																		
Year	GP	GS	Min	Avg	FG	FGA	Pct	3FG	FGA	Pct	FT	FTA	Pct	Off	Def	TR	Avg	PF	FO	Α	TO	Blk	Stl	Pts	Avg
2018-19	6	0	9	1.5	0	1	.000	0	1	.000	2	2	1.000	0	0	0	0.0	1	0	0	0	0	0	2	0.3
TOTAL	6	0	9	1.5	0	1	.000	0	1	.000	2	2	1.000	0	0	0	0.0	1	0	0	0	0	0	2	0.3

3 000 0 3 000 2 2 1000 0 2 2 0.1 3

FT

2

FTA Pct Off

2 1.000 0

BYU BASKETBALL EVAN TROY

#21 • EVAN TROY 6-5 • 180 • JR • GUARD



LONGVIEW, WASHINGTON MARK MORRIS HS

MARK MORRIS 115

2018	3-19 SEASON HIGHS
PTS	2 vs. Oral Roberts – 11/15/18
1st H	_
2nd H	2 vs. Oral Roberts — 11/15/18
REB	2 (2x) last at Portland — 02/07/19
AST	1 at Portland — 02/07/19
BLK	_
STL	_
FGM	1 vs. Oral Roberts — 11/15/18
FGA	2 vs. Portland State — 12/12/18
3PM	_
3PA	1 (2x) last vs. San Diego — 03/09/19
FTM	_
FTA	2 at Portland – 02/07/19
MIN	4 vs. Northwestern State – 11/13/18
CARE	EER HIGHS

CAR	EER HIGHS
PTS	2 (4x) last vs. Oral Roberts – 11/15/18
1st H	_
2nd H	2 (4x) last vs. Oral Roberts – 11/15/18
REB	2 (2x) last at Portland – 02/07/19
AST	1 (3x) last at Portland – 02/07/19
BLK	_
STL	1 vs. Loyola Marymount – 01/18/18
FGM	1 (2x) last vs. Oral Roberts – 11/15/18
FGA	2 vs. Portland State — 12/12/18
3PM	_
3PA	1 (4x) last vs. San Diego — 03/09/19
FTM	2 (2x) last vs. Pepperdine – 01/11/18
FTA	2 (3x) last at Portland — 02/07/19
MIN	4 vs. Northwestern State $-11/13/18$

MISCELLANEC	บร	
	18-19	Career
Double-Figure Points	-	0 (0-0)
20-plus Points	-	0 (0-0)
Double-Figure Reb	-	0 (0-0)
Double-Doubles	-	0 (0-0)
3-plus Steals	-	0 (0-0)
3-plus Blocks	-	0 (0-0)
3-plus 3-point FG	-	0 (0-0)
Scoring Leader	-	0 (0-0)
Rebound Leader	-	0 (0-0)
Assist Leader	-	0 (0-0)

CAREER STATISTICS (ALL GAMES)

2018-19 SEASON — PPG: 0.2 RPG: 0.6 APG: 0.1 BPG: 0.0 SPG: 0.0 FG%: .143 3FG%: .000 FT%: .000

2018-19 • Junior

- Played in 12 games
- · Scored 2 points and added 1 rebound vs. Oral Roberts
- Had 2 rebounds and 1 assist at Portland

2017-18 • Sophomore

- · Played in 12 games
- Posted season highs of 2 points (3 times), 1 rebound (twice) and 1 assist (twice)
- · Scored his first career points on a pair of free throws vs. Idaho State
- Made his first career field goal at Loyola Marymount

2016-17 • Freshman

Was a member of the practice squad

Before BYU

- Prepped at Mark Morris High School for Bill Bakamus
- As a senior in 2015-16, was team captain and averaged 11.3 points, 7.8 rebounds, 3.6 assists and 2.6 steals per game
- Led Mark Morris (26-4) to a district championship and the 2A state tournament where the Monarchs won the consolation game
- Named first-team all-league and first-team all-area as a senior by the Daily News
- Named Washington Interscholastic Activities Association (WIAA) Washington State Athlete of the Week
- Selected to play in All-Washington state game
- As a junior in 2014-15, averaged 9 points and 5.3 rebounds per game

- Led Mark Morris (20-7) to a district championship and a sixth-place finish at the 2A state tournament
- Named honorable mention all-league as a junior by the Daily News
- Named a 2014 Academic State Champion
- Played AAU for Roots Basketball, coached by Josh Wilson

Personal

- Parents are JD and Terri Troy
- · Has one brother and two sisters
- · Mother played college basketball and his father wrestled in college

2018-19 GAME	-RY-GAN	ИF																						
Opponent	Date	GS	Min	FG	FGA	Pct	3FG	FGA	Pct	FT	FTA	Pct	Off	Def	TR	Avg	PF	F0	Α	T0	Blk	Stl	Pts	Avg
at Nevada	11/06/18						10.0					DN		1 - 0.		10								
Utah Vallev	11/09/18											DN	Р											
Northwestern State	11/13/18		4	0	0	.000	Το	0	.000	0	0	.000	0	2	2	2.0	0	0	0	0	0	0	0	0.0
Oral Roberts	11/15/18		3	1	1	1.000	0	0	.000	0	0	.000	0	1	1	1.5	0	0	0	0	0	0	2	1.0
Alabama A&M	11/17/18		3	0	1	.000	0	0	.000	0	0	.000	0	1	1	1.3	0	0	0	1	0	0	0	0.7
Rice	11/21/18		3	0	1	.000	0	0	.000	0	0	.000	0	0	0	1.0	0	0	0	1	0	0	0	0.5
Houston	11/24/18											D۱	P											
at Illinois State	11/28/18											D١	IP											
at Weber State	12/01/18		0+	0	0	.000	0	0	.000	0	0	.000	0	0	0	0.8	0	0	0	0	0	0	0	0.4
Utah State	12/05/18											D۱	IP											
vs. Utah	12/08/18		1	0	0	.000	0	0	.000	0	0	.000	0	0	0	0.7	1	0	0	0	0	0	0	0.3
Portland State	12/12/18		2	0	2	.000	0	1	.000	0	0	.000	0	0	0	0.6	0	0	0	0	0	0	0	0.3
vs. UNLV	12/15/18	DNP DNP																						
at San Diego State	12/22/18																							
at Mississippi State	12/29/18	DNP DNP																						
at Pacific	01/03/19											D۱												
at Saint Mary's	01/05/19											D۱												
Portland	01/10/19											DN												
Santa Clara	01/12/19											DN												
at Pepperdine	01/17/19											D۱												
at San Francisco	01/19/19											DN												
Saint Mary's	01/24/19											D۱	_											
Gonzaga	01/31/19		1	0	0	.000	0	0	.000	0	0	.000	0	0	0	0.5	0	0	0	0	0	0	0	0.3
Loyola Marymount	02/02/19		0+	0	0	.000	0	0	.000	0	0	.000	0	0	0	0.4	0	0	0	0	0	0	0	0.2
at Portland	02/07/19		3	0	0	.000	0	0	.000	0	2	.000	1	1	2	0.6	1	0	1	1	0	0	0	0.2
Pacific	02/09/19											DN DN												
at San Diego	02/14/19 02/16/19											DN												
at Loyola Marymount	. , ., .											DN												
San Francisco at Gonzaga	02/21/19 02/23/19		2	0	1	.000	0	0	.000	0	0	.000	0	1	1	0.6	0	0	0	1	0	0	0	0.2
San Diego	02/23/19			U	1	.000	U	U	.000	U	U	.000 DN	_	1	1	0.0	U	U	U	1	U	U	U	U.Z
vs. San Diego	03/02/19		2	0	1	.000	0	1	.000	0	0	.000	0	0	0	0.6	0	0	0	0	0	0	0	0.2
Totals	03/03/19	0	24	1	7	.143	0	2	.000	0	2	.000	1	6	7	0.6	2	0	1	4	0	0	2	0.2
TULAIS		U	Z4	1	/	.143	U		.000	U		.000	1	0	- /	0.0		U	1	4	U	U		U.Z

						=0.1		0.50	=0.4				_	0.11					=-				0.1		
Year	GP	GS	Min	Avg	FG	FGA	Pct	3FG	FGA	Pct	FI	FIA	Pct	Off	Def	TR	Avg	PF	FO	A	TO	Blk	Stl	Pts	Avg
2017-18	12	0	18	1.5	1	4	.250	0	2	.000	4	6	.667	0	2	2	0.2	0	0	2	0	0	1	6	0.5
2018-19	12	0	24	2.0	1	7	.143	0	2	.000	0	2	.000	1	6	7	0.6	2	0	1	4	0	0	2	0.2
TOTAL	24	0	42	1.8	2	11	.182	0	4	.000	4	8	.500	1	8	9	0.4	2	0	3	4	0	1	8	0.3
CAREER	STAT	ISTIC	S (CO	NFER	ENCE	GAM	IES)																		
Year	GP	GS	Min	Avg	FG	FGA	Pct	3FG	FGA	Pct	FT	FTA	Pct	Off	Def	TR	Avg	PF	FO	Α	TO	Blk	Stl	Pts	Avg
2017-18	7	0	11	1.6	1	2	.500	0	1	.000	2	3	.667	0	1	1	0.1	0	0	1	0	0	1	4	0.6
2018-19	4	0	6	1.5	0	1	.000	0	0	.000	0	2	.000	1	2	3	0.8	1	0	1	2	0	0	0	0.0
TOTAL	11	0	17	1.5	1	3	.333	0	1	.000	2	5	.400	1	3	4	0.4	1	0	2	2	0	1	4	0.4

BYU BASKETBALL YOELI CHILDS

#23 • YOELI CHILDS 6-8 • 225 • JR • FORWARD



SOUTH JORDAN, UTAH **BINGHAM HS**

2018-19 SEASON HIGHS

2010	J-13 SEASON IIIGIIS
PTS	31 (3x) last vs. Utah – 12/08/18
1st H	17 vs. San Francisco — 02/21/19
2nd H	20 vs. Portland – 01/10/19
REB	16 (2x) last at Illinois State – 11/28/18
AST	6 at Illinois State – 11/28/18
BLK	4 vs. San Diego — 03/02/19
STL	5 vs. Utah State — 12/05/18
FGM	13 (3x) last vs. Utah — 12/08/18
FGA	24 (2x) last at San Diego — 02/14/19
3PM	3 (3x) last at San Diego — 02/14/19
3PA	6 at San Diego — 02/14/19
FTM	8 (2x) last vs. Portland – 01/10/19
FTA	9 (2x) last at San Francisco – 01/19/19
MIN	44 vs. UNLV - 12/15/18

33 vs. Saint Mary's - 03/05/18 18 vs. Saint Mary's - 03/05/18 1st H 20 (2x) last vs. Portland - 01/10/19 2nd H REB 17 at San Francisco - 02/11/17 AST 8 at Santa Clara - 01/13/18 BLK 5 (2x) last vs. LMU - 01/18/18 STL 5 vs. Utah State — 12/05/18 13 (4x) last vs. Utah - 12/08/18 FGM FGA 24 vs. Saint Mary's - 01/24/19 3PM 3 (5x) last at San Diego — 02/14/19 3PA 6 at San Diego — 02/14/19

8 (3x) last vs. Portland - 01/10/19

13 vs. CSU Bakersfield - 12/22/16

45 vs. San Francisco - 02/10/18

CAREER HIGHS

FTM

FTA

MIN

MISCELLANEC	ous	
	18-19	Career
Double-Figure Points	31 (18-13)	77 (52-25)
20-plus Points	18 (11-7)	33 (23-10)
Double-Figure Reb	17 (12-5)	43 (32-11)
Double-Doubles	17 (12-5)	37 (27-10)
3-plus Steals	2 (2-0)	4 (4-0)
3-plus Blocks	2 (2-0)	17 (14-3)
3-plus 3-point FG	3 (2-1)	5 (3-2)
Scoring Leader	20 (11-9)	35 (22-13)
Rebound Leader	27 (16-11)	62 (41-21)
Assist Leader	6 (0-6)	14 (6-8)

2018-19 SEASON — PPG: 21.2 RPG: 9.7 APG: 2.1 BPG: 1.0 SPG: 1.0 FG%: .507 3FG%: .323 FT%: .708

2018-19 • Junior

- Named to the All-WCC First Team
- Named first-team all-district by the USBWA and NABC
- Named the Dec. 10 WCC Player of the Week and NCAA.com March Madness Player of the Week
- Named the Jan. 14 WCC Player of the Week
- · Named to the mid-season watch lists for the Lute Olson Player of the Year and the Lou Henson Mid-Major Player of the Year awards
- . Named the Male Athlete of the Year at the Y Awards
- Received the Co-Most Outstanding Player Award at the end of season banquet
- Named to the Men Against Breast Cancer Cougar Cup All-Tournament Team Scored 31 points in three-straight games (Weber State, Utah State Utah), the first Cougar to scored 30-plus in three-straight games since
- Jimmer Fredette in the final five games of the 2010-11 season Nationally was 15th in double-doubles, 24th in rebounds per game, 29th in points per game and 92nd in field goal percentage
- In the WCC was first in scoring, rebounding and double-doubles

2017-18 • Sophomore

- Named to the All-WCC First Team
- Named to the USBWA All-District VIII Team
- Named to the NABC All-District 9 First Team
- Earned a spot on the WCC All-Tournament Team
- Named to the Barclays Center Classic All-Tournament Team
- · Named the Jan. 15, 2018, WCC Player of the Week
- Received the Male Crowd Pleaser Award at the 2018 Y Awards
- Received the Most Outstanding Player Award at the end of season banquet

· Nationally was 20th in double-doubles, 41st in defensive rebounds per game, 59th in field-goal percentage, 61st in blocked shots per game

- 2016-17 Freshman
 Named to the All-WCC Freshman Team
- Nationally was 53rd in defensive rebounds per game, 85th in total rebounds, 93rd in rebounds per game, 105th in total blocks
- Nationally among freshmen was 3rd in rebounds per game, 3rd in defensive rebounds per game, 15th in blocks per game
- In the WCC was 2nd in defensive rebounds, 3rd in rebounding, 5th in field goal percentage, 5th in blocked shots, 5th in double-doubles
- · First all-time among BYU freshmen in rebounds

- Played for Jake Schroeder at Bingham High School
- As a senior in 2015-16 averaged 18.5 points, 10.7 rebounds and 2.4 assists and led Bingham to a record of 24-2 overall and 12-0 in district play and the 5A state title
- · Named the 5A MVP by the Deseret News and first-team all-state by the Salt Lake Tribune in 2016
- As a junior in 2014-15 averaged 16.4 points, 10.7 rebounds and 2.4 $\,$
- assists and led Bingham to a record of 20-4 overall

 Named 5A first-team all-state by the Deseret News and the Salt Lake Tribune in 2015

Personal

- Wife Megan plays volleyball at Utah Valley
- · Mother is Kara Childs
- · Has one brother

2018-19 GAME	-BY-GAN	ИE																						
Opponent	Date	GS	Min	FG	FGA	Pct	3FG	FGA	Pct	FT	FTA	Pct	Off	Def	TR	Avg	PF	F0	Α	T0	Blk	Stl	Pts	Avg
at Nevada	11/06/18	*	26	7	15	.467	0	1	.000	2	2	1.000	3	9	12	12.0	5	1	3	0	0	0	16	16.0
Utah Valley	11/09/18	*	38	7	20	.350	0	5	.000	6	7	.857	2	13	15	13.5	2	0	3	3	2	1	20	18.0
Northwestern State	11/13/18	*	28	7	13	.538	0	1	.000	4	6	.667	5	11	16	14.3	4	0	3	2	2	1	18	18.0
Oral Roberts	11/15/18	*	31	9	19	.474	2	4	.500	4	6	.667	1	13	14	14.3	1	0	3	2	1	1	24	19.5
Alabama A&M	11/17/18	*	30	7	10	.700	0	0	.000	4	4	1.000	4	8	12	13.8	1	0	4	0	0	0	18	19.2
Rice	11/21/18	*	31	13	18	.722	1	2	.500	1	1	1.000	1	6	7	12.7	2	0	5	2	2	1	28	20.7
Houston	11/24/18	*	34	7	15	.467	1	4	.250	1	2	.500	3	6	9	12.1	1	0	1	2	0	0	16	20.0
at Illinois State	11/28/18	*	42	10	21	.476	3	5	.600	4	6	.667	4	12	16	12.6	3	0	6	5	2	1	27	20.9
at Weber State	12/01/18	*	36	13	23	.565	2	5	.400	3	7	.429	0	7	7	12.0	5	1	3	3	2	0	31	22.0
Utah State	12/05/18	*	33	11	18	.611	1	4	.250	8	8	1.000	1	6	7	11.5	3	0	1	3	1	5	31	22.9
vs. Utah	12/08/18	*	37	13	16	.813	1	3	.333	4	5	.800	4	7	11	11.5	2	0	2	1	0	0	31	23.6
Portland State	12/12/18	*	24	4	8	.500	0	0	.000	5	8	.625	0	6	6	11.0	2	0	2	1	3	1	13	22.8
vs. UNLV	12/15/18	*	44	12	21	.571	0	1	.000	1	2	.500	3	8	11	11.0	3	0	1	4	0	2	25	22.9
at San Diego State	12/22/18	*	28	3	7	.429	0	2	.000	5	7	.714	2	4	6	10.6	4	0	2	6	1	0	11	22.1
at Mississippi State	12/29/18	*	30	11	18	.611	1	4	.250	2	2	1.000	1	1	2	10.1	2	0	1	6	1	0	25	22.3
at Pacific	01/03/19	*	31	5	14	.357	1	4	.250	2	4	.500	3	9	12	10.2	5	1	2	2	1	0	13	21.7
at Saint Mary's	01/05/19	*	33	8	15	.533	0	2	.000	5	7	.714	2	10	12	10.3	2	0	2	5	0	0	21	21.6
Portland	01/10/19	*	30	9	13	.692	2	4	.500	8	9	.889	3	9	12	10.4	3	0	3	3	1	0	28	22.0
Santa Clara	01/12/19	*	34	9	17	.529	3	5	.600	6	8	.750	0	6	6	10.2	3	0	0	3	0	2	27	22.3
at Pepperdine	01/17/19	*	34	8	13	.615	1	2	.500	3	5	.600	0	5	5	9.9	3	0	0	1	1	1	20	22.2
at San Francisco	01/19/19	*	37	9	21	.429	2	5	.400	5	9	.556	0	4	4	9.6	1	0	2	2	0	1	25	22.3
Saint Mary's	01/24/19	*	38	10	24	.417	1	3	.333	2	4	.500	5	6	11	9.7	0	0	0	1	2	2	23	22.3
Gonzaga	01/31/19	*	34	3	11	.273	1	3	.333	5	6	.833	2	5	7	9.6	5	1	3	2	0	1	12	21.9
Loyola Marymount	02/02/19	*	33	3	7	.429	0	1	.000	0	0	.000	1	8	9	9.5	2	0	2	5	2	2	6	21.2
at Portland	02/07/19	*	28	5	12	.417	0	3	.000	7	8	.875	5	6	11	9.6	4	0	0	3	0	2	17	21.0
Pacific	02/09/19	*	36	8	17	.471	1	5	.200	2	7	.286	3	10	13	9.7	1	0	2	3	1	0	19	21.0
at San Diego	02/14/19	*	43	10	24	.417	3	6	.500	4	6	.667	2	10	12	9.8	2	0	0	3	2	2	27	21.2
at Loyola Marymount	02/16/19	*	37	6	11	.545	1	2	.500	5	5	1.000	0	4	4	9.6	0	0	5	2	0	1	18	21.1
San Francisco	02/21/19	*	38	11	17	.647	1	3	.333	5	9	.556	3	11	14	9.8	3	0	3	3	2	1	28	21.3
at Gonzaga	02/23/19	*	30	7	15	.467	2	3	.667	2	4	.500	1	6	7	9.7	4	0	1	4	0	0	18	21.2
San Diego	03/02/19	*	33	7	18	.389	1	4	.250	14	19	.737	1	12	13	9.8	3	0	1	3	4	3	29	21.5
vs. San Diego	03/09/19	*	25	6	18	.333	0	3	.000	2	2	1.000	1	5	6	9.7	3	0	0	3	0	0	14	21.2
Totals		32	1066	258	509	.507	32	99	.323	131	185	.708	66	243	309	9.7	84	4	66	88	33	31	679	21.2

CAREER	STAT	ISTIC	S (AL	L GAN	/IES)																				
Year	GP	GS	Min	Avg	FG	FGA	Pct	3FG	FGA	Pct	FT	FTA	Pct	Off	Def	TR	Avg	PF	FO	А	TO	Blk	Stl	Pts	Avg
2016-17	33	26	854	25.9	122	222	.550	0	2	.000	62	106	.585	62	210	272	8.2	80	3	41	57	46	19	306	9.3
2017-18	35	34	1191	34.0	246	455	.541	15	48	.313	117	182	.643	70	231	301	8.6	79	3	77	76	63	30	624	17.8
2018-19	32	32	1066	33.3	258	509	.507	32	99	.323	131	185	.708	66	243	309	9.7	84	4	66	88	33	31	679	21.2
TOTAL	100	92	3111	31.1	626	1186	.528	47	149	.315	310	473	.655	198	684	882	8.8	243	10	184	221	142	80	1609	16.1

CAREER	STAT	ISTIC	S (CO	NFER	ENCE	GAM	IES)																		
Year	GP	GS	Min	Avg	FG	FGA	Pct	3FG	FGA	Pct	FT	FTA	Pct	Off	Def	TR	Avg	PF	FO	Α	TO	Blk	Stl	Pts	Avg
2016-17	17	16	452	26.6	68	130	.523	0	2	.000	34	57	.596	37	103	140	8.2	47	3	20	26	23	10	170	10.0
2017-18	18	17	613	34.1	126	224	.563	5	21	.238	65	97	.670	33	126	159	8.8	45	2	50	41	29	11	322	17.9
2018-19	16	16	549	34.3	118	249	.474	20	55	.364	75	110	.682	31	121	152	9.5	41	2	26	45	16	18	331	20.7
TOTAL	51	49	1614	31.6	312	603	.517	25	78	.321	174	264	.659	101	350	451	8.8	133	7	96	112	68	39	823	16.1

BYU BASKETBALL McKAY CANNON

#24 • McKAY CANNON 6-0 • 185 • SR • GUARD



SHELLEY, IDAHO WEBER STATE

2018-19 SEASON HIGHS

PTS	11 vs. Portland – 01/10/19
1st H	7 vs. Portland — 01/10/19
2nd H	9 at San Diego — 02/14/19
REB	5 vs. San Diego — 03/02/19
AST	7 vs. Loyola Marymount – 02/02/19
BLK	1 vs. San Diego — 03/02/19
STL	4 vs. Portland – 01/10/19
FGM	4 vs. Portland – 01/10/19
FGA	8 (2x) last at San Diego — 02/14/19
3PM	3 (2x) last at San Diego — 02/14/19
3PA	6 at Nevada — 11/06/18
FTM	2 (2x) last at Pepperdine - 01/17/19
FTA	2 (8x) last at San Diego — 02/14/19
MIN	36 (2x) last vs. San Diego — 03/02/19

CAREER HIGHS

PTS	17 at Utah State — 12/02/17
1st H	7 vs. Portland – 01/10/19
2nd H	11 at Utah State — 12/02/17
REB	5 vs. San Diego — 03/02/19
AST	7 vs. Loyola Marymount – 02/02/19
BLK	1 (2x) last vs. San Diego — 03/02/19
STL	4 (2x) last vs. Portland – 01/10/19
FGM	4 (2x) last vs. Portland – 01/10/19
FGA	8 (2x) last at San Diego — 02/14/19
3PM	3 (2x) last at San Diego — 02/14/19
3PA	6 at Nevada — 11/06/18
FTM	8 at Utah State – 12/02/17
FTA	8 at Utah State - 12/02/17
MIN	36 (2x) last vs. San Diego — 03/02/19

MISCELLANEOUS

	18-19	Career
Double-Figure Points	2 (2-0)	3 (3-0)
20-plus Points	-	0 (0-0)
Double-Figure Reb	-	0 (0-0)
Double-Doubles	-	0 (0-0)
3-plus Steals	3 (3-0)	5 (4-1)
3-plus Blocks	-	0 (0-0)
3-plus 3-point FG	2 (1-1)	2 (1-1)
Scoring Leader	-	1 (1-0)
Rebound Leader	-	0 (0-0)
Assist Leader	4 (1-3)	6 (3-3)

2018-19 SEASON — PPG: 3.4 RPG: 1.6 APG: 1.6 BPG: 0.0 SPG: 0.8 FG%: .442 3FG%: .397 FT%: .529

2018-19 • Senior

- Received the Best Conditioned Player Award and Coaches Award at the end of season banquet
- Played in all 32 games and made 18 starts
- Posted season highs of 11 points (Portland), 5 rebounds (San Diego), 7 assists (Loyola Marymount), 1 block (San Diego) and 4 steals (Portland)
- Scored in double figures twice, had three-plus steals three times and three-plus 3-pointers twice
- · Led the team in assists four times

2017-18 • Junior

- · Played in 29 games
- Received the Best Conditioned Perimeter Player Award at the end of season banquet
- Transferred from Weber State and missed the first six games before receiving a waiver from the NCAA
- Posted season highs of 17 points (at Utah State), 4 rebounds (at San Francisco), 6 assists (at Utah Valley), 1 block (at Utah Valley), 4 steals (vs. Texas Southern) and 2 3-point field goals (3 times)
- Scored in double figures once and had three-plus steals twice
- · Led the team in scoring once and assists twice

Before BYU

- Played his freshman and sophomore seasons at Weber State where he appeared in 67 games and made 40 starts
- As a sophomore in 2016-17 averaged 2.6 points, 1.2 rebounds and 1.5 assists per game

- Played in 35 games and started 33 as a freshman in 2015-16
- Helped Weber State win the Big Sky regular season and tournament titles and earn a trip to the NCAA tournament
- Averaged 5.5 points, 2.0 rebounds and 2.7 assists and added 32 steals and 41 3-pointers
- Scored in double figures six times, including a 10-point, five-assist and six-steal performance against Xavier in the NCAA tournament
- Prepped at Shelley High School for coach Dave Hadley
- Is the all-time leading scorer in Shelley High School history with 1,410 points
- As a senior in 2012-13 averaged 19.8 points, 4.6 rebounds, 4.1 assists and 1.7 steals
- Was named the Idaho State Journal Boys 3A Basketball Player of the Year and first-team all-state while leading Shelley to the 3A title game
- Was named the Post Register All-Area Boys Player of the Year
- As a junior averaged 16.4 points, 5.0 assists and 2.5 steals
- · Earned second-team all-state honors
- · Named to the Post Register All-Area First Team
- Played wide receiver and defensive back and helped Shelley win the Idaho 3A state title

Persona

- · Wife Maddie runs cross country and track at BYU
- Parents are Seth and Jennifer Cannon
- · Has four siblings
- Served a two-year mission for The Church of Jesus Christ of Latter-day Saints in Chile from 2013-15

2018-19 GAME	-BY-GAN	ИE																						
Opponent	Date	GS	Min	FG	FGA	Pct	3FG	FGA	Pct	FT	FTA	Pct	Off	Def	TR	Avg	PF	F0	Α	T0	Blk	Stl	Pts	Avg
at Nevada	11/06/18		20	1	6	.167	1	6	.167	0	0	.000	0	1	1	1.0	1	0	2	0	0	0	3	3.0
Utah Valley	11/09/18		11	1	3	.333	0	1	.000	1	2	.500	0	0	0	0.5	4	0	1	0	0	1	3	3.0
Northwestern State	11/13/18		12	0	2	.000	0	2	.000	0	0	.000	0	2	2	1.0	1	0	1	2	0	0	0	2.0
Oral Roberts	11/15/18		7	1	2	.500	0	1	.000	0	0	.000	0	0	0	0.8	0	0	2	2	0	0	2	2.0
Alabama A&M	11/17/18		14	0	0	.000	0	0	.000	0	0	.000	0	2	2	1.0	1	0	0	0	0	0	0	1.6
Rice	11/21/18		12	3	3	1.000	1	1	1.000	1	1	1.000	0	1	1	1.0	4	0	1	0	0	0	8	2.7
Houston	11/24/18		13	2	3	.667	1	2	.500	0	0	.000	0	0	0	0.9	1	0	1	1	0	1	5	3.0
at Illinois State	11/28/18		7	0	2	.000	0	1	.000	0	0	.000	0	1	1	0.9	1	0	1	1	0	0	0	2.6
at Weber State	12/01/18		22	3	3	1.000	1	1	1.000	0	0	.000	1	2	3	1.1	1	0	3	0	0	1	7	3.1
Utah State	12/05/18	*	16	0	3	.000	0	2	.000	0	0	.000	0	1	1	1.1	0	0	1	0	0	0	0	2.8
vs. Utah	12/08/18		5	0	0	.000	0	0	.000	0	0	.000	0	0	0	1.0	0	0	0	2	0	0	0	2.5
Portland State	12/12/18		13	1	1	1.000	0	0	.000	0	0	.000	1	0	1	1.0	0	0	1	0	0	0	2	2.5
vs. UNLV	12/15/18		3	0	1	.000	0	0	.000	0	0	.000	0	0	0	0.9	1	0	0	0	0	0	0	2.3
at San Diego State	12/22/18		8	1	2	.500	1	1	1.000	0	0	.000	0	1	1	0.9	2	0	1	0	0	0	3	2.4
at Mississippi State	12/29/18		20	0	2	.000	0	2	.000	0	0	.000	0	1	1	0.9	1	0	3	1	0	1	0	2.2
at Pacific	01/03/19	*	22	2	2	1.000	2	2	1.000	1	2	.500	1	2	3	1.1	2	0	0	1	0	0	7	2.5
at Saint Mary's	01/05/19	*	18	0	1	.000	0	1	.000	0	0	.000	0	3	3	1.2	3	0	0	0	0	0	0	2.4
Portland	01/10/19	*	36	4	8	.500	1	5	.200	2	2	1.000	0	4	4	1.3	2	0	3	0	0	4	11	2.8
Santa Clara	01/12/19	*	22	1	2	.500	1	2	.500	0	2	.000	1	2	3	1.4	2	0	2	1	0	0	3	2.8
at Pepperdine	01/17/19	*	24	1	3	.333	1	2	.500	2	2	1.000	0	0	0	1.4	4	0	1	1	0	0	5	3.0
at San Francisco	01/19/19	*	30	3	4	.750	3	3	1.000	0	0	.000	0	1	1	1.3	1	0	1	0	0	2	9	3.2
Saint Mary's	01/24/19	*	26	2	2	1.000	1	1	1.000	0	2	.000	1	1	2	1.4	2	0	1	0	0	1	5	3.3
Gonzaga	01/31/19	*	16	0	2	.000	0	2	.000	1	2	.500	1	1	2	1.4	1	0	1	0	0	2	1	3.2
Loyola Marymount	02/02/19	*	32	1	3	.333	0	2	.000	0	0	.000	0	0	0	1.3	1	0	7	0	0	1	2	3.2
at Portland	02/07/19	*	21	1	2	.500	1	2	.500	0	0	.000	1	2	3	1.4	1	0	4	0	0	3	3	3.2
Pacific	02/09/19	*	29	1	1	1.000	1	1	1.000	0	0	.000	0	0	0	1.3	2	0	1	1	0	1	3	3.2
at San Diego	02/14/19	*	34	3	8	.375	3	4	.750	1	2	.500	1	2	3	1.4	1	0	4	1	0	3	10	3.4
at Loyola Marymount	02/16/19	*	24	2	5	.400	2	5	.400	0	0	.000	0	1	1	1.4	2	0	1	2	0	0	6	3.5
San Francisco	02/21/19	*	33	0	2	.000	0	2	.000	0	0	.000	0	2	2	1.4	2	0	3	1	0	1	0	3.4
at Gonzaga	02/23/19	*	26	2	4	.500	1	2	.500	0	0	.000	0	1	1	1.4	2	0	0	1	0	1	5	3.4
San Diego	03/02/19	*	36	1	2	.500	1	2	.500	0	0	.000	0	5	5	1.5	1	0	3	1	1	2	3	3.4
vs. San Diego	03/09/19	*	26	1	2	.500	0	0	.000	0	0	.000	1	2	3	1.6	1	0	0	0	0	0	2	3.4
Totals		18	638	38	86	.442	23	58	.397	9	17	.529	9	41	50	1.6	48	0	50	19	1	25	108	3.4

CAREER	STAT	ISTIC	S (AL	L GAN	/IES)																				
Year	GP	GS	Min	Avg	FG	FGA	Pct	3FG	FGA	Pct	FT	FTA	Pct	Off	Def	TR	Avg	PF	FO	А	TO	Blk	Stl	Pts	Avg
2017-18	29	0	536	18.5	33	79	.418	15	46	.326	20	25	.800	5	29	34	1.2	41	0	42	21	1	27	101	3.5
2018-19	32	18	638	19.9	38	86	.442	23	58	.397	9	17	.529	9	41	50	1.6	48	0	50	19	1	25	108	3.4
TOTAL	61	18	1174	19.2	71	165	.430	38	104	.365	29	42	.690	14	70	84	1.4	89	0	92	40	2	52	209	3.4

CAREER	≀ STAT	TISTIC	cs (cc	NFER	ENCE	E GAM	IES)																		
Year	GP	GS	Min	Avg	FG	FGA	Pct	3FG	FGA	Pct	FT	FTA	Pct	Off	Def	TR	Avg	PF	FO	Α	TO	Blk	Stl	Pts	Avg
2017-18	18	0	306	17.0	14	42	.333	7	26	.269	8	11	.727	4	15	19	1.1	24	0	17	12	0	14	43	2.4
2018-19	16	16	429	26.8	24	51	.471	18	38	.474	7	14	.500	6	27	33	2.1	29	0	32	10	1	21	73	4.6
TOTAL	34	16	735	21.6	38	93	.409	25	64	.391	15	25	.600	10	42	52	1.5	53	0	49	22	1	35	116	3.4

BYU BASKETBALL GAVIN BAXTER

#25 • GAVIN BAXTER 6-9 • 210 • FR • FORWARD



PROVO, UTAH TIMPVIEW HS

2018-19 SEASON HIGHS

PTS	25 vs. Loyola Marymount – 02/02/19
1st H	8 vs. Loyola Marymount – 02/02/19
2nd H	17 vs. Loyola Marymount – 02/02/19
REB	10 vs. Loyola Marymount – 02/02/19
AST	3 vs. Pacific – 02/09/19
BLK	5 vs. San Francisco – 02/21/19
STL	2 at Loyola Marymount – 02/16/19
FGM	10 vs. Loyola Marymount – 02/02/19
FGA	14 vs. Loyola Marymount – 02/02/19
3PM	2 vs. Loyola Marymount – 02/02/19
3PA	3 vs. Loyola Marymount – 02/02/19
FTM	3 (2x) last vs. Loyola Marymount – 02/02/19
FTA	4 vs. Loyola Marymount – 02/02/19
MIN	32 vs. Loyola Marymount – 02/02/19

MISCELLANEC	วบร	
	18-19	Career
Double-Figure Points	4 (4-0)	4 (4-0)
20-plus Points	1 (1-0)	1 (1-0)
Double-Figure Reb	1 (1-0)	1 (1-0)
Double-Doubles	1 (1-0)	1 (1-0)
3-plus Steals	-	-
3-plus Blocks	4 (2-2)	4 (2-2)
3-plus 3-point FG	-	-
Scoring Leader	1 (1-0)	1 (1-0)
Rebound Leader	2 (2-0)	2 (2-0)
Assist Leader	-	-

2018-19 SEASON — PPG: 4.7 RPG: 3.1 APG: 0.2 BPG: 1.1 SPG: 0.2 FG%: .648 3FG%: .333 FT%: .513

2018-19 • Freshman

- Named to the All-WCC Freshman Team
- Received the Most Improved Player Award at the end of season banquet
- Played in 30 games and started eight times
- Posted season highs of 25 points (Loyola Marymount), 10 rebounds (Loyola Marymount), 3 assists (Pacific), 5 blocks (San Francisco) and 2 steals (at Loyola Marymount)
- In the WCC was fifth in blocked shots
- Hit 10 of 14 from the field, 2 of 3 from 3-point range and 3 of 4 from the free-throw line for a career-best 25 points while adding a career-high 10 rebounds, two blocks and one steal
- · Scored in double figures four times, had 20-plus points once
- Had one double-double and three-plus blocks four times
- Led the team in scoring one and rebounding twice

Before BYU

- Played for Kevin Santiago at Timpview High School
- As a senior in 2015-16 averaged 15.7 points and 6.4 rebounds and led Timpview to a 21-6, 11-1 record of and a trip to the 4A state title game
- Named 4A first-team all-state by the Salt Lake Tribune and Deseret News
- As a junior in 2014-15 averaged 15.5 points and led Timpview to a record of 15-9, 8-4 and a trip to the 4A quarterfinals
- Named 4A second-team all-state by the Deseret News in 2015

- As a sophomore in 2013-14 averaged 11.4 points and 6.2 rebounds while helping Timpview to a 19-6, 10-2 record and a trip to the 4A quarterfinals
- Named 4A third-team all-state by the Deseret News in 2014
- · Named a four star recruit by ESPN, Scout and Rivals
- Ranked No. 21 nationally among small forwards by ESPN
- Named the No. 5 recruit in Utah by ESPN
- Also recruited by Arizona State, California, Oregon, Oregon State, UCLA and Utah State
- Played for the Utah Prospects AAU team coached by Tim Davis

Personal

- Parents are Kurt and Angela Baxter
- Has four siblings
- Served a mission for The Church of Jesus Christ of Latter-day Saints in Washington, D.C.
- Mother Angela Baxter ran track for BYU and was an All-American sprinter
- · Father Kurt Baxter played basketball for BYU
- Sister Lauren Baxter ran track at BYU

2018-19 GAME	-BY-GAN	ИE																						
Opponent	Date	GS	Min	FG	FGA	Pct	3FG	FGA	Pct	FT	FTA	Pct	Off	Def	TR	Avg	PF	F0	Α	T0	Blk	Stl	Pts	Avg
at Nevada	11/06/18		15	2	2	1.000	0	0	.000	0	1	.000	2	2	4	4.0	4	0	1	0	1	0	4	4.0
Utah Valley	11/09/18		11	1	1	1.000	0	0	.000	0	0	.000	2	4	6	5.0	1	0	0	0	1	0	2	3.0
Northwestern State	11/13/18		16	1	4	.250	0	0	.000	2	3	.667	0	1	1	3.7	2	0	0	0	4	0	4	3.3
Oral Roberts	11/15/18		14	1	2	.500	0	0	.000	2	2	1.000	2	1	3	3.5	3	0	0	0	0	0	4	3.5
Alabama A&M	11/17/18											DN	IP											
Rice	11/21/18		12	1	3	.333	0	1	.000	0	0	.000	0	2	2	3.2	1	0	1	0	0	0	2	3.2
Houston	11/24/18		5	0	1	.000	0	0	.000	0	0	.000	0	0	0	2.7	0	0	0	1	0	0	0	2.7
at Illinois State	11/28/18		10	4	4	1.000	0	0	.000	0	3	.000	0	2	2	2.6	1	0	0	0	1	0	8	3.4
at Weber State	12/01/18		5	0	0	.000	0	0	.000	0	0	.000	0	0	0	2.3	3	0	0	1	0	0	0	3.0
Utah State	12/05/18		3	0	0	.000	0	0	.000	0	0	.000	0	0	0	2.0	1	0	0	0	0	0	0	2.7
vs. Utah	12/08/18		3	0	2	.000	0	1	.000	0	0	.000	0	0	0	1.8	0	0	0	0	0	0	0	2.4
Portland State	12/12/18		2	0	0	.000	0	0	.000	0	0	.000	0	0	0	1.6	0	0	0	0	0	0	0	2.2
vs. UNLV	12/15/18		2	0	0	.000	0	0	.000	0	3	.000	1	1	2	1.7	0	0	0	0	0	0	0	2.0
at San Diego State	12/22/18		3	0	0	.000	0	0	.000	0	0	.000	0	1	1	1.6	0	0	0	0	0	0	0	1.8
at Mississippi State	12/29/18		16	1	2	.500	0	0	.000	0	1	.000	0	1	1	1.6	3	0	0	2	1	0	2	1.9
at Pacific	01/03/19		1	0	0	.000	0	0	.000	0	0	.000	0	0	0	1.5	0	0	0	0	0	0	0	1.7
at Saint Mary's	01/05/19		4	2	2	1.000	0	0	.000	0	0	.000	0	0	0	1.4	0	0	0	0	0	0	4	1.9
Portland	01/10/19		10	1	3	.333	0	0	.000	1	2	.500	1	0	1	1.4	2	0	0	1	0	1	3	1.9
Santa Clara	01/12/19		4	2	4	.500	0	0	.000	1	3	.333	3	1	4	1.5	2	0	0	0	1	0	5	2.1
at Pepperdine	01/17/19		23	5	5	1.000	0	0	.000	3	3	1.000	0	6	6	1.7	3	0	0	0	3	0	13	2.7
at San Francisco	01/19/19		16	1	3	.333	0	0	.000	0	0	.000	2	2	4	1.9	0	0	0	2	2	0	2	2.7
Saint Mary's	01/24/19		27	5	6	.833	0	1	.000	0	0	.000	3	2	5	2.0	4	0	0	0	2	1	10	3.0
Gonzaga	01/31/19		25	2	4	.500	0	0	.000	0	0	.000	1	3	4	2.1	1	0	1	0	1	0	4	3.0
Loyola Marymount	02/02/19	*	32	10	14	.714	2	3	.667	3	4	.750	4	6	10	2.4	3	0	0	1	2	1	25	4.0
at Portland	02/07/19	*	21	2	3	.667	0	0	.000	1	2	.500	1	6	7	2.6	2	0	0	1	1	0	5	4.0
Pacific	02/09/19	*	26	4	6	.667	0	0	.000	1	2	.500	2	1	3	2.6	2	0	3	1	2	0	9	4.2
at San Diego	02/14/19	*	20	0	2	.000	0	0	.000	0	0	.000	0	1	1	2.6	5	1	0	0	0	0	0	4.1
at Loyola Marymount	02/16/19	*	33	6	6	1.000	0	0	.000	1	3	.333	3	4	7	2.7	3	0	0	1	2	2	13	4.4
San Francisco	02/21/19	*	32	3	4	.750	0	0	.000	2	4	.500	2	5	7	2.9	4	0	1	1	5	0	8	4.5
at Gonzaga	02/23/19	*	31	4	7	.571	0	0	.000	1	1	1.000	2	4	6	3.0	3	0	0	0	3	0	9	4.7
San Diego	03/02/19											DN	IP											
vs. San Diego	03/09/19	*	19	1	1	1.000	0	0	.000	2	2	1.000	1	4	5	3.1	4	0	0	2	1	0	4	4.7
Totals		8	441	59	91	.648	2	6	.333	20	39	.513	32	60	92	3.1	57	1	7	14	33	5	140	4.7

CAREER	STAT	ISTIC	S (AL	L GAN	/IES)																				
Year	GP	GS	Min	Avg	FG	FGA	Pct	3FG	FGA	Pct	FT	FTA	Pct	Off	Def	TR	Avg	PF	FO	Α	TO	Blk	Stl	Pts	Avg
2018-19	30	8	441	14.7	59	91	.648	2	6	.333	20	39	.513	32	60	92	3.1	57	1	7	14	33	5	140	4.7
TOTAL	30	8	441	14.7	59	91	.648	2	6	.333	20	39	.513	32	60	92	3.1	57	1	7	14	33	5	140	4.7

CAREER	≀ STAT	ISTIC	:S (CO	NFER	ENCE	E GAN	IES)																		
Year	GP	GS	Min	Avg	FG	FGA	Pct	3FG	FGA	Pct	FT	FTA	Pct	Off	Def	TR	Avg	PF	FO	Α	TO	Blk	Stl	Pts	Avg
2018-19	15	7	305	20.3	47	69	.681	2	4	.500	14	24	.583	24	41	65	4.3	34	1	5	8	24	5	110	7.3
TOTAL	15	7	305	20.3	47	69	.681	2	4	.500	14	24	.583	24	41	65	4.3	34	1	5	8	24	5	110	7.3

BYU BASKETBALL TJ HAWS

#30 • TJ HAWS 6-4 • 170 • JR • GUARD



ALPINE, UTAH LONE PEAK HS

2018-19 SEASON HIGHS

PTS	35 at San Diego — 02/14/19
1st H	18 vs. Portland State – 12/12/18
2nd H	20 at San Diego — 02/14/19
REB	8 (2x) last at Illinois State – 11/28/18
AST	8 (4x) last at Gonzaga — 02/23/19
BLK	2 vs. Utah – 12/08/18
STL	3 (3x) last at Portland – 02/07/19
FGM	11 at San Diego — 02/14/19
FGA	19 vs. Houston — 11/24/18
3PM	6 vs. Houston — 11/24/18
3PA	12 vs. Houston — 11/24/18
FTM	18 at Pepperdine - 01/17/19
FTA	22 at Pepperdine – 01/17/19
MIN	40 (2x) last vs. UNLV – 12/15/18

CAREER HIGHS

PTS	35 at San Diego — 02/14/19
1st H	18 vs. Portland State — 12/12/18
2nd H	23 vs. Gonzaga — 02/02/17
REB	8 (2x) last at Illinois State — 11/28/18
AST	8 (5x) last at Gonzaga — 02/23/19
BLK	2 (2x) last vs. Utah – 12/08/18
STL	4 (2x) last vs. San Diego — 01/20/18
FGM	11 at San Diego — 02/14/19
FGA	19 (2x) last vs. Houston — 11/24/18
3PM	6 (2x) last vs. Houston – 11/24/18
3PA	12 (2x) last vs. Houston — 11/24/18
FTM	18 at Pepperdine - 01/17/19
FTA	22 at Pepperdine - 01/17/19
MIN	40 (6x) last vs. UNLV - 12/15/18

MISCELLANEOUS

	18-19	Career
Double-Figure Points	26 (15-11)	75 (49-26)
20-plus Points	12 (8-4)	21 (14-7)
Double-Figure Reb	-	-
Double-Doubles	-	-
3-plus Steals	3 (1-2)	12 (6-6)
3-plus Blocks	-	-
3-plus 3-point FG	12 (9-3)	36 (27-9)
Scoring Leader	11 (7-4)	22 (12-10)
Rebound Leader	1 (0-1)	1 (0-1)
Assist Leader	25 (16-9)	53 (35-18)

CAREER STATISTICS (CONFEDENCE CAMES)

2018-19 SEASON — PPG: 17.8 RPG: 3.5 APG: 5.1 BPG: 0.3 SPG: 1.2 FG%: .463 3FG%: .352 FT%: .868

2018-19 • Junior

- A team captain
 Named to the All-WCC Second Team
- Named to the NABC All-District 9 Second Team
- Named the Feb. 18 WCC Player of the Week
- Named to the WCC All-Academic Team
- Named to the Google Cloud Academic All-District 8 First Team
- Received the Academic Excellence Award and Co-Most Outstanding Player Award at the end of season banquet
- Named the Male Crowd Pleaser at the Y Awards
- Named to the Men Against Breast Cancer Cougar Cup All-Tournament Team
- Scored 34 points vs. Pepperdine and hit 18 of 22 from the free-throw line only Jimmer Fredette has made and attempted more free throws in a single game in BYU history
- Nationally was 27th in free-throw percentage, 38th in free throws made, 59th in assists per game, 70th in assist to turnover ratio, 82nd in free throw attempts and 102nd in points per game In the WCC was first in free-throw percentage, fourth in assists, fourth in
- assist to turnover ratio, sixth in scoring, 10th in minutes played, 12th in 3-point field goals made and 14th in steals

2017-18 • Sophomore

- Received All-WCC Honorable Mention
- Named to the WCC All-Academic Team
- Received the Playmaker Award at the end of season banquet
- Played in and started all 35 games
- Nationally was 80th in assist/turnover ratio and 113th in total assists
- . In the WCC was fourth in assist/turnover ratio, fifth in free-throw percentage, fifth in steals, eighth in assists and 20th in scoring

2016-17 • Freshman

- Named to the All-WCC First Team
 Named to the All-WCC Freshman Team

points per game, 45th in assists per game

- · Received Silver Honors on the WCC Commissioner's Honor Roll
- · Received the Competitive Spirit Award at the end of season banquet • Nationally was 135th in 3-point field goals made, 187th in 3-point field goals per game, 207th in 3-point field goal attempts and 209th in free-throw
- Nationally among freshmen was 10th in 3-point field goals per game, 35th in

Before BYU

- A four-time 5A Utah state champion (2011, 2012, 2013, 2014) and a 2013 MaxPreps.com National Champion at Lone Peak High School
- Posted career totals of 1,896 points (18.4 ppg) and 264 3s
- A three-time first-team all-state honoree by the Deseret News and the SL Tribune
- \bullet As a senior in 2013-14 averaged 25.2 points, 3.5 rebounds, 5.2 assists and 1.8 steals and hit 95 3s while leading Lone Peak to a 23-3, 11-1 record
- Named the 2014 Mr. Basketball by the Deseret News, the 2014 Utah Gatorade Player of the Year and the 2014 5A Tournament MVP honors

Personal

- Wife's name is Lauren
- · Parents are Marty and Tiffanie Haws
- Brother Tyler (2009-10, 12-15) is BYU's all-time leading scorer
- His father Marty played for BYU from 1986-90 and earned All-WAC honors
- Served a mission for The Church of Jesus Christ of Latter-day Saints in France

2018-19 GAME	-BY-GAN	ΛE																						
Opponent	Date	GS	Min	FG	FGA	Pct	3FG	FGA	Pct	FT	FTA	Pct	Off	Def	TR	Avg	PF	F0	Α	T0	Blk	Stl	Pts	Avg
at Nevada	11/06/18	*	32	2	9	.222	1	5	.200	0	0	.000	1	3	4	4.0	2	0	5	5	0	2	5	5.0
Utah Valley	11/09/18	*	35	8	13	.615	3	8	.375	4	6	.667	0	4	4	4.0	2	0	4	4	0	2	23	14.0
Northwestern State	11/13/18	*	34	5	8	.625	2	4	.500	0	1	.000	0	6	6	4.7	0	0	4	1	1	0	12	13.3
Oral Roberts	11/15/18	*	31	1	7	.143	0	3	.000	6	6	1.000	1	7	8	5.5	2	0	6	0	0	1	8	12.0
Alabama A&M	11/17/18	*	25	9	12	.750	1	2	.500	0	0	.000	0	3	3	5.0	2	0	6	1	1	2	19	13.4
Rice	11/21/18	*	31	6	9	.667	3	5	.600	3	3	1.000	0	4	4	4.8	2	0	8	1	0	1	18	14.2
Houston	11/24/18	*	35	9	19	.474	6	12	.500	1	1	1.000	0	1	1	4.3	1	0	3	0	0	1	25	15.7
at Illinois State	11/28/18	*	40	6	18	.333	1	8	.125	9	10	.900	1	7	8	4.8	4	0	6	2	0	0	22	16.5
at Weber State	12/01/18	*	31	1	9	.111	0	3	.000	6	7	.857	0	3	3	4.6	5	1	3	2	0	0	8	15.6
Utah State	12/05/18	*	38	7	11	.636	4	6	.667	2	3	.667	1	3	4	4.5	1	0	7	5	1	0	20	16.0
vs. Utah	12/08/18	*	37	5	10	.500	3	4	.750	5	5	1.000	0	6	6	4.6	2	0	4	2	2	0	18	16.2
Portland State	12/12/18	*	33	9	15	.600	5	10	.500	7	9	.778	0	3	3	4.5	2	0	5	2	0	1	30	17.3
vs. UNLV	12/15/18	*	40	7	10	.700	1	4	.250	4	4	1.000	0	1	1	4.2	3	0	6	1	0	3	19	17.5
at San Diego State	12/22/18	*	32	7	13	.538	0	2	.000	4	4	1.000	0	2	2	4.1	2	0	5	1	0	0	18	17.5
at Mississippi State	12/29/18	*	28	4	15	.267	1	5	.200	5	5	1.000	0	6	6	4.2	2	0	3	4	1	3	14	17.3
at Pacific	01/03/19	*	36	6	12	.500	4	8	.500	8	11	.727	0	2	2	4.1	3	0	6	1	0	1	24	17.7
at Saint Mary's	01/05/19	*	33	7	14	.500	3	6	.500	3	3	1.000	1	3	4	4.1	1	0	1	5	0	1	20	17.8
Portland	01/10/19	*	23	2	5	.400	0	3	.000	2	2	1.000	0	3	3	4.0	3	0	7	1	0	1	6	17.2
Santa Clara	01/12/19	*	39	4	9	.444	2	4	.500	6	7	.857	0	5	5	4.1	2	0	8	1	0	2	16	17.1
at Pepperdine	01/17/19	*	39	7	14	.500	2	7	.286	18	22	.818	1	6	7	4.2	2	0	8	6	0	2	34	18.0
at San Francisco	01/19/19	*	36	5	10	.500	0	3	.000	2	2	1.000	0	1	1	4.0	3	0	2	2	0	1	12	17.7
Saint Mary's	01/24/19	*	31	4	12	.333	1	4	.250	8	10	.800	1	1	2	4.0	4	0	7	0	0	2	17	17.6
Gonzaga	01/31/19	*	32	7	14	.500	0	2	.000	2	2	1.000	0	3	3	3.9	3	0	2	2	0	1	16	17.6
Loyola Marymount	02/02/19	*	33	2	7	.286	0	3	.000	5	6	.833	0	1	1	3.8	1	0	4	2	1	0	9	17.2
at Portland	02/07/19	*	28	8	13	.615	3	8	.375	3	4	.750	0	1	1	3.7	1	0	3	2	0	3	22	17.4
Pacific	02/09/19	*	33	1	8	.125	0	4	.000	6	6	1.000	0	5	5	3.7	2	0	7	3	1	1	8	17.0
at San Diego	02/14/19	*	39	11	18	.611	3	5	.600	10	11	.909	0	3	3	3.7	3	0	7	1	0	2	35	17.7
at Loyola Marymount	02/16/19	*	37	2	11	.182	0	3	.000	9	9	1.000	1	1	2	3.6	1	0	8	6	1	1	13	17.5
San Francisco	02/21/19	*	31	6	14	.429	3	7	.429	10	11	.909	1	0	1	3.6	4	0	2	5	0	1	25	17.8
at Gonzaga	02/23/19	*	32	8	17	.471	2	6	.333	0	0	.000	0	3	3	3.5	2	0	8	4	0	0	18	17.8
San Diego	03/02/19	*	34	6	8	.750	3	4	.750	11	12	.917	1	4	5	3.6	2	0	4	2	0	1	26	18.1
vs. San Diego	03/09/19	*	32	2	12	.167	0	4	.000	6	8	.750	0	1	1	3.5	0	0	3	1	0	2	10	17.8
Totals		32	1070	174	376	.463	57	162	.352	165	190	.868	10	102	112	3.5	69	1	162	75	9	38	570	17.8

CAREER	STAT	ISTIC	S (AL	L GAN	/IES)																				
Year	GP	GS	Min	Avg	FG	FGA	Pct	3FG	FGA	Pct	FT	FTA	Pct	Off	Def	TR	Avg	PF	FO	А	TO	Blk	Stl	Pts	Avg
2016-17	34	34	1040	30.6	147	347	.424	76	188	.404	100	127	.787	9	88	97	2.9	77	2	110	86	4	34	470	13.8
2017-18	35	35	1179	33.7	139	339	.410	50	162	.309	82	98	.837	12	84	96	2.7	69	1	146	66	10	43	410	11.7
2018-19	32	32	1070	33.4	174	376	.463	57	162	.352	165	190	.868	10	102	112	3.5	69	1	162	75	9	38	570	17.8
TOTAL	101	101	3289	32.6	460	1062	.433	183	512	.357	347	415	.836	31	274	305	3.0	215	4	418	227	23	115	1450	14.4

CAREER	SIAI	19110	.s (cu	NLEK	ENCE	- GAIV	E9)																		
Year	GP	GS	Min	Avg	FG	FGA	Pct	3FG	FGA	Pct	FT	FTA	Pct	Off	Def	TR	Avg	PF	FO	Α	TO	Blk	Stl	Pts	Avg
2016-17	18	18	546	30.3	84	189	.444	44	105	.419	57	73	.781	3	48	51	2.8	45	2	58	48	4	14	269	14.9
2017-18	18	18	627	34.8	75	177	.424	27	83	.325	38	47	.809	8	36	44	2.4	34	0	77	37	6	27	215	11.9
2018-19	16	16	536	33.5	86	186	.462	26	77	.338	103	118	.873	6	42	48	3.0	37	0	84	43	3	20	301	18.8
TOTAL	52	52	1709	32.9	245	552	.444	97	265	.366	198	238	.832	17	126	143	2.8	116	2	219	128	13	61	785	15.1

BYU BASKETBALL DALTON NIXON,

#33 • DALTON NIXON 6-7 • 215 • SO • FORWARD



OREM, UTAH OREM HS

2018-19 SEASON HIGHS

PTS	15 vs. Northwestern State $ 11/13/18$
1st H	8 vs. Northwestern State – 11/13/18
2nd H	7 vs. Northwestern State – 11/13/18
REB	7 (2x) last at Illinois State — 11/28/18
AST	4 vs. Houston — 11/24/18
BLK	2 vs. San Diego — 03/09/19
STL	3 vs. Utah State — 12/05/18
FGM	5 vs. Northwestern State – 11/13/18
FGA	9 vs. Northwestern State – 11/13/18
3PM	1 vs. Northwestern State – 11/13/18
3PA	4 vs. Northwestern State – 11/13/18
FTM	5 vs. San Diego — 03/09/19
FTA	5 (2x) last vs. San Diego — 03/09/19
MIN	30 vs. Houston — 11/24/18

CAREER HIGHS

PTS	15 (2x) last vs. Northwestern State – 11/13/18							
1st H	8 vs. Northwestern State – 11/13/18							
2nd H	13 vs. UT Arlington – 11/18/17							
REB	8 vs. UT Arlington — 11/18/17							
AST	4 (3x) vs. Houston — 11/24/18							
BLK	2 (2x) last vs. San Diego — 03/09/19							
STL	3 vs. Utah State – 12/05/18							
FGM	5 (4x) last vs. Northwestern State – 11/13/18							
FGA	10 at Portland — 02/22/18							
3PM	2 at Portland — 02/22/18							
3PA	4 (2x) last vs. Northwestern State – 11/13/18							
FTM	5 (3x) last vs. San Diego — 03/09/19							
FTA	6 (2x) last vs. Alabama — 11/24/17							
MIN	31 at Saint Mary's — 01/17/15							
MISC	MISCELLANEOUS							

 Double-Doubles
 —
 0 (0-0)

 3-plus Steals
 1 (1-0)
 1 (1-0)

 3-plus Blocks
 —
 0 (0-0)

 3-plus 3-point FG
 —
 0 (0-0)

 Scoring Leader
 —
 1 (0-1)

 Rebound Leader
 —
 2 (1-1)

 Assist Leader
 —
 1 (1-0)

2018-19 SEASON — PPG: 3.5 RPG: 2.6 APG: 0.8 BPG: 0.2 SPG: 0.4 FG%: .439 3FG%: .063 FT%: .778

2018-19 • Sophomore

- Played in 25 games and started 8
- Posted season highs of 15 points (Northwestern State), 7 rebounds (twice), 4 assists (Houston), 2 blocks (San Diego) and 3 steals (Utah State)
- Hit 5 of 9 from the field and 4 of 4 from the free-throw line for 15 points vs. Northwestern State
- · Posted 5 points, 6 rebounds and 4 assists vs. Houston

2017-18 • Freshman

- Played in 23 games, missed 12 due to injury
- Received the Best Conditioned Post Player Award at the end of season banquet
- Posted season highs of 15 points (UT Arlington), 8 rebounds (UT Arlington), 4 assists (Saint Mary's), 1 block (5 times), 2 steals (twice) and 2 3-point field goals (at Portland)
- Hit 5 of 6 from the field and 5 of 6 from the free-throw line for a career-best 15 points vs. UT Arlington
- Made 5 of 6 field goals for 12 points vs. Santa Clara
 At Portland made 5 of 10 from the field and 2 of 4 from the
- At Portland made 5 of 10 from the field and 2 of 4 from 3-point field goals for 14 points

2014-15 • Freshman

- Played in 27 games and started 2
- Posted season highs of 10 points (Southern Virginia), 4 rebounds (4 times), 4 assists (San Francisco), 2 blocks (Santa Clara) and 1 steal (4 times)

Before BYU

- A four-year letterman playing for Golden Holt at Orem High School
- Orem's all-time leading scorer with 1,367 points and a three-time firstteam all-state honoree
- As a senior averaged 20.2 points, 8.9 rebounds, 1.7 assists and 1.1 steals as Orem finished 18-9 overall, 10-2 in region play and advanced to the 4A state championship game
- Named first-team all-state by the Deseret News and the Salt Lake Tribune
- As a junior averaged 17.5 points, 8.2 rebounds, 1.7 assists and 1.3 steals and hit 21 threes as Orem finished 20-4 overall and 13-1 in region play
- Named first-team all-state by the Deseret News and the Salt Lake Tribune, All-Valley by the Daily Herald
- As a sophomore averaged 12.5 points and 5.5 rebounds and hit 33 threes as Orem finished 24-1 overall, 14-0 in region play and won the 4A Utah state title named the 4A Tournament MVP as a sophomore
- Named first-team all-state by the Deseret News and the Salt Lake Tribune and All-Valley by the Daily Herald

Personal

- Parents are Kevin and Stephanie Nixon
- Has two sisters
- His father Kevin Nixon played at BYU from 1991-93
- Also recruited by Arizona State, Creighton, Hawaii, San Diego, San Francisco, Utah, Utah State and Weber State
- Served a mission for The Church of Jesus Christ of Latter-day Saints in Boston

2018-19 GAME	-BY-GAN	ΛE																						
Opponent	Date	GS	Min	FG	FGA	Pct	3FG	FGA	Pct	FT	FTA	Pct	0ff	Def	TR	Avg	PF	F0	Α	T0	Blk	Stl	Pts	Avg
at Nevada	11/06/18	*	17	2	5	.400	0	2	.000	0	0	.000	0	1	1	1.0	5	1	1	1	0	1	4	4.0
Utah Valley	11/09/18		17	2	4	.500	0	0	.000	1	2	.500	3	4	7	4.0	2	0	2	3	0	0	5	4.5
Northwestern State	11/13/18	*	19	5	9	.556	1	4	.250	4	4	1.000	0	2	2	3.3	4	0	1	0	1	0	15	8.0
Oral Roberts	11/15/18	*	16	1	7	.143	0	2	.000	4	5	.800	3	2	5	3.8	3	0	1	0	0	0	6	7.5
Alabama A&M	11/17/18	*	20	4	7	.571	0	1	.000	0	0	.000	3	2	5	4.0	2	0	1	0	1	1	8	7.6
Rice	11/21/18	*	23	1	5	.200	0	1	.000	0	0	.000	3	2	5	4.2	1	0	1	0	0	1	2	6.7
Houston	11/24/18	*	30	2	4	.500	0	2	.000	1	2	.500	3	3	6	4.4	4	0	4	1	0	0	5	6.4
at Illinois State	11/28/18	*	26	3	5	.600	0	1	.000	1	4	.250	4	3	7	4.8	4	0	1	2	0	1	7	6.5
at Weber State	12/01/18	*	17	3	4	.750	0	1	.000	2	2	1.000	0	3	3	4.6	3	0	2	4	0	0	8	6.7
Utah State	12/05/18		22	2	3	.667	0	0	.000	2	2	1.000	1	3	4	4.5	2	0	3	0	1	3	6	6.6
vs. Utah	12/08/18		10	0	1	.000	0	1	.000	2	2	1.000	0	2	2	4.3	1	0	1	1	0	0	2	6.2
Portland State	12/12/18		11	1	2	.500	0	0	.000	0	0	.000	1	4	5	4.3	3	0	0	4	0	0	2	5.8
vs. UNLV	12/15/18		10	1	1	1.000	0	0	.000	1	2	.500	0	0	0	4.0	1	0	0	0	0	0	3	5.6
at San Diego State	12/22/18		7	0	0	.000	0	0	.000	0	0	.000	0	0	0	3.7	2	0	0	1	0	0	0	5.2
at Mississippi State	12/29/18																							
at Pacific	01/03/19		12	1	1	1.000	0	0	.000	0	0	.000	0	4	4	3.7	3	0	0	0	1	1	2	5.0
at Saint Mary's	01/05/19		12	0	3	.000	0	1	.000	3	4	.750	0	1	1	3.6	1	0	0	0	0	0	3	4.9
Portland	01/10/19		10	0	1	.000	0	0	.000	0	0	.000	0	1	1	3.4	1	0	0	0	0	1	0	4.6
Santa Clara	01/12/19											DN	Р											
at Pepperdine	01/17/19		6	0	2	.000	0	0	.000	0	0	.000	1	1	2	3.3	1	0	1	1	0	1	0	4.3
at San Francisco	01/19/19		1	0	0	.000	0	0	.000	0	0	.000	0	0	0	3.2	0	0	0	0	0	0	0	4.1
Saint Mary's	01/24/19		3	0	0	.000	0	0	.000	0	0	.000	0	0	0	3.0	0	0	0	0	0	0	0	3.9
Gonzaga	01/31/19		1	0	0	.000	0	0	.000	0	0	.000	0	1	1	2.9	0	0	0	0	0	0	0	3.7
Loyola Marymount	02/02/19											DN	Р											
at Portland	02/07/19		5	1	2	.500	0	0	.000	0	0	.000	0	2	2	2.9	1	0	0	0	0	0	2	3.6
Pacific	02/09/19											DN	Р											
at San Diego	02/14/19																							
at Loyola Marymount	02/16/19											DN	Р											
San Francisco	02/21/19											DN	P											
at Gonzaga	02/23/19		7	0	0	.000	0	0	.000	2	2	1.000	0	2	2	2.8	0	0	0	0	0	0	2	3.6
San Diego	03/02/19		3	0	0	.000	0	0	.000	0	0	.000	0	0	0	2.7	1	0	0	0	0	0	0	3.4
vs. San Diego	03/09/19		6	0	0	.000	0	0	.000	5	5	1.000	0	1	1	2.6	3	0	0	0	2	0	5	3.5
Totals		8	311	29	66	.439	1	16	.063	28	36	.778	22	44	66	2.6	48	1	19	18	6	10	87	3.5

CAREER	STAT	ISTIC	S (AL	L GAN	(IES																				
Year	GP	GS	Min	Avg	FG	FGA	Pct	3FG	FGA	Pct	FT	FTA	Pct	Off	Def	TR	Avg	PF	FO	А	TO	Blk	Stl	Pts	Avg
2014-15	27	2	262	9.7	20	47	.426	3	18	.167	13	13	1.000	12	33	45	1.7	32	1	21	12	4	4	56	2.1
2017-18	23	0	399	17.3	49	93	.527	5	21	.238	36	50	.720	27	42	69	3.0	42	0	30	19	5	14	139	6.0
2018-19	25	8	311	12.4	29	66	.439	1	16	.063	28	36	.778	22	44	66	2.6	48	1	19	18	6	10	87	3.5
TOTAL	75	10	972	13.0	98	206	.476	9	55	.164	77	99	.778	61	119	180	2.4	122	2	70	49	15	28	282	3.8

CAREER	STAT	ISTIC	S (CO	NFER	ENCE	GAM	IES)																		
Year	GP	GS	Min	Avg	FG	FGA	Pct	3FG	FGA	Pct	FT	FTA	Pct	Off	Def	TR	Avg	PF	FO	А	TO	Blk	Stl	Pts	Avg
2014-15	14	2	168	12.0	8	18	.444	1	8	.125	10	10	1.000	5	19	24	1.7	19	1	12	9	3	2	27	1.9
2017-18	11	0	179	16.3	21	39	.538	5	12	.417	13	17	.765	6	17	23	2.1	16	0	12	8	2	5	60	5.5
2018-19	10	0	60	6.0	2	9	.222	0	1	.000	5	6	.833	1	12	13	1.3	8	0	1	1	1	3	9	0.9
TOTAL	35	2	407	11.6	31	66	.470	6	21	.286	28	33	.848	12	48	60	1.7	43	1	25	18	6	10	96	2.7

BYU BASKETBALL KOLBY LEE

#40 • KOLBY LEE 6-9 • 240 • FR • FORWARD



MERIDIAN, IDAHO **ROCKY MOUNTAIN HS**

2018-19 SEASON HIGHS

PTS	5 (2x) last at San Diego State — 12/22/18
1st H	3 at San Diego State — 12/22/18
2nd H	5 vs. Rice — 11/21/18
REB	2 (5x) last vs. San Diego — 03/09/19
AST	1 vs. Oral Roberts – 11/15/18
BLK	_
STL	_
FGM	2 (2x) last at San Diego State — 12/22/18
FGA	3 (3x) last vs. Rice – 11/21/18
3PM	1 at San Diego State — 12/22/18
3PA	1 (4x) last at San Diego State — 12/22/18
FTM	1 (3x) last vs. Portland State — 12/12/18
FTA	2 (6x) last at Gonzaga — 02/23/19
MIN	7 vs. Oral Roberts — 11/15/18

MISCELLANEC	OUS	
	18-19	Career
Double-Figure Points	-	-
20-plus Points	-	-
Double-Figure Reb	-	_
Double-Doubles	-	_
3-plus Steals	-	-
3-plus Blocks	-	-
3-plus 3-point FG	-	-
Scoring Leader	-	_
Rebound Leader	-	-
Assist Leader	-	_

2018-19 SEASON — PPG: 1.4 RPG: 1.0 APG: 0.1 BPG: 0.0 SPG: 0.0 FG%: .417 3FG%: .250 FT%: .250

2018-19 • Freshman

- Played in 17 games
- Posted season highs of 5 points (twice), 2 rebounds (5 times) and 1 assist (Oral Roberts)
- Hit 2 of 3 from the field for 5 points against Rice
- Made 2 of 2 from the field, including his first career 3-pointer, at San Diego State for 5 points

Before BYU

- Played for Dane Roy at Rocky Mountain High School
 As a senior led Rocky Mountain High School to a record of 26-1 and the school's first state title
- Averaged 16.6 points, 9.3 rebounds and 2.6 blocks per game
 Named the 2017 Idaho Gatorade Player of the Year
- Named the 5A Player of the Year by the Idaho Statesman
- As a junior led Rocky Mountain High School to a record of 19-7 and the consolation title in the 5A state tournament
- Averaged 14.8 points, 8.9 rebounds and 1.0 block as a junior Named to the 5A All-Idaho Second Team by the Idaho Statesman
- As a sophomore led Rocky Mountain to a 21-6 record, a district title and the consolation title in the 5A state tournament
- Averaged 13.7 points and 7.0 rebounds as a sophomore
- As a freshman helped Rocky Mountain to an 18-8 record and a trip to semifinals of 5A state tournament
- Competed in the 2016 NBPA Top 100 High School Camp at University of Virginia
- Named a four star recruit by ESPN.com

- · Played AAU for Hoop Dreams Idaho and Team Fast
- Also recruited by Iowa, Oregon State, Washington State, Purdue, Utah State, Boise State, Richmond, Portland, Kent State, Depaul, UC Davis

- Parents are Brian and Jill Lee
- · Has one older sister

Named the No. 1 is	recruit in th	ne sta	te of I	ldahc	for t	he clas	ss of	2017																
2018-19 GAME	-BY-GAN	ИE																						
Opponent	Date	GS	Min	FG	FGA	Pct	3FG	FGA	Pct	FT	FTA	Pct	Off	Def	TR	Avg	PF	F0	Α	T0	Blk	Stl	Pts	Avg
at Nevada	11/06/18		4	1	1	1.000	0	0	.000	0	0	.000	1	1	2	2.0	0	0	0	0	0	0	2	2.0
Utah Valley	11/09/18		1	0	2	.000	0	1	.000	0	0	.000	0	0	0	1.0	0	0	0	0	0	0	0	1.0
Northwestern State	11/13/18		5	1	3	.333	0	0	.000	1	2	.500	1	0	1	1.0	1	0	0	0	0	0	3	1.7
Oral Roberts	11/15/18		7	0	1	.000	0	1	.000	0	0	.000	0	2	2	1.3	2	0	1	1	0	0	0	1.3
Alabama A&M	11/17/18		6	0	3	.000	0	1	.000	0	0	.000	0	1	1	1.2	2	0	0	0	0	0	0	1.0
Rice	11/21/18		3	2	3	.667	0	0	.000	1	2	.500	1	0	1	1.2	1	0	0	0	0	0	5	1.7
Houston	11/24/18											DN	IP											
at Illinois State	11/28/18											DN	IP											
at Weber State	12/01/18											DN	IP											
Utah State	12/05/18											DN	ΙP											
vs. Utah	12/08/18		1	0	0	.000	0	0	.000	0	0	.000	0	1	1	1.1	0	0	0	0	0	0	0	1.4
Portland State	12/12/18		3	0	1	.000	0	0	.000	1	2	.500	0	0	0	1.0	1	0	0	0	0	0	1	1.4
vs. UNLV	12/15/18											DN	IP											
at San Diego State	12/22/18		5	2	2	1.000	1	1	1.000	0	0	.000	0	2	2	1.1	2	0	0	0	0	0	5	1.8
at Mississippi State	12/29/18											DN	IP											
at Pacific	01/03/19		0	0	0	.000	0	0	.000	0	0	.000	0	1	1	1.1	0	0	0	0	0	0	0	1.6
at Saint Mary's	01/05/19		2	0	0	.000	0	0	.000	0	2	.000	0	1	1	1.1	0	0	0	0	0	0	0	1.5
Portland	01/10/19		3	0	1	.000	0	0	.000	0	0	.000	0	0	0	1.0	1	0	0	0	0	0	0	1.3
Santa Clara	01/10/19											DN												
at Pepperdine	01/17/19											DN												
at San Francisco	01/19/19											DN												
Saint Mary's	01/24/19											DN	IP											
Gonzaga	01/31/19		1	1	1	1.000	0	0	.000	0	0	.000	0	0	0	0.9	0	0	0	0	0	0	2	1.4
Loyola Marymount	02/02/19		0+	0	0	.000	0	0	.000	0	0	.000	0	0	0	0.9	0	0	0	0	0	0	0	1.3
at Portland	02/07/19		3	1	2	.500	0	0	.000	0	2	.000	1	0	1	0.9	0	0	0	0	0	0	2	1.3
Pacific	02/09/19											DN												
at San Diego	02/14/19											DN												
at Loyola Marymount	02/16/19											DN												
San Francisco	02/21/19											DN	Р											
at Gonzaga	02/23/19		6	1	2	.500	0	0	.000	0	2	.000	2	0	2	0.9	2	0	0	1	0	0	2	1.4
San Diego	03/02/19											DN	Р											
vs. San Diego	03/09/19		4	1	2	.500	0	0	.000	0	0	.000	0	2	2	1.0	0	0	0	0	0	0	2	1.4
Totals		0	54	10	24	.417	1	4	.250	3	12	.250	6	11	17	1.0	12	0	1	2	0	0	24	1.4

CAREER	STAT	ISTIC	S (AL	L GAN	/IES)																				
Year	GP	GS	Min	Avg	FG	FGA	Pct	3FG	FGA	Pct	FT	FTA	Pct	Off	Def	TR	Avg	PF	FO	Α	TO	Blk	Stl	Pts	Avg
2018-19	17	0	54	3.2	10	24	.417	1	4	.250	3	12	.250	6	11	17	1.0	12	0	1	2	0	0	24	1.4
TOTAL	17	0	54	3.2	10	24	.417	1	4	.250	3	12	.250	6	11	17	1.0	12	0	1	2	0	0	24	1.4

CAREER	≀ STAT	FISTIC	:S (CO	NFER	RENCE	E GAM	IES)																		
Year	GP	GS	Min	Avg	FG	FGA	Pct	3FG	FGA	Pct	FT	FTA	Pct	Off	Def	TR	Avg	PF	FO	Α	TO	Blk	Stl	Pts	Avg
2018-19	7	0	15	2.1	3	6	.500	0	0	.000	0	6	.000	3	2	5	0.7	3	0	0	1	0	0	6	0.9
TOTAL	7	0	15	2.1	3	6	.500	0	0	.000	0	6	.000	3	2	5	0.7	3	0	0	1	0	0	6	0.9

BYU BASKETBALL LUKE WORTHINGTON

#41 • LUKE WORTHINGTON 6-10 • 235 • SR • FORWARD



MEQUON, WISCONSIN HOMESTEAD HS

2018-19 SEASON HIGHS

PTS	13 vs. Santa Clara — 01/12/19
1st H	9 vs. Santa Clara — 01/12/19
2nd H	9 at San Diego State — 12/22/18
REB	6 (2x) last at Mississippi State – 12/29/18
AST	2 at Saint Mary's - 01/05/19
BLK	1 (2x) last vs. San Diego — 03/09/19
STL	2 (3x) last vs. Santa Clara — 01/12/19
FGM	5 (2x) last vs. Santa Clara — 01/12/19
FGA	7 at San Diego State — 12/22/18
3PM	_
3PA	_
FTM	5 vs. Alabama A&M — 11/17/18
FTA	7 at Pacific - 01/03/19
MIN	21 at San Diego State — 12/22/18

CAREER HIGHS

PIS	16 at Gonzaga — U2/U3/18
1st H	9 (2x) last vs. Santa Clara – 01/12/19
2nd H	9 (3x) last at San Diego State — 12/22/18
REB	6 (4x) last at Mississippi State – 12/29/18
AST	3 at Santa Clara — 01/13/18
BLK	3 at Pacific - 01/06/18
STL	2 (6x) last vs. Santa Clara – 01/12/19
FGM	6 (2x) last at Gonzaga — 02/03/18
FGA	9 at Portland – 02/22/18
3PM	_
3PA	_
FTM	5 (2x) last vs. Alabama A&M – 11/17/18
FTA	8 at San Francisco – 01/04/18
MIN	32 at Gonzaga — 02/03/18

MISCELLANEC	OUS	
	18-19	Career
Double-Figure Points	2 (1-1)	5 (3-2)
20-plus Points	-	0 (0-0)
Double-Figure Reb	-	0 (0-0)
Double-Doubles	-	0 (0-0)
3-plus Steals	-	0 (0-0)
3-plus Blocks	-	1 (0-1)
3-plus 3-point FG	-	0 (0-0)
Scoring Leader	-	0 (0-0)
Rebound Leader	1 (0-1)	1 (0-1)
Assist Leader	1 (0-1)	1 (0-1)

2018-19 SEASON — PPG: 2.8 RPG: 2.3 APG: 0.3 BPG: 0.1 SPG: 0.3 FG%: .493 3FG%: .000 FT% .600

2018-19 • Senior

- A team captain
- Received the Inspirational Teammate Award at the end of season banquet
- Named to the WCC All-Academic Team
- Posted season highs of 13 points (Santa Clara), 6 rebounds (twice), 2 assists (at Saint Mary's), 1 block (twice), 2 steals (3 times)
- Scored in double figures twice and led the team in rebounding once and assists once

2017-18 • Junior

- · A team captain
- Earned WCC All-Academic Honorable Mention
- Received the Competitive Spirit Award at the end of season banquet
- Played in 35 games and started 29
- Posted season highs of 16 points (at Gonzaga), 6 rebounds (vs. UMass), 3 assists (at Santa Clara), 3 blocks (at Pacific) and 2 steals (twice)
- · Hit 6 of 8 from the field for a career-best 16 points at Gonzaga

2014-15 • Sophomore

- Played in 33 games and started 21
- Posted season highs of 12 points (Southern Virginia), 6 rebounds (Utah State), 1 assist (6 times), 2 steals (Southern Virginia) and 1 block (twice)
- Had 7 points, 4 rebounds and 1 steal vs. Arkansas-Little Rock
- Scored a career-best 12 points on 6 of 7 shooting from the field to go with 4 boards and 2 steals vs. Southern Virginia

2013-14 • Freshman

- · Received Silver Honors on the WCC Commissioner's Honor Roll
- Posted season highs of 7 points (Santa Clara), 4 rebounds (at Saint Mary's), 2 field goals made (twice), 3 free throws made (Santa Clara).
- Hit 2 of 3 from the field and 3 of 4 from the free throw line to score 7 points against Santa Clara on Feb. 6

Before BYU

- Played for Kevin McKenna at Homestead High School
- Ranked the No. 7 prospect in the class of 2013 in the state of
- Wisconsin and No. 43 among power forwards nationally by ESPN.com
 One of seven Wisconsin players nominated for the McDonald's All-America Game
- As a senior was a team captain, averaged 13.6 points, 10.0 rebounds
- Named Wisconsin Basketball Coaches Association Division I All-State Honorable Mention
- Played football at Homestead, was a team captain and helped lead team to the 2012 Wisconsin state title

Personal

- Wife's name is Sarah
- Parents are John and Kris Worthington
- · Has one brother and two sisters
- Also recruited by Butler, Princeton, Penn, Davidson, Yale, DePaul, Lehigh, Bucknell, Utah State and Saint Louis
- Served a mission for The Church of Jesus Christ of Latter-day Saints in Chile

2018-19 GAME	E-BY-GAN	ИE																						
Opponent	Date	GS	Min	FG	FGA	Pct	3FG	FGA	Pct	FT	FTA	Pct	Off	Def	TR	Avg	PF	F0	Α	T0	Blk	Stl	Pts	Avg
at Nevada	11/06/18		3	0	1	.000	0	0	.000	0	0	.000	0	2	2	2.0	3	0	1	0	0	0	0	0.0
Utah Valley	11/09/18	*	9	0	2	.000	0	0	.000	0	0	.000	0	1	1	1.5	2	0	0	0	1	1	0	0.0
Northwestern State	11/13/18		10	0	1	.000	0	0	.000	0	0	.000	1	2	3	2.0	0	0	0	0	0	1	0	0.0
Oral Roberts	11/15/18		7	0	0	.000	0	0	.000	1	2	.500	0	1	1	1.8	4	0	0	0	0	0	1	0.3
Alabama A&M	11/17/18		15	2	4	.500	0	0	.000	5	6	.833	1	5	6	2.6	2	0	1	0	0	0	9	2.0
Rice	11/21/18		5	0	0	.000	0	0	.000	0	0	.000	0	0	0	2.2	2	0	0	0	0	0	0	1.7
Houston	11/24/18		9	0	1	.000	0	0	.000	2	2	1.000	1	0	1	2.0	0	0	0	0	0	2	2	1.7
at Illinois State	11/28/18		5	1	1	1.000	0	0	.000	0	0	.000	0	2	2	2.0	1	0	0	1	0	0	2	1.8
at Weber State	12/01/18		14	3	5	.600	0	0	.000	1	2	.500	1	4	5	2.3	0	0	0	0	0	0	7	2.3
Utah State	12/05/18		5	0	0	.000	0	0	.000	0	0	.000	0	0	0	2.1	3	0	0	0	0	0	0	2.1
vs. Utah	12/08/18		9	2	3	.667	0	0	.000	0	0	.000	2	1	3	2.2	1	0	0	0	0	0	4	2.3
Portland State	12/12/18		6	0	0	.000	0	0	.000	2	2	1.000	0	0	0	2.0	3	0	0	0	0	0	2	2.3
vs. UNLV	12/15/18		4	0	1	.000	0	0	.000	0	0	.000	0	0	0	1.8	1	0	0	0	0	0	0	2.1
at San Diego State	12/22/18		21	5	7	.714	0	0	.000	1	1	1.000	2	3	5	2.1	2	0	0	1	0	1	11	2.7
at Mississippi State	12/29/18		19	2	3	.667	0	0	.000	4	4	1.000	4	2	6	2.3	5	1	1	0	0	2	8	3.1
at Pacific	01/03/19	*	20	3	3	1.000	0	0	.000	2	7	.286	2	1	3	2.4	4	0	0	2	0	0	8	3.4
at Saint Mary's	01/05/19	*	20	0	4	.000	0	0	.000	0	0	.000	2	0	2	2.4	2	0	2	0	0	0	0	3.2
Portland	01/10/19	*	11	1	2	.500	0	0	.000	0	0	.000	1	2	3	2.4	3	0	0	0	0	0	2	3.1
Santa Clara	01/12/19	*	20	5	6	.833	0	0	.000	3	4	.750	1	3	4	2.5	5	1	1	3	0	2	13	3.6
at Pepperdine	01/17/19	*	10	1	1	1.000	0	0	.000	0	0	.000	3	2	5	2.6	4	0	0	0	0	0	2	3.6
at San Francisco	01/19/19	*	19	1	2	.500	0	0	.000	0	0	.000	1	1	2	2.6	2	0	1	2	0	0	2	3.5
Saint Mary's	01/24/19	*	6	1	1	1.000	0	0	.000	0	0	.000	0	0	0	2.5	1	0	0	0	0	0	2	3.4
Gonzaga	01/31/19	*	9	0	5	.000	0	0	.000	0	0	.000	1	1	2	2.4	2	0	0	0	0	0	0	3.3
Loyola Marymount	02/02/19		13	2	2	1.000	0	0	.000	0	0	.000	1	2	3	2.5	3	0	0	0	0	0	4	3.3
at Portland	02/07/19		11	1	3	.333	0	0	.000	1	2	.500	0	0	0	2.4	3	0	1	0	0	0	3	3.3
Pacific	02/09/19		11	2	4	.500	0	0	.000	0	0	.000	3	0	3	2.4	2	0	0	0	0	1	4	3.3
at San Diego	02/14/19		14	1	1	1.000	0	0	.000	1	4	.250	1	1	2	2.4	3	0	0	0	0	0	3	3.3
at Loyola Marymount	02/16/19		10	0	0	.000	0	0	.000	0	0	.000	0	3	3	2.4	3	0	1	1	0	0	0	3.2
San Francisco	02/21/19		6	0	0	.000	0	0	.000	0	0	.000	0	1	1	2.3	0	0	0	0	0	0	0	3.1
at Gonzaga	02/23/19		6	0	1	.000	0	0	.000	0	0	.000	1	0	1	2.3	2	0	1	0	0	1	0	3.0
San Diego	03/02/19	*	10	0	3	.000	0	0	.000	0	0	.000	0	1	1	2.3	3	0	0	0	0	0	0	2.9
vs. San Diego	03/09/19		4	0	0	.000	0	0	.000	1	4	.250	0	3	3	2.3	4	0	0	3	1	0	1	2.8
Totals		10	341	33	67	.493	0	0	.000	24	40	.600	29	44	73	2.3	75	2	10	13	2	11	90	2.8

CAREER	STAT	ISTIC	S (AL	L GAN	(IES																				
Year	GP	GS	Min	Avg	FG	FGA	Pct	3FG	FGA	Pct	FT	FTA	Pct	Off	Def	TR	Avg	PF	FO	А	TO	Blk	Stl	Pts	Avg
2013-14	31	3	251	8.1	12	26	.462	0	0	.000	8	20	.400	13	16	29	0.9	56	2	4	14	2	4	32	1.0
2014-15	33	21	407	12.3	21	46	.457	0	0	.000	18	27	.667	23	32	55	1.7	93	4	6	14	2	10	60	1.8
2017-18	35	29	516	14.7	57	119	.479	0	0	.000	35	59	.593	36	62	98	2.8	78	1	16	20	7	13	149	4.3
2018-19	32	10	341	10.7	33	67	.493	0	0	.000	24	40	.600	29	44	73	2.3	75	2	10	13	2	11	90	2.8
TOTAL	131	63	1515	11.6	123	258	.477	0	0	.000	85	146	.582	101	154	255	1.9	302	9	36	61	13	38	331	2.5

CAREER	STAT	ISTIC	:S (CO	NFER	ENCE	E GAM	IES)																		
Year	GP	GS	Min	Avg	FG	FGA	Pct	3FG	FGA	Pct	FT	FTA	Pct	Off	Def	TR	Avg	PF	FO	А	TO	Blk	Stl	Pts	Avg
2013-14	16	2	147	9.2	5	10	.500	0	0	.000	7	12	.583	11	8	19	1.2	33	2	2	7	2	4	17	1.1
2014-15	17	9	185	10.9	4	10	.400	0	0	.000	6	8	.750	5	13	18	1.1	50	3	3	3	1	3	14	0.8
2017-18	18	12	276	15.3	32	62	.516	0	0	.000	18	28	.643	13	26	39	2.2	41	0	9	12	5	4	82	4.6
2018-19	16	9	196	12.3	18	38	.474	0	0	.000	7	17	.412	17	18	35	2.2	42	1	7	8	0	4	43	2.7
TOTAL	67	32	804	12.0	59	120	.492	0	0	.000	38	65	.585	46	65	111	1.7	166	6	21	30	8	15	156	2.3

BYU BASKETBALL CONNOR HARDING

#44 • CONNOR HARDING 6-6 • 185 • FR • GUARD



POCATELLO, IDAHO HIGHLAND HS

2018-19 SEASON HIGHS

PTS	14 vs. Utah State — 12/05/18
1st H	10 (2x) last vs. Utah State – 12/05/18
2nd H	12 vs. San Diego — 03/09/19
REB	7 (2x) last vs. Rice – 11/21/18
AST	4 vs. Santa Clara — 01/12/19
BLK	2 (2x) last vs. Portland – 01/10/19
STL	2 vs. Oral Roberts — 11/15/18
FGM	5 (3x) last vs. San Diego — 03/09/19
FGA	9 vs. Portland State – 12/12/18
3PM	3 vs. Pacific - 02/09/19
3PA	6 vs. Rice – 11/21/18
FTM	4 (2x) last vs. San Diego — 03/02/19
FTA	6 vs. San Diego – 03/02/19
MIN	30 at Saint Mary's — 01/5/19

MISCELLANEC	JU3	
	18-19	Career
Double-Figure Points	5 (4-1)	5 (4-1)
20-plus Points	-	-
Double-Figure Reb	-	-
Double-Doubles	-	-
3-plus Steals	-	-
3-plus Blocks	-	-
3-plus 3-point FG	1 (1-0)	1 (1-0)
Scoring Leader	-	-
Rebound Leader	1 (1-0)	1 (1-0)
Assist Leader	1 (0-1)	1 (0-1)

MICCELLANICOLIC

2018-19 SEASON — PPG: 6.2 RPG: 2.9 APG: 1.2 BPG: 0.2 SPG: 0.3 FG%: .463 3FG%: .309 FT%: .672

2018-19 • Freshman

- Played in 32 games and started 14
- · Posted season highs of 14 points (Utah State), 7 rebounds (twice), 4 assists (Santa Clara), 2 blocks (twice), 2 steals (Oral Roberts) and 3 3-point field goals (Pacific)
- · Scored in double figures five times and three 3-point field goals once
- · Led the team in rebounds once and assists once

Before BYU

- Played for Chris Frost at Highland High School
- \bullet As a senior in 2015-16 averaged 18.5 points, 6.3 rebounds and 2.3 assists
- Led Highland to a 19-6 record and the 5A state title
 Named the USA Today Idaho Player of the Year, Idaho Gatorade Player of the Year and 5A Idaho Statesman Player of the Year
- As a junior in 2014-15 averaged 16.6 points, 8.5 rebounds and 3.7 assists
- Named to the American Family Insurance ALL-USA Idaho Boys Basketball First Team
- A second-team all-state performer as a sophomore
- · Named a four star recruit by ESPN and a three star recruit by Scout and Rivals
- Ranked No. 27 nationally among shooting guards by ESPN
- · Named the top recruit in Idaho by ESPN
- · Also recruited by Arizona State, California, Davidson, Harvard, Idaho State, Oregon State, Stanford, Utah and Utah State
- Played for the Utah Prospects AAU team coached by Tim Davis

Personal

- Parents are Robert and Robyn and stepmother is Alison
- Has six siblings
- Served a mission for The Church of Jesus Christ of Latter-day Saints in Atlanta

2018-19 GAME	-BY-GAN	ΛE																						
Opponent	Date	GS	Min	FG	FGA	Pct	3FG	FGA	Pct	FT	FTA	Pct	Off	Def	TR	Avg	PF	F0	Α	T0	Blk	Stl	Pts	Avg
at Nevada	11/06/18		19	1	5	.200	0	4	.000	3	5	.600	0	3	3	3.0	1	0	1	0	2	0	5	5.0
Utah Valley	11/09/18		15	2	3	.667	1	1	1.000	1	2	.500	0	2	2	2.5	2	0	2	0	0	1	6	5.5
Northwestern State	11/13/18		19	4	7	.571	1	2	.500	2	3	.667	0	4	4	3.0	2	0	1	3	0	1	11	7.3
Oral Roberts	11/15/18		22	4	8	.500	1	3	.333	1	2	.500	2	5	7	4.0	1	0	1	0	0	2	10	8.0
Alabama A&M	11/17/18		18	3	7	.429	1	4	.250	2	3	.667	0	6	6	4.4	1	0	2	0	0	0	9	8.2
Rice	11/21/18		16	3	8	.375	1	6	.167	2	3	.667	1	6	7	4.8	1	0	2	0	1	0	9	8.3
Houston	11/24/18		18	0	2	.000	0	2	.000	1	2	.500	0	1	1	4.3	1	0	0	1	0	0	1	7.3
at Illinois State	11/28/18		29	1	4	.250	0	3	.000	3	3	1.000	1	3	4	4.3	2	0	0	2	0	0	5	7.0
at Weber State	12/01/18		17	3	3	1.000	0	0	.000	2	2	1.000	1	4	5	4.3	5	1	1	0	0	0	8	7.1
Utah State	12/05/18		21	5	6	.833	2	3	.667	2	3	.667	0	1	1	4.0	1	0	1	1	0	0	14	7.8
vs. Utah	12/08/18	*	24	2	5	.400	1	2	.500	0	0	.000	0	5	5	4.1	4	0	1	1	0	0	5	7.5
Portland State	12/12/18	*	24	5	9	.556	0	2	.000	1	2	.500	1	2	3	4.0	1	0	3	1	0	1	11	7.8
vs. UNLV	12/15/18	*	25	2	5	.400	1	2	.500	0	0	.000	0	0	0	3.7	2	0	1	2	0	1	5	7.6
at San Diego State	12/22/18	*	26	3	3	1.000	2	2	1.000	0	0	.000	0	4	4	3.7	3	0	2	2	0	0	8	7.6
at Mississippi State	12/29/18	*	18	2	5	.400	1	3	.333	2	3	.667	0	4	4	3.7	0	0	2	1	0	0	7	7.6
at Pacific	01/03/19	*	24	3	5	.600	1	3	.333	0	1	.000	0	3	3	3.7	4	0	2	2	0	1	7	7.6
at Saint Mary's	01/05/19	*	30	2	4	.500	1	1	1.000	0	0	.000	0	4	4	3.7	1	0	2	1	1	0	5	7.4
Portland	01/10/19	*	22	2	5	.400	2	3	.667	2	2	1.000	0	2	2	3.6	1	0	1	1	2	0	8	7.4
Santa Clara	01/12/19	*	25	1	2	.500	1	2	.500	4	4	1.000	1	3	4	3.6	2	0	4	0	0	0	7	7.4
at Pepperdine	01/17/19	*	13	0	2	.000	0	1	.000	0	0	.000	0	0	0	3.5	2	0	1	1	0	0	0	7.1
at San Francisco	01/19/19	*	15	2	4	.500	0	1	.000	1	1	1.000	0	0	0	3.3	2	0	1	0	0	1	5	7.0
Saint Mary's	01/24/19	*	25	1	3	.333	0	1	.000	0	0	.000	0	2	2	3.2	1	0	3	1	0	1	2	6.7
Gonzaga	01/31/19	*	21	2	6	.333	0	1	.000	1	2	.500	0	2	2	3.2	0	0	0	1	0	1	5	6.7
Loyola Marymount	02/02/19	*	9	1	4	.250	0	1	.000	0	1	.000	0	1	1	3.1	0	0	0	1	0	0	2	6.5
at Portland	02/07/19		13	2	3	.667	1	2	.500	0	0	.000	0	3	3	3.1	1	0	1	0	0	0	5	6.4
Pacific	02/09/19		26	4	6	.667	3	5	.600	2	5	.400	1	3	4	3.1	1	0	0	0	0	0	13	6.7
at San Diego	02/14/19		18	1	2	.500	0	1	.000	0	0	.000	0	1	1	3.0	1	0	1	1	0	1	2	6.5
at Loyola Marymount	02/16/19		12	1	3	.333	0	1	.000	3	4	.750	0	1	1	3.0	1	0	0	0	0	0	5	6.4
San Francisco	02/21/19		10	1	3	.333	0	0	.000	0	0	.000	1	2	3	3.0	1	0	0	1	0	0	2	6.3
at Gonzaga	02/23/19		11	0	4	.000	0	2	.000	0	0	.000	0	1	1	2.9	1	0	0	0	0	0	0	6.1
San Diego	03/02/19		18	0	4	.000	0	4	.000	4	6	.667	0	3	3	2.9	1	0	1	0	0	0	4	6.0
vs. San Diego	03/09/19		18	5	7	.714	0	0	.000	2	2	1.000	3	1	4	2.9	1	0	0	1	0	0	12	6.2
Totals		14	621	68	147	.463	21	68	.309	41	61	.672	12	82	94	2.9	48	1	37	25	6	11	198	6.2

CAREER	STAT	ISTIC	S (AL	L GAN	(ES																				
Year	GP	GS	Min	Avg	FG	FGA	Pct	3FG	FGA	Pct	FT	FTA	Pct	Off	Def	TR	Avg	PF	FO	Α	TO	Blk	Stl	Pts	Avg
2018-19	32	14	621	19.4	68	147	.463	21	68	.309	41	61	.672	12	82	94	2.9	48	1	37	25	6	11	198	6.2
TOTAL	32	14	621	19.4	68	147	.463	21	68	.309	41	61	.672	12	82	94	2.9	48	1	37	25	6	11	198	6.2

CAREER	STAT	ISTIC	:S (CO	NFER	RENCE	EGAN	IES)																		
Year	GP	GS	Min	Avg	FG	FGA	Pct	3FG	FGA	Pct	FT	FTA	Pct	Off	Def	TR	Avg	PF	FO	А	TO	Blk	Stl	Pts	Avg
2018-19	16	9	292	18.3	23	60	.383	9	29	.310	17	26	.654	3	31	34	2.1	20	0	17	10	3	5	72	4.5
TOTAL	16	9	292	18.3	23	60	.383	9	29	.310	17	26	.654	3	31	34	2.1	20	0	17	10	3	5	72	4.5

BYU BASKETBALL THE LAST TIME

5 players scored in double figures 12/05/18 vs. Utah State, Childs 31, Haws 20, Harding 14, Emery 11, Hardnett 10

6 players scored in double figures 02/25/16 vs. Portland, Fischer 21, Emery 18, Collinsworth 14, Chatman 13, Davis 11, Seljaas 10

No players scored in double figures 02/21/05 at Air Force, 39-70 L

One player recorded a double-double

03/02/19

vs. San Diego Yoeli Childs 29 points, 13 rebounds

Two players recorded a double-double 03/14/18 at Stanford Yoeli Childs, 11 points, 10 rebounds Elijah Bryant, 28 points, 10 rebounds

One player recorded a triple-double

vs. UAB
Kyle Collinsworth, 19 points, 10 rebounds, 12 assists

Two double-digit rebounders 03/14/18

at Stanford Yoeli Childs 10. Elijah Bryant 10

Six players had 5 or more rebounds

vs. Utah State, Childs 12, Rose 9, Mika 7, Emery 6, Guinn 6, Shaw 5 11/30/16

Five players had 6 or more rebounds 12/29/16 vs. Santa Clara, Mika 9, Rose 9, Childs 7, Haws 6, Shaw 6

Four players had 9 or more rebounds 12/30/06 vs. Seton Hall, Cummard 12, Plaisted 9 Young 9, Ainge 9

Two players fouled out 12/29/18 at Mississippi State Nick Emery, Luke Worthington

Three or more players fouled out 12/01/18 at Weber State Yoeli Childs, TJ Haws, Connor Harding

A BYU player received a technical/flagrant foul vs. San Diego, Yoeli Childs

An opponent player received a technical/flagrant foul 03/02/19 vs. San Diego

A BYU coach received a technical foul 02/23/19 at Gonzaga, Dave Rose and BYU bench

An opponent coach received a technical foul 11/15/17 at Princeton, Mitch Henderson

A BYU player ejected from a game 12/02/15 at Utah, Nick Emery (flagrant 2 foul)

An opponent player ejected from a game 02/01/14 vs. Saint Mary's, Garrett Jackson (flagrant 2 foul)

A coach ejected from the game 11/15/17 at Princeton

at Princeton
Princeton coach Mitch Henderson (2 technical fouls)

AT LEAST two players scored 20+ points 03/02/19 vs. San Diego, Childs 29, Haws 26

Three players scored 20+ points 01/09/16 vs. San Francisco, Fischer 25, Emery 21, Seljaas 20

Four players scored 20+ points
01/13/79 vs. New Mexico, D. Ainge-27, Scott Runia-25,
Devin Durrant-20, Alan Taylor-20

Two players scored 25+ points

vs. San Diego, Childs 29, Haws 26

A player scored 30+ points 02/14/19 at San Diego, TJ Haws 35

A player scored 40+ points 12/23/15 vs. New Mexico, Chase Fischer 41

A player attempted 20 or more field goals 02/14/19 at San Diego, Yoeli Childs 24

A player had 5 or more steals 12/08/18 vs. Utah, Zac Seljaas 5

A player had 5 or more blocks 02/21/19 vs. San Francisco, Gavin Baxter 5

A player had double-digit assists 03/18/16 vs. Virginia Tech, Kyle Collinsworth 10

A player made double-digit free throws 03/02/19 vs. San Diego, TJ Haws (11-12)

A player shot 100% at the free throw line (min. 8 atts) 02/16/19 at Loyola Marymount, TJ Haws (9-9)

A player shot 100% from the floor (min. 5 atts) 12/21/17 vs. Idaho State, Payton Dastrup (5-5)

A player shot 100% on threes (min. 3 atts) 02/16/19 at Loyola Marymount, Zac Seljaas (4-4)

Did not make a 3-point field goal

vs. Loyola Marymount (0-12) W

Last time opponent did not make a 3-point field goal 02/20/16 vs. San Diego (0-20) W

BYU had six or fewer turnovers 01/24/19 vs. Saint Mary's, 2 W

BYU committed 25-plus turnovers 12/15/07 vs. Pepperdine, 29 W

BYU committed 11 or less team fouls in a game 12/09/17 vs. Weber State, $11~\mathrm{W}$

BYU scored 90 points 01/03/19 at Pacific, 90 W

BYU scored 100 points 12/01/18 at Weber State, 103 L

BYU scored 110 points 02/11/16 at San Francisco, 114 W

BYU scored less than 50 points in a game 1/15/08 at UNLV 41-70 L

Held opponent to less than 50 points in a game 02/07/19 at Portland 83-48 W

BYU scored less than 40 points in a game 2/21/05 at Air Force 39-70 L

Held opponent to less than 40 points in a game 02/20/16 vs. San Diego 91-33 W

Shot 60% from the field 01/13/18 at Santa Clara (.615) 32-52

Opponent shot 60% from the field 12/22/05 at Utah State (.600) 36-60

Shot 70% from the field in a half 01/27/18 vs. Pacific (.750) 15-20

Did not miss a 2-point FG attempt in a half 02/23/04 vs. Air Force, 13-13 inside the arc, (14-17, .824 overall)

Shot less than 30% from the field 02/21/05 at Air Force, (.280), 14-50

Shot 100% from the free throw line 11/26/11 vs. Wisconsin (11-11)

Shot 90% from the free throw line (at least 10 attempts) 2/17/18 at San Diego, (.905), 19-21

Shot less than 50% from the free throw line 11/16/15 at Long Beach State, (.381), 8-21

Shot 60% on 3-pointers 02/11/16 at San Francisco (.630), 17-27

Shot 70% on 3-pointers 12/11/13 vs. Prairie View A&M (.714), 10-14

Opponent scored less than 20 points in the 1st half 02/20/16 vs. San Diego, 11 (39-11, 91-33 W)

Opponent scored less than 20 points in the 2nd half 01/10/13 vs. Pepperdine, 16 (46-16, 76-51 W)

BYU scored less than **20** points in the 1st half 03/09/19 vs. San Diego, 19 (BYU trailed 19-46)

BYU scored less than 20 points in the 2nd half 01/15/00 vs. Utah, 19

Opponent scored 50 or more points in a half 02/23/19 at Gonzaga, 51, 1st and 2nd half

BYU scored 50 or more points in the first half

12/05/18 vs. Utah State, 53

BYU scored 50 or more points in the second half 12/15/18 vs. UNLV, 53

BYU scored 60 or more points in the first half 11/25/14 vs. Chaminade, 66

BYU scored 60 or more points in the second half 11/21/17 vs. Niagara, 64

Won by 60 or more points (largest margin ever) 12/22/06 vs. W. Oregon (62) 102-40

Won by 50 or more points 02/20/16 vs. San Diego (58) 91-33

Won by 40 or more points 02/20/16 vs. San Diego (58) 91-33

Won by 30 or more points 02/07/19 at Portland (35) 83-48

Won by 25 or more points 02/07/19 at Portland (35) 83-48

Lost by 35-plus points 11/22/04 vs. North Carolina (36) 86-50

Lost by 30-plus points 02/23/19 at Gonzaga (34) 68-102

Lost by 25-plus points 02/23/19 at Gonzaga (34) 68-102

Played an overtime game 02/14/19 at San Diego, 88-82 W (OT)

Won in single overtime 02/14/19 at San Diego, 88-82 W (OT)

Lost in overtime 12/15/18 vs. UNLV, 90-92 L (OT)

Played a double OT game 11/24/14 vs. San Diego State, 87-92 L (20T)

Played a triple OT game 01/23/14 at Portland, 114-110 L (30T)

Won 15-straight games 2009-10 (15)

Won 10-straight games 2010-11 (10)

Lost 3-straight games 2018-19 vs. vs. UNLV, @ San Diego State, @ Mississippi State

Lost 4-straight games 2013-14 @ Utah, @ Oregon, @ LMU, @ Pepperdine

Lost 5-straight games 2004-05 @ UNM, @ AFA, @ Utah, UNLV, vs. UNM (at MWC)

Lost 9-straight games 1997-98

Lost 10-straight games 1996-97 (21) - school record

Played an NCAA tournament game 03/17/15 vs. Ole Miss-NCAA 1st Round, 90-94

Won an NCAA tournament game 03/13/12 vs. Iona-NCAA 1st Round, 78-72

 Won two
 NCAA tournament games

 1980-81
 Princeton 60-51, UCLA 78-55, Notre Dame

 51-50, then lost to Virginia 60-74
 Wofford 74-66, Gonzaga 89-67

Won three NCAA Tournament games
1980-81 Princeton 60-51, UCLA 78-55, Notre Dame
51-50, then lost to Virginia 60-74

Played in the NIT 03/15/17 vs. UT Arlington, 89-105 L

Won an NIT game 03/22/16 vs. Creighton, 88-82 W

Won two NIT games 2015-16 UAB 97-79, Virginia Tech 80-77, Creighton 88-82

Won three NIT games

2015-16 Advanced to NIT semifinals 2012-13 Advanced to NIT semifinals 1965-66 NIT CHAMPIONS 1950-51 NIT CHAMPIONS

Won a conference tournament 2000-01

Won a regular season conference title

Won a conference regular season outright

Defeated a ranked team 03/05/18 vs. Saint Mary's (20/22), 85-72

Defeated a ranked team at home 02/04/16 vs. Saint Mary's (rv/25), 70-59

Defeated a ranked team on the road 02/25/17 at Gonzaga (1/1), 79-71

Was ranked in the top 25 AP Poll 03/14/11 Ranked 10th

Was ranked in the top 25 Coaches Poll 03/29/11 Ranked 13th

Finished season ranked in the top 25 polls 2010-11 10th (AP), 13th (Coaches)

25

Official Basketball Box Score -- Game Totals -- Final Statistics BYU vs Nevada 11/06/18 8:06 p.m. at Reno, Nevada (Lawlor Events Center)

BYU 70 • 0-1

			Total	3-Ptr		Ret	oun	ids							
##	Player		FG-FGA	FG-FGA	FT-FTA	Off	Def	Tot	PF	TP	Α	TO	Blk	Stl	Min
23	Childs, Yoeli	f	7-15	0-1	2-2	3	9	12	5	16	3	0	0	0	26
33	Nixon, Dalton	f	2-5	0-2	0-0	0	1	1	5	4	1	1	0	1	17
00	Hardnett,Jashire	g	6-15	1-5	4-6	0	4	4	3	17	3	1	0	0	27
02	Seljaas,Zac	g	3-6	2-5	0-0	0	5	5	3	8	0	0	1	0	24
30	Haws,TJ	g	2-9	1-5	0-0	1	3	4	2	5	5	5	0	2	32
01	Bergersen, Rylan		1-4	1-3	3-5	0	1	1	0	6	0	0	0	1	13
24	Cannon, McKay		1-6	1-6	0-0	0	1	1	1	3	2	0	0	0	20
25	Baxter, Gavin		2-2	0-0	0-1	2	2	4	4	4	1	0	1	0	15
40	Lee,Kolby		1-1	0-0	0-0	1	1	2	0	2	0	0	0	0	4
41	Worthington,Luke		0-1	0-0	0-0	0	2	2	3	0	1	0	0	0	3
44	Harding, Connor		1-5	0-4	3-5	0	3	3	1	5	1	0	2	0	19
	Team					2	3	5				1			
	Totals		26-69	6-31	12-19	9	35	44	27	70	17	8	4	4	200

FG % 1st Half: 11-35 31.4% 2nd half: 15-34 44.1% Game: 26-69 37.7% 3FG % 1st Half: 3-16 18.8% 2nd half: 3-15 20.0% Game: 6-31 19.4% FT % 1st Half: 9-13 69.2% 2nd half: 3-6 50.0% Game: 12-19 63.2%

Deadball Rebounds

Nevada 86 • 1-0

			Total	3-Ptr		Rel	ooun	ıds							
##	Player		FG-FGA	FG-FGA	FT-FTA	Off	Def	Tot	PF	TP	Α	TO	Blk	Stl	Min
00	THURMAN, Tre'Shawn	f	1-2	1-1	2-2	2	7	9	5	5	0	2	0	1	21
15	PORTER, Trey	f	3-7	0-0	3-6	3	4	7	1	9	0	1	3	0	22
24	CAROLINE, Jordan	f	8-16	0-1	9-14	4	12	16	2	25	2	0	0	1	38
10	MARTIN, Caleb	g	4-13	3-9	10-12	0	3	3	4	21	2	1	0	1	24
11	MARTIN, Cody	g	0-4	0-2	0-0	1	6	7	3	0	11	2	1	1	29
02	HENSON, Corey		2-6	0-3	2-2	0	0	0	3	6	2	0	0	0	25
05	ZOUZOUA, Nisré		2-7	1-5	0-0	0	1	1	1	5	0	1	0	0	12
21	BROWN, Jordan		1-2	0-0	1-2	0	0	0	1	3	1	1	0	0	5
22	JOHNSON, Jazz		4-9	3-7	1-1	0	2	2	0	12	1	0	0	0	24
	Team					1	2	3							
	Totals		25-66	8-28	28-39	11	37	48	20	86	19	8	4	4	200

FG % 1st Half: 10-37 27.0% 2nd half: 15-29 51.7% Game: 25-66 37.9% 3FG % 1st Half: 1-12 8.3% 2nd half: 7-16 43.8% Game: 8-28 28.6% FT % 1st Half: 13-21 61.9% 2nd half: 15-18 83.3% Game: 28-39 71.8%

Officials: David Hall, Mike Reed, Larry Spaulding Technical fouls: BYU-None. Nevada-None. Attendance: 11094

Score by periods	1st	2nd	Total
BYU	34	36	70
Nevada	34	52	86

Official Basketball Box Score -- Game Totals -- Final Statistics Utah Valley vs BYU 11/09/18 8:00 pm at Provo, Utah, Marriott Center

Utah Vallev 65 ● 1-1

			Total	3-Ptr		Rel	ooun	ds							
##	Player		FG-FGA	FG-FGA	FT-FTA	Off	Def	Tot	PF	TP	Α	TO	Blk	StI	Min
44	Baylee Steele	С	0-9	0-1	2-3	7	12	19	1	2	1	2	0	0	24
00	Isaiah White	g	4-15	1-6	0-0	2	1	3	0	9	2	1	1	1	29
02	Jake Toolson	g	6-13	1-3	1-1	1	4	5	2	14	1	1	1	0	37
10	Benjamin Nakwaasah	g	3-15	3-6	1-2	0	6	6	2	10	3	2	0	0	34
11	Conner Toolson	g	3-7	0-4	2-2	1	0	1	4	8	0	1	0	2	26
03	TJ Washington		1-2	0-1	1-1	0	1	1	5	3	4	3	0	0	13
15	Connor MacDougall		4-8	0-0	1-4	2	0	2	4	9	1	1	0	0	14
20	Drew Cotton		0-0	0-0	0-0	0	0	0	1	0	0	0	0	0	3
25	Wyatt Lowell		4-5	1-2	0-0	1	3	4	3	9	1	0	0	1	18
55	Richard Harward		0-1	0-0	1-2	1	2	3	0	1	1	0	0	0	4
	Team					1	1	2							
	Totals		25-75	6-23	9-15	16	30	46	22	65	14	11	2	4	202

FG % 1st Half: 9-40 22.5% 2nd half: 16-35 45.7% 3FG % 1st Half: 2-13 15.4% 2nd half: 4-10 40.0% FT % 1st Half: 6-9 66.7% 2nd half: 3-6 50.0%

RVII 75 a 1-1

			Total	3-Ptr		Rel	oour	ıds .							
##	Player		FG-FGA	FG-FGA	FT-FTA	Off	Def	Tot	PF	TP	Α	TO	Blk	Stl	Min
23	CHILDS, Yoeli	f	7-20	0-5	6-7	2	13	15	2	20	3	3	2	1	38
41	WORTHINGTON, Luke	f	0-2	0-0	0-0	0	1	1	2	0	0	0	1	1	9
00	HARDNETT, Jahshire	g	3-8	0-2	3-4	0	2	2	1	9	4	1	0	1	34
02	SELJAAS, Zac	g	2-4	2-4	1-2	1	3	4	2	7	2	1	1	1	22
30	HAWS, TJ	g	8-13	3-8	4-6	0	4	4	2	23	4	4	0	2	35
01	BERGERSEN, Rylan		0-0	0-0	0-0	0	1	1	0	0	0	0	1	0	5
24	CANNON, McKay		1-3	0-1	1-2	0	0	0	4	3	1	0	0	1	11
25	BAXTER, Gavin		1-1	0-0	0-0	2	4	6	1	2	0	0	1	0	11
33	NIXON, Dalton		2-4	0-0	1-2	3	4	7	2	5	2	3	0	0	17
40	LEE, Kolby		0-2	0-1	0-0	0	0	0	0	0	0	0	0	0	1
44	HARDING, Connor		2-3	1-1	1-2	0	2	2	2	6	2	0	0	1	15
	Team					1	4	5							
	Totals		26-60	6-22	17-25	9	38	47	18	75	18	12	6	8	198

FG % 1st Half: 9-29 31.0% 2nd half: 17-31 54.8% Game: 26-60 43.3% 3FG % 1st Half: 1-10 10.0% 2nd half: 5-12 41.7% Game: 6-22 27.3% FT % 1st Half: 6-10 60.0% 2nd half: 11-15 73.3% Game: 17-25 63.0%

Officials:
Technical fouls: Utah Valley-None. BYU-None.
Attendance: 14628
2018-19 Men's Basketball. Round: 0. BYU vs Utah Valley. Played at .

Score by periods	1st	2nd	Total
Utah Valley	26	39	65
BYU	25	50	75

Last FG - UVU 2nd-00:00, BYU 2nd-02:26. Largest lead - UVU by 7 1st-14:36, BYU by 12 2nd-00:22. UVU led for 15:39. BYU led for 19:33. Game was tied for 04:48.

Off 2nd Fast T/O Chance Break 6 13 4 13 11 7

Score tied - 12 times. Lead changed - 11 times.

Points UVU BYU

Official Basketball Box Score -- Game Totals -- Final Statistics Northwestern St. vs BYU 11/13/18 7:00 pm at Provo, Utah, Marriott Center

Northwestern St. 57 • 4-8

		Total	3-Ptr		Reb	oun	ıds							
##	Player	FG-FGA	FG-FGA	FT-FTA	Off	Def	Tot	PF	TP	Α	TO	Blk	Stl	Min
20	Ishmael Lane f	7-18	1-3	3-4	1	6	7	2	18	3	2	0	1	25
23	Darian Dixon f	1-10	1-2	0-0	1	1	2	4	3	0	1	1	1	21
00	C. J. Jones g	1-4	0-2	0-0	0	0	0	2	2	1	0	0	2	26
01	LaTerrance Reed g	1-6	0-2	2-2	1	1	2	3	4	1	1	0	0	18
10	Malik Metoyer g	0-1	0-0	0-0	1	1	2	1	0	1	1	0	0	19
03	Alex Comanita	1-2	1-1	0-0	0	1	1	1	3	0	2	0	0	16
12	John Norvel	3-9	3-6	4-5	1	3	4	3	13	0	0	0	2	25
21	Vontay Ott	1-7	0-3	0-0	2	3	5	1	2	1	0	1	2	15
32	Larry Owens	5-7	0-0	2-4	1	6	7	3	12	0	4	0	0	21
35	Dalin Williams	0-0	0-0	0-0	0	1	1	2	0	0	3	0	0	14
	Team				1	0	1				1			
	Totals	20-64	6-19	11-15	9	23	32	22	57	7	15	2	8	200

FG % 1st Half: 10-31 22.3% 2nd half: 10-33 30.3% Game: 20-64 31.3% 3FG % 1st Half: 3-8 37.5% 2nd half: 3-11 27.3% Game: 6-19 31.6% FT % 1st Half: 2-3 66.7% 2nd half: 9-12 75.0% Game: 11-15 73.3%

26

			lotai	3-Ptr		. Kei	oour	ıas							
##	Player		FG-FGA	FG-FGA	FT-FTA	Off	Def	Tot	PF	TP	Α	TO	Blk	Stl	Min
23	CHILDS, Yoeli	f	7-13	0-1	4-6	5	11	16	4	18	3	2	2	1	28
33	NIXON, Dalton	f	5-9	1-4	4-4	0	2	2	4	15	1	0	1	0	19
00	HARDNETT, Jahshire	g	2-5	1-3	4-4	1	1	2	0	9	3	4	0	2	22
02	SELJAAS, Zac	g	2-5	2-5	2-2	0	2	2	0	8	2	2	0	0	22
30	HAWS, TJ	g	5-8	2-4	0-1	0	6	6	0	12	4	1	1	0	34
01	BERGERSEN, Rylan		1-1	0-0	0-0	0	1	1	1	2	0	1	0	0	7
13	MAUGHAN, Taylor		0-1	0-1	0-0	0	0	0	0	0	0	0	0	0	2
21	TROY, Evan		0-0	0-0	0-0	0	2	2	0	0	0	0	0	0	4
24	CANNON, McKay		0-2	0-2	0-0	0	2	2	1	0	1	2	0	0	12
25	BAXTER, Gavin		1-4	0-0	2-3	0	1	1	2	4	0	0	4	0	16
40	LEE, Kolby		1-3	0-0	1-2	1	0	1	1	3	0	0	0	0	5
41	WORTHINGTON, Luke		0-1	0-0	0-0	1	2	3	0	0	0	0	0	1	10
44	HARDING, Connor		4-7	1-2	2-3	0	4	4	2	11	1	3	0	1	19
	Team					0	0	0							
	Totals		28-59	7-22	19-25	8	34	42	15	82	15	15	8	5	200

FG % 1st Half: 15-31 48.4% 2nd half: 13-28 46.4% Game: 28-59 47.5% 3FG % 1st Half: 4-13 30.8% 2nd half: 3-9 33.3% Game: 7-22 31.8% FT % 1st Half: 8-8 100.0 2nd half: 11-17 64.7% Game: 19-25 76.0%

Officials: Randy Heimerman, Kelly Pfeifer, Mike Scyphers Technical fouls: Northwestern St.-None. BYU-None. Attendance: 10886

Score by periods	1st	2nd	Total
Northwestern St.	25	32	57
BYU	42	40	82

Last FG - NSU 2nd-02:17, BYU 2nd-00:23. Largest lead - NSU by 2 1st-19:39, BYU by 28 2nd-08:17. NSU led for 00:20, BYU led for 36:23, Game was tied for 03:17.

Points NSU BYU	In Paint 16 40	Off T/O 10 12	2nd Chance 4 13	Fast Break 4 13	Bench 30 20
----------------------	-------------------------	------------------------	--------------------------	--------------------------	-------------------

Score tied - 5 times. Lead changed - 1 time.

Official Basketball Box Score -- Game Totals -- Final Statistics Oral Roberts vs BYU 11/15/18 7:00 pm at

Oral Roberts 65 • 1-4

Or.	ai Roberts 65 • 1-4														
			Total	3-Ptr		Rel	oun	ıds							
##	Player		FG-FGA	FG-FGA	FT-FTA	Off	Def	Tot	PF	TP	Α	TO	Blk	Stl	Min
21	Kerwin Smith	f	2-5	0-0	0-0	0	8	8	5	4	0	2	0	0	17
23	Emmanuel Nzekwesi	f	4-7	0-2	0-2	0	6	6	2	8	2	1	1	1	21
03	Kaelen Malone	g	4-9	2-4	2-2	0	2	2	4	12	7	1	0	1	31
10	Sam Kearns	g	1-6	1-4	0-0	0	1	1	2	3	3	2	1	0	23
13	Aidan Saunders	g	3-8	0-1	0-1	0	1	1	2	6	2	3	1	0	24
00	Kevin Obanor		3-8	1-4	5-7	1	4	5	3	12	0	0	1	0	14
11	Carlos Jürgens		1-2	1-2	0-0	0	0	0	0	3	1	2	0	0	25
14	D.J. Weaver		2-5	1-3	0-1	0	1	1	0	5	0	0	1	0	16
22	Francis LÄ• cis		1-4	0-3	0-1	1	3	4	0	2	0	1	0	0	8
33	Emir Ahmedic		1-1	0-0	2-4	0	3	3	1	4	0	1	0	0	10
34	Chris Miller		3-7	0-0	0-0	0	3	3	3	6	0	0	0	0	12
	Team					1	2	3							
	Totals		25-62	6-23	9-18	3	34	37	22	65	15	13	5	2	201

FG % 1st Half: 11-28 39.3% 2nd half: 14-34 41.2% Game: 25-62 40.3% 3FG % 1st Half: 4-10 40.0% 2nd half: 2-13 15.4% Game: 6-23 26.1% FT % 1st Half: 5-7 71.4% 2nd half: 4-11 36.4% Game: 9-18 50.0%

Total 2 Dtv

BYU 85 • 3-1

			lotai	3-Ptr		Kei	ooun	ıas							
##	Player		FG-FGA	FG-FGA	FT-FTA	Off	Def	Tot	PF	TP	Α	TO	Blk	Stl	Min
23	CHILDS, Yoeli	f	9-19	2-4	4-6	1	13	14	1	24	3	2	1	1	31
33	NIXON, Dalton	f	1-7	0-2	4-5	3	2	5	3	6	1	0	0	0	16
00	HARDNETT, Jahshire	g	6-11	1-3	3-3	1	3	4	0	16	4	1	0	2	29
02	SELJAAS, Zac	g	2-8	1-5	0-0	0	2	2	2	5	1	1	1	1	23
30	HAWS, TJ	g	1-7	0-3	6-6	1	7	8	2	8	6	0	0	1	31
01	BERGERSEN, Rylan		3-5	1-2	0-0	0	1	1	0	7	0	0	0	0	8
13	MAUGHAN, Taylor		0-0	0-0	0-0	0	0	0	0	0	0	0	0	0	2
21	TROY, Evan		1-1	0-0	0-0	0	1	1	0	2	0	0	0	0	3
24	CANNON, McKay		1-2	0-1	0-0	0	0	0	0	2	2	2	0	0	7
25	BAXTER, Gavin		1-2	0-0	2-2	2	1	3	3	4	0	0	0	0	14
40	LEE, Kolby		0-1	0-1	0-0	0	2	2	2	0	1	1	0	0	7
41	WORTHINGTON, Luke		0-0	0-0	1-2	0	1	1	4	1	0	0	0	0	7
44	HARDING, Connor		4-8	1-3	1-2	2	5	7	1	10	1	0	0	2	22
	Team					2	2	4				1			
	Totals		29-71	6-24	21-26	12	40	52	18	85	19	8	2	7	200

FG % 1st Half: 13-32 40.6% 2nd half: 16-39 41.0% Game: 29-71 40.8% 3FG % 1st Half: 5-15 33.3% 2nd half: 1-9 11.1% Game: 6-24 25.0% FT % 1st Half: 12-13 92.3% 2nd half: 9-13 69.2% Game: 21-26 80.8%

Officials: Technical fouls: Oral Roberts-None. BYU-None. Attendance: 10179 2018-19 Men's Basketball. Round: 0. BYU vs Oral Roberts. Played at .

Score by periods	1st	2nd	Total
Oral Roberts	31	34	65
BYU	43	42	85

Last FG - ORU 2nd-00:38, BYU 2nd-00:53. Largest lead - ORU by 2 1st-19:14, BYU by 26 2nd-11:15. ORU led for 03:51. BYU led for 32:01. Game was tied for 04:08.

Off 2nd T/O Chance 6 3 16 13

Score tied - 7 times. Lead changed - 11 times.

Official Basketball Box Score -- Game Totals -- Final Statistics Alabama A&M vs BYU 11/17/18 12:00 am at

Alabama A&M 60 • 0-4

			Total	3-Ptr		Rel	ooun	ds							
##	Player		FG-FGA	FG-FGA	FT-FTA	Off	Def	Tot	PF	TP	Α	TO	Blk	Stl	Min
01	Andre Kennedy	f	1-10	0-1	0-0	2	7	9	1	2	1	0	2	0	27
22	Gerron Scissum	f	1-8	0-1	0-0	1	0	1	5	2	2	0	0	0	13
00	Jalen Reeder	g	5-11	1-2	0-0	1	3	4	1	11	1	1	0	0	34
02	Brandon Miller	g	2-8	1-2	0-0	0	4	4	2	5	2	3	0	1	32
34	Walter Jones Jr.	g	2-2	1-1	1-2	0	3	3	4	6	1	3	0	0	24
03	TRE TODD		2-4	1-1	3-4	0	1	1	1	8	2	1	0	0	16
11	Brandon Wright		0-1	0-0	0-0	0	1	1	1	0	0	0	0	1	9
12	Brandon Powell		0-1	0-1	2-2	1	1	2	0	2	0	0	0	0	5
20	Shaquille Seville		2-3	0-0	0-3	0	3	3	3	4	0	0	0	0	11
24	Evan Wiley		7-16	3-8	1-1	3	3	6	3	18	5	1	0	0	24
30	Brandon Houston		1-2	0-0	0-0	0	0	0	0	2	0	0	0	0	5
	Team					2	1	3							
	Totals		23-66	7-17	7-12	10	27	37	21	60	14	9	2	2	200

FG % 1st Half: 9-35 25.7% 2nd half: 14-31 45.2% Game: 23-66 34.8% 3FG % 1st Half: 2-8 25.0% 2nd half: 5-9 55.6% Game: 7-17 41.2% FT % 1st Half: 4-4 100.0 2nd half: 3-8 37.5% Game: 7-12 58.3%

BYU 91 • 4-1

			Total	3-Ptr		Rel	ooun	ds							
##	Player		FG-FGA	FG-FGA	FT-FTA	Off	Def	Tot	PF	TP	Α	TO	Blk	Stl	Min
23	CHILDS, Yoeli	f	7-10	0-0	4-4	4	8	12	1	18	4	0	0	0	30
33	NIXON, Dalton	f	4-7	0-1	0-0	3	2	5	2	8	1	0	1	1	20
00	HARDNETT, Jahshire	g	2-6	0-1	1-1	0	3	3	1	5	3	0	0	0	25
02	SELJAAS, Zac	g	5-11	5-8	0-0	0	2	2	2	15	1	1	1	0	23
30	HAWS, TJ	g	9-12	1-2	0-0	0	3	3	2	19	6	1	1	2	25
01	BERGERSEN, Rylan		1-4	1-4	5-9	0	3	3	0	8	0	1	0	1	17
13	MAUGHAN, Taylor		0-1	0-1	0-0	0	1	1	1	0	0	0	0	0	4
21	TROY, Evan		0-1	0-0	0-0	0	1	1	0	0	0	1	0	0	3
24	CANNON, McKay		0-0	0-0	0-0	0	2	2	1	0	0	0	0	0	14
40	LEE, Kolby		0-3	0-1	0-0	0	1	1	2	0	0	0	0	0	6
41	WORTHINGTON, Luke		2-4	0-0	5-6	1	5	6	2	9	1	0	0	0	15
44	HARDING, Connor		3-7	1-4	2-3	0	6	6	1	9	2	0	0	0	18
	Team					2	0	2							
	Totals		33-66	8-22	17-23	10	37	47	15	91	18	4	3	4	200

FG % 1st Half: 16-32 50.0% 2nd half: 17-34 50.0% Game: 33-66 50.0% 3FG % 1st Half: 4-9 44.4% 2nd half: 4-13 30.8% Game: 8-22 36.4% FT % 1st Half: 10-13 76.9% 2nd half: 7-10 70.0% Game: 17-23 73.4%

Deadball Rebounds 2

Officials: Rick Randall,Eric Curry,Verne Harris Technical fouls: Alabama A&M-None. BYU-None. Attendance: 12206 2018-19 Men's Basketball. Round: 0. Alabama A&M vs BYU. Played at .

Score by periods	1st	2nd	Total
Alabama A&M	24	36	60
BYU	46	45	91

In Off 2nd Fast
Paint T/O Chance Break Bench
18 4 5 0 34
44 10 12 24 26 Score tied - 0 times. Lead changed - 0 times.

Last FG - AAM 2nd-02:27, BYU 2nd-06:45. Largest lead - AAM None, BYU by 40 2nd-06:45. AAM led for 00:00. BYU led for 38:47. Game was tied for 00:53.

11/21/18 7:00 pm at Rice 78 • 3-3

Official Basketball Box Score -- Game Totals -- Final Statistics

Rice vs BYU

			Total	3-Ptr		Rel	ooun	ıds							
##	Player		FG-FGA	FG-FGA	FT-FTA	Off	Def	Tot	PF	TP	Α	TO	Blk	Stl	Min
32	Jack Williams	f	3-8	0-1	1-2	1	6	7	3	7	0	0	0	0	25
42	Quentin Millora-Brow	f	1-3	0-0	0-2	1	3	4	2	2	3	2	0	0	25
01	Josh Parrish	g	2-8	0-3	3-3	2	1	3	3	7	2	2	1	0	23
03	Ako Adams	g	5-7	3-5	4-4	0	4	4	4	17	1	1	0	0	24
23	Drew Peterson	g	4-6	1-2	2-2	0	4	4	2	11	1	1	0	0	21
00	Payton Moore		4-6	0-0	1-4	0	0	0	2	9	0	2	0	1	15
02	Trey Murphy III		2-4	2-3	0-0	1	1	2	2	6	1	0	0	0	21
10	Robert Martin		5-13	1-5	1-1	0	3	3	4	12	3	3	1	1	22
24	Chris Mullins		3-8	1-2	0-0	1	2	3	1	7	1	2	0	1	21
35	Tim Harrison		0-1	0-1	0-0	0	0	0	0	0	0	0	0	0	2
	Team					3	2	5							
	Totals		29-64	8-22	12-18	9	26	35	23	78	12	13	2	3	199

FG % 1st Half: 17-31 54.8% 2nd half: 12-33 36.4% Game: 29-64 45.3% 3FG % 1st Half: 5-12 41.7% 2nd half: 3-10 30.0% Game: 8-22 36.4% FT% 1st Half: 4-6 66.7% 2nd half: 8-12 66.7% Game: 12-18 66.7%

Deadball Rebounds

BYU 105 • 5-1

			Total	3-Ptr		Rel	oour	ıds							
##	Player		FG-FGA	FG-FGA	FT-FTA	Off	Def	Tot	PF	TP	Α	TO	Blk	Stl	Min
23	CHILDS, Yoeli	f	13-18	1-2	1-1	1	6	7	2	28	5	2	2	1	31
33	NIXON, Dalton	f	1-5	0-1	0-0	3	2	5	1	2	1	0	0	1	23
00	HARDNETT, Jahshire	g	6-7	3-4	5-5	0	3	3	4	20	1	1	0	1	23
02	SELJAAS, Zac	g	2-8	1-5	2-3	1	3	4	0	7	1	1	1	1	28
30	HAWS, TJ	g	6-9	3-5	3-3	0	4	4	2	18	8	1	0	1	31
01	BERGERSEN, Rylan		2-5	0-3	2-2	0	3	3	2	6	3	0	0	0	12
13	MAUGHAN, Taylor		0-0	0-0	0-0	0	0	0	0	0	0	0	0	0	2
21	TROY, Evan		0-1	0-0	0-0	0	0	0	0	0	0	1	0	0	3
24	CANNON, McKay		3-3	1-1	1-1	0	1	1	4	8	1	0	0	0	12
25	BAXTER, Gavin		1-3	0-1	0-0	0	2	2	1	2	1	0	0	0	12
40	LEE, Kolby		2-3	0-0	1-2	1	0	1	1	5	0	0	0	0	3
41	WORTHINGTON, Luke		0-0	0-0	0-0	0	0	0	2	0	0	0	0	0	5
44	HARDING, Connor		3-8	1-6	2-3	1	6	7	1	9	2	0	1	0	16
	Team					0	1	1							
	Totals		39-70	10-28	17-20	7	31	38	20	105	23	6	4	5	201

FG % 1st Half: 21-36 58.3% 2nd half: 18-34 52.9% Game: 39-70 55.7% 3FG % 1st Half: 7-16 43.8% 2nd half: 3-12 25.0% Game: 10-28 35.7% FT % 1st Half: 5-6 83.3% 2nd half: 12-14 85.7% Game: 17-20 85.0%

Deadball Rebounds 1

Officials: Glen Mayberry,Kelly Pfeifer,LArry Spaulding Technical fouls: Rice-None. BYU-None. Attendance: 11631 2018-19 Men's Basketball. Round: 0. BYU vs Rice. Played at .

Score by periods	1st	2nd	Total
Rice	43	35	78
BYU	54	51	105

Last FG - RU 2nd-00:31, BYU 2nd-01:18. Largest lead - RU by 3 1st-11:45, BYU by 31 2nd-02:17. RU led for 02:01. BYU led for 36:00. Game was tied for 01:59.

Off 2nd Fast T/O Chance Break Bench 4 13 6 34 14 8 14 30

Score tied - 4 times. Lead changed - 8 times.

Points

Rehounds

Official Basketball Box Score -- Game Totals -- Final Statistics Houston vs BYU 11/24/18 4:00 pm at

Total 3-Ptr

Houston 76 • 4-0

BYU 62 • 5-2

		. Iotai	J-FU			Jour	ius .							
##	Player	FG-FGA	FG-FGA	FT-FTA	Off	Def	Tot	PF	TP	Α	TO	Blk	Stl	Min
23	Cedrick Alley Jr. f	7-11	5-8	0-0	2	4	6	1	19	6	1	1	0	32
24	Breaon Brady f	8-12	0-0	1-1	3	4	7	4	17	1	3	1	0	22
03	Armoni Brooks g	1-8	1-5	0-0	0	3	3	4	3	2	2	0	0	38
05	Corey Davis Jr. g	9-17	3-7	3-3	1	2	3	0	24	4	1	0	3	38
25	Galen Robinson, Jr. g	1-3	0-2	0-0	0	2	2	4	2	6	0	0	1	23
02	Landon Goesling	0-1	0-1	0-0	0	1	1	0	0	0	0	0	0	6
11	Nate Hinton	3-6	2-3	0-0	0	6	6	3	8	1	1	0	2	23
55	Brison Gresham	1-1	0-0	1-2	2	1	3	3	3	1	0	0	0	18
	Team				3	2	5				3			
	Totals	30-59	11-26	5-6	11	25	36	19	76	21	11	2	6	200

Rehounds

FG % 1st Half: 14-28 50.0% 2nd half: 16-31 51.6% Game: 30-59 50.8% 3FG % 1st Half: 5-12 41.7% 2nd half: 6-14 42.9% Game: 11-26 42.3% FT % 1st Half: 4-5 80.0% 2nd half: 1-1 10.0 Game 5-6 83.0%

			Total	3-Ptr		Rel	oour	ıds							
##	Player		FG-FGA	FG-FGA	FT-FTA	Off	Def	Tot	PF	TP	Α	TO	Blk	Stl	Min
23	CHILDS, Yoeli	f	7-15	1-4	1-2	3	6	9	1	16	1	2	0	0	34
33	NIXON, Dalton	f	2-4	0-2	1-2	3	3	6	4	5	4	1	0	0	30
00	HARDNETT, Jahshire	g	2-5	0-2	0-0	0	3	3	1	4	0	2	0	1	23
02	SELJAAS, Zac	g	0-2	0-2	4-5	1	2	3	2	4	4	1	0	0	26
30	HAWS, TJ	g	9-19	6-12	1-1	0	1	1	1	25	3	0	0	1	35
01	BERGERSEN, Rylan		0-2	0-2	0-0	0	1	1	0	0	0	0	0	0	7
24	CANNON, McKay		2-3	1-2	0-0	0	0	0	1	5	1	1	0	1	13
25	BAXTER, Gavin		0-1	0-0	0-0	0	0	0	0	0	0	1	0	0	5
41	WORTHINGTON, Luke		0-1	0-0	2-2	1	0	1	0	2	0	0	0	2	9
44	HARDING, Connor		0-2	0-2	1-2	0	1	1	1	1	0	1	0	0	18
	Team					1	2	3							
	Totals		22-54	8-28	10-14	9	19	28	11	62	13	9	0	- 5	200

Deadball Rebounds

Officials: Ryan McDaniel, Daryl Gelinas, Kevin Brill Technical fouls: Houston-None. BYU-None. Attendance: 10959

2018-19 Men's Basketball. Round: 0. BYU vs Houston. Played at .

Score by periods	1st	2nd	Total
Houston	37	39	76
BYU	32	30	62

Last FG - UH 2nd-02:59, BYU 2nd-00:45. Largest lead - UH by 21 2nd-02:59, BYU by 2 1st-19:34. UH led for 35:49. BYU led for 01:12. Game was tied for 02:59.

Points	In Paint	Off T/O	2nd Chance	Fast Break	Bench
		1/0	Chance	break	Dencii
UH	32	12	7	10	11
BYU	18	16	8	11	8

Score tied - 3 times. Lead changed - 5 times.

Official Basketball Box Score -- Game Totals -- Final Statistics BYU vs Illinois State 11/28/18 7:02 pm at Doug Collins Court at Redbird Arena

Total 3-Ptr

BYU 89 • 5-3

			· I Ottai				Journ	us .							
##	Player		FG-FGA	FG-FGA	FT-FTA	Off	Def	Tot	PF	TP	Α	TO	Blk	Stl	Min
23	CHILDS, Yoeli	f	10-21	3-5	4-6	4	12	16	3	27	6	5	2	1	42
33	NIXON, Dalton	f	3-5	0-1	1-4	4	3	7	4	7	1	2	0	1	26
00	HARDNETT, Jahshire	g	1-7	0-3	7-8	1	2	3	3	9	2	1	0	4	31
02	SELJAAS, Zac	g	3-10	2-7	1-2	1	3	4	0	9	4	0	0	0	35
30	HAWS, TJ	g	6-18	1-8	9-10	1	7	8	4	22	6	2	0	0	40-
24	CANNON, McKay		0-2	0-1	0-0	0	1	1	1	0	1	1	0	0	7
25	BAXTER, Gavin		4-4	0-0	0-3	0	2	2	1	8	0	0	1	0	10
41	WORTHINGTON, Luke		1-1	0-0	0-0	0	2	2	1	2	0	1	0	0	5
44	HARDING, Connor		1-4	0-3	3-3	1	3	4	2	5	0	2	0	0	29
	Team					2	1	3							
	Totals		29-72	6-28	25-36	14	36	50	19	89	20	14	3	6	225

FG % 1st Half: 17-33 51.5% 2nd half: 11-31 35.5% OT: 1-8 12.5% Game: 29-72 40.3% Deadball 3FG % 1st Half: 2-12 16.7% 2nd half: 41-12 33.3% OT: 0-4 0.0% Game: 6-28 21.4% Rebounds FT % 1st Half: 4-7 57.1% 2nd half: 12-18 66.7% OT: 9-11 81.8% Game: 25-36 6-38 40.4% 4

Illinois State 92 ● 6-2

		Total	3-Ptr		Rel	oour	ıds							
##	Player	FG-FGA	FG-FGA	FT-FTA	Off	Def	Tot	PF	TP	Α	TO	Blk	Stl	Min
10	Fayne, Phil	7-18	0-0	6-6	5	5	10	4	20	1	0	2	2	38
02	Copeland, Zach	5-13	2-5	2-2	0	7	7	5	14	7	3	2	0	38
03	Evans, Keyshawn	5-11	3-7	2-2	0	2	2	5	15	2	3	0	0	31
11	Jefferson, Josh	4-12	3-9	6-7	0	3	3	2	17	4	1	0	3	36
52	Yarbrough, Milik	7-13	4-5	1-1	1	7	8	5	19	3	3	0	1	28
00	Gassman, Isaac	0-1	0-0	0-0	1	2	3	0	0	0	0	0	0	5
13	Idowu, Rey	0-3	0-0	0-0	2	1	3	1	0	0	0	0	0	6
22	Chastain, Matt	1-1	0-0	0-0	1	3	4	3	2	1	0	0	1	17
23	Tinsley, William	2-6	1-4	0-0	1	4	5	1	5	0	3	0	0	26
	Team				0	2	2							
	Totals	31-78	13-30	17-18	11	36	47	26	92	18	13	4	7	225

FG % 1st Half: 12-36 33.3% 2nd half: 15-31 48.4% OT: 4-11 36.4% Game: 31-78 39.7% Deadball 3FG % 1st Half: 5-14 35.7% 2nd half: 61-34 46.2% OT: 2-3 66.7% Game: 13-30 43.3% Rebounds FT% 1st Half: 2-2 100.0 2nd half: 11-12 91.7% OT: 4-4 100.0 Game: 17-18 94.4% 1

Officials: John Higgins, Tony Padilla, David Hall Technical fouls: BYU-None. Illinois State-None. Attendance: 6187

Home: #52, Yarbrough (2nd 2:18); #3, Evans (10T 4:26); #2 Copeland (10T 1:28).

Score by periods	1st	2nd	ОТ	Total
BYU	40	38	11	89
Illinois State	31	47	14	92

Last FG - BYU OT-02:55, ILS OT-02:20. Largest lead - BYU by 14 2nd-16:34, ILS by 6 1st-17:02. BYU led for 25:36. ILS led for 11:25. Game was tied for 07:59.

Score tied - 11 times. Lead changed - 10 times.

Official Basketball Box Score -- Game Totals -- Final Statistics BYU vs Weber State 12/01/18 7:00 p.m. at Ogden, Utah (Dee Events Center)

BYU 103 • 5-4

			Total	3-Ptr		Rel	ooun	ıds							
##	Player		FG-FGA	FG-FGA	FT-FTA	Off	Def	Tot	PF	TP	Α	TO	Blk	Stl	Min
00	HARDNETT, Jahshire	f	11-15	0-0	2-4	1	3	4	3	24	1	1	0	0	32
02	SELJAAS, Zac	f	3-4	1-2	0-0	0	1	1	0	7	1	1	0	0	20
23	CHILDS, Yoeli	С	13-23	2-5	3-7	0	7	7	5	31	3	3	2	0	36
30	HAWS, TJ	g	1-9	0-3	6-7	0	3	3	5	8	3	2	0	0	31
33	NIXON, Dalton	g	3-4	0-1	2-2	0	3	3	3	8	2	4	0	0	17
01	BERGERSEN, Rylan		1-3	1-2	0-0	0	0	0	1	3	0	0	0	0	6
21	TROY, Evan		0-0	0-0	0-0	0	0	0	0	0	0	0	0	0	0+
24	CANNON, McKay		3-3	1-1	0-0	1	2	3	1	7	3	0	0	1	22
25	BAXTER, Gavin		0-0	0-0	0-0	0	0	0	3	0	0	1	0	0	5
41	WORTHINGTON, Luke		3-5	0-0	1-2	1	4	5	0	7	0	0	0	0	14
44	HARDING, Connor		3-3	0-0	2-2	1	4	5	5	8	1	0	0	0	17
	Team					2	2	4							
	Totals		41-69	5-14	16-24	6	29	35	26	103	14	12	2	1	200

FG % 1st Half: 19-34 55.9% 2nd half: 22-35 62.9% Game: 41-69 59.4% 3FG % 1st Half: 1-6 16.7% 2nd half: 4-8 50.0% Game: 5-14 35.7% FT % 1st Half: 7-10 70.0% 2nd half: 9-14 64.3% Game: 16-24 66.7% Deadball Rebounds

Weber State 113 • 5-2

		lotai	3-Ptr		. Kei	ooun	ias .							
##	Player	FG-FGA	FG-FGA	FT-FTA	Off	Def	Tot	PF	TP	Α	TO	Blk	Stl	Min
05	JOHN, Cody	8-15	0-3	6-9	2	6	8	3	22	0	1	0	0	32
23	CHAPMAN, Brekkott	4-9	3-7	2-2	1	7	8	4	13	5	0	1	3	27
44	BRAXTON, Zach	3-6	0-0	4-7	4	7	11	4	10	0	1	0	0	22
10	HARDING, Jerrick	11-17	4-6	4-4	1	3	4	5	30	1	2	0	2	28
12	BARNES, Israel	3-9	1-4	1-2	0	1	1	3	8	2	0	0	0	24
00	NERO, Caleb	3-5	1-1	5-8	0	0	0	0	12	3	0	0	3	20
02	NELSON, Ricky	1-2	0-1	2-2	0	0	0	1	4	4	1	0	0	19
11	KOZAK, Michal	4-7	2-3	4-4	1	2	3	2	14	1	1	3	0	26
13	KUPSAS, Donatas	0-0	0-0	0-0	0	0	0	0	0	0	0	0	0	2
	Team				0	2	2							
	Totals	37-70	11-25	28-38	9	28	37	22	113	16	6	4	8	200

FG % 1st Half: 15-36 41.7% 2nd half: 22-34 64.7% Game: 37-70 52.9% 3FG % 1st Half: 6-16 37.5% 2nd half: 5-9 55.6% Game: 11-25 44.0% FT % 1st Half: 11-14 78.6% 2nd half: 17-24 70.8% Game: 28-38 73.7%

Officials: Shawn Lehigh, Deldre Carr, Levon Zakarian Technical fouls: BYU-None. Weber State-None. Attendance: 9731

Score by periods	1st	2nd	Total
BYU	46	57	103
Weber State	47	66	113

Last FG - BYU 2nd-00:12, WSU 2nd-00:38. Largest lead - BYU by 6 1st-04:01, WSU by 15 2nd-09:16. BYU led for 11:38. WSU led for 24:38. Game was tied for 03:44.

Off 2nd Fast T/O Chance Break Bench 5 4 6 25 16 12 6 30

Score tied - 8 times. Lead changed - 15 times.

Official Basketball Box Score -- Game Totals -- Final Statistics Utah St. vs BYU 12/05/18 7:00 pm at

Utah St. 80 • 7-2

		Total	3-Ptr		Rel	bour	ıds							
##	Player	FG-FG	FG-FGA	FT-FTA	Off	Def	Tot	PF	TP	Α	TO	Blk	Stl	Min
10	Quinn Taylor	2-7	0-3	1-2	2	1	3	3	5	2	1	0	1	25
23	Neemias Queta	7-10	0-1	2-3	5	3	8	2	16	0	3	2	3	30
04	Crew Ainge	3-3	0-0	0-0	0	1	1	4	6	0	1	0	0	12
05	Sam Merrill	5-13	1-5	6-6	1	4	5	2	17	2	4	0	1	39
22	Brock Miller	1-3	1-3	0-0	0	2	2	2	3	1	0	0	0	28
01	Tauriawn Knight	0-1	0-1	4-4	0	0	0	0	4	0	0	0	1	3
02	Dwayne Brown Jr.	5-9	0-2	5-6	2	4	6	3	15	0	2	0	1	22
03	John Knight III	5-9	0-0	1-3	1	3	4	3	11	1	3	0	1	20
15	Abel Porter	0-2	0-1	0-0	0	0	0	0	0	0	1	0	0	11
21	Ben Fakira	0-0	0-0	0-0	0	0	0	0	0	0	0	0	0	1
24	Diogo Brito	1-3	1-1	0-0	0	1	1	1	3	0	0	0	0	9
	Team				2	2	4				1			
	Totals	29-60	3-17	19-24	13	21	34	20	80	6	16	2	8	200

FG % 1st Half: 12-34 35.3% 2nd half: 17-26 65.4% Game: 29-60 48.3% 3FG % 1st Half: 0-9 0.0% 2nd half: 3-8 37.5% Game: 3-17 17.6% FT % 1st Half: 10-13 76.9% 2nd half: 9-11 81.8% Game: 19-24 79.2%

ъ.	0 35 4 0 4														
			Total	3-Ptr		Reb	oun	ds							
##	Player		FG-FGA	FG-FGA	FT-FTA	Off	Def	Tot	PF	TP	Α	TO	Blk	Stl	Min
23	CHILDS, Yoeli	f	11-18	1-4	8-8	1	6	7	3	31	1	3	1	5	33
00	HARDNETT, Jahshire	g	3-8	0-2	4-5	0	1	1	1	10	1	2	0	1	26
02	SELJAAS, Zac	g	1-4	1-3	0-0	1	3	4	4	3	1	2	1	0	17
24	CANNON, McKay	g	0-3	0-2	0-0	0	1	1	0	0	1	0	0	0	16
30	HAWS, TJ	g	7-11	4-6	2-3	1	3	4	1	20	7	5	1	0	38
04	EMERY, Nick		4-6	3-4	0-0	0	0	0	4	11	2	0	0	2	19
25	BAXTER, Gavin		0-0	0-0	0-0	0	0	0	1	0	0	0	0	0	3
33	NIXON, Dalton		2-3	0-0	2-2	1	3	4	2	6	3	0	1	3	22
41	WORTHINGTON, Luke		0-0	0-0	0-0	0	0	0	3	0	0	0	0	0	5
44	HARDING, Connor		5-6	2-3	2-3	0	1	1	1	14	1	1	0	0	21
	Team					1	1	2							
	Totals		33-59	11-24	18-21	5	19	24	20	95	17	13	4	11	200
3FG	6 % 1st Half: 19-33 57.6% 6 % 1st Half: 7-13 53.8% 7 % 1st Half: 8-9 88.9%	2nd	i half: 14 i half: 4- i half: 10	11 36.4	l% Gan	ne: 3 ne: 1 ne: 1	1-24	45	.9% .8% .7%						Deadball ebounds 1,1

Officials: Frank Harvey III, Michael Irving, Larry Spaulding Technical fouls: Utah St.-None. BYU-None. Attendance: 11377 2018-19 Men's Basketball. Round: 0. BYU vs Utah St.. Played at .

Score by periods	1st	2nd	Total
Utah St.	34	46	80
BYU	53	42	95

Points USU BYU Last FG - USU 2nd-01:53, BYU 2nd-02:03. Largest lead - USU None, BYU by 22 1st-03:46. USU led for 00:00. BYU led for 39:48. Game was tied for 00:12.

Off 2nd Fast T/O Chance Break Bench 9 12 5 33 22 5 11 31

Score tied - 0 times. Lead changed - 0 times.

Official Basketball Box Score -- Game Totals -- Final Statistics BYU vs Utah 12/08/18 12:00 pm at

Total 3-Ptr

BYU 74 • 7-4

		Total	3-PLF		Ret	oun	ius .							
##	Player	FG-FGA	FG-FGA	FT-FTA	Off	Def	Tot	PF	TP	Α	TO	Blk	Stl	Min
23	CHILDS, Yoeli f	13-16	1-3	4-5	4	7	11	2	31	2	1	0	0	37
00	HARDNETT, Jahshire g	0-3	0-2	0-0	0	0	0	2	0	1	0	0	0	22
02	SELJAAS, Zac g	5-14	2-8	2-2	1	5	6	3	14	3	2	1	5	37
30	HAWS, TJ g	5-10	3-4	5-5	0	6	6	2	18	4	2	2	0	37
44	HARDING, Connor g	2-5	1-2	0-0	0	5	5	4	5	1	1	0	0	24
01	BERGERSEN, Rylan	0-0	0-0	0-0	0	0	0	0	0	0	0	0	0	1
04	EMERY, Nick	0-3	0-3	0-0	0	1	1	1	0	0	0	0	1	13
13	MAUGHAN, Taylor	0-0	0-0	0-0	0	0	0	0	0	0	1	0	0	0+
21	TROY, Evan	0-0	0-0	0-0	0	0	0	1	0	0	0	0	0	1
24	CANNON, McKay	0-0	0-0	0-0	0	0	0	0	0	0	2	0	0	5
25	BAXTER, Gavin	0-2	0-1	0-0	0	0	0	0	0	0	0	0	0	3
33	NIXON, Dalton	0-1	0-1	2-2	0	2	2	1	2	1	1	0	0	10
40	LEE, Kolby	0-0	0-0	0-0	0	1	1	0	0	0	0	0	0	1
41	WORTHINGTON, Luke	2-3	0-0	0-0	2	1	3	1	4	0	0	0	0	9
	Team				3	2	5							
	Totals	27-57	7-24	13-14	10	30	40	17	74	12	10	3	6	200

Rehounds

FG % 1st Half: 10-27 37.0% 2nd half: 17-30 56.7% Game: 27-57 47.4% 3F6 % 1st Half: 3-10 30.0% 2nd half: 4-14 28.6% Game: 7-24 29.2% FT % 1st Half: 9-9 10.00 2nd half: 4-5 80.0% Game: 13-14 92.2% Deadball Rebounds

Utah 59 • 4-4

		Total	3-Ptr		Rel	ooun	ıds .							
##	Player	FG-FGA	FG-FGA	FT-FTA	Off	Def	Tot	PF	TP	Α	TO	Blk	Stl	Min
03	Donnie Tillman f	2-8	2-6	4-4	3	1	4	1	10	1	1	0	0	29
21	Riley Battin f	3-6	3-6	0-0	1	5	6	2	9	5	1	0	0	30
34	Jayce Johnson f	1-2	0-0	0-0	0	4	4	3	2	0	3	1	0	20
02	Sedrick Barefield g	6-18	3-11	1-3	0	2	2	0	16	1	1	0	1	35
05	Parker Van Dyke g	0-4	0-2	0-0	0	1	1	3	0	2	0	0	0	20
01	Charles Jones	0-3	0-2	0-0	0	0	0	1	0	0	1	0	0	9
11	Both Gach	2-5	0-1	1-1	1	5	6	0	5	3	1	0	0	19
13	Novak Topalovic	0-1	0-0	1-3	0	0	0	2	1	1	1	1	2	17
20	Timmy Allen	4-4	1-1	4-6	0	3	3	2	13	0	2	0	0	19
25	Beau Rydalch	1-1	1-1	0-0	0	0	0	0	3	0	0	0	0	1
31	Brandon Morley	0-0	0-0	0-0	0	0	0	0	0	0	0	0	0	1
	Team				2	0	2							
	Totals	19-52	10-30	11-17	7	21	28	14	59	13	11	2	3	200

FG % 1st Half: 10-26 38.5% 2nd half: 9-26 34.6% Game: 19-52 36.5% 3FG % 1st Half: 5-15 33.3% 2nd half: 5-15 33.3% Game: 10-30 33.3% FT % 1st Half: 3-5 60.0% 2nd half: 8-12 66.7% Game: 11-17 64.7%

Officials: Mike Scyphers, Gregory Nixon, David Hall Technical fouls: BYU-None. Utah-None.

Attendance: 2018-19 Men's Basketball. Round: 0. BYU vs Utah. Played at .

Score by periods	1st	2nd	Total
BYU	32	42	74
Utah	28	31	59

Last FG - BYU 2nd-01:11, UU 2nd-00:11. Largest lead - BYU by 20 2nd-02:09, UU by 3 1st-06:08. BYU led for 33:45. UU led for 02:57. Game was tied for 03:18.

Chance Break 14 6 7 6 Paint 34 16 T/O 15 19

Score tied - 5 times. Lead changed - 8 times.

Official Basketball Box Score -- Game Totals -- Final Statistics Portland St. vs BYU 12/12/18 7:00 pm at

Portland St. 66 • 5-4

		Total	3-Ptr		Ret	ooun	ds							
##	Player	FG-FGA	FG-FGA	FT-FTA	Off	Def	Tot	PF	TP	Α	TO	Blk	Stl	Min
04	Brendan Rumel f	1-2	0-0	1-2	1	3	4	3	3	0	0	0	0	10
13	Jamie Orme f	3-4	0-1	0-0	2	2	4	4	6	1	3	1	1	20
00	Derek Brown g	3-8	1-2	7-8	3	2	5	2	14	2	6	0	0	23
02	Michael Mayhew g	1-12	0-8	0-0	4	2	6	2	2	3	0	0	0	17
03	Holland Woods g	2-9	1-4	2-4	0	5	5	1	7	5	4	0	2	36
10	Robert McCoy	2-6	1-2	0-0	0	3	3	4	5	0	1	0	0	16
11	Deante Strickland	0-3	0-1	0-0	0	1	1	0	0	0	2	0	0	6
15	Vonte Carter	0-0	0-0	0-0	0	0	0	0	0	0	0	0	0	1
22	Juwan Williams	3-7	2-6	1-2	1	4	5	3	9	0	1	0	0	18
23	Rashaad Goolsby	1-1	0-0	6-11	4	0	4	0	8	0	2	0	1	22
32	Filip Fullerton	0-1	0-0	0-0	1	0	1	0	0	0	0	0	0	1
35	Sal Nuhu	5-14	0-0	2-2	3	5	8	3	12	1	0	2	2	30
	Team				9	1	10				2			
	Totals	21-67	5-24	19-29	28	28	56	22	66	12	21	3	6	200

FG % 1st Half: 12-31 38.7% 2nd half: 9-36 25.0% Game: 21-67 31.3% 3FG % 1st Half: 3-10 30.0% 2nd half: 2-14 14.3% Game: 5-24 20.8% FT % 1st Half: 5-8 62.5% 2nd half: 14-21 66.7% Game: 19-29 65.5%

BYU 85 • 8-4

		lotal	3-Ptr		Rei	ooun	ds .							
##	Player	FG-FGA	FG-FGA	FT-FTA	Off	Def	Tot	PF	TP	Α	TO	Blk	Stl	Min
23	CHILDS, Yoeli f	4-8	0-0	5-8	0	6	6	2	13	2	1	3	1	24
00	HARDNETT, Jahshire g	3-8	0-1	0-0	0	0	0	2	6	1	1	0	4	23
02	SELJAAS, Zac g	3-8	1-3	4-5	2	2	4	1	11	1	1	0	2	22
30	HAWS, TJ g	9-15	5-10	7-9	0	3	3	2	30	5	2	0	1	33
44	HARDING, Connor g	5-9	0-2	1-2	1	2	3	1	11	3	1	0	1	24
01	BERGERSEN, Rylan	1-2	0-1	0-1	0	4	4	1	2	2	1	1	0	11
04	EMERY, Nick	2-5	1-3	0-0	0	1	1	3	5	6	1	0	2	24
13	MAUGHAN, Taylor	0-0	0-0	0-0	0	1	1	1	0	0	0	0	0	2
21	TROY, Evan	0-2	0-1	0-0	0	0	0	0	0	0	0	0	0	2
24	CANNON, McKay	1-1	0-0	0-0	1	0	1	0	2	1	0	0	0	13
25	BAXTER, Gavin	0-0	0-0	0-0	0	0	0	0	0	0	0	0	0	2
33	NIXON, Dalton	1-2	0-0	0-0	1	4	5	3	2	0	4	0	0	11
40	LEE, Kolby	0-1	0-0	1-2	0	0	0	1	1	0	0	0	0	3
41	WORTHINGTON, Luke	0-0	0-0	2-2	0	0	0	3	2	0	0	0	0	6
	Team				3	1	4							
	Totals	29-61	7-21	20-29	8	24	32	20	85	21	12	4	11	200

D = L =

FG % 1st Half: 16-30 53.3% 2nd half: 13-31 41.9% Game: 29-61 47.5% 3FG % 1st Half: 3-10 30.0% 2nd half: 4-11 36.4% Game: 7-21 33.3% FT % 1st Half: 10-13 76.9% 2nd half: 10-16 62.5% Game: 20-29 69.0%

Officials: Kelly Pfeifer,Tommy Nunez,John Higgins Technical fouls: Portland St.-Juwan Williams; Michael Mayhew. BYU-None. Attendance: 11563 2018-19 Men's Basketball. Round: 0. BYU vs Portland St.. Played at .

Score by periods	1st	2nd	Total
Portland St.	32	34	66
BYU	45	40	85

Last FG - PSU 2nd-00:41, BYU 2nd-02:35. Largest lead - PSU None, BYU by 22 2nd-04:30. PSU led for 00:00. BYU led for 39:18. Game was tied for 00:42.

Score tied - 1 time. Lead changed - 0 times.

Official Basketball Box Score -- Game Totals -- Final Statistics BYU vs UNLV 12-15-18 5:30 PM at T-Mobile Arena (Las Vegas, Nev.)

BYU 90 • 8-5

			Total	3-Ptr		Rel	oour	ıds							
##	Player		FG-FGA	FG-FGA	FT-FTA	Off	Def	Tot	PF	TP	Α	TO	Blk	Stl	Min
00	HARDNETT, Jahshire	*	7-14	0-1	5-6	2	1	3	1	19	3	2	0	2	40
02	SELJAAS, Zac	*	4-8	2-6	0-0	3	3	6	5	10	0	0	0	1	30
23	CHILDS, Yoeli	*	12-21	0-1	1-2	3	8	11	3	25	1	4	0	2	44
30	HAWS, TJ	*	7-10	1-4	4-4	0	1	1	3	19	6	1	0	3	40
44	HARDING, Connor	*	2-5	1-2	0-0	0	0	0	2	5	1	2	0	1	25
01	BERGERSEN, Rylan		0-1	0-0	0-0	0	0	0	3	0	0	1	0	0	7
04	EMERY, Nick		3-6	1-2	2-3	0	4	4	4	9	2	1	0	0	20
24	CANNON, McKay		0-1	0-0	0-0	0	0	0	1	0	0	0	0	0	3
25	BAXTER, Gavin		0-0	0-0	0-3	1	1	2	0	0	0	0	0	0	2
33	NIXON, Dalton		1-1	0-0	1-2	0	0	0	1	3	0	0	0	0	10
41	WORTHINGTON, Luke		0-1	0-0	0-0	0	0	0	1	0	0	0	0	0	4
	Team					3	5	8							
	Totals		36-68	5-16	13-20	12	23	35	24	90	13	11	0	9	225

FG % 1st Half: 14-31 45.2% 2nd half: 19-31 61.3% OT: 3-6 50.0% Game: 36-68 52.9% Deadball 3FG % 1st Half: 1-4 25.0% 2nd half: 4-11 36.4% OT: 0-1 0.0% Game: 5-16 31.3% Rebounds FT % 1st Half: 1-5 20.0% 2nd half: 11-13 84.6% OT: 1-2 50.0% Game: 13-20 65.0% 1

UNLV 92 • 5-4

			Total	3-Ptr		Rel	oour	ıds							
##	Player		FG-FGA	FG-FGA	FT-FTA	Off	Def	Tot	PF	TP	Α	TO	Blk	Stl	Min
01	Clyburn,Kris	*	8-13	3-7	2-2	1	2	3	5	21	2	0	0	3	33
05	Robotham, Noah	*	4-14	4-8	0-1	1	2	3	1	12	4	3	1	3	33
24	Ntambwe,Joel	*	6-8	3-4	7-8	2	9	11	4	22	1	4	1	0	37
30	Tchamwa Tchatchoua,J	*	1-6	0-0	1-2	2	4	6	2	3	0	2	0	2	40-
34	Mbacke Diong, Cheikh	*	2-4	0-0	6-7	5	1	6	3	10	0	2	0	0	29
02	Coupet Jr, Ben		0-0	0-0	0-0	0	2	2	2	0	0	0	0	0	2
03	Hardy,Amauri		4-11	2-6	11-12	0	3	3	2	21	6	3	0	0	36
13	Hamilton, Bryce		1-2	1-2	0-0	0	0	0	2	3	0	2	0	1	10
15	Dembele,Cheickna		0-1	0-0	0-0	0	0	0	0	0	0	0	0	0	3
22	Woodbury, Trey		0-0	0-0	0-0	0	0	0	1	0	0	1	0	0	2
	Team					4	2	6							
	Totals		26-59	13-27	27-32	15	25	40	22	92	13	17	2	9	225

FG % 1st Half: 15-31 48.4% 2nd half: 9-24 37.5% OT: 2-4 50.0% Game: 26-59 44.1% Deadball 3FG % 1st Half: 9-16 56.3% 2nd half: 3-10 30.0% OT: 1-1 100.0 Game: 13-27 48.1% Rebounds FT% 1st Half: 8-11 72-7% 2nd half: 15-17 88.2% OT: 4-4 100.0 Game: 27-32 84.4% 1

Officials: Verne Harris, Mike Reed, Winston Smith Technical fouls: BYU-None. UNLV-None. Attendance: 5107

Score by periods BYU

Last FG - BYU OT-00:18, UNLV OT-00:00. Largest lead - BYU by 4 1st-14:52, UNLV by 17 1st-00:30. BYU led for 10:39. UNLV led for 28:28. Game was tied for 05:53.

Off 2nd Fast T/O Chance Break Bench 21 14 12 12 11 19 6 24 Points

Score tied - 6 times. Lead changed - 12 times.

Official Basketball Box Score -- Game Totals -- Final Statistics BRIGHAM YOUNG vs SAN DIEGO STATE 12-22-18 4:10 pm PT at Steve Fisher Court at Viejas Arena

BRIGHAM YOUNG 81 • 8-6

			Total	3-Ptr		Rel	ooun	ds							
#:	# Player		FG-FGA	FG-FGA	FT-FTA	Off	Def	Tot	PF	TP	Α	то	Blk	Stl	Min
23	CHILDS, Yoeli	f	3-7	0-2	5-7	2	4	6	4	11	2	6	1	0	28
00	HARDNETT, Jahshire	g	5-12	2-6	0-0	0	1	1	2	12	0	3	0	0	20
02	SELJAAS, Zac	g	0-1	0-1	0-0	1	0	1	3	0	1	1	0	0	8
30	HAWS, TJ	g	7-13	0-2	4-4	0	2	2	2	18	5	1	0	0	32
44	HARDING, Connor	g	3-3	2-2	0-0	0	4	4	3	8	2	2	0	0	26
0:	BERGERSEN, Rylan		2-3	1-1	1-1	0	2	2	0	6	2	0	0	0	17
04	EMERY, Nick		3-8	1-5	0-0	0	2	2	2	7	2	2	0	2	24
13	MAUGHAN, Taylor		0-0	0-0	0-0	0	0	0	0	0	1	0	0	0	1
24	CANNON, McKay		1-2	1-1	0-0	0	1	1	2	3	1	0	0	0	8
25	BAXTER, Gavin		0-0	0-0	0-0	0	1	1	0	0	0	0	0	0	3
33	NIXON, Dalton		0-0	0-0	0-0	0	0	0	2	0	0	1	0	0	7
40	LEE, Kolby		2-2	1-1	0-0	0	2	2	2	5	0	0	0	0	5
41	WORTHINGTON, Luke		5-7	0-0	1-1	2	3	5	2	11	0	1	0	1	21
	Team					2	0	2				1			
	Totals		31-58	8-21	11-13	7	22	29	24	81	16	18	1	3	200

FG % 1st Half: 14-25 56.0% 2nd half: 17-33 51.5% Game: 31-58 53.4% 3FG % 1st Half: 5-12 41.7% 2nd half: 3-9 33.3% Game: 8-21 38.1% FT % 1st Half: 5-6 83.3% 2nd half: 6-7 85.7% Game: 11-13 84.6%

SAN DIEGO STATE 90 • 7-4

			Total	3-Ptr		Rel	boun	ds							
##	Player		FG-FGA	FG-FGA	FT-FTA	Off	Def	Tot	PF	TP	Α	TO	Blk	Stl	Min
05	MCDANIELS, Jalen	f	2-8	0-3	2-4	0	2	2	4	6	3	1	0	1	22
11	MITCHELL, Matt	f	9-12	3-4	1-3	0	2	2	2	22	2	0	0	0	36
00	WATSON, Devin	g	4-11	3-8	12-16	1	3	4	0	23	8	2	0	3	37
20	SCHAKEL, Jordan	g	4-7	4-6	0-0	3	5	8	2	12	2	2	0	1	35
42	HEMSLEY, Jeremy	g	4-9	1-3	5-6	1	4	5	2	14	4	4	1	3	36
02	SEIKO, Adam		0-1	0-1	2-2	0	1	1	0	2	0	0	0	0	8
24	NARAIN, Nolan		2-2	1-1	0-1	2	0	2	1	5	1	1	0	0	8
31	MENSAH, Nathan		3-3	0-0	0-0	0	2	2	3	6	0	1	1	0	18
	Team					0	2	2							
	Totals		28-53	12-26	22-32	7	21	28	14	90	20	11	2	8	200

FG % 1st Half: 18-35 51.4% 2nd half: 10-18 55.6% Game: 28-53 52.8% 3FG % 1st Half: 9-17 52.9% 2nd half: 3-9 33.3% Game: 12-26 46.2% FT % 1st Half: 7-11 63.6% 2nd half: 15-21 71.4% Game: 22-32 68.8%

Officials: David Hall, Deldre Carr, Steve Olson Technical fouls: BRIGHAM YOUNG-None. SAN DIEGO STATE-None. Attendance: 11321

 Score by periods
 1st
 2nd
 Total

 BRIGHAM YOUNG
 38
 43
 81

 SAN DIEGO STATE
 52
 38
 90

Off 2nd Fast T/O Chance Break Bench 18 11 12 32 27 8 10 13 Points BYU SDSU

Rehounds

Last FG - BYU 2nd-00:33, SDSU 2nd-04:13. Largest lead - BYU by 2 1st-18:02, SDSU by 20 1st-11:17. BYU led for 00:21. SDSU led for 38:24. Game was tied for 01:15.

Score tied - 2 times. Lead changed - 2 times.

Official Basketball Box Score -- Game Totals -- Final Statistics BYU vs Mississippi State

12/29/18 11:01 AM at Starkville, Miss. (Humphrey Coliseum)

Total 3-Ptr

Total 3-Ptr

BYU 81 • 8-7

			. I Utai	J-F LI		. IVE	Jour	ius .							
##	Player		FG-FGA	FG-FGA	FT-FTA	Off	Def	Tot	PF	TP	Α	TO	Blk	Stl	Min
23	CHILDS, Yoeli	f	11-18	1-4	2-2	1	1	2	2	25	1	6	1	0	30
00	HARDNETT, Jahshire	g	2-7	0-0	4-6	0	2	2	3	8	2	0	0	1	28
02	SELJAAS, Zac	g	3-5	1-3	6-6	3	2	5	1	13	2	2	0	3	15
30	HAWS, TJ	g	4-15	1-5	5-5	0	6	6	2	14	3	4	1	3	28
44	HARDING, Connor	g	2-5	1-3	2-3	0	4	4	0	7	2	1	0	0	18
01	BERGERSEN, Rylan		1-1	1-1	1-2	0	2	2	1	4	0	1	0	0	13
04	EMERY, Nick		0-2	0-2	0-0	0	0	0	5	0	0	2	0	0	13
24	CANNON, McKay		0-2	0-2	0-0	0	1	1	1	0	3	1	0	1	20
25	BAXTER, Gavin		1-2	0-0	0-1	0	1	1	3	2	0	2	1	0	16
41	WORTHINGTON, Luke		2-3	0-0	4-4	4	2	6	5	8	1	0	0	2	19
	Team					2	0	2	1						
	Totals		26-60	5-20	24-29	10	21	31	24	81	14	19	3	10	200

Rehounds

Rehounds

FG % 1st Half: 14-29 48.3% 2nd half: 12-31 38.7% Game: 26-60 43.3% 3FG % 1st Half: 2-8 25.0% 2nd half: 3-12 25.0% Game: 5-20 25.0% FT % 1st Half: 8-9 88.9% 2nd half: 16-20 80.0% Game: 24-29 82.8% Deadball Rebounds

Mississippi State 103 • 12-1

		· I Ocui				Jour	ius .							
##	Player	FG-FGA	FG-FGA	FT-FTA	Off	Def	Tot	PF	TP	Α	TO	Blk	Stl	Min
24	Abdul Ado f	2-5	0-0	3-4	1	2	3	4	7	2	4	4	0	20
35	Aric Holman f	11-18	3-6	3-3	3	5	8	2	28	3	2	1	1	24
00	Nick Weatherspoon g	5-8	0-2	1-1	0	1	1	2	11	2	1	0	2	24
02	Lamar Peters g	0-3	0-3	0-0	0	2	2	3	0	6	5	0	3	30
11	Q Weatherspoon g	9-13	2-2	7-7	2	3	5	2	27	3	0	1	0	33
01	Reggie Perry	4-10	0-2	3-3	3	5	8	3	11	1	3	0	0	20
04	T.J. Gray	1-2	0-1	0-0	0	0	0	0	2	0	0	0	0	3
05	Mitchell Storm	0-0	0-0	0-0	0	0	0	0	0	0	0	0	0	3
10	Tate Clayton	0-0	0-0	0-0	0	0	0	0	0	0	0	0	0	3
12	Robert Woodard II	0-0	0-0	0-0	0	0	0	0	0	0	0	0	0	5
22	KeyShawn Feazell	0-0	0-0	0-0	0	2	2	3	0	0	1	1	0	8
23	Tyson Carter	6-11	2-5	2-2	0	5	5	1	16	1	2	0	4	24
45	E.J. Datcher	0-0	0-0	1-2	0	1	1	2	1	0	1	0	0	3
	Team				4	1	5							
	Totals	38-70	7-21	20-22	13	27	40	22	103	18	19	7	10	200

FG % 1st Half: 19-38 50.0% 2nd half: 19-32 59.4% Game: 38-70 54.3% 3FG % 1st Half: 3-13 23.1% 2nd half: 4-8 50.0% Game: 7-21 33.3% FT % 1st Half: 7-7 10.00 2nd half: 13-15 86.7% Game: 20-22 90.36

Officials: Anthony Jordan, Olandis Poole, Rob Rorke Technical fouls: BYU-EMERY, Nick; HARDNETT, Jahshire; TEAM. Mississippi State-Lamar Peters. Attendance: 10202

Score by periods	1st	2nd	Total
BYU	38	43	81
Mississippi State	48	55	103

Last FG - BYU 2nd-00:45, MS 2nd-01:43. Largest lead - BYU by 4 1st-17:04, MS by 36 2nd-03:31. BYU led for 04:35. MS led for 32:20. Game was tied for 03:05.

	In	Off	2nd	Fast	
Points	Paint	T/O	Chance	Break	Bench
BYU	40	13	13	2	14
MS	54	24	29	12	30

Score tied - 6 times. Lead changed - 4 times.

Official Basketball Box Score -- Game Totals -- Final Statistics Brigham Young vs Pacific 01/03/19 8:00 PM at Stockton, CA

Brigham Young 90 ● 9-7, 1-0 WCC 3-Ptr

			Total	3-PLF		. Kei	Jour	ius .							
##	Player		FG-FGA	FG-FGA	FT-FTA	Off	Def	Tot	PF	TP	Α	TO	Blk	Stl	Min
23	CHILDS, Yoeli	f	5-14	1-4	2-4	3	9	12	5	13	2	2	1	0	31
41	WORTHINGTON, Luke	f	3-3	0-0	2-7	2	1	3	4	8	0	2	0	0	20
24	CANNON, McKay	9	2-2	2-2	1-2	1	2	3	2	7	0	1	0	0	22
30		9	6-12	4-8	8-11	0	2	2	3	24	6	1	0	1	36
44	HARDING, Connor	9	3-5	1-3	0-1	0	3	3	4	7	2	2	0	1	24
00	HARDNETT, Jahshire		4-9	1-3	8-9	1	0	1	3	17	0	1	0	0	21
01	BERGERSEN, Rylan		0-1	0-1	0-0	0	0	0	1	0	0	0	0	0	2
02	SELJAAS, Zac		2-2	1-1	0-0	0	1	1	2	5	0	1	0	0	15
04	EMERY, Nick		2-5	1-3	2-2	0	4	4	4	7	2	1	0	0	16
25	BAXTER, Gavin		0-0	0-0	0-0	0	0	0	0	0	0	0	0	0	1
33	NIXON, Dalton		1-1	0-0	0-0	0	4	4	3	2	0	0	1	1	12
40	LEE, Kolby		0-0	0-0	0-0	0	1	1	0	0	0	0	0	0	0+
	Team					0	1	1				1			
	Totals	٦	28-54	11-25	23-36	7	28	35	31	90	12	12	2	3	200

FG % 1st Half: 18-30 60.0% 2nd half: 10-24 41.7% Game: 28-54 51.9% 3FG % 1st Half: 9-17 52.9% 2nd half: 2-8 25.0% Game: 11-25 44.0% FT % 1st Half: 4-8 50.0% 2nd half: 19-28 67.9% Game: 23-36 63.9%

Pacific 87 ● 10-6, 0-1 WCC Total 3-Ptr

		lotai	3-Ptr		. Kei	ooun	as .							
##	Player	FG-FGA	FG-FGA	FT-FTA	Off	Def	Tot	PF	TP	Α	TO	Blk	StI	Min
00	Tripp,Jahlil f	4-8	0-1	4-4	2	5	7	5	12	1	3	0	0	25
05	Townes, Anthony f	1-4	0-0	0-0	2	0	2	2	2	0	0	0	0	16
01	Dorsey,Lafayette g	1-4	0-1	6-6	0	3	3	2	8	1	1	0	1	16
10	McGhee,Brandon g	2-4	0-0	0-0	1	1	2	1	4	3	0	0	1	12
14	Sanni,Ajare g	5-10	3-5	2-3	0	2	2	1	15	2	1	0	0	28
04	Gallinat,Roberto	5-10	1-2	11-13	0	2	2	4	22	0	1	0	0	23
13	Bailey,Jeremiah	2-4	1-3	1-1	0	1	1	4	6	0	2	1	0	18
22	Price Noel, Jahbril	2-5	1-2	2-3	0	3	3	1	7	2	2	0	0	14
25	Small,Kendall	2-3	0-0	1-2	0	1	1	5	5	0	1	0	4	24
35	Cameron,Zach	1-2	0-0	4-6	1	7	8	4	6	2	0	0	0	24
	Team				0	2	2							
	Totals	25-54	6-14	31-38	6	27	33	29	87	11	11	1	6	200

FG % 1st Half: 11-28 39.3% 2nd half: 14-26 53.8% Game: 25-54 46.3% 3FG % 1st Half: 1-6 16.7% 2nd half: 5-8 62.5% Game: 6-14 42.9% FT% 1st Half: 14-17 82.4% 2nd half: 17-21 81.0% Game: 31-38 81.6%

Officials: Gregory Nixon, Shawn Lehigh, Scott Brown Technical fouls: Brigham Young-None. Pacific-None. Attendance: 2490

Score by perious	IST	Zna	Iotai		ın	OII	
Brigham Young	49	41	90	Points BYU	Paint 26	T/O 22	CI
Pacific	37	50	87	PAC	32	13	

Last FG - BYU 2nd-01:30, PAC 2nd-01:08. Largest lead - BYU by 21 1st-03:36, PAC by 1 2nd-03:12. BYU led for 36:33. PAC led for 00:20. Game was tied for 03:07.

Rebounds 2

29

Official Basketball Box Score -- Game Totals -- Final Statistics Brigham Young vs Saint Mary's (CA) 1/5/19 8:00 PM at Moraga, CA

Brigham Young 66 • 9-8, 1-1

		Total	3-Ptr		Rel	oour	ıds							
##	Player	FG-FGA	FG-FGA	FT-FTA	Off	Def	Tot	PF	TP	Α	TO	Blk	Stl	Min
23	CHILDS, Yoeli	8-15	0-2	5-7	2	10	12	2	21	2	5	0	0	33
24	CANNON, McKay	0-1	0-1	0-0	0	3	3	3	0	0	0	0	0	18
30	HAWS, TJ	7-14	3-6	3-3	1	3	4	1	20	1	5	0	1	33
41	WORTHINGTON, Luke *	0-4	0-0	0-0	2	0	2	2	0	2	0	0	0	20
44	HARDING, Connor	2-4	1-1	0-0	0	4	4	1	5	2	1	1	0	30
00	HARDNETT, Jahshire	0-1	0-0	0-0	0	0	0	0	0	0	1	0	0	5
01	BERGERSEN, Rylan	0-2	0-0	0-0	0	0	0	0	0	0	0	1	0	4
02	SELJAAS, Zac	0-2	0-2	0-0	0	0	0	2	0	0	0	0	0	10
04	EMERY, Nick	3-6	2-4	5-6	0	2	2	4	13	0	1	0	0	26
13	MAUGHAN, Taylor	0-0	0-0	0-0	0	0	0	0	0	0	0	0	0	3
25	BAXTER, Gavin	2-2	0-0	0-0	0	0	0	0	4	0	0	0	0	4
33	NIXON, Dalton	0-3	0-1	3-4	0	1	1	1	3	0	0	0	0	12
40	LEE, Kolby	0-0	0-0	0-2	0	1	1	0	0	0	0	0	0	2
	Team				2	1	3							
	Totals	22-54	6-17	16-22	7	25	32	16	66	7	13	2	1	200

FG % 1st Half: 10-28 35.7% 2nd half: 12-26 46.2% Game: 22-54 40.7% 3FG % 1st Half: 5-9 55.6% 2nd half: 1-8 12.5% Game: 6-17 35.3% FT % 1st Half: 7-11 63.6% 2nd half: 9-11 81.8% Game: 16-22 72.7%

Deadball Rebounds 3

Saint Mary's (CA) 88 • 10-7, 1-1

		Total	3-Ptr		Rel	ooun	nds							
##	Player	FG-FGA	FG-FGA	FT-FTA	Off	Def	Tot	PF	TP	Α	TO	Blk	Stl	Min
24	Fitts,Malik f	6-14	3-6	3-4	0	9	9	3	18	1	0	0	4	34
01	Hunter, Jordan	2-5	0-0	0-0	0	2	2	4	4	1	0	0	0	18
00	Krebs, Tanner	6-11	2-5	0-0	3	4	7	1	14	1	2	0	0	25
03	Ford, Jordan	10-17	2-5	1-1	0	2	2	4	23	4	2	0	2	35
12	Kuhse,Tommy	3-3	0-0	2-2	0	2	2	1	8	2	0	0	1	29
02	Clinton, Quinn	1-2	1-2	0-0	0	0	0	0	3	0	0	0	0	3
05	Perry,Jock	0-1	0-1	0-0	0	1	1	0	0	0	0	0	0	3
10	Thomas, Elijah	2-2	0-0	3-5	1	1	2	1	7	0	1	0	2	20
11	Tass, Matthias	2-4	0-0	0-1	2	4	6	3	4	3	1	2	1	19
15	Sheets,Dan	1-1	0-0	0-0	0	0	0	0	2	0	0	0	0	2
35	Mudronja, Alex	0-0	0-0	0-0	0	0	0	1	0	2	0	0	0	3
42	Fotu,Dan	1-2	1-2	2-2	0	1	1	1	5	0	1	0	0	9
	Team				0	2	2							
	Totals	34-62	9-21	11-15	6	28	34	19	88	14	7	2	10	200

FG % 1st Half: 14-29 48.3% 2nd half: 20-33 60.6% Game: 34-62 54.8% 3FG % 1st Half: 5-11 45.5% 2nd half: 4-10 40.0% Game: 9-21 42.9% FT % 1st Half: 9-13 69.2% 2nd half: 2-2 100.0 Game: 11-15 73.6%

Deadball Rebounds

Officials: Tony Padilla, Larry Spaulding, Tom Spitznagel Technical fouls: Brigham Young-None. Saint Mary's (CA)-None. Attendance: 3500

Score by periods	1st	2nd	Total
Brigham Young	32	34	66
Saint Mary's (CA)	42	46	88

Last FG - BYU 2nd-00:23, SMC 2nd-01:11. Largest lead - BYU by 2 1st-15:54, SMC by 26 2nd-01:59. BYU led for 02:16. SMC led for 34:41. Game was tied for 03:03.

	In	Off	2nd	Fast		
Points	Paint	T/O	Chance	Break	Bench	
BYU	24	2	14	0	20	
SMC	44	16	2	8	21	

Score tied - 4 times. Lead changed - 6 times.

Official Basketball Box Score -- Game Totals -- Final Statistics Portland vs BYU 01/10/19 7:00 pm at Provo, Utah, Marriott Center

Portland 56 • 7-10, 0-2

		Total	3-Ptr		Rel	oour	ıds							
##	Player	FG-FGA	FG-FGA	FT-FTA	Off	Def	Tot	PF	TP	Α	TO	Blk	Stl	Min
14	Tahirou Diabate f	4-5	0-0	0-1	1	2	3	3	8	0	2	0	1	14
12	Theo Akwuba c	1-4	0-0	0-2	3	4	7	4	2	0	0	1	0	25
02	JoJo Walker g	3-7	2-6	2-2	1	1	2	2	10	3	3	0	0	33
10	Marcus Shaver Jr. g	4-10	1-3	0-0	1	4	5	2	9	0	4	0	0	27
11	Josh McSwiggan g	2-7	0-3	4-4	1	3	4	0	8	1	1	0	0	34
00	Crisshawn Clark	2-7	1-4	0-0	0	3	3	0	5	0	1	0	1	12
13	Franklin Porter	3-8	2-5	6-7	0	1	1	2	14	1	2	0	1	26
32	Hugh Hogland	0-0	0-0	0-0	0	1	1	3	0	0	2	0	1	9
33	Jacob Tryon	0-3	0-2	0-0	0	3	3	1	0	1	1	0	0	12
55	Xavier Hallinan	0-0	0-0	0-0	0	1	1	1	0	1	1	0	0	8
	Team				1	1	2							
	Totals	19-51	6-23	12-16	8	24	32	18	56	7	17	1	4	200

FG % 1st Half: 8-24 33.3% 2nd half: 11-27 40.7% Game: 19-51 37.3% 3FG % 1st Half: 4-12 33.3% 2nd half: 2-1 18.2% Game: 6-23 26.1% FT % 1st Half: 10-14 71.4% 2nd half: 2-2 10.0.0 Game: 12-16 75.0%

BYU 79 • 10-8, 2-1

		Total	3-Ptr		Rel	ooun	ds .							
Player		FG-FGA	FG-FGA	FT-FTA	Off	Def	Tot	PF	TP	Α	TO	Blk	Stl	Min
CHILDS, Yoeli	f	9-13	2-4	8-9	3	9	12	3	28	3	3	1	0	30
WORTHINGTON, Luke	f	1-2	0-0	0-0	1	2	3	3	2	0	0	0	0	11
CANNON, McKay	g	4-8	1-5	2-2	0		4		11	3	0	0	4	36
HAWS, TJ	g	2-5	0-3		0		3	3		7	1	0	1	23
HARDING, Connor	g	2-5	2-3	2-2	0	2	2	1	8	1	1	2	0	22
BERGERSEN, Rylan		3-5	1-3	0-1	0	2	2	1	7	1	1	0	0	17
		3-5	2-4	0-0	0	2	2	2		0	1	1	1	18
EMERY, Nick		2-6	1-3	1-2	0	1	1	2	6	1	2	0	2	19
MAUGHAN, Taylor		0-1	0-1	0-0	0	0	0	0	0	0	0	0	0	1
BAXTER, Gavin		1-3	0-0	1-2	1	0	1	2	3	0	1	0	1	10
NIXON, Dalton		0-1	0-0	0-0	0	1	1	1	0	0	0	0	1	10
LEE, Kolby		0-1	0-0	0-0	0	0	0	1	0	0	0	0	0	3
Team					2	1	3				1			
Totals		27-55	9-26	16-20	7	27	34	21	79	16	11	4	10	200
	CHILDS, Yoeli WORTHINGTON, Luke CANNON, McKay HAWS, TJ HARDING, Connor BERGERSEN, Rylan SELJAAS, Zac EMERY, Nick MAUGHAN, Taylor BAXTER, Gavin NIXON, Dalton LEE, Kolby Team	CHILDS, Yoeli f WORTHINGTON, Luke f CANNON, McKay g HAWS, TJ g HARDING, Connor g BERGERSEN, Rylan SELJAAS, Zac EMERY, Nick MAUGHAN, Taylor BAXTER, Gavin NIXON, Dalton LEE, Kolby Team	Player	Player FG-FGA F	Player FG-FGA FG-FGA FT-FTA	Player FG-FGA FG-FGA FT-FTA Off CHILDS, Yoeli f 9-13 2-4 8-9 3 WORTHINGTON, Luke f 1-2 0-0 0-0 1 CANNON, McKay g 4-8 1-5 2-2 0 MAUS, TJ g 2-5 0-3 2-2 0 MADISHO, Connor g 2-5 2-3 2-2 0 BERGERSEN, Rylan 3-5 1-3 0-1 0 0 0 EMERY, Nick 2-6 1-3 1-2 0 MAUGHAN, Taylor 0-1 0-1 0-0 0 0 MAUGHAN, Taylor 1-3 0-0 1-2 1 NIXON, Dalton 1-3 0-0 1-2 1 NIXON, Dalton 0-1 0-0 0-0 0 0 LEE, Kolby 0-1 0-0 0-0 0 0 LEE, Kolby 0-1 0-0 0-0 0 0 0 0 0 0 0	Player FG-FGA FG-FGA FT-FTA Off Def	Player FG-FGA FG-FGA FT-FTA Off Def Tot	Player	Player	Player	Player	Player	Player

FG % 1st Half: 12-27 44.4% 2nd half: 15-28 53.6% Game: 27-55 49.1% 3FG % 1st Half: 6-15 40.0% 2nd half: 3-11 27.3% Game: 9-26 34.6% FT % 1st Half: 6-9 66.7% 2nd half: 10-11 90.9% Game: 16-20 80.0%

Officials: Jimmy Casas,Brent Meaux,Tommy Nunez Technical fouls: Portland-None. BYU-None. Attendance: 10733

Score by periods	1st	2nd	Total
Portland	30	26	56
BYU	36	43	79

Last FG - UP 2nd-00:31, BYU 2nd-02:03. Largest lead - UP by 2 1st-19:43, BYU by 25 2nd-01:07. UP led for 01:14. BYU led for 37:31. Game was tied for 01:15.

Points Paint UP 18 BYU 26

Official Basketball Box Score -- Game Totals -- Final Statistics Santa Clara vs BYU 01/12/19 7:00 pm at Provo, Utah, Marriott Center

Santa Clara 74 • 10-8, 2-2 Total 3-Ptr

## Player FG-FGA FG-FGA FT-FTA Off Def Tot PF TP A TO TP TP TP TP TP TP TP	Blk	Stil	
13 Josip Vrankic	Blk	StI	
22 Josh Martin f 3-3 2-2 0-0 0 3 3 4 8 2 1 30 Guglielmo Caruso f 0-2 0-0 0-0 2 0 2 2 0 0 0 11 Trey Wertz g 7-13 3-6 3-3 0 2 2 4 20 5 2			Min
30 Guglielmo Caruso f 0-2 0-0 0-0 2 0 2 2 0 0 0 0 1 Trey Wertz g 7-13 3-6 3-3 0 2 2 4 20 5 2	. 0	0	34
01 Trey Wertz g 7-13 3-6 3-3 0 2 2 4 20 5 2	. 0	0	23
9 7 15 5 5 5 5 2 2 1 25 5 2	1	0	9
02 Tahi Faddy 0 2-12 1-6 5-7 0 3 3 2 10 4 1	. 0	1	39
	. 0	0	38
03 Henrik Jadersten 1-3 0-2 1-2 0 3 3 4 3 0 0	0	0	23
14 Keshawn Justice 5-6 3-4 4-4 0 1 1 2 17 1 1	. 0	0	26
23 Zeke Richards 0-0 0-0 1 0 1 2 0 0 0	0	0	8
Team 1 0 1			
Totals 23-51 11-24 17-23 6 20 26 24 74 13 9	1	1	200

FG % 1st Half: 12-25 48.0% 2nd half: 11-26 42.3% Game: 23-51 45.1% 3FG % 1st Half: 6-10 60.0% 2nd half: 5-14 35.7% Game: 11-24 45.8% FT % 1st Half: 3-5 60.0% 2nd half: 14-18 7.8% Game: 17-23 73.8%

BYU 80 • 11-8, 3-1

			Total	3-Ptr		Rel	boun	ds .							
##	Player		FG-FGA	FG-FGA	FT-FTA	Off	Def	Tot	PF	TP	Α	TO	Blk	Stl	Min
23	CHILDS, Yoeli	f	9-17	3-5	6-8	0	6	6	3	27	0	3	0	2	34
41	WORTHINGTON, Luke	f	5-6	0-0	3-4	1	3	4	5	13	1	3	0	2	20
24	CANNON, McKay	g	1-2	1-2	0-2	1	2	3	2	3	2	1	0	0	22
30	HAWS, TJ	g	4-9	2-4	6-7	0	5	5	2	16	8	1	0	2	39
44	HARDING, Connor	g	1-2	1-2	4-4	1	3	4	2	7	4	0	0	0	25
01	BERGERSEN, Rylan		1-2	0-1	1-2	1	1	2	1	3	2	0	0	0	12
02	SELJAAS, Zac		1-4	1-3	3-4	3	1	4	2	6	3	0	0	0	25
04	EMERY, Nick		0-3	0-2	0-0	0	0	0	1	0	0	1	0	0	19
25	BAXTER, Gavin		2-4	0-0	1-3	3	1	4	2	5	0	0	1	0	4
	Team					0	2	2				1			
	Totals		24-49	8-19	24-34	10	24	34	20	80	20	10	1	6	200

FG % 1st Half: 13-27 48.1% 2nd half: 11-22 50.0% Game: 24-49 49.0% 3F6 % 1st Half: 6-11 54.5% 2nd half: 2-8 25.0% Game: 8-19 42.1% FT% 1st Half: 8-12 66.7% 2nd half: 16-22 72.7% Game: 24-34 70.1%

Officials: Coban Lopez,Ruben Ramos,Eric Curry Technical fouls: Santa Clara-None. BYU-CHILDS, Yoeli. Attendance: 12709

Score by periods	1st	2nd	Total
Santa Clara	33	41	74
BYLL	40	40	80

Last FG - SCU 2nd-00:04, BYU 2nd-01:33. Largest lead - SCU None, BYU by 13 1st-06:34. SCU led for 00:00. BYU led for 38:22. Game was tied for 01:38.

	In	Off	2nd	Fast	
Points	Paint	T/O	Chance	Break	Bench
SCU	22	8	7	0	20
BYU	26	16	7	6	14

Official Basketball Box Score -- Game Totals -- Final Statistics BYU vs Pepperdine

01/17/19 8:00 pm at Malibu, California, Firestone Fieldhouse

Total 3-Ptr

BYU 87 • 12-8, 4-1

				J . c.			,,,,,,,,,,,,,,,,,,,,,,,,,,,,,,,,,,,,,,,								
##	Player		FG-FGA	FG-FGA	FT-FTA	Off	Def	Tot	PF	TP	Α	TO	Blk	Stl	Min
23	CHILDS, Yoeli	f	8-13	1-2	3-5	0	5	5	3	20	0	1	1	1	34
41	WORTHINGTON, Luke	f	1-1	0-0	0-0	3	2	5	4	2	0	0	0	0	10
24	CANNON, McKay	g	1-3	1-2	2-2	0	0	0	4	5	1	1	0	0	24
30	HAWS, TJ	g	7-14	2-7	18-22	1	6	7	2	34	8	6	0	2	39
44	HARDING, Connor	g	0-2	0-1	0-0	0	0	0	2	0	1	1	0	0	13
01	BERGERSEN, Rylan		1-1	0-0	0-0	0	1	1	4	2	1	0	1	0	12
02	SELJAAS, Zac		4-5	1-2	0-2	1	9	10	3	9	1	3	0	1	26
04	EMERY, Nick		1-4	0-2	0-0	0	1	1	2	2	4	2	0	0	13
25	BAXTER, Gavin		5-5	0-0	3-3	0	6	6	3	13	0	0	3	0	23
33	NIXON, Dalton		0-2	0-0	0-0	1	1	2	1	0	1	1	0	1	6
	Team					0	1	1				1			
	Totals		28-50	5-16	26-34	6	32	38	28	87	17	16	5	5	200

Rehounds

FG % 1st Half: 15-25 60.0% 2nd half: 13-25 52.0% Game: 28-50 56.0% 3FG % 1st Half: 2-8 25.0% 2nd half: 3-8 37.5% Game: 5-16 31.3% FT % 1st Half: 12-18 66.7% 2nd half: 14-16 57.5% Game: 26-34 76.5%

Pepperdine 76 • 9-10, 2-3

		Total	. 3-Ptr		. Rel	oour	ıds							
##	Player	FG-FGA	FG-FGA	FT-FTA	Off	Def	Tot	PF	TP	Α	TO	Blk	Stl	Min
12	Darnell Dunn f	1-4	1-3	0-1	0	2	2	3	3	1	0	0	0	27
20	Kameron Edwards f	7-17	2-5	6-9	3	4	7	4	22	0	4	1	3	31
04	Colbey Ross g	6-16	2-7	10-12	1	2	3	2	24	5	4	0	0	38
05	Jade' Smith g	3-8	0-2	4-5	3	6	9	5	10	4	1	0	1	25
21	Eric Cooper Jr. g	3-6	2-4	0-0	0	0	0	1	8	0	2	0	0	28
02	Darryl Polk Jr.	1-2	0-1	0-0	0	0	0	5	2	0	0	0	1	17
10	Andre Ball	0-2	0-0	1-5	1	0	1	3	1	1	0	0	0	7
15	Kessler Edwards	2-6	1-4	1-2	3	6	9	2	6	2	1	1	1	27
	Team				2	1	3							
	Totals	23-61	8-26	22-34	13	21	34	25	76	13	12	2	6	200

FG % 1st Half: 12-29 41.4% 2nd half: 11-32 34.4% Game: 23-61 37.7% 3FG % 1st Half: 3-11 27.3% 2nd half: 5-15 33.3% Game: 8-26 30.8% FT % 1st Half: 8-14 57.1% 2nd half: 14-20 70.0% Game: 22-34 64.7%

Officials: Rob Rorke, Shawn Lehigh, Mike Reed Technical fouls: BYU-None. Pepperdine-None. Attendance: 1714

Score by periods	1st	2nd	Total
BYU	44	43	87
Pepperdine	35	41	76

Last FG - BYU 2nd-01:55, PEP 2nd-03:10. Largest lead - BYU by 11 1st-04:19, PEP by 4 1st-14:33. BYU led for 31:19. PEP led for 03:47. Game was tied for 04:54.

| In Off 2nd Fast | Points | Paint | T/O | Chance Break | Bench | BYU | 42 | 11 | 6 | 14 | 26 | PEP | 28 | 11 | 15 | 10 | 9 |

Score tied - 8 times. Lead changed - 10 times.

Official Basketball Box Score -- Game Totals -- Final Statistics BYU vs San Francisco 01/19/19 8:06 PM at War Memorial at the Sobrato Center

BYU 63 • 12-9, 4-2 WCC

			Total	3-Ptr		Rel	our	ıds							
##	Player		FG-FGA	FG-FGA	FT-FTA	Off	Def	Tot	PF	TP	Α	TO	Blk	Stl	Min
23	CHILDS, Yoeli	f	9-21	2-5	5-9	0	4	4	1	25	2	2	0	1	37
41	WORTHINGTON, Luke	f	1-2	0-0	0-0	1	1	2	2	2	1	2	0	0	19
24	CANNON, McKay	g	3-4	3-3	0-0	0	1	1	1	9	1	0	0	2	30
30	HAWS, TJ	g	5-10	0-3	2-2	0	1	1	3	12	2	2	0	1	36
44	HARDING, Connor	g	2-4	0-1	1-1	0	0	0	2	5	1	0	0	1	15
01	BERGERSEN, Rylan		0-0	0-0	3-4	0	0	0	1	3	0	1	0	0	7
02	SELJAAS, Zac		2-4	1-2	0-0	2	5	7	1	5	0	1	1	0	26
04	EMERY, Nick		0-4	0-2	0-0	0	0	0	1	0	1	1	0	0	13
25	BAXTER, Gavin		1-3	0-0	0-0	2	2	4	0	2	0	2	2	0	16
33	NIXON, Dalton		0-0	0-0	0-0	0	0	0	0	0	0	0	0	0	1
	Team					0	1	1							
	Totals		23-52	6-16	11-16	5	15	20	12	63	8	11	3	5	200

FG % 1st Half: 11-31 35.5% 2nd half: 12-21 57.1% Game: 23-52 44.2% 3FG % 1st Half: 4-11 36.4% 2nd half: 2-5 40.0% Game: 6-16 37.5% FT % 1st Half: 3-4 75.0% 2nd half: 8-12 66.7% Game: 11-16 68.7%

San Francisco 82 ● 16-3, 4-1 WCC

			Total	3-PLF		. Kei	ouri	ius .							
##	Player		FG-FGA	FG-FGA	FT-FTA	Off	Def	Tot	PF	TP	Α	TO	Blk	Stl	Min
15	RENFRO, Nate	f	1-3	1-2	0-0	0	0	0	3	3	0	1	2	0	16
05	LULL, Jimbo	С	3-4	0-0	0-0	0	2	2	2	6	0	3	1	0	12
02	FERRARI, Frankie	g	8-11	4-6	1-1	0	3	3	1	21	7	3	0	1	29
14	MINLEND, Charles	g	5-12	2-6	1-3	1	3	4	0	13	2	3	1	1	30
25	RATINHO, Jordan	g	4-7	1-2	1-1	1	4	5	2	10	0	1	0	1	29
01	BOUYEA, Jamaree		7-10	1-3	0-0	0	4	4	2	15	3	1	0	2	31
10	McCARTHY, Matt		7-8	0-0	0-0	2	5	7	3	14	0	1	0	0	26
11	RAITANEN, Remu		0-0	0-0	0-0	0	1	1	1	0	0	0	0	0	6
12	ANDERSON, Trevante		0-0	0-0	0-0	0	0	0	1	0	0	0	0	0	1
34	JURKATAMM, Taavi		0-0	0-0	0-0	1	5	6	3	0	2	0	1	0	20
	Team					2	0	2				2			
	Totals		35-55	9-19	3-5	7	27	34	18	82	14	15	5	5	200

FG % 1st Half: 19-29 65.5% 2nd half: 16-26 61.5% Game: 35-55 63.6% 3FG % 1st Half: 5-9 55.6% 2nd half: 4-10 40.0% Game: 9-19 47.4% FT % 1st Half: 0-1 0.0% 2nd half: 3-4 75.0% Game: 3-5 60.0% Deadball Rebounds 0

Officials: Randy McCall (R), Gregory Nixon, Tom Spitznagel Technical fouls: BYU-None. San Francisco-None. Attendance: 3005

Score by periods	1st	2nd	Total
BYU	29	34	63
San Francisco	43	39	82

Last FG - BYU 2nd-01:20, USF 2nd-00:17. Largest lead - BYU by 2 1st-19:53, USF by 21 2nd-02:33. BYU led for 01:04. USF led for 36:59. Game was tied for 01:57.

Score tied - 2 times. Lead changed - 3 times.

Official Basketball Box Score -- Game Totals -- Final Statistics Saint Mary's (CA) vs BYU 01/24/19 9:00 pm at Provo, Utah, Marriott Center

Saint Mary's (CA) 66 • 13-8

			Total	2 0:		D 1									
			Total	3-Ptr		Kei	ooun	ıas į							
##	Player		FG-FGA	FG-FGA	FT-FTA	Off	Def	Tot	PF	TP	Α	TO	Blk	Stl	Min
24	Fitts,Malik	f	8-13	1-5	2-3	2	3	5	4	19	0	5	1	0	35
	Hunter, Jordan	с	3-5	0-0	0-0	7	3	10	3	6	0	2	1	0	18
00	Krebs,Tanner	g	2-9	1-3	2-2	0	5	5	3	7	1	2	0	0	37
03	Ford,Jordan	g	6-15	1-5	2-3	1	2	3	1	15	3	3	0	0	40
12	Kuhse,Tommy	g	1-4	0-1	0-0	1	0	1	2	2	0	1	0	0	16
05	Perry,Jock		1-1	1-1	0-0	0	1	1	0	3	0	0	0	0	1
10	Thomas,Elijah		0-2	0-2	0-0	0	2	2	2	0	0	2	0	1	7
11	Tass, Matthias		2-4	0-0	0-0	5	3	8	1	4	1	0	0	0	21
42	Fotu,Dan		3-6	1-3	3-3	1	5	6	4	10	0	0	0	0	25
	Team					0	1	1							
	Totals	٦	26-59	5-20	9-11	17	25	42	20	66	5	15	2	1	200

FG % 1st Half: 12-29 41.4% 2nd half: 14-30 46.7% Game: 26-59 44.1% 3FG % 1st Half: 0-9 0.0% 2nd half: 5-11 45.5% Game: 5-20 25.0% FT % 1st Half: 2-3 66.7% 2nd half: 7-8 87.5% Game: 9-11 81.8%

BYU 71 • 13-9

			Total	3-Ptr		. Rel	boun	ds .							
##	Player		FG-FGA	FG-FGA	FT-FTA	Off	Def	Tot	PF	TP	Α	TO	Blk	Stl	Min
23	CHILDS, Yoeli	f	10-24	1-3	2-4	5	6	11	0	23	0	1	2	2	38
41	WORTHINGTON, Luke	f	1-1	0-0	0-0	0	0	0	1	2	0	0	0	0	6
24	CANNON, McKay	g	2-2	1-1	0-2	1	1	2	2	5	1	0	0	1	26
30	HAWS, TJ	g	4-12	1-4	8-10	1	1	2	4	17	7	0	0	2	31
44	HARDING, Connor	g	1-3	0-1	0-0	0	2	2	1	2	3	1	0	1	25
01	BERGERSEN, Rylan		0-1	0-0	0-0	0	0	0	0	0	0	0	0	0	2
02	SELJAAS, Zac		2-7	1-4	0-0	1	1	2	2	5	1	0	0	1	24
04	EMERY, Nick		2-3	0-0	3-5	0	2	2	2	7	2	0	0	0	18
25	BAXTER, Gavin		5-6	0-1	0-0	3	2	5	4	10	0	0	2	1	27
33	NIXON, Dalton		0-0	0-0	0-0	0	0	0	0	0	0	0	0	0	3
	Team					0	2	2							
	Totals		27-59	4-14	13-21	11	17	28	16	71	14	2	4	8	200

Officials: Bill Vinovich, Shawn Lehigh, David Hall Technical fouls: Saint Mary's (CA)-None. BYU-None. Attendance: 11427

Score by periods	1st	2nd	Total
Saint Mary's (CA)	26	40	66
BYU	33	38	71

Last FG - SMC 2nd-00:05, BYU 2nd-01:35. Largest lead - SMC by 5 1st-05:48, BYU by 12 2nd-07:13. SMC led for 12:37. BYU led for 24:35. Game was tied for 02:48.

Official Basketball Box Score -- Game Totals -- Final Statistics Gonzaga vs BYU 01/31/19 9:00 pm at Provo, Utah, Marriott Center

Total 3-Ptr

Gonzaga 93 • 19-2

		· IOCai	J-FU		. IVE	Journ	ius .							
##	Player	FG-FGA	FG-FGA	FT-FTA	Off	Def	Tot	PF	TP	Α	TO	Blk	Stl	Min
15	Brandon Clarke f	10-13	1-1	2-2	2	7	9	1	23	2	1	1	1	31
21	Rui Hachimura f	8-13	0-0	4-8	1	8	9	2	20	2	3	1	1	32
24	Corey Kispert f	6-9	4-6	0-0	1	4	5	0	16	1	0	1	1	30
13	Josh Perkins g	2-7	1-4	1-2	2	0	2	0	6	10	2	0	0	32
23	Zach Norvell Jr. g	5-10	2-6	0-0	1	6	7	2	12	4	2	0	0	33
00	Geno Crandall	2-4	1-1	0-0	1	0	1	2	5	0	1	0	0	17
03	Filip Petrusev	0-0	0-0	0-0	0	1	1	0	0	0	0	1	0	3
04	Greg Foster Jr.	1-1	0-0	0-0	0	0	0	0	2	0	0	0	0	2
11	Joel Ayayi	0-0	0-0	0-0	0	0	0	0	0	0	0	0	1	3
22	Jeremy Jones	1-3	0-1	2-2	1	3	4	1	4	0	0	0	0	5
33	Killian Tillie	2-3	1-1	0-0	0	2	2	4	5	2	0	0	1	12
	Team				0	1	1							
	Totals	37-63	10-20	9-14	9	32	41	12	93	21	9	4	5	200

Rehounds

FG % 1st Half: 18-35 51.4% 2nd half: 19-28 67.9% Game: 37-63 58.7% 3FG % 1st Half: 4-10 40.0% 2nd half: 6-10 60.0% Game: 10-20 50.0% FT % 1st Half: 1-3 33.3% 2nd half: 8-11 72.7% Game: 9-14 64.3%

BYU 63 • 13-10

		Total	3-Ptr		Rel	ooun	ds .							
##	Player	FG-FGA	FG-FGA	FT-FTA	Off	Def	Tot	PF	TP	Α	TO	Blk	Stl	Min
23	CHILDS, Yoeli f	3-11	1-3	5-6	2	5	7	5	12	3	2	0	1	34
41	WORTHINGTON, Luke f	0-5	0-0	0-0	1	1	2	2	0	0	0	0	0	9
24	CANNON, McKay g	0-2	0-2	1-2	1	1	2	1	1	1	0	0	2	16
30	HAWS, TJ g	7-14	0-2	2-2	0	3	3	3	16	2	2	0	1	32
44	HARDING, Connor g	2-6	0-1	1-2	0	2	2	0	5	0	1	0	1	21
00	HARDNETT, Jahshire	3-10	1-5	0-0	0	2	2	0	7	1	0	0	0	16
01	BERGERSEN, Rylan	0-1	0-0	0-0	0	0	0	0	0	1	0	0	0	4
02	SELJAAS, Zac	5-7	3-5	0-0	0	3	3	3	13	2	1	0	0	24
04	EMERY, Nick	1-4	1-3	0-0	0	1	1	0	3	0	1	0	1	15
13	MAUGHAN, Taylor	0-0	0-0	0-0	0	0	0	0	0	0	0	0	0	1
21	TROY, Evan	0-0	0-0	0-0	0	0	0	0	0	0	0	0	0	1
25	BAXTER, Gavin	2-4	0-0	0-0	1	3	4	1	4	1	0	1	0	25
33	NIXON, Dalton	0-0	0-0	0-0	0	1	1	0	0	0	0	0	0	1
40	LEE, Kolby	1-1	0-0	0-0	0	0	0	0	2	0	0	0	0	1
	Team				4	0	4				1			
	Totals	24-65	6-21	9-12	a	22	31	15	63	11	R	1	6	200

FG % 1st Half: 9-33 27.3% 2nd half: 15-32 46.9% Game: 24-65 36.9% 3FG % 1st Half: 2-11 18.2% 2nd half: 4-10 40.0% Game: 6-21 28.6% FT % 1st Half: 4-6 66.7% 2nd half: 5-6 83.3% Game: 9-12 75.0%

Officials: Deldre Carr,Larry Spaulding,Michael Irving Technical fouls: Gonzaga-None. BYU-None. Attendance: 15396

Score by periods	1st	2nd	Total
Gonzaga	41	52	93
BYU	24	39	63

Last FG - GON 2nd-01:04, BYU 2nd-00:11. Largest lead - GON by 32 2nd-00:44, BYU by 3 1st-19:32. GON led for 38:03. BYU led for 01:02. Game was tied for 00:55.

Off 2nd Fast T/O Chance Break Bench 8 14 17 16 11 4 6 29

Score tied - 1 time. Lead changed - 1 time.

Official Basketball Box Score -- Game Totals -- Final Statistics Loyola Marymount vs BYU

02/02/19 7:00 pm at Provo, Utah, Marriott Center

Loyola Marymount 49 • 16-7 Total 3-Ptr

	lotai	3-Ptr		. IVEL	ooun	us .							
Player	FG-FGA	FG-FGA	FT-FTA	Off	Def	Tot	PF	TP	Α	TO	Blk	Stl	Min
Eli Scott f	2-2	0-0	0-0	0	3	3	0	4	2	4	1	0	21
Dameane Douglas f	4-6	0-0	2-2	2	5	7	2	10	1	3	0	0	23
Mattias Markusson c	3-5	1-1	2-4	1	5	6	3	9	1	0	0	0	24
James Batemon g	0-8	0-3	0-0	2	1	3	0	0	1	1	0	0	29
Jeffery McClendon g	1-4	0-0	1-2	1	1	2	1	3	0	0	0	0	21
Zafir Williams	1-3	0-1	0-0	0	1	1	0	2	0	2	0	0	11
Donald Gipson	0-1	0-0	0-0	0	2	2	0	0	0	0	0	0	10
Petr Herman	1-2	1-1	2-2	1	0	1	0	5	0	0	0	1	8
Joe Quintana	1-6	0-3	2-2	0	3	3	1	4	1	4	0	0	22
Erik Johansson	0-2	0-1	0-0	0	0	0	0	0	1	0	0	0	8
Jordan Bell	2-3	1-1	0-0	0	2	2	1	5	1	2	0	1	15
Ivan Alipiev	3-4	1-1	0-2	0	0	0	1	7	1	0	0	0	8
Team				0	0	0							
Totals	18-46	4-12	9-14	7	23	30	9	49	9	16	1	2	200
	Eli Scott f Dameane Douglas f Mattias Markusson c James Batemon g Jeffery McClendon g Zafir Williams Donald Gipson Petr Herman Joe Quintana Erik Johansson Jordan Bell Ivan Alipiev Team	Player FG-FGA Ell Scott f 2-2 Dameane Douglas f 4-6 Mattias Markusson c 3-5 James Batemon g 0-8 Jeffery McClendon g 1-4 Zafir Williams 1-3 3 Donald Gipson 0-1 Petr Herman 1-2 Joe Quintana 1-6 Erik Johansson 0-2 Jordan Bell 2-3 Jordan Bell 2-3 Ivan Alipiev 3-4 Team	Player FG-FGA FG-FGA FG-FGA Ell Scott f 2-2 0-0 Dameane Douglas f 4-6 0-0 Mattias Markusson c 3-5 1-1 James Batemon g 0-8 0-3 Jeffery McClendon g 1-4 0-0 Zaffr Williams 1-3 0-1 0-0 Donald Gipson 0-1 0-0 1-2 1-1 Joe Quintana 1-6 0-3 2-3 1-1 Jordan Bell 2-3 1-1 1-1 Jordan Bell 2-3 1-1 1-1 Team 3-4 1-1 1-1	Player FG-FGA FG-FGA FT-FTA	Player FG-FGA FG-FGA FT-FTA Off Ell Scott f 2-2 0-0 0-0 0-0 0-0 0-0 0-2 2 2 Mattias Markusson c 3-5 1-1 2-4 1 1 2-6 0-1 0-0 0-2 2 2 2 Mattias Markusson c 3-5 1-1 2-4 1 1 2-0 0 0 0 0 0 0 0 0 0 0 0 0 0 2 2 2 1 2 1 0	Player FG-FGA FG-FGA FT-FTA Off Def	Player FG-FGA FG-FGA FT-FTA Off Def Tot	Player	Player	Player	Player	Player	Player

FG % 1st Half: 9-21 42.9% 2nd half: 9-25 36.0% Game: 18-46 39.1% 3FG % 1st Half: 1-4 25.0% 2nd half: 3-8 37.5% Game: 4-12 33.3% FT % 1st Half: 7-8 87.5% 2nd half: 2-6 33.3% Game: 9-14 64.3%

BYU 67 • 14-10

			Total	3-Ptr		Reb	ooun	ds .							
##	Player		FG-FGA	FG-FGA	FT-FTA	Off	Def	Tot	PF	TP	Α	TO	Blk	StI	Min
23	CHILDS, Yoeli	f	3-7	0-1	0-0	1	8	9	2	6	2	5	2	2	33
25	BAXTER, Gavin	f	10-14	2-3	3-4	4	6	10	3	25	0	1	2	1	32
24	CANNON, McKay	g	1-3	0-2	0-0	0	0	0	1	2	7	0	0	1	32
30	HAWS, TJ	g	2-7	0-3	5-6	0	1	1	1	9	4	2	1	0	33
44	HARDING, Connor	g	1-4	0-1	0-1	0	1	1	0	2	0	1	0	0	9
00	HARDNETT, Jahshire		0-2	0-1	0-0	0	1	1	2	0	1	1	0	0	12
01	BERGERSEN, Rylan		0-0	0-0	0-0	0	0	0	0	0	0	0	0	0	0+
02	SELJAAS, Zac		1-4	0-3	0-0	0	0	0	1	2	0	0	0	0	9
04	EMERY, Nick		6-10	5-5	0-0	1	1	2	2	17	2	0	0	4	27
13	MAUGHAN, Taylor		0-0	0-0	0-0	0	0	0	0	0	0	0	0	0	0+
21	TROY, Evan		0-0	0-0	0-0	0	0	0	0	0	0	0	0	0	0+
40	LEE, Kolby		0-0	0-0	0-0	0	0	0	0	0	0	0	0	0	0+
41	WORTHINGTON, Luke		2-2	0-0	0-0	1	2	3	3	4	0	0	0	0	13
	Team					0	2	2							
	Totals		26-53	7-19	8-11	7	22	29	15	67	16	10	5	8	200

FG % 1st Half: 10-28 35.7% 2nd half: 16-25 64.0% Game: 26-53 49.1% 3FG % 1st Half: 1-11 9.1% 2nd half: 6-8 75.0% Game: 7-19 36.8% FT % 1st Half: 2-3 66.7% 2nd half: 6-8 75.0% Game: 8-11 72.7%

Officials: Jeff Wooten,Ron Brokenbrough,David Hall Technical fouls: Loyola Marymount-None. BYU-None. Attendance: 11643

Score by periods	1st	2nd	Total
Loyola Marymount	26	23	49
BYU	23	44	67

Last FG - LMU 2nd-01:47, BYU 2nd-01:17. Largest lead - LMU by 6 1st-04:54, BYU by 20 2nd-07:55. LMU led for 17:18. BYU led for 20:53. Game was tied for 01:49.

Off 2nd Fast T/O Chance Break Bench 10 11 5 23 18 7 10 23

Score tied - 4 times. Lead changed - 5 times

Official Basketball Box Score -- Game Totals -- Final Statistics BYU vs Portland 02/07/19 8:00 pm at Portland, Oregon, Chiles Center

BYU 83 • 15-10, 7-3

	Total 3-Ptr Rebounds														
##	Player		FG-FGA	FG-FGA	FT-FTA	Off	Def	Tot	PF	TP	Α	TO	Blk	Stl	Min
23	CHILDS, Yoeli	f	5-12	0-3	7-8	5	6	11	4	17	0	3	0	2	28
25	BAXTER, Gavin	f	2-3	0-0	1-2	1	6	7	2	5	0	1	1	0	21
04	EMERY, Nick	g	3-8	2-6	0-0	1	3	4	1	8	5	0	0	1	24
24	CANNON, McKay	g	1-2	1-2	0-0	1	2	3	1	3	4	0	0	3	21
30	HAWS, TJ	g	8-13	3-8	3-4	0	1	1	1	22	3	2	0	3	28
00	HARDNETT, Jahshire		1-4	0-1	0-0	0	1	1	2	2	3	1	0	0	16
01	BERGERSEN, Rylan		0-1	0-0	0-0	0	1	1	1	0	0	2	0	0	4
02	SELJAAS, Zac		3-5	2-4	4-4	1	2	3	1	12	2	0	1	2	20
13	MAUGHAN, Taylor		0-0	0-0	2-2	0	0	0	1	2	0	0	0	0	3
21	TROY, Evan		0-0	0-0	0-2	1	1	2	1	0	1	1	0	0	3
33	NIXON, Dalton		1-2	0-0	0-0	0	2	2	1	2	0	0	0	0	5
40	LEE, Kolby		1-2	0-0	0-2	1	0	1	0	2	0	0	0	0	3
41	WORTHINGTON, Luke		1-3	0-0	1-2	0	0	0	3	3	1	0	0	0	11
44	HARDING, Connor		2-3	1-2	0-0	0	3	3	1	5	1	0	0	0	13
	Team					1	0	1							
	Totals		28-58	9-26	18-26	12	28	40	20	83	20	10	2	11	200

FG % 1st Half: 16-35 45.7% 2nd half: 12-23 52.2% Game: 28-58 48.3% 3FG % 1st Half: 6-20 30.0% 2nd half: 3-6 50.0% Game: 9-26 34.6% FT% 1st Half: 2-2 10.00 2nd half: 16-24 66.7% Game: 18-26 69.2%

Deadball Rebounds

Portland 48 • 7-18, 0-10

		Total	. 3-PLF		Rei	oun	ius ,							
##	Player	FG-FGA	FG-FGA	FT-FTA	Off	Def	Tot	PF	TP	Α	TO	Blk	Stl	Min
33	Jacob Tryon	2-5	1-2	0-0	0	2	2	1	5	0	2	0	0	20
12	Theo Akwuba	0-1	0-0	1-2	0	1	1	2	1	0	1	1	0	11
02	JoJo Walker	2-6	1-2	0-1	1	1	2	1	5	3	4	0	1	21
10	Marcus Shaver Jr.	2-7	0-2	5-6	2	2	4	2	9	1	2	1	0	28
13	Franklin Porter	1-3	0-1	0-0	0	4	4	3	2	2	1	0	1	18
00	Crisshawn Clark	1-5	1-4	0-0	1	2	3	1	3	0	1	0	0	19
01	Malcolm Porter	1-3	0-1	0-1	0	1	1	0	2	0	1	0	1	6
11	Josh McSwiggan	2-7	2-4	0-0	0	1	1	3	6	2	1	1	1	22
14	Tahirou Diabate	4-5	0-0	0-1	2	1	3	3	8	0	1	0	1	15
20	Takiula Fahrensohn	0-1	0-1	2-3	0	3	3	0	2	0	0	0	0	9
21	Josh Phillips	0-0	0-0	2-6	0	0	0	2	2	1	2	0	0	7
32	Hugh Hogland	0-1	0-0	0-0	0	2	2	1	0	2	4	0	0	18
55	Xavier Hallinan	0-3	0-1	3-4	0	1	1	2	3	1	0	0	1	6
	Team				2	2	4							
	Totals	15-47	5-18	13-24	8	23	31	21	48	12	20	3	6	200

FG % 1st Half: 8-24 33.3% 2nd half: 7-23 30.4% Game: 15-47 31.9% 3FG % 1st Half: 4-11 36.4% 2nd half: 1-7 14.3% Game: 5-18 27.8% FT % 1st Half: 1-2 50.0% 2nd half: 12-22 54.5% Game: 13-24 54.2%

Deadball Rebounds

Officials: Deldre Carr,Kelly Self,Mike Scyphers Technical fouls: BYU-None. Portland-Xavier Hallinan. Attendance: 2581

Score by periods	1st	2nd	Total
BYU	40	43	83
Portland	21	27	48

Last FG - BYU 2nd-00:23, UP 2nd-04:20. Largest lead - BYU by 37 2nd-05:09, UP by 2 1st-19:32. BYU led for 37:12. UP led for 02:20. Game was tied for 00:28.

Points	In Paint	Off T/O	2nd Chance	Fast Break	Bench	
BYU	36	31	13	17	28	
UP	18	7	7	4	26	

Score tied - 0 times. Lead changed - 1 time.

Official Basketball Box Score -- Game Totals -- Final Statistics Pacific vs BYU 02/09/19 7:00 pm at Provo, Utah, Marriott Center

Pacific 59 • 13-13

			Total	3-Ptr	Rebounds										
##	Player		FG-FGA	FG-FGA	FT-FTA	Off	Def	Tot	PF	TP	Α	TO	Blk	StI	Min
00	Tripp,Jahlil	f	3-10	0-2	3-4	5	5	10	4	9	2	3	0	1	33
05	Townes, Anthony	f	3-8	0-0	3-4	5	8	13	4	9	1	3	0	0	29
13	Bailey, Jeremiah	f	3-10	3-6	0-1	0	4	4	3	9	0	1	0	1	36
04	Gallinat,Roberto	g	3-9	1-4	8-8	1	3	4	4	15	1	1	0	1	29
25	Small,Kendall	g	4-6	0-0	0-0	0	1	1	1	8	2	2	0	1	31
01	Dorsey,Lafayette		4-9	1-3	0-0	0	2	2	1	9	1	1	0	2	17
11	Kabellis,Khy		0-2	0-1	0-0	0	1	1	1	0	0	1	0	0	9
22	Price Noel, Jahbril		0-0	0-0	0-0	0	0	0	0	0	1	0	0	0	6
35	Cameron, Zach		0-1	0-0	0-0	1	1	2	3	0	0	0	0	0	10
	Team					1	0	1				1			
	Totals		20-55	5-16	14-17	13	25	38	21	59	8	13	0	6	200

FG % 1st Half: 9-26 34.6% 2nd half: 11-29 37.9% Game: 20-55 36.4% 3FG % 1st Half: 2-6 33.3% 2nd half: 3-10 30.0% Game: 5-16 31.3% FT % 1st Half: 10-12 83.3% 2nd half: 4-5 80.0% Game: 14-17 82.4%

Deadball Rebounds

BYU 69 • 16-10

			Total	3-Ptr		Rel	bour	ıds							
##	Player		FG-FGA	FG-FGA	FT-FTA	Off	Def	Tot	PF	TP	Α	TO	Blk	Stl	Min
23	CHILDS, Yoeli	f	8-17	1-5	2-7	3	10	13	1	19	2	3	1	0	36
25	BAXTER, Gavin	f	4-6	0-0	1-2	2	1	3	2	9	3	1	2	0	26
04	EMERY, Nick	g	2-6	2-5	2-2	0	1	1	5	8	0	0	0	2	22
24	CANNON, McKay	g	1-1	1-1	0-0	0	0	0	2	3	1	1	0	1	29
30	HAWS, TJ	g	1-8	0-4	6-6	0	5	5	2	8	7	3	1	1	33
01	BERGERSEN, Rylan		0-0	0-0	0-0	0	0	0	0	0	0	0	0	0	0+
02	SELJAAS, Zac		1-5	1-3	2-3	2	3	5	2	5	0	1	1	0	17
41	WORTHINGTON, Luke		2-4	0-0	0-0	3	0	3	2	4	0	0	0	1	11
44	HARDING, Connor		4-6	3-5	2-5	1	3	4	1	13	0	0	0	0	26
	Team					0	0	0							
	Totals		23-53	8-23	15-25	11	23	34	17	69	13	9	5	5	200

FG % 1st Half: 12-26 46.2% 2nd half: 11-27 40.7% Game: 23-53 43.4% 3FG % 1st Half: 5-14 35.7% 2nd half: 3-9 33.3% Game: 8-23 34.8% FT % 1st Half: 4-9 4.4% 2nd half: 11-16 68.8% Game: 15-25 60.0%

Deadball Rebounds

Officials: Mark Fulton, Winston Smith, Tommy Nunez Technical fouls: Pacific-None. BYU-None. Attendance: 11406

Score by periods	1st	2nd	Total
Pacific	30	29	59
BYU	33	36	69

Last FG - PAC 2nd-07:06, BYU 2nd-03:33. Largest lead - PAC by 6 1st-14:57, BYU by 10 2nd-00:47. PAC led for 09:37. BYU led for 24:09. Game was tied for 06:14. | In Off 2nd Fast | Points | Paint | T/O | Chance Break | Bench | PAC | 24 | 11 | 13 | 4 | 9 | BYU | 28 | 12 | 12 | 2 | 22 |

Score tied - 10 times. Lead changed - 6 times.

Official Basketball Box Score -- Game Totals -- Final Statistics Brigham Young vs San Diego 02/14/19 7 p.m. at San Diego, CA (Jenny Craig Pavilion)

Brigham Young 88 • 17-10, 9-3

			Total	3-Ptr		Rel	boun	ds							
##	Player		FG-FGA	FG-FGA	FT-FTA	Off	Def	Tot	PF	TP	Α	TO	Blk	Stl	Min
23	CHILDS, Yoeli	f	10-24	3-6	4-6	2	10	12	2	27	0	3	2	2	43
24	CANNON, McKay	f	3-8	3-4	1-2	1	2	3	1	10	4	1	0	3	34
25	BAXTER, Gavin	f	0-2	0-0	0-0	0	1	1	5	0	0	0	0	0	20
04	EMERY, Nick	g	3-4	1-2	1-2	0	1	1	3	8	2	0	1	3	36
30	HAWS, TJ	g	11-18	3-5	10-11	0	3	3	3	35	7	1	0	2	39
02	SELJAAS, Zac		1-3	1-3	0-1	0	3	3	3	3	2	0	0	1	21
41	WORTHINGTON, Luke		1-1	0-0	1-4	1	1	2	3	3	0	0	0	0	14
44	HARDING, Connor		1-2	0-1	0-0	0	1	1	1	2	1	1	0	1	18
	Team					1	2	3				1			
	Totals		30-62	11-21	17-26	- 5	24	29	21	88	16	7	3	12	225

FG % 1st Half: 11-27 40.7% 2nd half: 15-30 50.0% OT: 4-5 80.0% Game: 30-62 48.4% Deadball 3FG % 1st Half: 4-7 57.1% 2nd half: 7-13 53.8% OT: 0-1 0.0% Game: 11-21 52.4% Rebounds FT % 1st Half: 4-6 65.7% 2nd half: 8-14 57.1% OT: 5-6 83.3% Game: 17-26 65.4% 6

San Diego 82 • 16-10, 5-6

		Total	3-Ptr		Re	bour	ıds							
##	Player	FG-FGA	FG-FGA	FT-FTA	Off	Def	Tot	PF	TP	Α	TO	Blk	Stl	Min
00	PINEIRO,Isaiah	5-6	2-2	8-10	1	11	12	4	20	5	3	0	0	44
25	MASSALSKI, Yauhen	5-6	0-0	3-4	2	2	4	4	13	0	2	1	1	25
01	WILLIAMS, Tyler	3-6	3-5	0-0	0	5	5	3	9	4	0	0	2	38
03	CARTER III,Olin	7-18	5-12	1-2	0	2	2	3	20	2	1	0	0	41
22	WRIGHT,Isaiah	2-6	0-2	4-5	0	7	7	4	8	7	7	0	0	43
02	CALCATERRA, Joey	0-2	0-1	0-0	0	0	0	0	0	0	0	0	0	2
15	FLORESCA, Alex	4-4	0-0	4-4	0	1	1	1	12	0	4	1	0	19
23	SULLIVAN,Finn	0-2	0-2	0-0	0	2	2	2	0	0	0	0	0	13
	Team				1	0	1				1			
	Totals	26-50	10-24	20-25	4	30	34	21	82	18	18	2	3	225

FG % 1st Half: 13-24 54.2% 2nd half: 13-23 56.5% OT: 0-3 0.0% Game: 26-50 52.0% Deadball 3FG % 1st Half: 7-15 46.7% 2nd half: 3-6 50.0% OT: 0-3 0.0% Game: 10-24 41.7% Rebounds FT % 1st Half: 6-6 10.00 2nd half: 7-11 63.6% OT: 7-8 87.5% Game: 20-25 80.0% 1

Officials: Mike Reed (R), Casey McClellan (U1), Ryan McDaniel (U2) Technical fouls: Brigham Young-None. San Diego-None. Attendance: 1851

Score by periods	1st	2nd	OT	Total
Brigham Young	30	45	13	88
San Diego	39	36	7	82

Last FG - BYU OT-01:14, USD 2nd-00:02. Largest lead - BYU by 6 OT-00:13, USD by 14 1st-12:20. BYU led for 04:50. USD led for 35:18. Game was tied for 04:49.

Points BYU USD	In Paint 30 26	Off T/O 18 9	2nd Chance 6 5	Fast Break 2 3	Bench 8 12
USD	20	9	5	3	12

Score tied - 4 times. Lead changed - 5 times.

Official Basketball Box Score -- Game Totals -- Final Statistics BYU vs Loyola Marymount 2/16/19 1:00 pm at Los Angeles, Calif. (Gersten Pavilion)

Total 2 Dtv

BYU 70 • 18-10, 10-3

					our	ius ,									
##	Player		FG-FGA	FG-FGA	FT-FTA	Off	Def	Tot	PF	TP	Α	TO	Blk	Stl	Min
23	CHILDS, Yoeli	f	6-11	1-2	5-5	0	4	4	0	18	5	2	0	1	37
25	BAXTER, Gavin	f	6-6	0-0	1-3	3	4	7	3	13	0	1	2	2	33
04	EMERY, Nick	g	1-5	1-5	0-0	1	1	2	4	3	0	1	0	2	20
24	CANNON, McKay	g	2-5	2-5	0-0	0	1	1	2	6	1	2	0	0	24
30	HAWS, TJ	g	2-11	0-3	9-9	1	1	2	1	13	8	6	1	1	37
02	SELJAAS, Zac		4-4	4-4	0-0	1	5	6	2	12	2	1	0	0	27
41	WORTHINGTON, Luke		0-0	0-0	0-0	0	3	3	3	0	1	1	0	0	10
44	HARDING, Connor		1-3	0-1	3-4	0	1	1	1	5	0	0	0	0	12
	Team					1	0	1				1			
	Totals		22-45	8-20	18-21	7	20	27	16	70	17	15	3	6	200

FG % 1st Half: 12-22 54.5% 2nd half: 10-23 43.5% Game: 22-45 48.9% 3FG % 1st Half: 3-8 37.5% 2nd half: 5-12 41.7% Game: 8-20 40.0% FT % 1st Half: 3-6 50.0% 2nd half: 15-15 10.0.0 Game: 18-21 85.7%

Deadball Rebounds 2.1

Loyola Marymount 62 • 17-10, 5-8

		Total	3-Ptr		Rel	oour	ıds							
##	Player	FG-FGA	FG-FGA	FT-FTA	Off	Def	Tot	PF	TP	Α	TO	Blk	StI	Min
00	Eli Scott f	2-7	0-0	0-2	1	3	4	2	4	7	1	1	1	29
13	Dameane Douglas f	3-8	0-1	2-2	1	3	4	2	8	0	5	0	3	34
14	Mattias Markusson c	5-8	0-0	0-0	2	4	6	3	10	0	2	2	1	23
05	James Batemon g	5-11	1-3	5-5	0	3	3	3	16	3	1	0	1	35
25	Jeffery McClendon g	1-4	0-0	0-0	1	1	2	2	2	1	0	0	3	20
01	Zafir Williams	1-2	0-0	0-0	1	0	1	0	2	2	0	0	1	6
11	Petr Herman	2-3	0-0	0-0	0	1	1	4	4	0	0	0	2	18
15	Joe Quintana	3-6	3-5	5-5	1	0	1	2	14	1	2	0	0	27
23	Jordan Bell	1-1	0-0	0-0	0	0	0	2	2	0	1	1	0	4
35	Ivan Alipiev	0-1	0-1	0-0	0	0	0	0	0	0	0	0	0	4
	Team				1	2	3				1			
	Totals	23-51	4-10	12-14	8	17	25	20	62	14	13	4	12	200

FG % 1st Half: 14-29 48.3% 2nd half: 9-22 40.9% Game: 23-51 45.1% 3FG % 1st Half: 3-6 50.0% 2nd half: 1-4 25.0% Game: 4-10 40.0% FT % 1st Half: 5-5 100.0 2nd half: 7-9 77.8% Game: 12-14 85.7%

Rebounds

Officials: Ruben Ramos, Coban Lopez, Tony Doolittle Technical fouls: BYU-None. Loyola Marymount-None. Attendance: 3692

Score by periods	1st	2nd	Total
BYU	30	40	70
Loyola Marymount	36	26	62

Last FG - BYU 2nd-01:50, LMU 2nd-08:57. Largest lead - BYU by 8 2nd-00:51, LMU by 12 1st-02:28. BYU led for 03:40. LMU led for 33:45. Game was tied for 02:35. | In Off 2nd Fast | Points Paint T/O Chance Break Bench | BYU 24 12 10 0 17 | LMU 32 19 9 4 22

Score tied - 2 times. Lead changed - 4 times.

Official Basketball Box Score -- Game Totals -- Final Statistics San Francisco vs BYU 02/21/19 7:00 pm at Provo, Utah, Marriott Center

San Francisco 77 • 21-6, 9-4

			Total	3-Ptr		Rel	oour	ıds							
##	Player		FG-FGA	FG-FGA	FT-FTA	Off	Def	Tot	PF	TP	Α	TO	Blk	Stl	Min
15	RENFRO, Nate	f	3-7	1-1	1-4	1	3	4	4	8	1	1	1	2	19
05	LULL, Jimbo	С	1-2	0-0	0-0	2	2	4	5	2	0	1	0	0	13
02	FERRARI, Frankie	g	9-12	5-5	0-0	0	6	6	2	23	7	2	0	4	38
14	MINLEND, Charles	g	3-14	0-4	3-4	0	2	2	1	9	4	2	0	0	31
25	RATINHO, Jordan	g	3-12	3-11	2-2	0	3	3	4	11	0	1	0	0	32
01	BOUYEA, Jamaree		2-3	1-2	1-2	1	1	2	2	6	1	0	0	2	18
10	McCARTHY, Matt		3-4	0-0	4-6	3	3	6	2	10	0	0	1	0	21
11	RAITANEN, Remu		3-7	2-6	0-0	1	0	1	1	8	1	0	0	0	15
12	ANDERSON, Trevante		0-0	0-0	0-0	0	0	0	0	0	0	0	0	0	1
34	JURKATAMM, Taavi		0-2	0-0	0-0	0	1	1	2	0	0	0	0	0	12
	Team					3	1	4							
	Totals		27-63	12-29	11-18	11	22	33	23	77	14	7	2	8	200

Deadball Rebounds

BYU 71 • 18-11, 10-4

			IULai			. Rei	Jour	ius .							
##	Player		FG-FGA	FG-FGA	FT-FTA	Off	Def	Tot	PF	TP	Α	TO	Blk	Stl	Min
23	CHILDS, Yoeli	f	11-17	1-3	5-9	3	11	14	3	28	3	3	2	1	38
25	BAXTER, Gavin	f	3-4	0-0	2-4	2	5	7	4	8	1	1	5	0	32
04	EMERY, Nick	g	0-4	0-3	0-0	0	3	3	4	0	3	2	0	0	19
24	CANNON, McKay	g	0-2	0-2	0-0	0	2	2	2	0	3	1	0	1	33
30	HAWS, TJ	g	6-14	3-7	10-11	1	0	1	4	25	2	5	0	1	31
02	SELJAAS, Zac		2-5	2-4	2-2	0	3	3	1	8	0	1	0	1	31
41	WORTHINGTON, Luke		0-0	0-0	0-0	0	1	1	0	0	0	0	0	0	6
44	HARDING, Connor		1-3	0-0	0-0	1	2	3	1	2	0	1	0	0	10
	Team					1	1	2							
	Totals		23-49	6-19	19-26	8	28	36	19	71	12	14	7	4	200

FG % 1st Half: 13-23 56.5% 2nd half: 10-26 38.5% Game: 23-49 46.9% 3FG % 1st Half: 3-7 42.9% 2nd half: 3-12 25.0% Game: 6-19 31.6% FT % 1st Half: 9-11 81.8% 2nd half: 10-15 66.7% Game: 19-26 73.16%

Officials: Rick O'Neill,Larry Spaulding,Bob Staffen Technical fouls: San Francisco-None. BYU-None. Attendance: 11484

Score by periods	1st	2nd	Total
San Francisco	34	43	77
BYU	38	33	71

Last FG - USF 2nd-01:20, BYU 2nd-02:12. Largest lead - USF by 6 2nd-00:10, BYU by 14 2nd-08:14. USF led for 06:54. BYU led for 28:06. Game was tied for 05:00.

Off 2nd Fast T/O Chance Break Bench 18 10 16 24 6 6 15 10

Score tied - 7 times. Lead changed - 14 times.

Deadball Rebounds

Official Basketball Box Score -- Game Totals -- Final Statistics BYU vs Gonzaga 02/23/19 7:00 PM at Spokane, WA (McCarthey Athletic Center)

BYU 68 • 18-12, 10-5

			Total	3-Ptr											
##	Player		FG-FGA	FG-FGA	FT-FTA	Off	Def	Tot	PF	TP	Α	то	Blk	Stl	Min
23	CHILDS, Yoeli	f	7-15	2-3	2-4	1	6	7	4	18	1	4	0	0	30
25	BAXTER, Gavin	f	4-7	0-0	1-1	2	4	6	3	9	0	0	3	0	31
04	EMERY, Nick	g	2-6	2-6	3-4	0	3	3	2	9	3	1	0	0	25
24	CANNON, McKay	g	2-4	1-2	0-0	0	1	1	2	5	0	1	0	1	26
30	HAWS, TJ	g	8-17	2-6	0-0	0	3	3	2	18	8	4	0	0	32
01	BERGERSEN, Rylan		2-2	1-1	0-0	0	0	0	0	5	0	0	0	1	4
02	SELJAAS, Zac		0-3	0-1	0-0	0	4	4	4	0	0	3	0	0	19
13	MAUGHAN, Taylor		0-0	0-0	0-0	0	0	0	0	0	0	0	0	0	1
21	TROY, Evan		0-1	0-0	0-0	0	1	1	0	0	0	1	0	0	2
33	NIXON, Dalton		0-0	0-0	2-2	0	2	2	0	2	0	0	0	0	7
40	LEE, Kolby		1-2	0-0	0-2	2	0	2	2	2	0	1	0	0	6
41	WORTHINGTON, Luke		0-1	0-0	0-0	1	0	1	2	0	1	0	0	1	6
44	HARDING, Connor		0-4	0-2	0-0	0	1	1	1	0	0	0	0	0	11
	Team					0	0	0							
	Totals		26-62	8-21	8-13	6	25	31	22	68	13	15	3	3	200

FG % 1st Half: 15-34 44.1% 2nd half: 11-28 39.3% Game: 26-62 41.9% 3FG % 1st Half: 5-14 35.7% 2nd half: 3-7 42.9% Game: 8-13 18.1% FT% 1st Half: 3-4 75.0% 2nd half: 5-9 55.6% Game: 8-13 61.5%

Gonzaga 102 • 27-2, 14-0

GÜ	nzaga 102 • 27-2, 14-	U													
			Total	3-Ptr		Rel	boun	ıds							
##	Player		FG-FGA	FG-FGA	FT-FTA	Off	Def	Tot	PF	TP	Α	TO	Blk	Stl	Min
21	Rui Hachimura	f	8-13	0-0	7-11	2	8	10	1	23	1	0	0	1	30
22	Jeremy Jones	f	3-5	1-2	0-0	1	5	6	2	7	1	0	0	2	20
00	Geno Crandall	g	4-5	0-1	0-0	0	3	3	4	8	4	1	0	2	25
02	BEACH, Jack	g	0-0	0-0	0-0	0	0	0	0	0	0	0	0	0	2
13	Josh Perkins	g	7-11	3-4	4-6	0	0	0	2	21	7	2	0	1	31
03	Filip Petrusev		0-0	0-0	2-2	0	1	1	0	2	2	0	0	0	7
04	Greg Foster Jr.		0-1	0-1	0-0	0	0	0	0	0	1	0	0	1	2
10	LANG, Matthew		0-0	0-0	0-0	0	0	0	0	0	0	0	0	0	1
11	Joel Ayayi		0-0	0-0	0-0	0	0	0	0	0	0	1	0	0	3
15	Brandon Clarke		4-9	0-1	3-3	3	7	10	3	11	1	1	3	1	24
23	Zach Norvell Jr.		8-18	4-9	5-5	1	1	2	1	25	1	1	0	2	33
24	Corey Kispert		2-4	1-2	0-0	0	7	7	1	5	0	0	1	0	22
	Team					0	1	1							
	Totals		36-66	9-20	21-27	7	33	40	14	102	18	6	4	10	200

FG % 1st Half: 20-35 57.1% 2nd half: 16-31 51.6% Game: 36-66 54.5% 3FG % 1st Half: 5-9 55.6% 2nd half: 4-11 36.4% Game: 9-20 45.0% FT % 1st Half: 6-8 75.0% 2nd half: 15-19 78.9% Game: 21-27 77.8%

Officials: Gregory Nixon, Eric Curry, Shawn Lehigh Technical fouls: BYU-TEAM 2. Gonzaga-None. Attendance: 6000

Score by periods	1st	2nd	Total	
BYU	38	30	68	
Gonzaga	51	51	102	1

T/O Chance Break Bench 4 2 4 9 19 5 8 43 Points BYU GON

Last FG - BYU 2nd-00:21, GON 2nd-01:40. Largest lead - BYU None, GON by 39 2nd-01:40. BYU led for 00:00. GON led for 38:35. Game was tied for 01:25.

Score tied - 1 time. Lead changed - 0 times.

Official Basketball Box Score -- Game Totals -- Final Statistics San Diego vs BYU 03/02/19 7:00 pm at Provo, Utah, Marriott Center

San Diego 73 • 18-13, 7-9

Ju	Dicgo / 5 v 10 15, / .	•													
			Total	3-Ptr		Rel	ooun	ds .							
##	Player		FG-FGA	FG-FGA	FT-FTA	Off	Def	Tot	PF	TP	Α	TO	Blk	Stl	Min
00	PINEIRO, Isaiah	f	3-10	0-4	4-4	2	8	10	6	10	2	2	0	0	30
25	MASSALSKI, Yauhen	f	2-4	0-0	3-4	3	1	4	4	7	1	4	0	0	10
01	WILLIAMS, Tyler	g	3-8	3-8	2-2	0	4	4	3	11	1	1	1	1	38
03	CARTER III,Olin	g	4-14	3-10	4-5	0	4	4	3	15	3	1	1	3	38
22	WRIGHT,Isaiah	g	7-17	3-6	2-3	1	6	7	3	19	3	2	0	1	37
02	CALCATERRA, Joey		0-2	0-0	0-0	0	0	0	0	0	0	0	0	0	5
15	FLORESCA, Alex		1-4	0-0	2-3	2	0	2	5	4	1	0	0	1	25
23	SULLIVAN,Finn		3-3	1-1	0-0	0	2	2	2	7	1	1	0	1	17
	Team					3	1	4							
	Totals		23-62	10-29	17-21	11	26	37	26	73	12	11	2	7	200

BYU 87 • 19-12, 11-5

			Total	3-Ptr		Re	bour	ıds .							
##	Player		FG-FGA	FG-FGA	FT-FTA	Off	Def	Tot	PF	TP	Α	TO	Blk	Stl	Min
23	CHILDS, Yoeli	f	7-18	1-4	14-19	1	12	13	3	29	1	3	4	3	33
41	WORTHINGTON, Luke	f	0-3	0-0	0-0	0	1	1	3	0	0	0	0	0	10
04	EMERY, Nick	g	5-6	3-4	2-3	0	2	2	4	15	2	3	0	1	31
24	CANNON, McKay	g	1-2	1-2	0-0	0	5	5	1	3	3	1	1	2	36
30	HAWS, TJ	g	6-8	3-4	11-12	1	4	5	2	26	4	2	0	1	34
02	SELJAAS, Zac		5-6	0-1	0-0	0	3	3	3	10	4	1	0	1	35
33	NIXON, Dalton		0-0	0-0	0-0	0	0	0	1	0	0	0	0	0	3
44	HARDING, Connor		0-4	0-4	4-6	0	3	3	1	4	1	0	0	0	18
	Team					1	1	2							
	Totals		24-47	8-19	31-40	3	31	34	18	87	15	10	5	8	200

FG % 1st Half: 12-24 50.0% 2nd half: 12-23 52.2% Game: 24-47 51.1% 3FG % 1st Half: 3-10 30.0% 2nd half: 5-9 55.6% Game: 8-19 42.1% FT % 1st Half: 14-17 82.4% 2nd half: 17-23 73.9% Game: 31-40 77.5% Deadball Rebounds

Officials: Rick Batsell,Scott Brown,Randy McCall Technical fouls: San Diego-PINEIRO,Isaiah. BYU-None. Attendance: 13095

Score by periods	1st	2nd	Total		In	Off	2nd	Fast	
San Diego	32	41	73	Points	Paint	T/O	Chance	Break	Ber
BYU	41	46	87	USD BYU	26 26	12 16	9	7 10	1
•	•	•							

Last FG - USD 2nd-02:22, BYU 2nd-05:45 Largest lead - USD None, BYU by 20 2nd-09:57. USD led for 00:00. BYU led for 39:09. Game was tied for 00:51. Score tied - 1 time. Lead changed - 0 times.

Official Basketball Box Score -- Game Totals -- Final Statistics SAN DIEGO vs BYU 03-09-19 9:30 PM at Orleans Arena (Las Vegas, NV)

Total 3-Ptr

SAN DIEGO 80 • 21-13

		TOtal	J-F U		I/CI	Journ	us							
##	Player	FG-FGA	FG-FGA	FT-FTA	Off	Def	Tot	PF	TP	Α	TO	Blk	Stl	Min
00	PINEIRO,Isaiah *	8-14	1-3	10-10	1	11	12	3	27	1	6	2	0	32
01	WILLIAMS, Tyler *	2-7	1-5	1-2	0	2	2	1	6	1	2	0	0	35
03	CARTER III,Olin *	0-2	0-0	0-0	0	6	6	5	0	0	0	0	0	21
15	FLORESCA,Alex *	2-4	0-0	2-2	1	4	5	3	6	2	3	1	0	21
22	WRIGHT,Isaiah *	5-9	3-5	2-2	0	5	5	3	15	2	1	0	1	30
02	CALCATERRA, Joey	1-4	0-1	0-0	0	0	0	1	2	0	0	0	0	8
10	NELSON, Andy	0-0	0-0	0-0	0	0	0	0	0	0	0	0	0	2
13	MARTINEZ,Jose	0-0	0-0	2-2	0	0	0	0	2	0	0	0	0	3
14	FERGUSON, Andrew	0-1	0-0	0-0	0	0	0	2	0	1	1	0	1	1
20	MOSS,Devin	0-0	0-0	0-0	0	0	0	0	0	0	0	0	0	4
23	SULLIVAN,Finn	5-8	2-3	5-6	0	2	2	4	17	1	1	1	0	28
25	MASSALSKI,Yauhen	2-2	0-0	1-2	0	6	6	5	5	1	1	2	1	13
31	STRINGER,Simon	0-0	0-0	0-0	0	0	0	0	0	0	0	0	0	2
32	GILLIAM,Jake	0-0	0-0	0-0	0	0	0	0	0	0	1	0	0	0
	Team				0	2	2				1			
	Totals	25-51	7-17	23-26	2	38	40	27	80	9	17	6	3	200

Rehounds

FG % 1st Half: 16-30 53.3% 2nd half: 9-21 42.9% Game: 25-51 49.0% 3FG % 1st Half: 5-13 38.5% 2nd half: 2-4 50.0% Game: 7-17 41.2% FT % 1st Half: 9-10 90.0% 2nd half: 14-16 87.5% Game: 23-26 88.5%

BYU 57 • 19-13

		Total 3-Ptr Rebounds												
##	Player	FG-FGA	FG-FGA	FT-FTA	Off	Def	Tot	PF	TP	Α	TO	Blk	Stl	Min
04	EMERY, Nick	1-4	0-2	1-4	1	1	2	4	3	2	1	0	2	29
23	CHILDS, Yoeli	6-18	0-3	2-2	1	5	6	3	14	0	3	0	0	25
24	CANNON, McKay	1-2	0-0	0-0	1	2	3	1	2	0	0	0	0	26
25	BAXTER, Gavin	1-1	0-0	2-2	1	4	5	4	4	0	2	1	0	19
30	TIPAWO, IJ	2-12	0-4	6-8	0	1	1	0	10	3	1	0	2	32
01	BERGERSEN, Rylan	0-3	0-2	1-2	0	1	1	0	1	0	0	0	1	9
02	SELJAAS, Zac	1-8	1-5	0-0	0	2	2	1	3	0	0	1	1	24
13	MAUGHAN, Taylor	0-0	0-0	0-0	0	0	0	0	0	0	0	0	1	2
21	TROY, Evan	0-1	0-1	0-0	0	0	0	0	0	0	0	0	0	2
33	NIXON, Dalton	0-0	0-0	5-5	0	1	1	3	5	0	0	2	0	6
40	LEE, Kolby	1-2	0-0	0-0	0	2	2	0	2	0	0	0	0	4
41	WORTHINGTON, Luke	0-0	0-0	1-4	0	3	3	4	1	0	3	1	0	4
44	HARDING, Connor	5-7	0-0	2-2	3	1	4	1	12	0	1	0	0	18
	Team				1	1	2							
	Totals	18-58	1-17	20-29	8	24	32	21	57	5	11	5	7	200

FG % 1st Half: 6-24 25.0% 2nd half: 12-34 35.3% Game: 18-58 31.0% 3FG % 1st Half: 0-6 0.0% 2nd half: 1-11 9.1% Game: 1-17 5.9% Game: 1-17 5.9% 6.0% 2nd half: 13-15 86.7% Game: 20-29 69.0%

Officials: Tony Padilla, Ruben Ramos, Coban Lopez Technical fouls: SAN DIEGO-None. BYU-CHILDS, Yoeli. Attendance: 6882

Score by periods	1st	2nd	Total
SAN DIEGO	46	34	80
BYU	19	38	57

Off 2nd Fast T/O Chance Break Bench 10 0 4 26 15 11 4 24

Score tied - 0 times. Lead changed - 0 times.

Last FG - USD 2nd-05:35, BYU 2nd-01:04. Largest lead - USD by 44 2nd-11:47, BYU None. USD led for 39:32. BYU led for 00:00. Game was tied for 00:28.

BYU BASKETBALL 2018-19 SEASON STATS

THE STAT CREW SYSTEM BYU Combined Team Statistics (as of Mar 10, 2019) All games

RECORD:	OVERALL	HOME	AWAY	NEUTRAL
ALL GAMES	19-13	13-3	5-8	1-2
CONFERENCE	11-5	6-2	5-3	0-0
NON-CONFERENCE	8-8	7-1	0-5	1-2

					Total		3-Poi	nt	F-Thro	w		Rebou	nds									
##	Player	gp-gs	min	avg	fg-fga	fg%	3fg-fga	3fg%	ft-fta	ft%	off	def	tot	avg	pf	dq	а	to	blk	stl	pts	avg
23	CHILDS, Yoeli	32-32	1066	33.3	258-509	.507	32-99	.323	131-185	.708	66	243	309	9.7	84	4	66	88	33	31	679	21.2
30	HAWS, TJ	32-32	1070	33.4	174-376	.463	57-162	.352	165-190	.868	10	102	112	3.5	69	1	162	75	9	38	570	17.8
00	HARDNETT, Jahshire	20-15	475	23.8	67-157	.427	10-45	.222	50-61	.820	7	33	40	2.0	34	0	34	24	0	19	194	9.7
02	SELJAAS, Zac	32-15	723	22.6	75-177	.424	44-118	.373	33-43	.767	26	85	111	3.5	63	1	41	30	12	23	227	7.1
44	HARDING, Connor	32-14	621	19.4	68-147	.463	21-68	.309	41-61	.672	12	82	94	2.9	48	1	37	25	6	11	198	6.2
04	EMERY, Nick	23-8	485	21.1	46-118	.390	27-76	.355	22-33	.667	4	35	39	1.7	64	2	41	23	1	25	141	6.1
25	BAXTER, Gavin	30-8	441	14.7	59-91	.648	2-6	.333	20-39	.513	32	60	92	3.1	57	1	7	14	33	5	140	4.7
33	NIXON, Dalton	25-8	311	12.4	29-66	.439	1-16	.063	28-36	.778	22	44	66	2.6	48	1	19	18	6	10	87	3.5
24	CANNON, McKay	32-18	638	19.9	38-86	.442	23-58	.397	9-17	.529	9	41	50	1.6	48	0	50	19	1	25	108	3.4
41	WORTHINGTON, Luke	32-10	341	10.7	33-67	.493	0-0	.000	24-40	.600	29	44	73	2.3	75	2	10	13	2	11	90	2.8
01	BERGERSEN, Rylan	26-0	201	7.7	20-50	.400	8-27	.296	17-29	.586	1	25	26	1.0	18	0	12	9	4	4	65	2.5
40	LEE, Kolby	17-0	54	3.2	10-24	.417	1-4	.250	3-12	.250	6	11	17	1.0	12	0	1	2	0	0	24	1.4
21	TROY, Evan	12-0	24	2.0	1-7	.143	0-2	.000	0-2	.000	1	6	7	0.6	2	0	1	4	0	0	2	0.2
13	MAUGHAN, Taylor	14-0	24	1.7	0-3	.000	0-3	.000	2-2	1.000	0	2	2	0.1	3	0	1	1	0	1	2	0.1
	Team										40	40	80		1			10				
	Total	32	6474		878-1878	.468	226-684	.330	545-750	.727	265	853	1118	34.9	626	13	482	355	107	203	2527	79.0
	Opponents	32	6477		841-1912	.440	256-700	.366	498-677	.736	315	850	1165	36.4	658	18	430	410	87	183	2436	76.1

TEAM STATISTICS	BYU	OPP		Date	Opponent		Score	Att.
SCORING	2527	2436		11/06/18	at Nevada	L	70-86	11094
Points per game	79.0	76.1		11/09/18	UTAH VALLEY	W	75-65	14628
Scoring margin	+2.8	-		11/13/18	NORTHWESTERN ST.	W	82-57	10886
FIELD GOALS-ATT	878-1878	841-1912		11/15/18	ORAL ROBERTS	W	85-65	10179
Field goal pct	.468	.440		11/17/18	ALABAMA A&M	W	91-60	12206
3 POINT FG-ATT	226-684	256-700		11/21/18	RICE	W	105-78	11631
3-point FG pct	.330	.366		11/24/18	HOUSTON	L	62-76	10959
3-pt FG made per game	7.1	8.0		11/28/18	at Illinois State	Lot	89-92	6187
FREE THROWS-ATT	545-750	498-677		12/01/18	at Weber State	L	103-113	9731
Free throw pct	.727	.736		12/05/18	UTAH ST.	W	95-80	11377
F-Throws made per game	17.0	15.6		12/08/18	vs Utah	W	74-59	10678
REBOUNDS	1118	1165		12/12/18	PORTLAND ST.	W	85-66	11563
Rebounds per game	34.9	36.4		12/15/18	vs UNLV	Lot	90-92	5107
Rebounding margin	-1.5	-		12/22/18	at SAN DIEGO STATE	L	81-90	11321
ASSISTS	482	430		12/29/18	at Mississippi State	L	81-103	10202
Assists per game	15.1	13.4	*	01/03/19	at Pacific	W	90-87	2490
TURNOVERS	355	410	*	01/05/19	at Saint Mary's (CA)	L	66-88	3500
Turnovers per game	11.1	12.8	*	01/10/19	PORTLAND	W	79-56	10733
Turnover margin	+1.7	-	*	01/12/19	SANTA CLARA	W	80-74	12709
Assist/turnover ratio	1.4	1.0	*	01/17/19	at Pepperdine	W	87-76	1714
STEALS	203	183	*	01/19/19	at San Francisco	L	63-82	3005
Steals per game	6.3	5.7	*	01/24/19	SAINT MARY'S (CA)	W	71-66	11427
BLOCKS	107	87	*	01/31/19	GONZAGA	L	63-93	15396
Blocks per game	3.3	2.7	*	02/02/19	LOYOLA MARYMOUNT	W	67-49	11643
ATTENDANCE	191322	96035	*	02/07/19	at Portland	W	83-48	2581
Home games-Avg/Game	16-11958	13-5644	*	02/09/19	PACIFIC	W	69-59	11406
Neutral site-Avg/Game	-	3-7556	*	02/14/19	at San Diego	Wot	88-82	1851
			*	02/16/19	at Loyola Marymount	W	70-62	3692
		<u>tals</u>	*	02/21/19	SAN FRANCISCO	L	71-77	11484
BYU 1177		2527	*	02/23/19	at Gonzaga	L	68-102	6000
Opponents 1141	1265 30 2	2436	*	03/02/19	SAN DIEGO	W	87-73	13095
				03-09-19	vs SAN DIEGO	L	57-80	6882

^{* =} Conference game

BYU BASKETBALL 2018-19 CONFERENCE STATS

THE STAT CREW SYSTEM BYU Combined Team Statistics (as of Mar 02, 2019) Conference games

RECORD:	OVERALL	HOME	AWAY	NEUTRAL
ALL GAMES	11-5	6-2	5-3	0-0
CONFERENCE	11-5	6-2	5-3	0-0
NON-CONFERENCE	0-0	0-0	0-0	0-0

					Total		3-Poi	nt	F-Thro	w		Rebou	nds									
##	Player	gp-gs	min	avg	fg-fga	fg%	3fg-fga	3fg%	ft-fta	ft%	off	def	tot	avg	pf	dq	а	to	blk	stl	pts	avg
23	CHILDS, Yoeli	16-16	549	34.3	118-249	.474	20-55	.364	75-110	.682	31	121	152	9.5	41	2	26	45	16	18	331	20.7
30	HAWS, TJ	16-16	536	33.5	86-186	.462	26-77	.338	103-118	.873	6	42	48	3.0	37	0	84	43	3	20	301	18.8
25	BAXTER, Gavin	15-7	305	20.3	47-69	.681	2-4	.500	14-24	.583	24	41	65	4.3	34	1	5	8	24	5	110	7.3
04	EMERY, Nick	16-7	343	21.4	33-84	.393	21-55	.382	19-26	.731	3	26	29	1.8	41	1	27	16	1	16	106	6.6
02	SELJAAS, Zac	16-0	347	21.7	36-71	.507	20-46	.435	11-16	.688	11	45	56	3.5	34	0	17	14	4	8	103	6.4
00	HARDNETT, Jahshire	5-0	70	14.0	8-26	.308	2-10	.200	8-9	.889	1	4	5	1.0	7	0	5	4	0	0	26	5.2
24	CANNON, McKay	16-16	429	26.8	24-51	.471	18-38	.474	7-14	.500	6	27	33	2.1	29	0	32	10	1	21	73	4.6
44	HARDING, Connor	16-9	292	18.3	23-60	.383	9-29	.310	17-26	.654	3	31	34	2.1	20	0	17	10	3	5	72	4.5
41	WORTHINGTON, Luke	16-9	196	12.3	18-38	.474	0-0	.000	7-17	.412	17	18	35	2.2	42	1	7	8	0	4	43	2.7
01	BERGERSEN, Rylan	12-0	68	5.7	7-16	.438	2-6	.333	4-7	.571	1	5	6	0.5	9	0	5	4	2	1	20	1.7
33	NIXON, Dalton	10-0	60	6.0	2-9	.222	0-1	.000	5-6	.833	1	12	13	1.3	8	0	1	1	1	3	9	0.9
40	LEE, Kolby	7-0	15	2.1	3-6	.500	0-0	.000	0-6	.000	3	2	5	0.7	3	0	0	1	0	0	6	0.9
13	MAUGHAN, Taylor	6-0	9	1.5	0-1	.000	0-1	.000	2-2	1.000	0	0	0	0.0	1	0	0	0	0	0	2	0.3
21	TROY, Evan	4-0	6	1.5	0-1	.000	0-0	.000	0-2	.000	1	2	3	8.0	1	0	1	2	0	0	0	0.0
	Team										13	15	28					7				
	Total	16	3225		405-867	.467	120-322	.373	272-383	.710	121	391	512	32.0	307	5	227	173	55	101	1202	75.1
	Opponents	16	3225		410-896	.458	123-325	.378	231-316	.731	141	403	544	34.0	320	7	203	199	36	92	1174	73.4

TEAM STATISTICS	BYU	OPP
SCORING	1202	1174
Points per game	75.1	73.4
Scoring margin	+1.8	-
FIELD GOALS-ATT	405-867	410-896
Field goal pct	.467	.458
3 POINT FG-ATT	120-322	123-325
3-point FG pct	.373	.378
3-pt FG made per game	7.5	7.7
FREE THROWS-ATT	272-383	231-316
Free throw pct	.710	.731
F-Throws made per game	17.0	14.4
REBOUNDS	512	544
Rebounds per game	32.0	34.0
Rebounding margin	-2.0	-
ASSISTS	227	203
Assists per game	14.2	12.7
TURNOVERS	173	199
Turnovers per game	10.8	12.4
Turnover margin	+1.6	-
Assist/turnover ratio	1.3	1.0
STEALS	101	92
Steals per game	6.3	5.8
BLOCKS	55	36
Blocks per game	3.4	2.3
ATTENDANCE	97893	24833
Home games-Avg/Game	8-12237	8-3104
Neutral site-Avg/Game	=	0-0

Score by Periods	1st	2nd	OT	Totals
BYU	560	629	13	1202
Opponents	556	611	7	1174


	Date	Opponent		Score	Att.
*	01/03/19	at Pacific	W	90-87	2490
*	01/05/19	at Saint Mary's (CA)	L	66-88	3500
*	01/10/19	PORTLAND	W	79-56	10733
*	01/12/19	SANTA CLARA	W	80-74	12709
*	01/17/19	at Pepperdine	W	87-76	1714
*	01/19/19	at San Francisco	L	63-82	3005
*	01/24/19	SAINT MARY'S (CA)	W	71-66	11427
*	01/31/19	GONZAGA	L	63-93	15396
*	02/02/19	LOYOLA MARYMOUNT	W	67-49	11643
*	02/07/19	at Portland	W	83-48	2581
*	02/09/19	PACIFIC	W	69-59	11406
*	02/14/19	at San Diego	Wot	88-82	1851
*	02/16/19	at Loyola Marymount	W	70-62	3692
*	02/21/19	SAN FRANCISCO	L	71-77	11484
*	02/23/19	at Gonzaga	L	68-102	6000
*	03/02/19	SAN DIEGO	W	87-73	13095

^{* =} Conference game


BYU BASKETBALL BROADCAST ROSTER



#0 JAHSHIRE HARDNETT 6-0 | 185 | Junior | Guard Gulfport, Mississippi | Chipola College



#1 RYLAN BERGERSEN 6-6 | 200 | Sophomore | Guard Boise, Idaho | Link Year



#2 ZAC SELJAAS 6-7 | 215 | Junior | Guard Bountiful, Utah | Bountiful HS



#4 NICK EMERY 6-2 | 185 | Junior | Guard Alpine, Utah | Lone Peak HS



#10 JESSE WADE 6-1 | 175 | Sophomore | Guard Kaysville, Utah | Gonzaga




#13 TAYLOR MAUGHAN 6-4 | 200 | Junior | Guard Fullerton, California | BYU-Hawaii



#21 EVAN TROY
6-5 | 180 | Junior | Guard
Longview, Washington | Mark Morris HS



#23 YOELI CHILDS 6-8 | 225 | Junior | Forward South Jordan, Utah | Bingham HS



#24 MCKAY CANNON 6-0 | 185 | Senior | Guard Shelley, Idaho | Weber State



#25 GAVIN BAXTER 6-9 | 210 | Freshman | Forward Provo, Utah | Timpview HS



#30 TJ HAWS 6-4 | 170 | Junior | Guard Alpine, Utah | Lone Peak HS




#33 DALTON NIXON 6-7 | 215 | Junior | Forward Orem, Utah | Orem HS



#40 KOLBY LEE 6-9 | 240 | Freshman | Forward Meridian, Idaho | Rocky Mountain HS



#41 LUKE WORTHINGTON 6-10 | 235 | Senior | Forward Mequon, Wisconsin | Homestead HS



#44 CONNOR HARDING 6-6 | 185 | Freshman | Guard Pocatello, Idaho | Highland HS



DAVE ROSE Head Coach (13th season)