12-straight 20-win seasons | 12-straight postseason appearances | 253-33 at home over last 19 seasons | 12 All-WCC First Team honors since 2012 E'

Kyle Chilton, BYU Athletic Communications | 0: 801-422-4909 | C: 801-372-2080 | kyle_chilton@byu.edu | 30 Smith Fieldhouse | Provo, UT | 84602

BYU 2017-18 SCHEDULE

		0 2017-10 30		•
027	Fri	at New Mexico (Exh)	NA W	, 79-73
N1	Wed	Westminster (Exh)	BYUtv W	, 76-62
N8	Wed	Colorado College (Exh	i) BYUtv W	, 95-35
N11	Sat	Mississippi Valley Sta	te BYUtv W	, 91-61
N15	Wed	at Princeton	NBCS PhillyW	, 65-56
N18	Sat	UT Arlington#	BYUtv L	, 75-89
N21	Tue	Niagara#	BYUtv W	, 95-88
N24	Fri	vs. Alabama#	Stadium L	, 59-71
N25	Sat	vs. UMass#	Stadium W	, 68-66
N29	Wed	at Utah Valley%	BYUtv W	, 85-58
D2	Sat	at Utah State	at&t sn W	, 75-66
D6	Wed	Illinois State	BYUtv W	, 80-68
D9	Sat	vs. Weber State ^	BYUtv W	, 74-68
D16	Sat	Utah+	ESPN2 W	, 77-65
D21	Thu	Idaho State	BYUtv W	, 85-71
D23	Sat	Texas Southern	BYUtv	7 p.m.
D28	Thu	Portland*	BYUtv	7 p.m.
D30	Sat	Saint Mary's*	ESPNU	2 p.m.
J4	Thu	at San Francisco*	NBCS CA	8 p.m.
J6	Sat	at Pacific*	BYUtv	7 p.m.
J11	Thu	Pepperdine*	BYUtv	7 p.m.
J13	Sat	at Santa Clara*	BYUtv	7 p.m.
J18	Thu	Loyola Marymount*	ESPNU	9 p.m.
J20	Sat	San Diego*	BYUtv	7 p.m.
J25	Thu	at Saint Mary's*	ESPN Networks	8 p.m.
J27	Sat	Pacific*	BYUtv	7 p.m.
F1	Thu	at Loyola Marymount	*Spectrum SN	8 p.m.
F3	Sat	at Gonzaga* I	ESPN or ESPN2	7 p.m.
F8	Thu	Santa Clara*	ESPNU	9 p.m.
F10	Sat	San Francisco*	BYUtv	2 p.m.
F15	Thu	at Pepperdine*	BYUtv	7 p.m.
F17	Sat	at San Diego*	BYUtv	1 p.m.
F22	Thu	at Portland*	ESPNU	8 p.m.
F24	Sat	Gonzaga* B	ESPN or ESPN2	6 p.m.
M1-6		WCC Championships	TBA	TBA
# Ba	rclays	Center Classic		

% Crosstown Clash

^ Beehive Classic at Vivint Smart Home Arena

+ Deseret First Duel

- * WCC Game
- All times local to site

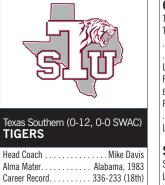
SOCIAL MEDIA



Website: www.BYUcougars.com Facebook: /BYUbasketball | /BYUcougars Twitter: @BYUbasketball | @BYUcougars Instagram: BYUcougars Hashtags: #BYUhoops #GoCougs

OFF THE BYU BENCH

Follow @BYUgamenotes on Twitter for in-game Cougar achievements, milestones and notes.



GAME INFORMATION

TV	
TV TalentDave McCann (play-by-play)	
Blaine Fowler (analyst)	
Spencer Linton (courtside)	
Live VideoBYUtv.org	
Radio	
BYU Radio – Sirius XM 143, KSL 102.7 FM/1160 AM	
Radio Talent Greg Wrubell (play-by-play)	
Mark Durrant (analyst)	
Live Stats	
SERIES INFORMATION	
Series Record	

Last Meeting. BYU won 76-61, 12/10/99 H/A/N..... 1-0/0-0/0-0



Head Coach	Dave Rose
Alma Mater	. Houston, 1983
Career Record	.315-113 (13th)
Record at BYU	Same

BYU STORYLINES

Record at Texas Southern 99-81 (6th)

- Payton Dastrup had his best game as a Cougar in BYU's win vs. Idaho State, hitting 5 of 5 from the field and 2 of 2 from downtown for a career-best 14 points. For the season, he is shooting 76.2 percent from the field and 66.7 percent from 3-point range.
- BYU has shot 50.0 percent or better from the field in four-straight games and five of its last six, including 53.6 percent at Utah Valley, 53.4 vs. Illinois State, 53.2 vs. Weber State, 51.9 vs. Utah and 58.3 vs. Idaho State. The last time BYU shot 50 percent in four-straight games was during the 2015-16 season (Dec. 18 to 25, 2015).
- BYU has won seven-straight games, its longest winning streak since the Cougars won eight-straight at the end of the 2014-15 season.

BYU'S PROJECTED STARTING LINEUP										
	#30 TJ Haws	GP/GS	MPG	Pts	Reb	Ast	Stl	FG%	3PT%	FT%
	Guard	12/12	33.1	12.2	3.3	4.3	0.9	.378	.344	.872
8 4 8	6-4 170 So.			,	ounds and s six times f				20 point co	maa 110
No.	Alpine, Utah				candidate f					
K In	Lone Peak HS				21-straight					
at the	#0 Jahshire Hardnett	GP/GS	MPG	Pts	Reb	Ast	Stl	FG%	3PT%	FT%
4	Guard	12/9	25.2	6.2	2.2	2.1	0.7	.452	.267	.933
1051	6-0 185 So.				unds, 2 ass 1g basket aj				nan coacor	at Chinala
	Gulfport, Mississippi				ere he avera					
	Chipola College				of the Year					
. Standars	#3 Elijah Bryant	GP/GS	MPG	Pts	Reb	Ast	Stl	FG%	3PT%	FT%
Present of	Guard	12/11	32.8	17.1	5.9	2.2	1.4	.487	.470	.892
00	6-5 210 Jr.	Last Game: Had 14 points, 4 rebounds and 1 block vs. Idaho State								
	Gwinnett, Georgia	Notes: A team captain is 9-12 from 3 over the last three games has hit a 3-pointer in every game this season set a BYU record for FG percentage in a season opener, hitting 10 of 11 vs.								
	Elon				nts four time					
- diale		GP/GS	MPG	Pts	Reb	Ast	Blk	FG%	3PT%	FT%
Station in	#23 Yoeli Childs	12/12	33.2	16.4	8.5	1.8	2.4	.527	.214	.581
SE	Forward	Last Game	: Scored 20) points an	d added 8 r	ebounds, 2	blocks and	l 4 steals v	s. Idaho Sta	te
1	6-8 225 So.				. has blocke					
	South Jordan, Utah				ed to the Pre	season All-	WCC team	in 2016-	17 was nam	ed to the
	Bingham HS		eshman Tea	m						
A A A A A A A A A A A A A A A A A A A	#41 Luke Worthington		MPG 14.1	Pts 4.7	Reb 3.4	Ast 0.4	Stl 0.5	FG% .526	3PT%	FT% .522
12	Forward	11/11			j <u> </u>	·	0.5	.320	.000	.322
	6-10 235 Jr.				ot 50 percer		from the fie	eld six time	s this seas	n
	Mequon, Wisconsin				and sophom					
	Homestead HS	mission in	Chile hel	ped BYU a	dvance to th	ne NCAA tou	urnament i	n 2014 and	2015	

No. Name	Pos.	Ht.	Wt.	Yr.	Pts.	Reb.	Hometown (Previous School)	Notes
1 Rylan Bergersen	G	6-6	200	Fr.	1.2	0.3	Boise, Idaho (Link Year)	Scored 2 points vs. Idaho State
2 Zac Seljaas	G	6-7	215	So.	7.4	2.3	Bountiful, Utah (Bountiful HS)	Had 7 points, 3 rebounds and tied his career high with 5 assists vs. Idaho State
10 Ryan Andrus	F	6-11	240	So.	-	-	American Fork, Utah (American Fork HS)	Out with a knee injury
13 Kajon Brown	G	6-5	200	Jr.	0.8	0.1	Harvey, Louisiana (Lee College)	Had 3 points and 1 assist vs. Utah Valley
15 Payton Dastrup	F	6-10	250	So.	3.9	1.7	Mesa, Arizona (Mountain View HS)	Scored a career-best 14 points on 5 of 5 shooting vs. Idaho State
21 Evan Troy	G	6-5	180	So.	0.5	0.0	Longview, Washington (Mark Morris HS)	Scored his first career points on a pair of free throws vs. Idaho State
24 McKay Cannon	G	6-0	185	Jr.	7.8	1.8	Shelley, Idaho (Weber State)	Totaled 5 points, 3 assists and 1 steal vs. Idaho State
31 Braiden Shaw	F	6-9	210	Jr.	-	-	Eagle, Idaho (Eagle HS)	Out with an ankle injury
33 Dalton Nixon	F	6-7	215	So.	6.7	3.7	Orem, Utah (Orem HS)	Out with a foot injury

COACH DAVE ROSE

Career Highlights

- 315-113 overall record (second all-time at BYU in wins) for a BYU record .736 winning percentage
- · Eighth among active coaches in the NCAA in career winning percentage
- Reached 300 career victories in his 407th game as a head coach, tied for 25th fastest in NCAA history
- Reached 200 career victories in his 259th game as a head coach, 15th fastest in NCAA history •
- With 305 victories through 12 seasons is sixth all-time for best career starts by wins in NCAA history
- With 283 victories through 11 seasons is tied for fifth all-time for best career starts by wins in NCAA history With 257 victories through 10 seasons is sixth all-time for best career starts by wins in NCAA history
- With 232 victories through nine seasons is fifth all-time for best career starts by wins in NCAA history
- With 209 victories through first eight seasons is fourth all-time for best career starts by wins in NCAA history
- With 185 victories through first seven seasons is fourth all-time for best career starts by wins in NCAA history
- With 159 victories through first six seasons is tied for third all-time for best career starts by wins in NCAA history
- With 127 victories through five seasons is sixth all-time for best career starts by wins in NCAA history
- Streak of 12-consecutive 20-win seasons is tied for 11th all-time in NCAA history and tied for the sixth longest current streak
- Four Mountain West Conference regular season titles, a BYU record Three-time MWC Coach of the Year (2006, 2007, 2011) Two-time USBWA District VIII Coach of the Year (2006, 2011)

- .
- Noismith Coach of the Year Finalist in 2011 Honorable Mention for National Coach of the Year by Scout.com (2006) Eight trips to the NCAA tournament (a BYU record), including six-consecutive trips from 2007 to 2012 (a BYU record) and back-to-back appearances in 2014 and 2015 Eight proverting 20 win second (2006) 110 and 120 second to 20 win second back by the BYU record) •
- Six-consecutive 25-win seasons (2006-11) and 12-consecutive 20-win seasons, both BYU records .
- Holds top two spots for wins in a season in BYU history with 32 in 2010-11 and 30 in 2009-10
- Took BYU to the Sweet 16 in 2011 for the first time since 1981
- Coached Jimmer Fredette, the 2011 Consensus National Player of the Year
- Has coached five conference players of the year (Keena Young, Lee Cummard, Jimmer Fredette, Tyler Haws, Kyle Collinsworth)
- Inducted into the Dixie State Athletics Hall of Fame on Sept. 14, 2013

Coaching Experience

- BYU Head Coach (2005-present)
- BYU Associate Head Coach (2000-2005)
- BYU Assistant Coach (1997-2000)
- Dixie State Head Coach (1990-1997) •
- Dixie State Assistant Coach (1987-1990)
- Assistant coach at Pine View High School (1986-87)
- Head coach at Millard High School (1983-86) •

Service

- · A member of the National Coaches vs. Cancer Council
- NABC Game Pillar Award for Service in 2008
- 63rd recipient of the Dale Rex Memorial Award
- Honorary Chair of the Children with Cancer Christmas Foundation
- Lobbied before Congress for more funding for cancer research in September 2010

Education

• Houston (1983, B.A.)

Playing Career

- Played baseball and basketball at Dixie State College
- Played for Houston from 1980-83 (played in 1980-81 and 82-83, redshirted in 1981-82) Co-captain on the famous "Phi Slama Jama" team that featured Hakeem (then Akeem) Olajuwon and Clyde Drexler
- Helped Houston achieve a No. 1 ranking and reach the national championship game in 1983

Mission

2

Manchester England (1977-79)

Personal/Family

Wife: Cheryl

- Children: Daughter Chanell and husband Brock Reichner, son Garrett and wife Brooke, daughter Taylor and husband William
- Dave and Cheryl Rose have eight grandchildren

POSE'S BVIL COACHING LEDGER

ROSE'S BYD COACHING LEDGER												
Season	Overall	Pct.	Home	Pct.	Away	Pct.	Neutral	Pct.	Conf.	Pct.	Tourney	NCAA/NIT
05-06	20-9	.690	14-1	.933	5-7	.417	1-1	.500	12-4	.750	0-1	0-1 NIT
06-07	25-9	.735	17-0	1.000	6-7	.462	2-2	.500	13-3	.813	2-1	0-1 NCAA
07-08	27-8	.771	16-0	1.000	8-5	.615	3-3	.500	14-2	.875	2-1	0-1 NCAA
08-09	25-8	.758	14-2	.875	9-3	.750	2-3	.400	12-4	.750	1-1	0-1 NCAA
09-10	30-6	.833	15-1	.938	10-4	.714	5-1	.833	13-3	.813	1-1	1-1 NCAA
10-11	32-5	.865	13-1	.929	10-1	.909	9-3	.750	14-2	.875	2-1	2-1 NCAA
11-12	26-9	.743	13-3	.813	8-3	.727	5-3	.625	12-4	.750	1-1	1-1 NCAA
12-13	24-12	.667	15-3	.833	7-5	.583	2-4	.333	10-6	.625	0-1	3-1 NIT
13-14	23-12	.657	14-1	.933	5-8	.385	4-3	.571	13-5	.722	2-1	0-1 NCAA
14-15	25-10	.714	13-3	.813	8-3	.727	4-4	.500	13-5	.722	2-1	0-1 NCAA
15-16	26-11	.703	16-2	.889	6-6	.500	4-3	.571	13-5	.722	1-1	3-1 NIT
16-17	22-12	.647	14-4	.778	5-4	.556	3-4	.429	12-6	.667	1-1	0-1 NIT
17-18	10-2	.833	5-1	.833	3-0	1.000	2-1	.667	0-0	.000	0-0	0-0
Totals	315-113	.736	179-22	.891	90-56	.616	46-35	.568	151-49	.755	15-12	10-12



CURRENT MOST CONSECUTIVE DIVISION I 20-WIN SEASONS

20-WIN SEASONS		
Coach, School	Years	No.
Mike Krzyzewski, Duke	1997-2017	21
Bill Self, Tulsa, Illinois, Kansas	1999-2017	19
Mark Few, Gonzaga	2000-2017	18
Thad Matta, Butler, Xavier, Ohio State	2001-2016	16
Rick Pitino, Louisville	2003-2017	15
Roy Williams, North Carolina	2005-2017	13
Dave Rose, BYU	2006-2017	12
Keith Dambrot, Akron	2006-2017	12
Steve Fisher, San Diego State	2006-2016	11

BEST CAREER STARTS BY WINS, 12 SEASONS						
Coach, School	Date	W	L	Pct.		
Roy Williams, Kansas	1989-00	329	82	.800		
Thad Matta, Butler, Xavier, OSU	2001-12	323	96	.771		
Mark Few, Gonzaga	2000-11	316	83	.792		
Sean Miller, Xavier, Arizona	2005-16	308	108	.740		
Jamie Dixon, Pittsburgh	2004-15	307	111	.734		
Dave Rose, BYU	2006-17	305	111	.733		
Everett Case, NC State	1947-58	298	77	.795		
Denny Crum, Louisville	1972-83	295	78	.791		
Tubby Smith, Tulsa, Georgia, Kentucky	1992-03	288	109	.725		
Jim Boeheim, Syracuse	1977-88	287	93	.755		

ROS	SE'S MILI	ESTONE VICTOR	IES	
Win	Date	Opponent	Score	Record
25	12/06/06	San Jose State	81-69	25-11 (.694)
50	11/23/07	vs. No. 6 Louisville	78-76	50-18 (.735)
75	11/20/08	North Florida	74-41	75-26 (.743)
100	11/20/09	at Hawaii	83-65	100-34 (.746)
125	03/06/10	at TCU	107-77	125-38 (.767)
150	02/09/11	at Air Force	90-52	150-42 (.781)
175	01/16/12	at San Diego	82-63	175-49 (.781)
200	01/19/13	San Diego	74-57	200-59 (.772)
225	02/06/14	Santa Clara	89-76	225-75 (.750)
250	02/07/15	at Loyola Marymount	87-68	250-86 (.744)
275	02/11/16	at San Francisco	114-89	275-96 (.741)
300	02/04/17	Portland	73-62	300-107 (.737)

BYU VS. TEXAS SOUTHERN

Overall Series Record: BYU leads 1-0	
BYU Record in Provo: 1-0	
BYU Record at Texas Southern: 0-0	

DIO Necolu al Neuliai Siles: 0-0	
BYU Record Under Dave Rose: 0-0	

Series vs. Texas Southern

76-61 12-10-99 Texas Southern W

Texas Southern's projected starting lineup

No.	Name	Ht.	Pos.	Ppg	Rpg
3	Trae Jefferson	5-7	G	23.4	2.1
1	Donte' Clark	6-4	G	15.2	5.2
5	Trayvon Reed	7-2	С	9.8	9.1
2	Derrick Bruce	6-3	G	7.6	2.2
33	Robert Lewis	6-4	F	5.9	1.6

Idaho State's last game

L, 72-91 vs. TCU, 12/18/17

BYU	CATEGORY	TSU
10-2, 0-0	W-L	0-12, 0-0
8-2	Last 10	0-10
5-0	Last 5	0-5
77.4	PPG	71.8
68.9	Opp PPG	87.2
+8.5	Margin	-15.4
.487	FG%	.410
.454	FG% Def	.476
.380	3FG%	.340
7.5	3FG/Game	8.1
.335	Opp 3FG%	.375
.757	FT%	.737
33.3	RPG	33.5
30.8	Opp RPG	42.3
+2.6	Margin	-8.8
15.8	Assist/Game	11.3
12.6	TO/Game	13.1
12.6	Opp TO/Game	11.8
0.0	Margin	-1.3
6.3	Steals/Game	5.5
4.6	Blocks/Game	3.7

BY THE NUMBERS

The number of preseason All-WCC honorees for BYU in TJ Haws and Yoeli Childs. Last season, Haws and Childs were both All-WCC Freshman Team honorees and Haws was named to the All-WCC First Team. Since joining the WCC in 2011, the Cougars have had two players on the All-WCC First Team each year.

The number of 20-point games for Elijah Bryant and Yoeli Childs this season. Bryant has netted 20-plus points against Mississippi Valley State (27), Princeton (22), Niagara (22) and Utah (29). Childs has scored 20-plus against Niagara (21), Alabama (21), Utah Valley (24) and Idaho State (20).

The amount of time remaining against UMass when BYU trailed by double figures for the 4:44 final time, 61-51. It was the latest in a game the Cougars have trailed by double figures and comeback to win in the Rose era. BYU won by a final score of 68-66.

The number of career double-doubles for sophomore forward Yoeli Childs. He had five as a freshman and has five already this season. He opened the 2017-18 season with 13 points and 10 rebounds vs. Mississippi Valley State. Against Alabama, Childs had 21 points and 11 rebounds and he followed that with 19 and 11 vs. UMass, 24 and 11 at Utah Valley and 10 and 10 vs. Utah State.

The number of steals BYU recorded against UMass, a season high and the most by the Cougars since Dec. 20, 2016 when BYU had 13 vs. Idaho State. Elijah Bryant had a 10 team-best three while Yoeli Childs and Jahshire Hardnett had two apiece and TJ Haws, Rylan Bergersen and Payton Dastrup had one each.

The number of 3-point field goals made by BYU in the season opener vs. Mississippi State, tied for the most by a Cougar team in a season opener. BYU also made 12 in the 2003-04 season opener vs. Southern Utah. Twelve 3-point field goals is also a 2017-18 season high and it was matched at Utah Valley.

- The number of consecutive seasons BYU has won at least 20 games. BYU has also reached the postseason in 12-straight seasons. Both streaks are program records.
- BYU posted a season-best 25 assists on 30 made field goals at Utah Valley. Four different 25 players had four-plus assists, including McKay Cannon (6), Yoeli Childs (4), Elijah Bryant (4) and TJ Haws (4).

The number of consecutive free throws BYU made between the end of the Princeton game through the first half of the UT Arlington game. The Cougars made their final 17 attempts 25 to finish at Princeton and all eight of their attempts in the first half of the UT Arlington game. Between the two games, BYU hit 44 of 49 (89.8 percent).

Dave Rose reached 300 wins in his 407th career game on Feb. 4, 2017. He is tied with Bob Knight and John Thompson for 25th fastest to 300 career wins in NCAA history.

Dave Rose (2005 to present) is second all-time in BYU basketball history with 315 career victories, behind only the great Stan Watts, who coached the Cougars to 371 wins from 315 1949 to 1972 and was inducted into the Naismith Memorial Basketball Hall of Fame in 1986

THE BASKETBALL HALL OF FAME: HOOPHALL AWARDS

BYU sophomore guard TJ Haws is a preseason candidate for the 2018 Jeff West Shooting Guard of the Year Award. presented by the Naismith Memorial Basketball Hall of Fame. Haws earned first-team All-WCC honors in 2016-17 while averaging 13.8 points, 2.9 rebounds, 3.2 assists and 1.0 steal. The Alpine, Utah, native also hit a team-high 76 3-pointers, second all-time among BYU freshmen.

LAST TIME OUT - DASTRUP'S CAREER NIGHT HELPS BYU PAST IDAHO STATE

PROVO. Utah - BYU men's basketball beat Idaho State 85-71 with help from a career-high 14 points off the bench by Payton Dastrup Thursday night at the Marriott Center.

"I am proud of our guys and what they have gone through with an emotional game last week and finals this week," BYU head coach Dave Rose said. "We got a good win tonight, and I think that offensively our game plan was good. We were patient and went side-to-side. We took advantage of our opportunities.'

In addition to Dastrup's career-high point total, he went 5-for-5 from the field and added four rebounds. Yoeli Childs put up a game-high 20 points, a game-high eight boards and a career-high four steals. Additionally, Elijah Bryant and TJ Haws each collected 14 points in the win.

Childs got the first bucket of the game before Idaho State (4-6) scored the next four points to take a 4-2 advantage.

The Bengals' Novak Topalovic then began to work the

paint, getting into double-digit points with just over six minutes of playing time - evening the score at 12-all. Childs quickly countered a minute later with his own fifth-made basket of the night.

The closely-contested half continued as a Dastrup 3-pointer and layup pushed BYU (10-2) ahead 23-19.

With 6:06 left to go before halftime, Dastrup found Bryant for a perimeter shot, extending the advantage to seven at 28-21.

Childs then scored five of the next seven Cougar points to make it 35-23, and a pair of free throws from Childs ended the half to give BYU a 41-30 lead at the break.

Zac Seljaas scored the first five points coming out of halftime after a 3-pointer and two shots from the charity stripe to make it 46-30.

Haws and Bryant then made back-to-back trevs to push the advantage up to 20 at 54-34. Idaho State followed

that up with three 3-pointers to get back within 13, down 56-43.

A transition dunk from Haws and another Dastrup 3-point shot re-extended the advantage to 18 at 61-43 with 12:30 left in the game.

A three-point play from Haws made it 73-58 with under six minutes remaining, and BYU maintained its advantage from there, winning the game 85-71.

QUICK FACTS

University Information Location: Provo, Utah 84602 Elevation: 4,553 feet Enrollment: 33,360 (Daytime) Founded: October 15, 1875 Owned: The Church of Jesus Christ of Latter-day Sa Nickname: Cougars Mascot: Cosmo Colors: Blue and White Arena (capacity): Marriott Center (18,987) Conference: West Coast Conference President: Kevin J Worthen (BYU, 1979) Athletic Director: Tom Holmoe (BYU, 1983) Athletic Website: BYUcougars.com Tickets: (801) 422-BYU1 or (800) 322-BYU1

2017-18 Preview

Lettermen Returning/Lost: 9/10 Newcomers: 3 Returning Redshirts: 0 Starters Returning/Lost: 3/3 Returning Scoring: 40.7% (1,116 of 2,741 pts) Returning Rebounding: 38.3% (543 of 1,419 re Returning Assists: 39.7% (212 of 534 ast) Returning Blocks: 41.0% (64 of 156) Returning Minutes: 40.7% (2,769 of 6,800)

2016-17 Review

Overall Record: 22-12
H/A/N Record: 14-4/5-4/3-4
Conference Record/Finish: 12-6 (3rd)
2017 Postseason: (0-1 in the NIT)
First Round: UT Arlington – L, 89-105
2017 Final National Ranking: NR/NR

BYU Coaching Staff

Head Coach: Dave Rose Alma Mater (year): Houston (1983) Record at School (years): 315-113 (13th year) Career Division I Record (years): same Associate Head Coach (Alma Mater, year) Heath Schrover (Armstrong Atlantic State, 1995) Assistant Head Coach Tim LaComb (Utah, 2006) Assistant Coach (Alma Mater, year) Quincy Lewis (Wagner, 1993) Dir. of Basketball Operations: Andrew May (BYU, 2010)

BYU History

First Year of Basketball: 1903 All-Time Record: 1796-1073 (.626) Winning Seasons: 90 (last 2016-17) Regular Season Conf. Championships: 29 (last 2010-11) Postseason Appearances (record): 41 (33-42) Total NCAA Appearances (record): 29 (15-32) Last NCAA Appearance: 2015 First Round: L vs. No. 11 seed Ole Miss, 90-94 Total NIT Appearances (Record): 13 (18-11)

Last NIT Appearance: 2017 Result: Lost in the first round

Media Relations

Men's Basketball Contact: Kyle Chilton Cell Phone: 801-372-2080 Office Phone: 801-422-4909 Email: kyle_chilton@byu.edu

Media Information

Radio Station: BYU Sports Network BYU Radio - Sirius XM 143 KSL 102.7 FM and 1160 AM Play-By-Play Announcer: Greg Wrubell Beat Writers: Jeff Call, Deseret News Darnell Dickson, Daily Herald Jay Drew, Salt Lake Tribune

		13 114		nyant	Lac Seijaas	
	UT Arlington	TJ Hav			Zac Seljaas	Yoeli Chil
	Niagara	TJ Hav			Zac Seljaas	Yoeli Chil
	vs. Alabama	TJ Hav		lardnett	Elijah Bryant	Yoeli Chil
aints	vs. UMass	TJ Hav			Elijah Bryant	Yoeli Chil
	at Utah Valley	TJ Hav		lardnett	Elijah Bryant	Yoeli Chil
	at Utah State	TJ Hav			Elijah Bryant	Yoeli Chil
	Illinois State	TJ Hav	rs Jahshire I	lardnett	Elijah Bryant	Yoeli Chil
	vs. Weber State	TJ Hav	is Jahshire I	lardnett	Elijah Bryant	Yoeli Chil
	Utah	TJ Hav	rs Jahshire I	lardnett	Elijah Bryant	Yoeli Chil
	Idaho State	TJ Hav	is Jahshire I	lardnett	Elijah Bryant	Yoeli Chil
	Texas Southern					
	Portland					
	Saint Mary's					
	at San Francisco					
	at Pacific					
	Pepperdine					
	at Santa Clara					
	Loyola Marymount					
	San Diego					
	at Saint Mary's					
;)	Pacific					
reb)	at Loyola Marymount					
,	at Gonzaga					
	Santa Clara					
	San Francisco					
	at Pepperdine					
	at San Diego					
	at Portland					
	Gonzaga					
	Won-Loss Records	(1)	(2		(3)	(4)
	2-1	TJ Hav			Zac Seljaas	Yoeli Chil
	1-0	TJ Hav			Zac Seljaas	Yoeli Chil
	7-1	TJ Hav	is Jahshire I	lardnett	Elijah Bryant	Yoeli Chil
	GAMES PLAYED (RECORD)		GAM	ES STARTED	(RECORD)
		2017-18	Career			2017-18
	Luke Worthington	12 (10-2)	76 (55-21)	TJ Haws	3	12 (10-2)
	Braiden Shaw	-	50 (36-14)	Yoeli Ch	ilds	12 (10-2)
	Zac Seljaas	12 (10-2)	47 (34-13)	Luke W	orthington	12 (10-2)
	TJ Haws	12 (10-2)	46 (32-14)	Elijah B		11 (9-2)
	Yoeli Childs	12 (10-2)	45 (31-14)	Dalton I		_
	Dalton Nixon	9 (7-2)	36 (27-9)	Zac Sel	aas	4 (3-1)
1995)						/

(1)

TJ Haws

TJ Haws

(2)

Elijah Bryant

Elijah Bryant

(3)

Zac Seljaas

Zac Seljaas

(4)

Yoeli Childs

(4) Yoeli Childs

Yoeli Childs

Yoeli Childs

9 (8-1)

Jahshire Hardnett

Yoeli Childs

2017-18 BYU STARTING LINEUPS

Opponent

at Princeton

Mississippi Valley State

Zac Seljaas	12 (10-2)	47 (34-13)
TJ Haws	12 (10-2)	46 (32-14)
Yoeli Childs	12 (10-2)	45 (31-14)
Dalton Nixon	9 (7-2)	36 (27-9)
Payton Dastrup	11 (9-2)	35 (24-11)
Elijah Bryant	12 (10-2)	35 (25-10)
Ryan Andrus	-	21 (17-4)
Jahshire Hardnett	12 (10-2)	12 (10-2)
Rylan Bergersen	6 (4-2)	6 (4-2)
Kajon Brown	9 (7-2)	9 (7-2)
Evan Troy	4 (3-1)	4 (3-1)
McKay Cannon	6 (6-0)	6 (6-0)

STREAKS		
Streak	2017-18	Overall
Current won/loss streak	7 wins	same
At home	4 wins	same
On the road	3 wins	6 wins
On a neutral floor	2 wins	same
At home vs. Nonconference	4 wins	same
At home vs. WCC	_	1 loss
On the road vs. Nonconference	3 wins	same
On the road vs. WCC	_	3 wins
On a neutral floor vs. Nonconference	2 wins	same
On a neutral floor vs. WCC	_	1 loss
At regular season tournament	1 win	same
At WCC Tournament	_	1 loss
NCAA Tournament	-	3 losses
At NIT	_	2 losses
Games with a 3-point make	12	130 games
Vs. in-state teams	4 wins	6 wins
At home vs. in-state teams	_	1 win
On the road vs. in-state teams	2 wins	same
On a neutral floor vs. in-state teams	1 win	5 wins

Rose vs. the state

BYU basketball coach Dave Rose has compiled a record of 40-10 vs. in-state opponents since taking over in 2005-06, good for a winning percentage of 80.0 percent. Rose and the Cougars are 4-0 vs. in-state teams this season with an 85-58 victory at Utah Valley, a 75-66 win at Utah State, a 74-68 win vs. Weber State and a 77 GE home win ve liteh

//-05 nome w	111 vs. c	itan.						
Opponent	W	L	Opponent	W	L	Opponent	W	L
Utah	13	6	Weber State	13	0	Utah Valley	2	1
Utah State	9	3	Southern Utah	3	0			

LEADS AND DEFICIT	S, BYU'S BIGGEST
Halftime lead	24 (47-23 vs. MVSU, 11/12/17)
Halftime lead lost in defeat	_
Halftime deficit	15 (28-43 vs. UT Arlington, 11/18/17)
Halftime deficit erased in victory	10 (28-38 vs. UMass, 11/25/17)
Overall lead	41 (81-40 vs. MVSU, 11/12/17)
Margin of victory	30 (91-61 vs. MVSU, 11/12/17)
Margin of defeat	14 (75-89 vs. UT Arlington, 11/18/17)
Lead lost in defeat	6 (8-2 vs. UT Arlington, 11/18/17)
Overall deficit	25 (50-75 vs. UT Arlington, 11/18/17)
Deficit overcome in victory	12 (21-33 vs. UMass. 11/25/17)

(5)

Luke Worthington

(5)

Luke Worthington

Luke Worthington

Luke Worthington

Career

46 (32-14)

38 (26-12)

36 (27-9)

20 (14-6)

2 (1-1)

5 (5-1)

9 (8-1)

AWARDS CANDIDATES

Elijah Bryant

- A team captain
- Scored a season-high 29 points against Utah ... hit 5 of 7 from 3, 8 of 8 from the free-throw line and added 9 rebounds, 4 assists, 1 block and 3 steals
- Had a near triple-double with 17 points, 9 rebounds, 9 assists and 3 steals vs. Illinois State
- Came off the bench to score 22 points and grab 7 rebounds vs. Niagara ... hit 13 of 14 from the free-throw line
- Totaled 22 points, 7 rebounds, 2 assists, 1 block and 2 steals at Princeton
- Scored 27 points in the season opener on 10 of 11 shooting from the field and 6 of 7 from 3

Yoeli Childs

- Named Preseason All-WCC
- Has posted multiple blocks in 10 games, including threeplus blocks five times
- Has five double-doubles on the season
- Had three-straight double-doubles vs. Alabama, vs.
- UMass and at Utah Valley

 Scored a career-high 24 points and added 11 boards, four
- assists and three blocks at Utah Valley
 Had back-to-back 21-point games against Niagara and Alabama
- In the opener vs. Mississippi Valley State had 13 points, 10 rebounds and career highs of 6 assists and 5 blocks

TJ Haws

- Named Preseason All-WCC
- Totaled 24 points, 3 rebounds, 5 assists and 3 steals vs. Weber State
- Scored 20 points and hit four 3-pointers vs. Illinois State
 Scored 18 points and added 6 rebounds and 6 assists vs. Niagara
- Named to the Jerry West Award Watch List
- Totaled 14 points, 4 rebounds, 5 assists, 2 blocks and 1 steal vs. Mississiopi Vallev State

NOTES AND STORYLINES

Super Sophomores

BYU's 2017-18 roster includes three players who etched their names in the BYU record book during their freshman seasons. Yoeli Childs and TJ Haws were freshmen in 2016-17 while Zac Seljaas was a rookie in 2015-16. All three are back this season, looking to build on their record-setting freshman campaigns. Childs finished his freshman year first all-time among BYU freshmen in rebounds and second in rebounds per game, blocks, blocks per game and field goal percentage.

Haws concluded his first year second all-time among BYU freshmen in 3-point field goals, fourth in points scored, fifth in assists, tied for first in games started and third in double figure scoring games. Seljaas finished the 2015-16 season first all-time among BYU freshmen in 3-point field goal percentage, second in 3-point field goals, second in 3-point field goals per game, second in games with 3-plus 3-point field goals and tied for second most games with 5-plus 3-pointers.

All-Haws Team

TJ Haws earned first-team All-WCC honors as a freshman in 2016-17, becoming the third Haws in BYU history to earn all-league honors. His father Marty Haws earned first-team All-WAC honors as a senior in 1989-90 and his brother Tyler was a four-time all-league honoree. As a freshman in 2009-10, Tyler was named to the All-Mountain West Conference Third Team. Following a two-year mission for the LDS Church, Tyler earned first-team honors as a sophomore, junior and senior. In addition to joining his father and brother as an all-conference performer, TJ became the second Cougar in program history – the other being Danny Ainge – to earn first-team all-league honors as a freshman.

Dave Rose

BYU head coach Dave Rose has led the Cougars to one of the most successful eras in program history since taking over in 2005. His career record of 315-113 ranks him second in BYU history in total victories and first in winning percentage (.736). Rose has been named conference coach of the year three times, led the Cougars to four conference titles, eight NCAA tournament appearances, four NIT appearances, eight 25-win seasons and 12 20-win seasons.

BYU and the Postseason

Under Dave Rose, BYU has reached the postseason in 12-straight seasons, a school record. The previous record was six-straight seasons (1989-90 to 1994-95). During that time the Cougars have earned eight bids to the NCAA tournament and four to the NIT. The Cougars' eight NCAA tournament bids in the last 12 years are more than 200-plus NCAA Division I schools have since beginning their programs.

Rose among the nation's best

Dave	e Rose is eighth in caree	r win pe	ercenta	ge amo	ng activ	/e NC	CAA Division I head coach	es (as o	of Dec.	21,20	17).
Rk	Coach	Yrs.	W	L	Pct.	Rk	Coach	Yrs.	W	L	Pct.
1	Mark Few, Gonzaga	19	513	116	.8156	9	Ray Harper, Jacksonville State	18	363	134	.7304
2	Roy Williams, UNC	30	826	218	.7912	10	Greg Marshall, Wichita State	20	464	175	.7261
3	John Calipari, Kentucky	26	661	192	.7749	12	Jamie Dixon, TCU	15	363	138	.7246
4	Mike Krzyzewski, Duke	43	1083	331	.7659	11	Bruce Pearl, Auburn	23	516	200	.7207
5	Bill Self, Kansas	25	633	195	.7645	13	Jim Boeheim, Syracuse	42	913	358	.7183
6	Sean Miller, Arizona	14	350	116	.7511	14	Tom Izzo, Michigan State	23	556	221	.7156
7	Steve Prohm, Iowa State	7	160	54	.7477	15	Bob Huggins, West Virginia	36	829	331	.7147
8	Dave Rose, BYU	13	315	113	.7360						

Missions

Eight of BYU's players and four members of the coaching staff have served missions for The Church of Jesus Christ of Latter-day Saints. See the list below:

Players	Players	Coaches
Ryan Andrus: Philadelphia	Dalton Nixon: Boston	Dave Rose: England
McKay Cannon: Chile	Zac Seljaas: Iowa	Tim LaComb: Boston
Payton Dastrup: Panama	Braiden Shaw: Sacramento, California	Andrew May: Washington, D.C.
TJ Haws: France	Luke Worthington: Chile	Lee Cummard: Tennessee

Cannonized

Junior McKay Cannon transferred to BYU from Weber State where he played from 2015-17. The NCAA granted him a waiver to play this season the afternoon of the Utah Valley game. He made his debut that night and helped the Cougars to an 85-58 win by posting eight points, two rebounds, six assists, one block and one steal in 20 minutes. He followed that with a career-best 17 points at Utah State.

He's on fire!

Junior guard and team captain Elijah Bryant has been on first over the last two weeks, shooting at least 50.0 percent from the field and 40.0 percent from 3 in each of the last five games. During that stretch, he is averaging 17.6 points, 6.6 rebounds, 3.0 assists and 1.2 steals while shooting 60.5 percent from the field, 57.7 percent from 3 and 87.5 percent from the free-throw line.

BYU'S RECORD WHEN ... Venue 17-18 H A N Under Rose Overall 10-2 5-1 3-0 2-1 315-113 5-1 179-22 Home 90-56 Away 3-0 2-1 46-35 Neutra Ν Lead at the half/end of game. 17-18 Η Α Under Rose 4-0 2-0 258-29 BYU leads at the half 7-0 1-0 Opponent leads at the half 2-2 1-1 0-0 1-1 47-78 Score tied at the half 1-0 0-0 1-0 0-0 10-6 BYU leads w/5 min left 9-0 5-0 3-0 1-0 294-9 1-2 0-1 0-0 1-1 Opponent leads w/5 min left 18-102 Score tied w/5 min left 0-0 0-0 0-0 0-0 3-2 BYU leads w/1 min left 9-0 5-0 3-0 1-0 307-2 1-2 0-1 0-0 1-1 4-105 Opponent leads w/1 min left Score tied w/1 min left 0-0 0-0 0-0 0-0 4-6 0-0 8-8 0-0 0-0 Game goes into overtime 0-0 BYU scores. 17-18 Η Α Ν Under Rose 100-plus points 0-0 0-0 0-0 0-0 16-2 90-99 points 2-0 2-0 0-0 0-0 64-3 80-89 points 107-20 3-0 2-0 1-0 0-0 70-79 points 3-1 1-1 1-0 1-0 98-35 2-0 0-0 1-0 1-0 26-44 60-69 points 0-0 0-1 0-0 0-1 4-9 60 or less points 17-18 Opponent scores Н А Ν Inder Rose 100-plus points 0-0 0-0 0-0 0-0 2-5 90-99 points 0-0 0-0 0-0 0-0 4-14 80-89 points 23-42 1-1 1-1 0-0 0-0 70-79 points 1-1 1-0 0-0 0-1 75-43 60-69 points 6-0 3-0 1-0 2-0 128-9 50-59 points 2-0 0-0 2-0 0-0 61-0 50 or less points 0-0 0-0 0-0 0-0 22-0 BYU double figure scorers 17-18 Η Ν Jnder Rose Α 0-1 0-0 One player in double figures 0-0 0-1 1-5 Two players in double figures 2-0 1-0 1-0 0-0 36-23 Three players in double figures 3-0 1-0 1-0 1-0 104-52 Four players in double figures 4-1 3-1 1-0 0-0 114-28 0-0 0-0 47-5 Five players in double figures 1-0 1-0 0-0 0-0 0-0 0-0 12-0 Six players in double figures Seven players in double figures 0-0 0-0 0-0 0-0 1-0 Η Ν Jnder Rose Shooting, rebounding and TOs 17-18 А BYU shoots 50% or better 7-0 5-0 1-0 1-0 144-10 Opponent shoots 50% or better 2-1 1-1 0-0 1-0 18-39 BYU outshoots opponent 9-0 5-0 3-0 1-0 255-19 1-2 0-1 0-0 1-1 58-91 Opponent outshoots BYU Teams shoot equal FG percentage 0-0 0-0 0-0 0-0 1-3 241-33 BYU outrebounds opponent 7-0 4-0 1-0 2-0 Opponent outrebounds BYU 2-1 1-1 1-0 0-0 57-72 BYU, opponent tie in rebounds 1-1 0-0 1-0 0-1 16-8 BYU has a positive TO margin 2-0 194-44 6-0 3-0 1-0 BYU has a negative TO margin 4-2 3-1 0-0 1-1 91-56 BYU, opponent tie in TOs 0-0 0-0 0-0 0-0 29-13 Wins, losses and rest 17-18 Н Ν Under Rose Α Coming off a win 7-2 3-1 3-0 1-1 222-92 Coming off a loss 3-0 2-0 0-0 1-0 93-21 9-2 5-1 3-0 1-1 247-83 Two-plus days between games 54-16 One day between games 0-0 0-0 0-0 0-0 Playing the next day 1-0 0-0 0-0 1-0 14-14 Days Η Ν 17-18 A Jnder Rose Monday 0-0 0-0 0-0 0-0 9-5 Tuesday 1-0 1-0 0-0 0-0 40-10 Wednesday 3-0 1-0 2-0 0-0 58-17 1-0 0-0 0-0 49-25 Thursday 1-0 Friday 0-1 0-0 0-0 0-1 29-8 Saturday 5-1 2-1 1-0 2-0 130-48

BYU'S RECORD W					
On television	17-18	H	A	Ν	Under Rose
All games on TV	9-1	5-1	3-0	1-0	276-105
On BYUtv	6-1	4-1	1-0	1-0	107-9
On ESPN	0-0	0-0	0-0	0-0	3-4
On ESPN2	1-0	1-0	0-0	0-0	17-25
On ESPNU	0-0	0-0	0-0	0-0	25-12
On ESPNEWS	0-0	0-0	0-0	0-0	1-0
On SSN/AT&T Sports	1-0	0-0	1-0	0-0	13-8
On truTV	0-0	0-0	0-0	0-0	1-4
On CBS	0-0	0-0	0-0	0-0	4-5
On Pac-12 Network	0-0	0-0	0-0	0-0	0-4
On NBC Sports Philadelphia	1-0	0-0	1-0	0-0	1-0
Top 25	17-18	Н	Α	N	Under Rose
vs. a top 25 opponent	0-0	0-0	0-0	0-0	12-31
as a top 25 team	0-0	0-0	0-0	0-0	57-16
Months	17-18	H	A	N	Under Rose
November	5-2	2-1	2-0	1-1	63-18
December	5-0	3-0	1-0	1-1	73-25
January	0-0	0-0	0-0	0-0	73-27
February	0-0	0-0	0-0	0-0	68-18
March	0-0	0-0	0-0	0-0	38-24
April	0-0	0-0	0-0	0-0	0-1
Margin of victory/defeat	17-18	H	0-0 A	0-0 N	Under Rose
1-4 points	17-10	п 0-0	0-0	1-0	32-29
5-9 points	4-0	1-0	2-0	1-0	57-31
5-9 points 10-15 points					
	3-2	3-1	0-0	0-1	85-32
16-19 points	0-0	0-0	0-0	0-0	35-15
20-29 points	1-0	0-0	1-0	0-0	58-5
30-39 points	1-0	1-0	0-0	0-0	31-1
40-49 points	0-0	0-0	0-0	0-0	9-0
50+ points	0-0	0-0	0-0	0-0	6-0
BYU points per possession	17-18	H	A	N	Under Rose
>1.4	1-0	1-0	0-0	0-0	7-0
1.3-1.399	0-0	0-0	0-0	0-0	23-0
1.2-1.299	2-0	1-0	1-0	0-0	79-0
1.1-1.199	3-0	3-0	0-0	0-0	84-12
1.0-1.099	4-1	0-1	2-0	2-0	92-46
0.9-0.999	0-1	0-0	0-0	0-1	27-37
0.8-0.899	0-0	0-0	0-0	0-0	3-17
<0.8	0-0	0-0	0-0	0-0	0-1
Opp points per possession	17-18	Н	Α	Ν	Under Rose
>1.4	0-0	0-0	0-0	0-0	0-0
1.3-1.399	0-0	0-0	0-0	0-0	0-4
1.2-1.299	0-1	0-1	0-0	0-0	3-21
1.1-1.199	1-0	1-0	0-0	0-0	14-45
1.0-1.099	2-1	1-0	0-0	1-1	69-36
0.9-0.999	5-0	3-0	1-0	1-0	101-6
0.8-0.899	2-0	0-0	2-0	0-0	70-1
<0.8	0-0	0-0	0-0	0-0	58-0
DUNKS					
DUNKS					
	2	017-18	5	(Career
Yoeli Childs		22			57
TJ Haws		2			2
Payton Dastup		1			1
Braiden Shaw		0			4
BYU		25			
Opponents					

BYU'S RECORD WHEN/MISCELLANEOUS STATS

LATE GAME	FREE THROWS,	5:00-2:00
Player	Season	Career
Braiden Shaw	0-0 (.000)	2-6 (.333)
TJ Haws	9-9 (1.000)	23-27 (.852)
Yoeli Childs	6-11 (.545)	11-20 (.550)
Elijah Bryant	7-7 (1.000)	21-25 (.840)
Zac Seljaas	0-1 (.000)	0-1 (.000)
Evan Troy	0-1 (.000)	0-1 (.000)
Ryan Andrus	0-0 (.000)	2-2 (1.000)
Dalton Nixon	4-5 (.800)	4-5 (.800)
Luke Worthington	0-0 (.000)	1-2 (.500)
Jahshire Hardnett	3-3 (1.000)	3-3 (1.000)
Totals	29-37 (.784)	
Under Rose	810-1107 (.732)	
LATE GAME	FREE THROWS,	2:00-0:00
Player	Season	Career
D 11 01		
Braiden Shaw	0-0 (.000)	1-5 (.200)
Braiden Shaw Elijah Bryant	0-0 (.000) 6-6 (1.000)	1-5 (.200) 13-17 (.765)
Elijah Bryant	6-6 (1.000)	13-17 (.765)
Elijah Bryant TJ Haws	6-6 (1.000) 11-14 (.786)	13-17 (.765) 29-35 (.829)
Elijah Bryant TJ Haws Yoeli Childs	6-6 (1.000) 11-14 (.786) 4-6 (.667)	13-17 (.765) 29-35 (.829) 7-12 (.583)
Elijah Bryant TJ Haws Yoeli Childs Payton Dastrup	6-6 (1.000) 11-14 (.786) 4-6 (.667) 1-2 (.500)	13-17 (.765) 29-35 (.829) 7-12 (.583) 1-2 (.500)
Elijah Bryant TJ Haws Yoeli Childs Payton Dastrup Zac Seljaas	6-6 (1.000) 11-14 (.786) 4-6 (.667) 1-2 (.500) 2-2 (1.000)	13-17 (.765) 29-35 (.829) 7-12 (.583) 1-2 (.500) 10-12 (.833)
Elijah Bryant TJ Haws Yoeli Childs Payton Dastrup Zac Seljaas Ryan Andrus	6-6 (1.000) 11-14 (.786) 4-6 (.667) 1-2 (.500) 2-2 (1.000) 0-0 (.000)	13-17 (.765) 29-35 (.829) 7-12 (.583) 1-2 (.500) 10-12 (.833) 2-2 (1.000)
Elijah Bryant TJ Haws Yoeli Childs Payton Dastrup Zac Seljaas Ryan Andrus Luke Worthington	6-6 (1.000) 11-14 (.786) 4-6 (.667) 1-2 (.500) 2-2 (1.000) 0-0 (.000) 1-2 (.500)	13-17 (.765) 29-35 (.829) 7-12 (.583) 1-2 (.500) 10-12 (.833) 2-2 (1.000) 3-6 (.500)
Elijah Bryant TJ Haws Yoeli Childs Payton Dastrup Zac Seljaas Ryan Andrus Luke Worthington Jahshire Hardnett Dalton Nixon McKay Cannon	6-6 (1.000) 11-14 (.786) 4-6 (.667) 1-2 (.500) 2-2 (1.000) 0-0 (.000) 1-2 (.500) 4-4 (1.000) 3-5 (.600) 8-8 (1.000)	13-17 (.765) 29-35 (.829) 7-12 (.583) 1-2 (.500) 10-12 (.833) 2-2 (1.000) 3-6 (.500) 4-4 (1.000) 6-8 (.750) 8-8 (1.000)
Elijah Bryant TJ Haws Yoeli Childs Payton Dastrup Zac Seljaas Ryan Andrus Luke Worthington Jahshire Hardnett Dalton Nixon	6-6 (1.000) 11-14 (.786) 4-6 (.667) 1-2 (.500) 2-2 (1.000) 0-0 (.000) 1-2 (.500) 4-4 (1.000) 3-5 (.600)	13-17 (.765) 29-35 (.829) 7-12 (.583) 1-2 (.500) 10-12 (.833) 2-2 (1.000) 3-6 (.500) 4-4 (1.000) 6-8 (.750)
Elijah Bryant TJ Haws Yoeli Childs Payton Dastrup Zac Seljaas Ryan Andrus Luke Worthington Jahshire Hardnett Dalton Nixon McKay Cannon	6-6 (1.000) 11-14 (.786) 4-6 (.667) 1-2 (.500) 2-2 (1.000) 0-0 (.000) 1-2 (.500) 4-4 (1.000) 3-5 (.600) 8-8 (1.000)	13-17 (.765) 29-35 (.829) 7-12 (.583) 1-2 (.500) 10-12 (.833) 2-2 (1.000) 3-6 (.500) 4-4 (1.000) 6-8 (.750) 8-8 (1.000)
Elijah Bryant TJ Haws Yoeli Childs Payton Dastrup Zac Seljaas Ryan Andrus Luke Worthington Jahshire Hardnett Dalton Nixon McKay Cannon Evan Troy	6-6 (1.000) 11-14 (.786) 4-6 (.667) 1-2 (.500) 2-2 (1.000) 0-0 (.000) 1-2 (.500) 4-4 (1.000) 3-5 (.600) 8-8 (1.000) 2-2 (1.000)	13-17 (.765) 29-35 (.829) 7-12 (.583) 1-2 (.500) 10-12 (.833) 2-2 (1.000) 3-6 (.500) 4-4 (1.000) 6-8 (.750) 8-8 (1.000) 2-2 (1.000)

2017-18 SCORI	NG BY H	ALE (B	YU-OPP	ONENT)								
Opponent	1st half	Margin	FG %	2nd half	Margin	FG %	OT	Margin	FG %	Final	Margin	FG %
Mississippi Valley State	47 -23	+24	55.6-31.4	44-38	+ 6	62.1 -44.8	-	-	-	91-61	+ 30	58.9 -37.5
at Princeton	29-29	0	42.9-35.7	36-27	+9	44.4-40.0	-	-	-	65-56	+9	43.6-37.7
UT Arlington	28-43	-15	33.3-51.5	47-46	+1	51.6-57.1	-	-	-	75-89	+14	43.1-54.1
Niagara vs. Alabama	31-34	-3 -11	46.4-43.3	64-54 28-29	+10	60.7-47.2 32.3-36.0	-	-	_	95 -88 59-71	+7	53.6-45.5 37.3-49.1
vs. UMass	31-42 28-38	-11	42.9-60.0 36.7-56.5	40-28	+12	36.1-34.5	_	-	_	68-66	+2	36.4-44.2
at Utah Valley	42-26	+10 + 16	53.1-42.1	40-28	+11	54.2-44.4	_	_	_	85-58	+27	53.6-43.5
at Utah State	28-24	+4	37.0-27.6	47-42	+5	52.0-61.5	_	_	_	75-66	+9	44.2-43.6
Illinois State	39-17	+22	50.0-23.3	41-51	-10	57.1-64.5	_	-	-	80-68	+12	53.4-44.3
vs. Weber State	36-32	+4	58.3-46.4	38-36	+2	47.8-50.0	_	-	-	74-68	+6	53.2-48.1
Utah	37-28	+9	55.6-44.4	40-37	+3	48.0-48.3	_	-	-	77-65	+12	51.9-46.4
Idaho State	41-30	+11	60.0 -50.0	44-41	+3	56.5-51.6	-	-	-	85-71	+14	58.3-50.9
Texas Southern												
Portland Saint Mary's												
at San Francisco												
at Pacific												
Pepperdine												
at Santa Clara												
Loyola Marymount												
San Diego												
at Saint Mary's												
Pacific												
at Loyola Marymount												
at Gonzaga												
Santa Clara San Francisco												
at Pepperdine												
at San Diego												
at Portland												
Gonzaga												
Totals	34.8-30.5	+4.3	47.5-42.3	42.7-38.4	+4.3	49.8-48.5	_	_	-	77.4-68.9	+8.5	48.7-45.4
* Superlatives in bold												
2017 10 Offere												
2017-18 Offens	ive Irend	ls (BYU	-Opponer	nt)								
Opponent	Points	/Paint	Points	Off TO		ance Points	Fastbrea			Points	Big Run	Big Lead
Opponent Mississippi Valley State	Points, 39	/Paint 18	Points 7	0ff T0 11	18	8	7	0	20	12	11-0 /9-0	41 /0
Opponent Mississippi Valley State at Princeton	Points, 39 22	/Paint 18 24	Points 7 16	0ff T0 11 22	18 0	8	7 5	0 3	20 12	12 14	11-0 /9-0 10-0/6-0	41 /0 11/3
Opponent Mississippi Valley State at Princeton UT Arlington	Points, 39 22 30	/Paint 18 24 36	Points 7 16 10	0ff T0 11 22 16	18 0 12	8 11 13	7 5 0	0 3 5	20 12 25	12 14 14	11-0 /9-0 10-0/6-0 8-0/13-0	41 /0 11/3 6/25
Opponent Mississippi Valley State at Princeton UT Arlington Niagara	Points, 39 22 30 44	/Paint 18 24 36 30	Points 7 16 10 14	0ff T0 11 22 16 12	18 0 12 9	8 11 13 12	7 5 0 4	0 3 5 6	20 12 25 31	12 14 14 11	11-0/9-0 10-0/6-0 8-0/13-0 8-0/8-0	41/0 11/3 6/25 12/6
Opponent Mississippi Valley State at Princeton UT Arlington Niagara vs. Alabama	Points, 39 22 30 44 34	/Paint 18 24 36 30 42	Points 7 16 10 14 13	0ff T0 11 22 16 12 13	18 0 12 9 7	8 11 13 12 10	7 5 0 4 2	0 3 5 6 6	20 12 25 31 14	12 14 14 11 10	11-0/9-0 10-0/6-0 8-0/13-0 8-0/8-0 6-0/8-0	41/0 11/3 6/25 12/6 3/15
Opponent Mississippi Valley State at Princeton UT Arlington Niagara vs. Alabama vs. UMass	Points, 39 22 30 44 34 40	/Paint 18 24 36 30 42 34	Points 7 16 10 14 13 13	0ff T0 11 22 16 12 13 13	18 0 12 9 7 12	8 11 13 12 10 10	7 5 0 4 2 4	0 3 5 6 6 2	20 12 25 31 14 13	12 14 14 11 10 25	11-0/9-0 10-0/6-0 8-0/13-0 8-0/8-0 6-0/8-0 11-0/9-0	41/0 11/3 6/25 12/6 3/15 9/12
Opponent Mississippi Valley State at Princeton UT Arlington Niagara vs. Alabama	Points, 39 22 30 44 34	/Paint 18 24 36 30 42	Points 7 16 10 14 13	0ff T0 11 22 16 12 13	18 0 12 9 7	8 11 13 12 10	7 5 0 4 2	0 3 5 6 6	20 12 25 31 14	12 14 14 11 10	11-0/9-0 10-0/6-0 8-0/13-0 8-0/8-0 6-0/8-0	41/0 11/3 6/25 12/6 3/15
Opponent Mississippi Valley State at Princeton UT Arlington Niagara vs. Alabama vs. Ubass at Utah Valley	Points, 39 22 30 44 34 40 34	/Paint 18 24 36 30 42 34 34	Points 7 16 10 14 13 20	0ff T0 11 22 16 12 13 13 13 10	18 0 12 9 7 12 12	8 11 13 12 10 10 7	7 5 0 4 2 4 2	0 3 5 6 6 2 4	20 12 25 31 14 13 27	12 14 14 11 10 25 6	11-0/9-0 10-0/6-0 8-0/13-0 8-0/8-0 6-0/8-0 11-0/9-0 10-0/4-0	41/0 11/3 6/25 12/6 3/15 9/12 29/1
Opponent Mississippi Valley State at Princeton UT Arlington Niagara vs. Alabama vs. UMass at Utah Valley at Utah State	Points, 39 22 30 44 34 40 34 34 36	/Paint 18 24 36 30 42 34 34 30 34 30 34 36	Points 7 16 10 14 13 20 10 13 10 11	0ff T0 11 22 16 12 13 13 10 15 4 12	18 0 12 9 7 12 12 4 5 4	8 11 13 12 10 10 7 13 10 7 13 10 7	7 5 0 4 2 4 2 2 2	0 3 5 6 2 4 4 4 2 6	20 12 25 31 14 13 27 26	$ \begin{array}{r} 12\\ 14\\ 14\\ 11\\ 10\\ 25\\ 6\\ 13\\ 22\\ 6\\ \end{array} $	11-0 /9-0 10-0/6-0 8-0/13-0 8-0/8-0 6-0/8-0 11-0 /9-0 10-0/4-0 7-0/9-0	41/0 11/3 6/25 12/6 3/15 9/12 29/1 11/8
Opponent Mississippi Valley State at Princeton UT Arlington Niagara vs. Alabama vs. UMass at Utah Valley at Utah State Illinois State vs. Weber State Utah	Points, 39 22 30 44 34 36 46 26 30	/Paint 18 24 36 30 42 34 30 34 30 34 30 34 30 34 30 34 30 34 30 34 30 34 30 34 36 40	Points 7 16 10 14 13 13 13 20 10 13 11 13	Off TO 11 22 16 12 13 10 15 4 12 19	18 0 12 9 7 12 12 4 5 4 6	8 11 13 12 10 7 13 10 7 13 10 7 13 10 7 7 7	7 5 0 4 2 4 2 2 4 6 0	0 3 5 6 2 4 4 2 4 2 6 6 6	20 12 25 31 14 13 27 26 16 16 16 22	12 14 11 10 25 6 13 22 6 8	11-0/9-0 10-0/6-0 8-0/13-0 8-0/8-0 6-0/8-0 11-0/9-0 10-0/4-0 7-0/9-0 11-0/8-0 11-0/9-0 10-0/6-0	41/0 11/3 6/25 12/6 3/15 9/12 29/1 11/8 28/0 9/6 16/1
Opponent Mississippi Valley State at Princeton UT Arlington Niagara vs. Alabama vs. UMass at Utah Valley at Utah State Illinois State vs. Weber State Utah Idaho State	Points, 39 22 30 44 34 40 34 36 46 26	/Paint 18 24 36 30 42 34 34 30 34 30 34 36	Points 7 16 10 14 13 20 10 13 10 11	0ff T0 11 22 16 12 13 13 10 15 4 12	18 0 12 9 7 12 12 4 5 4	8 11 13 12 10 10 7 13 10 7 13 10 7	7 5 0 4 2 4 2 2 2 4 6	0 3 5 6 2 4 4 4 2 6	20 12 25 31 14 13 27 26 16 16	$ \begin{array}{r} 12\\ 14\\ 14\\ 11\\ 10\\ 25\\ 6\\ 13\\ 22\\ 6\\ \end{array} $	11-0/9-0 10-0/6-0 8-0/13-0 8-0/8-0 6-0/8-0 11-0/9-0 10-0/4-0 7-0/9-0 11-0/8-0 11-0/9-0	41/0 11/3 6/25 12/6 3/15 9/12 29/1 11/8 28/0 9/6
Opponent Mississippi Valley State at Princeton UT Arlington Niagara vs. Alabama vs. UMass at Utah Valley at Utah State Illinois State vs. Weber State Utah Idaho State Texas Southern	Points, 39 22 30 44 34 36 46 26 30	/Paint 18 24 36 30 42 34 30 34 30 34 30 34 30 34 30 34 30 34 30 34 30 34 30 34 36 40	Points 7 16 10 14 13 13 13 20 10 13 11 13	Off TO 11 22 16 12 13 10 15 4 12 19	18 0 12 9 7 12 12 4 5 4 6	8 11 13 12 10 7 13 10 7 13 10 7 13 10 7 7 7	7 5 0 4 2 4 2 2 4 6 0	0 3 5 6 2 4 4 2 4 2 6 6 6	20 12 25 31 14 13 27 26 16 16 16 22	12 14 11 10 25 6 13 22 6 8	11-0/9-0 10-0/6-0 8-0/13-0 8-0/8-0 6-0/8-0 11-0/9-0 10-0/4-0 7-0/9-0 11-0/8-0 11-0/9-0 10-0/6-0	41/0 11/3 6/25 12/6 3/15 9/12 29/1 11/8 28/0 9/6 16/1
Opponent Mississippi Valley State at Princeton UT Arlington Niagara vs. Alabama vs. JuBass at Utah Valley at Utah Valley at Utah State Illinois State vs. Weber State Utah Idaho State Texas Southern Portland	Points, 39 22 30 44 34 36 46 26 30	/Paint 18 24 36 30 42 34 30 34 30 34 30 34 30 34 30 34 30 34 30 34 30 34 30 34 36 40	Points 7 16 10 14 13 13 13 20 10 13 11 13	Off TO 11 22 16 12 13 10 15 4 12 19	18 0 12 9 7 12 12 4 5 4 6	8 11 13 12 10 7 13 10 7 13 10 7 13 10 7 7 7	7 5 0 4 2 4 2 2 4 6 0	0 3 5 6 2 4 4 2 4 2 6 6 6	20 12 25 31 14 13 27 26 16 16 16 22	12 14 11 10 25 6 13 22 6 8	11-0/9-0 10-0/6-0 8-0/13-0 8-0/8-0 6-0/8-0 11-0/9-0 10-0/4-0 7-0/9-0 11-0/8-0 11-0/9-0 10-0/6-0	41/0 11/3 6/25 12/6 3/15 9/12 29/1 11/8 28/0 9/6 16/1
Opponent Mississippi Valley State at Princeton UT Arlington Niagara vs. Alabama vs. UMass at Utah Valley at Utah Valley at Utah State Vs. Weber State Utah Idaho State Texas Southern Portland Saint Mary's	Points, 39 22 30 44 34 36 46 26 30	/Paint 18 24 36 30 42 34 30 34 30 34 30 34 30 34 30 34 30 34 30 34 30 34 30 34 36 40	Points 7 16 10 14 13 13 13 20 10 13 11 13	Off TO 11 22 16 12 13 10 15 4 12 19	18 0 12 9 7 12 12 4 5 4 6	8 11 13 12 10 7 13 10 7 13 10 7 13 10 7 7 7	7 5 0 4 2 4 2 2 4 6 0	0 3 5 6 2 4 4 2 4 2 6 6 6	20 12 25 31 14 13 27 26 16 16 16 22	12 14 11 10 25 6 13 22 6 8	11-0/9-0 10-0/6-0 8-0/13-0 8-0/8-0 6-0/8-0 11-0/9-0 10-0/4-0 7-0/9-0 11-0/8-0 11-0/9-0 10-0/6-0	41/0 11/3 6/25 12/6 3/15 9/12 29/1 11/8 28/0 9/6 16/1
Opponent Mississippi Valley State at Princeton UT Arlington Niagara vs. Alabama vs. UMass at Utah Valley at Utah State Illinois State Utah Ildaho State Utah Idaho State Texas Southern Portland Saint Mary's at San Francisco	Points, 39 22 30 44 34 36 46 26 30	/Paint 18 24 36 30 42 34 30 34 30 34 30 34 30 34 30 34 30 34 30 34 30 34 30 34 36 40	Points 7 16 10 14 13 13 13 20 10 13 11 13	Off TO 11 22 16 12 13 10 15 4 12 19	18 0 12 9 7 12 12 4 5 4 6	8 11 13 12 10 7 13 10 7 13 10 7 13 10 7 7 7	7 5 0 4 2 4 2 2 4 6 0	0 3 5 6 2 4 4 2 4 2 6 6 6	20 12 25 31 14 13 27 26 16 16 16 22	12 14 11 10 25 6 13 22 6 8	11-0/9-0 10-0/6-0 8-0/13-0 8-0/8-0 6-0/8-0 11-0/9-0 10-0/4-0 7-0/9-0 11-0/8-0 11-0/9-0 10-0/6-0	41/0 11/3 6/25 12/6 3/15 9/12 29/1 11/8 28/0 9/6 16/1
Opponent Mississippi Valley State at Princeton UT Arlington Niagara vs. Alabama vs. UMass at Utah Valley at Utah State Utah State Utah Idaho State Texas Southern Portland Saint Mary's at San Francisco at Pacific	Points, 39 22 30 44 34 36 46 26 30	/Paint 18 24 36 30 42 34 30 34 30 34 30 34 30 34 30 34 30 34 30 34 30 34 30 34 36 40	Points 7 16 10 14 13 13 20 10 13 10 13 11 13	Off TO 11 22 16 12 13 10 15 4 12 19	18 0 12 9 7 12 12 4 5 4 6	8 11 13 12 10 7 13 10 7 13 10 7 13 10 7 7 7	7 5 0 4 2 4 2 2 4 6 0	0 3 5 6 2 4 4 2 4 2 6 6 6	20 12 25 31 14 13 27 26 16 16 16 22	12 14 11 10 25 6 13 22 6 8	11-0/9-0 10-0/6-0 8-0/13-0 8-0/8-0 6-0/8-0 11-0/9-0 10-0/4-0 7-0/9-0 11-0/8-0 11-0/9-0 10-0/6-0	41/0 11/3 6/25 12/6 3/15 9/12 29/1 11/8 28/0 9/6 16/1
Opponent Mississippi Valley State at Princeton UT Arlington Niagara vs. Alabama vs. UMass at Utah Valley at Utah State Illinois State Utah Ildaho State Utah Idaho State Texas Southern Portland Saint Mary's at San Francisco	Points, 39 22 30 44 34 36 46 26 30	/Paint 18 24 36 30 42 34 30 34 30 34 30 34 30 34 30 34 30 34 30 34 30 34 30 34 36 40	Points 7 16 10 14 13 13 20 10 13 10 13 11 13	Off TO 11 22 16 12 13 10 15 4 12 19	18 0 12 9 7 12 12 4 5 4 6	8 11 13 12 10 7 13 10 7 13 10 7 13 10 7 7 7	7 5 0 4 2 4 2 2 4 6 0	0 3 5 6 2 4 4 2 4 2 6 6 6	20 12 25 31 14 13 27 26 16 16 16 22	12 14 11 10 25 6 13 22 6 8	11-0/9-0 10-0/6-0 8-0/13-0 8-0/8-0 6-0/8-0 11-0/9-0 10-0/4-0 7-0/9-0 11-0/8-0 11-0/9-0 10-0/6-0	41/0 11/3 6/25 12/6 3/15 9/12 29/1 11/8 28/0 9/6 16/1
Opponent Mississippi Valley State at Princeton UT Arlington Niagara vs. Alabama vs. UMass at Utah Valley at Utah Valley at Utah State Utah Idaho State Texas Southern Portland Saint Mary's at San Francisco at Pacific Pepperdine at Santa Clara	Points, 39 22 30 44 34 36 46 26 30	/Paint 18 24 36 30 42 34 30 34 30 34 30 34 30 34 30 34 30 34 30 34 30 34 30 34 36 40	Points 7 16 10 14 13 13 20 10 13 10 13 11 13	Off TO 11 22 16 12 13 10 15 4 12 19	18 0 12 9 7 12 12 4 5 4 6	8 11 13 12 10 7 13 10 7 13 10 7 13 10 7 7 7	7 5 0 4 2 4 2 2 4 6 0	0 3 5 6 2 4 4 2 4 2 6 6 6	20 12 25 31 14 13 27 26 16 16 16 22	12 14 11 10 25 6 13 22 6 8	11-0/9-0 10-0/6-0 8-0/13-0 8-0/8-0 6-0/8-0 11-0/9-0 10-0/4-0 7-0/9-0 11-0/8-0 11-0/9-0 10-0/6-0	41/0 11/3 6/25 12/6 3/15 9/12 29/1 11/8 28/0 9/6 16/1
Opponent Mississippi Valley State at Princeton UT Arlington Niagara vs. Alabama vs. UMass at Utah Valley at Utah Valley at Utah State Ultah State Utah Idaho State Texas Southern Portland Saint Mary's at San Francisco at Pacific Pepperdine at Sant Clara Loyola Marymount San Diego	Points, 39 22 30 44 34 36 46 26 30	/Paint 18 24 36 30 42 34 30 34 30 34 30 34 30 34 30 34 30 34 30 34 30 34 30 34 36 40	Points 7 16 10 14 13 13 20 10 13 10 13 11 13	Off TO 11 22 16 12 13 10 15 4 12 19	18 0 12 9 7 12 12 4 5 4 6	8 11 13 12 10 7 13 10 7 13 10 7 13 10 7 7 7	7 5 0 4 2 4 2 2 4 6 0	0 3 5 6 2 4 4 2 4 2 6 6 6	20 12 25 31 14 13 27 26 16 16 16 22	12 14 11 10 25 6 13 22 6 8	11-0/9-0 10-0/6-0 8-0/13-0 8-0/8-0 6-0/8-0 11-0/9-0 10-0/4-0 7-0/9-0 11-0/8-0 11-0/9-0 10-0/6-0	41/0 11/3 6/25 12/6 3/15 9/12 29/1 11/8 28/0 9/6 16/1
Opponent Mississippi Valley State at Princeton UT Arlington Niagara vs. Alabama vs. UMass at Utah Valley at Utah Valley at Utah State Utah Idaho State Vs. Weber State Utah Idaho State Texas Southern Portland Saint Mary's at San Francisco at Santa Clara Loyola Marymount San Diego at Saint Mary's	Points, 39 22 30 44 34 36 46 26 30	/Paint 18 24 36 30 42 34 30 34 30 34 30 34 30 34 30 34 30 34 30 34 30 34 30 34 36 40	Points 7 16 10 14 13 13 20 10 13 10 13 11 13	Off TO 11 22 16 12 13 10 15 4 12 19	18 0 12 9 7 12 12 4 5 4 6	8 11 13 12 10 7 13 10 7 13 10 7 13 10 7 7 7	7 5 0 4 2 4 2 2 4 6 0	0 3 5 6 2 4 4 2 4 2 6 6 6	20 12 25 31 14 13 27 26 16 16 16 22	12 14 11 10 25 6 13 22 6 8	11-0/9-0 10-0/6-0 8-0/13-0 8-0/8-0 6-0/8-0 11-0/9-0 10-0/4-0 7-0/9-0 11-0/8-0 11-0/9-0 10-0/6-0	41/0 11/3 6/25 12/6 3/15 9/12 29/1 11/8 28/0 9/6 16/1
Opponent Mississippi Valley State at Princeton UT Arlington Niagara vs. Alabama vs. UMass at Utah Valley at Utah State Utah State Utah Idaho State Texas Southern Portland Saint Mary's at Santa Clara Loyola Marymount San Diego at Sanit Mary's Pacific	Points, 39 22 30 44 34 36 46 26 30	/Paint 18 24 36 30 42 34 30 34 30 34 30 34 30 34 30 34 30 34 30 34 30 34 30 34 36 40	Points 7 16 10 14 13 13 20 10 13 10 13 11 13	Off TO 11 22 16 12 13 10 15 4 12 19	18 0 12 9 7 12 12 4 5 4 6	8 11 13 12 10 7 13 10 7 13 10 7 13 10 7 7 7	7 5 0 4 2 4 2 2 4 6 0	0 3 5 6 2 4 4 2 4 2 6 6 6	20 12 25 31 14 13 27 26 16 16 16 22	12 14 11 10 25 6 13 22 6 8	11-0/9-0 10-0/6-0 8-0/13-0 8-0/8-0 6-0/8-0 11-0/9-0 10-0/4-0 7-0/9-0 11-0/8-0 11-0/9-0 10-0/6-0	41/0 11/3 6/25 12/6 3/15 9/12 29/1 11/8 28/0 9/6 16/1
Opponent Mississippi Valley State at Princeton UT Arlington Niagara vs. Alabama vs. UMass at Utah Valley at Utah State Utah Ildaho State Utah Idaho State Texas Southern Portland Saint Mary's at San Francisco at Pacific Pepperdine at Santa Clara Loyola Marymount Sant Mary's Pacific Pentiand Loyola Marymount Sant Mary's Diego at Saint Mary's Pacific Pacific Pacific Peoperdine at Santa Clara	Points, 39 22 30 44 34 36 46 26 30	/Paint 18 24 36 30 42 34 30 34 30 34 30 34 30 34 30 34 30 34 30 34 30 34 30 34 36 40	Points 7 16 10 14 13 13 20 10 13 10 13 11 13	Off TO 11 22 16 12 13 10 15 4 12 19	18 0 12 9 7 12 12 4 5 4 6	8 11 13 12 10 7 13 10 7 13 10 7 13 10 7 7 7	7 5 0 4 2 4 2 2 4 6 0	0 3 5 6 2 4 4 2 4 2 6 6 6	20 12 25 31 14 13 27 26 16 16 16 22	12 14 11 10 25 6 13 22 6 8	11-0/9-0 10-0/6-0 8-0/13-0 8-0/8-0 6-0/8-0 11-0/9-0 10-0/4-0 7-0/9-0 11-0/8-0 11-0/9-0 10-0/6-0	41/0 11/3 6/25 12/6 3/15 9/12 29/1 11/8 28/0 9/6 16/1
Opponent Mississippi Valley State at Princeton UT Arlington Niagara vs. Alabama vs. UMass at Utah Valley at Utah Valley at Utah State Utah Idaho State Utah Idaho State Utah Idaho State Portland Saint Mary's at San Francisco at Pacific Pepperdine at Sant Clara Loyola Marymount Saint Mary's Pacific Pacific Pacific At Loyola Marymount at Gonzaga	Points, 39 22 30 44 34 36 46 26 30	/Paint 18 24 36 30 42 34 30 34 30 34 30 34 30 34 30 34 30 34 30 34 30 34 30 34 36 40	Points 7 16 10 14 13 13 20 10 13 10 13 11 13	Off TO 11 22 16 12 13 10 15 4 12 19	18 0 12 9 7 12 12 4 5 4 6	8 11 13 12 10 7 13 10 7 13 10 7 13 10 7 7 7	7 5 0 4 2 4 2 2 4 6 0	0 3 5 6 2 4 4 2 4 2 6 6 6	20 12 25 31 14 13 27 26 16 16 16 22	12 14 11 10 25 6 13 22 6 8	11-0/9-0 10-0/6-0 8-0/13-0 8-0/8-0 6-0/8-0 11-0/9-0 10-0/4-0 7-0/9-0 11-0/8-0 11-0/9-0 10-0/6-0	41/0 11/3 6/25 12/6 3/15 9/12 29/1 11/8 28/0 9/6 16/1
Opponent Mississippi Valley State at Princeton UT Arlington Niagara vs. Alabama vs. UMass at Utah Valley at Utah Valley at Utah State Illinois State Utah Ildaho State Texas Southern Portland Saint Mary's at San Francisco at Pacific Pepperdine at Santa Clara Loyola Marymount San Clara Santa Clara	Points, 39 22 30 44 34 36 46 26 30	/Paint 18 24 36 30 42 34 30 34 30 34 30 34 30 34 30 34 30 34 30 34 30 34 30 34 36 40	Points 7 16 10 14 13 13 20 10 13 10 13 11 13	Off TO 11 22 16 12 13 10 15 4 12 19	18 0 12 9 7 12 12 4 5 4 6	8 11 13 12 10 7 13 10 7 13 10 7 13 10 7 7 7	7 5 0 4 2 4 2 2 4 6 0	0 3 5 6 2 4 4 2 4 2 6 6 6	20 12 25 31 14 13 27 26 16 16 16 22	12 14 11 10 25 6 13 22 6 8	11-0/9-0 10-0/6-0 8-0/13-0 8-0/8-0 6-0/8-0 11-0/9-0 10-0/4-0 7-0/9-0 11-0/8-0 11-0/9-0 10-0/6-0	41/0 11/3 6/25 12/6 3/15 9/12 29/1 11/8 28/0 9/6 16/1
Opponent Mississippi Valley State at Princeton UT Arlington Niagara vs. Alabama vs. UMass at Utah Valley at Utah Valley at Utah State Illinois State vs. Weber State Utah Idaho State Texas Southern Portland Saint Mary's at San Francisco at Saint Mary's Pacific Pepperdine at Saint Mary's Pacific at Saint Mary's Pacific at Saint Mary's Pacific at Caraa Saint Mary mount Santa Claraa San Francisco	Points, 39 22 30 44 34 36 46 26 30	/Paint 18 24 36 30 42 34 30 34 30 34 30 34 30 34 30 34 30 34 30 34 30 34 30 34 36 40	Points 7 16 10 14 13 13 20 10 13 10 13 11 13	Off TO 11 22 16 12 13 10 15 4 12 19	18 0 12 9 7 12 12 4 5 4 6	8 11 13 12 10 7 13 10 7 13 10 7 13 10 7 7 7	7 5 0 4 2 4 2 2 4 6 0	0 3 5 6 2 4 4 2 4 2 6 6 6	20 12 25 31 14 13 27 26 16 16 16 22	12 14 11 10 25 6 13 22 6 8	11-0/9-0 10-0/6-0 8-0/13-0 8-0/8-0 6-0/8-0 11-0/9-0 10-0/4-0 7-0/9-0 11-0/8-0 11-0/9-0 10-0/6-0	41/0 11/3 6/25 12/6 3/15 9/12 29/1 11/8 28/0 9/6 16/1
Opponent Mississippi Valley State at Princeton UT Arlington Niagara vs. Alabama vs. UMass at Utah Valley at Utah State Utah Idaho State Vs. Weber State Utah Idaho State Texas Southern Portland Saint Mary's at San Francisco at Santa Clara Loyola Marymount at Sant Arg Santa Clara Santa Clara	Points, 39 22 30 44 34 36 46 26 30	/Paint 18 24 36 30 42 34 30 34 30 34 30 34 30 34 30 34 30 34 30 34 30 34 30 34 36 40	Points 7 16 10 14 13 13 20 10 13 10 13 11 13	Off TO 11 22 16 12 13 10 15 4 12 19	18 0 12 9 7 12 12 4 5 4 6	8 11 13 12 10 7 13 10 7 13 10 7 13 10 7 7 7	7 5 0 4 2 4 2 2 4 6 0	0 3 5 6 2 4 4 2 4 2 6 6 6	20 12 25 31 14 13 27 26 16 16 16 22	12 14 11 10 25 6 13 22 6 8	11-0/9-0 10-0/6-0 8-0/13-0 8-0/8-0 6-0/8-0 11-0/9-0 10-0/4-0 7-0/9-0 11-0/8-0 11-0/9-0 10-0/6-0	41/0 11/3 6/25 12/6 3/15 9/12 29/1 11/8 28/0 9/6 16/1
Opponent Mississippi Valley State at Princeton UT Arlington Niagara vs. Alabama vs. UMass at Utah Valley at Utah State Utah Ildaho State Utah Idaho State Texas Southern Portland Saint Mary's at San Francisco at Pacific Pepperdine at Santa Clara Loyola Marymount San Francisco at Loyola Marymount at Gonzaga Santa Clara San Francisco at Pepperdine at Anta Clara San Francisco at Pepperdine at Santa Clara San Francisco at Pepperdine at San Francisco at Pepperdine at San Diego	Points, 39 22 30 44 34 36 46 26 30	/Paint 18 24 36 30 42 34 30 34 30 34 30 34 30 34 30 34 30 34 30 34 30 34 30 34 36 40	Points 7 16 10 14 13 13 20 10 13 10 13 11 13	Off TO 11 22 16 12 13 10 15 4 12 19	18 0 12 9 7 12 12 4 5 4 6	8 11 13 12 10 7 13 10 7 13 10 7 13 10 7 7 7	7 5 0 4 2 4 2 2 4 6 0	0 3 5 6 2 4 4 2 4 2 6 6 6	20 12 25 31 14 13 27 26 16 16 16 22	12 14 11 10 25 6 13 22 6 8	11-0/9-0 10-0/6-0 8-0/13-0 8-0/8-0 6-0/8-0 11-0/9-0 10-0/4-0 7-0/9-0 11-0/8-0 11-0/9-0 10-0/6-0	41/0 11/3 6/25 12/6 3/15 9/12 29/1 11/8 28/0 9/6 16/1
Opponent Mississippi Valley State at Princeton UT Arlington Niagara vs. Alabama vs. UMass at Utah Valley at Utah State Utah Idaho State Utah Idaho State Utah Idaho State Dortland Saint Mary's at San Francisco at Pacific Pepperdine at Sant Clara Loyola Marymount Santa Clara Santa Clara San Trancisco at Pepperdine at San Diego at Sant Diego at Sant Diego at Santa Diego	Points, 39 22 30 44 34 36 46 26 30	/Paint 18 24 36 30 42 34 30 34 30 34 30 34 30 34 30 34 30 34 30 34 30 34 30 34 36 40	Points 7 16 10 14 13 13 20 10 13 10 13 11 13	Off TO 11 22 16 12 13 10 15 4 12 19	18 0 12 9 7 12 12 4 5 4 6	8 11 13 12 10 7 13 10 7 13 10 7 13 10 7 7 7	7 5 0 4 2 4 2 2 4 6 0	0 3 5 6 2 4 4 2 4 2 6 6 6	20 12 25 31 14 13 27 26 16 16 16 22	12 14 11 10 25 6 13 22 6 8	11-0/9-0 10-0/6-0 8-0/13-0 8-0/8-0 6-0/8-0 11-0/9-0 10-0/4-0 7-0/9-0 11-0/8-0 11-0/9-0 10-0/6-0	41/0 11/3 6/25 12/6 3/15 9/12 29/1 11/8 28/0 9/6 16/1
Opponent Mississippi Valley State at Princeton UT Arlington Niagara vs. Alabama vs. UMass at Utah Valley at Utah State Utah Ildaho State Utah Idaho State Texas Southern Portland Saint Mary's at San Francisco at Pacific Pepperdine at Santa Clara Loyola Marymount San Francisco at Loyola Marymount at Gonzaga Santa Clara San Francisco at Pepperdine at Anta Clara San Francisco at Pepperdine at San Diego	Points, 39 22 30 44 34 36 46 26 30	/Paint 18 24 36 30 42 34 30 34 30 34 30 34 30 34 30 34 30 34 30 34 30 34 30 34 36 40	Points 7 16 10 14 13 13 20 10 13 10 13 11 13	Off TO 11 22 16 12 13 10 15 4 12 19	18 0 12 9 7 12 12 4 5 4 6	8 11 13 12 10 7 13 10 7 13 10 7 13 10 7 7 7	7 5 0 4 2 4 2 2 4 6 0	0 3 5 6 2 4 4 2 4 2 6 6 6	20 12 25 31 14 13 27 26 16 16 16 22	12 14 11 10 25 6 13 22 6 8	11-0/9-0 10-0/6-0 8-0/13-0 8-0/8-0 6-0/8-0 11-0/9-0 10-0/4-0 7-0/9-0 11-0/8-0 11-0/9-0 10-0/6-0	41/0 11/3 6/25 12/6 3/15 9/12 29/1 11/8 28/0 9/6 16/1
Opponent Mississippi Valley State at Princeton UT Arlington Niagara vs. Alabama vs. UMass at Utah Valley at Utah Valley at Utah State Illinois State Utah Ildaho State Texas Southern Portland Saint Mary's at San Francisco at Pacific Pepperdine at Santa Clara Loyola Marymount San Diego at Caria Santa Clara Santa Clara	Points, 39 22 30 44 40 34 40 34 46 26 30 38 	/Paint 18 24 36 30 42 34 34 30 34 36 40 38	Points 7 16 10 14 13 13 13 20 10 13 11 13 11 13 11 1 1 1 1 1 1 1 1 1	Off TO 11 11 22 16 13 13 13 10 15 4 12 19 17	18 0 12 9 7 12 12 4 5 4 6 8	8 11 13 12 10 7 13 10 7 3	7 5 0 4 2 2 4 6 0 5 		20 12 25 31 14 13 27 26 16 16 16 22 31 	12 14 14 10 25 6 13 22 6 8 25	11-0/9-0 10-0/6-0 8-0/13-0 8-0/8-0 6-0/8-0 11-0/9-0 10-0/4-0 7-0/9-0 11-0/8-0 11-0/9-0 10-0/6-0	41/0 11/3 6/25 12/6 3/15 9/12 29/1 11/8 28/0 9/6 16/1
Opponent Mississippi Valley State at Princeton UT Arlington Niagara vs. Alabama vs. UMass at Utah Valley at Utah Valley at Utah State Illinois State vs. Weber State Utah Idaho State Texas Southern Portland Saint Mary's at San Francisco at Pacific Pepperdine at Santa Clara Loyola Marymount Sant Gara San Francisco at Clara San Francisco at Pepperdine at San Trancisco at Pepperdine at San Francisco at Pepperdine at San Francisco at Pepperdine at San Diego at Portland Gonzaga Totals	Points, 39 22 30 44 40 36 40 36 40 36 40 36 40 36 40 38 40 38 40 38 40 38 40 38 40 38 40 38 40 38 40 38 40 38 40 38 40 38 40 38 40 38 40 38 40 38 40 38 40 38 40 40 38 40 40 40 40 40 40 40 40 40 40	/Paint 18 24 36 30 42 34 34 30 34 36 40 38	Points 7 16 10 14 13 13 20 10 10 13 11 13 11 1 3 11 1 1 1 1 1 1 1	Off TO 11 11 22 16 13 13 13 10 15 4 12 19 17	18 0 12 9 7 7 12 12 4 5 4 6 8 8 9 7 7 7 7 12 12 12 4 9 7 7 7 7 7 7 7 7 7 7 7 7 7 7 7 7 7 7	8 11 13 12 10 7 3 7 3	7 5 0 4 2 2 4 2 2 4 0 5 5 5 5 5 5 5 5 5 5 5 5 5 5 5 5 5 5	0 3 5 6 2 4 4 2 4 4 2 6 6 6 4 4 	20 12 25 31 14 13 27 26 16 16 22 31 	12 14 14 11 10 25 6 8 22 6 8 25 	11-0/9-0 10-0/6-0 8-0/13-0 8-0/8-0 6-0/8-0 11-0/9-0 10-0/4-0 7-0/9-0 11-0/8-0 11-0/9-0 10-0/6-0	41/0 11/3 6/25 12/6 3/15 9/12 29/1 11/8 28/0 9/6 16/1

ROSTER AND	CAREER	HIGHS
------------	--------	-------

No.	Name	Pos.	Ht.	Wt.	Yr.	Hometown (Previous School)
0	Jahshire Hardnett	G	6-0	185	So.	Gulfport, Mississippi (Chipola)
1	Rylan Bergersen	G	6-6	200	Fr.	Boise, Idaho (Link Year)
2	Zac Seljaas	G	6-7	215	So.	Bountiful, Utah (Bountiful HS)
3	Elijah Bryant	G	6-5	210	Jr.	Gwinnett, Georgia (Elon)
10	Ryan Andrus	F	6-11	240	So.	American Fork, Utah (American Fork HS)
13	Kajon Brown	G	6-5	200	Jr.	Harvey, Louisiana (Lee College)
15	Payton Dastrup	F	6-10	250	So.	Mesa, Arizona (Mountain View HS)
21	Evan Troy	G	6-5	180	So.	Longview, Washington (Mark Morris HS)
23	Yoeli Childs	F	6-8	225	So.	South Jordan, Utah (Bingham HS)
24	McKay Cannon	G	6-0	185	Jr.	Shelley, Idaho (Weber State)
30	TJ Haws	G	6-4	170	So.	Alpine, Utah (Lone Peak HS)
31	Braiden Shaw	F	6-9	210	Jr.	Eagle, Idaho (Eagle HS)
33	Dalton Nixon	F	6-7	215	So.	Orem, Utah (Orem HS)
41	Luke Worthington	F	6-10	235	Jr.	Mequon, Wisconsin (Homestead HS)

Pronunciations

YOELI CHILDS YO-lee

JAHSIRE HARDNETT jaw-SHEER

ZAC SELJAAS SELL-yus

BRAIDEN SHAW BRAY-den

ROBERT RAMOS RAY-mus

ERICK SCHORK SH-ork

Head Coach: Dave Rose, 13th year (Houston, 1983)
Associate Head Coach: Heath Schroyer (Armstrong Atlantic State, 1995)
Assistant Head Coach: Tim LaComb (Utah, 2006)
Assistant Coach: Quincy Lewis (Wagner, 1993)
Director of Basketball Operations: Andrew May (BYU, 2010)
Coordinator of Player Development: Garrett Faucette (BYU, 2008)
Graduate Assistant: Lee Cummard (BYU, 2009)
Team Trainer: Robert Ramos (BYU, 1995)
Strength and Conditioning Coach: Erick Schork (Springfield, 1995)

2017-18 SEASON AND CAREER HIGH

201	7-18 SEASON AND	CAREE	к пічп		
#	Player		Points	Rebounds	Assists
0	Jahshire Hardnett	Season	11 vs. Weber State	4 (2x) last vs. Illinois State	5 vs. Alabama
		Career	Same	Same	Same
1	Rylan Bergersen	Season	3 vs. MVSU	2 at Utah Valley	1 at Utah Valley
		Career	Same	—	—
2	Zac Seljaas	Season	11 (2x) last at Princeton	4 (2x) last vs. Utah	5 vs. Idaho State
		Career	25 vs. Central Michigan (2015-16)	7 vs. Creighton (2015-16)	5 (2x) last vs. Idaho State (2017-18)
3	Elijah Bryant	Season	29 vs. Utah	9 (3x) last vs. Utah	9 vs. Illinois State
		Career	39 at Portland (2016-17)	Same	Same
10	Ryan Andrus	Season	_		
		Career	8 at Portland (2014-15)	8 vs. Santa Clara (2014-15)	1 vs. Southern Virginia (2014-15)
13	Kajon Brown	Season	3 (2x) last at Utah Valley	1 vs. UMass	1 at Utah Valley
		Career	Same	—	_
15	Payton Dastrup	Season	14 vs. Idaho State	5 vs. UMass	2 vs. UMass
		Career	Same	5 (2x) last vs. UMass	Same
21	Evan Troy	Season			1 vs. UT Arlington
		Career	—	—	—
23	Yoeli Childs	Season	24 at Utah Valley	11 (4x) last at Utah Valley	6 vs. MVSU
		Career	Same	17 at San Francisco (2016-17)	Same
24	McKay Cannon	Season	17 at Utah State	3 (2x) last vs. Illinois State	6 at Utah Valley
		Career	Same	Same	Same
30	TJ Haws	Season	24 vs. Weber State	6 (3x) last at Utah State	8 vs. UT Arlington
		Career	29 vs. Gonzaga (2016-17)	7 vs. Pacific (2016-17)	Same
31	Braiden Shaw	Season	_	_	
		Career	10 vs. Utah State (2016-17)	11 at Portland (2016-17)	2 at Portland (2016-17)
33	Dalton Nixon	Season	15 vs. UT Arlington	8 vs. UT Arlington	3 (2x) last at Utah State
		Career	Same	Same	4 at San Francisco (2014-15)
41	Luke Worthington	Season	11 vs. Niagara	6 vs. UMass	2 vs. Niagara
	0	Career	12 vs. Southern Virginia (2014-15)	6 (2x) last vs. UMass	Same
<u> </u>					

GEOGRAPHIC BREAKDOWN			CLASS BREAKDO	OWN		
Arizona	Payton E	Dastrup	Seniors	Juniors	Sophomores	Freshmen
Georgia	Elijah E	Bryant	None	Kajon Brown Elijah Bryant	Ryan Andrus Yoeli Childs	Rylan Bergersen
ldaho	Rylan Be McKay C Braiden	Cannon		McKay Cannon Braiden Shaw Luke Worthington	Payton Dastrup Jahshire Hardnett TJ Haws Dalton Nixon	
Louisiana	Kajon E	Brown			Zac Seljaas	
Mississippi	Jahshire I	Hardnett				
Utah	Ryan Andrus Yoeli Childs TJ Haws	Dalton Nixon Zac Seljaas				

Luke Worthington

Wisconsin



GULFPORT, MISSISSIPPI CHIPOLA COLLEGE

2017	7-18 SEAS	SON HIGH	IS									
PTS	11 vs. Weber S	State – 12/09/1	7									
1st H	8 vs. Princeton	- 11/15/17										
2nd H	8 (2x) last at U	ltah Valley – 11	/29/17									
REB	4 (2x) last vs.	Illinois State –	12/06/17									
AST	5 vs. Alabama	- 11/24/17										
STL	2 (3x) last vs.	Weber State –	12/09/17									
BLK	-											
FGM	4 (2x) last vs.	(2x) last vs. Weber State – 12/09/17										
FGA	7 (2x) last vs.	ldaho State –13	2/21/17									
3PM	2 at Utah Valle	y — 11/29/17										
3PA	3 vs. Illinois St	ate – 12/06/17										
FTM	3 (2x) last at U	ltah State – 12,	/02/17									
FTA	3 (2x) last at U	ltah State – 12,	/02/17									
MISC	ELLANEC	DUS										
		17-18	Career									
Double-H	Figure Points	2 (2-0)	2 (2-0)									
20-plus	Points	-	-									
Double-F	Figure Reb	-	-									
Double-I	Doubles	-	-									
3-plus S	iteals – –											
3-plus B	locks	-	-									
3-plus 3	-point FG	-	-									

2017-18 TOTAL


NETT	2017-18 SEASON - PPG: 6.2 R	PG: 2.2 APG: 2	.1 BPG: 0.0	SPG: 0.7	FG%: .452 3	3FG%: .267	FT%: .933
RD	Before BYU						
k	 Played his freshman season at Chipola Colleg Averaged 13.0 points, 2.9 rebounds, 3.9 ass shooting 56.0 percent from the field and 43. line Posted season highs of 25 points, eight rebousteals. 	sists and 1.8 steals wh 9 percent from the 3-p	ile oint				

- Earned All-Panhandle Conference First Team honors and Panhandle • Conference Freshman of the Year
- Helped lead the Indians to a 22-8 record
- Heiped lead the Indians to a 22-8 record
 Redshirted at Fordham before playing at Chipola
 Prepped at Gulfport High School in Gulfport, Mississippi, where he played for Owen Miller for three seasons
 As a junior, Hardnett averaged 22.2 points, 4.3 rebounds and 1.6 steals while leading Gulfport to the Mississippi Class 6A state title
 Was named to the Sun Herald's All-South Mississippi Team and to the Clairon Leader's Dardy Dozen
- Clairon-Ledger's Dandy Dozen
- · As a senior, Hardnett played at Arlington Day School in Jacksonville, Florida, where he averaged 13 points and five rebounds

Personal

Parents are Monique Phillips and Michael Hardnett
Has two brothers

) last vs.	Weber St	ate – 12,	/09/17	20	17 19	8 GAM		CAN	15																						
BLK –							o gaiv	_			M	FO	FOA	Dat	250	FOA	Dul	ET.	ETA	Dut	0/(Def	TD		DE	50		TO	DII	011	DL	
	a) last vs.		,			ionent	alley State		ate 1/17	GS	Min	FG 0	FGA	Pct	3FG		Pct		FTA	Pct .500	Off 0	Def	TR	Avg 3.0	PF 0	F0 0	A 2	TO	Blk 0	Stl 0	Pts 1	Avg
FGA 7 (2x)) last vs.	Idaho Sta	ate –12/2	1/17			alley State		.5/17		25	2	1 5	.000	0	0	.000	1	2	1.000	0	3	3	2.0	5			0	0	2	8	1.0 4.5
3PM 2 at L	Utah Valle	ey — 11/2	9/17			Princeton			-		23	1	2 4	.400	1	2		3	3	.000		1	1	2.0	2 1	1	1	4	0	2	-	4.5
3PA 3 vs.	Illinois S	tate – 12,	/06/17		Nia	Arlington			.8/17	*	22 21	3	6	.250	0	1	.000	0	0	.000	2	2	4	2.7	3	0	2	3	0	0	2	4.3
FTM 3 (2x)) last at l	Jtah State	e – 12/02	2/17		gara Alabama			24/17	*	21	3	6	.500	0	0	.000	0	0	.000	0	0	3	2.8	4	0	5	1 2	0	0	6	4.3
FTA 3 (2x)) last at l	Jtah State	e - 12/02	2/17		UMass			25/17	*	30	4	7	.500	0	1	.000	2	2	1.000	0	2	2	2.2	3	0	2	3	0	2	10	5.5
MISCELL		ามร				Jtah Vallev	,		29/17	*	21	4	4	.500	2	2	1.000	2	2	1.000	0	1	1	2.2	2	0	2	3	0	2	8	5.9
INTOOLEE		17-1	10	Career		Jtah State)2/17	*	25	2	6	.333	0	2	.000	3	3	1.000	0	3	3	2.0	2	0	2	2	0	0	7	6.0
Double-Figure I	Dainta	2 (2-	-	2 (2-0)		ois State			06/17	*	28	2	6	.333	0	3	.000	0	0	.000	0	4	4	2.1	2	0	2	0	0	0	4	5.8
			-0)			Weber Sta	to		09/17	*	25	4	5	.800	1	1	1.000	2	2	1.000	0	4	4	2.2	1	0	0	1	0	2	4	6.3
20-plus Points		-		-	Uta		110		6/17	*	29	2	5	.400	0	2	.000	1	1	1.000	0	1	1	2.1	3	0	4	3	0	1	5	6.2
Double-Figure I		-		-		ho State			21/17	*	26	3	7	.429	0	1	.000	0	0	.000	0	3	3	2.2	1	0	2	3	0	1	6	6.2
Double-Doubles	es	-		-		as Southe	rn		23/17		20	5	/	.42.5	0	1	.000	0	0	.000	0	5	5	2.2	1	0	2	5		1	0	0.2
3-plus Steals		-		-		tland			28/17																							
3-plus Blocks		-		-		nt Mary's			30/17																-							
3-plus 3-point		-		-		San Franci	0.02)4/18																							
Scoring Leader	r	-		-		Pacific	500)6/18										_		_				-							_
Rebound Leade	er	-		-		perdine			1/18																							
Assist Leader		-		-		Santa Clar	а		3/18																							
						ola Marym			8/18																							
					<u> </u>	Diego			20/18																							
						Saint Mary	's		25/18																							
					Pac	ific		01/2	27/18																							
					at L	oyola Mar	ymount	02/0)1/18																							
					at G	Gonzaga		02/0)3/18																							
					San	ita Clara		02/0)8/18																							
					San	Francisco	D	02/1	0/18																							
					at P	Pepperdine)	02/1	5/18																							
					at S	San Diego		02/1	7/18																							
					at P	Portland			22/18																							
					Gon	izaga		02/2	24/18																							
					Tota	als				9	302	28	62	.452	4	15	.267	14	15	.933	3	23	26	2.2	27	1	25	25	0	8	74	6.2
CAREER	STAT	ISTIC	S (AL	L GAN	/ES)			_			_		_			_		_	_													
Year	GP	GS	Min	Avg	FG	FGA	Pct	3FG	FGA	P	ct	FT	FT	AF	Pct	Off	Det		ΓR	Avg	PF		FO	A		TO	BI	k	Stl	P	ts	Avg
2017-18	12	9	302	25.2	28	62	.452	4	15	.20		14	15		33	3	23		26	2.2	27	_	1	25		25		_	8	7		6.2
TOTAL	12	9	302	25.2	28	62	.452	4	15	.20		14	15		33	3	23		26	2.2	27		1	25		25	0		8	7		6.2
								4	10	1.20	57	14	1 1:	J .8	00	5	23	4		2.2	2/		1	1 2:		20	. 0		0		+	0.2
CAREER																																
Year	GP	GS	Min	Avg	FG	FGA	Pct	3FG	FGA	P	ct	FT	FT	A F	Pct	Off	Det	f 1	ΓR	Avg	PF		FO	A		TO	BI	k	Stl	P	ts	Avg
2017-18																																
ΤΟΤΛΙ																			T													



BOISE, IDAHO LINK YEAR

2017-18 SEASON HIGHS PTS 3 vs. MVSU - 11/11/17 1st H 2 vs. UMass - 11/25/17 2nd H 3 vs. MVSU - 11/11/17 REB 2 at Utah Valley – 11/29/17 AST 1 at Utah Valley – 11/29/17 STL 1 vs. UMass - 11/25/17 BLK FGM 1 (3x) last vs. Idaho State 2 (2x) last vs. UMass – FGA 3PM 1 vs. MVSU - 11/11/17 3PA 2 vs. MVSU - 11/11/17 FTM FTA MISCELLANEOUS 17-1 Double-Figure Points 20-plus Points Double-Figure Reb Double-Doubles 3-plus Steals 3-plus Blocks 3-plus 3-point FG Scoring Leader Rebound Leader Assist Leader

ERSEN	2017-18 SEASON - PPG: 1.2 RPG: 0.3 APG: 0.2	BPG: 0.0	SPG: 0.2	FG%: .600	3FG%: .333	FT%: .000
UARD	Before BYU	_				
	 Reclassified to play one year of prep school at Link Year for Antonio McKenzie in Branson, Missouri Averaged 18 points, five rebounds and three assists while shooting 42 percent from 3 During the summer of 2016, played for Team Fast on the Adidas Uprising circuit where he averaged 12.9 points and shot 44 percent from downtown Played at Borah High School for coach Cary Cada As a senior in 2015-16, averaged 15.5 points, 5.7 rebounds, 3.0 assists, 1.4 blocks and 2.3 assists per game while shooting 53 percent from the floor and 41 percent from 3-point range Led Borah (23-3) to the semifinals of the 5A state tournament and a win in the consolation game 					

- Named first-team all-state as a senior by the Idaho Statesman and USA Today
- Named second-team all-state as a junior by USA Today
- Personal

 Parents are Roberto and Rhonda Bergersen
- His father Roberto was selected in the second round of the 1999 NBA Draft by the Atlanta Hawks and was inducted into the Boise State Hall of Fame

17		20	17 1	8 GAN		CAM	E																						
				o gan		-		M	50	FGA	Dul	250	FOA	Dul	ET.	ETA	Dul	011	Def	TD		DE	50		TO	DII	011	DL	A
	2/21/17		onent			ate	GS											Avg											
- 11/25	j/17			alley State		11/17		7	1	2	.500	1	2	.500	0	0	.000	0	0	0	0.0	3	0	0	1	0	0	3	3.0
7			Princeton			15/17												1.5											
7			Arlington			18/17		2	0	0	.000	0	0	.000	0	0	.000	0	0	0	0.0	0	0	0	0	0	0	0	1.5
		Nia				21/17											DN							-					
			Alabama			24/17		1	0	0	.000	0	0	.000	0	0	.000	0	0	0	0.0	0	0	0	0	0	0	0	1.0
			UMass			25/17		6	1	2	.500	0	1	.000	0	0	.000	0	0	0	0.0	0	0	0	0	0	1	2	1.3
			Jtah Valley			29/17												1.0											
18	Career		Jtah State			02/17		DNP																					
-	-		ois State			06/17		DNP																					
-	-		Weber Sta	ate		09/17		DNP																					
-	-	Uta				16/17											DN												
-	-		10 State			21/17		2	1	1	1.000	0	0	.000	0	0	.000	0	0	0	0.3	0	0	0	0	0	0	2	1.2
	-		as Southe	m		23/17																							
	_		tland			28/17																							
_	_		nt Mary's			30/17																							
	_		San Franci	SCO		04/18																							
-			acific			06/18																							
-	-		perdine			11/18																							
	-		Santa Clar			13/18																							
			ola Maryn	nount		18/18																							
			Diego			20/18																							
		at S	Saint Mary	's	01/2	25/18																							
		Pac	ific		01/2	27/18																							
		at L	oyola Maı	rymount		01/18																							
		at G	Gonzaga		02/0)3/18																							
		San	ta Clara		02/0	08/18																							
		San	Francisc	0	02/	10/18																							
		at P	Pepperdine	9	02/	15/18																							
		at S	San Diego		02/	17/18																							
		at P	ortland		02/2	22/18																							
		Gon	zaga		02/2	24/18																							
		Tota	als				0	21	3	5	.600	1	3	.333	0	0	.000	0	2	2	0.3	3	0	1	1	0	1	7	1.2
CS (/	LL GAN	/IES)																											
Mi	n Avg	FG	FGA	Pct	3FG	FGA	Pc	t	FT	FT.	A F	Pct	Off	Def		TR	Avg	PF		FO	A		TO	BI	lk 🛛	Stl	P	is	Avg
21	3.5	3	5	.600	1	3	.33	3	0	0	.0	00	0	2		2	0.3	3		0	1		1	C)	1	7	,	1.2
21		3	5	.600	1	3	.33		0	0		00	0	2		2	0.3	3		0	1		1	C)	1	7		1.2
CS ((ONFER	ENCE	E GAN	IES)		_											_												
Mi	n Avg	FG	FGA	Pct	3FG	FGA	Pc	t	FT	FT	A F	Pct	Off	Def		TR	Avg	PF		FO	A		TO	BI	lk	Stl	Pi	is	Avg
						1	_																				4		

CAREER STATISTICS

6

6

CAREER STATISTICSYearGPGPGS

GP GS

0

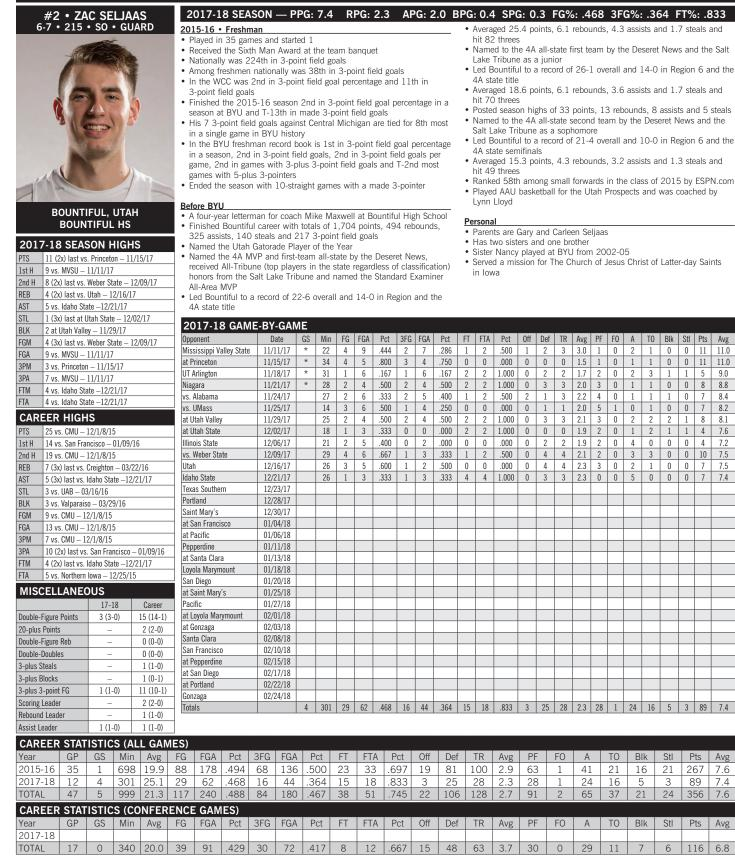
0

Year

TOTAL

Year 2017-18 TOTAL

2017-18





ELON

		LON								
201	7-18 SEAS	ON HIGH	IS							
PTS	29 vs. Utah –	12/16/17								
1st H	16 vs. MVSU -	11/11/17								
2nd H	20 vs. Niagara	- 11/21/17								
REB	9 (3x) last vs.	Utah – 12/16/1	17							
AST	9 vs. Illinois St	ate – 12/06/17	1							
STL	3 (4x) last vs.	Utah — 12/16/1	17							
BLK	1 (7x) last vs.	ldaho State –13	2/21/17							
FGM	10 vs. MVSU -	11/11/17								
FGA		4 vs. UT Arlington – 11/18/17								
3PM	6 vs. MVSU - 1	11/11/17								
3PA	9 vs. UT Arling	ton — 11/18/17								
FTM	13 vs. Niagara	- 11/21/17								
FTA	14 vs. Niagara	- 11/21/17								
CAR	EER HIGH	S								
PTS	39 at Portland	- 02/23/17								
1st H	22 at Portland	- 02/23/17								
2nd H	20 vs. Niagara	- 11/21/17								
REB	9 (3x) last vs. l	Jtah — 12/16/1	7							
AST	9 vs. Illinois St	ate – 12/06/17								
STL	3 (5x) last vs. l	Jtah — 12/16/1	7							
BLK	2 at San Franci	sco - 02/11/17	7							
FGM	10 (2x) last vs.	MVSU - 11/11	/17							
FGA	17 at Portland	- 02/23/17								
3PM	7 at Portland –									
3PA	12 at Portland	- 02/23/17								
FTM	13 vs. Niagara	- 11/21/17								
FTA	14 vs. Niagara	- 11/21/17								
MIS	CELLANEC	ous								
		17-18	Career							
Double	-Figure Points	9 (8-1)	23 (17-6)							
20-plus	s Points	4 (4-0)	5 (5-0)							
Double-	-Figure Reb	-	-							
	-Doubles	-	-							
3-plus										
3-plus		_	_							
<u> </u>	3-point FG	5 (5-0)	6 (6-0)							
· ·	Leader	5 (4-1)	7 (6-1)							
	id Leader	3 (3-0)	3 (3-0)							
	Leader	2 (2-0)	8 (6-2)							

2017-18 SEASON - PPG: 17.1 RPG: 5.9 APG: 2.2 BPG: 0.6 SPG 1.4 FG%: .487 3FG%: .470 FT%: .892 In 2017-18 • Junior In 2015-16 • Redshirt A team captain Sat out due to NCAA transfer rules

- Scored a season-best 29 points and added 9 rebounds, 4 assists, 1 block and 3 steals vs. Utah
- Totaled 17 points, 9 rebounds, 9 assists, 1 block and 3 steals vs. Illinois State
- Posted 27 points and set a BYU record for field goal percentage in a season opener (10 of 11, 90.9 percent) against Mississippi Valley State

In 2016-17 • Sophomore

- Named the WCC Player of the Week (Feb. 27)
 Named the USBWA National Player of the Week (Feb. 27)
- Received the Sixth Man Award at the end of season banquet
 Played 23 games and started 9
- In WCC games was 9th in free-throw percentage, 11th in scoring and 15th in assists .
- His career-high 39 points at Portland were the second most points scored by a WCC player in 2016-17 and his 7 3-pointers were tied for the most by a WCC player
- Made 12 of 12 free throws at Portland, the most free throws made without a miss by a WCC player in 2016-17
- Posted season highs of 39 points (at Portland), 8 rebounds (twice), 6 assists (twice), 3 steals (at Gonzaga), 2 blocks (at San Francisco) and 3-point field goals (at Portland)
- Scored in double figures 14 times, led the team in scoring twice and assists 6 times

Before BYU

- Averaged 14.2 points, 4.2 rebounds, 2.7 assists and 1.3 steals as a freshman at Elon
- Named the Colonial Athletic Conference Rookie of the Year and earned third-team All-CAA and CAA All-Rookie Team honors
- · Named the CAA Rookie of the Week six times Registered a double-double with 15 points and 10 boards at William • & Mary
- . Scored a career-best 32 points at Drexel
- Totaled 25 points while hitting 6 3s and added 6 boards and 6 assists at home vs. William & Mary
- Prepped at New Hampton School in New Hampshire
- Averaged 13 points, 4 boards and 4 assists in 2013-14
- · Led the Huskies to the NEPSAC AAA final

Personal

• Parents are Tyree and Israel Bryant

STL 3 (4	4x) last vs.	Utah – 1	2/16/17							-																						
BLK 1 (7	7x) last vs.	Idaho St	ate –12/	21/17			8 GAM		-																							
FGM 10	vs. MVSU -	- 11/11/2	17			onent		Dat		GS	Min	FG	FGA	Pct	3FG	-	Pct	FT	FTA	Pct	Off	Def	TR	Avg	PF	FO	A	TO	Blk	Stl	Pts	Avg
FGA 14	vs. UT Arliı	ngton – 1	1/18/17				alley State	11/11		*	27	10	11	.909	6	7	.857	1	2	.500	1	5	6	6.0	0	0	1	0	1	0	27	27.0
3PM 6 vs	s. MVSU –	11/11/17	7			Princeton		11/15		*	36	6	12	.500	1	5	.200	9	10	.900	1	6	7	6.5	3	0	2	0	1	2	22	24.5
3PA 9 v	s. UT Arling	gton – 11	/18/17			Arlington		11/18		^	29	3	14 7	.214	1	9	.111	8	9	.889	0	2	2	5.0 5.5	3	0	0	3	1	2	15 22	21.3
FTM 13	vs. Niagara	a — 11/21	/17			gara Alebomo		11/21		*	28 33	3	12	.429	3	4	.750	13 0	14 0	.929	0	4	4	5.2	3	0	0	3	1 0	0	5	21.5 18.2
FTA 14	vs. Niagara	n — 11/21	/17			Alabama UMass		11/24		*	39	5	12	.107	2	6	.230	6	6	1.000	2	4	3	4.8	2	0	3	0	0	3	18	18.2
CAREE	R HIGH	IS				Jtah Valley	1	11/23		*	33	3	8	.375	2	5	.400	0	0	.000	0	9	9	5.4	4	0	4	4	0	3	8	16.7
-	at Portland		/17			Jtah State		12/02		*	26	5	9	.556	3	7	.429	2	3	.667	0	6	6	5.5	5	1	1	1	0	0	15	16.5
	at Portland					ois State		12/06		*	39	6	11	.545	3	7	.429	2	3	.667	1	8	9	5.9	2	0	9	3	1	3	17	16.6
	vs. Niagara					Weber Sta	ite	12/09	·	*	33	4	6	.667	2	3	.667	3	4	.750	1	4	5	5.8	4	0	1	3	0	0	13	16.2
	Bx) last vs.				Uta			12/16		*	40	8	13	.615	5	7	.714	8	8	1.000	2	7	9	6.1	2	0	4	2	1	3	29	17.4
	s. Illinois S				Idal	ho State		12/21	/17	*	32	3	4	.750	2	2	1.000	6	6	1.000	0	4	4	5.9	3	0	0	2	1	0	14	17.1
	5x) last vs.				Tex	as Southe	rn	12/23	3/17																							
	t San Franc				Por	tland		12/28	3/17																							
	(2x) last vs			7	Sair	nt Mary's		12/30)/17																							
	at Portland			.,	at S	San Franci	SCO	01/04	-																							
	t Portland -					Pacific		01/06	7 .																							
	at Portland					perdine		01/11	-																				\square			
	vs. Niagara					Santa Clar		01/13																					\square			
	vs. Niagara					ola Maryn	nount	01/18																								
MISCEL			,			Diego		01/20	-	_																					_	
INIIGCEL	LANE		10	0		Saint Mary	S	01/25	-																						_	
D. H. F.	- Datata	17-		Career	Pac	.oyola Mai	amount	01/27		_																						
Double-Figur		9 (8		23 (17-6)		Gonzaga	ymount	02/03	-						-			_			_										-	
20-plus Point		4 (4		5 (5-0)		ita Clara		02/08	-																						-	
Double-Figur		-		-		Francisc	n	02/10							-			_						-				-			-	
Double-Doub		-		-		Pepperdine		02/15																								
3-plus Steals		4 (4		5 (5-0)		San Diego		02/17																								
3-plus Block		-		-	at F	Portland		02/22	2/18																							
3-plus 3-poir		5 (5		6 (6-0)	Gor	izaga		02/24	1/18																							
Scoring Lead		5 (4		7 (6-1)	— Tota	als				11	394	58	119	.487	31	66	.470	58	65	.892	8	63	71	5.9	32	1	26	22	7	17	205	17.1
Rebound Lea		3 (3		3 (3-0)	-																											
Assist Leade		2 (2		8 (6-2)																												
CAREE						50.1		0.50								0.44										-					_	
Year	GP	GS	Min	Avg	FG	FGA			FGA	P		FT	FT/	_	Pct	Off	Def		TR	Avg	PF	_	FO	A		TO	_	lk	Stl	Pt		Avg
2016-17	23	9	567	24.7	83	195	.426	25	90		78	78	98	_	'96	15	68		83	3.6	51		2	51	_	36	_	3	21	26		11.7
2017-18		11	394	32.8	58	119	.487	31	66	.47		58	65		92	8	63	_	71	5.9	32	_	1	26	_	22			17	20		17.1
TOTAL	35	20	961	27.5	141	314	.449	56	156	.3	59	136	16	3 .8	34	23	131	1	54	4.4	83		3	77	/	58	1	5	38	47	74	13.5
CAREE	R STAT	ISTIC	:S (C(ONFER	ENC	E GAN	IES)																									
Year	GP	GS	Min	Avg	FG	FGA	Pct	3FG	FGA	P	ct	FT	FT/	_	Pct	Off	Def	_	TR	Avg	PF	_	FO	A	_	TO	_	lk	Stl	Pt	_	Avg
2016-17	16	7	434	27.1	68	149	.456	23	67	.34	43	52	67	' .7	76	11	49	(60	3.8	38		2	43	3	26	(ŝ	15	21	1	13.2
2017-18																																
TOTAL	16	7	434	27.1	68	149	.456	23	67	.34	43	52	67	' .7	76	11	49	(60	3.8	38		2	43	3	26	(ŝ	15	21	11	13.2

ELIJAH BRYANT

Personal


Parents are David and Yvonne Andrus

• Also recruited by Utah and Utah State

· Has two brothers and one sister

DNP

DNP



3PA –					UT	Arlington		11/1	18/17								DN	Р							
FTM -					Nia	gara		11/2	21/17								DN	Р							
FTM -					VS.	Alabama		11/2	24/17								DN	Р							
					VS.	UMass		11/2	25/17								DN	Р							
CAREE	ER HIGH	IS			at U	Jtah Valle	у	11/2	29/17								DN	Р							
PTS 8	at Portland -	- 2/26/15	5		at U	Jtah State	;	12/0)2/17								DN	Р							
1st H 5,	, twice, last	vs. Santa	Clara –	1/31/15	Illin	ois State		12/0	06/17								DN	Р							
2nd H 6	at Portland -	- 2/26/15	5		VS.	Weber Sta	ate	12/0	09/17								DN	Р							
REB 8	vs. Santa Cl	ara — 1/3	1/15		Uta	h		12/1	16/17								DN	Р							
AST 1	, three times	, last at P	ortland -	- 2/26/15	Idał	ho State		12/2	21/17								DN	P							
STL 2	, twice, last	at Portlan	d — 2/26	/15	Texa	as Southe	ern		23/17																
BLK 1	, twice, last	vs. Saint I	Mary's–	2/12/15		tland			28/17																
	at Portland -					nt Mary's			30/17																
FGA 4	at Portland -	- 2/26/15	5			San Franci	isco		04/18																
	, 3 times, las			/10/15	at P	Pacific)6/18																
	, 8 times, las					perdine			1/18																
	vs. Santa Cl			10/10		Santa Clar			13/18																
	vs. Santa Cl					ola Maryn	nount		18/18																
			1/15			ı Diego			20/18																
MISCE	LLANE	ous				Saint Mary	/'s		25/18																
		17-	18	Career	Pac	-			27/18																
Double-Fig	ure Points	-		0 (0-0)		.oyola Ma	rymount)1/18												\rightarrow				
20-plus Po	ints	-		0 (0-0)		Gonzaga)3/18												\rightarrow		+		
Double-Fig	ure Reb	-		0 (0-0)		ita Clara)8/18												\rightarrow				
Double-Dou	ubles	-		0 (0-0)		Francisc			10/18														+		
3-plus Stea	als	-		0 (0-0)		Pepperdin			15/18												+				
3-plus Bloc	cks	-		0 (0-0)		San Diego			17/18	_											\rightarrow	_	+		
3-plus 3-p	oint FG	-		0 (0-0)		Portland			22/18												\rightarrow		++		
Scoring Lea		-		0 (0-0)		izaga		02/2	24/18			_							_			_	+	_	
Rebound Le		-		0 (0-0)	Tota	als																			
Assist Lead		-		0 (0-0)	-																				
			0 / 4																						
	ER STAT					50.4		050	50.4		CT.	CT A		0.11	D (TO		DE	50		TO	DU	0.11		
Year	GP	GS	Min	Avg	FG	FGA	Pct	3FG	FGA	Pct	FT	FTA	Pct	Off	Def	TR	Avg	PF	FO	A	TO	Blk	Stl	Pts	Avg
2014-1	-	0	157	7.5	12	22	.545	3	8	.375	13	18	.722	12	16	28	1.3	24	0	3	5	2	4	40	1.9
2017-1	-																								
TOTAL	21	0	157	7.5	12	22	.545	3	8	.375	13	18	.722	12	16	28	1.3	24	0	3	5	2	4	40	1.9
CAREE	ER STAT	ISTIC	CS (C	ONFER	RENCE	E GAN	IES)																		
Year	GP	GS	Min	Avg	FG	FGA	Pct	3FG	FGA	Pct	FT	FTA	Pct	Off	Def	TR	Avg	PF	FO	A	TO	Blk	Stl	Pts	Avg
2014-1	5 13	0	108	8.3	10	16	.625	2	6	.333	10	14	.714	10	12	22	1.7	18	0	2	3	2	4	32	2.5
2017-1	8																1				1				
TOTAL	13	0	108	8.3	10	16	.625	2	6	.333	10	14	.714	10	12	22	1.7	18	0	2	3	2	4	32	2.5
														-		<u> </u>					4	4		<u>ــــــــــــــــــــــــــــــــــــ</u>	

KAJON BROWN



HARVEY, LOUISIANA LEE COLLEGE

2017-18 SEASON HIGHS

PTS	3 (2x) last at U	tah Valley – 11	/29/17
1st H	3 at Utah Valle	y — 11/29/17	
2nd H	2 vs. MVSU –	11/11/17	
REB	1 vs. UMass –	11/25/17	
AST	1 at Utah Valle	y — 11/29/17	
STL	1 (2x) last vs.	Princeton – 11/	/15/17
BLK	-		
FGM	1 (2x) last at U	tah Valley – 11	/29/17
FGA	2 vs. MVSU –	11/11/17	
3PM	-		
3PA	1 vs. MVSU –	11/11/17	
FTM	1 (3x) last vs.	ldaho State –1:	2/21/17
FTA	2 (2x) last vs.	ldaho State –13	2/21/17
MISC	ELLANEC	OUS	
		17-18	Career
Double-H	Figure Points	-	-
20-plus	Points	-	-
Double-H	Figure Reb	-	-
Double-I	Doubles	-	-
3-plus S	teals	-	-
3-plus B	locks	-	-

3-plus 3-point FG Scoring Leader Rebound Leader Assist Leader

CAREER STATISTIC

GP GS

0

0

GS

9

9

CAREER STATISTIC GP

Year

TOTAL

Year

2017-18 TOTAL

2017-18

VN	2017-18 SEASON - PPG: 0.8 RPG: 0.1	APG: 0.1	BPG: 0.0	SPG: 0.2	FG%: .500	3FG%: .000	FT%: .600
RD	Before BYU		_				
	Played his sophomore season at Lee College in 2016-17	and helped					
	the Runnin' Rebels to a record of 21-11 overall and 13-6	5 in confer-					
	ence play						
he.	 Averaged 8.8 points, 3.1 rebounds and 1.4 assists while 	shooting 45.	8				
	percent from the field						
Sec.	 Posted season highs of 28 points, six rebounds, five assist 	sts, four steals	;				
	and five 3-pointers						

- · Scored in double figures 11 times
- Played his freshman season at Tulsa
- Played his treshman season at Tuisa
 Prepped at Helen Cox High School
 As a senior averaged 14.0 points, 7.5 rebounds and 3.0 assists while leading Helen Cox to the District 8-5A title the third round of the state playoffs
 Earned all-district honors as a junior and a senior
 Following high school played for the New Orleans Elite at tournaments in Dulas and Indianandis on the Adidas Gauntlet Circuit
- in Dallas and Indianapolis on the Adidas Gauntlet Circuit

Personal

- Parents are Catherine and Kenneth Wright
 Father George Brown is deceased
 Has five brothers and four sisters

/ = 0)	/ 1/																													
ton -	- 11/15	/17	20)17-1	8 GAN	IF-BY	-GAN	ΛF																						
				onent	o arm		ate	GS	Min	FG	FGA	Pct	3FG	FGA	Pct	FT	FTA	Pct	Off	Def	TR	Avg	PF	F0	А	TO	Blk	Stl	Pts	Avg
	- 11/29	9/17			alley State		11/17	03	9	1	2	.500	0	1	.000	1	2	.500	0	0	0	0.0	4	0	0	1	0	1	3	3.0
/17				rinceton	ancy state		15/17		5	0	1	.000	0	0	.000	0	0	.000	0	0	0	0.0	0	0	0	0	0	1	0	1.5
				Arlington			18/17		2	0	0	.000	0	0	.000	0	0	.000	0	0	0	0.0	0	0	0	0	0	0	0	1.0
/17				gara			21/17		7	0	0	.000	0	0	.000	0	0	.000	0	0	0	0.0	0	0	0	1	0	0	0	0.8
	ie –12/2			Alabama			24/17		4	0	0	.000	0	0	.000	0	0	.000	0	0	0	0.0	2	0	0	1	0	0	0	0.6
Stat	ie –12/2	1/17		UMass			25/17		5	0	0	.000	0	0	.000	0	0	.000	1	0	1	0.0	0	0	0	1	0	0	0	0.5
				Jtah Valle	,		29/17		4	1	1	1.000	0	0	.000	1	1	1.000	0	0	0	0.2	1	0	1	0	0	0	3	0.9
7-18	0	Career		Jtah State	·		02/17		4	0	0	.000	0	0	.000	0	0	.000	0	0	0	0.1	1	0	0	0	0	0	0	0.9
	о			ois State			06/17		1		0	.000		0	.000	0	0	DN		U	0	0.1	1	U	0	0	0	0	0	0.0
-		-					06/17											DN												
-		-	Uta	Weber Sta	110		16/17											DN											_	
-		-							0	0	0	000	0		000	1	2			0	0	0.1	0		0	0	0	0	1	0.0
-		-		10 State			21/17		2	0	0	.000	0	0	.000	1	2	.500	0	0	0	0.1	0	0	0	0	0	0	1	0.8
-		-		as Southe	rn		23/17																					-		
-		-		tland			28/17																							
_		-		nt Mary's			30/17																					⊢		
_		-		San Franci	SCO		04/18																							
_		_		Pacific			06/18																					<u> </u>		
_		_		perdine			11/18																							
				Santa Clar			13/18																					<u> </u>		
			-	ola Maryn	iount		18/18																					-		
				Diego			20/18																					<u> </u>		
				Saint Mary	rs		25/18																					-		
			Pac	-			27/18																					<u> </u>		
				oyola Ma	rymount		01/18																							
				Gonzaga			03/18			_																		⊢		
				ta Clara			08/18																							
				Francisc			10/18																					<u> </u>		
				Pepperdine	9		15/18																							
				San Diego			17/18																					<u> </u>		
				Portland			22/18																							
				zaga		02/	24/18										_													
			Tota	als				0	39	2	4	.500	0	1	.000	3	5	.600	1	0	1	0.1	8	0	1	4	0	2	7	0.8
CS	S (AL	L GAN	MES)																											
	Min	Avg	FG	FGA	Pct	3FG	FGA	P	ct	FT	FT	AF	ct	Off	Det	f i	TR	Avg	PF		FO	A		TO	B	k	Stl	P	ts	Avg
T	39	4.3	2	4	.500	0	1	_	00	3	5		00	1	0		1	0.1	8		0	1		4	0	_	2	_	7	0.8
	39	4.3	2	4	.500	0	1		00	3	5		00	1	0		1	0.1	8		0	1		4			2		7	0.8
						0	1	1.0	001	5		1.0	001	1	0		1	0.1			0	1 1		-			2			0.0
ICS		NFER		_																										
	Min	Avg	FG	FGA	Pct	3FG	FGA	P	'ct	FT	FT	A F	'ct	Off	Det	f '	TR	Avg	PF	-	FO	A		TO	B	k	Stl	P	'ts	Avg
																					_									_
								_		_		_	_		1		_			_				_			_	A 100	_	

#BYUhoops

PAYTON DASTRUP



MESA, ARIZONA MOUNTAIN VIEW HS

2017-18 SEASON HIGHS

PTS	14 vs. Idaho St	ate –12/21/17	
1st H	7 vs. Idaho Sta	te —12/21/17	
2nd H	8 vs. Utah – 12	2/16/17	
REB	5 vs. UMass –	11/25/17	
AST	2 vs. UMass –	11/25/17	
STL	1 (3x) last vs. l	JMass – 11/25	/17
BLK	2 (2x) last vs. l	JMass – 11/25	/17
FGM	5 vs. Idaho Sta	te —12/21/17	
FGA	5 vs. Idaho Sta	te —12/21/17	
3PM	2 (3x) last vs. l	daho State –12	2/21/17
3PA	2 (3x) last vs. l	daho State –12	2/21/17
FTM	2 (3x) last vs. l	daho State –12	2/21/17
FTA	3 vs. Idaho Sta	te —12/21/17	
CAR	EER HIGH	S	
PTS	14 vs. Idaho St	ate –12/21/17	
1st H	7 vs. Idaho Sta	te —12/21/17	
2nd H	8 vs. Utah – 12	2/16/17	
REB	5 (2x) last vs. l	JMass – 11/25	/17
AST	2 vs. UMass –	11/25/17	
STL	1 (5x) last vs. l	JMass – 11/25	/17
BLK	2 (3x) last vs. l	JMass – 11/25	/17
FGM	5 vs. Idaho Sta	te —12/21/17	
FGA	6 (2x) last at P	epperdine – 02/	09/17
3PM	2 (3x) last vs. l	daho State –12	2/21/17
3PA	5 at Pepperdine	- 02/09/17	
FTM	2 (2x) last vs. l	daho State –12	2/21/17
FTA	3 vs. Idaho Sta	te —12/21/17	
MISC	ELLANEC	US	
		17-18	Career
		4 (4 . 0)	

14

0 69 4.9 6 20 .300 13 .154 0

2

2017-18

TOTAL

2017-18 SEASON - PPG: 3.9 RPG: 1.7 APG: 0.6 BPG: 0.5 SPG: 0.3 FG%: .762 3FG%: .667 FT%: .714 2016-17 • Freshman Also recruited by Arizona State, Arizona, Florida, Ohio State, Virginia, Played in 24 games Kansas, Utah

Personal

· Has two sisters

Panama

· Parents are Kristen and David Dastrup

· Served a mission for The Church of Jesus Christ of Latter-day Saints in

- · Posted season highs of 9 points (Coppin State), 5 rebounds (Pepperdine) and 2 blocks (Pacific)
- · Scored 9 points on 4 of 6 shooting while adding 2 rebounds against Coppin in his BYU debut
- · Had 4 points and 3 rebounds vs. Valparaiso
- · Posted 4 points and 5 rebounds against Pepperdine

Before BYU

- Played for Gary Ernst at Mountain View High School • As a senior in 2013-14 led Mountain View to a 21-8 record while
- averaging 16.5 points and 13.0 rebounds as a senior Earned second-team Division I All-Arizona honors from AZcentral.com
- and first-team All-Tribune by the East Valley Tribune
- Named Mesa All-City Boys co-MVP and earned first-team honors
- As a junior in 2012-13 led Mountain View to an 18-11 record while
- averaging 18.1 points, 10.9 rebounds, 3.0 assists and 2.0 blocks Named second-team Division I All-Arizona by AZcentral.com and firstteam All-Tribune by the East Valley Tribune
- Helped Mountain View to a 21-8 record as a sophomore .
- As a sophomore in 2011-12 earned honorable mention All-Arizona Division I honors from AZcentral.com
- Named honorable mention All-Tribune by the East Valley Tribune
- · Named a four-star recruit by ESPN, Scout and Rivals
- National overall recruiting rankings: 98th by ESPN, 100th by Rivals
- · National position recruiting rankings: 12th by ESPN, 18th by Scout

2017-18 GAME-BY-GAME

BLK	2 (2x) las	st vs. l	JMass —	11/25/1	/																												
	5 vs. Idal						onent			ate	GS	Min	FG	FGA	Pct	3FG		Pct	FT	FTA	Pct	Off	Def	TR	Avg	PF	FO	Α	TO	Blk	Stl		Avg
-	5 vs. Ida					Mis	sissippi V	alley State		1/17		10	2	2	1.000	0	0	.000	1	2	.500	1	1	2	2.0	1	0	0	0	2	1	5	5.0
-	2 (3x) las				1/17		rinceton		-	15/17		3	0	0	.000	0	0	.000	0	0	.000	0	0	0	1.0	0	0	0	0	0	0	0	2.5
-	2 (3x) las						Arlington			18/17		10	2	2	1.000	2	2	1.000	2	2	1.000	0	0	0	0.7	1	0	1	1	1	1	8	4.3
	2 (3x) las					Nia	<u> </u>			21/17		4	1	1	1.000	0	0	.000	0	0	.000	0	2	2	1.0	0	0	1	2	0	0	2	3.8
	3 vs. Idal				1/1/		Alabama			24/17		3	0	2	.000	0	1	.000	0	0	.000	0	1	1	1.0	0	0	0	0	0	0	0	3.0
							UMass			25/17		11	2	3	.667	0	1	.000	0	0	.000	1	4	5	1.7	3	0	2	0	2	1	4	3.2
CARE			-				ltah Valley			29/17		4	1	2	.500	0	1	.000	0	0	.000	0	0	0	1.4	3	0	1	0	0	0	2	3.0
	14 vs. Id		, ,				Itah State			02/17		3	0	0	.000	0	0	.000	0	0	.000	0	1	1	1.4	0	0	0	1	0	0	0	2.6
1st H	7 vs. Ida	ho Sta	te –12/2	1/17			ois State			06/17		3	0	0	.000	0	0	.000	0	0	.000	0	0	0	1.2	0	0	0	0	0	0	0	2.3
2nd H	8 vs. Uta	h — 12	2/16/17				Weber Sta	nte)9/17											DN	Р											
REB	5 (2x) las	st vs. I	JMass –	11/25/1	7	Utal				16/17		10	3	4	.750	2	2	1.000	0	0	.000	1	3	4	1.5	0	0	0	0	0	0	8	2.9
AST	2 vs. UM	ass –	11/25/1	7			10 State			21/17		14	5	5	1.000	2	2	1.000	2	3	.667	2	2	4	1.7	2	0	1	0	0	0	14	3.9
STL	1 (5x) las	st vs. I	JMass –	11/25/1	7		as Southe	rn		23/17																\square			\square		$ \square$		
BLK	2 (3x) las	st vs. I	JMass –	11/25/1	7		tland			28/17																							
FGM	5 vs. Idal	ho Sta	te –12/2	1/17			nt Mary's			30/17																					$ \rightarrow $		
FGA	6 (2x) las	st at P	epperdine	e – 02/09	/17		an Franci	SC0	-	04/18																							
3PM	2 (3x) las	st vs. I	daho Sta	ite –12/2	1/17		acific			06/18																\square			\vdash				
3PA	5 at Pepp	perdine	- 02/09	/17			perdine		-	11/18																			$ \longrightarrow $				
FTM	2 (2x) las	st vs. I	daho Sta	ite –12/2	1/17		anta Clar			13/18																\square			$ \rightarrow $			_	
FTA	3 vs. Idal	ho Sta	te –12/2	1/17			ola Maryn	nount		18/18																\vdash					$ \rightarrow $		
	ELLA						Diego			20/18	_															\square			$ \rightarrow$				
INIISC	ELLA	NEC					aint Mary	S		25/18																				\mid			
			17-1		Career	Pac				27/18																<u> </u>			┝──┤			_	
Double-F	-	nts	1 (1-	-0)	1 (1-0)		oyola Mai	ymount	-	01/18																				\mid			
20-plus F			-		0 (0-0)		lonzaga			03/18																			⊢−−∣			_	
Double-F	igure Reb)	-		0 (0-0)		ta Clara		-	08/18																				\mid		_	
Double-D)oubles		-		0 (0-0)		Francisc			10/18																			⊢−−∣			_	
3-plus St	teals		-		0 (0-0)		epperdine	;	-	15/18																				\vdash		_	
3-plus Bl	locks		-		0 (0-0)		an Diego Portland			22/18																			<u> </u>			_	
3-plus 3-	-point FG		-		0 (0-0)					24/18																						_	
Scoring L	eader		-		0 (0-0)	Tota	zaga		02/2	24/10	0	75	16	21	.762	6	9	.667	5	7	.714	5	14	19	1.7	10	0	6	4	5	3	43	3.9
Rebound	Leader		-		0 (0-0)		115				U	70	10	21	./02	0	9	.00/	5	/	./14	5	14	19	1./	10	U	0	4	5	3	43	5.9
Assist Le	ader		-		0 (0-0)	1																											
		тат		C /AI																													
					L GAN		FOA	Det	250	FOA			ET.				04			TD	A	D		FO	A		то	E.		CHI			A
Year	-	βP	GS	Min	Avg	FG	FGA	Pct	3FG	FGA	_		FT	FT/		ct	Off	Def	_	TR	Avg	PF	_	FO	A		TO	B		Stl	Pt	_	Avg
2016-		24	0	105	4.4	12	32	.375	3	15	.20		0	0	_	00	7	24	_	31	1.3	14	_	0	5		7	5	_	2	2	· .	1.1
2017-		1	0	75	6.8	16	21	.762	6	9	.66		5	7		14	5	14		19	1.7	10		0	6	_	4	5		3	4	-	3.9
TOTAL	. 3	35	0	180	5.1	28	53	.528	9	24	.37	75	5	7	.7	14	12	38	5	50	1.4	24	+	0	11		11	1	0	5	7	0	2.0
CARE	ER S	TAT	ISTIC	S (CC	NFER	ENCE	GAN	IES)		_	_	_	_	_	_	_	_		_	_				_									
Year		βΡ	GS	Min	Avg	FG	FGA	Pct	3FG	FGA	Po	t	FT	ET/	A P	ct	Off	Def		TR	Avg	PF		FO	A		TO	В	lk 🗌	Stl	Pt	ts	Avg
2016-		4	0	69	4.9	6	20	.300	2	13	.15		0	0		00	3	12		15	1.1	8		0	3		5	5		1	1		1.0
	1/ 1	L-T	U	05	- - .J	0	20	.500	4	13	1.10	-+	0	+ 0		00	5	12		10	1.1	1 0	-	0	- 3	-+	5		<u>'</u>	1	+ 1'	-+	1.0

0

.000

3

8

1.0

14

#21 • EVAN TROY 6-5 • 180 • SO • GUARD 2016-17 • Freshman Before BYU 7.8 rebounds, 3.6 assists and 2.6 steals per game Led Mark Morris (26-4) to a district championship and the 2A state tournament where the Monarchs won the consolation game Daily News

LONGVIEW, WASHINGTON

MARK MORRIS HS

Personal [

Opponent

2017-18 SEASON HIGHS PTS 2 vs. Idaho State –12/21/17 1st H 2nd H 2 vs. Idaho State -12/21/17 REB AST 1 vs. UT Arlington - 11/18/17 STL BLK FGM FGA 3PM 3PA FTM FTA

MISCELLANEC	OUS	
	17-18	Career
Double-Figure Points	-	0 (0-0)
20-plus Points	-	0 (0-0)
Double-Figure Reb	-	0 (0-0)
Double-Doubles	-	0 (0-0)
3-plus Steals	-	0 (0-0)
3-plus Blocks	-	0 (0-0)
3-plus 3-point FG	-	0 (0-0)
Scoring Leader	-	0 (0-0)
Rebound Leader	-	0 (0-0)
Assist Leader	_	0 (0-0)

FGM –					0110111			ato	00					10.0	1.011	1.00				0	00.					~~		0	00	1.00	7.115
	U - 11/11/1	7		Miss	sissippi \	alley State	e 11/	11/17		3	0	1	.000	0	1	.000	0	1	.000	0	0	0	0.0	0	0	0	0	0	0	0	0.0
3PM -	,, -				rinceton			15/17											DN	Р											
	U - 11/11/1	7			Arlington		-	18/17		0	0	0	.000	0	0	.000	0	0	.000	0	0	0	0.0	0	0	1	0	0	0	0	0.0
	o State –12/			Niag	<u> </u>			21/17											DN												
	o State –12, o State –12,				Alabama			24/17											DN												
		21/17			UMass			25/17											DN	P											
MISCELLAN	IEOUS				ltah Valle	·		29/17		1	0	0	.000	0	0	.000	0	0	.000	0	0	0	0.0	0	0	0	0	0	0	0	0.0
	17	-18	Career		Itah Stat			02/17											DN												
Double-Figure Point	ts	-	0 (0-0)		ois State			06/17											DN												
20-plus Points		-	0 (0-0)	vs.	Weber St	ate		09/17											DN												
Double-Figure Reb		-	0 (0-0)	Utał			12/	16/17											DN	P											
Double-Doubles		-	0 (0-0)	Idah	10 State			21/17		1	0	0	.000	0	0	.000	2	2	1.000	0	0	0	0.0	0	0	0	0	0	0	2	0.5
3-plus Steals			0 (0-0)		as South	ern		23/17																							
3-plus Blocks	_	_	0 (0-0)	Port	tland			28/17																							
3-plus 3-point FG		-	0 (0-0)	Sain	nt Mary's		12/3	30/17																							
Scoring Leader		_	0 (0-0)	at S	an Franc	isco	01/0	04/18																							
-				at P	acific		01/0	06/18																							
Rebound Leader		-	0 (0-0)	Pep	perdine		01/2	11/18																							
Assist Leader		-	0 (0-0)	🗕 at S	anta Cla	ra	01/	13/18																							
				Loyo	ola Mary	nount		18/18																							
				San	Diego			20/18																							
				at S	aint Mar	y's	01/2	25/18																							
				Paci	ific		01/2	27/18																							
				at L	oyola Ma	rymount	02/0	01/18																							
				at G	ionzaga			03/18																							
				San	ta Clara		02/0	08/18																							
				San	Franciso	:0	02/	10/18																							
				at P	epperdir	е	02/	15/18																							
				at S	an Diego		02/	17/18																							
				at P	ortland		02/2	22/18																							
				Gon	zaga		02/2	24/18																							
				Tota	als				0	5	0	1	.000	0	1	.000	2	3	.667	0	0	0	0.0	0	0	1	0	0	0	2	0.5
CAREER ST	ATIST	CS (A)			_			_		_			_		_	_		_			_		_								
					EC.A	Det	250		P	ot	CT.	ET		let	Off	Def			Aur	D		FO	Δ.		TO			C+I	P	to	Aur
Year G		Min	Avg	FG	FGA	Pct	3FG	FGA	P		FT	FT/		Pct	Off	Def	_	rr	Avg	PF	_	FO	A		TO	BI		Stl	Pi		Avg
2017-18 4	-	5	1.3	0		.000	0	1		00	2	3		67	0	0	_	0	0.0	0	_	0	1		0	0		0	2		0.5
TOTAL 4	0	5	1.3	0	1	.000	0	1	0.	00	2	3	.6	67	0	0		0	0.0	0		0	1		0	0		0	2	2	0.5
CAREER S1	ATISTI	CS (CO	ONFER	ENCE	E GAN	IES)																									
Year G	P GS	Min	Avg	FG	FGA	Pct	3FG	FGA	Р	ct	FT	FT/	AF	ct	Off	Def		ΓR	Avg	PF		FO	A		TO	BI	k	Stl	P	ts	Avg
0017.10	2.0							1				1					-					-	1				_		-	-	

2017-18 SEASON - PPG: 0.5 RPG: 0.0 APG: 0.3 BPG: 0.0 SPG: 0.0 FG%: .000 3FG%: .000 FT%: .667 · Was a member of the practice squad Prepped at Mark Morris High School for Bill Bakamus

 GS
 Min
 FG
 FGA
 Pct
 3FG
 FGA
 Pct
 FTA
 Pct
 Off
 Def
 TR
 Avg
 PF
 FO
 A
 TO
 Blk
 Stil
 Pts
 Avg

- As a senior in 2015-16, was team captain and averaged 11.3 points,

- · Named first-team all-league and first-team all-area as a senior by the
- Named Washington Interscholastic Activities Association (WIAA)
 Washington State Athlete of the Week
- · Selected to play in All-Washington state game
- As a junior in 2014-15, averaged 9 points and 5.3 rebounds per game • Led Mark Morris (20-7) to a district championship and a sixth-place
- finish at the 2A state tournament
- Named honorable mention all-league as a junior by the Daily News

· Mother played college basketball and his father wrestled in college

Named a 2014 Academic State Champion

Date

• Parents are JD and Terri Troy

Has one brother and two sisters

2017-18 GAME-BY-GAME

· Played AAU for Roots Basketball, coached by Josh Wilson

2017-18 TOTAL

YOELI CHILDS

6-8 • 225 • SO • FORWARD
a Aleina
1231
176-5
COUTH IODDAN LITAL

#23 • YOELI CHILDS

SOUTH JORDAN, UTAH **BINGHAM HS**

2017	7-18 SEASON HIGHS
PTS	24 at Utah Valley — 11/29/17
1st H	18 at Utah Valley — 11/29/17
2nd H	13 vs. Niagara – 11/21/17
REB	11 (4x) last at Utah Valley — 11/29/17
AST	6 vs. MVSU - 11/11/17
STL	4 vs. Idaho State –12/21/17
BLK	5 vs. MVSU - 11/11/17
FGM	10 vs. Niagara — 11/21/17
FGA	17 vs. Niagara — 11/21/17
3PM	2 at Utah Valley — 11/29/17
3PA	2 (3x) last at Utah Valley — 11/29/17
FTM	6 vs. Princeton – 11/15/17
FTA	9 vs. Alabama – 11/25/17
CARI	EER HIGHS
PTS	24 at Utah Valley — 11/29/17
1st H	18 at Utah Valley — 11/29/17
2nd H	13 vs. Niagara — 11/21/17
REB	17 at San Francisco – 02/11/17
AST	6 vs. MVSU - 11/11/17
STL	4 vs. Idaho State –12/21/17
BLK	5 vs. MVSU - 11/11/17
FGM	10 (2x) last vs. Niagara — 11/21/17
FGA	17 vs. Niagara – 11/21/17

2017-18 SEASON - PPG: 16.4 RPG: 8.5 APG: 1.8 BPG: 2.4 SPG: 1.1 FG%: .527 3FG%: .214 FT%: .581 2017-18 · Sophomore · Had 5 double-doubles, 10 games with double figure rebounds and 3-plus blocks 7 times

Named to the All-WCC Preseason team

· Has five double-doubles and four 20-point games this season

2016-17 • Freshman

- Named to the All-WCC Freshman Team
- Received Bronze Honors on the WCC Commissioner's Honor Roll · Received the Most Improved Player Award at the end of season ban-
- quet Nationally was 53rd in defensive rebounds per game, 85th in total rebounds, 93rd in rebounds per game, 105th in total blocks, 109th in blocked shots per game and 197th in double-doubles
- · Nationally among freshmen was 3rd in rebounds per game, 3rd in defensive rebounds per game, 15th in blocks per game, 33rd in field goal percentage and 36th in offensive rebounds per game,
- In the WCC was 2nd in defensive rebounds, 3rd in rebounding, 5th in field goal percentage, 5th in blocked shots, 5th in double-doubles and 9th in offensive rebounds
- Finished the season first all-time among BYU freshmen in rebounds and second in rebounds per game, blocks, blocks per game and field goal percentage.
 - His 17 rebounds at San Francisco were the second most by a WCC player in 2016-17
- Posted season highs of 23 points (at San Francisco), 17 rebounds (at San Francisco), 5 assists (LMU), 2 steals (3 times) and 4 blocks (CSU Bakersfield)

· Scored in double figures 13 times

2017-18 GAME-BY-GAME

- Before BYU Played for Jake Schroeder at Bingham High School
- As a senior in 2015-16 averaged 18.5 points, 10.7 rebounds and 2.4 assists and led Bingham to a record of 24-2 overall and 12-0 in district play and the 5A state title
- Named the 5A MVP by the Deseret News and first-team all-state by the . Salt Lake Tribune in 2016
- · Played in the Ballislife All-American Game
- As a junior in 2014-15 averaged 16.4 points, 10.7 rebounds and 2.4 assists and led Bingham to a record of 20-4 overall and 9-1 in district play and a trip to the 5A quarterfinals
- Named 5A first-team all-state by the Deseret News and the Salt Lake Tribune in 2015
- As a sophomore in 2013-14 averaged 11.1 points and 5.3 rebounds while helping Bingham to the 5A quarterfinals
- Named 5A third-team all-state by the Deseret News in 2014
- Ranked No. 53 in ESPN's top 100 for the class of 2016
- Named a four star recruit by ESPN and a three-star recruit by Scout and Rivals
- Ranked No. 16 nationally among centers by ESPN
- · Named the No. 4 recruit in Utah by ESPN

Personal

- Mother is Kara Childs
- · Has one brother

BLK 5 vs. MVSU – 11/11/17	2017-18 GAME	-BY-GAN	ΛE																					
FGM 10 vs. Niagara – 11/21/17	Opponent	Date	GS	Min			Pct 3F		_	FT	FTA	Pct	Off	Def	TR	Avg	PF	FO	A	TO	Blk			Avg
FGA 17 vs. Niagara – 11/21/17	Mississippi Valley State	11/11/17	*	31			455 (_	.000	3	3	1.000	0	10	10	10.0	1	0	6	2	5			3.0
3PM 2 at Utah Valley – 11/29/17	at Princeton	11/15/17	*	39	1		250 (.000	6	6	1.000	0	11	11	10.5	0	0	1	5	3			0.5
3PA 2 (3x) last at Utah Valley – 11/29/17	UT Arlington	11/18/17	*	32	6		462 (_	.000	0	0	.000	2	3	5	8.7	1	0	1	3	2			1.0
FTM 6 vs. Princeton – 11/15/17	Niagara	11/21/17	*	35	10		588 (.000	1	3	.333	2	3	5	7.8	4	0	1	2	1			3.5
FTA 9 vs. Alabama – 11/25/17	vs. Alabama	11/24/17	*	36	9		563 (_	.000	3	9	.333	6	5	11	8.4	2	0	0	3	2			5.0
CAREER HIGHS	vs. UMass	11/25/17	*	37	7		467 1		1.000	4	6	.667	3	8	11	8.8	1	0	5	0	4			5.7
	at Utah Valley	11/29/17	*	37			592 2	_	1.000	4	6	.667	6	5	11	9.1	2	0	4	3	3			6.9
PTS 24 at Utah Valley – 11/29/17	at Utah State	12/02/17	*	35			500 (.000	3	5	.600	2	6	8	9.0	1	0	1	2	2			6.9
1st H 18 at Utah Valley – 11/29/17	Illinois State	12/06/17 12/09/17	*	26 34			600 (364 (_	.000	5	76	.714	0	6 10	7 10	8.8 8.9	3	0	0	3	0			6.9
2nd H 13 vs. Niagara – 11/21/17	vs. Weber State Utah	12/09/17	*	28	7		538 (.000	1	4	.333	1	4	5	8.5	1	0	0	4	3			6.1
REB 17 at San Francisco – 02/11/17	Idaho State	12/10/17	*	20	8		615 (_	.000	4	4	.250	2	6	8	8.5	4	0	1	2	2			6.4
AST 6 vs. MVSU – 11/11/17	Texas Southern	12/21/17	_	ZJ	0	13 .0	515 (1	.000	4	/	.J/1	2	0	0	0.J	4	U	1	2	2	4 .	20 1	0.4
STL 4 vs. Idaho State –12/21/17	Portland	12/23/17																						
BLK 5 vs. MVSU – 11/11/17	Saint Mary's	12/20/17		_																				
FGM 10 (2x) last vs. Niagara – 11/21/17	at San Francisco	01/04/18																						_
FGA 17 vs. Niagara – 11/21/17	at Pacific	01/06/18																						
3PM 2 at Utah Valley – 11/29/17	Pepperdine	01/11/18																						
3PA 2 (3x) last at Utah Valley – 11/29/17	at Santa Clara	01/13/18																						
FTM 7 vs. CSU Bakersfield – 12/22/16	Loyola Marymount	01/18/18																						
FTA 13 vs. CSU Bakersfield – 12/22/16	San Diego	01/20/18																						
MISCELLANEOUS	at Saint Mary's	01/25/18																						
17-18 Career	Pacific	01/27/18																						
Double-Figure Points 11 (9-2) 24 (20-4)	at Loyola Marymount	02/01/18																						
20-plus Points 4 (3-1) 5 (4-1)	at Gonzaga	02/03/18																						
Double-Figure Reb 6 (5-1) 16 (14-2)	Santa Clara	02/08/18																						
Double-Doubles 5 (4-1) 10 (9-1)	San Francisco	02/10/18			_		_	_									<u> </u>							_
3-plus Steals 1 (1-0) 1 (1-0)	at Pepperdine	02/15/18																						
3-plus Blocks 5 (5-0) 12 (11-1)	at San Diego	02/17/18			_	_		_									<u> </u>					_		_
3-plus 3-point FG – –	at Portland	02/22/18 02/24/18															<u> </u>							
Scoring Leader 4 (3-1) 5 (4-1)	Gonzaga Totals	02/24/18	12	399	79	150 .5	527 3	14	.214	36	62	.581	25	77	102	8.5	20	0	22	32	29	13 1	107 1	6.4
Rebound Leader 7 (6-1) 19 (15-4)	TULAIS		12	333	15	130	JZ/ \	14	.214	50	02	.J01	ZJ	11	102	0.J	20	U	22	32	_ <u>2</u> J	15 1	197 1	0.4
Assist Leader 2 (2-0) 3 (3-0)																								
CAREER STATISTICS (ALL GAME	(2)																							
		3FG FGA	P	~t	FT	FTA	Pct	Of	f De	f -	TR	Avg	PF		FO	A		TO	B	lk	Stl	Pts		vg
	.22 222 .550	0 2	.00		62	106	.585	_			272	8.2	80	_	3	41		57	-	-6	19	306		.3
	79 150 .527	3 14	.00		36	62	.581	25			.02	8.5	20	_	0	22		32	2	-	13	19		5.4
	201 372 .540	3 16	.2.		30 98	168	.583				374	8.3	100	_	3	63		32 89	_	5	32	503		1.2
		5 16	1.10		90	100	1.003	0/	28.	/ 3	0/4	0.3	100		3	03	<u>}</u>	09	/	5	32	1 30.	5 1 1	
CAREER STATISTICS (CONFEREI			_											_					_					
		BFG FGA	_		FT	FTA	Pct	Of			TR	Avg	PF		FO	A		TO	-	lk	Stl	Pts		vg
	68 130 .523	0 2	.00	00	34	57	.596	37	103	3 1	.40	8.2	47		3	20)	26	2	3	10	170	0 10	0.0
2017-18																								
	68 130 .523		_							_		8.2					_		_	3			_	

McKAY CANNON



WEBER STATE

2017-18 SEASON HIGHS

PTS	17 at Utah Stat	e – 12/02/17	
1st H	6 (2x) last vs. V	Veber State – 1	2/09/17
2nd H	11 at Utah Stat	e – 12/02/17	
REB	3 (2x) last vs. l	llinois State – 1	12/06/17
AST	6 at Utah Valley	ı — 11/29/17	
STL	2 (2x) last vs. l	Jtah — 12/16/1	7
BLK	1 at Utah Valley	ı — 11/29/17	
FGM	4 at Utah State	- 12/02/17	
FGA	5 at Utah State	- 12/02/17	
3PM	2 (2x) last vs. V	Veber State – 1	2/09/17
3PA	5 vs. Weber Sta	ate – 12/09/17	
FTM	8 at Utah State	- 12/02/17	
FTA	8 at Utah State	- 12/02/17	
MISC	ELLANEC	US	
		17-18	Career

	17-10	Oaroor
Double-Figure Points	1 (1-0)	1 (1-0)
20-plus Points	-	0 (0-0)
Double-Figure Reb	-	0 (0-0)
Double-Doubles	-	0 (0-0)
3-plus Steals	-	0 (0-0)
3-plus Blocks	-	0 (0-0)
3-plus 3-point FG	-	0 (0-0)
Scoring Leader	1 (1-0)	1 (1-0)
Rebound Leader	-	0 (0-0)
Assist Leader	1 (1-0)	1 (1-0)

CAREER STATISTICS (ALL

CAREER STATISTICS (CONF GP

GP

6

6

2017-18 SEASON - PPG: 7.8 RPG: 1.8 APG: 2.5 BPG: 0.2 SPG: 1.0 FG%: .583 3FG%: .467 FT%: 1.000 2017-18 • Junior

• Received a waiver from the NCAA on Nov. 30 and made his BYU debut against Utah Valley ... totaled 8 points, 2 rebounds and 6 assists

Before BYU

- Played his freshman and sophomore seasons at Weber State where he appeared in 67 games and made 40 starts
- As a sophomore in 2016-17 averaged 2.6 points, 1.2 rebounds and 1.5 assists per game
- Played in 35 games and started 33 as a freshman in 2015-16
 Helped Weber State win the Big Sky regular season and tournament titles and earn a trip to the NCAA tournament
- Averaged 5.5 points, 2.0 rebounds and 2.7 assists and added 32
- steals and 41 3-pointers . Scored in double figures six times, including a 10-point, five-assist and six-steal performance against Xavier in the NCAA tournament
- · Prepped at Shelley High School for coach Dave Hadley
- Is the all-time leading scorer in Shelley High School history with 1,410 • points
- As a senior in 2012-13 averaged 19.8 points, 4.6 rebounds, 4.1 assists and 1.7 steals
- Was named the Idaho State Journal Boys 3A Basketball Player of the Year and first-team all-state while leading Shelley to the 3A title game
- · Was named the Post Register All-Area Boys Player of the Year
- As a junior averaged 16.4 points, 5.0 assists and 2.5 steals
- Earned second-team all-state honors
- Named to the Post Register All-Area First Team

· Played wide receiver and defensive back and helped Shelley win the Idaho 3A state title

Personal

- Married former Weber State track athlete Maddie Ball in September 2016
- Parents are Seth and Jennifer Cannon
- · Has four siblings: Carter, Stockton, Austin, Brinley
- · Served a two-year mission for The Church of Jesus Christ of Latter-day Saints in Chile from 2013-15

Utali - 12/			20	17 1	8 GAN																									
ey — 11/29/					o gaiv				M.	50	FOA	Dul	250	FOA	Dut	ET.	ETA	Dut	011	Def	TD		DE	50		TO	DII	011	Dis	
e – 12/02/1	17			onent)ate	GS	Min	FG	FGA	Pct	3FG	FGA	Pct	FT	FTA	Pct		Det	IR	Avg	PF	FO	A	T0	Blk	Stl	Pts	Avg
e – 12/02/1					alley State		11/17											DN												
Weber Stat	ie – 12/	/09/17		rinceton			15/17											DN												
tate – 12/09				Arlington			18/17											DN												
e – 12/02/1				gara			21/17											DN												
e – 12/02/1				Alabama		,	24/17											DN												
	.,			UMass			25/17											DN	P											
ous				Jtah Valley			29/17		20	2	4	.500	2	3	.667	2	2	1.000	0	2	2	2.0	2	0	6	1	1	1	8	8.0
17-18	3	Career		Jtah State		12/	02/17		31	4	5	.800	1	1	1.000	8	8	1.000	0	3	3	2.5	4	0	2	1	0	0	17	12.5
1 (1-0))	1 (1-0)	Illin	ois State		12/	06/17		24	2	4	.500	0	2	.000	0	0	.000	0	3	3	2.7	0	0	2	2	0	2	4	9.7
-		0 (0-0)	VS.	Weber Sta	ate	12/	09/17		28	2	5	.400	2	5	.400	0	0	.000	0	1	1	2.3	2	0	2	1	0	0	6	8.8
-		0 (0-0)	Uta	h		12/	16/17		17	2	3	.667	1	2	.500	2	2	1.000	0	1	1	2.0	4	0	0	1	0	2	7	8.4
-		0 (0-0)	Idal	no State		12/	21/17		23	2	3	.667	1	2	.500	0	0	.000	0	1	1	1.8	0	0	3	2	0	1	5	7.8
<u> </u>		0 (0-0)	Tex	as Southe	rn	12/	23/17																							
-		0 (0-0)	Por	tland		12/	28/17																							
		0 (0-0)	Sair	nt Mary's		12/	30/17																							
-			at S	San Franci	SCO	01/	04/18																							
1 (1-0))	1 (1-0)	at F	acific		01/	06/18																				\square			
-		0 (0-0)	Pep	perdine		01/	11/18																							
1 (1-0))	1 (1-0)	at S	Santa Clar	a	01/	13/18				l																			
			Lov	ola Maryn	nount		18/18																							
			<u> </u>	Diego			20/18																							
				Saint Mary	's		25/18																							
			Pac		-		27/18																							
				oyola Mai	vmount		01/18																							
				Gonzaga			03/18																							
				ta Clara			08/18																							
				Francisc			10/18														_									
				Pepperdine			15/18																							
				San Diego			17/18																							
				Portland			22/18																							
				zaga			24/18	_								-														
			Tota			02/	2 1/ 20	0	143	14	24	.583	7	15	.467	12	12	1.000	0	11	11	1.8	12	0	15	8	1	6	47	7.8
ISTICS	S (AI																		-					-						
	Min	Avg	FG	FGA	Pct	3FG	FGA	P	ct	FT	FT		Pct	Off	Def		TR	Avg	PF		FO	A		TO	BI		Stl		ts	Avg
								_			_			-	_	_	_			_				-	DI 1			_	_	
	143		14	24	.583	7	15	_	67	12	12		000	0	11	_	11	1.8	12	_	0	15		8	1		6	4		7.8
	143	23.8	14	24	.583	7	15	.4	67	12	12	2 1.	000	0	11		11	1.8	12		0	15		8	1		6	4	/	7.8
ISTICS																														
GS	Min	Avg	FG	FGA	Pct	3FG	FGA	P	ct	FT	FT	AF	Pct	Off	Def		TR	Avg	PF	F	FO	A		TO	BI	k	Stl	P	'ts	Avg
⊢ – ↓										_				_											\vdash	\rightarrow		+-	\rightarrow	

Year

TOTAL

Year

2017-18 TOTAL

2017-18

TJ HAWS



LONE PEAK HS

3-point field goal percentage and T-10th in steals

goal percentage

Before BYU

Finished the season fifth all-time in a season in BYU history in 3-point field

Finished the season second all-time among BYU freshmen in 3-point field

goals, fourth in points scored, fifth in assists and sixth in scoring average

Scored in double figures 26 times and 20-plus points 4 times • Made 3-plus 3-point field goals 16 times and had 3-plus steals 4 times

2017	7-18 SEASON HIGHS
PTS	24 vs. Weber State – 12/09/17
1st H	15 vs. Illinois State – 12/06/17
2nd H	16 vs. Weber State – 12/09/17
REB	6 (3x) last at Utah State – 12/02/17
AST	8 vs. UT Arlington – 11/18/17
STL	3 vs. Weber State - 12/09/17
BLK	2 vs. MVSU - 11/11/17
FGM	8 vs. Illinois State – 12/06/17
FGA	16 vs. Illinois State – 12/06/17
3PM	4 (2x) last vs. Weber State – 12/09/17
3PA	9 (2x) last vs. Illinois State – 12/06/17
FTM	8 vs. Niagara – 11/21/17
FTA	9 vs. Niagara – 11/21/17
CAR	EER HIGHS
PTS	29 vs. Gonzaga – 02/02/17
1st H	15 vs. Illinois State – 12/06/17
2nd H	23 vs. Gonzaga – 02/02/17
REB	7 vs. Pacific - 01/07/17
AST	8 vs. UT Arlington – 11/18/17
STL	4 vs. USC - 12/03/16
BLK	2 vs. MVSU - 11/11/17
FGM	8 (3x) last vs. Gonzaga – 02/02/17
FGA	19 vs. Gonzaga – 02/02/17
3PM	6 at San Diego – 01/14/17
3PA	12 at San Diego – 01/14/17
FTM	9 vs. Gonzaga – 02/02/17
FTA	10 (2x) last vs. LMU – 03/04/17
MISC	ELLANEOUS

17-18

8 (7-1)

2 (2-0)

1 (1-0)

3 (3-0)

2 (2-0)

5 (3-2)

GS

34 1

12 3

46

GS

18 5

18

Double-Figure Points

20-plus Points

3-plus Blocks 3-plus 3-point FG

Scoring Leader

Rebound Leader Assist Leader

Year

2016-17

2017-18

2016-17

2017-18

TOTAL

TOTAL

Year

CAREER STATISTICS

GP

34

12

46

CAREER STATISTICS

GP

18

18

Double-Figure Reb Double-Doubles 3-plus Steals

2017-18 SEASON - PPG: 12.2 RPG: 3.3 APG: 4.3 BPG: 0.3 SPG: 0.9 FG%: .378 3FG%: .344 FT%: .872 2017-18 · Sophomore A four-time 5A Utah state champion (2011, 2012, 2013, 2014) and a Named to the All-WCC Preseason team 2013 MaxPreps.com National Champion at Lone Peak High School • Totaled 24 points, 3 rebounds, 5 assists and 3 steals vs. Weber State Posted career totals of 1,896 points (18.4 ppg) and 264 3s · Named first-team all-state by the Deseret News and the Salt Lake Tribune as · Scored 20 points vs. Illinois State a sophomore, junior and senior · One of 20 on the watch list for the Jerry West Shooting Guard of the As a senior in 2013-14 averaged 25.2 points, 3.5 rebounds, 5.2 assists and Year Award 1.8 steals and hit 95 3s while leading Lone Peak to a 23-3, 11-1 record Named the 2014 Mr. Basketball by the Deseret News and the 2014 Utah 2016-17 • Freshman Named to the All-WCC First Team Gatorade Player of the Year Named to the All-WCC Freshman Team · Earned 2014 5A Tournament MVP honors . Received Silver Honors on the WCC Commissioner's Honor Roll As a junior in 2012-13 averaged 17.1 points, 3.4 rebounds, 4.6 assists, Received the Competitive Spirit Award at the end of season banquet 1.9 steals and hit 64 3s as Lone Peak finished 26-1 overall and 10-0 in • Nationally was 135th in 3-point field goals made, 187th in 3-point field region play goals per game, 207th in 3-point field goal attempts and 209th in free-throw Named the 2012-13 5A MVP by the Deseret News, and All-Valley Offensive percentage MVP by the Daily Herald Nationally among freshmen was 10th in 3-point field goals per game, 35th in • As a sophomore in 2011-12 averaged 17.4 points, 4.6 rebounds and 1.9 points per game, 45th in assists per game, 64th in 3-point field goal percentassists and hit 59 3s as Lone Peak finished 22-3 overall, 9-1 in region play age and 80th in steals per game • Named the 2012 5A Tournament MVP In the WCC was 4th in 3-point field goals per game, 5th in free-throw per-

· Competed in the NBPA Top 100 camp during the summer of 2013 centage, 7th in assists, 9th in assist/turnover ratio, 10th in scoring, 10th in

Personal

- Wife's name is Lauren · Parents are Marty and Tiffanie Haws
- · Brother Tyler (2009-10, 12-15) is BYU's all-time leading scorer
- · His father Marty Haws played for BYU from 1986-90 and earned All-WAC honors
- · Served a mission for The Church of Jesus Christ of Latter-day Saints in France

58 48

4

9/17		2	017-18	8 GAN	IE-BY	-GAM	Ε																						
06/17			ponent		_			Min	FG	FGA	Pct	3FG	FGA	Pct	FT	FTA	Pct	Off	Def	TR	Avg	PF	FO	A	TO	Blk	Stl	Pts	Avg
/06/17	,		sissippi V	alley State	_	11/17		29	4	7	.571	3	4	.750	3	3	1.000	0	4	4	4.0	2	0	5	2	2	1	14	14.0
	2/09/17		Princeton					26	2	7	.286	1	4	.250	5	5	1.000	0	1	1	2.5	4	0	1	1	0	0	10	12.0
	2/09/17 2/06/17	- UT	Arlington		11/	18/17	*	37	4	10	.400	2	7	.286	1	2	.500	0	6	6	3.7	3	0	8	3	0	0	11	11.7
10 - 1. 7	2/00/17	Nia	gara		11/2	21/17	*	36	4	8	.500	2	3	.667	8	9	.889	0	6	6	4.3	2	0	6	2	0	0	18	13.3
7		VS.	Alabama		11/2	24/17	*	35	4	11	.364	1	6	.167	0	0	.000	1	3	4	4.2	1	0	6	1	0	0	9	12.4
/		VS.	UMass		11/2	25/17	*	28	0	10	.000	0	3	.000	1	2	.500	1	1	2	3.8	2	0	3	3	0	1	1	10.5
		at l	Utah Valley	/		29/17		34	4	13	.308	2	9	.222	1	1	1.000	0	1	1	3.4	2	0	4	1	0	1	11	10.6
7		at I	Utah State		12/0	02/17		33	2	9	.222	1	6	.167	5	6	.833	0	6	6	3.8	3	0	1	3	1	2	10	10.5
/06/17		Illir	iois State			06/17		34	8	16	.500	4	9	.444	0	0	.000	0	2	2	3.6	1	0	3	0	0	1	20	11.6
17		VS.	Weber Sta	ite		09/17		37	7	12	.583	4	6	.667	6	6	1.000	1	2	3	3.5	0	0	5	2	0	3	24	12.8
		Uta				16/17		34	1	7	.143	1	4	.250	1	2	.500	0	3	3	3.5	2	0	6	2	0	2	4	12.0
8/17			ho State			21/17	*	34	5	9	.556	1	3	.333	3	3	1.000	0	2	2	3.3	0	0	3	0	0	0	14	12.2
			as Southe	rn		23/17																							
			tland			28/17																							
02/02/	/17		nt Mary's		-	30/17																							
17			San Franci	SC0		04/18																							
7			Pacific			06/18	_																						
/17			operdine		-	11/18																							
7			Santa Clar			13/18	_																						
/04/17	7		rola Marym	nount		18/18																							
			n Diego	1.		20/18	_																						
	0		Saint Mary cific	S		25/18																							
5	Career					01/18																							
.)	34 (23-11)		Loyola Mar Gonzaga	ymount		03/18																							
))	6 (4-2)		nta Clara			08/18		_																					
	-		n Francisco	n		10/18		_							-														
	-		Pepperdine			15/18																							
))	6 (4-2)		San Diego	,		17/18		_																					
	-	at l	Portland			22/18																							
))	19 (15-4)		nzaga			24/18		_																_					
))	6 (3-3)	Tot					12	397	45	119	.378	22	64	.344	34	39	.872	3	37	40	3.3	22	0	51	20	3	11	146	12.2
	-				_																							_	
2)	13 (10-3)																												
S (AI	LL GAN	NES)																											
Min	Avg	FG	FGA	Pct	3FG	FGA	Pct		FT	FT/	A F	ct	Off	Def	F .	TR	Avg	PF		FO	A		TO	B	lk	Stl	Р	ts	Avg
1040		147	347	.424	76	188	.40	-	100	12		87	9	88		97	2.9	77	_	2	110	2	86	4		34	_		13.8
397	-	45	119	.378	22	64	.34	_	34	30		72	3	37	_	40	3.3	22		0	51	-	20	3		11	-		12.2
1437		192	466	.412	98	252	.38	_	134	16		07	12	125		.37	3.0	99		2	16		106	7		45			13.4
					90	232		9	134	110	0 .0	07	12	123	ין נ	.37	3.0	95	9	2	10	1	100	/		40	0.	10	13.4
	ONFER	_	_		0.5.0	EC.1			-				0.55			TO				EC			TO			0			
Min	Avg	FG	FGA	Pct	3FG	FGA	Pct		FT	FT/		'ct	Off	Def		TR	Avg	PF	_	FO	A		TO	B		Stl	-	'ts	Avg
546	30.3	84	189	.444	44	105	.41	9	57	73	3 .7	81	3	48		51	2.8	45	5	2	58		48	4	1	14	26	69	14.9

546 30.3 84 189 .444 44 105 .419 57 73 .781 3 48 51 2.8 45 2

14 269 14.9

BRAIDEN SHAW



		.E, ID/ GLE H			Pof	fore BY				iu -															
								Seifert a	at Fagle	High S	chool														
2017-18	B SEA	SON I	HIGH	S								v the lo	daho Sta	tesmar	1 as										
PTS –						a senior						,													
1st H –													locks as		or										
2nd H –								ecruit i	n the st	tate of Ic	laho in	the cla	ass of 20)13 by											
REB –						SPN.co																			
AST –					- · ·	Named t	to the 5/	A All-St	ate Sec	ond Tea	m by tl	he Idah	o States	man											
STL –																									
BLK –					20	017-1	8 GAN	IE-BY	-GAM	E															
FGM -					Opp	onent		D	ate	GS Mir	n FG	FGA	Pct 3FG	FGA	Pct	FT FTA	Pct	Off D	ef TR	Avg F	PF FO	A TO	Blk	Stl Pts	Avg
FGA –					Mis	sissippi V	alley State	11/	11/17								DN								
3PM -					at F	Princeton		11/	15/17								DN	Р							
-					UT	Arlington		11/	18/17								DN	P							
3PA –					Nia	gara		11/2	21/17								DN	Р							
FTM -						Alabama			24/17								DN	P							
FTA –					vs.	UMass		11/2	25/17								DN	Р							
CAREER	R HIGH	IS				Jtah Valle	y		29/17								DN	Р							
PTS 10 v	rs. Utah Si	tate – 11	/30/16			Jtah State	/		02/17								DN								
	. Utah Sta					iois State			06/17								DN								
	x) vs. Pep			17		Weber Sta	ate		09/17								DN								
	t Portland				Uta				16/17								DN								
	Portland -					ho State			21/17								DN								
	x) last at			7		as Southe	rn		23/17																T
	x) last at x) last vs.					tland			28/17																
	. Utah Sta			17		nt Mary's			30/17																-
				/00/10		San Franci	isco		04/18																
	x) last vs.	Idano St	ate – 12/	/20/16		Pacific			06/18																-
3PM -						perdine			11/18																
3PA –						Santa Clar	а		13/18																-
	LMU – 12					ola Maryn			18/18																
FTA 6 at	LMU – 12	2/31/16				n Diego	lount		20/18																
MISCEL	LANE	ous				Saint Mary	ı's		25/18																
		17-	.18	Career		cific			27/18																-
Double-Figure	Points			1 (1-0)		Loyola Mai	rymount		01/18																
				1 (1-0)		Gonzaga	iyinoune		03/18																
20-plus Point		-				nta Clara			08/18																
Double-Figure		-		1 (1-0)		n Francisc	0		10/18										-			-			-
Double-Doubl		-		-		Pepperdine			15/18																
3-plus Steals		-		-		San Diego	-		17/18																+
3-plus Blocks		-		-		Portland			22/18																
3-plus 3-poin		-	-	-		Izaga			24/18																+
Scoring Leade	er	-	-	-	Tota			52/1	/ 10																
Rebound Lead	der		-	1 (1-0)	100	415																			
Assist Leader		-	-	-																					
CADEED	O CTAI	пети	CC (A														·								
CAREEF						FOA	D	250	EC.4	D I	E-T	ET A	D	011	D (TD		DE	50		TO	DI	011	D'	
Year	GP	GS	Min	0	FG	FGA	Pct	3FG	FGA	Pct	FT	FTA	Pct	Off	Def	TR	Avg	PF	FO	A	TO	Blk	Stl	Pts	Avg
2015-16	19	0	56	2.9	3	6	.500	0	0	.000	6	12	.500	5	10	15	0.8	9	0	3	3	1	4	12	0.6
2016-17	31	2	203	6.5	18	31	.581	0	0	.000	8	20	.400	24	36	60	1.9	31	0	5	11	1	10	44	1.4
2017-18																									
TOTAL	50	2	259	5.2	21	37	.568	0	0	.000	14	32	.438	29	46	75	1.5	40	0	8	14	2	14	56	1.1
CAREEF	R STAT	ISTIC	CS (C	ONFER	RENC	E GAN	IES)																		
Year	GP	GS	Min	_	FG	FGA	Pct	3FG	FGA	Pct	FT	FTA	Pct	Off	Def	TR	Avg	PF	FO	A	TO	Blk	Stl	Pts	Avg
2015-16	12	0	30	2.5	2	3	.667	0	0	.000	3	6	.500	5	5	10	0.8	7	0	2	3	1	3	7	0.6
2016-17	16	1	114		7	14	.500	0	0	.000	4	13	.308	13	25	38	2.4	20	0	3	2	1	5	18	1.1
2010-17	10	1	114	/.1	- /	14		U	0	.000	-+	1.2	.500	10	2.5	50	2.4	20				1	5	10	1.1
	20	1	144	E 1	9	17	.529	0	0	000	7	19	200	10	30	48	1.7	27	0	5	E	2	8	25	0.9
TOTAL	28		144	5.1	9	1/	1.529	0	0	.000	/	1 19	.368	18	30	48	1./	21	0	5	5	2	ð	25	0.9

2017-18 SEASON - PPG: 0.0 RPG: 0.0 APG: 0.0 BPG: 0.0 SPG: 0.0 FG%: .000 3FG%: .000 FT%: .000 2016-17 · Sophomore

- Received WCC All-Academic Honorable Mention Received Gold Honors on the WCC Commissioner's Honor Roll
- · Played in 31 games and started twice
- · Posted season highs of 10 points (Utah State), 11 rebounds (at Portland), 2 assists (at Portland), 2 steals (twice) and 1 block (Pacific)
- · Scored in double figures once and had double figures rebounds once · Led the team in rebounds once
- Against Utah State in Salt Lake hit 4 of 4 from the field for 10 points and added 5 rebounds and 1 assist
- · In his first career start had 4 points, 11 rebounds and 2 assists at Portland

2015-16 • Freshman • Played in 19 games

- Posted season highs of 3 points (Adams State), 3 rebounds (twice), 1 assist (3 times), 2 steals (San Diego) and 1 block (San Diego) Shot 50.0 percent from the field
- Personal

· Also recruited by Boise State, Utah State and Utah

• Wife's name is Morgan . Parents are Kelly and Launette Shaw

honors

- ٠ Has two brothers and two sisters
- Served a mission for The Church of Jesus Christ of Latter-day Saints in Sacramento

· Earned All-Southern Idaho Conference and SIC All-Academic Team

• Averaged 14 points and 9 rebounds as a junior at Eagle High School

Played for Hoop Dreams Idaho travel team coached by Ed Boyce

· Father Kelly Shaw played for BYU's junior varsity squad in the 1980s

DALTON NIXON



OREM HS

2017-18 SEASON HIGHS

PTS	15 vs. UT Arlin	gton – 11/18/1	7
1st H	5 (2x) last at U	tah State – 12,	/02/17
2nd H	13 vs. UT Arlin	gton – 11/18/1	7
REB	8 vs. UT Arlingt	ion – 11/18/17	
AST	3 (2x) last at U	tah State – 12,	/02/17
STL	2 vs. Princeton	- 11/15/17	
BLK	1 (3x) last vs. I	llinois State –	12/06/17
FGM	5 vs. UT Arlingt	ion – 11/18/17	
FGA	7 (2x) last vs. l	Niagara — 11/2	1/17
3PM	-		
3PA	2 vs. MVSU – 1	1/11/17	
FTM	5 vs. UT Arlingt	ton – 11/18/17	
FTA	6 vs. UT Arlingt	ion – 11/18/17	
CAR	EER HIGH	S	
PTS	15 vs. UT Arling	gton — 11/18/1	7
1st H	6 at San Diego	- 1/24/15	
2nd H	13 vs. UT Arling	gton — 11/18/1	7
REB	8 vs. UT Arlingt	on — 11/18/17	
AST	4 at San Franci	sco — 1/3/15	
STL	2 vs. Princeton	- 11/15/17	
BLK	2 vs. Santa Cla	ra – 1/31/15	
FGM	5 vs. UT Arlingt	on – 11/18/17	
FGA	9 vs. SVU – 11,	/19/14	
3PM	1, 3 times, last	at Saint Mary's	- 1/17/15
3PA	2 (4x) last vs. M	VSU - 11/11/1	7
FTM	5 vs. UT Arlingt	on – 11/18/17	
FTA	6 vs. UT Arlingt	on – 11/18/17	
MISC	ELLANEC	US	
		17-18	Career
Double-	Figure Points	1 (0-1)	2 (1-1)

20-plus Points Double-Figure Reb Double-Doubles 3-plus Steals 3-plus Blocks 3-plus 3-point FG Scoring Leader

Rebound Leader

CAREER STATISTI

CAREER STATISTI

GP GS

27

g

36

GP GS

14

14

Assist Leader

2014-15

2017-18

2014-15

2017-18 TOTAL

TOTAL

Year

Year

2014-15 • Freshman • Played in 27 games and started 2 · Posted season highs of 10 points (Southern Virginia), 4 rebounds (4 4A Utah state title times), 4 assists (San Francisco), 2 blocks (Santa Clara) and 1 steal · Named first-team all-state by the Deseret News and the Salt Lake (4 times) Tribune and All-Valley by the Daily Herald

- · Posted 10 points, 3 rebounds, 2 assists and 1 steal vs. Southern Virginia
- · Had 7 points, 3 rebounds, 1 assist and 1 block vs. Chaminade
- Totaled 5 points and 4 boards at Weber State
- Hit 4 of 4 from the field for 8 points and added 3 rebounds and 1 steal at San Diego

Before BYU

- A four-year letterman playing for Golden Holt at Orem High School • Orem's all-time leading scorer with 1,367 points and a three-time firstteam all-state honoree
- As a senior averaged 20.2 points, 8.9 rebounds, 1.7 assists and 1.1 steals as Orem finished 18-9 overall, 10-2 in region play and advanced to the 4A state championship game
- Named first-team all-state by the Deseret News and the Salt Lake Tribune
- As a junior averaged 17.5 points, 8.2 rebounds, 1.7 assists and 1.3 steals and hit 21 threes as Orem finished 20-4 overall and 13-1 in region play
- · Named first-team all-state by the Deseret News and the Salt Lake Tribune, All-Valley by the Daily Herald

- As a sophomore averaged 12.5 points and 5.5 rebounds and hit 33 threes as Orem finished 24-1 overall, 14-0 in region play and won the
- Named the 4A Tournament MVP as a sophomore
- National position recruiting rankings: 51st by ESPN
- · Played for the Utah Prospects during the AAU season

Personal

- Parents are Kevin and Stephanie Nixon
- . Has two sisters
- . His father Kevin Nixon played at BYU from 1991-93 Also recruited by Arizona State, Creighton, Hawaii, San Diego, San Francisco, Utah, Utah State and Weber State
- Served a mission for The Church of Jesus Christ of Latter-day Saints in Boston

n — 11/15/	'17			017 1	0.044		CAN	-																						
Illinois Sta	ate – 12,	/06/17			8 GAM				14	50	FOA	D 1	050	FOA	D.I.	ET	ETA	0.1	0//	D (TD		DE	50		TO	DI	011	DI	
gton – 11/	18/17			ponent		_		GS	Min	FG	FGA	Pct	3FG	FGA	Pct	FT	FTA	Pct	Off	Def	TR	Avg	PF	FO	A	TO	Blk	Stl	Pts	Avg
Niagara –	11/21/	17			alley State	-	11/17	_	19	4	7	.571	0	2	.000	0	0	.000	6	0	6	6.0	2	0	3	2	1	0	8	8.0
				Princeton			15/17		22	1	1	1.000	0	0	.000	2	2	1.000	0	2	2	4.0	4	0	0	3	1	2	4	6.0
11/11/17				Arlington			18/17 21/17	_	19 20	5	6	.833 .286	0	1 0	.000	5	6 5	.833	4	4	8	5.3 5.0	3	0	1	0	0	1	15 7	9.0 8.5
gton – 11/2	18/17			igara Alabama			24/17		18	1	1	1.000	0	0	.000	3 5	6	.833	0	2	2	5.0 4.4	4	0	2	2	0	0	7	8.2
gton – 11/	18/17			UMass			25/17	_	10	0	5	.000	0	1	.000	0	0	.000	1	3	4	4.4	4	0	1	1	0	0	0	6.8
IS				Utah Valle	M.		29/17	_	11	3	3	1.000	0	0	.000	0	0	.000	1	1	2	4.0	0	0	0	1	0	1	6	6.7
ngton – 11,	/18/17			Utah State			02/17		21	2	5	.400	0	1	.000	1	1	1.000	1	2	3	3.9	2	0	3	0	0	1	5	6.5
-1/24/1				nois State		_	06/17		14	3	4	.750	0	0	.000	2	5	.400	2	0	2	3.7	3	0	2	0	1	0	8	6.7
rgton – 11,				Weber State	ate		09/17		14	5	_ T	.750			.000 [2		.400 DN		0	2	5.7	5		2	0	1	0	0	0.7
ton – 11/1			Uta		110		16/17											DN												
cisco — 1/3				ho State			21/17											DN												
1 – 11/15/				as Southe	rn		23/17		_									5.1								-				
ara — 1/31				tland			28/17																							
gton — 1/31			Sai	nt Mary's			30/17																							
1/19/14	0/1/			San Franci	isco		04/18																							
t at Saint N	lon/o	1/17/15		Pacific		01/0	06/18																							
AVSU – 11	· ·	1/1//10	Per	operdine		01/	11/18																							
gton – 11/1			at	Santa Clar	a	01/	13/18																							
gton – 11/1 gton – 11/1			Loy	vola Maryn	nount	01/	18/18																							
	10/1/		Sa	n Diego		01/2	20/18																							
DUS			at	Saint Mary	/'s		25/18																							
17-1	8	Career	Pa	cific		01/2	27/18																							
1 (0-	l)	2 (1-1)	at	Loyola Ma	rymount	-	01/18																							
-		0 (0-0)		Gonzaga			03/18																							
-		0 (0-0)		nta Clara			08/18																							
-		0 (0-0)		n Francisc			10/18	_																						
-		0 (0-0)		Pepperdine	e	-	15/18																							
-		0 (0-0)		San Diego		-	17/18	_																					_	
-		0 (0-0)		Portland			22/18																							
1 (0-1	1)	1 (0-1)		nzaga		02/2	24/18	0	150	01	20	500	0	5	000	10	05	700	10	17	22	0.7	10	0	14	0	2	0	<u> </u>	0.7
1 (0-1		1 (0-1)	Tot	ais				0	158	21	39	.538	0	5	.000	18	25	.720	16	17	33	3.7	19	0	14	9	3	6	60	6.7
1 (1-(1 (1-0)																												
-		L GAN																	-			-								
	<u> </u>	-		ECA	Pct	3FG	FGA	P	at	FT	ET		ot	Off	Def		TD	Aug	PF		EO	A		TO	PI	k	C+I	P		Aug
GS	Min	Avg	FG	FGA				P(FT	FT/		ct	Off	Def	_	TR	Avg			FO	A		TO	BI	_	Stl	P	_	Avg
2	262	9.7	20	47	.426	3	18	.16		13	13	_	000	12	33		45	1.7	32	_	1	21		12	4		4	5		2.1
0	158	17.6	21	39	.538	0	5	.00		18	25	_	20	16	17	_	33	3.7	19	_	0	14		9	3		6	6		6.7
2	420	11.7	41	86	.477	3	23	.13	30	31	38	8. 8	16	28	50		78	2.2	51		1	35		21	7		10	11	6	3.2
ISTIC	S (CC	ONFER	ENC	E GAN	IES)																									
GS	Min	Avg	FG	FGA	Pct	3FG	FGA	P	ct	FT	FT/	A P	ct	Off	Def		TR	Avg	PF		FO	A		TO	BI	k	Stl	P	S	Avg
2	168	12.0	8	18	.444	1	8	.12	25	10	10) 1.0	000	5	19	1	24	1.7	19)	1	12		9	3		2	2	7	1.9
2	168	12.0	8	18	.444	1	8	.12	25	10	10) 1.0	000	5	19	1	24	1.7	19)	1	12		9	3	5	2	2	7	1.9

DALTON NIXON

#41 • LUKE WORTHINGTON 6-10 • 235 • JR • FORWARD

MEQUON, WISCONSIN HOMESTEAD HS

2017-18 SEASON HIGHS

201	1-18 SEAS		15
PTS	11 vs. Niagara	- 11/21/17	
1st H	4 (3x) last at U	ltah Valley – 11	/29/17
2nd H	9 vs. Niagara -	- 11/21/17	
REB	6 vs. UMass –	11/25/17	
AST	2 vs. Niagara -	- 11/21/17	
STL	2 vs. Alabama	- 11/25/17	
BLK	1 (2x) last vs.	Utah – 12/16/1	.7
FGM	5 vs. Niagara -	- 11/21/17	
FGA	6 (2x) last vs.	UMass – 11/25	j/17
3PM	-		
3PA	-		
FTM	3 vs. UMass –		
FTA	4 (3x) last vs.	UMass – 11/25	i/17
CAR	EER HIGH	S	
PTS	12 vs. SVU – 1	1/19/14	
1st H	8 vs. SVU – 11	/19/14	
2nd H	9 vs. Niagara -	- 11/21/17	
REB	6 (2x) last vs. l	UMass — 11/25	/17
AST	2 vs. Niagara –	- 11/21/17	
STL	2 (2x) last vs. /	Alabama – 11/2	25/17
BLK	1 (6x) last vs. l	Utah — 12/16/1	7
FGM	6 vs. SVU – 11	/19/14	
FGA	7 (2x) last vs. S	SVU - 11/19/14	1
3PM	-		
3PA	-		
FTM	3 (4x) last vs. l	UMass — 11/25	/17
FTA	4 (6x) last vs. l	UMass — 11/25	/17
MIS	CELLANEC	DUS	
		17-18	Career
Double-	Figure Points	1 (1-0)	2 (2-0)
20-plus	Points	-	0 (0-0)

2017-18 SEASON - PPG: 4.3 RPG: 3.3 APG: 0.3 BPG: 0.2 SPG: 0.4 FG%: .488 3FG%: .000 FT%: .480 2017-18 • Junior · A team captain

2014-15 · Sophomore · Played in 33 games and started 21

- · Posted season highs of 12 points (Southern Virginia), 6 rebounds (Utah State), 1 assist (6 times), 2 steals (Southern Virginia) and 1 block (twice)
- Had 7 points, 4 rebounds and 1 steal vs. Arkansas-Little Rock · Scored a career-best 12 points on 6 of 7 shooting from the field to go
- with 4 boards and 2 steals vs. Southern Virginia Totaled 4 points and 6 boards at Utah State
- · Had 2 points and 5 boards vs. Gonzaga in the WCC Championship game

2013-14 • Freshman

- Received Silver Honors on the WCC Commissioner's Honor Roll Posted season highs of 7 points (Santa Clara), 4 rebounds (at Saint
- Mary's), 2 field goals made (twice), 3 free throws made (Santa Clara). Hit 2 of 3 from the field and 3 of 4 from the free throw line to score 7
- points against Santa Clara on Feb. 6 Grabbed 4 rebounds, including 3 on the offensive end, and scored a
- point against Saint Mary's on Feb. 15 Started in games against Portland, San Diego and Loyola Marymount
- from Feb. 22 until March 8

Before BYU

Played for Kevin McKenna at Homestead High School 2017 18 CAME BY CAME

- Ranked the No. 7 prospect in the class of 2013 in the state of Wisconsin and No. 43 among power forwards nationally by ESPN.com
- One of seven Wisconsin players nominated for the McDonald's All-America Game
- As a senior was a team captain and averaged 13.6 points and 10.0 rebounds per game
- Led Homestead to a record of 13-7 overall and 8-4 in league play Named Wisconsin Basketball Coaches Association Division I All-State Honorable Mention
- Named third-team All-Area by the Milwaukee Wisconsin Journal Sentinel
- Named first-team All-North Shore Conference
- · As a junior, averaged 12 points, 9 rebounds and 2 blocks
- · Led Homestead to a record of 15-5 overall and 10-3 in league play
- Named first-team All-North Shore Conference
- Played for Wisconsin Playground Elite coached by Duane "Ike" Wilson · Played football at Homestead, was a team captain and helped lead
- team to the 2012 Wisconsin state title · Received all-conference, all-region and all-state honors in football

Personal

- Parents are John and Kris Worthington
- · Has one brother and two sisters
- ٠ Also recruited by Butler, Princeton, Penn, Davidson, Yale, DePaul, Lehigh, Bucknell, Utah State and Saint Louis
- Served a mission for The Church of Jesus Christ of Latter-day Saints in Chile

k) last vs.	Utah - 1	2/16/17			2017-18	b gan	IE-BY	GAM	E																						
. Niagara				- [Opponent		Da	ate	GS	Min	FG	FGA	Pct	3FG	FGA	Pct	FT	FTA	Pct	Off	Def	TR	Avg	PF	FO	Α	TO	Blk	Stl	Pts	Avg
() last vs.			7	- [Mississippi Va	alley State	e 11/1	1/17	*	18	2	3	.667	0	0	.000	2	5	.400	1	3	4	4.0	2	0	1	0	0	0	6	6.0
., 1401 10.	omado	11/20/1	,	-	at Princeton		11/1	5/17	*	12	1	4	.250	0	0	.000	0	1	.000	0	1	1	2.5	2	0	0	1	0	1	2	4.0
				-	UT Arlington		11/1	8/17	*	16	3	3	1.000	0	0	.000	1	1	1.000	2	1	3	2.7	0	0	0	1	0	0	7	5.0
. UMass –	11/25/1	7		-	Niagara		11/2	1/17	*	21	5	6	.833	0	0	.000	1	4	.250	2	2	4	3.0	3	0	2	0	1		11	6.5
 c) last vs. 			7	1 8	vs. Alabama		11/2		*	16	1	5	.200	0	0	.000	2	4	.500	1	4	5	3.4	3	0	0	0	0	2	4	6.0
		11/20/1	,		vs. UMass		11/2		*	19	2	6	.333	0	0	.000	3	4	.750	4	2	6	3.8	3	0	1	1	0	0	7	6.2
HIGH	IS				at Utah Valley	/	11/2		*	5	3	4	.750	0	0	.000	1	2	.500	2	0	2	3.6	3	0	0	0	0	0	7	6.3
s. SVU – 1	1/19/14				at Utah State			2/17	*	7	0	1	.000	0	0	.000	0	0	.000	1	3	4	3.6	2	0	0	1	0	0	0	5.5
. SVU – 11	/19/14			- 1	Illinois State			6/17	*	11	2		1.000	0	0	.000	2	2	1.000	0	2	2	3.4	0	0	0	1	0	0	6	5.6
. Niagara ·	- 11/21/	17		_ 1	vs. Weber Sta	ite		9/17	*	14	0	2	.000	0	0	.000	0	0	.000	0	1	1	3.2	2	0	0	1	0	1	0	5.0
<) last vs.	UMass –	11/25/17	7	}	Utah		-	6/17	*	16	1	2	.500	0	0	.000	0	0	.000	2	3	5	3.4	3	0	0	1	1	0	2	4.7
. Niagara -	- 11/21/	17			Idaho State			1/17	*	11	0	3	.000	0	0	.000	0	2	.000	1	2	3	3.3	0	0	0	0	0	0	0	4.3
<) last vs.	Alabama	- 11/25/	'17		Texas Souther	rn		3/17																						_	
() last vs.	Utah – 1	2/16/17			Portland			8/17																							
. SVU – 11	l/19/14				Saint Mary's			0/17																							
<) last vs.	SVU – 11	/19/14		11	at San Franci	SCO		4/18																							
				11	at Pacific			6/18																					_		
				1 1	Pepperdine			1/18																							
<) last vs.	UMass –	11/25/17	7	1 1	at Santa Clara			3/18													_	_			_	_	_	_	_	-	
<) last vs.	UMass –	11/25/17	7		Loyola Marym	IOUIIL		8/18													_				_	-	_		-	-	
LANE	פווכ				San Diego at Saint Mary	'c	-	5/18																	_	_	_				
		10	Comor		Pacific	3		7/18								_				_	_	_				-				-	
Delate	17-		Career	}	at Loyola Mar	vmount		1/18																						-	
Points	1 (1-		2 (2-0)	ł	at Gonzaga	ymount		3/18								-				_	-	-				-					
S .	-		0 (0-0)	1 1	Santa Clara			8/18																							
Reb	-		0 (0-0)	1 1	San Francisco			0/18																							
es	-		0 (0-0)	1 1	at Pepperdine			5/18																							
	-		0 (0-0)	11	at San Diego			7/18						_																	
	-		0 (0-0)	11	at Portland			2/18																							
t FG	-		0 (0-0)	1 1	Gonzaga			4/18																					_		
r	-		0 (0-0)	1 1	Totals				12	166	20	41	.488	0	0	.000	12	25	.480	16	24	40	3.3	23	0	4	7	2	5	52	4.3
ler	-		0 (0-0)	'			_																								
	-		0 (0-0)																												
STAT	ISTIC	S (AL	L GAN	/ES	S)																										
GP	GS	Min	Avg	F	G FGA	Pct	3FG	FGA	P	ct	FT	FTA	A P	ct	Off	Def		TR	Avg	PF		FO	A		TO	BI	k	Stl	Pt	s	Avg
31	3	251	8.1	1	2 26	.462	0	0	.0	00	8	20	.4	00	13	16		29	0.9	56	;	2	4		14	2		4	32		1.0
33	21	407	12.3	2	1 46	.457	0	0	.0	00	18	27	.6	67	23	32	1	55	1.7	93	;	4	6		14	2		10	60)	1.8
12	12	166	13.8	2	0 41	.488	0	0	.0	00	12	25	.4	80	16	24		40	3.3	23	;	0	4		7	2		5	52	2	4.3
76	36	824	10.8	5	3 113	.469	0	0	.0	00	38	72	.5	28	52	72	1	24	1.6	17	2	6	14	ł	35	6		19	14	4	1.9
о стлт		S (CO	NEED	ΕN	ICE GAM	FS)																							í –		
GP	GS	Min	Avg	F		Pct	3FG	FGA	P	ct	FT	FT	A P	ct	Off	Def		TR	Avg	PF		FO	A		TO	BI	k	Stl	Pt	s	Avg
16	2	147	9.2	5		.500	0	0	-	00	7	12	_	83	11	8	_	19	1.2	33		2	2		7	2		4	17	_	1.1
17	9	185	10.9	4		.400	0	0		00	6	8	_	50	5	13	_	18	1.1	50	_	3	3		3	1		3	14	_	0.8
	5	100	10.5	_	. 10		~	0	1.0		0	\vdash	,.		0	10	+		1.1	00	+	5			5		+	0	<u> </u>		0.0
33	11	332	10.1	ç) 20	.450	0	0	.0	00	13	20	.6	50	16	21		37	1.1	83	;	5	5		10	3		7	31	1	0.9

Double-Figure Reb Double-Doubles 3-plus Steals 3-plus Blocks 3-plus 3-point FG Scoring Leader Rebound Leader Assist Leader CAREER STA Year

2013-14

2014-15

2017-18

2013-14

2014-15

2017-18 TOTAL

CAREER STAT

TOTAL

Year

5 players scored in double figures 12/09/17 vs. Weber State, Haws 24, Bryant 13, Hardnett 11, Childs 10, Seljaas 10

6 players scored in double figures 02/25/16 vs. Portland, Fischer 21, Emery 18, Collinsworth 14, Chatman 13, Davis 11, Seljaas 10

No players scored in double figures 02/21/05 at Air Force, 39-70 L

One player recorded a double-double 12/09/17 vs. Weber State Yoeli Childs, 10 points, 10 rebounds

Two players recorded a double-double 02/04/17 vs. Portland Eric Mika, 23 points, 12 rebounds Yoeli Childs, 15 points, 10 rebounds

One player recorded a triple-double 03/16/16 vs. UAB Kyle Collinsworth, 19 points, 10 rebounds, 12 assists

Two double-digit rebounders 02/04/17 vs. Portland Eric Mika 12, Yoeli Childs 10

Six players had 5 or more rebounds 11/30/16 vs. Utah State, Childs 12, Rose 9, Mika 7, Emery 6, Guinn 6, Shaw 5

Five players had 6 or more rebounds 12/29/16 vs. Santa Clara, Mika 9, Rose 9, Childs 7, Haws 6, Shaw 6

Four players had 9 or more rebounds 12/30/06 vs. Seton Hall, Cummard 12, Plaisted 9 Young 9, Ainge 9

Two players fouled out 02/23/17 at Portland TJ Haws, Davin Guinn

Three or more players fouled out 01/03/09 vs. Wake Forest Chris Miles, Gavin MacGregor, Charles Abouo

A BYU player received a technical foul 11/15/17 at Princeton, Jahshire Hardnett

An opponent player received a technical foul 03/04/17 vs. LMU, Brandon Brown

A BYU coach received a technical foul 03/10/15 vs. Gonzaga, Dave Rose

An opponent coach received a technical foul 11/15/17 at Princeton, Mitch Henderson

A BYU player ejected from a game 12/02/15 at Utah, Nick Emery (flagrant 2 foul)

An opponent player ejected from a game 02/01/14 vs. Saint Mary's, Garrett Jackson (flagrant 2 foul)

A coach ejected from the game 11/15/17 at Princeton Princeton coach Mitch Henderson (2 technical fouls)

AT LEAST two players scored 20+ points 11/21/17 vs. Niagara, Bryant 22, Childs 21

Three players scored 20+ points 01/09/16 vs. San Francisco, Fischer 25, Emery 21, Seljaas 20

Four players scored 20+ points 01/13/79 vs. New Mexico, D. Ainge-27, Scott Runia-25, Devin Durrant-20, Alan Taylor-20

Two players scored 25+ points 11/28/15 vs. Belmont, Emery 27, Collinsworth 26

A player scored 30+ points 02/23/17 at Portland, Elijah Bryant 39

A player scored 40+ points 12/23/15 vs. New Mexico, Chase Fischer 41

A player attempted 20 or more field goals 11/26/16 vs. Utah Valley, Nick Emery 28

A player had 5 or more steals 01/05/17 at Saint Mary's, Nick Emery 5

A player had double-digit assists 03/18/16 vs. Virginia Tech, Kyle Collinsworth 10

A player made double-digit free throws 11/21/17 vs. Niagara, Elijah Bryant (13-14)

A player shot 100% at the free throw line (min. 8 atts) 12/16/17 vs. Utah, Elijah Bryant (8-8)

A player shot 100% from the floor (min. 5 atts) 12/21/17 vs. Idaho State, Payton Dastrup (5-5)

A player shot 100% on threes (min. 3 atts) 11/23/16 vs. Valparaiso, Davin Guinn (3-3) Did not make a 3-point field goal 03/08/14 vs. Loyola Marymount (0-12) W

Last time opponent did not make a 3-point field goal 02/20/16 vs. San Diego (0-20) W

BYU had six or fewer turnovers 01/05/17 at Saint Mary's, 3 L

BYU committed 25-plus turnovers 12/15/07 vs. Pepperdine, 29 W

BYU committed 11 or less team fouls in a game 12/09/17 vs. Weber State, 11 W

BYU scored 90 points 11/21/17 vs. Niagara, 95 W

BYU scored 100 points 11/26/16 vs. Utah Valley, 101 L

BYU scored 110 points 02/11/16 at San Francisco, 114 W

BYU scored less than 50 points in a game 1/15/08 at UNLV 41-70 L

Held opponent to less than 50 points in a game 02/20/16 vs. San Diego 91-33 W

BYU scored less than 40 points in a game 2/21/05 at Air Force 39-70 L

Held opponent to less than 40 points in a game 02/20/16 $\,$ vs. San Diego 91-33 W

Shot 60% from the field 01/03/15 at San Francisco (.600) 33-55

Opponent shot 60% from the field 12/22/05 at Utah State (.600) 36-60

Shot 70% from the field in a half 02/20/16 vs. San Diego (.714) 20-28

Did not miss a 2-point FG attempt in a half 02/23/04 vs. Air Force, 13-13 inside the arc, (14-17, .824 overall)

Shot less than 30% from the field 02/21/05 at Air Force, (.280), 14-50

Shot 100% from the free throw line 11/26/11 vs. Wisconsin (11-11)

Shot 90% from the free throw line (at least 10 attempts) 11/15/17 $\,$ at Princeton, (.926), 25-27 $\,$

Shot less than 50% from the free throw line 11/16/15 $\,$ at Long Beach State, (.381), 8-21 $\,$

Shot 60% on 3-pointers 02/11/16 at San Francisco (.630), 17-27

Shot 70% on 3-pointers 12/11/13 vs. Prairie View A&M (.714), 10-14

Opponent scored less than 20 points in the 1st half 02/20/16 vs. San Diego, 11 (39-11, 91-33 W)

Opponent scored less than 20 points in the 2nd half 01/10/13 vs. Pepperdine, 16 (46-16, 76-51 W)

BYU scored less than 20 points in the 1st half 02/21/05 at Air Force, 13 (BYU trailed 13-37)

BYU scored less than 20 points in the 2nd half 01/15/00 vs. Utah, 19

Opponent scored 50 or more points in a half 12/06/17 vs. Illinois State, 51 2nd half

BYU scored 50 or more points in the first half 03/15/17 vs. UT Arlington, 55

BYU scored 50 or more points in the second half 11/21/17 vs. Niagara, 64

BYU scored 60 or more points in the first half 11/25/14 vs. Chaminade, 66

BYU scored 60 or more points in the second half 11/21/17 vs. Niagara, 64

Won by 60 or more points (largest margin ever) 12/22/06 vs. W. Oregon (62) 102-40

Won by 50 or more points 02/20/16 vs. San Diego (58) 91-33

Won by 40 or more points 02/20/16 vs. San Diego (58) 91-33

Won by 30 or more points 11/11/17 vs. Mississippi Valley State (30) 91-61

#BYUhoops

Won by 25 or more points 01/19/17 vs. Pepperdine (29) 99-70

Lost by 35-plus points 11/22/04 vs. North Carolina (36) 86-50 Lost by 30-plus points 3/04/17 vs. Saint Mary's (31) 50-81 THE LAST TIME

Lost by 25-plus points 01/15/08 at UNLV (29) 70-41

Played an overtime game 12/22/15 vs. Harvard, 82-85 L (OT)

Won in single overtime 12/23/14 vs. UMass, 77-71 W (OT)

Lost in overtime 12/22/15 vs. Harvard, 82-85 L (OT)

Played a double OT game 11/24/14 vs. San Diego State, 87-92 L (20T)

Played a triple OT game 01/23/14 at Portland, 114-110 L (30T)

Won 15-straight games 2009-10 (15)

Won 10-straight games 2010-11 (10)

Lost 3-straight games 2013-14 @ Oregon, @ LMU, @ Pepperdine

Lost 4-straight games 2013-14 @ Utah, @ Oregon, @ LMU, @ Pepperdine

Lost 5-straight games 2004-05 @ UNM, @ AFA, @ Utah, UNLV, vs. UNM (at MWC)

Lost 9-straight games 1997-98

Lost 10-straight games 1996-97 (21) - school record

Played an NCAA tournament game 03/20/14 vs. Oregon-NCAA 2nd Round, 68-87

Won an NCAA tournament game 03/13/12 vs. Iona-NCAA 1st Round, 78-72

Won two NCAA tournament games1980-81Princeton 60-51, UCLA 78-55, Notre Dame
51-50, then lost to Virginia 60-742010-11Wofford 74-66, Gonzaga 89-67

 Won three
 NCAA Tournament games

 1980-81
 Princeton 60-51, UCLA 78-55, Notre Dame

 51-50, then lost to Virginia 60-74

Played in the NIT 03/15/17 vs. UT Arlington, 89-105 L

Won an NIT game 03/22/16 vs. Creighton, 88-82 W

Won two NIT games 2015-16 UAB 97-79, Virginia Tech 80-77, Creighton 88-82

Won three NIT games 2015-16 Advanced to NIT semifinals 2012-13 Advanced to NIT semifinals 1965-66 NIT CHAMPIONS 1950-51 NIT CHAMPIONS

Won a conference tournament 2000-01

Won a regular season conference title 2010-11

Won a conference regular season outright 2007-08

Defeated a ranked team 02/25/17 at Gonzaga (1/1), 79-71

Defeated a ranked team at home 02/04/16 vs. Saint Mary's (rv/25), 70-59

Defeated a ranked team on the road 02/25/17 at Gonzaga (1/1), 79-71

Was ranked in the top 25 AP Poll 03/14/11 Ranked 10th

Was ranked in the top 25 Coaches Poll 03/29/11 Ranked 13th

Finished season ranked in the top 25 polls 2010-11 10th (AP), 13th (Coaches)

23

Miss. Valley State 61 • 0-1

Official Basketball Box Score -- Game Totals -- Final Statistics Miss. Valley State vs BYU 11/11/17 7:05 pm at Provo, Utah, Marriott Center

MI	ss. Valley State 61 • (0-1													
			Total	3-Ptr		1	ound	- I							
##	Player			FG-FGA			Def T		PF	TP	A		Blk		Min
01	SCOTT, Dante	*	5-11	3-3	0-0	3	3	6	2	13	2	1	0	0	21
03	EVANS, Jordan	*	0-8	0-3	2-4	1	2	3	4	2	4	1	0	1	21
05	ECKWOOD, Tereke	*	5-12	2-4	4-4	0	5	5	3	16	2	1	0	0	30
21	ANAKWENZE, Arinze	*	3-7	0-0	0-0	0	0	0	3	6	0	1	0	0	10
33	WATSON, Jamal	*	6-7	0-0	0-0	1	0	1	3	12	2	0	0	0	28
00	LEWIS, Jeffery		1-4	1-4	0-0	0	0	0	2	3	0	1	0	0	12
10	EJEH, Emmanuel		1-1	0-0	0-0	0	1	1	0	2	0	0	0	1	13
12	HUNT, Lorenzo		0-0	0-0	0-0	0	2	2	0	0	0	0	0	0	9
15	DAVIS, Gemaal		1-5	0-0	1-2	0	1	1	0	3	0	0	0	0	1!
22	NAHIMY, Nate		2-6	0-3	0-0	0	1	1	0	4	1	0	0	1	15
23	ALLEN, LaCurtis		0-1	0-0	0-0	1	1	2	2	0	0	1	0	0	16
24	TAYLOR, Henry		0-0	0-0	0-0	0	0	0	0	0	0	0	0	0	4
32	ALLISON, Kaleb		0-2	0-0	0-0	1	0	1	0	0	0	0	0	0	(
	Team					2	3	5							
	Totals		24-64	6-17	7-10	9	19 2	28	19	61	11	6	0	3	20
	「% 1st Half: 1-2 50.0% U91 ● 1-0	2nd		-8 75.0)% Gan		7-10		.0%						2
			Total	3-Ptr		Reb	ound	s							
##	Player		FG-FGA	FG-FGA	FT-FTA	Off	Def T	ot	PF	TP	Α	TO	Blk	Stl	Mir
)2	SELJAAS, Zac	*	4-9	2-7	1-2	1	2	3	1	11	2	1	0	0	22
)3	BRYANT, Elijah	*	10-11	6-7	1-2	1	5	6	0	27	1	0	1	0	27
23	CHILDS, Yoeli	*	5-11	0-2	3-3	0		10	1	13	6	2	5	0	3
30	HAWS, TJ	*	4-7	3-4	3-3	0	4	4	2	14	5	2	2	1	29
41	WORTHINGTON, Luke	*	2-3	0-0	2-5	1	3	4	2	6	1	0	0	0	18
00	HARDNETT, Jahshire		0-1	0-0	1-2	0	3	3	0	1	2	0	0	0	25
01	BERGERSEN, Rylan		1-2	1-2	0-0	0	0	0	3	3	0	1	0	0	1
13	BROWN, Kajon		1-2	0-1	1-2	0	0	0	4	3	0	1	0	1	
15	DASTRUP, Payton		2-2	0-0	1-2	1	1	2	1	5	0	0	2	1	10
21	TROY, Evan		0-1	0-1	0-1	0	0	0	0	0	0	0	0	0	3
33	NIXON, Dalton		4-7	0-2	0-0	6	0	6	2	8	3	2	1	0	19
	Team			10.04		1	4	5							
	Totals		33-56	12-26	13-22	11	32 4	43	16	91	20	9	11	3	200
3FG F1 Offic	6 % 1st Half: 15-27 55.6% 6 % 1st Half: 7-14 50.0% 7 % 1st Half: 10-14 71.4% cials: Tommy Nunez, Larry Spinical fouls: Wiss. Valley Stat nical fouls: Miss. Valley Stat ndance: 14019	2nd 2nd bauld	i half: 3 ing, Brad	-12 41.7 -8 37.5 Ferrie	7% Gan	ne: 1	3-56 2-26 3-22	46	.2%						Deadt ebou 2
	re by periods	1st	2nd To	otal					In	0		2nd		ast	
	s. Valley State	23	38 6	51			Points		Paint	Т/			e Br		Benc
ΒYL	J	47	44 9	91			DELTA BYU	•	18 39	1		8 18		0 7	12 20
arg	FG - DELTA 2nd-00:00, BYU 2nd est lead - DELTA None, BYU by 4 TA led for 00:00, BYU led for 39	11 2no	1-07:44.	tiod for 00	.21				S	ore t	ied -	0 tim	es. times		

Last FG - DELTA 2nd-00:00, BYU 2nd-00:30. Largest lead - DELTA None, BYU by 41 2nd-07:44. DELTA led for 00:00. BYU led for 39:39. Game was tied for 00:21.

Official Basketball Box Score -- Game Totals -- Final Statistics UT Arlington vs BYU 11/18/17 7:35 pm at Provo, Utah, Marriott Center

UT Arlington 89 • 2-0

υı	Arlington 89 • 2-0														
			Total	3-Ptr		Reb	oun	ds							
##	Player		FG-FGA	FG-FGA	FT-FTA	Off	Def	Tot	PF	TP	Α	то	Blk	Stl	Min
01	Neal,Erick	*	7-14	3-7	4-5	0	3	3	2	21	10	2	0	2	32
03	Hawkins,Nathan	*	4-7	3-4	0-0	0	1	1	3	11	0	1	0	3	31
05	Wilson,Kaelon	*	4-8	1-1	1-2	0	1	1	2	10	2	1	0	0	32
13	Hamilton, Johnny	*	4-6	0-0	2-2	2	3	5	5	10	0	3	3	1	22
25	Hervey,Kevin	*	9-20	3-6	2-2	2	7	9	2	23	3	1	0	1	30
02	BRYANT, DJ		0-0	0-0	0-0	0	2	2	1	0	1	0	0	0	12
04	TURNER, Davion		1-2	1-1	0-0	0	1	1	0	3	1	0	0	0	11
15	MUIRHEAD, Scott		1-1	1-1	0-0	0	0	0	0	3	0	0	0	0	0+
22	Kabadyundi,Link		3-3	0-0	1-2	0	3	3	2	7	0	0	0	1	16
23	CLARKE, Mairega		0-0	0-0	1-2	0	2	2	1	1	0	2	1	1	14
	Team					4	2	6							
	Totals		33-61	12-20	11-15	8	25	33	18	89	17	10	4	9	200
3FG	6 % 1st Half: 6-11 54.5%	2nc	half: 6	-28 57.1 -9 66.7 -11 72.7	% Gan	ne: 3 ne: 1 ne: 1	2-20	60	.1% .0% .3%						Deadball ebounds 3

BYU 75 • 2-1

	0,0,0,0,1														
			Total	3-Ptr		Reb	oun	ds							
##	Player		FG-FGA	FG-FGA	FT-FTA	Off I	Def	Tot	PF	TP	Α	то	Blk	Stl	Min
02	SELJAAS, Zac	*	1-6	1-6	2-2	0	2	2	2	5	2	3	1	1	31
03	BRYANT, Elijah	*	3-14	1-9	8-9	0	2	2	3	15	0	1	1	2	29
23	CHILDS, Yoeli	*	6-13	0-2	0-0	2	3	5	1	12	1	3	2	1	32
30	HAWS, TJ	*	4-10	2-7	1-2	0	6	6	3	11	8	3	0	0	37
41	WORTHINGTON, Luke	*	3-3	0-0	1-1	2	1	3	0	7	0	1	0	0	16
00	HARDNETT, Jahshire		1-4	0-0	0-0	2	2	4	1	2	2	3	0	0	22
01	BERGERSEN, Rylan		0-0	0-0	0-0	0	0	0	0	0	0	0	0	0	2
13	BROWN, Kajon		0-0	0-0	0-0	0	0	0	0	0	0	0	0	0	2
15	DASTRUP, Payton		2-2	2-2	2-2	0	0	0	1	8	1	1	1	1	10
21	TROY, Evan		0-0	0-0	0-0	0	0	0	0	0	1	0	0	0	0+
33	NIXON, Dalton		5-6	0-1	5-6	4	4	8	3	15	1	0	0	1	19
	Team					0	1	1							
	Totals		25-58	6-27	19-22	10	21	31	14	75	16	15	5	6	200
3FG	% 1st Half:9-2733.3%% 1st Half:2-1513.3%% 1st Half:8-8100.0	2nc		-31 51.6 -12 33.3 -14 78.6	% Gan	ne: 2 ne: 6 ne: 1	5-27	22	.1% .2% .4%						Deadball ebounds 1

Officials: Randy McCall, Kevin Brill, Ryan Holmes Technical fouls: UT Arlington-Hamilton, Johnny. BYU-None. Attendance: 13636

by periods	1st	2nd	Total		In	Off	2nd	Fast	
rlington	43	46	89	Points	Paint	T/O	Chance	Break	E
	28	47	75	UTA BYU	36 30	16 10	13 12	0	

Last FG - UTA 2nd-00:00, BYU 2nd-00:07. Largest lead - UTA by 25 2nd-12:33, BYU by 6 1st-16:51. UTA led for 32:01. BYU led for 04:36. Game was tied for 03:23.

Official Basketball Box Score -- Game Totals -- Final Statistics BYU vs Princeton 11/15/17 7:05 p.m. at Princeton, N.J. (Jadwin Gym)

BVIL 65 - 2 0

	BYU 65 • 2-0 Total 3-Ptr Rebounds														
			Total	3-Ptr		Rel	ooun	ds							
##	Player	F	-G-FGA	FG-FGA	FT-FTA	Off	Def	Tot	PF	TP	Α	то	Blk	Stl	Min
23	CHILDS, Yoeli	f	1-4	0-1	6-6	0	11	11	0	8	1	5	3	0	39
41	WORTHINGTON, Luke	f	1-4	0-0	0-1	0	1	1	2	2	0	1	0	1	12
02	SELJAAS, Zac	g	4-5	3-4	0-0	0	0	0	1	11	1	1	0	0	34
03	BRYANT, Elijah	9	6-12	1-5	9-10	1	6	7	3	22	2	0	1	2	36
30	HAWS, TJ	q	2-7	1-4	5-5	0	1	1	4	10	1	1	0	0	26
00	HARDNETT, Jahshire		2-5	1-2	3-3	0	1	1	5	8	1	4	0	2	23
13	BROWN, Kajon		0-1	0-0	0-0	0	0	0	0	0	0	0	0	1	5
15	DASTRUP, Payton		0-0	0-0	0-0	0	0	0	0	0	0	0	0	0	3
33	NIXON, Dalton		1-1	0-0	2-2	0	2	2	4	4	0	3	1	2	22
	Team					0	0	0				1			
	Totals		17-39	6-16	25-27	1	22	23	19	65	6	16	5	8	200
FT % 1st Half: 8-8 100.0 2nd half: 17-19 89.5% Game: 25-27 92.6% ¹ Princeton 56 ● 0-2 Total 3-Ptr Rebounds															
	B land	1.								1				ايرم	
	Player	_			FT-FTA			Tot		TP			Blk		Min
04	LeBlanc, Mike	f	3-6	2-4	0-0	1	2	3	3	8	0	0	0	0	24
04 12	LeBlanc, Mike Stephens, Myles	f f	3-6 4-14	2-4 0-3	0-0 2-3	1 3	2 5	3 8	3 4	8 10	0 2	0 3	0	0 1	24 35
04 12 35	LeBlanc, Mike Stephens, Myles Brennan, Alec	f f f	3-6 4-14 1-4	2-4 0-3 1-2	0-0 2-3 0-0	1 3 0	2 5 2	3 8 2	3 4 1	8 10 3	0 2 1	0 3 0	0 0 0	0 1 0	24 35 22
04 12 35 03	LeBlanc, Mike Stephens, Myles Brennan, Alec Cannady, Devin	f f g	3-6 4-14 1-4 6-13	2-4 0-3 1-2 1-4	0-0 2-3 0-0 6-7	1 3 0 1	2 5 2 0	3 8 2 1	3 4 1 1	8 10 3 19	0 2 1 3	0 3 0 1	0 0 0	0 1 0 4	24 35 22 40
04 12 35 03 05	LeBlanc, Mike Stephens, Myles Brennan, Alec Cannady, Devin Bell, Amir	f f f	3-6 4-14 1-4 6-13 1-9	2-4 0-3 1-2 1-4 0-1	0-0 2-3 0-0 6-7 0-0	1 3 0 1 2	2 5 2 0 2	3 8 2 1 4	3 4 1 1 3	8 10 3 19 2	0 2 1 3 3	0 3 0 1 3	0 0 0 1	0 1 0 4 2	24 35 22 40 39
04 12 35 03 05 00	LeBlanc, Mike Stephens, Myles Brennan, Alec Cannady, Devin Bell, Amir Young, Aaron	f f g	3-6 4-14 1-4 6-13 1-9 0-0	2-4 0-3 1-2 1-4 0-1 0-0	0-0 2-3 0-0 6-7 0-0 0-0	1 3 0 1 2 0	2 5 2 0 2 0	3 8 2 1 4 0	3 4 1 1 3 0	8 10 3 19 2 0	0 2 1 3 3 0	0 3 0 1 3 0	0 0 0 1 0	0 1 0 4 2 0	24 35 22 40 39 3
04 12 35 03 05 00 02	LeBlanc, Mike Stephens, Myles Brennan, Alec Cannady, Devin Bell, Amir Young, Aaron Morales, Jose	f f g	3-6 4-14 1-4 6-13 1-9 0-0 1-1	2-4 0-3 1-2 1-4 0-1 0-0 1-1	0-0 2-3 0-0 6-7 0-0 0-0 0-0 0-0	1 3 0 1 2 0 0	2 5 2 0 2 0 0	3 8 2 1 4 0	3 4 1 3 0 1	8 10 3 19 2 0 3	0 2 1 3 3 0 0	0 3 0 1 3 0 1	0 0 0 1 0 0	0 1 0 4 2 0 0	24 35 22 40 39 3 4
04 12 35 03 05 00 02 15	LeBlanc, Mike Stephens, Myles Brennan, Alec Cannady, Devin Bell, Amir Young, Aaron Morales, Jose Schwieger, Ryan	f f g	3-6 4-14 1-4 6-13 1-9 0-0 1-1 2-3	2-4 0-3 1-2 1-4 0-1 0-0 1-1 1-2	0-0 2-3 0-0 6-7 0-0 0-0 0-0 0-0 0-0	1 3 0 1 2 0 0 1	2 5 2 0 2 0 0 3	3 8 2 1 4 0 0 4	3 4 1 3 0 1 3	8 10 3 19 2 0 3 5	0 2 1 3 0 0 0	0 3 0 1 3 0 1 3	0 0 0 1 0 0 0	0 1 0 4 2 0 0 0	24 35 22 40 39 3 4 17
04 12 35 03 05 00 02 15 22	LeBlanc, Mike Stephens, Myles Brennan, Alec Cannady, Devin Bell, Amir Young, Aaron Morales, Jose Schwieger, Ryan Desrosiers, Jerome	f f g	3-6 4-14 1-4 6-13 1-9 0-0 1-1 2-3 0-0	2-4 0-3 1-2 1-4 0-1 0-0 1-1 1-2 0-0	0-0 2-3 0-0 6-7 0-0 0-0 0-0 0-0 0-0 0-0	1 3 0 1 2 0 0 1 1	2 5 2 0 2 0 0 3 1	3 8 2 1 4 0 0 4 2	3 4 1 3 0 1 3 0	8 10 3 19 2 0 3 5 0	0 2 1 3 0 0 0 0 0	0 3 0 1 3 0 1 3 2	0 0 0 1 0 0 0 0 0	0 1 0 4 2 0 0 0 0 0	24 35 22 40 39 3 4 17 3
04 12 35 03 05 00 02 15 22 33	LeBlanc, Mike Stephens, Myles Brennan, Alec Cannady, Devin Bell, Amir Young, Aaron Morales, Jose Schwieger, Ryan Desrosiers, Jerome Much, Sebastian	f f g	3-6 4-14 1-4 6-13 1-9 0-0 1-1 2-3 0-0 2-3	2-4 0-3 1-2 1-4 0-1 0-0 1-1 1-2 0-0 1-2	0-0 2-3 0-0 6-7 0-0 0-0 0-0 0-0 0-0 0-0 1-2	1 3 0 1 2 0 0 1 1 1 1	2 5 2 0 2 0 0 3 1 3	3 8 2 1 4 0 0 4 2 4	3 4 1 3 0 1 3 0 1 3 0	8 10 3 19 2 0 3 5 0 6	0 2 1 3 0 0 0 0 0 2	0 3 0 1 3 0 1 3 2 4	0 0 0 1 0 0 0 0 0 0	0 1 2 0 0 0 0 0 0 0	24 35 22 40 39 3 4 17 3 10
04 12 35 03 05 00 02 15 22 33	LeBlanc, Mike Stephens, Myles Brennan, Alec Cannady, Devin Bell, Amir Young, Aaron Morales, Jose Schwieger, Ryan Desrosiers, Jerome Much, Sebastian Aririguzoh, Richmond	f f g	3-6 4-14 1-4 6-13 1-9 0-0 1-1 2-3 0-0	2-4 0-3 1-2 1-4 0-1 0-0 1-1 1-2 0-0	0-0 2-3 0-0 6-7 0-0 0-0 0-0 0-0 0-0 0-0	1 3 0 1 2 0 0 1 1 1 1 0	2 5 2 0 2 0 3 1 3 0	3 2 1 4 0 0 4 2 4 0	3 4 1 3 0 1 3 0	8 10 3 19 2 0 3 5 0	0 2 1 3 0 0 0 0 0	0 3 0 1 3 0 1 3 2 4 1	0 0 0 1 0 0 0 0 0	0 1 0 4 2 0 0 0 0 0	24 35 22 40 39 3 4 17 3
## 04 12 35 03 05 00 02 15 22 33 34	LeBlanc, Mike Stephens, Myles Brennan, Alec Cannady, Devin Bell, Amir Young, Aaron Morales, Jose Schwieger, Ryan Desrosiers, Jerome Much, Sebastian	f f g g	3-6 4-14 1-4 6-13 1-9 0-0 1-1 2-3 0-0 2-3	2-4 0-3 1-2 1-4 0-1 0-0 1-1 1-2 0-0 1-2	0-0 2-3 0-0 6-7 0-0 0-0 0-0 0-0 0-0 0-0 1-2	1 3 0 1 2 0 0 1 1 1 1	2 5 2 0 2 0 0 3 1 3	3 8 2 1 4 0 0 4 2 4	3 4 1 3 0 1 3 0 1 3 0	8 10 3 19 2 0 3 5 0 6	0 2 1 3 0 0 0 0 0 2	0 3 0 1 3 0 1 3 2 4	0 0 0 1 0 0 0 0 0 0	0 1 2 0 0 0 0 0 0 0	24 35 22 40 39 3 4 17 3 10 3

Score by periods	1st	2nd	Total		In	Off	2nd	
BYU	29	36	65	Points	Paint	T/0	Chance	B
Princeton	29	27	56	BYU PRIN	22 24	16 22	11	
Last FG - BYU 2nd-01:10, PRI Largest lead - BYU by 11 2nd			1st-05:00.				d - 11 tim naed - 17	

BYU led for 19:57. PRIN led for 10:05. Game was tied for 09:58.

Official Basketball Box Score -- Game Totals -- Final Statistics Niagara vs BYU 11/21/17 7:05 pm at Provo, Utah, Marriott Center

Niagara 88 • 1-3

	-		Total	3-Ptr		Reb	ooun	ds							
##	Player		FG-FGA	FG-FGA	FT-FTA	Off	Def	Tot	PF	TP	А	то	Blk	Stl	Min
00	Barton, Chris	*	2-5	0-1	6-6	0	2	2	5	10	2	1	0	1	29
10	Dukes, Kahlil	*	7-19	4-12	2-2	0	2	2	3	20	3	2	0	1	31
11	Prochet, Marvin	*	2-6	0-3	0-0	4	4	8	4	4	2	1	2	1	36
13	Scott, Matt	*	13-24	5-12	5-9	3	4	7	4	36	1	4	0	3	38
32	Robb, Dominic	*	2-5	0-0	3-6	2	5	7	3	7	1	0	0	0	26
04	Tate, Keleaf		1-2	1-1	0-0	0	2	2	0	3	0	1	0	0	4
05	Towns, James		0-1	0-1	2-2	0	1	1	1	2	3	1	0	0	15
24	King, Greg		1-2	0-0	0-0	0	2	2	4	2	0	1	3	0	14
30	Kuakumensah, Greg		2-2	0-0	0-0	0	1	1	2	4	1	0	0	1	7
	Team					1	2	3							
	Totals		30-66	10-30	18-25	10	25	35	26	88	13	11	5	7	200
3FC	6 % 1st Half: 13-30 43.3% 6 % 1st Half: 3-13 23.1% 7 % 1st Half: 5-7 71.4%	2nc	l half: 17 l half: 7- l half: 13	-17 41.2	9% Gan	ne: 3 ne: 1 ne: 1	0-30	33	.3%						Deadball ebounds 3
BY	U 95 • 3-1														

			Total	3-Ptr		Reb	oun	ds							
##	Player		FG-FGA	FG-FGA	FT-FTA	Off I	Def	Tot	PF	TP	Α	то	Blk	Stl	Min
00	HARDNETT, Jahshire	*	3-6	0-1	0-0	1	2	3	3	6	1	1	0	0	21
02	SELJAAS, Zac	*	2-4	2-4	2-2	0	3	3	3	8	1	1	0	0	28
23	CHILDS, Yoeli	*	10-17	0-0	1-3	2	3	5	4	21	1	2	1	2	35
30	HAWS, TJ	*	4-8	2-3	8-9	0	6	6	2	18	6	2	0	0	36
41	WORTHINGTON, Luke	*	5-6	0-0	1-4	2	2	4	3	11	2	0	1	1	21
03	BRYANT, Elijah		3-7	3-4	13-14	0	7	7	3	22	0	3	1	0	28
13	BROWN, Kajon		0-0	0-0	0-0	0	0	0	0	0	0	1	0	0	7
15	DASTRUP, Payton		1-1	0-0	0-0	0	2	2	0	2	1	2	0	0	4
33	NIXON, Dalton		2-7	0-0	3-5	1	3	4	1	7	2	2	0	1	20
	Team					1	2	3							
	Totals		30-56	7-12	28-37	7	30	37	19	95	14	14	3	4	200
3FG	% 1st Half: 2-6 33.3%	2nd	half: 17 half: 5 half: 25	-6 83.3	% Gan	ne: 3 ne: 7 ne: 2	7-12	58	.3%						Deadball ebounds 3

Officials: Gregory Nixon, Tommy Nunez, Kelly Pfeifer Technical fouls: Niagara-None. BYU-None.

Score by periods	1st	2nd	Total		In	Off	2nd	Fast	
Niagara	34	54	88	Points	Paint	T/O	Chance		B
BYU	31	64	95	NIA BYU	30 44	12 14	12 9	6 4	
Last FG - NIA 2nd-00:09, BYL Largest lead - NIA by 6 2nd-1 NIA led for 12:36. BYU led for	5:52, BYU b	y 12 2					- 4 times iged - 10		

Lead changed - 10 times.

 Off
 2nd
 Fast

 T/O
 Chance
 Break
 Bench

 16
 0
 5
 12

 22
 11
 3
 14

Δ

Official Basketball Box Score -- Game Totals -- Final Statistics Alabama vs BYU 11/24/17 2:30 PM at Steinberg Wellness Center - Brooklyn, NY

Alabama 71 • 5-0

		Total	3-Ptr		Reb	ounds							
## Player		1	FG-FGA	FT-FTA	1	Def To		TP	A	то	Blk	Stl	Mir
00 Hall, Donta	1		0-0	2-2	2		9 3	14	0	0	1	0	27
4 Giddens, Danie	1 1		0-0	2-2	0		2 1	8	1	0	3	1	21
2 Sexton, Collin		2.44	0-1	4-6	3		7 2	10	3	3	Ő	1	30
2 Ingram, Dazon			0-2	3-4	1		3 2	13	3	1	Ő	Ô	3
3 Petty, John	9		4-7	0-0	0		1 1	16	1	1	1	2	34
1 Norris, Riley	-	2-5	0-2	0-0	1		3 2	4	1	1	0	1	1
3 Reese, Alex		0-0	0-0	0-0	Ō		2 0	0	0	Ô	Ő	Ô	
5 Johnson Jr, Av	erv	1-3	1-1	0-0	Ő		0 4	3	Ő	Ő	Ő	Ő	10
Jones, Herbert	,	1-3	0-0	1-2	1		4 2	3	3	3	1	1	2
o Smith, Galin		0-0	0-0	0-0	0		0 2	0	0	0	0	0	(
Team					0	3	3	-					
Totals		27-55	5-13	12-16	8	26 3	4 19	71	12	9	6	6	20
FG % 1st Half: 18-30 FG % 1st Half: 4-5 FT % 1st Half: 2-3	80.0% 2r		-25 36.0 L-8 12.5 D-13 76.9	5% Gar	ne: 2 ne: 5 ne: 1	5-13	49.1% 38.5% 75.0%						Deadt ebou 1,2
3YU 59 • 3-2		Total	3-Ptr		Reb	ounds	5						
# Player		FG-FGA	FG-FGA	FT-FTA	1	Def To	1	TP	A	то	Blk	Stl	Mi
3 CHILDS, Yoeli	1		0-1	3-9	6		1 2	21	0	3	2	0	3
1 WORTHINGTON			0-0	2-4	1		5 3	4	Ő	0	0	2	1
 HARDNETT, Jal 			0-0	0-0	Ō		0 4	6	5	2	õ	ō	2
3 BRYANT, Elijah			1-4	0-0	0		4 1	5	1	3	0	1	3
HAWS, TJ	ç		1-6	0-0	1		4 1	9	6	1	0	0	3
BERGERSEN, R		0-0	0-0	0-0	0		0 0	0	0	0	0	0	
2 SELJAAS, Zac	,	2-6	2-5	1-2	2		3 4	7	1	1	1	Ō	2
BROWN, Kajon		0-0	0-0	0-0	0	0	0 2	0	0	1	0	0	
5 DASTRUP, Payl		0-2	0-1	0-0	0	1	1 0	0	0	0	0	0	
3 NIXON, Dalton		1-1	0-0	5-6	0	2	2 4	7	2	0	0	0	1
Team					3	1	4						
Totals		22-59	4-17	11-21	13	21 3	4 21	59	15	11	3	3	20
FG % 1st Half: 12-28 FG % 1st Half: 1-7 FT % 1st Half: 6-11 fficials: Marques Pettie echnical fouls: Alabam ttendance: 1240 D17 Barclays Center C	14.3% 2r 54.5% 2r grew, Bill Jaco a-None. BYU	nd half: 5 obson, Bre	-10 30.0 -10 50.0)% Gar	ne: 4	4-17	37.3% 23.5% 52.4%						Deadl ebou 6,2
core by periods	1st	2nd T	otal				In	0	ff	2nd	Fa	ast	
labama	42		71			Points	Pain	t T/	0 0	Chanc	e Bri	eak	Bend
YU	31		59			UA BYU	42 34	1		10 7		6 2	10 14
ast FG - UA 2nd-01:13, E argest lead - UA by 15 2r A led for 38:08. BYU led	nd-10:39, BYU	by 3 1st-19						Score t .ead ch					
Official Basketba Brigham Young v 1/29/17 7 p.m. Brigham Young 8	s Utah Va at Orem,	lley Utah (U	CCU Ce										
DI .		Total	3-Ptr			bounds	1	-		TC		<u> </u>	
# Player		-	FG-FGA	-		Def To		TP	A		Blk	Stl	Mi
3 CHILDS, Yoeli			2-2	4-6	6	5 1		24	4	3	3	1	3
WORTHINGTON	V.Luke 1	3-4	0-0	1-2	2	0	2 3	7	0	0	0	0	

			Iotai	3-Ptr		ке	boun	ias .							
##	Player		FG-FGA	FG-FGA	FT-FTA	Off	Def	Tot	PF	TP	Α	то	Blk	Stl	Min
23	CHILDS, Yoeli	f	9-13	2-2	4-6	6	5	11	2	24	4	3	3	1	37
41	WORTHINGTON, Luke	f	3-4	0-0	1-2	2	0	2	3	7	0	0	0	0	5
00	HARDNETT, Jahshire	g	2-4	2-2	2-2	0	1	1	2	8	2	3	0	0	21
03	BRYANT, Elijah	g	3-8	2-5	0-0	0	9	9	4	8	4	4	0	3	32
30	HAWS, TJ	g	4-13	2-9	1-1	0	1	1	2	11	4	1	0	1	34
01	BERGERSEN, Rylan		0-0	0-0	0-0	0	2	2	0	0	1	0	0	0	3
02	SELJAAS, Zac		2-4	2-4	2-2	0	3	3	3	8	2	2	2	1	25
13	BROWN, Kajon		1-1	0-0	1-1	0	0	0	1	3	1	0	0	0	4
15	DASTRUP, Payton		1-2	0-1	0-0	0	0	0	3	2	1	0	0	0	4
21	TROY, Evan		0-0	0-0	0-0	0	0	0	0	0	0	0	0	0	1
24	CANNON, McKay		2-4	2-3	2-2	0	2	2	2	8	6	1	1	1	20
33	NIXON, Dalton		3-3	0-0	0-0	1	1	2	0	6	0	1	0	1	14
	Team					0	0	0				1			
	Totals		30-56	12-26	13-16	9	24	33	22	85	25	16	6	8	200
3FC	5 % 1st Half: 17-32 53.1% 5 % 1st Half: 5-13 38.5% 7 % 1st Half: 3-3 100.0	2nd		-24 54.2 -13 53.8 -13 76.9	3% Gan	ne: 3 ne: 1 ne: 1	2-26	5 46	.2%						Deadball ebounds 3

Utah Valley 58 • 4-3

Utah Valley 58 • 4-3														
		Total	3-Ptr		Reb	oun	ds							
## Player		FG-FGA	FG-FGA	FT-FTA	Off I	Def	Tot	PF	TP	Α	то	Blk	Stl	Min
00 Manyang, Akolda	с	4-6	0-0	3-6	2	3	5	3	11	0	3	2	1	26
02 Toolson, Jake	g	5-10	0-1	4-4	1	3	4	0	14	1	3	0	1	32
03 Randolph, Brandon	g	7-13	1-1	1-1	0	4	4	1	16	2	4	0	2	38
11 Toolson, Conner	g	1-6	0-3	0-0	0	2	2	4	2	1	2	0	1	35
25 Ogbe, Kenneth	g	2-9	0-3	5-10	0	3	3	2	9	1	2	0	2	37
10 Nakwaasah, Ben		0-1	0-0	2-2	2	0	2	0	2	0	1	0	0	12
21 Nelson, Zach		1-1	0-0	0-0	0	0	0	1	2	1	0	0	0	5
22 Neilson, Isaac		0-0	0-0	2-4	1	2	3	2	2	0	1	0	0	15
Team					1	0	1				1			
Totals		20-46	1-8	17-27	7	17	24	13	58	6	17	2	7	200
3FG % 1st Half: 1-3 33.3%	2nd 2nd	half: 8	-5 0.0 -13 61.5	% Gan	ne: 2 ne: ne: 1	1-8	12	.5% .5% .0%						Deadball ebounds 5

Officials: Gregory Nixon, Bob Staffen, Mike Scyphers Technical fouls: Brigham Young-None. Utah Valley-None.

Attend	lance:	7574	5	

Score by periods	1st	2nd	Total
Brigham Young	42	43	85
Utah Valley	26	32	58
: FG - BYU 2nd-00:28, L Jest lead - BYU by 29 2r			Lst-18:

Last FG - BYU 2nd-00:28, UVU 2nd-00:19. Largest lead - BYU by 29 2nd-00:28, UVU by 1 1st-18:27. BYU led for 37:29. UVU led for 01:35. Game was tied for 00:56.

Official Basketball Box Score -- Game Totals -- Final Statistics BYU vs UMass 11/25/17 2:35 pm at Barclays Center (Brooklyn, N.Y.)

BYU 68 • 4-2

	U 68 • 4-2													
		Total	3-Ptr		Reb	ound	ds .							
##	Player	FG-FGA	FG-FGA	FT-FTA	Off	Def '	Tot	PF	TP	Α	то	Blk	Stl	Min
23	CHILDS, Yoeli f	7-15	1-1	4-6	3	8	11	1	19	5	0	4	2	37
41	WORTHINGTON, Luke f	2-6	0-0	3-4	4	2	6	3	7	1	1	0	0	19
00	HARDNETT, Jahshire g	4-7	0-1	2-2	0	2	2	3	10	2	3	0	2	30
03	BRYANT, Elijah g	5-12	2-6	6-6	2	1	3	2	18	3	0	0	3	39
30	HAWS, TJ g	0-10	0-3	1-2	1	1	2	2	1	3	3	0	1	28
01	BERGERSEN, Rylan	1-2	0-1	0-0	0	0	0	0	2	0	0	0	1	6
02	SELJAAS, Zac	3-6	1-4	0-0	0	1	1	5	7	0	1	0	0	14
13	BROWN, Kajon	0-0	0-0	0-0	1	0	1	0	0	0	1	0	0	5
15	DASTRUP, Payton	2-3	0-1	0-0	1	4	5	3	4	2	0	2	1	11
33	NIXON, Dalton	0-5	0-1	0-0	1	3	4	0	0	1	1	0	0	11
	Team				6	2	8				1			
	Totals	24-66	4-18	16-20	19	24	43	19	68	17	11	6	10	200
3FG FT	6 % 1st Half: 2-8 25.0% 2n	d half: 13 d half: 2 d half: 12		% Gan	ne: 2 ne: 4 ne: 1	1-18	22	.4% .2% .0%						Deadball tebounds 1
		Total	3-Ptr		Reb	ound	ts							
##	Player		FG-FGA	FT-FTA		Def		PF	TP	Δ	то	Blk	Stl	Min
00	HINES, Malik f	4-5	0-0	2-2	0	3	3	4	10	0	3	2	2	25
45	HOLLOWAY, Rashaan c	6-8	0-0	4-6	2	6	8	3	16	2	1	3	0	16
02	PIPKINS, Luwane	1-12	0-5	7-10	0	ŏ	Ő	1	9	1	1	Ő	1	36
23	ANDERSON, C.J.	3-7	0-0	0-0	0	5	5	4	6	7	6	0	0	35
42	MILLER, Rayshawn	0-0	0-0	0-0	0	0	0	0	0	1	0	0	0	14
04	McLEAN, Unique	3-6	0-0	2-2	1	1	2	2	8	2	1		1	25
05				2-2				2	0			1		
	BALDWIN, Chris	3-7	2-4	0-0	1	7	8	2	0 8	1	2	2	0	21
	PIERRE, Carl	3-7 3-7												
12	PIERRE, Carl		2-4	0-0	1	7	8	3	8	1	2	2	0	21
12		3-7	2-4 3-5	0-0 0-0	1 0	7 0	8 0	3 0	8 9	1 1	2 0	2 0	0	21 23
05 12 14	PIERRE, Carl TURNER-MORRIS,Khale	3-7	2-4 3-5	0-0 0-0	1 0 0	7 0 2 1	8 0 2	3 0 1	8 9	1 1 0	2 0	2 0	0	21 23 5
12 14 FG 3FG FT Offic Tech Atte	PIERRE, Ćarl TURNER-MORRIS,Khale Team Totals \$% 1st Half: 13-23 56.5% 2n \$% 1st Half: 4-7 57.1% 2n	3-7 0-0 23-52 half: 10 half: 7 Eades	2-4 3-5 0-0 5-14 -7 14.3 '-8 87.5	0-0 0-0 0-0 15-20	1 0 0 2	7 0 2 1 25 3-52 5-14	8 0 2 3 31 44 35	3 0 1 18 .2% .7%	8 9 0	1 1 0	2 0 0	2 0 0	0 0 0 4	21 23 5
12 14 FC 3FC FT Offic Tech Atte Barc	PIERRE, Čarl TURNER-MORRIS,Khale Team Totals 5% 1st Half: 13-23 56.5% 2n 5% 1st Half: 13-23 56.5% 2n 6% 1st Half: 8-12 66.7% 2n 6% 1st Half: 8-12 66.7% 2n chals: Ed Corbett, Bert Smith, Tom nicial fouls: BYU-None. UMass-Ho ndance:	3-7 0-0 23-52 half: 10 half: 1 half: 7 Eades	2-4 3-5 0-0 5-14 -7 14.3 '-8 87.5	0-0 0-0 0-0 15-20	1 0 2 6 ne: 2 ne: 1	7 0 2 25 3-52 5-14 5-20	8 0 2 3 31 44 35 75	3 0 1 18 .2% .7% .0%	8 9 0 66	1 0 15	2 0 0	2 0 0	0 0 0 4	21 23 5 200 Deadball tebounds 3,2
12 14 FC 3FC FT Offic Tech Atte Barc	PIERRE, Čarl TURNER-MORRIS, Khale Team Totals i% 1st Half: 13-23 56.5% 2n % 1st Half: 4-7 57.1% 2n % 1st Half: 8-12 66.7% 2n itals: Ed Corbett, Bert Smith, Tom incial foul: BVU-None. UMass-Ho ndance: lays Center Classic re by periods 1st	3-7 0-0 23-52 d half: 10 d half: 1 d half: 7 Eades LLOWAY, 2nd To 40	2-4 3-5 0-0 5-14 -29 34.5 -7 14.3 -8 87.5 Rashaan.	0-0 0-0 0-0 15-20	1 0 2 6 ne: 2 ne: 1	7 0 2 1 25 3-52 5-14	8 0 2 3 31 44 35 75	3 0 1 .2% .7% .0%	8 9 0 66	1 1 0 15	2 0 14 2nd	2 0 8 Fa	0 0 4	21 23 5 200 Deadball tebounds

Score by periods BYU	28	2nd	Total 68
UMass	38	28	66

Last FG - BYU 2nd-00:04, UMASS 2nd-00:13. Largest lead - BYU by 9 1st-16:52, UMASS by 12 1st-04:34. BYU led for 09:14. UMASS led for 29:07. Game was tied for 01:27.

Official Basketball Box Score -- Game Totals -- Final Statistics BYU vs Utah State 12/02/17 7:00 pm at Logan, Utah (Dee Glen Smith Spectrum)

BYU 75 • 6-2

Total 3-Ptr Rebounds 23 CHILDS, Yoeli fG-FGA FG-FGA FT-FTA Off Def Tot PF TP A TO BIX 23 CHILDS, Yoeli f G FT-FTA Off Def Tot PF TP A TO BIX Wind SELJAAS, Zac 1 6 O 0
--

BYU	28	47	75
Utah State	24	42	66

Largest lead - BYU by 11 2nd-02:30, USU by 8 1st-08:42. BYU led for 15:09. USU led for 18:01. Game was tied for 06:50.

Points BYU	In Paint 36	Off T/O 10	2nd Chance 4	2	Bench 26
USU	30	15	13	4	13
			- 7 times ged - 7 ti		

Score tied - 4 times. Lead changed - 4 times.

Official Basketball Box Score -- Game Totals -- Final Statistics Illinois State vs BYU 12/06/17 7:05 pm at Provo, Utah, Marriott Center

Illi			Total	3-Ptr		. Reb	ounds						
##	Player		FG-FGA	FG-FGA	FT-FTA	Off [Def Tot	PF	TP	Α	то	Blk	Stl Mi
03	Evans, Keyshawn	*	6-11	2-5	0-0	1	2 3		14	6	2	0	0 3
10	Fayne, Phil	*	9-15	0-0	1-2	2	3 5	3	19	1	3	0	0 3
23	Tinsley, William	*	0-5	0-4	0-0	0	2 2		0	0	1	0	1 1
25	Williams, Madison Yarbrough, Milik	*	0-4 4-8	0-1 0-3	0-0 5-6	0	2 2		0 13	1	1	0	2 2
52 00	Gassman, Isaac	•	0-3	0-3	0-0	0	2 2		0	0	0	0	0 1
05	Hein, Matt		0-2	0-1	0-0	0	1 1		0	0	1	Ő	0 2
24	Martin, Jerron		1-3	0-1	0-0	0	0 0		2	1	0	0	0
30	Litwiller, Luke		0-0	0-0	0-0	0	0 0		0	0	0	0	0
32	Bruninga, Taylor		7-10	5-8	1-1	1	4 5		20	0	0	0	0 2
	Team		27.61	7.24	7.0	2	2 4		60	1.4	10	-	4 20
	Totals		27-61	7-24	7-9		25 33	17	68	14	13	1	4 20
	% 1st Half: 7-30 23.3%			-31 64.5				4.3%					Deadl Rebou
	% 1st Half: 0-15 0.0% % 1st Half: 3-4 75.0%			-9 77.8 -5 80.0				9.2% 7.8%					1
BYI	J 80 • 7-2												
**	Player		Total FG-FGA	3-Ptr FG-FGA	FT-FTA		ounds Def Toi	PF	TP	А	то	Blk	Sti Mi
00	HARDNETT, Jahshire	*	2-6	0-3	0-0	0	4 4		4	2	0	0	0 2
)3	BRYANT, Elijah	*	6-11	3-7	2-3	1	8 9	2	17	9	3	1	3 3
23	CHILDS, Yoeli	*	6-10	0-1	5-7	1	6 7		17	0	3	0	1 2
0	HAWS, TJ	*	8-16	4-9	0-0	0	2 2		20	3	0	0	1 3
+1)2	WORTHINGTON, Luke	*	2-2 2-5	0-0 0-2	2-2 0-0	0	2 2		6 4	0 4	1	0 0	0 1 0 2
15	SELJAAS, Zac DASTRUP, Payton		0-0	0-2	0-0	0	0 0		0	0	0	0	0 2
24	CANNON, McKay		2-4	0-2	0-0	Ő	3 3		4	2	2	0	2 2
33	NIXON, Dalton		3-4	0-0	2-5	2	0 2		8	2	0	1	0 1
	Team					1	0 1						
	Totals		31-58	7-24	11-17	5	27 32	13	80	22	9	2	7 20
	% 1st Half: 15-30 50.0% % 1st Half: 6-15 40.0%		d half: 16 d half: 1	-28 57.1 -9 11.1	.% Gan .% Gan	ne: 3	1-58 5 '-24 2	3.4% 9.2%					Deadl Rebou
	% 1st Half: 3-3 100.0		d half: 1 d half: 8-	-9 11.1		ne: /	1-17 6	9.2% 4.7%					3
ffic	als: Tom Eades, Paul Janss nical fouls: Illinois State-No	en, Ra	ay Natilli YU-None										
	idance: 12250	ne. b	ro none.										
	re by periods	1st		otal			Points	In Paint	01 T/		2nd hance	Fa: Bre	
llino SYU	bis State	17 39		58 30			ILS BYU	34	4		10 5	2	22
ort I	G - ILS 2nd-00:06, BYU 2nd-0	4.07							core ti	ad () time		
	cial Basketball Box S	Scor	e Gar	ne Tota	als Fi	nal S	Statist	ics					
JTA							Statist	ics					
1T/ 2/	H vs BYU		, Utah,	Marrio		er		ics					
ТА 2/ JT/	\H vs BYU 16/17 9:05 pm at P \H 65 ● 7-3			Marriot		er Reb	ounds		тр	A	то	Blk	Stl Mi
דו 2/ נדו #	\H vs BYU 16/17 9:05 pm at P		, Utah,	Marriot	tt Cento	er Reb	ounds	: PF	TP 11	A	<u>T0</u>	Blk 0	Stl Mi
2/ JT/ #	NH vs BYU 16/17 9:05 pm at P AH 65 • 7-3 Player	rova	, Utah, Total FG-FGA	3-Ptr FG-FGA	tt Cento	Reb	ounds Def Toi	: PF	_				
JT 3	H vs BYU 16/17 9:05 pm at P AH 65 • 7-3 Player Barefield, Sedrick Bibbins, Justin Collette, David	rovo * * *	Total FG-FGA 5-12 2-4 6-11	3-Ptr FG-FGA 1-6 1-3 0-1	FT-FTA 0-0 1-2 0-1	Reb Off I 0 1	ounds Def Tol 0 0 5 6	PF 1 5 2	11 6 12	1 2 1	2 2 2	0 0 0	0 3 1 3 2 2
T 2 J J 1 3 1	H vs BYU 16/17 9:05 pm at P AH 65 • 7-3 Player Barefield, Sedrick Bibbins, Justin Collette, David Rawson, Tyler	rovo *	Total FG-FGA 5-12 2-4 6-11 5-10	3-Ptr FG-FGA 1-6 1-3 0-1 2-6	FT-FTA 0-0 1-2 0-1 3-4	Reb Off [0 1 1 3	ounds Def Tol 0 0 5 6 7 10	PF 1 5 2 3	11 6 12 15	1 2 1 8	2 2 2 3	0 0 0	0 3 1 3 2 2 1 3
1 2/ 0 1 3 1 0	H vs BYU 16/17 9:05 pm at P AH 65 • 7-3 Player Barefield, Sedrick Bibbins, Justin Collette, David Rawson, Tyler Bealer, Gabe	rovo * * *	Total FG-FGA 5-12 2-4 6-11 5-10 6-9	3-Ptr FG-FGA 1-6 1-3 0-1 2-6 1-4	FT-FTA 0-0 1-2 0-1 3-4 0-1	Reb Off [0 1 1 3 1	ounds Def Tol 0 0 5 6 7 10 4 5	PF 1 5 2 3 3	11 6 12 15 13	1 2 1 8 1	2 2 3 1	0 0 0 0	0 3 1 3 2 2 1 3 1 2
JT J J J J J J J J	HY vs BYU 16/17 9:05 pm at P AH 65 • 7-3 Player Barefield, Sedrick Bibbins, Justin Collette, David Rawson, Tyler Bealer, Gabe Caldwell, Kolbe	rovo * * *	Total FG-FGA 5-12 2-4 6-11 5-10 6-9 0-2	3-Ptr FG-FGA 1-6 1-3 0-1 2-6 1-4 0-0	FT-FTA 0-0 1-2 0-1 3-4 0-1 2-2	Reb Off [0 1 1 3 1 0	ounds Def Tot 0 0 1 5 6 7 10 4 5 2 2	PF 1 5 2 3 3 2 2	11 6 12 15 13 2	1 2 1 8 1 0	2 2 3 1 0	0 0 0 0 0	0 3 1 3 2 2 1 3 1 2 1 2 1 1
1 2 1 3 1 0 2 5	H vs BYU 16/17 9:05 pm at P AH 65 • 7-3 Player Barefield, Sedrick Bibbins, Justin Collette, David Rawson, Tyler Bealer, Gabe Caldwell, Kolbe Van Dyke, Parker	rovo * * *	Total FG-FGA 5-12 2-4 6-11 5-10 6-9	3-Ptr FG-FGA 1-6 1-3 0-1 2-6 1-4	FT-FTA 0-0 1-2 0-1 3-4 0-1	Reb Off [0 1 1 3 1	ounds Def Tol 0 0 5 6 7 10 4 5	PF 1 5 2 3 3 3 2 2 0 0	11 6 12 15 13	1 2 1 8 1	2 2 3 1	0 0 0 0	0 3 1 3 2 2 1 3 1 2
TA 2/ IT/ # 0 1 3 1 0 2 5 0	H vs BYU 16/17 9:05 pm at P AH 65 • 7-3 Player Barefield, Sedrick Bibbins, Justin Collette, David Rawson, Tyler Bealer, Gabe Caldwell, Kolbe Van Dyke, Parker Connor, Jake	rovo * * *	Total FG-FGA 5-12 2-4 6-11 5-10 6-9 0-2 0-4	3-Ptr FG-FGA 1-6 1-3 0-1 2-6 1-4 0-0 0-2	FT-FTA 0-0 1-2 0-1 3-4 0-1 2-2 0-0	Reb Off [0 1 1 3 1 0 0	ounds Def Tot 0 0 1 5 6 7 10 4 5 2 2 0 0	PF 1 5 2 3 3 2 0 0 0 0	11 6 12 15 13 2 0	1 2 1 8 1 0 1	2 2 3 1 0 0	0 0 0 0 0 0	0 3. 1 3. 2 2. 1 3. 1 2. 1 1. 0
TA 2/ ITA # 0 1 3 1 0 2 5 0 4	H vs BYU 16/17 9:05 pm at P AH 65 • 7-3 Player Barefield, Sedrick Bibbins, Justin Collette, David Rawson, Tyler Bealer, Gabe Caldwell, Kolbe Van Dyke, Parker	rovo * * *	Total FG-FGA 5-12 2-4 6-11 5-10 6-9 0-2 0-4 0-0	3-Ptr FG-FGA 1-6 1-3 0-1 2-6 1-4 0-0 0-2 0-0	FT-FTA 0-0 1-2 0-1 3-4 0-1 2-2 0-0 0-0	Reb Off [0 1 1 3 1 0 0 0 0 1 0 0	ounds Def Tot 0 0 1 5 6 7 10 4 5 2 2 0 0 0 0	PF 1 5 2 3 3 3 2 0 0 0 0 0 2	11 6 12 15 13 2 0 0	1 2 1 8 1 0 1 0	2 2 3 1 0 0 0	0 0 0 0 0 0 0 0	0 3. 1 3. 2 2 1 3. 1 2. 1 1. 0 0 0
T 2 J J 1 3 1 0 2 5 0 4	H vs BYU 16/17 9:05 pm at P AH 65 • 7-3 Player Barefield, Sedrick Bibbins, Justin Collette, David Rawson, Tyler Bealer, Gabe Caldwell, Kolbe Van Dyke, Parker Connor, Jake Johnson, Jayce Popoola, Christian Team	rovo * * *	Total FG-FGA 5-12 2-4 6-11 5-10 6-9 0-2 0-4 0-0 2-3 0-1	3-Ptr FG-FGA 1-6 1-3 0-1 2-6 1-4 0-0 0-2 0-0 0-0 0-0 0-0	FT-FTA 0-0 1-2 0-1 3-4 0-1 2-2 0-0 0-0 2-3 0-0	Reb Off I 0 1 1 3 1 0 0 0 1 0 0 0	ounds <u>Def Tot</u> 0 1 5 6 7 10 4 5 2 2 0 0 0 0 2 3 0 0 1 1	PF 1 5 2 3 3 2 0 0 0 0 0 0 0 0 0 0 0 0 0	11 6 12 15 13 2 0 0 0 6 0	1 2 1 8 1 0 1 0 0 0 0	2 2 3 1 0 0 0 3 0	0 0 0 0 0 0 0 0 0 0	0 3 1 3 2 2 1 3 1 2 1 1 0 0 0 1 0 1
T/2/ 17/ 1 1 1 1 1 1 2 5 0 4 0 4 0	HY vs BYU 16/17 9:05 pm at P AH 65 • 7-3 Player Barefield, Sedrick Bibbins, Justin Collette, David Rawson, Tyler Bealer, Gabe Caldwell, Kolbe Van Dyke, Parker Connor, Jake Johnson, Jayce Popoola, Christian Team Totals	**************************************	Total FG-FGA 5-12 2-4 6-11 5-10 6-9 0-2 0-4 0-0 2-3 0-1 26-56	3-Ptr FG-FGA 1-6 1-3 0-1 2-6 1-4 0-0 0-2 0-0 0-0 0-0 0-0 0-0 5-22	FT-FTA 0-0 1-2 0-1 3-4 0-1 2-2 0-0 0-0 0-0 2-3 0-0 8-13	Reb Off I 0 1 1 3 1 0 0 0 1 0 0 1 0 7	ounds Def Tol 0 0 1 5 6 7 10 2 2 2 0 0 2 3 0 1 1 21 28	PF 1 5 2 3 3 3 2 0 0 0 2 0 0 0 2 0 0 1 1 5 5 2 3 3 2 0 0 0 0 3 2 0 0 1 1 5 5 1 3 3 2 0 0 0 1 1 5 1 1 1 5 5 1 1 1 1 1 1 1 1 1	11 6 12 15 13 2 0 0 0 6 0	1 2 1 8 1 0 1 0 0 0	2 2 3 1 0 0 0 3 0	0 0 0 0 0 0 0 0 0	0 3 1 3 2 2 1 3 1 2 1 1 0 0 0 1 0 1 0 6 20
T 2 1 1 1 1 1 1 1 1	H vs BYU 16/17 9:05 pm at P AH 65 • 7-3 Player Barefield, Sedrick Bibbins, Justin Collette, David Rawson, Tyler Bealer, Gabe Caldwell, Kolbe Van Dyke, Parker Connor, Jake Johnson, Jayce Popoola, Christian Team Totals % 1st Half: 12-27 44.4% % 1st Half: 12-27 12.16.7%	* * * * *	Total FG-FGA 5-12 2-4 6-11 5-10 6-9 0-2 0-4 0-0 2-3 0-1 26-56 1balf: 14	3-Ptr FG-FGA 1-6 1-3 0-1 2-6 1-4 0-0 0-2 0-0 0-0 0-0 0-0 0-0 5-22	FT-FTA 0-0 1-2 0-1 2-2 0-0 2-3 0-0 2-3 0-0 8-13 % Garn	Reb Off [0 1 1 3 1 0 0 0 0 1 0 0 0 7 ne: 24 5	ounds Def Tot 0 0 0 1 5 6 7 10 4 5 2 2 0 0 2 2 0 0 1 1 21 28 6-56 4	PF 1 5 2 3 3 2 0 0 0 0 1 5 2 3 3 2 0 0 0 0 0 0 0 0 0 0 0 0 0	11 6 12 15 13 2 0 0 0 6 0	1 2 1 8 1 0 1 0 0 0 0	2 2 3 1 0 0 0 3 0	0 0 0 0 0 0 0 0 0 0	0 3 1 3 2 2 1 3 1 2 1 1 0 0 0 1 0 1
T 2 1 3 1 3 1 3 1 3 1 3 1 3 1 3 1 3 1 3 1 5 5 5 6 7 7 7 7 7 7 7 7	H vs BYU 16/17 9:05 pm at P AH 65 • 7-3 Player Barefield, Sedrick Bibbins, Justin Collette, David Rawson, Tyler Bealer, Gabe Caldwell, Kolbe Van Dyke, Parker Connor, Jake Johnson, Jayce Poppola, Christian Team Totals % 1st Half: 12-27 16.7% % 1st Half: 2-2 106.7%	* * * * *	Total FG-FGA 5-12 2-4 6-11 5-10 6-9 0-2 0-4 0-0 2-3 0-1 26-56	3-Ptr FG-FGA 1-6 1-3 0-1 2-6 1-4 0-0 0-2 0-0 0-0 0-0 0-0 0-0 5-22	FT-FTA 0-0 1-2 0-1 2-2 0-0 2-3 0-0 2-3 0-0 8-13 % Garn	Reb Off I 0 1 1 3 1 0 0 0 1 0 0 1 0 0 7 ne: 20	ounds Def Tot 0 0 0 1 5 6 7 10 4 5 2 2 0 0 2 2 0 0 1 1 21 28 6-56 4	PF 1 5 2 3 3 2 0 0 0 0 0 1 8 18 6.4%	11 6 12 15 13 2 0 0 0 6 0	1 2 1 8 1 0 1 0 0 0 0	2 2 3 1 0 0 0 3 0	0 0 0 0 0 0 0 0 0 0	0 3 1 3 2 2 1 3 1 2 1 1 0 0 0 1 0 6 20 Deadl Rebou
T 2 1 3 1 3 1 3 1 3 1 3 1 3 1 3 1 3 1 3 1 3 1 5 5 5 6 7 7 7 7 7 7 7 7	Ht vs BYU 16/17 9:05 pm at P AH 65 • 7-3 Player Barefield, Sedrick Bibbins, Justin Collette, David Rawson, Tyler Bealer, Gabe Caldwell, Kolbe Van Dyke, Parker Connor, Jake Johnson, Jayce Popoola, Christian Team Totals % 1st Half: 12-27 44.4% % 1st Half: 2-2 100.0 J 77 • 9-2	* * * * *	Total FG-FGA 5-12 2-4 6-11 5-10 6-9 0-2 0-4 0-0 2-3 0-1 26-56 d half: 14 d half: 3- d half: 6-	3-Ptr FG-FGA 1-6 1-3 0-1 2-6 1-4 0-0 0-0 0-0 0-0 0-0 5-22 -29 48.3 -10 30.0 -11 54.5	FT-FTA 0-0 1-2 0-1 3-4 0-1 2-2 0-0 2-3 0-0 2-3 0-0 8-13 1% Gan	Reb Off [0 1 1 3 1 0 0 0 1 0 0 1 0 0 1 1 0 0 0 1 1 3 1 0 0 0 7 ne: 5 ne: 5 ne: 5 Reb	ounds Def Tod 0 0 0 1 5 6 7 10 4 5 2 2 0 0 2 2 0 0 1 21 28 2-5-56 4-7-22 2 1-13 6 oounds 0	PF 1 5 2 3 3 2 0 0 0 1 18 6.4% 2.7% 1.5%	11 6 12 15 13 2 0 0 6 0 6 5	1 2 1 8 1 0 1 0 0 0 1 1 4	2 2 3 1 0 0 0 3 0	0 0 0 0 0 0 0 0 0 0	0 3 1 3 2 2 1 3 1 2 1 1 0 0 0 0 1 0 0 0 1 0 0 1 0 0 0 1 0 0 0 0 1 0 0 0 0 0 0 0 0 0 0 0 0 0
T 2 3 4 5 6 6 7 7 7 7 7 7 7 7	Ht vs BYU 16/17 9:05 pm at P AH 65 • 7-3 Player Barefield, Sedrick Bibbins, Justin Collette, David Rawson, Tyler Bealer, Gabe Caldwell, Kolbe Van Dyke, Parker Connor, Jake Johnson, Jayce Popoola, Christian Team Totals % 1st Half: 12-27 44.4% % 1st Half: 2-2 106.7 J 77 • 9-2 Player	* * * * * * *	Total FG-FGA 5-12 2-4 6-11 5-10 6-9 0-2 0-4 0-0 2-3 0-1 26-56 thalf: 14 thalf: 3- thalf: 6- Total FG-FGA	3-Ptr FG-FGA 1-6 1-3 0-1 2-6 1-4 0-0 0-2 0-0 0-0 5-22 -29 -29 11 5-522 -3-00 0-10 5-22 -29 48.3 10 30.0 11 54.5 3-Ptr FG-FGA	FT-FTA 0-0 1-2 0-1 3-4 0-1 2-2 0-0 0-0 2-3 0-0 8-13 % Gan % Gan	Reb Off I 0 1 1 3 1 0 0 0 1 0 0 1 0 0 7 7 ne: 20 7 8 8 8 8 8 8 8 8 8 8 8 9 0 7 7 7 8 8 8 8 8 8 8 8 8 8 8 8 8 8 9 8 9	ounds Def Tod 0 0 0 1 5 6 7 10 4 5 6 0 0 0 2 2 0 0 2 2 0 0 2 3 0 0 2 3 0 0 2 3 0 0 2 3 0 0 2 3 0 0 2 3 5 56 4 5 5 1 1 12 2 1 1 1 0 1 0 1 0 1 0 1 0 1 0 1	PF 1 5 2 3 3 2 0 0 0 2 0 0 1 5 2 3 3 2 0 0 0 5 5 2 3 3 2 0 0 0 0 5 5 5 5 5 5 5 5 5 5 5 5 5	11 6 12 15 13 2 0 0 6 6 0 65	1 2 1 8 1 0 0 0 0 0	2 2 3 1 0 0 0 3 0 1 3 7 0	0 0 0 0 0 0 0 0 0 0 0 0 0 0 0 0 0 0 0	0 3 1 3 2 2 1 3 1 2 1 1 0 0 1 0 1 0 0 1 0 0 0 1 0 0 0 1 0 0 0 1 0 0 0 0 0 1 0 0 0 0 0 0 0 0 0 0 0 0 0
FG FG FT 31 0 2 5 0 4 0 7 FT 37 1 7 7 7 7 7 7 7 7 7 7 7 7 7 7 7 7 7	H vs BYU 16/17 9:05 pm at P AH 65 • 7-3 Player Barefield, Sedrick Bibbins, Justin Collette, David Rawson, Tyler Bealer, Gabe Caldwell, Kolbe Van Dyke, Parker Connor, Jake Johnson, Jayce Popoola, Christian Team Totals % 1st Half: 12-27 % 1st Half: 2-2 JUO, C JT7 • 9-2 Player HARDNETT, Jahshire	* * * * * * * * * * *	Total FG-FGA 5-12 2-4 6-11 5-10 6-9 0-2 0-4 0-0 2-3 0-1 26-56 thaff: 14 thaff: 6- Total FG-FGA 2-5	Married 3-Ptr FG-FGA 1-6 0-1 2-6 1-4 0-0 0-2 0-0 0-0 5-22 -29 10 101 54.5 3-Ptr FG-FGA 0-2	FT-FTA 0-0 1-2 0-1 3-4 0-1 2-2 0-0 0-0 2-3 0-0 0-0 8-13 % Gan % Gan % Gan % Gan	Reb Off [0 1 1 3 1 0 0 0 1 0 0 0 1 0 0 7 ne: 2 <i>i</i> (ne: 5 ne: 8 Reb Off [0 0 0 0 0 1 0 0 0 0 0 0 0 0 0 0 0 0 0	ounds Def To' 0 0 1 5 6 7 10 4 5 2 2 0 0 0 2 2 0 0 0 0 0 1 1 1 1 1 1 1	PF 1 5 2 3 3 2 0 0 0 2 2 0 0 1 1 5 2 3 3 2 0 0 0 2 2 0 0 0 2 7% 1.5% PF PF 9 9 9 9 9 9 9 9 9 9 9 9 9	11 6 12 15 13 2 0 0 6 6 5	1 2 1 8 1 0 0 0 0 0 1 4	2 2 3 1 0 0 0 3 0 1 3 TO 3	0 0 0 0 0 0 0 0 0 0 0 0 0 0 0 0 0 0 0	0 3 1 3 2 2 1 3 1 2 1 1 0 0 0 1 0 1 0 1 0 1 0 1 0 1
FGG FGG FGG FT ST ST ST ST ST ST ST ST ST ST ST ST ST ST ST ST ST ST ST ST ST ST ST ST ST ST ST ST ST ST ST ST ST ST ST ST ST ST ST ST ST ST ST ST ST ST ST ST ST ST ST ST ST ST ST ST ST ST ST ST ST ST ST ST ST ST ST ST ST ST ST ST ST ST ST ST ST ST ST ST ST ST ST ST ST ST ST ST ST ST ST ST ST ST ST ST ST ST ST ST ST ST ST ST ST ST ST ST ST ST ST ST ST ST ST ST ST ST ST ST ST ST ST ST ST ST ST ST ST ST ST ST ST ST ST ST ST ST ST ST ST ST ST ST ST ST ST ST ST ST ST ST ST ST ST ST ST ST ST ST ST ST ST ST ST ST ST ST ST ST ST ST ST ST ST ST ST ST ST ST ST ST ST ST ST ST ST ST ST ST ST ST ST ST ST ST ST ST ST ST ST ST ST ST ST ST ST ST ST ST ST ST ST ST ST ST ST ST ST ST ST ST ST ST ST ST ST ST ST ST ST ST ST ST ST ST ST ST ST ST ST ST ST ST ST ST ST ST ST ST ST ST ST ST ST ST ST ST ST ST ST ST ST ST ST ST ST ST ST ST ST ST ST ST ST ST ST ST ST ST ST ST ST ST ST ST ST ST ST ST ST ST ST ST ST ST ST ST ST ST ST ST ST ST ST ST ST ST ST ST ST ST ST ST ST ST ST ST ST ST ST ST ST ST ST ST ST ST ST ST ST ST ST ST ST ST ST	Ht vs BYU 16/17 9:05 pm at P AH 65 • 7-3 Player Barefield, Sedrick Bibbins, Justin Collette, David Rawson, Tyler Bealer, Gabe Caldwell, Kolbe Van Dyke, Parker Connor, Jake Johnson, Jayce Popoola, Christian Team Totals % 1st Half: 2-22 44.4% % 1st Half: 2-22 100.0 J 77 • 9-2 Player HARDNETT, Jahshire BryANT, Elijah	* * * * * 2nn	Total FG-FGA 5-12 2-4 6-11 5-10 6-9 0-2 0-4 0-0 2-3 0-1 26-56 thalf: 14 thalf: 3- 1 half: 3- 1 half: 6- Total FG-FGA 2-5 8-13	3-Ptr FG-FGA 1-6 1-3 0-1 2-6 1-4 0-0 0-2 0-0 0-0 0-0 0-0 0-0 0-0 0-1 5-22 -29 -29 30.0 11 54-5 3-Ptr FG-FGA 0-2 5-7	FT-FTA 0-0 1-2 0-1 3-4 0-1 2-2 0-0 2-3 0-0 2-3 0-0 2-3 0-0 2-3 0-0 2-3 0-0 8-13 % Garn % Garn FT-FTA 1-1 8-8	Reb Off I 0 1 1 3 1 0 0 0 1 1 0 0 0 1 0 0 0 1 1 3 1 0 0 0 0 1 1 3 1 0 0 0 0 1 1 3 1 0 0 0 0 1 1 3 1 0 0 0 0 0 0 0 0 0 0 0 0 0	ounds Def To(0 0 1 1 5 6 7 10 2 2 0 0 2 2 0 0 1 1 2 2 0 0 0 2 0 0 1 1 7 9	 PF 1 5 2 3 3 2 0 0 0 2 0 0 18 6.4% 2.7% 1.5% 	11 6 12 15 13 2 0 0 6 6 5 7 P 5 29	1 2 1 8 1 0 0 0 0 0 14 14	2 2 3 1 0 0 0 3 0 13 13	0 0 0 0 0 0 0 0 0 0 0 0 0 0 0 0 0 0 0	0 3 1 3 2 2 1 3 1 2 1 1 0 0 0 0 1 0 0 0 1 0 0 1 0 0 1 0 0 0 1 0 0 0 0 0 0 0 0 0 0 0 0 0
# 0 1 3 1 0 2 5 0 4 0 5 FFGG 7 # 0 # 0 # 0 # 0 # 0 # 0 # 0 # 0 3 3	H vs BYU 16/17 9:05 pm at P AH 65 • 7-3 Player Barefield, Sedrick Bibbins, Justin Collette, David Rawson, Tyler Bealer, Gabe Caldwell, Kolbe Van Dyke, Parker Connor, Jake Johnson, Jayce Popoola, Christian Team Totals % 1st Half: 12-27 44.4% % 1st Half: 12-21 16.7% % 1st Half: 2-2 100.0 J 77 • 9-2 Player HARDNETT, Jahshire BRYANT, Elijah CHILDS, Yoeli	* * * * * * * * * * *	Total FG-FGA 5-12 2-4 6-11 5-10 6-9 0-2 0-4 0-0 2-3 0-1 26-56 1 half: 14 1 half: 6- Total FG-FGA 2-5 8-13 7-13	Marriol 3-Ptr FG-FGA 1-6 1-3 0-1 2-6 1-4 0-0 0-0 0-0 0-0 0-0 0-0 0-1 5-22 -29 -10 10 11 5-722 3-Ptr FG-FGA 0-2 5-7 0-1	FT-FTA 0-0 1-2 0-1 3-4 0-1 2-2 0-0 2-3 0-0 8-13 % 6arn 1-1 8-8 1-4	Reb Off I 0 1 3 1 0 0 1 0 2 1	ounds Def Toi 0 0 0 1 5 6 7 10 4 5 2 2 0 0 2 2 0 0 1 1 5-56 4 5-57 4 5-56 7 0 0 0 0 1 1 7 2 4 5	PF 1 5 2 3 3 2 0 0 0 1 5 2 0 0 0 1 5 2 0 0 0 0 0 0 0 0 0 0 0 0 0	11 6 12 15 13 2 0 0 6 6 5 5 29 15	1 2 1 8 1 0 0 0 0 0 14 4 4 4 0	2 2 3 1 0 0 0 3 0 13 13	0 0 0 0 0 0 0 0 0 0 0 0 0 0 0 0 0 0 1 3	0 3 1 3 2 2 1 3 1 2 1 2 1 1 0 0 1 0 0 1 0 0 0 1 0 0 0 1 0 0 0 1 0 0 0 1 0 0 0 0 0 0 1 0 0 0 0 0 0 0 0 0 0 0 0 0
# 0 1 3 1 0 2 5 0 4 0 5 FFG 6 FFG 7 0 3 3 0 3 3 0 3 3 0	Ht vs BYU 16/17 9:05 pm at P AH 65 • 7-3 Player Barefield, Sedrick Bibbins, Justin Collette, David Rawson, Tyler Bealer, Gabe Caldwell, Kolbe Van Dyke, Parker Connor, Jake Johnson, Jayce Popoola, Christian Team Totals % 1st Half: 2-22 44.4% % 1st Half: 2-22 100.0 J 77 • 9-2 Player HARDNETT, Jahshire BryANT, Elijah	* * * * * * * * * * * * * * * * * * *	Total FG-FGA 5-12 2-4 6-11 5-10 6-9 0-2 0-4 0-0 2-3 0-1 26-56 thalf: 14 thalf: 3- 1 half: 3- 1 half: 6- Total FG-FGA 2-5 8-13	3-Ptr FG-FGA 1-6 1-3 0-1 2-6 1-4 0-0 0-2 0-0 0-0 0-0 0-0 0-0 0-0 0-1 5-22 -29 -29 30.0 11 54-5 3-Ptr FG-FGA 0-2 5-7	FT-FTA 0-0 1-2 0-1 3-4 0-1 2-2 0-0 2-3 0-0 2-3 0-0 2-3 0-0 2-3 0-0 2-3 0-0 8-13 % Garn % Garn FT-FTA 1-1 8-8	Reb Off I 0 1 1 3 1 0 0 0 1 1 0 0 0 1 0 0 0 1 1 3 1 0 0 0 0 1 1 3 1 0 0 0 0 1 1 3 1 0 0 0 0 1 1 3 1 0 0 0 0 0 0 0 0 0 0 0 0 0	ounds Def To(0 0 1 1 5 6 7 10 2 2 0 0 2 2 0 0 1 1 2 2 0 0 0 2 0 0 1 1 7 9	PF 1 5 2 3 3 2 0 0 0 1 8 6.4% 2.7% 1.5% PF 3 2 1 2 0 0 0 1 8 6.4% 2.7% 1.5%	11 6 12 15 13 2 0 0 6 6 5 7 P 5 29	1 2 1 8 1 0 0 0 0 0 14 14	2 2 3 1 0 0 0 3 0 13 13	0 0 0 0 0 0 0 0 0 0 0 0 0 0 0 0 0 0 0	0 3 1 3 2 2 1 3 1 2 1 1 0 0 0 0 1 0 0 0 1 0 0 1 0 0 1 0 0 0 1 0 0 0 0 0 0 0 0 0 0 0 0 0
FGG FGG FGG 3 3 0 1 3 1 0 2 5 0 4 0 7 5 0 4 0 7 7 7 7 7 7 7 7 7 7 7 7 7 7 7 7 7	Ht vs BYU 16/17 9:05 pm at P AH 65 • 7-3 Player Barefield, Sedrick Bibbins, Justin Collette, David Rawson, Tyler Bealer, Gabe Caldwell, Kolbe Van Dyke, Parker Connor, Jake Johnson, Jayce Popoola, Christian Team Totals % 1st Half: 12-27 % 1st Half: 2-2 J77 • 9-2 Player HARDNETT, Jahshire BRYANT, Elijah CHILDS, Yoeli HAWS, TJ	* * * * * * * * * * * * * * * * * * *	Total FG-FGA 5-12 2-4 6-11 5-10 6-9 0-2 0-4 0-0 2-3 0-1 26-56 1 half: 14 1 half: 3- 1 half: 3- 1 half: 14 1 half: 3- 1 half: 14 5-10 7-13 7-13 1-7	Marriol 3-Ptr <u>FG-FGA</u> 1-6 1-3 0-1 1-4 0-2 0-0 0-0 0-0 0-0 5-22 43.3 10 3.0+1 154.5 3-Ptr <u>FG-FGA</u> 0-2 5-7 1-1 1-4 0-2 0-2 0-0 0-0 1-3 0-1 1-4 0-2 0-2 1-3 0-1 1-4 0-2 0-0 0-0 0-0 0-0 0-0 0-0 0-0	FT-FTA 0-0 1-2 0-1 3-4 2-2 0-0 2-3 0-0 2-3 0-0 8-13 % 6 Gam FT-FTA 8-8 1-4 1-2	Reb Off I 0 1 1 1 0 0 0 1 0 0 0 1 0 0 0 0 1 0 0 0 1 0 0 0 1 0 0 0 1 1 0 0 0 1 1 0 0 0 1 1 1 0 0 0 0 1 1 0 0 0 0 0 0 0 0 0 0 0 0 0	ounds Def Toi O O <th< td=""><td>PF 1 5 2 3 3 2 0 0 2 0 0 2 0 0 1 5 2 3 3 2 0 0 0 2 0 0 1 5 2 3 3 2 2 0 0 0 0 2 2 0 0 0 1 5 2 2 3 3 3 2 2 0 0 0 0 0 2 2 0 0 0 0 1 5 5 2 2 3 3 3 2 0 0 0 0 0 1 5 2 2 0 0 0 0 1 5 5 2 2 0 0 0 0 1 5 5 2 1 5 6 1 5 5 1 1 1 1 1 1 1 1 1 1 1 1 1</td><td>11 6 12 15 13 2 0 0 0 6 6 5 6 5 29 15 4</td><td>1 2 1 8 1 0 0 0 0 0 14 14 4 4 0 6</td><td>2 2 3 1 0 0 0 3 0 13 13</td><td>0 0 0 0 0 0 0 0 0 0 0 0 0 0 0 0 0 0 0</td><td>0 3 1 3 2 2 1 3 1 2 1 3 1 2 1 1 0 0 0 1 0 1 0 - 6 20 Deadl Rebou 1 1 2 3 4 1 2 3 4 1 2 3 4 1 2 2 3 3</td></th<>	PF 1 5 2 3 3 2 0 0 2 0 0 2 0 0 1 5 2 3 3 2 0 0 0 2 0 0 1 5 2 3 3 2 2 0 0 0 0 2 2 0 0 0 1 5 2 2 3 3 3 2 2 0 0 0 0 0 2 2 0 0 0 0 1 5 5 2 2 3 3 3 2 0 0 0 0 0 1 5 2 2 0 0 0 0 1 5 5 2 2 0 0 0 0 1 5 5 2 1 5 6 1 5 5 1 1 1 1 1 1 1 1 1 1 1 1 1	11 6 12 15 13 2 0 0 0 6 6 5 6 5 29 15 4	1 2 1 8 1 0 0 0 0 0 14 14 4 4 0 6	2 2 3 1 0 0 0 3 0 13 13	0 0 0 0 0 0 0 0 0 0 0 0 0 0 0 0 0 0 0	0 3 1 3 2 2 1 3 1 2 1 3 1 2 1 1 0 0 0 1 0 1 0 - 6 20 Deadl Rebou 1 1 2 3 4 1 2 3 4 1 2 3 4 1 2 2 3 3
FGG FGG FGG FG FG F F F F F F F F	Ht vs BYU 16/17 9:05 pm at P AH 65 • 7-3 Player Barefield, Sedrick Bibbins, Justin Collette, David Rawson, Tyler Bealer, Gabe Caldwell, Kolbe Van Dyke, Parker Connor, Jake Johnson, Jayce Popoola, Christian Team Totals % 1st Half: 12-27 44.4% % 1st Half: 12-7 44.4%	* * * * * * * * * * * * * * * * * * *	Total FG-FGA 5-12 2-4 6-11 5-10 6-9 0-2 0-4 0-0 2-3 0-1 26-56 1half: 14 1half: 3- 1half: 14 1half: 3- 1half: 14 1half: 3- 1half: 14 1fG-FGA 2-5 8-13 7-13 1-7 1-2 3-5 3-4	Marriol 3-Ptr FG-FGA 1-6 1-3 0-1 1-4 0-0 0-0 0-0 0-0 0-0 0-0 0-0 3-22 2-9 48.3 7-7 0-1 1-4 0-2 0-0 0-0 0-0 0-0 0-2 3-9tr 7-5 7-7 0-1 1-3 1-4 0-2 0-0 0-0 0-0 0-0 0-0 0-0 0-0	FT-FTA 0-0 1-2 0-1 2-2 0-1 2-2 0-1 2-2 0-1 2-3 0-0 8-13 % Gan FT-FTA 8-8 1-4 1-2 0-0 0-0 0-0 0-1	Reb Off I 0 1 1 3 1 0 0 0 0 1 0 0 0 0 1 0 0 0 0 0 1 1 1 3 1 0 0 0 0 0 0 0 1 1 1 3 1 0 0 0 0 0 0 0 0 0 0 0 0 0	ounds Def Tof 0 0 0 1 5 6 7 10 4 5 2 2 0 0 0 0 0 0 0 0 0 0 0 0 0 0 0 0 0 0 0 0 1 1 7 2 4 5 4 4 3 2 4 4 3 4 3 4	 PF 1 5 2 3 2 0 0 2 0 0 18 6.4% 2.7% 1.5% PF 3 2 1 1 2 3 3 0 	11 6 12 15 13 2 0 0 0 6 6 0 6 5 5 29 15 5 29 15 4 2 29 15 5 4 2 7 8	1 2 1 8 1 0 0 0 0 1 1 4 4 4 0 6 0 2 0	2 2 3 1 0 0 0 3 0 13 13 13 13 2 4 2 1 1 0	0 0 0 0 0 0 0 0 0 0 0 0 0 0 0 0 0 0 0	0 3 3 1 3 2 2 1 3 1 2 2 1 1 3 1 2 1 3 1 2 1 0 0 0 0 1 0 0 1 0 0 1 0 0 1 0 0 1 0 0 0 0 1 0 0 0 0 0 0 0 0 0 0 0 0 0
T /2 / I T /2 / I I I I I I I I I I	Ht vs BYU 16/17 9:05 pm at P AH 65 • 7-3 Player Barefield, Sedrick Bibbins, Justin Collette, David Rawson, Tyler Bealer, Gabe Caldwell, Kolbe Van Dyke, Parker Connor, Jake Johnson, Jayce Popoola, Christian Team Totals % 1st Half: 2-2 10.7 % 1st Half: 2-2 10.7 % 1st Half: 2-2 10.7 % 1st Half: 2-2 10.7 J77 • 9-2 Player HARDNETT, Jahshire BRYANT, Elijah CHILDS, Yoeli HAWS, TJ WORTHINGTON, Luke SELJAAS, Zac DASTRUP, Payton CANNON, MCKay	* * * * * * * * * * * * * * * * * * *	Total FG-FGA 5-12 2-4 6-11 5-10 6-9 0-2 0-4 0-0 2-3 0-1 26-56 1 half: 14 1 half: 3- 1 half: 6- Total FG-FGA 2-5 8-13 7-13 1-7 1-2 3-5	Marriol 3-Ptr <u>FG-FGA</u> 1-6 1-3 0-1 1-4 0-2 0-0 0-0 0-0 0-0 5-22 43.3 10 3.0+1 154.5 3-Ptr <u>FG-FGA</u> 0-2 5-7 1-1 1-4 0-2 0-2 0-0 0-0 1-3 0-1 1-4 0-2 0-2 1-3 0-1 1-4 0-2 0-0 0-0 0-0 0-0 0-0 0-0 0-0	FT-FTA 0-0 1-2 0-1 2-2 0-1 2-2 0-1 2-2 0-1 2-3 0-0 8-13 % Gar FT-FTA 8-8 1-4 1-2 0-0 0-1	Reb Off I 0 1 1 3 1 0 0 0 0 1 0 0 0 1 0 0 2 1 0 0 2 1 0 0 2 1 0 0 1 0 0 0 1 0 0 0 0	ounds Def To' 0 0 0 1 5 6 7 1 0 2 0 0 0 2 0 0 1 1 3 2 3 2 4 4 3 2 4 3 4 3 4 3 4 1	PF PF 3 3 2 0 0 1 5 2 2 3 3 2 0 0 0 2 0 0 1 5 2 3 3 2 0 0 0 1 5 2 2 3 3 2 0 0 0 0 1 5 5 2 2 3 3 2 0 0 0 0 0 0 0 0 0 0 0 0 0	11 6 12 15 13 2 0 0 0 6 6 5 5 29 9 15 5 4 2 7 7	1 2 1 8 1 0 0 0 0 0 1 1 4 4 4 4 0 6 0 2	2 2 3 1 0 0 0 3 0 13 13 13	0 0 0 0 0 0 0 0 0 0 0 0 0 0 0 0 0 0 0	0 3 1 3 2 2 1 3 1 2 1 3 1 2 1 1 0 0 1 0 0 1 0 0 1 0 0 1 0 0 1 0 0 1 0 0 0 1 0 0 0 0 0 0 0 0 0 0 0 0 0
FGG FGG FGG FG FG F F F F F F F F	Ht vs BYU 16/17 9:05 pm at P AH 65 • 7-3 Player Barefield, Sedrick Bibbins, Justin Collette, David Rawson, Tyler Bealer, Gabe Caldwell, Kolbe Van Dyke, Parker Connor, Jake Johnson, Jayce Popoola, Christian Team Totals % 1st Half: 12-27 44.4% % 1st Half: 2-2 J77 • 9-2 Player HARDNETT, Jahshire BRYANT, Elijah CHILDS, Yoeli HAWS, TJ WORTHINGTON, Luke SELJAAS, Zac DASTRUP, Payton CANNON, McKay Team	* * * * * * * * * * * * * * * * * * *	Total FG-FGA 5-12 2-4 6-11 5-10 6-9 0-2 0-4 0-0 2-3 0-1 26-56 1 half: 14 1 half: 3- 1 half: 3- 1 half: 14 1 half: 3- 1 half: 14 5-10 7-13 7-13 1-2 3-5 8-13 7-13 1-2 3-5 8-13 7-13 1-2 3-5 8-13 7-13	Marriol 3-Ptr FG-FGA 1-6 1-3 0-1 1-2-6 1-4 0-2 0-2 0-0 0-0 0-0 0-0 0-0 0-0	FT-FTA 0-0 1-2 0-1 2-2 0-1 2-2 0-1 2-2 0-1 3-4 0-1 2-2 0-1 3-4 0-1 2-2 0-0 2-3 0-0 8-13 % 6-1 9% 6-1 9% 6-1 1-1 8-8 1-4 1-1 8-8 1-4 0-0 0-0 0-0 0-0 0-0 2-2	Reb Off I 0 1 1 1 3 1 0 0 0 1 0 0 0 1 0 0 0 0 0 0 0 0 0 0 0 0 0 0 0 2 1 0 2 0 1 0 0 0	ounds Def Toi 0 0 0 1 5 6 2 2 2 2 0 0 0 0 0 1 7 2 2 2 0 0 <td< td=""><td>PF 3 2 3 3 2 0 0 2 0 0 1 5 2 3 3 2 0 0 0 0 0 0 0 0 0 0 0 0 0</td><td>11 6 12 15 13 2 0 0 0 6 5 5 29 15 4 2 2 7 7 8 7 7</td><td>1 2 1 8 1 0 0 0 0 0 14 14 4 4 4 0 6 0 2 0 0</td><td>2 2 3 1 0 0 0 0 3 0 1 3 2 4 4 2 1 1 0 0 1</td><td>0 0 0 0 0 0 0 0 0 0 0 0 0 0 0 0 0 0 0</td><td>0 3 2 2 2 1 3 1 3 1 2 1 1 2 1 1 1 0 0 1 1 0 1 1 0 1 1 0 1 1 0 1 1 1 2 1 1 1 2 1 3 1 0 1 1 2 1 3 1 1 2 2 3 0 1 1 2 1 1 2 1 0 1 2 1 1 1 2 1 1 2 1 1 2 1 3 0 1 2 0 1 1 2 1 1 1 2 1 1 1 1 2 1 1 1 2 1 1 1 1 2 1 1 1 2 1 1 1 1 2 1 1 1 1 2 1 1 1 1 2 1 1 1 1 2 1 1 1 1 2 1 1 1 1 2 1 1 1 1 2 1 1 1 1 2 1 1 1 1 2 1 1 1 1 2 1 1 1 1 2 1 1 1 1 1 2 1</td></td<>	PF 3 2 3 3 2 0 0 2 0 0 1 5 2 3 3 2 0 0 0 0 0 0 0 0 0 0 0 0 0	11 6 12 15 13 2 0 0 0 6 5 5 29 15 4 2 2 7 7 8 7 7	1 2 1 8 1 0 0 0 0 0 14 14 4 4 4 0 6 0 2 0 0	2 2 3 1 0 0 0 0 3 0 1 3 2 4 4 2 1 1 0 0 1	0 0 0 0 0 0 0 0 0 0 0 0 0 0 0 0 0 0 0	0 3 2 2 2 1 3 1 3 1 2 1 1 2 1 1 1 0 0 1 1 0 1 1 0 1 1 0 1 1 0 1 1 1 2 1 1 1 2 1 3 1 0 1 1 2 1 3 1 1 2 2 3 0 1 1 2 1 1 2 1 0 1 2 1 1 1 2 1 1 2 1 1 2 1 3 0 1 2 0 1 1 2 1 1 1 2 1 1 1 1 2 1 1 1 2 1 1 1 1 2 1 1 1 2 1 1 1 1 2 1 1 1 1 2 1 1 1 1 2 1 1 1 1 2 1 1 1 1 2 1 1 1 1 2 1 1 1 1 2 1 1 1 1 2 1 1 1 1 2 1 1 1 1 2 1 1 1 1 2 1 1 1 1 1 2 1
# 0 1 3 1 0 2 5 0 4 0 5 6 FG FG FG FT 3 3 0 1 2 5 4	Ht vs BYU 16/17 9:05 pm at P AH 65 • 7-3 Player Barefield, Sedrick Bibbins, Justin Collette, David Rawson, Tyler Bealer, Gabe Caldwell, Kolbe Van Dyke, Parker Connor, Jake Johnson, Jayce Popoola, Christian Team Totals % 1st Half: 12-27 44.4% % 1st Half: 12-27 44.4% % 1st Half: 2-2 100.0 J 77 • 9-2 Player HARDNETT, Jahshire BRYANT, Elijah CHILDS, Yoeli HAWS, TJ WORTHINGTON, Luke SELJAAS, Zac DASTRUP, Payton CANNON, McKay Team Totals	* * * * * * * * * * * * * * * * * * *	Total FG-FGA 5-12 2-4 6-11 5-10 6-9 0-2 0-4 0-0 2-3 0-1 26-56 1 half: 14 1 half: 3- 1 half: 3- 1 half: 14 1 half: 3- 1 half: 14 5-10 7-13 1-7 1-2 3-5 8-13 7-13 1-7 2-5 8-13 7-13 1-7 2-3 3-4 2-3 27-52	Amerrical 3-Ptr FG-FGA 1-6 1-3 0-1 2-6 1-4 0-0 0-2 0-0 0-0 0-0 0-1 30.01 5-522 -29 48.3 0-11 54.5 5-7 0-1 0-2 5-7 0-1 2-2 1-4 0-0 1-2 2-2 1-2 1-2 1-2	FT-FTA 0-0 1-2 0-1 2-2 0-1 2-2 0-0 0-0 0-0 0-0 0-0 0-0 8-13 % 6-1 8-13 % 6-1 8-13 % 6-1 8-13 % 6-1 8-13 % 6-1 8-13 % 6-1 8-13 % 6-1 1-1 8-8 1-4 1-1 8-8 1-4 0-0 0-0 0-0 0-0 13-17	Reb Off [] 0 1 1 0 0 1 0 0 1 0 0 1 0 0 0 1 0 0 0 0 0 1 0 2 0 1 0 2 0 1 0 1 0 1 0 1 0 1 0 1 0 0 0 0 0 0 0 0	ounds Def Tol 0 0 0 1 2 2 0 0 4 5 2 2 0 0 2 2 0 0 2 2 0 0 2 2 0 0 0 0 2 2 0 0 0 0 1 1 1 1 2 2 3 4 3 4 3 4 1 1 1 1 2 7	PF 1 5 2 3 3 2 0 0 0 2 0 0 2 0 0 2 2 0 0 0 2 2 0 0 0 2 2 0 0 0 0 2 2 0 0 0 0 0 0 0 0 0 0 0 0 0	11 6 12 15 13 2 0 0 0 6 6 0 6 5 5 29 15 5 29 15 4 2 29 15 5 4 2 7 8	1 2 1 8 1 0 0 0 0 0 14 14 4 4 4 0 6 0 2 0 0	2 2 3 1 0 0 0 3 0 13 13 13 13 2 4 2 1 1 0	0 0 0 0 0 0 0 0 0 0 0 0 0 0 0 0 0 0 0	0 3 1 3 2 2 1 3 1 2 1 3 1 2 1 3 0 0 1 1 0 0 1 1 0 1 0 1 0 1 0 1 0 1 0 1 0 1 0 1 0 0 1 0 0 1 0 0 1 0 0 1 0 0 1 0 0 1 0 0 1 0 0 1 0 0 1 0 0 0 0 0 0 0 0 0 0 0 0 0
FGGFG FGGFGG FGGFGG FGGFGG FGGFGG FGGFGG FGGFGG FGGFGG FGGGGGGG FGGGGGGGG	Ht vs BYU 16/17 9:05 pm at P AH 65 • 7-3 Player Barefield, Sedrick Bibbins, Justin Collette, David Rawson, Tyler Bealer, Gabe Caldwell, Kolbe Van Dyke, Parker Connor, Jake Johnson, Jayce Popoola, Christian Team Totals % 1st Half: 12-27 44.4% % 1st Half: 12-27 55.6% % 1st Half: 15-27 55.6%	2000 2000 2000 2000 2000 2000 2000 200	Total FG-FGA 5-12 2-4 6-11 5-10 6-9 0-2 0-4 0-0 2-3 0-1 26-56 1 half: 14 1 half: 3- 1 half: 6- Total FG-FGA 2-5 8-13 7-13 1-2 3-4 2-3 27-52 1 half: 12 1 half: 1	Marriol 3-Ptr FG-FGA 1-6 1-3 0-1 1-2-6 1-4 0-0 0-2 0-2 48.3 0-1 10 30.0 0-0 0-0 0-0 0-0 0-0 0-2 48.3 0-1 11 54.5 5-7 0-1 1-3 0-1 1-4 0-2 0-2 0-0 0-0 0-2 48.3 0-1 1-3 0-1 1-4 0-2 0-0 0-0 0-0 0-0 0-2 1-3 30-1 1-4 0-2 0-2 0-0 0-0 0-2 1-3 30.0 1-4 1-4 0-2 0-2 1-4 1-4 0-2 0-0 0-0 0-0 0-2 1-4 1-4 0-2 1-4 1-4 0-2 1-4 1-4 0-2 1-4 1-4 0-2 1-4 1-4 1-4 0-2 1-4 1-4 1-4 0-2 1-2 9 48.3 3-7 1-4 1-4 1-2 1-2 1-4 1-4 1-2 1-2 1-2 1-2 1-4 1-2 1-2 1-2 1-4 1-4 1-2 1-2 1-2 1-4 1-2 1-2 1-2 1-4 1-4 1-2 1-2 1-2 1-4 1-4 1-2 1-2 1-2 1-4 1-4 1-2 1-2 1-2 1-2 1-2 1-4 1-2 1-2 1-2 1-2 1-2 1-2 1-2 1-2	FT-FTA 0-0 1-2 0-1 2-2 0-1 2-2 0-1 2-2 0-0 8-13 % 6-1 9% 6-1 9% 6-1 9% 6-1 9% 6-1 9% 6-1 9% 6-1 1-1 8-8 1-4 1-2 0-0 0-0 0-0 0-0 0-0 2-2 13-17 % 6-1 9% 6-1 1-1 1-1 1-1 1-1 1-1 1-1 1-1 1-1 1-1 1-1 1-1	Reb Off [0 1 1 3 1 0 0 0 1 1 0 0 0 1 0 0 0 1 1 0 0 0 0 1 1 0 0 0 0 1 1 1 0 0 0 0 1 1 1 0 0 0 0 0 1 1 1 0 0 0 0 0 0 0 0 0 0 0 0 0	$\begin{array}{c} \begin{array}{c} \text{ounds} \\ \hline 0 & \hline 0 & \hline 0 \\ \hline 0 & \hline 1 \\ \hline 2 & \hline 2 \\ \hline 2 & \hline 2 \\ \hline 2 & \hline 2 \\ \hline 0 & \hline 0 \\ \hline 2 & \hline 2 \\ \hline 2 & \hline 2 \\ \hline 0 & \hline 0 \\ \hline 0 & \hline 0 \\ \hline 2 & \hline 2 \\ \hline 2 & \hline 2 \\ \hline 2 & \hline 2 \\ \hline 3 & \hline 2 \\ \hline 1 & \hline 1 \\ \hline 2 & \hline 2 \\ \hline 3 & \hline 2 \\ \hline 1 & \hline 1 \\ \hline 2 & \hline 1 \hline$	PF 1 5 2 3 3 2 0 0 0 2 0 0 0 2 0 0 1 8 6.4% 2.7% 1.5% 3 2 0 0 0 0 2 1.5% 3 2 0 0 0 0 0 0 1.5%	11 6 12 15 13 2 0 0 0 6 5 5 29 15 4 2 2 7 7 8 7 7	1 2 1 8 1 0 0 0 0 0 14 14 4 4 4 0 6 0 2 0 0	2 2 3 1 0 0 0 0 3 0 1 3 2 4 4 2 1 1 0 0 1	0 0 0 0 0 0 0 0 0 0 0 0 0 0 0 0 0 0 0	0 3 1 3 2 2 1 3 1 2 1 2 1 3 1 2 1 3 0 1 0 1 0 1 0 1 0 1 0 1 0 1 1 2 2 3 0 1 2 2 3 4 0 2 0 1 1 2 0 1 0 1 0 1 0 1 0 1 0 1 0 1 0 1
JT# JT# .2/ JT# ## 00 00 01 .3 21 .60 02 .61 02 .62 .63 .63 FGG .64 .63 .63 .63 .64 .63 .63 .63 .64 .63 .63 .63 .64 .63 .63 .63 .64 .63 .65 .64 .65 .64 .65 .64	Ht vs BYU 16/17 9:05 pm at P AH 65 • 7-3 Player Barefield, Sedrick Bibbins, Justin Collette, David Rawson, Tyler Bealer, Gabe Caldwell, Kolbe Van Dyke, Parker Connor, Jake Johnson, Jayce Popoola, Christian Team Totals % 1st Half: 12-27 44.4% % 1st Half: 2-2 100.0 J77 • 9-2 Player HARDNETT, Jahshire BRYANT, Elijah CHLDS, Yoeli HAWS, TJ WORTHINGTON, Luke SELJAAS, Zac DASTRUP, Payton CANNON, McKay Team Totals % 1st Half: 15-27 55.6% % 1st Half: 5-10 50.0% % 1st Half: 5-10 50.0% % 1st Half: 5-2 100.0	* * * * * * * * * * * * * * * * * * *	Total FG-FGA 5-12 2-4 6-11 5-10 6-9 0-2 0-4 0-0 2-3 0-1 26-56 1 half: 14 5-16 1 half: 6- FG-FGA 2-5 8-13 1-7 1-2 3-5 3-4 2-7 5-2 1-7 1-2 1-7 1-7 1-7 1-7 1-7 1-7 1-7 1-7	Barriol 3-Ptr FG-FGA 1-6 1-3 0-1 2-6 1-4 0-0 0-2 0-11 54.5 5-72 -29 48.0 0-0 0-0 0-1 54.5 7-29 48.0 0-2 0-2 0-2 10-20 10-20 10-21 2-25 10-20 57.7 10-50.5	FT-FTA 0-0 1-2 0-1 2-2 0-1 2-2 0-1 2-2 0-0 8-13 % 6-1 9% 6-1 9% 6-1 9% 6-1 9% 6-1 9% 6-1 9% 6-1 1-1 8-8 1-4 1-2 0-0 0-0 0-0 0-0 0-0 2-2 13-17 % 6-1 9% 6-1 1-1 1-1 1-1 1-1 1-1 1-1 1-1 1-1 1-1 1-1 1-1	Reb Off [0 1 1 3 1 0 0 0 1 1 0 0 0 1 0 0 0 1 1 0 0 0 0 1 1 0 0 0 0 1 1 1 0 0 0 0 1 1 1 0 0 0 0 0 1 1 1 0 0 0 0 0 0 0 0 0 0 0 0 0	ounds Def Tol 0 0 0 1 5 6 7 10 2 2 0 0 1 2 2 2 0 1 1 2 2 2 0 0 0 0 0 1 1 1 1 3 5 4 4 5 3 2 4 4 3 4 4 3 4 4 3 4 4 4 2 7 3 4 7 7 3 4 4 4 4 4 4 2 7 3 7 2 <t< td=""><td>PF 1 5 2 3 3 2 0 0 0 2 0 0 0 2 0 0 1 8 6.4% 2.7% 1.5% 3 2 0 0 0 0 2 1.5% 3 2 0 0 0 0 0 0 1.5%</td><td>11 6 12 15 13 2 0 0 0 6 5 5 29 15 4 2 2 7 7 8 7 7</td><td>1 2 1 8 1 0 0 0 0 0 14 14 4 4 4 0 6 0 2 0 0</td><td>2 2 3 1 0 0 0 0 3 0 1 3 2 4 4 2 1 1 0 0 1</td><td>0 0 0 0 0 0 0 0 0 0 0 0 0 0 0 0 0 0 0</td><td>0 3 1 3 2 2 1 3 1 2 1 1 0 0 1 1 0 0 1 0 0 1 0 0 1 0 0 1 0 0 0 1 0 0 0 0 1 0 0 0 0 0 0 0 0 0 0 0 0 0</td></t<>	PF 1 5 2 3 3 2 0 0 0 2 0 0 0 2 0 0 1 8 6.4% 2.7% 1.5% 3 2 0 0 0 0 2 1.5% 3 2 0 0 0 0 0 0 1.5%	11 6 12 15 13 2 0 0 0 6 5 5 29 15 4 2 2 7 7 8 7 7	1 2 1 8 1 0 0 0 0 0 14 14 4 4 4 0 6 0 2 0 0	2 2 3 1 0 0 0 0 3 0 1 3 2 4 4 2 1 1 0 0 1	0 0 0 0 0 0 0 0 0 0 0 0 0 0 0 0 0 0 0	0 3 1 3 2 2 1 3 1 2 1 1 0 0 1 1 0 0 1 0 0 1 0 0 1 0 0 1 0 0 0 1 0 0 0 0 1 0 0 0 0 0 0 0 0 0 0 0 0 0
JT# JT# 1.2/ JT# ## 00 0.1 3.3 3.1 300 0.2 0.5 0.0 3.4 600 FGGFFG 5.5 5.6 600 5.5 600	Ht vs BYU 16/17 9:05 pm at P AH 65 • 7-3 Player Barefield, Sedrick Bibbins, Justin Collette, David Rawson, Tyler Bealer, Gabe Caldwell, Kolbe Van Dyke, Parker Connor, Jake Johnson, Jayce Popoola, Christian Team Totals % 1st Half: 12-27 44.4% % 1st Half: 12-27 44.4% % 1st Half: 2-2 10.00 J 77 • 9-2 Player HARDNETT, Jahshire BRYANT, Elijah CHILDS, Yoeli HAWS, TJ WORTHINGTON, Luke SELJAAS, Zac DASTRUP, Payton CANNON, McKay Team Totals % 1st Half: 15-27 55.6% % 1st Half: 15-27 55.6% % 1st Half: 15-27 50.6% % 1st Half: 2-2 100.00	* * * * * * * * * * * * * * * * * * *	Total FG-FGA 5-12 2-4 6-11 5-10 6-9 0-2 0-4 0-0 2-3 0-1 26-56 1 half: 14 5-16 1 half: 6- FG-FGA 2-5 8-13 1-7 1-2 3-5 3-4 2-7 5-2 1-7 1-2 1-7 1-7 1-7 1-7 1-7 1-7 1-7 1-7	Barriol 3-Ptr FG-FGA 1-6 1-3 0-1 2-6 1-4 0-0 0-2 0-11 54.5 5-72 -29 48.0 0-0 0-0 0-1 54.5 7-29 48.0 0-2 0-2 0-2 10-20 10-20 10-21 2-25 10-20 57.7 10-50.5	FT-FTA 0-0 1-2 0-1 2-2 0-1 2-2 0-1 2-2 0-0 8-13 % 6-1 9% 6-1 9% 6-1 9% 6-1 9% 6-1 9% 6-1 9% 6-1 1-1 8-8 1-4 1-2 0-0 0-0 0-0 0-0 0-0 2-2 13-17 % 6-1 9% 6-1 1-1 1-1 1-1 1-1 1-1 1-1 1-1 1-1 1-1 1-1 1-1	Reb Off [0 1 1 3 1 0 0 0 1 1 0 0 0 1 0 0 0 1 1 0 0 0 0 1 1 0 0 0 0 1 1 1 0 0 0 0 1 1 1 0 0 0 0 0 1 1 1 0 0 0 0 0 0 0 0 0 0 0 0 0	$\begin{array}{c} \begin{array}{c} \text{ounds} \\ \hline 0 & \hline 0 & \hline 0 \\ \hline 0 & \hline 1 \\ \hline 2 & \hline 2 \\ \hline 2 & \hline 2 \\ \hline 2 & \hline 2 \\ \hline 0 & \hline 0 \\ \hline 2 & \hline 2 \\ \hline 2 & \hline 2 \\ \hline 0 & \hline 0 \\ \hline 0 & \hline 0 \\ \hline 2 & \hline 2 \\ \hline 2 & \hline 2 \\ \hline 2 & \hline 2 \\ \hline 3 & \hline 2 \\ \hline 1 & \hline 1 \\ \hline 2 & \hline 2 \\ \hline 3 & \hline 2 \\ \hline 1 & \hline 1 \\ \hline 2 & \hline 1 \hline$	PF 1 5 2 3 3 2 0 0 0 2 0 0 0 2 0 0 1 8 6.4% 2.7% 1.5% 3 2 0 0 0 0 2 1.5% 3 2 0 0 0 0 0 0 1.5%	11 6 12 15 13 2 0 0 0 6 5 5 29 15 4 2 2 7 7 8 7 7	1 2 1 8 1 0 0 0 0 0 14 14 4 4 4 0 6 0 2 0 0	2 2 3 1 0 0 0 0 3 0 1 3 2 4 4 2 1 1 0 0 1	0 0 0 0 0 0 0 0 0 0 0 0 0 0 0 0 0 0 0	0 3 1 3 2 2 1 3 1 2 1 1 0 0 1 1 0 0 1 0 0 1 0 0 1 0 0 1 0 0 0 1 0 0 0 0 1 0 0 0 0 0 0 0 0 0 0 0 0 0
JTA .2/	Ht vs BYU 16/17 9:05 pm at P AH 65 • 7-3 Player Barefield, Sedrick Bibbins, Justin Collette, David Rawson, Tyler Bealer, Gabe Caldwell, Kolbe Van Dyke, Parker Connor, Jake Johnson, Jayce Popoola, Christian Team Totals % 1st Half: 12-27 44.4% % 1st Half: 12-27 44.4% % 1st Half: 2-2 100.0 J 77 • 9-2 Player HARDNETT, Jahshire BRYANT, Elijah CHILDS, Yoeli HARDNETT, Jahshire BRYANT, Elijah CHILDS, Yoeli HARDNETT, Jahshire BRYANT, Elijah CHILDS, Yoeli HAWS, TJ WORTHINGTON, Luke SELJAAS, Zac DASTRUP, Payton CANNON, McKay Team Totals % 1st Half: 15-27 55.6% % 1st Half: 15-27 00.00 % 1st Half: 15-20 00.0% % 1st Half: 12-20 00.00 %	* 2nd > 2nd > 2nd > 2nd > 2nd > 2nd -Nor	Total FG-FGA 5-12 2-4 6-11 5-10 6-9 0-2 0-4 0-0 2-3 0-1 26-56 1 half: 14 1 half: 3- 1 half: 6- Total FG-FGA 2-5 8-13 7-13 1-2 3-5 3-4 2-3 27-52 1 half: 12 5-16 1 half: 12 5-16 1 half: 12 5-16 1 half: 12 5-17 1-2 3-5 1 half: 12 5-16 1 half: 12 5-16 1 half: 12 5-17 1-2 5-17 1-2 1-2 1-2 1-2 1-2 1-2 1-2 1-2	Marriol 3-Ptr FG-FGA 1-6 1-3 0-1 1-2-6 1-4 0-0 0-2 0-2 48.3 0-1 1-4 0-2 0-0 0-0 0-0 0-0 0-2 48.3 0-1 1-5 4.5 0-2 0-2 0-2 0-2 0-2 0-2 0-2 0-2	FT-FTA 0-0 1-2 0-1 2-2 0-1 2-2 0-1 2-2 0-0 8-13 % 6-1 9% 6-1 9% 6-1 9% 6-1 9% 6-1 9% 6-1 9% 6-1 1-1 8-8 1-4 1-2 0-0 0-0 0-0 0-0 0-0 2-2 13-17 % 6-1 9% 6-1 1-1 1-1 1-1 1-1 1-1 1-1 1-1 1-1 1-1 1-1 1-1	Reb Off [0 1 1 3 1 0 0 0 1 1 0 0 0 1 0 0 0 1 1 0 0 0 0 1 1 0 0 0 0 1 1 1 0 0 0 0 1 1 1 0 0 0 0 0 1 1 1 0 0 0 0 0 0 0 0 0 0 0 0 0	$\begin{array}{c} \begin{array}{c} \text{ounds} \\ \hline 0 & \hline 0 & \hline 0 \\ \hline 0 & \hline 1 \\ \hline 2 & \hline 2 \\ \hline 2 & \hline 2 \\ \hline 2 & \hline 2 \\ \hline 0 & \hline 0 \\ \hline 2 & \hline 2 \\ \hline 2 & \hline 2 \\ \hline 0 & \hline 0 \\ \hline 0 & \hline 0 \\ \hline 2 & \hline 2 \\ \hline 2 & \hline 2 \\ \hline 2 & \hline 2 \\ \hline 3 & \hline 2 \\ \hline 1 & \hline 1 \\ \hline 2 & \hline 2 \\ \hline 3 & \hline 2 \\ \hline 1 & \hline 1 \\ \hline 2 & \hline 1 \hline$	PF 1 5 2 3 3 3 2 0 0 0 2 0 1 18 6.4% 2.7% 1.5% PF 3 2 0 0 2 0 0 0 2 0 0 0 2 0 0 0 2 0 0 0 1.5% 1.	11 6 12 15 13 2 0 0 6 0 6 5 29 15 4 2 29 15 4 2 7 7 77 77	1 2 1 1 0 0 0 0 0 14 14 14 14 14 14 16	2 2 3 1 0 0 0 3 0 1 3 2 4 2 1 1 1 0 1 1 4	0 0 0 0 0 0 0 0 0 0 0 0 0 0 0 0 0 5	0 3 1 3 2 2 1 3 1 2 1 2 1 1 0 0 0 0 0 0 0 0 0 0 0 0 0
## 0 13 3 13 1 13 2 25 0 44 0 33 3 00 1 22 5 5 4 6 63 73 30 1 12 5 5 4 60 63 63 73 70 74 70 75 74 76 76 77 76 70 76 70 76 70 76 70 76 70 76 70 76 70 76 70 76 70 76 70 76 70 76 70 76 70 76 76 76 <	H vs BYU 16/17 9:05 pm at P AH 65 • 7-3 Player Barefield, Sedrick Bibbins, Justin Collette, David Rawson, Tyler Bealer, Gabe Caldwell, Kolbe Van Dyke, Parker Connor, Jake Johnson, Jayce Popoola, Christian Team Totals % 1st Half: 12-27 44.4% % 1st Half: 2-12 16.7% % 1st Half: 2-2 100.0 J 77 • 9-2 Player HARDNETT, Jahshire BRYANT, Elijah CHLDS, Yoeli HAWS, TJ WORTHINGTON, Luke SELJAAS, Zac DASTRUP, Payton CANNON, McKay Team Totals % 1st Half: 15-27 55.6% % 1st Half: 15-27 55.6% % 1st Half: 5-10 50.0% % 1st Half: 5-10 50.0% % 1st Half: 5-27 55.6% % 1st Half: 5-27 55.6%	* * * * * * * * * * * * * * * * * * *	Total FG-FGA 5-12 2-4 6-11 5-10 6-9 0-2 0-4 0-0 2-3 0-1 26-56 1 half: 14 1 half: 3- 1 half: 6- FG-FGA 2-5 8-13 7-13 1-7 1-2 3-4 2-3 3-4 2-3 27-52 1 half: 12 12 16 17 17 1-7 1-7 1-7 1-7 1-7 1-7	Barriol 3-Ptr FG-FGA 1-6 1-3 0-1 2-6 1-4 0-0 0-2 0-11 54.5 5-72 -29 48.0 0-0 0-0 0-1 54.5 7-29 48.0 0-2 0-2 0-2 10-20 10-20 10-21 2-25 10-20 57.7 10-50.5	FT-FTA 0-0 1-2 0-1 2-2 0-1 2-2 0-1 2-2 0-0 0-0 0-0 8-13 %6 Gara 9% Gara 1-1 8-8 1-4 1-2 0-0 0-0 0-0 0-0 2-2 13-17 %6 Gara 0-1 13-177 %6 Gara	Reb Off I 0 1 3 1 0 0 0 0 0 0 0 0 0 0 0 0 0 0 0 0 0 1 0 0 1 0 1 0 1 0 1 0 1 0 1 0 1 0 1 0 0 0 0 0 0 0 0 0 0 0 0 0 </td <td>ounds Def Tol O O O O I I S C O I S C O I I Z Z Z C O O I I I I I I I Ounds Def Tol I</td> <td>PF 1 5 2 2 3 3 2 2 0 0 2 0 0 0 0</td> <td>11 6 12 15 13 2 0 0 0 6 6 0 6 5 9 9 9 5 9 5 9 5 9 15 4 2 7 7 77</td> <td>1 2 1 8 1 0 0 0 0 1 1 4 4 4 0 0 0 0 1 1 4 1 0 0 0 0</td> <td>2 2 3 1 0 0 0 3 0 1 3 1 3 2 4 2 1 1 1 1 4 2 1 1 1 4 2 1 1 1 2 2 2 3 1 0 0 0 3 0 0 1 3 0 0 1 3 0 0 0 1 3 0 0 0 0</td> <td>0 0 0 0 0 0 0 0 0 0 0 0 0 0 0 0 0 0 0</td> <td>0 3 1 3 2 2 1 3 2 2 1 3 2 2 1 3 1 2 1 2 1 1 0 0 0 0 1 0 0 0 1 2 0 0 0 0 0 0 0 0 0 0 0 0 0</td>	ounds Def Tol O O O O I I S C O I S C O I I Z Z Z C O O I I I I I I I Ounds Def Tol I	PF 1 5 2 2 3 3 2 2 0 0 2 0 0 0 0	11 6 12 15 13 2 0 0 0 6 6 0 6 5 9 9 9 5 9 5 9 5 9 15 4 2 7 7 77	1 2 1 8 1 0 0 0 0 1 1 4 4 4 0 0 0 0 1 1 4 1 0 0 0 0	2 2 3 1 0 0 0 3 0 1 3 1 3 2 4 2 1 1 1 1 4 2 1 1 1 4 2 1 1 1 2 2 2 3 1 0 0 0 3 0 0 1 3 0 0 1 3 0 0 0 1 3 0 0 0 0	0 0 0 0 0 0 0 0 0 0 0 0 0 0 0 0 0 0 0	0 3 1 3 2 2 1 3 2 2 1 3 2 2 1 3 1 2 1 2 1 1 0 0 0 0 1 0 0 0 1 2 0 0 0 0 0 0 0 0 0 0 0 0 0
JTZ 2/ JTT 2/	H vs BYU 16/17 9:05 pm at P AH 65 • 7-3 Player Barefield, Sedrick Bibbins, Justin Collette, David Rawson, Tyler Bealer, Gabe Caldwell, Kolbe Van Dyke, Parker Connor, Jake Johnson, Jayce Popoola, Christian Team Totals % 1st Half: 12-27 44.4% % 1st Half: 2-12 16.7% % 1st Half: 2-2 100.0 J 77 • 9-2 Player HARDNETT, Jahshire BRYANT, Elijah CHLDS, Yoeli HAWS, TJ WORTHINGTON, Luke SELJAAS, Zac DASTRUP, Payton CANNON, McKay Team Totals % 1st Half: 15-27 55.6% % 1st Half: 15-27 55.6% % 1st Half: 5-10 50.0% % 1st Half: 5-10 50.0% % 1st Half: 5-27 55.6% % 1st Half: 5-27 55.6%	* 2nn 2 2nn 2 2nn 2 2nn 2 2nn 2 2nn 1 2nn 1 st	Total FG-FGA 5-12 2-4 6-11 5-10 6-9 0-2 0-4 0-0 2-3 0-1 26-56 1 half: 14 1 half: 3- 1 half: 3- 1 half: 14 FG-FGA 2-5 8-13 7-13 1-7 1-2 3-5 3-4 2-3 27-52 1 half: 12 5 half	Marriod 3-Ptr FG-FGA 1-6 1-3 0-1 1-2 0-0 0-0 0-0 0-0 0-0 0-0 0-0 0	FT-FTA 0-0 1-2 0-1 2-2 0-1 2-2 0-1 2-2 0-0 0-0 0-0 8-13 %6 Gara 9% Gara 1-1 8-8 1-4 1-2 0-0 0-0 0-0 0-0 2-2 13-17 %6 Gara 0-1 13-177 %6 Gara	Reb Off I 0 1 1 3 1 0 0 0 1 0 0 0 0 0 0 0 1 0 0 0 0 0 0 0 0 0 0 0 0 0	ounds Def Tot 0 0 1 5 6 7 10 1 5 6 2 2 0 0 2 2 0 0 2 2 0 0 2 2 0 0 2 2 2 2 0 0 2 2 2 2 2 2 0 0 2 2 2 2 3 5 3 5 3 5 3 4 2 3 2 3 2 3 4 4 2 3 2 7 3 1 1 1 2	PF 1 1 2 3 3 2 0 0 0 2 0 0 1 1 8 1 8 1 8 1 9 1 1 1 5 2 2 0 0 0 0 1 2 2 0 0 0 0 1 5 5 2 2 0 0 0 0 0 0 0 0 0 0 0 0 0	11 6 12 15 13 2 0 0 6 0 6 5 29 9 5 5 29 5 5 29 5 4 2 7 7 77	1 2 1 8 1 0 1 1 0 0 0 0 1 1 4 0 6 0 2 0 0 1 1 6 ff 0 0 0 1 6 ff 0 0 0 1 6 ff 0 0 0 0 1 6 ff 0 0 0 0 0 1 6 ff 0 0 0 0 0 0 0 0 0 0 0 0 0 0 0 0 0	2 2 3 1 0 0 0 3 0 1 3 2 4 2 1 1 1 1 4 2 1 1 1 4 2 1 2 1 2 1 2	0 0 0 0 0 0 0 0 0 0 0 0 0 0 0 0 0 0 0	0 3 3 2 2 1 3 3 2 2 1 3 3 1 2 2 1 3 3 1 2 2 1 3 1 2 1 1 1 1
JTZ 2/ JTZ 2/ JTZ 2/ 2/ JTTT 2/ 2/	H vs BYU 16/17 9:05 pm at P AH 65 • 7-3 Player Barefield, Sedrick Bibbins, Justin Collette, David Rawson, Tyler Bealer, Gabe Caldwell, Kolbe Van Dyke, Parker Connor, Jake Johnson, Jayce Popoola, Christian Team Totals % 1st Half: 12-27 44.4% % 1st Half: 2-12 16.7% % 1st Half: 2-2 100.0 J 77 • 9-2 Player HARDNETT, Jahshire BRYANT, Elijah CHLDS, Yoeli HAWS, TJ WORTHINGTON, Luke SELJAAS, Zac DASTRUP, Payton CANNON, McKay Team Totals % 1st Half: 15-27 55.6% % 1st Half: 15-27 55.6% % 1st Half: 5-10 50.0% % 1st Half: 5-10 50.0% % 1st Half: 5-27 55.6% % 1st Half: 5-27 55.6%	* * * * * * * * * * * * * * * * * * *	Total FG-FGA 5-12 2-4 6-11 5-10 6-9 0-2 0-4 0-0 2-3 0-1 26-56 1 half: 14 1 half: 3- 1 half: 6- Total FG-FGA 8-13 7-13 1-7 1-2 3-5 8-13 7-15 3-4 2-5 8-13 7-52 1 half: 11 Bob Staffee E.	Marriol 3-Ptr FG-FGA 1-6 1-3 0-1 1-4 0-2 0-0 0-0 0-0 0-0 0-0 0-0 0-0	FT-FTA 0-0 1-2 0-1 2-2 0-1 2-2 0-1 2-2 0-0 0-0 0-0 8-13 %6 Gara 9% Gara 1-1 8-8 1-4 1-2 0-0 0-0 0-0 0-0 2-2 13-17 %6 Gara 0-1 13-177 %6 Gara	Reb Off I 0 1 1 3 1 0 0 0 1 0 0 0 0 0 0 0 1 0 0 0 0 0 0 0 0 0 0 0 0 0	ounds Def Tot O O O I T O T O T O T O T O T O T O O O T O O O Sold O O O O O Sold O O O O O O O O O O O O O O O O O O O O O O O O O O O O O O O O O O O O O	PF 1 5 2 3 3 2 0 0 0 2 0 0 2 0 0 1 18 6.4% 2.7% 1.5% PF 3 2 2 1 1.5% 1.5% 1.9% 0.0% 6.5% In Paintage	11 6 12 15 13 2 0 0 6 6 0 6 5 7 7 7 7 7 7 7 7 7 7 7	1 2 1 8 1 0 1 1 0 0 0 0 1 1 4 0 0 0 0 1 1 4 0 0 0 0	2 2 3 1 0 0 0 3 0 1 3 1 3 2 4 2 1 1 1 0 1 1 4 2 1 1 1 4 2 2 6	0 0 0 0 0 0 0 0 0 0 0 0 0 0 0 0 0 0 0	0 3 3 2 2 1 3 3 2 2 1 3 3 1 2 2 1 3 3 1 2 2 1 3 1 2 1 1 1 1

Official Basketball Box Score -- Game Totals -- Final Statistics WSU vs BYU 12/09/17 8:13 PM at VIVINT SMART HOME ARENA

WSU 68 • 4-5

ws	SU 68 • 4-5														
			Total	3-Ptr		Reb	ooun	ds .							
##	Player		FG-FGA	FG-FGA	FT-FTA		Def	Tot		TP			Blk	Stl	Min
11	KOZAK, Michal	f	1-4	0-2	5-6	3	5	8	2	7	3	2	0	1	34
03	DALLAS, Jordan	с	1-2	1-1	0-0	0	1	1	3	3	1	1	0	0	17
10	HARDING, Jerrick	g	12-20	1-5	4-4	1	3	4	2	29	2	3	0	0	38
22	RICHARDSON, Ryan	g	4-11	2-8	0-0	0	4	4	3	10	3	0	1	3	34
25	BAKER, Dusty	g	6-13	1-5	0-0	0	7	7	4	13	3	4	0	4	38
02	NELSON, Ricky		0-0	0-0	1-2	0	1	1	1	1	1	1	0	1	16
04	COURT, Riley		0-0	0-0	0-0	0	0	0	0	0	0	0	0	0	1
21	ARY-TURNER, Trevon		2-4	1-3	0-0	0	1	1	2	5	0	1	0	0	22
	Team					0	0	0							
	Totals		26-54	6-24	10-12	4	22	26	17	68	13	12	1	9	200
3FG	6 % 1st Half: 13-28 46.4% 6 % 1st Half: 3-14 21.4% 7 % 1st Half: 3-4 75.0%	2nd		-26 50.0 -10 30.0 -8 87.5	0% Gan	ne: 2 ne: 0 ne: 1	6-24	25	.0%						Deadba tebound 2
ΒY	U 74 • 8-2														
			Total	3-Ptr			ooun								
##	Player		FG-FGA	FG-FGA	FT-FTA	Off	Def	Tot	PF	TP			Blk	Stl	Min
23	CHILDS, Yoeli	f	4-11	0-1	2-6	0		10	0	10	2	3	2	1	34
41	WORTHINGTON, Luke	f	0-2	0-0	0-0	0	1	1	2	0	0	1	0	1	14
00	HARDNETT, Jahshire	g	4-5	1-1	2-2	0	1	1	1	11	0	1	0	2	25
03	BRYANT, Elijah	g	4-6	2-3	3-4	1	4	5	4	13	1	3	0	0	33
30	HAWS, TJ	g	7-12	4-6	6-6	1	2	3	0	24	5	2	0	3	37
02	SELJAAS, Zac		4-6	1-3	1-2	0	4	4	2	10	3	3	0	0	29
24	CANNON, McKay		2-5	2-5	0-0	0	1	1	2	6	2	1	0	0	28
	Team					1	1	2							
	Totals		25-47	10-19	14-20	3	24	27	11	74	13	14	2	7	200
3FG	5 % 1st Half: 14-24 58.3% 5 % 1st Half: 6-10 60.0% 7 % 1st Half: 2-4 50.0%	2nc	i half: 11 i half: 4 i half: 12	-9 44.4	I% Gan	ne: 2 ne: 1 ne: 1	0-19	52							Deadba tebound 3
Tech Atte	cials: Brad Frerrie, Deldre Ca nnical fouls: WSU-None. BYU- ndance: 7729	-Noné	2.										_		
		1st		otal			Point	~	In Paint	01 T/		2nd	Fa e Br	ast	Bench
WS	•	32		58			WSU		36	1	2	7		6	6
BYL	1	36	38	74			BYU		26	1		4		6	16
Larg	FG - WSU 2nd-01:24, BYU 2nd- est lead - WSU by 6 1st-19:10, I led for 07:02. BYU led for 32:4	BYU b	y 9 1st-03		6.					core ti ad ch			es. times		

Official Basketball Box Score -- Game Totals -- Final Statistics Idaho State vs BYU 12/21/17 7:05 pm at Provo, Utah, Marriott Center

Idaho State 71 • 4-6

			Total	3-Ptr		Ret	ooun	ds							
##	Player		FG-FGA	FG-FGA	FT-FTA	Off	Def	Tot	PF	TP	Α	то	Blk	Stl	Min
01	LUZCANDO, Geno	*	5-8	1-1	4-6	0	1	1	3	15	10	2	0	0	37
13	TOPALOVIC, Novak	*	8-12	0-0	0-1	0	2	2	2	16	1	2	0	0	21
20	MOCSAN, Balint	*	2-8	0-6	0-0	1	3	4	3	4	0	3	1	1	32
21	STUTZMAN, Jared	*	4-9	2-4	1-2	0	1	1	2	11	1	1	0	2	31
35	INGRAM, Kyle	*	0-1	0-0	0-0	0	3	3	5	0	3	0	1	0	17
04	DOWD, Sam		0-0	0-0	0-0	0	0	0	1	0	1	0	0	0	4
10	SUTTON, Lyle		0-0	0-0	0-0	0	0	0	0	0	0	0	0	0	0+
11	NAKKEN, Erik		1-1	1-1	0-0	0	1	1	1	3	0	0	0	0	6
15	BOYD, Brandon		3-8	1-5	0-0	1	1	2	1	7	2	1	0	1	21
22	MCCORD, Jacob		1-3	0-1	0-0	2	2	4	3	2	0	1	0	0	8
23	WAHLEN, Houston		0-0	0-0	0-0	0	0	0	0	0	0	0	0	0	0+
24	TRUMAN, Blake		3-5	1-3	0-0	0	3	3	1	7	1	2	0	0	18
25	CHIVICHYAN, Gary		2-2	2-2	0-0	0	0	0	0	6	0	0	0	0	5
	Team					2	3	5							
_	Totals		29-57	8-23	5-9	6	20	26	22	71	19	12	2	4	200
3FC	6 % 1st Half: 13-26 50.0% 6 % 1st Half: 1-11 9.1% 7 % 1st Half: 3-4 75.0%	2nd	half: 7-	-31 51.6 12 58.3 -5 40.0	% Gan	ne:	9-57 8-23 5-9	34	.9% .8% .6%						Deadball ebounds 2

BYU 85 • 10-2

			Total	3-Ptr		Rel	ooun	ds							
##	Player		FG-FGA	FG-FGA	FT-FTA	Off	Def	Tot	PF	TP	Α	то	Blk	Stl	Min
00	HARDNETT, Jahshire	*	3-7	0-1	0-0	0	3	3	1	6	2	3	0	1	26
03	BRYANT, Elijah	*	3-4	2-2	6-6	0	4	4	3	14	0	2	1	0	32
23	CHILDS, Yoeli	*	8-13	0-1	4-7	2	6	8	4	20	1	2	2	4	29
30	HAWS, TJ	*	5-9	1-3	3-3	0	2	2	0	14	3	0	0	0	34
41	WORTHINGTON, Luke	*	0-3	0-0	0-2	1	2	3	0	0	0	0	0	0	11
01	BERGERSEN, Rylan		1-1	0-0	0-0	0	0	0	0	2	0	0	0	0	2
02	SELJAAS, Zac		1-3	1-3	4-4	0	3	3	0	7	5	0	0	0	26
13	BROWN, Kajon		0-0	0-0	1-2	0	0	0	0	1	0	0	0	0	2
15	DASTRUP, Payton		5-5	2-2	2-3	2	2	4	2	14	1	0	0	0	14
21	TROY, Evan		0-0	0-0	2-2	0	0	0	0	2	0	0	0	0	1
24	CANNON, McKay		2-3	1-2	0-0	0	1	1	0	5	3	2	0	1	23
	Team					0	1	1							
	Totals		28-48	7-14	22-29	5	24	29	10	85	15	9	3	6	200
3FG	6 % 1st Half: 2-4 50.0%	2nd	i half: 13 i half: 5- i half: 13	10 50.0	0% Gan	ne: 2 ne: 2 ne: 2	7-14	50	.3% .0% .9%						Deadball ebounds 2

Officials: Rick Randall, Bert Smith, Rob Rorke Technical fouls: Idaho State-None. BYU-None. Attendance: 14660

Score by periods	1st	2nd	Total
Idaho State	30	41	71
BYU	41	44	85

Points ISU BYU	In Paint 38 38	Off T/O 17 11	2nd Chance 3 8	Fast Break 4 5	Bench 25 31
			- 8 times ged - 6 ti		

Last FG - ISU 2nd-00:05, BYU 2nd-00:44. Largest lead - ISU by 2 1st-18:49, BYU by 20 2nd-15:11. ISU led for 03:10. BYU led for 34:05. Game was tied for 02:45.

Score by Periods

BYU

Opponents

1st 2nd Totals

929

827

417 512

366 461

THE STAT CREW SYSTEM BYU Combined Team Statistics (as of Dec 21, 2017) All games

RECORD:			OVERALL			HOME		AWAY			NEUTRAL				_							
	ALL GAMES			10-2			5-1			3-0		2-1			-							
	CONFERENCE			0-0			0-0			0-0				0-0								
	NON-CONFERENCE			10-2			5-1		3-0		2-1											
				Total 3-Poi		nt F-Throw		Rebounds														
##	Player	gp-gs	min	avg	fg-fga	fg%	3fg-fga	3fg%	ft-fta	ft%	off	def	tot	avg	pf	dq	а	to	blk	stl	pts	avg
03	BRYANT, Elijah	12-11	394	32.8	58-119	.487	31-66	.470	58-65	.892	8	63	71	5.9	32	1	26	22	7	17	205	17.1
23	CHILDS, Yoeli	12-12	399	33.2	79-150	.527	3-14	.214	36-62	.581	25	77	102	8.5	20	0	22	32	29	13	197	16.4
30	HAWS, TJ	12-12	397	33.1	45-119	.378	22-64	.344	34-39	.872	3	37	40	3.3	22	0	51	20	3	11	146	12.2
24	CANNON, McKay	6-0	143	23.8	14-24	.583	7-15	.467	12-12	1.000	0	11	11	1.8	12	0	15	8	1	6	47	7.8
02	SELJAAS, Zac	12-4	301	25.1	29-62	.468	16-44	.364	15-18	.833	3	25	28	2.3	28	1	24	16	5	3	89	7.4
33	NIXON, Dalton	9-0	158	17.6	21-39	.538	0-5	.000	18-25	.720	16	17	33	3.7	19	0	14	9	3	6	60	6.7
00	HARDNETT, Jahshire	12-9	302	25.2	28-62	.452	4-15	.267	14-15	.933	3	23	26	2.2	27	1	25	25	0	8	74	6.2
41	WORTHINGTON, Luke	12-12	166	13.8	20-41	.488	0-0	.000	12-25	.480	16	24	40	3.3	23	0	4	7	2	5	52	4.3
15	DASTRUP, Payton	11-0	75	6.8	16-21	.762	6-9	.667	5-7	.714	5	14	19	1.7	10	0	6	4	5	3	43	3.9
01	BERGERSEN, Rylan	6-0	21	3.5	3-5	.600	1-3	.333	0-0	.000	0	2	2	0.3	3	0	1	1	0	1	7	1.2
13	BROWN, Kajon	9-0	39	4.3	2-4	.500	0-1	.000	3-5	.600	1	0	1	0.1	8	0	1	4	0	2	7	0.8
21	TROY, Evan	4-0	5	1.3	0-1	.000	0-1	.000	2-3	.667	0	0	0	0.0	0	0	1	0	0	0	2	0.5
	Team										14	13	27					3				
	Total	12	2400		315-647	.487	90-237	.380	209-276	.757	94	306	400	33.3	204	3	190	151	55	75	929	77.4
	Opponents	12	2400		309-680	.454	80-239	.335	129-191	.675	97	272	369	30.8	232	6	155	151	32	72	827	68.9

TEAM STATISTICS	BYU	OPP	Date	Opponent		Score	Att.
SCORING	929	827	11/11/17	MISS. VALLEY STATE	W	91-61	14019
Points per game	77.4	68.9	11/15/17	at Princeton	W	65-56	1842
Scoring margin	+8.5	-	11/18/17	UT ARLINGTON	L	75-89	13636
FIELD GOALS-ATT	315-647	309-680	11/21/17	NIAGARA	W	95-88	10791
Field goal pct	.487	.454	11/24/17	vs Alabama	L	59-71	1240
3 POINT FG-ATT	90-237	80-239	11/25/17	vs UMass	W	68-66	3469
3-point FG pct	.380	.335	11/29/17	at Utah Valley	W	85-58	7574
3-pt FG made per game	7.5	6.7	12/02/17	at Utah State	W	75-66	10206
FREE THROWS-ATT	209-276	129-191	12/06/17	ILLINOIS STATE	W	80-68	12250
Free throw pct	.757	.675	12/09/17	vs WSU	W	74-68	7729
F-Throws made per game	17.4	10.8	12/16/17	UTAH	W	77-65	16272
REBOUNDS	400	369	12/21/17	IDAHO STATE	W	85-71	14660
Rebounds per game	33.3	30.8					
Rebounding margin	+2.6	-	* - Conference	game			
ASSISTS	190	155		0			
Assists per game	15.8	12.9					
TURNOVERS	151	151					
Turnovers per game	12.6	12.6					
Turnover margin	+0.0	-					
Assist/turnover ratio	1.3	1.0					
STEALS	75	72					
Steals per game	6.3	6.0					
BLOCKS	55	32					
Blocks per game	4.6	2.7					
ATTENDANČE	81628	32060					
Home games-Avg/Game	6-13605	3-6541					
Neutral site-Avg/Game	-	3-4146					