

Kyle Chilton, BYU Athletic Communications | O: 801-422-4909 | C: 801-372-2080 | kyle_chilton@byu.edu | 30 Smith Fieldhouse | Provo, UT | 84602

BYU 2018-19 SCHEDULE 024 Wed Saint Martin's (Exh) BYUtv W, 92-71 N1 Thu Westminster (Exh) BYUtv W. 72-43 N6 Tue at Nevada CBS SN L, 70-86 N9 Fri Utah Valley% BYUtv W, 75-65 N13 Tue Northwestern State@ BYUtv W. 82-57 N15 Thu Oral Roberts BYUtv W. 85-65 Alabama A&M@ BYUtv W, 91-60 N17 Sat N21 Wed Rice@ BYUtv W. 105-78 N24 Sat Houston@ BYUtv L, 62-76 N28 Wed at Illinois State (OT) ESPN+ L, 89-92 D1 Sat at Weber State KJZZ L, 103-113 D5 Wed Utah State BYUtv W, 95-80 ESPNU W, 74-59 D8 Sat vs. Utah ^ D12 Wed Portland State BYUtv W, 85-66 D15 Sat vs. UNLV (OT)# FSPN3 L, 90-92 D22 Sat at San Diego State CBS SN L, 81-90 ESPNU L, 81-103 Sat at Mississippi State D29 J3 Thu at Pacific* ESPNU W, 90-87 at Saint Mary's* ESPN2 J5 Sat L. 66-88 J10 Thu Portland* BYUtv W, 79-56 J12 Sat Santa Clara* BYUtv W, 80-74 .117 Thu at Pepperdine* ESPNU W, 87-76 J19 Sat at San Francisco* NBC Bay Area 8 pm J24 Saint Mary's* Thu ESPN Networks 9 pm J31 Thu Gonzaga* ESPN Networks 9 pm F2 Loyola Marymount* BYUtv Sat 7 pm F7 Thu at Portland* ESPN Networks 8 pm F9 Sat Pacific* **BYUtv** 7 pm F14 Thu at San Diego* Spectrum SN 7 pm F16 Sat at Loyola Marymount* Spectrum SN 1 pm F21 Thu San Francisco* **RYIJtv** 7 pm F23 Sat at Gonzaga* ESPN Networks 7 pm BYUtv M2 Sat San Diego* 7 pm WCC Championships BYUtv/ESPN M7-12

- % UCCU Crosstown Clash
- @ Men Against Breast Cancer Cougar Cup
- ^ Beehive Classic/Deseret Duel at Vivint Smart Home Arena
- # Neon Hoops Showcase at T-Mobile Arena
- * WCC Game

All times local to site

SOCIAL MEDIA Website: www.BYUcougars.com



Facebook: /BYUbasketball | /BYUcougars Twitter: @BYUbasketball | @BYUcougars

Instagram: BYUcougars

Hashtags: #BYUhoops #GoCougs

Follow @BYUgamenotes on Twitter for in-game Cougar achievements, milestones and notes.





San Francisco (15-3, 3-1 WCC)

Head Coach $\dots \dots$ Kyle Smith
Alma Mater
Career Record 158-115 (9th)
Record at San Francisco 57-33 (3rd)

GAME INFORMATION

TVNBC Sports Bay Area
TV TalentBarry Tompkins (play-by-play)
Kelenna Azubuike (analyst)
Live Video TheW.tv
Radio BYU Sports Network
BYU Radio — Sirius XM 143, KSL 102.7 FM/1160 AM
Radio Talent Greg Wrubell (play-by-play)
Mark Durrant (analyst)
Live Stats BYUcougars.com

SERIES INFORMATION

Series Record BYU leads 19-0
Last Meeting BYU won 75-73 (OT), 2/10/18
H/A/N 9-1/7-4/3-1



BYU (12-8, 4-1 WCC) **COUGARS**

Head Coach Dave Rose
Alma Mater Houston, 1983
Career Record 341-130 (14th)
Record at BYU Same

BYU STORYLINES

- •TJ Haws hit 7 of 14 from the field and 18 of 22 from the free-throw line for a career-best 34 points. His free throws made and attempted were the second most in a single-game in BYU history. Haws also added seven rebounds, a career-high tying eight assists and two steals.
- •BYU is 19-6 all-time against San Francisco and 15-1 since the Cougars joined the WCC. Last season, the Cougars defeated the Dons 69-59 at San Francisco and 75-73 in Provo.
- Gavin Baxter had his best game in a Cougar uniform in BYU's 87-76 win at Pepperdine. The freshman forward hit 5 of 5 from the field and 3 of 3 from the free-throw line for a career-best 13 points. He also tied his career high with six boards and added three blocks.

BYU'S PROJECTED STARTING LINEUP (BASED ON PREVIOUS GAME)



#30 | TJ Haws Guard 6-4 | 170 | Jr. Alpine, Utah Lone Peak HS



#24 | McKay Cannon Guard 6-0 | 185 | Sr. Shelley, Idaho Weber State



#23 | Yoeli Childs Forward 6-8 | 225 | Jr. South Jordan, Utah Bingham HS



#44 | Connor Harding Guard 6-6 | 185 | Fr. Pocatello, Idaho



Highland HS #41 | Luke Worthington Forward 6-10 | 235 | Sr. Mequon, Wisconsin

Homestead HS

| GP/GS | MPG | Pts | Reb | Ast | Stl | FG% | 3PT% | FT% | 20/20 | 33.6 | 18.0 | 4.2 | 5.3 | 1.2 | 483 | .385 | .853 |

Notes: A team captain ... leads the team in assists, 3-point field goals, 3-point FG percentage and FT percentage ... scored a career-high 34 points at Pepperdine and hit 18 of 22 from the FT line — both numbers are second in BYU history ... has led the team in assists in all but three games ... has hit three-plus 3s eight times this season ... reached 1,000 career points at Illinois State

GP/GS	MPG	Pts	Reb	Ast	Stl	FG%	3PT%	FT%
20/6	15.3	3.0	1.4	1.2	0.4	.429	.313	.636

Notes: Has season highs of 11 points, 4 rebounds, 3 assists, 4 steals and 2 3-point field goals ... played a season-high 36 minutes against Portland and had 11 points, 4 rebounds, 3 assists and 4 steals ... hit a pair of 3-pointers at Pacific ... in 2017-18 posted season highs of 17 points, 4 rebounds, 6 assists and 4 steals

GP/GS	MPG	Pts	Reb	Ast	Blk	FG%	3PT%	FT%
20/20	32.7	22.2	9.9	2.4	1.0	.551	.328	.736

Notes: Named the Dec. 10 WCC and NCAA March Madness Player of the Week ... named the Jan. 14 WCC Player of the Week ... is 16th in the nation in scoring, 23rd in rebounding, T-third in double-doubles ... has 11 double-doubles, 13 20-point games ... scored 31 points in three-straight games ... named to the Lute Olson and Lou Henson Mid-Season Watch Lists ... a candidate for the Karl Malone Award

GP/GS	MPG	Pts	Reb	Ast	Stl	FG%	3PT%	FT%
20/10	21.3	7.1	3.5	1.4	0.4	.490	.354	.700

Notes: Has hit a 3 in 9 of 11 games and is shooting 45.8% (11 of 24) during that stretch ... made his first collegiate start against Utah and totaled 5 points and 5 rebounds ... has season highs of 14 points, seven rebounds, four assists, two blocks and two steals ... has scored in double figures four times ... was the 2015-16 USA Today Idaho Player of the Year and Idaho Gatorade Player of the Year

n	GP/GS	MPG	Pts	Reb	Ast	Stl	FG%	3PT%	FT%
	20/6	11.1	3.6	2.6	0.3	0.5	.556	.000	.700

Notes: A team captain ... over the last seven games is averaging 17.3 minutes and 6.3 points while shooting 65.4 percent from the field ... has started the last five games ... has season highs of 13 points, 6 rebounds and 2 steals ... in 2017-18 was a team captain and earned WCC All-Academic Honorable Mention and received Bronze Honors on the WCC Commissioner's Honor Roll

0	FF THE BYU BE	NCH							
No. Name		Pos.	Ht.	Wt.	Yr.	Pts.	Reb.	Hometown (Previous School)	Notes
0	Jahshire Hardnett	G	6-0	185	Jr.	10.9	2.1	Gulfport, Mississippi (Chipola College)	Has missed the last three games due to a hand injury
1	Rylan Bergersen	G	6-6	200	So.	3.1	1.3	Boise, Idaho (Link Year)	Had 7 points, 2 rebounds and 1 assist vs. Portland
2	Zac Seljaas	G	6-7	215	Jr.	7.5	3.5	Bountiful, Utah (Bountiful HS)	Had 9 points and a career-best 10 rebounds at Pepperdine has hit a 3 in 17 of 20 games
4	Nick Emery	G	6-2	185	Jr.	5.5	1.5	Alpine, Utah (Lone Peak HS)	Scored a season-best 13 points, hit 5 of 6 FTs at Saint Mary's
10	Jesse Wade	G	6-1	175	So.	-	-	Kaysville, Utah (Gonzaga)	Sitting out 2018-19 due to NCAA transfer rules
13	Taylor Maughan	G	6-4	200	Jr.	0.0	0.2	Fullerton, California (BYU-Hawaii)	Saw his first action in a BYU uniform against Northwestern State
21	Evan Troy	G	6-5	180	Jr.	0.3	0.6	Longview, Washington (Mark Morris HS)	Saw game action for the first time this season against Northwestern State
25	Gavin Baxter	F	6-9	210	Fr.	2.7	1.7	Provo, Utah (Timpview HS)	Shot 5 of 5 from the field, 3 of 3 FTs for a career-best 13 points at Pepperdine
33	Dalton Nixon	F	6-7	215	Jr.	4.3	3.3	Orem, Utah (Orem HS)	Has started eight games shooting 45.2% from the field, 72.4% from the line
40	Kolby Lee	F	6-9	260	Fr.	1.3	1.0	Meridian, Idaho (Rocky Mountain HS)	Tied his career high with 5 points at San Diego State and his first career 3

BYU BASKETBALL COACH DAVE ROSE

Career Highlights

341-130 overall record (second all-time at BYU in wins) for a BYU record .724 winning percentage

Eighth among active coaches in the NCAA in career winning percentage

Eighth among active coaches in the NCAA in career winning percentage. Reached 300 career victories in his 407th game as a head coach, tied for 25th fastest in NCAA history. Reached 200 career victories in his 259th game as a head coach, 15th fastest in NCAA history. With 329 victories through 13 seasons is sixth all-time for best career starts by wins in NCAA history. With 305 victories through 12 seasons is sixth all-time for best career starts by wins in NCAA history. With 283 victories through 11 seasons is sixth all-time for best career starts by wins in NCAA history. With 257 victories through 10 seasons is sixth all-time for best career starts by wins in NCAA history. With 232 victories through 10 seasons is fifth all-time for best career starts by wins in NCAA history.

With 232 victories through nine seasons is fifth all-time for best career starts by wins in NCAA history

With 209 victories through first eight seasons is fourth all-time for best career starts by wins in NCAA history With 185 victories through first seven seasons is fourth all-time for best career starts by wins in NCAA history

Streak of 13-consecutive 20-win seasons is tied for sixth all-time in NCAA history and the fifth longest

current streak

Four Mountain West Conference regular season titles, a BYU record Three-time MWC Coach of the Year (2006, 2007, 2011) Two-time USBWA District VIII Coach of the Year (2006, 2011)

Naismith Coach of the Year Finalist (2011)

Honorable Mention for National Coach of the Year by Scout.com (2006)

Eight trips to the NCAA tournament (a BYU record), including six-consecutive trips from 2007 to 2012

(a BYU record) and back-to-back appearances in 2014 and 2015

Six-consecutive 25-win seasons (2006-11), 13-consecutive 20-win seasons and 13-straight trips to the

postseason (NCAA or NIT), all BYU records

Holds top two spots for wins in a season in BYU history with 32 in 2010-11 and 30 in 2009-10 Took BYU to the Sweet 16 in 2011 for the first time since 1981 Coached Jimmer Fredette, the 2011 Consensus National Player of the Year

Coached five conference players of the year (Keena Young, Lee Cummard, Jimmer Fredette, Tyler Haws, Kyle Collinsworth)

Inducted into the Dixie State Athletics Hall of Fame on Sept. 14, 2013

Coaching Experience

BYU Head Coach (2005-present)

BYU Associate Head Coach (2000-2005)
BYU Assistant Coach (1997-2000)
Dixie State Head Coach (1990-1997)
Dixie State Assistant Coach (1987-1990)
Assistant coach at Pine View High School (1986-1987)

Head coach at Millard High School (1983-1986)

Service

Won the 2018 ESPN INFINITI Coaches' Charity Challenge to raise more than \$100,000 for the BYU Simmons Center for Cancer Research, which created the David and Cheryl Rose Family Student Cancer Research Endowment, a fellowship for BYU students conducting cancer research

A member of the National Coaches vs. Cancer Council
NABC Game Pillar Award for Service in 2008
63rd recipient of the Dale Rex Memorial Award
Honorary Chair of the Mac's Gift Children's Cancer Foundation

Lobbied before Congress for more funding for cancer research in September 2010

Education

Houston (1983, B.A.)

Playing Career

Played baseball and basketball at Dixie State College Played for Houston from 1980-83 (played in 1980-81 and 82-83, redshirted in 1981-82) Co-captain on the famous "Phi Slama Jama" team that featured Hakeem (then Akeem) Olajuwon and Clyde

· Helped Houston achieve a No. 1 ranking and reach the national championship game in 1983

Manchester England (1977-79)


Personal/Family

Wife: Cheryl

 Children: Daughter Chanell and husband Brock Reichner, son Garrett and wife Brooke, daughter Taylor and husband William

· Dave and Cheryl Rose have eight grandchildren

ROSE'S	ROSE'S BYU COACHING LEDGER												
Season	Overall	Pct.	Home	Pct.	Away	Pct.	Neutral	Pct.	Conf.	Pct.	Tourney	NCAA/NIT	
05-06	20-9	.690	14-1	.933	5-7	.417	1-1	.500	12-4	.750	0-1	0-1 NIT	
06-07	25-9	.735	17-0	1.000	6-7	.462	2-2	.500	13-3	.813	2-1	0-1 NCAA	
07-08	27-8	.771	16-0	1.000	8-5	.615	3-3	.500	14-2	.875	2-1	0-1 NCAA	
08-09	25-8	.758	14-2	.875	9-3	.750	2-3	.400	12-4	.750	1-1	0-1 NCAA	
09-10	30-6	.833	15-1	.938	10-4	.714	5-1	.833	13-3	.813	1-1	1-1 NCAA	
10-11	32-5	.865	13-1	.929	10-1	.909	9-3	.750	14-2	.875	2-1	2-1 NCAA	
11-12	26-9	.743	13-3	.813	8-3	.727	5-3	.625	12-4	.750	1-1	1-1 NCAA	
12-13	24-12	.667	15-3	.833	7-5	.583	2-4	.333	10-6	.625	0-1	3-1 NIT	
13-14	23-12	.657	14-1	.933	5-8	.385	4-3	.571	13-5	.722	2-1	0-1 NCAA	
14-15	25-10	.714	13-3	.813	8-3	.727	4-4	.500	13-5	.722	2-1	0-1 NCAA	
15-16	26-11	.703	16-2	.889	6-6	.500	4-3	.571	13-5	.722	1-1	3-1 NIT	
16-17	22-12	.647	14-4	.778	5-4	.556	3-4	.429	12-6	.667	1-1	0-1 NIT	
17-18	24-11	.686	13-3	.813	7-6	.538	4-2	.667	11-7	.611	2-1	0-1 NIT	
18-19	12-8	.600	9-1	.900	2-6	.250	1-1	.500	4-1	.800	_	-	
Totals	341-130	.724	196-25	.887	96-68	.585	49-37	.570	166-57	.744	18-13	10-13	



CURRENT MOST CONSECUTIVE DIVISION I 20-WIN SEASONS										
Coach, School	Years	No.								
Mike Krzyzewski, Duke	1997-2018	22								
Bill Self, Tulsa, Illinois, Kansas	1999-2018	20								
Mark Few, Gonzaga	2000-2018	19								
Roy Williams, North Carolina	2005-2018	14								

2006-2018

13

Dave Rose, BYU

BEST CAREER STARTS BY WINS, 13 SEASONS											
Coach, School	Date	W	L	Pct.							
Roy Williams, Kansas	1989-01	355	89	.800							
Thad Matta, Butler, Xavier, OSU	2001-13	352	104	.772							
Mark Few, Gonzaga	2000-12	342	90	.792							
Sean Miller, Xavier, Arizona	2005-17	340	113	.751							
Jamie Dixon, Pittsburgh	2004-16	328	123	.727							
Dave Rose, BYU	2006-18	329	122	.729							
Everett Case, NC State	1947-59	320	81	.798							
Denny Crum, Louisville	1972-84	319	89	.782							
Jim Boeheim, Syracuse	1977-89	317	101	.758							
Tubby Smith, Tulsa, Georgia, Kentucky	1992-04	315	114	.734							

ROSE'S MILESTONE VICTORIES								
Win	Date	Opponent	Score	Record				
25	12/06/06	San Jose State	81-69	25-11 (.694)				
50	11/23/07	vs. No. 6 Louisville	78-76	50-18 (.735)				
75	11/20/08	North Florida	74-41	75-26 (.743)				
100	11/20/09	at Hawaii	83-65	100-34 (.746)				
125	03/06/10	at TCU	107-77	125-38 (.767)				
150	02/09/11	at Air Force	90-52	150-42 (.781)				
175	01/16/12	at San Diego	82-63	175-49 (.781)				
200	01/19/13	San Diego	74-57	200-59 (.772)				
225	02/06/14	Santa Clara	89-76	225-75 (.750)				
250	02/07/15	at Loyola Marymount	87-68	250-86 (.744)				
275	02/11/16	at San Francisco	114-89	275-96 (.741)				
300	02/04/17	Portland	73-62	300-107 (.737)				
325	02/10/18	San Francisco	75-73 (OT)	325-118 (.734)				

BYU BASKETBALL NOTES

BYU VS. SAN FRANCISCO

Overall Series Record: BYU leads 19-6

BYU Record in Provo: 9-1

BYU Record at San Francisco: 7-4 BYU Record at Neutral Sites: 3-1

BYU Record Under Dave Rose: 16-1

Last 10 games vs. San Francisco

02/10/18	Provo, Utah (OT)	75-73	W
01/04/18	San Francisco, California	69-59	W
02/11/17	San Francisco, California	68-52	W
01/12/17	Provo, Utah	85-75	W
02/11/16	San Francisco, California	114-89	W
01/09/16	Provo, Utah	102-92	W
01/29/15	Provo, Utah	78-74	W
01/03/15	San Francisco, California	99-68	W
03/10/14	Las Vegas, Nevada* (OT)	79-77	W
02/08/14	Provo, Utah	68-63	W
*WCC Chai	mpionships		

San Francisco's projected starting lineup

	No.	Name	Pos.	Ht.	Ppg	Rpg		
	25	Jordan Ratinho	G	6-5	10.2	3.1		
	5	Jimbo Lull	С	7-0	8.7	5.9		
	2	Frankie Ferrari	G	6-0	13.4	3.3		
	15	Nate Renfro	F	6-8	6.8	5.6		
	14	Charles Minlend	G	6-4	15.2	5.3		

San Francisco's last game

W, 53-52 at Pacific, 01/17/19

BYU	CATEGORY	USF
12-8, 4-1	W-L	15-3, 3-1
6-4	Last 10	8-2
4-1	Last 5	3-2
83.5	PPG	76.7
78.2	Opp PPG	62.6
+5.4	Margin	+14.1
.481	FG%	.467
.426	FG% Def	.401
.321	3FG%	.333
7.2	3FG/Game	7.7
.356	Opp 3FG%	.287
.740	FT%	.669
37.3	RPG	39.4
37.0	Opp RPG	33.4
+0.4	Margin	+6.1
16.1	Assist/Game	13.7
11.7	TO/Game	10.4
12.5	Opp TO/Game	12.3
+0.9	Margin	+1.9
6.0	Steals/Game	6.4
3.1	Blocks/Game	3.3

BY THE NUMBERS

- Since joining the WCC in 2011, the Cougars have had two players on the All-WCC First Team each year, including Yoeli Childs and Elijah Bryant in 2017-18.
- The number of teams in BYU history that have featured three players with 1,000-plus points each while playing together. Yoeli Childs, TJ Haws and Nick Emery have played 10 games together as 1,000-point scorers. The 1979-80 team played the final four games with Danny Ainge, Alan Taylor and Scott Runia as 1,000-point scorers.
- The number of consecutive seasons BYU has won at least 20 games and reached the postseason. Both streaks are program records.
- The number of free throws made and attempted by TJ Haws at Pepperdine. The only 18/22 player who has made and attempted more free throws in a single game in BYU history is Jimmer Fredette, who hit 23 of 24 vs. TCU in the 2010 Mountain West Championships.
 - The number of career 20-point games for Yoeli Childs, including 13 this season.
 - The number of career double-doubles for junior forward Yoeli Childs. He had five as a freshman, 15 as a sophomore in 2017-18 and has 11 in 2018-19.
 - Dave Rose (2005 to present) is second all-time in BYU basketball history with 341 career victories, behind only the great Stan Watts, who coached the Cougars to 371 wins from 341 1949 to 1972 and was inducted into the Naismith Memorial Basketball Hall of Fame in 1986. Including his record at Dixie. Rose has 505 career wins as a head coach.
- The number of career points for junior guard Nick Emery. He became the 50th player in 1,092 BYU history to reach 1,000 career points and is currently 46th all-time in program history.
- The number of career points for junior guard TJ Haws. He became the 52nd Cougar to reach 1.239 1,000 career points when he had 22 at Illinois State. Haws is currently T-28th all-time.
- The number of career points for junior forward Yoeli Childs. He became the 51st Cougar in 1.373 program history to reach 1,000 career points when he totaled 24 vs. Oral Roberts. Childs is currently 22nd all-time in BYU history.

YOELI MAKES THE LISTS

BYU junior forward Yoeli Childs is a preseason candidate for the 2019 Karl Malone Power Forward of the Year Award, presented by the Naismith Memorial Basketball Hall of Fame. He has also been named to the Mid-Season Watch Lists for the Lute Olson Award - presented annually to the top Division I men's basketball player - and the Lou Henson Award - presented annually to the top Division I mid-major player. In 2018-19 he is averaging 22.2 points and 9.9 rebounds and has 11 double-doubles. Childs earned first-team All-WCC honors in 2017-18 while averaging 17.8 points, 8.6 rebounds and 1.8 blocks. The South Jordan, Utah, native also registered 15 double-doubles and shot 54.1 percent from the field.

PLAYER OF THE WEEK HONORS

BYU junior forward Yoeli Childs was named the Dec. 10 West Coast Conference Player of the Week and the NCAA March Madness Player of the Week. Childs led BYU to a pair of wins against in-state foes while averaging 31.0 points, 9.0 rebounds and 2.5 steals. For the week, Childs shot 70.6 percent from the field and 92.3 percent from the freethrow line.

Childs earned his second WCC Player of the Week honor on Jan. 14 after he led BYU to wins over Portland (79-56) and Santa Clara (80-74) while averaging 27.5 points, 9.0 rebounds, 1.5 assists and 1.0 steals. For the week, he shot 60.0 percent from the field, 55.6 percent from 3-point range and 82.4 percent from the free-throw line.

LAST TIME VS. SAN FRANCISCO – COUGARS DEFEAT USF AT HOME IN OVERTIME

PROVO, Utah - BYU men's basketball won an overtime thriller 75-73 against San Francisco Saturday afternoon in the Marriott Center.

Elijah Bryant earned a double-double with 14 points and 11 rebounds while TJ Haws led the Cougars in points

The Cougars found themselves behind 63-57 with 39 seconds on the clock and USF at the free-throw line. The Dons missed both. Haws grabbed the rebound and Childs scored quickly on the other end, pulling BYU within four, 63-59.

Following a steal by Bryant on the ensuing inbounds play, Jahshire Hardett scored his first basket of the game with 13 seconds to go. Hardnett was fouled on the make and he completed the three-point play, bringing the Cougars within one, 63-62.

After USF scored a quick two on the other end, Haws brought the ball down the court and found an open Bryant who sank a 3-pointer, tying the game at 65-65 with four seconds left in the game. A missed jumper from USF sent the game into overtime.

In overtime the teams were tied late at 73-all. With three seconds left on the clock, USF fouled Haws, sending him to the line where he went 2 of 2, giving BYU the lead 75-73. USF inbounded the ball and missed a 3-pointer at the buzzer, giving the Cougars the win.

Official Basketball Box Score -- Game Totals -- Final Statis San Francisco vs BYU 02/10/18 2:05 pm at Provo, Utah, Marriott Center

San Francisco 73 • 14-13, 6-8

Player FERRARI, Frankie McCARTHY, Matt RENFRO, Nate FOSTER, Chase RATINHO, Jordan BOUM, Souley BOUYEA, Jamaree LULL, Jimbo RAITANHO, Pomini PF TP 1 16 4 4 9 3 3 2 4 4 21 0 2 1 5 3 9 0 0 5-11 2-5 4-6 1-5 2-8 7-12 6 3 0 1 1 1 2 2 0 1 3 0 1 2 0 2 3 0 0 0 0 2 1 1 0 1 0 0 0 0 37 21 18 30 30 30 27 3-4 0-0 0-0 1-2 0-0 7-9 0-1 0-2 0-0 3-6 0-1 1-3 0-3 0-4 0-3 0-0 1-2 3-8 0-0 1-2 2-4 3-9 0-0 RAITANEN, Remu JURKATAMM, Taavi Team Totals 27-62 8-30 11-18 31 22 73 15 16 2 11 225

FG % 1st Half: 11-32 34.4% 2nd half: 13-25 52.0% OT: 3-5 60.0% Game: 27-62 43.5% Deadball 3tst Half: 4-15 26.7% 2nd half: 3-12 25.0% OT: 1-3 33.3% Game: 8-30 26.7% Rebounds FT % 1st Half: 1-2 50.0% 2nd half: 9-14 64.3% 0T: 1-2 50.0% Game: 11-18 61.1% 2

BYU 75 • 20-7, 9-5 3-Ptr G-FGA FT-1 0-0 1 3-6 3 0-0 6 3-7 7 0-0 1 0-2 / 0-0 1 0-2 1 1-2 Player HARDNETT, Jahshire BRYANT, Elijah CHILDS, Yoeli HAWS, TJ WORTHINGTON, Luke SELJAAS, Zac DASTRUP, Payton CANNON, McKay NIXON, Dalton 2 3 5 14 1 20 3 26 3 5 2 0 0 0 3 2 1 5 1-1 3-4 6-8 7-8 1-2 0-0 0-0 0-0 7-14 8-16 2-4 0-2 0-0 1-3 2-5 25-54 7-19 18-23

FG % 1st Half: 11-24 45.8% 2nd half: 12-24 50.0% OT: 2-6 33.3% Game: 25-54 46.3% Daadball SFF % 1st Half: 4-9 44.4% 2nd half: 3-9 33.3% OT: 0-1 0.0% Game: 7-19 36.8% Rebound: FF % 1st Half: 0-0 0.0% 2nd half: 12-17 70.6% OT: 6-6 10.0 Game: 18-23 78.3% 3 Officials: Bill Vinovich, Klaus End Technical fouls: San Francisco-No Attendance: 12815





Last FG - USF OT-02:16, BYU OT-00:40. Largest lead - USF by 7 2nd-03:05, BYU by 5 2nd-11:23. USF led for 23:36. BYU led for 14:07. Game was tied for 07:17.

BYU BASKETBALL NOTES

QUICK FACTS

University Information

Location: Provo, Utah 84602 Elevation: 4,553 feet Enrollment: 33,517 (Daytime) Founded: October 15, 1875

Owned: The Church of Jesus Christ of Latter-day Saints

Nickname: Cougars Mascot: Cosmo Colors: Blue and White

Arena (capacity): Marriott Center (18,987) Conference: West Coast Conference President: Kevin J Worthen (BYU, 1979) Athletic Director: Tom Holmoe (BYU, 1983) Athletic Website: BYUcougars.com

Tickets: (801) 422-BYU1 or (800) 322-BYU1

2018-19 Preview

Lettermen Returning/Lost: 10/4

Newcomers: 3
Returning Redshirts: 2
Starters Returning/Lost: 5/1
Peturning Scoring: 71.2% (7)

Returning Scoring: 71.2% (1,850 of 2,600) Returning Rebounding: 67.2% (769 of 1,145) Returning Assists: 82.0% (437 of 533) Returning Blocks: 75.2% (100 of 133) Returning Minutes: 78.7% (5,568 of 7,075)

2017-18 Review

Overall Record: 24-11 H/A/N Record: 13-3/7-6/4-2 Conference Record/Finish: 11-7 (3rd) 2018 Postseason: (0-1 in the NIT) First Round: at Stanford – L, 83-86 2018 Final National Ranking: NR/NR

BYU Coaching Staff

Head Coach: Dave Rose

Alma Mater (year): Houston (1983)

Record at School (years): 341-130 (14th year)

Career Division I Record (years): same

Assistant Head Coach

Tim LaComb (Utah, 2006)

Assistant Coach

Quincy Lewis (Wagner, 1993)

Assistant Coach

Lee Cummard (BYU, 2009)

Dir. of Basketball Operations: Andrew May (BYU, 2010)

BYU History

First Year of Basketball: 1903 All-Time Record: 1821-1091 (.625) Winning Seasons: 91 (last 2017-18)

Regular Season Conf. Championships: 29 (last 2010-11) Postseason Appearances (record): 43 (33-44) Total NCAA Appearances (record): 29 (15-32)

Last NCAA Appearance: 2015

First Round: L vs. No. 11 seed Ole Miss, 90-94 Total NIT Appearances (Record): 14 (18-11)

Last NIT Appearance: 2018

First Round: L at No. 3 seed Stanford, 86-89

Media Relations

Men's Basketball Contact: Kyle Chilton Cell Phone: 801-372-2080 Office Phone: 801-422-4909 Email: kyle chilton@byu.edu

Media Information

Radio Station: BYU Sports Network

BYU Radio – Sirius XM 143/89.1 FM HD2 KSL 102.7 FM and 1160 AM

Play-By-Play Announcer: Greg Wrubell Beat Writers: Jeff Call, Deseret News Darnell Dickson, Daily Herald Jay Drew, Salt Lake Tribune

2018-19 BYU STARTIN	2018-19 BYU STARTING LINEUPS								
Opponent	(1)	(2)	(3)	(4)	(5)				
at Nevada	Jahshire Hardnett	TJ Haws	Zac Seljaas	Yoeli Childs	Dalton Nixon				
Utah Valley	Jahshire Hardnett	TJ Haws	Zac Seljaas	Yoeli Childs	Luke Worthington				
Northwestern State	Jahshire Hardnett	TJ Haws	Zac Seljaas	Yoeli Childs	Dalton Nixon				
Oral Roberts	Jahshire Hardnett	TJ Haws	Zac Seljaas	Yoeli Childs	Dalton Nixon				
Alabama A&M	Jahshire Hardnett	TJ Haws	Zac Seljaas	Yoeli Childs	Dalton Nixon				
Rice	Jahshire Hardnett	TJ Haws	Zac Seljaas	Yoeli Childs	Dalton Nixon				
Houston	Jahshire Hardnett	TJ Haws	Zac Seljaas	Yoeli Childs	Dalton Nixon				
at Illinois State	Jahshire Hardnett	TJ Haws	Zac Seljaas	Yoeli Childs	Dalton Nixon				
at Weber State	Jahshire Hardnett	TJ Haws	Zac Seljaas	Yoeli Childs	Dalton Nixon				
Utah State	Jahshire Hardnett	TJ Haws	Zac Seljaas	McKay Cannon	Yoeli Childs				
vs. Utah	Jahshire Hardnett	TJ Haws	Zac Seljaas	Yoeli Childs	Connor Harding				
Portland State	Jahshire Hardnett	TJ Haws	Zac Seljaas	Yoeli Childs	Connor Harding				
vs. UNLV	Jahshire Hardnett	TJ Haws	Zac Seljaas	Yoeli Childs	Connor Harding				
at San Diego State	Jahshire Hardnett	TJ Haws	Zac Seljaas	Yoeli Childs	Connor Harding				
at Mississippi State	Jahshire Hardnett	TJ Haws	Zac Seljaas	Yoeli Childs	Connor Harding				
at Pacific	TJ Haws	McKay Cannon	Connor Harding	Yoeli Childs	Luke Worthington				
at Saint Mary's	TJ Haws	McKay Cannon	Connor Harding	Yoeli Childs	Luke Worthington				
Portland	TJ Haws	McKay Cannon	Connor Harding	Yoeli Childs	Luke Worthington				
Santa Clara	TJ Haws	McKay Cannon	Connor Harding	Yoeli Childs	Luke Worthington				
at Pepperdine	TJ Haws	McKay Cannon	Connor Harding	Yoeli Childs	Luke Worthington				
at San Francisco									
Saint Mary's									
Gonzaga									
Loyola Marymount									
at Portland									
Pacific									
at San Diego									
at Loyola Marymount									
San Francisco									
at Gonzaga									
San Diego									
Won-Loss Records	(1)	(2)	(3)	(4)	(5)				
4-4	Jahshire Hardnett	TJ Haws	Zac Seljaas	Yoeli Childs	Dalton Nixon				
1-0	Jahshire Hardnett	TJ Haws	Zac Seljaas	McKay Cannon	Yoeli Childs				
1-0	Jahshire Hardnett	TJ Haws	Zac Seljaas	Yoeli Childs	Luke Worthington				
2-3	Jahshire Hardnett	TJ Haws	Zac Seljaas	Yoeli Childs	Connor Harding				
4-1	TJ Haws	McKay Cannon	Connor Harding	Yoeli Childs	Luke Worthington				

GAMES PLAYED (RECORD)						
	2018-19	Career				
Luke Worthington	20 (12-8)	119 (81-38)				
Zac Seljaas	20 (12-8)	90 (60-30)				
Nick Emery	11 (7-4)	81 (54-27)				
TJ Haws	20 (12-8)	89 (58-31)				
Yoeli Childs	20 (12-8)	88 (57-31)				
Dalton Nixon	18 (11-7)	68 (46-22)				
Jahshire Hardnett	17 (9-8)	52 (33-19)				
McKay Cannon	20 (12-8)	48 (32-17)				
Rylan Bergersen	18 (11-7)	42 (26-16)				
Evan Troy	7 (6-1)	19 (16-3)				
Gavin Baxter	19 (11-8)	19 (11-8)				
Connor Harding	20 (12-8)	20 (12-8)				
Kolby Lee	12 (9-3)	12 (9-3)				
Taylor Maughan	9 (7-2)	9 (7-2)				

GAMES STARTED	GAMES STARTED (RECORD)							
	2018-19	Career						
TJ Haws	20 (12-8)	89 (58-31)						
Nick Emery	_	65 (44-21)						
Yoeli Childs	20 (12-8)	80 (51-29)						
Luke Worthington	6 (5-1)	59 (42-17)						
Jahshire Hardnett	16 (9-7)	48 (31-17)						
Zac Seljaas	15 (8-7)	27 (17-10)						
Dalton Nixon	8 (4-4)	10 (5-5)						
McKay Cannon	6 (5-1)	6 (5-1)						
Connor Harding	10 (6-4)	10 (6-4)						

STREAKS		
Streak	2018-19	Overall
Current won/loss streak	3 wins	same
At home	4 wins	same
On the road	1 win	same
On a neutral floor	1 loss	same
At home vs. Nonconference	2 wins	same
At home vs. WCC	2 wins	same
On the road vs. Nonconference	5 losses	6 losses
On the road vs. WCC	1 win	same
On a neutral floor vs. Nonconference	1 loss	same
On a neutral floor vs. WCC	_	1 loss
At regular season tournament	1 loss	same
At WCC Tournament	_	2 wins
NCAA Tournament	_	3 losses
At NIT	_	3 losses
Games with a 3-point make	20 games	173 games
Vs. in-state teams	2 wins	same
At home vs. in-state teams	2 wins	4 wins
On the road vs. in-state teams	1 loss	same
On a neutral floor vs. in-state teams	1 win	6 wins

LEADS AND DEFICITS, BYU'S BIGGEST								
	Halftime lead	22 (46-24 vs. Alabama A&M, 11/17/18)						
	Halftime lead lost in defeat	9 (40-31 at Illinois State, 11/28/18)						
	Halftime deficit	17 (30-47 vs. UNLV, 12/15/18)						
]	Halftime deficit erased in victory	1 (25-26 vs. Utah Valley, 11/09/18)						
	Overall lead	40 (89-49 vs. Alabama A&M, 11/17/18)						
	Margin of victory	31 (91-60 vs. Alabama A&M, 11/17/18)						
	Margin of defeat	22 (at Mississippi State, at Saint Mary's)						
	Lead lost in defeat	14 (52-38 at Illinois State, 11/28/18)						
	Overall deficit	36 (64-100 at Miss. State, 12/29/18)						
	Deficit overcome in victory	7 (4-11 vs. Utah Valley, 11/09/18)						

Rose vs. the state

BYU basketball coach Dave Rose has compiled a record of 43-11 vs. in-state opponents (3-1 in 2018-19) since taking over in 2005-06, good for a win percentage of 79.6. This season, the Cougars won at home against Utah Valley and Utah State, defeated Utah at Vivint Smart Home Arena and lost at Weber State.

Opponent	W	L	Opponent	W	L	Opponent	W	L
Utah	14	6	Weber State	13	1	Utah Valley	3	1
Utah State	10	3	Southern Utah	3	0			

BYU BASKETBALL NOTES

AWARDS CANDIDATES

Yoeli Childs

- Has 11 double-doubles, 13 20-point games and three 30-point games in 2018-19
- Named the Dec. 10 WCC Player of the Week and NCAA.com March Madness Player of the Week
- Named the Jan. 14 WCC Player of the Week
- Named to the mid-season watch lists for the Lute Olson Player of the Year and the Lou Henson Mid-Major Player of the Year awards
- Named to the Men Against Breast Cancer Cougar Cup All-Tournament Team
- Named to the Preseason All-WCC Team
- A preseason candidate for the 2019 Karl Malone Power Forward of the Year Award
- Scored 31 points in three-straight games (Weber State, Utah State and Utah), the first Cougar to do so since Jimmer Fredette scored 30-plus in the final five games of the 2010-11 season
- Has scored in double figures in 26-straight games dating back to last season
- Has season highs of 31 points, 16 rebounds, 6 assists, 5 steals and 3 blocks

TJ Haws

- Has led BYU in assists 17 times, has scored in double figures 16 times and has totaled 20-plus points seven times in 2018-19
- Scored a career-high 34 points at Pepperdine while adding seven rebounds, eight assists and two steals
- Hit 18 of 22 from the free-throw line at Pepperdine, the second most makes and second most attempts in a single game in BYU history
- Is averaging 7.7 assists over the last three games (Portland, Santa Clara, at Pepperdine)
- Scored 30 points on 9 of 15 shooting from the field, 5 of 10 from 3-point range vs. Portland State
- Season highs of 34 points, 8 rebounds, 8 assists, 3 steals and 2 blocks
- Has posted five-plus assists 12 times
- Received All-WCC Honorable Mention in 2017-18
- Named to the WCC All-Academic Team
- Received Bronze Honors on the WCC Commissioner's Honor Roll
- Received the Playmaker Award at the end of season banquet

Cougars sign three to NLIs

During the November signing period, the Cougars signed three players to National Letters of Intent: Da Silva, Nate Hansen and Shengzhe Li.

A 6-foot-9 forward from Brazil, Da Silva plays for Dave Evans at Wasatch Academy in Mount Pleasant, Utah. In 2017-18, he helped lead the Tigers to a 24-2 record, including a 12-game win streak to end the season. Da Silva also plays for the Utah Mountain Stars, coached by former Cougars Marty Haws and Kevin Nixon. During the summer of 2018, he averaged 14.8 points, 8.9 rebounds and 2.3 blocks.

Hansen hails from Provo, Utah, and plays for former Cougar Kevin Santiago at Timpview High School. In 2017-18, the 6-foot-3 guard helped lead the T-Birds to a record of 17-7 overall and 8-2 in region play while averaging 15.1 points and draining 53 3-pointers. He scored in double figures 18 times, had 20-plus points six times and registered season highs of 30 points, nine assists, eight steals and six 3-point field goals. Hansen plays for the Utah Mountain Stars and plans to serve a mission following high school.

Originally from Shanghai, China, Li plays for former BYU assistant Jeff Reinert at Santa Margarita Catholic in Santa Margarita, California. A 6-foot-10 center, Li averaged 6.8 points and 5.6 rebounds while helping Santa Margarita to a record of 20-10 in 2017-18. Prior to playing for Santa Margarita, Li played two years in Spain for the Canarias Basketball Academy in Las Palmas. He also plays for the Pump N Run club during the AAU season.

NOTES AND STORYLINES

Dave Rose

BYU head coach Dave Rose has led the Cougars to one of the most successful eras in program history since taking over in 2005. His career record of 341-130 ranks him second in BYU history in total victories and first in winning percentage (.724). Rose has been named conference coach of the year three times, led the Cougars to four conference titles, eight NCAA tournament appearances, five NIT appearances, eight 25-win seasons and 13 20-win seasons. On Nov. 6, 2018, BYU announced Rose signed a contract extension through the 2020-21 season.

Rose wins off the court

Rose won the 2018 ESPN INFINITI Coaches' Charity Challenge, raising more than \$100,000 for the BYU Simmons Center for Cancer Research. The Simmons Center in turn created the David and Cheryl Rose Family Student Cancer Research Endowment, a fellowship for BYU students conducting cancer research.

Rose among the nation's best

Dave Rose is eighth in career win percentage among active NCAA Division I head coaches (as of 1/17/19).

				_	_						
Rk	Coach	Yrs.	W	L	Pct.	Rk	Coach	Yrs.	W	L	Pct.
1	Mark Few, Gonzaga	20	552	120	.8214	9	Tom Izzo, Michigan State	24	590	227	.7222
2	Roy Williams, North Carolina	31	855	231	.7873	10	Bruce Pearl, Auburn	24	545	210	.7219
3	John Calipari, Kentucky	27	691	205	.7712	11	Greg Marshall, Wichita State	21	488	189	.7208
4	Bill Self, Kansas	26	669	203	.7672	12	Tony Bennett, Virginia	13	304	119	.7187
5	Mike Krzyzewski, Duke	44	1114	340	.7662	13	Jamie Dixon, TCU	16	386	153	.7161
6	Sean Miller, Arizona	15	380	126	.7510	14	Jim Boeheim, Syracuse	43	938	376	.7139
7	Ray Harper, Jacksonville State	19	390	148	.7249	15	Bob Huggins, West Virginia	37	853	350	.7091
8	Dave Rose, BYU	14	341	130	.7240						

Missions

Ten of BYU's players and five members of the coaching staff have served missions for The Church of Jesus Christ of Latter-day Saints. See the list below:

Players	Players	Coaches
Gavin Baxter: Washington, D.C.	Taylor Maughan: Oklahoma	Dave Rose: England
McKay Cannon: Chile	Dalton Nixon: Massachusetts	Tim LaComb: Massachusetts
Nick Emery: Germany	Zac Seljaas: Iowa	Andrew May: Washington, D.C.
Connor Harding: Georgia	Jesse Wade: France	Lee Cummard: Tennessee
TJ Haws: France	Luke Worthington: Chile	Nate Austin: Texas

Childs star all grown up

In two years with the Cougars, Yoeli Childs has made his mark on the BYU record book. He is currently climbing the rankings in points scored, blocks per game, total blocks, field goal percentage and rebounds per game. With another strong season, he is poised to climb the charts in career points and rebounds as well. See complete rankings on page 6.

Four star additions

BYU added four players to the roster that were four star recruits coming out of high school. Gavin Baxter (class of 2016), Connor Harding (2016) and Kolby Lee (2017) are all freshmen who were all ranked four-star recruits by ESPN.com. Baxter and Harding are coming off two-year missions while Lee was a redshirt in 2017-18. The Cougars also welcome sophomore Jesse Wade, who was a four-star recruit in the class of 2015. He served a mission before playing his freshman season at Gonzaga in 2017-18. Wade will sit out this season due to NCAA transfer rules.

Cougars with 1,000 points

In 2016-17, junior guard Nick Emery became the 50th player in Cougar history to score 1,000 career points. He also joined Tyler Haws, Danny Ainge and Eric Mika as the only BYU players to reach 1,000 career points as sophomores. Junior Yoeli Childs reached the milestone on Nov. 15 in BYU's win over Oral Roberts, becoming the 51st player in BYU history and 15th under Dave Rose to reach the milestone. TJ Haws became the 52nd Cougar and 16th under Rose to reach 1,000 career points at Illinois State on Nov. 28. The 16 players who have reached 1,000 points under Rose include the all-time leading scorer in Tyler Haws and the No. 2 scorer in Jimmer Fredette.

Tyler (2,720 points) and TJ Haws (1,239) are the third set of brothers to both reach 1,000 career points, joining Jackson (1,235) and Nick Emery (1,092) and Fred (1,841) and Ken Roberts (1,652). The Haws brothers are also joined by their father Marty (1,337), who was also a 1,000-point scorer at BYU.

100 career 3-pointers

Junior guard TJ Haws reached 100 career 3-pointers in BYU's win at San Francisco last season, becoming the 23rd Cougar to reach the milestone. Junior guard Nick Emery was the 22nd Cougar to reach 100 3-pointers. Haws was fourth fastest to 100 career 3s in terms of games played while Emery is second. Junior Zac Seljaas hit a season-best five 3-pointers against Alabama A&M to reach 100 career 3s in 75 games, 12th fastest in BYU history.

Rk	Name	Years	Career 3FG	Games to 100	
1	Chase Fischer	2014-16	215	34	
2	Nick Emery	2015-17, 18-19	182	38	
3	Terrell Lyday	1999-01	127	49	
4	TJ Haws	2016-19	168	50	
5	Nick Sanderson	1991-93	129	51	
6	Elijah Bryant	2016-18	100	53	
7	Mark Bigelow	1998-99, 01-04	213	55	
8	Jonathan Tavernari	2006-10	265	57	
9	Matt Carlino	2011-14	157	64	
10	Mike Rose	2003-07	163	69	
11	Jimmer Fredette	2007-11	296	72	
12	Zac Seljaas	2015-16, 17-19	119	<i>7</i> 5	
13	Jackson Emery	2005-06, 08-11	230	79	
14	Todd Christensen	1995-96, 98-00	104	80	
	Lee Cummard	2005-09	153	90	
#Smith and Toolson played their freshman seasons (29 games) before					
the	the NCAA instituted the 3-point shot.				

CAREER RECORDS

Points Scored Rk Name, Years G Pts Avg

	Name, Years	G	Pts	Avg
1	Tyler Haws, 2009-10, 12-15	139	2,720	19.6
3	Jimmer Fredette, 2007-11	139	2,599	18.7
	Danny Ainge, 1977-81	118	2,467	20.9
4	Michael Smith, 1983-84, 86-89	122	2,319	19.0
5	Devin Durrant, 1978-80, 82-84	117	2,285	19.5
6	Russell Larson, 1991-95	129	1,885	14.6
7	Fred Roberts, 1978-82	119	1,841	15.5
8	Jeff Chatman, 1984-88	122	1,824	15.0
9	Mekeli Wesley, 1997-01	115	1,740	15.1
10	Mark Bigelow, 1998-99, 01-04	120	1,715	14.3
11	Kyle Collinsworth, 2010-11, 13-16	140	1,707	12.2
12	Brandon Davies, 2009-13	135	1,680	12.4
13	Ken Roberts, 1990-91, 93-96	126	1,652	13.1
14	Lee Cummard, 2005-09	131	1,569	12.0
15	Jonathan Tavernari, 2006-10	132	1,519	11.5
16	Kresimir Cosic, 1970-73	79	1,513	19.2
17	Joe Nelson, 1946-50	114	1,494	13.1
18	Jay Cheesman, 1973-77	103	1,408	13.7
19	Roland Minson, 1948-51	105	1.407	13.4
20	Andy Toolson, 1984-85, 87-90	117	1,388	11.9
21	Yoeli Childs, 2016-present	88	1,373	15.6
22	Trent Plaisted, 2004-08	103	1,372	13.3
23	Marty Haws, 1986-90	123	1,337	10.9
24	Dick Nemelka, 1963-66	78	1,299	16.7
25	Alan Taylor, 1976-80	110	1,284	11.7
<u>25</u>	TJ Haws, 2016-present	89	1,239	13.9
27	Jackson Emery, 2005-06, 08-11	133	1,235	9.3
28	Doug Richards, 1971-74	78	1,218	15.6
29	Gary Trost, 1987-88, 90-93	114	1,216	10.6
30	Matt Carlino, 2011-14	96	1,205	12.5
31	Eldon Brinley, 1927-31	30	1,201	14.3
32	Noah Hartsock, 2008-12	134	1,195	8.9
33	Joe Richey, 1950-53	89	1,177	13.2
	Dondy Doid 1002 OC			
34	Randy Reid, 1992-96	125	1,170	9.4
35	Kari Liimo, 1966-69	76	1,156	15.2
36	Elwood Romney, 1929-33	79	1,150	14.5
37	Doug Howard, 1967-70		1,143	14.5
38	Mel Hutchins, 1947-48, 49-51	97	1,141	11.8
39	Travis Hansen, 2000-03	86	1,137	13.2
40	Steve Schreiner, 1988-91	93	1,128	12.1
41	Chase Fischer, 2014-16	71	1,121	15.8
42	John Fairchild, 1963-65	53	1,109	20.9
43	Gary Earnest, 1958-61	77	1,108	14.4
44	Terrell Lyday, 1999-01	66	1,105	16.7
45	Mark Handy, 1973-77	96	1,099	11.4
46	Nick Emery, 2015-present	81	1,092	13.5
47	Bruce Burton, 1960-63	78	1,089	14.0
48	Eric Mika, 2013-14, 16-17	67	1,080	16.1
49	Keena Young, 2004-07	88	1,068	12.1
50	Scott Runia, 1976-80	110	1,051	9.6
51	Bernie Fryer, 1970-72	55	1,031	18.7
52	Dave Eastis, 1958-61	69	1,015	14.7

3-Point Field Goals Made

Rk	Name, Years	3FG
1	Jimmer Fredette, 2007-11	296
2	Jonathan Tavernari, 2006-10	265
3	Jackson Emery, 2005-06, 08-11	230
4	Chase Fischer, 2014-16	215
5	Mark Bigelow, 1998-99, 01-04	213
	Nick Emery, 2015-present	182
7	TJ Haws, 2016-present	168
8	Mike Rose, 2003-07	163
9	Tyler Haws, 2009-10, 12-15	162
10	Matt Carlino, 2011-14	157
11	Lee Cummard, 2005-09	153
12	Andy Toolson, 1984-85, 87-90	141
13	Nick Sanderson, 1991-93	129
14	Terrell Lyday, 1999-01	127
15	Mark Heslop, 1988-92	126

3-Point Field Goals Per Game

Rk Name, Years	G	3FG	Avg
1 Chase Fischer, 2014-16	71	103	3.03
2 Nick Emery, 2015-present	81	182	2.25
3 Jimmer Fredette, 2007-11	139	296	2.13
4 Jonathan Tavernari, 2006-10	132	265	2.01
5 Nick Sanderson, 1991-93	65	129	1.98
6 Terrell Lyday, 1999-01	66	127	1.92
7 Elijah Bryant, 2016-18	58	110	1.90
8 TJ Haws, 2016-present	89	168	1.89

Rebounds

Rk	Name, Years	G	Reb	Avg
1	Kyle Collinsworth, 2010-11, 13-16	140	1,047	7.5
3	Michael Smith, 1983-84, 86-89	122	922	7.6
3	Kresimir Cosic, 1970-73	79	919	11.6
	Alan Taylor, 1976-80	110	919	8.4
5	Greg Kite, 1979-83	112	847	7.6
6	Brandon Davies, 2009-13	135	840	6.2
7	Fred Roberts, 1978-82	119	838	7.0
8	Steve Trumbo, 1978-82	116	835	7.2
9	Russell Larson, 1991-95	129	821	6.4
10	John Benson, 1954-57	78	803	10.3
11	Mark Handy, 1973-77	96	801	8.3
12	Nate Austin, 2011-16	153	792	5.2
13	Nick Mateljan, 1951-55	87	789	9.1
14	Bruce Burton, 1960-63	78	776	9.9
15	Yoeli Childs, 2016-present	88	771	8.8
16	Ken Roberts, 1990-91, 93-96	126	753	6.0
17	Herschel Pedersen, 1953-56	73	721	9.9
18	Jay Cheesman, 1973-77	103	712	6.9
	Jeff Chatman, 1984-88	122	696	5.7
20	Lee Cummard, 2005-09	131	686	5.2
	Trent Plaisted, 2004-08	103	686	6.7

Rebounds Per Game

Rk	Name, Years	G	Reb	Avg
1	John Fairchild, 1963-65	53	678	12.8
2	Kresimir Cosic, 1970-73	79	919	11.6
3	John Nicoll, 1957-59	40	455	11.4
4	John Benson, 1954-57	78	803	10.3
5	Bruce Burton, 1960-63	78	776	9.94
6	Herschel Pedersen, 1953-56	73	721	9.88
7	Paul Ruffner, 1968-70	54	522	9.7
8	Rafael Araujo, 2002-04	62	589	9.5
9	Brett Applegate, 1982-84	60	566	9.4
10	Nick Mateljan, 1951-54	87	789	9.1
11	Yoeli Childs, 2016-present	88	771	8.8
12	Dave Eastis, 1958-61	69	597	8.652
13	Bob Skousen, 1958-59, 61-63	54	467	8.648
14	Kari Liimo, 1966-69	76	655	8.6
15	Alan Taylor, 1976-80	110	919	8.4

Assists Per Game

Rk	Name, Years	G	Ast	Avg
1	Kyle Collinsworth, 2010-11, 13-16	140	703	5.02
2	Matt Montague, 1996-97, 99-02	122	570	4.67
3	Danny Ainge, 1977-81	118	539	4.57
4	Matt Carlino, 2011-14	96	437	4.55
5	Nathan Call, 1986-88, 90-92	129	528	4.09
6	Marty Haws, 1986-90	123	502	4.08
7	TJ Haws, 2016-present	89	361	4.06
8	Jimmer Fredette, 2007-11	139	515	3.71
9	Scott Runia, 1976-80	110	405	3.68
10	Randy Reid, 1992-96	125	458	3.66

Blocks

Rk	Name, Years	G	Blk	Avg
1	Greg Kite, 1979-83	112	208	1.9
2	Shawn Bradley, 1990-91	34	177	5.2
	Noah Hartsock, 2008-12	134	177	1.3
4	Russell Larson, 1991-95	129	166	1.3
5	Yoeli Childs, 2016-present	88	129	1.5
6	Brandon Davies, 2009-13	135	123	0.9
7	Alan Taylor, 1976-80	110	119	1.1
8	Trent Plaisted, 2004-08	103	107	1.0
	Jeff Chatman, 1984-88	122	107	0.9
10	Lee Cummard, 2005-09	131	106	0.8

Blocks Per Game

Rk	Name, Years	G	Blk	Avg
1	Shawn Bradley, 1990-91	34	177	5.21
2	Greg Kite, 1979-83	112	208	1.86
3	Yoeli Childs, 2016-present	88	129	1.47
4	Noah Hartsock, 2008-12	134	177	1.32
5	Eric Mika, 2013-14, 16-17	67	87	1.30
6	Russell Larson, 1991-95	129	166	1.29
7	Alan Taylor, 1976-80	110	119	1.08
8	Trent Plaisted, 2004-08	103	107	1.04
9	Alan Pollard, 1984-86	60	62	1.03
10	Corbin Kaufusi, 2014-16	86	80	0.93

Assist/Turnover Ratio

Rk	Name, Years	Α	то	A:TO
1	Marty Perry, 1982-85	299	117	2.56:1
2	Nathan Call, 1986-88, 90-92	528	236	2.24:1
3	Scott Runia, 1976-80	405	185	2.19:1
4	Kevin Santiago, 1988-90	193	90	2.14:1
5	Marty Haws, 1986-90	502	244	2.06:1
6	Randy Reid, 1992-96	458	232	1.97:1
7	Kyle Collinsworth, 2010-11, 13-16	703	367	1.92:1
8	Matt Montague, 1996-97, 99-02	570	300	1.90:1
9	TJ Haws, 2016-present	361	197	1.83:1
10	Matt Carlino, 2011-14	437	243	1.80:1

5 Blocks Games

Rk	Name, Years	#
1	Shawn Bradley, 1990-91	22
2	Greg Kite, 1979-83	12
3	Alan Taylor, 1976-80	3
	Trent Plaisted, 2004-08	3
5	Alan Pollard, 1984-86	2
	Russell Larson, 1991-95	2
	James Anderson, 2008-11	2
	Yoeli Childs, 2016-present	2

3 Blocks Games

Rŀ	Name, Years	#
1	Greg Kite, 1979-83	35
2	Shawn Bradley, 1990-91	28
3	Noah Hartsock, 2008-12	24
4	Russell Larson, 1991-95	21
5	Yoeli Childs, 2016-present	16

5 3-pointers Games

Rk	Name, Years	#
1	Chase Fischer, 2014-16	14
2	Jonathan Tavernari, 2006-10	13
	Jimmer Fredette, 2007-11	13
4	Jackson Emery, 2005-06, 08-11	11
5	Nick Emery, 2015-present	9
6	Matt Carlino, 2011-14	6
7	Terrell Lyday, 1999-01	5
	Mike Rose, 2003-07	5
	Elijah Bryant, 2016-18	5

3 3-pointers Games

Rk	Name, Years	#
1	Jimmer Fredette, 2007-11	47
2	Jonathan Tavernari, 2006-10	46
3	Chase Fischer, 2014-16	39
4	Mark Bigelow, 1998-99, 01-04	34
	Jackson Emery, 2005-06, 08-11	34
	Nick Emery, 2015-present	34
7	TJ Haws, 2016-present	32
8	Matt Carlino, 2011-14	25
9	Mike Rose, 2003-07	24
10	Nick Sanderson, 1991-93	22

Consecutive Games with a 3-Pointer

Rk	Name, Years	#
1	Nick Emery, 2/22/16 to 1/28/17	32
2	Jimmer Fredette, 12/8/10 to 3/24/11	28
3	Chase Fischer, 12/23/15 to 3/29/16	26
4	Jackson Emery, 1/27/10 to 12/8/10	24
	Elijah Bryant, 11/11/17 to 2/1/18	24
6	Mark Bigelow, 2/13/99 to 1/15/02	22
	Jonathan Tavernari, 11/29/08 to 2/24/09	22
8	Nick Emery, 11/20/15 to 2/4/16	21
	Terrell Lyday, 11/20/00 to 2/12/01	21
	TJ Haws, 1/14/17 to 11/24/17	21

Consecutive Games Started

K	Name, Years	#
1	Jeff Chatman, 1984-88	122
2	Fred Roberts, 1978-82	119
3	Mark Bigelow, 1998-99, 01-04	118
4	Devin Durrant, 1978-80, 82-84	117
5	Lee Cummard, 2005-09	102
6	Marty Haws, 1986-90	91
7	Michael Smith, 1983-84, 86-89	90
8	TJ Haws, 2016-present	89
9	Mekeli Wesley, 1997-01	71
	Brandon Davies, 2009-13	71

Double-Doubles

Rk	Name, Years	#
1	Kresimir Cosic, 1970-73	48
2	John Fairchild, 1964-65	39
3	Kyle Collinsworth, 2010-11, 13-16	37
4	Alan Taylor, 1976-80	34
5	Bruce Burton, 1960-63	31
	Yoeli Childs, 2016-present	31
7	Steve Trumbo, 1978-82	30
8	Michael Smith, 1983-84, 86-89	29
9	Brett Applegate, 1982-84	28
10	Russell Larson, 1991-95	27
11	Jay Cheesman, 1973-77	25
12	Rafael Araujo, 2002-04	24
	Brandon Davies, 2009-13	24
14	Kari Liimo, 1966-69	23
	Mark Handy, 1973-77	23

Consecutive Double-Doubles

R	k Name, Years	#
1	Kresimir Cosic, 2/26/71 to 12/11/71	10
	Brett Applegate, 12/21/83 to 1/30/84	10
3	John Fairchild, 2/20/65 to 3/14/65	7
	Eric Mika, 12/31/16 to 01/21/17	7
5	Bruce Burton, 1/5/63 to 2/2/63	6
	Kresimir Cosic, 12/29/71 to 1/27/72	6
	Yoeli Childs, 03/14/18 to 11/17/18	6
8	Mark Miller, 2/5/60 to 2/20/60	5
	John Fairchild, 12/14/63 to 12/28/63	5
	John Fairchild, 12/30/64 to 1/16/65	5
	Jim Eakins, 2/1/68 to 2/24/68	5
	Rafael Arauin 11/29/03 to 12/13/03	5

20-Point Games

Rk	Name, Years	#
1	Tyler Haws, 2009-10, 12-15	74
3	Michael Smith, 1983-84, 86-89	67
3	Danny Ainge, 1977-81	65
4	Jimmer Fredette, 2007-11	63
5	Devin Durrant, 1978-80, 82-84	57
6	Kresimir Cosic, 1970-73	38
7	Jeff Chatman, 1984-88	36
8	Russell Larson, 1991-95	34
9	Fred Roberts, 1978-82	33
10	Ken Roberts, 1990-91, 93-96	31
11	John Fairchild, 1963-65	30
	Mekeli Wesley, 1997-01	30
13	Yoeli Childs, 2016-present	28
14	Dick Nemelka, 1963-66	27
15	Brandon Davies, 2009-13	26

30-Point Games

Rk	Name, Years	#
1	Jimmer Fredette, 2007-11	2
2	Devin Durrant, 1978-80, 82-84	1
	Michael Smith, 1983-84, 86-89	1
4	Tyler Haws, 2009-10, 12-15	1
5	Danny Ainge, 1977-81	1
6	Kresimir Cosic, 1970-73	1
7	Dick Nemelka, 1963-66	
8	John Fairchild, 1963-65	
9	Timo Saarelainen, 1980-85	į
10	Terry Tebbs, 1953-56	,
	Jon Nicoll, 1957-59	,
	Russell Larson, 1991-95	,
	Ken Roberts, 1990-91, 93-96	,
	Mekeli Wesley, 1997-01	,
	Yoeli Childs, 2016-present	

BYU'S RECORD WHE	N				
Venue	18-19	Н	Α	N	Under Rose
Overall	12-8	9-1	2-6	1-1	341-130
Home	9-1	_	_	_	196-25
Away	2-6				96-68
Neutral	1-1		_		49-37
Lead at the half/end of game	18-19	H	A	N	Under Rose
BYU leads at the half	11-1	8-0	2-1	1-0	280-32
Opponent leads at the half	1-6 0-1	1-1	0-4	0-1	51-91
Score tied at the half BYU leads w/5 min left	12-0	<u>0-0</u> 9-0	0-1 2-0	1-0	10-7 319-10
Opponent leads w/5 min left	0-7	0-1	0-5	0-1	18-116
Score tied w/5 min left	0-7	0-0	0-3	0-0	4-4
BYU leads w/1 min left	11-1	9-0	1-0	1-1	330-3
Opponent leads w/1 min left	0-7	0-1	0-6	0-0	6-120
Score tied w/1 min left	1-0	0-0	1-0	0-0	5-7
Game goes into overtime	0-2	0-0	0-1	0-1	10-11
BYU scores	18-19	Н	Α	N	Under Rose
100-plus points	1-1	1-0	0-1	0-0	17-3
90-99 points	3-1	2-0	1-0	0-1	67-4
80-89 points	5-3	4-0	1-3	0-0	119-24
70-79 points	3-1	2-0	0-1	1-0	106-36
60-69 points	0-2	0-1	0-1	0-0	28-53
60 or less points	0-0	0-0	0-0	0-0	4-10
Opponent scores	18-19	Н	Α	N	Under Rose
100-plus points	0-2	0-0	0-2	0-0	2-7
90-99 points	0-3	0-0	0-2	0-1	4-17
80-89 points	2-2	1-0	1-2	0-0	25-45
70-79 points	3-1	2-1	1-0	0-0	82-50
60-69 points	4-0	4-0	0-0	0-0	136-11
50-59 points	3-0	2-0	0-0	1-0	69-0
50 or less points BYU double figure scorers	0-0 18-19	0-0 H	0-0 A	0-0 N	23-0 Under Rose
One player in double figures	0-0	0-0	0-0	0-0	1-5
Two players in double figures	3-4	3-1	0-3	0-0	43-30
Three players in double figures	6-2	3-0	2-2	1-0	114-59
Four players in double figures	2-2	2-0	0-1	0-1	122-31
Five players in double figures	1-0	1-0	0-0	0-0	48-5
Six players in double figures	0-0	0-0	0-0	0-0	12-0
Seven players in double figures	0-0	0-0	0-0	0-0	1-0
Shooting, rebounding and TOs	18-19	Н	Α	N	Under Rose
BYU shoots 50% or better	5-3	3-0	2-2	0-1	158-13
Opponent shoots 50% or better	0-4	0-1	0-3	0-0	19-48
BYU outshoots opponent	12-4	9-0	2-3	1-1	281-25
Opponent outshoots BYU	0-4	0-1	0-3	0-0	58-102
Teams shoot equal FG percentage	0-0	0-0	0-0	0-0	1-3
BYU outrebounds opponent	10-2	7-0	2-2	1-0	259-37
Opponent outrebounds BYU	2-6	2-1	0-4	0-1	65-85
BYU, opponent tie in rebounds	0-0	0-0	0-0	0-0	16-8
		6-1	0-0	1-1	208-52
	7-2				
BYU has a negative TO margin	4-4	2-0	2-4	0-0	101-63
BYU has a negative TO margin BYU, opponent tie in TOs	4-4 1-2	2-0 1-0	2-4 0-2	0-0	31-15
BYU has a negative TO margin BYU, opponent tie in TOs Wins, losses and rest	4-4 1-2 18-19	2-0 1-0 H	2-4 0-2 A	0-0 N	31-15 Under Rose
BYU has a negative TO margin BYU, opponent tie in TOs Wins, losses and rest Coming off a win	4-4 1-2 18-19 8-3	2-0 1-0 H 6-1	2-4 0-2 A 1-1	0-0 N 1-1	31-15 Under Rose 238-102
BYU has a negative TO margin BYU, opponent tie in TOs Wins, losses and rest Coming off a win Coming off a loss	4-4 1-2 18-19 8-3 4-5	2-0 1-0 H 6-1 3-0	2-4 0-2 A 1-1 1-5	0-0 N 1-1 0-0	31-15 Under Rose 238-102 103-28
BYU has a negative TO margin BYU, opponent tie in TOs Wins, losses and rest Coming off a win Coming off a loss Two-plus days between games	4-4 1-2 18-19 8-3 4-5 9-7	2-0 1-0 H 6-1 3-0 6-1	2-4 0-2 A 1-1 1-5 2-5	0-0 N 1-1 0-0 1-1	31-15 Under Rose 238-102 103-28 264-93
BYU has a negative T0 margin BYU, opponent tie in T0s Wins, losses and rest Coming off a win Coming off a loss Two-plus days between games One day between games	4-4 1-2 18-19 8-3 4-5 9-7 3-1	2-0 1-0 H 6-1 3-0 6-1 3-0	2-4 0-2 A 1-1 1-5 2-5 0-1	0-0 N 1-1 0-0 1-1 0-0	31-15 Under Rose 238-102 103-28 264-93 62-22
BYU has a negative TO margin BYU, opponent tie in TOs Wins, losses and rest Coming off a win Coming off aloss Two-plus days between games One day between games Playing the next day	4-4 1-2 18-19 8-3 4-5 9-7 3-1 0-0	2-0 1-0 H 6-1 3-0 6-1 3-0 0-0	2-4 0-2 A 1-1 1-5 2-5 0-1 0-0	0-0 N 1-1 0-0 1-1 0-0 0-0	31-15 Under Rose 238-102 103-28 264-93 62-22 15-15
BYU has a negative TO margin BYU, opponent tie in TOs Wins, losses and rest Coming off a win Coming off a loss Two-plus days between games One day between games Playing the next day Days	4-4 1-2 18-19 8-3 4-5 9-7 3-1 0-0 18-19	2-0 1-0 H 6-1 3-0 6-1 3-0 0-0	2-4 0-2 A 1-1 1-5 2-5 0-1 0-0	0-0 N 1-1 0-0 1-1 0-0 0-0 N	31-15 Under Rose 238-102 103-28 264-93 62-22 15-15 Under Rose
BYU has a negative TO margin BYU, opponent tie in TOs Wins, losses and rest Coming off a win Coming off a loss Two-plus days between games One day between games Playing the next day Days Monday	4-4 1-2 18-19 8-3 4-5 9-7 3-1 0-0 18-19 0-0	2-0 1-0 H 6-1 3-0 6-1 3-0 0-0 H	2-4 0-2 A 1-1 1-5 2-5 0-1 0-0 A	0-0 N 1-1 0-0 1-1 0-0 0-0 N	31-15 Under Rose 238-102 103-28 264-93 62-22 15-15 Under Rose 10-5
BYU has a negative TO margin BYU, opponent tie in TOs Wins, losses and rest Coming off a win Coming off a loss Two-plus days between games One day between games Playing the next day Days Monday Tuesday	4-4 1-2 18-19 8-3 4-5 9-7 3-1 0-0 18-19 0-0 1-1	2-0 1-0 H 6-1 3-0 6-1 3-0 0-0 H 0-0	2-4 0-2 A 1-1 1-5 2-5 0-1 0-0 A 0-0	0-0 N 1-1 0-0 1-1 0-0 0-0 N 0-0	31-15 Under Rose 238-102 103-28 264-93 62-22 15-15 Under Rose 10-5 41-12
BYU has a negative TO margin BYU, opponent tie in TOs Wins, losses and rest Coming off a win Coming off a loss Two-plus days between games One day between games Playing the next day Days Monday Tuesday Wednesday	4-4 1-2 18-19 8-3 4-5 9-7 3-1 0-0 18-19 0-0 1-1 3-1	2-0 1-0 H 6-1 3-0 6-1 3-0 0-0 H 0-0 1-0 3-0	2-4 0-2 A 1-1 1-5 2-5 0-1 0-0 A 0-0 0-1	0-0 N 1-1 0-0 1-1 0-0 0-0 N 0-0 0-0	31-15 Under Rose 238-102 103-28 264-93 62-22 15-15 Under Rose 10-5 41-12 61-19
BYU has a positive TO margin BYU has a negative TO margin BYU, opponent tie in TOs Wins, losses and rest Coming off a win Coming off a loss Two-plus days between games One day between games Playing the next day Days Monday Tuesday Wednesday Thursday Friday	4-4 1-2 18-19 8-3 4-5 9-7 3-1 0-0 18-19 0-0 1-1	2-0 1-0 H 6-1 3-0 6-1 3-0 0-0 H 0-0	2-4 0-2 A 1-1 1-5 2-5 0-1 0-0 A 0-0	0-0 N 1-1 0-0 1-1 0-0 0-0 N 0-0	31-15 Under Rose 238-102 103-28 264-93 62-22 15-15 Under Rose 10-5 41-12

BYU'S RECORD V					
On television	18-19	Н	Α	N	Under Rose
All games on TV	12-8	9-1	2-6	1-1	303-122
On BYUtv	9-1	9-1	0-0	0-0	125-12
On ESPN	0-0	0-0	0-0	0-0	3-5
On ESPN2	0-1	0-0	0-1	0-0	18-29
On ESPNU	3-1	0-0	2-1	1-0	31-15
On ESPNEWS	0-0	0-0	0-0	0-0	1-0
ESPN3	0-0	0-0	0-0	0-1	0-1
ESPN+	0-1	0-0	0-1	0-0	0-1
On SSN/AT&T Sports	0-0	0-0	0-0	0-0	15-9
On CBS Sports Network	0-2	0-0	0-2	0-0	15-9
On KJZZ	0-1	0-0	0-1	0-0	4-1
Top 25	18-19	Н	Α	N	Under Rose
vs. a top 25 opponent	0-2	0-0	0-2	0-0	13-37
as a top 25 team	0-0	0-0	0-0	0-0	57-16
Months	18-19	Н	A	N	Under Rose
November	5-3	5-1	0-2	0-0	68-21
December	3-4	2-0	0-3	1-1	78-30
January	4-1	2-0	2-1	0-0	83-30
February	0-0	0-0	0-0	0-0	72-22
March	0-0	0-0	0-0	0-0	40-26
April	0-0	0-0	0-0	0-0	0-1
Margin of victory/defeat	18-19	Н	A	N	Under Rose
1-4 points	1-2	0-0	1-1	0-1	34-33
5-9 points	1-1	1-0	0-1	0-0	60-34
10-15 points	4-1	2-0	1-1	1-0	94-37
16-19 points	1-2	1-1	0-1	0-0	37-17
20-29 points	4-2	4-0	0-2	0-0	66-8
30-39 points	1-0	1-0	0-2	0-0	33-1
40-49 points	0-0	0-0	0-0	0-0	9-0
50+ points	0-0	0-0	0-0	0-0	6-0
BYU points per possession	18-19	H	A	N	Under Rose
>1.4	0-0	0-0	0-0	0-0	7-0
1.3-1.399	1-0	1-0	0-0	0-0	25-0
1.2-1.299	3-1	3-0	0-0	0-0	86-1
1.1-1.199	5-1	2-0	2-0	1-1	92-13
	_				
1.0-1.099	2-3	2-1	0-2	0-0	99-51
0.9-0.999 0.8-0.899	1-2 0-1	1-0 0-0	0-2 0-1	0-0	29-45 3-18
	_				
<0.8	0-0	0-0	0-0	0-0	0-2
Opp points per possession	18-19	Н	A	N	Under Rose
>1.4	0-0	0-0	0-0	0-0	0-0
1.3-1.399	0-1	0-0	0-1	0-0	0-5
1.2-1.299	0-5	0-1	0-3	0-1	3-26
1.1-1.199	2-0	1-0	1-0	0-0	18-49
1.0-1.099	3-2	2-0	1-2	0-0	72-43
0.9-0.999	1-0	0-0	0-0	1-0	107-6
0.8-0.899	5-0	5-0	0-0	0-0	79-1
< 0.8	1-0	1-0	0-0	0-0	62-0

DUNKS					
	2018-19	Career			
Yoeli Childs	29	121			
TJ Haws	0	2			
Dalton Nixon	5	10			
Luke Worthington	0	3			
Gavin Baxter	8	8			
Connor Harding	4	4			
Zac Seljaas	2	2			
Rylan Bergersen	1	1			
BYU	48				
Opponents	24				

LATE GAME FREE THROWS, 5:00-2:00					
Player	Season	Career			
TJ Haws	15-17 (.882)	43-52 (.827)			
Yoeli Childs	5-10 (.500)	27-44 (.614)			
Nick Emery	4-4 (1.000)	23-25 (.920)			
Zac Seljaas	4-4 (1.000)	4-5 (.800)			
Evan Troy	0-0 (.000)	0-1 (.000)			
Dalton Nixon	0-2 (.000)	4-7 (.571)			
Luke Worthington	4-8 (.500)	8-14 (.571)			
Jahshire Hardnett	6-7 (.857)	16-21 (.762)			
McKay Cannon	1-1 (1.000)	1-2 (.500)			
Rylan Bergersen	4-6 (.667)	6-8 (.750)			
Connor Harding	5-5 (1.000)	5-5 (1.000)			
Kolby Lee	1-2 (.500)	1-2 (.500)			
Gavin Baxter	0-1 (.000)	0-1 (.000)			
Totals	49-67 (.731)				
Under Rose	896-1227 (.730)				

LATE GAME FREE THROWS, 2:00-0:00									
Player	Season	Career							
TJ Haws	11-12 (917)	56-63 (.889)							
Yoeli Childs	9-13 (.692)	20-31 (.645)							
Zac Seljaas	3-4 (.750)	15-19 (.789)							
Luke Worthington	0-0 (.000)	4-8 (.500)							
Jahshire Hardnett	14-18 (.778)	29-33 (.879)							
Nick Emery	2-2 (1.000)	35-39 (.897)							
Dalton Nixon	1-2 (.500)	7-11 (.636)							
McKay Cannon	0-2 (.000)	10-12 (.833)							
Evan Troy	0-0 (.000)	4-5 (.800)							
Gavin Baxter	0-1 (.000)	0-1 (.000)							
Kolby Lee	2-4 (.500)	2-4 (.500)							
Connor Harding	4-5 (.800)	4-5 (.800)							
Rylan Bergersen	1-2 (.500)	1-2 (.500)							
Totals	47-64 (.734)								
Under Rose	1150-1527 (.753)								



2018-19 WCC Standings (as of 1/17/19)

	Overall	Pct	WCC	Pct
Gonzaga	17-2	.895	4-0	1.000
BYU	12-8	.600	4-1	.800
San Francisco	15-3	.833	3-1	.750
Saint Mary's	12-7	.632	3-1	.750
San Diego	13-6	.684	2-2	.500
Santa Clara	10-9	.526	2-3	.400
Pepperdine	9-10	.474	2-3	.400
Loyola Marymount	13-5	.722	1-3	.250
Pacific	11-9	.550	1-4	.200
Portland	7-12	.368	0-4	.000

2018-19 WCC Players of the Week

Nov. 12	Rui Hachimura, Gonzaga
Nov. 19	James Batemon, Loyola Marymoun
Nov. 26	Rui Hachimura, Gonzaga
Dec. 3	Josh Perkins, Gonzaga
Dec. 10	Yoeli Childs, BYU
Dec. 17	Anthony Townes, Pacific
Dec. 24	Trey Wertz, Santa Clara
Dec. 31	Ajare Sanni, Pacific
Jan. 7	Jade' Smith, Pepperdine
Jan. 14	Yoeli Childs, BYU

2018-19 Preseason All-WCC Team

School	Yr.	Pos.
Loyola Marymou	ınt Sr.	G
BYU	Jr.	F
Santa Clara	Sr.	G
San Francisco	Sr.	G
Saint Mary's	Jr.	G
Gonzaga	Jr.	F
Gonzaga	So.	G
Gonzaga	Sr.	G
San Diego	Sr.	F
Gonzaga	Jr.	F
	Loyola Marymou BYU Santa Clara San Francisco Saint Mary's Gonzaga Gonzaga Gonzaga San Diego	Loyola Marymount Sr. BYU Jr. Santa Clara Sr. San Francisco Sr. Saint Mary's Jr. Gonzaga Jr. Gonzaga So. Gonzaga Sr. San Diego Sr.

2018-19 WCC Preseason Poll

Team (First Place Votes)	Point
1. Gonzaga (9)	81
2. Saint Mary's	68
3. BYU (1)	67
4. San Francisco	57
5. San Diego	52
6. Pacific	39
7. Loyola Marymount	31
8. Pepperdine	22
9. Santa Clara	18
10. Portland	15

TEAM WCC Stats (as of 1/17/19)	All	Conf
Scoring Offense	2	2
Scoring Defense	10	10
Scoring Margin	6	3
	6	8
FT Percentage	3	2
FG Percentage	4	
FG Percentage Defense	<u> </u>	5 2
3FG Percentage	9	8
3FG Percentage Defense	-	_
3-Point FG Made/Game	7	3
Rebounding Offense	3	3
Rebounding Defense	8	5
Rebounding Margin	7	2
Blocked Shots	6	5
Assists	3	3
Steals	7	9
Turnover Margin	6	7
Assist/Turnover Ratio	2	3
Offensive Rebounds	7	8
Defensive Rebounds	2	3
Defensive Reb Pct	6	3
Offensive Reb Pct	9	7
Offensive Reb Pct NCAA Stats (as of 1/17/19)	9 Rank	7 Actual
		,
NCAA Stats (as of 1/17/19)	Rank	Actual
NCAA Stats (as of 1/17/19) Won-Lost Percentage	Rank 134	Actual 60
NCAA Stats (as of 1/17/19) Won-Lost Percentage Scoring Offense	Rank 134 23	Actual 60 83.5
NCAA Stats (as of 1/17/19) Won-Lost Percentage Scoring Offense Scoring Defense	Rank 134 23 309	Actual 60 83.5 78.2
NCAA Stats (as of 1/17/19) Won-Lost Percentage Scoring Offense Scoring Defense Scoring Margin	Rank 134 23 309 128	Actual 60 83.5 78.2 5.4
NCAA Stats (as of 1/17/19) Won-Lost Percentage Scoring Offense Scoring Defense Scoring Margin Field-Goal Percentage	Rank 134 23 309 128 44	Actual 60 83.5 78.2 5.4 48.1
NCAA Stats (as of 1/17/19) Won-Lost Percentage Scoring Offense Scoring Defense Scoring Margin Field-Goal Percentage Field-Goal Pct Defense	Rank 134 23 309 128 44 123	Actual 60 83.5 78.2 5.4 48.1 42.6
NCAA Stats (as of 1/17/19) Won-Lost Percentage Scoring Offense Scoring Defense Scoring Margin Field-Goal Percentage Field-Goal Pct Defense 3-Point Field Goals/Game	Rank 134 23 309 128 44 123 226	Actual 60 83.5 78.2 5.4 48.1 42.6 7.2
NCAA Stats (as of 1/17/19) Won-Lost Percentage Scoring Offense Scoring Defense Scoring Margin Field-Goal Percentage Field-Goal Pct Defense 3-Point Field Goals/Game 3-Point Field-Goal Pct	Rank 134 23 309 128 44 123 226 272	Actual 60 83.5 78.2 5.4 48.1 42.6 7.2 32.1
NCAA Stats (as of 1/17/19) Won-Lost Percentage Scoring Offense Scoring Defense Scoring Margin Field-Goal Percentage Field-Goal Pct Defense 3-Point Field Goals/Game 3-Point Field-Goal Pct 3-Point FO Defense	Rank 134 23 309 128 44 123 226 272 263	Actual 60 83.5 78.2 5.4 48.1 42.6 7.2 32.1 35.6
NCAA Stats (as of 1/17/19) Won-Lost Percentage Scoring Offense Scoring Defense Scoring Margin Field-Goal Percentage Field-Goal Pct Defense 3-Point Field-Goal Pct 3-Point Field-Goal Pct 3-Point Field-Foal Pct Free-Throw Percentage	Rank 134 23 309 128 44 123 226 272 263 65	Actual 60 83.5 78.2 5.4 48.1 42.6 7.2 32.1 35.6
NCAA Stats (as of 1/17/19) Won-Lost Percentage Scoring Offense Scoring Defense Scoring Margin Field-Goal Percentage Field-Goal Pct Defense 3-Point Field-Goals/Game 3-Point Field-Goal Pct 3-Point Follogense Free-Throw Percentage Rebound Margin	Rank 134 23 309 128 44 123 226 272 263 65 196	Actual 60 83.5 78.2 5.4 48.1 42.6 7.2 32.1 35.6 74 0.4
NCAA Stats (as of 1/17/19) Won-Lost Percentage Scoring Offense Scoring Defense Scoring Margin Field-Goal Percentage Field-Goal Pct Defense 3-Point Field-Goal Pct 3-Point Field-Goal Pct 3-Point FG Defense Free-Throw Percentage Rebound Margin Assists Per Game	Rank 134 23 309 128 44 123 226 272 263 65 196 42	Actual 60 83.5 78.2 5.4 48.1 42.6 7.2 32.1 35.6 74 0.4
NCAA Stats (as of 1/17/19) Won-Lost Percentage Scoring Offense Scoring Defense Scoring Margin Field-Goal Percentage Field-Goal Pct Defense 3-Point Field-Goal Pct 3-Point Field-Goal Pct 3-Point FG Defense Free-Throw Percentage Rebound Margin Assists Per Game Assist Turnover Ratio	Rank 134 23 309 128 44 123 226 272 263 65 196 42 33	Actual 60 83.5 78.2 5.4 48.1 42.6 7.2 32.1 35.6 74 0.4 16.1 1.38
NCAA Stats (as of 1/17/19) Won-Lost Percentage Scoring Offense Scoring Defense Scoring Margin Field-Goal Percentage Field-Goal Pct Defense 3-Point Field-Goal Pct 3-Point Field-Goal Pct 3-Point Fo Defense Free-Throw Percentage Rebound Margin Assists Per Game Assist Turnover Ratio Blocked Shots Per Game	Rank 134 23 309 128 44 123 226 272 263 65 196 42 33 209	Actual 60 83.5 78.2 5.4 48.1 42.6 7.2 32.1 35.6 74 0.4 16.1 1.38 3.1
NCAA Stats (as of 1/17/19) Won-Lost Percentage Scoring Offense Scoring Defense Scoring Margin Field-Goal Percentage Field-Goal Pct Defense 3-Point Field-Goal Pct 3-Point Field-Goal Pct 3-Point Fo Defense Free-Throw Percentage Rebound Margin Assists Per Game Assist Turnover Ratio Blocked Shots Per Game Steals Per Game Turnovers Per Game	Rank 134 23 309 128 44 123 226 272 263 65 196 42 33 209 216	Actual 60 83.5 78.2 5.4 48.1 42.6 7.2 32.1 35.6 74 0.4 16.1 1.38 3.1 6
NCAA Stats (as of 1/17/19) Won-Lost Percentage Scoring Offense Scoring Defense Scoring Margin Field-Goal Percentage Field-Goal Pct Defense 3-Point Field-Goal Pct 3-Point Field-Goal Pct 3-Point Foldense Free-Throw Percentage Rebound Margin Assists Per Game Assist Turnover Ratio Blocked Shots Per Game Steals Per Game	Rank 134 23 309 128 44 123 226 272 263 65 196 42 33 209 216 49	Actual 60 83.5 78.2 5.4 48.1 42.6 7.2 32.1 35.6 74 0.4 16.1 1.38 3.1 6 11.7
NCAA Stats (as of 1/17/19) Won-Lost Percentage Scoring Offense Scoring Defense Scoring Margin Field-Goal Percentage Field-Goal Pct Defense 3-Point Field-Goal Pct 3-Point Field-Goal Pct 3-Point Fo Defense Free-Throw Percentage Rebound Margin Assists Per Game Assist Turnover Ratio Blocked Shots Per Game Steals Per Game Turnovers Per Game Turnover Margin Personal Fouls Per Game	Rank 134 23 309 128 44 123 226 272 263 65 196 42 33 209 216 49 142 321	Actual 60 83.5 78.2 5.4 48.1 42.6 7.2 32.1 35.6 74 0.4 16.1 1.38 3.1 6 11.7 0.9 20.7
NCAA Stats (as of 1/17/19) Won-Lost Percentage Scoring Offense Scoring Defense Scoring Margin Field-Goal Percentage Field-Goal Pct Defense 3-Point Field-Goal Pct 3-Point Field-Goal Pct 3-Point FG Defense Free-Throw Percentage Rebound Margin Assists Per Game Assist Turnover Ratio Blocked Shots Per Game Steals Per Game Turnovers Per Game Turnover Margin Personal Fouls Per Game Offensive Rebounds Per Game	Rank 134 23 309 128 44 123 226 272 263 65 196 42 33 209 216 49 142 321 291	Actual 60 83.5 78.2 5.4 48.1 42.6 7.2 32.1 35.6 74 0.4 16.1 1.38 3.1 6 11.7 0.9 20.7 8.65
NCAA Stats (as of 1/17/19) Won-Lost Percentage Scoring Offense Scoring Defense Scoring Margin Field-Goal Percentage Field-Goal Pct Defense 3-Point Field-Goal Pct 3-Point Field-Goal Pct 3-Point Fo Defense Free-Throw Percentage Rebound Margin Assists Per Game Assist Turnover Ratio Blocked Shots Per Game Steals Per Game Turnovers Per Game Turnover Margin Personal Fouls Per Game	Rank 134 23 309 128 44 123 226 272 263 65 196 42 33 209 216 49 142 321	Actual 60 83.5 78.2 5.4 48.1 42.6 7.2 32.1 35.6 74 0.4 16.1 1.38 3.1 6 11.7 0.9 20.7

Top BYU player - All	Rank	Top BYU player - Conf	Rank
Yoeli Childs	2	Yoeli Childs	1
Yoeli Childs	1	Yoeli Childs	2
Yoeli Childs	10	Yoeli Childs	8
TJ Haws	4	TJ Haws	2
TJ Haws	4	TJ Haws	10
_	_	TJ Haws	T5
TJ Haws	12	Connor Harding	T4
TJ Haws	7	TJ Haws	4
Yoeli Childs	7	Gavin Baxter	T8
TJ Haws	6	TJ Haws	4
Yoeli Childs	8	Luke Worthington	T13
Yoeli Childs	1	Yoeli Childs	2
TJ Haws	8	TJ Haws	7
	Yoeli Childs Yoeli Childs Yoeli Childs TJ Haws TJ Haws TJ Haws TJ Haws TJ Haws Yoeli Childs TJ Haws Yoeli Childs TJ Haws	Yoeli Childs 2 Yoeli Childs 1 Yoeli Childs 10 TJ Haws 4 — — TJ Haws 12 TJ Haws 7 Yoeli Childs 7 TJ Haws 6 Yoeli Childs 8 Yoeli Childs 1	Yoeli Childs 2 Yoeli Childs Yoeli Childs 1 Yoeli Childs Yoeli Childs 10 Yoeli Childs TJ Haws 4 TJ Haws TJ Haws 4 TJ Haws TJ Haws 12 Connor Harding TJ Haws 7 TJ Haws Yoeli Childs 7 Gavin Baxter TJ Haws 6 TJ Haws Yoeli Childs 8 Luke Worthington Yoeli Childs 1 Yoeli Childs

NCAA Stats (as of 1/17/19)	BYU Player	Rank	Actual
Points Per Game	Yoeli Childs TJ Haws	16 101	22.2 18.0
Field-Goal Percentage	Yoeli Childs	55	55.1
Free-Throw Percentage	TJ Haws	73	85.3
Rebounds Per Game	Yoeli Childs	23	9.9
Assists Per Game	TJ Haws	54	5.3
Assist Turnover Ratio	TJ Haws	67	2.33
Double-Doubles	Yoeli Childs	3	11

2018-19 SCOR	ING BY H	ALF (B	YU-OPPO	ONENT)								
Opponent	1st half	Margin	FG %	2nd half	Margin	FG %	OT	Margin	FG %	Final	Margin	FG %
at Nevada	34-34	0	31.4-27.0	36-52	-16	44.1-51.7	_	_	-	70-86	-16	37.7-37.9
Utah Valley	25-26	-1	31.0-22.5	50-39	+11	54.8-45.7	_	_	_	75-65	+10	43.3-33.3
Northwestern State	42-25	+17	48.4-32.3	40-32	+8	46.4-30.3	_	_	-	82-57	+25	47.5-31.3
Oral Roberts	43-31	+12	40.6-39.3	42-34	+8	41.0-41.2	_	-	_	85-65	+20	40.8-40.3
Alabama A&M	46-24	+22	50.0-25.7	45-36	+9	50.0-45.2	-	-	_	91-60	+31	50.0-34.8
Rice	54 -43	+11	58.3-54.8	51-35	+16	52.9-36.4	-	-	-	105 -78	+27	55.7-45.3
Houston	32-37	-5	38.7-50.0	30-39	-9	43.5-51.6	-	-	-	62-76	-14	40.7-50.8
at Illinois State	40-31	+9	51.5-33.3	38-47	-9	35.5-48.4	11-14	-3	12.5-36.4	89-92	-3	40.3-39.7
at Weber State	46-47	-1	55.9-41.7	57 -66	-9	62.9 -64.7	-	-	-	103-113	-10	59.4 -52.9
Utah State	53-34	+19	57.6-35.3	42-46	-4	53.8-65.4	-	-	-	95-80	+15	55.9-48.3
vs. Utah	32-28	+4	37.0-38.5	42-31	+11	56.7-34.6	-	_	_	74-59	+15	47.4-36.5
Portland State	45-32	+13	53.3-38.7	40-34	+6	41.9-25.0	-	_	-	85-66	+19	47.5-31.3
vs. UNLV	30-47	-17	45.2-48.4	53-36	+17	61.3-37.5	7-9	-2	50.0-50.0	90-92	-2	52.9-44.1
at San Diego State	38-52	-14	56.0-51.4	43-38	+5	51.5-55.6	-	-	-	81-90	-9	53.4-52.8
at Mississippi State	38-48	-10	48.3-50.0	43-55	-12	38.7-59.4	-	_	-	81-103	-22	43.3-54.3
at Pacific	49-37	+12	60.0 -39.3	41-50	-9	41.7-53.8	-	-	-	90-87	+3	51.9-46.3
at Saint Mary's	32-42	-10	35.7-48.3	34-46	-12	46.2-60.6	_	_	-	66-88	-22	40.7-54.8
Portland	36-30	+6	44.4-33.3	43-26	+17	53.6-40.7	-	-	-	79-56	+23	49.1-37.3
Santa Clara	40-33	+7	48.1-48.0	40-41	-1	50.0-42.3	_	_	-	80-74	+6	49.0-45.1
at Pepperdine	44-35	+9	60.0-41.4	43-41	+2	52.0-34.4				87-76	+11	56.0-37.7
at San Francisco												
Saint Mary's												
Gonzaga												
Loyola Marymount												
at Portland												
Pacific												
at San Diego												
at Loyola Marymount												
San Francisco												
at Gonzaga												
San Diego												
Totals	40.0-35.8	+4.2	47.6-39.6	42.7-41.2	+1.5	49.0-45.9	9.0-11.5	-2.5	28.6-40.0	83.5-78.2	+5.4	48.1-42.6

* Superlatives in bold

2018-19 Offens	018-19 Offensive Trends (BYU-Opponent)											
Opponent		/Paint		Off TO	2nd Char	ice Points	Fastbrea	ak Points	Bench	Points	Big Run	Big Lead
at Nevada	38	34	8	12	10	2	17	7	20	26	8/10	4/16
Utah Valley	32	32	13	6	11	13	7	4	16	22	8/7	12/7
Northwestern State	40	16	12	10	10	4	13	4	20	30	18/8	28/2
Oral Roberts	40	24	16	6	13	3	24	8	26	32	9/3	26/2
Alabama A&M	44	18	10	4	12	5	24	0	26	34	11/5	40 /0
Rice	52	30	14	4	8	13	14	6	30	34	12/5	31/3
Houston	18	32	16	12	8	7	11	10	8	11	7/11	2/21
at Illinois State	42	22	17	14	15	10	6	9	15	7	6/6	14/6
at Weber State	62	42	5	16	4	12	6	6	25	30	7/6	6/15
Utah State	36	50	22	9	5	12	11	5	31	33	6/8	22/0
vs. Utah	34	16	15	19	14	7	6	6	6	22	13/8	20/3
Portland State	44	26	32	10	6	23	18	9	14	34	16/9	22/0
vs. UNLV	58	20	21	11	14	19	12	6	12	24	5/9	4/17
at San Diego State	36	28	18	27	11	8	12	10	32	13	8/10	2/20
at Mississippi State	40	54	13	24	13	29	2	12	14	30	8/13	4/36
at Pacific	26	32	13	22	6	7	2	2	31	46	6/7	21/1
at Saint Mary's	24	44	2	16	14	2	0	8	20	21	6/8	2/26
Portland	26	18	22	8	8	5	9	9	24	19	18/8	25/2
Santa Clara	26	22	13	8	7	7	6	0	14	20	10/6	13/0
at Pepperdine	42	28	11	11	6	15	14	10	26	9	9/6	11/4
at San Francisco												
Saint Mary's												
Gonzaga												
Loyola Marymount												
at Portland												
Pacific												
at San Diego												
at Loyola Marymount												
San Francisco												
at Gonzaga												
San Diego												
Totals	760	588	297	249	198	203	214	131	410	497		
Times Led, Record (W/L/T)	9-5/2-		9-3/2-5/1-0		6-5/6-3/0-0		9-4/0-3/3-1		2-2/10-6/0-0			
Under Rose (W/L/T)	227-49/92	2-78/22-3	260-50/7	0-73/11-7	208-61/10	8-64/25-5	240-63/64	-48/37-19	187-47/1	46-79/8-4		

^{*} Superlatives in bold

BYU BASKETBALL ROSTER AND CAREER HIGHS

No.	Name	Pos.	Ht.	Wt.	Yr.	Hometown (Previous School)
0	Jahshire Hardnett	G	6-0	185	Jr.	Gulfport, Mississippi (Chipola)
1	Rylan Bergersen	G	6-6	200	So.	Boise, Idaho (Link Year)
2	Zac Seljaas	G	6-7	215	Jr.	Bountiful, Utah (Bountiful HS)
4	Nick Emery	G	6-2	185	Jr.	Alpine, Utah (Lone Peak HS)
10	Jesse Wade	G	6-1	175	So.	Kaysville, Utah (Gonzaga)
13	Taylor Maughan	G	6-4	200	Jr.	Fullerton, California (BYU-Hawaii)
21	Evan Troy	G	6-5	180	Jr.	Longview, Washington (Mark Morris HS)
23	Yoeli Childs	F	6-8	225	Jr.	South Jordan, Utah (Bingham HS)
24	McKay Cannon	G	6-0	185	Sr.	Shelley, Idaho (Weber State)
25	Gavin Baxter	F	6-9	210	Fr.	Provo, Utah (Timpview HS)
30	TJ Haws	G	6-4	170	Jr.	Alpine, Utah (Lone Peak HS)
33	Dalton Nixon	F	6-7	215	Jr.	Orem, Utah (Orem HS)
40	Kolby Lee	F	6-9	240	Fr.	Meridian, Idaho (Rocky Mountain HS)
41	Luke Worthington	F	6-10	235	Sr.	Mequon, Wisconsin (Homestead HS)
44	Connor Harding	G	6-6	185	Fr.	Pocatello, Idaho (Highland HS)

Head Coach: Dave Rose, 14th year (Houston, 1983) Assistant Head Coach: Tim LaComb (Utah, 2006) Assistant Coach: Quincy Lewis (Wagner, 1993) Assistant Coach: Lee Cummard (BYU, 2009) Graduate Assistant: Nate Austin (BYU, 2016)

Director of Basketball Operations: Andrew May (BYU, 2010) Coordinator of Player Development: Garrett Faucette (BYU, 2008) Athletic Trainer: Robert Ramos (BYU, 1995)

Strength and Conditioning Coach: Erick Schork (Springfield, 1995)

Pronunciations
YOELI CHILDS
YO-lee

JAHSIRE HARDNETT jaw-SHEER

TAYLOR MAUGHAN MAWN

ZAC SELJAAS SELL-yus

LEE CUMMARD cuh-MAHRD

ROBERT RAMOS RAY-mus

ERICK SCHORK SH-ork

#	Player		Points	Rebounds	Assists
0	Jahshire Hardnett	Season Career	24 at Weber State Same	4 (3x) last at Weber State 8 (2x) last vs. Pacific (2017-18)	4 (2x) last vs. Oral Roberts 5 (2x) last at Santa Clara (2017-18)
1	Rylan Bergersen	Season Career	8 vs. Alabama A&M Same	4 vs. Portland State 4 (2x) last vs. Portland State (2018-19)	3 vs. Rice Same
2	Zac Seljaas	Season Career	15 vs. Alabama A&M 25 vs. Central Michigan (2015-16)	10 at Pepperdine Same	4 (2x) last at Illinois State 5 (3x) last vs. Idaho State (2017-18)
4	Nick Emery	Season Career	13 at Saint Mary's 37 vs. Utah Valley (2016-17)	4 (2x) last at Pacific 9 vs. San Diego (2015-16)	6 vs. Portland State 7 vs. Mississippi Valley State (2015-16)
13	Taylor Maughan	Season Career	_ _	1 vs. Alabama A&M Same	1 at San Diego State Same
21	Evan Troy	Season Career	2 vs. Oral Roberts 2 (3x) last at Loyola Marymount (2017-18)	2 vs. Northwestern State Same	
23	Yoeli Childs	Season Career	31 (3x) last vs. Utah 33 vs. Saint Mary's (2018 WCC)	16 (2x) last at Illinois State 17 at San Francisco (2016-17)	6 at Illinois State 8 at Santa Clara (2017-18)
24	McKay Cannon	Season Career	11 vs. Portland 17 at Utah State (2017-18)	4 vs. Portland 4 at San Francisco (2017-18)	3 (3x) last vs. Portland 6 at Utah Valley (2017-18)
25	Gavin Baxter	Season Career	13 at Pepperdine Same	6 (2x) last at Pepperdine Same	1 (2x) vs. Rice Same
30	TJ Haws	Season Career	34 at Pepperdine Same	8 (2x) last at Illinois State Same	8 (3x) last at Pepperdine 8 (4x) last at Pepperdine (2018-19)
33	Dalton Nixon	Season Career	15 vs. Northwestern State 15 (2x) last vs. Northwestern State (2018-19)	7 (2x) last at Illinois State 8 vs. UT Arlington (2017-18)	4 vs. Houston 4 (2x) last vs. Saint Mary's (2018 WCC)
40	Kolby Lee	Season Career	5 (2x) last at San Diego State Same	2 (2x) last vs. Oral Roberts Same	_ _
41	Luke Worthington	Season Career	13 vs. Santa Clara 16 at Gonzaga (2017-18)	6 (2x) last at Mississippi State 6 (4x) last at Mississippi State (2018-19)	2 at Saint Mary's 3 at Santa Clara (2017-18)
44	Connor Harding	Season Career	14 vs. Utah State Same	7 (2x) last vs. Rice Same	4 vs. Santa Clara Same

GEOGRAPHIC BREAKDOWN		
California	Taylor N	Maughan
ldaho	McKay Connor	ergersen Cannon Harding y Lee
Mississippi	Jahshire	Hardnett
Utah	Gavin Baxter Yoeli Childs Nick Emery TJ Haws	Dalton Nixon Zac Seljaas Jesse Wade
Washington	Evan	Troy
Wisconsin	Luke Wo	orthington

CEASS DIVERNIDO	WIN		
Seniors	Juniors	Sophomores	Freshmen
McKay Cannon Luke Worthington	Yoeli Childs Nick Emery Jahshire Hardnett TJ Haws Taylor Maughan Dalton Nixon Zac Seljaas Evan Troy	Rylan Bergersen Jesse Wade	Gavin Baxter Connor Harding Kolby Lee

BYU BASKETBALL JAHSHIRE HARDNETT

#0 • JAHSHIRE HARDNETT 6-0 • 185 • JR • GUARD



GULFPORT, MISSISSIPPI CHIPOLA COLLEGE

2018-19 SEASON HIGHS

	, 13 OLAGOIT IIIGIIG
PTS	24 at Weber State — 12/01/18
1st H	13 vs. Rice - 11/21/18
2nd H	16 at Weber State – 12/01/18
REB	4 (3x) last at Weber State — 12/01/18
AST	4 (2x) last vs. Oral Roberts — 11/15/18
BLK	_
STL	4 (2x) last vs. Portland State – 12/12/18
FGM	11 at Weber State – 12/01/18
FGA	15 (2x) last at Weber State – 12/01/18
3PM	3 vs. Rice - 11/21/18
3PA	6 at San Diego State — 12/22/18
FTM	8 at Pacific - 01/03/19
FTA	9 at Pacific - 01/03/19
MIN	40 vs. UNLV - 12/15/18

CAREER HIGHS

PTS	24 at Weber State – 12/01/18
1st H	13 vs. Rice - 11/21/18
2nd H	16 at Weber State – 12/01/18
REB	8 (2x) last vs. Pacific - 01/27/18
AST	5 (2x) last at Santa Clara — 01/13/18
BLK	1 (3x) last at Stanford — 03/14/18
STL	4 (2x) last vs. Portland State – 12/12/18
FGM	11 at Weber State – 12/01/18
FGA	15 (2x) last at Weber State — 12/01/18
3PM	3 vs. Rice — 11/21/18
3PA	6 at San Diego State — 12/22/18
FTM	8 at Pacific - 01/03/19
FTA	9 at Pacific - 01/03/19
MIN	40 vs. UNLV — 12/15/18

MISCELLANEC	ous	
	18-19	Career
Double-Figure Points	8 (4-4)	15 (9-6)
20-plus Points	2 (1-1)	2 (1-1)
Double-Figure Reb	-	-
Double-Doubles	-	-
3-plus Steals	1 (0-1)	1 (0-1)
3-plus Blocks	-	-
3-plus 3-point FG	-	-
Scoring Leader	1 (0-1)	1 (0-1)
Rebound Leader	-	2 (2-0)
Assist Leader	1 (1-0)	3 (1-2)

CAREER STATISTICS (ALL GAMES)

GS

32

15

GS

18

0

18

GP

35

17

52 47

GP

18

2

20

2017-18

2018-19

2017-18

2018-19

TOTAL

TOTAL

Year

Min

945

431 25.4

1376 26.5

CAREER STATISTICS (CONFERENCE GAMES)

Min Avg

524 29.1

26

Avg FG

27.0

13.0

550 27.5

75 164

63

138

FG FGA

35 76

4

39

FGA Pct

141

305

10

86

3FG

24

3FG

1

.457 15

447 9

452

Pct

461 10

.400

.453 11 FGA Pct FT

46

38

84

FGA

26

3

29

.326 46

237

286 96

Pct FT

385 28

.333 8

379

50 61

36

FTA

57

118

FTA

36

9

45

#BYUhoops

Pct

.807 11

820

.814 18

Pct Off

.778

.889

.800

Off

1

8 52

Def TR

85

29

114

Def

52

0

96

36 2 1

132

TR

59

1

60

Avg PF

2.7 91

2.5

Avg

3.3 52

0.5 3 0

3.0

FO Α

> 2 71

2

FO

TO

59

TO Blk Stl

29 2

29 22

100 81

Α

35 27

0 2

35

Blk

3

0

3

2

0

Stl

19

44

13

0

13

Avg

7.6

211 6.0

396

Pts Avg

108 6.0

17 8.5

185 10 9

125 6.3

11

2018-19 SEASON — PPG: 10.9 RPG: 2.1 APG: 1.7 BPG: 0.0 SPG: 1.1 FG%: .447 3FG%: .237 FT%: .820

2017-18 • Sophomore

- Played in 35 games and started 32-straight games to end the season
- · Received the Outstanding Defensive Player Award at the end of season
- Posted season highs of 17 points (San Diego), 8 rebounds (twice), 5 assists (twice), 2 steals (7 times), 1 block (3 times) and 2 3-point field goals (twice)
- In a home win over San Diego, totaled 17 points, 8 rebounds, 1 block and 2 steals
- Scored in double figures seven times
- · Led the team in rebounds twice and assists twice

Before BYU

- · Played his freshman season at Chipola College in Marianna, Florida
- · Averaged 13.0 points, 2.9 rebounds, 3.9 assists and 1.8 steals while shooting 56.0 percent from the field and 43.9 percent from the 3-point
- Posted season highs of 25 points, eight rebounds, 10 assists and four
- Earned All-Panhandle Conference First Team honors and Panhandle Conference Freshman of the Year
- Helped lead the Indians to a 22-8 record
- Redshirted at Fordham before playing at Chipola Prepped at Gulfport High School in Gulfport, Mississippi, where he played for Owen Miller for three seasons
- As a junior, Hardnett averaged 22.2 points, 4.3 rebounds and 1.6 steals while leading Gulfport to the Mississippi Class 6A state title

- Was named to the Sun Herald's All-South Mississippi Team and to the Clairon-Ledger's Dandy Dozen
- As a senior, played at Arlington Day School in Jacksonville, Florida, where he averaged 13 points and five rebounds

Personal

- Parents are Monique Phillips and Michael Hardnett
- · Has two brothers

2018-19 GAME	E-BY-GAI	ИE																						
Opponent	Date	GS	Min	FG	FGA	Pct	3FG	FGA	Pct	FT	FTA	Pct	Off	Def	TR	Avg	PF	F0	Α	T0	Blk	Stl	Pts	Avg
at Nevada	11/06/18	*	27	6	15	.400	1	5	.200	4	6	.667	0	4	4	4.0	3	0	3	1	0	0	17	17.0
Utah Valley	11/09/18	*	34	3	8	.375	0	2	.000	3	4	.750	0	2	2	3.0	1	0	4	1	0	1	9	13.0
Northwestern State	11/13/18	*	22	2	5	.400	1	3	.333	4	4	1.000	1	1	2	2.7	0	0	3	4	0	2	9	11.7
Oral Roberts	11/15/18	*	29	6	11	.545	1	3	.333	3	3	1.000	1	3	4	3.0	0	0	4	1	0	2	16	12.8
Alabama A&M	11/17/18	*	25	2	6	.333	0	1	.000	1	1	1.000	0	3	3	3.0	1	0	3	0	0	0	5	11.2
Rice	11/21/18	*	23	6	7	.857	3	4	.750	5	5	1.000	0	3	3	3.0	4	0	1	1	0	1	20	12.7
Houston	11/24/18	*	23	2	5	.400	0	2	.000	0	0	.000	0	3	3	3.0	1	0	0	2	0	1	4	11.4
at Illinois State	11/28/18	*	31	1	7	.143	0	3	.000	7	8	.875	1	2	3	3.0	3	0	2	1	0	4	9	11.1
at Weber State	12/01/18	*	32	11	15	.733	0	0	.000	2	4	.500	1	3	4	3.1	3	0	1	1	0	0	24	12.6
Utah State	12/05/18	*	26	3	8	.375	0	2	.000	4	5	.800	0	1	1	2.9	1	0	1	2	0	1	10	12.3
vs. Utah	12/08/18	*	22	0	3	.000	0	2	.000	0	0	.000	0	0	0	2.6	2	0	1	0	0	0	0	11.2
Portland State	12/12/18	*	23	3	8	.375	0	1	.000	0	0	.000	0	0	0	2.4	2	0	1	1	0	4	6	10.8
vs. UNLV	12/15/18	*	40	7	14	.500	0	1	.000	5	6	.833	2	1	3	2.5	1	0	3	2	0	2	19	11.4
at San Diego State	12/22/18	*	20	5	12	.417	2	6	.333	0	0	.000	0	1	1	2.4	2	0	0	3	0	0	12	11.4
at Mississippi State	12/29/18	*	28	2	7	.286	0	0	.000	4	6	.667	0	2	2	2.3	3	0	2	0	0	1	8	11.2
at Pacific	01/03/19		21	4	9	.444	1	3	.333	8	9	.889	1	0	1	2.3	3	0	0	1	0	0	17	11.6
at Saint Mary's	01/05/19		5	0	1	.000	0	0	.000	0	0	.000	0	0	0	2.1	0	0	0	1	0	0	0	10.9
Portland	01/10/19											DN	-											
Santa Clara	01/12/19											DN												
at Pepperdine	01/17/19											DN	IP											
at San Francisco	01/19/19																							
Saint Mary's	01/24/19																							
Gonzaga	01/31/19																							
Loyola Marymount	02/02/19																							
at Portland	02/07/19																							
Pacific	02/09/19																							
at San Diego	02/14/19																							
at Loyola Marymount	02/16/19																							
San Francisco	02/21/19																							
at Gonzaga	02/23/19																							
San Diego	03/02/19																							
Totals		15	431	63	141	.447	9	38	.237	50	61	.820	7	29	36	2.1	30	0	29	22	0	19	185	10.9

30 0

PF

55

BYU BASKETBALL RYLAN BERGERSEN

#1 • RYLAN BERGERSEN 6-6 • 200 • SO • GUARD



BOISE, IDAHO LINK YEAR

2018-19 SEASON HIGHS

PTS	8 vs. Alabama A&M — 11/17/18
1st H	6 vs. Alabama A&M — 11/17/18
2nd H	6 vs. Rice - 11/21/18
REB	4 vs. Portland State – 12/12/18
AST	3 vs. Rice - 11/21/18
BLK	1 (3x) last at Saint Mary's - 01/05/19
STL	1 (2x) last vs. Alabama A&M - 11/17/18
FGM	3 (2x) last vs. Portland – 01/10/19
FGA	5 (3x) last vs. Portland – 01/10/19
3PM	1 (7x) last vs. Portland — 01/10/19
3PA	4 vs. Alabama A&M — 11/17/18
FTM	5 vs. Alabama A&M — 11/17/18
FTA	9 vs. Alabama A&M — 11/17/18
MIN	17 vs. Alabama A&M — 11/17/18

CAREER HIGHS

PTS	8 vs. Alabama A&M — 11/17/18
1st H	6 vs. Alabama A&M — 11/17/18
2nd H	6 vs. Rice - 11/21/18
REB	4 (2x) last vs. Portland State – 12/12/18
AST	3 vs. Rice - 11/21/18
BLK	1 (4x) last at Saint Mary's - 01/05/19
STL	1 (4x) last vs. Alabama A&M - 11/17/18
FGM	3 (2x) last vs. Portland – 01/10/19
FGA	5 (3x) last vs. Portland – 01/10/19
3PM	1 (11x) last vs. Portland – 01/10/19
3PA	4 vs. Alabama A&M — 11/17/18
FTM	5 vs. Alabama A&M – 11/17/18
FTA	9 vs. Alabama A&M — 11/17/18
MIN	17 vs. Alabama A&M — 11/17/18

MISCELLANEOUS

	18-19	Career
Double-Figure Points	-	-
20-plus Points	-	-
Double-Figure Reb	-	-
Double-Doubles	-	-
3-plus Steals	-	-
3-plus Blocks	-	_
3-plus 3-point FG	-	-
Scoring Leader	-	-
Rebound Leader	-	-
Assist Leader	-	_

CAREER CTATICTICS (ALL CAMES

2018-19 SEASON — PPG: 3.1 RPG: 1.3 APG: 0.6 BPG: 0.2 SPG: 0.1 FG%: .429 3FG%: .292 FT%: .565

2017-18 • Freshman

- Played in 24 games
- Received the Coaches Award at the end of season banquet
- Posted season highs of 7 points, 4 rebounds, 2 assists, 1 block and 1 steal (twice)
- At Stanford, scored 7 points and hit 4 of 4 from the free-throw line
- Scored 4 points on 2 of 2 shooting and added 1 steal at Santa Clara

Before BYU

- Reclassified to play one year of prep school at Link Year for Antonio McKenzie in Branson, Missouri
- Averaged 18 points, five rebounds and three assists while shooting 42 percent from 3
- During the summer of 2016, played for Team Fast on the Adidas Uprising circuit where he averaged 12.9 points and shot 44 percent from downtown
- · Played at Borah High School for coach Cary Cada
- As a senior in 2015-16, averaged 15.5 points, 5.7 rebounds, 3.0 assists, 1.4 blocks and 2.3 assists per game while shooting 53 percent from the floor and 41 percent from 3-point range
- Led Borah (23-3) to the semifinals of the 5A state tournament and a win in the consolation game
- Named first-team all-state as a senior by the Idaho Statesman and USA Today
- · Named second-team all-state as a junior by USA Today

Personal

Parents are Roberto and Rhonda Bergersen

 His father Roberto was selected in the second round of the 1999 NBA Draft by the Atlanta Hawks and was inducted into the Boise State Hall of Fame

Utah Valley 1	Date 11/06/18 11/09/18	GS	Min	FG	FGA	D.I																		
Utah Valley 1	, ,				TUA	Pct	3FG	FGA	Pct	FT	FTA	Pct	Off	Def	TR	Avg	PF	F0	Α	T0	Blk	Stl	Pts	Avg
	11/09/18		13	1	4	.250	1	3	.333	3	5	.600	0	1	1	1.0	0	0	0	0	0	1	6	6.0
Northwestern State 1			5	0	0	.000	0	0	.000	0	0	.000	0	1	1	1.0	0	0	0	0	1	0	0	3.0
	11/13/18		7	1	1	1.000	0	0	.000	0	0	.000	0	1	1	1.0	1	0	0	1	0	0	2	2.7
Oral Roberts 1	11/15/18		8	3	5	.600	1	2	.500	0	0	.000	0	1	1	1.0	0	0	0	0	0	0	7	3.8
Alabama A&M 1	11/17/18		17	1	4	.250	1	4	.250	5	9	.556	0	3	3	1.4	0	0	0	1	0	1	8	4.6
Rice 1	11/21/18		12	2	5	.400	0	3	.000	2	2	1.000	0	3	3	1.7	2	0	3	0	0	0	6	4.8
Houston 1	11/24/18		7	0	2	.000	0	2	.000	0	0	.000	0	1	1	1.6	0	0	0	0	0	0	0	4.1
at Illinois State 1	11/28/18											DN	P											
at Weber State 1	12/01/18		6	1	3	.333	1	2	.500	0	0	.000	0	0	0	1.4	1	0	0	0	0	0	3	4.0
Utah State 1	12/05/18											DN	IP											
vs. Utah 1	12/08/18		1	0	0	.000	0	0	.000	0	0	.000	0	0	0	1.2	0	0	0	0	0	0	0	3.6
Portland State 1	12/12/18		11	1	2	.500	0	1	.000	0	1	.000	0	4	4	1.5	1	0	2	1	1	0	2	3.4
vs. UNLV 1	12/15/18		7	0	1	.000	0	0	.000	0	0	.000	0	0	0	1.4	3	0	0	1	0	0	0	3.1
at San Diego State 1	12/22/18		17	2	3	.667	1	1	1.000	1	1	1.000	0	2	2	1.4	0	0	2	0	0	0	6	3.3
at Mississippi State 1	12/29/18		13	1	1	1.000	1	1	1.000	1	2	.500	0	2	2	1.5	1	0	0	1	0	0	4	3.4
at Pacific 0	01/03/19		2	0	1	.000	0	1	.000	0	0	.000	0	0	0	1.4	1	0	0	0	0	0	0	3.1
at Saint Mary's 0	01/05/19		4	0	2	.000	0	0	.000	0	0	.000	0	0	0	1.3	0	0	0	0	1	0	0	2.9
Portland 0	01/10/19		17	3	5	.600	1	3	.333	0	1	.000	0	2	2	1.3	1	0	1	1	0	0	7	3.2
Santa Clara 0	01/12/19		12	1	2	.500	0	1	.000	1	2	.500	1	1	2	1.4	1	0	2	0	0	0	3	3.2
at Pepperdine 0	01/17/19		12	1	1	1.000	0	0	.000	0	0	.000	0	1	1	1.3	4	0	1	0	1	0	2	3.1
at San Francisco 0	01/19/19																							
Saint Mary's 0	01/24/19																							
Gonzaga 0	01/31/19																							
Loyola Marymount 0	02/02/19																							
at Portland 0	02/07/19																							
Pacific 0	02/09/19																							
at San Diego 0	02/14/19																							
at Loyola Marymount 0	02/16/19																							
San Francisco 0	02/21/19																							
at Gonzaga 0	02/23/19																							
San Diego 0	03/02/19																							
Totals		0	171	18	42	.429	7	24	.292	13	23	.565	1	23	24	1.3	16	0	11	6	4	2	56	3.1

CAREER	SIAI	119110	,5 (AL	L GAI	VIES)																				
Year	GP	GS	Min	Avg	FG	FGA	Pct	3FG	FGA	Pct	FT	FTA	Pct	Off	Def	TR	Avg	PF	FO	Α	TO	Blk	Stl	Pts	Avg
2017-18	24	0	88	3.7	10	19	.526	4	10	.400	7	8	.875	0	9	9	0.4	12	0	4	3	1	2	31	1.3
2018-19	18	0	171	9.5	18	42	.429	7	24	.292	13	23	.565	1	23	24	1.3	16	0	11	6	4	2	56	3.1
TOTAL	42	0	259	6.2	28	61	.459	11	34	.324	20	31	.645	1	32	33	0.8	28	0	15	9	5	4	87	2.1
CAREER	STAT	ISTIC	S (CO	NFER	ENCE	GAN	IES)																		
Year	GP	GS	Min	Avg	FG	FGA	Pct	3FG	FGA	Pct	FT	FTA	Pct	Off	Def	TR	Avg	PF	FO	Α	TO	Blk	Stl	Pts	Avg
2017-18	14	0	44	3.1	4	6	.667	1	2	.500	3	4	.750	0	6	6	0.4	6	0	1	2	0	1	12	0.9
2018-19	5	0	47	9.4	5	11	.455	1	5	.200	1	3	.333	1	4	5	1.0	7	0	4	1	2	0	12	2.4

BYU BASKETBALL ZAC SELJAAS

#2 • ZAC SELJAAS 6-7 • 215 • JR • GUARD



BOUNTIFUL, UTAH **BOUNTIFUL HS**

2018-19 SEASON HIGHS

PTS	15 vs. Alabama A&M — 11/17/18
1st H	9 at Pepperdine – 01/17/19
2nd H	9 (2x) last at Mississippi State — 12/29/18
REB	10 at Pepperdine - 01/17/19
AST	4 (2x) last at Illinois State – 11/28/18
BLK	1 (8x) last vs. Portland — 01/10/19
STL	5 vs. Utah — 12/08/18
FGM	5 (2x) last vs. Utah – 12/08/18
FGA	14 vs. Utah – 12/08/18
3PM	5 vs. Alabama A&M — 11/17/18
3PA	8 (2x) last vs. Utah – 12/08/18
FTM	6 at Mississippi State — 12/29/18
FTA	6 at Mississippi State — 12/29/18
MIN	37 vs. Utah – 12/08/18

CAREER HIGHS

PTS	25 vs. CMU - 12/1/8/15
1st H	14 vs. San Francisco — 01/09/16
2nd H	19 vs. CMU - 12/1/8/15
REB	10 at Pepperdine – 01/17/19
AST	5 (3x) last vs. Idaho State –12/21/17
BLK	3 vs. Valparaiso – 03/29/16
STL	5 vs. Utah – 12/08/18
FGM	9 vs. CMU — 12/1/8/15
FGA	14 vs. Utah — 12/08/18
3PM	7 vs. CMU - 12/1/8/15
3PA	10 (2x) last vs. San Francisco — 01/09/16
FTM	6 at Mississippi State — 12/29/18
FTA	6 at Mississippi State — 12/29/18
MIN	37 (2x) last vs. Utah – 12/08/18

18-19 Career Double-Figure Points 5 (3-2) 22 (18-4) 20-plus Points 2 (2-0)

MISCELLANEOUS

Assist Leader

Double-Figure Reb	1 (1-0)	1 (1-0)
Double-Doubles	-	0 (0-0)
3-plus Steals	1 (0-1)	2 (1-1)
3-plus Blocks	-	1 (0-1)
3-plus 3-point FG	1 (1-0)	12 (11-1)
Scoring Leader	-	2 (2-0)
Rebound Leader	1 (1-0)	2 (2-0)

1 (0-1)

CAREER STATISTICS (CONFEDENCE CAMES)

3 (2-1)

2018-19 SEASON — PPG: 7.5 RPG: 3.5 APG: 1.4 BPG: 0.4 SPG: 0.8 FG%: .414 3FG%: .354 FT%: .758

2017-18 • Sophomore

- Played in 35 games and started 11
- · Posted season highs of 11 points (4 times), 5 rebounds, 5 assists, 2 blocks and 2 steals (twice)
- Hit 4 of 5 from the field and 3 of 4 from 3-point range for 11 points at Princeton
- Made 5 of 8 field goals for 11 points and added 2 assists at Santa
- · Scored in double figures five times and had three-plus 3-pointers once
- · Led the team in assists twice

2015-16 • Freshman

2018 10 CAME BY CAME

- Played in 35 games and started 1
 Received the Sixth Man Award at the team banquet
- · Nationally was 224th in 3-point field goals
- · Among freshmen nationally was 38th in 3-point field goals
- In the WCC was 2nd in 3-point field goal percentage and 11th in 3-point field goals
- Finished the 2015-16 season 2nd in 3-point field goal percentage in a season at BYU and T-13th in made 3-point field goals
- His 7 3-point field goals against Central Michigan are tied for 8th most in a single game in BYU history
- In the BYU freshman record book is 1st in 3-point field goal percentage in a season, 2nd in 3-point field goals, 2nd in 3-point field goals per game, 2nd in games with 3-plus 3-point field goals and T-2nd most games with 5-plus 3-pointers
- Ended the season with 10-straight games with a made 3-pointer

Before BYU

- A four-year letterman for coach Mike Maxwell at Bountiful High School
- · Finished Bountiful career with totals of 1,704 points, 494 rebounds, 325 assists, 140 steals and 217 3-point field goals
- · Named the Utah Gatorade Player of the Year
- · Named the 4A MVP and first-team all-state by the Deseret News, received All-Tribune (top players in the state regardless of classification) honors from the Salt Lake Tribune and named the Standard Examiner
- Led Bountiful to a record of 22-6 overall and 14-0 in Region and the 4A state title
- Averaged 25.4 points, 6.1 rebounds, 4.3 assists and 1.7 steals and hit 82 threes
- · Named to the 4A all-state first team by the Deseret News and the Salt Lake Tribune as a junior
- Led Bountiful to a record of 26-1 overall and 14-0 in Region 6 and the 4A state title
- Named to the 4A all-state second team by the Deseret News and the Salt Lake Tribune as a sophomore
- Led Bountiful to a record of 21-4 overall and 10-0 in Region 6 and the 4A state semifinals

Personal

- Parents are Gary and Carleen Seljaas
- · Has two sisters and one brother
- Sister Nancy played at BYU from 2002-05
- · Served a mission for The Church of Jesus Christ of Latter-day Saints in Iowa

2018-19 GAME	-BT-GAN	/IE_																						
Opponent	Date	GS	Min	FG	FGA	Pct	3FG	FGA	Pct	FT	FTA	Pct	Off	Def	TR	Avg	PF	F0	Α	T0	Blk	Stl	Pts	Avg
at Nevada	11/06/18	*	24	3	6	.500	2	5	.400	0	0	.000	0	5	5	5.0	3	0	0	0	1	0	8	8.0
Utah Valley	11/09/18	*	22	2	4	.500	2	4	.500	1	2	.500	1	3	4	4.5	2	0	2	1	1	1	7	7.5
Northwestern State	11/13/18	*	22	2	5	.400	2	5	.400	2	2	1.000	0	2	2	3.7	0	0	2	2	0	0	8	7.7
Oral Roberts	11/15/18	*	23	2	8	.250	1	5	.200	0	0	.000	0	2	2	3.3	2	0	1	1	1	1	5	7.0
Alabama A&M	11/17/18	*	23	5	11	.455	5	8	.625	0	0	.000	0	2	2	3.0	2	0	1	1	1	0	15	8.6
Rice	11/21/18	*	28	2	8	.250	1	5	.200	2	3	.667	1	3	4	3.2	0	0	1	1	1	1	7	8.3
Houston	11/24/18	*	26	0	2	.000	0	2	.000	4	5	.800	1	2	3	3.1	2	0	4	1	0	0	4	7.7
at Illinois State	11/28/18	*	35	3	10	.300	2	7	.286	1	2	.500	1	3	4	3.3	0	0	4	0	0	0	9	7.9
at Weber State	12/01/18	*	20	3	4	.750	1	2	.500	0	0	.000	0	1	1	3.0	0	0	1	1	0	0	7	7.8
Utah State	12/05/18	*	17	1	4	.250	1	3	.333	0	0	.000	1	3	4	3.1	4	0	1	2	1	0	3	7.3
vs. Utah	12/08/18	*	37	5	14	.357	2	8	.250	2	2	1.000	1	5	6	3.4	3	0	3	2	1	5	14	7.9
Portland State	12/12/18	*	22	3	8	.375	1	3	.333	4	5	.800	2	2	4	3.4	1	0	1	1	0	2	11	8.2
vs. UNLV	12/15/18	*	30	4	8	.500	2	6	.333	0	0	.000	3	3	6	3.6	5	1	0	0	0	1	10	8.3
at San Diego State	12/22/18	*	8	0	1	.000	0	1	.000	0	0	.000	1	0	1	3.4	3	0	1	1	0	0	0	7.7
at Mississippi State	12/29/18	*	15	3	5	.600	1	3	.333	6	6	1.000	3	2	5	3.5	1	0	2	2	0	3	13	8.1
at Pacific	01/03/19		15	2	2	1.000	1	1	1.000	0	0	.000	0	1	1	3.4	2	0	0	1	0	0	5	7.9
at Saint Mary's	01/05/19		10	0	2	.000	0	2	.000	0	0	.000	0	0	0	3.2	2	0	0	0	0	0	0	7.4
Portland	01/10/19		18	3	5	.600	2	4	.500	0	0	.000	0	2	2	3.1	2	0	0	1	1	1	8	7.4
Santa Clara	01/12/19		25	1	4	.250	1	3	.333	3	4	.750	3	1	4	3.2	2	0	3	0	0	0	6	7.4
at Pepperdine	01/17/19		26	4	5	.800	1	2	.500	0	2	.000	1	9	10	3.5	3	0	1	3	0	1	9	7.5
at San Francisco	01/19/19																							
Saint Mary's	01/24/19																							
Gonzaga	01/31/19																							
Loyola Marymount	02/02/19																							
at Portland	02/07/19																							
Pacific	02/09/19																							
at San Diego	02/14/19																							
at Loyola Marymount	02/16/19																							
San Francisco	02/21/19																							
at Gonzaga	02/23/19																							
San Diego	03/02/19																							
Totals		15	446	48	116	.414	28	79	.354	25	33	.758	19	51	70	3.5	39	1	28	21	8	16	149	7.5

CAREER	STAT	ISTIC	S (AL	L GAN	(IES																				
Year	GP	GS	Min	Avg	FG	FGA	Pct	3FG	FGA	Pct	FT	FTA	Pct	Off	Def	TR	Avg	PF	FO	А	TO	Blk	Stl	Pts	Avg
2015-16	35	1	698	19.9	88	178	.494	68	136	.500	23	33	.697	19	81	100	2.9	63	1	41	21	16	21	267	7.6
2017-18	35	11	696	19.9	66	145	.455	23	78	.295	24	29	.828	15	49	64	1.8	61	2	49	27	10	13	179	5.1
2018-19	20	15	446	22.3	48	116	.414	28	79	.354	25	33	.758	19	51	70	3.5	39	1	28	21	8	16	149	7.5
TOTAL	90	27	1840	20.4	202	439	.460	119	293	.406	72	95	.758	53	181	234	2.6	163	4	118	69	34	50	595	6.6

CAREER	SIAI	19110	.5 (LU	NECK	ENCE	GAIV	E9)																		
Year	GP	GS	Min	Avg	FG	FGA	Pct	3FG	FGA	Pct	FT	FTA	Pct	Off	Def	TR	Avg	PF	FO	Α	TO	Blk	Stl	Pts	Avg
2015-16	17	0	340	20.0	39	91	.429	30	72	.417	8	12	.667	15	48	63	3.7	30	0	29	11	7	6	116	6.8
2017-18	18	7	312	17.3	31	63	.492	6	24	.250	8	10	.800	10	19	29	1.6	28	1	20	10	4	8	76	4.2
2018-19	5	0	94	18.8	10	18	.556	5	12	.417	3	6	.500	4	13	17	3.4	11	0	4	5	1	2	28	5.6
TOTAL	40	7	746	18.7	80	172	.465	41	108	.380	19	28	.679	29	80	109	2.7	69	1	53	26	12	16	220	5.5

BYU BASKETBALL NICK EMERY

#4 • NICK EMERY 6-2 • 185 • JR • GUARD



ALPINE, UTAH LONE PEAK HS

2018-19 SEASON HIGHS

7 vs. UNLV - 12/15/18

1st H

2nd H

REB

11 vs. Utah State - 12/05/18

6 vs. Utah State – 12/05/18

4 (2x) last at Pacific - 01/03/19

- 2016-17 Sophomore Named an NSCA Strength and Conditioning All-American Athlete of
- Received the Outstanding Defensive Player and Best Conditioned Perimeter Player Awards at the end of season banquet
- · A team captain
- Became the fourth BYU player to reach 1,000 career points as a sophomore
- Set a BYU record by hitting at least one 3-point field goal in 32-straight games from 2/20/16 to 1/28/17
- Nationally was 93rd in total steals, 108th in steals per game, 136th in 3-point field goal attempts, 144th in 3-point field goals made and 204th in 3-point field goals per game
- In the WCC was 2nd in free-throw percentage, 2nd in steals, 5th in 3-point field goals per game, T-14th in scoring and 15th in assists
- Posted season highs of 37 points (Utah Valley), 8 rebounds (Princeton), 6 assists (Weber State), 5 steals (at Saint Mary's) and 5 3-point field goals (4 times)
- Scored in double figures 20 times and had 20-plus points 8 times
- · Had 3-plus steals 8 times and 3-plus 3-pointers 13 times
- Led the team in scoring 7 times and assists 4 times

2015-16 • Freshman

- Named to the All-West Coast Conference Second Team and the All-WCC Freshman Team
- Named the WCC Player of the Week (Feb. 15)
- · Named to the WCC All-Tournament Team
- · The College Sports Madness All-High Major Freshman of the Year

- Nationally was 23rd in 3-point field goal attempts, 25th in 3-point field goals made, 45th in field goal attempts
- Tied the BYU single-game record for 3-point field goals with 10 at San Francisco
- Finished the 2015-16 season 4th all-time in 3-pointers in a single season at BYU, 3rd in games with 3-plus 3-pointers
- Set the BYU freshman records for points in a single game, 3-pointers in a single game, games scoring in double figures, 3-point field goals and 3-point field goals per game

Before BYU

2018-19 SEASON — PPG: 5.5 RPG: 1.5 APG: 1.7 BPG: 0.0 SPG: 0.8 FG%: .370 3FG%: .303 FT%: .769

- A four-year starter for Quincy Lewis at Lone Peak High School
 As a senior, helped lead Lone Peak to 26-1 record, the 2012-13 MaxPreps.com National Title and the 5A Utah state title
- Averaged 17.9 points, 3.8 rebounds, 3.7 assists, 2.9 steals as a senior Named a third-team All-American by MaxPreps.com
- Named the 2012-13 Mr. Basketball by the Deseret News, the 5A MVP by the Salt Lake Tribune and the Utah Gatorade Player of the Year
- · As a junior averaged 21.6 points, 3.4 threes, 4.0 rebounds, 2.3 assists and 2.4 steals and led Lone Peak to a 22-3 record, the 5A state title

Personal

- · Parents are Derek and Patti Emery
- · Has two brothers, Alex and Jackson, and one sister, Annie
- Brother Jackson played at BYU (2005-06, 08-11) and is the program's all-time steals leader
- Served a mission for The Church of Jesus Christ of Latter-day Saints in Germany

514 12.5

55

AST $6\ vs.\ Portland\ State-12/12/18$ BLK STL 2 (4x) last vs. Portland - 01/10/19 FGM 4 vs. Utah State — 12/05/18 FGA 8 at San Diego State - 12/22/18 3PM 3 vs. Utah State - 12/05/18 3PA 5 at San Diego State -12/22/18FTM 5 at Saint Mary's - 01/05/19 FTA 6 at Saint Mary's - 01/05/19 MIN 26 at Saint Mary's - 01/05/19 **CAREER HIGHS** 37 (2x), last vs. Utah Valley - 11/26/16 1st H 20 (2x) last vs. Utah Valley – 11/26/16 2nd H 18 at Colorado — 12/12/15 REB 9 vs. San Diego — 02/20/16 AST 7 vs. MVSU - 11/25/15 BLK 2 vs. Valparaiso — 03/29/16 STL 5 (2x) last at Saint Mary's - 01/05/17 FGM 15 vs. Utah Valley — 11/26/16 28 vs. Utah Valley - 11/26/16 FGA 3PM 10 at San Francisco - 02/11/16 3PA 12 (2x) last vs. Utah Valley - 11/26/16 FTM 7 (2x) last vs. LMU - 03/04/17 FTA 8 at San Diego — 02/18/16 MIN 40 vs. Gonzaga — 03/07/16

MISCELLANEC	บร	
	18-19	Career
Double-Figure Points	2 (1-1)	54 (37-17)
20-plus Points	-	19 (15-4)
Double-Figure Reb	-	0 (0-0)
Double-Doubles	-	0 (0-0)
3-plus Steals	-	15 (9-6)
3-plus Blocks	-	0 (0-0)
3-plus 3-point FG	1 (1-0)	34 (21-13)
Scoring Leader	-	18 (13-5)
Rebound Leader	-	2 (2-0)
Assist Leader	1 (1-0)	10 (7-3)

TOTAL

Opponent	2018-19 GAMI	E-BY-GAN	ΜE																						
Utah Valley 11/09/18 Northwestern State 11/13/18 DNP			GS	Min	FG	FGA	Pct	3FG	FGA	Pct	FT	FTA			Def	TR	Avg	PF	F0	Α	T0	Blk	Stl	Pts	Avg
Northwestern State 11/13/18 DNP		7 7																							
Oral Roberts 11/15/18 Superior 11/15	Utah Valley	11/09/18											D١	Р											
Alabama A&M 11/17/18	Northwestern State	11/13/18											D۱	Р											
Rice 11/21/18	Oral Roberts	11/15/18											DN	Р											
Houston 11/24/18 1/28/18		11/17/18																							
at Weber State	Rice	, , , .																							
at Weber State																									
Utah State 12/05/18 19 4 6 .667 3 4 .750 0 0 .000 0 0 0 0 0 0	at Illinois State	11/28/18											D١	Р											
VS. Utah 12/08/18 13 0 3 .000 0 3 .000 0 0 .000 0 1 1 0 .05 1 0 0 0 0 1 0 5.5 Portland State 12/12/18 24 2 5 .400 1 3 .333 0 0 0 .000 0 1 1 0 .07 3 0 6 1 0 2 5 5.3 VS. UNLV 12/15/18 20 3 6 .500 1 2 .500 2 3 .667 0 4 4 1 .5 4 0 2 1 0 0 9 6.3 at San Diego State 12/22/18 24 3 8 .375 1 5 .200 0 0 0 .000 0 2 2 1.6 2 0 2 2 0 2 7 6.4 at Mississippi State 12/29/18 13 0 2 .000 0 2 .000 0 0 .000 0 0 0 .3 5 1 0 2 2 0 0 0 0 0 5.3 at San Diego State 12/29/18 13 0 2 .000 0 2 .000 0 0 0 .000 0 0 0 .3 5 1 0 2 0 0 0 0 0 5.3 at Sanit Mary's 01/05/19 26 3 6 .500 2 4 .500 5 6 .833 0 2 2 1.8 4 0 0 1 0 0 0 7 5.6 at Santa Clara 01/10/19 19 2 6 .333 1 3 .333 1 2 .500 0 1 1 1 1.7 2 0 1 2 0 0 2 6 .64 Santa Clara 01/12/19 19 0 3 .000 0 2 .000 0 0 .000 0 0 0 0 .1 1 1 1.7 2 0 1 2 0 0 2 6 .64 Sant Sanit Mary's 01/29/19 13 1 4 .250 0 2 .000 0 0 .000 0 0 0 .000 0 1 1 1 1.5 2 0 4 2 0 0 2 5.5 at Sanit Mary's 01/29/19 13 1 4 .250 0 2 .000 0 0 .000 0 0 0 .000 0 0 0 .00 1 0 0 0 1 0 0 0 5.8 at Pepperdine 01/17/19 13 1 4 .250 0 2 .000 0 0 .000 0 0 0 .000 0 0 0 .500 0 0 0	at Weber State	12/01/18											D۱	Р											
Portland State	Utah State	12/05/18		19	4	6	.667	3	4	.750	0	0	.000	0	0	0	0.0	4	0	2	0	0	2	11	11.0
VS. UNLV 12/15/18 20 3 6 .500 1 2 .500 2 3 .667 0 4 4 1.5 4 0 2 1 0 0 9 6.3 at San Diego State 12/22/18 24 3 8 .375 1 5 .200 0 0 0 .000 0 2 2 1 .6 2 0 2 2 0 0 2 7 6.4 at Mississippi State 12/29/18 13 0 2 .000 0 2 .000 0 0 .000 0 0 0 0 0 1.3 5 1 0 2 0 0 0 0 5.3 at Pacific 01/03/19 16 2 5 .400 1 3 .333 2 2 1.000 0 4 4 1.7 4 0 2 1 0 0 7 7 5.6 at Sant Mary's 01/05/19 26 3 6 .500 2 4 .500 5 6 .333 0 2 2 1.8 4 0 0 0 1 0 0 13 6.5 Portland 01/10/19 19 2 6 .333 1 3 .333 1 2 .500 0 1 1 1 1.7 2 0 1 2 0 0 2 6 6 .4 Santa Clara 01/12/19 19 0 3 .000 0 2 .000 0 0 .000 0 0 0 1.5 1 0 0 1 0 0 0 5.8 at Pepperdine 01/17/19 13 1 4 .250 0 2 .000 0 0 .000 0 0 1 1 1 1.5 2 0 4 2 0 0 2 5.5 at San Francisco 01/31/19 19 10 1 1 1 1 1 1 1 1 1 1 1 1 1 1 1 1		, , .		_	0	-		0	-		0	_		0	1	1		_	0	_	0	0	-	_	
at San Diego State						-		1	-		-	-		0	-	1		-	-	_	1	0	2	-	
at Mississippi State				_	3	-		1			2	_		0	_	<u> </u>			0			0	-	_	
at Pacific 01/03/19 16 2 5 .400 1 3 .333 2 2 1.000 0 4 4 1.7 4 0 2 1 0 0 7 5.6 at Saint Mary's 01/05/19 26 3 6 .500 2 4 .500 5 6 .833 0 2 2 1.8 4 0 0 1 1 0 0 13 6.5 Portland 01/10/19 19 2 6 .333 1 3 .333 1 2 .500 0 1 1 1 1.7 2 0 1 2 0 2 6 .4 6.4 Santa Clara 01/12/19 19 0 3 .000 0 2 .000 0 0 .000 0 0 0 1.5 1 0 0 1 0 0 0 5.8 at Pepperdine 01/17/19 13 1 4 .250 0 2 .000 0 0 0 .000 0 1 1 1 1.5 2 0 4 2 0 0 2 5.5 at Saint Mary's 01/24/19 13 1 4 .250 0 2 .000 0 0 0 .000 0 1 1 1 1.5 2 0 4 2 0 0 2 5.5 saint Mary's 01/24/19 10 10 10 10 10 10 10 10 10 10 10 10 10					3	-		1	-		0	_		0		2	_		0	2		0	2	7	
at Saint Mary's 01/05/19 26 3 6 .500 2 4 .500 5 6 .833 0 2 2 1.8 4 0 0 1 0 0 13 6.5 Portland 01/10/19 19 2 6 .333 1 3 .333 1 2 .500 0 1 1 1 .7 2 0 1 2 0 2 6 .4 6.4 Santa Clara 01/12/19 19 0 3 .000 0 2 .000 0 0 .000 0 0 0 .1.5 1 0 0 1 0 0 0 5.8 at Pepperdine 01/17/19 13 1 4 .250 0 2 .000 0 0 0 .000 0 1 1 1 .5 2 0 4 2 0 0 2 5.5 at Sant Francisco 01/19/19	l —			_	0			0		.000	_	_	.000	0	0	0	_	5	1	_	2	0	0	0	
Portland 01/10/19 19 2 6 .333 1 3 .333 1 2 .500 0 1 1 1 .17 2 0 1 2 0 2 6 6.4 Santa Clara 01/12/19 19 0 3 .000 0 2 .000 0 0 .000 0 0 0 .15 1 0 0 1 0 0 0 5.8 at Pepperdine 01/17/19 13 1 4 .250 0 2 .000 0 0 .000 0 1 1 1 .15 2 0 4 2 0 0 2 5.5 at San Francisco 01/19/19 Saint Mary's 01/24/19 Loyola Marymount 02/02/19 at Portland 02/07/19 Pacific 02/09/19 at San Francisco 02/14/19 at San Diego 02/14/19 at Gonzaga 02/23/19 San Diego 03/02/19				-	2	-		1	-		2			0	_	-	-	4	-	2	1	0	0	7	
Santa Clara 01/12/19 19 0 3 .000 0 2 .000 0 0 .000 0 0 1.5 1 0 0 1 0 0 0 5.8 at Pepperdine 01/17/19 13 1 4 .250 0 2 .000 0 0 .000 0 1 1 1 .5 2 0 4 2 0 0 2 5.5 at San Francisco 01/19/19				_	_	-		2	_		5			0	_	2	_	_	_	0		-	_	_	
at Pepperdine 01/17/19 13 1 4 250 0 2 .000 0 0 .000 0 1 1 1.5 2 0 4 2 0 0 2 5.5 at San Francisco 01/19/19				_	2	-		1	-		1	2		0		1		2	0	1	2	0	2	6	
at San Francisco 01/19/19				_	0	3		0			0	0	.000	0	0	0		1	0	0	1	0	0	0	
Saint Mary's 01/24/19	at Pepperdine			13	1	4	.250	0	2	.000	0	0	.000	0	1	1	1.5	2	0	4	2	0	0	2	5.5
Gonzaga 01/31/19	at San Francisco	01/19/19																							
Loyola Marymount 02/02/19 at Portland 02/07/19 Pacific 02/09/19 at San Diego 02/14/19 at Loyola Marymount 02/16/19 San Francisco 02/21/19 at Gonzaga 02/23/19 San Diego 03/02/19	Saint Mary's																								
at Portland 02/07/19 Pacific 02/09/19 Pacific 02/09/19 Pacific 02/09/19 Pacific 02/09/19 Pacific 02/09/19 Pacific 02/04/19 Pacific 02/04/19 Pacific Pa																									
Pacific 02/09/19	· / /																								
at San Diego 02/14/19																									
at Loyola Marymount 02/16/19 San Francisco 02/21/19 San Francisco 02/23/19 San Diego 03/02/19 San Diego 03/02/19																									
San Francisco 02/21/19 at Gonzaga 02/23/19 San Diego 03/02/19		- 1 - 1																							
at Gonzaga 02/23/19 San Diego 03/02/19 San Diego 03/02/19	, , , , , , , , , , , , , , , , , , ,	- 1 -1 -																							
San Diego 03/02/19		- 1 1 -																							
		02/23/19																							
Totals 0 206 20 54 .370 10 33 .303 10 13 .769 0 16 16 1.5 32 1 19 13 0 9 60 5.5		03/02/19																							
	Totals		0	206	20	54	.370	10	33	.303	10	13	.769	0	16	16	1.5	32	1	19	13	0	9	60	5.5

CAREER	STAT	ISTIC	S (AL	L GAN	MES)																				
Year	GP	GS	Min	Avg	FG	FGA	Pct	3FG	FGA	Pct	FT	FTA	Pct	Off	Def	TR	Avg	PF	FO	А	TO	Blk	Stl	Pts	Avg
2015-16	36	32	1132	31.4	203	478	.425	97	253	.383	82	96	.854	18	108	126	3.5	100	6	91	53	4	52	585	16.3
2016-17	34	33	1024	30.1	152	366	.415	75	202	.371	68	82	.829	4	99	103	3.0	100	4	82	69	9	55	447	13.1
2018-19	11	0	206	18.7	20	54	.370	10	33	.303	10	13	.769	0	16	16	1.5	32	1	19	13	0	9	60	5.5
TOTAL	81	65	2362	29.2	375	898	.418	182	488	.373	160	191	.838	22	223	245	3.0	232	11	192	135	13	116	1092	13.5
CAREER	STAT	ISTIC	S (CC	NFER	ENCE	GAM	IES)																		
Year	GP	GS	Min	Avg	FG	FGA	Pct	3FG	FGA	Pct	FT	FTA	Pct	Off	Def	TR	Avg	PF	FO	Α	TO	Blk	Stl	Pts	Avg
2015-16	18	18	560	31.1	103	239	.431	49	126	.389	37	46	.804	8	49	57	3.2	49	2	43	22	1	25	292	16.2
2016-17	18	17	522	29.0	66	160	.413	34	94	.362	28	37	.757	2	39	41	2.3	60	3	33	31	4	28	194	10.8
2018-19	5	Λ	03	18.6	Ω	2/	333	1	1./	286	Q	10	200	0	Ω	8	1.6	13	n	7	7	Λ	2	28	5.6

.785

10 | 96 | 106 | 2.6 | 122

5

83

60

14 #BYUhoops

1175 28.7 177 423 .418 87 234 .372 73 93

BYU BASKETBALL TAYLOR MAUGHAN

2018-19 SEASON — PPG: 0.0 RPG: 0.2 APG: 0.1 BPG: 0.0 SPG: 0.0 FG%: .000 3FG%: .000 FT%: .000

#13 • TAYLOR MAUGHAN 6-4 • 200 • JR • GUARD



FULLERTON, CALIFORNIA **BYU-HAWAII**

Before BYU

• Played his freshman season at BYU-Hawaii where he appeared in 27 games

- As a freshman at BYU-Hawaii averaged 4.5 points while shooting 39.2% from the field and 34.7% from 3
- Prepped at Troy High School for Coach Scott Blake
- As a senior averaged 21.5 points, 6.7 rebounds and 2.3 assists while leading Troy to 22-7 overall record
- Named to the All-County team as a senior
- Ranked in the top-10 in Orange County in scoring
- Holds his high school record for most 3-pointers in a single game with eight 3s
- As a junior averaged 16.7 points, 5.5 rebounds and 2.4 assists
 Named to the All-League first team as a junior and senior
 Four-year scholar athlete

- · Played AAU for Branch West for Bob Gotlieb
- · Lettered in track and field as a high jumper

Personal

- Parents are Reed and Patricia Maughan
- Has four siblings: Jason, Melissa, Stefanie and Jessica
- Served a Spanish speaking mission for The Church of Jesus Christ of Latter-day Saints in Columbus, Ohio and Oklahoma City, Oklahoma
- Is a certified EMT

2018-19 SEASON HIGHS

PTS	_
1st H	_
2nd H	_
REB	1 (2x) last vs. Portland State – 12/12/18
AST	1 at San Diego State — 12/22/18
BLK	_
STL	_
FGM	_
FGA	1 (2x) last vs. Alabama A&M — 11/17/18
3PM	_
3PA	1 (2x) last vs. Alabama A&M — 11/17/18
FTM	_
FTA	_
MIN	4 vs. Alabama A&M — 11/17/18
MICC	CELLANEOUS

MISCELLANEC	วบร	
	18-19	Career
Double-Figure Points	-	-
20-plus Points	-	-
Double-Figure Reb	-	-
Double-Doubles	-	-
3-plus Steals	-	-
3-plus Blocks	-	-
3-plus 3-point FG	-	-
Scoring Leader	-	-
Rebound Leader	-	-
Assist Leader	-	-

2018-19 GAME	-BY-GAI	ИF																						
Opponent	Date	GS	Min	FG	FGA	Pct	3FG	FGA	Pct	FT	FTA	Pct	Off	Def	TR	Avg	PF	F0	Α	T0	Blk	Stl	Pts	Avg
at Nevada	11/06/18											DN	NP.											
Utah Valley	11/09/18											DN	NP.											
Northwestern State	11/13/18		2	0	1	.000	0	1	.000	0	0	.000	0	0	0	0.0	0	0	0	0	0	0	0	0.0
Oral Roberts	11/15/18		2	0	0	.000	0	0	.000	0	0	.000	0	0	0	0.0	0	0	0	0	0	0	0	0.0
Alabama A&M	11/17/18		4	0	1	.000	0	1	.000	0	0	.000	0	1	1	0.3	1	0	0	0	0	0	0	0.0
Rice	11/21/18		2	0	0	.000	0	0	.000	0	0	.000	0	0	0	0.3	0	0	0	0	0	0	0	0.0
Houston	11/24/18											DN	ΝP											
at Illinois State	11/28/18											DN	NP.											
at Weber State	12/01/18											DN	NΡ											
Utah State	12/05/18											D١	NΡ											
vs. Utah	12/08/18		0+	0	0	.000	0	0	.000	0	0	.000	0	0	0	0.2	0	0	0	1	0	0	0	0.0
Portland State	12/12/18		2	0	0	.000	0	0	.000	0	0	.000	0	1	1	0.3	1	0	0	0	0	0	0	0.0
vs. UNLV	12/15/18											D١	NΡ											
at San Diego State	12/22/18		1	0	0	.000	0	0	.000	0	0	.000	0	0	0	0.3	0	0	1	0	0	0	0	0.0
at Mississippi State	12/29/18											DN	NP.											
at Pacific	01/03/19											D۱	NP.											
at Saint Mary's	01/05/19		3	0	0	.000	0	0	.000	0	0	.000	0	0	0	0.3	0	0	0	0	0	0	0	0.0
Portland	01/10/19		1	0	1	.000	0	1	.000	0	0	.000	0	0	0	0.2	0	0	0	0	0	0	0	0.0
Santa Clara	01/12/19											DN												
at Pepperdine	01/17/19											D۱	NP.											
at San Francisco	01/19/19																						ш	
Saint Mary's	01/24/19																						ш	
Gonzaga	01/31/19																						ш	
Loyola Marymount	02/02/19																						ш	
at Portland	02/07/19																						ш	
Pacific	02/09/19																						ш	
at San Diego	02/14/19																						ш	
at Loyola Marymount	02/16/19																						ш	
San Francisco	02/21/19																						ш	
at Gonzaga	02/23/19																							
San Diego	03/02/19																							
Totals		0	17	0	3	.000	0	3	.000	0	0	.000	0	2	2	0.2	2	0	1	1	0	0	0	0.0

CAREER	STAT	ISTIC	S (AL	L GAN	/IES)																				
Year	GP	GS	Min	Avg	FG	FGA	Pct	3FG	FGA	Pct	FT	FTA	Pct	Off	Def	TR	Avg	PF	FO	Α	TO	Blk	Stl	Pts	Avg
2018-19	9	0	17	1.9	0	3	.000	0	3	.000	0	0	.000	0	2	2	0.2	2	0	1	1	0	0	0	0.0
TOTAL	9	0	17	1.9	0	3	.000	0	3	.000	0	0	.000	0	2	2	0.2	2	0	1	1	0	0	0	0.0
CAREER	STAT	ISTIC	S (CO	NFER	ENCE	E GAN	IES)																		
CAREER Year	STAT GP	GS GS	S (CO Min	NFER Avg	FG	FGA	Pct	3FG	FGA	Pct	FT	FTA	Pct	Off	Def	TR	Avg	PF	FO	А	ТО	Blk	Stl	Pts	Avg
								3FG 0	FGA	Pct .000	FT 0	FTA 0	Pct .000	Off O	Def 0	TR 0	Avg 0.0	PF 0	F0 0	A 0	TO 0	Blk 0	Stl 0	Pts 0	Avg 0.0

BYU BASKETBALL EVAN TROY

#21 • EVAN TROY 6-5 • 180 • JR • GUARD



LONGVIEW, WASHINGTON MARK MORRIS HS

2018-19 SEASON — PPG: 0.3 RPG: 0.6 APG: 0.0 BPG: 0.0 SPG: 0.0 FG%: .200 3FG%: .000 FT%: .000

2017-18 • Sophomore

- Played in 12 games
- · Posted season highs of 2 points (3 times), 1 rebound (twice) and 1 assist (twice)
- Scored his first career points on a pair of free throws vs. Idaho State
- · Made his first career field goal at Loyola Marymount

2016-17 • Freshman

· Was a member of the practice squad

- Prepped at Mark Morris High School for Bill Bakamus
- As a senior in 2015-16, was team captain and averaged 11.3 points, 7.8 rebounds, 3.6 assists and 2.6 steals per game
- Led Mark Morris (26-4) to a district championship and the 2A state tournament where the Monarchs won the consolation game
- · Named first-team all-league and first-team all-area as a senior by the Daily News
- Named Washington Interscholastic Activities Association (WIAA) Washington State Athlete of the Week
- · Selected to play in All-Washington state game
- As a junior in 2014-15, averaged 9 points and 5.3 rebounds per game
- Led Mark Morris (20-7) to a district championship and a sixth-place finish at the 2A state tournament
- Named honorable mention all-league as a junior by the Daily News
- Named a 2014 Academic State Champion
- Played AAU for Roots Basketball, coached by Josh Wilson

Personal

- Parents are JD and Terri Troy
- · Has one brother and two sisters
- · Mother played college basketball and his father wrestled in college

1st H	_
2nd H	2 vs. Oral Roberts — 11/15/18
REB	2 vs. Northwestern State – 11/13/18
AST	_
RIK	

2018-19 SEASON HIGHS

PTS 2 vs. Oral Roberts - 11/15/18

- FGM 1 vs. Oral Roberts — 11/15/18 FGA 2 vs. Portland State - 12/12/18 3PM 3PA 1 vs. Portland State - 12/12/18 FTM FTA
- 4 vs. Northwestern State 11/13/18 MIN

CAREER HIGHS

STL

PIS	2 (4x) last vs. Oral Roberts — 11/15/18
1st H	_
2nd H	2 (4x) last vs. Oral Roberts — 11/15/18
REB	2 vs. Northwestern State – 11/13/18
AST	1 (2x) last vs. Portland – 12/28/17
BLK	_
STL	1 vs. Loyola Marymount – 01/18/18
FGM	1 (2x) last vs. Oral Roberts — 11/15/18
FGA	2 vs. Portland State — 12/12/18
3PM	_
3PA	1 (3x) last vs. Portland State – 12/12/18
FTM	2 (2x) last vs. Pepperdine – 01/11/18
FTA	2 (2x) last vs. Pepperdine – 01/11/18
MIN	4 vs. Northwestern State – 11/13/18

MISCELLANEOUS

	18-19	Career
Double-Figure Points	-	0 (0-0)
20-plus Points	-	0 (0-0)
Double-Figure Reb	-	0 (0-0)
Double-Doubles	-	0 (0-0)
3-plus Steals	-	0 (0-0)
3-plus Blocks	-	0 (0-0)
3-plus 3-point FG	-	0 (0-0)
Scoring Leader	-	0 (0-0)
Rebound Leader	-	0 (0-0)
Assist Leader	-	0 (0-0)

2018-19 GAME	-BY-GAN	ΛE																						
Opponent	Date	GS	Min	FG	FGA	Pct	3FG	FGA	Pct	FT	FTA	Pct	Off	Def	TR	Avg	PF	F0	Α	T0	Blk	Stl	Pts	Avg
at Nevada	11/06/18											DN												
Utah Valley	11/09/18											DN	Р											
Northwestern State	11/13/18		4	0	0	.000	0	0	.000	0	0	.000	0	2	2	2.0	0	0	0	0	0	0	0	0.0
Oral Roberts	11/15/18		3	1	1	1.000	0	0	.000	0	0	.000	0	1	1	1.5	0	0	0	0	0	0	2	1.0
Alabama A&M	11/17/18		3	0	1	.000	0	0	.000	0	0	.000	0	1	1	1.3	0	0	0	1	0	0	0	0.7
Rice	11/21/18		3	0	1	.000	0	0	.000	0	0	.000	0	0	0	1.0	0	0	0	1	0	0	0	0.5
Houston	11/24/18											DN												
at Illinois State	11/28/18											DN												
at Weber State	12/01/18		0+	0	0	.000	0	0	.000	0	0	.000	0	0	0	0.8	0	0	0	0	0	0	0	0.4
Utah State	12/05/18											DN	IP											
vs. Utah	12/08/18		1	0	0	.000	0	0	.000	0	0	.000	0	0	0	0.7	1	0	0	0	0	0	0	0.3
Portland State	12/12/18		2	0	2	.000	0	1	.000	0	0	.000	0	0	0	0.6	0	0	0	0	0	0	0	0.3
vs. UNLV	12/15/18																							
at San Diego State	12/22/18	18 DNP																						
at Mississippi State	12/29/18	DNP																						
at Pacific	01/03/19	/18 DNP /19 DNP																						
at Saint Mary's	01/05/19											DN												
Portland	01/10/19											DN												
Santa Clara	01/12/19											DN												
at Pepperdine	01/17/19											DN	IP											
at San Francisco	01/19/19																							
Saint Mary's	01/24/19																							
Gonzaga	01/31/19																							
Loyola Marymount	02/02/19																							
at Portland	02/07/19																							
Pacific	02/09/19																							
at San Diego	02/14/19																							
at Loyola Marymount	02/16/19																							
San Francisco	02/21/19																							
at Gonzaga	02/23/19																							
San Diego	03/02/19		4.0																					
Totals		0	16	1	5	.200	0	1	.000	0	0	.000	0	4	4	0.6	1	0	0	2	0	0	2	0.3

CAREER	STAT	ISTIC	S (AL	L GAN	(ES																				
Year	GP	GS	Min	Avg	FG	FGA	Pct	3FG	FGA	Pct	FT	FTA	Pct	Off	Def	TR	Avg	PF	FO	Α	TO	Blk	Stl	Pts	Avg
2017-18	12	0	18	1.5	1	4	.250	0	2	.000	4	6	.667	0	2	2	0.2	0	0	2	0	0	1	6	0.5
2018-19	7	0	16	2.3	1	5	.200	0	1	.000	0	0	.000	0	4	4	0.6	1	0	0	2	0	0	2	0.3
TOTAL	19	0	34	1.8	2	9	.222	0	3	.000	4	6	.667	0	6	6	0.3	1	0	2	2	0	1	8	0.4

CAREER	STAT	ISTIC	S (CO	NFER	ENCE	GAM	IES)																		
Year	GP	GS	Min	Avg	FG	FGA	Pct	3FG	FGA	Pct	FT	FTA	Pct	Off	Def	TR	Avg	PF	FO	Α	TO	Blk	Stl	Pts	Avg
2017-18	7	0	11	1.6	1	2	.500	0	1	.000	2	3	.667	0	1	1	0.1	0	0	1	0	0	1	4	0.6
2018-19																									
TOTAL	7	0	11	1.6	1	2	.500	0	1	.000	2	3	.667	0	1	1	0.1	0	0	1	0	0	1	4	0.6

BYU BASKETBALL YOELI CHILDS

#23 • YOELI CHILDS 6-8 • 225 • JR • FORWARD



SOUTH JORDAN, UTAH **BINGHAM HS**

2018-19 SEASON HIGHS

	!
PTS	31 (3x) last vs. Utah – 12/08/18
1st H	16 (2x) last vs. Santa Clara — 01/12/19
2nd H	20 vs. Portland — 01/10/19
REB	16 (2x) last at Illinois State — 11/28/18
AST	6 at Illinois State – 11/28/18
BLK	3 vs. Portland State — 12/12/18
STL	5 vs. Utah State — 12/05/18
FGM	13 (3x) last vs. Utah – 12/08/18
FGA	23 at Weber State – 12/03/18
3PM	3 (2x) last vs. Santa Clara — 01/12/19
3PA	5 (4x) last vs. Santa Clara — 01/12/19
FTM	8 (2x) last vs. Portland – 01/10/19
FTA	9 vs. Portland – 01/10/19
MIN	44 vs. UNLV - 12/15/18

CAREER HIGHS

PTS	33 vs. Saint Mary's - 03/05/18
1st H	18 vs. Saint Mary's - 03/05/18
2nd H	20 (2x) last vs. Portland - 01/10/19
REB	17 at San Francisco — 02/11/17
AST	8 at Santa Clara — 01/13/18
BLK	5 (2x) last vs. LMU - 01/18/18
STL	5 vs. Utah State — 12/05/18
FGM	13 (4x) last vs. Utah – 12/08/18
FGA	23 (2x) last vs. Weber State – 12/01/18
3PM	3 (4x) last vs. Santa Clara – 01/12/19
3PA	5 (4x) last vs. Santa Clara — 01/12/19
FTM	8 (3x) last vs. Portland – 01/10/19
FTA	13 vs. CSU Bakersfield – 12/22/16
MIN	45 vs. San Francisco – 02/10/18

MISCELLANEOUS

	18-19	Career
Double-Figure Points	20 (12-8)	66 (46-20)
20-plus Points	13 (8-5)	28 (20-8)
Double-Figure Reb	11 (7-4)	37 (27-10)
Double-Doubles	11 (7-4)	31 (22-9)
3-plus Steals	1 (1-0)	3 (3-0)
3-plus Blocks	1 (1-0)	16 (13-3)
3-plus 3-point FG	2 (1-1)	4 (2-2)
Scoring Leader	12 (7-5)	27 (18-9)
Rebound Leader	18 (11-7)	53 (36-17)
Assist Leader	3 (0-3)	11 (6-5)

CAREER STATISTICS (CONFEDENCE CAMES

2018-19 SEASON — PPG: 22.2 RPG: 9.9 APG: 2.4 BPG: 1.0 SPG: 0.8 FG%: .551 3FG%: .328 FT%: .736

2018-19 • Junior

- Scored 31 points in three-straight games (Weber State, Utah State Utah), the first Cougar to scored 30-plus in three-straight games since Jimmer Fredette in the final five games of the 2010-11 season
- Named the Dec. 10 WCC Player of the Week and NCAA.com March Madness Player of the Week
- Named the Jan. 14 WCC Player of the Week
- Named to the mid-season watch lists for the Lute Olson Player of the Year and the Lou Henson Mid-Major Player of the Year awards
- Named to the Preseason All-WCC Team
- A preseason candidate for the 2019 Karl Malone Power Forward of the Year Award
- Named to the Men Against Breast Cancer Cougar Cup All-Tournament Team

2017-18 • Sophomore

- Named to the All-WCC First Team
 Named to the USBWA All-District VIII Team
- Named to the NABC All-District 9 First Team
- Earned a spot on the WCC All-Tournament Team
- Named to the Barclays Center Classic All-Tournament Team Named the Jan. 15, 2018, WCC Player of the Week
- Received the Male Crowd Pleaser Award at the 2018 Y Awards
- Received the Most Outstanding Player Award at the end of season banquet
- Nationally was 20th in double-doubles, 41st in defensive rebounds per game, 59th in field-goal percentage, 61st in blocked shots per game
- Scored in double figures 33 times and had 20-plus points 14 times
- · Had 15 double-doubles
- Led the team in scoring 14 times, rebounds 23 times, assists seven times

2016-17 • Freshman

- Named to the All-WCC Freshman Team
- Received Bronze Honors on the WCC Commissioner's Honor Roll
- Received the Most Improved Player Award at the end of season banquet
 Nationally was 53rd in defensive rebounds per game, 85th in total
- rebounds, 93rd in rebounds per game, 105th in total blocks
- Nationally among freshmen was 3rd in rebounds per game, 3rd in defensive rebounds per game, 15th in blocks per game
- In the WCC was 2nd in defensive rebounds, 3rd in rebounding, 5th in field goal percentage, 5th in blocked shots, 5th in double-doubles
- First all-time among BYU freshmen in rebounds and second in rebounds per game, blocks, blocks per game and field goal percentage.

- Played for Jake Schroeder at Bingham High School
- As a senior in 2015-16 averaged 18.5 points, 10.7 rebounds and 2.4 assists and led Bingham to a record of 24-2 overall and 12-0 in district play and the 5A state title
- Named the 5A MVP by the Deseret News and first-team all-state by the Salt Lake Tribune in 2016
- As a junior in 2014-15 averaged 16.4 points, 10.7 rebounds and 2.4 assists and led Bingham to a record of 20-4 overall
- Named 5A first-team all-state by the Deseret News and the Salt Lake Tribune in 2015

Personal

- Wife Megan plays volleyball at Utah Valley
- · Mother is Kara Childs
- · Has one brother

2018-19 GAME	-BY-GAI	ИE																						
Opponent	Date	GS	Min	FG	FGA	Pct	3FG	FGA	Pct	FT	FTA	Pct	Off	Def	TR	Avg	PF	F0	Α	T0	Blk	Stl	Pts	Avg
at Nevada	11/06/18	*	26	7	15	.467	0	1	.000	2	2	1.000	3	9	12	12.0	5	1	3	0	0	0	16	16.0
Utah Valley	11/09/18	*	38	7	20	.350	0	5	.000	6	7	.857	2	13	15	13.5	2	0	3	3	2	1	20	18.0
Northwestern State	11/13/18	*	28	7	13	.538	0	1	.000	4	6	.667	5	11	16	14.3	4	0	3	2	2	1	18	18.0
Oral Roberts	11/15/18	*	31	9	19	.474	2	4	.500	4	6	.667	1	13	14	14.3	1	0	3	2	1	1	24	19.5
Alabama A&M	11/17/18	*	30	7	10	.700	0	0	.000	4	4	1.000	4	8	12	13.8	1	0	4	0	0	0	18	19.2
Rice	11/21/18	*	31	13	18	.722	1	2	.500	1	1	1.000	1	6	7	12.7	2	0	5	2	2	1	28	20.7
Houston	11/24/18	*	34	7	15	.467	1	4	.250	1	2	.500	3	6	9	12.1	1	0	1	2	0	0	16	20.0
at Illinois State	11/28/18	*	42	10	21	.476	3	5	.600	4	6	.667	4	12	16	12.6	3	0	6	5	2	1	27	20.9
at Weber State	12/01/18	*	36	13	23	.565	2	5	.400	3	7	.429	0	7	7	12.0	5	1	3	3	2	0	31	22.0
Utah State	12/05/18	*	33	11	18	.611	1	4	.250	8	8	1.000	1	6	7	11.5	3	0	1	3	1	5	31	22.9
vs. Utah	12/08/18	*	37	13	16	.813	1	3	.333	4	5	.800	4	7	11	11.5	2	0	2	1	0	0	31	23.6
Portland State	12/12/18	*	24	4	8	.500	0	0	.000	5	8	.625	0	6	6	11.0	2	0	2	1	3	1	13	22.8
vs. UNLV	12/15/18	*	44	12	21	.571	0	1	.000	1	2	.500	3	8	11	11.0	3	0	1	4	0	2	25	22.9
at San Diego State	12/22/18	*	28	3	7	.429	0	2	.000	5	7	.714	2	4	6	10.6	4	0	2	6	1	0	11	22.1
at Mississippi State	12/29/18	*	30	11	18	.611	1	4	.250	2	2	1.000	1	1	2	10.1	2	0	1	6	1	0	25	22.3
at Pacific	01/03/19	*	31	5	14	.357	1	4	.250	2	4	.500	3	9	12	10.2	5	1	2	2	1	0	13	21.7
at Saint Mary's	01/05/19	*	33	8	15	.533	0	2	.000	5	7	.714	2	10	12	10.3	2	0	2	5	0	0	21	21.6
Portland	01/10/19	*	30	9	13	.692	2	4	.500	8	9	.889	3	9	12	10.4	3	0	3	3	1	0	28	22.0
Santa Clara	01/12/19	*	34	9	17	.529	3	5	.600	6	8	.750	0	6	6	10.2	3	0	0	3	0	2	27	22.3
at Pepperdine	01/17/19	*	34	8	13	.615	1	2	.500	3	5	.600	0	5	5	9.9	3	0	0	1	1	1	20	22.2
at San Francisco	01/19/19																							
Saint Mary's	01/24/19																							
Gonzaga	01/31/19																							
Loyola Marymount	02/02/19																							
at Portland	02/07/19																							
Pacific	02/09/19																							
at San Diego	02/14/19																							
at Loyola Marymount	02/16/19																							
San Francisco	02/21/19																							
at Gonzaga	02/23/19																							
San Diego	03/02/19																							
Totals		20	654	173	314	.551	19	58	.328	78	106	.736	42	156	198	9.9	56	3	47	54	20	16	443	22.2

CAREER	STAT	ISTIC	S (AL	L GAN	(IES																				
Year	GP	GS	Min	Avg	FG	FGA	Pct	3FG	FGA	Pct	FT	FTA	Pct	Off	Def	TR	Avg	PF	FO	А	TO	Blk	Stl	Pts	Avg
2016-17	33	26	854	25.9	122	222	.550	0	2	.000	62	106	.585	62	210	272	8.2	80	3	41	57	46	19	306	9.3
2017-18	35	34	1191	34.0	246	455	.541	15	48	.313	117	182	.643	70	231	301	8.6	79	3	77	76	63	30	624	17.8
2018-19	20	20	654	32.7	173	314	.551	19	58	.328	78	106	.736	42	156	198	9.9	56	3	47	54	20	16	443	22.2
TOTAL	88	80	2699	30.7	541	991	.546	34	108	.315	257	394	.652	174	597	771	8.8	215	9	165	187	129	65	1373	15.6

CAREER	016-17 17 16 452 26.6 68 130 .523 0 2 .000 34 57 .596 37 103 140 8.2 47 3 20 26 23 10 170 10.0																								
Year	GP	GS	Min	Avg	FG	FGA	Pct	3FG	FGA	Pct	FT	FTA	Pct	Off	Def	TR	Avg	PF	FO	А	TO	Blk	Stl	Pts	Avg
2016-17	17	16	452	26.6	68	130	.523	0	2	.000	34	57	.596	37	103	140	8.2	47	3	20	26	23	10	170	10.0
2017-18	18	17	613	34.1	126	224	.563	5	21	.238	65	97	.670	33	126	159	8.8	45	2	50	41	29	11	322	17.9
2018-19	5	5	162	32.4	39	72	.542	7	17	.412	24	33	.727	8	39	47	9.4	16	1	7	14	3	3	109	21.8
TOTAL	40	38	1227	30.7	233	426	.547	12	40	.300	123	187	.658	78	268	346	8.7	108	6	77	81	55	24	601	15.0

BYU BASKETBALL McKAY CANNON

#24 • McKAY CANNON 6-0 • 185 • SR • GUARD



SHELLEY, IDAHO WEBER STATE

2018-19 SEASON HIGHS

2010	5-19 SEASON HIGHS
PTS	11 vs. Portland – 01/10/19
1st H	7 vs. Portland — 01/10/19
2nd H	5 vs. Houston — 11/24/18
REB	4 vs. Portland – 01/10/19
AST	3 (3x) last vs. Portland – 01/10/19
BLK	_
STL	4 vs. Portland – 01/10/19
FGM	4 vs. Portland – 01/10/19
FGA	8 vs. Portland – 01/10/19
3PM	2 at Pacific - 01/03/19
3PA	6 at Nevada — 11/06/18
FTM	2 (2x) last at Pepperdine - 01/17/19
FTA	2 (4x) last at Pepperdine - 01/17/19
MIN	36 vs. Portland – 01/10/19

CAREER HIGHS PTS 17 at Utah State – 1 1st H 7 vs. Portland – 01/2

LI2	17 at utan State
1st H	7 vs. Portland – 01/10/19
2nd H	11 at Utah State — 12/02/17
REB	4 (2x) last vs. Portland – 01/10/19
AST	6 at Utah Valley — 11/29/17
BLK	1 at Utah Valley — 11/29/17
STL	4 (2x) last vs. Portland – 01/10/19
FGM	4 (2x) last vs. Portland – 01/10/19
FGA	8 vs. Portland – 01/10/19
3PM	2 (4x) last at Pacific - 01/03/19
3PA	5 vs. Weber State — 12/09/17
FTM	8 at Utah State – 12/02/17
FTA	8 at Utah State – 12/02/17
MIN	36 vs. Portland – 01/10/19

MISCELLANEOUS

	18-19	Career
Double-Figure Points	1 (1-0)	2 (2-0)
20-plus Points	-	0 (0-0)
Double-Figure Reb	-	0 (0-0)
Double-Doubles	-	0 (0-0)
3-plus Steals	1 (1-0)	3 (2-1)
3-plus Blocks	-	0 (0-0)
3-plus 3-point FG	-	0 (0-0)
Scoring Leader	-	1 (1-0)
Rebound Leader	-	0 (0-0)
Assist Leader	2 (0-2)	4 (2-2)

2018-19 SEASON — PPG: 3.0 RPG: 1.4 APG: 1.2 BPG: 0.0 SPG: 0.4 FG%: .429 3FG%: .313 FT%: .636

2017-18 • Junior

- Played in 29 games
- Received the Best Conditioned Perimeter Player Award at the end of season banquet
- Transferred from Weber State and missed the first six games before receiving a waiver from the NCAA
- Posted season highs of 17 points (at Utah State), 4 rebounds (at San Francisco), 6 assists (at Utah Valley), 1 block (at Utah Valley), 4 steals (vs. Texas Southern) and 2 3-point field goals (3 times)
- · Scored in double figures once and had three-plus steals twice
- Led the team in scoring once and assists twice

Before BYU

- Played his freshman and sophomore seasons at Weber State where he appeared in 67 games and made 40 starts
- As a sophomore in 2016-17 averaged 2.6 points, 1.2 rebounds and 1.5 assists per game
- Played in 35 games and started 33 as a freshman in 2015-16
- Helped Weber State win the Big Sky regular season and tournament titles and earn a trip to the NCAA tournament
- Averaged 5.5 points, 2.0 rebounds and 2.7 assists and added 32 steals and 41 3-pointers
- Scored in double figures six times, including a 10-point, five-assist and six-steal performance against Xavier in the NCAA tournament
- Prepped at Shelley High School for coach Dave Hadley
- Is the all-time leading scorer in Shelley High School history with 1,410 points

- As a senior in 2012-13 averaged 19.8 points, 4.6 rebounds, 4.1 assists and 1.7 steals
- Was named the Idaho State Journal Boys 3A Basketball Player of the Year and first-team all-state while leading Shelley to the 3A title game
- Was named the Post Register All-Area Boys Player of the Year
- As a junior averaged 16.4 points, 5.0 assists and 2.5 steals
- Earned second-team all-state honors
- Named to the Post Register All-Area First Team
- Played wide receiver and defensive back and helped Shelley win the Idaho 3A state title

Personal

- · Wife Maddie runs cross country and track at BYU
- Parents are Seth and Jennifer Cannon
- Has four siblings
- Served a two-year mission for The Church of Jesus Christ of Latter-day Saints in Chile from 2013-15

2018-19 GAME	-BY-GAN	ΛE																						
Opponent	Date	GS	Min	FG	FGA	Pct	3FG	FGA	Pct	FT	FTA	Pct	Off	Def	TR	Avg	PF	F0	Α	T0	Blk	Stl	Pts	Avg
at Nevada	11/06/18		20	1	6	.167	1	6	.167	0	0	.000	0	1	1	1.0	1	0	2	0	0	0	3	3.0
Utah Valley	11/09/18		11	1	3	.333	0	1	.000	1	2	.500	0	0	0	0.5	4	0	1	0	0	1	3	3.0
Northwestern State	11/13/18		12	0	2	.000	0	2	.000	0	0	.000	0	2	2	1.0	1	0	1	2	0	0	0	2.0
Oral Roberts	11/15/18		7	1	2	.500	0	1	.000	0	0	.000	0	0	0	0.8	0	0	2	2	0	0	2	2.0
Alabama A&M	11/17/18		14	0	0	.000	0	0	.000	0	0	.000	0	2	2	1.0	1	0	0	0	0	0	0	1.6
Rice	11/21/18		12	3	3	1.000	1	1	1.000	1	1	1.000	0	1	1	1.0	4	0	1	0	0	0	8	2.7
Houston	11/24/18		13	2	3	.667	1	2	.500	0	0	.000	0	0	0	0.9	1	0	1	1	0	1	5	3.0
at Illinois State	11/28/18		7	0	2	.000	0	1	.000	0	0	.000	0	1	1	0.9	1	0	1	1	0	0	0	2.6
at Weber State	12/01/18		22	3	3	1.000	1	1	1.000	0	0	.000	1	2	3	1.1	1	0	3	0	0	1	7	3.1
Utah State	12/05/18	*	16	0	3	.000	0	2	.000	0	0	.000	0	1	1	1.1	0	0	1	0	0	0	0	2.8
vs. Utah	12/08/18		5	0	0	.000	0	0	.000	0	0	.000	0	0	0	1.0	0	0	0	2	0	0	0	2.5
Portland State	12/12/18		13	1	1	1.000	0	0	.000	0	0	.000	1	0	1	1.0	0	0	1	0	0	0	2	2.5
vs. UNLV	12/15/18		3	0	1	.000	0	0	.000	0	0	.000	0	0	0	0.9	1	0	0	0	0	0	0	2.3
at San Diego State	12/22/18		8	1	2	.500	1	1	1.000	0	0	.000	0	1	1	0.9	2	0	1	0	0	0	3	2.4
at Mississippi State	12/29/18		20	0	2	.000	0	2	.000	0	0	.000	0	1	1	0.9	1	0	3	1	0	1	0	2.2
at Pacific	01/03/19	*	22	2	2	1.000	2	2	1.000	1	2	.500	1	2	3	1.1	2	0	0	1	0	0	7	2.5
at Saint Mary's	01/05/19	*	18	0	1	.000	0	1	.000	0	0	.000	0	3	3	1.2	3	0	0	0	0	0	0	2.4
Portland	01/10/19	*	36	4	8	.500	1	5	.200	2	2	1.000	0	4	4	1.3	2	0	3	0	0	4	11	2.8
Santa Clara	01/12/19	*	22	1	2	.500	1	2	.500	0	2	.000	1	2	3	1.4	2	0	2	1	0	0	3	2.8
at Pepperdine	01/17/19	*	24	1	3	.333	1	2	.500	2	2	1.000	0	0	0	1.4	4	0	1	1	0	0	5	3.0
at San Francisco	01/19/19																						ш	
Saint Mary's	01/24/19																							
Gonzaga	01/31/19																						ш	
Loyola Marymount	02/02/19																							
at Portland	02/07/19																						ш	
Pacific	02/09/19																							
at San Diego	02/14/19																						ш	
at Loyola Marymount	02/16/19																							
San Francisco	02/21/19																						Ш	
at Gonzaga	02/23/19																							
San Diego	03/02/19																						Ш	
Totals		6	305	21	49	.429	10	32	.313	7	11	.636	4	23	27	1.4	31	0	24	12	0	8	59	3.0

CAREER	STAT	ISTIC	S (AL	L GAN	/IES)																				
Year	GP	GS	Min	Avg	FG	FGA	Pct	3FG	FGA	Pct	FT	FTA	Pct	Off	Def	TR	Avg	PF	FO	А	TO	Blk	Stl	Pts	Avg
2017-18	29	0	536	18.5	33	79	.418	15	46	.326	20	25	.800	5	29	34	1.2	41	0	42	21	1	27	101	3.5
2018-19	20	6	305	15.3	21	49	.429	10	32	.313	7	11	.636	4	23	27	1.4	31	0	24	12	0	8	59	3.0
TOTAL	49	6	841	17.2	54	128	.422	25	78	.321	27	36	.750	9	52	61	1.2	72	0	66	33	1	35	160	3.3

CAREER	STAT	TISTIC	S (CC	NFER	ENCE	EGAN	IES)																		
Year	GP	GS	Min	Avg	FG	FGA	Pct	3FG	FGA	Pct	FT	FTA	Pct	Off	Def	TR	Avg	PF	FO	Α	TO	Blk	Stl	Pts	Avg
2017-18	18	0	306	17.0	14	42	.333	7	26	.269	8	11	.727	4	15	19	1.1	24	0	17	12	0	14	43	2.4
2018-19	5	5	122	24.4	8	16	.500	5	12	.417	5	8	.625	2	11	13	2.6	13	0	6	3	0	4	26	5.2
TOTAL	23	5	428	18.6	22	58	.379	12	38	.316	13	19	.684	6	26	32	1.4	37	0	23	15	0	18	69	3.0

BYU BASKETBALL GAVIN BAXTER

#25 • GAVIN BAXTER 6-9 • 210 • FR • FORWARD



PROVO, UTAH TIMPVIEW HS

2018-19 SEASON HIGHS

13 at Pepperdine - 01/17/19

6 at Illinois State — 11/28/18

8 at Pepperdine – 01/17/19

1 vs. Portland – 01/10/19

5 at Pepperdine – 01/17/19 5 at Pepperdine - 01/17/19

6 (2x) last at Pepperdine – 01/17/19

4 vs. Northwestern State -11/13/18

1 (2x) last vs. Rice – 11/21/18

1 (2x) last vs. Utah - 12/08/18

3 (5x) last at Pepperdine - 01/17/19

18-19

1 (1-0)

2 (2-0)

1 (1-0)

2 (2-0)

3 at Pepperdine – 01/17/19

23 at Pepperdine - 01/17/19

MISCELLANEOUS

Double-Figure Points

20-plus Points Double-Figure Reb Double-Doubles 3-plus Steals 3-plus Blocks

3-plus 3-point FG Scoring Leader Rebound Leader Assist Leader

1st H

2nd H

REB

AST

BLK

STL

FGM

FGA 3PM 3PA

FTM

FTA

MIN

2018-19 SEASON — PPG: 2.7 RPG: 1.7 APG: 0.1 BPG: 0.6 SPG: 0.1 FG%: .600 3FG%: .000 FT%: .429

Before BYU

- Played for Kevin Santiago at Timpview High School
- As a senior in 2015-16 averaged 15.7 points and 6.4 rebounds and led Timpview to a 21-6, 11-1 record of and a trip to the 4A state title
- Named 4A first-team all-state by the Salt Lake Tribune and Deseret News
- As a junior in 2014-15 averaged 15.5 points and led Timpview to a record of 15-9, 8-4 and a trip to the 4A quarterfinals
- Named 4A second-team all-state by the Deseret News in 2015
- As a sophomore in 2013-14 averaged 11.4 points and 6.2 rebounds while helping Timpview to a 19-6, 10-2 record and a trip to the 4A quarterfinals
- Named 4A third-team all-state by the Deseret News in 2014
- Named a four star recruit by ESPN, Scout and Rivals
- Ranked No. 21 nationally among small forwards by ESPN
- Named the No. 5 recruit in Utah by ESPN
- Also recruited by Arizona State, California, Oregon, Oregon State, UCLA and Utah State
- Played for the Utah Prospects AAU team coached by Tim Davis

Personal

- · Parents are Kurt and Angela Baxter
- Has four siblings
- · Served a mission for The Church of Jesus Christ of Latter-day Saints in Washington, D.C.
- Mother Angela Baxter ran track for BYU and was an All-American

	1 attrict	Mart Bantor played bashcibali for BTO	
•	Sister I	auren Baxter ran track at BYLL	

Eather Kurt Rayter played haskethall for RVII

2018-19 GAME	-BY-GAI	ИE																						
Opponent	Date	GS	Min	FG	FGA	Pct	3FG	FGA	Pct	FT	FTA	Pct	Off	Def	TR	Avg	PF	F0	Α	T0	Blk	Stl	Pts	Avg
at Nevada	11/06/18		15	2	2	1.000	0	0	.000	0	1	.000	2	2	4	4.0	4	0	1	0	1	0	4	4.0
Utah Valley	11/09/18		11	1	1	1.000	0	0	.000	0	0	.000	2	4	6	5.0	1	0	0	0	1	0	2	3.0
Northwestern State	11/13/18		16	1	4	.250	0	0	.000	2	3	.667	0	1	1	3.7	2	0	0	0	4	0	4	3.3
Oral Roberts	11/15/18		14	1	2	.500	0	0	.000	2	2	1.000	2	1	3	3.5	3	0	0	0	0	0	4	3.5
Alabama A&M	11/17/18											DN	IP											
Rice	11/21/18		12	1	3	.333	0	1	.000	0	0	.000	0	2	2	3.2	1	0	1	0	0	0	2	3.2
Houston	11/24/18		5	0	1	.000	0	0	.000	0	0	.000	0	0	0	2.7	0	0	0	1	0	0	0	2.7
at Illinois State	11/28/18		10	4	4	1.000	0	0	.000	0	3	.000	0	2	2	2.6	1	0	0	0	1	0	8	3.4
at Weber State	12/01/18		5	0	0	.000	0	0	.000	0	0	.000	0	0	0	2.3	3	0	0	1	0	0	0	3.0
Utah State	12/05/18		3	0	0	.000	0	0	.000	0	0	.000	0	0	0	2.0	1	0	0	0	0	0	0	2.7
vs. Utah	12/08/18		3	0	2	.000	0	1	.000	0	0	.000	0	0	0	1.8	0	0	0	0	0	0	0	2.4
Portland State	12/12/18		2	0	0	.000	0	0	.000	0	0	.000	0	0	0	1.6	0	0	0	0	0	0	0	2.2
vs. UNLV	12/15/18		2	0	0	.000	0	0	.000	0	3	.000	1	1	2	1.7	0	0	0	0	0	0	0	2.0
at San Diego State	12/22/18		3	0	0	.000	0	0	.000	0	0	.000	0	1	1	1.6	0	0	0	0	0	0	0	1.8
at Mississippi State	12/29/18		16	1	2	.500	0	0	.000	0	1	.000	0	1	1	1.6	3	0	0	2	1	0	2	1.9
at Pacific	01/03/19		1	0	0	.000	0	0	.000	0	0	.000	0	0	0	1.5	0	0	0	0	0	0	0	1.7
at Saint Mary's	01/05/19		4	2	2	1.000	0	0	.000	0	0	.000	0	0	0	1.4	0	0	0	0	0	0	4	1.9
Portland	01/10/19		10	1	3	.333	0	0	.000	1	2	.500	1	0	1	1.4	2	0	0	1	0	1	3	1.9
Santa Clara	01/12/19		4	2	4	.500	0	0	.000	1	3	.333	3	1	4	1.5	2	0	0	0	1	0	5	2.1
at Pepperdine	01/17/19		23	5	5	1.000	0	0	.000	3	3	1.000	0	6	6	1.7	3	0	0	0	3	0	13	2.7
at San Francisco	01/19/19																							
Saint Mary's	01/24/19																							
Gonzaga	01/31/19																							
Loyola Marymount	02/02/19																							
at Portland	02/07/19																							
Pacific	02/09/19																							
at San Diego	02/14/19																							
at Loyola Marymount	02/16/19																							
San Francisco	02/21/19																							
at Gonzaga	02/23/19																							
San Diego	03/02/19																							
Totals		0	159	21	35	.600	0	2	.000	9	21	.429	11	22	33	1.7	26	0	2	5	12	1	51	2.7

CAREER	R STAT	FISTIC	S (AL	L GAN	/IES)																				
Year	GP	GS	Min	Avg	FG	FGA	Pct	3FG	FGA	Pct	FT	FTA	Pct	Off	Def	TR	Avg	PF	FO	А	TO	Blk	Stl	Pts	Avg
2018-19	19	0	159	8.4	21	35	.600	0	2	.000	9	21	.429	11	22	33	1.7	26	0	2	5	12	1	51	2.7
TOTAL	19	0	159	8.4	21	35	.600	0	2	.000	9	21	.429	11	22	33	1.7	26	0	2	5	12	1	51	2.7
CAREER	STAT	ristic	S (CO	NFER	ENCE	GAN	IES)																		
CAREER Year	GP STAT	GS GS	S (CO Min	NFER Avg	ENCE FG	GAN FGA	Pct	3FG	FGA	Pct	FT	FTA	Pct	Off	Def	TR	Avg	PF	FO	А	ТО	Blk	Stl	Pts	Avg
								3FG 0	FGA O	Pct .000	FT 5	FTA 8	Pct .625	Off 4	Def 7	TR	Avg 2.2	PF 7	FO O	A 0	T0 1	Blk 4	Stl 1	Pts 25	Avg 5.0

BYU BASKETBALL TJ HAWS

#30 • TJ HAWS 6-4 • 170 • JR • GUARD



ALPINE, UTAH LONE PEAK HS

2018-19 SEASON HIGHS

PTS	34 at Pepperdine – 01/17/19
1st H	18 vs. Portland State — 12/12/18
2nd H	19 at Pepperdine - 01/17/19
REB	8 (2x) last at Illinois State — 11/28/18
AST	8 (3x) last at Pepperdine — 01/17/19
BLK	2 vs. Utah - 12/08/18
STL	3 (3x) last at Mississippi State — 12/29/18
FGM	9 (3x) last vs. Portland State — 12/12/18
FGA	19 vs. Houston — 11/24/18
3PM	6 vs. Houston — 11/24/18
3PA	12 vs. Houston — 11/24/18
FTM	18 at Pepperdine – 01/17/19
FTA	22 at Pepperdine – 01/17/19
MIN	40 (2x) last vs. UNLV - 12/15/18

CAREER HIGHS

PTS	34 at Pepperdine — 01/17/19
1st H	18 vs. Portland State — 12/12/18
2nd H	23 vs. Gonzaga — 02/02/17
REB	8 (2x) last at Illinois State – 11/28/18
AST	8 (4x) last at Pepperdine - 01/17/19
BLK	2 (2x) last vs. Utah – 12/08/18
STL	4 (2x) last vs. San Diego — 01/20/18
FGM	10 vs. San Diego — 01/20/18
FGA	19 (2x) last vs. Houston — 11/24/18
3PM	6 (2x) last vs. Houston — 11/24/18
3PA	12 (2x) last vs. Houston — 11/24/18
FTM	18 at Pepperdine - 01/17/19
FTA	22 at Pepperdine - 01/17/19
MIN	40 (6x) last vs. UNLV - 12/15/18

MISCELLANEOUS

	18-19	Career
Double-Figure Points	16 (10-6)	65 (44-21)
20-plus Points	8 (5-3)	17 (11-6)
Double-Figure Reb	-	-
Double-Doubles	-	-
3-plus Steals	2 (0-2)	11 (5-6)
3-plus Blocks	-	-
3-plus 3-point FG	8 (6-2)	32 (24-8)
Scoring Leader	7 (5-2)	18 (10-8)
Rebound Leader	1 (0-1)	1 (0-1)
Assist Leader	17 (11-6)	45 (30-15)

2018-19 SEASON — PPG: 18.0 RPG: 4.2 APG: 5.3 BPG: 0.3 SPG: 1.2 FG%: .483 3FG%: .385 FT%: .853

2018-19 • Junior

- · A team captain
- Scored a career-high 34 points ... only Jimmer Fredette has made and attempted more free throws in a single game in BYU history than the $18\ {\rm of}\ 22\ {\rm Haws}$ made and attempts at Pepperdine
- Named to the Men Against Breast Cancer Cougar Cup All-Tournament

2017-18 • Sophomore

- Received All-WCC Honorable Mention
- · Named to the WCC All-Academic Team
- Received the Playmaker Award at the end of season banquet
- Played in and started all 35 games
- · Nationally was 80th in assist/turnover ratio and 113th in total assists
- In the WCC was fourth in assist/turnover ratio, fifth in free-throw percentage, fifth in steals, eighth in assists and 20th in scoring
- Posted season highs of 26 points (San Francisco), 6 rebounds (4 times), 8 assists (UT Arlington), 2 blocks (Mississippi Valley State), 4 steals (San Diego) and 4 3-point field goals (4 times)
- Against Weber State hit 7 of 12 from the field, 4 of 6 from 3-point range and 6 of 6 from the free-throw line for 24 points
- At home against San Diego hit 10 of 14 from the field and 4 of 8 from 3-point range for 24 points
- Scored 26 points and had 7 assists vs. San Francisco

2016-17 • Freshman

- Named to the All-WCC First Team
 Named to the All-WCC Freshman Team

- Received Silver Honors on the WCC Commissioner's Honor Roll
- Received the Competitive Spirit Award at the end of season banquet
 Nationally was 135th in 3-point field goals made, 187th in 3-point field goals per game, 207th in 3-point field goal attempts and 209th in free-throw percentage
- Nationally among freshmen was 10th in 3-point field goals per game, 35th in points per game, 45th in assists per game
- In the WCC was 4th in 3-point field goals per game, 5th in free-throw per-
- centage, 7th in assists, 9th in assist/turnover ratio
 Finished the season second all-time among BYU freshmen in 3-point field goals, fourth in points scored, fifth in assists and sixth in scoring average

Before BYU

- A four-time 5A Utah state champion (2011, 2012, 2013, 2014) and a 2013 MaxPreps.com National Champion at Lone Peak High School
- Posted career totals of 1,896 points (18.4 ppg) and 264 3s
- A three-time first-team all-state honoree by the Deseret News and the SL Tribune
 As a senior in 2013-14 averaged 25.2 points, 3.5 rebounds, 5.2 assists and 1.8 steals and hit 95 3s while leading Lone Peak to a 23-3, 11-1 record
- Named the 2014 Mr. Basketball by the Deseret News, the 2014 Utah Gatorade Player of the Year and the 2014 5A Tournament MVP honors

- · Wife's name is Lauren
- Parents are Marty and Tiffanie Haws
- Brother Tyler (2009-10, 12-15) is BYU's all-time leading scorer
- His father Marty played for BYU from 1986-90 and earned All-WAC honors
- Served a mission for The Church of Jesus Christ of Latter-day Saints in

2018-19 GAME	-BY-GAI	ИΕ																						
Opponent	Date	GS	Min	FG	FGA	Pct	3FG	FGA	Pct	FT	FTA	Pct	Off	Def	TR	Avg	PF	F0	Α	T0	Blk	Stl	Pts	Avg
at Nevada	11/06/18	*	32	2	9	.222	1	5	.200	0	0	.000	1	3	4	4.0	2	0	5	5	0	2	5	5.0
Utah Valley	11/09/18	*	35	8	13	.615	3	8	.375	4	6	.667	0	4	4	4.0	2	0	4	4	0	2	23	14.0
Northwestern State	11/13/18	*	34	5	8	.625	2	4	.500	0	1	.000	0	6	6	4.7	0	0	4	1	1	0	12	13.3
Oral Roberts	11/15/18	*	31	1	7	.143	0	3	.000	6	6	1.000	1	7	8	5.5	2	0	6	0	0	1	8	12.0
Alabama A&M	11/17/18	*	25	9	12	.750	1	2	.500	0	0	.000	0	3	3	5.0	2	0	6	1	1	2	19	13.4
Rice	11/21/18	*	31	6	9	.667	3	5	.600	3	3	1.000	0	4	4	4.8	2	0	8	1	0	1	18	14.2
Houston	11/24/18	*	35	9	19	.474	6	12	.500	1	1	1.000	0	1	1	4.3	1	0	3	0	0	1	25	15.7
at Illinois State	11/28/18	*	40	6	18	.333	1	8	.125	9	10	.900	1	7	8	4.8	4	0	6	2	0	0	22	16.5
at Weber State	12/01/18	*	31	1	9	.111	0	3	.000	6	7	.857	0	3	3	4.6	5	1	3	2	0	0	8	15.6
Utah State	12/05/18	*	38	7	11	.636	4	6	.667	2	3	.667	1	3	4	4.5	1	0	7	5	1	0	20	16.0
vs. Utah	12/08/18	*	37	5	10	.500	3	4	.750	5	5	1.000	0	6	6	4.6	2	0	4	2	2	0	18	16.2
Portland State	12/12/18	*	33	9	15	.600	5	10	.500	7	9	.778	0	3	3	4.5	2	0	5	2	0	1	30	17.3
vs. UNLV	12/15/18	*	40	7	10	.700	1	4	.250	4	4	1.000	0	1	1	4.2	3	0	6	1	0	3	19	17.5
at San Diego State	12/22/18	*	32	7	13	.538	0	2	.000	4	4	1.000	0	2	2	4.1	2	0	5	1	0	0	18	17.5
at Mississippi State	12/29/18	*	28	4	15	.267	1	5	.200	5	5	1.000	0	6	6	4.2	2	0	3	4	1	3	14	17.3
at Pacific	01/03/19	*	36	6	12	.500	4	8	.500	8	11	.727	0	2	2	4.1	3	0	6	1	0	1	24	17.7
at Saint Mary's	01/05/19	*	33	7	14	.500	3	6	.500	3	3	1.000	1	3	4	4.1	1	0	1	5	0	1	20	17.8
Portland	01/10/19	*	23	2	5	.400	0	3	.000	2	2	1.000	0	3	3	4.0	3	0	7	1	0	1	6	17.2
Santa Clara	01/12/19	*	39	4	9	.444	2	4	.500	6	7	.857	0	5	5	4.1	2	0	8	1	0	2	16	17.1
at Pepperdine	01/17/19	*	39	7	14	.500	2	7	.286	18	22	.818	1	6	7	4.2	2	0	8	6	0	2	34	18.0
at San Francisco	01/19/19																							
Saint Mary's	01/24/19																							
Gonzaga	01/31/19																							
Loyola Marymount	02/02/19																							
at Portland	02/07/19																							
Pacific	02/09/19																							
at San Diego	02/14/19																							
at Loyola Marymount	02/16/19																							
San Francisco	02/21/19																							
at Gonzaga	02/23/19																							
San Diego	03/02/19																							
Totals		20	672	112	232	.483	42	109	.385	93	109	.853	6	78	84	4.2	43	1	105	45	6	23	359	18.0

CAREER	STAT	TISTIC	CS (AL	L GAN	(IES																				
Year	GP	GS	Min	Avg	FG	FGA	Pct	3FG	FGA	Pct	FT	FTA	Pct	Off	Def	TR	Avg	PF	FO	А	TO	Blk	Stl	Pts	Avg
2016-17	34	34	1040	30.6	147	347	.424	76	188	.404	100	127	.787	9	88	97	2.9	77	2	110	86	4	34	470	13.8
2017-18	35	35	1179	33.7	139	339	.410	50	162	.309	82	98	.837	12	84	96	2.7	69	1	146	66	10	43	410	11.7
2018-19	20	20	672	33.6	112	232	.483	42	109	.385	93	109	.853	6	78	84	4.2	43	1	105	45	6	23	359	18.0
TOTAL	89	89	2891	32.5	398	918	.434	168	459	.366	275	334	.823	27	250	277	3.1	189	4	361	197	20	100	1239	13.9
CAREER	СТАТ	TICTIO	20 (00	MEED	ENCE	CAN	IEC)																		

CAREER	SIAI	19110	.s (cu	NLEK	ENCE	GAIV	IE3)																		
Year	GP	GS	Min	Avg	FG	FGA	Pct	3FG	FGA	Pct	FT	FTA	Pct	Off	Def	TR	Avg	PF	FO	Α	TO	Blk	Stl	Pts	Avg
2016-17	18	18	546	30.3	84	189	.444	44	105	.419	57	73	.781	3	48	51	2.8	45	2	58	48	4	14	269	14.9
2017-18	18	18	627	34.8	75	177	.424	27	83	.325	38	47	.809	8	36	44	2.4	34	0	77	37	6	27	215	11.9
2018-19	5	5	170	34.0	26	54	.481	11	28	.393	37	45	.822	2	19	21	4.2	11	0	30	14	0	7	100	20.0
TOTAL	41	41	1343	32.8	185	420	.440	82	216	.380	132	165	.800	13	103	116	2.8	90	2	165	99	10	48	584	14.2

BYU BASKETBALL DALTON NIXON

#33 • DALTON NIXON 6-7 • 215 • SO • FORWARD



OREM, UTAH OREM HS

2018-19 SEASON HIGHS

PTS	15 vs. Northwestern State — 11/13/18
1st H	8 vs. Northwestern State – 11/13/18
2nd H	7 vs. Northwestern State – 11/13/18
REB	7 (2x) last at Illinois State – 11/28/18
AST	4 vs. Houston — 11/24/18
BLK	1 (4x) last at Pacific - 01/03/19
STL	3 vs. Utah State — 12/05/18
FGM	5 vs. Northwestern State – 11/13/18
FGA	9 vs. Northwestern State – 11/13/18
3PM	1 vs. Northwestern State – 11/13/18
3PA	4 vs. Northwestern State – 11/13/18
FTM	4 (2x) last vs. Oral Roberts — 11/15/18
FTA	5 vs. Oral Roberts – 11/15/18
MIN	30 vs. Houston – 11/24/18

CAREER HIGHS

PTS	15 (2x) last vs. Northwestern State – 11/13/18
1st H	8 vs. Northwestern State – 11/13/18
2nd H	13 vs. UT Arlington — 11/18/17
REB 8	8 vs. UT Arlington — 11/18/17
AST	4 (3x) vs. Houston — 11/24/18
BLK 2	2 vs. Santa Clara — 1/31/15
STL	3 vs. Utah State — 12/05/18
FGM :	5 (4x) last vs. Northwestern State $-11/13/18$
FGA	10 at Portland — 02/22/18
3PM	2 at Portland — 02/22/18
3PA	4 (2x) last vs. Northwestern State $-11/13/18$
FTM :	5 (2x) last vs. Alabama — 11/24/17
FTA	6 (2x) last vs. Alabama — 11/24/17
MIN	31 at Saint Mary's — 01/17/15

MISCELLANEOUS

	18-19	Career
Double-Figure Points	1 (1-0)	6 (5-1)
20-plus Points	-	0 (0-0)
Double-Figure Reb	-	0 (0-0)
Double-Doubles	-	0 (0-0)
3-plus Steals	-	0 (0-0)
3-plus Blocks	-	0 (0-0)
3-plus 3-point FG	-	0 (0-0)
Scoring Leader	-	1 (0-1)
Rebound Leader	-	2 (1-1)
Assist Leader	-	1 (1-0)

CAREER STATISTICS (CONFEDENCE CAMES)

2018-19 SEASON — PPG: 4.3 RPG: 3.3 APG: 1.1 BPG: 0.2 SPG: 0.6 FG%: .438 3FG%: .063 FT%: .724

2017-18 • Freshman

- · Played in 23 games, missed 12 due to injury
- Received the Best Conditioned Post Player Award at the end of season banquet
- Posted season highs of 15 points (UT Arlington), 8 rebounds (UT Arlington), 4 assists (Saint Mary's), 1 block (5 times), 2 steals (twice) and 2 3-point field goals (at Portland)
- Hit 5 of 6 from the field and 5 of 6 from the free-throw line for a career-best 15 points vs. UT Arlington
- Made 5 of 6 field goals for 12 points vs. Santa Clara
- \bullet At Portland made $\bar{\bf 5}$ of 10 from the field and 2 of 4 from 3-point field goals for 14 points
- Against Saint Mary's in the WCC Championships had 10 points, 6 rebounds, 4 assists and 1 steal
- · Scored in double figures four times
- Led the team in scoring once, rebounds twice and assists once

2014-15 • Freshman

- Played in 27 games and started 2
- Posted season highs of 10 points (Southern Virginia), 4 rebounds (4 times), 4 assists (San Francisco), 2 blocks (Santa Clara) and 1 steal (4 times)
- Posted 10 points, 3 rebounds, 2 assists and 1 steal vs. Southern Virginia
- · Had 7 points, 3 rebounds, 1 assist and 1 block vs. Chaminade

Before BYU

A four-year letterman playing for Golden Holt at Orem High School

- Orem's all-time leading scorer with 1,367 points and a three-time firstteam all-state honoree
- As a senior averaged 20.2 points, 8.9 rebounds, 1.7 assists and 1.1 steals as Orem finished 18-9 overall, 10-2 in region play and advanced to the 4A state championship game
- Named first-team all-state by the Deseret News and the Salt Lake Tribune
- As a junior averaged 17.5 points, 8.2 rebounds, 1.7 assists and 1.3 steals and hit 21 threes as Orem finished 20-4 overall and 13-1 in region play
- Named first-team all-state by the Deseret News and the Salt Lake Tribune, All-Valley by the Daily Herald
- As a sophomore averaged 12.5 points and 5.5 rebounds and hit 33 threes as Orem finished 24-1 overall, 14-0 in region play and won the 4A Utah state title
- Named first-team all-state by the Deseret News and the Salt Lake Tribune and All-Valley by the Daily Herald
- Named the 4A Tournament MVP as a sophomore

Personal

- · Parents are Kevin and Stephanie Nixon
- · Has two sisters
- His father Kevin Nixon played at BYU from 1991-93
- Also recruited by Arizona State, Creighton, Hawaii, San Diego, San Francisco, Utah, Utah State and Weber State
- Served a mission for The Church of Jesus Christ of Latter-day Saints in Boston

2018-19 GAME	E-BY-GAN	ИE																						
Opponent	Date	GS	Min	FG	FGA	Pct	3FG	FGA	Pct	FT	FTA	Pct	Off	Def	TR	Avg	PF	F0	Α	T0	Blk	Stl	Pts	Avg
at Nevada	11/06/18	*	17	2	5	.400	0	2	.000	0	0	.000	0	1	1	1.0	5	1	1	1	0	1	4	4.0
Utah Valley	11/09/18		17	2	4	.500	0	0	.000	1	2	.500	3	4	7	4.0	2	0	2	3	0	0	5	4.5
Northwestern State	11/13/18	*	19	5	9	.556	1	4	.250	4	4	1.000	0	2	2	3.3	4	0	1	0	1	0	15	8.0
Oral Roberts	11/15/18	*	16	1	7	.143	0	2	.000	4	5	.800	3	2	5	3.8	3	0	1	0	0	0	6	7.5
Alabama A&M	11/17/18	*	20	4	7	.571	0	1	.000	0	0	.000	3	2	5	4.0	2	0	1	0	1	1	8	7.6
Rice	11/21/18	*	23	1	5	.200	0	1	.000	0	0	.000	3	2	5	4.2	1	0	1	0	0	1	2	6.7
Houston	11/24/18	*	30	2	4	.500	0	2	.000	1	2	.500	3	3	6	4.4	4	0	4	1	0	0	5	6.4
at Illinois State	11/28/18	*	26	3	5	.600	0	1	.000	1	4	.250	4	3	7	4.8	4	0	1	2	0	1	7	6.5
at Weber State	12/01/18	*	17	3	4	.750	0	1	.000	2	2	1.000	0	3	3	4.6	3	0	2	4	0	0	8	6.7
Utah State	12/05/18		22	2	3	.667	0	0	.000	2	2	1.000	1	3	4	4.5	2	0	3	0	1	3	6	6.6
vs. Utah	12/08/18		10	0	1	.000	0	1	.000	2	2	1.000	0	2	2	4.3	1	0	1	1	0	0	2	6.2
Portland State	12/12/18		11	1	2	.500	0	0	.000	0	0	.000	1	4	5	4.3	3	0	0	4	0	0	2	5.8
vs. UNLV	12/15/18		10	1	1	1.000	0	0	.000	1	2	.500	0	0	0	4.0	1	0	0	0	0	0	3	5.6
at San Diego State	12/22/18		7	0	0	.000	0	0	.000	0	0	.000	0	0	0	3.7	2	0	0	1	0	0	0	5.2
at Mississippi State	12/29/18											DN	IP											
at Pacific	01/03/19		12	1	1	1.000	0	0	.000	0	0	.000	0	4	4	3.7	3	0	0	0	1	1	2	5.0
at Saint Mary's	01/05/19		12	0	3	.000	0	1	.000	3	4	.750	0	1	1	3.6	1	0	0	0	0	0	3	4.9
Portland	01/10/19		10	0	1	.000	0	0	.000	0	0	.000	0	1	1	3.4	1	0	0	0	0	1	0	4.6
Santa Clara	01/12/19											DN	IP											
at Pepperdine	01/17/19		6	0	2	.000	0	0	.000	0	0	.000	1	1	2	3.3	1	0	1	1	0	1	0	4.3
at San Francisco	01/19/19																							
Saint Mary's	01/24/19																							
Gonzaga	01/31/19																							
Loyola Marymount	02/02/19																							
at Portland	02/07/19																							
Pacific	02/09/19																							
at San Diego	02/14/19																							
at Loyola Marymount	02/16/19																							
San Francisco	02/21/19							\perp						\perp										
at Gonzaga	02/23/19																							
San Diego	03/02/19							\perp						\perp										
Totals		8	285	28	64	.438	1	16	.063	21	29	.724	22	38	60	3.3	43	1	19	18	4	10	78	4.3

CAREER	STAT	ISTIC	S (AL	L GAN	(IES																				
Year	GP	GS	Min	Avg	FG	FGA	Pct	3FG	FGA	Pct	FT	FTA	Pct	Off	Def	TR	Avg	PF	FO	Α	TO	Blk	Stl	Pts	Avg
2014-15	27	2	262	9.7	20	47	.426	3	18	.167	13	13	1.000	12	33	45	1.7	32	1	21	12	4	4	56	2.1
2017-18	23	0	399	17.3	49	93	.527	5	21	.238	36	50	.720	27	42	69	3.0	42	0	30	19	5	14	139	6.0
2018-19	18	8	285	15.8	28	64	.438	1	16	.063	21	29	.724	22	38	60	3.3	43	1	19	18	4	10	78	4.3
TOTAL	68	10	946	13.9	97	204	.475	9	55	.164	70	92	.761	61	113	174	2.6	117	2	70	49	13	28	273	4.0

CAREER	SIAI	12110	.S (CU	NEEK	ENCE	GAN	IES)																		
Year	GP	GS	Min	Avg	FG	FGA	Pct	3FG	FGA	Pct	FT	FTA	Pct	Off	Def	TR	Avg	PF	FO	А	TO	Blk	Stl	Pts	Avg
2014-15	14	2	168	12.0	8	18	.444	1	8	.125	10	10	1.000	5	19	24	1.7	19	1	12	9	3	2	27	1.9
2017-18	11	0	179	16.3	21	39	.538	5	12	.417	13	17	.765	6	17	23	2.1	16	0	12	8	2	5	60	5.5
2018-19	4	0	40	10.0	1	7	.143	0	1	.000	3	4	.750	1	7	8	2.0	6	0	1	1	1	3	5	1.3
TOTAL	29	2	387	13.3	30	64	.469	6	21	.286	26	31	.839	12	43	55	1.9	41	1	25	18	6	10	92	3.2

BYU BASKETBALL KOLBY LEE

#40 • KOLBY LEE 6-9 • 240 • FR • FORWARD



MERIDIAN, IDAHO

ROCKY MOUNTAIN HS

2018	3-19 SEASON HIGHS
PTS	5 (2x) last at San Diego State — 12/22/18
1st H	3 at San Diego State — 12/22/18
2nd H	5 vs. Rice - 11/21/18
REB	2 (3x) last at San Diego State — 12/22/18

AST	1 vs. Oral Roberts — 11/15/18
BLK	_
STL	_
FGM	2 (2x) last at San Diego State — 12/22/13
FGA	3 (3x) last vs. Rice - 11/21/18

3PM 1 at San Diego State – 12/22/18

MISCELLANEOUS

Rebound Leader Assist Leader

	1 (4x) last at San Diego State — 12/22/18
FTM	1 (3x) last vs. Portland State – 12/12/18
FTA	2 (4x) last at Saint Mary's - 01/05/19
MIN	7 vs. Oral Roberts – 11/15/18

18-19 Career Double-Figure Points 20-plus Points Double-Figure Reb Double-Doubles 3-plus Steals 3-plus Blocks 3-plus 3-point FG Scoring Leader

2018-19 SEASON — PPG: 1.3 RPG: 1.0 APG: 0.1 BPG: 0.0 SPG: 0.0 FG%: .353 3FG%: .250 FT%: .375

Before BYU

- Played for Dane Roy at Rocky Mountain High School
- As a senior led Rocky Mountain High School to a record of 26-1 and the school's first state title
- Averaged 16.6 points, 9.3 rebounds and 2.6 blocks per game
- Named the 2017 Idaho Gatorade Player of the Year
- Named the 5A Player of the Year by the Idaho Statesman
- As a junior led Rocky Mountain High School to a record of 19-7 and the consolation title in the 5A state tournament
- \bullet Averaged 14.8 points, 8.9 rebounds and 1.0 block as a junior
- Named to the 5A All-Idaho Second Team by the Idaho Statesman
- As a sophomore led Rocky Mountain to a 21-6 record, a district title and the consolation title in the 5A state tournament
 • Averaged 13.7 points and 7.0 rebounds as a sophomore
- As a freshman helped Rocky Mountain to an 18-8 record and a trip to semifinals of 5A state tournament
- Competed in the 2016 NBPA Top 100 High School Camp at University of Virginia
- Named a four star recruit by ESPN.com
- · Named the No. 1 recruit in the state of Idaho for the class of 2017
- · Played AAU for Hoop Dreams Idaho and Team Fast
- Also recruited by Iowa, Oregon State, Washington State, Purdue, Utah State, Boise State, Richmond, Portland, Kent State, Depaul, UC Davis

- Parents are Brian and Jill Lee
- · Has one older sister

2018-19 GAME	-RY-GAI	ИF																						
Opponent	Date	GS	Min	FG	FGA	Pct	3FG	FGA	Pct	FT	FTA	Pct	Off	Def	TR	Avg	PF	F0	Α	T0	Blk	Stl	Pts	Avg
at Nevada	11/06/18	- 00	4	1	1	1.000	0	0	.000	0	0	.000	1	1	2	2.0	0	0	0	0	0	0	2	2.0
Utah Valley	11/09/18		1	0	2	.000	0	1	.000	0	0	.000	0	0	0	1.0	0	0	0	0	0	0	0	1.0
Northwestern State	11/13/18		5	1	3	.333	0	0	.000	1	2	.500	1	0	1	1.0	1	0	0	0	0	0	3	1.7
Oral Roberts	11/15/18		7	0	1	.000	0	1	.000	0	0	.000	0	2	2	1.3	2	0	1	1	0	0	0	1.3
Alabama A&M	11/17/18		6	0	3	.000	0	1	.000	0	0	.000	0	1	1	1.2	2	0	0	0	0	0	0	1.0
Rice	11/21/18		3	2	3	.667	0	0	.000	1	2	.500	1	0	1	1.2	1	0	0	0	0	0	5	1.7
Houston	11/24/18											DN	IP											
at Illinois State	11/28/18											DN	IP											
at Weber State	12/01/18											DN	IP											
Utah State	12/05/18											DN	IP											
vs. Utah	12/08/18		1	0	0	.000	0	0	.000	0	0	.000	0	1	1	1.1	0	0	0	0	0	0	0	1.4
Portland State	12/12/18		3	0	1	.000	0	0	.000	1	2	.500	0	0	0	1.0	1	0	0	0	0	0	1	1.4
vs. UNLV	12/15/18											DN	IP											
at San Diego State	12/22/18		5	2	2	1.000	1	1	1.000	0	0	.000	0	2	2	1.1	2	0	0	0	0	0	5	1.8
at Mississippi State	12/29/18											DN	IP											
at Pacific	01/03/19		0	0	0	.000	0	0	.000	0	0	.000	0	1	1	1.1	0	0	0	0	0	0	0	1.6
at Saint Mary's	01/05/19		2	0	0	.000	0	0	.000	0	2	.000	0	1	1	1.1	0	0	0	0	0	0	0	1.5
Portland	01/10/19		3	0	1	.000	0	0	.000	0	0	.000	0	0	0	1.0	1	0	0	0	0	0	0	1.3
Santa Clara	01/10/19											DN												
at Pepperdine	01/17/19											DN	IP											
at San Francisco	01/19/19																							
Saint Mary's	01/24/19																							
Gonzaga	01/31/19																							
Loyola Marymount	02/02/19																							
at Portland	02/07/19																							
Pacific	02/09/19																							
at San Diego	02/14/19																							
at Loyola Marymount	02/16/19																							
San Francisco	02/21/19																							
at Gonzaga	02/23/19																							
San Diego	03/02/19																							
Totals		0	40	6	17	.353	1	4	.250	3	8	.375	3	9	12	1.0	10	0	1	1	0	0	16	1.3

CAREER	STAT	TISTIC	S (AL	L GAN	/IES)																				
Year	GP	GS	Min	Avg	FG	FGA	Pct	3FG	FGA	Pct	FT	FTA	Pct	Off	Def	TR	Avg	PF	FO	А	TO	Blk	Stl	Pts	Avg
2018-19	12	0	40	3.3	6	17	.353	1	4	.250	3	8	.375	3	9	12	1.0	10	0	1	1	0	0	16	1.3
TOTAL	12	0	40	3.3	6	17	.353	1	4	.250	3	8	.375	3	9	12	1.0	10	0	1	1	0	0	16	1.3
CAREER	STAT	ISTIC	S (CO	NFER	ENCE	GAN	IES)																		
Year	GP	GS	Min	Avg	FG	FGA	Pct	3FG	FGA	Pct	FT	FTA	Pct	Off	Def	TR	Avg	PF	FO	А	TO	Blk	Stl	Pts	Avg
2018-19	3	0	5	1.7	0	1	.000	0	0	.000	0	2	.000	0	2	2	0.7	1	0	0	0	0	0	0	0.0
TOTAL	3	0	5	1.7	0	1	.000	0	0	.000	0	2	.000	0	2	2	0.7	1	0	0	0	0	0	0	0.0

BYU BASKETBALL LUKE WORTHINGTON

#41 • LUKE WORTHINGTON 6-10 • 235 • SR • FORWARD



MEQUON, WISCONSIN HOMESTEAD HS

2018-19 SEASON HIGHS

PTS	13 vs. Santa Clara — 01/12/19
1st H	9 vs. Santa Clara — 01/12/19
2nd H	9 at San Diego State — 12/22/18
REB	6 (2x) last at Mississippi State — 12/29/18
AST	2 at Saint Mary's - 01/05/19
BLK	1 vs. Utah Valley — 11/09/18
STL	2 (2x) last at Mississippi State — 12/29/18
FGM	5 (2x) last vs. Santa Clara — 01/12/19
FGA	7 at San Diego State — 12/22/18
3PM	_
3PA	_
FTM	5 vs. Alabama A&M — 11/17/18
FTA	7 at Pacific - 01/03/19
MIN	21 at San Diego State — 12/22/18

CAREER HIGHS

PTS	16 at Gonzaga — 02/03/18
1st H	9 (2x) last vs. Santa Clara — 01/12/19
2nd H	9 (3x) last at San Diego State — 12/22/18
REB	6 (4x) last at Mississippi State — 12/29/18
AST	3 at Santa Clara — 01/13/18
BLK	3 at Pacific - 01/06/18
STL	2 (5x) last at Mississippi State – 12/29/18
FGM	6 (2x) last at Gonzaga — 02/03/18
FGA	9 at Portland – 02/22/18
3PM	_
3PA	_
FTM	5 (2x) last vs. Alabama A&M - 11/17/18
FTA	8 at San Francisco — 01/04/18
MIN	32 at Gonzaga — 02/03/18

MISCELLANEOUS

	18-19	Career
Double-Figure Points	2 (1-1)	5 (3-2)
20-plus Points	-	0 (0-0)
Double-Figure Reb	-	0 (0-0)
Double-Doubles	-	0 (0-0)
3-plus Steals	-	0 (0-0)
3-plus Blocks	-	1 (0-1)
3-plus 3-point FG	-	0 (0-0)
Scoring Leader	-	0 (0-0)
Rebound Leader	1 (0-1)	1 (0-1)
Assist Leader	1 (0-1)	1 (0-1)

2018-19 SEASON — PPG: 3.6 RPG: 2.6 APG: 0.3 BPG: 0.1 SPG: 0.5 FG%: .556 3FG%: .000 FT%: .700

2018-19 • Senior

· A team captain

2017-18 • Junior

- · A team captain
- · Earned WCC All-Academic Honorable Mention
- · Received the Competitive Spirit Award at the end of season banquet · Played in 35 games and started 29
- Posted season highs of 16 points (at Gonzaga), 6 rebounds (vs. UMass), 3 assists (at Santa Clara), 3 blocks (at Pacific) and 2 steals (twice)
- Hit 6 of 8 from the field for a career-best 16 points at Gonzaga
- Had 11 points on 5 of 6 shooting vs. Niagara
- At Pacific had 9 points, 4 rebounds and 3 blocks
 Scored in double figures twice and had three-plus blocks once

2014-15 • Sophomore

- Played in 33 games and started 21
- Posted season highs of 12 points (Southern Virginia), 6 rebounds (Utah State), 1 assist (6 times), 2 steals (Southern Virginia) and 1 block
- Had 7 points, 4 rebounds and 1 steal vs. Arkansas-Little Rock
- Scored a career-best 12 points on 6 of 7 shooting from the field to go with 4 boards and 2 steals vs. Southern Virginia
- · Totaled 4 points and 6 boards at Utah State

2013-14 • Freshman

Received Silver Honors on the WCC Commissioner's Honor Roll

- Posted season highs of 7 points (Santa Clara), 4 rebounds (at Saint Mary's), 2 field goals made (twice), 3 free throws made (Santa Clara).
- Hit 2 of 3 from the field and 3 of 4 from the free throw line to score 7 points against Santa Clara on Feb. 6
- Grabbed 4 rebounds, including 3 on the offensive end, and scored a point against Saint Mary's on Feb. 15

Before BYU

- Played for Kevin McKenna at Homestead High School
- Ranked the No. 7 prospect in the class of 2013 in the state of Wisconsin and No. 43 among power forwards nationally by ESPN.com
- · One of seven Wisconsin players nominated for the McDonald's All-America Game
- \bullet As a senior was a team captain, averaged 13.6 points, 10.0 rebounds
- Named Wisconsin Basketball Coaches Association Division I All-State Honorable Mention
- Played football at Homestead, was a team captain and helped lead team to the 2012 Wisconsin state title

Personal

- Wife's name is Sarah
- Parents are John and Kris Worthington
- · Has one brother and two sisters
- Also recruited by Butler, Princeton, Penn, Davidson, Yale, DePaul, Lehigh, Bucknell, Utah State and Saint Louis
- Served a mission for The Church of Jesus Christ of Latter-day Saints in Chile

2018-19 GAME	-BY-GAI	ИE																						
Opponent	Date	GS	Min	FG	FGA	Pct	3FG	FGA	Pct	FT	FTA	Pct	Off	Def	TR	Avg	PF	F0	Α	T0	Blk	Stl	Pts	Avg
at Nevada	11/06/18		3	0	1	.000	0	0	.000	0	0	.000	0	2	2	2.0	3	0	1	0	0	0	0	0.0
Utah Valley	11/09/18	*	9	0	2	.000	0	0	.000	0	0	.000	0	1	1	1.5	2	0	0	0	1	1	0	0.0
Northwestern State	11/13/18		10	0	1	.000	0	0	.000	0	0	.000	1	2	3	2.0	0	0	0	0	0	1	0	0.0
Oral Roberts	11/15/18		7	0	0	.000	0	0	.000	1	2	.500	0	1	1	1.8	4	0	0	0	0	0	1	0.3
Alabama A&M	11/17/18		15	2	4	.500	0	0	.000	5	6	.833	1	5	6	2.6	2	0	1	0	0	0	9	2.0
Rice	11/21/18		5	0	0	.000	0	0	.000	0	0	.000	0	0	0	2.2	2	0	0	0	0	0	0	1.7
Houston	11/24/18		9	0	1	.000	0	0	.000	2	2	1.000	1	0	1	2.0	0	0	0	0	0	2	2	1.7
at Illinois State	11/28/18		5	1	1	1.000	0	0	.000	0	0	.000	0	2	2	2.0	1	0	0	1	0	0	2	1.8
at Weber State	12/01/18		14	3	5	.600	0	0	.000	1	2	.500	1	4	5	2.3	0	0	0	0	0	0	7	2.3
Utah State	12/05/18		5	0	0	.000	0	0	.000	0	0	.000	0	0	0	2.1	3	0	0	0	0	0	0	2.1
vs. Utah	12/08/18		9	2	3	.667	0	0	.000	0	0	.000	2	1	3	2.2	1	0	0	0	0	0	4	2.3
Portland State	12/12/18		6	0	0	.000	0	0	.000	2	2	1.000	0	0	0	2.0	3	0	0	0	0	0	2	2.3
vs. UNLV	12/15/18		4	0	1	.000	0	0	.000	0	0	.000	0	0	0	1.8	1	0	0	0	0	0	0	2.1
at San Diego State	12/22/18		21	5	7	.714	0	0	.000	1	1	1.000	2	3	5	2.1	2	0	0	1	0	1	11	2.7
at Mississippi State	12/29/18		19	2	3	.667	0	0	.000	4	4	1.000	4	2	6	2.3	5	1	1	0	0	2	8	3.1
at Pacific	01/03/19	*	20	3	3	1.000	0	0	.000	2	7	.286	2	1	3	2.4	4	0	0	2	0	0	8	3.4
at Saint Mary's	01/05/19	*	20	0	4	.000	0	0	.000	0	0	.000	2	0	2	2.4	2	0	2	0	0	0	0	3.2
Portland	01/10/19	*	11	1	2	.500	0	0	.000	0	0	.000	1	2	3	2.4	3	0	0	0	0	0	2	3.1
Santa Clara	01/12/19	*	20	5	6	.833	0	0	.000	3	4	.750	1	3	4	2.5	5	1	1	3	0	2	13	3.6
at Pepperdine	01/17/19	*	10	1	1	1.000	0	0	.000	0	0	.000	3	2	5	2.6	4	0	0	0	0	0	2	3.6
at San Francisco	01/19/19																							
Saint Mary's	01/24/19																							
Gonzaga	01/31/19																							
Loyola Marymount	02/02/19																							
at Portland	02/07/19																							
Pacific	02/09/19																							
at San Diego	02/14/19																							
at Loyola Marymount	02/16/19																							
San Francisco	02/21/19																							
at Gonzaga	02/23/19																							
San Diego	03/02/19																							
Totals		6	222	25	45	.556	0	0	.000	21	30	.700	21	31	52	2.6	47	2	6	7	1	9	71	3.6

CAREER	STAT	ISTIC	S (AL	L GAN	/IES)																				
Year	GP	GS	Min	Avg	FG	FGA	Pct	3FG	FGA	Pct	FT	FTA	Pct	Off	Def	TR	Avg	PF	FO	Α	TO	Blk	Stl	Pts	Avg
2013-14	31	3	251	8.1	12	26	.462	0	0	.000	8	20	.400	13	16	29	0.9	56	2	4	14	2	4	32	1.0
2014-15	33	21	407	12.3	21	46	.457	0	0	.000	18	27	.667	23	32	55	1.7	93	4	6	14	2	10	60	1.8
2017-18	35	29	516	14.7	57	119	.479	0	0	.000	35	59	.593	36	62	98	2.8	78	1	16	20	7	13	149	4.3
2018-19	20	6	222	11.1	25	45	.556	0	0	.000	21	30	.700	21	31	52	2.6	47	2	6	7	1	9	71	3.6
TOTAL	119	59	1396	11.7	115	236	.487	0	0	.000	82	136	.603	93	141	234	2.0	274	9	32	55	12	36	312	2.6

CAREER	STAT	ISTIC	S (CO	NFER	ENCE	E GAM	IES)																		
Year	GP	GS	Min	Avg	FG	FGA	Pct	3FG	FGA	Pct	FT	FTA	Pct	Off	Def	TR	Avg	PF	FO	Α	TO	Blk	Stl	Pts	Avg
2013-14	16	2	147	9.2	5	10	.500	0	0	.000	7	12	.583	11	8	19	1.2	33	2	2	7	2	4	17	1.1
2014-15	17	9	185	10.9	4	10	.400	0	0	.000	6	8	.750	5	13	18	1.1	50	3	3	3	1	3	14	0.8
2017-18	18	12	276	15.3	32	62	.516	0	0	.000	18	28	.643	13	26	39	2.2	41	0	9	12	5	4	82	4.6
2018-19	5	5	81	16.2	10	16	.625	0	0	.000	5	11	.455	9	8	17	3.4	18	1	3	5	0	2	25	5.0
TOTAL	56	28	689	12.3	51	98	.520	0	0	.000	36	59	.610	38	55	93	1.7	142	6	17	27	8	13	138	2.5

BYU BASKETBALL CONNOR HARDING

#44 • CONNOR HARDING 6-6 • 185 • FR • GUARD



POCATELLO, IDAHO HIGHLAND HS

2018	S-19 SEASON HIGHS
PTS	14 vs. Utah State — 12/05/18
1st H	10 (2x) last vs. Utah State — 12/05/18
2nd H	8 (2x) last at Weber State — 12/03/18
REB	7 (2x) last vs. Rice - 11/21/18
AST	4 vs. Santa Clara — 01/12/19
BLK	2 (2x) last vs. Portland – 01/10/19
STL	2 vs. Oral Roberts – 11/15/18
FGM	5 (2x) last vs. Portland State – 12/12/18
FGA	9 vs. Portland State — 12/12/18
3PM	2 (3x) last vs. Portland – 01/10/19
3PA	6 vs. Rice – 11/21/18
FTM	3 (2x) last at Illinois State — 11/28/18
FTA	5 at Nevada — 11/06/18
MIN	29 at Illinois State = 11/28/18

MISCE	LLANEC	ous	
		18-19	Career
Double-Figu	re Points	4 (4-0)	4 (4-0)
20-plus Poir	nts	-	-
Double-Figu	re Reb	-	-
Double-Dou	bles	-	-
3-plus Stea	S	-	-
3-plus Block	(S	-	-
3-plus 3-po	int FG	-	-
Scoring Lea	der	-	-
Rebound Le	ader	1 (1-0)	1 (1-0)
Assist Lead	er	1 (0-1)	1 (0-1)

2018-19 SEASON — PPG: 7.1 RPG: 3.5 APG: 1.5 BPG: 0.3 SPG: 0.4 FG%: .490 3FG%: .347 FT%: .700

Before BYU

- Played for Chris Frost at Highland High School
- As a senior in 2015-16 averaged 18.5 points, 6.3 rebounds and 2.3
- \bullet Led Highland to a 19-6 record and the 5A state title
- Named the USA Today Idaho Player of the Year, Idaho Gatorade Player of the Year and 5A Idaho Statesman Player of the Year
- As a junior in 2014-15 averaged 16.6 points, 8.5 rebounds and 3.7 assists
- Named to the American Family Insurance ALL-USA Idaho Boys Basketball First Team
- A second-team all-state performer as a sophomore
- Named a four star recruit by ESPN and a three star recruit by Scout and Rivals
- Ranked No. 27 nationally among shooting guards by ESPN
 Named the top recruit in Idaho by ESPN
- Also recruited by Arizona State, California, Davidson, Harvard, Idaho State, Oregon State, Stanford, Utah and Utah State

 Played for the Utah Prospects AAU team coached by Tim Davis

Personal

- Parents are Robert and Robyn and stepmother is Alison
- · Has six siblings
- Served a mission for The Church of Jesus Christ of Latter-day Saints in Atlanta

2018-19 GAME	-BY-GAN	ΛE																						
Opponent	Date	GS	Min	FG	FGA	Pct	3FG	FGA	Pct	FT	FTA	Pct	Off	Def	TR	Avg	PF	F0	Α	T0	Blk	Stl	Pts	Avg
at Nevada	11/06/18		19	1	5	.200	0	4	.000	3	5	.600	0	3	3	3.0	1	0	1	0	2	0	5	5.0
Utah Valley	11/09/18		15	2	3	.667	1	1	1.000	1	2	.500	0	2	2	2.5	2	0	2	0	0	1	6	5.5
Northwestern State	11/13/18		19	4	7	.571	1	2	.500	2	3	.667	0	4	4	3.0	2	0	1	3	0	1	11	7.3
Oral Roberts	11/15/18		22	4	8	.500	1	3	.333	1	2	.500	2	5	7	4.0	1	0	1	0	0	2	10	8.0
Alabama A&M	11/17/18		18	3	7	.429	1	4	.250	2	3	.667	0	6	6	4.4	1	0	2	0	0	0	9	8.2
Rice	11/21/18		16	3	8	.375	1	6	.167	2	3	.667	1	6	7	4.8	1	0	2	0	1	0	9	8.3
Houston	11/24/18		18	0	2	.000	0	2	.000	1	2	.500	0	1	1	4.3	1	0	0	1	0	0	1	7.3
at Illinois State	11/28/18		29	1	4	.250	0	3	.000	3	3	1.000	1	3	4	4.3	2	0	0	2	0	0	5	7.0
at Weber State	12/01/18		17	3	3	1.000	0	0	.000	2	2	1.000	1	4	5	4.3	5	1	1	0	0	0	8	7.1
Utah State	12/05/18		21	5	6	.833	2	3	.667	2	3	.667	0	1	1	4.0	1	0	1	1	0	0	14	7.8
vs. Utah	12/08/18	*	24	2	5	.400	1	2	.500	0	0	.000	0	5	5	4.1	4	0	1	1	0	0	5	7.5
Portland State	12/12/18	*	24	5	9	.556	0	2	.000	1	2	.500	1	2	3	4.0	1	0	3	1	0	1	11	7.8
vs. UNLV	12/15/18	*	25	2	5	.400	1	2	.500	0	0	.000	0	0	0	3.7	2	0	1	2	0	1	5	7.6
at San Diego State	12/22/18	*	26	3	3	1.000	2	2	1.000	0	0	.000	0	4	4	3.7	3	0	2	2	0	0	8	7.6
at Mississippi State	12/29/18	*	18	2	5	.400	1	3	.333	2	3	.667	0	4	4	3.7	0	0	2	1	0	0	7	7.6
at Pacific	01/03/19	*	24	3	5	.600	1	3	.333	0	1	.000	0	3	3	3.7	4	0	2	2	0	1	7	7.6
at Saint Mary's	01/05/19	*	30	2	4	.500	1	1	1.000	0	0	.000	0	4	4	3.7	1	0	2	1	1	0	5	7.4
Portland	01/10/19	*	22	2	5	.400	2	3	.667	2	2	1.000	0	2	2	3.6	1	0	1	1	2	0	8	7.4
Santa Clara	01/12/19	*	25	1	2	.500	1	2	.500	4	4	1.000	1	3	4	3.6	2	0	4	0	0	0	7	7.4
at Pepperdine	01/17/19	*	13	0	2	.000	0	1	.000	0	0	.000	0	0	0	3.5	2	0	1	1	0	0	0	7.1
at San Francisco	01/19/19																							
Saint Mary's	01/24/19																							
Gonzaga	01/31/19																							
Loyola Marymount	02/02/19																							
at Portland	02/07/19																							
Pacific	02/09/19																							
at San Diego	02/14/19																							
at Loyola Marymount	02/16/19																							
San Francisco	02/21/19																							
at Gonzaga	02/23/19																							
San Diego	03/02/19																							
Totals		10	425	48	98	.490	17	49	.347	28	40	.700	7	62	69	3.5	37	1	30	19	6	7	141	7.1

CAREER	STAT	FISTIC	S (AL	L GAN	/IES)																				
Year	GP	GS	Min	Avg	FG	FGA	Pct	3FG	FGA	Pct	FT	FTA	Pct	Off	Def	TR	Avg	PF	FO	Α	TO	Blk	Stl	Pts	Avg
2018-19	20	10	425	21.3	48	98	.490	17	49	.347	28	40	.700	7	62	69	3.5	37	1	30	19	6	7	141	7.1
TOTAL	20	10	425	21.3	48	98	.490	17	49	.347	28	40	.700	7	62	69	3.5	37	1	30	19	6	7	141	7.1
CAREER	STAT	FISTIC	S (CO	NFER	ENCE	E GAM	IES)																		
CAREER Year	STAT GP	GS GS	S (CO Min	NFER Avg	ENCE FG	FGA	Pct	3FG	FGA	Pct	FT	FTA	Pct	Off	Def	TR	Avg	PF	FO	А	TO	Blk	Stl	Pts	Avg
								3FG 5	FGA 10	Pct .500	FT 6	FTA 7	Pct .857	Off 1	Def 12	TR 13	Avg 2.6	PF 10	F0 0	A 10	T0 5	Blk 3	Stl 1	Pts 27	Avg 5.4

BYU BASKETBALL THE LAST TIME

5 players scored in double figures 12/05/18 vs. Utah State, Childs 31, Haws 20, Harding 14, Emery 11, Hardnett 10

6 players scored in double figures 02/25/16 vs. Portland, Fischer 21, Emery 18, Collinsworth 14, Chatman 13, Davis 11, Seljaas 10

No players scored in double figures 02/21/05 at Air Force, 39-70 L

One player recorded a double-double

1/10/19

vs. Portland Yoeli Childs, 28 points, 12 rebounds

Two players recorded a double-double 03/14/18 at Stanford Yoeli Childs, 11 points, 10 rebounds Elijah Bryant, 28 points, 10 rebounds

One player recorded a triple-double

vs. UAB
Kyle Collinsworth, 19 points, 10 rebounds, 12 assists

Two double-digit rebounders 03/14/18

at Stanford Yoeli Childs 10. Elijah Bryant 10

Six players had 5 or more rebounds

vs. Utah State, Childs 12, Rose 9, Mika 7, Emery 6, Guinn 6, Shaw 5 11/30/16

Five players had 6 or more rebounds 12/29/16 vs. Santa Clara, Mika 9, Rose 9, Childs 7, Haws 6, Shaw 6

Four players had 9 or more rebounds 12/30/06 vs. Seton Hall, Cummard 12, Plaisted 9 Young 9, Ainge 9

Two players fouled out 12/29/18 at Mississippi State Nick Emery, Luke Worthington

Three or more players fouled out 12/01/18 at Weber State Yoeli Childs, TJ Haws, Connor Harding

A BYU player received a technical/flagrant foul 01/12/19 vs. Santa Clara, Yoeli Childs

An opponent player received a technical/flagrant foul 12/29/18 at Mississippi State

A BYU coach received a technical foul

12/29/18 at Mississippi State, Tim LaComb (assistant head coach)

An opponent coach received a technical foul 11/15/17 at Princeton, Mitch Henderson

A BYU player ejected from a game 12/02/15 at Utah, Nick Emery (flagrant 2 foul)

An opponent player ejected from a game 02/01/14 vs. Saint Mary's, Garrett Jackson (flagrant 2 foul)

A coach ejected from the game 11/15/17 at Princeton

at Princeton
Princeton coach Mitch Henderson (2 technical fouls)

AT LEAST two players scored 20+ points 01/17/19 at Pepperdine, Haws 34, Childs 20

Three players scored 20+ points 01/09/16 vs. San Francisco, Fischer 25, Emery 21, Seljaas 20

Four players scored 20+ points
01/13/79 vs. New Mexico, D. Ainge-27, Scott Runia-25,
Devin Durrant-20, Alan Taylor-20

Two players scored 25+ points 03/05/18 vs. Saint Mary's, Childs 33, Bryant 25

A player scored 30+ points 01/17/19 at Pepperdine, TJ Haws 34

A player scored 40+ points 12/23/15 vs. New Mexico, Chase Fischer 41

A player attempted 20 or more field goals 12/01/18 at Weber State, Yoeli Childs 23

A player had 5 or more steals 12/08/18 vs. Utah, Zac Seljaas 5

A player had 5 or more blocks 01/18/18 vs. LMU, Yoeli Childs 5

A player had double-digit assists 03/18/16 vs. Virginia Tech, Kyle Collinsworth 10

A player made double-digit free throws 01/17/19 at Pepperdine, TJ Haws (18-22)

A player shot 100% at the free throw line (min. 8 atts) 12/05/18 vs. Utah State, Yoeli Childs (8-8)

A player shot 100% from the floor (min. 5 atts) 12/21/17 vs. Idaho State, Payton Dastrup (5-5)

A player shot 100% on threes (min. 3 atts) 03/05/18 vs. Saint Mary's, Yoeli Childs (3-3)

Did not make a 3-point field goal

vs. Loyola Marymount (0-12) W

Last time opponent did not make a 3-point field goal 02/20/16 vs. San Diego (0-20) W

BYU had six or fewer turnovers 11/21/18 vs. Rice, 6 W

BYU committed 25-plus turnovers 12/15/07 vs. Pepperdine, 29 W

BYU committed 11 or less team fouls in a game 12/09/17 vs. Weber State, $11~\mathrm{W}$

BYU scored 90 points 01/03/19 at Pacific, 90 W

BYU scored 100 points 12/01/18 at Weber State, 103 L

BYU scored 110 points 02/11/16 at San Francisco, 114 W

BYU scored less than 50 points in a game 1/15/08 at UNLV 41-70 L

Held opponent to less than 50 points in a game 12/28/17 vs. Portland 69-45 W

BYU scored less than 40 points in a game 2/21/05 at Air Force 39-70 L

Held opponent to less than 40 points in a game 02/20/16 vs. San Diego 91-33 W

Shot 60% from the field 01/13/18 at Santa Clara (.615) 32-52

Opponent shot 60% from the field 12/22/05 at Utah State (.600) 36-60

Shot 70% from the field in a half 01/27/18 vs. Pacific (.750) 15-20

Did not miss a 2-point FG attempt in a half 02/23/04 vs. Air Force, 13-13 inside the arc, (14-17, .824 overall)

Shot less than 30% from the field 02/21/05 at Air Force, (.280), 14-50

Shot 100% from the free throw line 11/26/11 vs. Wisconsin (11-11)

Shot 90% from the free throw line (at least 10 attempts) 2/17/18 at San Diego, (.905), 19-21

Shot less than 50% from the free throw line 11/16/15 at Long Beach State, (.381), 8-21

Shot 60% on 3-pointers 02/11/16 at San Francisco (.630), 17-27

Shot 70% on 3-pointers 12/11/13 vs. Prairie View A&M (.714), 10-14

Opponent scored less than 20 points in the 1st half 02/20/16 vs. San Diego, 11 (39-11, 91-33 W)

Opponent scored less than 20 points in the 2nd half 01/10/13 vs. Pepperdine, 16 (46-16, 76-51 W)

BYU scored less than 20 points in the 1st half 02/21/05 at Air Force, 13 (BYU trailed 13-37)

BYU scored less than 20 points in the 2nd half 01/15/00 vs. Utah, 19

Opponent scored 50 or more points in a half 1/3/19 at Pacific, 50, 2nd half

BYU scored 50 or more points in the first half

BYU scored 50 or more points in the second half 12/15/18 vs. UNLV, 53

BYU scored 60 or more points in the first half 11/25/14 vs. Chaminade, 66

12/05/18 vs. Utah State, 53

BYU scored 60 or more points in the second half 11/21/17 vs. Niagara, 64

Won by 60 or more points (largest margin ever) 12/22/06 vs. W. Oregon (62) 102-40

Won by 50 or more points 02/20/16 vs. San Diego (58) 91-33

Won by 40 or more points 02/20/16 vs. San Diego (58) 91-33

Won by 30 or more points 11/17/18 vs. Alabama A&M (31) 91-60

Won by 25 or more points 11/21/18 vs. Rice (27) 105-78

Lost by 35-plus points 11/22/04 vs. North Carolina (36) 86-50

Lost by 30-plus points 3/04/17 vs. Saint N vs. Saint Mary's (31) 50-81

Lost by 25-plus points 01/15/08 at UNLV (29) 70-41 Played an overtime game 12/15/18 vs. UNLV, 90-92 L (OT)

Won in single overtime 02/15/18 at Pepperdine, 75-70 W (OT)

Lost in overtime 11/28/18 at Illinois State, 89-92 L (OT)

Played a double OT game 11/24/14 vs. San Diego State, 87-92 L (20T)

Played a triple OT game 01/23/14 at Portland, 114-110 L (30T)

Won 15-straight games 2009-10 (15)

Won 10-straight games 2010-11 (10)

Lost 3-straight games 2018-19 vs. vs. UNLV, @ San Diego State, @ Mississippi State

Lost 4-straight games 2013-14 @ Utah, @ Oregon, @ LMU, @ Pepperdine

Lost 5-straight games 2004-05 @ UNM, @ AFA, @ Utah, UNLV, vs. UNM (at MWC)

Lost 9-straight games 1997-98

Lost 10-straight games 1996-97 (21) - school record

Played an NCAA tournament game 03/20/14 vs. Oregon-NCAA 2nd Round, 68-87

Won an NCAA tournament game 03/13/12 vs. Iona-NCAA 1st Round, 78-72

 Won two
 NCAA tournament games

 1980-81
 Princeton 60-51, UCLA 78-55, Notre Dame

 51-50, then lost to Virginia 60-74
 Wofford 74-66, Gonzaga 89-67

Won three NCAA Tournament games
1980-81 Princeton 60-51, UCLA 78-55, Notre Dame
51-50, then lost to Virginia 60-74

Played in the NIT 03/15/17 vs. UT Arlington, 89-105 L

Won an NIT game 03/22/16 vs. Creighton, 88-82 W

Won two NIT games 2015-16 UAB 97-79, Virginia Tech 80-77, Creighton 88-82

Won three NIT games 2015-16 Advanced to NIT semifinals 2012-13 Advanced to NIT semifinals 1965-66 NIT CHAMPIONS 1950-51 NIT CHAMPIONS

Won a conference tournament 2000-01

Won a regular season conference title 2010-11

Won a conference regular season outright

Defeated a ranked team 03/05/18 vs. Saint Mary's (20/22), 85-72

Defeated a ranked team at home 02/04/16 vs. Saint Mary's (rv/25), 70-59

Defeated a ranked team on the road 02/25/17 at Gonzaga (1/1), 79-71

Was ranked in the top 25 AP Poll 03/14/11 Ranked 10th

Was ranked in the top 25 Coaches Poll 03/29/11 Ranked 13th

Finished season ranked in the top 25 polls 2010-11 10th (AP), 13th (Coaches)

Official Basketball Box Score -- Game Totals -- Final Statistics BYU vs Nevada 11/06/18 8:06 p.m. at Reno, Nevada (Lawlor Events Center)

BYU 70 • 0-1

			Total	3-Ptr		Ret	oun	ids							
##	Player		FG-FGA	FG-FGA	FT-FTA	Off	Def	Tot	PF	TP	Α	TO	Blk	Stl	Min
23	Childs, Yoeli	f	7-15	0-1	2-2	3	9	12	5	16	3	0	0	0	26
33	Nixon, Dalton	f	2-5	0-2	0-0	0	1	1	5	4	1	1	0	1	17
00	Hardnett,Jashire	g	6-15	1-5	4-6	0	4	4	3	17	3	1	0	0	27
02	Seljaas,Zac	g	3-6	2-5	0-0	0	5	5	3	8	0	0	1	0	24
30	Haws,TJ	g	2-9	1-5	0-0	1	3	4	2	5	5	5	0	2	32
01	Bergersen,Rylan		1-4	1-3	3-5	0	1	1	0	6	0	0	0	1	13
24	Cannon, McKay		1-6	1-6	0-0	0	1	1	1	3	2	0	0	0	20
25	Baxter, Gavin		2-2	0-0	0-1	2	2	4	4	4	1	0	1	0	15
40	Lee,Kolby		1-1	0-0	0-0	1	1	2	0	2	0	0	0	0	4
41	Worthington,Luke		0-1	0-0	0-0	0	2	2	3	0	1	0	0	0	3
44	Harding, Connor		1-5	0-4	3-5	0	3	3	1	5	1	0	2	0	19
	Team					2	3	5				1			
	Totals		26-69	6-31	12-19	9	35	44	27	70	17	8	4	4	200

FG % 1st Half: 11-35 31.4% 2nd half: 15-34 44.1% Game: 26-69 37.7% 3FG % 1st Half: 3-16 18.8% 2nd half: 3-15 20.0% Game: 6-31 19.4% FT % 1st Half: 9-13 69.2% 2nd half: 3-6 50.0% Game: 12-19 63.2%

Deadball Rebounds

Nevada 86 • 1-0

			Total	3-Ptr		Rel	ooun	ıds							
##	Player		FG-FGA	FG-FGA	FT-FTA	Off	Def	Tot	PF	TP	Α	TO	Blk	Stl	Min
00	THURMAN, Tre'Shawn	f	1-2	1-1	2-2	2	7	9	5	5	0	2	0	1	21
15	PORTER, Trey	f	3-7	0-0	3-6	3	4	7	1	9	0	1	3	0	22
24	CAROLINE, Jordan	f	8-16	0-1	9-14	4	12	16	2	25	2	0	0	1	38
10	MARTIN, Caleb	g	4-13	3-9	10-12	0	3	3	4	21	2	1	0	1	24
11	MARTIN, Cody	g	0-4	0-2	0-0	1	6	7	3	0	11	2	1	1	29
02	HENSON, Corey		2-6	0-3	2-2	0	0	0	3	6	2	0	0	0	25
05	ZOUZOUA, Nisré		2-7	1-5	0-0	0	1	1	1	5	0	1	0	0	12
21	BROWN, Jordan		1-2	0-0	1-2	0	0	0	1	3	1	1	0	0	5
22	JOHNSON, Jazz		4-9	3-7	1-1	0	2	2	0	12	1	0	0	0	24
	Team					1	2	3							
	Totals		25-66	8-28	28-39	11	37	48	20	86	19	8	4	4	200

FG % 1st Half: 10-37 27.0% 2nd half: 15-29 51.7% Game: 25-66 37.9% 3FG % 1st Half: 1-12 8.3% 2nd half: 7-16 43.8% Game: 8-28 28.6% FT % 1st Half: 13-21 61.9% 2nd half: 15-18 83.3% Game: 28-39 71.8%

Officials: David Hall, Mike Reed, Larry Spaulding Technical fouls: BYU-None. Nevada-None. Attendance: 11094

Score by periods	1st	2nd	Total
BYU	34	36	70
Nevada	34	52	86

Official Basketball Box Score -- Game Totals -- Final Statistics Utah Valley vs BYU 11/09/18 8:00 pm at Provo, Utah, Marriott Center

Utah Vallev 65 ● 1-1

			Total	3-Ptr											
##	Player		FG-FGA	FG-FGA	FT-FTA	Off	Def	Tot	PF	TP	Α	TO	Blk	StI	Min
44	Baylee Steele	С	0-9	0-1	2-3	7	12	19	1	2	1	2	0	0	24
00	Isaiah White	g	4-15	1-6	0-0	2	1	3	0	9	2	1	1	1	29
02	Jake Toolson	g	6-13	1-3	1-1	1	4	5	2	14	1	1	1	0	37
10	Benjamin Nakwaasah	g	3-15	3-6	1-2	0	6	6	2	10	3	2	0	0	34
11	Conner Toolson	g	3-7	0-4	2-2	1	0	1	4	8	0	1	0	2	26
03	TJ Washington		1-2	0-1	1-1	0	1	1	5	3	4	3	0	0	13
15	Connor MacDougall		4-8	0-0	1-4	2	0	2	4	9	1	1	0	0	14
20	Drew Cotton		0-0	0-0	0-0	0	0	0	1	0	0	0	0	0	3
25	Wyatt Lowell		4-5	1-2	0-0	1	3	4	3	9	1	0	0	1	18
55	Richard Harward		0-1	0-0	1-2	1	2	3	0	1	1	0	0	0	4
	Team					1	1	2							
	Totals		25-75	6-23	9-15	16	30	46	22	65	14	11	2	4	202

FG % 1st Half: 9-40 22.5% 2nd half: 16-35 45.7% 3FG % 1st Half: 2-13 15.4% 2nd half: 4-10 40.0% FT % 1st Half: 6-9 66.7% 2nd half: 3-6 50.0%

RVII 75 a 1-1

			Total	3-Ptr		Rel	oour	ıds į							
##	Player		FG-FGA	FG-FGA	FT-FTA	Off	Def	Tot	PF	TP	Α	TO	Blk	Stl	Min
23	CHILDS, Yoeli	f	7-20	0-5	6-7	2	13	15	2	20	3	3	2	1	38
41	WORTHINGTON, Luke	f	0-2	0-0	0-0	0	1	1	2	0	0	0	1	1	9
00	HARDNETT, Jahshire	g	3-8	0-2	3-4	0	2	2	1	9	4	1	0	1	34
02	SELJAAS, Zac	g	2-4	2-4	1-2	1	3	4	2	7	2	1	1	1	22
30	HAWS, TJ	g	8-13	3-8	4-6	0	4	4	2	23	4	4	0	2	35
01	BERGERSEN, Rylan		0-0	0-0	0-0	0	1	1	0	0	0	0	1	0	5
24	CANNON, McKay		1-3	0-1	1-2	0	0	0	4	3	1	0	0	1	11
25	BAXTER, Gavin		1-1	0-0	0-0	2	4	6	1	2	0	0	1	0	11
33	NIXON, Dalton		2-4	0-0	1-2	3	4	7	2	5	2	3	0	0	17
40	LEE, Kolby		0-2	0-1	0-0	0	0	0	0	0	0	0	0	0	1
44	HARDING, Connor		2-3	1-1	1-2	0	2	2	2	6	2	0	0	1	15
	Team					1	4	5							
	Totals		26-60	6-22	17-25	9	38	47	18	75	18	12	6	8	198

FG % 1st Half: 9-29 31.0% 2nd half: 17-31 54.8% Game: 26-60 43.3% 3FG % 1st Half: 1-10 10.0% 2nd half: 5-12 41.7% Game: 6-22 27.3% FT % 1st Half: 6-10 60.0% 2nd half: 11-15 73.3% Game: 17-25 63.0%

Officials:
Technical fouls: Utah Valley-None. BYU-None.
Attendance: 14628
2018-19 Men's Basketball. Round: 0. BYU vs Utah Valley. Played at .

Score by periods	1st	2nd	Total
Utah Valley	26	39	65
BYU	25	50	75

Last FG - UVU 2nd-00:00, BYU 2nd-02:26. Largest lead - UVU by 7 1st-14:36, BYU by 12 2nd-00:22. UVU led for 15:39. BYU led for 19:33. Game was tied for 04:48.

Off 2nd Fast T/O Chance Break 6 13 4 13 11 7

Score tied - 12 times. Lead changed - 11 times.

Points UVU BYU

Official Basketball Box Score -- Game Totals -- Final Statistics Northwestern St. vs BYU 11/13/18 7:00 pm at Provo, Utah, Marriott Center

Northwestern St. 57 • 4-8

		Total	3-Ptr		Reb	oun	ıds							
##	Player	FG-FGA	FG-FGA	FT-FTA	Off	Def	Tot	PF	TP	Α	TO	Blk	Stl	Min
20	Ishmael Lane f	7-18	1-3	3-4	1	6	7	2	18	3	2	0	1	25
23	Darian Dixon f	1-10	1-2	0-0	1	1	2	4	3	0	1	1	1	21
00	C. J. Jones g	1-4	0-2	0-0	0	0	0	2	2	1	0	0	2	26
01	LaTerrance Reed g	1-6	0-2	2-2	1	1	2	3	4	1	1	0	0	18
10	Malik Metoyer g	0-1	0-0	0-0	1	1	2	1	0	1	1	0	0	19
03	Alex Comanita	1-2	1-1	0-0	0	1	1	1	3	0	2	0	0	16
12	John Norvel	3-9	3-6	4-5	1	3	4	3	13	0	0	0	2	25
21	Vontay Ott	1-7	0-3	0-0	2	3	5	1	2	1	0	1	2	15
32	Larry Owens	5-7	0-0	2-4	1	6	7	3	12	0	4	0	0	21
35	Dalin Williams	0-0	0-0	0-0	0	1	1	2	0	0	3	0	0	14
	Team				1	0	1				1			
	Totals	20-64	6-19	11-15	9	23	32	22	57	7	15	2	8	200

FG % 1st Half: 10-31 22.3% 2nd half: 10-33 30.3% Game: 20-64 31.3% 3FG % 1st Half: 3-8 37.5% 2nd half: 3-11 27.3% Game: 6-19 31.6% FT % 1st Half: 2-3 66.7% 2nd half: 9-12 75.0% Game: 11-15 73.3%

26

			lotai	3-Ptr		. Kei	oour	ıas							
##	Player		FG-FGA	FG-FGA	FT-FTA	Off	Def	Tot	PF	TP	Α	TO	Blk	Stl	Min
23	CHILDS, Yoeli	f	7-13	0-1	4-6	5	11	16	4	18	3	2	2	1	28
33	NIXON, Dalton	f	5-9	1-4	4-4	0	2	2	4	15	1	0	1	0	19
00	HARDNETT, Jahshire	g	2-5	1-3	4-4	1	1	2	0	9	3	4	0	2	22
02	SELJAAS, Zac	g	2-5	2-5	2-2	0	2	2	0	8	2	2	0	0	22
30	HAWS, TJ	g	5-8	2-4	0-1	0	6	6	0	12	4	1	1	0	34
01	BERGERSEN, Rylan		1-1	0-0	0-0	0	1	1	1	2	0	1	0	0	7
13	MAUGHAN, Taylor		0-1	0-1	0-0	0	0	0	0	0	0	0	0	0	2
21	TROY, Evan		0-0	0-0	0-0	0	2	2	0	0	0	0	0	0	4
24	CANNON, McKay		0-2	0-2	0-0	0	2	2	1	0	1	2	0	0	12
25	BAXTER, Gavin		1-4	0-0	2-3	0	1	1	2	4	0	0	4	0	16
40	LEE, Kolby		1-3	0-0	1-2	1	0	1	1	3	0	0	0	0	5
41	WORTHINGTON, Luke		0-1	0-0	0-0	1	2	3	0	0	0	0	0	1	10
44	HARDING, Connor		4-7	1-2	2-3	0	4	4	2	11	1	3	0	1	19
	Team					0	0	0							
	Totals		28-59	7-22	19-25	8	34	42	15	82	15	15	8	5	200

FG % 1st Half: 15-31 48.4% 2nd half: 13-28 46.4% Game: 28-59 47.5% 3FG % 1st Half: 4-13 30.8% 2nd half: 3-9 33.3% Game: 7-22 31.8% FT % 1st Half: 8-8 100.0 2nd half: 11-17 64.7% Game: 19-25 76.0%

Officials: Randy Heimerman, Kelly Pfeifer, Mike Scyphers Technical fouls: Northwestern St.-None. BYU-None. Attendance: 10886

Score by periods	1st	2nd	Total
Northwestern St.	25	32	57
BYU	42	40	82

Last FG - NSU 2nd-02:17, BYU 2nd-00:23. Largest lead - NSU by 2 1st-19:39, BYU by 28 2nd-08:17. NSU led for 00:20, BYU led for 36:23, Game was tied for 03:17.

Points NSU BYU	In Paint 16 40	Off T/O 10 12	2nd Chance 4 13	Fast Break 4 13	Bench 30 20
----------------------	-------------------------	------------------------	--------------------------	--------------------------	-------------------

Score tied - 5 times. Lead changed - 1 time.

Official Basketball Box Score -- Game Totals -- Final Statistics Oral Roberts vs BYU 11/15/18 7:00 pm at

Oral Roberts 65 • 1-4

Or.	ai Roberts 65 • 1-4														
			Total	3-Ptr											
##	Player		FG-FGA	FG-FGA	FT-FTA	Off	Def	Tot	PF	TP	Α	TO	Blk	Stl	Min
21	Kerwin Smith	f	2-5	0-0	0-0	0	8	8	5	4	0	2	0	0	17
23	Emmanuel Nzekwesi	f	4-7	0-2	0-2	0	6	6	2	8	2	1	1	1	21
03	Kaelen Malone	g	4-9	2-4	2-2	0	2	2	4	12	7	1	0	1	31
10	Sam Kearns	g	1-6	1-4	0-0	0	1	1	2	3	3	2	1	0	23
13	Aidan Saunders	g	3-8	0-1	0-1	0	1	1	2	6	2	3	1	0	24
00	Kevin Obanor		3-8	1-4	5-7	1	4	5	3	12	0	0	1	0	14
11	Carlos Jürgens		1-2	1-2	0-0	0	0	0	0	3	1	2	0	0	25
14	D.J. Weaver		2-5	1-3	0-1	0	1	1	0	5	0	0	1	0	16
22	Francis LÄ• cis		1-4	0-3	0-1	1	3	4	0	2	0	1	0	0	8
33	Emir Ahmedic		1-1	0-0	2-4	0	3	3	1	4	0	1	0	0	10
34	Chris Miller		3-7	0-0	0-0	0	3	3	3	6	0	0	0	0	12
	Team					1	2	3							
	Totals		25-62	6-23	9-18	3	34	37	22	65	15	13	5	2	201

FG % 1st Half: 11-28 39.3% 2nd half: 14-34 41.2% Game: 25-62 40.3% 3FG % 1st Half: 4-10 40.0% 2nd half: 2-13 15.4% Game: 6-23 26.1% FT % 1st Half: 5-7 71.4% 2nd half: 4-11 36.4% Game: 9-18 50.0%

Total 2 Dtv

BYU 85 • 3-1

			lotai	3-Ptr		Kei	ooun	as							
##	Player		FG-FGA	FG-FGA	FT-FTA	Off	Def	Tot	PF	TP	Α	TO	Blk	Stl	Min
23	CHILDS, Yoeli	f	9-19	2-4	4-6	1	13	14	1	24	3	2	1	1	31
33	NIXON, Dalton	f	1-7	0-2	4-5	3	2	5	3	6	1	0	0	0	16
00	HARDNETT, Jahshire	g	6-11	1-3	3-3	1	3	4	0	16	4	1	0	2	29
02	SELJAAS, Zac	g	2-8	1-5	0-0	0	2	2	2	5	1	1	1	1	23
30	HAWS, TJ	g	1-7	0-3	6-6	1	7	8	2	8	6	0	0	1	31
01	BERGERSEN, Rylan		3-5	1-2	0-0	0	1	1	0	7	0	0	0	0	8
13	MAUGHAN, Taylor		0-0	0-0	0-0	0	0	0	0	0	0	0	0	0	2
21	TROY, Evan		1-1	0-0	0-0	0	1	1	0	2	0	0	0	0	3
24	CANNON, McKay		1-2	0-1	0-0	0	0	0	0	2	2	2	0	0	7
25	BAXTER, Gavin		1-2	0-0	2-2	2	1	3	3	4	0	0	0	0	14
40	LEE, Kolby		0-1	0-1	0-0	0	2	2	2	0	1	1	0	0	7
41	WORTHINGTON, Luke		0-0	0-0	1-2	0	1	1	4	1	0	0	0	0	7
44	HARDING, Connor		4-8	1-3	1-2	2	5	7	1	10	1	0	0	2	22
	Team					2	2	4				1			
	Totals		29-71	6-24	21-26	12	40	52	18	85	19	8	2	7	200

FG % 1st Half: 13-32 40.6% 2nd half: 16-39 41.0% Game: 29-71 40.8% 3FG % 1st Half: 5-15 33.3% 2nd half: 1-9 11.1% Game: 6-24 25.0% FT % 1st Half: 12-13 92.3% 2nd half: 9-13 69.2% Game: 21-26 80.8%

Officials: Technical fouls: Oral Roberts-None. BYU-None. Attendance: 10179 2018-19 Men's Basketball. Round: 0. BYU vs Oral Roberts. Played at .

Score by periods	1st	2nd	Total
Oral Roberts	31	34	65
BYU	43	42	85

Last FG - ORU 2nd-00:38, BYU 2nd-00:53. Largest lead - ORU by 2 1st-19:14, BYU by 26 2nd-11:15. ORU led for 03:51. BYU led for 32:01. Game was tied for 04:08.

Off 2nd T/O Chance 6 3 16 13

Score tied - 7 times. Lead changed - 11 times.

Official Basketball Box Score -- Game Totals -- Final Statistics Alabama A&M vs BYU 11/17/18 12:00 am at

Alabama A&M 60 • 0-4

			Total	3-Ptr		Rel	ooun	ds							
##	Player		FG-FGA	FG-FGA	FT-FTA	Off	Def	Tot	PF	TP	Α	TO	Blk	Stl	Min
01	Andre Kennedy	f	1-10	0-1	0-0	2	7	9	1	2	1	0	2	0	27
22	Gerron Scissum	f	1-8	0-1	0-0	1	0	1	5	2	2	0	0	0	13
00	Jalen Reeder	g	5-11	1-2	0-0	1	3	4	1	11	1	1	0	0	34
02	Brandon Miller	g	2-8	1-2	0-0	0	4	4	2	5	2	3	0	1	32
34	Walter Jones Jr.	g	2-2	1-1	1-2	0	3	3	4	6	1	3	0	0	24
03	TRE TODD		2-4	1-1	3-4	0	1	1	1	8	2	1	0	0	16
11	Brandon Wright		0-1	0-0	0-0	0	1	1	1	0	0	0	0	1	9
12	Brandon Powell		0-1	0-1	2-2	1	1	2	0	2	0	0	0	0	5
20	Shaquille Seville		2-3	0-0	0-3	0	3	3	3	4	0	0	0	0	11
24	Evan Wiley		7-16	3-8	1-1	3	3	6	3	18	5	1	0	0	24
30	Brandon Houston		1-2	0-0	0-0	0	0	0	0	2	0	0	0	0	5
	Team					2	1	3							
	Totals		23-66	7-17	7-12	10	27	37	21	60	14	9	2	2	200

FG % 1st Half: 9-35 25.7% 2nd half: 14-31 45.2% Game: 23-66 34.8% 3FG % 1st Half: 2-8 25.0% 2nd half: 5-9 55.6% Game: 7-17 41.2% FT % 1st Half: 4-4 100.0 2nd half: 3-8 37.5% Game: 7-12 58.3%

BYU 91 • 4-1

			Total	3-Ptr		Rel	ooun	ds							
##	Player		FG-FGA	FG-FGA	FT-FTA	Off	Def	Tot	PF	TP	Α	TO	Blk	Stl	Min
23	CHILDS, Yoeli	f	7-10	0-0	4-4	4	8	12	1	18	4	0	0	0	30
33	NIXON, Dalton	f	4-7	0-1	0-0	3	2	5	2	8	1	0	1	1	20
00	HARDNETT, Jahshire	g	2-6	0-1	1-1	0	3	3	1	5	3	0	0	0	25
02	SELJAAS, Zac	g	5-11	5-8	0-0	0	2	2	2	15	1	1	1	0	23
30	HAWS, TJ	g	9-12	1-2	0-0	0	3	3	2	19	6	1	1	2	25
01	BERGERSEN, Rylan		1-4	1-4	5-9	0	3	3	0	8	0	1	0	1	17
13	MAUGHAN, Taylor		0-1	0-1	0-0	0	1	1	1	0	0	0	0	0	4
21	TROY, Evan		0-1	0-0	0-0	0	1	1	0	0	0	1	0	0	3
24	CANNON, McKay		0-0	0-0	0-0	0	2	2	1	0	0	0	0	0	14
40	LEE, Kolby		0-3	0-1	0-0	0	1	1	2	0	0	0	0	0	6
41	WORTHINGTON, Luke		2-4	0-0	5-6	1	5	6	2	9	1	0	0	0	15
44	HARDING, Connor		3-7	1-4	2-3	0	6	6	1	9	2	0	0	0	18
	Team					2	0	2							
	Totals		33-66	8-22	17-23	10	37	47	15	91	18	4	3	4	200

FG % 1st Half: 16-32 50.0% 2nd half: 17-34 50.0% Game: 33-66 50.0% 3FG % 1st Half: 4-9 44.4% 2nd half: 4-13 30.8% Game: 8-22 36.4% FT % 1st Half: 10-13 76.9% 2nd half: 7-10 70.0% Game: 17-23 73.4%

Deadball Rebounds 2

Officials: Rick Randall,Eric Curry,Verne Harris Technical fouls: Alabama A&M-None. BYU-None. Attendance: 12206 2018-19 Men's Basketball. Round: 0. Alabama A&M vs BYU. Played at .

Score by periods	1st	2nd	Total
Alabama A&M	24	36	60
BYU	46	45	91

In Off 2nd Fast
Paint T/O Chance Break Bench
18 4 5 0 34
44 10 12 24 26 Score tied - 0 times. Lead changed - 0 times.

Last FG - AAM 2nd-02:27, BYU 2nd-06:45. Largest lead - AAM None, BYU by 40 2nd-06:45. AAM led for 00:00. BYU led for 38:47. Game was tied for 00:53.

11/21/18 7:00 pm at Rice 78 • 3-3

Official Basketball Box Score -- Game Totals -- Final Statistics

Rice vs BYU

			Total	3-Ptr		Rel	ooun	ıds							
##	Player		FG-FGA	FG-FGA	FT-FTA	Off	Def	Tot	PF	TP	Α	TO	Blk	Stl	Min
32	Jack Williams	f	3-8	0-1	1-2	1	6	7	3	7	0	0	0	0	25
42	Quentin Millora-Brow	f	1-3	0-0	0-2	1	3	4	2	2	3	2	0	0	25
01	Josh Parrish	g	2-8	0-3	3-3	2	1	3	3	7	2	2	1	0	23
03	Ako Adams	g	5-7	3-5	4-4	0	4	4	4	17	1	1	0	0	24
23	Drew Peterson	g	4-6	1-2	2-2	0	4	4	2	11	1	1	0	0	21
00	Payton Moore		4-6	0-0	1-4	0	0	0	2	9	0	2	0	1	15
02	Trey Murphy III		2-4	2-3	0-0	1	1	2	2	6	1	0	0	0	21
10	Robert Martin		5-13	1-5	1-1	0	3	3	4	12	3	3	1	1	22
24	Chris Mullins		3-8	1-2	0-0	1	2	3	1	7	1	2	0	1	21
35	Tim Harrison		0-1	0-1	0-0	0	0	0	0	0	0	0	0	0	2
	Team					3	2	5							
	Totals		29-64	8-22	12-18	9	26	35	23	78	12	13	2	3	199

FG % 1st Half: 17-31 54.8% 2nd half: 12-33 36.4% Game: 29-64 45.3% 3FG % 1st Half: 5-12 41.7% 2nd half: 3-10 30.0% Game: 8-22 36.4% FT% 1st Half: 4-6 66.7% 2nd half: 8-12 66.7% Game: 12-18 66.7%

Deadball Rebounds

BYU 105 • 5-1

			Total	3-Ptr		Rel	oour	ıds							
##	Player		FG-FGA	FG-FGA	FT-FTA	Off	Def	Tot	PF	TP	Α	TO	Blk	Stl	Min
23	CHILDS, Yoeli	f	13-18	1-2	1-1	1	6	7	2	28	5	2	2	1	31
33	NIXON, Dalton	f	1-5	0-1	0-0	3	2	5	1	2	1	0	0	1	23
00	HARDNETT, Jahshire	g	6-7	3-4	5-5	0	3	3	4	20	1	1	0	1	23
02	SELJAAS, Zac	g	2-8	1-5	2-3	1	3	4	0	7	1	1	1	1	28
30	HAWS, TJ	g	6-9	3-5	3-3	0	4	4	2	18	8	1	0	1	31
01	BERGERSEN, Rylan		2-5	0-3	2-2	0	3	3	2	6	3	0	0	0	12
13	MAUGHAN, Taylor		0-0	0-0	0-0	0	0	0	0	0	0	0	0	0	2
21	TROY, Evan		0-1	0-0	0-0	0	0	0	0	0	0	1	0	0	3
24	CANNON, McKay		3-3	1-1	1-1	0	1	1	4	8	1	0	0	0	12
25	BAXTER, Gavin		1-3	0-1	0-0	0	2	2	1	2	1	0	0	0	12
40	LEE, Kolby		2-3	0-0	1-2	1	0	1	1	5	0	0	0	0	3
41	WORTHINGTON, Luke		0-0	0-0	0-0	0	0	0	2	0	0	0	0	0	5
44	HARDING, Connor		3-8	1-6	2-3	1	6	7	1	9	2	0	1	0	16
	Team					0	1	1							
	Totals		39-70	10-28	17-20	7	31	38	20	105	23	6	4	5	201

FG % 1st Half: 21-36 58.3% 2nd half: 18-34 52.9% Game: 39-70 55.7% 3FG % 1st Half: 7-16 43.8% 2nd half: 3-12 25.0% Game: 10-28 35.7% FT % 1st Half: 5-6 83.3% 2nd half: 12-14 85.7% Game: 17-20 85.5%

Deadball Rebounds 1

Officials: Glen Mayberry,Kelly Pfeifer,LArry Spaulding Technical fouls: Rice-None. BYU-None. Attendance: 11631 2018-19 Men's Basketball. Round: 0. BYU vs Rice. Played at .

Score by periods	1st	2nd	Total
Rice	43	35	78
BYU	54	51	105

Last FG - RU 2nd-00:31, BYU 2nd-01:18. Largest lead - RU by 3 1st-11:45, BYU by 31 2nd-02:17. RU led for 02:01. BYU led for 36:00. Game was tied for 01:59.

In Off 2nd Fast
Paint T/O Chance Break Bench
30 4 13 6 34
52 14 8 14 30

Points

Official Basketball Box Score -- Game Totals -- Final Statistics Houston vs BYU 11/24/18 4:00 pm at

Total 3-Ptr

Houston 76 • 4-0

BYU 62 • 5-2

		· IOCai	. J-ru			Doui	ius .							
##	Player	FG-FGA	FG-FGA	FT-FTA	Off	Def	Tot	PF	TP	Α	TO	Blk	Stl	Min
23	Cedrick Alley Jr. f	7-11	5-8	0-0	2	4	6	1	19	6	1	1	0	32
24	Breaon Brady f	8-12	0-0	1-1	3	4	7	4	17	1	3	1	0	22
03	Armoni Brooks g	1-8	1-5	0-0	0	3	3	4	3	2	2	0	0	38
05	Corey Davis Jr. g	9-17	3-7	3-3	1	2	3	0	24	4	1	0	3	38
25	Galen Robinson, Jr. g	1-3	0-2	0-0	0	2	2	4	2	6	0	0	1	23
02	Landon Goesling	0-1	0-1	0-0	0	1	1	0	0	0	0	0	0	6
11	Nate Hinton	3-6	2-3	0-0	0	6	6	3	8	1	1	0	2	23
55	Brison Gresham	1-1	0-0	1-2	2	1	3	3	3	1	0	0	0	18
	Team				3	2	5				3			
	Totals	30-59	11-26	5-6	11	25	36	19	76	21	11	2	6	200

Rehounds

FG % 1st Half: 14-28 50.0% 2nd half: 16-31 51.6% Game: 30-59 50.8% 3FG % 1st Half: 5-12 41.7% 2nd half: 6-14 42.9% Game: 11-26 42.3% FT % 1st Half: 4-5 80.0% 2nd half: 1-1 10.0 Game 5-6 83.0%

Deadball Rebounds 0

			Total	3-Ptr		Rel	oour	ıds							
##	Player		FG-FGA	FG-FGA	FT-FTA	Off	Def	Tot	PF	TP	Α	TO	Blk	Stl	Min
23	CHILDS, Yoeli	f	7-15	1-4	1-2	3	6	9	1	16	1	2	0	0	34
33	NIXON, Dalton	f	2-4	0-2	1-2	3	3	6	4	5	4	1	0	0	30
00	HARDNETT, Jahshire	g	2-5	0-2	0-0	0	3	3	1	4	0	2	0	1	23
02	SELJAAS, Zac	g	0-2	0-2	4-5	1	2	3	2	4	4	1	0	0	26
30	HAWS, TJ	g	9-19	6-12	1-1	0	1	1	1	25	3	0	0	1	35
01	BERGERSEN, Rylan		0-2	0-2	0-0	0	1	1	0	0	0	0	0	0	7
24	CANNON, McKay		2-3	1-2	0-0	0	0	0	1	5	1	1	0	1	13
25	BAXTER, Gavin		0-1	0-0	0-0	0	0	0	0	0	0	1	0	0	5
41	WORTHINGTON, Luke		0-1	0-0	2-2	1	0	1	0	2	0	0	0	2	9
44	HARDING, Connor		0-2	0-2	1-2	0	1	1	1	1	0	1	0	0	18
	Team					1	2	3							
	Totals		22-54	8-28	10-14	9	19	28	11	62	13	9	0	- 5	200

Deadball Rebounds

Officials: Ryan McDaniel, Daryl Gelinas, Kevin Brill Technical fouls: Houston-None. BYU-None. Attendance: 10959

2018-19 Men's Basketball. Round: 0. BYU vs Houston. Played at .

Score by periods	1st	2nd	Total
Houston	37	39	76
BYU	32	30	62

Last FG - UH 2nd-02:59, BYU 2nd-00:45. Largest lead - UH by 21 2nd-02:59, BYU by 2 1st-19:34. UH led for 35:49. BYU led for 01:12. Game was tied for 02:59.

	In	Off	2nd	Fast	
Points	Paint	T/O	Chance	Break	Bench
UH	32	12	7	10	11
BYU	18	16	8	11	8

Score tied - 3 times. Lead changed - 5 times.

Official Basketball Box Score -- Game Totals -- Final Statistics BYU vs Illinois State 11/28/18 7:02 pm at Doug Collins Court at Redbird Arena

BYU 89 • 5-3

			Total	3-Ptr		Rel	bour	ıds .							
##	Player		FG-FGA	FG-FGA	FT-FTA	Off	Def	Tot	PF	TP	Α	TO	Blk	Stl	Min
23	CHILDS, Yoeli	f	10-21	3-5	4-6	4	12	16	3	27	6	5	2	1	42
33	NIXON, Dalton	f	3-5	0-1	1-4	4	3	7	4	7	1	2	0	1	26
00	HARDNETT, Jahshire	g	1-7	0-3	7-8	1	2	3	3	9	2	1	0	4	31
02	SELJAAS, Zac	g	3-10	2-7	1-2	1	3	4	0	9	4	0	0	0	35
30	HAWS, TJ	g	6-18	1-8	9-10	1	7	8	4	22	6	2	0	0	40-
24	CANNON, McKay		0-2	0-1	0-0	0	1	1	1	0	1	1	0	0	7
25	BAXTER, Gavin		4-4	0-0	0-3	0	2	2	1	8	0	0	1	0	10
41	WORTHINGTON, Luke		1-1	0-0	0-0	0	2	2	1	2	0	1	0	0	5
44	HARDING, Connor		1-4	0-3	3-3	1	3	4	2	5	0	2	0	0	29
	Team					2	1	3							
	Totals		29-72	6-28	25-36	14	36	50	19	89	20	14	3	6	225

FG % 1st Half: 17-33 51.5% 2nd half: 11-31 35.5% OT: 1-8 12.5% Game: 29-72 40.3% Deadball 3FG % 1st Half: 2-12 16.7% 2nd half: 4-12 33.3% OT: 0-4 0.0% Game: 6-28 21.4% Rebounds FT % 1st Half: 4-7 57.1% 2nd half: 12-18 66.7% OT: 9-11 81.8% Game: 25-36 64.4% 4

Illinois State 92 ● 6-2

		Total	3-Ptr		Reb	ooun	ıds į							
##	Player	FG-FGA	FG-FGA	FT-FTA	Off	Def	Tot	PF	TP	Α	TO	Blk	Stl	Min
10	Fayne, Phil f	7-18	0-0	6-6	5	5	10	4	20	1	0	2	2	38
02	Copeland, Zach	5-13	2-5	2-2	0	7	7	5	14	7	3	2	0	38
03	Evans, Keyshawn g	5-11	3-7	2-2	0	2	2	5	15	2	3	0	0	31
11	Jefferson, Josh	4-12	3-9	6-7	0	3	3	2	17	4	1	0	3	36
52	Yarbrough, Milik g	7-13	4-5	1-1	1	7	8	5	19	3	3	0	1	28
00	Gassman, Isaac	0-1	0-0	0-0	1	2	3	0	0	0	0	0	0	5
13	Idowu, Rey	0-3	0-0	0-0	2	1	3	1	0	0	0	0	0	6
22	Chastain, Matt	1-1	0-0	0-0	1	3	4	3	2	1	0	0	1	17
23	Tinsley, William	2-6	1-4	0-0	1	4	5	1	5	0	3	0	0	26
	Team				0	2	2							
	Totals	31-78	13-30	17-18	11	36	47	26	92	18	13	4	7	225

FG % 1st Half: 12-36 33.3% 2nd half: 15-31 48.4% OT: 4-11 36.4% Game: 31-78 39.7% Deadball 3FG % 1st Half: 5-14 35.7% 2nd half: 61-34 46.2% OT: 2-3 66.7% Game: 13-30 43.3% Rebounds FT% 1st Half: 2-2 100.0 2nd half: 11-12 91.7% OT: 4-4 100.0 Game: 17-18 94.4% 1

Officials: John Higgins, Tony Padilla, David Hall Technical fouls: BYU-None. Illinois State-None. Attendance: 6187

Home: #52, Yarbrough (2nd 2:18); #3, Evans (10T 4:26); #2 Copeland (10T 1:28).

Score by periods	1st	2nd	ОТ	Total
BYU	40	38	11	89
Illinois State	31	47	14	92

Last FG - BYU OT-02:55, ILS OT-02:20. Largest lead - BYU by 14 2nd-16:34, ILS by 6 1st-17:02. BYU led for 25:36. ILS led for 11:25. Game was tied for 07:59.

Score tied - 11 times. Lead changed - 10 times.

Official Basketball Box Score -- Game Totals -- Final Statistics BYU vs Weber State 12/01/18 7:00 p.m. at Ogden, Utah (Dee Events Center)

BYU 103 • 5-4

			Total	3-Ptr		Rel	ooun	ıds							
##	Player		FG-FGA	FG-FGA	FT-FTA	Off	Def	Tot	PF	TP	Α	TO	Blk	Stl	Min
00	HARDNETT, Jahshire	f	11-15	0-0	2-4	1	3	4	3	24	1	1	0	0	32
02	SELJAAS, Zac	f	3-4	1-2	0-0	0	1	1	0	7	1	1	0	0	20
23	CHILDS, Yoeli	С	13-23	2-5	3-7	0	7	7	5	31	3	3	2	0	36
30	HAWS, TJ	g	1-9	0-3	6-7	0	3	3	5	8	3	2	0	0	31
33	NIXON, Dalton	g	3-4	0-1	2-2	0	3	3	3	8	2	4	0	0	17
01	BERGERSEN, Rylan		1-3	1-2	0-0	0	0	0	1	3	0	0	0	0	6
21	TROY, Evan		0-0	0-0	0-0	0	0	0	0	0	0	0	0	0	0+
24	CANNON, McKay		3-3	1-1	0-0	1	2	3	1	7	3	0	0	1	22
25	BAXTER, Gavin		0-0	0-0	0-0	0	0	0	3	0	0	1	0	0	5
41	WORTHINGTON, Luke		3-5	0-0	1-2	1	4	5	0	7	0	0	0	0	14
44	HARDING, Connor		3-3	0-0	2-2	1	4	5	5	8	1	0	0	0	17
	Team					2	2	4							
	Totals		41-69	5-14	16-24	6	29	35	26	103	14	12	2	1	200

FG % 1st Half: 19-34 55.9% 2nd half: 22-35 62.9% Game: 41-69 59.4% 3FG % 1st Half: 1-6 16.7% 2nd half: 4-8 50.0% Game: 5-14 35.7% FT % 1st Half: 7-10 70.0% 2nd half: 9-14 64.3% Game: 16-24 66.7% Deadball Rebounds

Weber State 113 • 5-2

		lotai	3-Ptr		. Kei	ooun	ias .							
##	Player	FG-FGA	FG-FGA	FT-FTA	Off	Def	Tot	PF	TP	Α	TO	Blk	Stl	Min
05	JOHN, Cody	8-15	0-3	6-9	2	6	8	3	22	0	1	0	0	32
23	CHAPMAN, Brekkott	4-9	3-7	2-2	1	7	8	4	13	5	0	1	3	27
44	BRAXTON, Zach	3-6	0-0	4-7	4	7	11	4	10	0	1	0	0	22
10	HARDING, Jerrick	11-17	4-6	4-4	1	3	4	5	30	1	2	0	2	28
12	BARNES, Israel	3-9	1-4	1-2	0	1	1	3	8	2	0	0	0	24
00	NERO, Caleb	3-5	1-1	5-8	0	0	0	0	12	3	0	0	3	20
02	NELSON, Ricky	1-2	0-1	2-2	0	0	0	1	4	4	1	0	0	19
11	KOZAK, Michal	4-7	2-3	4-4	1	2	3	2	14	1	1	3	0	26
13	KUPSAS, Donatas	0-0	0-0	0-0	0	0	0	0	0	0	0	0	0	2
	Team				0	2	2							
	Totals	37-70	11-25	28-38	9	28	37	22	113	16	6	4	8	200

FG % 1st Half: 15-36 41.7% 2nd half: 22-34 64.7% Game: 37-70 52.9% 3FG % 1st Half: 6-16 37.5% 2nd half: 5-9 55.6% Game: 11-25 44.0% FT % 1st Half: 11-14 78.6% 2nd half: 17-24 70.8% Game: 28-38 73.7%

Officials: Shawn Lehigh, Deldre Carr, Levon Zakarian Technical fouls: BYU-None. Weber State-None. Attendance: 9731

Score by periods	1st	2nd	Total
BYU	46	57	103
Weber State	47	66	113

Last FG - BYU 2nd-00:12, WSU 2nd-00:38. Largest lead - BYU by 6 1st-04:01, WSU by 15 2nd-09:16. BYU led for 11:38. WSU led for 24:38. Game was tied for 03:44.

Off 2nd Fast T/O Chance Break Bench 5 4 6 25 16 12 6 30

Score tied - 8 times. Lead changed - 15 times.

Official Basketball Box Score -- Game Totals -- Final Statistics Utah St. vs BYU 12/05/18 7:00 pm at

Utah St. 80 • 7-2

		Total	3-Ptr		Rel	bour	ıds							
##	Player	FG-FG	A FG-FGA	FT-FTA	Off	Def	Tot	PF	TP	Α	TO	Blk	Stl	Min
10	Quinn Taylor	2-7	0-3	1-2	2	1	3	3	5	2	1	0	1	25
23	Neemias Queta	7-10	0-1	2-3	5	3	8	2	16	0	3	2	3	30
04	Crew Ainge	3-3	0-0	0-0	0	1	1	4	6	0	1	0	0	12
05	Sam Merrill	5-13	1-5	6-6	1	4	5	2	17	2	4	0	1	39
22	Brock Miller	1-3	1-3	0-0	0	2	2	2	3	1	0	0	0	28
01	Tauriawn Knight	0-1	0-1	4-4	0	0	0	0	4	0	0	0	1	3
02	Dwayne Brown Jr.	5-9	0-2	5-6	2	4	6	3	15	0	2	0	1	22
03	John Knight III	5-9	0-0	1-3	1	3	4	3	11	1	3	0	1	20
15	Abel Porter	0-2	0-1	0-0	0	0	0	0	0	0	1	0	0	11
21	Ben Fakira	0-0	0-0	0-0	0	0	0	0	0	0	0	0	0	1
24	Diogo Brito	1-3	1-1	0-0	0	1	1	1	3	0	0	0	0	9
	Team				2	2	4				1			
	Totals	29-60	3-17	19-24	13	21	34	20	80	6	16	2	8	200

FG % 1st Half: 12-34 35.3% 2nd half: 17-26 65.4% Game: 29-60 48.3% 3FG % 1st Half: 0-9 0.0% 2nd half: 3-8 37.5% Game: 3-17 17.6% FT % 1st Half: 10-13 76.9% 2nd half: 9-11 81.8% Game: 19-24 79.2%

ъ.	0 35 4 0 4														
			Total	3-Ptr		Reb	oun	ds							
##	Player		FG-FGA	FG-FGA	FT-FTA	Off	Def	Tot	PF	TP	Α	TO	Blk	Stl	Min
23	CHILDS, Yoeli	f	11-18	1-4	8-8	1	6	7	3	31	1	3	1	5	33
00	HARDNETT, Jahshire	g	3-8	0-2	4-5	0	1	1	1	10	1	2	0	1	26
02	SELJAAS, Zac	g	1-4	1-3	0-0	1	3	4	4	3	1	2	1	0	17
24	CANNON, McKay	g	0-3	0-2	0-0	0	1	1	0	0	1	0	0	0	16
30	HAWS, TJ	g	7-11	4-6	2-3	1	3	4	1	20	7	5	1	0	38
04	EMERY, Nick		4-6	3-4	0-0	0	0	0	4	11	2	0	0	2	19
25	BAXTER, Gavin		0-0	0-0	0-0	0	0	0	1	0	0	0	0	0	3
33	NIXON, Dalton		2-3	0-0	2-2	1	3	4	2	6	3	0	1	3	22
41	WORTHINGTON, Luke		0-0	0-0	0-0	0	0	0	3	0	0	0	0	0	5
44	HARDING, Connor		5-6	2-3	2-3	0	1	1	1	14	1	1	0	0	21
	Team					1	1	2							
	Totals		33-59	11-24	18-21	5	19	24	20	95	17	13	4	11	200
3FG	6 % 1st Half: 19-33 57.6% 6 % 1st Half: 7-13 53.8% 7 % 1st Half: 8-9 88.9%	2nd	i half: 14 i half: 4- i half: 10	-11 36.4	% Gan	ne: 3 ne: 1 ne: 1	1-24	45	.9% .8% .7%						Deadball ebounds 1,1

Officials: Frank Harvey III, Michael Irving, Larry Spaulding Technical fouls: Utah St.-None. BYU-None. Attendance: 11377 2018-19 Men's Basketball. Round: 0. BYU vs Utah St.. Played at .

Score by periods	1st	2nd	Total
Utah St.	34	46	80
BYU	53	42	95

Points USU BYU Last FG - USU 2nd-01:53, BYU 2nd-02:03. Largest lead - USU None, BYU by 22 1st-03:46. USU led for 00:00. BYU led for 39:48. Game was tied for 00:12.

Off 2nd Fast T/O Chance Break Bench 9 12 5 33 22 5 11 31

Score tied - 0 times. Lead changed - 0 times.

Official Basketball Box Score -- Game Totals -- Final Statistics BYU vs Utah 12/08/18 12:00 pm at

Total 3-Ptr

BYU 74 • 7-4

		Total	3-PLF		Ret	ouri	ius .							
##	Player	FG-FGA	FG-FGA	FT-FTA	Off	Def	Tot	PF	TP	Α	TO	Blk	Stl	Min
23	CHILDS, Yoeli f	13-16	1-3	4-5	4	7	11	2	31	2	1	0	0	37
00	HARDNETT, Jahshire g	0-3	0-2	0-0	0	0	0	2	0	1	0	0	0	22
02	SELJAAS, Zac g	5-14	2-8	2-2	1	5	6	3	14	3	2	1	5	37
30	HAWS, TJ g	5-10	3-4	5-5	0	6	6	2	18	4	2	2	0	37
44	HARDING, Connor g	2-5	1-2	0-0	0	5	5	4	5	1	1	0	0	24
01	BERGERSEN, Rylan	0-0	0-0	0-0	0	0	0	0	0	0	0	0	0	1
04	EMERY, Nick	0-3	0-3	0-0	0	1	1	1	0	0	0	0	1	13
13	MAUGHAN, Taylor	0-0	0-0	0-0	0	0	0	0	0	0	1	0	0	0+
21	TROY, Evan	0-0	0-0	0-0	0	0	0	1	0	0	0	0	0	1
24	CANNON, McKay	0-0	0-0	0-0	0	0	0	0	0	0	2	0	0	5
25	BAXTER, Gavin	0-2	0-1	0-0	0	0	0	0	0	0	0	0	0	3
33	NIXON, Dalton	0-1	0-1	2-2	0	2	2	1	2	1	1	0	0	10
40	LEE, Kolby	0-0	0-0	0-0	0	1	1	0	0	0	0	0	0	1
41	WORTHINGTON, Luke	2-3	0-0	0-0	2	1	3	1	4	0	0	0	0	9
	Team				3	2	5							
	Totals	27-57	7-24	13-14	10	30	40	17	74	12	10	3	6	200

Rehounds

FG % 1st Half: 10-27 37.0% 2nd half: 17-30 56.7% Game: 27-57 47.4% 3F6 % 1st Half: 3-10 30.0% 2nd half: 4-14 28.6% Game: 7-24 29.2% FT% 1st Half: 9-9 10.00 2nd half: 4-5 80.0% Game: 13-14 92.9% Deadball Rebounds

Utah 59 • 4-4

		Total	3-Ptr		Rel	ooun	ıds .							
##	Player	FG-FGA	FG-FGA	FT-FTA	Off	Def	Tot	PF	TP	Α	TO	Blk	Stl	Min
03	Donnie Tillman f	2-8	2-6	4-4	3	1	4	1	10	1	1	0	0	29
21	Riley Battin f	3-6	3-6	0-0	1	5	6	2	9	5	1	0	0	30
34	Jayce Johnson f	1-2	0-0	0-0	0	4	4	3	2	0	3	1	0	20
02	Sedrick Barefield g	6-18	3-11	1-3	0	2	2	0	16	1	1	0	1	35
05	Parker Van Dyke g	0-4	0-2	0-0	0	1	1	3	0	2	0	0	0	20
01	Charles Jones	0-3	0-2	0-0	0	0	0	1	0	0	1	0	0	9
11	Both Gach	2-5	0-1	1-1	1	5	6	0	5	3	1	0	0	19
13	Novak Topalovic	0-1	0-0	1-3	0	0	0	2	1	1	1	1	2	17
20	Timmy Allen	4-4	1-1	4-6	0	3	3	2	13	0	2	0	0	19
25	Beau Rydalch	1-1	1-1	0-0	0	0	0	0	3	0	0	0	0	1
31	Brandon Morley	0-0	0-0	0-0	0	0	0	0	0	0	0	0	0	1
	Team				2	0	2							
	Totals	19-52	10-30	11-17	7	21	28	14	59	13	11	2	3	200

FG % 1st Half: 10-26 38.5% 2nd half: 9-26 34.6% Game: 19-52 36.5% 3FG % 1st Half: 5-15 33.3% 2nd half: 5-15 33.3% Game: 10-30 33.3% FT % 1st Half: 3-5 60.0% 2nd half: 8-12 66.7% Game: 11-17 64.7%

Officials: Mike Scyphers, Gregory Nixon, David Hall Technical fouls: BYU-None. Utah-None.

Attendance: 2018-19 Men's Basketball. Round: 0. BYU vs Utah. Played at .

Score by periods	1st	2nd	Total
BYU	32	42	74
Utah	28	31	59

Last FG - BYU 2nd-01:11, UU 2nd-00:11. Largest lead - BYU by 20 2nd-02:09, UU by 3 1st-06:08. BYU led for 33:45. UU led for 02:57. Game was tied for 03:18.

T/O 15 19 Chance Break 14 6 7 6 Paint 34 16

Score tied - 5 times. Lead changed - 8 times.

Official Basketball Box Score -- Game Totals -- Final Statistics Portland St. vs BYU 12/12/18 7:00 pm at

Portland St. 66 • 5-4

		Total	3-Ptr		Ret	ooun	ds							
##	Player	FG-FGA	FG-FGA	FT-FTA	Off	Def	Tot	PF	TP	Α	TO	Blk	Stl	Min
04	Brendan Rumel f	1-2	0-0	1-2	1	3	4	3	3	0	0	0	0	10
13	Jamie Orme f	3-4	0-1	0-0	2	2	4	4	6	1	3	1	1	20
00	Derek Brown g	3-8	1-2	7-8	3	2	5	2	14	2	6	0	0	23
02	Michael Mayhew g	1-12	0-8	0-0	4	2	6	2	2	3	0	0	0	17
03	Holland Woods g	2-9	1-4	2-4	0	5	5	1	7	5	4	0	2	36
10	Robert McCoy	2-6	1-2	0-0	0	3	3	4	5	0	1	0	0	16
11	Deante Strickland	0-3	0-1	0-0	0	1	1	0	0	0	2	0	0	6
15	Vonte Carter	0-0	0-0	0-0	0	0	0	0	0	0	0	0	0	1
22	Juwan Williams	3-7	2-6	1-2	1	4	5	3	9	0	1	0	0	18
23	Rashaad Goolsby	1-1	0-0	6-11	4	0	4	0	8	0	2	0	1	22
32	Filip Fullerton	0-1	0-0	0-0	1	0	1	0	0	0	0	0	0	1
35	Sal Nuhu	5-14	0-0	2-2	3	5	8	3	12	1	0	2	2	30
	Team				9	1	10				2			
	Totals	21-67	5-24	19-29	28	28	56	22	66	12	21	3	6	200

FG % 1st Half: 12-31 38.7% 2nd half: 9-36 25.0% Game: 21-67 31.3% 3FG % 1st Half: 3-10 30.0% 2nd half: 2-14 14.3% Game: 5-24 20.8% FT % 1st Half: 5-8 62.5% 2nd half: 14-21 66.7% Game: 19-29 65.5%

BYU 85 • 8-4

		Total	3-Ptr		Rel	ooun	ds .							
##	Player	FG-FGA	FG-FGA	FT-FTA	Off	Def	Tot	PF	TP	Α	TO	Blk	Stl	Min
23	CHILDS, Yoeli f	4-8	0-0	5-8	0	6	6	2	13	2	1	3	1	24
00	HARDNETT, Jahshire g	3-8	0-1	0-0	0	0	0	2	6	1	1	0	4	23
02	SELJAAS, Zac g	3-8	1-3	4-5	2	2	4	1	11	1	1	0	2	22
30	HAWS, TJ g	9-15	5-10	7-9	0	3	3	2	30	5	2	0	1	33
44	HARDING, Connor g	5-9	0-2	1-2	1	2	3	1	11	3	1	0	1	24
01	BERGERSEN, Rylan	1-2	0-1	0-1	0	4	4	1	2	2	1	1	0	11
04	EMERY, Nick	2-5	1-3	0-0	0	1	1	3	5	6	1	0	2	24
13	MAUGHAN, Taylor	0-0	0-0	0-0	0	1	1	1	0	0	0	0	0	2
21	TROY, Evan	0-2	0-1	0-0	0	0	0	0	0	0	0	0	0	2
24	CANNON, McKay	1-1	0-0	0-0	1	0	1	0	2	1	0	0	0	13
25	BAXTER, Gavin	0-0	0-0	0-0	0	0	0	0	0	0	0	0	0	2
33	NIXON, Dalton	1-2	0-0	0-0	1	4	5	3	2	0	4	0	0	11
40	LEE, Kolby	0-1	0-0	1-2	0	0	0	1	1	0	0	0	0	3
41	WORTHINGTON, Luke	0-0	0-0	2-2	0	0	0	3	2	0	0	0	0	6
	Team				3	1	4							
	Totals	29-61	7-21	20-29	8	24	32	20	85	21	12	4	11	200

FG % 1st Half: 16-30 53.3% 2nd half: 13-31 41.9% Game: 29-61 47.5% 3FG % 1st Half: 3-10 30.0% 2nd half: 4-11 36.4% Game: 7-21 33.3% FT % 1st Half: 10-13 76.9% 2nd half: 10-16 62.5% Game: 20-29 69.0%

Officials: Kelly Pfeifer,Tommy Nunez,John Higgins Technical fouls: Portland St.-Juwan Williams; Michael Mayhew. BYU-None. Attendance: 11563 2018-19 Men's Basketball. Round: 0. BYU vs Portland St.. Played at .

Score by periods	1st	2nd	Total	L
Portland St.	32	34	66	
BYU	45	40	85	l

Last FG - PSU 2nd-00:41, BYU 2nd-02:35. Largest lead - PSU None, BYU by 22 2nd-04:30. PSU led for 00:00. BYU led for 39:18. Game was tied for 00:42.

Off 2nd Fast T/O Chance Break 10 23 9 36 6 18

Score tied - 1 time. Lead changed - 0 times.

Official Basketball Box Score -- Game Totals -- Final Statistics BYU vs UNLV 12-15-18 5:30 PM at T-Mobile Arena (Las Vegas, Nev.)

BYU 90 • 8-5

			Total	3-Ptr		Rel	oour	ıds							
##	Player		FG-FGA	FG-FGA	FT-FTA	Off	Def	Tot	PF	TP	Α	TO	Blk	Stl	Min
00	HARDNETT, Jahshire	*	7-14	0-1	5-6	2	1	3	1	19	3	2	0	2	40
02	SELJAAS, Zac	*	4-8	2-6	0-0	3	3	6	5	10	0	0	0	1	30
23	CHILDS, Yoeli	*	12-21	0-1	1-2	3	8	11	3	25	1	4	0	2	44
30	HAWS, TJ	*	7-10	1-4	4-4	0	1	1	3	19	6	1	0	3	40
44	HARDING, Connor	*	2-5	1-2	0-0	0	0	0	2	5	1	2	0	1	25
01	BERGERSEN, Rylan		0-1	0-0	0-0	0	0	0	3	0	0	1	0	0	7
04	EMERY, Nick		3-6	1-2	2-3	0	4	4	4	9	2	1	0	0	20
24	CANNON, McKay		0-1	0-0	0-0	0	0	0	1	0	0	0	0	0	3
25	BAXTER, Gavin		0-0	0-0	0-3	1	1	2	0	0	0	0	0	0	2
33	NIXON, Dalton		1-1	0-0	1-2	0	0	0	1	3	0	0	0	0	10
41	WORTHINGTON, Luke		0-1	0-0	0-0	0	0	0	1	0	0	0	0	0	4
	Team					3	5	8							
	Totals		36-68	5-16	13-20	12	23	35	24	90	13	11	0	9	225

FG % 1st Half: 14-31 45.2% 2nd half: 19-31 61.3% OT: 3-6 50.0% Game: 36-68 52.9% Deadball 3FG % 1st Half: 1-4 25.0% 2nd half: 4-11 36.4% OT: 0-1 0.0% Game: 5-16 31.3% Rebounds FT % 1st Half: 1-5 20.0% 2nd half: 11-13 84.6% OT: 1-2 50.0% Game: 13-20 65.0% 1

UNLV 92 • 5-4

			Total	3-Ptr											
##	Player		FG-FGA	FG-FGA	FT-FTA	Off	Def	Tot	PF	TP	Α	TO	Blk	Stl	Min
01	Clyburn,Kris	*	8-13	3-7	2-2	1	2	3	5	21	2	0	0	3	33
05	Robotham, Noah	*	4-14	4-8	0-1	1	2	3	1	12	4	3	1	3	33
24	Ntambwe, Joel	*	6-8	3-4	7-8	2	9	11	4	22	1	4	1	0	37
30	Tchamwa Tchatchoua,J	*	1-6	0-0	1-2	2	4	6	2	3	0	2	0	2	40-
34	Mbacke Diong, Cheikh	*	2-4	0-0	6-7	5	1	6	3	10	0	2	0	0	29
02	Coupet Jr, Ben		0-0	0-0	0-0	0	2	2	2	0	0	0	0	0	2
03	Hardy,Amauri		4-11	2-6	11-12	0	3	3	2	21	6	3	0	0	36
13	Hamilton, Bryce		1-2	1-2	0-0	0	0	0	2	3	0	2	0	1	10
15	Dembele,Cheickna		0-1	0-0	0-0	0	0	0	0	0	0	0	0	0	3
22	Woodbury, Trey		0-0	0-0	0-0	0	0	0	1	0	0	1	0	0	2
	Team					4	2	6							
	Totals		26-59	13-27	27-32	15	25	40	22	92	13	17	2	9	225

FG % 1st Half: 15-31 48.4% 2nd half: 9-24 37.5% OT: 2-4 50.0% Game: 26-59 44.1% Deadball 3FG % 1st Half: 9-16 56.3% 2nd half: 3-10 30.0% OT: 1-1 100.0 Game: 13-27 48.1% Rebounds FT% 1st Half: 8-11 72-7% 2nd half: 15-17 88.2% OT: 4-4 100.0 Game: 27-32 84.4% 1

Officials: Verne Harris, Mike Reed, Winston Smith Technical fouls: BYU-None. UNLV-None. Attendance: 5107

Score by periods
 1st
 2nd
 OT
 Total

 30
 53
 7
 90

 47
 36
 9
 92
 BYU

Last FG - BYU OT-00:18, UNLV OT-00:00. Largest lead - BYU by 4 1st-14:52, UNLV by 17 1st-00:30. BYU led for 10:39. UNLV led for 28:28. Game was tied for 05:53.

Off 2nd Fast T/O Chance Break Bench 21 14 12 12 11 19 6 24 Points BYU UNLV

Score tied - 6 times. Lead changed - 12 times.

Official Basketball Box Score -- Game Totals -- Final Statistics BRIGHAM YOUNG vs SAN DIEGO STATE 12-22-18 4:10 pm PT at Steve Fisher Court at Viejas Arena

BRIGHAM YOUNG 81 • 8-6

			Total	3-Ptr		Rel	bour	ıds							
#	# Player		FG-FGA	FG-FGA	FT-FTA	Off	Def	Tot	PF	TP	Α	TO	Blk	Stl	Min
2	CHILDS, Yoeli	f	3-7	0-2	5-7	2	4	6	4	11	2	6	1	0	28
00	HARDNETT, Jahshire	g	5-12	2-6	0-0	0	1	1	2	12	0	3	0	0	20
0	SELJAAS, Zac	g	0-1	0-1	0-0	1	0	1	3	0	1	1	0	0	8
30	HAWS, TJ	g	7-13	0-2	4-4	0	2	2	2	18	5	1	0	0	32
4	4 HARDING, Connor	g	3-3	2-2	0-0	0	4	4	3	8	2	2	0	0	26
0	BERGERSEN, Rylan		2-3	1-1	1-1	0	2	2	0	6	2	0	0	0	17
04	4 EMERY, Nick		3-8	1-5	0-0	0	2	2	2	7	2	2	0	2	24
13	MAUGHAN, Taylor		0-0	0-0	0-0	0	0	0	0	0	1	0	0	0	1
24	4 CANNON, McKay		1-2	1-1	0-0	0	1	1	2	3	1	0	0	0	8
2	BAXTER, Gavin		0-0	0-0	0-0	0	1	1	0	0	0	0	0	0	3
3	NIXON, Dalton		0-0	0-0	0-0	0	0	0	2	0	0	1	0	0	7
40	LEE, Kolby		2-2	1-1	0-0	0	2	2	2	5	0	0	0	0	5
4	WORTHINGTON, Luke		5-7	0-0	1-1	2	3	5	2	11	0	1	0	1	21
	Team					2	0	2				1			
	Totals		31-58	8-21	11-13	7	22	29	24	81	16	18	1	3	200

FG % 1st Half: 14-25 56.0% 2nd half: 17-33 51.5% Game: 31-58 53.4% 3FG % 1st Half: 5-12 41.7% 2nd half: 3-9 33.3% Game: 8-21 38.1% FT % 1st Half: 5-6 83.3% 2nd half: 6-7 85.7% Game: 11-13 84.6%

SAN DIEGO STATE 90 • 7-4

			Total	3-Ptr		Rel	boun	ds .							
##	Player		FG-FGA	FG-FGA	FT-FTA	Off	Def	Tot	PF	TP	Α	TO	Blk	Stl	Min
05	MCDANIELS, Jalen	f	2-8	0-3	2-4	0	2	2	4	6	3	1	0	1	22
11	MITCHELL, Matt	f	9-12	3-4	1-3	0	2	2	2	22	2	0	0	0	36
00	WATSON, Devin	g	4-11	3-8	12-16	1	3	4	0	23	8	2	0	3	37
20	SCHAKEL, Jordan	g	4-7	4-6	0-0	3	5	8	2	12	2	2	0	1	35
42	HEMSLEY, Jeremy	g	4-9	1-3	5-6	1	4	5	2	14	4	4	1	3	36
02	SEIKO, Adam		0-1	0-1	2-2	0	1	1	0	2	0	0	0	0	8
24	NARAIN, Nolan		2-2	1-1	0-1	2	0	2	1	5	1	1	0	0	8
31	MENSAH, Nathan		3-3	0-0	0-0	0	2	2	3	6	0	1	1	0	18
	Team					0	2	2							
	Totals		28-53	12-26	22-32	7	21	28	14	90	20	11	2	8	200

FG % 1st Half: 18-35 51.4% 2nd half: 10-18 55.6% Game: 28-53 52.8% 3FG % 1st Half: 9-17 52.9% 2nd half: 3-9 33.3% Game: 12-26 46.2% FT % 1st Half: 7-11 63.6% 2nd half: 15-21 71.4% Game: 22-32 68.8%

Officials: David Hall, Deldre Carr, Steve Olson Technical fouls: BRIGHAM YOUNG-None. SAN DIEGO STATE-None. Attendance: 11321

 Score by periods
 1st
 2nd
 Total

 BRIGHAM YOUNG
 38
 43
 81

 SAN DIEGO STATE
 52
 38
 90

Off 2nd Fast T/O Chance Break Bench 18 11 12 32 27 8 10 13 Points BYU SDSU

Rehounds

Last FG - BYU 2nd-00:33, SDSU 2nd-04:13. Largest lead - BYU by 2 1st-18:02, SDSU by 20 1st-11:17. BYU led for 00:21. SDSU led for 38:24. Game was tied for 01:15.

Score tied - 2 times. Lead changed - 2 times.

Official Basketball Box Score -- Game Totals -- Final Statistics BYU vs Mississippi State

12/29/18 11:01 AM at Starkville, Miss. (Humphrey Coliseum)

Total 3-Ptr

Total 3-Dtr

BYU 81 • 8-7

			local	J-F LI		. Ker	Jour	ius .							
##	Player		FG-FGA	FG-FGA	FT-FTA	Off	Def	Tot	PF	TP	Α	TO	Blk	Stl	Min
23	CHILDS, Yoeli	f	11-18	1-4	2-2	1	1	2	2	25	1	6	1	0	30
00	HARDNETT, Jahshire	g	2-7	0-0	4-6	0	2	2	3	8	2	0	0	1	28
02	SELJAAS, Zac	g	3-5	1-3	6-6	3	2	5	1	13	2	2	0	3	15
30	HAWS, TJ	g	4-15	1-5	5-5	0	6	6	2	14	3	4	1	3	28
44	HARDING, Connor	g	2-5	1-3	2-3	0	4	4	0	7	2	1	0	0	18
01	BERGERSEN, Rylan		1-1	1-1	1-2	0	2	2	1	4	0	1	0	0	13
04	EMERY, Nick		0-2	0-2	0-0	0	0	0	5	0	0	2	0	0	13
24	CANNON, McKay		0-2	0-2	0-0	0	1	1	1	0	3	1	0	1	20
25	BAXTER, Gavin		1-2	0-0	0-1	0	1	1	3	2	0	2	1	0	16
41	WORTHINGTON, Luke		2-3	0-0	4-4	4	2	6	5	8	1	0	0	2	19
	Team					2	0	2	1						
	Totals		26-60	5-20	24-29	10	21	31	24	81	14	19	3	10	200

Rehounds

FG % 1st Half: 14-29 48.3% 2nd half: 12-31 38.7% Game: 26-60 43.3% 3FG % 1st Half: 2-8 25.0% 2nd half: 3-12 25.0% Game: 5-20 25.0% FT % 1st Half: 8-9 88.9% 2nd half: 16-20 80.0% Game: 24-29 82.8% Deadball Rebounds

Mississippi State 103 • 12-1

			TOLAI	J=PU		Ret	Journ	us .							
##	Player		FG-FGA	FG-FGA	FT-FTA	Off	Def	Tot	PF	TP	Α	TO	Blk	Stl	Min
24	Abdul Ado	:	2-5	0-0	3-4	1	2	3	4	7	2	4	4	0	20
35	Aric Holman	:	11-18	3-6	3-3	3	5	8	2	28	3	2	1	1	24
00	Nick Weatherspoon	,	5-8	0-2	1-1	0	1	1	2	11	2	1	0	2	24
02	Lamar Peters	,	0-3	0-3	0-0	0	2	2	3	0	6	5	0	3	30
11	Q Weatherspoon	,	9-13	2-2	7-7	2	3	5	2	27	3	0	1	0	33
01	Reggie Perry		4-10	0-2	3-3	3	5	8	3	11	1	3	0	0	20
04	T.J. Gray	-	1-2	0-1	0-0	0	0	0	0	2	0	0	0	0	3
05	Mitchell Storm	-	0-0	0-0	0-0	0	0	0	0	0	0	0	0	0	3
10	Tate Clayton		0-0	0-0	0-0	0	0	0	0	0	0	0	0	0	3
12	Robert Woodard II	-	0-0	0-0	0-0	0	0	0	0	0	0	0	0	0	5
22	KeyShawn Feazell	-	0-0	0-0	0-0	0	2	2	3	0	0	1	1	0	8
23	Tyson Carter	-	6-11	2-5	2-2	0	5	5	1	16	1	2	0	4	24
45	E.J. Datcher	-	0-0	0-0	1-2	0	1	1	2	1	0	1	0	0	3
	Team					4	1	5							
	Totals	П	38-70	7-21	20-22	13	27	40	22	103	18	19	7	10	200

FG % 1st Half: 19-38 50.0% 2nd half: 19-32 59.4% Game: 38-70 54.3% 3FG % 1st Half: 3-13 23.1% 2nd half: 4-8 50.0% Game: 7-21 33.3% FT % 1st Half: 7-7 10.00 2nd half: 13-15 86.7% Game: 20-22 90.36

Officials: Anthony Jordan, Olandis Poole, Rob Rorke Technical fouls: BYU-EMERY, Nick; HARDNETT, Jahshire; TEAM. Mississippi State-Lamar Peters. Attendance: 10202

Score by periods	1st	2nd	Total
BYU	38	43	81
Mississippi State	48	55	103

Last FG - BYU 2nd-00:45, MS 2nd-01:43. Largest lead - BYU by 4 1st-17:04, MS by 36 2nd-03:31. BYU led for 04:35. MS led for 32:20. Game was tied for 03:05.

	In	Off	2nd	Fast	
Points	Paint	T/O	Chance	Break	Bench
BYU	40	13	13	2	14
MS	54	24	29	12	30

Score tied - 6 times. Lead changed - 4 times.

Official Basketball Box Score -- Game Totals -- Final Statistics Brigham Young vs Pacific 01/03/19 8:00 PM at Stockton, CA

Brigham Young 90 ● 9-7, 1-0 WCC 3-Ptr

		Total	J-F U		. IVE	Jour	ius .							
##	Player	FG-FGA	FG-FGA	FT-FTA	Off	Def	Tot	PF	TP	Α	TO	Blk	Stl	Min
23	CHILDS, Yoeli f	5-14	1-4	2-4	3	9	12	5	13	2	2	1	0	31
41	WORTHINGTON, Luke f	3-3	0-0	2-7	2	1	3	4	8	0	2	0	0	20
24	CANNON, McKay	2-2	2-2	1-2	1	2	3	2	7	0	1	0	0	22
30	HAWS, TJ g	6-12	4-8	8-11	0	2	2	3	24	6	1	0	1	36
44	HARDING, Connor g	3-5	1-3	0-1	0	3	3	4	7	2	2	0	1	24
00	HARDNETT, Jahshire	4-9	1-3	8-9	1	0	1	3	17	0	1	0	0	21
01	BERGERSEN, Rylan	0-1	0-1	0-0	0	0	0	1	0	0	0	0	0	2
02	SELJAAS, Zac	2-2	1-1	0-0	0	1	1	2	5	0	1	0	0	15
04	EMERY, Nick	2-5	1-3	2-2	0	4	4	4	7	2	1	0	0	16
25	BAXTER, Gavin	0-0	0-0	0-0	0	0	0	0	0	0	0	0	0	1
33	NIXON, Dalton	1-1	0-0	0-0	0	4	4	3	2	0	0	1	1	12
40	LEE, Kolby	0-0	0-0	0-0	0	1	1	0	0	0	0	0	0	0+
	Team				0	1	1				1			
	Totals	28-54	11-25	23-36	7	28	35	31	90	12	12	2	3	200

FG % 1st Half: 18-30 60.0% 2nd half: 10-24 41.7% Game: 28-54 51.9% 3FG % 1st Half: 9-17 52.9% 2nd half: 2-8 25.0% Game: 11-25 44.0% FT % 1st Half: 4-8 50.0% 2nd half: 19-28 67.9% Game: 23-36 63.9%

Pacific 87 ● 10-6, 0-1 WCC Total 3-Ptr

		lotai	3-Ptr		. Kei	oour	ıas į							
##	Player	FG-FGA	FG-FGA	FT-FTA	Off	Def	Tot	PF	TP	Α	TO	Blk	StI	Min
00	Tripp, Jahlil	4-8	0-1	4-4	2	5	7	5	12	1	3	0	0	25
05	Townes, Anthony	1-4	0-0	0-0	2	0	2	2	2	0	0	0	0	16
01	Dorsey,Lafayette	1-4	0-1	6-6	0	3	3	2	8	1	1	0	1	16
10	McGhee,Brandon	2-4	0-0	0-0	1	1	2	1	4	3	0	0	1	12
14	Sanni, Ajare	5-10	3-5	2-3	0	2	2	1	15	2	1	0	0	28
04	Gallinat,Roberto	5-10	1-2	11-13	0	2	2	4	22	0	1	0	0	23
13	Bailey,Jeremiah	2-4	1-3	1-1	0	1	1	4	6	0	2	1	0	18
22	Price Noel, Jahbril	2-5	1-2	2-3	0	3	3	1	7	2	2	0	0	14
25	Small,Kendall	2-3	0-0	1-2	0	1	1	5	5	0	1	0	4	24
35	Cameron,Zach	1-2	0-0	4-6	1	7	8	4	6	2	0	0	0	24
	Team				0	2	2							
	Totals	25-54	6-14	31-38	6	27	33	29	87	11	11	1	6	200

FG % 1st Half: 11-28 39.3% 2nd half: 14-26 53.8% Game: 25-54 46.3% 3FG % 1st Half: 1-6 16.7% 2nd half: 5-8 62.5% Game: 6-14 42.9% FT% 1st Half: 14-17 82.4% 2nd half: 17-21 81.0% Game: 31-38 81.6%

Officials: Gregory Nixon, Shawn Lehigh, Scott Brown Technical fouls: Brigham Young-None. Pacific-None. Attendance: 2490

Score by periods	1st	2nd	Total
Brigham Young	49	41	90
Pacific	37	50	87

Last FG - BYU 2nd-01:30, PAC 2nd-01:08. Largest lead - BYU by 21 1st-03:36, PAC by 1 2nd-03:12. BYU led for 36:33. PAC led for 00:20. Game was tied for 03:07.

Off 2nd Fast T/O Chance Break 22 6 2 13 7 2

Rebounds 2

Official Basketball Box Score -- Game Totals -- Final Statistics Brigham Young vs Saint Mary's (CA) 1/5/19 8:00 PM at Moraga, CA

Brigham Young 66 • 9-8, 1-1

		Total	3-Ptr		Rel	oour	ıds							
##	Player	FG-FGA	FG-FGA	FT-FTA	Off	Def	Tot	PF	TP	Α	TO	Blk	Stl	Min
23	CHILDS, Yoeli	8-15	0-2	5-7	2	10	12	2	21	2	5	0	0	33
24	CANNON, McKay	0-1	0-1	0-0	0	3	3	3	0	0	0	0	0	18
30	HAWS, TJ	7-14	3-6	3-3	1	3	4	1	20	1	5	0	1	33
41	WORTHINGTON, Luke *	0-4	0-0	0-0	2	0	2	2	0	2	0	0	0	20
44	HARDING, Connor	2-4	1-1	0-0	0	4	4	1	5	2	1	1	0	30
00	HARDNETT, Jahshire	0-1	0-0	0-0	0	0	0	0	0	0	1	0	0	5
01	BERGERSEN, Rylan	0-2	0-0	0-0	0	0	0	0	0	0	0	1	0	4
02	SELJAAS, Zac	0-2	0-2	0-0	0	0	0	2	0	0	0	0	0	10
04	EMERY, Nick	3-6	2-4	5-6	0	2	2	4	13	0	1	0	0	26
13	MAUGHAN, Taylor	0-0	0-0	0-0	0	0	0	0	0	0	0	0	0	3
25	BAXTER, Gavin	2-2	0-0	0-0	0	0	0	0	4	0	0	0	0	4
33	NIXON, Dalton	0-3	0-1	3-4	0	1	1	1	3	0	0	0	0	12
40	LEE, Kolby	0-0	0-0	0-2	0	1	1	0	0	0	0	0	0	2
	Team				2	1	3							
	Totals	22-54	6-17	16-22	7	25	32	16	66	7	13	2	1	200

FG % 1st Half: 10-28 35.7% 2nd half: 12-26 46.2% Game: 22-54 40.7% 3FG % 1st Half: 5-9 55.6% 2nd half: 1-8 12.5% Game: 6-17 35.3% FT % 1st Half: 7-11 63.6% 2nd half: 9-11 81.8% Game: 16-22 72.7%

Deadball Rebounds 3

Saint Mary's (CA) 88 • 10-7, 1-1

		Total	3-Ptr		Rel	ooun	nds							
##	Player	FG-FGA	FG-FGA	FT-FTA	Off	Def	Tot	PF	TP	Α	TO	Blk	Stl	Min
24	Fitts,Malik	6-14	3-6	3-4	0	9	9	3	18	1	0	0	4	34
01	Hunter, Jordan	2-5	0-0	0-0	0	2	2	4	4	1	0	0	0	18
00	Krebs, Tanner	6-11	2-5	0-0	3	4	7	1	14	1	2	0	0	25
03	Ford, Jordan	10-17	2-5	1-1	0	2	2	4	23	4	2	0	2	35
12	Kuhse,Tommy	3-3	0-0	2-2	0	2	2	1	8	2	0	0	1	29
02	Clinton, Quinn	1-2	1-2	0-0	0	0	0	0	3	0	0	0	0	3
05	Perry,Jock	0-1	0-1	0-0	0	1	1	0	0	0	0	0	0	3
10	Thomas, Elijah	2-2	0-0	3-5	1	1	2	1	7	0	1	0	2	20
11	Tass, Matthias	2-4	0-0	0-1	2	4	6	3	4	3	1	2	1	19
15	Sheets,Dan	1-1	0-0	0-0	0	0	0	0	2	0	0	0	0	2
35	Mudronja, Alex	0-0	0-0	0-0	0	0	0	1	0	2	0	0	0	3
42	Fotu,Dan	1-2	1-2	2-2	0	1	1	1	5	0	1	0	0	9
	Team				0	2	2							
	Totals	34-62	9-21	11-15	6	28	34	19	88	14	7	2	10	200

FG % 1st Half: 14-29 48.3% 2nd half: 20-33 60.6% Game: 34-62 54.8% 3FG % 1st Half: 5-11 45.5% 2nd half: 4-10 40.0% Game: 9-21 42.9% FT % 1st Half: 9-13 69.2% 2nd half: 2-2 100.0 Game: 11-15 73.6%

Deadball Rebounds

Officials: Tony Padilla, Larry Spaulding, Tom Spitznagel Technical fouls: Brigham Young-None. Saint Mary's (CA)-None. Attendance: 3500

Score by periods	1st	2nd	Total
Brigham Young	32	34	66
Saint Mary's (CA)	42	46	88

Last FG - BYU 2nd-00:23, SMC 2nd-01:11. Largest lead - BYU by 2 1st-15:54, SMC by 26 2nd-01:59. BYU led for 02:16. SMC led for 34:41. Game was tied for 03:03.

	In	Off	2nd	Fast		
Points	Paint	T/O	Chance	Break	Bench	
BYU	24	2	14	0	20	
SMC	44	16	2	8	21	

Score tied - 4 times. Lead changed - 6 times.

Official Basketball Box Score -- Game Totals -- Final Statistics Portland vs BYU 01/10/19 7:00 pm at Provo, Utah, Marriott Center

Portland 56 • 7-10, 0-2

		Total	3-Ptr		Rel	oour	ıds							
##	Player	FG-FGA	FG-FGA	FT-FTA	Off	Def	Tot	PF	TP	Α	TO	Blk	Stl	Min
14	Tahirou Diabate f	4-5	0-0	0-1	1	2	3	3	8	0	2	0	1	14
12	Theo Akwuba c	1-4	0-0	0-2	3	4	7	4	2	0	0	1	0	25
02	JoJo Walker g	3-7	2-6	2-2	1	1	2	2	10	3	3	0	0	33
10	Marcus Shaver Jr. g	4-10	1-3	0-0	1	4	5	2	9	0	4	0	0	27
11	Josh McSwiggan g	2-7	0-3	4-4	1	3	4	0	8	1	1	0	0	34
00	Crisshawn Clark	2-7	1-4	0-0	0	3	3	0	5	0	1	0	1	12
13	Franklin Porter	3-8	2-5	6-7	0	1	1	2	14	1	2	0	1	26
32	Hugh Hogland	0-0	0-0	0-0	0	1	1	3	0	0	2	0	1	9
33	Jacob Tryon	0-3	0-2	0-0	0	3	3	1	0	1	1	0	0	12
55	Xavier Hallinan	0-0	0-0	0-0	0	1	1	1	0	1	1	0	0	8
	Team				1	1	2							
	Totals	19-51	6-23	12-16	8	24	32	18	56	7	17	1	4	200

FG % 1st Half: 8-24 33.3% 2nd half: 11-27 40.7% Game: 19-51 37.3% 3FG % 1st Half: 4-12 33.3% 2nd half: 2-1 18.2% Game: 6-23 26.1% FT % 1st Half: 10-14 71.4% 2nd half: 2-2 10.0.0 Game: 12-16 75.0%

BYU 79 • 10-8, 2-1

		Total	3-Ptr		Rel	ooun	ds .							
Player		FG-FGA	FG-FGA	FT-FTA	Off	Def	Tot	PF	TP	Α	TO	Blk	Stl	Min
CHILDS, Yoeli	f	9-13	2-4	8-9	3	9	12	3	28	3	3	1	0	30
WORTHINGTON, Luke	f	1-2	0-0	0-0	1	2	3	3	2	0	0	0	0	11
CANNON, McKay	g	4-8	1-5	2-2	0		4		11	3	0	0	4	36
HAWS, TJ	g	2-5	0-3		0		3	3		7	1	0	1	23
HARDING, Connor	g	2-5	2-3	2-2	0	2	2	1	8	1	1	2	0	22
BERGERSEN, Rylan		3-5	1-3	0-1	0	2	2	1	7	1	1	0	0	17
		3-5	2-4	0-0	0	2	2	2		0	1	1	1	18
EMERY, Nick		2-6	1-3	1-2	0	1	1	2	6	1	2	0	2	19
MAUGHAN, Taylor		0-1	0-1	0-0	0	0	0	0	0	0	0	0	0	1
BAXTER, Gavin		1-3	0-0	1-2	1	0	1	2	3	0	1	0	1	10
NIXON, Dalton		0-1	0-0	0-0	0	1	1	1	0	0	0	0	1	10
LEE, Kolby		0-1	0-0	0-0	0	0	0	1	0	0	0	0	0	3
Team					2	1	3				1			
Totals		27-55	9-26	16-20	7	27	34	21	79	16	11	4	10	200
	CHILDS, Yoeli WORTHINGTON, Luke CANNON, McKay HAWS, TJ HARDING, Connor BERGERSEN, Rylan SELJAAS, Zac EMERY, Nick MAUGHAN, Taylor BAXTER, Gavin NIXON, Dalton LEE, Kolby Team	CHILDS, Yoeli f WORTHINGTON, Luke f CANNON, McKay g HAWS, TJ g HARDING, Connor g BERGERSEN, Rylan SELJAAS, Zac EMERY, Nick MAUGHAN, Taylor BAXTER, Gavin NIXON, Dalton LEE, Kolby Team	Player	Player FG-FGA F	Player FG-FGA FG-FGA FT-FTA	Player FG-FGA FG-FGA FT-FTA Off CHILDS, Yoeli f 9-13 2-4 8-9 3 WORTHINGTON, Luke f 1-2 0-0 0-0 1 CANNON, McKay g 4-8 1-5 2-2 0 MAUS, TJ g 2-5 0-3 2-2 0 MADISHO, Connor g 2-5 2-3 2-2 0 BERGERSEN, Rylan 3-5 1-3 0-1 0 0 0 EMERY, Nick 2-6 1-3 1-2 0 MAUGHAN, Taylor 0-1 0-1 0-0 0 0 MAUGHAN, Taylor 1-3 0-0 1-2 1 NIXON, Dalton 1-3 0-0 1-2 1 NIXON, Dalton 0-1 0-0 0-0 0 0 LEE, Kolby 0-1 0-0 0-0 0 0 LEE, Kolby 0-1 0-0 0-0 0 0 0 0 0 0 0	Player FG-FGA FG-FGA FT-FTA Off Def	Player FG-FGA FG-FGA FT-FTA Off Def Tot	Player	Player	Player	Player	Player	Player

FG % 1st Half: 12-27 44.4% 2nd half: 15-28 53.6% Game: 27-55 49.1% 3FG % 1st Half: 6-15 40.0% 2nd half: 3-11 27.3% Game: 9-26 34.6% FT % 1st Half: 6-9 66.7% 2nd half: 10-11 90.9% Game: 16-20 80.0%

Officials: Jimmy Casas,Brent Meaux,Tommy Nunez Technical fouls: Portland-None. BYU-None. Attendance: 10733

Score by periods	1st	2nd	Total
Portland	30	26	56
BYU	36	43	79

Last FG - UP 2nd-00:31, BYU 2nd-02:03. Largest lead - UP by 2 1st-19:43, BYU by 25 2nd-01:07. UP led for 01:14. BYU led for 37:31. Game was tied for 01:15.

Points Paint UP 18 BYU 26

Official Basketball Box Score -- Game Totals -- Final Statistics Santa Clara vs BYU 01/12/19 7:00 pm at Provo, Utah, Marriott Center

Santa Clara 74 • 10-8, 2-2 Total 3-Ptr

			Total	3-Ptr		Rel	ooun	ıds .							
##	Player		FG-FGA	FG-FGA	FT-FTA	Off	Def	Tot	PF	TP	Α	TO	Blk	Stl	Min
13	Josip Vrankic	f	5-12	2-4	4-7	2	8	10	4	16	1	4	0	0	34
22	Josh Martin	f	3-3	2-2	0-0	0	3	3	4	8	2	1	0	0	23
30	Guglielmo Caruso	f	0-2	0-0	0-0	2	0	2	2	0	0	0	1	0	9
01	Trey Wertz	g	7-13	3-6	3-3	0	2	2	4	20	5	2	0	1	39
02	Tahj Eaddy	g	2-12	1-6	5-7	0	3	3	2	10	4	1	0	0	38
03	Henrik Jadersten		1-3	0-2	1-2	0	3	3	4	3	0	0	0	0	23
14	Keshawn Justice		5-6	3-4	4-4	0	1	1	2	17	1	1	0	0	26
23	Zeke Richards		0-0	0-0	0-0	1	0	1	2	0	0	0	0	0	8
	Team					1	0	1							
	Totals		23-51	11-24	17-23	6	20	26	24	74	13	9	1	1	200

FG % 1st Half: 12-25 48.0% 2nd half: 11-26 42.3% Game: 23-51 45.1% 3FG % 1st Half: 6-10 60.0% 2nd half: 5-14 35.7% Game: 11-24 45.8% FT % 1st Half: 3-5 60.0% 2nd half: 14-18 7.8% Game: 17-23 73.8%

BYU 80 • 11-8, 3-1

			Total	3-Ptr		Rel	boun	ds .							
##	Player		FG-FGA	FG-FGA	FT-FTA	Off	Def	Tot	PF	TP	Α	TO	Blk	Stl	Min
23	CHILDS, Yoeli	f	9-17	3-5	6-8	0	6	6	3	27	0	3	0	2	34
41	WORTHINGTON, Luke	f	5-6	0-0	3-4	1	3	4	5	13	1	3	0	2	20
24	CANNON, McKay	g	1-2	1-2	0-2	1	2	3	2	3	2	1	0	0	22
30	HAWS, TJ	g	4-9	2-4	6-7	0	5	5	2	16	8	1	0	2	39
44	HARDING, Connor	g	1-2	1-2	4-4	1	3	4	2	7	4	0	0	0	25
01	BERGERSEN, Rylan		1-2	0-1	1-2	1	1	2	1	3	2	0	0	0	12
02	SELJAAS, Zac		1-4	1-3	3-4	3	1	4	2	6	3	0	0	0	25
04	EMERY, Nick		0-3	0-2	0-0	0	0	0	1	0	0	1	0	0	19
25	BAXTER, Gavin		2-4	0-0	1-3	3	1	4	2	5	0	0	1	0	4
	Team					0	2	2				1			
	Totals		24-49	8-19	24-34	10	24	34	20	80	20	10	1	6	200

FG % 1st Half: 13-27 48.1% 2nd half: 11-22 50.0% Game: 24-49 49.0% 3F6 % 1st Half: 6-11 54.5% 2nd half: 2-8 25.0% Game: 8-19 42.1% FT% 1st Half: 8-12 66.7% 2nd half: 16-22 72.7% Game: 24-34 70.1%

Officials: Coban Lopez,Ruben Ramos,Eric Curry Technical fouls: Santa Clara-None. BYU-CHILDS, Yoeli. Attendance: 12709

Score by periods	1st	2nd	Total
Santa Clara	33	41	74
BYII	40	40	80

Last FG - SCU 2nd-00:04, BYU 2nd-01:33. Largest lead - SCU None, BYU by 13 1st-06:34. SCU led for 00:00. BYU led for 38:22. Game was tied for 01:38.

In Off 2nd Fast	
Points Paint T/O Chance Break	Bench
SCU 22 8 7 0	20
BYU 26 16 7 6	14

Official Basketball Box Score -- Game Totals -- Final Statistics BYU vs Pepperdine

01/17/19 8:00 pm at Malibu, California, Firestone Fieldhouse

BYU 87 • 12-8, 4-1

			Total	3-Ptr		Reb	ooun	ids							
##	Player		FG-FGA	FG-FGA	FT-FTA	Off	Def	Tot	PF	TP	Α	TO	Blk	Stl	Min
23	CHILDS, Yoeli	f	8-13	1-2	3-5	0	5	5	3	20	0	1	1	1	34
41	WORTHINGTON, Luke	f	1-1	0-0	0-0	3	2	5	4	2	0	0	0	0	10
24	CANNON, McKay	g	1-3	1-2	2-2	0	0	0	4	5	1	1	0	0	24
30	HAWS, TJ	g	7-14	2-7	18-22	1	6	7	2	34	8	6	0	2	39
44	HARDING, Connor	g	0-2	0-1	0-0	0	0	0	2	0	1	1	0	0	13
01	BERGERSEN, Rylan		1-1	0-0	0-0	0	1	1	4	2	1	0	1	0	12
02	SELJAAS, Zac		4-5	1-2	0-2	1	9	10	3	9	1	3	0	1	26
04	EMERY, Nick		1-4	0-2	0-0	0	1	1	2	2	4	2	0	0	13
25	BAXTER, Gavin		5-5	0-0	3-3	0	6	6	3	13	0	0	3	0	23
33	NIXON, Dalton		0-2	0-0	0-0	1	1	2	1	0	1	1	0	1	6
	Team					0	1	1				1			
	Totals		28-50	5-16	26-34	6	32	38	28	87	17	16	5	5	200

FG % 1st Half: 15-25 60.0% 2nd half: 13-25 52.0% Game: 28-50 56.0% 3FG % 1st Half: 2-8 25.0% 2nd half: 3-8 37.5% Game: 5-16 31.3% FT % 1st Half: 12-18 66.7% 2nd half: 14-16 57.5% Game: 26-34 76.5%

Pepperdine 76 • 9-10, 2-3

		Total	. 3-Ptr		Rel	oour	ıds							
##	Player	FG-FGA	FG-FGA	FT-FTA	Off	Def	Tot	PF	TP	Α	TO	Blk	Stl	Min
12	Darnell Dunn f	1-4	1-3	0-1	0	2	2	3	3	1	0	0	0	27
20	Kameron Edwards f	7-17	2-5	6-9	3	4	7	4	22	0	4	1	3	31
04	Colbey Ross g	6-16	2-7	10-12	1	2	3	2	24	5	4	0	0	38
05	Jade' Smith g	3-8	0-2	4-5	3	6	9	5	10	4	1	0	1	25
21	Eric Cooper Jr. g	3-6	2-4	0-0	0	0	0	1	8	0	2	0	0	28
02	Darryl Polk Jr.	1-2	0-1	0-0	0	0	0	5	2	0	0	0	1	17
10	Andre Ball	0-2	0-0	1-5	1	0	1	3	1	1	0	0	0	7
15	Kessler Edwards	2-6	1-4	1-2	3	6	9	2	6	2	1	1	1	27
	Team				2	1	3							
	Totals	23-61	8-26	22-34	13	21	34	25	76	13	12	2	6	200

FG % 1st Half: 12-29 41.4% 2nd half: 11-32 34.4% Game: 23-61 37.7% 3FG % 1st Half: 3-11 27.3% 2nd half: 5-15 33.3% Game: 8-26 30.8% FT % 1st Half: 8-14 57.1% 2nd half: 14-20 70.0% Game: 22-34 64.7%

Officials: Rob Rorke, Shawn Lehigh, Mike Reed Technical fouls: BYU-None. Pepperdine-None. Attendance: 1714

Score by periods	1st	2nd	Total
BYU	44	43	87
Pepperdine	35	41	76

Last FG - BYU 2nd-01:55, PEP 2nd-03:10. Largest lead - BYU by 11 1st-04:19, PEP by 4 1st-14:33. BYU led for 31:19. PEP led for 03:47. Game was tied for 04:54.

| In Off 2nd Fast | Points | Paint | T/O | Chance Break | Bench | BYU | 42 | 11 | 6 | 14 | 26 | PEP | 28 | 11 | 15 | 10 | 9 |

Score tied - 8 times. Lead changed - 10 times.

BYU BASKETBALL 2018-19 SEASON STATS

THE STAT CREW SYSTEM BYU Combined Team Statistics (as of Jan 17, 2019) All games

RECORD:	OVERALL	HOME	AWAY	NEUTRAL
ALL GAMES	12-8	9-1	2-6	1-1
CONFERENCE	4-1	2-0	2-1	0-0
NON-CONFERENCE	8-7	7-1	0-5	1-1

					Total		3-Poir	nt	F-Thro	W		Rebou	nds									
##	Player	gp-gs	min	avg	fg-fga	fg%	3fg-fga	3fg%	ft-fta	ft%	off	def	tot	avg	pf	dq	а	to	blk	stl	pts	avg
23	CHILDS, Yoeli	20-20	654	32.7	173-314	.551	19-58	.328	78-106	.736	42	156	198	9.9	56	3	47	54	20	16	443	22.2
30	HAWS, TJ	20-20	672	33.6	112-232	.483	42-109	.385	93-109	.853	6	78	84	4.2	43	1	105	45	6	23	359	18.0
00	HARDNETT, Jahshire	17-15	431	25.4	63-141	.447	9-38	.237	50-61	.820	7	29	36	2.1	30	0	29	22	0	19	185	10.9
02	SELJAAS, Zac	20-15	446	22.3	48-116	.414	28-79	.354	25-33	.758	19	51	70	3.5	39	1	28	21	8	16	149	7.5
44	HARDING, Connor	20-10	425	21.3	48-98	.490	17-49	.347	28-40	.700	7	62	69	3.5	37	1	30	19	6	7	141	7.1
04	EMERY, Nick	11-0	206	18.7	20-54	.370	10-33	.303	10-13	.769	0	16	16	1.5	32	1	19	13	0	9	60	5.5
33	NIXON, Dalton	18-8	285	15.8	28-64	.438	1-16	.063	21-29	.724	22	38	60	3.3	43	1	19	18	4	10	78	4.3
41	WORTHINGTON, Luke	20-6	222	11.1	25-45	.556	0-0	.000	21-30	.700	21	31	52	2.6	47	2	6	7	1	9	71	3.6
01	BERGERSEN, Rylan	18-0	171	9.5	18-42	.429	7-24	.292	13-23	.565	1	23	24	1.3	16	0	11	6	4	2	56	3.1
24	CANNON, McKay	20-6	305	15.3	21-49	.429	10-32	.313	7-11	.636	4	23	27	1.4	31	0	24	12	0	8	59	3.0
25	BAXTER, Gavin	19-0	159	8.4	21-35	.600	0-2	.000	9-21	.429	11	22	33	1.7	26	0	2	5	12	1	51	2.7
40	LEE, Kolby	12-0	40	3.3	6-17	.353	1-4	.250	3-8	.375	3	9	12	1.0	10	0	1	1	0	0	16	1.3
21	TROY, Evan	7-0	16	2.3	1-5	.200	0-1	.000	0-0	.000	0	4	4	0.6	1	0	0	2	0	0	2	0.3
13	MAUGHAN, Taylor	9-0	17	1.9	0-3	.000	0-3	.000	0-0	.000	0	2	2	0.2	2	0	1	1	0	0	0	0.0
	Team										30	30	60		1			7				
	Total	20	4049		584-1215	.481	144-448	.321	358-484	.740	173	574	747	37.3	414	10	322	233	61	120	1670	83.5
	Opponents	20	4052		530-1244	.426	166-466	.356	337-461	.731	211	529	740	37.0	426	13	276	250	52	115	1563	78.2

TEAM STATISTICS	BYU	OPP
SCORING	1670	1563
Points per game	83.5	78.2
Scoring margin	+5.4	-
FIELD GOALS-ATT	584-1215	530-1244
Field goal pct	.481	.426
3 POINT FG-ATT	144-448	166-466
3-point FG pct	.321	.356
3-pt FG made per game	7.2	8.3
FREE THROWS-ATT	358-484	337-461
Free throw pct	.740	.731
F-Throws made per game	17.9	16.9
REBOUNDS	747	740
Rebounds per game	37.3	37.0
Rebounding margin	+0.4	-
ASSISTS	322	276
Assists per game	16.1	13.8
TURNOVERS	233	250
Turnovers per game	11.7	12.5
Turnover margin	+0.9	-
Assist/turnover ratio	1.4	1.1
STEALS	120	115
Steals per game	6.0	5.8
BLOCKS	61	52
Blocks per game	3.1	2.6
ATTENDANCE	116871	72024
Home games-Avg/Game	10-11687	8-7030
Neutral site-Avg/Game	-	2-7892

Score by Periods	1st	2nd	OT	Totals
BYU	799	853	18	1670
Opponents	716	824	23	1563

Date	Opponent		Score	Att.
11/06/18	at Nevada	L	70-86	11094
11/09/18	UTAH VALLEY	W	75-65	14628
11/13/18	NORTHWESTERN ST.	W	82-57	10886
11/15/18	ORAL ROBERTS	W	85-65	10179
11/17/18	ALABAMA A&M	W	91-60	12206
11/21/18	RICE	W	105-78	11631
11/24/18	HOUSTON	L	62-76	10959
11/28/18	at Illinois State	Lot	89-92	6187
12/01/18	at Weber State	L	103-113	9731
12/05/18	UTAH ST.	W	95-80	11377
12/08/18	vs Utah	W	74-59	10678
12/12/18	PORTLAND ST.	W	85-66	11563
12/15/18	vs UNLV	Lot	90-92	5107
12/22/18	at SAN DIEGO STATE	L	81-90	11321
12/29/18	at Mississippi State	L	81-103	10202
* 01/03/19	at Pacific	W	90-87	2490
* 01/05/19	at Saint Mary's (CA)	L	66-88	3500
* 01/10/19	PORTLAND	W	79-56	10733
* 01/12/19	SANTA CLARA	W	80-74	12709
* 01/17/19	at Pepperdine	W	87-76	1714

^{* =} Conference game

BYU BASKETBALL 2018-19 CONFERENCE STATS

THE STAT CREW SYSTEM BYU Combined Team Statistics (as of Jan 17, 2019) Conference games

RECORD:	OVERALL	HOME	AWAY	NEUTRAL
ALL GAMES	4-1	2-0	2-1	0-0
CONFERENCE	4-1	2-0	2-1	0-0
NON-CONFERENCE	0-0	0-0	0-0	0-0

					Total		3-Poi	nt	F-Thro	w		Rebou	nds									
##	Player	gp-gs	min	avg	fg-fga	fg%	3fg-fga	3fg%	ft-fta	ft%	off	def	tot	avg	pf	dq	а	to	blk	stl	pts	avg
23	CHILDS, Yoeli	5-5	162	32.4	39-72	.542	7-17	.412	24-33	.727	8	39	47	9.4	16	1	7	14	3	3	109	21.8
30	HAWS, TJ	5-5	170	34.0	26-54	.481	11-28	.393	37-45	.822	2	19	21	4.2	11	0	30	14	0	7	100	20.0
00	HARDNETT, Jahshire	2-0	26	13.0	4-10	.400	1-3	.333	8-9	.889	1	0	1	0.5	3	0	0	2	0	0	17	8.5
04	EMERY, Nick	5-0	93	18.6	8-24	.333	4-14	.286	8-10	.800	0	8	8	1.6	13	0	7	7	0	2	28	5.6
02	SELJAAS, Zac	5-0	94	18.8	10-18	.556	5-12	.417	3-6	.500	4	13	17	3.4	11	0	4	5	1	2	28	5.6
44	HARDING, Connor	5-5	114	22.8	8-18	.444	5-10	.500	6-7	.857	1	12	13	2.6	10	0	10	5	3	1	27	5.4
24	CANNON, McKay	5-5	122	24.4	8-16	.500	5-12	.417	5-8	.625	2	11	13	2.6	13	0	6	3	0	4	26	5.2
25	BAXTER, Gavin	5-0	42	8.4	10-14	.714	0-0	.000	5-8	.625	4	7	11	2.2	7	0	0	1	4	1	25	5.0
41	WORTHINGTON, Luke	5-5	81	16.2	10-16	.625	0-0	.000	5-11	.455	9	8	17	3.4	18	1	3	5	0	2	25	5.0
01	BERGERSEN, Rylan	5-0	47	9.4	5-11	.455	1-5	.200	1-3	.333	1	4	5	1.0	7	0	4	1	2	0	12	2.4
33	NIXON, Dalton	4-0	40	10.0	1-7	.143	0-1	.000	3-4	.750	1	7	8	2.0	6	0	1	1	1	3	5	1.3
13	MAUGHAN, Taylor	2-0	4	2.0	0-1	.000	0-1	.000	0-0	.000	0	0	0	0.0	0	0	0	0	0	0	0	0.0
40	LEE, Kolby	3-0	5	1.7	0-1	.000	0-0	.000	0-2	.000	0	2	2	0.7	1	0	0	0	0	0	0	0.0
	Team										4	6	10					4				
	Total	5	1000		129-262	.492	39-103	.379	105-146	.719	37	136	173	34.6	116	2	72	62	14	25	402	80.4
	Opponents	5	1000		124-279	.444	40-108	.370	93-126	.738	39	120	159	31.8	115	4	58	56	7	27	381	76.2

TEAM STATISTICS	BYU	OPP
SCORING	402	381
Points per game	80.4	76.2
Scoring margin	+4.2	-
FIELD GOALS-ATT	129-262	124-279
Field goal pct	.492	.444
3 POINT FG-ATT	39-103	40-108
3-point FG pct	.379	.370
3-pt FG made per game	7.8	8.0
FREE THROWS-ATT	105-146	93-126
Free throw pct	.719	.738
F-Throws made per game	21.0	18.6
REBOUNDS	173	159
Rebounds per game	34.6	31.8
Rebounding margin	+2.8	-
ASSISTS	72	58
Assists per game	14.4	11.6
TURNOVERS	62	56
Turnovers per game	12.4	11.2
Turnover margin	-1.2	-
Assist/turnover ratio	1.2	1.0
STEALS	25	27
Steals per game	5.0	5.4
BLOCKS	14	7
Blocks per game	2.8	1.4
ATTENDANCE	23442	7704
Home games-Avg/Game	2-11721	3-2568
Neutral site-Avg/Game	-	0-0

Score by Periods	1st	2nd	Totals
BYU	201	201	402
Opponents	177	204	381


_	Date	Opponent		Score	Att.
*	01/03/19	at Pacific	W	90-87	2490
*	01/05/19	at Saint Mary's (CA)	L	66-88	3500
*	01/10/19	PORTLAND	W	79-56	10733
*	01/12/19	SANTA CLARA	W	80-74	12709
*	01/17/19	at Pepperdine	W	87-76	1714

^{* =} Conference game


BYU BASKETBALL BROADCAST ROSTER



#0 JAHSHIRE HARDNETT 6-0 | 185 | Junior | Guard Gulfport, Mississippi | Chipola College



#1 RYLAN BERGERSEN 6-6 | 200 | Sophomore | Guard Boise, Idaho | Link Year



#2 ZAC SELJAAS 6-7 | 215 | Junior | Guard Bountiful, Utah | Bountiful HS



#4 NICK EMERY 6-2 | 185 | Junior | Guard Alpine, Utah | Lone Peak HS



#10 JESSE WADE 6-1 | 175 | Sophomore | Guard Kaysville, Utah | Gonzaga



#13 TAYLOR MAUGHAN 6-4 | 200 | Junior | Guard Fullerton, California | BYU-Hawaii



#21 EVAN TROY
6-5 | 180 | Junior | Guard
Longview, Washington | Mark Morris HS



#23 YOELI CHILDS 6-8 | 225 | Junior | Forward South Jordan, Utah | Bingham HS



#24 MCKAY CANNON 6-0 | 185 | Senior | Guard Shelley, Idaho | Weber State



#25 GAVIN BAXTER 6-9 | 210 | Freshman | Forward Provo, Utah | Timpview HS



#30 TJ HAWS 6-4 | 170 | Junior | Guard Alpine, Utah | Lone Peak HS




#33 DALTON NIXON 6-7 | 215 | Junior | Forward Orem, Utah | Orem HS



#40 KOLBY LEE 6-9 | 240 | Freshman | Forward Meridian, Idaho | Rocky Mountain HS



#41 LUKE WORTHINGTON 6-10 | 235 | Senior | Forward Mequon, Wisconsin | Homestead HS



#44 CONNOR HARDING 6-6 | 185 | Freshman | Guard Pocatello, Idaho | Highland HS



DAVE ROSE Head Coach (13th season)