Kyle Chilton, BYU Athletic Communications | O: 801-422-4909 | C: 801-372-2080 | kyle\_chilton@byu.edu | 30 Smith Fieldhouse | Provo, UT | 84602

#### BYU 2018-19 SCHEDULE 024 Wed Saint Martin's (Exh) BYUtv W, 92-71 N1 Thu Westminster (Exh) BYUtv W. 72-43 N6 Tue at Nevada CBS SN L, 70-86 N9 Fri Utah Valley% BYUtv W, 75-65 N13 Tue Northwestern State@ BYUtv W. 82-57 N15 Thu Oral Roberts BYUtv W. 85-65 Alabama A&M@ BYUtv W, 91-60 N17 Sat N21 Wed Rice@ BYUtv W. 105-78 N24 Sat Houston@ BYUtv L, 62-76 N28 Wed at Illinois State (OT) ESPN+ L, 89-92 D1 Sat at Weber State KJZZ L, 103-113 D5 Wed Utah State BYUtv 7 pm **FSPNII** D8 Sat vs. Utah ^ 12 pm D12 Wed Portland State **BYI Jtv** 7 pm D15 Sat vs. UNIV# ESPN Networks 5:30 pm D22 Sat at San Diego State CBS SN 4 pm at Mississippi State Sat D29 **ESPNU** 11 am J3 Thu at Pacific\* **ESPNU** 8 pm ESPN2 8 pm J5 Sat at Saint Mary's\* J10 Thu Portland\* **BYIJtv** 7 pm J12 Sat Santa Clara\* BYUtv 7 pm .117 Thu at Pepperdine\* **FSPNII** 8 pm J19 Sat at San Francisco\* NBC Bay Area 8 pm J24 Saint Mary's\* Thu ESPN Networks 9 pm J31 Thu Gonzaga\* ESPN Networks 9 pm F2 Loyola Marymount\* BYUtv Sat 7 pm F7 Thu at Portland\* ESPN Networks 8 pm F9 Sat Pacific\* **BYIJtv** 7 pm F14 Thu at San Diego\* Spectrum SN 7 pm F16 Sat at Loyola Marymount\* Spectrum SN 1 pm F21 Thu San Francisco\* **RYIJtv** 7 pm F23 Sat at Gonzaga\* ESPN Networks 7 pm

- % UCCU Crosstown Clash
- @ Men Against Breast Cancer Cougar Cup

San Diego\*

- ^ Beehive Classic
- # at T-Mobile Arena
- \* WCC Game

M2 Sat

M7-12

All times local to site

### **SOCIAL MEDIA**

WCC Championships BYUtv/ESPN

BYUtv

7 pm



Website: www.BYUcougars.com Facebook: /BYUbasketball | /BYUcougars Twitter: @BYUbasketball | @BYUcougars

Instagram: BYUcougars

Hashtags: #BYUhoops #GoCougs

\*\*Follow @BYUgamenotes on Twitter for in-game Cougar achievements, milestones and notes.\*\*





## Utah State (7-1, 0-0 MW) **AGGIES**

Head Coach	Craig Smith
Alma Mater	North Dakota, 1996
Career Record	. 132-76 (8th year)
Record at Utah State	7-1 (1st)

#### GAME INFORMATION

TV BYUtv
TV Talent Dave McCann (play-by-play)
Blaine Fowler (analyst)
Spencer Linton (courtside)
Live VideoBYUtv.org
Radio
BYU Radio - Sirius XM 143, KSL 102.7 FM/1160 AM
Radio Talent Greg Wrubell (play-by-play)
Mark Durrant (analyst)
Live Stats BYUcougars.com

#### SERIES INFORMATION

	11 011111/111011
Series Record	BYU leads 142-92
Last Meeting	.BYU won 75-66, 12/02/17
H/A/N	85-32/54-60/3-0



## BYU (5-4, 0-0 WCC)

Head Coach Dave Rose
Alma Mater Houston, 1983
Career Record
Record at BYUSame

#### **BYU STORYLINES**

- Nick Emery will make his 2018-19 debut on Wednesday against Utah State. As part of his NCAA reinstatement conditions, he was required to sit out the first nine games of this season. In his first two seasons as a Cougar from 2015-17, Emery averaged 14.7 points and totaled 1,032 points and 172 3-point field goals.
- Jahshire Hardnett had his best scoring night as a Cougar at Weber State, hitting 11 of 15 from the field for 24 points. Yoeli Childs added a season-high 31 points on 13 of 23 shooting.
- BYU hosts Utah State on Wednesday. Under coach Dave Rose, the Cougars are 9-3 against the Aggies, including 4-0 in Provo, 2-3 in Logan and 3-0 in Salt Lake at the Vivint Smart Home Arena. BYU has won its last six games against Utah State.

### BYU'S PROJECTED STARTING LINEUP (BASED ON PREVIOUS GAME



#30 | TJ Haws Guard 6-4 | 170 | Jr. Alpine, Utah Lone Peak HS



#0 | Jahshire Hardnet Guard 6-0 | 185 | Jr. Gulfport, Mississippi Chipola College



#2 | Zac Seljaas Guard 6-7 | 215 | Jr. Bountiful, Utah Bountiful HS



#23 | Yoeli Childs Forward 6-8 | 225 | Jr. South Jordan, Utah Bingham HS



#33 | Dalton Nixon Forward 6-7 | 215 | Jr. Orem, Utah Orem HS

N	IEUP (B.	ASED ON	PREVIOL	JS GAME)	)				
	GP/GS	MPG	Pts	Reb	Ast	Stl	FG%	3PT%	FT%
	9/9	32.7	15.6	4.6	5.0	1.0	.452	.340	.853

**Notes:** A team captain ... leads the team in assists, 3-point field goals and FT percentage ... scored a season-best 25 points and tied a career high 6 3-pointers vs. Houston ... has led the team in assists in all but one game ... has a 2.81:1 assist to TO ratio ... reached 1,000 career points at Illinois State ... in 2017-18 received All-WCC Honorable Mention

tt 📗	GP/GS	MPG	Pts Reb		Ast Stl		FG% 3PT%		FT%	
	9/9	27.3	12.6	3.1	2.3	1.2	.494	.261	.829	

**Notes:** Has scored in double figures four times ... scored a career-high 24 points at Weber State ... set a new career high with 4 steals at Illinois State ... in 2017-18 started the last 32 games of the season ... received the Outstanding Defensive Player Award at the end of season banquet ... posted season highs of 17 points, 8 rebounds, 5 assists, 2 steals, 1 block and 2 3-point field goals

GP/GS	MPG	Pts	Reb	Ast	Blk	FG%	3PT%	FT%
9/9	24.8	7.8	3.0	1.8	0.6	.379	.372	.714

**Notes**: Has hit a 3-pointer in 8 of 9 games, multiple 3-pointers five times ... made 15 3s in 35 games last season, has 16 through nine games this season ... has season highs of 15 points, 5 rebounds and 4 assists ... owns the BYU record for 3-point field goal percentage by a Cougar freshman when he hit 50.0 percent (68-136) from long range

GP/GS	MPG	Pts	Reb	Ast	Blk	FG%	3PT%	FT%
9/9	32.9	22.0	11.9	3.4	1.2	.523	.333	.707

Notes: Has six double-doubles and five 20-point games ... scored a season-best 31 points at Weber State ... has hit 5 of 10 from 3 the last two games ... a candidate for the Karl Malone Award ... named to the 2018-19 All-WCC Preseason Team ... became the 51st Cougar to reach 1,000 career points vs. Oral Roberts ... in 2017-18 was named to the All-WCC First Team and USBWA and NABC All-District

GP/GS	MPG	Pts	Reb	Ast	Stl	FG%	3PT%	FT%
9/8	20.6	6.7	4.6	1.6	0.4	.460	.071	.684

**Notes:** Has season highs of 15 points and 7 rebounds ... played in 23 games in 2017-18 and missed 12 due to injury ... named the Best Conditioned Post Player Award ... posted season highs of 15 points, 8 rebounds, 4 assists, 2 steals and 2 3-point field goals in 2017-18 ... led the team in scoring once, assists once and rebounds twice

OFF THE BYU B	OFF THE BYU BENCH											
No. Name	Pos.	Ht.	Wt.	Yr.	Pts.	Reb.	Hometown (Previous School)	Notes				
1 Rylan Bergersen	G	6-6	200	So.	4.0	1.4	Boise, Idaho (Link Year)	Posted 6 points, 3 rebounds and a career-best 3 assists vs. Rice				
4 Nick Emery	G	6-2	185	Jr.	-	-	Alpine, Utah (Lone Peak HS)	Set to return from suspension when BYU plays Utah State at home, Dec. 5				
10 Jesse Wade	G	6-1	175	So.	-	-	Kaysville, Utah (Gonzaga)	Will sit out 2018-19 due to NCAA transfer rules				
13 Taylor Maughan	G	6-4	200	Jr.	0.0	0.3	Fullerton, California (BYU-Hawaii)	Saw his first action in a BYU uniform against Northwestern State				
21 Evan Troy	G	6-5	180	Jr.	0.4	8.0	Longview, Washington (Mark Morris HS)	Saw game action for the first time this season against Northwestern State				
24 McKay Cannon	G	6-0	185	Sr.	3.1	1.1	Shelley, Idaho (Weber State)	Hit 3 of 3 from the field for 7 points, 3 rebounds and 3 assists at Weber State				
25 Gavin Baxter	F	6-9	210	Fr.	3.0	2.3	Provo, Utah (Timpview HS)	Hit 4 of 4 from the field for a career-best 8 points at Illinois State				
40 Kolby Lee	F	6-9	260	Fr.	1.7	1.2	Meridian, Idaho (Rocky Mountain HS)	Scored a career-high 5 points vs. Rice				
41 Luke Worthington	F	6-10	235	Sr.	2.3	2.3	Mequon, Wisconsin (Homestead HS)	A team captain had 9 points and 6 boards vs. Alabama A&M				
44 Connor Harding	G	6-6	185	Fr.	7.1	4.3	Pocatello, Idaho (Highland HS)	Totaled 9 points, 7 rebounds, 2 assists and 1 block vs. Rice				

**BYU BASKETBALL COACH DAVE ROSE** 

Career Highlights

334-126 overall record (second all-time at BYU in wins) for a BYU record .726 winning percentage

Seventh among active coaches in the NCAA in career winning percentage

Seventh among active coaches in the NCAA in career winning percentage Reached 300 career victories in his 407th game as a head coach, tied for 25th fastest in NCAA history Reached 200 career victories in his 259th game as a head coach, 15th fastest in NCAA history With 329 victories through 13 seasons is sixth all-time for best career starts by wins in NCAA history With 305 victories through 12 seasons is sixth all-time for best career starts by wins in NCAA history With 283 victories through 11 seasons is sixth all-time for best career starts by wins in NCAA history With 257 victories through 10 seasons is sixth all-time for best career starts by wins in NCAA history With 232 victories through 10 seasons is fifth all-time for best career starts by wins in NCAA history

With 232 victories through nine seasons is fifth all-time for best career starts by wins in NCAA history

With 209 victories through first eight seasons is fourth all-time for best career starts by wins in NCAA history With 185 victories through first seven seasons is fourth all-time for best career starts by wins in NCAA history

Streak of 13-consecutive 20-win seasons is tied for sixth all-time in NCAA history and the fifth longest

current streak

Four Mountain West Conference regular season titles, a BYU record Three-time MWC Coach of the Year (2006, 2007, 2011) Two-time USBWA District VIII Coach of the Year (2006, 2011)

Naismith Coach of the Year Finalist (2011)

Honorable Mention for National Coach of the Year by Scout.com (2006)

Eight trips to the NCAA tournament (a BYU record), including six-consecutive trips from 2007 to 2012

(a BYU record) and back-to-back appearances in 2014 and 2015

Six-consecutive 25-win seasons (2006-11), 13-consecutive 20-win seasons and 13-straight trips to the

postseason (NCAA or NIT), all BYU records

Holds top two spots for wins in a season in BYU history with 32 in 2010-11 and 30 in 2009-10 Took BYU to the Sweet 16 in 2011 for the first time since 1981 Coached Jimmer Fredette, the 2011 Consensus National Player of the Year

Coached five conference players of the year (Keena Young, Lee Cummard, Jimmer Fredette, Tyler Haws, Kyle Collinsworth)

Inducted into the Dixie State Athletics Hall of Fame on Sept. 14, 2013

Coaching Experience

BYU Head Coach (2005-present)

BYU Associate Head Coach (2000-2005)
BYU Assistant Coach (1997-2000)
Dixie State Head Coach (1990-1997)
Dixie State Assistant Coach (1987-1990)
Assistant coach at Pine View High School (1986-1987)

Head coach at Millard High School (1983-1986)

Service

Won the 2018 ESPN INFINITI Coaches' Charity Challenge to raise more than \$100,000 for the BYU Simmons Center for Cancer Research, which created the David and Cheryl Rose Family Student Cancer Research Endowment, a fellowship for BYU students conducting cancer research

A member of the National Coaches vs. Cancer Council
NABC Game Pillar Award for Service in 2008
63rd recipient of the Dale Rex Memorial Award
Honorary Chair of the Mac's Gift Children's Cancer Foundation

Lobbied before Congress for more funding for cancer research in September 2010

#### Education

Houston (1983, B.A.)

**Playing Career** 

Played baseball and basketball at Dixie State College Played for Houston from 1980-83 (played in 1980-81 and 82-83, redshirted in 1981-82) Co-captain on the famous "Phi Slama Jama" team that featured Hakeem (then Akeem) Olajuwon and Clyde

· Helped Houston achieve a No. 1 ranking and reach the national championship game in 1983

Manchester England (1977-79)


#### Personal/Family

Wife: Cheryl

 Children: Daughter Chanell and husband Brock Reichner, son Garrett and wife Brooke, daughter Taylor and husband William

· Dave and Cheryl Rose have eight grandchildren

ROSE'S	ROSE'S BYU COACHING LEDGER											
Season	Overall	Pct.	Home	Pct.	Away	Pct.	Neutral	Pct.	Conf.	Pct.	Tourney	NCAA/NIT
05-06	20-9	.690	14-1	.933	5-7	.417	1-1	.500	12-4	.750	0-1	0-1 NIT
06-07	25-9	.735	17-0	1.000	6-7	.462	2-2	.500	13-3	.813	2-1	0-1 NCAA
07-08	27-8	.771	16-0	1.000	8-5	.615	3-3	.500	14-2	.875	2-1	0-1 NCAA
08-09	25-8	.758	14-2	.875	9-3	.750	2-3	.400	12-4	.750	1-1	0-1 NCAA
09-10	30-6	.833	15-1	.938	10-4	.714	5-1	.833	13-3	.813	1-1	1-1 NCAA
10-11	32-5	.865	13-1	.929	10-1	.909	9-3	.750	14-2	.875	2-1	2-1 NCAA
11-12	26-9	.743	13-3	.813	8-3	.727	5-3	.625	12-4	.750	1-1	1-1 NCAA
12-13	24-12	.667	15-3	.833	7-5	.583	2-4	.333	10-6	.625	0-1	3-1 NIT
13-14	23-12	.657	14-1	.933	5-8	.385	4-3	.571	13-5	.722	2-1	0-1 NCAA
14-15	25-10	.714	13-3	.813	8-3	.727	4-4	.500	13-5	.722	2-1	0-1 NCAA
15-16	26-11	.703	16-2	.889	6-6	.500	4-3	.571	13-5	.722	1-1	3-1 NIT
16-17	22-12	.647	14-4	.778	5-4	.556	3-4	.429	12-6	.667	1-1	0-1 NIT
17-18	24-11	.686	13-3	.813	7-6	.538	4-2	.667	11-7	.611	2-1	0-1 NIT
18-19	5-4	.556	5-1	.833	0-3	.000	0-0	.000	0-0	.000	_	-
Totals	334-126	.726	192-25	.885	94-65	.591	48-36	.571	162-56	.743	18-13	10-13



CURRENT MOST CONSECUTIVE DIVISION I 20-WIN SEASONS									
Coach, School	Years	No.							
Mike Krzyzewski, Duke	1997-2018	22							
Bill Self, Tulsa, Illinois, Kansas	1999-2018	20							
Mark Few, Gonzaga	2000-2018	19							
Roy Williams, North Carolina	2005-2018	14							

Dave Rose, BYU

2006-2018

13

BEST CAREER STARTS BY WINS, 13 SEASONS							
Coach, School	Date	W	L	Pct.			
Roy Williams, Kansas	1989-01	355	89	.800			
Thad Matta, Butler, Xavier, OSU	2001-13	352	104	.772			
Mark Few, Gonzaga	2000-12	342	90	.792			
Sean Miller, Xavier, Arizona	2005-17	340	113	.751			
Jamie Dixon, Pittsburgh	2004-16	328	123	.727			
Dave Rose, BYU	2006-18	329	122	.729			
Everett Case, NC State	1947-59	320	81	.798			
Denny Crum, Louisville	1972-84	319	89	.782			
Jim Boeheim, Syracuse	1977-89	317	101	.758			
Tubby Smith, Tulsa, Georgia, Kentucky	1992-04	315	114	.734			

ROS	ROSE'S MILESTONE VICTORIES							
Win	Date	Opponent	Score	Record				
25	12/06/06	San Jose State	81-69	25-11 (.694)				
50	11/23/07	vs. No. 6 Louisville	78-76	50-18 (.735)				
75	11/20/08	North Florida	74-41	75-26 (.743)				
100	11/20/09	at Hawaii	83-65	100-34 (.746)				
125	03/06/10	at TCU	107-77	125-38 (.767)				
150	02/09/11	at Air Force	90-52	150-42 (.781)				
175	01/16/12	at San Diego	82-63	175-49 (.781)				
200	01/19/13	San Diego	74-57	200-59 (.772)				
225	02/06/14	Santa Clara	89-76	225-75 (.750)				
250	02/07/15	at Loyola Marymount	87-68	250-86 (.744)				
275	02/11/16	at San Francisco	114-89	275-96 (.741)				
300	02/04/17	Portland	73-62	300-107 (.737)				
325	02/10/18	San Francisco	75-73 (OT)	325-118 (.734)				

**BYU BASKETBALL NOTES** 

#### BYU VS. UTAH STATE

Overall Series Record: BYU leads 142-92 BYU Record in Provo: 85-32 BYU Record at Utah State: 54-60 BYU Record at Neutral Sites: 3-0 BYU Record Under Dave Rose: 9-3

#### Last 10 games vs. Utah State

12/09/17	Logan, Utah	74-68	W			
11/30/16	Salt Lake City*	77-63	W			
12/19/15	Provo, Utah	80-68	W			
12/02/14	Logan, Utah	91-81	W			
11/30/13	Salt Lake City*	85-74	W			
02/19/13	Provo, Utah	70-68	W			
11/11/11	Logan, Utah	62-69	L			
11/17/10	Provo, Utah	78-72	W			
12/02/09	Logan, Utah	61-71	L			
12/06/08	Salt Lake City*	68-63	W			
* at Vivint Smart Home Årena						

#### Utah State's projected starting lineup

No.	Name	Ht.	Pos.	Ppg	Rpg
5	Sam Merrill	6-5	G	21.3	3.6
23	Neemias Queta	6-11	С	8.6	8.8
4	Crew Ainge	6-0	G	3.1	1.8
22	Brock Miller	6-6	G	7.4	1.6
10	Taylor Quinn	6-8	F	9.6	6.9

#### Utah State's last game

W, 89-65 at UC Irvine, 12/01/18

BYU	CATEGORY	UTAH STATE
5-4, 0-0	W-L	7-1, 0-0
5-5	Last 10	8-2
2-3	Last 5	4-1
84.7	PPG	85.2
76.9	Opp PPG	64.5
+7.8	Margin	+20.8
.463	FG%	.492
.406	FG% Def	.356
.283	3FG%	.384
6.9	3FG/Game	7.6
.357	Opp 3FG%	.312
.726	FT%	.799
42.4	RPG	43.1
39.4	Opp RPG	29.5
+3.0	Margin	+13.6
17.4	Assist/Game	17.6
9.8	TO/Game	13.3
11.0	Opp TO/Game	12.9
+1.2	Margin	-0.4
5.0	Steals/Game	6.8
3.6	Blocks/Game	4.5

#### BY THE NUMBERS

- Since joining the WCC in 2011, the Cougars have had two players on the All-WCC First Team each year, including Yoeli Childs and Elijah Bryant in 2017-18.
- The number of consecutive seasons BYU has won at least 20 games and reached the postseason. Both streaks are program records.
- The number of career 20-point games for Yoeli Childs, including four this season.
- The number of career double-doubles for junior forward Yoeli Childs. He had five as a freshman. 15 as a sophomore in 2017-18 and six in 2018-19.
- Dave Rose (2005 to present) is second all-time in BYU basketball history with 334 career victories, behind only the great Stan Watts, who coached the Cougars to 371 wins from 1949 to 1972 and was inducted into the Naismith Memorial Basketball Hall of Fame in 1986. Including his record at Dixie, Rose has 501 career wins as a head coach.
- The number of career points for junior guard TJ Haws. He became the 52nd Cougar to reach 1,020 1,000 career points when he had 22 at Illinois State. Haws is currently 51st all-time.
- The number of career points for junior guard Nick Emery. He became the 50th player in 1,032 BYU history to reach 1,000 career points and is currently 49th all-time in program history.
- The number of career points for junior forward Yoeli Childs. He became the 51st Cougar in 1,128 program history to reach 1,000 career points when he totaled 24 vs. Oral Roberts. Childs is currently tied for 38th all-time in BYU history.

### THE BASKETBALL HALL OF FAME: HOOPHALL AWARDS

BYU junior forward Yoeli Childs is a preseason candidate for the 2019 Karl Malone Power Forward of the Year Award, presented by the Naismith Memorial Basketball Hall of Fame. So far he is averaging 20.9 points and 12.5 rebounds and has six double-doubles in 2018-19. Childs earned first-team All-WCC honors in 2017-18 while averaging 17.8 points, 8.6 rebounds and 1.8 blocks. The South Jordan, Utah, native also registered 15 double-doubles and shot 54.1 percent from the field.

#### LAST TIME VS. UTAH STATE - COUGARS TOP WEBER STATE IN BEEHIVE CLASSIC

LOGAN, Utah — BYU basketball defeated Utah State 75-66 at the Dee Glen Smith Spectrum on Saturday night, as four Cougars finished in double figures.

Yoeli Childs and McKay Cannon led BYU with 17 points apiece, while Elijah Bryant had 15 points and TJ Haws chipped in 10. Childs recorded a game-high eight rebounds in the victory.

At the half, BYU led 28-24. Childs led the Cougars with nine points and four rebounds while Cannon and Nixon had six and five points, respectively, off the bench. Koby McEwen scored 12 in the first half to lead Utah State. BYU held the Aggies to 27.6 percent shooting from the

Bryant drained his third 3-pointer of the contest with 3:24 on the clock to put the Cougars up 10, 62-52. McEwen knocked down a trey at the 1:14 mark, to put USU within single digits, 66-58.

BYU went 9 of 10 from the foul line to finish the game and seal the 75-66 win.

BYU vs Utah State 12/02/17 7:00 pm at Logan, Utah (Dee Glen Smith Spectrum)									
вч	U 75 • 6-2		Total	3-Ptr		Dal	hour	nde	
	Player		FG-FGA		FT-FTA				PF
23	CHILDS, Yoeli	f	7-14	0-1	3-5	2	6	8	1
41	WORTHINGTON, Luke	f	0-1	0-0	0-0	1	3	4	2
00	HARDNETT Jahchiro		2-6	0-2	3-3	0	3	3	2

23-52 5-18 FG % 1st Half: 10-27 37.0% 2nd half: 13-25 52.0% Game: 23-52 44.2% 3FG % 1st Half: 0-10 0.0% 2nd half: 5-8 62.5% Game: 5-18 27.8% FT % 1st Half: 8-9 & 8.9% 2nd half: 16-19 & 42.9% Game: 24-28 8.57%

			Total	3-Ptr		Rel	boun	ıds .							
	Player		FG-FGA	FG-FGA	FT-FTA	Off	Def	Tot	PF	TP	Α	TO	Blk	Stl	Min
11	DARGENTON, Alex	f	4-6	0-0	2-5	3	4	7	4	10	1	3	1	0	23
25	BROWN JR., Dwayne	f	4-10	1-4	0-1	2	6	8	3	9	0	2	0	1	26
01	McEWEN, Koby	9	6-13	5-9	3-9	0	3	3	2	20	3	3	0	2	35
03	MERRILL, Sam	9	5-10	1-6	3-6	0	4	4	5	14	2	3	0	2	34
05	PEARRE, Julion	9	0-2	0-1	0-0	0	0	0	3	0	1	2	0	0	17
00	ISBY, DeAngelo		3-5	0-1	2-2	1	1	2	2	8	2	1	0	1	21
02	STALL, Klay		0-1	0-0	0-0	0	3	3	4	0	0	0	1	0	10
10	TAYLOR, Quinn		1-3	1-1	0-0	3	0	3	2	3	0	1	0	0	13
23	HENSON, Daron		0-3	0-3	0-0	0	2	2	0	0	0	0	0	0	9
24	BRITO, Diogo		1-2	0-0	0-0	0	2	2	2	2	1	0	0	0	12
	Team					1	0	1							
	Totals		24-55	8-25	10-23	10	25	35	27	66	10	15	2	6	200

FG % 1st Half: 8-29 27.6% 2nd half: 16-26 61.5% Game: 24-55 43.6% \$RG % 1st Half: 6-15 40.0% 2nd half: 2-10 20.0% Game: 8-25 32.0% FT % 1st Half: 2-9 22.2% 2nd half: 8-14 57.1% Game: 10-23 43.5%

Last FG - BYU 2nd-01:26, USU 2nd-00:23. Largest lead - BYU by 11 2nd-02:30, USU by 8 1st-08:42. BYU led for 15:09. USU led for 18:01. Game was tied for 06:50



BYU BASKETBALL NOTES

#### **QUICK FACTS**

**University Information** 

Location: Provo, Utah 84602 Elevation: 4,553 feet Enrollment: 33,517 (Daytime) Founded: October 15, 1875

Owned: The Church of Jesus Christ of Latter-day Saints

Nickname: Cougars Mascot: Cosmo Colors: Blue and White

Arena (capacity): Marriott Center (18,987) Conference: West Coast Conference President: Kevin J Worthen (BYU, 1979) Athletic Director: Tom Holmoe (BYU, 1983) Athletic Website: BYUcougars.com

Tickets: (801) 422-BYU1 or (800) 322-BYU1

2018-19 Preview

Lettermen Returning/Lost: 10/4

Newcomers: 3 Returning Redshirts: 2 Starters Returning/Lost: 5/1

Returning Scoring: 71.2% (1,850 of 2,600) Returning Rebounding: 67.2% (769 of 1,145) Returning Assists: 82.0% (437 of 533) Returning Blocks: 75.2% (100 of 133) Returning Minutes: 78.7% (5,568 of 7,075)

2017-18 Review

Overall Record: 24-11 H/A/N Record: 13-3/7-6/4-2 Conference Record/Finish: 11-7 (3rd) 2018 Postseason: (0-1 in the NIT) First Round: at Stanford – L, 83-86 2018 Final National Ranking: NR/NR

#### **BYU Coaching Staff**

Head Coach: Dave Rose

Alma Mater (year): Houston (1983)

Record at School (years): 334-126 (14th year)

Career Division I Record (years): same

Assistant Head Coach

Tim LaComb (Utah, 2006)

Assistant Coach

Quincy Lewis (Wagner, 1993)

Assistant Coach

Lee Cummard (BYU, 2009)

Dir. of Basketball Operations: Andrew May (BYU, 2010)

#### **BYU History**

First Year of Basketball: 1903 All-Time Record: 1815-1086 (.626) Winning Seasons: 91 (last 2017-18)

Regular Season Conf. Championships: 29 (last 2010-11) Postseason Appearances (record): 43 (33-44) Total NCAA Appearances (record): 29 (15-32)

Last NCAA Appearance: 2015

First Round: L vs. No. 11 seed Ole Miss, 90-94 Total NIT Appearances (Record): 14 (18-11)

Last NIT Appearance: 2018

First Round: L at No. 3 seed Stanford, 86-89

#### Media Relations

Men's Basketball Contact: Kyle Chilton Cell Phone: 801-372-2080 Office Phone: 801-422-4909 Email: kyle chilton@byu.edu

#### **Media Information**

Radio Station: BYU Sports Network BYU Radio – Sirius XM 143/89.1 FM HD2 KSL 102.7 FM and 1160 AM Play-By-Play Announcer: Greg Wrubell

Beat Writers: Jeff Call, Deseret News Darnell Dickson, Daily Herald Jay Drew, Salt Lake Tribune

2018-19 BYU STARTIN	2018-19 BYU STARTING LINEUPS								
Opponent	(1)	(2)	(3)	(4)	(5)				
at Nevada	Jahshire Hardnett	TJ Haws	Zac Seljaas	Yoeli Childs	Dalton Nixon				
Utah Valley	Jahshire Hardnett	TJ Haws	Zac Seljaas	Yoeli Childs	Luke Worthington				
Northwestern State	Jahshire Hardnett	TJ Haws	Zac Seljaas	Yoeli Childs	Dalton Nixon				
Oral Roberts	Jahshire Hardnett	TJ Haws	Zac Seljaas	Yoeli Childs	Dalton Nixon				
Alabama A&M	Jahshire Hardnett	TJ Haws	Zac Seljaas	Yoeli Childs	Dalton Nixon				
Rice	Jahshire Hardnett	TJ Haws	Zac Seljaas	Yoeli Childs	Dalton Nixon				
Houston	Jahshire Hardnett	TJ Haws	Zac Seljaas	Yoeli Childs	Dalton Nixon				
at Illinois State	Jahshire Hardnett	TJ Haws	Zac Seljaas	Yoeli Childs	Dalton Nixon				
at Weber State	Jahshire Hardnett	TJ Haws	Zac Seljaas	Yoeli Childs	Dalton Nixon				
Utah State			·						
vs. Utah									
Portland State									
vs. UNLV									
at San Diego State									
at Mississippi State									
at Pacific									
at Saint Mary's									
Portland									
Santa Clara									
at Pepperdine									
at San Francisco									
Saint Mary's									
Gonzaga									
Loyola Marymount									
at Portland									
Pacific									
at San Diego									
at Loyola Marymount									
San Francisco									
at Gonzaga									
San Diego									
Won-Loss Records	(1)	(2)	(3)	(4)	(5)				
4-4	Jahshire Hardnett	TJ Haws	Zac Seljaas	Yoeli Childs	Dalton Nixon				
1-0	Jahshire Hardnett	TJ Haws	Zac Seljaas	Yoeli Childs	Luke Worthington				

GAMES PLAYED (RECORD)						
	2018-19	Career				
Luke Worthington	9 (5-4)	108 (74-34)				
Zac Seljaas	9 (5-4)	79 (53-26)				
Nick Emery	_	70 (47-23)				
TJ Haws	9 (5-4)	78 (51-27)				
Yoeli Childs	9 (5-4)	77 (50-27)				
Dalton Nixon	9 (5-4)	59 (40-19)				
Jahshire Hardnett	9 (5-4)	44 (29-15)				
McKay Cannon	9 (5-4)	38 (25-13)				
Rylan Bergersen	8 (5-3)	32 (20-12)				
Evan Troy	5 (4-1)	17 (14-3)				
Gavin Baxter	8 (4-4)	8 (4-4)				
Connor Harding	9 (5-4)	9 (5-4)				
Kolby Lee	6 (5-1)	6 (5-1)				
Taylor Maughan	4 (4-0)	4 (4-0)				

÷								
GAMES STARTED (RECORD)								
		2018-19	Career					
	TJ Haws	9 (5-4)	78 (51-27)					
	Nick Emery	-	65 (44-21)					
	Yoeli Childs	9 (5-4)	68 (44-25)					
	Luke Worthington	1 (1-0)	54 (38-16)					
	Jahshire Hardnett	9 (5-4)	41 (27-14)					
	Zac Seljaas	9 (5-4)	21 (14-7)					
	Dalton Nixon	8 (4-4)	10 (5-5)					
П								

2018-19	Overall
3 losses	same
1 loss	same
3 losses	4 losses
_	1 loss
1 loss	same
_	1 loss
3 losses	4 losses
_	2 wins
_	2 wins
_	1 loss
1 loss	same
_	2 wins
_	3 losses
_	3 losses
9 games	162 games
_	6 wins
_	2 wins
_	2 wins
_	5 wins
	3 losses 1 loss 3 losses - 1 loss 1 loss

.8)
8)
)
3)
/18)
/18)
.8)
)
)
)

#### Rose vs. the state

CEDEALC

BYU basketball coach Dave Rose has compiled a record of 41-11 vs. in-state opponents since taking over in 2005-06, good for a winning percentage of 78.8 percent. This season, the Cougars defeated Utah Valley 75-65 in the 2018-19 home opener and fell at Weber State 113-103.

Opponent	W	L	Opponent	W	L	Opponent	W	L
Utah	13	6	Weber State	13	1	Utah Valley	3	1
Utah State	9	3	Southern Utah	3	0			

BYU BASKETBALL NOTES

#### **AWARDS CANDIDATES**

#### Yoeli Childs

- Has six double-doubles and five 20-point games through eight games in 2018-19
- Named to the All-WCC First Team in 2017-18
   Named to the USBWA All-District VIII Team and
- Named to the USBWA All-District VIII Team and NABC All-District 9 First Team in 2017-18
- Earned a spot on the WCC All-Tournament Team
- Named to the Barclays Center Classic All-Tournament Team
- Named the Jan. 15, 2018, WCC Player of the Week
- Received the Male Crowd Pleaser Award at the 2018 Y Awards
- Received the Most Outstanding Player Award at the end of season banquet
- Posted season highs of 33 points (Saint Mary's), 13 rebounds (4 times), 8 assists (at Santa Clara), 5 blocks (twice), 4 steals (Idaho State) and 3 3-point field goals (twice)
- Nationally was 20th in double-doubles, 41st in defensive rebounds per game, 59th in field-goal percentage, 61st in blocked shots per game, 62nd in rebounds per game and 116th in points per game
- In the WCC was second in rebounding, second in defensive rebounds, tied for second in double-doubles, third in scoring, third in blocked shots, seventh in field goal percentage and eighth in offensive rebounds
- Scored in double figures 33 times and had 20-plus points 14 times
- Had 15 double-doubles, three-plus blocks eight times, three-plus steals twice and three-plus 3-point field goals twice

#### **Nick Emery**

- A team captain in 2016-17
- Named an NSCA Strength and Conditioning All-American Athlete of the Year
- Received the Outstanding Defensive Player and Best Conditioned Perimeter Player Awards at the end of season banquet
- Nationally was 93rd in total steals, 108th in steals per game, 136th in 3-point field goal attempts, 144th in 3-point field goals made and 204th in 3-point field goals per game
- In the WCC was second in free-throw percentage, second in steals, fifth in 3-point field goals per game, T-14th in scoring and 15th in assists
- Posted season highs of 37 points (Utah Valley), 8 rebounds (Princeton), 6 assists (Weber State), 5 steals (at Saint Mary's) and 5 3-point field goals (4 times)
- Scored in double figures 20 times and had 20-plus points 8 times
- As a freshman in 2015-16 was named to the All-WCC Second Team and set the BYU freshman record for 3-point field goals in a single season

#### TJ Haws

- Has led BYU in assists eight times, has scored in double figures six times and has totaled 20-plus points three times in 2018-19
- Received All-WCC Honorable Mention in 2017-18
- Named to the WCC All-Academic Team
- Received Bronze Honors on the WCC Commissioner's Honor Roll
- Received the Playmaker Award at the end of season banquet
- Played in and started all 35 games
- Nationally was 80th in assist to turnover ratio and 113th in total assists
- In the WCC was fourth in assist/turnover ratio, fifth in free-throw percentage, fifth in steals, eighth in assists and 20th in scoring
- Posted season highs of 26 points (San Francisco), 6 rebounds (4 times), 8 assists (UT Arlington), 2 blocks (Mississippi Valley State), 4 steals (San Diego) and 4 3-point field goals (4 times)
- Against Weber State hit 7 of 12 from the field, 4 of 6 from 3-point range and 6 of 6 from the free-throw line for 24 points
- At home against San Diego hit 10 of 14 from the field and 4 of 8 from 3-point range for 24 points
- As a freshman in 2016-17 was named to the All-WCC First Team and was second all-time in BYU history in 3-point field goals by a freshman

#### **NOTES AND STORYLINES**

#### Dave Rose

BYU head coach Dave Rose has led the Cougars to one of the most successful eras in program history since taking over in 2005. His career record of 334-126 ranks him second in BYU history in total victories and first in winning percentage (.726). Rose has been named conference coach of the year three times, led the Cougars to four conference titles, eight NCAA tournament appearances, five NIT appearances, eight 25-win seasons and 13 20-win seasons. On Nov. 6, 2018, BYU announced Rose signed a contract extension through the 2020-21 season.

#### Rose wins off the court

Rose won the 2018 ESPN INFINITI Coaches' Charity Challenge, raising more than \$100,000 for the BYU Simmons Center for Cancer Research. The Simmons Center in turn created the David and Cheryl Rose Family Student Cancer Research Endowment, a fellowship for BYU students conducting cancer research.

#### Rose among the nation's best

Dave Rose is seventh in career win percentage among active NCAA Division I head coaches (as of 12/2/18).

				_	_							
Rk	Coach	Yrs.	W	L	Pct.	П	Rk	Coach	Yrs.	W	L	Pct.
1	Mark Few, Gonzaga	20	543	118	.8215	] [	9	Ray Harper, Jacksonville State	19	381	146	.7230
2	Roy Williams, North Carolina	31	848	229	.7874	] [	10	Bruce Pearl, Auburn	24	538	208	.7212
3	John Calipari, Kentucky	27	685	203	.7714	] [:	11	Tom Izzo, Michigan State	24	580	227	.7187
4	Bill Self, Kansas	26	660	201	.7666	] [:	12	Jamie Dixon, TCU	16	378	151	.7146
5	Mike Krzyzewski, Duke	44	1107	339	.7656	] [:	13	Jim Boeheim, Syracuse	43	931	373	.7140
6	Sean Miller, Arizona	15	373	123	.7520	] [:	14	Tony Bennett, Virginia	13	295	119	.7126
7	Dave Rose, BYU	14	334	126	.7261	] [:	15	Bob Huggins, West Virginia	37	850	343	.7125
8	Greg Marshall Wichita State	21	484	184	7246	1 [						

#### Missions

Ten of BYU's players and five members of the coaching staff have served missions for The Church of Jesus Christ of Latter-day Saints. See the list below:

-		
Players	Players	Coaches
Gavin Baxter: Washington, D.C.	Taylor Maughan: Oklahoma	Dave Rose: England
McKay Cannon: Chile	Dalton Nixon: Massachusetts	Tim LaComb: Massachusetts
Nick Emery: Germany	Zac Seljaas: Iowa	Andrew May: Washington, D.C.
Connor Harding: Georgia	Jesse Wade: France	Lee Cummard: Tennessee
TJ Haws: France	Luke Worthington: Chile	Nate Austin: Texas

#### Childs star all grown up

In two years with the Cougars, Yoeli Childs has made his mark on the BYU record book. He is currently climbing the rankings in blocks per game, total blocks, field goal percentage and rebounds per game. With another strong season, he is poised to climb the charts in career points and rebounds as well. See complete rankings on page 6.

#### Four star additions

BYU added four players to the roster that were four star recruits coming out of high school. Gavin Baxter (class of 2016), Connor Harding (2016) and Kolby Lee (2017) are all freshmen who were all ranked four-star recruits by ESPN.com. Baxter and Harding are coming off two-year missions while Lee was a redshirt in 2017-18. The Cougars also welcome sophomore Jesse Wade, who was a four-star recruit in the class of 2015. He served a mission before playing his freshman season at Gonzaga in 2017-18. Wade will sit out this season due to NCAA transfer rules.

#### Cougars with 1,000 points

In 2016-17, junior guard Nick Emery became the 50th player in Cougar history to score 1,000 career points. He also joined Tyler Haws, Danny Ainge and Eric Mika as the only BYU players to reach 1,000 career points as sophomores. Junior Yoeli Childs reached the milestone on Nov. 15 in BYU's win over Oral Roberts when he scored 24 points, becoming the 51st player in BYU history and 15th under Dave Rose to reach the milestone. TJ Haws became the 52nd Cougar and 16th under Rose to reach 1,000 career points when he had 22 at Illinois State on Nov. 28. The 16 players who have reached 1,000 points under Rose include the all-time leading scorer in Tyler Haws and the No. 2 scorer in Jimmer Fredette.

#### 100 career 3-pointers

Junior guard TJ Haws reached 100 career 3-pointers in BYU's win at San Francisco last season, becoming the 23rd Cougar to reach the milestone. Junior guard Nick Emery was the 22nd Cougar to reach 100 3-pointers. Haws was fourth fastest to 100 career 3s in terms of games played while Emery is second. Junior Zac Seljaas hit a season-best five 3-pointers against Alabama A&M to reach 100 career 3s in 75 games, 12th fastest in BYU history.

Rk	Name	Years	Career 3FG	Games to 100		
1	Chase Fischer	2014-16	215	34		
2	Nick Emery	2015-17	172	38		
3	Terrell Lyday	1999-01	127	49		
4	TJ Haws	2016-19	143	50		
5	Nick Sanderson	1991-93	129	51		
6	Elijah Bryant	2016-18	100	53		
7	Mark Bigelow	1998-99, 01-04	213	55		
8	Jonathan Tavernari	2006-10	265	57		
9	Matt Carlino	2011-14	157	64		
10	Mike Rose	2003-07	163	69		
11	Jimmer Fredette	2007-11	296	72		
12	Zac Seljaas	2015-16, 17-19	107	<i>75</i>		
13	Jackson Emery	2005-06, 08-11	230	79		
14	Todd Christensen	1995-96, 98-00	104	80		
15	Lee Cummard	2005-09	153	90		
16	Tyler Haws	2009-10, 12-15	162	93		
#Smith and Toolson played their freshman seasons (29 games) before						
the NCAA instituted the 3-point shot						

#### BYU BASKETBALL COUGARS IN THE BYU RECORD BOOK

### CAREER RECORDS

#### Points Scored

	ne, Years	G	Pts	Avg
	Haws, 2009-10, 12-15 er Fredette, 2007-11	139 139	2,720	19.6
		118	2,599 2,467	18.7 20.9
	y Ainge, 1977-81	122		
	ael Smith, 1983-84, 86-89	117	2,319	19.0
Devii	Durrant, 1978-80, 82-84	129		19.5
Russ Fred	ell Larson, 1991-95		1,885	14.6
Jeff C	Roberts, 1978-82	119	1,841	15.5
	hatman, 1984-88	122		15.0
	li Wesley, 1997-01	115	1,740	15.1
	Bigelow, 1998-99, 01-04	120	1,715	14.3
	Collinsworth, 2010-11, 13-16	140	1,707	12.2
2 Brand 3 Ken F	don Davies, 2009-13	135	1,680	12.4
	oberts, 1990-91, 93-96	126	1,652	13.1
	ummard, 2005-09	131	1,569	12.0
5 Jonat	han Tavernari, 2006-10	132	1,519	11.5
6 Kresi	mir Cosic, 1970-73	79	1,513	19.2
	elson, 1946-50	114	1,494	13.1
	heesman, 1973-77	103	1,408	13.7
	d Minson, 1948-51	105	1,407	13.4
	Toolson, 1984-85, 87-90	117	1,388	11.9
1 Trent	Plaisted, 2004-08	103	1,372	13.3
	Haws, 1986-90	123	1,337	10.9
	Nemelka, 1963-66	78	1,299	16.7
24 Alan	Taylor, 1976-80	110	1,284	11.7
5 Jacks	on Emery, 2005-06, 08-11	133	1,235	9.3
	Richards, 1971-74	78	1,218	15.6
7 Gary	Trost, 1987-88, 90-93	114	1,205	10.6
8 Matt	Carlino, 2011-14	96	1,201	12.5
	Brinley, 1927-31		1,195	
	Hartsock, 2008-12	134	1,191	8.9
	ichey, 1950-53	89	1,177	13.2
	y Reid, 1992-96	125	1,170	9.4
	.iimo, 1966-69	76	1,156	15.2
	od Romney, 1929-33		1,150	
	Howard, 1967-70	79	1,143	14.5
6 Mel F	lutchins, 1947-48, 49-51	97	1,141	11.8
7 Travis	Hansen, 2000-03	86	1,137	13.2
	Schreiner, 1988-91	93	1,128	12.1
	Childs, 2016-present	77	1,128	14.6
	e Fischer, 2014-16	71	1,121	15.8
	Fairchild, 1963-65	53	1,109	20.9
2 Gary	Earnest, 1958-61	77	1,108	14.4
	l Lyday, 1999-01	66	1,105	16.7
	Handy, 1973-77	96	1,099	11.4
5 Bruce	Burton, 1960-63	78	1,089	14.0
l6 Eric I	Nika, 2013-14, 16-17	67	1,080	16.1
7 Keen	a Young, 2004-07	88	1,068	12.1
8 Scott	Runia, 1976-80	110	1,051	9.6
9 Nick	Emery, 2015-present	70	1,032	14.7
0 Berni	e Fryer, 1970-72	55	1,031	18.7
	ws, 2016-present	77	1,020	13.1
	Eastis, 1958-61	69	1,015	14.7

#### 3-Point Field Goals Made

Rk	Name, Years	3FG
1	Jimmer Fredette, 2007-11	296
2	Jonathan Tavernari, 2006-10	265
3	Jackson Emery, 2005-06, 08-11	230
4	Chase Fischer, 2014-16	215
5	Mark Bigelow, 1998-99, 01-04	213
6	Nick Emery, 2015-present	172
7	Mike Rose, 2003-07	163
8	Tyler Haws, 2009-10, 12-15	162
9	Matt Carlino, 2011-14	157
10	Lee Cummard, 2005-09	153
	TJ Haws, 2016-present	143
12	Andy Toolson, 1984-85, 87-90	141
13	Nick Sanderson, 1991-93	129
14	Terrell Lyday, 1999-01	127
15	Mark Heslop, 1988-92	126

#### 3-Point Field Goals Per Game

RI	Name, Years	G	3FG	Avg
1	Chase Fischer, 2014-16	71	103	3.03
2	Nick Emery, 2015-present	70	172	2.46
3	Jimmer Fredette, 2007-11	139	296	2.13
4	Jonathan Tavernari, 2006-10	132	265	2.01
5	Nick Sanderson, 1991-93	65	129	1.98
6	Terrell Lyday, 1999-01	66	127	1.92
7	Elijah Bryant, 2016-18	58	110	1.90
8	TJ Haws, 2016-present	78	143	1.83

#### Rebounds Per Game

Rk	Name, Years	G	Reb	Avg
1	John Fairchild, 1963-65	53	678	12.8
3	Kresimir Cosic, 1970-73	79	919	11.6
3	John Nicoll, 1957-59	40	455	11.4
4	John Benson, 1954-57	78	803	10.3
5	Bruce Burton, 1960-63	78	776	9.94
6	Herschel Pedersen, 1953-56	73	721	9.88
7	Paul Ruffner, 1968-70	54	522	9.7
8	Rafael Araujo, 2002-04	62	589	9.5
9	Brett Applegate, 1982-84	60	566	9.4
10	Nick Mateljan, 1951-54	87	789	9.1
11	Yoeli Childs, 2016-present	77	680	8.8
12	Dave Eastis, 1958-61	69	597	8.652
13	Bob Skousen, 1958-59, 61-63	54	467	8.648
14	Kari Liimo, 1966-69	76	655	8.62
15	Alan Taylor, 1976-80	110	919	8.35

#### Assists Per Game

Name, Years	G	Ast	Avg
Kyle Collinsworth, 2010-11, 13-16	140	703	5.02
Matt Montague, 1996-97, 99-02	122	570	4.67
Danny Ainge, 1977-81	118	539	4.57
Matt Carlino, 2011-14	96	437	4.55
Nathan Call, 1986-88, 90-92	129	528	4.09
Marty Haws, 1986-90	123	502	4.08
TJ Haws, 2016-present	78	301	3.86
Jimmer Fredette, 2007-11	139	515	3.71
Scott Runia, 1976-80	110	405	3.68
Randy Reid, 1992-96	125	458	3.66
	Matt Montague, 1996-97, 99-02 Danny Ainge, 1977-81 Matt Carlino, 2011-14 Nathan Call, 1986-88, 90-92 Marty Haws, 1986-90 TJ Haws, 2016-present Jimmer Fredette, 2007-11	Kyle Collinsworth, 2010-11, 13-16         140           Matt Montague, 1996-97, 99-02         122           Danny Ainge, 1977-81         118           Matt Carlino, 2011-14         96           Matt Carlino, 2011-14         96           Marty Haws, 1986-88, 90-92         129           Marty Haws, 1986-90         123           TJ Haws, 2016-present         78           Jimmer Fredette, 2007-11         139           Scott Runia, 1976-80         110	Kyle Collinsworth, 2010-11, 13-16         140         703           Matt Montague, 1996-97, 99-02         122         570           Danny Ainge, 1977-81         118         539           Matt Carlino, 2011-14         96         437           Nathan Call, 1986-88, 90-92         129         528           Marty Haws, 1986-90         123         502           71 Haws, 2016-present         78         301           Jimmer Fredette, 2007-11         139         515           Scott Runia, 1976-80         110         405

#### Blocks

RI	Name, Years	G	Blk	Av
1	Greg Kite, 1979-83	112	208	1.
2	Shawn Bradley, 1990-91	34	177	5.
	Noah Hartsock, 2008-12	134	177	1.
4	Russell Larson, 1991-95	129	166	1.
5	Brandon Davies, 2009-13	135	123	0.
6	Alan Taylor, 1976-80	110	119	1.
7	Yoeli Childs, 2016-present	77	120	1
8	Trent Plaisted, 2004-08	103	107	1.
	Jeff Chatman, 1984-88	122	107	0.
10	Lee Cummard, 2005-09	131	106	0.

#### Blocks Per Game

Rk	Name, Years	G	Blk	Avg
1	Shawn Bradley, 1990-91	34	177	5.21
2	Greg Kite, 1979-83	112	208	1.86
3	Yoeli Childs, 2016-present	77	120	1.56
4	Noah Hartsock, 2008-12	134	177	1.32
5	Eric Mika, 2013-14, 16-17	67	87	1.30
6	Russell Larson, 1991-95	129	166	1.29
7	Alan Taylor, 1976-80	110	119	1.08
8	Trent Plaisted, 2004-08	103	107	1.04
9	Alan Pollard, 1984-86	60	62	1.03
10	Corbin Kaufusi, 2014-16	86	80	0.93

#### Assist/Turnover Ratio

Rk	Name, Years	Α	TO	A:TO
1	Marty Perry, 1982-85	299	117	2.56:1
2	Nathan Call, 1986-88, 90-92	528	236	2.24:1
3	Scott Runia, 1976-80	405	185	2.19:1
4	Kevin Santiago, 1988-90	193	90	2.14:1
5	Marty Haws, 1986-90	502	244	2.06:1
6	Randy Reid, 1992-96	458	232	1.97:1
7	Kyle Collinsworth, 2010-11, 13-16	703	367	1.92:1
8	Matt Montague, 1996-97, 99-02	570	300	1.90:1
9	Matt Carlino, 2011-14	437	243	1.798:1
10	TJ Haws, 2016-present	301	168	1.792:1

#### 5 Blocks Games

RI	k Name, Years	#
1	Shawn Bradley, 1990-91	22
2	Greg Kite, 1979-83	12
3	Alan Taylor, 1976-80	
	Trent Plaisted, 2004-08	3
5	Alan Pollard, 1984-86	
	Russell Larson, 1991-95	2
	James Anderson, 2008-11	2
	Yoeli Childs, 2016-present	,

#### 3 Blocks Games

R	Name, Years	#
1	Greg Kite, 1979-83	35
2	Shawn Bradley, 1990-91	28
3	Noah Hartsock, 2008-12	24
4	Russell Larson, 1991-95	21
5	Yoeli Childs, 2016-present	15

#### 5 3-pointers Games

Rk	Name, Years	#
1	Chase Fischer, 2014-16	14
2	Jonathan Tavernari, 2006-10	13
	Jimmer Fredette, 2007-11	13
4	Jackson Emery, 2005-06, 08-11	11
5	Nick Emery, 2015-present	9
6	Matt Carlino, 2011-14	6
7	Terrell Lyday, 1999-01	5
	Mike Rose, 2003-07	5
	Elijah Bryant, 2016-18	5

#### 3 3-pointers Games

Rk	Name, Years	#
1	Jimmer Fredette, 2007-11	47
2	Jonathan Tavernari, 2006-10	46
3	Chase Fischer, 2014-16	39
4	Mark Bigelow, 1998-99, 01-04	34
	Jackson Emery, 2005-06, 08-11	34
6	Nick Emery, 2015-present	33
7	TJ Haws, 2016-present	27
8	Matt Carlino, 2011-14	25
9	Mike Rose, 2003-07	24
10	Nick Sanderson, 1991-93	22

#### Consecutive Games with a 3-Pointer

Nick Emery, 2/22/16 to 1/28/17 limmer Fredette, 12/8/10 to 3/24/11 Chase Fischer, 12/23/15 to 3/29/16	32 28 26
Chase Fischer, 12/23/15 to 3/29/16	
	26
lackson Emery, 1/27/10 to 12/8/10	24
Elijah Bryant, 11/11/17 to 2/1/18	24
Mark Bigelow, 2/13/99 to 1/15/02	22
lonathan Tavernari, 11/29/08 to 2/24/09	22
Nick Emery, 11/20/15 to 2/4/16	21
Terrell Lyday, 11/20/00 to 2/12/01	21
TJ Haws, 1/14/17 to 11/24/17	21
	lackson Emery, 1/27/10 to 12/8/10 Elijah Bryant, 11/11/17 to 2/1/18 Mark Bigelow, 2/13/99 to 1/15/02 Ionathan Tavemari, 11/29/08 to 2/24/09 Wick Emery, 11/20/15 to 2/4/16 Ferrell Lyday, 11/20/00 to 2/12/01 TJ Haws, 1/14/17 to 11/24/17

#### Consecutive Games Started

RI	k Name, Years	#
1	Jeff Chatman, 1984-88	122
2	Fred Roberts, 1978-82	119
3	Mark Bigelow, 1998-99, 01-04	118
4	Devin Durrant, 1978-80, 82-84	117
5	Lee Cummard, 2005-09	102
6	Marty Haws, 1986-90	91
7	Michael Smith, 1983-84, 86-89	90
8	TJ Haws, 2016-present	78
9	Mekeli Wesley, 1997-01	71
	Brandon Davies 2009-13	71

#### **Double-Doubles**

Name, Years	#
Kresimir Cosic, 1970-73	48
John Fairchild, 1964-65	39
Kyle Collinsworth, 2010-11, 13-16	37
Alan Taylor, 1976-80	34
Bruce Burton, 1960-63	31
Steve Trumbo, 1978-82	30
Michael Smith, 1983-84, 86-89	29
Brett Applegate, 1982-84	28
Russell Larson, 1991-95	27
Yoeli Childs, 2016-present	26
Jay Cheesman, 1973-77	25
Rafael Araujo, 2002-04	24
Brandon Davies, 2009-13	24
Kari Liimo, 1966-69	23
Mark Handy, 1973-77	23
	Kresimir Cosic, 1970-73 John Fairchild, 1964-65 Kyle Collinsworth, 2010-11, 13-16 Alan Taylor, 1976-80 Bruce Burton, 1960-63 Steve Trumbo, 1978-82 Michael Smith, 1983-84, 86-89 Brett Applegate, 1982-84 Russell Larson, 1991-95 Yoell Childs, 2016-present Jay Cheesman, 1973-77 Rafael Araujo, 2002-04 Brandon Davies, 2009-13 Kari Liimo, 1966-69

#### Consecutive Double-Doubles

Rk	Name, Years	#
1	Kresimir Cosic, 2/26/71 to 12/11/71	10
	Brett Applegate, 12/21/83 to 1/30/84	10
3	John Fairchild, 2/20/65 to 3/14/65	7
	Eric Mika, 12/31/16 to 01/21/17	7
5	Bruce Burton, 1/5/63 to 2/2/63	6
	Kresimir Cosic, 12/29/71 to 1/27/72	6
	Yoeli Childs, 03/14/18 to 11/17/18	6
8	Mark Miller, 2/5/60 to 2/20/60	5
	John Fairchild, 12/14/63 to 12/28/63	5
	John Fairchild, 12/30/64 to 1/16/65	5
	Jim Eakins, 2/1/68 to 2/24/68	5
	Rafael Araujo, 11/29/03 to 12/13/03	5

Venue         18-19         H         A         N         Under Rose           Overall         5-4         5-1         0-3         0-0         334-126           Home         5-1            192-25           Away         0-3            94-65           Neutral         0-0            48-36           Lead at the half         0-1         0-0         0-0         273-32           Opponent leads at the half         1-1         0-1         0-0         0-1         10-7           BYU leads w/5 min left         5-0         5-0         0-0         312-10         0-7         18-112           Score tied w/5 min left         5-0         5-0         0-0         324-2         0-0         19-0         34-4           BYU leads w/5 min left         5-0         5-0         0-0         0-0         324-2         0-0         19-0         4-4           BYU leads w/1 min left         5-0         5-0         0-0         0-0         324-2         0-0         19-0         4-1         -4         N         Nuder Rose           BYU score tied w/1 min left         <	BYU'S RECORD WHE	N				
Overall         5-4         5-1         0-3         0-0         334-126           Home         5-1         —         —         —         192-25           Neutral         0-0         —         —         —         94-55           Neutral         0-0         —         —         —         94-55           Neutral         0-0         0-0         —         —         48-36           Lead at the half         4-1         4-0         1         0-1         0-0         273-32           Opponent leads at the half         1-2         1-1         0-1         0-0         273-32           Score tied At the half         1-2         1-1         0-1         0-0         10-7           BVU leads w/5 min left         0-3         0-1         0-2         0-0         18-112           Score tied W/7 min left         0-0         0-0         0-0         0-0         4-4           BYU leads w/1 min left         0-0         0-0         0-0         0-0         4-7           Game goes into overtime         0-0         0-0         0-0         0-0         4-1           Game goes into overtime         0-0         0-0         0-0         0-0			Н	Α	N	Under Rose
Away         0-3         —         —         —         94-65           Neutral         0-0         —         —         48-36           BVU leads at the half         4-1         4-0         0-1         0-0         273-32           Opponent leads at the half         1-2         1-1         0-1         0-0         51-87           Score tied at the half         0-1         0-0         0-1         0-0         10-7           BYU leads w/5 min left         5-0         5-0         0-0         0-0         132-10           Opponent leads w/5 min left         0-3         0-1         0-2         0-0         18-112           Score tied w/5 min left         5-0         5-0         0-0         0-0         4-4           BYU leads w/1 min left         5-0         5-0         0-0         0-0         4-7           Score tied w/7 min left         0-0         0-0         0-0         0-0         0-0         4-7           Game goes into overtime         0-0         0-0         0-0         0-0         0-0         10-1           SWU scores         18-19         H         A         N         Under Rose           BWU scores         18-19			5-1	0-3	0-0	
Neutral   Neut	Home	5-1	_	_	_	192-25
Lead at the half/end of game         18-19         H         A         N         Under Rose           BYU leads at the half         4-1         4-0         0-1         0-0         273-32           Opponent leads at the half         0-1         0-0         0-1         0-0         51-87           Score tied at the half         0-1         0-0         0-1         0-0         10-7           BYU leads w/5 min left         0-3         0-1         0-2         0-0         18-112           Score tied w/5 min left         0-1         0-0         0-1         0-0         0-0         18-112           Score tied w/1 min left         0-4         0-1         0-0         0-0         0-0         4-4           BYU leads w/1 min left         0-0         0-0         0-0         0-0         4-7           Game goes into overtime         0-0         0-0         0-0         0-0         10-9           BYU scores         18-19         H         A         N         Under Rose           100-plus points         1-1         1-0         0-1         0-0         17-3           30-9 spoints         1-0         1-0         0-0         16-3           80-8 points	Away	0-3	_	_	_	94-65
BYU leads at the half				_	_	
Opponent leads at the half         1-2         1-1         0-1         0-0         51-87           Score tied at the half         0-1         0-0         0-1         0-0         10-0         10-0         10-0         10-0         10-0         10-0         10-0         10-0         10-0         10-0         10-0         312-10         10-0         10-0         11         0-0         0-1         0-0         312-10         10-0         12-12         10-0         10-0         12-12         10-0         12-12         10-0         10-0         12-1         0-0         0-0         0-0         0-0         0-0         0-0         324-2         10-1         10-0         14-4         44         10-1         0-0         0-0         0-0         0-0         0-0         12-1         10-0         11-9         11-1         10-0         10-9         11-9         1						
Score tied at the half         0-1         0-0         0-1         0-0         10-7           BYU leads w/5 min left         5-0         5-0         0-0         0-0         312-10           Opponent leads w/5 min left         0-3         0-1         0-2         0-0         18-112           Score tied w/5 min left         0-1         0-0         0-1         0-0         0-0         4-4           BYU leads w/1 min left         0-4         0-1         0-3         0-0         6-117           Score tied w/1 min left         0-0         0-0         0-0         0-0         4-7           Game goes into overtime         0-0         0-0         0-0         0-0         10-0           BYU scores         18-19         H         A         N         Under Rose           100-plus points         1-1         1-0         0-0         0-0         0-0         17-3           90-99 points         1-1         1-0         0-1         0-0         10-0         26-65-3           80-89 points         2-1         2-0         0-1         0-0         10-2         28-52           60 or less points         0-1         0-1         0-0         0-0         28-52		_				
BYU leads w/5 min left         5-0         5-0         0-0         0-0         312-10           Opponent leads w/5 min left         0-3         0-1         0-2         0-0         18-112           Score tied w/5 min left         5-0         5-0         0-0         0-1         0-0         4-4           BYU leads w/1 min left         0-0         5-0         0-0         0-0         324-2           Opponent leads w/1 min left         0-0         0-0         0-0         0-0         4-7           Game goes into overtime         0-0         0-0         0-0         0-0         4-7           BYU scores         18-19         H         A         N         Under Rose           100-plus points         1-1         1-0         0-1         0-0         17-3           90-99 points         1-0         1-0         0-0         0-0         65-3           80-89 points         2-1         2-0         0-1         0-0         116-22           60-69 points         0-1         0-1         0-0         0-0         28-52           60 or less points         0-1         0-0         0-0         2-6           90-99 points         0-1         0-0         0-0<				_		
Opponent leads w/5 min left         0-3         0-1         0-2         0-0         18-112           Score tied w/5 min left         0-1         0-0         0-1         0-0         4-4           BYU leads w/1 min left         0-4         0-1         0-3         0-0         6-117           Score tied w/1 min left         0-0         0-0         0-0         0-0         0-0         4-7           Game goes into overtime         0-0         0-0         0-0         0-0         0-0         10-9           BVU scores         18-19         H         A         N         Under Rose           100-plus points         1-1         1-0         0-1         0-0         10-3           90-99 points         1-0         1-0         0-0         0-0         66-53           80-89 points         1-1         1-0         0-1         0-0         116-22           70-79 points         1-1         1-0         0-1         0-0         116-22           70-79 points         0-1         0-1         0-0         0-0         2-8-52           90-9 points         0-1         0-1         0-0         0-0         2-6           90-99 points         0-1				_		
Score tied w/5 min left						
BYU leads w/1 min left         5-0         5-0         0-0         0-0         324-2           Opponent leads w/1 min left         0-4         0-1         0-3         0-0         6-117           Score tied w/1 min left         0-0         0-0         0-0         0-0         0-0         10-9           BYU scores         18-19         H         A         N         Under Rose           100-plus points         1-1         1-0         0-1         0-0         17-3           90-99 points         1-0         1-0         0-0         0-0         65-3           80-89 points         2-1         2-0         0-1         0-0         116-22           70-79 points         1-1         1-0         0-1         0-0         104-36           60-69 points         0-1         0-1         0-0         0-0         28-52           60 or less points         0-1         0-0         0-0         0-0         28-52           60 or less points         0-1         0-0         0-1         0-0         2-6           90-99 points         0-1         0-0         0-1         0-0         2-6           80-8 points         0-1         0-0         0-1				_		_
Opponent leads w/1 min left         0-4         0-1         0-3         0-0         6-117           Score tied w/1 min left         0-0         0-0         0-0         0-0         0-0         4-7           Game goes into overtime         0-0         0-0         0-0         0-0         10-9           BVU scores         18-19         H         A         N         Under Rose           100-plus points         1-1         1-0         0-1         0-0         17-3           90-99 points         1-0         1-0         0-0         0-65-3           80-89 points         1-1         1-0         0-1         0-0         116-22           70-79 points         1-1         1-0         0-1         0-0         116-22           70-79 points         0-1         0-1         0-0         0-0         2-5           60-69 points         0-1         0-0         0-0         0-0         4-10           Opponent scores         18-19         H         A         N         Under Rose           100-plus points         0-1         0-0         0-1         0-0         2-6           90-99 points         0-1         0-1         0-0         2-3						
Score tied w/1 min left						
Game goes into overtime         0-0         0-0         0-0         0-0         10-9           BYU scores         18-19         H         A         N         Under Rose           100-plus points         1-1         1-0         0-1         0-0         17-3           90-99 points         1-0         1-0         0-0         065-3           80-89 points         2-1         2-0         0-1         0-0         116-22           70-79 points         1-1         1-0         0-1         0-0         104-36           60-69 points         0-1         0-1         0-0         0-0         28-52           60 or less points         0-0         0-0         0-0         0-0         4-10           Opponent scores         18-19         H         A         N         Under Rose           100-plus points         0-1         0-0         0-1         0-0         4-15           80-89 points         0-1         0-0         0-1         0-0         4-15           80-89 points         1-1         1-1         0-0         0-0         3-6           60-69 points         3-0         3-0         0-0         0-0         135-11						
BYU scores   18-19				_		
100-plus points						
90-99 points         1-0         1-0         0-0         0-0         65-3           80-89 points         2-1         2-0         0-1         0-0         116-22           70-79 points         1-1         1-0         0-1         0-0         104-36           60-69 points         0-0         0-0         0-0         0-0         2-8-52           60 or less points         0-0         0-0         0-0         4-10           Opponent scores         18-19         H         A         N         Under Rose           100-plus points         0-1         0-0         0-1         0-0         2-6           90-99 points         0-1         0-0         0-1         0-0         2-6           90-99 points         0-1         0-0         0-1         0-0         2-6           90-99 points         1-1         1-1         0-0         0-0         23-44           70-79 points         1-1         1-1         0-0         0-0         20-0         2-0           50 or less points         1-0         1-0         0-0         0-0         23-0           BYU double figures         1-0         0-0         0-0         0-0         23-0 <td></td> <td></td> <td></td> <td></td> <td></td> <td></td>						
80-89 points						
70-79 points		_				
60-69 points         0-1         0-1         0-1         0-0         0-0         28-52           60 or less points         0-0         0-0         0-0         0-0         4-10           Opponent scores         18-19         H         A         N         Under Rose           100-plus points         0-1         0-0         0-1         0-0         2-6           90-99 points         0-1         0-0         0-1         0-0         4-15           80-89 points         0-1         0-0         0-1         0-0         23-44           70-79 points         1-1         1-1         0-0         0-0         80-50           60-69 points         3-0         3-0         0-0         0-0         135-11           50-59 points         1-0         1-0         0-0         0-0         0-0         67-0           50 or less points         1-0         1-0         0-0         0-0         0-0         67-0           50 or less points         1-0         1-0         0-0         0-0         0-0         0-0         12-0           80 or less points         1-0         1-0         0-0         0-0         0-0         0-0         0-0         1						
Opponent scores         18-19         H         A         N         Under Rose           100-plus points         0-1         0-0         0-1         0-0         2-6           90-99 points         0-1         0-0         0-1         0-0         4-15           80-89 points         0-1         0-0         0-1         0-0         23-44           70-79 points         1-1         1-1         0-0         0-0         80-50           60-69 points         3-0         0-0         0-0         135-11           50-59 points         1-0         1-0         0-0         0-0         67-0           50 or less points         0-0         0-0         0-0         0-0         23-0           BYU double figure scorers         18-19         H         A         N         Under Rose           One player in double figures         2-4         2-1         0-3         0-0         42-30           Three players in double figures         2-0         0-0         0-0         110-57           Four players in double figures         0-0         0-0         0-0         12-0           Sevan players in double figures         0-0         0-0         0-0         12-0	60-69 points	0-1	0-1	0-0	0-0	28-52
100-plus points	60 or less points	0-0	0-0	0-0	0-0	4-10
90-99 points 0-1 0-0 0-1 0-0 4-15 80-89 points 0-1 0-0 0-1 0-0 0-0 23-44 70-79 points 1-1 1-1 0-0 0-0 80-50 60-69 points 3-0 3-0 0-0 0-0 135-11 50-59 points 1-0 1-0 0-0 0-0 0-0 135-11 50-59 points 1-0 1-0 0-0 0-0 0-0 0-0 67-0 50 or less points 0-0 0-0 0-0 0-0 0-0 23-0 BYU double figure scorers 18-19 H A N Under Rose One player in double figures 2-0 0-0 0-0 0-0 1-5 Two players in double figures 2-0 0-0 0-0 0-0 1-5 Five players in double figures 2-0 0-0 0-0 0-0 12-29 Five players in double figures 1-0 0-0 0-0 0-0 12-29 Seven players in double figures 0-0 0-0 0-0 0-0 12-0 Seven players in double figures 0-0 0-0 0-0 0-0 12-0 Seven players in double figures 0-0 0-0 0-0 0-0 12-0 Seven players in double figures 0-0 0-0 0-0 0-0 12-0 Shooting, rebounding and TOs BYU shoots 50% or better 0-1 0-0 0-0 19-45 BYU outshoots opponent 5-2 5-0 0-2 0-0 19-45 BYU outshoots opponent 5-2 5-0 0-2 0-0 19-45 BYU outshoots opponent 5-1 5-0 0-1 0-0 155-11 Opponent outshoots BYU 0-2 0-1 0-1 0-0 58-100 Feams shoot equal FG percentage 0-0 0-0 0-0 0-0 1-3 BYU outsbounds opponent 5-1 5-0 0-1 0-0 254-36 Opponent outrebounds BYU 0-3 0-1 0-2 0-0 63-82 BYU, opponent tie in rebounds 0-0 0-0 0-0 0-0 16-8 BYU, opponent tie in rebounds 0-0 0-0 0-0 0-0 16-8 BYU, opponent tie in Tos 1-1 1-0 0-1 0-0 234-100 Coming off a win 4-1 4-1 0-0 0-0 234-100 Coming off a loss 1-3 1-0 0-3 0-0 15-15 Days 18-19 H A N Under Rose Monday 0-0 0-0 0-0 0-0 15-15 Fiday	Opponent scores				N	Under Rose
80-89 points         0-1         0-0         0-1         0-0         23-44           70-79 points         1-1         1-1         0-0         0-0         80-50           60-69 points         3-0         3-0         0-0         0-0         135-11           50-59 points         1-0         1-0         0-0         0-0         0-0         67-0           50 or less points         0-0         0-0         0-0         0-0         23-0         3-0         9-0         0-0         23-0         3-0         9-0         23-0         3-0         9-0         23-0         3-0         9-0         23-0         3-0         9-0         42-30         3-0         42-30         1-5         1-0         1-0         0-0         0-0         1-5         1-5         1-0         1-0         0-0         0-0         12-5         1-5         1-0         1-0         0-0         0-0         12-0         1-0         12-1         2-0         1-0         12-1         2-0         1-0         12-1         2-0         1-0         12-1         2-0         1-0         12-1         2-0         1-0         12-1         2-0         1-0         12-1         3-0         3-1         1-				_	_	
70-79 points         1-1         1-1         0-0         0-0         80-50           60-69 points         3-0         3-0         0-0         0-0         135-11           50-59 points         1-0         1-0         0-0         0-0         0-0           BYU double figure scorers         18-19         H         A         N         Under Rose           One player in double figures         0-0         0-0         0-0         0-0         1-5           Two players in double figures         2-4         2-1         0-3         0-0         42-30           Three players in double figures         1-0         1-0         0-0         0-0         10-0         42-30           Five players in double figures         1-0         1-0         0-0         0-0         12-0         47-5           Six players in double figures         0-0         0-0         0-0         0-0         12-0           Seven players in double figures         0-0         0-0         0-0         1-0         12-0           Seven players in double figures         0-0         0-0         0-0         1-0         12-0           Seven players in double figures         0-0         0-0         0-0         1-0 <t< td=""><td></td><td>_</td><td></td><td></td><td></td><td></td></t<>		_				
60-69 points         3-0         3-0         0-0         0-0         135-11           50-59 points         1-0         1-0         1-0         0-0         0-0         67-0           50 or less points         0-0         0-0         0-0         0-0         23-0           BYU double figure scorers         18-19         H         A         N         Under Rose           One player in double figures         2-0         0-0         0-0         0-0         42-30           Two players in double figures         2-0         2-0         0-0         0-0         42-30           Three players in double figures         1-0         1-0         0-0         0-0         10-0         12-0           Five players in double figures         0-0         0-0         0-0         0-0         12-0         12-0           Seven players in double figures         0-0         0-0         0-0         0-0         12-0           Seven players in double figures         0-0         0-0         0-0         0-0         12-0           Seven players in double figures         0-0         0-0         0-0         0-0         12-0           Shooting, rebounding and Tos         18-19         H         A				_	_	
50-59 points         1-0         1-0         0-0         0-0         67-0           50 or less points         0-0         0-0         0-0         0-0         23-0           BYU double figures corers         18-19         H         A         N         Under Rose           One player in double figures         0-0         0-0         0-0         0-0         1-5           Two players in double figures         2-4         2-1         0-3         0-0         42-30           Three players in double figures         2-0         2-0         0-0         0-0         110-57           Four players in double figures         1-0         1-0         0-0         0-0         12-12           Five players in double figures         0-0         0-0         0-0         0-0         12-0           Seven players in double figures         0-0         0-0         0-0         0-0         12-0           Seven players in double figures         0-0         0-0         0-0         0-0         12-0           Seven players in double figures         0-0         0-0         0-0         0-0         12-0           Shooting, rebounding and Tos         18-19         H         A         N         Under Rose <td></td> <td></td> <td></td> <td></td> <td></td> <td></td>						
50 or less points         0-0         0-0         0-0         0-0         23-0           BYU double figure scorers         18-19         H         A         N         Under Rose           One player in double figures         0-0         0-0         0-0         0-0         1-5           Two players in double figures         2-4         2-1         0-3         0-0         42-30           Three players in double figures         2-0         0-0         0-0         110-57           Four players in double figures         0-0         0-0         0-0         0-0         121-29           Five players in double figures         0-0         0-0         0-0         0-0         12-0           Seven players in double figures         0-0         0-0         0-0         0-0         12-0           Seven players in double figures         0-0         0-0         0-0         0-0         12-0           Seven players in double figures         0-0         0-0         0-0         0-0         12-0           Seven players in double figures         0-0         0-0         0-0         0-0         12-0           Shooting, rebounding and Tos         18-19         H         A         N         Under Rose						
BYU double figure scorers         18-19         H         A         N         Under Rose           One player in double figures         0-0         0-0         0-0         0-0         1-5           Two players in double figures         2-4         2-1         0-3         0-0         42-30           Three players in double figures         2-0         2-0         0-0         0-0         110-57           Four players in double figures         1-0         1-0         0-0         0-0         121-29           Five players in double figures         0-0         0-0         0-0         0-0         120-0           Seven players in double figures         0-0         0-0         0-0         0-0         120-0           Seven players in double figures         0-0         0-0         0-0         0-0         12-0           Seven players in double figures         0-0         0-0         0-0         0-0         12-0           Seven players in double figures         0-0         0-0         0-0         0-0         12-0           Seven players in double figures         0-0         0-0         0-0         0-0         1-0           Shoting rebounding and Tos         18-19         H         A         N						
One player in double figures         0-0         0-0         0-0         0-0         1-5           Two players in double figures         2-4         2-1         0-3         0-0         42-30           Three players in double figures         2-0         2-0         0-0         0-0         110-57           Four players in double figures         1-0         1-0         0-0         0-0         121-29           Five players in double figures         0-0         0-0         0-0         0-0         47-5           Six players in double figures         0-0         0-0         0-0         0-0         12-0           Seven players in double figures         0-0         0-0         0-0         0-0         12-0           Seven players in double figures         0-0         0-0         0-0         0-0         12-0           Shooting, rebounding and Tos         18-19         H         A         N         Under Rose           BYU shoots 50% or better         0-1         0-1         0-0         0-1         155-11           Opponent shoots 50% or better         0-1         0-1         0-0         0-0         19-45           BYU outshoots opponent         5-2         5-0         0-2         0-0         <						
Two players in double figures         2-4         2-1         0-3         0-0         42-30           Three players in double figures         2-0         2-0         0-0         0-0         110-57           Four players in double figures         1-0         1-0         0-0         0-0         12-29           Five players in double figures         0-0         0-0         0-0         0-0         12-0           Seven players in double figures         0-0         0-0         0-0         0-0         12-0           Seven players in double figures         0-0         0-0         0-0         0-0         12-0           Seven players in double figures         0-0         0-0         0-0         0-0         12-0           Seven players in double figures         0-0         0-0         0-0         0-0         12-0           Shooting, rebounding and Tos         18-19         H         A         N         Under Rose           BYU shoots 50% or better         0-1         0-1         0-0         0-1         155-11           Opponent outshoots 9ponent         5-2         5-0         0-2         0-0         19-45           BYU outrebounds opponent         5-1         5-0         0-1         0-0						
Three players in double figures         2-0         2-0         0-0         0-0         110-57           Four players in double figures         1-0         1-0         0-0         0-0         121-29           Five players in double figures         0-0         0-0         0-0         0-0         121-29           Six players in double figures         0-0         0-0         0-0         0-0         12-0           Seven players in double figures         0-0         0-0         0-0         0-0         12-0           Seven players in double figures         0-0         0-0         0-0         0-0         12-0           Seven players in double figures         0-0         0-0         0-0         0-0         12-0           Seven players in double figures         0-0         0-0         0-0         0-0         1-0           Shototing, rebounding and Tos         18-19         H         A         N         Under Rose           BYU shoots 50% or better         0-1         0-1         0-0         0-1         1-4         1-5         0-0         0-0         0-0         1-2         274-23         0-0         0-0         0-0         1-2         274-23         0-0         1-0         274-23         0-0 </td <td></td> <td></td> <td></td> <td>_</td> <td></td> <td></td>				_		
Four players in double figures						
Five players in double figures         0-0         0-0         0-0         0-0         47-5           Six players in double figures         0-0         0-0         0-0         0-0         12-0           Seven players in double figures         0-0         0-0         0-0         0-0         12-0           Shooting, rebounding and Tos         18-19         H         A         N         Under Rose           BYU shoots 50% or better         2-1         2-0         0-1         0-0         155-11           Opponent shoots 50% or better         0-1         0-1         0-0         0-0         19-45           BYU outshoots opponent         5-2         5-0         0-2         0-0         274-23           Opponent outshoots BYU         0-2         0-1         0-1         0-0         58-100           Teams shoot equal FG percentage         0-0         0-0         0-0         0-0         1-3           BYU outrebounds opponent         5-1         5-0         0-1         0-0         254-36           Opponent outrebounds BYU         0-3         0-1         0-2         0-0         63-82           BYU, opponent tie in rebounds         0-0         0-0         0-0         0-0         16-8				_		
Six players in double figures         0-0         0-0         0-0         0-0         12-0           Seven players in double figures         0-0         0-0         0-0         0-0         1-0           Shooting, rebounding and Tos         18-19         H         A         N         Under Rose           BYU shoots 50% or better         2-1         2-0         0-1         0-0         155-11           Opponent shoots 50% or better         0-1         0-1         0-0         0-0         19-45           BYU outshoots opponent         5-2         5-0         0-2         0-0         274-23           Opponent outshoots BYU         0-2         0-1         0-1         0-0         58-100           Teams shoot equal FG percentage         0-0         0-0         0-0         0-0         1-3           BYU outrebounds opponent         5-1         5-0         0-1         0-0         254-36           Opponent outrebounds BYU         0-3         0-1         0-2         0-0         63-82           BYU, opponent tie in rebounds         0-0         0-0         0-0         0-0         16-8           BYU has a positive TO margin         3-1         3-1         0-0         0-0         204-51     <						
Seven players in double figures         0-0         0-0         0-0         0-0         1-0           Shooting, rebounding and TOs         18-19         H         A         N         Under Rose           BYU shoots 50% or better         2-1         2-0         0-1         0-0         155-11           Opponent shoots 50% or better         0-1         0-1         0-0         0-0         19-45           BYU outshoots opponent         5-2         5-0         0-2         0-0         274-23           Opponent outshoots BYU         0-2         0-1         0-1         0-0         58-100           Teams shoot equal FG percentage         0-0         0-0         0-0         0-0         1-3           BYU outrebounds opponent         5-1         5-0         0-1         0-0         254-36           Opponent outrebounds BYU         0-3         0-1         0-2         0-0         63-82           BYU, opponent tie in rebounds         0-0         0-0         0-0         0-0         16-8           BYU has a positive TO margin         3-1         3-1         0-0         0-0         204-51           BYU, opponent tie in Tos         1-1         1-0         0-2         0-0         98-61						
Shooting, rebounding and TOs         18-19         H         A         N         Under Rose           BYU shoots 50% or better         2-1         2-0         0-1         0-0         155-11           Opponent shoots 50% or better         0-1         0-1         0-0         0-0         19-45           BYU outshoots opponent         5-2         5-0         0-2         0-0         274-23           Opponent outshoots BYU         0-2         0-1         0-1         0-0         58-100           Teams shoot equal FG percentage         0-0         0-0         0-0         0-0         1-3           BYU outrebounds opponent         5-1         5-0         0-1         0-0         254-36           Opponent outrebounds BYU         0-3         0-1         0-2         0-0         63-82           BYU, opponent tie in rebounds         0-0         0-0         0-0         0-0         63-82           BYU, apponent tie in rebounds         0-0         0-0         0-0         0-0         63-82           BYU, apponent tie in To margin         3-1         0-0         0-0         98-61           BYU, apponent tie in Tos         1-1         1-0         0-2         0-0         98-61           <						
BYU shoots 50% or better         2-1         2-0         0-1         0-0         155-11           Opponent shoots 50% or better         0-1         0-1         0-0         0-0         19-45           BYU outshoots opponent         5-2         5-0         0-2         0-0         274-23           Opponent outshoots BYU         0-2         0-1         0-1         0-0         58-100           Teams shoot equal FG percentage         0-0         0-0         0-0         0-0         1-3           BYU outrebounds opponent         5-1         5-0         0-1         0-0         254-36           Opponent outrebounds BYU         0-3         0-1         0-2         0-0         63-82           BYU, opponent tie in rebounds         0-0         0-0         0-0         0-0         16-8           BYU has a positive T0 margin         3-1         3-1         0-0         0-0         204-51           BYU, opponent tie in T0s         1-1         1-0         0-2         0-0         98-61           BYU, poponent tie in T0s         1-1         1-0         0-1         0-0         31-14           Wins, losses and rest         18-19         H         A         N         Under Rose						
Opponent shoots 50% or better         0-1         0-1         0-0         0-0         19-45           BYU outshoots opponent         5-2         5-0         0-2         0-0         274-23           Opponent outshoots BYU         0-2         0-1         0-1         0-0         58-100           Teams shoot equal FG percentage         0-0         0-0         0-0         0-0         1-3           BYU outrebounds opponent         5-1         5-0         0-1         0-0         254-36           Opponent outrebounds BYU         0-3         0-1         0-2         0-0         63-82           BYU, opponent tie in rebounds         0-0         0-0         0-0         0-0         16-8           BYU has a positive T0 margin         3-1         3-1         0-0         0-0         204-51           BYU has a negative T0 margin         1-2         1-0         0-2         0-0         98-61           BYU, opponent tie in T0s         1-1         1-0         0-1         0-0         31-14           Wins, losses and rest         18-19         H         A         N         Under Rose           Coming off a win         4-1         4-1         0-0         0-0         234-100						
Opponent outshoots BYU         0-2         0-1         0-1         0-0         58-100           Teams shoot equal FG percentage         0-0         0-0         0-0         0-0         1-3           BYU outrebounds opponent         5-1         5-0         0-1         0-0         254-36           Opponent outrebounds BYU         0-3         0-1         0-2         0-0         63-82           BYU, opponent tie in rebounds         0-0         0-0         0-0         0-0         16-8           BYU has a positive TO margin         3-1         3-1         0-0         0-0         294-51           BYU, opponent tie in TOs         1-1         1-0         0-2         0-0         98-61           BYU, opponent tie in TOs         1-1         1-0         0-1         0-0         31-14           Wins, losses and rest         18-19         H         A         N         Under Rose           Coming off a win         4-1         4-1         0-0         0-0         234-100           Coming off a loss         1-3         1-0         0-0         258-90           Two-plus days between games         2-0         2-0         0-0         61-21           Playing the next day         0-0	Opponent shoots 50% or better	0-1	0-1	0-0	0-0	19-45
Teams shoot equal FG percentage         0-0         0-0         0-0         0-0         1-3           BYU outrebounds opponent         5-1         5-0         0-1         0-0         254-36           Opponent outrebounds BYU         0-3         0-1         0-2         0-0         63-82           BYU, opponent tie in rebounds         0-0         0-0         0-0         0-0         16-8           BYU has a positive TO margin         3-1         3-1         0-0         0-0         204-51           BYU, opponent tie in TOs         1-1         1-0         0-2         0-0         98-61           BYU, opponent tie in TOs         1-1         1-0         0-1         0-0         31-14           Wins, losses and rest         18-19         H         A         N         Under Rose           Coming off a win         4-1         4-1         0-0         0-0         234-100           Coming off a loss         1-3         1-0         0-3         0-0         100-26           Two-plus days between games         2-0         2-0         0-0         0-1         258-90           One day between games         2-0         2-0         0-0         0-0         61-21           Playi	BYU outshoots opponent	5-2	5-0	0-2	0-0	274-23
BYU outrebounds opponent         5-1         5-0         0-1         0-0         254-36           Opponent outrebounds BYU         0-3         0-1         0-2         0-0         63-82           BYU, opponent tie in rebounds         0-0         0-0         0-0         0-0         0-0         16-8           BYU has a positive T0 margin         3-1         3-1         0-0         0-0         204-51           BYU, opponent tie in T0s         1-1         1-0         0-2         0-0         98-61           BYU, opponent tie in T0s         1-1         1-0         0-1         0-0         31-14           Wins, losses and rest         18-19         H         A         N         Under Rose           Coming off a win         4-1         4-1         0-0         0-0         234-100           Coming off a loss         1-3         1-0         0-3         0-0         100-26           Two-plus days between games         3-4         3-1         0-3         0-0         100-26           Two-plus days between games         2-0         2-0         0-0         0-0         15-15           Days         18-19         H         A         N         Under Rose           Mo	Opponent outshoots BYU	0-2	0-1	0-1	0-0	58-100
Opponent outrebounds BYU         0-3         0-1         0-2         0-0         63-82           BYU, opponent tie in rebounds         0-0         0-0         0-0         0-0         0-0         16-8           BYU has a positive T0 margin         3-1         3-1         0-0         0-0         204-51           BYU, opponent tie in T0s         1-1         1-0         0-2         0-0         98-61           BYU, opponent tie in T0s         1-1         1-0         0-1         0-0         31-14           Wins, losses and rest         18-19         H         A         N         Under Rose           Coming off a win         4-1         4-1         0-0         0-0         234-100           Coming off a loss         1-3         1-0         0-3         0-0         100-26           Two-plus days between games         3-4         3-1         0-3         0-0         100-26           Two-plus days between games         2-0         2-0         0-0         0-0         61-21           Playing the next day         0-0         0-0         0-0         0-0         15-15           Days         18-19         H         A         N         Under Rose           Monday<						
BYU, opponent tie in rebounds         0-0         0-0         0-0         0-0         0-0         16-8           BYU has a positive T0 margin         3-1         3-1         0-0         0-0         204-51           BYU has a negative T0 margin         1-2         1-0         0-2         0-0         98-61           BYU, opponent tie in T0s         1-1         1-0         0-1         0-0         31-14           Wins, losses and rest         18-19         H         A         N         Under Rose           Coming off a win         4-1         4-1         0-0         0-0         234-100           Coming off a loss         1-3         1-0         0-3         0-0         100-26           Two-plus days between games         3-4         3-1         0-3         0-0         100-26           Two-plus days between games         2-0         2-0         0-0         0-0         61-21           Playing the next day         0-0         0-0         0-0         0-0         15-15           Days         18-19         H         A         N         Under Rose           Monday         0-0         0-0         0-0         0-0         10-5           Tuesday         <						
BYU has a positive TO margin         3-1         3-1         0-0         0-0         204-51           BYU has a negative TO margin         1-2         1-0         0-2         0-0         98-61           BYU, opponent tie in TOs         1-1         1-0         0-1         0-0         31-14           Wins, losses and rest         18-19         H         A         N         Under Rose           Coming off a win         4-1         4-1         0-0         0-0         234-100           Coming off a loss         1-3         1-0         0-3         0-0         100-26           Two-plus days between games         3-4         3-1         0-3         0-0         258-90           One day between games         2-0         2-0         0-0         0-0         61-21           Playing the next day         0-0         0-0         0-0         0-0         15-15           Days         18-19         H         A         N         Under Rose           Monday         0-0         0-0         0-0         0-0         10-5           Tuesday         1-1         1-0         0-1         0-0         59-19           Wednesday         1-1         1-0         0						
BYU has a negative T0 margin         1-2         1-0         0-2         0-0         98-61           BYU, opponent tie in T0s         1-1         1-0         0-1         0-0         31-14           Wins, losses and rest         18-19         H         A         N         Under Rose           Coming off a win         4-1         4-1         0-0         0-0         234-100           Coming off a loss         1-3         1-0         0-3         0-0         100-26           Two-plus days between games         3-4         3-1         0-3         0-0         258-90           One day between games         2-0         2-0         0-0         0-0         61-21           Playing the next day         0-0         0-0         0-0         0-0         15-15           Days         18-19         H         A         N         Under Rose           Monday         0-0         0-0         0-0         0-0         10-5           Tuesday         1-1         1-0         0-1         0-0         41-12           Wednesday         1-1         1-0         0-1         0-0         59-19           Thursday         1-0         0-0         0-0         0	-7-11					
BYU, opponent tie in TOS         1-1         1-0         0-1         0-0         31-14           Wins, losses and rest         18-19         H         A         N         Under Rose           Coming off a win         4-1         4-1         0-0         0-0         234-100           Coming off a loss         1-3         1-0         0-3         0-0         100-26           Two-plus days between games         3-4         3-1         0-3         0-0         258-90           One day between games         2-0         2-0         0-0         0-0         61-21           Playing the next day         0-0         0-0         0-0         0-0         15-15           Days         18-19         H         A         N         Under Rose           Monday         0-0         0-0         0-0         0-0         10-5           Tuesday         1-1         1-0         0-1         0-0         41-12           Wednesday         1-1         1-0         0-1         0-0         59-19           Thursday         1-0         1-0         0-0         0-0         57-27           Friday         0-0         0-0         0-0         0-0         29		_		_		
Wins, losses and rest         18-19         H         A         N         Under Rose           Coming off a win         4-1         4-1         0-0         0-0         234-100           Coming off a loss         1-3         1-0         0-3         0-0         100-26           Two-plus days between games         3-4         3-1         0-3         0-0         258-90           One day between games         2-0         2-0         0-0         0-0         61-21           Playing the next day         0-0         0-0         0-0         0-0         15-15           Days         18-19         H         A         N         Under Rose           Monday         0-0         0-0         0-0         0-0         10-5           Tuesday         1-1         1-0         0-1         0-0         41-12           Wednesday         1-1         1-0         0-1         0-0         59-19           Thursday         1-0         1-0         0-0         0-0         57-27           Friday         0-0         0-0         0-0         0-0         29-8						
Coming off a win         4-1         4-1         0-0         0-0         234-100           Coming off a loss         1-3         1-0         0-3         0-0         100-26           Two-plus days between games         3-4         3-1         0-3         0-0         258-90           One day between games         2-0         2-0         0-0         0-0         61-21           Playing the next day         0-0         0-0         0-0         0-0         15-15           Days         18-19         H         A         N         Under Rose           Monday         0-0         0-0         0-0         0-0         10-5           Tuesday         1-1         1-0         0-1         0-0         41-12           Wednesday         1-1         1-0         0-1         0-0         59-19           Thursday         1-0         1-0         0-0         0-0         57-27           Friday         0-0         0-0         0-0         0-0         29-8						
Coming off a loss         1-3         1-0         0-3         0-0         100-26           Two-plus days between games         3-4         3-1         0-3         0-0         258-90           One day between games         2-0         2-0         0-0         0-0         61-21           Playing the next day         0-0         0-0         0-0         0-0         15-15           Days         18-19         H         A         N         Under Rose           Monday         0-0         0-0         0-0         0-0         10-5           Tuesday         1-1         1-0         0-1         0-0         41-12           Wednesday         1-1         1-0         0-1         0-0         59-19           Thursday         1-0         1-0         0-0         0-0         57-27           Friday         0-0         0-0         0-0         0-0         29-8						
Two-plus days between games         3-4         3-1         0-3         0-0         258-90           One day between games         2-0         2-0         0-0         0-0         61-21           Playing the next day         0-0         0-0         0-0         0-0         15-15           Days         18-19         H         A         N         Under Rose           Monday         0-0         0-0         0-0         0-0         10-5           Tuesday         1-1         1-0         0-1         0-0         41-12           Wednesday         1-1         1-0         0-1         0-0         59-19           Thursday         1-0         1-0         0-0         0-0         57-27           Friday         0-0         0-0         0-0         0-0         29-8				_	_	
One day between games         2-0         2-0         0-0         0-0         61-21           Playing the next day         0-0         0-0         0-0         0-0         15-15           Days         18-19         H         A         N         Under Rose           Monday         0-0         0-0         0-0         0-0         10-5           Tuesday         1-1         1-0         0-1         0-0         41-12           Wednesday         1-1         1-0         0-1         0-0         59-19           Thursday         1-0         1-0         0-0         0-0         57-27           Friday         0-0         0-0         0-0         0-0         29-8						
Playing the next day         0-0         0-0         0-0         0-0         15-15           Days         18-19         H         A         N         Under Rose           Monday         0-0         0-0         0-0         0-0         10-5           Tuesday         1-1         1-0         0-1         0-0         41-12           Wednesday         1-1         1-0         0-1         0-0         59-19           Thursday         1-0         1-0         0-0         0-0         57-27           Friday         0-0         0-0         0-0         0-0         29-8						
Days         18-19         H         A         N         Under Rose           Monday         0-0         0-0         0-0         0-0         10-5           Tuesday         1-1         1-0         0-1         0-0         41-12           Wednesday         1-1         1-0         0-1         0-0         59-19           Thursday         1-0         1-0         0-0         0-0         57-27           Friday         0-0         0-0         0-0         0-0         29-8						
Monday         0-0         0-0         0-0         0-0         10-5           Tuesday         1-1         1-0         0-1         0-0         41-12           Wednesday         1-1         1-0         0-1         0-0         59-19           Thursday         1-0         1-0         0-0         0-0         57-27           Friday         0-0         0-0         0-0         0-0         29-8						
Tuesday         1-1         1-0         0-1         0-0         41-12           Wednesday         1-1         1-0         0-1         0-0         59-19           Thursday         1-0         1-0         0-0         0-0         57-27           Friday         0-0         0-0         0-0         0-0         29-8						
Wednesday         1-1         1-0         0-1         0-0         59-19           Thursday         1-0         1-0         0-0         0-0         57-27           Friday         0-0         0-0         0-0         0-0         29-8						
Thursday         1-0         1-0         0-0         0-0         57-27           Friday         0-0         0-0         0-0         0-0         29-8						
Friday 0-0 0-0 0-0 0-0 29-8						
		-				
	Saturday	2-2	2-1	0-1	0-0	138-55

BYU'S RECORD V	<b>/HEN</b>				
On television	18-19	Н	Α	N	Under Rose
All games on TV	5-4	5-1	0-3	0-0	295-118
On BYUtv	5-1	5-1	0-0	0-0	121-12
On ESPN	0-0	0-0	0-0	0-0	3-5
On ESPN2	0-0	0-0	0-0	0-0	18-28
On ESPNU	0-0	0-0	0-0	0-0	28-14
On ESPNEWS	0-0	0-0	0-0	0-0	1-0
ESPN+	0-1	0-0	0-1	0-0	0-1
On SSN/AT&T Sports	0-0	0-0	0-0	0-0	15-9
On CBS Sports Network	0-1	0-0	0-1	0-0	15-8
On KJZZ	0-1	0-0	0-1	0-0	4-1
Top 25	18-19	Н	A	N	Under Rose
vs. a top 25 opponent	0-1	0-0	0-1	0-0	13-36
as a top 25 team	0-0	0-0	0-0	0-0	57-16
Months	18-19	Н	A	N	Under Rose
November	5-4	5-1	0-3	0-0	68-22
December	0-0	0-0	0-0	0-0	75-26
January	0-0	0-0	0-0	0-0	79-29
February	0-0	0-0	0-0	0-0	72-22
March	0-0	0-0	0-0	0-0	40-26
April	0-0	0-0	0-0	0-0	0-1
Margin of victory/defeat	18-19	H	Α	N	Under Rose
1-4 points	0-1	0-0	0-1	0-0	33-32
5-9 points	0-0	0-0	0-0	0-0	59-33
10-15 points	1-1	1-0	0-0	0-0	91-37
16-19 points	0-2	0-1	0-1	0-0	36-17
20-29 points	3-0	3-0	0-0	0-0	65-6
30-39 points	1-0	1-0	0-0	0-0	33-1
40-49 points	0-0	0-0	0-0	0-0	9-0
50+ points	0-0	0-0	0-0	0-0	6-0
				N	Under Rose
BYU points per possession	18-19	0-0	0-0		7-0
>1.4	0-0	U-U	l ()-()	0-0	/-0
1 2 1 200					25.0
1.3-1.399	1-0	1-0	0-0	0-0	25-0
1.2-1.299	1-0 1-1	1-0 1-0	0-0 0-1	0-0	84-1
1.2-1.299 1.1-1.199	1-0 1-1 0-0	1-0 1-0 0-0	0-0 0-1 0-0	0-0 0-0 0-0	84-1 87-12
1.2-1.299 1.1-1.199 1.0-1.099	1-0 1-1 0-0 2-2	1-0 1-0 0-0 2-1	0-0 0-1 0-0 0-1	0-0 0-0 0-0 0-0	84-1 87-12 99-50
1.2-1.299 1.1-1.199 1.0-1.099 0.9-0.999	1-0 1-1 0-0 2-2 1-0	1-0 1-0 0-0 2-1 1-0	0-0 0-1 0-0 0-1 0-0	0-0 0-0 0-0 0-0 0-0	84-1 87-12 99-50 29-43
1.2-1.299 1.1-1.199 1.0-1.099 0.9-0.999 0.8-0.899	1-0 1-1 0-0 2-2 1-0 0-1	1-0 1-0 0-0 2-1 1-0 0-0	0-0 0-1 0-0 0-1 0-0 0-1	0-0 0-0 0-0 0-0 0-0 0-0	84-1 87-12 99-50 29-43 3-18
1.2-1.299 1.1-1.199 1.0-1.099 0.9-0.999 0.8-0.899 < 0.8	1-0 1-1 0-0 2-2 1-0 0-1 0-0	1-0 1-0 0-0 2-1 1-0 0-0	0-0 0-1 0-0 0-1 0-0 0-1 0-0	0-0 0-0 0-0 0-0 0-0 0-0 0-0	84-1 87-12 99-50 29-43 3-18 0-2
1.2-1.299 1.1-1.199 1.0-1.099 0.9-0.999 0.8-0.899 < 0.8 Opp points per possession	1-0 1-1 0-0 2-2 1-0 0-1 0-0 18-19	1-0 1-0 0-0 2-1 1-0 0-0 0-0	0-0 0-1 0-0 0-1 0-0 0-1 0-0 A	0-0 0-0 0-0 0-0 0-0 0-0 0-0 N	84-1 87-12 99-50 29-43 3-18 0-2 Under Rose
1.2-1.299 1.1-1.199 1.0-1.099 0.9-0.999 0.8-0.899 <-0.8 Opp points per possession >1.4	1-0 1-1 0-0 2-2 1-0 0-1 0-0 18-19 0-0	1-0 1-0 0-0 2-1 1-0 0-0 0-0 H	0-0 0-1 0-0 0-1 0-0 0-1 0-0 A 0-0	0-0 0-0 0-0 0-0 0-0 0-0 0-0 N	84-1 87-12 99-50 29-43 3-18 0-2 Under Rose 0-0
1.2-1.299 1.1-1.199 1.0-1.099 0.9-0.999 0.8-0.899 <0.8 Opp points per possession >1.4 1.3-1.399	1-0 1-1 0-0 2-2 1-0 0-1 0-0 18-19 0-0 0-1	1-0 1-0 0-0 2-1 1-0 0-0 0-0 H 0-0	0-0 0-1 0-0 0-1 0-0 0-1 0-0 A 0-0 0-1	0-0 0-0 0-0 0-0 0-0 0-0 0-0 N 0-0	84-1 87-12 99-50 29-43 3-18 0-2 Under Rose 0-0 0-5
1.2-1.299 1.1-1.199 1.0-1.099 0.9-0.999 0.8-0.899 < 0.8 Opp points per possession > 1.4 1.3-1.399 1.2-1.299	1-0 1-1 0-0 2-2 1-0 0-1 0-0 18-19 0-0 0-1	1-0 1-0 0-0 2-1 1-0 0-0 0-0 H 0-0 0-0 0-1	0-0 0-1 0-0 0-1 0-0 0-1 0-0 A 0-0 0-1 0-0	0-0 0-0 0-0 0-0 0-0 0-0 0-0 N 0-0 0-0	84-1 87-12 99-50 29-43 3-18 0-2 Under Rose 0-0 0-5 3-22
1.2-1.299 1.1-1.199 1.0-1.099 0.9-0.999 0.8-0.899 < 0.8 Opp points per possession > 1.4 1.3-1.399 1.2-1.299 1.1-1.199	1-0 1-1 0-0 2-2 1-0 0-1 0-0 18-19 0-0 0-1 0-1	1-0 1-0 0-0 2-1 1-0 0-0 0-0 H 0-0 0-0 0-1 0-0	0-0 0-1 0-0 0-1 0-0 0-1 0-0 A 0-0 0-1 0-0	0-0 0-0 0-0 0-0 0-0 0-0 0-0 N 0-0 0-0 0-	84-1 87-12 99-50 29-43 3-18 0-2 Under Rose 0-0 0-5 3-22 16-49
1.2-1.299 1.1-1.199 1.0-1.099 0.9-0.999 0.8-0.899 <0.8 Opp points per possession >1.4 1.3-1.399 1.2-1.299 1.1-1.199 1.0-1.099	1-0 1-1 0-0 2-2 1-0 0-1 0-0 18-19 0-0 0-1 0-1 0-0	1-0 1-0 0-0 2-1 1-0 0-0 0-0 H 0-0 0-1 0-0	0-0 0-1 0-0 0-1 0-0 0-1 0-0 A 0-0 0-1 0-0 0-0 0-0	0-0 0-0 0-0 0-0 0-0 0-0 0-0 N 0-0 0-0 0-	84-1 87-12 99-50 29-43 3-18 0-2 Under Rose 0-0 0-5 3-22 16-49 70-43
1.2-1.299 1.1-1.199 1.0-1.099 0.9-0.999 0.8-0.899 <0.8 Opp points per possession >1.4 1.3-1.399 1.2-1.299 1.1-1.199 1.0-1.099 0.9-0.999	1-0 1-1 0-0 2-2 1-0 0-1 0-0 18-19 0-0 0-1 0-1 0-0 1-2	1-0 1-0 0-0 2-1 1-0 0-0 0-0 H 0-0 0-1 0-0 1-0	0-0 0-1 0-0 0-1 0-0 0-1 0-0 A 0-0 0-1 0-0 0-0 0-2	0-0 0-0 0-0 0-0 0-0 0-0 0-0 N 0-0 0-0 0-	84-1 87-12 99-50 29-43 3-18 0-2 Under Rose 0-0 0-5 3-22 16-49 70-43 106-6
1.2-1.299 1.1-1.199 1.0-1.099 0.9-0.999 0.8-0.899 <0.8 Opp points per possession >1.4 1.3-1.399 1.2-1.299 1.1-1.199 1.0-1.099	1-0 1-1 0-0 2-2 1-0 0-1 0-0 18-19 0-0 0-1 0-1 0-0	1-0 1-0 0-0 2-1 1-0 0-0 0-0 H 0-0 0-1 0-0	0-0 0-1 0-0 0-1 0-0 0-1 0-0 A 0-0 0-1 0-0 0-0 0-0	0-0 0-0 0-0 0-0 0-0 0-0 0-0 N 0-0 0-0 0-	84-1 87-12 99-50 29-43 3-18 0-2 Under Rose 0-0 0-5 3-22 16-49 70-43

< 0.8	1-0	1-0	0-0	0-0	62-0	
DUNKS						
	2	018-19	9	(	Career	
Yoeli Childs		13		105		
TJ Haws	0			2		
Dalton Nixon	4			9		
Luke Worthington	0			3		
Gavin Baxter	4			4		
Connor Harding	1			1		
BYU	22					
Opponents		9				

LATE GAME FREE THROWS, 5:00-2:00						
Player	Season	Career				
TJ Haws	5-6 (.833)	33-41 (.805)				
Yoeli Childs	3-4 (.750)	25-38 (.658)				
Zac Seljaas	0-0 (.000)	0-1 (.000)				
Evan Troy	0-0 (.000)	0-1 (.000)				
Dalton Nixon	0-2 (.000)	4-7 (.571)				
Luke Worthington	1-2 (.500)	5-8 (.625)				
Jahshire Hardnett	2-2 (1.000)	12-16 (.750)				
McKay Cannon	1-1 (1.000)	1-2 (.500)				
Rylan Bergersen	4-6 (.667)	6-8 (.750)				
Connor Harding	1-1 (1.000)	1-1 (1.000)				
Totals	17-24 (.708)					
Under Rose	864-1184 (.730)					

LATE GAME	FREE THROWS,	2:00-0:00
Player	Season	Career
TJ Haws	3-3 (1.000)	48-54 (.889)
Yoeli Childs	3-4 (.750)	14-23 (.609)
Zac Seljaas	3-4 (.750)	15-19 (.789)
Luke Worthington	0-0 (.000)	4-8 (.500)
Jahshire Hardnett	8-12 (.667)	23-27 (.852)
Dalton Nixon	1-2 (.500)	7-11 (.636)
McKay Cannon	0-0 (.000)	10-10 (1.000)
Evan Troy	0-0 (.000)	4-5 (.800)
Gavin Baxter	0-1 (.000)	0-1 (.000)
Kolby Lee	2-4 (.500)	2-4 (.500)
Connor Harding	2-2 (1.000)	2-2 (1.000)
Totals	22-32 (.688)	
Under Rose	1127-1497 (.753)	

2017-18 SCOR	ING BY H	IALF (E	YU-OPPO	ONENT)								
Opponent	1st half	Margin	FG %	2nd half	Margin	FG %	OT	Margin	FG %	Final	Margin	FG %
at Nevada	34-34	0	31.4-27.0	36-52	-16	44.1-51.7	_	_	-	70-86	-16	37.7-37.9
Utah Valley	25-26	-1	31.0-22.5	50-39	+11	54.8-45.7	_	_	_	75-65	+10	43.3-33.3
Northwestern State	42-25	+17	50.0-32.3	40-32	+8	48.3-31.3	_	_	_	82-57	+25	48.3-31.3
Oral Roberts	43-31	+12	40.6-39.3	42-34	+8	41.0-41.2	_	_	_	85-65	+20	40.8-40.3
Alabama A&M	46-24	+22	50.0-25.7	45-36	+9	50.0-45.2	_	_	_	91-60	+31	50.0-34.8
Rice	<b>54</b> -43	+11	<b>58.3</b> -54.8	51-35	+16	52.9-36.4	_	_	_	<b>105</b> -78	+27	55.7-45.3
Houston	32-37	-5	38.7-50.0	30-39	-9	43.5-51.6	_	_	_	62-76	-14	40.7-50.8
at Illinois State	40-31	+9	51.5-33.3	38-47	-9	35.5-48.4	11-14	-3	12.5-36.4	89-92	-3	40.3-39.7
at Weber State	46-47	-1	55.9-41.7	<b>57</b> -66	-9	<b>62.9</b> -64.7	_	_	_	103-113	-10	<b>59.4</b> -52.9
Utah State												
vs. Utah												
Portland State												
vs. UNLV												
at San Diego State												
at Mississippi State												
at Pacific												
at Saint Mary's												
Portland												
Santa Clara												
at Pepperdine												
at San Francisco												
Saint Mary's												
Gonzaga												
Loyola Marymount												
at Portland												
Pacific												
at San Diego												
at Loyola Marymount												
San Francisco												
at Gonzaga												
San Diego												
Totals	40.2-33.1	+7.1	45.5-35.4	43.2-42.2	+1.0	48.1-46.0	11.0-14.0	-3.0	12.5-36.4	84.7-76.9	+7.8	46.3-40.6

\* Superlatives in bold

2017-18 Offens	ive Trend	ls (BYU-	Oppon <u>e</u>	nt)								
Opponent	Points			Off TO	2nd Char	nce Points	Fastbrea	ak Points	Bench	Points	Big Run	Big Lead
at Nevada	38	34	8 12		10	2	17	7	20	26	8-0/10-0	4/16
Utah Valley	32	32	13	6	11	13	7	4	16	22	8-0/7-0	12/7
Northwestern State	40	16	12	10	10	4	13	4	20	30	<b>18-0</b> /8-0	28/2
Oral Roberts	40	24	16	6	13	3	24	8	26	32	9-0/3-0	26/2
Alabama A&M	44	18	10	4	12	5	24	0	26	34	11-0/5-0	<b>40</b> /0
Rice	52	30	14	4	8	13	14	6	30	34	12-0/5-0	31/3
Houston	18	32	16	12	8	7	11	10	8	11	7-0/11-0	2/21
at Illinois State	42	22	17	14	15	10	6 9		15 7		6-0/6-0	14/6
at Weber State	62	42	5	16	4	12	6	6	25	30	7-0/6-0	6/15
Utah State												
vs. Utah												
Portland State												
vs. UNLV												
at San Diego State												
at Mississippi State												
at Pacific												
at Saint Mary's												
Portland												
Santa Clara												
at Pepperdine												
at San Francisco												
Saint Mary's												
Gonzaga												
Loyola Marymount												
at Portland												
Pacific												
at San Diego												
at Loyola Marymount												
San Francisco												
at Gonzaga												
San Diego												
Totals	368 250 111			84	91 69		122	54	186	236		
Times Led, Record (W/L/T)	4-3/0-	-1/1-0	5-2/0	-2/0-0	3-3/2	-1/0-0	5-2/0	-1/0-1	0-1/5	-3/0-0		
Under Rose (W/L/T)	222-47/90	0-76/22-3	256-49/6	8-70/10-7	205-59/10	14-62/25-5	236-61/64	-46/34-19	185-46/1	41-76/8-4		
* Cunariativas in hald												

<sup>\*</sup> Superlatives in bold

**BYU BASKETBALL ROSTER AND CAREER HIGHS** No. Name Wt. Pos. Ht. Yr. Hometown (Previous School) **Pronunciations** 0 Jahshire Hardnett 6-0 185 Gulfport, Mississippi (Chipola) G Jr. YOELI CHILDS Rylan Bergersen Boise, Idaho (Link Year) G 6-6 200 So. YO-lee Zac Seljaas Bountiful, Utah (Bountiful HS) G 6-7 215 Jr. Nick Emery 6-2 Alpine, Utah (Lone Peak HS) G 185 Jr. JAHSIRE HARDNETT Kaysville, Utah (Gonzaga) 10 Jesse Wade G 6-1 175 So. jaw-SHEER Fullerton, California (BYU-Hawaii) 13 Taylor Maughan G 6-4 200 Jr. Longview, Washington (Mark Morris HS) 6-5 180 Evan Troy G Jr. TAYLOR MAUGHAN 23 Yoeli Childs South Jordan, Utah (Bingham HS) 6-8 225 Jr. MAWN Shelley, Idaho (Weber State) G 24 McKay Cannon 6-0 185 Sr. 25 Gavin Baxter F 6-9 210 Fr. Provo, Utah (Timpview HS) ZAC SELJAAS 30 TJ Haws G 170 Alpine, Utah (Lone Peak HS) 6-4 Jr. SELL-yus 33 Dalton Nixon F 6-7 215 Jr. Orem, Utah (Orem HS) Meridian, Idaho (Rocky Mountain HS) 40 Kolby Lee F 6-9 240 Fr. LEE CUMMARD 41 Luke Worthington F 6-10 235 Sr. Mequon, Wisconsin (Homestead HS) cuh-MAHRD Pocatello, Idaho (Highland HS) 44 Connor Harding G 185 6-6 Fr. ROBERT RAMOS Head Coach: Dave Rose, 14th year (Houston, 1983) RAY-mus

Assistant Head Coach: Tim LaComb (Utah, 2006)
Assistant Coach: Quincy Lewis (Wagner, 1993)
Assistant Coach: Lee Cummard (BYU, 2009)
Graduate Assistant: Nate Austin (BYU, 2016)

Director of Basketball Operations: Andrew May (BYU, 2010) Coordinator of Player Development: Garrett Faucette (BYU, 2008) Athletic Trainer: Robert Ramos (BYU, 1995)

Strength and Conditioning Coach: Erick Schork (Springfield, 1995)

201	8-19 SEASON AN	D CAREE	R HIGH		
#	Player		Points	Rebounds	Assists
0	Jahshire Hardnett	Season Career	24 at Weber State Same	4 (3x) last at Weber State 8 (2x) last vs. Pacific (2017-18)	4 (2x) last vs. Oral Roberts 5 (2x) last at Santa Clara (2017-18)
1	Rylan Bergersen	Season Career	8 vs. Alabama A&M Same	3 (2x) last vs. Rice 4 vs. Pepperdine (2017-18)	3 vs. Rice Same
2	Zac Seljaas	Season Career	15 vs. Alabama A&M 25 vs. Central Michigan (2015-16)	5 at Nevada 7 (3x) last vs. Creighton (2015-16)	4 (2x) last at Illinois State 5 (3x) last vs. Idaho State (2017-18)
4	Nick Emery	Season Career	— 37 vs. Utah Valley (2016-17)	9 vs. San Diego (2015-16)	7 vs. Mississippi Valley State (2015-16)
13	Taylor Maughan	Season Career	_ _	1 vs. Alabama A&M —	
21	Evan Troy	Season Career	2 vs. Oral Roberts 2 (3x) last at Loyola Marymount (2017-18)	2 vs. Northwestern State Same	 1 (2x) last vs. Portland (2017-18)
23	Yoeli Childs	Season Career	31 at Weber State 33 vs. Saint Mary's (2018 WCC)	16 at Illinois State 17 at San Francisco (2016-17)	6 at Illinois State 8 at Santa Clara (2017-18)
24	McKay Cannon	Season Career	8 vs. Rice 17 at Utah State (2017-18)	3 at Weber State 4 at San Francisco (2017-18)	3 at Weber State 6 at Utah Valley (2017-18)
25	Gavin Baxter	Season Career	8 at Illinois State Same	6 vs. Utah Valley Same	1 (2x) vs. Rice Same
30	TJ Haws	Season Career	25 vs. Houston 29 vs. Gonzaga (2016-17)	8 (2x) last at Illinois State Same	8 vs. Rice 8 (2x) last vs. Rice (2018-19)
33	Dalton Nixon	Season Career	15 vs. Northwestern State 15 (2x) last vs. Northwestern State (2018-19)	7 (2x) last at Illinois State 8 vs. UT Arlington (2017-18)	4 vs. Houston 4 (2x) last vs. Saint Mary's (2018 WCC)
40	Kolby Lee	Season Career	5 vs. Rice Same	2 (2x) last vs. Oral Roberts Same	
41	Luke Worthington	Season Career	9 vs. Alabama A&M 16 at Gonzaga (2017-18)	6 vs. Alabama A&M 6 (3x) last vs. Alabama A&M (2018-19)	1 (2x) last vs. Alabama A&M 3 at Santa Clara (2017-18)
44	Connor Harding	Season Career	11 vs. Northwestern State Same	7 (2x) last vs. Rice Same	2 (3x) last vs. Rice Same

CLASS BREAKDOWN

GEOGRAPHIC BREAKDOWN		
California	Taylor N	Naughan
ldaho	Connor	ergersen Cannon Harding y Lee
Mississippi	Jahshire	Hardnett
Utah	Gavin Baxter Yoeli Childs Nick Emery TJ Haws	Dalton Nixon Zac Seljaas Jesse Wade
Washington	Evan	Troy
Wisconsin	Luke Wo	rthington

CLASS BREAKDO	VVIN		
Seniors	Juniors	Sophomores	Freshmen
McKay Cannon Luke Worthington	Yoeli Childs Nick Emery Jahshire Hardnett TJ Haws Taylor Maughan Dalton Nixon Zac Seljaas Evan Troy	Rylan Bergersen Jesse Wade	Gavin Baxter Connor Harding Kolby Lee

**ERICK SCHORK** 

SH-ork

**BYU BASKETBALL** JAHSHIRE HARDNETT

## #0 • JAHSHIRE HARDNETT 6-0 • 185 • JR • GUARD



**GULFPORT, MISSISSIPPI** CHIPOLA COLLEGE

2018-19 SEASON HIGHS

3 vs. Rice - 11/21/18

 $5 \ at \ Nevada - 11/06/18$ 

7 at Illinois State – 11/28/18

8 at Illinois State -11/28/1834 vs. Utah Valley — 11/09/18

#### 24 at Weber State - 12/01/18 1st H 13 vs. Rice – 11/21/18 $16 \ at \ Weber \ State - 12/01/18$ 2nd H 4 (3x) last at Weber State - 12/01/18 REB AST 4 (2x) last vs. Oral Roberts — 11/15/18 BLK 4 at Illinois State — 11/28/18 STL FGM 11 at Weber State – 12/01/18 15 (2x) last at Weber State - 12/01/18 FGA

#### **CAREER HIGHS**

3PM

3PA

FTM

FTA

MIN

PTS	24 at Weber State — 12/01/18
1st H	13 vs. Rice - 11/21/18
2nd H	16 at Weber State — 12/01/18
REB	8 (2x) last vs. Pacific - 01/27/18
AST	5 (2x) last at Santa Clara — 01/13/18
BLK	1 (3x) last at Stanford — 03/14/18
STL	4 at Illinois State — 11/28/18
FGM	11 at Weber State — 12/01/18
FGA	15 (2x) last at Weber State – 12/01/18
3PM	3 vs. Rice - 11/21/18
3PA	5 at Nevada — 11/06/18
FTM	7 at Illinois State — 11/28/18
FTA	8 at Illinois State — 11/28/18
MIN	35 at Loyola Marymount – 02/02/18

#### **MISCELLANEOUS**

	18-19	Career
Double-Figure Points	4 (2-2)	11 (7-4)
20-plus Points	2 (1-1)	2 (1-1)
Double-Figure Reb	-	-
Double-Doubles	-	-
3-plus Steals	1 (0-1)	1 (0-1)
3-plus Blocks	-	-
3-plus 3-point FG	-	-
Scoring Leader	1 (0-1)	1 (0-1)
Rebound Leader	-	2 (2-0)
Assist Leader	1 (1-0)	3 (1-2)

**CAREER STATISTICS (ALL GAMES)** 

#### 2018-19 SEASON — PPG: 12.6 RPG: 3.1 APG: 2.3 BPG: 0.0 SPG: 1.2 FG%: .494 3FG%: .261 FT%: .829

#### 2017-18 • Sophomore

- Played in 35 games and started 32-straight games to end the season
- · Received the Outstanding Defensive Player Award at the end of season
- Posted season highs of 17 points (San Diego), 8 rebounds (twice), 5 assists (twice), 2 steals (7 times), 1 block (3 times) and 2 3-point field goals (twice)
- In a home win over San Diego, totaled 17 points, 8 rebounds, 1 block and 2 steals
- · Scored in double figures seven times
- · Led the team in rebounds twice and assists twice

#### Before BYU

- Played his freshman season at Chipola College in Marianna, Florida
- · Averaged 13.0 points, 2.9 rebounds, 3.9 assists and 1.8 steals while shooting 56.0 percent from the field and 43.9 percent from the 3-point
- · Posted season highs of 25 points, eight rebounds, 10 assists and four
- Earned All-Panhandle Conference First Team honors and Panhandle Conference Freshman of the Year
- Helped lead the Indians to a 22-8 record
- Redshirted at Fordham before playing at Chipola Prepped at Gulfport High School in Gulfport, Mississippi, where he played for Owen Miller for three seasons
- As a junior, Hardnett averaged 22.2 points, 4.3 rebounds and 1.6 steals while leading Gulfport to the Mississippi Class 6A state title

- Was named to the Sun Herald's All-South Mississippi Team and to the Clairon-Ledger's Dandy Dozen
- As a senior, played at Arlington Day School in Jacksonville, Florida, where he averaged 13 points and five rebounds

#### Personal

- Parents are Monique Phillips and Michael Hardnett
- · Has two brothers

2018-19 GAME	-BY-GAN	ИE																						
Opponent	Date	GS	Min	FG	FGA	Pct	3FG	FGA	Pct	FT	FTA	Pct	Off	Def	TR	Avg	PF	F0	Α	T0	Blk	Stl	Pts	Avg
at Nevada	11/06/18	*	27	6	15	.400	1	5	.200	4	6	.667	0	4	4	4.0	3	0	3	1	0	0	17	17.0
Utah Valley	11/09/18	*	34	3	8	.375	0	2	.000	3	4	.750	0	2	2	3.0	1	0	4	1	0	1	9	13.0
Northwestern State	11/13/18	*	22	2	5	.400	1	3	.333	4	4	1.000	1	1	2	2.7	0	0	3	4	0	2	9	11.7
Oral Roberts	11/15/18	*	29	6	11	.545	1	3	.333	3	3	1.000	1	3	4	3.0	0	0	4	1	0	2	16	12.8
Alabama A&M	11/17/18	*	25	2	6	.333	0	1	.000	1	1	1.000	0	3	3	3.0	1	0	3	0	0	0	5	11.2
Rice	11/21/18	*	23	6	7	.857	3	4	.750	5	5	1.000	0	3	3	3.0	4	0	1	1	0	1	20	12.7
Houston	11/24/18	*	23	2	5	.400	0	2	.000	0	0	.000	0	3	3	3.0	1	0	0	2	0	1	4	11.4
at Illinois State	11/28/18	*	31	1	7	.143	0	3	.000	7	8	.875	1	2	3	3.0	3	0	2	1	0	4	9	11.1
at Weber State	12/01/18	*	32	11	15	.733	0	0	.000	2	4	.500	1	3	4	3.1	3	0	1	1	0	0	24	12.6
Utah State	12/05/18																							
vs. Utah	12/08/18																							
Portland State	12/12/18																							
vs. UNLV	12/15/18																							
at San Diego State	12/22/18																							
at Mississippi State	12/29/18																							
at Pacific	01/03/19																							
at Saint Mary's	01/05/19																							
Portland	01/10/19																							
Santa Clara	01/12/19																							
at Pepperdine	01/17/19																							
at San Francisco	01/19/19																							
Saint Mary's	01/24/19																							
Gonzaga	01/31/19																							
Loyola Marymount	02/02/19																							
at Portland	02/07/19																							
Pacific	02/09/19																							
at San Diego	02/14/19																							
at Loyola Marymount	02/16/19																							
San Francisco	02/21/19																							
at Gonzaga	02/23/19																							
San Diego	03/02/19																							
Totals		9	246	39	79	.494	6	23	.261	29	35	.829	4	24	28	3.1	16	0	21	12	0	11	113	12.6

Year	GP	GS	Min	Avg	FG	FGA	Pct	3FG	FGA	Pct	FT	FTA	Pct	Off	Def	TR	Avg	PF	FO	Α	TO	Blk	Stl	Pts	Avg
2017-18	35	32	945	27.0	75	164	.457	15	46	.326	46	57	.807	11	85	96	2.7	91	2	71	59	3	25	211	6.0
2018-19	9	9	246	27.3	39	79	.494	6	23	.261	29	35	.829	4	24	28	3.1	16	0	21	12	0	11	113	12.6
TOTAL	44	41	1191	27.1	114	243	.469	21	69	.304	75	92	.815	15	109	124	2.8	107	2	92	71	3	36	324	7.4
CAREER	STAT	ISTIC	S (CO	NFER	ENCE	GAM	IES)																		
Year	GP	GS	Min	Avg	FG	FGA	Pct	3FG	FGA	Pct	FT	FTA	Pct	Off	Def	TR	Avg	PF	FO	Α	TO	Blk	Stl	Pts	Avg
001710				00.4	0.5					00=				_	= 0	= 0			-	0.5	0.0			400	

Year         GP         GS         Min         Avg         FG         FGA         Pct         3FG         FGA         Pct         FT         FTA         Pct         Off         Def         TR         Avg         PF         FO         A         TO         Blk         Stl         Pts         Avg           2017-18         18         18         524         29.1         35         76         .461         10         26         .385         28         36         .778         7         52         59         3.3         52         1         35         27         2         13         108         6.0           TOTAL         18         18         524         29.1         35         76         .461         10         26         .385         28         36         .778         7         52         59         3.3         52         1         35         27         2         13         108         6.0	CARLEIN	• • • • • • • • • • • • • • • • • • • •		• ,••			- G/ 1111																			
2018-19	Year	GP	GS	Min	Avg	FG	FGA	Pct	3FG	FGA	Pct	FT	FTA	Pct	Off	Def	TR	Avg	PF	FO	Α	TO	Blk	Stl	Pts	Avg
TOTAL 10 10 524 201 25 76 461 10 26 205 20 26 770 7 52 50 22 52 1 25 27 2 12 100 60	2017-18	18	18	524	29.1	35	76	.461	10	26	.385	28	36	.778	7	52	59		52	1		1 7/	2	13	108	6.0
TOTAL   18   18   524   29.1   35   76   .461   10   26   .385   28   36   .778   7   52   59   3.3   52   1   35   27   2   13   108   6.0	2018-19																									
	TOTAL	18	18	524	29.1	35	76	.461	10	26	.385	28	36	.778	7	52	59		52	1	35	27	2	1 3	108	6.0

BYU BASKETBALL RYLAN BERGERSEN

## #1 • RYLAN BERGERSEN 6-6 • 200 • SO • GUARD



BOISE, IDAHO LINK YEAR

#### 2018-19 SEASON HIGHS

PTS	8 vs. Alabama A&M — 11/17/18
1st H	6 vs. Alabama A&M — 11/17/18
2nd H	6 vs. Rice - 11/21/18
REB	3 (2x) last vs. Rice - 11/21/18
AST	3 vs. Rice - 11/21/18
BLK	1 vs. Utah Valley — 11/09/18
STL	1 (2x) last vs. Alabama A&M — 11/17/18
FGM	3 vs. Oral Roberts - 11/15/18
FGA	5 (2x) last vs. Rice - 11/21/18
3PM	1 (3x) last vs. Alabama A&M — 11/17/18
3PA	4 vs. Alabama A&M — 11/17/18
FTM	5 vs. Alabama A&M — 11/17/18
FTA	9 vs. Alabama A&M — 11/17/18
MIN	17 vs. Alabama A&M — 11/17/18

#### **CAREER HIGHS**

8 vs. Alabama A&M — 11/17/18
6 vs. Alabama A&M — 11/17/18
6 vs. Rice - 11/21/18
4 vs. Pepperdine – 01/11/18
3 vs. Rice - 11/21/18
1 (2x) last vs. Utah Valley — 11/09/18
1 (4x) last vs. Alabama $A&M-11/17/18$
3 vs. Oral Roberts - 11/15/18
5 (2x) last vs. Rice - 11/21/18
1 (7x) last vs. Alabama $A&M - 11/17/18$
4 vs. Alabama $A\&M - 11/17/18$
5 vs. Alabama A&M — 11/17/18
9 vs. Alabama A&M — 11/17/18
17  vs. Alabama A&M - 11/17/18

#### **MISCELLANEOUS**

2018-19

	18-19	Career
Double-Figure Points	-	-
20-plus Points	-	-
Double-Figure Reb	-	-
Double-Doubles	-	-
3-plus Steals	-	-
3-plus Blocks	-	-
3-plus 3-point FG	-	-
Scoring Leader	-	-
Rebound Leader	-	-
Assist Leader	-	-

**CAREER STATISTICS (ALL GAMES)** 

#### 2018-19 SEASON — PPG: 4.0 RPG: 1.4 APG: 0.4 BPG: 0.1 SPG: 0.3 FG%: .375 3FG%: .250 FT%: .625

#### 2017-18 • Freshman

- Played in 24 games
- · Received the Coaches Award at the end of season banquet
- Posted season highs of 7 points, 4 rebounds, 2 assists, 1 block and 1 steal (twice)
- At Stanford, scored 7 points and hit 4 of 4 from the free-throw line
- Scored 4 points on 2 of 2 shooting and added 1 steal at Santa Clara

#### Before BYU

- Reclassified to play one year of prep school at Link Year for Antonio McKenzie in Branson, Missouri
- Averaged 18 points, five rebounds and three assists while shooting 42 percent from 3
- During the summer of 2016, played for Team Fast on the Adidas Uprising circuit where he averaged 12.9 points and shot 44 percent from downtown
- · Played at Borah High School for coach Cary Cada
- As a senior in 2015-16, averaged 15.5 points, 5.7 rebounds, 3.0 assists, 1.4 blocks and 2.3 assists per game while shooting 53 percent from the floor and 41 percent from 3-point range
- Led Borah (23-3) to the semifinals of the 5A state tournament and a win in the consolation game
- Named first-team all-state as a senior by the Idaho Statesman and USA Today
- · Named second-team all-state as a junior by USA Today

#### Persona

Parents are Roberto and Rhonda Bergersen

 His father Roberto was selected in the second round of the 1999 NBA Draft by the Atlanta Hawks and was inducted into the Boise State Hall of Fame

at Nevada 11/, Utah Valley 11/, Northwestern State 11/, Oral Roberts 11/, Alabama A&M 11/, Rice 11/, Houston 11/, at Illinois State 11/, at Weber State 12/, Utah State 12/,	Date 1/06/18 1/09/18 1/13/18 1/15/18 1/17/18 1/21/18 1/24/18 1/24/18 2/01/18 2/05/18 2/08/18 2/12/18	GS	Min 13 5 7 8 17 12 7	FG 1 0 1 3 1 2 0	FGA 4 0 1 5 4 5 2	Pct .250 .000 1.000 .600 .250 .400	3FG 1 0 0 1 1 1 0	FGA 3 0 0 2 4 3	Pct .333 .000 .000 .500	FT 3 0 0 0 5	5 0 0 0	Pct .600 .000 .000	Off 0 0 0	Def 1 1 1 1 1 1	TR 1 1 1 1 1 1	1.0 1.0 1.0 1.0	PF 0 0 1 1 0	F0 0 0 0	A 0 0 0	T0 0 0 1	Blk 0 1 0	Stl 1 0 0 0 0	Pts 6 0 2 7	Avg 6.0 3.0 2.7 3.8
Utah Valley	1/09/18 1/13/18 1/15/18 1/17/18 1/21/18 1/22/18 1/24/18 1/28/18 2/01/18 2/05/18 2/08/18 2/12/18		5 7 8 17 12 7	0 1 3 1 2 0	0 1 5 4 5	.000 1.000 .600 .250	0 0 1 1	0 0 2 4	.000 .000 .500 .250	0 0	0 0	.000	0	1	1	1.0	0	0	0	0	1 0	0 0 0	0 2 7	3.0 2.7 3.8
Northwestern State	1/13/18 1/15/18 1/17/18 1/21/18 1/24/18 1/24/18 1/28/18 2/01/18 2/05/18 2/08/18 2/12/18		7 8 17 12 7	1 3 1 2 0	1 5 4 5	1.000 .600 .250 .400	0 1 1 0	0 2 4	.000 .500 .250	0	0	.000	0	1	1	1.0	1	0	0	1	0	0	2	2.7
Oral Roberts         11,           Alabama A&M         11,           Rice         11,           Houston         11,           at Illinois State         11,           at Weber State         12,           Utah State         12,	1/15/18 1/17/18 1/21/18 1/24/18 1/24/18 1/28/18 2/01/18 2/05/18 2/08/18 2/12/18		8 17 12 7	3 1 2 0	5 4 5	.600 .250 .400	1 1 0	2	.500 .250	0	0	.000	-	$\overline{}$		_		_				0	7	3.8
Alabama A&M   11,     Rice   11,     Houston   11,     at Illinois State   11,     at Weber State   12,     Utah State   12,	1/17/18 1/21/18 1/24/18 1/28/18 1/28/18 2/01/18 2/05/18 2/08/18 2/12/18		17 12 7	2 0	4 5	.250	1 0	4	.250		-		0	1	1	1.0	0	0	0	0	0	_	-	
Rice         11/           Houston         11/           at Illinois State         11/           at Weber State         12/           Utah State         12/	1/21/18 1/24/18 1/28/18 2/01/18 2/05/18 2/08/18 2/12/18		12 7	0	5	.400	0	-		5	q	550											-	
Houston	1/24/18 1/28/18 2/01/18 2/05/18 2/08/18 2/12/18		7	0	-		-	3	000		J	.556	0	3	3	1.4	0	0	0	1	0	1	8	4.6
at Illinois State 11/ at Weber State 12/ Utah State 12/	1/28/18 2/01/18 2/05/18 2/08/18 2/12/18				2	.000	0		.000	2	2	1.000	0	3	3	1.7	2	0	3	0	0	0	6	4.8
at Weber State 12, Utah State 12,	2/01/18 2/05/18 2/08/18 2/12/18		6	1				2	.000	0	0	.000	0	1	1	1.6	0	0	0	0	0	0	0	4.1
Utah State 12,	2/05/18 2/08/18 2/12/18		6	1								DN	Р											
,	2/08/18 2/12/18			-	3	.333	1	2	.500	0	0	.000	0	0	0	1.4	1	0	0	0	0	0	3	4.0
vs. Utah 12,	2/12/18																							
Portland State 12,	0.14 5.14 0																							
vs. UNLV 12,	2/15/18																							
at San Diego State 12,	2/22/18																							
at Mississippi State 12,	2/29/18																							
at Pacific 01,	1/03/19																							
at Saint Mary's 01,	1/05/19																							
Portland 01,	1/10/19																							
Santa Clara 01,	1/12/19																							
at Pepperdine 01,	1/17/19																							
at San Francisco 01,	1/19/19																							
Saint Mary's 01,	1/24/19																							
Gonzaga 01,	1/31/19																							
Loyola Marymount 02,	2/02/19																							
at Portland 02,	2/07/19																							
Pacific 02,	2/09/19																							
at San Diego 02,	2/14/19																							
at Loyola Marymount 02,	2/16/19																							
San Francisco 02,	2/21/19																							
at Gonzaga 02,	2/23/19																							
San Diego 03,	3/02/19																							
Totals		0	75	9	24	.375	4	16	.250	10	16	.625	0	11	11	1.4	4	0	3	2	1	2	32	4.0

Year	GP	GS	Min	Avg	FG	FGA	Pct	3FG	FGA	Pct	FT	FTA	Pct	Off	Def	TR	Avg	PF	FO	Α	TO	Blk	Stl	Pts	Avg
2017-18	24	0	88	3.7	10	19	.526	4	10	.400	7	8	.875	0	9	9	0.4	12	0	4	3	1	2	31	1.3
2018-19	8	0	75	9.4	9	24	.375	4	16	.250	10	16	.625	0	11	11	1.4	4	0	3	2	1	2	32	4.0
TOTAL	32	0	163	5.1	19	43	.442	8	26	.308	17	24	.708	0	20	20	0.6	16	0	7	5	2	4	63	2.0
CAREER	STAT	ISTIC	S (CC	NFER	RENCE	<b>GAN</b>	IES)																		
Year	GP	GS	Min	Avg	FG	FGA	Pct	3FG	FGA	Pct	FT	FTA	Pct	Off	Def	TR	Avg	PF	FO	Α	TO	Blk	Stl	Pts	Avg
2017-18	1./	0	11	2.1	1	6	667	1	2	500	3	1	750	0	6	6	0.4	6	0	1	2	0	1	12	Λ Q

**BYU BASKETBALL ZAC SELJAAS** 

## #2 • ZAC SELJAAS 6-7 • 215 • JR • GUARD



BOUNTIFUL, UTAH **BOUNTIFUL HS** 

#### 2018-19 SEASON HIGHS

	, 15 01, 10011 III allo
PTS	15 vs. Alabama A&M - 11/17/18
1st H	6 vs. Alabama A&M – 11/17/18
2nd H	9 vs. Alabama A&M – 11/17/18
REB	5 at Nevada — 11/06/18
AST	4 (2x) last at Illinois State — 11/28/18
BLK	1 (5x) last vs. Rice – 11/21/18
STL	1 (3x) last vs. Rice – 11/21/18
FGM	5 vs. Alabama A&M — 11/17/18
FGA	11 vs. Alabama A&M — 11/17/18
3PM	5 vs. Alabama A&M — 11/17/18
3PA	8 vs. Alabama A&M – 11/17/18
FTM	4 vs. Houston — 11/24/18
FTA	5 vs. Houston — 11/24/18
MIN	35 at Illinois State — 11/28/18

### **CAREER HIGHS**

PTS	25 vs. CMU - 12/1/8/15
1st H	14 vs. San Francisco – 01/09/16
2nd H	19 vs. CMU - 12/1/8/15
REB	7 (3x) last vs. Creighton – 03/22/16
AST	5 (3x) last vs. Idaho State -12/21/17
BLK	3 vs. Valparaiso – 03/29/16
STL	3 vs. UAB - 03/16/16
FGM	9 vs. CMU - 12/1/8/15
FGA	13 vs. CMU - 12/1/8/15
3PM	7 vs. CMU - 12/1/8/15
3PA	10 (2x) last vs. San Francisco — 01/09/16
FTM	4 (4x) last vs. Houston — 11/24/18
FTA	5 (2x) last vs. Houston — 11/24/18
MIN	37 vs. Creighton — 03/22/16

#### **MISCELLANEOUS**

	18-19	Career
Double-Figure Points	1 (1-0)	18 (16-2)
20-plus Points	-	2 (2-0)
Double-Figure Reb	-	0 (0-0)
Double-Doubles	-	0 (0-0)
3-plus Steals	-	1 (1-0)
3-plus Blocks	-	1 (0-1)
3-plus 3-point FG	1 (1-0)	12 (11-1)
Scoring Leader	-	2 (2-0)
Rebound Leader	-	1 (1-0)
Assist Leader	1 (0-1)	3 (2-1)

#### 2018-19 SEASON — PPG: 7.8 RPG: 3.0 APG: 1.8 BPG: 0.6 SPG: 0.3 FG%: .379 3FG%: .372 FT%: .714

#### 2017-18 • Sophomore

- Played in 35 games and started 11
- · Posted season highs of 11 points (4 times), 5 rebounds, 5 assists, 2 blocks and 2 steals (twice)
- Hit 4 of 5 from the field and 3 of 4 from 3-point range for 11 points at Princeton
- Made 5 of 8 field goals for 11 points and added 2 assists at Santa
- · Scored in double figures five times and had three-plus 3-pointers once
- · Led the team in assists twice

#### 2015-16 • Freshman

- Played in 35 games and started 1
   Received the Sixth Man Award at the team banquet
- Nationally was 224th in 3-point field goals
- · Among freshmen nationally was 38th in 3-point field goals
- In the WCC was 2nd in 3-point field goal percentage and 11th in 3-point field goals
- Finished the 2015-16 season 2nd in 3-point field goal percentage in a season at BYU and T-13th in made 3-point field goals
- His 7 3-point field goals against Central Michigan are tied for 8th most in a single game in BYU history
- In the BYU freshman record book is 1st in 3-point field goal percentage in a season, 2nd in 3-point field goals, 2nd in 3-point field goals per game, 2nd in games with 3-plus 3-point field goals and T-2nd most games with 5-plus 3-pointers
- Ended the season with 10-straight games with a made 3-pointer

#### Before BYU

- A four-year letterman for coach Mike Maxwell at Bountiful High School
- · Finished Bountiful career with totals of 1,704 points, 494 rebounds, 325 assists, 140 steals and 217 3-point field goals
- Named the Utah Gatorade Player of the Year
- · Named the 4A MVP and first-team all-state by the Deseret News, received All-Tribune (top players in the state regardless of classification) honors from the Salt Lake Tribune and named the Standard Examiner
- Led Bountiful to a record of 22-6 overall and 14-0 in Region and the 4A state title
- Averaged 25.4 points, 6.1 rebounds, 4.3 assists and 1.7 steals and hit 82 threes
- · Named to the 4A all-state first team by the Deseret News and the Salt Lake Tribune as a junior
- Led Bountiful to a record of 26-1 overall and 14-0 in Region 6 and the 4A state title
- Named to the 4A all-state second team by the Deseret News and the Salt Lake Tribune as a sophomore
- Led Bountiful to a record of 21-4 overall and 10-0 in Region 6 and the 4A state semifinals

#### Personal

- Parents are Gary and Carleen Seljaas
- · Has two sisters and one brother
- Sister Nancy played at BYU from 2002-05
- · Served a mission for The Church of Jesus Christ of Latter-day Saints in Iowa

2018-19 GAME	-BY-GAI	ИE																						
Opponent	Date	GS	Min	FG	FGA	Pct	3FG	FGA	Pct	FT	FTA	Pct	Off	Def	TR	Avg	PF	F0	Α	T0	Blk	Stl	Pts	Avg
at Nevada	11/06/18	*	24	3	6	.500	2	5	.400	0	0	.000	0	5	5	5.0	3	0	0	0	1	0	8	8.0
Utah Valley	11/09/18	*	22	2	4	.500	2	4	.500	1	2	.500	1	3	4	4.5	2	0	2	1	1	1	7	7.5
Northwestern State	11/13/18	*	22	2	5	.400	2	5	.400	2	2	1.000	0	2	2	3.7	0	0	2	2	0	0	8	7.7
Oral Roberts	11/15/18	*	23	2	8	.250	1	5	.200	0	0	.000	0	2	2	3.3	2	0	1	1	1	1	5	7.0
Alabama A&M	11/17/18	*	23	5	11	.455	5	8	.625	0	0	.000	0	2	2	3.0	2	0	1	1	1	0	15	8.6
Rice	11/21/18	*	28	2	8	.250	1	5	.200	2	3	.667	1	3	4	3.2	0	0	1	1	1	1	7	8.3
Houston	11/24/18	*	26	0	2	.000	0	2	.000	4	5	.800	1	2	3	3.1	2	0	4	1	0	0	4	7.7
at Illinois State	11/28/18	*	35	3	10	.300	2	7	.286	1	2	.500	1	3	4	3.3	0	0	4	0	0	0	9	7.9
at Weber State	12/01/18	*	20	3	4	.750	1	2	.500	0	0	.000	0	1	1	3.0	0	0	1	1	0	0	7	7.8
Utah State	12/05/18																							
vs. Utah	12/08/18																							
Portland State	12/12/18																							
vs. UNLV	12/15/18																							
at San Diego State	12/22/18																							
at Mississippi State	12/29/18																							
at Pacific	01/03/19																							
at Saint Mary's	01/05/19																							
Portland	01/10/19																							
Santa Clara	01/12/19																							
at Pepperdine	01/17/19																							
at San Francisco	01/19/19																							
Saint Mary's	01/24/19																							
Gonzaga	01/31/19																							
Loyola Marymount	02/02/19																							
at Portland	02/07/19																							
Pacific	02/09/19																							
at San Diego	02/14/19																							
at Loyola Marymount	02/16/19																							
San Francisco	02/21/19																							
at Gonzaga	02/23/19																							
San Diego	03/02/19																							
Totals		9	223	22	58	.379	16	43	.372	10	14	.714	4	23	27	3.0	11	0	16	8	5	3	70	7.8

CAREER	STAT	ISTIC	S (AL	L GAN	IES)																				
Year	GP	GS	Min	Avg	FG	FGA	Pct	3FG	FGA	Pct	FT	FTA	Pct	Off	Def	TR	Avg	PF	FO	А	TO	Blk	Stl	Pts	Avg
2015-16	35	1	698	19.9	88	178	.494	68	136	.500	23	33	.697	19	81	100	2.9	63	1	41	21	16	21	267	7.6
2017-18	35	11	696	19.9	66	145	.455	23	78	.295	24	29	.828	15	49	64	1.8	61	2	49	27	10	13	179	5.1
2018-19	9	9	223	24.8	22	58	.379	16	43	.372	10	14	.714	4	23	27	3.0	11	0	16	8	5	3	70	7.8
TOTAL	79	21	1617	20.5	176	381	.462	107	257	.416	57	76	.750	38	153	191	2.4	135	3	106	56	31	37	516	6.5

CAREER	STAT	ISTIC	S (CO	NFER	ENCE	GAM	ES)																		
Year	GP	GS	Min	Avg	FG	FGA	Pct	3FG	FGA	Pct	FT	FTA	Pct	Off	Def	TR	Avg	PF	FO	Α	TO	Blk	Stl	Pts	Avg
2015-16	17	0	340	20.0	39	91	.429	30	72	.417	8	12	.667	15	48	63	3.7	30	0	29	11	7	6	116	6.8
2017-18	18	7	312	17.3	31	63	.492	6	24	.250	8	10	.800	10	19	29	1.6	28	1	20	10	4	8	76	4.2
2018-19																									
TOTAL	35	7	652	18.6	70	154	.455	36	96	.375	16	22	.727	25	67	92	2.6	58	1	49	21	11	14	192	5.5

**BYU BASKETBALL TAYLOR MAUGHAN** 

## #13 • TAYLOR MAUGHAN 6-4 • 200 • JR • GUARD



FULLERTON, CALIFORNIA **BYU-HAWAII** 

2018	3-19 SEASON HIGHS
PTS	_
1st H	_
2nd H	_
REB	1 vs. Alabama A&M — 11/17/18
AST	_
BLK	_
STL	_
FGM	_
FGA	1 (2x) last vs. Alabama A&M — 11/17/18
3PM	_
3PA	1 (2x) last vs. Alabama A&M — 11/17/18
FTM	_
FTA	_
MIN	4 vs. Alabama A&M — 11/17/18

MISCELLANEC	วบร	
	18-19	Career
Double-Figure Points	-	-
20-plus Points	-	-
Double-Figure Reb	-	-
Double-Doubles	-	-
3-plus Steals	-	-
3-plus Blocks	-	-
3-plus 3-point FG	-	-
Scoring Leader	-	-
Rebound Leader	-	-
Assist Leader	-	-

MICCELLANICOLIC

### 2018-19 SEASON — PPG: 0.0 RPG: 0.3 APG: 0.0 BPG: 0.0 SPG: 0.0 FG%: .000 3FG%: .000 FT%: .000

#### Before BYU

• Played his freshman season at BYU-Hawaii where he appeared in 27 games

- As a freshman at BYU-Hawaii averaged 4.5 points while shooting 39.2% from the field and 34.7% from 3
- Prepped at Troy High School for Coach Scott Blake
- As a senior averaged 21.5 points, 6.7 rebounds and 2.3 assists while leading Troy to 22-7 overall record
- Named to the All-County team as a senior
- Ranked in the top-10 in Orange County in scoring
- Holds his high school record for most 3-pointers in a single game with eight 3s
- As a junior averaged 16.7 points, 5.5 rebounds and 2.4 assists
   Named to the All-League first team as a junior and senior
- Four-year scholar athlete
- · Played AAU for Branch West for Bob Gotlieb
- · Lettered in track and field as a high jumper

#### Personal

- Parents are Reed and Patricia Maughan
- Has four siblings: Jason, Melissa, Stefanie and Jessica
- Served a Spanish speaking mission for The Church of Jesus Christ of Latter-day Saints in Columbus, Ohio and Oklahoma City, Oklahoma
- Is a certified EMT

2018-19 GAME	-BY-GAI	ИE																						
Opponent	Date	GS	Min	FG	FGA	Pct	3FG	FGA	Pct	FT	FTA	Pct	Off	Def	TR	Avg	PF	F0	Α	T0	Blk	Stl	Pts	Avg
at Nevada	11/06/18											DN	Р											
Utah Valley	11/09/18											DN	Р											
Northwestern State	11/13/18		2	0	1	.000	0	1	.000	0	0	.000	0	0	0	0.0	0	0	0	0	0	0	0	0.0
Oral Roberts	11/15/18		2	0	0	.000	0	0	.000	0	0	.000	0	0	0	0.0	0	0	0	0	0	0	0	0.0
Alabama A&M	11/17/18		4	0	1	.000	0	1	.000	0	0	.000	0	1	1	0.3	1	0	0	0	0	0	0	0.0
Rice	11/21/18		2	0	0	.000	0	0	.000	0	0	.000	0	0	0	0.3	0	0	0	0	0	0	0	0.0
Houston	11/24/18											DN												
at Illinois State	11/28/18											DN												
at Weber State	12/01/18											DN	IP											
Utah State	12/05/18																							
vs. Utah	12/08/18																							
Portland State	12/12/18																							
vs. UNLV	12/15/18																							
at San Diego State	12/22/18																							
at Mississippi State	12/29/18																							
at Pacific	01/03/19																							
at Saint Mary's	01/05/19																							
Portland	01/10/19																							
Santa Clara	01/12/19																							
at Pepperdine	01/17/19																							
at San Francisco	01/19/19																							
Saint Mary's	01/24/19																							
Gonzaga	01/31/19																							
Loyola Marymount	02/02/19																							
at Portland	02/07/19																							
Pacific	02/09/19																							
at San Diego	02/14/19																							
at Loyola Marymount	02/16/19																							
San Francisco	02/21/19																							
at Gonzaga	02/23/19																							
San Diego	03/02/19																							
Totals		0	10	0	2	.000	0	2	.000	0	0	.000	0	1	1	0.3	1	0	0	0	0	0	0	0.0

CAREER	STAT	ISTIC	S (AL	L GAI	MES)																				
Year	GP	GS	Min	Avg	FG	FGA	Pct	3FG	FGA	Pct	FT	FTA	Pct	Off	Def	TR	Avg	PF	FO	А	TO	Blk	Stl	Pts	Avg
2018-19	4	0	10	2.5	0	2	.000	0	2	.000	0	0	.000	0	1	1	0.3	1	0	0	0	0	0	0	0.0
TOTAL	4	0	10	2.5	0	2	.000	0	2	.000	0	0	.000	0	1	1	0.3	1	0	0	0	0	0	0	0.0
CAREER STATISTICS (CONFERENCE GAMES)																									
Year	GP	GS	Min	Avg	FG	FGA	Pct	3FG	FGA	Pct	FT	FTA	Pct	Off	Def	TR	Avg	PF	FO	А	TO	Blk	Stl	Pts	Avg
2018-19																									
TOTAL																									

BYU BASKETBALL EVAN TROY

#### #21 • EVAN TROY 6-5 • 180 • JR • GUARD



LONGVIEW, WASHINGTON MARK MORRIS HS

#### WARR MORRIS 113

2018	3-19 SEASON HIGHS
PTS	2 vs. Oral Roberts — 11/15/18
1st H	_
2nd H	2 vs. Oral Roberts – 11/15/18
REB	2 vs. Northwestern State – 11/13/18
AST	_
BLK	_
STL	_
FGM	1 vs. Oral Roberts — 11/15/18
FGA	1 (3x) last vs. Rice - 11/21/18
3PM	_
3PA	1 vs. Alabama A&M — 11/17/18
FTM	_
FTA	_
MIN	4 vs. Northwestern State — 11/13/18

CAR	EER HIGHS
PTS	2 (3x) last at Loyola Marymount – 02/01/18
1st H	_
2nd H	2 (3x) last at Loyola Marymount – 02/01/18
REB	2 vs. Northwestern State – 11/13/18
AST	1 (2x) last vs. Portland – 12/28/17
BLK	_
STL	_
FGM	_
FGA	1 (6x) last vs. Alabama A&M – 11/17/18
3PM	_
3PA	1 (2x) last vs. Pepperdine – 01/11/18
FTM	2 (2x) last vs. Pepperdine – 01/11/18
FTA	2 (2x) last vs. Pepperdine – 01/11/18
MIN	4 vs. Northwestern State – 11/13/18

MISCELLANEC	OUS	
	18-19	Career
Double-Figure Points	-	0 (0-0)
20-plus Points	-	0 (0-0)
Double-Figure Reb	-	0 (0-0)
Double-Doubles	-	0 (0-0)
3-plus Steals	-	0 (0-0)
3-plus Blocks	-	0 (0-0)
3-plus 3-point FG	-	0 (0-0)
Scoring Leader	-	0 (0-0)
Rebound Leader	-	0 (0-0)
Assist Leader	_	0 (0-0)
CAREER STAT	ISTICS (A	ALL GAME

2018-19 TOTAL

#### 2018-19 SEASON — PPG: 0.4 RPG: 0.8 APG: 0.0 BPG: 0.0 SPG: 0.0 FG%: .333 3FG%: .000 FT%: .000

#### 2017-18 • Sophomore

- Played in 12 games
- Posted season highs of 2 points (3 times), 1 rebound (twice) and 1 assist (twice)
- Scored his first career points on a pair of free throws vs. Idaho State
- Made his first career field goal at Loyola Marymount

#### 2016-17 • Freshman

· Was a member of the practice squad

#### Refore RVII

- Prepped at Mark Morris High School for Bill Bakamus
- As a senior in 2015-16, was team captain and averaged 11.3 points, 7.8 rebounds, 3.6 assists and 2.6 steals per game
- Led Mark Morris (26-4) to a district championship and the 2A state tournament where the Monarchs won the consolation game
- Named first-team all-league and first-team all-area as a senior by the Daily News
- Named Washington Interscholastic Activities Association (WIAA) Washington State Athlete of the Week
- Selected to play in All-Washington state game
- As a junior in 2014-15, averaged 9 points and 5.3 rebounds per game
- Led Mark Morris (20-7) to a district championship and a sixth-place finish at the 2A state tournament
- Named honorable mention all-league as a junior by the Daily News
- Named a 2014 Academic State Champion
- Played AAU for Roots Basketball, coached by Josh Wilson

#### Personal

- Parents are JD and Terri Troy
- · Has one brother and two sisters
- · Mother played college basketball and his father wrestled in college

2018-19 GAME	-BY-GAI	ИE																						
Opponent	Date	GS	Min	FG	FGA	Pct	3FG	FGA	Pct	FT	FTA	Pct	Off	Def	TR	Avg	PF	F0	Α	T0	Blk	Stl	Pts	Avg
at Nevada	11/06/18											D١	Р											
Utah Valley	11/09/18											D١	Р											
Northwestern State	11/13/18		4	0	0	.000	0	0	.000	0	0	.000	0	2	2	2.0	0	0	0	0	0	0	0	0.0
Oral Roberts	11/15/18		3	1	1	1.000	0	0	.000	0	0	.000	0	1	1	1.5	0	0	0	0	0	0	2	1.0
Alabama A&M	11/17/18		3	0	1	.000	0	0	.000	0	0	.000	0	1	1	1.3	0	0	0	1	0	0	0	0.7
Rice	11/21/18		3	0	1	.000	0	0	.000	0	0	.000	0	0	0	1.0	0	0	0	1	0	0	0	0.5
Houston	11/24/18											D۱	IP											
at Illinois State	11/28/18											D۱	IP											
at Weber State	12/01/18		0+	0	0	.000	0	0	.000	0	0	.000	0	0	0	0.8	0	0	0	0	0	0	0	0.4
Utah State	12/05/18																							
vs. Utah	12/08/18																							
Portland State	12/12/18																							
vs. UNLV	12/15/18																							
at San Diego State	12/22/18																							
at Mississippi State	12/29/18																							
at Pacific	01/03/19																							
at Saint Mary's	01/05/19																							
Portland	01/10/19																							
Santa Clara	01/12/19																							
at Pepperdine	01/17/19																							
at San Francisco	01/19/19																							
Saint Mary's	01/24/19																							
Gonzaga	01/31/19																							
Loyola Marymount	02/02/19																							
at Portland	02/07/19																							
Pacific	02/09/19																							
at San Diego	02/14/19																							
at Loyola Marymount	02/16/19																							
San Francisco	02/21/19																							
at Gonzaga	02/23/19																							
San Diego	03/02/19																							
Totals		0	13	1	3	.333	0	0	.000	0	0	.000	0	4	4	0.8	0	0	0	2	0	0	2	0.4

CARL			~ ( <u></u>	_ ~ ~	,																				
Year	GP	GS	Min	Avg	FG	FGA	Pct	3FG	FGA	Pct	FT	FTA	Pct	Off	Def	TR	Avg	PF	FO	A	TO	Blk	Stl	Pts	Avg
2017-18	12	0	18	1.5	1	4	.250	0	2	.000	4	6	.667	0	2	2	0.2	0	0	2	0	0	1	6	0.5
2018-19	5	0	13	2.6	1	3	.333	0	0	.000	0	0	.000	0	4	4	0.8	0	0	0	2	0	0	2	0.4
TOTAL	17	0	31	1.8	2	7	.286	0	2	.000	4	6	.667	0	6	6	0.4	0	0	2	2	0	1	8	0.5
CAREER	STAT	ISTIC	S (CC	NFER	ENCE	GAN	IES)																		
Year	GP	GS	Min	Avg	FG	FGA	Pct	3FG	FGA	Pct	FT	FTA	Pct	Off	Def	TR	Avg	PF	FO	Α	TO	Blk	Stl	Pts	Avg
2017-18	7	0	11	1.6	1	2	.500	0	1	.000	2	3	.667	0	1	1	0.1	0	0	1	0	0	1	4	0.6

**BYU BASKETBALL** YOELI CHILDS

## #23 • YOELI CHILDS 6-8 • 225 • JR • FORWARD



SOUTH JORDAN, UTAH **BINGHAM HS** 

### 2018-19 SEASON HIGHS

PTS	31 at Weber State — 12/03/18
1st H	16 at Weber State — 12/03/18
2nd H	16 vs. Oral Roberts – 11/15/18
REB	16 at Illinois State – 11/28/18
AST	6 at Illinois State — 11/28/18
BLK	2 (5x) last at Weber State — 12/03/18
STL	1 (5x) last at Illinois State – 11/28/18
FGM	13 (2x) last at Weber State — 12/03/18
FGA	23 at Weber State – 12/03/18
3PM	3 at Illinois State — 11/28/18
3PA	5 (3x) last at Weber State — 12/03/18
FTM	6 vs. Utah Valley – 11/09/18
FTA	7 (2x) last at Weber State – 12/03/18
MIN	42 at Illinois State – 11/28/18

### CAREER HIGHS

PTS	33 vs. Saint Mary's - 03/05/18
1st H	18 vs. Saint Mary's - 03/05/18
2nd H	20 vs. Pacific - 01/27/18
REB	17 at San Francisco — 02/11/17
AST	8 at Santa Clara — 01/13/18
BLK	5 (2x) last vs. LMU - 01/18/18
STL	4 vs. Idaho State -12/21/17
FGM	13 (2x) last vs. Rice - 11/21/18
FGA	23 vs. Saint Mary's - 12/30/17
3PM	3 (3x) last at Illinois State – 11/28/18
3PA	5 (3x) last at Weber State - 12/03/18
FTM	8 vs. Portland – 12/28/17
FTA	13 vs. CSU Bakersfield – 12/22/16
MIN	45 vs. San Francisco – 02/10/18

#### **MISCELLANEOUS**

	18-19	Career
Double-Figure Points	9 (5-4)	55 (39-16)
20-plus Points	5 (3-2)	20 (15-5)
Double-Figure Reb	6 (4-2)	32 (24-8)
Double-Doubles	6 (4-2)	26 (19-7)
3-plus Steals	-	2 (2-0)
3-plus Blocks	-	15 (12-3)
3-plus 3-point FG	1 (0-1)	3 (1-2)
Scoring Leader	5 (3-2)	20 (14-6)
Rebound Leader	9 (5-4)	44 (30-14)
Assist Leader	2 (0-2)	10 (6-4)

#### 2018-19 SEASON — PPG: 22.0 RPG: 11.9 APG: 3.4 BPG: 1.2 SPG: 0.6 FG%: .523 3FG%: .333 FT%: .707

#### 2018-19 • Junior

- Named to the Preseason All-WCC Team
- A preseason candidate for the 2019 Karl Malone Power Forward of the Year Award

#### 2017-18 • Sophomore

- Named to the All-WCC First Team
- Named to the USBWA All-District VIII Team
- · Named to the NABC All-District 9 First Team
- Earned a spot on the WCC All-Tournament Team
- Named to the Barclays Center Classic All-Tournament Team
- Named the Jan. 15, 2018, WCC Player of the Week
- Received the Male Crowd Pleaser Award at the 2018 Y Awards
- Received the Most Outstanding Player Award at the end of season
- Nationally was 20th in double-doubles, 41st in defensive rebounds per game, 59th in field-goal percentage, 61st in blocked shots per game, 62nd in rebounds per game and 116th in points per game
- In the WCC was second in rebounding, second in defensive rebounds, tied for second in double-doubles, third in scoring, third in blocked shots, seventh in field goal percentage and eighth in offensive rebounds
- Scored in double figures 33 times and had 20-plus points 14 times
- Had 15 double-doubles, three-plus blocks 8 times
- Led the team in scoring 14 times, rebounds 23 times, assists seven times

#### 2016-17 • Freshman

- Named to the All-WCC Freshman Team
- Received Bronze Honors on the WCC Commissioner's Honor Roll
- · Received the Most Improved Player Award at the end of season banquet

- Nationally was 53rd in defensive rebounds per game, 85th in total rebounds, 93rd in rebounds per game, 105th in total blocks
- Nationally among freshmen was 3rd in rebounds per game, 3rd in defensive rebounds per game, 15th in blocks per game

  In the WCC was 2nd in defensive rebounds, 3rd in rebounding, 5th in
- field goal percentage, 5th in blocked shots, 5th in double-doubles
- First all-time among BYU freshmen in rebounds and second in rebounds per game, blocks, blocks per game and field goal percentage.
- Posted season highs of 23 points (at San Francisco), 17 rebounds (at San Francisco), 5 assists (LMU), 2 steals (3 times) and 4 blocks (CSU Bakersfield)

#### Before BYU

- Played for Jake Schroeder at Bingham High School
- As a senior in 2015-16 averaged 18.5 points, 10.7 rebounds and 2.4 assists and led Bingham to a record of 24-2 overall and 12-0 in district play and the 5A state title
- Named the 5A MVP by the Deseret News and first-team all-state by the Salt Lake Tribune in 2016
- As a junior in 2014-15 averaged 16.4 points, 10.7 rebounds and 2.4 assists and led Bingham to a record of 20-4 overall and 9-1 in district play and a trip to the 5A quarterfinals
- Named 5A first-team all-state by the Deseret News and the Salt Lake Tribune in 2015

#### Personal

- Wife Megan plays volleyball at Utah Valley
- · Mother is Kara Childs
- · Has one brother

2018-19 GAME	-BY-GAI	ИE																						
Opponent	Date	GS	Min	FG	FGA	Pct	3FG	FGA	Pct	FT	FTA	Pct	Off	Def	TR	Avg	PF	F0	Α	T0	Blk	Stl	Pts	Avg
at Nevada	11/06/18	*	26	7	15	.467	0	1	.000	2	2	1.000	3	9	12	12.0	5	1	3	0	0	0	16	16.0
Utah Valley	11/09/18	*	38	7	20	.350	0	5	.000	6	7	.857	2	13	15	13.5	2	0	3	3	2	1	20	18.0
Northwestern State	11/13/18	*	28	7	12	.583	0	1	.000	4	6	.667	4	11	15	14.0	4	0	3	2	2	1	18	18.0
Oral Roberts	11/15/18	*	31	9	19	.474	2	4	.500	4	6	.667	1	13	14	14.0	1	0	3	2	1	1	24	19.5
Alabama A&M	11/17/18	*	30	7	10	.700	0	0	.000	4	4	1.000	4	8	12	13.6	1	0	4	0	0	0	18	19.2
Rice	11/21/18	*	31	13	18	.722	1	2	.500	1	1	1.000	1	6	7	12.5	2	0	5	2	2	1	28	20.7
Houston	11/24/18	*	34	7	15	.467	1	4	.250	1	2	.500	3	6	9	12.0	1	0	1	2	0	0	16	20.0
at Illinois State	11/28/18	*	42	10	21	.476	3	5	.600	4	6	.667	4	12	16	12.5	3	0	6	5	2	1	27	20.9
at Weber State	12/01/18	*	36	13	23	.565	2	5	.400	3	7	.429	0	7	7	11.9	5	1	3	3	2	0	31	22.0
Utah State	12/05/18																							
vs. Utah	12/08/18																							
Portland State	12/12/18																							
vs. UNLV	12/15/18																							
at San Diego State	12/22/18																							
at Mississippi State	12/29/18																							
at Pacific	01/03/19																							
at Saint Mary's	01/05/19																							
Portland	01/10/19																							
Santa Clara	01/12/19																							
at Pepperdine	01/17/19																							
at San Francisco	01/19/19																							
Saint Mary's	01/24/19																							
Gonzaga	01/31/19																	$\Box$						
Loyola Marymount	02/02/19																							
at Portland	02/07/19																							
Pacific	02/09/19																							
at San Diego	02/14/19																							
at Loyola Marymount	02/16/19																							
San Francisco	02/21/19																							
at Gonzaga	02/23/19																							
San Diego	03/02/19																							
Totals		9	296	80	153	.523	9	27	.333	29	41	.707	22	85	107	11.9	24	2	31	19	11	5	198	22.0

CAREER	STAT	ISTIC	CS (AL	L GAN	/IES)																				
Year	GP	GS	Min	Avg	FG	FGA	Pct	3FG	FGA	Pct	FT	FTA	Pct	Off	Def	TR	Avg	PF	FO	Α	TO	Blk	Stl	Pts	Avg
2016-17	33	26	854	25.9	122	222	.550	0	2	.000	62	106	.585	62	210	272	8.2	80	3	41	57	46	19	306	9.3
2017-18	35	34	1191	34.0	246	455	.541	15	48	.313	117	182	.643	70	231	301	8.6	79	3	77	76	63	30	624	17.8
2018-19	9	9	296	32.9	80	153	.523	9	27	.333	29	41	.707	22	85	107	11.9	24	2	31	19	11	5	198	22.0
TOTAL	77	69	2341	30.4	448	830	.540	24	77	.312	208	329	.632	154	526	680	8.8	183	8	149	152	120	54	1128	14.6
CAREER	CTAT	ICTIC	e (CO	MEED	ENCE	CAM	EC)																		

CAREER	SIAI	ISTIC	.S (CO	NFER	ENCE	GAM	IES)																		
Year	GP	GS	Min	Avg	FG	FGA	Pct	3FG	FGA	Pct	FT	FTA	Pct	Off	Def	TR	Avg	PF	FO	А	TO	Blk	Stl	Pts	Avg
2016-17	17	16	452	26.6	68	130	.523	0	2	.000	34	57	.596	37	103	140	8.2	47	3	20	26	23	10	170	10.0
2017-18	18	17	613	34.1	126	224	.563	5	21	.238	65	97	.670	33	126	159	8.8	45	2	50	41	29	11	322	17.9
2018-19																									
TOTAL	35	33	1065	30.4	194	354	.548	5	23	.217	99	154	.643	70	229	299	8.5	92	5	70	67	52	21	492	14.1

BYU BASKETBALL McKAY CANNON

#### #24 • McKAY CANNON 6-0 • 185 • SR • GUARD



SHELLEY, IDAHO WEBER STATE

#### 2018-19 SEASON HIGHS

, 15 OL/10011 III di 10
8 vs. Rice - 11/21/18
5 (2x) last at Weber State - 12/03/18
5 vs. Houston — 11/24/18
3 at Weber State — 12/03/18
3 at Weber State — 12/03/18
_
1 (3x) last at Weber State - 12/03/18
3 (2x) last at Weber State - 12/03/18
6 at Nevada — 11/06/18
1 (4x) last at Weber State - 12/03/18
6 at Nevada — 11/06/18
1 (2x) last vs. Rice - 11/21/18
2 vs. Utah Valley – 11/09/18
22 at Weber State — 12/03/18

#### **CAREER HIGHS**

PTS	17 at Utah State — 12/02/17
1st H	6 (2x) last vs. Weber State – 12/09/17
2nd H	11 at Utah State — 12/02/17
REB	4 at San Francisco — 01/04/18
AST	6 at Utah Valley — 11/29/17
BLK	1 at Utah Valley — 11/29/17
STL	4 vs. Texas Southern — 12/23/17
FGM	4 at Utah State — 12/02/17
FGA	5 (4x) last vs. Pepperdine – 01/11/18
3PM	2 (3x) last vs. Pepperdine - 01/11/18
3PA	5 vs. Weber State – 12/09/17
FTM	8 at Utah State — 12/02/17
FTA	8 at Utah State — 12/02/17
MIN	31 (2x) last vs. Texas Southern — 12/23/17

#### **MISCELLANEOUS**

	18-19	Career
Double-Figure Points	-	1 (1-0)
20-plus Points	-	0 (0-0)
Double-Figure Reb	-	0 (0-0)
Double-Doubles	-	0 (0-0)
3-plus Steals	-	2 (1-1)
3-plus Blocks	-	0 (0-0)
3-plus 3-point FG	-	0 (0-0)
Scoring Leader	-	1 (1-0)
Rebound Leader	-	0 (0-0)
Assist Leader	1 (0-1)	3 (2-1)

#### 2018-19 SEASON — PPG: 3.1 RPG: 1.1 APG: 1.3 BPG: 0.0 SPG: 0.3 FG%: .458 3FG%: .267 FT%: .667

#### 2017-18 • Junior

- Played in 29 games
- Received the Best Conditioned Perimeter Player Award at the end of season banquet
- Transferred from Weber State and missed the first six games before receiving a waiver from the NCAA
- Posted season highs of 17 points (at Utah State), 4 rebounds (at San Francisco), 6 assists (at Utah Valley), 1 block (at Utah Valley), 4 steals (vs. Texas Southern) and 2 3-point field goals (3 times)
- Scored in double figures once and had three-plus steals twice
- Led the team in scoring once and assists twice

#### Before BYU

- Played his freshman and sophomore seasons at Weber State where he appeared in 67 games and made 40 starts
- As a sophomore in 2016-17 averaged 2.6 points, 1.2 rebounds and 1.5 assists per game
- Played in 35 games and started 33 as a freshman in 2015-16
- Helped Weber State win the Big Sky regular season and tournament titles and earn a trip to the NCAA tournament
- Averaged 5.5 points, 2.0 rebounds and 2.7 assists and added 32 steals and 41 3-pointers
- Scored in double figures six times, including a 10-point, five-assist and six-steal performance against Xavier in the NCAA tournament
- Prepped at Shelley High School for coach Dave Hadley
- Is the all-time leading scorer in Shelley High School history with 1,410 points

- As a senior in 2012-13 averaged 19.8 points, 4.6 rebounds, 4.1 assists and 1.7 steals
- Was named the Idaho State Journal Boys 3A Basketball Player of the Year and first-team all-state while leading Shelley to the 3A title game
- Was named the Post Register All-Area Boys Player of the Year
- As a junior averaged 16.4 points, 5.0 assists and 2.5 steals
- Earned second-team all-state honors
- Named to the Post Register All-Area First Team
- Played wide receiver and defensive back and helped Shelley win the Idaho 3A state title

#### Personal

- Wife Maddie runs cross country and track at BYU
- · Parents are Seth and Jennifer Cannon
- Has four siblings
- Served a two-year mission for The Church of Jesus Christ of Latter-day Saints in Chile from 2013-15

+	2018-19 GAME	-BY-GAN	ΛE																						
1	Opponent	Date	GS	Min	FG	FGA	Pct	3FG	FGA	Pct	FT	FTA	Pct	Off	Def	TR	Avg	PF	F0	Α	T0	Blk	Stl	Pts	Avg
1	at Nevada	11/06/18		20	1	6	.167	1	6	.167	0	0	.000	0	1	1	1.0	1	0	2	0	0	0	3	3.0
┨	Utah Valley	11/09/18		11	1	3	.333	0	1	.000	1	2	.500	0	0	0	0.5	4	0	1	0	0	1	3	3.0
┨	Northwestern State	11/13/18		12	0	2	.000	0	2	.000	0	0	.000	0	2	2	1.0	1	0	1	2	0	0	0	2.0
┨	Oral Roberts	11/15/18		7	1	2	.500	0	1	.000	0	0	.000	0	0	0	0.8	0	0	2	2	0	0	2	2.0
┨	Alabama A&M	11/17/18		14	0	0	.000	0	0	.000	0	0	.000	0	2	2	1.0	1	0	0	0	0	0	0	1.6
+	Rice	11/21/18		12	3	3	1.000	1	1	1.000	1	1	1.000	0	1	1	1.0	4	0	1	0	0	0	8	2.7
	Houston	11/24/18		13	2	3	.667	1	2	.500	0	0	.000	0	0	0	0.9	1	0	1	1	0	1	5	3.0
ı	at Illinois State	11/28/18		7	0	2	.000	0	1	.000	0	0	.000	0	1	1	0.9	1	0	1	1	0	0	0	2.6
7	at Weber State	12/01/18		22	3	3	1.000	1	1	1.000	0	0	.000	1	2	3	1.1	1	0	3	0	0	1	7	3.1
1	Utah State	12/05/18																							
1	vs. Utah	12/08/18																							
1	Portland State	12/12/18																							
1	vs. UNLV	12/15/18																							
1	at San Diego State	12/22/18																							
1	at Mississippi State	12/29/18																							
1	at Pacific	01/03/19																							
1	at Saint Mary's	01/05/19																							
1	Portland	01/10/19																							
1	Santa Clara	01/12/19																							
1	at Pepperdine	01/17/19																							
┨	at San Francisco	01/19/19																							
┨	Saint Mary's	01/24/19																							
	Gonzaga	01/31/19																							
	Loyola Marymount	02/02/19																							
	at Portland	02/07/19																							
1	Pacific	02/09/19																							
7	at San Diego	02/14/19																	$\Box$						
1	at Loyola Marymount	02/16/19																							
1	San Francisco	02/21/19																							
1	at Gonzaga	02/23/19																							
1	San Diego	03/02/19																							
+	Totals		0	118	11	24	.458	4	15	.267	2	3	.667	1	9	10	1.1	14	0	12	6	0	3	28	3.1

CAREER	STAT	ISTIC	S (AL	L GAN	/IES)																				
Year	GP	GS	Min	Avg	FG	FGA	Pct	3FG	FGA	Pct	FT	FTA	Pct	Off	Def	TR	Avg	PF	FO	A	TO	Blk	Stl	Pts	Avg
2017-18	29	0	536	18.5	33	79	.418	15	46	.326	20	25	.800	5	29	34	1.2	41	0	42	21	1	27	101	3.5
2018-19	9	0	118	13.1	11	24	.458	4	15	.267	2	3	.667	1	9	10	1.1	14	0	12	6	0	3	28	3.1
TOTAL	38	0	654	17.2	44	103	.427	19	61	.311	22	28	.786	6	38	44	1.2	55	0	54	27	1	30	129	3.4

CAREER	≀ STAT	TISTIC	:s (co	NFER	ENCE	E GAM	IES)																		
Year	GP	GS	Min	Avg	FG	FGA	Pct	3FG	FGA	Pct	FT	FTA	Pct	Off	Def	TR	Avg	PF	FO	Α	TO	Blk	Stl	Pts	Avg
2017-18	18	0	306	17.0	14	42	.333	7	26	.269	8	11	.727	4	15	19	1.1	24	0	17	12	0	14	43	2.4
2018-19																									
TOTAL	18	0	306	17.0	14	42	.333	7	26	.269	8	11	.727	4	15	19	1.1	24	0	17	12	0	14	43	2.4

BYU BASKETBALL GAVIN BAXTER

#### #25 • GAVIN BAXTER 6-9 • 210 • FR • FORWARD



PROVO, UTAH TIMPVIEW HS

2018-19 SEASON HIGHS

1st H

2nd H

REB

AST

BLK

STL FGM

FGA

3PM 3PA

FTM

FTA

MIN

8 at Illinois State – 11/28/18

6 at Illinois State – 11/28/18

 $6\ vs.\ Utah\ Valley - 11/09/18$ 

4 at Illinois State — 11/28/18

1 vs. Rice - 11/21/18

**MISCELLANEOUS** 

Double-Figure Points
20-plus Points
Double-Figure Reb
Double-Doubles
3-plus Steals
3-plus Blocks

3-plus 3-point FG Scoring Leader Rebound Leader Assist Leader

TOTAL

1 (2x) last vs. Rice - 11/21/18

2 (4x) last at Illinois State -11/28/18

4 vs. Northwestern State -11/13/18

4 (2x) last at Illinois State - 11/28/18

2 (2x) last vs. Oral Roberts — 11/15/18

3 (2x) last at Illinois State -11/28/1816 vs. Northwestern State -11/13/18

18-19

1 (1-0)

Career

1 (1-0)

#### 2018-19 SEASON — PPG: 3.0 RPG: 2.3 APG: 0.3 BPG: 0.9 SPG: 0.0 FG%: .588 3FG%: .000 FT%: .444

· Father Kurt Baxter played basketball for BYU

Sister Lauren Baxter ran track at BYU

#### Before BYU

- Played for Kevin Santiago at Timpview High School
- As a senior in 2015-16 averaged 15.7 points and 6.4 rebounds and led Timpview to a 21-6, 11-1 record of and a trip to the 4A state title game
- Named 4A first-team all-state by the Salt Lake Tribune and Deseret News
- As a junior in 2014-15 averaged 15.5 points and led Timpview to a record of 15-9, 8-4 and a trip to the 4A quarterfinals
- Named 4A second-team all-state by the Deseret News in 2015
- As a sophomore in 2013-14 averaged 11.4 points and 6.2 rebounds while helping Timpview to a 19-6, 10-2 record and a trip to the 4A quarterfinals
- Named 4A third-team all-state by the Deseret News in 2014
- Named a four star recruit by ESPN, Scout and Rivals
- Ranked No. 21 nationally among small forwards by ESPN
- Named the No. 5 recruit in Utah by ESPN
- Also recruited by Arizona State, California, Oregon, Oregon State, UCLA and Utah State
- Played for the Utah Prospects AAU team coached by Tim Davis

#### Personal

- Parents are Kurt and Angela Baxter
- Has four siblings
- Served a mission for The Church of Jesus Christ of Latter-day Saints in Washington, D.C.
- Mother Angela Baxter ran track for BYU and was an All-American sprinter

2018-19 GAME	-BY-GAN	ИE																						
Opponent	Date	GS	Min	FG	FGA	Pct	3FG	FGA	Pct	FT	FTA	Pct	Off	Def	TR	Avg	PF	F0	Α	T0	Blk	Stl	Pts	Avg
at Nevada	11/06/18		15	2	2	1.000	0	0	.000	0	1	.000	2	2	4	4.0	4	0	1	0	1	0	4	4.0
Utah Valley	11/09/18		11	1	1	1.000	0	0	.000	0	0	.000	2	4	6	5.0	1	0	0	0	1	0	2	3.0
Northwestern State	11/13/18		16	1	4	.250	0	0	.000	2	3	.667	0	1	1	3.7	2	0	0	0	4	0	4	3.3
Oral Roberts	11/15/18		14	1	2	.500	0	0	.000	2	2	1.000	2	1	3	3.5	3	0	0	0	0	0	4	3.5
Alabama A&M	11/17/18											D۱	IP											
Rice	11/21/18		12	1	3	.333	0	1	.000	0	0	.000	0	2	2	3.2	1	0	1	0	0	0	2	3.2
Houston	11/24/18		5	0	1	.000	0	0	.000	0	0	.000	0	0	0	2.7	0	0	0	1	0	0	0	2.7
at Illinois State	11/28/18		10	4	4	1.000	0	0	.000	0	3	.000	0	2	2	2.6	1	0	0	0	1	0	8	3.4
at Weber State	12/01/18		5	0	0	.000	0	0	.000	0	0	.000	0	0	0	2.3	3	0	0	1	0	0	0	3.0
Utah State	12/05/18																							
vs. Utah	12/08/18																							
Portland State	12/12/18																							
vs. UNLV	12/15/18																							
at San Diego State	12/22/18																							
at Mississippi State	12/29/18																							
at Pacific	01/03/19																							
at Saint Mary's	01/05/19																							
Portland	01/10/19																							
Santa Clara	01/12/19																							
at Pepperdine	01/17/19																							
at San Francisco	01/19/19																							
Saint Mary's	01/24/19																							
Gonzaga	01/31/19																							
Loyola Marymount	02/02/19																							
at Portland	02/07/19																							
Pacific	02/09/19																							
at San Diego	02/14/19																							
at Loyola Marymount	02/16/19																							
San Francisco	02/21/19																							
at Gonzaga	02/23/19																							
San Diego	03/02/19																							
Totals		0	88	10	17	.588	0	1	.000	4	9	.444	6	12	18	2.3	15	0	2	2	7	0	24	3.0

					100	110				0 00	10	1/ 1.0	00   0	1 1	.000	7 0	. 1 1 1	0 1	2 10	2.0 1	0 0	L   L	,	0 27	0.0
CAREER	STAT	CISTIC	S (AL	I GAN	MFS)																				
					<u> </u>						_														
Year	GP	GS	Min	Avg	FG	FGA	Pct	3FG	FGA	Pct	FT	FTA	Pct	Off	Def	TR	Avg	PF	FO	A	TO	Blk	Stl	Pts	Avg
2018-19	8	0	88	11.0	10	17	.588	0	1	.000	4	9	.444	6	12	18	2.3	15	0	2	2	7	0	24	3.0
TOTAL	8	0	88	11.0	10	17	.588	0	1	.000	4	9	.444	6	12	18	2.3	15	0	2	2	7	0	24	3.0
CAREER	STAT	ISTIC	S (CO	NFER	ENCE	GAN	IES)																		
Year	GP	GS	Min	Avg	FG	FGA	Pct	3FG	FGA	Pct	FT	FTA	Pct	Off	Def	TR	Avg	PF	FO	А	TO	Blk	Stl	Pts	Avg
2018-19																									

**BYU BASKETBALL TJ HAWS** 

## #30 • TJ HAWS 6-4 • 170 • JR • GUARD



ALPINE, UTAH LONE PEAK HS

## 2018-19 SEASON HIGHS

	15 OLAGOIT IIIGIIG
PTS	25 vs. Houston — 11/24/18
1st H	14 vs. Houston — 11/24/18
2nd H	17 vs. Utah Valley — 11/09/18
REB	8 (2x) last at Illinois State — 11/28/18
AST	8 vs. Rice — 11/21/18
BLK	1 (2x) last vs. Alabama A&M — 11/17/18
STL	2 (3x) last vs. Alabama A&M - 11/17/18
FGM	9 (2x) last vs. Houston — 11/24/18
FGA	19 vs. Houston — 11/24/18
3PM	6 vs. Houston — 11/24/18
3PA	12 vs. Houston — 11/24/18
FTM	9 at Illinois State — 11/28/18
FTA	10 at Illinois State – 11/28/18
MIN	40 at Illinois State — 11/28/18

#### **CAREER HIGHS**

PTS	29 vs. Gonzaga — 02/02/17
1st H	15 vs. Illinois State — 12/06/17
2nd H	23 vs. Gonzaga — 02/02/17
REB	8 (2x) last at Illinois State – 11/28/18
AST	8 (2x) vs. Rice - 11/21/18
BLK	2 vs. MVSU - 11/11/17
STL	4 (2x) last vs. San Diego — 01/20/18
FGM	10 vs. San Diego — 01/20/18
FGA	19 (2x) last vs. Houston – 11/24/18
3PM	6 (2x) last vs. Houston — 11/24/18
3PA	12 (2x) last vs. Houston – 11/24/18
FTM	9 (2x) last at Illinois State – 11/28/18
FTA	10 (3x) last at Illinois State – 11/28/18
MIN	40 (4x) last at Illinois State – 11/28/18

#### **MISCELLANEOUS**

	18-19	Career
Double-Figure Points	6 (4-2)	55 (38-17)
20-plus Points	3 (1-2)	12 (7-5)
Double-Figure Reb	-	-
Double-Doubles	-	-
3-plus Steals	-	9 (5-4)
3-plus Blocks	-	-
3-plus 3-point FG	3 (2-1)	27 (20-7)
Scoring Leader	3 (2-1)	14 (7-7)
Rebound Leader	-	-
Assist Leader	8 (5-3)	36 (24-12)

#### 2018-19 SEASON — PPG: 15.6 RPG: 4.6 APG: 5.0 BPG: 0.2 SPG: 1.0 FG%: .452 3FG%: .340 FT%: .853

#### 2018-19 • Junior

· A team captain

#### 2017-18 • Sophomore

- · Received All-WCC Honorable Mention
- . Named to the WCC All-Academic Team
- · Received the Playmaker Award at the end of season banquet
- Played in and started all 35 games
- Nationally was 80th in assist/turnover ratio and 113th in total assists
- . In the WCC was fourth in assist/turnover ratio, fifth in free-throw percentage, fifth in steals, eighth in assists and 20th in scoring
- Posted season highs of 26 points (San Francisco), 6 rebounds (4 times), 8 assists (UT Arlington), 2 blocks (Mississippi Valley State), 4 steals (San Diego) and 4 3-point field goals (4 times)

  Against Weber State hit 7 of 12 from the field, 4 of 6 from 3-point
- range and 6 of 6 from the free-throw line for 24 points
- At home against San Diego hit 10 of 14 from the field and 4 of 8 from 3-point range for 24 points
- Scored 26 points and had 7 assists vs. San Francisco
- Scored in double figures 23 times and had 20-plus points five times
- Had three-plus steals four times, three-plus 3-point field goals eight times
- · Led the team in scoring seven times and assists 20 times

- 2016-17 Freshman Named to the All-WCC First Team
- Named to the All-WCC Freshman Team
- Received Silver Honors on the WCC Commissioner's Honor Roll
- Received the Competitive Spirit Award at the end of season banquet

- Nationally was 135th in 3-point field goals made, 187th in 3-point field goals per game, 207th in 3-point field goal attempts and 209th in free-throw percentage
- Nationally among freshmen was 10th in 3-point field goals per game, 35th in points per game, 45th in assists per game
- In the WCC was 4th in 3-point field goals per game, 5th in free-throw percentage, 7th in assists, 9th in assist/turnover ratio
- Finished the season second all-time among BYU freshmen in 3-point field
- goals, fourth in points scored, fifth in assists and sixth in scoring average Scored in double figures 26 times and 20-plus points 4 times
- Made 3-plus 3-point field goals 16 times and had 3-plus steals 4 times

#### Before BYU

- A four-time 5A Utah state champion (2011, 2012, 2013, 2014) and a 2013 MaxPreps.com National Champion at Lone Peak High School
- · Posted career totals of 1,896 points (18.4 ppg) and 264 3s
- A three-time first-team all-state honoree by the Deseret News and the SL Tribune
- As a senior in 2013-14 averaged 25.2 points, 3.5 rebounds, 5.2 assists and 1.8 steals and hit 95 3s while leading Lone Peak to a 23-3, 11-1 record
- Named the 2014 Mr. Basketball by the Deseret News, the 2014 Utah Gatorade Player of the Year and the 2014 5A Tournament MVP honors

- Wife's name is Lauren
- · Parents are Marty and Tiffanie Haws
- Brother Tyler (2009-10, 12-15) is BYU's all-time leading scorer
- His father Marty played for BYU from 1986-90 and earned All-WAC honors
- Served a mission for The Church of Jesus Christ of Latter-day Saints in

2018-19 GAME	-BY-GAN	ΛE																						
Opponent	Date	GS	Min	FG	FGA	Pct	3FG	FGA	Pct	FT	FTA	Pct	Off	Def	TR	Avg	PF	F0	Α	T0	Blk	Stl	Pts	Avg
at Nevada	11/06/18	*	32	2	9	.222	1	5	.200	0	0	.000	1	3	4	4.0	2	0	5	5	0	2	5	5.0
Utah Valley	11/09/18	*	35	8	13	.615	3	8	.375	4	6	.667	0	4	4	4.0	2	0	4	4	0	2	23	14.0
Northwestern State	11/13/18	*	34	5	8	.625	2	4	.500	0	1	.000	0	6	6	4.7	0	0	4	1	1	0	12	13.3
Oral Roberts	11/15/18	*	31	1	7	.143	0	3	.000	6	6	1.000	1	7	8	5.5	2	0	6	0	0	1	8	12.0
Alabama A&M	11/17/18	*	25	9	12	.750	1	2	.500	0	0	.000	0	3	3	5.0	2	0	6	1	1	2	19	13.4
Rice	11/21/18	*	31	6	9	.667	3	5	.600	3	3	1.000	0	4	4	4.8	2	0	8	1	0	1	18	14.2
Houston	11/24/18	*	35	9	19	.474	6	12	.500	1	1	1.000	0	1	1	4.3	1	0	3	0	0	1	25	15.7
at Illinois State	11/28/18	*	40	6	18	.333	1	8	.125	9	10	.900	1	7	8	4.8	4	0	6	2	0	0	22	16.5
at Weber State	12/01/18	*	31	1	9	.111	0	3	.000	6	7	.857	0	3	3	4.6	5	1	3	2	0	0	8	15.6
Utah State	12/05/18																							
vs. Utah	12/08/18																							
Portland State	12/12/18																							
vs. UNLV	12/15/18																							
at San Diego State	12/22/18																							
at Mississippi State	12/29/18																							
at Pacific	01/03/19																							
at Saint Mary's	01/05/19																							
Portland	01/10/19																							
Santa Clara	01/12/19																							
at Pepperdine	01/17/19																							
at San Francisco	01/19/19																							
Saint Mary's	01/24/19																							
Gonzaga	01/31/19																							
Loyola Marymount	02/02/19																							
at Portland	02/07/19																							
Pacific	02/09/19																							
at San Diego	02/14/19																							
at Loyola Marymount	02/16/19																							
San Francisco	02/21/19																							
at Gonzaga	02/23/19																							
San Diego	03/02/19																							
Totals		9	294	47	104	.452	17	50	.340	29	34	.853	3	38	41	4.6	20	1	45	16	2	9	140	15.6

CAREER	STAT	ISTIC	S (AL	L GAN	MES)																				
Year	GP	GS	Min	Avg	FG	FGA	Pct	3FG	FGA	Pct	FT	FTA	Pct	Off	Def	TR	Avg	PF	FO	А	TO	Blk	Stl	Pts	Avg
2016-17	34	34	1040	30.6	147	347	.424	76	188	.404	100	127	.787	9	88	97	2.9	77	2	110	86	4	34	470	13.8
2017-18	35	35	1179	33.7	139	339	.410	50	162	.309	82	98	.837	12	84	96	2.7	69	1	146	66	10	43	410	11.7
2018-19	9	9	294	32.7	47	104	.452	17	50	.340	29	34	.853	3	38	41	4.6	20	1	45	16	2	9	140	15.6
TOTAL	78	78	2513	32.2	333	790	.422	143	400	.358	211	259	.815	24	210	234	3.0	166	4	301	168	16	86	1020	13.1

CAREER	SIAI	ISTIC	:S (CO	NFER	ENCE	GAM	IES)																		
Year	GP	GS	Min	Avg	FG	FGA	Pct	3FG	FGA	Pct	FT	FTA	Pct	Off	Def	TR	Avg	PF	FO	А	TO	Blk	Stl	Pts	Avg
2016-17	18	18	546	30.3	84	189	.444	44	105	.419	57	73	.781	3	48	51	2.8	45	2	58	48	4	14	269	14.9
2017-18	18	18	627	34.8	75	177	.424	27	83	.325	38	47	.809	8	36	44	2.4	34	0	77	37	6	27	215	11.9
2018-19																									
TOTAL	36	36	1173	32.6	159	366	.434	71	188	.378	95	120	.792	11	84	95	2.6	79	2	135	85	10	41	484	13.4

BYU BASKETBALL DALTON NIXON

#### #33 • DALTON NIXON 6-7 • 215 • SO • FORWARD



OREM, UTAH OREM HS

#### 2018-19 SEASON HIGHS

PTS	15 vs. Northwestern State – 11/13/18
1st H	8 vs. Northwestern State – 11/13/18
2nd H	7 vs. Northwestern State — 11/13/18
REB	7 (2x) last at Illinois State — 11/28/18
AST	4 vs. Houston — 11/24/18
BLK	1 (2x) last vs. Alabama A&M — 11/17/18
STL	1 (4x) last at Illinois State — 11/28/18
FGM	5 vs. Northwestern State – 11/13/18
FGA	9 vs. Northwestern State — 11/13/18
3PM	1 vs. Northwestern State – 11/13/18
3PA	4 vs. Northwestern State – 11/13/18
FTM	4 (2x) last vs. Oral Roberts — 11/15/18
FTA	5 vs. Oral Roberts – 11/15/18
MIN	30 vs. Houston — 11/24/18

#### **CAREER HIGHS**

15 (2x) last vs. Northwestern State – 11/13/18
8 vs. Northwestern State – 11/13/18
13 vs. UT Arlington – 11/18/17
8 vs. UT Arlington — 11/18/17
4 (3x) vs. Houston — 11/24/18
2 vs. Santa Clara — 1/31/15
2 (2x) last at Pepperdine – 02/15/18
5 (4x) last vs. Northwestern State – 11/13/18
10 at Portland – 02/22/18
2 at Portland – 02/22/18
4 (2x) last vs. Northwestern State – 11/13/18
5 (2x) last vs. Alabama — 11/24/17
6 (2x) last vs. Alabama — 11/24/17
31 at Saint Mary's - 01/17/15

#### **MISCELLANEOUS**

	18-19	Career
Double-Figure Points	1 (1-0)	6 (5-1)
20-plus Points	-	0 (0-0)
Double-Figure Reb	-	0 (0-0)
Double-Doubles	-	0 (0-0)
3-plus Steals	-	0 (0-0)
3-plus Blocks	-	0 (0-0)
3-plus 3-point FG	-	0 (0-0)
Scoring Leader	-	1 (0-1)
Rebound Leader	-	2 (1-1)
Assist Leader	-	1 (1-0)

CAREER STATISTICS (CONFEDENCE CAMES)

#### 2018-19 SEASON — PPG: 6.7 RPG: 4.6 APG: 1.6 BPG: 0.2 SPG: 0.4 FG%: .460 3FG%: .071 FT%: .684

#### 2017-18 • Freshman

- Played in 23 games, missed 12 due to injury
- Received the Best Conditioned Post Player Award at the end of season banquet
- Posted season highs of 15 points (UT Arlington), 8 rebounds (UT Arlington), 4 assists (Saint Mary's), 1 block (5 times), 2 steals (twice) and 2 3-point field goals (at Portland)
- Hit 5 of 6 from the field and 5 of 6 from the free-throw line for a career-best 15 points vs. UT Arlington
- Made 5 of 6 field goals for 12 points vs. Santa Clara
- $\bullet$  At Portland made  $\bar{\bf 5}$  of 10 from the field and 2 of 4 from 3-point field goals for 14 points
- Against Saint Mary's in the WCC Championships had 10 points, 6 rebounds, 4 assists and 1 steal
- · Scored in double figures four times
- Led the team in scoring once, rebounds twice and assists once

#### 2014-15 • Freshman

- Played in 27 games and started 2
- Posted season highs of 10 points (Southern Virginia), 4 rebounds (4 times), 4 assists (San Francisco), 2 blocks (Santa Clara) and 1 steal (4 times)
- Posted 10 points, 3 rebounds, 2 assists and 1 steal vs. Southern Virginia
- · Had 7 points, 3 rebounds, 1 assist and 1 block vs. Chaminade

#### Before BYU

A four-year letterman playing for Golden Holt at Orem High School

- Orem's all-time leading scorer with 1,367 points and a three-time firstteam all-state honoree
- As a senior averaged 20.2 points, 8.9 rebounds, 1.7 assists and 1.1 steals as Orem finished 18-9 overall, 10-2 in region play and advanced to the 4A state championship game
- Named first-team all-state by the Deseret News and the Salt Lake Tribune
- As a junior averaged 17.5 points, 8.2 rebounds, 1.7 assists and 1.3 steals and hit 21 threes as Orem finished 20-4 overall and 13-1 in region play
- Named first-team all-state by the Deseret News and the Salt Lake Tribune, All-Valley by the Daily Herald
- As a sophomore averaged 12.5 points and 5.5 rebounds and hit 33 threes as Orem finished 24-1 overall, 14-0 in region play and won the 4A Utah state title
- Named first-team all-state by the Deseret News and the Salt Lake Tribune and All-Valley by the Daily Herald
- Named the 4A Tournament MVP as a sophomore

#### Personal

- · Parents are Kevin and Stephanie Nixon
- · Has two sisters
- His father Kevin Nixon played at BYU from 1991-93
- Also recruited by Arizona State, Creighton, Hawaii, San Diego, San Francisco, Utah, Utah State and Weber State
- Served a mission for The Church of Jesus Christ of Latter-day Saints in Boston

	2018-19 GAME	-BY-GAN	ΛE																						
1	Opponent	Date	GS	Min	FG	FGA	Pct	3FG	FGA	Pct	FT	FTA	Pct	Off	Def	TR	Avg	PF	F0	Α	T0	Blk	Stl	Pts	Avg
1	at Nevada	11/06/18	*	17	2	5	.400	0	2	.000	0	0	.000	0	1	1	1.0	5	1	1	1	0	1	4	4.0
1	Utah Valley	11/09/18		17	2	4	.500	0	0	.000	1	2	.500	3	4	7	4.0	2	0	2	3	0	0	5	4.5
1	Northwestern State	11/13/18	*	19	5	9	.556	1	4	.250	4	4	1.000	0	2	2	3.3	4	0	1	0	1	0	15	8.0
┨	Oral Roberts	11/15/18	*	16	1	7	.143	0	2	.000	4	5	.800	3	2	5	3.8	3	0	1	0	0	0	6	7.5
┨	Alabama A&M	11/17/18	*	20	4	7	.571	0	1	.000	0	0	.000	3	2	5	4.0	2	0	1	0	1	1	8	7.6
ł	Rice	11/21/18	*	23	1	5	.200	0	1	.000	0	0	.000	3	2	5	4.2	1	0	1	0	0	1	2	6.7
	Houston	11/24/18	*	30	2	4	.500	0	2	.000	1	2	.500	3	3	6	4.4	4	0	4	1	0	0	5	6.4
ı	at Illinois State	11/28/18	*	26	3	5	.600	0	1	.000	1	4	.250	4	3	7	4.8	4	0	1	2	0	1	7	6.5
	at Weber State	12/01/18	*	17	3	4	.750	0	1	.000	2	2	1.000	0	3	3	4.6	3	0	2	4	0	0	8	6.7
	Utah State	12/05/18																							
]	vs. Utah	12/08/18																							
1	Portland State	12/12/18																							
1	vs. UNLV	12/15/18																							
1	at San Diego State	12/22/18																							
1	at Mississippi State	12/29/18																							
1	at Pacific	01/03/19																							
1	at Saint Mary's	01/05/19																							
1	Portland	01/10/19																							
1	Santa Clara	01/12/19																							
1	at Pepperdine	01/17/19																							
1	at San Francisco	01/19/19																							
1	Saint Mary's	01/24/19																							
	Gonzaga	01/31/19																							
l	Loyola Marymount	02/02/19																							
	at Portland	02/07/19																							
]	Pacific	02/09/19																							
]	at San Diego	02/14/19																							
1	at Loyola Marymount	02/16/19																							
1	San Francisco	02/21/19																							
1	at Gonzaga	02/23/19																							
1	San Diego	03/02/19																							
1	Totals		8	185	23	50	.460	1	14	.071	13	19	.684	19	22	41	4.6	28	1	14	11	2	4	60	6.7

CAREER	STAT	ISTIC	S (AL	L GAN	(IES																				
Year	GP	GS	Min	Avg	FG	FGA	Pct	3FG	FGA	Pct	FT	FTA	Pct	Off	Def	TR	Avg	PF	FO	Α	TO	Blk	Stl	Pts	Avg
2014-15	27	2	262	9.7	20	47	.426	3	18	.167	13	13	1.000	12	33	45	1.7	32	1	21	12	4	4	56	2.1
2017-18	23	0	399	17.3	49	93	.527	5	21	.238	36	50	.720	27	42	69	3.0	42	0	30	19	5	14	139	6.0
2018-19	9	8	185	20.6	23	50	.460	1	14	.071	13	19	.684	19	22	41	4.6	28	1	14	11	2	4	60	6.7
TOTAL	59	10	846	14.3	92	190	.484	9	53	.170	62	82	.756	58	97	155	2.6	102	2	65	42	11	22	255	4.3

CAREER	SIAI	12110	.S (LU	NEEK	ENCE	GAIV	(E3																		
Year	GP	GS	Min	Avg	FG	FGA	Pct	3FG	FGA	Pct	FT	FTA	Pct	Off	Def	TR	Avg	PF	FO	А	TO	Blk	Stl	Pts	Avg
2014-15	14	2	168	12.0	8	18	.444	1	8	.125	10	10	1.000	5	19	24	1.7	19	1	12	9	3	2	27	1.9
2017-18	11	0	179	16.3	21	39	.538	5	12	.417	13	17	.765	6	17	23	2.1	16	0	12	8	2	5	60	5.5
2018-19																									
TOTAL	25	2	347	13.9	29	57	.509	6	20	.300	23	27	.852	11	36	47	1.9	35	1	24	17	5	7	87	3.5

**BYU BASKETBALL KOLBY LEE** 

## #40 • KOLBY LEE 6-9 • 240 • FR • FORWARD



MERIDIAN, IDAHO **ROCKY MOUNTAIN HS** 

### 2018-19 SEASON HIGHS

2019	S-19 SEASUN HIGHS
PTS	5 vs. Rice — 11/21/18
1st H	2 at Nevada — 11/06/18
2nd H	5 vs. Rice — 11/21/18
REB	2 (2x) last vs. Oral Roberts — 11/15/18
AST	1 vs. Oral Roberts – 11/15/18
BLK	-
STL	-
FGM	2 vs. Rice — 11/21/18
FGA	3 (3x) last vs. Rice - 11/21/18
3PM	-
3PA	1 (3x) last vs. Alabama A&M — 11/17/18
FTM	1 (2x) last vs. Rice – 11/21/18
FTA	2 (2x) last vs. Rice - 11/21/18
MIN	5 vs. Northwestern State — 11/13/18
MISO	CELLANEOUS

MISCELLANE	003	
	18-19	Career
Double-Figure Points	-	-
20-plus Points	-	-
Double-Figure Reb	-	-
Double-Doubles	-	-
3-plus Steals	-	-
3-plus Blocks	-	-
3-plus 3-point FG	-	-
Scoring Leader	-	-
Rebound Leader	-	-
Assist Leader	_	_

CAREER STATISTICS (ALL CAMES

### 2018-19 SEASON — PPG: 1.7 RPG: 1.2 APG: 0.2 BPG: 0.0 SPG: 0.0 FG%: .308 3FG%: .000 FT%: .500

#### Before BYU

- Played for Dane Roy at Rocky Mountain High School
- As a senior led Rocky Mountain High School to a record of 26-1 and the school's first state title
- Averaged 16.6 points, 9.3 rebounds and 2.6 blocks per game
- Named the 2017 Idaho Gatorade Player of the Year
- Named the 5A Player of the Year by the Idaho Statesman
- As a junior led Rocky Mountain High School to a record of 19-7 and the consolation title in the 5A state tournament
  Averaged 14.8 points, 8.9 rebounds and 1.0 block as a junior

- Named to the 5A All-Idaho Second Team by the Idaho Statesman
   As a sophomore led Rocky Mountain to a 21-6 record, a district title and the consolation title in the 5A state tournament

  • Averaged 13.7 points and 7.0 rebounds as a sophomore
- As a freshman helped Rocky Mountain to an 18-8 record and a trip to semifinals of 5A state tournament
- Competed in the 2016 NBPA Top 100 High School Camp at University of Virginia
- Named a four star recruit by ESPN.com
- . Named the No. 1 recruit in the state of Idaho for the class of 2017
- Played AAU for Hoop Dreams Idaho and Team Fast
- Also recruited by Iowa, Oregon State, Washington State, Purdue, Utah State, Boise State, Richmond, Portland, Kent State, Depaul, UC Davis

- Parents are Brian and Jill Lee
- · Has one older sister

2018-19 GAME	-BY-GAI	ИE																						
Opponent	Date	GS	Min	FG	FGA	Pct	3FG	FGA	Pct	FT	FTA	Pct	Off	Def	TR	Avg	PF	F0	Α	T0	Blk	Stl	Pts	Avg
at Nevada	11/06/18		4	1	1	1.000	0	0	.000	0	0	.000	1	1	2	2.0	0	0	0	0	0	0	2	2.0
Utah Valley	11/09/18		1	0	2	.000	0	1	.000	0	0	.000	0	0	0	1.0	0	0	0	0	0	0	0	1.0
Northwestern State	11/13/18		5	1	3	.333	0	0	.000	1	2	.500	1	0	1	1.0	1	0	0	0	0	0	3	1.7
Oral Roberts	11/15/18		7	0	1	.000	0	1	.000	0	0	.000	0	2	2	1.3	2	0	1	1	0	0	0	1.3
Alabama A&M	11/17/18		6	0	3	.000	0	1	.000	0	0	.000	0	1	1	1.2	2	0	0	0	0	0	0	1.0
Rice	11/21/18		3	2	3	.667	0	0	.000	1	2	.500	1	0	1	1.2	1	0	0	0	0	0	5	1.7
Houston	11/24/18											DN												
at Illinois State	11/28/18											DN	IP											
at Weber State	12/01/18											DN	IP											
Utah State	12/05/18																							
vs. Utah	12/08/18																							
Portland State	12/12/18																							
vs. UNLV	12/15/18																							
at San Diego State	12/22/18																							
at Mississippi State	12/29/18																							
at Pacific	01/03/19																							
at Saint Mary's	01/05/19																						لــــا	
Portland	01/10/19																							
Santa Clara	01/12/19																							
at Pepperdine	01/17/19																							
at San Francisco	01/19/19																							
Saint Mary's	01/24/19																							
Gonzaga	01/31/19																							
Loyola Marymount	02/02/19																							
at Portland	02/07/19																							
Pacific	02/09/19																							
at San Diego	02/14/19																							
at Loyola Marymount	02/16/19																							
San Francisco	02/21/19																							
at Gonzaga	02/23/19																							
San Diego	03/02/19																							
Totals		0	26	4	13	.308	0	3	.000	2	4	.500	3	4	7	1.2	6	0	1	1	0	0	10	1.7

CAREER	SIAI	12110	5 (AL	L GAN	/IES)																				
Year	GP	GS	Min	Avg	FG	FGA	Pct	3FG	FGA	Pct	FT	FTA	Pct	Off	Def	TR	Avg	PF	FO	Α	TO	Blk	Stl	Pts	Avg
2018-19	6	0	26	4.3	4	13	.308	0	3	.000	2	4	.500	3	4	7	1.2	6	0	1	1	0	0	10	1.7
TOTAL	6	0	26	4.3	4	13	.308	0	3	.000	2	4	.500	3	4	7	1.2	6	0	1	1	0	0	10	1.7
CAREER	CAREER STATISTICS (CONFERENCE GAMES)																								
Year	GP	GS	Min	Avg	FG	FGA	Pct	3FG	FGA	Pct	FT	FTA	Pct	Off	Def	TR	Avg	PF	FO	Α	TO	Blk	Stl	Pts	Avg
2018-19																									
TOTAL																									

**BYU BASKETBALL LUKE WORTHINGTON** 

## #41 • LUKE WORTHINGTON 6-10 • 235 • SR • FORWARD



MEQUON, WISCONSIN HOMESTEAD HS

#### 2018-19 SEASON HIGHS

PTS	9 vs. Alabama A&M – 11/17/18
1st H	7 at Weber State — 12/03/18
2nd H	6 vs. Alabama A&M – 11/17/18
REB	6 vs. Alabama A&M – 11/17/18
AST	1 (2x) last vs. Alabama A&M - 11/17/18
BLK	1 vs. Utah Valley – 11/09/18
STL	2 vs. Houston — 11/24/18
FGM	3 at Weber State — 12/03/18
FGA	5 at Weber State — 12/03/18
3PM	_
3PA	_
FTM	5 vs. Alabama A&M — 11/17/18
FTA	6 vs. Alabama A&M – 11/17/18
MIN	15 vs. Alabama A&M — 11/17/18

### **CAREER HIGHS**

PTS         16 at Gonzaga – 02/03/18           1st H         8 vs. SVU – 11/19/14           2nd H         9 (2x) last at Gonzaga – 02/03/18           REB         6 (2x) last vs. UMass – 11/25/17           AST         3 at Santa Clara – 01/13/18           BLK         3 at Pacific – 01/06/18           STL         2 (4x) last vs. Houston – 11/24/18           FGM         6 (2x) last at Gonzaga – 02/03/18           FGA         9 at Portland – 02/22/18           3PM         –           FTM         5 (2x) last vs. Alabama A&M – 11/17/18           FTA         8 at San Francisco – 01/04/18           MIN         32 at Gonzaga – 02/03/18		
2nd H       9 (2x) last at Gonzaga – 02/03/18         REB       6 (2x) last vs. UMass – 11/25/17         AST       3 at Santa Clara – 01/13/18         BLK       3 at Pacific – 01/06/18         STL       2 (4x) last vs. Houston – 11/24/18         FGM       6 (2x) last at Gonzaga – 02/03/18         FGA       9 at Portland – 02/22/18         3PM       –         FTM       5 (2x) last vs. Alabama A&M – 11/17/18         FTA       8 at San Francisco – 01/04/18	PTS	16 at Gonzaga — 02/03/18
REB         6 (2x) last vs. UMass - 11/25/17           AST         3 at Santa Clara - 01/13/18           BLK         3 at Pacific - 01/06/18           STL         2 (4x) last vs. Houston - 11/24/18           FGM         6 (2x) last at Gonzaga - 02/03/18           FGA         9 at Portland - 02/22/18           3PM         -           FTM         5 (2x) last vs. Alabama A&M - 11/17/18           FTA         8 at San Francisco - 01/04/18	1st H	8 vs. SVU - 11/19/14
AST 3 at Santa Clara — 01/13/18 BLK 3 at Pacific — 01/06/18 STL 2 (4x) last vs. Houston — 11/24/18 FGM 6 (2x) last at Gonzaga — 02/03/18 FGA 9 at Portland — 02/22/18 3PM — STRIM 5 (2x) last vs. Alabama A&M — 11/17/18 FTA 8 at San Francisco — 01/04/18	2nd H	9 (2x) last at Gonzaga — 02/03/18
BLK 3 at Pacific — 01/06/18  STL 2 (4x) last vs. Houston — 11/24/18  FGM 6 (2x) last at Gonzaga — 02/03/18  FGA 9 at Portland — 02/22/18  3PM —  STL 2 (4x) last vs. Alabama A&M — 11/17/18  STL 3 (2x) last vs. Alabama A&M — 11/17/18	REB	6 (2x) last vs. UMass – 11/25/17
STL         2 (4x) last vs. Houston - 11/24/18           FGM         6 (2x) last at Gonzaga - 02/03/18           FGA         9 at Portland - 02/22/18           3PM         -           3PA         -           FTM         5 (2x) last vs. Alabama A&M - 11/17/18           FTA         8 at San Francisco - 01/04/18	AST	3 at Santa Clara — 01/13/18
FGM 6 (2x) last at Gonzaga — 02/03/18 FGA 9 at Portland — 02/22/18 3PM — 3PA — FTM 5 (2x) last vs. Alabama A&M — 11/17/18 FTA 8 at San Francisco — 01/04/18	BLK	3 at Pacific - 01/06/18
FGA 9 at Portland — 02/22/18  3PM — 3PA — FTM 5 (2x) last vs. Alabama A&M — 11/17/18 FTA 8 at San Francisco — 01/04/18	STL	2 (4x) last vs. Houston — 11/24/18
3PM         -           3PA         -           FTM         5 (2x) last vs. Alabama A&M - 11/17/18           FTA         8 at San Francisco - 01/04/18	FGM	6 (2x) last at Gonzaga — 02/03/18
3PA         -           FTM         5 (2x) last vs. Alabama A&M - 11/17/18           FTA         8 at San Francisco - 01/04/18	FGA	9 at Portland – 02/22/18
FTM 5 (2x) last vs. Alabama A&M - 11/17/18 FTA 8 at San Francisco - 01/04/18	3PM	_
FTA 8 at San Francisco — 01/04/18	3PA	_
	FTM	5 (2x) last vs. Alabama A&M — 11/17/18
MIN 32 at Gonzaga — 02/03/18	FTA	8 at San Francisco – 01/04/18
	MIN	32 at Gonzaga — 02/03/18

#### **MISCELLANEOUS**

18-19	Career
-	3 (2-1)
-	0 (0-0)
-	0 (0-0)
-	0 (0-0)
-	0 (0-0)
-	1 (0-1)
-	0 (0-0)
-	0 (0-0)
-	0 (0-0)
-	0 (0-0)
	18-19 - - - - - - - - - -

#### 2018-19 SEASON — PPG: 2.3 RPG: 2.3 APG: 0.2 BPG: 0.1 SPG: 0.4 FG%: .400 3FG%: .000 FT%: .750

#### 2018-19 • Senior

· A team captain

#### 2017-18 • Junior

- · A team captain
- Earned WCC All-Academic Honorable Mention
- · Received the Competitive Spirit Award at the end of season banquet · Played in 35 games and started 29
- Posted season highs of 16 points (at Gonzaga), 6 rebounds (vs. UMass), 3 assists (at Santa Clara), 3 blocks (at Pacific) and 2 steals
- Hit 6 of 8 from the field for a career-best 16 points at Gonzaga
- Had 11 points on 5 of 6 shooting vs. Niagara
- At Pacific had 9 points, 4 rebounds and 3 blocks
   Scored in double figures twice and had three-plus blocks once

#### 2014-15 • Sophomore

- Played in 33 games and started 21
- Posted season highs of 12 points (Southern Virginia), 6 rebounds (Utah State), 1 assist (6 times), 2 steals (Southern Virginia) and 1 block
- Had 7 points, 4 rebounds and 1 steal vs. Arkansas-Little Rock
- Scored a career-best 12 points on 6 of 7 shooting from the field to go with 4 boards and 2 steals vs. Southern Virginia
- · Totaled 4 points and 6 boards at Utah State

#### 2013-14 • Freshman

· Received Silver Honors on the WCC Commissioner's Honor Roll

- Posted season highs of 7 points (Santa Clara), 4 rebounds (at Saint Mary's), 2 field goals made (twice), 3 free throws made (Santa Clara).
- Hit 2 of 3 from the field and 3 of 4 from the free throw line to score 7 points against Santa Clara on Feb. 6
- Grabbed 4 rebounds, including 3 on the offensive end, and scored a point against Saint Mary's on Feb. 15

#### Before BYU

- Played for Kevin McKenna at Homestead High School
- Ranked the No. 7 prospect in the class of 2013 in the state of Wisconsin and No. 43 among power forwards nationally by ESPN.com
- · One of seven Wisconsin players nominated for the McDonald's All-America Game
- $\bullet$  As a senior was a team captain, averaged 13.6 points, 10.0 rebounds
- Named Wisconsin Basketball Coaches Association Division I All-State Honorable Mention
- Played football at Homestead, was a team captain and helped lead team to the 2012 Wisconsin state title

#### Personal

- Wife's name is Sarah
- · Parents are John and Kris Worthington
- · Has one brother and two sisters
- Also recruited by Butler, Princeton, Penn, Davidson, Yale, DePaul, Lehigh, Bucknell, Utah State and Saint Louis
- Served a mission for The Church of Jesus Christ of Latter-day Saints

2018-19 GAME	-BY-GAI	ИE																						
Opponent	Date	GS	Min	FG	FGA	Pct	3FG	FGA	Pct	FT	FTA	Pct	Off	Def	TR	Avg	PF	F0	Α	T0	Blk	Stl	Pts	Avg
at Nevada	11/06/18		3	0	1	.000	0	0	.000	0	0	.000	0	2	2	2.0	3	0	1	0	0	0	0	0.0
Utah Valley	11/09/18	*	9	0	2	.000	0	0	.000	0	0	.000	0	1	1	1.5	2	0	0	0	1	1	0	0.0
Northwestern State	11/13/18		10	0	1	.000	0	0	.000	0	0	.000	1	2	3	2.0	0	0	0	0	0	1	0	0.0
Oral Roberts	11/15/18		7	0	0	.000	0	0	.000	1	2	.500	0	1	1	1.8	4	0	0	0	0	0	1	0.3
Alabama A&M	11/17/18		15	2	4	.500	0	0	.000	5	6	.833	1	5	6	2.6	2	0	1	0	0	0	9	2.0
Rice	11/21/18		5	0	0	.000	0	0	.000	0	0	.000	0	0	0	2.2	2	0	0	0	0	0	0	1.7
Houston	11/24/18		9	0	1	.000	0	0	.000	2	2	1.000	1	0	1	2.0	0	0	0	0	0	2	2	1.7
at Illinois State	11/28/18		5	1	1	1.000	0	0	.000	0	0	.000	0	2	2	2.0	1	0	0	1	0	0	2	1.8
at Weber State	12/01/18		14	3	5	.600	0	0	.000	1	2	.500	1	4	5	2.3	0	0	0	0	0	0	7	2.3
Utah State	12/05/18																							
vs. Utah	12/08/18																							
Portland State	12/12/18																							
vs. UNLV	12/15/18																							
at San Diego State	12/22/18																							
at Mississippi State	12/29/18																							
at Pacific	01/03/19																							
at Saint Mary's	01/05/19																							
Portland	01/10/19																							
Santa Clara	01/12/19																							
at Pepperdine	01/17/19																							
at San Francisco	01/19/19																							
Saint Mary's	01/24/19																							
Gonzaga	01/31/19																							
Loyola Marymount	02/02/19																							
at Portland	02/07/19																							
Pacific	02/09/19																							
at San Diego	02/14/19																							
at Loyola Marymount	02/16/19																							
San Francisco	02/21/19																							
at Gonzaga	02/23/19																							
San Diego	03/02/19																							
Totals		1	77	6	15	.400	0	0	.000	9	12	.750	4	17	21	2.3	14	0	2	1	1	4	21	2.3

CAREER	STAT	ISTIC	S (AL	L GAN	/IES)																				
Year	GP	GS	Min	Avg	FG	FGA	Pct	3FG	FGA	Pct	FT	FTA	Pct	Off	Def	TR	Avg	PF	FO	А	TO	Blk	Stl	Pts	Avg
2013-14	31	3	251	8.1	12	26	.462	0	0	.000	8	20	.400	13	16	29	0.9	56	2	4	14	2	4	32	1.0
2014-15	33	21	407	12.3	21	46	.457	0	0	.000	18	27	.667	23	32	55	1.7	93	4	6	14	2	10	60	1.8
2017-18	35	29	516	14.7	57	119	.479	0	0	.000	35	59	.593	36	62	98	2.8	78	1	16	20	7	13	149	4.3
2018-19	9	1	77	8.6	6	15	.400	0	0	.000	9	12	.750	4	17	21	2.3	14	0	2	1	1	4	21	2.3
TOTAL	108	54	1251	11.6	96	206	.466	0	0	.000	70	118	.593	76	127	203	1.9	241	7	28	49	12	31	262	2.4

CAREER	SIAI	ISTIC	S (CO	NFER	ENCE	GAM	IES)																		
Year	GP	GS	Min	Avg	FG	FGA	Pct	3FG	FGA	Pct	FT	FTA	Pct	Off	Def	TR	Avg	PF	FO	А	TO	Blk	Stl	Pts	Avg
2013-14	16	2	147	9.2	5	10	.500	0	0	.000	7	12	.583	11	8	19	1.2	33	2	2	7	2	4	17	1.1
2014-15	17	9	185	10.9	4	10	.400	0	0	.000	6	8	.750	5	13	18	1.1	50	3	3	3	1	3	14	0.8
2017-18	18	12	276	15.3	32	62	.516	0	0	.000	18	28	.643	13	26	39	2.2	41	0	9	12	5	4	82	4.6
2018-19																									
TOTAL	51	23	608	11.9	41	82	.500	0	0	.000	31	48	.646	29	47	76	1.5	124	5	14	22	8	11	113	2.2

**BYU BASKETBALL CONNOR HARDING** 

## #44 • CONNOR HARDING 6-6 • 185 • FR • GUARD



POCATELLO, IDAHO HIGHLAND HS

2018	3-19 SEASON HIGHS
PTS	11 vs. Northwestern State – 11/13/18
1st H	10 vs. Oral Roberts – 11/15/18
2nd H	8 (2x) last at Weber State – 12/03/18
REB	7 (2x) last vs. Rice – 11/21/18
AST	2 (3x) last vs. Rice – 11/21/18
BLK	2 at Nevada — 11/06/18
STL	2 vs. Oral Roberts — 11/15/18
FGM	4 (2x) last vs. Oral Roberts — 11/15/18
FGA	8 (2x) last vs. Rice – 11/21/18
3PM	1 (5x) last vs. Rice - 11/21/18
3PA	6 vs. Rice – 11/21/18
FTM	3 (2x) last at Illinois State — 11/28/18
FTA	5 at Nevada — 11/06/18
MIN	29 at Illinois State – 11/28/18

#### MISCELLANEOUS 18-19 Career Double-Figure Points 2 (2-0) 2 (2-0) 20-plus Points Double-Figure Reb Double-Doubles 3-plus Steals 3-plus Blocks 3-plus 3-point FG Scoring Leader Rebound Leader 1 (1-0) 1 (1-0) Assist Leader

### 2018-19 SEASON — PPG: 7.1 RPG: 4.3 APG: 1.1 BPG: 0.3 SPG: 0.4 FG%: .447 3FG%: .200 FT%: .680

#### Before BYU

- Played for Chris Frost at Highland High School
- As a senior in 2015-16 averaged 18.5 points, 6.3 rebounds and 2.3
- $\bullet$  Led Highland to a 19-6 record and the 5A state title
- Named the USA Today Idaho Player of the Year, Idaho Gatorade Player of the Year and 5A Idaho Statesman Player of the Year
- As a junior in 2014-15 averaged 16.6 points, 8.5 rebounds and 3.7 assists
- Named to the American Family Insurance ALL-USA Idaho Boys Basketball First Team
- A second-team all-state performer as a sophomore
- Named a four star recruit by ESPN and a three star recruit by Scout and Rivals
- Ranked No. 27 nationally among shooting guards by ESPN
   Named the top recruit in Idaho by ESPN
- Also recruited by Arizona State, California, Davidson, Harvard, Idaho State, Oregon State, Stanford, Utah and Utah State

  Played for the Utah Prospects AAU team coached by Tim Davis

#### Personal

- Parents are Robert and Robyn and stepmother is Alison
- · Has six siblings
- Served a mission for The Church of Jesus Christ of Latter-day Saints in Atlanta

2018-19 GAME	-BY-GAN	ИE																						
Opponent	Date	GS	Min	FG	FGA	Pct	3FG	FGA	Pct	FT	FTA	Pct	Off	Def	TR	Avg	PF	F0	Α	T0	Blk	Stl	Pts	Avg
at Nevada	11/06/18		19	1	5	.200	0	4	.000	3	5	.600	0	3	3	3.0	1	0	1	0	2	0	5	5.0
Utah Valley	11/09/18		15	2	3	.667	1	1	1.000	1	2	.500	0	2	2	2.5	2	0	2	0	0	1	6	5.5
Northwestern State	11/13/18		19	4	7	.571	1	2	.500	2	3	.667	0	4	4	3.0	2	0	1	3	0	1	11	7.3
Oral Roberts	11/15/18		22	4	8	.500	1	3	.333	1	2	.500	2	5	7	4.0	1	0	1	0	0	2	10	8.0
Alabama A&M	11/17/18		18	3	7	.429	1	4	.250	2	3	.667	0	6	6	4.4	1	0	2	0	0	0	9	8.2
Rice	11/21/18		16	3	8	.375	1	6	.167	2	3	.667	1	6	7	4.8	1	0	2	0	1	0	9	8.3
Houston	11/24/18		18	0	2	.000	0	2	.000	1	2	.500	0	1	1	4.3	1	0	0	1	0	0	1	7.3
at Illinois State	11/28/18		29	1	4	.250	0	3	.000	3	3	1.000	1	3	4	4.3	2	0	0	2	0	0	5	7.0
at Weber State	12/01/18		17	3	3	1.000	0	0	.000	2	2	1.000	1	4	5	4.3	5	1	1	0	0	0	8	7.1
Utah State	12/05/18																							
vs. Utah	12/08/18																							
Portland State	12/12/18																							
vs. UNLV	12/15/18																							
at San Diego State	12/22/18																							
at Mississippi State	12/29/18																							
at Pacific	01/03/19																							
at Saint Mary's	01/05/19																							
Portland	01/10/19																							
Santa Clara	01/12/19																							
at Pepperdine	01/17/19																							
at San Francisco	01/19/19																							
Saint Mary's	01/24/19																							
Gonzaga	01/31/19																							
Loyola Marymount	02/02/19																							
at Portland	02/07/19																							
Pacific	02/09/19																							
at San Diego	02/14/19																							
at Loyola Marymount	02/16/19																							
San Francisco	02/21/19																							
at Gonzaga	02/23/19																							
San Diego	03/02/19																							
Totals		0	173	21	47	.447	5	25	.200	17	25	.680	5	34	39	4.3	16	1	10	6	3	4	64	7.1

CAREER	STAT	<b>TISTIC</b>	S (AL	L GAN	MES)																				
Year	GP	GS	Min	Avg	FG	FGA	Pct	3FG	FGA	Pct	FT	FTA	Pct	Off	Def	TR	Avg	PF	FO	А	TO	Blk	Stl	Pts	Avg
2018-19	8	0	156	19.5	18	44	.409	5	25	.200	15	23	.652	4	30	34	4.3	11	0	9	6	3	4	56	7.0
TOTAL	8	0	156	19.5	18	44	.409	5	25	.200	15	23	.652	4	30	34	4.3	11	0	9	6	3	4	56	7.0
CAREER	СТАТ	CICTIC	C (CO	MEED	ENIO	CAN	IEC)																		
CARLE	SIAI	IISTIC	.S (LU	NEER	ENCE	GAN	IES)																		
Year	GP	GS	Min	Avg	FG	FGA	Pct	3FG	FGA	Pct	FT	FTA	Pct	Off	Def	TR	Avg	PF	FO	А	TO	Blk	Stl	Pts	Avg
								3FG	FGA	Pct	FT	FTA	Pct	Off	Def	TR	Avg	PF	FO	А	ТО	Blk	Stl	Pts	Avg

**BYU BASKETBALL** THE LAST TIME

5 players scored in double figures 12/09/17 vs. Weber State, Haws 24, Bryant 13, Hardnett 11, Childs 10, Seljaas 10

6 players scored in double figures 02/25/16 vs. Portland, Fischer 21, Emery 18, Collinsworth 14, Chatman 13, Davis 11, Seljaas 10

No players scored in double figures 02/21/05 at Air Force, 39-70 L

One player recorded a double-double

11/28/18

at Illinois State Yoeli Childs, 27 points, 16 rebounds

Two players recorded a double-double 03/14/18 at Stanford Yoeli Childs, 11 points, 10 rebounds Elijah Bryant, 28 points, 10 rebounds

One player recorded a triple-double

vs. UAB
Kyle Collinsworth, 19 points, 10 rebounds, 12 assists

Two double-digit rebounders

03/14/18

at Stanford Yoeli Childs 10. Elijah Bryant 10

Six players had 5 or more rebounds

vs. Utah State, Childs 12, Rose 9, Mika 7, Emery 6, Guinn 6, Shaw 5 11/30/16

Five players had 6 or more rebounds 12/29/16 vs. Santa Clara, Mika 9, Rose 9, Childs 7, Haws 6, Shaw 6

Four players had 9 or more rebounds 12/30/06 vs. Seton Hall, Cummard 12, Plaisted 9 Young 9, Ainge 9

Two players fouled out
12/01/18 at Weber State
Yoeli Childs, TJ Haws, Connor Harding

Three or more players fouled out 12/01/18 at Weber State Yoeli Childs, TJ Haws, Connor Harding

A BYU player received a technical/flagrant foul vs. Utah Valley, Luke Worthington

An opponent player received a technical/flagrant foul 11/15/18 vs. Oral Roberts

A BYU coach received a technical foul

03/14/18 at Stanford, Dave Rose

An opponent coach received a technical foul 11/15/17 at Princeton, Mitch Henderson

A BYU player ejected from a game 12/02/15 at Utah, Nick Emery (flagrant 2 foul)

An opponent player ejected from a game 02/01/14 vs. Saint Mary's, Garrett Jackson (flagrant 2 foul)

A coach ejected from the game 11/15/17 at Princeton

at Princeton
Princeton coach Mitch Henderson (2 technical fouls)

AT LEAST two players scored 20+ points 12/01/18 at Weber State, Childs 31, Hardnett 24

Three players scored 20+ points 01/09/16 vs. San Francisco, Fischer 25, Emery 21, Seljaas 20

Four players scored 20+ points
01/13/79 vs. New Mexico, D. Ainge-27, Scott Runia-25,
Devin Durrant-20, Alan Taylor-20

Two players scored 25+ points 03/05/18 vs. Saint Mary's, Childs 33, Bryant 25

A player scored 30+ points 12/01/18 at Weber State, Yoeli Childs 31

A player scored 40+ points 12/23/15 vs. New Mexico, Chase Fischer 41

A player attempted 20 or more field goals 12/01/18 at Weber State, Yoeli Childs 23

A player had 5 or more steals 01/05/17 at Saint Mary's, Nick Emery 5

A player had 5 or more blocks 01/18/18 vs. LMU, Yoeli Childs 5

A player had double-digit assists 03/18/16 vs. Virginia Tech, Kyle Collinsworth 10

A player made double-digit free throws 11/21/17 vs. Niagara, Elijah Bryant (13-14)

A player shot 100% at the free throw line (min. 8 atts) 03/05/18 vs. Saint Mary's, Elijah Bryant (8-8)

A player shot 100% from the floor (min. 5 atts) 12/21/17 vs. Idaho State, Payton Dastrup (5-5)

A player shot 100% on threes (min. 3 atts) 03/05/18 vs. Saint Mary's, Yoeli Childs (3-3)

Did not make a 3-point field goal

vs. Loyola Marymount (0-12) W

Last time opponent did not make a 3-point field goal 02/20/16 vs. San Diego (0-20) W

BYU had six or fewer turnovers 11/21/18 vs. Rice, 6 W

BYU committed 25-plus turnovers 12/15/07 vs. Pepperdine, 29 W

BYU committed 11 or less team fouls in a game 12/09/17 vs. Weber State,  $11~\mathrm{W}$ 

BYU scored 90 points 12/01/18 at Weber State, 103 W

BYU scored 100 points 12/01/18 at Weber State, 103 W

BYU scored 110 points 02/11/16 at San Francisco, 114 W

BYU scored less than 50 points in a game 1/15/08 at UNLV 41-70 L

Held opponent to less than 50 points in a game 12/28/17 vs. Portland 69-45 W

BYU scored less than 40 points in a game 2/21/05 at Air Force 39-70 L

Held opponent to less than 40 points in a game 02/20/16 vs. San Diego 91-33 W

**Shot 60% from the field** 01/13/18 at Santa Clara (.615) 32-52

**Opponent shot 60% from the field** 12/22/05 at Utah State (.600) 36-60

Shot 70% from the field in a half 01/27/18 vs. Pacific (.750) 15-20

Did not miss a 2-point FG attempt in a half 02/23/04 vs. Air Force, 13-13 inside the arc, (14-17, .824 overall)

**Shot less than 30% from the field** 02/21/05 at Air Force, (.280), 14-50

Shot 100% from the free throw line 11/26/11 vs. Wisconsin (11-11)

Shot 90% from the free throw line (at least 10 attempts) 2/17/18 at San Diego, (.905), 19-21

Shot less than 50% from the free throw line 11/16/15 at Long Beach State, (.381), 8-21

**Shot 60% on 3-pointers** 02/11/16 at San Francisco (.630), 17-27

**Shot 70% on 3-pointers** 12/11/13 vs. Prairie View A&M (.714), 10-14

Opponent scored less than 20 points in the 1st half 02/20/16 vs. San Diego, 11 (39-11, 91-33 W)

Opponent scored less than 20 points in the 2nd half 01/10/13 vs. Pepperdine, 16 (46-16, 76-51 W)

**BYU scored less than 20 points in the 1st half** 02/21/05 at Air Force, 13 (BYU trailed 13-37)

BYU scored less than 20 points in the 2nd half

Opponent scored 50 or more points in a half 12/01/18 at Weber State, 66

01/15/00 vs. Utah. 19

BYU scored 50 or more points in the first half 11/21/18 vs. Rice, 54

BYU scored 50 or more points in the second half 12/01/18 at Weber State, 57

BYU scored 60 or more points in the first half

11/25/14 vs. Chaminade, 66

BYU scored 60 or more points in the second half 11/21/17 vs. Niagara, 64

Won by 60 or more points (largest margin ever) 12/22/06 vs. W. Oregon (62) 102-40

Won by 50 or more points 02/20/16 vs. San Diego (58) 91-33

Won by 40 or more points 02/20/16 vs. San Diego (58) 91-33

**Won by 30 or more points** 11/17/18 vs. Alabama A&M (31) 91-60

Won by 25 or more points 11/21/18 vs. Rice (27) 105-78

Lost by 35-plus points 11/22/04 vs. North Carolina (36) 86-50

Lost by 30-plus points 3/04/17 vs. Saint N vs. Saint Mary's (31) 50-81

Lost by 25-plus points 01/15/08 at UNLV (29) 70-41

Played an overtime game 11/28/18 at Illinois State, 89-92 L (OT)

Won in single overtime 02/15/18 at Pepperdine, 75-70 W (OT)

Lost in overtime 11/28/18 at Illinois State, 89-92 L (OT)

Played a double OT game 11/24/14 vs. San Diego State, 87-92 L (20T)

Played a triple OT game 01/23/14 at Portland, 114-110 L (30T)

Won 15-straight games 2009-10 (15)

Won 10-straight games 2010-11 (10)

Lost 3-straight games 2018-19 vs. Houston, @ Illinois State, @ Weber State

Lost 4-straight games 2013-14 @ Utah, @ Oregon, @ LMU, @ Pepperdine

Lost 5-straight games 2004-05 @ UNM, @ AFA, @ Utah, UNLV, vs. UNM (at MWC)

Lost 9-straight games 1997-98

Lost 10-straight games 1996-97 (21) - school record

Played an NCAA tournament game 03/20/14 vs. Oregon-NCAA 2nd Round, 68-87

Won an NCAA tournament game 03/13/12 vs. Iona-NCAA 1st Round, 78-72

 Won two
 NCAA tournament games

 1980-81
 Princeton 60-51, UCLA 78-55, Notre Dame

 51-50, then lost to Virginia 60-74
 Wofford 74-66, Gonzaga 89-67

Won three NCAA Tournament games
1980-81 Princeton 60-51, UCLA 78-55, Notre Dame
51-50, then lost to Virginia 60-74

Played in the NIT 03/15/17 vs. UT Arlington, 89-105 L

Won an NIT game 03/22/16 vs. Creighton, 88-82 W

Won two NIT games 2015-16 UAB 97-79, Virginia Tech 80-77, Creighton 88-82

Won three NIT games 2015-16 Advanced to NIT semifinals 2012-13 Advanced to NIT semifinals 1965-66 NIT CHAMPIONS 1950-51 NIT CHAMPIONS

Won a conference tournament 2000-01

Won a regular season conference title 2010-11

Won a conference regular season outright

Defeated a ranked team 03/05/18 vs. Saint Mary's (20/22), 85-72

Defeated a ranked team at home 02/04/16 vs. Saint Mary's (rv/25), 70-59

Defeated a ranked team on the road 02/25/17 at Gonzaga (1/1), 79-71

Was ranked in the top 25 AP Poll 03/14/11 Ranked 10th

Was ranked in the top 25 Coaches Poll 03/29/11 Ranked 13th

Finished season ranked in the top 25 polls 2010-11 10th (AP), 13th (Coaches)

**BYU BASKETBALL 2018-19 BOX SCORES** 

#### Official Basketball Box Score -- Game Totals -- Final Statistics 11/06/18 8:06 p.m. at Reno, Nevada (Lawlor Events Center)

#### BYU 70 • 0-1

			Total	3-Ptr		Ret	oun	ids							
##	Player		FG-FGA	FG-FGA	FT-FTA	Off	Def	Tot	PF	TP	Α	TO	Blk	Stl	Min
23	Childs, Yoeli	f	7-15	0-1	2-2	3	9	12	5	16	3	0	0	0	26
33	Nixon, Dalton	f	2-5	0-2	0-0	0	1	1	5	4	1	1	0	1	17
00	Hardnett,Jashire	g	6-15	1-5	4-6	0	4	4	3	17	3	1	0	0	27
02	Seljaas,Zac	g	3-6	2-5	0-0	0	5	5	3	8	0	0	1	0	24
30	Haws,TJ	g	2-9	1-5	0-0	1	3	4	2	5	5	5	0	2	32
01	Bergersen,Rylan		1-4	1-3	3-5	0	1	1	0	6	0	0	0	1	13
24	Cannon, McKay		1-6	1-6	0-0	0	1	1	1	3	2	0	0	0	20
25	Baxter, Gavin		2-2	0-0	0-1	2	2	4	4	4	1	0	1	0	15
40	Lee,Kolby		1-1	0-0	0-0	1	1	2	0	2	0	0	0	0	4
41	Worthington,Luke		0-1	0-0	0-0	0	2	2	3	0	1	0	0	0	3
44	Harding, Connor		1-5	0-4	3-5	0	3	3	1	5	1	0	2	0	19
	Team					2	3	5				1			
	Totals		26-69	6-31	12-19	9	35	44	27	70	17	8	4	4	200

FG % 1st Half: 11-35 31.4% 2nd half: 15-34 44.1% Game: 26-69 37.7% 3FG % 1st Half: 3-16 18.8% 2nd half: 3-15 20.0% Game: 6-31 19.4% FT % 1st Half: 9-13 69.2% 2nd half: 3-6 50.0% Game: 12-19 63.2%

Deadball Rebounds

Deadbal

#### Nevada 86 • 1-0

			Total	3-Ptr		Rel	ooun	ıds							
##	Player		FG-FGA	FG-FGA	FT-FTA	Off	Def	Tot	PF	TP	Α	TO	Blk	Stl	Min
00	THURMAN, Tre'Shawn	f	1-2	1-1	2-2	2	7	9	5	5	0	2	0	1	21
15	PORTER, Trey	f	3-7	0-0	3-6	3	4	7	1	9	0	1	3	0	22
24	CAROLINE, Jordan	f	8-16	0-1	9-14	4	12	16	2	25	2	0	0	1	38
10	MARTIN, Caleb	g	4-13	3-9	10-12	0	3	3	4	21	2	1	0	1	24
11	MARTIN, Cody	g	0-4	0-2	0-0	1	6	7	3	0	11	2	1	1	29
02	HENSON, Corey		2-6	0-3	2-2	0	0	0	3	6	2	0	0	0	25
05	ZOUZOUA, Nisré		2-7	1-5	0-0	0	1	1	1	5	0	1	0	0	12
21	BROWN, Jordan		1-2	0-0	1-2	0	0	0	1	3	1	1	0	0	5
22	JOHNSON, Jazz		4-9	3-7	1-1	0	2	2	0	12	1	0	0	0	24
	Team					1	2	3							
	Totals		25-66	8-28	28-39	11	37	48	20	86	19	8	4	4	200

FG % 1st Half: 10-37 27.0% 2nd half: 15-29 51.7% Game: 25-66 37.9% 3FG % 1st Half: 1-12 8.3% 2nd half: 7-16 43.8% Game: 8-28 28.6% FT % 1st Half: 13-21 61.9% 2nd half: 15-18 83.3% Game: 28-39 71.8%

Officials: David Hall, Mike Reed, Larry Spaulding Technical fouls: BYU-None. Nevada-None. Attendance: 11094

Score by periods BYU Nevada

#### Official Basketball Box Score -- Game Totals -- Final Statistics Utah Valley vs BYU 11/09/18 8:00 pm at Provo, Utah, Marriott Center

#### Utah Vallev 65 ● 1-1

			Total	3-Ptr		Rel	boun	ds							
##	Player		FG-FGA	FG-FGA	FT-FTA	Off	Def	Tot	PF	TP	Α	TO	Blk	StI	Min
44	Baylee Steele	С	0-9	0-1	2-3	7	12	19	1	2	1	2	0	0	24
00	Isaiah White	g	4-15	1-6	0-0	2	1	3	0	9	2	1	1	1	29
02	Jake Toolson	g	6-13	1-3	1-1	1	4	5	2	14	1	1	1	0	37
10	Benjamin Nakwaasah	g	3-15	3-6	1-2	0	6	6	2	10	3	2	0	0	34
11	Conner Toolson	g	3-7	0-4	2-2	1	0	1	4	8	0	1	0	2	26
03	TJ Washington		1-2	0-1	1-1	0	1	1	5	3	4	3	0	0	13
15	Connor MacDougall		4-8	0-0	1-4	2	0	2	4	9	1	1	0	0	14
20	Drew Cotton		0-0	0-0	0-0	0	0	0	1	0	0	0	0	0	3
25	Wyatt Lowell		4-5	1-2	0-0	1	3	4	3	9	1	0	0	1	18
55	Richard Harward		0-1	0-0	1-2	1	2	3	0	1	1	0	0	0	4
	Team					1	1	2							
	Totals		25-75	6-23	9-15	16	30	46	22	65	14	11	2	4	202

FG % 1st Half: 9-40 22.5% 2nd half: 16-35 45.7% 3FG % 1st Half: 2-13 15.4% 2nd half: 4-10 40.0% FT % 1st Half: 6-9 66.7% 2nd half: 3-6 50.0%

Total 3-Ptr

#### RVII 75 a 1-1

##	Player		FG-FGA	FG-FGA	FT-FTA	Off	Def	Tot	PF	TP	Α	TO	Blk	Stl	Min
23	CHILDS, Yoeli	f	7-20	0-5	6-7	2	13	15	2	20	3	3	2	1	38
41	WORTHINGTON, Luke	f	0-2	0-0	0-0	0	1	1	2	0	0	0	1	1	9
00	HARDNETT, Jahshire	g	3-8	0-2	3-4	0	2	2	1	9	4	1	0	1	34
02	SELJAAS, Zac	g	2-4	2-4	1-2	1	3	4	2	7	2	1	1	1	22
30	HAWS, TJ	g	8-13	3-8	4-6	0	4	4	2	23	4	4	0	2	35
01	BERGERSEN, Rylan		0-0	0-0	0-0	0	1	1	0	0	0	0	1	0	5
24	CANNON, McKay		1-3	0-1	1-2	0	0	0	4	3	1	0	0	1	11
25	BAXTER, Gavin		1-1	0-0	0-0	2	4	6	1	2	0	0	1	0	11
33	NIXON, Dalton		2-4	0-0	1-2	3	4	7	2	5	2	3	0	0	17
40	LEE, Kolby		0-2	0-1	0-0	0	0	0	0	0	0	0	0	0	1
44	HARDING, Connor		2-3	1-1	1-2	0	2	2	2	6	2	0	0	1	15
	Team					1	4	5							
	Totals		26-60	6-22	17-25	9	38	47	18	75	18	12	6	8	198

Rebounds

Points UVU BYU

FG % 1st Half: 9-29 31.0% 2nd half: 17-31 54.8% Game: 26-60 43.3% 3FG % 1st Half: 1-10 10.0% 2nd half: 5-12 41.7% Game: 6-22 27.3% FT % 1st Half: 6-10 60.0% 2nd half: 11-15 73.3% Game: 17-25 63.0%

Officials: Technical fouls: Utah Valley-None. BYU-None. Attendance: 14628 2018-19 Men's Basketball. Round: 0. BYU vs Utah Valley. Played at .

Score by periods	1st	2nd	Total
Utah Valley	26	39	65
BYU	25	50	75

Last FG - UVU 2nd-00:00, BYU 2nd-02:26. Largest lead - UVU by 7 1st-14:36, BYU by 12 2nd-00:22. UVU led for 15:39. BYU led for 19:33. Game was tied for 04:48.

Off 2nd Fast T/O Chance Break Bench 6 13 4 22 13 11 7 16

Score tied - 12 times. Lead changed - 11 times.

#### Official Basketball Box Score -- Game Totals -- Final Statistics Northwestern St. vs BYU 11/13/18 7:00 pm at

Total 3-Ptr

7-12 5-9 2-5 2-5 5-8 1-1 0-1

0-2 1-4

1-3 0-1

FG % 1st Half: 15-30 50.0% 2nd half: 13-28 46.4% Game: 28-58 48.3% 3FG % 1st Half: 4-13 30.8% 2nd half: 3-9 33.3% Game: 7-22 31.8% FT% 1st Half: 8-8 10.00 2nd half: 11-17 64.7% Game: 19-25 76.8%

#### Northwestern St. 57 • 1-2

		Total	3-Ptr		Reb	our	ıds							
##	Player	FG-FGA	FG-FGA	FT-FTA	Off	Def	Tot	PF	TP	Α	TO	Blk	Stl	Min
20	Ishmael Lane f	7-18	1-3	3-4	1	6	7	2	18	3	2	0	1	25
23	Darian Dixon f	1-10	1-2	0-0	1	1	2	4	3	0	1	0	1	21
00	C. J. Jones g	1-4	0-2	0-0	0	0	0	2	2	1	0	0	2	25
01	LaTerrance Reed g	1-6	0-2	2-2	1	1	2	3	4	1	1	0	0	18
10	Malik Metoyer g	0-1	0-0	0-0	1	1	2	1	0	1	1	0	0	18
03	Alex Comanita	1-2	1-1	0-0	0	1	1	1	3	0	2	0	0	16
12	John Norvel	3-9	3-6	4-5	1	3	4	3	13	0	0	0	2	25
21	Vontay Ott	1-7	0-3	0-0	2	3	5	1	2	1	0	1	2	15
32	Larry Owens	5-7	0-0	2-4	1	6	7	3	12	0	4	0	0	21
35	Dalin Williams	0-0	0-0	0-0	0	1	1	2	0	0	3	0	0	14
	Team				1	0	1				1			
	Totals	20-64	6-19	11-15	9	23	32	22	57	7	15	1	8	198

FG % 1st Half: 10-31 32.3% 2nd half: 10-33 30.3% Game: 20-64 31.3% 3FG % 1st Half: 3-8 37.5% 2nd half: 3-12 73.% Game: 6-19 31.6% Game: 11-15 73.3%

0-1 1-4 4-6 4-4

1-3 2-5 2-4 0-0

0-1 0-0

0-2 0-0

0-0 0-0

28-58 7-22 19-25 7

FG-FGA FG-FGA FT-FTA Off Def Tot PF

4-4

2-2 0-1

0-0

0-0 0-0

0-0 2-3 1-2 0-0

Rebounds

4 11 0 2

0

0

0 0 34 41 15

4

1 0 0

0 9 0 8 0 12

## Official Basketball Box Score -- Game Totals -- Final Statistics Oral Roberts vs BYU 11/15/18 7:00 pm at

#### Oral Roberts 65 • 1-4

st         Player         FG-FGA   FG-FGA   FT-FTA   FT-FTA					
21     Kerwin Smith     f     2-5     0-0     0-0     0     8     8     5     4       23     Emmanuel Nzekwesi     f     4-7     0-2     0-2     0     6     6     2     8       03     Kaelen Malone     g     4-9     2-4     2-2     0     2     2     4     12     7					
23 Emmanuel Nzekwesi f 4-7 0-2 0-2 0 6 6 2 8 2 03 Kaelen Malone g 4-9 2-4 2-2 0 2 2 4 12 7	V TO	TO	O BI	< S	tl Min
03 Kaelen Malone g 4-9 2-4 2-2 0 2 2 4 12 7	) 2	- 2	2 (	)	0 17
	1		1 1	L :	1 21
10 Sam Kearns a 1-6 1-4 0-0 0 1 1 2 3 3	' 1	- :	1 (	)	1 31
10 Juli (Cull) 9 10 1 1 2 5 5	3 2	- 2	2 1	L (	0 23
13 Aidan Saunders g 3-8 0-1 0-1 0 1 1 2 6 2	2 3	3	3 1	L I	0 24
00 Kevin Obanor   3-8   1-4   5-7   1 4 5 3 12 0	0 (	(	0 1	L (	0 14
11 Carlos Jürgens   1-2   1-2   0-0   0 0 0 0 3 1	. 2	- 2	2 (	) (	0 25
14 D.J. Weaver 2-5 1-3 0-1 0 1 1 0 5 0	0 (	(	0 1	L (	0 16
22 Francis LÄ• cis 1-4 0-3 0-1 1 3 4 0 2 0	) 1	- :	1 (	)	0 8
33 Emir Ahmedic 1-1 0-0 2-4 0 3 3 1 4 0	) 1		1 (	) (	0 10
34 Chris Miller 3-7 0-0 0-0 0 3 3 3 6 0	0	(	0 0	) (	0 12
Team 1 2 3					
Totals   25-62   6-23   9-18   3 34 37 22 65 15	13	13	3 5	5 .	2 201

FG % 1st Half: 11-28 39.3% 2nd half: 14-34 41.2% Game: 25-62 40.3% 3FG % 1st Half: 4-10 40.0% 2nd half: 2-13 15.4% Game: 6-23 26.1% FT % 1st Half: 5-7 71.4% 2nd half: 4-11 36.4% Game: 9-18 50.0%

Total 2 Dtv

#### BYU 85 • 3-1

			Total	3-Ptr		Rei	bouri	us .							
##	Player		FG-FGA	FG-FGA	FT-FTA	Off	Def	Tot	PF	TP	Α	TO	Blk	Stl	Min
23	CHILDS, Yoeli	f	9-19	2-4	4-6	1	13	14	1	24	3	2	1	1	31
33	NIXON, Dalton	f	1-7	0-2	4-5	3	2	5	3	6	1	0	0	0	16
00	HARDNETT, Jahshire	g	6-11	1-3	3-3	1	3	4	0	16	4	1	0	2	29
02	SELJAAS, Zac	g	2-8	1-5	0-0	0	2	2	2	5	1	1	1	1	23
30	HAWS, TJ	g	1-7	0-3	6-6	1	7	8	2	8	6	0	0	1	31
01	BERGERSEN, Rylan		3-5	1-2	0-0	0	1	1	0	7	0	0	0	0	8
13	MAUGHAN, Taylor		0-0	0-0	0-0	0	0	0	0	0	0	0	0	0	2
21	TROY, Evan		1-1	0-0	0-0	0	1	1	0	2	0	0	0	0	3
24	CANNON, McKay		1-2	0-1	0-0	0	0	0	0	2	2	2	0	0	7
25	BAXTER, Gavin		1-2	0-0	2-2	2	1	3	3	4	0	0	0	0	14
40	LEE, Kolby		0-1	0-1	0-0	0	2	2	2	0	1	1	0	0	7
41	WORTHINGTON, Luke		0-0	0-0	1-2	0	1	1	4	1	0	0	0	0	7
44	HARDING, Connor		4-8	1-3	1-2	2	5	7	1	10	1	0	0	2	22
	Team					2	2	4				1			
	Totals		29-71	6-24	21-26	12	40	52	18	85	19	8	2	7	200

FG % 1st Half: 13-32 40.6% 2nd half: 16-39 41.0% Game: 29-71 40.8% 3FG % 1st Half: 5-15 33.3% 2nd half: 1-9 11.1% Game: 6-24 25.0% FT % 1st Half: 12-13 92.3% 2nd half: 9-13 69.2% Game: 21-26 80.8%

Technical fouls: Oral Roberts-None. BYU-None.

Attendance: 10179 2018-19 Men's Basketball. Round: 0. BYU vs Oral Roberts. Played at .

Score by periods	1st	2nd	Total
Oral Roberts	31	34	65
BYU	43	42	85

Last FG - ORU 2nd-00:38, BYU 2nd-00:53. Largest lead - ORU by 2 1st-19:14, BYU by 26 2nd-11:15. ORU led for 03:51. BYU led for 32:01. Game was tied for 04:08.

Off 2nd T/O Chance 6 3 16 13 Score tied - 7 times. Lead changed - 11 times.

## Player

00

21

40

23 CHILDS, Yoeli 33 NIXON, Dalton

HARDNETT, Jahshire

oz SELJAAS, Zac 30 HAWS, TJ 01 BERGERSEN, Rylan

MAUGHAN, Taylor

LEE, Kolby WORTHINGTON, Luke

HARDING, Connor

TROY, Evan

24 CANNON, McKay 25 BAXTER, Gavin

Team Totals

Officials: Technical fouls: Northwestern St.-None. BYU-None. Attendance: 10886 2018-19 Men's Basketball. Round: 0. BYU vs Northwestern St.. Played at .

Score by periods	1st	2nd	Total
Northwestern St.	25	32	57
BYU	42	40	82

BYU	42	40	82	NS BY	
Last FG - NSU 2nd-02:17, BYU 2nd	-00:23	š.			
Largest lead - NSU by 2 1st-19:39, NSU led for 00:20, BYU led for 36:	BYU b	y 28 2		12.17	

Points NSU BYU	In Paint 16 40	Off T/O 10 12	2nd Chance 4 10	Fast Break 4 13	Bench 30 20
----------------------	-------------------------	------------------------	--------------------------	--------------------------	-------------------

Score tied - 5 times. Lead changed - 1 time.

TP A TO Blk Stl Min

18 3 2 2 15 1 0 1

1

82 15 15 8

9 3 4 0 2 8 2 2 0 0 12 4 1 1 0 0 0 0 0 0 0 0 0 0 0

0

12

5 10

5 200

Deadball Rebounds 4.1

**BYU BASKETBALL 2018-19 BOX SCORES** 

#### Official Basketball Box Score -- Game Totals -- Final Statistics Alabama A&M vs BYU 11/17/18 12:00 am at

#### Alabama A&M 60 • 0-4

			Total	3-Ptr		Rel	ooun	ids							
##	Player		FG-FGA	FG-FGA	FT-FTA	Off	Def	Tot	PF	TP	Α	TO	Blk	Stl	Min
01	Andre Kennedy	f	1-10	0-1	0-0	2	7	9	1	2	1	0	2	0	27
22	Gerron Scissum	f	1-8	0-1	0-0	1	0	1	5	2	2	0	0	0	13
00	Jalen Reeder	g	5-11	1-2	0-0	1	3	4	1	11	1	1	0	0	34
02	Brandon Miller	g	2-8	1-2	0-0	0	4	4	2	5	2	3	0	1	32
34	Walter Jones Jr.	g	2-2	1-1	1-2	0	3	3	4	6	1	3	0	0	24
03	TRE TODD		2-4	1-1	3-4	0	1	1	1	8	2	1	0	0	16
11	Brandon Wright		0-1	0-0	0-0	0	1	1	1	0	0	0	0	1	9
12	Brandon Powell		0-1	0-1	2-2	1	1	2	0	2	0	0	0	0	5
20	Shaquille Seville		2-3	0-0	0-3	0	3	3	3	4	0	0	0	0	11
24	Evan Wiley		7-16	3-8	1-1	3	3	6	3	18	5	1	0	0	24
30	Brandon Houston		1-2	0-0	0-0	0	0	0	0	2	0	0	0	0	5
	Team					2	1	3							
	Totals		23-66	7-17	7-12	10	27	37	21	60	14	9	2	2	200

FG % 1st Half: 9-35 25.7% 2nd half: 14-31 45.2% Game: 23-66 34.8% 3FG % 1st Half: 2-8 25.0% 2nd half: 5-9 55.6% Game: 7-17 41.2% FT % 1st Half: 4-4 100.0 2nd half: 3-8 37.5% Game: 7-12 58.3%

#### BYU 91 • 4-1

ВY	0 91 ● 4-1														
			Total	3-Ptr		Rel	ooun	ıds .							
##	Player		FG-FGA	FG-FGA	FT-FTA	Off	Def	Tot	PF	TP	Α	TO	Blk	Stl	Min
23	CHILDS, Yoeli	f	7-10	0-0	4-4	4	8	12	1	18	4	0	0	0	30
33	NIXON, Dalton	f	4-7	0-1	0-0	3	2	5	2	8	1	0	1	1	20
00	HARDNETT, Jahshire	g	2-6	0-1	1-1	0	3	3	1	5	3	0	0	0	25
02	SELJAAS, Zac	g	5-11	5-8	0-0	0	2	2	2	15	1	1	1	0	23
30	HAWS, TJ	g	9-12	1-2	0-0	0	3	3	2	19	6	1	1	2	25
01	BERGERSEN, Rylan		1-4	1-4	5-9	0	3	3	0	8	0	1	0	1	17
13	MAUGHAN, Taylor		0-1	0-1	0-0	0	1	1	1	0	0	0	0	0	4
21	TROY, Evan		0-1	0-0	0-0	0	1	1	0	0	0	1	0	0	3
24	CANNON, McKay		0-0	0-0	0-0	0	2	2	1	0	0	0	0	0	14
40	LEE, Kolby		0-3	0-1	0-0	0	1	1	2	0	0	0	0	0	6
41	WORTHINGTON, Luke		2-4	0-0	5-6	1	5	6	2	9	1	0	0	0	15
44	HARDING, Connor		3-7	1-4	2-3	0	6	6	1	9	2	0	0	0	18
	Team					2	0	2							
	Totals		33-66	8-22	17-23	10	37	47	15	91	18	4	3	4	200

FG % 1st Half: 16-32 50.0% 2nd half: 17-34 50.0% Game: 33-66 50.0% 3FG % 1st Half: 4-9 44.4% 2nd half: 4-13 30.8% Game: 8-22 36.4% FT % 1st Half: 10-13 76.9% 2nd half: 7-10 70.0% Game: 17-23 73.4%

Deadball Rebounds 2

Officials: Rick Randall,Eric Curry,Verne Harris Technical fouls: Alabama A&M-None. BYU-None. Attendance: 12206 2018-19 Men's Basketball. Round: 0. Alabama A&M vs BYU. Played at .

Score by periods	1st	2nd	Total
Alabama A&M	24	36	60
BYU	46	45	91

Last FG - AAM 2nd-02:27, BYU 2nd-06:45. Largest lead - AAM None, BYU by 40 2nd-06:45. AAM led for 00:00. BYU led for 38:47. Game was tied for 00:53.

In Off 2nd Fast Paint T/O Chance Break Bench 18 4 5 0 34 44 10 12 24 26

Score tied - 0 times. Lead changed - 0 times.

#### Official Basketball Box Score -- Game Totals -- Final Statistics Rice vs BYU 11/21/18 7:00 pm at

#### Rice 78 • 3-3

	,														
			Total	3-Ptr		Rel	oour	ıds							
##	Player		FG-FGA	FG-FGA	FT-FTA	Off	Def	Tot	PF	TP	Α	TO	Blk	Stl	Min
32	Jack Williams	f	3-8	0-1	1-2	1	6	7	3	7	0	0	0	0	25
42	Quentin Millora-Brow	f	1-3	0-0	0-2	1	3	4	2	2	3	2	0	0	25
01	Josh Parrish	g	2-8	0-3	3-3	2	1	3	3	7	2	2	1	0	23
03	Ako Adams	g	5-7	3-5	4-4	0	4	4	4	17	1	1	0	0	24
23	Drew Peterson	g	4-6	1-2	2-2	0	4	4	2	11	1	1	0	0	21
00	Payton Moore		4-6	0-0	1-4	0	0	0	2	9	0	2	0	1	15
02	Trey Murphy III		2-4	2-3	0-0	1	1	2	2	6	1	0	0	0	21
10	Robert Martin		5-13	1-5	1-1	0	3	3	4	12	3	3	1	1	22
24	Chris Mullins		3-8	1-2	0-0	1	2	3	1	7	1	2	0	1	21
35	Tim Harrison		0-1	0-1	0-0	0	0	0	0	0	0	0	0	0	2
	Team					3	2	5							
	Totals		29-64	8-22	12-18	9	26	35	23	78	12	13	2	3	199

FG % 1st Half: 17-31 54.8% 2nd half: 12-33 36.4% Game: 29-64 45.3% 3FG % 1st Half: 5-12 41.7% 2nd half: 3-10 30.0% Game: 8-22 36.4% FT% 1st Half: 4-6 66.7% 2nd half: 8-12 66.7% Game: 12-18 66.7%

Deadball Rebounds

#### BYU 105 • 5-1

			Total	3-Ptr		Rel	oour	ıds							
##	Player		FG-FGA	FG-FGA	FT-FTA	Off	Def	Tot	PF	TP	Α	TO	Blk	Stl	Min
23	CHILDS, Yoeli	f	13-18	1-2	1-1	1	6	7	2	28	5	2	2	1	31
33	NIXON, Dalton	f	1-5	0-1	0-0	3	2	5	1	2	1	0	0	1	23
00	HARDNETT, Jahshire	g	6-7	3-4	5-5	0	3	3	4	20	1	1	0	1	23
02	SELJAAS, Zac	g	2-8	1-5	2-3	1	3	4	0	7	1	1	1	1	28
30	HAWS, TJ	g	6-9	3-5	3-3	0	4	4	2	18	8	1	0	1	31
01	BERGERSEN, Rylan		2-5	0-3	2-2	0	3	3	2	6	3	0	0	0	12
13	MAUGHAN, Taylor		0-0	0-0	0-0	0	0	0	0	0	0	0	0	0	2
21	TROY, Evan		0-1	0-0	0-0	0	0	0	0	0	0	1	0	0	3
24	CANNON, McKay		3-3	1-1	1-1	0	1	1	4	8	1	0	0	0	12
25	BAXTER, Gavin		1-3	0-1	0-0	0	2	2	1	2	1	0	0	0	12
40	LEE, Kolby		2-3	0-0	1-2	1	0	1	1	5	0	0	0	0	3
41	WORTHINGTON, Luke		0-0	0-0	0-0	0	0	0	2	0	0	0	0	0	5
44	HARDING, Connor		3-8	1-6	2-3	1	6	7	1	9	2	0	1	0	16
	Team					0	1	1							
	Totals		39-70	10-28	17-20	7	31	38	20	105	23	6	4	5	201

FG % 1st Half: 21-36 58.3% 2nd half: 18-34 52.9% Game: 39-70 55.7% 3FG % 1st Half: 7-16 43.8% 2nd half: 3-12 25.0% Game: 10-28 35.7% FT % 1st Half: 5-6 83.3% 2nd half: 12-14 85.7% Game: 17-20 85.0%

Deadball Rebounds 1

Officials: Glen Mayberry,Kelly Pfeifer,LArry Spaulding Technical fouls: Rice-None. BYU-None. Attendance: 11631 2018-19 Men's Basketball. Round: 0. BYU vs Rice. Played at .

Last FG - RU 2nd-00:31, BYU 2nd-01:18. Largest lead - RU by 3 1st-11:45, BYU by 31 2nd-02:17. RU led for 02:01. BYU led for 36:00. Game was tied for 01:59.

Score by periods	1st	2nd	Total
Rice	43	35	78
BYU	54	51	105

Off 2nd Fast T/O Chance Break Bench 4 13 6 34 14 8 14 30 Points

Score tied - 4 times. Lead changed - 8 times.

#### Official Basketball Box Score -- Game Totals -- Final Statistics Houston vs BYU 11/24/18 4:00 pm at

#### Houston 76 • 4-0

но	uston /6 ● 4-0														
			Total	3-Ptr		Rel	oour	ıds							
##	Player		FG-FGA	FG-FGA	FT-FTA	Off	Def	Tot	PF	TP	Α	TO	Blk	StI	Min
23	Cedrick Alley Jr.	f	7-11	5-8	0-0	2	4	6	1	19	6	1	1	0	32
24	Breaon Brady	f	8-12	0-0	1-1	3	4	7	4	17	1	3	1	0	22
03	Armoni Brooks	g	1-8	1-5	0-0	0	3	3	4	3	2	2	0	0	38
05	Corey Davis Jr.	g	9-17	3-7	3-3	1	2	3	0	24	4	1	0	3	38
25	Galen Robinson, Jr.	g	1-3	0-2	0-0	0	2	2	4	2	6	0	0	1	23
02	Landon Goesling		0-1	0-1	0-0	0	1	1	0	0	0	0	0	0	6
11	Nate Hinton		3-6	2-3	0-0	0	6	6	3	8	1	1	0	2	23
55	Brison Gresham		1-1	0-0	1-2	2	1	3	3	3	1	0	0	0	18
	Team					3	2	5				3			
	Totals		30-59	11-26	5-6	11	25	36	19	76	21	11	2	6	200

FG % 1st Half: 14-28 50.0% 2nd half: 16-31 51.6% Game: 30-59 50.8% 3FG % 1st Half: 5-12 41.7% 2nd half: 6-14 42.9% Game: 11-26 42.3% FT % 1st Half: 4-5 80.0% 2nd half: 1-1 10.0 Game 5-6 83.0%

#### BYU 62 • 5-2

			Total	3-Ptr		Rel	ooun	ds .							
##	Player		FG-FGA	FG-FGA	FT-FTA	Off	Def	Tot	PF	TP	Α	TO	Blk	StI	Min
23	CHILDS, Yoeli	f	7-15	1-4	1-2	3	6	9	1	16	1	2	0	0	34
33	NIXON, Dalton	f	2-4	0-2	1-2	3	3	6	4	5	4	1	0	0	30
00	HARDNETT, Jahshire	g	2-5	0-2	0-0	0	3	3	1	4	0	2	0	1	23
02	SELJAAS, Zac	g	0-2	0-2	4-5	1	2	3	2	4	4	1	0	0	26
30	HAWS, TJ	g	9-19	6-12	1-1	0	1	1	1	25	3	0	0	1	35
01	BERGERSEN, Rylan		0-2	0-2	0-0	0	1	1	0	0	0	0	0	0	7
24	CANNON, McKay		2-3	1-2	0-0	0	0	0	1	5	1	1	0	1	13
25	BAXTER, Gavin		0-1	0-0	0-0	0	0	0	0	0	0	1	0	0	5
41	WORTHINGTON, Luke		0-1	0-0	2-2	1	0	1	0	2	0	0	0	2	9
44	HARDING, Connor		0-2	0-2	1-2	0	1	1	1	1	0	1	0	0	18
	Team					1	2	3							
	Totals		22-54	8-28	10-14	9	19	28	11	62	13	9	0	5	200

Deadball Rebounds

Officials: Ryan McDaniel, Daryl Gelinas, Kevin Brill Technical fouls: Houston-None. BYU-None. Attendance: 10959

2018-19 Men's Basketball. Round: 0. BYU vs Houston. Played at .

 Score by periods
 1st
 2nd
 Total

 Houston
 37
 39
 76

 BYU
 32
 30
 62

Last FG - UH 2nd-02:59, BYU 2nd-00:45. Largest lead - UH by 21 2nd-02:59, BYU by 2 1st-19:34. UH led for 35:49. BYU led for 01:12. Game was tied for 02:59.

| In Off 2nd Fast | Points | Paint | T/O | Chance Break | Bench | UH | 32 | 12 | 7 | 10 | 11 | BYU | 18 | 16 | 8 | 11 | 8 |

Score tied - 3 times. Lead changed - 5 times.

#### Official Basketball Box Score -- Game Totals -- Final Statistics BYU vs Illinois State 11/28/18 7:02 pm at Doug Collins Court at Redbird Arena

Total 3-Ptr

#### BYU 89 • 5-3

							JO 411								
##	Player		FG-FGA	FG-FGA	FT-FTA	Off	Def	Tot	PF	TP	Α	TO	Blk	Stl	Min
23	CHILDS, Yoeli	f	10-21	3-5	4-6	4	12	16	3	27	6	5	2	1	42
33	NIXON, Dalton	f	3-5	0-1	1-4	4	3	7	4	7	1	2	0	1	26
00	HARDNETT, Jahshire	g	1-7	0-3	7-8	1	2	3	3	9	2	1	0	4	31
02	SELJAAS, Zac	g	3-10	2-7	1-2	1	3	4	0	9	4	0	0	0	35
30	HAWS, TJ	g	6-18	1-8	9-10	1	7	8	4	22	6	2	0	0	40-
24	CANNON, McKay		0-2	0-1	0-0	0	1	1	1	0	1	1	0	0	7
25	BAXTER, Gavin		4-4	0-0	0-3	0	2	2	1	8	0	0	1	0	10
41	WORTHINGTON, Luke		1-1	0-0	0-0	0	2	2	1	2	0	1	0	0	5
44	HARDING, Connor		1-4	0-3	3-3	1	3	4	2	5	0	2	0	0	29
	Team					2	1	3							
	Totals		29-72	6-28	25-36	14	36	50	19	89	20	14	3	6	225

Rehounds

FG % 1st Half: 17-33 51.5% 2nd half: 11-31 35.5% OT: 1-8 12.5% Game: 29-72 40.3% Deadball 3FG % 1st Half: 2-12 16.7% 2nd half: 4-12 33.3% OT: 0-4 0.0% Game: 6-28 21.4% Rebounds FT % 1st Half: 4-7 57.1% 2nd half: 12-18 66.7% OT: 9-11 81.8% Game: 25-36 64.4% 4

#### Illinois State 92 ● 6-2

		Total	3-Ptr		Rel	bour	ıds							
##	Player	FG-FGA	FG-FGA	FT-FTA	Off	Def	Tot	PF	TP	Α	TO	Blk	Stl	Min
10	Fayne, Phil f	7-18	0-0	6-6	5	5	10	4	20	1	0	2	2	38
02	Copeland, Zach g	5-13	2-5	2-2	0	7	7	5	14	7	3	2	0	38
03	Evans, Keyshawn g	5-11	3-7	2-2	0	2	2	5	15	2	3	0	0	31
11	Jefferson, Josh g	4-12	3-9	6-7	0	3	3	2	17	4	1	0	3	36
52	Yarbrough, Milik g	7-13	4-5	1-1	1	7	8	5	19	3	3	0	1	28
00	Gassman, Isaac	0-1	0-0	0-0	1	2	3	0	0	0	0	0	0	5
13	Idowu, Rey	0-3	0-0	0-0	2	1	3	1	0	0	0	0	0	6
22	Chastain, Matt	1-1	0-0	0-0	1	3	4	3	2	1	0	0	1	17
23	Tinsley, William	2-6	1-4	0-0	1	4	5	1	5	0	3	0	0	26
	Team				0	2	2							
	Totals	31-78	13-30	17-18	11	36	47	26	92	18	13	4	7	225

FG % 1st Half: 12-36 33.3% 2nd half: 15-31 48.4% OT: 4-11 36.4% Game: 31-78 39.7% Deadball 3FG % 1st Half: 5-14 35.7% 2nd half: 61-34 46.2% OT: 2-3 66.7% Game: 13-30 43.3% Rebounds FT% 1st Half: 2-2 100.0 2nd half: 11-12 91.7% OT: 4-4 100.0 Game: 17-18 94.4% 1

Officials: John Higgins, Tony Padilla, David Hall Technical fouls: BYU-None. Illinois State-None. Attendance: 6187

Home: #52, Yarbrough (2nd 2:18); #3, Evans (10T 4:26); #2 Copeland (10T 1:28).

Score by periods	1st	2nd	ОТ	Total
BYU	40	38	11	89
Illinois State	31	47	14	92

Last FG - BYU OT-02:55, ILS OT-02:20. Largest lead - BYU by 14 2nd-16:34, ILS by 6 1st-17:02. BYU led for 25:36. ILS led for 11:25. Game was tied for 07:59.

Score tied - 11 times. Lead changed - 10 times.

**BYU BASKETBALL 2018-19 BOX SCORES** 

#### Official Basketball Box Score -- Game Totals -- Final Statistics BYU vs Weber State 12/01/18 7:00 p.m. at Ogden, Utah (Dee Events Center)

#### BYU 103 • 5-4

			Total	3-Ptr		Rel	ooun	ıds							
##	Player		FG-FGA	FG-FGA	FT-FTA	Off	Def	Tot	PF	TP	Α	TO	Blk	Stl	Min
00	HARDNETT, Jahshire	f	11-15	0-0	2-4	1	3	4	3	24	1	1	0	0	32
02	SELJAAS, Zac	f	3-4	1-2	0-0	0	1	1	0	7	1	1	0	0	20
23	CHILDS, Yoeli	С	13-23	2-5	3-7	0	7	7	5	31	3	3	2	0	36
30	HAWS, TJ	g	1-9	0-3	6-7	0	3	3	5	8	3	2	0	0	31
33	NIXON, Dalton	g	3-4	0-1	2-2	0	3	3	3	8	2	4	0	0	17
01	BERGERSEN, Rylan		1-3	1-2	0-0	0	0	0	1	3	0	0	0	0	6
21	TROY, Evan		0-0	0-0	0-0	0	0	0	0	0	0	0	0	0	0+
24	CANNON, McKay		3-3	1-1	0-0	1	2	3	1	7	3	0	0	1	22
25	BAXTER, Gavin		0-0	0-0	0-0	0	0	0	3	0	0	1	0	0	5
41	WORTHINGTON, Luke		3-5	0-0	1-2	1	4	5	0	7	0	0	0	0	14
44	HARDING, Connor		3-3	0-0	2-2	1	4	5	5	8	1	0	0	0	17
	Team					2	2	4							
	Totals		41-69	5-14	16-24	6	29	35	26	103	14	12	2	1	200

FG % 1st Half: 19-34 55.9% 2nd half: 22-35 62.9% Game: 41-69 59.4% Deadball 3FG % 1st Half: 1-6 16.7% 2nd half: 4-8 50.0% Game: 5-14 35.7% Rebounds FT % 1st Half: 7-10 70.0% 2nd half: 9-14 64.3% Game: 16-24 66.7% 2

#### Weber State 113 ● 5-2

			Total	3-Ptr		Rel	ooun	ds							
##	Player		FG-FGA	FG-FGA	FT-FTA	Off	Def	Tot	PF	TP	Α	TO	Blk	Stl	Min
05	JOHN, Cody	f	8-15	0-3	6-9	2	6	8	3	22	0	1	0	0	32
23	CHAPMAN, Brekkott	f	4-9	3-7	2-2	1	7	8	4	13	5	0	1	3	27
44	BRAXTON, Zach	С	3-6	0-0	4-7	4	7	11	4	10	0	1	0	0	22
10	HARDING, Jerrick	g	11-17	4-6	4-4	1	3	4	5	30	1	2	0	2	28
12	BARNES, Israel	g	3-9	1-4	1-2	0	1	1	3	8	2	0	0	0	24
00	NERO, Caleb		3-5	1-1	5-8	0	0	0	0	12	3	0	0	3	20
02	NELSON, Ricky		1-2	0-1	2-2	0	0	0	1	4	4	1	0	0	19
11	KOZAK, Michal		4-7	2-3	4-4	1	2	3	2	14	1	1	3	0	26
13	KUPSAS, Donatas		0-0	0-0	0-0	0	0	0	0	0	0	0	0	0	2
	Team					0	2	2							
	Totals		37-70	11-25	28-38	9	28	37	22	113	16	6	4	8	200

FG % 1st Half: 15-36 41.7% 2nd half: 22-34 64.7% Game: 37-70 52.9% 3FG % 1st Half: 6-16 37.5% 2nd half: 5-9 55.6% Game: 11-25 44.0% FT % 1st Half: 11-14 78.6% 2nd half: 17-24 70.8% Game: 28-38 73.7%

Officials: Shawn Lehigh, Deldre Carr, Levon Zakarian Technical fouls: BYU-None. Weber State-None. Attendance: 9731

Score by periods	1st	2nd	Total
BYU	46	57	103
Weber State	47	66	113

Last FG - BYU 2nd-00:12, WSU 2nd-00:38. Largest lead - BYU by 6 1st-04:01, WSU by 15 2nd-09:16. BYU led for 11:38. WSU led for 24:38. Game was tied for 03:44.

| In Off 2nd Fast | Points Paint T/O Chance Break Bench | BYU 62 5 4 6 25 | WSU 42 16 12 6 30 |

Score tied - 8 times. Lead changed - 15 times.

BYU BASKETBALL 2018-19 SEASON STATS

# THE STAT CREW SYSTEM BYU Combined Team Statistics (as of Dec 01, 2018) All games

RECORD:	OVERALL	HOME	AWAY	NEUTRAL
ALL GAMES	5-4	5-1	0-3	0-0
CONFERENCE	0-0	0-0	0-0	0-0
NON-CONFERENCE	5-4	5-1	0-3	0-0

					Total		3-Poi	nt	F-Thro	W		Rebou	nds									
##	Player	gp-gs	min	avg	fg-fga	fg%	3fg-fga	3fg%	ft-fta	ft%	off	def	tot	avg	pf	dq	а	to	blk	stl	pts	avg
23	CHILDS, Yoeli	9-9	296	32.9	80-153	.523	9-27	.333	29-41	.707	22	85	107	11.9	24	2	31	19	11	5	198	22.0
30	HAWS, TJ	9-9	294	32.7	47-104	.452	17-50	.340	29-34	.853	3	38	41	4.6	20	1	45	16	2	9	140	15.6
00	HARDNETT, Jahshire	9-9	246	27.3	39-79	.494	6-23	.261	29-35	.829	4	24	28	3.1	16	0	21	12	0	11	113	12.6
02	SELJAAS, Zac	9-9	223	24.8	22-58	.379	16-43	.372	10-14	.714	4	23	27	3.0	11	0	16	8	5	3	70	7.8
44	HARDING, Connor	9-0	173	19.2	21-47	.447	5-25	.200	17-25	.680	5	34	39	4.3	16	1	10	6	3	4	64	7.1
33	NIXON, Dalton	9-8	185	20.6	23-50	.460	1-14	.071	13-19	.684	19	22	41	4.6	28	1	14	11	2	4	60	6.7
01	BERGERSEN, Rylan	8-0	75	9.4	9-24	.375	4-16	.250	10-16	.625	0	11	11	1.4	4	0	3	2	1	2	32	4.0
24	CANNON, McKay	9-0	118	13.1	11-24	.458	4-15	.267	2-3	.667	1	9	10	1.1	14	0	12	6	0	3	28	3.1
25	BAXTER, Gavin	8-0	88	11.0	10-17	.588	0-1	.000	4-9	.444	6	12	18	2.3	15	0	2	2	7	0	24	3.0
41	WORTHINGTON, Luke	9-1	77	8.6	6-15	.400	0-0	.000	9-12	.750	4	17	21	2.3	14	0	2	1	1	4	21	2.3
40	LEE, Kolby	6-0	26	4.3	4-13	.308	0-3	.000	2-4	.500	3	4	7	1.2	6	0	1	1	0	0	10	1.7
21	TROY, Evan	5-0	13	2.6	1-3	.333	0-0	.000	0-0	.000	0	4	4	8.0	0	0	0	2	0	0	2	0.4
13	MAUGHAN, Taylor	4-0	10	2.5	0-2	.000	0-2	.000	0-0	.000	0	1	1	0.3	1	0	0	0	0	0	0	0.0
	Team										12	15	27					2				
	Total	9	1824		273-589	.463	62-219	.283	154-212	.726	83	299	382	42.4	169	5	157	88	32	45	762	84.7
	Opponents	9	1825		245-604	.406	76-213	.357	126-179	.704	89	266	355	39.4	197	8	136	99	26	44	692	76.9

TEAM STATISTICS	BYU	OPP
SCORING	762	692
Points per game	84.7	76.9
Scoring margin	+7.8	-
FIELD GOALS-ATT	273-589	245-604
Field goal pct	.463	.406
3 POINT FG-ATT	62-219	76-213
3-point FG pct	.283	.357
3-pt FG made per game	6.9	8.4
FREE THROWS-ATT	154-212	126-179
Free throw pct	.726	.704
F-Throws made per game	17.1	14.0
REBOUNDS	382	355
Rebounds per game	42.4	39.4
Rebounding margin	+3.0	-
ASSISTS	157	136
Assists per game	17.4	15.1
TURNOVERS	88	99
Turnovers per game	9.8	11.0
Turnover margin	+1.2	-
Assist/turnover ratio	1.8	1.4
STEALS	45	44
Steals per game	5.0	4.9
BLOCKS	32	26
Blocks per game	3.6	2.9
ATTENDANCE	70489	27012
Home games-Avg/Game	6-11748	3-9004
Neutral site-Avg/Game	-	0-0

Score by Periods	1st	2nd	OT	Totals
BYU	362	389	11	762
Opponents	298	380	14	692


Date	Opponent		Score	Att.
11/06/18	at Nevada	L	70-86	11094
11/09/18	UTAH VALLEY	W	75-65	14628
11/13/18	NORTHWESTERN ST.	W	82-57	10886
11/15/18	ORAL ROBERTS	W	85-65	10179
11/17/18	ALABAMA A&M	W	91-60	12206
11/21/18	RICE	W	105-78	11631
11/24/18	HOUSTON	L	62-76	10959
11/28/18	at Illinois State	Lot	89-92	6187
12/01/18	at Weber State	L	103-113	9731

<sup>\* =</sup> Conference game


BYU BASKETBALL BROADCAST ROSTER



**#0 JAHSHIRE HARDNETT** 6-0 | 185 | Junior | Guard Gulfport, Mississippi | Chipola College



#1 RYLAN BERGERSEN 6-6 | 200 | Sophomore | Guard Boise, Idaho | Link Year



#2 ZAC SELJAAS 6-7 | 215 | Junior | Guard Bountiful, Utah | Bountiful HS



#4 NICK EMERY 6-2 | 185 | Junior | Guard Alpine, Utah | Lone Peak HS



#10 JESSE WADE 6-1 | 175 | Sophomore | Guard Kaysville, Utah | Gonzaga



#13 TAYLOR MAUGHAN 6-4 | 200 | Junior | Guard Fullerton, California | BYU-Hawaii



#21 EVAN TROY
6-5 | 180 | Junior | Guard
Longview, Washington | Mark Morris HS



#23 YOELI CHILDS 6-8 | 225 | Junior | Forward South Jordan, Utah | Bingham HS



**#24 MCKAY CANNON** 6-0 | 185 | Senior | Guard Shelley, Idaho | Weber State



#25 GAVIN BAXTER 6-9 | 210 | Freshman | Forward Provo, Utah | Timpview HS



#30 TJ HAWS 6-4 | 170 | Junior | Guard Alpine, Utah | Lone Peak HS



#33 DALTON NIXON 6-7 | 215 | Junior | Forward Orem, Utah | Orem HS



**#40 KOLBY LEE**6-9 | 240 | Freshman | Forward
Meridian, Idaho | Rocky Mountain HS



#41 LUKE WORTHINGTON 6-10 | 235 | Senior | Forward Mequon, Wisconsin | Homestead HS



**#44 CONNOR HARDING** 6-6 | 185 | Freshman | Guard Pocatello, Idaho | Highland HS



**DAVE ROSE** Head Coach (13th season)