

UTAH STATE FOOTBALL

12 Conference Championships • 12 Bowl Games • 11 NFL Draft Picks Since 2011 • 54 All-Mountain West Selections (2013-17)

/// 2018 SCHEDULE/RESULTS ///

DATE	OPPONENT	TV TI	ME/RESULT
A 31	at #11 Michigan State	Big Ten Net	. L, 31-38
S 8	NEW MEXCIO STATE	Facebook	W, 60-13
S 13	TENNESSEE TECH	Facebook	W, 73-12
S 22	AIR FORCE*	ESPN2	W, 42-32
05	at BYU	ESPN2	7 pm
O 13	UNLV*	Facebook	2 pm
O 20	at Wyoming*	AT&T Sports	12:30 pm
O 27	NEW MEXICO*	Facebook	2 pm
N 3	at Hawaiʻi*	Spectrum	10 pm
N 10	SAN JOSÉ STATE*	Facebook	2 pm
N 17	at Colorado State*	AT&T Sports	Noon
N 24	at Boise State*	ESPN Net.	TBA
D 1	MW Championship	TBA	TBA

* Mountain West Game

· Play-by-Play

All times Mountain. Home games in BOLD CAPS.

/// GAME 5 INFORMATION ///

TV: ESPN2	
• Play-by-Play	Mark Neely
Analyst	John Congemi
Reporter	Quinet Kessenich

RADIO: AGGIE SPORTS NETWORK

ridy-by-ridy	, ocon canala
• Analyst	Kevin White
• Online	1280thezone.com / Tunein.com
• National	Sirius 137 / XM 202 / Internet 962

SOCIAL MEDIA: #AGGIESALLTHEWAY

• Twitter/Instagran	n @USUFootball
• Facebook	USUFootball
YouTube	UtahStateFootball
• Live Stats Ut	ahState,Statbroadcast.com

/// AGGIE RADIO NETWORK ///

• Every Utah State football game can be heard live on the Aggie Radio Network. **Scott Garrard** serves as the play-by-play announcer, while former USU quarterback **Kevin White** (1988-89) will provide color analysis. Games can also be heard on the Internet (www.UtahStateAggies. com) by clicking on the 'Listen Live' link, as well as on the Tuneln App.

Salt Lake City
 Logan
 Cache Valley
 Montpelier, ID
 Price
 Green River
 KZNS (1280 AM/97.5 FM)
 KBLU-LP (92.3 FM)
 KACH (1340 AM/105.5 FM)
 KVSI (1450 AM/101.7 FM)
 KRPX (95.3 FM)
 KRPX (102.7 FM)

MoabKRPX (100.3 FM)OrangevilleKRPX (95.9 FM)

THE

AGGIES CONCLUDE NON-CONFERENCE PLAY AT BYU FRIDAY NIGHT

Game will be televised nationally on ESPN2.



Utah State is averaging 51.5 points and 471.5 yards of total offense in four games this season. The Aggies, who rank fourth in the nation in scoring and 30th in total offense, have the second-most scoring drives in the nation of less than one minute with nine.

/// THE MATCHUP ///

UTAH STATE (3-1, 1-0 MW) **vs. BYU** (3-2)

Friday, Oct. 5, 2018 • 7 p.m. (MT) • Provo, Utah • LaVell Edwards Stadium (63,470)

UTAH STATE AGGIES

2018 Record: 3-1, 1-0 Mountain West

Last Game: Sept. 22, 2018 • W. 42-32 vs. Air Force

Head Coach: Matt Wells

• School Record: 37-33 (6th year

• Career Record: 37-33 (6th year)

• Non-Conference Record: 13-16 (6th year)

• vs. BYU: 2-3

Scott Carrard

Statistical Leaders

• **Rush**: Gerold Bright (40-288, 4 TD)

• Pass: Jordan Love (90-135, 1,070, 5 TD, 3 INT)

• Rec.: Ron'quavion Tarver (22-228)

• Def.: David Woodward (40 TKL, 1.0 TFL)

BYU COUGARS

2018 Record: 3-2, Independent Last Game: Sept. 29, 2018 • L, 35-7 at No. 11 Washington

Head Coach: Kalani Sitake

• School Record: 16-15 (3rd year)

• Career Record: 16-15 (3rd vear)

• Non-Conference Record: 16-15 (6th year)

• vs. Utah State: 1-1

Statistical Leaders

• Rush: Squally Canada (68-335, 5 TD)

• Pass: Tanner Mangum (85-137, 772, 3 TD, 2 INT)

• Rec.: Aleva Hifo (15-151)

• Def.: Sione Takitaki (31 TKL, 3.0 TFL)

/// KICKOFF COVERAGE ///

- Utah State (3-1, 1-0 MW) concludes non-conference play at BYU (3-2) on Friday, Oct. 5, at 7 p.m., in a nationally televised game on ESPN2. USU is 36-48-3 all-time against the Cougars, including a 17-28-1 road record.
- Utah State head coach **Matt Wells** is 2-3 all-time against BYU and is the first Aggie coach to have multiple wins against the Cougars since **Bruce Snyder** (1976-82) posted a 2-5 record against BYU with wins in 1978 and 1982.
- Utah State, which is 6-0 under **Wells** following a bye week, is looking to start a season 4-1 for the first time under **Wells** and for the first time since 2012.
- Utah State posted a 40-24 home win against BYU last season, highlighted by seven forced turnovers. Overall, USU has won two of the last four and three of the last eight games in the series. Prior to that, BYU won 10 straight and 20 of the previous 21 games played in the series.
- Utah State's last win at BYU (35-20) on Oct. 3, 2014, snapped a 17-game road losing streak to the Cougars that dated back to 1978. Overall, USU has played well in Provo in three of its last four games as it lost back-to-back outings by a field goal to BYU in 2012 (6-3) and 2011 (27-24).
- Utah State and BYU spent 37 years as conference foes as members of the Rocky Mountain Athletic Conference from 1922-37 and the Mountain States/Skyline Conference from 1938-61. As conference foes, USU was 21-13-3 (.608) against BYU.
- Utah State ranks among the top 40 teams in the nation in 20 different statistical categories, including ranking fourth in scoring offense (51.5 points per game), fifth in kickoff returns (34.29 yards per return), 10th in defensive touchdowns (2), 13th in turnovers forced (10) and 14th in tackles for loss (8.5 per game). USU also ranks second in the nation with nine scoring drives on the season of less than 60 seconds, but also has five scoring drives of 10-plus plays and 10 scoring drives that have covered at least 70 yards.
- Utah State has scored 30-plus points in each of its first four games for the first time in school history. USU has also scored 40-plus points in each of its last three games.





/// COACHING STAFF ///

HEAD COACH MATT WELLS

 Years Coached: Sixth Season Utah State, 1996 Alma Mater: · Career Record: 37-33 (.529) • Record at Utah State: 37-33 (.529)

 Mountain West Record: 24-17 (.585) · Bowl Record: 2-2 (.500)

ASSISTANT COACHES/STAFF

- Frank Maile (Assistant Head Coach/Co-DC/DL)
- Keith Patterson (Defensive Coordinator/S)
- David Yost (Offensive Coordinator/QB)
- Jovon Bouknight (Outside Receivers)
- Julius Brown (Defensive Backs)
- Stacy Collins (Inside Linebackers)
- Steve Farmer (Offensive Line)
- DeAndre Smith (Running Backs)
- Uani 'Unga (Outside Linebackers)
- Luke Wells (Tight Ends/Inside Receivers)
- Waga Damuni (Asst. AD for Football Operations)
- Zach Nyborg (Director of Player Personnel)
- Dave Kragthorpe (Special Asst. to Head Coach)
- John Cannova (Offensive Administrative Assistant)
- Chuckie Keeton (Offensive Graduate Assistant)
- Al Lapuaho (Defensive Graduate Assistant)
- Conor Dubin (Defensive Graduate Assistant)
- Justin Udy (Defensive Administrative Assistant)
- Worth Gregory (Special Teams Admin. Assistant)
- Jason Shumaker (Senior Analyst for Special Teams)
- Dave Scholz (Strength & Conditioning)
- Mike Williams (Athletics Trainer)
- Mike Bair (Equipment)
- Bill Garren (Video)

/// TEAM INFORMATION ///

• 2018 Record:	3-1
• MW Record (Finish):	1-0
 Ranking (AP/Coaches): 	NA
 Lettermen Returning: 	47 (O-19, D-26, S-2)
• Lettermen Lost:	19 (O-10, D-8, S-1)
Starters Returning:	18 (O-9, D-9)
Starters Lost:	4 (O-2, D-2)
Offensive Starters Returning:	9

OL Roman Andrus; OL Rob Castaneda; OL Quin Ficklin; OL Moroni Iniguez; QB Jordan Love; WR Jordan Nathan; TE Dax Raymond; WR Ron'quavion Tarver; OL Sean Taylor.

Defensive Starters Returning:

DE Adewale Adeoye; DE Devon Anderson; LB

Chase Christiansen; S Gaje Ferguson; CB Cameron Haney; S Ja'Marcus Ingram; LB Suli Tamaivena; LB Justus Te'i; NG Christopher 'Unga.

/// TEAM HISTORY ///

First Year of Football:	1892
Record (Years):	543-541-31 (120)
• Mountain West Record (Years):	24-17 (6)
• Conference Championships (Le	ast): 12 (2012)
All-Time Bowl Record:	4-8

/// STADIUM INFORMATION ///

Name: Merlin Olsen Field at Maverik Stadium Capacity: 25,100 Surface: AstroTurf · Record: 144-105 Year Built: 1968

MEDIA RELATIONS CONTACTS

 Associate Athletics Director for Media Relations Doug Hoffman (435-797-3714 office, 435-881-8011 cell, doug.hoffman@usu.edu) handles all media requests for the Utah State football program, along with Assistant Media Relations Coordinator Wade Denniston (435-797-1361 office, 435-787-8587 cell, wade.denniston@usu.edu).

WEEKLY PRESS CONFERENCE

• Utah State head coach Matt Wells will hold his weekly press conference every Monday during the season at 11:30 a.m. MT. Selected players will also be available. Live streaming of the press conference will be made available at UtahStateAggies.com.

PRACTICE SCHEDULE / INTERVIEW REQUESTS

• Practices are closed to the media. Requested coaches and players will be available for post-practice interviews on Tuesdays and Wednesdays for Saturday games. There is no media availability following Monday, Thursday and Friday practices. All player and assistant coaching staff interview requests should be directed to Doug Hoffman. Personal phone numbers will not be made available to media. Players have been instructed not to conduct interviews when contacted without prior approval from the media relations staff.

POST-GAME INTERVIEW POLICY

 The Utah State locker room is closed at all times. Requested players will be available in the Spetman Auditorium on the second floor of the Jim & Carol Laub Athletics-Academics Complex immediately following head coach Matt Wells' post-game press conference. Live streaming of each post-game press conference will be made available at UtahStateAggies.com. Postgame interviews on the road will be held in accordance with the host school's procedures.

CREDENTIALS AND PARKING

• Requests for working credentials for the 2017 Utah State football season must be sent to Doug Hoffman. Media parking is located in the C lot on the north side of Maverik Stadium.

PRESS BOX AND GAMEDAY SERVICES

· Access to the press level (fifth floor) of the West Stadium Center is located on the northwest side of Maverik Stadium. A pregame meal will be served approximately one hour prior to kickoff. Packets with pregame information will be distributed in advance of kickoff on game day. Play-by-play, quarter, halftime and final statistics, along with coach and player quotes, are all regular services on game day. Stat monitors with live, updated statistics are provided for radio and television, while print media can access the same information with their computers utilizing GameTracker and StatBroadcast.

PHOTOGRAPHERS' ACCESS

• Photographers have access to both the press level (fifth floor) of the West Stadium Center and the Spetman Auditorium on the second floor of the Jim & Carol Laub Athletics-Academics Complex. The Spetman Auditorium is not available until one hour prior to kickoff each game day.

UTAHSTATEAGGIES.COM

· For updated statistics, rosters, game notes and all Aggie news on the Internet, go to the official Utah State Athletics website at UtahStateAggies.com. For those out of range of the Aggie Sports Network's radio broadcast, live audio of every game is available through UtahStateAggies.com's All-Access.

· Follow all of the Aggie coaches and the program on Twitter: Matt Wells @CoachWellsUSUFB; Frank Maile @coachfrankmaile; Keith Patterson @coachp USU; Jovon Bouknight @CoachBouknight; Julius Brown @CoachBrown_USU; Stacy Collins @CoachCollinsUSU; Steve Farmer @CoachFarmerUSU; DeAndre Smith @coachDLSmith1; Uani 'Unga @Uani-Unga; Luke Wells @coachlukewells and @USUFootball.

	/// MEDIA SCHEDULE - BYU WEEK ///											
MONDAY	TUESDAY	WEDNESDAY	THURSDAY	FRIDAY	SATURDAY							
Press Conference 11:30 - Players 11:45 - Matt Wells	Practice Requested players and assistant coaches available	Practice Practice is Closed. No Availability.	Practice Practice is Closed. No Availability.	vs. BYU Kickoff - 7 pm ESPN2	No Availability.							
Practice Practice is Closed. No Availability.	after practice. Matt Wells Radio			Post Game Coach Wells and requested play- ers available in	SUNDAY No Availability.							
	Show 7 p.m.			the designated media area.								





2018 UTAH STATE FOOTBALL DEPTH CHART

OFFE	NSI	E
X-WR	1 17	Ron'quavion Tarver (6-3, 215, Sr., 2L) Taylor Compton (5-8, 175, So., SQ)
H-WR -or- -or-	16 11 12	Jordan Nathan (5-8, 180, So., 1L) Aaren Vaughns (5-7, 185, Sr., 1L) DJ Nelson (5-9, 200, Sr., 3L)
LT -or-	76 72	Roman Andrus (6-4, 310, Sr., 1L) Alfred Edwards (6-7, 310, Fr., RS)
LG -or-	68 76	Moroni Iniguez (6-2, 320, Jr., 1L) Roman Andrus (6-4, 310, Sr., 1L)
С	51 58	Quin Ficklin (6-2, 300, Sr., 1L) Demytrick Ali'fua (6-3, 310, So., 1L)
RG	70 60	Rob Castaneda (6-4, 305, Sr., 1L) Wyatt Bowles (6-4, 280, Fr., HS)
RT	52 78	Sean Taylor (6-5, 300, Sr., 1L) Jacob South (6-5, 300, Fr., HS)
Y-TE	87 88	Dax Raymond (6-5, 250, Jr., 2L) Carson Terrell (6-4, 245, So., 1L)
Z-WR	21 81 19	Jalen Greene (6-2, 205, Sr., TR) Savon Scarver (5-11, 185, So., 1L) Deven Thompkins (5-7, 155, Fr., HS)
RB -or-	8 5	Gerold Bright (5-9, 195, Jr., 2L) Darwin Thompson (5-8, 200, Jr., JC)
QB	3 6	Jordan Love (6-4, 225, So., 1L) Henry Colombi (6-3, 205, Fr., RS) Andrew Peasley (6-3, 195, Fr., HS)

DEFE	NSI	<u> </u>
DE	55 93	Adewale Adeoye (6-3, 275, Sr., 2L) Jacoby Wildman (6-2, 265, Jr., 2L)
NG	96 94 90	Christopher 'Unga (6-0, 295, Jr., 2L) Caden Andersen (6-2, 290, So., SQ) Ritisoni Fata (6-1, 2980, So., 1L)
DE	44 91 24	Fua Leilua (6-2, 285, Jr., RS) Devon Anderson (6-1, 280, Jr., 1L) Dalton Baker (6-4, 265, Jr., 2L)
OLB	10 47	Tipa Galeai (6-5, 230, Jr., RS) Logan Lee (6-3, 270, So., 1L)
ILB	9 51 39	David Woodward (6-2, 235, So., 1L) Justus Te'i (6-3, 235, Jr., 2L) Maika Magalei (6-2, 235, So., 1L)
ILB -or-	48	Chase Christiansen (6-1, 230, \$r., 2L) Suli Tamaivena (6-0, 230, \$r., 1L)
Oi	42 33	
OLB		
	33 3	Kevin Meitzenheimer (5-11, 225, So., 11 Jontrell Rocquemore (6-1, 210, Sr., 3L)
OLB	33 3 15 7	Kevin Meitzenheimer (5-11, 225, So., 11 Jontrell Rocquemore (6-1, 210, Sr., 3L) Baron Gajkowski (6-1, 205, So., 1L) DJ Williams (5-9, 180, Jr., JC)
OLB CB	33 3 15 7 6 25	Kevin Meitzenheimer (5-11, 225, So., 11 Jontrell Rocquemore (6-1, 210, Sr., 3L) Baron Gajkowski (6-1, 205, So., 1L) DJ Williams (5-9, 180, Jr., JC) Cameron Haney (5-11, 180, Jr., 2L) Shaq Bond (5-10, 185, So., JC)
OLB CB S	33 3 15 7 6 25 26 23	Kevin Meitzenheimer (5-11, 225, So., 1i Jontrell Rocquemore (6-1, 210, Sr., 3L) Baron Gajkowski (6-1, 205, So., 1L) DJ Williams (5-9, 180, Jr., JC) Cameron Haney (5-11, 180, Jr., 2L) Shaq Bond (5-10, 185, So., JC) Chase Nelson (5-9, 195, So., SQ) Gaje Ferguson (6-0, 210, Sr., 2L)

SPEC	IAL	ISTS
P		Taylor Hintze (6-1, 200, Jr., TR) Zach Lee (5-11, 195, Jr., SQ)
PK/K		Dominik Eberle (6-2, 195, Jr., 1L) Taylor Hintze (6-1, 200 Jr., TR)
LS		Brandon Pada (5-10, 205, So., SQ) Chance Nelson (6-3, 220, Jr., JC)
HLD		DJ Nelson (5-9, 200, Sr., 3L) Chase Nelson (5-9, 195, So., SQ)
PR	16 11	Jordan Nathan (5-8, 180, So., 1L) Aaren Vaughns (5-7, 185, Sr., 1L)
KOR	81 21	Savon Scarver (5-11, 185, So., 1L) Jalen Greene (6-2, 205, Sr., TR)
BOLD	= R	eturning Starter

	CAREER GAMES/STARTS				
13		11	Aaren Vaughns, Sr., WR 16/1	26	Chase Nelson, R-Fr., S 4/0
8	9 Aaron Dalton, Sr., P 38/0	88	Carson Terrell, So., TE 16/0	57	Brandon Pada, So., LS 4/0
3.	4 Justen Hervey, Sr., RB	52	Sean Taylor, Sr., OL 15/15	19	Deven Thompkins, Fr., WR 4/0
5	6 Gasetoto Schuster, Sr., NG 35/5	68	Moroni Iniguez, Jr., OL 15/14	5	Darwin Thompson, Jr., RB 4/0
3	Jontrell Rocquemore, Sr., S 34/10	66	KJ Uluave, Sr., OL	30	Andre Grayson, R-Fr., CB 3/0
4		31	Chance Parker, Jr., S	13	Devin Heckstall, Jr., WR 3/0
Ιi	Ron'quavion Tarver, Sr., WR 29/23	42	Suli Tamaivena, Sr., LB 14/13	92	Zach Lee, Jr., P 3/0
4		15	Baron Gajkowski, So., S	97	Jake Pitcher, So., DE
6		9	David Woodward, So., LB	29	Morian Walker Jr., So., RB
5		47	Logan Lee, So., DE	85	Emerson Woods, Sr., TE
9		32	Braxton Gunther, So., S	64	Heneli Avendano, Fr., OL
2				89	Travis Boman, So., TE
8		40	Ofa Latu, Sr., LB	60	Wyatt Bowles, Fr., OL
2		22	Eltoro Allen, Sr., RB		Hanry Colombi D. Fr. O.D. 2/0
- 1	t t	90	Ritisoni Fata, So., NG 10/2	3	Henry Colombi, R-Fr., QB
8		33	Kevin Meitzenheimer, So., LB 10/0	82	Preston Curtis, R-Fr., WR
5		20	Tre Miller, So., RB 10/0	77	Andy Koch, Fr., OL
9		75	Ty Shaw, So., OL 8/0	79	Wade Meacham, Fr., OL 2/0
4	·	17	Taylor Compton, So., WR 6/0	6	Andrew Peasley, Fr., QB 2/0
6		53	Braden Harris, Jr., LB 5/0	65	Karter Shaw, Fr., OL 2/0
9	1 5 7 7	69	Jake Templeton, Sr., OL 5/0	/8	Jacob South, Fr., OL 2/0
7		25	Shaq Bond, So., S	74	Chandler Dolphin, R-Fr., OL 1/0
71		72	Alfred Edwards, R-Fr., OL 4/4	34	Daniel Langi, R-Fr., LB 1/0
5	1 Quin Ficklin, Sr., OL 17/17	10	Tipa Galeai, R-Jr., LB 4/4	43	Simian Matagi, Fr., LB 1/0
11		21	Jalen Greene, Sr., WR 4/4	67	Connor Meyers, So., OL 1/0
5		44	Fua Leilua, R-Jr., DE 4/4	54	Eric Munoz, Jr., LB 1/0
8	1 Savon Scarver, So., WR 17/0	7	DJ Williams, Jr., CB 4/4	83	Tim Patrick Jr., Fr., WR 1/0
2		94	Caden Andersen, So., NG 4/0	36	Christian Nash, Fr., S 1/0
110		59	Connor Coles, So., PK	80	Jackson Prince, Fr., WR 1/0
9		37	Jarrod Green, R-Fr., CB	41	Elijah Shelton, Fr., LB
3	· · ·	63	Taylor Hintze, Jr., PK	95	Keith Tambe, So, DE 1/0
2	7 Deante Fortenberry, Sr., CB 16/1	14	Zahodri Jackson, R-Fr., CB	56	Siotame Uluave, So., OL
_	7 Deather offenberry, off., CD	14	Zarioaii Jackson, K-II., CD 4/0	50	siorarrie diaave, so., ot 1/0
P					
5		63	Taylor Hintze Highnt-ze	92	Hale Motu'apuaka Huh-lay Mow-too-uh-poo-uh-kuh
5	8 Demytrick Ali'ifúa Ah-lee-ee-foo-uh	68	Moroni Iniguez More-own-i E-knee-gez	3	Jontrell Rocquemore Rock-uh-more
9	1 Devon Anderson Duh-von	31	Zahodri Jackson Zuh-haad-ree	81	
2		34		56	
6					
1 -		1		l i l	
		1		51	
			Simian Matagi Sim-pe-un Matah aga		
- 1	0 Pitisoni Fata Paa-taa-sony Fah-tuh	1	Wade Meacham Ma chum		
1 '					
- 1	,				
P 5 5 9 2	PRONUNCIATION GUIDE 5 Adewale Adeoye Ada-wally A-day-a-way 8 Demytrick Ali'ifua	63 68 31	Taylor Hintze Highnt-ze Moroni Iniguez More-own-i E-knee-gez	92	Hale Motu'apuaka Huh-lay Mow-too-uh-poo-uh-k Jontrell Rocquemore Rock-uh-mo Savon Scarver Say-vo Gasetoto Schuster Na-s-eh-toe-to

33 Kevin Meitzenheimer Met-zen-hi-mur



Tipa Galeai Tee-puh Nah-lay-eye

Siotame Uluave .. See-o-tah-may Oo-lou-a-vay

2018 UTAH STATE FOOTBALL ROSTERS



ALPHABETICAL		<u>NUI</u>	MERICAL						
No. Name	Pos.		Name	Pos.	Ht.	Wt.	CI.		Hometown (High School/Last School)
55 Adeoye, Adewale	DE	1	Ron'quavion Tarver	WR	6-3	215	Sr.	2L	Belle Glade, Fla. (Glades Central HS/Fort Scott CC)
58 Ali'ifua, Demytrick	OL	2	Ja'Marcus Ingram	СВ	6-1	195	So.	1L	Dallas, Texas (South Oak Cliff HS)
22 Allen, Eltoro	RB	3	Henry Colombi	QB	6-3	205	Fr.	RS	Hollywood, Fla. (Chaminade Madonna College Prep)
94 Andersen, Caden	NG	3	Jontrell Rocquemore	S	6-1	210	Sr.	3L	McKinney, Texas (McKinney HS)
91 Anderson, Devon	DE	4	Aaron Wade	S	6-1	210	Sr.	3L	Lithia, Fla. (Newsome HS)
76 Andrus, Roman	OL CB	5	Darwin Thompson	RB	5-8	200	Jr.	JC	Jenks, Okla. (Jenks HS/Northeastern Oklahoma A&M)
28 Anyanwu, Michael		6	Cameron Haney	CB	5-11	180	Jr.	2L	Los Angeles, Calif. (Cathedral HS)
64 Avendano, Heneli 24 Baker, Dalton	OL DE	6	Andrew Peasley	QB CB	6-3	195	Fr.	HS	La Grande, Ore. (La Grande HS)
89 Boman, Travis	TE	7 8	DJ Williams	CB RB	5-9 5-9	180 195	Jr. Jr.	JC 2L	Smyrna, Tenn. (Smyrna HS/Independence CC)
25 Bond, Shaq	S	9	Gerold Bright David Woodward	LB	6-2	235	So.	1L	Pensacola, Fla. (Escambia HS) Olympia, Wash. (Olympia HS)
60 Bowles, Wyatt	OL	10	Tipa Galeai	LB	6-5	230	Jr.	RS	Euless, Texas (Trinity HS/TCU)
8 Bright, Gerold	RB	10	Jordan Love	QB	6-4	225	So.	1L	Bakersfield, Calif. (Liberty HS)
70 Castaneda, Rob	OL	11	Jordan Hayes	S	6-1	205	So.	RS	Bountiful, Utah (Bountiful HS/Mesa CC)
48 Christiansen, Chase	LB	11	Aaren Vaughns	WR	5-7	185	Sr.	1L	Altadena, Calif. (Charter Oak HS/Mt. San Antonio JC)
59 Coles, Connor	PK	12	DJ Nelson	WR	5-9	200	Sr.	3L	Logan, Utah (Logan HS)
3 Colombi, Henry	QB	13	Devin Heckstall	WR	6-5	205	Jr.	JC	Baltimore, Md. (Mount Saint Joseph HS/LA Valley CC)
17 Compton, Taylor	WR	14	Zahodri Jackson	СВ	5-10	190	Fr.	RS	Sarasota, Fla. (Riverview HS)
82 Curtis, Preston	WR	15	Will Dana	QB	6-1	200	Fr.	HS	Sandy, Utah (Alta HS)
89 Dalton, Aaron	Р	_15_	Baron Gajkowski	S	6-1	205	So.	1L	Alpine, Utah (Lone Peak HS)
15 Dana, Will	QB	16	Jordan Nathan	WR	5-8	180	So.	1L	Monrovia, Calif. (Monrovia HS)
38 Dawson, Lamar	CB	17	Taylor Compton	WR	5-8	175	So.	SQ	Logan, Utah (Logan HS)
74 Dolphin, Chandler	OL	19	Deven Thompkins	WR	5-7	155	Fr.	HS	Fort Myers, Fla. (Dunbar HS)
62 Eberle, Dominik	PK	20	Tre Miller	RB	6-1	215	So.	1L	St. George, Utah (Dixie HS)
72 Edwards, Alfred	OL	21	Jalen Greene	WR	6-2	205	Sr.	TR	Inglewood, Calif. (Serra HS/USC)
90 Fata, Ritisoni	NG	22	Eltoro Allen	RB	5-9	185	Sr.	1L	Elk Grove, Calif. (Elk Grove HS/Riverside CC)
32 Fehoko, Sione	RB	23	Gaje Ferguson	S	6-0	210	Sr.	2L	Mendon, Utah (Mountain Crest HS/Snow College)
23 Ferguson, Gaje	S	24	Dalton Baker	DE	6-4	265	Jr.	2L	Payson, Utah (Payson HS)
51 Ficklin, Quin	OL	25	Shaq Bond	S	5-10	185	So.	JC	Decatur, III. (MacArthur HS/Southwestern JC)
27 Fortenberry, Deante	<u>CB</u>	26_	Chase Nelson	<u>S</u>	5-9	195	So.	SQ	Logan, Utah (Logan HS)
15 Gajkowski, Baron	S	27	Deante Fortenberry	CB	5-9	190	Sr.	1L	Oakland, Calif. (Pittsburgh HS/CC of San Francisco)
10 Galeai, Tipa 30 Grayson, Andre	LB CB	28	Michael Anyanwu	CB	5-9	175	Fr.	HS	Covina, Calif. (Charter Oak HS)
37 Green, Jarrod	СВ	29	Isaiah Haywood	CB RB	6-0 6-1	150 215	Fr. So.	HS SQ	Moreno Valley, Calif. (Rancho Verde HS)
21 Greene, Jalen	WR	30	Morian Walker Jr. Andre Grayson	СВ	5-8	175	Fr.	RS	San Jose, Calif. (Valley Christian HS) Rancho Cucamonga, Calif. (Etiwanda HS)
32 Gunther, Braxton	S	31	Chance Parker	S	6-1	205	Jr.	1L	Kaysville, Utah (Davis HS)
73 Hack, Kyler	OL	32	Sione Fehoko	RB	5-7	185	Fr.	RS	Salt Lake City, Utah (Cottonwood HS)
6 Haney, Cameron	СВ	32	Braxton Gunther	S	5-10	185	So.	1L	Woods Cross, Utah (Woods Cross HS)
53 Harris, Braden	LB	33	Kevin Meitzenheimer	LB	5-11	225	So.	1L	Moreno Valley, Calif. (Moreno Valley HS)
11 Hayes, Jordan	S	34	Justen Hervey	RB	5-10	210	Sr.	3L	Beaumont, Texas (Westbrook HS)
29 Haywood, Isaiah	СВ	34	Daniel Langi	LB	6-0	225	Fr.	RS	South Jordan, Utah (Bingham HS)
13 Heckstall, Devin	WR	36	Christian Nash	S	6-1	195	Fr.	HS	Salt Lake City, Utah (East HS)
34 Hervey, Justen	RB	37	Jarrod Green	СВ	5-11	185	Fr.	RS	Elk Grove, Calif. (Cosumnes Oaks HS)
63 Hintze, Taylor	PK	38	Lamar Dawson	СВ	6-0	200	So.	JC	Chicago, III. (St. Rita HS/Mt. San Antonio JC)
54 Howell, Noah	LS	38	Chance Nelson	LS	6-3	220	Jr.	JC	Riverside, Calif. (Notre Dame HS/Santa Monica CC)
2 Ingram, Ja'Marcus	СВ	39	Maika Magalei	LB	6-2	235	So.	1L	Lakewood, Wash. (Lakes HS)
68 Iniguez, Moroni	OL	40	Ofa Latu	LB	6-0	225	Sr.	1L	Provo, Utah (Timpview HS/Snow College)
14 Jackson, Zahodri	CB	40	Chance Lovato	СВ	5-10	180	Fr.	HS	Lakeside, Calif. (El Capitan HS)
85 Knight, Faizon	WR	41	Elijah Shelton	LB	6-2	215	Fr.	HS	Salt Lake City, Utah (Highland HS)
77 Koch, Andy	OL LB	42	Suli Tamaivena	LB	6-0	230	Sr.	1L	Kirkland, Wash. (Juanita HS/Mt. San Antonio JC)
34 Langi, Daniel 80 Larson, Landon	WR	43	Simian Matagi	LB	6-2	230	Fr.	HS	South Jordan, Utah (Bingham HS)
40 Latu, Ofa	LB	44	Fua Leilua Mitch Medina	DE LB	6-2 6-1	285 215	Jr. Fr.	RS HS	Anaheim, Calif. (Spanish Fork HS/Oklahoma State)
47 Lee, Logan	DE	45	Mason Tobeck	LB	6-2	235	Jr.	пз 2L	Sandy, Utah (Alta HS) Puyallup, Wash. (Cascade Christian HS)
92 Lee, Zach	P	47	Logan Lee	DE	6-3	270	So.	1L	Rexburg, Idaho (Madison HS)
44 Leilua, Fua	DE	48	Chase Christiansen	LB	6-1	230	Sr.	2L	Stansbury, Utah (Stansbury HS)
84 Lockett, Sam	WR	49	Parker McCary	LB	5-11	205	Fr.	HS	Richland, Wash. (Richland HS)
40 Lovato, Chance	СВ	50	Tate Shumway	LB	6-3	210	Fr.	HS	Mesa, Ariz. (Desert Ridge HS)
10 Love, Jordan	QB	51	Quin Ficklin	OL	6-2	300	Sr.	1L	Mesa, Ariz. (Red Mountain HS/BYU)
39 Magalei, Maika	LB	51	Justus Te'i	LB	6-3	235	Jr.	2L	Oceanside, Calif. (Mission Hills HS)
43 Matagi, Simian	LB	52	Sean Taylor	OL	6-5	300	Sr.	1L	Vallejo, Calif. (Vallejo HS/Laney College)
49 McCrary, Parker	LB	53	Braden Harris	LB	6-2	230	Jr.	SQ	Gunnison, Utah (Gunnison Valley HS)
79 Meacham, Wade	OL	54	Noah Howell	LS	6-0	225	Fr.	HS	Tehachapi, Calif. (Tehachapi HS)
45 Medina, Mitch	LB	54	Eric Munoz	LB	6-1	220	Jr.	JC	Belvidere, III. (Belvidere HS/San Diego Mesa CC)
33 Meitzenheimer, Kevin		55	Adewale Adeoye	DE	6-3	275	Sr.	2L	St. Louis, Mo. (Ritenour HS)
67 Meyers, Connor	OL	56	Gasetoto Schuster	NG	6-0	295	Sr.	3L	Long Beach, Calif. (Long Beach Poly HS)
20 Miller, Tre	RB	56	Siotame Uluave	OL	6-3	300	So.	JC	Kahuku, Hawaii (Kahuku H\$/\$now College)
86 Mortenson, Bryce	TE	57	Brandon Pada	LS	5-10	205	So.	SQ	Glendale, Ariz. (Mountain Ridge HS)
92 Motuʻapuaka, Hale	DE	58	Demytrick Ali'ifua	OL	6-3	310	So.	1L	Hayward, Calif. (San Leandro HS)
54 Munoz, Eric	LB	59	Connor Coles	PK	6-0	190	So.	SQ	Bozeman, Mont. (Bozeman HS)





2018 UTAH STATE FOOTBALL ROSTERS

NU	MERICAL							ALPHABETICAL	
No.	Name	Pos.	Ht.	Wt.	CI.	Exp.	Hometown (High School/Last School)	No. Name	Pos
60	Wyatt Bowles	OL	6-4	280	Fr.	HS	West Point, Utah (Syracuse HS)	36 Nash, Christian	S
62	Dominik Eberle	PK	6-2	195	Jr.	1L	Nuremberg, Germany (Redondo Union (CA) HS)	16 Nathan, Jordan	WR
63	Taylor Hintze	PK	6-1	200	Jr.	TR	Sandy, Utah (Alta HS/Weber State)	38 Nelson, Chance	LS
64	Heneli Avendano	OL	6-3	315	Fr.	HS	Sandy, Utah (Jordan HS)	26 Nelson, Chase	S
65	Karter Shaw	OL	6-3	285	Fr.	HS	South Jordan, Utah (Herriman HS)	12 Nelson, DJ	WR
66	KJ Uluave	OL	6-4	300	Sr.	1L	Laie, Hawaii (Kahuku HS)	80 Norton, Ben	PK
67	Connor Meyers	OL	6-4	290	So.	SQ	McLean, Va. (McLean HS/Southern Utah)	57 Pada, Brandon	LS
68	Moroni Iniguez	OL	6-2	320	Jr.	1L	Kaysville, Utah (Davis HS/Snow College)	31 Parker, Chance	S
69	Jake Templeton	OL	6-2	305	Sr.	SQ	Boise, Idaho (Timberline HS/Boise State)	83 Patrick Jr., Tim	WR
70	Rob Castaneda	OL	6-4	305	Sr.	1L	Round Rock, Texas (Round Rock HS/Ellsworth CC)	6 Peasley, Andrew	QB
72	Alfred Edwards	OL	6-7	310	Fr.	RS	Redlands, Calif. (Redlands Senior HS)	97 Pitcher, Jake	DE
73	Kyler Hack	OL	6-4	295	So.	JC	Las Vegas, Nev. (Palo Verde HS/Orange Coast CC)	80 Prince, Jackson	WR
74	Chandler Dolphin	OL	6-3	305	Fr.	RS	Sandy, Utah (Alta HS)	87 Raymond, Dax	TE
75	Ty Shaw	OL	6-4	300	So.	1L	South Jordan, Utah (Herriman HS)	3 Rocquemore, Jontrell	S
76	Roman Andrus	OL	6-4	310	Sr.	1L	El Dorado Hills, Calif. (Oak Ridge HS/Snow College)	81 Scarver, Savon	WR
77	Andy Koch	OL	6-5	255	Fr.	HS	Eastvale, Calif. (Eleanor Roosevelt HS)	56 Schuster, Gasetoto	NG
78	Jacob South	OL	6-5	300	Fr.	HS	Anacortes, Wash. (Anacortes HS)	65 Shaw, Karter	OL
79	Wade Meacham	OL	6-5	300	Fr	HS	Layton, Utah (Layton HS)	75 Shaw, Ty	OL
80	Landon Larsen	WR	6-1	185	Fr.	HS	Rigby, Idaho (Rigby HS)	41 Shelton, Elijah	LB
80	Ben Norton	PK	6-0	150	Fr.	HS	Fishers, Ind. (Fishers HS)	50 Shumway, Tate	LB
80	Jackson Prince	WR	6-0	170	Fr.	HS	Centerton, Ark. (Bentonville West HS)	78 South, Jacob	OL
81	Savon Scarver	WR	5-11	185	So.	1L	Las Vegas, Nev. (Centennial HS)	42 Tamaivena, Suli	LB
82	Preston Curtis	WR	5-10	180	Fr.	RS	Salt Lake City, Utah (East HS)	95 Tambe, Keith	DE
83	Tim Patrick Jr.	WR	6-0	180	Fr.	HS	San Diego, Calif. (Morse HS)	1 Tarver, Ron'quavion	WR
84	Sam Lockett	WR	6-0	200	Fr.	HS	Spokane, Wash. (Gonzaga Prep)	52 Taylor, Sean	OL
85	Faizon Knight	WR	5-10	190	Jr.	JC	Hesperia, Calif. (Oak Hills HS/La Valley CC)	51 Te'i, Justus	LB
85	Emerson Woods	TE	6-3	245	Sr.	SQ	Sandy, Utah (Brighton HS/Snow College)	69 Templeton, Jake	OL
86	Bryce Mortenson	TE	6-5	215	Fr.	HS	Smithfield, Utah (Sky View HS)	88 Terrell, Carson	TE
87	Dax Raymond	TE	6-5	250	Jr.	2L	Provo, Utah (Timpview HS)	19 Thompkins, Deven	WR
88	Carson Terrell	TE	6-4	245	So.	1L	Lehi, Utah (Lehi HS)	5 Thompson, Darwin	RB_
89	Travis Boman	TE	6-4	245	So.	SQ	Henderson, Nev. (Coronado HS)	46 Tobeck, Mason	LB
89	Aaron Dalton	Р	6-4	220	Sr.	3L	Bountiful, Utah (Viewmont HS)	99 Uasike, Mohelika	NG
90	Ritisoni Fata	NG	6-1	290	So.	1L	Redlands, Calif. (East Valley HS)	66 Uluave, KJ	OL
91	Devon Anderson	DE	6-1	280	Jr.	1L	Baltimore, Md. (Overlea HS/Dodge City CC)	56 Uluave, Siotame	OL
92	Zach Lee	Р	5-11	195	Sr.	SQ	Cleveland, Tenn. (Cleveland HS)	96 'Unga, Christopher	NG
92	Hale Motuʻapuaka	DE	6-2	300	Fr.	HS	Honolulu, Hawaii (Punahou HS)	11 Vaughns, Aaren	WR
93	Jacoby Wildman	DE	6-2	265	Jr.	2L	Logan, Utah (Logan HS)	4 Wade, Aaron	S
94	Caden Andersen	NG	6-2	290	So.	SQ	Logan, Utah (Logan HS)	29 Walker Jr., Morian	RB
95	Keith Tambe	DE	6-2	265	So.	SQ	Cedar Park, Texas (Cedar Park HS)	93 Wildman, Jacoby	DE
96	Christopher 'Unga	NG	6-0	295	Jr.	2L	Rochester, Calif. (Rancho Cucamonga HS)	7 Williams, DJ	CB_
97	Jake Pitcher	DE	6-3	265	So.	SQ	Smithfield, Utah (Sky View HS)	85 Woods, Emerson	TE
99	Mohelika Uasike	NG	6-1	295	Jr.	2L	Euless, Texas (L.D. Bell HS)	9 Woodward, David	LB

COACHING STAFF and GAMEDAY LOCATIONS

Head Coach: Matt Wells (Utah State, 1996), Sixth Season, Eighth Overall; Assistant Head Coach (Co-Defensive Coordinator/Defensive Line): Frank Maile (Utah State, 2007), Third Season, Eighth Overall; Defensive Coordinator (Safeties): Keith Patterson (East Central Oklahoma, 1986), First Season; Offensive Coordinator (Quarterbacks): David Yost (Kent State, 1992), Second Season; Assistant Coach (Outside Receivers): Jovon Bouknight (Wyoming, 2006), 10th Season; Assistant Coach (Defensive Backs): Julius Brown (Boise State, 2006), Third Season; Assistant Coach (Inside Linebackers): Stacy Collins (Western Oregon, 1998), Third Season; Assistant Coach (Offensive Line): Steve Farmer (Illinois State, 1999), Third Season; Assistant Coach (Running Backs): DeAndre Smith (Southwest Missouri State, 2002), First Season; Assistant Coach (Outside Linebackers): Uani 'Unga (BYU, 2015), First Season; Assistant Coach (Tight Ends/Inside Receivers): Luke Wells (Oklahoma, 2002), Sixth Season; Assistant Athletics Director for Football Operations: Waqa Damuni (Utah State, 1998), Sixth Season; Director of Player Personnel: Zach Nyborg (BYU, 2011), First Season; Special Assistant to the Head Coach: Dave Kragthorpe (Utah State, 1994), Sixth Season; Offensive Graduate Assistant: John Cannova (North Central College, 2014), Second Season; Offensive Graduate Assistant: Chuckie Keeton (Utah State, 2015), First Season; Defensive Graduate Assistant: Al Lapuaho (Utah State, 2013), First Season; Defensive Graduate Assistant: Justin Udy (Eastern Oregon, 2011), First Season; Senior Analyst for Special Teams: Jason Shumaker (Kansas, 2003), First Season; Strength & Conditioning: Dave Scholz (Wisconsin-Milwaukee, 2004), Sixth Season; Athletics Trainer: Mike Williams (Utah State, 1996), 20th Season; Equipment Coordinator: Mike Bair (Utah State, 1995), 23rd Season; Video Coordinator: Bill Garren (Idaho State, 2002), 14th Season.



Matt Wells Head Coach



Frank
Maile
Asst. HC/
Co-DC/DL

(Field)



Keith
Patterson
Def. Coord./
Safeties

(Field)



David Yost Off. Coord./ QB

(Press Box)



Jovon Bouknight Outside Receivers

(Field)



Julius Brown Defensive Backs

(Field)



Stacy Collins Inside Linebackers

(Field)



Steve Farmer Offensive Line

(Field)



DeAndre Smith Running Backs

(Field)



Uani 'UngaOutside
Linebackers

(Press Box)



Luke Wells Tight Ends/ Inside Receivers

(Field)



October 1, 2018 • 5



/// MOUNTAIN WEST STANDINGS ///

MOUNTAIN	MW	Overall
Boise State	1-0	3-1
Utah State	1-0	3-1
New Mexico	0-0	2-2
Wyoming	0-0	2-3
Colorado State	0-1	1-4
Air Force	0-2	1-3

WEST	MW	Overall
Hawai'i	2-0	5-1
Nevada	1-0	3-2
Fresno State	0-0	3-1
San Diego State	0-0	3-1
UNLV	0-0	2-2
San José State	0-1	0-4

THIS WEEK'S GAMES (ALL TIMES MOUNTAIN) Friday, Oct. 5

• Utah State at BYU (ESPN2) 7 pm

Saturday, Oct. 6

Navy at Air Force (CBSSN)	1:30 pm
• San Diego St. at Boise St. (ESPNU)	1:30 pm
 New Mexico at UNLV (AT&T) 	2 pm
• Colorado St. at San José St. (CBSSN)	8:30 pm
• Fresno State at Nevada (ESPNU)	8:30 pm
Wvomina at Hawai'i (Stadium)	ma 01

/// MOUNTAIN WEST POLLS ///

• Utah State was picked fourth in the Mountain Division of the 2018 Mountain West Conference preseason polls.

MOUNTAIN DIVISION

ream (First-Place Vote	es) Point
1. Boise State (22)	132
2. Wyoming	95
3. Colorado State	82
4. UTAH STATE	78
5. Air Force	52
6. New Mexico	23

WEST DIVISION

Team (First-Place Votes)	Points
1. Fresno State (16)	126
2. San Diego State (6)	116
3. UNLV	78
4. Nevada	72
5. Hawai'i	45
6. San José State	25



AGGIES CONCLUDE NON-CONFERENCE PLAY AT BYU FRIDAY NIGHT

- Utah State concludes non-conference play at BYU on Friday, Oct. 5, at 7 p.m., in a game that will be televised nationally on ESPN2 with Mark Neely (play-by-play), John Congemi (analyst) and Quint Kessenich (reporter) on the call. Live audio of the game is available on www.UtahStateAggies.com. USU is 543-541-31 (.501) in its previous 120 seasons.
- Utah State has won 18 of its last 42 (.429) road games and is 11-25 (.306) in road games under sixth-year head coach **Matt Wells**. USU has also won 13 of its last 24 games played during the month of October and is 3-5-1 all-time in games played on Oct. 5. USU is also 21-30-1 (.413) all-time in games played on Friday, including an 8-7 (.533) record under **Wells**.

UTAH STATE RETURNS PLENTY OF EXPERIENCE IN 2018

• Utah State returns 18 starters (O-9, D-9) and 47 letterwinners (O-19, D-26, S-2) from last season, which is the third-most in the nation behind Florida (19) and Michigan State (19). When you add in its two returning specialists, USU's 20 returning starters is tied for the third-most in the nation behind Baylor (22) and Michigan State (22), and tied with Florida (20), Michigan (20) and UAB (20).

A LOOK AT UTAH STATE

• Utah State is 3-1 on the season and 1-0 in Mountain West play following its 42-32 conference-opening home win against Air Force two weekends ago. USU began the year with a 38-31 loss at No. 11 Michigan State and then posted a 60-13 home win against New Mexico State and a 73-12 home win against Tennessee Tech. Offensively, USU is led by sophomore QB **Jordan Love**, who is 90-of-135 (.667) passing for 1,070 yards (267.5 ypg) with five touchdowns and three interceptions. Junior RB **Gerold Bright** leads the team in rushing with 288 yards on 40 carries (7.2 ypc/72.0 ypg) with four touchdowns, and senior WR **Ron'quavion Tarver** has a team-best 22 receptions for 228 yards (10.4 ypr/57.0 ypg). Defensively, sophomore LB **David Woodward** leads the team with 40 tackles, which includes 1.0 sacks, while senior LB **Chase Christiansen** has 31 tackles, which includes 0.5 tackles for loss. As a team, Utah State is averaging 51.5 points and 471.5 yards of total offense (284.5 passing, 187.0 rushing), and allowing 23.8 points and 357.5 yards of total offense (187.2 rushing, 170.2 passing).

A LOOK AT UTAH STATE DURING ITS THREE-GAME WINNING STREAK

• During its current three-game winning streak, Utah State is averaging 58.3 points and 514.0 yards per game (273.0 passing, 241.0 rushing), while converting 44.4 percent of its third downs (16-36). Defensively, USU is allowing just 19.0 points and 325.3 yards (194.0 rushing, 131.3 passing), while limiting its opponents to just 19-of-60 (.317) on third downs.

UTAH STATE'S OFFENSE LIGHTING UP THE SCOREBOARD UNDER WELLS

- Utah State's offense is lighting up the scoreboard so far in 2018 as it has scored 30-plus points in each of its first four games, which is a school record, with 31 points at No. 11 Michigan State, followed by 60 points against New Mexico State, 73 points against Tennessee Tech and 42 points against Air Force. The last Aggie team to have this kind of success on offense was the 2012 squad that scored 38-plus points in each of its final seven games.
- Under head coach **Matt Wells**, Utah State has scored 50-plus points 10 times and 60 or more points four times, both of which are school records. Prior to Wells, **E. Lowell 'Dick' Romney** (1919-48) held the school record with six 50-point games in 29 seasons, while **John Ralston** (1959-62) and **Tony Knap** (1963-66) shared the school record for most 60-point games with two each, as both coaches spent four seasons at USU. Utah State also scored 60-plus points in back-to-back games for the first time in school history this year. Overall, the Aggies have scored 50-plus points in back-to-back games three times in school history, all under **Wells**. Utah State also set a school record last year under **Wells** by scoring 50-plus points in three games.

UTAH STATE MILESTONES THAT EQUAL SUCCESS

• Utah State has won 25 of its last 30 games when it has a 100-yard rusher, including a 3-0 record this year, and 28 of its last 31 contests when rushing at least 40 times in a game, including a 2-0 record this year. USU has also won 43 of its last 46 games when scoring at least 30 points, including a 3-1 record this season.

UTAH STATE ALREADY HAS FOUR NON-OFFENSIVE TOUCHDOWNS THIS YEAR

• Utah State has four non-offensive touchdowns this season, as senior § Gaje Ferguson returned an interception 40 yards for a score at No. 11 Michigan State, sophomore WR Savon Scarver returned a kickoff 100 yards for a touchdown and senior CB Deante Fortenberry returned an interception 75 yards for the score against New Mexico State, and sophomore WR Jordan Nathan returned a punt 59 yards for a touchdown against Tennessee Tech. Last year, USU scored seven non-offensive touchdowns with three interception returns, two fumble returns, one blocked punt return and one kickoff return for a touchdown.

DID YOU KNOW?

- Utah State has 17 rushing touchdowns in its first four games this season as compared to 24 rushing touchdowns all of last season. The school record for rushing touchdowns is 39 in 1961.
- Along with its 17 rushing touchdowns this year, USU also four touchdown runs of at least 50 yards on the season.



SCOUTING BYU

• BYU is 3-2 on the season following its 35-7 loss at No. 11 Washington last weekend. The Cougars are led by senior QB Tanner Mangum, who is 85-of-137 passing for 772 yards (154.4 ypg) with three touchdowns and two interceptions. Senior RB Squally Canada leads the team in rushing with 335 yards on 68 carries (4.9 ypc/67.0 ypg) with five touchdowns, and junior WR Aleva Hifo has caught 15 passes for 151 yards (10.1 ypr/30.2 ypg). Defensively, senior LB Sione Takitaki has a team-best 31 tackles, which includes 3.0 tackles for loss, while fellow senior LB Zayne Anderson has 28 tackles, which includes 1.0 tackle for loss. As a team, BYU is averaging 21.4 points and 295.0 yards of total offense per game (163.0 passing, 132.0 rushing) and allowing 20.6 points and 360.2 yards of total offense (203.4 passing, 156.8 rushing). BYU returns 14 starters (O-7, D-7) and 58 lettermen (O-25, D-29, S-4) from last year's team that went 4-9. The Cougars are coached by Kalani Sitake, who is 16-15 in his third season as a collegiate head coach at BYU.

AGGIES AND COUGARS SERIES HISTORY

• Utah State trails in the all-time series against BYU, 36-48-3, which includes a 17-28-1 road record. The first game played in the series was on Oct. 7, 1922, in Provo with USU winning, 42-3. USU won last year's meeting in Logan, 40-24, and BYU won the last meeting in Provo, 28-10, in 2016. The last time USU defeated BYU on the road was in 2014 by a final score of 35-20.

MORE ON THE AGGIES AND COUGARS SERIES HISTORY

• Utah State's 36 wins against BYU are the second-most in school history behind USU's 38 wins against Wyoming. The USU-BYU series is the second-most played in school history as this weekend's 88th meeting trails only USU's 112 games played against Utah.

BATTLE FOR THE OLD WAGON WHEEL

• Utah State and BYU will be playing for possession of 'The Old Wagon Wheel,' the traveling trophy between the two schools, this weekend. The Old Wagon Wheel became part of the rivalry in 1948. Since its inception, BYU holds a 40-24 advantage in the series, but USU currently holds possession of the traveling trophy after its 40-24 home win last year.

UTAH STATE AND BYU SERIES MOVING FORWARD

• Future games currently scheduled between Utah State and BYU include meetings in Logan on Nov. 2, 2019, in Provo on Oct. 2, 2020, in Logan on Oct. 1, 2021, and in Provo on Sept. 30, 2022.

UTAH STATE VERSUS FBS INDEPENDENTS

• Utah State is 68-56-3 all-time against current Football Bowl Subdivision (FBS) Independents with a 36-48-3 record against BYU, a 31-8 record against New Mexico State and a 1-0 record against Army.

MATT WELLS VERSUS BYU

• Utah State head coach **Matt Wells** is 2-3 all-time against BYU as a head coach, and has faced the Cougars six times as an assistant, including twice while at Utah State, as well as three times as an assistant at New Mexico and once as an assistant at Tulsa.

UTAH STATE AND BYU CONNECTIONS

• Utah State senior OL **Quin Ficklin** spent three years at BYU, redshirting in 2012 and playing in 2015-16. Ficklin did not play as a redshirt freshman, but appeared in seven games at fullback for the Cougars in 2016. USU senior OL **Roman Andrus** spent two years at BYU, redshirting in 2012 and playing in one game on the defensive line in 2015. USU senior WR **DJ Nelson** and sophomore **S Chase Nelson's** older brother, **Riley Nelson**, played football at both Utah State and BYU. USU junior TE **Dax Raymond's** father, Ronn, was on BYU's track and field team. BYU freshman OL **Harris LaChance** originally signed with USU in 2015 before going on a two-year LDS Church Mission.

MORE CONNECTIONS BETWEEN UTAH STATE AND BYU

• Utah State outside linebackers coach **Uani 'Unga** graduated from BYU in 2015 and played linebacker for the Cougars (2012-13). USU Assistant AD for Football Operations **Waqa Damuni** is the brother of BYU Director of Player Personnel Jack Damuni. USU Director of Player Personnel **Zach Nyborg** graduated from BYU in 2011 and spent the 2014 season at BYU as the Assistant Athletic Director for Football Operations. USU special assistant to the head coach **Dave Kragthorpe** spent 10 years (1970-79) as the offensive line coach and offensive coordinator at BYU. BYU defensive coordinator and defensive line coach **'Ilaisa Tuiaki** spent three seasons (2009-11) at Utah State as the running backs and special teams coach. BYU's stadium namesake, **LaVell Edwards**, is a 1952 Utah State alum, and was a three-year letterman for the Aggies from 1949-51, collecting unanimous all-Skyline Six Conference honors in 1950 at linebacker. Edwards was inducted into USU's Athletics' Hall of Fame in 2011.

MISCELLANEOUS NUMBERS

• Utah State is 2-5 in games played on natural grass under head coach **Matt Wells**, including an 0-1 record this year, losing at No. 11 Michigan State, 38-31.



/// UTAH STATE at BYU ///





/// SERIES HISTORY ///

Overall	USU trails, 36-48-3
In Logan	USU leads, 19-17-2
In Provo	USU trails, 17-28-1
Neutral Site	USU trails, 0-3-0
Longest USU Win Streak	5, 1952-56
Longest BYU Win Streak	10, 1983-92; 1994-2009
Largest USU Margin of Victory	(40) 40-0 1923
Largest BYU Margin of Victory	(54) 54-0 1954

/// GAME-BY-GAME RESULTS ///

III GA	****			WIE RESC	43	3 ///	
10-07-22	W	42-3	Α	11-15-69	L	3-21	Н
11-12-23	W	40-0	Н	10-24-70	L	20-27	Α
11-07-24	W	13-9	Α	10-09-71	W	29-7	Н
10-24-25	W	14-0	Н	09-23-72	W	42-19	Α
10-15-26	T	0-0	Α	10-06-73	W	13-7	Н
10-29-27	W	22-0	Н	09-21-74	W	9-6	Α
10-27-28	W	10-0	Α	11-08-75	L	7-24	Н
10-18-29	L	6-7	Ν	10-23-76	L	14-45	Α
11-01-30	L	14-39	Ν	09-24-77	L	6-65	Н
11-07-31	L	0-6	Ν	10-07-78	W	24-7	Α
11-19-32	L	6-18	Α	10-13-79	L	24-48	Н
11-18-33	W	14-0	Н	10-18-80	L	46-70	Н
11-03-34	W	15-0	Α	10-02-81	L	26-32	Α
11-16-35	W	27-0	Н	10-30-82	W	20-17	Н
10-15-36	W	13-0	Α	10-29-83	L	34-38	Α
11-13-37	L	0-54	Н	11-24-84	L	13-38	Α
11-05-38	W	3-0	Α	11-09-85	L	0-44	Н
11-11-39	T	0-0	Н	09-06-86	L	0-52	Α
11-02-40	L	7-12	Α	10-02-87	L	24-45	Α
11-01-41	L	0-28	Н	09-30-88	L	3-38	Α
10-31-42	W	9-6	Α	09-30-89	L	10-37	Н
11-09-46	T	0-0	Н	11-24-90	L	10-45	Α
10-25-47	L	12-27	Α	10-04-91	L	10-38	Α
10-23-48	W	20-7	Н	10-02-92	L	9-30	Α
11-05-49	W	22-3	Α	10-30-93	W	58-56	Н
11-04-50	L	13-34	Н	09-30-94	L	6-34	Α
11-10-51	L	27-28	Α	10-04-96	L	17-45	Н
11-15-52	W	27-26	Н	10-03-97	L	35-42	Α
10-16-53	W	14-7	A	10-01-99	L	31-34*	Н
10-30-54	W	45-13	Н	10-06-00	L	14-38	A
11-05-55	W	47-21	A	10-05-01	L	34-54	Α
10-27-56	W	33-7	Н	10-04-02	L	34-35	Н
11-02-57	L	0-14	A	09-23-06	L	0-38	Α
11-01-58	L	6-13	Н	10-03-08	L	14-34	H
10-31-59	L	0-18	A	10-02-09	L	17-35	Α
10-29-60	W	34-0	Н	10-01-10	W	31-16	H
11-04-61	W	31-8	Α	09-30-11	L	24-27	A
10-27-62	W	27-21	Н	10-5-12	L	3-6	Α
11-02-63	W	26-0	A	10-04-13	L	14-31	Ч
10-31-64 10-30-65	L W	14-28 34-21	A H	10-03-14 11-28-15	W	35-20 28-51	A H
10-30-65	L	34-21 7-27	H A	10-26-16	L		
11-04-67	L W	7-27 30-9	Н	09-29-17	L W	10-28 40-24	A H
11-04-67	W	34-8	А		VV	40-24	П
11-09-00	VV	34-0	А	* = overtime			

/// TOP AGGIES vs. BYU ///

" IOI ACCIEC VSI DIO "
Rushing Roy Shivers (1965)
Passing
Receiving Aaron Jones (1999)
Tackles Tony Newson (1999)



/// UTAH STATE at BYU ///





/// STATISTICAL COMPARISON ///

2018 UTAH STATE STAT	S (3-1, 1-0	MW)
TEAM STATISTICS	USU	OPP
Points/Game	51.5	23.8
First Downs	24.3	20.5
Rushing/Game	187.0	187.2
Passing/Game	284.5	170.2
Total Offense/Game	471.5	357.5
Fumbles-Lost	7-5	7-5
Pen.Yds/Game	28/58.8	25/54.0
Time of Possession	24:36	35:22

INDIVIDUAL LEADERS

INDIVIDUAL LEADERS						
Rushing Bright Thompson	Att 40 28	Net 288 265	Avg 7.2 9.5	TD 4 6	YPG 72.0 66.2	
Passing Love	C-A-I 90-135-3	Pct 66.7	Yds 1.070	TD 5	YPG 267.5	
Colombi	12-13-0	92.3	68	0	34.0	
Receiving	Rec	Yds	Avg	TD	YPG	
Tarver	22	228	10.4	0	57.0	
Raymond	15	210	14.0	1	52.5	
Greene	12	127	10.6	1	31.8	
Defense	ı	J-A-T	TFL	Int	FF-FR	
Woodward	6-	-34-40	1.0	0	0-0	
Christiansen	9-	-22-31	0.5	0	0-0	
Rocquemore	11-	17-28	3.5	0	0-0	

/// STATISTICAL COMPARISON ///

2018 BYU STATS (3-2)

TEAM STATISTICS	BYU	OPP
Points/Game	. 21.4	20.6
First Downs	. 15.8	20.2
Rushing/Game	132.0	156.8
Passing/Game	163.0	203.4
Total Offense/Game	295.0	360.2
Fumbles-Lost	6-2	7-5
Pen.Yds/Game 234	1/60.2	34/46.8
Time of Possession	30:34	29:26

INDIVIDUAL LEADERS

INDIVIDUAL	INDIVIDUAL LEADERS						
Rushing	Att	Net	Avg	TD	YPG		
Canada	68	335	4.9	5	67.0		
Katoa	31	156	5.0	3	31.2		
Passing	C-A-I	Pct	Yds	TD	YPG		
Mangum	85-137-2	62.0	772	3	154.4		
Wilson	1-2-0	50.0	12	0	12.0		
Receiving	Rec	Yds	Avg	TD	YPG		
Hifo	15	151	10.1	0	30.2		
Laulu-Pututa	u 14	120	8.6	1	24.0		
Defense	ı	J-A-T	TFL	Int	FF-FR		
	•						
Takitaki		4-7-31	3.0	0	0-0		
	24				0-0 0-0		

/// DID YOU KNOW? ///

• Utah State has 36 players in its program from the state of Utah, while BYU has 47 players on its roster from the Beehive State.

PLAYER CONNECTIONS BETWEEN UTAH STATE AND BYU

• There are 67 connections between Utah State and BYU football players. USU senior OL Roman Andrus, senior S Gaje Ferguson, senior LB Ofa Latu, senior TE Emerson Woods, redshirt junior DE Fua Leilua and junior OL Moroni Iniguez all attended Snow College in Ephraim, Utah, as did BYU redshirt freshman DB Matthew Criddle. Andrus attended Oak Ridge HS in El Dorado Hills, Calif., as did BYU senior WR Dylan Collie. Ferguson attended Mountain Crest High School in Hyrum, Utah, as did BYU redshirt junior TE Moroni Laulu-Pututau. USU senior RB Eltoro Allen attended Riverside (Calif.) CC, as did BYU junior DB Isaiah Armstrong. USU senior LB Chase Christiansen attended Stansbury (Utah) HS, as did BYU senior LB Zayne Anderson. USU senior OL KJ Uluave and sophomore OL Siotame Uluave both attended Kahuku HS in Kahuku, Hawaii, as did BYU junior RB Johnny Tapusoa. Woods attended Brighton High School in Sandy, Utah, as did BYU senior RB Brayden El-Bakri, sophomore DL Bracken El-Bakri, sophomore LB Isaiah Kaufusi, freshman LB Drew Jensen and freshman LB Jackson Kaufusi. Latu and junior TE Dax Raymond both attended Timpview HS in Provo, Utah, as did BYU senior DL Corbin Kaufusi and freshman DL Devin Kaufusi. Iniguez and junior S Chance Parker both attended Davis HS in Kaysville, Utah, as did BYU senior DB Gavin Fowler, USU junior LB Justus Te'i attended Mission Hills HS in San Marcos, Calif., as did BYU junior DB Troy Warner. USU junior PK Taylor Hintze, redshirt freshman OL Chandler Dolphin, freshman QB Will Dana and freshman LB Mitch Medina all attended Alta HS in Sandy, Utah, as did BYU senior LB Rhett Sandlin and junior DB Austin Lee. USU sophomore TE **Travis** Boman attended Coronado HS in Las Vegas, Nev., as did BYU freshman WR Koy Harris. USU sophomore § Baron Gajkowski attended Lone Peak HS in Alpine, Utah, as did BYU junior WR Talon Shumway, sophomore DB Austin McChesney and redshirt freshman DB Matthew Criddle. USU sophomore S Jordan Hayes attended Bountiful (Utah) High School, as did BYU redshirt freshman OL Brady Christensen and freshman LB Max Tooley. USU sophomore WR Savon Scarver attended Centennial HS in Las Vegas, Nev., as did BYU junior DL Trajan Pili. USU sophomore RB Tre Miller attended Dixie HS in St. George, Utah, as did BYU freshman LB Payton Wilgar. USU sophomore OL Ty Shaw and freshman OL Karter Shaw both attended Herriman (Utah) HS, as did BYU freshman OL Harris LaChance. USU sophomore TE Carson Terrell attended Lehi (Utah) HS, as did BYU sophomore WR Austin Whetzel and freshman TE Dallin Holker. USU redshirt freshman WR Preston Curtis and freshman S Christian Nash both attended East HS in Salt Lake City, Utah, as did BYU senior DL Merrill Tailauli and redshirt freshman LB Christian Folau. USU freshman OL Heneli Avendano attended Jordan High School in Sandy, Utah, as did BYU junior DB Austin Kafentzis. USU redshirt freshman LB Daniel Langi and freshman LB Simian Matagi both attended Bingham HS in South Jordan, Utah, as did BYU freshman WR Brayden Cosper and freshman WR Dax Milne. USU freshman OL Andy Koch attended Eleanor Roosevelt HS in Eastvale, Calif., as did BYU junior DB Chris Wilcox. USU freshman LB Parker McCary attended Richland (Wash.) HS, as did BYU senior DB Sawyer Powell.

STATS FOR AGGIES WITH MULTIPLE GAMES vs. BYU

• The following is a look at what current Utah State players have done against BYU in at least two games played. Senior P Aaron Dalton has 18 punts for 757 yards (42.1 ypp), including a long of 56, and five downed inside the 20-yard line in three games. Senior DE Adewale Adeoye has three tackles, including 0.5 tackles for loss, in two games. Senior LB Chase Christiansen has 10 tackles, including 1.0 tackles for loss, in two games. Senior S Gaje Ferguson has 17 tackles in two games. Senior NG Gasetoto Schuster has two tackles in two games. Senior WR Ron'quavion Tarver has seven catches for 88 yards (11.6 ypc) and one touchdown in two games. Junior DE Dalton Baker has one tackle in two games. Junior CB Cameron Haney has three tackles in two games. Junior TE Dax Raymond has three catches for 57 yards (15.7 ypc) and one touchdown in two games. Junior LB Justus Te'i has seven tackles in two games. Junior LB Mason Tobeck has three tackles in two games. Junior NG Mohelika Uasike has five tackles in two games. Junior NG Christopher 'Unga has six tackles in two games. And, junior DE Jacoby Wildman has three tackles in two games.

WELLS AND SITAKE TWO OF 22 FBS HEAD COACHES AT ALMA MATER

- Utah State head coach **Matt Wells** is one of 22 current FBS head coaches who are the head coaches at their alma mater, joining John Bonamego (Central Michigan), Troy Calhoun (Air Force), Paul Chryst (Wisconsin), Pat Fitzgerald (Northwestern), Scott Frost (Nebraska), Mike Gundy (Oklahoma State), Jim Harbaugh (Michigan), Bryan Harsin (Boise State), Kliff Kingsbury (Texas Tech), Tim Lester (Western Michigan), Matt Luke (Ole Miss), Mike Neu (Ball State), Barry Odum (Missouri), Mark Richt (Miami), Nick Rolovich (Hawai'i), Scott Satterfield (Appalachian State), David Shaw (Stanford), Kalani Sitake (BYU), Kirby Smart (Georiga), Jonathan Smith (Oregon State) and Jeff Tedford (Fresno State).
- Of the 22 head coaches listed above who are currently at their alma mater, the Mountain West leads all conferences with five.





UTAH S	STATE TEAM	M STATS vs. BYU TEAM S	STATS IN T	HE L	AST 1	9 MEETIN	GS
Date	Score	Total Yds. (Rush-Pass)	TOP	TO	Pen.	3rd Downs	FD
10-30-93	W, 58-56 (H)	654 (182-472) / 664 (45-619)	32:55/27:05	1/4	4/12	14-22/6-13	25/16
09-30-94	L, 6-34 (A)	297 (79-218) / 489 (167-322)	29:00/31:00	2/0	9/10	6-19/5-14	19/24
10-04-96	L, 17-45 (H)	335 (61-274) / 507 (177-330)	27:06/32:54	2/3	13/8	4-13/7-13	19/32
10-03-97	L, 35-42 (A)	510 (130-380) / 559 (123-436)	27:05/32:55	0/4	6/6	6-15/6-10	18/29
10-01-99	L, 31-34* (H)	419 (108-311) / 497 (208-289)	24:30/35:30	2/1	11/9	3-13/6-14	19/30
10-06-00	L, 14-38 (A)	215 (11-204) / 533 (198-335)	27:47/32:13	1/0	3/4	6-16/7-14	16/29
10-05-01	L, 34-54 (A)	426 (143-283) / 563 (259-304)	30:40/29:20	2/0	13/12	8-16/6-13	26/30
10-04-02	L, 34-35 (H)	460 (129-331) / 581 (269-312)	23:51/36:09	3/2	5/10	6-17/9-19	21/31
09-23-06	L, 0-38 (A)	242 (120-122) / 441 (136-305)	25:50/34:10	2/1	6/4	2-14/5-10	17/23
10-03-08	L, 14-34 (H)	322 (129-193) / 406 (103-303)	30:03/29:57	4/2	8/12	5-12/9-17	23/19
10-02-09	L, 17-35 (A)	322 (109-213) / 431 (213-218)	28:45/31:15	1/3	6/8	6-14/8-12	20/22
10-01-10	W, 31-16 (H)	434 (242-192) / 335 (65-270)	33:25/26:35	1/2	12/6	11-18/8-19	19/22
09-30-11	L, 24-27 (A)	406 (284-122) / 451 (200-251)	25:47/34:13	0/1	7/3	8-15/7-17	18/29
10-05-12	L, 3-6 (A)	243 (41-202) / 380 (145-235)	25:11/34:49	2/1	7/6	4-14/9-20	16/20
10-04-13	L, 14-31 (H)	397 (186-211) / 438 (160-278)	29:28/30:32	3/2	10/9	10-23/5-18	20/18
10-03-14	W, 35-20 (A)	457 (136-321) / 425 (154-271)	37:51/22:09	1/4	12/9	5-15/4-13	22/23
11-28-15	L, 28-51 (H)	445 (202-243) / 358 (74-284)	32:58/27:02	2/0	8/9	8-19/4-13	23/15
11-26-16	L, 10-28 (A)	200 (97-103) / 355 (249-106)	23:12/36:48	2/2	11/8	3-13/6-14	11/26
09-29-17	W, 40-24 (H)	288 (112-176) / 396 (210-186)	31:11/28:49	7/1	4/8	7-21/4-14	14/20
Note: Uto	ah State numb	ers are listed first.					

/// SERIES NOTABLES BETWEEN UTAH STATE AND BYU ///

The following are series notables between Utah State and BYU dating back to 1993 and encompassing the last 19 meetings in the series.

- Utah State's 40 points in last year's meeting with BYU marked just the eighth time in series history that USU had scored 40 or more points against the Cougars. Furthermore, those 40 points were the most scored by USU in the series since its 58-56 home win against BYU in 1993.
- In the last 19 meetings, Utah State is 3-5 when leading at the half, while BYU is 11-0. USU is also 3-7 when scoring first, while BYU is 8-1 with its only loss coming in 2014. USU has scored first in seven of the last nine games, but is just 3-6 in those contests. USU has also led at the half in four of the last eight games, but is 3-5 in those contests. USU has also rushed for more yards in four of the last eight meetings, but is just 3-5 in those games.
- Utah State has gained more yards in two of the last four meetings and controlled the time of possession in three of the last four meetings. Prior to that, BYU had more yards in 14 of the previous 15 meetings and controlled the time of possession in 11 of the previous 15 meetings.
- The team with fewer turnovers has won 14 of the last 19 games.
- Neither team has recorded 500 yards of total offense in the last 11 meetings. However, BYU had 500 yards of total offense six times in the previous eight meetings, while USU had 500 yards twice in the previous eight meetings.
- In the last 19 meetings, BYU has had a 300-yard passer seven times, a 100-yard rusher seven times, with two of those players rushing for 200 yards, and a 100-yard receiver 13 times. USU has had a 300-yard passer four times in the last 19 meetings, a 100-yard rusher three times, and a 100-yard receiver seven times.
- In USU's 58-56 win in 1993, BYU tied the NCAA record at the time for most points scored by a losing team, tying Purdue's 56 points against Minnesota that same season.
- The winning team in the Utah State vs. BYU series has scored at least 27 points in 28 of the last 29 meetings, with the only exception being BYU's 6-3 win in Provo in 2012, which was the lowest scoring game in series history since a 0-0 tie in 1939 in Logan.

/// **DID YOU KNOW?** ///

- Utah State head coach **Matt Wells** was 25-of-48 passing for 218 yards for the Aggies against BYU in 1994, and had two tackles, including one for loss, to go along with a fumble recovery as a safety against BYU in 1996.
- USU assistant head coach/co-defensive coordinator/defensive line coach **Frank Maile** started for the Aggies against BYU in 2006, but did not record any stats, in his only game played against the Cougars.
- USU outside receivers coach **Jovon Bouknight** had 25 receptions for 270 yards with two touchdowns in four games played for Wyoming against BYU, including seven catches for 87 yards and one touchdown as a senior in 2005 and nine catches for 96 yards as a freshman in 2002. Bouknight also had one career rush against the Cougars for 25 yards.
- USU Assistant AD for Football Operations **Waqa Damuni** had one reception for 29 yards for the Aggies against BYU in 1996 and did not record any stats against the Cougars in 1997.
- USU outside linebackers coach **Uani 'Unga** had 17 tackles, to go along with a forced fumble and fumble recovery for BYU against the Aggies in 2013, and one tackle for loss for BYU against the Aggies in 2012.

/// UTAH STATE at BYU ///





/// FROM THE RECORD BOOKS ///

Here is a look at some of the top Utah State statistical individual and team performances against BYU over the years.

- Anthony Calvillo tied the USU single-game record for touch-down passes with five against BYU in 1993... Calvillo also set single-game school records for total offensive plays (72), total offensive yards (537), points responsible for (42), pass attempts (57) and pass attempts without an interception (57) from that 1993 game... Calvillo also threw for 472 yards against BYU in 1993, which ranks as the third-most in school history.
- **Jalen Davis** intercepted three passes and returned two of them for touchdowns against BYU in 2017, both of which are single-game school records.
- Tom Larscheid returned a kickoff 102 yards against BYU in 1960, which ranks as the second-longest in school history.
- Aubrey Thompson set the USU single-game record for receptions by a tight end with 12 for 122 yards against BYU in 1993
- Roger Fernandez set the USU single-game record for kickoff return yards with 219 on seven returns against BYU in 2001.
- **Hunter Sharp** set the USU single-game record for yards per reception (34.6) at BYU in 2014 as he caught five passes for 173 yards.
- **Bob Gagliano** threw for 358 yards against BYU in 1980, which ranks 27th all-time in school history.
- Aaron Jones had 195 receiving yards against BYU in 1999, which ranks 17th all-time at USU.
- Nakia Jenkins had 194 receiving yards against BYU in 1997, the 18th-most in school history.
- **Jerome Dennis** had a 75-yard interception return against BYU in 2002, which is tied for the 10th-longest interception return in USU history.
- Robert Turbin had an 80-yard run against BYU in 2011, which is tied for the 12th-longest run in school history.
- James Samuel had a 73-yard run against BYU in 2002, to rank as the 16th-longest in school history.
- **Jeff Crosbie** hit **Aaron Jones** on an 87-yard pass against BYU in 1999, to rank as the sixth-longest pass play in school history.
- Diondre Borel hit Xavier Martin on a 79-yard pass against BYU in 2010, which is tied for the 21st-longest pass play in school history.
- Rusty Carlsen had a 70-yard punt against BYU in 1989, which is tied for the 11th-longest in USU history.
- **Brad Bohn** kicked a 55-yard field goal against BYU in 1999, the fifth-longest in school history.
- Utah State's 654 yards of total offense against BYU in 1993 ranks fourth all-time in school history, while its 578 yards against BYU in 1972 ranks 18th all-time.
- Utah State's 472 passing yards against BYU in 1993 ranks third all-time in school history, while its 380 yards in 1997 ranks 19th all-time.
- Utah State's 383 rushing yards against BYU in 1961 ranks 14th all-time in school history.
- Utah State limited BYU to just 51 yards of total offense in 1961, which ranks second all-time in school history, 83 yards in 1963, which is tied for the fourth-fewest, and 106 yards in 1960, which ranks as the ninth-fewest in USU history. USU also limited BYU to just 25 passing yards in 1961 to rank as the 11th-fewest in school history.





/// LAST MEETING vs. BRIGHAM YOUNG ///





September 29, 2017 MERLIN OLSEN FIELD at MAVERIK STADIUM

SCORING SUMMARY

	1	2	3	4	FINAL
BYU	7	14	0	3	24
Utah State	7	17	3	13	40

First Quarter

USU - Raymond 32 yd pass from Myers (Eberle kick, 11:40) BYU - Hannemann 46 yd interception return (Almond kick, 9:18)

Second Quarter

BYU - EI Bakri 26 yd pass from Hoge (Almond kick, 14:51) BYU - Tanner 40 yd pass from Hoge (Almond kick, 13:30) USU - Davis 30 yd interception return (Eberle kick, 11:02)

USU - Tarver 36 yd pass from Myers (Eberle kick, 1:11)

USU - Eberle 32 yd field goal (0:03)

Third Quarter

USU - Eberle 40 yd field goal (12:56)

Fourth Quarter

USU - Myers 19 yd run (Myers rush failed, 14:52)

BYU - Almond 37 yd field goal (12:28)

USU - Davis 50 yd interception return (Eberle kick, 3:00)

Attendance: 12,426

TEAM STATISTICS

	BYU	USU
First Downs	20	14
Rushing	210	112
Passing	186	176
Total Offense	396	288
Fumbles: Number-Lost	3-3	1-0
Penalties: Number-Yards	8-55	4-38
Punts-Yards/Avg.	4-161/40.2	8-352/44.0
Punt returns: No-Yds-TD/Avg.	2-9-0/4.5	2-1-0/0.5
Kickoff Returns: No-Yds-TD/Avg.	5-41-0/8.2	3-55-0/18.3
Interceptions: No-Yds-TD	1-46-1	4-121-2
Fumble Returns: No-Yds-TD	0-0-0	0-0-0
Possession Time	28:49	31:11
Third-Down Conversions	4-of-14	7-of-21

INDIVIDUAL RUSHING

BYU: Tolutau, 21-102; Canada, 12-69; Hoge, 3-25; Dye, 4-20; Kafentzis, 3-16; Detmer, 1-1; El-Bakri, 1-(-1), Team, 1-(-22). **USU:** Hunt, 18-65; Myers, 13-33, TD; Allen, 6-10; Hervey, 2-9; Nathan, 1-7; Colston-Green, 1-(-3), Team, 3-(-9).

INDIVIDUAL PASSING (C-A-I, Yds, TD)

BYU: Detmer, 7-20-3, 91, 0; Hoge, 5-9-1, 95, 2. **USU:** Myers, 16-27-1, 176, 2; Love, 0-3-0, 0, 0.

INDIVIDUAL RECEIVING

BYU: Pau'u, 4-26; Bushman, 2-23; Shumway, 2-18; Tanner, 1-40, TD; Trinnaman, 1-39; El-Bakri, 1-26, TD; Simon, 1-14. **USU:** Tarver, 6-76, TD; Raymond, 3-57, TD; Colston-Green, 2-24; Hunt, 2-7; Van Leeuwen, 2-4; Bright, 1-8.

USU Punt Returns: Nathan, 2-1.

USU KO Returns: Scarver, 2-31; Hunt, 1-24. **USU Interception Returns:** Davis, 3-95, 2 TD; Leavitt,

USU Tackle Leaders: Tamaivena, 13; Leavitt, 11;

Christiansen, 10; Ferguson, 9; Gajkowski, 5; Togiai, 5;

UTAH STATE STARTERS

OFFENSE		DEFEN	ISE
LT	Andrus	DE	Adeoye
LG	Iniguez	DT	Fata
С	Ficklin	DE	Togiai
RG	Castaneda	LB	Christiansen
RT	Taylor	LB	Tamaivena
WR	Tarver	LB	Magalei
WR	Colston-Green	LB	Larsen
WR	Nathan	CB	Davis
TE	Raymond	CB	Ingram
RB	Hunt	BS	Leavitt
QB	Myers	FS	Ferguson



Senior CB Jalen Davis (13) had a career-high three interceptions and returned two of them for touch-downs from 30 and 50 yards, respectively, in Utah State's 40-24 home win against BYU. Davis added five tackles and one pass breakup against the Cougars.

LOGAN, Utah - Utah State senior CB **Jalen Davis** intercepted a career-high three passes and returned two of them for touchdowns as USU closed out the non-conference portion of its schedule with a 40-24 home win over BYU on Friday, Sept. 29, 2017, at Maverik Stadium.

Davis, who set a school record with his two pick-sixes, now has five interceptions on the season and 11 in his career, which is tied with three other players for the fourth-most in school history. Furthermore, the three picks tied a Mountain West record.

Senior QB **Kent Myers** was 16-of-27 passing for 176 yards and two touchdowns, to go along with 33 yards rushing, including a 19-yard touchdown run that gave the Aggies (3-2, 1-0 Mountain West) a 33-21 lead with 14:52 to go in the fourth quarter.

Utah State, which rallied from 14 points down, regained possession of the Old Wagon Wheel, the traveling trophy between the two schools. That 14-point deficit overcome is USU's largest since rallying from 20 points down (27-7) against Nevada in 2015.

Davis' three interceptions were a part of seven takeaways by the Aggies, including fumble recoveries by junior linebackers **Derek Larsen** and **Suli Tamaivena**, and redshirt freshman CB **Ja'Marcus Ingram**. Additionally, senior BS **Dallin Leavitt**, who began his collegiate career at BYU, had an interception, seven tackles and a pass breakup.

Freshman RB Ula Tolutao led BYU (1-4) with 102 yards rushing on 21 carries, while quarterbacks Koy Detmer Jr. and Beau Hoge combined to go 12-of-29 for 186 yards and two touchdowns, to go along with four interceptions.

Junior WR **Ron quavion Tarver** led all receivers in the game with six receptions for 76 yards, including a 36-yard touchdown pass from Myers that tied the game at 21-all with 1:11 remaining in the first half.

Senior RB LaJuan Hunt led Utah State's ground game with 65 yards on 18 carries.

Tamaivena recorded a career- and game-high 13 tackles for the Aggies, while fellow junior LB **Chase Christiansen** added a career-best 10 stops, including 1.0 tackles for loss, and a forced fumble.

Utah State took the opening kickoff and drove 75 yards in nine plays, scoring on a 32-yard touchdown pass from Myers to redshirt sophomore TE **Dax Raymond** and the Aggies led 7-0 with 11:40 left in the first quarter.

However, the tide turned in favor of the Cougars after Micah Hannemann intercepted a pass by Myers and returned it 46 yards for a touchdown. BYU ended up reeling off 21 unanswered points to open a 21-7 lead with 13:30 left in the second quarter.

But, just as soon as the Cougars grabbed the momentum, the Aggies got it back - courtesy of their own pick-six. Davis intercepted a pass by Hoge and returned it 30 yards for a

touchdown, brining USU to within 21-14 with 11:02 left in the second.

After Leavitt intercepted a pass by Detmer, the Aggies turned the pick into three more points. Sophomore PK **Dominik Eberle** connected from 32 yards out to send Utah State into the locker room with a 24-21 lead.

BYU turned it over again on its very first drive of the second half. USU senior DE **Ian Togiai** forced the fumble and Ingram recovered it. The Aggies then scored on a 40-yard field goal by Eberle to make it 27-21 with 12:56 to go in the third.

After BYU pulled within 33-24 following a 37-yard field goal with 12:28 to go, Davis sealed it for the Aggies with 50-yard interception return for a touchdown with 3:00 to go.



Senior QB Kent Myers (2) was 16-of-27 passing for 176 yards with two touchdowns, and rushed for 33 yards on 13 carries with another score against BYU.





/// LAST MEETING at BRIGHAM YOUNG ///





November 26, 2016 **LAVELL EDWARDS STADIUM**

SCORING SUMMARY

	1	2	3	4	FINAL
Utah State	3	7	0	0	10
BYU	0	14	7	7	28

First Quarter

USU - Warren 28 yd field goal (9:39)

Second Quarter

BYU - Williams 2 yd run (Almond kick, 12:35)

BYU - Shelton 52 yd fumble recovery (Almond kick, 2:50)

USU - Hobbs 2 yd run (Warren kick, :42)

Third Quarter

BYU - Juergens 10 yd pass from Hill (Almond kick, 2:19)

Fourth Quarter

BYU - Pearson 5 yd pass from Mangum (Almond kick, 12:55)

Attendance: 53.603

TEAM STATISTICS

	030	BIU
First Downs	11	26
Rushing	97	249
Passing	103	106
Fumbles: Number-Lost	4-1	2-0
Penalties: Number-Yards	11-94	8-68
Punts-Yards/Avg.	6-261/42.5	3-114/38.0
Punt returns: No-Yds-TD/Avg.	0-0-0/0.0	4-34-0/8.5
Kickoff Returns: No-Yds-TD/Avg.	2-44-0/22.0	3-43-0/14.3
Interceptions: No-Yds-TD	2-44-0	1-2-0
Fumble Returns: No-Yds-TD	0-0-0	1-52-1
Possession Time	23:12	36:48
Third-Down Conversions	3-of-13	6-of-14

INDIVIDUAL RUSHING

USU: Lindsey 8-47; Myers 12-42; Hunt 5-12; Hobbs 2-4, TD; Team 1-(-8)

BYU: Williams 18-131, TD; Hill 12-46; Canada 10-40; Langi 6-23; Hall 4-23; Team 1-(-2); Mangum 3-(-12)

INDIVIDUAL PASSING (C-A-I, Yds, TD)

USU: Myers 12-23-1, 103, 0

BYU: Hill 10-21-2, 101, 1; Mangum 1-1-0, 5, 1

INDIVIDUAL RECEIVING

USU: Roberts 3-27; Lewis 3-13; Houston 2-22; Rodriguez 1-14; Tarver 1-12; Williams 1-8; Van Leeuwen 1-7 BYU: Kurtz 4-50; Pearson 2-11, TD; Laulu-Pututau 1-15; G Juergens 1-12; M. Juergens 1-10, TD; Marshall 1-5; Balderree

USU Punt Returns: None USU KO Returns: Ellison 2-44

USU Interception Returns: Leavitt 1-7; Davis 1-37 USU Tackle Leaders: Williams 12; Ferguson 8; Carmen 7

DEFENSE

UTAH STATE STARTERS

O: : -:4	<u>-</u>	DEI EITOE		
LT	Brooksby	DE	Ali'ifua	
LG	Albrecht	DT	Seefeldt	
С	Stephens	DT	M. Uasike	
RG	Uluave	DE	Faimalo	
RT	Simonich	LB	Carmen	
WR	Roberts	LB	Te'i	
WR	Van Leeuwen	LB	Williams	
TE	Houston	CB	Gray	
TE	Horne	CB	Davis	
RB	Lindsey	BS	Ferguson	
QB	Myers	BS	Leavitt	



Junior QB Kent Myers (2) was 12-of-23 passing for 103 yards with one interception in Utah State's 28-10 loss at BYU. Myers also rushed for 42 yards on 12 carries against the Cougars.

PROVO, Utah - Jamaal Williams rushed for 131 yards and one touchdown as BYU beat Utah State 28-10 in the battle for the Wagon Wheel on Saturday, Nov. 26, 2016, at LaVell Edwards Stadium. With the loss, the Aggies end the season at 3-9. The Cougars improved

Junior QB Kent Myers was 12-of-23 passing for 103 yards and one interception, and added 42 rushing yards on 12 carries. Junior WR Braelon Roberts and freshman WR Rayshad Lewis had three catches apiece for Utah State. Senior TE Wyatt Houston had two catches for 22 yards. He caught at least one pass in every game this season and finished his stellar Aggie career by catching a pass in 18 straight games. Junior RB Tonny Lindsey, Jr. led USU's ground attack with 47 yards on eight carries.

BYU QB Taysom Hill was 10-of-21 passing for 101 yards and a 10-yard touchdown pass to Mitchell Juergens that gave the Cougars a 21-10 lead late in the third quarter. Hill also had 46 yards rushing on 12 carries, but was injured early in the fourth quarter after landing awkwardly on his elbow. Tanner Mangum replaced Hill and threw a 5-yard touchdown pass to Colby Pearson for the game's final score with 12:55 to go.

Utah State finished with a season-low 200 yards of total offense, and only 46 in the second half, as the Aggies had 103 passing yards and 97 yards rushing. BYU recorded 355 total yards, including 249 on the ground. The Cougars dominated the time of possession, 36:48 to 23:12. BYU also had 15 more first downs in the game (26-11), while both teams committed two turnovers in the contest.

Defensively, the Aggies were led by senior LB Anthony Williams, who had a game-best 12 tackles, including 1.0 sack, to end the season with four-straight double-digit tackle outings. Redshirt sophomore BS Gaje Ferguson added eight stops and senior LB Brock Carmen recorded seven tackles.

Playing against his former team, redshirt junior BS Dallin Leavitt had one of two interceptions by the Aggies. Junior CB Jalen Davis had the other.

Utah State cracked the scoreboard first when senior PK Brock Warren drilled a 28-yard field goal with 9:39 left in the opening quarter. The Aggies had a chance to make it 6-0 on their next possession, but redshirt freshman PK Dominik Eberle missed a 46-yard field goal attempt into the wind wide right.

Sophomore P Aaron Dalton punted six times for 261 yards (43.5 ypp), with a season-long of 56 yards as two of his punts were downed inside the 20-yard line.

The Cougars opened up a 14-3 second-quarter lead following a 2-yard touchdown run by Williams and a 52-yard fumble recovery for a score by Michael Shelton.

With BYU leading 7-3 and the Aggies facing fourth-and-1 from midfield, junior QB Damion Hobbs picked up the first down on a rush up the middle. However, when it appeared as if his forward progress was stopped, BYU's defense pushed Hobbs back and stripped the ball. Shelton scooped it up and returned it for the score.

Utah State got some much-needed momentum back, though, when Davis intercepted a pass by Hill that bounced off a BYU receiver. Davis returned it 37 yards to the Cougars' 6-yard line. Two plays later, Hobbs scored on a 2-yard touchdown run with just 42 seconds remaining in the second. The Aggies trailed 14-10 at the break.



Redshirt senior LB Anthony Williams (16) had 12 tackles, including 1.0 sack, against the Cougars.





/// RANKINGS FOR 2018 ///
TEAM MW NCAA
• Scoring Offense (51.5) 1
• Completion % (.689) 3 14 • Total Offense (472.5) 3 30
• Iotal Offense (4/2.5)
• Sacks Allowed (1.50)
• Rushing Offense (188.0) 5 55
• Pass Efficiency (140.6) 5 57
• Pass Eff. Defense (103.6) 1 16 • Passing Defense (170.3) 1 22
• Tackles for Loss (8.5) 2 14
• Sacks (2.75)
• Total Defense (357.0)
• Rushing Defense (186.8) 10 100
• Kickoff Returns (30.3) 1 5
• Punt Returns (15.2)
• TO Margin (+0.5)
• Net Punting (39.38)
` '
Adewale Adeove (DE)
Fumbles Rec 0.50 T-1 T-3
Tackles 5.0 T-44
• Devon Anderson (DE) Fumbles Rec 0.25 T-7 T-32
Dalton Baker (DE)
Forced Fumbles 0.25 T-7 T-65
• Shaq Bond (S) Passes Defended 1.0 T-9
Tackles 5.0 T-44
Gerold Bright (RB)
Rushing TDs 1.0 T-7 T-57 Rushing 72.0 6 76
Chase Christiansen (LB)
Tackles 7.8 15 99
Dominik Fherle (PK)
FG % 1.000 T-1 T-1 FG Per Game 2.0 T-1 T-3
Scoring 11.8 2 6
• Gaje Ferguson (\$) Interceptions 0.5 T-1 T-17
Fumbles Rec 0.25 T-7 T-32
Tackles 6.2 T-22 • Tipa Galeai (LB)
Sacks 1.1 T-1 T-10
Forced Fumbles 0.50 T-2 T-10
Tackles for Loss 1.75 T-2 T-13 Tackles 6.0 T-24
Ofa Latu (LB)
Fumbles Rec 0.25 T-7 T-32
• Jordan Love (QB) Completion %667 3 21
Passing 267.5 4 25
Total Offense 264.8 5 43 Passing Eff 141.0 5 57
Maika Magalei (LB)
Forced Fumbles 0.33 T-6 T-51
• Jordan Nathan (WR) Punt Ret. TDs 0.25 T-1 T-2
Punt Returns 16.6 1 9
• Jontrell Rocquemore (\$) Tackles 7.0 T-17
Savon Scarver (WR)
Kickoff Ret. TDs 0.25 T-1 T-2
Kickoff Returns 33.0 2 4 • Ron'quavion Tarver (WR)
Receptions
• Darwin Thompson (RB) Rushing TDs 1.5 T-1 T-10
Scoring 9.0 T-3 T-28
Rushing 66.3 8 94
• Christopher 'Unga (NG) Tackles 5.0 T-44
Agron Wade (S)
Interceptions` 0.5 T-1 T-17
• David Woodward (LB) Tackles
DJ Williams (CB)
Forced Fumbles 0.25 T-7 T-65

UTAH STATE FOURTH IN THE NATION IN SCORING OFFENSE

- Utah State ranks first in the Mountain West and fourth in the nation in scoring with an average of 51.5 points per game. USU also ranks third in the MW and 14th in the nation in completion percentage (.689), third in the MW and 30th in the nation in total offense (472.5 ypg), fourth in the MW and 42nd in the nation in sacks allowed (1.50 ppg), fifth in the MW and 28th in the nation in passing offense (284.5 ypg), fifth in the MW and 55th in the nation in rushing offense (188.0 ypg), and fifth in the MW and 57th in the nation in passing efficiency (140.6).
- Utah State also ranks third in the Mountain West and 23rd in the nation with a third down conversion percentage of 46.9 (23-49).

AGGIE DEFENSE RANKS 14TH NATIONALLY IN TACKLES FOR LOSS

• Utah State ranks second in the Mountain West and 14th in the nation with an average of 8.5 tackles for loss per game. USU also ranks first in the MW and 16th in the nation in passing efficiency defense (103.6), first in the MW and 22nd in the nation in passing defense (170.3 ypg), third in the MW and 38th in the nation in sacks (2.75 pg), fourth in the MW and 52nd in the nation in total defense (357.0 ypg), fourth in the MW and 53rd in the nation in scoring defense (23.8 ppg), and 10th in the MW in rushing defense (186.8 ypg).

AGGIES RANK 13TH IN THE NATION WITH 10 FORCED TURNOVERS

- Utah State has forced 10 turnovers (5 interceptions, 5 fumbles) this year to rank second in the Mountain West behind Fresno State (13) and tied for 13th in the nation. USU also ranks third in the MW and 12th in the nation with its five fumble recoveries, fourth in the MW and 29th in the nation with its five interceptions, and third in the MW and 38th in the nation in turnover margin (+0.5).
- With its 10 turnovers this season, USU has now forced 151 turnovers in its last 79 games, including at least one turnover in 62 of its last 79 games. USU has also recorded 71 interceptions in its last 66 games, including at least one pick in 36 of its last 66 games and multiple interceptions in 21 of its last 66 games. Overall, USU has forced three or more turnovers in 18 of its last 54 games.

UTAH STATE 10TH IN THE NATION WITH ITS TWO DEFENSIVE SCORES

• Utah State is third in the Mountain West and 10th in the nation with its two defensive touchdowns this year as S **Gaje Ferguson** returned an interception 40 yards for a touchdown at No. 11 Michigan State and senior CB **Deante Fortenberry** returned an interception 75 yards for a touchdown against New Mexico State. Overall, USU has scored 18 defensive touchdowns in its last 63 games, including five last season to rank fourth in the nation.

UTAH STATE FIFTH IN THE NATION IN KICKOFF RETURNS

• Utah State ranks first in the Mountain West and fifth in the nation in kickoff returns (30.3 ypr), second in the conference and 27th in the nation in punt returns (15.2 ypr), fourth in the MW and 47th in the nation in net punting (39.38 ypp), and ninth in the MW in kickoff return defense (23.2 ypr).

AGGIES IN THE MOUNTAIN WEST AND NCAA RANKINGS

• Junior PK Dominik Eberle leads the nation in field goal percentage as he is 8-for-8 on the season (1.000). He is also tied for first in the Mountain West and tied for third in the nation in field goals made (2.0 ppg), and second in the MW and sixth in the nation in scoring (11.8 ppg). Sophomore LB David Woodward is first in the MW and tied for fourth in the nation in tackles (13.3 pg). Redshirt junior LB Tipa Galeai is tied for first in the MW and tied for 10th in the nation in sacks (1.1 pg), tied for second in the MW and tied for 10th in the nation in forced fumbles with two, tied for second in the MW and tied for 13th in the nation in tackles for loss (1.75 pg), and tied for 24th in the MW in tackles (6.0 pg). Sophomore WR Savon Scarver is tied first in the MW and tied for second in the nation in kickoff returns for touchdown with one, and second in the MW and fourth in the nation in kickoff returns (33.0 ypr). Sophomore WR Jordan Nathan is tied for first in the MW and tied for second in the nation with one punt return for touchdown, and first in the MW and ninth in the nation in punt returns (16.6 ypr). Senior DE Adewale Adeove is tied for first in the MW and tied for third in the nation with two fumbles recovered, and tied for 44th in the MW in tackles (5.0 pg). Senior S Gaje Ferguson is tied for first in the MW and tied for 17th in the nation with two interceptions, tied for seventh in the MW and tied for 32nd in the nation with one fumble recovery, and tied for 22nd in the MW in tackles (6.2 pg). Senior S Aaron Wade is tied for first in the MW and tied for 17th in the nation with two interceptions, Junior RB **Darwin Thompson** is tied for first in the MW and tied for 10th in the nation with six rushing touchdowns, tied for third in the MW and tied for 28th in the nation in scoring (9.0 ppg), and eighth in the MW and 94th in the nation in rushing (66.3 ypg). Sophomore QB Jordan Love ranks third in the MW and 21st in the nation in completion percentage (.667), fourth in the MW and 25th in the nation in passing (267.5 ypg), fifth in the MW and 43rd in the nation in total offense (264.8 ypg), and fifth in the MW and 57th in the nation in passing efficiency (141.0). Senior LB Ofa Latu is tied for seventh in the MW and tied for 32nd in the nation with one fumble recovered. Junior DE **Devon Anderson** is tied for seventh in the MW and tied for 32nd in the nation with one fumble recovered. Sophomore LB Maika Magalei is tied for sixth in the MW and tied for 51st in the nation with one forced fumble. Junior RB Gerold Bright ranks tied for seventh in the MW and tied for 57th in the nation with four rushing touchdowns, and sixth in the MW and 76th in the nation in rushing (72.0 ypg), Junior DE **Dalton Baker** is tied for seventh in the MW and tied for 65th in the nation with one forced fumble. Junior CB DJ Williams is tied for seventh in the MW and tied for 65th in the nation with one forced fumble. Sophomore § **Shaq Bond** is tied for ninth in the MW in passes defended (1.0 pg), and tied for 44th in the MW in tackles (5.0 pg). Senior WR Ron'quavion Tarver is ninth in the MW and 50th in the nation in receptions (5.5 pg). Senior LB Chase Christiansen is 15th in the MW and 99th in the nation in tackles (7.8 pg). Senior \$ Jontrell Rocquemore is tied for 17th in the MW in tackles (7.0 pg). And, junior NG Christopher 'Unga is tied for 44th in the MW in tackles (5.0 pg).





/// GAME 4 RECAP vs. AIR FORCE ///





September 22, 2018 MERLIN OLSEN FIELD AT MAVERIK STADIUM

SCORING SUMMARY

	1		3	4	FINAL
Air Force	0	14	3	15	32
Utah State	7	14	14	7	42

First Quarter

USU - Thompson 6 yd run (Eberle kick, 9:18)

Second Quarter

AFA - Sanders 1 yd run (Philichi kick, 13:48) AFA - Fagan 8 yd run (Philichi kick, 7:13) USU - Bright 4 yd run (Eberle kick, 6:18)

USU - Vaughns 43 yd pass from Love (Eberle kick, 1:02)

Third Quarter

USU - Thompson 1 yd run (Eberle kick, 9:04)

USU - Raymond 30 yd pass from Love (Eberle kick, 8:15)

AFA - Koehnke 31 yd field goal (2:48)

Fourth Quarter

AFA - Remsberg 9 yd run (Hammond pass, 13:13)

AFA - Musselman 21 yd fumble return (Koehnke kick, 13:00)

USU - Bright 70 yd run (Eberle kick, 6:52)

Attendance: 22,720

TEAM STATISTICS

	AFA	030
First Downs	27	22
Rushing	323	133
Passing	148	356
Total Offense	471	489
Fumbles: Number-Lost	2-1	2-2
Penalties: Number-Yards	7-65	5-35
Punts-Yards/Avg.	5-201/40.2	6-277/46.2
Punt returns: No-Yds-TD/Avg.	0-0-0/0.0	1-1-1/1.0
Kickoff Returns: No-Yds-TD/Avg.	1-24-0/24.0	3-63-0/21.0
Interceptions: No-Yds-TD	0-0-0	0-0-0
Fumble Returns: No-Yds-TD	1-21-1	0-0-0
Possession Time	43:40	16:20
Third-Down Conversions	11-of-26	3-of-9

INDIVIDUAL RUSHING

AFA: Remsberg, 9-52, TD; Fagan, 17-62, TD, Sanders, 26-58, TD, Cleveland, 7-44, Eriksen, 6-28, Worthman, 8-26, Mallard, 4-12.

USU: Bright, 11-101, 2 TD; Thompson, 6-34, 2 TD; Love, 5-3.

INDIVIDUAL PASSING (C-A-I, Yds, TD)

AFA: Sanders, 9-17-0, 125; Worthman, 2-4-0, 23. **USU:** Love, 26-38-0, 356, 2 TD.

INDIVIDUAL RECEIVING

AFA: Bennett, 5-74; Cleveland, 4-43; Sanders, 2-31. **USU:** Tarver, 9-128; Raymond, 4-68, TD; Greene, 4-42; Vaughns, 2-44, TD; Nathan, 2-23; Bright, 2-19; Terrell, 1-14; Compton, 1-10; Thompkins, 1-8.

USU Punt Returns: Nathan, 1-1. USU KO Returns: Scarver, 3-63. USU Interception Returns: None

USU Tackle Leaders: Ferguson, 15; Rocquemore, 13; Tamaivena, 12; Galeai, 11; Woodward, 11; Christiansen, 9; 'Unga 9.

DEFENSE

UTAH STATE STARTERS OFFENSE

LT	Edwards	DE	Baker
LG	Andrus	NG	`Unga
С	Ficklin	DE	Leilua
RG	Castaneda	LB	Galeai
RT	Taylor	LB	Woodward
WR	Tarver	LB	Christiansen
WR	Nathan	СВ	Williams
WR	Greene	СВ	Ingram
TE	Raymond	S	Rocquemore
RB	Bright	S	Ferguson
QB	Love	S	Bond



Sophomore QB Jordan Love (10) was 26-of-38 for a career-high 356 yards and two touchdowns in Utah State's 42-32 Mountain West home win against Air Force.

LOGAN, Utah - Sophomore QB **Jordan Love** passed for a career-high 356 yards and two touchdowns as Utah State defeated Air Force 42-32 in the Mountain West opener for both teams at Merlin Olsen Field at Maverik Stadium on Saturday, Sept. 22, 2018.

The first of Love's career-high-tying two touchdown passes, a 43-yarder to senior WR **Aaren Vaughns** with 1:02 left in the second quarter, put the Aggies ahead for good and gave them a 21-14 lead at the break.

With the win, Utah State improved to 3-1, marking the first time since 2012 the Aggies have opened by winning three of their first four games. Furthermore, Utah State is 5-1 all-time in Mountain West openers. Air Force dropped to 1-2 overall.

After Utah State junior RB **Darwin Thompson** opened the game's scoring on a 6-yard touchdown run with 9:18 to go in the first quarter, the Falcons reeled off the next 14 points thanks to a 1-yard touchdown run from Isaiah Sanders and an 8-yard touchdown run from Cole Fagan. Thompson finished the game with two rushing touchdowns.

Less than one minute after Fagan found the end zone, the Aggies answered with a touchdown of their own, a 4-yard run by junior RB **Gerold Bright** to knot the score at 14-apiece with 6:18 left in the half. Bright end the game with 101 rushing yards on 11 carries and two touchdowns.

Beginning with Bright's touchdown, Utah State scored 28 unanswered points to seemingly seize control. Thompson added his second score of the night on a 1-yard run with 9:04 left in the third quarter and junior TE **Dax Raymond** caught a 30-yard touchdown pass from Love just 49 seconds later to make it 35-14.

Raymond's touchdown came one play after senior S **Gaje Ferguson** recovered a fumble by Air Force. Ferguson finished his night with a career- and game-high 15 tackles, while fellow senior S **Jontrell Rocquemore** added a career-best 13 stops, including 2.0 tackles for loss.

Three other Aggies posted double-digit tackles on the night in senior LB **Suli Tamaivena** (12), junior LB **Tipa Galeai** (career-high 11) and sophomore LB **David Woodward** (11).

The Falcons pulled to within 35-32 with exactly 13 minutes remaining in the fourth quarter, but the Aggies sealed the victory on a 70-yard touchdown run by Bright with 6:52 to go.

On the ensuing possession, Air Force drove to the Aggies' 16-yard line, where they faced fourth-and-1 with just over two minutes remaining. The Falcons elected to go for it, but Sanders was stuffed for no gain by USU senior DE **Adewale Adeoye**.

Utah State senior WR **Ron'quavion Tarver** led the Aggies with nine receptions for 128 yards, while Raymond had four catches for 68 yards and senior WR **Jalen Greene** also had four receptions for 42 yards. Greene was instrumental in Bright's game-clinching touchdown as he threw a key block.

Utah State finished the night with 489 yards of total offense (356 passing, 133 rushing) as compared to 471 yards (323 rushing, 148 passing) for Air Force. The Falcons dominated the ball as they ran a school-record 107 plays and held it for 43:40. USU ran just 62 plays and had the ball for just 16:20. However, four of USU's touchdown drives were less than a minute, while the other two were 94 seconds and 2 minutes, 51 seconds. The Aggies also had two turnovers in the game as compared to one for the Falcons.



two turnovers in the game as compared Senior S Gaje Ferguson (23) had a career-high 15 tackto one for the Falcons.

Senior S Gaje Ferguson (23) had a career-high 15 tackles and recovered his first career fumble against the





/// UTAH STATE'S RECOR	D WHEN ///
2018	Under Wells
Overall 3-1	37-33
MW 1-0	
Non-Conference 2-1	
Home 3-0	24-9
Away 0-1	
Neutral 0-0	
Current Streak W3	
Current Home Streak W3	
Current Away Streak L1	L2
Day Game 0-0	12-12
Night Game 3-1	
August 0-1	
September 3-0	
October 0-0	
November 0-0	11-9
December 0-0	2-3
vs. top-25 teams 0-1	3-6
vs. non-ranked teams 3-0	34-27
vs. FCS (I-AA) 1-0	6-0
On natural grass 0-1	2-6
On artificial surface 3-0	34-27
Scoring first 2-1	
Coming-from-behind 1-0	
Leading after 1st quarter 3-1	
Behind after 1st quarter 0-0	
Tied after 1st quarter 0-0	
Leading at halftime 3-0	
Behind at halftime 0-1 Tied at halftime 0-0	
Leading after 3rd quarter 3-0	
Behind after 3rd quarter 0-1	2-25
Tied after 3rd quarter 0-0	
Overtime0-0	
Scoring less than 20 points 0-0	2-19
Scoring 20 + points 3-1	
Scoring 30 + points 3-1	29-3
Allowing 20 points or less 2-0	
Allowing 10 points or less 0-0	12-0
W/H- 100 constructs at	00.5
With 100-yard rusher	
Allowing 100-yard rusher 0-0 With 300-yard passer 1-1	
Allowing 300-yard passer 0-0	
Outgain opponent 3-0	
Total offense + 300 yards 3-1	
Allowing + 300 yards offense 1-1	21-28
,g ,	
No turnovers 0-0	7-4
Less than three turnovers 3-1	33-24
Three or more turnovers 0-0	4-9
No takeaways 0-0	
Three or more takeaways 1-0	
Fewer turnovers 1-0	
Equal turnovers1-1	
More turnovers1-0	
Control time of possession 1-0	
Opponent controls TOP 2-1	17-27

LOVE NAMED MOUNTAIN WEST OFFENSIVE PLAYER OF THE WEEK

- Sophomore QB Jordan Love was named the Mountain West Offensive Player of the Week following his performance in Utah State's 42-32 conference win against Air Force in his last outing. Against the Falcons, Love was 26-of-38 (.684) passing for a career-high 356 yards and a career-high-tying two touchdowns. Overall, it is his third-career 300-yard passing game, including his second this season, and his fourth-career game with two touchdown throws, incuding his second this year. Love was also named the College Sports Madness Mountain West Offensive Player of the Week. Overall, it is the first time this year and second time in his career that Love has earned conference player of the week accolades, and the 19th time USU has received the award in six years in the league.
- In his last two games, Love is 47-of-64 (.734) passing for 592 yards (296.0 ypg) with four touchdowns and no interceptions. Love has also not thrown an interception in his last 81 pass attempts.

BRIGHT RUSHES FOR 100 YARDS AGAINST AIR FORCE

- Junior RB Gerold Bright notched his second 100-yard rushing game of the season and the third of his career in his last outing against Air Force as he carried the ball 11 times for 101 yards (9.2 ypc), including a season-long 70-yard run for a touchdown to seal the win. Bright also scored on a 4-yard run against the AFA, giving him four rushing touchdowns this season and seven in his career. Those two rushing touchdowns against the Falcons were a career high.
- In his last three games, **Bright** has carried the ball 38 times for 290 yards (7.7 ypc/96.7 ypg) with four touchdowns. He has also had two 100-yard rushing games in his last three outings as he carried the ball a career-high 14 times for a career-best 134 yards against New Mexico State, to go along with his outing against Air Force. Overall, Bright has scored at least one rushing touchdown in each of his last three games.

TARVER HAS CAREER GAME AGAINST AIR FORCE

• Senior WR Ron'quavion Tarver had a career game in his last outing against Air Force as he tied his career high with nine receptions for 128 yards. For Tarver, it was his third-career 100-yard receiving game, including his second against the Falcons, as he caught nine passes for a career high 143 yards against the AFA in 2016. Overall, Tarver has now had at least five receptions in each of his last three games.

THOMPSON RECORDS FIRST-CAREER 100-YARD RUSHING GAME

- Junior RB Darwin Thompson recorded his first-career 100-yard rushing game two games ago against Tennessee Tech as he carried the ball six times for 107 yards (17.8 ypc), which included a 65-yard touchdown run. Thompson did not play in the second half against the Golden Eagles.
- Thompson has scored at least one rushing touchdown in each of his first four games for Utah State as he scored two touchdowns at No. 11 Michigan State from two and one yard, and then scored on a career-long run of 68 yards against New Mexico State, to go along with his 65-yard touchdown run against Tennessee Tech. He then added two more touchdown runs from six and one yard against Air Force.
- In his last three games, Thompson has carried the ball 18 times for 237 yards (13.2 ypc/79.0 ypg) with four touchdowns.

RAYMOND CATCHES FIRST TOUCHDOWN PASS OF THE SEASON

• Junior TE Dax Raymond caught his first touchdown pass of the season and the second of his career on a 30-yard reception in his last game against Air Force. In his last two games, Raymond has caught seven passes for 125 yards (17.9 ypr/62.5 ypg) with one touchdown.

VAUGHNS CATCHES TOUCHDOWNS IN BACK-TO-BACK GAMES

 After playing the first 14 games of his Utah State career without catching a touchdown pass, senior WR Aaren Vaughns has now caught touchdowns in back-to-back games as he had a two-yard score two games ago against Tennessee Tech and then had a career-long 43-yard reception for a touchdown in his last outing against Air Force.

GREENE CATCHES SEASON-HIGH FOUR PASSES IN BACK-TO-BACK GAMES

• Senior WR Jalen Greene has caught a season-high four passes in each of his last two games as he had four receptions for 31 yards against Tennessee Tech and four receptions for a seasonhigh 42 yards in his last outing against Air Force. Green also caught his first touchdown pass as an Aggie against New Mexico State on a 14-yard reception, and began his USU career by catching three passes for 40 yards at No. 11 Michigan State.

DID YOU KNOW?

- Utah State had a 300-yard passer, 100-yard receiver and 100-yard rusher against Air Force in its last game as sophomore QB Jordan Love passed for a career-high 356 yards, senior WR Ron'quavion Tarver had 128 receiving yards and junior RB Gerold Bright had 101 rushing yards. For USU, it was the first time since the 2013 season that USU had a 300-yard passer, 100-yard receiver and 100-yard rusher in the same game since Darell Garreston passed for 370 yards, Travis Reynolds had 152 receiving yards, and Joey DeMartino rushed for 104 yards against Hawai'i.
- Utah State has had a 100-vard rusher in each of its last three games, in seven of its last eight games, and in eight of its last 10 games dating back to last season. Between the 2014 and 2016 seasons, USU had a total of nine 100-yard rushers over a 39-game span.



INSIDE THE NUMBERS OF THE UTAH STATE vs. AIR FORCE GAME

- In Utah State's 42-32 Mountain West win against Air Force in its last outing, USU ran a season-low 62 plays, but averaged 7.9 yards per play, en route to its 489 yards of total offense. Furthermore, USU held the ball for just 16:20 in the game, in large part to the fact that it had four touchdown drives that took less than 60 seconds, while another touchdown drive lasted just 1:34 and its other lasted just 2:51. Conversely, Air Force ran a school-record 107 plays in the game and held the ball for 43:40, but averaged just 4.4 yards per play and just 3.8 yards per rush, as it finished the game with 323 rushing yards on 86 carries and 471 yards of total offense.
- That 16:20 time of possession for Utah State is its fewest since holding the ball for just 16:01 at Oklahoma State in 1996, while the 107 plays ran by Air Force were the most by an Aggie opponent since Louisiana Tech ran 108 plays in 2012.

FERGUSON NOTCHES THIRD TURNOVER OF THE SEASON

- Senior S **Gaje Ferguson** recorded his third turnover of the season in his last game against Air Force as he recovered his first-career fumble. **Ferguson** also has two interceptions on the season as he returned an interception 40 yards for his first-career touchdown at No. 11 Michigan State in the season opener and then intercepted his second career pass against Tennessee Tech.
- Ferguson also posted a career-high 15 tackles in his last outing against Air Force for his fifth-career double-digit tackle outing, including his first this season.

ROCQUEMORE RECORDS CAREER-HIGH 13 TACKLES AGAINST AIR FORCE

• Senior S **Jontrell Rocquemore** recorded a career-high 13 tackles, including a career-best 2.0 tackles for loss, in his last outing against Air Force. Overall, it is his second-career double-digit tackle outing.

TAMAIVENA POSTS DOUBLE-DIGIT TACKLES IN FIRST OUTING OF THE SEASON

• Senior LB **Suli Tamaivena** had 12 tackles in his last outing against Air Force, which was his first action of the season after missing the first three games due to injury. For **Tamaivena**, he now has seven career double-digit tackle games.

WOODWARD RECORDS THIRD-STRAIGHT DOUBLE-DIGIT TACKLE OUTING

• Sophomore LB **David Woodward** recorded his third-straight double-digit tackle outing with his 11 stops against Air Force in his last outing. **Woodward** also had a career-high 16 tackles in the season opener at No. 11 Michigan State and then had 13 tackles against New Mexico State. **Woodward**, who did not play against Tennessee Tech, now has four career double-digit tackle outings.

GALEAI TORMENTING OPPONENTS IN SHORT TIME AT UTAH STATE

• Redshirt junior LB **Tipa Galeai** has tormented Aggie opponents in his first four games as an Aggie. In his season opener at No. 11 Michigan State, he had 2.0 sacks as part of his four tackles, while adding his first-career forced fumble, to go along with one quarterback hurry. Against New Mexico State, he forced another fumble and had 1.5 sacks and 2.0 tackles for loss as part of his season-high six stops. Against Tennessee Tech, he had 2.0 tackles for loss as part of his three stops, while adding his first-career pass breakup. And against Air Force, he had a season-high 11 tackles, which included 1.0 sacks, while adding a pass breakup and a quarterback hurry, not to mention his first career blocked kick as he blocked a 40-yard field goal attempt.

ADEOYE RECORDS CAREER-HIGH SEVEN TACKLES AGAINST AIR FORCE

• Senior DE **Adewale Adeoye** recorded a career-high seven tackles in his last outing against Air Force, and has now recorded at least six tackles in three of his first four games this season. **Adeoye** also recovered a pair of fumbles, the first of his career, earlier this season against New Mexico State.

OTHER DEFENSIVE NOTABLES FROM THE AIR FORCE GAME

• Junior NG **Christopher 'Unga** had a career-high nine tackles. Junior DE **Dalton Baker** had a career-high eight tackles, including his first tackle for loss, giving him 2.0 tackles for loss in his career. Junior DE **Devon Anderson** had his first sack this season, giving him 2.0 sacks and 4.5 tackles for loss in his career. Senior § **Aaron Wade** had 0.5 tackles for loss, giving him 1.0 tackles for loss this season and in his career. Junior LB **Justus Te'i** had a career-high 1.5 tackles for loss, giving him 4.0 tackles for loss in his career. Junior CB **DJ Williams** had two pass breakups, giving him three pass breakups on the season. Sophomore § **Shaq Bond** had one pass breakup, giving him four pass breakups on the season.

HINTZE HAS CAREER GAME AGAINST AIR FORCE

• Junior P **Taylor Hintze** punted a season-high six times, including a season-long of 67 yards, to go along with a 54-yarder in his last outing against Air Force, giving him three 50-yard punts this year. He also had two punts downed inside the 20-yard line against the Falcons, giving him three punts downed inside the 20-yard line this season.

AGGIES BLOCK FIRST KICK OF THE SEASON IN AIR FORCE GAME

• Utah State blocked its first kick of the 2018 season in its last game against Air Force as junior LB **Tipa Galeai** blocked a 40-yard field goal. Last year, USU ranked fourth in the nation with four blocked punts and the single-season school record for blocks is six set in 2012 (3 FGs, 2 punts, 1 PAT). Overall, USU has blocked 15 kicks under Wells.

/// 2018 SEASON SUPERLATIVES ///

TOP INDIVIDUAL PERFORMANCES RUSHING

1. Gerold Bright 134 vs. New Mexico State

2. Darwin Thompson 107 vs. Tennessee Tech

3. Gerold Bright 101 vs. Air Force

PASSING

Jordan Love
 Jordan Love
 Jordan Love
 Jordan Love
 Jordan Love
 Z36 vs. Tennessee Tech

RECEIVING

Ron'quavion Tarver
 Dax Raymond
 Dax Raymond
 Air Force
 Dax Raymond
 8 vs. Air Force

TACKLES

David Woodward
 Gaje Ferguson
 Jontrell Rocquemore
 Michigan State
 15 vs. Air Force
 3. Jontrell Rocquemore

3. David Woodward 13 vs. New Mexico State

TOP TEAM PERFORMANCES - OFFENSE RUSHING

1. 330 vs. Tennessee Tech

2. 260 vs. New Mexico State

3. 133 vs. Air Force

PASSING

1. 356 vs. Air Force

2. 319 at Michigan State

3. 291 vs. Tennessee Tech

TOTAL OFFENSE

1. 621 vs. Tennessee Tech

2. 489 vs. Air Force

3. 432 vs. New Mexico State

TOP TEAM PERFORMANCES - DEFENSE RUSHING

1. 109 by New Mexico State

2. 152 by Tennessee Tech

3. 165 by Michigan State

PASSING

1. 75 by Tennessee Tech

2. 148 by Air Force

3. 171 by New Mexico State

TOTAL OFFENSE

1. 227 by Tennessee Tech

2. 280 by New Mexico State

3. 452 by Michigan State







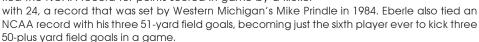
/// USU CAREER RE	CORD BO	OK ///
FIELD GOAL PCT.	YEARS	PCT.
(Minimum 20 Attempts)	ILANO	
1. Russ Moody	1988-89	.846
2. Dominik Eberle	2016-pres.	.784
3. Doug Beach	1990-92	.759
4. Nick Diaz	2010-14	.736
FIELD GOALS MADE	YEARS	NO.
1. Brad Bohn	1997-2000	59
2. Nick Diaz	2010-14	39
Micah Knorr	1993-96	39
4. Steve Steinke	1977-80	38
5. Willie Beecher	1981-84	36
Dene Garner Peter Caldwell	1985-87 2007-10	35 33
8. Dominik Eberle	2016-pres.	აა 29
9. Al Knapp	1973-74	26
10. Dane Kidman	1999-02	22
Doug Beach	1990-92	22
Russ Moody	1988-89	22
FIELD GOALS ATT.	YEARS	ATT.
1. Brad Bohn	1997-2000	89
2. Micah Knorr	1993-96	62
3. Steve Steinke	1977-80	60
4. Willie Beecher	1981-84	54
5. Nick Diaz	2010-14	53
Dene Garner	1985-87	53
7. Peter Caldwell	2007-10	48
8. Al Knapp	1973-74	42 37
9. Dominik Eberle 10. Michael Doyle	2016-pres . 1970-72	34
,		
PAT PERCENTAGE	YEARS	PCT.
(Minimum 30 Made) 1. Willie Beecher	1981-84	1.000
Russ Moody	1988-89	1.000
Dominik Eberle	2016-pres.	1.000
DATIO MADE	VEADO	NO
PAT'S MADE 1. Nick Diaz	YEARS 2010-14	NO. 136
2. Brad Bohn	1997-2000	107
3. Steve Steinke	1977-80	90
4. Peter Caldwell	2007-10	85
5. Micah Knorr	1993-96	80
6. Brock Warren	2012-16	79
7. Dominik Eberle	2016-pres.	70
Josh Thompson	2011-13	70
9. Dane Kidman	1999-2002	68
10. Willie Beecher	1981-84	64
PAT'S ATTEMPTED	YEARS	NO.
1. Nick Diaz	2010-2014	140
2. Brad Bohn	1997-2000	119
3. Steve Steinke	1977-80	95
Peter Caldwell Brock Warren	2007-10 2012-16	86 84
Micah Knorr	1993-96	84
7. Dane Kidman	1999-2002	74
8. Josh Thompson	2011-13	72
9. Dominik Eberle	2016-pres.	70
10. Chris Pella	1963-64	67

EBERLE NAMED MOUNTAIN WEST SPECIAL TEAMS PLAYER OF THE WEEK

• Junior PK **Dominik Eberle** was named the Mountain West Special Teams Player of the Week and the College Football Performance Awards Honorable Mention National Performer of the Week on Sept. 10, 2018, following his performance against New Mexico State as he tied two NCAA records, and set two other Mountain West and school records. For Eberle, it is the first time in his career he has garnered MW Special Teams Player of the Week honors. Eberle was also recognized as a Lou Groza Award Star of the Week.

EBERLE TIES TWO NCAA RECORDS

• Junior PK **Dominik Eberle** tied two NCAA records in Utah State's 60-13 home win against New Mexico State. First, Eberle tied the NCAA record for points scored in game by a kicker



- **Eberle** also set school and Mountain West records with his six made field goals, while his six field goal attempts ties his own school record that was set last season. In all, Eberle made field goals from 44, 32, 51, 21, 51 and 51 yards, as those six made field goals are tied for the third-most in a single-game in NCAA history.
- **Eberle** also kicked off 12 times for 754 yards (averaging 62.8 yards per kick) with nine touchbacks in the game against New Mexico State.
- Eberle is now 8-of-8 this season and 29-of-37 in his career on field goal attempts, including 1-of-1 this year and 11-of-12 in his career from 20-29 yards, 2-of-2 this season and 7-of-8 in his career from 30-39 yards, 2-of-2 this year and 7-of-13 in his career from 40-49 yards, and 3-of-3 this year and 4-of-4 in his career from 50+ yards. His three 51-yard field goals are season-longs and tied for the 18th-longest in school history. In fact, Eberle is the only kicker in school history to have four or more 50-yard field goals in a career as he made a career-long 52-yarder last year.

EBERLE SETS SCHOOL RECORD FOR CONSECUTIVE EXTRA POINTS MADE

- Junior PK **Dominik Eberle** made all six of his extra points in his last game against Air Force and is now a perfect 70-for-70 on extra points in his career, which is a school record. The previous record for consecutive PAT's made was 64 by **Willie Beecher** (1981-84). Overall, **Eberle** is one of just three kickers in school history with a minimum of 30 PAT's made to have never missed an extra point, joining **Beecher**, who was 64-of-64 all-time on extra points, and **Russ Moody** (1988-89), who was 44-of-44 all-time on extra points. All-time, **Eberle** is tied for seventh all-time in school history with **Josh Thompson** (2011-13) in extra points made and ninth all-time in extra points attempted.
- Eberle is one of just seven kickers in school history to not miss an extra point for an entire season, joining Nick Diaz (2012), Peter Caldwell (2010, 2007), Doug Beach (1990), Willie Beecher (1982), Tom Mayes (1975) and Steve Steinke (1978).

EBERLE SECOND ALL-TIME IN FIELD GOAL PERCENTAGE

- Junior PK **Dominik Eberle** is 8-for-8 on field goal attempts this season and 29-of-37 on field goal attempts in his career, and his 78.4 conversion percentage ranks second all-time in school history. **Russ Moody** (1988-89) holds the school record for field goal percentage at 84.6, as he was 22-of-26 all-time on field goal attempts.
- **Eberle** also ranks eighth all-time in school history in field goals made with 29 and ninth all-time in field goals attempted with 37. **Brad Bohn** (1997-2000) was 59-of-89 on field goals in his career, to rank first all-time in school history in both categories..

EBERLE SECOND IN SINGLE-SEASON POINTS BY A KICKER

• Junior PK **Dominik Eberle** scored 101 points in 2017 with 47 extra points and 18 field goals, to rank as the second-most points scored by a kicker in a single season in school history. **Nick Diaz** set the school record for points scored by a kicker with 102 during the 2013 season with 17 field goals and 51 extra points.

EBERLE NAMED ALL-AMERICAN AND FINALIST FOR LOU GROZA AWARD

- Utah State junior **Dominik Eberle** was named a third-team All-American by *Phil Steele's Magazine* and an honorable mention All-American by *SB Nation* in 2017. Eberle is the first-ever USU placekicker named an All-American and just the second-ever specialist, joining **Steve Mullins**, who was named an honorable mention All-American punter by *Football News* in 2001.
- Eberle was also named a finalist for the 2017 Lou Groza Collegiate Place-Kicker Award, presented by the Orange Bowl. Eberle was one of three finalists to land on the list, joining Daniel Carlson of Auburn and Matt Gay of Utah, who won the award. Eberle and Gay are just the second and third players from the Beehive State (Utah's Louie Sakoda in 2008) to be named a Lou Groza finalist, and Eberle is the fifth player from a current Mountain West institution.
- Other than **Merlin Olsen** winning the Outland Trophy in 1961, this is the first time Utah State has ever had a player named a finalist for a national award.
- Heading into 2018, **Eberle** is a preseason second-team All-American by Athlon Sports.



WHAT'S RETURNING IN 2018

• Utah State returns 18 starters (O-9, D-9) and 47 letterwinners (O-19, D-26, S-2) from last year's team that tied for fourth place in the Mountain Division of the Mountain West with a 4-4 record and finished the season at 6-7 after playing in the NOVA Home Loans Arizona Bowl. Highlighting Utah State's returners in 2018 are four players who earned various all-Mountain West honors a season ago as junior PK Dominik Eberle earned third-team All-America honors from *Phil Steele's Magazine* and honorable mention All-America honors from *SB Nation*, along with being a first-team all-MW selection and a finalist for the Lou Groza Award, while senior OT Roman Andrus, senior OC Quin Ficklin and junior TE Dax Raymond all garnered honorable mention all-MW honors. Utah State returns six other starters on offense in senior OG Rob Castaneda, senior OT Sean Taylor, senior WR Ron'quavion Tarver, junior OG Moroni Iniguez, sophomore QB Jordan Love and sophomore WR Jordan Nathan. USU also returns nine starters on defense in senior DE Adewale Adeoye, senior LB Chase Christiansen, senior S Gaje Ferguson, senior LB Suli Tamaivena, junior DE Devon Anderson, junior CB Cameron Haney, junior LB Justus Te'i, junior NG Christopher 'Unga and sophomore CB Ja'Marcus Ingram, to go along with one other specialists returning in senior P Aaron Dalton.

COACHING CHANGES IN 2018

- Utah State's coaching staff has two additions this season as **Keith Patterson** was hired as the defensive coordinator and safeties coach, replacing **Kendrick Shaver**, while **Uani 'Unga** was hired as the new 10th assistant and will coach outside linebackers after serving as a defensive administrative assistant for USU in 2017.
- Utah State enters the 2018 season with the same offensive coordinator, **David Yost**, for the first time since the 2014 season when **Kevin McGiven** served in that role.
- Utah State will have all of its coaches working with the special teams during the 2018 season and does not have a special teams coordinator. In fact, USU is one of just three FBS programs that doesn't have a special teams coordinator in 2018, joining Ole Miss and Texas A&M.

WHAT UTAH STATE MUST REPLACE FROM 2017

• Utah State must replace two players who earned all-Mountain West honors in 2017, including CB **Jalen Davis**, who earned first-team honors, and S **Dallin Leavitt**, who was named to the honorable mention team. Other starters lost include RB **LaJuan Hunt** and WR **Braelon Roberts**. Along with being named first-team all-MW, Davis was also named a first-team All-American by the Walter Camp Football Foundation and earned second-team All-America honors from both *The Associated Press* and the *Football Writers Association of America*.

PRESEASON PREDICTIONS FOR UTAH STATE

- According to College Football Home, Utah State is predicted to be the second-most improved team in the nation in 2018, behind only Florida. Furthermore, USU's special teams are predicted to be the fourth-best units in the nation this fall, behind only Utah, Stanford and TCU.
- According to West Coast College Football, Utah State has the fourth-best chance at winning the Mountain West championship in 2018, behind Boise State, San Diego State and Fresno State.

THOMPSON ONE OF COLLEGE FOOTBALL'S MOST FREAKISH ATHLETES

• According to NFL.com, Utah State junior RB **Darwin Thompson** is listed as the 17th-most 'Freak-ish Athlete' in college football heading into the 2018 season. Some of the reasoning behind this ranking comes from his performances in the weight room as he has squatted 560 pounds, including seven reps at 515 pounds. Furthermore, Thompson has logged a vertical jump of 40 inches.

RAYMOND RANKS AS SIXTH-BEST TIGHT END IN THE NATION

• According to College Football Focus, Utah State junior **Dax Raymond** is ranked as the sixth-best tight end in the nation heading into the 2018 season, behind Noah Fant (lowa), Caleb Wilson (UCLA), Albert Okwuegbunam (Missouri), Hunter Bryant (Washington) and Kaden Smith (Stanford).

LOVE PROJECTED AS ONE OF THE TOP BREAKOUT QUARTERBACKS IN 2018

• According to *Athlon Sports*, Utah State sophomore **Jordan Love** is ranked 25th in the nation among quarterbacks that will have a breakout season in 2018. Other Mountain West quarterbacks to make this list include UNLV's Armani Rogers (20) and Nevada's Ty Gangi (15).

UTAH STATE BOWL HISTORY

- Utah State has a 4-8 bowl record all-time as it lost to San José State, 20-0, in the 1946 Raisin Bowl (Fresno, Calif.); lost to Pacific, 35-21, in the 1947 Grape Bowl (Lodi, Calif.); lost to New Mexico State, 20-13, in the 1960 Sun Bowl (El Paso, Texas); lost to Baylor, 24-9, in the 1961 Gotham Bowl (New York City); defeated Ball State, 42-33, in the 1993 Las Vegas Bowl II; lost to Cincinnati, 35-19, in the 1997 Humanitarian Bowl; lost to Ohio, 24-23, in the 2011 Famous Idaho Potato Bowl; defeated Toledo, 41-15, in the 2012 Famous Idaho Potato Bowl; defeated No. 24 Northern Illinois, 21-14, in the 2013 San Diego County Credit Union Poinsettia Bowl; defeated UTEP, 21-6, in the 2014 Gildan New Mexico Bowl; lost to Akron, 23-21, in the 2015 Famous Idaho Potato Bowl; and lost to New Mexico State, 26-20 in overtime, in the 2017 NOVA Home Loans Arizona Bowl.
- Utah State finished the 2017 season by playing in its sixth bowl game in the last seven seasons and 12th bowl game in school history. USU also played in five-straight bowl games from 2011-15 and won three-straight bowls from 2012-14, both of which are school records.

/// WHAT'S	BAC	K IN 201	B ///
OFFENSE	STAT	RETURN	PCT.
• Pass Att.	435	238	54.7
• Pass Comp.	254	130	51.2
• Pass Yds.	2,938	1,660	56.5
• Pass TDs	17	9	52.9
 Receptions 	254	168	66.1
• Rec. Yds.	2,938	2,123	72.3
• Rec. TDs	17	13	76.5
• Rush Att.	485	222	45.8
• Rush Yds.	2,228	1,105	49.6
Rush TDs	24	8	33.3
• Total Offense	5,166	2,765	53.5
• Total TDs	48	25	52.1
DEFENSE	STAT	RETURN	PCT.
• Tackles	1,096	882	80.5
Tackles for Loss	66.0	52.0	78.8
• Sacks	24.0	17.0	70.8
QB Hurries	18	15	83.3
 Interceptions 	13	4	30.8
• Pass Break-Ups	44	21	47.7
Forced Fumbles	18	16	88.9
Fumble Recove	ries 16	14	87.5
• Blocks	4	2	50.0

• Utah State returns 18 of its 22 regular starters from 2017, with nine on offense and nine on defense. In addition, the Aggies return two of their specialists from last season in their place-kicker and punter. USU also returns 47 letterwinners from a year ago, with 19 on offense, 26 on defense and two specialists.

/// ROCKY MOUNTAIN HIGH ///

• There are nine Division I schools that are located in cities with an elevation of at least 4,000 feet above sea level and Utah State ranks sixth on the list with an elevation of 4,710 feet. USU is the fifth-highest Mountain West school. During the 2018 season, the Aggies will play at three other locations on the list (BYU, Colorado State, Wyoming), giving USU nine games this season at 4,000 feet above sea level.

School	Elevation
1. Wyoming	7,220
2. Air Force	6,620
3. Colorado	5,360
4. Colorado State	5,190
5. New Mexico	5,100
6. UTAH STATE	4,710
7. BYU	4,630
8. Nevada	4,610
9. Utah	4,357







/// AGGIES IN THE NFL ///

Ricky Ali'ifua (DE) Seattle Seahawks Jalen Davis (CB) Miami Dolphins Kyler Fackrell (LB) Green Bay Packers Tyler Larsen (OG) Carolina Panthers Nevin Lawson (CB) **Detroit Lions** Dallin Leavitt (S) Oakland Raiders Donald Penn (OT) Oakland Raiders Patrick Scales (LS) Chicago Bears Hunter Sharp (WR) Buffalo Bills Robert Turbin (RB) Indianapolis Colts Cincinnati Bengals Nick Vigil (LB) Zach Vigil (LB) Washington Redskins Seattle Seahawks Bobby Wagner (LB)

AGGIES CURRENTLY IN THE NFL AND CFL

• Utah State currently has 13 players on NFL rosters and has had 11 players drafted into the NFL in the past eight years. Former Aggies currently in the NFL include DE Ricky Ali'ifua (Seattle), LB Jalen Davis (Miami), LB Kyler Fackrell (Green Bay), OG Tyler Larsen (Carolina), CB Nevin Lawson (Detroit), S Dallin Leavitt (Oakland), OT Donald Penn (Oakland), LS Patrick Scales (Chicago), WR Hunter Sharp (Buffalo), RB Robert Turbin (Indianapolis), LB Nick Vigil (Cincinnati), LB Zach Vigil (Washington) and LB Bobby Wagner (Seattle). USU also has two former Aggies currently in the Canadian Football League in LB Chris Randle (Winnipeg) and DE Connor Williams (Ottawa).

CURRENT AGGIES WITH NFL TIES

• Utah State has one player on its current roster whose father played in the NFL in junior LB **Masson Tobeck** (Robbie Tobeck). His dad, Robbie Tobeck (OL), spent 14 seasons in the NFL with the Atlanta Falcons (1993-99) and Seattle Seahawks (2000-06).

AGGIES WHO HAVE SERVED LDS CHURCH MISSIONS

• Utah State has 25 players on its 2018 roster who have served two-year LDS Church Missions in senior OL Roman Andrus, senior OL Quin Ficklin, senior LB Ofa Latu, senior WR DJ Nelson, senior OL KJ Uluave, junior TE Dax Raymond, junior LB Braden Harris, junior OL Moroni Iniguez, junior S Chance Parker, junior NG Mohelika Uasike, junior DE Jacoby Wildman, sophomore DE Caden Andersen, sophomore WR Taylor Compton, sophomore DE Ritisoni Fata, sophomore S Baron Gajkowski, sophomore DE Logan Lee, sophomore OL Connor Meyers, sophomore S Chase Nelson, sophomore DE Keith Tambe, redshirt freshman WR Preston Curtis, redshirt freshman RB Sione Fehoko, redshirt sophomore S Jordan Hayes, redshirt freshman LB Daniel Langi, freshman OL Wade Meacham and freshman TE Bryce Mortenson.

AGGIES WHO ARE MARRIED

• Utah State has 12 players on its 2018 roster who are married in senior LB **Chase Christiansen**, senior S **Gaje Ferguson**, senior LB **Suli Tamaivena**, senior OL **KJ Uluave**, redshirt junior DE **Fua Leilua**, junior DE **Dalton Baker**, junior OL **Moroni Iniguez**, junior S **Chance Parker**, junior DE **Jacoby Wildman**, sophomore DE **Keith Tambe**, redshirt freshman LB **Daniel Langi** and freshman OL **Wade Meacham**.

UTAH STATE HAS FIVE BOWL TEAMS ON ITS 2018 SCHEDULE

• Utah State's 2018 schedule features five teams that played in bowl games a year ago as Michigan State played in the San Diego County Credit Union Holiday Bowl (W, 42-17 vs. Washington State); New Mexico State played in the NOVA Home Loans Arizona Bowl (W, 26-20 OT vs. Utah State); Wyoming played in the Famous Idaho Potato Bowl (W, 37-14 vs. Central Michigan); Colorado State played in the Gildan New Mexico Bowl (L, 31-28 vs. Marshall); and Boise State played in the Las Vegas Bowl (W, 38-28 vs. Oregon).

AGGIES IN OVERTIME

7th Round

• Utah State is 6-6 all-time in overtime, winning three of its last five. All-time, USU is 4-3 in single-overtime games, 2-2 in double-overtime games, and 0-1 in triple-overtime games. USU's last overtime game was a 26-20 loss against New Mexico State in the NOVA Home Loans Arizona Bowl on Dec. 29, 2017.

/// AGGIES IN THE NFL DRAFT ///

2011 NFL DRAFT	
Curtis Marsh, Philadelphia	3rd Round
2012 NFL DRAFT	
Bobby Wagner, Seattle	2nd Round
Robert Turbin, Seattle	4th Round
Michael Smith, Tampa Bay	7th Round
2013 NFL DRAFT	
Will Davis, Miami	3rd Round
Kerwynn Williams, Indianapolis	7th Round
2014 NFL DRAFT	
Maurice Alexander, St. Louis	4th Round
Nevin Lawson, Detroit	4th Round
2016 NFL DRAFT	
Nick Vigil, Cincinnati	3rd Round
Kyler Fackrell, Green Bay	3rd Round

2017 NFL DRAFT

Devante Mays, Green Bay



/// ACADEMICALLY SPEAKING ///

- Utah State earned the 2017 American Football Coaches Association (AFCA) Academic Achievement Award, which is presented by the Touchdown Club of Memphis, as it recorded a 100 percent graduation rate for members of their freshman football student-athlete class of 2010.
- Utah State's football team has a Graduation Success Rate (GSR) of 89 percent to rank first in the Mountain West. The Aggies also rank first among the other football programs in the Beehive State, ahead of Utah (83), Southern Utah (67), Weber State (66) and BYU (52).
- Over the past eight seasons, USU has had 166 players earn academic all-league honors and 156 players have graduated from Utah State.
- Utah State had two football players earn College Sports Information Directors of America (CoSIDA) first-team Academic All-District VIII honors in 2017 in junior DE **Jacoby Wildman** and sophomore S **Baron Gajkowski**.
- Utah State has one player on its current roster that has already graduated from USU with a bachelor's degree in senior OL **KJ Uluave** (social work), while graduate transfer **Jalen Greene** earned his bachelor's degree from USC (communications).





/// UTAH STATE'S 2018 OPPONENTS SCHEDULES/RESULTS ///

#19 MICHIGAN STATE (3-1, 1-0 B1G)

A 31	UTAH STATE	W 38-31
S 8	at Arizona State	L 13-16
S 22	at Indiana	W 35-21
S 29	CENTRAL MICHIGAN	W 31-20
06	NORTHWESTERN*	10 am
O 13	at #10 Penn State*	1:30/2 pm
O 20	#14 MICHIGAN*	TBA
O 27	PURDUE*	TBA
N 3	at Maryland*	TBA
N 10	#5 OHIO STATE*	TBA
N 17	at Nebraska*	TBA
N 24	RUTGERS*	TBA

NEW MEXICO STATE (1-4)

A 25	WYOMING	L 7-29
A 30	at Minnesota	L 10-48
S 8	at Utah State	L 13-60
S 15	NEW MEXICO	L 25-42
S 22	UTEP	W 27-20
06	LIBERTY	6 pm
O 13	at Louisiana	TBA
O 20	GEORGIA SOUTHERN	4 pm
O 27	at Texas State	TBA
N 3	ALCORN STATE	2 pm
N 17	at BYU	TBA
N 24	at Liberty	12 pm

TENNESSEE TECH (0-5, 0-2 OVC)

A 30	at Chattanooga	L 10-34
S 6	#7 KENNESAW STATE	L 10-49
S 13	at Utah State	L 12-73
S 22	at #9 Jacksonville State*	L 20-48
S 29	EASTERN ILLINOIS*	L 38-52
06	SOUTHEAST MISSOURI	5 pm
O 20	at Tennessee State*	3:30 pm
O 27	at Austin Peay*	3 pm
N 3	MURRAY STATE	12:30 pm
N 10	at UT Martin*	1 pm
N 17	EASTERN KENTUCKY*	12:30 pm

AIR FORCE (1-3, 0-2 MW)

S 1	STONY BROOK	W 38-0
S 8	at Florida Atlantic	L 27-33
S 22	at Utah State*	L 32-42
S 29	NEVADA*	L 25-28
06	NAVY	1:30 pm
O 12	at San Diego State*	6 pm
0 19	at UNLV*	7 pm
O 27	#22 BOISE STATE*	5 pm
N 3	at Army	TBA
N 10	NEW MEXICO*	1:30 pm
N 17	at Wyoming*	TBA
N 22	COLORADO STATE*	1:30 pm

All times are MT

* = Conference game

BYU (3-2)

S 1	at Arizona	W 28-23
S 8	CALIFORNIA	L 18-21
S 15	at #6 Wisconsin	W 24-21
S 22	MCNEESE STATE	W 30-3
S 29	at #11 Washington	L 7-35
05	UTAH STATE	7 pm
<u>O 13</u>	HAWAIʻI	TBA
O 27	NORTHERN ILLINOIS	TBA
N 3	at #22 Boise State	TBA
N 10	at UMass	10 am
N17	NEW MEXICO STATE	TBA
N 24	at Utah	TBA

UNLV (2-2, 0-0 MW)

S 1	at #15 USC	L 21-43
S 8	UTEP	W 52-24
S 15	PRAIRIE VIEW A&M	W 46-17
S 22	at Arkansas State	L 20-27
06	NEW MEXICO*	2 pm
O 13	at Utah State*	2 pm
0 19	at Air Force*	8 pm
<u>O 27</u>	at San José State*	4:30 pm
N 3	FRESNO STATE*	8:30 pm
N 10	at San Diego State*	TBA
N 17	at Hawaiʻi*	9 pm
N 24	NEVADA*	7:30 pm

WYOMING (2-3, 0-1 MW)

	- (-, - ,	
A 25	at New Mexico state	W 29-7
S 1	WASHINGTON STATE	L 19-41
S 8	at Missouri	L 13-40
S 15	Wofford	W 17-14
S 29	BOISE STATE	L 14-34
06	at Hawai'i*	10 pm
O 13	at Fresno State*	TBA
O 20	UTAH STATE*	12:30 pm
O 26	at Colorado State*	8 pm
N 3	SAN JOSÉ STATE*	12 pm
N 17	AIR FORCE*	TBA
N 24	at New Mexico	12:30 pm

NEW MEXICO (2-2, 0-0 MW)

<u>S 1</u>	INCARNATE WORD	W 62-30
S 8	at #6 Wisconsin	L 14-45
S 15	at New Mexico State	W 42-25
S 29	LIBERTY	L 43-52
06	at UNLV*	2 pm
O 13	at Colorado State*	2 pm
O 20	FRESNO STATE*	TBA
O 27	at Utah State*	2 pm
N 3	SAN DIEGO STATE*	TBA
N 10	at Air Force*	1:30 pm
N 16	#22 BOISE STATE	7 pm
N 24	WYOMING*	12:30 pm

All times are MT

* = Conference game

HAWAI'I (5-1, 2-0 MW)

A 25	at Colorado State*	<u>W 43-34</u>
<u>S 1</u>	NAVY	W 59-41
S 8	RICE	W 43-29
S 15	at Army	L 21-28
S 22	DUQUESNE	W 42-21
S 29	at San José State*	W 44-41 (5OT)
06	WYOMING*	10 pm
O 13	at BYU	TBA
O 20	NEVADA*	10 pm
O 27	at Fresno State*	TBA
N 3	UTAH STATE*	10 pm
N 17	UNLV*	10 pm
N 24	at San Diego State*	TBA

SAN JOSÉ STATE (0-4, 0-1 MW)

A 30	UC DAVIS	L 38-44
S 8	at Washington State	L 0-31
S 15	at #23 Oregon	L 22-35
S 29	HAWAI'I*	L 41-44 (5OT)
06	COLORADO STATE*	8:30 pm
O 13	vs. Army*	TBA
O 20	at San Diego State*	8:30 pm
O 27	UNLV*	4:30 pm
N 3	at Wyoming*	1 pm
N 10	at Utah State*	TBA
N 17	NEVADA*	TBA
N 24	at Fresno State*	1:30 pm

COLORADO STATE (1-4, 0-1 MW)

A 25	HAWAI'I*	L 34-43
A 31	vs. Colorado	L 13-45
S 8	ARKANSAS	W 34-27
S 15	at Florida	L 10-48
S 22	ILLINOIS STATE	L 19-35
06	at San José State *	8:30 pm
O 13	NEW MEXICO*	2 pm
<u>O 19</u>	at #22 Boise State*	7 pm
O 26	WYOMING*	8 pm
N 10	at Nevada*	TBA
N 17	UTAH STATE*	Noon
N 22	at Air Force*	1:30 pm

#24 BOISE STATE (3-1, 1-0 MW)

<u>S 1</u>	at Troy	W 56-20
S 8	UCONN	W 62-7
<u>S 15</u>	at #19 Oklahoma State	L 21-44
S 29	at Wyoming*	W 34-14
06	SAN DIEGO STATE*	1:30 pm
<u>O 13</u>	at Nevada*	8:30 pm
<u>O 19</u>	COLORADO STATE*	7 pm
O 27	at Air Force*	5 pm
N 3	BYU	TBA
N 9	FRESNO STATE*	8:15 pm
N 16	at New Mexico*	7 pm
N 24	UTAH STATE*	TBA

All times are MT

* = Conference game



2018 UTAH STATE HEAD FOOTBALL COACH



2-2



MATT WELLS

HEAD COACH UTAH STATE, 1996

2013 Mountain West Coach of the Year

Sixth Season as Utah State Head Coach (37-33 Overall, 24-17 Mountain West) Eighth Season Overall at Utah State

- Utah State head coach **Matt Wells'** 37 wins are tied as the third-most in school history, while his 52.9 winning percentage (37-33) ranks seventh with a minimum of 15 games coached. Wells is also 24-17 (.585) in Mountain West play in this his sixth season.
- Wells, who is entering his sixth season in charge of the Aggie football program, is the longest tenured head coach since Chuck Shelton (1986-91) also spent six seasons at USU. In fact, Wells is tied with Shelton and Chuck Mills (1967-72) as the fourth-longest tenured head coaches in 120 seasons of Utah State football.
- Wells has been a player (1993) or coach (2012, 2013, 2014) in all four of Utah State's bowl wins. The NOVA Home Loans Arizona Bowl in 2017 was his seventh bowl game as an Aggie.
- Wells coached his fourth bowl game in 2017 to extend the school record for most bowl games by a head coach. E. Lowell 'Dick' Romney (1946, 1947), John Ralston (1960, 1961) and Gary Andersen (2011, 2012) all coached the Aggies in two bowl games, while Charlie Weatherbie (1993) and John L. Smith (1997) each coached one bowl game at USU.
- In his five years as head coach, Wells has led Utah State to three wins against top 25 opponents, one more than USU had in its previous 115 years.
- During the 2016 and 2017 seasons, Wells mentored a combined 12 players who earned all-Mountain West honors. Wells also coached Jalen Davis, who was named a Walter Camp First Team All-American, while Dominik Eberle was a finalist for the Lou Groza Award, and earned third-team All-America honors.
- During the 2015 season, Wells mentored 12 players who earned all-Mountain West honors, which were the third-most in the conference. Wells also coached Kyler Fackrell, who was named a fourth-team All-American by Phil Steele.
- Wells coached three players who participated in the 2016 NFL Combine in Fackrell, Hunter Sharp and Nick Vigil, while 10 players from the 2015 roster were invited to NFL camps, including Vigil (Cincinnati Bengals) and Fackrell (Green Bay Packers), who were both selected in the third round of the 2016 NFL Draft.
- Wells led Utah State to 10 wins in 2014 to rank as the second-most in school history behind the 2012 team that finished with an 11-2 record, including its third-straight bowl win with a 21-6 victory against UTEP in the Gildan New Mexico Bowl.
- During the 2014 season, Wells mentored 15 players who earned 16 all-Mountain West honors, which were the most in the league and tied for the third-most in school history. Wells also coached two All-Americans as Zach Vigil was named a second-team All-American by *USA Today Sports*, while Jalen Davis was named a True Freshman All-American by *247Sports*. Vigil was also named the Mountain West Defensive Player of the Year.
- Wells was named the 2013 Mountain West Coach of the Year as he set the school record for wins by a first-year head coach as the Aggies went 9-5.
- Wells led Utah State to the inaugural Mountain West Championship game after winning the Mountain Division with a 7-1 record in 2013. He also led USU to just its third-ever bowl victory as it posted a 21-14 win against No. 24 Northern Illinois in the 2013 San Diego County Credit Union Poinsettia Bowl.
- During his first year as USU's head coach, Wells mentored 14 Aggies who earned various all-Mountain West honors, including three All-Americans as Tyler Larsen was named a second-team All-American by *USA Today Sports*, Nevin Lawson was named a third-team All-American by *College Sports Madness*, and Kyler Fackrell was named an honorable mention Sophomore All-American by *College Football News*.
- Wells coached a school-record four players who participated in the 2014 NFL Combine in Larsen, Lawson, Maurice Alexander and D.J. Tialavea, while 11 players from the 2013 roster were invited to NFL camps, including Alexander (Los Angeles Rams) and Lawson (Detroit Lions), who were both selected in the fourth round of the 2014 NFL Draft.
- Overall, Wells is the second USU coach and fifth in school history to garner conference coach of the year honors along with Bruce Snyder (1978), Chuck Shelton (1991), John L. Smith (1997) and Gary Andersen (2012). Wells is also the fourth individual to earn MW Coach of the Year honors in his first season, along with BYU's Gary Crowton (2001), Utah's Urban Meyer (2003) and Air Force's Troy Calhoun (2007).
- Wells is one of just 22 FBS coaches to lead his alma mater and is just the second Utah State graduate to be appointed its head football coach, joining Chris Pella, who graduated from USU in 1965 and coached the Aggies from 1983-85.
- Prior to being named the head coach at his alma mater, Wells spent the previous two seasons as an assistant at Utah State, including serving as the team's offensive coordinator and quarterbacks coach in 2012. That year, USU concluded its most successful season in program history with a schoolbest 11-2 record. USU also won its first outright conference championship since 1936.

MATT WELLS' FILE

Hired December 20, 2012

Bowl Record:

• Years Coached: Sixth Season

• Alma Mater: Utah State, 1996

Business Marketing (Cum Laude)

Record at Utah State: 37-33 (Sixth season)

• Mountain West Record: 24-17 (Sixth Season)

• Family: Wife, Jen;

daughters, Jadyn (15), Ella (12); son, Wyatt (9)

• Playing Experience: QB, Utah State (1993-96)

- Coaching Experience: Quarterbacks/Fullbacks/Wide Receivers/J.V. Head Coach, Navy (1997-2001); Tight Ends/Recruiting Coordinator, Tulsa (2002-06); Wide Receivers/Recruiting Coordinator, New Mexico (2007-08); Quarterbacks/Passing Game Coordinator, Louisville (2009); Wide Receivers, New Mexico (2010); Quarterbacks/Recruiting Coordinator, Utah State (2011); Offensive Coordinator/Quarterbacks, Utah State (2012); Head Coach, Utah State (2013-present).
- Bowl Games (10): Utah State: NOVA Home Loans Arizona Bowl, 2017; Famous Idaho Potato, 2015; Gildan New Mexico, 2014; Poinsettia, 2013; Famous Idaho Potato, 2012; Famous Idaho Potato, 2011; New Mexico: New Mexico, 2007; Tulsa: Armed Forces, 2006; Liberty, 2005; Humanitarian, 2003.
- Conference Championships (2):
 Utah State WAC: 2012; Tulsa Conference
 USA: 2005









MATT WELLS HIGHLIGHTS

UTAH STATE (HEAD COACH, 2013-18) Overall

- One Hunderd Nineteen (119) Graduates
- Five (5) NFL Draft Picks
- Eight (8) All-Americans
- Twenty-Four (24) NFL Free Agent Signees
- Seven (7) NFL Combine Invitees
- Twelve (12) All-Star Game Invitees
- Four (4) Bowl Game Appearances
- Three (3) Wins vs. AP Top-25 Teams
- Two (2) Bowl Victories
- Thirty-Four (34) Wins Overall
- Twenty-Three (23) Mountain West Wins

2017 Season

- Six (6) All-Mountain West Honorees
- Seventeen (17) Academic All-Mountain West Honorees
- Three (3) Mountain West Players of the Week
- Two (2) Mountain West Scholar-Athletes

2016 Season

- Six (6) All-Mountain West Honorees
- Ninéteen (19) Academic All-Mountain West Honorees
- Two (2) Mountain West Scholar-Athletes
- One (1) Mountain West Player of the Week

2015 Season

- Twelve (12) All-Mountain West Honorees
- Nineteen (19) Academic All-Mountain West Honorees
- Two (2) Mountain West Scholar-Athletes
- Four (4) Mountain West Players of the Week

2014 Season

- Ten (10) Wins, Second-Most in School History
- Zach Vigil, Mountain West Defensive Player of the Year
- Sixteen (16) All-Mountain West Honorees
- Twenty-One (21) Academic All-Mountain West Honorees
- Four (4) Mountain West Players of the Week
- Two (2) Mountain West Scholar-Athletes

2013 Season

- Nine (9) Wins, Most-Ever by a First-Year Head Coach
- 2013 Mountain West Coach of the Year
- 2013 SDCCU Poinsettia Bowl Champions
- 2013 Mountain Division Championship
- Twenty-Two (22) Academic All-Mountain West Honorees
- Fourteen (14) All-Mountain West Honorees
- Five (5) Mountain West Scholar-Athletes
- Five (5) Mountain West Players of the Week



WELLS-ERA STANDOUTS

NFL	NFL DRAFT PICKS								
Yr.	Rd.	Pick	Player	Team					
2014	4	110	Maurice Alexander, S	Los Angeles					
2014	4	133	Nevin Lawson, CB	Detroit					
2016	3	87	Nick Vigil, LB	Cincinnati					
2016	3	88	Kyler Fackrell, LB	Green Bay					
2017	7	238	Devante Mays, RB	Green Bay					

ALL-AMERICANS

ALL-A	AIVIERICANS	
2013	Kyler Fackrell (Sophomore	e) Linebacker
2013	Tyler Larsen	Center
2013	Nevin Lawson	Cornerback
2014	Jalen Davis (Freshman)	Cornerback
2014	Zach Vigil	Linebacker
2015	Kyler Fackrell	Linebacker
2017	Jalen Davis	Cornerback
2017	Dominik Eberle	Placekicker

MOUNTAIN WEST PLAYER OF THE YEAR

2014 Zach Vigil Defense

FIRST-TEAM ALL-MOUNTAIN WEST

2013	Jake Doughty	Linebacker
	Tyler Larsen	Center
	Nevin Lawson	Cornerback
2014	B.J. Larsen	Defensive End
	JoJo Natson	Punt Returner
	Frankie Sutera	Safety
	Nick Vigil	Linebacker
	Zach Vigil	Linebacker
	Kevin Whimpey	Offensive Line
2015	Kyler Fackrell	Linebacker
	Nick Vigil	Linebacker
2017	Jalen Davis	Cornerback
	Dominik Eberle	Placekicker

AGGIES IN THE NFL UNDER WELLS

LIX WELLO
Oakland
Seattle
Seattle
Miami
Green Bay
Seattle
Green Bay
Green Bay
Indianapolis
Arizona
Carolina
Buffalo
Carolina
Detroit
Oakland
Green Bay
Denver
Baltimore
New York Giants
Houston
Carolina
Detroit
Atlanta
Cincinnati
Washington
Pittsburgh
New England

		WELLS'	HEAD	COA	CH CA	DSIII E	
Year	School	Overall	Home	Away	Neutral	MW Record	Finish
2013	Utah State	9-5	4-2	4-3	1-0	7-1	1st - Mtn. Div.
2014	Utah State	10-4	6-0	3-4	1-0	6-2	T-2nd - Mtn. Div.
2015	Utah State	6-7	5-1	1-5	0-1	5-3	T-2nd - Mtn. Div.
2016	Utah State	3-9	3-3	0-6	0-0	1-7	6th - Mtn. Div.
2017	Utah State	6-7	3-3	3-3	0-1	4-4	T-4th - Mtn. Div.
2018	Utah State	3-1	3-0	0-1	0-0	1-0	
Total	Six Years	37-33	24-9	11-22	2-2	24-17	-



Nevin Lawson earned third-team All-America honors as a senior in 2013 under Coach Wells. Lawson is in his fifth season in the NFL with the Detroit Lions.



Zach Vigil earned second-team All-America honors as a senior in 2014, and was named the Mountain West Defensive Player of the Year under Coach Wells. Vigil is in his fourth season in the NFL and third with the Washinigton Redskins.



Kyler Fackrell earned fourth-team All-America honors as a senior in 2015 under Coach Wells. Fackrell is in his third season in the NFL with the Green Bay Packers.



Nick Vigil earned first-team All-Mountain West honors as both a sophomore and junior under Coach Wells. Vigil is in his third season in the NFL with the Cincinnati Benaals.



Jalen Davis earned first-team All-America honors as a senior in 2017 under Coach Wells. Davis is in his first season in the NFL with the Miami Dolphins.





/// RECORD UNDER MATT WELLS (BY UNIFORM COMBINATION) ///



■ NAVY BLUE HELMET / NAVY BLUE JERSEY NAVY BLUE PANTS



2013: vs. Weber St. (W), vs. Wyoming (W) 2014: vs. Idaho St. (W), vs. San José St. (W) 2015: vs. Southern Utah (W), vs. BYU (L) 2016: vs. Weber St. (W), vs. San Diego St. (L), New Mexico (L)

2017: vs. Idaho St. (W), vs. Hawai'i (W), vs. New Mexico St. (L)

2018: vs. New Mexico St. (W)



WHITE HELMET / WHITE JERSEY WHITE PANTS

Games: 8 Wins: 4 Losses: 4

2013: vs. Boise St. (L) 2014: vs. Wake Forest (W), at Boise St. (L) 2015: vs. Colorado St. (W) 2016: vs. Arkansas St. (W), at BYU (L)

2017: vs. BYU (W), at Air Force (L)

2018: vs. Air Force (W)



NAVY BLUE HELMET / WHITE JERSEY / NAVY **BLUE PANTS**

Games: 7 Wins: 3 Losses: 4

2013: at San José St. (W), vs. No. Illinois (W)

2014: at Wyoming (W) 2015: at New Mexico (L) 2016: at Wyoming (L) 2017: at Wake Forest (L) 2018: at Michigan St. (L)

■ NAVY BLUE HELMET / WHITE JERSEY / **PEWTER PANTS**

Games: 6 Wins: 4 Losses: 2

2013: at Air Force (W), at UNLV (W) 2014: at Arkansas St. (L)

2015: at Air Force (L)

2017: at San José St. (W), at New Mexico (W)



⋖ WHITE HELMET / **PEWTER** JERSEY / **PEWTER PANTS**

Games: 6 Wins: 4 Losses: 2

2013: at New Mexico (W) 2014: at Hawai'i (W) 2015: at Fresno St. (W) 2016: at Colorado St. (L), at Nevada (L)

2017: at UNLV (W)



■ NAVY BLUE HELMET / NAVY **BLUE JERSEY** / **PEWTER PANTS**

Games: 6 Wins: 3 Losses: 3

2013: vs. BYU (L) 2014: vs. Air Force (W) 2015: vs. Wyoming (W) 2016: vs. Air Force (L) 2017: vs. Colorado St. (L)



Games: 5

Wins: 1

Losses: 1

WHITE

PANTS

■ NAVY BLUE

HELMET / NAVY

BLUE JERSEY /

2013: vs. Hawai'i (W) 2014: vs. UNLV (W) 2015: vs. Boise St. (W) 2016: vs. Fresno St. (W)

2017: vs. Boise St. (L)



■ WHITE HELMET / NAVY **BLUE JERSEY** / WHITE PANTS

Games: 4 Wins: 3 Losses: 1

2013: vs. Colorado St. (W) 2014: vs. New Mexico (W) 2015: vs. Nevada (W), vs. vs. Akron (L)



■ NAVY BLUE HELMET / **PEWTER** JERSEY / **NAVY BLUE PANTS**

Games: 4 Wins: 2 Losses: 2

2014: at BYU (W), vs. UTEP (W) 2015: at Utah (L) 2016: at Boise St. (L)



■ WHITE HELMET / WHITE JERSEY / **BLUE PANTS**

Games: 3 Wins: 0 Losses: 3

■ NAVY BLUE

Games: 1

2014: at Colorado St. (L) 2015: at San Diego St. (L) 2017: at Wisconsin (L)



2015: at Washington (L) 2016: at USC (L)



Games: 2 Wins: 0 Losses: 2



Games: 2 Wins: 0

Losses: 2

■ NAVY BLUE HELMET /

PEWTER PANTS

PEWTER

JERSEY /


2013: at Utah (L), at Fresno St. (L)



2017: vs. Wyoming (L)

■ WHITE HELMET / NAVY **BLUE JERSEY** / **NAVY BLUE PANTS**

Games: 1 Wins: 0 Losses: 1



Wins: 0 Losses: 1 2014: at Tennessee (L)



■ WHITE HELMET / **PEWTER** JERSEY / WHITE **PANTS**

Games: 1 Wins: 0 Losses: 1









RON'QUAVION TARVER
WR · 6-3 · 215 · SR-2L
Belle Glade, Fla.
(Glades Central HS)
(Fort Scott CC)

CAREER STATS - RECEIVING							
Year	G/GS	Rec	Yds	Avg	TD	Long	
2016	12/6	46	602	13.1	3	42	
2017	13/13	48	569	11.9	7	57	
2018	4/4	22	228	10.4	0	29	
TOTAL	29/23	116	1,399	12.1	10	57	

CAREER HIGHS - RECEIVING

Receptions: 9, two times Yards: 143, vs. Air Force (9/24/16) Receiving TDs: 2, at Air Force (11/25/17) Long Catch: 57, vs. Boise State (10/28/17)

Long Calcin	. J/, V3. D	OBE SIC	110/2	20/1/)		
GAME-BY	-GAME	REC	EIVIN	G		
2018	G/GS	Rec	Yds	Avg	TD	LG
at MSU	1/1	3	29	9.7	0	10
NMSU	1/1	5	41	8.2	0	15
TTU	1/1	5	30	6.0	0	11
AFA	1/1	9	128	14.2	0	29
at BYU	0/0	0	0	0.0	0	0
UNLV	0/0	0	0	0.0	0	0
at WYO	0/0	0	0	0.0	0	0
UNM	0/0	0	0	0.0	0	0
at UH	0/0	0	0	0.0	0	0
SJSU	0/0	0	0	0.0	0	0
at CSU	0/0	0	0	0.0	0	0
at BSU	0/0	0	0	0.0	0	0
2017	G/GS	Rec	Yds	Avg	TD	LG
at WIS	1/1	2	8	4.0	0	6
ISU	1/1	7	75	10.7	1	32
at WF	1/1	5	35	7.0	0	13
at SJSU	1/1	5	42	8.4	1	23
BYU	1/1	6	76	12.7	1	36
CSU	1/1	2	8	4.0	0	5
WYO	1/1	1	3	3.0	0	3
at UNLV	1/1	1	8	8.0	0	8
BSU	1/1	3	77	25.7	1	57
at UNM	1/1	2	40	20.0	0	31
UH	1/1	2	14	7.0	1	10
at AFA	1/1	4	86	21.5	2	25
vs NMSU	1/1	8	97	12.1	0	21
2016	G/GS	Rec	Yds	Avg	TD	LG
WSU	1/0	0	0	0.0	0	0
at USC	1/0	4	37	9.2	0	15
ASU	1/1	3	24	8.0	1	13
AFA	1/0	9	143	15.9	0	42
at BSU	1/1	5	29	5.8	0	9
at CSU	1/0	1	36	36.0	0	36
FS	1/1	3	54	18.0	1	25
SDSU	1/1	3	28	9.3	0	14
at WYO	1/0	8	104	13.0	0	24
UNM	1/1	6	84	14.0	1	41
at NEV	1/1	3	51	17.0	0	30
at BYU	1/0	1	12	12.0	0	12



JA'MARCUS INGRAM CB · 6-1 · 195 · SO-1L Dallas, Texas (South Oak Cliff HS) 2

CAR	CAREER STATS - DEFENSE										
Year	G/GS	UA-AT-TT	TFL	Sack	INT	PB	FF	FR			
2017	13/10	26-16-42	0.0-0	0.0-0	1-25	5	0	1			
2018	3/3	4-5-9	0.0-0	0.0-0	0-0	1	0	0			
TOTAL	16/13	30-21-51	0.0-0	0.0-0	1-25	6	0				

CAREER HIGHS - DEFENSE

Tackles: 6, two times

1

INT: 1, at Air Force (11/25/17) PBU: 2, vs. BYU (9/29/17) FR: 1, vs. BYU (9/29/17)

GAME	-BY-G	AME	DEFEN	ISE				
2018	G/GS	U-A-T	TFL	Sack	INT	PB	QH	F/R
at MSU	1/1	2-2-4	0.0-0	0.0-0	0	0	0	0/0
NMSU	0/0	0-0-0	0.0-0	0.0-0	0	0	0	0/0
TTU	1/1	0-0-0	0.0-0	0.0-0	0	1	0	0/0
AFA	1/1	2-3-5	0.0-0	0.0-0	0	0	0	0/0
at BYU	0/0	0-0-0	0.0-0	0.0-0	0	0	0	0/0
UNLV	0/0	0-0-0	0.0-0	0.0-0	0	0	0	0/0
at WYO	0/0	0-0-0	0.0-0	0.0-0	0	0	0	0/0
UNM	0/0	0-0-0	0.0-0	0.0-0	0	0	0	0/0
at UH	0/0	0-0-0	0.0-0	0.0-0	0	0	0	0/0
SJSU	0/0	0-0-0	0.0-0	0.0-0	0	0	0	0/0
at CSU	0/0	0-0-0	0.0-0	0.0-0	0	0	0	0/0
at BSU	0/0	0-0-0	0.0-0	0.0-0	0	0	0	0/0
2017	G/GS	U-A-T	TFL	Sack	INT	PB	QH	F/R

	.,							.,
at WIS	1/0	2-1-3	0.0-0	0.0-0	0	0	0	0/0
ISU	1/1	1-2-3	0.0-0	0.0-0	0	0	0	0/0
at WF	1/1	1-0-1	0.0-0	0.0-0	0	1	0	0/0
at SJSU	1/1	1-0-1	0.0-0	0.0-0	0	1	0	0/0
BYU	1/1	1-1-2	0.0-0	0.0-0	0	2	0	0/1
CSU	1/1	2-3-5	0.0-0	0.0-0	0	0	0	0/0
WYO	1/1	4-2-6	0.0-0	0.0-0	0	1	0	0/0
at UNLV	1/1	0-1-1	0.0-0	0.0-0	0	0	0	0/0
BSU	1/1	4-2-6	0.0-0	0.0-0	0	0	0	0/0
at UNM	1/0	3-0-3	0.0-0	0.0-0	0	0	0	0/0
UH	1/1	3-1-4	0.0-0	0.0-0	0	0	0	0/0
at AFA	1/0	1-3-4	0.0-0	0.0-0	1	0	0	0/0
vs NMSU	1/1	3-0-3	0.0-0	0.0-0	0	0	0	0/0



HENRY COLOMBI QB · 6-3 · 205 · FR-RS Hollywood, Fla. (Chaminade Madonna Coll. Prep)

CAREER STATS - PASSING
Year G/GS Att Cmp Int Pct Yds TD LG EFF

2018 2/0 13 12 0 .923 68 0 11 136.3

CAREER HIGHS - PASSING

Attempts: 9, vs. Tennessee Tech (9/13/18) Completions: 9, vs. Tennessee Tech (9/13/18) Passing Yards: 55, vs. Tennessee Tech (9/13/18) Long Pass: 11, vs. Tennessee Tech (9/13/18)

CAREER STATS - RUSHING									
Year	Rush	Yds	Avg	TD	Long				
2018	4	15	3.8	0	13				

CAREER HIGHS - RUSHING
Rushes: 3, vs. Tennessee Tech (9/13/18)
Rushing Yards: 22, vs. Tennessee Tech (9/13/18)
Long Rush: 13, vs. Tennessee Tech (9/13/18)

CAREER STATS - TOTAL OFFENSE									
Year	Rush	Pass	Total	Avg/G					
2018	15	68	83	41.5					

GAME	-BY-G	AME	PAS	SING				
2018	G/GS	Cmp	Att	Pct	Yds	TD	INT	LG
at MSU	0/0	0	0	.000	0	0	0	0
NMSU	1/0	3	4	.750	13	0	0	7
TTU	1/0	9	9	1.000	55	0	0	11
AFA	0/0	0	0	.000	0	0	0	0
at BYU	0/0	0	0	.000	0	0	0	0
UNLV	0/0	0	0	.000	0	0	0	0
at WYO	0/0	0	0	.000	0	0	0	0
UNM	0/0	0	0	.000	0	0	0	0
at UH	0/0	0	0	.000	0	0	0	0
SJSU	0/0	0	0	.000	0	0	0	0
at CSU	0/0	0	0	.000	0	0	0	0
at BSU	0/0	0	0	.000	0	0	0	0

GAME-BY-GAME	RUS	HING			
2018	Att	Yds	Avg	TD	LG
at MSU	0	0	0.0	0	0
NMSU	1	-7	-7.0	0	0
TTU	3	22	7.3	0	13
AFA	0	0	0.0	0	0
at BYU	0	0	0.0	0	0
UNLV	0	0	0.0	0	0
at WYO	0	0	0.0	0	0
UNM	0	0	0.0	0	0
at UH	0	0	0.0	0	0
SJSU	0	0	0.0	0	0
at CSU	0	0	0.0	0	0
at BSU	0	0	0.0	0	0



JONTRELL ROCQUEMORE \$ · 6-1 · 210 · SR-3L McKinney, Texas (McKinney HS) 3

CARI	CAREER STATS - DEFENSE										
Year	G/GS	UA-AT-TT	TFL	Sack	INT	PB	FF	FR			
2015	13/0	16-11-27	2.0-4	0.0-0	0-0	1	1	1			
2016	8/6	23-16-39	1.0-9	1.0-9	2-19	1	0	0			
2017	9/0	7-6-13	0.0-0	0.0-0	0-0	0	1	0			
2018	4/4	11-17-28	3.5-17	1.0-8	0-0	0	0	0			
TOTAL	34/10	57-50-107	6.5-30	2.0-17	2-19	2	2	1			

CAREER HIGHS - DEFENSE

Tackles: 13, vs. Air Force (9/22/18)

TFL: 2.0, two times Sack: 1.0, two times INT: 1, two times FF: 1, two times PBU: 1, two times

FR: 1, at Washington (9/19/15)

TD: 1, two times

QBH: 2, vs. Tennessee Tech (9/13/18)

		· · · · ·						
GAME			DEFEN		INIT	DD		E/D
2018	G/GS	U-A-T	TFL	Sack	INT	PB	QH	F/R
at MSU	1/1	4-5-9	1.0-8	1.0-8	0	0	0	0/0
NMSU	1/1	2-2-4	0.5-2	0.0-0	0	0	0	0/0
TTU	1/1	1-1-2	0.0-0	0.0-0	0	0		0/0
AFA	1/1	4-9-13	2.0-7	0.0-0	0	0	0	0/0
at BYU	0/0	0-0-0	0.0-0	0.0-0	0	0	0	0/0
UNLV	0/0	0-0-0	0.0-0	0.0-0	0	0	0	0/0
at WYO		0-0-0	0.0-0	0.0-0	0	0	0	0/0
UNM	0/0	0-0-0	0.0-0	0.0-0	0	0	0	0/0
at UH	0/0	0-0-0	0.0-0	0.0-0	0	0	0	0/0
SJSU	0/0	0-0-0	0.0-0	0.0-0	0	0	0	0/0
at CSU	0/0	0-0-0	0.0-0	0.0-0	0	0	0	0/0
at BSU	0/0	0-0-0	0.0-0	0.0-0	0	0	0	0/0
2017	G/GS	U-A-T	TFL	Sack	INT	PB	QH	F/R
at WIS	1/0	3-0-3	0.0-0	0.0-0	0	0	0	0/0
ISU	1/0	1-2-3	0.0-0	0.0-0	0	0	0	0/0
at WF	1/0	1-1-2	0.0-0	0.0-0	0	0	0	0/0
at SJSU	0/0	0-0-0	0.0-0	0.0-0	0	0	0	0/0
BYU	0/0	0-0-0	0.0-0	0.0-0	0	0	0	0/0
CSU	0/0	0-0-0	0.0-0	0.0-0	0	0	0	0/0
WYO	1/0	0-0-0	0.0-0	0.0-0	0	0	0	0/0
at UNLV	1/0	1-1-2	0.0-0	0.0-0	0	0	0	0/0
BSU	0/0	0-0-0	0.0-0	0.0-0	0	0	0	0/0
at UNM	1/0	0-0-0	0.0-0	0.0-0	0	0	0	0/0
UH	1/0	0-0-0	0.0-0	0.0-0	0	0	0	0/0
at AFA	1/0	0-2-2	0.0-0	0.0-0	0	0	0	0/0
vs NMSl	J 1/0	1-0-1	0.0-0	0.0-0	0	0	0	1/0
2016	G/GS	U-A-T	TFL	Sack	INT	РВ	QH	F/R
WSU	1/1	1-2-3	0.0-0	0.0-0	0	0	0	0/0
at USC	1/0	3-2-5	0.0-0	0.0-0	1	0	0	0/0
ASU	1/1	4-3-7	0.0-0	0.0-0	1	0	0	0/0
AFA	1/0	2-0-2	0.0-0	0.0-0	0	0	0	0/0
at BSU	1/1	3-1-4	1.0-9	1.0-9	0	0	0	0/0





6

at CSU	1/1	6-4-10	0.0-0	0.0-0	0	1	0	0/0
FS	1/1	3-2-5	0.0-0	0.0-0	0	0	0	0/0
SDSU	1/1	1-2-3	0.0-0	0.0-0	0	0	0	0/0
at WYO	0/0	0-0-0	0.0-0	0.0-0	0	0	0	0/0
UNM	0/0	0-0-0	0.0-0	0.0-0	0	0	0	0/0
at NEV	0/0	0-0-0	0.0-0	0.0-0	0	0	0	0/0
at BYU	0/0	0-0-0	0.0-0	0.0-0	0	0	0	0/0
2015	G/GS	U-A-T	TFL	Sack	INT	PB	QH	F/R
SUU	1/0	0-0-0	0.0-0	0.0-0	0	0	0	0/0
at Utah	1/0	4-2-6	0.0-0	0.0-0	0	0	0	0/0
at Wash	1/0	1-2-3	0.0-0	0.0-0	0	0	0	0/1
CSU	1/0	3-0-3	0.0-0	0.0-0	0	0	0	1/0
at FS	1/0	4-0-4	2.0-4	0.0-0	1	0	0	0/0
BSU	1/0	1-1-2	0.0-0	0.0-0	0	0	0	0/0
at SDSU	1/0	2-0-2	0.0-0	0.0-0	0	0	0	0/0
WYO	1/0	1-2-3	0.0-0	0.0-0	0	1	0	0/0
at UNM	1/0	0-0-0	0.0-0	0.0-0	0	0	0	0/0
at AFA	1/0	0-0-0	0.0-0	0.0-0	0	0	0	0/0
NEV	1/0	0-3-3	0.0-0	0.0-0	0	0	0	0/0
BYU	1/0	0-1-1	0.0-0	0.0-0	0	0	0	0/0
vs. AKR	1/0	0-0-0	0.0-0	0.0-0	0	0	0	0/0
								_



AARON WADE
S • 6-1 • 210 • SR-3L
Lithia, Fla.
(Newsome HS)

CARI	EER S	TATS - D	EFEN	SE				
Year	G/GS	UA-AT-TT	TFL	Sack	INT	PB	FF	FR
2015	13/0	3-0-3	0.0-0	0.0-0	0-0	0	0	0
2016	11/0	2-5-7	0.0-0	0.0-0	0-0	0	0	0
2017	6/2	5-2-7	0.0-0	0.0-0	0-0	0	0	0
2018	4/1	8-9-17	1.0-2	0.0-0	2-0	1	0	0
TOTAL	34/3	18-16-34	1.0-2	0.0-0	2-0	1	0	0

CAREER HIGHS - DEFENSE

Tackles: 10, vs. New Mexico State (9/8/18)
TFL: 0.5, two times

INT: 2, vs. New Mexico State (9/8/18) PBU: 1, vs. New Mexico State (9/8/18)

FBU. I,	V5. IVE	w wex	co siui	e (9/0/	10)			
GAME	-BY-G	AME	DEFEN	ISE				
2018	G/GS	U-A-T	TFL	Sack	INT	PB	QH	F/R
at MSU	1/0	0-0-0	0.0-0	0.0-0	0	0	0	0/0
NMSU	1/1	5-5-10	0.5-1	0.0-0	2	1	0	0/0
TTU	1/0	2-1-3	0.0-0	0.0-0	0	0	0	0/0
AFA	1/0	1-3-4	0.5-1	0.0-0	0	0	0	0/0
at BYU	0/0	0-0-0	0.0-0	0.0-0	0	0	0	0/0
UNLV	0/0	0-0-0	0.0-0	0.0-0	0	0	0	0/0
at WYO	0/0	0-0-0	0.0-0	0.0-0	0	0	0	0/0
UNM	0/0	0-0-0	0.0-0	0.0-0	0	0	0	0/0
at UH	0/0	0-0-0	0.0-0	0.0-0	0	0	0	0/0
SJSU	0/0	0-0-0	0.0-0	0.0-0	0	0	0	0/0
at CSU	0/0	0-0-0	0.0-0	0.0-0	0	0	0	0/0
at BSU	0/0	0-0-0	0.0-0	0.0-0	0	0	0	0/0
2017	G/GS	U-A-T	TFL	Sack	INT	РВ	QH	F/R
at WIS	1/1	2-1-3	0.0-0	0.0-0	0	0	0	0/0
ISU	1/1	1-1-2	0.0-0	0.0-0	0	0	0	0/0
at WF	0/0	0-0-0	0.0-0	0.0-0	0	0	0	0/0
at SJSU	0/0	0-0-0	0.0-0	0.0-0	0	0	0	0/0
BYU	0/0	0-0-0	0.0-0	0.0-0	0	0	0	0/0
CSU	0/0	0-0-0	0.0-0	0.0-0	0	0	0	0/0
WYO	0/0	0-0-0	0.0-0	0.0-0	0	0	0	0/0
at UNLV	0/0	0-0-0	0.0-0	0.0-0	0	0	0	0/0
BSU	1/0	1-0-1	0.0-0	0.0-0	0	0	0	0/0
at UNM	0/0	0-0-0	0.0-0	0.0-0	0	0	0	0/0
UH	1/0	0-0-0	0.0-0	0.0-0	0	0	0	0/0
at AFA	1/0	0-0-0	0.0-0	0.0-0	0	0	0	0/0
vs NMSL	1/0	1-0-1	0.0-0	0.0-0	0	0	0	0/0
2016	G/GS	U-A-T	TFL	Sack	INT	РВ	QH	F/R
WSU	0/0	0-0-0	0.0-0	0.0-0	0	0	0	0/0
at USC	1/0	0-0-0	0.0-0	0.0-0	0	0	0	0/0
A CI I		0 0 0		000	0	0	0	
ASU	1/0	0-2-2	0.0-0	0.0-0	U	U	U	0/0

1/0 0-0-0 0.0-0 0.0-0 0 0 0/0

at BSU 1/0 0-0-0 0.0-0 0.0-0 0 0 0 0/0 at CSU 0-0-0 1/0 0.0-0 0.0-0 0 0 0 0/0 FS 1/0 0-0-0 0.0-0 0.0-0 0 0 0 0/0 SDSU 0-0-0 0.0-0 0 0/0 0.0 - 00 0 1/0 at WYO 1/0 1-1-2 0.0-0 0.0-0 0 0 0 0/0 UNM 1/0 1-0-1 0.0 - 00.0-00 0/0 0 0 at NEV 1/0 0-2-2 0.0-0 0.0-0 0 0 0 0/0 at BYU 1/0 0-0-0 0.0-0 0.0-0 0 0 0 0/0 2015 G/GS U-A-T TFL Sack INT PB QH F/R SUU 1/0 0-0-0 0.0-0 0.0-0 0 0 0 0/0 at Utah 1/0 0-0-0 0.0-0 0.0-0 0 0 0 0/0 at Wash 0-0-0 0.0-0 0 1/0 0.0-0 0 0 0/0 CSU 1/0 0-0-0 0.0-0 0.0-0 0 0 0 0/0 0.0-0 Ω 0 0/0 at FS 1/0 2-0-2 0.0 - 00 BSU 1/0 0-0-0 0.0-0 0.0-0 0 0/0 1/0 at SDSU 0-0-0 0.0-0 0.0-0 0 0 0/0 0 WYO 1/0 0-0-0 0.0-0 0.0-0 0 0/0 at UNM 1/0 0-0-0 0.0-0 0.0-0 0 0 0 0/0 at AFA 1/0 0-0-0 0.0-0 0.0-0 0 0 0 0/0 NEV 1/0 0-0-0 0.0-0 0.0-0 0 0 0 0/0 RYII 1/0 0-0-0 0.0-00.0-0 Ω Ω 0 0/0 vs. AKR 1/0 1-0-1 0.0-0 0.0-0 0 0 0 0/0



4

DARWIN THOMPSON RB • 5-8 • 200 • JR-JC Tulsa, Okla. (Jenks HS) (NEO)

CAREER STATS - RUSHING									
Year	G/GS	Rush	Yds	Avg	TD	Long			
2018	4/0	28	265	9.5	6	68			

CAREER HIGHS - RUSHING

Rushes: 10, at Michigan State (8/31/18) Yards: 109, vs. Tennessee Tech (9/13/18) Rushing TDs: 2, two times

Long Rush: 68, vs. New Mexico State (9/8/18)

CAREER STATS - RECEIVING								
Year	Rec	Yds	Avg	TD	Long			
2018	6	63	10.5	0	19			

CAREER HIGHS - RECEIVING

Receptions: 3, at Michigan State (8/31/18) Receiving Yards: 28, at Michigan State (8/31/18) Long Catch: 19, vs. New Mexico State (9/8/18)

GAME-BY	-GAME	RUS	HING			
2018	G/GS	Att	Yds	Avg	TD	LG
at MSU	1/0	10	28	2.8	2	7
NMSU	1/0	6	96	16.0	1	68
TTU	1/0	6	107	17.8	1	65
AFA	1/0	6	34	5.7	2	11
at BYU	0/0	0	0	0.0	0	0
UNLV	0/0	0	0	0.0	0	0
at WYO	0/0	0	0	0.0	0	0
UNM	0/0	0	0	0.0	0	0
at UH	0/0	0	0	0.0	0	0
SJSU	0/0	0	0	0.0	0	0
at CSU	0/0	0	0	0.0	0	0
at BSU	0/0	0	0	0.0	0	0

GAME-BY-GAME RECEIVING										
2018	Rec	Yds	Avg	TD	LG					
at MSU	3	28	9.3	0	15					
NMSU	2	26	13.0	0	19					
TTU	1	9	9.0	0	9					
AFA	0	0	0.0	0	0					
at BYU	0	0	0.0	0	0					
UNLV	0	0	0.0	0	0					
at WYO	0	0	0.0	0	0					
UNM	0	0	0.0	0	0					
at UH	0	0	0.0	0	0					
SJSU	0	0	0.0	0	0					
at CSU	0	0	0.0	0	0					
at BSU	0	0	0.0	0	0					



CAMERON HANEY CB · 5-11 · 180 · SO-1L Los Angeles, Calif. (Cathedral HS)

CARI	CAREER STATS - DEFENSE									
Year	G/GS	UA-AT-TT	TFL	Sack	INT	PB	FF	FR		
2016	12/1	11-5-16	0.0-0	0.0-0	0-0	3	0	0		
2017	2/8	18-13-31	2.0-6	0.0-0	0-0	6	0	1		
2018	4/0	2-3-5	0.5-2	0.0-0	0-0	1	0	0		
TOTAL	28/9	31-21-52	2.5-8	0.0-0	0-0	10	0	1		

CAREER HIGHS - DEFENSE

Tackles: 8, vs. Fresno State (10/22/16) TFL: 1.0, two times PBU: 3, at UNLV (10/21/17) FR: 1, at New Mexico (11/4/17)

GAME	-BY-C	AME	DEFEN	ISE				
2018	G/GS	U-A-T	TFL	Sack	INT	PB	QH	F/R
at MSU	1/0	1-2-3	0.0-0	0.0-0	0	0	0	0/0
NMSU	1/0	1-1-2	0.5-2	0.0-0	0	0	0	0/0
TTU	1/0	0-0-0	0.0-0	0.0-0	0	-1	0	0/0
AFA	1/0	0-0-0	0.0-0	0.0-0	0	0	0	0/0
at BYU	0/0	0-0-0	0.0-0	0.0-0	0	0	0	0/0
UNLV	0/0	0-0-0	0.0-0	0.0-0	0	0	0	0/0
at WYO	,	0-0-0	0.0-0	0.0-0	0	0	0	0/0
UNM	0/0	0-0-0	0.0-0	0.0-0	0	0	0	0/0
at UH	0/0	0-0-0	0.0-0	0.0-0	0	0	0	0/0
SJSU	0/0	0-0-0	0.0-0	0.0-0	0	0	0	0/0
at CSU	0/0	0-0-0	0.0-0	0.0-0	0	0	0	0/0
at BSU	0/0	0-0-0	0.0-0	0.0-0	0	0	0	0/0
2017	G/GS	U-A-T	TFL	Sack	INT	PB	QH	F/R
at WIS	1/0	2-0-2	0.0-0	0.0-0	0	0	0	0/0
ISU	1/1	3-2-5	0.0-0	0.0-0	0	0	0	0/0
at WF	1/1	3-1-4	1.0-2	0.0-0	0	- 1	0	0/0
at SJSU	1/1	2-0-2	0.0-0	0.0-0	0	1	0	0/0
BYU	1/0	0-2-2	0.0-0	0.0-0	0	0	0	0/0
CSU	1/1	2-1-3	1.0-4	0.0-0	0	0	0	0/0
WYO	1/0	0-2-2	0.0-0	0.0-0	0	0	0	0/0
at UNL\		1-2-3	0.0-0	0.0-0	0	3	0	0/0
BSU	0/0	0-0-0	0.0-0	0.0-0	0	0	0	0/0
at UNM	1/1	2-1-3	0.0-0	0.0-0	0	0	0	0/1
UH	1/1	3-1-4	0.0-0	0.0-0	0	0	0	0/0
at AFA	1/1	0-1-1	0.0-0	0.0-0	0	1	0	0/0
vs NMSI	J 1/1	0-0-0	0.0-0	0.0-0	0	0	0	0/0
2016	G/GS	U-A-T	TFL	Sack	INT		QH	F/R
WSU	1/0	0-0-0	0.0-0	0.0-0	0	0	0	0/0
at USC	1/0	0-0-0	0.0-0	0.0-0	0	0	0	0/0
ASU	1/0	0-1-1	0.0-0	0.0-0	0	0	0	0/0
AFA	1/0	0-1-1	0.0-0	0.0-0	0	0	0	0/0
at BSU	1/0	0-1-1	0.0-0	0.0-0	0	0	0	0/0
at CSU	1/0	1-0-1	0.0-0	0.0-0	0	0	0	0/0
FS	1/1	6-2-8	0.0-0	0.0-0	0	2	0	0/0
SDSU	1/0	1-0-1	0.0-0	0.0-0	0	0	0	0/0
at WYO		0-0-0	0.0-0	0.0-0	0	0	0	0/0
UNM	1/0	2-0-2	0.0-0	0.0-0	0	1	0	0/0
at NEV	1/0	0-0-0	0.0-0	0.0-0	0	0	0	0/0
at BYU	1/0	1-0-1	0.0-0	0.0-0	0	0	0	0/0



ANDREW PEASLEY QB · 6-3 · 219 · FR-HS La Grande, Ore. (La Grande HS)

 CAREER STATS - PASSING

 Year
 G/GS
 At Cmp Int
 Pct
 Yds
 TD
 LG
 EFF

 2018
 2/0
 0
 0
 0
 0
 0
 0
 0
 --

CAREER STATS - RUSHING								
Year	Rush	Yds	Avg	TD	Long			
2018	3	9	3.0	0	5			



AFA



8

CAREER HIGHS - RUSHING

Rushes: 2, vs. New Mexico State (9/8/18) Rushing Yards: 5, vs. New Mexico State (9/8/18) Long Rush: 5, vs. New Mexico State (9/8/18)

CAREER STATS - TOTAL OFFENSE								
Year	Rush	Pass	Total	Avg/G				
2018	9	0	9	4.5				

2010			,		U	,		4.0
GAME	-BY-G	AME	PAS	SING				
2018	G/GS	Cmp	Att	Pct	Yds	TD	INT	LG
at MSU	0/0	0	0	.000	0	0	0	0
NMSU	1/0	0	0	.000	0	0	0	0
TTU	1/0	0	0	.000	0	0	0	0
AFA	0/0	0	0	.000	0	0	0	0
at BYU	0/0	0	0	.000	0	0	0	0
UNLV	0/0	0	0	.000	0	0	0	0
at WYO	0/0	0	0	.000	0	0	0	0
UNM	0/0	0	0	.000	0	0	0	0
at UH	0/0	0	0	.000	0	0	0	0
SJSU	0/0	0	0	.000	0	0	0	0
at CSU	0/0	0	0	.000	0	0	0	0
at BSU	0/0	0	0	.000	0	0	0	0

GAME-BY-GAME	RUS	HING			
2018	Att	Yds	Avg	TD	LG
at MSU	0	0	0.0	0	0
NMSU	2	5	2.5	0	5
TTU	1	4	4.0	0	4
AFA	0	0	0.0	0	0
at BYU	0	0	0.0	0	0
UNLV	0	0	0.0	0	0
at WYO	0	0	0.0	0	0
UNM	0	0	0.0	0	0
at UH	0	0	0.0	0	0
SJSU	0	0	0.0	0	0
at CSU	0	0	0.0	0	0
at BSU	0	0	0.0	0	0



DJ WILLIAMSCB •5-9 • 180 • JR-JC
Smyrna, Tenn.
(Smyrna HS)
(Independence CC)

CAREER STATS - DEFENSE

 Year
 G/GS
 UA-AT-TT
 TFL
 Sack
 INT
 PB
 FF
 FR

 2018
 4/4
 12-5-17 3.0-12
 1.0-7
 0-0
 3
 1
 0

CAREER HIGHS - DEFENSE

Tackles: 6, two times

TFL: 3.0, vs. New Mexico State (9/8/18) Sacks: 1.0, vs. New Mexico State (9/8/18) PBU: 2, vs. Air Force (9/22/18)

FF: 1, vs. Tennessee Tech (9/13/18) QBH: 1, vs. New Mexico State (9/8/18)

GAME	-BY-G	AME	DEFEN	ISE				
2018	G/GS	U-A-T	TFL	Sack	INT	PB	QH	F/R
at MSU	1/1	1-1-2	0.0-0	0.0-0	0	1	0	0/0
NMSU	1/1	6-0-6	3.0-12	1.0-7	0	0	1	0/0
TTU	1/1	3-0-3	0.0-0	0.0-0	0	0	0	1/0
AFA	1/1	2-4-6	0.0-0	0.0-0	0	2	0	0/0
at BYU	0/0	0-0-0	0.0-0	0.0-0	0	0	0	0/0
UNLV	0/0	0-0-0	0.0-0	0.0-0	0	0	0	0/0
at WYO	0/0	0-0-0	0.0-0	0.0-0	0	0	0	0/0
UNM	0/0	0-0-0	0.0-0	0.0-0	0	0	0	0/0
at UH	0/0	0-0-0	0.0-0	0.0-0	0	0	0	0/0
SJSU	0/0	0-0-0	0.0-0	0.0-0	0	0	0	0/0
at CSU	0/0	0-0-0	0.0-0	0.0-0	0	0	0	0/0
at BSU	0/0	0-0-0	0.0-0	0.0-0	0	0	0	0/0



GEROLD BRIGHT
RB • 5-9 • 195 • JR-2L
Pensacola, Fla.
(Escambia HS)

CAREER STATS - RUSHING									
Year	G/GS	Rush	Yds	Avg	TD	Long			
2016	9/0	11	87	7.9	1	41			
2017	12/0	29	249	8.6	2	75			
2018	4/4	40	288	7.2	4	70			
TOTAL	25/4	80	624	7.8	7	75			

CAREER HIGHS - RUSHING

Rushes: 14, vs. New Mexico State (9/8/18) Yards: 134, vs. New Mexico State (9/8/18) Rushing TDs: 2, vs. Air Force (9/22/18) Long Rush: 75, at Air Force (11/25/17)

CAREER STATS - RECEIVING								
Year	Rec	Yds	Avg	TD	Long			
2016	5	56	11.2	0	18			
2017	10	186	18.6	2	77			
2018	4	34	8.5	0	13			
TOTAL	19	276	14.5	2	77			

CAREER HIGHS - RECEIVING

Receptions: 3, two times

Receiving Yards: 77, at Wake Forest (9/16/17)

Receiving TD: 1, two times

Long Catch: 77, at Wake Forest (9/16/17)

CAREER S	TATS - K	ICKOF	F RET	URNS	\$
Year	Ret	Yds	Avg	TD	LG
2016	9	183	20.0	0	29
2017	1	21	21.0	0	21
2018	0	0	0.0	0	0
TOTAL	10	204	20.4	0	29

CAREER HIGHS - KICKOFF RETURNS

Returns: 4, vs. San Diego St. (10/28/16) Yards: 69, vs. San Diego St. (10/28/16) Long Return: 29, at Colorado St. (10/8/16)

CAREER HIGHS - DEFENSE

Tackles: 1, three times FR: 1, at Boise St. (10/1/16)

GAME-B		KOO				
2018	G/GS	Αtt	Yds	Avg	TD	LG
at MSU	1/1	2	-2	-1.0	0	1
NMSU	1/1	14	134	9.6	1	51
TTU	1/1	13	55	4.2	1	12
AFA	1/1	11	101	9.2	2	70
at BYU	0/0	0	0	0.0	0	0
UNLV	0/0	0	0	0.0	0	0
at WYO	0/0	0	0	0.0	0	0
UNM	0/0	0	0	0.0	0	0
at UH	0/0	0	0	0.0	0	0
SJSU	0/0	0	0	0.0	0	0
at CSU	0/0	0	0	0.0	0	0
at BSU	0/0	0	0	0.0	0	0
2017	G/GS	Att	Yds	Avg	TD	LG
2017 at WIS	G/GS 1/0	Att 0	Yds 0	Avg 0.0	TD 0	LG
at WIS	1/0	0	0	0.0	0	0
at WIS ISU	1/0 1/0	0	0	0.0	0	0
at WIS ISU at WF	1/0 1/0 1/0	0 0 0	0 0 0	0.0 0.0 0.0	0 0	0 0
at WIS ISU at WF at SJSU BYU CSU	1/0 1/0 1/0 1/0	0 0 0 0 0	0 0 0 0	0.0 0.0 0.0 0.0	0 0 0 0	0 0 0 0
at WIS ISU at WF at SJSU BYU	1/0 1/0 1/0 1/0 1/0	0 0 0 0	0 0 0 0	0.0 0.0 0.0 0.0 0.0	0 0 0 0	0 0 0 0
at WIS ISU at WF at SJSU BYU CSU WYO at UNLV	1/0 1/0 1/0 1/0 1/0 1/0	0 0 0 0 0	0 0 0 0 0	0.0 0.0 0.0 0.0 0.0 0.0	0 0 0 0 0	0 0 0 0
at WIS ISU at WF at SJSU BYU CSU WYO	1/0 1/0 1/0 1/0 1/0 1/0 1/0 0/0	0 0 0 0 0	0 0 0 0 0 0	0.0 0.0 0.0 0.0 0.0 0.0 0.0	0 0 0 0 0	0 0 0 0 0
at WIS ISU at WF at SJSU BYU CSU WYO at UNLV BSU at UNM	1/0 1/0 1/0 1/0 1/0 1/0 0/0 1/0	0 0 0 0 0 0	0 0 0 0 0 0	0.0 0.0 0.0 0.0 0.0 0.0 0.0 6.0 0.0	0 0 0 0 0 0	0 0 0 0 0 0 0 0
at WIS ISU at WF at SJSU BYU CSU WYO at UNLV BSU	1/0 1/0 1/0 1/0 1/0 1/0 0/0 1/0	0 0 0 0 0 0 0	0 0 0 0 0 0 0	0.0 0.0 0.0 0.0 0.0 0.0 0.0 6.0	0 0 0 0 0 0	0 0 0 0 0 0 0 0
at WIS ISU at WF at SJSU BYU CSU WYO at UNLV BSU at UNM	1/0 1/0 1/0 1/0 1/0 1/0 0/0 1/0 1/0	0 0 0 0 0 0 0	0 0 0 0 0 0 0	0.0 0.0 0.0 0.0 0.0 0.0 0.0 6.0 0.0	0 0 0 0 0 0 0	0 0 0 0 0 0 0 0

0
0
4
0
0
41
0
0
0
7
17
0

GAME-BY-GAN	ME REC	EIVIN	G		
2018	Rec	Yds	Avg	TD	LG
at MSU	1	8	8.0	0	8
NMSU	0	0	0.0	0	0
TTU	1	7	7.0	0	7
AFA	2	19	9.5	0	13
at BYU	0	0	0.0	0	0
UNLV	0	0	0.0	0	0
at WYO	0	0	0.0	0	0
UNM	0	0	0.0	0	0
at UH	0	0	0.0	0	0
SJSU	0	0	0.0	0	0
at CSU	0	0	0.0	0	0
at BSU	0	0	0.0	0	0
2017	Rec	Yds	Avg	TD	LG
at WIS	3	23	7.7	0	13
ISU	2	18	9.0	0	12
at WF	1	77	77.0	1	77
at SJSU	1	43	43.0	1	43
BYU	1	8	8.0	0	8
CSU	0	0	0.0	0	0
WYO	0	0	0.0	0	0
at UNLV	0	0	0.0	0	0
BSU	0	0	0.0	0	0
at UNM	0	0	0.0	0	0
UH	1	5	5.0	0	5
at AFA	0	0	0.0	0	0
vs NMSU	1	12	12.0	0	12
2016	Rec	Yds	Avg	TD	LG
WSU	0	0	0.0	0	0
at USC	0	0	0.0	0	0
ASU	0	0	0.0	0	0
AFA	0	0	0.0	0	0
at BSU	0	0	0.0	0	0
at CSU	0	0	0.0	0	0
FS	0	0	0.0	0	0
SDSU	0	0	0.0	0	0
at WYO	0	0	0.0	0	0
UNM	2	13	6.5	0	12
at NEV	3	43	14.3	0	18
at BYU	0	0	0.0	0	0
GAME-BY-GAM	ME KICK	(OFF I	RETUR	RNS	

GAME-BY-GAN	NE KIC		RETU	RNS	
2018	Ret	Yds	Avg	TD	LG
at MSU	0	0	0.0	0	0
NMSU	0	0	0.0	0	0
TTU	0	0	0.0	0	0
AFA	0	0	0.0	0	0
at BYU	0	0	0.0	0	0
UNLV	0	0	0.0	0	0
at WYO	0	0	0.0	0	0
UNM	0	0	0.0	0	0
at UH	0	0	0.0	0	0
SJSU	0	0	0.0	0	0
at CSU	0	0	0.0	0	0
at BSU	0	0	0.0	0	0
2017	Ret	Yds	Avg	TD	LG
at WIS	1	21	21.0	0	21
ISU	0	0	0.0	0	0
at WF	0	0	0.0	0	0





at SJSU	0	0	0.0	0	0
BYU	0	0	0.0	0	0
CSU	0	0	0.0	0	0
WYO	0	0	0.0	0	0
at UNLV	0	0	0.0	0	0
BSU	0	0	0.0	0	0
at UNM	0	0	0.0	0	0
UH	0	0	0.0	0	0
at AFA	0	0	0.0	0	0
vs NMSU	0	0	0.0	0	0
2016	Ret	Yds	Avg	TD	LG
WSU	0	0	0.0	0	0
at USC	0	0	0.0	0	0
ASU	0	0	0.0	0	0
AFA	1	20	20.0	0	20
at BSU	0	0	0.0	0	0
at CSU	1	29	29.0	0	29
FS	0	0	0.0	0	0
SDSU	4	69	17.3	0	22
at WYO	2	42	21.0	0	22
UNM	0	0	0.0	0	0
at NEV	1	23	23.0	0	23
at BYU	0	0	0.0	0	0



DAVID WOODWARD
LB • 6-2 • 235 • SO-1L
Olympia, Wash.
(Olympia HS)

CAR	CAREER STATS - DEFENSE								
Year	G/GS	UA-AT-TT	TFL	Sack	INT	PB	FF	FR	
2017	10/1	15-14-29	3.0-7	1.0-4	1	3	0	1	
2018	3/3	6-34-40	1.0-11	1.0-11	0	0	0	0	
TOTAL	12/3	20-38-58	1 N_1 R	2 0-15	1	2	n	1	

CAREER HIGHS - DEFENSE

Tackles: 16, at Michigan State (8/31/18) TFL: 1.5, vs. Hawai'i (11/18/17)

Sacks: 1.0, two times

INT: 1 vs. New Mexico State (12/29/17)
PBU: 3 vs. New Mexico State (12/29/17)

FR: 1, at New Mexico (11/4/17) QBH: 2, at Michigan State (8/31/18)

GAME	-BY-	GAME	DEFEN	ISE				
2018	G/GS	U-A-T	TFL	Sack	INT	PB	QH	F/R
at MSU	1/1	2-14-16	0.0-0	0.0-0	0	0	2	0/0
NMSU	.,.	3-10-13	1.0-11	1.0-11	0	0	0	0/0
TTU	1/1	1-10-11	0.0-0	0.0-0	0	0	0	0/0
AFA	0/0	0-0-0	0.0-0	0.0-0	0	0	0	0/0
at BYU	0/0	0-0-0	0.0-0	0.0-0	0	0	0	0/0
UNLV	0/0		0.0-0	0.0-0	0	0	0	0/0
at WYO	0/0	0-0-0	0.0-0	0.0-0	0	0	0	0/0
UNM	0/0		0.0-0	0.0-0	0	0	0	0/0
at UH	0/0	0-0-0	0.0-0	0.0-0	0	0	0	0/0
SJSU	0/0	0-0-0	0.0-0	0.0-0	0	0	0	0/0
at CSU	0/0	0-0-0	0.0-0	0.0-0	0	0	0	0/0
at BSU	0/0	0-0-0	0.0-0	0.0-0	0	0	0	0/0
2017	G/GS	U-A-T	TFL	Sack	INT	РВ	QH	F/R
2017 at WIS	G/GS	U-A-T 1-1-2	TFL 0.5-0	Sack 0.0-0	INT 0	PB	QH 0	F/R 0/0
	,							0/0
at WIS	1/0	1-1-2 0-0-0 0-0-0	0.5-0	0.0-0	0	0	0	0/0 0/0 0/0
at WIS ISU	1/0	1-1-2 0-0-0 0-0-0	0.5-0 0.0-0	0.0-0	0	0	0	0/0
at WIS ISU at WF	1/0 1/0 1/0	1-1-2 0-0-0 0-0-0	0.5-0 0.0-0 0.0-0	0.0-0 0.0-0 0.0-0	0 0	0 0	0 0	0/0 0/0 0/0
at WIS ISU at WF at SJSU BYU CSU	1/0 1/0 1/0 1/0 1/0 0/0 0/0	1-1-2 0-0-0 0-0-0 0-0-0 0-0-0	0.5-0 0.0-0 0.0-0 0.0-0	0.0-0 0.0-0 0.0-0 0.0-0	0 0 0	0 0 0	0 0 0 0	0/0 0/0 0/0 0/0
at WIS ISU at WF at SJSU BYU	1/0 1/0 1/0 1/0 1/0 0/0	1-1-2 0-0-0 0-0-0 0-0-0 0-0-0	0.5-0 0.0-0 0.0-0 0.0-0 0.0-0	0.0-0 0.0-0 0.0-0 0.0-0 0.0-0	0 0 0 0	0 0 0 0	0 0 0 0	0/0 0/0 0/0 0/0 0/0
at WIS ISU at WF at SJSU BYU CSU WYO at UNLV	1/0 1/0 1/0 1/0 0/0 0/0 0/0	1-1-2 0-0-0 0-0-0 0-0-0 0-0-0	0.5-0 0.0-0 0.0-0 0.0-0 0.0-0 0.0-0 0.0-0	0.0-0 0.0-0 0.0-0 0.0-0 0.0-0	0 0 0 0 0	0 0 0 0	0 0 0 0 0	0/0 0/0 0/0 0/0 0/0 0/0 0/0 0/0
at WIS ISU at WF at SJSU BYU CSU WYO	1/0 1/0 1/0 1/0 0/0 0/0 0/0	1-1-2 0-0-0 0-0-0 0-0-0 0-0-0 0-0-0 1-0-1 1-1-2	0.5-0 0.0-0 0.0-0 0.0-0 0.0-0 0.0-0	0.0-0 0.0-0 0.0-0 0.0-0 0.0-0 0.0-0 0.0-0	0 0 0 0 0	0 0 0 0 0	0 0 0 0 0	0/0 0/0 0/0 0/0 0/0 0/0 0/0
at WIS ISU at WF at SJSU BYU CSU WYO at UNLV	1/0 1/0 1/0 1/0 0/0 0/0 0/0 0/0	1-1-2 0-0-0 0-0-0 0-0-0 0-0-0 0-0-0 1-0-1	0.5-0 0.0-0 0.0-0 0.0-0 0.0-0 0.0-0 0.0-0	0.0-0 0.0-0 0.0-0 0.0-0 0.0-0 0.0-0 0.0-0	0 0 0 0 0 0	0 0 0 0 0 0 0	0 0 0 0 0 0	0/0 0/0 0/0 0/0 0/0 0/0 0/0 0/0
at WIS ISU at WF at SJSU BYU CSU WYO at UNLV BSU	1/0 1/0 1/0 1/0 0/0 0/0 0/0 0/0 1/0	1-1-2 0-0-0 0-0-0 0-0-0 0-0-0 0-0-0 1-0-1 1-1-2	0.5-0 0.0-0 0.0-0 0.0-0 0.0-0 0.0-0 0.0-0 0.0-0	0.0-0 0.0-0 0.0-0 0.0-0 0.0-0 0.0-0 0.0-0	0 0 0 0 0 0 0	0 0 0 0 0 0	0 0 0 0 0 0	0/0 0/0 0/0 0/0 0/0 0/0 0/0 0/0 0/0
at WIS ISU at WF at SJSU BYU CSU WYO at UNLV BSU at UNM	1/0 1/0 1/0 1/0 0/0 0/0 0/0 0/0 1/0 1/0	1-1-2 0-0-0 0-0-0 0-0-0 0-0-0 0-0-0 1-0-1 1-1-2 2-3-5	0.5-0 0.0-0 0.0-0 0.0-0 0.0-0 0.0-0 0.0-0 0.0-0	0.0-0 0.0-0 0.0-0 0.0-0 0.0-0 0.0-0 0.0-0 0.0-0	0 0 0 0 0 0 0	0 0 0 0 0 0 0	0 0 0 0 0 0 0	0/0 0/0 0/0 0/0 0/0 0/0 0/0 0/0 0/0



TIPA GALEAI
LB · 6·5 · 230 · JR-TR
Euless, Texas
(Trinity HS)
(TCU)

CAREER STATS - DEFENSE

 Year
 G/GS
 UA-AT-TT
 TFL
 Sack
 INT
 PB
 FF
 FR

 2018
 4/4
 8-16-24
 7.0-30
 4.5-24
 0-0
 2
 2
 0

CAREER HIGHS - DEFENSE

Tackles: 11, vs. Air Force (9/22/18)

TFL: 2.0, three times

Sacks: 2.0, at Michigan State (8/31/18)

PBU: 1, two times FF: 1, two times QBH: 1, three times

Blocked Kick: 1, vs. Air Force (9/22/18)

GAME	-BY-C	AME	DEFE	NSE				
2018	G/GS	U-A-T	TFL	Sack	INT	PB	QH	F/R
at MSU	1/1	2-2-4	2.0-15	2.0-15	0	0	1	1/0
NMSU	1/1	1-5-6	2.0-8	1.5-7	0	0	1	1/0
TTU	1/1	2-1-3	2.0-5	0.0-0	0	1	0	0/0
AFA	1/1	3-8-11	1.0-2	1.0-2	0	1	1	0/0
at BYU	0/0	0-0-0	0.0-0	0.0-0	0	0	0	0/0
UNLV	0/0	0-0-0	0.0-0	0.0-0	0	0	0	0/0
at WYO	0/0	0-0-0	0.0-0	0.0-0	0	0	0	0/0
UNM	0/0	0-0-0	0.0-0	0.0-0	0	0	0	0/0
at UH	0/0	0-0-0	0.0-0	0.0-0	0	0	0	0/0
SJSU	0/0	0-0-0	0.0-0	0.0-0	0	0	0	0/0
at CSU	0/0	0-0-0	0.0-0	0.0-0	0	0	0	0/0
at BSU	0/0	0-0-0	0.0-0	0.0-0	0	0	0	0/0



JORDAN LOVE
QB · 6-4 · 225 · SO-1L
Bakersfield, Calif.
(Liberty HS)

 CAREER STATS - PASSING

 Year
 G/GS
 Att
 Cmp
 Int
 Pct
 Yds
 TD
 LG
 EFF

 2017
 12/6
 235
 129
 6
 .549
 1,631
 8
 77
 119.3

 2018
 4/4
 135
 90
 3
 .667
 1.070
 5
 43
 141.0

 TOTAL
 16/10
 370
 219
 9
 .592
 2,701
 13
 77
 127.2

CAREER HIGHS - PASSING

Attempts: 44, two times

Completions: 29, at Michigan State (8/31/18) Passing Yards: 356, vs. Air Force (9/22/18)

Passing TDs: 2, four times

Long Pass: 77, at Wake Forest (9/16/17)

CAREER STATS - RUSHING								
Year	Rush	Yds	Avg	TD	Long			
2017	46	165	3.6	2	20			
2018	19	-11	-0.6	2	9			
TOTAL	65	154	2.4	4	20			

CAREER HIGHS - RUSHING

Rushes: 11, vs New Mexico State (12/29/17) Rushing Yards: 47, vs Hawai'i (11/18/17)

Rushing TDs: 1, four times

Long Rush: 20, at Air Force (11/25/17)

CAREER STATS - TOTAL OFFENSE							
Year	Rush	Pass	Total	Avg/G			
2017	165	1,631	1,796	149.7			
2018	-11	1,070	1,059	264.8			
TOTAL	154	2,701	2,855	178.4			

GAME	-BY-G	AME	PAS:	SING				
2018	G/GS	Cmp	Att	Pct	Yds	TD	INT	LG
at MSU	1/1	29	44	.659	319	0	2	28
NMSU	1/1	14	27	.519	159	1	1	36
TTU	1/1	21	26	.808	236	2	0	36
AFA	1/1	26	38	.684	356	2	0	43
at BYU	0/0	0	0	.000	0	0	0	0
UNLV	0/0	0	0	.000	0	0	0	0

at WYO	0/0	0	0	.000	0	0	0	0
UNM	0/0	0	0	.000	0	0	0	0
at UH	0/0	0	0	.000	0	0	0	0
SJSU	0/0	0	0	.000	0	0	0	0
at CSU	0/0	0	0	.000	0	0	0	0
at BSU	0/0	0	0	.000	0	0	0	0
2017	G/GS	Cmp	Att	Pct	Yds	TD	INT	LG
at WIS	0/0	0	0	.000	0	0	0	0
ISU	1/0	3	6	.500	18	0	0	12
at WF	1/0	6	13	.462	171	1	0	77
at SJSU	1/0	10	17	.588	90	1	1	23
BYU	1/0	0	3	.000	0	0	0	0
CSU	1/0	1	5	.200	-3	0	0	0
WYO	1/0	8	18	.444	109	0	3	19
at UNLV	1/1	19	27	.704	316	2	0	75
BSU	1/1	17	32	.531	168	1	0	57
at UNM	1/1	13	24	.542	114	0	1	31
UH	1/1	10	16	625	110	1	1	26
at AFA	1/1	17	30	.567	284	2	0	46
vs NMSU	1/1	25	44	.568	254	0	0	41



AAREN VAUGHNS
WR • 5-7 • 185 • SR-1L
Altadena, Calif.
(Charter Oak HS)
(Mt. San Antonio College)

CAREER STATS - RECEIVING								
Year	G/GS	Rec	Yds	Avg	TD	Long		
2017	12/1	14	155	11.1	0	29		
2018	4/0	8	120	15.0	2	43		
TOTAL	16/1	22	275	12.5	2	43		

CAREER HIGHS - RECEIVING

Receptions: 4, vs. New Mexico State (12/29/17) Receiving Yards: 46, vs. Wyoming (10/14/17) Receiving TDs: 1, two times

Long Catch: 43, vs. Air Force (9/22/18)

CAREER STATS - RUSHING							
Year	Rush	Yds	Avg	TD	Long		
2017	6	99	16.5	1	71		
2018	3	2	0.7	0	10		
TOTAL	9	101	11.2	1	71		





CAREER HIGHS - RUSHING

Rushes: 2, at Air Force (11/25/17) Yards: 69, at Air Force (11/25/17) Rushing TDs: 1, at Air Force (11/25/17) Long Rush: 71, at Air Force (11/25/17)

CAREER STATS - PASSING								
Year	Att	Cmp	Int	Pct	Yds	TD	LG	EFF
2017	1	2	0	.500	29	1	29	336.8
2018	0	0	0	.000	0	0	0	0.0
TOTAL	1	2	0	.500	29	1	29	336.8

CAREER HIGHS - PASSING

Attempts: 1, two times

Completions: 1, vs. Wyoming (10/14/17)
Passing Yards: 29, vs. Wyoming (10/14/17)
Passing TDs: 1, vs. Wyoming (10/14/17)
Long Pass: 29, vs. Wyoming (10/14/17)

CAREER STATS - KICKOFF RETURNS								
Year	Ret	Yds	Avg	TD	LG			
2018	1	19	19.0	0	19			

CAREER HIGHS - KICKOFF RETURNS

Returns: 1, vs. Tennessee Tech (9/13/18) Yards: 19, vs. Tennessee Tech (9/13/18) Long Return: 19, vs. Tennessee Tech (9/13/18)

GAME	REC	EIVIN	G		
G/GS	Rec	Yds	Avg	TD	LG
1/0	3	37	12.3	0	14
1/0	2	37	18.5	0	36
1/0		2	2.0		2
1/0	2	44	22.0	1	43
0/0	0	0	0.0	0	0
0/0	0	0	0.0	0	0
0/0	0	0	0.0	0	0
0/0	0	0	0.0	0	0
0/0	0	0	0.0	0	0
0/0	0	0	0.0	0	0
0/0	0	0	0.0	0	0
0/0	0	0	0.0	0	0
G/GS	Rec	Yds	Avg	TD	LG
0/0	0	0	0.0	0	0
1/0	0	0	0.0	0	0
1/0	0	0	0.0	0	0
1/0	2	11	5.5	0	11
1/0	0	0	0.0	0	0
1/0	0	0	0.0	0	0
1/0		46	23.0	0	29
1/0	2	19	9.5	0	12
1/0	1	14	14.0	0	14
1/0	2	22	11.0	0	12
1/0	0	0	0.0	0	0
	-	6	6.0	0	6
1/0	1	0	0.0	U	0
	G/GS 1/0 1/0 1/0 1/0 0/0 0/0 0/0 0/0 0/0 0/0	G/GS Rec 1/0 3 1/0 2 1/0 1 1/0 2 0/0 0 0/0 0 0/0 0 0/0 0 0/0 0 0/0 0 0/0 0 0/0 0 0/0 0 0/0 0 1/0 2 1/0 1 1/0 2 1/0 2 1/0 1	G/GS Rec Yds 1/0 3 37 1/0 2 37 1/0 1 2 1/0 2 44 0/0 0 0 0/0 0 0 0/0 0 0 0/0 0 0 0/0 0 0 0/0 0 0 0/0 0 0 0/0 0 0 0/0 0 0 1/0 0 0 1/0 0 0 1/0 0 0 1/0 2 11 1/0 0 0 1/0 2 46 1/0 2 19 1/0 1 14 1/0 2 22 1/0 0 0	G/GS Rec Yds Avg 1/0 3 37 12.3 1/0 2 37 18.5 1/0 1 2 2.0 1/0 2 44 22.0 0/0 0 0 0.0 0/0 0 0 0.0 0/0 0 0 0.0 0/0 0 0 0.0 0/0 0 0 0.0 0/0 0 0 0.0 0/0 0 0 0.0 0/0 0 0 0.0 0/0 0 0 0.0 1/0 0 0 0.0 1/0 0 0 0.0 1/0 0 0 0.0 1/0 0 0 0.0 1/0 0 0 0.0 1/0 0 0 0.0 1/0 2	G/GS Rec Yds Avg TD 1/0 3 37 12.3 0 1/0 2 37 18.5 0 1/0 1 2 2.0 1 1/0 2 44 22.0 1 0/0 0 0 0.0 0 0/0 0 0 0.0 0 0/0 0 0 0.0 0 0/0 0 0 0.0 0 0/0 0 0 0.0 0 0/0 0 0 0.0 0 0/0 0 0 0.0 0 0/0 0 0 0.0 0 0/0 0 0 0.0 0 0/0 0 0 0.0 0 1/0 0 0 0.0 0 1/0 0 0 0.0 0 1/0 </td

GAME-BY-GAME	RUS	HING			
2018	Att	Yds	Avg	TD	LG
at MSU	1	-5	-5.0	0	0
NMSU	1	-3	-3.0	0	0
TTU	1	10	10.0	0	10
AFA	0	0	0.0	0	0
at BYU	0	0	0.0	0	0
UNLV	0	0	0.0	0	0
at WYO	0	0	0.0	0	0
UNM	0	0	0.0	0	0
at UH	0	0	0.0	0	0
SJSU	0	0	0.0	0	0
at CSU	0	0	0.0	0	0
at BSU	0	0	0.0	0	0
2017	Att	Yds	Avg	TD	LG
at WIS	0	0	0.0	0	0
ISU	0	0	0.0	0	0
at WF	0	0	0.0	0	0
at SJSU	0	0	0.0	0	0

BYU	0	0	0.0	0	0
CSU	0	0	0.0	0	0
WYO	1	14	14.0	0	14
at UNLV	1	8	8.0	0	8
BSU	0	0	0.0	0	0
at UNM	0	0	0.0	0	0
UH	1	2	2.0	0	2
at AFA	2	69	34.5	1	71
vs NMSU	1	6	6.0	0	6

GAME-BY-G	AME I	PAS	SING				
2017	Cmp	Att	Pct	Yds	TD	INT	LG
at WIS	0	0	.000	0	0	0	0
ISU	0	0	.000	0	0	0	0
at WF	0	0	.000	0	0	0	0
at SJSU	0	0	.000	0	0	0	0
BYU	0	0	.000	0	0	0	0
CSU	0	0	.000	0	0	0	0
WYO	1	1	1.000	29	1	0	29
at UNLV	0	0	.000	0	0	0	0
BSU	0	1	.000	0	0	0	0
at UNM	0	0	.000	0	0	0	0
UH	0	0	.000	0	0	0	0
at AFA	0	0	.000	0	0	0	0

GAME-BY-GAM	E KIC	KOFF	RETU	RNS	
2018	Ret	Yds	Avg	TD	LG
at MSU	0	0	0.0	0	0
NMSU	0	0	0.0	0	0
TTU	1	19	19.0	0	19
AFA	0	0	0.0	0	0
at BYU	0	0	0.0	0	0
UNLV	0	0	0.0	0	0
at WYO	0	0	0.0	0	0
UNM	0	0	0.0	0	0
at UH	0	0	0.0	0	0
SJSU	0	0	0.0	0	0
at CSU	0	0	0.0	0	0
at BSU	0	0	0.0	0	0



DJ NELSON WR • 5-9 • 200 • SR-3L Logan, Utah (Logan HS) 12

CARE	ER STAT	rs - Re	CEIVI	NG		
Year	G/GS	Rec	Yds	Avg	TD	Long
2015	13/0	0	0	0.0	0	0
2016	12/0	0	0	0.0	0	0
2017	13/0	2	29	14.5	0	20
2018	3/0	6	40	6.7	0	11
TOTAL	40/0	5	46	9.2	0	20

CAREER HIGHS - RECEIVING

Receptions: 3, two times Yards: 23, vs. Tennessee Tech (9/13/18) Long Catch: 20, at Air Force (11/25/17)

CAREER	STAT	S - P	AS:	SING				
Year	Att	Cmp	Int	Pct	Yds	TD	LG	EFF
2015	0	0	0	0.0	0	0	0	0.0
2016	1	1	0	1.000	12	0	12	200.8
2017	0	0	0	0.0	0	0	0	0.0
2018	0	0	0	0.0	0	0	0	0.0
TOTAL	1	1	0	1.000	12	0	12	200.8

CAREER HIGHS - PASSING

Attempts: 1, vs. Air Force (9/24/16) Completions: 1, vs. Air Force (9/24/16) Passing Yards: 12, vs. Air Force (9/24/16) Long Pass: 12, vs. Air Force (9/24/16)

CAREER STA	ATS - RU	SHING	;		
Year	Rush	Yds	Avg	TD	Long
2015	2	6	3.0	0	13
2016	0	0	0.0	0	0
2017	3	13	4.3	1	12
2018	0	0	0.0	0	0
TOTAL	5	19	3.8	1	13

CAREER HIGHS - RUSHING

Rushes: 1, five times

Rushing Yards: 13, vs. BYU (11/28/15) Rushing TDs: 1, vs. Wyoming (10/14/17) Long Rush: 13, vs. BYU (11/28/15)

CAREER	STATS	- TOT	AL OFF	ENSE	
Year	Rush	Pass	Rec	Total	Avg/G
2015	6	0	0	6	0.5
2016	0	12	0	12	12.0
2017	13	0	20	33	2.8
2018	0	0	40	40	13.3
TOTAL	19	12	60	91	9.1

CAREER	STATS - D	EFEN	ISE				
Year	UA-AT-TT	TFL	Sack	INT	PB	FF	FR
2015	0-0-0	0.0-0	0.0-0	0-0	0	0	0
2016	0-0-0	0.0-0	0.0-0	0-0	0	0	0
2017	3-3-6	0.0-0	0.0-0	0-0	0	1	0
2018	1-0-1	0.0-0	0.0-0	0-0	0	0	0
TOTAL	4-3-7	0.0-0	0.0-0	0-0	0	0	0

CAREER HIGHS - DEFENSE

Tackles: 3, vs. BYU (9/29/17) Blocked Kick: 1, two times

GAME-B	Y-GAME	REC	EIVIN	G		
2018	G/GS	Rec	Yds	Avg	TD	LG
at MSU	2/0	3	17	5.7	0	11
NMSU	1/0	0	0	0.0	0	0
TTU	1/0	3	23	7.7	0	11
AFA	0/0	0	0	0.0	0	0
at BYU	0/0	0	0	0.0	0	0
UNLV	0/0	0	0	0.0	0	0
at WYO	0/0	0	0	0.0	0	0
UNM	0/0	0	0	0.0	0	0
at UH	0/0	0	0	0.0	0	0
SJSU	0/0	0	0	0.0	0	0
at CSU	0/0	0	0	0.0	0	0
at BSU	0/0	0	0	0.0	0	0
2017		Rec	Yds	Avg	TD	LG
at WIS		0	0	0.0	0	0
ISU		0	0	0.0	0	0
at WF		0	0	0.0	0	0
at SJSU		0	0	0.0	0	0
BYU		0	0	0.0	0	0
CSU		0	0	0.0	0	0
WYO		0	0	0.0	0	0
at UNLV		0	0	0.0	0	0
BSU		0	0	0.0	0	0
at UNM		0	0	0.0	0	0
UH		0	0	0.0	0	0
at AFA		1	20	20.0	0	20
LID ALA CLI		1	9	9.0	0	9
vs NMSU		- 1	7	7.0	U	7

GAME-BY	GAME	PAS	SING	i			
2016	Cmp	Att	Pct	Yds	TD	INT	LG
WSU	0	0	0.0	0	0	0	0
at USC	0	0	0.0	0	0	0	0
ASU	0	0	0.0	0	0	0	0
AFA	1	1	1.000	12	0	0	12
at BSU	0	0	0.0	0	0	0	0
at CSU	0	0	0.0	0	0	0	0
FS	0	0	0.0	0	0	0	0
SDSU	0	0	0.0	0	0	0	0
at WYO	0	0	0.0	0	0	0	0
UNM	0	0	0.0	0	0	0	0
at NEV	0	0	0.0	0	0	0	0
at BYU	0	0	0.0	0	0	0	0









vs. AKR		I	-/	·/.U	(J	U
GAME-BY	-GAME I	DEFEN	ISE				
2018	U-A-T	TFL	Sack	INT	PB	QH	F/R
at MSU	1-0-1	0.0-0	0.0-0	0	0	0	0/0
NMSU	0-0-0	0.0-0	0.0-0	0	0	0	0/0
TTU	0-0-0	0.0-0	0.0-0	0	0	0	0/0
AFA	0-0-0	0.0-0	0.0-0	0	0	0	0/0
at BYU	0-0-0	0.0-0	0.0-0	0	0	0	0/0
UNLV	0-0-0	0.0-0	0.0-0	0	0	0	0/0
at WYO	0-0-0	0.0-0	0.0-0	0	0	0	0/0
UNM	0-0-0	0.0-0	0.0-0	0	0	0	0/0
at UH	0-0-0	0.0-0	0.0-0	0	0	0	0/0
SJSU	0-0-0	0.0-0	0.0-0	0	0	0	0/0
at CSU	0-0-0	0.0-0	0.0-0	0	0	0	0/0
at BSU	0-0-0	0.0-0	0.0-0	0	0	0	0/0
2017	U-A-T	TFL	Sack	INT	PB	QH	F/R
2017 at WIS	U-A-T 0-0-0	TFL 0.0-0	Sack 0.0-0	INT 0	PB 0	QH 0	F/R 0/0
at WIS ISU at WF	0-0-0 0-0-0 0-0-0	0.0-0	0.0-0	0	0	0	0/0
at WIS ISU	0-0-0 0-0-0	0.0-0	0.0-0	0	0	0	0/0 0/0 0/0 0/0
at WIS ISU at WF	0-0-0 0-0-0 0-0-0	0.0-0 0.0-0 0.0-0	0.0-0 0.0-0 0.0-0	0 0	0 0	0 0 0	0/0 0/0 0/0
at WIS ISU at WF at SJSU	0-0-0 0-0-0 0-0-0 0-0-0 1-2-3 0-0-0	0.0-0 0.0-0 0.0-0 0.0-0	0.0-0 0.0-0 0.0-0 0.0-0	0 0 0	0 0 0	0 0 0 0	0/0 0/0 0/0 0/0 0/0 0/0
at WIS ISU at WF at SJSU BYU	0-0-0 0-0-0 0-0-0 0-0-0 1-2-3	0.0-0 0.0-0 0.0-0 0.0-0 0.0-0	0.0-0 0.0-0 0.0-0 0.0-0 0.0-0	0 0 0 0	0 0 0 0	0 0 0 0	0/0 0/0 0/0 0/0 0/0
at WIS ISU at WF at SJSU BYU CSU WYO at UNLV	0-0-0 0-0-0 0-0-0 0-0-0 1-2-3 0-0-0	0.0-0 0.0-0 0.0-0 0.0-0 0.0-0 0.0-0	0.0-0 0.0-0 0.0-0 0.0-0 0.0-0	0 0 0 0 0	0 0 0 0 0	0 0 0 0 0	0/0 0/0 0/0 0/0 0/0 0/0
at WIS ISU at WF at SJSU BYU CSU WYO	0-0-0 0-0-0 0-0-0 0-0-0 1-2-3 0-0-0	0.0-0 0.0-0 0.0-0 0.0-0 0.0-0 0.0-0 0.0-0	0.0-0 0.0-0 0.0-0 0.0-0 0.0-0 0.0-0	0 0 0 0 0	0 0 0 0 0	0 0 0 0 0	0/0 0/0 0/0 0/0 0/0 0/0 0/0
at WIS ISU at WF at SJSU BYU CSU WYO at UNLV	0-0-0 0-0-0 0-0-0 0-0-0 1-2-3 0-0-0 0-0-0	0.0-0 0.0-0 0.0-0 0.0-0 0.0-0 0.0-0 0.0-0	0.0-0 0.0-0 0.0-0 0.0-0 0.0-0 0.0-0 0.0-0	0 0 0 0 0 0	0 0 0 0 0 0	0 0 0 0 0 0	0/0 0/0 0/0 0/0 0/0 0/0 0/0 0/0
at WIS ISU at WF at SJSU BYU CSU WYO at UNLV BSU	0-0-0 0-0-0 0-0-0 0-0-0 1-2-3 0-0-0 0-0-0 0-0-0	0.0-0 0.0-0 0.0-0 0.0-0 0.0-0 0.0-0 0.0-0 0.0-0	0.0-0 0.0-0 0.0-0 0.0-0 0.0-0 0.0-0 0.0-0 0.0-0	0 0 0 0 0 0 0	0 0 0 0 0 0	0 0 0 0 0 0	0/0 0/0 0/0 0/0 0/0 0/0 0/0 0/0 0/0
at WIS ISU at WF at \$J\$U BYU C\$U WYO at UNLV B\$U at UNM UH at AFA	0-0-0 0-0-0 0-0-0 0-0-0 1-2-3 0-0-0 0-0-0 0-0-0 2-0-2	0.0-0 0.0-0 0.0-0 0.0-0 0.0-0 0.0-0 0.0-0 0.0-0 0.0-0	0.0-0 0.0-0 0.0-0 0.0-0 0.0-0 0.0-0 0.0-0 0.0-0	0 0 0 0 0 0 0	0 0 0 0 0 0 0	0 0 0 0 0 0 0	0/0 0/0 0/0 0/0 0/0 0/0 0/0 0/0 0/0
at WIS ISU at WF at \$J\$U BYU C\$U WYO at UNLV B\$U at UNM UH	0-0-0 0-0-0 0-0-0 1-2-3 0-0-0 0-0-0 0-0-0 2-0-2 0-1-1	0.0-0 0.0-0 0.0-0 0.0-0 0.0-0 0.0-0 0.0-0 0.0-0 0.0-0 0.0-0	0.0-0 0.0-0 0.0-0 0.0-0 0.0-0 0.0-0 0.0-0 0.0-0 0.0-0	0 0 0 0 0 0 0 0	0 0 0 0 0 0 0 0	0 0 0 0 0 0 0 0	0/0 0/0 0/0 0/0 0/0 0/0 0/0 0/0 0/0 0/0



DEVIN HECKSTALL 13 WR • 6-5 • 205 • JR-JC Baltimore, Md. (Mount Saint Joseph HS) (LA Valley CC)

CARE	ER STAT	rs - Re	CEIVI	NG		
Year	G/GS	Rec	Yds	Avg	TD	Long
2018	3/0	2	8	4.0	0	4

CAREER HIGHS - RECEIVING

Receptions: 1, two times Yards: 4, vs. New Mexico State (9/8/18) Long Catch: 4, vs. New Mexico State (9/8/18)

GAME-BY	-GAME	REC	EIVIN	G		
2018	G/GS	Rec	Yds	Avg	TD	LG
at MSU	1/0	0	0	0.0	0	0
NMSU	1/0	1	4	4.0	0	4
TTU	1/0	1	4	4.0	0	4
AFA	0/0	0	0	0.0	0	0
at BYU	0/0	0	0	0.0	0	0
UNLV	0/0	0	0	0.0	0	0
at WYO	0/0	0	0	0.0	0	0
UNM	0/0	0	0	0.0	0	0
at UH	0/0	0	0	0.0	0	0
SJSU	0/0	0	0	0.0	0	0
at CSU	0/0	0	0	0.0	0	0
at BSU	0/0	0	0	0.0	0	0



ZAHODRI JACKSON S • 5-10 • 190 • FR-RS Sarasota, Fla. (Riverview HS)

CAREER STATS - DEFENSE

Year G/GS UA-AT-TT TFL Sack INT PB FF FR 2-0-2 0.0-0 0.0-0 0-0 0 0 2018 4/0

CAREER HIGHS - DEFENSE

Tackles: 1, two times

GAME	-BY-C	AME	DEFEN	ISE				
2018	G/GS	U-A-T	TFL	Sack	INT	PB	QH	F/R
at MSU	1/0	0-0-0	0.0-0	0.0-0	0	0	0	0/0
NMSU	1/0	1-0-1	0.0-0	0.0-0	0	0	0	0/0
TTU	1/0	1-0-1	0.0-0	0.0-0	0	0	0	0/0
AFA	1/0	0-0-0	0.0-0	0.0-0	0	0	0	0/0
at BYU	0/0	0-0-0	0.0-0	0.0-0	0	0	0	0/0
UNLV	0/0	0-0-0	0.0-0	0.0-0	0	0	0	0/0
at WYC	0/0	0-0-0	0.0-0	0.0-0	0	0	0	0/0
UNM	0/0	0-0-0	0.0-0	0.0-0	0	0	0	0/0
at UH	0/0	0-0-0	0.0-0	0.0-0	0	0	0	0/0
SJSU	0/0	0-0-0	0.0-0	0.0-0	0	0	0	0/0
at CSU	0/0	0-0-0	0.0-0	0.0-0	0	0	0	0/0
at BSU	0/0	0-0-0	0.0-0	0.0-0	0	0	0	0/0



BARON GAJKOWSKI 15 S • 6-1 • 205 • SO-1L Alpine, Utah (Lone Peak HS)

CAREER STATS - DEFENSE

Year G/GS UA-AT-TT TFL Sack INT PB FF FR 12/2 25-25-50 2.5-13 1.0-11 1-13 1 1 2017 2018 1-1-2 0.0-0 0.0-0 0-0 0 0 0 1/0 TOTAL 13/2 26-26-522.5-13 1.0-11 1-13

CAREER HIGHS - DEFENSE

Tackles: 11, vs. Boise State (10/28/17) TFL: 1.5, vs. Boise State (10/28/17) Sacks: 1.0, at San José State (9/23/17) INT: 1, at San José State (9/23/17) PBU: 1, at New Mexico (11/4/17) FF: 1, at San José State (9/23/17) FR: 1, at San José State (9/23/17) QBH: 1, vs. Wyoming (10/14/17)

GAME	-BY-G	AME	DEFEN	ISE				
2018	G/GS	U-A-T	TFL	Sack	INT	PB	QH	F/R
at MSU	1/0	1-1-2	0.0-0	0.0-0	0	0	0	0/0
NMSU	0/0	0-0-0	0.0-0	0.0-0	0	0	0	0/0
TTU	0/0	0-0-0	0.0-0	0.0-0	0	0	0	0/0
AFA	0/0	0-0-0	0.0-0	0.0-0	0	0	0	0/0
at BYU	0/0	0-0-0	0.0-0	0.0-0	0	0	0	0/0
UNLV	0/0	0-0-0	0.0-0	0.0-0	0	0	0	0/0
at WYO	0/0	0-0-0	0.0-0	0.0-0	0	0	0	0/0
UNM	0/0	0-0-0	0.0-0	0.0-0	0	0	0	0/0
at UH	0/0	0-0-0	0.0-0	0.0-0	0	0	0	0/0
SJSU	0/0	0-0-0	0.0-0	0.0-0	0	0	0	0/0
at CSU	0/0	0-0-0	0.0-0	0.0-0	0	0	0	0/0
at BSU	0/0	0-0-0	0.0-0	0.0-0	0	0	0	0/0
2017	G/GS	U-A-T	TFL	Sack	INT	PB	QH	F/R
2017 at WIS	G/GS 1/0	U-A-T 1-0-1	TFL 0.0-0	Sack 0.0-0	INT 0	PB 0	QH 0	F/R 0/0
at WIS	1/0	1-0-1	0.0-0	0.0-0	0	0	0	0/0
at WIS ISU	1/0	1-0-1 0-3-3	0.0-0	0.0-0	0	0	0	0/0
at WIS ISU at WF	1/0 1/0 1/0	1-0-1 0-3-3 1-0-1	0.0-0 0.0-0 0.0-0	0.0-0 0.0-0 0.0-0	0 0	0 0	0 0	0/0 0/0 0/0
at WIS ISU at WF at SJSU	1/0 1/0 1/0 1/0	1-0-1 0-3-3 1-0-1 2-1-3	0.0-0 0.0-0 0.0-0 1.0-11	0.0-0 0.0-0 0.0-0 1.0-11	0 0 0	0 0 0	0 0 0	0/0 0/0 0/0 1/1
at WIS ISU at WF at SJSU BYU	1/0 1/0 1/0 1/0 1/0	1-0-1 0-3-3 1-0-1 2-1-3 3-2-5	0.0-0 0.0-0 0.0-0 1.0-11 0.0-0	0.0-0 0.0-0 0.0-0 1.0-11 0.0-0	0 0 0 1	0 0 0 0	0 0 0 0	0/0 0/0 0/0 0/0 1/1 0/0
at WIS ISU at WF at SJSU BYU CSU	1/0 1/0 1/0 1/0 1/0 1/0 1/0	1-0-1 0-3-3 1-0-1 2-1-3 3-2-5 3-1-4	0.0-0 0.0-0 0.0-0 1.0-11 0.0-0 0.0-0	0.0-0 0.0-0 0.0-0 1.0-11 0.0-0 0.0-0	0 0 0 1 0	0 0 0 0 0	0 0 0 0 0	0/0 0/0 0/0 1/1 0/0 0/0
at WIS ISU at WF at SJSU BYU CSU WYO	1/0 1/0 1/0 1/0 1/0 1/0 1/0	1-0-1 0-3-3 1-0-1 2-1-3 3-2-5 3-1-4 0-3-3	0.0-0 0.0-0 0.0-0 1.0-11 0.0-0 0.0-0	0.0-0 0.0-0 0.0-0 1.0-11 0.0-0 0.0-0	0 0 0 1 0 0	0 0 0 0 0 0	0 0 0 0 0 0	0/0 0/0 0/0 1/1 0/0 0/0 0/0
at WIS ISU at WF at SJSU BYU CSU WYO at UNLV	1/0 1/0 1/0 1/0 1/0 1/0 1/0 1/0	1-0-1 0-3-3 1-0-1 2-1-3 3-2-5 3-1-4 0-3-3 4-1-5	0.0-0 0.0-0 0.0-0 1.0-11 0.0-0 0.0-0 0.0-0	0.0-0 0.0-0 0.0-0 1.0-11 0.0-0 0.0-0 0.0-0	0 0 0 1 0 0 0	0 0 0 0 0 0	0 0 0 0 0 0	0/0 0/0 0/0 1/1 0/0 0/0 0/0
at WIS ISU at WF at SJSU BYU CSU WYO at UNLV BSU	1/0 1/0 1/0 1/0 1/0 1/0 1/0 1/0 1/0	1-0-1 0-3-3 1-0-1 2-1-3 3-2-5 3-1-4 0-3-3 4-1-5 6-5-11	0.0-0 0.0-0 1.0-11 0.0-0 0.0-0 0.0-0 0.0-0 1.5-2	0.0-0 0.0-0 0.0-0 1.0-11 0.0-0 0.0-0 0.0-0 0.0-0	0 0 0 1 0 0 0	0 0 0 0 0 0	0 0 0 0 0 0 0	0/0 0/0 0/0 1/1 0/0 0/0 0/0 0/0
at WIS ISU at WF at SJSU BYU CSU WYO at UNLV BSU at UNM	1/0 1/0 1/0 1/0 1/0 1/0 1/0 1/0 1/0 1/0	1-0-1 0-3-3 1-0-1 2-1-3 3-2-5 3-1-4 0-3-3 4-1-5 6-5-11 3-3-6	0.0-0 0.0-0 1.0-11 0.0-0 0.0-0 0.0-0 1.5-2 0.0-0	0.0-0 0.0-0 1.0-11 0.0-0 0.0-0 0.0-0 0.0-0 0.0-0	0 0 0 1 0 0 0 0	0 0 0 0 0 0 0 0	0 0 0 0 0 0 0	0/0 0/0 0/0 1/1 0/0 0/0 0/0 0/0 0/0



JORDAN NATHAN WR • 5-9 • 180 • SO-1L Monrovia, Calif. (Monrovia HS)

16

CAREER STATS - RECEIVING Year G/GS Rec Yds TD Long 2017 13/12 25 324 13.0 2 75 2018 4/4 11 134 12.2 0 28 17/16 TOTAL 36 458 12.7 2 75

CAREER HIGHS - RECEIVING

Receptions: 6, vs. Idaho State (9/7/17) Yards: 92, at UNLV (10/21/17) Receiving TDs: 1, two times Long Catch: 75, at UNLV (10/21/17)

CAREER STATS - RUSHING							
Year	Rush	Yds	Avg	TD	Long		
2017	7	30	4.3	0	19		
2018	0	0	0.0	0	0		
TOTAL	7	30	4.3	0	19		

CAREER HIGHS - RUSHING

Rushes: 3, at Wisconsin (9/1/17) Rushing Yards: 15, at Wisconsin (9/1/17) Long Rush: 19, at Wisconsin (9/1/17)

CAREER	STATS - I	PUNT	RETUR	NS	
Year	Ret	Yds	Avg	TD	Long
2017	23	196	8.5	0	70
2018	8	133	16.6	1	59
TOTAL	31	329	10.6	1	70

CAREER HIGHS - PUNT RETURNS

Returns: 6, vs. New Mexico State (12/29/17) Yards: 92, at UNLV (10/21/17) TD: 1, vs. Tennessee Tech (9/13/18) Long Return: 70, at UNLV (10/21/17)

GAME-B	Y-GAME	REC	EIVIN	G		
2018	G/GS	Rec	Yds	Avg	TD	LG
at MSU	1/1	4	64	16.0	0	28
NMSU	1/1	2	17	8.5	0	15
TTU	1/1	3	30	10.0	0	12
AFA	1/1	2	23	11.5	0	15
at BYU	0/0	0	0	0.0	0	0





17

UNLV	0/0	0	0	0.0	0	0
at WYO	0/0	0	0	0.0	0	0
UNM	0/0	0	0	0.0	0	0
at UH	0/0	0	0	0.0	0	0
SJSU	0/0	0	0	0.0	0	0
at CSU	0/0	0	0	0.0	0	0
at BSU	0/0	0	0	0.0	0	0
2017	G/GS	Rec	Yds	Avg	TD	LG
at WIS	1/1	3	23	7.7	0	15
ISU	1/1	6	63	10.5	1	19
at WF	1/1	2	13	6.5	0	8
at SJSU	1/1	5	34	6.8	0	21
BYU	1/1	0	0	0.0	0	0
CSU	1/1	0	10	10.0	0	0
WYO	1/1	0	0	0.0	0	0
at UNLV	1/1	3	92	30.7	1	75
BSU	1/1	2	45	22.5	0	34
at UNM	1/1	2	15	7.5	0	13
UH	1/1	1	14	14.0	0	14
at AFA	1/1	1	15	15.0	0	15
vs NMSU	0/0	0	0	0	0	0

	0/0 0	U	U	U	U
GAME-BY-G	AME RUS	HING			
2018	Att	Yds	Avg	TD	LG
at MSU	0	0	0.0	0	0
NMSU	0	0	0.0	0	0
TTU	0	0	0.0	0	0
AFA	0	0	0.0	0	0
at BYU	0	0	0.0	0	0
UNLV	0	0	0.0	0	0
at WYO	0	0	0.0	0	0
UNM	0	0	0.0	0	0
at UH	0	0	0.0	0	0
SJSU	0	0	0.0	0	0
at CSU	0	0	0.0	0	0
at BSU	0	0	0.0	0	0
	ŭ	•	0.0	•	-
2017	Att	Yds	Avg	TD	LG
				_	
2017	Att 3 0	Yds	Avg	TD	LG
2017 at WIS	Att 3 0	Yds 15	Avg 5.0	TD	LG
2017 at WIS ISU	Att 3 0 1	Yds 15 0 -2 10	Avg 5.0 0.0	TD 0 0	19 0 0
2017 at WIS ISU at WF	Att 3 0	Yds 15 0 -2	5.0 0.0 -2.0	TD 0 0 0	19 0 0
at WIS ISU at WF at SJSU BYU CSU	Att 3 0 1 1 1 0 0	Yds 15 0 -2 10 7 0	5.0 0.0 -2.0 10.0 7.0 0.0	TD 0 0 0 0 0 0 0 0 0 0 0 0 0 0 0 0 0 0 0	19 0 0 10 7
2017 at WIS ISU at WF at SJSU BYU CSU WYO	Att 3 0 1 1 1 1 1	Yds 15 0 -2 10 7	5.0 0.0 -2.0 10.0 7.0	TD 0 0 0 0 0 0	19 0 0 10 7
2017 at WIS ISU at WF at SJSU BYU CSU WYO at UNLV	A# 3 0 1 1 1 0 0 0 0 0	Yds 15 0 -2 10 7 0 0	5.0 0.0 -2.0 10.0 7.0 0.0 0.0	TD 0 0 0 0 0 0 0 0 0 0 0 0 0 0 0 0 0 0 0	19 0 0 10 7 0 0
2017 at WIS ISU at WF at SJSU BYU CSU WYO	A# 3 0 1 1 1 0 0 0	Yds 15 0 -2 10 7 0	5.0 0.0 -2.0 10.0 7.0 0.0	TD 0 0 0 0 0 0 0 0 0 0 0 0 0 0 0 0 0 0 0	19 0 0 10 7 0
2017 at WIS ISU at WF at SJSU BYU CSU WYO at UNLV BSU at UNM	A# 3 0 1 1 1 0 0 0 0 0 0 0 0 0	Yds 15 0 -2 10 7 0 0 0 0 0	5.0 0.0 -2.0 10.0 7.0 0.0 0.0	TD 0 0 0 0 0 0 0 0 0 0 0 0 0 0 0 0 0 0 0	19 0 0 10 7 0 0
2017 at WIS ISU at WF at SJSU BYU CSU WYO at UNLV BSU at UNM UH	A# 3 0 1 1 1 0 0 0 0 0 0 0 1 1	Yds 15 0 -2 10 7 0 0 0 0 0	5.0 0.0 -2.0 10.0 7.0 0.0 0.0 0.0 0.0 0.0	TD 0 0 0 0 0 0 0 0 0 0 0 0 0 0 0 0 0 0 0	LG 19 0 10 7 0 0 0 0 0 0
2017 at WIS ISU at WF at SJSU BYU CSU WYO at UNLV BSU at UNM	A# 3 0 1 1 1 0 0 0 0 0 0 0 0 0	Yds 15 0 -2 10 7 0 0 0 0 0	5.0 0.0 -2.0 10.0 7.0 0.0 0.0 0.0 0.0	TD 0 0 0 0 0 0 0 0 0 0 0 0 0 0 0 0 0 0 0	LG 19 0 10 7 0 0 0 0 0 0 0 0

VS IVIVIOU	U	U	U.U	U	U
GAME-BY-G	AME PUI	NT RE	TURNS	;	
2018	Ret	Yds	Avg	TD	LG
at MSU	1	13	13.0	0	13
NMSU	3	45	15.0	0	35
TTU	3	74	24.7	1	59
AFA	1	1	1.0	0	1
at BYU	0	0	0.0	0	0
UNLV	0	0	0.0	0	0
at WYO	0	0	0.0	0	0
UNM	0	0	0.0	0	0
at UH	0	0	0.0	0	0
SJSU	0	0	0.0	0	0
at CSU	0	0	0.0	0	0
at BSU	0	0	0.0	0	0
2017	Ret	Yds	Avg	TD	LG
at WIS	0	0	0.0	0	0
ISU	3	40	13.3	0	20
at WF	1	20	20.0	0	20
at SJSU	0	0	0.0	0	0
BYU	2	1	0.5	0	2
CSU	2	10	5.0	0	7
WYO	1	10	10.0	0	10

at UNLV	2	92	46.0	0	70
BSU	3	-3	-1.0	0	1
at UNM	1	8	8.0	0	8
UH	2	2	1.0	0	6
at AFA	0	0	0.0	0	0
vs NMSU	6	16	0.4	0	5



TAYLOR COMPTON WR • 5-8 • 175 • SO-SQ Logan, Utah (Logan HS)

CAREER STATS - RECEIVING						
Year	G/GS	Rec	Yds	Avg	TD	Long
2017	2/0	0	0	0.0	0	0
2018	4/0	1	10	10.0	0	10
TOTAL	6/0	1	10	10.0	0	10

CAREER HIGHS - RECEIVING

Receptions: 1, vs. Air Force (9/22/18) Receiving Yards: 10, vs. Air Force (9/22/18) Long Catch: 10, vs. Air Force (9/22/18)

-	Y-GAME					
2018	G/GS	Rec	Yds	Avg	TD	LG
at MSU	1/0	0	0	0.0	0	0
NMSU	1/0	0	0	0.0	0	0
TTU	1/0	0	0	0.0	0	0
AFA	1/0	1	10	10.0	0	10
at BYU	0/0	0	0	0.0	0	0
UNLV	0/0	0	0	0.0	0	0
at WYO	0/0	0	0	0.0	0	0
UNM	0/0	0	0	0.0	0	0
at UH	0/0	0	0	0.0	0	0
SJSU	0/0	0	0	0.0	0	0
at CSU	0/0	0	0	0.0	0	0
at BSU	0/0	0	0	0.0	0	0
0017	2010	D	Vala	A	TD	10
2017	G/GS	Rec	Yds	Avg	TD	LG
at WIS	0/0	0	0	0.0	0	0
at WIS ISU	0/0 1/0	0	0	0.0	0	0
at WIS ISU at WF	0/0 1/0 0/0	0 0	0 0	0.0 0.0 0.0	0 0 0	0 0
at WIS ISU at WF at SJSU	0/0 1/0 0/0 0/0	0 0 0	0 0 0 0	0.0 0.0 0.0 0.0	0 0 0	0 0 0
at WIS ISU at WF at SJSU BYU	0/0 1/0 0/0	0 0	0 0	0.0 0.0 0.0	0 0 0	0 0
at WIS ISU at WF at SJSU BYU CSU	0/0 1/0 0/0 0/0	0 0 0	0 0 0 0	0.0 0.0 0.0 0.0	0 0 0	0 0 0
at WIS ISU at WF at SJSU BYU	0/0 1/0 0/0 0/0 0/0	0 0 0 0	0 0 0 0	0.0 0.0 0.0 0.0 0.0	0 0 0 0	0 0 0 0
at WIS ISU at WF at SJSU BYU CSU	0/0 1/0 0/0 0/0 0/0 0/0	0 0 0 0 0	0 0 0 0 0	0.0 0.0 0.0 0.0 0.0	0 0 0 0 0	0 0 0 0 0
at WIS ISU at WF at SJSU BYU CSU WYO	0/0 1/0 0/0 0/0 0/0 0/0 1/0	0 0 0 0 0	0 0 0 0 0 0	0.0 0.0 0.0 0.0 0.0 0.0	0 0 0 0 0	0 0 0 0 0 0
at WIS ISU at WF at SJSU BYU CSU WYO at UNLV	0/0 1/0 0/0 0/0 0/0 0/0 1/0 0/0	0 0 0 0 0 0	0 0 0 0 0 0	0.0 0.0 0.0 0.0 0.0 0.0 0.0	0 0 0 0 0 0	0 0 0 0 0 0
at WIS ISU at WF at SJSU BYU CSU WYO at UNLV BSU	0/0 1/0 0/0 0/0 0/0 0/0 0/0 1/0 0/0	0 0 0 0 0 0 0	0 0 0 0 0 0 0	0.0 0.0 0.0 0.0 0.0 0.0 0.0 0.0	0 0 0 0 0 0 0	0 0 0 0 0 0 0
at WIS ISU at WF at SJSU BYU CSU WYO at UNLV BSU at UNM	0/0 1/0 0/0 0/0 0/0 0/0 1/0 0/0 0/0	0 0 0 0 0 0 0	0 0 0 0 0 0 0	0.0 0.0 0.0 0.0 0.0 0.0 0.0 0.0 0.0	0 0 0 0 0 0 0	0 0 0 0 0 0 0
at WIS ISU at WF at SJSU BYU CSU WYO at UNLV BSU at UNM UH	0/0 1/0 0/0 0/0 0/0 0/0 1/0 0/0 0/0 0/0	0 0 0 0 0 0 0 0	0 0 0 0 0 0 0 0	0.0 0.0 0.0 0.0 0.0 0.0 0.0 0.0 0.0 0.0	0 0 0 0 0 0 0 0	0 0 0 0 0 0 0



DEVEN THOMPKINSWR • 5-7 • 155 • FR-HS
Fort Myers, Fla.
(Dunbar HS)

19

 CAREER STATS - RECEIVING

 Year
 G/GS
 Rec
 Yds
 Avg
 ID
 Long

 2018
 4/0
 4
 30
 7.5
 0
 8

CAREER HIGHS - RECEIVING

Receptions: 2, vs. New Mexico State (9/8/18) Yards: 15, vs. New Mexico State (9/8/18) Long Catch: 8, two times

CAREER STATS - RUSHING							
Year	G	Rush	Yds	Avg	TD	Long	
2018	3	1	27	27.0	0	27	
CAREE	R HIGI	HS - RI	ISHIN	G			

Rushes: 1, vs. Tennessee Tech (9/13/18) Yards: 27, vs. Tennessee Tech (9/13/18) Long Rush: 27, vs. Tennessee Tech (9/13/18)

CAREER STATS - PUNT RETURNS						
Year	Ret	Yds	Avg	TD	Long	
2018	2	19	9.5	0	17	

CAREER HIGHS - PUNT RETURNS

Returns: 1, two times

Yards: 17, vs. Tennessee Tech (9/13/18) Long Return: 17, vs. Tennessee Tech (9/13/18)

CAREER STATS - KICKOFF RETURNS						
Year	Ret	Yds	Avg	TD	LG	
2018	1	20	20.0	0	20	

CAREER HIGHS - KICKOFF RETURNS

Returns: 1, vs. Tennessee Tech (9/13/18) Yards: 20, vs. Tennessee Tech (9/13/18) Long Return: 20, vs. Tennessee Tech (9/13/18)

GAME-BY	GAME	REC	EIVING	3		
2018	G/GS	Rec	Yds	Avg	TD	LG
at MSU	1/0	0	0	0.0	0	0
NMSU	1/0	2	15	7.5	0	8
TTU	1/0	1	7	7.0	0	7
AFA	1/0	1	8	8.0	0	8
at BYU	0/0	0	0	0.0	0	0
UNLV	0/0	0	0	0.0	0	0
at WYO	0/0	0	0	0.0	0	0
UNM	0/0	0	0	0.0	0	0
at UH	0/0	0	0	0.0	0	0
SJSU	0/0	0	0	0.0	0	0
at CSU	0/0	0	0	0.0	0	0
at BSU	0/0	0	0	0.0	0	0

GAME-BY-G	AME	RUS	HING			
2018	G	Att	Yds	Avg	TD	LG
at MSU	1	0	0	0.0	0	0
NMSU	1	0	0	0.0	0	0
TTU	1	1	27	27.0	0	27
AFA	0	0	0	0.0	0	0
at BYU	0	0	0	0.0	0	0
UNLV	0	0	0	0.0	0	0
at WYO	0	0	0	0.0	0	0
UNM	0	0	0	0.0	0	0
at UH	0	0	0	0.0	0	0
SJSU	0	0	0	0.0	0	0
at CSU	0	0	0	0.0	0	0
at BSU	0	0	0	0.0	0	0

GAME-BY-GA	ME PUI	NT RE	TURNS	•	
2018	Ret	Yds	Avg	TD	LG
at MSU	0	0	0.0	0	0
NMSU	1	2	2.0	0	2
TTU	1	17	17.0	0	17
AFA	0	0	0.0	0	0
at BYU	0	0	0.0	0	0
UNLV	0	0	0.0	0	0
at WYO	0	0	0.0	0	0
UNM	0	0	0.0	0	0
at UH	0	0	0.0	0	0
SJSU	0	0	0.0	0	0
at CSU	0	0	0.0	0	0
at BSU	0	0	0.0	0	0

CAME BY CAM	EVIC	VOE	1044	DNC	
GAME-BY-GAM			REIU		
2018	Ret	Yds	Avg	TD	LG
at MSU	0	0	0.0	0	0
NMSU	0	0	0.0	0	0
TTU	1	20	20.0	0	20
AFA	0	0	0.0	0	0
at BYU	0	0	0.0	0	0
UNLV	0	0	0.0	0	0
at WYO	0	0	0.0	0	0
UNM	0	0	0.0	0	0
at UH	0	0	0.0	0	0
SJSU	0	0	0.0	0	0
at CSU	0	0	0.0	0	0
at BSU	0	0	0.0	0	0







TRE MILLER
RB • 6-1 • 215 • SO-1L
St. George, Utah
(Dixie HS)

CAREER STATS - RUSHING								
Year	G/GS	Rush	Yds	Avg	TD	Long		
2017	7/0	30	116	3.9	0	18		
2018	3/0	7	33	4.7	1	8		
TOTAL	10/0	37	149	4.0	1	18		

CAREER HIGHS - RUSHING

Rushes: 11, at UNLV (10/21/17) Yards: 48, at UNLV (10/21/17)

Rushing TD: 1, vs. Tennessee Tech (9/13/18) Long Rush: 18, vs. Boise State (10/28/17)

CAREER STATS - RECEIVING								
Year	Rec	Yds	Avg	TD	Long			
2017	2	5	2.5	0	8			
2018	0	0	0.0	0	0			
TOTAL	2	5	2.5	0	8			

CAREER HIGHS - RECEIVING

Receptions: 1, two times

Receiving Yards: 8, vs. Wyoming (10/14/17) Long Catch: 8, vs. Wyoming (10/14/17)

GAME-BY	GAME	RUS	HING			
2018	G/GS	Att	Yds	Avg	TD	LG
at MSU	1/0	0	0	0.0	0	0
NMSU	1/0	3	18	6.0	0	8
TTU	1/0	4	15	3.8	1	6
AFA	0/0	0	0	0.0	0	0
at BYU	0/0	0	0	0.0	0	0
UNLV	0/0	0	0	0.0	0	0
at WYO	0/0	0	0	0.0	0	0
UNM	0/0	0	0	0.0	0	0
at UH	0/0	0	0	0.0	0	0
SJSU	0/0	0	0	0.0	0	0
at CSU	0/0	0	0	0.0	0	0
at BSU	0/0	0	0	0.0	0	0
2017	G/GS	Att	Yds	Avg	TD	LG
2017 at WIS	G/GS 0/0	Att 0	Yds 0	Avg 0.0	TD 0	LG
				_		
at WIS	0/0	0	0	0.0	0	0
at WIS ISU	0/0	0	0	0.0	0	0
at WIS ISU at WF	0/0 0/0 0/0	0 0 0	0 0	0.0 0.0 0.0	0 0	0 0
at WIS ISU at WF at SJSU BYU CSU	0/0 0/0 0/0 0/0 0/0 0/0	0 0 0 0 0	0 0 0 0 0	0.0 0.0 0.0 0.0 0.0 0.0	0 0 0	0 0 0 0 0
at WIS ISU at WF at SJSU BYU CSU WYO	0/0 0/0 0/0 0/0 0/0	0 0 0 0 0 0	0 0 0 0	0.0 0.0 0.0 0.0 0.0	0 0 0 0 0	0 0 0 0
at WIS ISU at WF at SJSU BYU CSU WYO at UNLV	0/0 0/0 0/0 0/0 0/0 0/0 0/0 1/0	0 0 0 0 0 0 2	0 0 0 0 0 0 0 5 48	0.0 0.0 0.0 0.0 0.0 0.0 0.0 2.5 4.4	0 0 0 0 0 0	0 0 0 0 0 0 0 4 12
at WIS ISU at WF at SJSU BYU CSU WYO at UNLV BSU	0/0 0/0 0/0 0/0 0/0 0/0 0/0 1/0 1/0	0 0 0 0 0 0 0 2 11	0 0 0 0 0 0 0 5 48 40	0.0 0.0 0.0 0.0 0.0 0.0 0.0 2.5	0 0 0 0 0	0 0 0 0 0 0 0 4 12
at WIS ISU at WF at SJSU BYU CSU WYO at UNLV BSU at UNM	0/0 0/0 0/0 0/0 0/0 0/0 1/0 1/0 1/0 1/0	0 0 0 0 0 0 0 2 11 7	0 0 0 0 0 0 0 5 48 40	0.0 0.0 0.0 0.0 0.0 0.0 2.5 4.4 5.7 0.3	0 0 0 0 0 0	0 0 0 0 0 0 0 4 12 18 3
at WIS ISU at WF at SJSU BYU CSU WYO at UNLV BSU at UNIM UH	0/0 0/0 0/0 0/0 0/0 0/0 1/0 1/0 1/0 1/0	0 0 0 0 0 0 2 11 7 4	0 0 0 0 0 0 0 5 48 40 1	0.0 0.0 0.0 0.0 0.0 0.0 2.5 4.4 5.7 0.3 4.8	0 0 0 0 0 0 0 0 0 0 0 0 0 0 0 0	0 0 0 0 0 0 0 4 12 18 3 8
at WIS ISU at WF at SJSU BYU CSU WYO at UNLV BSU at UNM UH at AFA	0/0 0/0 0/0 0/0 0/0 0/0 1/0 1/0 1/0 1/0	0 0 0 0 0 0 2 11 7 4 4	0 0 0 0 0 0 0 5 48 40 1	0.0 0.0 0.0 0.0 0.0 0.0 2.5 4.4 5.7 0.3 4.8 2.0	0 0 0 0 0 0 0 0	0 0 0 0 0 0 0 4 12 18 3 8
at WIS ISU at WF at SJSU BYU CSU WYO at UNLV BSU at UNIM UH	0/0 0/0 0/0 0/0 0/0 0/0 1/0 1/0 1/0 1/0	0 0 0 0 0 0 2 11 7 4	0 0 0 0 0 0 0 5 48 40 1	0.0 0.0 0.0 0.0 0.0 0.0 2.5 4.4 5.7 0.3 4.8	0 0 0 0 0 0 0 0 0 0 0 0 0 0 0 0	0 0 0 0 0 0 0 4 12 18 3 8

GAME-BY-GAME	REC	EIVIN	G		
2018	Rec	Yds	Avg	TD	LG
at MSU	0	0	0.0	0	0
NMSU	0	0	0.0	0	0
TTU	0	0	0.0	0	0
AFA	0	0	0.0	0	0
at BYU	0	0	0.0	0	0
UNLV	0	0	0.0	0	0
at WYO	0	0	0.0	0	0
UNM	0	0	0.0	0	0
at UH	0	0	0.0	0	0
SJSU	0	0	0.0	0	0
at CSU	0	0	0.0	0	0
at BSU	0	0	0.0	0	0
2017	Rec	Yds	Avg	TD	LG
at WIS	0	0	0.0	0	0
ISU	0	0	0.0	0	0
at WF	0	0	0.0	0	0

at SJSU	0	0	0.0	0	0
BYU	0	0	0.0	0	0
CSU	0	0	0.0	0	0
WYO	1	8	8.0	0	8
at UNLV	0	0	0.0	0	0
BSU	0	0	0.0	0	0
at UNM	0	0	0.0	0	0
UH	1	-3	-3.0	0	0
at AFA	0	0	0.0	0	0
vs NMSU	0	0	0	0	0



JALEN GREENE
WR • 6-2 • 205 • SR-TR
Inglewood, Calif.
(Serra HS)
(USC)

CAREER STATS - RECEIVING						
Year	G/GS	Rec	Yds	Avg	TD	Long
2018	4/4	12	127	10.6	1	21

CAREER HIGHS - RECEIVING

Receptions: 4, two times Yards: 42, vs. Air Force (9/22/18) Receiving TDs: 1, vs. New Mexico State (9/8/18) Long Catch: 21, at Michigan State (8/31/18)

GAME-BY-	GAME	REC	EIVIN	G		
2018	G/GS	Rec	Yds	Avg	TD	LG
at MSU	1/1	3	40	13.3	0	21
NMSU	1/1	1	14	14.0	1	14
TTU	1/1	4	31	7.8	0	11
AFA	1/1	4	42	10.5	0	15
at BYU	0/0	0	0	0.0	0	0
UNLV	0/0	0	0	0.0	0	0
at WYO	0/0	0	0	0.0	0	0
UNM	0/0	0	0	0.0	0	0
at UH	0/0	0	0	0.0	0	0
SJSU	0/0	0	0	0.0	0	0
at CSU	0/0	0	0	0.0	0	0
at BSU	0/0	0	0	0.0	0	0



ELTORO ALLEN
RB • 5-9 • 185 • SR-1L
Elk Grove, Calif.
(Elk Grove HS)
(Riverside CC)

CARE	ER STA	TS - RL	ISHING	3		
Year	G/GS	Rush	Yds	Avg	TD	Long
2017	9/1	68	284	4.2	1	17
2018	3/0	9	38	4.2	1	13
TOTAL	12/1	77	322	4.2	1	17

CAREER HIGHS - RUSHING

Rushes: 19, vs. Idaho State (9/7/17) Yards: 103, vs. Idaho State (9/7/17) Rushing TDs: 1, two times

Long Rush: 17, at San José State (9/23/17)

CAREER STATS - RECEIVING										
Year	Rec	Yds	Avg	TD	Long					
2017	8	61	7.6	0	17					
2018	1	11	11.0	0	11					
TOTAL	9	72	8.0	0	17					

CAREER HIGHS - RECEIVING

Receptions: 5, vs. Colorado State (10/7/17) Receiving Yards: 45, vs. Colorado State (10/7/17) Long Catch: 17, vs. Colorado State (10/7/17)

GAME-B	Y-GAME	RUS	HING			
2018	G/GS	Att	Yds	Avg	TD	LG
at MSU	1/0	3	8	2.7	0	3
NMSU	1/0	6	30	5.0	1	13
TTU	0/0	0	0	0.0	0	0
AFA	1/0	0	0	0.0	0	0
at BYU	0/0	0	0	0.0	0	0

UNLV	0/0	0	0	0.0	0	0
at WYO	0/0	0	0	0.0	0	0
UNM	0/0	0	0	0.0	0	0
at UH	0/0	0	0	0.0	0	0
SJSU	0/0	0	0	0.0	0	0
at CSU	0/0	0	0	0.0	0	0
at BSU	0/0	0	0	0.0	0	0
2017	G/GS	Att	Yds	Avg	TD	LG
at WIS	1/0	2	-3	-1.5	0	1
ISU	1/0	19	103	5.4	1	15
at WF	1/0	13	20	1.5	0	8
at SJSU	1/1	18	89	4.9	0	17
BYU	1/0	6	10	1.7	0	4
CSU	1/0	4	18	4.5	0	11
WYO	1/0	1	15	15.0	0	15
at UNLV	1/0	4	26	6.5	0	14
BSU	1/0	1	6	6.0	0	6
at UNM	0/0	0	0	0.0	0	0
UH	0/0	0	0	0.0	0	0
at AFA	0/0	0	0	0.0	0	0
vs NMSU	0/0	0	0	0.0	0	0

GAME-BY-GAME	REC	EIVING	3		
2018	Rec	Yds	Avg	TD	LG
at MSU	1	11	11.0	0	11
NMSU	0	0	0.0	0	0
TTU	0	0	0.0	0	0
AFA	0	0	0.0	0	0
at BYU	0	0	0.0	0	0
UNLV	0	0	0.0	0	0
at WYO	0	0	0.0	0	0
UNM	0	0	0.0	0	0
at UH	0	0	0.0	0	0
SJSU	0	0	0.0	0	0
at CSU	0	0	0.0	0	0
at BSU	0	0	0.0	0	0
2017	Rec	Yds	Avg	TD	LG
2017 at WIS	Rec	Yds 11	Avg 11.0	TD	LG
			_		
at WIS	1	11	11.0	0	11
at WIS ISU	1	11 2	11.0	0	11 2 0 0
at WIS ISU at WF	1 1 0 0	11 2 0	11.0 2.0 0.0	0 0	11 2 0
at WIS ISU at WF at SJSU BYU CSU	1 1 0 0	11 2 0 0	11.0 2.0 0.0 0.0	0 0 0 0 0	11 2 0 0
at WIS ISU at WF at SJSU BYU	1 1 0 0	11 2 0 0	11.0 2.0 0.0 0.0 0.0	0 0 0 0	11 2 0 0
at WIS ISU at WF at SJSU BYU CSU WYO at UNLV	1 0 0 0 5 0	11 2 0 0 0 45 0	11.0 2.0 0.0 0.0 0.0 9.0	0 0 0 0 0 0	11 2 0 0 0 17 0
at WIS ISU at WF at SJSU BYU CSU WYO at UNLV BSU	1 0 0 0 5 0	11 2 0 0 0 0 45	11.0 2.0 0.0 0.0 0.0 9.0 0.0 0.0 3.0	0 0 0 0 0 0	11 2 0 0 0 17 0 0 3
at WIS ISU at WF at SJSU BYU CSU WYO at UNLV BSU at UNM	1 0 0 0 5 0 0	11 2 0 0 0 0 45 0 0 3	11.0 2.0 0.0 0.0 0.0 9.0 0.0 0.0 3.0	0 0 0 0 0 0 0	11 2 0 0 0 17 0 0 3
at WIS ISU at WF at SJSU BYU CSU WYO at UNLV BSU at UNM	1 0 0 0 5 0 0	11 2 0 0 0 45 0 0 3 0	11.0 2.0 0.0 0.0 0.0 9.0 0.0 0.0 3.0 0.0	0 0 0 0 0 0 0 0	11 2 0 0 0 17 0 0 3 0
at WIS ISU at WF at SJSU BYU CSU WYO at UNLV BSU at UNM	1 0 0 0 5 0 0	11 2 0 0 0 0 45 0 0 3	11.0 2.0 0.0 0.0 0.0 9.0 0.0 0.0 3.0	0 0 0 0 0 0 0	11 2 0 0 0 17 0 0 3



GAJE FERGUSON \$ · 6-0 · 210 · \$R-2L Mendon, Utah (Mountain Crest HS) (Snow College)

 CAREER STATS - DEFENSE

 Year
 G/GS
 UA-AT-IT
 TFL
 Sack
 INT
 PB
 FF
 FR

 2016
 8/4
 22-18-40
 2.0-3
 0.0-0
 0-0
 1
 0
 0

 2017
 13/12
 40-50-90
 2.0-10
 1.0-8
 0-0
 1
 1
 0

 2018
 4/3
 8-17-25
 0.0-0
 0.0-0
 2-40
 0
 0
 1

 TOTAL
 25/19
 70-85-155
 4.0-13
 1.0-8
 2-40
 2
 1
 1

CAREER HIGHS - DEFENSE

Tackles: 15, vs. Air Force (9/22/18)

TFL: 1.0, three times

Sacks: 1.0, at New Mexico (11/4/17)

INT: 1, two times

PBU: 1, two times

FF: 1, vs. Hawai'i (11/18/17) FR: 1, vs. Air Force (9/22/18)

QBH: 1, vs. Tennessee Tech (9/13/18)



23



GAME-	BY-0	AME	DEFEN	ISE				
2018	G/GS	U-A-T	TFL	Sack	INT	PB	QH	F/R
at MSU	1/1	2-4-6	0.0-0	0.0-0	1	0	0	0/0
NMSU	1/0	0-0-0	0.0-0	0.0-0	0	0	0	0/0
TTU	1/1	2-2-4	0.0-0	0.0-0	1	0	1	0/0
AFA	1/1	4-11-15	0.0-0	0.0-0	0	0	0	0/1
at BYU	0/0	0-0-0	0.0-0	0.0-0	0	0	0	0/0
UNLV	0/0	0-0-0	0.0-0	0.0-0	0	0	0	0/0
at WYO	0/0	0-0-0	0.0-0	0.0-0	0	0	0	0/0
UNM	0/0	0-0-0	0.0-0	0.0-0	0	0	0	0/0
at UH	0/0	0-0-0	0.0-0	0.0-0	0	0	0	0/0
SJSU	0/0	0-0-0	0.0-0	0.0-0	0	0	0	0/0
at CSU	0/0	0-0-0	0.0-0	0.0-0	0	0	0	0/0
at BSU	0/0	0-0-0	0.0-0	0.0-0	0	0	0	0/0
2017	G/GS	U-A-T	TFL	Sack	INT	РВ	QH	F/R
at WIS	1/1	4-2-6	0.0-0	0.0-0	0	0	0	0/0
ISU	1/0	1-2-3	0.0-0	0.0-0	0	0	0	0/0
at WF	1/1	5-5-10	0.5-2	0.0-0	0	0	0	0/0
at SJSU	1/1	0-4-4	0.0-0	0.0-0	0	0	0	0/0
BYU	1/1	2-7-9	0.0-0	0.0-0	0	0	0	0/0
CSU	1/1	4-9-13	0.0-0	0.0-0	0	0	0	0/0
WYO	1/1	3-4-7	0.0-0	0.0-0	0	0	0	0/0
at UNLV	1/1	2-3-5	0.0-0	0.0-0	0	1	0	0/0
BSU	1/1	2-5-7	0.5-0	0.0-0	0	0	0	0/0
at UNM	1/1	5-3-8	1.0-8	1.0-8	0	0	0	0/0
UH	1/1	3-5-8	0.0-0	0.0-0	0	0	0	1/0
at AFA	1/1	5-1-6	0.0-0	0.0-0	0	0	0	0/0
vs NMSU	1/1	4-0-4	0.0-0	0.0-0	0	0	0	0/0
2016	G/GS	U-A-T	TFL	Sack	INT	PD	QH	F/R
WSU	1/0	0-3-3	0.0-0	0.0-0	0	Λ	0	0/0

2016	G/GS	U-A-T	TFL	Sack	INT	PD	QH	F/R
WSU	1/0	0-3-3	0.0-0	0.0-0	0	0	0	0/0
at USC	1/0	0-0-0	0.0-0	0.0-0	0	0	0	0/0
ASU	0/0	0-0-0	0.0-0	0.0-0	0	0	0	0/0
AFA	0/0	0-0-0	0.0-0	0.0-0	0	0	0	0/0
at BSU	0/0	0-0-0	0.0-0	0.0-0	0	0	0	0/0
at CSU	0/0	0-0-0	0.0-0	0.0-0	0	0	0	0/0
FS	1/0	0-0-0	0.0-0	0.0-0	0	0	0	0/0
SDSU	1/0	2-3-5	0.0-0	0.0-0	0	0	0	0/0
at WYO	1/1	6-4-10	1.0-2	0.0-0	0	- 1	0	0/0
UNM	1/1	5-6-11	0.0-0	0.0-0	0	0	0	0/0
at NEV	1/1	2-1-3	1.0-1	0.0-0	0	0	0	0/0
at BYU	1/1	7-1-8	0.0-0	0.0-0	0	0	0	0/0



DALTON BAKER
DE • 6-4 • 265 • JR-2L
Payson Utah

24

DE • 6-4 • 265 • JR-Payson, Utah (Payson HS)

CAR	CAREER STATS - DEFENSE								
Year	G/GS	UA-AT-TT	TFL	Sack	INT	PB	FF	FR	
2016	8/0	0-0-0	0.0-0	0.0-0	0-0	0	0	0	
2017	13/4	10-20-30	1.0-3	0.0-0	0-0	0	0	0	
2018	4/1	4-11-15	1.0-2	0.0-0	0-0	0	1	0	
TOTAL	25/5	14-31-45	1.0-5	0.0-0	0-0	0	1	0	

CAREER HIGHS - DEFENSE

Tackles: 8, vs. Air Force (9/22/18)

TFL: 1.0, two times

FF: 1, vs. Tennessee Tech (9/13/18)

QBH: 1, two times

GAME	:-BY-C	AME	DEFEN	ISE				
2018	G/GS	U-A-T	TFL	Sack	INT	PB	QH	F/R
at MSU	1/0	1-2-3	0.0-0	0.0-0	0	0	0	0/0
NMSU	1/0	0-1-1	0.0-0	0.0-0	0	0	0	0/0
TTU	1/0	1-2-3	0.0-0	0.0-0	0	0	0	1/0
AFA	1/1	2-6-8	1.0-2	0.0-0	0	0	1	0/0
at BYU	0/0	0-0-0	0.0-0	0.0-0	0	0	0	0/0
UNLV	0/0	0-0-0	0.0-0	0.0-0	0	0	0	0/0
at WYO	0/0	0-0-0	0.0-0	0.0-0	0	0	0	0/0
UNM	0/0	0-0-0	0.0-0	0.0-0	0	0	0	0/0
at UH	0/0	0-0-0	0.0-0	0.0-0	0	0	0	0/0
SJSU	0/0	0-0-0	0.0-0	0.0-0	0	0	0	0/0
at CSU	0/0	0-0-0	0.0-0	0.0-0	0	0	0	0/0
at BSU	0/0	0-0-0	0.0-0	0.0-0	0	0	0	0/0

2017	G/GS	U-A-T	TFL	Sack	INT	PB	QH	F/R
at WIS	1/0	1-2-3	0.0-0	0.0-0	0	0	0	0/0
ISU	1/1	0-3-3	0.0-0	0.0-0	0	0	1	0/0
at WF	1/0	1-1-2	0.0-0	0.0-0	0	0	0	0/0
at SJSU	1/0	1-1-2	0.0-0	0.0-0	0	0	0	0/0
BYU	1/0	0-1-1	0.0-0	0.0-0	0	0	0	0/0
CSU	1/0	1-6-7	0.0-0	0.0-0	0	0	0	0/0
WYO	1/1	0-0-0	0.0-0	0.0-0	0	0	0	0/0
at UNLV	1/1	0-0-0	0.0-0	0.0-0	0	0	0	0/0
BSU	1/1	1-0-1	0.0-0	0.0-0	0	0	0	0/0
at UNM	1/0	2-4-6	0.0-0	0.0-0	0	0	0	0/0
UH	1/0	1-0-1	0.0-0	0.0-0	0	0	0	0/0
at AFA	1/0	1-0-1	0.0-0	0.0-0	0	0	0	0/0
vs NMSl	J 1/0	0-0-0	0.0-0	0.0-0	0	0	0	0/0
2016	G/GS	II_ A _T	TEI	Sack	INT	PΠ	٥H	E/D

2016	G/GS	U-A-T	TFL	Sack	INT	PD	QH	F/R
WSU	1/0	0-0-0	0.0-0	0.0-0	0	0	0	0/0
at USC	1/0	0-0-0	0.0-0	0.0-0	0	0	0	0/0
ASU	1/0	0-0-0	0.0-0	0.0-0	0	0	0	0/0
AFA	1/0	0-0-0	0.0-0	0.0-0	0	0	0	0/0
at BSU	1/0	0-0-0	0.0-0	0.0-0	0	0	0	0/0
at CSU	0/0	0-0-0	0.0-0	0.0-0	0	0	0	0/0
FS	0/0	0-0-0	0.0-0	0.0-0	0	0	0	0/0
SDSU	0/0	0-0-0	0.0-0	0.0-0	0	0	0	0/0
at WYC	0/0	0-0-0	0.0-0	0.0-0	0	0	0	0/0
UNM	1/0	0-0-0	0.0-0	0.0-0	0	0	0	0/0
at NEV	1/0	0-0-0	0.0-0	0.0-0	0	0	0	0/0
at BYU	1/0	0-0-0	0.0-0	0.0-0	0	0	0	0/0



SHAQ BOND \$ • 5-10 • 185 • SO-JC Decatur, III. (MacArthur HS) (Southwestern JC) 25

CAREER STATS - DEFENSE

 Year
 G/GS
 UA-AT-TT
 TFL
 Sack
 INT
 PB
 FF
 FR

 2018
 4/4
 11-9-20
 1.0-2
 0.0-0
 0-0
 4
 0
 0

CAREER HIGHS - DEFENSE

Tackles: 9, at Michigan State (8/31/18) TFL: 1.0, vs. Tennessee Tech (9/13/18) PBU: 1, four times

GAME	-BY-G	AME	DEFEN	ISE				
2018	G/GS	U-A-T	TFL	Sack	INT	PB	QH	F/R
at MSU	1/1	5-4-9	0.0-0	0.0-0	0	1	0	0/0
NMSU	1/1	1-0-1	0.0-0	0.0-0	0	1	0	0/0
TTU	1/1	2-1-3	0.0-0	0.0-0	0	1	0	0/0
AFA	1/1	3-4-7	0.0-0	0.0-0	0	1	0	0/0
at BYU	0/0	0-0-0	0.0-0	0.0-0	0	0	0	0/0
UNLV	0/0	0-0-0	0.0-0	0.0-0	0	0	0	0/0
at WYO	0/0	0-0-0	0.0-0	0.0-0	0	0	0	0/0
UNM	0/0	0-0-0	0.0-0	0.0-0	0	0	0	0/0
at UH	0/0	0-0-0	0.0-0	0.0-0	0	0	0	0/0
SJSU	0/0	0-0-0	0.0-0	0.0-0	0	0	0	0/0
at CSU	0/0	0-0-0	0.0-0	0.0-0	0	0	0	0/0
at BSU	0/0	0-0-0	0.0-0	0.0-0	0	0	0	0/0



CHASE NELSON S • 5-9 • 195 • FR-RS Logan, Utah (Logan HS)

CAREER STATS - DEFENSE

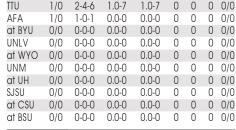
 Year
 G/GS
 UA-AT-TT
 TFL
 Sack
 INT
 PB
 FF
 FR

 2018
 4/0
 3-4-7
 1.0-7
 1.0-7
 0-0
 0
 0
 0

CAREER HIGHS - DEFENSE

Tackles: 6, vs. Tennessee Tech (9/13/18) TFL: 1.0, vs. Tennessee Tech (9/13/18) Sacks: 1.0, vs. Tennessee Tech (9/13/18)

GAME-BY-GAME DEFENSE								
2018	G/GS	U-A-T	TFL	Sack	INT	PB	QH	F/R
at MSU	1/0	0-0-0	0.0-0	0.0-0	0	0	0	0/0
NMSU	1/0	0-0-0	0.0-0	0.0-0	0	0	0	0/0





DEANTE FORTENBERRY 27
CB · 5-9 · 190 · SR-1L
Oakland, Calif.
(Pittsburg HS)
(City College of San Francisco)

 CAREER STATS - DEFENSE

 Year
 G/GS
 UA-AI-II
 IFL
 Sack
 INI
 PB
 FF
 FR

 2017
 12/0
 11-9-20
 4.0-20
 3.0-19
 0.0
 1
 0
 1
 0
 1

 2018
 4/1
 3-1-4
 0.0-0
 0.0-0
 1-75
 0
 0
 0

 TOTAL
 16/1
 14-10-24
 4.0-20
 3.0-19 1-75
 1
 0
 1

CAREER HIGHS - DEFENSE

Tackles: 7, vs. Boise State (10/28/17)
TFL: 3.0, vs. Boise State (10/28/17)
Sacks: 2.0, vs. Boise State (10/28/17)
INT: 1, vs. New Mexico State (9/8/18)
FR: 1, at UNLV (10/21/17)
TD: 1, vs. New Mexico State (9/8/18)

GAME	-BY-C	AME	DEFEN	ISE				
2018	G/GS	U-A-T	TFL	Sack	INT	PB	QH	F/R
at MSU	1/0	2-0-2	0.0-0	0.0-0	0	0	0	0/0
NMSU	1/1	0-1-1	0.0-0	0.0-0	1	0	0	0/0
TTU	1/0	1-0-1	0.0-0	0.0-0	0	0	0	0/0
AFA	0/0	0-0-0	0.0-0	0.0-0	0	0	0	0/0
at BYU	0/0	0-0-0	0.0-0	0.0-0	0	0	0	0/0
UNLV	0/0	0-0-0	0.0-0	0.0-0	0	0	0	0/0
at WYO	0/0	0-0-0	0.0-0	0.0-0	0	0	0	0/0
UNM	0/0	0-0-0	0.0-0	0.0-0	0	0	0	0/0
at UH	0/0	0-0-0	0.0-0	0.0-0	0	0	0	0/0
SJSU	0/0	0-0-0	0.0-0	0.0-0	0	0	0	0/0
at CSU	0/0	0-0-0	0.0-0	0.0-0	0	0	0	0/0
at BSU	0/0	0-0-0	0.0-0	0.0-0	0	0	0	0/0
G., D. C.	0/0	000	0.0 0	0.0 0	0	O	0	0/0
2017	G/GS	U-A-T	TFL	Sack	INT	-	QH	F/R
	,				-	-	-	,
2017	G/GS	U-A-T	TFL	Sack	INT	PB	QH	F/R
2017 at WIS	G/GS 1/0	U-A-T 0-0-0	TFL 0.0-0	Sack 0.0-0	INT 0	PB 0	QH	F/R 0/0
2017 at WIS	G/GS 1/0 1/0	U-A-T 0-0-0 0-2-2	TFL 0.0-0 0.0-0	Sack 0.0-0 0.0-0	INT 0 0	PB 0 0	QH 0 0	F/R 0/0 0/0
2017 at WIS ISU at WF	G/GS 1/0 1/0 1/0	U-A-T 0-0-0 0-2-2 0-0-0	TFL 0.0-0 0.0-0 0.0-0	Sack 0.0-0 0.0-0 0.0-0	INT 0 0 0	PB 0 0 0	QH 0 0 0	F/R 0/0 0/0 0/0
2017 at WIS ISU at WF at SJSU	G/G\$ 1/0 1/0 1/0 1/0 1/0	U-A-T 0-0-0 0-2-2 0-0-0 0-0-0	TFL 0.0-0 0.0-0 0.0-0 0.0-0	Sack 0.0-0 0.0-0 0.0-0 0.0-0	INT 0 0 0 0 0	PB 0 0 0 0 0	QH 0 0 0 0	F/R 0/0 0/0 0/0 0/0
2017 at WIS ISU at WF at SJSU BYU	G/GS 1/0 1/0 1/0 1/0 1/0 0/0	U-A-T 0-0-0 0-2-2 0-0-0 0-0-0	TFL 0.0-0 0.0-0 0.0-0 0.0-0 0.0-0	Sack 0.0-0 0.0-0 0.0-0 0.0-0	INT 0 0 0 0 0 0 0	PB 0 0 0 0 0 0 0 0	QH 0 0 0 0 0	F/R 0/0 0/0 0/0 0/0 0/0
2017 at WIS ISU at WF at SJSU BYU CSU	G/G\$ 1/0 1/0 1/0 1/0 0/0 1/0 1/0 1/0	U-A-T 0-0-0 0-2-2 0-0-0 0-0-0 1-0-1	TFL 0.0-0 0.0-0 0.0-0 0.0-0 0.0-0 0.0-0	Sack 0.0-0 0.0-0 0.0-0 0.0-0 0.0-0	INT 0 0 0 0 0 0 0 0 0	PB 0 0 0 0 0 0 0 0 0	QH 0 0 0 0 0 0	F/R 0/0 0/0 0/0 0/0 0/0 0/0
2017 at WIS ISU at WF at SJSU BYU CSU WYO	G/G\$ 1/0 1/0 1/0 1/0 0/0 1/0 1/0 1/0	U-A-T 0-0-0 0-2-2 0-0-0 0-0-0 0-0-0 1-0-1 0-0-0	TFL 0.0-0 0.0-0 0.0-0 0.0-0 0.0-0 0.0-0	Sack 0.0-0 0.0-0 0.0-0 0.0-0 0.0-0 0.0-0	INT 0 0 0 0 0 0 0 0 0 0 0 0	PB 0 0 0 0 0 0 0 0 0 0 0	QH 0 0 0 0 0	F/R 0/0 0/0 0/0 0/0 0/0 0/0 0/0
2017 at WIS ISU at WF at SJSU BYU CSU WYO at UNLV	G/GS 1/0 1/0 1/0 1/0 0/0 1/0 1/0 1/0	U-A-T 0-0-0 0-2-2 0-0-0 0-0-0 1-0-1 0-0-0 4-1-5	TFL 0.0-0 0.0-0 0.0-0 0.0-0 0.0-0 0.0-0 0.0-0 0.0-0 0.0-0	\$ack 0.0-0 0.0-0 0.0-0 0.0-0 0.0-0 0.0-0 0.0-0	INT 0 0 0 0 0 0 0 0 0 0 0 0 0 0 0 0 0 0 0	PB 0 0 0 0 0 0 0 0 0 0 0 0	QH 0 0 0 0 0 0	F/R 0/0 0/0 0/0 0/0 0/0 0/0 0/0 0/1
at WIS ISU at WF at SJSU BYU CSU WYO at UNLV BSU	G/GS 1/0 1/0 1/0 1/0 0/0 1/0 1/0 1/0 1/0	U-A-T 0-0-0 0-2-2 0-0-0 0-0-0 1-0-1 0-0-0 4-1-5 4-3-7	TFL 0.0-0 0.0-0 0.0-0 0.0-0 0.0-0 0.0-0 0.0-0 0.0-0 3.0-18	\$ack 0.0-0 0.0-0 0.0-0 0.0-0 0.0-0 0.0-0 0.0-0 2.0-17	INT 0 0 0 0 0 0 0 0 0 0 0 0 0 0 0 0 0 0 0	PB 0 0 0 0 0 0 0 0 0 0 0 0 0 0	QH 0 0 0 0 0 0 0	F/R 0/0 0/0 0/0 0/0 0/0 0/0 0/0 0/0 0/1 0/0



vs NMSU 1/0

26

MORIAN WALKER, JR. 29
RB · 6-1 · 215 · SO-SQ
San Jose, Calif.
(Valley Christian HS)

2-0-2 1.0-2 1.0-2 0 1 0 0/0

 CAREER STATS - RUSHING

 Year
 G/G\$
 Rush
 Yds
 Avg
 TD
 Long

 2018
 3/0
 8
 34
 4.2
 2
 20

CAREER HIGHS - RUSHING

Rushes: 5, vs. Tennessee Tech (9/13/18) Yards: 28, vs. Tennessee Tech (9/13/18) Rushing TDs: 2, vs. Tennessee Tech (9/13/18) Long Rush: 20, vs. Tennessee Tech (9/13/18)





CAREER STATS - RECEIVING Long Avg TD Year Rec Yds 2018 1.0 0

CAREER HIGHS - RECEIVING

Receptions: 1, vs. Tennessee Tech (9/13/18) Receiving Yards: 1, vs. Tennessee Tech (9/13/18) Long Catch: 1, vs. Tennessee Tech (9/13/18)

GAME-B	Y-GAME	RUS	HING			
2018	G/GS	Att	Yds	Avg	TD	LG
at MSU	0/0	0	0	0.0	0	0
NMSU	1/0	3	6	2.0	0	6
TTU	1/0	5	28	5.6	2	20
AFA	1/0	0	0	0.0	0	0
at BYU	0/0	0	0	0.0	0	0
UNLV	0/0	0	0	0.0	0	0
at WYO	0/0	0	0	0.0	0	0
UNM	0/0	0	0	0.0	0	0
at UH	0/0	0	0	0.0	0	0
SJSU	0/0	0	0	0.0	0	0
at CSU	0/0	0	0	0.0	0	0
at BSU	0/0	0	0	0.0	0	0

GAME-BY-GAME	REC		5		
2018	Rec	Yds	Avg	TD	LG
at MSU	0	0	0.0	0	0
NMSU	0	0	0.0	0	0
TTU	1	1	1.0	0	1
AFA	0	0	0.0	0	0
at BYU	0	0	0.0	0	0
UNLV	0	0	0.0	0	0
at WYO	0	0	0.0	0	0
UNM	0	0	0.0	0	0
at UH	0	0	0.0	0	0
SJSU	0	0	0.0	0	0
at CSU	0	0	0.0	0	0
at BSU	0	0	0.0	0	0

ANDRE GRAYSON CB • 5-8 • 175 • FR-RS Payson, Utah (Payson HS)

CAREER STATS - DEFENSE

Year G/GS UA-AT-TT TFL Sack INT PB FF FR 0-2-2 0.0-0 0.0-0 0-0 0 0 2018 2/0

CAREER HIGHS - DEFENSE

Tackles: 1, two times

GAME	-BY-G	AME	DEFEN	ISE				
2018	G/GS	U-A-T	TFL	Sack	INT	PB	QH	F/R
at MSU	0/0	0-0-0	0.0-0	0.0-0	0	0	0	0/0
NMSU	1/0	0-1-1	0.0-0	0.0-0	0	0	0	0/0
TTU	1/0	0-1-1	0.0-0	0.0-0	0	0	0	0/0
AFA	0/0	0-0-0	0.0-0	0.0-0	0	0	0	0/0
at BYU	0/0	0-0-0	0.0-0	0.0-0	0	0	0	0/0
UNLV	0/0	0-0-0	0.0-0	0.0-0	0	0	0	0/0
at WYO	0/0	0-0-0	0.0-0	0.0-0	0	0	0	0/0
UNM	0/0	0-0-0	0.0-0	0.0-0	0	0	0	0/0
at UH	0/0	0-0-0	0.0-0	0.0-0	0	0	0	0/0
SJSU	0/0	0-0-0	0.0-0	0.0-0	0	0	0	0/0
at CSU	0/0	0-0-0	0.0-0	0.0-0	0	0	0	0/0
at BSU	0/0	0-0-0	0.0-0	0.0-0	0	0	0	0/0



CHANCE PARKER S • 6-1 • 205 • JR-1L Kaysville, Utah (Davis HS)

CAREER STATS - DEFENSE

Year	G/GS	UA-AT-TT	TFL	Sack	INT	PB	FF	FR
2017	11/0	1-3-4	0.0-0	0.0-0	0-0	0	0	0
2018	4/0	1-4-5	0.0-0	0.0-0	0-0	0	0	0
TOTAL	15/0	2-7-9	0.0-0	0.0-0	0-0	0	0	0

CAREER HIGHS - DEFENSE

CAME BY CAME DEFENSE

Tackles: 3, vs. Tennessee Tech (9/13/18)

GAME								
2018	G/GS	U-A-T	TFL	Sack	INT	PB	QH	F/R
at MSU	1/0	0-0-0	0.0-0	0.0-0	0	0	0	0/0
NMSU	1/0	0-2-2	0.0-0	0.0-0	0	0	0	0/0
TTU	1/0	1-2-3	0.0-0	0.0-0	0	0	0	0/0
AFA	1/0	0-0-0	0.0-0	0.0-0	0	0	0	0/0
at BYU	0/0	0-0-0	0.0-0	0.0-0	0	0	0	0/0
UNLV	0/0	0-0-0	0.0-0	0.0-0	0	0	0	0/0
at WYO	0/0	0-0-0	0.0-0	0.0-0	0	0	0	0/0
UNM	0/0	0-0-0	0.0-0	0.0-0	0	0	0	0/0
at UH	0/0	0-0-0	0.0-0	0.0-0	0	0	0	0/0
SJSU	0/0	0-0-0	0.0-0	0.0-0	0	0	0	0/0
at CSU	0/0	0-0-0	0.0-0	0.0-0	0	0	0	0/0
at BSU	0/0	0-0-0	0.0-0	0.0-0	0	0	0	0/0
2017	G/GS	U-A-T	TFL	Sack	INT	РВ	QH	F/R
at WIS	1/0	0-0-0	0.0-0	0.0-0	0	0	0	0/0
at WIS ISU	1/0	0-0-0 0-2-2			0	0	0	0/0
			0.0-0	0.0-0	-	-	-	
ISU	1/0	0-2-2	0.0-0	0.0-0	0	0	0	0/0
ISU at WF	1/0 1/0	0-2-2 1-0-1	0.0-0 0.0-0 0.0-0	0.0-0 0.0-0 0.0-0	0	0	0	0/0
ISU at WF at SJSU	1/0 1/0 1/0	0-2-2 1-0-1 0-0-0	0.0-0 0.0-0 0.0-0 0.0-0	0.0-0 0.0-0 0.0-0 0.0-0	0 0	0 0	0 0	0/0 0/0 0/0
ISU at WF at SJSU BYU	1/0 1/0 1/0 1/0	0-2-2 1-0-1 0-0-0 0-0-0	0.0-0 0.0-0 0.0-0 0.0-0 0.0-0	0.0-0 0.0-0 0.0-0 0.0-0 0.0-0	0 0 0	0 0 0	0 0 0	0/0 0/0 0/0 0/0
ISU at WF at SJSU BYU CSU	1/0 1/0 1/0 1/0 1/0 1/0	0-2-2 1-0-1 0-0-0 0-0-0 0-0-0	0.0-0 0.0-0 0.0-0 0.0-0 0.0-0 0.0-0	0.0-0 0.0-0 0.0-0 0.0-0 0.0-0	0 0 0 0	0 0 0 0	0 0 0 0	0/0 0/0 0/0 0/0 0/0 0/0
ISU at WF at SJSU BYU CSU WYO	1/0 1/0 1/0 1/0 1/0 1/0	0-2-2 1-0-1 0-0-0 0-0-0 0-0-0 0-0-0	0.0-0 0.0-0 0.0-0 0.0-0 0.0-0 0.0-0	0.0-0 0.0-0 0.0-0 0.0-0 0.0-0 0.0-0	0 0 0 0 0	0 0 0 0 0	0 0 0 0 0 0	0/0 0/0 0/0 0/0 0/0 0/0
at WF at SJSU BYU CSU WYO at UNLV	1/0 1/0 1/0 1/0 1/0 1/0 1/0 0/0	0-2-2 1-0-1 0-0-0 0-0-0 0-0-0 0-0-0	0.0-0 0.0-0 0.0-0 0.0-0 0.0-0 0.0-0 0.0-0	0.0-0 0.0-0 0.0-0 0.0-0 0.0-0 0.0-0 0.0-0	0 0 0 0 0	0 0 0 0 0 0	0 0 0 0 0	0/0 0/0 0/0 0/0 0/0 0/0 0/0
ISU at WF at SJSU BYU CSU WYO at UNLV BSU	1/0 1/0 1/0 1/0 1/0 1/0 1/0 0/0	0-2-2 1-0-1 0-0-0 0-0-0 0-0-0 0-0-0 0-0-0	0.0-0 0.0-0 0.0-0 0.0-0 0.0-0 0.0-0 0.0-0 0.0-0	0.0-0 0.0-0 0.0-0 0.0-0 0.0-0 0.0-0 0.0-0 0.0-0	0 0 0 0 0 0	0 0 0 0 0 0	0 0 0 0 0 0	0/0 0/0 0/0 0/0 0/0 0/0 0/0 0/0
ISU at WF at SJSU BYU CSU WYO at UNLV BSU at UNM	1/0 1/0 1/0 1/0 1/0 1/0 1/0 0/0 0/0 1/0	0-2-2 1-0-1 0-0-0 0-0-0 0-0-0 0-0-0 0-0-0 0-0-0	0.0-0 0.0-0 0.0-0 0.0-0 0.0-0 0.0-0 0.0-0 0.0-0 0.0-0	0.0-0 0.0-0 0.0-0 0.0-0 0.0-0 0.0-0 0.0-0 0.0-0	0 0 0 0 0 0 0	0 0 0 0 0 0	0 0 0 0 0 0	0/0 0/0 0/0 0/0 0/0 0/0 0/0 0/0 0/0
ISU at WF at SJSU BYU CSU WYO at UNLV BSU at UNM UH	1/0 1/0 1/0 1/0 1/0 1/0 1/0 0/0 0/0 1/0 1	0-2-2 1-0-1 0-0-0 0-0-0 0-0-0 0-0-0 0-0-0 0-0-0 0-0-0 0-1-1	0.0-0 0.0-0 0.0-0 0.0-0 0.0-0 0.0-0 0.0-0 0.0-0 0.0-0 0.0-0	0.0-0 0.0-0 0.0-0 0.0-0 0.0-0 0.0-0 0.0-0 0.0-0 0.0-0	0 0 0 0 0 0 0	0 0 0 0 0 0 0	0 0 0 0 0 0 0	0/0 0/0 0/0 0/0 0/0 0/0 0/0 0/0 0/0



TOTAL 12/0

30

31

BRAXTON GUNTHER 32 S • 5-10 • 185 • SO-1L Woods Cross, Utah (Woods Cross HS)

2-9-11 0.0-0 0.0-0 0-0 0 0

CAREER STATS - DEFENSE G/GS UA-AT-TT TFL Sack INT PB FF Year 2017 12/0 2-9-11 0.0-0 0.0-0 0-0 0 0 2018 0/0 0-0-0 0.0-0 0.0-0 0-0 0 0

CAREER HIGHS - DEFENSE

Tackles: 3, at San José State (9/23/17)

GAME-	BY-G	AME	DEFEN	ISE				
2018	G/GS	U-A-T	TFL	Sack	INT	PB	QH	F/R
at MSU	0/0	0-0-0	0.0-0	0.0-0	0	0	0	0/0
NMSU	0/0	0-0-0	0.0-0	0.0-0	0	0	0	0/0
TTU	0/0	0-0-0	0.0-0	0.0-0	0	0	0	0/0
AFA	0/0	0-0-0	0.0-0	0.0-0	0	0	0	0/0
at BYU	0/0	0-0-0	0.0-0	0.0-0	0	0	0	0/0
UNLV	0/0	0-0-0	0.0-0	0.0-0	0	0	0	0/0
at WYO	0/0	0-0-0	0.0-0	0.0-0	0	0	0	0/0
UNM	0/0	0-0-0	0.0-0	0.0-0	0	0	0	0/0
at UH	0/0	0-0-0	0.0-0	0.0-0	0	0	0	0/0
SJSU	0/0	0-0-0	0.0-0	0.0-0	0	0	0	0/0
at CSU	0/0	0-0-0	0.0-0	0.0-0	0	0	0	0/0
at BSU	0/0	0-0-0	0.0-0	0.0-0	0	0	0	0/0
2017	G/GS	U-A-T	TFL	Sack	INT	РВ	QH	F/R
2017 at WIS	G/GS 1/0	U-A-T 0-0-0	TFL 0.0-0	Sack 0.0-0	INT 0	PB	QH 0	F/R 0/0
at WIS	1/0	0-0-0	0.0-0	0.0-0	0	0	0	0/0
at WIS ISU	1/0	0-0-0 0-1-1	0.0-0	0.0-0	0	0	0	0/0
at WIS ISU at WF	1/0 1/0 1/0	0-0-0 0-1-1 0-1-1	0.0-0 0.0-0 0.0-0	0.0-0 0.0-0 0.0-0	0 0	0 0	0 0	0/0 0/0 0/0
at WIS ISU at WF at SJSU	1/0 1/0 1/0 1/0	0-0-0 0-1-1 0-1-1 0-3-3	0.0-0 0.0-0 0.0-0 0.0-0	0.0-0 0.0-0 0.0-0 0.0-0	0 0 0	0 0 0	0 0 0 0	0/0 0/0 0/0 0/0
at WIS ISU at WF at SJSU BYU	1/0 1/0 1/0 1/0 1/0	0-0-0 0-1-1 0-1-1 0-3-3 0-1-1	0.0-0 0.0-0 0.0-0 0.0-0 0.0-0	0.0-0 0.0-0 0.0-0 0.0-0 0.0-0	0 0 0 0	0 0 0 0	0 0 0 0	0/0 0/0 0/0 0/0 0/0
at WIS ISU at WF at SJSU BYU CSU	1/0 1/0 1/0 1/0 1/0 1/0	0-0-0 0-1-1 0-1-1 0-3-3 0-1-1 0-0-0	0.0-0 0.0-0 0.0-0 0.0-0 0.0-0 0.0-0	0.0-0 0.0-0 0.0-0 0.0-0 0.0-0	0 0 0 0 0	0 0 0 0 0	0 0 0 0 0	0/0 0/0 0/0 0/0 0/0 0/0 0/0
at WIS ISU at WF at SJSU BYU CSU WYO at UNLV BSU	1/0 1/0 1/0 1/0 1/0 1/0 1/0	0-0-0 0-1-1 0-1-1 0-3-3 0-1-1 0-0-0 0-0-0 1-0-1	0.0-0 0.0-0 0.0-0 0.0-0 0.0-0 0.0-0 0.0-0 0.0-0	0.0-0 0.0-0 0.0-0 0.0-0 0.0-0 0.0-0	0 0 0 0 0	0 0 0 0 0	0 0 0 0 0	0/0 0/0 0/0 0/0 0/0 0/0 0/0 0/0 0/0
at WIS ISU at WF at SJSU BYU CSU WYO at UNLV BSU at UNM	1/0 1/0 1/0 1/0 1/0 1/0 1/0 1/0 1/0 1/0	0-0-0 0-1-1 0-1-1 0-3-3 0-1-1 0-0-0 0-0-0 1-0-1 0-0-0 1-1-2	0.0-0 0.0-0 0.0-0 0.0-0 0.0-0 0.0-0 0.0-0 0.0-0 0.0-0	0.0-0 0.0-0 0.0-0 0.0-0 0.0-0 0.0-0 0.0-0 0.0-0	0 0 0 0 0 0 0	0 0 0 0 0 0 0	0 0 0 0 0 0 0	0/0 0/0 0/0 0/0 0/0 0/0 0/0 0/0 0/0
at WIS ISU at WF at SJSU BYU CSU WYO at UNLV BSU	1/0 1/0 1/0 1/0 1/0 1/0 1/0 1/0 1/0	0-0-0 0-1-1 0-1-1 0-3-3 0-1-1 0-0-0 1-0-1 0-0-0 1-1-2 0-2-2	0.0-0 0.0-0 0.0-0 0.0-0 0.0-0 0.0-0 0.0-0 0.0-0	0.0-0 0.0-0 0.0-0 0.0-0 0.0-0 0.0-0 0.0-0 0.0-0	0 0 0 0 0 0	0 0 0 0 0 0 0	0 0 0 0 0 0	0/0 0/0 0/0 0/0 0/0 0/0 0/0 0/0 0/0
at WIS ISU at WF at SJSU BYU CSU WYO at UNLV BSU at UNM	1/0 1/0 1/0 1/0 1/0 1/0 1/0 1/0 1/0 1/0	0-0-0 0-1-1 0-1-1 0-3-3 0-1-1 0-0-0 0-0-0 1-0-1 0-0-0 1-1-2	0.0-0 0.0-0 0.0-0 0.0-0 0.0-0 0.0-0 0.0-0 0.0-0 0.0-0	0.0-0 0.0-0 0.0-0 0.0-0 0.0-0 0.0-0 0.0-0 0.0-0	0 0 0 0 0 0 0	0 0 0 0 0 0 0	0 0 0 0 0 0 0	0/0 0/0 0/0 0/0 0/0 0/0 0/0 0/0 0/0



KEVIN MEITZENHEIMER 33 LB • 5-11 • 225 • SO-1L Moreno Valley, Calif. (Moreno Valley HS)

CAREER STATS - DEFENSE Year G/GS UA-AT-TT TFL Sack INT PB FF FR 2017 10/0 8-11-19 0.0-0 0.0-0 0-0 0 0 2018 0/0 0-0-0 0.0-0 0.0-0 0-0 0 0 0 TOTAL 10/0 8-11-19 0.0-0 0.0-0 0-0 0 0

CAREER HIGHS - DEFENSE

Tackles: 7, at New Mexico (11/4/17)

GAME-	BV C	AME	SEEEN	ICE.				
	G/GS	U-A-T	TFL	Sack	INT	PB	QH	F/R
at MSU	0/0	0-0-0	0.0-0	0.0-0	0	0	0	0/0
NMSU	0/0	0-0-0	0.0-0	0.0-0	0	0	0	0/0
TTU	0/0	0-0-0	0.0-0	0.0-0	0	0	0	0/0
AFA	0/0	0-0-0	0.0-0	0.0-0	0	0	0	0/0
at BYU	0/0	0-0-0	0.0-0	0.0-0	0	0	0	0/0
UNLV	0/0	0-0-0	0.0-0	0.0-0	0	0	0	0/0
at WYO	0/0	0-0-0	0.0-0	0.0-0	0	0	0	0/0
UNM	0/0	0-0-0	0.0-0	0.0-0	0	0	0	0/0
at UH	0/0	0-0-0	0.0-0	0.0-0	0	0	0	0/0
SJSU	0/0	0-0-0	0.0-0	0.0-0	0	0	0	0/0
at CSU	0/0	0-0-0	0.0-0	0.0-0	0	0	0	0/0
at BSU	0/0	0-0-0	0.0-0	0.0-0	0	0	0	0/0
2017	G/GS	U-A-T	TFL	Sack	INT	РВ	QH	F/R
2017 at WIS	3/ GS	U-A-T 0-0-0	TFL 0.0-0	Sack 0.0-0	INT 0	PB	QH 0	
								0/0
at WIS	1/0	0-0-0	0.0-0	0.0-0	0	0	0	0/0
at WIS ISU at WF at SJSU	1/0 1/0 0/0 0/0	0-0-0 0-0-0	0.0-0	0.0-0	0	0 0 0	0	0/0 0/0 0/0
at WIS ISU at WF	1/0 1/0 0/0	0-0-0 0-0-0 0-0-0	0.0-0 0.0-0 0.0-0	0.0-0 0.0-0 0.0-0	0 0	0 0	0 0	0/0 0/0 0/0 0/0
at WIS ISU at WF at SJSU	1/0 1/0 0/0 0/0	0-0-0 0-0-0 0-0-0 0-0-0 0-0-0	0.0-0 0.0-0 0.0-0 0.0-0	0.0-0 0.0-0 0.0-0 0.0-0 0.0-0	0 0 0	0 0 0 0 0	0 0 0	0/0 0/0 0/0 0/0 0/0
at WIS ISU at WF at SJSU BYU	1/0 1/0 0/0 0/0 0/0	0-0-0 0-0-0 0-0-0 0-0-0 0-0-0	0.0-0 0.0-0 0.0-0 0.0-0 0.0-0	0.0-0 0.0-0 0.0-0 0.0-0 0.0-0	0 0 0 0	0 0 0 0	0 0 0 0	F/R 0/0 0/0 0/0 0/0 0/0 0/0 0/0
at WIS ISU at WF at SJSU BYU CSU	1/0 1/0 0/0 0/0 0/0 1/0	0-0-0 0-0-0 0-0-0 0-0-0 0-0-0	0.0-0 0.0-0 0.0-0 0.0-0 0.0-0 0.0-0	0.0-0 0.0-0 0.0-0 0.0-0 0.0-0	0 0 0 0 0	0 0 0 0 0	0 0 0 0 0	0/0 0/0 0/0 0/0 0/0 0/0
at WIS ISU at WF at SJSU BYU CSU WYO	1/0 1/0 0/0 0/0 0/0 1/0 1/0	0-0-0 0-0-0 0-0-0 0-0-0 0-0-0 0-0-0	0.0-0 0.0-0 0.0-0 0.0-0 0.0-0 0.0-0	0.0-0 0.0-0 0.0-0 0.0-0 0.0-0 0.0-0	0 0 0 0 0	0 0 0 0 0	0 0 0 0 0	0/0 0/0 0/0 0/0 0/0 0/0 0/0
at WIS ISU at WF at SJSU BYU CSU WYO at UNLV	1/0 1/0 0/0 0/0 0/0 1/0 1/0 1/0 1/0	0-0-0 0-0-0 0-0-0 0-0-0 0-0-0 0-0-0 0-0-0	0.0-0 0.0-0 0.0-0 0.0-0 0.0-0 0.0-0 0.0-0	0.0-0 0.0-0 0.0-0 0.0-0 0.0-0 0.0-0 0.0-0	0 0 0 0 0 0	0 0 0 0 0 0 0	0 0 0 0 0 0	0/0 0/0 0/0 0/0 0/0 0/0 0/0 0/0
at WIS ISU at WF at SJSU BYU CSU WYO at UNLV BSU at UNM UH	1/0 1/0 0/0 0/0 0/0 1/0 1/0 1/0 1/0 1/0	0-0-0 0-0-0 0-0-0 0-0-0 0-0-0 0-0-0 0-1-1 0-3-3 5-2-7 0-4-4	0.0-0 0.0-0 0.0-0 0.0-0 0.0-0 0.0-0 0.0-0 0.0-0 0.0-0 0.0-0	0.0-0 0.0-0 0.0-0 0.0-0 0.0-0 0.0-0 0.0-0 0.0-0 0.0-0	0 0 0 0 0 0 0	0 0 0 0 0 0	0 0 0 0 0 0 0	0/0 0/0 0/0 0/0 0/0 0/0 0/0 0/0 0/0
at WIS ISU at WF at SJSU BYU CSU WYO at UNLV BSU at UNM	1/0 1/0 0/0 0/0 0/0 1/0 1/0 1/0 1/0	0-0-0 0-0-0 0-0-0 0-0-0 0-0-0 0-0-0 0-1-1 0-3-3 5-2-7	0.0-0 0.0-0 0.0-0 0.0-0 0.0-0 0.0-0 0.0-0 0.0-0 0.0-0	0.0-0 0.0-0 0.0-0 0.0-0 0.0-0 0.0-0 0.0-0 0.0-0	0 0 0 0 0 0 0	0 0 0 0 0 0 0	0 0 0 0 0 0 0	0/0 0/0 0/0 0/0 0/0 0/0 0/0 0/0



0

JUSTEN HERVEY RB • 5-10 • 210 • SR-3L Beaumont, Texas (Westbrook HS)

CAREER STATS - RUSHING Year G/GS Rush Yds TD Long Ava 2015 8/0 14 47 3.4 2016 12 9.4 80 11/1 113 2017 110 13 13/0 25 4.4 2018 4/0 49 7.0 35 TOTAL 36/1 58 319 5.5 4 80

CAREER HIGHS - RUSHING

Rushes: 11, vs. BYU (9/29/17) Rushing Yards: 84, vs. Weber St. (9/1/16) Long Rush: 80, vs. Weber St. (9/1/16) Rushing TDs: 1, four times

CAREER STATS - RECEIVING									
Year	Rec	Yds	Avg	TD	Long				
2016	1	0	0.0	0	0				
2017	1	0	0.0	0	0				
2018	1	6	6.0	0	6				
TOTAL	3	6	2.0	0	6				

CAREER HIGHS - RECEIVING

Receptions: 1, three times Receiving Yards: 6, vs. Tennessee Tech (9/13/18) Long Catch: 6, vs. Tennessee Tech (9/13/18)



34



CAREER ST	ATS - K	ICKOF	F RET	URNS	5
Year	Ret	Yds	Avg	TD	LG
2015	0	0	0.0	0	0
2016	1	5	5.0	0	5
2017	0	0	0.0	0	0
2018	0	0	0.0	0	0
TOTAL	1	5	5.0	0	5

CAREER HIGHS - KICKOFF RETURNS

Returns: 1, at Boise St. (10/1/16) Yards: 5, at Boise St. (10/1/16) Long Return: 5, at Boise St. (10/1/16)

GAME-BY						10
2018	G/GS	Att	Yds	Avg	TD	LG
at MSU NMSU	1/0 1/0	0	-3	0.0 -1.5	0	0
TTU	1/0	3	52	17.3	1	35
AFA	1/0	0	0	0.0	0	0
at BYU	0/0	0	0	0.0	0	0
UNLV	0/0	0	0	0.0	0	0
at WYO	0/0	0	0	0.0	0	0
UNM	0/0	0	0	0.0	0	0
at UH	0/0	0	0	0.0	0	0
SJSU	0/0	0	0	0.0	0	0
at CSU	0/0	0	0	0.0	0	0
at BSU	0/0	0	0	0.0	0	0
2017	G/GS	Αtt	Yds	Avg	TD	LG
at WIS	1/0	2	13	6.0	0	7
ISU	1/0	6	13	2.2	0	8
at WF	1/0	1	1	1.0	0	1
at SJSU	1/0	11	55	5.0	0	10
BYU	1/0	2	9	4.5	0	5
CSU	1/0	0	0	0.0	0	0
WYO	1/0	0	0	0.0	0	0
at UNLV BSU	1/0 1/0	3	19 0	6.3	0	13
at UNM	1/0	0	0	0.0	0	0
UH	1/0	0	0	0.0	0	0
		0	•	0.0	•	0
at AFA	1/0	0	0	0.0	Ω	Ω
at AFA vs NMSU	1/0 1/0	0	0	0.0	0	0
vs NMSU	1/0	0	0	0.0	0	0
vs NMSU 2016	1/0 G/G\$	0 Att	0 Yds	0.0 Avg	0 TD	0 LG
vs NMSU 2016 WSU	1/0 G/GS 1/0	0	0	0.0 Avg 28.0	0	0 LG 80
vs NMSU 2016	1/0 G/GS 1/0 1/0	0 Att 3	0 Yds 84	0.0 Avg 28.0 1.5	0 TD	0 LG 80 7
vs NMSU 2016 WSU at USC	1/0 G/GS 1/0	0 Att 3 4	0 Yds 84 6	0.0 Avg 28.0	0 TD 1 0	0 LG 80
vs NMSU 2016 WSU at USC ASU	1/0 G/GS 1/0 1/0 1/0	0 Att 3 4 2	0 Yds 84 6	0.0 Avg 28.0 1.5 1.0	0 TD 1 0	0 LG 80 7 2
vs NMSU 2016 WSU at USC ASU AFA	1/0 G/GS 1/0 1/0 1/0 1/1	0 Att 3 4 2	0 Yds 84 6 2 26	0.0 Avg 28.0 1.5 1.0 26.0	0 TD 1 0 0	0 LG 80 7 2 26
vs NMSU 2016 WSU at USC ASU AFA at BSU	1/0 G/GS 1/0 1/0 1/0 1/1 1/0	0 Att 3 4 2 1 0	0 Yds 84 6 2 26 0	0.0 Avg 28.0 1.5 1.0 26.0 0.0	0 TD 1 0 0 0 0	0 LG 80 7 2 26 0
vs NMSU 2016 WSU at USC ASU AFA at BSU at CSU FS SDSU	1/0 G/GS 1/0 1/0 1/0 1/1 1/0 1/0	0 Att 3 4 2 1 0 0 0	0 Yds 84 6 2 26 0 0 0	0.0 Avg 28.0 1.5 1.0 26.0 0.0	0 TD 1 0 0 0 0 0	0 LG 80 7 2 26 0
vs NMSU 2016 WSU at USC ASU AFA at BSU at CSU FS SDSU at WYO	1/0 G/GS 1/0 1/0 1/0 1/1 1/0 1/0 1/0 1/	0 Att 3 4 2 1 0 0 0	0 Yds 84 6 2 26 0 0 0 0	0.0 Avg 28.0 1.5 1.0 26.0 0.0 0.0 0.0 0.0 0.0	0 TD 1 0 0 0 0 0	0 LG 80 7 2 26 0 0 0
vs NMSU 2016 WSU at USC ASU AFA at BSU at CSU FS SDSU at WYO UNM	1/0 G/GS 1/0 1/0 1/0 1/0 1/1 1/0 1/0 1/0 1/0 1/0	0 Att 3 4 2 1 0 0 0 0 0	0 Yds 84 6 2 26 0 0 0 0 0	0.0 Avg 28.0 1.5 1.0 26.0 0.0 0.0 0.0 0.0 0.0 0.0	0 TD 1 0 0 0 0 0 0 0 0	0 LG 80 7 2 26 0 0 0 0 0
vs NMSU 2016 WSU at USC ASU AFA at BSU at CSU FS SDSU at WYO UNM at NEV	1/0 G/GS 1/0 1/0 1/0 1/0 1/1 1/0 1/0 1/0 1/0 1/0	0 Att 3 4 2 1 0 0 0 0 0 0 0	0 Yds 84 6 2 26 0 0 0 0 0 0 0 0	0.0 Avg 28.0 1.5 1.0 26.0 0.0 0.0 0.0 0.0 0.0 -2.5	0 TD 1 0 0 0 0 0 0 0 0 0	0 LG 80 7 2 26 0 0 0 0 0 2
vs NMSU 2016 WSU at USC ASU AFA at BSU at CSU FS SDSU at WYO UNM	1/0 G/GS 1/0 1/0 1/0 1/0 1/1 1/0 1/0 1/0 1/0 1/0	0 Att 3 4 2 1 0 0 0 0 0	0 Yds 84 6 2 26 0 0 0 0 0	0.0 Avg 28.0 1.5 1.0 26.0 0.0 0.0 0.0 0.0 0.0 0.0	0 TD 1 0 0 0 0 0 0 0 0	0 LG 80 7 2 26 0 0 0 0 0
vs NMSU 2016 WSU at USC ASU AFA at BSU at CSU FS SDSU at WYO UNM at NEV	1/0 G/GS 1/0 1/0 1/0 1/0 1/1 1/0 1/0 1/0 1/0 1/0	0 Att 3 4 2 1 0 0 0 0 0 0 0	0 Yds 84 6 2 26 0 0 0 0 0 0 0 0	0.0 Avg 28.0 1.5 1.0 26.0 0.0 0.0 0.0 0.0 0.0 -2.5	0 TD 1 0 0 0 0 0 0 0 0 0	0 LG 80 7 2 26 0 0 0 0 0 2
vs NMSU 2016 WSU at USC ASU AFA at BSU at CSU FS SDSU at WYO UNM at NEV at BYU 2015 at Utah	1/0 G/GS 1/0 1/0 1/0 1/1 1/0 1/0 1/0 1/	0 Att 3 4 2 1 0 0 0 0 0 0 0 0 0 0 0 0	0 Yds 84 6 2 26 0 0 0 0 0 0 0 0	0.0 Avg 28.0 1.5 1.0 26.0 0.0 0.0 0.0 0.0 0.0 -2.5 0.0	0 TD 1 0 0 0 0 0 0 0 0 0 0	0 LG 80 7 2 26 0 0 0 0 0 2
vs NMSU 2016 WSU at USC ASU AFA at BSU at CSU FS SDSU at WYO UNM at NEV at BYU 2015 at Utah CSU	1/0 G/GS 1/0 1/0 1/0 1/0 1/0 1/0 1/0 1/0 1/0 1/0	0 Att 3 4 2 1 0 0 0 0 0 0 Att	0 Yds 84 6 2 26 0 0 0 0 -5 0 Yds	0.0 Avg 28.0 1.5 1.0 26.0 0.0 0.0 0.0 0.0 0.0 -2.5 0.0 Avg 0.0 0.0	0 TD 1 0 0 0 0 0 0 0 0 0 0 0 TD	0 LG 80 7 2 26 0 0 0 0 0 0 0 1 LG 0
vs NMSU 2016 WSU at USC ASU AFA at BSU at CSU FS SDSU at WYO UNM at NEV at BYU 2015 at Utah CSU at FS	1/0 G/GS 1/0 1/0 1/0 1/0 1/0 1/0 1/0 1/	0 A# 3 4 2 1 0 0 0 0 0 0 0 0 0 0 0 A# 0 0 0 6	0 Yds 84 6 2 26 0 0 0 0 0 0 7 0 0 0 0 7 5 0 Yds 0 20	0.0 Avg 28.0 1.5 1.0 26.0 0.0 0.0 0.0 0.0 0.0 0.0 -2.5 0.0 Avg 0.0 0.0 3.3	0 TD 1 0 0 0 0 0 0 0 0 0 0 0 0 0	0 LG 80 7 2 26 0 0 0 0 0 0 0 0 0 0 0 0 0
vs NMSU 2016 WSU at USC ASU AFA at BSU at CSU FS SDSU at WYO UNM at NEV at BYU 2015 at Utah CSU at FS BSU	1/0 G/GS 1/0 1/0 1/0 1/0 1/0 1/0 1/0 1/	0 A# 3 4 2 1 0 0 0 0 0 0 0 0 0 0 0 0 0 0 0 0 0 0	0 Yds 84 6 2 26 0 0 0 0 0 -5 0 Yds 0 20 0	0.0 Avg 28.0 1.5 1.0 26.0 0.0 0.0 0.0 0.0 0.0 -2.5 0.0 Avg 0.0 0.0 3.3 0.0	0 TD 1 0 0 0 0 0 0 0 0 0 0 0 0 0	0 LG 80 7 2 26 0 0 0 0 0 0 0 LG 0 5 0
vs NMSU 2016 WSU at USC ASU AFA at BSU at CSU FS SDSU at WYO UNM at NEV at BYU 2015 at Utah CSU at FS BSU at SDSU at SDSU	1/0 G/GS 1/0 1/0 1/0 1/0 1/0 1/0 1/0 1/	0 A# 3 4 2 1 0 0 0 0 0 0 0 0 A# 0 0 0 0 4	0 Yds 84 6 2 26 0 0 0 0 0 7 5 0 Yds 0 20 0 18	0.0 Avg 28.0 1.5 1.0 26.0 0.0 0.0 0.0 0.0 0.0 0.0 -2.5 0.0 Avg 0.0 0.0 3.3 0.0 4.5	0 TD 1 0 0 0 0 0 0 0 0 0 0 0 0 0	0 LG 80 7 2 26 0 0 0 0 0 0 0 0 0 0 0 0 0
vs NMSU 2016 WSU at USC ASU AFA at BSU at CSU FS SDSU at WYO UNM at NEV at BYU 2015 at Utah CSU at FS BSU at FS BSU at SDSU WYO WYO	1/0 G/GS 1/0 1/0 1/0 1/0 1/0 1/0 1/0 1/	0 Att 3 4 2 1 0 0 0 0 0 0 0 0 0 0 Att 0 0 4 3	0 Yds 84 6 2 26 0 0 0 0 0 -5 0 Yds 0 20 0 18 14	0.0 Avg 28.0 1.5 1.0 26.0 0.0 0.0 0.0 0.0 0.0 0.0 -2.5 0.0 Avg 0.0 3.3 0.0 4.5 4.7	1D 0 0 0 0 0 0 0 0 0 0 0 0 0 0 0 0 0 0 0	0 LG 80 7 2 26 0 0 0 0 0 0 0 0 0 0 0 0 0
vs NMSU 2016 WSU at USC ASU AFA at BSU at CSU FS SDSU at WYO UNM at NEV at BYU 2015 at Utah CSU at FS BSU at Utah CSU at FS at SDSU WYO at UNIM	1/0 G/GS 1/0 1/0 1/0 1/0 1/0 1/0 1/0 1/	0 Att 3 4 2 1 0 0 0 0 0 0 0 0 0 0 0 0 0	0 Yds 84 6 2 26 0 0 0 0 0 5 5 0 Yds 0 18 14 -5	0.0 Avg 28.0 1.5 1.0 26.0 0.0 0.0 0.0 0.0 0.0 0.0 -2.5 0.0 Avg 0.0 0.0 3.3 0.0 4.5 4.7 -5.0	10 0 0 0 0 0 0 0 0 0 0 0 0 0 0 0 0 0 0	0 LG 80 7 2 26 0 0 0 0 0 0 0 0 0 0 0 0 0
vs NMSU 2016 WSU at USC ASU AFA at BSU at CSU FS SDSU at WYO UNM at NEV at BYU 2015 at Utah CSU at FS BSU at FS BSU at SDSU WYO WYO	1/0 G/GS 1/0 1/0 1/0 1/0 1/0 1/0 1/0 1/	0 Att 3 4 2 1 0 0 0 0 0 0 0 0 0 0 0 0 0	0 Yds 84 6 2 26 0 0 0 0 0 0 7ds 0 0 7ds 0 18 14 -5	0.0 Avg 28.0 1.5 1.0 26.0 0.0 0.0 0.0 0.0 0.0 0.0 Avg 0.0 0.0 Avg 0.0 4.5 4.7 -5.0 0.0	1D 0 0 0 0 0 0 0 0 0 0 0 0 0 0 0 0 0 0 0	0 LG 80 7 2 26 0 0 0 0 0 0 0 0 0 0 0 0 0

GAME-BY-GAME RECEIVING									
2018	Rec	Yds	Avg	TD	LG				
at MSU	0	0	0.0	0	0				
NMSU	0	0	0.0	0	0				
TTU	1	6	6.0	0	6				
AFA	0	0	0.0	0	0				
at BYU	0	0	0.0	0	0				
UNLV	0	0	0.0	0	0				
at WYO	0	0	0.0	0	0				
UNM	0	0	0.0	0	0				

at UH	0	0	0.0	0	0
SJSU	0	0	0.0	0	0
at CSU	0	0	0.0	0	0
at BSU	0	0	0.0	0	0
2017	Rec	Yds	Avg	TD	LG
at WIS	0	0	0.0	0	0
ISU	0	0	0.0	0	0
at WF	0	0	0.0	0	0
at SJSU	1	0	0.0	0	0
BYU	0	0	0.0	0	0
CSU	0	0	0.0	0	0
WYO	0	0	0.0	0	0
at UNLV	0	0	0.0	0	0
BSU	0	0	0.0	0	0
at UNM	0	0	0.0	0	0
UH	0	0	0.0	0	0
at AFA	0	0	0.0	0	0
UI AFA	U	U	0.0	0	0
vs NMSU	0	0	0.0	0	0
	-	-		-	
vs NMSU	0	0	0 Avg 0.0	0	0
vs NMSU 2016 WSU at USC	0 Rec 0	0 Yds 0 0	0 Avg 0.0 0.0	0 TD 0	0 LG 0
vs NMSU 2016 WSU	0 Rec 0 0 0	0 Yds 0	0 Avg 0.0 0.0 0.0	0 TD 0	0 LG 0
vs NMSU 2016 WSU at USC ASU AFA	0 Rec 0 0 0 0	0 Yds 0 0 0	0 Avg 0.0 0.0 0.0	0 TD 0 0 0	0 LG 0 0
vs NMSU 2016 WSU at USC ASU AFA at BSU	0 Rec 0 0 0	0 Yds 0 0	0 Avg 0.0 0.0 0.0	0 TD 0 0	0 LG 0 0
vs NMSU 2016 WSU at USC ASU AFA at BSU at CSU	0 Rec 0 0 0 0 0	0 Yds 0 0 0	0 Avg 0.0 0.0 0.0	0 TD 0 0 0	0 LG 0 0 0 0 0 0
vs NMSU 2016 WSU at USC ASU AFA at BSU at CSU FS	0 Rec 0 0 0 0 0	0 Yds 0 0 0 0	0 Avg 0.0 0.0 0.0 0.0 0.0 0.0	0 TD 0 0 0	0 LG 0 0 0 0 0
vs NMSU 2016 WSU at USC ASU AFA at BSU at CSU FS SDSU	0 Rec 0 0 0 0 0 1 0	0 Yds 0 0 0 0	0 Avg 0.0 0.0 0.0 0.0 0.0 0.0 0.0 0.	0 TD 0 0 0	0 LG 0 0 0 0 0 0 0 0 0
vs NMSU 2016 WSU at USC ASU AFA at BSU at CSU FS SDSU at WYO	0 Rec 0 0 0 0 0 1 0 0	0 Yds 0 0 0 0 0 0 0 0	0 Avg 0.0 0.0 0.0 0.0 0.0 0.0 0.0 0.	0 TD 0 0 0 0 0 0	0 LG 0 0 0 0 0 0 0 0 0 0 0
vs NMSU 2016 WSU at USC ASU AFA at BSU at CSU FS SDSU at WYO UNM	0 Rec 0 0 0 0 0 1 0	0 Yds 0 0 0 0 0 0	0 Avg 0.0 0.0 0.0 0.0 0.0 0.0 0.0 0.	0 TD 0 0 0 0 0	0 LG 0 0 0 0 0 0 0 0 0
vs NMSU 2016 WSU at USC ASU AFA at BSU at CSU FS SDSU at WYO UNM at NEV	0 Rec 0 0 0 0 0 1 0 0	0 Yds 0 0 0 0 0 0 0 0	0 Avg 0.0 0.0 0.0 0.0 0.0 0.0 0.0 0.	0 TD 0 0 0 0 0 0	0 LG 0 0 0 0 0 0 0 0 0 0 0
vs NMSU 2016 WSU at USC ASU AFA at BSU at CSU FS SDSU at WYO UNM	0 Rec 0 0 0 0 0 1 0 0 0 0	0 Yds 0 0 0 0 0 0 0 0	0 Avg 0.0 0.0 0.0 0.0 0.0 0.0 0.0 0.	0 TD 0 0 0 0 0 0	0 LG 0 0 0 0 0 0 0 0 0 0 0 0 0

GAME-BY-GAN	NE KIO	KOFF	RETU	RNS	
2018	Ret	Yds	Avg	TD	LG
at MSU	0	0	0.0	0	0
NMSU	0	0	0.0	0	0
TTU	0	0	0.0	0	0
AFA	0	0	0.0	0	0
at BYU	0	0	0.0	0	0
UNLV	0	0	0.0	0	0
at WYO	0	0	0.0	0	0
UNM	0	0	0.0	0	0
at UH	0	0	0.0	0	0
SJSU	0	0	0.0	0	0
at CSU	0	0	0.0	0	0
at BSU	0	0	0.0	0	0
2017	Ret	Yds	Avg	TD	LG
at WIS	0	0	0.0	0	0
ISU	0	0	0.0	0	0
at WF	0	0	0.0	0	0
at SJSU	0	0	0.0	0	0
BYU	0	0	0.0	0	0
CSU	0	0	0.0	0	0
WYO	0	0	0.0	0	0
at UNLV	0	0	0.0	0	0
BSU	0	0	0.0	0	0
at UNM	0	0	0.0	0	0
UH	0	0	0.0	0	0
at AFA	0	0	0.0	0	0
vs NMSU	0	0	0.0	0	0
2016	Ret	Yds	Avg	TD	LG
WSU	0	0	0.0	0	0
at USC	0	0	0.0	0	0
ASU	0	0	0.0	0	0
AFA	0	0	0.0	0	0

5

0

0

0

0

0

0

0

0

0

0

5.0

0.0

0.0

0.0

0.0

0.0

0.0

0.0

at BSU

at CSU

FS

SDSU

UNM

at NEV

at BYU

at WYO



DANIEL LANGI LB ·6-0 · 225 · FR-RS South Jordan, Utah (Bingham HS)

CAREER STATS - DEFENSE

 Year
 G/GS
 UA-AT-TT
 TFL
 Sack
 INT
 PB
 FF
 FR

 2018
 1/0
 0-2-2
 0.5-5
 0.0-0
 0-0
 0
 0
 0

CAREER HIGHS - DEFENSE

Tackles: 2, vs. Tennessee Tech (9/13/18) TFLs: 0.5, vs. Tennessee Tech (9/13/18)

GAME	-BY-G	AME	DEFEN	ISE				
2018	G/GS	U-A-T	TFL	Sack	INT	PB	QH	F/R
at MSU	0/0	0-0-0	0.0-0	0.0-0	0	0	0	0/0
NMSU	0/0	0-0-0	0.0-0	0.0-0	0	0	0	0/0
TTU	1/0	0-2-2	0.5-5	0.0-0	0	0	0	0/0
AFA	0/0	0-0-0	0.0-0	0.0-0	0	0	0	0/0
at BYU	0/0	0-0-0	0.0-0	0.0-0	0	0	0	0/0
UNLV	0/0	0-0-0	0.0-0	0.0-0	0	0	0	0/0
at WYO	0/0	0-0-0	0.0-0	0.0-0	0	0	0	0/0
UNM	0/0	0-0-0	0.0-0	0.0-0	0	0	0	0/0
at UH	0/0	0-0-0	0.0-0	0.0-0	0	0	0	0/0
SJSU	0/0	0-0-0	0.0-0	0.0-0	0	0	0	0/0
at CSU	0/0	0-0-0	0.0-0	0.0-0	0	0	0	0/0
at BSU	0/0	0-0-0	0.0-0	0.0-0	0	0	0	0/0



CHRISTIAN NASH S · 6-1 · 195 · FR-HS Salt Lake City, Utah (East HS) 36

37

34

CAREER STATS - DEFENSE

 Year
 G/GS
 UA-AT-TT
 TFL
 Sack
 INT
 PB
 FF
 FR

 2018
 1/0
 0-2-2
 0.0-0
 0.0-0
 0-0
 0
 0
 0

CAREER HIGHS - DEFENSE

Tackles: 2, vs. Tennessee Tech (9/13/18)

GAME-BY-GAME DEFENSE											
2018	G/GS	U-A-T	TFL	Sack	INT	PB	QH	F/R			
at MSU	0/0	0-0-0	0.0-0	0.0-0	0	0	0	0/0			
NMSU	0/0	0-0-0	0.0-0	0.0-0	0	0	0	0/0			
TTU	1/0	0-2-2	0.0-0	0.0-0	0	0	0	0/0			
AFA	0/0	0-0-0	0.0-0	0.0-0	0	0	0	0/0			
at BYU	0/0	0-0-0	0.0-0	0.0-0	0	0	0	0/0			
UNLV	0/0	0-0-0	0.0-0	0.0-0	0	0	0	0/0			
at WYO	0/0	0-0-0	0.0-0	0.0-0	0	0	0	0/0			
UNM	0/0	0-0-0	0.0-0	0.0-0	0	0	0	0/0			
at UH	0/0	0-0-0	0.0-0	0.0-0	0	0	0	0/0			
SJSU	0/0	0-0-0	0.0-0	0.0-0	0	0	0	0/0			
at CSU	0/0	0-0-0	0.0-0	0.0-0	0	0	0	0/0			
at BSU	0/0	0-0-0	0.0-0	0.0-0	0	0	0	0/0			



5

0

0

0

0

0

0

0

0

0

0

0

0

0

0

JARROD GREEN
CB • 5-11 • 185 • FR-RS
Elk Grove, Calif.
(Cosumnes Oaks HS)

 CAREER STATS - DEFENSE

 Year
 G/GS
 UA-AT-IT
 TFL
 Sack
 INT
 PB
 FF
 FR

 2018
 4/0
 0-3-3
 0.0-0
 0.0-0
 0-0
 0
 0
 0
 0

CAREER HIGHS - DEFENSE

Tackles: 2, vs. New Mexico State (9/8/18)

GAIVIE	GAME-BY-GAME DEFENSE											
2018	G/GS	U-A-T	TFL	Sack	INT	PB	QH	F/R				
at MSU	1/0	0-0-0	0.0-0	0.0-0	0	1	0	0/0				
NMSU	1/0	0-2-2	0.0-0	0.0-0	0	0	0	0/0				
TTU	1/0	0-1-1	0.0-0	0.0-0	0	0	0	0/0				
AFA	1/0	0-0-0	0.0-0	0.0-0	0	0	0	0/0				
at BYU	0/0	0-0-0	0.0-0	0.0-0	0	0	0	0/0				
UNLV	0/0	0-0-0	0.0-0	0.0-0	0	0	0	0/0				





at WYO	0/0	0-0-0	0.0-0	0.0-0	0	0	0	0/0
UNM	0/0	0-0-0	0.0-0	0.0-0	0	0	0	0/0
at UH	0/0	0-0-0	0.0-0	0.0-0	0	0	0	0/0
SJSU	0/0	0-0-0	0.0-0	0.0-0	0	0	0	0/0
at CSU	0/0	0-0-0	0.0-0	0.0-0	0	0	0	0/0
at BSU	0/0	0-0-0	0.0-0	0.0-0	0	0	0	0/0



MAIKA MAGALEI LB • 6-2 • 235 • SO-1L Lakewood, Wash. (Lakes HS)

39

Year	G/GS	UA-AT-TT	TFL	Sack	INT	PB	FF	FR
2017	13/3	10-6-16	2.5-15	2.5-15	0-0	0	0	1
2018	3/1	2-3-5	0.5-3	0.5-3	0-0	0	1	0
TOTAL	16/4	12-9-21	3.0-18	3.0-18	0-0	0	1	1

CAREER HIGHS - DEFENSE

Tackles: 4, vs. New Mexico State (9/8/18)

TFLs: 1.0, two times Sacks: 1.0, two times

FF: 1, vs. New Mexico State (9/8/18)

FR: 1, at San José State (9/23/17) TD: 1, at San José State (9/23/17) QBH: 1, vs. Boise State (10/28/17)

GAME-BY-GAME DEFENSE

G/GS U-A-T

2018

TFL	Sack	INT	PB	QH	F/R
0.0-0	0.0-0	0	0	0	0/0
0.5-3	0.5-3	0	0	0	1/0
0.0-0	0.0-0	0	0	0	0/0
0.0-0	0.0-0	0	0	0	0/0
0.0-0	0.0-0	Λ	Λ	Λ	Ω/Ω

at MSU 1/0 0-0-0 NMSU 1/0 2-2-4 TTU 1/0 0-1-1 **AFA** 0/0 0-0-0 at BYU 0/0 0-0-0 UNLV 0/0 0-0-0 0.0-0 0.0-0 Λ 0 0 0/0 0 at WYO 0/0 0-0-0 0.0-0 0.0-0 0 0 0/0 0/0 0-0-0 0.0 - 00.0 - 00 0/0 UNM 0 0 at UH 0/0 0-0-0 0.0-0 0.0-0 0 0 0 0/0 SJSU 0/0 0-0-0 0.0-0 0.0-0 Ω 0 0 0/0 at CSU 0-0-0 0.0-0 0.0-0 0 0 0/0 0 0/0

at BSU	0/0	0-0-0	0.0-0	0.0-0	0	0	0	0/0
2017	G/GS	U-A-T	TFL	Sack	INT	PB	QH	F/R
at WIS	1/0	1-0-1	1.0-11	1.0-11	0	0	0	0/1
ISU	1/0	2-1-3	1.0-1	1.0-1	0	0	0	0/0
at WF	1/0	2-0-2	0.0-0	0.0-0	0	0	0	0/0
at SJSU	1/1	0-0-0	0.0-0	0.0-0	0	0	0	0/1
BYU	1/0	1-0-1	0.0-0	0.0-0	0	0	0	0/0
CSU	1/1	0-1-1	0.0-0	0.0-0	0	0	0	0/0
WYO	1/0	0-1-1	0.0-0	0.0-0	0	0	0	0/0
at UNLV	1/0	1-1-2	0.0-0	0.0-0	0	0	0	0/0
BSU	1/0	0-0-0	0.0-0	0.0-0	0	0	1	0/0
at UNM	1/0	0-0-0	0.0-0	0.0-0	0	0	0	0/0
UH	1/0	1-1-2	0.5-3	0.5-3	0	0	0	0/0
at AFA	1/0	0-1-1	0.0-0	0.0-0	0	0	0	0/0



OFA LATU LB • 6-1 • 225 • SR-1L Provo, Utah (Timpview HS)

(Snow College)

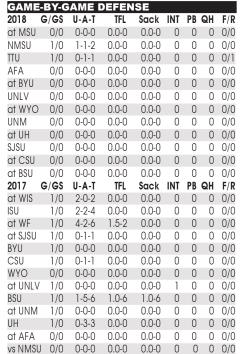
0.0-0 0 0 0 0/0 40

CAREER STATS - DEFENSE

Year	G/GS	UA-AT-TT	TFL	Sack	INT	PB	FF	FR
2017	10/0	9-14-23	2.5-8	1.0-6	1-3	0	0	0
2018	2/0	1-2-3	0.0-0	0.0-0	0-0	0	0	1
TOTAL	12/0	10-16-26	2.5-8	1.0-6	1-3	0	0	

CAREER HIGHS - DEFENSE

Tackles: 6, two times TFL: 1.5, at Wake Forest (9/16/17) Sacks: 1.0, vs. Boise State (10/28/17) INT: 1, at UNLV (10/21/17) FR: 1, vs. Tennessee Tech (9/13/18)





ELIJAH SHELTON 41 LB • 6-2 • 215 • FR-HS Salt Lake City, Utah (Highland HS)

CAREER STATS - DEFENSE

G/GS UA-AT-TT TFL Sack INT PB FF FR 2018 1/0 0-3-3 0.0-0 0.0-0 0-0 0 0

CAREER HIGHS - DEFENSE

Tackles: 3, vs. Tennessee Tech (9/13/18)

GAME	-BY-G	AME	DEFEN	ISE				
2018	G/GS	U-A-T	TFL	Sack	INT	PB	QH	F/R
at MSU	0/0	0-0-0	0.0-0	0.0-0	0	0	0	0/0
NMSU	0/0	0-0-0	0.0-0	0.0-0	0	0	0	0/0
TTU	1/0	0-3-3	0.0-0	0.0-0	0	0	0	0/0
AFA	0/0	0-0-0	0.0-0	0.0-0	0	0	0	0/0
at BYU	0/0	0-0-0	0.0-0	0.0-0	0	0	0	0/0
UNLV	0/0	0-0-0	0.0-0	0.0-0	0	0	0	0/0
at WYO	0/0	0-0-0	0.0-0	0.0-0	0	0	0	0/0
UNM	0/0	0-0-0	0.0-0	0.0-0	0	0	0	0/0
at UH	0/0	0-0-0	0.0-0	0.0-0	0	0	0	0/0
SJSU	0/0	0-0-0	0.0-0	0.0-0	0	0	0	0/0
at CSU	0/0	0-0-0	0.0-0	0.0-0	0	0	0	0/0
at BSU	0/0	0-0-0	0.0-0	0.0-0	0	0	0	0/0



SULI TAMAIVENA LB • 6-0 • 230 • SR-1L Kirkland, Wash. (Juanita HS) (Mt. San Antonio JC)

CAREER STATS - DEFENSE

G/GS UA-AT-TT TFL Sack INT PB FF 13/13 43-68-111 6.5-32 3.0-26 0-0 2 0 1/0 4-8-12 0.0-0 0.0-0 0-0 0 0 2018 TOTAL 14/13 47-76-1236.5-32 3.0-26 0-0 2 0

CAREER HIGHS - DEFENSE

Tackles: 14, two times TFL: 2.0, vs. Wyoming (10/14/17) Sacks: 2.0, vs. Wyoming (10/14/17) PBU: 1, two times FR: 1, two times QBH: 2, vs. Colorado State (10/7/17)

GAME	-BY-	GAME	DEFEN	ISE				
2018	G/GS	U-A-T	TFL	Sack	INT	PB	QH	F/R
at MSU	0/0	0-0-0	0.0-0	0.0-0	0	0	0	0/0
NMSU	0/0	0-0-0	0.0-0	0.0-0	0	0	0	0/0
TTU	0/0	0-0-0	0.0-0	0.0-0	0	0	0	0/0
AFA	1/0	4-8-12	0.0-0	0.0-0	0	0	0	0/0
at BYU	0/0	0-0-0	0.0-0	0.0-0	0	0	0	0/0
UNLV	0/0	0-0-0	0.0-0	0.0-0	0	0	0	0/0
at WYO	0/0	0-0-0	0.0-0	0.0-0	0	0	0	0/0
UNM	0/0	0-0-0	0.0-0	0.0-0	0	0	0	0/0
at UH	0/0	0-0-0	0.0-0	0.0-0	0	0	0	0/0
SJSU	0/0	0-0-0	0.0-0	0.0-0	0	0	0	0/0
at CSU	0/0	0-0-0	0.0-0	0.0-0	0	0	0	0/0
at BSU	0/0	0-0-0	0.0-0	0.0-0	0	0	0	0/0
2017	0100	II A T	TEI	0 1-	INIT	-	011	E/D
201/	G/GS	U-A-T	TFL	Sack	INT	РB	QH	F/R
at WIS	1/1	4-3-7	0.0-0	0.0-0	0	0	0	0/1
								- ,
at WIS	1/1	4-3-7	0.0-0	0.0-0	0	0	0	0/1
at WIS ISU	1/1	4-3-7 2-4-6	0.0-0 0.0-0 0.0-0 1.0-2	0.0-0 0.0-0 0.0-0 0.0-0	0	0	0	0/1
at WIS ISU at WF at SJSU BYU	1/1 1/1 1/1 1/1 1/1	4-3-7 2-4-6 5-3-8 2-4-6 2-11-13	0.0-0 0.0-0 0.0-0 1.0-2 0.5-1	0.0-0 0.0-0 0.0-0 0.0-0 0.0-0	0 0 0 0	0 0 0 0	0 1 0 0	0/1 0/0 0/0 0/0 0/0
at WIS ISU at WF at SJSU BYU CSU	1/1 1/1 1/1 1/1 1/1 1/1	4-3-7 2-4-6 5-3-8 2-4-6 2-11-13 3-11-14	0.0-0 0.0-0 0.0-0 1.0-2 0.5-1 0.5-1	0.0-0 0.0-0 0.0-0 0.0-0 0.0-0	0 0 0 0 0	0 0 0 0 0	0 1 0 0 0	0/1 0/0 0/0 0/0 0/0 0/1 0/0
at WIS ISU at WF at SJSU BYU CSU WYO	1/1 1/1 1/1 1/1 1/1 1/1	4-3-7 2-4-6 5-3-8 2-4-6 2-11-13 3-11-14 6-8-14	0.0-0 0.0-0 0.0-0 1.0-2 0.5-1 0.5-1 2.0-19	0.0-0 0.0-0 0.0-0 0.0-0 0.0-0 0.0-0 2.0-19	0 0 0 0 0	0 0 0 0 0 0	0 1 0 0 0 0 2	0/1 0/0 0/0 0/0 0/0 0/1 0/0 0/0
at WIS ISU at WF at SJSU BYU CSU WYO at UNLV	1/1 1/1 1/1 1/1 1/1 1/1 1/1 1/1	4-3-7 2-4-6 5-3-8 2-4-6 2-11-13 3-11-14 6-8-14 6-4-10	0.0-0 0.0-0 0.0-0 1.0-2 0.5-1 0.5-1 2.0-19 1.0-7	0.0-0 0.0-0 0.0-0 0.0-0 0.0-0 0.0-0 2.0-19 1.0-7	0 0 0 0 0 0	0 0 0 0 0 0	0 1 0 0 0 2 0	0/1 0/0 0/0 0/0 0/1 0/0 0/0 0/0
at WIS ISU at WF at SJSU BYU CSU WYO at UNLV BSU	1/1 1/1 1/1 1/1 1/1 1/1 1/1 1/1 1/1	4-3-7 2-4-6 5-3-8 2-4-6 2-11-13 3-11-14 6-8-14 6-4-10 1-9-10	0.0-0 0.0-0 0.0-0 1.0-2 0.5-1 0.5-1 2.0-19 1.0-7 0.5-1	0.0-0 0.0-0 0.0-0 0.0-0 0.0-0 0.0-0 2.0-19 1.0-7 0.0-0	0 0 0 0 0 0	0 0 0 0 0 0 1 0	0 1 0 0 0 2 0 0	0/1 0/0 0/0 0/0 0/0 0/1 0/0 0/0 0/0
at WIS ISU at WF at SJSU BYU CSU WYO at UNLV BSU at UNM	1/1 1/1 1/1 1/1 1/1 1/1 1/1 1/1 1/1	4-3-7 2-4-6 5-3-8 2-4-6 2-11-13 3-11-14 6-8-14 6-4-10 1-9-10 1-3-4	0.0-0 0.0-0 1.0-2 0.5-1 0.5-1 2.0-19 1.0-7 0.5-1 0.0-0	0.0-0 0.0-0 0.0-0 0.0-0 0.0-0 2.0-19 1.0-7 0.0-0	0 0 0 0 0 0 0	0 0 0 0 0 0 1 0	0 1 0 0 0 2 0 0	0/1 0/0 0/0 0/0 0/1 0/0 0/0 0/0 0/0
at WIS ISU at WF at SJSU BYU CSU WYO at UNLV BSU at UNM UH	1/1 1/1 1/1 1/1 1/1 1/1 1/1 1/1 1/1 1/1	4-3-7 2-4-6 5-3-8 2-4-6 2-11-13 3-11-14 6-8-14 6-4-10 1-9-10 1-3-4 2-4-6	0.0-0 0.0-0 0.0-0 1.0-2 0.5-1 0.5-1 2.0-19 1.0-7 0.5-1 0.0-0	0.0-0 0.0-0 0.0-0 0.0-0 0.0-0 0.0-0 2.0-19 1.0-7 0.0-0 0.0-0	0 0 0 0 0 0 0 0	0 0 0 0 0 0 1 0 0	0 1 0 0 0 2 0 0 1 0	0/1 0/0 0/0 0/0 0/0 0/1 0/0 0/0 0/0 0/0
at WIS ISU at WF at SJSU BYU CSU WYO at UNLV BSU at UNM	1/1 1/1 1/1 1/1 1/1 1/1 1/1 1/1 1/1 1/1	4-3-7 2-4-6 5-3-8 2-4-6 2-11-13 3-11-14 6-8-14 6-4-10 1-9-10 1-3-4	0.0-0 0.0-0 1.0-2 0.5-1 0.5-1 2.0-19 1.0-7 0.5-1 0.0-0	0.0-0 0.0-0 0.0-0 0.0-0 0.0-0 2.0-19 1.0-7 0.0-0	0 0 0 0 0 0 0	0 0 0 0 0 0 1 0	0 1 0 0 0 2 0 0	0/1 0/0 0/0 0/0 0/1 0/0 0/0 0/0 0/0



SIMIAN MATAGI LB • 6-2 • 230 • FR-HS South Jordan, Utah (Bingham HS)

43

CAREER STATS - DEFENSE

Year G/GS UA-AT-TT TFL Sack INT PB FF FR 2018 1/0 0-0-0 0.0-0 0.0-0 0-0 0 0

-BY-G	AME	DEFE	NSE				
G/GS	U-A-T	TFL	Sack	INT	PB	QH	F/R
0/0	0-0-0	0.0-0	0.0-0	0	0	0	0/0
0/0	0-0-0	0.0-0	0.0-0	0	0	0	0/0
1/0	0-0-0	0.0-0	0.0-0	0	0	0	0/0
0/0	0-0-0	0.0-0	0.0-0	0	0	0	0/0
0/0	0-0-0	0.0-0	0.0-0	0	0	0	0/0
0/0	0-0-0	0.0-0	0.0-0	0	0	0	0/0
0/0	0-0-0	0.0-0	0.0-0	0	0	0	0/0
0/0	0-0-0	0.0-0	0.0-0	0	0	0	0/0
0/0	0-0-0	0.0-0	0.0-0	0	0	0	0/0
0/0	0-0-0	0.0-0	0.0-0	0	0	0	0/0
0/0	0-0-0	0.0-0	0.0-0	0	0	0	0/0
0/0	0-0-0	0.0-0	0.0-0	0	0	0	0/0
	G/G\$ 0/0 0/0 1/0 0/0 0/0 0/0 0/0 0/0 0/0 0/0	G/GS U-A-T 0/0 0-0-0 0/0 0-0-0 1/0 0-0-0 0/0 0-0-0 0/0 0-0-0 0/0 0-0-0 0/0 0-0-0 0/0 0-0-0 0/0 0-0-0 0/0 0-0-0 0/0 0-0-0 0/0 0-0-0	G/GS U-A-T TFL 0/0 0-0-0 0.0-0 1/0 0-0-0 0.0-0 1/0 0-0-0 0.0-0 0/0 0-0-0 0.0-0 0/0 0-0-0 0.0-0 0/0 0-0-0 0.0-0 0/0 0-0-0 0.0-0 0/0 0-0-0 0.0-0 0/0 0-0-0 0.0-0 0/0 0-0-0 0.0-0 0/0 0-0-0 0.0-0 0/0 0-0-0 0.0-0 0/0 0-0-0 0.0-0	0/0 0-0-0 0.0-0 0.0-0 0/0 0-0-0 0.0-0 0.0-0 1/0 0-0-0 0.0-0 0.0-0 0/0 0-0-0 0.0-0 0.0-0 0/0 0-0-0 0.0-0 0.0-0 0/0 0-0-0 0.0-0 0.0-0 0/0 0-0-0 0.0-0 0.0-0 0/0 0-0-0 0.0-0 0.0-0 0/0 0-0-0 0.0-0 0.0-0 0/0 0-0-0 0.0-0 0.0-0 0/0 0-0-0 0.0-0 0.0-0 0/0 0-0-0 0.0-0 0.0-0 0/0 0-0-0 0.0-0 0.0-0 0/0 0-0-0 0.0-0 0.0-0 0/0 0-0-0 0.0-0 0.0-0	G/GS U-A-T TFL Sack INT 0/0 0-0-0 0.0-0 0.0-0 0 0/0 0-0-0 0.0-0 0.0-0 0 1/0 0-0-0 0.0-0 0.0-0 0 0/0 0-0-0 0.0-0 0.0-0 0 0/0 0-0-0 0.0-0 0.0-0 0 0/0 0-0-0 0.0-0 0.0-0 0 0/0 0-0-0 0.0-0 0.0-0 0 0/0 0-0-0 0.0-0 0.0-0 0 0/0 0-0-0 0.0-0 0.0-0 0 0/0 0-0-0 0.0-0 0.0-0 0 0/0 0-0-0 0.0-0 0.0-0 0 0/0 0-0-0 0.0-0 0.0-0 0 0/0 0-0-0 0.0-0 0.0-0 0 0/0 0-0-0 0.0-0 0.0-0 0 0/0 0-0-0 0.0-0 0.0-0 0 </td <td>G/GS U-A-T TFL Sack INT PB 0/0 0-0-0 0.0-0 0.0-0 0 0 0/0 0-0-0 0.0-0 0.0-0 0 0 0 1/0 0-0-0 0.0-0 0.0-0 0 0 0 0 0/0 0-0-0 0.0-0 0.0-0 0 0 0 0 0/0 0-0-0 0.0-0 0.0-0 0 0 0 0 0/0 0-0-0 0.0-0 0.0-0 0 0 0 0 0/0 0-0-0 0.0-0 0.0-0 0 0 0 0 0/0 0-0-0 0.0-0 0.0-0 0 0 0 0 0/0 0-0-0 0.0-0 0.0-0 0 0 0 0 0/0 0-0-0 0.0-0 0.0-0 0 0 0 0 0/0 0-0-0 0.0-0 0.0-0</td> <td>G/GS U-A-T TFL Sack INT PB QH 0/0 0.0-0 0.0-0 0.0-0 <t< td=""></t<></td>	G/GS U-A-T TFL Sack INT PB 0/0 0-0-0 0.0-0 0.0-0 0 0 0/0 0-0-0 0.0-0 0.0-0 0 0 0 1/0 0-0-0 0.0-0 0.0-0 0 0 0 0 0/0 0-0-0 0.0-0 0.0-0 0 0 0 0 0/0 0-0-0 0.0-0 0.0-0 0 0 0 0 0/0 0-0-0 0.0-0 0.0-0 0 0 0 0 0/0 0-0-0 0.0-0 0.0-0 0 0 0 0 0/0 0-0-0 0.0-0 0.0-0 0 0 0 0 0/0 0-0-0 0.0-0 0.0-0 0 0 0 0 0/0 0-0-0 0.0-0 0.0-0 0 0 0 0 0/0 0-0-0 0.0-0 0.0-0	G/GS U-A-T TFL Sack INT PB QH 0/0 0.0-0 0.0-0 0.0-0 0 <t< td=""></t<>



42

FUA LEILUA DE • 6-2 • 285 • JR-TR Anaheim, Calif. (Spanish Fork HS) (Oklahoma State)

CAREER STATS - DEFENSE

G/GS UA-AT-TT TFL Sack INT PB FF FR 4-13-17 4.0-9 0.0-0 0-0 0 0 2018 4/4

CAREER HIGHS - DEFENSE

Tackles: 6, vs. New Mexico State (9/8/18) TFL: 3.5, vs. Tennessee Tech (9/13/18) QBH: 1, two times

GAME-BY-GAME DEFENSE								
2018	G/GS	U-A-T	TFL	Sack	INT	PB	QH	F/R
at MSU	1/1	0-3-3	0.0-0	0.0-0	0	0	0	0/0
NMSU	1/1	1-5-6	0.5-1	0.0-0	0	0	1	0/0
TTU	1/1	3-1-4	3.5-8	0.0-0	0	0	0	0/0
AFA	1/1	0-4-4	0.0-0	0.0-0	0	0	1	0/0
at BYU	0/0	0-0-0	0.0-0	0.0-0	0	0	0	0/0
UNLV	0/0	0-0-0	0.0-0	0.0-0	0	0	0	0/0



44



at WYO	0/0	0-0-0	0.0-0	0.0-0	0	0	0	0/0
UNM	0/0	0-0-0	0.0-0	0.0-0	0	0	0	0/0
at UH	0/0	0-0-0	0.0-0	0.0-0	0	0	0	0/0
SJSU	0/0	0-0-0	0.0-0	0.0-0	0	0	0	0/0
at CSU	0/0	0-0-0	0.0-0	0.0-0	0	0	0	0/0
at BSU	0/0	0-0-0	0.0-0	0.0-0	0	0	0	0/0



MASON TOBECK LB • 6-2 • 235 • JR-2L Puyallup, Wash. (Cascade Christian HS) 46

CAREER STATS - DEFENSE										
Year	G/GS	UA-AT-TT	TFL	Sack	INT	PB	FF	FR		
2016	8/1	0-1-1	0.0-0	0.0-0	0-0	0	0	0		
2017	13/2	13-15-28	1.0-1	0.0-0	0-0	0	1	0		
2018	0/0	0-0-0	0.0-0	0.0-0	0-0	0	0	0		

TOTAL 21/3 13-16-29 1.0-1 0.0-0 0-0 0 1 0

CAREER HIGHS - DEFENSE Tackles: 6, at Wisconsin (9/1/17) TFLs: 1.0, at Wisconsin (9/1/17)

FF: 1, vs. BYU (9/29/17)

GAME-	BV 6	A MIE I	., 32221	ICE.				
	e/GS	U-A-T	TFL	Sack	INT	PR	QH	F/R
at MSU	0/0	0-0-0	0.0-0	0.0-0	0	0	0	0/0
NMSU	0/0	0-0-0	0.0-0	0.0-0	0	0	0	0/0
TTU	0/0	0-0-0	0.0-0	0.0-0	0	0	0	0/0
AFA	0/0	0-0-0	0.0-0	0.0-0	0	0	0	0/0
at BYU	0/0	0-0-0	0.0-0	0.0-0	0	0	0	0/0
UNLV	0/0	0-0-0	0.0-0	0.0-0	0	0	0	0/0
at WYO	0/0	0-0-0	0.0-0	0.0-0	0	0	0	0/0
UNM	0/0	0-0-0	0.0-0	0.0-0	0	0	0	0/0
at UH	0/0	0-0-0	0.0-0	0.0-0	0	0	0	0/0
SJSU	0/0	0-0-0	0.0-0	0.0-0	0	0	0	0/0
at CSU	0/0	0-0-0	0.0-0	0.0-0	0	0	0	0/0
at BSU	0/0	0-0-0	0.0-0	0.0-0	0	0	0	0/0
2017	e/GS	U-A-T	TFL	Sack	INT	РВ	QH	F/R
at WIS	1/1	4-2-6	1.0-1	0.0-0	0	0	0	0/0
ISU	1/0	1-2-3	0.0-0	0.0-0	0	0	0	0/0
at WF	1/0	0-3-3	0.0-0	0.0-0	0	0	0	0/0
at SJSU	1/0	0-1-1	0.0-0	0.0-0	0	0	0	0/0
BYU	1/0	1-2-3	0.0-0	0.0-0	0	0	0	1/0
CSU	1/0	0-0-0	0.0-0	0.0-0	0	0	0	0/0
WYO	1/0	0-0-0	0.0-0	0.0-0	0	0	0	0/0
at UNLV	1/0	2-3-5	0.0-0	0.0-0	0	0	0	0/0
BSU	1/1	0-0-0	0.0-0	0.0-0	0	0	0	0/0
at UNM	1/0	0-1-1	0.0-0	0.0-0	0	0	0	0/0
UH	1/0	2-0-2	0.0-0	0.0-0	0	0	0	0/0
at AFA	1/0	3-1-4	0.0-0	0.0-0	0	0	0	0/0
vs NMSU	1/0	0-0-0	0.0-0	0.0-0	0	0	0	0/0
	e/GS	U-A-T	TFL	Sack	INT		QH	F/R
WSU	0/0	0-0-0	0.0-0	0.0-0	0	0	0	0/0
at USC	0/0	0-0-0	0.0-0	0.0-0	0	0	0	0/0
ASU	0/0	0-0-0	0.0-0	0.0-0	0	0	0	0/0
AFA	1/0	0-0-0	0.0-0	0.0-0	0	0	0	0/0
at BSU	1/0	0-0-0	0.0-0	0.0-0	0	0	0	0/0
at CSU	1/1	0-0-0	0.0-0	0.0-0	0	0	0	0/0
FS	1/0	0-0-0	0.0-0	0.0-0	0	0	0	0/0
SDSU	1/0	0-0-0	0.0-0	0.0-0	0	0	0	0/0
at WYO	1/0	0-0-0	0.0-0	0.0-0	0	0	0	0/0
UNM	0/0	0-0-0	0.0-0	0.0-0	0	0	0	0/0
at NEV	1/0	0-1-1	0.0-0	0.0-0	0	0	0	0/0
at BYU	1/0	0-0-0	0.0-0	0.0-0	0	0	0	0/0



47 **LOGAN LEE** DE • 6-3 • 270 • SO-1L Rexburg, Idaho (Madison HS)

CAREER STATS - DEFENSE										
Year	G/GS	UA-AT-TT	TFL	Sack	INT	PB	FF	FR		
2017	8/3	5-10-15	1.0-5	0.5-4	0-0	0	0	0		
2018	4/0	2-4-6	1.0-9	0.0-0	0-0	0	0	0		
TOTAL	11/3	7-13-202	2.0-14	0.5-4	0-0	0	0	0		

CAREER HIGHS - DEFENSE Tackles: 4, two times TFLs: 1.0, vs. New Mexico State (9/8/18)

Sacks: 0.5, vs Hawai'i (11/18/17) QBH: 1, vs. New Mexico State (9/8/18)

GAME-BY-GAME DEFENSE										
2018	G/GS	U-A-T	TFL	Sack	INT	PB	QH	F/R		
at MSU	1/0	0-0-0	0.0-0	0.0-0	0	0	0	0/0		
NMSU	1/0	1-1-2	0.0-0	0.0-0	0	0	1	0/0		
TTU	1/0	1-2-3	0.0-0	0.0-0	0	0	0	0/0		
AFA	1/0	0-1-1	0.0-0	0.0-0	0	0	0	0/0		
at BYU	0/0	0-0-0	0.0-0	0.0-0	0	0	0	0/0		
UNLV	0/0	0-0-0	0.0-0	0.0-0	0	0	0	0/0		
at WYO	0/0	0-0-0	0.0-0	0.0-0	0	0	0	0/0		
UNM	0/0	0-0-0	0.0-0	0.0-0	0	0	0	0/0		
at UH	0/0	0-0-0	0.0-0	0.0-0	0	0	0	0/0		
SJSU	0/0	0-0-0	0.0-0	0.0-0	0	0	0	0/0		
at CSU	0/0	0-0-0	0.0-0	0.0-0	0	0	0	0/0		
at BSU	0/0	0-0-0	0.0-0	0.0-0	0	0	0	0/0		
2017	G/GS	U-A-T	TFL	Sack	INT	PB	QH	F/R		
1 11/10										
at WIS	0/0	0-0-0	0.0-0	0.0-0	0	0	0	0/0		
at WIS ISU	0/0	0-0-0	0.0-0	0.0-0	0	0	0	0/0		
							-			
ISU	0/0	0-0-0	0.0-0	0.0-0	0	0	0	0/0		
ISU at WF	0/0	0-0-0 3-1-4	0.0-0	0.0-0	0	0	0	0/0		
at WF at SJSU BYU CSU	0/0 1/0 1/0	0-0-0 3-1-4 0-2-2	0.0-0 0.0-0 0.0-0	0.0-0 0.0-0 0.0-0	0 0	0 0	0 0	0/0 0/0 0/0		
ISU at WF at SJSU BYU	0/0 1/0 1/0 0/0	0-0-0 3-1-4 0-2-2 0-0-0	0.0-0 0.0-0 0.0-0 0.0-0	0.0-0 0.0-0 0.0-0 0.0-0	0 0 0	0 0 0	0 0 0	0/0 0/0 0/0 0/0		
at WF at SJSU BYU CSU	0/0 1/0 1/0 0/0 0/0 0/0	0-0-0 3-1-4 0-2-2 0-0-0 0-0-0	0.0-0 0.0-0 0.0-0 0.0-0 0.0-0	0.0-0 0.0-0 0.0-0 0.0-0 0.0-0	0 0 0 0	0 0 0 0	0 0 0 0	0/0 0/0 0/0 0/0 0/0		
at WF at SJSU BYU CSU WYO	0/0 1/0 1/0 0/0 0/0 0/0	0-0-0 3-1-4 0-2-2 0-0-0 0-0-0	0.0-0 0.0-0 0.0-0 0.0-0 0.0-0 0.0-0	0.0-0 0.0-0 0.0-0 0.0-0 0.0-0 0.0-0	0 0 0 0 0	0 0 0 0 0	0 0 0 0 0 0	0/0 0/0 0/0 0/0 0/0 0/0		
at WF at SJSU BYU CSU WYO at UNLV	0/0 1/0 1/0 0/0 0/0 0/0 0/0	0-0-0 3-1-4 0-2-2 0-0-0 0-0-0 0-0-0 0-2-2	0.0-0 0.0-0 0.0-0 0.0-0 0.0-0 0.0-0 0.0-0	0.0-0 0.0-0 0.0-0 0.0-0 0.0-0 0.0-0	0 0 0 0 0	0 0 0 0 0	0 0 0 0 0	0/0 0/0 0/0 0/0 0/0 0/0 0/0		
at WF at SJSU BYU CSU WYO at UNLV BSU	0/0 1/0 1/0 0/0 0/0 0/0 0/0 1/1	0-0-0 3-1-4 0-2-2 0-0-0 0-0-0 0-0-0 0-2-2 0-4-4	0.0-0 0.0-0 0.0-0 0.0-0 0.0-0 0.0-0 0.0-0 0.5-1	0.0-0 0.0-0 0.0-0 0.0-0 0.0-0 0.0-0 0.0-0	0 0 0 0 0 0	0 0 0 0 0 0	0 0 0 0 0 0	0/0 0/0 0/0 0/0 0/0 0/0 0/0		
at WF at SJSU BYU CSU WYO at UNLV BSU at UNM	0/0 1/0 1/0 0/0 0/0 0/0 1/1 1/1 1/1 1/1	0-0-0 3-1-4 0-2-2 0-0-0 0-0-0 0-0-0 0-2-2 0-4-4 0-0-0	0.0-0 0.0-0 0.0-0 0.0-0 0.0-0 0.0-0 0.0-0 0.5-1 0.0-0	0.0-0 0.0-0 0.0-0 0.0-0 0.0-0 0.0-0 0.0-0 0.0-0	0 0 0 0 0 0 0	0 0 0 0 0 0	0 0 0 0 0 0 0	0/0 0/0 0/0 0/0 0/0 0/0 0/0 0/0		



CHASE CHRISTIANSEN 48 LB • 6-1 • 230 • SR-2L Stansbury, Utah (Stansbury HS)

CAR	CAREER STATS - DEFENSE									
Year	G/GS	UA-AT-TT	TFL	Sack	INT	PB	FF	FR		
2015	3/0	0-0-0	0.0-0	0.0-0	0-0	0	0	0		
2016	10/2	17-22-39	4.0-10	2.0-3	0-0	0	0	0		
2017	12/12	33-38-71	4.0-19	1.0-10	0-0	1	3	1		
2018	4/4	9-22-31	0.5-7	0.5-7	0-0	0	0	0		
TOTAL	29/18	59-82-141	8.5-36	3.5-20	0-0	1	3	1		

CAREER HIGHS - DEFENSE

Tackles: 10, vs. BYU (9/29/17) TFLs: 2.0, vs. Arkansas St. (9/16/16) Sacks: 1.0, three times

FF: 1, three times

FR: 1, vs. New Mexico State (12/29/17)

PBU: 1, vs. Hawai'i (11/18/17)

QBH: 1, two times

GAME-BY-GAME DEFENSE										
2018	G/GS	U-A-T	TFL	Sack	INT	PB	QH	F/R		
at MSU	1/1	4-5-9	0.0-0	0.0-0	0	0	0	0/0		
NMSU	1/1	2-6-8	0.5-7	0.5-7	0	0	0	0/0		
TTU	1/1	2-3-5	0.0-0	0.0-0	0	0	0	0/0		
AFA	1/1	1-8-9	0.0-0	0.0-0	0	0	0	0/0		

at BYU	0/0	0-0-0	0.0-0	0.0-0	0	0	0	0/0
UNLV	0/0	0-0-0	0.0-0	0.0-0	0	0	0	0/0
at WYO	0/0	0-0-0	0.0-0	0.0-0	0	0	0	0/0
UNM	0/0	0-0-0	0.0-0	0.0-0	0	0	0	0/0
at UH	0/0	0-0-0	0.0-0	0.0-0	0	0	0	0/0
SJSU	0/0	0-0-0	0.0-0	0.0-0	0	0	0	0/0
at CSU	0/0	0-0-0	0.0-0	0.0-0	0	0	0	0/0
at BSU	0/0	0-0-0	0.0-0	0.0-0	0	0	0	0/0
2017 G	GS/GS	U-A-T	TFL	Sack	INT	PB	QH	F/R
at WIS	1/1	2-4-6	0.0-0	0.0-0	0	0	0	0/0
ISU	1/1	2-6-8	0.0-0	0.0-0	0	0	0	0/0
at WF	1/1	5-1-6	0.0-0	0.0-0	0	0	0	0/0
at SJSU	1/1	5-3-8	0.0-0	0.0-0	0	0	0	1/0
BYU	1/1	4-6-10	1.0-3	0.0-0	0	0	0	1/0
CSU	1/1	1-5-6	1.0-2	0.0-0	0	0	0	0/0
WYO	1/1	0-3-3	0.0-0	0.0-0	0	0	0	0/0
at UNLV	1/1	1-0-1	0.0-0	0.0-0	0	0	0	0/0
BSU	0/0	0-0-0	0.0-0	0.0-0	0	0	0	0/0
at UNM	1/1	2-0-2	0.0-0	0.0-0	0	0	0	0/0
UH	1/1	1-4-5	1.0-10	1.0-10	0	1	0	0/0
at AFA	1/1	2-6-8	0.0-0	0.0-0	0	0	0	1/0
vs NMSU	1/1	8-0-8	1.0-4	0.0-0	0	0	0	0/1
	GS/GS	U-A-T	TFL	Sack	INT		QH	F/R
WSU	1/0	2-3-5	0.0-0	0.0-0	0	0	0	0/0
at USC	1/0	0-1-1	0.0-0	0.0-0	0	0	0	0/0
ASU	1/0	2-2-4	2.0-6	1.0-2	0	0	0	0/0
AFA at BSU	1/0	0-0-0	0.0-0	0.0-0	0	0	0	0/0
at CSU	1/0	2-2-4	0.0-0	0.0-0	0	0	0	0/0
FS FS	1/0	2-7-9	0.0-0	0.0-0	0	0	1	0/0
SDSU	1/1	5-3-8	1.5-4	1.0-1	0	0	0	0/0
at WYO	1/1	4-4-8	0.5-0	0.0-0	0	0	0	0/0
UNM	0/0	0-0-0	0.0-0	0.0-0	0	0	0	0/0
at NEV	0/0	0-0-0	0.0-0	0.0-0	0	0	0	0/0
at BYU	1/0	0-0-0	0.0-0	0.0-0	0	0	0	0/0
UIDIU								E / D
		U-A-T	TFL	Sack	INT	PB	QH	F/R
2015 G	G/GS	U-A-T 0-0-0	TFL 0.0-0	Sack 0.0-0	INT 0	PB	QH 0	F/R 0/0
				Sack 0.0-0 0.0-0	0 0			0/0 0/0
2015 G	3/ GS	0-0-0	0.0-0	0.0-0	0	0	0	0/0
2015 G SUU at Utah	1/0 1/0 1/0 1/0 1/0 J, @FS	0-0-0 0-0-0 0-0-0	0.0-0 0.0-0 0.0-0	0.0-0 0.0-0 0.0-0	0 0 0	0 0	0 0	0/0 0/0 0/0



QUIN FICKLIN OL • 6-2 • 300 • SR-1L Mesa, Ariz. (Red Mountain HS) (BYU)

51

CAREER STATS - OFFENSIVE LINE										
Year	G/GS	Snp	Grd	Tch	Eff.	Ass.	KD			
2017	13/13	911	93	82	96	89	56			
2018	4/4	253	NA	NA	NA	NA	16			
TOTAL	17/17	1,64	93	82	96	89	72			

IOIAL	17/17	1,04	73	02	70	07	12
GAME-	BY-GA	ME - (OFFE	NSIVI	E LIN	E	
2018	G/GS	Snp	Grd	Tch	Eff.	Ass.	KD
at MSU	1/1	74	NA	NA	NA	NA	6
NMSU	1/1	65	NA	NA	NA	NA	3
TTU	1/1	50	NA	NA	NA	NA	3
AFA	1/1	64	NA	NA	NA	NA	4
at BYU	0/0	0	0	0	0	0	0
UNLV	0/0	0	0	0	0	0	0
at WYO	0/0	0	0	0	0	0	0
UNM	0/0	0	0	0	0	0	0
at UH	0/0	0	0	0	0	0	0
SJSU	0/0	0	0	0	0	0	0
at CSU	0/0	0	0	0	0	0	0
at BSU	0/0	0	0	0	0	0	0
2017	G/GS	Snp	Grd	Tch	Eff.	Ass.	KD
at WIS	1/1	73	87	81	93	88	3
ISU	1/1	72	94	85	97	99	6
at WF	1/1	68	81	82	96	85	5
at SJSU	1/1	83	91	90	97	85	6





54

55

BYU	1/1	76	88	82	100	86	3
CSU	1/1	65	81	72	96	85	4
WYO	1/1	80	84	82	95	86	11
at UNLV	1/1	77	92	90	100	95	2
BSU	1/1	64	88	82	96	95	2
at UNM	1/1	51	91	90	97	95	2
UH	1/1	53	88	82	90	95	5
at AFA	1/1	60	87	85	96	95	1
vs NMSU	1/1	89	84	82	95	86	6



JUSTUS TE'I LB · 6-3 · 235 · JR-2L Oceanside, Calif. (Mission Hills HS)

CAR	CAREER STATS - DEFENSE											
Year	G/GS	UA-AT-TT	TFL	Sack	INT	PB	FF	FR				
2016	12/4	6-9-15	2.0-9	1.5-8	0-0	1	0	0				
2017	12/5	12-25-37	0.5-0	0.0-0	0-0	1	2	2				
2018	2/0	1-9-10	1.5-3	0.0-0	0-0	0	0	0				
TOTAL	26/9	19-43-62	4.0-12	1.5-8	0-0	2	2	2				

CAREER HIGHS - DEFENSE Tackles: 7, at Air Force (11/25/17) TFL: 1.5, vs. Air Force (9/22/18) Sacks: 1.0, vs. Weber St. (9/1/16) PBU: 1, twice

FF: 2, at New Mexico (11/4/17) FR: 1, two times

FR: 1,	two times
QBH:	1, two times

GAME-	BV C	ABAE	NEEEN	ICE.				
	G/GS	U-A-T	TFL	Sack	INT	DR	QH	F/R
at MSU	1/0	0- A -1	0.0-0	0,0-0	0	0	0	0/0
NMSU	0/0	0-0-0	0.0-0	0.0-0	0	0	0	0/0
TTU	0/0	0-0-0	0.0-0	0.0-0	0	0	0	0/0
AFA	1/0	1-5-6	1.5-3	0.0-0	0	0	0	0/0
at BYU	0/0	0-0-0	0.0-0	0.0-0	0	0	0	0/0
UNLV	0/0	0-0-0	0.0-0	0.0-0	0	0	0	0/0
at WYO	0/0	0-0-0	0.0-0	0.0-0	0	0	0	0/0
UNM	0/0	0-0-0	0.0-0	0.0-0	0	0	0	0/0
at UH	0/0	0-0-0	0.0-0	0.0-0	0	0	0	0/0
SJSU	0/0	0-0-0	0.0-0	0.0-0	0	0	0	0/0
at CSU	0/0	0-0-0	0.0-0	0.0-0	0	0	0	0/0
at BSU	0/0	0-0-0	0.0-0	0.0-0	0	0	0	0/0
	G/GS	U-A-T	TFL	Sack	INT		QH	F/R
at WIS	0/0	0-0-0	0.0-0	0.0-0	0	0	0	0/0
ISU	1/0	1-1-2	0.0-0	0.0-0	0	0	0	0/0
at WF	1/1	1-4-5	0.0-0	0.0-0	0	0	0	0/0
at SJSU	1/0	0-2-2	0.0-0	0.0-0	0	0	0	0/0
BYU	1/0	2-2-4	0.0-0	0.0-0	0	0	0	0/0
CSU	1/0	2-3-5	0.0-0	0.0-0	0	0	0	0/0
WYO	1/0	0-0-0	0.0-0	0.0-0	0	0	0	0/0
at UNLV	1/0	0-1-1	0.0-0	0.0-0	0	0	0	0/0
BSU	1/0	0-4-4	0.0-0	0.0-0	0	0	0	0/0
at UNM	1/1	2-0-2	0.0-0	0.0-0	0	0	0	2/1
UH	1/0	1-2-3	0.5-0	0.0-0	0	0	1	0/1
at AFA	1/1	1-6-7	0.0-0	0.0-0	0	0	0	0/0
vs NMSU	1/1	2-0-2	0.0-0	0.0-0	0	1	0	0/0
2016	G/GS	U-A-T	TFL	Sack	INT	PB	QH	F/R
WSU	1/0	2-1-3	1.0-6	1.0-6	0	0	0	0/0
at USC	1/0	1-1-2	0.0-0	0.0-0	0	1	0	0/0
ASU	1/0	0-1-1	0.5-2	0.5-2	0	0	0	0/0
AFA	1/0	0-1-1	0.0-0	0.0-0	0	0	0	0/0
at BSU	1/0	0-0-0	0.0-0	0.0-0	0	0	0	0/0
at CSU	1/0	0-0-0	0.0-0	0.0-0	0	0	1	0/0
FS	1/0	0-0-0	0.0-0	0.0-0	0	0	0	0/0
SDSU	1/0	0-0-0	0.0-0	0.0-0	0	0	0	0/0
at WYO	1/1	0-3-3	0.5-1	0.0-0	0	0	0	0/0
UNM	1/1	0-1-1	0.0-0	0.0-0	0	0	0	0/0
at NEV	1/1	0-1-1	0.0-0	0.0-0	0	0	0	0/0
at BYU	1/1	3-0-3	0.0-0	0.0-0	0	0	0	0/0



SEAN TAYLOR
OL · 6-5 · 300 · SR-1L
Vallejo, Calif.
(Valley HS)
(Laney College)

CAREER STATS - OFFENSIVE LINE										
Year	G/GS	Snp	Grd	Tch	Eff.	Ass.	KD			
2017	11/11	599	84	79	90	86	29			
2018	4/4	234	NA	NA	NA	NA	12			
TOTAL	15/15	833	84	79	90	86	41			

4 3 4 1 0
3 4 1 0 0
4 1 0 0
1 0 0
0
0
0
0
0
0
0
0
KD
2
5
2
2
0
0
0
7
4
2
3
0
2



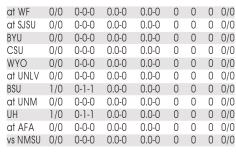
BRADEN HARRIS LB · 6-2 · 230 · JR-SQ Gunnison, Utah (Gunnison Valley HS)

CAR	CAREER STATS - DEFENSE											
Year	G/GS	UA-AT-TT	TFL	Sack	INT	PB	FF	FR				
2016	0/0	0-0-0	0.0-0	0.0-0	0-0	0	0	0				
2017	3/0	0-2-2	0.0-0	0.0-0	0-0	0	0	0				
2018	2/0	1-2-3	0.5-5	0.0-0	0-0	0	0	0				
TOTAL	5/0	1-4-5	0.5-5	0.0-0	0-0	0	0	0				

CAREER HIGHS - DEFENSE

Tackles: 2, vs. New Mexico State (9/8/18) TFLs: 0.5, vs. Tennessee Tech (9/13/18)

GAME	-BY-G	AME	DEFEN	SE				
2018	G/GS	U-A-T	TFL	Sack	INT	PB	QH	F/R
at MSU	0/0	0-0-0	0.0-0	0.0-0	0	0	0	0/0
NMSU	1/0	1-1-2	0.0-0	0.0-0	0	0	0	0/0
TTU	1/0	0-1-1	0.5-5	0.0-0	0	0	0	0/0
AFA	0/0	0-0-0	0.0-0	0.0-0	0	0	0	0/0
at BYU	0/0	0-0-0	0.0-0	0.0-0	0	0	0	0/0
UNLV	0/0	0-0-0	0.0-0	0.0-0	0	0	0	0/0
at WYC	0/0	0-0-0	0.0-0	0.0-0	0	0	0	0/0
UNM	0/0	0-0-0	0.0-0	0.0-0	0	0	0	0/0
at UH	0/0	0-0-0	0.0-0	0.0-0	0	0	0	0/0
SJSU	0/0	0-0-0	0.0-0	0.0-0	0	0	0	0/0
at CSU	0/0	0-0-0	0.0-0	0.0-0	0	0	0	0/0
at BSU	0/0	0-0-0	0.0-0	0.0-0	0	0	0	0/0
2017	G/GS	U-A-T	TFL	Sack	INT	PB	QH	F/R
at WIS	0/0	0-0-0	0.0-0	0.0-0	0	0	0	0/0
ISU	1/0	0-0-0	0.0-0	0.0-0	0	0	0	0/0





ERIC MUNOZ LB • 6-1 • 220 • JR-TR Belvidere, III. (Belvidere HS) (San Diego Mesa CC)

 CAREER STATS - DEFENSE

 Year
 G/GS
 UA-AT-IT
 TFL
 Sack
 INT
 PB
 FF
 FR

 2018
 1/0
 0-5-5
 0.5-0
 0.0-0
 0-0
 0
 0
 0

CAREER HIGHS - DEFENSE Tackles: 5, vs. Tennessee Tech (9/13/18) TFLs: 0.5, vs. Tennessee Tech (9/13/18)

GAME	-BY-G	AME	DEFEN	ISE				
2018	G/GS	U-A-T	TFL	Sack	INT	PB	QH	F/R
at MSU	0/0	0-0-0	0.0-0	0.0-0	0	0	0	0/0
NMSU	0/0	0-0-0	0.0-0	0.0-0	0	0	0	0/0
TTU	1/0	0-5-5	0.5-0	0.0-0	0	0	0	0/0
AFA	0/0	0-0-0	0.0-0	0.0-0	0	0	0	0/0
at BYU	0/0	0-0-0	0.0-0	0.0-0	0	0	0	0/0
UNLV	0/0	0-0-0	0.0-0	0.0-0	0	0	0	0/0
at WYO	0/0	0-0-0	0.0-0	0.0-0	0	0	0	0/0
UNM	0/0	0-0-0	0.0-0	0.0-0	0	0	0	0/0
at UH	0/0	0-0-0	0.0-0	0.0-0	0	0	0	0/0
SJSU	0/0	0-0-0	0.0-0	0.0-0	0	0	0	0/0
at CSU	0/0	0-0-0	0.0-0	0.0-0	0	0	0	0/0
at BSU	0/0	0-0-0	0.0-0	0.0-0	0	0	0	0/0



53

ADEWALE ADEOYE
DE • 6-3 • 275 • SR-2L
St. Louis, Mo.
(Ritenour HS)

CADI	EED 6	TATS - D	HHH	Jee				
Year	G/GS	UA-AT-TT	TFL	Sack	INT	PB	FF	FR
2015	0/0	0-0-0	0.0-0	0.0-0	0-0	0	0	0
2016	7/0	0-2-2	0.0-0	0.0-0	0-0	0	0	0
2017	13/6	18-25-43	4.5-8	1.0-4	0-0	0	1	0
2018	4/3	7-12-19	1.5-4	0.0-0	0-0	0	0	2
TOTAL	24/9	25-39-64	6.0-12	1.0-4	0-0	0	1	2

CAREER HIGHS - DEFENSE
Tackles: 7, vs. Air Force (9/22/18)
TFLs: 1.5, vs. New Mexico State (9/8/18)
Sacks: 1, vs. Idaho State (9/7/17)
FF: 1, vs Hawai'i (11/18/17)
FR: 2, vs. New Mexico State (9/8/18)
QBH: 1, vs. Tennessee Tech (9/13/18)

GAME	-BY-C	AME	DEFE	ISE				
2018	G/GS	U-A-T	TFL	Sack	INT	PB	QH	F/R
at MSU	1/1	1-5-6	0.0-0	0.0-0	0	0	0	0/0
NMSU	1/1	3-3-6	1.5-4	0.0-0	0	0	0	0/2
TTU	1/1	0-0-0	0.0-0	0.0-0	0	0	1	0/0
AFA	1/1	3-4-7	0.0-0	0.0-0	0	0	0	0/0
at BYU	0/0	0-0-0	0.0-0	0.0-0	0	0	0	0/0
UNLV	0/0	0-0-0	0.0-0	0.0-0	0	0	0	0/0
at WYO	0/0	0-0-0	0.0-0	0.0-0	0	0	0	0/0
UNM	0/0	0-0-0	0.0-0	0.0-0	0	0	0	0/0
at UH	0/0	0-0-0	0.0-0	0.0-0	0	0	0	0/0
SJSU	0/0	0-0-0	0.0-0	0.0-0	0	0	0	0/0
at CSU	0/0	0-0-0	0.0-0	0.0-0	0	0	0	0/0
at BSU	0/0	0-0-0	0.0-0	0.0-0	0	0	0	0/0





2017	G/GS	U-A-T	TFL	Sack	INT	PB	QH	F/R
at WIS	1/0	0-2-2	0.0-0	0.0-0	0	0	0	0/0
ISU	1/1	1-3-4	1.0-4	1.0-4	0	0	0	0/0
at WF	1/1	4-1-5	1.0-1	0.0-0	0	0	0	0/0
at SJSU	1/1	0-2-2	0.0-0	0.0-0	0	0	0	0/0
BYU	1/1	0-3-3	0.5-1	0.0-0	0	0	0	0/0
CSU	1/1	0-1-1	0.0-0	0.0-0	0	0	0	0/0
WYO	1/1	0-2-2	0.0-0	0.0-0	0	0	0	0/0
at UNLV	1/1	1-3-4	0.0-0	0.0-0	0	0	0	0/0
BSU	1/0	1-3-4	1.0-1	0.0-0	0	0	0	0/0
at UNM	1/0	2-1-3	0.0-0	0.0-0	0	0	0	0/0
UH	1/0	5-1-6	0.0-0	0.0-0	0	0	1	1/0
at AFA	1/0	1-3-4	0.0-0	0.0-0	0	0	0	0/0
vs NMSU	J 1/0	0-0-0	0.0-0	0.0-0	0	0	0	0/0
2016	G/GS	U-A-T	TFL	Sack	INT	РВ	QH	F/R
2016 WSU	G/GS	U-A-T 0-0-0	TFL 0.0-0	Sack 0.0-0	INT 0	PB	QH 0	F/R 0/0
WSU	1/0	0-0-0	0.0-0	0.0-0	0	0	0	0/0
WSU at USC	1/0	0-0-0 0-0-0	0.0-0	0.0-0	0	0	0	0/0
WSU at USC ASU	1/0 0/0 0/0	0-0-0 0-0-0 0-0-0	0.0-0 0.0-0 0.0-0	0.0-0 0.0-0 0.0-0	0 0	0 0	0 0	0/0 0/0 0/0
WSU at USC ASU AFA	1/0 0/0 0/0 1/0	0-0-0 0-0-0 0-0-0 0-1-1	0.0-0 0.0-0 0.0-0 0.0-0	0.0-0 0.0-0 0.0-0 0.0-0	0 0 0 0	0 0 0	0 0 0	0/0 0/0 0/0 0/0 0/0
WSU at USC ASU AFA at BSU	1/0 0/0 0/0 1/0 0/0	0-0-0 0-0-0 0-0-0 0-1-1 0-0-0	0.0-0 0.0-0 0.0-0 0.0-0 0.0-0	0.0-0 0.0-0 0.0-0 0.0-0 0.0-0	0 0 0 0	0 0 0 0	0 0 0 0	0/0 0/0 0/0 0/0 0/0
WSU at USC ASU AFA at BSU at CSU	1/0 0/0 0/0 1/0 0/0 0/0	0-0-0 0-0-0 0-0-0 0-1-1 0-0-0 0-0-0	0.0-0 0.0-0 0.0-0 0.0-0 0.0-0	0.0-0 0.0-0 0.0-0 0.0-0 0.0-0	0 0 0 0 0	0 0 0 0 0	0 0 0 0 0	0/0 0/0 0/0 0/0 0/0 0/0
WSU at USC ASU AFA at BSU at CSU FS	1/0 0/0 0/0 1/0 0/0 0/0 0/0 0/0	0-0-0 0-0-0 0-0-0 0-1-1 0-0-0 0-0-0	0.0-0 0.0-0 0.0-0 0.0-0 0.0-0 0.0-0	0.0-0 0.0-0 0.0-0 0.0-0 0.0-0 0.0-0	0 0 0 0 0	0 0 0 0 0	0 0 0 0 0	0/0 0/0 0/0 0/0 0/0 0/0 0/0
WSU at USC ASU AFA at BSU at CSU FS SDSU	1/0 0/0 0/0 1/0 0/0 0/0 0/0 0/0	0-0-0 0-0-0 0-0-0 0-1-1 0-0-0 0-0-0 0-0-0 0-1-1	0.0-0 0.0-0 0.0-0 0.0-0 0.0-0 0.0-0 0.0-0	0.0-0 0.0-0 0.0-0 0.0-0 0.0-0 0.0-0 0.0-0	0 0 0 0 0 0	0 0 0 0 0 0	0 0 0 0 0 0	0/0 0/0 0/0 0/0 0/0 0/0 0/0 0/0
WSU at USC ASU AFA at BSU at CSU FS SDSU at WYO	1/0 0/0 0/0 1/0 0/0 0/0 0/0 0/0 1/0	0-0-0 0-0-0 0-0-0 0-1-1 0-0-0 0-0-0 0-1-1 0-0-0	0.0-0 0.0-0 0.0-0 0.0-0 0.0-0 0.0-0 0.0-0 0.0-0	0.0-0 0.0-0 0.0-0 0.0-0 0.0-0 0.0-0 0.0-0 0.0-0	0 0 0 0 0 0 0	0 0 0 0 0 0	0 0 0 0 0 0	0/0 0/0 0/0 0/0 0/0 0/0 0/0 0/0 0/0
WSU at USC ASU AFA at BSU at CSU FS SDSU at WYO UNM	1/0 0/0 0/0 1/0 0/0 0/0 0/0 1/0 1/0	0-0-0 0-0-0 0-0-0 0-1-1 0-0-0 0-0-0 0-1-1 0-0-0 0-0-0	0.0-0 0.0-0 0.0-0 0.0-0 0.0-0 0.0-0 0.0-0 0.0-0 0.0-0	0.0-0 0.0-0 0.0-0 0.0-0 0.0-0 0.0-0 0.0-0 0.0-0	0 0 0 0 0 0 0	0 0 0 0 0 0 0	0 0 0 0 0 0 0	0/0 0/0 0/0 0/0 0/0 0/0 0/0 0/0 0/0 0/0



GASETOTO SCHUSTER 56 NG · 6-0 · 295 · SR-3L Long Beach, Calif. (Long Beach Poly HS)

CARE	EER S	STATS - I	DEFEN	ISE				
Year	G/GS	UA-AT-TT	TFL	Sack	INT	PB	FF	FR
2015	10/0	1-5-6	0.0-0	0.0-0	0-0	0	0	0
2016	11/0	3-15-18	0.0-0	0.0-0	0-0	0	0	0
2017	12/5	8-15-23	2.0-10	0.0-0	0-0	0	2	0
2018	2/0	0-0-0	0.0-0	0.0-0	0-0	0	0	0
TOTAL	35/5	12-35-47	2.0-10	0.0-0	0-0	0	2	Ō

CAREER HIGHS - DEFENSE

Tackles: 6, at Wake Forest (9/16/17)

TFLs: 1.0, two times FF: 1, two times

QBH: 1, vs. Idaho State (9/7/17)

GAME-			DEFEN					
	GS/GS	U-A-T	TFL	Sack	INT	PB		F/R
at MSU	1/0	0-0-0	0.0-0	0.0-0	0	0	0	0/0
NMSU	1/0	0-0-0	0.0-0	0.0-0	0	0	0	0/0
TTU	0/0	0-0-0	0.0-0	0.0-0	0	0	0	0/0
AFA	0/0	0-0-0	0.0-0	0.0-0	0	0	0	0/0
at BYU	0/0	0-0-0	0.0-0	0.0-0	0	0	0	0/0
UNLV	0/0	0-0-0	0.0-0	0.0-0	0	0	0	0/0
at WYO	0/0	0-0-0	0.0-0	0.0-0	0	0	0	0/0
UNM	0/0	0-0-0	0.0-0	0.0-0	0	0	0	0/0
at UH	0/0	0-0-0	0.0-0	0.0-0	0	0	0	0/0
SJSU	0/0	0-0-0	0.0-0	0.0-0	0	0	0	0/0
at CSU	0/0	0-0-0	0.0-0	0.0-0	0	0	0	0/0
at BSU	0/0	0-0-0	0.0-0	0.0-0	0	0	0	0/0
2017	e/GS	U-A-T	TFL	Sack	INT	РВ	QH	F/R
2017 at WIS	3/ GS	U-A-T 2-0-2	TFL 0.0-0	Sack 0.0-0	INT 0	PB	QH 0	F/R 0/0
at WIS	1/1	2-0-2	0.0-0	0.0-0	0	0	0	0/0
at WIS ISU	1/1	2-0-2 0-0-0	0.0-0	0.0-0	0	0	0	0/0
at WIS ISU at WF	1/1 1/1 1/1	2-0-2 0-0-0 4-2-6	0.0-0 0.0-0 0.0-0	0.0-0 0.0-0 0.0-0	0 0 0	0 0	0 1 0	0/0 0/0 1/0
at WIS ISU at WF at SJSU	1/1 1/1 1/1 1/1	2-0-2 0-0-0 4-2-6 1-1-2	0.0-0 0.0-0 0.0-0 1.0-4	0.0-0 0.0-0 0.0-0 0.0-0	0 0 0 0	0 0 0	0 1 0 0	0/0 0/0 1/0 0/0
at WIS ISU at WF at SJSU BYU	1/1 1/1 1/1 1/1 1/0	2-0-2 0-0-0 4-2-6 1-1-2 0-1-1	0.0-0 0.0-0 0.0-0 1.0-4 0.0-0	0.0-0 0.0-0 0.0-0 0.0-0 0.0-0	0 0 0 0	0 0 0 0	0 1 0 0	0/0 0/0 1/0 0/0 0/0
at WIS ISU at WF at SJSU BYU CSU	1/1 1/1 1/1 1/1 1/0 1/1	2-0-2 0-0-0 4-2-6 1-1-2 0-1-1 1-1-2	0.0-0 0.0-0 0.0-0 1.0-4 0.0-0 1.0-6	0.0-0 0.0-0 0.0-0 0.0-0 0.0-0	0 0 0 0 0	0 0 0 0	0 1 0 0 0	0/0 0/0 1/0 0/0 0/0 0/0 1/0
at WIS ISU at WF at SJSU BYU CSU WYO	1/1 1/1 1/1 1/1 1/0 1/1 1/0	2-0-2 0-0-0 4-2-6 1-1-2 0-1-1 1-1-2 0-1-1	0.0-0 0.0-0 1.0-4 0.0-0 1.0-6 0.0-0	0.0-0 0.0-0 0.0-0 0.0-0 0.0-0 0.0-0	0 0 0 0 0	0 0 0 0 0	0 1 0 0 0 0	0/0 0/0 1/0 0/0 0/0 1/0 0/0
at WIS ISU at WF at SJSU BYU CSU WYO at UNLV	1/1 1/1 1/1 1/1 1/0 1/1 1/0 1/0	2-0-2 0-0-0 4-2-6 1-1-2 0-1-1 1-1-2 0-1-1 0-1-1	0.0-0 0.0-0 0.0-0 1.0-4 0.0-0 1.0-6 0.0-0 0.0-0	0.0-0 0.0-0 0.0-0 0.0-0 0.0-0 0.0-0 0.0-0	0 0 0 0 0 0	0 0 0 0 0 0	0 1 0 0 0 0	0/0 0/0 1/0 0/0 0/0 1/0 0/0 0/0
at WIS ISU at WF at SJSU BYU CSU WYO at UNLV BSU	1/1 1/1 1/1 1/1 1/0 1/1 1/0 1/0 1/0	2-0-2 0-0-0 4-2-6 1-1-2 0-1-1 1-1-2 0-1-1 0-1-1	0.0-0 0.0-0 1.0-4 0.0-0 1.0-6 0.0-0 0.0-0 0.0-0	0.0-0 0.0-0 0.0-0 0.0-0 0.0-0 0.0-0 0.0-0 0.0-0	0 0 0 0 0 0 0	0 0 0 0 0 0	0 1 0 0 0 0 0	0/0 0/0 1/0 0/0 0/0 1/0 0/0 0/0 0/0
at WIS ISU at WF at SJSU BYU CSU WYO at UNLV BSU at UNM	1/1 1/1 1/1 1/1 1/0 1/1 1/0 1/0 1/0 1/0	2-0-2 0-0-0 4-2-6 1-1-2 0-1-1 1-1-2 0-1-1 0-1-1 0-1-1	0.0-0 0.0-0 1.0-4 0.0-0 1.0-6 0.0-0 0.0-0 0.0-0	0.0-0 0.0-0 0.0-0 0.0-0 0.0-0 0.0-0 0.0-0 0.0-0	0 0 0 0 0 0 0	0 0 0 0 0 0 0	0 1 0 0 0 0 0 0	0/0 0/0 1/0 0/0 0/0 1/0 0/0 0/0 0/0 0/0
at WIS ISU at WF at SJSU BYU CSU WYO at UNLV BSU at UNM UH	1/1 1/1 1/1 1/1 1/0 1/1 1/0 1/0 1/0 1/0	2-0-2 0-0-0 4-2-6 1-1-2 0-1-1 1-1-2 0-1-1 0-1-1 0-1-1 0-0-0	0.0-0 0.0-0 0.0-0 1.0-4 0.0-0 1.0-6 0.0-0 0.0-0 0.0-0 0.0-0	0.0-0 0.0-0 0.0-0 0.0-0 0.0-0 0.0-0 0.0-0 0.0-0 0.0-0	0 0 0 0 0 0 0 0	0 0 0 0 0 0 0	0 1 0 0 0 0 0 0	0/0 0/0 1/0 0/0 0/0 1/0 0/0 0/0 0/0 0/0

2016	G/GS	U-A-T	TFL	Sack	INT	PB	QH	F/R
WSU	1/0	0-3-3	0.0-0	0.0-0	0	0	0	0/0
at USC	1/0	1-1-2	0.0-0	0.0-0	0	0	0	0/0
ASU	1/0	0-0-0	0.0-0	0.0-0	0	0	0	0/0
AFA	1/0	0-3-3	0.0-0	0.0-0	0	0	0	0/0
at BSU	1/0	2-1-3	0.0-0	0.0-0	0	0	0	0/0
at CSU	1/0	0-1-1	0.0-0	0.0-0	0	0	0	0/0
FS	1/0	0-2-2	0.0-0	0.0-0	0	0	0	0/0
SDSU	1/0	0-0-0	0.0-0	0.0-0	0	0	0	0/0
at WYO	1/0	0-2-2	0.0-0	0.0-0	0	0	0	0/0
UNM	1/0	0-1-1	0.0-0	0.0-0	0	0	0	0/0
at NEV	0/0	0-0-0	0.0-0	0.0-0	0	0	0	0/0
at BYU	1/0	0-1-1	0.0-0	0.0-0	0	0	0	0/0
2015	G/GS	U-A-T	TFL	Sack	INT	PB	QH	F/R
2015 SUU	G/GS 1/0	U-A-T 0-0-0	TFL 0.0-0	Sack 0.0-0	INT 0	PB 0	QH	F/R 0/0
SUU	1/0	0-0-0	0.0-0	0.0-0	0	0	0	0/0
SUU at Utah	1/0	0-0-0 0-1-1	0.0-0	0.0-0	0	0	0	0/0
SUU at Utah at Wash	1/0 1/0 1 1/0	0-0-0 0-1-1 1-2-3	0.0-0 0.0-0 0.0-0	0.0-0 0.0-0 0.0-0	0 0	0 0	0 0	0/0 0/0 0/0
SUU at Utah at Wash CSU	1/0 1/0 1/0 1/0	0-0-0 0-1-1 1-2-3 0-1-1	0.0-0 0.0-0 0.0-0 0.0-0	0.0-0 0.0-0 0.0-0 0.0-0	0 0 0 0	0 0 0	0 0 0	0/0 0/0 0/0 0/0
SUU at Utah at Wash CSU at FS	1/0 1/0 1/0 1/0 1/0	0-0-0 0-1-1 1-2-3 0-1-1 0-0-0	0.0-0 0.0-0 0.0-0 0.0-0 0.0-0	0.0-0 0.0-0 0.0-0 0.0-0 0.0-0	0 0 0 0	0 0 0 0	0 0 0 0	0/0 0/0 0/0 0/0 0/0
SUU at Utah at Wash CSU at FS BSU	1/0 1/0 1/0 1/0 1/0 1/0	0-0-0 0-1-1 1-2-3 0-1-1 0-0-0 0-0-0	0.0-0 0.0-0 0.0-0 0.0-0 0.0-0	0.0-0 0.0-0 0.0-0 0.0-0 0.0-0 0.0-0	0 0 0 0 0	0 0 0 0	0 0 0 0 0	0/0 0/0 0/0 0/0 0/0 0/0 0/0
at Utah at Wash CSU at FS BSU at SDSU	1/0 1/0 1/0 1/0 1/0 1/0 1/0	0-0-0 0-1-1 1-2-3 0-1-1 0-0-0 0-0-0	0.0-0 0.0-0 0.0-0 0.0-0 0.0-0 0.0-0	0.0-0 0.0-0 0.0-0 0.0-0 0.0-0 0.0-0	0 0 0 0 0	0 0 0 0 0	0 0 0 0 0	0/0 0/0 0/0 0/0 0/0 0/0 0/0
SUU at Utah at Wash CSU at FS BSU at SDSU WYO	1/0 1/0 1/0 1/0 1/0 1/0 1/0 1/0	0-0-0 0-1-1 1-2-3 0-1-1 0-0-0 0-0-0 0-0-0 0-1-1	0.0-0 0.0-0 0.0-0 0.0-0 0.0-0 0.0-0 0.0-0	0.0-0 0.0-0 0.0-0 0.0-0 0.0-0 0.0-0 0.0-0	0 0 0 0 0 0	0 0 0 0 0 0	0 0 0 0 0 0	0/0 0/0 0/0 0/0 0/0 0/0 0/0 0/0
SUU at Utah at Wash CSU at FS BSU at SDSU WYO at AFA	1/0 1/0 1 1/0 1/0 1/0 1/0 1/0 1/0 1/0 1/0	0-0-0 0-1-1 1-2-3 0-1-1 0-0-0 0-0-0 0-0-0 0-1-1 0-0-0 0-0-0	0.0-0 0.0-0 0.0-0 0.0-0 0.0-0 0.0-0 0.0-0 0.0-0	0.0-0 0.0-0 0.0-0 0.0-0 0.0-0 0.0-0 0.0-0 0.0-0	0 0 0 0 0 0 0	0 0 0 0 0 0 0	0 0 0 0 0 0	0/0 0/0 0/0 0/0 0/0 0/0 0/0 0/0 0/0



SIOTAME ULUAVE
OL · 6-3 · 300 · SO-JC
Kahuku, Hawaii
(Kahuku HS)
(Snow College)

CAREER STATS - OFFENSIVE LINE							
Year	G/GS	Snp	Grd	Tch	Eff.	Ass.	KD
2018	1/0	8	NA	NA	NA	NA	1

GAME-	BY-GAI	ME - (OFFE	NSIVI	E LIN	E	
2018	G/GS	\$np	Grd	Tch	Eff.	Ass.	KD
at MSU	0/0	0	0	0	0	0	0
NMSU	0/0	0	NA	NA	NA	NA	0
TTU	1/0	8	NA	NA	NA	NA	1
AFA	0/0	0	0	0	0	0	0
at BYU	0/0	0	0	0	0	0	0
UNLV	0/0	0	0	0	0	0	0
at WYO	0/0	0	0	0	0	0	0
UNM	0/0	0	0	0	0	0	0
at UH	0/0	0	0	0	0	0	0
SJSU	0/0	0	0	0	0	0	0
at CSU	0/0	0	0	0	0	0	0
at BSU	0/0	0	0	0	0	0	0



BRANDON PADA
LS • 5-10 • 205 • SO-SQ
Glendale, Ariz.
(Mountain Ridge HS)

CAR	EER S	TATS - D	EFEN	ISE				
Year	G/GS	UA-AT-TT	TFL	Sack	INT	PB	FF	FR
2017	0/0	0-0-0	0.0-0	0.0-0	0-0	0	0	0
2018	4/0	0-0-0	0.0-0	0.0-0	0-0	0	0	0
TOTAL	4/0	0-0-0	0.0-0	0.0-0	0-0	0	0	0

GAME	-BY-G	AME	DEFEN	ISE				
2018	G/GS	U-A-T	TFL	Sack	INT	PB	QH	F/R
at MSU	1/0	0-0-0	0.0-0	0.0-0	0	0	0	0/0
NMSU	1/0	0-0-0	0.0-0	0.0-0	0	0	0	0/0
TTU	1/0	0-0-0	0.0-0	0.0-0	0	0	0	0/0
AFA	1/0	0-0-0	0.0-0	0.0-0	0	0	0	0/0
at BYU	0/0	0-0-0	0.0-0	0.0-0	0	0	0	0/0
UNLV	0/0	0-0-0	0.0-0	0.0-0	0	0	0	0/0
at WYO	0/0	0-0-0	0.0-0	0.0-0	0	0	0	0/0
UNM	0/0	0-0-0	0.0-0	0.0-0	0	0	0	0/0
at UH	0/0	0-0-0	0.0-0	0.0-0	0	0	0	0/0
SJSU	0/0	0-0-0	0.0-0	0.0-0	0	0	0	0/0
at CSU	0/0	0-0-0	0.0-0	0.0-0	0	0	0	0/0
at BSU	0/0	0-0-0	0.0-0	0.0-0	0	0	0	0/0



DEMYTRICK ALI'IFUA OL·6-3·310·\$0-1L San Leandro, Calif. (San Leandro HS)

CAREER STATS - OFFENSIVE LINE								
Year	G/GS	Snp	Grd	Tch	Eff.	Ass.	KD	
2017	13/1	399	79	71	91	88	20	
2018	4/0	125	NA	NA	NA	NA	7	
TOTAL	17/1	524	79	71	91	88	27	

GAME-E	BY-GA	ME - C	OFFE	ISIVI	E LIN	E	
2018	G/GS	Snp	Grd	Tch	Eff.	Ass.	KD
at MSU	1/0	40	NA	NA	NA	NA	2
NMSU	1/0	34	NA	NA	NA	NA	4
TTU	1/0	28	NA	NA	NA	NA	0
AFA	1/0	23	NA	NA	NA	NA	1
at BYU	0/0	0	0	0	0	0	0
UNLV	0/0	0	0	0	0	0	0
at WYO	0/0	0	0	0	0	0	0
UNM	0/0	0	0	0	0	0	0
at UH	0/0	0	0	0	0	0	0
SJSU	0/0	0	0	0	0	0	0
at CSU	0/0	0	0	0	0	0	0
at BSU	0/0	0	0	0	0	0	0
2017	G/GS	Snp	Grd	Tch	Eff.	Ass.	KD
at WIS	1/0	17	76	65	91	81	2
ISU	1/0	33	78	67	88	79	2
at WF	1/0	22	77	69	84	77	0
at SJSU	1/0	25	83	82	92	86	2
BYU	1/0	16	85	83	88	92	0
CSU	1/1	62	66	69	79	75	1
WYO	1/1	80	79	78	86	80	6
at UNLV	1/0	11	83	72	92	86	0
BSU	1/0	50	77	69	84	77	4
at UNM	1/0	15	75	77	82	76	0
UH	1/0	29	80	75	85	80	1
at AFA	1/0	9	82	76	83	82	0
vs NMSU	1/0	30	83	82	92	86	2



CONNOR COLES PK · 6-0 · 190 · SO-SQBozeman, Mont.
(Bozeman HS)

59

 CAREER STATS - SCORING

 Year
 PAT
 FG
 Total
 AVG/G

 2018
 2
 0
 2
 2.0

CAREER HIGHS - SCORINGPoints: 2, vs. Tennessee Tech (9/13/18)

CAREER	STATS .	· KICKO	FFS		
Year	GP	No.	Yds	Avg	TB
2017	2	3	165	55.0	0
2018	1	1	64	64.0	0
TOTAL	3	4	229	57.3	0

GAME-BY-GAME - KICKOFFS									
2018	No	Yds	Avg	TB	OB				
at MSU	0	0	0.0	0	0				
NMSU	0	0	0.0	0	0				
TTU	1	64	64.0	0	0				
AFA	0	0	0.0	0	00				
at BYU	0	0	0.0	0	0				
UNLV	0	0	0.0	0	0				
at WYO	0	0	0.0	0	0				
UNM	0	0	0.0	0	0				
at UH	0	0	0.0	0	0				
SJSU	0	0	0.0	0	0				
at CSU	0	0	0.0	0	0				
at BSU	0	0	0.0	0	0				





63

2017	No	Yds	Avg	TB	OB
at WIS	0	0	0.0	0	0
ISU	2	130	65.0	0	0
at WF	0	0	0.0	0	0
at SJSU	1	35	35.0	0	0
BYU	0	0	0.0	0	0
CSU	0	0	0.0	0	0
WYO	0	0	0.0	0	0
at UNLV	0	0	0.0	0	0
BSU	0	0	0.0	0	0
at UNM	0	0	0.0	0	0
UH	0	0	0.0	0	0
at AFA	0	0	0.0	0	0
vs NMSU	0	0	0.0	0	0



G/GS

2/0

Year

2018

NA NA NA

WYATT BOWLES OL • 6-4 • 280 • FR-HS	60
West Point, Utah (Syracuse HS)	

Eff. Ass.

NA Ω

62

at AFA

0-0 .000

vs NMSU 2-6 .333 0-0

20.0	2,0						
GAME-	BY-GA	ME - (OFFE	NSIVI	E LIN	E	
2018	G/GS	Snp	Grd	Tch	Eff.	Ass.	KD
at MSU	0/0	0	0	0	0	0	0
NMSU	1/0	7	NA	NA	NA	NA	0
TTU	1/0	7	NA	NA	NA	NA	0
AFA	0/0	0	0	0	0	0	0
at BYU	0/0	0	0	0	0	0	0
UNLV	0/0	0	0	0	0	0	0
at WYO	0/0	0	0	0	0	0	0
UNM	0/0	0	0	0	0	0	0
at UH	0/0	0	0	0	0	0	0
SJSU	0/0	0	0	0	0	0	0
at CSU	0/0	0	0	0	0	0	0
at BSU	0/0	0	0	0	0	0	0

Grd Tch

CAREER STATS - OFFENSIVE LINE

Snp

14



DOMINIK EBERLE PK • 6-2 • 195 • JR-1L Nuremberg, Germany (Redondo Union (CA) HS)

CARE	ER ST	ATS -	KIC	KING			
Year	FGM-A	PCT	1-19	20-29	30-39		
2016	3-5	.600	0-0	2-2	0-0	1-3	0-0
2017	18-24	.750	0-0	8-9	5-6	4-8	1-1
2018	8-8	1.000	0-0	1-1	2-2	2-2	3-3
TOTAL	29-37	.784	0-0	11-12	7-8	7-13	4-4

CAREER HIGHS - KICKING FG: 6, vs. New Mexico State (9/8/18)

FG Att: 6, two times

Long: 52, at San José State (9/23/17)

CAREER STATS - KICKOFFS							
Year	GP	No.	Yds	Avg	TB		
2016	4	1	43	43.0	0		
2017	13	73	4,405	60.3	38		
2018	4	33	2,059	62.4	23		
TOTAL	21	107	6,507	60.8	61		

CAREER ST	CAREER STATS - SCORING							
Year	PAT	FG	Total	AVG/G				
2016	0	3	9	3.0				
2017	47	18	101	7.8				
2018	23	8	47	13.7				
TOTAL	70	29	157	7.9				

CAREER HIGHS - SCORING

Points: 24, vs. New Mexico State (9/8/18)

GAME-B	V-G	AME	खल	ING			
-	M-A	PCT	1-19	20-29	30-39	40-49	50+
at MSU	1-1	1.000	0-0	0-0	0-0	1-1	0-0
NMSU	6-6	1.000	0-0	1-1	1-1	1-1	3-3
TTU	1-1	1.000	0-0	0-0]-]	0-0	0-0
AFA	0-0	.000	0-0	0-0	0-0	0-0	0-0
at BYU	0-0	.000	0-0	0-0	0-0	0-0	0-0
UNLV	0-0	.000	0-0	0-0	0-0	0-0	0-0
at WYO	0-0	.000	0-0	0-0	0-0	0-0	0-0
UNM	0-0	.000	0-0	0-0	0-0	0-0	0-0
at UH	0-0	.000	0-0	0-0	0-0	0-0	0-0
SJSU	0-0	.000	0-0	0-0	0-0	0-0	0-0
at CSU	0-0	.000	0-0	0-0	0-0	0-0	0-0
at BSU	0-0	.000	0-0	0-0	0-0	0-0	0-0
2017 FG	€M-A	PCT	1-19	20-29	30-39	40-49	50+
at WIS]-]	1.000	0-0			0-0	0-0
1011				1-1	0-0		
ISU at WE	2-2	1.000	0-0	1-1	0-0	1-1	0-0
at WF	2-2 1-1	1.000	0-0 0-0	1-1 0-0	0-0 1-1	1-1 0-0	0-0 0-0
at WF at SJSU	2-2 1-1 4-4	1.000 1.000 1.000	0-0 0-0 0-0	1-1 0-0 3-3	0-0 1-1 0-0	1-1 0-0 0-0	0-0 0-0 1-1
at WF at SJSU BYU	2-2 1-1 4-4 2-3	1.000 1.000 1.000 .667	0-0 0-0 0-0 0-0	1-1 0-0 3-3 0-0	0-0 1-1 0-0 2-3	1-1 0-0 0-0 0-0	0-0 0-0 1-1 0-0
at WF at SJSU BYU CSU	2-2 1-1 4-4 2-3 3-3	1.000 1.000 1.000 .667 1.000	0-0 0-0 0-0 0-0 0-0	1-1 0-0 3-3 0-0 0-0	0-0 1-1 0-0 2-3 1-1	1-1 0-0 0-0 0-0 2-2	0-0 0-0 1-1 0-0 0-0
at WF at SJSU BYU CSU WYO	2-2 1-1 4-4 2-3 3-3 0-0	1.000 1.000 1.000 .667 1.000 .000	0-0 0-0 0-0 0-0 0-0 0-0	1-1 0-0 3-3 0-0 0-0	0-0 1-1 0-0 2-3	1-1 0-0 0-0 0-0	0-0 0-0 1-1 0-0 0-0 0-0
at WF at SJSU BYU CSU WYO at UNLV	2-2 1-1 4-4 2-3 3-3 0-0 1-1	1.000 1.000 1.000 .667 1.000 .000	0-0 0-0 0-0 0-0 0-0 0-0	1-1 0-0 3-3 0-0 0-0 0-0	0-0 1-1 0-0 2-3 1-1 0-0 0-0	1-1 0-0 0-0 0-0 2-2 0-0 0-0	0-0 0-0 1-1 0-0 0-0 0-0
at WF at SJSU BYU CSU WYO at UNLV BSU	2-2 1-1 4-4 2-3 3-3 0-0	1.000 1.000 1.000 .667 1.000 .000	0-0 0-0 0-0 0-0 0-0 0-0	1-1 0-0 3-3 0-0 0-0	0-0 1-1 0-0 2-3 1-1 0-0	1-1 0-0 0-0 0-0 2-2 0-0	0-0 0-0 1-1 0-0 0-0 0-0
at WF at SJSU BYU CSU WYO at UNLV	2-2 1-1 4-4 2-3 3-3 0-0 1-1 0-0	1.000 1.000 1.000 .667 1.000 .000 1.000	0-0 0-0 0-0 0-0 0-0 0-0 0-0	1-1 0-0 3-3 0-0 0-0 0-0 1-1 0-0	0-0 1-1 0-0 2-3 1-1 0-0 0-0	1-1 0-0 0-0 0-0 2-2 0-0 0-0	0-0 0-0 1-1 0-0 0-0 0-0 0-0

2016	FGM-A	PCT	1-19	20-29	30-39	40-49	50+
WSU	0-0	.000	0-0	0-0	0-0	0-0	0-0
at USC	0-0	.000	0-0	0-0	0-0	0-0	0-0
ASU	0-0	.000	0-0	0-0	0-0	0-0	0-0
AFA	0-0	.000	0-0	0-0	0-0	0-0	0-0
at BSU	0-0	.000	0-0	0-0	0-0	0-0	0-0
at CSU	0-0	.000	0-0	0-0	0-0	0-0	0-0
FS	0-0	.000	0-0	0-0	0-0	0-0	0-0
SDSU	0-0	.000	0-0	0-0	0-0	0-0	0-0
at WYO	0-1	.000	0-0	0-0	0-0	0-1	0-0
UNM	0-0	.000	0-0	0-0	0-0	0-0	0-0
at NEV	3-3	1.000	0-0	2-2	0-0	1-1	0-0
at BYU	0-1	.000	0-0	0-0	0-0	0-1	0-0

0-0

0-0

0-1 2-2

0-0

0-0 0-0

0-3 0-0

GAME-BY-G	AME - KI	CKOEE	9		
2018	No	Yds	Avg	TB	ОВ
at MSU	6	372	62.0	2	0
NMSU	12	754	62.8	9	1
TTU	8	519	64.9	7	1
AFA	7	414	59.1	5	0
at BYU	0	0	0.0	0	0
UNLV	0	0	0.0	0	0
at WYO	0	0	0.0	0	0
UNM	0	0	0.0	0	0
at UH	0	0	0.0	0	0
SJSU	0	0	0.0	0	0
at CSU	0	0	0.0	0	0
at BSU	0	0	0.0	0	0
2017	No	Yds	Avg	TB	ОВ
at WIS	3	195	65.0	1	0
					_
ISU	8	517	64.6	5	0
ISU at WF	3	517 195	64.6 65.0	0	
at WF at SJSU	3 10	195 582	65.0 58.2	0	0 0 0
at WF at SJSU BYU	3 10 8	195	65.0 58.2 57.9	0 6 3	0 0 0
at WF at SJSU BYU CSU	3 10 8 2	195 582 463 115	65.0 58.2	0 6 3 2	0 0 0 0
at WF at SJSU BYU	3 10 8 2 6	195 582 463	65.0 58.2 57.9	0 6 3	0 0 0
at WF at SJSU BYU CSU	3 10 8 2 6 9	195 582 463 115 358 557	65.0 58.2 57.9 57.5 59.7 61.9	0 6 3 2 3 6	0 0 0 0 0
at WF at SJSU BYU CSU WYO at UNLV BSU	3 10 8 2 6 9	195 582 463 115 358 557	65.0 58.2 57.9 57.5 59.7 61.9 65.0	0 6 3 2 3 6 2	0 0 0 0 0 0
at WF at \$J\$U BYU C\$U WYO at UNLV B\$U at UNM	3 10 8 2 6 9 2 5	195 582 463 115 358 557 130 302	65.0 58.2 57.9 57.5 59.7 61.9 65.0 60.4	0 6 3 2 3 6 2 3	0 0 0 0 0 0 0
at WF at \$J\$U BYU C\$U WYO at UNLV B\$U at UNM UH	3 10 8 2 6 9 2 5 7	195 582 463 115 358 557 130 302 437	65.0 58.2 57.9 57.5 59.7 61.9 65.0 60.4 62.4	0 6 3 2 3 6 2 3 2	0 0 0 0 0 0 0
at WF at \$J\$U BYU C\$U WYO at UNLV B\$U at UNM UH at AFA	3 10 8 2 6 9 2 5 7	195 582 463 115 358 557 130 302 437 378	65.0 58.2 57.9 57.5 59.7 61.9 65.0 60.4 62.4 63.0	0 6 3 2 3 6 2 3 2 5	0 0 0 0 0 0 0 0
at WF at SJSU BYU CSU WYO at UNLV BSU at UNM UH	3 10 8 2 6 9 2 5 7	195 582 463 115 358 557 130 302 437	65.0 58.2 57.9 57.5 59.7 61.9 65.0 60.4 62.4	0 6 3 2 3 6 2 3 2	0 0 0 0 0 0 0
at WF at SJSU BYU CSU WYO at UNLV BSU at UNM UH at AFA	3 10 8 2 6 9 2 5 7	195 582 463 115 358 557 130 302 437 378	65.0 58.2 57.9 57.5 59.7 61.9 65.0 60.4 62.4 63.0	0 6 3 2 3 6 2 3 2 5	0 0 0 0 0 0 0 0
at WF at SJSU BYU CSU WYO at UNLV BSU at UNM UH at AFA vs NMSU	3 10 8 2 6 9 2 5 7 6	195 582 463 115 358 557 130 302 437 378 176	65.0 58.2 57.9 57.5 59.7 61.9 65.0 60.4 62.4 63.0 44.0	0 6 3 2 3 6 2 3 2 5	0 0 0 0 0 0 0 0 0

ASU	0	0	0.0	0	0
AFA	0	0	0.0	0	0
at BSU	0	0	0.0	0	0
at CSU	0	0	0.0	0	0
FS	0	0	0.0	0	0
SDSU	0	0	0.0	0	0
at WYO	0	0	0.0	0	0
UNM	0	0	0.0	0	0
at NEV	0	0	0.0	0	0
at BYU	0	0	0.0	0	0



TAYLOR HINTZE P/PK • 6-1 • 200 • JR-TR Sandy, Utah (Alta HS) (Weber State)

CAREER STATS - PUNTS Year GP No. Yds Avg LG 50+ 120 2018 12 519 43.2 4 67 3 3

CAREER HIGHS - PUNTS Punts: 6, vs. Air Force (9/22/18)

Avg: 48.3, vs. New Mexico State (9/8/18) Long: 67, vs. Air Force (9/22/18) 120: 2, vs. Air Force (9/22/18)

CAREER S	TATS - SCOR	ING		
Year	PAT	FG	Total	AVG/G
2018	1	Λ	1	1 0

CAREER HIGHS - SCORING

Points: 1,	vs. Tennes	see Te	ch (9/	13/18)		
	R STATS				A	TD
Year 2018	GP 3	No . 4			Avg 65.0	TB 3
	Y-GAME	- PUN	ITING			
2018		No.	Yds	Ava	LG	120

2018	No.	Yds	Avg	LG	120
at MSU	3	97	32.3	40	0
NMSU	3	145	48.3	50	1
TTU	0	0	0.0	0	0
AFA	6	266	46.2	67	2
at BYU	0	0	0.0	0	0
UNLV	0	0	0.0	0	0
at WYO	0	0	0.0	0	0
UNM	0	0	0.0	0	0
at UH	0	0	0.0	0	0
SJSU	0	0	0.0	0	0
at CSU	0	0	0.0	0	0
at BSU	0	0	0.0	0	0
CAME DV CA		CVOEL	<u>'C</u>		

GAME-BY-GAN	ΛΕ - KI	CKOFF	S		
2018	No	Yds	Avg	TB	OB
at MSU	0	0	0.0	0	0
NMSU	1	65	65.0	1	0
TTU	3	195	65.0	2	0
AFA	0	0	0.0	0	0
at BYU	0	0	0.0	0	0
UNLV	0	0	0.0	0	0
at WYO	0	0	0.0	0	0
UNM	0	0	0.0	0	0
at UH	0	0	0.0	0	0
SJSU	0	0	0.0	0	0
at CSU	0	0	0.0	0	0
at BSU	0	0	0.0	0	0



HENELI AVENDANO OL • 6-3 • 315 • FR-HS Sandy, Utah (Jordan HS)

CAREER STATS - OFFENSIVE LINE Year G/GS Grd Tch Eff. 2018 2/0 40 NA NA NA NA





GAME-I	BY-GA	ME - (OFFE	IVIZI	E LIN	E	
2018	G/GS	Snp	Grd	Tch	Eff.	Ass.	KD
at MSU	0/0	0	0	0	0	0	0
NMSU	1/0	17	NA	NA	NA	NA	0
TTU	1/0	23	NA	NA	NA	NA	0
AFA	0/0	0	0	0	0	0	0
at BYU	0/0	0	0	0	0	0	0
UNLV	0/0	0	0	0	0	0	0
at WYO	0/0	0	0	0	0	0	0
UNM	0/0	0	0	0	0	0	0
at UH	0/0	0	0	0	0	0	0
SJSU	0/0	0	0	0	0	0	0
at CSU	0/0	0	0	0	0	0	0
at BSU	0/0	0	0	0	0	0	0



KARTER SHAW OL • 6-3 • 285 • FR-HS South Jordan, Utah (Herriman HS)

65

CAREER STATS - OFFENSIVE LINE Year G/GS Snp Grd Tch Eff. Ass. KD 2018 2/0 27 NA NA NA NA

GAME-I	BY-GA	ME - C	OFFE	ISIVI	E LIN	E	
2018	G/GS	Snp	Grd	Tch	Eff.	Ass.	KD
at MSU	0/0	0	0	0	0	0	0
NMSU	1/0	7	NA	NA	NA	NA	0
TTU	1/0	20	NA	NA	NA	NA	1
AFA	0/0	0	0	0	0	0	0
at BYU	0/0	0	0	0	0	0	0
UNLV	0/0	0	0	0	0	0	0
at WYO	0/0	0	0	0	0	0	0
UNM	0/0	0	0	0	0	0	0
at UH	0/0	0	0	0	0	0	0
SJSU	0/0	0	0	0	0	0	0
at CSU	0/0	0	0	0	0	0	0
at BSU	0/0	0	0	0	0	0	0



G/GS

2/0

12/4

1/0

Year

2015

2016

2017

KJ ULUAVE OL • 6-4 • 300 • SR-1L Laie, Hawai'i (Kahuku HS)

> Grd Tch

> > 71 n/a n/a n/a

83

58 87

CAREER STATS - OFFENSIVE LINE

Snp

24

294

8

66

70 83 83 13

Eff. Ass.

38

50 1

	., .			٠,			
2018	0/0	0	0	0	0	0	0
TOTAL	15/4	326	71	79	61	67	14
GAME-	BY-GA	ME - (OFFE	NSIVI	E LIN	E	
2018	G/GS	Snp	Grd	Tch	Eff.	Ass.	KD
at MSU	0/0	0	0	0	0	0	0
NMSU	0/0	0	0	0	0	0	0
TTU	0/0	0	0	0	0	0	0
AFA	0/0	0	0	0	0	0	0
at BYU	0/0	0	0	0	0	0	0
UNLV	0/0	0	0	0	0	0	0
at WYO	0/0	0	0	0	0	0	0
UNM	0/0	0	0	0	0	0	0
at UH	0/0	0	0	0	0	0	0
SJSU	0/0	0	0	0	0	0	0
at CSU	0/0	0	0	0	0	0	0
at BSU	0/0	0	0	0	0	0	0
2017	G/GS	Snp	Grd	Tch	Eff.	Ass.	KD
at WIS	0/0	0	0	0	0	0	0
ISU	1/0	8	58	87	38	50	01

ai C00	0/0	U	0	0	0	U	U
at BSU	0/0	0	0	0	0	0	0
2017	G/GS	Snp	Grd	Tch	Eff.	Ass.	KD
at WIS	0/0	0	0	0	0	0	0
SU	1/0	8	58	87	38	50	01
at WF	0/0	0	0	0	0	0	0
at SJSU	0/0	0	0	0	0	0	0
3YU	0/0	0	0	0	0	0	0
CSU	0/0	0	0	0	0	0	0
NYO	0/0	0	0	0	0	0	0
3							

at UNLV	0/0	0	0	0	0	0	0
BSU	0/0	0	0	0	0	0	0
at UNM	0/0	0	0	0	0	0	0
UH	0/0	0	0	0	0	0	0
at AFA	0/0	0	0	0	0	0	0
vs NMSU	0/0	0	0	0	0	0	0
2016	G/GS	Snp	Grd	Tch	Eff.	Ass.	KD
WSU	1/0	5	67	n/a	80	80	1
at USC	1/0	3	89	67	100	100	0
ASU	1/0	n/a	n/a	n/a	n/a	n/a	n/a
AFA	1/0	n/a	n/a	n/a	n/a	n/a	n/a
at BSU	1/0	n/a	n/a	n/a	n/a	n/a	n/a
at CSU	1/0	n/a	n/a	n/a	n/a	n/a	n/a
FS	1/0	n/a	n/a	n/a	n/a	n/a	n/a
SDSU	1/0	27	78	70	70	78	2
at WYO	1/1	75	77	65	84	77	6
UNM	1/1	59	82	78	82	82	2
at NEV	1/1	68	78	70	82	78	1
at BYU	1/1	51	83	70	83	83	2
2015	G/GS	Snp	Grd	Tch	Eff.	Ass	KD
at FS	1/0	16	71	n/a	n/a	n/a	0
WYO	1/0	8	70	n/a	n/a	n/a	1
DNP: SUU AFA, NEV			ish, CS	U, BSU	@SDS	SU, UN	IM, @



CONNOR MEYERS 67 OL • 6-4 • 290 • SO-SQ McLean, Va. (McLean HS) (Southern Utah)

CAREER STATS - OFFENSIVE LINE G/GS Snp Grd Tch Eff. Ass. ΚD 2018 1/0 NA NA NA NA

GAME-	BY-GA	ME - C	OFFE	IVIZI	E LIN	E	
2018	G/GS	Snp	Grd	Tch	Eff.	Ass.	KD
at MSU	0/0	0	0	0	0	0	0
NMSU	0/0	0	0	0	0	0	0
TTU	1/0	8	NA	NA	NA	NA	0
AFA	0/0	0	0	0	0	0	0
at BYU	0/0	0	0	0	0	0	0
UNLV	0/0	0	0	0	0	0	0
at WYO	0/0	0	0	0	0	0	0
UNM	0/0	0	0	0	0	0	0
at UH	0/0	0	0	0	0	0	0
SJSU	0/0	0	0	0	0	0	0
at CSU	0/0	0	0	0	0	0	0
at BSU	0/0	0	0	0	0	0	0



KD

MORONI INIGUEZ 68 OL • 6-2 • 320 • JR-1L Kaysville, Utah (Davis HS) (Snow CC)

CAREER STATS - OFFENSIVE LINE Year G/GS Snp Grd Tch Eff. Ass. KD 13/13 739 2017 84 75 89 82 32 2018 2/0 23 NA NA NA NA TOTAL 15/13 762 84 75 89 82 33

GAME-	BY-GAI	ME - (OFFE	IVIZI	E LIN	E	
2018	G/GS	Snp	Grd	Tch	Eff.	Ass.	KD
at MSU	0/0	0	0	0	0	0	0
NMSU	0/0	0	0	0	0	0	0
TTU	1/0	8	NA	NA	NA	NA	1
AFA	1/0	15	NA	NA	NA	NA	0
at BYU	0/0	0	0	0	0	0	0
UNLV	0/0	0	0	0	0	0	0
at WYO	0/0	0	0	0	0	0	0
UNM	0/0	0	0	0	0	0	0
at UH	0/0	0	0	0	0	0	0
SJSU	0/0	0	0	0	0	0	0
at CSU	0/0	0	0	0	0	0	0
at BSU	0/0	0	0	0	0	0	0

2017	G/GS	Snp	Grd	Tch	Eff.	Ass.	KD
at WIS	1/1	63	76	69	79	79	0
ISU	1/1	53	82	75	85	85	7
at WF	1/1	55	74	65	80	78	2
at SJSU	1/1	85	83	71	90	87	6
BYU	1/1	80	88	80	85	86	1
CSU	1/1	62	75	70	80	77	4
WYO	1/1	80	78	70	85	86	5
at UNLV	1/1	68	83	81	90	87	1
BSU	1/1	20	74	65	80	78	1
at UNM	1/1	38	82	75	90	85	0
UH	1/1	39	88	80	90	80	2
at AFA	1/1	58	85	78	88	83	1
vs NMSU	1/1	55	74	65	80	78	2
WYO at UNLV BSU at UNM UH at AFA	1/1 1/1 1/1 1/1 1/1 1/1	80 68 20 38 39 58	78 83 74 82 88 85	70 81 65 75 80 78	85 90 80 90 90 88	86 87 78 85 80 83	5 1 1 0 2



at WYO

UNM

at UH

0/0

0/0

0/0

0

0

0

JAKE TEMPLETON OL • 6-2 • 305 • SR-SQ Boise, Idaho (Timberline HS) (Boise State)

69

0 0

0 0

CAREER STATS - OFFENSIVE LINE Year G/GS Snp Grd Tch Eff. Ass. KD 2017 1/0 67 58 72 72 0 2018 1/0 NA NA NA 0 NA TOTAL 2/0 67 58 72 72 0

CAREER STATS - DEFENSE Year G/GS UA-AT-TT TFL Sack INT PB FF FR 0-0-0 0.0-0 0-0 0 0 2016 3/0 0.0-0 GAME-BY-GAME - OFFENSIVE LINE 2018 G/GS Snp Grd Tch Eff. KD Ass. at MSU 0 NA NA 0 1/0 NA NA NMSU 0/0 0 0 N 0 0 0 TTU 0/0 0 0 0 0 0 0 AFA 0/0 0 0 0 0 0 0 at BYU 0/0 0 0 0 0 0 0 UNLV 0/0 0 0 0 0 0 0

> 0 0 0

0 0 0 0 0

0

SJSU 0/0 0 0 0 0 0 0 at CSU 0/0 0 n Ω n n 0 at BSU 0/0 0 0 0 0 0 0 KD 2017 G/GS Eff. Snp Grd Tch Ass. at WIS 0/0 0 0 0 0 0 0 ISU 1/0 7 67 58 72 72 0 at WF 0/0 0 0 0 0 0 0 at SJSU 0/0 0 0 0 0 0 0 BYU 0/0 0 0 0 0 0 0 CSU 0/0 Ω Ω N Ω Ω Ω WYO 0/0 0 at UNLV 0/0 0 0 0 0 0 0 BSU 0/0 0 0 0 0 0 0 at UNM 0/0 0 0 0 0 0 UH 0/0 0 0 0 0 0 0 at AFA 0/0 0 0 0 0 0 0

GAME	-BY-C	AME	DEFE	NSE				
2016	G/GS	U-A-T	TFL	Sack	INT	PB	QH	F/R
WSU	0/0	0-0-0	0.0-0	0.0-0	0	0	0	0/0
at USC	0/0	0-0-0	0.0-0	0.0-0	0	0	0	0/0
ASU	0/0	0-0-0	0.0-0	0.0-0	0	0	0	0/0
AFA	0/0	0-0-0	0.0-0	0.0-0	0	0	0	0/0
at BSU	0/0	0-0-0	0.0-0	0.0-0	0	0	0	0/0
at CSU	0/0	0-0-0	0.0-0	0.0-0	0	0	0	0/0
FS	0/0	0-0-0	0.0-0	0.0-0	0	0	0	0/0
SDSU	1/0	0-0-0	0.0-0	0.0-0	0	0	0	0/0
at WYC	0/0	0-0-0	0.0-0	0.0-0	0	0	0	0/0
UNM	1/0	0-0-0	0.0-0	0.0-0	0	0	0	0/0
at NEV	1/0	0-0-0	0.0-0	0.0-0	0	0	0	0/0
at BYU	0/0	0-0-0	0.0-0	0.0-0	0	0	0	0/0





77

78



ROB CASTANEDA
OL · 6-4 · 305 · SR-1L
Round Rock, Texas
(Round Rock HS)
(Ellsworth CC)

CAREER STATS - OFFENSIVE LINE											
Year	G/GS	Snp	Grd	Tch	Eff.	Ass.	KD				
2017	13/13	837	90	81	94	90	42				
2018	4/4	176	NA	NA	NA	NA	10				
TOTAL	17/17	1,013	90	81	94	90	52				

GAME-I	BY-GA	ME - (OFFE	NSIV	E LIN	E	
2018	G/GS	Snp	Grd	Tch	Eff.	Ass.	KD
at MSU	1/1	43	NA	NA	NA	NA	2
NMSU	1/1	52	NA	NA	NA	NA	3
TTU	1/1	42	NA	NA	NA	NA	4
AFA	1/1	39	NA	NA	NA	NA	1
at BYU	0/0	0	0	0	0	0	0
UNLV	0/0	0	0	0	0	0	0
at WYO	0/0	0	0	0	0	0	0
UNM	0/0	0	0	0	0	0	0
at UH	0/0	0	0	0	0	0	0
SJSU	0/0	0	0	0	0	0	0
at CSU	0/0	0	0	0	0	0	0
at BSU	0/0	0	0	0	0	0	0
2017	G/GS	Snp	Grd	Tch	Eff.	Ass.	KD
2017 at WIS	G/G\$	Snp 59	Grd 71	Tch 54	Eff. 83	Ass. 77	KD
							2
at WIS	1/1	59	71	54	83	77	2
at WIS ISU	1/1	59 45	71 91	54 87	83 100	77 96	2 4 2 5
at WIS ISU at WF	1/1 1/1 1/1	59 45 46	71 91 66	54 87 52	83 100 75	77 96 70	2 4 2
at WIS ISU at WF at SJSU	1/1 1/1 1/1 1/1	59 45 46 75	71 91 66 97	54 87 52 89	83 100 75 98	77 96 70 95	2 4 2 5
at WIS ISU at WF at SJSU BYU	1/1 1/1 1/1 1/1 1/1	59 45 46 75 73	71 91 66 97 95	54 87 52 89 89	83 100 75 98 100	77 96 70 95 91	2 4 2 5 4
at WIS ISU at WF at SJSU BYU CSU	1/1 1/1 1/1 1/1 1/1 1/1	59 45 46 75 73 65	71 91 66 97 95 76	54 87 52 89 89 70	83 100 75 98 100 80	77 96 70 95 91 78	2 4 2 5 4
at WIS ISU at WF at SJSU BYU CSU WYO	1/1 1/1 1/1 1/1 1/1 1/1 1/1	59 45 46 75 73 65 80	71 91 66 97 95 76	54 87 52 89 89 70 77	83 100 75 98 100 80 85	77 96 70 95 91 78 81	2 4 2 5 4 1 3
at WIS ISU at WF at SJSU BYU CSU WYO at UNLV	1/1 1/1 1/1 1/1 1/1 1/1 1/1 1/1	59 45 46 75 73 65 80 77	71 91 66 97 95 76 79 87	54 87 52 89 89 70 77	83 100 75 98 100 80 85 98	77 96 70 95 91 78 81 85	2 4 2 5 4 1 3 4
at WIS ISU at WF at SJSU BYU CSU WYO at UNLV BSU	1/1 1/1 1/1 1/1 1/1 1/1 1/1 1/1	59 45 46 75 73 65 80 77 64	71 91 66 97 95 76 79 87	54 87 52 89 89 70 77 79	83 100 75 98 100 80 85 98 75	77 96 70 95 91 78 81 85 70	2 4 2 5 4 1 3 4
at WIS ISU at WF at SJSU BYU CSU WYO at UNLV BSU at UNM	1/1 1/1 1/1 1/1 1/1 1/1 1/1 1/1 1/1	59 45 46 75 73 65 80 77 64 49	71 91 66 97 95 76 79 87 76 84	54 87 52 89 89 70 77 79 72	83 100 75 98 100 80 85 98 75 88	77 96 70 95 91 78 81 85 70 85	2 4 2 5 4 1 3 4 4



ALFRED EDWARDS
OL · 6-7 · 310 · FR-RS
Redlands, Calif.
(Redlands Senior HS)

CAREER STATS - OFFENSIVE LINE									
Year	G/GS	Snp	Grd	Tch	Eff.	Ass.	KD		
2018	4/4	233	NA	NA	NA	NA	4		

GAME-I	BY-GA	ME - C	OFFE	NSIVI	E LIN	E	
2018	G/GS	Snp	Grd	Tch	Eff.	Ass.	KD
at MSU	1/1	68	NA	NA	NA	NA	2
NMSU	1/1	51	NA	NA	NA	NA	1
TTU	1/1	50	NA	NA	NA	NA	0
AFA	1/1	64	NA	NA	NA	NA	1
at BYU	0/0	0	0	0	0	0	0
UNLV	0/0	0	0	0	0	0	0
at WYO	0/0	0	0	0	0	0	0
UNM	0/0	0	0	0	0	0	0
at UH	0/0	0	0	0	0	0	0
SJSU	0/0	0	0	0	0	0	0
at CSU	0/0	0	0	0	0	0	0
at BSU	0/0	0	0	0	0	0	0



CHANDLER DOLPHIN 74 OL · 6-3 · 305 · FR-RS Sandy, Utah (Alta HS)

CAREER STATS - OFFENSIVE LINE									
Year	G/GS	Snp	Grd	Tch	Eff.	Ass.	KD		
2018	1/0	8	NA	NA	NA	NA	2		

GAME-	BY-GAI	ME - (OFFE	ISIV	LIN	E	
2018	G/GS	Snp	Grd	Tch	Eff.	Ass.	KD
at MSU	0/0	0	0	0	0	0	0
NMSU	0/0	0	0	0	0	0	0
TTU	1/0	8	NA	NA	NA	NA	2
AFA	0/0	0	0	0	0	0	0
at BYU	0/0	0	0	0	0	0	0
UNLV	0/0	0	0	0	0	0	0
at WYO	0/0	0	0	0	0	0	0
UNM	0/0	0	0	0	0	0	0
at UH	0/0	0	0	0	0	0	0
SJSU	0/0	0	0	0	0	0	0
at CSU	0/0	0	0	0	0	0	0
at BSU	0/0	0	0	0	0	0	0



TY SHAW
OL · 6-4 · 300 · SO-1L
South Jordan, Utah
(Herriman HS)

CAREER STATS - OFFENSIVE LINE										
Year	G/GS	Snp	Grd	Tch	Eff.	Ass.	KD			
2017	6/0	97	71	41	84	74	9			
2018	2/0	14	NA	NA	NA	NA	0			
TOTAL	8/0	111	71	41	84	74	9			

	-, -						-
GAME-I	BY-GAI	ME - (OFFE	VSIV	E LIN	E	
2018	G/GS	Snp	Grd	Tch	Eff.	Ass.	KD
at MSU	0/0	0	0	0	0	0	0
NMSU	1/0	10	NA	NA	NA	NA	0
TTU	1/0	4	NA	NA	NA	NA	0
AFA	0/0	0	0	0	0	0	0
at BYU	0/0	0	0	0	0	0	0
UNLV	0/0	0	0	0	0	0	0
at WYO	0/0	0	0	0	0	0	0
UNM	0/0	0	0	0	0	0	0
at UH	0/0	0	0	0	0	0	0
SJSU	0/0	0	0	0	0	0	0
at CSU	0/0	0	0	0	0	0	0
at BSU	0/0	0	0	0	0	0	0
GI DOU	0/0	Ü	0	•	•		
2017	G/GS	Snp	Grd	Tch	Eff.	Ass.	KD
		-	_	_	_	_	-
2017	G/GS	Snp	Grd	Tch	Eff.	Ass.	KD 0 5
2017 at WIS	G/GS 1/0	Snp 7	Grd 71	Tch 31	Eff. 100	Ass. 83	KD
2017 at WIS ISU at WF at SJSU	G/GS 1/0 1/0 1/0 1/0	\$np 7 32 13 33	Grd 71 82 70 61	Tch 31 78 70 46	Eff. 100 84 77 73	Ass. 83 84 63 64	KD 0 5 2
2017 at WIS ISU at WF at SJSU BYU	G/GS 1/0 1/0 1/0 1/0 1/0 0/0	\$np 7 32 13	Grd 71 82 70 61	70 46 0	Eff. 100 84 77 73 0	Ass. 83 84 63 64 0	KD 0 5 2 0
2017 at WIS ISU at WF at SJSU BYU CSU	G/G\$ 1/0 1/0 1/0 1/0 0/0 1/0	\$np 7 32 13 33 0 6	Grd 71 82 70 61 0 70	70 46 0 70	Eff. 100 84 77 73 0 77	Ass. 83 84 63 64 0 75	KD 0 5 2 0 1
at WIS ISU at WF at SJSU BYU CSU WYO	G/GS 1/0 1/0 1/0 1/0 0/0 1/0 0/0	\$np 7 32 13 33 0 6	Grd 71 82 70 61 0 70	Tch 31 78 70 46 0 70 0	Eff. 100 84 77 73 0 77 0	Ass. 83 84 63 64 0 75	KD 0 5 2 0 0 1
at WIS ISU at WF at SJSU BYU CSU WYO at UNLV	G/GS 1/0 1/0 1/0 1/0 0/0 1/0 0/0 0/0	\$np 7 32 13 33 0 6 0 0	Grd 71 82 70 61 0 70 0	Tch 31 78 70 46 0 70 0 0	Eff. 100 84 77 73 0 77 0 0	Ass. 83 84 63 64 0 75 0	KD 0 5 2 0 0 1 0 0 0
at WIS ISU at WF at SJSU BYU CSU WYO at UNLV BSU	G/GS 1/0 1/0 1/0 1/0 0/0 1/0 0/0 0/0 0/0 0/0	\$np 7 32 13 33 0 6 0 0	Grd 71 82 70 61 0 70 0 0 0	Tch 31 78 70 46 0 70 0 0	Eff. 100 84 77 73 0 77 0 0 0 0	Ass. 83 84 63 64 0 75 0 0	KD 0 5 2 0 0 1 0 0 0 0
at WIS ISU at WF at SJSU BYU CSU WYO at UNLV BSU at UNM	G/GS 1/0 1/0 1/0 1/0 0/0 1/0 0/0 0/0 0/0 0/0	\$np 7 32 13 33 0 6 0 0 0	Grd 71 82 70 61 0 70 0 0 0 0 0	Tch 31 78 70 46 0 70 0 0 0	Eff. 100 84 77 73 0 77 0 0 0 0 0	Ass. 83 84 63 64 0 75 0 0	KD 0 5 2 0 0 1 1 0 0 0 0 0
at WIS ISU at WF at SJSU BYU CSU WYO at UNLV BSU at UNM UH	G/GS 1/0 1/0 1/0 1/0 0/0 1/0 0/0 0/0 0/0 0/0	\$np 7 32 13 33 0 6 0 0 0 0 6	Grd 71 82 70 61 0 70 0 0 0 0 75	Tch 31 78 70 46 0 70 0 0 0 70 70	Eff. 100 84 77 73 0 77 0 0 0 0	Ass. 83 84 63 64 0 75 0 0 80	KD 0 5 2 0 0 1 0 0 0 1
at WIS ISU at WF at SJSU BYU CSU WYO at UNLV BSU at UNM	G/GS 1/0 1/0 1/0 1/0 0/0 1/0 0/0 0/0 0/0 0/0	\$np 7 32 13 33 0 6 0 0 0	Grd 71 82 70 61 0 70 0 0 0 0 0	Tch 31 78 70 46 0 70 0 0 0	Eff. 100 84 77 73 0 77 0 0 0 0 0	Ass. 83 84 63 64 0 75 0 0	KD 0 5 2 0 0 1 1 0 0 0 0 0



ROMAN ANDRUS
OL · 6-4 · 310 · SR-1L
El Dorado Hills, Calif.
(Oakridge HS)
(Snow CC)

CARE	CAREER STATS - OFFENSIVE LINE										
Year	G/GS	Snp	Grd	Tch	Eff.	Ass.	KD				
2017	13/13	880	91	84	94	92	33				
2018	4/4	248	NA	NA	NA	NA	5				
TOTAL	17/17	1,128	91	84	94	92	38				

GAME-BY-GAME - OFFENSIVE LINE							
2018	G/GS	Snp	Grd	Tch	Eff.	Ass.	KD
at MSU	1/1	75	NA	NA	NA	NA	2
NMSU	1/1	66	NA	NA	NA	NA	3
TTU	1/1	43	NA	NA	NA	NA	0
AFA	1/1	64	NA	NA	NA	NA	0
at BYU	0/0	0	0	0	0	0	0
UNLV	0/0	0	0	0	0	0	0
at WYO	0/0	0	0	0	0	0	0
UNM	0/0	0	0	0	0	0	0

at UH	0/0	0	0	0	0	0	0
SJSU	0/0	0	0	0	0	0	0
at CSU	0/0	0	0	0	0	0	0
at BSU	0/0	0	0	0	0	0	0
2017	G/GS	Snp	Grd	Tch	Eff.	Ass.	KD
at WIS	1/1	72	78	86	86	83	3
ISU	1/1	63	94	80	93	95	2
at WF	1/1	63	71	73	76	75	1
at SJSU	1/1	83	90	90	100	95	3
BYU	1/1	76	95	89	100	90	2
CSU	1/1	65	86	80	90	76	3
WYO	1/1	80	88	89	89	80	7
at UNLV	1/1	71	96	90	98	95	1
BSU	1/1	61	81	83	86	85	3
at UNM	1/1	49	85	90	90	86	1
UH	1/1	47	90	95	96	90	3
at AFA	1/1	61	87	93	93	88	1
vs NMSU	1/1	0	90	95	96	90	3



ANDY KOCH OL · 6-5 · 255 · FR-HSEastvale, Calif.
(Eleanor Roosevelt HS)

CAREER STATS - OFFENSIVE LINE
Year G/GS Snp Grd Tch Eff. Ass. KD
2018 2/0 30 NA NA NA NA NA 3

GAME-	BY-GAI	ME - C	OFFE	NSIVE	E LIN	E	
2018	G/GS	Snp	Grd	Tch	Eff.	Ass.	KD
at MSU	0/0	0	0	0	0	0	0
NMSU	1/0	7	NA	NA	NA	NA	0
TTU	1/0	23	NA	NA	NA	NA	3
AFA	0/0	0	0	0	0	0	0
at BYU	0/0	0	0	0	0	0	0
UNLV	0/0	0	0	0	0	0	0
at WYO	0/0	0	0	0	0	0	0
UNM	0/0	0	0	0	0	0	0
at UH	0/0	0	0	0	0	0	0
SJSU	0/0	0	0	0	0	0	0
at CSU	0/0	0	0	0	0	0	0
at BSU	0/0	0	0	0	0	0	0



JACOB SOUTHOL • 6-5 • 300 • FR-HS
Anacortes, Wash.
(Anacortes HS)

 CAREER STATS - OFFENSIVE LINE

 Year
 G/GS
 Snp
 Grd
 Tch
 Eff.
 Ass.
 KD

 2018
 2/0
 37
 NA
 NA
 NA
 NA
 1

GAME-I	BY-GAI	ME -	OFFE	NSIV	E LIN	IE	
2018	G/GS	Snp	Grd	Tch	Eff.	Ass.	KD
at MSU	0/0	0	0	0	0	0	0
NMSU	1/0	14	NA	NA	NA	NA	0
TTU	1/0	23	NA	NA	NA	NA	1
AFA	0/0	0	0	0	0	0	0
at BYU	0/0	0	0	0	0	0	0
UNLV	0/0	0	0	0	0	0	0
at WYO	0/0	0	0	0	0	0	0
UNM	0/0	0	0	0	0	0	0
at UH	0/0	0	0	0	0	0	0
SJSU	0/0	0	0	0	0	0	0
at CSU	0/0	0	0	0	0	0	0
at BSU	0/0	0	0	0	0	0	0



WADE MEACHAMOL • 6-5 • 300 • FR-HS
Layton, Utah
(Layton HS)

 CAREER STATS - OFFENSIVE LINE

 Year
 G/GS
 Snp
 Grd
 Tch
 Eff.
 Ass.
 KD

 2018
 2/0
 18
 NA
 NA
 NA
 NA
 NA



79



GAME-	BY-GA	ME - C	OFFE	ISIVI	E LIN	E	
2018	G/GS	Snp	Grd	Tch	Eff.	Ass.	KD
at MSU	0/0	0	0	0	0	0	0
NMSU	1/0	10	NA	NA	NA	NA	0
TTU	1/0	8	NA	NA	NA	NA	0
AFA	0/0	0	0	0	0	0	0
at BYU	0/0	0	0	0	0	0	0
UNLV	0/0	0	0	0	0	0	0
at WYO	0/0	0	0	0	0	0	0
UNM	0/0	0	0	0	0	0	0
at UH	0/0	0	0	0	0	0	0
SJSU	0/0	0	0	0	0	0	0
at CSU	0/0	0	0	0	0	0	0
at BSU	0/0	0	0	0	0	0	0



SAVON SCARVER
WR · 5-11 · 185 · SO-1L
Las Vegas, Nev.
(Centennial HS)

CAREER STATS - RECEIVING							
Year	G/GS	Rec	Yds	Avg	TD	Long	
2017	13/0	11	240	21.8	1	70	
2018	4/0	2	45	22.5	1	9	
TOTAL	17/0	13	285	21.9	2	70	

CAREER HIGHS - RECEIVING

Receptions: 2, four times Receiving Yards: 75, at UNLV (10/21/17) Long Catch: 70, at UNLV (10/21/17) TD: 1, two times

CAREER S	STATS - RU	SHING	G		
Year	Rush	Yds	Avg	TD	Long
2017	5	14	2.8	0	6
2018	1	14	14.0	0	14
TOTAL	6	28	4.7	0	14

CAREER HIGHS - RUSHING

Rushes: 2, at New Mexico (11/4/17) Yards: 14, vs. Tennessee Tech (9/13/18) Long Rush: 14, vs. Tennessee Tech (9/13/18)

CAREER STATS - KICKOFF RETURNS								
Year	Ret	Yds	Avg	TD	LG			
2017	26	625	24.0	1	96			
2018	8	264	33.0	1	100			
TOTAL	34	889	26.1	2	100			

CAREER HIGHS - KICKOFF RETURNS

Returns: 4, two times

Yards: 130, vs. New Mexico State (9/8/18) Long Return: 100, vs. New Mexico State (9/8/18) TD: 1, two times

GAME-BY	-GAME	REC	EIVIN	G		
2018	G/GS	Rec	Yds	Avg	TD	LG
at MSU	1/0	0	0	0.0	0	0
NMSU	1/0	1	9	9.0	0	9
TTU	1/0	1	36	36.0	1	36
AFA	1/0	0	0	0.0	0	0
at BYU	0/0	0	0	0.0	0	0
UNLV	0/0	0	0	0.0	0	0
at WYO	0/0	0	0	0.0	0	0
UNM	0/0	0	0	0.0	0	0
at UH	0/0	0	0	0.0	0	0
SJSU	0/0	0	0	0.0	0	0
at CSU	0/0	0	0	0.0	0	0
at BSU	0/0	0	0	0.0	0	0
2017	G/GS	Rec	Yds	Avg	TD	LG
at WIS	1/0	1	36	36.0	0	36
ISU	1/0	1	35	35.0	0	35
at WF	1/0	0	0	0.0	0	0
at SJSU	1/0	2	14	7.0	0	9
BYU	1/0	0	0	0.0	0	0
CSU	1/0	0	0	0.0	0	0
WYO	1/0	0	0	0.0	0	0

at UNLV	1/0	2	75	37.5	1	70
BSU	1/0	0	0	0.0	0	0
at UNM	1/0	2	9	4.5	0	11
UH	1/0	1	12	12.0	0	12
at AFA	1/0	2	59	29.5	0	46
vs NMSU	0/0	0	0	0	0	0
GAME-BY	-GAME	RUS	HING			
2018		Att	Yds	Avg	TD	LG
at MSU		0	0	0.0	0	0
NMSU		0	0	0.0	0	0
TTU		1	14	14.0	0	14
AFA		0	0	0.0	0	0

GAME-BY-GA	IVIL IXOO				
2018	Att	Yds	Avg	TD	LG
at MSU	0	0	0.0	0	0
NMSU	0	0	0.0	0	0
TTU	1	14	14.0	0	14
AFA	0	0	0.0	0	0
at BYU	0	0	0.0	0	0
UNLV	0	0	0.0	0	0
at WYO	0	0	0.0	0	0
UNM	0	0	0.0	0	0
at UH	0	0	0.0	0	0
SJSU	0	0	0.0	0	0
at CSU	0	0	0.0	0	0
at BSU	0	0	0.0	0	0
2017	Att	Yds	Avg	TD	LG
at WIS	1	4	4.0	0	4
at WIS ISU	1		•	0	4
at WIS	1	4	4.0	0	4
at WIS ISU at WF at SJSU	1 0 0	4 0	4.0 0.0	0 0 0	4 0 0 0
at WIS ISU at WF	1 0 0	4 0 0	4.0 0.0 0.0	0 0 0	4 0 0
at WIS ISU at WF at SJSU BYU CSU	1 0 0 0 0	4 0 0 0 0	4.0 0.0 0.0 0.0 0.0 0.0	0 0 0 0 0	4 0 0 0 0
at WIS ISU at WF at SJSU BYU CSU WYO	1 0 0 0 0 0	4 0 0 0 0 0 0 5	4.0 0.0 0.0 0.0 0.0	0 0 0 0 0 0	4 0 0 0 0 0 0 5
at WIS ISU at WF at SJSU BYU CSU WYO at UNLV	1 0 0 0 0	4 0 0 0 0	4.0 0.0 0.0 0.0 0.0 0.0	0 0 0 0 0	4 0 0 0 0 0 0 5 2
at WIS ISU at WF at SJSU BYU CSU WYO at UNLV BSU	1 0 0 0 0 0 0	4 0 0 0 0 0 0 5 2	4.0 0.0 0.0 0.0 0.0 0.0 0.0 5.0 2.0	0 0 0 0 0 0	4 0 0 0 0 0 5 2
at WIS ISU at WF at SJSU BYU CSU WYO at UNLV BSU at UNM	1 0 0 0 0 0 0 1 1	4 0 0 0 0 0 0 5 2 0 3	4.0 0.0 0.0 0.0 0.0 0.0 5.0 2.0 0.0 1.5	0 0 0 0 0 0 0	4 0 0 0 0 0 5 2 0 6
at WIS ISU at WF at SJSU BYU CSU WYO at UNLV BSU at UNM	1 0 0 0 0 0 0	4 0 0 0 0 0 0 5 2	4.0 0.0 0.0 0.0 0.0 0.0 0.0 5.0 2.0	0 0 0 0 0 0 0	4 0 0 0 0 0 5 2 0 6
at WIS ISU at WF at SJSU BYU CSU WYO at UNLV BSU at UNM UH at AFA	1 0 0 0 0 0 1 1 1 0 2	4 0 0 0 0 0 5 2 0 3 0	4.0 0.0 0.0 0.0 0.0 0.0 5.0 2.0 0.0 1.5 0.0	0 0 0 0 0 0 0 0	4 0 0 0 0 0 5 2 0 6 0
at WIS ISU at WF at SJSU BYU CSU WYO at UNLV BSU at UNM	1 0 0 0 0 0 1 1 1 0 2	4 0 0 0 0 0 0 5 2 0 3	4.0 0.0 0.0 0.0 0.0 0.0 5.0 2.0 0.0 1.5	0 0 0 0 0 0 0	4 0 0 0 0 0 5 2 0 6

GAME-BY-GA	ME KIC	CKOFF	RETU	RNS	
2018	Ret	Yds	Avg	TD	LG
at MSU	2	48	24.0	0	24
NMSU	2	130	65.0	1	100
TTU	1	23	23.0	0	23
AFA	3	63	21.0	0	27
at BYU	0	0	0.0	0	0
UNLV	0	0	0.0	0	0
at WYO	0	0	0.0	0	0
UNM	0	0	0.0	0	0
at UH	0	0	0.0	0	0
SJSU	0	0	0.0	0	0
at CSU	0	0	0.0	0	0
at BSU	0	0	0.0	0	0
2017	Ret	Yds	Avg	TD	LG

2017	Ret	Yds	Avg	TD	LG
at WIS	0	0	0.0	0	0
ISU	3	55	18.3	0	20
at WF	4	69	17.3	0	20
at SJSU	1	21	21.0	0	21
BYU	2	31	15.5	0	22
CSU	3	63	21.0	0	25
WYO	4	89	22.3	0	34
at UNLV	3	108	36.0	0	64
BSU	2	52	26.0	0	33
at UNM	0	0	0.0	0	0
UH	0	0	0.0	0	0
at AFA	2	38	19.0	0	21
vs NMSU	2	99	45.5	1	96



PRESTON CURTIS
WR • 5-10 • 180 • FR-RS
Salt Lake City, Utah
(East HS)

CAREER STATS - RECEIVING							
Year	G/GS	Rec	Yds	Avg	TD	Long	
2018	2/0	0	0	0.0	0	0	

GAME-BY	-GAME	REC	EIVIN	G		
2018	G/GS	Rec	Yds	Avg	TD	LG
at MSU	0/0	0	0	0.0	0	0
NMSU	1/0	0	0	0.0	0	0
TTU	1/0	0	0	0.0	0	0
AFA	0/0	0	0	0.0	0	0
at BYU	0/0	0	0	0.0	0	0
UNLV	0/0	0	0	0.0	0	0
at WYO	0/0	0	0	0.0	0	0
UNM	0/0	0	0	0.0	0	0
at UH	0/0	0	0	0.0	0	0
SJSU	0/0	0	0	0.0	0	0
at CSU	0/0	0	0	0.0	0	0
at BSU	0/0	0	0	0.0	0	0



TIM PATRICK JR. WR • 6-0 • 180 • FR-HS San Diego, Calif. (Morse HS) 83

85

CAREER STATS - RECEIVING						
Year	G/GS	Rec	Yds	Avg	TD	Long
2018	1/0	0	0	0.0	0	0

GAME-BY	-GAME	REC	EIVIN	G		
2018	G/GS	Rec	Yds	Avg	TD	LG
at MSU	0/0	0	0	0.0	0	0
NMSU	0/0	0	0	0.0	0	0
TTU	1/0	0	0	0.0	0	0
AFA	0/0	0	0	0.0	0	0
at BYU	0/0	0	0	0.0	0	0
UNLV	0/0	0	0	0.0	0	0
at WYO	0/0	0	0	0.0	0	0
UNM	0/0	0	0	0.0	0	0
at UH	0/0	0	0	0.0	0	0
SJSU	0/0	0	0	0.0	0	0
at CSU	0/0	0	0	0.0	0	0
at BSU	0/0	0	0	0.0	0	0



EMERSON WOODS
TE • 6-3 • 245 • \$R-\$Q
Sandy, Utah
(Brighton HS)
(Snow College)

CAREER STATS - RECEIVING Year G/GS Rec Yds Avg TD Long 2017 2/0 0 0 0.0 0 0 2018 TOTAL 0 0 1/0 0 0.0 0 **n** n n

TOTAL	3/0	0	0	0.0	0	0
GAME-B	Y-GAME	REC	EIVIN	G		
2018	G/GS	Rec	Yds	Avg	TD	LG
at MSU	0/0	0	0	0.0	0	0
NMSU	0/0	0	0	0.0	0	0
TTU	1/0	0	0	0.0	0	0
AFA	0/0	0	0	0.0	0	0
at BYU	0/0	0	0	0.0	0	0
UNLV	0/0	0	0	0.0	0	0
at WYO	0/0	0	0	0.0	0	0
UNM	0/0	0	0	0.0	0	0
at UH	0/0	0	0	0.0	0	0
SJSU	0/0	0	0	0.0	0	0
at CSU	0/0	0	0	0.0	0	0
at BSU	0/0	0	0	0.0	0	0
2017	G/GS	Rec	Yds	Avg	TD	LG
at WIS	0/0	0	0	0.0	0	0
ISU	1/0	0	0	0.0	0	0
at WF	0/0	0	0	0.0	0	0
at SJSU	1/0	0	0	0.0	0	0
BYU	0/0	0	0	0.0	0	0
CSU	0/0	0	0	0.0	0	0
WYO	0/0	0	0	0.0	0	0
at UNLV	0/0	0	0	0.0	0	0
BSU	0/0	0	0	0.0	0	0





at UNM	0/0	0	0	0.0	0	0
UH	0/0	0	0	0.0	0	0
at AFA	0/0	0	0	0.0	0	0
vs NMSU	0/0	0	0	0	0	0



Year

2015

2016

2017

2018

TOTAL

2018

at MSU

NMSU

TTU

AFA

at BYU

at WYO

UNI V

UNM

at UH

at CSU

at BSU

2017

ISU

at WIS

at WF

at SJSU

BYU

CSU

WYO

BSU

UH

at UNLV

at UNM

at AFA

2016

WSU

ASU

AFA

FS

SDSU

UNM

at NEV

at BYU

2015

SUU

at Utah

at Wash CSU

at UNM

at AFA

vs. AKR

NEV

BYU

at WYO

at BSU

at CSU

at USC

vs NMSU

SJSU

G/GS

9/0

0/0

4/4

12/12

25/16

Rec

4

0

41

15

Receiving Yards: 76, at Michigan State (8/31/18)

Rec

3

0

Λ

0

0

0

0

0

Rec

0

3

3

6

5

5

2

2

5

0

0

0

U

N

0

0

0

Ω

0

0

0

Λ

0

n

Rec

Rec

CAREER HIGHS - RECEIVING Receptions: 7, at Michigan State (8/31/18)

Long Catch: 32, vs. BYU (9/29/17) Receiving TDs: 1, two times GAME-BY-GAME RECEIVING

G/GS

1/1

1/1

1/1

1/1

0/0

0/0

0/0

0/0

0/0

0/0

0/0

0/0

G/GS

0/0

1/1

1/1

1/1

1/1

1/1

1/1

1/1

1/1

1/1

1/1

1/1

1/1

G/GS

0/0

0/0

0/0

0/0

0/0

 Ω/Ω

0/0

0/0

0/0

0/0

0/0

0/0

1/0

1/0

1/0

1/0

1/0

1/0

1/0

1/0

G/GS

DAX RAYMOND TE • 6-5 • 250 • JR-2L Provo, Utah (Timpview HS)

Yds

72

0

456

210

738

Yds

76

9

57

68

0

Λ

0

0

0

0

0

0

Yds

0

56

8

47

57

45

72

41

30

16

15

27

42

Yds

0

0

0

U

0

 \cap

0

0

0

0

0

0

Yds

0

9

19

22

0

Λ

0

0

22

Avg

18.0

0.0

11.5

14.0

12.3

Ava

10.9

9.0

19.0

17.0

0.0

 \cap

0.0

0.0

0.0

0.0

0.0

0.0

Avg

0.0

18.7

8.0

15.7

19.0

7.5

14.4

8.2

6.0

8.0

15.0

13.5

8.4

Avg

0.0

0.0

0.0

NN

0.0

ΩN

0.0

0.0

0.0

0.0

0.0

0.0

Avg

nn

9.0

19.0

22.0

0.0

 \cap

0.0

0.0

22.0

TD

Λ

0

2

TD

0

0

0 31

0

0

0

0

0

TD

0

0 23

0

0 19

0 21

0 18

0 15

0 16

0 17

TD

0

0

0

0

0

0

0

TD LG

0

0

0

0

0

0

0 22

87

Long

22

0

32

31

32

LG

25

9

30

0

n

0

0

0

0

0

0

LG

0

8

20

32

15

9

LG

0

0

0

N

0

N

0

0

0

0

0

0

0

9

19

22

0

0

0

n

88 **CARSON TERRELL** TE • 6-4 • 245 • SO-1L Lehi, Utah (Lehi HS)

CAREER STATS - RECEIVING										
Year	G/GS	Rec	Yds	Avg	TD	Long				
2017	12/0	10	107	10.7	0	22				
2018	4/0	5	60	12.0	0	24				
TOTAL	16/0	15	167	11.1	0	24				

CAREER HIGHS - RECEIVING

Receptions: 3, vs. Tennessee Tech (9/13/18) Receiving Yards: 37, vs. Tennessee Tech (9/13/18) Long Catch: 24, vs. Tennessee Tech (9/13/18)

				_		
GAME-BY-					TD	10
2018	G/GS	Rec	Yds	Avg	TD	LG
at MSU	1/0	1	9	9.0	0	9
NMSU	1/0	0	0	0.0	0	0
TTU	1/0	3	37	12.3	0	24
AFA	1/0	1	14	14.0	0	14
at BYU	0/0	0	0	0.0	0	0
UNLV	0/0	0	0	0.0	0	0
at WYO	0/0	0	0	0.0	0	0
UNM	0/0	0	0	0.0	0	0
at UH	0/0	0	0	0.0	0	0
SJSU	0/0	0	0	0.0	0	0
at CSU	0/0	0	0	0.0	0	0
at BSU	0/0	0	0	0.0	0	0
2017	G/GS	Rec	Yds	Avg	TD	LG
2017 at WIS	G/GS 1/0	Rec 2	Yds 18	Avg 9.0	TD	LG
				_		
at WIS	1/0	2	18	9.0	0	13
at WIS	1/0	2	18 19	9.0 19.0	0	13 19
at WIS ISU at WF	1/0 1/0 1/0	2 1 1	18 19 6	9.0 19.0 6.0	0 0	13 19 6
at WIS ISU at WF at SJSU	1/0 1/0 1/0 1/0	2 1 1 1	18 19 6 18	9.0 19.0 6.0 18.0	0 0 0 0	13 19 6 18
at WIS ISU at WF at SJSU BYU	1/0 1/0 1/0 1/0 1/0	2 1 1 1 0	18 19 6 18 0	9.0 19.0 6.0 18.0 0.0	0 0 0 0	13 19 6 18 0 16
at WIS ISU at WF at SJSU BYU CSU	1/0 1/0 1/0 1/0 1/0 1/0	2 1 1 1 0	18 19 6 18 0	9.0 19.0 6.0 18.0 0.0 16.0	0 0 0 0 0	13 19 6 18 0
at WIS ISU at WF at SJSU BYU CSU WYO	1/0 1/0 1/0 1/0 1/0 1/0 1/0	2 1 1 1 0 1 2	18 19 6 18 0 16 25	9.0 19.0 6.0 18.0 0.0 16.0 12.5	0 0 0 0 0	13 19 6 18 0 16 22
at WIS ISU at WF at SJSU BYU CSU WYO at UNLV	1/0 1/0 1/0 1/0 1/0 1/0 1/0 1/0	2 1 1 0 1 2	18 19 6 18 0 16 25 3	9.0 19.0 6.0 18.0 0.0 16.0 12.5 3.0	0 0 0 0 0 0	13 19 6 18 0 16 22 3
at WIS ISU at WF at SJSU BYU CSU WYO at UNLV BSU	1/0 1/0 1/0 1/0 1/0 1/0 1/0 1/0 1/0	2 1 1 0 1 2 1	18 19 6 18 0 16 25 3	9.0 19.0 6.0 18.0 0.0 16.0 12.5 3.0	0 0 0 0 0 0	13 19 6 18 0 16 22 3 0
at WIS ISU at WF at \$J\$U BYU C\$U WYO at UNLV B\$U at UNM	1/0 1/0 1/0 1/0 1/0 1/0 1/0 1/0 0/0 1/0	2 1 1 0 1 2 1 0	18 19 6 18 0 16 25 3 0	9.0 19.0 6.0 18.0 0.0 16.0 12.5 3.0 0.0	0 0 0 0 0 0 0	13 19 6 18 0 16 22 3 0
at WIS ISU at WF at \$JSU BYU CSU WYO at UNLV BSU at UNM UH	1/0 1/0 1/0 1/0 1/0 1/0 1/0 1/0 1/0 1/0	2 1 1 0 1 2 1 0 0	18 19 6 18 0 16 25 3 0 0	9.0 19.0 6.0 18.0 0.0 16.0 12.5 3.0 0.0 0.0	0 0 0 0 0 0 0	13 19 6 18 0 16 22 3 0 0



89 **TRAVIS BOMAN** TE • 6-4 • 245 • SO-SQ Henderson, Nev. (Coronado HS)

CAREER STATS - RECEIVING									
Year	G/GS	Rec	Yds	Avg	TD	Long			
2018	2/0	1	11	11.0	0	11			

CAREER HIGHS - RECEIVING

Receptions: 1, vs. Tennessee Tech (9/13/18) Receiving Yards: 11, vs. Tennessee Tech (9/13/18) Long Catch: 11, vs. Tennessee Tech (9/13/18)

GAME-BY-GAME RECEIVING										
2018	G/GS	Rec	Yds	Avg	TD	LG				
at MSU	0/0	0	0	0.0	0	0				
NMSU	1/0	0	0	0.0	0	0				
TTU	1/0	1	11	11.0	0	11				
AFA	0/0	0	0	0.0	0	0				
at BYU	0/0	0	0	0.0	0	0				
UNLV	0/0	0	0	0.0	0	0				
at WYO	0/0	0	0	0.0	0	0				
UNM	0/0	0	0	0.0	0	0				
at UH	0/0	0	0	0.0	0	0				
SJSU	0/0	0	0	0.0	0	0				
at CSU	0/0	0	0	0.0	0	0				
at BSU	0/0	0	0	0.0	0	0				



AARON DALTON P • 6-4 • 220 • SR-3L Bountiful, Utah (Viewmont HS)

CARE	er st	ATS .	· PUNT	S			
Year	GP	No.	Yds	Avg	LG	50+	120
2015	13	72	2,974	41.3	69	9	27
2016	12	62	2,348	37.9	56	8	19
2017	13	76	3,193	42.0	63	10	26
2018	0	0	0	0.0	0	0	0
TOTAL	37	210	8,515	40.5	69	27	72

CAREER HIGHS - PUNTS Punts: 13, vs. Southern Utah (9/3/15) Avg: 50.3, at Air Force (11/14/15)

GAME-BY-GAME - PUNTING

Long: 69, vs. Akron (12/12/15)

120: 5, vs New Mexico State (12/29/17)

GAME-BI-G	AIVIE - PU	NIING			
2018	No.	Yds	Avg	LG	120
at MSU	0	0	0.0	0	0
NMSU	0	0	0.0	0	0
TTU	0	0	0.0	0	0
AFA	0	0	0.0	0	0
at BYU	0	0	0.0	0	0
UNLV	0	0	0.0	0	0
at WYO	0	0	0.0	0	0
UNM	0	0	0.0	0	0
at UH	0	0	0.0	0	0
SJSU	0	0	0.0	0	0
at CSU	0	0	0.0	0	0
at BSU	0	0	0.0	0	0
2017	No.	Yds	Avg	LG	120
at WIS	5	218	43.6	55	2
ISU	2	86	43.0	44	1
at WF	9	367	40.8	54	4
at SJSU	4	158	39.5	43	2
BYU	8	352	44.0	55	1
CSU	10	429	42.9	54	3
WYO	2	81	40.5	41	1
at UNLV	3	123	41.0	44	2
BSU	9	348	38.7	44	2
at UNM	6	279	46.5	63	0
UH	4	155	38.8	44	1
at AFA	5	196	39.2	47	2
vs NMSU	9	401	44.6	55	5
2016	No.	Yds	Avg	LG	120
WSU	2	39	19.5	22	0
at USC	5	217	43.4	56	2
ASU	8	303	37.9	49	2
AFA	3	100	33.3	38	2
at BSU	9	352	39.1	51	4
at CSU	7	268	38.3	54	2
FS	4	131	32.8	38	2
SDSU	7	310	44.3	52	1
at WYO	4	137	34.2	54	1
UNM	4	134	33.5	41	1
at NEV	3	96	32.0	43	0
at BYU	6	261	43.5	56	2
2015	No.	Yds	Avg	LG	120
SUU	13	463	35.6	48	3
at Utah	5	208	41.6	49	1
at Wash	4	139	34.8	42	1
CSU	4	180	45.0	58	1
at FS	6	252	42.0	49	2
BSU	7	282	40.3	51	2
at SDSU	6	260	43.3	56	3
WYO	1	38	38.0	38	0
at UNM	6	279	46.5	63	4
at AFA	7	352	50.3	57	2
NEV	3	110	36.7	40	3
BYU	4	144	36.0	44	2
vs. AKR	6	267	44.5	69	3
		237	1 110		
					1 7

DNP: @FS, BSU, @SDSU, WYO



92



RITISONI FATA NG • 6-1 • 290 • SO-1L Redlands, Calif. (East Valley HS)

90

CAR	CAREER STATS - DEFENSE										
Year	G/GS	UA-AT-TT	TFL	Sack	INT	PB	FF	FR			
2017	8/2	1-10-11	1.5-3	0.0-0	0-0	0	0	0			
2018	2/0	1-2-3	0.5-1	0.0-0	0-0	0	0	0			
ΤΟΤΔΙ	9/2	2-11-13	2.0-4	0.0-0	0-0	0	0	0			

CAREER HIGHS - DEFENSE

Tackles: 4, vs Hawai'i (11/18/17) TFL: 1.0, at San José State (9/23/17)

GAME	-BY-G	AME	DEFEN	ISE				
2018	G/GS	U-A-T	TFL	Sack	INT	PB	QH	F/R
at MSU	0/0	0-0-0	0.0-0	0.0-0	0	0	0	0/0
NMSU	0/0	0-0-0	0.0-0	0.0-0	0	0	0	0/0
TTU	1/0	1-1-2	0.5-1	0.0-0	0	0	0	0/0
AFA	1/0	0-1-1	0.0-0	0.0-0	0	0	0	0/0
at BYU	0/0	0-0-0	0.0-0	0.0-0	0	0	0	0/0
UNLV	0/0	0-0-0	0.0-0	0.0-0	0	0	0	0/0
at WYO	0/0	0-0-0	0.0-0	0.0-0	0	0	0	0/0
UNM	0/0	0-0-0	0.0-0	0.0-0	0	0	0	0/0
at UH	0/0	0-0-0	0.0-0	0.0-0	0	0	0	0/0
SJSU	0/0	0-0-0	0.0-0	0.0-0	0	0	0	0/0
at CSU	0/0	0-0-0	0.0-0	0.0-0	0	0	0	0/0
at BSU	0/0	0-0-0	0.0-0	0.0-0	0	0	0	0/0
2017	G/GS	U-A-T	TFL	Sack	INT	РВ	QH	F/R
2017 at WIS	G/GS 1/1	U-A-T 0-0-0	TFL 0.0-0	Sack 0.0-0	INT 0	PB	QH 0	F/R 0/0
	,							
at WIS	1/1	0-0-0	0.0-0	0.0-0	0	0	0	0/0
at WIS ISU	1/1 1/0	0-0-0 0-3-3	0.0-0	0.0-0	0	0	0	0/0
at WIS ISU at WF	1/1 1/0 1/0	0-0-0 0-3-3 0-0-0	0.0-0 0.0-0 0.0-0	0.0-0 0.0-0 0.0-0	0 0	0 0	0 0	0/0 0/0 0/0
at WIS ISU at WF at SJSU	1/1 1/0 1/0 1/0	0-0-0 0-3-3 0-0-0 1-1-2	0.0-0 0.0-0 0.0-0 1.0-2	0.0-0 0.0-0 0.0-0 0.0-0	0 0 0 0	0 0 0	0 0 0 0	0/0 0/0 0/0 0/0 0/0
at WIS ISU at WF at SJSU BYU	1/1 1/0 1/0 1/0 1/1	0-0-0 0-3-3 0-0-0 1-1-2 0-2-2	0.0-0 0.0-0 0.0-0 1.0-2 0.0-0	0.0-0 0.0-0 0.0-0 0.0-0 0.0-0	0 0 0 0	0 0 0 0	0 0 0 0	0/0 0/0 0/0 0/0 0/0
at WIS ISU at WF at SJSU BYU CSU	1/1 1/0 1/0 1/0 1/1 0/0 0/0	0-0-0 0-3-3 0-0-0 1-1-2 0-2-2 0-0-0	0.0-0 0.0-0 0.0-0 1.0-2 0.0-0 0.0-0	0.0-0 0.0-0 0.0-0 0.0-0 0.0-0	0 0 0 0 0	0 0 0 0	0 0 0 0 0	0/0 0/0 0/0 0/0 0/0 0/0
at WIS ISU at WF at SJSU BYU CSU WYO	1/1 1/0 1/0 1/0 1/1 0/0 0/0	0-0-0 0-3-3 0-0-0 1-1-2 0-2-2 0-0-0 0-0-0	0.0-0 0.0-0 0.0-0 1.0-2 0.0-0 0.0-0	0.0-0 0.0-0 0.0-0 0.0-0 0.0-0 0.0-0	0 0 0 0 0	0 0 0 0 0	0 0 0 0 0	0/0 0/0 0/0 0/0 0/0 0/0 0/0
at WIS ISU at WF at SJSU BYU CSU WYO at UNLV	1/1 1/0 1/0 1/0 1/1 0/0 0/0 0/0	0-0-0 0-3-3 0-0-0 1-1-2 0-2-2 0-0-0 0-0-0	0.0-0 0.0-0 0.0-0 1.0-2 0.0-0 0.0-0 0.0-0	0.0-0 0.0-0 0.0-0 0.0-0 0.0-0 0.0-0 0.0-0	0 0 0 0 0 0	0 0 0 0 0 0	0 0 0 0 0 0	0/0 0/0 0/0 0/0 0/0 0/0 0/0 0/0
at WIS ISU at WF at SJSU BYU CSU WYO at UNLV BSU	1/1 1/0 1/0 1/0 1/0 1/1 0/0 0/0 0/0 1/0	0-0-0 0-3-3 0-0-0 1-1-2 0-2-2 0-0-0 0-0-0 0-0-0	0.0-0 0.0-0 1.0-2 0.0-0 0.0-0 0.0-0 0.0-0 0.0-0	0.0-0 0.0-0 0.0-0 0.0-0 0.0-0 0.0-0 0.0-0 0.0-0	0 0 0 0 0 0 0	0 0 0 0 0 0	0 0 0 0 0 0	0/0 0/0 0/0 0/0 0/0 0/0 0/0 0/0 0/0
at WIS ISU at WF at SJSU BYU CSU WYO at UNLV BSU at UNM	1/1 1/0 1/0 1/0 1/1 0/0 0/0 0/0 1/0 1/0	0-0-0 0-3-3 0-0-0 1-1-2 0-2-2 0-0-0 0-0-0 0-0-0 0-0-0	0.0-0 0.0-0 1.0-2 0.0-0 0.0-0 0.0-0 0.0-0 0.0-0 0.0-0	0.0-0 0.0-0 0.0-0 0.0-0 0.0-0 0.0-0 0.0-0 0.0-0	0 0 0 0 0 0 0	0 0 0 0 0 0 0	0 0 0 0 0 0 0	0/0 0/0 0/0 0/0 0/0 0/0 0/0 0/0 0/0
at WIS ISU at WF at SJSU BYU CSU WYO at UNLV BSU at UNM UH	1/1 1/0 1/0 1/0 1/0 1/1 0/0 0/0 0/0 1/0 1	0-0-0 0-3-3 0-0-0 1-1-2 0-2-2 0-0-0 0-0-0 0-0-0 0-0-0 0-0-0 0-4-4	0.0-0 0.0-0 0.0-0 1.0-2 0.0-0 0.0-0 0.0-0 0.0-0 0.0-0 0.0-0	0.0-0 0.0-0 0.0-0 0.0-0 0.0-0 0.0-0 0.0-0 0.0-0 0.0-0	0 0 0 0 0 0 0 0		0 0 0 0 0 0 0 0	0/0 0/0 0/0 0/0 0/0 0/0 0/0 0/0 0/0 0/0



DEVON ANDERSON DE • 6-1 • 280 • JR-1L

Baltimore, Md. (Overlea HS) (Dodge City CC)

CAREER STATS - DEFENSE											
Year	G/GS	UA-AT-TT	TFL	Sack	INT	PB	FF	FR			
2017	12/5	19-13-32	3.5-10	1.0-5	0-0	0	2	1			
2018	4/0	2-8-10	1.5-7	1.0-6	0-0	0	0	1			
TOTAL	16/5	21-21-42	5.0-17	2.0-11	0-0	0	2	2			

CAREER HIGHS - DEFENSE

Tackles: 7, at New Mexico (11/4/17) TFL: 1.0, two times

Sacks: 1.0, two times FF: 2, at New Mexico (11/4/17)

FR: 1, two times

GAME	-BY-G	AME	DEFEN	ISE				
2018	G/GS	U-A-T	TFL	Sack	INT	PB	QH	F/R
at MSU	1/0	0-0-0	0.0-0	0.0-0	0	0	0	0/1
NMSU	1/0	1-1-2	0.0-0	0.0-0	0	0	0	0/0
TTU	1/0	0-4-4	0.5-1	0.0-0	0	0	0	0/0
AFA	1/0	1-3-4	1.0-6	1.0-6	0	0	0	0/0
at BYU	0/0	0-0-0	0.0-0	0.0-0	0	0	0	0/0
UNLV	0/0	0-0-0	0.0-0	0.0-0	0	0	0	0/0
at WYO	0/0	0-0-0	0.0-0	0.0-0	0	0	0	0/0
UNM	0/0	0-0-0	0.0-0	0.0-0	0	0	0	0/0
at UH	0/0	0-0-0	0.0-0	0.0-0	0	0	0	0/0
SJSU	0/0	0-0-0	0.0-0	0.0-0	0	0	0	0/0

at CSU	0/0	0-0-0	0.0-0	0.0-0	U	U	U	0/0
at BSU	0/0	0-0-0	0.0-0	0.0-0	0	0	0	0/0
2017	G/GS	U-A-T	TFL	Sack	INT	PB	QH	F/R
at WIS	1/0	1-0-1	0.0-0	0.0-0	0	0	0	0/0
ISU	1/0	0-1-1	0.0-0	0.0-0	0	0	0	0/0
at WF	1/0	2-1-3	1.0-3	0.0-0	0	0	0	0/0
at SJSU	1/0	0-1-1	0.0-0	0.0-0	0	0	0	0/0
BYU	0/0	0-0-0	0.0-0	0.0-0	0	0	0	0/0
CSU	1/0	0-0-0	0.0-0	0.0-0	0	0	0	0/0
WYO	1/0	0-2-2	0.0-0	0.0-0	0	0	0	0/0
at UNLV	1/1	2-3-5	1.0-5	1.0-5	0	0	0	0/0
BSU	1/0	0-1-1	0.0-0	0.0-0	0	0	0	0/0
at UNM	1/1	6-1-7	0.0-0	0.0-0	0	0	0	2/1
UH	1/0	2-2-4	0.5-1	0.0-0	0	0	0	0/0
at AFA	1/1	5-1-6	1.0-1	0.0-0	0	0	0	0/0
vs NMSL	J 1/1	1-0-1	0.0-0	0.0-0	0	0	0	0/0

~+ CCII 0/0 000 000 000 0 0 0 0/0



ZACH LEE P • 5-11 • 195 • SR-SQ Cleveland, Tenn. (Cleveland HS)

CAREE	R STAT	S - PU	INTS			
Year	GP	No.	Yds	Avg	LG	120
2017	1	1	36	36.0	36	0
2018	2	1	46	46.0	46	1
TOTAL	3	2	82	41.0	46	1

CAREER HIGHS - PUNTS

Punts: 1, two times

Avg: 46.0, vs. Tennessee Tech (9/13/18) Long: 46, vs. Tennessee Tech (9/13/18) 120: 1, vs. Tennessee Tech (9/13/18)

GAME-BY-GAM	E - PU	NTING	i		
2018	No.	Yds	Avg	LG	120
at MSU	0	0	0.0	0	0
NMSU	0	0	0.0	0	0
TTU	1	46	46.0	46	1
AFA	1	0	0.0	0	0
at BYU	0	0	0.0	0	0
UNLV	0	0	0.0	0	0
at WYO	0	0	0.0	0	0
UNM	0	0	0.0	0	0
at UH	0	0	0.0	0	0
SJSU	0	0	0.0	0	0
at CSU	0	0	0.0	0	0
at BSU	0	0	0.0	0	0
2017	No.	Yds	Avg	LG	120
2017 at WIS	No.	Yds 0	Avg 0.0	LG	120
at WIS ISU at WF	0	0	0.0	0	0
at WIS ISU at WF at SJSU	0 1 0 0	0 36 0	0.0 36.0 0.0 0.0	0 36 0	0 0 0
at WIS ISU at WF at SJSU BYU	0 1 0 0	0 36 0 0	0.0 36.0 0.0 0.0 0.0	0 36 0 0	0 0 0 0
at WIS ISU at WF at SJSU BYU CSU	0 1 0 0 0	0 36 0 0 0	0.0 36.0 0.0 0.0 0.0	0 36 0 0 0	0 0 0 0 0
at WIS ISU at WF at SJSU BYU CSU WYO	0 1 0 0 0	0 36 0 0 0 0	0.0 36.0 0.0 0.0 0.0 0.0	0 36 0 0 0	0 0 0 0 0 0 0
at WIS ISU at WF at SJSU BYU CSU WYO at UNLV	0 1 0 0 0 0	0 36 0 0 0 0	0.0 36.0 0.0 0.0 0.0 0.0 0.0 0.0	0 36 0 0 0 0	0 0 0 0 0 0 0
at WIS ISU at WF at SJSU BYU CSU WYO at UNLV BSU	0 1 0 0 0 0 0	0 36 0 0 0 0 0	0.0 36.0 0.0 0.0 0.0 0.0 0.0 0.0 0.0	0 36 0 0 0 0	0 0 0 0 0 0
at WIS ISU at WF at SJSU BYU CSU WYO at UNLV BSU at UNM	0 1 0 0 0 0 0	0 36 0 0 0 0 0	0.0 36.0 0.0 0.0 0.0 0.0 0.0 0.0 0.0	0 36 0 0 0 0 0	0 0 0 0 0 0 0 0 0
at WIS ISU at WF at SJSU BYU CSU WYO at UNLV BSU at UNLV BU UH	0 1 0 0 0 0 0 0	0 36 0 0 0 0 0	0.0 36.0 0.0 0.0 0.0 0.0 0.0 0.0 0.0 0.0	0 36 0 0 0 0 0 0	0 0 0 0 0 0 0 0 0 0 0 0
at WIS ISU at WF at SJSU BYU CSU WYO at UNLV BSU at UNM	0 1 0 0 0 0 0	0 36 0 0 0 0 0	0.0 36.0 0.0 0.0 0.0 0.0 0.0 0.0 0.0	0 36 0 0 0 0 0	0 0 0 0 0 0 0 0 0



93 **JACOBY WILDMAN** DE • 6-2 • 265 • JR-2L Logan, Utah (Logan HS)

CAR	CAREER STATS - DEFENSE									
Year	G/GS	UA-AT-TT	TFL	Sack	INT	PB	FF	FR		
2016	11/0	0-2-2	0.0-0	0.0-0	0-0	0	0	0		
2017	13/4	15-30-45	1.5-3	1.0-2	0-0	0	0	1		
2018	2/0	2-3-5	0.0-0	0.0-0	0-0	0	0	0		
TOTAL	26/4	17-35-52	15-3	1 0-2	U-U	n	n	1		

CAREER HIGHS - DEFENSE

Tackles: 9, vs. Boise State (10/28/17) TFL: 1.5, at San José State (9/23/17) Sacks: 1.0, at San José State (9/23/17) FR: 1, at San José State (9/23/17) QBH: 1, three times

GAME-	BV.G	AME	DEFEN	ISE				
	G/GS	U-A-T	TFL	Sack	INT	РΒ	QH	F/R
at MSU	0/0	0-0-0	0.0-0	0.0-0	0	0	0	0/0
NMSU	0/0	0-0-0	0.0-0	0.0-0	0	0	0	0/0
TTU	1/0	0-0-0	0.0-0	0.0-0	0	0	0	0/0
AFA	1/0	2-3-5	0.0-0	0.0-0	0	0	0	0/0
at BYU	0/0	0-0-0	0.0-0	0.0-0	0	0	0	0/0
UNLV	0/0	0-0-0	0.0-0	0.0-0	0	0	0	0/0
at WYO	0/0	0-0-0	0.0-0	0.0-0	0	0	0	0/0
UNM	0/0	0-0-0	0.0-0	0.0-0	0	0	0	0/0
at UH	0/0	0-0-0	0.0-0	0.0-0	0	0	0	0/0
SJSU	0/0	0-0-0	0.0-0	0.0-0	0	0	0	0/0
at CSU	0/0	0-0-0	0.0-0	0.0-0	0	0	0	0/0
at BSU	0/0	0-0-0	0.0-0	0.0-0	0	0	0	0/0
2017	G/GS	U-A-T	TFL	Sack	INT	PB	QH	F/F
at WIS	1/1	1-0-1	0.0-0	0.0-0	0	0	0	0/0
ISU	1/1	0-3-3	0.0-0	0.0-0	0	0	1	0/0
at WF	1/0	3-1-4	0.0-0	0.0-0	0	0	0	0/0
at SJSU	1/0	3-2-5	1.5-3	1.0-2	0	0	0	0/1
BYU	1/0	1-2-3	0.0-0	0.0-0	0	0	0	0/0
CSU	1/0	3-4-7	0.0-0	0.0-0	0	0	1	0/0
WYO	1/1	0-0-0	0.0-0	0.0-0	0	0	0	0/0
at UNLV	1/1	1-4-5	0.0-0	0.0-0	0	0	0	0/0
BSU	1/0	1-8-9	0.0-0	0.0-0	0	0	0	0/0
at UNM	1/0	0-1-1	0.0-0	0.0-0	0	0	0	0/0
UH	1/0	0-2-2	0.0-0	0.0-0	0	0	0	0/0
at AFA	1/0	2-3-5	0.0-0	0.0-0	0	0	0	0/0
vs NMSU	1/0	0-0-0	0.0-0	0.0-0	0	0	0	0/0
2016	G/GS	U-A-T	TFL	Sack	INT	PB	QH	F/R
WSU	1/0	0-0-0	0.0-0	0.0-0	0	0	1	0/0
at USC	1/0	0-0-0	0.0-0	0.0-0	0	0	0	0/0
ASU	1/0	0-1-1	0.0-0	0.0-0	0	0	0	0/0
AFA	1/0	0-1-1	0.0-0	0.0-0	0	0	0	0/0
at BSU	1/0	0-0-0	0.0-0	0.0-0	0	0	0	0/0
at CSU	1/0	0-0-0	0.0-0	0.0-0	0	0	0	0/0
FS	1/0	0-0-0	0.0-0	0.0-0	0	0	0	0/0
SDSU	0/0	0-0-0	0.0-0	0.0-0	0	0	0	0/0
at WYO	1/0	0-0-0	0.0-0	0.0-0	0	0	0	0/0
UNM	1/0	0-0-0	0.0-0	0.0-0	0	0	0	0/0



1/0

at NEV

at BYU

CADEN ANDERSEN NG • 6-2 • 290 • SO-SQ Logan, Utah (Logan HS)

1/0 0-0-0 0.0-0 0.0-0 0

0.0-0

0 0 0 0/0

94

0-0-0 0.0-0

CAREER STATS - DEFENSE TFL Sack INT PB FF FR Year G/GS UA-AT-TT 1-3-4 1.5-2 0.0-0 0-0 0 0 4/0

CAREER HIGHS - DEFENSE

Tackles: 3, vs. Tennessee Tech (9/13/18) TFL: 1.5, vs. Tennessee Tech (9/13/18)

GAME	.RY.G	AME	DEFEN	ISE				
2018	G/GS	U-A-T	TFL	Sack	INT	PB	QH	F/R
at MSU	1/0	0-0-0	0.0-0	0.0-0	0	0	0	0/0
NMSU	1/0	0-0-0	0.0-0	0.0-0	0	0	0	0/0
TTU	1/0	1-2-3	1.5-2	0.0-0	0	0	0	0/0
AFA	1/0	0-1-1	0.0-0	0.0-0	0	0	0	0/0
at BYU	0/0	0-0-0	0.0-0	0.0-0	0	0	0	0/0
UNLV	0/0	0-0-0	0.0-0	0.0-0	0	0	0	0/0
at WYO	0/0	0-0-0	0.0-0	0.0-0	0	0	0	0/0
UNM	0/0	0-0-0	0.0-0	0.0-0	0	0	0	0/0
at UH	0/0	0-0-0	0.0-0	0.0-0	0	0	0	0/0
SJSU	0/0	0-0-0	0.0-0	0.0-0	0	0	0	0/0
at CSU	0/0	0-0-0	0.0-0	0.0-0	0	0	0	0/0
at BSU	0/0	0-0-0	0.0-0	0.0-0	0	0	0	0/0







KEITH TAMBE
DE · 6-2 · 265 · SO-SQ
Cedar Park, Texas
(Cedar Park HS)

Year G/GS UA-AI-II IFL SACK INI PB FF FR 2018 1/0 0-2-2 0.5-2 0.0-0 0-0 0 0 0

CAREER HIGHS - DEFENSE

Tackles: 2, vs. Tennessee Tech (9/13/18) TFL: 0.5, vs. Tennessee Tech (9/13/18)

GAME	-BY-G	AME	DEFEN	ISE				
2018	G/GS	U-A-T	TFL	Sack	INT	PB	QH	F/R
at MSU	0/0	0-0-0	0.0-0	0.0-0	0	0	0	0/0
NMSU	0/0	0-0-0	0.0-0	0.0-0	0	0	0	0/0
TTU	1/0	0-2-2	0.5-2	0.0-0	0	0	0	0/0
AFA	0/0	0-0-0	0.0-0	0.0-0	0	0	0	0/0
at BYU	0/0	0-0-0	0.0-0	0.0-0	0	0	0	0/0
UNLV	0/0	0-0-0	0.0-0	0.0-0	0	0	0	0/0
at WYO	0/0	0-0-0	0.0-0	0.0-0	0	0	0	0/0
UNM	0/0	0-0-0	0.0-0	0.0-0	0	0	0	0/0
at UH	0/0	0-0-0	0.0-0	0.0-0	0	0	0	0/0
SJSU	0/0	0-0-0	0.0-0	0.0-0	0	0	0	0/0
at CSU	0/0	0-0-0	0.0-0	0.0-0	0	0	0	0/0
at BSU	0/0	0-0-0	0.0-0	0.0-0	0	0	0	0/0



CHRISTOPHER 'UNGA 96
NG · 6-0 · 295 · JR-2L
Rochester, Calif.
(Rancho Cucamonga HS)

CAR	CAREER STATS - DEFENSE									
Year	G/GS	UA-AT-TT	TFL	Sack	INT	PB	FF	FR		
2016	7/0	10-10-20	0.5-1	0.0-0	0-0	2	0	0		
2017	9/7	16-16-32	4.5-7	0.0-0	0-0	0	0	0		
2018	4/4	3-17-20	0.5-1	0.5-1	0-0	0	0	0		
TOTAL	20/11	29-43-72	5.5-9	0.5-1	0-0	2	0	0		

CAREER HIGHS - DEFENSE

Tackles: 9, vs. Air Force (9/22/18)
TFL: 1.5, vs. Colorado State (10/7/17)

PBU: 1, two times

QBH: 1, vs. Colorado State (10/7/17)

9-1WI-	-BY-G	AME I	DEFEN	ISE				
2018	G/GS	U-A-T	TFL	Sack	INT	PB	QH	F/R
at MSU	1/1	2-1-3	0.0-0	0.0-0	0	0	0	0/0
NMSU	1/1	0-4-4	0.5-1	0.5-1	0	0	0	0/0
TTU	1/1	0-4-4	0.0-0	0.0-0	0	0	0	0/0
AFA	1/1	1-8-9	0.0-0	0.0-0	0	0	0	0/0
at BYU	0/0	0-0-0	0.0-0	0.0-0	0	0	0	0/0
UNLV	0/0	0-0-0	0.0-0	0.0-0	0	0	0	0/0
at WYO	0/0	0-0-0	0.0-0	0.0-0	0	0	0	0/0
UNM	0/0	0-0-0	0.0-0	0.0-0	0	0	0	0/0
at UH	0/0	0-0-0	0.0-0	0.0-0	0	0	0	0/0
SJSU	0/0	0-0-0	0.0-0	0.0-0	0	0	0	0/0
at CSU	0/0	0-0-0	0.0-0	0.0-0	0	0	0	0/0
at BSU	0/0	0-0-0	0.0-0	0.0-0	0	0	0	0/0
2017	G/GS	U-A-T	TFL	Sack	INT	PB	QH	F/R
at WIS	0/0	0-0-0	0.0-0	0.0-0	0	0	0	0/0
ISU								
IJU	0/0	0-0-0	0.0-0	0.0-0	0	0	0	
at WF	0/0	0-0-0	0.0-0	0.0-0	0	0	0	0/0
					_		_	0/0
at WF	0/0	0-0-0	0.0-0	0.0-0	0	0	0	0/0 0/0 0/0
at WF at SJSU	0/0	0-0-0	0.0-0	0.0-0	0	0	0	0/0 0/0 0/0 0/0
at WF at SJSU BYU	0/0 0/0 1/0	0-0-0 0-0-0 1-1-2	0.0-0 0.0-0 0.0-0	0.0-0 0.0-0 0.0-0	0 0	0 0	0 0	0/0 0/0 0/0 0/0 0/0 0/0
at WF at SJSU BYU CSU	0/0 0/0 1/0 1/0 1/1	0-0-0 0-0-0 1-1-2 2-3-5	0.0-0 0.0-0 0.0-0 1.5-2	0.0-0 0.0-0 0.0-0 0.0-0	0 0 0 0	0 0 0	0 0 0 1	0/0 0/0 0/0 0/0 0/0 0/0
at WF at SJSU BYU CSU WYO	0/0 0/0 1/0 1/0 1/1	0-0-0 0-0-0 1-1-2 2-3-5 1-1-2	0.0-0 0.0-0 0.0-0 1.5-2 0.0-0	0.0-0 0.0-0 0.0-0 0.0-0 0.0-0	0 0 0 0	0 0 0 0	0 0 0 1	0/0 0/0 0/0 0/0 0/0 0/0 0/0
at WF at SJSU BYU CSU WYO at UNLV	0/0 0/0 1/0 1/0 1/1 1/1	0-0-0 0-0-0 1-1-2 2-3-5 1-1-2 3-1-4	0.0-0 0.0-0 0.0-0 1.5-2 0.0-0 1.0-2	0.0-0 0.0-0 0.0-0 0.0-0 0.0-0 0.0-0	0 0 0 0 0 0	0 0 0 0 0	0 0 0 1 0	0/0 0/0 0/0 0/0 0/0 0/0 0/0 0/0
at WF at SJSU BYU CSU WYO at UNLV BSU	0/0 0/0 1/0 1/0 1/1 1/1 1/1	0-0-0 0-0-0 1-1-2 2-3-5 1-1-2 3-1-4 0-4-4	0.0-0 0.0-0 0.0-0 1.5-2 0.0-0 1.0-2 0.0-0	0.0-0 0.0-0 0.0-0 0.0-0 0.0-0 0.0-0	0 0 0 0 0	0 0 0 0 0 0	0 0 0 1 0 0	0/0 0/0 0/0 0/0 0/0 0/0 0/0 0/0
at WF at SJSU BYU CSU WYO at UNLV BSU at UNM	0/0 0/0 1/0 1/0 1/1 1/1 1/1 1/1	0-0-0 0-0-0 1-1-2 2-3-5 1-1-2 3-1-4 0-4-4 2-1-3	0.0-0 0.0-0 0.0-0 1.5-2 0.0-0 1.0-2 0.0-0 1.0-1	0.0-0 0.0-0 0.0-0 0.0-0 0.0-0 0.0-0 0.0-0	0 0 0 0 0 0 0 0	0 0 0 0 0 0	0 0 0 1 0 0	0/0 0/0 0/0 0/0 0/0

2016	G/GS	U-A-T	TFL	Sack	INT	PB	QH	F/R
WSU	1/0	0-1-1	0.5-1	0.0-0	0	0	0	0/0
at USC	0/0	0-0-0	0.0-0	0.0-0	0	0	0	0/0
ASU	0/0	0-0-0	0.0-0	0.0-0	0	0	0	0/0
AFA	0/0	0-0-0	0.0-0	0.0-0	0	0	0	0/0
at BSU	0/0	0-0-0	0.0-0	0.0-0	0	0	0	0/0
at CSU	0/0	0-0-0	0.0-0	0.0-0	0	0	0	0/0
FS	1/0	0-2-2	0.0-0	0.0-0	0	0	0	0/0
SDSU	1/0	2-4-6	0.0-0	0.0-0	0	0	0	0/0
at WYO	1/0	2-1-3	0.0-0	0.0-0	0	1	0	0/0
UNM	1/0	1-2-3	0.0-0	0.0-0	0	0	0	0/0
at NEV	1/0	1-0-1	0.0-0	0.0-0	0	1	0	0/0
at BYU	1/0	4-0-4	0.0-0	0.0-0	0	0	0	0/0



JAKE PITCHER
DE · 6-3 · 265 · SO-SQ
Smithfield, Utah
(Sky View HS)

CAR	EER S	TATS - D	EFEN	SE				
Year	G/GS	UA-AT-TT	TFL	Sack	INT	PB	FF	FR
2017	1/0	0-1-1	0.0-0	0.0-0	0-0	0	0	0
2018	2/0	0-0-0	0.0-0	0.0-0	0-0	0	0	0
TOTAL	3/0	0-1-1	0.0-0	0.0-0	0-0	0	0	0

CAREER HIGHS - DEFENSE Tackles: 1, Idaho State (9/7/17)

GAME-BY-GAME DEFENSE G/GS U-A-T TFL Sack INT PB QH F/R at MSU 0/0 0-0-0 0.0-0 0.0-0 0 0 0 0/0 NMSU 1/0 0-0-0 0.0 - 00.0 - 00 0 0 0/0 TTU 0-0-0 0.0-0 0.0-0 0 1/0 0 0 0/0 **AFA** 0/0 0-0-0 0.0-0 0.0-00 Λ 0 0/0 at BYU 0/0 0-0-0 0.0-0 0.0-0 0 0 0/0 UNLV 0-0-0 0/0 0.0 - 00 0 0/0 0 0 0 0/0 at WYO 0/0 0-0-0 0.0-0 0.0-0 UNM 0/0 0-0-0 0.0-0 0.0-0 0 0 0/0 0 at UH 0/0 0-0-0 0.0-0 0.0-0 0 0 0 0/0 0-0-0 0.0 - 0SJSU 0/0 0.0 - 00 0 0 0/0

0.0-0

0.0-0

0.0-0

0.0-0

0 0 0 0/0

0 0 0/0

0

2017 G/GS U-A-T TFL Sack INT PB QH F/R at WIS 0/0 0-0-0 0.0-0 0.0-0 0 0 0 0/0 ISU 0-1-1 0.0 - 00.0 - 00 0/0 1/0 N U at WF 0/0 0-0-0 0.0-0 0.0-0 0 0 0/0 at SJSU 0/0 0-0-0 0.0-0 0.0-0 0 0 0 0/0 BYU 0-0-0 0.0-0 0 0 0/0 0/0 0.0-0 Ω CSU 0/0 0-0-0 0.0-0 0.0-0 0 0 0/0 WYO 0/0 0-0-0 0.0-0 0.0-0 0 0 0 0/0 at UNLV n/n 0-0-0 0.0-00.0-0Ω Ω 0.0/0BSU 0/0 0-0-0 0.0-0 0.0-0 at UNM 0/0 0-0-0 0.0-0 0.0-0 0 0 0 0/0 UH 0/0 0-0-0 0.0-0 0 0 0 0/0 0.0-0 at AFA 0/0 0-0-0 0.0-0 0.0-0 0 0 0 0/0 vs NMSU 0/0 0-0-0 0.0-0 0.0-0 0 0 0 0/0



at CSU

at BSU

0/0

0/0

0-0-0

0-0-0

MOHELIKA UASIKE NG · 6-1 · 295 · JR-2L Euless, Texas (L.D. Bell HS)

CAREER STATS - DEFENSE INT PB FF FR Year G/GS UA-AT-TT TFL Sack 2016 11/3 2-8-10 0.5-4 0.0-0 0-0 2017 11/0 11-12-23 2.0-8 0.0-0 0-0 0 2 0 2018 0/0 0-0-0 0.0-0 0.0-0 0-0 0 0 0 TOTAL 22/3 13-20-33 2.5-12 0.0-0 0-0 0 2

CAREER HIGHS - DEFENSE

Tackles: 7, at Air Force (11/25/17)

TFL: 1.0, two times FF: 1, two times

FR: 1, at Nevada (11/19/26)

					-			-)∘
GAME-	BY-C	AME	DEFEN	SE				
2018	G/GS	U-A-T	TFL	Sack	INT	PB	QH	F/R
at MSU	0/0	0-0-0	0.0-0	0.0-0	0	0	0	0/0
NMSU	0/0	0-0-0	0.0-0	0.0-0	0	0	0	0/0
TTU	0/0	0-0-0	0.0-0	0.0-0	0	0	0	0/0
AFA	0/0	0-0-0	0.0-0	0.0-0	0	0	0	0/0
at BYU	0/0	0-0-0	0.0-0	0.0-0	0	0	0	0/0
UNLV	0/0	0-0-0	0.0-0	0.0-0	0	0	0	0/0
at WYO	0/0	0-0-0	0.0-0	0.0-0	0	0	0	0/0
UNM	0/0	0-0-0	0.0-0	0.0-0	0	0	0	0/0
at UH	0/0	0-0-0	0.0-0	0.0-0	0	0	0	0/0
SJSU	0/0	0-0-0	0.0-0	0.0-0	0	0	0	0/0
at CSU	0/0	0-0-0	0.0-0	0.0-0	0	0	0	0/0
at BSU	0/0	0-0-0	0.0-0	0.0-0	0	0	0	0/0
2017	G/GS	U-A-T	TFL	Sack	INT	РВ	QH	F/R
at WIS	1/0	1-0-1	0.0-0	0.0-0	0	0	0	1/0
ISU	0/0	0-0-0	0.0-0	0.0-0	0	0	0	0/0
at WF	1/0	0-0-0	0.0-0	0.0-0	0	0	0	0/0
at SJSU	1/0	1-1-2	0.0-0	0.0-0	0	0	0	0/0
BYU	1/0	1-3-4	0.0-0	0.0-0	0	0	0	0/0
CSU	1/0	1-2-3	0.0-0	0.0-0	0	0	0	0/0
WYO	1/0	2-1-3	1.0-4	0.0-0	0	0	0	0/0
at UNLV	1/0	1-0-1	0.0-0	0.0-0	0	0	0	1/0
BSU	1/0	1-0-1	0.0-0	0.0-0	0	0	0	0/0
at UNM	1/0	0-1-1	0.0-0	0.0-0	0	0	0	0/0
UH	1/0	0-0-0	0.0-0	0.0-0	0	0	0	0/0
at AFA	1/0	3-4-7	1.0-4	0.0-0	0	0	0	0/0
vs NMSU	0/0	0-0-0	0.0-0	0.0-0	0	0	0	0/0
2016	G/GS	U-A-T	TFL	Sack	INT	РВ	QH	F/R
WSU	0/0	0-0-0	0.0-0	0.0-0	0	0	0	0/0
at USC	1/0	0-0-0	0.0-0	0.0-0	0	0	0	0/0
ASU	1/0	0-0-0	0.0-0	0.0-0	0	0	0	0/0
AFA	1/0	0-1-1	0.0-0	0.0-0	0	0	0	0/0
at BSU	1/0	0-1-1	0.0-0	0.0-0	0	0	0	0/0
at CSU	1/0	0-2-2	0.0-0	0.0-0	0	0	0	0/0
FS	1/0	0-0-0	0.0-0	0.0-0	0	0	0	0/0
SDSU	1/1	0-0-0	0.0-0	0.0-0	0	0	0	0/0
at WYO	1/0	0-0-0	0.0-0	0.0-0	0	0	0	0/0
at WYO	1/0	0-0-0	0.0-0	0.0-0	0	0	0	0/0

UNM

at NEV

at BYU

0-4-4

1-0-1

1/1

1/0 1-0-1

1/1

0.5-1

0.0-0

0.0-0

0 0

0 0 0 0/1

0 0 0 0/0

0.0 - 0

0.0-0

0.0-0

0 0/0





2018 UTAH STATE FOOTBALL GAME RECAPS

/// GAME 3 RECAP vs. TENNESSEE TECH ///





September 13, 2018 **MERLIN OLSEN FIELD AT MAVERIK STADIUM**

SCORING SUMMARY

	1	2	3	4	FINAL
Tennessee Tech	3	3	3	3	12
Utah State	17	28	7	21	73

First Quarter

TTU - Madonia 54 yd field goal (14:04) USU - Eberle 34 yd field goal (9:37) USU - Bright 5 yd run (Eberle kick, 3:48) USU - Thompson 65 yd run (Eberle kick, 2:10)

Second Quarter

USU - Love 2 yd run (Eberle kick, 11:43) TTU - Madonia 20 yd field goal (7:48)

USU - Scarver 36 yd pass from Love (Eberle kick, 6:03) USU - Vaughns 2 yd pass from Love (Eberle kick, 3:13) USU - Nathan 59 yd punt return (Eberle kick, 2:08)

Third Quarter

USU - Miller 4 yd run (Eberle kick, 10:15) TTU - Madonia 23 ya field goal (5:30)

Fourth Quarter

USU - Walker Jr. 1 yd run (Hintze kick, 11:20) USU - Hervey 15 yd run (Coles kick, 8:05) USU - Walker Jr. 1 yd run (Coles kick, 7:44) TTU - Madonia 45 yd field goal (2:02) Attendance: 15,011

TEAM STATISTICS

	TTU	USU
First Downs	12	31
Rushing	152	330
Passing	75	291
Total Offense	227	621
Fumbles: Number-Lost	2-1	2-2
Penalties: Number-Yards	3-23	6-60
Punts-Yards/Avg.	8-276/34.5	1-46/46.0
Punt returns: No-Yds-TD/Avg.	0-0-0/0.0	4-101-1/15.2
Kickoff Returns: No-Yds-TD/Avg.	2-59-0/19.5	3-62-0/20.7
Interceptions: No-Yds-TD	0-0-0	1-0-0
Fumble Returns: No-Yds-TD	0-0-0	1-25-0
Possession Time	31:56	27:54
Third-Down Conversions	1-of-15	7-of-11

INDIVIDUAL RUSHING

TTU: Ward, 9-52; Singletary, 3-37; Goldsmith, 16-35; Worthy, 4-16; Cunningham, 2-9; Fisher, 2-8; Gist, 7-(-5). **USU:** Thompson, 6-107, TD; Bright, 13-55, TD; Hervey, 3-52, TD; Thompkins, 1-27; Colombi, 3-22; Walker Jr., 5-28, 2TD; Miller, 4-15, TD; Scarver 1-14; Vaughns, 1-10; Peasley, 1-4;

INDIVIDUAL PASSING (C-A-I, Yds, TD) TTU: Fisher, 5-14-1, 61; Ward, 3-10-0, 14. **USU:** Love, 21-26-0, 236, 2 TD; Colombi, 9-9-0, 55.

INDIVIDUAL RECEIVING

TTU: Goldsmith, 2-29; Stafford, 2-27; Cunningham, 2-6; Huner, 1-8; Gist, 1-5.

USU: Tarver, 5-30; Greene, 4-31; Raymond, 3-57; Terrell, 3-37; Nathan, 3-30; Nelson, 3-23; Scarver, 1-36, TD; Boman, 1-11; Thompson, 1-9; Bright, 1-7; Thompkins, 1-7; Hervey, 1-6; Heckstall, 1-4; Vaughns, 1-2, TD; Walker Jr., 1-1.

USU Punt Returns: Nathan, 3-74, TD; Thompkins, 1-17. **USU KO Returns:** Scarver, 1-23; Thompkins, 1-20. USU Interception Returns: Ferguson, 1-0. USU Tackle Leaders: C. Nelson, 6.

DEFENSE

UTAH STATE STARTERS

OIIL	ITOL	DEI EIGGE				
LT	Edwards	DE	Adeoye			
LG	Andrus	NG	`Unga			
С	Ficklin	DE	Leilua			
RG	Castaneda	LB	Galeai			
RT	Taylor	LB	Magalei			
WR	Tarver	LB	Christiansen			
WR	Nathan	СВ	Williams			
WR	Greene	СВ	Ingram			
TE	Raymond	S	Rocquemore			
RB	Bright	S	Ferguson			
QB	Love	S	Bond			



Sophomore QB Jordan Love (10) was 21-of-26 for 236 yards and two touchdowns in Utah State's 73-12 home win against Tennessee Tech. Love, who also scored on a 2-yard run, only played the first half of the game.

LOGAN, Utah - Sophomore QB Jordan Love passed for 236 yards and two touchdowns, and junior RB Darwin Thompson rushed for a career-high 107 yards and a touchdown as Utah State cruised to a 73-12 victory over Tennessee Tech on Merlin Olsen Field at Maverik Stadium on Thursday, Sept. 13, 2018.

Love completed 21-of-26 passes before heading to the bench in the third quarter. He threw a 36-yard touchdown pass to sophomore WR Savon Scarver and a 2-yard touchdown pass to senior WR Aaren Vaughns, both in the second quarter. Love also added a 2-yard touchdown run early in the second quarter.

A week after Scarver returned a kickoff 100 yards for a touchdown, the Aggies (2-1) again found the end zone on special teams. This time, sophomore WR Jordan Nathan returned a punt 59 yards for a score, giving Utah State a 45-6 lead at the break.

Utah State finished with 621 yards of total offense, including 330 on the ground and seven rushing touchdowns. It is just the 12th time in school history the Aggies have eclipsed the 600-yard plateau and first time they have ever scored 60 points in back-to-back games. The 73 points are the sixth-most in school history and most since it posted a 76-0 home win against New Mexico State in 1964.

Defensively, the Aggies limited the Golden Eagles (0-3), a Football Championship Subdivision (FCS) team from Cookeville, Tenn., to just 227 yards of total offense, including just 75 passing yards and 152 yards on the ground. Tennessee Tech, which averaged 3.4 yards per play, managed just 12 first downs on the night and was 1-of-15 on third-down conversions.

All 12 of Tennessee Tech's points came off the foot of PK Nick Madonia, who was 4-for-5 on the night. He was good from 54, 20, 23 and 45 yards, but missed a 42-yarder in the third quarter.

Utah State PK Dominik Eberle made his only field goal of the night, a 34-yarder in the first quarter, and was 7-for-7 on extra points.

For the second consecutive week, Utah State's defense racked up 12.0 tackles for loss. Junior DE Fua Leilua led the way with a career-high 3.5 tackles for loss as 11 different Aggies recorded a tackle for loss in the game. Sophomore S Chase Nelson had a teamand career-high six tackles, including 1.0 sacks.

Senior LB Ofa Latu recovered the Aggies' only fumble of the game, returning it 25 yards to Tennessee Tech's 1-yard line, while senior \$ Gaje Ferguson intercepted a pass by Golden Eagles quarterback Bailey Fisher in the first half.

Eleven different Aggies rushed the ball at least once, averaging 7.6 yards per carry.

Junior RB Gerold Bright had the most carries with 13 for 55 yards and a touchdown. Sophomore RB Morian Walker Jr. had 28 yards on five carries, but scored twice from one yard out. Sophomore RB Tre Miller had a 4-yard touchdown run in the third quarter and senior RB Justen Hervey rushed three times for 52 yards, including a 15-yard touchdown run in the fourth.

Senior WR Ron'quavion Tarver led Utah State with five catches for 30 vards, while senior WR Jalen Greene had a season-high four receptions for 31 yards. Four other Aggies caught three passes, including junior TE Dax Raymond, who finished the game with three receptions for 57 yards. In all, 15 different plays caught passes in the game.

Utah State finished the night by playing 80 players, including 11 that saw their first-ever collegiate action.



Junior DE Fua Leilua (44) had a career-high 3.5 tackles for loss as part of his four stops against the Golden Eagles.



2018 UTAH STATE FOOTBALL GAME RECAPS



/// GAME 2 RECAP vs. NEW MEXICO STATE ///





September 8, 2018 **MERLIN OLSEN FIELD AT MAVERIK STADIUM**

SCORING SUMMARY

	1	2	3	4	FINAL
New Mexico	State 7	3	3	0	13
Utah State	16	17	14	13	60

First Quarter

USU - Eberle 44 yd field goal (8:59) USU - Eberle 32 yd field goal (7:47) NMSU - Boone 18 yd pass from Romero (Brown kick, 4:34) USU - Scarver 100 yd kickoff return (Eberle kick, 4:19)

USU - Eberle 51 yd field goal (0:39)

Second Quarter

NMSU - Brown 49 yd field goal (8:13) USU - Allen 1 yd run (Eberle kick, 5:46) USU - Eberle 21 yd field goal (2:10) USU - Greene 14 yd pass from Love (Eberle kick, 0:22)

Third Quarter

USU - Fortenberry 75 yd INT return (Eberle kick, 7:58) NMSU - Brown 31 yd field goal (4:32) USU - Bright 51 yd run (Eberle kick, 2:36)

Fourth Quarter
USU - Thompson 68 yd run (Eberle kick, 13:01)

USU - Eberle 51 yd field goal (11:11) USU - Eberle 51 yd field goal (6:58)

Attendance: 18,223

TEAM STATISTICS

	NMSU	USU
First Downs	20	22
Rushing	109	260
Passing	171	172
Total Offense	280	432
Fumbles: Number-Lost	2-2	2-1
Penalties: Number-Yards	6-66	10-91
Punts-Yards/Avg.	8-327/40.9	3-145/48.3
Punt returns: No-Yds-TD/Avg.	1-13-0/13.0	4-47-0/11.8
Kickoff Returns: No-Yds-TD/Avg.	2-37-0/18.5	2-130-1/65.0
Interceptions: No-Yds-TD	1-6-0	3-75-1
Fumble Returns: No-Yds-TD	1-0-0	2-0-0
Possession Time	28:06	31:54
Third-Down Conversions	7-of-19	6-of-16

INDIVIDUAL RUSHING

NMSU: Gibson, 11-57; Caldwell, 9-53; Huntley, 13-35; Muse, 1-13; Adkins, 1-1; Boone, 1-(-9), Romero, 9-(-31). **USU:** Bright, 14-134, TD; Thompson, 6-96, TD; Allen, 6-30, TD; Miller, 3-18; Walker Jr., 3-6; Peasley, 2-5; Team, 1-(-2); Vaughns, 1-(-3); Colombi, 1-(-7); Hervey, 4-(-3); Love, 5-(-14).

INDIVIDUAL PASSING (C-A-I, Yds, TD)

NMSU: Romero, 18-33-3, 161, 1 TD; Adkins, 2-3-0, 10; Jeanty, 0-1-0.

USU: Love, 14-27-1, 159, 1 TD; Colombi, 3-4-0, 13.

INDIVIDUAL RECEIVING

NMSU: Drew, 4-56; Huntley, 4-23; Roberts, 3-24; Clark, 3-8; Boone, 2-28, TD; Lottie, 2-14; Muse, 1-12; Abraham, 1-6. **USU:** Tarver, 5-41; Vaughns, 2-37; Thompson, 2-26; Nathan, 2-17; Thompkins, 2-15; Greene, 1-14, TD; Scarver, 1-9; Raymond, 1-9; Heckstall, 1-4

USU Punt Returns: Nathan, 3-45; Thompkins, 1-2.

USU KO Returns: Scarver, 2-130, TD. **USU Interception Returns:** Wade, 2-0; Fortenberry,

USU Tackle Leaders: Woodward, 13: Wade, 10

UTAH STATE STARTERS

OI I LINGL			DEI EI	5 L
Ľ	T	Edwards	DE	Adeoye
L	G	Andrus	NG	`Unga
C)	Ficklin	DE	Leilua
R	G	Castaneda	LB	Galeai
R	T	Taylor	LB	Woodward
٧	۷R	Tarver	LB	Christiansen
٧	۷R	Nathan	CB	Williams
٧	۷R	Greene	CB	Fortenberry
T	E	Raymond	S	Rocquemore
R	В	Bright	S	Wade
6	QΒ	Love	S	Bond

DEFENSE



Junior PK Dominik Eberle (62) tied two NCAA records in Utah State's 60-13 home win against New Mexico State, as he scored 24 points (6 FG's, 6 PAT's) and became just the sixth player ever to make three field goals of 50-plus yards.

LOGAN, Utah - Junior PK Dominik Eberle kicked six field goals and senior RB Gerold Bright rushed for a career-high 134 yards and a touchdown as Utah State opened the home portion of its schedule with a dominating 60-13 victory against New Mexico State on Saturday, Sept. 8, 2018, on Merlin Olsen Field at Maverik Stadium.

The 60 points scored by Utah State are the second-most in series history, as is the 47-point margin of victory, trailing only USU's 76-0 home win against NMSU in 1964

Eberle, who was also a perfect 6-for-6 on extra points, tied the NCAA record for most points scored by a kicker with 24. Furthermore, he became just the sixth player in NCAA history – and first in school history – to make three field goals of 50 yards or more (51, 51, 51).

Eberle's six field goals of 44, 32, 51, 21, 51 and 51 yards, respectively, are tied for the thirdmost in a game in NCAA history. The 2017 Lou Groza Award finalist also tied his own school record with the six field goal attempts, and kicked off 12 times for 754 yards (averaging 62.8 yards per kick) with nine touchbacks.

Bright carried the ball 14 times on the night, helping Utah State (1-1) amass 260 total yards on the ground on 46 carries. His 51-yard touchdown run with 2:36 remaining in the third quarter gave the hosts a 47-13 lead.

Utah State finished with 432 yards of total offense on the night. Sophomore QB Jordan Love was 14-of-27 for 159 yards and one touchdown, a 14-yard completion to senior WR Jalen Greene that gave USU a 33-10 lead at the half. Senior WR Ron'quavion Tarver was Love's favorite target on the night as he had a game-best five receptions for 41 yards.

Utah State nearly had a pair of 100-yard rushers for the first time since 2012 as junior RB Darwin Thompson rushed for 96 yards on six carriers, including a 68-yard touchdown run early in the fourth quarter that upped the Aggies' advantage to 54-13.

For the second-consecutive week, sophomore LB David Woodward led Utah State in tackles with 13, including 1.0 sacks. Senior S Aaron Wade added a career-best 10 stops, to go along with the first two interceptions of his career. Senior LB Chase Christiansen added eight stops, while junior CB **DJ Williams** had six tackles, which included 1.0 sack and 3.0 tackles for loss.

Utah State senior DE Adewale Adeoye also recovered two fumbles and senior CB Deante Fortenberry returned an interception 75 yards for a touchdown with 7:58 left in the third quarter, giving the blue-clad Aggies a 40-10 lead.

New Mexico State QB Matt Romero was 18-of-33 for 161 yards and one touchdown, to go along with the three interceptions. He was sacked five times on the night, which included 1.5 sacks by USU junior LB Tipa Galeai, who also forced a fumble, as did sophomore LB Maika Magalei. NMSU finished the game with just 280 yards of total offense (171-passing, 109-rush-

In all, Utah State's defense had 12.0 tackles for loss to go along with its five sacks, while forcing five turnovers with three interceptions and two fumble recoveries.

Romero threw an 18-yard touchdown pass to Jonathan Boone to give the white-cladded Aggies their only advantage of the night, 7-6, with 4:34 to go in the first quarter.

The lead lasted all of 15 seconds as USU sophomore WR Savon Scarver returned the ensuing kickoff 100 yards for a touchdown to make it 13-7 in favor of the hosts. Utah State's other touchdown of the night came courtesy of senior RB Eltoro Allen, who scored on a 1-yard run with 5:46 remaining in the second quarter.

New Mexico State's Terrill Hanks led all tacklers in the game with 19 stops, including 3.0 tackles for loss.



Senior S Aaron Wade (4) had a career-high 10 tackles and his first two career interceptions against the NewMags.



2018 UTAH STATE FOOTBALL GAME RECAPS

GAME 1 RECAP vs. #11 MICHIGAN STATE ///





August 31, 2018

SPARTAN STADIUM

SCORING SUMMARY

	1	2	3	4	FINAL
Utah State	7	7	10	7	31
#11 Michigan St.	6	14	7	11	38

First Quarter

USU - Love 1 yd run (Eberle kick, 12:58) MSU - Coghlin 49 yd field goal (9:30) MSU - Coghlin 32 yd field goal (2:54)

Second Quarter

MSU - White 8 yd pass from Lewerke (Coghlin kick, 10:49) USU - Thompson 2 yd run (Eberle kick, 6:55)

MSU - Felton 10 yd pass from Lewerke (Coghlin kick, 0:28)

Third Quarter

MSU - Heyward 17 yd run (Coghlin kick, 9:06)

USU - Eberle 40 yd field goal (1:55)
USU - Ferguson 40 yd INT return (Eberle kick, 1:41)

Fourth Quarter

MSU - Coghlin24 yd field goal (10:23) USU - Thompson 1 yd run (Eberle kick, 5:05) MSU - Heyward 13 yd run (Lewerke pass good, 2:00) Attendance: 73.114

TEAM STATISTICS

	USU	MSU
First Downs	22	23
Rushing	25	165
Passing	319	287
Total Offense	344	452
Fumbles: Number-Lost	1-0	1-1
Penalties: Number-Yards	7-49	9-62
Punts-Yards/Avg.	3-97/32.3	2-179/39.5
Punt returns: No-Yds-TD/Avg.	1-13-0/13.0	0-0-0/0.0
Kickoff Returns: No-Yds-TD/Avg.	2-48-0/24.0	4-89-0/22.2
Interceptions: No-Yds-TD	1-40-1	2-21-0
Fumble Returns: No-Yds-TD	1-0-0	0-0-0
Possession Time	22:16	37:44
Third-Down Conversions	7-of-13	11-of-17

INDIVIDUAL RUSHING

MSU: Scott, 23-84; Heyward, 5-42, 2 TD; Lewerke, 10-31; Stewart, 1-15.

USU: Thompson, 10-28, 2 TD; Allen, 3-8; Team, 1-(-2); Love, 8-(-2); Bright, 2-(-2); Vaughns, 1-(-5).

INDIVIDUAL PASSING (C-A-I, Yds, TD) MSU: Lewerke, 22-33-1, 287, 2 TD.

USU: Love, 29-44-2, 319, 0 TD.

INDIVIDUAL RECEIVING

MSU: Stewart, 7-55; White, 5-70, TD; Davis, 3-69, TD; Scott, 3-57; Sowards, 2-12; Nailor, 1-14; Campbell, 1-5; Nelson, 1-5.

USU: Raymond, 7-76; Nathan, 4-64; Greene, 3-40; Vaughns, 3-37; Tarver, 3-29; Thompson, 3-28; Nelson, 3-17; Allen, 1-11; Terrell, 1-9; Bright, 1-8.

USU Punt Returns: Nathan, 1-13. USU KO Returns: Scarver, 2-48.

USU Interception Returns: Ferguson, 1-40, TD. USU Tackle Leaders: Woodward, 16; Bond, 9; Christiansen, 9: Rocauemore, 9.

UTAH STATE STARTERS

OFFE	NJE	DEFE	NJE
LT	Edwards	DE	Adeoye
LG	Andrus	NG	`Unga
С	Ficklin	DE	Leilua
RG	Castaneda	LB	Galeai
RT	Taylor	LB	Woodward
WR	Tarver	LB	Christiansen
WR	Nathan	СВ	Ingram
WR	Greene	СВ	Williams
TE	Raymond	S	Rocquemore
RB	Bright	S	Bond
QB	Love	S	Ferauson



Sophomore QB Jordan Love (10) was 29-of-44 passing for a career-high 319 yards in Utah State's season-opening 38-31 loss at No. 11 Michigan State.

EAST LANSING, Mich. - Sophomore QB Jordan Love passed for a career-high 319 yards and junior RB **Darwin Thompson** scored the first two rushing touchdowns of his career to help Utah State in its season-opening 38-31 loss at No. 11 Michigan State on Friday, Aug. 31, 2018.

Thompson's second touchdown of the night, a 1-yard run with 5:05 remaining in the game, gave Utah State a 31-30 lead.

However, the Spartans (1-0) took the ensuing kickoff and marched it down the field, getting a 13-yard touchdown run with 2:00 remaining, followed by a successful two-point conversion to give the hosts their final margin of victory.

Utah State (0-1) then moved the ball across midfield to the MSU 46, but the Spartans' Joe Bachie sealed the game with an interception.

Utah State finished the game with 344 yards of offense (319-passing, 25-rushing) as compared to 452 yards for MSU (287-passing, 165-rushing). Both teams had two turnovers in the game and the Spartans controlled the time of possession, 37:44 to 22:16.

Junior TE Dax Raymond finished the game with a game-high-tying seven receptions – also a career best – for a career-high 76 yards. Love completed a career-high 29 passes (on a career-high-tying 44 attempts) to 10 different receivers on the night.

Sophomore LB David Woodward led Utah State's defensive effort with a career-high 16 tackles, to go along with two quarterback hurries. It is the most tackles by an Aggie since Nick Vigil had 20 against Air Force in 2015.

Senior LB Chase Christiansen, senior S Jontrell Rocquemore and sophomore S Shaq Bond all added nine stops apiece. The Aggies also forced two turnovers, including a 40-yard interception return by senior S Gaje Ferguson that pulled USU to within 27-24 with 1:41 left in the third quarter.

Redshirt junior LB Tipa Galeai caused the other turnover when he sacked Michigan State QB Brian Lewerke and forced a fumble that was recovered by junior DE **Devon Anderson**.

Lewerke completed 22-of-33 passes for 287 yards and two touchdowns. He was sacked three times on the night, including twice by Galeai and once by Rocquemore.

Utah State took the opening kickoff and marched 75 yards, capped by a 1-yard touchdown run from Love, to give the Aggies a 7-0 lead with 12:58 to go in the first quarter.

A couple of field goals by Michigan State's Matt Coghlin pulled the hosts to within 7-6 before they took their first lead of the night at 13-7 on an 8-yard touchdown pass from Lewerke to Cody White with 10:49 left in the opening half.

Utah State regained the lead on the ensuing possession after Thompson scored the first of his two touchdowns, this one from two yards out. The Aggies marched 72 yards on nine

plays, highlighted by a pair of catches - an 18-yarder and a 25-yarder – from Raymond.

The Spartansled 20-14 at the break, though, when they answered Utah State's touchdown with one of their own. Lewerke threw a 10-yard touchdown pass to Davis with just 28 seconds remaining in the half.

Michigan State parlayed that touchdown into another seven points as the Spartans took the second-half kickoff and marched 81 yards in 10 plays, to open their largest lead of the night at 27-14 courtesy of a 17-yard touchdown run by Heyward.

The Aggies weren't done, though, as they scored 10 points in just a 14-second span. Junior PK Dominik Eberle kicked a 40-yard field goal to cut the deficit to 27-17. On the very first play of Michigan State's ensuing possession, Ferguson recorded his pick-six to silence the crowd of 73,114.



Sophomore LB David Woodward (9) posted his second-career double-digit tackle game with a career-high 16 stops against the Spartans.





Date Opponent Aug 31, 2018 at #11 Michigan State Sep 08, 2018 NEW MEXICO STATE Sep 13, 2018 TENNESSEE TECH * Sep 22, 2018 AIR FORCE	W 60-13 W 73-12	Att. 73114 18223 15011 22720	All games Conference	Verall Home 3-1 3-0 1-0 2-1 2-0	Away Neuti 0-1 0-0 0-0 0-0 0-1 0-0)
	loss net avg td lg 5 288 7.2 4 70 2 265 9.5 6 68 4 49 7.0 1 35 0 38 4.2 1 13 2 34 4.2 2 20 0 33 4.7 1 8 0 27 27.0 0 27 7 15 3.8 0 13 0 14 14.0 0 14 0 9 3.0 0 5 8 2 0.7 0 10 87 748 5.5 17 70 139 747 3.4 5 27	72.0 3 66.2 5 12.2 3 19.0 11.3 3 11.0 7.5 4 3.5 6 4.5 0 0.5 187.0	Team Statistics FIRST DOWNS Rushing Passing Penalty RUSHING YARDAGE Rushing Attempts Average Per Rush Average Per Game TDs Rushing PASSING YARDAGE Comp-Att-Int Average Per Pass Average Per Catch Average Per Game TDs Passing	10	97 31 59 7 748 737 25.5 187.0 17 1138 62-148-3 62-118 7.7 11.2	9PP 82 49 27 6 747 217 3.4 66.8 5 581 5-5 1.0 0.2 3
COLOMBI, Henry 2 136.25 12 Total 4 140.60 102 Opponents 4 103.57 62	patt-int pct yds td 135-3 66.7 1070 5 -13-0 92.3 68 0 -148-3 68.9 1138 5 115-5 53.9 681 3	lg avg/g 43 267.5 11 34.0 43 284.5 40 170.2	TOTAL OFFENSE Average Per Play Average Per Game KICK RETURNS: #-Yard PUNT RETURNS: #-Yard INT RETURNS: #-Yards		1886 14 6.6 471.5 357 10-303 9-2 10-152 1- 5-115 3-	428 4.3 7.0 209 -13 -27
Receiving gp no. yds TARVER, Ron'quavion 4 22 228 RAYMOND, DAX 4 15 210 GREENE, JALEN 4 12 127 NATHAN, JORDAN 4 11 134 VAUGHNS, AAREN 4 8 120 THOMPSON, Darwin 4 6 63	avg td lg avg/g 10.4 0 29 57.0 14.0 1 31 52.5 10.6 1 21 31.8 12.2 0 28 33.5 15.0 2 43 30.0 10.5 0 19 15.8		FUMBLES-LOST PENALTIES-Yards PUNTS-AVG TIME OF POSSESSION, 3RD-DOWN Conversions 4TH-DOWN Conversions	S	28-235 25-2 13-43.5 23-36 24:36 35: 23/49 30/	
NELSON, DJ 3 6 40 TERRELL, CARSON 4 5 60 BRIGHT, GEROLD 4 4 34 THOMPKINS, Deven 4 4 30 SCARVER, SAVON 4 2 45 HECKSTALL, Devin 3 2 8	6.7 0 11 13.3 12.0 0 24 15.0 8.5 0 13 8.5 7.5 0 8 7.5 22.5 1 36 11.2 4.0 0 4 2.7		Interceptions WADE, AARON FERGUSON, GAJE FORTENBERRY, Deant Punting	no. yds avg 2 0 0.0 2 40 20.0 1 75 75.0 no. yds avg	0 0 1 40	olk
BOMAN, TRAVIS 2 1 11 ALLEN, ELTORO 2 1 11 COMPTON, TAYLOR 4 1 10 Total 4 102 1138 Opponents 4 62 681	11.0 0 11 5.5 11.0 0 11 5.5 10.0 0 10 2.5 11.2 5 43 284.5 11.0 3 40 170.2		HINTZE, TAYLOR LEE, ZACH Punt Returns NATHAN, JORDAN	12 519 43.2 6	7 2 4 3 3 6 0 1 1 0 td lg	0
Field Goals fg pct. 01- EBERLE, Dominik 8-8 100.0 0-		0-99 lg blk 3-3 51 0	THOMPKINS, Deven Total Opponents	2 19 9.5 10 152 15.2 1 13 13.0	0 17 1 59	
Scoring td fg ki EBERLE, Dominik - 8-8 23 THOMPSON, Darwin 6 - BRIGHT, GEROLD 4 - VAUGHNS, AAREN 2 - WALKER JR., Morian 2 - SCARVER, SAVON 2 -		o saf pts 47 36 24 12	Kick Returns SCARVER, SAVON VAUGHNS, AAREN THOMPKINS, Deven Total Opponents	no. yds avg 8 264 33.0 1 19 19.0 1 20 20.0 10 303 30.3 9 209 23.2	1 100 0 15 0 20 1 100	
SCARVER, SAVON 2 - LOVE, JORDAN 2 - FORTENBERRY, Deant 1 - FERGUSON, GAJE 1 - ALLEN, ELTORO 1 - HERVEY, JUSTEN 1 - NATHAN, JORDAN 1 - MILLER, TRE 1 - GREENE, JALEN 1 -		12 12 6 6 6 6 6	THOMPSON, Da 4 SCARVER, SAV 4 BRIGHT, GERO 4 NATHAN, JORD 4 TARVER, Ron'qu 4 Total 4	rush rcv pr 265 63 0 14 45 0 288 34 0 0 134 133 0 228 0 748 1138 152 747 681 13	0 0 328 8 264 0 323 8 0 0 322 8 0 0 267 6	
RAYMOND, DAX		0 - 6 206 95	Total Offense LOVE, JORDAN BRIGHT, GEROLD THOMPSON, Darwin COLOMBI, Henry HERVEY, JUSTEN Total	g plays rush 4 154 -11 4 40 288 4 28 265 2 17 15 4 7 49 4 285 748	1070 1059 264.8 0 288 72.0 0 265 66.2 68 83 41.5 0 49 12.2 1138 1886 471.5	3 2 5 2
## Defensive Leaders gp 9 WOODWARD, David 3	Tackles ua a tot 6 34 40	tfl/yds n	Opponents Sacks Pass defense o-yds int-yds brup .0-11	4 332 747 Fumb qbh rcv-yd 2	les blkd	saf

				Ta	ackles		Sacks	Pass o	lefense		Fumbles		blkd	
##	Defensive Leaders	gp	ua	а	tot	tfl/yds	no-yds	int-yds	brup	qbh	rcv-yds	ff	kick	saf
9	WOODWARD, David	3	6	34	40	1.0-11	1.0-11			2				
48	CHRISTIANSEN, Chase	4	9	22	31	0.5-7	0.5-7							
3	ROCQUEMORE, Jontrell	4	11	17	28	3.5-17	1.0-8	:		2				





Team Statistics	USU	OPP
SCORING	206	95
Points Per Game	51.5	23.8
Points Off Turnovers	41	20
FIRST DOWNS	97	82
Rushing	31	49
Passing	59	27
Penalty	7	6
RUSHING YARDAGE	748	747
Yards gained rushing	835	886
Yards lost rushing	87	139
Rushing Attempts	137	217
Average Per Rush	5.5	3.4
Average Per Game	187.0	186.8
TDs Rushing	17	5
PASSING YARDAGE	1138	681
Comp-Att-Int	102-148-3	62-115-5
Average Per Pass	7.7	5.9
Average Per Catch	11.2	11.0
Average Per Game	284.5	170.2
TDs Passing	5	3
TOTAL OFFENSE	1886	1428
Total Plays	285	332
Average Per Play	6.6	4.3
Average Per Game	471.5	357.0
KICK RETURNS: #-Yards	10-303	9-209
PUNT RETURNS: #-Yards	10-152	1-13
INT RETURNS: #-Yards	5-115	3-27
KICK RETURN AVERAGE	30.3	23.2
PUNT RETURN AVERAGE	15.2	13.0
INT RETURN AVERAGE	23.0	9.0
FUMBLES-LOST	7-5	7-5
PENALTIES-Yards	28-235	25-216
Average Per Game	58.8	54.0
PUNTS-Yards	13-565	23-883
Average Per Punt	43.5	38.4
Net punt average KICKOFFS-Yards	39.4 38-2383	30.0 23-1423
	62.7	61.9
Average Per Kick Net kick average	40.1	35.7
TIME OF POSSESSION/Game	24:36	35:22
3RD-DOWN Conversions	23/49	30/77
3rd-Down Pct	47%	39%
4TH-DOWN Conversions	0/2	7/10
4th-Down Pct	0%	70%
SACKS BY-Yards	11-75	6-46
MISC YARDS	0	0
TOUCHDOWNS SCORED	26	9
FIELD GOALS-ATTEMPTS	8-8	10-13
ON-SIDE KICKS	0-0	0-0
RED-ZONE SCORES	(17-20) 85%	(15-17) 88%
RED-ZONE TOUCHDOWNS	(14-20) 70%	(8-17) 47%
PAT-ATTEMPTS	(26-26) 100%	(7-7) 100%
ATTENDANCE	55954	73114
Games/Avg Per Game	3/18651	1/73114
Neutral Site Games		0/0

Score by Quarters	1st	2nd	3rd	4th	ОТ	Total
Utah State	47	66	45	48	0	206
Opponents	16	34	16	29	0	95





Rushing	gp	att	gain	loss	net	avg	td	lg	avg/g
BRIGHT, GEROLD	4	40	293	5	288	7.2	4	70	72.0
THOMPSON, Darwin	4	28	267	2	265	9.5	6	68	66.2
HERVEY, JUSTEN	4	7	53	4	49	7.0	1	35	12.2
ALLEN, ELTORO	2	9	38	0	38	4.2	1	13	19.0
WALKER JR., Morian	3	8	36	2	34	4.2	2	20	11.3
MILLER, TRE	3	7	33	0	33	4.7	1	8	11.0
THOMPKINS, Deven	4	1	27	0	27	27.0	0	27	6.8
COLOMBI, Henry	2	4	22	7	15	3.8	0	13	7.5
SCARVER, SAVON	4	1	14	0	14	14.0	0	14	3.5
PEASLEY, Andrew	2	3	9	0	9	3.0	0	5	4.5
VAUGHNS, AAREN	4	3	10	8	2	0.7	0	10	0.5
LOVE, JORDAN	4	19	33	44	-11	-0.6	2	9	-2.8
Team	4	7	0	15	-15	-2.1	0	0	-3.8
Total	4	137	835	87	748	5.5	17	70	187.0
Opponents	4	217	886	139	747	3.4	5	27	186.8
Passing	an	off	io com	n att i	nt r	of.	vde	44	la ava

Passing	gp	effic	comp-att-int	pct	yds	td	lg	avg/g
LOVE, JORDAN	4	141.02	90-135-3	66.7	1070	5	43	267.5
COLOMBI, Henry	2	136.25	12-13-0	92.3	68	0	11	34.0
Total	4	140.60	102-148-3	68.9	1138	5	43	284.5
Opponents	4	103.57	62-115-5	53.9	681	3	40	170.2

Receiving	gp	no.	yds	avg	td	lg	avg/g	
TARVER, Ron'quavion	4	22	228	10.4	0	29	57.0	
RAYMOND, DAX	4	15	210	14.0	1	31	52.5	
GREENE, JALEN	4	12	127	10.6	1	21	31.8	
NATHAN, JORDAN	4	11	134	12.2	0	28	33.5	
VAUGHNS, AAREN	4	8	120	15.0	2	43	30.0	
THOMPSON, Darwin	4	6	63	10.5	0	19	15.8	
NELSON, DJ	3	6	40	6.7	0	11	13.3	
TERRELL, CARSON	4	5	60	12.0	0	24	15.0	
BRIGHT, GEROLD	4	4	34	8.5	0	13	8.5	
THOMPKINS, Deven	4	4	30	7.5	0	8	7.5	
SCARVER, SAVON	4	2	45	22.5	1	36	11.2	
HECKSTALL, Devin	3	2	8	4.0	0	4	2.7	
ALLEN, ELTORO	2	1	11	11.0	0	11	5.5	
BOMAN, TRAVIS	2	1	11	11.0	0	11	5.5	
COMPTON, TAYLOR	4	1	10	10.0	0	10	2.5	
HERVEY, JUSTEN	4	1	6	6.0	0	6	1.5	
WALKER JR., Morian	3	1	1	1.0	0	1	0.3	
Total	4	102	1138	11.2	5	43	284.5	
Opponents	4	62	681	11.0	3	40	170.2	

Punt Returns	no.	yds	avg	td	lg
NATHAN, JORDAN	8	133	16.6	1	59
THOMPKINS, Deven	2	19	9.5	0	17
Total	10	152	15.2	1	59
Opponents	1	13	13.0	0	13
Interceptions	no.	yds	avg	td	lg
FERGUSON, GAJE	2	40	20.0	1	40
WADE, AARON	2	0	0.0	0	0
FORTENBERRY, Dean	1	75	75.0	1	75
Total	5	115	23.0	2	75
Opponents	3	27	9.0	0	20
Kick Returns	no.	yds	avg	td	lg
Kick Returns SCARVER, SAVON	no.		avg 33.0	td	Ig
		264			
SCARVER, SAVON	8	264 20	33.0	1	100
SCARVER, SAVON THOMPKINS, Deven	8 1	264 20	33.0 20.0 19.0	1	100 20
SCARVER, SAVON THOMPKINS, Deven VAUGHNS, AAREN	8 1 1	264 20 19	33.0 20.0 19.0 30.3	1 0 0	100 20 15
SCARVER, SAVON THOMPKINS, Deven VAUGHNS, AAREN Total	8 1 1	264 20 19 303	33.0 20.0 19.0 30.3	1 0 0	100 20 15 100
SCARVER, SAVON THOMPKINS, Deven VAUGHNS, AAREN Total Opponents	8 1 1 10 9	264 20 19 303 209 yds	33.0 20.0 19.0 30.3 23.2	1 0 0 1 0	100 20 15 100 33
SCARVER, SAVON THOMPKINS, Deven VAUGHNS, AAREN Total Opponents Fumble Returns	8 1 1 10 9 no.	264 20 19 303 209 yds 25	33.0 20.0 19.0 30.3 23.2	1 0 0 1 0	100 20 15 100 33





				PAT					
Scoring	td	fg	kick	rush	rcv	pass	dxp	saf	pts
EBERLE, Dominik	-	8-8	23-23	-	-	-	-	-	47
THOMPSON, Darwin	6	-	-	-	-	-	-	-	36
BRIGHT, GEROLD	4	-	-	-	-	-	-	-	24
SCARVER, SAVON	2	-	-	-	-	-	-	-	12
VAUGHNS, AAREN	2	-	-	-	-	-	-	-	12
WALKER JR., Morian	2	-	-	-	-	-	-	-	12
LOVE, JORDAN	2	-	-	-	-	-	-	-	12
RAYMOND, DAX	1	-	-	-	-	-	-	-	6
GREENE, JALEN	1	-	-	-	-	-	-	-	6
NATHAN, JORDAN	1	-	-	-	-	-	-	-	6
HERVEY, JUSTEN	1	-	-	-	-	-	-	-	6
ALLEN, ELTORO	1	-	-	-	-	-	-	-	6
FORTENBERRY, Dean	1	-	-	-	-	-	-	-	6
MILLER, TRE	1	-	-	-	-	-	-	-	6
FERGUSON, GAJE	1	-	-	-	-	-	-	-	6
COLES, CONNOR	-	-	2-2	-	-	-	-	-	2
HINTZE, TAYLOR	-	-	1-1	-	-	-	-	-	1
Total	26	8-8	26-26	-	-	-	-	-	206
Opponents	9	10-13	7-7	-	2	2-2	-	-	95

Total Offense	g	plays	rush	pass	total	avg/g
LOVE, JORDAN	4	154	-11	1070	1059	264.8
BRIGHT, GEROLD	4	40	288	0	288	72.0
THOMPSON, Darwin	4	28	265	0	265	66.2
COLOMBI, Henry	2	17	15	68	83	41.5
HERVEY, JUSTEN	4	7	49	0	49	12.2
ALLEN, ELTORO	2	9	38	0	38	19.0
WALKER JR., Morian	3	8	34	0	34	11.3
MILLER, TRE	3	7	33	0	33	11.0
THOMPKINS, Deven	4	1	27	0	27	6.8
SCARVER, SAVON	4	1	14	0	14	3.5
PEASLEY, Andrew	2	3	9	0	9	4.5
VAUGHNS, AAREN	4	3	2	0	2	0.5
Team	4	7	-15	0	-15	-3.8
Total	4	285	748	1138	1886	471.5
Opponents	4	332	747	681	1428	357.0

Field Goals	fg	pct.	01-19	20-29	30-39	40-49	50-99	lg	blk
EBERLE, Dominik	8-8	100.0	0-0	1-1	2-2	2-2	3-3	51	0

FG Sequence	Utah State	Opponents
Michigan State	(40)	(49),(32),(24)
New Mexico State	(44),(32),(51),(21),(51),(51)	(49),(31),32
Tennessee Tech	(34)	(54),(20),(23),42,(45)
Air Force	-	40,(31)

Numbers in (parentheses) indicate field goal was made.

All Purpose	g	rush	rcv	pr	kr	ir	total	avg/g	
THOMPSON, D	4	265	63	0	0	0	328	82.0	
SCARVER, SAV	4	14	45	0	264	0	323	80.8	
BRIGHT, GERO	4	288	34	0	0	0	322	80.5	
NATHAN, JORD	4	0	134	133	0	0	267	66.8	
TARVER, Ron'q	4	0	228	0	0	0	228	57.0	
RAYMOND, DA	4	0	210	0	0	0	210	52.5	
VAUGHNS, AA	4	2	120	0	19	0	141	35.2	
GREENE, JALE	4	0	127	0	0	0	127	31.8	
THOMPKINS, D	4	27	30	19	20	0	96	24.0	
FORTENBERR	4	0	0	0	0	75	75	18.8	
TERRELL, CAR	4	0	60	0	0	0	60	15.0	
HERVEY, JUST	4	49	6	0	0	0	55	13.8	
ALLEN, ELTOR	2	38	11	0	0	0	49	24.5	
NELSON, DJ	3	0	40	0	0	0	40	13.3	
FERGUSON, G	4	0	0	0	0	40	40	10.0	
WALKER JR., M	3	34	1	0	0	0	35	11.7	
MILLER, TRE	3	33	0	0	0	0	33	11.0	
COLOMBI, Henr	2	15	0	0	0	0	15	7.5	
BOMAN, TRAVI	2	0	11	0	0	0	11	5.5	
COMPTON, TA	4	0	10	0	0	0	10	2.5	
PEASLEY, Andr	2	9	0	0	0	0	9	4.5	
HECKSTALL, D	3	0	8	0	0	0	8	2.7	
LOVE, JORDAN	4	-11	0	0	0	0	-11	-2.8	
Team	4	-15	0	0	0	0	-15	-3.8	
Total	4	748	1138	152	303	115	2456	614.0	
Opponents	4	747	681	13	209	27	1677	419.2	

Punting	no.	yds	avg	lg	tb	fc	i20	50+	blk
HINTZE, TAYLOR	12	519	43.2	67	2	4	3	3	0
LEE, ZACH	1	46	46.0	46	0	1	1	0	0
Total	13	565	43.5	67	2	5	4	3	0
Opponents	23	883	38.4	51	2	5	3	1	0
Kickoffs	no.	yds	avg	tb	ob	retn	r	net y	/dln
EBERLE, Dominik	33	2059	62.4	23	2				

KICKOTTS	no.	yas	avg	τD	ao	retn	net	yaın
EBERLE, Dominik	33	2059	62.4	23	2			
HINTZE, TAYLOR	4	260	65.0	3	0			
COLES, CONNOR	1	64	64.0	0	0			
Total	38	2383	62.7	26	2	23.2	40.1	24
Opponents	23	1423	61.9	12	0	30.3	35.7	29





				Ta	ckles		Sacks	Pass d	lefense	Fumbles		blkd	
#	Defensive Leaders	gр	ua	a	tot	tfl/yds	no-yds	int-yds	brup qbh	rcv-yds	ff	kick	saf
9	WOODWARD, David	3	6	34	40	1.0-11	1.0-11		. 2				
48	CHRISTIANSEN, Chas	4	9	22	31	0.5-7	0.5-7						
3	ROCQUEMORE, Jontr	4	11	17	28	3.5-17	1.0-8		. 2				
23	FERGUSON, GAJE	4	8	17	25			2-40	. 1	1-0			
	GALEAI, TIPA	4	9	15	24	7.0-31	4.5-25		2 3		2	1	
96	'UNGA, Christopher	4	3	17	20	0.5-1	0.5-1						
25	BOND, SHAQ	4	11	9	20	1.0-2			4				
55	ADEOYE, Adewale	4	7	12	19	1.5-4			. 1	2-0			
7	WILLIAMS, D.J.	4	12	5	17	3.0-12	1.0-7		3 1		1		
4	WADE, AARON	4	8	9	17	1.0-2		2-0	1 .				
44	LEILUA, FUA	4	4	13	17	4.0-9			. 2				
24	BAKER, DALTON	4	4	11	15	1.0-2			. 1		1		
42	TAMAIVENA, SULI	1	4	8	12								
91	ANDERSON, DEVON	4	2	8	10	1.5-7	1.0-6			1-0			
51	TE'I, JUSTUS	2	1	9	10	1.5-3							
2	INGRAM, Ja'Marcus	3	4	5	9				1				
26	NELSON, CHASE	4	3	4	7	1.0-7	1.0-7						
47	LEE, LOGAN	4	2	4	6	1.0-9			. 1				
6	HANEY, Cameron	4	2	3	5	0.5-2			1				
39	MAGALEI, MAIKA	3	2	3	5	0.5-3	0.5-3				1		
31	PARKER, CHANCE	4	1	4	5								
54	MUNOZ, ERIC	1		5	5	0.5-0							
93	WILDMAN, JACOBY	2	2	3	5								
27	FORTENBERRY, Deant	4	3	1	4			1-75					
94	ANDERSEN, CADEN	4	1	3	4	1.5-2							
40	LATU, OFA	2	1	2	3					1-25			
41	SHELTON, ELIJAH	1		3	3								
37	GREEN, JARROD	4		3	3								
53	HARRIS, BRADEN	2	1	2	3	0.5-5							
90	FATA, RITISONI	2	1	2	3	0.5-1							
3L	LANGI, DANIEL	1		2	2	0.5-5							
36	NASH, CHRISTIAN	1		2	2								
15	GAJKOWSKI, Baron	1	1	1	2								
30	GRAYSON, ANDRE	3		2	2								
14	JACKSON, Zahodri	4	2		2								
95	TAMBE, KEITH	1		2	2	0.5-2							
59	COLES, CONNOR	1		1	1								
11	VAUGHNS, AAREN	4	1		1								
17	COMPTON, TAYLOR	4	1		1								
	HECKSTALL, Devin	3		1	1								
	GREENE, JALEN	4	1		1								
20	MILLER, TRE	3		1	1								
	NELSON, DJ	3	1		1								
	Total	4	129	265	394	34-144	11-75	5-115	12 14	5-25	5	1	
	Opponents	4	109	218	327	19-74	6-46	3-27	10 7	5-21	7		
							•						



TEAM STATISTICS

			Rushin	g		I	Receivir	ng		Pas	ssing			Kid	k Retu	ırns	Pu	nt Ret	urns		tot
Date	Opponent	no.	yds	td	lg	no.	yds	td	lg	cmp-att-int	yds	td	lg	no.	yds	td Ig	no.	yds	td	lg	off
Aug 31	at Michigan State	25	25	3	9	29	319	0	28	29-44-2	319	0	28	2	48	0 24	1	13	0	13	344
Sep 08	NEW MEXICO STATE	46	260	3	68	17	172	1	36	17-31-1	172	1	36	2	130	1 100	4	47	0	35	432
Sep 13	TENNESSEE TECH	42	330	7	65	30	291	2	36	30-35-0	291	2	36	3	62	0 23	4	91	1	59	621
Sep 22	AIR FORCE	24	133	4	70	26	356	2	43	26-38-0	356	2	43	3	63	0 27	1	1	0	1	489
Utah State	9	137	748	17	70	102	1138	5	43	102-148-3	1138	5	43	10	303	1 100	10	152	1	59	1886
		217	747	5	27	62	681	3	40	62-115-5	681	3	40	9	209	0 33	1	13	0	13	1428

Games: 4 • Avg/rush: 5.5 • Avg/catch: 11.2 • Pass effic: 140.60 • KR avg: 30.3 • PR avg: 15.2 • All purpose avg/game: 614.0 • Total offense avg/gm: 471.5

		Ta	ckles		Sacks	Fur	nble	Pass	Defens	е	blkd	PAT A	Attempt	s		off	
Date Opponent	ua	а	total	tfl-yds	no-yds	ff	fr-yds	int-yds	qbh	brup	kick	kick	rush	rcv	saf	t/o	pts
Aug 31 at Michigan State	32	56	88	3.0-23	3.0-23	1	1-0	1-40	3	2	0	4-4	0	0	0	7	31
Sep 08 NEW MEXICO STATE	34	54	88	12.0-61	5.0-36	2	2-0	3-75	4	2	0	6-6	0	0	0	13	60
Sep 13 TENNESSEE TECH	26	52	78	12.0-38	1.0-7	2	1-25	1-0	4	4	0	10-10	0	0	0	14	73
Sep 22 AIR FORCE	37	103	140	7.0-22	2.0-9	0	1-0	0-0	3	4	1	6-6	0	0	0	7	42
Utah State	129	265	394	34.0-144	11.0-75	5	5-25	5-115	14	12	1	26-26	0	0	0	41	206
	109	218	327	19.0-74	6.0-46	7	5-21	3-27	7	10	0	7-7	0	2	0	20	95

				Pun	iting					Field	Goals			Ki	ckoffs		
Date Opponent	no.	yds	avg	long	blkd	tb	fc	50+	i20	md-att	long	blkd	no.	yds	avg	tb	ob
Aug 31 at Michigan State	3	97	32.3	40	0	1	0	0	0	1-1	40	0	6	372	62.0	2	0
Sep 08 NEW MEXICO STATE	3	145	48.3	50	0	0	2	1	1	6-6	51	0	13	819	63.0	10	1
Sep 13 TENNESSEE TECH	1	46	46.0	46	0	0	1	0	1	1-1	34	0	12	778	64.8	9	1
Sep 22 AIR FORCE	6	277	46.2	67	0	1	2	2	2	0-0	0	0	7	414	59.1	5	0
Utah State	13	565	43.5	67	0	2	5	3	4	8-8	51	0	38	2383	62.7	26	2
	23	883	38.4	51	0	2	5	1	3	10-13	54	1	23	1423	61.9	12	0

OPPONENT STATISTICS

			Rushin	g			Receivir	ıg		Pas	sing			Kid	k Reti	urns		Pu	nt Ret	urns		tot
Date	Opponent	no.	yds	td	lg	no.	yds	td	lg	cmp-att-int	yds	td	lg	no.	yds	td	lg	no.	yds	td	lg	off
Aug 31	at Michigan State	42	165	2	27	23	287	2 -	40	23-33-1	287	2	40	4	89	0	26	0	0	0	0	452
Sep 08	NEW MEXICO STATE	45	109	0	17	20	171	1 :	33	20-37-3	171	1	33	2	37	0	25	1	13	0	13	280
Sep 13	TENNESSEE TECH	43	152	0	27	8	75	0	28	8-24-1	75	0	28	2	59	0	33	0	0	0	0	227
Sep 22	AIR FORCE	87	321	3	15	11	148	0	29	11-21-0	148	0	29	1	24	0	24	0	0	0	0	469
Opponent	S	217	747	5	27	62	681	3 4	40	62-115-5	681	3	40	9	209	0	33	1	13	0	13	1428
		137	748	17	70	102	1138	5 -	43	102-148-3	1138	5	43	10	303	1 1	100	10	152	1	59	1886

Games: 4 • Avg/rush: 3.4 • Avg/catch: 11.0 • Pass effic: 103.57 • KR avg: 23.2 • PR avg: 13.0 • All purpose avg/game: 419.2 • Total offense avg/gm: 357.0

		Ta	ckles		Sacks	Fur	nble	Pass I	Defens	е	blkd	PAT A	Attempt	s		off	
Date Opponent	ua	а	total	tfl-yds	no-yds	ff	fr-yds	int-yds	qbh	brup	kick	kick	rush	rcv	saf	t/o	pts
Aug 31 at Michigan State	31	42	73	4.0-27	2.0-19	1	0-0	2-21	4	4	0	3-3	0	1	0	7	38
Sep 08 NEW MEXICO STATE	26	66	92	10.0-38	3.0-24	2	1-0	1-6	2	4	0	1-1	0	0	0	3	13
Sep 13 TENNESSEE TECH	30	72	102	3.0-5	0.0-0	2	2-0	0-0	1	1	0	0-0	0	0	0	3	12
Sep 22 AIR FORCE	22	38	60	2.0-4	1.0-3	2	2-21	0-0	0	1	0	3-3	0	1	0	7	32
Opponents	109	218	327	19.0-74	6.0-46	7	5-21	3-27	7	10	0	7-7	0	2	0	20	95
	129	265	394	34.0-144	11.0-75	5	5-25	5-115	14	12	1	26-26	0	0	0	41	206

				Pun	iting					Field	Goals	- 1		Ki	ckoffs		
Date Opponent	no.	yds	avg	long	blkd	tb	fc	50+	i20	md-att	long	blkd	no.	yds	avg	tb	ob
Aug 31 at Michigan State	2	79	39.5	49	0	0	0	0	0	3-3	49	0	8	501	62.6	6	0
Sep 08 NEW MEXICO STATE	8	327	40.9	51	0	1	1	1	2	2-3	49	0	4	255	63.8	2	0
Sep 13 TENNESSEE TECH	8	276	34.5	43	0	0	1	0	0	4-5	54	0	5	314	62.8	2	0
Sep 22 AIR FORCE	5	201	40.2	48	0	1	3	0	1	1-2	31	1	6	353	58.8	2	0
Opponents	23	883	38.4	51	0	2	5	1	3	10-13	54	1	23	1423	61.9	12	0
••	13	565	43.5	67	0	2	5	3	4	8-8	51	0	38	2383	62.7	26	2





				GAI	ME-BY-GAI	ME STAI	RTERS —				
at Michigan St. New Mexico St. Tennessee Tech Air Force at BYU UNLV at Wyoming New Mexico at Hawai'i San José St. at Colorado St. at Boise St.	LT Edwards Edwards Edwards Edwards	Andrus Andrus Andrus	Ficklin Ficklin	RG Castanedo Castanedo Castanedo	RT Taylor Taylor Taylor	RB Bright Bright Bright Bright	TE Raymor Raymor Raymor	nd Greene nd Greene	e Tarver e Tarver	WR Nathan Nathan Nathan	Love Love
at Michigan St. New Mexico St. Tennessee Tech Air Force at BYU UNLV at Wyoming New Mexico at Hawai'i San José St. at Colorado St. at Boise St.	DE Adeoye Adeoye Adeoye Baker	DE Leilua Leilua Leilua Leilua	NG 'Unga 'Unga 'Unga 'Unga	LB Christiansen Christiansen Christiansen Christiansen	Woodward Magalei Woodward	Galeai Galeai Galeai	Rocquen Rocquen Rocquen	CB nore William nore William nore William	s Wade s Ferguson	Bond Bond	CB Ingram Fortenberry Ingram Ingram
OFFENSE				——— GAN	IE-BY-GAN	IE STAT	ISTICS –				
(att-yds-TD-LG) at Michigan St. New Mexico St. Tennessee Tech Air Force at BYU UNLV at Wyoming New Mexico at Hawai'i San José St. at Colorado St. at Boise St.	42-33	-3-9 0-3-68	Passing (i 29-44-0-3 17-31-1-1 30-35-2-29 26-38-2-36	72-1-36 91-0-36	-LG) Total C 69-344 77-432 77-621 62-489	-3-28 22 -4-68 22 -9-65 3	2 2 2 2 1 2	Pen. 7-49 10-91 6-60 5-35	Punts 3-97 3-145 1-46 6-277	Time 22:16 31:54 27:54 16:20	Pts. 31 60 73 42
DEFENSE (att-yds-TD-LG) at Michigan St. New Mexico St. Tennessee Tech Air Force at BYU UNLV at Wyoming New Mexico at Hawai'i San José St. at Colorado St. at Boise St.	45-10 ⁶ 43-15	ng 5-2-27 9-0-17 2-0-27 3-3-15	Passing (1 23-33-2-28 20-37-1-1; 8-24-0-75- 11-21-0-14	71-3-33 -1-28	75-452 82-280 67-227	-4-40 23 -1-33 20	3 2 0 5 2 2	Pen. 9-62 6-66 3-23 7-65	Punts 2-79 8-327 8-276 5-201	Time 27:44 28:06 31:56 43:40	Pts. 38 13 12 32
RUSHING (att-yds-TD-LG) at Michigan St. New Mexico St. Tennessee Tech Air Force at BYU UNLV at Wyoming New Mexico at Hawai'i San José St. at Colorado St. at Boise St.	Allen 3-8-0- 6-30- DNP 0-0-0-	-3 2-(-: 1-13 14-1 13-5	ght Co 2)-0-1 DN 34-1-51 1- 55-1-12 3-2 01-2-70 DN	(-7)-0-0 4-(-3 22-0-13 3-52-)-0 8-(-2)-0-1 5-(-1 -1-35 1-2-	2)-1-9 (14)-0-4 (1-2 4	Miller 0-0-0-0 3-18-0-8 4-15-1-6 DNP	Peasley DNP 2-5-0-5 1-4-0-4 DNP	Thompson 10-28-2-7 6-96-1-68 6-107-1-65 6-34-2-11	Vaughns 1-(-5)-0-0 1-(-3)-0-0 1-10-0-10 0-0-0-0	Walker DNP 3-6-0-6 5-28-2-20 0-0-0-0

Others: Scarver (1-14-0-14 vs. TTU); Thompkins (1-27-0-27 vs. TTU).





PASSING (c-a-i-yds-TD-LG) Love Colombi **Peasley** 29-44-2-319-0-28 at Michigan St. DNP DNP 0-0-0-0-0 New Mexico St. 14-27-1-159-1-36 3-4-0-13-0-7 21-26-0-236-2-36 9-9-0-55-0-11 0-0-0-0-0 Tennessee Tech Air Force 26-38-0-356-2-43 DNP at BYU

at Colorado St. at Boise St.

UNLV at Wyoming New Mexico at Hawai'i San José St.

RECEIVING (no-yds-TD-LG) **Bright** Greene Nathan Nelson **Raymond Scarver Tarver** Terrell Thompkins Thompson **Vaughns** at Michigan St. 1-8-0-8 3-40-0-21 4-64-0-28 3-17-0-11 7-76-0-25 0-0-0-0 3-29-0-10 1-9-0-9 0-0-0-0 3-28-0-15 3-37-0-21 0-0-0-0 1-14-1-14 2-17-0-15 0-0-0-0 1-9-0-9 1-9-0-9 5-41-0-15 0-0-0-0 2-15-0-8 2-26-0-19 2-37-0-36 New Mexico St. 1-7-0-7 3-57-0-31 1-36-1-36 5-30-0-11 3-37-0-24 1-7-0-7 1-9-0-9 1-2-1-2 Tennessee Tech 4-31-0-11 3-30-0-12 3-23-0-11 Air Force 2-19-0-13 4-42-0-15 2-23-0-15 DNP 4-68-1-30 0-0-0-0 9-128-0-29 1-14-0-14 1-8-0-8 0-0-0-0 2-44-1-43

at BYU UNLV at Wyoming

New Mexico at Hawai'i

San José St. at Colorado St.

at Boise St.

Others: Allen (1-11-0-11 vs. MSU); Boman (1-11-0-11 vs. TTU); Compton (1-10-0-10 vs. TTU); Walker (1-1-0-1 vs. TTU).

FIELD GOALS (underlined are good) **Eberle** (made-att)

at Michigan St. 40 44, 32, 51, 21, 51, 51 New Mexico St. Tennessee Tech <u>34</u>

Air Force at BYU UNLV at Wyoming

New Mexico at Hawai'i San José St. at Colorado St.

at Boise St.

PUNT RETURNS

(no-yds-TD-LG)	Nathan	Thompkins
at Michigan St.	1-13-0-13	0-0-0-0
New Mexico St.	3-45-0-35	1-2-0-2
Tennessee Tech	3-74-1-59	1-17-0-17
Air Force	1-1-0-1	0-0-0-0
at BYU		
UNLV		
at Wyoming		
New Mexico		
at Hawai'i		
San José St.		
at Colorado St.		
at Boico St		

at Boise St.

KICKOFF RETURNS

(no-yds-TD-LG)	Scarver	Thompkins	Vaughns
at Michigan St.	2-48-0-24	0-0-0-0	0-0-0-0
New Mexico St.	2-130-1-100	0-0-0-0	0-0-0-0
Tennessee Tech	1-23-0-23	1-20-0-20	1-19-0-18
Air Force	3-63-0-27	0-0-0-0	0-0-0-0
at BYU			
UNLV			

at Hawai'i San José St. at Colorado St. at Boise St.

at Wyoming New Mexico

PUNTING Hintze at Michigan St. New Mexico St. Tennessee Tech Air Force at BYU UNLV at Wyoming New Mexico at Hawai'i San José St. at Colorado St. at Boise St.	(noavgLG) 3-32.3-40 3-48.3-50 0-0.0-0 6-46.2-67	50+ 0 1 0 2	In 20 0 1 0 2	In 10 0 0 0
at Michigan St. New Mexico St. Tennessee Tech Air Force at BYU UNLV at Wyoming New Mexico at Hawai'i San José St. at Colorado St. at Boise St.	(noavgLG) DNP DNP 1-46.0-46 0-0.0-0	50+ 0 0	In 20	In 10 0 0



DEFENSIVE TACKLES (S-A-Total)

Defensive Line	Adeoye	Andersen	Anderson	Baker	Fata	Leilua	Schuster	Tambe	Uasike	'Unga	Wildman
at Michigan St.	1-5-6	0-0-0	0-0-0	1-2-3	DNP	0-3-3	0-0-0	DNP	DNP	2-1-3	DNP
New Mexico St.	3-3-6	0-0-0	1-1-2	0-1-1	DNP	1-5-6	0-0-0	DNP	DNP	0-4-4	DNP
Tennessee Tech	0-0-0	1-2-3	0-4-4	1-2-3	1-1-2	3-1-4	DNP	0-2-2	DNP	0-4-4	0-0-0
Air Force	3-4-7	0-1-1	1-3-4	2-6-8	0-1-1	0-4-4	DNP	DNP	DNP	1-8-9	2-3-5
at BYU											

UNLV

at Wyoming New Mexico

at Hawai'i

San José St.

at Colorado St.

at Boise St.

Linebackers	Christiansen	Gajkowski	Galeai	Harris	Latu	Lee	Magalei	Munoz	Shelton	Tamaivena	Te'i	Woodward
at Michigan St.	4-5-9	1-1-2	2-2-4	DNP	DNP	0-0-0	0-0-0	DNP	DNP	DNP	0-4-4	2-14-16
New Mexico St.	2-6-8	DNP	1-5-6	1-1-2	1-1-2	1-1-2	2-2-4	DNP	DNP	DNP	DNP	3-10-13
Tennessee Tech	2-3-5	DNP	2-1-3	0-1-1	0-1-1	1-2-3	1-0-0	0-5-5	0-3-3	DNP	DNP	DNP
Air Force	1-8-9	DNP	3-8-11	DNP	DNP	0-1-1	DNP	DNP	DNP	4-8-12	1-5-6	1-10-11
at BYU												
LINILAZ												

UNLV

at Wyoming

New Mexico at Hawai'i

San José St.

at Colorado St.

at Boise St.

Others: Langi (0-2-2 vs. TTU); Munoz (0-5-5 vs. TTU); Shelton (0-3-3 vs. TTU).

Secondary	Bond	Ferguson	Fortenberry	Grayson	Gunther	Haney	Ingram	Parker	Rocquemore	Wade	Williams
at Michigan St.	5-4-9	2-4-6	2-0-2	0-0-0	DNP	1-2-3	2-24	0-0-0	4-5-9	0-0-0	1-1-2
New Mexico St.	1-0-1	0-0-0	0-1-1	0-1-1	DNP	1-1-2	DNP	0-2-2	2-2-4	5-5-10	6-0-6
Tennessee Tech	2-1-3	2-2-4	1-0-1	0-1-1	DNP	0-0-0	0-0-0	1-2-3	1-1-2	2-1-3	3-0-3
Air Force	3-4-7	4-11-15	0-0-0	DNP	DNP	0-0-0	2-3-5	0-0-0	4-9-13	1-3-4	2-4-6
t DVIII											

at BYU UNLV

at Wyoming

New Mexico

at Hawai'i

San José St.

at Colorado St.

at Boise St.

Others: Green (0-2-2 vs. NMSU; 0-1-1 vs. TTU); Jackson (1-0-1 vs. NMSU; 1-0-1 vs. TTU); Nash (0-2-2 vs. TTU); C. Nelson (2-4-6 vs. TTU; 1-0-1 vs. AFA).

DEFENSIVE SPECIAL PLAYS

Opponent	Sacks Galeai (2.0), Rocquemore (1.0)	Int. Ferguson*	FF Galeai	FR Anderson	PBU Christiansen, Williams	QBH Woodward (2), Galeai (1)
	Galeai (1.5), Williams (1.0), Woodward (1.0), Christiansen (0.5), Magalei (0.5), 'Unga (0.5)	Wade (2), Fortenberry*	Galeai, Magalei	Adeoye (2)	Bond, Christiansen	Galeai, Lee, Leilua, Williams
Tennessee Tech	C. Nelson (1.0)	Ferguson	Baker, Williams	Latu	Bond, Galeai, Ingram Haney	Rocquemore (2), Ferguson (1)
Air Force	Galeai (1.0), Anderson (1.0)	None	None	Ferguson	Williams (2), Galeai (1), Bond (1)	Baker, Galeai, Leilua

* = TD





	2018 CAPTAINS							
NO	NAME	YR	POS					
1	Ron'quavion Tarver	SR	WR					
2	Ja'Marcus Ingram	SO	CB					
3	Jontrell Rocquemore	SR	S					
8	Gerold Bright	JR	RB					
9	David Woodward	SO	LB					
10	Jordan Love	SO	QB					
12	DJ Nelson	SR	WR					
15	Baron Gajkowski	SO	S					
23	Gaje Ferguson	SR	S					
42	Suli Tamaivena	SR	LB					
48	Chase Christiansen	SR	LB					
51	Quin Ficklin	SR	OL					
51	Justus Teʻi	JR	LB					
68	Moroni Iniguez	JR	OL					
76	Roman Andrus	SR	OL					
87	Dax Raymond	JR	TE					
93	Jacoby Wildman	JR	DE					
96	Christopher 'Unga	JR	NG					

	POINTS OFF TURNOVERS							
	Uta	h Sta	te		Op	pone	nt	
	#	TD	FG		#	TD	FG	
MSU	2	1	0		2	1	0	
NMSU	4	1	2		2	0	1	
TTU	2	2	0		2	0	2	
AFA	1	1	0		2	1	0	
BYU								
UNLV								
WYO								
UNM								
UH								
SJSU								
CSU								
BSU								

USU - 9 TOs, 7 Scores (77.8%) Opp. - 8 TOs, 5 Scores (62.5%)

	(20-Plus Yard Plays)							
	Utah	State		Oppo	Opponent			
	Run	Pass	TD	Run	Pass	TD		
MSU	0	4	0	1	5	0		
NMSU	3	1	2	0	1	0		
TTU	5	3	2	4	2	0		
AFA	1	4	3	0	2	0		
BYU								
UNLV								
WYO								
UNM								
UH								
SJSU								
CSU								
BSU								
Totals	9	12	7	5	10	0		

EXPLOSIVES

MW POW NOMINEES (offense-defense-special teams)

	Offense	Defense	Special
MSU	Love	Ferguson	Eberle
NMSU	Bright	<u>Wade</u>	<u>Eberle</u>
TTU	Love	Leilua	Nathan
AFA	Love	Ferguson	Hintze
BYU			
UNLV			
WYO			
UNM			
UH			
SJSU			
CSU			
BSU			

Underline = 2018 winner

SCORE BY QUARTERS Utah State Opponent 6-14-7-11=38 MSU 7-7-10-7=31 7-3-3-0=13 NMSU 16-17-14-13=60 17-28-7-21=73 3-3-3-3=12 TTU AFA 7-14-14-7=42 0-14-3-15=32 BYU UNLV WYO UNM UH SJSU CSU BSU USU - 47-66-45-48=206

Opp. - 16-34-16-29=95

INDIVIDUAL EXPLOSIVES (20-Plus Yard Plays) (Touchdowns Underlined)

Rushing (9) Thompson (3):

Thompson (3): <u>68</u>, <u>65</u>, 25 Bright (3): 27, <u>51</u>, <u>70</u> Hervey (1): 35 Thompkins (1): 27 Walker Jr.: (1): 20

Receiving (12)

Raymond (3): 25, 31, 30 Nathan (2): 28, 21 Tarver (2): 29, 29 Vaughns (2): 36, 43 Greene (1): 21 Scarver (1): 36 Terrell (1): 24

RED ZONE								
	Uta	ah Sta	ate	Opponent				
	#	TD	FG	#	TD	FG		
MSU	3	3	0	6	4	2		
NMSU	5	2	2	4	1	2		
TTU	8	6	1	2	0	2		
AFA	4	3	0	5	3	1		
BYU								
UNLV								
WYO								
UNM								
UH								
SJSU								
CSU								
BSU								

USU - 20 Poss., 17 Scores (85.0%) Opp - 17 Poss., 15 Scores (88.0%)



	UTA	H STAT		RING DRIVES
Opp.	Qtr	PI-Yds	Time	Score
MSU	1	7-75	2:02	Love 1-yd run
MSU	2	9-72	3:48	Thompson 2-yd run
MSU	3	8-38	3:22	Eberle 40-yd FG
MSU	4	15-75	5:18	Thompson 1-yd run
NMSU	1	9-53	3:15	Eberle 44-yd FG
NMSU	1	4-5	1:06	Eberle 32-yd FG
NMSU	1	7-22	2:21	Eberle 51-yd FG
NMSU	2	10-65	2:16	Allen 1-yd run
NMSU	2	6-36	2:01	Eberle 21-yd FG
NMSU	2	4-46	0:45	Greene 14-yd pass
NMSU	3	6-75	1:56	Bright 51-yd run
NMSU	4	4-80	1:44	Thompson 68-yd run
NMSU	4	4-7	1:43	Eberle 51-yd FG
NMSU	4	8-25	3:02	Eberle 51-yd FG
TTU	1	12-58	4:27	Eberle 34-yd FG
TTU	1	12-79	3:58	Bright 5-yd run
TTU	1	2-65	0:18	Thompson 65-yd run
TTU	2	3-31	0:34	Love 2-yd run
TTU	2	8-72	1:38	Scarver 36-yd pass
TTU	2	5-60	0:54	Vaughns 2-yd pass
TTU	3	8-61	3:15	Miller 4-yd run
TTU	4	8-45	3:17	Walker Jr. 1-yd run
TTU	4	3-58	1:54	Hervey 15-yd run
TTU	4	1-26	0:00	Walker Jr. 1-yd run
AFA	1	7-62	1:34	Thompson 6-yd run
AFA	2	5-66	0:44	Bright 4-yd run
AFA	2	3-77	0:26	Vaugns 43-yd pass
AFA	3	11-77	2:51	Thompson 1-yd run
AFA	3	1-30	0:09	Raymond 30-yd pass
AFA	4	3-80	0:41	Bright 70-yd run

Non-O	ffens	sive	Scores
Opp.	Qtr	Sc	ore

MSU	3	Ferguson 40-yd INT return
NMSU	1	Scarver 100-yd kickoff return
NMSU	3	Fortenberry 75-yd INT return
TTII	2	Nathan 50-vd punt return

	OPPON	IENT SC	ORING	DRIVES
Opp.	Qtr	PI-Yds	Time	Score
MSU	1	6-43	3:25	49-yd FG
MSU	1	8-27	5:07	32-yd FG
MSU	2	4-42	1:16	8-yd pass
MSU	2	13-75	6:27	10-yd pass
MSU	3	10-81	5:43	17-yd run
MSU	4	12-63	6:11	24-yd FG
MSU	4	9-75	3:05	13-yd run
NMSU	1	10-75	3:13	18-yd pass
NMSU	2	6-61	2:01	49-yd FG
NMSU	3	9-61	3:26	31-yd FG
TTU	1	4-0	0:48	54-yd FG
TTU	2	10-72	3:55	20-yd FG
TTU	3	10-69	4:55	23-yd FG
TTU	4	9-35	5:34	45-yd FG
AFA	2	11-82	3:57	1-yd run
AFA	2	15-62	6:12	8-yd run
AFA	3	14-61	5:20	31-yd FG
AFA	4	10-77	3:28	9-yd run

Non-Of	fensive	Scores				
Opp.	Qtr	Score				
AFA	4	21-vd fumble return				

	AVERAGE FIEL	D POSITION
	Utah State	Opponent
MSU	Own 29	Own 32
NMSU	Own 41	Own 27
TTU	Own 37	Own 30
AFA	Own 31	Own 27
BYU		
UNLV		
WYO		
UNM		
UH		
SJSU		
CSU		
BSU		

USU Drive Start Position/Result

(-20 = inside or at own 20-yard line; 50+=drives started on other side of 50 - in opponent territory)

	-20	TD	FG	50 +	TD	FG
MSU	0	0	0	0	0	0
NMSU	4	1	1	4	1	2
TTU	0	0	0	4	3	0
AFA	4	1	0	2	1	0
BYU	0	0	0	0	0	0
UNLV	0	0	0	0	0	0
WYO	0	0	0	0	0	0
UNM	0	0	0	0	0	0
UH	0	0	0	0	0	0
SJSU	0	0	0	0	0	0
CSU	0	0	0	0	0	0
BSU	0	0	0	0	0	0

Opp. Start Position/Result (-20 = inside or at own 20-yard line; 50+=drives started on other side of 50 - in opponent territory)

	-20	TD	FG	50+	TD	FG
MSU	3	1	0	2	1	1
NMSU	3	0	0	1	0	1
TTU	2	0	0	2	0	1
AFA	3	1	0	1	0	0
BYU	0	0	0	0	0	0
UNLV	0	0	0	0	0	0
WYO	0	0	0	0	0	0
UNM	0	0	0	0	0	0
UH	0	0	0	0	0	0
SJSU	0	0	0	0	0	0
CSU	0	0	0	0	0	0
BSU	0	0	0	0	0	0

DRIVE CHARTS										
	Drives	Scores	TD	FG	Punt	TO	Downs	Half	Safety	Scoring Pct.
Utah State	55	30	22	8	13	6	2	4	0	54.5%
Opponent	60	18	3	10	23	10	2	4	0	30.0%





UTAH STATE FOOTBALL LAST TIME STATS

UTAH STATE...

OFFENSE

- 200 Yards Rushing 274 VS. NEW MEXICO STATE, 2018
- 300 Yards Rushing 330 VS. TENNESSEE TECH, 2018
- 400 Yards Rushing 428 vs. Weber State, 2016
- **300 Yards Passing -** 356 VS. AIR FORCE, 2018
- 400 Yards Passing 426 vs. UNLV, 2012
- **500 Yards Passing -** 509 vs. Boise State, 2000
- 500 Yards Total Offense 521 at Air Force, 2017
- 600 Yards Total Offense 621 VS. TENNESSEE TECH, 2018
- 40 Points 42 VS. AIR FORCE, 2018
- 50 Points 52 at UNLV, 2017
- 60 Points 60 VS. NEW MEXICO STATE, 2018
- 70 Points 73 VS. TENNESSEE TECH, 2018
- Safety By USU at Fresno State, 2015

OPPONENT...

DEFENSE

• 200 Yards Rushing - 287 AT MICHIGAN STATE, 2018

- **300 Yards Rushing -** 323 VS. AIR FORCE, 2018
- 400 Yards Rushing 407 at Air Force, 2017
- 300 Yards Passing 370 vs. Boise State, 2017
- 400 Yards Passing 404 at Fresno State, 2013
- 500 Yards Passing 505 at Texas Tech, 2000
- 500 Yards Total Offense 533 vs. Boise State, 2017
- 600 Yards Total Offense 629 at Louisiana Tech, 2012
- 40 Points 41 vs. Boise State, 2017
- **50 Points** 59 at Wisconsin, 2017
- 60 Points 66 at Oregon, 2008
- 70 Points 70 at Fresno State, 2001
- Safety Against USU vs. Wyoming, 2017

UTAH STATE INDIVIDUAL

- 100 Yards Rushing 11-101, 2 TD, GEROLD BRIGHT vs. AIR FORCE, 2018
- 200 Yards Rushing 18-208, 3 TD, Devante Mays vs. Weber State, 2016
- 100 Yards Rushing by a Quarterback 16-191, 1 TD, Kent Myers vs. Colorado State, 2015
- Two Players with 100 Yards Rushing Kerwynn Williams (20-162 2TD) and Chuckie Keeton (17-121) at Louisiana Tech, 2012
- 300 Yards Passing 356 (26-38-0, 2 TD), JORDAN LOVE VS. AIR FORCE, 2018
- 400 Yards Passing 426 (21-34-0), Chuckie Keeton vs. UNLV, 2012
- Three TD Passes Kent Myers vs. Fresno State, 2016
- Four TD Passes Kent Myers at Air Force, 2015
- Five or More TD Passes 5, Chuckie Keeton vs. Weber State, 2013
- Two Players with 100 Yards Passing Chuckie Keeton (14-for-25, 114) and Kent Myers (14-for-20, 123) vs. Akron, 2015
- 100 Yards Receiving 9-128, RON'QUAVION TARVER VS. AIR FORCE, 2018
- 200 Yards Receiving 11-221, Kevin Curtis at South Florida, 2001
- Two Players with 100 Yards Receiving Travis Reynolds (7-129) and Travis Van Leeuwen (4-112,) at UNLV, 2013
- 100 Yards Receiving by a Running Back 4-125 TD, Kerwynn Williams at Louisiana Tech, 2012
- 100 Yards Rushing and Receiving 162 rush, 125 rec, Kerwynn Williams, at Louisiana Tech, 2012
- 200 Yards All Purpose 227, Hunter Sharp vs. Air Force, 2014
- More Than Two Rushing TDs In One Game 3, LaJuan Hunt at UNLV, 2017
- More Than Three Rushing TDs In One Game 4, Robert Turbin vs. Colorado State, 2011
- More Than One Receiving TD In One Game 2, Ron'quavion Tarver at Air Force, 2017
- More Than Three Combined TDs In One Game 4, Joey DeMartino (3 rush, 1 rec), at New Mexico, 2013
- TD Pass By A Non-QB 29, Aaren Vaughns (WR), VS. Wyoming, 2017
- 80-Yard Run For A Touchdown 80, Justen Hervey vs. Weber State, 2016
- 80-Yard Pass For A Touchdown 81, Hunter Sharp from Darell Garretson, at Arkansas State, 2014
- 50-Yard Field Goal 51 (3), DOMINIK EBERLE VS. NEW MEXICO STATE, 2018
- Four Field Goals 6, DOMINIK EBERLE VS. NEW MEXICO STATE, 2018
- Kickoff Return For A Touchdown 100, SAVON SCARVER VS. NEW MEXICO STATE, 2018
- Punt Return For A Touchdown 59, JORDAN NATHAN VS. TENNESSEE TECH, 2018
- Interception Return For A Touchdown 75, DEANTE FORTENBERRY VS. NEW MEXICO STATE, 2018
- Fumble Return For A Touchdown 70, David Woodward at New Mexico, 2017
- Kick Blocked For A Touchdown (PUNT) DJ Nelson (BLOCK), DJ Nelson (TOUCHDOWN) vs. Colorado State, 2017
- Blocked Extra Point For A Conversion (BLOCK) David Moala, (RETURN) Torrey Green vs. Southern Utah, 2015
- Two-Point Conversion (PASS) Darell Garretson to JoJo Natson vs. Northern Illinois, 2013

OPPONENT INDIVIDUAL

- 100 Yards Rushing 16-132, TD, Larry Rose III (vs. New Mexico State), 2017
- 200 Yards Rushing 32-223, Donnel Pumphrey (San Diego State), 2016
- Two Players With 100 Yards Rushing 44-196, 3 TD, Isaiah Sanders; 14-112, Jacob Stafford (at Air Force), 2017
- **300 Yards Passing -** 22-31-1, 368, 3 TD, Jake Browning (Washington), 2015
- 400 Yards Passing 36-53-2, 404, 3 TD, Derrick Carr (at Fresno State), 2013
- 100 Yards Receiving 5-129, Tabari Hines (at Wake Forest), 2017
- 200 Yards Receiving 12-205, Rishard Matthews (Nevada), 2011
- Two Players With 100 Yards Receiving Mitch Mathews 8-117, TD; Jordan Leslie 4-135 (BYU), 2014
- Three Players With 100 Yards Receiving C.J.Hawthorne, 9-116 TD; J.Rivers 7-130 TD; and R.Grice-Mullen, 5-113 (Hawai'i), 2007
- 80-Yard Run For A Touchdown 92, Demarco Murray (Oklahoma), 2007
- 80-Yard Pass For A Touchdown 86, Lamar Jordan to Delane Hart-Johnson (New Mexico), 2015
- 50-Yard Field Goal 53, Bryce Crawford (at San José State), 2017
- Kickoff Return For A Touchdown 100, Jason Huntley (vs. New Mexico State), 2017
- Punt Return For A Touchdown 77, Adoree' Jackson (AT USC), 2016
- Interception Return For A Touchdown 28, Kevin Prosser (vs. Wyoming), 2017
- Fumble Return For A Touchdown 52, Michael Shelton (at BYU), 2016
- Kick Blocked For A Touchdown (Punt) 16, la Falo (Boise State), 2007





/// NEW FACILITIES AT UTAH STATE OVER THE LAST 10 YEARS ///

• Over the last 10 years, Utah State Athletics has focused on improving its infrastructure and now has some of the best facilities not only in the Mountain West, but in the Western United States, with the additions of the Jim & Carol Laub Athletics-Academics Complex, the ICON Sports Performance Center, the Wayne Estes Center and the West Stadium Center at Mayerik Stadium.



WEST STADIUM CENTER AT MAVERIK STADIUM

Completed in August of 2016, the \$36 million, 85,000 square-feet West Stadium Center is a new four-story premium seating and press box structure inside Maverik Stadium. The structure includes a state-of-the-art media and game operations area, 20 luxury suites, 20 loge boxes, over 700 covered club seats and a premium club area that will also be used to host a student-athlete training table. Renovations to Maverik Stadium in 2016 also included new video boards on both the north and south ends of the stadium, and a new public address system.



WAYNE ESTES CENTER

Completed in May of 2014, the \$9.7 million, 32,000 square-foot Wayne Estes Center is a basketball practice facility and volleyball competition venue that contains two regulation-size basketball courts and a regulation-size volleyball competition court with chair-back seating for 1,400 fans, along with a training room and in-season strength and conditioning area. Office space for both men's and women's basketball and volleyball is also included in the facility, as well as a locker room and film room for volleyball. Ticketing and concession services are also available on Game Days. Located inside the foyer of the Wayne Estes Center is a visual tribute of the building's namesake.



ICON SPORTS PERFORMANCE CENTER

Completed in June of 2013, Utah State's \$6.5 million, 26,329 square-foot ICON Sports Performance Center features areas for weight training, cardiovascular workouts and speed and agility training, as well as offices for staff. Built on existing university property at the northwest corner of Maverik Stadium, the state-of-the-art multi-level facility alleviated overcrowding in the previous 5,800 square-foot strength and conditioning center and accommodates over 400 student-athletes from 16 sports programs.



JIM & CAROL LAUB ATHLETICS-ACADEMICS COMPLEX

Completed in September of 2008, Utah State's \$12 million, three-story, 69,000 square-foot, Jim and Carol Laub Athletics-Academics Complex is a state-of-the-art multi-purpose facility that meets all of the athletic and academic needs of Utah State's 16 sports and 400-plus student-athletes. Within the facility, is the 11,000 square-foot Dale Mildenberger Sports Medicine Complex and Dr. John Worley Sports Medicine Research Center, the Steve Mothersell Athletics Hall of Honor and the 7,000 square-foot J. Ken "Kenny" Seamons Equipment Room. Also located on the first floor are locker rooms for football. The second floor houses coaches' offices and meeting rooms for football, including a 120-seat auditorium, and the student-athlete academics center is located on the third floor, which includes numerous study hall and tutor areas, a computer lab and the Dr. Randall and Julianne Stockham Student-Athlete Academics Hall of Honor.

