12-straight 20-win seasons | 12-straight postseason appearances | 253-33 at home over last 19 seasons | 12 All-WCC First Team honors since 2012 KE. Kyle Chilton, BYU Athletic Communications | 0: 801-422-4909 | C: 801-372-2080 | kyle_chilton@byu.edu | 30 Smith Fieldhouse | Provo, UT | 84602 GAME INFORMATION BYU 2017-18 SCHEDULE O27 Fri at New Mexico (Exh) NA W, 79-73 Wed Westminster (Exh) BYUtv W, 76-62 N1 N8 Wed Colorado College (Exh) BYUtv W, 95-35

NO	**Cu	Colorado College (LAII) DIOLV VV	, 55-55	
N11	Sat	Mississippi Valley Sta	te BYUtv W	, 91-61	
N15	Wed	at Princeton	NBCS PhillyW	, 65-56	
N18	Sat	UT Arlington#	BYUtv L	, 75-89	
N21	Tue	Niagara#	BYUtv W	, 95-88	
N24	Fri	vs. Alabama#	Stadium L	, 59-71	
N25	Sat	vs. UMass#	Stadium W	, 68-66	
N29	Wed	at Utah Valley%	BYUtv W	, 85-58	
D2	Sat	at Utah State	AT&T SN W	, 75-66	
D6	Wed	Illinois State	BYUtv W	, 80-68	
D9	Sat	vs. Weber State ^	BYUtv	8 p.m.	
D16	Sat	Utah+	ESPN2	9 p.m.	
D21	Thu	Idaho State	BYUtv	7 p.m.	
D23	Sat	Texas Southern	BYUtv	7 p.m.	
D28	Thu	Portland*	BYUtv	7 p.m.	
D30	Sat	Saint Mary's*	ESPNU	2 p.m.	
J4	Thu	at San Francisco*	NBCS CA	8 p.m.	
J6	Sat	at Pacific*	BYUtv	7 p.m.	
J11	Thu	Pepperdine*	BYUtv	7 p.m.	
J13	Sat	at Santa Clara*	BYUtv	7 p.m.	
J18	Thu	Loyola Marymount*	ESPNU	9 p.m.	
J20	Sat	San Diego*	BYUtv	7 p.m.	
J25	Thu	at Saint Mary's* E	SPN Networks	8 p.m.	
J27	Sat	Pacific*	BYUtv	7 p.m.	
F1	Thu	at Loyola Marymount?	Spectrum SN	8 p.m.	
F3	Sat	at Gonzaga* E	SPN or ESPN2	7 p.m.	
F8	Thu	Santa Clara*	ESPNU	9 p.m.	
F10	Sat	San Francisco*	BYUtv	2 p.m.	
F15	Thu	at Pepperdine*	BYUtv	7 p.m.	
F17	Sat	at San Diego*	BYUtv	1 p.m.	
F22	Thu	at Portland*	ESPNU	8 p.m.	
F24	Sat	Gonzaga* E	SPN or ESPN2	6 p.m.	
M1-6		WCC Championships	TBA	TBA	
# Barclays Center Classic					

% Crosstown Clash

^ Beehive Classic at Vivint Smart Home Arena

- + Deseret First Duel
- * WCC Game
- All times local to site

OFF THE BYU BENCH

SOCIAL MEDIA



Website: www.BYUcougars.com Facebook: /BYUbasketball | /BYUcougars Twitter: @BYUbasketball | @BYUcougars Instagram: BYUcougars Hashtags: #BYUhoops #GoCougs

Follow @BYUgamenotes on Twitter for in-game Cougar achievements, milestones and notes.



Head Coach Randy Rahe Alma Mater..... Buena Vista, 1982 Career Record. 232-131 (12th year) Record at Weber StateSame

TV Talent Dave McCann (play-by-play)
Steve Cleveland (analyst)
Spencer Linton (courtside)
Live VideoBYUtv.org
Radio BYU Sports Network
BYU Radio – Sirius XM 143, KSL 102.7 FM/1160 AM
Radio Talent Greg Wrubell (play-by-play)
Mark Durrant (analyst)
Live Stats BYUcougars.com
SEDIES INFORMATION

SERIES INFORMATION Series Record BYU leads 32-10 Last Meeting.BYU won 77-66, 12/7/16



BYU (7-2, 0-0 WCC) COUGARS

Head Coach Dave Rose
Alma Mater Houston, 1983
Career Record
Record at BYU

BYU STORYLINES

- •BYU and Weber State are playing in Vivint Smart Home Arena for the second time in the history of the series. This season's meeting is part of the inaugural Beehive Classic.
- Elijah Bryant had one of his best games as a Cougar Wednesday night against Illinois State. He hit 6 of 11 from the field for 17 points and added nine rebounds, nine assists, one block and three steals. The nine assists are a career high and the nine rebounds and three steals tied career highs.



• BYU has held its last two opponents to sub 30-percent shooting in the first half. Utah State shot 27.6 percent in the first half and Illinois State hit just 23.3 percent.

	•							
BYU'S PROJ	ECTED STARTING LIN	NEUP						
	#30 TJ Haws Guard 6-4 170 So. Alpine, Utah Lone Peak HS	GP/GS MPG Pts 9/9 32.4 11.6 Last Game: Had season highs Notes: A candidate for the Jer scored in double figures in sex 3-point field goal as a fresh	ry West Award ven games this	l named † s season	to the Prese had a strea	eason All-W ak of 21-st	/CC team	
	 #0 Jahshire Hardnett Guard 6-0 185 So. Gulfport, Mississippi Chipola College #3 Elijah Bryant Guard 6-5 210 Jr. Gwinnett, Georgia Elon 	GP/GS MPG Pts 9/6 24.7 5.8 Last Game: Totaled 4 points, Notes: Has started six-straigh played his freshman season a points, 2.9 rebounds, 3.9 assi GP/GS MPG Pts 9/8 32.1 16.6 Last Game: Had 17 points, 9 Notes: A team captain set a of 11 vs. MVSU has scored highs of 39 points, 8 rebounds	t games as t Chipola Colle sts was the <u>Reb</u> 5.9 rebounds, 9 a a BYU record f 20-plus point	sisted the g ege in Maria Panhandle Ast 2.3 ssists, 1 blo for field goa s three time	game-winni anna, Florid Conferenc <u>Stl</u> 1.6 Dck and 3 s I percentag	ing basket a a, where h e Freshmar FG% .448 teals vs. III e in a seas	e averaged n of the Year <u>3PT%</u> .407 linois State on opener, H	13.0 r in '16-17 FT% .872 nitting 10
	 #23 Yoeli Childs Forward 6-8 225 So. South Jordan, Utah Bingham HS #41 Luke Worthington Forward 6-10 235 Jr. Mequon, Wisconsin 	9/9 13.9 5.6 Last Game: Scored 6 points a Notes: A team captain has	rebounds and s has block les named t Reb 3.4 nd had 2 rebo shot 50 perce	Ast 0.4 0.4 0.4 0.4 0.4	wo shots se ason All-WO Stl 0.4 inois State from the fin	CC team CC team FG% 	in 2016-17 3PT% .000 es this seas	FT% .522
THE P	Homestead HS	played his freshman (2013-14 mission in Chile helped BYL						g all LD2

No. Name	Pos.	Ht.	Wt.	Yr.	Pts.	Reb.	Hometown (Previous School)	Notes
1 Rylan Bergersen	G	6-6	200	Fr.	1.0	0.4	Boise, Idaho (Link Year)	Had 2 points and 1 steal vs. UMass
2 Zac Seljaas	G	6-7	215	So.	7.2	1.9	Bountiful, Utah (Bountiful HS)	Had 4 points, 2 rebounds and 4 assists vs. Illinois State
10 Ryan Andrus	F	6-11	240	So.	-	-	American Fork, Utah (American Fork HS)	Out with a knee injury
13 Kajon Brown	G	6-5	200	Jr.	0.8	0.1	Harvey, Louisiana (Lee College)	Had 3 points and 1 assist vs. Utah Valley
15 Payton Dastrup	F	6-10	250	So.	2.3	1.2	Mesa, Arizona (Mountain View HS)	Totaled 4 points, 5 rebounds, 2 assists, 2 blocks and 1 steal vs. UMass
21 Evan Troy	G	6-5	180	So.	0.0	0.0	Longview, Washington (Mark Morris HS)	Was a member of the practice squad in 2016-17
24 McKay Cannon	G	6-0	185	Jr.	9.7	2.7	Shelley, Idaho (Weber State)	Hit 4 of 5 from the field, 8 of 8 FTs for 17 points, 3 rebounds and 2 assists at Utah State
31 Braiden Shaw	F	6-9	210	Jr.	-	-	Eagle, Idaho (Eagle HS)	Out with an ankle injury
33 Dalton Nixon	F	6-7	215	So.	6.7	3.7	Orem, Utah (Orem HS)	Had 8 points, 2 rebounds, 2 assists and 1 block vs. Illinois State

COACH DAVE ROSE

Career Highlights

- 312-113 overall record (second all-time at BYU in wins) for a BYU record .734 winning percentage
- · Eighth among active coaches in the NCAA in career winning percentage
- Reached 300 career victories in his 407th game as a head coach, tied for 25th fastest in NCAA history
- Reached 200 career victories in his 259th game as a head coach, 15th fastest in NCAA history
- With 305 victories through 12 seasons is sixth all-time for best career starts by wins in NCAA history
- With 283 victories through 11 seasons is tied for fifth all-time for best career starts by wins in NCAA history With 257 victories through 10 seasons is sixth all-time for best career starts by wins in NCAA history
- With 232 victories through nine seasons is fifth all-time for best career starts by wins in NCAA history
- With 209 victories through first eight seasons is fourth all-time for best career starts by wins in NCAA history
- With 185 victories through first seven seasons is fourth all-time for best career starts by wins in NCAA history
- With 159 victories through first six seasons is tied for third all time for best career starts by wins in NCAA history With 127 victories through five seasons is sixth all-time for best career starts by wins in NCAA history
- Streak of 12-consecutive 20-win seasons is tied for 11th all-time in NCAA history and tied for the sixth
- longest current streak
- Four Mountain West Conference regular season titles, a BYU record Three-time MWC Coach of the Year (2006, 2007, 2011) Two-time USBWA District VIII Coach of the Year (2006, 2011)

- Naismith Coach of the Year Finalist in 2011
- Honorable Mention for National Coach of the Year by Scout.com (2006)
- Eight trips to the NCAA tournament (a BYU record), including six-consecutive trips from 2007 to 2012 (a BYU record) and back-to-back appearances in 2014 and 2015 Six-consecutive 25-win seasons (2006-11) and 12-consecutive 20-win seasons, both BYU records •
- Holds top two spots for wins in a season in BYU history with 32 in 2010-11 and 30 in 2009-10
- Took BYU to the Sweet 16 in 2011 for the first time since 1981
- Coached Jimmer Fredette, the 2011 Consensus National Player of the Year
- Has coached five conference players of the year (Keena Young, Lee Cummard, Jimmer Fredette, Tyler Haws, Kyle Collinsworth)
- Inducted into the Dixie State Athletics Hall of Fame on Sept. 14, 2013

Coaching Experience

- BYU Head Coach (2005-present)
 BYU Associate Head Coach (2000-2005)
 BYU Assistant Coach (1997-2000)
- Dixie State Head Coach (1990-1997)
- Dixle State Assistant Coach (1997-1997)
 Assistant coach at Pine View High School (1986-87)
 Head coach at Millard High School (1983-86)

Service

- · A member of the National Coaches vs. Cancer Council
- Assisting with the Hope Lodge, a facility to be constructed in Salt Lake City to house families of cancer patients NABC Game Pillar Award for Service in 2008
- 63rd recipient of the Dale Rex Memorial Award Honorary Chair of the Children with Cancer Christmas Foundation
- Was the first coach in the state of Utah to participate in the American Cancer Society's nationwide
- Coaches vs. Cancer campaign
- Lobbied before Congress for more funding for cancer research in September 2010

Education

Houston (1983, B.A.)

Playing Career

- Played baseball and basketball at Dixie State College
 Played for Houston from 1980-83 (played in 1980-81 and 82-83, redshirted in 1981-82)
- Co-captain on the famous "Phi Slama Jama" team that featured Hakeem (then Akeem) Olajuwon and Clyde Drexler
- Helped Houston achieve a No. 1 ranking and reach the national championship game in 1983

Mission

Manchester England (1977-79)

Personal/Family

- Wife: Cheryl
- Children: Daughter Chanell and husband Brock Reichner, son Garrett and wife Brooke, daughter Taylor and husband William
- Dave and Cheryl Rose have eight grandchildren

ROSE'S BYU COACHING LEDGER

RUSE	3 510 0	UACHI		GER								
Season	Overall	Pct.	Home	Pct.	Away	Pct.	Neutral	Pct.	Conf.	Pct.	Tourney	NCAA/NIT
05-06	20-9	.690	14-1	.933	5-7	.417	1-1	.500	12-4	.750	0-1	0-1 NIT
06-07	25-9	.735	17-0	1.000	6-7	.462	2-2	.500	13-3	.813	2-1	0-1 NCAA
07-08	27-8	.771	16-0	1.000	8-5	.615	3-3	.500	14-2	.875	2-1	0-1 NCAA
08-09	25-8	.758	14-2	.875	9-3	.750	2-3	.400	12-4	.750	1-1	0-1 NCAA
09-10	30-6	.833	15-1	.938	10-4	.714	5-1	.833	13-3	.813	1-1	1-1 NCAA
10-11	32-5	.865	13-1	.929	10-1	.909	9-3	.750	14-2	.875	2-1	2-1 NCAA
11-12	26-9	.743	13-3	.813	8-3	.727	5-3	.625	12-4	.750	1-1	1-1 NCAA
12-13	24-12	.667	15-3	.833	7-5	.583	2-4	.333	10-6	.625	0-1	3-1 NIT
13-14	23-12	.657	14-1	.933	5-8	.385	4-3	.571	13-5	.722	2-1	0-1 NCAA
14-15	25-10	.714	13-3	.813	8-3	.727	4-4	.500	13-5	.722	2-1	0-1 NCAA
15-16	26-11	.703	16-2	.889	6-6	.500	4-3	.571	13-5	.722	1-1	3-1 NIT
16-17	22-12	.647	14-4	.778	5-4	.556	3-4	.429	12-6	.667	1-1	0-1 NIT
17-18	7-2	.778	3-1	.750	3-0	1.000	1-1	.500	0-0	.000	0-0	0-0
Totals	312-113	.734	177-22	.889	90-56	.616	45-35	.563	151-49	.755	15-12	10-12



CURRENT MOST CONSECUTIVE DIVISION I 20-WIN SEASONS

Coach, School	Years	No.
Mike Krzyzewski, Duke	1997-2017	21
Bill Self, Tulsa, Illinois, Kansas	1999-2017	19
Mark Few, Gonzaga	2000-2017	18
Thad Matta, Butler, Xavier, Ohio State	2001-2016	16
Rick Pitino, Louisville	2003-2017	15
Roy Williams, North Carolina	2005-2017	13
Dave Rose, BYU	2006-2017	12
Keith Dambrot, Akron	2006-2017	12
Steve Fisher, San Diego State	2006-2016	11

BEST CAREER STARTS BY WINS, 12 SEASONS							
Coach, School	Date	W	L	Pct.			
Roy Williams, Kansas	1989-00	329	82	.800			
Thad Matta, Butler, Xavier, OSU	2001-12	323	96	.771			
Mark Few, Gonzaga	2000-11	316	83	.792			
Sean Miller, Xavier, Arizona	2005-16	308	108	.740			
Jamie Dixon, Pittsburgh	2004-15	307	111	.734			
Dave Rose, BYU	2006-17	305	111	.733			
Everett Case, NC State	1947-58	298	77	.795			
Denny Crum, Louisville	1972-83	295	78	.791			
Tubby Smith, Tulsa, Georgia, Kentucky	1992-03	288	109	.725			
Jim Boeheim, Syracuse	1977-88	287	93	.755			

ROS	ROSE'S MILESTONE VICTORIES						
Win	Date	Opponent	Score	Record			
25	12/06/06	San Jose State	81-69	25-11 (.694)			
50	11/23/07	vs. No. 6 Louisville	78-76	50-18 (.735)			
75	11/20/08	North Florida	74-41	75-26 (.743)			
100	11/20/09	at Hawaii	83-65	100-34 (.746)			
125	03/06/10	at TCU	107-77	125-38 (.767)			
150	02/09/11	at Air Force	90-52	150-42 (.781)			
175	01/16/12	at San Diego	82-63	175-49 (.781)			
200	01/19/13	San Diego	74-57	200-59 (.772)			
225	02/06/14	Santa Clara	89-76	225-75 (.750)			
250	02/07/15	at Loyola Marymount	87-68	250-86 (.744)			
275	02/11/16	at San Francisco	114-89	275-96 (.741)			
300	02/04/17	Portland	73-62	300-107 (.737)			

BYU VS. WEBER STATE

- Overall Series Record: BYU leads 32-10
- BYU Record in Provo: 21-0 BYU Record at Weber State: 10-10 BYU Record at Neutral Sites: 1-0
- BYU Record Under Dave Rose: 11-0

Last 10 games vs. Weber State

12-7-16	Weber State	77-66	W			
12-5-15	vs. Weber State*	73-68	W			
12-13-14	at Weber State	76-60	W			
11-8-13	Weber State	81-72	W			
12-15-12	at Weber State	78-68	W			
12-7-11	Weber State	94-66	W			
12-21-10	at Weber State	72-66	W			
11-27-09	Weber State	87-70	W			
12-3-08	at Weber State	92-62	W			
12-5-07	Weber State	72-57	W			
* at Vivint Smart Home Arena						

Weber State's projected starting lineup

No.	Name	Ht.	Pos.	Ppg	Rpg
10	Jerrick Harding	6-1	G	18.4	2.6
23	Brekkott Chapman	6-9	F	14.0	4.4
22	Ryan Richardson	6-4	G	12.1	2.4
44	Zach Braxton	6-9	С	10.8	7.0
11	Michal Kozak	6-8	F	4.5	4.8

Weber State's last game

L, 56-83 at Utah Valley, 12/6/17

BYU	CATEGORY	WSU
7-2, 0-0	W-L	4-4, 0-0
7-3	Last 10	5-5
4-1	Last 5	2-3
77.0	PPG	77.0
69.2	Opp PPG	67.1
+7.8	Margin	+9.9
.470	FG%	.511
.444	FG% Def	.415
.342	3FG%	.432
7.0	3FG/Game	9.5
.359	Opp 3FG%	.292
.762	FT%	.726
34.6	RPG	32.4
32.1	Opp RPG	33.4
+2.4	Margin	-1.0
16.2	Assist/Game	16.1
12.7	TO/Game	13.4
12.7	Opp TO/Game	13.0
0.0	Margin	-0.4
5.9	Steals/Game	5.5
5.0	Blocks/Game	4.0

BY THE NUMBERS

The number of preseason All-WCC honorees for BYU in TJ Haws and Yoeli Childs. Last

season, Haws and Childs were both All-WCC Freshman Team honorees and Haws was named to the All-WCC First Team. Since joining the WCC in 2011, the Cougars have had two players on the All-WCC First Team each year.

The number of 20-point games for Elijah Bryant and Yoeli Childs so far this season. Bryant has netted 20-plus points against Mississippi Valley State (27), Princeton (22) and Niagara (22) while Childs has scored 20-plus against Niagara (21), Alabama (21) and Utah Valley (24).

4:44 The amount of time remaining against UMass when BYU trailed by double figures for the final time, 61-51. It was the latest in a game the Cougars have trailed by double figures and comeback to win in the Rose era. BYU won by a final score of 68-66.

The number of career double-doubles for sophomore forward Yoeli Childs. He had five as a freshman and has four already this season. He opened the 2017-18 season with 13 points and 10 rebounds vs. Mississippi Valley State. Against Alabama, Childs had 21 points and 11 rebounds and he followed that with 19 and 11 vs. UMass and 24 and 11 rebounds at Utah Valley.

10 The number of steals BYU recorded against UMass, a season high and the most by the Cougars since Dec. 20, 2016 when BYU had 13 vs. Idaho State. Elijah Bryant had a team-best three while Yoeli Childs and Jahshire Hardnett had two apiece and TJ Haws, Rylan Bergersen and Payton Dastrup had one each.

The number of 3-point field goals made by BYU in the season opener vs. Mississippi State, tied for the most by a Cougar team in a season opener. BYU also made 12 in the 2003-04 season opener vs. Southern Utah. Twelve 3-point field goals is also a 2017-18 season high and it was matched at Utah Valley.

- **12** The number of consecutive seasons BYU has won at least 20 games. BYU has also reached the postseason in 12-straight seasons. Both streaks are program records.
- **25** BYU posted a season-best 25 assists on 30 made field goals at Utah Valley. Four different players had four-plus assists, including McKay Cannon (6), Yoeli Childs (4), Elijah Bryant (4) and TJ Haws (4).

25 The number of consecutive free throws BYU made between the end of the Princeton game through the first half of the UT Arlington game. The Cougars made their final 17 attempts to finish at Princeton and all eight of their attempts in the first half of the UT Arlington game. Between the two games, BYU hit 44 of 49 (89.8 percent).

25 Dave Rose reached 300 wins in his 407th career game on Feb. 4, 2017. He is tied with Bob Knight and John Thompson for 25th fastest to 300 career wins in NCAA history.

Dave Rose (2005 to present) is second all-time in BYU basketball history with 312 career victories, behind only the great Stan Watts, who coached the Cougars to 371 wins from 1949 to 1972 and was inducted into the Naismith Memorial Basketball Hall of Fame in 1986.

THE BASKETBALL HALL OF FAME: HOOPHALL AWARDS

BYU sophomore guard TJ Haws is a preseason candidate for the 2018 Jeff West Shooting Guard of the Year Award, presented by the Naismith Memorial Basketball Hall of Fame. Haws earned first-team All-WCC honors in 2016-17 while averaging 13.8 points, 2.9 rebounds, 3.2 assists and 1.0 steal. The Alpine, Utah, native also hit a team-high 76 3-pointers, second all-time among BYU freshmen.

LAST TIME OUT – BRYANT AND HAWS LEAD BYU TO 80-68 WIN VS. ILLINOIS STATE

PROVO, Utah – Elijah Bryant led BYU to a commanding 80-68 win over Illinois State Wednesday night in the Marriott Center. Bryant finished the game just shy of a triple-double with 17 points, nine rebounds, nine assists and three steals.

TJ Haws had a season high 20 points and led the Cougars in scoring. Yoeli Childs added 17 points and seven boards.

Bryant scored the first points of the game on a 3-pointers off a pass from Haws and started the Cougars on a 7-0 run through the first three minutes of play. The Redbirds later answered with four straight points of their own to cut the deficit to 7-4 with 16:45 left in the half.

After a few minutes of limited scoring, Haws hit a 3 to extend BYU's lead to 14-6 at the 11:15 mark and sparked an 11-0 run. The next possession, Dalton Nixon followed up with a three-point conversion and after a defensive stop, ignited the arena with an offensive board and dish out to Haws who hit behind the arc to make

it 20-6, forcing Illinois to take a timeout with 9:26 left in the first half. A few minutes later Bryant maintained BYU's command of the game and hit two consecutive treys to make it 28-7.

Illinois State's Phil Fayne hit a nice jay after a well-delivered pass from Milik Yarbrough to cut it to 28-13, but McKay Cannon responded with a beautiful drive through a traffic-filled lane to lay it in and extend the lead to 17 with three minutes to go in the first half.

With 1:30 left in the first half Bryant got a quick defensive board and sent the ball sailing to a wide-open Haws who finished the nice dish with a one-handed slam, putting the Cougars up, 37-17. Childs started the second half with an offensive rebound and lay in to keep BYU's momentum coming out of halftime and a 41-17 advantage.

Moments later, Jahshire Hardnett had a nice drive past the Redbird defenders to give BYU its largest lead of the night, 28 points, at the 17:07 mark. In response, Illinois State hit a 3 to try and gain momentum in the game, but a deep trey from Haws a few minutes later put the Cougar's lead up again to 27, 55-28.

The Redbirds however answered with a 5-0 run and forced BYU to call a timeout, leading 55-38, with 13:39 left in the second half.

As Illinois State fought to gain ground in the game, Hardnett sent a perfectly delivered alley-oop to Childs to increase a commanding lead to 61-36 with 11:32 remaining in the game.

Illinois State's Keyshawn Evans sent a great pass over BYU defenders to an open Fayne under the hoop for the rim-rocking, alley-oop dunk. Childs responded right back on the other end with a two-handed slam of his own, making it 72-55 for BYU with 7:08 left on the clock.

BYU finished the game shooting 53 percent from the field and 29 percent from behind the arc. Illinois State matched the Cougar's percentage from the 3-point line, but only shot 44 percent on field goals.

QUICK FACTS

University Information Location: Provo, Utah 84602 Elevation: 4,553 feet Enrollment: 33,360 (Daytime) Founded: October 15, 1875 Owned: The Church of Jesus Christ of Latter-day Sa Nickname: Cougars Mascot: Cosmo Colors: Blue and White Arena (capacity): Marriott Center (18,987) Conference: West Coast Conference President: Kevin J Worthen (BYU, 1979) Athletic Director: Tom Holmoe (BYU, 1983) Athletic Website: BYUcougars.com Tickets: (801) 422-BYU1 or (800) 322-BYU1

2017-18 Preview

Lettermen Returning/Lost: 9/10 Newcomers: 3 Returning Redshirts: 0 Starters Returning/Lost: 3/3 Returning Scoring: 40.7% (1,116 of 2,741 pts) Returning Rebounding: 38.3% (543 of 1,419 re Returning Assists: 39.7% (212 of 534 ast) Returning Blocks: 41.0% (64 of 156) Returning Minutes: 40.7% (2,769 of 6,800)

2016-17 Review

Overall Record: 22-12 H/A/N Record: 14-4/5-4/3-4 Conference Record/Finish: 12-6 (3rd) 2017 Postseason: (0-1 in the NIT) First Round: UT Arlington - L, 89-105 2017 Final National Ranking: NR/NR

BYU Coaching Staff

Head Coach: Dave Rose Alma Mater (year): Houston (1983) Record at School (years): 312-113 (13th year) Career Division I Record (years): same Associate Head Coach (Alma Mater, year) Heath Schroyer (Armstrong Atlantic State, 1 Assistant Head Coach Tim LaComb (Utah, 2006) Assistant Coach (Alma Mater, year) Quincy Lewis (Wagner, 1993) Dir. of Basketball Operations: Andrew May (BYU, 2010)

BYU History

First Year of Basketball: 1903 All-Time Record: 1793-1073 (.626) Winning Seasons: 90 (last 2016-17) Regular Season Conf. Championships: 29 (last 2010-11) Postseason Appearances (record): 41 (33-42) Total NCAA Appearances (record): 29 (15-32) Last NCAA Appearance: 2015 First Round: L vs. No. 11 seed Ole Miss, 90-94 Total NIT Appearances (Record): 13 (18-11)

Last NIT Appearance: 2017 Result: Lost in the first round

Media Relations

Men's Basketball Contact: Kyle Chilton Cell Phone: 801-372-2080 Office Phone: 801-422-4909 Email: kyle_chilton@byu.edu

Media Information

Radio Station: BYU Sports Network BYU Radio – Sirius XM 143 KSL 102.7 FM and 1160 AM Play-By-Play Announcer: Greg Wrubell Beat Writers: Jeff Call, Deseret News Darnell Dickson, Daily Herald Jay Drew, Salt Lake Tribune

	INISSISSIPPI Valley State	IJ Ha	ws Elijai	i diyani	Zac Seljaas	TOEL CILLUS
	at Princeton	TJ Ha		Bryant	Zac Seljaas	Yoeli Childs
	UT Arlington	TJ Ha		ı Bryant	Zac Seljaas	Yoeli Childs
	Niagara	TJ Ha	ws Jahshire	e Hardnett	Zac Seljaas	Yoeli Childs
	vs. Alabama	TJ Ha	ws Jahshire	e Hardnett	Elijah Bryant	Yoeli Childs
aints	vs. UMass	TJ Ha	ws Jahshire	e Hardnett	Elijah Bryant	Yoeli Childs
	at Utah Valley	TJ Ha	ws Jahshire	e Hardnett	Elijah Bryant	Yoeli Childs
	at Utah State	TJ Ha	ws Jahshire	e Hardnett	Elijah Bryant	Yoeli Childs
	Illinois State	TJ Ha	ws Jahshire	e Hardnett	Elijah Bryant	Yoeli Childs
	vs. Weber State					
	Utah					
	Idaho State					
	Texas Southern					
	Portland					
	Saint Mary's					
	at San Francisco					
	at Pacific					
	Pepperdine					
	at Santa Clara					
	Loyola Marymount					
	San Diego					
	at Saint Mary's					
5)	Pacific					
reb)	at Loyola Marymount					
,	at Gonzaga					
	Santa Clara					
	San Francisco					
	at Pepperdine					
	at San Diego					
	at Portland					
	Gonzaga					
	Won-Loss Records	(1)		(2)	(3)	(4)
	2-1	TJ Ha	ws Elijah	ı Bryant	Zac Seljaas	Yoeli Childs
	1-0	TJ Ha	ws Jahshire	e Hardnett	Zac Seljaas	Yoeli Childs
	4-1	TJ Ha	ws Jahshire	e Hardnett	Elijah Bryant	Yoeli Childs
	GAMES PLAYED (CAN	IES STARTED (
	GAINES PLATED (GAIV	IES STARTED (
		2017-18	Career			2017-18
	Luke Worthington	9 (7-2)	73 (52-21)	TJ Haw		9 (7-2)
	Braiden Shaw	-	50 (36-14)	Yoeli Ch		9 (7-2)
	Zac Seljaas	9 (7-2)	44 (31-13)		orthington	9 (7-2)
	TJ Haws	9 (7-2)	43 (29-14)	Elijah B		8 (6-2)
	Yoeli Childs	9 (7-2)	42 (28-14)	Dalton	Nixon	-
	Dalton Nixon	9 (7-2)	36 (27-9)	Zac Sel	jaas	4 (3-1)
1995)	Payton Dastrup	9 (7-2)	33 (22-11)	Jahshir	e Hardnett	6 (5-1)
	Flüch Drucht	0 (7 2)	22 (22 10)			/

(1)

TJ Haws

(2)

Elijah Bryant

(3)

Zac Seljaas

(4)

Yoeli Childs

2017-18 BYU STARTING LINEUPS

Opponent

Mississippi Valley State

STREAKS

Elijah Bryant

Rvan Andrus

Kajon Brown

McKay Cannon

Evan Troy

Jahshire Hardnett

Rylan Bergersen

Streak	2017-18	Overall
Current won/loss streak	4 wins	same
At home	2 wins	same
On the road	3 wins	6 wins
On a neutral floor	1 win	same
At home vs. Nonconference	2 wins	same
At home vs. WCC	_	1 loss
On the road vs. Nonconference	3 wins	same
On the road vs. WCC	_	3 wins
On a neutral floor vs. Nonconference	1 win	same
On a neutral floor vs. WCC	_	1 loss
At regular season tournament	1 win	same
At WCC Tournament	_	1 loss
NCAA Tournament	_	3 losses
At NIT	_	2 losses
Games with a 3-point make	9	127 games
Vs. in-state teams	2 wins	4 wins
At home vs. in-state teams	_	1 win
On the road vs. in-state teams	2 wins	same
On a neutral floor vs. in-state teams	_	4 wins

9 (7-2)

9 (7-2)

5 (3-2)

8 (6-2)

3 (2-1)

3 (3-0)

32 (22-10)

21 (17-4)

9 (7-2)

5 (3-2)

8 (6-2)

3 (2-1)

3 (3-0)

Rose vs. the state

BYU basketball coach Dave Rose has compiled a record of 38-10 vs. in-state opponents since taking over in 2005-06, good for a winning percentage of 79.2 percent. Rose and the Cougars are 2-0 vs. in-state teams this season with an 85-58 victory at Utah Valley and 75-66 at Utah State.

Opponent	W	L	Opponent	W	L	Opponent	W	L
Utah	12	6	Weber State	12	0	Utah Valley	2	1
Utah State	9	3	Southern Utah	3	0			

	LEADS AND DEFICIT	S, BYU'S BIGGEST
	Halftime lead	24 (47-23 vs. MVSU, 11/12/17)
	Halftime lead lost in defeat	-
	Halftime deficit	15 (28-43 vs. UT Arlington, 11/18/17)
	Halftime deficit erased in victory	10 (28-38 vs. UMass, 11/25/17)
	Overall lead	41 (81-40 vs. MVSU, 11/12/17)
	Margin of victory	30 (91-61 vs. MVSU, 11/12/17)
1	Margin of defeat	14 (75-89 vs. UT Arlington, 11/18/17)
	Lead lost in defeat	6 (8-2 vs. UT Arlington, 11/18/17)
1	Overall deficit	25 (50-75 vs. UT Arlington, 11/18/17)
1	Deficit overcome in victory	12 (21-33 vs. UMass. 11/25/17)

(5)

Luke Worthington

(5)

Luke Worthington

Luke Worthington

Luke Worthington

Career

43 (29-14)

35 (23-12)

33 (24-9)

17 (11-6)

2 (1-1)

5 (5-1)

6 (5-1)

AWARDS CANDIDATES

Elijah Bryant

- A team captain
 Had a near triple-double with 17 points, 9 rebounds, 9 assists and 3 steals vs. Illinois State
- Came off the bench to score 22 points and grab 7 rebounds vs. Niagara ... hit 13 of 14 from the free-throw line
- Totaled 22 points, 7 rebounds, 2 assists, 1 block and 2 steals at Princeton
- Scored 27 points in the season opener on 10 of 11 shooting from the field and 6 of 7 from 3
- Averaged 11.7 points, 3.6 rebounds and 2.2 assists in 2016-17
- Named the WCC Player of the Week (Feb. 27)
- Named the USBWA National Player of the Week (Feb. 27)
- Played 23 games and started 9
- In WCC games was 9th in assists, 11th in scoring and 15th in assists
- His career-high 39 points at Portland were the second most points scored by a WCC player in 2016-17 and his 7 3-pointers were tied for the most by a WCC player
- Posted season highs of 39 points (at Portland), 8 rebounds (twice), 6 assists (twice), 3 steals (at Gonzaga), 2 blocks (at San Francisco) and 7 3-point field goals (at Portland)

Yoeli Childs

- Named Preseason All-WCC
- Has posted multiple blocks in seven games
- Has four double-doubles on the season
- Had three-straight double-doubles vs. Alabama, vs.
 UMass and at Utah Valley
- Scored a new career high of 24 points and added 11 boards, four assists and three blocks at Utah Valley
- Had back-to-back 21-point games against Niagara and Alabama
- In the opener vs. Mississippi Valley State had 13 points, 10 rebounds and career highs of 6 assists and 5 blocks
- Averaged 9.3 points, 8.2 rebounds and 1.4 blocks while shooting 55.0 percent from the field in 2016-17
- Named to the All-WCC Freshman Team
 Nationally was 53rd in defensive rebounds per game,
- Nationally was 53rd in detensive rebounds per game, 85th in total rebounds, 93rd in rebounds per game, 105th in total blocks, 109th in blocked shots per game and 197th in double-doubles
- Nationally among freshmen was 3rd in rebounds per game, 3rd in defensive rebounds per game, 15th in blocks per game, 33rd in field goal percentage and 36th in offensive rebounds per game
- In the WCC was 2nd in defensive rebounds, 3rd in rebounding, 5th in field goal percentage, 5th in blocked shots, 5th in double-doubles and 9th in offensive rebounds

TJ Haws

- Named Preseason All-WCC
- Scored 20 points and hit four 3-pointers vs. Illinois State
 Scored 18 points and added 6 rebounds and 6 assists vs. Niagara
- Named to the Jerry West Award Watch List
- Totaled 14 points, 4 rebounds, 5 assists, 2 blocks and 1
- steal vs. Mississippi Valley State • Averaged 13.8 points, 2.9 rebounds and 3.2 assists while
- Averaged 13.3 points, 2.3 rebotings and 3.2 assists while hitting a team-best 76 3-point field goals in 2016-17
 Named to the All-WCC First Team
- Named to the All-WCC Freshman Team
- Received Silver Honors on the WCC Commissioner's Honor Roll
- Received the Competitive Spirit Award at the end of season banquet
- Nationally was 135th in 3-point field goals made, 187th in 3-point field goals per game, 207th in 3-point field goal attempts and 209th in free-throw percentage
- Nationally among freshmen was 10th in 3-point field goals per game, 35th in points per game, 45th in assists per game, 64th in 3-point field goal percentage and 80th in steals per game
- Posted season highs of 29 points (Gonzaga), 7 rebounds (Pacific), 7 assists (twice), 4 steals (USC), 1 block (4 times) and 6 3-point field goals (at San Diego)

NOTES AND STORYLINES

Super Sophomores

BYU's 2017-18 roster includes three players who etched their names in the BYU record book during their freshman seasons. Yoeli Childs and TJ Haws were freshmen in 2016-17 while Zac Seljaas was a rookie in 2015-16. All three are back this season, looking to build on their record-setting freshman campaigns. Childs finished his freshman year first all-time among BYU freshmen in rebounds and second in rebounds per game, blocks, blocks per game and field goal percentage.

Haws concluded his first year second all-time among BYU freshmen in 3-point field goals, fourth in points scored, fifth in assists, tied for first in games started and third in double figure scoring games. Seljaas finished the 2015-16 season first all-time among BYU freshmen in 3-point field goal percentage, second in 3-point field goals, second in 3-point field goals per game, second in games with 3-plus 3-point field goals and tied for second most games with 5-plus 3-pointers.

All-Haws Team

TJ Haws earned first-team All-WCC honors as a freshman in 2016-17, becoming the third Haws in BYU history to earn all-league honors. His father Marty Haws earned first-team All-WAC honors as a senior in 1989-90 and his brother Tyler was a four-time all-league honoree. As a freshman in 2009-10, Tyler was named to the All-Mountain West Conference Third Team. Following a two-year mission for the LDS Church, Tyler earned first-team honors as a sophomore, junior and senior. In addition to joining his father and brother as an all-conference performer, TJ became the second Cougar in program history – the other being Danny Ainge – to earn first-team all-league honors as a freshman.

Dave Rose

BYU head coach Dave Rose has led the Cougars to one of the most successful eras in program history since taking over in 2005. His career record of 312-113 ranks him second in BYU history in total victories and first in winning percentage (.734). Rose has been named conference coach of the year three times, led the Cougars to four conference titles, eight NCAA tournament appearances, four NIT appearances, eight 25-win seasons and 12 20-win seasons.

BYU and the Postseason

Under Dave Rose, BYU has reached the postseason in 12-straight seasons, a school record. The previous record was six-straight seasons (1989-90 to 1994-95). During that time the Cougars have earned eight bids to the NCAA tournament and four to the NIT. The Cougars' eight NCAA tournament bids in the last 12 years are more than 200-plus NCAA Division I schools have since beginning their programs.

Rose among the nation's best

Dave Rose is eighth in career win percentage among active NCAA Division I head coaches (as of Dec. 6, 2017).

Rk	Coach	Yrs.	W	L	Pct.	Rk	Coach	Yrs.	W	L	Pct.
1	Mark Few, Gonzaga	19	510	115	.8160	9	Ray Harper, Jacksonville State	18	360	132	.7317
2	Roy Williams, UNC	30	825	217	.7917	10	Greg Marshall, Wichita State	20	462	174	.7264
3	John Calipari, Kentucky	26	659	192	.7744	12	Jamie Dixon, TCU	15	361	138	.7234
4	Mike Krzyzewski, Duke	43	1082	330	.7663	11	Bruce Pearl, Auburn	23	513	200	.7195
5	Bill Self, Kansas	25	630	194	.7646	13	Jim Boeheim, Syracuse	42	910	358	.7177
6	Sean Miller, Arizona	14	346	116	.7489	14	Tim Cluess, Iona	12	263	105	.7147
7	Steve Prohm, Iowa State	7	156	54	.7429	15	Bob Huggins, West Virginia	36	827	331	.7142
8	Dave Rose, BYU	13	312	113	.7341						

Missions

Eight of BYU's players and four members of the coaching staff have served missions for The Church of Jesus Christ of Latter-day Saints. See the list below:

Players	Players	Coaches
Ryan Andrus: Philadelphia	Dalton Nixon: Boston	Dave Rose: England
McKay Cannon: Chile	Zac Seljaas: Iowa	Tim LaComb: Boston
Payton Dastrup: Panama	Braiden Shaw: Sacramento, California	Andrew May: Washington, D.C.
TJ Haws: France	Luke Worthington: Chile	Lee Cummard: Tennessee

Cannonized

Junior McKay Cannon transferred to BYU from Weber State where he played from 2015-17. The NCAA granted him a waiver to play this season the afternoon of the Utah Valley game. He made his debut that night and helped the Cougars to an 85-58 win by posting eight points, two rebounds, six assists, one block and one steal in 20 minutes. He followed that with a career-best 17 points at Utah State.

'Tis the season to be Yoeli

Yoeli Childs has played his best basketball in a Cougar uniform over the last six games, averaging 19.8 points, 8.8 rebounds, 1.8 assists, 2.0 blocks and 1.0 steal while shooting 56.5 percent from the field. During the last six games, Childs has posted three 20-point games and three double-doubles.

BYU'S RECORD WHEN ... Venue 17-18 H A N Under Rose Overall 7-2 3-1 3-0 1-1 312-113 3-1 177-22 Home 90-56 Away 3-0 1-1 45-35 Neutra Ν Lead at the half/end of game. 17-18 Η Α Under Rose 2-0 2-0 255-29 BYU leads at the half 4-0 0-0 Opponent leads at the half 2-2 1-1 0-0 1-1 47-78 Score tied at the half 1-0 0-0 1-0 0-0 10-6 BYU leads w/5 min left 6-0 3-0 3-0 0-0 291-9 1-2 0-1 0-0 1-1 Opponent leads w/5 min left 18-102 Score tied w/5 min left 0-0 0-0 0-0 0-0 3-2 BYU leads w/1 min left 6-0 3-0 3-0 0-0 304-2 Opponent leads w/1 min left 1-2 0-1 0-0 1-1 4-105 Score tied w/1 min left 0-0 0-0 0-0 0-0 4-6 8-8 0-0 0-0 0-0 Game goes into overtime 0-0 BYU scores. 17-18 Η Α Ν Under Rose 100-plus points 0-0 0-0 0-0 0-0 16-2 90-99 points 2-0 2-0 0-0 0-0 64-3 80-89 points 2-0 1-0 1-0 0-0 106-20 70-79 points 1-1 0-1 1-0 0-0 96-35 2-0 0-0 1-0 1-0 26-44 60-69 points 0-1 0-0 0-0 0-1 4-9 60 or less points 17-18 Opponent scores Н А Ν Inder Rose 100-plus points 0-0 0-0 0-0 0-0 2-5 90-99 points 0-0 0-0 0-0 0-0 4-14 80-89 points 23-42 1-1 1-1 0-0 0-0 70-79 points 0-1 0-0 0-0 0-1 74-43 60-69 points 4-0 2-0 1-0 1-0 126-9 50-59 points 2-0 0-0 2-0 0-0 61-0 50 or less points 0-0 0-0 0-0 0-0 22-0 BYU double figure scorers 17-18 Η Ν Jnder Rose Α 0-1 0-0 One player in double figures 0-0 0-1 1-5 Two players in double figures 1-0 0-0 1-0 0-0 35-23 Three players in double figures 3-0 1-0 1-0 1-0 104-52 Four players in double figures 3-1 2-1 1-0 0-0 113-28 0-0 0-0 0-0 46-5 Five players in double figures 0-0 0-0 0-0 0-0 0-0 12-0 Six players in double figures Seven players in double figures 0-0 0-0 0-0 0-0 1-0 17-18 Η Ν Jnder Rose Shooting, rebounding and TOs А BYU shoots 50% or better 4-0 3-0 1-0 0-0 141-10 Opponent shoots 50% or better 1-1 0-1 0-0 1-0 17-39 BYU outshoots opponent 6-0 3-0 3-0 0-0 252-19 1-2 0-1 0-0 1-1 58-91 Opponent outshoots BYU Teams shoot equal FG 0-0 0-0 0-0 0-0 1-3 BYU outrebounds opponent 4-0 2-0 1-0 1-0 238-33 Opponent outrebounds BYU 2-1 1-1 1-0 0-0 57-72 BYU, opponent tie in rebounds 1-1 0-0 1-0 0-1 16-8 BYU has a positive TO margin 5-0 1-0 193-44 3-0 1-0 BYU has a negative TO margin 2-2 2-1 0-0 0-1 89-56 BYU, opponent tie in TOs 0-0 0-0 0-0 0-0 29-13 Wins, losses and rest 17-18 Н Ν Under Rose Α 4-2 Coming off a win 1-1 3-0 0-1 219-92 Coming off a loss 3-0 2-0 0-0 1-0 93-21 6-2 3-1 3-0 0-1 Two-plus days between games 244-83 54-16 One day between games 0-0 0-0 0-0 0-0 Playing the next day 1-0 0-0 0-0 1-0 14-14 Days Η Ν 17-18 A Jnder Rose Monday 0-0 0-0 0-0 0-0 9-5 Tuesday 1-0 1-0 0-0 0-0 40-10 Wednesday 3-0 1-0 2-0 0-0 58-17 0-0 0-0 0-0 48-25 Thursday 0-0 Friday 0-1 0-0 0-0 0-1 29-8 Saturday 3-1 1-1 1-0 1-0 128-48

BYU'S RECORD W					
On television	17-18	Н	A	N	Under Ros
All games on TV	6-1	3-1	3-0	0-0	273-105
On BYUtv	4-1	3-1	1-0	0-0	105-9
On ESPN	0-0	0-0	0-0	0-0	3-4
On ESPN2	0-0	0-0	0-0	0-0	16-25
On ESPNU	0-0	0-0	0-0	0-0	25-12
On ESPNEWS	0-0	0-0	0-0	0-0	1-0
On SSN/AT&T Sports	1-0	0-0	1-0	0-0	13-8
On truTV	0-0	0-0	0-0	0-0	10 0
On CBS	0-0	0-0	0-0	0-0	4-5
On Pac-12 Network	0-0	0-0	0-0	0-0	0-4
On NBC Sports Philadelphia	1-0	0-0	1-0	0-0	1-0
Top 25	17-18	H	A	N	Under Ros
vs. a top 25 opponent	0-0	0-0	0-0	0-0	12-31
as a top 25 team	0-0	0-0	0-0	0-0	57-16
				00	
Months	17-18	H	A	N	Under Ros
November	5-2	2-1	2-0	1-1	63-18
December	2-0	1-0	1-0	0-0	70-25
January	0-0	0-0	0-0	0-0	73-27
February	0-0	0-0	0-0	0-0	68-18
March	0-0	0-0	0-0	0-0	38-24
April	0-0	0-0	0-0	0-0	0-1
Margin of victory/defeat	17-18	Н	A	Ν	Under Ros
1-4 points	1-0	0-0	0-0	1-0	32-29
5-9 points	3-0	1-0	2-0	0-0	56-31
10-15 points	1-2	1-1	0-0	0-1	83-32
16-19 points	0-0	0-0	0-0	0-0	35-15
20-29 points	1-0	0-0	1-0	0-0	58-5
30-39 points	1-0	1-0	0-0	0-0	31-1
40-49 points	0-0	0-0	0-0	0-0	9-0
50+ points	0-0	0-0	0-0	0-0	6-0
BYU points per possession	17-18	H	A	N	Under Ros
>1.4	1-0	1-0	0-0	0-0	7-0
1.3-1.399	0-0	0-0	0-0	0-0	23-0
1.2-1.299	1-0	0-0	1-0	0-0	78-0
1.1-1.199	2-0	2-0	0-0	0-0	83-12
					91-46
1.0-1.099	3-1	0-1	2-0	1-0	
0.9-0.999	0-1	0-0	0-0	0-1	27-37
0.8-0.899	0-0	0-0	0-0	0-0	3-17
< 0.8	0-0	0-0	0-0	0-0	0-1
Opp points per possession	17-18	H	A	N	Under Ros
>1.4	0-0	0-0	0-0	0-0	0-0
1.3-1.399	0-0	0-0	0-0	0-0	0-4
1.2-1.299	0-1	0-1	0-0	0-0	3-21
1.1-1.199	1-0	1-0	0-0	0-0	14-45
1.0-1.099	0-1	0-0	0-0	0-1	67-36
0.9-0.999	4-0	2-0	1-0	1-0	100-6
0.8-0.899	2-0	0-0	2-0	0-0	70-1
<0.8	0-0	0-0	0-0	0-0	58-0
DUNKS	-	017 14	2		201001
	2	2017-18	5		Career
Yoeli Childs		17			52
TJ Haws		1			1
Braiden Shaw		0			4
BYU		18			
		15			

BYU'S RECORD WHEN/MISCELLANEOUS STATS

LATE GAME	FREE THROWS,	5:00-2:00
Player	Season	Career
Braiden Shaw	0-0 (.000)	2-6 (.333)
TJ Haws	7-7 (1.000)	21-25 (.840)
Yoeli Childs	5-7 (.714)	10-16 (.625)
Elijah Bryant	7-7 (1.000)	21-25 (.840)
Zac Seljaas	0-1 (.000)	0-1 (.000)
Evan Troy	0-1 (.000)	0-1 (.000)
Ryan Andrus	0-0 (.000)	2-2 (1.000)
Dalton Nixon	4-5 (.800)	4-5 (.800)
Luke Worthington	0-0 (.000)	1-2 (.500)
Jahshire Hardnett	2-2 (1.000)	2-2 (1.000)
Totals	25-30 (.833)	
Under Rose	806-1100 (.733)	
LATE GAME	FREE THROWS,	2:00-0:00
Player	Season	Career
Braiden Shaw	0-0 (.000)	1-5 (.200)
Elijah Bryant	2-2 (1.000)	9-13 (.692)
TJ Haws	6-8 (.750)	24-29 (.828)
Yoeli Childs	4-6 (.667)	7-12 (.583)
Payton Dastrup	1-2 (.500)	1-2 (.500)
Zac Seljaas	2-2 (1.000)	10-12 (.833)
Ryan Andrus	0-0 (.000)	2-2 (1.000)
Luke Worthington	1-2 (.500)	3-6 (.500)
Jahshire Hardnett	4-4 (1.000)	4-4 (1.000)
Dalton Nixon	3-5 (.600)	6-8 (.750)
McKay Cannon	6-6 (1.000)	6-6 (1.000)
Totals	29-37 (.784)	

nnanant		ALF (B	YU-OPP(ONENT)								
pponent	1st half	Margin	FG %	2nd half	Margin	FG %	OT	Margin	FG %	Final	Margin	FG 🤋
lississippi Valley State	47 -23	+24	55.6 -31.4	44-38	+6	62.1 -44.8	_		_	91-61	+ 30	58.9-3
t Princeton	29-29	0	42.9-35.7	36-27	+9	44.4-40.0	_	-	_	65-56	+9	43.6-3
T Arlington	28-43	-15	33.3-51.5	47-46	+1	51.6-57.1	_	- 1	_	75-89	+14	43.1-5
iagara	31-34	-3	46.4-43.3	64 -54	+10	60.7-47.2	-	-	-	95 -88	+7	53.6-4
s. Alabama	31-42	-11	42.9-60.0	28-29	-1	32.3-36.0	-	-	-	59-71	-12	37.3-
s. UMass	28-38	-10	36.7-56.5	40-28	+12	36.1-34.5	_		_	68-66	+2	36.4-
t Utah Valley	42-26	+16	53.1-42.1	43-32	+11	54.2-44.4	-	- 1	_	85-58	+27	53.6-
t Utah State	28-24	+4	37.0-27.6	47-42	+5	52.0-61.5	-	-	-	75-66	+9	44.2-
linois State	39-17	+22	50.0-23.3	41-51	-10	57.1-64.5	-	-	-	80-68	+12	53.4-
s. Weber State												
tah												
aho State												
exas Southern												
ortland												
aint Mary's												
								1				
San Francisco												
Pacific												
epperdine												
Santa Clara												
yola Marymount												
an Diego												
: Saint Mary's												
acific												
t Loyola Marymount												
Gonzaga												
anta Clara												
an Francisco								1 1				
t Pepperdine												
t San Diego												
t Portland												
onzaga												
otals	33.7-30.7	+3.0	44.4-40.9	43.3-38.6	+4.8	49.6-48.0				77.0-69.2	+7.8	47.0-
	33.7-30.7	<u> </u>	44.4-40.3	43.3-30.0	⊤ 4.0	45.0-40.0	_	-	_	17.0-03.2	⊤7.0	47.0-
Superlatives in bold												
2017-18 Offensi	ive Trend	s (BYU	-Opponer	nt)								
pponent	Points/			Off TO	2nd Ch	ince Points	Fastbrea	k Points	Ronch	n Points	Big Run	Bigl
lississippi Valley State	39	18	7	11	18	8	1	0	20	12	11-0 /9-0	41
t Princeton	22	24	16	22	0	11	5	3	12	14	10-0/6-0	11
T Arlington	30	36	10	16	12	13	0	5	25	14	8-0/13-0	6/
iagara	44	30	14	12	9	12	4	6	31	11	8-0/8-0	12
s. Alabama	34	42	13	13	7	10	2	6	14	10	6-0/8-0	
												3/
s. UMass	40	34	13	13	12	10	4	2	13	25	11-0 /9-0	9/
t Utah Valley	34	34	20	10	12	7	2	4	27	6	10-0/4-0	29
t Utah State	36	30	10	15	4	13	2	4	26	13	7-0/9-0	11
linois State		34		4	5		4	2				
	46	54	13	4	5	10	4		16	22	11-0 /8-0	28
s. Weber State												
tah												
laho State												
						1						
exas Southern						1 1						
ortland												
			1									
aint Mary's												
aint Mary's t San Francisco												-
t San Francisco t Pacific												
t San Francisco t Pacific epperdine												
t San Francisco t Pacific												
San Francisco Pacific epperdine Santa Clara												
San Francisco Pacific epperdine Santa Clara byola Marymount												
t San Francisco t Pacific epperdine t Santa Clara byola Marymount an Diego												
t San Francisco t Pacific epperdine t Santa Clara byola Marymount an Diego												
San Francisco Pacific epperdine Santa Clara byola Marymount												
San Francisco Pacific ppperdine Santa Clara oyola Marymount an Diego Saint Mary's acific												
San Francisco Pacific apperdine Santa Clara an Diego Saint Mary's acific Loyola Marymount												
San Francisco Pacific apperdine Santa Clara byola Marymount an Diego Saint Mary's acific Loyola Marymount Gonzaga												
San Francisco Pacific epperdine Santa Clara yola Marymount an Diego Saint Mary's acific Loyola Marymount Gonzaga												
San Francisco Pacific Speperdine Santa Clara yoola Marymount an Diego Saint Mary's acific Loyola Marymount Gonzaga anta Clara												
San Francisco Pacific Santa Clara yopla Marymount an Diego Saint Mary's acific Loyola Marymount Gonzaga anta Clara an Francisco												
San Francisco Pacific Speperdine Santa Clara Dyola Marymount an Diego Saint Mary's acific Loyola Marymount Gonzaga anta Clara an Francisco Pepperdine												
San Francisco Pacific Speperdine Santa Clara Dyola Marymount an Diego Saint Mary's acific Loyola Marymount Gonzaga anta Clara an Francisco Pepperdine												
San Francisco Pacific Speperdine Santa Clara oyola Marymount an Diego Saint Mary's acific Loyola Marymount Gonzaga anta Clara an Francisco Pepperdine San Diego												
San Francisco Pacific apperdine Santa Clara byola Marymount an Diego Saint Mary's acific Loyola Marymount Gonzaga anta Clara an Francisco Pepperdine San Diego Portland												
San Francisco Pacific Santa Clara yola Marymount in Diego Saint Mary's icific Loyola Marymount Gonzaga inta Clara in Francisco Pepperdine San Diego Portland inzaga												
San Francisco Pacific Sperdine Santa Clara yola Marymount in Diego Saint Mary's icific Loyola Marymount Gonzaga inta Clara in Francisco Pepperdine San Diego Portland inzaga tals	325	282	116	116	79	94	30	32	184	127		
San Francisco Pacífic apperdine Santa Clara yola Marymount in Diego Saint Mary's acific Loyola Marymount Gonzaga inta Clara in Francisco Pepperdine San Diego Portland	325 5-0/1-1		116 3-0/3			94	<u>30</u> 4-0/3.			127 0/0-0		

ROSTER A	ND CAREER	HIGHS
----------	-----------	-------

No.	Name	Pos.	Ht.	Wt.	Yr.	Hometown (Previous School)
0	Jahshire Hardnett	G	6-0	185	So.	Gulfport, Mississippi (Chipola)
1	Rylan Bergersen	G	6-6	200	Fr.	Boise, Idaho (Link Year)
2	Zac Seljaas	G	6-7	215	So.	Bountiful, Utah (Bountiful HS)
3	Elijah Bryant	G	6-5	210	Jr.	Gwinnett, Georgia (Elon)
10	Ryan Andrus	F	6-11	240	So.	American Fork, Utah (American Fork HS)
13	Kajon Brown	G	6-5	200	Jr.	Harvey, Louisiana (Lee College)
15	Payton Dastrup	F	6-10	250	So.	Mesa, Arizona (Mountain View HS)
21	Evan Troy	G	6-5	180	So.	Longview, Washington (Mark Morris HS)
23	Yoeli Childs	F	6-8	225	So.	South Jordan, Utah (Bingham HS)
24	McKay Cannon	G	6-0	185	Jr.	Shelley, Idaho (Weber State)
30	TJ Haws	G	6-4	170	So.	Alpine, Utah (Lone Peak HS)
31	Braiden Shaw	F	6-9	210	Jr.	Eagle, Idaho (Eagle HS)
33	Dalton Nixon	F	6-7	215	So.	Orem, Utah (Orem HS)
41	Luke Worthington	F	6-10	235	Jr.	Mequon, Wisconsin (Homestead HS)

Pronunciations

YOELI CHILDS YO-lee

JAHSIRE HARDNETT jaw-SHEER

ZAC SELJAAS SELL-yus

BRAIDEN SHAW BRAY-den

ROBERT RAMOS RAY-mus

ERICK SCHORK SH-ork

Head Coach: Dave Rose, 13th year (Houston, 1983)
Associate Head Coach: Heath Schroyer (Armstrong Atlantic State, 1995)
Assistant Head Coach: Tim LaComb (Utah, 2006)
Assistant Coach: Quincy Lewis (Wagner, 1993)
Director of Basketball Operations: Andrew May (BYU, 2010)
Coordinator of Player Development: Garrett Faucette (BYU, 2008)
Graduate Assistant: Lee Cummard (BYU, 2009)
Team Trainer: Robert Ramos (BYU, 1995)
Strength and Conditioning Coach: Erick Schork (Springfield, 1995)

2017-18 SEASON AND CAREER HIGH

#	Player		Points	Rebounds	Assists
0	Jahshire Hardnett	Season	10 vs. UMass	4 (2x) last vs. Illinois State	5 vs. Alabama
		Career	Same	Same	Same
1	Rylan Bergersen	Season	3 vs. MVSU	2 at Utah Valley	1 at Utah Valley
		Career	Same	—	—
2	Zac Seljaas	Season	11 (2x) last at Princeton	3 (4x) last at Utah Valley – 11/29/17	4 vs. Illinois State
		Career	25 vs. Central Michigan (2015-16)	7 vs. Creighton (2015-16)	5 vs. Gonzaga (2015-16)
3	Elijah Bryant	Season	27 vs. MVSU	9 (2x) last vs. Illinois State	9 vs. Illinois State
		Career	39 at Portland (2016-17)	Same	Same
10	Ryan Andrus	Season	_		
		Career	8 at Portland (2014-15)	8 vs. Santa Clara (2014-15)	1 vs. Southern Virginia (2014-15)
13	Kajon Brown	Season	3 (2x) last at Utah Valley	1 vs. UMass	1 at Utah Valley
		Career	Same	—	—
15	Payton Dastrup	Season	8 vs. UT Arlington	5 vs. UMass	2 vs. UMass
		Career	9 vs. Coppin State (2016-17)	5 (2x) last vs. UMass	Same
21	Evan Troy	Season	—	_	1 vs. UT Arlington
		Career	—	—	—
23	Yoeli Childs	Season	24 at Utah Valley	11 (4x) last at Utah Valley	6 vs. MVSU
		Career	Same	17 at San Francisco (2016-17)	Same
24	McKay Cannon	Season	17 at Utah State	3 (2x) last vs. Illinois State	6 at Utah Valley
		Career	Same	Same	Same
30	TJ Haws	Season	20 vs. Illinois State	6 (3x) last at Utah State	8 vs. UT Arlington
		Career	29 vs. Gonzaga (2016-17)	7 vs. Pacific (2016-17)	Same
31	Braiden Shaw	Season	—	—	—
		Career	10 vs. Utah State (2016-17)	11 at Portland (2016-17)	2 at Portland (2016-17)
33	Dalton Nixon	Season	15 vs. UT Arlington	8 vs. UT Arlington	3 (2x) last at Utah State
		Career	Same	Same	4 at San Francisco (2014-15)
41	Luke Worthington	Season	11 vs. Niagara	6 vs. UMass	2 vs. Niagara
		Career	12 vs. Southern Virginia (2014-15)	6 (2x) last vs. UMass	Same
_					

GEOGRAPHIC BREAKDOWN			CLASS BREAKDC	WN		
Arizona	Payton D	Jastrup	Seniors	Juniors	Sophomores	Freshmen
Georgia	Elijah B	Bryant	None	Kajon Brown Elijah Bryant	Ryan Andrus Yoeli Childs	Rylan Bergersen
ldaho	Rylan Be McKay C Braiden	Cannon		McKay Cannon Braiden Shaw Luke Worthington	Payton Dastrup Jahshire Hardnett TJ Haws Dalton Nixon	
Louisiana	Kajon E	Brown			Zac Seljaas	
Mississippi	Jahshire H	Hardnett				
Utah	Ryan Andrus Yoeli Childs TJ Haws	Dalton Nixon Zac Seljaas				

Luke Worthington

Wisconsin





GULFPORT, MISSISSIPPI CHIPOLA COLLEGE

2017	7-18 SEAS	SON HIGH	IS											
PTS	10 vs. UMass -	- 11/25/17												
1st H	8 vs. Princeton	- 11/15/17												
2nd H	8 (2x) last at U	ltah Valley – 11	/29/17											
REB	4 (2x) last vs.	Illinois State –	12/06/17											
AST	5 vs. Alabama	- 11/24/17												
STL	2 (2x) last vs.	UMass – 11/25	j/17											
BLK	-													
FGM	4 vs. UMass –	11/25/17												
FGA	7 vs. UMass –	11/25/17												
3PM	2 at Utah Valle	y — 11/29/17												
3PA	3 vs. Illinois St	ate – 12/06/17	,											
FTM	3 (2x) last at U	ltah State – 12,	/02/17											
FTA	3 (2x) last at U	ltah State – 12,	/02/17											
MISC	ELLANEC	DUS												
	MISCELLANEOUS													
		17-18	Career											
Double-	Figure Points	17-18 1 (1-0)	Career 1 (1-0)											
Double- 20-plus	<u> </u>													
20-plus	<u> </u>													
20-plus	Points Figure Reb													
20-plus Double-	Points Figure Reb Doubles													
20-plus Double- Double-	Points Figure Reb Doubles iteals													
20-plus Double- Double- 3-plus S 3-plus E	Points Figure Reb Doubles iteals													
20-plus Double- Double- 3-plus S 3-plus E	Points Figure Reb Doubles iteals Ilocks -point FG													
20-plus Double- Double- 3-plus S 3-plus B 3-plus 3	Points Figure Reb Doubles iteals ilocks -point FG Leader													

CAREER STATISTICS (A

9

9

CAREER STATISTICS (C GP

GP GS Min

6

6 222

GS Min

Year

TOTAL

Year 2017-18 TOTAL

2017-18


2017-18 SEASON - PPG: 5.8 RPG: 2.3 APG: 2.1 BPG: 0.0 SPG: 0.4 FG%: .422 3FG%: .273 FT%: .917 Before BYU • Played his freshman season at Chipola College in Marianna, Florida Averaged 13.0 points, 2.9 rebounds, 3.9 assists and 1.8 steals while shooting 56.0 percent from the field and 43.9 percent from the 3-point line · Posted season highs of 25 points, eight rebounds, 10 assists and four steals

- Earned All-Panhandle Conference First Team honors and Panhandle Conference Freshman of the Year
- · Helped lead the Indians to a 22-8 record
- · Redshirted at Fordham before playing at Chipola
- Prepped at Gulfport High School in Gulfport, Mississippi, where he played for Owen Miller for three seasons
 As a junior, Hardnett averaged 22.2 points, 4.3 rebounds and 1.6 steals while leading Gulfport to the Mississippi Class 6A state title
 Was named to the Sun Herald's All-South Mississippi Team and to the Classes Leader Deady Deady
- Clairon-Ledger's Dandy Dozen
- · As a senior, Hardnett played at Arlington Day School in Jacksonville, Florida, where he averaged 13 points and five rebounds

Personal

· Parents are Monique Phillips and Michael Hardnett Has two brothers

- 11/2	5/17	20)17-1	8 GAN	/E-BY	-GAN	IE																						
17			onent			ate	GS	Min	FG	FGA	Pct	3FG	FGA	Pct	FT	FTA	Pct	Off	Def	TR	Avg	PF	FO	Α	TO	Blk	Stl	Pts	Avg
17				alley State		11/17	00	25	0	1	.000	0	0	.000	1	2	.500	0	3	3	3.0	0	0	2	0	0	0	1	1.0
17			rinceton	unoj otati		15/17		23	2	5	.400	1	2	.500	3	3	1.000	0	1	1	2.0	5	1	1	4	0	2	8	4.5
29/17			Arlington			18/17		22	1	4	.250	0	0	.000	0	0	.000	2	2	4	2.7	1	0	2	3	0	0	2	3.7
2/06/1			gara			21/17	*	21	3	6	.500	0	1	.000	0	0	.000	1	2	3	2.8	3	0	1	1	0	0	6	4.3
	/02/17		Alabama			24/17	*	27	3	6	.500	0	0	.000	0	0	.000	0	0	0	2.2	4	0	5	2	0	0	6	4.6
te – 12	2/02/17		UMass			25/17	*	30	4	7	.571	0	1	.000	2	2	1.000	0	2	2	2.2	3	0	2	3	0	2	10	5.5
			Itah Valley	/		29/17	*	21	2	4	.500	2	2	1.000	2	2	1.000	0	1	1	2.0	2	0	2	3	0	0	8	5.9
-18	Career		Itah State			02/17	*	25	2	6	.333	0	2	.000	3	3	1.000	0	3	3	2.1	2	0	2	2	0	0	7	6.0
10	1 (1-0)		ois State			06/17	*	28	2	6	.333	0	3	.000	0	0	.000	0	4	4	2.3	2	0	2	0	0	0	4	5.8
			Weber Sta	ato		09/17		20	2	0	.000	0	5	.000	0	0	.000	0	-	-	2.0		0	2	0		0	-	5.0
		Utal		110		16/17	-										_					_					_	_	
-	-		10 State			21/17																						_	
-	-		as Southe	rn		23/17																_					_	_	_
-	-		tland			28/17																						_	
-	-		nt Mary's			30/17																					-	-	_
-	-		at San Francisco			04/18																							
-	-		at Pacific			06/18																					-	-	
-	-		Pepperdine			11/18																							
-	-		anta Clar	2		13/18																					-	-	
			ola Maryn			18/18																							
		-	Diego	iount		20/18																					-	-	_
			aint Mary	'e		25/18																							
		Pac		3		27/18	_																				_	-	_
			.oyola Mai	vmount		01/18																							
			ionzaga	ymount		03/18																					_	-	_
			ta Clara			08/18																						_	
			Francisc	n		10/18																					_	-	
		-	epperdine			15/18																						_	
			an Diego	,		17/18												_									-	-	
			ortland			22/18																						_	
			zaga			24/18																					_	-	_
		Tota	-	02/1	24/10	6	222	19	45	.422	3	11	.273	11	12	.917	3	18	21	2.3	22	1	19	18	0	4	52	5.8	
CS (/	ALL GAN	/ES)																											
Mi	n Avg	FG	FGA	Pct	3FG	FGA	P	ct	FT	FT.	A P	ct	Off	Def		TR	Avg	PF		FO	A		TO	BI	k	Stl	P	ts	Avg
22	<u> </u>	19	45	.422	3	11	_	73	11	12		17	3	18	_	21	2.3	22	2	1	19)	18	C)	4	5	_	5.8
22		19	45	.422	3	11	_	73	11	12	2 .9	17	3	18	_	21	2.3	22	2	1	19)	18	C)	4	5	2	5.8
CS ((CONFER	ENCE	E GAN	IES)		_								_			_		_				_						
Mi	n Avg	FG	FGA	Pct	3FG	FGA	P	ct	FT	FT.	A P	ct	Off	Def		TR	Avg	PF		FO	A		TO	BI	lk	Stl	P	ts	Avg



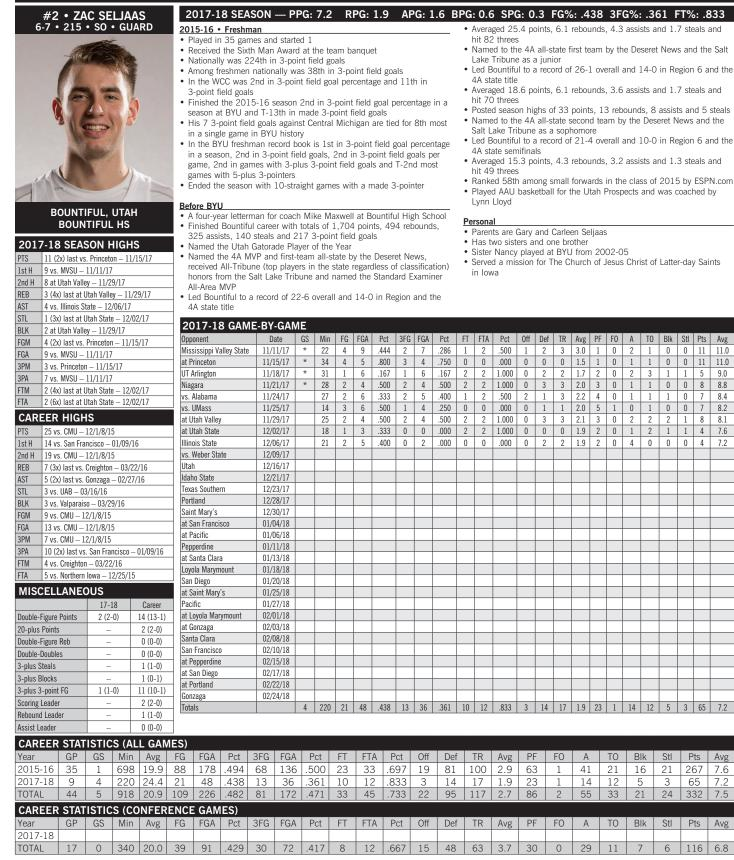
BOISE, IDAHO LINK YEAR

2017	7-18 SEAS	SON HIGH	IS
PTS	3 vs. MVSU –	11/11/17	
1st H	2 vs. UMass –	11/25/17	
2nd H	3 vs. MVSU –	11/11/17	
REB	2 at Utah Valle	y — 11/29/17	
AST	1 at Utah Valle	y — 11/29/17	
STL	1 vs. UMass –	11/25/17	
BLK	-		
FGM	1 (2x) last vs.	UMass – 11/25	j/17
FGA	2 (2x) last vs.	UMass – 11/25	j/17
3PM	1 vs. MVSU –	11/11/17	
3PA	2 vs. MVSU –	11/11/17	
FTM	-		
FTA	-		
MISC	ELLANEC	DUS	
		17-18	Career
Double-	Figure Points	-	-
20-plus	Points	-	-
Double-	Figure Reb	-	-
Double-	Doubles	-	-
3-plus S	teals	-	-
3-plus E	llocks	-	-
3-plus 3	-point FG	-	-
Scoring	Leader	-	-
Rebound	l Leader	-	_
Assist L	eader	-	-

	RYLAN BERGERSE	.N
EN	2017-18 SEASON - PPG: 1.0 RPG: 0.4 APG: 0.2 BPG: 0.0 SPG: 0.2 FG%: .500 3FG%: .333 FT%: .000)
D	Before BYU	
	 Reclassified to play one year of prep school at Link Year for Antonio McKenzie in Branson, Missouri Averaged 18 points, five rebounds and three assists while shooting 42 percent from 3 During the summer of 2016, played for Team Fast on the Adidas Uprising circuit where he averaged 12.9 points and shot 44 percent from downtown Played at Borah High School for coach Cary Cada 	
	 As a senior in 2015-16, averaged 15.5 points, 5.7 rebounds, 3.0 assists, 1.4 blocks and 2.3 assists per game while shooting 53 percent 	

- from the floor and 41 percent from 3-point range Led Borah (23-3) to the semifinals of the 5A state tournament and a win in the consolation game
- Named first-team all-state as a senior by the Idaho Statesman and USA Today
- · Named second-team all-state as a junior by USA Today
- Personal
- Parents are Roberto and Rhonda Bergersen
 His father Roberto was selected in the second round of the 1999 NBA Draft by the Atlanta Hawks and was inducted into the Boise State Hall of Fame

	-																														
							E-BY-	GΔN	٨F																						
BLK –					onent	JUN	Da		GS	Min	FG	FGA	Pct	3EC	FGA	Pct	FT	FTA	Pct	Off	Def	TR	Avg	PF	FO	А	TO	Blk	Stl I	Pts	Avg
FGM 1 (2x) last vs.						alley State	11/11		03	7	1	2	.500	1	2	.500	0	0	.000	0	0	0	0.0	3	0	0	1	0		3	3.0
FGA 2 (2x) last vs.			7		rinceton	ancy state	11/15			,	1	2	.500	1	2	.000			DN		0	0	0.0	5			1			5	5.0
3PM 1 vs. MVSU -					Arlington		11/18			2	0	0	.000	0	0	.000	0	0	.000	0	0	0	0.0	0	0	0	0	0	0	0	1.5
3PA 2 vs. MVSU -	11/11/17			Niag			11/2			2	0		.000		0	.000			DN		0	0	0.0				0			-	1.5
FTM -					Alabama		11/24			1	0	0	.000	0	0	.000	0	0	.000	0	0	0	0.0	0	0	0	0	0	0	0	1.0
FTA –					UMass		11/25			6	1	2	.500	0	1	.000	0	0	.000	0	0	0	0.0	0	0	0	0	0			1.3
MISCELLANEO	DUS				Itah Valley	,	11/29			3	0	0	.000	0	0	.000	0	0	.000	0	2	2	0.4	0	0	1	0	0		0	1.0
	17-1	8	Career		Itah State		12/02				0								DN				0.1				0		-	-	1.0
Double-Figure Points			_		ois State		12/06												DN												
20-plus Points	-		-		Weber Sta	ite	12/09													-											
Double-Figure Reb	-		_	Utal			12/10																								
Double-Doubles	-			Idah	10 State		12/2																								
3-plus Steals	_		_		as Southe	rn	12/23																								
3-plus Blocks	-		_	Port	land		12/28	8/17																							
3-plus 3-point FG	-			Sair	nt Mary's		12/30	0/17																							
	-		-	at S	an Franci	SCO	01/04	4/18																							
Scoring Leader	-		-	at P	acific		01/06	6/18																							
Rebound Leader	-		-	Pep	perdine		01/1	1/18																							
Assist Leader	-		-	at S	anta Clar	а	01/13																								
					ola Marym	iount	01/18	., .																							
					Diego		01/20																								
				at S	aint Mary	's	01/25																								
				Pac			01/27																								
					oyola Mar	ymount	02/03																								
					ionzaga		02/03																								
				-	ta Clara		02/08																								
					Francisco		02/10																								
					epperdine	•	02/15																								
					an Diego		02/17																							$ \rightarrow$	
					ortland		02/22																								
					zaga		02/24	4/18																						_	
	Totals								0	19	2	4	.500	1	3	.333	0	0	.000	0	2	2	0.4	3	0	1	1	0	1	5	1.0
CAREER STAT	ISTIC	S (AL	l gan	IES)																											
Year GP	GS	Min	Avg	FG	FGA	Pct	3FG	FGA	P	ct	FT	FT	4 P	ct	Off	Det	f 7	TR	Avg	PF		FO	A		TO	BI	lk 🛛	Stl	Pts	s	Avg
2017-18 5	0	19	3.8	2	4	.500	1	3	.3	33	0	0	.0	00	0	2		2	0.4	3		0	1		1	C)	1	5		1.0
TOTAL 5	0	19	3.8	2	4	.500	1	3	.3	33	0	0	.0	00	0	2		2	0.4	3		0	1		1	C)	1	5		1.0
CAREER STAT	ISTIC	s (cc	NFER	ENCE	E GAM	ES)																									
Year GP	GS	Min	Avg	FG	FGA		3FG	FGA	P	ct	FT	FT/	A P	ct	Off	Det	-	TR	Avg	PF		FO	A		TO	BI	k	Stl	Pts	s	Avg
2017-18									-				-		0.1	201												50			
TOTAL														_															+		
TOTAL	OTAL																														



ELIJAH BRYANT

6-5 • 210 • JR • GUARD
and the second of the second
TL Y
3
GWINNETT, GEORGIA

#3 • ELIJAH BRYANT

ELON

2017-18 SEASON HIGHS

-IO SEAC		13
16 vs. MVSU -	11/11/17	
20 vs. Niagara	- 11/21/17	
9 (2x) last vs.	Illinois State –	12/06/17
9 vs. Illinois St	ate – 12/06/17	1
3 (3x) last vs.	Illinois State –	12/06/17
1 (5x) last vs.	Illinois State –	12/06/17
14 vs. UT Arlin	gton – 11/18/1	7
6 vs. MVSU –	11/11/17	
9 vs. UT Arling	ton – 11/18/17	
13 vs. Niagara	- 11/21/17	
14 vs. Niagara	- 11/21/17	
EER HIGH	S	
39 at Portland	- 02/23/17	
22 at Portland	- 02/23/17	
20 vs. Niagara	- 11/21/17	
		12/06/17
9 vs. Illinois St	ate – 12/06/17	
3 (4x) last vs. I	Illinois State – 1	12/06/17
2 at San Franci	isco — 02/11/17	7
10 (2x) last vs.	MVSU - 11/11	/17
17 at Portland	- 02/23/17	
7 at Portland –	02/23/17	
12 at Portland	- 02/23/17	
13 vs. Niagara	- 11/21/17	
ELLANEC	DUS	
	17-18	Career
Figure Points	7 (6-1)	21 (15-6)
Points	3 (3-0)	4 (4-0)
Figure Reb	-	-
Doubles	-	-
Steals	3 (3-0)	4 (4-0)
Blocks	-	-
I-point FG	4 (4-0)	5 (5-0)
Leader	4 (3-1)	6 (5-1)
	2 (2-0)	2 (2-0)
l Leader	2 (2 0)	2 (2 0)
	27 vs. MVSU – 16 vs. MVSU – 20 vs. Niagara 9 (2x) last vs. 9 vs. Illinois St 3 (3x) last vs. 10 vs. MVSU – 14 vs. UT Arling 13 vs. Niagara 14 vs. Niagara 14 vs. Niagara 22 at Portland 20 vs. Niagara 9 at Portland 20 vs. Niagara 9 (2x) last vs. 10 (2x) last vs. 10 (2x) last vs. 10 (2x) last vs. 17 at Portland 12 at Portland 12 at Portland 12 at Portland 13 vs. Niagara 14 vs. Niagara 14 vs. Niagara 15 (2x) last vs. 10 (2x) last vs. 17 at Portland 12 at Portland 13 vs. Niagara 14 vs. Niagara 14 vs. Niagara 15 (2x) last vs. 17 at Portland 13 vs. Niagara 14 vs. Niagara 15 (2x) last vs. 16 (2x) last vs. 17 at Portland 18 vs. Niagara 19 (2x) last vs. 19 (2x) last vs. 10	27 vs. MVSU – 11/11/17 16 vs. MVSU – 11/11/17 20 vs. Niagara – 11/21/17 9 vs. Illinois State – 9 vs. Illinois State – 9 vs. Illinois State – 1 (5x) last vs. Illinois State – 1 (5x) last vs. Illinois State – 10 vs. MVSU – 11/11/17 14 vs. UT Arlington – 11/18/17 15 vs. MVSU – 11/11/17 14 vs. UT Arlington – 11/18/17 13 vs. Niagara – 11/21/17 14 vs. UT Arlington – 11/18/17 13 vs. Niagara – 11/21/17 14 vs. UT Arlington – 11/18/17 13 vs. Niagara – 11/21/17 2 at Portland – 02/23/17 20 vs. Niagara – 11/21/17 9 vs. Illinois State – 12/06/17 10 vs. MVSU – 11/11 10 vs. Niagara – 11/21/17 9 vs. Illinois State – 12/06/17 2 at San Francisco – 02/11/17 10 (2x) last vs. Illinois State – 12/06/17 13 vs. Niagara – 11/21/17 14 vs. Niagara – 11/21/17

2017-18 SEASON - PPG: 16.6 RPG: 5.9	APG: 2.3 BPG: 0.6 SPG 1.6 FG%: .448 3FG%: .407 FT%: .872
In 2017-18 • Junior	Before BYU
A team captain	Averaged 14.2 points, 4.2 rebounds, 2.7 assists and 1.3 steals as a

- Totaled 17 points, 9 rebounds, 9 assists, 1 block and 3 steals vs. Illinois State
- Posted 27 points and set a BYU record for field goal percentage in a season opener (10 of 11, 90.9 percent) against Mississippi Valley State

In 2016-17 · Sophomore

- Named the WCC Player of the Week (Feb. 27) Named the USBWA National Player of the Week (Feb. 27)
- · Received the Sixth Man Award at the end of season banquet
- Played 23 games and started 9
- In WCC games was 9th in free-throw percentage, 11th in scoring and 15th in assists
- His career-high 39 points at Portland were the second most points scored by a WCC player in 2016-17 and his 7 3-pointers were tied for the most by a WCC player
- Made 12 of 12 free throws at Portland, the most free throws made without a miss by a WCC player in 2016-17
- Posted season highs of 39 points (at Portland), 8 rebounds (twice), 6 assists (twice), 3 steals (at Gonzaga), 2 blocks (at San Francisco) and 7 3-point field goals (at Portland)
- Scored in double figures 14 times, led the team in scoring twice and assists 6 times

n 2015-16 • Redshirt

Sat out due to NCAA transfer rules

 Named the CAA Rookie of the Week six times Registered a double-double with 15 points and 10 boards at William & Mary . Scored a career-best 32 points at Drexel

freshman at Elon

· Totaled 25 points while hitting 6 3s and added 6 boards and 6 assists at home vs. William & Mary

Averaged 14.2 points, 4.2 rebounds, 2.7 assists and 1.3 steals as a

Named the Colonial Athletic Conference Rookie of the Year and earned third-team All-CAA and CAA All-Rookie Team honors

- Prepped at New Hampton School in New Hampshire
- Averaged 13 points, 4 boards and 4 assists in 2013-14
 Led the Huskies to the NEPSAC AAA final

Personal

Parents are Tyree and Israel Bryant

s. II	linois St	ate – 12/	/06/17	20	17 1	8 GAN		CAME	-																						
s. II	linois St	ate – 12/	/06/17			8 GAIV					-																-	-			
J —	11/11/1	7			onent					_		FGA	Pct	3FG	FGA	Pct	FT	FTA	Pct	Off	Def	TR	Avg	PF	FO	A	TO	Blk		Pts	Avg
ling	ton – 11	/18/17				alley State			_	_	10	11	.909	6	7	.857	1	2	.500	1	5	6	6.0	0	0	1	0	1	0	27	27.0
- 1	1/11/17				rinceton		11/1	-		6	6	12	.500	1	5	.200	9	10	.900	1	6	7	6.5	3	0	2	0	1	2	22	24.5
ngto	on – 11/	18/17			Arlington		11/1		_	9	3	14	.214	1	9	.111	8	9	.889	0	2	2	5.0	3	0	0	1	1	2	15	21.3
ara -	- 11/21/	/17			gara		11/2			.8	3	7	.429	3	4	.750	13	14	.929	0	7	7	5.5	3	0	0	3	1	0	22	21.5
ara -	- 11/21/	/17			Alabama UMass		11/2			13 19	25	12 12	.167	1	4	.250	0	0	.000	0	4	4	5.2 4.8	1	0	1	3	0	1	5 18	18.2 18.2
H	s			_	uwass Itah Valley	,	11/2		_	19	3	8	.417	2	5	.333	0	0	.000	0	9	3 9	4.8 5.4	2	0	3	4	0	3	18	16.7
	- 02/23/	17			Itah State					26	5	9	.556	3	7	.400	2	3	.667	0	6	6	5.5	5	1	4	4	0	0	15	16.5
	- 02/23/				ois State				_	9	6	11	.545	3	7	.429	2	3	.667	1	8	9	5.9	2	0	9	3	1	3	17	16.6
	- 11/21/				Weber Sta	to		9/17	-		0	11	.J4J	5	/	.423	2	5	.007	1	0	J	J.J	2	0	J	5	1	5	1/	10.0
		17 ate – 12/	06/17	Utal		110		6/17				-																			
	te – 12/		00/17		10 State			1/17																							
_		oo/17 ate – 12/	06/17		as Southe	rn		3/17													_		_								
_	iniois sta ico – 02		00/1/		tland			8/17																							
		11/11/17	7		nt Mary's			0/17																				_			
			/		an Franci	SCO	01/0	-																							
	- 02/23/				acific		01/0																								
	02/23/1			Pep	perdine		01/1																								
	02/23/			at S	anta Clar	а	01/1	3/18																							
	- 11/21/			Loyo	ola Marym	nount	01/1	8/18																							
ira -	- 11/21/	1/		San	San Diego		01/2	0/18																							
Ξ0	US			at S	aint Mary	's	01/2	5/18																							
	17-1	.8	Career	Pac	ific		01/2	7/18																							
	7 (6-	1)	21 (15-6)	at L	oyola Mar	ymount	02/0	1/18																							
	3 (3-	0)	4 (4-0)		ionzaga		02/0																								
	-		-		ta Clara		02/0	-																							
	-		_		Francisco		02/1																								
	3 (3-	0)	4 (4-0)		epperdine)	02/1																								
	_	-	_		an Diego		02/1		_	_		_																			
	4 (4-	0)	5 (5-0)		ortland		02/2																								
	4 (3-		6 (5-1)		zaga		02/2		0 0		40	00	110	00	5.4	407	41	47	070		40	50	5.0		1	01	15	5	14	140	10.0
1	2 (2-		2 (2-0)	Tota	als				8 2	89	43	96	.448	22	54	.407	41	47	.872	5	48	53	5.9	23	1	21	15	5	14	149	16.6
	2 (2-		8 (6-2)	-																											
.																															
		<u> </u>	L GAN		FOA	D	250	FOA				ET.			055			TD	0	DI		50			TO	DI		011	D		4
-	GS	Min	Avg	FG	FGA	Pct	3FG	FGA	Pct	_	FT	FT	_	Pot	Off	Det	_	TR	Avg	PF	_	FO	A	_	TO	BI	_	Stl	P		Avg
_	9	567	24.7	83	195	.426	25	90	.278	_	78	98	_	96	15	68		83	3.6	51		2	51		36	8		21	26		11.7
_	8	289	32.1	43	96	.448	22	54	.407		41	47		72	5	48		53	5.9	23	_	1	21		15	5		14	14		16.6
	17	856	26.8	126	291	.433	47	144	.326		19	14	8. C	21	20	116		36	4.3	74	+	3	72	_	51	1	3	35	41	.8	13.1
TI	STIC	S (CO	NFER	ENCE	E GAM	IES)																									
	GS	Min	Avg	FG	FGA	Pct	3FG	FGA	Pct	F	FΤ	FT/	4 F	ct	Off	Det	f -	TR	Avg	PF		FO	A		TO	BI	k	Stl	P		Avg
	7	434	27.1	68	149	.456	23	67	.343	5	52	67	.7	76	11	49	(60	3.8	38	3	2	43	3	26	6	;	15	21	.1	13.2
	7	434	27.1	68	149	.456	23	67	.343	5	52	67	.7	76	11	49	(60	3.8	38	3	2	43	3	26	6	5	15	21	1	13.2

Year

2016-17

2017-18

CAREER STAT

TOTAL

Year

GP

23

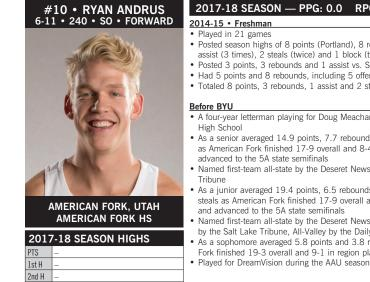
g

32

GP 2016-17 16 2017-18 TOTAL

16

REB AST STL BLK FGM FGA 3PM 3PA FTM FTA CAREER HI PTS



- 2017-18 SEASON PPG: 0.0 RPG: 0.0 APG: 0.0 BPG 0.0 SPG 0.0 FG%: .000 3FG%: .000 FT%: .000 Personal Parents are David and Yvonne Andrus • Posted season highs of 8 points (Portland), 8 rebounds (Santa Clara), 1 · Has two brothers and one sister assist (3 times), 2 steals (twice) and 1 block (twice) · Also recruited by Utah and Utah State • Posted 3 points, 3 rebounds and 1 assist vs. Southern Virginia · Had 5 points and 8 rebounds, including 5 offensive boards, at Pacific • Totaled 8 points, 3 rebounds, 1 assist and 2 steals at Portland • A four-year letterman playing for Doug Meacham at American Fork
 - As a senior averaged 14.9 points, 7.7 rebounds and 1.7 assists as American Fork finished 17-9 overall and 8-4 in region play and
- Named first-team all-state by the Deseret News and the Salt Lake
- As a junior averaged 19.4 points, 6.5 rebounds, 1.5 assists and 1.1 steals as American Fork finished 17-9 overall and 7-3 in region play
- Named first-team all-state by the Deseret News, second-team all-state by the Salt Lake Tribune, All-Valley by the Daily Herald
- As a sophomore averaged 5.8 points and 3.8 rebounds as American Fork finished 19-3 overall and 9-1 in region play

ASI	_					-																				
STL	-					20	017-18	8 GAN	IE-BY	-GAM	E															
BLK FGM	-						onent					FG	FGA F	Pct 3FG	FGA	Pct	FT FTA	Pct	Off De	ef TR	Avg F	PF FO	A TO	Blk	Stl Pts	Avg
FGA	-						sissippi Va	alley State	e 11/1	1/17								DN								
3PM	-					at P	rinceton		11/1	15/17								DN	Р							
3PA	-					UT	Arlington		11/1	18/17								DN	P							
-						Nia	gara		11/2	21/17								DN	Р							
FTM FTA	_					VS.	Alabama		11/2	24/17								DN	P							
	_					VS.	UMass		11/2	25/17								DN	Р							
CARE	ER	HIGH	IS				Jtah Valley			29/17								DN								
PTS	8 at Po	ortland -	- 2/26/1	5		at L	Jtah State		12/0)2/17								DN	P							
1st H	5, twic	ce, last v	vs. Santa	Clara –	1/31/15	Illin	ois State)6/17								DN	P							
2nd H	6 at Po	ortland -	- 2/26/1	5		VS.	Weber Sta	ite)9/17																
REB	8 vs. S	Santa Cl	ara — 1/3	31/15		Uta	h		12/1	16/17																
AST	1, thre	ee times	, last at F	ortland -	- 2/26/15		10 State			21/17																
STL	2, twic	ce, last a	at Portlan	d — 2/26	/15		as Southe	rn		23/17																
BLK	1, twic	ce, last v	/s. Saint	Mary's–	2/12/15		tland			28/17																
			- 2/26/1				nt Mary's			30/17																
FGA	4 at Po	ortland -	- 2/26/1	5			San Franci	SCO)4/18																
3PM	1. 3 ti	mes. las	t vs. Gor	zaga — 3	/10/15		Pacific)6/18																
				zaga — 3/			perdine			1/18																
	FTM 5 vs. Santa Clara – 1/31/15						Santa Clar			13/18	_		_	_												
			ara – 1/3				ola Marym	nount		18/18												_				
MISC							Diego			20/18	_		_	_											_	
IVIISC	ELL	ANE					Saint Mary	Ś		25/18										_						
			17-		Career	Pac				27/18	_	_	_	_						_		_			_	
Double-F	-	Points	-		0 (0-0)		oyola Mar	ymount)1/18										-		_				
20-plus F					0 (0-0)		Gonzaga)3/18	_														_	
Double-F	igure F	Reb	-		0 (0-0)		ta Clara Francisco			08/18										_		_				
Double-D		S	-		0 (0-0)		Pepperdine			10/18	_		_	_						_		_			_	
3-plus St	eals		-		0 (0-0)		an Diego	;		13/18	-	_	-	_								_			_	
3-plus Bl	ocks		-		0 (0-0)		ortland			22/18	_														_	
3-plus 3-	point l	FG	-		0 (0-0)		Izaga			24/18																
Scoring L	eader		-		0 (0-0)	Tota			02/2	14/10																
Rebound	Leade	r	-		0 (0-0)		113																			
Assist Le	ader		-		0 (0-0)																					
CARE	ER	STAT	ISTIC	S (AI	L GAN	IES)																				
Year		GP	GS	Min	Avg	FG	FGA	Pct	3FG	FGA	Pct	FT	FTA	Pct	Off	Def	TR	Avg	PF	FO	A	TO	Blk	Stl	Pts	Avg
2014-	15	21	0	157	7.5	12	22	.545	3	8	.375	13	18	.722	12	16	28	1.3	24	0	3	5	2	4	40	1.9
2017-				1.07	/							10						1.0			۲, T	Ť	-			1.0
TOTAL	10	21	0	157	7.5	12	22	.545	3	8	.375	13	18	.722	12	16	28	1.3	24	0	3	5	2	4	40	1.9
	FR				ONFER									,,				1.0								1.0
Year		GP	GS	Min	Avg	FG	FGA	Pct	3FG	FGA	Pct	FT	FTA	Pct	Off	Def	TR	Avg	PF	FO	A	TO	Blk	Stl	Pts	Avg
2014-	15	13	0	108	8.3	10	16	.625	2	6	.333	10	14	.714	10	12	22	1.7	18	0	2	3	2	4	32	2.5
2017-	-	10		100	0.0	10	1					10			10							Ť	-			
TOTAL		13	0	108	8.3	10	16	.625	2	6	.333	10	14	.714	10	12	22	1.7	18	0	2	3	2	4	32	2.5
TOTAL		10		100	0.5	10	1 10	.025	2	0		10	17	1.714	10	12	22	1./	10	0	2			-	52	2.0

#BYUhoops



HARVEY, LOUISIANA LEE COLLEGE

2017-18 SEASON HIGHS

	PTS	3 (2x) last at U	ltah Valley – 11	l/29/17
	1st H	3 at Utah Valle	y — 11/29/17	
:	2nd H	2 vs. MVSU –	11/11/17	
I	REB	1 vs. UMass –	11/25/17	
1	AST	1 at Utah Valle	y — 11/29/17	
•	STL	1 (2x) last vs.	Princeton – 11/	/15/17
I	BLK	-		
I	FGM	1 (2x) last at U	ltah Valley – 11	l/29/17
I	FGA	2 vs. MVSU –	11/11/17	
;	3PM	-		
;	3PA	1 vs. MVSU –	11/11/17	
1	FTM	1 (2x) last at U	ltah Valley – 11	l/29/17
	CT A	0	1 1 /1 1 /1 7	
I	FTA	2 vs. MVSU – 1	11/11/1/	
H		ELLANEC		
H				Career
	MISC		DUS	Career –
	MISC	ELLANEC	DUS	Career
	MISC Double-F 20-plus	ELLANEC	DUS	Career
-	MISC Double-F 20-plus	igure Points Points Figure Reb	DUS	Career
	MISC Double-H 20-plus Double-H	Figure Points Points Figure Reb Doubles	DUS	Career
	MISC Double-H 20-plus Double-H Double-I	Figure Points Points Figure Reb Doubles teals	DUS	Career
	MISC Double-F 20-plus Double-F Double-I 3-plus S 3-plus B	Figure Points Points Figure Reb Doubles teals	DUS	Career
	MISC Double-F 20-plus Double-F Double-I 3-plus S 3-plus B	Figure Points Points Figure Reb Doubles teals locks -point FG	DUS	Career
	MISC Double-I 20-plus Double-I Double-I 3-plus S 3-plus B 3-plus 3	Figure Points Points Figure Reb Doubles teals locks -point FG Leader	DUS	Career

					KAJON BRO	WN
N	2017-18 SEASON - PPG: 0.8 RPG: 0.1 APG: 0.1 B	3PG: 0.0	SPG: 0.3	FG%: .500	3FG%: .000 FT%: .6	67
)	Before BYU					
	 Played his sophomore season at Lee College in 2016-17 and helped the Runnin' Rebels to a record of 21-11 overall and 13-6 in conference play Averaged 8.8 points, 3.1 rebounds and 1.4 assists while shooting 45.8 percent from the field Posted season highs of 28 points, six rebounds, five assists, four steals and five 3-pointers Scored in double figures 11 times Played his freshman season at Tulsa Perspect at Julan Cour Liefs School 					

- Prayed nis freshman season at fuisa
 Prepped at Helen Cox High School
 As a senior averaged 14.0 points, 7.5 rebounds and 3.0 assists while leading Helen Cox to the District 8-5A title the third round of the state playoffs
 Earned all-district honors as a junior and a senior
 Following high school played for the New Orleans Elite at tournaments in Dellwe and Indianzedia on the Addide Count of Count of Count
- in Dallas and Indianapolis on the Adidas Gauntlet Circuit

Personal

- Parents are Catherine and Kenneth Wright
 Father George Brown is deceased
 Has five brothers and four sisters

STL 1 (2x) last vs.	·		5/17																												
BLK -	FIIICELUII	- 11/1	0/1/	20	017-1	8 GAME	E-BY-0	GAN	1E																						
FGM 1 (2x) last at L	Itah Valla	. 11/2	0/17	000	onent		Dat	e	GS	Min	FG	FGA	Pct	3FG	FGA	Pct	FT	FTA	Pct	Off	Def	TR	Avg	PF	F0	A	T0	Blk	Stl I	Pts	Avg
FGA 2 vs. MVSU –		y — 11/2	9/1/			alley State	11/11			9	1	2	.500	0	1	.000	1	2	.500	0	0	0	0.0	4	0	0	1	0			3.0
3PM -	11/11/1/				rinceton	,	11/15			5	0	1	.000	0	0	.000	0	0	.000	0	0	0	0.0	0	0	0	0	0	1	0	1.5
	11/11/17			UT	Arlington		11/18	/17		2	0	0	.000	0	0	.000	0	0	.000	0	0	0	0.0	0	0	0	0	0	0	0	1.0
			0 (17	Nia	gara		11/21	/17		7	0	0	.000	0	0	.000	0	0	.000	0	0	0	0.0	0	0	0	1	0	0	0	0.8
FTM 1 (2x) last at U FTA 2 vs. MVSU –			9/1/	VS.	Alabama		11/24	/17		4	0	0	.000	0	0	.000	0	0	.000	0	0	0	0.0	2	0	0	1	0	0	0	0.6
				VS.	UMass		11/25	/17		5	0	0	.000	0	0	.000	0	0	.000	1	0	1	0.2	0	0	0	1	0	0	0	0.5
MISCELLANEC	DUS			at l	Jtah Valley	/	11/29	/17		4	1	1	1.000	0	0	.000	1	1	1.000	0	0	0	0.1	1	0	1	0	0	0		0.9
	17-1	8	Career	at l	Jtah State		12/02	/17		1	0	0	.000	0	0	.000	0	0	.000	0	0	0	0.1	1	0	0	0	0	0	0	0.8
Double-Figure Points	-		-	Illin	ois State		12/06	/17											DN	P											
20-plus Points	-		_	VS.	Weber Sta	ate	12/09	/17																							
Double-Figure Reb	-		_	Uta			12/16																			L					
Double-Doubles	-		-		no State		12/21																								
3-plus Steals	-		_	Tex	as Southe	rn	12/23																			L					
3-plus Blocks	-		_		tland		12/28																								
3-plus 3-point FG	-		_		nt Mary's		12/30																								
Scoring Leader	-		_		San Franci	SC0	01/04																								
Rebound Leader	-		_		Pacific		01/06																	\vdash		ļ		<u> </u>	$ \longrightarrow $	\rightarrow	
Assist Leader	-		_		perdine		01/11																						\vdash	_	
ASSIST LEGUEL	_		-		Santa Clar		01/13																	<u> </u>		<u> </u>	<u> </u>		$ \longrightarrow $	\rightarrow	
					ola Maryn	nount	01/18																						$ \rightarrow $	_	
					Diego		01/20																	<u> </u>		<u> </u>	<u> </u>	<u> </u>		\rightarrow	
					Saint Mary	's	01/25																			<u> </u>			$ \rightarrow $	-	
					ific		01/27																	└──		<u> </u>	<u> </u>	<u> </u>	$ \rightarrow $	\rightarrow	
					oyola Maı	ymount	02/01																	<u> </u>		<u> </u>	<u> </u>			-	
					Gonzaga		02/03																	⊢		<u> </u>	<u> </u>			_	
					ta Clara		02/08																	<u> </u>		<u> </u>			\vdash	-	
					Francisc		02/10																	<u> </u>		<u> </u>	<u> </u>	-		_	
					Pepperdine	;	02/15																	<u> </u>		<u> </u>				-	
					San Diego Portland		02/17																	-			-			-	
				_																				<u> </u>		<u> </u>				-	
				Tota	izaga		02/24	/18	0	37	2	4	.500	0	1	.000	2	3	.667	1	0	1	0.1	8	0	1	4	0	2	6	0.8
					115				U	3/	Ζ	4	.000	U	1	.000	2	3	.007	1	U	1	0.1	<u> </u>	U	1	4		2	0	0.0
CAREER STAT	ISTIC	S (AL	L GAN	NES)																											
Year GP	GS	Min	Avg	FG	FGA	Pct 3	3FG	FGA	P	ct	FT	FT/	A P	ct	Off	Def	f ·	TR	Avg	PF		FO	A		TO	В	lk	Stl	Pts	5 1	Avg
2017-18 8	0	37	4.6	2	4	.500	0	1	.0	00	2	3	.6	67	1	0		1	0.1	8		0	1		4	()	2	6	(0.8
TOTAL 8	0	37	4.6	2	4	.500	0	1	.0	00	2	3	.6	67	1	0		1	0.1	8		0	1		4	0)	2	6	(0.8
CAREER STAT	ISTIC	\$ (00	NEE	FNC	GAM	IFS)					_					_			_												
Year GP	GS	Min	Avg	FG	FGA		3FG	FGA	Р	ct	FT	FT/		ct	Off	Def		TR	Avg	PF		FO	A		TO	P	llk	Stl	Pts		Avg
2017-18	us	IVIIII	Avg	FG	FGA	FUL .	Jru	TGA	P		r I	F1/	P	υ	UII	Dei			Avg	Pr		10	A	-	10		IN	้อแ	- rts	, /	-vg
																								_		+	\rightarrow		-	+	
TOTAL																															

PAYTON DASTRUP



MOUNTAIN VIEW HS

2017-18 SEASON HIGHS

PTS	8 vs. UT Arlington - 11/18/17
1st H	2 (3x) last at Utah Valley — 11/29/17
2nd H	6 vs. UT Arlington – 11/18/17
REB	5 vs. UMass – 11/25/17
AST	2 vs. UMass - 11/25/17
STL	1 (3x) last vs. UMass – 11/25/17
BLK	2 (2x) last vs. UMass – 11/25/17
FGM	2 (3x) last vs. UMass – 11/25/17
FGA	3 vs. UMass - 11/25/17
3PM	2 vs. UT Arlington - 11/18/17
3PA	2 vs. UT Arlington - 11/18/17
FTM	2 vs. UT Arlington - 11/18/17
FTA	2 (2x) last vs. UT Arlington – 11/18/17
CAR	EER HIGHS
PTS	9 vs. Coppin State – 11/17/16
1st H	5 at Pepperdine – 02/09/17
2nd H	7 vs. Coppin State – 11/17/16
REB	5 (2x) last vs. UMass – 11/25/17
AST	2 vs. UMass - 11/25/17
STL	1 (5x) last vs. UMass – 11/25/17
BLK	2 (3x) last vs. UMass - 11/25/17
FGM	4 vs. Coppin State – 11/17/16
FGA	6 (2x) last at Pepperdine – 02/09/17
3PM	2 vs. UT Arlington – 11/18/17
3PA	5 at Pepperdine – 02/09/17
FTM	2 vs. UT Arlington – 11/18/17
FTA	2 (2x) last vs. UT Arlington – 11/18/17
MISC	CELLANEOUS
	17-18 Career

Double-Figure Points 20-plus Points Double-Figure Reb Double-Doubles 3-plus Steals 3-plus Blocks 3-plus 3-point FG Scoring Leader Rebound Leader Assist Leader

CAREER STATISTIC

GP

24

g

33

GΡ

14

14

CAREER STATISTIC

Year

2016-17

2017-18

2016-17

2017-18 TOTAL

TOTAL

Year

2017-18 SEASON - PPG: 2.3 RPG: 1.2 APG: 0.6 BPG: 0.6 SPG: 0.3 FG%: .667 3FG%: .400 FT%: .750 2016-17 • Freshman

Played in 24 games

- · Posted season highs of 9 points (Coppin State), 5 rebounds (Pepperdine) and 2 blocks (Pacific)
- · Scored 9 points on 4 of 6 shooting while adding 2 rebounds against Coppin in his BYU debut
- Had 4 points and 3 rebounds vs. Valparaiso
- · Posted 4 points and 5 rebounds against Pepperdine

Before BYU

- Played for Gary Ernst at Mountain View High School • As a senior in 2013-14 led Mountain View to a 21-8 record while
- averaging 16.5 points and 13.0 rebounds as a senior Earned second-team Division I All-Arizona honors from AZcentral.com
- and first-team All-Tribune by the East Valley Tribune
- Named Mesa All-City Boys co-MVP and earned first-team honors • As a junior in 2012-13 led Mountain View to an 18-11 record while
- averaging 18.1 points, 10.9 rebounds, 3.0 assists and 2.0 blocks Named second-team Division I All-Arizona by AZcentral.com and first-
- team All-Tribune by the East Valley Tribune
- Helped Mountain View to a 21-8 record as a sophomore .
- As a sophomore in 2011-12 earned honorable mention All-Arizona Division I honors from AZcentral.com
- Named honorable mention All-Tribune by the East Valley Tribune
- · Named a four-star recruit by ESPN, Scout and Rivals
- National overall recruiting rankings: 98th by ESPN, 100th by Rivals
- · National position recruiting rankings: 12th by ESPN, 18th by Scout

2017-18 GAME-BY-GAME

UWId55 - 11/2J/17	17-10 GANI	_			50	FOA	D	050	FOA		FT	ETA	D 1	0//	D (TD		DE	50		TO	DII	0.1	DI	
UMass - 11/25/17 Oppo		Date	GS	Min	FG	FGA	Pct	3FG		Pct	FT	FTA	Pct	Off	Def	TR	Avg	PF	FO	A	TO	Blk	Stl	Pts	Avg
	ssippi Valley State	11/11/17		10	2	2	1.000	0	0	.000	1	2	.500	1	1	2	2.0	1	0	0	0	2	1	5	5.0
2101 - 11/18/17	inceton	11/15/17		3	0	0	.000	0	0	.000	0	0	.000	0	0	0	1.0	0	0	0	0	0	0	0	2.5
oton - 11/18/17	rlington	11/18/17		10	2		1.000	2	2	1.000	2	2	1.000	0	0	0	0.7	1	0	1	1	1	1	8	4.3
aton - 11/18/17		11/21/17		4	1	1	1.000	0	0	.000	0	0	.000	0	2	2	1.0	0	0	1	2	0	0	2	3.8
UT Arlington - 11/18/17 VS. A	labama	11/24/17		3	0	2	.000	0	1	.000	0	0	.000	0	1	1	1.0	0	0	0	0	0	0	0	3.0
vs. U	Mass	11/25/17		11	2	3	.667	0	1	.000	0	0	.000	1	4	5	1.7	3	0	2	0	2	1	4	3.2
	ah Valley	11/29/17		4	1	2	.500	0	1	.000	0	0	.000	0	0	0	1.4	3	0	1	0	0	0	2	3.0
	ah State	12/02/17		3	0	0	.000	0	0	.000	0	0	.000	0	1	1	1.4	0	0	0	1	0	0	0	2.6
	is State	12/06/17		3	0	0	.000	0	0	.000	0	0	.000	0	0	0	1.2	0	0	0	0	0	0	0	2.3
	leber State	12/09/17																							
UMass - 11/25/17 Utah		12/16/17													_										
11/20/17	State	12/21/17																							
011123 11/23/17	s Southern	12/23/17													_										
UMass - 11/25/17 Portla		12/28/17																							
	Mary's	12/30/17													_										
repperuitie – 02/09/17 I I I I I I I I I I I I I I I I I I I	in Francisco	01/04/18													_										
gton – 11/18/17	· · · ·	01/06/18													_										
IP - U//U9/1/	erdine	01/11/18														_									
pton _ 11/18/1/	inta Clara	01/13/18													_									_	
111 Δrlington _ 11/18/1/	a Marymount	01/18/18									_					_									
	Diego	01/20/18													_									_	
	iint Mary's	01/25/18													-										
17-18 Career Pacif															_										
	yola Marymount	02/01/18 02/03/18													-										
0 (0 0)	nzaga	02/03/18				_					_				_									_	
- 0(0-0)	a Clara Francisco														-	_									
		02/10/18 02/15/18				_					_				_	_								_	
	pperdine In Diego	02/13/18				-					_				-	_									
	in Diego irtland	02/17/18				_									-	-									
		02/22/18				-					_				-	_					_				
- 0 (0-0) Gonz Total	-	02/24/10	0	51	8	12	.667	2	5	.400	3	4	.750	2	9	11	1.2	8	0	5	4	5	3	21	2.3
- 0 (0-0)	3		0	JI	0	12	.007	2	J	.400	J	4	./JU	2	9	11	1.2	0	0	J	4	J	J	21	2.J
- 0 (0-0)																									
TISTICS (ALL GAMES)					ET.				0"	D. (ED	A	D		-0	0		то	P		CH			A
GS Min Avg FG		3FG FGA		ct	FT	FT/	_	ct	Off	Def	_	rr	Avg	PF	_	FO	A		TO	B		Stl	P		Avg
0 105 4.4 12	32 .375	3 15	_	00	0	0	_	00	7	24	_	31	1.3	14	_	0	5		7	5		2	2		1.1
0 51 5.7 8	12 .667	2 5	_	00	3	4	_	50	2	9		11	1.2	8	_	0	5	_	4	5		3	2		2.3
0 156 4.7 20	44 .455	5 20	.2	50	3	4	.7	50	9	33	4	12	1.3	22		0	10		11	1	0	5	4	8	1.5
TISTICS (CONFERENCE	GAMES)																								
GS Min Avg FG	FGA Pct	3FG FGA	N P	ct	FT	FTA	A P	ct	Off	Def	1	ΓR	Avg	PF	F	FO	A		TO	В	lk	Stl	P	ts	Avg
0 69 4.9 6	20 .300	2 13	.1	54	0	0	.0	00	3	12		15	1.1	8		0	3		5	5	5	1	1	4	1.0
0 69 4.9 6	20 .300	2 13	.1	54	0	0	.0	00	3	12		15	1.1	8		0	3		5	5	5	1	1	4	1.0

 Also recruited by Arizona State, Arizona, Florida, Ohio State, Virginia, Kansas, Utah

Personal

- · Parents are Kristen and David Dastrup
- · Has two sisters

· Served a mission for The Church of Jesus Christ of Latter-day Saints in Panama

#21 • EVAN TROY 6-5 • 180 • SO • GUARD 2017-18 SEASON - PPG: 0.0 RPG: 0.0 APG: 0.3 BPG: 0.0 SPG: 0.0 FG%: .000 3FG%: .000 FT%: .000 2016-17 • Freshman · Was a member of the practice squad Before BYU Prepped at Mark Morris High School for Bill Bakamus • As a senior in 2015-16, was team captain and averaged 11.3 points, 7.8 rebounds, 3.6 assists and 2.6 steals per game Led Mark Morris (26-4) to a district championship and the 2A state tournament where the Monarchs won the consolation game Named first-team all-league and first-team all-area as a senior by the Daily Nume Daily News Named Washington Interscholastic Activities Association (WIAA) Washington State Athlete of the Week · Selected to play in All-Washington state game • As a junior in 2014-15, averaged 9 points and 5.3 rebounds per game

LONGVIEW, WASHINGTON MARK MORRIS HS

· Played AAU for Roots Basketball, coached by Josh Wilson 2017-18 SEASON HIGHS

٠

- Personal [
 - Parents are JD and Terri Troy Has one brother and two sisters

2017-18 GAME-BY-GAME

finish at the 2A state tournament

Named a 2014 Academic State Champion

· Mother played college basketball and his father wrestled in college

• Led Mark Morris (20-7) to a district championship and a sixth-place

Named honorable mention all-league as a junior by the Daily News

PTS	-		
1st H	-		
2nd H	-		
REB	-		
AST	1 vs. UT Arlingt	ton — 11/18/17	
STL	-		
BLK	-		
FGM	-		
FGA	1 vs. MVSU – 1	1/11/17	
3PM	-		
3PA	1 vs. MVSU – 1	1/11/17	
FTM	-		
FTA	1 vs. MVSU – 1	1/11/17	
MISC	ELLANEC	OUS	
		17-18	Career
Double-F	Figure Points	-	0 (0-0)
20-plus	Points	-	0 (0-0)
Double-I	Figure Reb	-	0 (0-0)
Double-I	Doubles	-	0 (0-0)
3-plus S	teals	-	0 (0-0)
3-plus B	locks	-	0 (0-0)
2 .1 . 2			0 (0 0)

FGM –				Oppor	nent		D	ate	GS	Min	FG	FGA	Pct	3FG	FGA	Pct	FT	FTA	Pct	0ff	Def	TR	Avg	PF	FO	A	TO	Blk	Stl	Pts	Avg
FGA 1 vs. MVSU –	11/11/17					alley State		1/17		3	0	1	.000	0	1	.000	0	1	.000	0	0	0	0.0	0	0	0	0	0	0		0.0
3PM –	11/11/1/			at Prir	nceton		11/1	5/17											DN	P											
3PA 1 vs. MVSU –	11/11/17			UT Arl	lington		11/1	.8/17		0	0	0	.000	0	0	.000	0	0	.000	0	0	0	0.0	0	0	1	0	0	0	0	0.0
	11/11/1/			Niaga	ra		11/2	21/17											DN	P											
FTM – FTA 1 vs. MVSU –	11/11/17			vs. Ala	abama		11/2	24/17											DN	P											
				vs. UN	Mass		11/2	25/17											DN	Р											
MISCELLANEC	DUS			at Uta	ah Valley		11/2	9/17		1	0	0	.000.	0	0	.000	0	0	.000	0	0	0	0.0	0	0	0	0	0	0	0	0.0
	17-18	Car	eer	at Uta	ah State		12/0)2/17											DN	Р											
Double-Figure Points	-	0 (0)-0)	Illinois	s State		12/0	06/17											DN	Р				_							
20-plus Points	-	0 (0)-0)	vs. We	eber Stat	te		9/17																							
Double-Figure Reb	-	0 (0)-0)	Utah				6/17																							
Double-Doubles	-	0 (0)-0)	Idaho				21/17																							
3-plus Steals	-	0 (0)-0)		Souther	'n		23/17																							
3-plus Blocks	_	0 (0		Portla				28/17																							
3-plus 3-point FG	-	0 (0			Mary's			80/17																						\square	
Scoring Leader	_	0 (0			n Francis	SC0		04/18																							
Rebound Leader	_	0 (0		at Pac				6/18																			\square			\rightarrow	
Assist Leader	_	0 (0		Peppe				1/18																					$ \rightarrow $	$ \rightarrow $	
ASSIST LEGUEL	-	0 (0	1-0)		nta Clara			3/18																							
					a Marym	ount		.8/18																							
				San D				20/18																						\rightarrow	
					int Mary'	S		25/18																							
				Pacifi				27/18																			\vdash		_	_	
					ola Mary	ymount)1/18																					_	_	
				at Gor				3/18																			\vdash		_	_	
				Santa	rancisco			8/18																					-	-	
				-				0/18																						_	
				<u> </u>	pperdine n Diego			.7/18																					-	-	
				at Sar at Por				22/18																						_	
				Gonza				24/18																					-	-	_
				Totals			02/2	.4/10	0	4	0	1	.000	0	1	.000	0	1	.000	0	0	0	0.0	0	0	1	0	0	0	0	0.0
) 				0	4	0	1	.000		1	.000	0	1	.000	0	0	0	0.0	0	0	1	0	0	0	0	0.0
CAREER STAT																															
Year GP	GS N	1in A	<u> </u>	FG	FGA	Pct	3FG	FGA	P	_	FT	FTA	_	Pct	Off	Def	T	ΓR	Avg	PF		FO	A		TO	B	lk 🔤	Stl	Pt	S	Avg
2017-18 3	0			0	1	.000	0	1	.0	00	0	1	.0	00	0	0		0	0.0	0		0	1		0	C)	0	0	1	0.0
TOTAL 3	0	4 1	.3	0	1	.000	0	1	.0	00	0	1	0.	00	0	0		0	0.0	0		0	1		0	0)	0	0		0.0
CAREER STAT	ISTICS	(CONF	FRF	NCF	GAM	FS)																									
Year GP		1in A			FGA	Pct	3FG	FGA	P	ct	FT	FTA	P	Pct	Off	Def	Т	ΓR	Avg	PF		FO	A		TO	B	lk	Stl	Pt	\$	Avg
2017-18			10		- un	1.01	510	Tur				11/		01	011	DOI			1118			10			10			011			
TOTAL							_			-					_		+										_		+	_	
TOTAL																															

YOELI CHILDS

6-8 • 225 • SO • FORWARD
allela.
The second secon
66

#23 • YOELI CHILDS

SOUTH JORDAN, UTAH **BINGHAM HS**

2017	7-18 SEASON HIGHS
PTS	24 at Utah Valley — 11/29/17
1st H	18 at Utah Valley — 11/29/17
2nd H	13 vs. Niagara – 11/21/17
REB	11 (4x) last at Utah Valley — 11/29/17
AST	6 vs. MVSU - 11/11/17
STL	2 (2x) last vs. UMass - 11/25/17
BLK	5 vs. MVSU - 11/11/17
FGM	10 vs. Niagara – 11/21/17
FGA	17 vs. Niagara – 11/21/17
3PM	2 at Utah Valley – 11/29/17
3PA	2 (3x) last at Utah Valley — 11/29/17
FTM	6 vs. Princeton – 11/15/17
FTA	9 vs. Alabama – 11/25/17
CAR	EER HIGHS
PTS	24 at Utah Valley — 11/29/17
1st H	18 at Utah Valley — 11/29/17
2nd H	13 vs. Niagara – 11/21/17
REB	17 at San Francisco – 02/11/17
AST	6 vs. MVSU - 11/11/17
STL	2 (5x) last vs. UMass – 11/25/17

BLK

FGM FGA

3PM

3PA

FTM

FTA

Year

2016-17

2017-18

2016-17

2017-18 TOTAL

TOTAL

Year

42 CAREER STATIS

MISCELLANEOU

Double-Figure Points 20-plus Points Double-Figure Reb Double-Doubles 3-plus Steals 3-plus Blocks 3-plus 3-point FG Scoring Leader Rebound Leader Assist Leader CAREER STATIS

2017-18 SEASON - PPG: 16.9 RPG: 8.8 APG: 2.1 BPG: 2.4 SPG: 0.8 FG%: .531 3FG%: .273 FT%: .644 2017-18 · Sophomore · Had 5 double-doubles, 10 games with double figure rebounds and 3-plus blocks 7 times

Named to the All-WCC Preseason team

· Has four double-doubles and three 20-point games this season

2016-17 • Freshman

- Named to the All-WCC Freshman Team
- Received Bronze Honors on the WCC Commissioner's Honor Roll · Received the Most Improved Player Award at the end of season ban-
- quet Nationally was 53rd in defensive rebounds per game, 85th in total rebounds, 93rd in rebounds per game, 105th in total blocks, 109th in blocked shots per game and 197th in double-doubles
- · Nationally among freshmen was 3rd in rebounds per game, 3rd in defensive rebounds per game, 15th in blocks per game, 33rd in field goal percentage and 36th in offensive rebounds per game,
- In the WCC was 2nd in defensive rebounds, 3rd in rebounding, 5th in field goal percentage, 5th in blocked shots, 5th in double-doubles and 9th in offensive rebounds
- Finished the season first all-time among BYU freshmen in rebounds and second in rebounds per game, blocks, blocks per game and field goal percentage.
 - His 17 rebounds at San Francisco were the second most by a WCC player in 2016-17
- Posted season highs of 23 points (at San Francisco), 17 rebounds (at San Francisco), 5 assists (LMU), 2 steals (3 times) and 4 blocks (CSU Bakersfield)

· Scored in double figures 13 times

2017-18 GAME-BY-GAME

Played for Jake Schroeder at Bingham High School

Before BYU

- As a senior in 2015-16 averaged 18.5 points, 10.7 rebounds and 2.4 assists and led Bingham to a record of 24-2 overall and 12-0 in district play and the 5A state title Named the 5A MVP by the Deseret News and first-team all-state by the .
- Salt Lake Tribune in 2016
- · Played in the Ballislife All-American Game As a junior in 2014-15 averaged 16.4 points, 10.7 rebounds and 2.4 assists and led Bingham to a record of 20-4 overall and 9-1 in district play and a trip to the 5A quarterfinals
- Named 5A first-team all-state by the Deseret News and the Salt Lake Tribune in 2015
- As a sophomore in 2013-14 averaged 11.1 points and 5.3 rebounds while helping Bingham to the 5A quarterfinals
- Named 5A third-team all-state by the Deseret News in 2014
- Ranked No. 53 in ESPN's top 100 for the class of 2016
- · Named a four star recruit by ESPN and a three-star recruit by Scout and Rivals
- Ranked No. 16 nationally among centers by ESPN
- · Named the No. 4 recruit in Utah by ESPN

Personal

- Mother is Kara Childs
- · Has one brother

5 vs	. MVSU –	11/11/17			20)17-18	8 GAN	1E-BY-	GAM	E																						
	/s. Niagara				Орр	onent		Da	ite	GS	Min	FG	FGA	Pct	3FG	FGA	Pct	FT	FTA	Pct	0ff	Def	TR	Avg	PF	FO	Α	TO	Blk	Stl	Pts	Avg
	/s. Niagara				Mis	sissippi Va	alley State	e 11/1	1/17	*	31	5	11	.455	0	2	.000	3	3	1.000	0	10	10	10.0	1	0	6	2	5	0	13	13.0
	: Utah Valle				at P	rinceton		11/1	5/17	*	39	1	4	.250	0	1	.000	6	6	1.000	0	11	11	10.5	0	0	1	5	3	0	8	10.5
	x) last at l			9/17	UT /	Arlington		11/1	8/17	*	32	6	13	.462	0	2	.000	0	0	.000	2	3	5	8.7	1	0	1	3	2	1	12	11.0
	. Princetor			5/17	Nia	gara		11/2	1/17	*	35	10	17	.588	0	0	.000	1	3	.333	2	3	5	7.8	4	0	1	2	1	2	21	13.5
_	s. Alabama					Alabama		11/2	4/17	*	36	9	16	.563	0	1	.000	3	9	.333	6	5	11	8.4	2	0	0	3	2	0	21	15.0
			17		VS.	UMass		11/2	5/17	*	37	7	15	.467	1	1	1.000	4	6	.667	3	8	11	8.8	1	0	5	0	4	2	19	15.7
REEF	R HIGH	IS			at L	Jtah Valley	/	11/2			37	9	13	.692	2	2	1.000	4	6	.667	6	5	11	9.1	2	0	4	3	3	1	24	16.9
24 a	at Utah Val	lley – 11/	29/17		at L	Jtah State		12/0	2/17	*	35	7	14	.500	0	1	.000	3	5	.600	2	6	8	9.0	1	0	1	2	2	0	17	16.9
18 a	at Utah Val	lley – 11/	29/17		Illin	ois State		12/0	6/17	*	26	6	10	.600	0	1	.000	5	7	.714	1	6	7	8.8	3	0	0	3	0	1	17	16.9
13 \	/s. Niagara	a — 11/21	/17		VS.	Weber Sta	ite	12/0	9/17																							
17 a	at San Frar	ncisco — ()2/11/17		Uta	h		12/1	6/17																							
6 vs	s. MVSU –	11/11/17			Idał	no State		12/2	1/17																							
2 (5	ix) last vs.	UMass -	11/25/1	.7	Texa	as Southei	rn	12/2	3/17																							
	. MVSU –				Port	tland		12/2	-																							
	(2x) last vs			/17		nt Mary's		12/3	-																							
	/s. Niagara	<u> </u>			at S	San Franci	SCO	01/0	-																							
	: Utah Valle				at P	Pacific		01/0	6/18																							
	x) last at l			9/17	Pep	perdine		01/1	1/18																							
	s. CSU Bak				at S	Santa Clara	а	01/1	3/18																							
	/s. CSU Ba				Loy	ola Marym	nount	01/1	8/18																							
			- 12/22	10	San	Diego		01/2																								
SCEL	LANE	ous			at S	Saint Mary	's	01/2	5/18																							
		17-	18	Career	Pac	ific		01/2	-																							
e-Figure	e Points	8 (6	-2)	21 (17-4)	at L	oyola Mar.	ymount	02/0	1/18																							
us Point	ts	3 (2	-1)	4 (3-1)	at G	Gonzaga		02/0	-																							
e-Figure	e Reb	5 (4	-1)	15 (13-2)		ita Clara		02/0																								
e-Doubl	les	4 (3	-1)	9 (8-1)	San	Francisco	0	02/1	0/18																							
s Steals				-	at P	Pepperdine)	02/1																								
Blocks		4 (4	-0)	11 (10-1)	at S	San Diego		02/1	-																							
s 3-poir		7 (1		-	at P	Portland		02/2																								
		4 (3-		5 (4-1)	Gon	zaga		02/2	4/18																							
ig Leadi		6 (5		18 (14-4)	- Tota	als				9	308	60	113	.531	3	11	.273	29	45	.644	22	57	79	8.8	15	0	19	23	22	7	152	16.9
nd Lea		2 (2	-	3 (3-0)	-																											
Leader																														_	_	
REEF	R STAT	ISTIC	S (Al	L GAN	IES)																											
	GP	GS	Min	Avg	FG	FGA	Pct	3FG	FGA	Pct	t	FT	FTA	N P	'ct	Off	Def		TR	Avg	PF		FO	A		TO	BI	k	Stl	P	ts	Avg
6-17	33	26	854	25.9	122	222	.550	0	2	.00	0	62	106	5 .5	85	62	210) 2	72	8.2	80)	3	41		57	46	6	19	30)6	9.3
7-18	9	9	308	34.2	60	113	.531	3	11	.27	3	29	45	.6	44	22	57	-	79	8.8	15		0	19)	23	22	2	7	15		16.9
AL	42	35	1162	_	182	335	.543	3	13	.23		91	15	_	03	84	267	_	51	8.4	95	_	3	60	_	80	68		26	45		10.9
									10	1.20	-		1.0.	1.0		0.	237			0			_			50						_ 0.0
KEE				ONFER								-				0.44							-			-			0.11			
	GP	GS	Min	Avg	FG	FGA	Pct	3FG	FGA	Pct	_	FT	FTA	_	'ct	Off	Def	_	TR	Avg	PF	_	FO	A		TO	BI		Stl	P	_	Avg
6-17	17	16	452	26.6	68	130	.523	0	2	.00	0	34	57	.5	96	37	103	3 1	40	8.2	47	'	3	20)	26	23	3	10	17	'0	10.0
7-18																																
AL	17	16	452	26.6	68	130	.523	0	2	.00	0	34	57	.5	96	37	103	3 1	40	8.2	47	'	3	20)	26	23	3	10	17	0	10.0
														_								_										

McKAY CANNON



WEBER STATE

2017-18 SEASON HIGHS

PTS	17 at Utah Stat	te – 12/02/17	
1st H	6 at Utah State	- 12/02/17	
2nd H	11 at Utah Stat	te – 12/02/17	
REB	3 (2x) last vs. l	Illinois State – 1	12/06/17
AST	6 at Utah Valley	y — 11/29/17	
STL	2 vs. Illinois St	ate – 12/06/17	
BLK	1 at Utah Valley	y — 11/29/17	
FGM	4 at Utah State	- 12/02/17	
FGA	5 at Utah State	- 12/02/17	
3PM	2 at Utah Valley	y — 11/29/17	
3PA	3 at Utah Valley	y — 11/29/17	
FTM	8 at Utah State	- 12/02/17	
FTA	8 at Utah State	- 12/02/17	
MISC	ELLANEC	DUS	
		17-18	Career
Double-F	Figure Points	1 (1-0)	1 (1-0)
20-plus	Points	-	0 (0-0)
Double-F	Figure Reb	-	0 (0-0)
Double-I	Doubles	-	0 (0-0)
3-plus S	teals	-	0 (0-0)
3-plus B	locks	-	0 (0-0)
3-plus 3	-point FG	-	0 (0-0)
Scoring	Leader	1 (1-0)	1 (1-0)

1 (1-0)

Rebound Leader Assist Leader

CAREER STATISTICS (GΡ

3

3

CAREER STATISTICS (GΡ GS Μ

GS

0

0 7

2017-18 SEASON - PPG: 9.7 RPG: 2.7 APG: 3.3 BPG: 0.3 SPG: 1.0 FG%: .615 3FG%: .500 FT%: 1.000 2017-18 • Junior

• Received a waiver from the NCAA on Nov. 30 and made his BYU debut against Utah Valley ... totaled 8 points, 2 rebounds and 6 assists

Before BYU

- Played his freshman and sophomore seasons at Weber State where he appeared in 67 games and made 40 starts
- As a sophomore in 2016-17 averaged 2.6 points, 1.2 rebounds and 1.5 assists per game
- Played in 35 games and started 33 as a freshman in 2015-16
 Helped Weber State win the Big Sky regular season and tournament titles and earn a trip to the NCAA tournament
- Averaged 5.5 points, 2.0 rebounds and 2.7 assists and added 32
- steals and 41 3-pointers . Scored in double figures six times, including a 10-point, five-assist and six-steal performance against Xavier in the NCAA tournament
- · Prepped at Shelley High School for coach Dave Hadley
- Is the all-time leading scorer in Shelley High School history with 1,410 • points
- As a senior in 2012-13 averaged 19.8 points, 4.6 rebounds, 4.1 assists and 1.7 steals
- Was named the Idaho State Journal Boys 3A Basketball Player of the
- Year and first-team all-state while leading Shelley to the 3A title game · Was named the Post Register All-Area Boys Player of the Year
- As a junior averaged 16.4 points, 5.0 assists and 2.5 steals
- Earned second-team all-state honors
- Named to the Post Register All-Area First Team

· Played wide receiver and defensive back and helped Shelley win the Idaho 3A state title

Personal

- Married former Weber State track athlete Maddie Ball in September 2016
- Parents are Seth and Jennifer Cannon
- · Has four siblings: Carter, Stockton, Austin, Brinley
- · Served a two-year mission for The Church of Jesus Christ of Latter-day Saints in Chile from 2013-15

12/06/			20	171	8 GAN																									
/29/17					o gan					50	504	D.L	050	504	D.I.		CT A	D.I.	0//	D (TD		DE	FO		TO	DII	011	Di	
/02/17	1			onent)ate	GS	Min	FG	FGA	Pct	3FG	FGA	Pct	FL	FTA			Det	IR	Avg	PF	10	A	TO	Blk	Stl	Pts	Avg
/02/17	'				alley State		11/17											DN												
/29/17	7			Princeton			15/17											DN												
/29/17				Arlington			18/17											DN												
/02/17				gara			21/17											DN												
/02/17				Alabama			24/17											DN												
02/11				UMass			25/17											DN	P											
				Jtah Valle			29/17		20	2	4	.500	2	3	.667	2	2	1.000	0	2	2	2.0	2	0	6	1	1	1	8	8.0
7-18		Career		Jtah State			02/17		31	4	5	.800	1	1	1.000	8	8	1.000	0	3	3	2.5	4	0	2	1	0	0	17	12.5
(1-0)		1 (1-0)	Illin	ois State			06/17		24	2	4	.500	0	2	.000	0	0	.000	0	3	3	2.7	0	0	2	2	0	2	4	9.7
-		0 (0-0)	VS.	Weber Sta	ate		09/17																							
_		0 (0-0)	Uta	h		12/	16/17																							
_	+	0 (0-0)	Ida	ho State			21/17																							
_	+	0 (0-0)	Tex	as Southe	ern		23/17																							
_	+	0 (0-0)	Por	tland		12/	28/17																							
_	+	0 (0-0)	Sai	nt Mary's		12/	30/17																							
	-		at S	San Franc	isco	01/	04/18																							
(1-0)		1 (1-0)	at F	Pacific		01/	06/18																							
-		0 (0-0)	- Pep	perdine		01/	11/18																							
(1-0)		1 (1-0)	ats	Santa Clar	ra	01/	13/18																							
			Loy	ola Maryn	nount	01/	18/18																							
			Sar	ı Diego		01/	20/18																							
			at S	Saint Mary	/'s	01/	25/18																							
			Pac	ific		01/	27/18																							
			at l	oyola Ma	rymount	02/	01/18																							
			at (Gonzaga		02/	03/18																							
			Sar	ita Clara		02/	08/18																							
			Sar	Francisc	0		10/18																							
			at F	Pepperdin	e	02/	15/18																							
				San Diego		02/	17/18																							
				Portland			22/18																							
				izaga			24/18		_				<u> </u>													_				
			Tota					0	75	8	13	.615	3	6	.500	10	10	1.000	0	8	8	2.7	6	0	10	4	1	3	29	9.7
100	/ 1 1																													
	<u>`</u>	L GAM		FOA	D	250	EQ 1			ET				011			TD	0	D		50			TO	_		011			٨
	Nin	Avg	FG	FGA	Pct	3FG	FGA	_		FT	FT		Pct	Off	Def	_	TR	Avg	PF		FO	A		TO	BI	_	Stl	_	_	Avg
	75	25.0	8	13	.615	3	6	.50	-	10	10	-	000	0	8	_	8	2.7	6		0	10		4	1		3	2		9.7
7	75	25.0	8	13	.615	3	6	.50	0	10	10) 1.	000	0	8		8	2.7	6		0	10)	4	1		3	2	9	9.7
ICS	(CC	ONFER	ENC	E GAN	IES)_				_				_			_				_			_	_			_			_
	Nin	Avg	FG	FGA	Pct	3FG	FGA	Pct		FT	FT	AF	Pct	Off	Def		TR	Avg	PF		FO	A		ТО	BI	k	Stl	P	ts	Avg
	•••••	1.18	10	1 G/ (1.00	ora	1 0/1						51		001			1116				,,,					50	-		
									+							+				-	_		+					+	\rightarrow	

Year 2017-18

TOTAL

Year 2017-18 TOTAL

~			TJ H				2017-1	8 SE/	SON	— Pl	PG:	11.	6 R	PG:	3.6	AF	'G: 4	.1 B														
6	-4 •	170	• SO	• GL	JARD		017-18 • Named t			Presea	son	team									time 5/ MaxPre											а
		A				•	Scored a One of 2	season	-high 2	0 poin	ts vs	. Illin			otina	Guar	t of th	0	• P	osted	career first-te	totals	of 1,	896	points	(18.4	1 ppg) and 2	264 3	s		une
	1						Year Awa		e water	I IISL IO	i uie	Jerry	wes	1 3110	oung	Guard		le	а	soph	omore,	junio	r and	senic	or							
				_		2	016-17 •	Freshm	an												enior in eals and											
	0	F	1 4		1	•	Named to Named to	the All-	WCC Fi			m									l the 20 de Play				oall by	the D	esere	t New	s and	the 2	014 I	Utah
	Y	MA	2-1	1	V	•	Received	Silver H	onors or	n the W	CC C	Commi							• E	arned	2014	5A To	ournar	ment								
		44	Const.				Received Nationally														nior in als and											
							goals per percentag		07th in	3-poin	t fiel	d goal	atterr	npts ai	nd 20	9th in	free-t	hrow	re	gion												
	14 Miles					•	Nationally points pe												N	IVP b	y the Da	aily He	erald		-					-		
A		4			19		age and 8	80th in s	teals pe	r game						-					ophomo and hi					· · · · ·		,				
				TALL		•	In the WO centage,												• N	amed	the 20	012 5	Α Τοι	ırnan	nent N	ΛVΡ					-	
			NE, U PEAP				3-point fir Finished								istorv	in 3-r	oint fi	eld	• (ompe	lea m	Ine INI	SPA I	op 1	00 Ca	imp au	nung	the su	nmer	01 20	15	
001					10		goal perce Finished	entage							-					ife's	name i	slau	ren									
TS	_		SON I State – 1				goals, fou	rth in po	oints sco	red, fift	th in	assist	s and	sixth	in sco	ring a			• P	arents	s are M	larty a	nd Tif				- 11 - 42					
st H			State – 1				Scored in Made 3-p										times				r Tyler her Ma										All-\	WAC
nd H			n — 11/21		00.07					J									h	onors		-	·	-								
EB ST			Jtah Stat gton – 11		/02/17		efore BYU													erved rance	a miss	ION TO	i ine	unui		Jesus	UNI	οι UT Lά	uer-d	ay Sai	nis ir	I
rL	_		e – 12/0			╡╻																										
K	2 vs.	MVSU -	11/11/1	7			2017-18	3 GAN	_	-GAN ate	GS	Min	FG	FGA	Pct	250	FGA	Pct	FT	FTA	Pct	Off	Def	TR	Avg	PF F	0	A TO	BI	(041	Pts	A
M A			tate – 12 State – 1)pponent Aississippi V	alley State		ate .1/17	45 *	29	FG 4	FGA 7	.571	3FG	FGA 4	.750	FI 3	3	PCt 1.000	0π 0	4	1R 4	Avg 4.0			A T(5 2			14	A 14
PM	_		siale – 1 tate – 12			a	t Princeton	<i>.</i>	11/1	5/17	*	26	2	7	.286	1	4	.250	5	5	1.000	0	1	1	2.5	4	_	1 1	0			12
PA	_				12/06/17		IT Arlington			.8/17	*	37 36	4	10	.400	2	7	.286	1 8	2	.500 .889	0	6	6	3.7		_	8 3	_		11 18	11
M		-	- 11/21/				liagara s. Alabama			21/17	*	35	4	8 11	.500 .364	2	3	.167	8 0	9	.000	0	3	6	4.3 4.2		_	6 2 6 1	_		-	13
A			- 11/21/	'17			s. UMass			25/17	*	28	0	10	.000	0	3	.000	1	2	.500	1	1	2	3.8		_	3 3	_		1	10
		HIGH					t Utah Valley			29/17	*	34	4	13	.308	2	9	.222	1	1	1.000	0	1	1	3.4		_	4 1	_	_	11	10
rs st H			a – 02/02 State – 1		7		it Utah State Ilinois State			02/17	*	33 34	2	9 16	.222	1	6 9	.167	5 0	6 0	.833	0	6	6	3.8		_	1 3 3 0	_	_	10 20	10
nd H			a – 02/02		/		s. Weber State	te)9/17		34	0	10	.500	-	5		0	0	.000	0	2	2	5.0	1		5 0		1	20	11
EB			01/07/1				Jtah			6/17																						
ST			ton – 11	/18/17			daho State 'exas Southe	m		21/17																_	_	_	-			-
rl LK		USC - 1 MVSU -	2/03/16 11/11/17	7			ortland	11		28/17																	-					
GM	_		Gonzaga		2/17		Saint Mary's			80/17																						
GA	_		a — 02/02				t San Franci	SC0)4/18																						
PM			0 - 01/14	-			it Pacific Pepperdine			06/18																						
PA TM			go — 01/1 — 02/02/				it Santa Clar	3		3/18																						
TA			. LMU –		7		oyola Maryn	ount		8/18																		_	_			
		ANE					San Diego It Saint Mary	's		20/18																						
			17-	18	Career	P	Pacific		01/2	27/18																						
		Points	7 (6		33 (22-11)	<u> </u>	it Loyola Mar	ymount)1/18													_				-					
	Points Figure		1 (1		5 (3-2)		it Gonzaga Santa Clara)3/18)8/18																						
	Figure Double		-		_	- s	San Francisco		02/1	0/18																						
plus S			-		5 (3-2)		t Pepperdine			5/18													_				-					
	Blocks		-		-	- 12	it San Diego it Portland			22/18																						
	l-point		2 (2		18 (14-4)		Gonzaga			24/18																						
	Leader 1 Lead		1 (1		5 (2-3)	- 1	otals				9	292	32	91	.352	16	51	.314	24	28	.857	2	30	32	3.6	20	0	37 16	i 3	6	104	1
sist L			3 (1		11 (8-3)																											
AR	EER	STAT	ISTIC	:S (A	LL GAN	MES))																									_
ear		GP	GS	Mir	n Avg	FG	i FGA	Pct	3FG	FGA	P	ct	FT	FT.	A	Pct	Off	Def	Т	R	Avg	PF	F	0	A	T	0	Blk	St		Pts	A
016		34	34	104		147		.424	76	188	_		100	12	_	787	9	88	_	7	2.9	77	_	2	110	_		4	34	_	70	13
017- DTAI		9 43	9 43	292	2 32.4 2 31.0	32	_	.352 .409	16 92	51 239	_	14 85	24 124	28	_	357 300	2	30	_	2 29	3.6 3.0	20 97	_	0 2	37	_	6)2	3	6	_	04 74	11
					ONFER				JZ	233	1.0	331	124	115	5		11	110	, 1 1,		5.0	- 57		4	14/	10	12	/	40	, 0	/+	10
ARI ear		GP	GS	Jo (C		FG		Pct	3FG	FGA	P	ct	FT	FT.	AI	Pct	Off	Def	Т	R	Avg	PF	F	0	A	T	0	Blk	St		Pts	A
016	-17	18	18	546		84		.444	44	105	_	19	57	73		781	3	48	_	1	2.8	45	_	2	58	_	8	4	14		69	14
017																																
	L	18	18	546	5 30.3	84	189	.444	44	105	.4	19	57	73	3 7	781	3	48	5	1	2.8	45		2	58	4	8	4	14	1 2	69	14

BRAIDEN SHAW

s Avg

Avg 0.6 1.4 1.1

Avg 0.6 1.1 0.9



			E, ID/					- 1																	
		EAG	GLE H	IS			fore BYI																		
2017	1.0	CEVO		лсп	e						High So														
	-10	SEAS		пап	3			second-t	eam 5A	A All-So	uthern I	daho b	y the Id	laho Sta	tesman	i as									
PTS	-						a senior	15 00	nto 11	rehour	nds, 4 a	naiota a	nd 2 h		o conir										
1st H	-										tate of Ic					1									
2nd H	-						ESPN.co		corunt ii	in the st				33 01 20	/10 Dy										
REB	-								A All-Sta	ate Sec	ond Tea	m bv tl	ne Idahi	o States	man										
AST	-																								
STL	-					- 20	017-1	9 C A A		GAM	F														l
BLK	-							o GAN				ГС	FCA F	2-4 250	FCA	Det	ET ETA	Det	044		Aug	DE EO			Cil Die
FGM	-						onent				GS WII	i FG	FGA	PCT 3FG	FGA	PCt	FI FIA			Jet IK	AVg	PF FU	A		Stl Pts
FGA	-						sissippi V	alley State		1/17								DN							
3PM	-						Princeton			15/17					_			DN DN							
3PA	-						Arlington																		
FTM	-						gara			21/17					_			DN							
FTA	-						Alabama			24/17								DN							
CARE	ED L	лсп	19				UMass			25/17								DN							
				00/10			Jtah Valle			29/17								DN							
			ate – 11/				Jtah State)2/17								DN							
			te — 11/3		_		iois State			06/17								DN	11		1 1				
				01/19/1	.7		Weber Sta	ate		09/17													\vdash		
			- 02/23/			Uta				16/17														_	
			- 02/23/1				ho State			21/17													$ \vdash $		
STL	2 (3x) I	ast at P	°acific –	01/21/1	7		as Southe	rn		23/17														_	
BLK	1 (2x) I	ast vs.	Pacific –	01/07/1	7		tland			28/17								-					\vdash		
FGM	4 vs. U	tah Stat	te – 11/3	30/16			nt Mary's			30/17													\vdash	_	
FGA	4 (2x) I	ast vs.	ldaho Sta	ate – 12/	20/16		San Franci	SCO		04/18											+ +		\vdash		
3PM	-						Pacific			06/18										_				_	
3PA	-						operdine			1/18													\vdash		
FTM	3 at LM	IU – 12	/31/16				Santa Clar			13/18			_							_				_	
FTA	6 at LM	IU – 12	/31/16				ola Maryn	nount		18/18													\vdash		
							n Diego			20/18	_		_							_	++		⊢	_	
MISC	ELL	ANEC					Saint Mary	r'S		25/18													\vdash		
			17-	18	Career		cific			27/18			_							_				_	
Double-Fi	-	pints	-		1 (1-0)		.oyola Mai	rymount		01/18													\vdash		
20-plus F					-		Gonzaga			03/18			_							_				_	
Double-Fi	igure Re	eb	-	.	1 (1-0)		nta Clara			08/18								_					\vdash		
Double-D	oubles		-		-		r Francisc			10/18										_				_	
3-plus St	ieals		-		-		Pepperdine	9		15/18													\vdash		
3-plus Bl	locks		-		_		San Diego			17/18										_				_	
3-plus 3-		G	-		-		Portland			22/18													\vdash		
Scoring L		-	-		_		izaga		02/2	24/18			_					_		_				_	
Rebound			-		1 (1-0)	Tota	als																		
Assist Lea			-		-	-																			
																					_			_	
CARE	ER S	STAT	ISTIC	CS (AI	LL GAI	MES)																			
Year		GP	GS	Min	Avg	FG	FGA	Pct	3FG	FGA	Pct	FT	FTA	Pct	Off	Def	TR	Avg	PF	FO	A	TO	Blk	Stl	Pts
2015-	16	19	0	56	2.9	3	6	.500	0	0	.000	6	12	.500	5	10	15	0.8	9	0	3	3	1	4	12
2016-		31	2	203		18	31	.581	0	0	.000	8	20	.400	24	36	60	1.9	31	0	5	11	1	10	44
2017-						1								1.00					1	Ť	Ť	+	+-	+	+
TOTAL		50	2	259	5.2	21	37	.568	0	0	.000	14	32	.438	29	46	75	1.5	40	0	8	14	2	14	56
									0		1.000	14	1 32	1.400	23	+0	/5	1.5	1 40		0	14		14	
					ONFEF																				
Year		GP	GS	Min	Avg	FG	FGA	Pct	ЗFG	FGA	Pct	FT	FTA	Pct	Off	Def	TR	Avg	PF	FO	A	TO	Blk	Stl	Pts
2015-	16	12	0	30	2.5	2	3	.667	0	0	.000	3	6	.500	5	5	10	0.8	7	0	2	3	1	3	7
2016-	17	16	1	114	7.1	7	14	.500	0	0	.000	4	13	.308	13	25	38	2.4	20	0	3	2	1	5	18
2017-										ĺ						İ	İ				1		1		
TOTAL		28	1	144	5.1	9	17	.529	0	0	.000	7	19	.368	18	30	48	1.7	27	0	5	5	2	8	25
	- T.		1	1 × 1 T	0.1		/	1.025		~			1.0	1.000	10		10	2.1							

2016-17 · Sophomore · Earned All-Southern Idaho Conference and SIC All-Academic Team Received WCC All-Academic Honorable Mention honors Received Gold Honors on the WCC Commissioner's Honor Roll · Played in 31 games and started twice · Posted season highs of 10 points (Utah State), 11 rebounds (at

- Portland), 2 assists (at Portland), 2 steals (twice) and 1 block (Pacific) · Scored in double figures once and had double figures rebounds once
- · Led the team in rebounds once
- Against Utah State in Salt Lake hit 4 of 4 from the field for 10 points and added 5 rebounds and 1 assist
- · In his first career start had 4 points, 11 rebounds and 2 assists at Portland

2015-16 • Freshman • Played in 19 games

• Posted season highs of 3 points (Adams State), 3 rebounds (twice), 1 assist (3 times), 2 steals (San Diego) and 1 block (San Diego) Shot 50.0 percent from the field

- Averaged 14 points and 9 rebounds as a junior at Eagle High School · Also recruited by Boise State, Utah State and Utah
 - Played for Hoop Dreams Idaho travel team coached by Ed Boyce

Personal

2017-18 SEASON - PPG: 0.0 RPG: 0.0 APG: 0.0 BPG: 0.0 SPG: 0.0 FG%: .000 3FG%: .000 FT%: .000

- Wife's name is Morgan
- . Parents are Kelly and Launette Shaw ٠
- Has two brothers and two sisters
- Served a mission for The Church of Jesus Christ of Latter-day Saints in Sacramento
- · Father Kelly Shaw played for BYU's junior varsity squad in the 1980s

DALTON NIXON



(4 times)

Virginia

at San Diego

team all-state honoree

to the 4A state championship game

Tribune, All-Valley by the Daily Herald

Before BYU

Tribune

region play

· Posted 10 points, 3 rebounds, 2 assists and 1 steal vs. Southern

· Had 7 points, 3 rebounds, 1 assist and 1 block vs. Chaminade

• Hit 4 of 4 from the field for 8 points and added 3 rebounds and 1 steal

• A four-year letterman playing for Golden Holt at Orem High School

• Orem's all-time leading scorer with 1,367 points and a three-time first-

• As a senior averaged 20.2 points, 8.9 rebounds, 1.7 assists and 1.1

Named first-team all-state by the Deseret News and the Salt Lake

· Named first-team all-state by the Deseret News and the Salt Lake

As a junior averaged 17.5 points, 8.2 rebounds, 1.7 assists and 1.3 steals and hit 21 threes as Orem finished 20-4 overall and 13-1 in

steals as Orem finished 18-9 overall, 10-2 in region play and advanced

• Totaled 5 points and 4 boards at Weber State

OREM HS

2017-18 SEASON HIGHS

PTS	15 vs. UT Arlin	gton – 11/18/1	7
1st H	5 (2x) last at U	tah State – 12,	/02/17
2nd H	13 vs. UT Arlin	gton – 11/18/1	7
REB	8 vs. UT Arling	ton – 11/18/17	
AST	3 (2x) last at U	tah State – 12,	/02/17
STL	2 vs. Princeton	- 11/15/17	
BLK	1 (3x) last vs.	Illinois State –	12/06/17
FGM	5 vs. UT Arling	ton – 11/18/17	
FGA	7 (2x) last vs.	Niagara — 11/2	1/17
3PM	-		
3PA	2 vs. MVSU – 1	11/11/17	
FTM	5 vs. UT Arling	ton – 11/18/17	
FTA	6 vs. UT Arling	ton — 11/18/17	
CAR	EER HIGH	S	
PTS	15 vs. UT Arlin	gton — 11/18/1	7
1st H	6 at San Diego	- 1/24/15	
2nd H	13 vs. UT Arlin	gton — 11/18/1	7
REB	8 vs. UT Arlingt	on — 11/18/17	
AST	4 at San Franci	sco — 1/3/15	
STL	2 vs. Princeton	- 11/15/17	
BLK	2 vs. Santa Cla	ra — 1/31/15	
FGM	5 vs. UT Arlingt	ion — 11/18/17	
FGA	9 vs. SVU – 11	/19/14	
3PM	1, 3 times, last	at Saint Mary's	- 1/17/15
3PA	2 (4x) last vs. M	VSU - 11/11/1	7
FTM	5 vs. UT Arlingt	ton — 11/18/17	
FTA	6 vs. UT Arling	ion — 11/18/17	
MISC	ELLANEC	OUS	
		17-18	Career

2014-15 • Freshman As a sophomore averaged 12.5 points and 5.5 rebounds and hit 33 • Played in 27 games and started 2 threes as Orem finished 24-1 overall, 14-0 in region play and won the · Posted season highs of 10 points (Southern Virginia), 4 rebounds (4 4A Utah state title times), 4 assists (San Francisco), 2 blocks (Santa Clara) and 1 steal · Named first-team all-state by the Deseret News and the Salt Lake

- Tribune and All-Valley by the Daily Herald
- Named the 4A Tournament MVP as a sophomore
- National position recruiting rankings: 51st by ESPN
- · Played for the Utah Prospects during the AAU season

Personal

- Parents are Kevin and Stephanie Nixon
- . Has two sisters .
- His father Kevin Nixon played at BYU from 1991-93 Also recruited by Arizona State, Creighton, Hawaii, San Diego, San Francisco, Utah, Utah State and Weber State
- Served a mission for The Church of Jesus Christ of Latter-day Saints in Boston

701	J (ZA)	ιασιάιι	nun olai		4/1/	_																											
STL	2 vs. F	Princeto	1 - 11/1	5/17			017-1	0 0 1		CAN																							
BLK	1 (3x)	last vs.	Illinois S	tate – 12	2/06/17			o gaiv	_			M	50	FOA	Dul	250	FOA	Dui	ET	ETA	Dul	011	Def	TD		DE	50		TO	DII	011	DI	
FGM	5 vs. l	JT Arling	ton – 11	/18/17			ponent	allass Obaba	Da			Min		FGA 7	Pct	3FG		Pct	FT	FTA	Pct	Off	Def	TR	Avg	PF	F0 0	A 3	T0	Blk 1	Stl		Avg
FGA	7 (2x)	last vs.	Niagara	- 11/21/	/17		ssissippi V	alley State		-		19	4		.571	0	2	.000	0	0	.000	6 0	0	6	6.0	2		0	2	-	0	8	8.0
3PM	-						Princeton		11/1			22	1 5	1	1.000	0	0	.000	2		1.000		2	2	4.0	4	0	-	3	1 0		4	6.0
3PA	2 vs. N	MVSU –	11/11/1	7			Arlington		11/1			19 20	2	6	.833 .286	0	1	.000	5	6 5	.833	4	4	8	5.3	3	0	1	0	0		7	9.0 8.5
FTM	5 vs. l	JT Arling	ton – 11	/18/17			agara		11/2				1	'	.286	0	0	.000	3					4	-	4		2	2	0	1	7	8.5
FTA	6 vs. l	JT Arling	ton – 11	/18/17			Alabama UMass		11/2	-		18 11	0	1 5	.000	0	1	.000	5	6	.833	0	2	2	4.4	4	0	2	0	0	0	0	6.8
CARE	FR	HIGH	S				Utah Valle		11/2			11	3	3	1.000	0	0	.000	0	0	.000	1	3	4	4.3	0	0	0	1	0	1	6	6.7
-		-	gton – 1	1/10/17			Utah State	,	11/2			21	2	5	.400	0	1	.000	1	1	1.000	1	2	3	3.9	2	0	3	0	0	1	5	6.5
			-1/24/				nois State		12/0			14	3	4	.750	0	0	.000	2	5	.400	2	0	2	3.7	3	0	2	0	1	0	8	6.7
			gton — 1				Weber Sta	ate	12/0	· ·		17	-	-	.700			.000			.100	-	0	-	0.7		-	-	-	1	-	-	0.7
			ton – 11,					110	12/0												_		_						_				
			isco — 1/				ho State		12/2	-																			_			-	
			- 11/15				kas Southe	rn	12/2				-					_											_				
			- 11/13 ara - 1/3				rtland		12/2																								
			ton – 11	-			int Mary's		12/3																				_				
		SVU – 11		/10/1/			San Franci			4/18																							
				Manu'a	- 1/17/15	- at	Pacific			6/18																							
	,			1/11/17	- 1/1//10	Pe	pperdine		01/1	1/18																							
-				1 1 .		— at	Santa Clar	a	01/1	3/18																							
			ton – 11 ton – 11			Log	yola Maryn	nount	01/1	8/18																							
				/10/1/		Sa	n Diego		01/2	0/18																							
MISC	ELL	ANE	DUS			at	Saint Mary	/'S	01/2	5/18																							
			17-	18	Career	Pa	cific			7/18																							
Double-Fi	igure P	oints	1 (0	-1)	2 (1-1)		Loyola Ma	rymount		1/18																							
20-plus F	Points		-		0 (0-0)		Gonzaga		02/0																							$ \rightarrow $	
Double-Fi	igure R	leb	-		0 (0-0)		nta Clara			8/18																							
Double-D	oubles		-		0 (0-0)		n Francisc			0/18																						\rightarrow	
3-plus St	eals		-		0 (0-0)		Pepperdine		-	5/18																							
3-plus Bl	ocks		-		0 (0-0)		San Diego			7/18																					_	\rightarrow	
3-plus 3-	point F	FG	-		0 (0-0)		Portland			2/18																						_	
Scoring L	eader		1 (0	-1)	1 (0-1)		nzaga		02/2	4/18	0	150	01	20	500	0	5	000	10	05	700	10	17	22	0.7	10	0	14	0	2	6	<u> </u>	0.7
Rebound		r	1 (0		1 (0-1)		tals				0	158	21	39	.538	0	5	.000	18	25	.720	16	17	33	3.7	19	0	14	9	3	6	60	6.7
Assist Lea			1 (1		1 (1-0)																												
		стлт			LL GAI																												
Year		GP	GS	Min	Avg	FG	FGA	Pct	3FG	FGA	Pct		FT	FT/		ct	Off	Def		TR	Avg	PF		FO	A		TO	BI	k	Stl	Pt		Avg
	15	27		-			-		3	18	.16	_	13	13	_	000	12	33		45		32		-	21		12	-		3u 4	56		
2014-	-		2	262	9.7	20	47	.426			_		13					33			1.7		_	1		_		4			-		2.1
2017-1	-	9	0	158		21			0	5	.00		-	25	_	20	16			33		19	_	0	14		9	3		6	60		6.7
TOTAL		36	2	420		41	86	.477	3	23	.13	0	31	38	8 .8	16	28	50		78	2.2	51	.	1	35		21	7		10	11	6	3.2
CARE	ER	STAT	ISTIC	CS (CC	ONFER	RENC	E GAN	IES)																									
Year		GP	GS	Min	Avg	FG	FGA	Pct	3FG	FGA	Pct	t	FT	FT/	A P	ct	Off	Def	f -	TR	Avg	PF		FO	A		TO	BI	k	Stl	Pt	ïs	Avg
2014-	15	14	2	168	12.0	8	18	.444	1	8	.12	5	10	10) 1.0	000	5	19	1	24	1.7	19)	1	12	2	9	3		2	27	7	1.9
2017-	18																																
TOTAL		14	2	168	12.0	8	18	.444	1	8	.12	5	10	10) 1.0	000	5	19	1	24	1.7	19)	1	12	2	9	3		2	27	7	1.9
			-			-				-																							

DALTON NIXON

#41 • LUKE WORTHINGTON 6-10 • 235 • JR • FORWARD

MEQUON, WISCONSIN HOMESTEAD HS

2017-18 SEASON HIGHS

201	/-18 SEAS	SON HIGP	15
PTS	11 vs. Niagara	- 11/21/17	
1st H	4 (3x) last at U	tah Valley – 11	/29/17
2nd H	9 vs. Niagara -	- 11/21/17	
REB	6 vs. UMass –	11/25/17	
AST	2 vs. Niagara -	- 11/21/17	
STL	2 vs. Alabama		
BLK	1 vs. Niagara -	- 11/21/17	
FGM	5 vs. Niagara -	- 11/21/17	
FGA	6 (2x) last vs.	UMass – 11/25	ō/17
3PM	-		
3PA	-		
FTM	3 vs. UMass –	11/25/17	
FTA	4 (3x) last vs.	UMass – 11/25	j/17
CAR	EER HIGH	S	
PTS	12 vs. SVU – 1	1/19/14	
1st H	8 vs. SVU – 11	/19/14	
2nd H	9 vs. Niagara -	- 11/21/17	
REB	6 (2x) last vs. l	JMass – 11/25	/17
AST	2 vs. Niagara –	- 11/21/17	
STL	2 (2x) last vs. /		25/17
BLK	1 (5x) last vs. 1	Viagara — 11/2	1/17
FGM	6 vs. SVU – 11	/19/14	
FGA	7 (2x) last vs. 5	SVU - 11/19/14	1
3PM	-		
3PA	-		
FTM	3 (4x) last vs. l	JMass – 11/25	/17
FTA	4 (6x) last vs. l	JMass — 11/25	/17
MIS	CELLANEC)US	
		17-18	Career
Double-	Figure Points	1 (1-0)	2 (2-0)
20-plus	-	-	0 (0-0)
Double-	Figure Reb	-	0 (0-0)
	Doubles	_	0 (0-0)

2017-18 SEASON - PPG: 5.6 RPG: 3.4 APG: 0.4 BPG: 0.1 SPG: 0.4 FG%: .559 3FG%: .000 FT%: .522 2017-18 • Junior · A team captain 2014-15 · Sophomore

- · Played in 33 games and started 21
- · Posted season highs of 12 points (Southern Virginia), 6 rebounds (Utah State), 1 assist (6 times), 2 steals (Southern Virginia) and 1 block (twice)
- Had 7 points, 4 rebounds and 1 steal vs. Arkansas-Little Rock · Scored a career-best 12 points on 6 of 7 shooting from the field to go
- with 4 boards and 2 steals vs. Southern Virginia Totaled 4 points and 6 boards at Utah State
- · Had 2 points and 5 boards vs. Gonzaga in the WCC Championship game

2013-14 • Freshman

- Received Silver Honors on the WCC Commissioner's Honor Roll Posted season highs of 7 points (Santa Clara), 4 rebounds (at Saint
- Mary's), 2 field goals made (twice), 3 free throws made (Santa Clara). Hit 2 of 3 from the field and 3 of 4 from the free throw line to score 7
- points against Santa Clara on Feb. 6 Grabbed 4 rebounds, including 3 on the offensive end, and scored a
- point against Saint Mary's on Feb. 15 Started in games against Portland, San Diego and Loyola Marymount from Feb. 22 until March 8

Before BYU Played for Kevin McKenna at Homestead High School 2017-18 GAME-BY-GAME

- Ranked the No. 7 prospect in the class of 2013 in the state of Wisconsin and No. 43 among power forwards nationally by ESPN.com
- One of seven Wisconsin players nominated for the McDonald's All-America Game
- As a senior was a team captain and averaged 13.6 points and 10.0 $\,$ rebounds per game
- Led Homestead to a record of 13-7 overall and 8-4 in league play Named Wisconsin Basketball Coaches Association Division I All-State Honorable Mention
- Named third-team All-Area by the Milwaukee Wisconsin Journal Sentinel
- Named first-team All-North Shore Conference
- As a junior, averaged 12 points, 9 rebounds and 2 blocks
- · Led Homestead to a record of 15-5 overall and 10-3 in league play
- Named first-team All-North Shore Conference
- Played for Wisconsin Playground Elite coached by Duane "Ike" Wilson · Played football at Homestead, was a team captain and helped lead
- team to the 2012 Wisconsin state title
- · Received all-conference, all-region and all-state honors in football

Personal

- Parents are John and Kris Worthington
- · Has one brother and two sisters
- ٠ Also recruited by Butler, Princeton, Penn, Davidson, Yale, DePaul, Lehigh, Bucknell, Utah State and Saint Louis
- Served a mission for The Church of Jesus Christ of Latter-day Saints in Chile

~	- 11/21/	17		2	017-1	8 GAN	IE-BY	-GAME																						
	- 11/21/			00	ponent		Da	ate (GS Mi	n FG	FGA	Pct	3FG	FGA	Pct	FT	FTA	Pct	Off	Def	TR	Avg	PF	FO	Α	T0	Blk	Stl	Pts	Avg
_		11/25/1	7	Mis	sissippi V	alley State	e 11/1	1/17	* 1	8 2	3	.667	0	0	.000	2	5	.400	1	3	4	4.0	2	0	1	0	0	0	6	6.0
3.	JIVI233 -	· 11/2J/1	/	at I	Princeton		11/1	5/17	* 1	2 1	4	.250	0	0	.000	0	1	.000	0	1	1	2.5	2	0	0	1	0	1	2	4.0
				UT	Arlington		11/1	.8/17	* 1	5 3	3	1.000	0	0	.000	1	1	1.000	2	1	3	2.7	0	0	0	1	0	0	7	5.0
	11/25/1	7		Nia	igara		11/2	21/17	* 2	. 5	6	.833	0	0	.000	1	4	.250	2	2	4	3.0	3	0	2	0	1	1	11	6.5
		/	7	VS.	Alabama		11/2	24/17	* 1	5 1	5	.200	0	0	.000	2	4	.500	1	4	5	3.4	3	0	0	0	0	2	4	6.0
		11/23/1	/	VS.	UMass		11/2	25/17	* 1	2	6	.333	0	0	.000	3	4	.750	4	2	6	3.8	3	0	1	1	0	0	7	6.2
iH	S			at	Utah Valle	у	11/2	29/17	* 5	3	4	.750	0	0	.000	1	2	.500	2	0	2	3.6	3	0	0	0	0	0	7	6.3
- 1	1/19/14			at	Utah State)		12/11	* 7	0	1	.000	0	0	.000	0	0	.000	1	3	4	3.6	2	0	0	1	0	0	0	5.5
11	/19/14				nois State			10/11	* 1	. 2	2	1.000	0	0	.000	2	2	1.000	0	2	2	3.4	0	0	0	1	0	0	6	5.6
a –	11/21/	17		VS.	Weber Sta	ate		09/17																						
s. I	JMass –	11/25/17	7	Uta				6/17																						
a –	11/21/	17			ho State			21/17			-																			
s. /	Alabama	- 11/25/	17		as Southe	ern		23/17	_	_																				
s. I	Viagara -	- 11/21/1	7		tland			28/17																						
11	/19/14				nt Mary's			30/17	_																					
s. 3	SVU – 11	/19/14			San Franci	isco	-	04/18																						
					Pacific			06/18	_	_																				
					operdine			1/18																						
s. I	JMass –	11/25/17	7		Santa Clar			3/18	_	_																				
s. I	JMass –	11/25/17	7		rola Maryn	nount		8/18	_	-	-													_		_				
=0	US				n Diego	2		20/18		_																_				
-		10	0		Saint Mary	/ S		25/18		-														_						
_	17-		Career		cific Loyola Mai	numount		27/18	_	-																_				
_	1 (1-		2 (2-0)		Gonzaga	Tymount)3/18																_		_				
	-		0 (0-0)		nta Clara			08/18		-																_				
	-		0 (0-0)		n Francisc	0		0/18		-	-													_		-				
	_		0 (0-0)		Pepperdine			5/18																						
	-		0 (0-0)		San Diego			7/18		-	-													-		_				
	-		0 (0-0)		Portland			22/18																		_				
	-		0 (0-0)		nzaga			24/18			-									_				_		_				
	-		0 (0-0)	Tot	-			-	9 12	5 19	34	.559	0	0	.000	12	23	.522	13	18	31	3.4	18	0	4	5	1	4	50	5.6
	-		0 (0-0)																											
	-		0 (0-0)																											
T	ISTIC	S (AL	L GAN	MES)																							1	1		
	GS	Min	Avg	FG	FGA	Pct	3FG	FGA	Pct	FT	FT	AF	ct	Off	Det	f	TR	Avg	PF		FO	A		TO	B	k	Stl	P	ts	Avg
1	3	251	8.1	12	26	.462	0	0	.000	8	20	_	00	13	16	_	29	0.9	56		2	4	_	14	2		4	3	_	1.0
	21	407	12.3	21	46	.457	0	0	.000	18	2	_	67	23	32		55	1.7	93	_	4	6	_	14	2		10	6	_	1.8
	9	125	13.9	19	34	.559	0	0	.000	12	2		22	13	18		31	3.4	18	_	0	4	-	5	1		4	5		5.6
	33	783	10.7	52	106	.491	0	0	.000	38	7	_	43	49	66		15	1.6	16	_	6	14		33	5		18	14		1.9
							0	0	.000	1 30		5 [.5	40	49	00		1.0	1.0	1 10	/	0	14		55		,	10	1 12	۲∠	1.5
T			NFER		E GAN						_														_					
	GS	Min	Avg	FG	FGA	Pct	3FG	FGA	Pct	FT	FT	_	ct	Off	Det	_	TR	Avg	PF	_	FO	A	_	TO	BI		Stl	P	_	Avg
	2	147	9.2	5	10	.500	0	0	.000	7	12	2 .5	83	11	8		19	1.2	33	3	2	2	_	7	2	2	4	1	7	1.1
	9	185	10.9	4	10	.400	0	0	.000	6	8	3 .7	50	5	13		18	1.1	50		3	3		3	1		3	1	4	0.8
	11	332	10.1	9	20	.450	0	0	.000	13	20	0.6	50	16	21		37	1.1	83	3	5	5		10	3	}	7	3	1	0.9

3-plus Steals 3-plus Blocks 3-plus 3-point FG Scoring Leader Rebound Leader Assist Leader CAREER STA

Year

2013-14

2014-15

2017-18

2013-14

2014-15

2017-18 TOTAL

CAREER STAT

TOTAL

Year

GP

31

33

9

73

GP

16

17

33

5 players scored in double figures 03/04/17 vs. LMU, Mika 25, Emery 21, Bryant 15, Haws 14, Childs 13

6 players scored in double figures 02/25/16 vs. Portland, Fischer 21, Emery 18, Collinsworth 14, Chatman 13, Davis 11, Seljaas 10

One player recorded a double-double 11/29/17 at Utah Valley Yoeli Childs, 24 points, 11 rebounds

Two players recorded a double-double 02/04/17 vs. Portland Eric Mika, 23 points, 12 rebounds Yoeli Childs, 15 points, 10 rebounds

One player recorded a triple-double 03/16/16 vs. UAB Kyle Collinsworth, 19 points, 10 rebounds, 12 assists

Two double-digit rebounders 02/04/17 vs. Portland Eric Mika 12, Yoeli Childs 10

Six players had 5 or more rebounds 11/30/16 vs. Utah State, Childs 12, Rose 9, Mika 7, Emery 6, Guinn 6, Shaw 5

Five players had 6 or more rebounds 12/29/16 vs. Santa Clara, Mika 9, Rose 9, Childs 7, Haws 6, Shaw 6

Four players had 9 or more rebounds 12/30/06 vs. Seton Hall, Cummard 12, Plaisted 9 Young 9, Ainge 9

Two players fouled out 02/23/17 at Portland TJ Haws, Davin Guinn

Three or more players fouled out 01/03/09 vs. Wake Forest Chris Miles, Gavin MacGregor, Charles Abouo

A BYU player received a technical foul 11/15/17 at Princeton, Jahshire Hardnett

An opponent player received a technical foul 03/04/17 vs. LMU, Brandon Brown

A BYU coach received a technical foul 03/10/15 vs. Gonzaga, Dave Rose

An opponent coach received a technical foul 11/15/17 at Princeton, Mitch Henderson

A BYU player ejected from a game 12/02/15 at Utah, Nick Emery (flagrant 2 foul)

An opponent player ejected from a game 02/01/14 vs. Saint Mary's, Garrett Jackson (flagrant 2 foul)

A coach ejected from the game 11/15/17 at Princeton Princeton coach Mitch Henderson (2 technical fouls)

AT LEAST two players scored 20+ points 11/21/17 vs. Niagara, Bryant 22, Childs 21

Three players scored 20+ points 01/09/16 vs. San Francisco, Fischer 25, Emery 21, Seljaas 20

Four players scored 20+ points 01/13/79 vs. New Mexico, D. Ainge-27, Scott Runia-25, Devin Durrant-20, Alan Taylor-20

Two players scored 25+ points 11/28/15 vs. Belmont, Emery 27, Collinsworth 26

A player scored 30+ points 02/23/17 at Portland, Elijah Bryant 39

A player scored 40+ points 12/23/15 vs. New Mexico, Chase Fischer 41

A player attempted 20 or more field goals 11/26/16 vs. Utah Valley, Nick Emery 28

A player had 5 or more steals 01/05/17 at Saint Mary's, Nick Emery 5

A player had double-digit assists 03/18/16 vs. Virginia Tech, Kyle Collinsworth 10

A player made double-digit free throws 11/21/17 vs. Niagara, Elijah Bryant (13-14)

A player shot 100% at the free throw line (min. 8 atts) 12/02/17 at Utah State, McKay Cannon (8-8)

A player shot 100% from the floor (min. 5 atts) 11/26/16 vs. Utah Valley, Eric Mika (8-8)

A player shot 100% on threes (min. 3 atts) 11/23/16 vs. Valparaiso, Davin Guinn (3-3) Did not make a three 03/08/14 vs. Loyola Marymount (0-12) W

Last time opponent did not make a 3-point field goal 02/20/16 vs. San Diego (0-20) W

BYU had six or fewer turnovers 01/05/17 $\,$ at Saint Mary's, 3 L $\,$

BYU committed 25-plus turnovers 12/15/07 vs. Pepperdine, 29 W

BYU committed 11 or less team fouls in a game 11/19/16 vs. Coastal Carolina, 11 W

BYU scored 90 points 11/21/17 vs. Niagara, 95 W

BYU scored 100 points 11/26/16 vs. Utah Valley, 101 L

BYU scored 110 points 02/11/16 at San Francisco, 114 W

BYU scored less than 50 points in a game 1/15/08 at UNLV 41-70 L

Held opponent to less than 50 points in a game 02/20/16 vs. San Diego 91-33 W

BYU scored less than 40 points in a game 2/21/05 at Air Force 39-70 L

Held opponent to less than 40 points in a game 02/20/16 $\,$ vs. San Diego 91-33 W

Shot 60% from the field 01/03/15 at San Francisco (.600) 33-55

Opponent shot 60% from the field 12/22/05 at Utah State (.600) 36-60

Shot 70% from the field in a half 02/20/16 vs. San Diego (.714) 20-28

Did not miss a 2-point FG attempt in a half 02/23/04 vs. Air Force, 13-13 inside the arc, (14-17, .824 overall)

Shot less than 30% from the field 02/21/05 at Air Force, (.280), 14-50

Shot 100% from the free throw line 11/26/11 vs. Wisconsin (11-11)

Shot 90% from the free throw line (at least 10 attempts) 11/15/17 $\,$ at Princeton, (.926), 25-27 $\,$

Shot less than 50% from the free throw line 11/16/15 $\,$ at Long Beach State, (.381), 8-21 $\,$

Shot 60% on 3-pointers 02/11/16 at San Francisco (.630), 17-27

Shot 70% on 3-pointers 12/11/13 vs. Prairie View A&M (.714), 10-14

Opponent scored less than 20 points in the 1st half 02/20/16 vs. San Diego, 11 (39-11, 91-33 W)

Opponent scored less than 20 points in the 2nd half 01/10/13 vs. Pepperdine, 16 (46-16, 76-51 W)

BYU scored less than 20 points in the 1st half 02/21/05 at Air Force, 13 (BYU trailed 13-37)

BYU scored less than 20 points in the 2nd half 01/15/00 vs. Utah, 19

Opponent scored 50 or more points in a half 12/06/17 vs. Illinois State, 51 2nd half

BYU scored 50 or more points in the first half 03/15/17 vs. UT Arlington, 55

BYU scored 50 or more points in the second half 11/21/17 vs. Niagara, 64

BYU scored 60 or more points in the first half 11/25/14 vs. Chaminade, 66

BYU scored 60 or more points in the second half 11/21/17 vs. Niagara, 64

Won by 60 or more points (largest margin ever) 12/22/06 vs. W. Oregon (62) 102-40

Won by 50 or more points 02/20/16 vs. San Diego (58) 91-33

Won by 40 or more points 02/20/16 vs. San Diego (58) 91-33

Won by 30 or more points 11/11/17 vs. Mississippi Valley State (30) 91-61

#BYUhoops

Won by 25 or more points 01/19/17 vs. Pepperdine (29) 99-70

Lost by 35-plus points 11/22/04 vs. North Carolina (36) 86-50 Lost by 30-plus points 3/04/17 vs. Saint Mary's (31) 50-81 THE LAST TIME

Lost by 25-plus points 01/15/08 at UNLV (29) 70-41

Played an overtime game 12/22/15 vs. Harvard, 82-85 L (OT)

Won in single overtime 12/23/14 vs. UMass, 77-71 W (OT)

Lost in overtime 12/22/15 vs. Harvard, 82-85 L (OT)

Played a double OT game 11/24/14 vs. San Diego State, 87-92 L (20T)

Played a triple OT game 01/23/14 at Portland, 114-110 L (30T)

Won 15-straight games 2009-10 (15)

Won 10-straight games 2010-11 (10)

Lost 3-straight games 2013-14 @ Oregon, @ LMU, @ Pepperdine

Lost 4-straight games 2013-14 @ Utah, @ Oregon, @ LMU, @ Pepperdine

Lost 5-straight games 2004-05 @ UNM, @ AFA, @ Utah, UNLV, vs. UNM (at MWC)

Lost 9-straight games 1997-98

Lost 10-straight games 1996-97 (21) - school record

Played an NCAA tournament game 03/20/14 vs. Oregon-NCAA 2nd Round, 68-87

Won an NCAA tournament game 03/13/12 vs. Iona-NCAA 1st Round, 78-72

Won two NCAA tournament games1980-81Princeton 60-51, UCLA 78-55, Notre Dame
51-50, then lost to Virginia 60-742010-11Wofford 74-66, Gonzaga 89-67

Won three NCAA Tournament games 1980-81 Princeton 60-51, UCLA 78-55, Notre Dame 51-50, then lost to Virginia 60-74

Played in the NIT 03/15/17 vs. UT Arlington, 89-105 L

Won an NIT game 03/22/16 vs. Creighton, 88-82 W

Won two NIT games 2015-16 UAB 97-79, Virginia Tech 80-77, Creighton 88-82

Won three NIT games 2015-16 Advanced to NIT semifinals 2012-13 Advanced to NIT semifinals 1965-66 NIT CHAMPIONS 1950-51 NIT CHAMPIONS

Won a conference tournament 2000-01

Won a regular season conference title 2010-11

Won a conference regular season outright 2007-08

Defeated a ranked team 02/25/17 at Gonzaga (1/1), 79-71

Defeated a ranked team at home 02/04/16 vs. Saint Mary's (rv/25), 70-59

Defeated a ranked team on the road 02/25/17 at Gonzaga (1/1), 79-71

Was ranked in the top 25 AP Poll 03/14/11 Ranked 10th

Was ranked in the top 25 Coaches Poll 03/29/11 Ranked 13th

Finished season ranked in the top 25 polls 2010-11 10th (AP), 13th (Coaches)

23

Miss. Valley State 61 • 0-1

Official Basketball Box Score -- Game Totals -- Final Statistics Miss. Valley State vs BYU 11/11/17 7:05 pm at Provo, Utah, Marriott Center

MI	ss. Valley State 61 • (0-1													
			Total	3-Ptr		1	ound	- I							
##	Player			FG-FGA			Def T		PF	TP	A		Blk		Min
01	SCOTT, Dante	*	5-11	3-3	0-0	3	3	6	2	13	2	1	0	0	21
03	EVANS, Jordan	*	0-8	0-3	2-4	1	2	3	4	2	4	1	0	1	21
05	ECKWOOD, Tereke	*	5-12	2-4	4-4	0	5	5	3	16	2	1	0	0	30
21	ANAKWENZE, Arinze	*	3-7	0-0	0-0	0	0	0	3	6	0	1	0	0	10
33	WATSON, Jamal	*	6-7	0-0	0-0	1	0	1	3	12	2	0	0	0	- 28
00	LEWIS, Jeffery		1-4	1-4	0-0	0	0	0	2	3	0	1	0	0	12
10	EJEH, Emmanuel		1-1	0-0	0-0	0	1	1	0	2	0	0	0	1	13
12	HUNT, Lorenzo		0-0	0-0	0-0	0	2	2	0	0	0	0	0	0	9
15	DAVIS, Gemaal		1-5	0-0	1-2	0	1	1	0	3	0	0	0	0	1!
22	NAHIMY, Nate		2-6	0-3	0-0	0	1	1	0	4	1	0	0	1	15
23	ALLEN, LaCurtis		0-1	0-0	0-0	1	1	2	2	0	0	1	0	0	16
24	TAYLOR, Henry		0-0	0-0	0-0	0	0	0	0	0	0	0	0	0	4
32	ALLISON, Kaleb		0-2	0-0	0-0	1	0	1	0	0	0	0	0	0	(
	Team					2	3	5							
	Totals		24-64	6-17	7-10	9	19 2	28	19	61	11	6	0	3	20
	「% 1st Half: 1-2 50.0% U91 ● 1-0	2nd		-8 75.0)% Gan		7-10		.0%						2
			Total	3-Ptr		Reb	ound	s							
##	Player		FG-FGA	FG-FGA	FT-FTA	Off	Def T	ot	PF	TP	Α	TO	Blk	Stl	Mir
)2	SELJAAS, Zac	*	4-9	2-7	1-2	1	2	3	1	11	2	1	0	0	22
)3	BRYANT, Elijah	*	10-11	6-7	1-2	1	5	6	0	27	1	0	1	0	27
23	CHILDS, Yoeli	*	5-11	0-2	3-3	0		10	1	13	6	2	5	0	3
30	HAWS, TJ	*	4-7	3-4	3-3	0	4	4	2	14	5	2	2	1	29
41	WORTHINGTON, Luke	*	2-3	0-0	2-5	1	3	4	2	6	1	0	0	0	18
00	HARDNETT, Jahshire		0-1	0-0	1-2	0	3	3	0	1	2	0	0	0	25
01	BERGERSEN, Rylan		1-2	1-2	0-0	0	0	0	3	3	0	1	0	0	1
13	BROWN, Kajon		1-2	0-1	1-2	0	0	0	4	3	0	1	0	1	
15	DASTRUP, Payton		2-2	0-0	1-2	1	1	2	1	5	0	0	2	1	10
21	TROY, Evan		0-1	0-1	0-1	0	0	0	0	0	0	0	0	0	3
33	NIXON, Dalton		4-7	0-2	0-0	6	0	6	2	8	3	2	1	0	19
	Team			10.04		1	4	5							
	Totals		33-56	12-26	13-22	11	32 4	43	16	91	20	9	11	3	200
3FG F1 Offic	6 % 1st Half: 15-27 55.6% 6 % 1st Half: 7-14 50.0% 7 % 1st Half: 10-14 71.4% cials: Tommy Nunez, Larry Spinical fouls: Wiss. Valley Stat nical fouls: Miss. Valley Stat ndance: 14019	2nd 2nd bauld	i half: 3 ing, Brad	-12 41.7 -8 37.5 Ferrie	7% Gan	ne: 1	3-56 2-26 3-22	46	.2%						Deadt ebou 2
	re by periods	1st	2nd To	otal					In	0		2nd		ast	
	s. Valley State	23	38 6	51			Points		Paint	Т/			e Br		Benc
ΒYL	J	47	44 9	91			DELTA BYU	•	18 39	1		8 18		0 7	12 20
arg	FG - DELTA 2nd-00:00, BYU 2nd est lead - DELTA None, BYU by 4 TA led for 00:00, BYU led for 39	11 2no	1-07:44.	tiod for 00	.21				S	ore t	ied -	0 tim	es. times		

Last FG - DELTA 2nd-00:00, BYU 2nd-00:30. Largest lead - DELTA None, BYU by 41 2nd-07:44. DELTA led for 00:00. BYU led for 39:39. Game was tied for 00:21.

Official Basketball Box Score -- Game Totals -- Final Statistics UT Arlington vs BYU 11/18/17 7:35 pm at Provo, Utah, Marriott Center

UT Arlington 89 • 2-0

υı	Arlington 89 • 2-0														
			Total	3-Ptr		Reb	oun	ds							
##	Player		FG-FGA	FG-FGA	FT-FTA	Off	Def	Tot	PF	TP	Α	то	Blk	Stl	Min
01	Neal,Erick	*	7-14	3-7	4-5	0	3	3	2	21	10	2	0	2	32
03	Hawkins,Nathan	*	4-7	3-4	0-0	0	1	1	3	11	0	1	0	3	31
05	Wilson,Kaelon	*	4-8	1-1	1-2	0	1	1	2	10	2	1	0	0	32
13	Hamilton, Johnny	*	4-6	0-0	2-2	2	3	5	5	10	0	3	3	1	22
25	Hervey,Kevin	*	9-20	3-6	2-2	2	7	9	2	23	3	1	0	1	30
02	BRYANT, DJ		0-0	0-0	0-0	0	2	2	1	0	1	0	0	0	12
04	TURNER, Davion		1-2	1-1	0-0	0	1	1	0	3	1	0	0	0	11
15	MUIRHEAD, Scott		1-1	1-1	0-0	0	0	0	0	3	0	0	0	0	0+
22	Kabadyundi,Link		3-3	0-0	1-2	0	3	3	2	7	0	0	0	1	16
23	CLARKE, Mairega		0-0	0-0	1-2	0	2	2	1	1	0	2	1	1	14
	Team					4	2	6							
	Totals		33-61	12-20	11-15	8	25	33	18	89	17	10	4	9	200
3FG	6 % 1st Half: 6-11 54.5%	2nc	half: 6	-28 57.1 -9 66.7 -11 72.7	% Gan	ne: 3 ne: 1 ne: 1	2-20	60	.1% .0% .3%						Deadball ebounds 3

BYU 75 • 2-1

	0,0,0,0,1														
			Total	3-Ptr		Reb	oun	ds							
##	Player		FG-FGA	FG-FGA	FT-FTA	Off I	Def	Tot	PF	TP	Α	то	Blk	Stl	Min
02	SELJAAS, Zac	*	1-6	1-6	2-2	0	2	2	2	5	2	3	1	1	31
03	BRYANT, Elijah	*	3-14	1-9	8-9	0	2	2	3	15	0	1	1	2	29
23	CHILDS, Yoeli	*	6-13	0-2	0-0	2	3	5	1	12	1	3	2	1	32
30	HAWS, TJ	*	4-10	2-7	1-2	0	6	6	3	11	8	3	0	0	37
41	WORTHINGTON, Luke	*	3-3	0-0	1-1	2	1	3	0	7	0	1	0	0	16
00	HARDNETT, Jahshire		1-4	0-0	0-0	2	2	4	1	2	2	3	0	0	22
01	BERGERSEN, Rylan		0-0	0-0	0-0	0	0	0	0	0	0	0	0	0	2
13	BROWN, Kajon		0-0	0-0	0-0	0	0	0	0	0	0	0	0	0	2
15	DASTRUP, Payton		2-2	2-2	2-2	0	0	0	1	8	1	1	1	1	10
21	TROY, Evan		0-0	0-0	0-0	0	0	0	0	0	1	0	0	0	0+
33	NIXON, Dalton		5-6	0-1	5-6	4	4	8	3	15	1	0	0	1	19
	Team					0	1	1							
	Totals		25-58	6-27	19-22	10	21	31	14	75	16	15	5	6	200
3FG	% 1st Half:9-2733.3%% 1st Half:2-1513.3%% 1st Half:8-8100.0	2nc		-31 51.6 -12 33.3 -14 78.6	% Gan	ne: 2 ne: 6 ne: 1	5-27	22	.1% .2% .4%						Deadball ebounds 1

Officials: Randy McCall, Kevin Brill, Ryan Holmes Technical fouls: UT Arlington-Hamilton, Johnny. BYU-None. Attendance: 13636

by periods	1st	2nd	Total		In	Off	2nd	Fast	
rlington	43	46	89	Points	Paint	T/O	Chance	Break	E
	28	47	75	UTA BYU	36 30	16 10	13 12	0	

Last FG - UTA 2nd-00:00, BYU 2nd-00:07. Largest lead - UTA by 25 2nd-12:33, BYU by 6 1st-16:51. UTA led for 32:01. BYU led for 04:36. Game was tied for 03:23.

Official Basketball Box Score -- Game Totals -- Final Statistics BYU vs Princeton 11/15/17 7:05 p.m. at Princeton, N.J. (Jadwin Gym)

BVIL 65 + 2 0

			Total	3-Ptr		Rel	ooun	ds							
##	Player	F	-G-FGA	FG-FGA	FT-FTA	Off	Def	Tot	PF	TP	А	то	Blk	Stl	Min
23	CHILDS, Yoeli	f	1-4	0-1	6-6	0	11	11	0	8	1	5	3	0	39
41	WORTHINGTON, Luke	f	1-4	0-0	0-1	0	1	1	2	2	0	1	0	1	12
02	SELJAAS, Zac	g	4-5	3-4	0-0	0	0	0	1	11	1	1	0	0	34
03	BRYANT, Elijah	9	6-12	1-5	9-10	1	6	7	3	22	2	0	1	2	36
30	HAWS, TJ	q	2-7	1-4	5-5	0	1	1	4	10	1	1	0	0	26
00	HARDNETT, Jahshire		2-5	1-2	3-3	0	1	1	5	8	1	4	0	2	23
13	BROWN, Kajon		0-1	0-0	0-0	0	0	0	0	0	0	0	0	1	5
15	DASTRUP, Payton		0-0	0-0	0-0	0	0	0	0	0	0	0	0	0	3
33	NIXON, Dalton		1-1	0-0	2-2	0	2	2	4	4	0	3	1	2	22
	Team					0	0	0				1			
	Totals		17-39	6-16	25-27	1	22	23	19	65	6	16	5	8	200
	% 1st Half: 8-8 100.0 2 nceton 56 • 0-2	nd I	half: 17 Total	-19 89.5 3-Ptr	% Gan	ne: 2	25-27 2000		.6%						1
	B land	1.								1				ايرم	
	Player	_			FT-FTA			Tot		TP			Blk		Min
04	LeBlanc, Mike	f	3-6	2-4	0-0	1	2	3	3	8	0	0	0	0	24
04 12	LeBlanc, Mike Stephens, Myles	f f	3-6 4-14	2-4 0-3	0-0 2-3	1 3	2 5	3 8	3 4	8 10	0 2	0 3	0	0 1	24 35
04 12 35	LeBlanc, Mike Stephens, Myles Brennan, Alec	f f f	3-6 4-14 1-4	2-4 0-3 1-2	0-0 2-3 0-0	1 3 0	2 5 2	3 8 2	3 4 1	8 10 3	0 2 1	0 3 0	0 0 0	0 1 0	24 35 22
04 12 35 03	LeBlanc, Mike Stephens, Myles Brennan, Alec Cannady, Devin	f f g	3-6 4-14 1-4 6-13	2-4 0-3 1-2 1-4	0-0 2-3 0-0 6-7	1 3 0 1	2 5 2 0	3 8 2 1	3 4 1 1	8 10 3 19	0 2 1 3	0 3 0 1	0 0 0	0 1 0 4	24 35 22 40
04 12 35 03 05	LeBlanc, Mike Stephens, Myles Brennan, Alec Cannady, Devin Bell, Amir	f f f	3-6 4-14 1-4 6-13 1-9	2-4 0-3 1-2 1-4 0-1	0-0 2-3 0-0 6-7 0-0	1 3 0 1 2	2 5 2 0 2	3 8 2 1 4	3 4 1 1 3	8 10 3 19 2	0 2 1 3 3	0 3 0 1 3	0 0 0 1	0 1 0 4 2	24 35 22 40 39
04 12 35 03 05 00	LeBlanc, Mike Stephens, Myles Brennan, Alec Cannady, Devin Bell, Amir Young, Aaron	f f g	3-6 4-14 1-4 6-13 1-9 0-0	2-4 0-3 1-2 1-4 0-1 0-0	0-0 2-3 0-0 6-7 0-0 0-0	1 3 0 1 2 0	2 5 2 0 2 0	3 8 2 1 4 0	3 4 1 1 3 0	8 10 3 19 2 0	0 2 1 3 3 0	0 3 0 1 3 0	0 0 0 1 0	0 1 0 4 2 0	24 35 22 40 39 3
04 12 35 03 05 00 02	LeBlanc, Mike Stephens, Myles Brennan, Alec Cannady, Devin Bell, Amir Young, Aaron Morales, Jose	f f g	3-6 4-14 1-4 6-13 1-9 0-0 1-1	2-4 0-3 1-2 1-4 0-1 0-0 1-1	0-0 2-3 0-0 6-7 0-0 0-0 0-0 0-0	1 3 0 1 2 0 0	2 5 2 0 2 0 0	3 8 2 1 4 0	3 4 1 3 0 1	8 10 3 19 2 0 3	0 2 1 3 3 0 0	0 3 0 1 3 0 1	0 0 0 1 0 0	0 1 0 4 2 0 0	24 35 22 40 39 3 4
04 12 35 03 05 00 02 15	LeBlanc, Mike Stephens, Myles Brennan, Alec Cannady, Devin Bell, Amir Young, Aaron Morales, Jose Schwieger, Ryan	f f g	3-6 4-14 1-4 6-13 1-9 0-0 1-1 2-3	2-4 0-3 1-2 1-4 0-1 0-0 1-1 1-2	0-0 2-3 0-0 6-7 0-0 0-0 0-0 0-0 0-0	1 3 0 1 2 0 0 1	2 5 2 0 2 0 0 3	3 8 2 1 4 0 0 4	3 4 1 3 0 1 3	8 10 3 19 2 0 3 5	0 2 1 3 0 0 0	0 3 0 1 3 0 1 3	0 0 0 1 0 0 0	0 1 0 4 2 0 0 0	24 35 22 40 39 3 4 17
04 12 35 03 05 00 02 15 22	LeBlanc, Mike Stephens, Myles Brennan, Alec Cannady, Devin Bell, Amir Young, Aaron Morales, Jose Schwieger, Ryan Desrosiers, Jerome	f f g	3-6 4-14 1-4 6-13 1-9 0-0 1-1 2-3 0-0	2-4 0-3 1-2 1-4 0-1 0-0 1-1 1-2 0-0	0-0 2-3 0-0 6-7 0-0 0-0 0-0 0-0 0-0 0-0	1 3 0 1 2 0 0 1 1	2 5 2 0 2 0 0 3 1	3 8 2 1 4 0 0 4 2	3 4 1 3 0 1 3 0	8 10 3 19 2 0 3 5 0	0 2 1 3 0 0 0 0 0	0 3 0 1 3 0 1 3 2	0 0 0 1 0 0 0 0 0	0 1 0 4 2 0 0 0 0 0	24 35 22 40 39 3 4 17 3
04 12 35 03 05 00 02 15 22 33	LeBlanc, Mike Stephens, Myles Brennan, Alec Cannady, Devin Bell, Amir Young, Aaron Morales, Jose Schwieger, Ryan Desrosiers, Jerome Much, Sebastian	f f g	3-6 4-14 1-4 6-13 1-9 0-0 1-1 2-3 0-0 2-3	2-4 0-3 1-2 1-4 0-1 0-0 1-1 1-2 0-0 1-2	0-0 2-3 0-0 6-7 0-0 0-0 0-0 0-0 0-0 0-0 1-2	1 3 0 1 2 0 0 1 1 1 1	2 5 2 0 2 0 0 3 1 3	3 8 2 1 4 0 0 4 2 4	3 4 1 3 0 1 3 0 1 3 0	8 10 3 19 2 0 3 5 0 6	0 2 1 3 0 0 0 0 0 2	0 3 0 1 3 0 1 3 2 4	0 0 0 1 0 0 0 0 0 0	0 1 2 0 0 0 0 0 0 0	24 35 22 40 39 3 4 17 3 10
04 12 35 03 05 00 02 15 22 33	LeBlanc, Mike Stephens, Myles Brennan, Alec Cannady, Devin Bell, Amir Young, Aaron Morales, Jose Schwieger, Ryan Desrosiers, Jerome Much, Sebastian Aririguzoh, Richmond	f f g	3-6 4-14 1-4 6-13 1-9 0-0 1-1 2-3 0-0	2-4 0-3 1-2 1-4 0-1 0-0 1-1 1-2 0-0	0-0 2-3 0-0 6-7 0-0 0-0 0-0 0-0 0-0 0-0	1 3 0 1 2 0 0 1 1 1 1 0	2 5 2 0 2 0 3 1 3 0	3 2 1 4 0 0 4 2 4 0	3 4 1 3 0 1 3 0	8 10 3 19 2 0 3 5 0	0 2 1 3 0 0 0 0 0	0 3 0 1 3 0 1 3 2 4 1	0 0 0 1 0 0 0 0 0	0 1 0 4 2 0 0 0 0 0	24 35 22 40 39 3 4 17 3
## 04 12 35 03 05 00 02 15 22 33 34	LeBlanc, Mike Stephens, Myles Brennan, Alec Cannady, Devin Bell, Amir Young, Aaron Morales, Jose Schwieger, Ryan Desrosiers, Jerome Much, Sebastian	f f g g	3-6 4-14 1-4 6-13 1-9 0-0 1-1 2-3 0-0 2-3	2-4 0-3 1-2 1-4 0-1 0-0 1-1 1-2 0-0 1-2	0-0 2-3 0-0 6-7 0-0 0-0 0-0 0-0 0-0 0-0 1-2	1 3 0 1 2 0 0 1 1 1 1	2 5 2 0 2 0 0 3 1 3	3 8 2 1 4 0 0 4 2 4	3 4 1 3 0 1 3 0 1 3 0	8 10 3 19 2 0 3 5 0 6	0 2 1 3 0 0 0 0 0 2	0 3 0 1 3 0 1 3 2 4	0 0 0 1 0 0 0 0 0 0	0 1 2 0 0 0 0 0 0 0	24 35 22 40 39 3 4 17 3 10 3

Score by periods	1st	2nd	Total		In	Off	2nd	
BYU	29	36	65	Points	Paint	T/0	Chance	B
Princeton	29	27	56	BYU PRIN	22 24	16 22	11	
Last FG - BYU 2nd-01:10, PRI Largest lead - BYU by 11 2nd			1st-05:00.				d - 11 tim naed - 17	

BYU led for 19:57. PRIN led for 10:05. Game was tied for 09:58.

Official Basketball Box Score -- Game Totals -- Final Statistics Niagara vs BYU 11/21/17 7:05 pm at Provo, Utah, Marriott Center

Niagara 88 • 1-3

	-		Total	3-Ptr		Reb	ooun	ds							
##	Player		FG-FGA	FG-FGA	FT-FTA	Off	Def	Tot	PF	TP	А	то	Blk	Stl	Min
00	Barton, Chris	*	2-5	0-1	6-6	0	2	2	5	10	2	1	0	1	29
10	Dukes, Kahlil	*	7-19	4-12	2-2	0	2	2	3	20	3	2	0	1	31
11	Prochet, Marvin	*	2-6	0-3	0-0	4	4	8	4	4	2	1	2	1	36
13	Scott, Matt	*	13-24	5-12	5-9	3	4	7	4	36	1	4	0	3	38
32	Robb, Dominic	*	2-5	0-0	3-6	2	5	7	3	7	1	0	0	0	26
04	Tate, Keleaf		1-2	1-1	0-0	0	2	2	0	3	0	1	0	0	4
05	Towns, James		0-1	0-1	2-2	0	1	1	1	2	3	1	0	0	15
24	King, Greg		1-2	0-0	0-0	0	2	2	4	2	0	1	3	0	14
30	Kuakumensah, Greg		2-2	0-0	0-0	0	1	1	2	4	1	0	0	1	7
	Team					1	2	3							
	Totals		30-66	10-30	18-25	10	25	35	26	88	13	11	5	7	200
3FC	6 % 1st Half: 13-30 43.3% 6 % 1st Half: 3-13 23.1% 7 % 1st Half: 5-7 71.4%	2nc	l half: 17 l half: 7- l half: 13	-17 41.2	9% Gan	ne: 3 ne: 1 ne: 1	0-30	33	.3%						Deadball ebounds 3
BY	U 95 • 3-1														

			Total	3-Ptr		Reb	oun	ds							
##	Player		FG-FGA	FG-FGA	FT-FTA	Off I	Def	Tot	PF	TP	Α	то	Blk	Stl	Min
00	HARDNETT, Jahshire	*	3-6	0-1	0-0	1	2	3	3	6	1	1	0	0	21
02	SELJAAS, Zac	*	2-4	2-4	2-2	0	3	3	3	8	1	1	0	0	28
23	CHILDS, Yoeli	*	10-17	0-0	1-3	2	3	5	4	21	1	2	1	2	35
30	HAWS, TJ	*	4-8	2-3	8-9	0	6	6	2	18	6	2	0	0	36
41	WORTHINGTON, Luke	*	5-6	0-0	1-4	2	2	4	3	11	2	0	1	1	21
03	BRYANT, Elijah		3-7	3-4	13-14	0	7	7	3	22	0	3	1	0	28
13	BROWN, Kajon		0-0	0-0	0-0	0	0	0	0	0	0	1	0	0	7
15	DASTRUP, Payton		1-1	0-0	0-0	0	2	2	0	2	1	2	0	0	4
33	NIXON, Dalton		2-7	0-0	3-5	1	3	4	1	7	2	2	0	1	20
	Team					1	2	3							
	Totals		30-56	7-12	28-37	7	30	37	19	95	14	14	3	4	200
3FG	% 1st Half: 2-6 33.3%	2nd	half: 17 half: 5 half: 25	-6 83.3	% Gan	ne: 3 ne: 7 ne: 2	7-12	58	.3%						Deadball ebounds 3

Officials: Gregory Nixon, Tommy Nunez, Kelly Pfeifer Technical fouls: Niagara-None. BYU-None.

Score by periods	1st	2nd	Total		In	Off	2nd	Fast	
Niagara	34	54	88	Points	Paint	T/O	Chance		B
BYU	31	64	95	NIA BYU	30 44	12 14	12 9	6 4	
Last FG - NIA 2nd-00:09, BYL Largest lead - NIA by 6 2nd-1 NIA led for 12:36. BYU led for	5:52, BYU b	y 12 2					- 4 times iged - 10		

Lead changed - 10 times.

 Off
 2nd
 Fast

 T/O
 Chance
 Break
 Bench

 16
 0
 5
 12

 22
 11
 3
 14

Δ

Official Basketball Box Score -- Game Totals -- Final Statistics Alabama vs BYU 11/24/17 2:30 PM at Steinberg Wellness Center - Brooklyn, NY

Alabama 71 • 5-0

		Total	3-Ptr		Reb	ounds							
## Player		1	FG-FGA	FT-FTA	1	Def To		TP	A	то	Blk	Stl	Mir
00 Hall, Donta	1		0-0	2-2	2		9 3	14	0	0	1	0	27
4 Giddens, Danie	1 1		0-0	2-2	0		2 1	8	1	0	3	1	21
2 Sexton, Collin		2.44	0-1	4-6	3		7 2	10	3	3	Ő	1	30
2 Ingram, Dazon			0-2	3-4	1		3 2	13	3	1	Ő	Ô	3
3 Petty, John	9		4-7	0-0	0		1 1	16	1	1	1	2	34
1 Norris, Riley	-	2-5	0-2	0-0	1		3 2	4	1	1	0	1	1
3 Reese, Alex		0-0	0-0	0-0	Ō		2 0	0	0	Ô	Ő	Ô	
5 Johnson Jr, Av	erv	1-3	1-1	0-0	Ő		0 4	3	Ő	Ő	Ő	Ő	10
Jones, Herbert	,	1-3	0-0	1-2	1		4 2	3	3	3	1	1	2
o Smith, Galin		0-0	0-0	0-0	0		0 2	0	0	0	0	0	(
Team					0	3	3	-					
Totals		27-55	5-13	12-16	8	26 3	4 19	71	12	9	6	6	20
FG % 1st Half: 18-30 FG % 1st Half: 4-5 FT % 1st Half: 2-3	80.0% 2r		-25 36.0 L-8 12.5 D-13 76.9	5% Gar	ne: 2 ne: 5 ne: 1	5-13	49.1% 38.5% 75.0%						Deadt ebou 1,2
3YU 59 • 3-2		Total	3-Ptr		Reb	ounds	5						
# Player		FG-FGA	FG-FGA	FT-FTA	1	Def To	1	TP	A	то	Blk	Stl	Mi
3 CHILDS, Yoeli	1		0-1	3-9	6		1 2	21	0	3	2	0	3
1 WORTHINGTON			0-0	2-4	1		5 3	4	Ő	0	0	2	1
 HARDNETT, Jal 			0-0	0-0	Ō		0 4	6	5	2	õ	ō	2
3 BRYANT, Elijah			1-4	0-0	0		4 1	5	1	3	0	1	3
HAWS, TJ	ç		1-6	0-0	1		4 1	9	6	1	0	0	3
BERGERSEN, R		0-0	0-0	0-0	0		0 0	0	0	0	0	0	
2 SELJAAS, Zac	,	2-6	2-5	1-2	2		3 4	7	1	1	1	Ō	2
BROWN, Kajon		0-0	0-0	0-0	0	0	0 2	0	0	1	0	0	
5 DASTRUP, Payl		0-2	0-1	0-0	0	1	1 0	0	0	0	0	0	
3 NIXON, Dalton		1-1	0-0	5-6	0	2	2 4	7	2	0	0	0	1
Team					3	1	4						
Totals		22-59	4-17	11-21	13	21 3	4 21	59	15	11	3	3	20
FG % 1st Half: 12-28 FG % 1st Half: 1-7 FT % 1st Half: 6-11 fficials: Marques Pettie echnical fouls: Alabam ttendance: 1240 D17 Barclays Center C	14.3% 2r 54.5% 2r grew, Bill Jaco a-None. BYU	nd half: 5 obson, Bre	-10 30.0 -10 50.0)% Gar	ne: 4	4-17	37.3% 23.5% 52.4%						Deadl ebou 6,2
core by periods	1st	2nd T	otal				In	0	ff	2nd	Fa	ast	
labama	42		71			Points	Pain	t T/	0 0	Chanc	e Bri	eak	Bend
YU	31		59			UA BYU	42 34	1		10 7		6 2	10 14
ast FG - UA 2nd-01:13, E argest lead - UA by 15 2r A led for 38:08. BYU led	nd-10:39, BYU	by 3 1st-19						Score t .ead ch					
Official Basketba Brigham Young v 1/29/17 7 p.m. Brigham Young 8	s Utah Va at Orem,	lley Utah (U	CCU Ce										
DI .		Total	3-Ptr			bounds	1	-		TC		<u> </u>	
# Player		-	FG-FGA	-		Def To		TP	A		Blk	Stl	Mi
3 CHILDS, Yoeli			2-2	4-6	6	5 1		24	4	3	3	1	3
WORTHINGTON	V.Luke 1	3-4	0-0	1-2	2	0	2 3	7	0	0	0	0	

			Iotai	3-Ptr		ке	boun	ias .							
##	Player		FG-FGA	FG-FGA	FT-FTA	Off	Def	Tot	PF	TP	Α	то	Blk	Stl	Min
23	CHILDS, Yoeli	f	9-13	2-2	4-6	6	5	11	2	24	4	3	3	1	37
41	WORTHINGTON, Luke	f	3-4	0-0	1-2	2	0	2	3	7	0	0	0	0	5
00	HARDNETT, Jahshire	g	2-4	2-2	2-2	0	1	1	2	8	2	3	0	0	21
03	BRYANT, Elijah	g	3-8	2-5	0-0	0	9	9	4	8	4	4	0	3	32
30	HAWS, TJ	g	4-13	2-9	1-1	0	1	1	2	11	4	1	0	1	34
01	BERGERSEN, Rylan		0-0	0-0	0-0	0	2	2	0	0	1	0	0	0	3
02	SELJAAS, Zac		2-4	2-4	2-2	0	3	3	3	8	2	2	2	1	25
13	BROWN, Kajon		1-1	0-0	1-1	0	0	0	1	3	1	0	0	0	4
15	DASTRUP, Payton		1-2	0-1	0-0	0	0	0	3	2	1	0	0	0	4
21	TROY, Evan		0-0	0-0	0-0	0	0	0	0	0	0	0	0	0	1
24	CANNON, McKay		2-4	2-3	2-2	0	2	2	2	8	6	1	1	1	20
33	NIXON, Dalton		3-3	0-0	0-0	1	1	2	0	6	0	1	0	1	14
	Team					0	0	0				1			
	Totals		30-56	12-26	13-16	9	24	33	22	85	25	16	6	8	200
3FC	5 % 1st Half: 17-32 53.1% 5 % 1st Half: 5-13 38.5% 7 % 1st Half: 3-3 100.0	2nd		-24 54.2 -13 53.8 -13 76.9	3% Gan	ne: 3 ne: 1 ne: 1	2-26	5 46	.2%						Deadball ebounds 3

Utah Valley 58 • 4-3

Utah Valley 58 • 4-3														
		Total	3-Ptr		Reb	oun	ds							
## Player		FG-FGA	FG-FGA	FT-FTA	Off I	Def	Tot	PF	TP	Α	то	Blk	Stl	Min
00 Manyang, Akolda	с	4-6	0-0	3-6	2	3	5	3	11	0	3	2	1	26
02 Toolson, Jake	g	5-10	0-1	4-4	1	3	4	0	14	1	3	0	1	32
03 Randolph, Brandon	g	7-13	1-1	1-1	0	4	4	1	16	2	4	0	2	38
11 Toolson, Conner	g	1-6	0-3	0-0	0	2	2	4	2	1	2	0	1	35
25 Ogbe, Kenneth	g	2-9	0-3	5-10	0	3	3	2	9	1	2	0	2	37
10 Nakwaasah, Ben		0-1	0-0	2-2	2	0	2	0	2	0	1	0	0	12
21 Nelson, Zach		1-1	0-0	0-0	0	0	0	1	2	1	0	0	0	5
22 Neilson, Isaac		0-0	0-0	2-4	1	2	3	2	2	0	1	0	0	15
Team					1	0	1				1			
Totals		20-46	1-8	17-27	7	17	24	13	58	6	17	2	7	200
3FG % 1st Half: 1-3 33.3%	2nd 2nd	half: 8	-5 0.0 -13 61.5	% Gan	ne: 2 ne: ne: 1	1-8	12	.5% .5% .0%						Deadball ebounds 5

Officials: Gregory Nixon, Bob Staffen, Mike Scyphers Technical fouls: Brigham Young-None. Utah Valley-None.

Attend	lance:	7574	5	

Score by periods	1st	2nd	Total
Brigham Young	42	43	85
Utah Valley	26	32	58
: FG - BYU 2nd-00:28, L Jest lead - BYU by 29 2r			Lst-18:

Last FG - BYU 2nd-00:28, UVU 2nd-00:19. Largest lead - BYU by 29 2nd-00:28, UVU by 1 1st-18:27. BYU led for 37:29. UVU led for 01:35. Game was tied for 00:56.

Official Basketball Box Score -- Game Totals -- Final Statistics BYU vs UMass 11/25/17 2:35 pm at Barclays Center (Brooklyn, N.Y.)

BYU 68 • 4-2

	U 68 • 4-2													
		Total	3-Ptr		Reb	ound	ds .							
##	Player	FG-FGA	FG-FGA	FT-FTA	Off	Def '	Tot	PF	TP	Α	то	Blk	Stl	Min
23	CHILDS, Yoeli f	7-15	1-1	4-6	3	8	11	1	19	5	0	4	2	37
41	WORTHINGTON, Luke f	2-6	0-0	3-4	4	2	6	3	7	1	1	0	0	19
00	HARDNETT, Jahshire g	4-7	0-1	2-2	0	2	2	3	10	2	3	0	2	30
03	BRYANT, Elijah g	5-12	2-6	6-6	2	1	3	2	18	3	0	0	3	39
30	HAWS, TJ g	0-10	0-3	1-2	1	1	2	2	1	3	3	0	1	28
01	BERGERSEN, Rylan	1-2	0-1	0-0	0	0	0	0	2	0	0	0	1	6
02	SELJAAS, Zac	3-6	1-4	0-0	0	1	1	5	7	0	1	0	0	14
13	BROWN, Kajon	0-0	0-0	0-0	1	0	1	0	0	0	1	0	0	5
15	DASTRUP, Payton	2-3	0-1	0-0	1	4	5	3	4	2	0	2	1	11
33	NIXON, Dalton	0-5	0-1	0-0	1	3	4	0	0	1	1	0	0	11
	Team				6	2	8				1			
	Totals	24-66	4-18	16-20	19	24	43	19	68	17	11	6	10	200
3FG FT	6 % 1st Half: 2-8 25.0% 2n	d half: 13 d half: 2 d half: 12		% Gan	ne: 2 ne: 4 ne: 1	1-18	22	.4% .2% .0%						Deadball tebounds 1
		Total	3-Ptr		Reb	ound	ts							
##	Player		FG-FGA	FT-FTA		Def		PF	TP	Δ	то	Blk	Stl	Min
00	HINES, Malik f	4-5	0-0	2-2	0	3	3	4	10	0	3	2	2	25
45	HOLLOWAY, Rashaan c	6-8	0-0	4-6	2	6	8	3	16	2	1	3	0	16
02	PIPKINS, Luwane	1-12	0-5	7-10	0	ŏ	Ő	1	9	1	1	Ő	1	36
23	ANDERSON, C.J.	3-7	0-0	0-0	0	5	5	4	6	7	6	0	0	35
42	MILLER, Rayshawn	0-0	0-0	0-0	0	0	0	0	0	1	0	0	0	14
04	McLEAN, Unique	3-6	0-0	2-2	1	1	2	2	8	2	1		1	25
05				2-2				2	0			1		
	BALDWIN, Chris	3-7	2-4	0-0	1	7	8	2	0 8	1	2	2	0	21
	PIERRE, Carl	3-7 3-7												
12	PIERRE, Carl		2-4	0-0	1	7	8	3	8	1	2	2	0	21
12		3-7	2-4 3-5	0-0 0-0	1 0	7 0	8 0	3 0	8 9	1 1	2 0	2 0	0	21 23
05 12 14	PIERRE, Carl TURNER-MORRIS,Khale	3-7	2-4 3-5	0-0 0-0	1 0 0	7 0 2 1	8 0 2	3 0 1	8 9	1 1 0	2 0	2 0	0	21 23 5
12 14 FG 3FG FT Offic Tech Atte	PIERRE, Ćarl TURNER-MORRIS,Khale Team Totals \$% 1st Half: 13-23 56.5% 2n \$% 1st Half: 4-7 57.1% 2n	3-7 0-0 23-52 half: 10 half: 7 Eades	2-4 3-5 0-0 5-14 -7 14.3 '-8 87.5	0-0 0-0 0-0 15-20	1 0 0 2	7 0 2 1 25 3-52 5-14	8 0 2 3 31 44 35	3 0 1 18 .2% .7%	8 9 0	1 1 0	2 0 0	2 0 0	0 0 0 4	21 23 5
12 14 FC 3FC FT Offic Tech Atte Barc	PIERRE, Čarl TURNER-MORRIS,Khale Team Totals 5% 1st Half: 13-23 56.5% 2n 5% 1st Half: 13-23 56.5% 2n 6% 1st Half: 8-12 66.7% 2n 6% 1st Half: 8-12 66.7% 2n chals: Ed Corbett, Bert Smith, Tom nicial fouls: BYU-None. UMass-Ho ndance:	3-7 0-0 23-52 half: 10 half: 1 half: 7 Eades	2-4 3-5 0-0 5-14 -7 14.3 '-8 87.5	0-0 0-0 0-0 15-20	1 0 2 6 ne: 2 ne: 1	7 0 2 25 3-52 5-14 5-20	8 0 2 3 31 44 35 75	3 0 1 18 .2% .7% .0%	8 9 0 66	1 0 15	2 0 0	2 0 0	0 0 0 4	21 23 5 200 Deadball tebounds 3,2
12 14 FC 3FC FT Offic Tech Atte Barc	PIERRE, Čarl TURNER-MORRIS, Khale Team Totals i% 1st Half: 13-23 56.5% 2n % 1st Half: 4-7 57.1% 2n % 1st Half: 8-12 66.7% 2n itals: Ed Corbett, Bert Smith, Tom incial foul: BVU-None. UMass-Ho ndance: lays Center Classic re by periods 1st	3-7 0-0 23-52 d half: 10 d half: 1 d half: 7 Eades LLOWAY, 2nd To 40	2-4 3-5 0-0 5-14 -29 34.5 -7 14.3 -8 87.5 Rashaan.	0-0 0-0 0-0 15-20	1 0 2 6 ne: 2 ne: 1	7 0 2 1 25 3-52 5-14	8 0 2 3 31 44 35 75	3 0 1 .2% .7% .0%	8 9 0 66	1 1 0 15	2 0 14 2nd	2 0 8 Fa	0 0 4	21 23 5 200 Deadball tebounds

Score by periods BYU	28	2nd	Total 68
UMass	38	28	66

Last FG - BYU 2nd-00:04, UMASS 2nd-00:13. Largest lead - BYU by 9 1st-16:52, UMASS by 12 1st-04:34. BYU led for 09:14. UMASS led for 29:07. Game was tied for 01:27.

Official Basketball Box Score -- Game Totals -- Final Statistics BYU vs Utah State 12/02/17 7:00 pm at Logan, Utah (Dee Glen Smith Spectrum)

BYU 75 • 6-2

Total 3-Ptr Rebounds 23 CHILDS, Yoeli fG-FGA FG-FGA FT-FTA Off Def Tot PF TP A TO BIX 23 CHILDS, Yoeli f G FT-FTA Off Def Tot PF TP A TO BIX Wind Time S 2 C O C
--

BYU	28	47	75
Utah State	24	42	66

Largest lead - BYU by 11 2nd-02:30, USU by 8 1st-08:42. BYU led for 15:09. USU led for 18:01. Game was tied for 06:50.

Points BYU	In Paint 36	Off T/O 10	2nd Chance 4	Fast Break 2	Bench 26						
USU	30	15	13	4	13						
Score tied - 7 times. Lead changed - 7 times.											

Score tied - 4 times. Lead changed - 4 times.

Official Basketball Box Score -- Game Totals -- Final Statistics Illinois State vs BYU 12/06/17 7:05 pm at Provo, Utah, Marriott Center

Illinois State 68 • 4-5

Illi	nois State 68 • 4-5														
			Total	3-Ptr		Re	bound	ds .							
##	Player		FG-FGA	FG-FGA	FT-FTA	Off	Def 7	Tot	PF	TP	Α	то	Blk	Stl	Min
03	Evans, Keyshawn	*	6-11	2-5	0-0	1	2	3	1	14	6	2	0	0	31
10	Fayne, Phil	*	9-15	0-0	1-2	2	3	5	3	19	1	3	0	0	32
23	Tinsley, William	*	0-5	0-4	0-0	0	2	2	0	0	0	1	0	1	14
25	Williams, Madison	*	0-4	0-1	0-0	0	2	2	3	0	1	1	0	2	22
52	Yarbrough, Milik	*	4-8	0-3	5-6	2	7	9	2	13	5	5	1	1	26
00	Gassman, Isaac		0-3	0-1	0-0	0	2	2	0	0	0	0	0	0	11
05	Hein, Matt		0-2	0-1	0-0	0	1	1	2	0	0	1	0	0	28
24	Martin, Jerron		1-3	0-1	0-0	0	0	0	0	2	1	0	0	0	7
30	Litwiller, Luke		0-0	0-0	0-0	0	0	0	1	0	0	0	0	0	2
32	Bruninga, Taylor		7-10	5-8	1-1	1	4	5	5	20	0	0	0	0	27
	Team					2	2	4							
	Totals		27-61	7-24	7-9	8	25	33	17	68	14	13	1	4	200
FG	% 1st Half: 7-30 23.3%	2no	d half: 20	-31 64.5	5% Gan	ne: 2	27-61	44	.3%					0	Deadball
	% 1st Half: 0-15 0.0%		d half: 7	-9 77.8			7-24	29	.2%						ebounds
FT	% 1st Half: 3-4 75.0%	2no	d half: 4	-5 80.0	0% Gan	ne:	7-9	77	.8%						1
DV	U 80 • 7-2														
DI	0 80 • 7-2		Tatal	3-Ptr		Del									
	8		Total		FT-FTA		bound			TO		то	-	aul	
##	Player									TP	A		Blk		Min
00	HARDNETT, Jahshire	*	2-6	0-3	0-0	0	4	4	2 2	4	2	0	0	0	28
03	BRYANT, Elijah	*	6-11	3-7	2-3	1	8	9 7	2	17	9	3	1	3	39
23	CHILDS, Yoeli	*	6-10	0-1	5-7	1	6 2	2	3	17 20	0	3 0	0	1	26 34
30	HAWS, TJ		8-16	4-9	0-0	0	2	2	0		0			0	
41	WORTHINGTON, Luke	*	2-2 2-5	0-0	2-2	0	2	2	2	6	4	1	0	0	11 21
02 15	SELJAAS, Zac DASTRUP, Payton		0-0	0-2	0-0	0	2	2	2	0	4	0	0	0	3
	CANNON, McKay		2-4	0-0	0-0	0	3	3	0	4	2	2	0	2	24
24 33	NIXON, Dalton		3-4	0-2	2-5	2	0	2	3	8	2	2	1	2	14
22	Team		5-4	0-0	2-5	1	0	1	5	0	2	0	1	0	14
_	Totals		31-58	7-24	11-17	5		32	13	80	22	9	2	7	200
										001	22	5	2	1	200
	% 1st Half: 15-30 50.0%		d half: 16				31-58								Deadball
	% 1st Half: 6-15 40.0% % 1st Half: 3-3 100.0		d half: 1 d half: 8-	-9 11.1 -14 57.1			7-24 L1-17		.2%					R	ebounds 3
	70 13c Hall. 5 5 100.0	2110	- Hall. 0	14 57.1	un our	nc		04	., ,0						
	ials: Tom Eades, Paul Janss														
	inical fouls: Illinois State-No	ne. B	YU-None.												
Atte	ndance: 12250														
Sco	re by periods	1st		otal					In	0		2nd		ast	
	ois State	17	51 6	58			Points	S	Paint 34	T/		hanc 10		eak 2	Bench 22
BYU		39	41 8	30			BYU		34 46	1		10 5		4	16

Last FG - ILS 2nd-00:06, BYU 2nd-04:07. Largest lead - ILS None, BYU by 28 2nd-17:38. ILS led for 00:00. BYU led for 39:12. Game was tied for 00:48. Score tied - 0 times. Lead changed - 0 times.

THE STAT CREW SYSTEM BYU Combined Team Statistics (as of Dec 06, 2017) All games

	RECORD:		0\	/ERA		Н	HOME			AWAY			NEUTRAL									
	ALL GAMES 7-2				3-1		3-0			1-1				_								
	CONFE				0-0		0-0		0-0		0-0											
	NON-C	ONFE	RENC	E	7-2			3-1		3-0		1-1										
					Total		3-Poi	nt	F-Thro	w	I	Rebou	inds									
##	Player	gp-gs	min	avg	fg-fga	fg%	3fg-fga	3fg%	ft-fta	ft%	off	def	tot	avg	pf	dq	а	to	blk	stl	pts	avg
23	CHILDS, Yoeli	9-9	308	34.2	60-113	.531	3-11	.273	29-45	.644	22	57	79	8.8	15	0	19	23	22	7	152	16.9
03	BRYANT, Elijah	9-8	289	32.1	43-96	.448	22-54	.407	41-47	.872	5	48	53	5.9	23	1	21	15	5	14	149	16.6
30	HAWS, TJ	9-9	292	32.4	32-91	.352	16-51	.314	24-28	.857	2	30	32	3.6	20	0	37	16	3	6	104	11.6
24	CANNON, McKay	3-0	75	25.0	8-13	.615	3-6	.500	10-10	1.000	0	8	8	2.7	6	0	10	4	1	3	29	9.7
02	SELJAAS, Zac	9-4	220	24.4	21-48	.438	13-36	.361	10-12	.833	3	14	17	1.9	23	1	14	12	5	3	65	7.2
33	NIXON, Dalton	9-0	158	17.6	21-39	.538	0-5	.000	18-25	.720	16	17	33	3.7	19	0	14	9	3	6	60	6.7
00	HARDNETT, Jahshire	9-6	222	24.7	19-45	.422	3-11	.273	11-12	.917	3	18	21	2.3	22	1	19	18	0	4	52	5.8
41	WORTHINGTON, Luke	9-9	125	13.9	19-34	.559	0-0	.000	12-23	.522	13	18	31	3.4	18	0	4	5	1	4	50	5.6
15	DASTRUP, Payton	9-0	51	5.7	8-12	.667	2-5	.400	3-4	.750	2	9	11	1.2	8	0	5	4	5	3	21	2.3
01	BERGERSEN, Rylan	5-0	19	3.8	2-4	.500	1-3	.333	0-0	.000	0	2	2	0.4	3	0	1	1	0	1	5	1.0
13	BROWN, Kajon	8-0	37	4.6	2-4	.500	0-1	.000	2-3	.667	1	0	1	0.1	8	0	1	4	0	2	6	0.8
21	TROY, Evan	3-0	4	1.3	0-1	.000	0-1	.000	0-1	.000	0	0	0	0.0	0	0	1	0	0	0	0	0.0
	Team										13	10	23					3				
	Total	9	1800		235-500	.470	63-184	.342	160-210	.762	80	231	311	34.6	165	3	146	114	45	53	693	77.0
	Opponents	9	1800		228-513	.444	61-170	.359	106-157	.675	80	209	289	32.1	175	4	109	114	29	53	623	69.2
TF	AM STATISTICS		в	YU	OF	р			Date	Or	opone	ent							Scol	re		Att.

TEAM STATISTICS	BYU	OPP	Date	Opponent		Score	Att.
SCORING	693	623	11/11/17	MISS. VALLEY STATE	W	91-61	14019
Points per game	77.0	69.2	11/15/17	at Princeton	W	65-56	1842
Scoring margin	+7.8	-	11/18/17	UT ARLINGTON	L	75-89	13636
FIELD GOALS-ATT	235-500	228-513	11/21/17	NIAGARA	W	95-88	10791
Field goal pct	.470	.444	11/24/17	vs Alabama	L	59-71	1240
3 POINT FG-ATT	63-184	61-170	11/25/17	vs UMass	W	68-66	3469
3-point FG pct	.342	.359	11/29/17	at Utah Valley	W	85-58	7574
3-pt FG made per game	7.0	6.8	12/02/17	at Utah State	W	75-66	10206
FREE THROWS-ATT	160-210	106-157	12/06/17	ILLINOIS STATE	W	80-68	12250
Free throw pct	.762	.675					
F-Throws made per game	17.8	11.8	* - Conference	game			
REBOUNDS	311	289		•			
Rebounds per game	34.6	32.1					
Rebounding margin	+2.4	-					
ASSISTS	146	109					
Assists per game	16.2	12.1					
TURNOVERS	114	114					
Turnovers per game	12.7	12.7					
Turnover margin	+0.0	-					
Assist/turnover ratio	1.3	1.0					
STEALS	53	53					
Steals per game	5.9	5.9					
BLOCKS	45	29					
Blocks per game	5.0	3.2					
ATTENDANCE	50696	24331					
Home games-Avg/Game	4-12674	3-6541					
Neutral site-Avg/Game	-	2-2354					
Score by Periods 1st							
BYU 303	390 693						
Opponents 276	347 623						