G15 | LMU | Saturday, December 31, 2016 | 1 p.m. PST | Los Angeles | Gersten Pavilion | Spectrum SportsNet/Root | Cougar IMG Sports Network | www.BYUcougars.com KE.

Kyle Chilton, BYU Athletic Communications | 0: 801-422-4909 | C: 801-372-2080 | kyle_chilton@byu.edu | 30 Smith Fieldhouse | Provo, UT | 84602

BYU 2016-17 SCHEDULE

	DI	0 2010-17 30	JULL			
029	Sat	Seattle Pacific (Exh)	BYUtv W, 102-82			
N9	Fri	BYU-Hawaii (Exh)	BYUtv W, 110-63			
N14	Mon	Princeton\$	ESPN2 W, 82-73			
N17	Thu	Coppin State#	BYUtv W, 96-59			
N19	Sat	Coastal Carolina#	BYUtv W, 81-65			
N21	Mon	vs. Saint Louis#	YouTube W, 92-62			
N23	Wed	vs. Valparaiso#	ESPN2 L, 89-92			
N26	Sat	Utah Valley	TheW.tv L, 101-114			
N30	Wed	vs. Utah State ^	BYUtv W, 77-63			
D3	Sat	vs. USC+	ESPNU L, 84-91			
D7	Wed	Weber State	BYUtv W, 77-66			
D10	Sat	Colorado	ESPN2 W, 79-71			
D17	Sat	vs. Illinois@	B10 Network L, 73-75			
D20	Tue	Idaho State	BYUtv W, 84-58			
D22	Thu	CSU Bakersfield	BYUtv W, 81-71			
D29	Thu	Santa Clara*	BYUtv W, 89-59			
D31	Sat	at Loyola Marymoun	t* ROOT RM 1 p.m.			
J5	Thu	at Saint Mary's*	ESPNU 8 p.m.			
J7	Sat	Pacific*	BYUtv 7 p.m.			
J12	Thu	San Francisco*	BYUtv 7 p.m.			
J14	Sat	at San Diego*	Spectrum SN 7 p.m.			
J19	Thu	Pepperdine*	BYUtv 7 p.m.			
J21	Sat	at Pacific*	CSN BA/ROOT NW 3 p.m.			
J26	Thu	at Santa Clara*	ESPNU 8 p.m.			
J28	Sat	Loyola Marymount*	BYUtv 7 p.m.			
F2	Thu	Gonzaga*	ESPN2 9 p.m.			
F4	Sat	Portland*	BYUtv 7 p.m.			
F9	Thu	at Pepperdine*	ESPNU 8 p.m.			
F11	Sat	at San Francisco*	CSN CA/ROOT NW 8 p.m.			
F16	Thu	San Diego*	ESPNU 9 p.m.			
F18	Sat	Saint Mary's*	ESPN2 8 p.m.			
F23	Thu	at Portland*	ROOT RM 7 p.m.			
F25	Sat	at Gonzaga* I	ESPN Networks TBA			
M2-7		WCC Championships ESPN Networks/BYUtv TE				
\$ ESF	PN Tip	-Off Marathon				
# Me	n Who	Speak Up Main Eve	nt			

^ at Vivint Smart Home Arena

+ Basketball Hall of Fame's 2016 Hoophall LA

@ State Farm Chicago Legends

* WCC Game

All times local to site


SOCIAL MEDIA



OFF THE BYU BENCH

Website: www.BYUcougars.com Facebook: /BYUbasketball | /BYUcougars Twitter: @BYUbasketball | @BYUcougars Instagram: BYUcougars Vine: BYUcougars Hashtags: #BYUhoops #GoCougs

Follow @BYUgamenotes on Twitter for in-game Cougar achievements, milestones and notes.



GAME INFORMATION	
TV Spectrum SportsNet/Root RM/NW	
TV Talent Steve Quis (play-by-play)	
Casey Jacobsen (analyst)	
Live Video	
Radio Cougar IMG Sports Network	
KSL 102.7 FM/1160 AM, BYU Radio – Sirius XM 143	
Radio Talent Greg Wrubell (play-by-play)	
Mark Durrant (analyst)	
Live Stats BYUcougars.com	BYU (1
	COUG



Head Coach	Dave Rose
Alma Mater	
Career Record	
Record at BYU	

BYU STORYLINES

Record at LMU 29-45 (3rd)

• After opening WCC play with an 89-59 win over Santa Clara at home, BYU plays its first road game of league play on Saturday at LMU. Last season the Cougars swept the Lions, winning 91-80 in Los Angeles and 87-62 at home in the Marriott Center.

- After struggling from downtown through the first nine games of the season, BYU has improved its 3-point shooting over the last five, shooting 44.7 percent and averaging 8.4 makes per game. The Cougars shot a season best 9 of 14 (64.3 percent) against Santa Clara.
- Steve Beo has set a new career high in scoring in each of the last three games. He scored 6 points against Idaho State, 7 against CSU Bakersfield and 12 against Santa Clara.

BYU'S PROJECTED STARTING LINEUP (BASED ON STARTERS FROM PREVIOUS GAME) GP/GS MPG Pts Reb Ast Sti FG% 3PT% FT% #5 | L.J. Rose 14/14 27.9 6.6 5.8 5.4 0.9 .338 .297 .853 Guard Last Game: Had 9 points, 9 rebounds, 4 assists and 1 steal vs. Santa Clara 6-3 | 200 | Sr. Notes: Has a 2.81 to 1 assist to turnover ratio ... has posted 5-plus assists eight times this season Houston, Texas ... has posted 9 assists twice ... scored a season-best 18 points vs. Utah State ... has posted 8-plus rebounds four times ... transfer from Houston Houston GP/GS MPG Pts Reb Ast #4 | Nick Emery StI FG% 3PT% FT% 14/14 31.9 15.4 3.8 3.1 2.0 .413 .370 .879 Guard Last Game: Had 7 points, 4 rebounds, 2 assists, 1 block and 2 steals vs. Santa Clara 6-2 | 185 | So. Notes: Has hit a 3 in all 14 games this season and 23-straight games overall ... has scored in Alpine, Utah double figures in 10 of 14 games ... named to preseason All-WCC Team ... a watch list member for the Jerry West Award ... All-WCC Second Team, All-WCC Freshman Team in 2015-16 Lone Peak HS GP/GS MPG #30 | TJ Haws Pts Ast FG% 3PT% FT% Reb Stl 14/14 31.0 12.9 3.3 3.6 1.4 .426 .400 .800 Guard Last Game: Scored 17 points on 5 of 6 shooting, added 6 rebounds, 6 assists vs. Santa Clara 6-4 | 170 | Fr. Notes: Has hit at least one 3 in 12 of 14 games ... has scored in double figures 10 times, including Alpine, Utah each of the last 7 games ... second on the team in 3-point field goals and steals ... is the 4th BYU freshman to score 20-plus points in his Cougar debut Lone Peak HS GP/GS MPG Pts Reb Ast Blk FG% 3PT% FT% #23 | Yoeli Childs 14/8 23.1 8.3 8.4 1.0 1.6 .605 .000 Forward Last Game: Had 7 points, 7 rebounds, 1 assist and 1 block vs. Santa Clara 6-8 | 225 | Fr. Notes: Made his first career start against Utah State and has started 8-straight games ... has shot 50 South Jordan, Utah percent or better in 12 of 14 games ... has at least 1 block in 13 of 14 games ... has 3 double-doubles ... has 11 blocks in the last 4 games ... posted a career-best 15 rebounds against Coppin State **Bingham HS** GP/GS MPG Pts Reb Blk #12 | Eric Mika Ast FG% 3PT% 14/14 25.7 20.4 8.9 1.7 1.8 .556 .000 Forward 6-10 | 230 | So. Alpine, Utah

Lone Peak HS

Last Game: Totaled 19 points, 9 rebounds and 1 block vs. Santa Clara
Notes: Has scored in double figures every game this season has 6 double-doubles and 7
20-point games 2-time WCC Player of the Week (12/12/16, 11/21/16) a watch list member for
the Kareem Abdul-Jabbar Center of the Year Award named to preseason All-WCC Team
· ·

No. Name	Pos.	Ht.	Wt.	Yr.	Pts.	Reb.	Hometown (Previous School)	Notes
2 Zach Frampton	G	6-3	185	Fr.	0.0	1.0	Highland, Utah (Lone Peak HS)	Out with an injured hand
3 Elijah Bryant	G	6-5	210	So.	6.4	3.8	Gwinnett, Georgia (Elon)	Has missed the last 9 games due to a knee injury
10 Steven Beo	G	6-3	180	Fr.	2.5	1.1	Richland, Washington (Richland HS)	Scored a career-high 12 points on 4 of 4 shooting, hit 3 3s vs. Santa Clara
13 Colby Leifson	G	6-4	190	Fr.	1.5	0.5	Suwanee, Georgia (North Gwinnett HS)	Set career highs with 2 3-pointers and 6 points vs. Illinois
15 Payton Dastrup	F	6-10	250	Fr.	2.0	1.8	Mesa, Arizona (Mountain View HS)	Had 5 points, 1 board, 1 assist and 1 block vs. Santa Clara
21 Kyle Davis	F	6-8	225	Sr.	8.8	4.0	Draper, Utah (Utah State)	Out for the season with a right knee injury
24 Davin Guinn	F	6-5	190	Jr.	2.6	1.9	Murrieta, California (UC Riverside)	Had 2 points, 6 rebounds and 2 steals vs. Utah State
31 Braiden Shaw	F	6-9	210	So.	2.2	2.0	Eagle, Idaho (Eagle HS)	Totaled 2 points and 6 rebounds vs. Santa Clara
40 Jamal Aytes	F	6-6	235	Jr.	3.5	1.6	San Diego, California (UNLV)	Shot 4 of 4 form the field for 8 points vs. Santa Clara
44 Corbin Kaufusi	С	6-10	260	Jr.	0.0	0.0	Provo, Utah (Timpview HS)	Made his season debut against Santa Clara

*Stats from previous school ^ Sitting out due to NCAA transfer rules

COACH DAVE ROSE

Career Highlights

- 293-103 overall record (second all-time at BYU in wins) for a BYU record .740 winning percentage
- 10th among active coaches in the NCAA in career winning percentage
- Reached 200 career victories in his 259th game as a head coach, 15th fastest in NCAA history With 283 victories through 11 seasons is tied for fifth all-time for best career starts by wins in NCAA history
- With 257 victories through 10 seasons is sixth all-time for best career starts by wins in NCAA history
- With 232 victories through nine seasons is fifth all-time for best career starts by wins in NCAA history
- With 209 victories through first eight seasons is fourth all-time for best career starts by wins in NCAA history
- With 185 victories through first seven seasons is fourth all-time for best career starts by wins in NCAA history With 159 victories through first six seasons is tied for third all-time for best career starts by wins in NCAA history
- With 127 victories through five seasons is sixth all-time for best career starts by wins in NCAA history
- Streak of 11-consecutive 20-win seasons is tied for 12th all-time in NCAA history and tied for the sev-
- enth longest current streak Four Mountain West Conference regular season titles, a BYU record
- Three-time MWC Coach of the Year (2006, 2007, 2011)
- Two-time USBWA District VIII Coach of the Year (2006, 2011)
- Naismith Coach of the Year Finalist in 2011
- Honorable Mention for National Coach of the Year by Scout.com (2006)
- Eight trips to the NCAA tournament (a BYU record), including six-consecutive trips from 2007 to 2012 (a BYU record) and back-to-back appearances in 2014 and 2015
- Six-consecutive 25-win seasons (2006-11) and 11-consecutive 20-win seasons, both BYU records
- Holds top two spots for wins in a season in BYU history with 32 in 2010-11 and 30 in 2009-10 Only BYU coach to win at least 20 games in each of his first 11 seasons
- Took BYU to the Sweet 16 in 2011 for the first time since 1981
- Coached Jimmer Fredette, the 2011 Consensus National Player of the Year
- Has coached five conference players of the year (Keena Young, Lee Cummard, Jimmer Fredette, Tyler
- Haws, Kyle Collinsworth)
- Inducted into the Dixie State Athletics Hall of Fame on Sept. 14, 2013

Coaching Experience

- BYU Head Coach (2005-present)
- BYU Associate Head Coach (2000-2005)
- BYU Assistant Coach (1997-2000)
- Dixie State Head Coach (1990-1997)
- Dixie State Assistant Coach (1987-1990)
- Assistant coach at Pine View High School (1986-87)
- Head coach at Millard High School (1983-86)

Service

- A member of the National Coaches vs. Cancer Council
- Assisting with the Hope Lodge, a facility to be constructed in Salt Lake City to house families of cancer patients
- NABC Game Pillar Award for Service in 2008
- 63rd recipient of the Dale Rex Memorial Award
- Honorary Chair of the Children with Cancer Christmas Foundation
- Was the first coach in the state of Utah to participate in the American Cancer Society's nationwide Coaches vs. Cancer campaign
- Lobbied before Congress for more funding for cancer research in September 2010

Education

Houston (1983, B.A.)

Playing Career

- Played baseball and basketball at Dixie State College
- Played for Houston from 1980-83 (played in 1980-81 and 82-83, redshirted in 1981-82)
- Co-captain on the famous "Phi Slama Jama" team that featured Hakeem (then Akeem) Olajuwon and Clyde Drexler
- Helped Houston achieve a No. 1 ranking and reach the national championship game in 1983

Mission

Manchester England (1977-79)

Personal/Family

- Wife: Cheryl
- Children: Daughter Chanell and husband Brock Reichner, son Garrett and wife Brooke, daughter Taylor Dave and Cheryl Rose have eight grandchildren

POSE'S BYLL COACHING LEDGE

ROSE'S BTO COACHING LEDGER												
Season	Overall	Pct.	Home	Pct.	Away	Pct.	Neutral	Pct.	Conf.	Pct.	Tourney	NCAA/NIT
05-06	20-9	.690	14-1	.933	5-7	.417	1-1	.500	12-4	.750	0-1	0-1 NIT
06-07	25-9	.735	17-0	1.000	6-7	.462	2-2	.500	13-3	.813	2-1	0-1 NCAA
07-08	27-8	.771	16-0	1.000	8-5	.615	3-3	.500	14-2	.875	2-1	0-1 NCAA
08-09	25-8	.758	14-2	.875	9-3	.750	2-3	.400	12-4	.750	1-1	0-1 NCAA
09-10	30-6	.833	15-1	.938	10-4	.714	5-1	.833	13-3	.813	1-1	1-1 NCAA
10-11	32-5	.865	13-1	.929	10-1	.909	9-3	.750	14-2	.875	2-1	2-1 NCAA
11-12	26-9	.743	13-3	.813	8-3	.727	5-3	.625	12-4	.750	1-1	1-1 NCAA
12-13	24-12	.667	15-3	.833	7-5	.583	2-4	.333	10-6	.625	0-1	3-1 NIT
13-14	23-12	.657	14-1	.933	5-8	.385	4-3	.571	13-5	.722	2-1	0-1 NCAA
14-15	25-10	.714	13-3	.813	8-3	.727	4-4	.500	13-5	.722	2-1	0-1 NCAA
15-16	26-11	.703	16-2	.889	6-6	.500	4-3	.571	13-5	.722	2-1	3-1 NIT
16-17	10-4	.714	8-1	.889	0-0	.000	2-3	.400	1-0	1.000	-	-
Totals	293-103	.740	168-18	.903	82-52	.612	43-33	.566	140-43	.765	14-11	10-11

	F	All and	See.	
	10	1		
G	R	- 2	5	
	1		1	
1			1	

CURRENT MOST CONSECUTIVE DIVISION I 20-WIN SEASONS

Years	No.
1997-2016	20
1999-2016	18
2000-2016	17
2001-2016	16
2003-2016	14
2005-2016	12
2006-2016	11
2006-2016	11
2006-2016	11
	1997-2016 1999-2016 2000-2016 2001-2016 2003-2016 2005-2016 2006-2016 2006-2016

BEST CAREER STA	RTS BY WIN	IS, 11	SEAS	ONS
Coach, School	Date	W	L	Pct.
Roy Williams, Kansas	1989-99	305	72	.809
Thad Matta, Butler, Xavier, OSU	2001-11	292	88	.768
Mark Few, Gonzaga	2000-10	291	73	.799
Jamie Dixon, Pittsburgh	2004-14	288	96	.750
Dave Rose, BYU	2006-16	283	99	.741
Sean Miller, Xavier, Arizona	2005-15	283	99	.741
Everett Case, NC State	1947-57	280	71	.798
Denny Crum, Louisville	1972-82	263	74	.780
Jim Boeheim, Syracuse	1977-87	261	84	.757
Nolan Richardson, Tulsa, Arkansas	1981-91	260	92	.739

ROS	SE'S MILI	ESTONE VICTOR	IES	
Win	Date	Opponent	Score	Record
25	12/06/06	San Jose State	81-69	25-11 (.694)
50	11/23/07	vs. No. 6 Louisville	78-76	50-18 (.735)
75	11/20/08	North Florida	74-41	75-26 (.743)
100	11/20/09	at Hawaii	83-65	100-34 (.746)
125	03/06/10	at TCU	107-77	125-38 (.767)
150	02/09/11	at Air Force	90-52	150-42 (.781)
175	01/16/12	at San Diego	82-63	175-49 (.781)
200	01/19/13	San Diego	74-57	200-59 (.772)
225	02/06/14	Santa Clara	89-76	225-75 (.750)
250	02/07/15	at Loyola Marymount	87-68	250-86 (.744)
275	02/11/16	at San Francisco	114-89	275-96 (.741)

BYU VS. LOYOLA MARYMOUNT

- Overall Series Record: BYU leads 10-4
- BYU Record in Provo: 5-2
- BYU Record at Loyola Marymount: 4-2
- BYU Record at Neutral Sites: 1-0 BYU Record Under Dave Rose: 10-3

Last 10 games vs. Loyola Marymount

Last IV ga	inics vs. Loyola Maryiniou		
1-19-12	Loyola Marymount	68-82	L
1-3-13	Loyola Marymount	92-51	W
3-2-13	at Loyola Marymount	73-70	W
12-28-13	at Loyola Marymount	76-87	L
1-11-14	Loyola Marymount	91-68	W
3-8-14	vs. Loyola Marymount*	85-74	W
1-10-15	Loyola Marymount	85-72	W
2-7-15	at Loyola Marymount	87-68	W
1-21-16	at Loyola Marymount	91-80	W
128-16	Loyola Marymount	87-62	W
*WCC Tou	rnament		

Loyola Marymount's projected starting lineup

No.	Name	Ht.	Pos.	Ppg	Rpg
10	Brandon Brown	5-11	G	15.0	3.2
15	Stefan Jovanovic	6-11	С	11.1	5.3
22	Buay Tuach	6-6	G	10.9	4.5
12	Steven Haney	6-6	F	8.8	3.2
20	Erik Johansson	6-5	G	4.5	0.5

Loyola Marymount's last game

L, 60-72 vs. Saint Mary's, 12/29/16

, 00 / 2 V3. Outrie Mary 5, 12,25,10								
BYU	CATEGORY	LMU						
10-4, 1-0	W-L	7-5, 0-1						
6-4	Last 10	6-4						
4-1	Last 5	3-2						
84.6	PPG	74.4						
72.8	Opp PPG	69.2						
+11.9	Margin	+5.3						
.465	FG%	.463						
.387	FG% Def	.430						
.301	3FG%	.336						
6.6	3FG/Game	6.9						
.301	Opp 3FG%	.321						
.739	FT%	.657						
45.5	RPG	36.6						
37.0	Opp RPG	34.4						
+8.5	Margin	+2.2						
17.9	Assist/Game	17.1						
14.6	TO/Game	13.7						
12.7	Opp TO/Game	15.2						
-1.9	Margin	+1.5						
7.2	Steals/Game	7.3						
4.9	Blocks/Game	3.4						

BY THE NUMBERS

BY THE NUMB	
4	TJ Haws scored 20 points in the season opener against Princeton to become the fourth freshman in team history to score 20-plus in his BYU debut. The other Cougars to achieve the mark are Mike Rose (26 points), Shaw Bradley (23) and Russell Larson (21).
6	The number of double-doubles for Eric Mika. He had 26 points and 18 rebounds against Princeton, 19 points and 11 rebounds against Coastal Carolina, 20 points and 10 rebounds against Saint Louis, 26 points and 10 rebounds against Weber State, 19 points and 12 rebounds against Idaho State and 13 points and 10 rebounds vs. CSU Bakersfield.
6	The number of BYU players who were ranked in the top 100 of their respective recruit- ing classes, including: Yoeli Childs (53rd in 2016), Payton Dastrup (98th in 2014), Nick Emery (45th in 2013), TJ Haws (67th in 2014), Eric Mika (28th in 2013) and L.J. Rose (63rd in 2012).
7	BYU's season high in blocks, set in consecutive home games against Idaho State and CSU Bakersfield. Yoeli Childs had seven of the 14 blocks in the two games.
9	The number of offensive rebounds secured by Eric Mika against Princeton, tying the BYU single-game record. The record was previously set by four other Cougars with Ron Selleaze being the most recent at Colorado State on Feb. 12, 1998.
11	The number of consecutive seasons BYU has won at least 20 games. BYU has also reached the postseason in 11-straight seasons. Both streaks are program records.
13	BYU's 13 steals against Idaho State were a 2016-17 season high and the second-straight game the Cougars had double figure steals (BYU had 11 vs. Illinois).
15	The number of rebounds secured by Yoeli Childs against Coastal Carolina, tied for fifth most by a BYU freshman. He also tied the BYU record for most defensive rebounds by a freshman with 12.
22	The number of consecutive games, dating back to last season, that Nick Emery has hit a 3-pointer. His streak is tied for fourth longest in BYU history.
23	BYU's offensive rebound total against Utah State, tied for the third highest single game total in team history. Yoeli Childs and Braiden Shaw led the way with four apiece.
93	Eric Mika set a BYU single-season record with 93 offensive rebounds during his freshman season in 2013-14. Mika earned All-WCC Freshman Team honors that season before serving a mission for The Church of Jesus Christ of Latter-day Saints in Italy.
97	Nick Emery set a BYU freshman record with 97 3-pointers in 2015-16, also the fourth most all-time in a single season in school history. With 36 career games played, Emery is on track to become the second-fastest to 100 career 3s in BYU history. Chase Fischer made his 100th 3 at BYU in his 34th game as a Cougar.
293	Dave Rose (2005 to present) is second all-time in BYU basketball history with 293 career victories, behind only the great Stan Watts, who coached the Cougars to 371 wins from 1949 to 1972 and was inducted into the Naismith Memorial Basketball Hall of Fame in 1986.
THE BASKETB	ALL HALL OF FAME: HOOPHALL AWARDS
RYLL has two plave	rs named to preseason watch lists THE INSCIDENT RAIL OF FAME

BYU has two players named to preseason watch lists for awards presented by The Basketball Hall of Fame. Nick Emery is a candidate for the Jerry West Award – presented to the nation's top shooting guard – and Eric Mika is a candidate for the Kareem Abdul-Jabbar Award – presented to the nation's top center.



LAST TIME OUT - MIKA AND HAWS HELP BYU ROLL PAST SANTA CLARA 89-59

PROVO, Utah – Eric Mika and TJ Haws helped BYU men's basketball roll past Santa Clara 89-59 Thursday night at the Marriott Center to begin West Coast Conference play.

"I liked the feel of our team tonight," BYU head coach Dave Rose said. "You bring your guys back from a break and wonder what you're going to get. I was really pleased. We put a good first half together and a really good second half. We were patient on offense and made open shots."

Mika led the Cougars with a near double-double consisting of 19 points and nine boards. Haws added 17 points as well as six rebounds and six assists. Steven Beo rounded out the double-digit scoring with 12 while L.J. Rose chipped in across the board with nine points, nine rebounds and four assists.

BYU (10-4, 1-0 WCC) outshot Santa Clara (6-8, 0-1 WCC) 53 percent to 30 percent on the night. Additionally, it led in defensive rebounds 38-26 and points in the paint 34-20.

Mika got the Cougars' first two buckets of the game, helping to open up a 9-3 lead early on. A pair of Bronco 3-pointers, however, brought them back within three, down 12-9.

A pair of Jamal Aytes' buckets around the rim helped propel BYU to an 18-9 advantage, forcing a Santa Clara timeout.

Beo made the first Cougar 3-pointer of the night with eight minutes remaining in the half to extend the lead to 16 at 27-11.

BYU continued to roll from there, as a Yoeli Childs jumper brought the Cougars ahead 39-16.

Poor shooting plagued the Broncos throughout the half as BYU took a 44-26 lead heading into halftime.

After the break, a Haws trey and 3-point play made it a 23-point advantage, 53-30.

Another Haws 3-pointer, followed by one from Beo, extended the lead to 64-36, and a Mika bucket made it a 30-point game at 68-38.

Braiden Shaw made a put-back jumper to extend the score to 79-46 with under five minutes to play.

The Cougars eventually came out on top against Santa Clara 89-69.

QUICK FACTS

University Information Location: Provo, Utah 84602 Elevation: 4,553 feet Enrollment: 33,360 (Daytime) Founded: October 15, 1875 Owned: The Church of Jesus Christ of Latter-day Saints Nickname: Cougars Mascot: Cosmo Colors: Blue and White Arena (capacity): Marriott Center (18,987) Conference: West Coast Conference President: Kevin J Worthen (BYU, 1979) Athletic Director: Tom Holmoe (BYU, 1983) Athletic Website: BYUcougars.com Tickets: (801) 422-BYU1 or (800) 322-BYU1

2016-17 Preview

Lettermen Returning/Lost: 7/7 Newcomers: 7 Returning Redshirts: 1 Starters Returning/Lost: 4/2 Returning Scoring: 42.7% (1,322 of 3,093 pts) Returning Rebounding: 41.1% (623 of 1,514 reb) Returning Assists: 25.2% (154 of 611 ast) Returning Blocks: 60.5% (98 of 162) Returning Minutes: 40.3% (2,980 of 7,400)

2015-16 Review

Overall Record: 26-11 H/A/N Record: 16-2/6-6/4-3 Conference Record/Finish: 13-5 (3rd) 2016 Postseason: (3-1 in the NIT) Semifinals: Valparaiso – L, -94 2015 Final National Ranking: NR/NR

BYU Coaching Staff

Head Coach: Dave Rose Alma Mater (year): Houston (1983) Record at School (years): 293-103 (12th year) Career Division I Record (years): same Basketball Office Fax: (801) 422-5965 Associate Head Coach (Alma Mater, year) Tim LaComb (Utah, 2006) Assistant Head Coach (Alma Mater, year) Terry Nashif (BYU, 2005) Assistant Coach (Alma Mater, year) Quincy Lewis (Wagner, 1993) Dir. of Basketball Operations: Andrew May (BYU, 2010)

BYU History

First Year of Basketball: 1903 All-Time Record: 1774-1063 (.625) Winning Seasons: 89 (last 2015-16) Regular Season Conf. Championships: 29 (last 2010-11) Postseason Appearances (record): 41 (33-42) Total NCAA Appearances (record): 29 (15-32) Last NCAA Appearance: 2015

First Round: L vs. No. 11 seed Ole Miss, 90-94 Total NIT Appearances (Record): 12 (18-10) Last NIT Appearance: 2016 Result: Advanced to the semifinals

Media Relations

Men's Basketball Contact: Kyle Chilton Cell Phone: 801-372-2080 Office Phone: 801-422-4909 Email: kyle_chilton@byu.edu

Media Information

Radio Station: Cougar IMG Sports Network/KSL 102.7 FM and 1160 AM Play-By-Play Announcer: Greg Wrubell Beat Writers: Jeff Call, Deseret News Darnell Dickson, Daily Herald Jay Drew, Salt Lake Tribune

	vs. Utah State	L.J. Rose	Nick Emery	
	vs. USC	L.J. Rose	Nick Emery	
	Weber State	L.J. Rose	Nick Emery	
987)	Colorado	L.J. Rose	Nick Emery	
	vs. Illinois	L.J. Rose	Nick Emery	
79)	Idaho State	L.J. Rose	Nick Emery	
1983)	CSU Bakersfield	L.J. Rose	Nick Emery	
1,505)	Santa Clara	L.J. Rose	Nick Emery	
2-BYU1	at Loyola Marymount			
2-8101	at Saint Mary's			
	Pacific			
	San Francisco			
	at San Diego			
	Pepperdine			
	at Pacific			
	at Santa Clara			
,093 pts)	Loyola Marymount			
f 1,514 reb)	Gonzaga			
ast)	Portland			
	at Pepperdine			
7,400)	at San Francisco			
,400)	San Diego			
	Saint Mary's			

2016-17 BYU STARTING LINEUPS

Opponent

Princeton

Coppin State

Coastal Carolina

vs. Saint Louis

vs. Valparaiso

Utah Vallev

at Portland

at Gonzaga

(1)

L.J. Rose

L.J. Rose

L.J. Rose

L.J. Rose

L.J. Rose

L.J. Rose

(2)

Nick Emery

Nick Emery

Nick Emery

Nick Emerv

Nick Emery

Nick Emerv

(3)

TJ Haws

(4)

Kyle Davis

Kyle Davis

Kyle Davis

Kyle Davis

Kyle Davis

Kyle Davis

Yoeli Childs

Won-Loss Records (1) (2) (3) (4) L.J. Rose Nick Emery 4-2 TJ Haws Kyle Davis Nick Emery Yoeli Childs 6-2 L.J. Rose TJ Haws GAMES PLAYED (RECORD) GAMES STARTED (RECORD) 2016-17 Career 2016-17 71 (50-21) Corbin Kaufusi 1 (1-0) Kyle Davis 6 (4-2) Eric Mika Corbin Kaufusi 14 (10-4) 47 (31-16) Kyle Davis 10 (6-4) 47 (31-16) Nick Emery 14 (10-4) Jamal Aytes 14 (10-4) 36 (27-9) Eric Mika 14 (10-4) ITI Haws 14 (10-4) Braiden Shaw 12 (8-4) 31 (25-6) Davin Guinn 14 (10-4) 23 (18-5) L.J. Rose 14 (10-4) Yoeli Childs 14 (10-4) 14 (10-4) Yoeli Child 8 (6-2) TJ Haws 14 (10-4) 14 (10-4) L.J. Rose 14 (10-4) 14 (10-4) Colby Leifson 12 (9-3) 12 (9-3) Steven Beo 11 (8-3) 11 (8-3) Payton Dastrup 9 (6-3) 9 (6-3) Zach Frampton 7 (6-1) 7 (6-1) Elijah Bryant 5 (4-1) 5 (4-1)

Streak	2016-17	Overall
Current won/loss streak	3 wins	same
At home	5 wins	same
On the road	_	3 wins
On a neutral floor	2 losses	same
At home vs. Nonconference	4 wins	same
At home vs. WCC	1 win	same
On the road vs. Nonconference	-	3 losses
On the road vs. WCC	_	3 wins
On a neutral floor vs. Nonconference	2 losses	same
On a neutral floor vs. WCC	_	1 loss
At regular season tournament	1 loss	same
At WCC Tournament	_	1 loss
NCAA Tournament	-	3 losses
At NIT	-	1 loss
Games with a 3-point make	14 games	98 games
Vs. In-state teams	2 wins	same
At home vs. in-state teams	1 win	same
On the road vs. in-state teams	_	1 loss
On a neutral floor vs. in-state teams	4 wins	same

Rose vs. the state

	LEADS AND DEFICIT	S, BYU'S BIGGEST
Н	alftime lead	20 (47-27 vs. CSUB, 12/22/16)
H	alftime lead lost in defeat	2 (46-44 vs. Valparaiso, 11/23/16)
H	alftime deficit	7 (32-39 vs. USC, 12/3/16)
H	alftime deficit erased in victory	_
0	verall lead	42 (96-54 vs. Coppin State, 11/17/16)
— M	largin of victory	37 (96-54 vs. Coppin State, 11/17/16)
— M	largin of defeat	13 (101-114 vs. Utah Valley, 11/26/16)
-Le	ead lost in defeat	12 (21-9 vs. Valparaiso, 11/23/16)
-0	verall deficit	16 (88-104 vs. Utah Valley, 11/26/16)
	oficit overcome in victory	5 (5-10 vs. Princeton, 11/14/16)
<u> </u>	eficit overcome in victory	5 (0-5 vs. Utah State, 11/30/16)

most wins. This season, BYU fell 114-101 to Utah Valley at home on Nov. 26, defeated Utah State 77-63 at Vivint Smart Home Arena and won at home against Weber State 77-66.

				-				
Opponent	W	L	Opponent	W	L	Opponent	W	L
Utah	12	6	Weber State	12	0	Utah Valley	1	1
Utah State	8	3	Southern Utah	3	0			

BYU basketball coach Dave Rose has compiled a record of 36-10 vs. in-state opponents since taking over in

2005-06. He has the best winning percentage (.783) of any coach vs. in-state teams during that time and the

(5)

Eric Mika

Eric Mika Eric Mika

Eric Mika

Eric Mika

Eric Mika

(5)

Eric Mika

Eric Mika

Career

43 (30-13)

36 (26-10)

46 (32-14)

43 (27-16)

14 (10-4)

14 (10-4)

8 (6-2)

AWARDS CANDIDATES

Nick Emery

- Has hit a 3-pointer in 23-straight games dating back to last season
- Tied his career-high with 37 points against Utah Valley
- Has scored in double figures in 10 of 14 games this season
- Leads BYU with 34 3-point field goals
- Candidate for the Jerry West Award
 Preseason All-WCC
- All-WCC Second Team and All-WCC Freshman Team in 2015-16

Eric Mika

- Candidate for the Kareem Abdul-Jabbar Award
- Preseason All-WCC
- Scored a career-high 29 points vs. USC
- Scored 26 points and had a career-best 18 rebounds in BYU's opener against Princeton
- Tied the BYU single-game record with 9 offensive boards against Princeton
- Has six double-doubles and seven 20-point games
- Has seven games with multiple blocks, include four blocks
- against Utah State and six games with 3-plus blocks
- Has shot 50.0 percent or better in 9 of 14 games
- Nov. 21 and Dec. 12 WCC Player of the Week
- Named to the WCC All-Freshman Team in 2013-14
- Received Silver Honors on the WCC Commissioner's Honor Roll

NOTES AND STORYLINES

Dave Rose

BYU head coach Dave Rose has led the Cougars to one of the most successful eras in program history since taking over in 2005. His career record of 293-103 ranks him second in BYU history in total victories and first in winning percentage (.740). Rose has been named conference coach of the year three times, led the Cougars to four conference titles, eight NCAA tournament appearances, three NIT appearances, eight 25-win seasons and 11 20-win seasons. In 2010, he led BYU to its first NCAA tournament victory in 17 years and the Cougars won at least one postseason game in the next three seasons.

BYU and the Postseason

Under Dave Rose, BYU has reached the postseason in 11-straight seasons, a school record. The previous record was six-straight seasons (1989-90 to 1994-95). During that time the Cougars have earned eight bids to the NCAA tournament and three to the NIT. The Cougars' eight NCAA tournament bids in the last 11 years are more than 217 NCAA Division I schools have since beginning their programs.

Rose among the nation's best

Dave Rose is 10th in career winning percentage among active NCAA Division I head coaches (as of 12/29/16).

Rk	Coach	Yrs.	W	L	Pct.	Rk	Coach	Yrs.	W	L	Pct.
1	Mark Few, Gonzaga	18	479	111	.8119	9	Rick Pitino, Louisville	32	756	264	.7412
2	Roy Williams, UNC	29	795	211	.7903	10	Dave Rose, BYU	12	293	103	.7399
3	John Calipari, Kentucky	25	631	187	.7714	11	Jamie Dixon, Pittsburgh	14	339	125	.7306
4	Mike Krzyzewski, Duke	42	1055	322	.7662	12	Bruce Pearl, Auburn	22	498	188	.7259
5	Bill Self, Kansas	24	603	189	.7614	13	Tim Cluess, Iona	11	246	93	.7257
6	Steve Prohm, Iowa State	11	135	44	.7542	14	Jim Boeheim, Syracuse	41	892	347	.7199
7	Thad Matta, Ohio State	17	432	142	.7526	15	Greg Marshall, Wichita State	19	435	171	.7178
8	Sean Miller, Arizona	13	319	110	.7436						

Keeping up with the Cougars

BYU basketball has consistently ranked among the top offensive teams in the country since 2009. Since 2009, BYU is the only team in the country to be ranked among the top-15 in scoring each year. During that span, the Cougars finished second (2009-10, 2014-15), third (2013-14), seventh (2010-11), 12th (2012-13) and 13th (2011-12). In 2015-16, BYU averaged 83.6 points per game, 9th in the country. The Cougars are averaging 84.6 points per game in 2016-17, 26th in the nation.

Missions

Nine of BYU's players and four members of the coaching staff have served missions for The Church of Jesus Christ of Latter-day Saints. See the list below:

Players	Coaches
Payton Dastrup: Panama	Dave Rose: England
Kyle Davis: Detroit	Tim LaComb: Boston
Nick Emery: Germany	Andrew May: Washington, D.C.
Zach Frampton: Chile	Terry Nashif: Columbia, South Carolina
Davin Guinn: Mexico	
TJ Haws: France	
Corbin Kaufusi: South Korea	
Eric Mika: Italy	
Braiden Shaw: Sacramento, California	
L	1

From the gridiron to the hardwood

Junior forward Corbin Kaufusi is following in the footsteps of his brother Bronson this season as he is playing on the BYU football and basketball teams. Kaufusi played defensive end for Kalani Sitake in the fall and switched back to playing center for Dave Rose just in time for West Coast Conference play. He made his debut against Santa Clara, playing four minutes. In his football debut against Arizona, Kaufusi had four solo tackles and one sack. He finished the regular season with 13 games played, four stars, 31 tackles, 2.5 sacks, 2 blocked kicks and 1 pass breakup. In two years with the basketball team, Kaufusi has played in 71 games and made 36 starts.

Record-breaking brothers

Sophomore guard Nick Emery and freshman guard TJ Haws both have brothers who played for Dave Rose and set records during their BYU careers. Emery's brother Jackson played at BYU from 2005-06, 2008-11, and became BYU's record holder for steals in a season (101 in 2010-11) and career (249). Haws' older brother Tyler played from 2009-10, 12-15 and finished his career as BYU's all-time leading scorer with 2,720 career points.

Together again

Four members of the 2016-17 BYU basketball team – Nick Emery, TJ Haws, Eric Mika and Zach Frampton – and assistant coach Quincy Lewis are being reunited in 2016-17. Prior to coming to BYU, Lewis was the head coach at Lone Peak High School and in 2012-13, he had Emery, Haws, Mika and Frampton on his team. That season the Knights finished 26-1, won the Utah 5A state title and the MaxPreps.com National Championship. Emery, Haws and Mika were all named first-team all-state while Emery was named Mr. Basketball by the Deseret News and the Utah Gatorade Player of the Year.

BYU'S RECORD WHEN ... Venue 16-17 H A N Under Rose Overall 10-4 8-1 0-0 2-3 293-103 8-1 168-18 Home 0-0 Away 82-52 2-3 43-33 Neutra Ν Lead at the half/end of game. 16-17 Н Α Under Rose 8-0 0-0 2-1 242-29 BYU leads at the half 10-1 Opponent leads at the half 0-3 0-1 0-0 0-2 42-68 Score tied at the half 0-0 0-0 0-0 0-0 9-6 BYU leads w/5 min left 10-0 8-0 0-0 2-0 276-9 0-1 0-0 0-3 Opponent leads w/5 min left 0-4 14-92 Score tied w/5 min left 0-0 0-0 0-0 0-0 3-2 BYU leads w/1 min left 10-0 8-0 0-0 2-0 287-2 0-4 0-1 0-0 0-3 3-95 Opponent leads w/1 min left Score tied w/1 min left 0-0 0-0 0-0 0-0 3-6 8-8 0-0 0-0 0-0 Game goes into overtime 0-0 BYU scores 16-17 Η Α Ν Under Rose 100-plus points 0-1 0-1 0-0 0-0 16-2 90-99 points 2-0 1-0 0-0 1-0 59-3 80-89 points 99-18 5-0 5-2 0-0 0-2 70-79 points 3-1 2-0 0-0 1-1 93-32 0-0 0-0 0-0 0-0 22-42 60-69 points 0-0 0-0 0-0 0-0 60 or less points 4-6 16-17 Opponent scores Н А Ν Inder Rose 100-plus points 0-1 0-1 0-0 0-0 2-4 90-99 points 0-2 0-0 0-0 0-2 4-13 80-89 points 0-0 0-0 0-0 0-0 21-37 70-79 points 3-1 3-0 0-0 0-1 67-40 60-69 points 4-0 2-0 0-0 2-0 120-9 50-59 points 3-0 3-0 0-0 0-0 58-0 50 or less points 0-0 0-0 0-0 0-0 21-0 BYU double figure scorers 16-17 Η Ν Under Rose Α One player in double figures 0-0 0-0 0-0 0-0 1-4 Two players in double figures 1-0 1-0 0-0 0-0 33-21 Three players in double figures 4-2 3-1 0-0 1-1 99-49 Four players in double figures 5-2 4-0 0-0 1-2 104-24 0-0 0-0 0-0 43-5 Five players in double figures 0-0 0-0 0-0 0-0 0-0 12-0 Six players in double figures Seven players in double figures 0-0 0-0 0-0 0-0 1-0 16-17 Н Ν Under Rose Shooting, rebounding and TOs А BYU shoots 50% or better 5-0 4-0 0-0 1-0 131-10 0-1 Opponent shoots 50% or better 0-1 0-0 0-0 16-34 BYU outshoots opponent 9-0 8-0 0-0 1-0 237-19 1-4 0-1 0-0 1-3 55-82 Opponent outshoots BYU Teams shoot equal FG% 0-0 0-0 0-0 0-0 1-2 BYU outrebounds opponent 9-1 7-0 0-0 2-1 225-29 Opponent outrebounds BYU 0-3 0-1 0-0 0-2 54-67 BYU, opponent tie in rebounds 1-0 1-0 0-0 0-0 13-7 BYU has a positive TO margin 2-2 1-1 1-1 183-42 0-0 BYU has a negative TO margin 6-1 6-0 0-0 0-1 80-48 BYU, opponent tie in TOs 2-1 1-0 0-0 1-1 29-13 Wins, losses and rest 16-17 Η Ν Under Rose Α 6-3 Coming off a win 5-0 0-0 1-3 209-83 Coming off a loss 4-1 3-1 0-0 1-0 84-20 Two-plus days between games 7-3 6-1 0-0 1-2 233-76 One day between games 3-1 2-0 0-0 47-13 1-1 Playing the next day 0-0 0-0 0-0 0-0 13-14 Days 16-17 Н Ν Α Under Rose Monday 1-0 0-0 9-4 2-0 1-0 Tuesday 1 - 01-0 0-0 0-0 39-10 Wednesday 1-1 0-0 0-0 1-1 55-16 4-0 4-0 0-0 0-0 44-21 Thursday Friday 0-0 0-0 0-0 0-0 29-7 Saturday 2-3 2-1 0-0 0-2 117-45

BYU'S RECORD W				N	
On television	16-17	H	A	N	Under Ros
All games on TV	9-3	8-0	0-0	1-3	255-96
On BYUtv	7-0	5-0	0-0	1-0	95-8
On ESPN	0-0	0-0	0-0	0-0	2-4
On ESPN2	2-1	2-0	0-0	0-1	16-21
On ESPNU	0-1	0-0	0-0	0-1	24-9
On ESPNEWS	0-0	0-0	0-0	0-0	1-0
On TWC/ROOT Sports	0-0	0-0	0-0	0-0	8-7
On truTV	0-0	0-0	0-0	0-0	1-4
On CBS	0-0	0-0	0-0	0-0	4-5
On Pac-12 Network	0-0	0-0	0-0	0-0	0-4
On Big Ten Network	0-1	0-0	0-0	0-1	0-2
Top 25	16-17	H	A	N	Under Ros
vs. a top 25 opponent	0-0	0-0	0-0	0-0	12-27
vs. a top 25 upponent	0-0	0-0	0-0	0-0	57-16
as a top 25 team					
Months	16-17	H	A	N	Under Ros
November	5-2	3-1	0-0	2-1	58-16
December	5-2	5-0	0-0	0-2	67-25
January	0-0	0-0	0-0	0-0	68-24
February	0-0	0-0	0-0	0-0	63-15
March	0-0	0-0	0-0	0-0	37-22
April	0-0	0-0	0-0	0-0	0-1
Margin of victory/defeat	16-17	Н	Α	Ν	Under Ros
1-4 points	0-2	0-0	0-0	0-2	31-29
5-9 points	2-1	2-0	0-0	0-1	50-30
10-15 points	3-1	2-1	0-0	1-0	77-26
16-19 points	1-0	1-0	0-0	0-0	33-13
20-29 points	0-0	0-0	0-0	0-0	55-5
	3-0	2-0	0-0	1-0	30-0
30-39 points		0-0		-	
40-49 points	0-0		0-0	0-0	9-0
50 + points	0-0	0-0	0-0	0-0	6-0
BYU points per possession	16-17	H	A	N	Under Ros
>1.4	0-0	0-0	0-0	0-0	6-0
1.3-1.399	0-0	0-0	0-0	0-0	23-0
1.2-1.299	1-0	1-0	0-0	0-0	73-0
1.1-1.199	2-0	1-0	0-0	1-0	78-11
1.0-1.099	7-4	6-1	0-0	1-3	86-42
0.9-0.999	0-0	0-0	0-0	0-0	24-33
0.8-0.899	0-0	0-0	0-0	0-0	3-16
<0.8	0-0	0-0	0-0	0-0	0-1
Opp points per possession	16-17	H	A	N	Under Ros
>1.4	0-0	0-0	0-0	0-0	0-0
1.3-1.399	0-0	0-0	0-0	0-0	0-2
1.2-1.299	0-0	0-0	0-0	0-0	3-18
1.1-1.199	0-0	0-0	0-0	0-0	13-43
1.0-1.099	0-1	0-0	0-0	0-1	63-33
0.9-0.999	4-0	4-0	0-0	0-0	94-6
0.8-0.899	3-0	2-0	0-0	1-0	64-1
<0.8	3-0	2-0	0-0	1-0	56-0
DUNKS					
		010 1	7		Carroor
0 1: 1/ (:	2	016-17	/		Career
Corbin Kaufusi		0			34
Eric Mika		16			39
Kyle Davis		3			16
Nick Emery		1			2
Yoeli Childs		18			18
Braiden Shaw		2			2
BYU		40			-
010	-				
Opponents		24			

BYU'S RECORD WHEN/MISCELLANEOUS STATS

LATE GAME	FREE THROWS,	5:00-2:00
Player	Season	Career
Eric Mika	16-22 (.727)	25-36 (.694)
Corbin Kaufusi	0-0 (.000)	7-16 (.438)
Braiden Shaw	0-0 (.000)	2-4 (.500)
Kyle Davis	2-2 (1.000)	9-14 (.643)
Nick Emery	6-6 (1.000)	17-19 (.895)
Davin Guinn	2-2 (1.000)	5-8 (.625)
TJ Haws	5-6 (.833)	5-6 (.833)
Yoeli Childs	0-2 (.000)	0-2 (.000)
Totals	31-40 (.775)	
Under Rose	733-1005 (.729)	
LATE GAME	FREE THROWS,	2:00-0:00
Player	Season	Career
Eric Mika	4-6 (.667)	6-9 (.667)
Corbin Kaufusi	0-0 (.000)	3-5 (.600)
Braiden Shaw	0-2 (.000)	1-5 (.200)
Nick Emery	8-9 (.889)	29-33 (.879)
Kyle Davis	2-4 (.500)	7-11 (.636)
Jamal Aytes	0-0 (.000)	3-4 (.750)
Davin Guinn	1-2 (.500)	3-4 (.750)
L.J. Rose	8-10 (.800)	8-10 (.800)
Elijah Bryant	1-2 (.500)	1-2 (.500)
TJ Haws	4-6 (.667)	4-6 (.667)
Yoeli Childs	2-4 (.500)	2-4 (.500)
Steven Beo	1-4 (.250)	1-4 (.250)
Totals	31-49 (.633)	
Under Rose	965-1293 (.746)	

2016-17 SCOR	ING BY H	IALF (B	YU-OPPO	ONENT)								
Opponent	1st half	Margin	FG %	2nd half	Margin	FG %	0T	Margin	FG %	Final	Margin	FG %
Princeton	44-35	+9	46.4-36.1	38-38	0	34.4-38.9	_		_	82-73	+9	40.0-37.5
Coppin State	48-32	+16	48.5-30.2	48-27	+21	56.3-21.1	_	-	_	96-59	+37	52.3-25.9
Coastal Carolina	40-25	+15	45.7-26.3	41-40	+1	50.0-42.1	_	-	_	81-65	+16	47.8-34.2
vs. Saint Louis	40-33	+7	46.4-33.3	52 -29	+23	54.1-36.7	-	-	_	92-62	+ 30	50.8-34.8
vs. Valparaiso	46-44	+2	42.9-45.5	43-48	-5	44.0-41.9	-	-	_	89-92	-3	43.3-43.8
Utah Valley	52 -54	-2	52.8-52.9	49-60	-11	42.9-52.9	-	-	-	101 -114	-13	47.4-52.9
vs. Utah State	37-31	+6	38.6-43.8	40-32	+8	29.6-38.7	-	-	-	77-63	+14	35.2-41.3
vs. USC	32-39	-7	36.1-38.5	52-52	0	51.5-55.6	-	-	-	84-91	-7	43.5-45.5
Weber State	37-28	+9	48.4-39.3	40-38	+2	46.4-46.4	-	-	-	77-66	+11	47.5-42.9
Colorado	40-38	+2	48.5-45.5	39-33	+6	40.0-31.0	-	-	-	79-71	+8	44.8-38.7
vs. Illinois	37-43	-6	43.3-52.9	36-32	+4	41.9-40.0	-	-	-	73-75	-2	42.6-46.9
Idaho State	39-31	+8	40.6-35.7	45-27	+18	65.4 -32.4	-	-	-	84-58	+26	51.7-33.9
CSU Bakersfield	47-27	+20	58.6-27.0	34-44	+10	45.0-47.6	-	-	-	81-71	+10	53.1-38.0
Santa Clara	44-26	+18	53.3-28.1	45-33	+12	53.3-32.4	-	-	-	89-59	+ 30	53.3 -30.4
at Loyola Marymount												
at Saint Mary's Pacific												
San Francisco												
at San Diego												
Pepperdine												
at Pacific												
at Santa Clara												
Loyola Marymount												
Gonzaga												
Portland												
at Pepperdine												
at San Francisco												
San Diego												
Saint Mary's												
at Portland												
at Gonzaga												
Totals	41.6-34.7	+6.9	46.1-37.9	43.0-38.1	+4.9	46.9-39.6	-	-	-	84.6-72.8	+11.9	46.5-38.7
* Superlatives in bold												
2016-17 Offensive Trends (BYU-Opponent)												
Opponent	Points/	/Paint	Points	Off TO		nce Points	Fastbrea			Points	Big Run	Big Lead
Opponent Princeton	Points/ 32	/Paint 30	Points 13	0ff T0 8	22	12	4	0	10	30	10-0/5-0	11/5
Opponent Princeton Coppin State	Points/ 32 46	/Paint 30 24	Points 13 16	0ff T0 8 15	22 15	12 7	4 17	0 4	10 45	30 29	10-0/5-0 12-0/5-0	11/5 42/-
Opponent Princeton Coppin State Coastal Carolina	Points/ 32 46 40	/Paint 30 24 32	Points 13 16 8	0ff T0 8 15 13	22 15 5	12 7 13	4 17 6	0 4 2	10 45 23	30 29 27	10-0/5-0 12-0/5-0 6-0/8-0	11/5 42 /- 24/-
Opponent Princeton Coppin State Coastal Carolina vs. Saint Louis	Points/ 32 46 40 58	/Paint 30 24 32 32	Points 13 16 8 18	0ff T0 8 15 13 17	22 15 5 15	12 7 13 15	4 17 6 4	0 4 2 2	10 45 23 27	30 29 27 15	10-0/5-0 12-0/5-0 6-0/8-0 16-0 /10-0	11/5 42 /- 24/- 30/-
Opponent Princeton Coppin State Coastal Carolina vs. Saint Louis vs. Valparaiso	Points/ 32 46 40 58 26	/Paint 30 24 32 32 32 34	Points 13 16 8 18 11	0ff T0 8 15 13 17 22	22 15 5 15 12	12 7 13 15 13	4 17 6 4 4	0 4 2 2 6	10 45 23 27 32	30 29 27 15 6	10-0/5-0 12-0/5-0 6-0/8-0 16-0 /10-0 8-0/7-0	11/5 42 /- 24/- 30/- 12/8
Opponent Princeton Coppin State Coastal Carolina vs. Saint Louis vs. Valparaiso Utah Valley	Points/ 32 46 40 58 26 58	/Paint 30 24 32 32 32 34 36	Points 13 16 8 18 11 22	0ff T0 8 15 13 17 22 19	22 15 5 15 12 16	12 7 13 15 13 10	4 17 6 4 4 11	0 4 2 2 6 12	10 45 23 27 32 18	30 29 27 15 6 35	10-0/5-0 12-0/5-0 6-0/8-0 16-0 /10-0 8-0/7-0 9-0/15-0	11/5 42 /- 24/- 30/- 12/8 5/16
Opponent Princeton Coppin State Coastal Carolina vs. Saint Louis vs. Valparaiso Utah Valley vs. Utah State	Points/ 32 46 40 58 26 58 36	/Paint 30 24 32 32 32 34 36 32	Points 13 16 8 18 11 22 15	0ff T0 8 15 13 17 22 19 14	22 15 5 15 12 16 20	12 7 13 15 13 10 10	4 17 6 4 4 11 7	0 4 2 6 12 3	10 45 23 27 32 18 14	30 29 27 15 6 35 15	10-0/5-0 12-0/5-0 6-0/8-0 16-0 /10-0 8-0/7-0 9-0/15-0 8-0/9-0	11/5 42 /- 24/- 30/- 12/8 5/16 14/5
Opponent Princeton Coppin State Coastal Carolina vs. Valparaiso Utah Valley vs. Utah State vs. USA State vs. USC	Points, 32 46 40 58 26 58 36 36 48	/Paint 30 24 32 32 34 36 32 42	Points 13 16 8 18 11 22 15 12	0ff T0 8 15 13 17 22 19 14 19	22 15 5 15 12 16 20 15	12 7 13 15 13 10 10 10 12	4 17 6 4 4 11 7 6	0 4 2 2 6 12 3 12	10 45 23 27 32 18 14 14	30 29 27 15 6 35 15 20	10-0/5-0 12-0/5-0 6-0/8-0 16-0 /10-0 8-0/7-0 9-0/15-0 8-0/9-0 12-0/10-0	11/5 42 /- 24/- 30/- 12/8 5/16 14/5 10/16
Opponent Princeton Coppin State Coastal Carolina vs. Valparaiso Utah Valley vs. Utah State vs. USC Weber State	Points, 32 46 40 58 26 58 36 48 48 44	/Paint 30 24 32 32 34 36 32 42 28	Points 13 16 8 18 11 22 15 12 20	Off TO 8 15 13 17 22 19 14 19 15	22 15 5 15 12 16 20 15 17	12 7 13 15 13 10 10 10 12 10	4 17 6 4 11 7 6 4 4	0 4 2 6 12 3 12 8	10 45 23 27 32 18 14 14 14 15	30 29 27 15 6 35 15 20 11	10-0/5-0 12-0/5-0 6-0/8-0 16-0 /10-0 8-0/7-0 9-0/15-0 8-0/9-0 12-0/10-0 7-0/10-0	11/5 42/- 24/- 30/- 12/8 5/16 14/5 10/16 13/1
Opponent Princeton Coppin State Coastal Carolina vs. Valparaiso Utah Valley vs. Utah State vs. USA State vs. USC	Points, 32 46 40 58 26 58 36 36 48	/Paint 30 24 32 32 34 36 32 42	Points 13 16 8 18 11 22 15 12	0ff T0 8 15 13 17 22 19 14 19	22 15 5 15 12 16 20 15	12 7 13 15 13 10 10 10 12	4 17 6 4 4 11 7 6	0 4 2 2 6 12 3 12	10 45 23 27 32 18 14 14	30 29 27 15 6 35 15 20	10-0/5-0 12-0/5-0 6-0/8-0 16-0 /10-0 8-0/7-0 9-0/15-0 8-0/9-0 12-0/10-0	11/5 42 /- 24/- 30/- 12/8 5/16 14/5 10/16
Opponent Princeton Coppin State Coastal Carolina vs. Saint Louis vs. Valparaiso Utah Valley vs. Utah State vs. USC Weber State Colorado	Points, 32 46 40 58 26 58 36 48 48 44 28	/Paint 30 24 32 32 34 36 32 42 28 24	Points 13 16 8 11 22 15 12 20 10	Off TO 8 15 13 17 22 19 14 19 15 19 19 19 19 19 19 19 19	22 15 5 15 12 16 20 15 17 14	12 7 13 15 13 10 10 12 10 9	4 17 6 4 11 7 6 4 0	0 4 2 6 12 3 12 8 4	10 45 23 27 32 18 14 14 14 15 8	30 29 27 15 6 35 15 20 11 16	10-0/5-0 12-0/5-0 6-0/8-0 16-0 /10-0 8-0/7-0 9-0/15-0 8-0/9-0 12-0/10-0 7-0/10-0 8-0/10-0	11/5 42/ 24/ 30/ 12/8 5/16 14/5 10/16 13/1 10/3
Opponent Princeton Copsin State Coastal Carolina vs. Saint Louis vs. Valparaiso Utah Valley vs. Utah State vs. USC Weber State Colorado vs. Illinois	Points, 32 46 40 58 26 58 36 48 48 44 28 42	/Paint 30 24 32 34 36 32 42 28 24 36	Points 13 16 8 18 11 22 15 15 12 20 10 14 16 9	Off TO 8 15 13 17 22 19 14 19 15 19 22 19 14 19 22 19 14 19 21	22 15 5 12 16 20 15 17 14 7	12 7 13 15 13 10 10 12 10 12 10 12 10 12 10 9 16	4 17 6 4 11 7 6 4 0 14	0 4 2 6 12 3 12 8 4 4	10 45 23 27 32 18 14 14 15 8 9 17 9	30 29 27 15 6 35 15 20 11 16 28	10-0/5-0 12-0/5-0 6-0/8-0 16-0 /10-0 8-0/7-0 9-0/15-0 8-0/9-0 12-0/10-0 7-0/10-0 8-0/10-0 11-0/8-0	11/5 42 /- 24/- 30/- 12/8 5/16 14/5 10/16 13/1 10/3 1/16
Opponent Princeton Coppin State Coastal Carolina vs. Saint Louis vs. Valparaiso Utah Valley vs. Utah State vs. USC Weber State Colorado vs. Illinois Idaho State	Points, 32 46 40 58 26 58 36 48 44 28 44 28 42 34	30 32 32 32 34 36 32 42 28 24 36 14	Points 13 16 8 18 11 22 15 15 12 20 10 14 16	Off TO 8 15 13 17 22 19 14 19 15 19 21 9	22 15 5 15 12 16 20 15 17 14 7 11	12 7 13 15 13 10 10 10 10 12 10 12 10 12 10 12 10 5	4 17 6 4 11 7 6 4 0 14 6	0 4 2 6 12 3 12 8 4 4 4	10 45 23 27 32 18 14 15 8 9 17	30 29 27 15 6 35 15 20 11 16 28 14	10-0/5-0 12-0/5-0 6-0/8-0 16-0 /10-0 8-0/7-0 9-0/15-0 8-0/9-0 12-0/10-0 7-0/10-0 8-0/10-0 11-0/8-0 11-0/6-0	11/5 42 /- 24/- 30/- 12/8 5/16 14/5 10/16 13/1 10/3 1/16 28/-
Opponent Princeton Coppin State Coastal Carolina vs. Saint Louis vs. Valparaiso Utah Valley vs. Utah State vs. USC Weber State Colorado vs. Illinois Idaho State CSU Bakersfield	Points, 32 46 40 58 26 58 36 48 44 28 42 34 28	30 30 24 32 34 36 32 42 28 24 36 14 36	Points 13 16 8 18 11 22 15 15 12 20 10 14 16 9	Off TO 8 15 13 17 22 19 14 19 15 19 21 9 17	22 15 5 15 12 16 20 15 17 14 7 11 8	12 7 13 15 13 10 10 10 10 12 10 12 10 12 10 12 10 9 16 5 10	4 17 6 4 11 7 6 4 0 14 6 13	0 4 2 6 12 3 12 8 4 4 4 4 12	10 45 23 27 32 18 14 14 15 8 9 17 9	30 29 27 15 6 35 15 20 11 16 28 14 32	10-0/5-0 12-0/5-0 6-0/8-0 16-0 /10-0 8-0/7-0 9-0/15-0 8-0/9-0 12-0/10-0 7-0/10-0 8-0/10-0 11-0/8-0 11-0/6-0 10-0/7-0	11/5 42/- 24/- 30/- 12/8 5/16 14/5 10/16 13/1 10/3 1/16 28/- 23/-
Opponent Princeton Coppin State Coastal Carolina vs. Saint Louis vs. Valparaiso Utah Valley vs. Utah State vs. USC Weber State Colorado vs. Illinois Idaho State CSU Bakersfield Santa Clara	Points, 32 46 40 58 26 58 36 48 44 28 42 34 28	30 30 24 32 34 36 32 42 28 24 36 14 36	Points 13 16 8 18 11 22 15 15 12 20 10 14 16 9	Off TO 8 15 13 17 22 19 14 19 15 19 21 9 17	22 15 5 15 12 16 20 15 17 14 7 11 8	12 7 13 15 13 10 10 10 10 12 10 12 10 12 10 12 10 9 16 5 10	4 17 6 4 11 7 6 4 0 14 6 13	0 4 2 6 12 3 12 8 4 4 4 4 12	10 45 23 27 32 18 14 14 15 8 9 17 9	30 29 27 15 6 35 15 20 11 16 28 14 32	10-0/5-0 12-0/5-0 6-0/8-0 16-0 /10-0 8-0/7-0 9-0/15-0 8-0/9-0 12-0/10-0 7-0/10-0 8-0/10-0 11-0/8-0 11-0/6-0 10-0/7-0	11/5 42/- 24/- 30/- 12/8 5/16 14/5 10/16 13/1 10/3 1/16 28/- 23/-
Opponent Princeton Coppin State Coastal Carolina vs. Saint Louis vs. Valparaiso Utah Valley vs. Utah State vs. USC Weber State Colorado vs. Illinois Idaho State CSU Bakersfield Santa Clara at Loyola Marymount at Saint Mary's Pacific	Points, 32 46 40 58 26 58 36 48 44 28 42 34 28	30 30 24 32 34 36 32 42 28 24 36 14 36	Points 13 16 8 18 11 22 15 15 12 20 10 14 16 9	Off TO 8 15 13 17 22 19 14 19 15 19 21 9 17	22 15 5 15 12 16 20 15 17 14 7 11 8	12 7 13 15 13 10 10 10 10 12 10 12 10 12 10 12 10 9 16 5 10	4 17 6 4 11 7 6 4 0 14 6 13	0 4 2 6 12 3 12 8 4 4 4 4 12	10 45 23 27 32 18 14 14 15 8 9 17 9	30 29 27 15 6 35 15 20 11 16 28 14 32	10-0/5-0 12-0/5-0 6-0/8-0 16-0 /10-0 8-0/7-0 9-0/15-0 8-0/9-0 12-0/10-0 7-0/10-0 8-0/10-0 11-0/8-0 11-0/6-0 10-0/7-0	11/5 42/- 24/- 30/- 12/8 5/16 14/5 10/16 13/1 10/3 1/16 28/- 23/-
Opponent Princeton Coppin State Coastal Carolina vs. Saint Louis vs. Valparaiso Utah Valley vs. Utah State vs. USC Weber State Colorado vs. Illinois Idaho State CSU Bakersfield Santa Clara at Loyola Marymount at Saint Mary's Pacific San Francisco	Points, 32 46 40 58 26 58 36 48 44 28 42 34 28	30 30 24 32 34 36 32 42 28 24 36 14 36	Points 13 16 8 18 11 22 15 15 12 20 10 14 16 9	Off TO 8 15 13 17 22 19 14 19 15 19 21 9 17	22 15 5 15 12 16 20 15 17 14 7 11 8	12 7 13 15 13 10 10 10 10 12 10 12 10 12 10 12 10 9 16 5 10	4 17 6 4 11 7 6 4 0 14 6 13	0 4 2 6 12 3 12 8 4 4 4 4 12	10 45 23 27 32 18 14 14 15 8 9 17 9	30 29 27 15 6 35 15 20 11 16 28 14 32	10-0/5-0 12-0/5-0 6-0/8-0 16-0 /10-0 8-0/7-0 9-0/15-0 8-0/9-0 12-0/10-0 7-0/10-0 8-0/10-0 11-0/8-0 11-0/6-0 10-0/7-0	11/5 42/- 24/- 30/- 12/8 5/16 14/5 10/16 13/1 10/3 1/16 28/- 23/-
Opponent Princeton Coppin State Coastal Carolina vs. Saint Louis vs. Valparaiso Utah Valley vs. Utah State vs. USC Weber State Colorado vs. Illinois Idaho State CSU Bakersfield Santa Clara at Loyola Marymount at Saint Mary's Pacific San Francisco at San Diego	Points, 32 46 40 58 26 58 36 48 44 28 42 34 28	30 30 24 32 34 36 32 42 28 24 36 14 36	Points 13 16 8 18 11 22 15 15 12 20 10 14 16 9	Off TO 8 15 13 17 22 19 14 19 15 19 21 9 17	22 15 5 15 12 16 20 15 17 14 7 11 8	12 7 13 15 13 10 10 10 10 12 10 12 10 12 10 12 10 9 16 5 10	4 17 6 4 11 7 6 4 0 14 6 13	0 4 2 6 12 3 12 8 4 4 4 4 12	10 45 23 27 32 18 14 14 15 8 9 17 9	30 29 27 15 6 35 15 20 11 16 28 14 32	10-0/5-0 12-0/5-0 6-0/8-0 16-0 /10-0 8-0/7-0 9-0/15-0 8-0/9-0 12-0/10-0 7-0/10-0 8-0/10-0 11-0/8-0 11-0/6-0 10-0/7-0	11/5 42/- 24/- 30/- 12/8 5/16 14/5 10/16 13/1 10/3 1/16 28/- 23/-
Opponent Princeton Coppin State Coastal Carolina vs. Saint Louis vs. Valparaiso Utah Valley vs. Utah State vs. USC Weber State Colorado vs. Illinois Itdaho State CSU Bakersfield Santa Clara at Loyola Marymount at Saint Mary's Pacific San Francisco at San Diego Pepperdine	Points, 32 46 40 58 26 58 36 48 44 28 42 34 28	30 30 24 32 34 36 32 42 28 24 36 14 36	Points 13 16 8 18 11 22 15 15 12 20 10 14 16 9	Off TO 8 15 13 17 22 19 14 19 15 19 21 9 17	22 15 5 15 12 16 20 15 17 14 7 11 8	12 7 13 15 13 10 10 10 10 12 10 12 10 12 10 12 10 9 16 5 10	4 17 6 4 11 7 6 4 0 14 6 13	0 4 2 6 12 3 12 8 4 4 4 4 12	10 45 23 27 32 18 14 14 15 8 9 17 9	30 29 27 15 6 35 15 20 11 16 28 14 32	10-0/5-0 12-0/5-0 6-0/8-0 16-0 /10-0 8-0/7-0 9-0/15-0 8-0/9-0 12-0/10-0 7-0/10-0 8-0/10-0 11-0/8-0 11-0/6-0 10-0/7-0	11/5 42/- 24/- 30/- 12/8 5/16 14/5 10/16 13/1 10/3 1/16 28/- 23/-
Opponent Princeton Coppin State Coastal Carolina vs. Saint Louis vs. Valparaiso Utah Valley vs. Utah State vs. USC Weber State Colorado vs. Illinois Idaho State CSU Bakersfield Santa Clara at Loyola Marymount at Saint Mary's Pacific San Francisco at San Diego Pepperdine at Pacific	Points, 32 46 40 58 26 58 36 48 44 28 42 34 28	30 30 24 32 34 36 32 42 28 24 36 14 36	Points 13 16 8 18 11 22 15 15 12 20 10 14 16 9	Off TO 8 15 13 17 22 19 14 19 15 19 21 9 17	22 15 5 15 12 16 20 15 17 14 7 11 8	12 7 13 15 13 10 10 10 10 12 10 12 10 12 10 12 10 9 16 5 10	4 17 6 4 11 7 6 4 0 14 6 13	0 4 2 6 12 3 12 8 4 4 4 4 12	10 45 23 27 32 18 14 14 15 8 9 17 9	30 29 27 15 6 35 15 20 11 16 28 14 32	10-0/5-0 12-0/5-0 6-0/8-0 16-0 /10-0 8-0/7-0 9-0/15-0 8-0/9-0 12-0/10-0 7-0/10-0 8-0/10-0 11-0/8-0 11-0/6-0 10-0/7-0	11/5 42/- 24/- 30/- 12/8 5/16 14/5 10/16 13/1 10/3 1/16 28/- 23/-
Opponent Princeton Coppin State Coastal Carolina vs. Saint Louis vs. Valparaiso Utah Valley vs. Utah State vs. USC Weber State Colorado vs. Illinois Idaho State CSU Bakersfield Santa Clara at Loyola Marymount at Saint Mary's Pacific San Francisco at Pepperdine at Pacific at Santa Clara	Points, 32 46 40 58 26 58 36 48 44 28 42 34 28	30 30 24 32 34 36 32 42 28 24 36 14 36	Points 13 16 8 18 11 22 15 15 12 20 10 14 16 9	Off TO 8 15 13 17 22 19 14 19 15 19 21 9 17	22 15 5 15 12 16 20 15 17 14 7 11 8	12 7 13 15 13 10 10 10 10 12 10 12 10 12 10 12 10 9 16 5 10	4 17 6 4 11 7 6 4 0 14 6 13	0 4 2 6 12 3 12 8 4 4 4 4 12	10 45 23 27 32 18 14 14 15 8 9 17 9	30 29 27 15 6 35 15 20 11 16 28 14 32	10-0/5-0 12-0/5-0 6-0/8-0 16-0 /10-0 8-0/7-0 9-0/15-0 8-0/9-0 12-0/10-0 7-0/10-0 8-0/10-0 11-0/8-0 11-0/6-0 10-0/7-0	11/5 42/- 24/- 30/- 12/8 5/16 14/5 10/16 13/1 10/3 1/16 28/- 23/-
Opponent Princeton Coppin State Coastal Carolina vs. Saint Louis vs. Valparaiso Utah Valley vs. Utah State vs. USC Weber State Colorado vs. Illinois Idaho State CSU Bakersfield Santa Clara at Loyola Marymount at Saint Mary's Pacific San Francisco at San Diego Pepperdine at Pacific at Santa Clara Loyola Marymount	Points, 32 46 40 58 26 58 36 48 44 28 42 34 28	30 30 24 32 34 36 32 42 28 24 36 14 36	Points 13 16 8 18 11 22 15 15 12 20 10 14 16 9	Off TO 8 15 13 17 22 19 14 19 15 19 21 9 17	22 15 5 15 12 16 20 15 17 14 7 11 8	12 7 13 15 13 10 10 10 10 12 10 12 10 12 10 12 10 9 16 5 10	4 17 6 4 11 7 6 4 0 14 6 13	0 4 2 6 12 3 12 8 4 4 4 4 12	10 45 23 27 32 18 14 14 15 8 9 17 9	30 29 27 15 6 35 15 20 11 16 28 14 32	10-0/5-0 12-0/5-0 6-0/8-0 16-0 /10-0 8-0/7-0 9-0/15-0 8-0/9-0 12-0/10-0 7-0/10-0 8-0/10-0 11-0/8-0 11-0/6-0 10-0/7-0	11/5 42/- 24/- 30/- 12/8 5/16 14/5 10/16 13/1 10/3 1/16 28/- 23/-
Opponent Princeton Coppin State Coastal Carolina vs. Saint Louis vs. Valparaiso Utah Valley vs. Utah State vs. USC Weber State Colorado vs. Illinois Idaho State CSU Bakersfield Santa Clara at Loyola Marymount at Saint Mary's Pacific San Francisco at San Diego Pepperdine at Pacific at Santa Clara Loyola Marymount Gonzaga	Points, 32 46 40 58 26 58 36 48 44 28 42 34 28	30 30 24 32 34 36 32 42 28 24 36 14 36	Points 13 16 8 18 11 22 15 15 12 20 10 14 16 9	Off TO 8 15 13 17 22 19 14 19 15 19 21 9 17	22 15 5 15 12 16 20 15 17 14 7 11 8	12 7 13 15 13 10 10 10 10 12 10 12 10 12 10 12 10 9 16 5 10	4 17 6 4 11 7 6 4 0 14 6 13	0 4 2 6 12 3 12 8 4 4 4 4 12	10 45 23 27 32 18 14 14 15 8 9 17 9	30 29 27 15 6 35 15 20 11 16 28 14 32	10-0/5-0 12-0/5-0 6-0/8-0 16-0 /10-0 8-0/7-0 9-0/15-0 8-0/9-0 12-0/10-0 7-0/10-0 8-0/10-0 11-0/8-0 11-0/6-0 10-0/7-0	11/5 42/- 24/- 30/- 12/8 5/16 14/5 10/16 13/1 10/3 1/16 28/- 23/-
Opponent Princeton Coppin State Coastal Carolina vs. Saint Louis vs. Valparaiso Utah Valley vs. Utah State vs. USC Weber State Colorado vs. Illinois Itdaho State CSU Bakersfield Santa Clara at Loyola Marymount at Saint Mary's Pacific San Francisco at San Diego Pepperdine at Santa Clara Loyola Marymount Gonzaga Portland	Points, 32 46 40 58 26 58 36 48 44 28 42 34 28	30 30 24 32 34 36 32 42 28 24 36 14 36	Points 13 16 8 18 11 22 15 15 12 20 10 14 16 9	Off TO 8 15 13 17 22 19 14 19 15 19 21 9 17	22 15 5 15 12 16 20 15 17 14 7 11 8	12 7 13 15 13 10 10 10 10 12 10 12 10 12 10 12 10 9 16 5 10	4 17 6 4 11 7 6 4 0 14 6 13	0 4 2 6 12 3 12 8 4 4 4 4 12	10 45 23 27 32 18 14 14 15 8 9 17 9	30 29 27 15 6 35 15 20 11 16 28 14 32	10-0/5-0 12-0/5-0 6-0/8-0 16-0 /10-0 8-0/7-0 9-0/15-0 8-0/9-0 12-0/10-0 7-0/10-0 8-0/10-0 11-0/8-0 11-0/6-0 10-0/7-0	11/5 42/- 24/- 30/- 12/8 5/16 14/5 10/16 13/1 10/3 1/16 28/- 23/-
Opponent Princeton Coppin State Coastal Carolina vs. Saint Louis vs. Valparaiso Utah Valley vs. Utah State vs. USC Weber State Colorado vs. Illinois Idaho State CSU Bakersfield Santa Clara at Loyola Marymount at Saint Mary's Pacific San Francisco at San Diego Pepperdine at Pacific ds Santa Clara Loyola Marymount Gonzaga Portland at Pepperdine	Points, 32 46 40 58 26 58 36 48 44 28 42 34 28	30 30 24 32 34 36 32 42 28 24 36 14 36	Points 13 16 8 18 11 22 15 15 12 20 10 14 16 9	Off TO 8 15 13 17 22 19 14 19 15 19 21 9 17	22 15 5 15 12 16 20 15 17 14 7 11 8	12 7 13 15 13 10 10 10 10 12 10 12 10 12 10 12 10 9 16 5 10	4 17 6 4 11 7 6 4 0 14 6 13	0 4 2 6 12 3 12 8 4 4 4 4 12	10 45 23 27 32 18 14 14 15 8 9 17 9	30 29 27 15 6 35 15 20 11 16 28 14 32	10-0/5-0 12-0/5-0 6-0/8-0 16-0 /10-0 8-0/7-0 9-0/15-0 8-0/9-0 12-0/10-0 7-0/10-0 8-0/10-0 11-0/8-0 11-0/6-0 10-0/7-0	11/5 42/- 24/- 30/- 12/8 5/16 14/5 10/16 13/1 10/3 1/16 28/- 23/-
Opponent Princeton Coppin State Coastal Carolina vs. Saint Louis vs. Saint Louis vs. Valparaiso Utah Valley vs. Utah State vs. USC Weber State Colorado vs. Illinois Idaho State CSU Bakersfield Santa Clara at Loyola Marymount at Saint Mary's Pacific San Francisco at Santa Clara Loyola Marymount Goraga Pepperdine at Pacific at Santa Clara Loyola Marymount Goraga Portland at Pepperdine	Points, 32 46 40 58 26 58 36 48 44 28 42 34 28	30 30 24 32 34 36 32 42 28 24 36 14 36	Points 13 16 8 18 11 22 15 15 12 20 10 14 16 9	Off TO 8 15 13 17 22 19 14 19 15 19 21 9 17	22 15 5 15 12 16 20 15 17 14 7 11 8	12 7 13 15 13 10 10 10 10 12 10 12 10 12 10 12 10 9 16 5 10	4 17 6 4 11 7 6 4 0 14 6 13	0 4 2 6 12 3 12 8 4 4 4 4 12	10 45 23 27 32 18 14 14 15 8 9 17 9	30 29 27 15 6 35 15 20 11 16 28 14 32	10-0/5-0 12-0/5-0 6-0/8-0 16-0 /10-0 8-0/7-0 9-0/15-0 8-0/9-0 12-0/10-0 7-0/10-0 8-0/10-0 11-0/8-0 11-0/6-0 10-0/7-0	11/5 42/- 24/- 30/- 12/8 5/16 14/5 10/16 13/1 10/3 1/16 28/- 23/-
Opponent Princeton Coppin State Coastal Carolina vs. Saint Louis vs. Valparaiso Utah Valley vs. Utah State vs. Usab Weber State Colorado vs. Ilinois Idaho State CSU Bakersfield Santa Clara at Loyola Marymount at San Trancisco at Santa Clara Loyola Marymount Gonzaga Portland at Peperdine at San Francisco	Points, 32 46 40 58 26 58 36 48 44 28 42 34 28	30 30 24 32 34 36 32 42 28 24 36 14 36	Points 13 16 8 18 11 22 15 15 12 20 10 14 16 9	Off TO 8 15 13 17 22 19 14 19 15 19 21 9 17	22 15 5 15 12 16 20 15 17 14 7 11 8	12 7 13 15 13 10 10 10 10 12 10 12 10 12 10 12 10 9 16 5 10	4 17 6 4 11 7 6 4 0 14 6 13	0 4 2 6 12 3 12 8 4 4 4 4 12	10 45 23 27 32 18 14 14 15 8 9 17 9	30 29 27 15 6 35 15 20 11 16 28 14 32	10-0/5-0 12-0/5-0 6-0/8-0 16-0 /10-0 8-0/7-0 9-0/15-0 8-0/9-0 12-0/10-0 7-0/10-0 8-0/10-0 11-0/8-0 11-0/6-0 10-0/7-0	11/5 42/- 24/- 30/- 12/8 5/16 14/5 10/16 13/1 10/3 1/16 28/- 23/-
Opponent Princeton Coppin State Coastal Carolina vs. Saint Louis vs. Valparaiso Utah Valley vs. Valparaiso Utah Valley vs. UsC Weber State Colorado vs. Illinois Idaho State CSU Bakersfield Santa Clara at Loyola Marymount at Saint Mary's Pacific San Francisco at San Diego Pepperdine at Pacific Loyola Marymount Gonzaga Portland at San Francisco San Francisco st San Francisco San Francisco st San Francisco San Francisco San Francisco San Francisco <td>Points, 32 46 40 58 26 58 36 48 44 28 42 34 28</td> <td>30 30 24 32 34 36 32 42 28 24 36 14 36</td> <td>Points 13 16 8 18 11 22 15 15 12 20 10 14 16 9</td> <td>Off TO 8 15 13 17 22 19 14 19 15 19 21 9 17</td> <td>22 15 5 15 12 16 20 15 17 14 7 11 8</td> <td>12 7 13 15 13 10 10 10 10 12 10 12 10 12 10 12 10 9 16 5 10</td> <td>4 17 6 4 11 7 6 4 0 14 6 13</td> <td>0 4 2 6 12 3 12 8 4 4 4 4 12</td> <td>10 45 23 27 32 18 14 14 15 8 9 17 9</td> <td>30 29 27 15 6 35 15 20 11 16 28 14 32</td> <td>10-0/5-0 12-0/5-0 6-0/8-0 16-0/10-0 8-0/7-0 9-0/15-0 8-0/9-0 12-0/10-0 7-0/10-0 8-0/10-0 11-0/8-0 11-0/6-0 10-0/7-0</td> <td>11/5 42/- 24/- 30/- 12/8 5/16 14/5 10/16 13/1 10/3 1/16 28/- 23/-</td>	Points, 32 46 40 58 26 58 36 48 44 28 42 34 28	30 30 24 32 34 36 32 42 28 24 36 14 36	Points 13 16 8 18 11 22 15 15 12 20 10 14 16 9	Off TO 8 15 13 17 22 19 14 19 15 19 21 9 17	22 15 5 15 12 16 20 15 17 14 7 11 8	12 7 13 15 13 10 10 10 10 12 10 12 10 12 10 12 10 9 16 5 10	4 17 6 4 11 7 6 4 0 14 6 13	0 4 2 6 12 3 12 8 4 4 4 4 12	10 45 23 27 32 18 14 14 15 8 9 17 9	30 29 27 15 6 35 15 20 11 16 28 14 32	10-0/5-0 12-0/5-0 6-0/8-0 16-0 /10-0 8-0/7-0 9-0/15-0 8-0/9-0 12-0/10-0 7-0/10-0 8-0/10-0 11-0/8-0 11-0/6-0 10-0/7-0	11/5 42/- 24/- 30/- 12/8 5/16 14/5 10/16 13/1 10/3 1/16 28/- 23/-
Opponent Princeton Coppin State Coastal Carolina vs. Saint Louis vs. Valparaiso Utah Valley vs. Uath State vs. USC Weber State Colorado vs. Illinois Idaho State CSU Bakersfield Santa Clara at Loyola Marymount at Sant Mary's Pacific San Francisco at San Diego Pepperdine at Santa Clara Loyola Marymount Gonzaga Portland at San Francisco sta San Diego Sonta Clara at San Francisco at San Diego Pottland	Points, 32 46 40 58 26 58 36 48 44 28 42 34 28	30 30 24 32 34 36 32 42 28 24 36 14 36	Points 13 16 8 18 11 22 15 15 12 20 10 14 16 9	Off TO 8 15 13 17 22 19 14 19 15 19 21 9 17	22 15 5 15 12 16 20 15 17 14 7 11 8	12 7 13 15 13 10 10 10 10 12 10 12 10 12 10 12 10 9 16 5 10	4 17 6 4 11 7 6 4 0 14 6 13	0 4 2 6 12 3 12 8 4 4 4 4 12	10 45 23 27 32 18 14 14 15 8 9 9 17 9	30 29 27 15 6 35 15 20 11 16 28 14 32	10-0/5-0 12-0/5-0 6-0/8-0 16-0 /10-0 8-0/7-0 9-0/15-0 8-0/9-0 12-0/10-0 7-0/10-0 8-0/10-0 11-0/8-0 11-0/6-0 10-0/7-0	11/5 42/- 24/- 30/- 12/8 5/16 14/5 10/16 13/1 10/3 1/16 28/- 23/-
Opponent Princeton Copstal Carolina vs. Saint Louis vs. Saint Louis vs. Valparaiso Utah Valley vs. Utah State Vs. Utah State vs. Usah State Colorado vs. Illinois Idaho State CSU Bakersfield Santa Clara at Loyola Marymount at San Diego Pepperdine at Santa Clara Loyola Marymount Gonzaga Portland at Pepperdine at San Francisco Sa Francisco Sa Francisco at San Diego Pepperdine at Pepperdine at Petperdine at Petpartine at Portland at Portland at Portland at Portland at Rortland	Points, 32 46 40 58 26 58 36 48 44 28 42 34 28 34 34 	/Paint 30 24 32 32 34 36 32 42 28 24 36 14 34 20 	Points 13 16 8 11 12 22 15 12 20 10 14 16 9 11	Off TO 8 15 13 17 22 19 14 19 15 19 21 9 17 7 - -	22 15 5 15 12 16 20 15 17 14 7 11 8 11	12 7 13 15 13 10 10 9 16 5 10 9	4 17 6 4 11 7 6 4 0 14 6 13 2	0 4 2 6 12 3 12 8 4 4 4 4 4 12 3 	10 45 23 27 32 18 14 14 15 8 9 9 17 9 30 30	30 29 27 15 20 11 16 28 14 32 21	10-0/5-0 12-0/5-0 6-0/8-0 16-0 /10-0 8-0/7-0 9-0/15-0 8-0/9-0 12-0/10-0 7-0/10-0 8-0/10-0 11-0/8-0 11-0/6-0 10-0/7-0	11/5 42/- 24/- 30/- 12/8 5/16 14/5 10/16 13/1 10/3 1/16 28/- 23/-
Opponent Princeton Coppin State Coastal Carolina vs. Saint Louis vs. Saint Louis vs. Saint Louis vs. Valparaiso Utah Valley vs. Utah State vs. USC Weber State Colorado vs. Illinois Idaho State CSU Bakersfield Santa Clara at Loyola Marymount at Saint Mary's Pepperdine at Pacific at Santa Clara Loyola Marymount Gonzaga Portland at Pepperdine at San Francisco San Francisco at Pacific at Santa Clara Loyola Marymount Gonzaga Portland at Perperdine at Aorifico San Diego Saint Mary's at Conzaga Totals	Points, 32 46 40 58 26 58 36 48 44 28 34 28 34 28 34 	4/Paint 30 24 32 32 32 34 36 32 42 28 24 36 14 34 20	Points 13 16 8 18 11 22 15 12 20 10 14 16 9 11 1	Off TO 8 15 13 17 22 19 14 19 15 19 17 7 7 7 10 17 10 17 10 19 11 19 11 19 11 19 11 10 11 11 11 12 11 13 11 14 11 15 11 16 11 17 12 18 12 19 13 11 14 12 14 13 14 14 15 15 14 16 14 17 15 18 14 19 14 10 14 10 <	22 15 5 15 12 16 20 15 17 14 7 11 8 11 	12 7 13 15 13 10 10 12 10 12 10 12 10 13 10 11 10 12 13 10 9 16 5 10 9 16 10 110	4 17 6 4 11 7 6 4 0 11 7 6 13 2	0 4 2 6 12 3 12 8 4 4 4 4 12 3 	10 45 23 27 32 18 14 14 15 8 9 9 17 9 30 30	30 29 27 15 6 35 15 20 11 16 28 14 32 21	10-0/5-0 12-0/5-0 6-0/8-0 16-0 /10-0 8-0/7-0 9-0/15-0 8-0/9-0 12-0/10-0 7-0/10-0 8-0/10-0 11-0/8-0 11-0/6-0 10-0/7-0	11/5 42/- 24/- 30/- 12/8 5/16 14/5 10/16 13/1 10/3 1/16 28/- 23/-
Opponent Princeton Coppin State Coastal Carolina vs. Saint Louis vs. Valparaiso Utah Valley vs. Usa Weber State Colorado vs. Illinois Idaho State CSU Bakersfield Santa Clara at Loyola Marymount at Sant Mary's Pacific San Francisco at Santa Clara Loyola Marymount Gonzaga Portland at Paredine at San Francisco San Diego Portland at Paredine at San Francisco San Diego Sozint Mary's at San Francisco San Diego Saint Mary's at Sant Francisco San Diego Saint Mary's at Portland at Gonzaga Totals Times Led, Record (W/L/T)	Points, 32 46 40 58 26 58 36 48 44 42 34 28 34 28 34 28 34 28 34 28 34 28 34 28 34 28 34 28 34 28 34 28 34 28 34 34 28 34 34 28 34 34 28 34 34 34 34 34 34 34 34 34 34 34 34 34	/Paint 30 24 32 32 34 36 32 42 28 24 28 24 36 14 30 20 	Points 13 16 8 18 18 11 22 15 12 20 10 10 14 16 9 9 11	Off TO 8 15 13 13 17 22 19 14 19 15 19 21 9 17 7 7	22 15 5 15 12 16 20 15 17 14 7 11 8 11 	12 7 13 15 13 10 10 10 12 10 9 9 16 5 10 9 9 16 5 10 9 9	4 17 6 4 4 11 7 6 4 0 14 6 13 2 	0 4 2 6 6 12 3 12 8 4 4 4 4 12 3 	10 45 23 27 32 18 14 14 15 8 9 9 17 9 30 30 	30 29 27 15 6 6 35 15 20 11 16 28 14 32 21 21 	10-0/5-0 12-0/5-0 6-0/8-0 16-0 /10-0 8-0/7-0 9-0/15-0 8-0/9-0 12-0/10-0 7-0/10-0 8-0/10-0 11-0/8-0 11-0/6-0 10-0/7-0	11/5 42/- 24/- 30/- 12/8 5/16 14/5 10/16 13/1 10/3 1/16 28/- 23/-
Opponent Princeton Copsial Carolina vs. Saint Louis vs. Saint Louis vs. Saint Louis vs. Valparaiso Utah Valley vs. Utah State vs. USC Weber State Colorado vs. Illinois Idaho State CSU Bakersfield Santa Clara at Loyola Marymount at Saint Mary's Pepperdine at Pacific at Santa Clara Loyola Marymount Gonzaga Portland at Pepperdine at San Francisco San Francisco at Santa Clara Loyola Marymount Gonzaga Portland at Pepperdine at San Francisco San Diego San Diego Saint Mary's at Portland at Conzaga Totals	Points, 32 46 40 58 26 58 36 48 44 28 34 28 34 28 34 	/Paint 30 24 32 32 34 36 32 42 28 24 28 24 36 14 30 20 	Points 13 16 8 18 18 11 22 15 12 20 10 10 14 16 9 9 11	Off TO 8 15 13 17 22 19 14 19 15 19 17 7 7 7 10 17 10 17 10 19 11 19 11 19 11 19 11 10 11 11 11 12 11 13 11 14 11 15 11 16 11 17 12 18 12 19 13 11 14 12 14 13 14 14 15 15 14 16 14 17 15 18 14 19 14 10 14 10 <	22 15 5 15 12 16 20 15 17 14 7 11 8 11 	12 7 13 15 13 10 10 12 10 12 10 12 10 13 10 11 10 12 13 10 9 16 5 10 9 16 10 110	4 17 6 4 11 7 6 4 0 11 7 6 13 2	0 4 2 6 6 12 3 12 8 4 4 4 4 12 3 	10 45 23 27 32 18 14 14 15 8 9 9 17 9 30 30 	30 29 27 15 6 35 15 20 11 16 28 14 32 21	10-0/5-0 12-0/5-0 6-0/8-0 16-0 /10-0 8-0/7-0 9-0/15-0 8-0/9-0 12-0/10-0 7-0/10-0 8-0/10-0 11-0/8-0 11-0/6-0 10-0/7-0	11/5 42/- 24/- 30/- 12/8 5/16 14/5 10/16 13/1 10/3 1/16 28/- 23/-

	VES ON	ST C	OAS enc	T
Gonzaga Saint Mary's San Francisco	Standi Iverall 13-0 11-1 11-3 10-4 8-5 7-5 7-6 6-8 6-8 6-8 4-9	•	f 12/29, WCC 1-0 1-0 1-0 1-0 1-0 0-1 0-1 0-1 0-1 0-1	/16) Pct 1.000 1.000 1.000 1.000 .000 .000 .000
Nov. 21Eric MNov. 28Nigel NDec. 5Brett EDec. 12Eric MDec. 19Gabe T	andale <i>lika, B</i> Willian Bailey, <i>lika, B</i> Faylor,	e, Saint M YU ns-Goss, San Dieg	1ary's Gonzaga go	
2016-17 Preseason Player Jared Brownridge Nick Emery Przemek Karnowski Eric Mika Lamond Murray Jr. Emmett Naar Josh Perkins Dane Pineau Joe Rahon Alec Wintering	Scho Santa BYU Gonz BYU Pepp Saint Gonz Saint	ol a Clara aga eerdine : Mary's aga : Mary's : Mary's	1 Yr. So. Sr. So. Sr. So. Sr. Sr. Sr.	G G C C G/F G F
2016-17 WCC Pres Team (First Place V 1. Gonzaga (7) 2. Saint Mary's (3) 3. BYU 4. Pepperdine 5. Santa Clara 6. Loyola Marymour 7. Pacific 8. Portland 9. San Francisco 10. San Diego	otes)	Poll	Poin 79 75 65 53 49 34 29 28 27 11	ts

		0 (
WCC Stats (as of 12/29/16)	All	Conf
Scoring Offense	2	2
Scoring Defense	7	1
Scoring Margin	3	1
FT Percentage	4	T6
FG Percentage	5	2
FG Percentage Defense	2	1
3FG Percentage	9	1
3FG Percentage Defense	2	1
3-Point FG Made/Game	T8	T3
Rebounding Offense	1	1
Rebounding Defense	8	T6
Rebounding Margin	2	3
Blocked Shots	1	T1
Assists	2	1
Steals	3	T8
Turnover Margin	9	T5
Assist/Turnover Ratio	5	2
Offensive Rebounds	4	T7
Defensive Rebounds	1	1
Defensive Reb Pct	3	5
Offensive Reb Pct	5	7
NCAA Stats (as of 12/26/16)	Rank	Actual
NCAA Stats (as of 12/26/16) Won-Lost Percentage	Rank 88	Actual 69.2
Won-Lost Percentage	88	69.2
Won-Lost Percentage Scoring Offense Scoring Defense	88 26	69.2 84.3
Won-Lost Percentage Scoring Offense	88 26 222	69.2 84.3 73.7
Won-Lost Percentage Scoring Offense Scoring Defense Scoring Margin	88 26 222 65	69.2 84.3 73.7 10.6
Won-Lost Percentage Scoring Offense Scoring Defense Scoring Margin Field-Goal Percentage	88 26 222 65 112	69.2 84.3 73.7 10.6 46.0
Won-Lost Percentage Scoring Offense Scoring Defense Scoring Margin Field-Goal Percentage Field-Goal Pct Defense	88 26 222 65 112 47	69.2 84.3 73.7 10.6 46.0 39.3
Won-Lost Percentage Scoring Offense Scoring Defense Scoring Margin Field-Goal Percentage Field-Goal Pct Defense 3-Point Field Goals/Game	88 26 222 65 112 47 256	69.2 84.3 73.7 10.6 46.0 39.3 6.5
Won-Lost Percentage Scoring Offense Scoring Defense Scoring Margin Field-Goal Percentage Field-Goal Pct Defense 3-Point Field Goals/Game 3-Point Field-Goal Pct	88 26 222 65 112 47 256 256	69.2 84.3 73.7 10.6 46.0 39.3 6.5 32.8
Won-Lost Percentage Scoring Offense Scoring Defense Scoring Margin Field-Goal Percentage Field-Goal Pct Defense 3-Point Field Goals/Game 3-Point Field-Goal Pct 3-Point FG Defense Free-Throw Percentage	88 26 222 65 112 47 256 256 62	69.2 84.3 73.7 10.6 46.0 39.3 6.5 32.8 30.7
Won-Lost Percentage Scoring Offense Scoring Defense Scoring Margin Field-Goal Percentage Field-Goal Pct Defense 3-Point Field Goals/Game 3-Point Field-Goal Pct 3-Point FG Defense	88 26 222 65 112 47 256 256 62 46	69.2 84.3 73.7 10.6 46.0 39.3 6.5 32.8 30.7 74.4
Won-Lost Percentage Scoring Offense Scoring Defense Scoring Margin Field-Goal Percentage Field-Goal Pct Defense 3-Point Field Goals/Game 3-Point Field-Goal Pct 3-Point FG Defense Free-Throw Percentage Rebound Margin	88 26 222 65 112 47 256 256 62 46 18	69.2 84.3 73.7 10.6 46.0 39.3 6.5 32.8 30.7 74.4 8.5
Won-Lost Percentage Scoring Offense Scoring Defense Scoring Margin Field-Goal Percentage Field-Goal Pct Defense 3-Point Field Goals/Game 3-Point Field-Goal Pct 3-Point FG Defense Free-Throw Percentage Rebound Margin Assists Per Game	88 26 222 65 112 47 256 256 62 46 18 22	69.2 84.3 73.7 10.6 46.0 39.3 6.5 32.8 30.7 74.4 8.5 17.8
Won-Lost Percentage Scoring Offense Scoring Defense Scoring Margin Field-Goal Percentage Field-Goal Pct Defense 3-Point Field Goals/Game 3-Point Field-Goal Pct 3-Point FG Defense Free-Throw Percentage Rebound Margin Assists Per Game Assist Turnover Ratio	88 26 222 65 112 47 256 62 46 18 22 92	69.2 84.3 73.7 10.6 46.0 39.3 6.5 32.8 30.7 74.4 8.5 17.8 1.18
Won-Lost Percentage Scoring Offense Scoring Defense Scoring Margin Field-Goal Percentage Field-Goal Pct Defense 3-Point Field Goals/Game 3-Point Field-Goal Pct 3-Point FG Defense Free-Throw Percentage Rebound Margin Assists Per Game Assist Turnover Ratio Blocked Shots Per Game Steals Per Game	88 26 222 65 112 47 256 62 46 18 22 92 59	69.2 84.3 73.7 10.6 46.0 39.3 6.5 32.8 30.7 74.4 8.5 17.8 1.18 4.8 7.5
Won-Lost Percentage Scoring Offense Scoring Margin Field-Goal Percentage Field-Goal Pct Defense 3-Point Field Goals/Game 3-Point Field-Goal Pct 3-Point Field-Goal Pct Scoring Margin Assists Per Game Assist Turnover Ratio Blocked Shots Per Game Steals Per Game Turnovers Per Game	88 26 222 65 112 47 256 62 46 18 22 92 59 68 293	69.2 84.3 73.7 10.6 46.0 39.3 6.5 32.8 30.7 74.4 8.5 17.8 1.18 4.8 7.5 15.1
Won-Lost Percentage Scoring Offense Scoring Defense Scoring Margin Field-Goal Percentage Field-Goal Pct Defense 3-Point Field Goals/Game 3-Point Field-Goal Pct 3-Point FG Defense Free-Throw Percentage Rebound Margin Assists Per Game Assist Turnover Ratio Blocked Shots Per Game Steals Per Game Turnovers Per Game Turnover Ser Game	88 26 222 65 112 47 256 62 46 18 22 92 59 68 293 283	69.2 84.3 73.7 10.6 46.0 39.3 6.5 32.8 30.7 74.4 8.5 17.8 1.18 4.8 7.5 15.1 -2.0
Won-Lost Percentage Scoring Offense Scoring Margin Field-Goal Percentage Field-Goal Pct Defense 3-Point Field Goals/Game 3-Point Field-Goal Pct 3-Point Field-Goal Pct 3-Point Field-Goal Pct 3-Point Field-Goal Pct 3-Point For Defense Free-Throw Percentage Rebound Margin Assists Per Game Steals Per Game Steals Per Game Turnovers Per Game Turnover Ser Game Turnover Margin Personal Fouls Per Game	88 26 222 65 112 47 256 256 62 46 18 22 92 59 68 293 283 193	69.2 84.3 73.7 10.6 46.0 39.3 6.5 32.8 30.7 74.4 8.5 17.8 1.18 4.8 7.5 15.1 -2.0 19.3
Won-Lost Percentage Scoring Offense Scoring Defense Scoring Margin Field-Goal Percentage Field-Goal Pct Defense 3-Point Field Goals/Game 3-Point Field-Goal Pct 3-Point FG Defense Free-Throw Percentage Rebound Margin Assists Per Game Assist Turnover Ratio Blocked Shots Per Game Steals Per Game Turnovers Per Game Turnover Ser Game	88 26 222 65 112 47 256 62 46 18 22 92 59 68 293 283	69.2 84.3 73.7 10.6 46.0 39.3 6.5 32.8 30.7 74.4 8.5 17.8 1.18 4.8 7.5 15.1 -2.0

WEST COAST CONFERENCE AND NCAA STATS

Top BYU player - All	Rank	Top BYU p	Rank				
Eric Mika	2	Eric Mika	T4				
Eric Mika	2	Eric Mika		T3			
Yoeli Childs	5	Aytes, Bee	Aytes, Beo				
L.J. Rose	5	TJ Haws		T3			
Nick Emery	2	L.J. Rose		T1			
Nick Emery	1	Nick Eme	ry -	T5			
-	-	Haws, Be	o, Leifson	T1			
Nick Emery	7	Haws, Be	D	T5			
Eric Mika	1	5 players		T6			
L.J. Rose	3	Rose, Beo		T1			
Eric Mika	2	Rose, Sha	W	T8			
Yoeli Childs	1	Eric Mika		T2			
-	-	-		-			
BYU Player	Rank	Actual					
Eric Mika	34	20.5					
Eric Mika	43	56.8					
Eric Mika Yoeli Childs	60 68	8.8 8.5					
L.J. Rose	42	5.5					
Eric Mika Yoeli Childs	61 76	1.85 1.69					
Nick Emery	49	2.0					
L.J. Rose	58	2.67					
Eric Mika	19	6					
Yoeli Childs	97	3					
Yoeli Childs Eric Mika	97 2	3 91					
		-					
Eric Mika	2	91					
	Eric Mika Eric Mika Voeli Childs LJ. Rose Nick Emery Nick Emery - Nick Emery Eric Mika CJ. Rose Eric Mika Voeli Childs - BYU Player Eric Mika CJ. Rose Eric Mika Eric	Lic Mika 2 Eric Mika 2 Yoeli Childs 5 LJ. Rose 5 Nick Emery 2 Nick Emery 1 - - Nick Emery 1 - - Nick Emery 1 - - Nick Emery 7 Eric Mika 1 LJ. Rose 3 Eric Mika 2 Yoeli Childs 1 - - BYU Player Rank Eric Mika 43 Eric Mika 60 Yoeli Childs 68 LJ. Rose 42 Eric Mika 61 Yoeli Childs 76 Nick Emery 49 LJ. Rose 58	Lic Mika2Eric MikaEric Mika2Eric MikaEric Mika2Eric MikaYoeli Childs5Aytes, BerLJ. Rose5TJ HawsNick Emery2LJ. RoseNick Emery1Nick EmerHaws, BerNick Emery7Haws, BerNick Emery7Haws, BerNick Emery7Haws, BerEric Mika15 playersLJ. Rose3Rose, BeoEric Mika2Rose, ShaYoeli Childs1Eric MikaBYU PlayerRankActualEric Mika3420.5Eric Mika608.8Yoeli Childs688.5LJ. Rose425.5Eric Mika611.85Yoeli Childs761.69Nick Emery492.0LJ. Rose582.67	Lic Nika 2 Eric Mika Eric Nika 2 Eric Mika Yoeli Childs 5 Aytes, Beo LJ. Rose 5 TJ Haws Nick Emery 2 LJ. Rose Nick Emery 2 LJ. Rose Nick Emery 1 Nick Emery - Haws, Beo, Leifson Nick Emery 7 Haws, Beo Eric Mika 1 5 players LJ. Rose 3 Rose, Beo Eric Mika 2 Rose, Shaw Yoeli Childs 1 Eric Mika - - - BYU Player Rank Actual Eric Mika 34 20.5 Eric Mika 43 56.8 Eric Mika 60 8.8 Yoeli Childs 68 8.5 LJ. Rose 42 5.5 Eric Mika 61 1.85 Yoeli Childs 76 1.69 Nick Emery 49 2.0<			

ROSTER AND CAREER HIGHS

No.	Name	Pos.	Ht.	Wt.	Yr.	Hometown (Previous School)
2	Zach Frampton	G	6-3	185	Fr.	Highland, Utah (Lone Peak HS)
3	Elijah Bryant	G	6-5	210	So.	Gwinnett, Georgia (Elon)
4	Nick Emery	G	6-2	185	So.	Alpine, Utah (Lone Peak HS)
5	L.J. Rose	G	6-3	200	Sr.	Houston, Texas (Houston)
10	Steven Beo	G	6-3	180	Fr.	Richland, Washington (Richland HS)
12	Eric Mika	F	6-10	230	So.	Alpine, Utah (Lone Peak HS)
13	Colby Leifson	G	6-4	190	Fr.	Suwanee, Georgia (North Gwinnett HS)
15	Payton Dastrup	F	6-10	250	Fr.	Mesa, Arizona (Mountain View HS)
21	Kyle Davis	F	6-8	225	Sr.	Draper, Utah (Utah State)
23	Yoeli Childs	F	6-8	225	Fr.	South Jordan, Utah (Bingham HS)
24	Davin Guinn	G	6-5	190	Jr.	Murrieta, California (UC Riverside)
30	TJ Haws	G	6-4	170	Fr.	Alpine, Utah (Lone Peak HS)
31	Braiden Shaw	F	6-9	210	So.	Eagle, Idaho (Eagle HS)
40	Jamal Aytes	F	6-6	235	Jr.	San Diego, California (UNLV)
44	Corbin Kaufusi	С	6-10	260	Jr.	Provo, Utah (Timpview HS)

Head Coach: Dave Rose, 12th year (Houston, 1983) Associate Head Coach: Tim LaComb (Utah, 2006) Assistant Head Coach: Terry Nashif (BYU, 2005) Assistant Coach: Quincy Lewis (Wagner, 1993) Director of Basketball Operations: Andrew May (BYU, 2010) Coordinator of Player Development: Garrett Faucette (BYU, 2008) Graduate Assistant: Lee Cummard (BYU, 2009) Team Trainer: Robert Ramos (BYU, 1995) Strength and Conditioning Coach: Erick Schork (Springfield, 1995)

2016-17 SEASON AND CAREER HIGHS

Pronunciations

JAMAL AYTES ATE-s or 8's Erick Schork SH-ork

YOELI CHILDS YO-lee

CORBIN KAUFUSI

KAW-foo-see

TERRY NASHIF NASH–if

ROBERT RAMOS RAY-mus

COLBY LEIFSON LAFE-son

BRAIDEN SHAW BRAY-den

#	Player		Points	Rebounds	Assists
2	Zach Frampton	Season	_	4 vs. Coppin State	1 vs. Saint Louis
		Career	Same	Same	Same
3	Elijah Bryant	Season	11 vs. Coppin State	7 vs. Coppin State	3 (2x) last vs. Coastal Carolina
		Career	Same	Same	Same
4	Nick Emery	Season	37 vs. Utah Valley	8 vs. Princeton	6 vs. Weber State
		Career	37 at San Francisco (2015-16)	9 vs. San Diego (2015-16)	7 vs. MVSU (2015-16)
5	L.J. Rose	Season	18 vs. Utah State	12 vs. Saint Louis	9 (2x) last vs. Illinois
		Career	Same	Same	Same
10	Steven Beo	Season	12 vs. Santa Clara	4 vs. Colorado	3 vs. Santa Clara
		Career	Same	Same	Same
12	Eric Mika	Season	29 vs. USC	18 vs. Princeton	6 vs. Colorado
		Career	Same	Same	Same
13	Colby Leifson	Season	6 vs. Illinois	3 vs. Coppin State	1 (3x) last vs. Illinois
		Career	Same	Same	Same
15	Payton Dastrup	Season	9 vs. Coppin State	4 vs. Saint Louis	1 (2x) last vs. Santa Clara
		Career	Same	Same	Same
21	Kyle Davis	Season	22 vs. Saint Louis	6 (3x) last vs. Utah Valley	2 (3x) last vs. Valparaiso
		Career	23 vs. Harvard (2015-16)	20 vs. Utah Valley (2015-16)	4 (2x) last vs. Central Michigan (2015-16)
23	Yoeli Childs	Season	19 vs. CSU Bakersfield	15 vs. Coppin State	3 vs. Coppin State
		Career	Same	Same	Same
24	Davin Guinn	Season	11 vs. Valparaiso	6 vs. Utah State	1 (2x) last vs. Valparaiso
		Career	Same	3 vs. Portland (2015-16)	1 (3x) last vs. Valparaiso
30	TJ Haws	Season	20 vs. Princeton	6 (2x) last vs. Santa Clara	7 vs. Utah Valley
		Career	Same	Same	Same
31	Braiden Shaw	Season	10 vs. Utah State	6 vs. Santa Clara	1 (2x) last vs. Idaho State
		Career	Same	3 (2x) last vs. Portland (2015-16)	1 (5x) last vs. Idaho State (2016-17)
40	Jamal Aytes	Season	12 vs. Saint Louis	5 vs. Saint Louis	2 vs. Weber State
		Career	11 vs. Adams State (2015-16)	6 vs. New Mexico (2015-16)	Same
44	Corbin Kaufusi	Season	—		—
		Career	17 at Long Beach State (2015-16)	10 (2x) last at San Francisco (2015-16)	2 vs. San Diego (2015-16)

GEOGRAPHIC BREAKDOWN			CLASS BREAKDO	WN		
Arizona	Payton Dastrup		Seniors	Juniors	Sophomores	Freshmen
California	Jamal Aytes Davin Guinn		Kyle Davis L.J. Rose	Jamal Aytes Davin Guinn	Elijah Bryant Nick Emery	Colby Leifson Steven Beo
Georgia	Elijah Bryant Colby Leifson			Corbin Kaufusi	Eric Mika Braiden Shaw	Payton Dastrup Yoeli Childs Zach Frampton
Idaho	Braiden Shaw					TJ Haws
Texas	L.J. Rose] '				
Utah	Yoeli Childs, Kyle Davis, Nick Emery, Zach Frampton, TJ Haws, Corbin Kaufusi, Eric Mika					
Washington	Steven Beo	1				



HIGHLAND, UTAH LONE PEAK HS

2016-17 SEASON HIGHS

PTS	-												
1st H	-												
2nd H	-												
REB	4 vs. Coppin St	tate – 11/17/16	5										
AST	1 vs. Saint Lou	is — 11/19/16											
STL	-												
BLK	-												
FGM	-												
FGA	1 (2x) last vs. S	Saint Louis – 1	1/19/16										
3PM	-	-											
3PA	-												
FTM	-												
FTA	-												
MISC	ELLANEC	DUS											
		16-17	Career										
Double-I	igure Points	-	-										
20-plus	Points	-	-										
Double-I	Figure Reb	-	-										
Double-I	Doubles	-	-										
3-plus S	teals	-	_										
3-plus B	locks	-	-										

3-plus 3-point FG Scoring Leader Rebound Leader Assist Leader

CAREER STATISTIC

CAREER STATISTIC GP GS

GP GS

0

0

7

7

Year

TOTAL

Year 2016-17 TOTAL

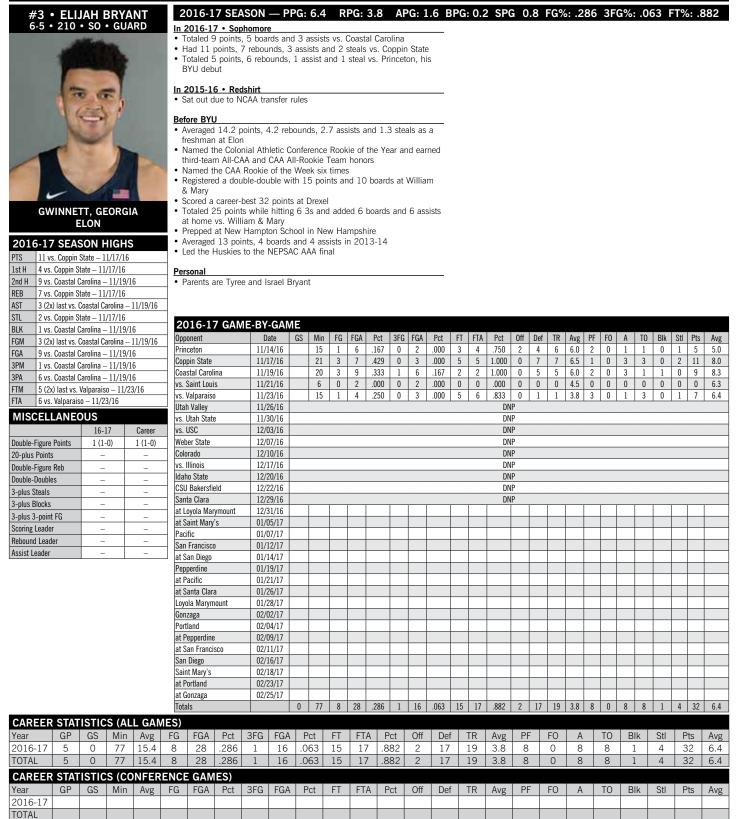
2016-17

							Zł	ACH FRA	MPTON
ON	2016-17 SEASON - PPG: 0.0	RPG: 1.0	APG: 0.1	BPG: 0.0	SPG: 0.0	FG%: .000	3FG%: .0	000 FT%	: .000
RD	In 2016-17 • Sophomore • Grabbed 4 rebounds in his BYU debut ag • Had 1 rebound and 1 assist vs. Saint Lo		ate	_					

- Before BYU
 Played for Quincy Lewis at Lone Peak High School
 As a senior in 2013-14 averaged 11.3 points, 6.8 rebounds, 3.3 assists and 2.5 steals per game while helping Lone Peak to a record of 23-3 overall and 11-1 in region play
- Scored a career-best 24 against Pleasant Grove in the 5A state title game to help Lone Peak capture its fourth-straight state title

- Personal Parents are Alan and Debbie Frampton
- Has three brothers and one sister His father Alan played one season at BYU in 1989-90
- · Served a mission for The Church of Jesus Christ of Latter-day Saints in Chile

			20	016-1	7 gan	IE-BY	-GAN	ΛE																						
			Орр	onent		D	ate	GS	Min	FG	FGA	Pct	3FG	FGA	Pct	FT	FTA	Pct	0ff	Def	TR	Avg	PF	FO	Α	T0	Blk	Stl	Pts	Av
ouis —	11/10	9/16	Prin	ceton		11/2	14/16											DN	Р											
Juis	11/1	5/10	Сор	pin State		11/2	17/16		8	0	1	.000	0	0	.000	0	0	.000	0	4	4	4.0	2	0	0	0	0	0	0	0.
			Coa	stal Carol	ina	11/	19/16		3	0	0	.000	0	0	.000	0	0	.000	0	1	1	2.5	0	0	0	0	0	0	0	0.
			VS.	Saint Loui	is	11/2	21/16		3	0	1	.000	0	0	.000	0	0	.000	0	1	1	2.0	0	0	1	0	0	0	0	0.
			VS.	Valparaiso	0	11/2	23/16											DN	Р											
			Uta	h Valley		11/2	26/16											DN	Р											
				Utah Stat	е		30/16		0	0	0	.000	0	0	.000	0	0	.000	0	0	0	1.5	0	0	0	0	0	0	0	0.
6-17		Career	VS.	USC		12/0	03/16		6	0	0	.000	0	0	.000	0	0	.000	0	1	1	1.4	1	0	0	0	0	0	0	0.
_		-	Web	oer State			07/16		4	0	0	.000	0	0	.000	0	0	.000	0	0	0	1.2	2	0	0	0	0	0	0	0.
_		_	Colo	orado			10/16		0	0	0	.000	0	0	.000	0	0	.000	0	0	0	1.0	0	0	0	0	0	0	0	0.
_		_	vs.	Illinois		12/	17/16											DN	Р											
_		_		10 State			20/16											DN												
_		-	CSL	l Bakersfi	eld		2/22/16 DNP																							
_		-		ta Clara			29/16																							
_		_	at L	oyola Mar	rymount		31/16																							
		_		at Saint Mary's			05/17																							
_				Pacific			07/17																							
	_	-		San Francisco			12/17																							
-		-	at San Diego			14/17																								
				Pepperdine			19/17																							
				at Pacific			21/17																							
				anta Clar			26/17																							
			<u> </u>	ola Maryn	nount		28/17																							
				zaga			02/17																							
				land			04/17																							
				epperdine			09/17																							
				an Franci	SCO		11/17																							
				Diego			16/17																							
				nt Mary's			18/17																							
				ortland			23/17																							
				ionzaga		02/2	25/17																							
			Tota	als				0	24	0	2	.000	0	0	.000	0	0	.000	0	7	7	1.0	5	0	1	0	0	0	0	0.
CS ((AL	L GAN	IES)																											
	lin	Avg	FG	FGA	Pct	3FG	FGA	P	ct	FT	FT/	A F	ct	Off	Def		TR	Avg	PF		FO	A		TO	B	lk	Stl	P	ts	A١
	24	3.4	0	2	.000	0	0	.0	00	0	0	.0	00	0	7		7	1.0	5		0	1		0	0)	0	()	0.
2	24	3.4	0	2	.000	0	0	.0	00	0	0	.0	00	0	7		7	1.0	5		0	1		0	0)	0	() (0.
CS ((CO	NFER	ENC	E GAN	IES)																									
	1in	Avg	FG	FGA	Pct	3FG	FGA	P	ct	FT	FT/	A F	ct	Off	Def		TR	Avg	PF		FO	A		TO	B	lk	Stl	P	ts	Av
_																														



NICK EMERY



2016-17 SEASON HIGHS

PTS	37 vs. Utah Valley – 11/26/16
1st H	20 vs. Utah Valley – 11/26/16
2nd H	17 vs. Utah Valley – 11/26/16
REB	8 vs. Princeton – 11/14/16
AST	6 vs. Weber State -12/7/16
STL	4 vs. Illinois – 12/17/16
BLK	1 (4x) last vs. CSU Bakersfield – 12/22/16
FGM	15 vs. Utah Valley – 11/26/16
FGA	28 vs. Utah Valley – 11/26/16
3PM	5 (2x) last vs. CSU Bakersfield – 12/22/16
3PA	12 vs. Utah Valley – 11/26/16
FTM	4 (2x) last vs. CSU Bakersfield – 12/22/16
FTA	5 (2x) last vs. Illinois – 12/17/16
CAR	EER HIGHS
PTS	37 (2x), last vs. Utah Valley – 11/26/16
1st H	20 (2x) last vs. Utah Vallev – 11/26/16

CAN	
PTS	37 (2x), last vs. Utah Valley – 11/26/16
1st H	20 (2x) last vs. Utah Valley – 11/26/16
2nd H	18 at Colorado — 12/12/15
REB	9 vs. San Diego – 02/20/16
AST	7 vs. MVSU - 11/25/15
STL	5 vs. Pepperdine – 01/30/16
BLK	2 vs. Valparaiso – 03/29/16
FGM	15 vs. Utah Valley – 11/26/16
FGA	28 vs. Utah Valley – 11/26/16
3PM	10 at San Francisco – 02/11/16
3PA	12 (2x) last vs. Utah Valley – 11/26/16
FTM	6 (3x) last at San Diego – 02/18/16
FTA	8 at San Diego – 02/18/16

MISCELLANEOUS

Double-Figure Points

20-plus Points

3-plus Blocks 3-plus 3-point FG

Scoring Leader

Rebound Leader Assist Leader

Year

2015-16

2016-17

2015-16

TOTAL

TOTAL

Year

CAREER STATIST

CAREER STATIST GP

GP GS

36 32

14

50

18 18

18

Double-Figure Reb Double-Doubles 3-plus Steals

	 A candidate for the Jerry West Award Named to the All-WCC Preseason Team A team captain
	2015-16 • Freshman
NE, UTAH	Named to the All-West Coast Conference Second Team and the All-
PEAK HS	WCC Freshman Team

•

.

2016-17 · Sophomore

steals vs. Colorado

and 2 steals

vs. Valparaiso

Named the WCC Player of the Week (Feb. 15)

- Named to the WCC All-Tournament Team
- The College Sports Madness All-High Major Freshman of the Year · Nationally was 23rd in 3-point field goal attempts, 25th in 3-point field goals made, 45th in field goal attempts, 59th in 3-point field goals per game, 77th in field goals made, 80th in 3-point field goal percentage, 90th in total points and 104th in steals

Has made a 3-point field goal in 23-straight games dating back to

Scored 23 points on 5 of 7 shooting from 3 and added 5 rebounds, 1

· Scored a game-high 22 points and added 4 rebounds, 2 assists and 3

Tied his career high with 37 points vs. Utah Valley ... added 4 assists

· Scored 18 points, hit 4 3s and added 3 assists, 1 block and 3 steals

· Scored 15 points and added 8 rebounds, 4 assists and 3 steals vs.

2015-16 - the fourth-longest streak in BYU history

block and 1 steal vs. CSU Bakersfield

2016 17 CAME BY CAME

- 2016-17 SEASON PPG: 15.4 RPG: 3.8 APG: 3.1 BPG 0.4 SPG 2.0 FG%: .413 3FG%: .370 FT%: .879 Tied the BYU single-game record for 3-point field goals with 10 at San Francisco
 - · Finished the 2015-16 season 4th all-time in 3-pointers in a single season at BYU, 3rd in games with 3-plus 3-pointers
 - Set the BYU freshman records for points in a single game, 3-pointers in a single game, games scoring in double figures, 3-point field goals and 3-point field goals per game

Before BYU

- A four-year starter for Quincy Lewis at Lone Peak High School
 As a senior, helped lead Lone Peak to 26-1 record, the 2012-13
- MaxPreps.com National Title and the 5A Utah state title
- Averaged 17.9 points, 3.8 rebounds, 3.7 assists, 2.9 steals as a senior
- Named a third-team All-American by MaxPreps.com
- Named the 2012-13 Mr. Basketball by the Deseret News, the 5A MVP by the Salt Lake Tribune and the Utah Gatorade Player of the Year
- · As a junior averaged 21.6 points, 3.4 threes, 4.0 rebounds, 2.3 assists and 2.4 steals and led Lone Peak to a 22-3 record, the 5A state title

Personal

- · Wife's name is Sarah • Parents are Derek and Patti Emery
- · Has two brothers, Alex and Jackson, and one sister, Annie
- · Brother Jackson played at BYU (2005-06, 08-11) and is the program's
- all-time steals leader Served a mission for The Church of Jesus Christ of Latter-day Saints in Germany

			_	2016		7 0 1 1	IE DV	CAN																							
		- 12/22/16				7 GAN	_	-			50	504	D	050	504	D 1	FT	ET A	D 1	0//	D (TD		DE	50		TO	DII	0.1	Di	
alley – 11	/26/16			Opponent			_	late	GS *	Min	FG	FGA	Pct		FGA	Pct	FT	FTA	Pct	Off	Def	TR	Avg	PF	FO	A	TO	Blk	Stl	Pts	Avg
alley – 11	/26/16			Princeton				14/16	*	37	6	14	.429	1	7	.143	2	2	1.000	1	7	8	8.0	2	0	4	3	0	3	15	15.0
CSU Bak	ersfield -	- 12/22/16	;	Coppin S			,	17/16	*	22	4	8 12	.500	2	6	.333	3	3	1.000	0	2	2	5.0 4.0	0	0	3	3	0	1	13	14.0
alley – 11	1/26/16			Coastal C			_	19/16 21/16	*	23 24	6	9	.500	2	6	.333 .333	0	2	1.000	0	2	2	4.0	5	0	3	0	0	1	14 9	14.0 12.8
CSU Bak	ersfield -	- 12/22/16		vs. Saint vs. Valpa				23/16	*	33	5	9 16	.333	1 4	3 8	.500	4	5	.800	1	2	4	3.6	4	1	3	2	1	3	9 18	12.8
Illinois –	- 12/17/1	6		Utah Vall		,		26/16	*	39	15	28	.536	5	12	.300	2	2	1.000	0	3	3	3.5	3	0	4	7	0	2	37	17.7
IS				vs. Utah	-			30/16	*	37	3	15	.200	2	6	.333	2	2	1.000	0	6	6	3.9	1	0	3	3	0	1	10	16.6
s. Utah V	allev — 1	1/26/16		vs. USC	otate	,		03/16	*	34	5	17	.294	3	11	.273	2	2	1.000	0	5	5	4.0	3	0	2	1	0	2	15	16.4
s. Utah Va				Weber St	ate			07/16	*	35	2	9	.222	1	4	.250	2	2	1.000	0	2	2	3.8	3	0	6	1	0	2	7	15.3
o — 12/12		, 20, 10		Colorado				10/16	*	32	8	15	.533	3	8	.375	3	4	.750	0	4	4	3.8	3	0	2	2	0	3	22	16.0
zo – 02/2				vs. Illinoi	s			17/16	*	36	5	15	.333	3	8	.375	3	5	.600	0	4	4	3.8	2	0	4	2	1	4	16	16.0
11/25/15				Idaho Sta	ate		12/	20/16	*	32	4	7	.571	1	3	.333	0	0	.000	0	2	2	3.7	1	0	3	3	1	3	9	15.4
ine – 01/				CSU Bak	ersfie	eld	12/	22/16	*	36	7	12	.583	5	7	.714	4	4	1.000	0	5	5	3.8	3	0	1	2	1	1	23	16.0
so - 03/2				Santa Cla	ara		12/	29/16	*	27	3	7	.429	1	3	.333	0	0	.000	0	4	4	3.8	1	0	2	0	1	2	7	15.4
alley – 11			-	at Loyola	Mar	ymount	12/	31/16																							
alley — 11			-	at Saint I	Mary'	's	01/	05/17																							
ncisco – I		5		Pacific			01/	07/17																							
s. Utah Va				San Fran	cisco)		12/17																							
San Diego				at San Di	iego		01/	14/17																							
0 - 02/18		<i>,</i> , 10		Pepperdi				19/17																							
	<i>,</i> ,10			at Pacific				21/17																							
ous				at Santa				26/17																							
16-		Career		Loyola M	arym	iount		28/17																							
10 (6		42 (28-14	<u></u>	Gonzaga				02/17																							
3 (2	2-1)	14 (11-3)		Portland	P			04/17																							
-	-	0 (0-0)		at Peppe			-	09/17																							
-	-	0 (0-0)		at San Fr		SCO		11/17																							
5 (3	-2)	12 (7-5)		San Dieg Saint Ma				16/17 18/17																							
-	-	0 (0-0)		at Portlar	-			23/17																							
6 (2	2-4)	26 (15-11)	at Fortial at Gonza				25/17			-									_										_	
4 (2	2-2)	15 (11-4)		Totals	ga		02/	23/17	14	447	76	184	.413	34	92	.370	29	33	.879	2	51	53	3.8	31	1	43	32	5	28	215	15.4
-	-	2 (2-0)	יך	10(013	_				17	77/	70	104	.415	54	52	.570	23	55	.075	2	51	55	0.0	51	1	1 43	52	5	20	215	15.4
2 (2	2-0)	6 (6-0)																													
ISTIC	CS (A	LL GAN	MES	5)																											
GS	Min	Avg	F		λA	Pct	3FG	FGA	P	ct	FT	FT	AP	ct	Off	Def		TR	Avg	PF		FO	A		TO	B	lk	Stl	P	ts	Avg
32	1132		20		_	.425	97	253	_		82	96		54	18	108		26	3.5	10	_	6	91	-	53	-	4	52	-		16.3
14	447		7			.413	34	92	_	70	29	33		79	2	51		53	3.8	31		1	43		32	_	5	28			15.4
46		31.6	27		-	.421	131	345	_		111	12		60	20	159		.79	3.6	13	_	7	13		85	-	3	80	-		16.0
		-					151	545	1.5	00	111	112	5 .0	00	20	15.		.75	5.0	110	1	/	110	4	05			00			10.0
		ONFER					250	EQ.4		-	ET.	_ F T		-+	04				A		-	FO			то		п.	0.41			A
GS	Min	Avg	F	_	_	Pct	3FG	FGA	_	ct	FT	FT.	_	ct	Off	Def	_	TR	Avg	PF	_	FO	A	_	TO	-	lk	Stl	P	_	Avg
18	560	31.1	10			.431	49	126	_	89	37	46	_	04	8	49	_	57	3.2	49	_	2	43		22			25	29		16.2
18	560	31.1	10)3 23	59	.431	49	126	1.3	89	37	46	8. C	04	8	49		57	3.2	49	1	2	43	5	22		1	25	29	92	16.2

٦F



HOUSTON

2016	5-17 SEASON HIGHS
PTS	18 vs. Utah State – 11/30/16
1st H	9 vs. Idaho State – 12/20/16
2nd H	16 vs. Utah State – 11/30/16
REB	12 vs. Saint Louis – 11/19/16
AST	9 (2x) last vs. Illinois – 12/17/16
STL	2 (2x) last vs. Idaho State – 12/20/16
BLK	1 vs. Coastal Carolina – 11/19/16
FGM	3 (3x) last vs. Idaho State – 12/20/16
FGA	8 vs. Colorado - 12/17/16
3PM	3 vs. Idaho State – 12/20/16
3PA	5 vs. Idaho State – 12/20/16
FTM	10 vs. Utah State — 11/30/16
FTA	11 vs. Utah State – 11/30/16
MISC	ELLANEOUS

WIJSCELLANEC	000	
	16-17	Career
Double-Figure Points	1 (1-0)	1 (1-0)
20-plus Points	-	-
Double-Figure Reb	-	-
Double-Doubles	-	-
3-plus Steals	-	-
3-plus Blocks	-	-
3-plus 3-point FG	1 (1-0)	1 (1-0)
Scoring Leader	-	-
Rebound Leader	4 (2-2)	4 (2-2)
Assist Leader	8 (5-3)	8 (5-3)

CAREER STAT GP

14

14 CAREER STAT GP

Year 2016-17

TOTAL

Year 2016-17 TOTAL

									L.J	. 103
2016-17 SEASON — PPG: 6.6	RPG: 5.8	APG: 5.4	BPG: 0.1	SPG: 0.9	FG%:	.338	3FG%:	.297	FT%:	.853
2016-17 • Senior			Dished	l out a career	-best 12	assists v	vs. Hardin-	Simmo	ns on Ja	an. 19,
A team captain			2013							
 Has posted 5-plus assists 8 times 			 Played 	his senior ye	ar of high	n school	for Russe	II Carr ii	n 2011	-12 at
 Had Q points: Q boards and A assists and 	inst Santa Clar	a	W/octhi	in/ Christian	High Sch	ool				

- Had 9 points, 9 boards and 4 assists against Santa Clara
- · Hit a season-best 3 of 5 from 3 against Idaho State
- · Totaled 7 points, 9 assists and 1 steal vs. Illinois
- · Scored a season-high 18 points, added 9 rebounds and 6 assists vs. Utah State
- Totaled 7 points, 7 rebounds, 6 assists and 2 steals vs. Utah Valley
- · Had 5 points, 12 rebounds and 8 assists vs. Saint Louis • Totaled 5 points, 5 assists, 3 rebounds and 1 steal vs. Coppin State
- Before BYU Played three seasons at Houston
- · Played in two games in 2015-16 and averaged 3.5 points, 2.0 assists and 1.0 rebounds
- Played in two games in 2015-16 due to injury
- Played in and started 19 games as a junior in 2014-15 and averaged • 9.8 points, 2.5 rebounds and 5.3 assists
- Scored a career-high 25 points at South Florida on Feb. 17, 2015 Played in 28 games and started 25 as a sophomore in 2013-14 and
- averaged 8.9 points, 2.5 rebounds and 5.5 assists while shooting 40.0 percent from the field, 41.3 percent from 3 and 77.8 percent from the free-throw line
- · Led the American Athletic Conference and was 29th in the nation in assists per game
- · Posted a double-double with 16 points and 10 assists at Central Florida · Played his freshman season at Baylor in 2012-13

- Westbury Christian High School
- · Earned TABC All-State honors while leading the Wildcats to a 29-4 record
- · Helped WCHS to the TAPPS-4A state championship game and earned All-Tournament honors
- Earned All-District 4 First Team and Class 4A All-State honors as a freshman and sophomore at Second Baptist School • Named to ESPN RISE 2010 Underclass All-America team
- Following freshman season played on U16 National Team, traveling to 2009 FIBA Americas U16 Championship in Mendoza, Argentina
- Team won gold medal against tournament-host Argentina
- · Ranked nation's No. 61 recruit by Scout.com, No. 63 by ESPN, No. 70 by MaxPreps.com and No. 74 by Rivals.com

Personal

- Full name is Lynden Bernard Rose, Jr.
- · Parents are Lynden Sr. and Marilyn Rose
- · Has one brother and one sister
- Brother Lynnard Rose plays football at Columbia
 Father played at Houston from 1980 to 1982 and was a member of Phi Slama Jama with BYU coach Dave Rose
- Served an internship during the summer of 2013 with U.S. Representative Al Green
- Majored in health at Houston

-	iualio stat			- 20	16.1	7 GAN	F-BV	GAM	E																						
(Carolina –	11/19/1	6			GAIV		-			50	504		050	504			ET.	D.I.	0//	D (TD		DE	50		TO	DI	011	D	
	Idaho Stat	e – 12/2	20/16		onent				GS	Min	FG	FGA	Pct	3FG	FGA	Pct	FT	FTA	Pct	Off	Def	TR	Avg	PF	FO	A	TO	Blk	Stl	Pts	Avg
0	- 12/17/1	16			ceton			.4/16	*	31	1	6	.167	0	1	.000	2	4	.500	0	3	3	3.0	2	0	3	2	0	0	4	4.0
ta	ite – 12/2	0/16			pin State			.7/16	*	22	1	2	.500	1	2	.500	2	2	1.000	1	2	3	3.0	0	0	5	1	0	1	5	4.5
-	ite – 12/2				stal Carol			.9/16	*	32	3	6	.500	1	3	.333	2	2	1.000	0	6	6	4.0	1	0	9	3	1	1	9	6.0
-	ate – 11/3				Saint Loui			21/16	*	33	1	5	.200	0	1	.000	3	4	.750	2	10	12	6.0	1	0	8	0	0	0	5	5.8
-	ate – 11/3				Valparais	0		23/16	*	33	0	6	.000	0	2	.000	2	2	1.000	0	7	7	6.2	3	0	6	1	0	0	2	5.0
		0/10		Uta	h Valley			26/16	*	31	1	6	.167	0	2	.000	5	6	.833	0	7	7	6.3	5	1	6	0	0	2	7	5.3
(DUS				Utah Stat	e		80/16	*	27	3	6	.500	2	4	.500	10	11	.909	3	6	9	6.7	0	0	6	1	0	1	18	7.1
	16-1	7	Career	VS.	USC		12/0	03/16	*	26	2	5	.400	1	3	.333	0	0	.000	1	2	3	6.3	2	0	3	5	0	1	5	6.9
	1 (1-())	1 (1-0)	Web	oer State		12/0)7/16	*	27	2	6	.333	0	2	.000	0	0	.000	2	6	8	6.4	2	0	2	1	0	1	4	6.6
	-		-	Colo	orado		12/1	0/16	*	24	2	8	.250	1	4	.250	0	0	.000	1	0	1	5.9	3	0	3	1	0	1	5	6.4
_	-		_	VS.	Illinois		12/1	7/16	*	27	3	7	.429	1	4	.250	0	0	.000	0	1	1	5.5	1	0	9	1	0	1	7	6.5
_	_		_	Idal	10 State		12/2	20/16	*	29	3	5	.600	3	5	.600	0	0	.000	0	6	6	5.5	1	0	4	4	0	2	9	6.7
	_		_		J Bakersfi	eld		22/16	*	25	1	3	.333	1	3	.333	0	0	.000	2	4	6	5.5	1	0	8	7	0	1	3	6.4
			-		ta Clara			29/16	*	24	3	6	.500	0	1	.000	3	3	1.000	2	7	9	5.8	0	0	4	0	0	1	9	6.6
	-		-	at L	oyola Mai	rymount		31/16																							
_	1 (1-0))	1 (1-0)		aint Mary		01/0)5/17																							
	-		-	Pac	,		-)7/17										1													
_	4 (2-2		4 (2-2)		Francisc	0		2/17																							
	8 (5-3	3)	8 (5-3)		an Diego			4/17																							
					perdine			9/17																							
					acific		-	21/17																							
					anta Clar	а		26/17																							
					ola Maryn			28/17										1						_							
				<u> </u>	zaga)2/17																							
					tland)4/17																							
				at P	epperdine	9)9/17																							
					an Franci			1/17																_							
					Diego		-	6/17																							
					nt Mary's			8/17										1							_						
					ortland		02/2	3/17																							
					ionzaga			25/17																_	_						
				Tota					14	391	26	77	.338	11	37	.297	29	34	.853	14	67	81	5.8	22	1	76	27	1	13	92	6.6
	ICTIC	C / A I	L GAN																												
L	_		-		50.4		0.50	50.4			FT	CT.			0.11	D (TD			-	50			TO			0.1			
_	GS	Min	Avg	FG	FGA	Pct	3FG	FGA	Po		FT	FT/	_	ct	Off	Def		TR	Avg	PF	_	FO	A	_	TO	-	lk	Stl	P		Avg
	14	391	27.9	26	77	.338	11	37	.29		29	34	_	53	14	67		81	5.8	22		1	76		27	1		13	9		6.6
	14	391	27.9	26	77	.338	11	37	.29	97	29	34	8. 4	53	14	67		81	5.8	22	2	1	76		27	1	í 📘	13	9	2	6.6
I	ISTIC	s (CO	NFER	ENC	GAN	IES)													_												
	GS	Min	Avg	FG	FGA	Pct	3FG	FGA	Po	tt	FT	FT/	A P	ct	Off	Def		TR	Avg	PF		FO	A		TO	B	lk	Stl	P	ts	Avg
1			7.08	10	10,1	1.00	510	10/1							017	DCI												50	-		
																			_								\rightarrow	_	+	_	
1																													1		



RICHLAND, WASHING RICHLAND HS

2016	5-17 SEAS	ON HIGH	IS
PTS	12 vs. Santa Cl	ara – 12/29/16	ò
1st H	7 vs. Santa Cla	ra – 12/29/16	
2nd H	5 vs. Santa Cla	ra – 12/29/16	
REB	4 vs. Colorado	- 12/10/16	
AST	3 vs. Santa Cla	ra – 12/29/16	
STL	2 (2x) last vs. (CSU Bakersfield	I — 12/22/16
BLK	-		
FGM	4 vs. Santa Cla	ra – 12/29/16	
FGA	5 vs. Idaho Sta	te – 12/20/16	
3PM	3 vs. Santa Cla	ra – 12/29/16	
3PA	3 vs. Santa Cla	ra – 12/29/16	
FTM	1 (3x) last vs. S	Santa Clara – 1	2/29/16
FTA	2 (4x) last vs. S	Santa Clara – 1	2/29/16
MISC	ELLANEC	US	
		16-17	Career

	16-17	Career
Double-Figure Points	1 (1-0)	1 (1-0)
20-plus Points	-	-
Double-Figure Reb	-	-
Double-Doubles	-	-
3-plus Steals	-	-
3-plus Blocks	-	-
3-plus 3-point FG	1 (1-0)	1 (1-0)
Scoring Leader	-	-
Rebound Leader	-	-
Assist Leader	-	-

'EN BEO	2016-17 SEASON - PPG: 2.5 RPG: 1.1 APG: 0.8 E	BPG: 0.0 SPG: 0.5 FG%: .476 3FG%: .500 FT%: .333	
• GUARD	2016-17 • Freshman	Personal	
	 Set a new career high with 12 points on 4 of 4 shooting from the field and 3 of 3 shooting from 3 vs. Santa Clara added a career-high 3 assists Scored 7 points and tied his career high with 2 steals vs. CSU Bakersfield Scored 6 points against Idaho State Played 21 minutes and had 3 points, 4 rebounds, 2 assists, 2 steals vs. Colorado – all career highs 	 Parents are Jill and Anthony Beo Has two sisters 	
SHINGTON D HS	 Before BYU A four-year letterwinner for Earl Streufert at Richland High School Averaged 26.7 points, 6.1 rebounds and 4.4 assists as a senior and led Richland to an 18-5 record, the Mid-Columbia Conference title and the district title As a junior led the state in scoring at 27.7 points per game and set a Richland High single-game record with 49 points against Wenatchee As a junior and senior was named first-team all-state, was the Tri-City Herald All-Area Player of the Year and the Mid-Columbia Conference Player of the Year 		

- Earned 4A All-Tournament First Team honors while leading the
- Bombers to the quarterfinals of the 4A state tournament
- Started during his freshman and sophomore seasons and helped lead Richland to the state tournament each year
- As a sophomore helped the Bombers to a 25-1 record and a trip to the
- state title game
 Named second-team all-conference and earned 4A All-Tournament First Team honors

2016-17 GAME-BY-GAME

BLK –							7 GAN	IE-BY	GAN	IE																					
FGM 4 vs. Sar	nta Cla	ra – 12/	29/16			onent			ate	GS Mi		FGA			FGA	Pct	FT	FTA	Pct	Off	Def	TR	Avg	PF	FO	A	T0	Blk	Stl	Pts	Avg
FGA 5 vs. Ida	aho Stat	te – 12/2	20/16			ceton			4/16	2		0	.000	0	0	.000	0	0	.000	0	0	0	0.0	1	0	0	0	0	0	0	0.0
3PM 3 vs. Sar	nta Cla	ra – 12/	29/16			pin State			7/16	10) 0	1	.000	0	1	.000	0	1	.000	0	1	1	0.5	1	0	1	0	0	0	0	0.0
3PA 3 vs. Sar			., .			stal Carol		11/1	-										DN												
			ira – 12/2	29/16		Saint Loui			1/16										DN												
FTA 2 (4x) la						Valparais	0		3/16										DN	P											
			110 12/2	10		h Valley		11/2		1	0	0	.000	0	0	.000	0	0	.000	0	0	0	0.3	0	0	0	0	0	0	0	0.0
MISCELLA	NEC	US				Utah Stat	e	11/3		1	0	0	.000	0	0	.000	0	0	.000	0	0	0	0.3	1	0	0	1	0	0	0	0.0
		16-1	17	Career		USC		12/0		5	_	1	.000	0	1	.000	0	0	.000	0	0	0	0.2	0	0	0	0	0	0	0	0.0
Double-Figure Point	ints	1 (1-	-0)	1 (1-0)		oer State			7/16	1	0	0	.000	0	0	.000	0	0	.000	0	0	0	0.2	0	0	0	0	0	0	0	0.0
20-plus Points		-		-		orado		12/1		2	_	3	.333	1	1	1.000	0	2	.000	1	3	4	0.7	2	0	2	0	0	2	3	0.4
Double-Figure Reb	b	-		-		Illinois			7/16	8		3	.000	0	1	.000	0	0	.000	1	1	2	0.9	0	0	1	0	0	0	0	0.4
Double-Doubles		_		-		no State		12/2		17		5	.400	1	2	.500	1	2	.500	0	1	1	0.9	1	0	1	0	0	1	6	1.0
3-plus Steals		_		-		l Bakersfi	eld		2/16	17		4	.750	0	1	.000	1	2	.500	1	2	3	1.1	0	0	1	0	0	2	7	1.6
3-plus Blocks		-		-		ta Clara		12/2	-	24	1 4	4	1.000	3	3	1.000	1	2	.500	0	1	1	1.1	1	0	3	0	0	0	12	2.5
3-plus 3-point FG		1 (1-	.0)	1 (1-0)		oyola Mai			1/16																						
Scoring Leader		-		-		aint Mary	r's	01/0																							
Rebound Leader					- Pac			01/0	., .																						
		-		-		Francisc	0	01/1	_																						
Assist Leader		-		-		an Diego		01/1																							
						perdine		01/1																							
						acific		01/2	-																						
					at S	anta Clar	a	01/2																							
					Loy	ola Maryn	nount	01/2	8/17																						
						zaga		02/0																							
						tland		02/0																							
					at F	epperdine	e	02/0	9/17																						
						an Franci	isco	02/1																							
					San	Diego		02/1	., .																						
						nt Mary's		02/1	8/17																						
					at F	ortland		02/2	3/17																						
					at G	lonzaga		02/2	5/17																				Ĺ		
					Tota	als				0 10	7 10	21	.476	5	10	.500	3	9	.333	3	9	12	1.1	7	0	9	1	0	5	28	2.5
CAREER S	TAT	STIC	S (AL	L GAN	NES)																										
	GP	GS	Min	Avg	FG	FGA	Pct	3FG	FGA	Pct	FT	F	TA F	Pct	Off	Def		TR	Avg	PF		FO	A		TO	B	lk	Stl	Pt	ts	Avg
2016-17	11	0	107	9.7	10	21	.476	5	10	.500	3	(333	3	9	-	12	1.1	7		0	9		1	0)	5	2		2.5
TOTAL 1	11	0	107	9.7	10	21	.476	5	10	.500	3	9	.3	333	3	9		12	1.1	7		0	9		1	0)	5	2		2.5
CAREER S	TAT	STIC	s (co	NFER	ENC	GAN	IES)																								
	GP	GS	Min	Avg	FG	FGA	Pct	3FG	FGA	Pct	FT	F	A	Pct	Off	Def		TR	Avg	PF		FO	A		TO	B	lk	Stl	Pt	s	Avg
2016-17				8				5. 0							0.1	201				· · ·									-		
TOTAL																													+		
TOTAL																															

ERIC MIKA



Colorado

Utah State

vs. Princeton

2013-14 • Freshman

blocks vs. Saint Louis

games

· With 26 points vs. Weber State, has scored 20-plus in four-straight

· Had 20 points, 7 rebounds, a career-best 4 blocks and 3 steals vs.

Posted his third double-double with 20 points, 10 rebounds and 3

· Set career highs with 26 points, 18 rebounds, 12 made free throws

· Received Silver Honors on the WCC Commissioner's Honor Roll

Ranked 87th in the nation in offensive rebounds per game

field and 9 of 11 from the free-throw line

Named to the WCC All-Freshman Team

Scored a career-best 29 points vs. USC on 10 of 16 shooting from the

LONE PEAK HS

201	6-17 SEAS	SON HIGH	IS	 Ranked 3rd in the 								al ner	rcent-
PTS	29 vs. USC – 1	2/3/16		age, 14th in rebo						1 111 110	10 50	ai poi	CONT
1st H	15 vs. USC – 1	2/3/16		 Recorded the most 									
2nd H	21 vs. Weber S	tate12/7/16	j	averaged the 4th									
REB	18 vs. Princeto	n – 11/14/16		Posted season high									
AST	6 vs. Colorado	- 12/10/16		3 assists (Pacific) goals made (Mou									a
STL	3 vs. Utah Stat	te —11/30/16		0	,		111	iee ti		s maue		gun)	
BLK	4 vs. Utah Stat	te — 11/30/16		2016-17 GAM									
FGM	10 vs. USC - 1	2/3/16		Opponent	Date	GS	Min	FG	FGA	Pct	3FG	FGA	Pct
FGA	17 vs. Utah Sta	ate – 11/30/16		Princeton	11/14/16	*	34	7	14	.500	0	0	.000
3PM	-			Coppin State	11/17/16	*	15	6	8	.750	0	0	.000
3PA	1 vs. Valparais	0 - 11/23/16		Coastal Carolina	11/19/16	*	25	8	12	.667	0	0	.000
FTM	12 vs. Princeto			vs. Saint Louis	11/21/16	*	19	7	10	.700	0	0	.000
FTA	15 vs. Weber S	1 4 5		vs. Valparaiso	11/23/16	*	19	3	7	.429	0	1	.000
		1.1	, 	Utah Valley	11/26/16	*	26	8	8	1.000	0	0	.000
	EER HIGH			vs. Utah State	11/30/16	*	29	7	17	.412	0	0	.000
PTS	29 vs. USC – 1	1.4		vs. USC	12/03/16	*	28	10	16	.625	0	0	.000
1st H	15 vs. USC – 1	2/3/16		Weber State	12/07/16	*	29	8	16	.500	0	0	.000
2nd H	21 vs. Weber S	tate12/7/16	i	Colorado	12/10/16	*	30	3	11	.273	0	0	.000
REB	13 vs. San Fra	ncisco – 2/8/14	4	vs. Illinois	12/17/16	*	31	9	12	.750	0	0	.000
AST	6 vs. Colorado	- 12/10/16		Idaho State	12/20/16	*	26	8	13	.615	0	0	.000
STL	3 (2x) last vs.	Utah State – 11	L/30/16	CSU Bakersfield	12/22/16	*	23	4	11	.364	0	0	.000
BLK	3 (3x) last vs. C	coastal Carolina,	11/19/16	Santa Clara	12/29/16	*	26	7	16	.438	0	0	.000
FGM	10 vs. USC - 1	2/3/16		at Loyola Marymount	12/31/16								
FGA	17 vs. Utah Sta	ate – 11/30/16		at Saint Mary's	01/05/17								
3PM	-			Pacific	01/07/17								
3PA	1 vs. Valparais	0-11/23/16		San Francisco	01/12/17								
FTM	12 vs. Princeto			at San Diego	01/14/17								
FTA	16 vs. Oregon -	1 4 5		Pepperdine	01/19/17								
				at Pacific	01/21/17								
MIS	CELLANEC			at Santa Clara	01/26/17								
		16-17	Career	Loyola Marymount	01/28/17								
Double-	-Figure Points	14 (10-4)	38 (25-13)	Gonzaga	02/02/17								
20-plus	s Points	7 (4-3)	9 (6-3)	Portland	02/04/17								
Double	-Figure Reb	6 (6-0)	12 (10-2)	at Pepperdine	02/09/17								
Double	-Doubles	6 (6-0)	11 (10-1)	at San Francisco	02/11/17								

3-plus Steals 3-plus Blocks 3-plus 3-point FG Scoring Leader Rebound Leader Assist Leader CAREER STATIS

Year

TOTAL

Year 2013-14

TOTAL

2013-14

2016-17

GP

33

14

47 CAREER STATIS GΡ

16

16

2016-17 SEASON - PPG: 20.4 RPG: 8.9 APG: 1.7 BPG: 1.8 SPG: 0.5 FG%: .556 3FG%: .000 FT%: .762 2016-17 · Sophomore Scored in double figures 24 times, 20-plus points twice, had double- A candidate for the Kareem Abdul-Jabbar Award figure rebounds 6 times and had 5 double-doubles · Named to the All-WCC Preseason Team • Averaged 11.8 points, 6.4 rebounds, 1.0 assists and 0.7 blocks and · Had a double-double with 19 points and 12 boards vs. Idaho State shot .527 from the field and .617 from the free throw line • Totaled 17 points, 7 rebounds, a career-best 6 assists and 3 blocks vs.

Before BYU

- Played for Quincy Lewis and helped lead Lone Peak to a 26-1 record, the 2012-13 MaxPreps.com National Title and the 5A Utah state title
- Named a third-team All-American by MaxPreps.com · Named first-team all-state by the Deseret News and the Salt Lake
- Tribune Averaged 16.4 points, 11.2 rebounds, 1.7 blocks 1.0 assists per game and shot .671 from the field
- Earned MVP honors in the West Coast All-Star Classic as he scored a game-high 28 points for the East Team
- Scored 24 points to lead the North to a 118-114 win over the South in the Utah Valley All-Star game
- In the class of 2013 was ranked No. 28 by ESPN.com, No. 37 in Scout.com and No. 49 by Rivals.com
- · Ranked No. 3 among centers by ESPN.com and Scout.com
- · Ranked No. 14 among power forwards by Rivals.com

Personal

- Wife's name is Gabrielle
- · Parents are Ron and Sue Mika
- Has six siblings
- · Also recruited by Weber State, Utah State, Utah, Stanford and Boston College

e – 11/30/1	16		20)16-1	7 gan	IE-BY	-GAM	E																						
2/3/16	10		Орр	onent		Da	ate	GS	Min	FG	FGA	Pct	3FG	FGA	Pct	FT	FTA	Pct	0ff	Def	TR	Avg	PF	FO	Α	T0	Blk	Stl	Pts	Avg
ate — 11/30/	/16		Prin	iceton		11/1	4/16	*	34	7	14	.500	0	0	.000	12	13	.923	9	9	18	18.0	2	0	3	2	2	1	26	26.0
			Cop	pin State		11/1	7/16	*	15	6	8	.750	0	0	.000	6	7	.857	2	3	5	11.5	1	0	1	2	3	0	18	22.0
o — 11/23/1	16		Coa	stal Carol	ina	11/1	9/16	*	25	8	12	.667	0	0	.000	3	6	.500	2	9	11	11.3	1	0	1	2	3	0	19	21.0
n – 11/14/1			VS.	Saint Loui	is	-	1/16	*	19	7	10	.700	0	0	.000	6	7	.857	1	9	10	11.0	4	0	1	2	3	1	20	20.8
tate 12/7			VS.	Valparais)		3/16	*	19	3	7	.429	0	1	.000	7	8	.875	1	2	3	9.4	4	0	1	2	1	0	13	19.2
	/10			h Valley			6/16	*	26	8	8	1.000	0	0	.000	6	9	.667	3	2	5	8.7	5	1	2	3	0	1	22	19.7
S				Utah Stat	e		0/16	*	29	7	17	.412	0	0	.000	6	8	.750	2	5	7	8.4	3	0	1	3	4	3	20	19.7
2/3/16				USC			3/16	*	28	10	16	.625	0	0	.000	9	11	.818	4	5	9	8.5	3	0	0	3	0	0	29	20.9
2/3/16				oer State			7/16	*	29	8	16	.500	0	0	.000	10	15	.667	5	5	10	8.7	3	0	4	3	1	0	26	21.4
tate12/7				orado			0/16	*	30	3	11	.273	0	0	.000	11	13	.846	3	4	7	8.5	3	0	6	5	3	0	17	21.0
ncisco – 2/8				Illinois			7/16	*	31	9	12	.750	0	0	.000	7	8	.875	3	5	8	8.5	4	0	1	3	0	0	25	21.4
- 12/10/16	i			10 State			0/16	*	26	8	13	.615	0	0	.000	3	5	.600	5	7	12	8.8	2	0	2	4	3	1	19	21.2
Utah State –	- 11/30)/16		J Bakersfi	eld		2/16	*	23	4	11	.364	0	0	.000	5	10	.500	3	7	10	8.8	4	0	1	4	1	0	13	20.5
oastal Caroli	ina, 11/	19/16		ta Clara			9/16	*	26	7	16	.438	0	0	.000	5	6	.833	1	8	9	8.9	0	0	0	1	1	0	19	20.4
2/3/16				oyola Mar	•		1/16				_																		_	
ate – 11/30/	/16			Saint Mary	S		5/17																	_						
			Pac				0/17				_																		_	
o — 11/23/1	16			Francisc	D		2/17																	_						
n — 11/14/1	16			San Diego			4/17				_										_							_		
- 3/20/14				perdine Pacific			.9/17	-			_													_						
DUS			-	Santa Clar	0		6/17				_																			
		Caroor		ola Maryn			8/17	-			_													-		_			-	
16-17 14 (10-4	1) 2	Career 8 (25-13)		izaga	IUUIIL	01/2																								
				tland			4/17														-			_						
7 (4-3)		9 (6-3)		Pepperdine	2	02/0																								
6 (6-0)	_	12 (10-2)		San Franci		02/1	-														_			_		_	_			
6 (6-0)	_	11 (10-1)		Diego		02/1																								
2 (2-0)	_	2 (2-0)		nt Mary's		02/1															_					_	_			
5 (5-0)		6 (6-0)		ortland		02/2																								
-	_	0 (0-0)		Gonzaga		02/2																								
9 (7-2)	_	9 (7-2)	Tota					14	360	95	171	.556	0	1	.000	96	126	.762	44	80	124	8.9	39	1	24	39	25	7	286	20.4
5 (4-1)	_	13 (7-6)																												
1 (1-0)		2 (2-0)																												
ISTICS	(AL	L GAN	(IES)																											
GS I	Min	Avg	FG	FGA	Pct	3FG	FGA	Pc	t	FT	FT/	A P	ct	Off	Def		TR	Avg	PF		FO	A		TO	BI	k	Stl	Pt	ts	Avg
29 8	344	25.6	139	264	.527	0	0	.00	00	111	18	0.6	17	93	118	3 2	211	6.4	10	7	4	32		49	24	4	15	38	39	11.8
14 3	360	25.7	95	171	.556	0	1	.00	00	96	12	6 .7	62	44	80	1	.24	8.9	39)	1	24		39	2	5	7	28	36	20.4
	204		234	435	.538	0	1	.00		207	30		-	137	198		335	7.1	14	_	5	56		88	4	-	22	67		14.4
ISTICS	(CO	NFER	ENC	GAN	ES)																									
	Min	Avg	FG	FGA	Pct	3FG	FGA	Po	t I	FT	FT/	4 P	ct	Off	Def		TR	Avg	PF		FO	A		TO	BI	k	Stl	Pt	ts	Avg
	396	24.8	58	108	.537	0	0	.00		50	81	_	17	36	59	_	95	5.9	54		3	13		27	1		8	16		10.4
	396	24.8	58	108	.537	0	0	.00		50	81		17	36	59	_	95	5.9	54		3	13		27	1		8	16		10.4

COLBY LEIFSON



SUWANEE, GEORGIA NORTH GWINNETT HS

2016-17 SEASON HIGHS

PTS	6 vs. Illinois –	12/17/16	
1st H	-		
2nd H	6 vs. Illinois –	12/17/16	
REB	3 vs. Coppin St	tate – 11/17/16	5
AST	1 (3x) last vs.	llinois – 12/17,	/16
STL	2 vs. Idaho Sta	te – 12/20/16	
BLK	-		
FGM	2 vs. Illinois –	12/17/16	
FGA	5 vs. Coppin St	tate – 11/17/16	5
3PM	2 vs. Illinois –	12/17/16	
3PA	5 vs. Coppin St	tate – 11/17/16	5
FTM	-		
FTA	_		
ПА			
	ELLANEC	OUS	
	ELLANEO	DUS 16-17	Career
MISC	ELLANEC		Career –
MISC	Figure Points		Career
MISC Double- 20-plus	Figure Points		Career
MISC Double- 20-plus	Figure Points Points Figure Reb		Career
MISC Double-1 20-plus Double-1	Figure Points Points Figure Reb Doubles		Career
Double- 20-plus Double- Double-	Figure Points Points Figure Reb Doubles teals		Career
Double-1 20-plus Double-1 Double-1 3-plus S 3-plus B	Figure Points Points Figure Reb Doubles teals		Career
Double-1 20-plus Double-1 Double-1 3-plus S 3-plus B	Figure Points Points Figure Reb Doubles teals Hocks -point FG		Career
MISC Double- 20-plus Double- Double- 3-plus S 3-plus B 3-plus 3	Figure Points Points Figure Reb Doubles iteals Hocks -point FG Leader		Career

2016-17 SEASON - PPG: 1.5 RPG: 0.5 APG: 0.3 BPG: 0.0 SPG: 0.2 FG%: .286 3FG%: .300 FT%: .000 2016-17 • Freshman

- Hit a career-best 2 3-pointers against Illinois
- Made a 3-pointer against Utah Valley
- Hit his first career 3 and added 3 rebounds vs. Coppin State

Before BYU

- Prepped at North Gwinnett High School
 Averaged 17 points, shot 41 percent from 3 and made 93 percent from the free-throw line as a senior
- Made 93 3s as a senior, second all-time in a single season in Gwinnett • County history
- · Earned All-Gwinnett County and all-region first-team honors
- Played for the Atlanta All Stars during the AAU season
 Also recruited by High Point, Wofford, Gardner Webb and Tennessee Tech

- Personal
 Parents are Ryan and Jennifer Leifson
 Has two brothers and one sister

		11111013 -		J	_																											
	Idaho St	ate – 12/2	20/16		20	16 1	7 GAN		GAN	/ 5																						
BLK –							/ GAIV				M	50	FOA	Dul	250	504	Dul	CT.	ET A	Dul	0((D.(TD	A	DE	50		то	DII	011	DL	
FGM 2 vs.	Illinois –	12/17/16	6			onent			ate	GS	IVIIN	FG	FGA	Pct	316	FGA	Pct	11	FTA			Det	TR	AVg	PF	FU	A	TO	BIK	Stl	PTS	Avg
FGA 5 vs.	Coppin S	itate – 11	/17/16			iceton			14/16				5	000			000	0		DN		0	0	0.0	0		1			0	0	0.0
3PM 2 vs.	Illinois –	12/17/16	6			pin State			17/16		9	1	5	.200	1	5	.200	0	0	.000	1	2	3	3.0	2	0	1	0	0	0	3	3.0
3PA 5 vs.	Coppin S	itate – 11	/17/16			stal Carol			19/16		6	0	2	.000	0	1	.000	0	0	.000	0	0	0	1.5	1	0	0	0	0	0	0	1.5
FTM -						Saint Loui			21/16		6	0	1	.000	0	1	.000	0	0	.000	0	0	0	1.0	1	0	0	0	0	0	0	1.0
FTA –						Valparais)		23/16											DN							_					
MISCELI						h Valley			26/16		1	1	1	1.000	1	1	1.000	0	0	.000	0	0	0	0.8	3	0	0	0	0	0	3	1.5
MISCEL	LANE			-		Utah Stat	e		30/16		4	0	1	.000	0	1	.000	0	0	.000	0	0	0	0.6	1	0	0	1	0	0	0	1.2
		16-1	17	Career		USC			03/16		4	0	3	.000	0	3	.000	0	0	.000	1	0	1	0.7	2	0	1	0	0	0	0	1.0
Double-Figure		-		-		oer State			07/16		1	0	0	.000	0	0	.000	0	0	.000	0	0	0	0.6	0	0	0	0	0	0	0	0.9
20-plus Points	5	-		-		orado			10/16		3	0	0	.000	0	0	.000	0	0	.000	0	0	0	0.5	0	0	0	1	0	0	0	0.8
Double-Figure	Reb	-		-		Illinois			17/16		11	2	2	1.000	2	2	1.000	0	0	.000	1	1	2	0.7	0	0	1	1	0	0	6	1.3
Double-Double	es	-		_		10 State			20/16		8	1	4	.250	1	4	.250	0	0	.000	0	0	0	0.6	0	0	0	1	0	2	3	1.5
3-plus Steals		-		_		J Bakersfi	eld		22/16		5	0	1	.000	0	1	.000	0	0	.000	0	0	0	0.5	1	0	0	1	0	0	0	1.4
3-plus Blocks		-		-		ita Clara			29/16		8	1	1	1.000	1	1	1.000	0	0	.000	0	0	0	0.5	0	0	0	0	0	0	3	1.5
3-plus 3-point	FG	-		_		.oyola Mai			31/16																							
Scoring Leader		-		_	at S	Saint Mary	's		05/17																							
Rebound Lead					- Pac				07/17																							
	er	-		-		Francisc	D		12/17																							
Assist Leader		-		-	at S	San Diego		01/	14/17																							
						perdine			19/17																							
						Pacific			21/17																							
					at S	Santa Clar	а	01/2	26/17																							
					Loy	ola Maryn	nount		28/17																							
					Gor	izaga		02/	02/17																							
					Por	tland		02/	04/17																							
					at F	Pepperdine	9	02/	09/17																							
					at S	San Franci	SC0	02/	11/17																							
					San	Diego		02/	16/17																							
					Sai	nt Mary's		02/	18/17																							
					at F	ortland		02/2	23/17																							
					at (Gonzaga		02/2	25/17																							
					Tota	als				0	66	6	21	.286	6	20	.300	0	0	.000	3	3	6	0.5	11	0	3	5	0	2	18	1.5
CAREER	STAT	ISTIC	S (M				_																									
			<u> </u>	-	_	FOA	Det	250	EC A	-		CT.			-+	04		<u>د</u> -		A	D	-	FO			TO			CHI			A
Year	GP	GS	Min	Avg	FG	FGA	Pct	3FG	FGA		Pct	FT	FT.		Pot	Off	Def	_	rr C	Avg	PF		FO	A		TO	BI		Stl	Pt		Avg
2016-17	12	0	66	5.5	6	21	.286	6	20	_	00	0	0		00	3	3		6	0.5	11		0	3		5	C	-	2	18	-	1.5
TOTAL	12	0	66	5.5	6	21	.286	6	20	.3	00	0	0	0.	00	3	3		6	0.5	11		0	3		5	C)	2	18	8	1.5
CAREER	STAT	ISTIC	S (CC	ONFER	ENCE	E GAN	ES)	_	_		_	_	_	_		_		_								_						
Year	GP	GS	Min	Avg	FG	FGA	Pct	3FG	FGA	P	Pct	FT	FT	AP	ct	Off	Def	f	ΓR	Avg	PF		FO	A		TO	BI	lk	Stl	Pt	s	Avg
2016-17	- Ci	uo		1.48	1.4		1.00	5.0	- ur	-					51	011	001									10			50			
								_																			+	_		-		
TOTAL																																

PAYTON DASTRUP

· Served a mission for The Church of Jesus Christ of Latter-day Saints in

Panama

#15 • PAYTON DASTRUP 6-10 • 250 • FR • FORWARD
Eal
- ARALF

MESA, ARIZONA MOUNTAIN VIEW HS

2016-17 SEASON HIGHS

PTS 9 vs. Coppin State - 11/17/16 1st H 4 vs. Valparaiso - 11/23/16 2nd H 7 vs. Coppin State - 11/17/16 REB 4 vs. Saint Louis - 11/19/16 AST 1 (3x) last vs. Santa Clara - 12/29/16 STL - BLK 1 vs. Santa Clara - 12/29/16 FGM 4 vs. Coppin State - 11/17/16 FGA 6 vs. Santa Clara - 12/29/16 FTM - FTM - FTA - Double-Figure Points - 20-plus Points - 20-plus Points - Double-Figure Reb - Double-Doubles -				
2nd H 7 vs. Coppin State - 11/17/16 REB 4 vs. Saint Louis - 11/19/16 AST 1 (3x) last vs. Santa Clara - 12/29/16 STL - BLK 1 vs. Santa Clara - 12/29/16 FGM 4 vs. Coppin State - 11/17/16 FGM 4 vs. Coppin State - 11/17/16 FGM 4 vs. Coppin State - 11/17/16 3PM 1 (2x) last vs. Santa Clara - 12/29/16 FTM - FTM - MISCELLANEOUS 16-17 Career Double-Figure Points - 20-plus Points - - Double-Figure Reb - - Double-Figure Reb - -	PTS	9 vs. Coppin St	tate – 11/17/16	ò
REB 4 vs. Saint Louis – 11/19/16 AST 1 (3x) last vs. Santa Clara – 12/29/16 STL – BLK 1 vs. Santa Clara – 12/29/16 FGM 4 vs. Coppin State – 11/17/16 FGA 6 vs. Coppin State – 11/17/16 GPM 1 (2x) last vs. Santa Clara – 12/29/16 FTM – FTM – MISCELLANEOUS Icareer Double-Figure Points – – Double-Figure Reb – – Double-Figure Reb – – Double-Doubles – –	1st H	4 vs. Valparais	o — 11/23/16	
AST 1 (3x) last vs. Santa Clara – 12/29/16 STL - BLK 1 vs. Santa Clara – 12/29/16 FGM 4 vs. Coppin State – 11/17/16 FGA 6 vs. Coppin State – 11/17/16 3PM 1 (2x) last vs. Santa Clara – 12/29/16 FTM - FTA - MISCELLANEOUS Icareer Double-Figure Points - 20-plus Points - Double-Figure Reb - Double-Doubles -	2nd H	7 vs. Coppin St	tate – 11/17/16	5
STL - BLK 1 vs. Santa Clara -12/29/16 FGM 4 vs. Coppin State -11/17/16 FGA 6 vs. Coppin State -11/17/16 GA 6 vs. Coppin State -11/17/16 3PM 1 (2x) last vs. Santa Clara -12/29/16 SPA 3 vs. Santa Clara -12/29/16 FTM - - FTA - - MISCELLANEOUS - - Double-Figure Points - - 20-plus Points - - Double-Figure Reb - - Double-Doubles - -	REB	4 vs. Saint Lou	is — 11/19/16	
BLK 1 vs. Santa Clara - 12/29/16 FGM 4 vs. Coppin State - 11/17/16 FGA 6 vs. Coppin State - 11/17/16 3PM 1 (2x) last vs. Santa Clara - 12/29/16 3PA 3 vs. Santa Clara - 12/29/16 FTM - MISCELLANEOUS 16-17 Career Double-Figure Points - 20-plus Points - - Double-Figure Reb - - Double-Doubles - -	AST	1 (3x) last vs. 3	Santa Clara – 1	2/29/16
FGM 4 vs. Coppin State - 11/17/16 FGA 6 vs. Coppin State - 11/17/16 FGA 6 vs. Coppin State - 11/17/16 3PM 1 (2x) last vs. Santa Clara - 12/29/16 3PA 3 vs. Santa Clara - 12/29/16 FTM - FTA - MISCELLANEOUS 16-17 Career Double-Figure Points - 20-plus Points - - Double-Figure Reb - - Double-Doubles - -	STL	-		
FGA 6 vs. Coppin State – 11/17/16 3PM 1 (2x) last vs. Santa Clara – 12/29/16 3PA 3 vs. Santa Clara – 12/29/16 FTM – FTA – MISCELLANEOUS Interview Points Poplus Points – Double-Figure Reb – Double-Figure Reb – Double-Doubles –	BLK	1 vs. Santa Cla	ıra — 12/29/16	
3PM 1 (2x) last vs. Santa Clara – 12/29/16 3PA 3 vs. Santa Clara – 12/29/16 FTM – FTA – MISCELLANEOUS Double-Figure Points 20-plus Points – Double-Figure Reb – Double-Doubles –	FGM	4 vs. Coppin St	tate – 11/17/16	5
3PA 3 vs. Santa Clara – 12/29/16 FTM – FTA – MISCELLANEOUS Double-Figure Points 20-plus Points – Double-Figure Reb – Double-Figure Reb – Double-Figure Reb –	FGA	6 vs. Coppin St	tate – 11/17/16	ò
FTM - FTA - MISCELLANEOUS - Double-Figure Points - 20-plus Points - Double-Figure Reb - Double-Doubles -	3PM	1 (2x) last vs.	Santa Clara – 1	2/29/16
FTA	3PA	3 vs. Santa Cla	ıra — 12/29/16	
MISCELLANEOUS 16-17 Career Double-Figure Points - - 20-plus Points - - Double-Figure Reb - - Double-Doubles - -	FTM	-		
16-17 Career Double-Figure Points - - 20-plus Points - - Double-Figure Reb - - Double-Figure Reb - - Double-Doubles - -	FTA	-		
16-17 Career Double-Figure Points - - 20-plus Points - - Double-Figure Reb - - Double-Figure Reb - - Double-Doubles - -	MISC	ELLANEC	OUS	
20-plus Points – – Double-Figure Reb – – Double-Doubles – –			16-17	Career
Double-Figure Reb—Double-Doubles—	Double-	Figure Points	-	-
Double-Doubles – –	20-plus	Points	-	-
	Double-	Figure Reb	-	-
	Double-	Doubles	-	-
3-plus Steals – –	3-plus S	teals	-	-
3-plus Blocks – –	3-plus E	llocks	-	-
3-plus 3-point FG – –	3-plus 3	-point FG	-	-
Scoring Leader – –	Scoring	Leader	-	-
Cooling Loudon	Rebound	l Leader	-	-
Rebound Leader – –	Assist L			

CAREER STATISTI

CAREER STATISTIYearGPGPGS

GP GS

9

9

0

0

Year

TOTAL

Year 2016-17 TOTAL

2016-17

- UP RD
 2016-17 SEASON PPG: 2.0
 RPG: 1.8
 APG: 0.3
 BPG: 0.1
 SPG: 0.0
 FG%: .471
 3FG%: .400
 FT%: .000

 2016-17 · Freshman
 Scored 5 points and added 1 rebound, 1 assist and 1 block vs. Santa Clara
 Parents are Kristen and David Dastrup
 Has two sisters
 - Totaled 4 points and 3 boards vs. Valparaiso
 - Scored 9 points on 4 of 6 shooting against Coppin State

Before BYU

Kansas, Utah

- Played for Gary Ernst at Mountain View High School
 As a senior in 2013-14 led Mountain View to a 21-8 record while averaging 16.5 points and 13.0 rebounds as a senior
- Earned second-team Division I All-Arizona honors from AZcentral.com and first-team All-Tribune by the East Valley Tribune
- Named Mesa All-City Boys co-MVP and earned first-team honors
 As a junior in 2012-13 led Mountain View to an 18-11 record while
- averaging 18.1 points, 10.9 rebounds, 3.0 assists and 2.0 blocks • Named second-team Division I All-Arizona by AZcentral.com and firstteam All-Tribune by the East Valley Tribune
- Helped Mountain View to a 21-8 record as a sophomore
- As a sophomore in 2011-12 earned honorable mention All-Arizona Division I honors from AZcentral.com
- Named honorable mention All-Tribune by the East Valley Tribune
 Named a four-star recruit by ESPN, Scout and Rivals
- National overall recruiting rankings: 98th by ESPN, 100th by Rivals
- National position recruiting rankings: 12th by ESPN, 18th by Scout
- Also recruited by Arizona, Arizona State, Florida, Ohio State, Virginia,

10/00/	10		20	16-1	7 GAN	IE-BY	-GAN	/E																						_
12/29/1				onent			ate	GS	Min	FG	FGA	Pct	3FG	FGA	Pct	FT	FTA	Pct	0ff	Def	TR	Avg	PF	FO	А	TO	Blk	Stl	Pts	Avg
- 11/17/				ceton			4/16	00		10	1.011	1.00	lord	7 Grt	100		1.17	DN		201	, in	7178			n	10	Dir	00		1115
- 11/17/		0.00		pin State			7/16		7	4	6	.667	1	1	1.000	0	0	.000	0	2	2	2.0	3	0	0	1	0	0	9	9.0
Clara -		29/16		stal Carol	ina		9/16		2	0	2	.000	0	1	.000	0	0	.000	0	0	0	1.0	0	0	0	0	0	0	0	4.5
12/29/1	16		vs.	Saint Loui	s		21/16		2	0	0	.000	0	0	.000	0	0	.000	0	4	4	2.0	0	0	0	0	0	0	0	3.0
			vs.	/alparaiso)	11/2	23/16		8	2	4	.500	0	0	.000	0	0	.000	2	1	3	2.3	1	0	0	0	0	0	4	3.3
			Utal	1 Valley		11/2	26/16		2	0	0	.000	0	0	.000	0	0	.000	1	1	2	2.2	0	0	0	1	0	0	0	2.6
5			vs.	Jtah State	9	11/3	30/16											DN	P											
16-17		Career	VS.	JSC		12/0)3/16		2	0	0	.000	0	0	.000	0	0	.000	0	1	1	2.0	0	0	1	0	0	0	0	2.2
_		-	Web	er State		12/0	07/16		1	0	0	.000	0	0	.000	0	0	.000	0	0	0	1.7	1	0	0	0	0	0	0	1.9
-		-	Colo	rado		12/1	10/16											DN	Р											
_		_		llinois		12/1	17/16											DN	Р											
_		_		o State			20/16		3	0	0	.000	0	0	.000	0	0	.000	0	3	3	1.9	1	0	1	0	0	0	0	1.6
_		_		Bakersfi	eld		22/16											DN	P											
_	-	_		ta Clara			29/16		5	2	5	.400	1	3	.333	0	0	.000	0	1	1	1.8	1	0	1	1	1	0	5	2.0
_		_		oyola Mar			81/16																							
_	_	_	at S	aint Mary	's	01/0)5/17																							
			Pac	ific		01/0	07/17																							
-	_	-	San	Francisco)	01/1	12/17																							
-		-	🗕 at S	an Diego		01/1	14/17																							
				perdine			19/17																							
			at P	acific		01/2	21/17																							
			at S	anta Clar	a	01/2	26/17																							
			Loyo	ola Marym	iount	01/2	28/17																							
			Gon	zaga		02/0)2/17																							
			Port	land		02/0)4/17																							
			at P	epperdine	:	02/0)9/17																							
			at S	an Franci	SC0	02/1	1/17																							
			San	Diego		02/1	16/17																							
			Sair	it Mary's		02/1	18/17																							
			at P	ortland		02/2	23/17																							
			at G	onzaga		02/2	25/17																							
			Tota	ls				0	32	8	17	.471	2	5	.400	0	0	.000	3	13	16	1.8	7	0	3	3	1	0	18	2.0
ICS	(AL	L GAN	IES)																											
S N	/lin	Avg	FG	FGA	Pct	3FG	FGA	P	Pct	FT	FT/	A P	ct	Off	Det		TR	Avg	PF		FO	A		TO	B	lk	Stl	P	ts	Avg
3	32	3.6	8	17	.471	2	5	.4	00	0	0	0.	00	3	13		16	1.8	7		0	3		3	1		0	1	8	2.0
3	32	3.6	8	17	.471	2	5	.4	00	0	0	.0	00	3	13		16	1.8	7		0	3		3	1		0	1	8	2.0
ICS	(CO	NFER	ENCE	GAM	ES)		_					_			_															_
S N	/lin	Avg	FG	FGA	Pct	3FG	FGA	P	Pct	FT	FT/	A P	ct	Off	Det		TR	Avg	PF		FO	A		TO	B	k	Stl	P	ts	Avg

	#21 • F		DAV	IS	2	016-1	7 SEA	SON -	— PP	G: 8.	8 R	PG: 4	4.0	APG:	0.9 E	PG: 0.	9 SP	G: 0.5	5 FG	%: .	590	3F	G%:	.00)0 F	Т%:	.696
	3 • 225 •					16-17 •											ed 27 c										
	G	ALC: N	ħ.			A team o										State				7.0						27.14	
	1	ALC: NO	1					on with a ne 2017				ors Cou	urt				aged 9. 50.3 p					nds, r	nad a	team	i-high	37 bl	ocks and
	2	-						om the f						assists,	1	 Post 	ed 7 do	uble-do	oubles	and h	ad se				18 pc	oints, 1	5
	NE	6 6	4		t	block an	d 2 stea	als vs. Sa	aint Lo	uis							unds (tv								1		
		ent.	3		20	15-16 •	Junior										ed as a year LD			Southe	em u	nan n	120.	.0-1.	r buo	r to se	ving a
	1000	0			• \	NCC Pla	yer of th	ne Week								 Aver 	aged 8.	5 point	s, a te					ls an	d 1.0	block	per
								ic All-We ademic E									e and s								occiet	o ond	2 blooko
5		~	1					ademic E anked 84									ed seas Alta Hig										3 blocks ament
~								-doubles								MVF	in 201	0									
			I.			ebounds		me 3rd in b		Ath in	field a	nal nar	oontog	E+b i			aged 18 sts as a		nts, 7.	6 rebo	ounds	s, 1.4	bloc	ks, 1	.5 ste	eals an	d 1.3
	1 march	~		_ \				ids, 6th							I		named		5A M	VP and	d Reg	gion 4	MVF	b			
1	10				• F	Finished		15-16 se							eason	_											
	DRAP	PER, U	ТАН			at BYU Postod s	oocon h	ighs of 2	2 noir	ate (∐a	word)	20 rot	ounde	(Litab		Persor	al nts are	Marka	nd Do	bbio F	Davie						
		H STA						s (twice),							ce)		's name						. Grał	nam			
2016	17 664		ПСН	~	• 5	Scored in	n double	e figures	28 tim	nes and	20-pl	us poir	nts 4 tii	nes	,	• Has	one bro	ther an	id two	sisters	3						
	5-17 SEA			5				oubles ar					git rebo	ounds			ed a mi	ssion fo	or The	Churc	h of	Jesus	s Chri	st of	Latte	r-day S	aints
PTS 1st H	22 vs. Saint L 8 (2x) last vs.			19/16				s once a scoring t					and ass	ists on	e	in D	etroit										
	14 vs. Saint L			1.J/10							- 10				-												
	6 (2x) last vs.			11/19/16		2014-1			NOAA	huns of																	
	2 (3x) last vs.					Sat out 2 fore BYI		5 due to	INCAA	cranste	r rules																
	2 (2x) last vs.							IE-BY-	CAM	-																	
	2 vs. Princeto					ponent	/ GAIV	Dat		GS Mi	n FG	FGA	Pct 3	BFG FG/	Pct	FT FT/	Pct	Off [Def TI	R Avg	PF	FO	A	TO	Blk	Stl P	s Avg
FGM	10 vs. Saint L					nceton		11/14		* 23		4 4			.000	3 6	.500		4 5			0	A 0	3	2 2	0 7	
FGA 3PM	13 vs. Saint L	.0UIS — 11/	19/16			opin State		11/17		* 1	_	6		0 0	.000	0 0	.000		5 6			0	1	2	0	1 4	
3PA	_				Coa	astal Carol	ina	11/19	9/16	* 2		5		0 0	.000	0 1	.000		5 θ			0	2	1	1	1 8	_
	3 (3x) last vs.	Utah Valle	ev — 11/	26/16		Saint Loui		11/21		* 20	_	13		0 0	.000	2 3	.667		2 3		_	0	2	0	1	2 2	_
	6 vs. Princeto			., .		Valparais)	11/23		* 28		5 9		0 0	.000	3 3 3 4	1.000		3 3 4 6			0	2	4	1	0 9	
CARE	EER HIGH	IS				ih Valley Utah Stat	e	11/26	<i>, 10</i>		+ 4	9	.444	0 0	000	3 4	DN		4 0) 4.0	4	0	1	4	1	0 1	1 10.2
PTS	23 vs. Harvar		/15			USC		12/03		18	3 4	5	.800	0 0	.000	2 3	.667		4 5	i 4.9	1	0	1	2	2	0 1	0 10.1
	11 vs. UVU –		-		We	ber State		12/07		10	_	8		0 0	.000	3 3		0	3 3		_	0	0	1	1	1 1	3 10.5
2nd H	19 vs. Harvar	d — 12/22,	/15			orado		12/10		1	_	4		0 0	.000	0 0	.000		2 3			0	0	1	0	0 4	_
	20 vs. UVU –					Illinois		12/17		3	0	2	.000	0 0	.000	0 0	.000		0 0) 4.0	0	0	0	0	0	0 (8.8
	4 (2x) last vs.					ho State U Bakersfi	old	12/20									DN DN										
	3 at Pepperdir 4 (2x) last at (16		nta Clara		12/29	<u> </u>								DN										
	10 (2x) last at v					Loyola Mai	ymount	12/31																			
	14 vs. Harvar			, 10, 10		Saint Mary	's	01/05	-																		
	1 (6x) last vs.			30/16		cific		01/07	-											_							
3PA	2 vs. UVU – 1	1/13/15				n Francisco San Diego)	01/12												_	-						
	8 vs. San Frar					san Diego operdine		01/14					-														
_	11 vs. San Fra		01/09/1	6		Pacific		01/21	·																		
MISC	ELLANE	ous				Santa Clar		01/26																			
		16-1		Career		vola Maryn	nount	01/28																			
	Figure Points	4 (2-		32 (23-9)		1Zaga tland		02/02	-			$\left \right $		_						-	-						-
20-plus		1 (1-		5 (2-3)		tland Pepperdine	,	02/04																			
	Figure Reb	-	-+	8 (6-2)		San Franci		02/03																			
Double-D 3-plus S		-		8 (6-2)		n Diego		02/16																			
		-		4 (3-1)		nt Mary's		02/18																			
3-plus R	Blocks	-		- (0 1)		Portland		02/23																			
	Blocks I-point FG			0 (0 1)	— at (Gonzaga		02/25		6 18	5 36	61	.590	0 0	.000	16 23	.696	8	32 4	0 4.0	25	0	9	18	9	5 8	8 8.8
3-plus 3	-point FG	- 1 (1-	0)	3 (2-1)	Tot	als				5 10	5 30	1 01	.000	5 0	.000	10 23	.050		o∠ 4	- 4.0 - 4.0	120	0	3	10	J	0	0.0
3-plus 3 Scoring L	-point FG Leader	-	0)	3 (2-1)	Tot	als																					
3-plus 3 Scoring L Rebound	-point FG Leader I Leader	1 (1-	0)		Tot	als																					
3-plus 3 Scoring L Rebound Assist Le	-point FG Leader I Leader	1 (1- -		15 (12-3) 1 (0-1)		als																					
3-plus 3 Scoring L Rebound Assist Le CARE	-point FG Leader I Leader eader	1 (1- -		15 (12-3) 1 (0-1)		als FGA	Pct	3FG	FGA	Pct	FT	FTA	A Pc	t Of	f De	TR	Avg	PF	FC		A	TO	B	k	Stl	Pts	Avg
Scoring L Rebound Assist Le	i-point FG Leader I Leader eader EER STAT GP	1 (1- - - TISTIC	S (A	15 (12-3) 1 (0-1) LL GAN Avg	/IES)		Pct .545	3FG 7	FGA 15	Pct .467	FT 82	FTA 136	_			_	Avg 7.5	PF 92	FC) /	_	T0 69	BI 5		Stl 26	Pts 439	
3-plus 3 Scoring L Rebound Assist Le Year 2015- 2016-	Leader Leader I Leader EER STAT GP -16 37 -17 10	1 (1- - - (ISTIC GS 37 6	S (A Min 1001	15 (12-3) 1 (0-1) LL GAN Avg 27.1 18.5	/IES) FG 175 36	FGA 321 61	.545 .590	7 0	15 0	.467 .000	82 16	136 23	5.60 .69	3 85 6 8	19 32	276 40	7.5	92 25	1 0	4	6 9	69 18	5 9))	26 5	439 88	11.9 8.8
3-plus 3 Scoring L Rebound Assist Le CARE Year 2015- 2016-	-point FG Leader I Leader EER STAT GP -16 37 -17 10	1 (1- - - ISTIC GS 37	S (A Min 1001	15 (12-3) 1 (0-1) LL GAN Avg 27.1	/IES) FG 175	FGA 321	.545	7	15	.467	82	136	5.60 .69	3 85 6 8	19 32	276 40	7.5	92	1	4	6	69	5))	26	439	11.9 8.8
3-plus 3 Scoring L Rebound Assist Le CARE Year 2015- 2016- TOTAL	Leader Leader I Leader EER STAT GP -16 37 -17 10	1 (1- - - GS 37 6 43	S (A Min 1001 185 1186	15 (12-3) 1 (0-1) LL GAN Avg 27.1 18.5 5 25.2	/IES) FG 175 36 211	FGA 321 61 382	.545 .590 .552	7 0	15 0	.467 .000	82 16	136 23	5.60 .69	3 85 6 8	19 32	276 40	7.5	92 25	1 0	4	6 9	69 18	5 9))	26 5	439 88	11.9 8.8
3-plus 3 Scoring I Rebound Assist Le Year 2015- 2016- TOTAL CARE Year	-point FG Leader I Leader BER STAT GP -16 37 -17 10 _ 47 EER STAT GP	1 (1- - - - - - - - - - - - - - - - - - -	S (A Min 1001 185 1186 S (C Min	15 (12-3) 1 (0-1) LL GAN Avg 27.1 18.5 5 25.2 ONFER Avg	AES) FG 175 36 211 ENCI FG	FGA 321 61 382 E GAW FGA	.545 .590 .552 FS) Pct	7 0 7 3FG	15 0	.467 .000 .467 Pct	82 16 98 FT	136 23 159 FTA	6 .60 .69 9 .61 A Pc	3 85 6 8 6 93 t Of	191 32 223	276 40 3 316	7.5 4.0 6.7 Avg	92 25 117 PF	1 0	4 5) /	6 9 5 4	69 18 87 T0	5 5 8	0 9 8 k	26 5	439 88 527 Pts	11.9 8.8 11.2 Avg
3-plus 3 Scoring I Rebound Assist Le Year 2015- 2016- TOTAL CARE	-point FG Leader I Leader EER STAT ER STAT GP -16 37 -17 10 _ 47 ER STAT GP -16 18	1 (1- - - - - - - - - - - - - - - - - - -	S (A Min 1001 185 1186 S (C	15 (12-3) 1 (0-1) LL GAN Avg 27.1 18.5 25.2 ONFER Avg 24.8	AES) FG 175 36 211 ENC	FGA 321 61 382 E GAN	.545 .590 .552	7 0 7	15 0 15	.467 .000 .467	82 16 98	136 23 159	6 .60 .69 9 .61 A Pc .60	3 85 6 8 6 93 t Of 9 33	19: 32 22: De 70	276 40 3 316 TR 103	7.5 4.0 6.7	92 25 117	1 0 1	4 5 0 2	6 9 5 4	69 18 87	5 5	2 9 k 2	26 5 31	439 88 527	11.9 8.8 11.2 Avg 11.4

YOELI CHILDS

%: .000 FT%: .533



BINGHAM HS

5-17 SEAS	SON HIGH	IS
19 vs. CSU Bal	kersfield – 12/2	2/16
8 vs. Colorado	- 12/10/16	
12 vs. CSU Bal	kersfield – 12/2	2/16
15 vs. Coppin S	State – 11/17/1	.6
3 (2x) last vs. l	daho State – 1	2/20/16
2 vs. Illinois –	12/17/16	
4 vs. CSU Bake	ersfield – 12/22	/16
6 vs. CSU Bake	ersfield – 12/22	/16
8 (2x) last vs. (CSU Bakersfield	I — 12/22/16
-		
-		
7 vs. CSU Bake	ersfield – 12/22	/16
13 vs. CSU Bal	kersfield – 12/2	2/16
ELLANEC	DUS	
	16-17	Career
igure Points	4 (4-0)	4 (4-0)
Points	-	-
igure Reb	5 (5-0)	5 (5-0)
Doubles	3 (3-0)	3 (3-0)
	19 vs. CSU Bal 8 vs. Colorado 12 vs. CSU Bal 15 vs. Coppin 5 3 (2x) last vs. 1 2 vs. Illinois – 4 vs. CSU Bake 6 vs. CSU Bake 8 (2x) last vs. 1 – 7 vs. CSU Bake 13 vs. CSU Bake 14 vs. CSU Bake 15 vs. CSU Bake 14 vs. CSU Bake 15 vs. CSU Bake 16 vs. CSU Bake 17 vs. CSU Bake 18 vs. CSU Bake 19 vs. CSU Ba	igure Points 4 (4-0) Points - igure Reb 5 (5-0) Joubles 3 (3-0)

3-plus Blocks 3-plus 3-point FG Scoring Leader Rebound Leader Assist Leader

CAREER STAT GP

14

14 CAREER STAT

GP

Year 2016-17

TOTAL

Year

2016-17 TOTAL

2016-17 SEASON — PPG: 8.3 RPG: 8.4 APG: 1.0	BPG: 1.6 SPG: 0.5 FG%: .605 3FG%: .000 FT%: .533
2016-17 • Freshman	Named 5A first-team all-state by the Deseret News and the Salt Lake
 Has posted at least 1 block in 13 of 14 games and 2-plus blocks 6 	Tribune in 2015
times	 As a sophomore in 2013-14 averaged 11.1 points and 5.3 rebounds
• Had career highs of 19 points and 4 blocks to go with 12 rebounds vs.	
CSU Bakersfield	 Named 5A third-team all-state by the Deseret News in 2014
 Had his second double-double with 13 points. 14 rebounds. 3 assists 	 Ranked No. 53 in ESPN's top 100 for the class of 2016

- class of 2016 • Named a four star recruit by ESPN and a three-star recruit by Scout and Rivals
 - Ranked No. 16 nationally among centers by ESPN
 - Named the No. 4 recruit in Utah by ESPN
 - Also recruited by Oregon, Oregon State and Stanford · Played for the Utah Prospects AAU team coached by Tim Davis

Personal

 Mother is Kara Childs · Has one brother

Before BYU Played for Jake Schroeder at Bingham High School

block vs. Weber State

and 3 blocks vs. Idaho State

Colorado

State

• As a senior in 2015-16 averaged 18.5 points, 10.7 rebounds and 2.4 assists and led Bingham to a record of 24-2 overall and 12-0 in district play and the 5A state title Named the 5A MVP by the Deseret News and first-team all-state by the •

· Had his first career double-double with 11 points and 12 rebounds vs.

· Scored 10 points on 5 of 8 shooting and added 8 rebounds and 1

• In his first career start, scored a career-best 9 points and added 12 boards, 1 assist, 1 steal vs. Utah State • Posted 8 points, 15 rebounds, 3 assists, a block and a steal vs. Coppin

- Salt Lake Tribune in 2016
- Played in the Ballislife All-American Game
- As a junior in 2014-15 averaged 16.4 points, 10.7 rebounds and 2.4 assists and led Bingham to a record of 20-4 overall and 9-1 in district play and a trip to the 5A quarterfinals

2016 17 CAME BY CAME

		10/00/1/	•	20	16-1	7 GAN	IE-BY	-GAM	E																						
		12/22/16			onent				GS	Min	FG	FGA	Pct	3FG	FGA	Pct	FT	FTA	Pct	Off	Def	TR	Avg	PF	FO	Α	TO	Blk	Stl	Pts	Avg
		12/22/10		1000	ceton			4/16	00	23	2	5	.400	0	0	.000	1	4	.250	0	6	6	6.0	2	0	0	1	1	0	5	5.0
. CSU	Baker	rsfield –	12/22/16		pin State			17/16		20	4	5	.800	0	0	.000	0	1	.000	3	12	15	10.5	2	0	3	5	1	1	8	6.5
					stal Carol			19/16		19	2	2	1.000	0	0	.000	0	0	.000	0	3	3	8.0	0	0	1	2	1	0	4	5.7
					Saint Loui			21/16		17	2	3	.667	0	0	.000	2	2	1.000	0	4	4	7.0	0	0	2	2	2	0	6	5.8
		12/22/16			Valparais			23/16		11	1	2	.500	0	0	.000	1	2	.500	0	2	2	6.0	3	0	1	0	2	0	3	5.2
akers	field –	- 12/22/2	16		n Valley	0		26/16		19	4	7	.571	0	0	.000	0	2	.000	1	5	6	6.0	2	0	0	0	1	0	8	5.7
0U	S				Utah Stat	<u>م</u>		30/16	*	26	4	7	.571	0	0	.000	1	2	.500	4	8	12	6.9	3	0	1	1	0	1	9	6.1
	16-1	7	Career	VS.		.0		03/16	*	17	2	4	.500	0	0	.000	1	2	.500	3	4	7	6.9	3	0	0	1	2	1	5	6.0
	4 (4-(4 (4-0)		er State			07/16	*	27	5	8	.625	0	0	.000	0	0	.000	0	8	8	7.0	4	0	0	2	1	1	10	6.4
-	4 (4-(J)	4 (4-0)		orado			10/16	*	34	5	7	.714	0	0	.000	1	5	.200	2	10	12	7.5	3	0	0	1	1	0	10	6.9
		~			Illinois			17/16	*	31	3	5	.600	0	0	.000	2	2	1.000	3	6	9	7.6	4	0	1	1	3	2	8	7.0
	5 (5-0		5 (5-0)		no State			20/16	*	26	4	6	.667	0	0	.000	5	6	.833	2	12	14	8.2	3	0	3	3	3	1	13	7.5
_	3 (3-(J)	3 (3-0)		Bakersfi	ield		22/16	*	34	6	8	.750	0	0	.000	7	13	.538	1	11	14	8.5	1	0	1	3	4	0	19	8.4
	-		-		ta Clara			29/16	*	20	2	7	.286	0	0	.000	3	4	.750	1	6	7	8.4	2	0	1	0	1	0	7	8.3
	3 (2-2	1)	3 (2-1)		oyola Mai	rymount		31/16		20	L	,	.200	0	0	.000	5	7	.750	1	0	,	0.4		0			1	0	,	0.5
	-		-		aint Mary)5/17																							
	-		-	- Pac		5		07/17																					_		_
	6 (5-	1)	6 (5-1)		Francisco	0		12/17																							
	-		-		an Diego			14/17		_																			_		
					perdine			19/17																							
					acific			21/17																							
					anta Clar	ra		26/17																							
					ola Maryn			28/17																							
					zaga			02/17																							
					land)4/17																							
				at P	epperdine	e)9/17																							
				at S	an Franci	isco	02/1	11/17																							
				San	Diego		02/1	16/17																							
				Sair	nt Mary's		02/	18/17																							
				at P	ortland		02/2	23/17																							
				at G	onzaga		02/2	25/17																							
				Tota	ıls				8	324	46	76	.605	0	0	.000	24	45	.533	20	97	117	8.4	32	0	14	22	23	7	116	8.3
TIS'	TIC	S (AI	L GAN	IFS)																											
	is	Min	Avg	FG	FGA	Pct	3FG	FGA	Po	nt	FT	FT/	A P	ct	Off	Def		TR	Avg	PF		FO	A		TO	BI	lk	Stl	P	ts	Avg
-	8	324	23.1	46	76	.605	0	0	.00		24	45		33	20	97	_	.17	8.4	32		0	14		22	2		7	11		8.3
-	8	324		40	76	.605	0	0	.00		24	45		33	20	97		.17	8.4	32	_	0	14		22	2		7	-	16	8.3
	- 1						0	0	1.00		24	40	.1.0	55	20	37		. 1 /	0.4	1 32	-	0	1 14		22			/		.0	0.5
			NFER			_	250	50.4	5		CT.				0((TD	٨		-	50			TO			011			0
G	S	Min	Avg	FG	FGA	Pct	3FG	FGA	Po	ct	FT	FT/	A P	ct	Off	Def		TR	Avg	PF		FO	A		TO	BI	K	Stl	P	ts	Avg
	_										_					-						_			_		\rightarrow		_		

14 1.8

14 1.8



UC RIVERSIDE

2016-17 SEASON HIGHS

PTS	11 vs. Valparaiso – 11/23/16
1st H	2 (2x) last vs. Utah State – 11/30/16
2nd H	9 vs. Valparaiso – 11/23/16
REB	6 vs. Utah State – 11/30/16
AST	1 (3x) last vs. Santa Clara – 12/29/16
STL	2 vs. Utah State – 11/30/16
BLK	-
FGM	4 vs. Valparaiso – 11/23/16
FGA	10 vs. Utah State - 11/30/16
3PM	3 vs. Valparaiso – 11/23/16
3PA	5 vs. Utah State — 11/30/16
FTM	3 vs. Saint Louis – 11/19/16
FTA	3 vs. Saint Louis – 11/19/16
CAR	EER HIGHS
PTS	11 vs. Valparaiso – 11/23/16
1st H	2 (2x) last vs. Utah State – 11/30/16
2nd H	9 (2x) last vs. Valparaiso – 11/23/16
REB	6 vs. Utah State – 11/30/16
AST	1 (3x) last vs. Valparaiso – 11/23/16

0

0

25

25 3.1

3.1

4

4

10

10

.400 1

.400

3

3

.333

.333

5 8

5

8

MISCELLANEOUS

Double-Figure Points

20-plus Points Double-Figure Reb Double-Doubles 3-plus Steals 3-plus Blocks 3-plus 3-point FG

Scoring Leader

Rebound Leader

CAREER STATISTICS GP

8

8

CAREER STATISTICS GΡ

Assist Leader

2015-16

2016-17

Year

TOTAL

Year

TOTAL

2015-16

STL

BLK FGM

FGA 3PM

3PA

FTM

FTA

2016-17 SEASON - PPG: 2.6 RPG: 1.9 APG: 0.2 BPG: 0.0 SPG: 0.4 FG%: .282 3FG%: .316 FT%: .692 2016-17 • Junior

- Hit 4 of 4 from the field, 3 of 3 from 3, for 11 points vs. Valparaiso
- · Scored 7 points and added 5 boards and 1 steal vs. Saint Louis
- · Hit a pair of 3-pointers for 6 points against Coastal Carolina
- · Scored 5 points, hit 2 of 2 from the free-throw line vs. Coppin State
- · Saw action in the season opener against Princeton

2015-16 · Sophomore

- Played in 9 games · Posted season highs of 9 points (San Diego), 3 rebounds (Portland), 1 assist (Santa Clara) and 1 steal (LMU)
- Scored 9 points against San Diego while shooting 3 of 3 from the field

Before BYU

- Played his freshman season at UC Riverside in 2012-13
- · Played in 20 games and started 4
- · Averaged 4.4 points, 3.3 rebounds and added 8 assists, 3 blocks and 8 steals
- A three-year letter winner for Kurt Ruth and Andy Rucker at Vista Murrieta High School
- · A two-time first-team All-League selection and first-team All-Valley selection
- First-team All-CIF as a senior and second-team All-CIF as a junior
- Vista Murrieta's all-time leading scorer
- · Averaged 23.3 points and 9.3 rebounds as a senior
- Also ran track · Three-time Academic All-League

2016-17 GAME-BY-GAME

- I						010 1			artit																							
4	vs. Valparais	so - 11/2	3/16		Opp	onent		Dat	te	GS	Min	FG	FGA	Pct	3FG	FGA	Pct	FT	FTA	Pct	0ff	Def	TR	Avg	PF	FO	Α	TO	Blk	Stl	Pts	Avg
	vs. Utah St				Prin	nceton		11/14	· .		0	0	0	.000	0	0	.000	0	0	.000	0	0	0	0.0	0	0	0	0	0	0	0	0.0
_	vs. Valparais				Cop	opin State		11/17	-		10	1	4	.250	1	2	.500	2	2	1.000	0	0	0	0.0	1	0	1	1	0	1	5	2.5
	vs. Utah Sta					astal Carol		11/19			7	2	4	.500	2	3	.667	0	0	.000	0	0	0	0.0	0	0	0	1	0	0	6	3.7
_	vs. Saint Loi				VS.	Saint Loui	S	11/21			15	2	5	.400	0	1	.000	3	3	1.000	2	3	5	1.3	2	0	0	1	0	1	7	4.5
_	vs. Saint Loi					Valparaiso)	11/23	, .		13	4	4	1.000	3	3	1.000	0	0	.000	1	1	2	1.4	1	0	1	0	0	0	11	5.8
		,	5/10			ih Valley		11/26			20	1	5	.200	0	2	.000	1	2	.500	1	1	2	1.5	1	0	0	0	0	1	3	5.3
	R HIGH					Utah State	e	11/30	<i>7</i> · ·		22	1	10	.100	0	5	.000	0	0	.000	3	3	6	2.1	2	0	0	1	0	2	2	4.9
_	vs. Valpara					USC		12/03			18	0	3	.000	0	1	.000	2	2	1.000	4	1	5	2.5	3	0	0	0	0	0	2	4.5
2	(2x) last vs.	Utah Stat	te – 11/30	0/16		ber State		12/07			16	0	0	.000	0	0	.000	0	2	.000	0	4	4	2.7	1	0	0	0	0	1	0	4.0
9 ((2x) last vs.	Valparais	o — 11/23	3/16		orado		12/10			5	0	1	.000	0	1	.000	1	2	.500	1	0	1	2.5	0	0	0	0	0	0	1	3.7
6	vs. Utah Sta	nte – 11/3	0/16			Illinois		12/17			5	0	1	.000	0	0	.000	0	0	.000	0	0	0	2.3	1	0	0	0	0	0	0	3.4
1	(3x) last vs.	Valparais	o — 11/23	8/16		ho State		12/20			9	0	1	.000	0	1	.000	0	0	.000	0	1	1	2.2	2	0	0	1	0	0	0	3.1
21	/s. Utah Sta	te – 11/3	0/16			J Bakersfi	eld	12/22			2	0	0	.000	0	0	.000	0	0	.000	0	0	0	2.0	2	0	0	0	0	0	0	2.8
-						nta Clara		12/29			7	0	1	.000	0	0	.000	0	0	.000	0	0	0	1.9	1	0	1	0	0	0	0	2.6
4 1	vs. Valparais	so — 11/2	3/16			_oyola Mar	•	12/31																						\square		
10	vs. Utah St	tate – 11/	30/16			Saint Mary	'S	01/05																					<u> </u>			
31	vs. Valparais	so - 11/2	3/16			cific		01/07																					<u> </u>	\square		
5 \	vs. Utah Sta	nte – 11/3	0/16			1 Francisco	0	01/12	-																				<u> </u>	\square		
31	vs. Saint Lou	uis – 11/1	9/16			San Diego		01/14																					<u> </u>	\square		
	vs. San Dieg					operdine		01/19	-																					\square		
CE					-	Pacific		01/21	-																					\square		
SUE	LLANE			-		Santa Clar		01/26	-																					\square		
		16-1		Career		ola Maryn	nount	01/28																						\square		
	re Points	1 (0-	-1)	1 (0-1)		izaga		02/02	-																					$ \vdash $		
us Poi	nts	-		-		tland		02/04																						\vdash	_	
e-Figu	ire Reb	-		-		Pepperdine		02/09																					<u> </u>	$ \vdash $		
e-Dou	bles	-		-		San Franci	SCO	02/11	/ .	_																				\vdash		
s Stea	ls	-		-		1 Diego		02/16	-																				<u> </u>	\vdash		
s Bloc	ks	-		-		nt Mary's Portland		02/18	-	_																				\vdash	_	
s 3-po	int FG	1 (0-	-1)	1 (0-1)		Gonzaga		02/23																						┢━┥	_	
ıg Lea	der	-		-	Tota			02/20	0/1/	0	149	11	39	.282	6	19	.316	9	13	.692	12	14	26	1.9	17	0	3	5	0	6	37	2.6
ind Le	ader	-		-		a15				U	149	11	29	.202	0	19	.310	9	15	.092	12	14	20	1.9	1/	U	3	5	0	0	3/	2.0
Lead	er	-		_	1																											
DEE	R STAT		C /AI																													
	-			_		FOA	Det	250			- 4	гт	L CT		-+	04	Def		то	A		-	FO			то			CH		4-	A
F 1 (GP	GS	Min	Avg	FG	FGA	Pct		FGA	_		FT	FT/		ct	Off	Def	_	TR	Avg	PF		FO	A		TO	BI	_	Stl	P		Avg
5-16		0	26	2.9	4	10	.400	1	3	.33		5	8	_	25	5	5		10	1.1	1	. -	0	1	_	1	C		1	1		1.6
6-17		0	149	10.6	11	39	.282	6	19	.3		9	13		92	12	14		26	1.9	17	_	0	3		5	C		6	3		2.6
AL	23	0	175	7.6	15	49	.306	7	22	.3	18	14	21	. .6	67	17	19	1	36	1.6	18	3	0	4		6	C)	7	5	1	2.2
REE	R STAT	ISTIC	S (CO	NFER	ENC	E GAM	IES)																									
	GP	GS	Min	Avg	FG	FGA	Pct	3FG	FGA	P	ct	FT	FT/	A P	'ct	Off	Def		TR	Avg	PF		FO	A		TO	BI	k	Stl	P	ts	Avg
F 10	- 0	0	25	21	4	10	400	1	2	1 2	22		0	6	25		-	-	10	1 2	1		0	1		1	6	<u> </u>	1	1	Λ	1.0

Personal

Mexico

An Eagle Scout

Parents are Brad and Haley Guinn

· His grandfather played at Ricks College from 1961-63

· Served a mission for The Church of Jesus Christ of Latter-day Saints in

.625

.625

5

5

5

5

10 1.3

10

1.3

1

0

0

1

1

0

0

1

TJ HAWS



ALPINE, UTAH LONE PEAK HS

2016-17 SEASON HIGHS

20 vs. Princeton - 11/14/16 PTS 1st H 12 vs. Weber State --- 12/7/16 16 vs. USC - 12/3/16 2nd H 6 (2x) last vs. Santa Clara – 12/29/16 REB AST 7 vs. Utah Valley – 11/26/16 4 vs. USC - 12/3/16 STL BLK 6 (2x) last vs. USC – 1 FGM FGA 14 vs. USC - 12/3/16 3PM 4 vs. Colorado - 12/10 3PA 7 (3x) last vs. Idaho St FTM 7 vs. Princeton – 11/1-FTA 8 vs. Princeton - 11/1 MISCELLANEOUS

	16-17	Career
Double-Figure Points	10 (7-3)	10 (7-3)
20-plus Points	1 (1-0)	1 (1-0)
Double-Figure Reb	-	-
Double-Doubles	-	-
3-plus Steals	4 (2-2)	4 (2-2)
3-plus Blocks	-	-
3-plus 3-point FG	5 (4-1)	5 (4-1)
Scoring Leader	-	-
Rebound Leader	-	-
Assist Leader	3 (2-1)	3 (2-1)

CAREER STATISTIC

14

CAREER STATISTIC GP GS

GP GS 14

14

14

Year

Year 2016-17 TOTAL

2016-17 TOTAL

2016-17 SEASON - PPG: 12.9 RPG: 3.3 APG: 3.6 BPG: 0.0 SPG: 1.4 FG%: .426 3FG%: .400 FT%: .800 2016-17 • Freshman As a junior in 2012-13 averaged 17.1 points, 3.4 rebounds, 4.6 Has hit at least one 3-point field goal in 12 of 14 games assists, 1.9 steals and hit 64 3s as Lone Peak finished 26-1 overall · Has posted 5-plus assists in 4-straight games and 10-0 in region play · Had 17 points on 5 of 6 shooting from the field and 3 of 3 shooting the Salt Lake Tribune and All-Valley Offensive MVP by the Daily Herald from 3 vs. Santa Clara ... added 6 rebounds and 6 assists • Totaled 17 points, 6 assists and 3 steals vs. Idaho State · Had 16 points, 5 boards, 4 assists, 2 steals, hit 4 3-pointers vs.

- Colorado
- · Posted 15 points and 5 assists vs. Weber State
- · Scored 16 points, all in the second half, vs. USC Had 15 points, hit 3 of 5 from 3 and added 2 rebounds vs. Valparaiso
- · Scored 20 points, hit 3 3-pointers and had 3 steals vs. Princeton

Before BYU

- A four-time 5A Utah state champion (2011, 2012, 2013, 2014) and a 2013 MaxPreps.com National Champion playing for Quincy Lewis at Lone Peak High School
- Posted career totals of 1,896 points (18.4 ppg) and 264 3s
- As a senior in 2013-14 averaged 25.2 points, 3.5 rebounds, 5.2 assists and 1.8 steals and hit 95 3s while leading Lone Peak to a 23-3. 11-1 record in region play Named the 2014 Mr. Basketball by the Deseret News and the 2014
 - Utah Gatorade Player of the Year
- Received first-team all-state honors from the Deseret News and the Salt Lake Tribune
- Named the 2014 Valley Player of the Year by the Daily Herald · Earned 2014 5A Tournament MVP honors

2016-17 GAME-BY-GAME

- Named the 2012-13 5Å MVP by the Deseret News, first-team all-state by
- As a sophomore in 2011-12 averaged 17.4 points, 4.6 rebounds, 1.9 assists and 1.5 steals and hit 59 3s as Lone Peak finished 22-3 overall and 9-1 in region play
- Named first-team all-state by the Deseret News and the Salt Lake Tribune and All-Valley by the Daily Herald
- Named the 2012 5A Tournament MVP
- As a freshman in 2010-11 averaged 13.8 points and hit 46 3s as Lone Peak finished 24-1 overall and 12-0 in region play Named second-team all-state by the Deseret News and Salt Lake
- Tribune, all-valley by the Daily Herald and first-team all-Region 4
- · Competed in the NBPA Top 100 camp during the summer of 2013 · National overall recruiting rankings: 67th by ESPN, 57th by Scout, 70th by Rivals

Personal

- Wife's name is Lauren
- · Parents are Marty and Tiffanie Haws •
- Brother Tyler (2009-10, 12-15) is BYU's all-time leading scorer with 2,720 career points
- His father Marty Haws played for BYU from 1986-90 and earned All-WAC honors
- · Served a mission for The Church of Jesus Christ of Latter-day Saints in France

				110-1	/ GAN	IE-BY	-GAN	/IE																						
12/3	/16			onent			ate	GS	Min	FG	FGA	Pct	3FG		Pct	FT	FTA	Pct	Off	Def	TR			FO	Α	TO	Blk		Pts	Avg
6				nceton		,	14/16	*	35	5	11	.455	3	6	.500	7	8	.875	1	1	2	2.0	4	0	1	1	0		20	20.0
10/16	ò			pin State			17/16	*	22	4	8	.500	3	7	.429	0	0	.000	0	5	5	3.5	2	0	1	2	0	1	11	15.5
	- 12/2	20/16		istal Carol			19/16	*	29	3	12	.250	1	3	.333	1	2	.500	0	4	4	3.7	1	0	5	2	0	0	8	13.0
/14/1		,		Saint Loui			21/16	*	34	3	9	.333	2	5	.400	1	2	.500	1	2	3	3.5	1	0	3	5	0	2	9	12.0
/14/1				Valparaiso	0		23/16	*	26	6	10	.600	3	5	.600	0	0	.000	0	2	2	3.2	3	0	0	1	0	0	15	12.6
141	0			h Valley			26/16	*	29	1	10	.100	0	4	.000	4	5	.800	0	2	2	3.0	3	0	7	0	0	1	6	11.5
				Utah State	e		30/16	*	30	2	8	.250	0	4	.000	2	2	1.000	2	2	4	3.1	0	0	1	0	0	1	6	10.7
6-17		Career		USC			03/16	*	26	6	14	.429	1	4	.250	3	4	.750	0	0	0	2.8	3	0	1	4	0	4	16	11.4
(7-3)	10 (7-3)	We	ber State		,	07/16	*	37	5	10	.500	2	5	.400	3	3	1.000	1	1	2	2.7	3	0	5	3	0	0	15	11.8
(1-0)		1 (1-0)	Col	orado		,	10/16	*	36	5	9	.556	4	5	.800	2	3	.667	0	5	5	2.9	3	0	4	4	0	2	16	12.2
_		_		Illinois			17/16	*	33	4	12	.333	1	7	.143	1	1	1.000	0	6	6	3.2	1	0	5	3	0	3	10	12.0
-		-	Ida	ho State			20/16	*	31	5	9	.556	3	7	.429	4	5	.800	0	2	2	3.1	1	0	6	1	0	3	17	12.4
(2-2)		4 (2-2)		J Bakersfi	eld		22/16	*	37	4	8	.500	2	5	.400	4	4	1.000	0	3	3	3.1	1	0	5	3	0	0	14	12.5
(2 2)		-	Sar	nta Clara			29/16	*	29	5	6	.833	3	3	1.000	4	6	.667	0	6	6	3.3	1	0	6	5	0	0	17	12.9
(4-1)		5 (4-1)		.oyola Mar			31/16																							
(4-1)	'	J (4-1)	ats	Saint Mary	r's	01/	05/17																							
		-	Pad			01/	07/17																							
-		-	Sar	Francisco	0	01/	12/17																							
(2-1)		3 (2-1)	ats	San Diego		01/	14/17																					Í		
			Pep	perdine		01/	19/17																							
			at I	Pacific		01/	21/17																							
			at S	Santa Clar	а	01/	26/17																							
			Loy	ola Marym	nount	01/	28/17																					Í		
			Gor	izaga		02/	02/17																							
			Por	tland		02/	04/17																							
			at I	Pepperdine	9	02/	09/17																							
			at S	San Franci	SC0	02/	11/17																							
			Sar	ı Diego		02/	16/17																							
			Sai	nt Mary's		02/	18/17																							
			at I	Portland		02/2	23/17																							
			at (Gonzaga		02/	25/17																							
			Tot	als				14	434	58	136	.426	28	70	.400	36	45	.800	5	41	46	3.3	27	0	50	34	0	20	180	12.9
109	(11	L GAN	AES)																											
_	Min	Avg	FG	FGA	Pct	3FG	FGA	D	ct	FT	FT/		Pct	Off	Def		TR	Avg	PF		FO	A		TO	BI		Stl	P	te	Avg
_	434		58	136	.426	28	70		00	36	45		300	-	41	_	46	3.3	27		0	50		34	-		20	18		Avg 12.9
	-	31.0				-					-	-		5			-				-			-	C		-	-		
	434	31.0	58	136	.426	28	70	.4	00	36	45	8. 0	800	5	41	4	46	3.3	27		0	50		34	C)	20	18	50	12.9
ICS	(CO	NFER	ENC	E GAM	IES)																									
	Min	Avg	FG	FGA	Pct	3FG	FGA	P	ct	FT	FT/	A F	Pct	Off	Def		TR	Avg	PF		FO	A		TO	BI	lk	Stl	P	ts	Avg
T																									1	\neg				
														_										_						
											1																			





EAGLE HS

2016-17 SEASON HIGHS

PTS	10 vs. Utah State - 11/30/16
1st H	8 vs. Utah State – 11/30/16
2nd H	4 vs. Idaho State – 12/20/16
REB	6 vs. Santa Clara – 12/29/16
AST	1 (2x) last vs. Idaho State – 12/20/16
STL	1 (2x) last vs. Utah Valley – $11/26/16$
BLK	_
FGM	4 vs. Utah State – 11/30/16
FGA	4 (2x) last vs. Idaho State – 12/20/16
3PM	_
3PA	_
FTM	2 (2x) last vs. Utah State – 11/30/16
FTA	2 (4x) last vs. Santa Clara – 12/29/16
CAR	EER HIGHS
PTS	10 vs. Utah State – 11/30/16
1st H	8 vs. Utah State – 11/30/16
2nd H	4 vs. Idaho State – 12/20/16
REB	6 vs. Santa Clara – 12/29/16
AST	1 (5x) last vs. Idaho State – 12/20/16
STL	2 vs. San Diego – 02/20/16
BLK	
DLN	1 vs. San Diego – 02/20/16

12

0

30

2.5 2 3

.667

0

0 .000

TOTAL

2016-17 SEASON - PPG: 2.2 RPG: 2.0 APG: 0.2 BPG: 0.0 SPG: 0.3 FG%: .647 3FG%: .000 FT%: .500 2016-17 · Sophomore Personal Had 2 points and a career-best 6 boards vs. Santa Clara Wife's name is Morgan · Scored 4 points and had 1 rebound and 1 assist vs. Idaho State • Parents are Kelly and Launette Shaw • Scored a career-best 10 points and had 5 rebounds against Utah State · Has two brothers and two sisters .. shot 4 of 4 from the field and 2 of 2 from the free-throw line

· Scored 4 points on 2 of 2 shooting vs. Utah Valley

2015-16 • Freshman

- Played in 19 games
- · Posted season highs of 3 points (Adams State), 3 rebounds (twice), 1 assist (3 times), 2 steals (San Diego) and 1 block (San Diego)
- Shot 50.0 percent from the field

Before BYU Played for Tom Seifert at Eagle High School

- · Named second-team 5A All-Southern Idaho by the Idaho Statesman as a senior
- Averaged 15 points, 11 rebounds, 4 assists and 2 blocks as a senior Named the top recruit in the state of Idaho in the class of 2013 by ESPN.com
- Named to the 5A All-State Second Team by the Idaho Statesman · Earned All-Southern Idaho Conference and SIC All-Academic Team
- honors
- Averaged 14 points and 9 rebounds as a junior at Eagle High School · Also recruited by Boise State, Utah State and Utah
- · Played for Hoop Dreams Idaho travel team coached by Ed Boyce

2016-17 GAME-BY-GAME

BLK –	_				60	10-1		L-D1	-GAN																							
	vs. Utah St	ate — 11/3	80/16		Орр	onent		D	ate	GS	Min	FG	FGA	Pct	3FG	FGA	Pct	FT	FTA	Pct	Off	Def	TR	Avg	PF	FO	Α	TO	Blk	Stl	Pts	Avg
	(2x) last vs			20/16	Prin	ceton		11/1	14/16											DN	P											
3PM -	-	. 100110 010	10 12/	20/10	Сор	pin State		11/1	17/16		8	1	1	1.000	0	0	.000	0	0	.000	1	1	2	2.0	2	0	0	1	0	0	2	2.0
3PA –					Coa	stal Carol	ina	11/1	19/16		2	0	0	.000	0	0	.000	0	0	.000	0	1	1	1.5	0	0	0	0	0	0	0	1.0
	: (2x) last vs	Iltah Sta	to 11/2	0/16	vs. S	Saint Loui	S	11/2	21/16		2	1	3	.333	0	0	.000	0	0	.000	0	0	0	1.0	0	0	0	0	0	0	2	1.3
	(4x) last vs				VS.	Valparaiso)		23/16		4	0	0	.000	0	0	.000	2	2	1.000	1	1	2	1.3	0	0	0	0	0	1	2	1.5
			ara — 12/	23/10	Utał	h Valley		11/2	26/16		3	2	2	1.000	0	0	.000	0	0	.000	1	0	1	1.2	0	0	0	0	0	1	4	2.0
	ER HIG					Utah State	9		30/16		14	4	4	1.000	0	0	.000	2	2	1.000	4	1	5	1.8	1	0	1	1	0		10	3.3
PTS 1	0 vs. Utah S	State – 11,	/30/16		vs.				03/16		9	0	0	.000	0	0	.000	0	2	.000	0	2	2	1.9	2	0	0	0	0	0	0	2.9
1st H 8	vs. Utah St	ate – 11/3	80/16		Web	oer State			07/16											DN	P											
2nd H 4	vs. Idaho S	tate – 12/	20/16		Colo	orado			10/16		1	0	0	.000	0	0	.000	0	0	.000	0	0	0	1.6	1	0	0	0	0	0	0	2.5
REB 6	i vs. Santa (lara — 12/	/29/16			Illinois			17/16		8	0	1	.000	0	0	.000	0	0	.000	1	1	2	1.7	2	0	0	0	0	1	0	2.2
AST 1	(5x) last vs	. Idaho Sta	ate – 12/	20/16		10 State			20/16		13	2	4	.500	0	0	.000	0	0	.000	0	1	1	1.6	0	0	1	1	0	0	4	2.4
STL 2	vs. San Die	go — 02/2	0/16			J Bakersfi	eld		22/16		8	0	0	.000	0	0	.000	0	0	.000	1	1	2	1.6	1	0	0	1	0	1	0	2.2
BLK 1	vs. San Die	go – 02/2	0/16			ta Clara			29/16		16	1	2	.500	0	0	.000	0	2	.000	2	4	6	2.0	3	0	0	0	0	0	2	2.2
	vs. Utah St					oyola Mar	/		31/16																							
FGA 4	(2x) last vs	. Idaho Sta	ate – 12/	20/16		aint Mary	's		05/17																					$ \longrightarrow $		
3PM -	-				Paci				07/17																				\square	$ \rightarrow $	\rightarrow	
3PA -	-					Francisco)		12/17																					\vdash	\square	
	(4x) last vs	. Utah Sta	te – 11/3	0/16		an Diego			14/17																					\vdash		
	vs. UVU –			0/10		perdine			19/17																					⊢–∔		
		1 1				acific			21/17																				\square	⊢		
MISCE	ELLANE					anta Clar			26/17																							
		16-		Career		ola Marym	iount		28/17																				\vdash	⊢	_	
Double-Fig	,	1 (1	-0)	1 (1-0)		zaga			02/17																							
20-plus Po		-		-		tland			04/17																				\vdash	 	\rightarrow	
Double-Fig	gure Reb	-		-		epperdine			09/17																							
Double-Do	ubles	-		-		an Franci	SCO		11/17																				$ \vdash $	 	-	
3-plus Ste	als		.	-		Diego			16/17																							
3-plus Blo	cks	-		-		nt Mary's			18/17																				\vdash		_	_
3-plus 3-p	oint FG	-		_		ortland			23/17																							
Scoring Lea	ader	-	-	-		ionzaga		02/2	25/17	0	00	11	17	C 4 7	0	0	000	4	0	500	11	10	24	2.0	12	0	2	4	0	4	20	2.2
Rebound L	.eader	-		_	Tota	115				U	88	11	17	.647	0	U	.000	4	8	.500	11	13	24	2.0	12	0	2	4	U	4	26	2.2
Assist Lea	der	-		_	1																											
	ER STA	гістіс	C (A)																													
Year	GP	GS	Min	Avg	FG	FGA	Pct	3FG	FGA	P	rt	FT	FT	AF	Pct	Off	Det	F T	R	Avg	PF	:	FO	A		TO	B	lk	Stl	Pt	s	Avg
2015-1	-	0	56	2.9	3	6	.500	0	0	.00		6	12		00	5	10		.5	0.8	9		0	3		3			4	12		0.6
2015-1	-	0	88	7.3	11	17	.647	0	0	.00		4	8	-	00	11	13		24	2.0	12		0	2	_	4)	4	26		2.2
TOTAL	31	0	144	4.6	14	23	.609	0	0	.00		10	20		00	16	23		<u>.4</u> 39	1.3	21	_	0	5		7	1		8	38		1.2
		-				-		0	U	1.00		10	1 20			10	23			1.5			0	1 0		/	-		0	1 30		1.2
	ER STA							250	EC A	D	ot	ГТ	_ Г Т) ot	Off	D			Aug	D	-	FO	Δ.		TO	P		C+I	P		Aur
Year	GP	GS	Min	Avg	FG	FGA	Pct	3FG	FGA	_		FT	FT	_	Pct	Off	Det	_	R	Avg	PF		FO	A		TO	-	lk	Stl	Pt		Avg
2015-1	6 12	0	30	2.5	2	3	.667	0	0	.00	10	3	6	.5	00	5	5		.0	0.8	7		0	2		3	1	L	3	7	·	0.6

7

0

0.6

- Served a mission for The Church of Jesus Christ of Latter-day Saints in Sacramento
- Father Kelly Shaw played for BYU's junior varsity squad in the 1980s

.500 5 5

10 0.8

3 6

.733



1st H	8 vs. Santa Clara – 12/29/16
2nd H	6 vs. Saint Louis – 11/19/16
REB	5 vs. Saint Louis – 11/19/16
AST	2 vs. Weber State 12/7/16
STL	_
BLK	1 (3x) last vs. Santa Clara – 12/29/16
FGM	4 (2x) last vs. Santa Clara – 12/29/16
FGA	4 (3x) last vs. Santa Clara – 12/29/16
3PM	_
3PA	-
FTM	4 vs. Saint Louis – 11/19/16
FTA	4 (2x) last vs. Valparaiso – 11/23/16
CAR	EER HIGHS
PTS	11 vs. ASU - 11/20/15
1st H	8 vs. Santa Clara – 12/29/16
2nd H	9 vs. ASU - 11/20/15
REB	6 vs. New Mexico - 12/23/15
AST	2 vs. Weber State 12/7/16
AST STL	2 vs. Weber State12/7/16 1 vs. Santa Clara 01/07/16

5 vs. ASU - 11/20/15 7 vs. ASU - 11/20/15

4 vs. Saint Louis – 11/19/16

4 (4x) last vs. Valparaiso – 11

16-17

1 (1-0)

GS Mir

5.2

5.2

8

8

22

22

.364 0

.364 0 0 .000

0

.000 4

4 7

0 18

0

GS

0 67

0 67

MISCELLANEOUS

CAREER STATISTICS (A

GΡ

22

14 0 112

36

CAREER STATISTICS (C GΡ

13

13

Double-Figure Points

20-plus Points Double-Figure Reb Double-Doubles 3-plus Steals 3-plus Blocks 3-plus 3-point FG Scoring Leader Rebound Leader Assist Leader

Year

2015-16

2016-17

2015-16

TOTAL

Year

TOTAL

FGM

FGA 3PM 3PA FTM

FTA

2016-17 • Junior Shot 4 of 4 from the field for 8 points and added 2 rebounds and 1 block vs. Santa Clara

- · Scored a career-best 12 points on 4 of 4 shooting from the field and 4 of 4 shooting from the free-throw line and had 5 boards vs. Saint Louis · Had 4 points and 3 rebounds vs. Coastal Carolina
- · Against Coppin State hit 3 of 3 from the field for 7 points
- · Saw action in the opener against Princeton

2015-16 • Sophomore

- Played in 22 games · Posted season highs of 11 points (Adams State), 6 rebounds (New Mexico), 1 steal (Santa Clara) and 1 block (Santa Clara)
- · Shot 4 of 5 from the field for 8 points and 4 boards at Long Beach State
- · Hit 5 of 7 from the field for 11 points against Adams State
- At the Diamond Head Classic averaged 7.0 points and shot 9 of 15 from the field

In 2014-15 • Redshirt

Missed the season due to an ankle injury

In 2013-14 • Freshman/Transfer

Played the fall semester at UNLV · Transferred to BYU in January 2014 and sat out the rest of the season due to NCAA transfer rules

Before BYU

oro 1	10/0	0/16	20	016-1	7 GAN	IE-BY	-GAM	E																						
ara — 1			Onn	onent		Da	ate	GS N	lin	FG	FGA	Pct	3FG	FGA	Pct	FT	FTA	Pct	Off	Def	TR	Avg	PF	FO	Α	TO	Blk	Stl	Pts	Avg
ara — 1			1.1.1	ceton			4/16		0	0	0	.000	0	0	.000	0	0	.000	0	1	1	1.0	0	0	0	0	0	0	0	0.0
ara — 1	12/2	9/16		pin State			7/16		1	3	3	1.000	0	0	.000	1	2	.500	2	0	2	1.5	4	0	0	1	1	0	7	3.5
				stal Carol	ina		9/16		1	2	3	.667	0	0	.000	0	0	.000	1	2	3	2.0	1	0	0	0	0	0	4	3.7
				Saint Loui			21/16		3	4	4	1.000	0	0	.000	4	4	1.000	1	4	5	2.8	2	0	1	1	0	0	12	5.8
19/16				/alparaiso			23/16		.0	1	2	.500	0	0	.000	3	4	.750	1	0	1	2.4	0	0	0	0	0	0	5	5.6
50 - 11	l/23,	/16		1 Valley	,		26/16		5	0	2	.000	0	0	.000	0	0	.000	0	1	1	2.2	2	0	1	0	0	0	0	4.7
				Jtah State			30/16		.0	1	3	.333	0	0	.000	0	0	.000	2	1	3	2.2	2	0	1	0	0	0	2	4.3
			vs.		,		03/16		7	1	1	1.000	0	0	.000	0	0	.000	0	1	1	2.1	2	0	0	0	0	0	2	4.0
/29/16				er State			07/16		6	1	2	.500	0	0	.000	0	0	.000	1	0	1	2.1	0	0	2	1	0	0	2	3.8
25/10				rado			0/16		3	0	0	.000	0	0	.000	0	0	.000	0	1	1	1.9	1	0	0	1	0	0	0	3.4
/00/15				llinois			7/16		7	0	1	.000	0	0	.000	1	2	.500	0	0	0	1.7	1	0	0	1	0	0	1	3.2
/23/15				io State			20/16		6	1	4	.250	0	0	.000	2	2	1.000	0	0	0	1.6	1	0	0	0	0	0	4	3.3
/7/16				Bakersfi	hle		22/16		.3	1	2	.500	0	0	.000	0	0	.000	0	2	2	1.6	2	0	0	0	1	0	2	3.2
/07/16				ta Clara	eiu		29/16		.0	4	4	1.000	0	0	.000	0	1	.000	1	1	2	1.6	2	0	0	1	1	0	8	3.5
ara — 1	12/2	9/16		oyola Mar	umount		31/16		.0	4	4	1.000	U	U	.000	0	1	.000	1	1	2	1.0	2	U	0	1	1	0	0	J.J
				aint Mary)5/17		-																					
			Paci		3)7/17		-		-								-			_				_				
				Francisco			2/17																							
				an Diego	,		4/17		-		-								-			_				-				
19/16				perdine			9/17		-																					
60 - 11	1/23,	/16		acific			21/17			_									-							_		_		
				anta Clar	0		26/17		-																					
17		Corror		ola Maryn			28/17		-																			_		
17	-	Career		zaga	IUUIIL		02/17		-		-																			
-0)	<u> </u>	2 (2-0)		zaga land)4/17		-																			_		
-		-		epperdine			09/17	_	-																					
		-		an Franci			1/17	-	-										_							_				
-		-		Diego	500		6/17		-										_											
		-		it Mary's			8/17	_	-										_											
		-		ortland			23/17		-	_																				
		-		onzaga			25/17	_	-										_							_				
		-	Tota			02/2	.5/17	0 1	12	19	31	.613	0	0	.000	11	15	.733	9	14	23	1.6	20	0	5	6	3	0	49	3.5
		1 (1-0)		115				0 1	12	19	31	.013	U	0	.000	11	15	./33	9	14	23	1.0	20	U	5	0	3	0	49	3.0
		_	1																											
																												_		
-		L GAN		FOA		250	FOA			CT.	ET.			0((r –				-	50			TO			011			
Mi	-	Avg	FG	FGA	Pct	3FG	FGA	Pct		FT	FT.		ct	Off	Det	_	TR	Avg	PF	_	FO	A		T0	BI		Stl	P	_	Avg
18		8.5	28	52	.538	0	0	.000	_	11	22		00	11	24		35	1.6	29		0	3	_	16	1		1	6		3.0
11		8.0	19	31	.613	0	0	.000		11	15			9	14		23	1.6	20	_	0	5		6	3		0	-	9	3.5
29		8.3	47	83	.566	0	0	.000		22	37	.5	95	20	38		58	1.6	49	1	0	8		22	4	ł	1	11	16	3.2
CS (0	0	NFER	ENCE	GAM	ES)																									
Mi	n	Avg	FG	FGA	Pct	3FG	FGA	Pct		FT	FT.	A P	ct	Off	Det	f -	TR	Avg	PF	-	FO	A		TO	BI	k	Stl	P	ts	Avg
			-		0.0.1		-				-		-	-	1 1 0				-	_	-		_		1	_		1	-	

Played for Joedy Gardner at JSerra Catholic High School in San Juan Capistrano, Calif. As a senior, averaged 17 points and 10 rebounds

- · Named to the All-CIF Southern Division 4AA Team
- Ranked No. 66 nationally among power forwards by ESPN.com in the
- class of 2013 •
- Played AAU ball for the Dream Vision, coached by Clayton Williams
- Named MVP at the adidas Exclusive Run
- Played for UNLV in the fall of 2013 and averaged 2.8 points in 9.3 minutes

Personal

2016-17 SEASON - PPG: 3.5 RPG: 1.6 APG: 0.4 BPG: 0.2 SPG: 0.0 FG%: .613 3FG%: .000 FT%:

- Son of Franklin and Jacqueline Aytes
- · Has six siblings: Franklin, Candace, Bianca, Rashaun, Malik and Jazzele

7

.571 6

.571

6

13

13 19

19

1.5

1.5 9

9 0 9

9

1 1

1

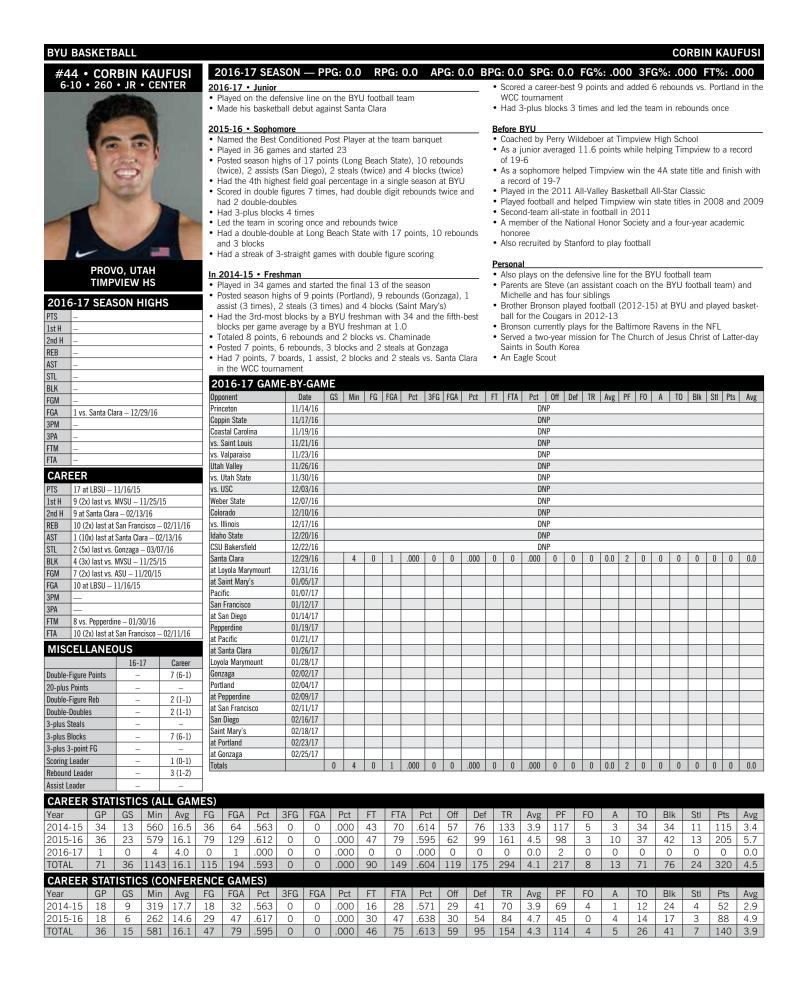
1

0

20

1.5

20 1.5



5 players scored in double figures 03/22/16 vs. Creighton, Seljaas 19, Davis 18, Emery 17, Fischer 15, Collinsworth 10

6 players scored in double figures 02/25/16 vs. Portland, Fischer 21, Ernery 18, Collinsworth 14, Chatman 13, Davis 11, Seljaas 10

No players scored in double figures 02/21/05 $\,$ at Air Force, 39-70 L

One player recorded a double-double 12/22/16 vs. CSU Bakersfield Eric Mika, 13 points, 10 rebounds Yoeli Childs, 19 points, 12 rebounds

Two players recorded a double-double 12/22/16 vs. CSU Bakersfield Eric Mika, 13 points, 10 rebounds Yoeli Childs, 19 points, 12 rebounds

One player recorded a triple-double 03/16/16 vs. UAB Kyle Collinsworth, 19 points, 10 rebounds, 12 assists

Two double-digit rebounders 12/22/16 vs. CSU Bakersfield Eric Mika 10, Yoeli Childs 12

Six players had 5 or more rebounds 11/30/16 vs. Utah State, Childs 12, Rose 9, Mika 7, Emery 6, Guinn 6, Shaw 5

Five players had 6 or more rebounds 12/29/16 vs. Santa Clara, Mika 9, Rose 9, Childs 7, Haws 6, Shaw 6

Four players had 9 or more rebounds 12/30/06 vs. Seton Hall, Cummard-12, Plaisted-9 Young-9, Ainge-9

Two players fouled out 11/26/16 vs. Utah Valley Kyle Davis, L.J. Rose

Three or more players fouled out 01/03/09 vs. Wake Forest Chris Miles, Gavin MacGregor, Charles Abouo

A BYU player received a technical foul 12/29/16 vs. Santa Clara, Nick Emery

An opponent player received a technical foul 11/26/16 vs. Utah Valley, Brandon Randolph

BYU coach received a technical foul 03/10/15 vs. Gonzaga, Dave Rose

An opponent coach received a technical foul 01/29/15 vs. San Francisco, Rex Walters

A BYU player ejected from a game 12/02/15 at Utah, Nick Emery (flagrant 2 foul)

An opponent player ejected from a game 02/01/14 vs. Saint Mary's, Garrett Jackson (flagrant 2 foul)

A coach ejected from the game 11/30/05 vs. Lamar (at Delta Center) Lamar coach Billy Tubbs (2 technical fouls)

AT LEAST two players scored 20+ points 11/26/16 vs. Utah Valley, Emery 37, Mika 22

 Three players scored 20+ points

 01/09/16
 vs. San Francisco, Fischer 25, Emery 21, Seljaas 20

Four players scored 20+ points 01/13/79 vs. New Mexico, D. Ainge-27, Scott Runia-25, Devin Durrant-20, Alan Taylor-20

Two players scored 25+ points 11/28/15 vs. Belmont, Emery 27, Collinsworth 26

A player scored 30+ points 11/26/16 vs. Utah Valley, Nick Emery 37

A player scored 40+ points 12/23/15 vs. New Mexico, Chase Fischer 41

A player attempted 20 or more field goals 11/26/16 vs. Utah Valley, Nick Emery 28

A player had 5 or more steals 03/29/16 vs. Valparaiso, Collinsworth 5

A player had double-digit assists 03/18/16 vs. Virginia Tech, Kyle Collinsworth 10

A player made double-digit free throws12/7/16vs. Weber State, Eric Mika (10-15)

A player shot 100% at the free throw line (min. 8 atts) 02/06/16 vs. Pacific, Chase Fischer (14-14)

A player shot 100% from the floor (min. 5 atts) 11/26/16 vs. Utah Valley, Eric Mika (8-8)

A player shot 100% on threes (min. 3 atts) 11/23/16 vs. Valparaiso, Davin Guinn (3-3) Did not make a three 03/08/14 vs. Loyola Marymount (0-12)

Last time opponent did not make a three 02/20/16 vs. San Diego (0-20)

BYU had six or fewer turnovers 01/07/16 vs. Santa Clara, 6

BYU committed 25-plus turnovers 12/15/07 vs. Pepperdine, 86-67 W (29)

BYU committed 11 or less team fouls in a game 11/19/16 vs. Virginia Tech

BYU scored 90 points 11/26/16 vs. Utah Valley, 101

BYU scored 100 points 11/26/16 vs. Utah Valley, 101

BYU scored 110 points 02/11/16 at San Francisco, 114

BYU scored less than 50 points in a game 1/15/08 at UNLV 41-70 L

Held opponent to less than 50 points in a game 02/20/16 $\,$ vs. San Diego 91-33 W

BYU scored less than 40 points in a game 2/21/05 at Air Force 39-70 L

Held opponent to less than 40 points in a game 02/20/16 $\,$ vs. San Diego 91-33 W

Shot 60% from the field 01/03/15 at San Francisco (.600) 33-55

Opponent shot 60% from the field 12/22/05 at Utah State (.600) 36-60

Shot 70% from the field in a half 02/20/16 vs. San Diego (.714) 20-28

Did not miss a 2-point FG attempt in a half 02/23/04 vs. Air Force, 13-13 inside the arc, (14-17, .824 overall)

Shot less than 30% from the field 02/21/05 at Air Force, (.280), 14-50

Shot 100% from the free throw line 11/26/11 vs. Wisconsin (11-11)

Shot 90% from the free throw line (at least 10 attempts) 12/25/15 vs. Northern Iowa, (.905), 19-21

Shot less than 50% from the free throw line 11/16/15 at Long Beach State, (.381), 8-21

Shot 60% on 3-pointers 02/11/16 at San Francisco (.630), 17-27

Shot 70% on 3-pointers 12/11/13 vs. Prairie View A&M (.714), 10-14

Opponent scored less than 20 points in the 1st half 02/20/16 vs. San Diego, 11 (39-11, 91-33 W)

Opponent scored less than 20 points in the 2nd half 01/10/13 vs. Pepperdine, 16 (46-16, 76-51 W)

BYU scored less than 20 points in the 1st half 02/21/05 at Air Force, 13 (BYU trailed 13-37)

BYU scored less than 20 points in the 2nd half 01/15/00 vs. Utah, 19

Opponent scored 50 or more points in a half 12/3/16 vs. USC (52, second half)

BYU scored 50 or more points in the first half 11/26/16 vs. Utah Valley, 52

BYU scored 50 or more points in the second half 12/3/16 vs. USC, 52

BYU scored 60 or more points in the first half 11/25/14 vs. Chaminade, 66

BYU scored 60 or more points in the second half 12/2/14 at Utah State, 60

Won by 60 or more points (largest margin ever) 12/22/06 vs. W. Oregon (62) 102-40

Won by 50 or more points 02/20/16 vs. San Diego (58) 91-33

Won by 40 or more points 02/20/16 vs. San Diego (58) 91-33

Won by 30 or more points 11/21/16 vs. Saint Louis (30) 92-62

Won by 25 or more points 12/20/16 vs. Idaho State (26) 84-58

Lost by 35-plus points 11/22/04 vs. North Carolina (36) 86-50

#BYUhoops

Lost by 30-plus points 2/21/05 at Air Force (31) 39-70 THE LAST TIME

Lost by 25-plus points 01/15/08 at UNLV (29) 70-41

Played an overtime game 12/22/15 vs. Harvard, 82-85 L (OT)

Won in single overtime 12/23/14 vs. UMass, 77-71 W (OT)

Lost in overtime 12/22/15 vs. Harvard, 82-85 L (OT)

Played a double OT game 11/24/14 vs. San Diego State, 87-92 L (20T)

Played a triple OT game 01/23/14 at Portland, 114-110 L (30T)

Won 15-straight games 2009-10 (15)

Won 10-straight games 2010-11 (10)

Lost 3-straight games 2013-14 @ Oregon, @ LMU, @ Pepperdine

Lost 4-straight games 2013-14 @ Utah, @ Oregon, @ LMU, @ Pepperdine

Lost 5-straight games 2004-05 @ UNM, @ AFA, @ Utah, UNLV, vs. UNM (at MWC)

Lost 9-straight games 1997-98

Lost 10-straight games 1996-97 (21) - school record

Played an NCAA tournament game 03/20/14 vs. Oregon-NCAA 2nd Round, 68-87

Won an NCAA tournament game 03/13/12 vs. Iona-NCAA 1st Round, 78-72

Won two NCAA tournament games1980-81Princeton 60-51, UCLA 78-55, Notre Dame
51-50, then lost to Virginia 60-742010-11Wofford 74-66, Gonzaga 89-67

Won threeNCAA Tournament games1980-81Princeton 60-51, UCLA 78-55, Notre Dame51-50, then lost to Virginia 60-74

Played in the NIT 03/29/16 vs. Valparaiso, 70-72 L

Won an NIT game 03/22/16 vs. Creighton, 88-82 W

Won two NIT games 2015-16 UAB 97-79, Virginia Tech 80-77, Creighton 88-82

Won three NIT games 2015-16 Advanced to NIT semifinals 2012-13 Advanced to NIT semifinals 1965-66 NIT CHAMPIONS 1950-51 NIT CHAMPIONS

Won a conference tournament 2000-01

Won a regular season conference title 2010-11

Won a conference regular season outright 2007-08

Defeated a ranked team 02/04/16 vs. Saint Mary's (rv/25), 70-59

Defeated a ranked team at home 02/04/16 vs. Saint Mary's (rv/25), 70-59

Defeated a ranked team on the road 01/15/16 at Gonzaga (25/21), 69-68

Was ranked in the top 25 AP Poll 03/14/11 Ranked 10th

 Was ranked in the top 25 Coaches Poll

 03/29/11
 Ranked 13th

 Finished season ranked in the top 25 polls

 2010-11
 10th (AP), 13th (Coaches)

25

Official Basketball Box Score -- Game Totals -- Final Statistics Princeton vs BYU 11/14/16 8:01 p.m. at Provo, Utah, Marriott Center

Princeton 73 e 0-1

			Total	3-Ptr		Rebound						
#	Player			FG-FGA					а то в			
)5	Bell, Amir			0-3	0-1	0 0	0 5	4 2		0 1		
10	Weisz, Spencer	*		1-7	0-0	1 7	8 2	5 4		0 0 3		
21 25	Caruso, Henry Cook, Steven			1-3 0-3	0-0	1 5	6 4 4 3	11 1 12 3		0 2		
25 30	Brase, Hans		4-11	3-8	0-0	1 3	4 5	11 2		0 0		
00	Young, Aaron		0-0	0-0	0-0	0 0	0 0	0 0		0 0	0+	
02	Morales, Jose		0-1	0-0	0-0	0 0	0 0	0 0) 1	0 0	1	
03	Cannady, Devin		6-14	4-10	2-2	1 5	6 4	18 1		0 1		
12	Stephens, Myles		2-4	1-1	2-2	0 1	1 1	7 0		0 1		
13 14	Gladson, Will		0-0	0-0	0-0	0 0	0 2	0 0		0 0		
14 31	Rayner, Khyan Miller, Pete		2-4	0-0	1-2	2 3	5 2	5 1		0 0		
35	Brennan, Alec		0-1	0-0	0-0	1 0	1 1	0 0		0 0		
Ĺ	Team					2 0	2					
	Totals			10-35	9-12		37 29	73 14	1 11		200	
3FG	% 1st Half: 6-21	28.6% 2r		4-36 38.9 -14 28.6 6-8 75.0	6% Gar	me: 27-72 me: 10-35 me: 9-12	37.5% 28.6% 75.0%				Deadball Rebounds 1	
	U 82 • 1-0											
:#	Player			3-Ptr FG-FGA			Tot PF	TP A				
)4	EMERY, Nick		0 1 1	1-7	2-2	1 7	8 2	15 4		0 3		
05	ROSE, L.J.	*	1-6	0-1	2-4	0 3	3 2	4 3		0 0		
12 21	MIKA, Eric DAVIS, Kyle	*	2-4	0-0	12-13	99	18 2 5 4	26 3 7 0		2 1 2 0		
21 30	HAWS, TJ			3-6	7-8	1 1	2 4	20 1		0 3		
03	BRYANT, Elijah		1-6	0-2	3-4	2 4	6 2	5 1		0 1		
10	BEO, Steven		0-0	0-0	0-0	0 0	0 1	0 0	0 (0 0	2	
23	CHILDS, Yoeli		2-5	0-0	1-4	0 6	6 2	5 0		1 0		
24	GUINN, Davin		0-0	0-0	0-0	0 0	0 0	0 0		0 0		
40	AYTES, Jamal Team		0-0	0-0	0-0	0 1	1 0 3	0 0) ()	0 0	0+	
	Totals		24-60	4-16	30-41		52 19	82 12	2 13	5 8	200	
		16 40/ -						2-112	10			
	% 1st Half: 13-28 % 1st Half: 2-11			1-32 34.4 2-5 40.0		me: 24-60 me: 4-16	40.0% 25.0%				Deadball Rebounds	
FT	% 1st Half: 16-18	88.9% 2r	nd half: 1			me: 30-41					5	
Offir	ials: Michael Irving, G	Gregory Nix	on, Jimmy	Casas								
ech	nical fouls: Princeton	-None. BYU	I-None.									
tte	ndance: 15926											
Sco	re by periods	1st		otal								
	ceton	35		73								
BYU		44	38	82								
												1
												+
	cial Basketball I stal Carolina vs		re Gai	me Tota	ıls Fi	nal Statis	stics					
Coa		BYU					stics					
Coa	stal Carolina vs	BYU 1. at Prov	vo, Utał D-0	ı, Marrio		ter						
Coa L1/ Coa	stal Carolina vs 19/16 7:35 p.m astal Carolina 65	BYU 1. at Prov	vo, Utah D-0 Total	, Marri o	ott Cen	ter Rebounds	s į	тр	TO P	, cul	Min	
Coa L 1 / Coa	stal Carolina vs 19/16 7:35 p.m astal Carolina 65 Player	BYU n. at Prov 5 • 1-3, (vo, Utah D-0 Total	3-Ptr FG-FGA	ott Cen	Rebounds Off Def T	s ot PF	<u>TP A</u>	TO BII		Min	
Coa 11/ Coa	stal Carolina vs 19/16 7:35 p.m astal Carolina 65 Player Williams-Powell, 2	BYU n. at Prov 5 • 1-3, (vo, Utah D-0 Total FG-FGA 3-11	3-Ptr FG-FGA 0-3	FT-FTA 5-8	Rebounds Off Def T 1 5	s fot PF 6 2	11 0	3 :	L 1	23	
Coa 11/ Coa ## 03	stal Carolina vs 19/16 7:35 p.m astal Carolina 65 Player Williams-Powell, Shaw, Jaylen	BYU a. at Prov 5 • 1-3, (Jos *	vo, Utah D-0 Total FG-FGA 3-11	3-Ptr FG-FGA	ott Cen	Rebounds Off Def T	s ot PF			L 1) 2		
Coa Coa * # 03 05 22	stal Carolina vs 19/16 7:35 p.m astal Carolina 65 Player Williams-Powell, 2	BYU a. at Prov 5 • 1-3, (Jos *	vo, Utah Total FG-FGA 3-11 3-8 4-14	3-Ptr FG-FGA 0-3 2-2	FT-FTA 5-8 0-0	Rebounds Off Def T 1 5 0 3	s fot PF 6 2 3 0	11 0 8 4	3 1 1 (0 (L 1) 2	23 32	
Coa ## 03 05 22 32	stal Carolina vs 19/16 7:35 p.m astal Carolina 65 Player Williams-Powell, - Shaw, Jaylen Wilson, Elijah	BYU a. at Prov 5 • 1-3, 0 Jos * * * *	vo, Utah D-0 Total FG-FGA 3-11 3-8 4-14	3-Ptr FG-FGA 0-3 2-2 3-9	FT-FTA 5-8 0-0 0-0	Rebounds Off Def T 1 5 0 3 1 2	s fot PF 6 2 3 0 3 0 6 2 4 3	11 0 8 4 11 0 4 0 4 3	3 1 1 (0 (L 1) 2) 0 L 0	23 32 23	
Coa 11/ Coa ## 03 05 22 32 45	stal Carolina vs 19/16 7:35 p.m astal Carolina 65 Player Williams-Powell, : Shaw, Jaylen Wilson, Elijah Coleman, Josh	BYU a. at Prov 5 • 1-3, (Jos * * * * * *	vo, Utah Total FG-FGA 3-11 3-8 4-14 2-6	3-Ptr FG-FGA 0-3 2-2 3-9 0-0	FT-FTA 5-8 0-0 0-0 0-0	Rebounds Off Def T 1 5 0 3 1 2 2 4	s fot PF 6 2 3 0 3 0 6 2	11 0 8 4 11 0 4 0	3 1 1 (0 (0 1	L 1) 2) 0 L 0) 0	23 32 23 14	
Coa (1) Coa (1) (1) (1) (1) (1) (1) (1) (1)	stal Carolina vs 19/16 7:35 p.m astal Carolina 65 Player Williams-Powell, . Shaw, Jaylen Wilson, Elijah Coleman, Josh Ray-St Cyr, Colto Robertson, Jaylar Holmes Jr, Kevin	BYU a. at Prov 5 • 1-3, (Jos * * * * * * * * * *	b-0 Total FG-FGA 3-11 3-8 4-14 2-6 1-7 2-5 0-0	3-Ptr FG-FGA 0-3 2-2 3-9 0-0 0-2 0-1 0-0	FT-FTA 5-8 0-0 0-0 0-0 2-3 0-0 0-0 0-0	Rebounds Off Def T 1 5 0 3 1 2 2 4 0 4 0 4 0 1 0 0	s fot PF 6 2 3 0 3 0 6 2 4 3 1 2 0 0	11 0 8 4 11 0 4 0 4 3 4 3 0 0	3 1 1 0 0 1 3 0 1 0 0 0	L 1 D 2 D 0 L 0 D 0 D 1 D 0	23 32 23 14 21 20 3	
Coa L1/ Coa ## 03 05 22 23 232 45 00 01 02	stal Carolina vs 19/16 7:35 p.m astal Carolina 65 Player Williams-Powell, Shaw, Jaylen Wilson, Elijah Coleman, Josh Ray-St Cyr, Colto Robertson, Jaylar Holmes Jr, Kevin Labinowicz, Artur	BYU a. at Prov 5 • 1-3, (Jos * * * * * * * * * *	ro, Utah Total FG-FGA 3-11 3-8 4-14 2-6 1-7 2-5 0-0 1-5	3-Ptr FG-FGA 0-3 2-2 3-9 0-0 0-2 0-1 0-0 0-2 0-1	FT-FTA 5-8 0-0 0-0 0-0 2-3 0-0 0-0 0-0 0-0 0-3	Rebounds Off Def T 1 5 0 3 1 2 2 4 0 4 0 1 0 0 0 1	s fot PF 6 2 3 0 3 0 6 2 4 3 1 2 0 0 1 1	11 0 8 4 11 0 4 0 4 3 4 3 0 0 2 1	3 : 1 (0 (3 (1 (0 (1 (1 1 2 0 0 0 1 0 0 0 1 0 0 0 0 0 0 0 0 0	23 32 23 14 21 20 3 22	
Coa <i>##</i> 03 05 22 32 45 00 01 02 12	stal Carolina vs 19/16 7:35 p.m astal Carolina 65 Player Williams-Powell, . Shaw, Jaylen Wilson, Elijah Coleman, Josh Ray-St Cyr, Colto Robertson, Jaylar Holmes Jr, Kevin Labinowicz, Artur Enanga, Michel	BYU a. at Prov 5 • 1-3, (Jos * * * * * * * * * *	b-0 Total FG-FGA 3-11 3-8 4-14 2-6 1-7 2-5 0-0 1-5 0-1	3-Ptr FG-FGA 0-3 2-2 3-9 0-0 0-2 0-1 0-0 0-2 0-1	FT-FTA 5-8 0-0 0-0 2-3 0-0 0-0 0-0 0-3 0-0	Rebounds Off Def T 1 5 0 3 1 2 2 4 0 4 0 1 0 0 0 1 0 2	s tot PF 6 2 3 0 3 0 6 2 4 3 1 2 0 0 1 1 2 1	11 0 8 4 11 0 4 0 4 3 0 0 2 1 0 0	3 : 1 (0 0 (2 3 (0 1 (0 0 (0 1 (0 0 (0)	L 1 D 2 D 0 L 0 D 0 D 1 D 0 D 0 D 0 D 0 D 0 D 0 D 0	23 32 23 14 21 20 3 22 4	
Coa 11/ Coa 4 32 32 32 32 32 32 32 32 32 32	stal Carolina vs 19/16 7:35 p.m astal Carolina 65 Player Williams-Powell, , Shaw, Jaylen Wilson, Elijah Coleman, Josh Ray-St Cyr, Colto Robertson, Jaylar Holmes Jr, Kevin Labinowicz, Artur Enanga, Michel Bamba, Amidou	BYU a. at Prov 5 • 1-3, (Jos * * * * * * * * * *	vo, Utah Total FG-FGA 3-11 3-8 4-14 2-6 1-7 2-5 0-0 1-5 0-1 5-7	3-Ptr FG-FGA 0-3 2-2 3-9 0-0 0-2 0-1 0-0 0-2 0-1 0-0 0-2 0-1 0-0	FT-FTA 5-8 0-0 0-0 2-3 0-0 0-0 0-3 0-0 0-3 0-0 0-0	Rebound: Off Def T 1 5 0 3 1 2 2 4 0 1 0 1 0 1 0 1 0 1 0 1 0 2 0 4	s ot PF 6 2 3 0 3 0 6 2 4 3 1 2 4 3 1 2 0 0 1 1 2 1 4 1	11 0 8 4 11 0 4 0 4 3 4 3 0 0 2 1 0 0 10 0 10 0	3 : 1 (0 0 (0 3 (0 1 (0 0 (0 1 (0 0 (0))) 0 (0 0 (0 0 (0))) 0 (0 0 (0)) 0 (0 0 (0)) 0 (0 0 (0)) 0 (0 0 (0)) 0 (0)) 0 (0) 0 (0)) 0 (0) 0 (0) 0 (0)) 0 (0) 0 (0) 0 (0)) 0 (0) 0 (0)) 0 (0) 0 (0)) 0 (0) 0 (0)) 0 (0) 0 (0)) 0 (0	L 1) 2) 0 L 0) 0) 1) 0) 0) 0) 0 L 1	23 32 23 14 21 20 3 22 4 21	
Coa 11/ Coa 22 32 45 00 01 02 12 15	stal Carolina vs 19/16 7:35 p.m astal Carolina 65 Player Williams-Powell, Shaw, Jaylen Wilson, Elijah Coleman, Josh Ray-St Cyr, Colto Robertson, Jaylar Holmes Jr, Kery, Colto Robertson, Jaylar Holmes Jr, Kery, Artur Enanga, Michel Bamba, Amidou Beck, Demario	BYU a. at Prov 5 • 1-3, (Jos * * * * * * * * * *	b-0 Total FG-FGA 3-11 3-8 4-14 2-6 1-7 2-5 0-0 1-5 0-1	3-Ptr FG-FGA 0-3 2-2 3-9 0-0 0-2 0-1 0-0 0-2 0-1	FT-FTA 5-8 0-0 0-0 2-3 0-0 0-0 0-0 0-3 0-0	Rebound: Off Def T 1 5 0 3 1 2 2 4 0 1 0 0 1 0 0 1 0 0 1 0 0 1 0 2 0 4 3 5	s cot PF 6 2 3 0 3 0 6 2 4 3 1 2 0 0 1 1 2 1 4 1 8 3	11 0 8 4 11 0 4 0 4 3 0 0 2 1 0 0	3 : 1 (0 0 (2 3 (0 1 (0 0 (0 1 (0 0 (0)	L 1) 2) 0 L 0) 0) 1) 0) 0) 0) 0 L 1	23 32 23 14 21 20 3 22 4	
Coa 11/ Coa 22 32 45 00 01 02 12 15	stal Carolina vs 19/16 7:35 p.m sstal Carolina 65 Player Williams-Powell, , Shaw, Jaylen Wilson, Elijah Coleman, Josh Ray-St Cyr, Colto Robertson, Jaylar Holmes Jr, Kevin Labinowicz, Artur Enanga, Michel Bamba, Amidou Beck, Demario Team	BYU a. at Prov 5 • 1-3, (Jos * * * * * * * * * *	D-0 Total FG-FGA 3-11 3-8 4-14 2-6 1-7 2-5 0-0 1-5 0-1 5-7 5-72	3-Ptr FG-FGA 0-3 2-2 3-9 0-0 0-2 0-1 0-0 0-2 0-1 0-0 0-2 0-1 0-0 0-2 0-1 0-0 0-2	FT-FTA 5-8 0-0 0-0 0-0 2-3 0-0 0-0 0-3 0-0 0-0 1-2	Rebounds Off Def T 1 5 0 3 1 2 2 4 0 1 0 4 0 1 0 2 0 4 0 1 0 2 0 4 3 5 6 2	s ot PF 6 2 3 0 3 0 6 2 4 3 1 2 0 0 1 1 2 1 4 1 2 1 4 1 8 3	11 0 8 4 11 0 4 0 4 3 0 0 2 1 0 0 10 0 11 1	3 : 1 (0 () 0 : 3 () 1 () 0 () 1 () 0 () 0 : 0 () 0 : 0 ()	L 1) 2) 0 L 0) 1) 0) 1) 0) 0) 0 L 1) 1	23 32 23 14 21 20 3 22 4 21 17	
Coa 1/ Coa 22 32 32 32 32 32 32 32 32 32 32 32 32	stal Carolina vs 19/16 7:35 p.m astal Carolina 65 Player Williams-Powell, ; Shaw, Jaylen Wilson, Elijah Coleman, Josh Ray-St Cyr, Colto Robertson, Jaylar Holmes Jr, Kevin Labinowicz, Artur Enanga, Michel Bamba, Amidou Beck, Demario Team Totals	BYU 1. at Prov 5 • 1-3, 0 105 * * * * * * * * *	D-0 Total FG-FGA 3-11 3-8 4-14 2-6 1-7 2-5 0-0 1-5 0-0 1-5 0-1 5-7 2-72 2-76	3-Ptr FG-FGA 0-3 2-2 3-9 0-0 0-2 0-1 0-0 0-2 0-1 0-0 0-2 0-1 0-0 0-6 5-26	FT-FTA 5-8 0-0 0-0 2-3 0-0 0-0 0-3 0-0 0-0 1-2 8-16	Rebounds Off Def T 1 5 0 3 1 2 2 4 0 1 0 4 0 1 0 2 4 3 5 6 2 13	s tot PF 6 2 3 0 3 0 6 2 3 0 6 2 1 2 0 0 1 1 2 1 4 1 8 3 8 	11 0 8 4 11 0 4 0 4 3 4 3 0 0 2 1 0 0 10 0 10 0	3 : 1 (0 0 : 3 (0 1 (0 0 (0 1 (0 0 (0 0 : 0 : 0 : 0 : 0 : 0 : 0 : 0	L 1) 2) 0 L 0) 0 1) 0) 1) 0) 0 L 1) 1 3 6	23 32 23 14 21 20 3 22 4 21 17 200	
Coa .1/ Coa .1/ Coa .1/ .1/ .1/ .1/ .1/ .1/ .1/ .1/ .1/ .1/	stal Carolina vs 19/16 7:35 p.m estal Carolina 65 Player Williams-Powell, - Shaw, Jaylen Wilson, Elijah Coleman, Josh Ray-St Cyr, Colto Robertson, Jaylar Holmes Jr, Kevin Labinowicz, Artur Enanga, Michel Bamba, Amidou Beck, Demario <u>Team</u> Totals	BYU at Prov 5 • 1-3, (Total FG-FGA 3-11 3-8 4-14 2-6 1-7 2-5 0-0 1-5 0-1 5-7 5-7 5-12 26-76 d half: 16	3-Ptr FG-FGA 0-3 2-2 3-9 0-0 0-2 0-1 0-0 0-2 0-1 0-0 0-1 0-0 0-6 5-26 -38 42.1	FT-FTA 5-8 0-0 0-0 2-3 0-0 0-0 0-3 0-0 0-3 0-0 0-0 1-2 8-16 % Gan	Rebound: Off Def T 1 5 0 3 1 2 2 4 0 4 0 1 0 0 0 1 0 0 0 1 0 0 0 1 0 2 0 4 3 3 4 3 13 33 4	s ot PF 6 2 3 0 3 0 6 2 4 3 1 2 0 0 0 0 0 0 1 1 2 1 4 1 8 3 8 4 6 15 34.2%	11 0 8 4 11 0 4 0 4 3 0 0 2 1 0 0 10 0 11 1	3 : 1 (0 () 0 : 3 () 1 () 0 () 1 () 0 () 0 : 0 () 0 : 0 ()	L 1) 2) 0 L 0) 0) 1) 0) 0) 1) 0) 0 L 1) 1 3 6	23 32 23 14 21 20 3 22 4 21 17 200 weadball	
07 1/ 20 3 5 2 5 0 1 2 5 0 FG FG	stal Carolina vs 19/16 7:35 p.m astal Carolina 65 Player Williams-Powell, , Shaw, Jaylen Wilson, Elijah Coleman, Josh Ray-St Cyr, Colto Robertson, Jaylar Holmes Jr, Kevin Labinowicz, Artur Enanga, Michel Bamba, Amidou Beck, Demario Team Totals % 1st Half: 10-38 : % 1st Half: 1-12	BYU at Prov 5 • 1-3, (vo, Utah Total FG-FGA 3-11 3-8 4-14 2-6 1-7 2-5 0-0 1-5 0-1 5-7 5-12 26-76 d half: 16 d half: 16	3-Ptr FG-FGA 0-3 2-2 3-9 0-0 0-2 0-1 0-0 0-2 0-1 0-0 0-1 0-0 0-6 5-26 -38 42.1	FT-FTA 5-8 0-0 0-0 0-0 0-0 0-0 0-0 0-3 0-0 0-3 0-0 1-2 8-16 % Gam % Gam	Rebound: Off Def T 1 5 0 3 1 2 2 4 0 4 0 1 0 1 0 2 0 4 3 5 6 2 13 33 he: 26-76 e: 5-26	s tot PF 6 2 3 0 3 0 6 2 3 0 6 2 1 2 0 0 1 1 2 1 4 1 8 3 8 	11 0 8 4 11 0 4 0 4 3 0 0 2 1 0 0 10 0 11 1	3 : 1 (0 () 0 : 3 () 1 () 0 () 1 () 0 () 0 : 0 () 0 : 0 ()	L 1) 2) 0 L 0) 0) 1) 0) 0) 1) 0) 0 L 1) 1 3 6	23 32 23 14 21 20 3 22 4 21 17 200	
500 # 33 52 53 53 53 53 53 53 54 53 55 50 55 50 55 50 55 50 55 50 55 50 55 50 55 50 55 50 55 50 55 55	stal Carolina vs 19/16 7:35 p.m astal Carolina 65 Player Williams-Powell, , Shaw, Jaylen Wilson, Elijah Coleman, Josh Ray-St Cyr, Colto Robertson, Jaylar Holmes Jr, Kevin Labinowicz, Artur Enanga, Michel Bamba, Amidou Beck, Demario Team Totals % 1st Half: 10-38 : % 1st Half: 1-12	BYU 1. at Prov 5 • 1-3, 0 305 * * * * * * * * * * * * * *	vo, Utah Total FG-FGA 3-11 3-8 4-14 2-6 1-7 2-5 0-0 1-5 0-1 5-7 5-12 26-76 d half: 16 d half: 16	3-Ptr FG-FGA 0-3 2-2 3-9 0-0 0-2 0-1 0-0 0-2 0-1 0-0 0-2 0-1 0-0 5-26 5-26 5-28 42.1 14 28.6	FT-FTA 5-8 0-0 0-0 0-0 0-0 0-0 0-0 0-3 0-0 0-3 0-0 1-2 8-16 % Gam % Gam	Rebound: Off Def T 1 5 0 3 1 2 2 4 0 1 0 1 0 1 0 1 0 1 0 1 0 1 0 1 0 1 0 1 0 2 0 4 3 5 6 2 13 33 Pe: 2-26	s ot PF 6 2 3 0 3 0 6 2 4 3 1 2 0 0 1 1 2 1 4 1 8 3 8 	11 0 8 4 11 0 4 0 4 3 0 0 2 1 0 0 10 0 11 1	3 : 1 (0 () 0 : 3 () 1 () 0 () 1 () 0 () 0 : 0 () 0 : 0 ()	L 1) 2) 0 L 0) 0) 1) 0) 0) 1) 0) 0 L 1) 1 3 6	23 32 23 14 21 20 3 22 4 21 17 200 weadball	
Coa .1/ Coa .1/ Coa .2 .2 .2 .2 .5 .0 .2 .5 .0 .2 .5 .0 .5 .5 .5 .5 .5 .5 .5 .5 .5 .5	stal Carolina vs 19/16 7:35 p.m astal Carolina 65 Player Williams-Powell, , Shaw, Jaylen Wilson, Elijah Coleman, Josh Ray-St Cyr, Colto Robertson, Jaylar Holmes Jr, Kevin Labinowicz, Artur Enanga, Michel Bamba, Amidou Beck, Demario Team Totals % 1st Half: 10-38 % 1st Half: 1-12 % 1st Half: 4-7	BYU 1. at Prov 5 • 1-3, 0 305 * * * * * * * * * * * * * *	vo, Utal D-0 Total FG-FGA 3-11 3-8 4-14 2-6 1-7 2-5 0-0 1-5 0-0 1-5 0-1 5-7 5-12 26-76 d half: 16 d half: 4 d half: 4 Total	3-Ptr FG-FGA 0-3 2-2 3-2-2 3-9 0-0 0-2 0-1 0-0 0-2 0-1 0-0 0-6 5-26 -38 42.1 -14 28.6 -9 44.4	FT-FTA 5-8 0-0 0-0 0-0 0-0 0-0 0-0 0-3 0-0 0-3 0-0 0-3 0-0 1-2 8-16 % Gan % Gan	Rebound Off Def T 1 5 0 3 1 2 2 4 0 1 0 4 0 1 0 0 1 2 0 4 0 1 0 0 1 3 5 6 2 13 13 33 4 5 6 2 13 33 4 5 6 2 13 33 4 5 6 2 13 33	s ot PF 6 2 3 0 3 0 6 2 4 3 1 2 0 0 1 1 2 1 4 1 8 3 19.2% 50.0% s	11 0 8 4 11 0 4 0 4 3 0 0 2 1 0 0 10 0 11 1	3 : 1 (0 () 0 : 3 () 1 () 0 () 1 () 0 () 0 : 0 () 0 : 0 ()	L 1) 2) 0 L 0) 0) 1) 0) 0) 0) 0 L 1) 1 3 6 R	23 32 23 14 21 20 3 22 4 21 17 200 weadball	
Coa ## 03 05 22 32 45 00 01 02 12 15 20 FG 3FG FT BY	stal Carolina vs 19/16 7:35 p.m astal Carolina 65 Player Williams-Powell, Shaw, Jaylen Shaw, Jaylen Wilson, Elijah Coleman, Josh Ray-St Cyr, Colto Robertson, Jaylar Holmes Jr, Kevin Labinowicz, Artur Enanga, Michel Bamba, Amidou Beck, Demario Team Totals % 1st Haff: 10-38 % 1st Haff: 10-38 % 1st Half: 1-12 % 1st Half: 4-7	BYU 1. at Prov 5 • 1-3, 0 305 * * * * * * * * * * * * * *	vo, Utal D-0 Total FG-FGA 3-11 3-8 4-14 2-6 1-7 2-5 0-0 1-5 0-0 1-5 0-1 5-7 5-12 26-76 d half: 16 d half: 4 d half: 4 Total	3-Ptr FG-FGA 0-3 2-2 3-9 0-0 0-2 0-1 0-0 0-2 0-1 0-0 0-2 0-1 0-0 0-6 5-26 -38 42.1 1-14 28.6 1-9 44.4	FT-FTA 5-8 0-0 0-0 0-0 0-0 0-0 0-0 0-3 0-0 0-3 0-0 0-3 0-0 1-2 8-16 % Gan % Gan	Rebound: Off Def T 1 5 0 3 1 2 2 4 0 4 0 1 0 0 1 3 3 5 6 2 13 334 5 6 2 13 334 5 6 3 1 8 1 0 0 1 0 1 0 1 0 1 0 1 0 1 0 1 0 1 0 1 0 1 0 1 0 1 0 1 0 1 0 1 0 1 0 1 0 1 0 0 0 0 0 0 1 0 1 0 1 0 1 0 1 0 1 0 1 0 1 0 0 0 0 0 0 0 0 0 0 0 0 0	s ot PF 6 2 3 0 3 0 6 2 4 3 1 2 0 0 1 1 2 1 4 1 8 3 19.2% 50.0% s	11 0 8 4 11 0 4 0 4 3 4 3 6 0 2 1 0 0 10 0 11 1 65 12	3 : 1 (0 0 (0 3 (0 1 (0 0 (0 0 (0 9 (0 9 (0) 9 (0	L 1) 2) 0 L 0) 0 1) 0 0 0 0 0 0 1 0 0 0 0 0 1 0 0 0 0 0 0 0 0 0 0 1 0 0 0 0 0 0 0 0 0 0 0 0 0	23 32 23 14 21 20 3 22 4 21 17 200 eeadball ebounds 6	
Coa ## Coa ## 03 05 22 32 32 32 32 32 32 32 32 32	stal Carolina vs 19/16 7:35 p.m astal Carolina 65 Player Williams-Powell, 3 Shaw, Jaylen Wilson, Elijah Coleman, Josh Ray-St Cyr, Colto Robertson, Jaylar Holmes Jr, Kevin Labinowicz, Artur Enanga, Michel Bamba, Amidou Beck, Demario Team Totals % 1st Half: 10-38 % 1st Half: 1-12 % 1st Half: 4-7 J S1 • 3-0, 0-0 Player	BYU at Prov 5 • 1-3, (Jos • • • • • • • • • • • • • •	vo, Utar Total FG-FGA 3-11 3-8 4-14 2-6 1-7 2-5 0-1 5-7 5-7 26-76 d half: 16 d half: 16 d half: 4 Total FG-FGA	3-Ptr FG-FGA 0-3 2-2 3-9 0-0 0-2 0-1 0-0 0-2 0-1 0-2 0-1 0-2 0-1 0-2 0-1 0-2 0-1 0-2 0-1 0-2 0-1 0-2 0-1 0-2 0-1 0-2 0-1 0-2 0-1 0-2 0-1 0-2 0-2 0-1 0-2 0-2 0-1 0-2 0-2 0-1 0-2 0-2 0-1 0-2 0-2 0-1 0-2 0-2 0-1 0-2 0-2 0-2 0-1 0-2 0-2 0-2 0-2 0-2 0-2 0-2 0-2	FT-FTA 5-8 0-0 0-0 0-0 0-0 0-0 0-0 0-1 0-0 0-3 0-0 0-3 0-0 1-2 8-16 % Gan % Gan FT-FTA	Rebound: Off Def T 1 5 0 3 1 2 2 4 0 1 0 0 0 1 0 0 0 1 0 0 0 4 3 5 6 2 13 33 ne: 2-6-76 ne: 5-6-76 ne: 5-16 Rebound: Off Def T	s ot PF 6 2 3 0 3 0 6 2 4 3 1 2 0 0 1 1 2 1 4 1 4 1 8 3 8 1 2 0 0 1 1 2 1 4 5 1 2 0 0 1 1 2 1 4 1 4 1 8 3 8 50.0% s ot ot ot ot ot ot ot ot ot ot	11 0 8 4 11 0 4 0 2 1 0 0 21 0 10 0 11 1 65 12	3 : 1 (0 0 (0 3 (0 1 (0 0 (0 0 (0 0 (0 9 (3 TO BII	L 1) 2) 0 0 0 0 0 0 0 0 0 0 0 0 0 0	23 32 23 14 21 20 3 22 4 21 17 200 evedball ebounds 6	
Coa ## D3 D5 22 32 45 D0 D1 D2 L2 L2 L2 L2 Coa ## D3 FG G3 FG FG G3 FG FT BY D4 D5 L2	stal Carolina vs 19/16 7:35 p.m astal Carolina 65 Player Williams-Powell, 3 Shaw, Jaylen Wilson, Elijah Coleman, Josh Ray-St Cyr, Colto Robertson, Jaylar Holmes Jr, Kevin Labinowicz, Artur Enanga, Michel Bamba, Amidou Beck, Demario Team Totals % 1st Half: 10-38 : % 1st Half: 10-38 : % 1st Half: 10-38 : % 1st Half: 1-12 % 1st Half: 1-2 % 1st Half: 4-7 J J 81 • 3-0, 0-0 Player EMERY, Nick ROSE, L.J. MIKA, Eric	BYU a. at Prov 5 • 1-3, (Jos • • • • • • • • • • • • • •	b -0 Total FG-FGA 3-11 3-8 4-14 2-6 1-7 2-5 0-1 5-7 5-12 26-76 d haif: 4 d haif: 4 d haif: 4 Total FG-FGA 6-12 3-6 8-12	3-Ptr FG-FGA 0-3 2-2 3-9 0-2 0-1 0-0 0-2 0-1 0-0 0-2 0-1 0-0 0-6 5-26 -38 42.1 -14 28.6 -9 44.4 3-Ptr FG-FGA 2-6 1-3 0-0 0-0 0-2 0-1 0-0 0-2 0-2 0-1 0-0 0-2 0-1 0-0 0-2 0-1 0-2 0-1 0-0 0-2 0-2 0-1 0-0 0-2 0-2 0-1 0-0 0-2 0-2 0-2 0-1 0-0 0-2 0-2 0-1 0-2 0-2 0-2 0-2 0-2 0-2 0-2 0-2	FT-FTA 5-8 0-0 0-0 0-0 0-0 0-0 0-1 2-3 0-0 0-1 8-16 % Gam % Gam 6-16 % Gam 9-0 2-2 3-6	Rebound: Off Def T 1 5 0 3 1 2 2 4 0 1 0 2 4 0 0 1 0 0 0 1 0 0 1 3 6 2 13 33 4	s ot PF 6 2 3 0 6 2 4 1 1 1 2 1 4 1 8 8 15 50.0% s ot PF 2 0 1 1 1 1 2 1 1 1 1 2 1 1 1 1 2 1 1 1 1 2 1 1 1 1 2 1 1 1 2 1 1 1 1 2 1 1 1 1 2 1 1 1 1 1 2 1 1 1 1 1 2 1 1 1 1 1 2 1 1 1 1 1 2 1 1 1 1 1 2 1 1 1 1 1 2 1 1 1 1 1 2 1 1 1 1 1 2 1 1 1 1 1 2 1 1 1 1 2 1 1 1 1 1 2 1 2 1 1 1 1 2 2 1 2 1 2 1 1 1 1 2 2 2 1 2 2 1 2 2 2 1 2 2 2 1 2 2 2 2 2 2 2 1 1 1 2 2% 5 5 5 0 % 5 5 5 5 5 5 5 5 5 5 5 5 5	11 0 8 4 11 0 4 3 0 0 11 1 0 0 11 1 65 12 TP A 14 3 9 9 19 1	3 : 1 (0 0 (1 3 (0 1 (0 0 (1 0 (1 0 (0 0 (1 0 (1 0 (1 0 (1) 0 (1)	L 1 1 2 2 0 0 L 0 0 0 1 0 0 0 0 0 0 0 L 1 0 1 R R (23 32 23 14 21 20 3 22 4 21 17 200 weadball ebounds 6 Min 23 32 25	
Coa ## Coa ## D3 D5 22 32 45 D0 D1 D2 12 12 20 FG GFG FT BY ## D4 D5 12 21 21 21 21 21 21 21 21 21	stal Carolina vs 19/16 7:35 p.m stal Carolina 65 Player Williams-Powell, Shaw, Jaylen Wilson, Elijah Coleman, Josh Ray-St Cyr, Colto Robertson, Jaylar Holmes Jr, Kevin Labinowicz, Artur Enanga, Michel Bamba, Amidou Beck, Demario Team Totals % 1st Half: 10-38 % 1st Half: 10-38 % 1st Half: 10-38 % 1st Half: 1-12 J B1 • 3-0, 0-0 Player EMERY, Nick ROSE, L.J. MIKA, Eric DAVIS, Kyle	BYU at Prov 5 • 1-3, (Jos • • • • • • • • • • • • • •	Jon Total FG-FGA 3-11 3-8 4-14 2-6 1-7 2-5 0-0 1-5 0-1 5-7 0-12 26-76 d half: d half: 4 FG-FGA 6-12 3-6 8-12	3-Ptr FG-FGA 0-3 2-2 3-9 0-0 0-2 0-1 0-0 0-2 0-1 0-0 0-6 5-26 -38 42.1 -14 28.6 -9 44.4 3-Ptr FG-FGA 3-Ptr FG-FGA	FT-FTA 5-8 0-0 0-0 0-0 0-0 0-0 0-0 0-0 0-0 0-1	Rebound Off Def T 1 5 0 1 2 4 0 1 2 4 0 0 1 2 4 0 0 1 0 1 0 1 3 4 5 6 2 0 4 3 5 6 13 33 4 13 5 6 13 6 7 1 1	s tot PF 6 2 3 0 6 2 3 0 6 2 4 3 0 0 1 1 4 1 8 8 15 50.0% s c PF 2 0 6 2 2 0 0 0 1 1 1 1 4 1 3 4.2% 50.0% s 5	11 0 8 4 11 0 4 3 0 0 2 1 0 0 10 0 11 1 65 12 TP A 14 3 9 9 19 1 8 2	3 : 1 (0 0 (1 3 (0 1 (0 0 (1 0 (1 0 (1 0 (1 0 (1 0 (1) 0 (1) 9 (1 1 (1) 0 (1) 9 (1) 1 (1)	L 1 1 2 2 0 0 0 0 0 0 0 0 0 0 0 0 0	23 32 23 14 21 20 3 22 4 21 17 200 veadball ebounds 6 <u>Min</u> 23 32 25 21	
Coa 11/ Coa 4 5 22 32 45 50 10 12 12 15 20 FG 5 FG 5 7 8 7 12 12 12 12 12 12 12 12 12 12	stal Carolina vs 19/16 7:35 p.m astal Carolina 65 Player Williams-Powell, 3 Shaw, Jaylen Wilson, Elijah Coleman, Josh Ray-St Cyr, Colto Robertson, Jaylar Holmes Jr, Kevin Labinowicz, Artur Enanga, Michel Bamba, Amidou Beck, Demario Team Totals % 1st Half: 10-38 % 1st Half: 10-38 % 1st Half: 1-12 % 1st Half: 1-12 % 1st Half: 1-7 J J 81 • 3-0, 0-0 Player EMERY, Nick ROSE, LJ. MIKA, Eric DAVIS, Kyle HAWS, TJ	BYU at Prov 5 • 1-3, (Jos • • • • • • • • • • • • • •	b.0 Total FG-FGA 3-11 3-8 4-14 2-5 0-1 1-7 2-5 0-1 5-7 5-12 26-76 d half: 4 d half: 4 FG-FGA 6-12 3-6 8-12 4-5 3-12	3-Ptr FG-FGA 0-3 2-2 3-9 0-2 0-1 0-0 0-2 0-1 0-0 0-2 0-1 0-0 0-6 5-26 -38 42.1 14 28.6 -9 44.4 3-Ptr FG-FGA 2-2 0-1 0-2 0-1 0-0 0-2 0-1 0-2 0-1 0-0 0-2 0-1 0-2 0-1 0-2 0-2 0-1 0-2 0-2 0-2 0-2 0-2 0-2 0-2 0-2	FT-FTA 5-8 0-0 0-0 2-3 0-0 0-0 0-0 0-0 0-0 0-1 2-3 0-0 8-16 % 6ar 6-0 1-2 3-6 0-1 2-2 3-6 0-1 1-2	Rebound: Off Def T 1 5 0 3 1 2 2 4 0 1 0 0 0 1 0 0 0 1 0 0 0 1 0 2 13 33 ne: 2-67-76 ne: 5-67-76 ne: 5-67-76 0 2 0 6 2 0 0 2 0 6 2 9 1 5 0 4	s ot PF 6 2 3 0 6 2 3 0 6 2 3 0 6 2 1 2 1 2 0 0 1 1 2 1 1 2 1 2 1 2 1 2 1 2 1 2	11 0 8 4 11 0 4 3 4 3 4 3 4 0 0 0 2 1 0 0 10 0 11 1 65 12 7 7 65 12 7 8 9 9 19 1 8 5	3 : 1 (0 0 : 3 (0 1 (0 0 (1 0 (1 0 (1 0 (1 0 (1 0 (1) 9 : 1 (1) 9 : 2 : 2 : 2 : 2 : 2 : 2 : 2 : 2	L 1) 2) 0 0 0 0 0 0 0 0 0 0 0 0 0 0	23 32 23 14 21 20 3 22 4 21 17 200 Weadball bebounds 6 Min 23 32 25 21 29	
Coa 11/ Coa 4 4 3 3 3 2 2 3 2 3 2 3 2 3 2 3 2 3 2 3 2 3 2 3 2 3 2 2 3 2 3 2 3 2 3 2 3 2 2 3 3 2 3 3 3 5 5 2 2 3 3 3 5 5 5 5 5 5 5 5 5 5 5 5 5	stal Carolina vs 19/16 7:35 p.m stal Carolina 65 Player Williams-Powell, 8 Shaw, Jaylen Wilson, Elijah Coleman, Josh Ray-St Cyr, Colto Robertson, Jaylar Holmes Jr, Kevin Labinowicz, Artur Enanga, Michel Bamba, Amidou Beck, Demario Team Totals % 1st Half: 10-38 % 1st Half: 10-38 % 1st Half: 10-38 % 1st Half: 1-12 J 81 • 3-0, 0-0 Player EMERY, Nick ROSE, L.J. MIKA, Eric DAVIS, Kyle HAWS, TJ FRAMPTON, Zach	BYU at Prov 5 • 1-3, (Jos • • • • • • • • • • • • • •	Job Total FG-FGA 3-11 3-8 4-14 2-6 1-7 2-5 0-1 5-7 2-75 0-1 5-7 26-76 d half: 16 d half: 4 d half: 4 d half: 4 6-12 3-6 8-12 0-0	3-Ptr FG-FGA 0-3 2-2 3-9 0-0 0-2 0-1 0-0 0-2 0-1 0-0 0-2 0-1 0-0 0-6 5-26 3-Ptr FG-FGA 2-6 1-3 0-0 0-0 0-0 0-1 0-1 0-2 0-1 0-2 0-1 0-2 0-2 0-1 0-2 0-2 0-2 0-2 0-1 0-2 0-2 0-2 0-2 0-2 0-2 0-2 0-2	FT-FTA 5-8 0-0 0-0 2-3 0-0 0-0 0-12 8-16 % Gar FT-FTA 0-0 2-2 3-6 0-0 2-3 6a 1-1 1-2 0-0	Rebound: Off Def T 1 5 0 3 1 2 2 4 0 1 0 4 0 1 0 0 0 1 0 0 0 1 0 0 13 33 4 1 0 4 0 1 0 2 13 33 4 1 0 1 0 1 0 1 0 1 0 1 0 2 0 1 0 1	s tot PF 6 2 3 3 0 6 4 3 1 2 0 1 1 1 2 1 1 4 3 3 4.2% 6 15 3 4.2% 6 15 3 4.2% 6 1 1 5.2% 8 6 8 6 1 5.2% 8 7 8 7 8 7 8 7 8 7 8 7 8 7 8 7	11 0 8 4 11 0 4 3 4 3 0 0 2 1 0 0 11 1 65 12 TP A 14 3 9 9 19 1 8 5 0 0	3 : 1 (0 (0 (0 (0 (0 (0 (0 (0 (0 (0 (0 (0 (0	L 1) 2) 0 L 0 0 0 0 1 0 0 0 0 0 0 0 0 0 0 0 0 0	23 32 23 14 20 3 22 4 21 17 200 eedball bounds 6	
Coa (1) Coa (1) (1) (1) (1) (1) (1) (1) (1)	stal Carolina vs 19/16 7:35 p.m sstal Carolina 65 Player Williams-Powell, , Shaw, Jaylen Wilson, Elijah Coleman, Josh Ray-St Cyr, Colto Robertson, Jaylar Holmes Jr, Kevin Labinowicz, Artur Enanga, Michel Bamba, Amidou Beck, Demario Team Totals % 1st Half: 10-38 : % 1st Half: 10-38 : % 1st Half: 1-12 % 1st Half: 4-7 : J 81 • 3-0, 0-0 Player EMERY, Nick ROSE, LJ. MIKA, Eric DAVIS, Kyle HAWS, TJ FRAMPTON, Zach BRYANT, Elijah	BYU at Prov 5 • 1-3, (Jos • • • • • • • • • • • • • •	Job Total FG-FGA 3-11 3-8 4-14 2-6 1-7 2-5 0-0 1-5 0-1 5-7 5-12 26-76 d half: 16 d half: 4 Total FG-FGA 6-12 3-12 0-3-9	3-Ptr FG-FGA 0-3 2-2 3-9 0-0 0-2 0-1 0-2 0-1 0-1 0-0 0-0 0-0 0-0 0-0 0-0	FT-FTA 5-8 0-0 0-0 2-3 0-0 0-0 0-1-2 8-16 % 6ar 6-0 0-0 1-2 8-16 % Gar FT-FTA 0-0 3-6 0-1 1-2 3-6 0-1 1-2 3-6 0-1 1-2 3-6 0-1 1-2 3-6 0-1 1-2 3-6	Rebound: Off Def T 1 5 0 3 1 2 2 4 0 1 0 0 1 2 0 4 0 1 0 0 13 33 4 - 6 2 13 33 - - 6 - - - - - - - - - - - - - - - - - - - - - - - - - - - - - - - - - - - - -	s tot PF 6 2 3 0 6 2 3 0 6 2 4 1 2 1 1 2 1 1 2 1 1 2 1 2 1 2 1	11 0 8 4 11 0 4 3 0 0 2 1 0 0 11 1 0 0 11 1 65 12 TP A 14 3 9 9 19 1 8 5 0 0 9 3	3 : 1 (0 (0 (0 (0 (0 (0 (0 (0 (0 (0 (0 (0 (0	L 1) 2) 0 0 0 0 0 1 0 0 0 0 0 0 0 0 0 0 0 0 0	23 32 23 14 20 3 22 4 21 17 200 veadball ebbounds 6 <u>Min</u> 23 32 25 21 29 3 20	
Coa 4 5 5 5 5 5 5 5 5 5 5 5 5 5	stal Carolina vs 19/16 7:35 p.m sstal Carolina 65 Player Williams-Powell, 3 Shaw, Jaylen Wilson, Elijah Coleman, Josh Ray-St Cyr, Colto Robertson, Jaylar Holmes Jr, Kevin Labinowicz, Artur Enanga, Michel Bamba, Amidou Beck, Demario Team Totals % 1st Half: 10-38 : % 1st Half: 10-38 : % 1st Half: 10-38 : % 1st Half: 10-38 : % 1st Half: 1-12 % 1st Half: 10-38 : 1 st Half: 1-2 % 1st	BYU a. at Prov 5 • 1-3, (Jos • • • • • • • • • • • • • •	b.0 Total FG-FGA 3-11 3-8 4-14 2-6 1-7 2-5 0-1 1-7 5-7 2-12 26-76 d haif: 4 d haif: 4 FG-FGA 6-12 3-6 8-12 4-5 3-12 0-0 3-9 0-2	3-Ptr FG-FGA 0-3 2-2 3-9 0-2 0-1 0-0 0-2 0-1 0-0 0-6 -38 42.1 0-0 0-6 -38 42.1 -3-2 0-1 0-0 0-6 -3 42.4 -3 -2-2 0-1 0-0 0-2 0-1 0-2 0-1 0-0 0-2 0-1 0-0 0-2 0-1 0-0 0-2 0-1 0-0 0-2 0-1 0-2 0-1 0-0 0-2 0-1 0-2 0-1 0-0 0-2 0-1 0-0 0-1 0-0 0-1 0-0 0-1 0-0 0-0	FT-FTA 5-8 0-0 0-0 0-0 0-0 0-0 0-1 2-3 0-0 0-1 0-0 0-1 8-16 % 6 0-0 2-2 0-0 2-2 0-0 2-2 0-0 2-2 0-0 2-2 0-0	Rebound: Off Def T 1 5 0 3 1 2 2 4 0 1 0 2 4 0 0 1 0 0 0 1 0 2 0 4 3 5 6 2 0 4 3 5 6 2 0 6 Rebound: 6 0 2 0 6 2 9 1 5 0 4 0 1 0 5	s tot PF 6 2 3 0 4 3 1 2 0 4 4 3 1 2 1 1 2 1 1 1 2 4 1 1 2 4 1 1 2 4 1 1 2 0 6 15 50.0% s tot PF 6 2 0 3 0 2 4 3 1 2 0 1 1 1 1 2 1 1 2 0 1 1 1 1 2 0 0 0 6 1 5 0 0 0 1 1 1 1 2 0 0 0 6 1 5 0 0 0 0 0 0 0 0 0 0 0 0 0 0 0	11 0 8 4 11 0 4 3 4 3 0 0 2 1 0 0 11 0 0 0 11 1 65 12 TP A 14 3 9 9 19 1 8 5 0 0 9 3 0 0	3 : 1 (0 (0 (0 (0 (0 (0 (0 (0 (0 (0 (0 (0 (0	L 1) 2) 0 0 0 0 0 1 0 0 0 0 0 0 0 0 0 0 0 0 0	23 32 23 14 20 3 22 4 21 17 200 200 6 Min 23 32 25 21 29 3 20 6	
Coa ## 03 05 22 32 45 00 12 15 20 FGG FT BY ## 04 05 12 21 30 57 57 67 12 15 20 12 15 20 12 15 20 12 15 20 12 15 20 15 20 15 20 15 20 15 20 15 20 15 20 15 20 15 20 15 20 15 20 15 20 15 20 15 20 15 20 15 20 15 20 15 20 15 15 15 15 15 15 15 15 15 15	stal Carolina vs 19/16 7:35 p.m stal Carolina 65 Player Williams-Powell, 3 Shaw, Jaylen Wilson, Elijah Coleman, Josh Ray-St Cyr, Colto Robertson, Jaylar Holmes Jr, Kevin Labinowicz, Artur Enanga, Michel Bamba, Amidou Beck, Demario Team Totals % 1st Half: 10-38 % 1st Half: 10-38 % 1st Half: 1-12 J 81 • 3-0, 0-0 Player EMERY, Nick ROSE, L.J. MIKA, Eric DAVIS, Kyle HAWS, TJ FRAMPTON, Zach BRYANT, Elijah LEIFSON, Colby DASTRUP, Paytor	BYU a. at Prov 5 • 1-3, (Jos • • • • • • • • • • • • • •	Job Total FG-FGA 3-11 3-8 4-14 2-6 1-7 2-5 0-1 5-7 0-1 5-7 26-76 d half: d half: 4 FG-FGA 6-12 3-6 8-12 0-0 3-9 0-2	3-Ptr FG-FGA 0-3 2-2 3-9 0-2 0-1 0-2 0-2 0-1 0-0 0-2 0-1 0-0 0-6 5-26 1-3 3-Ptr FG-FGA 2-6 1-3 0-0 0-0 0-0 0-2 0-1 0-1 0-2 0-1 0-2 0-2 0-1 0-2 0-2 0-2 0-2 0-2 0-2 0-2 0-2	FT-FTA 5-8 0-0 0-0 0-0 0-0 0-0 0-1 8-16 % 6ar % 6ar 6ar	Rebound Off Def T 1 5 0 3 1 2 2 4 0 1 0 0 1 0 0 1 0 0 1 3 3 5 6 2 13 33 4 0 0 2 0 6 2 0 0 2 0 0 0 1 0 2 0 4 0 1 0 5 0 0	s PF 6 2 3 3 0 6 2 1 1 2 1 1 2 1 1 2 1 2 1 1 4 8 3 8 6 15.2% 5 0 6 1 1 19.2% 5 0 19.5% 5 0 19.5% 5 0 19.5% 5 0 19.5% 5 0 19.5% 5 0 19.5% 5 0 19.5% 5 0 19.5% 5 0 19.5% 5 0 19.5% 5 0 19.5% 5 0 19.5% 5 0 19.5% 5 0 19.5% 5 0 19.5% 5 0 19.5% 5 0 19.5% 5 0 100000000000000000000000000000000	11 0 8 4 11 0 4 3 4 3 0 0 2 1 1 0 0 0 11 1 1 65 12 TP A TP A 3 9 9 19 1 8 25 0 0 9 3 0 0 0 3 0 0 0 0 0 0 0 0 0 0 0	3 : 1 (0 (0 (0 (0 (0 (0 (0 (0 (0 (0 (0 (0 (0	L 1) 2) 0 0 0 0 0 1 0 0 0 0 0 0 0 0 0 0 0 0 0	23 32 23 14 20 3 22 4 21 17 200 readball ebounds 6 Min 23 32 25 21 29 3 20 6 2	
Coa ## 03 05 22 32 45 00 12 15 20 FG 3FG FT BY ## 04 05 12 15 20 FG 3FG 12 15 20 12 15 20 12 15 20 12 15 20 15 15 15 15 15 15 15 15 15 15	stal Carolina vs 19/16 7:35 p.m sstal Carolina 65 Player Williams-Powell, 3 Shaw, Jaylen Wilson, Elijah Coleman, Josh Ray-St Cyr, Colto Robertson, Jaylar Holmes Jr, Kevin Labinowicz, Artur Enanga, Michel Bamba, Amidou Beck, Demario Team Totals % 1st Half: 10-38 % 1st Half: 10-38 % 1st Half: 10-38 % 1st Half: 1-12 % 1st Half: 4-7 J B1 • 3-0, 0-0 Player EMERY, Nick ROSE, LJ. MIKA, Eric DAVIS, Kyle HAWS, TJ FRAMPTON, Zach BRYANT, Flijah LEIFSON, Colby DASTRUP, Paytor	BYU a. at Prov 5 • 1-3, (Jos • • • • • • • • • • • • • •	b.0 Total FG-FGA 3-11 3-8 4-14 2-5 0-1 5-7 5-12 26-76 d half: 4 d half: 4 c c c c c c c c	3-Ptr FG-FGA 0-3 2-2 3-9 0-2 0-1 0-0 0-2 0-1 0-0 0-6 5-26 -9 44.4 3-Ptr FG-FGA 2-6 1-3 0-0 0-1 0-0 0-1 0-0 0-1 0-1 0-0 0-1 0-1	FT-FTA 5-8 0-0 0-0 0-0 0-0 0-0 0-0 0-0 0-0 0-1 2-3 0-0 0-0 8-16 % 6ar 6-0 1-2 3-6 0-1 2-2 3-6 0-1 1-2 3-6 0-1 1-2 3-6 0-1 1-2 3-6 0-1 1-2 3-6 0-1 1-2 0-0 0-1	Rebound: Off Def T 1 5 0 3 1 2 2 4 0 1 0 0 0 1 0 0 0 1 0 0 0 4 3 5 6 2 13 33 0 4 0 1 0 2 0 6 2 9 1 5 0 4 0 1 0 5 0 1 0 5 0 0	s ot ot ot ot ot ot ot ot ot ot	11 0 8 4 11 0 4 0 4 4 3 0 0 2 1 0 0 0 0 0 1 1 11 1 1 -	3 : 1 (0 (0 (0 (0 (0 (0 (0 (0 (0 (0 (0 (0 (0	L 1 1 2 2 2 2 2 2 2 2 2 2 2 2 2	23 22 23 14 21 20 3 22 4 21 17 200 eexhall ebounds 6 Min 23 32 25 21 29 3 20 6 6 2 19	
Coa ## 03 05 22 23 23 23 23 23 23 23 23 23	stal Carolina vs 19/16 7:35 p.m sstal Carolina 65 Player Williams-Powell, 3 Shaw, Jaylen Wilson, Elijah Coleman, Josh Ray-St Cyr, Colto Robertson, Jaylar Holmes 17, Kevin Labinowicz, Artur Enanga, Michel Bamba, Amidou Beck, Demario Team Totals % 1st Half: 10-38 % 1st Half: 10-38 % 1st Half: 10-38 % 1st Half: 10-38 % 1st Half: 10-32 Wist Half: 1	BYU a. at Prov 5 • 1-3, (Jos • • • • • • • • • • • • • •	Job Total FG-FGA 3-11 3-8 4-14 2-6 1-7 2-5 0-1 5-7 2-676 d haff: 16 d haff: 4 d haff: 4 d haff: 4 d haff: 4 0-12 3-6 8-12 3-6 8-12 0-0 3-9 0-2 2-2-4	3-Ptr FG-FGA 0-3 2-2 3-9 0-2 0-1 0-2 0-2 0-1 0-0 0-2 0-1 0-0 0-6 5-26 -38 42.1 -14 28.6 1-3 0-0 0-0 0-1 0-0 1-3 0-0 0-1 0-0 0-1 0-1 2-2 0-1 0-1 0-2 0-1 0-2 0-2 0-1 0-2 0-2 0-2 0-2 0-2 0-2 0-2 0-2	FT-FTA 5-8 0-0 0-0 2-3 0-0 0-0 0-12 8-16 % 63-16 % 63-6 0-0 2-2 8-16 % 63-7 63-7 60-0 1-2 0-0 2-3 60-0 1-2 0-0 2-2 0-0 2-3 0-0 2-2 0-0 0-0 0-0 0-0 0-0 0-0 0-0	Rebound: Off Def T 1 5 0 3 1 2 2 4 0 1 0 4 0 1 0 0 1 0 0 1 0 0 1 0 0 1 0 0 1 3 6 2 16 2 0 4 0 2 0 4 0 1 0 2 0 4 0 1 0 5 0 4 0 1 0 5 0 0 0 0	s tot PF 6 2 3 0 4 3 1 2 1 1 4 1 1 1 4 1 1 1 4 1 1 1 4 3 3 4.2% 55.0% s s FF 2 0 6 1 1 1 55.0% s s 0 0 0 0 0 0 0 0 0 0 0 0 0	111 0 8 4 11 0 4 3 4 3 2 1 0 0 10 10 11 10 11 10 11 10 11 10 11 11 11 11 11 10 10 10 11 11 11 11 12 1 13 19 14 3 9 9 19 1 8 5 00 0 00 0 00 0 00 0 00 0 00 0 00 0 00 0 00 0 00 0 00 0	3 : 1 0 0 0 0 0 0 0 0 0 0 0 0 0 0 0 0 0 0	L 1) 2) 0 0 0 0 0 0 0 0 0 0 0 0 0 0	23 22 23 14 21 20 3 22 4 21 17 200 eeadball ebounds 6 Min 23 32 25 21 29 3 20 6 6 2 2 9 7 7	
Coa ## 03 05 22 232 45 00 01 02 12 20 FG 3FG FG 3FG FT 04 05 12 20 FG 3FG 12 12 13 15 23 24 31 15 23 23 23 23 23 23 20 20 20 20 20 20 20 20 20 20	stal Carolina vs 19/16 7:35 p.m sstal Carolina 65 Player Williams-Powell, , Shaw, Jaylen Wilson, Elijah Coleman, Josh Ray-St Cyr, Colto Robertson, Jaylar Holmes Jr, Kevin Labinowicz, Artur Enanga, Michel Bamba, Amidou Beck, Demario Team Totals % 1st Half: 10-38 : % 1st Half: 10-38 : % 1st Half: 10-38 : % 1st Half: 4-7 : J 81 • 3-0, 0-0 Player EMERY, Nick ROSE, LJ. MIKA, Eric DAVIS, Kyle HAWS, TJ FRAMPTON, Zach BRYANT, Elijah LEIFSON, Colby DASTRUP, Paytor CHILDS, Yoeli GUINN, Davin SHAW, Braiden	BYU a. at Prov 5 • 1-3, (Jos • • • • • • • • • • • • • •	Job Total FG-FGA 3-11 3-8 4-14 2-6 1-7 2-5 0-1 5-7 5-12 26-76 d half: 16 d half: 4 Total FG-FGA 6-12 3-12 0-0 3-12 0-0 3-9 0-2 0-2 0-2 0-2 0-2 0-2 0-2 0-2 0-2 0-2 0-2 0-2 0-2 0-2 0-0	3-Ptr FG-FGA 0-3 2-2 3-9 0-0 0-2 0-1 0-0 0-2 0-1 0-0 0-2 0-1 0-0 0-6 5-26 1-3 842.1 14 28.6 1-9 44.4 3-Ptr FG-FGA 0-3 0-0 0-2 0-1 0-0 0-2 0-1 0-0 0-2 0-1 0-0 0-2 0-1 0-0 0-2 0-1 0-0 0-2 0-1 0-0 0-2 0-1 0-0 0-2 0-1 0-0 0-2 0-1 0-0 0-2 0-1 0-0 0-2 0-1 0-0 0-2 0-1 0-0 0-2 0-1 0-0 0-2 0-1 0-0 0-2 0-1 0-0 0-2 0-1 0-0 0-2 0-1 0-0 0-2 0-1 0-2 0-1 0-0 0-2 0-1 0-2 0-1 0-0 0-2 0-1 0-0 0-2 0-1 0-0 0-0 0-0 0-1 0-0 0-0 0-0	FT-FTA 5-8 0-0 0-0 2-3 0-0 0-3 0-0 1-2 8-165 % 6ar 6-0 9% 6ar 9% 6ar 9% 6ar 9% 6ar 9% 6ar 0-0 1-2 3-6 0-1 1-2 3-6 0-1 1-2 0-0 0-1 1-2 0-0 0-1 1-2 0-0 0-0 0-0 0-0 0-0	Rebound: Off Def T 1 5 0 3 1 2 2 4 0 1 0 0 1 2 4 1 0 0 1 3 5 6 13 33 4 - 6 2 13 33 6 2 13 33 - - 6 2 13 33 6 2 13 33 0 6 2 0 1 5 0 4 0 1 0 5 0 0 0 1 0 0 0 0 0 0 0 1 <	s ot ot ot ot ot ot ot ot ot ot	$\begin{array}{cccccccccccccccccccccccccccccccccccc$	3 : 1 (0 (0 (0 (0 (0 (0 (0 (0 (0 (0 (0 (0 (0	L 1 2 2 2 2 2 2 2 2 2 2 2 2 2	23 22 23 14 21 20 3 22 4 21 17 200 eeedball 6 6 Min 23 32 25 21 29 3 20 6 2 21 9 7 7 2	
Coa ## 03 05 22 45 00 01 02 12 20 FG 3FG FT BY ## 04 05 12 20 04 05 12 20 04 05 22 37 45 00 01 02 15 20 04 05 20 37 15 20 04 05 20 37 15 20 15 20 15 20 15 20 15 15 15 15 15 15 15 15 15 15	stal Carolina vs 19/16 7:35 p.m sstal Carolina 65 Player Williams-Powell, 3 Shaw, Jaylen Wilson, Elijah Coleman, Josh Ray-St Cyr, Colto Robertson, Jaylar Holmes Jr, Kevin Labinowicz, Artur Enanga, Michel Bamba, Amidou Beck, Demario Team Totals % 1st Half: 10-38 : % 1st Half: 10-38 : % 1st Half: 10-38 : % 1st Half: 10-38 : % 1st Half: 1-12 % 1st Half: 1-2 % 1st Hal	BYU a. at Prov 5 • 1-3, (Jos • • • • • • • • • • • • • •	Job Total FG-FGA 3-11 3-8 4-14 2-6 1-7 2-5 0-1 5-7 2-676 d haff: 16 d haff: 4 d haff: 4 d haff: 4 d haff: 4 0-12 3-6 8-12 3-6 8-12 0-0 3-9 0-2 2-2-4	3-Ptr FG-FGA 0-3 2-2 3-9 0-2 0-1 0-2 0-2 0-1 0-0 0-2 0-1 0-0 0-6 5-26 -38 42.1 -14 28.6 1-3 0-0 0-0 0-1 0-0 1-3 0-0 0-1 0-0 0-1 0-1 2-2 0-1 0-1 0-2 0-1 0-2 0-2 0-1 0-2 0-2 0-2 0-2 0-2 0-2 0-2 0-2	FT-FTA 5-8 0-0 0-0 2-3 0-0 0-0 0-12 8-16 % 63-16 % 63-6 0-0 2-2 8-16 % 63-7 63-7 60-0 1-2 0-0 2-3 60-0 1-2 0-0 2-2 0-0 2-3 0-0 2-2 0-0 0-0 0-0 0-0 0-0 0-0 0-0	Rebound: Off Def T 1 5 0 3 1 2 2 4 0 1 0 4 0 1 0 0 1 0 0 1 0 0 1 0 0 1 0 0 1 3 6 2 16 2 0 4 0 2 0 4 0 1 0 2 0 4 0 1 0 5 0 4 0 1 0 5 0 0 0 0	s tot PF 6 2 3 0 4 3 1 2 1 1 4 1 1 1 4 1 1 1 4 1 1 1 4 3 3 4.2% 55.0% s s FF 2 0 6 1 1 1 55.0% s s 0 0 0 0 0 0 0 0 0 0 0 0 0	111 0 8 4 11 0 4 3 4 3 2 1 0 0 10 10 11 10 11 10 11 10 11 10 11 11 11 11 11 10 10 10 11 11 11 11 12 1 13 19 14 3 9 9 19 1 8 5 00 0 00 0 00 0 00 0 00 0 00 0 00 0 00 0 00 0 00 0 00 0	3 : 1 0 0 0 0 0 0 0 0 0 0 0 0 0 0 0 0 0 0	L 1 2 2 2 2 2 2 2 2 2 2 2 2 2	23 22 23 14 21 20 3 22 4 21 17 200 eeadball ebounds 6 Min 23 32 25 21 29 3 20 6 6 2 2 9 7 7	
Coa 11/ Coa 03 05 22 32 45 00 01 02 12 15 20 FG 3FG FT	stal Carolina vs 19/16 7:35 p.m stal Carolina 65 Player Williams-Powell, 3 Shaw, Jaylen Wilson, Elijah Coleman, Josh Ray-St Cyr, Colto Robertson, Jaylar Holmes Jr, Kevin Labinowicz, Artur Enanga, Michel Bamba, Amidou Beck, Demario Team Totals % 1st Half: 10-38 % 1st Half: 10-38 % 1st Half: 10-38 % 1st Half: 1-12 J 81 • 3-0, 0-0 Player EMERY, Nick ROSE, L.J. MIKA, Eric DAVIS, Kyle HAWS, TJ FRAMPTON, Zach BRYANT, Elijah BRYANT, Elijah BRYANT, Elijah BRYANT, Seito GUINN, Davin SHAW, Braiden AYTES, Jamal	BYU a. at Prov 5 • 1-3, (Jos • • • • • • • • • • • • • •	Job Total FG-FGA 3-11 3-8 4-14 26-6 1-7 2-5 0-0 1-5 0-1 5-7 5-12 26-76 d half: 16 d half: 4 Total FG-FGA 6-12 3-6 8-12 4-5 3-12 0-0 3-9 0-2 2-2 2-2 2-2 2-2 2-2 2-2 2-2 2-2 2-2 2-2 2-2 2-2 2-2 2-2 2-2 2-2 2-2 2-2 2-3	3-Ptr FG-FGA 0-3 2-2 3-9 0-0 0-2 0-1 0-0 0-6 5-26 1-3 44.4 3-Ptr FG-FGA 2-6 1-3 0-0 0-0 1-3 0-0 1-3 0-0 1-6 0-1 0-1 0-0 0-2 0-1 0-0 0-6 0-2 0-1 0-0 0-6 0-1 0-0 0-6 0-1 0-0 0-6 0-1 0-0 0-2 0-1 0-0 0-6 0-1 0-0 0-2 0-1 0-0 0-2 0-1 0-0 0-2 0-1 0-0 0-2 0-1 0-0 0-2 0-1 0-0 0-2 0-1 0-0 0-2 0-1 0-0 0-2 0-1 0-0 0-0 0-2 0-1 0-0 0-0 0-0 0-0 0-0 0-0 0-0	FT-FTA 5-8 0-0 0-0 0-0 0-1 2-3 0-0 0-0 0-1 8-16 % 6an 6an	Rebound: Off Def T 1 5 0 3 1 2 4 0 0 1 0 0 0 1 0 0 0 1 0 0 0 1 0 2 4 0 0 1 0 0 0 1 0 0 0 1 0 0 0 4 0 6 2 9 1 5 0 4 0 1 0 5 0 0 0 0 0 0 0 1 1 2 3 1	s tot PF 6 2 3 0 4 3 1 2 0 4 4 3 1 2 1 1 1 1 2 1 1 1 2 4 1 1 2 4 1 1 2 4 1 1 2 0 6 15 50.0% s tot PF 6 2 0 3 0 2 4 3 1 2 0 1 1 1 1 1 2 0 0 1 1 1 1 1 2 0 0 2 0 2 0 2 0 2 0 2 0 2 0 2	11 0 8 4 11 0 4 3 0 0 2 1 0 0 10 0 11 1 0 0 11 1 11 1 11 1 11 1 11 1 11 1 12 1 11 1 11 1 11 1 11 1 12 1 13 19 14 3 9 9 12 8 2 8 0 0 0 0 0 0 0 0 0 0 0 0 0 0 0 0 0	3 : 1 (0 (0 (0 (0 (0 (0 (0 (0 (0 (0 (0 (0 (0	L 1 1 2 2 2 2 2 2 2 2 2 2 2 2 2	23 22 23 14 21 20 3 22 4 21 17 200 eedball ebounds 6 Min 23 32 25 21 29 3 20 6 6 2 21 9 7 7 2 2 11 7 7 22 21 21 21 22 21 21 22 21 23 23 23 23 23 23 23 23 23 23 23 23 23	
Coa 11/ Coa ## 03 05 22 32 45 00 01 02 12 20 FG 3FG FT 04 05 12 21 37 FT 04 05 12 21 37 57 15 20 15 15 20 15 15 15 15 15 15 15 15 15 15	stal Carolina vs 19/16 7:35 p.m sstal Carolina 65 Player Williams-Powell, i Shaw, Jaylen Wilson, Elijah Coleman, Josh Ray-St Cyr, Colto Robertson, Jaylar Holmes Jr, Kevin Labinowicz, Artur Enanga, Michel Bamba, Amidou Beck, Demario Team Totals % 1st Half: 10-38 % 1st Half: 4-7 J 81 • 3-0, 0-0 Player EMERY, Nick ROSE, LJ. MIKA, Eric DAVIS, Kyle HAWS, TJ FRAMPTON, Zach BRYANT, Elijah LEIFSON, Colby DASTRUP, Paytor CHILDS, Yoeli GUINN, Davin SHAW, Braiden AYTES, Jamal Team Totals	BYU at Prov 5 • 1-3, (Jos • • • • • • • • • • • • • •	Job Total FG-FGA 3-11 3-8 4-14 2-6 1-7 2-5 0-1 5-7 5-12 26-76 d half: 16 d half: 4 Total FG-FGA 6-12 3-12 0-0 3-13 73-12	3-Ptr FG-FGA 0-3 2-2 3-9 0-2 0-1 0-0 0-2 0-1 0-0 0-2 0-1 0-0 0-6 5-26 1-3 842.1 1-4 28.6 1-9 44.4 3-Ptr FG-FGA 2-2 0-1 0-0 0-2 0-1 0-0 0-2 0-1 0-0 0-2 0-1 0-0 0-2 0-1 0-0 0-2 0-1 0-0 0-2 0-1 0-0 0-2 0-1 0-0 0-2 0-1 0-0 0-2 0-1 0-0 0-2 0-1 0-0 0-2 0-1 0-0 0-2 0-1 0-0 0-2 0-1 0-0 0-2 0-1 0-0 0-2 0-1 0-0 0-2 0-1 0-0 0-2 0-1 0-0 0-2 0-1 0-2 0-1 0-0 0-2 0-1 0-0 0-2 0-1 0-2 0-1 0-0 0-2 0-1 0-0 0-0 0-6 0-0 0-0 0-0 0-0 0-0	FT-FTA 5-8 0-0 0-0 0-3 0-0 0-3 0-0 0-3 8-165 % 6ar 60-0 9% 6ar 6-0 0-0 7 8-165 0-1 1-2 3-6 0-1 1-2 3-6 0-1 1-2 0-0 0-1 1-2 0-0 0-1 1-2 0-0 0-1 1-2 0-0 0-0 0-0 0-0 0-0 0-0 0-0 0-0 0-0 0-0 0-0 0-0 0-0 0-0 0-0	Rebound: Off Def T 1 5 0 3 1 2 4 0 0 1 0 0 0 1 0 0 0 1 0 0 0 1 0 2 0 1 0 1 0 0 0 1 0 0 0 1 0 0 0 4 0 1 0 6 2 9 1 5 0 4 0 5 0 0 0 0 0 0 0 1 1 2 3 1 1 2 3 1	s ot pr 6 2 3 3 0 0 1 1 1 4 1 2 4 3 4 3 4 3 4 3 4 3 4 4 1 2 4 3 4 3 4 4 1 2 4 3 4 3 4 4 3 4 4 3 4 4 3 4 4 3 4 4 3 4 4 3 4 4 3 4 4 3 4 4 3 4 4 5 5 5 5 5 5 5 5 5 5 5 5 5	$\begin{array}{cccccccccccccccccccccccccccccccccccc$	3 : 1 (0 (0 (0 (0 (0 (0 (0 (0 (0 (0 (0 (0 (0	L 1 1 2 2 0 1 0 0 0 0 0 0 0 0 0 0 0 0 0	23 22 23 14 21 20 3 22 4 21 17 200 eeadball bebuinds 6 Min 23 32 25 21 29 3 20 6 2 21 17 200 20 21 21 20 3 22 21 21 21 22 21 21 22 21 22 21 22 23 23 23 23 23 23 23 23 23 24 21 22 23 23 23 24 21 22 23 23 24 21 22 22 23 23 24 21 22 24 24 22 22 24 24 22 22 24 24 22 22	
Coordination of the second sec	stal Carolina vs 19/16 7:35 p.m sstal Carolina 65 Player Williams-Powell, , Shaw, Jaylen Wilson, Elijah Coleman, Josh Ray-St Cyr, Colto Robertson, Jaylar Holmes Jr, Kevin Labinowicz, Artur Enanga, Michel Bamba, Amidou Beck, Demario Team Totals % 1st Half: 10-38 : % 1st Half: 10-38 % 1st Half: 10-38 % 1st Half: 4-7 J 81 • 3-0, 0-0 Player EMERY, Nick ROSE, LJ. MIKA, Eric DAVIS, Kyle HAWS, TJ FRAMPTON, Zach BRYANT, Elijah LEIFSON, Colby DASTRUP, Paytor CHILDS, Yoeli GUINN, Davin SHAW, Braiden AYTES, Jamal Team Totals % 1st Half: 16-35 % 1st Half: 16-35	BYU at Prov 5 • 1-3, (Jos • - - - - - - - - - - - - -	ro, Utah p-0 Total FG-FGA 3-11 3-8 4-14 2-5 0-1 5-7 5-12 26-76 d half: 16 d half: 16 d half: 12 0-2 3-9 0-2 0-2 2-2 2-2 2-2 2-2 2-2 2-2	3-Ptr FG-FGA 0-3 2-2 3-9 0-2 0-1 0-0 0-2 0-1 0-0 0-2 0-1 0-0 0-2 0-1 0-0 0-2 0-1 0-0 0-0 0-0 0-0 0-0 0-0 0-0	FT-FTA 5-8 0-0 0-0 0-0 0-1 0-0 0-0 0-1 8-165 % 6ar % 6ar % 6ar 0-0 2-2 3-6 0-1 1-2 2-3 0-1 1-2 2-3 0-1 1-2 3-6 0-1 2-2 3-6 0-1 2-2 3-6 0-1 2-2 0-0 0-0 0-0 0-0 0-0 0-0 0-0 0-0 0-0 0-0 0-0 0-0 0-0 0-0 0-0 <	Rebound: Off Def T 1 5 0 3 1 2 4 0 0 1 0 0 0 1 0 0 0 1 0 0 13 33 4 6 13 33 4 6 13 33 4 6 0 4 0 2 0 4 0 2 0 6 2 9 1 5 0 4 0 1 0 5 0 0 0 1 0 3 0 1 2 3 1 2 3 1 2 3	s ot ot ot ot ot ot ot ot ot ot	11 0 8 4 11 0 4 3 0 0 2 1 0 0 10 0 11 1 0 0 11 1 11 1 11 1 11 1 11 1 11 1 11 1 11 1 11 1 11 1 11 1 11 1 12 1 13 19 14 3 9 9 12 8 2 0 0 0 14 3 15 0 16 0 16 0 16 0 17 10	3 : 1 (0 (0 (0 (0 (0 (0 (0 (0 (0 (0 (0 (0 (0	L 1 0 2 0 0 1 0 0 0 1 0 0 0 0 0 0 0 0 0	23 22 23 14 21 20 3 22 4 21 17 200 eedball ebounds 6 Min 23 32 25 21 29 3 20 6 6 2 21 9 7 7 2 2 11 7 7 22 21 21 21 22 21 21 22 21 23 23 23 23 23 23 23 23 23 23 23 23 23	
Cocological Cocolo	stal Carolina vs 19/16 7:35 p.m stal Carolina 65 Player Williams-Powell, 3 Shaw, Jaylen Wilson, Elijah Coleman, Josh Ray-St Cyr, Colto Robertson, Jaylar Holmes Jr, Kevin Labinowicz, Artur Enanga, Michel Bamba, Amidou Beck, Demario Team Totals % 1st Half: 10-38 : % 1st Half: 10-38 : % 1st Half: 1-12 % 1st Half: 1-12 % 1st Half: 1-23 J B1 • 3-0, 0-0 Player EMERY, Nick ROSE, L.J. MIKA, Eric DAVIS, Kyle HAWS, TJ FRAMPTON, Zach BRYANT, Elijah LEIFSON, Colby DASTRUP, Paytor CHILDS, Yoeli GUINN, Davin SHAW, Braiden AYTES, Jamal Team Totals % 1st Half: 16-35 % 1st Half: 16-35 % 1st Half: 15-31 % 1st	5 • 1-3, (Jos • • • • • • • • • •	Form Jon Total FG-FGA 3-11 3-8 4-14 2-6 1-7 2-5 0-1 5-7 26-76 d half: 4 d half: 4 d half: 4 7-6-12 26-76 d half: 4 0-12 3-6 8-12 3-6 8-12 3-6 8-12 3-6 8-12 3-6 8-12 3-6 8-12 3-6 8-12 3-6 8-12 3-6 8-12 3-6 8-12 3-6 8-16 0-0 3-2 0-2 2-2 3-6 8-16 0-16 0-16	3-Ptr FG-FGA 0-3 2-2 3-9 0-2 0-1 0-0 0-2 0-1 0-0 0-6 -38 42.1 0-0 0-6 -38 42.1 0-0 0-6 -38 42.1 0-0 0-6 -38 42.1 0-0 0-6 -38 42.1 0-0 0-6 -38 42.1 0-0 0-6 -38 42.1 0-0 0-6 -38 42.1 0-0 0-6 -38 42.1 0-0 0-6 -38 42.1 0-0 0-6 -38 42.1 0-0 0-6 -38 42.1 0-0 0-6 -38 42.1 0-0 0-6 -38 42.1 0-0 0-6 -38 42.1 0-0 0-6 -38 42.1 0-0 0-6 -38 42.1 0-0 0-0 0-6 -38 -3.2 -3.4 -3.0 0-0 0-0 0-1 0-0 0-6 -3.8 42.1 -3.8 -3.9 -3.8	FT-FTA 5-8 0-0 0-0 0-0 0-1 0-0 0-0 0-1 8-165 % 6ar % 6ar % 6ar 0-0 2-2 3-6 0-1 1-2 2-3 0-1 1-2 2-3 0-1 1-2 3-6 0-1 2-2 3-6 0-1 2-2 3-6 0-1 2-2 0-0 0-0 0-0 0-0 0-0 0-0 0-0 0-0 0-0 0-0 0-0 0-0 0-0 0-0 0-0 <	Rebound: Off Def T 1 5 0 3 1 2 4 0 0 1 0 0 0 1 0 0 0 1 0 0 13 33 4 6 13 33 4 6 13 33 4 6 0 4 0 2 0 4 0 2 0 6 2 9 1 5 0 4 0 1 0 5 0 0 0 1 0 3 0 1 2 3 1 2 3 1 2 3	s tot PF 6 2 3 0 4 3 1 2 0 4 4 1 1 1 1 1 2 1 1 1 2 4 1 2 0 6 4 4 3 3 6 2 4 3 3 0 2 0 1 1 1 1 2 4 1 1 2 0 3 4 2 % 5 0 0 % 5 0 0 % 5 0 0 % 0 % 0 % 0 % 0 % 0 % 0 % 0	11 0 8 4 11 0 4 3 0 0 2 1 0 0 10 0 11 1 0 0 11 1 11 1 11 1 11 1 11 1 11 1 11 1 11 1 11 1 11 1 11 1 11 1 12 1 13 19 14 3 9 9 12 8 2 0 0 0 14 3 15 0 16 0 16 0 16 0 17 10	3 : 1 (0 (0 (0 (0 (0 (0 (0 (0 (0 (0 (0 (0 (0	L 1 0 2 0 0 1 0 0 0 1 0 0 0 0 0 0 0 0 0	23 22 23 14 21 20 3 22 4 21 17 200 eeadball 20 6 6 2 21 20 6 2 21 20 6 2 21 17 200 6 2 21 17 200 20 17 20 20 3 32 20 3 22 21 17 20 3 22 21 21 21 22 21 21 21 22 21 22 21 22 21 22 23 22 23 22 23 23 22 23 23 22 23 22 23 22 23 23	
Coal 1/ Coal 2/ Coal 2/ Coa	stal Carolina vs 19/16 7:35 p.m istal Carolina 65 Player Williams-Powell, , Shaw, Jaylen Wilson, Elijah Coleman, Josh Ray-St Cyr, Colto Robertson, Jaylar Holmes Jr, Kevin Labinowicz, Artur Enanga, Michel Bamba, Amidou Beck, Demario Team Totals % 1st Half: 10-38 : % 1st Half: 10-38 % 1st Half: 10-38 % 1st Half: 4-7 JB1 • 3-0, 0-0 Player EMERY, Nick ROSE, LJ. MIKA, Eric DAVIS, Kyle HAWS, TJ FRAMPTON, Zach BRYANT, Elijah LEIFSON, Colby DASTRUP, Paytor CHILDS, Yoeli GUINN, Davin GUINN, Davin GUINN, Davin SHAW, Braiden AYTES, Jamal Team Totals % 1st Half: 16-35 - % 1st Half: 5-9	5 • 1-3, (Jos • • • • • • • • • •	Form Jon Total FG-FGA 3-11 3-8 4-14 2-6 1-7 2-5 0-1 5-7 26-76 d half: 4 d half: 4 d half: 4 7-6-12 26-76 d half: 4 0-12 3-6 8-12 3-6 8-12 3-6 8-12 3-6 8-12 3-6 8-12 3-6 8-12 3-6 8-12 3-6 8-12 3-6 8-12 3-6 8-12 3-6 8-16 0-0 3-2 0-2 2-2 3-6 8-16 0-16 0-16	3-Ptr FG-FGA 0-3 2-2 3-9 0-2 0-1 0-0 0-2 0-1 0-0 0-6 -38 42.1 0-0 0-6 -38 42.1 0-0 0-6 -38 42.1 0-0 0-6 -38 42.1 0-0 0-6 -38 42.1 0-0 0-6 -38 42.1 0-0 0-6 -38 42.1 0-0 0-6 -38 42.1 0-0 0-6 -38 42.1 0-0 0-6 -38 42.1 0-0 0-6 -38 42.1 0-0 0-6 -38 42.1 0-0 0-6 -38 42.1 0-0 0-6 -38 42.1 0-0 0-6 -38 42.1 0-0 0-6 -38 42.1 0-0 0-6 -38 42.1 0-0 0-0 0-6 -38 -3.2 -3.4 -3.0 0-0 0-0 0-1 0-0 0-6 -3.8 42.1 -3.8 -3.9 -3.8	FT-FTA 5-8 0-0 0-0 0-0 0-1 0-0 0-0 0-1 8-165 % 6ar % 6ar % 6ar 0-0 2-2 3-6 0-1 1-2 2-3 0-1 1-2 2-3 0-1 1-2 3-6 0-1 2-2 3-6 0-1 2-2 3-6 0-1 2-2 0-0 0-0 0-0 0-0 0-0 0-0 0-0 0-0 0-0 0-0 0-0 0-0 0-0 0-0 0-0 <	Rebound: Off Def T 1 5 0 3 1 2 4 0 0 1 0 0 0 1 0 0 0 1 0 0 13 33 4 6 13 33 4 6 13 33 4 6 0 4 0 2 0 4 0 2 0 6 2 9 1 5 0 4 0 1 0 5 0 0 0 1 0 3 0 1 2 3 1 2 3 1 2 3	s ot ot ot ot ot ot ot ot ot ot	11 0 8 4 11 0 4 3 0 0 2 1 0 0 10 0 11 1 0 0 11 1 11 1 11 1 11 1 11 1 11 1 11 1 11 1 11 1 11 1 11 1 11 1 12 1 13 19 14 3 9 9 12 8 2 0 0 0 14 3 15 0 16 0 16 0 16 0 17 10	3 : 1 (0 (0 (0 (0 (0 (0 (0 (0 (0 (0 (0 (0 (0	L 1 0 2 0 0 1 0 0 0 1 0 0 0 0 0 0 0 0 0	23 22 23 14 21 20 3 22 4 21 17 200 eeadball 20 6 6 2 21 20 6 2 21 20 6 2 21 17 200 6 2 21 17 200 20 17 20 20 3 32 20 3 22 21 17 20 3 22 21 21 21 22 3 21 21 22 3 22 23 23 23 23 23 23 20 3 22 23 23 23 20 3 22 20 3 22 20 3 22 20 3 22 20 3 22 20 3 22 20 3 22 20 3 22 20 3 22 20 3 22 20 3 22 20 21 10 20 20 20 20 20 20 20 20 20 20 20 20 20	
Coccord Coc	stal Carolina vs 19/16 7:35 p.m sstal Carolina 65 Player Williams-Powell, , Shaw, Jaylen Wilson, Elijah Coleman, Josh Ray-St Cyr, Colto Robertson, Jaylar Holmes Jr, Kevin Labinowicz, Artur Enanga, Michel Bamba, Amidou Beck, Demario Team Totals % 1st Half: 10-38 : % 1st Half: 10-38 : % 1st Half: 4-7 : J 81 • 3-0, 0-0 Player EMERY, Nick ROSE, LJ. MIKA, Eric DAVIS, Kyle HAWS, TJ FRAMPTON, Zach BRYANT, Elijah LEIFSON, Colby DASTRUP, Paytor CHILDS, Yoeli GUINN, Davin SHAW, Briden AYTES, Jamal Team Totals % 1st Half: 16-35 : % 1st Half: 5-9 : % 1st Half: 5-9 : % 1st Half: 2-11 : % 1st Half: 5-9 : % 1st Half: 2-11 : % 2st H	5 • 1-3, (Jos • • • • • • • • • •	Job Total FG-FGA 3-11 3-8 4-14 2-6 1-7 2-5 0-1 5-7 5-12 26-76 d half: 16 d half: 4 Total FG-FGA 6-12 3-12 0-0 3-12 0-0 3-12 0-0 3-12 0-0 3-12 0-10 3-12 0-2 0-2 0-2 0-2 0-2 0-2 0-2 0-2 0-3 3-3-69 d half: 17 d half: 17 d half: 17 d half: 2 3-69 d half: 3 e. BYU-NO	3-Ptr FG-FGA 0-3 2-2 3-9 0-2 0-1 0-0 0-2 0-1 0-0 0-6 -38 42.1 0-0 0-6 -38 42.1 0-0 0-6 -38 42.1 0-0 0-6 -38 42.1 0-0 0-6 -38 42.1 0-0 0-6 -38 42.1 0-0 0-6 -38 42.1 0-0 0-6 -38 42.1 0-0 0-6 -38 42.1 0-0 0-6 -38 42.1 0-0 0-6 -38 42.1 0-0 0-6 -38 42.1 0-0 0-6 -38 42.1 0-0 0-6 -38 42.1 0-0 0-6 -38 42.1 0-0 0-6 -38 42.1 0-0 0-6 -38 42.1 0-0 0-0 0-6 -38 42.1 0-0 0-0 0-6 -38 -3.2 44.4 -3.2 -3.8	FT-FTA 5-8 0-0 0-0 0-0 0-1 0-0 0-0 0-1 8-165 % Gara % Gara % Gara % Gara 0-0 0-1 2-2 3-6 0-1 1-2 0-0 0-1 2-2 3-6 0-1 2-2 3-6 0-1 2-2 3-6 0-1 2-2 0-0 0-0 0-0 0-0 0-0 0-0 0-0 0-0 0-0 0-0 0-0 0-0 0-0 0-0 0-0	Rebound: Off Def T 1 5 0 3 1 2 4 0 0 1 0 0 0 1 0 0 0 1 0 0 13 33 4 6 13 33 4 6 13 33 4 6 0 4 0 2 0 4 0 2 0 6 2 9 1 5 0 4 0 1 0 5 0 0 0 1 0 3 0 1 2 3 1 2 3 1 2 3	s tot PF 6 2 3 0 4 3 1 2 0 4 4 3 1 2 1 1 1 1 2 0 1 1 1 1 2 0 1 1 1 1 2 0 1 1 1 1 2 0 0 6 6 15 5 5 0 0 6 15 5 0 0 6 15 5 0 0 6 15 1 1 1 2 0 0 6 15 1 1 1 2 0 0 6 15 1 1 1 2 0 0 6 15 1 1 1 1 0 2 0 0 6 15 1 1 0 2 0 0 6 15 1 1 0 2 0 0 6 15 1 1 1 1 0 2 0 0 6 1 1 1 0 2 0 0 6 1 1 1 0 2 0 0 0 6 1 1 1 0 2 0 0 0 6 1 1 1 0 2 0 0 0 6 1 1 1 0 5 0 2 0 0 0 0 1 1 1 1 0 2 0 0 0 0 0 0 0 0 0 0 0 0 0 0	11 0 8 4 11 0 4 3 3 4 3 2 1 0 0 10 11 1 0 10 11 1 0 10 11 1 15 12 14 3 9 9 9 19 1 8 2 5 0 0 0 0 0 0 0 0 0 0 0 0 0 0 0 0 0 0 0 0 0 0 0 0 0 0 0 0 0 0 0 0 0 <	3 : 1 (0 (0 (0 (0 (0 (0 (0 (0 (0 (0 (0 (0 (0	L 1 0 2 0 0 0 0 0 0 0 0 0 0 0 1 0 0 0 0	23 22 23 14 21 20 3 22 4 21 17 200 eeadball 20 6 6 2 21 20 6 2 21 20 6 2 21 17 200 6 2 21 17 200 20 17 20 20 3 32 20 3 22 21 17 20 3 22 21 21 21 22 3 21 21 22 3 22 23 23 23 23 23 23 20 3 22 23 23 23 20 3 22 20 3 22 20 3 22 20 3 22 20 3 22 20 3 22 20 3 22 20 3 22 20 3 22 20 3 22 20 3 22 20 21 10 20 20 20 20 20 20 20 20 20 20 20 20 20	

Official Basketball Box Score -- Game Totals -- Final Statistics Coppin State vs BYU 11/17/16 7:05 p.m. at Provo, Utah, Marriott Center

Coppin State 59 • 0-4, 0-0

o	ppin State 59 • 0-4,	•••												
	Player		Total	3-Ptr	FT-FTA		ounds		ТР	Δ	то і	리노	Stl	Min
3	TREADWELL, Josh	*	3-15	1-9	2-2	2	3	5 4	9	0	2	0	0	22
5	SIMPSON,Blake	*	1-3 3-7	0-0	0-1	1		4 3 1 3	2	0	0	0	0	16 22
3	SHIVERS,Keith GRIPPER,Joseph	*	0-2	0-0	0-0	0		0 2	0	0	2	0	2	12
5	HARRIS, Terry	*	3-15	1-5 0-0	3-4	6	-	9 2 1 1	10 5	1	3 0	0	3	24 8
2	HINSON,Rasool DAVENPORT,Juwan		2-3 2-6	0-0	1-1	3		5 0	5 4	0	1	0	0	13
ŀ	THOMAS, Tre'		1-10	1-7	0-0	0	1	1 1	3	1	1	0	0	17
	HICKS,Izais CLAYTON,Dejuan		2-5 4-9	0-0	1-6 2-3	2		3 2 2 2	5 11	0 4	0	1 0	1	20 29
	BROWNLEE,Lucian		0-5	0-3	0-0	0		1 1	0	0	Ō	0	ō	14
5	MURINDA, Mufaro		0-1	0-1	1-2	0		1 0 6	1	0	0	0	0	3
	Team Totals		21-81	5-29	12-24	19		9 21	59	6	11	2	11	200
G	% 1st Half: 13-43 30.2%	6 2n	d half: 8	-38 21.	1% Ga	me: 2	1-81	, 25.9%					De	adball
G	% 1st Half: 3-14 21.4% % 1st Half: 3-8 37.5%	6 2n	d half: 2 d half: 9	-15 13.	3% Ga	me: 5 me: 13	-29	17.2%					Ret	bounds 2,1
		0 211	u IIdii: 9	-10 50.	5% Ga	me: 1.	2-24 :	50.0%						-,-
Y	U 96 • 2-0, 0-0		Total	3-Ptr		Dah	oundo							
ŧ	Player		1	FG-FGA	FT-FTA		ounds Def To		TP	А	то в	Blk	Stl	Min
ŀ	EMERY, Nick	*	4-8	2-6	3-3	0		2 0	13	3	3	0	1	22
5	ROSE, L.J.	*	1-2	1-2	2-2	1		3 0	5	5	1	0	1	22
2	MIKA, Eric DAVIS, Kyle	*	6-8 2-6	0-0	6-7 0-0	2		5 1 6 2	18 4	1	2 2	3 0	0	15 15
)	HAWS, TJ	*	4-8	3-7	0-0	0	5	5 2	11	1	2	0	1	22
2	FRAMPTON, Zach		0-1 3-7	0-0	0-0	0		4 2 7 1	0	0	0	0	0	8 21
)	BRYANT, Elijah BEO, Steven		0-1	0-1	0-1	0		1 1	0	1	0	0	0	10
8	LEIFSON, Colby		1-5	1-5	0-0	1		3 2	3	1	0	0	0	9
8	DASTRUP, Payton CHILDS, Yoeli		4-6	1-1	0-0	0	2 12 1	2 3 5 2	9 8	0	1	0	0	7 20
ŀ	GUINN, Davin		1-4	1-2	2-2	0	0	0 1	5	1	1	0	1	10
	SHAW, Braiden AYTES, Jamal		1-1 3-3	0-0	0-0	1		2 2 2 4	2	0	1	0	0	8 11
	Team					1	5	6						
	Totals		34-65	9-27	19-23	12	51 6	3 23	96	20	22	5	8	200
G	% 1st Half: 16-33 48.5% % 1st Half: 4-15 26.7%	6 2n	d half: 18 d half: 5	3-32 56. -12 41.	3% Ga 7% Ga	me: 34 me: 9		52.3% 33.3%						adball bounds
	% 1st Half: 12-14 85.7%					me: 19							Kei	2
	ials: Frank Harvey III, Kelly													
ch tei	nical fouls: Coppin State-No ndance: 12444	one. E	BYU-None.											
	re by periods	1et	2nd T	otal				In	01	ff ·	2nd	Fa	st	
	pin State	32		59			Points CSUM	Pair 24	nt T/	0 Cł	ance 7		ak B	ench 29
٢U		48	48 9	96			BYU	46		6	15	1		45
st	FG - CSUM 2nd-01:09, BYU 2n	d-02:3	34.						Score ti	ed - 0	times	5.		
rge	est lead - CSUM None, BYU by 1 led for 00:00. BYU led for 39	42 2nc	1-02:34.						Lead ch	anged	- 0 ti	mes.		
	icial Basketball Box S	Score												
		core	e Gan	ne Tota	ls Fii	nal St	atisti	cs						
	J vs Saint Louis													
L-	J vs Saint Louis 21-16 6:30 PM at MG													
L-	J vs Saint Louis		rand Ga	arden A		.as Ve	egas,							
L-	J vs Saint Louis 21-16 6:30 PM at MG U 92 • 4-0	GM G	rand Ga	arden A	arena (I	.as Ve Reboi	egas,		ТР	Α ΤΟ) Bik	c St	: Mi	n
L-	J vs Saint Louis 21-16 6:30 PM at MG U 92 ● 4-0 ^{Player}	GM G	rand Ga	arden A	arena (I	Rebor	egas,	NV)		<u>A TC</u> 3 3				
L-	J vs Saint Louis 21-16 6:30 PM at MG U 92 • 4-0 Player EMERY, Nick ROSE, L.J.	6M G	Total FG-FGA 3-9 1-5	3-Ptr FG-FGA 1-3 0-1	FT-FTA 2-2 3-4	Rebor Off De 0	egas, unds ef Tot 2 2 0 12	NV) PF 5	9 5	3 3 8 0	3 C) () 2) 3	4 3
L-	J vs Saint Louis 21-16 6:30 PM at MG U 92 • 4-0 Player EMERY, Nick ROSE, L.J. MIKA, Eric	6M G * *	Total FG-FGA 3-9 1-5 7-10	3-Ptr FG-FGA 1-3 0-1 0-0	FT-FTA 2-2 3-4 6-7	Rebor Off De 0 2 1 1	unds <u>ef Tot</u> 2 2 0 12 9 10	PF 5 1 4	9 5 20	3 3 8 0 1 2	3 C 0 C 2 3) () (; 1) 2) 3 L 1	4 3 9
L-	J vs Saint Louis 21-16 6:30 PM at MG U 92 • 4-0 Player EMERY, Nick ROSE, L.J. MIKA, Eric DAVIS, Kyle	6M G	Total FG-FGA 3-9 1-5 7-10 10-13	3-Ptr FG-FGA 1-3 0-1 0-0 0-0	FT-FTA 2-2 3-4 6-7 2-3	Reborn Off De 0 2 1 1 1	unds ef Tot 2 2 0 12 9 10 2 3	PF 5 1 4 3	9 5 20 22	3 3 8 0 1 2 2 0	B C D C 2 3 D 1) 2) 3 L 1 2 2	4 3 9 6
L-	J vs Saint Louis 21-16 6:30 PM at MG U 92 • 4-0 Player EMERY, Nick ROSE, L.J. MIKA, Eric DAVIS, Kyle HAWS, TJ FRAMPTON, Zach	6M G * *	Total FG-FGA 3-9 1-5 7-10	3-Ptr FG-FGA 1-3 0-1 0-0	FT-FTA 2-2 3-4 6-7	Rebor Off De 0 2 1 1 1 1 1	unds <u>ef Tot</u> 2 2 0 12 9 10	PF 5 1 4	9 5 20 22 9	3 3 8 0 1 2	3 C 2 3 2 1 5 C) 2) 3 L 1 2 2 2 3	4 3 9 6
L-	J vs Saint Louis 21-16 6:30 PM at MG U 92 • 4-0 Player EMERY, Nick ROSE, L.J. MIKA, Eric DAVIS, Kyle HAWS, TJ FRAMPTON, Zach BRYANT, Elijah	6M G * *	Total FG-FGA 3-9 1-5 7-10 10-13 3-9 0-1 0-2	3-Ptr FG-FGA 1-3 0-1 0-0 0-0 2-5 0-0 0-2	FT-FTA 2-2 3-4 6-7 2-3 1-2 0-0 0-0	Reborn Off De 0 2 1 1 1 0 0	unds <u>ef Tot</u> 2 2 0 12 9 10 2 3 2 3 1 1 0 0	PF 5 1 4 3 1 0 0	9 5 20 22 9 0 0	3 3 8 0 1 2 2 0 3 5 1 0 0 0	3 (0) 2 3 3 (1) 5 (0) 0 (0)) (0) (1] 1] 2] 2] 2] (1)) 2) 3 L 1 2 2 2 3)	4 3 9 6 4 3 6
L-	J vs Saint Louis 21-16 6:30 PM at MG 21-16 6:30 PM at MG Player EMERY, Nick ROSE, L.J. MIKA, Eric DAVIS, Kyle HAWS, TJ FRAMPTON, Zach BRYANT, Elijah LEIFSON, Colby	6M G * *	Total FG-FGA 3-9 1-5 7-10 10-13 3-9 0-1 0-2 0-1	3-Ptr FG-FGA 1-3 0-1 0-0 0-0 2-5 0-0 0-2 0-2 0-1	FT-FTA 2-2 3-4 6-7 2-3 1-2 0-0 0-0 0-0 0-0	Reborn Off De 0 2 1 1 1 0 0 0 0	agas, and the second s	PF 5 1 4 3 1 0 0 0 1	9 5 20 22 9 0 0 0	3 3 8 0 1 2 2 0 3 5 1 0 0 0	3 0 2 3 1 1 5 0 0 0 0 0 0 0) 2) 3 L 1 2 2 2 3))	4 3 9 6 4 3 6 6
L-	J vs Saint Louis 21-16 6:30 PM at MG U 92 • 4-0 Player EMERY, Nick ROSE, L.J. MIKA, Eric DAVIS, Kyle HAWS, TJ FRAMPTON, Zach BRYANT, Elijah LEIFSON, Colby DASTRUP, Payton	6M G * *	Total FG-FGA 3-9 1-5 7-10 10-13 3-9 0-1 0-2	3-Ptr FG-FGA 1-3 0-1 0-0 0-0 2-5 0-0 0-2	FT-FTA 2-2 3-4 6-7 2-3 1-2 0-0 0-0	Reboo Off De 0 2 1 1 1 0 0 0 0	unds <u>ef Tot</u> 2 2 0 12 9 10 2 3 2 3 1 1 0 0	PF 5 1 4 3 1 0 0	9 5 20 22 9 0 0 0 0 0	3 3 8 0 1 2 2 0 3 5 1 0 0 0	3 0 2 3 2 3 1 1 5 0 0 0 0 0 0 0 0 0 0 0) 2) 3 L 1 2 2 3))	4 3 9 6 4 3 6 6 2
L-	J vs Saint Louis 21-16 6:30 PM at MG 21-16 6:30 PM at MG Player EMERY, Nick ROSE, L.J. MIKA, Eric DAVIS, Kyle HAWS, TJ FRAMPTON, Zach BRYANT, Elijah LEIFSON, Colby DASTRUP, Payton CHILDS, Yoeli GUINN, Davin	6M G * *	Total FG-FGA 3-9 1-5 7-10 10-13 3-9 0-1 0-2 0-1 0-2 0-1 0-2 0-1 0-0 2-3 2-5	3-Ptr FG-FGA 1-3 0-1 0-0 0-0 2-5 0-0 0-2 0-1 0-0 0-1 0-0 0-1	FT-FTA 2-2 3-4 6-7 2-3 1-2 0-0 0-0 0-0 0-0 0-0 2-2 3-3	Reboi Off De 0 2 1 1 1 0 0 0 0 0 0 2	egas, ef Tot 2 2 0 12 9 10 2 3 1 1 0 0 0 0 4 4 4 4 3 5	PF 5 1 4 3 1 0 0 1 0 0 1 0 2	9 5 20 22 9 0 0 0 0 0 6 7	3 3 8 0 1 2 2 0 3 5 1 0 0 0 0 0 0 0 2 2 0 0 0 0 0 1 0 1 0 1 0 1	3 0 2 3 2 3 1 15 5 0 0 0 0 0 0 0 2 2 2 2 1 0		0 2 0 3 1 1 2 2 2 3 0 0 0 1 1 1	43964366275
L-	J vs Saint Louis 21-16 6:30 PM at MG U 92 • 4-0 Player EMERY, Nick ROSE, L.J. MIKA, Eric DAVIS, Kyle HAWS, TJ FRAMPTON, Zach BRYANT, Elijah LEIFSON, Colby DASTRUP, Payton CHILDS, Yoeli GUINN, Davin SHAW, Braiden	6M G * *	Total FG-FGA 3-9 1-5 7-10 10-13 3-9 0-1 0-2 0-1 0-2 0-1 0-0 2-3 2-5 1-3	3-Ptr FG-FGA 1-3 0-1 0-0 2-5 0-0 0-2 0-1 0-0 0-2 0-1 0-0 0-1 0-0	FT-FTA 2-2 3-4 6-7 2-3 1-2 0-0 0-0 0-0 0-0 0-0 2-2 3-3 0-0	Reboi Off De 0 2 1 1 1 0 0 0 0 0 0 2 0 0	unds <u>ef Tot</u> 2 2 0 12 9 10 2 3 1 1 0 0 0 0 4 4 4 4 3 5 0 0 0 0	PF 5 1 4 3 1 0 0 1 0 0 2 0	9 5 20 22 9 0 0 0 0 0 6 7 2	3 3 8 0 1 2 2 0 3 5 1 0 0 0 0 0 0 0 2 2 0 1 0 0	3 0 2 3 2 3 3 1 5 0 0 0 0 0 0 0 2 2 1 0 0 0 0 0) 2) 3 L 1 2 2 3))))))))))))))))))	4 39 6 4 3 6 6 2 7 5 2
L-	J vs Saint Louis 21-16 6:30 PM at MG 21-16 6:30 PM at MG Player EMERY, Nick ROSE, L.J. MIKA, Eric DAVIS, Kyle HAWS, TJ FRAMPTON, Zach BRYANT, Elijah LEIFSON, Colby DASTRUP, Payton CHILDS, Yoeli GUINN, Davin SHAW, Braiden AYTES, Jamal	6M G * *	Total FG-FGA 3-9 1-5 7-10 10-13 3-9 0-1 0-2 0-1 0-2 0-1 0-2 0-1 0-0 2-3 2-5	3-Ptr FG-FGA 1-3 0-1 0-0 0-0 2-5 0-0 0-2 0-1 0-0 0-1 0-0 0-1	FT-FTA 2-2 3-4 6-7 2-3 1-2 0-0 0-0 0-0 0-0 0-0 2-2 3-3	Reboi Off De 0 2 1 1 1 0 0 0 0 0 2 0 1 1 1 1 0 0 0 0 0 0 0 0 0 0 0 0 0	unds <u>ef Tot</u> 2 2 0 12 9 10 2 3 1 1 0 0 0 0 0 0 0 4 4 4 3 5 0 0 4 5	PF 5 1 4 3 1 0 0 1 0 0 1 0 2	9 5 20 22 9 0 0 0 0 0 6 7 2	3 3 8 0 1 2 2 0 3 5 1 0 0 0 0 0 0 0 2 2 0 0 0 0 0 1 0 1 0 1 0 1	3 0 2 3 2 3 3 1 5 0 0 0 0 0 0 0 2 2 1 0 0 0 0 0) 2) 3 L 1 2 2 3))))))))))))))))))	4 39 6 4 3 6 6 2 7 5 2
L-	J vs Saint Louis 21-16 6:30 PM at MG U 92 • 4-0 Player EMERY, Nick ROSE, L.J. MIKA, Eric DAVIS, Kyle HAWS, TJ FRAMPTON, Zach BRYANT, Elijah LEIFSON, Colby DASTRUP, Payton CHILDS, Yoeli GUINN, Davin SHAW, Braiden	6M G * *	Total FG-FGA 3-9 1-5 7-10 10-13 3-9 0-1 0-2 0-1 0-0 2-3 2-5 1-3	3-Ptr FG-FGA 1-3 0-1 0-0 2-5 0-0 0-2 -5 0-0 0-2 0-1 0-0 0-0 0-1 0-0 0-0	FT-FTA 2-2 3-4 6-7 2-3 1-2 0-0 0-0 0-0 0-0 0-0 2-2 3-3 0-0	Reboi Off De 0 2 1 1 1 0 0 0 0 0 2 0 1 1 1 1 0 0 0 0 0 0 0 0 0 0 0 0 0	egas, and s af Tot 2 2 2 0 12 3 2 3 1 1 0 0 2 3 1 1 0 0 0 0 4 4 4 4 4 4 3 5 0 0 4 5 1 1 1 1 1 1 1 1 1 1 1 1 1 1 1	PF 5 1 4 3 1 0 0 0 1 0 0 0 1 0 0 2 0 2	9 5 20 22 9 0 0 0 0 0 6 7 2	3 3 8 0 1 2 2 0 3 5 1 0 0 0 0 0 0 0 0 0 0 0 1 1	3 0 2 3 2 3 3 1 5 0 0 0 0 0 0 0 2 2 1 0 0 0 1 0) (()) () 3 1 2 2) 2 2) 2) 3 L 1 2 2 3))))))))))))))))))	4 3 9 6 4 3 6 6 2 7 5 2 3
L- Y	J vs Saint Louis 21-16 6:30 PM at MG U 92 • 4-0 Player EMERY, Nick ROSE, L.J. MIKA, Eric DAVIS, Kyle HAWS, TJ FRAMPTON, Zach BXYANT, Elijah LEIFSON, Colby DASTRUP, Payton CHILDS, Yoeli GUINN, Davin SHAW, Braiden AYTES, Jamal Team Totals	6M G	Total FG-FGA 3-9 1-5 7-10 10-13 3-9 0-1 0-1 0-0 2-3 2-5 1-3 4-4 33-65 half: 20-	3-Ptr FG-FGA 1-3 0-1 0-0 0-0 2-5 0-0 0-2 0-1 0-0 0-2 0-1 0-0 0-1 0-0 0-1 0-0 0-1 0-0 0-1 3-13 37 54.1	FT-FTA 2-2 3-4 6-7 2-3 1-2 0-0 0-0 0-0 0-0 0-0 0-0 0-0 0-0 2-2 3-3 0-0 4-4 23-27 % Gam	Reboin Off De 0 2 1 1 1 1 0 0 0 0 2 0 0 1 0 0 0 0 0 0 0 0	egas, <u>ef Tot</u> 2 2 0 12 9 10 2 3 2 3 1 0 0 0 0 4 4 4 4 4 3 5 0 0 4 5 5 5 5 5 0	PF 5 1 4 3 1 0 0 0 1 0 0 2 0 2 1 9 .8%	9 5 20 22 9 0 0 0 0 0 0 6 7 2 12	3 3 8 0 1 2 2 0 3 5 1 0 0 0 0 0 0 0 0 0 0 0 1 1	3 0 2 3 2 3 3 1 5 0 0 0 0 0 0 0 2 2 1 0 0 0 1 0) (()) ()) ()) ()) ()) ()) ()) () 2) 3 L 1 2 2 3 1 2 3) 1) 1) 1) 5 20 20	4 3 9 6 4 3 6 6 2 7 5 2 3 0 0 ball
	J vs Saint Louis 21-16 6:30 PM at MG U 92 • 4-0 Player EMERY, Nick ROSE, L.J. MIKA, Eric DAVIS, Kyle HAWS, TJ FRAMPTON, Zach BRYANT, Elijah LEIFSON, Colby DASTRUP, Payton CHILDS, Yoeli GUINN, Davin SHAW, Braiden AYTES, Jamal Team Totals % 1st Half: 13-28 46.4% % 1st Half: 13-28 46.4%	6M G	Total FG-FGA 3-9 1-5 7-10 10-13 3-9 0-1 0-2 0-1 0-0 2-3 2-5 1-3 4-4 33-65 half: 20- half: 20- 3-9 1-5 7-10 2-3 2-5 1-5 1-3 2-5 1-5 1-5 1-5 1-5 1-5 1-5 1-5 1-5 1-5 1	3-Ptr FG-FGA 1-3 0-1 0-0 0-0 2-5 0-0 0-2 0-1 0-0 0-0 0-0 0-1 0-0 0-0 3-13 37 54.1 5 20.0	FT-FTA 2-2 3-4 6-7 2-3 1-2 0-0 0-0 0-0 0-0 0-0 0-0 0-0 0-0 0-0 0	Reboi Off De 0 2 1 1 0 8 4 ne: 33 ne: 3	unds <u>ef Tot</u> 2 2 2 9 10 2 3 1 1 0 0 0 0 4 4 4 4 4 4 3 5 0 0 4 4 4 4 1 1 1 1 0 0 0 0 0 0 0 0 1 2 2 3 1 1 1 2 3 3 1 1 2 3 1 1 2 3 3 1 1 2 0 0 0 0 0 0 0 0 0 0 0 0 0 0 0	PF 5 1 4 3 1 0 0 0 1 0 0 2 0 0 2 1 9 .8% .1%	9 5 20 22 9 0 0 0 0 0 0 6 7 2 12	3 3 8 0 1 2 2 0 3 5 1 0 0 0 0 0 0 0 0 0 0 0 1 1	3 0 2 3 2 3 3 1 5 0 0 0 0 0 0 0 2 2 1 0 0 0 1 0) (()) ()) ()) ()) ()) ()) ()) (0 2 0 3 1 1 2 2 3 0 0 0 0 1 1 1 0 1 1 1 0 1 0 1 0 1 0 1	4 3 9 6 4 3 6 6 2 7 5 2 3 0 0 ball
	J vs Saint Louis 21-16 6:30 PM at MG U 92 • 4-0 Player EMERY, Nick ROSE, L.J. MIKA, Eric DAVIS, Kyle HAWS, TJ FRAMPTON, Zach BRYANT, Elijah LEIFSON, Colby DASTRUP, Payton CHILDS, Yoeli GUINN, Davin SHAW, Braiden AYTES, Jamal Team Totals % 1st Half: 13-28 46.4% % 1st Half: 12-15 80.0%	6M G	Total FG-FGA 3-9 1-5 7-10 10-13 3-9 0-1 0-2 0-1 0-0 2-3 2-5 1-3 4-4 33-65 half: 20- half: 20- 3-9 1-5 7-10 2-3 2-5 1-5 1-3 2-5 1-5 1-5 1-5 1-5 1-5 1-5 1-5 1-5 1-5 1	3-Ptr FG-FGA 1-3 0-1 0-0 0-0 2-5 0-0 0-2 0-1 0-0 0-0 0-0 0-1 0-0 0-0 3-13 37 54.1 5 20.0	FT-FTA 2-2 3-4 6-7 2-3 1-2 0-0 0-0 0-0 0-0 0-0 0-0 0-0 0-0 0-0 0	Reboin Off De 0 2 1 1 1 1 0 0 0 0 0 2 0 0 1 0 0 0 0 0 0 0	unds <u>ef Tot</u> 2 2 2 9 10 2 3 1 1 0 0 0 0 4 4 4 4 4 4 3 5 0 0 4 4 4 4 1 1 1 1 0 0 0 0 0 0 0 0 1 2 2 3 1 1 1 2 3 3 1 1 2 3 1 1 2 3 3 1 1 2 0 0 0 0 0 0 0 0 0 0 0 0 0 0 0	PF 5 1 4 3 1 0 0 0 1 0 0 2 0 0 2 1 9 .8% .1%	9 5 20 22 9 0 0 0 0 0 0 6 7 2 12	3 3 8 0 1 2 2 0 3 5 1 0 0 0 0 0 0 0 0 0 0 0 1 1	3 0 2 3 2 3 3 1 5 0 0 0 0 0 0 0 2 2 1 0 0 0 1 0) (()) ()) ()) ()) ()) ()) ()) () 2) 3 L 1 2 2 3)))) 1 L 1)) 1 5 20 Deadl Rebou	4 3 9 6 4 3 6 6 2 7 5 2 3 0 0 ball
	J vs Saint Louis 21-16 6:30 PM at MG U 92 • 4-0 Player EMERY, Nick ROSE, L.J. MIKA, Eric DAVIS, Kyle HAWS, TJ FRAMPTON, Zach BRYANT, Elijah LEIFSON, Colby DASTRUP, Payton CHILDS, Yoeli GUINN, Davin SHAW, Braiden AYTES, Jamal Team Totals % 1st Half: 13-28 46.4% % 1st Half: 13-28 46.4%	6M G	Total FG-FGA 3-9 1-5 7-10 10-13 3-9 0-1 0-2 0-1 0-0 2-3 2-5 1-3 4-4 33-65 half: 20- half: 20- 3-9 1-5 7-10 2-3 2-5 1-5 1-3 2-5 1-5 1-5 1-5 1-5 1-5 1-5 1-5 1-5 1-5 1	3-Ptr FG-FGA 1-3 0-1 0-0 2-5 0-0 0-2 0-1 0-0 0-0 0-1 0-0 0-1 0-0 0-1 3-13 37 54.1 5 20.0 12 91.7	FT-FTA 2-2 3-4 6-7 2-3 1-2 0-0 0-0 0-0 0-0 0-0 0-0 0-0 0-0 0-0 0	Reboi Off De 0 2 11 1 1 0 0 0 0 0 0 0 0 0 0 0 0 0 0 0 0	egas, <u>ef Tot</u> 2 2 2 9 10 2 3 1 1 2 3 1 3 0 0 0 0 0 0 4 4 4 4 4 4 4 4 4 4	PF 5 1 4 3 1 0 0 0 1 0 0 2 0 0 2 1 9 .8% .1%	9 5 20 22 9 0 0 0 0 0 0 6 7 2 12	3 3 8 0 1 2 2 0 3 5 1 0 0 0 0 0 0 0 0 0 0 0 1 1	3 0 2 3 2 3 3 1 5 0 0 0 0 0 0 0 2 2 1 0 0 0 1 0) (()) ()) ()) ()) ()) ()) ()) () 2) 3 L 1 2 2 3)))) 1 L 1)) 1 5 20 Deadl Rebou	4 3 9 6 4 3 6 6 2 7 5 2 3 0 0 ball
	J vs Saint Louis 21-16 6:30 PM at MG U 92 • 4-0 Player EMERY, Nick ROSE, L.J. MIKA, Eric DAVIS, Kyle HAWS, TJ FRAMPTON, Zach BRYANT, Elijah LEIFSON, Colby DASTRUP, Payton CHILDS, Yoeli GUINN, Davin SHAW, Braiden AYTES, Jamal Team Totals % 1st Half: 13-28 46.4% % 1st Half: 12-15 80.0% mt Louis 62 • 2-2	6M G	Total FG-FGA 3-9 1-5 7-10 10-13 3-9 0-1 0-1 0-2 0-1 0-0 2-3 2-5 1-3 4-4 33-65 half: 20- half: 11-	3-Ptr FG-FGA 1-3 0-1 0-0 0-0 0-2 0-1 0-0 0-0 0-0 0-0 0-0 0-0 0-0 0-0 0-0	FT-FTA 2-2 3-4 6-7 2-3 1-2 0-0 0-0 0-0 0-0 0-0 0-0 2-2 3-3 0-0 4-4 23-27 % Garr % Garr	Reboi Off De 0 2 1 1 0 8 4 ne: 33	egas, <u>f Tot</u> 2 2 2 0 122 3 3 1 1 0 0 0 0 4 4 4 4 4 4 4 4 4 5 1 1 2 550 65 500 65 500 65 250 85 22 85 unds	PF 5 1 4 3 1 0 0 0 1 0 0 2 0 0 2 1 9 .8% .1%	9 5 20 22 9 0 0 0 0 0 0 0 0 0 0 2 12 12 92 2	3 3 8 0 1 2 2 0 3 5 1 0 0 0 0 0 1 1 1 1	3 0 2 3 2 3 3 1 5 0 0 0 0 0 0 0 2 2 1 0 0 0 1 0		0 2 3 1 1 2 2 3 0 0 0 1 1 1 0 0 0 1 1 1 0 0 1 1 0 0 1 1 0 0 0 1 0 1	4 39 6 4 3 6 6 2 7 5 2 3 0 0 ball
	J vs Saint Louis 21-16 6:30 PM at MG 21-16 6:30 PM at MG Player EMERY, Nick ROSE, L.J. MIKA, Eric DAVIS, Kyle HAWS, TJ FRAMPTON, Zach BKYANT, Elijah LEIFSON, Colby DASTRUP, Payton CHILDS, Yoeli GUINN, Davin SHAW, Braiden AYTES, Jamal Team Totals % 1st Half: 13-28 46.4% % 1st Half: 13-28 46.4%	* * * * * * * * * * * * * * * * * * *	Total FG-FGA 3-9 1-5 7-10 10-13 3-9 0-1 0-2 0-1 0-0 2-3 2-5 1-3 4-4 33-65 half: 20- half: 1- half: 11- Total FG-FGA	3-Ptr FG-FGA 1-3 0-1 0-0 0-0 0-1 0-0 0-1 0-0 0-1 0-0 3-13 -37 1-37 54.1 3-Ptr FG-FGA 0-1 0-0	FT-FTA 2-2 3-4 6-7 2-3 1-2 0-0 0-0 0-0 0-0 0-0 0-0 0-0 0-0 2-2 3-3 0-0 4-4 23-27 % Garr % Garr FT-FTA 1-2	Reboo Off De 0 2 1 1 1 0 0 0 0 0 2 0 0 1 2 0 0 0 0 0 0 0	egas, <u>ef Tot</u> 2 2 3 9 10 2 3 2 3 2 3 1 1 0 0 0 0 0 0 4 4 4 4 3 5 0 0 0 0 4 4 4 4 3 5 0 0 12 23 2 3 2 3 2 3 3 1 1 1 1 1 1 1 2 50 65 50 13 23 23 23 23 23 5 0 0 0 4 4 4 4 4 4 4 4 4 4 4 4 4	PF 5 1 4 3 1 0 0 0 1 1 0 0 2 0 2 1 9 .8% .1% .2%	9 5 20 22 9 0 0 0 0 0 0 0 5 7 2 12 9 9 2 2 2 2 2 2 2 2 2 2 2 3 3	3 3 8 (1) 2 (2) 3 5 1 (2) 0 (2) 0 (2) 0 (2) 0 (2) 0 (2) 1 1 1 1 4 A TC 2 1	3 C 2 3 1 1 5 C 0 C 0 C 0 C 1 C 1 C 1 C 1 C 1 C 1 C 1 C 1	a st	0 2 3 1 1 2 2 2 3 0 0 0 0 0 0 0 0 0 0 0 0 0 0 0 0 0 0 0	4 39664366275523 00 ball
	J vs Saint Louis 21-16 6:30 PM at MG 21-16 6:30 PM at MG VJ 92 • 4-0 Player EMERY, Nick ROSE, L.J. MIKA, Eric DAVIS, Kyle HAWS, TJ FRAMPTON, Zach BRYANT, Elijah LEIFSON, Colby DASTRUP, Payton CHILDS, Yoeli GUINN, Davin SHAW, Braiden AYTES, Jamal Team Totals % 1st Half: 13-28 46.4% % 1st Half: 13-28 46.4% % 1st Half: 12-15 80.0% nt Louis 62 • 2-2 Player ROBY, Davell BISHOP, Jermaine	* * * * * * * *	Total FG-FGA 3-9 1-5 7-10 10-13 3-9 0-1 0-2 0-1 0-0 2-3 1-3 4-4 33-65 half: 20- half: 20- half: 11- balf: 11- Total FG-FGA 1-5 1-5 11-23	3-Ptr FG-FGA 0-1 0-0 0-0 0-2 0-1 0-0 0-1 0-0 0-1 0-0 0-1 3-13 3-7 54.13 20.07 3-14 9-17 3-Ptr FG-FGA 0-1 0-1 0-1 0-1 0-0 0-1 0-1 0-1	FT-FTA 2-2 3-4 6-7 2-3 0-0 0 0 0 0 0 0 0 0 0 0 0 0 0 <td>Reboi Off De 0 2 1 1 1 0 0 0 0 0 2 0 0 0 0 0 0 0 0 0 0 0 0 0</td> <td>egas, ef Tot 2 2 2 9 10 2 3 1 1 0 0 0 0 0 0 4 4 4 4 4 4 3 5 1 1 1 2 50 613 23 27 85 unds ef Tot 3 3 3 3</td> <td>PF 5 1 4 3 1 0 0 0 1 0 0 2 2 1 9 .8% .1% .2%</td> <td>9 5 20 9 9 0 0 0 0 0 0 0 0 0 0 2 12 12 9 92 2 7 7 7</td> <td>3 3 8 0 1 2 2 0 3 5 1 2 0 0 0 0 0 0 1 1 1 14</td> <td>3 C 2 3 1 1 5 C 2 3 1 1 5 C 2 3 1 0 2 3 1 0 0 0 0 0 0 0 0 0 0 0 0 0 0 0</td> <td>Control (1) Control (1) Contro(1) Control (1) Control (1) Control (1) Control (1)</td> <td>0 2 3 1 1 2 2 3 0 0 0 0 0 0 0 0 0 0 0 0 0 0 0 0 0 0 0</td> <td>4 3 9 6 4 3 6 6 2 7 5 2 3 0 8 m 8 5 2 3 0 8 8 8 8 8 8 8 8 8 8 8 8 8 8 8 8 8 8</td>	Reboi Off De 0 2 1 1 1 0 0 0 0 0 2 0 0 0 0 0 0 0 0 0 0 0 0 0	egas, ef Tot 2 2 2 9 10 2 3 1 1 0 0 0 0 0 0 4 4 4 4 4 4 3 5 1 1 1 2 50 613 23 27 85 unds ef Tot 3 3 3 3	PF 5 1 4 3 1 0 0 0 1 0 0 2 2 1 9 .8% .1% .2%	9 5 20 9 9 0 0 0 0 0 0 0 0 0 0 2 12 12 9 92 2 7 7 7	3 3 8 0 1 2 2 0 3 5 1 2 0 0 0 0 0 0 1 1 1 14	3 C 2 3 1 1 5 C 2 3 1 1 5 C 2 3 1 0 2 3 1 0 0 0 0 0 0 0 0 0 0 0 0 0 0 0	Control (1) Contro(1) Control (1) Control (1) Control (1) Control (1)	0 2 3 1 1 2 2 3 0 0 0 0 0 0 0 0 0 0 0 0 0 0 0 0 0 0 0	4 3 9 6 4 3 6 6 2 7 5 2 3 0 8 m 8 5 2 3 0 8 8 8 8 8 8 8 8 8 8 8 8 8 8 8 8 8 8
	J vs Saint Louis 21-16 6:30 PM at MG 21-16 6:30 PM at MG V 92 • 4-0 Player EMERY, Nick ROSE, L.J. MIKA, Eric DAVIS, Kyle HAWS, TJ FRAMPTON, Zach BRYANT, Elijah LEIFSON, Colby DASTRUP, Payton CHILDS, Yoeli GUINN, Davin SHAW, Braiden AYTES, Jamal Team Totals % 1st Half: 13-28 46.4% % 1st Half: 13-28 46.4% % 1st Half: 13-28 50.0% mt Louis 62 • 2-2 Player ROBY, Davell BISHOP, Jermaine CRAWFORD, Mike	* * * * * * * * * * * * * * * * * * *	Total FG-FGA 3-9 1-5 7-10 0-1 0-13 3-9 0-1 0-12 0-2 0-1 0-2 2-3 2-5 1-3 4-4 33-65 33-65 abafi: 20-2 habi: 10-2 7 5-10 1-3 3-4 5 5 1-5 7-10 0-2 0-1 2-3 1-5 1-5 1-5 1-5 1-5 1-5 1-5 1-5 1-5 1-5	3-Ptr FG-FGA 1-3 0-1 0-0 2-5 0-0 0-1 0-0 0-2 0-1 0-0 0-1 0-0 0-1 0-0 0-1 0-1 3-7 3-71 3-7tr FG-FGA 0-1 1-2	FT-FTA 2-2 3-4 6-7 2-3 1-2 0-0 0-0 0-0 0-0 0-0 2-2 3-3 6-7 0-0 0-0 0-0 0-0 2-2 3-3 6-7 <	Reboi Off De 0 2 1 1 1 0 0 0 0 0 0 0 0 0 0 0 0 0	egas, f Tot 2 2 2 0 12 9 10 2 3 1 1 0 0 0 4 4 4 4 4 4 4 4 4 4 4 5 1 2 50 65 50 13 23 27 85 10 25 50 13 23 27 85 13 23 27 85 13 23 27 85 13 23 27 85 13 23 13 23 13 23 13 5 15 50 13 3 15 50 13 3 15 50 15 50 10 3 15 50 15 5	PF 5 1 4 3 1 0 0 0 1 0 0 2 2 19 .8% .2% PF 2 3 1	9 5 20 9 9 0 0 0 0 6 7 7 2 12 9 9 2 2 9 9 2 2 7 9 9 9	3 3 8 0 1 2 2 0 3 5 1 2 0 0 0 0 0 0 0 0 1 1 1 1 1 1 1 1 2 5 3 4	3 C 2 3 3) 1 5 C 6) C 7) C 8)) (()) ()) () () ()) () () () () () () () () () () () () ()	0 2 0 3 1 1 2 2 0 0 0 1 1 1 0 1 0 1 0 1 0 1 0 1 0 1 0 1 0 1 0 2 1 Mid 1 Mid 0 2 3 2 3 2 3 2	4 3 9 6 4 3 6 6 2 7 5 2 3 0 bill sind 4 5 9
	J vs Saint Louis 21-16 6:30 PM at MG 21-16 6:30 PM at MG VJ 92 • 4-0 Player EMERY, Nick ROSE, L.J. MIKA, Eric DAVIS, Kyle HAWS, TJ FRAMPTON, Zach BRYANT, Elijah LEIFSON, Colby DASTRUP, Payton CHILDS, Yoeli GUINN, Davin SHAW, Braiden AYTES, Jamal Team Totals % 1st Half: 13-28 46.4% % 1st Half: 13-28 46.4% % 1st Half: 12-15 80.0% nt Louis 62 • 2-2 Player ROBY, Davell BISHOP, Jermaine	SM G	Total FG-FGA 3-9 1-5 7-10 10-13 3-9 0-1 0-2 0-1 0-0 2-3 1-3 4-4 33-65 half: 20- half: 20- half: 11- balf: 11- Total FG-FGA 1-5 1-5 11-23	3-Ptr FG-FGA 0-1 0-0 0-0 0-2 0-1 0-0 0-1 0-0 0-1 0-0 0-1 3-13 3-7 54.13 20.07 3-14 9-17 3-Ptr FG-FGA 0-1 0-1 0-1 0-1 0-0 0-1 0-1 0-1	FT-FTA 2-2 3-4 6-7 2-3 0-0 0 0 0 0 0 0 0 0 0 0 0 0 0 <td>Reboi Off De 0 2 1 1 1 1 0 0 0 0 0 0 0 0 0 0 0 0 0</td> <td>egas, ef Tot 2 2 2 9 10 2 3 1 1 0 0 0 0 0 0 4 4 4 4 4 4 3 5 1 1 1 2 50 613 23 27 85 unds ef Tot 3 3 3 3</td> <td>PF 5 1 4 4 3 1 0 0 0 2 0 2 2 19 .8% .2% PF 2 3 1 1 4</td> <td>9 5 20 22 9 9 0 0 0 0 0 0 0 0 2 12 9 2 2 7 9 2 2</td> <td>3 3 8 0 1 2 2 0 3 5 1 2 0 0 0 0 0 0 1 1 1 14</td> <td>3 C 2 3 3) 1 15 C 3) 1 15 C 3) C 3) C 4) C 5) C 4) C 5) C 4) C 5) C 4) C 5) C 4) 1</td> <td>) ())<td>0 2 3 1 1 1 2 2 3 0 0 0 0 1 1 0 1 1 0 1 1 0 1 1 0 1 1 0 1 1 0 1 1 0 1 1 0 2 3 1 Mit Mit 0 2 3 1 2 3 1 3 3</td><td>4 3 9 6 4 3 6 6 2 7 5 2 3 O balls</td></td>	Reboi Off De 0 2 1 1 1 1 0 0 0 0 0 0 0 0 0 0 0 0 0	egas, ef Tot 2 2 2 9 10 2 3 1 1 0 0 0 0 0 0 4 4 4 4 4 4 3 5 1 1 1 2 50 613 23 27 85 unds ef Tot 3 3 3 3	PF 5 1 4 4 3 1 0 0 0 2 0 2 2 19 .8% .2% PF 2 3 1 1 4	9 5 20 22 9 9 0 0 0 0 0 0 0 0 2 12 9 2 2 7 9 2 2	3 3 8 0 1 2 2 0 3 5 1 2 0 0 0 0 0 0 1 1 1 14	3 C 2 3 3) 1 15 C 3) 1 15 C 3) C 3) C 4) C 5) C 4) C 5) C 4) C 5) C 4) C 5) C 4) 1) ()) <td>0 2 3 1 1 1 2 2 3 0 0 0 0 1 1 0 1 1 0 1 1 0 1 1 0 1 1 0 1 1 0 1 1 0 1 1 0 2 3 1 Mit Mit 0 2 3 1 2 3 1 3 3</td> <td>4 3 9 6 4 3 6 6 2 7 5 2 3 O balls</td>	0 2 3 1 1 1 2 2 3 0 0 0 0 1 1 0 1 1 0 1 1 0 1 1 0 1 1 0 1 1 0 1 1 0 1 1 0 2 3 1 Mit Mit 0 2 3 1 2 3 1 3 3	4 3 9 6 4 3 6 6 2 7 5 2 3 O balls
	J vs Saint Louis 21-16 6:30 PM at MG 21-16 6:30 PM at MG Player EMERY, Nick ROSE, L.J. MIKA, Eric DAVIS, Kyle HAWS, TJ FRAMPTON, Zach BRYANT, Elijah LEIFSON, Colby DASTRUP, Payton CHILDS, Yoeli GUINN, Davin SHAW, Braiden AYTES, Jamal Team Totals % 1st Half: 13-28 46.4% % 1st Half: 13-28 46.4% % 1st Half: 12-15 80.0% nt Louis 62 • 2-2 Player ROBY, Davell BISHOP, Jermaine CRAWFORD, Mike WELMER, Elliott AGBEKO, Reggie Nature	SM G	Total FG-FGA 3-9 1-5 7-10 0-1 3-9 0-1 0-2 0-1 0-2 0-2 0-3 2-5 1-3 4-4 33-65 half: 20-0 1-5 1-5 1-5 1-5 1-5 1-5 1-5 1-5 1-5 1-5	3-Ptr FG-FGA 0-1 0-0 2-5 0-0 0-2 0-1 0-0 2-5 0-0 0-1 0-0 0-1 0-0 0-1 3-Ptr FG-FGA 0-1 4-9 0-2 0-1 1-2 0-5 0-0 0-1	FT-FTA 2-2 3-3 6-7 2-3 0-0 0-0 0-0 0-0 2-2 3-3 0-0 2-2 3-3 0-0 0-0 2-2 3-3 0-0 4-4 23-27 % Gar FT-FTA 1-2 1-2 2-2 0-0 0-3 0-0	Reboi Off De 0 2 1 1 1 1 1 0 0 0 0 0 0 0 0 0 0 0 0 0	egas, ef Tot 2 2 2 0 12 2 3 2 3 2 3 2 3 2 3 2 3 2 3 2	PF 5 1 4 3 1 0 0 1 1 0 0 2 0 2 1 9 .8% .1% .2% PF 2 3 1 1 1 4 5	9 5 20 22 9 0 0 0 0 0 0 0 0 2 12 2 9 2 2 2 7 9 2 2 6 2	3 3 8 0 2 0 0 0 0 0 0 0 0 0 0 0 1 1 1 1 1 1 1 1 1 1 1 1 1 1 1 1 1 1 1 1 1 1	3 C 3 C 2 3 3 1 5 C 5 C 5 C 6 C 6 C 7 C 7 C 6 C 6 C 7) (0) (0) (0) (0) (0) (0) (0) (0) (0) (0	0 2 3 1 1 1 2 2 3 0 0 1 1 1 1 0 0 1 0 0 1 1 1 1 0 0 0 0 0 1 0	4 3 9 6 4 3 6 6 2 7 5 2 3 0 alls
	J vs Saint Louis 21-16 6:30 PM at MG 21-16 6:30 PM at MG VJ 92 • 4-0 Player EMERY, Nick ROSE, L.J. MIKA, Eric DAVIS, Kyle HAWS, TJ FRAMPTON, Zach BRYANT, Elijah LEIFSON, Colby DASTRUP, Payton CHILDS, Yoeli GUINN, Davin SHAW, Braiden AYTES, Jamal Team Totals % 1st Half: 13-28 46.4% % 1st Half: 13-28 46.4% % 1st Half: 12-15 80.0% nt Louis 62 • 2-2 Player ROBY, Davell BISHOP, Jermaine CRAWFORD, Mike WELMER, Elliott AGBEKO, Reggie NEUFELD, Matt JOHNSON, Jalen	SM G	Total FG-FGA 3-9 1-5 7-100 0-1 0-2 0-1 0-0 0-2 2-3 2-5 1-3 4-4 33-65 half: 20-0 7-10 3-3 4-4 33-65 half: 20-2 1-3 1-3 4-4 Total FG-FGA 3-10 1-3 1-3 1-3 1-3 1-3 1-3 1-3 1-3 1-3 1-3	3-Ptr FG-FGA 1-3 0-1 0-0 0-1 0-0 0-1 0-0 0-1 0-0 0-1 0-1 0-0 0-1 0-1 0-1 0-1 0-1 3-13 3-13 3-14 91.7 3-Ptr FG-FGA 0-5 0-5 0-5 0-6 1-2	FT-FTA 2-2 3-4 6-7 2-2 3-4 6-7 0-0 0-0 0-0 0-0 2-2 3-3 0-0 2-2 3-3 0-0 2-3 3-3 0-0 4-4 23-27 % Garr % Garr % Garr % Garr % Garr 0-0 0-3 0-0 0-3 0-0	Rebool 0 2 1 1 1 0 0 0 0 0 1 1 0 0 0 0 0 1 0 0 0 0 1 0 0 0 0 0 0 0 0 0 0 0 0 0	unds f 2 2 2 0 12 9 2 3 1 1 1 2 2 3 1 1 1 1 2 3 5 0 0 0 4 4 4 3 5 5 1 1 1 2 5 5 1 3 3 3 3 3 5 5 5 7 10 1 1 1 1	PF 5 1 4 3 1 0 0 0 2 0 2 1 9 .8% .1% .2% PF 2 3 3 1 1 4 4 5 1	9 5 20 22 9 9 0 0 0 0 0 0 0 0 0 0 2 12 9 2 2 7 9 2 2 6 6 2 3 3	3 3 8 0 1 2 2 0 1 0 0 0 0 0 1 1 1	3 C 3 C 2 3 3 1 5 C 5 C 0 1 5 C 0 0 0 0 0 0 1 0 1 1 1 1 1 1 1 1 1 1 1 1 1 1) ()) ()) ()) ()) ()) ()) ()) ()) ()) ()) ()) ()) ()) ()) ()) ()) ()) ()) ()	0 2 3 1 1 1 2 2 2 3 0 0 1 0 0 1 1 1 1 0 0 1 0	4 3 9 6 4 3 6 6 2 7 5 2 3 0 ball mds 5 9 3 3 8 7
	J vs Saint Louis 21-16 6:30 PM at MG 21-16 6:30 PM at MG Player EMERY, Nick ROSE, L.J. MIKA, Eric DAVIS, Kyle HAWS, TJ FRAMPTON, Zach BRYANT, Elijah LEIFSON, Colby DASTRUP, Payton CHILDS, Yoeli GUINN, Davin SHAW, Braiden AYTES, Jamal Team Totals % 1st Half: 13-28 46.4% % 1st Half: 13-28 46.4% % 1st Half: 13-28 50.0% nt Louis 62 • 2-2 Player ROBY, Davell BISHOP, Jermaine CRAWFORD, Mike WELMER, Elliott AGBEKO, Reggie NEUFELD, Matt JOHNSON, Jalen PSIMITIS, Markos	SM G	Total FG-FGA 3-9 1-5 7-10 0-1 3-9 0-1 0-2 0-1 0-2 0-2 0-3 2-5 1-3 4-4 33-65 half: 20-0 1-5 1-5 1-5 1-5 1-5 1-5 1-5 1-5 1-5 1-5	3-Ptr FG-FGA 0-1 0-0 2-5 0-0 0-2 0-1 0-0 2-5 0-0 0-1 0-0 0-1 0-0 0-1 3-Ptr FG-FGA 0-1 4-9 0-2 0-1 1-2 0-5 0-0 0-1	FT-FTA 2-2 3-3 6-7 2-3 0-0 0-0 0-0 0-0 2-2 3-3 0-0 0-0 0-0 2-2 3-3 0-0 4-4 23-27 % Gar FT-FTA 1-2 1-2 2-2 0-0 0-3 0-3 0-0	Reboind of the second s	egas, ef Tot 2 2 2 0 12 2 3 2 3 2 3 2 3 2 3 2 3 2 3 2	PF 5 1 4 3 1 0 0 1 1 0 0 2 0 2 1 9 .8% .1% .2% PF 2 3 1 1 1 4 5	9 5 20 22 9 0 0 0 0 0 0 0 7 2 12 92 2 7 92 2 6 2 2 3 0	3 3 8 0 2 0 0 0 0 0 0 0 0 0 0 0 1 1 1 1 1 1 1 1 1 1 1 1 1 1 1 1 1 1 1 1 1 1	3 C 3 C 2 3 3 1 5 C 5 C 0 1 5 C 0 C 2 2 2 2 2 2 2 2 1 C 0 C 0 C 0 C 0 C 0 C 0 C 0 C 0 C 0 C 0 C 0 C 0 C 0 C	0 0 0 0 1 2 0 2 0 0 0 0 0 0 0 0 0 0 0 0 0 0 0 0 0 0 0 0 0 0 0 0 0 0 0 0 0 0	0 2 2 3 0 3 1 1 1 2 2 2 3 0 0 0 0 1 1 1 1 0 0 1 1 0 1 1 0 1 1 0 2 2 3 0 0 0 0 0 0 0 1 1 1 2 2 2 3 0 0 0 0 0 0	4 3 9 6 4 3 6 6 6 2 7 5 2 3 0 ball indis
	J vs Saint Louis 21-16 6:30 PM at MG 21-16 6:30 PM at MG Player EMERY, Nick ROSE, L.J. MIKA, Eric DAVIS, Kyle HAWS, TJ FRAMPTON, Zach BRYANT, Elijah LEIFSON, Colby DASTRUP, Payton CHILDS, Yoeli GUINN, Davin OASTRUP, Payton CHILDS, Yoeli GUINN, Davin MSHAW, Braiden AYTES, Jamal Team Totals % 1st Half: 13-28 46.4% % 1st Half: 13-28 46.4% % 1st Half: 13-28 46.4% % 1st Half: 13-28 45.4% % 1st Half: 13-28 40.4% % 1st Half: 13-28 40.4% % 1s	SM G	Total FG-FGA 3-9 1-5 7-100 10-13 3-9 0-1 10-13 3-9 0-1 0-0 2-3 2-5 1-3 4-4 33-65 half: 20 7-10 1-3 3-4 1-5 1-3 3-4 4-4 33-65 half: 1-2 3-12 1-2 3-12 1-2 3-12 1-2 1-2 1-2 1-3 1-3 1-3 1-3 1-3 1-3 1-3 1-3	3-Ptr FG-FGA 1-3 0-1 0-0 0-1 0-0 0-1 0-0 0-1 0-0 0-1 0-1 0-1 0-1 0-1 0-1 0-1 0-1 0-1 0-1 0-1 12 91.7 3-Ptr FG-FGA 0-1 0-2 0-3 12 91.7 3-Ptr FG-FGA 0-1 0-2 0-3 1-4 0-5 0-1 1-4 0-0	FT-FTA 2-2 3-4 6-7 2-3 1-2 0-0 0-0 0-0 0-0 0-0 2-3 3-3 0-0 4-4 23-27 % Gara %% Gara %% Gara 0-0 0-1 1-2 2-2 0-3 0-0 0-2 2-4 1-2 2-2 0-3 0-0 0-2 2-4 1-2	Reboi Off De 0 2 1 1 1 1 0 0 0 0 0 0 0 0 0 0 0 0 0	egas, <u>af Tot</u> 2 2 2 0 12 2 3 2 3 2 3 2 3 2 3 2 3 2 1 1 0 0 0 4 4 4 4 4 3 3 0 0 0 4 4 4 4 5 0 0 0 4 4 4 4 4 3 3 3 3 5 5 5 7 7 10 1 1 1 3 3 3 5 5 5 7 7 10 1 1 1 1 0 0 0 0 0 4 4 4 4 4 4 5 2 2 2 7 8 5 5 5 5 5 5 5 5 5 5 5 5 5	PF 5 1 4 3 1 1 0 0 0 2 2 1 9 1 9 8.8% .2% PF 2 3 1 1 4 4 5 1 1 0 1 0 0 1 0 0 0 2 2 1 9	9 5 20 22 9 0 0 0 0 0 0 0 0 0 0 0 0 0 0 0 0	3 3 3 8 0 1 2 3 5 1 0 0 0 0 0 0 0 0 1 1 1 1 1 1 1 1 1 1 1 1 1 1 1 1 1 1 1 1 1 1 1 1 1 1 1 1 1 1	3 C 3 C 4 6 5 C 6 Blk 1 C <td< td=""><td>0 0 0 0 0 2 0 2 0 0 0 0 0 0 0 0 0 0 0 0 0 0 0 0 0 0 0 0 0 0 0 0 0 0 0 0</td><td>0 2 0 3 1 1 2 2 3 0 0 1 1 1 0 0 1 1 0 0 1 1 0 0 1 1 0 2 3 2 0 2 3 2 0 3</td><td>4 396436627523 0 bands <u>n</u>45993387139</td></td<>	0 0 0 0 0 2 0 2 0 0 0 0 0 0 0 0 0 0 0 0 0 0 0 0 0 0 0 0 0 0 0 0 0 0 0 0	0 2 0 3 1 1 2 2 3 0 0 1 1 1 0 0 1 1 0 0 1 1 0 0 1 1 0 2 3 2 0 2 3 2 0 3	4 396436627523 0 bands <u>n</u> 45993387139
	J vs Saint Louis 21-16 6:30 PM at MG 21-16 6:30 PM at MG Player EMERY, Nick ROSE, L.J. MIKA, Eric DAVIS, Kyle HAWS, TJ FRAMPTON, Zach BRYANT, Elijah LEIFSON, Colby DASTRUP, Payton CHILDS, Yoeli GUINN, Davin SHAW, Braiden AYTES, Jamal Team Totals % 1st Half: 13-28 46.4% % 1st Half: 13-28 45.0% % 1st Half: 12-15 80.0% mt Louis 62 • 2-2 Player ROBY, Davell BISHOP, Jermaine CRAWFORD, Mike WELMER, Elliott AGBEKO, Reggie NEUFELD, Matt JOHNSON, Jalen PSIMITIS, Markos MORE, Zeke HINES, Aaron GILLMANN, Austin	SM G	Total FG-FGA 3-9 1-5 7-10 0-1 10-13 3-9 0-1 0-2 0-1 0-0 0-2 -3 -2-5 1-3 4-4 3-65 1-3 4-4 3-65 1-3 1-2 1-5 1-5 7-10 0-1 1-5 1-5 7-10 0-1 3-65 1-5 1-5 7-10 0-1 3-9 1-5 7-10 0-1 3-9 1-5 7-10 0-1 3-9 1-5 7-10 0-1 3-9 1-5 7-10 0-1 3-9 1-5 7-10 0-1 3-9 1-5 7-10 0-1 3-9 1-5 7-10 0-1 3-9 1-5 7-10 0-1 3-9 1-5 7-10 0-1 3-9 1-5 7-10 0-1 3-9 1-5 7-10 0-1 3-9 1-5 7-10 1-5 1-5 7-10 1-5 1-5 7-10 1-5 1-5 7-10 1-5 1-5 7-10 1-5 1-5 7-10 1-5 1-5 7-10 1-5 1-5 7-10 1-5 1-5 7-10 1-5 1-5 7-10 1-5 1-5 7-10 1-5 1-5 7-10 1-1 3-7 7-10 1-5 1-5 7-10 1-1 3-7-5 1-5 7-10 1-1 3-7-5 1-5 7-10 1-1 3-7-5 1-5 7-10 1-1 3-7-5 1-5 7-10 1-1 3-7-5 1-1 3-7-5 1-1 3-7-5 1-1 3-7-2 1-1 3-7-5 1-1 3-7-2 1-1 3-7-5 1-1 3-7-2 1-1 3-7-1 3-7-2 1-1 1-1 3-7-2 1-1	3-Ptr FG-FGAJ 1-3 0-1 0-0 0-2 0-0 0-2 0-0 0-0 0-1 0-0 0-0 0-1 0-0 0-1 0-0 0-1 12 12 1-2 0-5 0-0 1-2 0-1 1-4	FT-FTA 2-2 3-4 6-7 0-0 0-0 0-0 0-0 2-3 3-3 0-0 2-3-3 0-0 2-3-3 0-0 2-3-3 0-0 2-3-3 0-0 2-3-3 0-0 2-2-3 3-3 0-0 2-2-3 3-3 0-0 3-3 0-0 3-3 0-0 0-1 2-2-2 0-1 0-2 2-2-2 0-0 0-0 0-0 0-0 0-0 0-0 0-0 0-0 0-0 0-0 0-0 0-0	Reboo 0 1 1 1 0 0 0 0 0 0 0 0 0 0 0 0 0	egas, <u>ef Tot'</u> 2 2 2 9 10 2 3 1 1 0 0 4 4 4 5 1 1 1 3 3 3 1 1 2 50 613 2 27 85 ef Tot' 1 3 3 3 3 3 5 6 5 5 7 10 1 2 1 1 1 2 1 1 0 0 0 0 0 0 0 4 4 5 1 1 1 1 1 2 5 6 5 7 1 0 1 2 3 3 3 3 3 3 3 3 3 3 3 3 3 3 0 0 0 0	PF 5 1 4 3 1 0 0 0 2 0 2 1 9 .8% .1% .2% PF 2 3 1 1 4 5 1 1 4 5 1 1 0 0 0 2 1 9 .2%	9 5 20 22 9 0 0 0 0 0 0 0 0 0 0 0 0 0 0 0 0	3 3 3 8 0 1 1 1 0 0 0 0 0 0 1 1 1 1 1 1 1 1 1 1 1 1 1 1 1 1 1 1 1 1 1 1 1 1 1 1 1 1 1 1 1 1 1 1 1 1 1 1 1 1 1 1 1 1 1 1 1 1 1 1 1 1 1 1 1 1 1 1 1 1 1 1 1 1 1 1 1 1 1 1 1 1 1 1 1 1 1 1 1 <	3 C 5 C 2 3 3 1 5 C 5 C 6 C 6 C 7	0 0 0 0 0 2 0 2 0 0 0 0 0 0 0 0 0 0 0 0 0 0 0 0 0 0 0 0 0 0 0 0 0 0 0 0	0 2 0 3 1 1 2 2 3 0 0 1 1 1 0 0 1 1 0 0 1 1 0 0 1 1 0 2 3 2 0 2 3 2 0 3	4 39 6 6 4 3 6 6 6 2 7 5 2 3
	J vs Saint Louis 21-16 6:30 PM at MG 21-16 6:30 PM at MG Player EMERY, Nick ROSE, L.J. MIKA, Fric DAVIS, Kyle HAWS, TJ FRAMPTON, Zach BRYANT, Elijah LEIFSON, Colby DASTRUP, Payton CHILDS, Yoeli GUINN, Davin SHAW, Braiden AYTES, Jamal Team Totals % 1st Half: 13-28 46.4% % 1st Half: 13-28 46.4% % 1st Half: 12-15 80.0% nt Louis 62 • 2-2 Player ROBY, Davell BISHOP, Jermaine CRAWFORD, Mike WELMER, Elliott AGBEKO, Reggie NEUFELD, Matt JOHNSON, Jalen PSIMITIS, Markos MOORE, Zeke HINES, Aaron GILLMANN, Austin Team	2 2nd 2 2nd 2 2nd 2 2nd	Total FG-FGA 3-9 1-5 7-100 0-1 0-2 0-1 0-0 0-2 2-3 2-5 1-3 4-4 33-65 half: 20-0 7-10 3-10 7-10 1-3 4-4 1-5 Total FG-FGA 1-5 1-3 4-4 1-5 7-10 0-0 2-3 3-12 7-10 1-3 1-3 7-10 0-1 1-3 1-3 7-10 1-3 1-3 7-10 1-3 1-3 1-3 7-10 1-3 1-3 1-3 1-3 1-3 1-3 1-3 1-3 1-3 1-3	3-Ptr FG-FGA 1-3 0-1 0-0 0-2 0-0 0-0 0-0 0-1 0-0 0-1 0-0 0-1 0-0 0-1 0-1 0-1 3-133 3-133 3-133 3-133 3-141 4-9 1-2 0-5 0-0 0-1 0-2 3-133 3-133 3-141 0-5 0-6 1-2 0-1 0-2 0-1 1-2 0-1 1-2 0-1 1-4 0-0	FT-FTA 2-2 3-4 6-7 2-3 1-2 2-3 1-2 2-3 3-4 2-3 0-0 0-0 2-2 3-3 0-0 2-3-3 0-0 2-3-3 0-0 2-3-3 0-0 2-2 2-2 2-2 2-2 2-2 2-2 2-2 0-0 0-3 0-0 0-3 0-0 0-2 2-4 1-2 0-0 0-2 2-4 1-2 0-0 0-2	Reboin 0 0 2 1 1 1 0 0 0 0 0 0 0 0 0 0 0 0 0	egas, <u>af Tot</u> 2 2 2 9 10 2 3 1 1 0 0 0 0 4 4 3 5 0 0 0 0 4 5 1 1 1 1 0 0 0 0 0 0 4 5 5 5 5 5 5 5 5 5 5 5 5 5	PF 5 1 4 3 1 0 0 0 2 19 .8% 2 3 1 1 4 4 5 1 1 0 5	9 5 20 22 9 0 0 0 0 0 0 0 0 0 0 2 12 2 9 2 2 7 9 2 2 7 9 2 2 6 2 2 3 0 0 9 1 1 0 0 0 0 0 0 0 0 0 0 0 0 0 0 0	3 3 3 8 0 1 1 2 0 0 0 0 0 0 1 1 1 1 1 1 1 1 1 1 1 1 1 1 1 1 1 1 1 1 1 1 1 1 1 1 1 1 1 1 1 1 1 1 1 1 1 1 1 1 1 1 1 1 1 1 1 1 1 1 1 1 1 1 1 1 1 1 1 1 1 1 1 1 1 1 1 1 1 1 1 1 1 1 1 1 1 1 1 <	B C 2 3 3 0 2 3 3 0 1 1 5 0 1 0 1 1 1 1 2 0 0 0 1 1 2 0 0 0 0 0 0 0 0 0 0 0 0 0 0 0 0 0 0 0 0 0 0 0 0 0 0 0 0 0 0 0	0 0 0 0 0 2 0 2 0 0 0 0 0 0 0 0 0 0 0 0 0 0 0 0 0 0 0 0 0 0 0 0 0 0 0 0 0 0	Image: 1 Image: 2 Image: 3	4 3 9 6 4 3 6 6 6 2 7 5 2 3 •••••••••••••••••••••••••••••••••
E-G F G G G G G G G G G G G G G	J vs Saint Louis 21-16 6:30 PM at MG 21-16 6:30 PM at MG Player EMERY, Nick ROSE, L.J. MIKA, Eric DAVIS, Kyle HAWS, TJ FRAMPTON, Zach BRYANT, Elijah LEIFSON, Colby DASTRUP, Payton CHILDS, Yoeli GUINN, Davin SHAW, Braiden AYTES, Jamal Team Totals % 1st Half: 13-28 46.4% % 1st Half: 13-28 46.4%	* * * * * * * * * * * * * * * * * * *	Total FG-FGA 3-9 1-5 7-100 0-1 0-2 0-1 1-3 3-9 0-1 0-2 2-5 1-3 4-4 33-65 half: 20-2 1-3 4-4 33-65 half: 20-2 1-3 1-3 4-4 1-5 7-10 0-0 0-1 0-2 1-3 4-4 1-5 7-10 0-1 0-2 1-3 1-3 1-3 1-3 1-3 1-3 1-3 1-3	3-Ptr FG-FGA 1-3 0-1 0-0 0-2 0-1 0-0 0-1 0-0 0-1 0-0 0-1 0-1 0-1 0-1 0-1 0-1 0-1 0-1 0-1 0-1 12 91.7 3-Ptr FG-FGA 0-1 0-2 0-3 12 91.7 3-Ptr FG-FGA 0-5 0-5 0-5 0-6 0-1 1-2 0-1 1-1 1-4 0-5 0-7 1-1	FT-FTA 2-2 3-4 6-7 2-3 1-2 2-3 1-2 0-0 0-0 0-0 2-3 3-4 23-27 % Gara % Gara % Gara 0-0 0-1 1-2 0-0 0-1 0-2 1-2 0-0 0-1 0-2 0-3 0-0 0-2 0-0 0-1-2 0-2 0-1 1-2 0-0 0-0 0-0 0-0 0-0 0-0 0-0 0-0 0-0 0-0 0-0 0-0 0-0	Reboi Off De 0 2 1 1 1 1 0 0 0 0 2 0 0 1 0 0 0 0 0 0 0 0	egas, <u>af Tot</u> 2 2 3 9 10 2 3 1 1 0 0 0 0 4 4 3 5 0 0 0 0 4 5 5 5 5 5 5 5 5 5 5 5 5 5 5	PF 5 1 4 3 1 0 0 0 2 1 9 .8% .2% PF 2 3 1 1 4 4 5 1 1 0 5 5 2 3	9 5 20 22 9 0 0 0 0 0 0 0 0 0 0 2 12 2 9 2 2 7 9 2 2 7 9 2 2 6 2 2 3 0 0 9 1 1 0 0 0 0 0 0 0 0 0 0 0 0 0 0 0	3 3 3 8 0 1 1 1 0 0 0 0 0 0 1 1 1 1 1 1 1 1 1 1 1 1 1 1 1 1 1 1 1 1 1 1 1 1 1 1 1 1 1 1 1 1 1 1 1 1 1 1 1 1 1 1 1 1 1 1 1 1 1 1 1 1 1 1 1 1 1 1 1 1 1 1 1 1 1 1 1 1 1 1 1 1 1 1 1 1 1 1 1 <	B C 2 3 3 0 2 3 3 0 1 1 5 0 1 0 1 1 1 1 2 0 0 0 1 1 2 0 0 0 0 0 0 0 0 0 0 0 0 0 0 0 0 0 0 0 0 0 0 0 0 0 0 0 0 0 0 0	0 0 0 0 0 2 0 2 0 0 0 0 0 0 0 0 0 0 0 0 0 0 0 0 0 0 0 0 0 0 0 0 0 0 0 0 0 0	Image: 1 Minimized 0 2 2 3 1 1 2 2 3 0 1 2 2 3 0 1 1 1 1 0 1 1 1 1 0 1 1 1 1 0 1 1 1 1 0 1 1 1 1 1 0 2 3 1 2 2 3 1 2 3 1 2 3 1 2 3 1 3 2 3 1 3 3 2 3 3 1 3	4 39 6 6 4 3 6 6 2 7 5 2 3 0 0 ball shifts 9 3 3 8 7 1 3 9 8 0 0 0 0 0 0 0 0 0 0 0 0 0 0 0 0 0 0
Y Y T T T T T T T T	J vs Saint Louis 21-16 6:30 PM at MG 21-16 6:30 PM at MG Player EMERY, Nick ROSE, L.J. MIKA, Eric DAVIS, Kyle HAWS, TJ FRAMPTON, Zach BRYANT, Elijah LEIFSON, Colby DASTRUP, Payton CHILDS, Yoeli GUINN, Davin OASTRUP, Payton CHILDS, Yoeli GUINN, Davin SHAW, Braiden AYTES, Jamal Team Totals % 1st Half: 13-28 46.4% % 1st Half: 13-28 45.4% % 1st Half: 13-28 46.4% % 1st Half: 13-28 46.4% % 1st Half: 13-28 46.4% % 1st Half: 13-28 46.4% % 1st Half: 13-28 46.4% MOCRE, Zeke HINES, Aaron GILLMANN, Austin Team Totals % 1st Half: 13-39 33.3% % 1st Half: 13-39 33.3%	2nd 2nd 2nd 2nd 2nd 2nd 2nd 2nd 2nd	Total FG-FGA 1-5 7-100 0-1 0-2 0-1 0-0 0-2 0-1 0-0 0-2 2-5 1-3 4-4 33-65 5 10-23 7-10 0-0 7-10 0-0 1-3 3-65 5 11-23 3-12 1-9 3-6 1-2 1-9 3-6 1-2 1-9 3-7 10-13 3-7 10-13 3-12 1-5 1-5 1-5 1-5 1-5 1-5 1-5 1-5 1-5 1-5	3-Ptr FG-FGAJ 1-3 0-1 0-0 0-2 0-0 0-2 0-0 0-2 0-1 0-0 0-2 0-1 0-0 0-1 0-0 0-1 0-0 3-13 337 54.1 5 0-1 0-1 0-1 0-1 0-1 0-1 0-1 0-1 0-1 0-1 0-1 0-1 0-2 0-1 1-2 0-1 1-2 0-1 1-4 0-0 0-1 1-4 0-0 0-724	FT-FTA 2-2: 3-4 6-7 2-3: 1-2 0-0 0-0 0-0 0-0 0-0 2-3: 3-4 23: 0-0 0-0 0-1 2-2: 0-0 4-4 23: 23: 3: 6: 7: % 6: 7: % 6: 7: % 6: 7: % 6: 7: % 6: 6: 7: % 6: 7: % 6: 7:	Reboi Off De 0 2 1 1 1 0 0 0 0 2 1 0 0 0 0 0 0 0 0 0 0 0 0 0	egas, <u>ef Tott</u> 2 2 3 9 10 12 9 10 12 9 2 3 2 3 1 1 1 2 3 2 3 1 1 1 2 3 3 3 2 50 0 0 0 4 4 4 4 3 5 5 5 5 5 5 5 5 5 5 7 10 1 2 2 3 3 3 3 3 5 5 5 5 7 10 1 1 1 1 2 2 7 3 3 3 3 3 5 5 5 5 7 10 1 1 1 1 2 2 7 3 1 1 1 1 1 2 7 3 7 10 0 0 0 0 0 0 0 0 0 0 0 0 0 0	PF 5 1 4 3 1 0 0 0 2 2 19 .8% .1% .2% PF 2 3 1 1 4 5 1 1 0 0 2 2 3 1 1 0 0 0 2 2 3 1 1 0 0 0 0 2 2 3 1 1 0 0 0 0 0 2 2 3 1 1 0 0 0 0 0 2 2 3 1 1 0 0 0 0 0 0 0 2 2 3 1 1 0 0 0 0 0 2 2 3 1 1 0 0 0 0 2 2 3 1 1 0 0 0 0 2 2 3 1 1 0 0 0 0 2 2 3 1 1 0 0 0 2 2 3 1 1 0 0 0 2 2 3 1 1 1 0 0 0 2 2 3 1 1 1 0 0 0 2 2 3 1 1 1 0 0 2 2 3 1 1 1 0 0 5 5 5 1 1 1 0 0 2 2 3 1 1 1 0 0 5 5 1 1 0 0 2 2 3 1 1 1 0 0 5 5 2 3 2 2 3 1 1 2 2 2 2 2 2 2 2 2 2 2 2 2	9 5 20 22 9 0 0 0 0 0 0 0 0 0 0 2 12 2 9 2 2 7 9 2 2 7 9 2 2 6 2 2 3 0 0 9 1 1 0 0 0 0 0 0 0 0 0 0 0 0 0 0 0	3 3 3 8 0 1 1 2 0 0 0 0 0 0 1 1 1 1 1 1 1 1 1 1 1 1 1 1 1 1 1 1 1 1 1 1 1 1 1 1 1 1 1 1 1 1 1 1 1 1 1 1 1 1 1 1 1 1 1 1 1 1 1 1 1 1 1 1 1 1 1 1 1 1 1 1 1 1 1 1 1 1 1 1 1 1 1 1 1 1 1 1 1 <	B C 2 3 3 0 2 3 3 0 1 1 5 0 1 0 1 1 1 1 2 0 0 0 1 1 2 0 0 0 0 0 0 0 0 0 0 0 0 0 0 0 0 0 0 0 0 0 0 0 0 0 0 0 0 0 0 0	0 0 0 0	Image: 1 Mill	4 39 6 6 2 7 5 2 3 0 0 ball s md 5 9 3 3 8 7 1 3 9 8 0 0 ball 5 9 3 3 8 7 1 3 9 6 0 0 ball 5 0 0 0 0 6 2 7 5 2 3 0 0 0 0 0 0 0 0 0 0 0 0 0 0 0 0 0 0
	J vs Saint Louis 21-16 6:30 PM at MG 21-16 6:30 PM at MG U 92 • 4-0 Player EMERY, Nick ROSE, L.J. MIKA, Eric DAVIS, Kyle HAWS, TJ FRAMPTON, Zach BRYANT, Elijah LEIFSON, Colby DASTRUP, Payton CHILDS, Yoeli GUINN, Davin SHAW, Braiden AYTES, Jamal Totals % 1st Half: 13-28 46.4% % 1st Half: 12-15 80.0% nt Louis 62 • 2-2 Player ROBY, Davell BISHOP, Jermaine CRAWFORD, Mike WELMER, Elliott AGBEKO, Reggie NGUF, Davell BISHOP, Jermaine CRAWFORD, Mike WELMER, Elliott AGBEKO, Reggie NEUFELD, Matt JOHNSON, Jalen PSIMITIS, Markos MOORE, Zeke HINES, Aaron GILLMANN, Austin Team	2nd 2nd 2nd 2nd 2nd 2nd 2nd 2nd 2nd	Total FG-FGA 3-9 1-5 7-100 0-1 0-2 0-1 1-3 3-9 0-1 0-2 2-5 1-3 4-4 33-65 half: 20-2 1-3 4-4 33-65 half: 20-2 1-3 1-3 4-4 1-5 7-10 0-0 0-1 0-2 1-3 4-4 1-5 7-10 0-1 0-2 1-3 1-3 1-3 1-3 1-3 1-3 1-3 1-3	3-Ptr FG-FGAJ 1-3 0-1 0-0 0-2 0-0 0-2 0-0 0-2 0-1 0-0 0-2 0-1 0-0 0-1 0-0 0-1 0-0 3-13 337 54.1 5 0-1 0-1 0-1 0-1 0-1 0-1 0-1 0-1 0-1 0-1 0-1 0-1 0-2 0-1 1-2 0-1 1-2 0-1 1-4 0-0 0-1 1-4 0-0 0-724	FT-FTA 2-2: 3-4 6-7 2-3: 1-2 0-0 0-0 0-0 0-0 0-0 2-3: 3-4 23: 0-0 0-0 0-1 2-2: 0-0 4-4 23: 23: 3: 6: 7: % 6: 7: % 6: 7: % 6: 7: % 6: 7: % 6: 6: 7: % 6: 7: % 6: 7:	Reboi Off De 0 2 1 1 1 0 0 0 0 2 1 0 0 0 0 0 0 0 0 0 0 0 0 0	egas, <u>ef Tott</u> 2 2 3 9 10 12 9 10 12 9 2 3 2 3 1 1 1 2 3 2 3 1 1 1 2 3 3 3 2 50 0 0 0 4 4 4 4 3 5 5 5 5 5 5 5 5 5 5 7 10 1 2 2 3 3 3 3 3 5 5 5 5 7 10 1 1 1 1 2 2 7 3 3 3 3 3 5 5 5 5 7 10 1 1 1 1 2 2 7 3 1 1 1 1 1 2 7 3 7 10 0 0 0 0 0 0 0 0 0 0 0 0 0 0	PF 5 1 4 3 1 0 0 0 2 0 2 0 2 0 2 1 9 PF 2 3 1 1 4 5 1 1 0 0 2 2 3 1 1 0 0 2 2 3 1 1 0 0 2 2 3 1 1 0 0 0 2 2 3 1 1 0 0 0 2 2 3 1 1 0 0 0 2 2 3 1 1 0 0 0 2 2 3 1 1 0 0 0 2 2 3 1 1 0 0 2 2 3 1 1 0 0 2 2 3 1 1 1 0 0 2 2 3 1 1 1 1 1 1 1 1 1 1 1 1 1	9 5 20 22 9 0 0 0 0 0 0 0 0 0 0 2 12 2 9 2 2 7 9 2 2 7 9 2 2 6 2 2 3 0 0 9 1 1 0 0 0 0 0 0 0 0 0 0 0 0 0 0 0	3 3 3 8 0 1 1 2 0 0 0 0 0 0 1 1 1 1 1 1 1 1 1 1 1 1 1 1 1 1 1 1 1 1 1 1 1 1 1 1 1 1 1 1 1 1 1 1 1 1 1 1 1 1 1 1 1 1 1 1 1 1 1 1 1 1 1 1 1 1 1 1 1 1 1 1 1 1 1 1 1 1 1 1 1 1 1 1 1 1 1 1 1 <	B C 2 3 3 0 2 3 3 0 1 1 5 0 1 1 1 1 2 0 1 1 2 0 0 0 1 1 1 1 2 0 0 0 0 0 0 0 0 0 0 0 0 0 0 0 0 0 0 0 0 0 0 0 0 0	0 0 0 0	Image: 1 Minimized for the second secon	4 39 6 6 2 7 5 2 3 0 0 ball s md 5 9 3 3 8 7 1 3 9 8 0 0 ball 5 9 3 3 8 7 1 3 9 6 0 0 ball 5 0 0 0 0 6 2 7 5 2 3 0 0 0 0 0 0 0 0 0 0 0 0 0 0 0 0 0 0
	J vs Saint Louis 21-16 6:30 PM at MG 21-16 6:30 PM at MG U 92 • 4-0 Player EMERY, Nick ROSE, LJ. MIKA, Eric DAVIS, Kyle HAWS, TJ FRAMPTON, Zach BRYANT, Elijah LEIFSON, Colby DASTRUP, Payton CHILDS, Yoeli GUINN, Davin SHAW, Braiden AYTES, Jamal Team Totals % 1st Half: 13-28 46.4% % 1st Half: 12-15 80.0% mt Louis 62 • 2-2 Player ROBY, Davell BISHOP, Jermaine CRAWFORD, Mike WELMER, Eliiott AGBEKO, Reggie NGUFKID, Davell BISHOP, Jermaine CRAWFORD, Mike WELMER, Eliiott AGBEKO, Reggie NGUFKID, Matt JOHNSON, Jalen PSIMITIS, Markos MOORE, Zeke HINES, Aaron GILLMANN, Austin Team Totals % 1st Half: 13-39 33.3% % 1st Half: 13-39 33.3%	* * * * * * * * * * * * * * * * * * *	Total FG-FGA 3-9 1-5 7-10 0-1 0-2 0-1 0-0 0-2 -3 -3 -2-5 1-3 4-4 3-65 1-3 4-4 3-65 1-3 1-3 1-2 1-3 3-65 5 1-2 1-2 1-2 1-2 1-2 1-2 1-2 1-2 1-2 1-2	3-Ptr FG-FGA 1-3 0-1 0-0 0-2 0-1 0-0 0-1 0-0 0-1 0-0 0-1 0-2 0-1	FT-FTA 2-2: 3-4 6-7 2-3: 1-2 0-0 0-0 0-0 0-0 0-0 2-3: 3-4 23: 0-0 0-0 0-1 2-2: 0-0 4-4 23: 23: 3: 6: 7: % 6: 7: % 6: 7: % 6: 7: % 6: 7: % 6: 6: 7: % 6: 7: % 6: 7:	Reboi Off De 0 2 1 1 1 0 0 0 0 2 1 0 0 0 0 0 0 0 0 0 0 0 0 0	egas, <u>ef Tott</u> 2 2 3 9 10 12 9 10 12 9 2 3 2 3 1 1 1 2 3 2 3 1 1 1 2 3 3 3 2 50 0 0 0 4 4 4 4 3 5 5 5 5 5 5 5 5 5 5 7 10 1 2 2 3 3 3 3 3 5 5 5 5 7 10 1 1 1 1 2 2 7 3 3 3 3 3 5 5 5 5 7 10 1 1 1 1 2 2 7 3 1 1 1 1 1 2 7 3 7 10 0 0 0 0 0 0 0 0 0 0 0 0 0 0	PF 5 1 4 3 1 0 0 0 2 2 19 .8% .1% .2% PF 2 3 1 1 4 5 1 1 0 0 2 2 3 1 1 0 0 0 2 2 3 1 1 0 0 0 0 2 2 3 1 1 0 0 0 0 0 2 2 3 1 1 0 0 0 0 0 2 2 3 1 1 0 0 0 0 0 0 0 2 2 3 1 1 0 0 0 0 0 2 2 3 1 1 0 0 0 0 2 2 3 1 1 0 0 0 0 2 2 3 1 1 0 0 0 0 2 2 3 1 1 0 0 0 2 2 3 1 1 0 0 0 2 2 3 1 1 1 0 0 0 2 2 3 1 1 1 0 0 0 2 2 3 1 1 1 0 0 2 2 3 1 1 1 0 0 5 5 5 1 1 1 0 0 2 2 3 1 1 1 0 0 5 5 1 1 0 0 2 2 3 1 1 1 0 0 5 5 2 3 2 2 3 1 1 2 2 2 2 2 2 2 2 2 2 2 2 2	9 5 20 22 9 0 0 0 0 0 0 0 0 0 0 2 12 2 9 2 2 7 9 2 2 7 9 2 2 6 2 2 3 0 0 9 1 1 0 0 0 0 0 0 0 0 0 0 0 0 0 0 0	3 3 3 8 0 1 1 2 0 0 0 0 0 0 1 1 1 1 1 1 1 1 1 1 1 1 1 1 1 1 1 1 1 1 1 1 1 1 1 1 1 1 1 1 1 1 1 1 1 1 1 1 1 1 1 1 1 1 1 1 1 1 1 1 1 1 1 1 1 1 1 1 1 1 1 1 1 1 1 1 1 1 1 1 1 1 1 1 1 1 1 1 1 <	B C 2 3 3 0 2 3 3 0 1 1 5 0 1 1 1 1 2 0 1 1 2 0 0 0 1 1 1 1 2 0 0 0 0 0 0 0 0 0 0 0 0 0 0 0 0 0 0 0 0 0 0 0 0 0	0 0 0 0	Image: 1 Mill	4 39 6 6 2 7 5 2 3 0 0 ball s md 5 9 3 3 8 7 1 3 9 8 0 0 ball 5 9 3 3 8 7 1 3 9 6 0 0 ball 5 0 0 0 0 6 2 7 5 2 3 0 0 0 0 0 0 0 0 0 0 0 0 0 0 0 0 0 0
GGGFT	J vs Saint Louis 21-16 6:30 PM at MG 21-16 6:30 PM at MG U 92 • 4-0 Player EMERY, Nick ROSE, L.J. MIKA, Eric DAVIS, Kyle HAWS, TJ FRAMPTON, Zach BRYANT, Elijah LEIFSON, Colby DASTRUP, Payton CHILDS, Yoeli GUINN, Davin SHAW, Braiden AYTES, Jamal Team Totals % 1st Half: 13-28 46.4% % 1st Half: 12-15 80.0% mt Louis 62 • 2-2 Player ROBY, Davell BISHOP, Jermaine CRAWFORD, Mike WELMER, Eliiott AGBEKO, Reggie NEUFELD, Matt JOHNSON, Jalen PSIMITIS, Markos MOORE, Zeke HINES, Aaron GILLMANN, Austin Team Totals % 1st Half: 13-39 33.3% % 1st Half: 13-39 33.3% % 1st Half: 13-39 33.3% % 1st Half: 13-39 33.3%	2nd 2nd 2nd 2nd 2nd 2nd 2nd 2nd 2nd	Total FG-FGA 3-9 1-5 7-10 0-1 1-5 7-10 0-1 0-2 2-3 1-3 4-4 0-1 1-2 3-65 half: 20- half: 1- 1-23 3-12 1-2 3-65 1-23 3-12 1-2 3-6 1-2 1-2 1-2 1-2 1-2 1-2 1-2 1-2 1-2 1-2	3-Ptr FG-FGAJ 1-3 0-1 0-0 0-2-5 0-0 0-2 0-1 0-0 0-10 0-10 0-10 0-10 0-11 0-0 0-11 0-15 20.0112 3-754.11 52.00.01 12 3-Ptr FG-FGAJ 0-5 0-0 0-12 0-5 0-00 1-2 0-12 0-30 30-30.37 30-30.37 30-30.37 12 33.00 30-30.37 30-36.7 30-36.7 30-36.7 30-36.7 30-37.7	FT-FTA 2-2 3-4 6-7 0-0 0-0 0-0 0-0 2-2-3 3-1-2 2-3 0-0 2-3 0-0 2-2-3 0-0 2-3 0-0 2-3 3-3 0-0 2-3 3-3 0-0 2-2 2-2 2-2 2-2	Reboi Off De 0 2 1 1 1 0 0 0 0 2 1 0 0 0 0 0 0 0 0 0 0 0 0 0	egas, <u>ef Tott</u> 2 2 3 9 10 12 9 10 12 9 2 3 2 3 1 1 1 2 3 2 3 1 1 1 2 3 3 3 2 50 0 0 0 4 4 4 4 3 5 5 5 5 5 5 5 5 5 5 7 10 1 2 2 3 3 3 3 3 5 5 5 5 7 10 1 1 1 1 2 2 7 3 3 3 3 3 5 5 5 5 7 10 1 1 1 1 2 2 7 3 1 1 1 1 1 2 7 3 7 10 0 0 0 0 0 0 0 0 0 0 0 0 0 0	PF 5 1 4 3 1 0 0 0 2 2 19 .8% .1% .2% PF 2 3 1 1 4 5 1 1 0 0 2 2 3 1 1 0 0 0 2 2 3 1 1 0 0 0 0 2 2 3 1 1 0 0 0 0 0 2 2 3 1 1 0 0 0 0 0 2 2 3 1 1 0 0 0 0 0 0 0 2 2 3 1 1 0 0 0 0 0 2 2 3 1 1 0 0 0 0 2 2 3 1 1 0 0 0 0 2 2 3 1 1 0 0 0 0 2 2 3 1 1 0 0 0 0 2 2 3 1 1 0 0 0 2 2 3 1 1 0 0 0 2 2 3 1 1 0 0 0 2 2 3 1 1 1 0 0 0 2 2 3 1 1 1 0 0 5 5 5 1 1 1 0 0 0 2 2 3 1 1 1 0 0 5 5 1 1 0 0 0 2 2 3 1 1 1 0 0 5 5 2 3 2 2 3 1 1 2 2 2 2 2 2 2 2 2 2 2 2 2	9 5 20 22 9 0 0 0 0 0 0 0 0 0 0 2 12 2 9 2 2 7 9 2 2 7 9 2 2 6 2 2 3 0 0 9 1 1 0 0 0 0 0 0 0 0 0 0 0 0 0 0 0	3 3 3 8 0 1 1 2 0 0 0 0 0 0 1 1 1 1 1 1 1 1 1 1 1 1 1 1 1 1 1 1 1 1 1 1 1 1 1 1 1 1 1 1 1 1 1 1 1 1 1 1 1 1 1 1 1 1 1 1 1 1 1 1 1 1 1 1 1 1 1 1 1 1 1 1 1 1 1 1 1 1 1 1 1 1 1 1 1 1 1 1 1 <	B C 2 3 3 0 2 3 3 0 1 1 5 0 1 1 1 1 2 0 1 1 2 0 0 0 1 1 1 1 2 0 0 0 0 0 0 0 0 0 0 0 0 0 0 0 0 0 0 0 0 0 0 0 0 0	0 0 0 0	Image: 1 Mill	4 39 6 6 2 7 5 2 3 0 0 ball s md 5 9 3 3 8 7 1 3 9 8 0 0 ball 5 9 3 3 8 7 1 3 9 6 0 0 ball 5 0 0 0 0 6 2 7 5 2 3 0 0 0 0 0 0 0 0 0 0 0 0 0 0 0 0 0 0
GGGFT	J vs Saint Louis 21-16 6:30 PM at MG 21-16 6:30 PM at MG Player EMERY, Nick ROSE, L.J. MIKA, Eric DAVIS, Kyle HAWS, TJ FRAMPTON, Zach BRYANT, Elijah LEIFSON, Colby DASTRUP, Payton CHILDS, Yoeli GUINN, Davin OASTRUP, Payton CHILDS, Yoeli GUINN, Davin SHAW, Braiden AYTES, Jamal Team Totals % 1st Half: 13-28 46.4% % 1st Half: 13-28 45.4% % 1st Half: 13-28 45.4% % 1st Half: 13-28 45.4% % 1st Half: 13-28 45.4% MOORE, Zeke HINES, Aaron GILLMANN, Austin Team Totals % 1st Half: 13-39 33.3% % 1st Half: 13-39 33.3% % 1st Half: 13-39 33.3% % 1st Half: 13-39 33.3%	2nd 2nd 2nd 2nd 2nd 2nd 2nd 2nd 2nd	Total FG-FGA 3-9 1-5 7-10 0-1 1-5 7-10 0-1 0-2 2-3 1-3 4-4 0-1 1-2 3-65 half: 20- half: 1- 1-23 3-12 1-2 3-65 1-23 3-12 1-2 3-6 1-2 1-2 1-2 1-2 1-2 1-2 1-2 1-2 1-2 1-2	3-Ptr FG-FGAJ 1-3 0-1 0-0 0-2-5 0-0 0-2 0-1 0-0 0-10 0-10 0-10 0-10 0-11 0-0 0-11 0-15 20.0112 3-754.11 52.00.01 12 3-Ptr FG-FGAJ 0-5 0-0 0-12 0-5 0-00 1-2 0-12 0-30 30-30.37 30-30.37 30-30.37 12 33.00 30-30.37 30-36.7 30-36.7 30-36.7 30-36.7 30-37.7	FT-FTA 2-2 3-4 6-7 0-0 0-0 0-0 0-0 2-2-3 3-1-2 2-3 0-0 2-3 0-0 2-2-3 0-0 2-3 0-0 2-3 3-3 0-0 2-3 3-3 0-0 2-2 2-2 2-2 2-2	Reboi Off De 0 2 1 1 1 0 0 0 0 2 1 0 0 0 0 0 0 0 0 0 0 0 0 0	egas, <u>ef Tott</u> 2 2 3 9 10 12 9 10 12 9 2 3 2 3 1 1 1 2 3 2 3 1 1 1 2 3 3 3 2 50 0 0 0 4 4 4 4 3 5 5 5 5 5 5 5 5 5 5 7 10 1 2 2 3 3 3 3 3 5 5 5 5 7 10 1 1 1 1 2 2 7 3 3 3 3 3 5 5 5 5 7 10 1 1 1 1 2 2 7 3 1 1 1 1 1 2 7 3 7 10 0 0 0 0 0 0 0 0 0 0 0 0 0 0	PF 5 1 4 3 1 0 0 0 2 2 19 .8% .1% .2% PF 2 3 1 1 4 5 1 1 0 0 2 2 3 1 1 0 0 0 2 2 3 1 1 0 0 0 0 2 2 3 1 1 0 0 0 0 0 2 2 3 1 1 0 0 0 0 0 2 2 3 1 1 0 0 0 0 0 0 0 2 2 3 1 1 0 0 0 0 0 2 2 3 1 1 0 0 0 0 2 2 3 1 1 0 0 0 0 2 2 3 1 1 0 0 0 0 2 2 3 1 1 0 0 0 0 2 2 3 1 1 0 0 0 2 2 3 1 1 0 0 0 2 2 3 1 1 0 0 0 2 2 3 1 1 1 0 0 0 2 2 3 1 1 1 0 0 5 5 5 1 1 1 0 0 0 2 2 3 1 1 1 0 0 5 5 1 1 0 0 0 2 2 3 1 1 1 0 0 5 5 2 3 2 2 3 1 1 2 2 2 2 2 2 2 2 2 2 2 2 2	9 5 20 22 9 0 0 0 0 0 0 0 0 0 0 2 12 2 9 2 2 7 9 2 2 7 9 2 2 6 2 2 3 0 0 9 1 1 0 0 0 0 0 0 0 0 0 0 0 0 0 0 0	3 3 3 8 0 1 1 2 0 0 0 0 0 0 1 1 1 1 1 1 1 1 1 1 1 1 1 1 1 1 1 1 1 1 1 1 1 1 1 1 1 1 1 1 1 1 1 1 1 1 1 1 1 1 1 1 1 1 1 1 1 1 1 1 1 1 1 1 1 1 1 1 1 1 1 1 1 1 1 1 1 1 1 1 1 1 1 1 1 1 1 1 1 <	B C 2 3 3 0 2 3 3 0 1 1 5 0 1 1 1 1 2 0 1 1 2 0 0 0 1 1 1 1 2 0 0 0 0 0 0 0 0 0 0 0 0 0 0 0 0 0 0 0 0 0 0 0 0 0	0 0 0 0	Image: 1 Mill	4 39 6 6 2 7 5 2 3 0 0 ball s md 5 9 3 3 8 7 1 3 9 8 0 0 ball 5 9 3 3 8 7 1 3 9 6 0 0 ball 5 0 0 0 0 6 2 7 5 2 3 0 0 0 0 0 0 0 0 0 0 0 0 0 0 0 0 0 0
FGGGGGGGGGGGGGGGGGGGGGGGGGGGGGGGGGGGGG	J vs Saint Louis 21-16 6:30 PM at MG 21-16 6:30 PM at MG Player EMERY, Nick ROSE, L.J. MIKA, Eric DAVIS, Kyle HAWS, TJ FRAMPTON, Zach BRYANT, Elijah LEIFSON, Colby DASTRUP, Payton CHILDS, Yoeli GUINN, Davin DASTRUP, Payton CHILDS, Yoeli GUINN, Davin DASTRUP, Payton CHILDS, Yoeli GUINN, Davin SHAW, Braiden AYTES, Jamal Team Totals % 1st Half: 13-28 46.4% % 1st Half: 13-28 45.4% % 1st Half: 13-28 45.4% % 1st Half: 13-28 45.4% MORE, Zeke HINES, Aaron GILLMANN, Austin Team Totals % 1st Half: 13-39 33.3% % % 1st Half: 13-39 33.3% % 1st Half: 13-39 40.4% % 1	* * * * * * * * * * * * * * * * * * *	Total FG-FGA 3-90 1-5 7-100 0-1 1-5 7-100 0-0 2-3 2-5 1-3 4-4 3-2-5 1-3 4-4 3-3-65 half: 2-0 1-3 3-12 1-23 3-12 1-23 3-12 1-23 3-12 1-23 3-12 1-23 3-12 1-23 3-12 1-23 3-12 1-24 1-25 1-24 1-25 1-24 1-25 1-24 1-25 1-24 1-25 1-24 1-25 1-24 1-25 1-24 1-25 1-24 1-25 1-24 1-25 1-24 1-25 1-24 1-25 1-24 1-25 1-24 1-24 1-25 1-24 1-24 1-25 1-24 1-24 1-24 1-24 1-24 1-25 1-24	3-Ptr FG-FGA 1-3 0-1 0-0 0-2 0-1 0-0 0-1 0-0 0-1 0-0 0-1 0-0 0-1 0-2 0-1 1-2 0-1 0-1 0-2 1-4	FT-FTA 2-2 3-4 6-7 0-0 0-0 0-0 0-0 2-2-3 3-1-2 2-3 0-0 2-3 0-0 2-2-3 0-0 2-3 0-0 2-3 3-3 0-0 2-3 3-3 0-0 2-2 2-2 2-2 2-2	Reboi Off De 0 2 1 1 1 1 0 0 0 0 2 2 0 0 1 0 0 8 4 4 0 0 0 0 0 0 0 0 0 0 0 0 0 0 0	egas, ef Tot 2 2 9 10 2 3 1 1 3 5 65 13 22 33 5 65 55 5 5 65 7 10 1 1 35 65 7 10 1	NV) PF 5 1 4 3 1 0 0 2 0 2 1 9 .2% PF 2 3 1 1 4 5 1 4 5 1 0 0 2 0 2 1 1 4 3 1 0 0 2 1 1 1 0 0 2 1 1 1 1 1 0 0 2 1 1 1 1 0 0 2 1 1 1 1 0 0 2 1 1 1 1 1 0 0 2 1 1 1 1 1 1 1 1 1	9 5 20 22 9 0 0 0 0 0 0 0 0 0 0 0 7 2 12 9 9 2 2 7 9 2 2 2 3 3 0 0 9 2 2 2 9 0 0 0 0 0 0 0 0 0 0 0 0 0	3 3 5 8 0 1 2 0 0 0 0 0 0 0 1 1 1 1 1 1 1 1 1 1 1 1 1 1 1 1 1 1 1 1 1 1 1 1 1 1 1 1 1 1 1 1 1 1 1 1 1 1 1 1 1 1 1 1 1 1 1 1 1 1 1 1 1 1 1 1 1 1 1 1 1 1 1 1 1 1 1 1 1 1 1 1 1 1 1 1 1 1 1 <	3 C 3) C 4) C 5) C 6) C 6) C 7) C 7) <td>Control Control Contro Control Control Control Control Control Control Control Control Co</td> <td>Image: line with the system Image: line with the system <t< td=""><td>4 39 6 4 3 6 6 2 7 5 2 3 0 0 ball s 0 0 ball s 0 0 ball s 0 0 ball s 0 0 ball 5 9 3 3 8 7 1 3 9 6 0 0 0 0 0 0 0 0 0 0 0 0 0 0 0 0 0 0</td></t<></td>	Control Contro Control Control Control Control Control Control Control Control Co	Image: line with the system Image: line with the system <t< td=""><td>4 39 6 4 3 6 6 2 7 5 2 3 0 0 ball s 0 0 ball s 0 0 ball s 0 0 ball s 0 0 ball 5 9 3 3 8 7 1 3 9 6 0 0 0 0 0 0 0 0 0 0 0 0 0 0 0 0 0 0</td></t<>	4 39 6 4 3 6 6 2 7 5 2 3 0 0 ball s 0 0 ball s 0 0 ball s 0 0 ball s 0 0 ball 5 9 3 3 8 7 1 3 9 6 0 0 0 0 0 0 0 0 0 0 0 0 0 0 0 0 0 0
	J vs Saint Louis 21-16 6:30 PM at MG 21-16 6:30 PM at MG U 92 • 4-0 Player EMERY, Nick ROSE, L.J. MIKA, Eric DAVIS, Kyle HAWS, TJ FRAMPTON, Zach BRYANT, Elijah LEIFSON, Colby DASTRUP, Payton CHILDS, Yoeli GUINN, Davin SHAW, Braiden AYTES, Jamal Totals % 1st Half: 13-28 46.4% % 1st Half: 12-8 25.0% % 1st Half: 12-8 25.0% % 1st Half: 12-8 25.0% % 1st Half: 12-8 80.0% nt Louis 62 • 2-2 Player ROBY, Davell BISHOP, Jermaine CRAWFORD, Mike WELMER, Elliott AGBEKO, Reggie NEUFELD, Matt JOHNSON, Jalen PSIMITIS, Markos MOORE, Zeke HINES, Aaron GILLMANN, Austin Team Totals % 1st Half: 13-39 33.3% % 1st Half: 13-39 33.3% % 1st Half: 13-39 33.3%	2 And 2 And 3 And 2	Total FG-FGA 3-9 1-5 7-10 0-1 0-2 0-1 0-2 2-3 1-3 4-4 0-1 33-65 1-3 4-4 0-1 33-65 1-5 1-3 4-4 0-1 1-3 3-12 1-9 3-62 1-5 1-9 3-62 1-9 3-62 1-9 3-62 1-9 3-62 1-9 3-7 10-9 3-62 1-9 1-9 3-62 1-9 3-62 1-9 1-9 3-62 1-9 1-9 3-62 1-9 1-9 3-62 1-9 1-9 3-62 1-9 1-9 1-9 1-9 1-9 1-9 1-9 1-9	3-Ptr FG-FGAJ 1-3 0-1 0-0 0-2 0-1 0-0 0-2 0-1 0-0 0-2 3-13 3-5 25 20.0 3-13 3-7 3-13 3-7 3-7 3-13 3-7 3-13 3-7 3-9.17 3-9.17 3-9.17 3-9.17 3-9.17 3-9.17 3-13 3-9.12 9.12 0-1 4-9 0-1 4-9 0-1 1-4 0-0 7-24 30 30 30 3-7.24 30 30 30 30	FT-FTA 2-2 3-4 6-7 0-0 0-0 0-0 0-0 2-2-3 3-1-2 2-3 0-0 2-3 0-0 2-2-3 0-0 2-3 0-0 2-3 3-3 0-0 2-3 3-3 0-0 2-2 2-2 2-2 2-2	Reboi Off De 0 2 1 1 1 0 0 0 0 0 0 0 0 0 0 0 0 0	egas, unds 2 2 9 10 2 2 9 10 2 2 3 3 1 1 2 2 3 3 1 1 1 3 2 50 1 3 2 50 1 3 3 3 3 5 6 5 1 1 3 5 5 7 1 1 2 7 1 1 1 1 1 1 1 1 1 1 1 1 1 1 1 1 1 1 1 1 1 1 1	PF 5 1 4 3 1 0 0 0 2 0 0 0 2 1 9 8.% .2% 9 FF 2 2 3 1 1 4 4 5 1 0 0 0 2 2 1 9 8.% .2% 5 1 1 4 9 1 9 8.% 5 1 1 9 1 1 9 1 1 9 1 9 1 1 9 1 1 9 1 1 9 1 1 9 1 1 9 1 1 9 1 9 1 1 9 1 1 9 1 9 1 9 1 9 1 1 9 1 1 9 1 1 9 1 1 9 1 1 9 1 9 1 9 1 9 1 9 1 9 1 1 1 1 1 9 1 1 9 1 1 9 1 1 9 1 1 1 9 1	9 5 20 22 9 0 0 0 0 0 0 0 0 6 7 2 12 9 9 2 2 7 9 2 2 7 9 2 2 2 3 3 0 0 0 0 0 0 0 0 0 0 0 0 0 0 0	3 3 3 3 3 3 3 3 3 3 3 3 3 3 3 3 3 3 3	3 C 3) C 4) C 5) C 4) C 5) C 4) C 5) C 6) C 6) C 6) C 6) C 7) C 6) C 7) C C	Std S	Image: bold state	4 39 6 4 3 6 6 2 7 5 2 3 0 0 ball s 0 0 ball s 0 0 ball s 0 0 ball s 0 0 ball 5 9 3 3 8 7 1 3 9 6 0 0 0 0 0 0 0 0 0 0 0 0 0 0 0 0 0 0
GGGGGGGGGGGGGGGGGGGGGGGGGGGGGGGGGGGGGG	J vs Saint Louis 21-16 6:30 PM at MG 21-16 6:30 PM at MG U 92 • 4-0 Player EMERY, Nick ROSE, L.J. MIKA, Eric DAVIS, Kyle HAWS, TJ FRAMPTON, Zach BRYANT, Elijah LEIFSON, Colby DASTRUP, Payton CHILDS, Yoeli GUINN, Davin SHAW, Braiden AYTES, Jamal Totals % 1st Haif: 13-28 46.4% % 1st Haif: 12-8 25.0% % 1st Haif: 12-8 25.0% % 1st Haif: 12-8 25.0% % 1st Haif: 12-8 25.0% % 1st Haif: 12-8 80.0% nt Louis 62 • 2-2 Player ROBY, Davell BISHOP, Jermaine CRAWFORD, Mike WELMER, Elliott AGBEKO, Reggie NEUFELD, Matt JOHNSON, Jalen PSIMITIS, Markos MOORE, Zeke HINES, Aaron GILLMANN, Austin Team Totals % 1st Haif: 13-39 33.3% % 1st Haif: 13-39 33.3% % 1st Haif: 13-39 33.3%	And Control of the second seco	Total FG-FGA 3-90 1-5 7-100 0-1 1-5 7-100 0-0 2-3 2-5 1-3 4-4 3-2-5 1-3 4-4 3-3-65 half: 2-0 1-3 3-12 1-23 3-12 1-23 3-12 1-23 3-12 1-23 3-12 1-23 3-12 1-23 3-12 1-23 3-12 1-24 1-25 1-24 1-25 1-24 1-25 1-24 1-25 1-24 1-25 1-24 1-25 1-24 1-25 1-24 1-25 1-24 1-25 1-24 1-25 1-24 1-25 1-24 1-25 1-24 1-25 1-24 1-24 1-25 1-24 1-24 1-25 1-24 1-24 1-24 1-24 1-24 1-25 1-24	3-Ptr FG-FGAJ 1-3 0-1 0-0 0-2 0-1 0-0 0-2 0-1 0-0 0-2 3-13 3-5 25 20.0 3-13 3-7 3-13 3-7 3-7 3-13 3-7 3-13 3-7 3-9.17 3-9.17 3-9.17 3-9.17 3-9.17 3-9.17 3-13 3-9.12 9.12 0-1 4-9 0-1 4-9 0-1 1-4 0-0 7-24 30 30 30 3-7.24 30 30 30 30	FT-FTA 2-2 3-4 6-7 0-0 0-0 0-0 0-0 2-2-3 3-1-2 2-3 0-0 2-3 0-0 2-2-3 0-0 2-3 0-0 2-3 3-3 0-0 2-3 3-3 0-0 2-2 2-2 2-2 2-2	Reboi Off De 0 2 1 1 1 0 0 0 0 0 0 0 0 0 0 0 0 0	egas, unds 2 2 9 10 2 2 9 10 2 2 3 3 1 1 2 2 3 3 1 1 1 3 2 50 1 3 2 50 1 3 3 3 3 5 6 5 1 1 3 5 5 7 1 1 2 7 1 1 1 1 1 1 1 1 1 1 1 1 1 1 1 1 1 1 1 1 1 1 1	PF 5 1 4 3 1 0 0 0 2 1 9 0 2 2 0 0 2 2 1 1 0 0 2 2 9 7 1 1 1 0 0 2 2 9 7 1 9 8 8% 8.8% 8.2% 1 1 0 0 2 2 9 1 9 1 1 1 0 0 0 2 2 9 1 1 1 1 0 0 0 2 2 9 1 1 1 1 0 0 0 2 2 9 1 1 1 1 0 0 0 2 2 9 1 1 1 1 0 0 0 2 2 9 1 1 1 1 0 0 0 2 2 9 1 1 1 1 0 0 0 2 2 9 1 1 1 1 0 0 0 2 2 9 1 1 1 1 1 0 0 0 2 2 9 1 1 1 1 1 1 1 1 1 1 1 1 1 1 1 1 1	9 5 20 22 9 9 0 0 0 0 0 6 7 2 12 9 9 2 2 7 9 9 2 2 6 2 3 3 0 9 9 1 0 0 6 6 7 7 12 12 9 9 2 2 5 0 0 0 0 0 0 0 0 0 0 0 0 0 0 0 0 0	3 3 3 3 3 3 3 3 3 3 3 3 3 3 3 3 3 3 3	3 C 0 C 0 C 1 1 5 C 0 C 1 1 5 C 0 C	Control	Image: bold state s	4 39 6 4 3 6 6 2 7 5 2 3 0 0 ball s 0 0 ball s 0 0 ball s 0 0 ball s 0 0 ball 5 9 3 3 8 7 1 3 9 6 0 0 0 0 0 0 0 0 0 0 0 0 0 0 0 0 0 0
L - Y I	J vs Saint Louis 21-16 6:30 PM at MG 21-16 6:30 PM at MG U 92 • 4-0 Player EMERY, Nick ROSE, L.J. MIKA, Eric DAVIS, Kyle HAWS, TJ FRAMPTON, Zach BRYANT, Elijah LEIFSON, Colby DASTRUP, Payton CHILDS, Yoeli GUINN, Davin SHAW, Braiden AYTES, Jamal Totals % 1st Half: 13-28 46.4% % 1st Half: 12-8 25.0% % 1st Half: 12-8 25.0% % 1st Half: 12-8 25.0% % 1st Half: 12-8 80.0% nt Louis 62 • 2-2 Player ROBY, Davell BISHOP, Jermaine CRAWFORD, Mike WELMER, Elliott AGBEKO, Reggie NEUFELD, Matt JOHNSON, Jalen PSIMITIS, Markos MOORE, Zeke HINES, Aaron GILLMANN, Austin Team Totals % 1st Half: 13-39 33.3% % 1st Half: 13-39 33.3% % 1st Half: 13-39 33.3%	* * * * * * * * * * * * * * * * * * *	Total FG-FGA 3-9 1-5 7-10 0-1 0-2 0-1 0-2 1-3 4-4 33-65 half: 20-1 half: 20-1 1-3 7-10 0-1 0-2 1-3 4-4 33-65 half: 20-1 1-3 7-10 0-1 3-61 1-23 3-12 3-3 3-24 3-3 3-13 1-23 3-12 3-3 1-23 3-6 1-24 9 6 1-24 9 1-4 0-1 2-4 0-1 2-4 1-3 1-4 0-1 <tr< td=""><td>3-Ptr FG-FGAJ 1-3 0-1 0-0 0-2 0-1 0-0 0-2 0-1 0-0 0-2 3-13 3-5 25 20.0 3-13 3-7 3-13 3-7 3-7 3-13 3-7 3-13 3-7 3-9.17 3-9.17 3-9.17 3-9.17 3-9.17 3-9.17 3-13 3-9.12 9.12 0-1 4-9 0-1 4-9 0-1 1-4 0-0 7-24 30 30 30 3-7.24 30 30 30 30</td><td>FT-FTA 2-2 3-4 6-7 0-0 0-0 0-0 0-0 2-2-3 3-1-2 2-3 0-0 2-3 0-0 2-2-3 0-0 2-3 0-0 2-3 3-3 0-0 2-3 3-3 0-0 2-2 2-2 2-2 2-2</td><td>Reboi Off De 0 2 1 1 1 0 0 0 0 0 0 0 0 0 0 0 0 0</td><td>egas, unds 2 2 9 10 2 2 9 10 2 2 3 3 1 1 2 2 3 3 1 1 1 3 2 50 1 3 2 50 1 3 3 3 3 5 6 5 1 1 3 5 5 7 1 1 2 7 1 1 1 1 1 1 1 1 1 1 1 1 1 1 1 1 1 1 1 1 1 1 1</td><td>PF 5 1 4 3 1 0 0 2 2 19 .8% 2 3 1 1 1 4 5 1 0 0 2 2 19 .8% 2 3 2 11 1 4 5 1 2 3 3 1 1 1 0 0 2 5 5 5 5 5 5 5 5 5 5 5 5 5 5 5 5 5</td><td>9 5 20 22 9 0 0 0 0 0 0 0 0 6 7 2 12 9 9 2 2 7 9 2 2 7 9 2 2 2 3 3 0 0 0 0 0 0 0 0 0 0 0 0 0 0 0</td><td>3 3 3 3 3 3 3 3 3 3 3 3 3 3 3 3 3 3 3</td><td>3 C 3 C 4 C 5 C 0 C 1 C</td><td>a state b c c state c state</td><td>Image: bold state Image: bold state</td><td>4 39 6 4 3 6 6 2 7 5 2 3 0 0 ball s 0 0 ball s 0 0 ball s 0 0 ball s 0 0 ball 5 9 3 3 8 7 1 3 9 6 0 0 0 0 0 0 0 0 0 0 0 0 0 0 0 0 0 0</td></tr<>	3-Ptr FG-FGAJ 1-3 0-1 0-0 0-2 0-1 0-0 0-2 0-1 0-0 0-2 3-13 3-5 25 20.0 3-13 3-7 3-13 3-7 3-7 3-13 3-7 3-13 3-7 3-9.17 3-9.17 3-9.17 3-9.17 3-9.17 3-9.17 3-13 3-9.12 9.12 0-1 4-9 0-1 4-9 0-1 1-4 0-0 7-24 30 30 30 3-7.24 30 30 30 30	FT-FTA 2-2 3-4 6-7 0-0 0-0 0-0 0-0 2-2-3 3-1-2 2-3 0-0 2-3 0-0 2-2-3 0-0 2-3 0-0 2-3 3-3 0-0 2-3 3-3 0-0 2-2 2-2 2-2 2-2	Reboi Off De 0 2 1 1 1 0 0 0 0 0 0 0 0 0 0 0 0 0	egas, unds 2 2 9 10 2 2 9 10 2 2 3 3 1 1 2 2 3 3 1 1 1 3 2 50 1 3 2 50 1 3 3 3 3 5 6 5 1 1 3 5 5 7 1 1 2 7 1 1 1 1 1 1 1 1 1 1 1 1 1 1 1 1 1 1 1 1 1 1 1	PF 5 1 4 3 1 0 0 2 2 19 .8% 2 3 1 1 1 4 5 1 0 0 2 2 19 .8% 2 3 2 11 1 4 5 1 2 3 3 1 1 1 0 0 2 5 5 5 5 5 5 5 5 5 5 5 5 5 5 5 5 5	9 5 20 22 9 0 0 0 0 0 0 0 0 6 7 2 12 9 9 2 2 7 9 2 2 7 9 2 2 2 3 3 0 0 0 0 0 0 0 0 0 0 0 0 0 0 0	3 3 3 3 3 3 3 3 3 3 3 3 3 3 3 3 3 3 3	3 C 3 C 4 C 5 C 0 C 1 C	a state b c c state	Image: bold state	4 39 6 4 3 6 6 2 7 5 2 3 0 0 ball s 0 0 ball s 0 0 ball s 0 0 ball s 0 0 ball 5 9 3 3 8 7 1 3 9 6 0 0 0 0 0 0 0 0 0 0 0 0 0 0 0 0 0 0

Last FG - BYU 2nd-00:41, SLU 2nd-04:09. Largest lead - BYU by 30 2nd-00:41, SLU None. BYU led for 39:46. SLU led for 00:00. Game was tied for 00:14.

Last FG - CCU 2nd-00:14, BYU 2nd-03:31. Largest lead - CCU None, BYU by 24 2nd-04:17. CCU led for 00:00. BYU led for 38:57. Game was tied for 01:03.

Score tied - 0 times. Lead changed - 0 times.

Official Basketball Box Score -- Game Totals -- Final Statistics Valparaiso vs BYU 11/23/16 9:00 PM at MGM Grand Garden Arena (Las Vegas, NV)

	-					•									
Va	lparaiso 92 • 5-1														
			Total	3-Ptr		Rel	bound	ds							
##	Player		FG-FGA	FG-FGA	FT-FTA	Off	Def	Tot	PF	TP	A	то	Blk	Stl	Min
02	WALKER, Tevonn	*	4-9	3-6	2-2	1	4	5	4	13	1	3	0	1	21
11	HAMMINK, Shane	*	8-13	0-2	7-9	0	2	2	2	23	3	3	0	1	37
15	WILLIAMS, Lexus	*	3-7	2-5	4-5	1	2	3	2	12	3	Õ	Ō	0	31
23	ADEKOYA, Jubril	*	5-9	2-4	0-0	Ō	8	8	4	12	1	2	Ő	0	32
25	PETERS, Alec	*	7-19	1-4	11-12	3		12	4	26	1	4	õ	3	39
01	BRADFORD, Micah		0-0	0-0	0-0	Ő	Ő	0	0	0	Ō	0	Ő	0	2
03	JOSEPH, Max		1-6	1-2	3-6	5	3	8	4	6	5	2	2	0	29
14	SOROLLA, Jaume		0-0	0-0	0-0	0	0	0	3	0	0	1	0	0	6
21	SMITS, Derrik		0-1	0-0	0-0	ŏ	ŏ	0	0	0	0	0	0	0	3
21	Team		0.1	0.0	0.0	3	1	4	0	0	0	0	0	0	5
	Totals		28-64	9-23	27-34	13		42	23	92	14	15	2	5	200
									-	52	11	15	~		
3FG	% 1st Half: 15-33 45.5% % 1st Half: 4-11 36.4% % 1st Half: 10-12 83.3%	2nc	d half: 13 d half: 5 d half: 17	12 41.7	7% Gar	ne:	28-64 9-23 27-34	39	.1%						Deadball ebounds 4
BV	U 89 • 4-1														
51			Total	3-Ptr		Rel	bound	ds							
	Disvor				FT-FTA				PF	ТР	•	то	Blk	C+1	Min
##	Player EMERY Niek	*									A 3	2		Stl 3	33
04	EMERY, Nick	*	5-16	4-8	4-5	1	3	4	4	18 2		2	1		
05	ROSE, L.J.	*	0-6	0-2	2-2	0	7				6		0	0	33
12	MIKA, Eric		3-7	0-1	7-8	1	2	3	4	13	1	2	1	0	19
21	DAVIS, Kyle	*	3-5	0-0	3-3	0	3	3	3	9	2	4	1	0	28
30	HAWS, TJ	*	6-10	3-5	0-0	0	2	2	3	15	0	1	0	0	26
03	BRYANT, Elijah		1-4	0-3	5-6	0	1	1	3	7	1	3	0	1	15
15	DASTRUP, Payton		2-4	0-0	0-0	2	1	3	1	4	0	0	0	0	8
23	CHILDS, Yoeli		1-2	0-0	1-2	0	2	2	3	3	1	0	2	0	11
24	GUINN, Davin		4-4	3-3	0-0	1	1	2	1	11	1	0	0	0	13
31	SHAW, Braiden		0-0	0-0	2-2	1	1	2	0	2	0	0	0	1	4
40	AYTES, Jamal		1-2	0-0	3-4	1	0	1	0	5	0	0	0	0	10
	Team					0	3	3							
	Totals		26-60	10-22	27-32	7	26	33	25	89	15	13	5	5	200
3FG FT Offic Tech	i % 1st Half: 15-35 42.9% i % 1st Half: 5-13 38.5% i % 1st Half: 11-13 84.6% ials: Gerry Pollard, Kipp Kis inical fouls: Valparaiso-None ndance:	2nd 2nd singer	d half: 16 , Larry Sp	-9 55.6 -19 84.2 aulding	5% Gar	ne: :	26-60 L0-22 27-32	45	.5%						Deadball ebounds 3
	Who Speak Up Main Event	- Heav	/yweight (Champion	ship Gam	e									
	· · · · · · · · · · · · · · · · · · ·											-			
	re by periods	1st 44		otal			Point		In Paint	0 T/		2nd Chanc	Fa Bro		Bench
	oaraiso	44		92 39			VU	5	34	2	2	13		5	6
BYU		40	43 0	99			BYU		26	1	1	12		4	32
Large	FG - VU 2nd-00:13, BYU 2nd-0 est lead - VU by 8 2nd-05:29, E ed for 13:40. BYU led for 23:50	3YU by	12 1st-11 e was tied	:52. for 02:30.								7 tim d - 5			
BY	icial Basketball Box S J vs Utah State														
	′30/16 7:05 pm at Si U 77 • 5-2	alt L			t Smar				na						
	Playor		Total	3-Ptr	ET-ETA		Dof -		DE	тр	٨	то	BIL	C+1	Min

##	Player		FG-FGA	FG-FGA	FT-FTA	Off	Def	Tot	PF	TP	Α	то	Blk	Stl	Min
04	EMERY, Nick	*	3-15	2-6	2-2	0	6	6	1	10	3	3	0	1	37
05	ROSE, L.J.	*	3-6	2-4	10-11	3	6	9	0	18	6	1	0	1	27
12	MIKA, Eric	*	7-17	0-0	6-8	2	5	7	3	20	1	3	4	3	29
23	CHILDS, Yoeli	*	4-7	0-0	1-2	4	8	12	3	9	1	1	0	1	26
30	HAWS, TJ	*	2-8	0-4	2-2	2	2	4	0	6	1	0	0	1	30
02	FRAMPTON, Zach		0-0	0-0	0-0	0	0	0	0	0	0	0	0	0	0+
10	BEO, Steven		0-0	0-0	0-0	0	0	0	1	0	0	1	0	0	1
13	LEIFSON, Colby		0-1	0-1	0-0	0	0	0	1	0	0	1	0	0	4
24	GUINN, Davin		1-10	0-5	0-0	3	3	6	2	2	0	1	0	2	22
31	SHAW, Braiden		4-4	0-0	2-2	4	1	5	1	10	1	1	0	0	14
40	AYTES, Jamal		1-3	0-0	0-0	2	1	3	2	2	1	0	0	0	10
	Team					3	0	3							
	Totals		25-71	4-20	23-27	23	32	55	14	77	14	12	4	9	200
3FG	5 % 1st Half: 17-44 38.6% 5 % 1st Half: 1-11 9.1% 5 % 1st Half: 2-2 100.0	2nd		-27 29.6	3% Gan	ne: 2 ne: 7	4-20	20	.0%						Deadball ebounds 4

 FG % 1st Half:
 11/44
 35.0%
 210 Hall:
 6-2/2
 25.0%
 Galle:
 25.7%
 35.2%

 3FG % 1st Half:
 1.1
 9.1%
 2nd half:
 3-9
 3.3%
 Game:
 4-20
 20.0%

 FT % 1st Half:
 2-2
 100.0
 2nd half:
 21-25
 84.0%
 Game:
 2-27
 85.2%

Utah State 63 • 3-3

υu	in State 05 • 5-5														
			Total	3-Ptr		Ret	ooun	ds							
##	Player		FG-FGA	FG-FGA	FT-FTA	Off	Def	Tot	PF	TP	Α	то	Blk	Stl	Min
00	RECTOR, Shane	*	5-9	1-3	0-0	0	4	4	3	11	1	3	1	0	28
01	McEWEN, Koby	*	3-8	1-2	3-3	0	3	3	2	10	1	4	0	1	28
10	TAYLOR, Quinn	*	0-2	0-0	0-0	1	5	6	4	0	3	0	0	0	21
14	MOORE, Jalen	*	6-13	2-6	1-4	0	2	2	2	15	1	2	0	0	36
15	JANICEK, Norbert	*	5-8	0-0	2-4	2	0	2	4	12	1	2	0	1	23
03	MERRILL, Sam		2-9	0-2	0-0	0	2	2	3	4	3	1	0	2	25
05	PEARRE, Julion		1-2	1-1	0-0	0	0	0	0	3	0	1	0	0	13
11	DARGENTON, Alexis		2-4	0-2	0-0	0	2	2	3	4	1	0	0	0	12
13	BARNABA, Ngor		2-8	0-3	0-0	2	1	3	2	4	2	1	0	1	14
	Team					3	4	7							
	Totals		26-63	5-19	6-11	8	23	31	23	63	13	14	1	5	200
3FG FT	% 1st Half: 3-8 37.5% % 1st Half: 0-2 0.0%	2nd 2nd	half: 6	-31 38.7 -11 18.2 -9 66.7	% Gan		26-63 5-19 6-11	26	3% 3% 5%						Deadball ebounds 2
	ials: David Hall, Verne Harris,														

Technical fouls: BYU-None. Utah State-None. Attendance: 12187

Score by periods	1st	2nd	Total
BYU	37	40	77
Utah State	31	32	63
ast FG - BYU 2nd-04:28, I argest lead - BYU by 14 2			st-19:0

Largest lead - BYU by 14 2nd-01:07, USU by 5 1st-19:00. BYU led for 36:40. USU led for 02:37. Game was tied for 00:13.

Official Basketball Box Score -- Game Totals -- Final Statistics Utah Valley vs BYU 11/26/16 4:05 p.m. at Provo, Utah, Marriott Center

Utah Valley 114 • 4-1

Uta	ah Valley 114 • 4-1													
		Total	3-Ptr			ooun								
##	Player	FG-FGA	FG-FGA	FT-FTA	Off	Def	Tot	PF	TP	Α	TO	Blk	Stl	Min
11	Toolson,Conner	7-13	4-8	3-4	0	1	1	2	21	1	3	0	3	33
21	Nelson,Zach	1-3	0-2	3-4	0	4	4	4	5	3	2	0	1	30
22	Neilson,Isaac	10-12	2-2	4-5	4	5	9	3	26	1	3	2	1	24
23	Randolph,Brandon	5-14	3-7	8-10	1	8	9	2	21	14	5	0	1	37
25	Ogbe,Kenneth		2-4	0-0	0	1	1	4	6	1	2	Ō	0	14
05	Schenck,Hayden	1-1	0-0	0-0	1	0	1	2	2	0	1	Ő	0	5
10	Poydras, Jordan	6-12	4-7	4-7	1	4	5	0	20	3	2	0	2	29
12		0-0	0-0	0-0	0	0	0	1	20	0	0	0	0	1
	Tahvanainen, Joonas													
13	Young,Ivory	0-0	0-0	0-0	0	0	0	0	0	0	0	0	0	4
24	Stutzman, Jared	3-7	3-7	2-2	1	6	7	2	11	0	4	3	0	19
42	Bastien,Andrew	1-1	0-0	0-0	0	1	1	2	2	0	0	0	0	4
	Team				1	4	5							
	Totals	36-68	18-37	24-32	9	34	43	22	114	23	22	5	8	200
3FG FT	i % 1st Half: 12-22 54.5% 2r % 1st Half: 6-6 100.0 2r	nd half: 18 nd half: 6 nd half: 18	-15 40.0)% Gar	ne: 3 ne: 1 ne: 2	8-37	48	2.9% 3.6% 5.0%						Deadba ebound 4
вт	U 101 • 4-2	Total	3-Ptr		Reb	ooun	ds							
##	Player	FG-FGA	FG-FGA	FT-FTA	Off	Def	Tot	PF	TP	Α	то	Blk	Stl	Min
04	EMERY, Nick	15-28	5-12	2-2	0	3	3	3	37	4	7	0	2	39
04	ROSE, L.J.		0-2	5-6	0	7	7	5	7	6	0	0	2	31
12	MIKA, Eric		0-0	6-9	3	2	5	5	22	2	3	ŏ	1	26
21	DAVIS, Kyle		0-0	3-4	2	4	6	4	11	1	4	1	0	20
			0-0	4-5	0	2	2	3	6	7	0	0	1	29
30	11/4/03/13		0-4	0-0	0	0	0	0		0	0	0	0	29
10	BEO, Steven	0-0							0					
13	LEIFSON, Colby	1-1	1-1	0-0	0	0	0	3	3	0	0	0	0	1
15	DASTRUP, Payton	0-0	0-0	0-0	1	1	2	0	0	0	1	0	0	2
23	CHILDS, Yoeli	4-7	0-0	0-2	1	5	6	2	8	0	0	1	0	19
24	GUINN, Davin	1-5	0-2	1-2	1	1	2	1	3	0	0	0	1	20
31	SHAW, Braiden	2-2	0-0	0-0	1	0	1	0	4	0	0	0	1	3
40	AYTES, Jamal	0-2	0-0	0-0	0	1	1	2	0	1	0	0	0	5
	Team				2	1	3							
	Totals	37-78	6-21	21-30	11	27	38	28	101	21	15	2	8	200
3FG FT Offic Fech	i % 1st Half: 4-12 33.3% 2r	nd half: 11	2-9 22.2 1-14 78.6 D'Neill	2% Gar 5% Gar	ne: 3 ne: 0 ne: 2	6-21	28	7.4% 8.6% 0.0%						Deadba eboun 5
Sco	re by periods 1st	2nd T	otal					In	о		2nd	Fa	ast	
	n Valley 54	60 1	14			Point	ts	Pain		0 0	Chanc			Bench
BYU		49 1	01			UVU BYU		36 58	1	9	10 16		2	35 18
						510		50	2	2	10			10
arge	FG - UVU 2nd-00:48, BYU 2nd-00:3 est lead - UVU by 16 2nd-04:14, BYI led for 34:08. BYU led for 04:47. Ga	J by 5 1st-1	7:13. ed for 01:0	5.				i	Score t Lead ch	ied - lange	1 tim d - 3	e. times		
BYI 12,	icial Basketball Box Sco J vs USC /03/16 5:00 p.m. at Los U 84 • 5-3	Angele	s, Calif.		es Co	ente	er)	ics						
		Total	3-Ptr			ooun								
##	Player		FG-FGA				Tot	PF	TP	A	TO	Blk	Stl	Min
12	MIKA, Eric	10-16	0-0	9-11	4	5	9	3	29	0	3	0	0	28
23	CHILDS, Yoeli	2-4	0-0	1-2	3	4	7	3	5	0	1	2	1	17
04	EMERY, Nick	5-17	3-11	2-2	0	5	5	3	15	2	1	0	2	34
05	ROSE, L.J.		1-3	0-0	1	2	3	2	5	3	5	0	1	26
30	HAWS, TJ		1-4	3-4	0	0	0	3	16	1	4	Ō	4	26
02	FRAMPTON, Zach	0-0	0-0	0-0	0	1	1	1	0	0	0	0	0	6
10	BEO, Steven	0-1	0-0	0-0	0	0	0	0	0	0	0	0	0	5
12	LETESON Colby	0-3	0-3	0-0	1	0	1	2	0	1	0	0	0	4

0-3 0-0 4-5 0-3 0-0 1-1 0-1 0-3 0-0 0-0 0-1 0-0 0-0 0-0 0-0 2-3 2-2 0-2 0-0 13 LEIFSON, Colby 0 0 10 4 2 18 1 0 1 5 5 2 1 2 0 1 3 2 2 0 0 0 0 0 LEIFSON, Colby
 DASTRUP, Payton
 DAVIS, Kyle
 GUINN, Davin
 SHAW, Braiden
 AYTES, Jamal 0 1 4 0 1 4 1 2 1 18 9 7 2 0 2 Team Totals 30-69 5-23 19-26 14 27 41 25 84 9 16 4 8 200
 FG % 1st Half:
 13-36
 36.1%
 2nd half:
 17-33
 51.5%
 Game:
 30-69
 3.5%

 3FG % 1st Half:
 1-11
 9.1%
 2nd half:
 4-12
 33.3%
 Game:
 5-23
 21.7%

 FT % 1st Half:
 5-7
 71.4%
 2nd half:
 14-19
 73.7%
 Game:
 19-26
 73.1%
 Deadball Rebounds 7,1 USC 91 • 8-0

Total 3-Ptr Rebounds Total 3-Ptr Rebounds regregative for a first prime for the form of the formation of t																
$\begin{array}{c c c c c c c c c c c c c c c c c c c $				Total	3-Ptr			ound	is .							
$\begin{array}{c c c c c c c c c c c c c c c c c c c $	##	Player		FG-FGA	FG-FGA	FT-FTA	Off I	Def T	Гot	PF	TP	Α	TO	Blk	Stl	Min
00 Aaron, Shaqquan 9 6-16 4-7 3-4 3 2 5 3 19 2 3 0 1 27 11 McLaughlin, Jordan 9 8-12 1-2 7-9 0 6 1 24 1 0 2 3 0 1 27 13 McLaughlin, Jordan 9 8-12 1-2 7-9 0 6 1 24 1 0 2 3 0 1 27 14 Buggs, Charles 0-1 0-0 0-0 0 2 2 1 0	04	Metu, Chimezie	f	4-9	0-0	4-4	2	4	6		12	0	1	2	4	31
11 McLaughlin, Jordan 9 8-12 1-2 7-9 0 6 6 1 24 4 1 0 2 38 30 Stewart, Elijah 9 6-16 2-7 2-4 3 2 5 3 16 0 2 1 0 2 34 10 Buggs, Charles 0 1 0 1 1	31	Rakocevic, Nick	f	0-0	0-0	0-1	0	1		5	0	0	0	0	0	10
$\begin{array}{c c c c c c c c c c c c c c c c c c c $	00	Aaron, Shaqquan	g	6-16	4-7	3-4	3	2		3	19	2	3	0		27
01 Buggs, Charles 0-1 0-0 0-0 0 2 2 1 0 0 0 0 9 02 Mathews, Jonah 3-6 0-2 2-2 0 0 1 8 3 0	11	McLaughlin, Jordan	g	8-12	1-2	7-9	0	6		1	24	4	1	0	2	38
02 Mathews, Jonah 3-6 0-2 2-2 0 0 0 1 8 3 0 0 2 20 12 Karis, Kurt 0-0 0-0 0-0 0	30	Stewart, Elijah	g	6-16	2-7	2-4	3			3	16	0	2	1	0	34
21 Karis, Kurt 0-0 0-0 0-0 0-0 0	01	Buggs, Charles		0-1	0-0	0-0	0	2	2	1		0	0	0	0	9
22 Melton, De'Anthony Team 3-6 2-3 4-6 3 5 8 3 12 6 3 1 2 30 Totals 30-66 9-21 22-30 12 22 34 22 91 15 10 4 11 200 FG % 1st Half: 15-30 38.5% 2nd half: 15-27 55.6% Game: 30-66 45.5% Barei Solo 1 22 34 22 91 15 10 4 11 200 FG % 1st Half: 15-0 50.0% 2nd half: 18-24 75.0% Game: 30-66 45.5% Bedounds 4.3 Officials: Randy McCall, Tony Padilla, Shawn Lehigh 18-24 75.0% Game: 22-30 73.3% 4.3 Officials: BryU 432 52 84 4.3 10 10 4 11 200 Score by periods Ist 2nd Total 890 70	02	Mathews, Jonah		3-6	0-2	2-2	0	0	0	1		3	0	0	2	20
Team 1	21	Karis, Kurt		0-0	0-0	0-0	0	0	0	0	0	0	0	0	0	1
Totals 30-66 9-21 22-30 12 22 34 22 91 15 10 4 11 200 FG % 1st Half: 15-39 38.5% 2nd half: 15-27 55.6% Game: 30-66 45.5% Deadball 3FG % 1st Half: 5-10 50.0% 2nd half: 15-27 55.6% Game: 30-66 45.5% Deadball 3FG % 1st Half: 5-10 50.0% 2nd half: 18-24 75.0% Game: 9-21 42.9% Rebounds 4.3 Officials: Randy McCall, Tony Padilla, Shawn Lehigh Score by periods Ist 2nd Total Points 10 Off 2nd Fast BYU 32 52 84 BYU BYU BYU 51 10 41 20 52 64	22	Melton, De'Anthony		3-6	2-3	4-6	3	5	8	3	12	6	3	1	2	30
FG % 1st Half: 15-39 38.5% 2nd half: 15-27 55.6% Game: 30-66 45.5% Deadball 3FG % 1st Half: 1-10 50.0% 2nd half: 14-11 36.4% Game: 9-21 42.9% Beadball 7F % 1st Half: 4-6 66.7% 2nd half: 18-24 75.0% Game: 9-21 42.9% Beadball Officials: Randy McCall, Tony Padilla, Shawn Lehigh Attendance: 7952 Score by periods In Off 2nd Fast Strue 232 52 84 BVU 81 12 15 6 14		Team					1	0	1							
3FG % Ist Half: 5-10 50.0% 2nd half: 4-11 36.4% Game: 9-21 42.9% Rebounds 4,3 FT % Ist Half: 4-6 66.7% 2nd half: 18-24 75.0% Game: 2-21 42.9% Rebounds 4,3 Officials: Randy MCCall, Tony Padilla, Shawn Lehigh Attendance: 7952 Score by periods In Off 2nd Fast Score by periods 1st 2nd Total Points Points Points Fast BYU 32 52 84 BYU 81 12 15 6 14		Totals		30-66	9-21	22-30	12	22 3	34	22	91	15	10	4	11	200
Score by periods 1st 2nd Total In Off 2nd Fast Score by periods 1st 2nd Total In Off 2nd Fast BYU 32 52 84 Points Paint T/O Chance Break Bench ByU 48 12 15 6 14	3FG FT	6 % 1st Half: 5-10 50.0% % 1st Half: 4-6 66.7%	2nd 2nd	half: 4- half: 18	11 36.4 -24 75.0	% Gan	ne: 9	9-21	42	.9%						ebounds
BYU 32 52 84 Points Paint T/O Chance Break Bench BYU 48 12 15 6 14	Tech	nnical fouls: BYU-None. USC														
BYU 48 12 15 6 14																
	BYL	I							5							
	USC	:	39	52 9)1											

Last FG - BYU 2nd-00:11, USC 2nd-00:35. Largest lead - BYU by 10 1st-14:01, USC by 16 2nd-16:04. BYU led for 14:09. USC led for 23:34. Game was tied for 02:17.

Score tied - 2 times. Lead changed - 2 times.

Official Basketball Box Score -- Game Totals -- Final Statistics Weber State vs BYU 12/07/16 7:05 pm at Provo, Utah, Marriott Center

Wahan Chata CC + 2 C

w	eber State 66 • 2-6														
			Total	3-Ptr		Reb	ound	ls .							
##	Player		FG-FGA	FG-FGA	FT-FTA	Off	Def T	Tot	PF	TP	A	то	Blk	Stl	Min
05	JOHN, Cody	*	2-7	0-2	2-5	0	4	4	1	6	3	5	1	2	27
22	RICHARDSON, Ryan	*	5-11	3-9	0-0	0	2	2	1	13	2	1	1	3	35
30	SENGLIN, Jeremy	*	5-11	2-7	0-5	ŏ	3	3	2	12	4	2	Ô	0	36
35	HILL, Kyndahl	*	2-5	0-0	0-1	3	2	5	5	4	0	1	0	1	16
	BRAXTON, Zach	*	7-12	0-0	4-10	5		13	5	18	0	0	0	0	27
44		•	1-12	0-0	1-1	2	3	5	4	3	0	1	0	0	20
03	DALLAS, Jordan					0			4			3			
10	HARDING, Jerrick		2-5	0-3	4-4	-	1	1	-	8	1	-	0	0	16
24	CANNON, McKay		0-0	0-0	0-0	0	0	0	0	0	0	0	1	0	8
25	BAKER, Dusty		0-4	0-3	0-0	0	2	2	2	0	1	1	0	0	15
	Team					0	1	1		*2					
	Totals		24-56	5-24	11-26	10	26 3	36	23	66	11	14	3	6	200
3F(F	G % 1st Half: 11-28 39.3% G % 1st Half: 2-13 15.4% T % 1st Half: 2-4 50.0% (U 77 ● 6-3	2nd		-28 46.4 -11 27.3 -22 40.9	3% Gar	ne: !	4-56 5-24 1-26	20	.8%						Deadb ebour 6
			Total	3-Ptr		Rot	ound	lc							
##	Player			FG-FGA	ET-ETA		Def 1		PF	ТР	A	то	Blk	Stl	Min
		*	2-9	1-4	2-2	0	-	2	3	7	6	10	0	2	35
04	EMERY, Nick						2								
05	ROSE, L.J.	*	2-6	0-2	0-0	2	6	8	2	4	2	1	0	1	27
12	MIKA, Eric		8-16	0-0	10-15	5		10	3	26	4	3	1	0	29
23	CHILDS, Yoeli	*	5-8	0-0	0-0	0	8	8	4	10	0	2	1	1	27
30	HAWS, TJ	*	5-10	2-5	3-3	1	1	2	3	15	5	3	0	0	37
02	FRAMPTON, Zach		0-0	0-0	0-0	0	0	0	2	0	0	0	0	0	4
10	BEO, Steven		0-0	0-0	0-0	0	0	0	0	0	0	0	0	0	1
13	LEIFSON, Colby		0-0	0-0	0-0	0	0	0	0	0	0	0	0	0	1
15	DASTRUP, Payton		0-0	0-0	0-0	0	0	0	1	0	0	0	0	0	1
21	DAVIS, Kyle		5-8	0-0	3-3	0	3	3	2	13	0	1	1	1	16
24	GUINN, Davin		0-0	0-0	0-2	0	4	4	1	0	0	0	0	1	16
40	AYTES, Jamal		1-2	0-0	0-0	1	0	1	0	2	2	1	0	0	6
	Team					1	2	3							
	Totals		28-59	3-11	18-25	10	31 4	41	21	77	19	12	3	6	200
3F(F Offi Fec Atte	G % 1st Half: 15-31 48.4% G % 1st Half: 3-7 42.9% T % 1st Half: 4-7 57.1% cials: Bob Staffen, Gregory Ni hnical fouls: Weber State-Nor endance: 12859 points scored by the other tea	2nd 2nd xon, ie. B	i half: 14 Randy He YU-None.)-4 0.0 I-18 77.8 eimerman	0% Gar	ne: 3	8-59 3-11 8-25	27	.3%						Deadb ebour 2
Sci	ore by periods	1st	2nd Te	otal					In	0	ff	2nd	E	ast	
		28		56			Points		Paint	T/			e Br		Bench
BY		37		77			WSU		28 44	1		10 17		8 4	11 15
011							BYU		44	2	0	17		4	15
Larg	t FG - WSU 2nd-02:11, BYU 2nd- Jest lead - WSU by 1 1st-13:50, B U led for 00:17. BYU led for 36:59	BYU b	y 13 2nd-1		4.						ied - hange		es. times		
BY 12	ficial Basketball Box S U vs Illinois /17/16 8:30 pm at Ur					nal S	Stati	sti	cs						
В١	(U 73 • 7-4														

	• • • • •														
			Total	3-Ptr		Rel	ooun	ds							
##	Player		FG-FGA	FG-FGA	FT-FTA	Off	Def	Tot	PF	TP	Α	то	Blk	Stl	Min
12	MIKA, Eric	f	9-12	0-0	7-8	3	5	8	4	25	1	3	0	0	31
23	CHILDS, Yoeli	f	3-5	0-0	2-2	3	6	9	4	8	1	1	3	2	31
04	EMERY, Nick	g	5-15	3-8	3-5	0	4	4	2	16	4	2	1	4	36
05	ROSE, L.J.	g	3-7	1-4	0-0	0	1	1	1	7	9	1	0	1	27
30	HAWS, TJ	g	4-12	1-7	1-1	0	6	6	1	10	5	3	0	3	33
10	BEO, Steven		0-3	0-1	0-0	1	1	2	0	0	1	0	0	0	8
13	LEIFSON, Colby		2-2	2-2	0-0	1	1	2	0	6	1	1	0	0	11
21	DAVIS, Kyle		0-2	0-0	0-0	0	0	0	0	0	0	0	0	0	3 5
24	GUINN, Davin		0-1	0-0	0-0	0	0	0	1	0	0	0	0	0	
31	SHAW, Braiden		0-1	0-0	0-0	1	1	2	2	0	0	0	0	1	8
40	AYTES, Jamal		0-1	0-0	1-2	0	0	0	1	1	0	1	0	0	7
	Team					1	1	2							
	Totals		26-61	7-22	14-18	10	26	36	16	73	22	12	4	11	200
3FC	6 % 1st Half: 3-11	27.3% 2n		-31 41.9 -11 36.4 5-8 75.0	% Gar	ne: 2 ne: ne: 1	7-22	31	.6% .8%						Deadball ebounds 0,1

 3FG %
 1st Half:
 3-11
 27.3%
 2nd half:
 4-11
 36.4%
 Game:
 7-22
 31.8%

 FT %
 1st Half:
 8-10
 80.0%
 2nd half:
 6-8
 75.0%
 Game:
 14-18
 77.8%

Illinois 75 • 9-3

	nois 75 • 9-5														
			Total	3-Ptr		Rel	ooun	ıds							
#	Player		FG-FGA	FG-FGA	FT-FTA	Off	Def	Tot	PF	TP	Α	то	Blk	Stl	Min
12	Black, Leron	f	2-3	0-0	0-0	1	3	4	4	4	2	0	0	1	16
33	Thorne Jr., Mike	с	3-4	0-0	0-2	1	3	4	4	6	1	1	0	0	18
13	Abrams, Tracy	g	6-15	3-7	0-0	0	4	4	2	15	4	3	1	1	28
21	Hill, Malcolm	g	3-12	1-5	3-5	2	3	5	2	10	4	2	0	3	37
5	Coleman-Lands, Jalen	g	4-13	4-10	0-0	1	4	5	2	12	0	3	0	0	33
D	Williams, D.J.		1-1	0-0	0-0	0	0	0	0	2	0	0	1	0	5
1	Tate, Jaylon		1-1	0-0	0-0	0	0	0	0	2	5	1	0	1	20
2	Nichols, Kipper		0-0	0-0	0-0	0	0	0	1	0	0	0	0	0	1
22	Morgan, Maverick		7-10	0-0	0-2	2	8	10	1	14	0	1	1	1	23
43	Finke, Michael		3-5	2-4	2-2	1	4	5	3	10	2	1	0	0	19
	Team					2	0	2							
	Totals		30-64	10-26	5-11	10	29	39	19	75	18	12	3	7	200
3FG	6 % 1st Half: 5-15 33.3%	2nc		-30 40.0 -11 45.5 -5 60.0	5% Gan		80-64 .0-26 5-11	5 38	.9% .5% .5%						Deadba ebouni 3

Officials: Terry Wymer, Chris Ratsetter, Pat Evans Technical fouls: BYU-None. Illinois-None.

Technical f	fouls:	BYU-None.	Illinois-Nor
Attendance	e:		

ore by periods	1st	2nd	Total		In	Off	2nd	Fast	
U	37	36	73	Points	Paint	T/O	Chance	Break	Bench
linois	43	32	75	BYU ILL	32 32	14 17	13	14 4	28
Last FG - BYU 2nd-00:06, IL Largest lead - BYU by 1 1st-			1-05:41.				- 1 time. aed - 2 ti		

Largest lead - BYU by 1 1st-17:25, ILL by 16 1st-05:41. BYU led for 00:16. ILL led for 38:18. Game was tied for 01:26.

2016-17 BOX SCORES

Score tied - 4 times. Lead changed - 6 times.

Official Basketball Box Score -- Game Totals -- Final Statistics Colorado vs BYU 12/10/16 8:05 p.m. at Provo, Utah, Marriott Center

Colorado 71 • 7-3

CU	101 400 71 • 7-3														
			Total	3-Ptr			boun								
##	Player			FG-FGA	FT-FTA	Off	Def		PF	TP	Α		Blk	Stl	Min
01	Gordon, Wesley	*	1-3	0-0	1-2	3	2	5	2	3	4	3	3	0	26
11	Johnson, Xavier	*	5-13	2-6	5-5	1	4	5	4	17	0	1	0	1	34
21	White, Derrick	*	7-12	3-6	4-4	0	2	2	4	21	1	2	1	0	29
24	King, George	*	5-13	0-4	4-4	2	10	12	2	14	2	1	0	0	30
44	Fortune, Josh	*	0-8	0-6	0-0	0	3	3	4	0	1	2	0	0	22
00	Akyazili, Thomas		1-4	1-2	0-0	1	1	2	2	3	4	0	0	2	16
05	Brown, Deleon		0-0	0-0	0-0	0	0	0	1	0	1	0	0	1	5
14	Miller, Tory		2-2	0-0	2-4	0	0	0	3	6	0	0	0	0	9
23	Peters, Bryce		1-4	0-3	0-1	0	2	2	3	2	1	2	0	1	21
25	Siewert, Lucas		2-3	1-2	0-0	0	0	0	0	5	0	0	0	0	8
	Team					0	0	0							
	Totals		24-62	7-29	16-20	7	24	31	25	71	14	11	4	5	200
3FG FT	i % 1st Half: 15-33 45.5% i % 1st Half: 4-16 25.0% i % 1st Half: 4-5 80.0% U 79 • 7-3	2nd	d half: 3 d half: 12	-15 80.0	% Gan	ne: 2 ne: 1 ne: 1	7-29 16-20	24 80	.1%						Deadball ebound: 2
			Total	3-Ptr			boun								
##	Player			FG-FGA			Def			TP			Blk		Min
04	EMERY, Nick	*	8-15	3-8	3-4	0	4	4	3	22	2	2	0	3	32
05	ROSE, L.J.	*	2-8	1-4	0-0	1	0	1	3	5	3	1	0	1	24
12	MIKA, Eric	*	3-11	0-0	11-13	3	4	7	3	17	6	5	3	0	30
23	CHILDS, Yoeli	*	5-7	0-0	1-5	2		12	3	11	0	1	1	0	34
30	HAWS, TJ	*	5-9	4-5	2-3	0	5	5	3	16	4	4	0	2	36
02	FRAMPTON, Zach		0-0	0-0	0-0	0	0	0	0	0	0	0	0	0	0+
10	BEO, Steven		1-3	1-1	0-2	1	3	4	2	3	2	0	0	2	21
13	LEIFSON, Colby		0-0	0-0	0-0	0	0	0	0	0	0	1	0	0	3
21	DAVIS, Kyle		2-4	0-0	0-0	1	2	3	2	4	0	1	0	0	11
24			0-1	0-1	1-2	1	0	1	0	1	0	0	0	0	5
31	SHAW, Braiden		0-0	0-0	0-0	0	0	0	1	0	0	0	0	0	1
40	AYTES, Jamal		0-0	0-0	0-0	0	1	1	1	0	0	1	0	0	3
	Team					4	4	8							
	Totals		26-58	9-19	18-29	13	33	46	21	/9	17	16	4	8	200
3FG FT Offic Tech	i % 1st Half: 16-33 48.5% i % 1st Half: 5-10 50.0% i % 1st Half: 3-4 75.0% itals: Dick Cartmell, Mike Scyr Inical fouls: Colorado-None. En dance: 13664	2nd 2nd oher	d half: 15 s, Kevin B	-9 44.4 -25 60.0	% Gan	ne: 2 ne: 1 ne: 1	9-19	47	.4%						Deadball ebounds 6
6.4	ve hu neviede		2.4	-tel						~		2	~		
		1st 38		otal 71			Poin	ts	In Paint	0 T/		2nd hanc	Fa e Br	ast eak	Bench
		38 40		79			COL	0	24	í	9	9	÷	4	16
BYU	· · · · · · · · · · · · · · · · · · ·	+U	22 1	19			BYU		28	1	D	14		0	8

Last FG - COLO 2nd-00:44, BYU 2nd-04:16. Largest lead - COLO by 3 2nd-09:43, BYU by 10 2nd-15:49. COLO led for 02:29. BYU led for 35:29. Game was tied for 02:02.

Official Basketball Box Score -- Game Totals -- Final Statistics Idaho State vs BYU 12/20/16 7:05 pm at Provo, Utah, Marriott Center

Idaho State 58 e 3-10

Ida	ho State 58 • 3-10														
			Total	3-Ptr		Reb	oun	ds							
##	Player		FG-FGA	FG-FGA	FT-FTA	Off	Def	Tot	PF	TP	Α	то	Blk	Stl	Min
01	LUZCANDO, Geno	*	4-5	2-2	1-2	1	6	7	3	11	1	3	0	2	31
03	TELFAIR, Ethan	*	3-16	3-8	4-4	0	6	6	3	13	7	5	0	3	36
05	JONES, Robert	*	1-7	1-4	0-0	0	1	1	2	3	2	0	0	2	20
13	TOPALOVIC, Novak	*	4-9	0-0	1-2	1	2	3	3	9	1	0	1	0	28
15	BOYD, Brandon	*	3-8	2-5	0-0	1	3	4	1	8	3	2	0	3	29
00	GARRITY, Hayes		1-3	1-3	0-0	0	2	2	0	3	1	3	0	0	17
11	NAKKEN, Erik		1-7	1-7	0-0	0	2	2	1	3	0	1	0	1	15
22	WILKINSON, Clark		2-2	0-0	0-0	0	0	0	0	4	0	0	0	0	7
24	LENNOX, Stephen		1-1	0-0	0-0	0	0	0	2	2	0	2	0	1	9
32	MOCSAN, Balint		0-3	0-3	0-0	0	0	0	0	0	0	1	0	0	4
33	LIGGINS, Keshawn		1-1	0-0	0-0	1	0	1	0	2	0	0	0	0	4
	Team					1	1	2							
	Totals		21-62	10-32	6-8	5	23	28	15	58	15	17	1	12	200
3FG	% 1st Half: 6-13 46.2%	2nc	half: 4	-34 32.4 -19 21.1 -2 50.0	% Gan	ne: 2 ne: 1 ne:		2 31							Deadball ebounds 1

BYU 84 • 8-4

BT	084 • 8-4														
			Total	3-Ptr		Rel	ooun	ds							
##	Player		FG-FGA	FG-FGA	FT-FTA	Off	Def	Tot	PF	TP	Α	то	Blk	Stl	Min
04	EMERY, Nick	*	4-7	1-3	0-0	0	2	2	1	9	3	3	1	3	32
05	ROSE, L.J.	*	3-5	3-5	0-0	0	6	6	1	9	4	4	0	2	29
12	MIKA, Eric	*	8-13	0-0	3-5	5	7	12	2	19	2	4	3	1	26
23	CHILDS, Yoeli	*	4-6	0-0	5-6	2	12	14	3	13	3	3	3	1	26
30	HAWS, TJ	*	5-9	3-7	4-5	0	2	2	1	17	6	1	0	3	31
10	BEO, Steven		2-5	1-2	1-2	0	1	1	1	6	1	0	0	1	17
13	LEIFSON, Colby		1-4	1-4	0-0	0	0	0	0	3	0	1	0	2	8
15	DASTRUP, Payton		0-0	0-0	0-0	0	3	3	1	0	1	0	0	0	3
24	GUINN, Davin		0-1	0-1	0-0	0	1	1	2	0	0	1	0	0	9
31	SHAW, Braiden		2-4	0-0	0-0	0	1	1	0	4	1	1	0	0	13
40	AYTES, Jamal		1-4	0-0	2-2	0	0	0	1	4	0	0	0	0	6
	Team					2	2	4							
	Totals		30-58	9-22	15-20	9	37	46	13	84	21	18	7	13	200
3FG FT Offic Tech	% 1st Half: 13-32 40.6% % 1st Half: 5-15 33.3% % 1st Half: 8-9 88.9% ials: Tom O'Neill, Hal Lusk, nical fouls: Idaho State-No ndance: 13553	2nd 2nd 7ravis	l half: 7- Schatzm	-7 57.1 -11 63.6	% Gan	ne: 3 ne: 1 ne: 1	9-22	40	.7% .9% .0%						Deadball ebounds 1
	re by periods			otal			Poin	te	In Paint	0 T/		2nd Chance		ist Pak	Bench
	10 State	31 39		58 34			ISU		14	ģ		5		4	14
BYU		29	43 6	54			BYU		34	1	6	11		5	17

ſ

Idaho State	31	27	58	Points ISU	Paint 14	T/O	Chance	Brea
BYU	39	45	84	BYU	34	16	11	6
Last FG - ISU 2nd-01:06, BYU 2n Largest lead - ISU None, BYU by ISU led for 00:00. BYU led for 38	28 2nd-	02:00.	s tied for 01:16.				- 0 times ged - 0 ti	

Official Basketball Box Score -- Game Totals -- Final Statistics CSU Bakersfield vs BYU 12/22/16 7:05 pm at Provo, Utah, Marriott Center

CSU Bakersfield 71 • 8-5

CS	U Bakersfield 71 • 8	3-5													
			Total	3-Ptr		Rel	boun	ds							
##	Player		FG-FGA	FG-FGA	FT-FTA	Off	Def	Tot	PF	ΤP	A	то	Blk	Stl	Min
00	Smith, Matt	*	3-6	0-0	0-0	4	1	5	3	6	1	1	1	1	25
01	Wrapp, Brent	*	2-3	1-1	0-0	0	1	1	2	5	1	2	0	0	19
04	Suber, James	*	2-6	0-0	1-4	5	3	8	3	5	0	0	0	0	17
05	Basile, Dedrick	*	5-15	0-2	0-0	1	3	4	3	10	1	0	1	2	25
11	Airington, Jaylin	*	4-13	1-4	4-5	1	6	7	1	13	3	1	0	2	28
03	Moore, Taze		0-0	0-0	0-0	0	0	0	2	0	2	0	0	0	8
13	Briggs, Shon		0-1	0-0	0-4	1	2	3	2	0	0	1	0	0	9
15	Ndoye, Fallou		3-9	0-0	0-0	1	4	5	5	6	0	1	0	1	25
22	Aly, Moataz		0-0	0-0	0-0	0	0	0	1	0	0	0	0	0	2
23	Durham, Damiyne		9-22	4-13	0-0	0	0	0	0	22	1	3	0	4	24
51	Pride, Justin		2-4	0-0	0-0	0	0	0	3	4	3	1	0	1	18
	Team					5	0	5							
	Totals		30-79	6-20	5-13	18	20	38	25	71	12	10	2	11	200
FG	% 1st Half: 10-37 27.0	% 2nd	i balf: 20	-42 47.6	% Gan	ne: 3	20-70	38	.0%					r	Deadball
	% 1st Half: 2-9 22.2			-11 36.4		ne:			.0%						ebounds
FT	% 1st Half: 5-12 41.7	% 2nd	i half: 0	-1 0.0	% Gan	ne:	5-13	38	.5%						3
BY	U 81 • 9-4														
			Total	3-Ptr			boun								
##	Player			FG-FGA			Def			TP	A		Blk		Min
04	EMERY, Nick	*	7-12	5-7	4-4	0	5	5	3	23	1	2	1	1	36
05	ROSE, L.J.	*	1-3	1-3	0-0	2	4	6	1	3	8	7	0	1	25
12	MIKA, Eric	*	4-11	0-0	5-10	3	7	10	4	13	1	4	1	0	23
23	CHILDS, Yoeli	*	6-8	0-0	7-13	1		12	1	19	1	3	4	0	34
30	HAWS, TJ	*	4-8	2-5	4-4	0	3	3	1	14	5	3	0	0	37
10	BEO, Steven		3-4	0-1	1-2	1	2	3	0	7	1	0	0	2	17
13	LEIFSON, Colby		0-1	0-1	0-0	0	0	0	1	0	0	1	0	0	5
24	GUINN, Davin		0-0	0-0	0-0	0	0	0	2	0	0	0	0	0	2
31	SHAW, Braiden		0-0	0-0	0-0	1	1	2	1	0	0	1	0	1	8
40	AYTES, Jamal		1-2	0-0	0-0	0	2	2	2	2	0	0	1	0	13
	Team					1	1	2						_	
	Totals		26-49	8-17	21-33	9	36	45	16	81	17	21	7	5	200
FG	% 1st Half: 17-29 58.6	% 2nd	half: 9-	-20 45.0)% Gan	ne: 2	26-49	53	.1%					1	Deadball
	% 1st Half: 6-13 46.2			-4 50.0		ne:								R	ebounds
FT	% 1st Half: 7-8 87.5	% 2nd	d half: 14	-25 56.0)% Gan	ne: 2	21-33	63	.6%						6
Offic	ials: Randy McCall, Glen M	lavherr	Brent W	/atts											
	inical fouls: CSU Bakersfie														
Atte	ndance: 15073														
		1											_		
	re by periods	1st 27		otal			Point	he	In Paint	0 T/		2nd banc	Fa e Bri	ast eak	Bench
	Bakersfield	47		7 <u>1</u> 31			CSU		34	í	7	10	1	2	32
BYU		4/	34 č	51			BYU		28	ç	•	8	1	.3	9
Last	FG - CSUB 2nd-00:11, BYU 2	nd-03·5	8.						S	ore t	ied -	0 tim	es.		
Large	est lead - CSUB None, BYU by	23 1st-	00:06.										times		
CSUE	3 led for 00:00. BYU led for 3	9:22. Ga	ime was ti	ed for 00:	38.										

Official Basketball Box Score -- Game Totals -- Final Statistics Santa Clara vs BYU 12/29/16 7:05 pm at Provo, Utah, Marriott Center

Santa Clara 59 • 6-8, 0-1 WCC

	·····		Total	3-Ptr		Reh	ooun	ds							
##	Player				FT-FTA		Def		PF	тр	Δ	то	Blk	Stl	Min
02	FEAGIN, KJ	*	3-12	0-4	2-2	1	2	3	3	8	4	0	0	1	25
12	HAUSER, Matt	*	3-12	1-5	0-0	0	0	0	0	7	4	0	0	0	30
23	BROWNRIDGE, Jared	*	2-8	2-6	2-4	Ő	1	1	2	8	2	4	õ	1	28
43	KRATCH, Nate	*	5-13	2-5	0-0	1	8	9	3	12	0	1	0	1	26
50	NDUMANYA, Emmanue	∍ ∗	1-2	0-0	1-2	4	5	9	3	3	0	0	0	1	23
03	JADERSTEN, Henrik		0-3	0-3	0-0	0	1	1	4	Ő	0	1	0	Ó	9
04	PUGH, Jarvis		1-7	0-3	1-2	1	3	4	3	3	2	1	0	õ	23
10	HEALY, Kai		2-4	2-4	2-2	0	5	5	1	8	1	0	0	Ő	23
13	DOUGLAS, Akil		1-2	0-1	2-2	ŏ	1	1	1	4	0	õ	Ő	ŏ	4
35	LEWIS, Tony		3-6	0-0	0-0	1	0	1	2	6	0	1	0	0	9
55	Team		30	00	00	3	Ő	3	~	Ŭ	0	-	0		,
	Totals		21-69	7-31	10-14				22	59	13	8	0	-1	200
								-		55	15	0	0	1	200
	% 1st Half: 9-32 28.1%		i half: 12			ne: 2									Deadball
	% 1st Half: 6-20 30.0% % 1st Half: 2-4 50.0%			-11 9.1 -10 80.0		ne: 1 ne: 1	7-31		.6%					R	ebounds 3
FI	% 1st Hair: 2-4 50.0%	200	d half: 8	-10 80.0	1% Gan	ne: 1	.0-14	/1	.4%						5
BY	U 89 • 10-4,1-0 WCC														
			Total	3-Ptr		Rot	ooun	de							
##	Player				FT-FTA		Def		PF	тр	^	то	Blk	CHI	Min
04	EMERY, Nick	*	3-7	1-3	0-0	0	4	4	1	7	2	0	1	2	27
04	ROSE, L.J.	*	3-6	0-1	3-3	2	7	9	0	9	4	0	0	1	24
12	MIKA, Eric	*	7-16	0-0	5-6	2	8	9	0	19	0	1	1	0	24
			2-7	0-0	3-4	1	6		2		1	0	1	0	20
23	CHILDS, Yoeli	*	5-6		3-4	0		7	2	7			0	0	20
30	HAWS, TJ	*	4-4	3-3		0	6 1	6	1	17 12	6	5 0	0	0	29
10	BEO, Steven			3-3	1-2	-		1							
13	LEIFSON, Colby		1-1	1-1	0-0	0	0	0	0	3	0	0	0	0	8
15	DASTRUP, Payton		2-5	1-3	0-0	0	1	1	1	5	1	1	1	0	5
24	GUINN, Davin		0-1	0-0	0-0	0	0	0	1	0	1	0	0	0	7
31	SHAW, Braiden		1-2	0-0	0-2	2	4	6	3	2	0	0	0	0	16
40	AYTES, Jamal		4-4	0-0	0-1	1	1	2	2	8	0	1	1	0	10
44	KAUFUSI, Corbin		0-1	0-0	0-0	0	0	0	2	0	0	0	0	0	4
	Team					0	0	0							
	Totals		32-60	9-14	16-24	7	38	45	14	89	18	8	5	3	200
FG	% 1st Half: 16-30 53.3%	2nd	half: 16	-30 53.3	3% Gar	ne: 3	2-60	53	.3%					ſ	Deadball
3FG	% 1st Half: 3-6 50.0%		half: 6	-8 75.0		ne:	9-14	64	.3%					R	ebounds
FT	% 1st Half: 9-12 75.0%	2nc	i half: 7	-12 58.3	3% Gar	ne: 1	.6-24	66	.7%						3
Offic	ials: Dick Cartmell, Steve O	lcon .	Tom O'No	au											
	nical fouls: Santa Clara-Nor														
	ndance: 17415		o EnERI	- Hichi											
	re by periods	1st		otal			Point	~	In Paint	Of T/		2nd	Fa P Bre	ast	Bench
	ta Clara	26		59			SCU	.5	20	7		.nanc 9		3	21
BYU		44	45 8	39			BYU		34	11		11		2	30
Lact	EC COLORI DOUDE DV01 2-1	00.52							~		. h.	0. +1/	~~		
	FG - SCU 2nd-00:05, BYU 2nd- est lead - SCU None, BYU by 35									core ti ead ch					
	led for 00:00. BYU led for 39:1			d for 00:4:	ι.										

Last FG - SCU 2nd-00:05, BYU 2nd-00:53. Largest lead - SCU None, BYU by 35 2nd-03:28. SCU led for 00:00. BYU led for 39:19. Game was tied for 00:41.

THE STAT CREW SYSTEM BYU Combined Team Statistics (as of Dec 29, 2016) All games

	RECO	RD:			0\	/ERA	LL	н	OME		A	WAY	,		NEU	TR/	۹L					
	ALL G	AMES				10-4			8-1			0-0			2	-3		-				
	CONFI	ERENC	E			1-0			1-0			0-0			0	-0						
	NON-0	CONFE	RENC	Έ		9-4			7-1			0-0			2	-3						
					Tota	I	3-Poi	nt	F-Thro	w		Rebou	inds									
##	Player	gp-gs	min	avg	fg-fga	fg%	3fg-fga	3fg%	ft-fta	ft%	off	def	tot	avg	pf	dq	а	to	blk	stl	pts	avg
12	MIKA, Eric	14-14	360	25.7	95-171	.556	0-1	.000	96-126	.762	44	80	124	8.9	39	1	24	39	25	7	286	20.4
04	EMERY, Nick	14-14	447	31.9	76-184	.413	34-92	.370	29-33	.879	2	51	53	3.8	31	1	43	32	5	28	215	15.4
30	HAWS, TJ	14-14	434	31.0	58-136	.426	28-70	.400	36-45	.800	5	41	46	3.3	27	0	50	34	0	20	180	12.9
21	DAVIS, Kyle	10-6	185	18.5	36-61	.590	0-0	.000	16-23	.696	8	32	40	4.0	25	0	9	18	9	5	88	8.8
23	CHILDS, Yoeli	14-8	324	23.1	46-76	.605	0-0	.000	24-45	.533	20	97	117	8.4	32	0	14	22	23	7	116	8.3
05	ROSE, L.J.	14-14		27.9		.338	11-37	.297		.853	14	67	81	5.8	22	1	76	27	1	13	92	6.6
03	BRYANT, Elijah	5-0		15.4		.286	1-16	.063	15-17	.882	2	17	19	3.8	8	0	8	8	1	4	32	6.4
40	AYTES, Jamal	14-0	112			.613	0-0	.000	11-15	.733	9	14	23	1.6	20	0	5	6	3	0	49	3.5
24	GUINN, Davin	14-0		10.6		.282	6-19	.316	9-13	.692	12	14	26	1.9	17	0	3	5	0	6	37	2.6
10	BEO, Steven	11-0	107	9.7		.476	5-10	.500	3-9	.333	3	9	12	1.1	7		9	1	0	5	28	2.5
31	SHAW, Braiden	12-0	88	7.3		.647	0-0	.000	4-8	.500	11	13	24	2.0	12	0	2	4	0	4	26	2.2
15	DASTRUP, Payton	9-0	32			.471	2-5	.400	4-0 0-0	.000	3	13	16	1.8	7	-	3	3	1	0	18	2.0
13	LEIFSON, Colby	12-0	66	5.5		.286	6-20	.400	0-0	.000	3	3	6	0.5	11	0	3	5	0	2	18	1.5
	KAUFUSI, Corbin	12-0	4			.200	0-20	.000	0-0	.000	0	0	0	0.0	2		0	0	0	2	0	0.0
44		7-0	4 24	4.0 3.4		.000	0-0	.000	0-0	.000	0	7	7	1.0	2 5		1	0	0	0	0	0.0
02	FRAMPTON, Zach	7-0	24	3.4	0-2	.000	0-0	.000	0-0	.000	-			1.0	5	0	1	0	0	0	0	0.0
	Team				440.000	405	00.070	0.1.1	070.000	700	18	25	43	45.5	005		050				4405	
	Total	14	2800		410-882		93-270		272-368	.739	154	483		45.5	265	3	250				1185	84.6
	Opponents	14	2800		368-951	.387	113-376	.301	168-268	.627	154	364	518	37.0	307	9	188	178	33	106	1019	72.8
тс	AM STATISTICS		D	BYU	OF	חנ			Date	0	ppone								Scol			Att.
	ORING			185	10				11/14/16		RINCE						W		82-7	-		926
	pints per game			34.6	72				11/17/16				TE				W		96-5	-		920 444
	coring margin			1.9		-			11/19/16	-	OAST	-		NA			Ŵ		81-6			003
	LD ĞOALŠ-ATT		410-	882	368-9	51			11/21/16		s Saint						w		92-6			107
Fi	eld goal pct			465	.3	87			11/23/16		s Valpa						L		89-9			497
	OINT FG-ATT		93-		113-3				11/26/16		TAHV		Y				L	1	01-1	14		003
	point FG pct			344	.3				11/30/16		s Utah	State					W		77-6			187
	pt FG made per game			6.6		8.1			12/03/16		S USC						L		84-9			952
	EE THROWS-ATT		272-		168-2				12/07/16		EBER	-	TE				W		77-6			859
	ee throw pct			739 19.4	.6: 12				12/10/16		OLOR						W		79-7			664
	Throws made per game	;		19.4 637		1.U 1.8			12/17/16		s Illinoi		-				L		73-7			036

Free throw pct	.739	.627
F-Throws made per game	19.4	12.0
REBOUNDS	637	518
Rebounds per game	45.5	37.0
Rebounding margin	+8.5	-
ASSISTS	250	188
Assists per game	17.9	13.4
TURNOVERS	204	178
Turnovers per game	14.6	12.7
Turnover margin	-1.9	-
Assist/turnover ratio	1.2	1.1
STEALS	101	106
Steals per game	7.2	7.6
BLOCKS	68	33
Blocks per game	4.9	2.4
ATTENDANCE	131940	33779
Home games-Avg/Game	9-14660	0-0
Neutral site-Avg/Game	-	5-6756
Score by Periods 1st	2nd Totals	

Score by Periods	1st	2nd	Totals
BYU	583	602	1185
Opponents	486	533	1019

* - Conference game

12/20/16

12/22/16

* 12/29/16

IDAHO STATE

SANTA CLARA

CSU BAKERSFIELD

W

W

W

84-58

81-71

89-59

13553

15073

17415