

BUISE STATE

FOOTBALL

BOISE STATE MEDIA RELATIONS

1910 University Dr.; Boise, ID 83725

Joe Nickell, Assistant AD/Communications // joenickell@boisestate.edu Aaron Juarez, Assistant SID // aaronjuarez@boisestate.edu Pete Clark, Graduate Assistant SID // peterclark736@boisestate.edu

2016 SCHEDULE / RESULTS

Sept. 3 (SAT)	@ Louisiana
ESPN3	W, 45-10
Sept. 10 (SAT)	WASHINGTON ST
ESPN2	W, 31-28
Sept. 24 (SAT)	@ Oregon State
FS1	W, 38-24
Oct. 1 (SAT)	UTAH STATE *
ESPN2	W, 21-10
Oct. 7 (FRI)	@ New Mexico *
CBS SN	W, 49-21
Oct. 15 (SAT)	COLORADO ST *
ESPN2	W, 28-23
Oct. 20 (THUR)	W, 28-23 BYU
: : -	•
Oct. 20 (THUR)	BYU
Oct. 20 (THUR) ESPN	BYU 8:15 p.m.
Oct. 20 (THUR) ESPN Oct. 29 (SAT)	8:15 p.m. @ Wyoming *
Oct. 20 (THUR) ESPN Oct. 29 (SAT) CBS SN	8:15 p.m. @ Wyoming * 5 p.m.
Oct. 20 (THUR) ESPN Oct. 29 (SAT) CBS SN Nov. 4 (FRI)	8:15 p.m. @ Wyoming * 5 p.m. SAN JOSE ST *
Oct. 20 (THUR) ESPN Oct. 29 (SAT) CBS SN Nov. 4 (FRI) ESPN2	8:15 p.m. @ Wyoming * 5 p.m. SAN JOSE ST * 8:15 p.m.
Oct. 20 (THUR) ESPN Oct. 29 (SAT) CBS SN Nov. 4 (FRI) ESPN2 Nov. 12 (SAT)	8:15 p.m. @ Wyoming * 5 p.m. SAN JOSE ST * 8:15 p.m. @ Hawai'i *
Oct. 20 (THUR) ESPN Oct. 29 (SAT) CBS SN Nov. 4 (FRI) ESPN2 Nov. 12 (SAT) CBS SN	8:15 p.m. @ Wyoming * 5 p.m. SAN JOSE ST * 8:15 p.m. @ Hawai'i * 5 p.m.
Oct. 20 (THUR) ESPN Oct. 29 (SAT) CBS SN Nov. 4 (FRI) ESPN2 Nov. 12 (SAT) CBS SN Nov. 18 (FRI)	8:15 p.m. @ Wyoming * 5 p.m. SAN JOSE ST * 8:15 p.m. @ Hawai'i * 5 p.m. UNLV *

QUICK FACTS

Location: Boise,	Idaho
Founded:	.1932
Enrollment:	2,259
Nickname: Bro	oncos
Colors: Blue and O	range
Stadium: Albertsons Sta	adium
(36	3,387)
Surface: Blue Field	d Turf
Conference: Mountain	West
President: Dr. Robert k	Kustra
Athletic Director: Curt A	Apsey
Head Coach: Bryan H	Harsin
Record at Boise State:	
	l Year
Overall Record: 34-11, 4th	n Year

GAME 7

BOISE STATE

BOISE STATE VS BYU

6-0, 3-0 MW	4-3
DATE:	LOCATION: Boise, Idaho STADIUM: Albertsons Stadium (36,387) RADIO: Bronco Radio Network Bob Behler (Play-by-Play) Pete Cavender (Analyst)

BYU

BRONCO GAME NOTES

THE GAME: The Boise State football team (6-0, 3-0 MW), now ranked 14th in both the Associated Press and Coaches Polls, will play host to BYU (4-3) in a Thursday-night tilt at Albertsons Stadium.

#14 (AP)/#14 (COACHES)

The Broncos and Cougars are scheduled to kick at 8:15 p.m. Oct. 20, and the game will be nationally televised by ESPN.

THE SERIES: Despite being just 380 miles apart, Thursday's match-up is just the seventh all-time between Boise State and BYU. The Broncos are 4-2 against the Cougars, the only losses coming on the road in both 2013 (37-20) and 2015 (35-24). Boise State is a perfect 3-0 at Albertsons Stadium, notching wins in 2004, 2012 and 2014.

This season's match-up is the fifth in a 12-year series that began in 2012 and will end in 2023.



The 2016 Boise State football campaign marks the 30th anniversary of the world-famous Blue Turf at Albertsons Stadium.

Boise State installed the first nongreen field for the 1986 season, and since that time is a combined 168-36 on The Blue, a winning percentage of .824.

Since 2000, Boise State has gone 99-6 at home (.943), the nation's best home winning percentage during that time.

TABLE OF CONTENTS

3	National Polls / Poll Notes
	National Rankings
5	
	. MW Standings / MW Schedule
	Opponent Schedules /
	Future Schedules
	Depth Chart
	. Game Notes / Drive Summary
	Game Notes / The Hammer
	Game Notes / Explosives
	Broncos in the NFL
	Jersey Combinations
	2016 Watch Lists
	Bronco Radio Network
	Individual Notes /
	All-Blue Team
16	Individual Notes / Debuts
17	Head Coach Bryan Harsin
18	Bronco Assistant Coaches
19	Power Five Comparison
20 .	Statistical Comparison
	Starters / Participation
22 .	.The Blue / Albertsons Stadium
23 .	Non-Saturday Games
	26 The Last Time
	29 .Game-by-Game Summaries
	31 Rosters / Pronunciation
32-	37

BRONCO GAME NOTES

ONE OF THE LAST UNBEATENS: Boise State is one of only 11 schools in the country that has yet to lose a game in 2016, a list that also includes Alabama, Baylor, Clemson, Michigan, Nebraska, Ohio State, Texas A&M, Washington, West Virginia and Western Michigan.

EXORCISING DEMONS: Boise State lost four games last season, and all four teams are back on the schedule for 2016. The Road to Redemption began Oct. 1 against Utah State, and continued New Mexico, Oct. 7. The Broncos avenged both losses, knocking off the Aggies (21-10), and downing the Lobos (49-21).

Stringing together back-to-back wins is rare for Boise State's opponents. Since the Broncos joined the Western Athletic Conference in 2001, only two opponents have notched back-to-back victories over Boise State -San Diego State (2012-13) and Air Force (2014-15). Only 10 conference opponents in school history have accomplished the feat against Boise State.

NON-SATURDAY GAMES: Thursday's match-up is the second of five non-Saturday games in 2016, and the first Thursday game since opening the season against Ole Miss in the Chick-fil-A Kickoff Classic at the Georgia Dome in Atlanta, Aug. 28, 2014. The Broncos' last home Thursday contest was also against BYU, a 7-6 Bronco victory, Sept. 20, 2012.

Boise State is 41-9 all-time in regular-season non-Saturday games, and 6-2 on Thursdays. Including bowl games, Boise State is 50-14 in non-Saturday games, and 7-2 in bowl games. The Broncos have not lost when playing on a Thursday at home (5-0).

RED ZONE OFFENSE: The Boise State offense is 19-for-20 in the red zone, ranking 11th nationally (.950). The team's only "failed attempt" came against Oregon State, when the Broncos' final drive reached the Beavers' 13-yard line, and then Boise State took a knee. Of the 19 scores, 16 have been touchdowns - 10 via rush and six via pass.

11:30 AM

Team Room

Harsin

NOON

3:05-5:05 PM Practice (Limited)

5:15 PM Coordinators Assistants Team Room Lobby

3:10-5:10 PM Practice (Limited)

6:30 PM Inside Bronco Football **KTVB**

7 PM Coach Harsin Weekly (Radio Show)

8:15 PM BYU (ESPN)

Harsin/ Players Following Game

BRONCOS IN THE POLLS

ONE OF THE VOTERS: Boise State head coach Bryan Harsin is one of 64 voters in the 2016 Amway Coaches Poll.

15 YEARS IN THE RANKINGS: When Boise State cracked the polls entering week five of the 2016 season, it marked the 15th-consecutive season (2002-16; AP) that Boise State had been ranked for at least one week. The streak is tied with USC for the eighth-longest in the country. The nation's 10-longest streaks can be found on page 18.

MOVIN' ON UP: The Broncos' ranking of No. 14 in both the Associated Press and Coaches Polls this week is the highest since concluding 2011 ranked eighth and sixth, respectively.

IT'S COOL, GUYS: Boise State did not open the 2016 season ranked in either the AP or Coaches Polls. However, historically, that seems to bode well for the Broncos. Over the course of the previous 14 seasons, Boise State did not open the season ranked in the preseason polls on six occasions. Each year -2002, 2003, 2004, 2006, 2008 and 2014 - the Broncos finished ranked in the top 25. In two of those seasons (2006 and 2014), the Broncos capped their season with wins in the Fiesta Bowl.

SUCCESS WHEN RANKED: Boise State has an all-time record of 97-13 (.882) when ranked in the top 25 of the AP and/or Coaches Polls.

ASSOCIATED PRESS POLL

(Oct. 17)							
Team F	Recor	d Pts	Pvs.				
1. Alabama (60)	7-0	1524	1				
2. Ohio State	6-0	1457	2				
3. Michigan (1)	6-0	1368	4				
4. Clemson	7-0	1337	3				
5. Washington	6-0	1304	5				
6. Texas A&M	6-0	1218	6				
7. Louisville	5-1	1168	7				
8. Nebraska	6-0	1037	10				
9. Baylor	6-0	1021	11				
10. Wisconsin	4-2	935	8				
11. Houston	6-1	766	13				
12. West Virginia	5-0	744	20				
13. Florida State	5-2	733	14				
14. Boise State	6-0	694	15				
15. Florida	5-1	626	18				
16. Oklahoma	4-2	612	19				
17. Arkansas	5-2	584	22				
18. Tennessee	5-2	550	9				
19. Utah	6-1	479	21				
20. W. Michigan	7-0	285	24				
21. Auburn	4-2	277	23				
22. N. Carolina	5-2	254	NR				
23. Ole Miss	3-3	188	12				
24. Navy	4-1	163	25				
25. LSU	4-2	123	NR				

Dropped from rankings: Miami 16, Virginia Tech 17

Others receiving votes: Colorado 110, Miami 69, Oklahoma State 47, Washington State 39, Virginia Tech 38, South Florida 31, Stanford 15, Iowa 7, Arizona State 6, USC 5, NC State 4, San Diego State 3, Pittsburgh 2, TCU 1

AMWAY COACHES POLL

(Oct. 17)						
Team R	ecor	d Pts	Pvs.			
1. Alabama (61)	7-0	1597	1			
2. Ohio State (2)	6-0	1524	2			
3. Clemson (1)	7-0		3			
4. Michigan	6-0		4			
5. Washington	6-0	1366	5			
6. Texas A&M	6-0		6			
7. Louisville	5-1	1207	7			
8. Baylor	6-0		8			
9. Nebraska	6-0		9			
10. Wisconsin	4-2	874	10			
11. Houston	6-1	841	12			
12. Florida	5-1	830	14			
13. West Virginia	5-0	781	18			
14. Boise State	6-0	772	15			
15. Florida State	5-2	709	16			
16. Oklahoma	4-2	600	20			
17. Arkansas	5-2	570	22			
18. Utah	6-1	538	21			
19. Tennessee	5-2	457	11			
20. W. Michigan	7-0	317	23			
21. N. Carolina	5-2	250	NR			
22. Ole Miss	3-3	182	13			
23. LSU	4-2	176	25			
24. Auburn	4-2	156	NR			
25. Navy	4-1	133	NR			

Dropped from rankings: Miami 17, Virginia Tech 19, Arizona State 24

Others receiving votes: Colorado 121, South Florida 108, Miami 74, Oklahoma State 51, Washington State 49, Virginia Tech 37, NC State 18, Stanford 16, Memphis 14, San Diego State 13, Troy 10, Pittsburgh 7, TCU 6, Arizona State 6, USC 6, Iowa 4, Appalachian State 2, BYU 1, Tulsa 1

ALL-TIME WINNING PERCENTAGE

CONFERENCE WINNING % (SINCE 2000)

TE	AM	W	L	Т	PCT	TEAM	RECORD	PCT
1.	Michigan	931	331	36	.731	1. Boise State	114-13	.898
2.	Notre Dame	894	318	42	.729	2. Ohio State	108-23	.825
3.	Boise State	423	159	2	.726	Oklahoma	115-27	.810
4.	Ohio State	881	320	53	.724	4. Florida State	98-34	.742
5.	Alabama	871	326	43	.7197	5. Oregon	105-37	.739
6.	Oklahoma	865	321	53	.7195	6. TCU	98-34	.737
7.	Texas	889	356	33	.708	7. USC	102-41	.713
8.	Nebraska	886	368	40	.700	8. Texas	97-40	.708
9.	USC	817	336	54	.699	9. Florida	95-40	.704
10.	Penn State	860	383	41	.686	10. LSU	93-41	.694
11.	Florida State	527	243	17	.6804	11. Virginia Tech	90-40	.692
12.	Tennessee	823	373	53	.6801	11. LSU	93-41	.694
13.	LSU	774	406	47	.6499	12. Alabama	92-42	.687
14.	Georgia	791	416	54	.6486	13. Georgia	92-44	.676
15.	Ga. Southern	373	201	10	.647	14. Fresno State	84-46	.646

HOME WINNING % (SINCE 2000)

OVERALL WINNING % (SINCE 2000)

TE	AM	RECORD	PCT	TI	EAM	RECORD	РСТ
1.	Boise State	99-6	.943	1.	Boise State	182-32	.850
2.	Oklahoma	92-9	.911	2.	Ohio State	176-37	.826
3.	Ohio State	103-13	.888	3.	Oklahoma	176-43	.804
4.	LSU	102-15	.872	4.	LSU	164-50	.766
5.	TCU	83-16	.838	5.	TCU	157-50	.758
6.	Georgia	87-19	.821	6.	Oregon	158-54	.745
7.	Oregon	89-20	.817	7.	USC	158-56	.738
8.	Florida	89-21	.809	8.	Alabama	158-58	.731
9.	Wisconsin	92-22	.807		Georgia	158-58	.731
10.	Florida State	85-22	.794	1C). Texas	154-57	.729
11.	USC	83-22	.790	11.	Florida State	158-60	.725
12.	Alabama	93-25	.788	12	. Virginia Tech	154-63	.7129
13.	Virginia Tech	85-23	.787	13	. Florida	152-61	.7123
14.	Nebraska	92-25	.784	14	. Wisconsin	149-66	.696
15.	Texas	79-22	.782	15	. Auburn	144-68	.679

HIGHEST-SCORING TEAMS (SINCE 2000)

WINS BY WEST COAST TEAMS (SINCE 2000)

TE	AM	GMS	PTS	AVG	TE	AM	WINS
1.	Boise State	214	8,559	40.00	1.	Boise State	182
2.	Oregon	212	8,104	38.23	2.	Oregon	158
3.	Oklahoma	219	8,169	37.30		USC	158
4.	Texas Tech	210	7,765	36.98	4.	Utah	139
5.	Texas	211	7,393	35.04	5.	BYU	135
6.	TCU	207	7,008	33.86	6.	Fresno State	123
7.	USC	243	7,234	33.80	7.	Stanford	117
8.	Kansas State	209	6,867	32.86		UCLA	117
9.	Louisville	209	6,676	31.94	9.	Arizona State	116
10.	Florida	212	6,697	31.59	10.	Oregon State	113

MOUNT RUSHMORE

WINS OVER BYU

The following is the Mount Rushmore of victories over BYU for Boise State:

Boise State 50, BYU 12 Oct. 30, 2003

The first meeting between Boise State and BYU got off to a wild start as Cam Hall opened the scoring by recovering a blocked punt in the end zone to give the Broncos a 7-0 lead. Boise State rolled to a 28-2 halftime lead, while BYU pulled the rare feat of recording two safeties in the game, resulting in the not-often-seen score of 28-4. Ryan Dinwiddie passed for 247 yards and a pair of touchdowns, and added a rushing touchdown, while David Mikell ran for 113 yards and a score in the win.

Boise State 7, BYU 6 Sept. 20, 2012

There weren't many fireworks in this one, but the ones there were were what mattered, as Mike Atkinson's 36-yard pick-six broke a scoreless tie in the third quarter, and the Bronco defense stopped a BYU two-point conversion attempt in the fourth quarter to preserve the 7-6 win. The teams combined for 461 yards of offense and 26 first downs, but could not break through for much of the contest. Atkinson's interception was one of three for the Bronco defense against BYU starter Riley Nelson, with the Cougars' only score coming from the legs of freshman quarterback Taysom Hill.

Boise State 55, BYU 30 Oct. 24, 2014

Boise State jumped out to a 20-0 lead on BYU and used a 31-point second quarter to roll to a 41-16 halftime lead. Bronco quarterback Grant Hedrick threw for 410 yards and accounted for five touchdowns (four passing, one rushing) while Jay Ajayi ran for 118 yards and two more scores. Thomas Sperbeck caught six passes for 148 yards and a touchdown, and on defense the Broncos held BYU to just 63 rushing yards and intercepted a pass.

Boise State 28, BYU 27 Sept. 24, 2004

Another quick lead helped key the Broncos to a win over BYU, as Boise State scored the first 16 points but had to comeback for the 28-27 victory. Andy Avalos opened the scoring with a safety, but it was a 44-yard touchdown pass from Jared Zabransky to T.J. Acree with 3:42 remaining that overcame a late five-point deficit. Zabransky threw for 302 yards and two touchdowns, both of those going to Acree, who finished the contest with seven catches for 133 yards.

MOUNTAIN WEST STANDINGS

TEAM	MW	PCT	OVERALL	PCT
MOUNTAIN				
Boise State	3-0	1.000	6-0	1.000
Wyoming	2-0	1.000	4-2	.667
New Mexico	2-1	.667	3-3	.500
Air Force	1-2	.333	4-2	.667
Colorado State	1-2	.333	3-4	.429
Utah State	0-3	.000	2-4	.333
WEST				
San Diego State	2-0	1.000	5-1	.833
UNLV	2-1	.667	3-4	.429
Hawai'i	2-1	.667	3-4	.429
Nevada	1-2	.333	3-4	.429
San Jose State	1-2	.333	2-5	.286
Fresno State	0-3	.000	1-6	.143

MOUNTAIN WEST SCHEDULE

DATE	GAME	TV	TIME (MT)
Oct. 20	BYU		
	@ Boise State	ESPN	8:15 p.m.
Oct. 21	San Jose State		
	@ San Diego State	ESPN2	8:30 p.m.
Oct. 22	Hawai'i		
	@ Air Force	Oceanic Sport	s 12 p.m.
Oct. 22	Colorado State		
	@ UNLV	ROOT SPORTS	s 3:30 p.m.
Oct. 22	Louisiana Monroe		
	@ New Mexico	ROOT SPORTS	5 7 p.m.
Oct. 22			
	@ Utah State	CBS SN	8:30 p.m.
Oct. 22	•		
	@ Nevada	ESPN2	8:30 p.m.

FUTURE SCHEDULES

A look at Boise State's future nonconference schedules by year can be found below:

2017
2018 @ Troy
2019 @ Florida State MARSHALL @ BYU
2020
2021 UTEP OKLAHOMA STATE @ BYU
2022@ Oregon StateMICHIGAN STATE@ UTEPBYU
2023 OREGON STATE RICE RICE BYU BYU
2024 @ Rice CINCINNATI

..... @ Cincinnati

2016 OPPONENT SCHEDULES

	@ Louisiana - Sept.	3		BYU - Oct. 20	
DATE	OPP TIM	IE (MT)/SCORE	DATE	OPP T	IME (MT)/SCORE
Sept. 3	BOISE STATE	L, 10-45 W 30-22	Sept. 3 Sept. 10	vs. Arizona	W, 18-16
Sept. 17	SOUTH ALABAMA *	W, 28-23	Sept. 17	ÜCLA	L, 14-17
Sept. 24	@ Tulane	L, 39-41	Sept. 24	vs. West Virginia	L, 32-35
Oct. 1	APPALACHIAN STATE	L, 31-37 (201)	Sept. 30 Oct. 8	@ Michigan State	w, 55-53 W. 31-14
Oct. 22	@ Texas State *	5 p.m.	Oct. 14	MISSISSIPPI STATE	W, 28-21 (2OT)
Nov. 5	IDAHO *	TBA	Oct. 20	@ Boise State	8:15 p.m.
Nov. 10	@ Georgia	TBA	Nov. 5 Nov. 12	SOUTHERN UTAH	1 p.m.
Nov. 26	ARKANSAS STATE *	TBA	Nov. 19	UMASS	TBA
Dec. 3	@ Louisiana - Sept. OPP TIM BOISE STATE MCNEESE STATE SOUTH ALABAMA * @ Tulane @ New Mexico State * APPALACHIAN STATE * @ Georgia Southern * @ Georgia Southern * @ Georgia ARKANSAS STATE * @ ULM *	1 p.m.	Nov. 26		ТВА
V	VASHINGTON STATE - S	ept. 10			:. 29
Sept. 3	EASTERN WASHINGTO	N L, 42-45	Sept. 3	NORTHERN ILLINOIS	W, 40-34 (30T)
Sept. 10	@ Boise State	Ĺ, 28-31	Sept. 10	@ Nebraska	L, 17-52
Sept. 1/ Oct. 1	OREGON *	W, 56-6 W, 51-33	Sept. 17 Sept. 23	@ Fastern Michigan	W, 45-22
Oct. 8	@ Stanford *	W, 42-16	Oct. 1 Oct. 8	@ Colorado State *	W, 38-17
Oct. 15	UCLA *	W, 27-21	Oct. 8 Oct. 22	AIR FORCE *	W, 35-26
Oct. 22	@ Oregon State *	TBA	Oct. 22	BOISE STATE *	5 p.m.
Nov. 5	ARIZONA *	TBA	Nov. 5	UTAH STATE *	TBA
Nov. 12	CALIFORNIA *	TBA	Nov. 12 Nov. 19	@ UNLV *	1 p.m.
Nov. 25	OPP TIME EASTERN WASHINGTO © Boise State IDAHO OREGON * © Stanford * UCLA * © Arizona State * © Oregon State * ARIZONA * CALIFORNIA * © Colorado * WASHINGTON *	1:30 p.m.	Nov. 26		TBA
	@ Oregon State - Sep	t. 24			
Sept 1	@ Minnesota	<u>1E (MT)/SCORE</u> 23-30	Sept 3	© Tulsa	IME (MT)/SCORE 1 10-45
Sept. 17	IDAHO STATE	W, 37-7	Sept. 10	PORTLAND STATE	W, 66-35
Sept. 24	BOISE STATE	L, 24-38	Sept. 17	WIOWA State	L, 17-34
Oct. 8	CALIFORNIA *	W. 47-44 (OT)	Oct. 1	@ New Mexico *	L, 10-44 L. 41-48
Oct. 15	UTAH *	W, 14-19	Oct. 8	HAWAI'I *	L, 17-34
Oct. 22	@ Washington * WASHINGTON STATE *	IBA TRA	Oct. 15	MEVADA *	W, 14-10
Nov. 5	@ Stanford *	TBA	Oct. 29	UNLV *	8:30 p.m.
Nov. 12	@ UCLA *	TBA	Nov. 4	@ Boise State *	8:15 p.m.
Nov. 19 Nov. 26	@ Oregon State - Sep OPP TIM @ Minnesota IDAHO STATE BOISE STATE @ Colorado * CALIFORNIA * UTAH * @ Washington * WASHINGTON STATE * @ Stanford * @ UCLA * ARIZONA * OREGON *	TBA TBA	Nov. 19 Nov. 26	SAN JOSE STATE - OPP T @ Tulsa PORTLAND STATE UTAH @ lowa State @ New Mexico * HAWA!'! * NEVADA * @ San Diego State * UNLV * @ Boise State * AIR FORCE * @ Fresno State *	8:30 p.m. 1:30 p.m.
	UTAH STATE - Oct.	1		@ Hawai'i - Nov.	12
DATE	UTAH STATE - Oct.	1 ME (MT)/SCORE	DATE	@ Hawai'i - Nov.	12 IME (MT)/SCORE
DATE Sept. 1 Sept. 10	UTAH STATE - Oct. OPP TIM WEBER STATE © USC	1 <u>1E (MT)/SCORE</u> W, 45-6 L. 7-45	DATE Aug. 26 Sept. 3	@ Hawai'i - Nov. OPP 1 vs. California @ Michigan	12 IME (MT)/SCORE L, 31-51 L. 3-63
DATE Sept. 1 Sept. 10 Sept. 16	UTAH STATE - Oct. OPP TIM WEBER STATE @ USC ARKANSAS STATE	1 ME (MT)/SCORE W, 45-6 L, 7-45 W, 34-20	DATE Aug. 26 Sept. 3 Sept. 10	@ Hawai'i - Nov. OPP T vs. California @ Michigan UT MARTIN	12 IME (MT)/SCORE L, 31-51 L, 3-63 W, 41-36
DATE Sept. 1 Sept. 10 Sept. 16 Sept. 24	UTAH STATE - Oct. OPP TIM WEBER STATE @ USC ARKANSAS STATE AIR FORCE * @ Roise State *	1 ME (MT)/SCORE W, 45-6 L, 7-45 W, 34-20 L, 20-27	DATE Aug. 26 Sept. 3 Sept. 10 Sept. 17 Oct. 1	@ Hawai'i - Nov. OPP Vs. California @ Michigan UT MARTIN @ Arizona NEVADA *	12 IME (MT)/SCORE L, 31-51 L, 3-63 W, 41-36 L, 28-47 W, 38-17
DATE Sept. 1 Sept. 10 Sept. 16 Sept. 24 Oct. 1 Oct. 8	UTAH STATE - Oct. OPP TIM WEBER STATE @ USC ARKANSAS STATE AIR FORCE * @ Boise State * @ Colorado State *	1 ME (MT)/SCORE W, 45-6 L, 7-45 W, 34-20 L, 20-27 L, 10-21 L, 24-31	DATE Aug. 26 Sept. 3 Sept. 10 Sept. 17 Oct. 1 Oct. 8	@ Hawai'i - Nov. OPP T vs. California @ Michigan UT MARTIN @ Arizona NEVADA * @ San Jose State *	12 IME (MT)/SCORE L, 31-51 L, 3-63 W, 41-36 L, 28-47 W, 38-17 W, 34-17
DATE Sept. 1 Sept. 10 Sept. 16 Sept. 24 Oct. 1 Oct. 8 Oct. 22	UTAH STATE - Oct. OPP TIM WEBER STATE @ USC ARKANSAS STATE AIR FORCE * @ Boise State * @ Colorado State * FRESNO STATE *	1 ME (MT)/SCORE W, 45-6 L, 7-45 W, 34-20 L, 20-27 L, 10-21 L, 24-31 8:30 p.m.	DATE Aug. 26 Sept. 3 Sept. 10 Sept. 17 Oct. 1 Oct. 8 Oct. 22	@ Hawai'i - Nov. OPP Vs. California @ Michigan UT MARTIN @ Arizona NEVADA * @ San Jose State * UNLV *	12 IME (MT)/SCORE L, 31-51 L, 3-63 W, 41-36 L, 28-47 W, 38-17 W, 34-17 L, 38-41
DATE Sept. 1 Sept. 10 Sept. 16 Sept. 24 Oct. 1 Oct. 8 Oct. 22 Oct. 28 Nov. 5	UTAH STATE - Oct. OPP TIM WEBER STATE @ USC ARKANSAS STATE AIR FORCE * @ Boise State * @ Colorado State * FRESNO STATE * SAN DIEGO STATE * @ Wyoming *	1 ME (MT)/SCORE W, 45-6 L, 7-45 W, 34-20 L, 20-27 L, 10-21 L, 24-31 8:30 p.m. 6 p.m.	DATE Aug. 26 Sept. 3 Sept. 10 Sept. 17 Oct. 1 Oct. 8 Oct. 15 Oct. 22 Oct. 29	@ Hawai'i - Nov. OPP Vs. California @ Michigan UT MARTIN @ Arizona NEVADA * @ San Jose State * UNLV * @ Air Force * NEW MEXICO *	12 IME (MT)/SCORE L, 31-51 L, 3-63 W, 41-36 L, 28-47 W, 38-17 W, 34-17 L, 38-41 Noon 10 p.m.
DATE Sept. 1 Sept. 10 Sept. 16 Sept. 24 Oct. 1 Oct. 8 Oct. 22 Oct. 28 Nov. 5 Nov. 12	UTAH STATE - Oct. OPP TIM WEBER STATE @ USC ARKANSAS STATE AIR FORCE * @ Boise State * @ Colorado State * FRESNO STATE * SAN DIEGO STATE * SAN DIEGO STATE * @ Wyoming * NEW MEXICO *	1 ME (MT)/SCORE W, 45-6 L, 7-45 W, 34-20 L, 20-27 L, 10-21 L, 24-31 8:30 p.m. 6 p.m. TBA	DATE Aug. 26 Sept. 3 Sept. 10 Sept. 17 Oct. 1 Oct. 8 Oct. 15 Oct. 22 Oct. 29 Nov. 5	@ Hawai'i - Nov. OPP vs. California @ Michigan UT MARTIN @ Arizona NEVADA * @ San Jose State * UNLV * @ Air Force * NEW MEXICO * @ San Diego State *	12 IME (MT)/SCORE L, 31-51 L, 3-63 W, 41-36 L, 28-47 W, 38-17 W, 34-17 L, 38-41 Noon 10 p.m. 5 p.m.
DATE Sept. 1 Sept. 10 Sept. 16 Sept. 16 Sept. 24 Oct. 1 Oct. 8 Oct. 22 Oct. 28 Nov. 5 Nov. 12 Nov. 19	UTAH STATE - Oct. OPP TIM WEBER STATE @ USC ARKANSAS STATE AIR FORCE * @ Boise State * @ Colorado State * FRESNO STATE * SAN DIEGO STATE * O Wyoming * NEW MEXICO * O Nevada *	1 ME (MT)/SCORE W, 45-6 L, 7-45 W, 34-20 L, 20-27 L, 10-21 L, 24-31 8:30 p.m. 6 p.m. TBA TBA	DATE Aug. 26 Sept. 3 Sept. 10 Sept. 17 Oct. 1 Oct. 8 Oct. 15 Oct. 29 Nov. 5 Nov. 12	@ Hawai'i - Nov. OPP Vs. California @ Michigan UT MARTIN @ Arizona NEVADA * @ San Jose State * UNLV * @ Air Force * NEW MEXICO * @ San Diego State * BOISE STATE * @ Everyon State *	12 IME (MT)/SCORE L, 31-51 L, 3-63 W, 41-36 L, 28-47 W, 38-17 W, 34-17 L, 38-41 Noon 10 p.m. 5 p.m.
DATE Sept. 1 Sept. 10 Sept. 16 Sept. 24 Oct. 1 Oct. 8 Oct. 22 Oct. 28 Nov. 5 Nov. 12 Nov. 19 Nov. 26	UTAH STATE - Oct. OPP TIM WEBER STATE @ USC ARKANSAS STATE AIR FORCE * @ Boise State * @ Colorado State * FRESNO STATE * SAN DIEGO STATE * G Wyoming * NEW MEXICO * @ Nevada * @ BYU	1 ME (MT)/SCORE W, 45-6 L, 7-45 W, 34-20 L, 20-27 L, 10-21 L, 24-31 8:30 p.m. 6 p.m. TBA TBA TBA TBA TBA	DATE Aug. 26 Sept. 3 Sept. 10 Sept. 17 Oct. 1 Oct. 8 Oct. 15 Oct. 22 Oct. 29 Nov. 5 Nov. 12 Nov. 19 Nov. 26	@ Hawai'i - Nov. OPP T vs. California @ Michigan UT MARTIN @ Arizona NEVADA * @ San Jose State * UNLV * @ Air Force * NEW MEXICO * @ San Diego State * BOISE STATE * UMASS	12 IME (MT)/SCORE L, 31-51 L, 3-63 W, 41-36 L, 28-47 W, 34-17 L, 38-41 Noon 10 p.m. 5 p.m. 5 p.m. 9 p.m.
DATE Sept. 16 Sept. 16 Sept. 24 Oct. 1 Oct. 8 Oct. 22 Oct. 28 Nov. 5 Nov. 12 Nov. 19 Nov. 26	OPP TIM WEBER STATE @ USC ARKANSAS STATE AIR FORCE * @ Boise State * @ Colorado State * FRESNO STATE * SAN DIEGO STATE * O Wyoming * NEW MEXICO * @ Nevada * @ BYU	ME (MT)/SCORE W, 45-6 L, 7-45 W, 34-20 L, 20-27 L, 10-21 L, 24-31 8:30 p.m. 6 p.m. TBA TBA TBA TBA TBA	DATE Aug. 26 Sept. 3 Sept. 10 Sept. 17 Oct. 1 Oct. 8 Oct. 22 Oct. 22 Nov. 5 Nov. 12 Nov. 19 Nov. 26	vs. California (a) Michigan UT MARTIN (a) Arizona NEVADA * (a) San Jose State * UNLV * (a) Air Force * NEW MEXICO * (a) San Diego State * BOISE STATE * (a) Fresno State * UMASS	IZ IME (MT)/SCORE L, 31-51 L, 3-63 W, 41-36 L, 28-47 W, 38-17 W, 34-17 L, 38-41 Noon 10 p.m. 5 p.m. 5 p.m. 9 p.m.
DATE Sept. 1 Sept. 10 Sept. 16 Sept. 24 Oct. 1 Oct. 8 Oct. 22 Oct. 28 Nov. 5 Nov. 12 Nov. 19 Nov. 26	OPP TIM WEBER STATE @ USC ARKANSAS STATE AIR FORCE * @ Boise State * @ Colorado State * FRESNO STATE * SAN DIEGO STATE * OR Wyoming * NEW MEXICO * @ Nevada * @ BYU @ New Mexico - Oct OPP TIM	ME (MT)/SCORE W, 45-6 L, 7-45 W, 34-20 L, 20-27 L, 10-21 L, 24-31 8:30 p.m. 6 p.m. TBA	DATE Aug. 26 Sept. 3 Sept. 10 Sept. 17 Oct. 1 Oct. 8 Oct. 22 Oct. 22 Nov. 5 Nov. 12 Nov. 19 Nov. 26	vs. California @ Michigan UT MARTIN @ Arizona NEVADA * @ San Jose State * UNLV * @ Air Force * NEW MEXICO * @ San Diego State * BOISE STATE * UMASS UNLV - Nov. 18 OPP	IZ IME (MT)/SCORE L, 31-51 L, 3-63 W, 41-36 L, 28-47 W, 38-17 W, 34-17 L, 38-41 Noon 10 p.m. 5 p.m. 5 p.m. 9 p.m.
DATE Sept. 1 Sept. 10 Sept. 16 Sept. 24 Oct. 1 Oct. 8 Oct. 22 Oct. 28 Nov. 5 Nov. 12 Nov. 19 Nov. 26	OPP TIM WEBER STATE @ USC ARKANSAS STATE AIR FORCE * @ Boise State * FRESNO STATE * SAN DIEGO STATE * @ Wyoming * NEW MEXICO * @ Nevada * @ BYU @ New Mexico - Oct OPP TIM SOUTH DAKOTA	M, 45-6 L, 7-45 W, 34-20 L, 20-27 L, 10-21 L, 24-31 8:30 p.m. 6 p.m. TBA TBA TBA TBA TBA TBA	DATE Aug. 26 Sept. 3 Sept. 10 Sept. 17 Oct. 1 Oct. 8 Oct. 22 Oct. 29 Nov. 5 Nov. 12 Nov. 19 Nov. 26	vs. California @ Michigan UT MARTIN @ Arizona NEVADA * @ San Jose State * UNLV * @ Air Force * NEW MEXICO * @ San Diego State * BOISE STATE * @ Fresno State * UMASS UNLV - Nov. 18 OPP JACKSON STATE	IZ IME (MT)/SCORE L, 31-51 L, 3-63 W, 41-36 L, 28-47 W, 38-17 W, 34-17 L, 38-41 Noon 10 p.m. 5 p.m. 5 p.m. 9 p.m.
DATE Sept. 10 Sept. 10 Sept. 16 Sept. 24 Oct. 1 Oct. 8 Oct. 22 Oct. 28 Nov. 5 Nov. 12 Nov. 19 Nov. 26 DATE Sept. 1 Sept. 10 Sept. 17	OPP TIM WEBER STATE @ USC ARKANSAS STATE AIR FORCE * @ Boise State * G Colorado State * FRESNO STATE * SAN DIEGO STATE * GWyoming * NEW MEXICO * @ Nevada * @ BYU @ New Mexico - Oct OPP TIM SOUTH DAKOTA @ New Mexico State @ Rutgers	M, 45-6 L, 7-45 W, 45-6 L, 7-42 W, 34-20 L, 20-27 L, 10-21 L, 24-31 8:30 p.m. 6 p.m. TBA TBA TBA TBA TBA TBA TBA TBA TBA TBA	DATE Aug. 26 Sept. 3 Sept. 10 Sept. 17 Oct. 1 Oct. 8 Oct. 22 Oct. 22 Nov. 5 Nov. 12 Nov. 19 Nov. 26 DATE Sept. 1 Sept. 10 Sept. 10 Sept. 17	vs. California @ Michigan UT MARTIN @ Arizona NEVADA * @ San Jose State * UNLV * @ Air Force * NEW MEXICO * @ San Diego State * BOISE STATE * @ Fresno State * UMASS UNLV - Nov. 18 OPP 1 JACKSON STATE @ Central Michigan	IZ IME (MT)/SCORE L, 31-51 L, 3-63 W, 41-36 L, 28-47 W, 38-17 W, 34-17 L, 38-41 Noon 10 p.m. 5 p.m. 5 p.m. 9 p.m. 3 IME (MT)/SCORE W, 63-13 L, 21-42 L, 21-44
DATE Sept. 1 Sept. 10 Sept. 16 Sept. 24 Oct. 1 Oct. 8 Oct. 22 Oct. 28 Nov. 5 Nov. 12 Nov. 19 Nov. 26 DATE Sept. 1 Sept. 10 Sept. 17 Oct. 1	OPP TIM WEBER STATE @ USC ARKANSAS STATE AIR FORCE * @ Boise State * G Colorado State * FRESNO STATE * SAN DIEGO STATE * @ Wyoming * NEW MEXICO * @ Nevada * @ BYU @ New Mexico - Oct OPP TIM SOUTH DAKOTA @ New Mexico State @ Rutgers SAN JOSE STATE *	ME (MT)/SCORE W, 45-6 L, 7-45 W, 34-20 L, 20-27 L, 10-21 L, 24-31 8:30 p.m. 6 p.m. TBA	DATE Aug. 26 Sept. 3 Sept. 10 Sept. 17 Oct. 1 Oct. 8 Oct. 22 Oct. 29 Nov. 5 Nov. 12 Nov. 19 Nov. 26 DATE Sept. 1 Sept. 10 Sept. 17 Sept. 24	vs. California @ Michigan UT MARTIN @ Arizona NEVADA * @ San Jose State * UNLV * @ Air Force * NEW MEXICO * @ San Diego State * BOISE STATE * @ Fresno State * UMASS UNLV - Nov. 18 OPP	IZ IME (MT)/SCORE L, 31-51 L, 3-63 W, 41-36 L, 28-47 W, 38-17 W, 34-17 L, 38-41 Noon 10 p.m. 5 p.m. 5 p.m. 9 p.m. 8 IME (MT)/SCORE W, 63-13 L, 21-42 L, 21-44 L, 30-33
DATE Sept. 10 Sept. 10 Sept. 16 Sept. 24 Oct. 1 Oct. 8 Oct. 22 Oct. 28 Nov. 5 Nov. 19 Nov. 26 DATE Sept. 1 Sept. 10 Sept. 17 Oct. 1 Oct. 7 Oct. 15	OPP TIM WEBER STATE @ USC ARKANSAS STATE AIR FORCE * @ Boise State * @ Colorado State * FRESNO STATE * SAN DIEGO STATE * @ Wyoming * NEW MEXICO * @ Nevada * @ BYU @ New Mexico - Oct OPP TIM SOUTH DAKOTA @ New Mexico State @ Rutgers SAN JOSE STATE * BOISE STATE * US. Air Force *	M, 45-6 L, 7-45 W, 45-6 L, 7-42 W, 34-20 L, 20-27 L, 10-21 L, 24-31 8:30 p.m. 6 p.m. TBA TBA TBA TBA TBA TBA TBA TBA TBA TBA	DATE Aug. 26 Sept. 3 Sept. 10 Sept. 17 Oct. 1 Oct. 8 Oct. 22 Oct. 22 Nov. 5 Nov. 12 Nov. 19 Nov. 26 DATE Sept. 10 Sept. 17 Sept. 24 Oct. 1 Oct. 8	vs. California @ Michigan UT MARTIN @ Arizona NEVADA * @ San Jose State * UNLV * @ Air Force * NEW MEXICO * @ San Diego State * BOISE STATE * @ Fresno State * UMASS UNLV - Nov. 18 OPP	IZ IME (MT)/SCORE L, 31-51 L, 3-63 W, 41-36 L, 28-47 W, 38-17 W, 34-17 L, 38-41 Noon 10 p.m. 5 p.m. 5 p.m. 9 p.m. 3 IME (MT)/SCORE W, 63-13 L, 21-42 L, 21-44
DATE Sept. 10 Sept. 10 Sept. 16 Sept. 24 Oct. 1 Oct. 8 Oct. 22 Oct. 28 Nov. 12 Nov. 19 Nov. 26 DATE Sept. 1 Sept. 10 Sept. 17 Oct. 1 Oct. 7 Oct. 15 Oct. 22	OPP TIM WEBER STATE @ USC ARKANSAS STATE AIR FORCE * @ Boise State * Ge Colorado State * FRESNO STATE * SAN DIEGO STATE * @ Wyoming * NEW MEXICO * @ Nevada * @ BYU @ New Mexico - Oct OPP TIM SOUTH DAKOTA @ New Mexico State @ Rutgers SAN JOSE STATE * BOISE STATE * VS. Air Force * ULM	**ME (MT)/SCORE	DATE Aug. 26 Sept. 3 Sept. 10 Sept. 17 Oct. 1 Oct. 8 Oct. 22 Oct. 29 Nov. 5 Nov. 19 Nov. 26 DATE Sept. 10 Sept. 17 Sept. 10 Sept. 17 Sept. 24 Oct. 1 Oct. 8 Oct. 15	vs. California @ Michigan UT MARTIN @ Arizona NEVADA * @ San Jose State * UNLV * @ Air Force * NEW MEXICO * @ San Diego State * UMLV - Nov. 18 OPP	IZ IME (MT)/SCORE L, 31-51 L, 3-63 W, 41-36 L, 28-47 W, 38-17 W, 34-17 L, 38-41 Noon 10 p.m. 5 p.m. 5 p.m. 9 p.m. 8 IME (MT)/SCORE W, 63-13 L, 21-42 L, 21-44 L, 30-33 W, 45-20 L, 7-26 W, 41-38
DATE Sept. 10 Sept. 16 Sept. 24 Oct. 1 Oct. 8 Oct. 22 Oct. 28 Nov. 5 Nov. 12 Nov. 19 Nov. 26 DATE Sept. 10 Sept. 17 Oct. 1 Oct. 7 Oct. 15 Oct. 22 Oct. 29	OPP TIM WEBER STATE @ USC Q USC @ Boise State * @ Colorado State * FRESNO STATE * SAN DIEGO STATE * @ Wyoming * NEW MEXICO * @ Nevada * @ BYU @ New Mexico - Oct OPP TIM SOUTH DAKOTA @ New Mexico State @ Rutgers SAN JOSE STATE * BOISE STATE * VS. Air Force * ULM @ Hawai'i *	**ME (MT)/SCORE W, 45-6 L, 7-45 W, 34-20 L, 20-27 L, 10-21 L, 24-31 8:30 p.m. 6 p.m. TBA	DATE Aug. 26 Sept. 3 Sept. 10 Sept. 17 Oct. 1 Oct. 8 Oct. 22 Oct. 29 Nov. 5 Nov. 12 Nov. 19 Nov. 26 DATE Sept. 10 Sept. 10 Sept. 10 Sept. 17 Sept. 10 Sept. 17 Sept. 24 Oct. 15 Oct. 8 Oct. 25	vs. California @ Michigan UT MARTIN @ Arizona NEVADA * @ San Jose State * UNLV * @ Air Force * NEW MEXICO * @ San Diego State * UNLV - Nov. 18 OPP JACKSON STATE @ UCLA @ Central Michigan IDAHO FRESNO STATE * @ San Diego State * @ San Diego State * UMASS UNLV - Nov. 18 OPP JACKSON STATE @ UCLA @ Central Michigan IDAHO FRESNO STATE * @ San Diego State * @ Hawai'i * COLORADO STATE *	IZ IME (MT)/SCORE L, 31-51 L, 3-63 W, 41-36 L, 28-47 W, 38-17 W, 34-17 L, 38-41 Noon 10 p.m. 5 p.m. 5 p.m. 9 p.m. 8 IME (MT)/SCORE W, 63-13 L, 21-42 L, 21-44 L, 30-33 W, 45-20 L, 7-26 W, 41-38 3:30 p.m.
DATE Sept. 10 Sept. 10 Sept. 16 Sept. 24 Oct. 1 Oct. 8 Oct. 22 Oct. 28 Nov. 12 Nov. 19 Nov. 26 DATE Sept. 10 Sept. 10 Sept. 10 Sept. 17 Oct. 1 Oct. 7 Oct. 22 Oct. 29 Nov. 5 Nov. 12	OPP TIM WEBER STATE @ USC ARKANSAS STATE AIR FORCE * @ Boise State * @ Colorado State * FRESNO STATE * SAN DIEGO STATE * @ Wyoming * NEW MEXICO * @ Nevada * @ BYU @ New Mexico - Oct OPP TIM SOUTH DAKOTA @ New Mexico State @ Rutgers SAN JOSE STATE * BOISE STATE * ULM @ Hawai'i * NEVADA * @ Utah State *	**ME (MT)/SCORE W, 45-6 L, 7-45 W, 34-20 L, 20-27 L, 10-21 L, 24-31 8:30 p.m. 6 p.m. TBA	DATE Aug. 26 Sept. 3 Sept. 10 Sept. 17 Oct. 1 Oct. 8 Oct. 22 Oct. 29 Nov. 19 Nov. 26 DATE Sept. 1 Sept. 10 Sept. 17 Sept. 24 Oct. 1 Oct. 8 Oct. 15 Oct. 22 Oct. 29 Nov. 12 Nov. 15	vs. California @ Michigan UT MARTIN @ Arizona NEVADA * @ San Jose State * UNLV * @ Air Force * NEW MEXICO * @ San Diego State * UNLV - Nov. 18 OPP T JACKSON STATE @ UCLA @ Central Michigan IDAHO FRESNO STATE * @ San Diego State * @ Hawai'i * COLORADO STATE * @ San Jose State * WYOMING *	IZ IME (MT)/SCORE L, 31-51 L, 3-63 W, 41-36 L, 28-47 W, 38-17 W, 34-17 L, 38-41 Noon 10 p.m. 5 p.m. 5 p.m. 9 p.m. 8 IME (MT)/SCORE W, 63-13 L, 21-42 L, 21-44 L, 30-33 W, 45-20 L, 7-26 W, 41-38 3:30 p.m. 8:30 p.m. 1 or 1:30 p.m.
DATE Sept. 10 Sept. 10 Sept. 16 Sept. 24 Oct. 1 Oct. 8 Oct. 22 Oct. 28 Nov. 12 Nov. 19 Nov. 26 DATE Sept. 10 Sept. 17 Oct. 1 Oct. 7 Oct. 15 Oct. 29 Nov. 5	OPP TIM WEBER STATE @ USC ARKANSAS STATE AIR FORCE * @ Boise State * @ Colorado State * FRESNO STATE * SAN DIEGO STATE * @ Wyoming * NEW MEXICO * @ Nevada * @ BYU @ New Mexico - Oct OPP TIM SOUTH DAKOTA @ New Mexico State @ Rutgers SAN JOSE STATE * BOISE STATE * VS. Air Force * ULM @ Hawai'i * NEVADA *	ME (MT)/SCORE W, 45-6 L, 7-45 W, 34-20 L, 20-27 L, 10-21 L, 24-31 8:30 p.m. 6 p.m. TBA	DATE Aug. 26 Sept. 3 Sept. 10 Sept. 17 Oct. 1 Oct. 8 Oct. 22 Oct. 29 Nov. 5 Nov. 12 Nov. 19 Nov. 26 DATE Sept. 10 Sept. 17 Sept. 10 Sept. 17 Sept. 24 Oct. 1 Oct. 8 Oct. 15 Oct. 22 Oct. 22 Oct. 22 Oct. 22 Oct. 22 Oct. 22	vs. California @ Michigan UT MARTIN @ Arizona NEVADA * @ San Jose State * UNLV * @ Air Force * NEW MEXICO * @ San Diego State * BOISE STATE * @ Fresno State * UMASS UNLV - Nov. 18 OPP	IZ IME (MT)/SCORE L, 31-51 L, 3-63 W, 41-36 L, 28-47 W, 38-17 W, 34-17 L, 38-41 Noon 10 p.m. 5 p.m. 5 p.m. 9 p.m. 8 IME (MT)/SCORE W, 63-13 L, 21-42 L, 21-44 L, 30-33 W, 45-20 L, 7-26 W, 41-38 3:30 p.m. 8:30 p.m.
DATE Sept. 10 Sept. 16 Sept. 24 Oct. 1 Oct. 8 Oct. 22 Oct. 28 Nov. 12 Nov. 19 Nov. 26 DATE Sept. 10 Sept. 17 Oct. 17 Oct. 17 Oct. 17 Oct. 29 Nov. 5 Nov. 12 Nov. 19 Nov. 26	OPP TIM WEBER STATE @ USC ARKANSAS STATE AIR FORCE * @ Boise State * @ Colorado State * FRESNO STATE * SAN DIEGO STATE * SAN DIEGO STATE * @ Wyoming * NEW MEXICO * @ Nevada * @ BYU @ New Mexico - Oct OPP TIM SOUTH DAKOTA @ New Mexico State @ Rutgers SAN JOSE STATE * BOISE STATE * VS. Air Force * ULM @ Hawai'i * NEVADA * @ Utah State * @ Colorado State * WYOMING * COLORADO STATE - O	ME (MT)/SCORE W, 45-6 L, 7-45 W, 34-20 L, 20-27 L, 10-21 L, 24-31 8:30 p.m. 6 p.m. TBA	DATE Aug. 26 Sept. 3 Sept. 10 Sept. 17 Oct. 8 Oct. 22 Oct. 29 Nov. 5 Nov. 12 Nov. 19 Nov. 26 DATE Sept. 10 Sept. 10 Sept. 10 Sept. 17 Sept. 24 Oct. 1 Oct. 8 Oct. 29 Nov. 12 Nov. 19 Nov. 26	VS. California (a) Michigan VS. California (a) Michigan VT MARTIN (a) Arizona NEVADA * (a) San Jose State * VINLV * (a) Air Force * NEW MEXICO * (a) San Diego State * BOISE STATE * (a) Fresno State * UNLV - Nov. 18 OPP JACKSON STATE (a) UCLA (b) UCLA (c) Central Michigan IDAHO FRESNO STATE * (a) San Diego State * (a) Hawai'i * COLORADO STATE * (a) San Jose State * WYOMING * (a) Boise State * NEVADA *	IZ IME (MT)/SCORE L, 31-51 L, 3-63 W, 41-36 L, 28-47 W, 38-17 W, 34-17 L, 38-41 Noon 10 p.m. 5 p.m. 5 p.m. 9 p.m. 8 IME (MT)/SCORE W, 63-13 L, 21-42 L, 21-44 L, 30-33 W, 45-20 L, 7-26 W, 41-38 3:30 p.m. 8:30 p.m. 1 or 1:30 p.m. 7 p.m. TBA
DATE Sept. 10 Sept. 10 Sept. 16 Sept. 24 Oct. 1 Oct. 8 Oct. 22 Oct. 28 Nov. 5 Nov. 12 Nov. 26 DATE Sept. 10 Sept. 17 Oct. 1 Oct. 7 Oct. 15 Oct. 29 Nov. 12 Nov. 19 Nov. 26	OPP TIM WEBER STATE @ USC ARKANSAS STATE AIR FORCE * @ Boise State * @ Colorado State * FRESNO STATE * SAN DIEGO STATE * @ Wyoming * NEW MEXICO * @ Nevada * @ BYU @ New Mexico - Oct OPP TIM SOUTH DAKOTA @ New Mexico State @ Rutgers SAN JOSE STATE * BOISE STATE * VS. Air Force * ULM @ Hawai'i * NEVADA * @ Utah State * @ COlorado State * WYOMING * COLORADO STATE - O OPP TIM	ME (MT)/SCORE W, 45-6 L, 7-45 W, 34-20 L, 20-27 L, 10-21 L, 24-31 8:30 p.m. 6 p.m. TBA	DATE Aug. 26 Sept. 3 Sept. 10 Sept. 17 Oct. 1 Oct. 8 Oct. 22 Oct. 29 Nov. 12 Nov. 19 Nov. 26 DATE Sept. 10 Sept. 17 Sept. 10 Sept. 17 Sept. 24 Oct. 15 Oct. 29 Nov. 12 Nov. 18 Nov. 26	vs. California @ Michigan UT MARTIN @ Arizona NEVADA * @ San Jose State * UNLV * @ Air Force * NEW MEXICO * @ San Diego State * BOISE STATE * @ Fresno State * UMASS UNLV - Nov. 18 OPP JACKSON STATE @ UCLA @ Central Michigan IDAHO FRESNO STATE * @ San Diego State * @ Hawai'i * COLORADO STATE * @ San Jose State * WYOMING * @ Boise State * NEVADA * @ Air Force - Nov OPP	IME (MT)/SCORE L, 31-51 L, 3-63 W, 41-36 L, 28-47 W, 38-17 W, 34-17 L, 38-41 Noon 10 p.m. 5 p.m. 5 p.m. 9 p.m. 8 IME (MT)/SCORE W, 63-13 L, 21-42 L, 21-44 L, 30-33 W, 45-20 L, 7-26 W, 41-38 3:30 p.m. 1 or 1:30 p.m. 7 p.m. TBA
DATE Sept. 10 Sept. 10 Sept. 16 Sept. 24 Oct. 1 Oct. 8 Oct. 22 Oct. 28 Nov. 12 Nov. 19 Nov. 26 DATE Sept. 10 Sept. 10 Sept. 10 Sept. 17 Oct. 7 Oct. 15 Oct. 22 Oct. 29 Nov. 12 Nov. 19 Nov. 26	OPP TIM WEBER STATE @ USC ARKANSAS STATE AIR FORCE * @ Boise State * @ Colorado State * FRESNO STATE * SAN DIEGO STATE * GWyoming * NEW MEXICO * @ Nevada * @ BYU @ New Mexico - Oct OPP TIM SOUTH DAKOTA @ New Mexico State @ Rutgers SAN JOSE STATE * BOISE STATE * BOISE STATE * ULM @ Hawai'i * NEVADA * @ Utah State * WYOMING * COLORADO STATE - O OPP TIM vs. Colorado	ME (MT)/SCORE W, 45-6 L, 7-45 W, 34-20 L, 20-27 L, 10-21 L, 24-31 8:30 p.m. 6 p.m. TBA	DATE Aug. 26 Sept. 3 Sept. 10 Sept. 17 Oct. 1 Oct. 8 Oct. 22 Oct. 22 Nov. 12 Nov. 19 Nov. 26 DATE Sept. 1 Sept. 10 Sept. 17 Sept. 10 Sept. 17 Sept. 24 Oct. 15 Oct. 29 Nov. 12 Nov. 18 Nov. 26	VS. California (a) Michigan VS. California (a) Michigan VT MARTIN (a) Arizona NEVADA * (a) San Jose State * VINLV * (a) Air Force * NEW MEXICO * (a) San Diego State * BOISE STATE * (a) Fresno State * UNLV - Nov. 18 OPP JACKSON STATE (a) UCLA (b) UCLA (c) Central Michigan IDAHO FRESNO STATE * (a) San Diego State * (a) Hawai'i * COLORADO STATE * (a) San Jose State * WYOMING * (a) Boise State * NEVADA *	IZ IME (MT)/SCORE L, 31-51 L, 3-63 W, 41-36 L, 28-47 W, 38-17 W, 34-17 L, 38-41 Noon 10 p.m. 5 p.m. 5 p.m. 9 p.m. 3 IME (MT)/SCORE W, 63-13 L, 21-42 L, 21-44 L, 30-33 W, 45-20 L, 7-26 W, 41-38 3:30 p.m. 1 or 1:30 p.m. 7 p.m. TBA
DATE Sept. 10 Sept. 10 Sept. 16 Sept. 24 Oct. 1 Oct. 8 Oct. 22 Oct. 28 Nov. 12 Nov. 19 Nov. 26 DATE Sept. 10 Sept. 17 Oct. 1 Oct. 7 Oct. 15 Oct. 22 Nov. 12 Nov. 12 Nov. 12 Nov. 15 Oct. 22 Nov. 12 Nov. 15 Oct. 22 Sept. 10 Sept. 17 Oct. 15 Oct. 22 Sept. 10 Sept. 17 Oct. 15 Oct. 22 Sept. 10	OPP TIM WEBER STATE @ USC @ USC ARKANSAS STATE AIR FORCE * @ Boise State * @ Colorado State * FRESNO STATE * SAN DIEGO STATE * @ Wyoming * NEW MEXICO * @ Nevada * @ BYU @ New Mexico - Oct OPP TIM SOUTH DAKOTA @ New Mexico State @ Rutgers SAN JOSE STATE * VS. Air Force * ULM @ Hawai'i * NEVADA * @ Utah State * @ Colorado State * WYOMING * COLORADO STATE - O OPP TIM VS. Colorado UTSA NORTHERN COLORAD	ME (MT)/SCORE W, 45-6 L, 7-45 W, 34-20 L, 20-27 L, 10-21 L, 24-31 8:30 p.m. 6 p.m. TBA	DATE Aug. 26 Sept. 3 Sept. 10 Sept. 17 Oct. 1 Oct. 8 Oct. 22 Nov. 5 Nov. 12 Nov. 19 Nov. 26 DATE Sept. 10 Sept. 17 Sept. 24 Oct. 15 Oct. 29 Nov. 18 Nov. 26 DATE Sept. 3 Sept. 10 Sept. 3 Sept. 3 Sept. 10 Sept. 3 Sept. 10 Sept. 3 Sept. 3 Sept. 10 Sept. 3 Sept. 3 Sept. 10 Sept. 10 Sept. 3 Sept. 10 Sept. 3 Sept. 10 Sept. 24	vs. California @ Michigan UT MARTIN @ Arizona NEVADA * @ San Jose State * UNLV * @ Air Force * NEW MEXICO * @ San Diego State * BOISE STATE * @ Fresno State * UMASS UNLV - Nov. 18 OPP JACKSON STATE @ UCLA @ Central Michigan IDAHO FRESNO STATE * @ San Diego State * @ Hawai'i * COLORADO STATE * @ San Jose State * WYOMING * @ Boise State * NEVADA * @ Air Force - Nov OPP JABILENE CHRISTIAN GEORGIA STATE @ Utah State *	IME (MT)/SCORE L, 31-51 L, 3-63 W, 41-36 L, 28-47 W, 38-17 W, 34-17 L, 38-41 Noon 10 p.m. 5 p.m. 5 p.m. 9 p.m. 8 IME (MT)/SCORE W, 63-13 L, 21-42 L, 21-44 L, 30-33 W, 45-20 L, 7-26 W, 41-38 3:30 p.m. 1 or 1:30 p.m. 7 p.m. TBA 7.25 IME (MT)/SCORE W, 37-21 W, 48-14 W, 27-20
DATE Sept. 10 Sept. 10 Sept. 16 Sept. 24 Oct. 1 Oct. 8 Oct. 22 Oct. 28 Nov. 12 Nov. 19 Nov. 26 DATE Sept. 10 Sept. 17 Oct. 1 Oct. 22 Oct. 28 Nov. 12 Nov. 19 Nov. 26 DATE Sept. 10 Sept. 17 Oct. 15 Oct. 22 Oct. 29 Nov. 5 Nov. 12 Nov. 19 Nov. 26	OPP TIM WEBER STATE @ USC ARKANSAS STATE AIR FORCE * @ Boise State * @ Colorado State * FRESNO STATE * SAN DIEGO STATE * GWyoming * NEW MEXICO * @ Nevada * @ BYU @ New Mexico - Oct OPP TIM SOUTH DAKOTA @ New Mexico State @ Rutgers SAN JOSE STATE * BOISE STATE * ULM @ Hawai'i * NEVADA * @ Utah State * @ Colorado State * WYOMING * COLORADO STATE - O OPP TIM Vs. Colorado UTSA NORTHERN COLORAD @ Minnesota	**ME (MT)/SCORE	DATE Aug. 26 Sept. 3 Sept. 10 Sept. 17 Oct. 1 Oct. 8 Oct. 22 Oct. 29 Nov. 5 Nov. 12 Nov. 19 Nov. 26 DATE Sept. 10 Sept. 17 Sept. 24 Oct. 1 Oct. 8 Oct. 15 Oct. 29 Nov. 26 DATE Sept. 10 Sept. 17 Sept. 24 Oct. 1 Oct. 8 Oct. 15 Oct. 29 Nov. 12 Nov. 18 Nov. 26	vs. California @ Michigan UT MARTIN @ Arizona NEVADA * @ San Jose State * UNLV * @ Air Force * NEW MEXICO * @ San Diego State * BOISE STATE * @ Fresno State * UMASS UNLV - Nov. 18 OPP	IZ IME (MT)/SCORE L, 31-51 L, 3-63 W, 41-36 L, 28-47 W, 38-17 W, 38-17 L, 38-41 Noon 10 p.m. 5 p.m. 5 p.m. 9 p.m. 3 IME (MT)/SCORE W, 63-13 L, 21-42 L, 21-44 L, 30-33 W, 45-20 L, 7-26 W, 41-38 3:30 p.m. 1 or 1:30 p.m. 7 p.m. TBA 7.25 IME (MT)/SCORE W, 37-21 W, 48-14 W, 27-20 W, 28-14
DATE Sept. 10 Sept. 10 Sept. 16 Sept. 24 Oct. 1 Oct. 8 Oct. 22 Oct. 28 Nov. 12 Nov. 19 Nov. 26 DATE Sept. 10 Sept. 17 Oct. 1 Oct. 7 Oct. 15 Oct. 22 Nov. 12 Nov. 12 Nov. 12 Nov. 15 Oct. 22 Nov. 12 Nov. 15 Oct. 22 Sept. 10 Sept. 17 Oct. 15 Oct. 22 Sept. 10 Sept. 17 Oct. 15 Oct. 22 Sept. 10	OPP TIM WEBER STATE @ USC @ USC ARKANSAS STATE AIR FORCE * @ Boise State * @ Colorado State * FRESNO STATE * SAN DIEGO STATE * @ Wyoming * NEW MEXICO * @ Nevada * @ BYU @ New Mexico - Oct OPP TIM SOUTH DAKOTA @ New Mexico State @ Rutgers SAN JOSE STATE * VS. Air Force * ULM @ Hawai'i * NEVADA * @ Utah State * @ Colorado State * WYOMING * COLORADO STATE - O OPP TIM VS. Colorado UTSA NORTHERN COLORAD	ME (MT)/SCORE W, 45-6 L, 7-45 W, 34-20 L, 20-27 L, 10-21 L, 24-31 8:30 p.m. 6 p.m. TBA	DATE Aug. 26 Sept. 3 Sept. 10 Sept. 17 Oct. 1 Oct. 8 Oct. 29 Nov. 5 Nov. 12 Nov. 19 Nov. 26 DATE Sept. 10 Sept. 17 Sept. 10 Sept. 17 Sept. 24 Oct. 1 Oct. 8 Oct. 15 Oct. 29 Nov. 12 Nov. 18 Nov. 26	vs. California @ Michigan UT MARTIN @ Arizona NEVADA * @ San Jose State * UNLV * @ Air Force * NEW MEXICO * @ San Diego State * BOISE STATE * @ Fresno State * UMASS UNLV - Nov. 18 OPP JACKSON STATE @ UCLA @ Central Michigan IDAHO FRESNO STATE * @ San Diego State * @ Hawai'i * COLORADO STATE * @ San Jose State * WYOMING * @ Boise State * NEVADA * @ Air Force - Nov OPP JABILENE CHRISTIAN GEORGIA STATE @ Utah State * NAVY @ Wyoming * vs. New Mexico *	IME (MT)/SCORE L, 31-51 L, 3-63 W, 41-36 L, 28-47 W, 38-17 W, 34-17 L, 38-41 Noon 10 p.m. 5 p.m. 5 p.m. 9 p.m. 8 IME (MT)/SCORE W, 63-13 L, 21-42 L, 21-44 L, 30-33 W, 45-20 L, 7-26 W, 41-38 3:30 p.m. 1 or 1:30 p.m. 7 p.m. TBA 7.25 IME (MT)/SCORE W, 37-21 W, 48-14 W, 27-20
DATE Sept. 10 Sept. 10 Sept. 16 Sept. 24 Oct. 1 Oct. 8 Oct. 22 Oct. 28 Nov. 19 Nov. 26 DATE Sept. 1 Sept. 10 Sept. 17 Oct. 1 Oct. 7 Oct. 15 Oct. 22 Nov. 12 Nov. 19 Nov. 26 DATE Sept. 10 Sept. 17 Oct. 7 Oct. 15 Oct. 22 Nov. 12 Nov. 19 Nov. 26 DATE Sept. 10 Sept. 17 Oct. 20 Sept. 17 Oct. 21 Sept. 20 Sept. 10 Sept. 21 Sept. 24 Oct. 1 Oct. 8 Oct. 15	WEBER STATE ② USC ARKANSAS STATE AIR FORCE* ③ Boise State* ⑥ Colorado State* FRESNO STATE * SAN DIEGO STATE * GWyoming* NEW MEXICO* ⑥ Nevada* ⑥ BYU ② New Mexico - Oct OPP TIN SOUTH DAKOTA ② New Mexico State ② Rutgers SAN JOSE STATE* BOISE STATE* ULM ② Hawai'i* NEVADA* ② Utah State* ② Colorado State * WYOMING* COLORADO STATE - O OPP TIN VS. Colorado UTSA NORTHERN COLORAD ② Minnesota WYOMING* UTAH STATE* ③ Boise State*	**ME (MT)/SCORE	DATE Aug. 26 Sept. 3 Sept. 10 Sept. 17 Oct. 1 Oct. 8 Oct. 22 Oct. 29 Nov. 5 Nov. 12 Nov. 19 Nov. 26 DATE Sept. 1 Sept. 10 Sept. 17 Sept. 24 Oct. 1 Oct. 8 Oct. 15 Oct. 29 Nov. 12 Nov. 18 Nov. 26	vs. California @ Michigan UT MARTIN @ Arizona NEVADA * @ San Jose State * UNLV * @ Air Force * NEW MEXICO * @ San Diego State * BOISE STATE * @ Fresno State * UMASS UNLV - Nov. 18 OPP 1 JACKSON STATE @ Central Michigan IDAHO FRESNO STATE * @ San Diego State * WHAWAI' i * Air Force - Nov OPP 1 ABILENE CHRISTIAN GEORGIA STATE @ Utah State * NAVY @ Wyoming * vs. New Mexico * HAWAI' I *	IZ IME (MT)/SCORE L, 31-51 L, 3-63 W, 41-36 L, 28-47 W, 38-17 W, 38-17 L, 38-41 Noon 10 p.m. 5 p.m. 5 p.m. 5 p.m. 9 p.m. 8 IME (MT)/SCORE W, 63-13 L, 21-42 L, 21-44 L, 30-33 W, 45-20 L, 7-26 W, 41-38 3:30 p.m. 1 or 1:30 p.m. 7 p.m. TBA 7 25 IME (MT)/SCORE W, 37-21 W, 48-14 W, 27-20 W, 28-14 L, 26-35 L, 40-45 Noon
DATE Sept. 10 Sept. 16 Sept. 24 Oct. 1 Oct. 8 Oct. 22 Oct. 28 Nov. 5 Nov. 12 Nov. 19 Nov. 26 DATE Sept. 10 Sept. 17 Oct. 1 Oct. 7 Oct. 15 Oct. 22 Oct. 29 Nov. 12 Nov. 19 Nov. 26 DATE Sept. 10 Sept. 17 Oct. 17 Oct. 17 Oct. 17 Oct. 17 Oct. 17 Oct. 19 Nov. 26	OPP TIM WEBER STATE @ USC Q USC @ Boise State * @ Boise State * @ Colorado State * FRESNO STATE * SAN DIEGO STATE * SAN DIEGO STATE * @ Wyoming * NEW MEXICO * @ Nevada * @ BYU @ New Mexico - Oct OPP TIM SOUTH DAKOTA @ New Mexico State @ Rutgers SAN JOSE STATE * BOISE STATE * VS. Air Force * ULM @ Hawai'i * NEVADA * @ Utah State * @ Colorado State * WYOMING * COLORADO STATE - O OPP TIM VS. Colorado UTSA NORTHERN COLORAD @ Minnesota WYOMING * UTAH STATE * @ Boise State * @ Boise State *	**TE (MT)/SCORE	DATE Aug. 26 Sept. 3 Sept. 10 Oct. 1 Oct. 8 Oct. 22 Nov. 12 Nov. 19 Nov. 26 DATE Sept. 1 Sept. 10 Sept. 17 Sept. 10 Sept. 17 Sept. 10 Sept. 17 Sept. 24 Oct. 1 Oct. 8 Oct. 29 Nov. 18 Nov. 26 DATE Sept. 10 Sept. 10 Sept. 24 Oct. 22 Oct. 29 Oct. 22	VS. California (a) Michigan UT MARTIN (a) Arizona NEVADA * (a) San Jose State * UNLV * (a) Air Force * NEW MEXICO * (a) San Diego State * UMASS UNLV - Nov. 18 OPP JACKSON STATE (a) UCLA (a) Central Michigan IDAHO FRESNO STATE * (a) Central Michigan IDAHO FRESNO STATE * (a) Central Michigan IDAHO FRESNO STATE * (a) San Diego State * (b) Hawai'i * COLORADO STATE * (a) San Jose State * WYOMING * (a) Boise State * NEVADA * (a) Air Force - Nov OPP ABILENE CHRISTIAN GEORGIA STATE (a) Utah State * NAVY (a) Wyoming * VS. New Mexico * HAWAI'I * (a) Fresno State *	IZ IME (MT)/SCORE L, 31-51 L, 3-63 W, 41-36 L, 28-47 W, 38-17 W, 38-17 Noon 10 p.m. 5 p.m. 5 p.m. 5 p.m. 6 y.m. 1 or 1:30 p.m. 1 or 1:30 p.m. 1 or 1:30 p.m. 1 or 1:30 p.m. 1 w, 48-14 W, 27-20 W, 48-14 W, 27-20 W, 48-14 W, 27-20 W, 28-14 L, 26-35 L, 40-45 Noon 8:30 p.m. 8:30 p.m.
DATE Sept. 10 Sept. 10 Sept. 16 Sept. 24 Oct. 1 Oct. 8 Oct. 22 Oct. 28 Nov. 12 Nov. 19 Nov. 26 DATE Sept. 1 Sept. 17 Oct. 1 Oct. 7 Oct. 15 Oct. 22 Nov. 12 Nov. 12 Nov. 19 Nov. 26 DATE Sept. 1 Sept. 17 Oct. 7 Oct. 15 Oct. 29 Nov. 5 Nov. 12 Nov. 19 Nov. 26 DATE Sept. 10 Sept. 17 Oct. 15 Oct. 22 Nov. 5 Nov. 12 Nov. 19 Nov. 26	OPP TIM WEBER STATE @ USC ARKANSAS STATE AIR FORCE * @ Boise State * @ Colorado State * FRESNO STATE * SAN DIEGO STATE * @ Wyoming * NEW MEXICO * @ New MEXICO * @ Nevada * @ BYU @ New Mexico - Oct OPP TIM SOUTH DAKOTA @ New Mexico State @ Rutgers SAN JOSE STATE * BOISE STATE * ULM @ Hawai'i * NEVADA * @ Utah State * @ Colorado State * WYOMING * VS. Colorado UTSA NORTHERN COLORAD @ Minnesota WYOMING * UTAH STATE * @ Boise State * @ UNLV * FRESNO STATE * @ Air Force *	ME (MT)/SCORE W, 45-6 L, 7-45 W, 34-20 L, 20-27 L, 10-21 L, 24-31 8:30 p.m. 6 p.m. TBA	DATE Aug. 26 Sept. 3 Sept. 10 Sept. 17 Oct. 1 Oct. 8 Oct. 22 Oct. 22 Nov. 12 Nov. 19 Nov. 26 DATE Sept. 1 Sept. 10 Sept. 17 Sept. 24 Oct. 1 Oct. 8 Oct. 29 Nov. 12 Nov. 18 Nov. 26 DATE Sept. 1 Sept. 1 Sept. 1 Sept. 1 Sept. 24 Oct. 1 Oct. 8 Oct. 22 Oct. 29 Nov. 12 Nov. 18 Nov. 26	VS. California (a) Michigan UT MARTIN (a) Arizona NEVADA * (a) San Jose State * UNLV * (a) Air Force * NEW MEXICO * (a) San Diego State * BOISE STATE * (a) Fresno State * UMASS UNLV - Nov. 18 OPP 1 JACKSON STATE (a) Central Michigan IDAHO FRESNO STATE * (a) San Diego State * (a) Central Michigan IDAHO FRESNO STATE * (a) San Diego State * (a) Hawai'i * COLORADO STATE * (a) San Jose State * WYOMING * (a) Boise State * NEVADA * Air Force - Nov OPP 1 ABILENE CHRISTIAN GEORGIA STATE (a) Utah State * NAVY (a) Wyoming * VS. New Mexico * HAWAI'I * (a) Fresno State * (a) Army COLORADO STATE *	IME (MT)/SCORE L, 31-51 L, 3-63 W, 41-36 L, 28-47 W, 38-17 W, 34-17 L, 38-41 Noon 10 p.m. 5 p.m. 5 p.m. 5 p.m. 9 p.m. 8 IME (MT)/SCORE W, 63-13 L, 21-42 L, 21-44 L, 30-33 W, 45-20 M, 41-38 3:30 p.m. 1 or 1:30 p.m. 7 p.m. TBA 7 p.m. 1 or 1:30 p.m. 7 p.m. 1 or 1:30 p.m. 1 p.m. TBA
DATE Sept. 10 Sept. 16 Sept. 24 Oct. 1 Oct. 8 Oct. 22 Oct. 28 Nov. 12 Nov. 19 Nov. 26 DATE Sept. 10 Sept. 17 Oct. 15 Oct. 22 Oct. 29 Nov. 12 Nov. 19 Nov. 26	OPP TIM WEBER STATE @ USC @ USC @ Boise State * @ Colorado State * FRESNO STATE * SAN DIEGO STATE * @ Wyoming * NEW MEXICO * @ Nevada * @ BYU @ New Mexico - Oct OPP TIM SOUTH DAKOTA @ New Mexico State @ Rutgers SAN JOSE STATE * VS. Air Force * ULM @ Hawai'i * NEVADA * @ Utah State * @ Colorado State * WYOMING * COLORADO STATE - O OPP TIM VS. Colorado UTSA NORTHERN COLORAD @ Minnesota WYOMING * UTAH STATE * @ Boise State * @ UNLV * FRESNO STATE *	**ME (MT)/SCORE	DATE Aug. 26 Sept. 3 Sept. 10 Sept. 17 Oct. 1 Oct. 8 Oct. 22 Nov. 5 Nov. 12 Nov. 19 Nov. 26 DATE Sept. 10 Sept. 17 Sept. 10 Sept. 17 Sept. 10 Sept. 17 Sept. 24 Oct. 1 Oct. 8 Oct. 29 Nov. 12 Nov. 18 Nov. 26 DATE Sept. 10 Sept. 10 Sept. 24 Oct. 1 Oct. 8 Oct. 15 Oct. 22 Oct. 29 Nov. 18 Nov. 26	vs. California @ Michigan UT MARTIN @ Arizona NEVADA * @ San Jose State * UNLV * @ Air Force * NEW MEXICO * @ San Diego State * BOISE STATE * @ Fresno State * UMASS UNLV - Nov. 18 OPP JACKSON STATE @ UCLA @ Central Michigan IDAHO FRESNO STATE * @ San Diego State * @ Hawai'i * @ San Jose State * WYOMING * @ Boise State * NEVADA * @ Air Force - Nov OPP JABILENE CHRISTIAN GEORGIA STATE @ Utah State * NAVY @ Wyoming * vs. New Mexico * HAWAI'I * @ Fresno State * @ Arrny @ Fresno State *	IME (MT)/SCORE L, 31-51 L, 3-63 W, 41-36 L, 28-47 W, 38-17 W, 38-41 Noon 10 p.m. 5 p.m. 5 p.m. 9 p.m. 8 IME (MT)/SCORE W, 63-13 L, 21-42 L, 21-44 L, 30-33 W, 45-20 L, 7-26 W, 41-38 3:30 p.m. 1 or 1:30 p.m. 7 p.m. TBA 7.25 IME (MT)/SCORE W, 38-14 W, 27-20 W, 28-14 L, 26-35 L, 40-45 Noon 8:30 p.m. TBA

DEPTH CHART

OFFEN	SE		DEFEN	SE	
X	1 28	Cedrick Wilson (JR//6-3//184) A.J. Richardson (RS-SO//6-0//213)	DE OR	94 91 53	Sam McCaskill (RS-SR//6-3//256) Durrant Miles (SO//6-5//237) Sam Whitney (RS-FR//6-2//234)
H OR	82 81 8	Thomas Sperbeck (SR//6-0//180) Akilian Butler (SO//5-10//186) Sean Modster (RS-SO//5-11//186)	NT	55 98	David Moa (RS-SO//6-3//268) Sonatane Lui (FR//6-1//285)
Z	6 17	Chaz Anderson (RS-SR//5-10//184) Austin Cottrell (JR//6-2//205)	DT OR	96 97 90	Elliot Hoyte (RS-SR//6-4//276) Austin Silsby (RS-JR//6-3//250) Daniel Auelua (JR//6-2//290)
LT OR	74 72 77	Archie Lewis (RS-JR//6-3//300) Will Adams (RS-SR//6-7//297) John Molchon (RS-FR//6-5//305)	STUD OR	33 8 53	Gabe Perez (RS-JR//6-4//234) Jabril Frazier (RS-SO//6-4//239) Sam Whitney (RS-FR//6-2//234)
LG	73 52	Travis Averill (RS-SR//6-3//299) Andrew Tercek (RS-JR//6-1//272)	WLB	51 38	Ben Weaver (rS-SR//6-0//220) Leighton Vander Esch (RS-SO//6-4//236)
С	59 67	Mason Hampton (RS-JR//6-3//293) Garrett Larson (RS-FR//6-4//293)	MLB OR	7 44	Joe Martarano (RS-JR//6-3//237) Darren Lee (SR//6-1//230)
RG	70 60	Steven Baggett (RS-SR//6-3//297) Kellen Buhr (RS-SR//6-1//293)	SLB	20 36	Tanner Vallejo (SR//6-1//227) Blake Whitlock (JR//6-1//208)
RT	66 77	Mario Yakoo (RS-SR//6-4//320) John Molchon (RS-FR//6-5//305)	CB OR	25 14	Raymond Ford (RS-SR//5-10//187) Tyler Horton (SO//5-11//177)
TE	88 87 86 84	Jake Roh (RS-JR//6-3//226) Alec Dhaenens (RS-JR//6-3//247) Chase Blakley (RS-SO//6-4//239) Jake Knight (RS-SO//6-4//239)	FS	3 10	Chanceller James (RS-SR//6-2//212) Kekoa Nawahine (FR//6-2//195)
	47	Matt Pistone (RS-FR//6-3//248)	BS	37 24	Cameron Hartsfield (RS-JR//5-10//196) Kameron Miles (RS-JR//6-1//205)
QB	4 3	Brett Rypien (SO//6-2//195) Thomas Stuart (RS-JR//5-11//203)	СВ	2	Jonathan Moxey (SR//5-10//189) DeAndre Pierce (FR//5-11//168)
RB OR	13 26 22	Jeremy McNichols (JR//5-9//207) Devan Demas (RS-SR//5-8//181) Alexander Mattison (5-11//206//FR)			

CD		ISTS

K		Tyler Rausa (RS-SR//5-9//192)	KO		Tyler Rausa (RS-SR//5-9//192)
	46	Joel Velazquez (FR//6-0//230)	KR	13	Jeremy McNichols (JR//5-9//207)
HOLD	19	Sean Wale (RS-SR//6-2//187)	OR	1	Cedrick Wilson (JR//6-3//184)
SNAP	42	Matt Cota (RS-JR//6-1//189)	PR	81	Akilian Butler (SO//5-10//186)
	50	Nicholai Pitman (FR//5-11//233)	OR	1	Cedrick Wilson (JR//6-3//184)
Р	19	Sean Wale (RS-SR//6-2//187)			
	46	Joel Velazquez (FR//6-0//230)			

DRIVE SUMMARY

	BOISE STAT	E		
DRIVE	RIVE TOTAL SCORING			
YARDS	DRIVES	DRIVES		
<0	4			
0-9	13			
10-19	4			
20-29	9			
30-39	5	1		
40-49	5	2		
50-59	5	4		
60-69				
70-79	11	11		
80-89	9	9		
90-99	3	3		

POSSESSIONS WITH PLAYS FG **INSIDE THE:** TD 30-yd line 25 16 3 20-yd line 20 16 3 3 15-yd line 20 16 10-yd line 15 14 5 5-vd line 5

RED ZONE TD FG16-20 3-20 **.800 .150**

TOTAL: 19-20 (.950)

	OPPONENT	
DRIVE	TOTAL	SCORING
YARDS	DRIVES	DRIVES
<0	9	
0-9	14	
10-19	9	
20-29	11	2
30-39	6	1
40-49	8	4
50-59	7	3
60-69	1	
70-79	6	6
80-89	3	2
90-99		

POSSESSIONS WITH PLAYS

P O S S L S S I O	143 44111	ILLTI	
INSIDE THE	:	TD	FG
30-yd line	22	9	4
20-yd line	17	9	3
15-yd line	13	9	2
10-yd line	5	4	
5-yd line	2	2	
DED ZONE		TD	F.C
RED ZONE		TD	FG
		9-15	3-15

.600 .200

TOTAL: 12-15 (.800)

GAME NOTES

NONCONFERENCE HOME GAMES: Boise State has won 22-straight nonconference home games. The last home loss to a non-league school came in the 2005 MPC Computers Bowl, a 27-21 setback to Boston College, Dec. 28, 2005. Boise State hasn't lost such a game during the regular season since 2001 (Washington State, 41-20), a streak of 31-straight victories.

THE HARSIN ERA: The Broncos are in their third year under head coach Bryan Harsin, a former Bronco quarterback and assistant coach. Harsin led the Broncos to a record of 12-2 in his debut season, which included the school's first outright Mountain West Championship since joining the league in 2011 and the school's third victory in the Fiesta Bowl. For his efforts in year one, Harsin was named a finalist for the Paul "Bear" Bryant National Coach of the Year Award, the Eddie Robinson National Coach of the Year Award and the Dodd Trophy, given annually by the Bobby Dodd Coach of the Year Foundation. In year two, the Broncos went 9-4 and defeated Northern Illinois 55-7 in the San Diego County Credit Union Poinsettia Bowl. And for the second-straight season, Harsin was named a midseason finalist for the Dodd Trophy, the only one from a non-Resource Five school.

COACHING CHANGES: The Broncos have a different offensive coordinator for the fourth time in as many seasons, but this time around, multiple people will handle the responsibilities. Offensive line coach Scott Huff and quarterbacks coach Zak Hill will serve as co-offensive coordinators, and head coach Bryan Harsin will call the plays. The Broncos also have a new defensive coordinator, as linebackers coach Andy Avalos takes over the defense in 2016. Hill is entering his first season with the Broncos, as are defensive backs/cornerbacks coach Ashley Ambrose and safeties coach Gabe Franklin. Hill spent the last seven seasons at Eastern Washington, where he helped lead the Eagles to the 2010 FCS National Championship. Ambrose, a former All-Pro cornerback in the NFL, was at Texas State in 2015. Franklin, a three-time all-league honoree for Boise State, spent the last five seasons at UTEP.

FEELS LIKE 2011: Boise State's 6-0 start to 2016 matches the program's best through the first six games since 2011, when the Broncos finished 12-1. From 2006-11, the Broncos opened five of those six seasons (2007 being the exception) 6-0, and here's how Boise State finished each of those seasons:

2006 - 13-0 (Fiesta Bowl champions) 2008 - 12-1 (lost at Poinsettia Bowl) 2009 - 14-0 (Fiesta Bowl champions) 2010 - 12-1 (MAACO Bowl Las Vegas champions) 2011 - 12-1 (MAACO Bowl Las Vegas champions)

ALL GOOD THINGS...: This year's Boise State team set the program's FBS-era (1996-present) record for longest season-opening stretch without trailing, passing the 2009 team's previous mark of 306:35 in Saturday's game against Colorado State. However, Colorado State's game-opening field goal with 7:24 left in the opening quarter ended Boise State's status as the last FBS team to have not trailed in 2016, and ended the season-opening run at 307:36.

It was just the second time in school history that the Broncos had not trailed at any point through the season's first five games, and like the 2009 team, it was the sixth game of the season in which the run was snapped. The 2009 team's run was broken when Tulsa scored 6:35 into the sixth game of the season to go up 7-0.

As noted above, Boise State had been the last FBS team in 2016 to trail in a contest. The Broncos had been tied twice during that span (7-7 against both Oregon State and Utah State).

HISTORY AGAINST BYU: Boise State is 4-2 all-time against BYU since the teams' first meeting in 2003, and half of those games have been decided

THE HAMMER



Boise State awards The Hammer to the individual who makes the best special teams play the previous week, and that player leads the team out onto the field the following game.

LouisianaDarren Lee Washington StateJake Knight Oregon StateSam McCaskill Utah StateDavid Moa New MexicoChase Hatada
Colorado State
Chanceller James
BYU
Wyoming San Jose State
Hawaii
UNLV
Air Force

PREVIOUS WINNERS ON THE 2016 ROSTER

ON THE 2016 ROSTER
Chaz Anderson
Chanceller James
Colorado State, 2015
Utah State, 2015
Darren Lee
Oregon State, 2013
Louisiana-Lafayette, 2014
Fresno State, 2014
Washington, 2015
Idaho State, 2015
New Mexico, 2015
Northern Illinois, 2015
Joey Martarano
BYU, 2015
Jake Roh
San Jose State, 2015
Tanner Vallejo
Fresno State, 2013
Fresno State (MW), 2014
Leighton Vander Esch
UNLV, 2015

GAME NOTES

late. Boise State has registered a pair of runaway wins in the series (50-12 in 2003, 55-30 in 2014) while BYU cruised to a 37-20 win in 2013, but the three other meetings have featured some late drama. In 2004, BYU came back from a 16-0 deficit to take a 27-22 fourth-quarter lead before Boise State's Jared Zabransky threw a 44-yard touchdown to T.J. Acree with 3:42 remaining to give the Broncos a 28-27 win. Eight years later, Mike Atkinson scored the only Bronco points on a 36-yard pick-six and the Boise State defense snuffed out a two-point conversion attempt after BYU's only touchdowns to capture a 7-6 win. Last year, it was BYU's turn to break hearts as Tanner Mangum heaved a 35-yard Hail Mary to Mitch Jeurgens with 45 seconds left to take the lead, and Kai Nacua sealed the win with a pick-six with 30 seconds left in the Cougars' 35-24 win.

This Thursday night is also the third time Boise State will be undefeated heading into its meeting with BYU. The Broncos were 3-0 in 2004 and 1-0 in 2015, and split those contests.

CONFERENCE RECORD: Since 2000, Boise State is a national-best 114-13 (.897) in conference play. Since joining the FBS in 1996, the Broncos have played in three leagues: the Big West (1996-2000), WAC (2001-10) and Mountain West (2011-Present). Over the campaigns in those three conferences, the Broncos have posted an all-time record of 124-23 (.844). Boise State went 5-3 in Mountain West play in 2015, just the second time since 1998 - when Boise State went 2-3 in the Big West - that the Broncos lost three conference contests in a season. It was also just the fourth time since 2001 - Boise State's first year in the WAC - that the Broncos lost multiple conference games (also went 6-2 in WAC play in 2001).

CONFERENCE CHAMPIONSHIPS: Boise State will be looking for its 19th conference title in 2016. The Broncos have played in four leagues all time, and have won multiple conference championships in each: six in the Big Sky (1970-95), two in the Big West (1996-2000), eight in the WAC (2001-10) and two in the MW (2011-Present).

MW SUCCESS: Since joining the Mountain West for the 2011 season, Boise State has lost just eight conference games, with only two of those eight losses being by more than seven points. Prior to a 28-14 loss to Air Force (Sept. 27) in 2014, the Broncos' four league losses were by a combined seven points: TCU in 2011 (36-35); San Diego State in 2012 (21-19); Fresno State (41-40) and SDSU (34-31, OT) in 2013. That 14-point loss at Air Force, along with a 52-26 loss at Utah State last season, are Boise State's only two Mountain West losses of more than seven points. No team in the Mountain West boasts a winning record over Boise State.

AGAINST THE POWER FIVE: Boise State went 2-0 in its matchups with the Power Five in 2016, defeating Washington State (31-28) and Oregon State (38-24) in consecutive games. The wins improve the Broncos to 14-5 against schools from the Power Five since the start of the 2006 season, and up the team's winning streak against such opposition to five. Boise State has also won 15 games against Power Five schools since 2003, third-best among all Group of Five teams over that span (Navy – 22, BYU – 21). It should be noted that all five of Boise State's losses to Power Five schools since 2006 have come on the road or at a neutral site. Since notching its first victory over a Power Five school, a 34-16 win over lowa State in the 2002 Humanitarian Bowl, Boise State is 16-9 all-time in games against Power Five teams, and 16-21 overall.

PAC-12 SUCCESS: Boise State's 38-24 win at Oregon State Saturday, combined with Sept. 10's 31-28 win over Washington State, improved the Broncos to 2-0 against the Pac-12 this season, the most against the conference by any school through the season's opening four weeks. While Boise State is 11-13 overall against the Pac-12, the Broncos are 11-5 against the Power Five conference since 2004 and are currently on a four-game winning streak dating back to the 2014 VIZIO Fiesta Bowl victory over Arizona.

EXPLOSIVE PLAYS

A complete game-by-game breakdown of explosive plays by both Boise State and its opponents during the 2016 season can be found below. For Boise State, explosive plays are defined as runs of 12-plus yards and passes of 15-plus.

OPPONENT	RUN	PASS	FOTAL
@ Louisiana	4	10	14
Wazzu	2	7	9
@ Oregon St	5	5	10
Utah St *	2	4	6
@ N. Mexico *	0	9	9
Colorado St *	1	5	6
BYU			
@ Wyoming *			
San Jose St *			
@ Hawai'i *			
UNLV *			
@ Air Force *			
TOTAL	14	40	54

A complete game-by-game breakdown of opponent explosive plays can be found below:

OPPONENT	RUN	PASS T	OTAL
@ Louisiana	3	5	8
Wazzu	0	8	8
@ Oregon St	4	4	8
Utah St *	2	5	7
@ N. Mexico *	9	0	9
Colorado St *	5	2	7
BYU			
@ Wyoming *			
San Jose St *			
@ Hawai'i *			
UNLV *			
@ Air Force *			
TOTAL	23	24	47

GAME NOTES

AMONG THE GREATEST: Boise State is the third-best all-time winning percentage amongst the Football Bowl Subdivision. The Broncos' all-time record at the four-year level entering this Saturday is 424-159-2 (.727). Michigan is first on the all-time list (931-331-36; .7311) with Notre Dame is second (894-317-42; .7302). For the complete top 15, see page four.

ESTABLISHING A LEGACY: The Broncos are the winningest football program in the country since 2000, with an overall record of 182-32 (.851). Ohio State (175-37; .826), Oklahoma (175-43; .803), TCU (157-49; .762) and LSU (163-50; .765) round out the top five. For the complete top 15, see page four.

OUT OF THE NORM: The Broncos went 9-4 in 2015, missing double-digit victories for just the second time in the last decade. Boise State has won 10-or-more games in 13 of the last 17 seasons, including 12-or-more in six of the last 10.

SENIOR SUCCESS: Each of the last 14 Boise State senior classes have won at least 40 games during their careers, or an average of 10 victories per season. The 2016 class will need to win 11 games to make it 15-straight senior classes, having won eight games in 2013, 12 in 2014 and nine last season.

BOWLING AGAIN: Boise State made its 14th-straight bowl appearance and the 16th over the last 17 years in 2015, and with Oct. 15's victory over Colorado State is eligible for a 15th-straight bowl appearance. The current bowl-appearance streak is tied with Wisconsin for the sixth-longest in the country, trailing only Florida State (34), Virginia Tech (23), Georgia (19), Oklahoma (17) and LSU (16). Since the Broncos joined FBS in 1996, they have failed to make the postseason just four times (1996-98, 2001). In 2001, the last season in which the Broncos did not go bowling, Boise State was bowl-eligible with an 8-4 record but was not selected for a game.

RETURNING ALL-MW: Of the 13 Broncos named All-MW in 2015, seven return for the 2016 season. Quarterback Brett Rypien was named Mountain West Freshman of the Year in addition to being one of six Broncos named to the first team. He was joined on the first team by wide receiver Thomas Sperbeck and kicker Tyler Rausa. Tight end Jake Roh and running back Jeremy McNichols were each named second team, while linebacker Tanner Vallejo and offensive lineman Mario Yakoo were named honorable mention.

ACADEMIC SUCCESS: The Broncos were one of only five schools in the country to receive the NCAA's Public Recognition Award in football for ranking in the top-10 percent nationally in APR from 2010 through 2014. Joining the Broncos were Clemson, Duke, Northwestern and Rutgers. At the conclusion of the 2015-16 academic year, the Boise State football team posted a combined cumulative grade-point average of 3.12, the highest on record. Additionally, the Broncos boasted a league-high 30 members on the Fall Academic All-Mountain West Team. Boise State has led the MW in all-academic selections in each of its five seasons in the league.

DEFENSE

CONTROLLING THE SECOND LEVEL: Boise State's starting linebacker trio of Tanner Vallejo, Ben Weaver and Darren Lee has played a pivotal role all season, contributing to Boise State's defensive rankings of 47th in rushing defense (142.3 ypg), 23rd in scoring defense (19.3 ppg) and 48th in total defense (371.0 ypg).

The three linebackers are also Boise State's top-three tacklers, as Weaver leads the Broncos with 46 tackles this season, with Vallejo and Lee tied for second at 36 apiece. The trio has also contribute 9.5 tackles-for-loss and 3.0 sacks.

Also making an impact is this group is newcomer Blake Whitlock, a junior-college transfer from Saddleback College. Whitlock made his first start Oct. 1 against Utah State, making four tackles (two solo) including one for loss.

MEN ON MISSIONS: With BYU coming to town, there is an LDS connection to the Broncos as the Boise State defense features four players who

BRONCOS IN THE NFL

There are currently 18 Broncos on National Football League rosters (as of Sept. 4), and 13 teams have at least one former member of the Boise State football team on its roster. At least one Bronco has been selected in the NFL Draft in each of the last seven seasons, and 18 players have been drafted during that time - including seven in the first two rounds. A complete list of Broncos in the NFL can be found below:

Baltimore Ravens
Kamalei Correa (LB)
Chicago Bears
Charles Leno (OL)
Cincinnati BengalsGeorge Iloka (S)
Cleveland Browns
Jamar Taylor (CB)
Dallas Cowboys
Tyrone Crawford (DT)
DeMarcus Lawrence (DE)
Kellen Moore (QB; IR)
Orlando Scandrick (CB) Denver Broncos
Matt Paradis (OL)
Billy Winn (DL)
Miami Dolphins
Jay Ajayi (RB)
New England Patriots
Shea McClellin (LB)
New Orleans Saints
Kyle Wilson (CB; IR) New York Jets
Ryan Clady (OL)
New York Giants
Donte Deayon (CB; PS)
Darian Thompson (S)
Seattle Seahawks
Rees Odhiambo (OL)
Tampa Bay Buccaneers
Doug Martin (RB)

IR = Injured Reserve PS = Practice Squad

GAME NOTES

completed LDS missions before beginning their college careers. Below is a list of those four players and where they served their missions:

Senior linebacker Darren Lee – Dallas, Texas Sophomore defensive end Durrant Miles – Santa Cruz, Bolivia Freshman nose tackle Sonatone Lui – Los Angeles, Calif. Freshman safety Kekoa Nawahine – Calgary, Alberta, Canada

BREAKOUT SEASON FOR LEE: Redshirt senior linebacker Darren Lee has always been one of the Broncos' most intense performers on the field, making his bones as the team's special-teams ace. This year, however, Lee has stepped into a starter's role at linebacker and has excelled, currently ranking tied for second on the team with 36 tackles (26 solo) while leading the Bronco linebackers' corps in sacks (2.5) and tackles-for-loss (6.0). Lee is also responsible for one of Boise State's two defensive touchdowns in 2016, stripping an Oregon State receiver of the ball and taking it 19 yards for the final points of the Broncos' 38-24 win in Corvallis on Sept. 24.

Prior to this year, Lee had made 49 tackles in his role on special teams and as a backup linebacker from 2013-15.

SAFETIES IN THE ACTION: Starting safeties Cameron Hartsfield and Chanceller James have been two of Boise State's most consistent tacklers and vital to the secondary's success in 2016. Hartsfield ranks fourth on the team with 35 tackles (23 solo), including 2.0 for loss, while James, despite missing Sept. 3's opener at Louisiana, is fifth on the team with 29 tackles (22 solo) and 2.0 tackles-for-loss. Saturday night against Colorado State, James shared the team lead with seven tackles (six solo) while Hartsfield recorded four solo tackles of his own.

CHASING DOWN THOSE QBs: Boise State got to Colorado State quarterback Nick Stevens once in Saturday night's win, with sophomore Durrant Miles recording the sack. Boise State's defense now ranks 10th in the country and leads the Mountain West in sacks per game (3.50), with the team total of 21.0 ranking tied for 12th in the FBS.

This effort is paced by the defensive line trio of nose tackle David Moa (5.5 sacks), McCaskill (5.0 sacks), and STUD end Jabril Frazier (4.0 sacks). Moa ranks third, McCaskill fourth and Frazier tied for fifth in the Mountain West in sacks. The Bronco defense has also made 48.0 tackles for loss, led by 9.5 from McCaskill and 6.0 from Moa.

BUT THEY SAID THIS WASN'T LAST YEAR'S D-LINE: Boise State's 2015 defensive line finished that season ranked fifth in the nation in rushing defense, allowing just 108.2 yards per game. After losing every starter from that unit to graduation or the NFL Draft, many had reservations about how well this year's unit would perform. The crew of Sam McCaskill, David Moa, Elliot Hoyte, Jabril Frazier and Gabe Perez have answered the call, helping the Boise State defense rank 10th in the nation with 3.50 sacks per game.

Leading the way has been McCaskill, a redshirt senior who started for the Broncos in 2014, and this year leads the unit with 26 tackles (18 solo) and 9.5 tackles-for-loss, along with 5.0 sacks. Redshirt sophomore David Moa leads the team with 5.5 sacks on the season, while Hoyte (eight tackles, 1.5 tackles-for-loss) and Frazier (21 tackles, 4.0 sacks) have also brought the heat up front.

TWO GAMES, TWO DEFENSIVE TOUCHDOWNS: The Boise State defense came up with big, momentum-swinging touchdowns in consecutive games earlier this season. Sept. 10 against Washington State, it was cornerback Tyler Horton with the 85-yard pick-six on the opening drive of the game to put the Broncos up, 7-0, and on Sept. 24 at Oregon State it was middle linebacker Darren Lee stripping Beaver receiver Seth Collins and taking it 19 yards to the end zone in the fourth quarter. Lee's play helped ice the win for the Broncos, as the Beavers had cut the Boise State lead to 14 (31-17) and was looking to drive for a score to make it a one-possession game.

JERSEY COMBINATIONS









OPP	HELM	IET/	<u>/JI</u>	<u> ER</u>	<u> S </u>	<u> EY</u>	<u>//</u>	? <u>/</u>	<u> 17</u>	<u> 1</u>	S
@ Louis	iana				W	T/	/W	۲/	/	W	/T
WASHIN	NGTON	ST				ВΙ	_/	В	L,	/E	3L
@ Oreg	on State	е			W	T/	/W	۲/	/	W	/T
UTAH S	Т					ВΙ	_/	В	L,	/E	3L
@ NEW	MEXIC	Ο.			W	T/	/W	/٦	/	W	/T
COLOR	ADO ST	٠.			E	ßL,	/V	V.	T/	'C	R
BYU											
@ Wyor											
SAN JO											
@ Hawa	ıii										
UNLV .											
@ Air Fo	orce										

GAME NOTES

MONEY DOWN: Through six games Boise State's defense has answered the call when it comes to third-down plays, as opponents have been successful on only 37-of-106 third-down conversions (34.9 percent). That figure ranks 38th in the country and third in the Mountain West.

Saturday night, Colorado State went just 3-for-14 on its third-down plays as the Bronco defense did its job in getting off the field.

VALLEJO MAKING PLAYS: Linebacker Tanner Vallejo is enjoying a productive senior season, racking up 36 tackles, tied for second on the team despite missing Oct. 1's contest against Utah State. Vallejo made 14 tackles in Sept. 10's win over Washington State, and followed up with four (two solo) and a shared tackle-for-loss in abbreviated action at Oregon State. Saturday night against Colorado State he made five solo tackles. For the season, Vallejo has also made 3.5 tackles-for-loss and shared a sack.

SECONDARY STANDING OUT: Boise State's secondary has performed well through the first six games of the season, led by first-time starter Cameron Hartsfield, who ranks fourth on the team with 35 tackles (23 solo). Fellow first-time starter Evan Tyler made four tackles (three solo) before suffering a season-ending knee injury Sept. 24 at Oregon State, while Chanceller James has contributed 29 tackles (22 solo) including 2.0 tackles-for-loss.

Cornerback Tyler Horton has contributed the play of the year so far for the secondary, recording an 85-yard pick-six Sept. 10 against Washington State, and earning Mountain West Defensive Player of the Week recognition for it. Raymond Ford made the unit's second interception of the season Oct. 7 at New Mexico.

NOT AS MANY NEW FACES AS YOU'D THINK: Boise State returns four starters from its 2015 defensive unit which ranked 12th in the FBS in total defense (318.3 yards per game) and fifth in rushing defense (108.2 yards per game). However, there is a stable of individuals returning with starting experience, including redshirt senior defensive lineman Sam McCaskill, redshirt senior defensive tackle Elliot Hoyte, redshirt junior linebacker Joey Martarano, cornerbacks Raymond Ford (redshirt senior) and Tyler Horton (sophomore), and safeties Dylan Sumner-Gardner (redshirt sophomore) and Kameron Miles (redshirt junior).

OFFENSE

McNICHOLS MAKING HIS CASE: Junior running back Jeremy McNichols made yet another emphatic statement in his case for Mountain West Player of the Year honors and inclusion in the Doak Walker Award (nation's best RB) conversation Saturday night against Colorado State, setting career bests in carries (40), rushing yards (217) and all-purpose yards (264) in the 28-23 win. McNichols' 40 carries set a Boise State single-game record, eclipsing Cedric Minter's 38-year-old record of 38, and his 217 yards on the ground made for his second 200-yard performance of not only his career but also this season, having previously gone for 208 yards at Oregon State (Sept. 24).

McNichols also found the end zone twice Saturday night, bringing his season touchdown total to 14 (11 rush, three receiving), second in the country just one back of Louisville's Lamar Jordan, and his 11 rushing touchdowns rank tied for second nationally. Combined with last year's scoring output, McNichols total of 40 touchdowns since the start of the 2015 season is the most of any FBS player, and nine more than the second-highest performer (31 by San Diego State's Donnel Pumphrey).

WAIT, HOW MANY QUARTERBACKS DO YOU GUYS HAVE?: Despite the Bronco roster listing five players at quarterback, Boise State in fact retains the services of a couple of converted signal-callers in wide receivers Cedrick Wilson and Thomas Sperbeck. Sperbeck's throwing prowess was on display again Saturday night against Colorado State, as he took a direct snap out of the Wildcat and found A.J. Richardson for an 11-yard touchdown for Boise State's final points of the night.

WATCH LISTS

The following were named to national watch lists entering the 2016 season:

QB Brett Rypien

Walter Camp Player of the Year Manning Award Maxwell Award Davey O'Brien Award

RB Jeremy McNichols

Maxwell Award Doak Walker Award

TE Jake Roh

Mackey Award Allstate AFCA Good Hands Team

K Tyler Rausa

Lou Groza Award

WR Thomas Sperbeck

Biletnikoff Award

MLB Tanner Vallejo

Bronko Nagurski Trophy Butkus Award

GAME NOTES

Sperbeck and Wilson are now each 2-for-2 passing on the season, with Sperbeck throwing for 59 yards and a pair of touchdowns, while Wilson has thrown for 84 yards and a score.

Former prep quarterbacks, the pair showed off their talents at their former positions Sept. 24 at Oregon State as Wilson completed a 23-yard pass to tight end Alec Dhaenens, and Sperbeck took a snap from the Wildcat and ran for nine yards. Wilson added to his numbers Oct. 1 against Utah State, completing a 61-yard touchdown pass to Jeremy McNichols.

SPERBECK KEEPS MOVING UP IN THE RECORD BOOK: Senior wide receiver Thomas Sperbeck, the only current Bronco voted by the fans to the 30-Year All-Blue Team, made five catches for 72 yards and a touchdown in Saturday's 28-23 win over Colorado State. The performance continued Sperbeck's ascent up multiple categories of the Boise State record book, as he now stands second all-time with 3,030 receiving yards (just 33 back of all-time leader Titus Young), and sixth all-time with 182 receptions (62 behind all-time leader Matt Miller). His 198 receiving yards Oct. 7 at New Mexico also marked the 12th 100-yard receiving game of his career, second all-time at Boise State and just one behind all-time leader Ryan Ikebe (1993-96).

With six games under his belt, Sperbeck leads the Mountain West with 701 receiving yards, is tied for first with six touchdown catches and second with 38 receptions, a season after leading the conference in receiving yardage with a Boise State single-season record 1,412 as well as with 88 receptions, which tied Miller's Boise State single-season record.

#RYPITGOOD: Boise State quarterback Brett Rypien remains the standard-bearer among Mountain West quarterbacks after throwing for 207 yards and a touchdown in Saturday's win over Colorado State. After seven weeks, Rypien leads the conference in passing yards (1,622), passing touchdowns (12) and total offense (1,629 yards, 271.5 ypg).

He had his best game of the season Oct. 7 at New Mexico, completing 21-of-28 passes for 391 yards and a career-best five touchdowns in the 49-21 win. Rypien put up these numbers in just over a half of action, as he threw for 368 yards and five scores by halftime, and on his only drive of the second half took the Broncos downfield for a touchdown to make it 49-7.

For Rypien it marked his seventh-career 300-yard passing game, tied for fourth all-time at Boise State, and the second time this season in which he had 300 passing yards by halftime (304 yards at Louisiana on Sept. 3).

HOW ABOUT THAT WILSON KID: Junior wide receiver Cedrick Wilson, already enjoying a fine debut season for Boise State, put up a career day Oct. 7 at New Mexico, posting career bests in catches (nine), receiving yards (167) and touchdown catches (three) in just over a half of action. Wilson caught all three of his touchdowns in the first half, putting him in a tie for the team lead with five on the year. So far this season, Wilson, despite limited action Saturday night against Colorado State, has caught 23 passes for 432 yards and five scores, with the touchdown mark tied for third in the Mountain West. Wilson also ranks sixth in the conference in receiving yards per game (72.0) and third in yards per reception (18.8).

McNICHOLS KEEPS ONE STREAK GOING, STARTS ANOTHER ONE?: Doak Walker Award candidate Jeremy McNichols rushed for two touchdowns in Saturday's win over Colorado State, bringing his streak of consecutive games with a touchdown scored up to 18.

Oct. 1 against Utah State, he has his Mountain West-record run of 15-straight games with a rushing touchdown snapped, but with two at New Mexico (Oct. 7) and two more against Colorado State, got back on track to begin a new run.

On the year, McNichols is second in the FBS with 14 touchdowns (11 rushing, three receiving), fourth in FBS with 181.7 all-purpose yards per game, and ranks third in the Mountain West with 775 rushing yards.

BRONCO RADIO NETWORK

The Bronco Radio Network is comprised of 15 stations throughout the northwest, with KBOI 670 AM in Boise serving as the flagship.

The Bronco Sports Network includes the following stations:

I	D	Α	Н	O

Boise	Preston
KBOI 670 AM	KACH 1340 AM
KTIK 93.1 FM	KACH 104.5 FM

DriggsKCHQ 102.1 FM
KSRA 960 AM

Idaho Falls St. Maries
KID 96.1 FM KOFE 1240 AM
KZKY 104.5 FM

McCallTwin FallsKDZY 98.3 FMKSNQ 98.3 FM

Pocatello KPKY 94.9 FM

OREGON

LaGrandeKBKR 1450 AM
KLBM 1490 AM

NEVADA

Elko

KEAU 104.7 FM



Bob Behler (left), a four-time Idaho Sportscaster of the Year, is in his eighth season calling play-by-play for the Broncos.

Former Boise State offensive lineman Pete Cavender is in his seventh season providing commentary.

GAME NOTES

DOESN'T MATTER WHO THROWS IT, McNICHOLS WILL CATCH IT: While Jeremy McNichols has made his bones at Boise State as a running back, he remains a dangerous option as a receiver. Oct. 1 against Utah State he led the Broncos with six catches for 73 yards and a touchdown, with the scoring catch going for a career-long 61 yards. Of note on that catch was that it came from wide receiver Cedrick Wilson, marking the third different passer from whom McNichols has caught a touchdown pass this season (Thomas Sperbeck at Louisiana, along with Rypien this season).

So far in 2016, McNichols is third on the team with 20 catches for 263 yards and three touchdowns.

UP THERE WITH THE OFFENSE: Boise State put up 444 yards of offense against Colorado State Saturday, and now ranks 34th in the nation with 466.7 yards per game. This figure is helped by a passing attack that ranks 23rd in the nation with 300.3 yards per game, and a rushing attack that cranks out 166.3 yards per contest, ranking 76th in the country.

Scoring-wise, the Broncos rank 36th in the country and first in the Mountain West with 35.3 points per game.

RYPIEN-TO-SPERBECK: When Brett Rypien took the reins as Boise State's starting quarterback in 2015, he formed a productive partnership with wide receiver Thomas Sperbeck. Since Rypien's first series behind center, coming on Boise State's second possession of the third quarter against Idaho State (Sept. 18, 2015), he and Sperbeck teamed up 82 times for 1,382 yards and nine touchdowns in 2015.

That connection picked right up in 2016, as Rypien has found Sperbeck 38 times for 701 yards and six touchdowns over the first six games.

SHUTOUT STREAK: Boise State has not been shutout in 244 consecutive games, the ninth-longest active streak in the country and the 16th-longest streak in NCAA history. The last shutout came on the road against No. 15 Washington State, Sept. 27, 1997 (58-0). The loss to the Cougars is one of only two shutouts the Broncos have suffered since becoming a four-year institution in 1968.

O-LINE EXPERIENCE: Although the Broncos lost two linemen to the National Football League, the team still counts four returning starters along the line. Archie Lewis started eight games, including the final five at left tackle; Travis Averill started 11 games at left guard; Steven Baggett started all 13 games at right guard; and Mario Yakoo started 12 games, 10 of which coming at right tackle. Last season Marcus Henry started all 13 games at center, and was picked up by the New Orleans Saints as a free agent, and Rees Odhiambo, a third-round selection by the Seattle Seahawks, started eight games at left tackle. According to Phil Steele, the Broncos' 95 returning starts along the offensive line ranks 14th nationally entering 2016.

INDIVIDUAL JEREMY McNICHOLS // RB

>> Posted his second-career 200-yard game Oct. 15 against Colorado State, also setting a Boise State single-game record with 40 carries. McNichols also set career bests in rushing yards (217) and all-purpose vards (264).

>>Nationally, ranks second in the country in scoring (points) and touchdowns (14), is tied for second in rushing touchdowns (11), and fourth in all-purpose yardage (181.7 ypg). Leads the Mountain West in touchdowns, is tied for first in rushing touchdowns, second in all-purpose yardage and third in rushing yardage (775).

>> Has twice been named Mountain West Offensive Player of the Week in 2016: Sept. 26 after posting career highs of 208 rushing yards and four touchdowns (three rush, one receiving) at Oregon State (Sept. 24), and on Oct. 3 after putting up 205 yards of all-purpose yardage (132 rushing, 73 receiving) with a 61-yard touchdown reception against Utah State (Oct. 1). >> Had his Mountain West record of 15 games with a rushing touchdown

ALL-BLUE TEAM



As part of the celebration of the 30th Anniversary of The Blue, Boise State fans voted throughout the summer on the 30 greatest players over the last 30 years. The complete list is below:

Ryan Dinwiddie, QB (2001-03) Kellen Moore, QB (2008-11) Jay Ajayi, RB (2012-14) Brock Forsey, RB (1999-2002) Doug Martin, RB (2008-11) Matt Miller, WR (2011-14) Austin Pettis, WR (2007-10) Thomas Sperbeck, WR (2013-PR) Jeb Putzier, TE (1998-2001) Ryan Clady, OL (2005-07) Daryn Colledge, OL (2002-05) Scott Huff, OL (1999-2002) Matt Paradis, OL (2011-13) Nate Potter, OL (2008-11) Kyle Brotzman, K/P (2007-10) Chris Carr, RET (2001-04) Tyrone Crawford, DL (2010-11) Erik Helgeson, DL (1987-90) Pete Kwiatkowski, DL (1984-87) DeMarcus Lawrence, DL (2012-13) Shea McClellin, DL (2008-11) Billy Winn, DL (2008-11) Andy Avalos, LB (2001-04) Korey Hall, LB (2003-06) Winston Venable, LB (2009-10) George Iloka, DB (2008-11) Quintin Mikell, DB (1999-2002) D. Ross, DB (1999-2000) Marty Tadman, DB (2004-07) Kyle Wilson, DB (2006-09)

Of the 30 members, 12 are currently playing professional football, while six are coaching - including three on the Broncos' staff. Thomas Sperbeck is the only current player on the list.

INDIVIDUAL NOTES

snapped Oct. 1 against Utah State.

>> His 70-yard rushing touchdown at Oregon State was the third such score in his career of at least 70 yards.

>> Named to the 2015 All-Mountain West Second Team.

>> Led the Mountain West in scoring (156 points), touchdowns (26) and rushing touchdowns (20) in 2015, ranking tied for second in the nation in the first two categories and tied for sixth in the latter.

>> Rushed for 1,337 yards (fourth in the Mountain West) with seven 100-yard games in 2015, and led all conference backs with 51 receptions (ninth overall in the conference) that went for 460 yards and six touchdowns... ranked second in the Mountain West with 1,886 all-purpose yards.

TYLER RAUSA // K

>> Lou Groza preseason candidate is a perfect 29-for-29 on PAT attempts and is 3-for-4 on field-goal attempts in 2016.

>> Set the Mountain West single-season scoring record for kickers with 134 points, eclipsing the previous benchmark of 122 set by Utah's Louie Sakoda in 2008...total also ranked second among all players in the Mountain West (behind only teammate Jeremy McNichols) while ranking second nationally among all kickers and seventh overall among all FBS players.

>> Went 25-for-30 on field goal attempts last season, with his 25 successes passing Tyler Jones' 2004 total of 24 as the Boise State single-season record...total led all Mountain West kickers and ranked tied for fourth in the FBS, while his field-goal percentage of 83.3 was 21st in the country.

JAKE ROH // TE

>> Made his 2016 debut Sept. 24 at Oregon State.

>> Earned his second All-Mountain West honor in 2015, being named to the second team...was also named All-Mountain West honorable mention in 2014.

>> Enters 2016 ranked 11th nationally in receptions by an active tight end (68). The total is also eighth over the last two seasons by an active player at his position.

>> Had 35 catches in 2014, and 33 in 2015, the highest catch totals by a Bronco tight end since Jeb Putzier caught 44 passes as a senior in 2001... Putzier was a sixth-round selection in the National Football league Draft by the Denver Broncos.

BRETT RYPIEN // QB

>> Through seven weeks, leads the Mountain West in passing yards (1,622), passing touchdowns (12), passing yards per game (270.3 ypg) and total offense (271.5 ypg).

>> Posted the seventh 300-yard passing game of his career Oct. 7, going 21-for-28 for 391 yards and a career-high five touchdowns at New Mexico. >> Named Mountain West Freshman of the Year and All-Mountain West First Team in 2015.

>> Named Poinsettia Bowl Offensive MVP, throwing for 377 yards and three touchdowns in Boise State's 55-7 victory over Northern Illinois.

>> Led the MW in passing yards (3,353), total offense (3,276 yards), completions (273) and attempts (429) as a true freshman in 2015...also ranked second in touchdown passes (20) and completion percentage (63.6).

>> Set the Boise State and MW freshman records with 469 passing yards at UNLV on Oct. 31, 2015, and two weeks later bested that with 506 passing yards while setting the school single-game records for completions (41) and attempts (75).

>> Thrust into the starting job following an injury to Ryan Finley Sept. 18, 2015, against Idaho State...went 8-for-9 for 126 yards in his debut...made his first start the following week at Virginia (Sept. 26), going 24-for-35 for 321 yards and three touchdowns.

THOMAS SPERBECK // WR

>> Was the only current Bronco voted to the 30-Year All-Blue Team, a fanvoted collection of the 30 best Broncos to play on The Blue since 1986. >> With five catches for 72 yards and a touchdown against Colorado State, is just 34 yards away from becoming Boise State's all-time leader (Titus Young - 3,063 yards), currently sitting second on Boise State's all-time

BRONCO DEBUTS

The following 22 players have made their Bronco debuts during the 2016 season:

LouisianaDaniel Auelua (DT)
Brock Barr (WR)
Garrett Collingham (WR)
Emmanuel Fesili (NT)
Reid Harrison-Ducros (CB)
Chase Hatada (DT)
Will Heffner (LB)
Jake Knight (TE)
Sonatane Lui (NT)
Tyson Maeva (LB)
Alexander Mattison (RB)
John Molchon (OL)
DeAndre Pierce (CB)
Matt Pistone (TE)
Evan Tyler (S)
Blake Whitlock (LB)
Sam Whitney (STUD)
Cedrick Wilson (WR)
Washington State None
Oregon State
Bubba Ogbebor (WR)
Utah StateNone
New Mexico None
Colorado StateNone
BYU
Wyoming
San Jose State
Hawaii
UNLV
Air Force

The following 12 players have made the first starts of their careers in 2016:

LouisianaChase Blakley (TE)Jabril Frazier (STUD)Mason Hampton (C)
Evan Tyler (S)
Washington State . Darren Lee (LB)
Matt Pistone (TE)
Oregon State None
Utah State John Molchon (OL)Cedrick Wilson (WR)
Blake Whitlock (LB)
New Mexico None
Colorado State None
BYU
Wyoming
San Jose State
Hawaii
UNLV Air Force

INDIVIDUAL NOTES

list (3,030 yards).

>> Is sixth all-time at Boise State with 182 career receptions.

>> Second all-time at Boise State with 12 100-yard receiving games, just one behind all-time leader Ryan Ikebe (1993-96).

>> Leads the Mountain West in receiving yards (701), tied for first in touchdown catches (five) and second receptions (38) in 2016.

>> Former prep quarterback is 2-for-2 for 59 yards and two touchdowns this season. Threw a 48-yard touchdown to Jeremy McNichols at Louisiana (Sept. 3) then an 11-yard scoring toss to A.J. Richardson against Colorado State (Oct. 15). His career passing totals are 7-for-12 with four touchdowns and an interception.

>> Named All-Mountain West First Team after leading the conference in both receptions (88) and receiving yards (1,412), while tying for the lead in receiving touchdowns (eight)...ranked sixth nationally in receiving yards and 17th in the country in receptions...reception total tied the school record, while the yardage total set the Boise State standard.

>> Set a pair of Boise State single-game records last season, hauling in 20 passes for 281 yards against New Mexico on Nov. 14, 2015...totals were also the top single-game marks by an FBS receiver in 2015.

>> Named Offensive MVP of the 2014 VIZIO Fiesta Bowl, catching 12 passes for 199 yards.

TANNER VALLEJO // SLB

>> Through seven weeks, is tied for second on the team with 36 tackles despite missing Oct. 1's game against Utah State.

>> Made 14 tackles in victory over Washington State (Sept. 10), matching his career high from the VIZIO Fiesta Bowl against No. 10 Arizona.

>> Twice earned All-Mountain West honors, being named honorable mention in 2015 after earning a spot on the second team in 2014.

>> Ranked third on the team with 57 tackles (32 solo) in 2015, and tied for second with a pair of forced fumbles and tied for fourth with 8.0 tackles-for-loss over 12 games (10 starts).

>> Blocked a punt and a field goal, earning himself Mountain West Special Teams Player of the Week, against Idaho State.

>> Named Defensive MVP of both the 2014 Sports Authority Mountain West Football Championship and the 2014 VIZIO Fiesta Bowl.

SEAN WALE // P

>> Named Mountain West Special Teams Player of the Week (Sept. 26) after averaging 46.5 yards over six punts at Oregon State. Also had three punts of 50-plus yards, and three that landed inside the 20 in that contest. >> Ranks tied for 13th in the country with a 45.0 yards-per-punt average, and has had nine of his kicks land inside the opponent's 20-yard line.

BEN WEAVER // WLB

>> Through seven weeks, leads Boise State with 46 tackles.

>> Made 15 tackles, one shy of his career best, in Sept. 10 victory over Washington State.

>> Led the team with 68 tackles (34 solo) in 2015, and recorded 4.0 tackles-for-loss and three interceptions.

>> Started all 13 games in 2015 and, stretching back to his redshirt freshman season (2013) has appeared in 38 games with 30 starts, making a total of 219 tackles.

CEDRICK WILSON // WR

>> Has 23 catches for 432 yards and five touchdowns this season, and the former prep quarterback has completed both of his pass attempts for 84 yards and a touchdown.

>> Posted career bests in catches (nine), receiving yards (167) and touchdown catches (three) at New Mexico (Oct. 7).

>> Caught seven passes for 113 yards and a touchdown in his Boise State debut Sept. 3 at Louisiana, and added three catches for 85 yards against Washington State (Sept. 10).

>> Was an NJCAA All-American at Coffeyville Community College in 2015 after catching 66 passes for 1,045 yards and 17 touchdowns. Ranked third nationally with 116.1 receiving yards per game and fourth in touchdown receptions.

>> Finished his two-year stay at Coffeyville with 1,674 receiving yards and 27 touchdown catches.

THE FILE



BRYAN HARSIN FILE Coaching Experience

Boise State
Head Coach2014-Present
Arkansas State
Head Coach 2013
Texas
Co-OC/QBs
Boise State
OC/QBs2006-10
Tight Ends 2002-05
Offensive GA 2001
Eastern Oregon
RBs/WRs 2000

Coaching Record

SCHOOL	YEAR	RECORD
Arkansas State	2013	7-5
Boise State	2014	12-2
Boise State	2015	9-4
Boise State	2016	6-0
OVERALL		34-11

Bowl Experience
Humanitarian Bowl 2002
Fort Worth Bowl2003
Liberty Bowl 2004
MPC Computers Bowl2005
Fiesta Bowl (2007) 2006
Hawai'i Bowl
Poinsettia Bowl2008
Fiesta Bowl (2010) 2009
Maaco Bowl Las Vegas 2010
Holiday Bowl2011
Alamo Bowl 2012
GoDaddy.com Bowl 2013
Fiesta Bowl 2014
Poinsettia Bowl 2015

HEAD COACH BRYAN HARSIN

Bryan Harsin, a former Boise State quarterback, assistant coach and offensive coordinator, is in his third season as the head coach at his alma mater.

In his debut season Harsin led his alma mater back to where it rose to national prominence. Boise State went 12-2 in Harsin's inaugural season, winning its first outright Mountain West Championship, and capping the campaign with a 38-30 victory over Arizona in the 2014 VIZIO Fiesta Bowl.

The victory in the Fiesta Bowl was the third such win for the Broncos in the previous nine seasons. Harsin, serving as offensive coordinator in the first two Fiesta Bowl victories, has been a part of each of the school's three appearances in the game.

The team's victory in the 2014 Sports Authority Mountain West Football Championship marked the team's first outright league title since joining the league in 2011, and the first overall since 2009. The only alumnus to lead the Broncos as head coach in the history of Boise State, Harsin has now won a conference championship as a student-athlete, assistant coach and head coach.

In 2015, the Broncos went 9-4, climbing as high as No. 20 in both the Associated Press and USA Today Coaches Polls. The Broncos concluded the 2014 season ranked No. 16 each poll.

Boise State capped the 2015 campaign with a 55-7 victory over Northern Illinois in the San Diego County Credit Union Poinsettia Bowl, the fifthlargest margin of victory the history of bowl games.

For his efforts in 2014, Harsin was named a finalist for the Paul "Bear Bryant" National Coach of the Year Award, the Eddie Robinson National Coach of the Year Award and the Dodd Trophy, given annually by the Bobby Dodd National Coach of the Year Foundation. He was also named the nation's top first-year head coach by the Football Writers Association of America.

In addition to rejoining the national rankings - Boise State ranked 20th nationally in the final College Football Playoff Top 25 - the Broncos' offense also returned the nation's elite. Boise State concluded the 2014 season ranked ninth nationally in scoring offense (39.7) and 14th nationally in total offense (494.3). The team concluded the 2015 season ranked 15th nationally in both scoring offense (39.1) and total offense (501.5). The Broncos also concluded the 2015 season ranked 16th nationally in passing offense (310.2). For his efforts, Rypien was named first-team All-Mountain West, in addition to garnering MW Freshman of the Year honors.

Harsin was named head coach, Dec. 11, 2013. A graduate of Capital High School in Boise, he played quarterback for the Broncos from 1995-99.

Harsin and his wife Kes have two daughters, Devyn Lynn and Dayn Mykena, and a son, Davis.

ONCE A BRONCO...

The Boise State coaching staff boasts a combined <u>96 years</u> of previous experience with the Broncos, including 46 years in the program as student-athletes and 50 years as assistant coaches. The staff also features five alumni (Harsin, Avalos, Franklin, Huff, Marks), which is the second-most among all FBS coaching staffs (Air Force has seven alumni on its coaching staff). A complete breakdown can be found below:

COACH	YRS/S-A	YRS/C
Bryan Harsin	5	12
Junior Adams		2
Andy Avalos	5	4
Steve Caldwell		2
Gabe Franklin	5	
Scott Huff	5	10
Lee Marks	5	1
Kent Riddle		7

GRADUATE ASSISTANTS

D.J. Harper	6	
Nate Potter	5	1
Tommy Smith	5	1

STRENGHTH/CONDITIONING

Jeff Pitman 5 10

TOTAL 46 50

Additionally, four members of the staff are currently coaching the position in which they played during their collegiate careers, including Andy Avalos (linebackers), Gabe Franklin (safeties), Scott Huff (offensive line) and Lee Marks (running backs).

ASSISTANT COACHES



KENT RIDDLE

ASSOC HC / TEs / ST COORD



JUNIOR ADAMS

PASSING GAME COORD / WRs



STEVE CALDWELL

ASST HC / DL



ASHLEY AMBROSE

DBs



ZAK HILL

CO-OFF COORD / QBs



GABE FRANKLIN

SAFETIES



SCOTT HUFF

CO-OFF COORD / OL



LEE MARKS

RBs



ANDY AVALOS

DEF COORD / LBs

GAMES AGAINST THE POWER FIVE

The Broncos are 14-5 against schools from conferences that comprise the Resource Five since the start of the 2006 season, including a current streak of five-straight wins: Arizona in the VIZIO Fiesta Bowl (Dec. 31, 2014; 38-30), Washington (16-13; Sept. 4, 2015), Virginia (56-14; Sept. 25, 2015), Washington State (31-28; Sept. 10, 2016) and Oregon State (38-24; Sept. 24, 2016). Also included was a streak of six-consecutive victories, which was snapped in the 2012 season opener against Michigan State.

Since notching its first such victory, a 34-16 win over lowa State in the 2002 Humanitarian Bowl, the Broncos have gone 16-9. Boise State is 16-21 all-time in such games.

SEASON	OPPONENT	LOC	W/	L SCORE
1986	Oregon State	Α	L	3-34
1989	Oregon State	Н	L	30-37
1996	Arizona State	Α	L	7-56
1997	Wisconsin	Α	L	24-28
1997	Washington State	Α	L	0-58
1998	Washington State	Н	L	21-33
1999	UCLA	Α	L	7-38
2000	Arkansas	Α	L	31-38
2000	Washington State	Α	L	35-42
2001	South Carolina	Α	L	13-32
2001	Washington State	Н	L	20-41
2002	Arkansas	Α	L	14-41
2002	Iowa State	Н	W	34-16
2003	Oregon State	Α	L	24-26
2004	Oregon State	Н	W	53-34
2005	Georgia	Α	L	13-48
2005	Oregon State	Α	L	27-30
2005	Boston College	Н	L	21-27
2006	Oregon State	Н	W	42-14
	Oklahoma	Ν		43-42 (OT)
2007	Washington	Α	L	10-24
2008	Oregon	Α	W	37-32
2009	Oregon	Н	W	19-8
2010	Virginia Tech	Ν	W	33-30
2010	Oregon State	Н	W	37-24
2011	Georgia	Ν	W	35-21
2011	Arizona State	Ν	W	56-24
2012	Michigan State	Α	L	13-17
2012	Washington	Ν	W	28-26
2013	Washington	Α	L	6-38
2013	Oregon State	Ν	L	23-38
2014	Ole Miss	Ν	L	13-35
2014	Arizona	Ν	W	38-30
2015	Washington	Н	W	16-13
2015	Virginia	Α	W	56-14
2016	Washington State	Н	W	31-28
2016	Oregon State	Α	W	38-24

POWER FIVE COMPARISON

BOWL GAMES: Boise State has appeared in a bowl game in each of the last 14 seasons, tied for the sixth-longest streak in the country. The nation's longest streaks can be found below:

١.	Florida State	34
2.	Virginia Tech	23
3.	Georgia	
4.	Oklahoma	17
5.	LSU	16
5 .	Boise State	14
	Wisconsin	14
3.	Alabama	12
9.	BYU	11
	Clemson	11
	Oregon	11

Additionally, the Broncos' three wins in BCS/New Year's Six games puts Boise State in elite company. Only 13 schools can boast such a resume: Ohio State has nine; USC has six; Alabama and Florida have five; LSU, Oklahoma and Oregon have four; Boise State, Florida State, Miami, Stanford, Texas and West Virginia each have three.

NATIONAL RANKINGS: The Broncos' 15-straight seasons appearing in the Associated Press Poll ranks tied for eighth nationally with USC. The nation's longest streaks can be found below:

1.	Ohio State	49
2.	Florida State	40
3.	Georgia	20
	Wisconsin	
5.	Oregon	19
6.	Oklahoma	
7.	LSU	17
8.	Boise State	15
	USC	15
10.	TCU	12

DRAFT PICKS: Boise State has produced 24 NFL Draft selections over the last 10 years, a total that is higher than more than 40 percent of the Power Five. The Broncos' total selections are more than 26 schools in the Power Five.

NATIONAL STATISTICAL COMPARISON

STATISTIC	BOISE STATE	MW	FBS	BYU	FBS
Rushing Offense	166.3	10	76	200.9	39
Passing Offense (YPG)	300.3	1	23	204.1	93
Total Offense	466.7	1	34	405.0	68
Scoring Offense	35.3	2	36	28.1	73
Rushing Defense	142.3	4	47	131.1	29
Pass Efficiency Defense	122.96	2	56	139.82	96
Total Defense	371.0	4	48	401.9	67
Scoring Defense	19.3	1	23	25.1	52
Net Punting	41.11	2	21	40.22	29
Punt Returns	2.55	10	117	9.67	42
Kickoff Returns	21.67	6	58	19.58	89
Turnover Margin	-0.50	10	100	0.86	17
Pass Defense (YPG)	228.7	7	68	270.7	100
Passing Efficiency	166.42	2	8	117.56	105
Sacks	3.50	1	10	1.86	84
Tackles for Loss	8.0	1	13	6.4	49
Sacks Allowed	1.00	2	12	1.86	51
3rd Down Conv. Off %	.513	1	7	.490	14
3rd Down Conv. Def %	.349	3	38	.412	82
Red Zone Offense %	.950	4	11	.963	3
Red Zone Defense %	.800	2	47	.810	57

BOISE STATE INDIVIDUAL

CATEGORY	INDIVIDUAL	STAT	CONF	NATL
RUSH YDS	J. McNichols	129.2	2	5
PASS EFF	B. Rypien	156.6	1	14
TOTAL OFF	B. Rypien	271.5	1	36
REC	T. Sperbeck	6.3	1	20
REC YDS	T. Sperbeck	116.8	1	12
	C. Wilson	72.0	6	59
INTs				
PUNTING	S. Wale	45.0	2	13
PUNT RET	A. Butler	1.1	7	67
KO RET				
FGs	T. Rausa	0.50	12	113
SCORING	J. McNichols	14.0	1	2
PTS RESP FOR	J. McNichols	14.0	1	37
ALL-PURPOSE	J. McNichols	181.67	2	4
SACKS	D. Moa	0.92	3	20
	S. McCaskill	0.83	4	28
	J. Frazier	0.67	6	55
TACKLES	B. Weaver	7.7	11	103
TFLs 20	S. McCaskill	1.6	1	12

BYU INDIVIDUAL

CATEGORY	INDIVIDUAL	STAT	CONF	NATL
RUSH YDS	J. Williams	134.6	-	4
PASS EFF	T. Hill	119.9		87
TOTAL OFF	T. Hill	249.7		52
REC	N. Kurtz	4.0		124
REC YDS				
INTs	K. Nacua	0.7		3
PUNTING	J. Linehan	43.9		25
PUNT RET				
KO RET	A. Hifo	19.8		79
FGs	R. Almond	0.86		69
SCORING	J. Williams	8.6		43
PTS RESP FOR	T. Hill	11.7		57
ALL-PURPOSE	J. Williams	146.0		18
SACKS	S. Tautu	0.75		40
TACKLES	F. Warner	7.3		144
TFLs				


STARTERS/PARTICIPATION

STAR	TING LINEUPS: C	OFFENSE										
DATE	OPPONENT	LT	LG	С	RG	RT	TE	WR/TE	WR/TE	WR	QB	RB
9/3	@ LOUISIANA	Lewis	Averill	Hampton	Baggett	Yakoo	Blakley	Dhaenens	Knight	Sperbeck	Rypien	McNichols
9/10	WASH ST	Lewis	Averill	Hampton	Baggett	Yakoo	Blakley	Dhaenens	Pistone	Sperbeck	Rypien	McNichols
9/24	@ OREGON ST	Lewis	Averill	Hampton	Baggett	Yakoo	Knight	Dhaenens	Anderson	Sperbeck	Rypien	McNichols
10/1	UTAH ST *	Lewis	Averill	Baggett	Yakoo	Molchon	Blakley	Dhaenens	Wilson	Sperbeck	Rypien	McNichols
10/7	@ NEW MEXICO *	Lewis	Averill	Baggett	Yakoo	Molchon	Roh	Anderson	Wilson	Sperbeck	Rypien	McNichols
10/15	COLO ST *	Lewis	Averill	Hampton	Baggett	Yakoo	Roh	Shaenens	Knight	Sperbeck	Rypien	McNichols
10/20	BYU											
10/29	@ WYOMING *											
11/4	SAN JOSE ST *											
11/12	@ HAWAI'I *											
11/18 11/25	UNLV *											
11/25	@ AIR FORCE *											
STAR	TING LINEUPS: D	FEENSE										
Date	Opponent	DE	NT	DT	STUD	WLB	MLB	SLB	СВ	S	S	CB
9/3	@ LOUISIANA	McCaskill	Moa	Hoyte	Frazier	Weaver	Martarano	Vallejo	Moxey	Tyler	Hartsfield	Horton
9/10	WASH ST	McCaskill	Moa	Hoyte	Frazier	Weaver	Lee	Vallejo	Moxey	James	Hartsfield	Horton
9/24	@ OREGON ST	McCaskill	Moa	Hoyte	Frazier	Weaver	Lee	Vallejo	Moxey	James	Hartsfield	Horton
10/1	UTAH ST *	McCaskill	Moa	Hoyte	Frazier	Weaver	Lee	Whitlock	Moxey	James	Hartsfield	
10/7	@ NEW MEXICO *	McCaskill	Moa	Hoyte	Frazier	Weaver	Lee	Vallejo	Ford	James	Hartsfield	
10/15	COLO ST *	McCasill	Moa	Hoyte	Frazier	Weaver	Lee	Vallejo	Moxey	James	Hartsfield	Horton
				-				-	-			
10/20	BYU			•				•	•			
10/20 10/29	BYU @ WYOMING *			-				•	·			
10/20 10/29 11/4	BYU @ WYOMING * SAN JOSE ST *			-					-			
10/20 10/29 11/4 11/12	BYU @ WYOMING * SAN JOSE ST * @ HAWAI'I *							·	·			
10/20 10/29 11/4	BYU @ WYOMING * SAN JOSE ST *							·	·			

PARTICIPATION (GAMES PLAYED-STARTS)

Will Adams		Matt Cota		Chase Hatada		Joe Martarano		Jonathan Moxey		Jake Roh		Tanner Vallejo	
2016	6-0	2014	1-0	2016	5-0	2014	14-1	2013	13-1	2014	14-11	2013	11-6
TOTAL	6-0	2015	1-0	TOTAL	5-0	2015	13-4	2014	14-12	2015	13-8	2014	14-14
Chaz Anderso	n	2016	6-0	Will Heffner		2016	3-1	2015	13-13	2016	4-2	2015	10-10
2013	10-0	TOTAL	8-0	2016	3-0	TOTAL	30-6	2016	6-5	TOTAL	31-21	2016	5-5
2014	14-4	Austin Cottrell		TOTAL	3-0	Alexander		TOTAL	46-31	Brett Rypien		TOTAL	40-35
2015	13-11	2015	10-0	Tyler Horton		Mattison		Kekoa Nawahine	•	2015	11-10	Leighton Vano	
2016	6-1	2016	6-0	2015	12-2	2016	6-0	2016	6-0	2016	6-6	2015	12-0
TOTAL	43-16	TOTAL	16-0	2016	6-6	TOTAL	6-0	TOTAL	6-0	TOTAL	17-16	2016	4-0
Daniel Auelua	1	Devan Demas		TOTAL	18-8	Sam McCaskill		Bubba Ogbebor		Skyler Seibold		TOTAL	16-0
2016	6-0	2013	7-0	Elliot Hoyte		2013	11-0	2016	4-0	2015	13-0	Sean Wale	
TOTAL	6-0	2014	14-0	2013	4-0	2014	14-13	TOTAL	4-0	2016	5-0	2013	10-0
Travis Averill		2015	13-0	2014	14-0	2015	13-0	Gabe Perez		TOTAL	18-0	2014	14-0
2013	9-3	2016	5-0	2015	13-1	2016	6-6	2013	12-0	Paul Semons		2015	13-0
2014	14-14	TOTAL	39-0	2016	6-6	TOTAL	44-19	2014	14-0	2015	1-0	2016	6-0
2015	11-11	Alec Dhaenens	S	TOTAL	38-7	David McKinzie	е	2015	0-0	2016	0-0	TOTAL	43-0
2016	6-6	2014	14-2	Chanceller Jan	nes	2015	1-0	2016	5-0	TOTAL	1-0	Ben Weaver	
TOTAL	40-34	2015	13-0	2014	10-3	2016	0-0	TOTAL	31-0	Austin Silsby		2013	12-6
Steven Bagge	tt	2016	6-5	2015	13-9	TOTAL	1-0	DeAndre Pierce		2014	1-0	2014	13-11
2013	6-2	TOTAL	33-7	2016	5-5	Jeremy		2016	6-0	2015	2-0	2015	13-13
2014	13-13	Emmanuel Fes	ili	TOTAL	28-17	McNichols		TOTAL	6-0	2016	4-0	2016	6-6
2015	13-13	2016	2-0	Jake Knight		2014	9-0	Matt Pistone		TOTAL	7-0	TOTAL	44-36
2016	6-6	TOTAL	2-0	2016	6-3	2015	12-12	2016	4-1	Thomas		Blake Whitloc	
TOTAL	38-34	Raymond Ford		TOTAL	6-3	2016	6-6	TOTAL	4-1	Sperbeck		2016	6-1
Brock Barr		2015	12-1	Garrett Larson		TOTAL	27-18	Taylor Pope		2013	8-0	TOTAL	6-1
2016	6-0	2016	6-1	2016	2-0	Durrant Miles		2013	1-0	2014	14-8	Sam Whitney	
TOTAL	6-0	TOTAL	18-2	TOTAL	2-0	2015	10-0	2014	11-0	2015	13-13	2016	4-0
Chase Blakley	,	Jabril Frazier		Darren Lee		2016	6-0	2015	13-0	2016	6-6	TOTAL	4-0
2016	6-3	2015	11-0	2013	13-0	TOTAL	16-0	2016	6-0	TOTAL	41-27	Cedrick Wilso	
TOTAL	6-3	2016	6-6	2014	14-0	Kameron Miles		TOTAL	31-0	Tommy Stuart		2016	6-2
Kellen Buhr		TOTAL	17-6	2015	13-0	2015	12-6	Andres		2015	8-0	TOTAL	6-2
2013	2-0	Mason Hampto		2016	6-5	2016	4-0	Preciado		2016	2-0	Ryan Wolpin	
2014	12-0	2014	14-0	TOTAL	46-5	TOTAL	15-6	2015	4-0	TOTAL	10-0	2015	13-0
2015	13-0	2015	13-0	Archie Lewis		David Moa		2016	1-0	Dylan Sumner-		2016	6-0
2016	6-0	2016	4-4	2014	11-5	2015	6-0	TOTAL	<u>5-0</u>	Gardner		TOTAL	19-0
TOTAL	33-0	TOTAL	31-4	2015	13-8	2016	6-6	Tyler Rausa		2014	13-0	Mario Yakoo	
Akilian Butler		Reid Harrison-	Ducros	2016	6-6	TOTAL	12-6	2014	1-0	2015	4-4	2013	13-1
2015	10-0	2016	4-0	TOTAL	30-19	Sean Modster		2015	13-0	2016	1-0	2014	14-14
2016	6-0	TOTAL	4-0	Sonatane Lui		2015	8-0	2016	6-0	TOTAL	18-4	2015	12-12
TOTAL	16-0	Cameron		2016	6-0	2016	4-0	TOTAL	19-0	Andrew Tercek		2016	6-6
Garrett		Hartsfield		TOTAL	6-0	TOTAL	12-0	A.J. Richardson		2014	2-0	TOTAL	45-33
Collingham		2014	14-0	Tyson Maeva		John Molchon		2015	13-0	2015	6-0	Cory Young	
2016	6-0	2015	12-0	2016	5-0	2016	4-2	2016	6-0	2016	5-0	2015	9-0
TOTAL	6-0	2016	6-6	TOTAL	5-0	TOTAL	4-2	TOTAL	19-0	TOTAL	13-0	2016	0-0
		TOTAL	32-6							Evan Tyler		TOTAL	9-0
										2016	3-1		
										TOTAL	3-1		

ALBERTSONS STADIUM / THE BLUE



Albertsons Stadium - and Lyle Smith Field - is the home of Boise State football and the annual Famous Idaho Potato Bowl.

Smith is the undisputed father of Bronco football, who from 1946-67 built one of the top junior college programs in the country. When he retired from his head coaching position to become the athletic director, Smith had a record of 156-25-6 (.850).

Completed during the summer of 1970 at a cost of \$2.2 million, what was originally known as Bronco Stadium had a seating capacity of 14,500. Since that time the stadium has expanded four times to its current capacity of 36,387.

Boise State established a first in 1986 by installing the first blue AstroTurf in the country. The second blue AstroTurf field was installed in 1995, with the third going in prior to the 2002 season. The first Blue FieldTurf surface was installed in 2008. A second Blue FieldTurf field was installed prior to the 2010 season, making a total of five different blue fields at the stadium.

Boise State's was the first collegiate stadium to have the entire field produced in a special color.



Since 1986, Boise State is a combined 168-36 on The Blue, a winning percentage of .824. And since 2000, Boise State has gone 99-6 at home (.943), the highest winning percentage in the country during that time.

Overall, since the construction of Albertsons Stadium in 1970, Boise State is 251-53 (.826), the highest winning percentage of any stadium in the country built before 1980.

NON-SATURDAY GAMES

DATE	OPPONENT	DAY	W/L	SCORE
10/19/01	@ (8) Fresno State	FRI	W	35-30
10/18/02	Fresno State	FRI	W	67-21
12/31/02	vs. Iowa State*	TUE	W	34-16
10/30/03	@ BYU	THUR	W	50-21
11/21/03	@ Fresno State	FRI	W	31-17
12/23/03	vs. (19) TCU*	TUE	W	34-31
09/10/04	Oregon State	FRI	W	53-34
09/24/04	BYU	FRI	W	28-27
10/29/04	Hawaii	FRI	W	69-3
12/31/04	vs. Louisville*	FRI	L	40-44
09/21/05	Bowling Green	WED	W	48-20
11/10/05	@ Fresno State	THUR	L	7-27
12/28/05	vs. Boston College*	WED	L	21-27
08/31/06	Sacramento State	THUR	W	45-0
09/07/06	Oregon State	THUR	W	42-14
10/15/06	@ New Mexico State	SUN	W	40-28
11/01/06	Fresno State	WED	W	45-21
01/01/07	vs. (7) Oklahoma*	MON	W	43-42
				(OT)
08/31/07	Weber State	FRI	W	56-7
09/27/07	Southern Miss	THUR	W	38-16
10/07/07	New Mexico State	SUN	W	58-0
10/14/07	Nevada	SUN	W	69-67
				(4 OT)
10/26/07	@ Fresno State	FRI	W	34-21
11/23/07	@ (13) Hawaii	FRI	L	27-39
12/23/07	vs. East Carolina*	FRI	L	38-41
10/01/08	Louisiana Tech	WED	W	38-3
10/17/08	Hawaii	FRI	W	27-7
10/24/08	@ San Jose State	FRI	W	33-16
11/28/08	Fresno State	FRI	W	61-10
12/23/08	vs. (11) TCU*	TUE	L	16-17
09/03/09	(16) Oregon	THUR	W	19-8
09/18/09	@ Fresno State	FRI	W	51-34
10/14/09	@ Tulsa	WED	W	28-21
11/06/09	@ Louisiana Tech	FRI	W	45-35
11/20/09	@ Utah State	FRI	W	52-21
11/27/09	Nevada	FRI	W	44-33
01/04/10	(4) TCU*	MON	W	17-10
09/06/10	vs. (10) Virginia Tech	MON	W	33-30
09/26/10	Louisiana Tech	TUE	W	49-20
11/12/10	@ Idaho	FRI	W	52-14
11/19/10	Fresno State	FRI	W	51-0
11/26/10	@ (19) Nevada	FRI	L	31-34
	= · ·			(OT)
12/22/10	vs. (19) Utah*	WED	W	26- <u>3</u>

DATE	OPPONENT	DAY	W/L	SCORE
09/16/11	@ Toledo	FRI	W	40-15
10/07/11	@ Fresno State	FRI	W	57-7
12/22/11	vs. Arizona State*	THUR	W	56-24
08/31/12	@ Michigan State	FRI	L	13-17
09/20/12	BYU	THUR	W	7-6
09/13/13	Air Force	FRI	W	42-20
09/20/13	@ Fresno State	FRI	L	40-41
10/25/13	@ BYU	FRI	L	20-37
12/24/13	vs. Oregon State *	TUE	L	23-38
08/28/14	vs. Ole Miss	THUR	L	13-35
10/17/14	Fresno State	FRI	W	37-27
10/24/14	BYU	FRI	W	55-30
12/31/14	Arizona *	WED	W	38-30
09/04/15	Washington	FRI	W	16-13
09/18/15	Idaho State	FRI	W	52-0
09/25/15	@ Virginia	FRI	W	56-14
10/16/15	@ Utah State	FRI	L	26-52
11/20/15	Air Force	FRI	L	30-37
11/27/15	@ San Jose State	FRI	W	40-23
12/23/15	vs. Northern Illinois *	WED	W	55-7
10/07/16	@ New Mexico *	FRI	W	49-21
10/20/16	BYU	THUR		
11/04/16	San Jose State *	FRI		
11/18/16	UNLV *	FRI		
11/25/16	@ Air Force *	FRI		

^{*} Bowl Game

Broken Down by Day of the Week:

DAY	REGULAR SEASON	BOWL
Monday	1-0	2-0
Tuesday	1-0	2-2
Wednesday	4-0	3-1
Thursday	6-2	1-0
Friday	27-7	0-2
Sunday	3-0	
TOTAL	41-9	8-5

ALL-TIME RECORD: 50-14

THE LAST TIME (INDIVIDUAL)

TOTAL OFFENSE Yards	Passes Had Intercepted 5+ Mike Virden (6)	Longest Run From Scrimmage 80+Jeremy McNichols (80)
500+		Oct. 15, 2016; Colorado State 70+ Jeremy McNichols (80) Oct. 15, 2016; Colorado State
	3+ Brett Rypien (3) Sept. 10, 2016; Washington State	60+ Jeremy McNichols (80) Oct. 15, 2016; Colorado State
Oct. 7, 2016; New Mexico	RUSHING	50+ Jeremy McNichols (80) Oct. 15, 2016; Colorado State
PASSING	Yards	40+ Jeremy McNichols (80)
Yards	250+Eron Hurley (254)	Oct. 15, 2016; Colorado State
500+ Brett Rypien (503) Nov. 14, 2015; New Mexico		RECEIVING
400+ Brett Rypien (503)	Oct. 15, 2016; Colorado State	Receptions
Nov. 14, 2015; New Mexico	150+Jeremy McNichols (217)	15+ Thomas Sperbeck (20)
300+Brett Rypien (391)	Oct. 15, 2016; Colorado State	
Oct. 7, 2016; New Mexico	100+ Jeremy McNichols (217) Oct. 15, 2016; Colorado State	10+ Thomas Sperbck (20) Nov. 14, 2015; New Mexico
300+ Passing at Halftime	001. 13, 2010, 00101440 31410	8+ Thomas Sperbeck (9), Cedrick
Brett Rypien (368; 19-26)	100-Yards by Halftime	Wilson (9) Oct. 7, 2016; New Mexico
Oct. 7, 2016; New Mexico	Jeremy McNichols (146)	5+ Thomas Sperbeck (5), Chaz
Attempts	Sept. 24, 2016; Oregon State	Anderson (5)
60+ Brett Rypien (74)	Multiple Players with 100+	Oct. 13, 2010, Colorado State
Nov. 14, 2015; New Mexico	Jay Ajayi (161) / Grant Hedrick (131)	10 Receptions at Halftime
50+ Brett Rypien (74)	Nov. 8, 2014; New Mexico	Shane Williams-Rhodes (10)
	Attempts	Nov. 16, 2013; Wyoming
Nov. 20, 2015; Air Force	35+ Jeremy McNichols (40)	Yards
30+ Brett Rypien (36)	Oct. 15, 2016; Colorado State	250+Thomas Sperbeck (281)
Sept. 24, 2016; Oregon State	30+Jeremy McNichols (40)	
Completions	Oct. 15, 2016; Colorado State 25+ Jeremy McNichols (40)	200+Thomas Sperbeck (281) Nov. 14, 2015; New Mexico
40+ Brett Rypien (40)	Oct. 15, 2016; Colorado State	150+ .Thomas Sperbeck (198), Cedrick
Nov. 14, 2015; New Mexico	20+Jeremy McNichols (40)	Wilson (167)
30+ Brett Rypien (40)	Oct. 15, 2016; Colorado State	Oct. 7, 2016; New Mexico
	Yards Per Carry (Min. 10 Attempts)	100+ .Thomas Sperbeck (198), Cedrick Wilson (167)
Oct. 7, 2016; New Mexico	10.0+	Oct. 7, 2016; New Mexico
Pass Percentage (Min. 15 Attempts)	8.0+ Jeremy McNichols (9.6)	100+ Receiving at Halftime
.800+ Grant Hedrick (.839/26-31) Oct. 4, 2014; Nevada		Thomas Sperbeck (198; 9 receptions), Cedrick Wilson (155; 8 receptions)
.700+ Brett Rypien (.750/21-28) Oct. 7, 2016; New Mexico	Sept. 24, 2016; Oregon State	Oct. 7, 2016; New Mexico
.600+ Brett Rypien (.666/16-24)	Touchdowns	Multiple Receivers w/ 10-plus Rec
Oct. 15, 2016; Colorado State	5+	Shane Williams-Rhodes (14) /
Touchdown Passes 6+		Jay Ajayi (12) Aug. 28, 2014; Ole Miss
	3+ Jeremy McNichols (3)	Multiple 100-yard Receivers
5+ Brett Rypien (5)	Sept. 24, 2016; Oregon State	Thomas Sperbeck (198) / Cedrick
Oct. 7, 2016; New Mexico		Wilson (167)
4+ Brett Rypien (5) Oct. 7, 2016; New Mexico		Oct. 7, 2016; New Mexico
3+ Brett Rypien (5)		Yards Per Catch (Min. Five Rec.)
Oct. 7, 2016; New Mexico		40.0+ Al Marshall (40.8/5-204)
		Oct. 10, 2015; Colorado State
		20.0+ . Thomas Sperbeck (22.0/9-198)
		Oct. 7, 2016; New Mexico

THE LAST TIME (INDIVIDUAL)

Touchdowns 4+ Austin Pettis (4)	Total Tackles 25+ Scott Russell (28)	Punt Return Yardage 150+ Quinton Jones (151)
	Sept. 17, 1988; Northern Arizona 20+ Scott Russell (28)	Dec. 28, 2005; Boston College 100+Chris Potter (106)
Oct. 7, 2016; New Mexico 2+Cedrick Wilson (3), Thomas	Sept. 17, 1988; Northern Arizona 15+ Ben Weaver (15)	Nov. 12, 2010; Idaho
Sperbeck (2).Oct. 7, 2016; New Mexico	Sept. 10, 2016; Washington State 10+Ben Weaver (10)	Longest Punt Return 90+Kyle Wilson (90)
Longest Reception 90+Lawrence Bady (98)Oct. 18, 2003; SMU	Oct. 1, 2016; Utah State Solo Tackles	Nov. 28, 2008; Fresno State 80+ Kyle Wilson (90) Nov. 28, 2008; Fresno State
80+ Thomas Sperbeck (82) Oct. 10, 2015; Colorado State	10+ Tanner Vallejo (10) Sept. 10, 2016; Washington State	70+
70+ Thomas Sperbeck (82) Oct. 10, 2015; Colorado State	Sacks	60+
60+	4+	50+
Wilson (53)Oct. 7, 2016; New Mexico	Nov. 22, 2014; Wyoming 2+ David Moa (2.5)	Punt Return for a TDDonte Deayon (75)
MISC. 100+ Yard Rush/Receiving	Sept. 24, 2016; Oregon State	Nov. 22, 2014; Wyoming
Jay Ajayi	Tackles For Loss	Punts
	4+	10+ Danny Weeks (11) Oct. 26, 1991; Nevada 8+ Sean Wale (8)
Threw and Caught a TD PassThomas Sperbeck	Dec. 6, 2014; Fresno State	Sept. 12, 2015; BYU 6+ Sean Wale (7)
	SPECIAL TEAMS Kickoff Returns	Oct. 1, 2016; Utah State
Fumble Recovered for a TD	7+ Jeremy McNichols (7) Nov. 15, 2014; San Diego State	Punt Average (Min. Five Punts) 50.0+ Trevor Harman (53.2/5-266)
Darren Lee (19-yard recovery) Sept. 24, 2016; Oregon State	6+ Jeremy McNichols (7) Nov. 15, 2014; San Diego State	Nov. 12, 2010; Idaho 48.0+ Sean Wale (49.5/8-396)
Multiple Players Threw for TDs 4+ Kellen Moore (2) /	5+ Jeremy McNichols (7) Nov. 15, 2014; San Diego State	
Tanyon Bissell (1) /	Longest Kickoff Return	· · · · · · · · · · · · · · · · · · ·
. Mike Coughlin (1) / Vinny Perretta (1) Nov. 8, 2008; Utah State	90+	Field Goals 5+ Roberto Moran (5)
3+	80+ Bryan Douglas (100)	Nov. 2, 1985; Idaho State
Tanyon Bissell (1) /Mike Coughlin (1) / Vinny Perretta (1)		4+
		3+
Thomas Sperbeck (1) Oct. 15, 2016; Colorado State	Nov. 30, 2013; New Mexico 50+ Bryan Douglas (76)	Long Field Goals
DEFENSE	Nov. 30, 2013; New Mexico	55+ Roberto Moran (56)
Interceptions	Kickoff Return for a TD	50+Tyler Rausa (51)
4+		
Oct. 17, 2008; Hawai'i	Punt Return	
2+	9+	Points After Touchdown 10+ Anthony Montgomery (10) Nov. 19, 2005; Idaho
Interception Return for a TD	Dec. 28, 2005; Boston College	9+ Dan Goodale (9)
Sept. 10, 2016; Washington State	6+ Kyle Wilson (6) Nov. 21, 2008; Nevada	
		7+ Tyler Rausa (7) Oct. 7, 2016; New Mexico
		74

THE LAST TIME (TEAM)

OFFENSE TEAM		
OFFENSE - TEAM Yards of Total Offense	Rushing Touchdowns	Most Total Yards Allowed
700+	8+ San Jose State (8)	600+ Air Force (607)
Oct. 31, 2015		
600+Northern Illinois (654)	7+	500+ Washington State (520)
Dec. 23, 2015	Aug. 30, 2007	Sept. 10, 2016
500+Oregon State (512)	6+ Idaho State (6)	400+ New Mexico (421)
Sept. 24, 2016	Spet. 18, 2015	Oct. 7, 2016
	5+ (6)	
Fewest Yards of Total Offense	Sept. 18, 2015	Fewest Passing Yards Allowed
100 Fresno State (69)		0 Northern Arizona (-4)
Sept. 17, 1977	Points Scored	Oct. 25, 1975
200Montana (191)	70+ Idaho (70) Nov. 19, 2005	50
Oct. 12, 1991 300 Connecticut (292)	60+	100 New Mexico (39)
Sept. 13, 2014	Nov. 22, 2014	Oct. 7, 2016
	50+ Northern Illinois (55)	7, 2010
Passing Yards	Dec. 23, 2015	Most Passing Yards Allowed
500+ New Mexico (503)	40+New Mexico (49)	600+ Louisiana Tech (602)
Nov. 14, 2015	Oct. 7, 2016	Oct. 3, 1998
400+Louisiana (426)	To a library of the control	500+ New Mexico State (526)
Sept. 3, 2016	Fewest Points Scored	Oct. 15, 2006 400+ Washington State (480)
300+ New Mexico (291)	0	Sept. 10, 2016
Oct. 7, 2016	7 Washington (6)	
Fewest Passing Yards	Aug. 31, 2013	Fewest Rushing Yards Allowed
50 Northern Arizona (49)	14Air Force (14)	0Northern Illinois (-5)
Nov. 11, 1978	Sept. 27, 2014	Dec. 23, 2015
100 North Texas (78)		50 Washington State (40)
Oct. 18, 1997	Scoring Differential (+)	Sept. 10, 2016
150 Fresno State (120)	50+	100
Oct. 13, 2012	40+ Northern Illinois (55-7; +48)	
Passing Touchdowns	Nov. 23, 2015	Most Rushing Yards Allowed
6+	30+Louisiana (45-10; +35)	400+ New Mexico (505)
Nov. 14, 2009	Sept. 3, 2016	Nov. 8, 2014
5+ New Mexico (5)	20+ New Mexico (49-21; +28)	300+New Mexico (382)
Oct. 7, 2016	Oct. 7, 2016	Oct. 7, 2016 200+New Mexico (382)
4+ New Mexico (5)	DEFENSE - TEAM	Oct. 7, 2016
Oct. 7, 2016	Fumbles Recovered	, 2010
Rushing Yards	6+ Northeastern Louisiana (6)	Fewest Points Allowed
500+	Nov. 15, 1986	0 Hawai'i (0)
Oct. 27, 1973	5+ Eastern Washington (5)	Oct. 3, 2015
400+Nevada (407)	Oct. 14, 2000	3 Hawai'i (0)
Oct. 19, 2013	Intercentions	Oct. 3, 2015 7 Northern Illinois (7)
300+San Jose State (300)	Interceptions 7+ Cal Poly (7)	Dec. 23, 2015
Nov. 27, 2015		
Fewest Rushing Yards	6+ Northern Iowa (6)	Most Points Allowed
0 Northern Arizona (-11)	Nov. 24, 1990	60+Nevada (67)
Oct. 9, 1993	5+	Oct. 14, 2007
50 Utah State (34)		50+
Oct. 16, 2015	4+ Virginia (4)	40+
100 New Mexico (65)		Oct. 16, 2015
Oct. 7, 2016	Fewest Yards Allowed	
	50 Northern Illinois (33)	
	Dec. 23, 2015	
	100 Northern Illinois (33)	
	Dec. 23, 2015 150 Northern Illinois (33)	
	.,,	


GAME-BY-GAME SUMMARIES

GAME ONE Boise State @ Louisiana

Sept. 3, 2016

Cajun Field • Lafayette, La. Att.: 22,661 • TV: ESPN3

LAFAYETTE, La. (AP) - Brett Rypien was 22 of 33 passing for 347 yards and two touchdowns, and Boise State cruised to a 45-10 season opening win over Louisiana Lafayette on Saturday. It was Rypien's sixth career 300-plus yard outing - with Boise State winning all six contests. Thomas Sperbeck, Cedric Wilson, and Jeremy McNichols each caught touchdown passes, adding 130, 113, and 98 yards receiving, respectively. McNichols also had two rushing touchdows and Sperbeck



threw for a TD. The Broncos scored the first 35 points, including a 48-yard trick play pass from Sperbeck to McNichols.

SCORE BY QUARTER

Boise State	14	21	3	7	45
Louisiana	0	3	0	7	10

SCORING SUMMARY

FIRST	QUART	ER	
12:49	BSU	McNichols 1-yd run (Rausa kick)	6 plays, 80 yards, TOP: 2:11
8:51	BSU	Wilson 42-yd pass from Rypien (Rausa Kick)	5 plays, 73 yards, TOP: 1:44
Seco	ND QUA	ARTER	
14:26	BSU	McNichols 48-yd pass from Sperbeck (Rausa kick)	4 plays, 83 yards, TOP: 1:44
12:35	BSU	McNichols 7-yd run (Rausa kick)	2 plays, 37 yards, TOP: 0:18
1:29	BSU	Sperbeck 35-yd pass from Rypien (Rausa kick	k) 7 plays, 72 yards, TOP: 1:14
00:00	UL	Artigue 30-yd field goal	9 plays, 49 yards, TOP: 1:29
THIRD	QUAR	TER	
4:39	BSU	Rausa 30-yd field goal	14 plays, 49 yards, TOP: 6:19
Four	TH QUA	ARTER	
12:53	UL	Barnes 11-yd pass from Jennings (Artigue kicl	k)15 plays, 75 yards, TOP: 6:46
8:44	BSU	Mattison 2-yd run (Rausa kick)	12 plays, 75 yards, TOP: 4:09

TEAM STATISTICS

	BOISE STATE	LOUISIANA
First Downs	28	18
Net Yards Rushing	158	81
Net Yards Passing	426	186
Completions-Attempts-Int.	24-35-0	21-33-0
Total Offense (plays-yards)	73-584 (8.0)	73-267 (3.7)
Fumbles: Number-Lost	1-0	2-0
Penalties: Number-Yards	7-60	10-71
Punts-Yards	2-82 (41.0)	6-271 (45.2)
Kickoff returns-Yds-TD	1-15-0 (15.0)	3-75-0 (25.0)
Punt returns-Yards-TD	2-2-0 (1.0)	0-0-0 (0.0)
Interceptions-Yds-TD	0-0-0	0-0-0
Time of Possession	29:14	30:46
Third-Down Conversions	7-of-13	7-of-18
Fourth-Down Conversions	1-of-1	0-of-2
Red-Zone Scores-Chances	4-for-4	2-for-3
Sacks By: Number-Yards	5-38	1-9

INDIVIDUAL STATISTICS

Boise State

Rushing (Rushes-Yards-TDs): Mattison (11-61-1), McNichols (9-48-2), Demas (8-29-0), Wolpin (5-24-0), Stuart (1-2-0), Sperbeck (1-1-0), Butler (1-(-1)-0), Rypien (1-(-4)-0)

Passing (Comp.-Att.-TD-Int.-Yards): Rypien (22-33-2-0-347), Sperbeck (1-1-1-0-48), Stuart (1-1-0-0-31)

Receiving (Receptions-Yards-TDs): Wilson (7-113-0), Sperbeck (6-130-1), Dhaenens (5-40-0), McNichols (3-98-1), Richardson (1-31-0), Anderson (1-9-0), Demas (1-5-0).

Interceptions: None

Sacks: McCaskill (2.0), Vander Esch (1.0), Frazier (1.0), Lui (0.5), Vallejo (0.5)

Louisiana

Rushing (Rushes-Yards-TDs): McGuire (14-46-0), Nixon (3-20-0), Jennings (16-18-0), Wright (3-10-0), Hoggins (1-1-0), Calais (2-(-1)-0).

Passing (Comp.-Att.-TD-Int.-Yards): Jennings (21-33-1-0-186).

Receiving (Receptions-Yards-TDs): McGuire (6-40-0), Bradley (3-50-0), Byrne (2-22-0), Barnes (2-20-0), Jacquet (2-17-0), Riles (2-17-0), Barnes (2-13-1), Wright (1-4-0), Hoggins (1-3-0)

Interceptions: None

Sacks: Lightfoot (0.5), Perry (0.5).

GAME TWO

Washington State @ Boise State

Sept. 10, 2016

Albertsons Stadium • Boise, Idaho Att.: 36,163 • TV: ESPN2

BOISE, Idaho (AP) - Jeremy McNichols rushed for 116 yards and two touchdowns, Tyler Horton returned his first career interception 85 yards for a touchdown and Boise State held on in the fourth quarter for a 31-28 win over Washington State on Saturday night. Brett Rypien threw for 299 yards, including a 47-yard touchdown to Thomas Sperbeck. Boise State (2-0) won its 34th straight regular season non-conference home game, knocking off the last out of conference team to win on "The Blue".



SCORE BY QUARTER

Washington State	0	7	7	14	28
Boise State	14	3	7	7	31

SCORING SUMMARY

FIRST	QUART	FR	
10:11	BSU	Horton 85-yd interception return (Rausa kick))
2:15	BSU	McNichols 1-yd run (Rausa kick)	13 plays, 88 yards, TOP: 5:22
Seco1	ND QUA	ARTER	
00:42	WSU	Morrow 10-yd pass from Falk (Powell kick)	6 plays, 26 yards, TOP: 2:30
00:01	BSU	Rausa 31-yd field goal	5 plays, 59 yards, TOP: 0:41
THIRD	QUAR	TER	
8:20	BSU	Sperbeck 47-yd pass from Rypien (Rausa kick)	4 plays, 88 yards, TOP: 1:34
00:55	WSU	Martin Jr. 50-yd pass from Falk (Powell kick)	2 plays, 53 yards, TOP: 0:45
Four:	th Qua	ARTER	
14:54	BSU	McNichols 7-yd run (Rausa kick)	4 plays, 75 yards, TOP: 1:01
11:34	WSU	Morrow 14-yd pass from Falk (Powell kick)	9 plays, 75 yards, TOP: 3:20
4:17	WSU	Marks 33-yd pass from Falk (Powell kick)	1 play, 33 yards, TOP: 0:07

TEAM STATISTICS

	WASHINGTON STATE	BOISE STATE
First Downs	26	21
Net Yards Rushing	40	121
Net Yards Passing	480	299
Completions-Attempts-Int.	55-71-1	19-35-3
Total Offense (plays-yards)	91-520 (5.7)	61-420 (6.9)
Fumbles: Number-Lost	1-0	0-0
Penalties: Number-Yards	10-79	3-35
Punts-Yards	4-144 (36.0)	5-211 (42.2)
Kickoff returns-Yds-TD	3-48-0 (16.0)	2-41-0 (20.5)
Punt returns-Yards-TD	3-35-0 (11.7)	1-(-2)-0 (-2.0)
Interceptions-Yds-TD	3-45-0	1-85-1
Time of Possession	37:58	22:02
Third-Down Conversions	11-of-22	3-of-10
Fourth-Down Conversions	2-of-5	0-of-0
Red-Zone Scores-Chances	2-for-3	3-for-3
Sacks By: Number-Yards	0-0	2-11

INDIVIDUAL STATISTICS

Boise State

Rushing (Rushes-Yards-TDs): McNichols (22-116-2), Rypien (2-3-0), Mattison (1-3-0), Demas (1-(-1)-0)

Passing (Comp.-Att.-TD-Int.-Yards): Rypien (19-35-1-3-299)

Receiving (Receptions-Yards-TDs): Sperbeck (7-133-1), Anderson (4-49-0), Wilson (3-85-0), McNichols (3-25-0), Dhaenens (2-7-0)

Interceptions: Horton (1)

Sacks: Moa (1.5), Lee (0.5)

Washington State

Rushing (Rushes-Yards-TDs): Morrow (8-22-0), Williams (4-10-0), Wicks (2-9-0), Lewis (1-1-0), Falk (5-(-2)-0)

Passing (Comp.-Att.-TD-Int.-Yards): Falk (55-71-4-1-480).

Receiving (Receptions-Yards-TDs): Martin Jr. (12-158-1), Marks (10-75-1), Morrow (8-53-2), Johnson-Mack (7-30-0), Wicks (6-35-0), Cracraft (5-31-0), Lewis (3-31-0), Sweet (2-32-0), Williams (1-28-0), Thompson (1-7-0)

Interceptions: Luani (2), White (1)

Sacks: none

GAME-BY-GAME SUMMARIES


GAME THREE

Boise State @ Oregon State

Sept. 24, 2016

Reser Stadium • Corvallis, Ore. Att.: 42,846 • TV: FS1

CORVALLIS, Ore. (AP)-Jeremy McNichols ran for 208 yards and scored four touchdowns and Boise State is off to a 3-0 start for the first time since 2011 after a 38-24 win Saturday over Oregon State. McNichols did most of his damage in the first half, as the junior running back ran for 146 yards and touchdowns of 5, 6 and 70 yards, and caught a 6-yard scoring pass. Brett Rypien completed 19 of 36 passes for 215 yards and one touchdown for the Broncos, who won their fourth



consecutive game against a Pacific-12 opponent, and their second this season. The Broncos' offense accumulated 512 yards, but only 77 after halftime.

SCORE BY QUARTER

Boise State	14	17	0	7	38		
Oregon State	7	0	10	7	24		

SCORING SUMMARY

EIRST	QUART	TER	
12:29	BSU	McNichols 5-yd run (Rausa kick)	9 plays, 75 yards, TOP: 2:31
11:22	OSU	Nall 14-yd run (Owens kick)	3 plays, 41 yards, TOP: 0:57
5:23	BSU	McNichols 6-yd run (Rausa kick)	10 plays, 73 yards, TOP: 3:07
SECO	ND QUA	ARTER	
6:56	BSU	McNichols 6-yd pass from Rypien (Raus	sa kick)11 plays, 90 yards, TOP: 4:03
2:37	BSU	McNichols 70-yd run (Rausa kick)	1 play, 70 yards, TOP: 0:33
00:00	BSU	Rausa 29-yd field goal	8 plays, 80 yards, TOP: 0:33
THIRD	QUAR	TER	
6:38	OSU	Nall 1-yd run (Owens kick)	13 plays, 82 yards, TOP: 4:55
5:14	OSU	Owens 41-yd field goal	5 plays, 29 yards, TOP: 1:23
Four	TH QUA	ARTER	
3:33	BSU	Lee 19-yd fumble recovery (Rausa kick)	
3:21	OSU	Bolden 99-yd kickoff return (Owens kic	k)

TEAM STATISTICS

	BOISE STATE	OREGON STATE
First Downs	27	17
Net Yards Rushing	274	96
Net Yards Passing	238	191
Completions-Attempts-Int.	20-37-0	22-34-0
Total Offense (plays-yards)	79-512 (6.5)	69-287 (4.2)
Fumbles: Number-Lost	3-2	1-1
Penalties: Number-Yards	6-55	7-50
Punts-Yards	6-279 (46.5)	8-315 (39.4)
Kickoff returns-Yds-TD	1-28-0 (28.0)	4-206-1 (51.5)
Punt returns-Yards-TD	2-(-1)-0 (-0.5)	3-29-0 (9.7)
Interceptions-Yds-TD	0-0-0	0-0-0
Time of Possession	28:01	31:59
Third-Down Conversions	8-of-15	6-of-17
Fourth-Down Conversions	0-of-0	0-of-1
Red-Zone Scores-Chances	4-for-5	2-for-2
Sacks By: Number-Yards	6-31	2-14

INDIVIDUAL STATISTICS

Boise State

Rushing (Rushes-Yards-TDs): McNichols (28-208-3), Butler (1-28-0), Mattison (3-21-0), Demas (3-18-0), Sperbeck (2-14-0)

Passing (Comp.-Att.-TD-Int.-Yards): Rypien (19-36-1-0-215)

Receiving (Receptions-Yards-TDs): Sperbeck (6-104-0), Anderson (4-45-0), McNichols (4-20-1), Dhaenens (2-32-0), Wilson (2-21-0), Knight (1-10-0), Butler (1-6-0)

Interceptions: None

Sacks: Moa (2.5), Lee (1.0), Whitlock (1.0), Frazier (1.0), McCaskill (0.5)

Oregon State

Rushing (Rushes-Yards-TDs): Nall (14-66-2), Pierce (7-46-0), Bradford (1-4-0), Lucas (1-2-0), Blount (6-1-0), Collins (2-0-0), Bolden (1-(-6)-0), Garretson (3-(-17)-0)

Passing (Comp.-Att.-TD-Int.-Yards): Blount (11-18-0-0-138), Garretson (11-16-0-0-53)

Receiving (Receptions-Yards-TDs): Collins (9-106-0), Bolden (6-43-0), Villamin (3-12-0), Nall (2-10-0), Ortiz (1-16-0), Pierce (1-4-0)

Interceptions: None

Sacks: Chappell (1.0), Ugwoegbu (1.0)

GAME FOUR

Utah State @ Boise State

Oct. 1, 2016

Albertsons Stadium • Boise, Idaho Att.: 36,602 • TV: ESPN2

BOISE, Idaho (AP) Jeremy McNichols accounted for 226 all-purpose yards, including 132 yards rushing and a 61-yard touchdown reception, to lead No. 24 Boise State to a 21-10 victory over Utah State on Saturday night. The Broncos (4-0, 1-0) led 7-3 at halftime before taking control in the second half with a pair of touchdown passes by Brett Rypien and stout defensive performance. McNichols' 61-yard touchdown reception on a pass



from Cedric Wilson gave Boise State
a 7-0 lead in the first quarter. In the fourth quarter, Boise State turned to
McNichols to grind out the clock and secure the victory.

SCORE BY QUARTER

Utah State	0	3	0	7	10
Boise State	7	0	7	7	21

SCODING STIMMADY

SCO	RING	SUMMARY	
FIRST	Quar	TER.	
5:56	BSU	McNichols 61-yd pass from Wilson (Rausa kid	:k)5 plays, 81 yards, TOP: 2:05
SECO	ND QU	ARTER	
12:27	USU	Warren 28-yd field goal	12 plays, 45 yards, TOP: 3:35
THIRD	QUAR	TER	
8:07	BSU	Sperbeck 5-yd pass from Rypien (Rausa kick)10 plays, 85 yards, TOP: 4:40
Four	TH QUA	ARTER	
12:03	BSU	Wilson 36-yd pass from Rypien (Rausa kick)	6 plays, 40 yards, TOP: 3:30
7:41	USU	Rodriguez 30-yd pass from Myers (Warren kick)	14 plays, 75 yards, TOP: 4:22

TEAM STATISTICS

	UTAH STATE	BOISE STATE
First Downs	18	19
Net Yards Rushing	71	154
Net Yards Passing	287	230
Completions-Attempts-Int.	29-51-0	17-26-0
Total Offense (plays-yards)	76-358 (4.7)	66-384 (5.8)
Fumbles: Number-Lost	0-0	1-1
Penalties: Number-Yards	12-90	8-101
Punts-Yards	9-352 (39.1)	7-306 (43.7)
Kickoff returns-Yds-TD	1-5-0 (5.0)	2-46-0 (23.0)
Punt returns-Yards-TD	2-20-0 (10.0)	2-2-0 (1.0)
Interceptions-Yds-TD	0-0-0	0-0-0
Time of Possession	28:48	31:12
Third-Down Conversions	4-of-19	8-of-16
Fourth-Down Conversions	3-of-3	0-of-1
Red-Zone Scores-Chances	1-for-2	1-for-1
Sacks By: Number-Yards	1-9	4-22

INDIVIDUAL STATISTICS

Boise State

Rushing (Rushes-Yards-TDs): McNichols (30-132-0), Demas (3-11-0), Butler (1-6-0), Rypien (5-3-0), Sperbeck (1-2-0)

Passing (Comp.-Att.-TD-Int.-Yards): Rypien (15-24-2-0-163), Weaver (1-1-0-0-6), Wilson (1-1-1-0-61)

Receiving (Receptions-Yards-TDs): McNichols (6-73-1), Sperbeck (5-64-1), Wilson (2-46-1), Anderson (2-38-0), Dhaenens (1-6-0), Roh (1-3-0)

Interceptions: None Sacks: McCaskill (1.5), Moa (1.5), Frazier (1.0)

Utah State

Rushing (Rushes-Yards-TDs): Myers (12-47-0), Lindsey (8-15-0), Hunt (5-9-0) Passing (Comp.-Att.-TD-Int.-Yards): Myers (29-50-1-0-287)

Receiving (Receptions-Yards-TDs): Lewis (7-82-0), Rodriguez (6-89-1), Tarver (5-29-0), Houston (3-41-0), Roberts (3-35-0), Lindsey (3-(-2)-0), Hunt (1-7-0), Colston-Green (1-6-0)

Interceptions: None

Sacks: Rocquemore (1.0)

GAME-BY-GAME SUMMARIES

GAME FIVE


Boise State @ New Mexico

Oct. 7, 2016

University Stadium • Albuquerque, N.M.

Att.: 20,090 • TV: CBS SN

ALBUQUERQUE, N.M. (AP) Brett Rypien threw five touchdown passes - three to Cedrick Wilson - and No. 19 Boise State overwhelmed New Mexico 49-21 on Friday night. The Broncos (5-0, 2-0 Mountain West) scored touchdowns on seven consecutive possessions. New Mexico (2-3, 1-1) scored on its second possession, and didn't reach the end zone again until the midway through the fourth quarter. Rypien was 21 of 28 for 391 yards, and Wilson had nine catches



for 167 yards. Thomas Sperbeck, who had 20 catches for 281 yards last season against New Mexico, added nine receptions for 198 yards and two scores,

SCORE BY QUARTER

Boise State	14	28	7	0	49
New Mexico	7	0	0	14	21

SCORING SUMMARY

F	O						
FIRST	Quart	ER					
6:49	BSU	Wilson 7-yd pass from Rypien (Rausa kick)	12 plays, 81 yards, TOP: 5:11				
5:01	NM	Owens 62-yd run (Sanders kick)	5 plays, 75 yards, TOP: 1:48				
3:37	BSU	Wilson 53-yd pass from Rypien (Rausa kick)	4 plays, 75 yards, TOP: 1:24				
SECO	ND QUA	ARTER					
14:01	BSU	McNichols 9-yd run (Rausa kick)	8 plays, 52 yards, TOP: 2:35				
10:44	BSU	Sperbeck 54-yd pass from Rypien (Rausa kid	k)4 plays, 94 yards, TOP: 1:09				
6:17	BSU	Wilson 8-yd pass from Rypien (Rausa kick)	7 plays, 56 yards, TOP: 3:25				
1:10	BSU	Sperbeck 35-yd pass from Rypien (Rausa kic	k) 6 plays, 76 yards, TOP: 1:45				
THIRD	QUAR'	TER					
7:08	BSU	McNichols 3-yd run (Rausa kick)	8 plays, 58 yards, TOP: 4:02				
Four	FOURTH QUARTER						
7:55	NM	Lawson 6-yd run (Sanders kick)	14 plays, 82 yards, TOP: 7:06				
0:20	NM	Somoye 12-yd pass from Jordan (Sanders kick)	11 plays, 74 yards, TOP: 5:23				

TEAM STATISTICS

	BOISE STATE	NEW MEXICO
First Downs	22	23
Net Yards Rushing	65	382
Net Yards Passing	391	39
Completions-Attempts-Int.	21-30-0	4-15-1
Total Offense (plays-yards)	59-456 (7.7)	76-421 (5.5)
Fumbles: Number-Lost	1-0	1-0
Penalties: Number-Yards	2-15	12-88
Punts-Yards	3-128 (42.7)	6-221 (36.8)
Kickoff returns-Yds-TD	0-0-0 (0.0)	4-64-0 (16.0)
Punt returns-Yards-TD	2-16-0 (8.0)	1-(-5)-0 (-5.0)
Interceptions-Yds-TD	1-0-0	0-0-0
Time of Possession	23:53	36:07
Third-Down Conversions	5-of-8	6-of-16
Fourth-Down Conversions	0-of-0	3-of-4
Red-Zone Scores-Chances	4-for-4	2-for-2
Sacks By: Number-Yards	3-19	0-0

INDIVIDUAL STATISTICS

Rushing (Rushes-Yards-TDs): McNichols (21-54-2), Wolpin (3-9-0), Mattison (2-9-0), Rypien (1-1-0)

Passing (Comp.-Att.-TD-Int.-Yards): Rypien (21-28-5-0-391), Stuart (0-2-0-0-0) Receiving (Receptions-Yards-TDs): Sperbeck (9-198-2), Wilson (9-167-3), Anderson (2-15-0), Modster (1-11-0)

Interceptions: Ford (1)

Sacks: Lee (1.0), McCaskill (1.0), Frazier (1.0)

New Mexico

Rushing (Rushes-Yards-TDs): Jordan (21-139-0), Owens (7-82-1), Lawson (11-62-1), McQuarley (7-40-0), Chestnut (8-32-0), Woodhouse (5-26-0), Gamblin (2-1-0)

Passing (Comp.-Att.-TD-Int.-Yards): Jordan (4-14-1-1-39), Lawson (0-1-0-0-0) Receiving (Receptions-Yards-TDs): Quarells (1-13-0), Somoye (1-12-1), Drennan (1-1-0), Gamblin (1-3-0)

Interceptions: None

Sacks: None

GAME SIX

Colorado State @ Boise State

Oct. 15, 2016

Albertsons Stadium • Boise, Idaho Att.: 33,448 • TV: ESPN2

BOISE, Idaho (AP) Jeremy McNichols rushed for 217 yards and two touchdowns and No. 15 Boise State withstood Colorado State's late rally for a 28-23 victory on Saturday night. After the Broncos (6-0, 3-0 Mountain West) took a 28-3 lead early in the fourth quarter, Colorado State (3-4, 1-2) recovered two onside kicks in the final 6 minutes while scoring three straight TDs, cutting the deficit to five with 3:35 left. Brett Rypien was 16-of-24 passing for 207 yards and



one touchdown. Thomas Sperbeck led Boise State's receiving corps with five catches for 72 yards and added an 11-yard touchdown pass to A.J. Richardson.

SCORE BY QUARTER

Colorado State	3	0	0	20	23
Boise State	0	7	14	7	28

SCO	SCORING SUMMARY							
EIRST	QUART	ER						
7:24	CSU	Bryan 39-yd field goal	10 plays, 42 yards, TOP: 4:46					
Seco	ND QUA	RTER						
00:27	00:27 BSU Sperbeck 12-yd pass from Rypien (Rausa kick)10 plays, 75 yards, TOP: 3:32							
THIRD	QUART	ER						
7:38	BSU	McNichols 5-yd run (Rausa kick)	10 plays, 79 yards, TOP: 5:01					
4:00	BSU	McNichols 80-yd run (Rausa kick)	2 plays, 83 yards, TOP: 0:46					
Four	th Qua	RTFR						
10:53	BSU	Richardson 11-yd pass from Sperbeck (Rausa kick)	16 plays, 90 yards, TOP: 6:36					
5:00	CSU	Matthews 2-yd run (Bryan kick)	17 plays, 75 yards, TOP: 5:53					
4:48	CSU	Gallup 53-yd pass from Stevens (Bryan kick)	1 play, 53 yards. TOP: 0:12					
3:35	CSU	Dawkins 11-yd pass from Stevens (2pt failed)	6 plays, 54 yards, TOP: 1:13					

TEAM STATISTICS

	COLODADO STATE	DOICE CTATE
	COLORADO STATE	BOISE STATE
First Downs	19	21
Net Yards Rushing	184	226
Net Yards Passing	189	218
Completions-Attempts-Int.	17-31-0	17-25-0
Total Offense (plays-yards)	67-373 (5.6)	73-444 (6.1)
Fumbles: Number-Lost	0-0	0-0
Penalties: Number-Yards	6-30	3-19
Punts-Yards	7-307 (43.9)	4-210 (52.5)
Kickoff returns-Yds-TD	3-67-0 (22.3)	0-0-0 (0.0)
Punt returns-Yards-TD	1-7-0 (7.0)	2-11-0 (5.5)
Interceptions-Yds-TD	0-0-0	0-0-0
Time of Possession	27:46	32:14
Third-Down Conversions	3-of-14	9-of-16
Fourth-Down Conversions	3-of-3	1-of-3
Red-Zone Scores-Chances	3-for-3	3-for-3
Sacks By: Number-Yards	2-4	1-5

INDIVIDUAL STATISTICS

Boise State

Rushing (Rushes-Yards-TDs): McNichols (40-217-2), Rypien (5-15-0), Mattison (2-5-0), Anderson (1-(-11)-0)

Passing (Comp.-Att.-TD-Int.-Yards): Rypien (16-24-1-0-207), Sperbeck (1-1-0-0-0)

Receiving (Receptions-Yards-TDs): Sperbeck (5-72-1), Anderson (5-65-0), McNichols (4-47-0), Mattison (1-19-0), Richardson (1-11-1), Baggett (1-4-0) Interceptions: None Sacks: Miles (1.0)

Colorado State

Rushing (Rushes-Yards-TDs): Dawkins (14-66-0), Matthews (11-55-1), Stevens (6-48-0), Kinsey (3-13-0), Clark (1-4-0)

Passing (Comp.-Att.-TD-Int.-Yards): Stevens (17-31-2-0-189)

Receiving (Receptions-Yards-TDs): Dawkins (5-24-1), Gallup (4-91-1), Clark (2-13-0), Peralta (2-12-0), Ruiz (1-18-0), Johnson (1-13-0), Masters (1-9-0), Matthews (1-4-0), Taylor (0-5-0)

Interceptions: None

Sacks: Mcbride (1.0), King (1.0)

2016 ROSTERS

NUMERICAL

ALPHABETICAL

NO.	NAME POS	NO	NAME	POS	нт	WT	CL	EX	HOMETOWN (HS/JC)
1	Cedrick Wilson WR	72	Will Adams	OL	6-7	300	RS-SR	TR	Tyrone, Ga. (Sandy Creek HS / Auburn)
2	Julian Carter WR	6	Chaz Anderson	WR	5-10	193	RS-SR	3L	Los Angeles, Calif. (Loyola HS)
2	Jonathan Moxey CB	90	Daniel Auelua	DT	6-2	293	JR	TR	Alpine, Utah (Lone Peak HS/Mesa CC)
3	Chanceller James S	73	Travis Averill	OL	6-3	295	RS-SR	3L	Anaheim, Calif. (Servite HS)
3	Thomas Stuart QB	70	Steven Baggett	OL	6-3	288	RS-SR	3L	Arlington, Texas (Martin HS)
4	DeAndre Pierce CB	75	Kole Bailey	OL	6-4	286	FR	HS	Twin Falls, Idaho (Twin Falls HS)
4	Brett Rypien QB	89	Brock Barr	WR	6-3	204	RS-JR	RS	Redding, Calif. (Enterprise HS / Shasta College)
5	Garrett Collingham WR	85	John Bates	TE	6-6	229	FR	HS	Lebanon, Ore. (Lebanon HS)
6	Chaz Anderson WR Joe Martarano MLB	21	Ladarryl Blair	CB	5-11	182	RS-FR RS-SO	RS	Dallas, Texas (South Oak Cliff HS)
7 7	Joe Martarano MLB Anthony Upshaw QB	86	Chase Blakley Christian Blaser	TE WR	6-4 6-1	246 171	FR	RS HS	Coeur d'Alene, Idaho (Coeur d'Alene HS) Meridian, Idaho (Rocky Mountain HS)
8	Jabril Frazier STUD	60	Kellen Buhr	OL	6-1	294	RS-SR	2L	Boise, Idaho (Capital HS)
8	Sean Modster WR	81	Akilian Butler	WR	5-10	183	SO	1L	Dallas, Texas (West Mesquite HS)
9	Bryan Jefferson WR	2	Julian Carter	WR	6-2	200	FR	HS	Scottsdale, Ariz. (Saguaro HS)
9	Desmond Williams SLB	76	Ezra Cleveland	OL	6-6	305	FR	HS	Spanaway, Wash. (Bethel HS)
10	Kekoa Nawahine S	5	Garrett Collingham	WR	6-4	204	RS-FR	RS	Meridian, Idaho (Mountain View HS)
10	Cory Young RB	15	Jake Constantine	QB	6-1	194	FR	HS	Camarillo, Calif. (Camarillo HS)
13	Jeremy McNichols RB	42	Matt Cota	LS	6-1	196	RS-SO	SQ	Eagle, Idaho (Eagle HS)
14	Tyler Horton CB	17	Austin Cottrell	WR	6-2	202	JR		endale, Ariz. (Mountain Ridge HS / Scottsdale CC)
14	Camron Humphrey QB	93	Nick Crabtree	TE	6-7	263	FR	HS	Huntington Beach, Calif. (Huntington Beach HS)
15	Jake Constantine QB	26	Devan Demas	RB	5-8	174	RS-SR	3L	Houston, Texas (Cypress Creek HS)
15	Evan Tyler S	48	Bruno DeRose	WLE		194	FR	HS	Pueblo, Colo. (Pueblo East HS)
16	Taylor Pope WR Austin Cottrell WR	87	Alec Dhaenens	TE	6-3 6-6	245 264	RS-JR	2L HS	Fruitland, Idaho (Fruitland HS)
17 17	Austin Cottrell WR Jalen Walker S	69	Austin Dixon Garrett Estrada	OL CB	5-9	264 163	FR RS-FR	RS	Tempe, Ariz. (Corona del Sol HS) Santa Ana, Calif. (Mater Dei HS)
18	Bubba Ogbebor WR	57	Emmanuel Fesili	NT	6-2	308	FR	HS	Long Beach, Calif. (Long Beach Poly HS)
19	Sean Wale P	25	Raymond Ford	СВ	5-10	191	RS-SR		Angeles, Calif. (Junipero Serra HS / Riverside CC)
20	Jake Roper RB	8	Jabril Frazier		06-4	239	RS-SO		Los Angeles, Calif. (Verbum Dei HS)
20	Tanner Vallejo SLB	56	Dane Gooch	DL	6-2	254	FR	HS	Boise, Idaho (Bishop Kelly HS)
21	LaDarryl Blair CB	59	Mason Hampton	OL	6-3	296	RS-JR	2L	Meridian, Idaho (Meridian HS)
22	Hayden Israelson S	32	Jordan Happle	S	5-11	191	FR	HS	Portland, Ore. (Jesuit HS)
22	Alexander Mattison RB	71	Donte Harrington	OL	6-2	291	FR	HS	San Clemente, Calif. (San Clemente HS)
23	Damion Wright S	27	Reid Harrison-Ducros	СВ	5-10	170	FR	HS	Colleyville, Texas (Colleyville Heritage HS)
24	Kameron Miles S	37	Cameron Hartsfield	S	5-10	196	RS-JR	2L	Allen, Texas (Allen HS)
25	Raymond Ford CB	93	Chase Hatada	DT	6-3	268 212	FR	HS	Rocklin, Calif. (Rocklin HS)
26 26	Devan Demas RB Avery Williams CB	41 14	Will Heffner Tyler Horton	WLE CB	5-11	178	RS-FR SO	RS 1L	Boise, Idaho (Bishop Kelly HS) Fresno, Calif. (Edison HS)
27	Reid Harrison-Ducros CB	96	Elliot Hoyte	DT	6-4	279	RS-SR	2L	Tavistock, England (Ivybridge CC)
28	Garrett Estrada CB	14	Camron Humphrey	QB	6-1	191	FR	HS	Issaguah, Wash. (Issaguah HS)
28	A.J. Richardson WR	22	Hayden Israelson	S	5-11	180	FR	HS	Riverton, Utah (Riverton HS)
29	Dylan Sumner-Gardner S	3	Chanceller James	S	6-2	208	RS-SR	2L	Spring Valley, Calif. (Steele Canyon HS)
30	Robert Lewis CB	9	Bryan Jefferson	WR	5-11	186	RS-FR	RS	Leesburg, Fla. (Leesburg HS)
30	Ryan Wolpin RB	84	Jake Knight	TE	6-4	232	RS-SO		Meridian, Idaho (Rocky Mountain HS / Auburn)
31	Skyler Seibold S	67	Garrett Larson	OL	6-4	293	RS-FR	RS	Fruitland, Idaho (Fruitland HS)
32	Jordan Happle S	44	Darren Lee	MLB		228	SR	3L	Susanville, Calif. (Lassen HS)
33	Gabe Perez STUD	74	Archie Lewis	OL	6-3	300	RS-JR		ancho Cucamonga, Calif. (Rancho Cucamonga HS)
34 34	Robert Mahone RB Solo Taylor MLB	30	Robert Lewis Matt Locher	CB	5-10 6-2	168 272	FR RS-FR	HS RS	Los Angeles, Calif. (Hawkins HS)
35	Solo Taylor MLB Derriyon Shaw DE	98	Sonatane Lui	NT NT	6-2 6-1	293	FR	HS	Los Alamitos, Calif. (Los Alamitos HS) Sandy, Utah (Alta HS)
36	Blake Whitlock SLB	58	Tyson Maeva	MLB		219	FR	HS	San Diego, Calif. (Cathedral Catholic HS)
37	Cameron Hartsfield S	34	Robert Mahone	RB	5-10	209	FR	HS	Prosper, Texas (Prosper HS)
38	Leighton Vander Esch WLB	7	Joe Martarano	MLB		238	RS-JR	2L	Fruitland, Idaho (Fruitland HS)
39	Jake Shaddox RB	22	Alexander Mattison	RB	5-11	206	FR	HS	San Bernardino, Calif. (San Bernardino HS)
40	Jabari Watson DE	94	Sam McCaskill	DE	6-3	259	RS-SR	3L	Eugene, Ore. (Sheldon HS)
41	Will Heffner WLB	83	David McKinzie	WR	6-0	175	RS-JR	SQ	Frisco, Texas (Princeton HS)
42	Matt Cota LS	13	Jeremy McNichols	RB	5-9	212	JR	2L	Long Beach, Calif. (Santa Margarita HS)
43	Joe Provenzano MLB	91	Durrant Miles	DE	6-5	244	SO	1L	South Jordan, Utah (Bingham HS)
44	Darren Lee MLB	24	Kameron Miles	S	6-1	208	RS-JR	1L	Mesquite, Texas (West Mesquite HS / Butler CC)
45	Kayode Rufai DE	55	David Moa	NT	6-3	271	RS-SO		San Diego, Calif. (Kearny HS)
46 47	Joel Velazquez K/P Matt Pistone TE	8 77	Sean Modster John Molchon	WR	5-11 6-5	190 307	RS-SO RS-FR	IL RS	Mission Viejo, Calif. (Mission Viejo HS) Las Vegas, Nev. (Faith Lutheran HS)
47 47	Mara Tanuvasa S	2	John Molchon Jonathan Moxey	OL CB	5-10		SR	3L	West Palm Beach, Fla. (Dwyer HS)
48	Bruno DeRose WLB	10	Kekoa Nawahine	S	6-2	195	FR	HS	Meridian, Idaho (Rocky Mountain HS)
49	Tyler Rausa K	18	Bubba Ogbebor	WR	6-0	187	FR	HS	Frisco, Texas (Heritage HS)
-	•	1 -	3					-	, , , , , , , , , , , , , , , , , , , ,

2016 ROSTERS

HOMETOWN (HS/JC)

Placentia, Calif. (Valencia HS)

Boise, Idaho (Timberline HS) La Quinta, Calif. (La Quinta HS)

Glendora, Calif. (Damien HS)

Glendora, Calif. (Damien HS)

Lomita, Calif. (Narbonne HS)

Portland, Ore. (Lincoln HS)

Eagle, Idaho (Eagle HS)

Kuna, Idaho (Kuna HS)

Scottsdale, Ariz. (Chaparral HS)

Spokane, Wash. (Shadle Park HS)

North Las Vegas, Nev. (Legacy HS)

Mesquite, Texas (West Mesquite HS)

Corona, Calif. (Eleanor Roosevelt HS)

Penn Valley, Calif. (Nevada Union HS)

Mission Viejo, Calif. (Trabuco Hills HS)

Rancho Cucamonga, Calif. (Summit HS)

Reno, Nev. (Galena HS/Saddleback College)

Memphis, Tenn. (White Station HS / Coffeyville CC)

Trabuco Canyon, Calif. (Santa Margarita HS / N. Colorado)

San Juan Capistrano, Calif. (JSerra Catholic HS)

Long Beach, Calif. (St. Anthony HS)

Temecula, Calif. (Chaparral HS)

Carmichael, Calif. (Jesuit HS)

Mililani, Hawaii (Mililani HS)

San Antonio (East Central HS)

Moorpark, Calif. (Moorpark HS)

Riggins, Idaho (Salmon River HS)

Rigby, Idaho (Rigby HS)

Boise, Idaho (Capital HS)

Klein, Texas (Klein HS)

Folsom, Calif. (Folsom HS)

Corona, Calif. (Centennial HS)

San Diego (Steele Canyon HS)

Norco, Calif. (Norco HS)

La Habra, Calif. (La Habra HS)

Lawndale, Calif. (Lawndale HS)

Yuma, Ariz. (Yuma Catholic HS)

Imperial Beach, Calif. (Mar Vista HS)

West Covina, Calif. (West Covina HS)

Meridian, Idaho (Rocky Mountain HS)

Murrieta, Calif. (Vista Murrieta HS / Riverside CC)

Redding, Calif. (Foothill HS/Azusa Pacific)

Baltimore, Md. (Butte JC / Calvert Hall College HS)

Long Beach, Calif. (Long Beach Poly HS)

ALPHABETICAL

POS HT WT NO. NAME CI 33 Gabe Perez STUD6-4 234 RS-JR 2L DeAndre Pierce 168 CB 5-11 FR HS 4 47 Matt Pistone ΤE 6-3 249 RS-FR RS 50 Nicholai Pitman LS 5-11 220 FR HS 16 **Taylor Pope** WR 6-0 183 RS-SR 1L Andres Preciado 78 OΙ 6-6 288 RS-SO 11 43 Joe Provenzano MLB 5-11 220 RS-SO SQ Nick Provenzano 95 WLB 5-11 203 FR HS Eric Quevedo 79 OL 6-4 300 RS-FR RS 49 Tyler Rausa Κ 5-9 189 RS-SR 1L 28 A.J. Richardson WR 6-0 210 RS-SO 11 88 Jake Roh TF 6-3 227 RS-JR 5-10 183 20 Jake Roper RB HS FR 45 Kayode Rufai DE 6-4 255 FR HS 4 Brett Rypien QB 6-2 200 SO 1L 31 Skyler Seibold 6-1 194 RS-SO SQ 5 92 Paul Semons DT 6-3 270 RS-SO 1L 39 Jake Shaddox RB 5-11 211 RS-FR TR **Derriyon Shaw** 35 DE 6-2 222 FR HS 97 Austin Silsby DT 6-3 258 RS-JR 1L Thomas Sperbeck WR 82 6-0 180 SR 3L 3 **Thomas Stuart** 5-11 203 RS-JR 1L QB 29 201 RS-SO 1L Dylan Sumner-Gardner 6-1 47 Ma'a Tanuvasa 185 FR HS S 6-1 34 Solo Taylor MLB 6-2 207 FR HS 52 Andrew Tercek OL 6-1 281 RS-JR 1L 15 Evan Tyler 185 RS-FR 5 6-2 RS 7 Anthony Upshaw QB 5-11 187 RS-SO SQ 20 Tanner Vallejo SLB 6-1 223 SR 3L Leighton Vander Esch WLB 6-4 236 RS-SO 38 11 K/P 6-0 218 46 Joel Velazquez FR 64 Ben Vering OL 6-4 240 FR HS 19 Sean Wale 6-2 193 RS-SR 3L 17 Jalen Walker HS 6-0 167 FR Jabari Watson 40 DE 6-1 262 FR HS 51 Ben Weaver WLB 6-0 222 RS-SR 3L 99 Curtis Weaver STUD6-3 287 FR HS Blake Whitlock SLB 6-1 208 36 JR TR 53 Sam Whitney STUD6-2 239 RS-FR RS 26 Avery Williams СВ 5-9 202 HS FR 9 **Desmond Williams** SLB 5-11 HS 193 FR Cedrick Wilson 1 WR 6-3 183 JR. TR Ryan Wolpin RS-JR 30 RB 5-8 189 1L Los Angeles, Calif. (Bishop Mora Salesian HS) RS-FR RS 23 Damion Wright S 6-0 189 Mario Yakoo OL 6-4 326 RS-SR 3L 10 Cory Young RB 5-10 195 RS-SO 1L

NUMERICAL

NO.	NAME	POS
50	Nicholai Pitman	LS
51	Ben Weaver	WLB
52	Andrew Tercek	OL
53	Sam Whitney	STUD
54	Matt Locher	NT
55	David Moa	NT
56	Dane Gooch	DL
57	Emmanuel Fesili	NT
58	Tyson Maeva	MLB
59	Mason Hampton	OL
60	Kellen Buhr	OL
64	Ben Vering	OL
66	Mario Yakoo	OL
67	Garrett Larson	OL
69	Austin Dixon	OL
70	Steven Baggett	OL
71	Donte Harrington	
72	Will Adams	OL
73	Travis Averill	OL
74	Archie Lewis	OL
75	Kole Bailey	OL
76	Ezra Cleveland	OL
77	John Molchon	OL
78	Andres Preciado	OL
79	Eric Quevedo	OL
80	Christian Blaser	WR
81	Akilian Butler	WR
82	Thomas Sperbeck	WR
83	David McKinzie	WR
84	Jake Knight	TE
85	John Bates	TE
86	Chase Blakley	TE
87	Alec Dhaenens	TE
88	Jake Roh	TE
89	Brock Barr	WR
90	Daniel Auelua	DT
91	Durrant Miles	DE
92	Paul Semons	DT
93	Nick Crabtree	TE
93	Chase Hatada	DT
94	Sam McCaskill	DE
95	Nick Provenzano	WLB
96	Elliot Hoyte	DT
97	Austin Silsby	DT
98	Sonatane Lui	NT
99	Curtis Weaver	STUD
	Cartis vycaver	3100
1		

PRONUNCIATION GUIDE

Daniel Auelua ah-way-LOO-uh
Travis Averill
Steven Baggett BAG-eht
Ladarryl Blair luh-DARE-uhl
Chase Blakley BLAKE-lee
Kellen Buhr burr
Akilian Butler uh-KILL-yun
Ezra Cleveland EZZ-ruh
Jake Constantine CON-sten-teen
Matt Cota COAT-uh
Devan Demas DEE-muss
Alec Dhaenens DAY-nenz
Emmanuel Fesilifeh-SILL-ee
Jabril Frazier juh-BRILL

Reid Harrison-Ducros	DO-crose
Chase Hatada	. huh-TAH-duh
Elliot Hoyte	hoit
Matt Locher	lock-er
Sonatane LuiSO-nuh-TAF	H-nay / LOO-ee
David Moa	MO-uh
John Molchon	MOLE-chon
Jonathan Moxey	MOX-ee
Kekoa Nawahine	KAY-ko-uh/
nał	n-wuh-HEE-nay
Bubba Ogbebor	. OH-guh-bore
Matt Pistone	pis-TONE-ee
Andres Preciadopr	ress-ee-AH-doe
Eric Quevedo	kay-VAY-doe

The Automated ScoreBook Boise State Combined Team Statistics (as of Oct 16, 2016) All games

Sep 03, 201 at Lo Sep 10, 201 WAS Sep 24, 201 at Or	HINGTON STATE egon State	Score W 45-10 W 31-28 W 38-24 W 21-10	Att. 22661 36163 42846	Record: All games Conference Non-Conference	Overall 6-0 3-0 3-0	Home 3-0 2-0 1-0	Away 3-0 1-0 2-0	Neutral 0-0 0-0 0-0
* Oct 01, 201 UTA * Oct 07, 201 at Ne * Oct 15, 201 COL	ew Mexico	W 49-21 W 28-23	36602 20090 33448	Team Statistics FIRST DOWNS Rushing		I	3SU 138 50	OPP 121 54
Rushing McNICHOLS, J. MATTISON, Alex DEMAS, Devan WOLPIN, Ryan BUTLER, Akilian SPERBECK, T. RYPIEN, Brett STUART, Thomas Total Opponents	6 150 807 32 7 6 19 99 0 5 15 70 13 6 8 33 0 6 3 34 1 6 4 17 0 6 17 38 31 2 1 2 0 6 223 1100 102 9	99 5.2 1 57 3.8 0 33 4.1 0 33 11.0 0 17 4.2 0 7 0.4 0 2 2.0 0	Ig avg/g 80 129.2 17 16.5 15 11.4 9 5.5 28 5.5 9 2.8 10 1.2 2 1.0 80 166.3 62 142.3	Passing Penalty RUSHING YARD Rushing Attemp Average Per Ga TDS Rushing PASSING YARD Comp-Att-Int Average Per Pa Average Per Ca Average Per Ga	ots ish nme AGE iss itch	1 118-1	80 8 998 223 4.5 66.3 12 802 88-3 9.6 15.3 00.3	56 11 854 217 3.9 142.3 5 1372 148-235-2 5.8 9.3 228.7
Passing RYPIEN, Brett STUART, Thomas WILSON, Cedrick SPERBECK, T. WEAVER, Ben Total Opponents	g effic comp-att-in 6156.58 112-180-3 2120.13 1-3-0 6617.80 2-2-0 6677.80 2-2-0 6150.40 1-1-0 6166.42 118-188-3 6122.96 148-235-2	62.2 1622 1 33.3 31 100. 84 100. 59 100. 6 62.8 1802 1	2 5 ⁴ 27 ⁰ .3 0 31 15.5 1 61 14.0 2 48 9.8 0 6 1.0	TDs Passing TOTAL OFFENS Average Per Planter Average Per Garage KICK RETURNS PUNT RETURNS: FUMBLES-LOST PENALTIES-Yar	E ay ame : #-Yards 5: #-Yards #-Yards	4 6 1	15 2800 6.8 66.7 -130 1-28 2-85 6-3 -285	9 2226 4.9 371.0 18-465 10-86 3-45 5-1 57-408
Receiving SPERBECK, T. WILSON, Cedrick McNICHOLS, J. ANDERSON, Chaz	g no. yds avg 6 38 701 18.4 6 23 432 18.8 6 20 263 13.1 6 18 221 12.3	td lg avg/g 6 54 116.8 5 53 72.0 3 61 43.8 0 35 36.8		PUNTS-AVG TIME OF POSSE 3RD-DOWN Cor 4TH-DOWN Cor	versions	i 2	45.0 7:46 0/78 2/5	40-40.2 32:14 37/106 11/18
DHAENENS, Alec RICHARDSON, AJ MATTISON, Alex MODSTER, Sean		Interceptions HORTON, Tyler FORD, Raymond	no. 1 1	yds avg 85 85.0 0 0.0	td Ig 1 85 0 0			
KNIGHT, Jake BUTLER, Akilian DEMAS, Devan	KNIGHT, Jake 6 1 10 10.0 0 10 1.7 BUTLER, Akilian 6 1 6 6.0 0 6 1.0 DEMAS, Devan 5 1 5 5.0 0 5 1.0				27 12	ds avg Ig 21 45.0 58	1 14	2050+ blk 9 7 0
BAGGETT, Steven ROH, Jake Total Opponents	6 1 4 4.0 4 1 3 3.0 6 118 1802 15.3 6 148 1372 9.3	0 4 0.7 0 3 0.8 15 61 300.3 9 53 228.7		Punt Returns BUTLER, Akilian WILSON, Cedricl Total Opponents	no. 10 11 11 10	ĭ11 1.Ĭ	td lg 0 10 0 17 0 17 0 16	
Field Goals RAUSA, Tyler Scoring	3-4 75.0 0-0 1-1 td fg kick ru	9 30-39 40-49 1 2-2 0-1 PAT sh rcv pass d	0-0 31 0	Kick Returns WILSON, Cedric McNICHOLS, J. Total	3 6	78 26.0 52 17.3 130 21.7	td lg 0 28 0 21 0 28	
McNICHOLS, J. RAUSA, Tyler SPERBECK, T. WILSON, Cedrick RICHARDSON, AJ HORTON, Tyler MATTISON, Alex LEE, Darren Total Opponents Score by Quarters Boise State	15 4-8 14-14 1st 2nd 3rd			McNICHOLS, SPERBECK, WILSON, Ced ANDERSON, MATTISON, A DHAENENS, HORTON, Tyl DEMAS, Dev BUTLER, Akili	5 775 2 5 17 7 5 0 4	263 ['] 0 5 701 0		total avg/g 1090 181.7 718 119.7 527 87.8 210 35.0 118 19.7 85 14.2 62 12.4 50 8.3 42 7.0
Opponents		69 0 11		Total	998 18 5 854 13	302 28 13	30 85 3	3043 507.2 2822 470.3
				Total Offense RYPIEN, Brett McNICHOLS, J. MATTISON, Alex WILSON, Cedric SPERBECK, T. DEMAS, Devan BUTLER, Akilian WOLPIN, Ryan STUART, Thoma WEAVER, Ben Total	6 1 6 6 6 6 5 6 6 8 2	197 7 1 150 775 19 99 2 0 6 17 15 57 3 33 8 33 4 2 1 0	622 162 0 77 0 84 84 8 59 0 0 3 31 6	tal avg/g 29 271.5 75 129.2 99 16.5 84 14.0 76 12.7 57 11.4 33 5.5 33 5.5 33 16.5 6 1.0 00 466.7

The Automated ScoreBook Boise State Overall Team Statistics (as of Oct 16, 2016) All games

SCORING 212 116 Points Der Game 35.3 19.3 Points Off Turnovers 14 14 FIRST DOWNS 138 121 Rushing 50 54 Passing 80 56 Penalty 8 111 RUSHING YARDAGE 998 854 Yards lost rushing 1100 1005 Yards lost rushing 102 201 Rushing Attempts 223 217 Average Per Rush 4.5 3.9 Average Per Game 166.3 142.3 TDs Rushing 12 5 PASSING YARDAGE 1802 1372 Comp-Att-Int 18.8-8-3 142.3 Average Per Bass 9.6 5.8 Average Per Bass 9.6 5.8 Average Per Game 300.3 228.7 TDS Passing 15 9 TOTAL OFFENSE 2800 222.6 Total Plays 411 452	Team Statistics	BSU	OPP
Points Off Turnovers	SCORING	212	116
FIRST DOWNS	Points Per Game	35.3	19.3
Rushing 50 54 Passing 80 56 Penality 8 11 RUSHING YARDAGE 998 854 Yards Jost rushing 1100 1055 Yards Jost rushing 1100 201 Rushing Attempts 223 217 Average Per Rush 4.5 3.9 Average Per Game 166.3 142.3 TDS Rushing 12 5 PASSING VARDAGE 1802 1372 Comp-Att-Int 118-188-3 148-235-2 Average Per Pass 9.6 5.8 Average Per Game 300.3 228-7 Average Per Game 300.3 228-7 TDS Passing 15 9 TOTAL OFFENSE 2800 2226 Total Plays 411 452 Average Per Bay 6.8 4.9 Average Per Bay 6.8 4.9 Average Per Bay 6.8 4.9 Average Per Bay 6.8 4.9 </td <td>Points Off Turnovers</td> <td></td> <td></td>	Points Off Turnovers		
Passing 80 56 Penalty 8 11 RUSHING YARDAGE 998 854 Yards gained rushing 1100 1055 Yards lost rushing 102 201 Rushing Attempts 223 217 Average Per Rush 4.5 3.9 Average Per Game 166.3 142.3 TDS Rushing 12 5 PASSING YARDAGE 1802 1372 Comp-Att-Int 118-188-3 148-235-2 Average Per Pass 9.6 5.8 Average Per Game 300.3 228.7 TDS Passing 15.3 9.3 Average Per Game 300.3 228.7 TDAL OFFENSE 2800 2226 Total Plays 411 452 Average Per Play 6.8 4.9 Average Per Jay 6.8	FIRST DOWNS	138	121
Penalty	Rushing	50	54
RUSHING YARDAGE Yards gained rushing Yards lost rushing 102 Rushing Attempts 223 Rushing Attempts 223 Rushing Attempts 223 Rushing Attempts Average Per Rush Austrage Per Game 166.3 Rushing 12 STB RUSHING STARDAGE 1802 RUSHING YARDAGE 1802 RUSHING RUSHING STARDAGE 1802 RUSHING RUSHING STARDAGE RUSHING RUSHING STARDAGE RUSHING RUSHING STARDAGE RUSHING RUSH	Passing	80	56
Yards glost rushing 1100 1055 Yards lost rushing 102 201 Rushing Attempts 223 217 Average Per Rush 4.5 3.9 Average Per Game 166.3 142.3 TDS Rushing 12 5 PASSING YARDAGE 1802 1373 Comp-Att-Int 118-188-3 148-235-2 Average Per Catch 15.3 9.3 Average Per Game 300.3 222.7 TDS Passing 15 9 TOTAL OFFENSE 2800 2226 Total Plays 411 452 Average Per Game 466.7 371.0 KICK RETURNS: #-Yards 6.130 18-465 PUNT RETURNS: #-Yards 11-28 10-86 NIT RETURNS: #-Yards 11-28 10-86 NIT RETURN AVERAGE 21.7 25.8 PUNT RETURN AVERAGE 21.7 25.8 INT RETURN AVERAGE 25.5 8.6 INT RETURN AVERAGE 42.5 15.0 <td>Penalty</td> <td>8</td> <td>11</td>	Penalty	8	11
Yards Tost rushing 102 201 Rushing Attempts 223 217 Average Per Rush 4.5 3.9 Average Per Game 166.3 142.3 TDS Rushing 12 5 PASSING YARDAGE 1802 1372 Comp-Att-Int 118-188-3 148-235-2 Average Per Bass 9.6 5.8 Average Per Game 300.3 228.7 Average Per Game 300.3 228.7 TDS Passing 15 9 TOTAL OFFENSE 2800 2226 Total Plays 411 452 Average Per Game 466.7 371.0 KICK RETURNS: #-Yards 411.28 10-86 NICK RETURNS: #-Yards 11-28 10-86 FUNT RETURNS: #-Yards 11-28 10-86 KICK RETURNS: #-Yards 2.15 8.6 KICK RETURNS: #-Yards 2.25 8.6 KICK RETURN AVERAGE 2.5 8.6 BUT RETURN S. #-Yards 2.5 8.6 </td <td>RUSHING YARDAGE</td> <td>998</td> <td>854</td>	RUSHING YARDAGE	998	854
Rushing Attempts 223 217 Average Per Rush 4.5 3.9 Average Per Game 166.3 142.3 TDS Rushing 12 5 PASSING YARDAGE 1802 1372 Comp-Att-Int 118-188-3 148-235-2 Average Per Pass 9.6 5.8 Average Per Game 300.3 228.7 TDS Passing 15 9 TOTAL OFFENSE 2800 2226 Total Plays 411 452 Average Per Game 466.7 371.0 ICK RETURNS: #-Yards 6.130 18-465 PUNT RETURNS: #-Yards 6-130 18-465 PUNT RETURNS: #-Yards 11-28 10-86 INT RETURNS: #-Yards 11-28 10-86 INT RETURN AVERAGE 21.7 25.8 PUNT RETURN AVERAGE 21.7 25.8 PUNT RETURN AVERAGE 42.5 15.0 FUMBLES-LOST 6-3 5-1 PENALTIES-Yards 29-295 57-408	Yards gained rushing	1100	1055
Rushing Attempts 223 217 Average Per Rush 4.5 3.9 Average Per Game 166.3 142.3 TDS Rushing 12 5 PASSING YARDAGE 1802 1372 Comp-Att-Int 118-188-3 148-235-2 Average Per Pass 9.6 5.8 Average Per Game 300.3 228.7 TDS Passing 15 9 TOTAL OFFENSE 2800 2226 Total Plays 411 452 Average Per Game 466.7 371.0 KICK RETURNS: #-Yards 6.8 4.9 Average Per Game 466.7 371.0 KICK RETURNS: #-Yards 6-130 18-45 PUNT RETURNS: #-Yards 11-28 10-86 INT RETURNS: #-Yards 2-85 3-45 KICK RETURN AVERAGE 21.7 25.8 PUNT RETURN AVERAGE 21.7 25.8 PUNT RETURN AVERAGE 21.7 25.8 FUNT RETURN AVERAGE 42.5 15.0 <td>Yards lost rushing</td> <td>102</td> <td>201</td>	Yards lost rushing	102	201
Average Per Rush 4.5 3.9 Average Per Game 166.3 142.3 TDS Rushing 12 5 PASSING YARDAGE 1802 1372 Comp-Att-Int 118-188-3 148-235-2 Average Per Pass 9.6 5.8 Average Per Catch 15.3 9.3 Average Per Game 300.3 28.7 TDS Passing 15 9 TOTAL OFFENSE 2800 2226 Total Plays 411 452 Average Per Game 466.7 371.0 KICK RETURNS: #-Yards 6.8 4.9 Average Per Game 466.7 371.0 KICK RETURNS: #-Yards 11-28 10-86 INT RETURNS: #-Yards 2-85 3-45 KICK RETURN AVERAGE 2.5 8.6 INT RETURN AVERAGE 2.5 8.6 INT RETURN AVERAGE 42.5 15.0 FUMBLES-LOST 6-3 5-1 FUMBLES-Yards 29-285 57-408		223	217
Average Per Game 166.3 142.3 TDS Rushing 12 5 PASSING YARDAGE 1802 1372 Comp-AttI-Int 118-188-3 148-235-2 Average Per Pass 9.6 5.8 Average Per Catch 15.3 9.3 Average Per Game 300.3 2228.7 TDS Passing 15 9 TOTAL OFFENSE 2800 2226 Total Plays 411 452 Average Per Game 466.7 371.0 KICK RETURNS: #-Yards 6.8 4.9 PUNT RETURNS: #-Yards 6-130 18-465 PUNT RETURNS: #-Yards 11-28 10-86 INT RETURN SE #-Yards 2.85 3.45 KICK RETURN AVERAGE 2.17 2.5.8 PUNT RETURN AVERAGE 2.5 8.6 INT RETURN AVERAGE 2.5 8.6 INT RETURN AVERAGE 2.5 15.0 PUNTS-Yards 29-285 57-408 Average Per Game 47.5 68.0 <td>Average Per Rush</td> <td>4.5</td> <td>3.9</td>	Average Per Rush	4.5	3.9
TDS Rushing PASSING YARDAGE 1802 1372 Comp-Att-Int 118-188-3 148-235-2 Average Per Pass Average Per Pass 9,6 5,8 Average Per Catch 15,3 Average Per Game 300,3 228.7 TDS Passing 15 97 TOTAL OFFENSE 2800 2226 Total Plays 411 452 Average Per Play 6,8 4,9 Average Per Game 46,6,7 371,0 KICK RETURNS: #-Yards 6-130 KICK RETURNS: #-Yards 11-28 KICK RETURNS: #-Yards KICK RETURNS: #-Yards 11-28 KICK RETURNS: #-Yards KICK RETURN AVERAGE 12,7 EVARDAL TIELDAGE 10,7 EVARDAL TIELDAGE 11,7 EVARDAL TIELDAGE 12,5 EVARDAL TIELDAGE 14,2 EVARDAL TIELDAGE 15,0 EVARDAL TIELDAGE 16,0 EVARDAGE 17,0 EVARDAL TIELDAGE 18,0 EVARDAGE 19,1 EVARDAGE 10,1 E		166.3	142.3
Comp-Att-Int 118-188-3 148-235-2 Average Per Pass 9.6 5.8 Average Per Catch 15.3 9.3 Average Per Game 300.3 228.7 TDS Passing 15 9 TOTAL OFFENSE 2800 2226 Total Plays 411 452 Average Per Play 6.8 4.9 Average Per Game 466.7 371.0 KICK RETURNS: #-Yards 6-130 18-465 PUNT RETURNS: #-Yards 11-28 10-86 BUT RETURNS: #-Yards 11-28 10-86 BUT RETURN S-Yards 2-85 3-45 KICK RETURN AVERAGE 21.7 25.8 PUNT RETURN AVERAGE 21.7 25.8 PUNT RETURN AVERAGE 42.5 15.0 FUMBLES-LOST 6-3 5-1 PENALTIES-Yards 29-285 57-408 Average Per Game 47.5 68.0 PUNTS-Yards 27-1216 40-1610 Average Per Wint 45.0 40.2		12	5
Average Per Pass 9,6 5.8 Average Per Catch 15.3 9.3 Average Per Game 300.3 228.7 TDS Passing 15 9 TOTAL OFFENSE 2800 2226 Total Plays 411 452 Average Per Play 6.8 4.9 Average Per Game 466.7 371.0 KICK RETURNS: #-Yards 6.8 4.9 Average Per Game 466.7 371.0 RICK RETURNS: #-Yards 6.8 4.9 PUNT RETURNS: #-Yards 11-28 10-86 INT RETURN S: #-Yards 2.85 3-45 RICK RETURN AVERAGE 21.7 25.8 PUNT RETURN AVERAGE 2.5 8.6 INT RETURN AVERAGE 42.5 15.0 FUMBLES-LOST 6-3 5-1 PENALTIES-Yards 29-285 57-408 Average Per Game 47.5 68.0 PUNTS-Yards 27-1216 40-1610 Average Per Punt 45.0 40.2	PASSING YARDAGE	1802	1372
Average Per Cartch 15.3 9.3 Average Per Game 300.3 228.7 TDS Passing 15 9 TOTAL OFFENSE 2800 2226 Total Plays 411 452 Average Per Play 6.8 4.9 Average Per Game 466.7 371.0 KICK RETURNS: #-Yards 6-130 18-465 PUNT RETURNS: #-Yards 11-28 10-86 INT RETURNS: #-Yards 11-28 10-86 INT RETURN AVERAGE 2.55 8.6 FUMT RETURN AVERAGE 2.5 8.6 INT RETURN AVERAGE 2.5 8.6 FUMBLES-LOST 6-3 5-1 FENALTIES-Yards 29-285 57-408 Average Per Game 47.5 68.0 PUNTS-Yards 27-1216 40-1610 Average Per Punt 45.0 40.2 Average Per Kick 64.2 64.6 Net punt average 41.1 39.5 KICKOFFS-Yards 37-2376 19-1227	Comp-Att-Int	118-188-3	148-235-2
Average Per Game TDS Passing TOTAL OFFENSE 2800 2226 Total Plays Average Per Play Average Per Play Average Per Game Average Average Per Punt Average Per Punt Average Per Punt Average Per Vict Average Per Kick Average Per Rick Average Per	Average Per Pass	9.6	5.8
TDS Passing 15 9 TOTAL OFFENSE 2800 2226 Total Plays 411 452 Average Per Play 6.8 4.9 Average Per Game 466.7 371.0 KICK RETURNS: #-Yards 6-130 18-465 PUNT RETURNS: #-Yards 11-28 10-86 INT RETURN S: #-Yards 2-85 3-45 KICK RETURN AVERAGE 21.7 25.8 PUNT RETURN AVERAGE 2.5 8.6 INT RETURN AVERAGE 42.5 15.0 FUMBLES-LOST 6-3 5-1 PENALTIES-Yards 29-285 57-408 Average Per Game 47.5 68.0 PUNTS-Yards 27-1216 40-1610 Average Per Punt 45.0 40.2 Net punt average 41.1 39.5 KICKOFFS-Yards 37-2376 19-1227 Average Per Kick 64.2 64.6 Net punt average 38.4 41.9 TIME OF POSSESSION/Game 27.46 32:14	Average Per Catch	15.3	9.3
TOTAL OFFENSE 2800 2226 Total Plays 411 452 Average Per Play 6.8 4.9 Average Per Game 466.7 371.0 KICK RETURNS: #-Yards 6-130 18-465 PUNT RETURNS: #-Yards 11-28 10-86 INT RETURNS: #-Yards 2-85 3-45 KICK RETURN AVERAGE 21.7 25.8 PUNT RETURN AVERAGE 2.5 8.6 INT RETURN AVERAGE 42.5 15.0 FUMBLES-LOST 6-3 5-1 PENALTIES-Yards 29-285 57-408 Average Per Game 47.5 68.0 PUNTS-Yards 27-1216 40-1610 Average Per Punt 45.0 40.2 Net punt average 41.1 39.5 KICKOFFS-Yards 37-2376 19-1227 Average Per Kick 64.2 64.6 Net kick average 38.8 41.9 TIME OF POSSESSION/Game 27:46 32:14 3RD-DOWN Conversions 40.7 <	Average Per Game	300.3	228.7
Total Plays 411 452 Average Per Play 6.8 4.9 Average Per Game 466.7 371.0 KICK RETURNS: #-Yards 6-130 18-465 PUNT RETURNS: #-Yards 11-28 10-86 INT RETURNS: #-Yards 2-85 3-45 KICK RETURN AVERAGE 21.7 25.8 PUNT RETURN AVERAGE 2.5 8.6 INT RETURN AVERAGE 42.5 15.0 FUMBLES-LOST 6-3 5-1 PENALTIES-Yards 29-285 57-408 Average Per Game 47.5 68.0 PUNTS-Yards 27-1216 40-1610 Average Per Punt 45.0 40-2 Net punt average 41.1 39.5 KICKOFFS-Yards 37-2376 19-1227 Average Per Kick 64.2 64.6 Net kick average 38.8 41.9 TIME OF POSSESSION/Game 27:46 32:14 3RD-DOWN Conversions 40/78 37/106 3rd-Down Pct 50 <	TDs Passing	15	9
Average Per Play 6.8 4.9 Average Per Game 466.7 371.0 KICK RETURNS: #-Yards 6-130 18-465 PUNT RETURNS: #-Yards 11-28 10-86 INT RETURNS: #-Yards 2-85 3-45 KICK RETURN AVERAGE 21.7 25.8 PUNT RETURN AVERAGE 2.5 8.6 INT RETURN AVERAGE 42.5 15.0 FUMBLES-LOST 6-3 5-1 PENALTIES-Yards 29-285 57-408 Average Per Game 47.5 68.0 PUNTS-Yards 27-1216 40-1610 Average Per Punt 45.0 40.2 Net punt average 41.1 39.5 KICKOFFS-Yards 37-2376 19-1227 Average Per Kick 64.2 64.6 Net kick average 38.8 41.9 TIME OF POSSESSION/Game 27:46 32:14 3RD-DOWN Conversions 4078 37/106 3rd-Down Pct 51% 35% 4TH-DOWN Conversions 2/5 11/18 4th-Down Pct 40% 61-36 </td <td>TOTAL OFFENSE</td> <td>2800</td> <td>2226</td>	TOTAL OFFENSE	2800	2226
Average Per Game 466.7 371.0 KICK RETURNS: #-Yards 6-130 18-465 PUNT RETURNS: #-Yards 11-28 10-86 INT RETURNS: #-Yards 2.85 3-45 KICK RETURN AVERAGE 21.7 25.8 PUNT RETURN AVERAGE 2.5 8.6 INT RETURN AVERAGE 42.5 15.0 FUMBLES-LOST 6-3 5-1 PENALTIES-Yards 29-285 57-408 Average Per Game 47.5 68.0 PUNTS-Yards 27-1216 40-1610 Average Per Punt 45.0 40.2 Average Per Kick 64.2 64.6 Net kick average 38.8 41.1 Yards Pulled For POSSESSION/Game 37-2376 19-1227 Average Per Kick 64.2 64.6 Net kick average 38.8 41.9 TIME OF POSSESSION/Game 27:46 32:14 3RD-DOWN Conversions 40/78 37/106 3rd-Down Pct 51% 35% 4TH-DOWN Conversions 2/5 11/18 4th-Down Pct 40%	Total Plays	411	452
KICK RETURNS: #-Yards 6-130 18-465 PUNT RETURNS: #-Yards 11-28 10-86 INT RETURNS: #-Yards 2-85 3-45 KICK RETURN AVERAGE 21.7 25.8 PUNT RETURN AVERAGE 2.5 8.6 INT RETURN AVERAGE 42.5 15.0 FUMBLES-LOST 6-3 5-1 PENALTIES-Yards 29-285 57-408 Average Per Game 47.5 68.0 PUNTS-Yards 27-1216 40-1610 Average Per Punt 45.0 40.2 Net punt average 41.1 39.5 KICKOFFS-Yards 37-2376 19-1227 Average Per Kick 64.2 64.6 Net kick average 38.8 41.9 TIME OF POSSESSION/Game 27.46 32:14 3RD-DOWN Conversions 40/78 37/106 3rd-Down Pct 51% 35% 4TH-DOWN Conversions 2/5 11/18 4th-Down Pct 40% 61% SACKS BY-Yards 21-126 6-36 MISC YARDS 0 3	Average Per Play	6.8	4.9
PUNT RETURNS: #-Yards 11-28 10-86 INT RETURNS: #-Yards 2-85 3-45 KICK RETURN AVERAGE 21.7 25.8 PUNT RETURN AVERAGE 2.5 8.6 INT RETURN AVERAGE 42.5 15.0 FUMBLES-LOST 6-3 5-1 PENALTIES-Yards 29-285 57-408 Average Per Game 47.5 68.0 PUNTS-Yards 27-1216 40-1610 Average Per Punt 45.0 40.2 Net punt average 41.1 39.5 KICKOFFS-Yards 37-2376 19-1227 Average Per Kick 64.2 64.6 Net kick average 38.8 41.9 TIME OF POSSESSION/Game 27:46 32:14 3RD-DOWN Conversions 40/78 37/106 3rd-Down Pct 51% 35% 4TH-DOWN Conversions 2/5 11/18 4th-Down Pct 40% 61% SACKS BY-Yards 21-126 6-36 MISC YARDS 0 3	Average Per Game	466.7	371.0
INT RETURNS: #-Yards 2-85 3-45 KICK RETURN AVERAGE 21.7 25.8 PUNT RETURN AVERAGE 2.5 8.6 INT RETURN AVERAGE 42.5 15.0 FUMBLES-LOST 6-3 5-1 PENALTIES-Yards 29-285 57-408 Average Per Game 47.5 68.0 PUNTS-Yards 27-1216 40-1610 Average Per Punt 45.0 40.2 Net punt average 41.1 39.5 KICKOFFS-Yards 37-2376 19-1227 Average Per Kick 64.2 64.6 Net kick average 38.8 41.9 TIME OF POSSESSION/Game 27:46 32:14 3RD-DOWN Conversions 40/78 37/106 3rd-Down Pct 51% 35% 4TH-DOWN Conversions 2/5 11/18 4th-Down Pct 40% 61% SACKS BY-Yards 21-126 6-36 MISC YARDS 0 3 TOUCHDOWNS SCORED 29 15 FIELD GOALS-ATTEMPTS 3-4 4-8 ON-SID	KICK RETURNS: #-Yards		18-465
KICK RETURN AVERAGE 21.7 25.8 PUNT RETURN AVERAGE 2.5 8.6 INT RETURN AVERAGE 42.5 15.0 FUMBLES-LOST 6-3 5-1 PENALTIES-Yards 29-285 57-408 Average Per Game 47.5 68.0 PUNTS-Yards 27-1216 40-1610 Average Per Punt 45.0 40.2 Net punt average 41.1 39.5 KICKOFFS-Yards 37-2376 19-1227 Average Per Kick 64.2 64.6 Net kick average 38.8 41.9 TIME OF POSSESSION/Game 27:46 32:14 3RD-DOWN Conversions 40/78 37/106 3rd-Down Pct 51% 35% 4TH-DOWN Conversions 2/5 11/18 4th-Down Pct 40% 61% SACKS BY-Yards 21-126 6-36 MISC YARDS 0 3 TOUCHDOWNS SCORED 29 15 FIELD GOALS-ATTEMPTS 3-4 4-8	PUNT RETURNS: #-Yards	11-28	10-86
PUNT RETURN AVERAGE 2.5 8.6 INT RETURN AVERAGE 42.5 15.0 FUMBLES-LOST 6-3 5-1 PENALTIES-Yards 29-285 57-408 Average Per Game 47.5 68.0 PUNTS-Yards 27-1216 40-1610 Average Per Punt 45.0 40.2 Net punt average 41.1 39.5 KICKOFFS-Yards 37-2376 19-1227 Average Per Kick 64.2 64.6 Net kick average 38.8 41.9 TIME OF POSSESSION/Game 27:46 32:14 3RD-DOWN Conversions 40/78 37/106 3rd-Down Pct 51% 35% 4TH-DOWN Conversions 2/5 11/18 4th-Down Pct 40% 61% SACKS BY-Yards 21-126 6-36 MISC YARDS 0 3 TOUCHDOWNS SCORED 29 15 FIELD GOALS-ATTEMPTS 3-4 4-8 ON-SIDE KICKS 0-0 3-5	INT RETURNS: #-Yards	2-85	3-45
INT RETURN AVERAGE 42.5 15.0 FUMBLES-LOST 6-3 5-1 PENALTIES-Yards 29-285 57-408 Average Per Game 47.5 68.0 PUNTS-Yards 27-1216 40-1610 Average Per Punt 45.0 40.2 Net punt average 41.1 39.5 KICKOFFS-Yards 37-2376 19-1227 Average Per Kick 64.2 64.6 Net kick average 38.8 41.9 TIME OF POSSESSION/Game 27:46 32:14 3RD-DOWN Conversions 40/78 37/106 3rd-Down Pct 51% 35% 4TH-DOWN Conversions 2/5 11/18 4th-Down Pct 40% 61% SACKS BY-Yards 21-126 6-36 MISC YARDS 0 3 TOUCHDOWNS SCORED 29 15 FIELD GOALS-ATTEMPTS 3-4 4-8 ON-SIDE KICKS 0-0 3-5 RED-ZONE SCORES (19-20) 95% (12-15) 80%	KICK RETURN AVERAGE	21.7	25.8
FUMBLES-LOST 6-3 5-1 PENALTIES-Yards 29-285 57-408 Average Per Game 47.5 68.0 PUNTS-Yards 27-1216 40-1610 Average Per Punt 45.0 40.2 Net punt average 41.1 39.5 KICKOFFS-Yards 37-2376 19-1227 Average Per Kick 64.2 64.6 Net kick average 38.8 41.9 TIME OF POSSESSION/Game 27:46 32:14 3RD-DOWN Conversions 40/78 37/106 3rd-Down Pct 51% 35% 4TH-DOWN Conversions 2/5 11/18 4th-Down Pct 40% 61% SACKS BY-Yards 21-126 6-36 MISC YARDS 0 3 TOUCHDOWNS SCORED 29 15 FIELD GOALS-ATTEMPTS 3-4 4-8 ON-SIDE KICKS 0-0 3-5 RED-ZONE SCORES (19-20) 95% (12-15) 80% RED-ZONE TOUCHDOWNS (16-20) 80% (9-15) 60% </td <td>PUNT RETURN AVERAGE</td> <td></td> <td></td>	PUNT RETURN AVERAGE		
PENALTIES-Yards 29-285 57-408 Average Per Game 47.5 68.0 PUNTS-Yards 27-1216 40-1610 Average Per Punt 45.0 40.2 Net punt average 41.1 39.5 KICKOFFS-Yards 37-2376 19-1227 Average Per Kick 64.2 64.6 Net kick average 38.8 41.9 TIME OF POSSESSION/Game 27:46 32:14 3RD-DOWN Conversions 40/78 37/106 3rd-Down Pct 51% 35% 4TH-DOWN Conversions 2/5 11/18 4th-Down Pct 40% 61% SACKS BY-Yards 21-126 6-36 MISC YARDS 0 3 TOUCHDOWNS SCORED 29 15 FIELD GOALS-ATTEMPTS 3-4 4-8 ON-SIDE KICKS 0-0 3-5 RED-ZONE SCORES (19-20) 95% (12-15) 80% RED-ZONE TOUCHDOWNS (16-20) 80% (9-15) 60% ATTENDANCE 106213 8559	INT RETURN AVERAGE	42.5	15.0
Average Per Game 47.5 68.0 PUNTS-Yards 27-1216 40-1610 Average Per Punt 45.0 40.2 Net punt average 41.1 39.5 KICKOFFS-Yards 37-2376 19-1227 Average Per Kick 64.2 64.6 Net kick average 38.8 41.9 TIME OF POSSESSION/Game 27:46 32:14 3RD-DOWN Conversions 40/78 37/106 3rd-Down Pct 51% 35% 4TH-DOWN Conversions 2/5 11/18 4th-Down Pct 40% 61% SACKS BY-Yards 21-126 6-36 MISC YARDS 0 3 TOUCHDOWNS SCORED 29 15 FIELD GOALS-ATTEMPTS 3-4 4-8 ON-SIDE KICKS 0-0 3-5 RED-ZONE SCORES (19-20) 95% (12-15) 80% RED-ZONE TOUCHDOWNS (16-20) 80% (9-15) 60% PAT-ATTEMPTS (29-29) 100% (14-14) 100% ATTENDANCE 106213 85597 Games/Avg Per Game 3/385404 3/28532			
PUNTS-Yards 27-1216 40-1610 Average Per Punt 45.0 40.2 Net punt average 41.1 39.5 KICKOFFS-Yards 37-2376 19-1227 Average Per Kick 64.2 64.6 Net kick average 38.8 41.9 TIME OF POSSESSION/Game 27:46 32:14 3RD-DOWN Conversions 40/78 37/106 3rd-Down Pct 51% 35% 4TH-DOWN Conversions 2/5 11/18 4th-Down Pct 40% 61% SACKS BY-Yards 21-126 6-36 MISC YARDS 0 3 TOUCHDOWNS SCORED 29 15 FIELD GOALS-ATTEMPTS 3-4 4-8 ON-SIDE KICKS 0-0 3-5 RED-ZONE SCORES (19-20) 95% (12-15) 80% RED-ZONE TOUCHDOWNS (16-20) 80% (9-15) 60% PAT-ATTEMPTS (29-29) 100% (14-14) 100% ATTENDANCE 106213 85597 Games/Avg Per Game 3/38542	PENALTIES-Yards	29-285	57-408
Average Per Punt 45.0 40.2 Net punt average 41.1 39.5 KICKOFFS-Yards 37-2376 19-1227 Average Per Kick 64.2 64.6 Net kick average 38.8 41.9 TIME OF POSSESSION/Game 27:46 32:14 3RD-DOWN Conversions 40/78 37/106 3rd-Down Pct 51% 35% 4TH-DOWN Conversions 2/5 11/18 4th-Down Pct 40% 61% SACKS BY-Yards 21-126 6-36 MISC YARDS 0 3 TOUCHDOWNS SCORED 29 15 FIELD GOALS-ATTEMPTS 3-4 4-8 ON-SIDE KICKS 0-0 3-5 RED-ZONE SCORES (19-20) 95% (12-15) 80% RED-ZONE TOUCHDOWNS (16-20) 80% (9-15) 60% PAT-ATTEMPTS (29-29) 100% (14-14) 100% ATTENDANCE 106213 85597 Games/Avg Per Game 3/35404 3/28532			
Net punt average 41.1 39.5 KICKOFFS-Yards 37-2376 19-1227 Average Per Kick 64.2 64.6 Net kick average 38.8 41.9 TIME OF POSSESSION/Game 27:46 32:14 3RD-DOWN Conversions 40/78 37/106 3rd-Down Pct 51% 35% 4TH-DOWN Conversions 2/5 11/18 4th-Down Pct 40% 61% SACKS BY-Yards 21-126 6-36 MISC YARDS 0 3 TOUCHDOWNS SCORED 29 15 FIELD GOALS-ATTEMPTS 3-4 4-8 ON-SIDE KICKS 0-0 3-5 RED-ZONE SCORES (19-20) 95% (12-15) 80% RED-ZONE TOUCHDOWNS (16-20) 80% (9-15) 60% PAT-ATTEMPTS (29-29) 100% (14-14) 100% ATTENDANCE 106213 85597 Games/Avg Per Game 3/35404 3/28532		27-1216	40-1610
KICKÖFFS-Yards 37-2376 19-1227 Average Per Kick 64.2 64.6 Net kick average 38.8 41.9 TIME OF POSSESSION/Game 27:46 32:14 3RD-DOWN Conversions 40/78 37/106 3rd-Down Pct 51% 35% 4TH-DOWN Conversions 2/5 11/18 4th-Down Pct 40% 61% SACKS BY-Yards 21-126 6-36 MISC YARDS 0 3 TOUCHDOWNS SCORED 29 15 FIELD GOALS-ATTEMPTS 3-4 4-8 ON-SIDE KICKS 0-0 3-5 RED-ZONE SCORES (19-20) 95% (12-15) 80% RED-ZONE TOUCHDOWNS (16-20) 80% (9-15) 60% PAT-ATTEMPTS (29-29) 100% (14-14) 100% ATTENDANCE 106213 85597 Games/Avg Per Game 3/35404 3/28532	.,		
Average Per Kick 64.2 64.6 Net kick average 38.8 41.9 TIME OF POSSESSION/Game 27:46 32:14 3RD-DOWN Conversions 40/78 37/106 3rd-Down Pct 51% 35% 4TH-DOWN Conversions 2/5 11/18 4th-Down Pct 40% 61% SACKS BY-Yards 21-126 6-36 MISC YARDS 0 3 TOUCHDOWNS SCORED 29 15 FIELD GOALS-ATTEMPTS 3-4 4-8 ON-SIDE KICKS 0-0 3-5 RED-ZONE SCORES (19-20) 95% (12-15) 80% RED-ZONE TOUCHDOWNS (16-20) 80% (9-15) 60% PAT-ATTEMPTS (29-29) 100% (14-14) 100% ATTENDANCE 106213 85597 Games/Avg Per Game 3/35404 3/28532			
Net kick average 38.8 41.9 TIME OF POSSESSION/Game 27:46 32:14 3RD-DOWN Conversions 40/78 37/106 3rd-Down Pct 51% 35% 4TH-DOWN Conversions 2/5 11/18 4th-Down Pct 40% 61% SACKS BY-Yards 21-126 6-36 MISC YARDS 0 3 TOUCHDOWNS SCORED 29 15 FIELD GOALS-ATTEMPTS 3-4 4-8 ON-SIDE KICKS 0-0 3-5 RED-ZONE SCORES (19-20) 95% (12-15) 80% RED-ZONE TOUCHDOWNS (16-20) 80% (9-15) 60% PAT-ATTEMPTS (29-29) 100% (14-14) 100% ATTENDANCE 106213 85597 Games/Avg Per Game 3/35404 3/28532			
TIME OF POSSESSION/Game 27:46 32:14 3RD-DOWN Conversions 40/78 37/106 3rd-Down Pct 51% 35% 4TH-DOWN Conversions 2/5 11/18 4th-Down Pct 40% 61% SACKS BY-Yards 21-126 6-36 MISC YARDS 0 3 TOUCHDOWNS SCORED 29 15 FIELD GOALS-ATTEMPTS 3-4 4-8 ON-SIDE KICKS 0-0 3-5 RED-ZONE SCORES (19-20) 95% (12-15) 80% RED-ZONE TOUCHDOWNS (16-20) 80% (9-15) 60% PAT-ATTEMPTS (29-29) 100% (14-14) 100% ATTENDANCE 106213 85597 Games/Avg Per Game 3/35404 3/28532			
3RD-DOWN Conversions 40/78 37/106 3rd-Down Pct 51% 35% 4TH-DOWN Conversions 2/5 11/18 4th-Down Pct 40% 61% SACKS BY-Yards 21-126 6-36 MISC YARDS 0 3 TOUCHDOWNS SCORED 29 15 FIELD GOALS-ATTEMPTS 3-4 4-8 ON-SIDE KICKS 0-0 3-5 RED-ZONE SCORES (19-20) 95% (12-15) 80% RED-ZONE TOUCHDOWNS (16-20) 80% (9-15) 60% PAT-ATTEMPTS (29-29) 100% (14-14) 100% ATTENDANCE 106213 85597 Games/Avg Per Game 3/35404 3/28532			
3rd-Down Pct 51% 35% 4TH-DOWN Conversions 2/5 11/18 4th-Down Pct 40% 61% SACKS BY-Yards 21-126 6-36 MISC YARDS 0 3 TOUCHDOWNS SCORED 29 15 FIELD GOALS-ATTEMPTS 3-4 4-8 ON-SIDE KICKS 0-0 3-5 RED-ZONE SCORES (19-20) 95% (12-15) 80% RED-ZONE TOUCHDOWNS (16-20) 80% (9-15) 60% PAT-ATTEMPTS (29-29) 100% (14-14) 100% ATTENDANCE 106213 85597 Games/Avg Per Game 3/35404 3/28532			
4TH-DOWN Conversions 2/5 11/18 4th-Down Pct 40% 61% SACKS BY-Yards 21-126 6-36 MISC YARDS 0 3 TOUCHDOWNS SCORED 29 15 FIELD GOALS-ATTEMPTS 3-4 4-8 ON-SIDE KICKS 0-0 3-5 RED-ZONE SCORES (19-20) 95% (12-15) 80% RED-ZONE TOUCHDOWNS (16-20) 80% (9-15) 60% PAT-ATTEMPTS (29-29) 100% (14-14) 100% ATTENDANCE 106213 85597 Games/Avg Per Game 3/35404 3/28532			
4th-Down Pct 40% 61% SACKS BY-Yards 21-126 6-36 MISC YARDS 0 3 TOUCHDOWNS SCORED 29 15 FIELD GOALS-ATTEMPTS 3-4 4-8 ON-SIDE KICKS 0-0 3-5 RED-ZONE SCORES (19-20) 95% (12-15) 80% RED-ZONE TOUCHDOWNS (16-20) 80% (9-15) 60% PAT-ATTEMPTS (29-29) 100% (14-14) 100% ATTENDANCE 106213 85597 Games/Avg Per Game 3/35404 3/28532			
SACKS BY-Yards 21-126 6-36 MISC YARDS 0 3 TOUCHDOWNS SCORED 29 15 FIELD GOALS-ATTEMPTS 3-4 4-8 ON-SIDE KICKS 0-0 3-5 RED-ZONE SCORES (19-20) 95% (12-15) 80% RED-ZONE TOUCHDOWNS (16-20) 80% (9-15) 60% PAT-ATTEMPTS (29-29) 100% (14-14) 100% ATTENDANCE 106213 85597 Games/Avg Per Game 3/35404 3/28532			
MISC YARDS 0 3 TOUCHDOWNS SCORED 29 15 FIELD GOALS-ATTEMPTS 3-4 4-8 ON-SIDE KICKS 0-0 3-5 RED-ZONE SCORES (19-20) 95% (12-15) 80% RED-ZONE TOUCHDOWNS (16-20) 80% (9-15) 60% PAT-ATTEMPTS (29-29) 100% (14-14) 100% ATTENDANCE 106213 85597 Games/Avg Per Game 3/35404 3/28532			
TOUCHDOWNS SCORED 29 15 FIELD GOALS-ATTEMPTS 3-4 4-8 ON-SIDE KICKS 0-0 3-5 RED-ZONE SCORES (19-20) 95% (12-15) 80% RED-ZONE TOUCHDOWNS (16-20) 80% (9-15) 60% PAT-ATTEMPTS (29-29) 100% (14-14) 100% ATTENDANCE 106213 85597 Games/Avg Per Game 3/35404 3/28532			
FIELD GOALS-ATTEMPTS 3-4 4-8 ON-SIDE KICKS 0-0 3-5 RED-ZONE SCORES (19-20) 95% (12-15) 80% RED-ZONE TOUCHDOWNS (16-20) 80% (9-15) 60% PAT-ATTEMPTS (29-29) 100% (14-14) 100% ATTENDANCE 106213 85597 Games/Avg Per Game 3/35404 3/28532			
ON-SIDE KICKS 0-0 3-5 RED-ZONE SCORES (19-20) 95% (12-15) 80% RED-ZONE TOUCHDOWNS (16-20) 80% (9-15) 60% PAT-ATTEMPTS (29-29) 100% (14-14) 100% ATTENDANCE 106213 85597 Games/Avg Per Game 3/35404 3/28532			
RED-ZONE SCORES (19-20) 95% (12-15) 80% RED-ZONE TOUCHDOWNS (16-20) 80% (9-15) 60% PAT-ATTEMPTS (29-29) 100% (14-14) 100% ATTENDANCE 106213 85597 Games/Avg Per Game 3/35404 3/28532			
RED-ZONE TOUCHDOWNS (16-20) 80% (9-15) 60% PAT-ATTEMPTS (29-29) 100% (14-14) 100% ATTENDANCE 106213 85597 Games/Avg Per Game 3/35404 3/28532			
PAT-ATTEMPTS (29-29) 100% (14-14) 100% ATTENDANCE 106213 85597 Games/Avg Per Game 3/35404 3/28532			
ATTENDANCE 106213 85597 Games/Avg Per Game 3/35404 3/28532			
Games/Avg Per Game 3/35404 3/28532			
		3/33404	

Score by Quarters	1st	2nd	3rd	4th	ОТ	Total
Boise State	63	76	38	35	0	212
Opponents	17	13	17	69	0	116

The Automated ScoreBook Boise State Overall Individual Statistics (as of Oct 16, 2016) All games

Rushing	g att gain loss net avg td lg avg/g	Punt Returns	no. yds avg td lo	g
McNICHOLS, J.	6 150 807 32 775 5.2 11 80129.2	BUTLER, Akilian	10 11 1.1 0 10	0
MATTISON, Alex	6 19 99 0 99 5.2 1 17 16.5	WILSON, Cedrick	1 1717.0 0 17	7
DEMAS, Devan	5 15 70 13 57 3.8 0 15 11.4	Total	11 28 2.5 0 17	7
BUTLER, Akilian	6 3 34 1 3311.0 0 28 5.5	Opponents	10 86 8.6 0 16	6
WOLPIN, Ryan	6 8 33 0 33 4.1 0 9 5.5			
SPERBECK, T.	6 4 17 0 17 4.2 0 9 2.8	Interceptions	no. yds avg td Ig	g
RYPIEN, Brett	6 17 38 31 7 0.4 0 10 1.2	HORTON, Tyler	1 8585.0 1 85	
STUART, Thomas	2 1 2 0 2 2.0 0 2 1.0	FORD, Raymond	1 0 0.0 0 0	0
ANDERSON, Chaz	6 1 0 11 -11 -11. 0 0 -1.8	Total	2 85 42.5 1 85	5
TEAM	4 5 0 14 -14 -2.8 0 0 -3.5	Opponents	3 4515.0 0 28	8
Total	6 223 1100 102 998 4.5 12 80166.3	•		
Opponents	6 217 1055 201 854 3.9 5 62142.3	Kick Returns	no. yds avg td lo	g
		McNICHOLS, J.	3 5217.3 0 2	
Passing	g effic.comp-att-in pct yds td lg.avg/g	WILSON, Cedrick	3 7826.0 0 28	8
RYPIEN, Brett	6156.58 112-180-3 62.2 1622 12 54270.3	Total	6 13021.7 0 28	8
STUART, Thomas	2120.13 1-3-0 33.3 31 0 31 15.5	Opponents	18 465 25.8 1 99	9
WILSON, Cedrick	6617.80 2-2-0 100. 84 1 61 14.0	•		
SPERBECK, T.	6677.80 2-2-0 100. 59 2 48 9.8	Fumble Returns	no. yds avg td Ig	g
WEAVER, Ben	6150.40 1-1-0 100. 6 0 6 1.0	LEE, Darren	1 1919.0 1 19	
Total	6166.42 118-188-3 62.8 1802 15 61300.3	Total	1 1919.0 1 19	9
Opponents	6122.96 148-235-2 63.0 1372 9 53228.7	Opponents	0 0.0 0 0	0
Receiving	g no. yds avg td lgavg/g			
SPERBECK, T.	6 38 701 18.4 6 54116.8			
WILSON, Cedrick	6 23 432 18.8 5 53 72.0			
McNICHOLS, J.	6 20 263 13.1 3 61 43.8			
ANDERSON, Chaz	6 18 221 12.3 0 35 36.8			

DHAENENS, Alec 6 10

RICHARDSON, AJ 6

MATTISON, Alex 6

MODSTER, Sean 4

BAGGETT, Steven 6

KNIGHT, Jake

BUTLER, Akilian

DEMAS, Devan

ROH, Jake

Opponents

Total

85 8.5

42 21.0

19 19.0

11 11.0

10 10.0

5

4

3

6 118 1802 15.3

6 148 1372 9.3

6 6.0

5.0

4.0

3.0

2

1

1

1

1

1

1

6

6 1

5

0

0 11

0 10

0 6

0

0

0

15

23 14.2

31

5

4 0.7

3 0.8

61300.3

53228.7

0 19

7.0

3.2

2.8

1.7

1.0

1.0

The Automated ScoreBook Boise State Overall Individual Statistics (as of Oct 16, 2016) All games

				PAT	Γ		
Scoring	td	fg	kick	rush	rcv pass	dx saf	pts
McNICHOLS, J.	14	-	-	-			84
RAUSA, Tyler	-	3-4	29-29	-			38
SPERBECK, T.	6	-	-	-			36
WILSON, Cedrick	5	-	-	-			30
MATTISON, Alex	1	-	-	-			6
RICHARDSON, AJ	1	-	-	-			6
HORTON, Tyler	1	-	-	-			6
LEE, Darren	1	-	-	-			6
Total	29	3-4	29-29	-			212
Opponents	15	4-8	14-14	-	- 0-1		116

Total Offense	g I	olays	rush	pass	total	avg/g
RYPIEN, Brett	6	197	7	1622	1629	271.5
McNICHOLS, J.	6	150	775	0	775	129.2
MATTISON, Alex	6	19	99	0	99	16.5
WILSON, Cedrick	6	2	0	84	84	14.0
SPERBECK, T.	6	6	17	59	76	12.7
DEMAS, Devan	5	15	57	0	57	11.4
WOLPIN, Ryan	6	8	33	0	33	5.5
STUART, Thomas	2	4	2	31	33	16.5
BUTLER, Akilian	6	3	33	0	33	5.5
WEAVER, Ben	6	1	0	6	6	1.0
ANDERSON, Chaz	6	1	-11	0	-11	-1.8
TEAM	4	5	-14	0	-14	-3.5
Total	6	411	998	1802	2800	466.7
Opponents	6	452	854	1372	2226	371.0

Field Goals	fg	pct. 01-19	20-29	30-39	40-49	50-99	lg l	olk_
RAUSA, Tyler	3-4	75.0 0-0	1-1	2-2	0-1	0-0	31	0
. 3								
FG Sequence	Boise	State		Орро	onents	6		
Louisiana	42,(3	0)		44,(4	14)			
Washington State	(31)			39				
Oregon State	(29)			45,(4	1 1)			
Utah State	-			(28),	32			
New Mexico	-			-				
Colorado State	-			(39)				

Punting	no.	yds	avg	lg	tb	fc	i205	50+	blk
WALE, Sean	27	121	45.0	58	1	14	9	7	0
Total	27	121	45.0	58	1	14	9	7	0
Opponents	40	161	40.2	59	0	18	18	8	0
Kickoffs	no.	yds	avg	tb	ob	retr	n n	et y	dln
RAUSA, Tyler	37	237	64.2	19	0				
Total	37	237	64.2	19	0	25.8	338	.8	26
Opponents	19	122	64.6	12	1	21.7	741	.9	23
• •									

Numbers in (parentheses) indicate field goal was made.

The Automated ScoreBook Boise State Overall Individual Statistics (as of Oct 16, 2016) All games

All Purpose	g	rush	rcv	pr	kr	ir	total	avg/g
McNICHOLS,	6	775	263	0	52	0	10901	181.7
SPERBECK,	6	17	701	0	0	0	7181	119.7
WILSON, Ce	6	0	432	17	78	0	527	87.8
ANDERSON,	6	-11	221	0	0	0	210	35.0
MATTISON,	6	99	19	0	0	0	118	19.7
HORTON, Ty	6	0	0	0	0	85	85	14.2
DHAENENS,	6	0	85	0	0	0	85	14.2
DEMAS, Dev	5	57	5	0	0	0	62	12.4
BUTLER, Akil	6	33	6	11	0	0	50	8.3
RICHARDSO	6	0	42	0	0	0	42	7.0
WOLPIN, Ry	6	33	0	0	0	0	33	5.5
MODSTER,	4	0	11	0	0	0	11	2.8
KNIGHT, Jak	6	0	10	0	0	0	10	1.7
RYPIEN, Bret	6	7	0	0	0	0	7	1.2
BAGGETT, S	6	0	4	0	0	0	4	0.7
ROH, Jake	4	0	3	0	0	0	3	8.0
STUART, Th	2	2	0	0	0	0	2	1.0
TEAM	4	-14	0	0	0	0	-14	-3.5
Total	6	998	1802	28	130	85	30435	507.2
Opponents	6	854	1372	86	465	45	28224	470.3

The Automated ScoreBook Boise State Overall Defensive Statistics (as of Oct 16, 2016) All games

Defensive Leaders gp ua a tot tfl/yds no-yds int-yds brup qbh rcv-yds ff kick saf 51 WEAVER, Ben 6 24 22 46
20 VALLEJO, Tanner 5 23 13 36 3.5-15 0.5-4 . . 1 <
44 LEE, Darren 6 26 10 36 6.0-14 2.5-6 . 1 . 1-19 1 . . 37 HARTSFIELD, C. 6 23 12 35 2.0-7 . . 2
37 HARTSFIELD, C. 6 23 12 35 2.0-7 2
2 IAMES C 5 22 7 20 2 0 7
94 McCASKILL, Sam 6 18 8 26 9.5-42 5.0-31 . 4 1
2 MOXEY, Jonathan 6 24 2 26 2.0-2
8 FRAZIER, Jabril 6 16 5 21 4.5-35 4.0-35
36 WHITLOCK, Blake 6 6 9 15 3.0-11 1.0-6 . 1
55 MOA, David 6 8 7 15 6.0-29 5.5-29 . 3
14 HORTON, Tyler 6 9 4 13
38 VANDER ESCH, L. 4 10 2 12 1.5-7 1.0-7
91 MILES, Durrant 6 6 6 12 2.5-8 1.0-5
25 FORD, Raymond 6 6 6 12
od Pierce, DeAndre 6 6 3 9
96 HOYTE, Elliot 6 4 4 8 1.5-5
7 MARTARANO, J. 4 3 4 7
43 PROVENZANO, Joe 1 4 3 7
27 HARRISON-DUCROS 4 4 2 6
OJ NAWAHINE, Kekoa 6 2 4 6
24 MILES, Kameron 4 3 3 6
30 WOLPIN, Ryan 6 4 2 6
33 PEREZ, Gabe 5 5 . 5 1.0-3
53 WHITNEY, Sam 4 3 2 5
97 SILSBY, Austin 4 3 2 5 1.0-1
15 TYLER, Evan 3 3 1 4 1.5-7
31 SEIBOLD, Skyler 5 1 2 3
29 SUMNER-GARDNER 1 1 2 3
17 COTTRELL, A. 6 1 2 3
98 LUI, Sonatane 5 1 2 3 0.5-3 0.5-3
89 BARR, Brock 6 2 . 2
58 MAEVA, Tyson 5 . 2 2
26 DEMAS, Devan 5 1 1 2
90 AUELUA, Daniel 6 . 2 2
87 DHAENENS, Alec 6 1 . 1
5 COLLINGHAM, G. 6 1 . 1
1 WILSON, Cedrick 6 1 . 1
22 MATTISON, Alex 6 1 . 1
16 POPE, Taylor 6 1 . 1
42 COTA, Matt 6 . 1 1
41 HEFFNER, WIII 3 . 1 1
Total 6 277 158 435 48-196 21-126 2-85 25 2 1-19 2 1 .
Opponents 6 232 146 378 29-100 6-36 3-45 12 8 3-0 3