Kyle Chilton, BYU Athletic Communications | O: (801) 422-4909 | C: (801) 372-2080 | kyle_chilton@byu.edu | 30 Smith Fieldhouse • Provo, UT • 84602

	BY	'U 2014-15 S	CHEDULE	
029	Wed	Cougar Tipoff	BYUtv	
N1	Sat	Colorado School of Mir	nes (Exh)BYUtv V	V, 82-64
N8	Sat	Seattle Pacific (Exh)	BYUtv V	V, 75-44
N14	Fri	Long Beach State	BYUtv V	V, 95-90
N18	Tue	Arkansas-Little Rock*	BYUtv V	V, 91-62
N19	Wed	Southern Virginia	BYUtv W	101-48
N24	Mon	vs. No. 15 San Diego	State* ESPN2 L, 87	7-92 (20T)
N25	Tue	vs. Chaminade*	ESPN2 W	121-85
N26	Wed	vs. Purdue*	ESPN2 L, 85	5-87 (OT)
N29	Sat	Eastern Kentucky	BYUtv V	V, 90-76
D2	Tue	at Utah State	CBS SN V	V, 91-81
D6	Sat	vs. Hawai`i#	BYUtv V	V, 90-70
D10	Wed	No. 13 Utah	ESPNU	L, 61-65
D13	Sat	at Weber State	KJZZ V	V, 76-60
D20	Sat	Stanford	ESPNU V	V, 79-77
D23	Tue	UMass	BYUtv W, 7	7-71 (OT)
D27	Sat	No. 8 Gonzaga	ESPN2	L, 80-87
D29	Mon	Portland	BYUtv V	V, 97-88
J1	Thu	at Santa Clara	BYUtv V	V, 81-46
J3	Sat	at San Francisco	ROOT/CSN BA	8 p.m.
J8	Thu	Pepperdine	ESPNU	9 p.m.
J10	Sat	Loyola Marymount	BYUtv	7 p.m.
J15	Thu	at Pacific	ESPNU	8 p.m.
J17	Sat	at Saint Mary's	ESPN2	8 p.m.
J24	Sat	at San Diego	TWC/Root/CSN CA	4 1 p.m.
J29	Thu	San Francisco	ESPNU	9 p.m.
J31	Sat	Santa Clara	BYUtv	7 p.m.
F5	Thu	at Pepperdine	TWC	8 p.m.
F7	Sat	at Loyola Marymount	TWC/Root/CSN CA	4 1 p.m.
F12	Thu	Saint Mary's	ESPN or ESPN2	7 p.m.
F14	Sat	Pacific	BYUtv	7 p.m.
F19	Thu	San Diego	ESPNU	8 p.m.
F26	Thu	at Portland	Root	7 p.m.
F28	Sat	at Gonzaga	ESPN or ESPN 2	TBA

^ Exhibition

* EA SPORTS Maui Invitational # at EnergySolutions Arena All times local to site

SOCIAL MEDIA



Website: www.BYUcougars.com Facebook: /BYUbasketball | /BYUcougars Twitter: @BYUbasketball | @BYUcougars Instagram: BYUcougars Vine: BYUcougars Hashtag: #BYUhoops



San Francisco (7-8, 1-2 WCC) **DONS**

Head CoachRex Walters
Alma Mater Kansas, 1993
Alma Mater
Record at San Francisco 105-102 (7th)

GAME INFORMATION

<u> </u>	
TVRoot/CSN Bay Area	
TV Talent Glen Kuiper (play-by-play)	
Dan Belluomini (analyst)	
Live Video TheW.tv	
Radio Cougar IMG Sports Network	
KSL 102.7 FM / 1160 AM	
Radio Talent Greg Wrubell (play-by-play)	
Mark Durrant (analyst)	
Live Stats BYUcougars.com	

SERIES INFORMATION

Series Record	BYU leads 11-6
Last Meeting	BYU won 79-77 (OT), 3/10/14
H/A/N	



BYU (12-4, 2-1 WCC) COUGARS

Head Coach
Alma Mater
Division I Career Record 244-82 (10th)
Record at BYU Same

BYU STORYLINES

- BYU is 12-4 in Dave Rose's 10th season. Rose is BYU's all-time leader in winning percentage at 74.8 percent and second in career wins at 244. He has led the Cougars to nine-straight 20-win seasons and nine-straight postseason appearances (7 NCAA tournament appearances and 2 NITs).
- Tyler Haws, the 2013-14 West Coast Conference Player of the Year, has been named preseason All-WCC and to the Wooden Award and Naismith Trophy preseason Top 50. He was sixth in the nation and led the league in scoring last season and is currently first in the WCC and sixth nationally in scoring at 21.6 ppg.
- · Kyle Collinsworth has become a double-double machine this season, posting five double-doubles, including two triple-doubles. The triple-doubles came against Hawai'i and Gonzaga.

BYU'S PROJECTED STARTING LINEUP (BASED NO PREVIOUS GAME) #5 | Kyle Collinsworth GP/GS MPG Pts



Guard 6-6 | 210 | Jr. Provo, Utah Provo HS



#1 | Chase Fischer Guard 6-3 | 195 | Jr. Ripley, West Virginia Wake Forest



#3 | Tyler Haws Guard 6-5 | 195 | Sr. Alpine, Utah Lone Peak HS



#20 | Anson Winder Guard 6-3 | 190 | Sr. Las Vegas, Nevada Bishop Gorman HS



#41 | Luke Worthington

Forward 6-10 | 235 | So. Mequon, Wisconsin Homestead HS

Reb Ast FG% 3PT% FT% 15/15 29.9 13.3 8.3 5.6 .469 Last Game: Tied his season high with 15 rebounds and added 8 points, 6 assists and 3

steals at Santa Clara Notes: Preseason All-WCC ... named WCC Player of the Week on Dec. 8 ... has five double-

	000000117111		,			
	wo triple-do					
00/00	1.400	Ď.	 	0.1	 	

GP/GS	MPG	Pts	Reb	Ast	Stl	FG%	3PT%	FT%	l
16/16	28.0	13.4	2.1	2.5	0.9	.432	.404	.806	
				ow line					

at Santa Clara Notes: Has scored in double figures 11 times this season ... hit 15 threes in Maui, including a BYU record 10 against Chaminade ... leads the team with 46 made threes

GP/GS	MPG	Pts	Reb	Ast	Stl	FG%	3PT%	FT%
16/16	31 4	21.6	43	2.6	0.8	474	370	883

Last Game: Totaled 14 points, 3 boards, 3 assists and 1 steal at Santa Clara

Notes: First in the WCC, sixth in the nation in scoring ... has 3 30-point games this season ... has scored 20-plus points nine times

GP/GS	MPG	Pts	Reb	Ast	Stl	FG%	3PT%	FT%
16/2	26.8	14.5	4.0	1.8	1.2	.532	.397	.712

Last Game: Had 8 points and 3 rebounds at Santa Clara

Notes: Has scored in double figures 13 times and reached 20 points twice ... second on the team in scoring and steals

ı	GP/GS	MPG	Pts	Reb	Ast	Stl	FG%	3PT%	FT%
	16/15	16.2	3.1	2.4	0.2	0.5	.439	.000	.667

Last Game: Had 4 points and 3 rebounds at Santa Clara

Notes: Has started 15 of BYU's 16 games this season after starting three games in 2013-14 ... has hit 9 of his last 10 from the free throw line

OFF THE BYU	BENCH							
No. Name	Pos.	Ht.	Wt.	Yr.	Pts.	Reb.	Hometown (Previous School)	Notes
2 Jordan Ellis	G	6-1	180	Jr.	0.3	0.3	Medford, Ore. (Portland State)	Played 4 minutes at Santa Clara
10 Ryan Andrus	F	6-11	215	Fr.	1.0	1.0	American Fork, Utah (American Fork HS)	Had 2 points at Santa Clara
12 Josh Sharp	F	6-7	190	Sr.	1.3	1.3	Highland, Utah (Utah)	Posted 2 boards and 1 assist at Santa Clara
15 Jake Toolson	G	6-5	215	Fr.	3.1	1.9	Gilbert, Ariz. (Highland HS)	Scored 8 points, hit 2 threes and had 2 assists and a steal at Santa Clara
23 Skyler Halford	G	6-1	175	Sr.	5.6	2.3 (apg)	Orem, Utah (SLCC)	Hit 2 of 3 from three for 8 points and added 1 assist at Santa Clara
24 Frank Bartley IV	G	6-3	200	So.	2.1	1.5	Baton Rouge, La. (Future College Prep)	Scored 6 points and had 1 block at Santa Clara
30 Dalton Nixon	F	6-7	215	Fr.	2.5	1.9	Orem, Utah (Orem HS)	Had 4 points, 4 boards and 1 assist at Santa Clara
33 Nate Austin	F	6-11	230	Sr.	3.0	5.6	Alpine, Utah (Lone Peak HS)	Out with a torn right hamstring
35 Isaac Neilson	С	6-11	225	Fr.	4.6	2.9	Mission Viejo, Calif. (Mission Viejo HS)	Had 1 point and 2 rebounds at Santa Clara
44 Corbin Kaufusi	С	6-10	245	Fr.	3.5	3.4	Provo, Utah (Timpview HS)	Totaled 4 points, 6 boards, 2 blocks and 1 steal at Santa Clara

BYU BASKETBALL DAVE ROSE

CAREER HIGHLIGHTS

- 244-82 overall record (second all-time at BYU in wins) for a BYU record .748 winning percentage
- · Currently 11th among active coaches in the NCAA in career winning percentage (as of Jan. 1, 2015)
- · Reached 200 career victories in his 259th game as a head coach, 15th fastest in NCAA history
- · With 232 victories through nine seasons is fifth all-time for best career starts by wins in NCAA history
- · With 209 victories through first eight seasons is fourth all-time for best career starts by wins in NCAA history
- With 185 victories through first seven seasons is fourth all-time for best career starts by wins in NCAA history
 With 180 victories through first six accesses is find for third all time for best career starts by wins in NCAA history
- With 159 victories through first six seasons is tied for third all-time for best career starts by wins in NCAA history
- With 127 victories through five seasons is sixth all-time for best career starts by wins in NCAA history
- Streak of nine-consecutive 20-win seasons is tied for 20th all-time in NCAA history and tied for the 10th longest current streak
- · Four Mountain West Conference regular season titles, a BYU and MWC record
- Three-time MWC Coach of the Year (2006, 2007, 2011)
- Two-time USBWA District VIII Coach of the Year (2006, 2011)
- · Naismith Coach of the Year Finalist in 2011
- · Honorable Mention for National Coach of the Year by Scout.com (2006)
- Seven trips to the NCAA tournament (a BYU record), including six-consecutive trips from 2007 to 2012 (a BYU record)
- Six-consecutive 25-win seasons (2006-11), and nine-consecutive 20-win seasons, both BYU records
- Holds top two spots for wins in a season in BYU history with 32 in 2010-11 and 30 in 2009-10
- Only BYU coach to win at least 20 games in each of his first nine seasons
- · Took BYU to the Sweet 16 in 2011 for the first time since 1981
- · Coached Jimmer Fredette, the 2011 Consensus National Player of the Year
- Inducted into the Dixie State Athletics Hall of Fame on Sept. 14, 2013

COACHING EXPERIENCE

- BYU Head Coach (2005-present)
- BYU Associate Head Coach (2000-2005)
- BYU Assistant Coach (1997-2000)
- Dixie State Head Coach (1990-1997)
- Dixie State Assistant Coach (1987-1990)
- Assistant coach at Pine View High School (1986-87)
- · Head coach at Millard High School (1983-86)

SERVICE

- · A member of the National Coaches vs. Cancer Council
- · Assisting with the Hope Lodge, a facility to be constructed in Salt Lake City to house families of cancer patients
- NABC Game Pillar Award for Service in 2008
- 63rd recipient of the Dale Rex Memorial Award
- Honorary Chair of the Children with Cancer Christmas Foundation
- Was the first coach in the state of Utah to participate in the American Cancer Society's nationwide Coaches vs. Cancer campaign
- Lobbied before Congress for more funding for cancer research in September 2010

EDUCATION

• Houston (1983, B.A.)

PLAYING CAREER

- Played baseball and basketball at Dixie State College
- Played for Houston from 1980-83 (played in 1980-81 and 82-83, redshirted in 1981-82)
- Co-Captain on the famous "Phi-Slamma Jamma" team that featured Hakeem (then Akeem) Olajuwon and Clyde Drexler
- · Helped Houston achieve a No. 1 ranking and reach the national championship game in 1983


MISSION

• Manchester England (1977-79)

PERSONAL/FAMILY

- · Wife: Chervl
- · Children: Daughter Chanell and husband Brock Reichner, son Garrett and wife Brooke, daughter Taylor
- · Dave and Cheryl Rose have seven grandchildren

ROSE'	S BYU	COACH	IING LE	DGER								
Season	Overall	Pct.	Home	Pct.	Away	Pct.	Neutral	Pct.	Conf.	Pct.	Tourney	NCAA/NIT
05-06	20-9	.690	14-1	.933	5-7	.417	1-2	.500	12-4	.750	0-1	0-1 NIT
06-07	25-9	.735	17-0	1.000	6-7	.462	2-2	.500	13-3	.813	2-1	0-1 NCAA
07-08	27-8	.771	16-0	1.000	9-3	.615	3-3	.500	14-2	.875	2-1	0-1 NCAA
08-09	25-8	.758	14-2	.875	8-5	.750	2-3	.400	12-4	.750	1-1	0-1 NCAA
09-10	30-6	.833	15-1	.938	10-4	.714	5-1	.833	13-3	.813	1-1	1-1 NCAA
10-11	32-5	.865	13-1	.929	10-1	.909	9-3	.750	14-2	.875	2-1	2-1 NCAA
11-12	26-9	.743	13-3	.813	8-3	.727	5-3	.625	12-4	.750	1-1	1-1 NCAA
12-13	24-12	.667	15-3	.833	7-5	.583	2-4	.333	10-6	.625	0-1	3-1 NIT
13-14	23-12	.657	14-1	.933	5-8	.385	4-3	.571	13-5	.722	2-1	0-1 NCAA
14-15	12-4	.750	7-2	.778	3-0	1.000	2-2	.500	2-1	.667	0-0	0-0
Totals	244-82	.748	138-14	.908	71-43	.623	35-25	.583	115-34	.772	11-9	7-9



TOP CAREER START BASED ON CURRENT
NUMBER OF YEARS (THROUGH 2013-14)

			,	
Coach, School	Yrs.	W	L	Pct.
Brad Underwood, Stephen F. Austin	1	32	3	.914
Kevin Ollie, UConn	2	52	18	.743
Steve Prohm, Murray State	3	75	23	.765
Fred Hoiberg, Iowa State	4	90	47	.657
Andy Toole, Robert Morris	4	90	50	.643
Shaka Smart, VCU	5	137	46	.749
John Groce, Illinois	6	128	84	.604
Buzz Williams, Virginia Tech	7	153	86	.640
Tim Cluess, Iona	8	190	68	.736
Dave Rose, BYU	9	232	78	.748
Sean Miller, Arizona	10	249	95	.724
Jamie Dixon, Pittsburgh	11	288	96	.750
Mike Anderson, Arkansas	12	259	137	.654
Randy Bennett, Saint Mary's	13	286	137	.676
Thad Matta, Ohio State	14	377	114	.768
Mark Few, Gonzaga	15	403	100	.801

BEST CAREER STA	ARTS BY WI	NS, 9	SEAS	ONS
Coach, School	Date	W	L	Pct.
Roy Williams, Kansas	1989-97	247	58	.810
Everett Case, NC State	1947-55	241	56	.811
Jamie Dixon, Pittsburgh	2004-12	238	77	.756
Mark Few, Gonzaga	2000-08	236	60	.797
Dave Rose, BYU	2006-14	232	78	.748
Thad Matta, Butler, Xavier, OSU	2001-09	229	77	.748
Denny Crum, Louisville	1972-80	219	55	.799
Jerry Tarkanian, LBSU, UNLV	1969-76	218	33	.869
Sean Miller, Xavier, Arizona	2005-13	216	90	.706
Bruce Weber, S. III., Illinois	1999-07	215	82	.724

	ROSE'S MILESTONE VICTORIES						
	Win	Date	Opponent	Score	Record		
	25	12/06/06	San Jose State	81-69	25-11 (.694)		
1	50	11/23/07	vs. No. 6 Louisville	78-76	50-18 (.735)		
١	75	11/20/08	North Florida	74-41	75-26 (.743)		
1	100	11/20/09	at Hawaii	83-65	100-34 (.746)		
1	125	03/06/10	at TCU	107-77	125-38 (.767)		
1	150	02/09/11	at Air Force	90-52	150-42 (.781)		
1	175	01/16/12	at San Diego	82-63	175-49 (.781)		
	200	01/19/13	San Diego	74-57	200-59 (.772)		
١	225	02/06/14	Santa Clara	89-76	225-75 (.750)		

BYU BASKETBALL NOTES

BYU VS. SAN FRANCISCO

Overall Series Record: BYU leads 11-6

BYU Record in Provo: 5-1

BYU Record at San Francisco: 3-4

BYU Record at Neutral Sites: 3-1

BYU Record Under Dave Rose: 7-1

Last 10 games vs. San Francisco

1-2-02	San Francisco	65-51	W		
12-23-02	at San Francisco	72-84	L		
12-5-09	vs. San Francisco^	69-43	W		
1-7-12	San Francisco	81-56	W		
2-16-12 at San Francisco		85-84	W		
1-5-13	at San Francisco	80-76	W		
2-9-13	San Francisco	87-99	L		
1-16-14	at San Francisco	83-76	W		
2-8-14	San Francisco	68-63	W		
3-10-14	79-77	W			
^at EnergySolutions Arena					

San Francisco's projected starting lineup

Name	-	Ht.	Pos.	Ppg	Rpg
Devin Watson		6-1	G	5.7	1.3
Tim Derksen		6-3	G	11.8	4.9
Matt Glover		6-5	G	7.3	6.1
Kruize Pinkins		6-7	F	15.0	6.1
Mark Tollefsen		6-9	F	15.3	5.5
	Devin Watson Tim Derksen Matt Glover Kruize Pinkins	Devin Watson Tim Derksen Matt Glover Kruize Pinkins	Devin Watson 6-1 Tim Derksen 6-3 Matt Glover 6-5 Kruize Pinkins 6-7	Devin Watson 6-1 G Tim Derksen 6-3 G Matt Glover 6-5 G Kruize Pinkins 6-7 F	Devin Watson 6-1 G 5.7 Tim Derksen 6-3 G 11.8 Matt Glover 6-5 G 7.3 Kruize Pinkins 6-7 F 15.0

San Francisco's last game

L, 56-57 vs. San Diego, 1/1/15

BYU	CATEGORY	USF
12-4, 2-1	W-L	7-8, 1-2
8-2	Last 10	4-6
4-1	Last 5	2-3
87.6	PPG	71.9
74.1	Opp PPG	64.0
+13.6	Margin	+7.9
.469	FG%	.468
.429	FG% Def	.405
.380	3FG%	.392
8.8	3FG/Game	6.9
.339	Opp 3FG%	.354
.770	FT%	.574
39.9	RPG	38.5
34.2	Opp RPG	31.8
+5.7	Margin	+6.7
18.1	Assist/Game	15.1
12.7	TO/Game	12.6
14.9	Opp TO/Game	13.1
+2.3	Margin	+0.5
8.4	Steals/Game	6.3
2.6	Blocks/Game	2.5

BY THE NUMBERS

- **1** Kyle Collinsworth is the only player in the country in the top 100 in rebounds (64th), assists (29th) and steals (35th).
- Tyler Haws is the only player in BYU history to surpass 1,700, 1,800 or 1,900 career points during his junior season. The previous record holder for points through a junior season by a Cougar was Danny Ainge, who scored 1,685 in his first three years at BYU. Haws and Ainge are the only Cougars to reach 1,000 career points as sophomores.
- The number of triple-doubles by Kyle Collinsworth this season, the most by a single player in BYU history and the most by anyone in the country this season. He had 19 points, 12 boards and 10 assists against Hawai'i and 13 points, 10 boards and 10 assists vs. Gonzaga. Collinsworth is the first player in the NCAA since the 2010-11 season with two triple-doubles. Three players had two triple-doubles that season.
- The number of conference players of the year for BYU since Dave Rose became head coach in 2005. Keena Young (2007), Lee Cummard (2008) and Jimmer Fredette (2011) all earned Mountain West Conference Player of the Year honors. Tyler Haws became BYU's first West Coast Conference Player of the Year in 2014.
- The number of triple-doubles recorded in BYU history, with the last two belonging to Kyle Collinsworth. The last Cougar before Collinsworth to record a triple-double was Michael Smith on Feb. 13, 1988. Fred Roberts, Danny Ainge and Kresimir Cosic also recorded triple-doubles.
- The number of players who scored in double figures vs. Southern Virginia on Nov. 19, a 101-48 BYU win. Jake Toolson led the way with 15 points, Tyler Haws and Isaac Neilson added 13 apiece, Luke Worthington had 12 and Chase Fischer, Anson Winder and Dalton Nixon each had 10. It was the first time since Jan. 25, 1975 and only the second time in program history that seven players reached double digits. That night, Grig Clawson (16), Jay Cheesman (13), Mark Handy (12), Troy Jones (12), Brian Frishman (10), Greg Snow (10) and Veryl Law (10) led the Cougars to a 96-78 win at New Mexico.
- The number of times a player in the West Coast Conference has scored 35 points or more in a single game since BYU joined the league in 2011. Six of the eight instances have been achieved by Tyler Haws: 42 vs. Virginia Tech on 12/29/12, 37 vs. Washington on 3/19/13, 35 vs. Pepperdine on 1/9/14, 48 at Portland on 1/23/14, 38 vs. Pacific on 1/30/14 and 35 at Utah State on 12/2/14. The other two players to reach 35 are Stephen Holt of Saint Mary's (35 on 2/22/14) and Jared Brownridge of Santa Clara (38 on 3/1/14).
- The number of career games for Tyler Haws shooting 100 percent from the free throw line with a minimum of 10 attempts, a BYU record. He hit 10 of 10 at Wyoming on Feb. 20, 2010, 12 of 12 vs. Cal State Northridge on Nov. 24, 2012, 10 of 10 vs. Utah on Dec. 8, 2012, 10 of 10 at Weber State on Dec. 15, 2012, 14 of 14 at Loyola Marymount on March 2, 2013, 11 of 11 vs. Wichita State on Nov. 26, 2013, 14 of 14 vs. San Francisco on March 10, 2014, 11 of 11 vs. Gonzaga on March 11, 2014 and 10 of 10 vs. Hawaii on Dec. 6, 2014
- **9** The number of consecutive seasons BYU has won at least 20 games and reached the postseason. Both streaks are program records.
- 17 The number of 3s BYU hit vs. Chaminade at the Maui Invitational on Nov. 25, a program record. The previous record was 15.
- The number of consecutive games Tyler Haws scored in double figures dating back to his sophomore season, a career-best streak and the 3rd-best streak in BYU history. The streak ended on Dec. 23, 2014, against UMass.
- **88.6** Tyler Haws' career free-throw percentage, first all-time in BYU history. He has hit 616 of 695 from the line in his career
- Dave Rose (2005 to present) is second all-time in BYU basketball history with 244 career victories, behind only the great Stan Watts, who coached the Cougars to 371 wins from 1949 to 1972 and was inducted into the Naismith Memorial Basketball Hall of Fame in 1986. Rose and Watts are the only BYU coaches to coach at least 300 career games.
- **2,289** The number of points Tyler Haws has scored in his career, good for 4th all-time and 30 from tying Michael Smith for 3rd. He is one of five Cougars all-time to reach 2,000 career points.

LAST TIME OUT - COUGARS ROUT BRONCOS ON NEW YEAR'S DAY, HAWS CLIMBS TO 4TH

SANTA CLARA, Calif. – Tyler Haws and Chase Fischer combined for 28 points and 12 different players scored as BYU men's basketball cruised past Santa Clara 81-46 on New Year's Day on the road.

"Our guys played so well," BYU basketball coach Dave Rose said. "We'll remember this new year's not only were we on the road with a home crowd, but we were dialed in on the offensive end sharing the ball. On the defensive end, we were really good with our responsibilities especially with Clark and Brownridge. It just stayed that way with everyone we put in, even the group of guys who played the last four or five minutes."

Haws and Fischer finished with 14 points, three rebounds and three assists each with Kyle Collinsworth adding eight points, 15 rebounds, six assists and three steals of his own. Anson Winder, Jake Toolson and Skyler Halford each added eight points on the day.

The Cougars (12-4, 2-1 WCC) outrebounded the Broncos (6-8, 1-2 WCC) 45-28 while holding them to 30.4 percent shooting. BYU's bench also outscored Santa Clara's bench 33-7.

Collinsworth opened the game with a bucket to give BYU the 2-0 start. The Cougars held Santa Clara without a field goal for five minutes to ignite the 12-1 start that was capped with Collinsworth's steal and assist to Fischer on the break at the 15:47 mark

BYU reeled off a big 22-2 run over seven minutes to extend its lead to 36-8 with 7:36 remaining in the half. The run included a three-point play by Haws and two shots from deep by Halford and Toolson. Haws' fadeaway jumper at the 4:09 mark ended a three-minute drought by the Cougars and pushed the lead to 38-13. Haws' bucket also helped him pass Devin Durrant for fourth place on BYU's career scoring list.

The Cougars maintained their double-digit lead and entered halftime up 41-22. Haws led all scorers with 14 points with Fischer adding six points and three assists. Collinsworth went into halftime with four points, seven rebounds and three assists.

Five minutes into the second half, Winder and Fischer connected from downtown four times to extend BYU's lead 53-27. Collinsworth followed up scoring the last four points during the Cougars' 10-0 run to push the lead to 30 with 13:45 left in the game.

Another 10-0 run included 3-pointers by Halford and Toolson to give BYU its largest lead of the game at 67-29 half-way into the second half. With the safe double-digit lead, the Cougars didn't look back as they took the game 81-46.

BYU BASKETBALL

QUICK FACTS

University Information Location: Provo, Utah 84602 Elevation: 4,553 feet Enrollment: 33,336 (Daytime) Founded: October 15, 1875

Owned: The Church of Jesus Christ of Latter-day Saints

Nickname: Cougars Mascot: Cosmo Colors: Blue and White

Arena (capacity): Marriott Center (20,900)
Conference: West Coast Conference
President: Kevin J Worthen (BYU, 1979)
Athletic Director: Tom Holmoe (BYU, 1983)
Athletic Website: BYUcougars.com
Tickets: (801) 422-BYU1 or (800) 322-BYU1

2014-15 Preview

Lettermen Returning/Lost: 8/4

Newcomers: 6

Starters Returning/Lost: 4/1

Returning Scoring: 70.3% (2,061 of 2,931 pts)
Returning Rebounding: 67.9% (972 of 1,432 reb)
Returning Assists: 66.4% (361 of 544 ast)
Returning Blocks: 71.8% (74 of 103)
Returning Minutes: 74.6% (5,317 of 7,125)

2013-14 Review

Overall Record: 23-12 Conference Record/Finish: 13-5 (2nd) 2014 Postseason: (0-1 in the NCAA tournament) 2nd Round: Oregon – L, 68-87 2014 Final National Ranking: NR/NR

BYU Coaching Staff

Head Coach: Dave Rose
Alma Mater (year): Houston (1983)
Record at School (years): 244-82 (10th year)
Career Division I Record (years): same
Basketball Office Fax: (801) 422-5965
Assistant Coaches (Alma Mater, year)
Terry Nashif (BYU, 2005)

Tim LaComb (Utah, 2006) Mark Pope (Kentucky, 1996)

Dir. of Basketball Operations: Cody Fueger (Utah, 2006)

BYU History

First Year of Basketball: 1903 All-Time Record: 1725-1042 (.623) Winning Seasons: 87 (last 2014)

Regular Season Conf. Championships: 29 (last 2011) Postseason Appearances (record): 39 (30-40) Total NCAA Appearances (record): 28 (15-31)

Last NCAA Appearance: 2014

Second Round: L vs. No. 7 seed Oregon, 68-87 Total NIT Appearances (Record): 11 (15-9)

Last NIT Appearance: 2013 Result: Advanced to the semifinals

2014-15 BYU STARTIN	NG LINEUPS				
Opponent	(1)	(2)	(3)	(4)	(5)
Long Beach State	Collinsworth	Fischer	Haws	Austin	Worthington
Arkansas-Little Rock	Collinsworth	Fischer	Haws	Austin	Worthington
Southern Virginia	Halford	Fischer	Haws	Austin	Worthington
vs. San Diego State	Collinsworth	Fischer	Haws	Austin	Worthington
vs. Chaminade	Collinsworth	Fischer	Haws	Austin	Worthington
vs. Purdue	Collinsworth	Fischer	Haws	Austin	Worthington
Eastern Kentucky	Collinsworth	Fischer	Haws	Austin	Neilson
at Utah State	Collinsworth	Fischer	Haws	Austin	Worthington
vs. Hawai'i	Collinsworth	Fischer	Haws	Austin	Worthington
Utah	Collinsworth	Fischer	Haws	Austin	Worthington
at Weber State	Collinsworth	Fischer	Haws	Neilson	Worthington
Stanford	Collinsworth	Fischer	Haws	Neilson	Worthington
UMass	Collinsworth	Fischer	Haws	Neilson	Worthington
Gonzaga	Collinsworth	Fischer	Haws	Neilson	Worthington
Portland	Collinsworth	Fischer	Haws	Winder	Worthington
at Santa Clara	Collinsworth	Fischer	Haws	Winder	Worthington
at San Francisco					
Pepperdine					
Loyola Marymount					
at Pacific					
at Saint Mary's					
at San Diego					
San Francisco					
Santa Clara					
at Pepperdine					
at Loyola Marymount					
Saint Mary's					
Pacific					
San Diego					
at Portland					
at Gonzaga					
Won-Loss Records	(1)	(2)	(3)	(4)	(5)
5-3	Collinsworth	Fischer	Haws	Austin	Worthington
1-0	Halford	Fischer	Haws	Austin	Worthington
1-0	Collinsworth	Fischer	Haws	Austin	Neilson
3-1	Collinsworth	Fischer	Haws	Neilson	Worthington
2-0	Collinsworth	Fischer	Haws	Winder	Worthington

	2014-15	Career
Tyler Haws	16 (12-4)	120 (87-33)
Nate Austin	10 (7-3)	116 (80-36)
Anson Winder	16 (12-4)	116 (82-34)
Josh Sharp	9 (8-1)	101 (70-31)
Kyle Collinsworth	15 (11-4)	85 (65-20)
Skyler Halford	15 (12-3)	50 (35-15)
Frank Bartley IV	15 (11-4)	49 (34-15)
Luke Worthington	16 (12-4)	47 (33-14)
Ryan Andrus	5 (5-0)	same
Jordan Ellis	6 (6-0)	same
Chase Fischer	16 (12-4)	same
Corbin Kaufusi	15 (11-4)	same
Isaac Neilson	16 (12-4)	same
Dalton Nixon	13 (11-2)	same
Jake Toolson	12 (10-2)	same

2014 45 DVII STADTING LINEUDS

GAMES STARTED (RECORD)						
	2014-15	Career				
Tyler Haws	16 (12-4)	118 (85-33)				
Kyle Collinsworth	15 (11-4)	76 (57-19)				
Anson Winder	2 (2-0)	27 (22-5)				
Nate Austin	10 (7-3)	53 (35-18)				
Josh Sharp	0 (0-0)	25 (18-7)				
Skyler Halford	1 (1-0)	14 (11-3)				
Luke Worthington	15 (11-4)	18 (14-4)				
Chase Fischer	16 (12-4)	same				
Isaac Neilson	5 (4-1)	same				

STREAKS			Ш
Streak	2014-15	Overall	H
Current won/loss streak	2 wins	same	F
At home	1 win	same	ŀ
On the road	3 wins	5 wins	ŀ
On a neutral floor	1 win	same][
At home vs. Nonconference	2 wins	same	(
At home vs. WCC	1 win	same	Ν
On the road vs. Nonconference	2 wins	same	N
On the road vs. WCC	1 win	3 wins	L
On a neutral floor vs. Nonconference	1 win	same] [
On a neutral floor vs. WCC	_	1 loss	
At regular season tournament	1 loss	same]_
At WCC Tournament	_	1 loss	
NCAA Tournament	_	2 losses	
At NIT	_	1 loss	
Games with a 3-point make	16 games	19 games	
Vs. In-state teams	1 win	same	
At home vs. in-state teams	1 loss	same	
On the road vs. in-state teams	2 wins	same	

	LEADS AND DEFICIT	S, BYU'S BIGGEST
	Halftime lead	27 (49-22 vs. SVU)
	Halftime lead lost in defeat	1 (31-30 vs. Utah)
	Halftime deficit	8 (33-41 vs. San Diego State)
	Halftime deficit erased in victory	1 (46-47 vs. Long Beach State)
Панине	l lantime deficit éraséd in victory	1 (31-32 at Utah State)
	Overall lead	56 (97-41 vs. SVU)
	Margin of victory	53 (101-48 vs. SVU)
	Margin of defeat	5 (87-92 vs. San Diego State)
	Lead lost in defeat	5 (76-71 vs. San Diego State)
	Overall deficit	16 (15-31 vs. Gonzaga)
	Deficit overcome in victory	9 (17-26 vs. Hawaii)

BYU BASKETBALL NOTES

HONORS CANDIDATES

Tyler Haws • All-America Candidate

- Ranks sixth in the nation in scoring at 21.6 points per game and 29th in free throw percentage at 88.3
- Has three games with 30-plus points, including a season high of 35 points at Utah State
- Named to the Wooden Award Preseason Top 50
- Named to the Naismith Trophy Men's 50 Watch List
- Named preseason All-America honorable mention by the Associated Press
- Selected to the preseason All-WCC team by the league's coaches
- Named All-America Honorable Mention, WCC Player of the Year, All-WCC First Team, USBWA All-District VIII First Team, WCC All-Tournament and the CollegeSportsMadness.com All-High Major First Team in 2013-14
- 2013-14 season averages of 23.2 ppg, 3.8 rpg, 1.5 apg and 1.0 spg and season shooting percentages of .463 from the field, .404 from three and .881 from the free throw line
- Had season highs of 48 points, 13 rebounds, 5 assists, 3 steals and 4 made 3-pointers
- Scored in double figures in all 33 games played, 20-plus points 21 times, 30-plus points 7 times and 40-plus points once
- Named to the All-Junior Team by ESPN's Rece Davis
- Named USBWA and NABC All-District

Kyle Collinsworth • All-WCC, All-District Candidate

- Ranks 29th in the nation in assists, 35th in steals and 64th in rebounds
- One of only four players in the country with a tripledouble and the only player with two: 19 points, 12 boards, 10 assists vs. Hawai'i and 13 points, 10 boards, 10 assists vs. Gonzaga
- Named preseason All-WCC
- Named All-WCC First Team in 2013-14
- 2013-14 season averages of 14.0 ppg, 8.1 rpg, 4.6 apg and 1.7 spg and season shooting percentages of .497 from the field and .364 from three
- Had season highs of 20 points, 13 rebounds, 9 assists, 3 blocks and 5 steals
- In all games was: 14th in the WCC in scoring, 2nd in rebounding, 13th in field goal percentage, 3rd in assists, 3rd in steals, 11th in assist/turnover ratio, 5th in offensive rebounds, 3rd in defensive rebounds and 6th in minutes played (as of 3/12/14)

Preseason Projections

Lindy's Sports College Basketball Preview

- Senior guard Tyler Haws ranked No. 1 in the nation among shooting guards
- Junior guard Kyle Collinsworth ranked No. 20 in the nation among small forwards (even though he plays the point)
- BYU picked to finish second in the WCC
- Tyler Haws named the preseason player of the year and to the five-man All-WCC first-team
- Kyle Collinsworth named to the five-man All-WCC second-team

Sporting News College Basketball Year Book

- Senior guard Tyler Haws and junior guard Kyle Collinsworth named to the 10-man all-conference team
- Chase Fischer named to the five-man all-newcomer team
- The Marriott Center named the top venue in the WCC
- BYU picked to finish second in the WCC

Athlon Sports College Basketball Preview

- Senior guard Tyler Haws ranked the second-best scorer in the country
- Senior guard Tyler Haws named the WCC preseason player of the year and to the five-man All-WCC first-team

Online Previews

- Yahoo! Sports named Tyler Haws and Kyle Collinsworth to its five-man All-WCC team and selected Haws as the preseason player of the year
- Sl.com projects Tyler Haws to lead the nation in scoring in 2014-15
- CampusInsiders.com projects Tyler Haws to lead the nation in scoring in 2014-15

2014-15 STORYLINES AND NOTES

Dave Rose

BYU head coach Dave Rose has led the Cougars to one of the most successful runs in program history since taking over in 2005. His career record of 244-82 ranks him second in BYU history in total victories and first in winning percentage (.748). Rose has been named conference coach of the year three times, district coach of the year twice, led the Cougars to four conference titles, seven NCAA tournament appearances, two NIT appearances, six 25-win seasons and nine 20-win seasons. In 2010, he led BYU to its first NCAA tournament win in 17 years and the Cougars won at least one postseason game in the next three seasons, including a spot in the Sweet 16 in 2011, a win in the 2012 NCAA tournament and a trip to the NIT semifinals in 2013.

Hot shooting from downtown

BYU is hitting threes at a record-setting pace in 2014-15. Through 16 games, the Cougars are on pace to easily surpass last season's output and break the records for made threes and threes per game set in 2010-11. See below for more data on BYU's 3-point shooting during the Dave Rose era.

Season	Games Played	Games w/10-plus 3s	Total 3s	3s/Game	Season	Games Played	Games w/10-plus 3s	Total 3s	3s/Game
2005-06	29	5	202	7.0	2010-11	37	11	312	8.4
2006-07	34	7	256	7.5	2011-12	35	8	233	6.7
2007-08	35	11	285	8.1	2012-13	36	4	213	5.9
2008-09	33	8	238	6.8	2013-14	35	3	177	5.1
2009-10	36	9	292	8.1	2014-15	16	5	141	8.8

Rose vs. the state

BYU basketball coach Dave Rose has compiled a record of 31-8 vs. in-state opponents since taking over in 2005-06. He has the best winning percentage (.795) of any coach vs. in-state teams during that time and is second in wins (Utah State's Stew Morrill is 32-11 vs. in-state teams since 2005-06, a .743 winning percentage). BYU won at Utah State 91-81 on Dec. 2, lost to Utah 65-61 on Dec. 10 and won at Weber State 76-60 on Dec. 13.

Opponent	W	Г	Opponent	W	L
Utah	12	5	Weber State	10	0
Utah State	6	3	Southern Utah	3	0

Cougars leading the league

In each of BYU's three seasons in the WCC, the Cougars have had the leading scorer in all games (Noah Hartsock in 2011-12, Tyler Haws in 2012-13 and 2013-14) and in league games (Brandon Davies in 2011-12, Haws in 2012-13 and 2013-14). Only one other school (Loyola Marymount from 1988-89 to 1991-92) has had the league's leading scorer in at least three-straight seasons in all games. In league games, a school has had the league's leading scorer in at least three-straight seasons three other times. Haws could become the first player in league history to lead the league in scoring in three-straight seasons.

Rose among the nation's best

Dave Rose is 11th in career winning percentage among active NCAA Division I head coaches							(as of c	lan. 1, 2	2015)		
Rk	Coach	Yrs.	W	L	Pct.	Rk	Coach	Yrs.	W	L	Pct.
1	Mark Few, Gonzaga	15	416	101	.8046	7	Bruce Pearl, Auburn	19	469	150	.7577
2	Roy Williams, UNC	26	734	193	.7918	8	Bill Self, Kansas	21	542	176	.7549
3	Thad Matta, Ohio State	14	388	117	.7683	9	Jamie Dixon, Pittsburgh	11	298	99	.7506
4	Mike Krzyzewski, Duke	39	995	306	.7648	10	Shaka Smart, VCU	5	147	49	.7500
5	John Calipari, Kentucky	22	568	175	.7645	11	Dave Rose, BYU	9	244	82	.7485
6	Bo Ryan, Wisconsin	30	717	225	.7611	12	Jim Boeheim, Syracuse	38	957	324	.7471

Number of games to...

See the table below for the number of games it has taken BYU's best scorers to reach various milestones.

1,500 Points	1,600 Points	1,700 Points	1,800 Points	1,900 Points
Danny Ainge - 77	Danny Ainge - 82	Danny Ainge - 87	Danny Ainge - 91	Danny Ainge - 96
Kresimir Cosic - 79	Tyler Haws - 90	Tyler Haws - 93	Tyler Haws - 97	Devin Durrant - 102
Tyler Haws - 86	Devin Durrant - 93	Devin Durrant - 96	Devin Durrant - 99	Tyler Haws - 102
Devin Durrant - 89	Michael Smith - 95	Michael Smith - 99	Michael Smith - 103	Michael Smith - 107
Michael Smith - 91	Fred Roberts - 103	Jimmer Fredette - 110	Jimmer Fredette - 114	Jimmer Fredette - 118
Fred Roberts - 98	Jimmer Fredette - 105	Fred Roberts - 111	Fred Roberts - 118	
2,000 Points	2,100 Points	2,200	2,300	2,400
Danny Ainge - 99	Danny Ainge - 102	Danny Ainge - 107	Danny Ainge - 112	Danny Ainge - 115
Devin Durrant - 106	Devin Durrant - 111	Devin Durrant - 114	Michael Smith - 122	Jimmer Fredette - 134
Tyler Haws - 108	Tyler Haws - 112	Tyler Haws - 115	Jimmer Fredette - 131	
Michael Smith - 110	Michael Smith - 115	Michael Smith - 119		
Jimmer Fredette - 120	Jimmer Fredette - 123	Jimmer Fredette - 127		

Fischer and the Cougars set 3-point shooting and scoring records

Junior guard Chase Fischer and his teammates set several BYU records in the Cougars' 121-85 win over Chaminade in the EA Sports Maui Invitational. See the list below:

Team Records

- Single-game record for 3-pointers in a game: 17 (previous record was 15, set three times)
- Record for most 3-pointers in a half: 14 in the first half (previous record was 10, set at Arizona in 2009)
- Tied most points in a first half: 66 (set previously set vs. Hofstra in 1983)
- Tied for fourth most points in a game with 121 (also the most points scored in the Dave Rose era)

Individual Records

- Chase Fischer set the BYU record for most threes in a single game: 10
- . Chase Fischer set the BYU record for most threes in a half: 9 in the first
- Chase Fischer set the BYU record for most made threes without a miss to start a game: 8

BYU BASKETBALL IN THE RECORD BOOK

CAREER Points

Rk Name, Years	Pts
1 Jimmer Fredette, 2007-11	2,599
2 Danny Ainge, 1977-81	2,467
3 Michael Smith, 1983-84, 86-89	2,319
4 Tyler Haws, 2009-10, 12-present	2,289
4 Tyler Haws, 2009-10, 12-present 5 Devin Durrant, 1978-80, 82-84	2,285
6 Russell Larson, 1991-95	1,885
7 Fred Roberts, 1978-82	1,841
8 Jeff Chatman, 1984-88	1,824
9 Mekeli Wesley, 1997-01	1,740
10 Mark Bigelow, 1998-99, 01-04	1,715
11 Brandon Davies, 2009-13	1,680
12 Ken Roberts, 1990-91, 93-96	1,652
13 Lee Cummard, 2005-09	1,569
14 Jonathan Tavernari, 2006-10	1,519
15 Kresimir Cosic, 1970-73	1,513
16 Joe Nelson, 1947-50	1,494
17 Jay Cheesman, 1973-77	1,408
18 Roland Minson, 1948-51	1,407
19 Andy Toolson, 1984-85, 87-90	1,388
20 Trent Plaisted, 2004-08	1,372
21 Marty Haws, 1986-90	1,337
22 Dick Nemelka, 1963-66	1,299
23 Alan Taylor, 1976-80	1,284
24 Jackson Emery, 2005-06, 08-11	1,235
25 Doug Richards, 1971-74	1,218
26 Gary Trost, 1987-88, 90-93	1,205
27 Matt Carlino, 2011-14	1,201
28 Eldon Brinley, 1927-31	1,195
29 Noah Hartsock, 2008-12	1,191
30 Joe Richey, 1950-53	1,177

Points Per Game

Rk	Name, Years	G	Pts	Avg
1_	John Fairchild, 1963-65	53	1,109	20.92
2	Danny Ainge, 1977-81	118	2,467	20.91
3	Devin Durrant, 1978-80, 82-84	117	2,285	19.5
4	Kresimir Cosic, 1970-73	79	1,513	19.15
5	Tyler Haws, 2009-10, 12-presen	t 120	2,289	19.08
6	Michael Smith, 1983-84, 86-89	122	2,319	19.0
7	Bernie Fryer, 1970-72	55	1,030	18.73
8	Jimmer Fredette, 2007-11	139	2,599	18.70
9	Terrell Lyday, 1999-01	66	1,105	16.74
10	Dick Nemelka 1963-66	78	1 299	16.65

Field Goals Made

Rk	Name, Years	FG
1	Danny Ainge, 1977-81	987
2	Michael Smith, 1983-84, 86-89	886
3	Jimmer Fredette, 2007-11	838
4	Devin Durrant, 1978-80, 82-84	832
5	Tyler Haws, 2009-10, 12-present	769
6	Jeff Chatman, 1984-88	751
7	Fred Roberts, 1978-82	687
8	Russell Larson, 1991-95	660
9	Brandon Davies, 2009-13	609
10	Mekeli Wesley, 1997-01	570

Free Throws Made

Rk	Name, Years	FT
1	Jimmer Fredette, 2007-11	627
2	Devin Durrant, 1978-80, 82-84	621
3	Tyler Haws, 2009-10, 12-present	616
4	Russell Larson, 1991-95	541
5	Ken Roberts, 1990-91, 93-96	511
6	Mekeli Wesley, 1997-01	509
7	Danny Ainge, 1977-81	493
8	Fred Roberts, 1978-82	467
9	Brandon Davies, 2009-13	456
10	Michael Smith, 1983-84, 86-89	431
11	Mark Bigelow, 1998-99, 01-04	414
12	Joe Nelson, 1947-50	390
13	Kresimir Cosic, 1970-73	381
14	Gary Trost, 1987-88, 90-93	359
15	Trent Plaisted 2004-08	3/16

Free Throw Percentage*

Rk	Name, Years	FT	FTA	Pct
1	Tyler Haws, 2009-10, 12-present	616	695	.886
2	Jimmer Fredette, 2007-11	627	711	.882
3	Michael Smith, 1983-84, 86-89	431	491	.878
4	Lee Cummard, 2005-09	294	349	.842
5	Randy Reid, 1992-96	338	407	.830
6	Brian Taylor, 1982-84, 86-88	229	277	.827
7	Gary Batchelor, 1960-63	251	304	.826
8	Noah Hartsock, 2008-12	230	281	.819
9	Danny Ainge, 1977-81	493	604	.816
10	Doug Howard, 1967-70	287	353	.813
*M	inimum 200 FT Made			

3-Point Field Goals Made

Rk Name, Years	3FG
1 Jimmer Fredette, 2007-11	296
2 Jonathan Tavernari, 2006-10	265
3 Jackson Emery, 2005-06, 08-11	230
4 Mark Bigelow, 1998-99, 01-04	213
5 Mike Rose, 2003-07	163
6 Matt Carlino, 2011-14	157
7 Lee Cummard, 2005-09	153
8 Andy Toolson, 1984-85, 87-90	141
9 Tyler Haws, 09-10, 12-present	135
10 Nick Sanderson, 1991-93	129
11 Terrell Lyday, 1999-01	127
12 Mark Heslop, 1988-92	126
13 Michael Smith, 1983-84, 86-89	116
14 Randy Reid, 1992-96	114
15 Austin Ainge, 2003-07	113
16 Nathan Call, 1986-88, 90-92	110
17 Jimmy Balderson, 2001-02, 04-07	109
18 Todd Christensen, 1995-96, 98-00	104
19 Brock Zylstra, 2009-13	102
20 Robbie Reid, 1993-95	96

Steals

Rk	Name, Years	G	StI	Avg
1	Jackson Emery, 2005-06, 08-11	133	249	1.9
2	Danny Ainge, 1977-81	118	195	1.7
3	Marty Haws, 1986-90	123	182	1.5
4	Jimmer Fredette, 2007-11	139	167	1.2
5	Jonathan Tavernari, 2006-10	132	165	1.3
6	Matt Carlino, 2011-14	96	161	1.7
7	Scott Sinek, 1981-85	115	140	1.2
8	Nathan Call, 1986-88, 90-92	129	138	1.1
9	Brandon Davies, 2009-13	135	132	1.0
10	Russell Larson, 1991-95	129	131	1.0
11	Kyle Collinsworth, 2010-11, 12-presen	t 85	130	1.5
12	Lee Cummard, 2005-09	131	129	1.0
13	Matt Montague, 1996-97, 99-02	122	124	1.0
14	Randy Reid, 1992-96	125	118	0.9
15	Mark Bigelow, 1998-99, 01-04	120	116	1.0
	Tyler Haws, 2009-10, 12-present	120	117	1.0
17	Ken Roberts, 1990-91, 93-96	126	104	0.8
18	Justin Weidauer, 1991-92, 95-98	85	102	1.2
19	Terrell Lyday, 1999-01	66	99	1.5
20	Mekeli Wesley, 1997-01	115	97	0.8

Steals Per Game

Rk	Name, Years	G	StI	Avg
1	Jackson Emery, 2005-06, 08-11	133	249	1.87
2	Matt Carlino, 2011-present	96	161	1.677
3	Danny Ainge, 1977-81	118	195	1.652
4	Kyle Collinsworth, 2010-11, 12-presen	t 85	130	1.53
5	Terrell Lyday, 1999-01	66	99	1.50
6	Mike Hall, 2003-05	60	89	1.48
7	Marty Haws, 1986-90	123	182	1.48
8	Robbie Reid, 1993-95	64	94	1.47
9	Rafael Araujo, 2002-04	62	88	1.42
10	Jonathan Tavernari, 2006-10	132	165	1.25
11	Brett Applegate, 1982-84	60	74	1.23
12	Scott Sinek, 1981-85	115	140	1.22
13	Jimmer Fredette, 2007-11	139	167	1.20
14	Justin Weidauer, 1991-92, 95-98	85	102	1.20
15	Michael Vranes, 1996-97, 98-00	63	71	1.13
16	Nathan Call, 1986-88, 90-92	129	138	1.07
17	Kevin Woodberry, 2002-04	62	65	1.05
18	Kevin Santiago, 1988-90	59	61	1.034
19	Matt Montague, 1996-97, 99-02	122	124	1.0164
20	Russell Larson, 1991-95	129	131	1.0155
21	Tyler Haws, 2009-10, 12-present	120	117	0.98

Blocks

Rk	Name, Years	G	Blk	Avg
1	Greg Kite, 1979-83	112	208	1.9
2	Noah Hartsock, 2008-12	134	177	1.3
3	Shawn Bradley , 1990-91	34	177	5.2
4	Russell Larson, 1991-95	129	166	1.3
5	Brandon Davies , 2009-13	135	123	0.9
6	Alan Taylor, 1976-80	110	119	1.1
7	Trent Plaisted , 2004-08	103	107	1.0
8	Jeff Chatman , 1984-88	122	107	0.9
9	Lee Cummard, 2005-09	131	106	0.8
10	Chris Miles , 2004-05, 07-10	131	89	0.7
11	Jim Usevitch , 1982-84, 86-88	107	84	0.8
12	Mekeli Wesley, 1997-01	115	82	0.7
13	Fred Roberts , 1978-82	119	75	0.6
14	Eric Nielsen , 1996-97, 99-02	122	74	0.6
15	Ken Roberts , 1990-91, 93-96	126	73	0.6
16	Nate Austin, 2011-present	116	71	0.6
17	Alan Pollard , 1984-86	60	62	1.0
18	Jared Miller 1990-93	88	60	0.7

Offensive Rebounds

Rk	Name, Years	G	StI	Avg
1	Ken Roberts, 1990-91, 93-96	126	268	2.13
2	Brandon Davies, 2009-13	135	246	1.82
3	Russell Larson, 1991-95	129	245	1.90
4	Nate Austin, 2011-present	116	235	2.03
5	Trent Plaisted, 2004-08	103	231	2.24
6	Gary Trost, 1987-88, 90-93	114	210	1.84
7	Lee Cummard, 2005-09	131	202	1.54
8	Keena Young, 2004-07	88	201	2.28
9	Noah Hartsock, 2008-12	134	194	1.45
10	Mekeli Wesley, 1997-01	115	182	1.58
11	Rafael Araujo, 2002-04	62	178	2.87
12	Charles Abouo, 2008-12	141	177	1.26
13	Justin Weidauer, 1991-92, 95-98	85	176	2.07
14	Kyle Collinsworth, 2010-11, 13-preser	t 85	175	2.18
15	Nathan Cooper, 1995-96, 98-01	122	172	1.41
16	Jared Miller, 1990-93	88	166	1.89
17	Jared Jensen, 2001-2005	118	161	1.36
18	Eric Nielsen, 1996-97, 99-02	122	151	1.24
19	Mark Durrant, 1989-90, 92-95	128	150	1.17
20	Chris Miles, 2004-05, 07-10	131	134	1.02

Most 20-Point Games

Rk	Name, Years	#
1	Michael Smith, 1983-84, 86-89	67
2	Danny Ainge, 1977-81	65
3	Jimmer Fredette, 2007-11	63
4	Tyler Haws, 2009-10, 12-present	59
5	Devin Durrant, 1978-80, 82-84	57
6	Kresimir Cosic, 1970-73	38
7	Jeff Chatman, 1984-88	36
8	Russell Larson, 1991-95	34
9	Fred Roberts, 1978-82	33
10	Ken Roberts, 1990-91, 93-96	31
11	John Fairchild, 1963-65	30
	Mekeli Wesley, 1997-01	30

Consecutive 20-Point Games

Rk	Name, Years	Pt
1	Jimmer Fredette, 1/5/11 to 3/24/11	2
2	Danny Ainge, 12/19/80 to 1/24/81	12
	Michael Smith, 12/17/88 to 2/2/89	12
4	Devin Durrant, 12/28/83 to 2/8/84	1
	Tyler Haws, 3/2/13 to 11/25/13	1
6	Michael Smith, 2/9/89 to 3/10/89	10
	Timo Saarelainen, 1/17/85 to 2/9/85	
	Michael Smith, 3/11/88 to 12/9/88	
9	Devin Durrant, 11/26/83 to 12/21/83	
	Devin Durrant, 2/25/84 to 3/17/84	
	Jimmer Fredette, 3/11/10 to 11/20/10	
	Tyler Haws, 12/29/12 to 1/19/13	
	Russell Larson, 12/6/94 to 12/30/94	
14	Devin Durrant, 1/14/83 to 1/27/83	(
	Jimmer Fredette, 12/8/10 to 12/30/10	(
	Tyler Haws, 11/9/12 to 11/24/12	
	Kenneth Roberts, 2/15/96 to 3/7/96	(

Most 30-Point Games

Rk	Name, Years	#
1	Jimmer Fredette, 2007-11	24
2	Michael Smith, 1983-84, 86-89	17
	Devin Durrant, 1978-80, 82-84	17
4	Tyler Haws, 2009-10, 12-present	13
5	Danny Ainge, 1977-81	12
6	Kresimir Cosic, 1970-73	10
7	Dick Nemelka, 1963-66	8
8	John Fairchild, 1963-65	7
9	Timo Saarelainen, 1980-85	5
10	Russell Larson, 1991-95	4
	Ken Roberts, 1990-91, 93-96	4
	Mekeli Wesley, 1997-01	4

Consecutive Games in Double Figures

Rk	Name, Years	Pts
1	Danny Ainge, 12/13/77 to 3/21/81	112
2	Michael Smith, 1/10/87 to 3/10/89	77
3	Tyler Haws, 1/26/13 to 12/20/14	60
4	Devin Durrant, 11/26/82 to 2/16/84	51
5	Jeff Chatman, 1/24/87 to 3/19/88	44
	Russell Larson, 12/10/93 to 1/9/95	44
7	Jimmer Fredette, 3/6/10 to 3/24/11	42
8	Bernie Fryer, 12/4/70 to 12/22/71	37
9	John Fairchild, 2/22/64 to 3/14/65	33
10	Dave Eastis, 12/4/59 to 12/20/60	32
11	Kresimir Cosic, 2/26/71 to 3/3/72	30

Double-Figure Scoring Games

Rk Name, Years	Pts
1 Danny Ainge, 1977-81	117
2 Jimmer Fredette, 2007-11	106
3 Tyler Haws, 2009-10, 12-14	103
4 Michael Smith, 1983-84, 86-89	100
5 Devin Durrant, 1978-80, 82-84	99
Mark Bigelow, 1998-99, 01-04	99
7 Fred Roberts, 1978-82	96
8 Russell Larson, 1991-95	92
9 Brandon Davies, 2009-13	90
10 Mekeli Wesley, 1997-01	89
11 Ken Roberts, 1990-91, 93-96	80
12 Lee Cummard, 2005-09	77
13 Jonathan Tavernari, 2006-10	76
14 Trent Plaisted, 2004-08	73
15 Alan Taylor, 1976-80	71
16 Andy Toolson, 1984-85, 87-90	69
17 Kresimir Cosic, 1970-73	68
18 Jay Cheesman, 1973-77	65
19 Doug Richards, 1971-74	63
Marty Haws, 1986-90	63

Assists

Rk	Name, Years	G	StI	Avg
1	Matt Montague, 1996-97, 99-02	122	570	4.7
2	Danny Ainge, 1977-81	118	539	4.6
3	Nathan Call, 1986-88, 90-92	129	528	4.1
4	Jimmer Fredette, 2007-11	139	515	3.7
5	Marty Haws, 1986-90	123	502	4.1
6	Randy Reid, 1992-96	125	458	3.7
7	Matt Carlino, 2011-13	96	437	4.6
8	Scott Runia, 1976-80	110	405	3.7
9	Lee Cummard, 2005-09	131	372	2.8
10	Austin Ainge, 2003-07	101	355	3.5
11	Fred Roberts, 1978-82	119	341	2.9
12	Brian Taylor, 1982-84, 86-88	118	330	2.8
13	Steve Craig, 1975-76, 78-81	112	329	2.9
14	Michael Smith, 1983-84, 86-89	122	317	2.6
15	Kyle Collinsworth, 2010-11, 12-presen	t 85	315	3.7
16	Jackson Emery, 2005-06, 08-11	133	312	2.3
17	Scott Sinek, 1981-85	115	311	2.7
18	Marty Perry, 1982-85	85	299	3.5
19	Ken Roberts, 1990-91, 93-96	126	272	2.2
20	Devin Durrant, 1978-80, 82-84	117	268	2.3

Assists Per Game

Rk	Name, Years	G	Stl	Av
1	Matt Montague, 1996-97, 99-0	02 122	570	4.67
2	Danny Ainge, 1977-81	118	539	4.57
3	Matt Carlino, 2011-14	96	437	4.55
4	Nathan Call, 1986-88, 90-92	129	528	4.09
5	Marty Haws, 1986-90	123	502	4.08
6	Kyle Collinsworth, 2010-11, 12-pres	sent 85	315	3.70
7	Jimmer Fredette, 2007-11	139	515	3.705
8	Scott Runia, 1976-80	110	405	3.68
9	Randy Reid, 1992-96	125	458	3.66
10	Robbie Reid, 1993-95	64	226	3.53
11	Marty Perry, 1982-85	85	299	3.5
12	Austin Ainge, 2003-07	101	355	3.5
13	Kevin Santiago, 1988-90	59	193	3.27
14	Steve Craig, 1975-76, 78-81	112	329	2.94
15	Fred Roberts, 1978-82	119	341	2.8
16	Brian Dignan, 1997-99	55	157	2.85
17	Chris Nikchevich, 1982-85	88	250	2.84
18	Lee Cummard, 2005-09	131	372	2.839
19	Brian Taylor, 1982-84, 86-88	118	330	2.79
20	Verne Thompson, 1975-77	51	141	2.70

BYU BASKETBALL

BYU'S RECORD WHEN	١				
Venue	14-15	Н	Α	N	Under Rose
Overall	12-4	7-2	3-0	2-2	244-82
Home	7-2	_	_	_	138-14
Away	3-0	_	_	_	71-43
Neutral	2-2	_	_	_	35-25
Lead at the half/end of game	14-15	Н	Α	N	Under Rose
BYU leads at the half	10-1	6-1	2-0	2-0	202-24
Opponent leads at the half	2-2	1-0	1-0	0-2	36-53
Score tied at the half	0-1	0-1	0-0	0-0	6-5
BYU leads w/5 min left	11-0	6-0	3-0	2-0	230-8
Opponent leads w/5 min left	0-3	0-2	0-0	0-1	11-72
Score tied w/5 min left	1-1	1-0	0-0	0-1	3-2
BYU leads w/1 min left	12-1	7-0	3-0	2-1	238-2
Opponent leads w/1 min left	0-2	0-2	0-0	0-0	3-75
Score tied w/1 min left	0-1	0-0 1-0	0-0	0-1	3-5
Game goes into overtime	1-2	H	0-0 A	0-2 N	8-7 Under Rose
BYU scores 100-plus points	2-0	<u>п</u> 1-0	0-0	1-0	14-1
	6-0	4-0	1-0	1-0	45-2
90-99 points 80-89 points	1-3	0-1	1-0	0-2	80-12
70-79 points	3-0	2-0	1-0	0-2	81-23
60-69 points	0-1	0-1	0-0	0-0	20-38
60 or less points	0-0	0-0	0-0	0-0	4-6
Opponent scores	14-15	H	A	N	Under Rose
100-plus points	0-0	0-0	0-0	0-0	2-3
90-99 points	1-1	1-0	0-0	0-1	3-8
80-89 points	3-2	1-1	1-0	1-1	14-30
70-79 points	4-0	3-0	0-0	1-0	55-34
60-69 points	2-1	1-1	1-0	0-0	100-7
50-59 points	0-0	0-0	0-0	0-0	50-0
50 or less points	2-0	0-0	1-0	0-0	20-0
BYU double figure scorers	14-15	Н	Α	N	Under Rose
One player in double figures	0-0	0-0	0-0	0-0	1-4
Two players in double figures	3-1	1-0	1-0	0-1	29-20
Three players in double figures	2-2	0-2	2-0	0-0	87-36
Four players in double figures	4-0	2-0	0-0	2-0	84-17
Five players in double figures	2-1	2-0	0-0	0-1	32-5
Six players in double figures	0-0	0-0	0-0	0-0	10-0
Seven players in double figures	1-0	1-0	0-0	0-0	1-0
Shooting, rebounding and TOs	14-15	Н	Α	N	Under Rose
BYU shoots 50% or better	7-0	5-0	1-0	1-0	108-9
Opponent shoots 50% or better	1-0	1-0	0-0	0-0	15-31
BYU outshoots opponent	8-0	4-0	2-0	2-0	198-15
Opponent outshoots BYU	4-4	3-2	1-0	0-2	45-65
Teams shoot equal FG%	0-0	0-0 6-0	0-0	0-0	1-2
BYU outrebounds opponent	11-0	1-2	3-0 0-0	2-0 0-2	187-23
Opponent outrebounds BYU	0-0	0-0	0-0	0-2	46-56 11-3
BYU, opponent tie in rebounds				0-0	
BYU has a positive 10 margin BYU has a negative TO margin	8-3 3-1	6-1 1-1	1-0	1-0	156-33 64-42
BYU, opponent tie in TOs	1-0	0-0	0-0	1-0	24-7
Wins, losses and rest	14-15	H	A	N	Under Rose
Coming off a win	7-4	4-2	2-0	1-2	178-65
Coming off a loss	5-0	3-0	1-0	1-0	66-17
Two-plus days between games	9-3	5-2	3-0	1-1	203-63
One day between games	1-0	1-0	0-0	0-0	29-6
Playing the next day	2-1	1-0	0-0	1-1	12-13
Days	14-15	Н	A	N	Under Rose
Monday	0-1	0-0	0-0	0-1	6-2
Tuesday	4-0	2-0	1-0	1-0	37-6
Wednesday	1-2	1-1	0-0	0-1	50-14
Thursday	1-0	0-0	1-0	0-0	27-18
Friday	1-0	1-0	0-0	0-0	24-7
Saturday	5-1	3-1	1-0	1-0	100-35
DUNKS					

DUNKS		
	2014-15	Career
Nate Austin	0	16
Tyler Haws	3	17
Josh Sharp	1	13
Anson Winder	1	3
Matt Carlino	0	2
Kyle Collinsworth	9	37
Frank Bartley IV	0	2
Luke Worthington	3	3
Dalton Nixon	3	3
Corbin Kaufusi	6	6
Ryan Andrus	1	1
BYU	27	
Opponents	12	

BYU'S RECORD WHEN	l				
On television	14-15	Н	Α	N	Under Rose
All games on TV	12-4	7-2	3-0	2-2	208-76
On BYUtv	8-0	6-0	1-0	1-0	71-6
On ESPN	0-0	0-0	0-0	0-0	1-2
On ESPN2	1-3	0-1	0-0	1-2	8-16
On ESPNU	1-1	1-0	0-0	0-0	13-5
On ESPNEWS	0-0	0-0	0-0	0-0	1-0
On TWC/ROOT Sports	0-0	0-0	0-0	0-0	4-4
On truTV	0-0	0-0	0-0	0-0	1-3
On CBS	0-0	0-0	0-0	0-0	4-5
On CBS Sports Network	1-0	0-0	1-0	0-0	15-7
On Pac-12 Network	0-0	0-0	0-0	0-0	0-2
On KJZZ	1-0	0-0	1-0	0-0	1-0
Top 25	14-15	Н	Α	N	Under Rose
vs. a top 25 opponent	0-3	0-2	0-0	0-1	9-27
as a top 25 team	0-0	0-0	0-0	0-0	57-16
Months	14-15	Н	Α	N	Under Rose
November	5-2	4-0	0-0	1-2	49-12
December	6-2	3-2	2-0	1-0	57-20
January	1-0	0-0	1-0	0-0	56-19
February	0-0	0-0	0-0	0-0	51-12
March	0-0	0-0	0-0	0-0	31-18
April	0-0	0-0	0-0	0-0	0-1
Margin of victory/defeat	14-15	Н	Α	N	Under Rose
1-4 points	1-2	1-1	0-0	0-1	25-19
5-9 points	3-2	3-1	0-0	0-1	44-22
10-15 points	2-0	1-0	1-0	0-0	60-24
16-19 points	1-0	0-0	1-0	0-0	29-12
20-29 points	2-0	1-0	0-0	1-0	50-5
30-39 points	2-0	0-0	1-0	1-0	23-0
40-49 points	0-0	0-0	0-0	0-0	8-0
50+ points	1-0	1-0	0-0	0-0	5-0

FREE THROW STREAKS						
Haws	31	3/8/14 - 11/14/14				
Halford	25	2/13/14 - 12/29/14				
Haws	24	12/2/14 - 12/10/14				
Haws	16	12/27/14 - 12/29/14				
Haws	14	11/26/14 - 12/2/14				
Collinsworth	12	11/29/14 - 12/6/14				

LATE GAME FREE THROWS, 5:00-2:00							
Player	Season	Career					
Nate Austin	2-2 (1.000)	5-10 (.500)					
Kyle Collinsworth	7-9 (.778)	23-39 (.590)					
Tyler Haws	12-13 (.923)	75-83 (.904)					
Josh Sharp	1-2 (.500)	5-10 (.500)					
Anson Winder	4-4 (1.000)	13-17 (.745)					
Skyler Halford	0-0 (.000)	7-8 (.875)					
Frank Bartley IV	4-4 (1.000)	5-6 (.750)					
Luke Worthington	0-0 (.000)	1-2 (.500)					
Isaac Neilson	1-3 (.333)	1-3 (.333)					
Corbin Kaufusi	3-5 (.600)	3-5 (.600)					
Chase Fischer	2-2 (1.000)	2-2 (1.000)					
Totals	38-46 (.826)						
Under Rose	603-827 (.729)						

LATE GAME FREE THROWS, 2:00-0:00						
Player	Season	Career				
Nate Austin	1-2 (.500)	12-18 (.667)				
Kyle Collinsworth	12-14 (.857)	27-46 (.587)				
Tyler Haws	10-10 (1.000)	81-87 (.931)				
Josh Sharp	0-0 (.000)	8-12 (.667)				
Anson Winder	14-21 (.667)	33-50 (.660)				
Luke Worthington	0-0 (.000)	2-4 (.500)				
Frank Bartley IV	2-3 (.667)	3-10 (.300)				
Skyler Halford	13-14 (.929)	25-26 (.962)				
Chase Fischer	2-2 (1.000)	2-2 (1.000)				
Isaac Neilson	1-2 (.500)	1-2 (.500)				
Dalton Nixon	1-1 (1.000)	1-1 (1.000)				
Corbin Kaufusi	2-3 (.667)	2-3 (.667)				
Totals	58-72 (.806)					
Under Rose	788-1051 (.750)					

BYU BASKETBALL

2014-15 SCORING BY HALF (BYU-OPPONENT)												
Opponent	1st half	Margin	FG %	2nd half	Margin	FG %	OT	Margin	FG %	Final	Margin	FG %
Long Beach State	46-47	-1	53.8-50.0	49-43	+6	50.0-58.6	_		_	95-90	+5	51.9-54.1
Arkansas-Little Rock	37-28	+9	46.7-25.8	54-34	+20	59.0-43.3	_	_	_	91-62	+29	53.6-34.4
Southern Virginia	49-22	+27	47.2-28.6	52-26	+26	62.5-29.6	_	_	_	101-48	+53	54.4-29.0
vs. San Diego State	33-41	-8	39.9-48.5	34-26	+8	43.3-47.6	20 -25	-5	30.0-50.0	87-92	-5	38.5-48.5
vs. Chaminade	66 -43	+23	62.2 -38.9	55-42	+13	48.6-36.1	_	_	_	121 -85	+36	55.4-37.5
vs. Purdue	35-40	-5	37.9-50.0	46-41	+5	53.6-41.7	4-6	-2	20.0-42.9	85-87	-2	43.5-45.8
Eastern Kentucky	32-30	+2	50.0-52.4	58-46	+12	64.5 -46.4	_	_	_	90-76	+14	58.2 -49.0
at Utah State	31-32	-1	33.3-46.4	60 -49	+11	45.5-44.8	_	_	_	91-81	+10	39.4-45.6
vs. Hawai'i	37-30	+7	41.2-37.5	53-40	+13	57.7-38.2	_	_	_	90-70	+20	48.3-37.9
Utah	31-30	+1	42.9-40.7	30-35	-5	32.4-52.4	_		_	61-65	-4	36.9-45.8
at Weber State	39-25	+14	57.1-36.0	37-35	+2	54.3-37.3	_	_	_	76-60	+16	54.3-37.3
Stanford	36-35	+1	43.8-48.5	43-42	+1	41.4-48.5	_	_	_	79-77	+2	42.6-48.5
UMass	32-30	+2	38.2-37.0	30-32	-2	36.4-63.6	15-9	+6	66.7 -30.0	77-71	+6	39.0-45.8
Gonzaga	43-43	0	46.7-50.0	37-44	-7	32.1-48.4	_	_	_	80-87	-7	39.7-49.2
Portland	43-37	+6	45.2-40.7	54-51	+3	55.9-52.8	_	_	_	97-88	+9	50.8-47.6
at Santa Clara	41-22	+19	53.6-28.6	40-24	+16	40.0-32.1	_	_	_	81-46	+35	47.2-30.4
at San Francisco												
Pepperdine												
Loyola Marymount												
at Pacific												
at Saint Mary's												
at San Diego												
San Francisco												
Santa Clara												
at Pepperdine												
at Loyola Marymount												
Saint Mary's												
Pacific												
San Diego												
at Portland												
at Gonzaga												
Season Totals	39.4-33.4	+6.0	45.9-41.1	45.8-38.1	+7.6	48.8-44.8	13.0-13.3	-0.3	32.1-41.4	87.6-74.1	+13.6	46.9-42.9

^{*} Superlatives in bold

Opponent	Points	s/Paint	Points	Off TO	2nd Char	nce Points	Fastbre	ak Points	Bench	Points	Big Run	Big Lead
Long Beach State	24	34	19	15	4	13	9	7	43	26	9-0/6-0	10/5
Arkansas-Little Rock	52	20	24	7	10	13	14	0	34	21	14-0/8-0	31/3
Southern Virginia	54	16	35	8	20	12	24	2	66	26	16-0/7-0	56/-
vs. San Diego State	28	40	15	13	15	22	4	8	29	30	8-0/11-0	5/11
vs. Chaminade	34	32	27	8	17	17	11	9	50	29	16-0/8-0	36/-
vs. Purdue	28	38	17	9	16	7	14	2	27	20	7-0/11-0	4/8
Eastern Kentucky	30	26	22	17	12	5	10	2	33	15	9-0/6-0	25/3
at Utah State	26	26	18	4	18	8	11	2	24	4	12-0/6-0	14/5
vs. Hawai'i	34	38	12	22	14	11	16	4	21	7	13-0/13-0	24/9
Utah	26	32	24	13	10	7	8	6	16	27	14-0/10-0	4/13
at Weber State	14	30	21	15	7	7	0	0	25	10	10-0/7-0	20/-
Stanford	30	28	22	13	25	13	9	5	13	12	8-0/11-0	13/2
UMass	28	32	18	15	14	14	6	10	41	17	10-0/12-0	7/7
Gonzaga	24	36	11	13	9	13	6	6	40	15	9-0/12-0	6/16
Portland	44	22	22	6	12	6	16	0	14	14	13-0/9-0	22/5
at Santa Clara	22	16	20	5	6	0	6	2	33	7	17-0 /6-0	38/-
at San Francisco												
Pepperdine												
Loyola Marymount												
at Pacific												
at Saint Mary's												
at San Diego												
San Francisco												
Santa Clara												
at Pepperdine												
at Loyola Marymount												
Saint Mary's												
Pacific												
San Diego												
at Portland												
at Gonzaga												
Season Totals	498	466	327	183	209	168	164	65	509	280		
Times Led, Record (W/L/T)	7-0/4	-4/1-0	11-3/1	-1/0-0	7-2/2	-2/3-0	10-2/	1-1/1-1	11-2/0	0-2/1-0		
Under Rose (W/L/T)	157-28/7	2-52/15-2	193-31/4	14-48/7-3	154-34/7	4-45/16-3	177-43/42	2-26/25-13	142-34/9	95-45/7-3		

^{*} Superlatives in bold



2014-15 WCC Standings (as of 1/1/15)

	Overall	Pct	WCC	Pct
Saint Mary's	10-3	.769	3-0	1.000
Gonzaga	13-1	.929	2-0	1.000
BYU	12-4	.750	2-1	.667
Portland	10-4	.714	1-1	.500
Pepperdine	8-5	.615	1-1	.500
Pacific	9-6	.600	1-2	.333
San Diego	8-7	.533	1-2	.333
San Francisco	7-8	.467	1-2	.333
Santa Clara	6-8	.429	1-2	.333
Loyola Marymount	4-10	.286	0-2	.000

2014-15 WCC Players of the Week

Brandon Clark, Santa Clar
Brad Waldow, Saint Mary's
Kevin Pangos, Gonzaga
Kyle Collinsworth, BYU
Kyle Wiltjer, Gonzaga
Dulani Robinson, Pacific
Kyle Collinsworth, BYU

2014-15 Preseason All-WCC Team

Player	School	Yr.	Pos.
Jared Brownridge	Santa Clara	So.	G
Kyle Collinsworth	BYU	Jr.	G
Stacy Davis	Pepperdine	Jr.	F
Johnny Dee	San Diego	Sr.	G
Tyler Haws	BYU	Sr.	G
Przemek Karnowski	Gonzaga	Jr.	С
Kevin Pangos	Gonzaga	Sr.	G
Kruize Pinkins	San Francisco	Sr.	F
Thomas van der Mars	Portland	Sr.	С
Brad Waldow	Saint Mary's	Sr.	С

2014-15 WCC Preseason Poll

Points
81
69
62
59
47
45
29
29
19
10

TEAM	I AII	Corf
WCC Stats (as of 1/1/15)	All	Conf
Scoring Offense	1	1
Scoring Defense	10	9
Scoring Margin	2	1
FT Percentage	1	3
FG Percentage	2	4
FG Percentage Defense	6	3
3FG Percentage	5	7
3FG Percentage Defense	6	6
3-Point FG Made/Game	1	T3
Rebounding Offense	1	3
Rebounding Defense	8	6
Rebounding Margin	5	4
Blocked Shots	5	10
Assists	1	2
Steals	1	3
Turnover Margin	1	5
Assist/Turnover Ratio	2	1
Offensive Rebounds	1	T8
Defensive Rebounds	2	2
Defensive Reb Pct	3	1
Offensive Reb Pct	6	9
NCAA Stats (as of 1/1/15)	Rank	Actual
Won-Lost Percentage	57	75.0
Scoring Offense	1	87.6
Scoring Defense	315	74.1
Coorning Dorontoo	010	
Scoring Margin	38	13.6
		13.6 46.9
Scoring Margin	38	_
Scoring Margin Field-Goal Percentage	38 53	46.9
Scoring Margin Field-Goal Percentage Field-Goal Pct Defense	38 53 194	46.9 42.9
Scoring Margin Field-Goal Percentage Field-Goal Pct Defense 3-Point Field Goals/Game	38 53 194 17	46.9 42.9 8.8
Scoring Margin Field-Goal Percentage Field-Goal Pct Defense 3-Point Field Goals/Game 3-Point Field-Goal Pct	38 53 194 17 57	46.9 42.9 8.8 38.0
Scoring Margin Field-Goal Percentage Field-Goal Pct Defense 3-Point Field Goals/Game 3-Point Field-Goal Pct 3-Point FG Defense	38 53 194 17 57 190	46.9 42.9 8.8 38.0 33.9
Scoring Margin Field-Goal Percentage Field-Goal Pct Defense 3-Point Field Goals/Game 3-Point Field-Goal Pct 3-Point FG Defense Free-Throw Percentage	38 53 194 17 57 190 5	46.9 42.9 8.8 38.0 33.9 77.0
Scoring Margin Field-Goal Percentage Field-Goal Pct Defense 3-Point Field Goals/Game 3-Point Field-Goal Pct 3-Point FG Defense Free-Throw Percentage Rebound Margin	38 53 194 17 57 190 5 60	46.9 42.9 8.8 38.0 33.9 77.0 5.7
Scoring Margin Field-Goal Percentage Field-Goal Pct Defense 3-Point Field Goals/Game 3-Point Field-Goal Pct 3-Point FG Defense Free-Throw Percentage Rebound Margin Assists Per Game	38 53 194 17 57 190 5 60	46.9 42.9 8.8 38.0 33.9 77.0 5.7
Scoring Margin Field-Goal Percentage Field-Goal Pct Defense 3-Point Field Goals/Game 3-Point Field-Goal Pct 3-Point FG Defense Free-Throw Percentage Rebound Margin Assists Per Game Assist Turnover Ratio	38 53 194 17 57 190 5 60 6	46.9 42.9 8.8 38.0 33.9 77.0 5.7 18.1 1.43
Scoring Margin Field-Goal Percentage Field-Goal Pct Defense 3-Point Field Goals/Game 3-Point Field-Goal Pct 3-Point FG Defense Free-Throw Percentage Rebound Margin Assists Per Game Assist Turnover Ratio Blocked Shots Per Game	38 53 194 17 57 190 5 60 6 19 267	46.9 42.9 8.8 38.0 33.9 77.0 5.7 18.1 1.43 2.6
Scoring Margin Field-Goal Percentage Field-Goal Pct Defense 3-Point Field Goals/Game 3-Point Field-Goal Pct 3-Point FG Defense Free-Throw Percentage Rebound Margin Assists Per Game Assist Turnover Ratio Blocked Shots Per Game Steals Per Game	38 53 194 17 57 190 5 60 6 19 267 42	46.9 42.9 8.8 38.0 77.0 5.7 18.1 1.43 2.6 8.4

INDIVIDUAL				
WCC (as of 1/1/15)	Top BYU player - All	Rank	Top BYU player - Conf	Rank
Scoring	Tyler Haws	1	Tyler Haws	T1
Rebounding	Kyle Collinsworth	2	Kyle Collinsworth	T3
FG Percentage	Anson Winder	8	Kyle Collinsworth	12
Assists	Kyle Collinsworth	2	Kyle Collinsworth	1
FT Percentage	Tyler Haws	2	Tyler Haws	9
Steals	Kyle Collinsworth	1	Winder/Collinsworth	T6
3FG Percentage	Chase Fischer	13	Skyler Halford	T13
3FG Made/Game	Chase Fischer	3	Skyler Halford	T3
Blocked Shots	Corbin Kaufusi	T15	Kyle Collinsworth	T7
Assist/TO Ratio	Kyle Collinsworth	7	Tyler Haws	T4
Offensive Rebounds	Kyle Collinsworth	10	Kyle Collinsworth	T3
Defensive Rebounds	Kyle Collinsworth	2	Kyle Collinsworth	T4
Minutes Played	Tyler Haws	9	Tyler Haws	5
NCAA State (as of 1/1/15)	RVI I Player	Rank	Actual	

NCAA Stats (as of 1/1/15)	BYU Player	Rank	Actual
Points Per Game	Tyler Haws	6	21.6
Field Goal Percentage	Anson Winder	65	53.2
3-Point FGs Per Game	Chase Fischer	46	2.88
3-Point FG Percentage	Chase Fischer	57	40.4
Free-Throw Percentage	Tyler Haws	29	88.3
Rebounds Per Game	Kyle Collinsworth	64	8.3
Assists Per Game	Kyle Collinsworth	29	5.6
Steals Per Game	Kyle Collinsworth	35	2.27
Double-Doubles	Kyle Collinsworth	28	5
Triple-Doubles	Kyle Collinsworth	1	2
Free Throws Made	Tyler Haws	1	99
Free Throw Attempts	Tyler Haws	4	111

BYU BASKETBALL						ROSTE	ER AND CAREER HIGHS
No. Name	Pos.	Ht.	Wt.	Yr.	Hometown (Previous School)	Pronunciations	
1 Chase Fischer	G	6-3	195	Jr.	Ripley, W.Va. (Wake Forest)		DOD 1 150 11 14
2 Jordan Ellis	G	6-1	185	Jr.	Medford, Ore. (North Medford HS)	JAMAL AYTES	BOB MEDINA
3 Tyler Haws	G	6-5	200	Sr.	Alpine, Utah (Lone Peak HS)	ATE-s or 8's	meh-DEE-nuh
5 Kyle Collinsworth	G	6-6	215	Jr.	Provo, Utah (Provo HS)	- SKYLER HALFORD	TERRY NASHIF
10 Ryan Andrus	G	6-10	220	Fr.	American Fork, Utah (American Fork HS)	- HAL-ford	NASH-if
12 Josh Sharp	F	6-7	185	Sr.	Highland, Utah (Utah)	_	
15 Jake Toolson	G	6-5	210	Fr.	Gilbert, Ariz. (Highland HS)	CORBIN KAUFUSI	ROBERT RAMOS
20 Anson Winder	G	6-3	195	Sr.	Las Vegas, Nev. (Bishop Gorman HS)	KAW-foo-see	RAY-mus
21 Kyle Davis*	F	6-7	225	Jr.	Draper, Utah (Utah State)	_	
23 Skyler Halford	G	6-1	180	Sr.	Orem, Utah (SLCC)	ANSON WINDER	
24 Frank Bartley IV	G	6-3	200	So.	Baton Rouge, La. (Future College Prep)	AN-sun WINE-der	
25 Jordan Chatman	G	6-4	195	Fr.	Vancouver, Wash. (Union HS)	_	
30 Dalton Nixon	F	6-8	230	Fr.	Orem, Utah (Orem HS)	_	
33 Nate Austin	F	7-0	230	Sr.	Alpine, Utah (Lone Peak HS)		
35 Isaac Neilson	С	6-10	230	Fr.	Mission Viejo, Calif. (Mission Viejo HS)	_	
40 Jamal Aytes	F	6-6	230	So.	San Diego, Calif. (JSerra Catholic HS)	_	
41 Luke Worthington	F	6-10	245	So.	Mequon, Wis. (Homestead HS)	_	
44 Corbin Kaufusi	С	6-10	260	Fr.	Provo, Utah (Timpview HS)	_	

Head Coach: Dave Rose, 10th year (Houston, 1983) Assistant Coaches: Terry Nashif (BYU, 2005); Tim LaComb (Utah, 2006); Mark Pope (Kentucky, 1996)

Director of Basketball Operations: Cody Fueger (Utah, 2006) Coordinator of Player Development: Garrett Faucette (BYU, 2008)

Team Trainer: Robert Ramos (BYU, 1995)

Strength and Conditioning Coach: Bob Medina (UNLV, 1988)

201	4-15 SEASON AN	D CARE	ER HIGHS		
#	Player		Points	Rebounds	Assists
1	Chase Fischer	Season	30 vs. Chaminade	5 vs. Hawaii	5, twice, last vs. Hawai'i
		Career	same	same	same
2	Jordan Ellis	Season	2 vs. SVU	2 vs. Chaminade	1, twice, last vs. Hawai'i
		Career	same	same	same
3	Tyler Haws	Season	35 at Utah State	8 vs. Utah	6 vs. Portland
		Career	48 at Portland (13-14)	13 vs. Weber State (13-14)	6 vs. Idaho State (09-10), vs. Portland (14-15)
5	Kyle Collinsworth	Season	21, twice, last vs. Portland	15 vs. UMass, at Santa Clara	10 vs. Hawai'i, vs. Gonzaga
		Career	23 vs. Loyola Marymount (13-14)	16 vs. Loyola Marymount (13-14)	same
12	Josh Sharp	Season	4 vs. Southern Virginia	4 vs. Southern Virginia	1, 3 times, last at Santa Clara
		Career	14 at Gonzaga (12-13), vs. SCU (12-13)	12 vs. LMU (12-13)	3, 3 times, last vs. Oregon (13-14)
15	Jake Toolson	Season	15 vs. Southern Virginia	7 vs. Southern Virginia	4 vs. Southern Virginia
		Career	same	same	same
20	Anson Winder	Season	25 vs. UMass	8 vs. Chaminade	6 vs. Hawai'i
		Career	same	same	9 vs. Northern Arizona (11-12)
23	Skyler Halford	Season	18 vs. Long Beach State	5 vs. Portland	7 vs. Long Beach State
		Career	28 vs. San Diego (13-14)	6, twice, last vs. Santa Clara (13-14)	same
24	Frank Bartley IV	Season	6 vs. Gonzaga, at Santa Clara	6 vs. Southern Virginia	7 vs. Southern Virginia
		Career	16 vs. Mount St. Mary's (13-14)	7 vs. Mount St. Mary's, at LMU (13-14)	same
30	Dalton Nixon	Season	10 vs. Southern Virginia	4, 3 times, last at Santa Clara	2 vs. Southern Virginia, vs. San Diego State
		Career	same	same	same
33	Nate Austin	Season	8 vs. Arkansas-Little Rock	11 vs. Arkansas-Little Rock	3 vs. Long Beach State, vs. Chaminade
		Career	15 vs. Weber State (11-12)	16 vs. San Francisco (13-14)	4 vs. ENMU (12-13), vs. PVAMU (13-14)
35	Isaac Neilson	Season	15 at Weber State	7 vs. Southern Virginia	2 vs. Southern Virginia
		Career	same	same	same
41	Luke Worthington	Season	12 vs. Southern Virginia	6 at Utah State	1, 7 times, last vs. UMass
		Career	same	same	same
44	Corbin Kaufusi	Season	8 vs. Chaminade	6 vs. Chaminade, at Santa Clara	1, twice, last vs. Portland
		Career	same	same	same

GEOGRAPHIC BREAKDOWN	
Arizona	Jake Toolson
California	Jamal Aytes, Isaac Neilson
Louisiana	Frank Bartley IV
Nevada	Anson Winder
Oregon	Jordan Ellis
Utah	Ryan Andrus, Nate Austin, Kyle Collinsworth, Kyle Davis, Skyler Halford, Tyler Haws, Corbin Kaufusi, Dalton Nixon, Josh Sharp
Washington	Jordan Chatman
West Virginia	Chase Fischer
Wisconsin	Luke Worthington

CLASS BREAKD	OWN		
Seniors	Juniors	Sophomores	Freshmen
Nate Austin Skyler Halford Tyler Haws Josh Sharp Anson Winder	Kyle Collinsworth Kyle Davis* Jordan Ellis Chase Fischer	Jamal Aytes Frank Bartley IV Luke Worthington	Ryan Andrus Jake Toolson Jordan Chatman Dalton Nixon Isaac Neilson Corbin Kaufusi
,	Sitting out in 2014-15 d	lue to NCAA transfer rules	

BYU BASKETBALL CHASE FISCHER

#1 • CHASE FISCHER 6-3 • 195 • JR • GUARD



RIPLEY, WEST VIRGINIA WAKE FOREST

2014-15 SEASON HIGHS

2014	-15 SEASON HIGHS
PTS	30 vs. Chaminade – 11/25/14
1st H	27 vs. Chaminade – 11/25/14
2nd H	12 vs. Hawai'i – 12/6/14
REB	5 vs. Hawai'i – 12/6/14
AST	5, twice, last vs. Hawai'i - 12/6/14
STL	3 vs. Hawai'i – 12/6/14
BLK	1 vs. SDSU - 11/24/14
FGM	10 vs. Chaminade – 11/25/14
FGA	14, twice, last vs. Stanford – 12/20/14
3PM	10 vs. Chaminade – 11/25/14
3PA	13 vs. Chaminade – 11/25/14
FTM	5 vs. LBSU - 11/14/14
FTA	5, twice, last vs. Hawai'i - 12/6/14

MISCELLANEOUS

3-plus Steals 1 (1-0) same 3-plus Blocks 0 (0-0) same 3-plus 3-point FG 7 (6-1) same Scoring Leader 3 (3-0) Rebound Leader 0 (0-0) same Assist Leader 0 (0-0) same

CAREER STATISTICS (ALL GAMES)

2014-15 SEASON - PPG: 13.4 RPG: 2.1 APG: 2.5 SPG: 0.8 BPG: 0.1 FG%: .432 3FG%: .404 FT%: .806

Last Time Out

• Had 14 points, 3 boards and 3 assists and hit 4 of 4 from the free throw line at Santa Clara

In 2014-15 • Junior

- A team captain
- Set a BYU record with 10 threes vs. Chaminade for a career-high 30 points
- Scored 17 points on 4 of 8 3-point shooting and 5 of 5 from the free throw line ... also had 5 assists, 3 rebounds and 1 steal vs. Long Beach State
- \bullet Totaled 19 points on 7 of 12 shooting, 4 of 7 from three, vs. UALR
- Had 20 points, hit 4 of 8 threes, added 3 rebounds and 2 assists vs. EKU
- Totaled 20 points, 5 boards, 5 assists and 3 steals vs. Hawai'i
 Totaled 16 points, 3 rebounds, 2 assists and 2 steals vs. Portland

Before BYU

- Played in 62 games and started six times for the Wake Forest Demon Deacons in 2011-12 and 2012-13
- A team captain as a sophomore in 2012-13
- As a sophomore averaged 4.5 points and 1.1 rebounds in 14.2 minutes per game while shooting .395 from the field, .422 from three and .600 from the free-throw line
- Scored a career-high 15 points while hitting a career-best 5 of 8 from three vs. High Point on Dec. 5, 2012
- Scored in double figures five times and hit two-plus threes 10 times

- As a freshman in 2011-12 averaged 6.3 points, 2.2 rebounds and 1.5 assists in 26.1 minutes per game and shot .350 from the field, .320 from three and .821 from the free-throw line
- Scored in double figures nine times and hit two-plus threes 12 times
- Prepped at Ripley High School
- A 2011 first-team Parade All-American
- 2011 Gatorade Boys Basketball Player of the Year for the state of West Virginia and a McDonald's All-America nominee
- Two-time first team all-state selection in 2009-10 and 2010-11
- Received the 2011 Bill Evans Award, which goes to the state's player of the year (was second in the voting as a junior)

- Parents are John and Robin Fischer
- Older brother Noah played college basketball at Marshall and University of Charleston
- Before committing to Wake Forest was also recruited by Marshall, Ohio, UCF and VCU

2014-15 GAME	E-BY-GA	ME																						
Opponent	Date	GS	Min	FG	FGA	Pct	3FG	FGA	Pct	FT	FTA	Pct	Off	Def	TR	Avg	PF	F0	Α	TO	Blk	Stl	Pts	Avg
Long Beach State	11/14/14	*	31	4	9	.444	4	8	.500	5	5	1.000	0	3	3	3.0	3	0	5	2	0	1	17	17.0
Arkansas-Little Rock	11/18/14	*	28	7	12	.583	4	7	.571	1	1	1.000	0	2	2	2.5	1	0	1	2	0	1	19	18.0
Southern Virginia	11/19/14	*	16	4	9	.444	0	4	.000	2	4	.500	0	3	3	2.7	1	0	3	2	0	0	10	15.3
vs. San Diego State	11/24/14	*	42	4	13	.308	3	9	.333	0	0	.000	0	1	1	2.3	2	0	2	3	1	1	11	14.3
vs. Chaminade	11/25/14	*	23	10	14	.714	10	13	.769	0	0	.000	0	0	0	1.8	2	0	3	0	0	1	30	17.4
vs. Purdue	11/26/14	*	38	2	11	.182	2	11	.182	1	2	.500	0	3	3	2.0	1	0	2	3	0	1	7	15.7
Eastern Kentucky	11/29/14	*	27	7	12	.583	4	8	.500	2	3	.667	0	3	3	2.1	2	0	2	3	0	0	20	16.3
at Utah State	12/02/14	*	17	1	9	.111	1	5	.200	0	0	.000	1	2	3	2.3	1	0	1	0	0	1	3	14.6
vs. Hawai'i	12/06/14	*	32	6	11	.545	4	9	.444	4	5	.800	1	4	5	2.6	2	0	5	3	0	3	20	15.2
Utah	12/10/14	*	22	1	5	.200	1	5	.200	0	0	.000	0	0	0	2.3	4	0	1	1	0	0	3	14.0
at Weber State	12/13/14	*	33	4	8	.500	4	7	.571	1	2	.500	0	0	0	2.1	3	0	4	1	0	0	13	13.9
Stanford	12/20/14	*	31	6	14	.429	2	6	.333	2	2	1.000	1	0	1	2.0	1	0	3	3	0	2	16	14.1
UMass	12/23/14	*	35	3	12	.250	2	8	.250	0	0	.000	0	1	1	1.9	1	0	2	1	0	2	8	13.6
Gonzaga	12/27/14	*	19	2	7	.286	1	6	.167	3	4	.750	1	1	2	1.9	2	0	1	2	0	0	8	13.2
Portland	12/29/14	*	27	5	7	.714	2	3	.667	4	4	1.000	1	2	3	2.0	2	0	2	2	0	2	16	13.4
at Santa Clara	01/01/15	*	27	4	9	.444	2	5	.400	4	4	1.000	0	3	3	2.1	1	0	3	3	0	0	14	13.4
at San Francisco	01/03/15																							
Pepperdine	01/08/15																							
Loyola Marymount	01/10/15																							
at Pacific	01/15/15																							
at Saint Mary's	01/17/15																							
at San Diego	01/24/15																							
San Francisco	01/29/15																							
Santa Clara	01/31/15																							
at Pepperdine	02/05/15																							
at Loyola Marymount	02/07/15																							
Saint Mary's	02/12/15																							
Pacific	02/14/15																							
San Diego	02/19/15																						\vdash	
at Portland	02/26/15																							
at Gonzaga	02/28/15												_											
Totals		16	448	70	162	.432	46	114	.404	29	36	.806	5	28	33	2.1	29	0	40	31	1	15	215	13.4

Year	GP	GS	Min	Avg	FG	FGA	Pct	3FG	FGA	Pct	FT	FTA	Pct	Off	Def	TR	Avg	PF	FO	Α	TO	Blk	Stl	Pts	Avg
2014-15	16	16	448	28.0	70	162	.432	46	114	.404	29	36	.806	5	28	33	2.1	29	0	40	31	1	15	215	13.4
TOTAL	16	16	448	28.0	70	162	.432	46	114	.404	29	36	.806	5	28	33	2.1	29	0	40	31	1	15	215	13.4
CAREE	R STA	TISTI	CS (C	ONF	EREN	ICE G	AMES	S)																	
Year	GP	GS	Min	Avg	FG	FGA	Pct	3FG	FGA	Pct	FT	FTA	Pct	Off	Def	TR	Avg	PF	FO	Α	TO	Blk	Stl	Pts	Avg
2014-15	3	3	73	24.3	11	23	.478	5	14	.357	11	12	.917	2	6	8	2.7	5	0	6	7	0	2	38	12.7
TOTAL	3	3	73	24.3	11	23	.478	5	14	.357	11	12	.917	2	6	8	2.7	5	0	6	7	0	2	38	12.7

BYU BASKETBALL JORDAN ELLIS

#2 • JORDAN ELLIS 6-1 • 180 • JR • GUARD



MEDFORD, OREGON PORTLAND STATE

2014-15 SEASON - PPG: 0.3 RPG: 0.3 APG: 0.5 SPG: 0.2 BPG: 0.0 FG%: 1.000 3FG%: .000 FT%: .000

Last Time Out

• Played 4 minutes at Santa Clara

In 2014-15 • Junior

• Scored 2 points in 16 minutes during his BYU debut against SVU

- A three-time letterwinner at North Medford High School
 A three-time first-team all-conference honoree
- North Medford's all-time leading scorer
- Lettered in football and track
- Also attended Grayson County College in Texas and Portland State prior to BYU

- Parents are Jerry and Dee Ellis
- · Has two brothers and one sister
- Served a two-year mission for The Church of Jesus Christ of Latterday Saints in Boston, Massachusetts

2014	-15 SEASON HIGHS
PTS	2 vs. SVU - 11/19/14
1st H	_
2nd H	2 vs. SVU - 11/19/14
REB	2 vs. Chaminade – 11/25/14
AST	1, 3 times, last at Santa Clara - 1/1/15
STL	1 at Santa Clara - 1/1/15
BLK	_
FGM	1 vs. SVU - 11/19/14
FGA	1 vs. SVU - 11/19/14
3PM	_
3PA	_
FTM	_
FTA	_

MISCELLANE	OUS	
	14-15	Career
Double-Figure Points	0 (0-0)	same
20-plus Points	0 (0-0)	same
Double-Figure Reb	0 (0-0)	same
Double-Doubles	0 (0-0)	same
3-plus Steals	0 (0-0)	same
3-plus Blocks	0 (0-0)	same
3-plus 3-point FG	0 (0-0)	same
Scoring Leader	0 (0-0)	same
Rebound Leader	0 (0-0)	same
Assist Leader	0 (0-0)	same

2014-15 GAM	E-BY-G <i>P</i>	ME																						
Opponent	Date	GS	Min	FG	FGA	Pct	3FG	FGA	Pct	FT	FTA	Pct	Off	Def	TR	Avg	PF	F0	Α	TO	Blk	Stl	Pts	Avg
Long Beach State	11/14/14											DN	IP.											
Arkansas-Little Rock	11/18/14											DN	IP.											
Southern Virginia	11/19/14		16	1	1	1.000	0	0	.000	0	0	.000	0	0	0	0.0	1	0	0	0	0	0	2	2.0
vs. San Diego State	11/24/14											D۱	IΡ											
vs. Chaminade	11/25/14		5	0	0	.000	0	0	.000	0	0	.000	0	2	2	1.0	0	0	1	0	0	0	0	1.0
vs. Purdue	11/26/14											D١	IP.											
Eastern Kentucky	11/29/14		0+	0	0	.000	0	0	.000	0	0	.000	0	0	0	0.7	0	0	0	0	0	0	0	0.7
at Utah State	12/02/14											DN	IP.											
vs. Hawai'i	12/06/14		1	0	0	.000	0	0	.000	0	0	.000	0	0	0	0.5	0	0	1	1	0	0	0	0.5
Utah	12/10/14											D١	IP.											
at Weber State	12/13/14											D١	IP.											
Stanford	12/20/14											D١	IP.											
UMass	12/23/14		0+	0	0	.000	0	0	.000	0	0	.000	0	0	0	0.4	0	0	0	0	0	0	0	0.4
Gonzaga	12/27/14											D١	IP.											
Portland	12/29/14											D١	IP.											
at Santa Clara	01/01/15		4	0	0	.000	0	0	.000	0	0	.000	0	0	0	0.3	0	0	1	0	0	1	0	0.3
at San Francisco	01/03/15																							
Pepperdine	01/08/15																							
Loyola Marymount	01/10/15																							
at Pacific	01/15/15																							
at Saint Mary's	01/17/15																							
at San Diego	01/24/15																							
San Francisco	01/29/15																							
Santa Clara	01/31/15																							
at Pepperdine	02/05/15																							
at Loyola Marymount	02/07/15																							
Saint Mary's	02/12/15																							
Pacific	02/14/15																							
San Diego	02/19/15																							
at Portland	02/26/15																							
at Gonzaga	02/28/15																							
Totals		0	26	1	1	1.000	0	0	.000	0	0	.000	0	2	2	0.3	1	0	3	1	0	1	2	0.3

CAREE	R STA	ATIST	ICS (A	ALL G	AME	S)																			
Year	GP	GS	Min	Avg	FG	FGA	Pct	3FG	FGA	Pct	FT	FTA	Pct	Off	Def	TR	Avg	PF	FO	Α	TO	Blk	Stl	Pts	Avg
2014-15	6	0	26	4.3	1	1	1.000	0	0	.000	0	0	.000	0	2	2	0.3	1	0	3	1	0	1	2	0.3
TOTAL	6	0	26	4.3	1	1	1.000	0	0	.000	0	0	.000	0	2	2	0.3	1	0	3	1	0	1	2	0.3
CAREE	R STA	ATIST	ics (c	CONF	EREN	ICE G	AMES	S)																	
CAREE Year	R STA	ATIST GS	ICS (C	CONF Avg	EREN FG	ICE G	AMES Pct	3 FG	FGA	Pct	FT	FTA	Pct	Off	Def	TR	Avg	PF	FO	А	TO	Blk	Stl	Pts	Avg
			<u> </u>					<u> </u>	FGA 0	Pct .000	FT 0	FTA 0	Pct .000	Off 0	Def 0	TR 0	Avg 0.0	PF 0	FO 0	A 1	TO 0	Blk 0	Stl 1	Pts 0	Avg 0.0

BYU BASKETBALL

#3 • TYLER HAWS 6-5 • 195 • SR • GUARD



ALPINE, UTAH LONE PEAK HS

2014-15 SEASON HIGHS

PTS	35 at Utah State - 12/2/14
1st H	16 vs. Portland – 12/29/14
2nd H	26 at Utah State - 12/2/14
REB	8 vs. Utah – 12/10/14
AST	6 vs. Portland – 12/29/14
STL	3 vs. LBSU - 11/14/14
BLK	3 vs. Purdue – 11/26/14
FGM	10, twice, last at Utah State - 12/2/14
FGA	24 vs. SDSU - 11/24/14
3PM	5 vs. SDSU - 11/24/14
3PA	9 vs. SDSU - 11/24/14
FTM	13 vs. Purdue – 11/26/14
FTA	14 vs. Purdue – 11/26/14

CAREER HIGHS 48 at Portland - 1/23/14 1st H 29, vs. Virginia Tech – 12/29/12 32 at Portland - 1/23/14 (includes OT) 2nd H 13 vs. Weber State - 11/08/13 RFB AST 6, twice, last vs. Portland – 12/29/14 4 vs. Air Force - 2/13/10 BI K 3 vs. Purdue - 11/26/14 FGM 17 at Portland - 1/23/14 34 at Portland - 1/23/14 FGA 3PM 6 vs. Virginia Tech - 12/29/12 3PA 9 vs. San Diego State - 11/24/14 FTM 14, twice, last vs. USF - 3/10/14

MISCELLANE	ous	
	14-15	Career
Double-Figure Points	15 (11-4)	103 (75-28)
20-plus Points	9 (6-3)	59 (42-17)
Double-Figure Reb	0 (0-0)	3 (3-0)
Double-Doubles	0 (0-0)	3 (3-0)
3-plus Steals	1 (1-0)	12 (10-2)
3-plus Blocks	1 (0-1)	1 (0-1)
3-plus 3-point FG	5 (3-2)	17 (13-4)
Scoring Leader	12 (8-4)	61 (41-20)
Rebound Leader	1 (1-0)	14 (11-3)
Assist Leader	2 (2-0)	14 (9-5)

14, 5 times, last vs. Purdue - 11/26/14

FTA

2014-15 SEASON - PPG: 21.6 RPG: 4.3 APG: 2.6 SPG: 0.8 BPG: 0.3 FG%: .474 3FG%: .370 FT%: .883

Last Time Out

Totaled 14 points, 3 boards, 3 assists and 1 steal at Santa Clara

In 2014-15 • Senior

- A team captain
- Named Preseason All-WCC as voted on by the league's coaches
- Scored a season-high 32 points, hit 13 of 14 from the free throw line and added a career-best 3 blocks against Purdue
- Scored a season-high 26 points and hit a season-best 5 threes vs. SDSU Scored 26 points on 10 of 15 shooting from the field and added 4 rebounds and 4 assists vs. EKU
- Scored a season-high 35 points on 10 of 19 shooting from the field, 12 of 13 from the free throw line vs. Utah State ... added 6 rebounds, 2 assists and 1 steal
- · Had a streak of 60-consecutive games scoring in double figures

In 2013-14 • Junior

- Named an Honorable Mention All-American by the Associated Press Named WCC Player of the Year, to the All-WCC Team and the WCC All-Tournament Team
- Named to the USBWA All-District VIII First Team, the NABC All-District 9 First Team and the Basketball Times All-District Team (Rockies)
- Named to the All-High Major First Team, the WCC Player of the Year and to the All-WCC First Team by CollegeSportsMadness.com Two-time WCC Player of the Week (Jan. 13, Feb. 1)
- Named the Co-Male Athlete of the Year and received the Floyd Johnson Service Award at the 2014 Y Awards
- Ranked 6th in the nation in points per game at 23.2 (6th all-time at BYU for a single season), 5th in total points, 6th in field goal attempts and field goals

made, 5th in free throws made, 27th in attempts and 19th in free throw percentage

In 2012-13 • Sophomore

- Named to All-West Coast Conference Team, USBWA All-District VIII First Team and NABC All-District 9 First Team
- Ranked 7th in the NCAA in scoring (the only BYU sophomore to finish in the top 10 and only the fifth Cougar to do so), 102nd in field goal percentage and 17th in free throw percentage

In 2011-12 • Freshman

- Named to All-MWC Third Team, Academic All-MWC and the HoopTV Las Vegas Classic All-Tournament Team
- Averaged 11.3 points and 4.2 rebounds and shot .498 from the field, .368 from three and .917 from the free throw line

Before BYU

- Played for Quincy Lewis at Lone Peak High School
- Named Deseret News Mr. Basketball as a junior and senior
- · Led Lone Peak to state titles as a sophomore and junior
- Participated in the NBA Top 100 camp in Charlottesville, Va., and the Reebok All-America camp in Philadelphia in summer of 2008

- Parents are Marty and Tiffanie Haws
- · Served a mission for The Church of Jesus Christ of Latter-day Saints in the Philippines
- Was born in Belgium

2014-15 GAM	E-BY-GA	ME																						
Opponent	Date	GS	Min	FG	FGA	Pct	3FG	FGA	Pct	FT	FTA	Pct	Off	Def	TR	Avg	PF	F0	Α	T0	Blk	Stl	Pts	Avg
Long Beach State	11/14/14	*	33	7	13	.538	2	5	.400	5	6	.833	0	3	3	3.0	3	0	1	4	1	3	21	21.0
Arkansas-Little Rock	11/18/14	*	30	6	11	.545	1	4	.250	5	6	.833	0	4	4	3.5	0	0	5	1	0	2	18	19.5
Southern Virginia	11/19/14	*	17	3	10	.300	0	2	.000	7	7	1.000	1	2	3	3.3	2	0	1	2	0	0	13	17.3
vs. San Diego State	11/24/14	*	48	9	24	.375	5	9	.556	3	4	.750	2	0	2	3.0	1	0	1	4	0	1	26	19.5
vs. Chaminade	11/25/14	*	16	6	7	.857	1	2	.500	6	6	1.000	1	0	1	2.6	2	0	3	0	0	0	19	19.4
vs. Purdue	11/26/14	*	40	9	19	.474	1	3	.333	13	14	.929	0	5	5	3.0	0	0	2	2	3	0	32	21.5
Eastern Kentucky	11/29/14	*	31	10	15	.667	4	8	.500	2	2	1.000	2	2	4	3.1	1	0	4	2	0	0	26	22.1
at Utah State	12/02/14	*	32	10	19	.526	3	8	.375	12	13	.923	2	4	6	3.5	3	0	2	2	0	1	35	23.8
vs. Hawai'i	12/06/14	*	34	9	17	.529	2	5	.400	10	10	1.000	2	5	7	3.9	2	0	1	1	0	1	30	24.4
Utah	12/10/14	*	39	9	22	.409	3	5	.600	2	3	.667	2	6	8	4.3	3	0	1	2	1	0	23	24.3
at Weber State	12/13/14	*	31	5	10	.500	1	2	.500	8	10	.800	2	5	7	4.5	1	0	5	4	0	1	19	23.8
Stanford	12/20/14	*	33	8	15	.533	3	7	.429	5	7	.714	1	2	3	4.4	1	0	4	0	0	0	24	23.8
UMass	12/23/14	*	27	2	9	.222	0	3	.000	0	1	.000	0	3	3	4.3	0	0	2	0	0	0	4	22.3
Gonzaga	12/27/14	*	33	4	12	.333	0	3	.000	9	9	1.000	0	4	4	4.3	1	0	1	0	0	0	17	21.9
Portland	12/29/14	*	35	8	20	.400	1	5	.200	7	8	.875	1	4	5	4.3	2	0	6	1	0	2	24	22.1
at Santa Clara	01/01/15	*	24	5	9	.556	0	2	.000	4	5	.800	1	2	3	4.3	0	0	3	1	0	1	14	21.6
at San Francisco	01/03/15																							
Pepperdine	01/08/15																							
Loyola Marymount	01/10/15																							
at Pacific	01/15/15																							
at Saint Mary's	01/17/15																							
at San Diego	01/24/15																							
San Francisco	01/29/15																						Ш	
Santa Clara	01/31/15																							
at Pepperdine	02/05/15																							
at Loyola Marymount	02/07/15																							
Saint Mary's	02/12/15																							
Pacific	02/14/15																							
San Diego	02/19/15																							
at Portland	02/26/15																							
at Gonzaga	02/28/15																				_			
Totals		16	503	110	232	.474	27	73	.370	98	111	.883	17	51	68	4.3	22	0	42	26	5	12	345	21.6

CAREE	RSTA	TIST	ICS (A	LL G	AME	S)																			
Year	GP	GS	Min	Avg	FG	FGA	Pct	3FG	FGA	Pct	FT	FTA	Pct	Off	Def	TR	Avg	PF	FO	Α	TO	Blk	Stl	Pts	Avg
2009-10	35	33	924	26.4	131	263	.498	25	68	.368	110	120	.917	49	97	146	4.2	53	0	54	41	5	26	397	11.3
2012-13	36	36	1235	34.3	276	571	.483	43	113	.381	185	211	.877	49	116	165	4.6	54	0	71	71	5	45	780	21.7
2013-14	33	33	1143	34.6	252	544	.463	40	99	.404	223	253	.881	33	93	126	3.8	75	1	49	63	9	34	767	23.2
2014-15	16	16	503	31.4	110	232	.474	27	73	.370	98	111	.883	17	51	68	4.3	22	0	42	26	5	12	345	21.6
TOTAL	120	118	3805	31.7	769	1610	.478	135	353	.382	616	695	.886	148	357	505	4.2	204	1	216	201	24	117	2289	19.1
CAREE	R STA	TIST	CS (C	ONF	EREN	ICE G	AME	S)																	

CAREE	KSIA	шэн	ICS (C	ONF	EKEN	ICE G	AME	5)																	
Year	GP	GS	Min	Avg	FG	FGA	Pct	3FG	FGA	Pct	FT	FTA	Pct	Off	Def	TR	Avg	PF	FO	Α	TO	Blk	Stl	Pts	Avg
2009-10	16	16	424	26.5	57	129	.442	14	37	.378	51	55	.927	24	40	64	4.0	18	0	28	18	2	13	179	11.2
2012-13	16	16	562	35.1	117	247	.474	15	41	.366	80	98	.816	18	55	73	4.6	24	0	24	26	0	18	329	20.6
2013-14	18	18	617	34.3	143	298	.480	23	50	.460	114	131	.870	13	40	53	2.9	40	1	29	34	7	19	423	23.5
2014-15	3	3	92	30.7	17	41	.415	1	10	.100	20	22	.909	2	10	12	4.0	3	0	10	2	0	3	55	18.3
TOTAL	53	53	1695	32.0	334	715	.467	53	138	.384	265	306	.866	57	145	202	3.8	85	1	91	80	9	53	986	18.6

BYU BASKETBALL KYLE COLLINSWORTH

#5 • KYLE COLLINSWORTH 6-6 • 210 • JR • GUARD



PROVO, UTAH PROVO HS

2014-15 SEASON HIGHS

-	
PTS	21, twice, last vs. Portland – 12/29/14
1st H	12 at Utah State – 12/2/14
2nd H	16, twice, last vs. Portland – 12/29/14
REB	15, twice, last at Santa Clara – 1/1/15
AST	10 twice, last vs. Gonzaga – 12/27/14
STL	6 vs. Purdue – 11/26/14
BLK	2, twice, last vs. Portland - 12/29/14
FGM	8 vs. Hawai'i – 12/6/14
FGA	15 vs. Utah - 12/10/14
3PM	1, 5 times, last vs. Gonzaga – 12/27/14
3PA	2, 5 times, last vs. Gonzaga – 12/27/14
FTM	10 at Utah State - 12/2/14
FTA	13 vs. Portland – 12/29/14

CAR	EER HIGHS
PTS	23 vs. LMU - 3/8/14
1st H	16 vs. LMU - 3/8/14
2nd H	16 vs. SDSU - 11/24/14
REB	16 vs. LMU - 3/8/14
AST	10 vs. Hawai'i - 12/6/14
STL	6 vs. Purdue – 11/26/14
BLK	3, twice, last vs. LMU - 1/11/14
FGM	10 vs. LMU - 3/8/14
FGA	16 vs. San Francisco – 3/10/14
3PM	2, twice, last at UMass - 1/1/11
3PA	5 vs. Fresno Pacific – 1/1/11
FTM	10 at Utah State - 12/2/14
FTA	13 vs. Portland – 12/29/14

MISCELLANE	OUS	
	14-15	Career
Double-Figure Points	11 (7-4)	51 (37-14)
20-plus Points	3 (2-1)	6 (5-1)
Double-Figure Reb	6 (5-1)	19 (15-4)
Double-Doubles	5 (4-1)	13 (10-3)
3-plus Steals	7 (5-2)	20 (16-4)
3-plus Blocks	0 (0-0)	1 (1-0)
3-plus 3-point FG	0 (0-0)	0 (0-0)
Scoring Leader	0 (0-0)	6 (5-1)
Rebound Leader	10 (7-3)	35 (27-8)
Assist Leader	12 (8-4)	34 (22-12)

2014-15 SEASON - PPG: 13.3 RPG: 8.3 APG: 5.6 SPG: 2.3 BPG: 0.5 FG%: .469 3FG%: .385 FT%: .725

Last Time Out

• Tied his season high with 15 rebounds and added 8 points, 6 assists and 3 steals at Santa Clara

<u>In 2014-15 • Junior</u>

- The only player in the country with two triple-doubles this season A team captain
- Named Preseason All-WCC as voted on by the league's coaches
- Posted a season-high 21 points and added 7 rebounds, 6 assists and 3 steals vs. San Diego State
- Posted a double-double with 20 points and 10 rebounds to go with 4 assists, 1 block and 3 steals vs. Utah State ... hit a career-best 10 of 10 from the free throw line
- Recorded BYU's first triple-double since 1988 with 19 points, 12 rebounds and 10 assists vs. Hawai'i
- Recorded a double-double against UMass with 18 points, 15 rebounds, 4 assists and 3 steals

In 2013-14 • Sophomore

played, 11th in assist/turnover ratio

- A team captain
- Named to the All-WCC Team and the WCC All-Tournament Team
- Named to the CollegeSportsMadness.com All-WCC Third Team
 Ranked 83rd in the nation in assists per game, 89th in steals per
- game, 86th in rebounds per game, 60th in total assists and 58th in total rebounds

 Ranked 2nd in the WCC in rebounding, 3rd in steals, 3rd in assists, 3rd in defensive rebounds, 5th in offensive rebounds, 7th in minutes

 One of four players in the NCAA ranked in the top 100 in rebounds and assists

In 2010-11 • Freshman

- Averaged 5.8 points, 5.1 rebounds, 2.1 assists and 1.1 steals while shooting .481 from the field, .259 from three and .568 from the free throw line
- Posted season highs of 16 points, 15 rebounds, 6 assists, 4 steals and 3 blocks

Before BYU

- Played for Craig Drury and helped Provo High to state titles as a freshman and sophomore, a second-place state finish as a junior and a trip to the state semifinals as a senior
- Participated in the NBA Players' Association Top 100 camp in Virginia in the summer of 2009
- Named Deseret News Mr. Basketball, Salt Lake Tribune Male Athlete
 of the Year and Utah Gatorade Player of the Year as a senior and
 earned first-team all-state honors from the Deseret News and the Salt
 Lake Tribune and was the Daily Herald's All-Valley Player of the Year

- · Parents are Jeff and Alisa
- Has two sisters and two brothers
- Brother is Chris Collinsworth, a former forward for the Cougars
- Served a mission for The Church of Jesus Christ of Latter-day Saints in Russia

2014-15 GAM	E-BY-GA	ME																						
Opponent	Date	GS	Min	FG	FGA	Pct	3FG	FGA	Pct	FT	FTA	Pct	Off	Def	TR	Avg	PF	F0	Α	T0	Blk	Stl	Pts	Avg
Long Beach State	11/14/14	*	13	3	6	.500	0	1	.000	0	0	.000	1	1	2	2.0	3	0	1	5	0	1	6	6.0
Arkansas-Little Rock	11/18/14	*	17	2	5	.400	0	0	.000	1	4	.250	3	5	8	5.0	3	0	6	4	0	1	5	5.5
Southern Virginia	11/19/14											DN	IP											
vs. San Diego State	11/24/14	*	45	7	14	.500	1	2	.500	6	8	.750	1	6	7	5.7	4	0	6	2	0	3	21	10.7
vs. Chaminade	11/25/14	*	21	4	10	.400	0	0	.000	6	7	.857	3	5	8	6.3	1	0	6	3	0	3	14	11.5
vs. Purdue	11/26/14	*	40	3	10	.300	0	1	.000	3	4	.750	1	3	4	5.8	4	0	8	4	1	6	9	11.0
Eastern Kentucky	11/29/14	*	23	3	5	.600	1	1	1.000	4	5	.800	1	3	4	5.5	2	0	5	4	0	3	11	11.0
at Utah State	12/02/14	*	33	5	12	.417	0	2	.000	10	10	1.000	4	6	10	6.1	1	0	4	2	1	3	20	12.3
vs. Hawai'i	12/06/14	*	35	8	14	.571	1	2	.500	2	4	.500	2	10	12	6.9	1	0	10	6	2	1	19	13.1
Utah	12/10/14	*	38	7	15	.467	1	2	.500	2	5	.400	1	8	9	7.1	2	0	5	2	1	1	17	13.6
at Weber State	12/13/14	*	19	1	2	.500	0	0	.000	0	0	.000	0	2	2	6.6	4	0	2	4	0	1	2	12.4
Stanford	12/20/14	*	34	6	12	.500	0	0	.000	3	4	.750	3	7	10	6.9	3	0	7	5	0	2	15	12.6
UMass	12/23/14	*	39	5	12	.417	0	0	.000	8	11	.727	5	10	15	7.6	2	0	4	3	0	3	18	13.1
Gonzaga	12/27/14	*	31	5	11	.455	1	2	.500	2	3	.667	2	8	10	7.8	1	0	10	4	0	1	13	13.1
Portland	12/29/14	*	32	6	8	.750	0	0	.000	9	13	.692	4	4	8	7.8	2	0	4	2	2	2	21	13.6
at Santa Clara	01/01/15	*	29	3	9	.333	0	0	.000	2	2	1.000	4	11	15	8.3	1	0	6	2	0	3	8	13.3
at San Francisco	01/03/15																							
Pepperdine	01/08/15																							
Loyola Marymount	01/10/15																							
at Pacific	01/15/15																							
at Saint Mary's	01/17/15																							
at San Diego	01/24/15																							
San Francisco	01/29/15																							
Santa Clara	01/31/15																							
at Pepperdine	02/05/15																							
at Loyola Marymount	02/07/15																							
Saint Mary's	02/12/15																							
Pacific	02/14/15																							
San Diego	02/19/15																							
at Portland	02/26/15																							
at Gonzaga	02/28/15																							
Totals		15	449	68	145	.469	5	13	.385	58	80	.725	35	89	124	8.3	34	0	84	52	7	34	199	13.3

CAREE	R STA	TIST	ICS (A	ALL G	AME	S)																			
Year	GP	GS	Min	Avg	FG	FGA	Pct	3FG	FGA	Pct	FT	FTA	Pct	Off	Def	TR	Avg	PF	FO	Α	TO	Blk	Stl	Pts	Avg
2010-11	36	27	926	25.7	78	162	.481	7	27	.259	46	81	.568	55	128	183	5.1	73	1	75	56	16	39	209	5.8
2013-14	34	34	1136	33.4	175	352	.497	8	22	.364	117	203	.576	85	190	275	8.1	82	1	156	89	15	57	475	14.0
2014-15	15	15	449	29.9	68	145	.469	5	13	.385	58	80	.725	35	89	124	8.3	34	0	84	52	7	34	199	13.3
TOTAL	85	76	2511	29.5	321	659	.487	20	62	.323	221	364	.607	175	407	582	6.8	189	2	315	197	38	130	883	10.4
CAREE	R STA	TIST	ics (c	ONF	EREN	ICE G	AME	S)																	
Voor	GP	GS	Min	Δνα	FG	FGΔ	Pct	3FG	FGΔ	Pct	FT	FΤΔ	Pct	Off	Def	TR	Δνα	PF	ΕO	Δ	TO	RIL	Stl.	Dtc	Δνα

			99 1	. O. W.		· • - •	, and	-,																	
Year	GP	GS	Min	Avg	FG	FGA	Pct	3FG	FGA	Pct	FT	FTA	Pct	Off	Def	TR	Avg	PF	FO	Α	TO	Blk	Stl	Pts	Avg
2010-11	15	10	365	24.3	26	57	.456	3	8	.375	23	31	.742	20	59	79	5.3	31	1	32	26	8	10	78	5.2
2013-14	18	18	583	32.4	93	181	.514	3	8	.375	65	112	.580	51	86	137	7.6	43	1	82	48	6	37	254	14.1
2014-15	3	3	92	30.7	14	28	.500	1	2	.500	13	18	.722	10	23	33	11.0	4	0	20	8	2	6	42	14.0
TOTAL	36	31	1040	28.9	133	266	.500	7	18	.389	101	161	.627	81	168	249	6.9	78	2	134	82	16	53	374	10.4

BYU BASKETBALL RYAN ANDRUS

#10 • RYAN ANDRUS 6-11 • 215 • FR • FORWARD



AMERICAN FORK, UTAH AMERICAN FORK HS

2014-15 SEASON HIGHS

2014	-15 SEASON HIGHS
PTS	3 vs. SVU – 11/19/14
1st H	1 vs. SVU – 11/19/14
2nd H	2, twice, last at Santa Clara - 1/1/15
REB	3 vs. SVU – 11/19/14
AST	1 vs. SVU - 11/19/14
STL	_
BLK	_
FGM	1, twice, last at Santa Clara - 1/1/15
FGA	2, twice, last at Santa Clara - 1/1/15
3PM	_
3PA	_
FTM	1 vs. SVU - 11/19/14
FTA	2 vs. SVU - 11/19/14

MISCELLANE	OUS	
	14-15	Career
Double-Figure Points	0 (0-0)	same
20-plus Points	0 (0-0)	same
Double-Figure Reb	0 (0-0)	same
Double-Doubles	0 (0-0)	same
3-plus Steals	0 (0-0)	same
3-plus Blocks	0 (0-0)	same
3-plus 3-point FG	0 (0-0)	same
Scoring Leader	0 (0-0)	same
Rebound Leader	0 (0-0)	same
Assist Leader	0 (0-0)	same

2014-15 SEASON - PPG: 1.0 RPG: 1.0 APG: 0.2 SPG: 0.0 BPG: 0.0 FG%: .400 3FG%: .000 FT%: .500

Last Time Out

• Scored 2 points at Santa Clara

In 2014-15

Scored 3 points, grabbed 3 rebounds and made an assist in 16 minutes against Southern Virginia

Before BYU

- A four-year letterman playing for Doug Meacham at American Fork High School
- As a senior averaged 14.9 points, 7.7 rebounds and 1.7 assists as American Fork finished 17-9 overall and 8-4 in region play and advanced to the 5A state semifinals
- Named first-team all-state by the Deseret News and the Salt Lake Tribune
- As a junior averaged 19.4 points, 6.5 rebounds, 1.5 assists and 1.1 steals as American Fork finished 17-9 overall and 7-3 in region play and advanced to the 5A state semifinals
- Named first-team all-state by the Deseret News, second-team allstate by the Salt Lake Tribune, All-Valley by the Daily Herald
- As a sophomore averaged 5.8 points and 3.8 rebounds as American Fork finished 19-3 overall and 9-1 in region play
- Played for DreamVision during the AAU season


- Parents are David and Yvonne Andrus
- Has two brothers and one sister
- Also recruited by Utah and Utah State

2014-15 GAMI																								
Opponent	Date	GS	Min	FG	FGA	Pct	3FG	FGA	Pct	FT	FTA	Pct	Off	Def	TR	Avg	PF	F0	Α	TO	Blk	Stl	Pts	Avg
Long Beach State	11/14/14											DN	IP.											
Arkansas-Little Rock	11/18/14		1	0	0	.000	0	0	.000	0	0	.000	0	0	0	0.0	0	0	0	0	0	0	0	0.0
Southern Virginia	11/19/14		16	1	2	.500	0	1	.000	1	2	.500	1	2	3	1.5	1	0	1	0	0	0	3	1.5
vs. San Diego State	11/24/14											DN	NP.											
vs. Chaminade	11/25/14		3	0	0	.000	0	0	.000	0	0	.000	0	1	1	1.3	0	0	0	1	0	0	0	1.0
vs. Purdue	11/26/14											DN	VP.											
Eastern Kentucky	11/29/14											DN	NP.											
at Utah State	12/02/14											DN	NP.											
vs. Hawai'i	12/06/14		1	0	1	.000	0	0	.000	0	0	.000	1	0	1	1.3	0	0	0	0	0	0	0	0.8
Utah	12/10/14											DN	VP.											
at Weber State	12/13/14											DN	NP.											
Stanford	12/20/14											DN	VΡ											
UMass	12/23/14											DN	NP.											
Gonzaga	12/27/14											DN	VΡ											
Portland	12/29/14											DN	NP.											
at Santa Clara	01/01/15		3	1	2	.500	0	0	.000	0	0	.000	0	0	0	1.0	0	0	0	0	0	0	2	1.0
at San Francisco	01/03/15																							
Pepperdine	01/08/15																							
Loyola Marymount	01/10/15																							
at Pacific	01/15/15																							
at Saint Mary's	01/17/15																							
at San Diego	01/24/15																							
San Francisco	01/29/15																							
Santa Clara	01/31/15																							
at Pepperdine	02/05/15																							
at Loyola Marymount	02/07/15																							
Saint Mary's	02/12/15																							
Pacific	02/14/15																							
San Diego	02/19/15																							
at Portland	02/26/15																							
at Gonzaga	02/28/15																							
Totals		0	24	2	5	.400	0	1	.000	1	2	.500	2	3	5	1.0	1	0	1	1	0	0	5	1.0

CAREE	R STA	TIST	ICS (A	LL G	AME	S)																			
Year	GP	GS	Min	Avg	FG	FGA	Pct	3FG	FGA	Pct	FT	FTA	Pct	Off	Def	TR	Avg	PF	FO	Α	TO	Blk	Stl	Pts	Avg
2014-15	5	0	24	4.8	2	5	.400	0	1	.000	1	2	.500	2	3	5	1.0	1	0	1	1	0	0	5	1.0
TOTAL	5	0	24	4.8	2	5	.400	0	1	.000	1	2	.500	2	3	5	1.0	1	0	1	1	0	0	5	1.0
CAREE	R STA	TIST	ICS (C	ONF	EREN	ICE G	AMES	S)																	
Year	GP	GS	Min	Avg	FG	FGA	Pct	3FG	FGA	Pct	FT	FTA	Pct	Off	Def	TR	Avg	PF	FO	Α	TO	Blk	Stl	Pts	Avg
2014-15	1	0	3	3.0	1	2	.500	0	0	.000	0	0	.000	0	0	0	0.0	0	0	0	0	0	0	2	2.0
TOTAL	1	0	3	3.0	1	2	.500	0	0	.000	0	0	.000	0	0	0	0.0	0	0	0	0	0	0	2	2.0

BYU BASKETBALL JOSH SHARP

#12 • JOSH SHARP 6-7 • 190 • SR • FORWARD



HIGHLAND, UTAH UTAH

2014-15 SEASON HIGHS

PTS	4 vs. SVU - 11/19/14
1st H	2 at Utah State - 12/2/14
2nd H	4 vs. SVU - 11/19/14
REB	4 vs. SVU - 11/19/14
AST	1, 3 times, last at Santa Clara - 1/1/15
STL	2 vs. Chaminade - 11/25/14
BLK	1, twice, last vs. Utah - 12/6/14
FGM	2 vs. SVU - 11/19/14
FGA	2, twice, last at Utah State - 12/2/14
3PM	_
3PA	_
FTM	1, twice, last vs. Chaminade - 11/25/14
FTA	2, twice, last vs. Chaminade - 11/25/14

CAREER HIGHS PTS 14 at Gonzaga – 1/24/13, SCU – 2/2/13 1st H 10 at Gonzaga - 1/24/13 2nd H 8 vs. Virginia Tech - 12/29/12 REB 12 vs. LMU - 1/3/13 3, twice, last vs. San Diego - 1/04/14 AST STL 2, 4 times, last at USD - 3/01/14 2, twice, last vs. CSUN - 11/24/12 BLK FGM 6 vs. Montana – 11/28/12 FGA 8 vs. Montana - 11/28/12 1, 3 times, last vs. SMC - 1/16/13 3PM 3PA 1, 13 times, last at Pepperdine - 12/30/13 FTM 4, 4 times, last vs. LMU - 1/11/14 FTA 6 at Gonzaga - 1/24/13

MISCELLANE	ous	
	14-15	Career
Double-Figure Points	0 (0-0)	5 (4-1)
20-plus Points	0 (0-0)	0 (0-0)
Double-Figure Reb	0 (0-0)	3 (2-1)
Double-Doubles	0 (0-0)	0 (0-0)
3-plus Steals	0 (0-0)	0 (0-0)
3-plus Blocks	0 (0-0)	0 (0-0)
3-plus 3-point FG	0 (0-0)	0 (0-0)
Scoring Leader	0 (0-0)	1 (0-1)
Rebound Leader	0 (0-0)	4 (3-1)
Assist Leader	0 (0-0)	1 (1-0)

2014-15 SEASON - PPG: 1.3 RPG: 1.3 APG: 0.3 SPG: 0.3 BPG: 0.2 FG%: .625 3FG%: .000 FT%: .500

Last Time Out

· Had 2 rebounds and 1 assist at Santa Clara

In 2014-15 • Senior

- Scored 3 points and grabbed 1 rebound against Arkansas-Little Rock
- Scored 4 points, grabbed 4 rebounds and added an assist, a steal and a block against Southern Virginia

In 2013-14 • Junior

- Posted season highs of 10 points (Loyola Marymount), 7 rebounds (Pacific), 3 assists (San Diego), 2 steals (at San Diego), 3 field goals made (Loyola Marymount), 4 free throws made (Loyola Marymount)
- Scored 10 points and grabbed four rebounds against Loyola Marymount on Jan. 11
- Grabbed seven rebounds and had 2 assists against Pacific on Jan.
 30
- Averaged 1.4 points and 2.4 rebounds and shot .630 from the field and .579 from the free throw line

In 2012-13 • Sophomore

- Was 15th in the WCC in all games in offensive rebounds and 9th in the WCC in conference games
- Played in 32 games, started 22, recorded double-figure points 4 times, double-figure rebounds 3 times ... did not play in the last four games of the season due to a strained Achilles
- · Had 3 or more offensive rebounds 11 times
- Tied for second all-time at BYU with 9 offensive rebounds against Loyola Marymount in Provo

- Led team in scoring once against No. 10 Gonzaga and in rebounding 4 times
- Posted season highs of 14 points (at Gonzaga, vs. Santa Clara), 12 rebounds (vs. LMU), 2 assists (5 times), 2 steals (three times) and 2 blocks (twice)
- Averaged 4.4 points, 3.9 rebounds, 0.7 assists and 0.4 steals, shot .567 from the field and .718 from the free throw line

In 2011-12 • Freshman

- Played in 28 games
- Received Bronze Honors on the WCC Commissioner's Honor Roll
- Posted season highs of 5 points, 6 rebounds, 3 assists, 1 block and 1 steal

Before BYU

- Played for Quincy Lewis
- Helped the Knights to back-to-back state titles in 2007-08
- Named first-team all-state by the Deseret News and Salt Lake Tribune
- A team captain as a senior and averaged 13.5 points and 6.3 rebounds as a senior

- Parents are Joe and Debbie Sharp
- Wife's name is Jordan and they have a daughter, Jaycee
- Served a mission for The Church of Jesus Christ of Latter-day Saints in Houston

2014-15 GAME	-RY-GA	ME																						
Opponent	Date	GS	Min	FG	FGA	Pct	3FG	FGA	Pct	FT	FTA	Pct	Off	Def	TR	Avg	PF	F0	Α	TO	Blk	Stl	Pts	Avg
Long Beach State	11/14/14	- 00	4	0	0	.000	0	0	.000	0	0	.000	0	0	0	0.0	0	0	0	0	0	0	0	0.0
Arkansas-Little Rock	11/18/14		5	1	1	1.000	0	0	.000	1	2	.500	1	0	1	0.5	3	0	0	0	0	0	3	1.5
Southern Virginia	11/19/14		10	2	2	1.000	0	0	.000	0	0	.000	3	1	4	1.7	0	0	1	0	1	1	4	2.3
vs. San Diego State	11/24/14											DN	IP.											
vs. Chaminade	11/25/14		7	0	0	.000	0	0	.000	1	2	.500	1	1	2	1.8	2	0	0	0	0	2	1	2.0
vs. Purdue	11/26/14											DN	IP.											
Eastern Kentucky	11/29/14		11	0	0	.000	0	0	.000	0	0	.000	0	2	2	1.8	1	0	1	1	0	0	0	1.6
at Utah State	12/02/14		9	1	2	.500	0	0	.000	0	0	.000	1	0	1	1.7	0	0	0	0	0	0	2	1.7
vs. Hawai'i	12/06/14		2	1	1	1.000	0	0	.000	0	0	.000	0	0	0	1.4	1	0	0	0	0	0	2	1.7
Utah	12/10/14		7	0	1	.000	0	0	.000	0	0	.000	0	0	0	1.3	2	0	0	0	1	0	0	1.5
at Weber State	12/13/14											DN	IP											
Stanford	12/20/14											DN	IP.											
UMass	12/23/14											DN	IP.											
Gonzaga	12/27/14											DN	IP.											
Portland	12/29/14											DN	IP.											
at Santa Clara	01/01/15		6	0	1	.000	0	0	.000	0	0	.000	0	2	2	1.3	1	0	1	0	0	0	0	1.3
at San Francisco	01/03/15																							
Pepperdine	01/08/15																							
Loyola Marymount	01/10/15																							
at Pacific	01/15/15																							
at Saint Mary's	01/17/15																							
at San Diego	01/24/15																							
San Francisco	01/29/15																							
Santa Clara	01/31/15																							
at Pepperdine	02/05/15																							
at Loyola Marymount	02/07/15																							
Saint Mary's	02/12/15																							
Pacific	02/14/15																							
San Diego	02/19/15																							
at Portland	02/26/15																							
at Gonzaga	02/28/15																							
Totals		0	61	5	8	.625	0	0	.000	2	4	.500	6	6	12	1.3	10	0	3	1	2	3	12	1.3

CAREE	KSIA	111511	ics (F	ALL G	AME	5)																			
Year	GP	GS	Min	Avg	FG	FGA	Pct	3FG	FGA	Pct	FT	FTA	Pct	Off	Def	TR	Avg	PF	FO	A	TO	Blk	Stl	Pts	Avg
2011-12	28	0	197	7.0	9	23	.391	1	5	.200	14	23	.609	16	22	38	1.4	21	0	12	12	3	4	33	1.2
2012-13	32	22	592	18.5	55	97	.567	2	6	.333	28	39	.718	60	64	124	3.9	68	0	21	21	7	13	140	4.4
2013-14	32	3	352	11.0	17	27	.630	0	2	.000	11	19	.579	26	51	77	2.4	52	0	14	6	8	5	45	1.4
2014-15	9	0	61	6.8	5	8	.625	0	0	.000	2	4	.500	6	6	12	1.3	10	0	3	1	2	3	12	1.3
TOTAL	101	25	1202	11.9	86	155	.555	3	13	.231	55	85	.647	108	143	251	2.5	151	0	50	40	20	25	230	2.3
CAREE	о стл	TICT	Ce IC	ONE	EDEN	ICE C	ABAC	67																	

CAREE	R STA	TIST	ics (c	CONF	EREN	ICE G	AME	S)																	
Year	GP	GS	Min	Avg	FG	FGA	Pct	3FG	FGA	Pct	FT	FTA	Pct	Off	Def	TR	Avg	PF	FO	Α	TO	Blk	Stl	Pts	Avg
2011-12	13	0	63	4.8	0	4	.000	0	1	.000	10	14	.714	6	4	10	0.8	7	0	3	2	3	2	10	0.8
2012-13	16	11	286	17.9	26	43	.605	2	3	.667	14	19	.737	33	27	60	3.8	32	0	15	9	0	8	68	4.3
2013-14	18	3	244	13.6	12	17	.706	0	1	.000	9	16	.563	15	31	46	2.6	38	0	9	2	4	5	33	1.8
2014-15	1	0	6	6.0	0	1	.000	0	0	.000	0	0	.000	0	2	2	2.0	1	0	1	0	0	0	0	0.0
TOTAL	48	14	599	12.5	38	65	.585	2	5	.400	33	49	.673	54	64	118	2.5	78	0	28	13	7	15	111	2.3

BYU BASKETBALL JAKE TOOLSON

#15 • JAKE TOOLSON 6-5 • 215 • FR • GUARD



GILBERT, ARIZONA HIGHLAND HS

2014-15 SEASON HIGHS

2014	- 15 SEASON RIGHS
PTS	15 vs. SVU - 11/19/14
1st H	9 vs. SVU - 11/19/14
2nd H	8 vs. Chaminade – 11/25/14
REB	7 vs. SVU - 11/19/14
AST	4 vs. SVU - 11/19/14
STL	4 vs. SVU - 11/19/14
BLK	_
FGM	5 vs. SVU - 11/19/14
FGA	9 vs. SVU - 11/19/14
3PM	5 vs. SVU - 11/19/14
3PA	8 vs. SVU - 11/19/14
FTM	_
FTA	_

MISCELLANE	ous	
	14-15	Career
Double-Figure Points	1 (1-0)	same
20-plus Points	0 (0-0)	same
Double-Figure Reb	0 (0-0)	same
Double-Doubles	0 (0-0)	same
3-plus Steals	1 (1-0)	same
3-plus Blocks	0 (0-0)	same
3-plus 3-point FG	1 (1-0)	same
Scoring Leader	1 (1-0)	same
Rebound Leader	1 (1-0)	same
Assist Leader	0 (0-0)	same

CAREER STATISTICS (ALL GAMES)

2014-15 SEASON - PPG: 3.1 RPG: 1.9 APG: 0.8 SPG: 0.6 BPG: 0.0 FG%: .433 3FG%: .458 FT%: .000

Last Time Out

 Scored 8 points, hit 2 threes and had 2 assists and a steal at Santa Clara

In 2014-15 • Freshman

- Scored 3 points, grabbed 3 rebounds and added an assist and a steal in 10 minutes of playing time against Arkansas-Little Rock
- Led the team with 15 points, also set a team season high with 5 3-pointers against SVU ... added 7 boards, 4 assists and 4 steals
- Had 8 points, hit 2 threes and added 2 rebounds and an assist vs. Chaminade

Before BYU

- A four-year letterman and two-time first-team all-state honoree playing for Derrick Donaldson at Highland High School
- Scored 2,007 career points at Highland and averaged 19.1 points per game
- As a senior averaged 27.3 points, 12.1 rebounds, 3.5 assists and 1.6 steals per game and hit 59 threes
- Shot .522 from the field, .380 from three and .838 from the free-throw line
- Named first-team Division I All-Arizona by AZcentral.com and firstteam All-Tribune by the East Valley Tribune
- As a junior averaged 18.9 points, 8.0 rebounds, 4.0 assists, 1.6 steals and 1.0 blocks and hit 34 threes while Highland finish 18-10 overall and 11-6 in league play
- Named first-team Division I All-Arizona by AZcentral.com and first-team All-Tribune by the East Valley Tribune

- As a sophomore averaged 18.4 points, 6.3 rebounds, 1.6 assists and 1.5 steals and hit 49 threes
- Named All-Tribune honorable mention by the East Valley Tribune
- As a freshman averaged 10.2 points, 7.2 rebounds, 1.7 assists and 1.4 steals and hit 47 threes
- Played for Nevada Select during the AAU season
- Played for the Arizona Power during the AAU season

- Parents are Troy and Sheila Toolson
- Has one brother and two sisters
- Also recruited by Arizona State, Boston College, Utah State and Saint Mary's
- Nephew of former BYU great Danny Ainge

2014-15 GAME	E-BY-GA	ME																						
Opponent	Date	GS	Min	FG	FGA	Pct	3FG	FGA	Pct	FT	FTA	Pct	Off	Def	TR	Avg	PF	F0	Α	TO	Blk	Stl	Pts	Avg
Long Beach State	11/14/14		4	0	0	.000	0	0	.000	0	0	.000	0	2	2	2.0	0	0	0	0	0	0	0	0.0
Arkansas-Little Rock	11/18/14		10	1	1	1.000	1	1	1.000	0	0	.000	1	2	3	2.5	0	0	1	1	0	1	3	1.5
Southern Virginia	11/19/14		25	5	9	.556	5	8	.625	0	0	.000	0	7	7	4.0	2	0	4	1	0	4	15	6.0
vs. San Diego State	11/24/14		1	0	0	.000	0	0	.000	0	0	.000	0	0	0	3.0	1	0	0	0	0	0	0	4.5
vs. Chaminade	11/25/14		12	3	9	.333	2	5	.400	0	0	.000	0	2	2	2.8	0	0	1	0	0	0	8	5.2
vs. Purdue	11/26/14											DN	IP											
Eastern Kentucky	11/29/14		6	0	1	.000	0	1	.000	0	0	.000	0	1	1	2.5	1	0	1	0	0	0	0	4.3
at Utah State	12/02/14											DN	IP.											
vs. Hawai'i	12/06/14		7	0	0	.000	0	0	.000	0	0	.000	1	1	2	2.4	0	0	0	0	0	0	0	3.7
Utah	12/10/14											DN	IP.											
at Weber State	12/13/14											DN	IP.											
Stanford	12/20/14		3	0	0	.000	0	0	.000	0	0	.000	0	0	0	2.1	1	0	0	0	0	0	0	3.3
UMass	12/23/14		2	0	0	.000	0	0	.000	0	0	.000	0	0	0	1.9	0	0	0	0	0	0	0	2.9
Gonzaga	12/27/14		15	1	3	.333	1	3	.333	0	0	.000	0	3	3	2.0	1	0	0	0	0	1	3	2.9
Portland	12/29/14		9	0	2	.000	0	2	.000	0	0	.000	0	2	2	2.0	0	0	0	0	0	0	0	2.6
at Santa Clara	01/01/15		16	3	5	.600	2	4	.500	0	0	.000	0	1	1	1.9	2	0	2	0	0	1	8	3.1
at San Francisco	01/03/15																							
Pepperdine	01/08/15																							
Loyola Marymount	01/10/15																							
at Pacific	01/15/15																							
at Saint Mary's	01/17/15																							
at San Diego	01/24/15																							
San Francisco	01/29/15																							
Santa Clara	01/31/15																							
at Pepperdine	02/05/15																							
at Loyola Marymount	02/07/15																							
Saint Mary's	02/12/15																							
Pacific	02/14/15																							
San Diego	02/19/15																							
at Portland	02/26/15																							
at Gonzaga	02/28/15																							
Totals		0	110	13	30	.433	11	24	.458	0	0	.000	2	21	23	1.9	8	0	9	2	0	7	37	3.1

Year	GP	GS	IVIIN	Avg	FG	FGA	PCt	3FG	FGA	PCt	FI	FIA	PCt	Oπ	Det	IK	Avg	PF	FO	А	10	BIK	Sti	Pts	Avg
2014-15	12	0	110	9.2	13	30	.433	11	24	.458	0	0	.000	2	21	23	1.9	8	0	9	2	0	7	37	3.1
TOTAL	12	0	110	9.2	13	30	.433	11	24	.458	0	0	.000	2	21	23	1.9	8	0	9	2	0	7	37	3.1
CAREE	R STA	TISTI	CS (C	ONF	EREN	ICE G	AME	S)																	
Year	GP	GS	Min	Avg	FG	FGA	Pct	3FG	FGA	Pct	FT	FTA	Pct	Off	Def	TR	Avg	PF	FO	Α	TO	Blk	Stl	Pts	Avg
2014-15	3	0	40	13.3	4	10	.400	3	9	.333	0	0	.000	0	6	6	2.0	3	0	2	0	0	2	11	3.7
TOTAL	3	0	40	13.3	4	10	.400	3	9	.333	0	0	.000	0	6	6	2.0	3	0	2	0	0	2	11	3.7

BYU BASKETBALL ANSON WINDER

#20 • ANSON WINDER 6-3 • 190 • SR • GUARD



LAS VEGAS, NEVADA BISHOP GORMAN

2014-15 SEASON HIGHS

2017	TO OLAGOIT IIIGITO
PTS	25 vs. UMass - 12/23/14
1st H	12 vs. Chaminade – 11/25/14
2nd H	18 vs. UMass - 12/23/14 (includes OT)
REB	8 vs. Chaminade - 11/25/14
AST	6 vs. Hawai'i - 12/6/14
STL	2, 7 times, last vs. Portland - 12/29/14
BLK	2 vs. SVU - 11/19/14
FGM	10 vs. Portland – 12/29/14
FGA	14, twice, last vs. Portland - 12/29/14
3PM	3, 3 times, last vs. UMass - 12/23/14
3PA	7, twice, last at Santa Clara - 1/1/15
FTM	8 vs. UMass - 12/23/14
FTA	10, twice, last vs. UMass - 12/23/14

CAREER HIGHS 25 vs. UMass - 12/23/14 1st H 16 at Santa Clara - 1/18/14 18 vs. UMass - 12/23/14 (includes OT) RFB 8 vs. Chaminade - 11/25/14 AST 9 vs. Northern Arizona – 11/30/11 6 vs. LMU - 3/8/14 BI K 2, twice, last vs. SVU - 11/19/14 FGM 10 vs. Portland - 12/29/14 FGA 14. 3 times, last vs. Portland - 12/29/14 3PM 6 vs. Buffalo - 12/20/11 3PA 7, 5 times, last at Santa Clara - 1/1/15 FTM 10 vs. Gonzaga – 2/20/14 FTA 10, 3 times, last vs. UMass - 12/23/14

MISCELLANE	OUS	
	14-15	Career
Double-Figure Points	13 (9-4)	29 (25-4)
20-plus Points	2 (2-0)	4 (4-0)
Double-Figure Reb	0 (0-0)	0 (0-0)
Double-Doubles	0 (0-0)	0 (0-0)
3-plus Steals	0 (0-0)	9 (7-2)
3-plus Blocks	0 (0-0)	0 (0-0)
3-plus 3-point FG	3 (2-1)	6 (5-1)
Scoring Leader	2 (1-1)	4 (3-1)
Rebound Leader	2 (2-0)	3 (3-0)
Assist Leader	0 (0-0)	8 (8-0)

2014-15 SEASON - PPG: 14.5 RPG: 4.0 APG: 1.8 SPG: 1.2 BPG: 0.3 FG%: .532 3FG%: .397 FT%: .712

Last Time Out

• Had 8 points and 3 rebounds at Santa Clara

In 2014-15 • Senior

- Had 18 points, a career-high 8 rebounds, 3 assists, 1 block and 2 steals vs. Chaminade
- Scored 18 points on 7 of 9 shooting from the field and 3 of 3 from downtown vs. Purdue
- Totaled 19 points, 5 boards, 1 assist, 2 steals vs. EKU
- Scored 17 points and added 3 boards, 3 assists and 2 steals vs. Utah State
- Scored a career-high 25 points against UMass ... added 5 rebounds and a steal
- Scored 22 points and added 2 rebounds, 3 assists and 2 steals in his first start of the season against Portland

In 2013-14 • Junior

- Posted season highs of 22 points (Mount St. Mary's), 6 rebounds (Santa Clara), 6 assists (Mount St. Mary's), 6 steals (Loyola Marymount), 9 field goals made (Mount St. Mary's), 3 3-pointers made (Prairie View A&M), 10 free throws made (Gonzaga)
- Scored in double figures in five consecutive games from Feb. 20 until March 10
- In the WCC tournament, scored 16 points, hit 8 of 8 from the free throw line and added a career-best 6 steals vs. Loyola Marymount
- Scored a team-high 17 points and hit a career-best 10 of 10 from the free throw line in a home win against Gonzaga

 Scored in double figures 10 times, had 20-plus points once, led the team in scoring twice and assists once

In 2012-13 • Sophomore

 Averaged 2.1 points, 1.9 rebounds, 0.5 assists and shot .380 from the field

In 2011-12 • Freshman

- Started 15 times and played in 34 games
- Posted season highs of 20 points, 4 rebounds, 9 assists, 4 steals and 2 blocks.
- Hit 7 of 8 from the field and 6 of 7 from downtown for a then careerbest 20 points vs. Buffalo
- Averaged 4.3 points, 1.7 assists, 1.6 rebounds and 1.0 steals

Before BYU

- Coached by Grant Rice at Bishop Gorman High School
- Helped lead Bishop Gorman to back-to-back Nevada 4A state titles
- Averaged 17 points and 7 boards as a senior and led Bishop Gorman to a 30-2 record
- Earned first-team All-Southwest League and first-team All-Sunset Division honors

- Parents are Chuck Winder and Teresa Williams
- · Has one sister
- · Also recruited by Nevada, SMU, Portland, UC Riverside and Idaho

2014-15 GAM	E-BY-GA	ME																						
Opponent	Date	GS	Min	FG	FGA	Pct	3FG	FGA	Pct	FT	FTA	Pct	Off	Def	TR	Avg	PF	F0	Α	T0	Blk	Stl	Pts	Avg
Long Beach State	11/14/14		24	4	7	.571	2	4	.500	2	3	.667	0	6	6	6.0	1	0	2	0	0	1	12	12.0
Arkansas-Little Rock	11/18/14		18	4	9	.444	1	4	.250	0	0	.000	0	5	5	5.5	2	0	2	0	0	1	9	10.5
Southern Virginia	11/19/14		15	4	7	.571	0	2	.000	2	2	1.000	0	0	0	3.7	2	0	1	1	2	2	10	10.3
vs. San Diego State	11/24/14		37	5	12	.417	2	3	.667	2	4	.500	2	3	5	4.0	3	0	1	0	0	0	14	11.3
vs. Chaminade	11/25/14		24	7	11	.636	2	3	.667	2	3	.667	1	7	8	4.8	3	0	3	2	1	2	18	12.6
vs. Purdue	11/26/14		34	7	9	.778	3	3	1.000	1	2	.500	0	1	1	4.2	3	0	0	0	0	0	18	13.5
Eastern Kentucky	11/29/14		20	7	11	.636	3	4	.750	2	2	1.000	2	3	5	4.3	3	0	1	3	0	2	19	14.3
at Utah State	12/02/14		29	6	10	.600	1	4	.250	4	4	1.000	0	3	3	4.1	4	0	3	2	0	2	17	14.6
vs. Hawai'i	12/06/14		31	4	10	.400	2	6	.333	1	2	.500	1	4	5	4.2	3	0	6	2	1	2	11	14.2
Utah	12/10/14		32	4	8	.500	2	5	.400	0	0	.000	2	2	4	4.2	3	0	2	0	0	2	10	13.8
at Weber State	12/13/14		25	4	7	.571	1	3	.333	0	1	.000	0	5	5	4.3	2	0	2	1	0	1	9	13.4
Stanford	12/20/14		27	3	8	.375	1	5	.200	6	10	.600	0	4	4	4.3	0	0	2	2	0	0	13	13.3
UMass	12/23/14		31	7	13	.538	3	7	.429	8	10	.800	1	4	5	4.3	2	0	0	1	0	1	25	14.2
Gonzaga	12/27/14		34	5	14	.357	0	4	.000	7	8	.875	0	3	3	4.2	2	0	0	2	0	1	17	14.4
Portland	12/29/14	*	30	10	14	.714	2	4	.500	0	0	.000	0	2	2	4.1	2	0	3	2	0	2	22	14.9
at Santa Clara	01/01/15	*	17	3	8	.375	2	7	.286	0	1	.000	0	3	3	4.0	2	0	0	2	0	0	8	14.5
at San Francisco	01/03/15																							
Pepperdine	01/08/15																							
Loyola Marymount	01/10/15																							
at Pacific	01/15/15																							
at Saint Mary's	01/17/15																							
at San Diego	01/24/15																							
San Francisco	01/29/15																							
Santa Clara	01/31/15																							
at Pepperdine	02/05/15																							
at Loyola Marymount	02/07/15																							
Saint Mary's	02/12/15																							
Pacific	02/14/15																							
San Diego	02/19/15													$oxed{oxed}$										
at Portland	02/26/15																							
at Gonzaga	02/28/15																							
Totals		2	428	84	158	.532	27	68	.397	37	52	.712	9	55	64	4.0	37	0	28	20	4	19	232	14.5

CAREE	KSIA	шы	ics (A	LLL G	AME	5)																			
Year	GP	GS	Min	Avg	FG	FGA	Pct	3FG	FGA	Pct	FT	FTA	Pct	Off	Def	TR	Avg	PF	FO	Α	TO	Blk	Stl	Pts	Avg
2011-12	34	15	551	16.2	48	131	.366	25	84	.298	26	41	.634	3	50	53	1.6	40	0	57	32	3	35	147	4.3
2012-13	31	1	250	8.1	19	50	.380	5	20	.250	21	33	.636	8	24	32	1.0	28	0	16	9	2	13	64	2.1
2013-14	35	9	586	16.7	76	141	.539	25	62	.403	51	69	.739	6	56	62	1.8	55	0	45	19	2	20	228	6.5
2014-15	16	2	428	26.8	84	158	.532	27	68	.397	37	52	.712	9	55	64	4.0	37	0	28	20	4	19	232	14.5
TOTAL	116	27	1815	15.6	227	480	.473	82	234	.350	135	195	.692	26	185	211	1.8	160	0	146	80	11	87	671	5.8
CAREE	R STA	тізті	CS (C	ONF	EREN	ICE G	AME	S)																	

CAREE	KSIA	IIISII	ics (c	CONF	EKEN	ICE G	AME:	5)																	
Year	GP	GS	Min	Avg	FG	FGA	Pct	3FG	FGA	Pct	FT	FTA	Pct	Off	Def	TR	Avg	PF	FO	Α	TO	Blk	Stl	Pts	Avg
2011-12	16	7	238	14.9	23	62	.371	10	36	.278	11	14	.786	1	26	27	1.7	26	0	19	11	0	20	67	4.2
2012-13	16	1	160	10.0	17	35	.486	5	14	.357	12	17	.706	6	12	18	1.1	21	0	10	4	1	11	51	3.2
2013-14	18	3	280	15.6	35	63	.556	12	27	.444	29	41	.707	3	26	29	1.6	24	0	17	13	1	4	111	6.2
2014-15	3	2	81	27.0	18	36	.500	4	15	.267	7	9	.778	0	8	8	2.7	6	0	3	6	0	3	47	15.7
TOTAL	53	13	759	14.3	93	196	.474	31	92	.337	59	81	.728	10	72	82	1.5	77	0	49	34	2	38	276	5.2

BYU BASKETBALL SKYLER HALFORD

#23 • SKYLER HALFORD 6-1 • 175 • SR. • GUARD



OREM, UTAH SALT LAKE CC

2014-15 SEASON HIGHS

2017	- 13 SEASON IIIGI 13
PTS	18 vs. LBSU - 11/14/14
1st H	7 vs. LBSU - 11/14/14
2nd H	11 vs. LBSU - 11/14/14
REB	5, twice, last vs. Portland - 12/29/14
AST	7 vs. LBSU - 11/14/14
STL	3 vs. Utah - 12/10/14
BLK	_
FGM	5 vs. LBSU - 11/14/14
FGA	10 vs. Portland - 12/29/14
3PM	3, twice, last vs. Gonzaga - 12/27/14
3PA	6, twice, last vs. Portland - 12/29/14
FTM	6, twice, last vs. UMass - 12/23/14
FTA	6, twice, last vs. UMass - 12/23/14

CAREER HIGHS

PTS	28 vs. San Diego – 1/04/14
1st H	15 vs. San Diego – 1/04/14
2nd H	14 at USF - 1/16/14
REB	6, twice, last vs. Santa Clara – 2/6/14
AST	7 vs. LBSU - 11/14/14
STL	3, twice, last vs. Utah - 12/10/14
BLK	1 at Pacific - 2/13/14
FGM	11 vs. San Diego – 1/04/14
FGA	16 vs. San Diego – 1/04/14
3РМ	4 vs. San Diego – 1/04/14
3PA	9 vs. Pacific - 1/30/14
FTM	11 at USF - 1/16/14
FTA	12 at USF - 1/16/14
MISC	CELLANEOUS

MISCELLANE	:005	
	14-15	Career
Double-Figure Points	2 (2-0)	15 (11-4)
20-plus Points	0 (0-0)	1 (1-0)
Double-Figure Reb	0 (0-0)	0 (0-0)
Double-Doubles	0 (0-0)	0 (0-0)
3-plus Steals	1 (0-1)	2 (1-1)
3-plus Blocks	0 (0-0)	0 (0-0)
3-plus 3-point FG	2 (1-1)	5 (4-1)
Scoring Leader	0 (0-0)	1 (1-0)
Rebound Leader	0 (0-0)	0 (0-0)
Assist Leader	2 (2-0)	4 (4-0)

2014-15 SEASON - PPG: 5.6 RPG: 1.5 APG: 2.3 SPG: 0.5 BPG: 0.0 FG%: .383 3FG%: .400 FT%: .960

Last Time Out

• Hit 2 of 3 from three for 8 points and added 1 assist at Santa Clara

In 2014-15 • Senior

- Scored 18 points coming off the bench and led the team with a career-best 7 assists vs. Long Beach State
- Scored 9 points on 3 threes and added 4 assists vs. EKU
- Totaled 8 points, a rebound and an assist against UMass ... hit 6 of 6 from the free throw line
- · Scored 12 points and added 6 assists, 5 rebounds and a steal against Portland

In 2013-14 • Junior

- Named WCC Player of the Week Jan. 6 for scoring 28 points on 11 of 16 shooting against San Diego while adding 3 assists, 2 rebounds
- Posted season highs of 28 points (San Diego), 6 rebounds (twice), 4 assists (Santa Clara), 3 steals (at San Francisco), 11 field goals made (San Diego), 4 made threes (San Diego) and 11 free throws made (at San Francisco)
- Scored 28 points and had 3 assists against San Diego on Jan. 4
- Scored 18 points against Pepperdine and grabbed 6 rebounds on Jan. 9
- Scored 12 points, grabbed 6 rebounds and had 4 assists against Santa Clara on Feb. 6
- Scored in double figures 13 times, had 20-plus points once and 3-plus threes 3 times

Before BYU

- Named an NJCAA All-America First Team honoree as a sophomore at Salt Lake CC
- Region 18 MVP and Scenic West Athletic Conference Player of the Year
- . Led SLCC to a record of 29-5 overall and 14-1 in the SWAC
- Led SLCC to the SWAC and Region 18 titles and to the round of 16 in the NJCAA Tournament
- Averaged 17.4 points, 4.5 rebounds, 4.0 assists and 1.6 steals
- Shot .461 from the field, .393 from three and .908 from the free throw
- Averaged 10.6 points, 3.1 rebounds, 1.8 assists and 1.1 steals as a freshman
- Shot .452 from the field. .450 from three and .819 from the free throw
- Earned second-team all-region honorsLed SLCC to a record of 22-9 overall and 9-6 in the SWAC
- As a senior at Timpanogos High School was second in 5A in scoring at 23.6 points per game
- Also averaged 5.0 rebounds and 4.5 assists as a senior and led the Timberwolves to the state tournament
- · Averaged 19.8 points per game as a junior

- Parents are Rod and Jill
- · Has four siblings
- Served a mission for The Church of Jesus Christ of Latter-day Saints in Brazil

2014-15 GAM	E-BY-GA	ME																						
Opponent	Date	GS	Min	FG	FGA	Pct	3FG	FGA	Pct	FT	FTA	Pct	Off	Def	TR	Avg	PF	F0	Α	TO	Blk	Stl	Pts	Avg
Long Beach State	11/14/14		24	5	7	.714	2	3	.667	6	6	1.00	0	0	0	0.0	3	0	7	2	0	0	18	18.0
Arkansas-Little Rock	11/18/14		16	2	6	.333	0	3	.000	0	0	.000	0	0	0	0.0	0	0	3	2	0	0	4	11.0
Southern Virginia	11/19/14	*	2	0	1	.000	0	1	.000	0	0	.000	0	0	0	0.0	0	0	1	1	0	0	0	7.3
vs. San Diego State	11/24/14											DN	IP											
vs. Chaminade	11/25/14		10	1	4	.250	1	2	.500	0	0	.000	1	0	1	0.3	2	0	4	3	0	2	3	6.3
vs. Purdue	11/26/14		2	0	1	.000	0	1	.000	0	0	.000	0	0	0	0.2	1	0	0	1	0	0	0	5.0
Eastern Kentucky	11/29/14		19	3	8	.375	3	6	.500	0	0	.000	0	2	2	0.5	1	0	4	3	0	0	9	5.7
at Utah State	12/02/14		20	0	2	.000	0	2	.000	4	4	1.000	1	3	4	1.0	4	0	2	0	0	1	4	5.4
vs. Hawai'i	12/06/14		10	0	2	.000	0	1	.000	2	2	1.000	0	2	2	1.1	3	0	0	1	0	0	2	5.0
Utah	12/10/14		12	1	4	.250	0	1	.000	0	0	.000	0	2	2	1.2	0	0	2	0	0	3	2	4.7
at Weber State	12/13/14		20	2	3	.667	1	1	1.000	0	0	.000	2	3	5	1.6	2	0	3	1	0	1	5	4.7
Stanford	12/20/14		10	0	3	.000	0	1	.000	0	0	.000	0	0	0	1.5	0	0	0	0	0	0	0	4.3
UMass	12/23/14		11	1	2	.500	0	0	.000	6	6	1.000	0	1	1	1.4	1	0	1	2	0	0	8	4.6
Gonzaga	12/27/14		12	3	4	.750	3	4	.750	0	0	.000	0	1	1	1.4	0	0	0	1	0	0	9	4.9
Portland	12/29/14		23	3	10	.300	2	6	.333	4	5	.800	1	4	5	1.6	4	0	6	1	0	1	12	5.4
at Santa Clara	01/01/15		12	2	3	.667	2	3	.667	2	2	1.000	0	0	0	1.5	0	0	1	1	0	0	8	5.6
at San Francisco	01/03/15																							
Pepperdine	01/08/15																							
Loyola Marymount	01/10/15																							
at Pacific	01/15/15																							
at Saint Mary's	01/17/15																							
at San Diego	01/24/15																							
San Francisco	01/29/15																							
Santa Clara	01/31/15																							
at Pepperdine	02/05/15																							
at Loyola Marymount	02/07/15																							
Saint Mary's	02/12/15																							
Pacific	02/14/15																							
San Diego	02/19/15																							
at Portland	02/26/15																							
at Gonzaga	02/28/15																							
Totals		1	203	23	60	.383	14	35	.400	24	25	.960	5	18	23	1.5	21	0	34	19	0	8	84	5.6

CAREE	r sta	TIST	ICS (A	ALL G.	AME:	S)																			
Year	GP	GS	Min	Avg	FG	FGA	Pct	3FG	FGA	Pct	FT	FTA	Pct	Off	Def	TR	Avg	PF	FO	Α	TO	Blk	Stl	Pts	Avg
2013-14	35	13	528	15.1	84	195	.431	29	93	.312	49	58	.845	6	44	50	1.4	49	0	35	29	1	15	246	7.0
2014-15	15	1	203	13.5	23	60	.383	14	35	.400	24	25	.960	5	18	23	1.5	21	0	34	19	0	8	84	5.6
TOTAL	50	14	731	14.6	107	255	.420	43	128	.336	73	83	.880	11	62	73	1.5	70	0	69	48	1	23	330	6.6
CAREE	R STA	TIST	CS (C	CONF	EREN	ICE G	AME	S)																	

								-,																	
Year (GP	GS	Min	Avg	FG	FGA	Pct	3FG	FGA	Pct	FT	FTA	Pct	Off	Def	TR	Avg	PF	FO	Α	TO	Blk	Stl	Pts	Avg
2013-14	18	13	346	19.2	52	130	.400	19	64	.297	35	40	.875	5	32	37	2.1	25	0	23	21	1	7	158	8.8
2014-15	3	0	47	15.7	8	17	.471	7	13	.538	6	7	.857	1	5	6	2.0	4	0	7	3	0	1	29	9.7
TOTAL	21	13	393	18.7	60	147	.408	26	77	.338	41	47	.872	6	37	43	2.0	29	0	30	24	1	8	187	8.9

BYU BASKETBALL FRANK BARTLEY IV

#24 • FRANK BARTLEY IV 6-3 • 200 • SO • GUARD



BATON ROUGE, LOUISIANA FUTURE COLLEGE PREP

2014-15 SEASON HIGHS

PTS	6, twice, last at Santa Clara - 1/1/15
1st H	4, twice, last vs. EKU - 11/29/14
2nd H	6 at Santa Clara – 1/1/15
REB	6 vs. SVU - 11/19/14
AST	7 vs. SVU – 11/19/14
STL	4 vs. SVU – 11/19/14
BLK	2 vs. SVU - 11/19/14
FGM	2, twice, last vs. EKU - 11/29/14
FGA	3, twice, last vs. Utah - 12/10/14
3PM	1 vs. Gonzaga – 12/27/14
3PA	2 vs. Gonzaga – 12/27/14
FTM	3 vs. Gonzaga – 12/27/14
FTA	3 vs. Gonzaga – 12/27/14

CAREER HIGHS

PTS	16 vs. Mount St. Mary's - 11/15/13
1st H	10 vs. Mount St. Mary's - 11/15/13
2nd H	11 vs. Utah State – 11/30/13
REB	7, twice, last vs. LMU - 12/28/13
AST	7 vs. SVU – 11/19/14
STL	2, twice, last vs. North Texas - 12/3/13
BLK	1, 6 times, last vs. Portland – 2/24/14
FGM	6 vs. Mount St. Mary's - 11/15/13
FGA	11 vs. Utah State – 11/30/13
3PM	3 vs. Texas - 11/25/13
3PA	5 vs. Wichita State - 11/26/13
FTM	6, twice, last at UMass - 12/7/13
FTA	8, twice, last at UMass - 12/7/13

MISCELLANE	ous	
	14-15	Career
Double-Figure Points	0 (0-0)	6 (4-2)
20-plus Points	0 (0-0)	0 (0-0)
Double-Figure Reb	0 (0-0)	0 (0-0)
Double-Doubles	0 (0-0)	0 (0-0)
3-plus Steals	0 (0-0)	0 (0-0)
3-plus Blocks	0 (0-0)	0 (0-0)
3-plus 3-point FG	0 (0-0)	1 (1-0)
Scoring Leader	0 (0-0)	0 (0-0)
Rebound Leader	0 (0-0)	0 (0-0)
Assist Leader	1 (1-0)	2 (1-1)

AAREER STATISTICS (SAMEERENGE SAMES)

2014-15 SEASON - PPG: 2.1 RPG: 1.5 APG: 1.2 SPG: 0.3 BPG: 0.2 FG%: .556 3FG%: .143 FT%: .733

Last Time Out

· Scored 6 points and had 1 block at Santa Clara

In 2014-15 • Sophomore

- Totaled 6 points, 3 boards and 1 assist vs. Gonzaga
- Scored 3 points and grabbed 1 rebound in 4 minutes vs. Long Beach State
- Set career-high with 7 assists and added 6 rebounds, 4 points, 4 steals and a career-high 2 blocks against Southern Virginia
- Had 4 points, 3 rebounds, 4 assists and 1 steal vs. EKU

In 2013-14 • Freshman

- Posted season highs of 16 points (Mount St. Mary's), 7 rebounds (twice), 6 assists (Prairie View A&M), 2 steals (twice), 6 field goals made (Mount St. Mary's), 3 3-pointers made (Texas), 6 free throws made (twice)
- Scored 14 points and grabbed five rebounds against Utah State on Nov. 30
- Scored 5 points and had 6 assists to go along with 4 rebounds against Prairie View A&M on Dec. 11
- Scored 6 points, grabbed 7 rebounds and had 4 assists against Loyola Marymount on Dec. 28
- Scored in double figures 5 times, hit 3 threes once and led the team in assists twice
- Averaged 3.9 points and 2.1 rebounds and totaled 25 assists and 13 steals

- Played in 2012-13 at Future College Prep for Les Bean
- Led Future College Prep to a record of 52-13 and the West Coast Prep title
- Averaged 19.7 points, 8.5 rebounds, 6.7 assists, 3.3 steals and 1.0 blocks
- Played three years of high school basketball at Christian Life Academy
- As a senior led Christian Life to a 26-7 overall record and the 1A state title
- Was named LSWA Class 1A MVP, first-team all-state and District 7-1A co-MVP while averaging 14.2 points, 6.2 rebounds and 3.3 assists
- As a junior earned District 7-1A MVP honors and was named all-state and all-metro
- Was a member of the state championship team as a sophomore
- Played football at Christian Life, earned all-district honors and recorded 800-plus receiving yards as a senior

Personal

- · Parents are Frank Bartley III and Janice
- Has three sisters
- Also recruited by Auburn, Fordham, George Mason, Marquette, San Diego State and Utah

Before BYU

2014-15 GAMI	E-BY-GA	ME																						
Opponent	Date	GS	Min	FG	FGA	Pct	3FG	FGA	Pct	FT	FTA	Pct	Off	Def	TR	Avg	PF	F0	Α	TO	Blk	Stl	Pts	Avg
Long Beach State	11/14/14		4	1	2	.500	0	1	.000	1	2	.500	0	1	1	1.0	0	0	0	1	0	0	3	3.0
Arkansas-Little Rock	11/18/14		4	1	1	1.000	0	0	.000	0	1	.000	0	1	1	1.0	0	0	2	0	0	0	2	2.5
Southern Virginia	11/19/14		16	2	3	.667	0	0	.000	0	0	.000	0	6	6	2.7	0	0	7	3	2	4	4	3.0
vs. San Diego State	11/24/14		0	0	0	.000	0	0	.000	0	0	.000	0	0	0	2.0	0	0	0	0	0	0	0	2.3
vs. Chaminade	11/25/14		11	0	1	.000	0	1	.000	0	0	.000	0	2	2	2.0	2	0	3	1	0	0	0	1.8
vs. Purdue	11/26/14		0	0	0	.000	0	0	.000	0	0	.000	0	0	0	1.7	0	0	0	0	0	0	0	1.5
Eastern Kentucky	11/29/14		14	2	2	1.000	0	0	.000	0	1	.000	2	1	3	1.9	1	0	4	0	0	1	4	1.9
at Utah State	12/02/14		2	0	1	.000	0	1	.000	1	2	.500	0	0	0	1.6	0	0	0	0	0	0	1	1.8
vs. Hawai'i	12/06/14		6	0	1	.000	0	1	.000	2	2	1.000	0	1	1	1.6	1	0	0	1	0	0	2	1.8
Utah	12/10/14		10	1	3	.333	0	1	.000	0	0	.000	1	0	1	1.5	1	0	0	1	0	0	2	1.8
at Weber State	12/13/14		1	0	0	.000	0	0	.000	0	0	.000	0	0	0	1.4	0	0	0	0	0	0	0	1.6
Stanford	12/20/14											D١	IP.											
UMass	12/23/14		13	0	0	.000	0	0	.000	2	2	1.000	1	2	3	1.5	0	0	1	1	0	0	2	1.7
Gonzaga	12/27/14		11	1	2	.500	1	2	.500	3	3	1.000	1	2	3	1.6	1	0	1	1	0	0	6	2.0
Portland	12/29/14		0+	0	0	.000	0	0	.000	0	0	.000	0	0	0	1.5	0	0	0	0	0	0	0	1.9
at Santa Clara	01/01/15		6	2	2	1.000	0	0	.000	2	2	1.000	0	1	1	1.5	0	0	0	0	1	0	6	2.1
at San Francisco	01/03/15																							
Pepperdine	01/08/15																							
Loyola Marymount	01/10/15																							
at Pacific	01/15/15																							
at Saint Mary's	01/17/15																							
at San Diego	01/24/15																							
San Francisco	01/29/15																							
Santa Clara	01/31/15																							
at Pepperdine	02/05/15																							
at Loyola Marymount	02/07/15																							
Saint Mary's	02/12/15																							
Pacific	02/14/15																							
San Diego	02/19/15																							
at Portland	02/26/15																							
at Gonzaga	02/28/15																							
Totals		0	98	10	18	.556	1	7	.143	11	15	.733	5	17	22	1.5	6	0	18	9	3	5	32	2.1

CAREE	R STA	TIST	ICS (A	ALL G	AMES	S)																			
Year	GP	GS	Min	Avg	FG	FGA	Pct	3FG	FGA	Pct	FT	FTA	Pct	Off	Def	TR	Avg	PF	FO	Α	TO	Blk	Stl	Pts	Avg
2013-14	34	0	370	10.9	44	119	.370	12	36	.333	32	62	.516	21	51	72	2.1	26	0	25	15	6	13	132	3.9
2014-15	15	0	98	6.5	10	18	.556	1	7	.143	11	15	.733	5	17	22	1.5	6	0	18	9	3	5	32	2.1
TOTAL	49	0	468	9.6	54	137	.394	13	43	.302	43	77	.558	26	68	94	1.9	32	0	43	24	9	18	164	3.3

CAREE	KSIA	111211	105 (C	ONE	EKEN	ICE G	AIVIE	>)																	
Year	GP	GS	Min	Avg	FG	FGA	Pct	3FG	FGA	Pct	FT	FTA	Pct	Off	Def	TR	Avg	PF	FO	Α	TO	Blk	Stl	Pts	Avg
2013-14	17	0	99	5.8	8	33	.242	0	7	.000	2	13	.154	8	13	21	1.2	3	0	11	2	1	3	18	1.1
2014-15	3	0	17	5.7	3	4	.750	1	2	.500	5	5	1.000	1	3	4	1.3	1	0	1	1	1	0	12	4.0
TOTAL	20	0	116	5.8	11	37	.297	1	9	.111	7	18	.389	9	16	25	1.3	4	0	12	3	2	3	30	1.5

BYU BASKETBALL DALTON NIXON

#30 • DALTON NIXON 6-7 • 215 • FR • FORWARD



OREM, UTAH OREM HS

2014-15 SEASON HIGHS

-	
PTS	10 vs. SVU - 11/19/14
1st H	4, twice, last vs. Chaminade – 11/25/14
2nd H	6 vs. SVU - 11/19/14
REB	4, 3 times, last at Santa Clara – 1/1/15
AST	2, twice, last vs. SDSU - 11/24/14
STL	1, twice, last vs. UMass - 12/23/14
BLK	1 vs. Chaminade – 11/25/14
FGM	4 vs. SVU - 11/19/14
FGA	9 vs. SVU - 11/19/14
3PM	1, twice, last at Weber State - 12/13/14
3PA	2, twice, last vs. Chaminade – 11/25/14
FTM	4 at Santa Clara – 1/1/15
FTA	4 at Santa Clara – 1/1/15

MISCELLANE	ous	
	14-15	Career
Double-Figure Points	1 (1-0)	same
20-plus Points	0 (0-0)	same
Double-Figure Reb	0 (0-0)	same
Double-Doubles	0 (0-0)	same
3-plus Steals	0 (0-0)	same
3-plus Blocks	0 (0-0)	same
3-plus 3-point FG	0 (0-0)	same
Scoring Leader	0 (0-0)	same
Rebound Leader	0 (0-0)	same
Assist Leader	0 (0-0)	same

CAREER STATISTICS (ALL GAMES)

2014-15 SEASON - PPG: 2.5 RPG: 1.9 APG: 0.8 SPG: 0.2 BPG: 0.1 FG%: .400 3FG%: .182 FT%: 1.000

Last Time Out

• Had 4 points, 4 boards and 1 assist at Santa Clara

In 2014-15 • Freshman

- Had 4 points, the first points of his BYU career, against UALR
- Scored 10 points, grabbed 3 boards, 2 assists and a steal vs. SVU
- Had 7 points, 3 rebounds, 1 assist and 1 block vs. Chaminade
- Hit first career 3-pointer against Purdue

Before BYU

- A four-year letterman playing for Golden Holt at Orem High School
 Orem's all-time leading scorer with 1,367 points and a three-time first-team all-state honoree
- As a senior averaged 20.2 points, 8.9 rebounds, 1.7 assists and 1.1 steals as Orem finished 18-9 overall, 10-2 in region play and advanced to the 4A state championship game
- Named first-team all-state by the Deseret News and the Salt Lake Tribune
- As a junior averaged 17.5 points, 8.2 rebounds, 1.7 assists and 1.3 steals and hit 21 threes as Orem finished 20-4 overall and 13-1 in region play
- Named first-team all-state by the Deseret News and the Salt Lake Tribune, All-Valley by the Daily Herald
- As a sophomore averaged 12.5 points and 5.5 rebounds and hit 33 threes as Orem finished 24-1 overall, 14-0 in region play and won the 4A Utah state title
- Named first-team all-state by the Deseret News and the Salt Lake Tribune and All-Valley by the Daily Herald

- Named the 4A Tournament MVP as a sophomore
- National position recruiting rankings: 51st by ESPN
- Played for the Utah Prospects during the AAU season

Personal

- Parents are Kevin and Stephanie Nixon
- Has two sisters
- His father Kevin Nixon played at BYU from 1991-93
- Also recruited by Arizona State, Creighton, Hawai'i, San Diego, San Francisco, Utah, Utah State and Weber State


Long Beach State	Tribune and All-Va	alley by the	: Daily	∕ Hera	ıld																				
Long Beach State	2014-15 GAM	E-BY-GA	ME																						
Arkansas-Little Rock	Opponent	Date	GS	Min	FG	FGA	Pct	3FG	FGA	Pct	FT	FTA	Pct	Off	Def	TR	Avg	PF	F0	Α	TO	Blk	Stl	Pts	Avg
Southern Virginia 11/19/14 17 4 9 9 .444 0 2 .000 2 2 1 .000 1 2 3 1.3 0 0 2 1 1 0 1 10 4 vs. San Diego State 11/24/14 6 0 0 0 .000 0 0 .000 0 0 .000 1 2 3 1.8 0 0 2 0 0 0 0 0 0 0 5 4 vs. Chaminade 11/25/14 16 3 5 .600 0 2 2 .000 1 1 1.000 0 3 3 3 2.0 3 0 1 1 1 1 0 7 7 4 vs. Purdue 11/26/14 6 1 2 .500 1 1 1 1.000 0 0 .000 1 0 1 1 1.8 3 0 0 0 0 0 0 0 3 4 Eastern Kentucky 11/29/14 2 0 0 0 .000 0 0 0 .000 0 0 0 .000 0 1 0 1	Long Beach State	11/14/14		7	0	1	.000	0	1	.000	0	0	.000	0	1	1	1.0	2	0	0	0	0	0	0	0.0
vs. San Diego State	Arkansas-Little Rock	11/18/14		7	2	3	.667	0	0	.000	0	0	.000	0	0	0	0.5	1	0	1	0	0	0	4	2.0
vs. Chaminade 11/25/14 166 3 5 600 0 2 0.000 1 1 1 1.000 0 3 3 3 2.0 3 0 1 1 1 1 0 0 7 4 vs. Purdue 11/26/14 6 1 2 500 1 1 1 1.000 0 0 0.000 1 0 1 1.8 3 0 0 0 0 0 0 0 3 3 4 2 0 0 0 0 0 0 0 0 3 4 2 0 0 0 0 0 0 0 0 0 0 0 0 0 0 0 0 0 0	Southern Virginia	11/19/14		17	4	9	.444	0	2	.000	2	2	1.000	1	2	3	1.3	0	0	2	1	0	1	10	4.7
Vs. Purdue	vs. San Diego State	11/24/14		6	0	0	.000	0	0	.000	0	0	.000	1	2	3	1.8	0	0	2	0	0	0	0	3.5
Eastern Kentucky 11/29/14	vs. Chaminade	11/25/14		16	3	5	.600	0	2	.000	1	1	1.000	0	3	3	2.0	3	0	1	1	1	0	7	4.2
at Utah State	vs. Purdue	11/26/14		6	1	2	.500	1	1	1.000	0	0	.000	1	0	1	1.8	3	0	0	0	0	0	3	4.0
vs. Hawal'i 12/06/14 2 0 1 0.00 0 0 0.00 0 0 0.00 0 1 1 1 1.5 1 0 0 0 0 0 0 0 0 0 0 0 0 0 0 0 0 0 0	Eastern Kentucky	11/29/14		2	0	0	.000	0	0	.000	0	0	.000	0	0	0	1.6	1	0	1	0	0	0	0	3.4
Utah 12/10/14 at Weber State 12/13/14 13 2 2 1.000 1 1 1.000 0 0 0.000 1 3 4 1.8 1 0 0 0 0 0 0 0 0 0	at Utah State	12/02/14											DN	IP.											
at Weber State 12/13/14 13 2 2 1.000 1 1 1.000 0 0 .000 1 3 4 1.8 1 0 0 0 0 0 0 0 0 0 0 0 0 0 0 0 0 0 0	vs. Hawai'i	12/06/14		2	0	1	.000	0	0	.000	0	0	.000	0	1	1	1.5	1	0	0	0	0	0	0	3.0
Stanford 12/20/14 8 0 3 .000 0 1 .000 0 0 .000 3 1 4 2 .0 0 0 1 0 0 0 0 0 0 0 0 0 0 0 0 0 0 0	Utah	12/10/14											DN	IP.											
UMass 12/23/14 8 0 2 .000 0 1 .000 0 0 .000 0 1 1 1,9 1 0 1 1 0 1 0 1 0 2 0 0 0 0 0 0 0 0	at Weber State	12/13/14		13	2	2	1.000	1	1	1.000	0	0	.000	1	3	4	1.8	1	0	0	0	0	0	5	3.2
Conzaga 12/27/14 Conzaga 12/27/14 Conzaga 12/27/14 Conzaga 12/27/14 Conzaga 12/29/14 Conzaga 12/29/15 Conzaga	Stanford	12/20/14		8	0	3	.000	0	1	.000	0	0	.000	3	1	4	2.0	0	0	1	0	0	0	0	2.9
Portland 12/29/14 4 0 1 .000 0 1 .000 0 0 .000 0 0 1.8 2 0 0 0 0 0 0 0 0 4 2 at Santa Clara 01/01/15 18 0 1 .000 0 1 .000 4 4 1.000 0 4 4 1.9 0 0 1 0 0 0 0 0 4 2 at San Francisco 01/03/15 Loyola Marymount 01/10/15 Loyola Marymount 01/15/15 Loyola Marymount 02/05/15 Loyola M	UMass	12/23/14		8	0	2	.000	0	1	.000	0	0	.000	0	1	1	1.9	1	0	1	1	0	1	0	2.6
at Santa Clara 01/01/15 18 0 1 .000 0 1 .000 4 4 1.000 0 4 4 1.9 0 0 1 0 0 0 4 4 2 1.9 0 0 1 0 0 0 4 4 2 1.9 0 0 1 0 0 0 0 4 4 2 1.9 0 0 0 1 0 0 0 0 4 2 2 2 2 2 2 2 2 2 2 2 2 2 2 2	Gonzaga	12/27/14											D۱	ΝP											
at San Francisco 01/03/15 Dependine 01/08/15 Dependine 01/08/15 Dependine 01/10/15 Dependine 01/29/15 Dependine 01/29/15 Dependine 01/29/15 Dependine 01/29/15 Dependine 01/29/15 Dependine 01/20/15 Depending 01/20/15 De	Portland	12/29/14		4	0	1	.000	0	1	.000	0	0	.000	0	0	0	1.8	2	0	0	0	0	0	0	2.4
Pepperdine	at Santa Clara	01/01/15		18	0	1	.000	0	1	.000	4	4	1.000	0	4	4	1.9	0	0	1	0	0	0	4	2.5
Loyola Marymount 01/10/15	at San Francisco	01/03/15																							
at Pacific 01/15/15	- 1111	01/08/15																							
at Saint Mary's 01/17/15																									
at San Diego 01/24/15 San Francisco 01/29/15 Santa Clara 01/31/15 Santa Clara 01/31/15 Santa Clara 02/05/15 Santa Mary's 02/12/15 Santa Mary's 02/12/15 Santa Mary's 02/14/15 San Diego 02/14/15 San Diego 02/14/15 San Diego 02/14/15 San Diego 02/19/15 San Diego 02/28/15 Santa Clara Clar	at Pacific	01/15/15																							
San Francisco 01/29/15 Santa Clara 01/31/15 Santa Clara 01/31/15 Santa Clara 02/05/15 Santa Clara 02/05/15 Santa Loyola Marymount 02/07/15 Saint Mary's 02/12/15 Santa Mary's 02/14/15 San Diego 02/14/15 San Diego 02/19/15 San Diego 02/28/15 S	at Saint Mary's	01/17/15																							
Santa Clara 01/31/15 at Pepperdine 02/05/15 at Loyola Marymount 02/07/15 saint Mary's 02/12/15 saint Mary's 02/12/15 saint Mary's 02/14/15 saint Mary's 02	at San Diego																								
at Pepperdine 02/05/15		01/29/15																							
at Loyola Marymount 02/07/15	Santa Clara	01/31/15																							
Saint Mary's 02/12/15																									
Pacific 02/14/15																									
San Diego 02/19/15 at Portland 02/26/15 at Gonzaga 02/28/15																									
at Portland 02/26/15																									
at Gonzaga 02/28/15																									
Totals 0 114 12 30 .400 2 11 .182 7 7 1.000 7 18 25 1.9 15 0 10 3 1 2 33 2		02/28/15																							
	Totals		0	114	12	30	.400	2	11	.182	7	7	1.000	7	18	25	1.9	15	0	10	3	1	2	33	2.5

2014-15	13	0	114	8.8	12	30	.400	2	11	.182	7	7	1.000	7	18	25	1.9	15	0	10	3	1	2	33	2.5
TOTAL	13	0	114	8.8	12	30	.400	2	11	.182	7	7	1.000	7	18	25	1.9	15	0	10	3	1	2	33	2.5
CAREE	R STA	TIST	ICS (C	CONF	EREN	ICE G	AME	S)																	
Year	GP	GS	Min	Avg	FG	FGA	Pct	3FG	FGA	Pct	FT	FTA	Pct	Off	Def	TR	Avg	PF	FO	Α	TO	Blk	Stl	Pts	Avg
2014-15	2	0	22	11.0	0	2	.000	0	2	.000	4	4	1.000	0	4	4	2.0	2	0	1	0	0	0	4	2.0
TOTAL	2	0	22	11.0	0	2	.000	0	2	.000	4	4	1.000	0	4	4	2.0	2	0	1	0	0	0	4	2.0

GP GS Min Avg FG FGA Pct 3FG FGA Pct FT FTA Pct Off Def TR Avg PF FO A TO BIK Stl Pts Avg

BYU BASKETBALL NATE AUSTIN

#33 • NATE AUSTIN 6-11 • 230 • SR • FORWARD



ALPINE, UTAH LONE PEAK HS

2014-15 SEASON HIGHS

PTS	8 vs. UALR - 11/18/14
1st H	2, 4 times, last at Utah State 12/2/14
2nd H	6 vs. UALR - 11/18/14
REB	11 vs. UALR - 11/18/14
AST	3, twice, last vs. Chaminade - 11/25/14
STL	2 vs. UALR - 11/18/14
BLK	2 vs. LBSU - 11/14/14
FGM	4 vs. UALR - 11/18/14
FGA	4, twice, last vs. SDSU - 11/24/14
3PM	1 vs. LBSU - 11/14/14
3PA	2, twice, last at Utah State 12/2/14
FTM	3, 3 times, last at Utah State 12/2/14
FTA	4, 3 times, last at Utah State 12/2/14

CAREER HIGHS 15 vs. Weber State - 12/07/11 9, twice, last vs. Baylor - 4/2/13 1st H 13 vs. Weber State - 12/7/11 16 vs. San Francisco - 2/08/14 RFB AST 4, twice, last vs. PVAMU - 12/11/13 4 vs. Prairie View A&M - 12/11/13 BI K 3, 3 times, last vs. North Texas -12/3/13 FGM 7 vs. Weber State - 12/07/11 8 vs. Weber State - 12/07/11 FGA 3PM 1, 13 times, last vs. LBSU - 11/14/14 3PA 2, 15 times, last at Utah State - 12/2/14 FTM 5, 3 times, last at San Diego - 3/1/14

6, 3 times, last vs. Saint Mary's - 2/1/14

FTA

MISCELLANE	OUS	
	14-15	Career
Double-Figure Points	0 (0-0)	4 (4-0)
20-plus Points	0 (0-0)	0 (0-0)
Double-Figure Reb	1 (1-0)	13 (7-6)
Double-Doubles	0 (0-0)	1 (1-0)
3-plus Steals	0 (0-0)	2 (1-1)
3-plus Blocks	0 (0-0)	3 (2-1)
3-plus 3-point FG	0 (0-0)	0 (0-0)
Scoring Leader	0 (0-0)	0 (0-0)
Rebound Leader	3 (2-1)	27 (19-8)
Assist Leader	0 (0-0)	1 (1-0)

2014-15 SEASON - PPG: 3.0 RPG: 5.6 APG: 0.9 SPG: 0.7 BPG: 0.2 FG%: .500 3FG%: .200 FT%: .786

Last Time Out

• Did not play at Santa Clara

In 2014-15 • Senior

- Suffered a torn right hamstring against Utah
- Scored 6 points, grabbed 9 rebounds, had 3 assists and 2 blocks against Long Beach State
- · Had 8 points and 11 boards vs. UALR
- Against Purdue had 7 points, 6 rebounds, 1 assist and 1 steal

In 2013-14 • Junior

- Ranked 53rd in the nation in total rebounds and 97th in rebounds per game
- Ranked 4th in the WCC in rebounding, 4th in offensive rebounds, 4th in defensive rebounds and 9th in blocks
- In the BYU record book, totaled the 3rd most offensive rebounds in a season, 2nd most personal fouls in a season and 5th most games started in a season
- Posted season highs of 12 points (at Stanford), 16 rebounds (San Francisco), 4 assists (Prairie View A&M), 4 steals (Prairie View A&M), 3 blocks (North Texas), 5 field goals made (at Stanford) and 5 free throws made (at Portland)

In 2012-13 • Sophomore

- Was 17th in the WCC in rebounding, 13th in blocked shots, 9th in offensive rebounds
- Played in all 36 games and started 7, including the last 5-straight

Posted season highs of 9 points (at Gonzaga, vs. Baylor), 11 rebounds (vs. Baylor), 4 assists (vs. Eastern New Mexico), 3 steals (at lowa State) and 3 blocks (twice)

- In 2011-12 Freshman
 Played in every game this season and started 1 game
- Posted season highs of 15 points, 10 rebounds, 3 assists and 2
- Tied for 10th in the WCC in offensive rebounds in league games
- · Career-high 15 points came on 7 of 8 shooting vs. Weber State

Before BYU

- Helped Lone Peak to a 22-3 record as a senior
- · Earned first-team all-state honors as a senior
- Averaged 11.5 points while helping the Knights to a trip to the state title game in 2009
- Helped Lone Peak win the 2008 state title
- Played with fellow Cougars Tyler Haws and Josh Sharp at Lone Peak
- · Coached by Quincy Lewis
- Played for Salt Lake Metro club team directed by Dave Hammer and coached by Marty Haws

<u>Personal</u>

- Parents are Randy and Leslie Austin
- Served a mission for The Church of Jesus Christ of Latter-day Saints in McAllen, Texas
- Also recruited by Boise State and Utah State

2014-15 GAM	E-BY-GA	ME																						
Opponent	Date	GS	Min	FG	FGA	Pct	3FG	FGA	Pct	FT	FTA	Pct	Off	Def	TR	Avg	PF	F0	Α	TO	Blk	Stl	Pts	Avg
Long Beach State	11/14/14	*	26	1	3	.333	1	1	1.00	3	4	.750	3	6	9	9.0	2	0	3	1	2	0	6	6.0
Arkansas-Little Rock	11/18/14	*	30	4	4	1.000	0	0	.000	0	0	.000	2	9	11	10.0	2	0	0	0	0	2	8	7.0
Southern Virginia	11/19/14	*	11	0	0	.000	0	0	.000	0	0	.000	0	3	3	7.7	2	0	0	0	0	1	0	4.7
vs. San Diego State	11/24/14	*	26	0	4	.000	0	2	.000	0	0	.000	3	2	5	7.0	5	1	0	0	0	1	0	3.5
vs. Chaminade	11/25/14	*	17	1	1	1.000	0	0	.000	2	2	1.000	1	6	7	7.0	1	0	3	0	0	0	4	3.6
vs. Purdue	11/26/14	*	23	2	2	1.000	0	0	.000	3	4	.750	3	3	6	6.8	5	1	1	0	0	1	7	4.2
Eastern Kentucky	11/29/14	*	23	0	0	.000	0	0	.000	0	0	.000	0	2	2	6.1	2	0	1	2	0	1	0	3.6
at Utah State	12/02/14	*	31	1	4	.250	0	2	.000	3	4	.750	3	6	9	6.5	2	0	1	0	0	1	5	3.8
vs. Hawai'i	12/06/14	*	10	0	0	.000	0	0	.000	0	0	.000	0	4	4	6.2	1	0	0	0	0	0	0	3.3
Utah	12/10/14	*	0+	0	0	.000	0	0	.000	0	0	.000	0	0	0	5.6	0	0	0	0	0	0	0	3.0
at Weber State	12/13/14											DI	ΙP											
Stanford	12/20/14											DI	IP											
UMass	12/23/14											DN												
Gonzaga	12/27/14											DN	IP.											
Portland	12/29/14											DN	IP.											
at Santa Clara	01/01/15											DN	IP.											
at San Francisco	01/03/15																							
Pepperdine	01/08/15																							
Loyola Marymount	01/10/15																							
at Pacific	01/15/15																							
at Saint Mary's	01/17/15																							
at San Diego	01/24/15																							
San Francisco	01/29/15																							
Santa Clara	01/31/15																							
at Pepperdine	02/05/15																							
at Loyola Marymount	02/07/15																							
Saint Mary's	02/12/15																							
Pacific	02/14/15																							
San Diego	02/19/15																							
at Portland	02/26/15																							
at Gonzaga	02/28/15																							
Totals		10	197	9	18	.500	1	5	.200	11	14	.786	15	41	56	5.6	22	2	9	3	2	7	30	3.0

CAREE	R STA	TIST	ICS (A	LL G	AME:	S)																			
Year	GP	GS	Min	Avg	FG	FGA	Pct	3FG	FGA	Pct	FT	FTA	Pct	Off	Def	TR	Avg	PF	FO	Α	TO	Blk	Stl	Pts	Avg
2011-12	35	1	450	12.9	58	107	.542	7	23	.304	20	39	.513	53	79	132	3.8	95	6	19	20	15	9	143	4.1
2012-13	36	7	631	17.5	52	109	.477	3	15	.200	24	41	.585	77	88	165	4.6	92	5	20	21	23	21	131	3.6
2013-14	35	35	934	26.7	48	88	.545	2	4	.500	34	52	.654	90	188	278	7.9	119	6	32	38	31	26	132	3.8
2014-15	10	10	197	19.7	9	18	.500	1	5	.200	11	14	.786	15	41	56	5.6	22	2	9	3	2	7	30	3.0
TOTAL	116	53	2212	19.1	167	322	.519	13	47	.277	89	146	.610	235	396	631	5.4	328	19	80	82	71	63	436	3.8

CAREE	R STA	TIST	ics (c	ONF	EREN	ICE G	AMES	S)																	
Year	GP	GS	Min	Avg	FG	FGA	Pct	3FG	FGA	Pct	FT	FTA	Pct	Off	Def	TR	Avg	PF	FO	Α	TO	Blk	Stl	Pts	Avg
2011-12	16	1	230	14.4	28	52	.538	2	10	.200	12	22	.545	33	36	69	4.3	48	4	9	8	5	5	70	4.4
2012-13	16	0	281	17.6	20	39	.513	1	8	.125	7	15	.467	29	39	68	4.3	41	2	8	9	10	9	48	3.0
2013-14	18	18	505	28.1	24	42	.571	0	0	.000	21	32	.656	50	94	144	8.0	59	3	13	21	15	9	69	3.8
2014-15																									
TOTAL	50	19	1016	20.3	72	133	.541	3	18	.167	40	69	.580	112	169	281	5.6	148	9	30	38	30	23	187	3.7

BYU BASKETBALL ISAAC NEILSON

#35 • ISAAC NEILSON 6-11 • 225 • FR • FORWARD



MISSION VIEJO, CALIFORNIA MISSION VIEJO HS

2014-15 SEASON HIGHS

2014	-15 SEASON HIGHS
PTS	15 at Weber State - 12/13/14
1st H	8 vs. LBSU - 11/14/14
2nd H	11 vs. SVU - 11/19/14
REB	7 vs. SVU - 11/19/14
AST	2 vs. SVU - 11/19/14
STL	4 vs. SVU - 11/19/14
BLK	2, 3 times, last vs. Stanford – 12/20/14
FGM	5, twice, last at Weber State - 12/13/14
FGA	9 at Weber State - 12/13/14
3РМ	4 at Weber State - 12/13/14
3PA	5, twice, last at Weber State - 12/13/14
FTM	6 vs. LBSU - 11/14/14
FTA	7 vs. LBSU - 11/14/14

MISCELLANE	ous	
	14-15	Career
Double-Figure Points	4 (3-1)	same
20-plus Points	0 (0-0)	same
Double-Figure Reb	0 (0-0)	same
Double-Doubles	0 (0-0)	same
3-plus Steals	0 (0-0)	same
3-plus Blocks	0 (0-0)	same
3-plus 3-point FG	1 (1-0)	same
Scoring Leader	0 (0-0)	same
Rebound Leader	1 (1-0)	same
Assist Leader	0 (0-0)	same

CAREER STATISTICS (ALL GAMES)

2014-15 SEASON - PPG: 4.6 RPG: 2.9 APG: 0.3 SPG: 0.4 BPG: 0.5 FG%: .448 3FG%: .350 FT%: .682

Last Time Out

• Had 1 point and 2 rebounds at Santa Clara

In 2014-15 • Freshman

- Became the first freshman since 2005 to score in double digits in the season opener with 10 points, also grabbed 1 rebound vs. Long Beach State
- Scored 13 points and added 7 rebounds, 2 assists and 4 steals against Southern Virginia
- Totaled 12 points, hit 2 threes and added 4 rebounds, 1 assist and 2 blocks vs. San Diego State

Before BYU

- Played for Troy Roelen at Mission Viejo
- As a senior averaged 15.3 points, 11.3 rebounds and 5.0 blocks while Mission Viejo finished 29-3 overall and 7-1 in league play
- Posted season highs of 29 points, 25 rebounds and 11 blocks
- Named MaxPreps All-State Division II Second Team, All-CIF Southern Section Team Division 2AA, Orange County Register All-County Team
- Named MVP of the 2010 Diablo Inferno Tournament where he averaged 14 points, 12 rebounds and 8 blocks
- As a junior averaged 9.0 points, 9.0 rebounds and 4.5 blocks
- Named first-team All-South Coast Conference

Personal

- Served a two-year mission for The Church of Jesus Christ of Latterday Saints in Alabama
- Parents are Jim and Janice
- Has three brothers and two sisters

2014-15 GAM	E-BY-GA	ME																						
Opponent	Date	GS	Min	FG	FGA	Pct	3FG	FGA	Pct	FT	FTA	Pct	Off	Def	TR	Avg	PF	F0	Α	TO	Blk	Stl	Pts	Avg
Long Beach State	11/14/14		11	2	3	.667	0	0	.000	6	7	.857	1	0	1	1.0	0	0	0	0	0	0	10	10.0
Arkansas-Little Rock	11/18/14		6	2	5	.400	0	1	.000	0	1	.000	1	1	2	1.5	2	0	1	0	0	0	4	7.0
Southern Virginia	11/19/14		16	5	8	.625	0	1	.000	3	6	.500	5	2	7	3.3	4	0	2	1	0	4	13	9.0
vs. San Diego State	11/24/14		22	4	7	.571	2	5	.400	2	2	1.000	1	3	4	3.5	1	0	1	0	2	0	12	9.8
vs. Chaminade	11/25/14		15	2	5	.400	1	1	1.000	0	0	.000	2	3	5	3.8	2	0	0	0	0	0	5	8.8
vs. Purdue	11/26/14		13	2	5	.400	0	1	.000	0	0	.000	1	2	3	3.7	4	0	0	0	2	0	4	8.0
Eastern Kentucky	11/29/14	*	8	0	1	.000	0	0	.000	0	0	.000	2	1	3	3.6	1	0	0	1	0	0	0	6.9
at Utah State	12/02/14		1	0	1	.000	0	1	.000	0	0	.000	0	0	0	3.1	0	0	0	0	0	0	0	6.0
vs. Hawai'i	12/06/14		1	0	0	.000	0	0	.000	0	0	.000	2	0	2	3.0	0	0	0	2	0	0	0	5.3
Utah	12/10/14		10	0	3	.000	0	1	.000	0	0	.000	0	0	0	2.7	1	0	0	0	0	0	0	4.8
at Weber State	12/13/14	*	26	5	9	.556	4	5	.800	1	2	.500	1	5	6	3.0	4	0	0	0	1	2	15	5.7
Stanford	12/20/14	*	23	2	5	.400	0	1	.000	2	2	1.000	2	4	6	3.3	3	0	0	1	2	0	6	5.8
UMass	12/23/14	*	14	2	4	.500	0	2	.000	0	0	.000	2	3	5	3.4	1	0	0	2	1	1	4	5.6
GONZAGA	12/27/14	*	8	0	1	.000	0	1	.000	0	0	.000	0	1	1	3.2	1	0	0	1	0	0	0	5.2
Portland	12/29/14		2	0	0	.000	0	0	.000	0	0	.000	0	0	0	3.0	0	0	0	0	0	0	0	4.9
at Santa Clara	01/01/15		8	0	1	.000	0	0	.000	1	2	.500	1	1	2	2.9	2	0	0	0	0	0	1	4.6
at San Francisco	01/03/15																							
Pepperdine	01/08/15																							
Loyola Marymount	01/10/15																							
at Pacific	01/15/15																							
at Saint Mary's	01/17/15																							
at San Diego	01/24/15																							
San Francisco	01/29/15																							
Santa Clara	01/31/15																							
at Pepperdine	02/05/15																							
at Loyola Marymount	02/07/15																							
Saint Mary's	02/12/15																							
Pacific	02/14/15																							
San Diego	02/19/15																							
at Portland	02/26/15																							
at Gonzaga	02/28/15																							
Totals		5	184	26	58	.448	7	20	.350	15	22	.682	21	26	47	2.9	26	0	4	8	8	7	74	4.6

2014-15	16	5	184	11.5	26	58	.448	7	20	.350	15	22	.682	21	26	47	2.9	26	0	4	8	8	7	74	4.6
TOTAL	16	5	184	11.5	26	58	.448	7	20	.350	15	22	.682	21	26	47	2.9	26	0	4	8	8	7	74	4.6
CAREE	R STA	TIST	ICS (C	ONF	EREN	ICE G	AME	S)																	
Year	GP	GS	Min	Avg	FG	FGA	Pct	3FG	FGA	Pct	FT	FTA	Pct	Off	Def	TR	Avg	PF	FO	Α	TO	Blk	Stl	Pts	Avg
2014-15	3	1	18	6.0	0	2	.000	0	1	.000	1	2	.500	1	2	3	1.0	3	0	0	1	0	0	1	0.3
TOTAL	3	1	18	6.0	0	2	.000	0	1	.000	1	2	.500	1	2	3	1.0	3	0	0	1	0	0	1	0.3

GS Min Avg FG FGA Pct 3FG FGA Pct FT FTA Pct Off Def TR Avg PF FO

A TO Blk Stl Pts Avg

BYU BASKETBALL LUKE WORTHINGTON

#41 • LUKE WORTHINGTON 6-10 • 235 • SO • FORWARD



MEQUON, WISCONSIN **HOMESTEAD HS**

4, twice, last at Utah State - 12/2/14

1, 3 times, last vs. UMass - 12/23/14

2014-15 SEASON HIGHS

12 vs. SVU - 11/19/14

6 at Utah State - 12/2/14

2 vs. SVU - 11/19/14

0 (0-0)

0 (0-0)

MISCELLANEOUS

Double-Figure Points

Double-Figure Reb

Double-Doubles

3-plus Steals

3-plus Blocks

3-plus 3-point FG

Scoring Leader

Rebound Leader

Assist Leade

20-plus Points

CAREER HIGHS

8 vs. SVU - 11/19/14

1st H

RFB

AST

STL

BI K

FGM

FGA 3PM 3PA FTM

FTA

1st H

RFB

AST

BLK

FGM

FGA

3PM 3PA FTM

FTA

2014-15 SEASON - PPG: 3.1 RPG: 2.4 APG: 0.2 SPG: 0.5 BPG: 0.1 FG%: .439 3FG%: .000 FT%: .667

Last Time Out

· Had 4 points and 3 rebounds at Santa Clara

In 2014-15 • Sophomore

- Had 7 points, 4 rebounds and a steal vs. UALR
- Set a career-high in points with 12 and steals with 2, while tying a career-high with 4 rebounds against Southern Virginia
- · Totaled 4 points and 6 rebounds at Utah State

In 2013-14 • Freshman

- Posted season highs of 7 points (Santa Clara), 4 rebounds (at Saint Mary's), 2 field goals made (twice), 3 free throws made (Santa Clara).
- Hit 2 of 3 from the field and 3 of 4 from the free throw line to score 7 points against Santa Clara on Feb. 6
- Grabbed 4 rebounds, including 3 on the offensive end, and scored a point against Saint Mary's on Feb. 15
- Started in games against Portland, San Diego and Loyola Marymount from Feb. 22 until March 8
- Scored 5 points against Portland on Feb. 22
- Scored 4 points against Mount St. Marv's
- Averaged 1.0 points and 0.9 rebounds and shot .462 from the field

Before BYU

- Played for Kevin McKenna at Homestead High School
- · Ranked the No. 7 prospect in the class of 2013 in the state of Wisconsin and No. 43 among power forwards nationally by ESPN.

- One of seven Wisconsin players nominated for the McDonald's All-America Game
- As a senior was a team captain and averaged 13.6 points and 10.0 rebounds per game
- Led Homestead to a record of 13-7 overall and 8-4 in league play
- Named Wisconsin Basketball Coaches Association Division I All-State Honorable Mention
- Named third-team All-Area by the Milwaukee Wisconsin Journal Sentinel
- Named first-team All-North Shore Conference
- · As a junior, averaged 12 points, 9 rebounds and 2 blocks
- · Led Homestead to a record of 15-5 overall and 10-3 in league play
- Named first-team All-North Shore Conference
- Played for Wisconsin Playground Elite coached by Duane "Ike" Wilson
- Played football at Homestead, was a team captain and helped lead team to the 2012 Wisconsin state title
- Received all-conference, all-region and all-state honors in football
- · Recruited by BYU and Wisconsin to play football
- · Maintained a GPA above 4.0 and was a member of the National Honor Society

Personal

- Parents are John and Kris Worthington
- · Has one brother and two sisters
- Also recruited by Butler, Princeton, Penn, Davidson, Yale, DePaul, Lehigh, Bucknell, Utah State and Saint Louis

2 vs. SVU – 1			2014-15 GAM	E-BY-GA	ME																						
1 vs. UMass -			Opponent	Date	GS	Min	FG	FGA	Pct	3FG	FGA	Pct	FT	FTA	Pct	Off	Def	TR	Avg	PF	F0	Α	TO	Blk	Stl	Pts	Avg
6 vs. SVU – 1	11/19/14		Long Beach State	11/14/14	*	13	1	2	.500	0	0	.000	0	0	.000	1	1	2	2.0	2	0	0	1	0	0	2	2.0
7, twice, last	vs. SVU - 11/1	19/14	Arkansas-Little Rock	11/18/14	*	16	3	7	.429	0	0	.000	1	2	.500	1	3	4	3.0	2	0	0	0	0	1	7	4.5
_			Southern Virginia	11/19/14	*	13	6	7	.857	0	0	.000	0	1	.000	4	0	4	3.3	2	0	0	3	0	2	12	7.0
			vs. San Diego State	11/24/14	*	8	0	1	.000	0	0	.000	0	0	.000	0	1	1	2.8	3	0	0	1	0	0	0	5.3
3, twice, last	vs. Stanford –	12/20/14	vs. Chaminade	11/25/14	*	8	2	3	.667	0	0	.000	0	0	.000	1	0	1	2.4	1	0	0	1	0	0	4	5.0
4, twice, last	vs. Stanford –	12/20/14	vs. Purdue	11/26/14	*	20	0	1	.000	0	0	.000	3	4	.750	1	2	3	2.5	5	1	1	1	0	1	3	4.7
			Eastern Kentucky	11/29/14		16	0	0	.000	0	0	.000	1	2	.500	1	1	2	2.4	3	0	0	0	0	1	1	4.1
REER HIG	HS		at Utah State	12/02/14	*	25	2	6	.333	0	0	.000	0	2	.000	3	3	6	2.9	4	0	0	0	0	0	4	4.1
12 vs. Southe	ern Virginia – 1	1/19/14	vs. Hawai'i	12/06/14	*	12	0	1	.000	0	0	.000	0	0	.000	0	1	1	2.7	3	0	0	0	0	0	0	3.7
8 vs. Southern	n Virginia – 11	/19/14	Utah	12/10/14	*	12	0	1	.000	0	0	.000	2	2	1.000	1	1	2	2.6	2	0	1	1	0	1	2	3.5
4, twice, last	at Utah State -	- 12/2/14	at Weber State	12/13/14	*	18	0	2	.000	0	0	.000	2	2	1.000	0	1	1	2.5	4	0	0	1	0	1	2	3.4
6 at Utah Stat	te - 12/2/14		Stanford	12/20/14	*	23	1	1	1.000	0	0	.000	3	4	.750	1	1	2	2.4	3	0	0	1	0	0	5	3.5
1, 7 times, las	st vs. UMass -	12/23/14	UMass	12/23/14	*	24	1	3	.333	0	0	.000	0	0	.000	1	1	2	2.4	2	0	1	1	1	0	2	3.4
2 vs. Souther	n Virginia – 11	/19/14	Gonzaga	12/27/14	*	15	0	1	.000	0	0	.000	2	2	1.000	1	1	2	2.4	5	1	0	0	0	1	2	3.3
1, 3 times, las	st vs. UMass -	12/23/14	Portland	12/29/14	*	20	0	2	.000	0	0	.000	0	0	.000	0	2	2	2.3	3	0	0	0	0	0	0	3.1
6 vs. Souther	n Virginia – 11	/19/14	at Santa Clara	01/01/15	*	16	2	3	.667	0	0	.000	0	0	.000	1	2	3	2.4	3	0	0	0	0	0	4	3.1
7, twice, last	vs. SVU - 11/1	19/14	at San Francisco	01/03/15																							
			Pepperdine	01/08/15																							
_			Loyola Marymount	01/10/15																							
3. 3 times, las	st vs. Stanford	- 12/20/14	at Pacific	01/15/15																							
4. 3 times, las	st vs. Stanford	- 12/20/14	at Saint Mary's	01/17/15																							
OFLI AND	COLIC		at San Diego	01/24/15																							
CELLANE			San Francisco	01/29/15																							
	14-15	Career	Santa Clara	01/31/15																							
e-Figure Points	1 (1-0)	1 (1-0)	at Pepperdine	02/05/15																							
us Points	0 (0-0)	0 (0-0)	at Loyola Marymount	02/07/15																							
e-Figure Reb	0 (0-0)	0 (0-0)	Saint Mary's	02/12/15																							
e-Doubles	0 (0-0)	0 (0-0)	Pacific	02/14/15																							
s Steals	0 (0-0)	0 (0-0)	San Diego	02/19/15																							
s Blocks	0 (0-0)	0 (0-0)	at Portland	02/26/15																							
3-point FG	0 (0-0)	0 (0-0)	at Gonzaga	02/28/15																							
ng Leader	0 (0-0)	0 (0-0)	Totals		15	259	18	41	.439	0	0	.000	14	21	.667	17	21	38	2.4	47	2	3	11	1	8	50	3.1
ınd Leader	0 (0-0)	0 (0-0)																									

CAREER STATISTICS (ALL GAMES) Avg Min Avg Pct 3FG FGA Pct FTA Pct Off Def TR PF Α TO Blk Stl Pts Avg 2013-14 31 3 251 8.1 12 26 .462 0 0 .000 8 20 .400 13 16 29 0.9 56 2 4 14 2 32 1.0 4 2014-15 16 15 259 16.2 18 41 439 0 0 .000 14 21 .667 17 21 38 2.4 47 2 3 11 1 8 50 3.1 TOTAL 47 18 510 10.9 30 67 .448 0 0 .000 22 41 .537 30 37 67 1.4 103 25 3 12 82 1.7 4 CAREER STATISTICS (CONFEDENCE CAMES

CAREE	n 31 <i>F</i>	(11911	CO (C	ONE	ENEN	ICE G	AIVIE	ગ																	
Year	GP	GS	Min	Avg	FG	FGA	Pct	3FG	FGA	Pct	FT	FTA	Pct	Off	Def	TR	Avg	PF	FO	Α	TO	Blk	Stl	Pts	Avg
2013-14	16	2	147	9.2	5	10	.500	0	0	.000	7	12	.583	11	8	19	1.2	33	2	2	7	2	4	17	1.1
2014-15	3	3	51	17.0	2	6	.333	0	0	.000	2	2	1.000	2	5	7	2.3	11	1	0	0	0	1	6	2.0
TOTAL	19	5	198	10.4	7	16	.438	0	0	.000	9	14	.643	13	13	26	1.4	44	3	2	7	2	5	23	1.2

BYU BASKETBALL CORBIN KAUFUSI

#44 • CORBIN KAUFUSI 6-10 • 245 • FR • CENTER



PROVO, UTAH TIMPVIEW HS

2014-15 SEASON HIGHS

PTS	8 vs. Chaminade – 11/25/14
1st H	3, twice, last vs. SDSU - 11/24/14
2nd H	8 vs. Chaminade – 11/25/14
REB	6, twice, last at Santa Clara - 1/1/15
AST	1, twice, last vs. Portland - 12/29/14
STL	2 vs. UMass - 12/23/14
BLK	2, twice, last at Santa Clara - 1/1/15
FGM	2, 5 times, last vs. Gonzaga – 12/27/14
FGA	4 vs. Chaminade – 11/25/14
3PM	_
3PA	_
FTM	5 vs. SVU - 11/19/14
FTA	9 vs. SVU - 11/19/14

MISCELLANE	ous	
	14-15	Career
Double-Figure Points	0 (0-0)	same
20-plus Points	0 (0-0)	same
Double-Figure Reb	0 (0-0)	same
Double-Doubles	0 (0-0)	same
3-plus Steals	0 (0-0)	same
3-plus Blocks	0 (0-0)	same
3-plus 3-point FG	0 (0-0)	same
Scoring Leader	0 (0-0)	same
Rebound Leader	0 (0-0)	same
Assist Leader	0 (0-0)	same

CAREER STATISTICS (ALL GAMES)

2014-15 SEASON - PPG: 3.5 RPG: 3.4 APG: 0.1 SPG: 0.4 BPG: 0.5 FG%: .556 3FG%: .000 FT%: .579

Last Time Out

• Totaled 4 points, 6 boards, 2 blocks and 1 steal at Santa Clara

In 2014-15 • Freshman

- Had 5 points and 4 boards vs. UALR
- Tied his season-high with 5 points, 4 rebounds and 1 assist vs. SVU
- Had career-bests of 8 points, 6 rebounds and 2 blocks vs. Chaminade
- Had 4 points, 4 boards and 1 steal vs. Hawai'i
- Had 6 points on 2 of 2 shooting from the field and 2 of 2 from the free throw line and added 1 block and 2 steals against UMass

Before BYU

- Coached by Perry Wildeboer at Timpview High School
- As a junior averaged 11.6 points while helping Timpview to a record of 19-6
- As a sophomore helped Timpview win the 4A state title and finish with a record of 19-7
- Played in the 2011 All-Valley Basketball All-Star Classic
- Played football and helped Timpview win state titles in 2008 and 2009
- Second-team all-state in football in 2011
- A member of the National Honors Society and a four-year academic honoree
- Also recruited by Stanford to play football

Personal

 Parents are Steve (an assistant coach on the BYU football team) and Michelle and has four siblings

- Brother Bronson plays football at BYU and played basketball for the Cougars in 2012-13
- Served a two-year mission for The Church of Jesus Christ of Latterday Saints in South Korea
- An Eagle Scout

2014-15 GAME	E-BY-GA	ME																						
Opponent	Date	GS	Min	FG	FGA	Pct	3FG	FGA	Pct	FT	FTA	Pct	Off	Def	TR	Avg	PF	F0	Α	TO	Blk	Stl	Pts	Avg
Long Beach State	11/14/14		6	0	1	.000	0	0	.000	0	0	.000	1	0	1	1.0	3	0	0	1	0	0	0	0.0
Arkansas-Little Rock	11/18/14		12	2	4	.500	0	0	.000	1	3	.333	3	1	4	2.5	2	0	0	1	0	0	5	2.5
Southern Virginia	11/19/14		10	0	0	.000	0	0	.000	5	9	.556	0	4	4	3.0	1	0	1	2	0	0	5	3.3
vs. San Diego State	11/24/14		15	1	3	.333	0	0	.000	1	4	.250	2	2	4	3.3	4	0	0	0	1	0	3	3.3
vs. Chaminade	11/25/14		12	2	4	.500	0	0	.000	4	5	.800	4	2	6	3.8	2	0	0	3	2	0	8	4.2
vs. Purdue	11/26/14		9	1	2	.500	0	0	.000	0	2	.000	1	3	4	3.8	4	0	0	0	1	0	2	3.8
Eastern Kentucky	11/29/14											D١	I P											
at Utah State	12/02/14		1	0	0	.000	0	0	.000	0	0	.000	0	0	0	3.3	0	0	0	0	0	0	0	3.3
vs. Hawai'i	12/06/14		16	1	1	1.000	0	0	.000	2	2	1.000	2	2	4	3.4	3	0	0	2	0	1	4	3.4
Utah	12/10/14		18	1	3	.333	0	0	.000	0	0	.000	1	0	1	3.1	3	0	0	0	0	1	2	3.2
at Weber State	12/13/14		14	2	3	.667	0	0	.000	2	2	1.000	2	2	4	3.2	4	0	0	4	0	1	6	3.5
Stanford	12/20/14		8	0	0	.000	0	0	.000	0	0	.000	0	2	2	3.1	2	0	0	0	1	0	0	3.2
UMass	12/23/14		21	2	2	1.000	0	0	.000	2	2	1.000	1	0	1	2.9	3	0	0	0	1	2	6	3.4
Gonzaga	12/27/14		22	2	3	.667	0	0	.000	1	2	.500	3	2	5	3.1	4	0	0	1	0	0	5	3.5
Portland	12/29/14		18	1	1	1.000	0	0	.000	0	1	.000	2	3	5	3.2	4	0	1	0	0	0	2	3.4
at Santa Clara	01/01/15		14	0	0	.000	0	0	.000	4	6	.667	1	5	6	3.4	5	1	0	1	2	1	4	3.5
at San Francisco	01/03/15																							
Pepperdine	01/08/15																							
Loyola Marymount	01/10/15																							
at Pacific	01/15/15																							
at Saint Mary's	01/17/15																							
at San Diego	01/24/15																							
San Francisco	01/29/15																							
Santa Clara	01/31/15																							
at Pepperdine	02/05/15																							
at Loyola Marymount	02/07/15																							
Saint Mary's	02/12/15																							
Pacific	02/14/15																							
San Diego	02/19/15																							
at Portland	02/26/15																							
at Gonzaga	02/28/15																							
Totals		0	196	15	27	.556	0	0	.000	22	38	.579	23	28	51	3.4	44	1	2	15	8	6	52	3.5

Year	GP	GS	Min	Avg	FG	FGA	Pct	3FG	FGA	Pct	FT	FTA	Pct	Off	Def	TR	Avg	PF	FO	Α	TO	Blk	Stl	Pts	Avg
2014-15	15	0	196	13.1	15	27	.556	0	0	.000	22	38	.579	23	28	51	3.4	44	1	2	15	8	6	52	3.5
TOTAL	15	0	196	13.1	15	27	.556	0	0	.000	22	38	.579	23	28	51	3.4	44	1	2	15	8	6	52	3.5
CAREE	CAREER STATISTICS (CONFERENCE GAMES)																								
Year	GP	GS	Min	Avg	FG	FGA	Pct	3FG	FGA	Pct	FT	FTA	Pct	Off	Def	TR	Avg	PF	FO	Α	TO	Blk	Stl	Pts	Avg
2014-15	3	0	54	18.0	3	4	.750	0	0	.000	5	9	.556	6	10	16	5.3	13	1	1	2	2	1	11	3.7
TOTAL	3	0	54	18.0	3	4	.750	0	0	.000	5	9	.556	6	10	16	5.3	13	1	1	2	2	1	11	3.7

5 players scored in double figures

vs. Portland, Haws 24, Winder 22, Collinsworth 21, Fischer 16, Halford 12

6 players scored in double figures 1/19/14 vs. SVU, Toolson 15, Nei vs. SVU, Toolson 15, Neilson 13, Haws 13, Fischer 10, Winder 10, Nixon 10

No players scored in double figures

at Air Force, 39-70 L

One player recorded a double-double 12/27/14 vs. Gonzaga

Kyle Collinsworth, 13 points, 10 rebounds, 10 assists

Two players recorded a double-double

vs. San Francisco Kyle Collinsworth, 18 points, 12 rebounds Eric Mika, 11 points, 10 rebounds

One player recorded a triple-double 12/27/14 vs. Gonzaga

vs. Gonzaga Kyle Collinsworth, 13 points, 10 rebounds, 10 assists

Two double-digit rebounders
3/10/14 vs. San Francisco
Collinsworth and Mika - 12 and 10 rebounds

Six players had 5 or more rebounds

vs. Fresno Pacific, C. Collinsworth-8, Rogers-5, Emery-5, Hartsock-5, Abouo-5, Davies-5

Five players had 6 or more rebounds

vs. Chicago State, Abouo-8, K. Collinsworth-7, Rogers-7, Anderson-6, C. Collinsworth-6, Davies-6

Four players had 9 or more rebounds 12/30/06 vs. Seton Hall, Cummard-12, Plaisted-9 Young-9, Ainge-9

Two players fouled out

vs. Purdue Nate Austin, Luke Worthington

Three or more players fouled out
1/3/09 vs. Wake Forest
Chris Miles, Gavin MacGregor, Charles Abouo

A BYU player received a technical foul 12/2/14 at Utah State, Tyler Haws

An opponent player received a technical foul

at Utah State, Joio McGlaston

BYU coach received a technical foul 11/26/13 vs. Wichita State, Dave Rose

An opponent coach received a technical foul 11/18/14 vs. Arkansas-I ittle Pool.

A BYU player ejected from a game 12/14/13 at Utah, Eric Mika (flagrant 2 foul)

An opponent player ejected from a game 2/1/14 vs. Saint Mary's, Garrett Jackson (flagrant 2 foul)

A coach ejected from the game

vs. Lamar (at Delta Center)
Lamar coach Billy Tubbs (2 technical fouls)

AT LEAST two players scored 20+ points
12/29/14 vs. Portland, Haws 24, Winder 22, Collinsworth 21

Three players scored 20+ points
12/29/14 vs. Portland, Haws 24, Winder 22, Collinsworth 21

Four players scored 20+ points
1/13/79 vs. New Mexico, D. Ainge-27, Scott Runia-25,
Devin Durrant-20, Alan Taylor-20

Two players scored 25+ points 3/18/10 vs. Florida-NCAA 1st Round

Jimmer Fredette 37, Michael Loyd, Jr. 26

A player scored 30+ points 12/6/14 vs. Hawai'i, Tyler Haws 30

A player scored 40+ points 1/23/14 at Portland, Tyler Haws 48

A player attempted 20 or more field goals 12/29/14 vs. Portland, Tyler Haws 20

A player with 5 or more steals 11/26/14 vs. Purdue, Kyle Collinsworth 6

A player had double-digit assists 12/27/14 vs. Gonzaga, Kyle Collinsworth 10

A player made double-digit free throws 12/6/14 vs. Hawai'i, Tyler Haws (10-10)

A player shot 100% at the free throw line (min. 8 atts) 12/27/14 vs. Gonzaga, Tyler Haws (9-9)

A player shot 100% from the floor (min. 5 atts) 1/7/12 vs. San Francisco, Brock Zylstra (8-8)

A player shot 100% on threes (min. 3 atts) 12/11/13 vs. Prairie View A&M, Anson Winder (3-3)

Did not make a three 3/8/14 vs. Loyola Marymount (0-12)

26 #BYUhoops

Last time opponent did not make a three

at Wyoming (0-15

BYU had six or fewer turnovers at Utah State, 6

BYU committed 25-plus turnovers

vs. Pepperdine, 86-67 W (29)

BYU committed 11 or less team fouls in a game 1/21/12 at Pepperdine, 11

BYU scored 90 points

BYU scored 100 points 11/25/14 vs. Chaminade, 121

BYU scored 110 points 11/25/14 vs. Chaminade, 121

BYU scored less than 50 points in a game 1/15/08 at UNLV 41-70 L

Held opponent to less than 50 points in a game 11/19/14 $\,$ vs. SVU 101-48 W

BYU scored less than 40 points in a game 2/21/05 at Air Force 39-70 L

Held opponent to less than 40 points in a game 11/23/10 vs. Mississippi Valley State 83-36 W

Shot 60% from the field 1/18/14 at Santa Clara (.615) 32-52

Opponent shot 60% from the field

at Utah State (.600) 36-60

Shot 70% from the field in a half 3/6/10 at TCU (.720) 18-25

Did not miss a 2-point FG attempt in a half vs. Air Force, 13-13 inside the arc, (14-17, .824 overall)

Shot less than 30% from the field 2/21/05 at Air Force, (.280), 14-50

Shot 100% from the free throw line vs. Wisconsin (11-11)

Shot 90% from the free throw line (at least 10 attempts) 3/19/13 vs. Washington, (.913), 21-23

Shot less than 50% from the free throw line

Shot 60% on 3-pointers 12/13/14 at Weber State (.632), 12-19

Shot 70% on 3-pointers 12/11/13 vs. Prairie View A&M (.714), 10-14

Opponent scored less than 20 points in the 1st half 12/10/11 at Utah, 17 (25-17, 61-42 W)

Opponent scored less than 20 points in the 2nd half 1/10/13 vs. Pepperdine, 16 (46-16, 76-51 W)

BYU scored less than 20 points in the 1st half

BYU scored less than 20 points in the 2nd half 1/15/00 vs. Utah, 19

Opponent scored 50 or more points in a half 12/29/14 vs. Portland, 51 (2nd half)

BYU scored 50 or more points in the first half 11/25/14 vs. Chaminade, 66

BYU scored 50 or more points in the second half 12/29/14 vs. Portland, 54

BYU scored 60 or more points in the first half 11/25/14 vs. Chaminade, 66

BYU scored 60 or more points in the second half 12/2/14 at Utah State, 60

Won by 60 or more points (largest margin ever) 12/22/06 vs. W. Oregon (62) 102-40

Won by 50 or more points 11/19/14 vs. SVU (53) 101-48

Won by 40 or more points 11/19/14 vs. SVU (53) 101-48

Won by 30 or more points at Santa Clara (35) 81-46

Won by 25 or more points 1/1/15 at Santa Clara (35) 81-46

Lost by 35-plus points 11/22/04 vs. North Carolina (36) 86-50

Lost by 30-plus points

at Air Force (31) 39-70

Lost by 25-plus points

at UNI V (29) 70-41

Played an overtime game 12/23/14 vs. UMass, 77-71 W (OT)

Won in single overtime

vs. UMass, 77-71 W (OT) 12/23/14

Lost in overtime 11/26/14 vs. Purdue, 85-87 L (OT)

Played a double OT game 11/24/14 vs. San Diego State, 87-92 L (2OT)

Played a triple OT game 1/23/14 at Portland, 114-110 L (3OT)

Won 15-straight games

2009-10 (15)

Won 10-straight games

2010-11 (10)

Lost 3-straight games 2013-14 @ Oregon, @ LMU, @ Pepperdine

Lost 4-straight games 2013-14 @ Utah, @ Oregon, @ LMU, @ Pepperdine

Lost 5-straight games 2004-05 @ UNM, @ AFA, @ Utah, UNLV, vs. UNM (at MWC)

Lost 9-straight games

Lost 10-straight games 1996-97 (21) - school record

Played an NCAA tournament game 3/20/14 vs. Oregon-NCAA 2nd Round, 68-87

Won an NCAA Tournament game 3/13/12 vs. lona-NCAA 1st Round, 78-72

Won two NCAA Tournament games
1980-81 Princeton 60-51, UCLA 78-55, Notre Dame
51-50, then lost to Virginia 60-74 2010-11

Wofford 74-66, Gonzaga 89-67

Won three NCAA Tournament games
1980-81 Princeton 60-51, UCLA 78-55, Notre Dame
51-50, then lost to Virginia 60-74

Played in the NIT 4/2/13 vs. Bar

vs. Baylor, 76-70 L

Won an NIT game 3/27/13 at Southern Miss 79-62 W

Won two NIT games Washington, 90-79, Mercer 90-79, Southern Miss 2012-13

79-62

Won three NIT games 2012-13 Advanced to NIT semifinals 1965-66 NIT CHAMPIONS

1950-51 NIT CHAMPIONS

Won a conference tournament

Won a regular season conference title

Won a conference regular season outright 2007-08

Defeated a ranked team vs. Gonzaga (25/22), 73-65

Defeated a ranked team at home 2/20/14 vs. Gonzaga (25/22), 73-65

Defeated a ranked team on the road 2/26/11 at SDSU (6/4), 80-67

Was ranked in the top 25 AP Poll 3/14/11 Ranked 10th

Was ranked in the top 25 Coaches Poll

Finished season ranked in the top 25 polls 10th (AP), 13th (Coaches)

BYU BASKETBALL 2014-15 BOX SCORES

Official Basketball Box Score -- Game Totals -- Final Statistics Long Beach State vs BYU 11/14/14 5:05 pm at Provo, Utah, Marriott Center

Long Beach State 90 • 0-1

			Total	3-Ptr		Rel	oour	ids							
##	Player		FG-FGA	FG-FGA	FT-FTA	Off	Def	Tot	PF	TP	Α	TO	Blk	Stl	Min
05	Caffey, Mike	k	10-16	4-5	2-3	3	2	5	3	26	6	7	0	5	33
11	Samuels, David	k	4-7	0-0	0-0	2	1	3	2	8	0	2	1	0	18
14	Jones, Branford	k	2-5	0-1	0-1	0	3	3	3	4	2	2	0	1	25
31	LaSalle, McKay	k	5-8	5-8	1-2	0	1	1	2	16	1	0	0	1	32
35	Williams, Jack	k	4-7	2-4	0-0	1	1	2	3	10	1	1	0	1	20
04	Yussuf, Temidayo		0-1	0-0	4-8	1	2	3	5	4	0	1	1	0	13
12	McKnight, Eric		2-4	0-0	0-0	1	2	3	3	4	0	1	1	0	19
13	North, Deontae		5-12	2-4	4-6	1	3	4	3	16	2	3	0	2	30
21	Bibbins, Justin		1-1	0-0	0-0	0	0	0	1	2	3	1	0	0	10
	Team					2	3	5							
	Totals	Т	33-61	13-22	11-20	11	18	29	25	90	15	18	3	10	200

FG % 1st Half: 16-32 50.0% 2nd half: 17-29 58.6% Game: 33-61 54.1% 3FG % 1st Half: 7-12 58.3% 2nd half: 6-10 60.0% Game: 13-22 59.1% FT % 1st Half: 8-15 53.3% 2nd half: 3-5 60.0% Game: 11-20 55.1%

Deadball Rebounds

BYU 95 • 1-0

			lotai	3-Ptr		. Kei	ooun	ıas .							
##	Player		FG-FGA	FG-FGA	FT-FTA	Off	Def	Tot	PF	TP	Α	TO	Blk	Stl	Min
01	FISCHER, Chase	*	4-9	4-8	5-5	0	3	3	3	17	5	2	0	1	31
03	HAWS, Tyler	*	7-13	2-5	5-6	0	3	3	3	21	1	4	1	3	33
05	COLLINSWORTH, Kyle	*	3-6	0-1	0-0	1	1	2	3	6	1	5	0	1	13
33	AUSTIN, Nate	*	1-3	1-1	3-4	3	6	9	2	6	3	1	2	0	26
41	WORTHINGTON, Luke	*	1-2	0-0	0-0	1	1	2	2	2	0	1	0	0	13
12	SHARP, Josh		0-0	0-0	0-0	0	0	0	0	0	0	0	0	0	4
15	TOOLSON, Jake		0-0	0-0	0-0	0	2	2	0	0	0	0	0	0	4
20	WINDER, Anson		4-7	2-4	2-3	0	6	6	1	12	2	0	0	1	24
23	HALFORD, Skyler		5-7	2-3	6-6	0	0	0	3	18	7	2	0	0	24
24	BARTLEY IV, Frank		1-2	0-1	1-2	0	1	1	0	3	0	1	0	0	4
30	NIXON, Dalton		0-1	0-1	0-0	0	1	1	2	0	0	0	0	0	7
35	NEILSON, Isaac		2-3	0-0	6-7	1	0	1	0	10	0	0	0	0	11
44	KAUFUSI, Corbin		0-1	0-0	0-0	1	0	1	3	0	0	1	0	0	6
	Team					2	0	2							
	Totals		28-54	11-24	28-33	9	24	33	22	95	19	17	3	6	200

Doboundo

FG % 1st Half: 14-26 53.8% 2nd half: 14-28 50.0% Game: 28-54 51.9% 3FG % 1st Half: 5-12 41.7% 2nd half: 6-12 50.0% Game: 11-24 45.8% FT % 1st Half: 13-15 86.7% 2nd half: 15-18 83.3% Game: 28-33 84.8%

Officials: Brady Chelette, Martin Cichocki, Ryan McCarty Technical fouls: Long Beach State-None. BYU-None. Attendance: 16778

Score by periods	1st	2nd	Total
Long Beach State	47	43	90
BYU	46	49	95

Last FG - LBSU 2nd-00:00, BYU 2nd-00:54. Largest lead - LBSU by 5 1st-06:48, BYU by 10 2nd-04:57. LBSU led for 05:51. BYU led for 30:38. Game was tied for 03:24.

Points	In Paint	Off T/O	2nd Chance	Fast Break	Bench
LBSU	34	15	13	7	26
BYU	24	19	4	9	43

Score tied - 9 times. Lead changed - 10 times.

Official Basketball Box Score -- Game Totals -- Final Statistics Arkansas-Little Rock vs BYU 11/18/14 7:35 pm at Provo, Utah, Marriott Center

Arkansas-Little Rock 62 • 1-1

		Total	3-Ptr		Rel	boun	ds							
##	Player	FG-FGA	FG-FGA	FT-FTA	Off	Def	Tot	PF	TP	Α	TO	Blk	StI	Min
00	Woods, Roger *	6-11	2-3	5-7	2	7	9	0	19	0	2	1	1	19
14	Thomas, J.T. *	1-7	0-2	0-0	0	0	0	1	2	6	1	0	1	22
22	Reid, James *	4-7	2-4	0-0	0	3	3	3	10	0	1	0	0	29
24	Dillard, Ben *	0-4	0-3	4-4	0	0	0	2	4	3	2	0	0	23
33	White, James *	3-9	0-0	0-0	1	8	9	2	6	0	4	2	0	27
01	Brown, Andre	0-0	0-0	0-0	0	0	0	0	0	0	0	0	0	3
02	Washington, Jerron	1-1	0-0	1-2	0	0	0	1	3	0	1	0	0	3
03	Hagins, Josh	2-9	1-3	0-0	0	1	1	1	5	1	0	0	0	21
10	Hill, Maurius	2-4	1-1	1-2	3	1	4	2	6	0	2	0	1	16
11	Smith, DeVonte	0-2	0-0	0-0	0	1	1	1	0	0	0	0	0	18
21	Isom, Mareik	1-5	0-2	3-4	1	0	1	2	5	0	1	0	0	13
55	Leeper, Gus	1-2	0-0	0-0	0	0	0	3	2	0	0	1	0	6
	Team				2	3	5	1						
	Totals	21-61	6-18	14-19	9	24	33	19	62	10	14	4	3	200

FG % 1st Half: 8-31 25.8% 2nd half: 13-30 43.3% Game: 21-61 34.4% 3FG % 1st Half: 2-9 22.2% 2nd half: 4-9 44.4% Game: 6-18 33.3% FT % 1st Half: 10-12 83.3% 2nd half: 4-7 57.1% Game 14-19 73.2% Total 3-Dtr

BYU 91 • 2-0

	0 31 4 2 0														
			Total	3-Ptr		Rel	bour	ıds							
##	Player		FG-FGA	FG-FGA	FT-FTA	Off	Def	Tot	PF	TP	Α	TO	Blk	StI	Min
01	FISCHER, Chase	*	7-12	4-7	1-1	0	2	2	1	19	1	2	0	1	28
03	HAWS, Tyler	*	6-11	1-4	5-6	0	4	4	0	18	5	1	0	2	30
05	COLLINSWORTH, Kyle	*	2-5	0-0	1-4	3	5	8	3	5	6	4	0	1	17
33	AUSTIN, Nate	*	4-4	0-0	0-0	2	9	11	2	8	0	0	0	2	30
41	WORTHINGTON, Luke	*	3-7	0-0	1-2	1	3	4	2	7	0	0	0	1	16
10	ANDRUS, Ryan		0-0	0-0	0-0	0	0	0	0	0	0	0	0	0	1
12	SHARP, Josh		1-1	0-0	1-2	1	0	1	3	3	0	0	0	0	5
15	TOOLSON, Jake		1-1	1-1	0-0	1	2	3	0	3	1	1	0	1	10
20	WINDER, Anson		4-9	1-4	0-0	0	5	5	2	9	2	0	0	1	18
23	HALFORD, Skyler		2-6	0-3	0-0	0	0	0	0	4	3	2	0	0	16
24	BARTLEY IV, Frank		1-1	0-0	0-1	0	1	1	0	2	2	0	0	0	4
30	NIXON, Dalton		2-3	0-0	0-0	0	0	0	1	4	1	0	0	0	7
35	NEILSON, Isaac		2-5	0-1	0-1	1	1	2	2	4	1	0	0	0	6
44	KAUFUSI, Corbin		2-4	0-0	1-3	3	1	4	2	5	0	1	0	0	12
	Team					1	1	2							
	Totals		37-69	7-20	10-20	13	34	47	18	91	22	11	0	9	200

FG % 1st Half: 14-30 46.7% 2nd half: 23-39 59.0% Game: 37-69 53.6% 3FG % 1st Half: 26- 33.3% 2nd half: 5-14 35.7% Game: 7-20 35.0% FT % 1st Half: 7-14 50.0% Cand half: 3-6 50.0% Game: 10-20 50.0%

Officials: Michael Irving, Sam Haddad, Kevin Brill Technical fouls: Arkansas-Little Rock-TEAM 2. BYU-None. Attendance: 12469

Score by periods	1st	2nd	Total
Arkansas-Little Rock	28	34	62
BYU	37	54	91

Last FG - UALR 2nd-00:05, BYU 2nd-00:30. Largest lead - UALR by 3 1st-19:37, BYU by 31 2nd-00:30. UALR led for 01:31. BYU led for 35:27. Game was tied for 03:02.

Score tied - 5 times. Lead changed - 1 time.

Official Basketball Box Score -- Game Totals -- Final Statistics Southern Virginia vs BYU

11/19/14 7:05 pm at Provo, Utah, Marriott Center

Southern Virginia 48 • 1-1, 0-0

			lotal	3-Ptr			ooun								
##	Player		FG-FGA	FG-FGA	FT-FTA	Off	Def	Tot	PF	TP	Α	TO	Blk	Stl	Min
01	Preston Eaton	*	2-11	0-3	7-8	2	3	5	2	11	3	1	0	0	24
04	Wesley Evans	*	1-4	1-3	0-0	0	0	0	3	3	0	0	0	3	20
21	Kaleio Manuela	*	1-4	0-1	0-0	1	3	4	4	2	0	0	0	0	19
30	Kevin Walker	*	1-5	0-1	0-1	2	0	2	2	2	1	10	0	2	20
45	Justin Langford	*	2-2	0-0	0-0	1	1	2	2	4	0	1	0	0	11
02	Cody Hosier		0-3	0-2	0-0	1	0	1	1	0	0	1	0	1	8
05	Kyle Dragnich		0-3	0-0	0-0	0	2	2	1	0	0	0	0	0	8
11	David Baety		3-13	1-6	0-0	0	2	2	2	7	1	5	0	1	18
12	Emmitt Mosely		0-3	0-1	0-0	0	0	0	0	0	1	3	0	0	14
20	Austin Wood		1-3	0-1	0-0	0	0	0	0	2	1	0	0	0	8
23	Joseph Ojelade		0-0	0-0	0-0	0	1	1	1	0	0	0	0	0	2
32	Taylor Larson		2-3	0-1	0-0	2	3	5	2	4	0	1	1	1	17
33	Aarun Rumbaugh		2-3	1-1	0-0	0	0	0	2	5	0	0	0	0	6
44	Ben Canevari		3-5	0-1	0-0	1	0	1	2	6	0	2	0	1	13
50	Michael Neufville		0-0	0-0	2-2	0	3	3	1	2	1	0	0	0	7
55	Cale Thornton		0-0	0-0	0-0	0	1	1	1	0	0	2	0	0	5
	Team					3	1	4							
	Totals		18-62	3-21	9-11	13	20	33	26	48	8	26	1	9	200

FG % 1st Half: 10-35 28.6% 2nd half: 8-27 29.6% Game: 18-62 29.0% 3FG % 1st Half: 2-13 15.4% 2nd half: 1-8 12.5% Game: 3-21 14.3% FT% 1st Half: 0-0 .0% 2nd half: 9-11 81.8% Game: 9-11 81.8%

BYU 101 • 3-0, 0-0

BY	BYU 101 ● 3-0, 0-0 Total 3-Ptr Rebounds														
			Total	3-Ptr											
##	Player		FG-FGA	FG-FGA	FT-FTA	Off	Def	Tot	PF	TP	Α	TO	Blk	Stl	Min
01	FISCHER, Chase	*	4-9	0-4	2-4	0	3	3	1	10	3	2	0	0	16
03	HAWS, Tyler	*	3-10	0-2	7-7	1	2	3	2	13	1	2	0	0	17
23	HALFORD, Skyler	*	0-1	0-1	0-0	0	0	0	0	0	1	1	0	0	2
33	AUSTIN, Nate	*	0-0	0-0	0-0	0	3	3	2	0	0	0	0	1	11
41	WORTHINGTON, Luke	*	6-7	0-0	0-1	4	0	4	2	12	0	3	0	2	13
02	ELLIS, Jordan		1-1	0-0	0-0	0	0	0	1	2	0	0	0	0	16
10	ANDRUS, Ryan		1-2	0-1	1-2	1	2	3	1	3	1	0	0	0	16
12	SHARP, Josh		2-2	0-0	0-0	3	1	4	0	4	1	0	1	1	10
15	TOOLSON, Jake		5-9	5-8	0-0	0	7	7	2	15	4	1	0	4	25
20	WINDER, Anson		4-7	0-2	2-2	0	0	0	2	10	1	1	2	2	15
24	BARTLEÝ IV, Frank		2-3	0-0	0-0	0	6	6	0	4	7	3	2	4	16
30	NIXON, Dalton		4-9	0-2	2-2	1	2	3	0	10	2	1	0	1	17
35	NEILSON, Isaac		5-8	0-1	3-6	5	2	7	4	13	2	1	0	4	16
44	KAUFUSI, Corbin		0-0	0-0	5-9	0	4	4	1	5	1	2	0	0	10
	Team					3	1	4							
	Totals		37-68	5-21	22-33	18	33	51	18	101	24	17	5	19	200

FG % 1st Half: 17-36 47.2% 2nd half: 20-32 62.5% Game: 37-68 54.4% 3FG % 1st Half: 3-12 25.0% 2nd half: 2-9 22.2% Game: 5-21 23.8% FT % 1st Half: 12-16 75.0% 2nd half: 10-17 58.8% Game: 22-33 66.7%

Officials: Glen Mayberry, Nate Harris, Scott Brown Technical fouls: Southern Virginia-None. BYU-None. Attendance: 13099

Score by periods			Total
Southern Virginia			48
Score by periods Southern Virginia BYU	49	52	101

Last FG - SVU 2nd-00:17, BYU 2nd-00:02. Largest lead - SVU None, BYU by 56 2nd-02:08. SVU led for 00:00. BYU led for 39:50. Game was tied for 00:10.

| In Off 2nd Fast | Fast | Off | Off

Official Basketball Box Score -- Game Totals -- Final Statistics BYU vs SAN DIEGO STATE 11-24-14 6:30 p.m. at Lahaina Civic Center, Maui, Hawaii

BYU 87 • 3-1

			Total	3-Ptr		Kei	ooun	as .							
##	Player		FG-FGA	FG-FGA	FT-FTA	Off	Def	Tot	PF	TP	Α	TO	Blk	Stl	Min
33	AUSTIN, Nate	f	0-4	0-2	0-0	3	2	5	5	0	0	0	0	1	26
41	WORTHINGTON, Luke	f	0-1	0-0	0-0	0	1	1	3	0	0	1	0	0	8
01	FISCHER, Chase	g	4-13	3-9	0-0	0	1	1	2	11	2	3	1	1	42
03	HAWS, Tyler	g	9-24	5-9	3-4	2	0	2	1	26	1	4	0	1	48
05	COLLINSWORTH, Kyle	g	7-14	1-2	6-8	1	6	7	4	21	6	2	0	3	45
15	TOOLSON, Jake		0-0	0-0	0-0	0	0	0	1	0	0	0	0	0	1
20	WINDER, Anson		5-12	2-3	2-4	2	3	5	3	14	1	0	0	0	37
24	BARTLEY IV, Frank		0-0	0-0	0-0	0	0	0	0	0	0	0	0	0	0+
30	NIXON, Dalton		0-0	0-0	0-0	1	2	3	0	0	2	0	0	0	6
35	NEILSON, Isaac		4-7	2-5	2-2	1	3	4	1	12	1	0	2	0	22
44	KAUFUSI, Corbin		1-3	0-0	1-4	2	2	4	4	3	0	0	1	0	15
	Team					5	1	6				1			
	Totals		30-78	13-30	14-22	17	21	38	24	87	13	11	4	6	250

FG % 1st Half: 11-28 39.3% 2nd half: 13-30 43.3% OT: 6-20 30.0% Game: 30-78 38.5% Deadball 3FG % 1st Half: 6-9 66.7% 2nd half: 5-12 41.7% OT: 2-9 22.2% Game: 13-30 43.3% Rebounds FT % 1st Half: 5-7 71.4% 2nd half: 3-9 33.3% OT: 6-1 010.0 Game: 14-22 63.6% 4.2

Total 2 Dtr

SAN DIEGO STATE 92 • 4-0

		· IOCAI	J-FU			ooui	ius .							
##	Player	FG-FGA	FG-FGA	FT-FTA	Off	Def	Tot	PF	TP	Α	TO	Blk	Stl	Min
00	SPENCER, Skylar f	3-4	0-0	2-6	4	5	9	3	8	1	1	5	0	37
05	POLEE II, Dwayne f	3-9	1-5	2-6	1	2	3	2	9	3	2	0	2	29
13	SHEPARD, Winston f	6-10	1-2	5-6	3	5	8	3	18	3	3	1	0	40-
20	O'BRIEN, JJ f	6-11	1-2	0-0	4	5	9	2	13	6	2	1	1	48
12	KELL, Trey	3-7	0-1	8-10	0	4	4	1	14	2	1	0	1	24
02	ZABO, Kevin	2-6	0-2	0-0	0	2	2	2	4	2	3	0	1	18
03	CHOL, Angelo	1-1	0-0	2-2	0	3	3	3	4	0	2	2	1	12
04	ALLEN, Dakarai	0-0	0-0	0-0	0	0	0	0	0	0	0	0	0	4
10	QUINN, Aqeel	8-18	6-15	0-1	1	4	5	1	22	0	1	0	0	38
	Team				2	3	5				1			
	Totals	32-66	9-27	19-31	15	33	48	17	92	17	16	9	6	250

FG % 1st Half: 16-33 48.5% 2nd half: 10-21 47.6% OT: 6-12 50.0% Game: 32-66 48.5% Deadball 3FG % 1st Half: 4-14 28.6% 2nd half: 2-7 28.6% OT: 3-6 50.0% Game: 9-27 33.3% Rebound: FT % 1st Half: 5-7 71.4% 2nd half: 4-8 50.0% OT: 10-16 62.5% Game: 19-31 61.3% 8.2

Officials: Randy McCall, Mike Sanzere, Wally Rutecki Technical fouls: BYU-None. SAN DIEGO STATE-None. Attendance: 2400

Score by periods	1st	2nd	ОТ	ОТ2	Total
BYU	33	34	9	11	87
SAN DIEGO STATE	41	26	9	16	92

BYU BASKETBALL 2014-15 BOX SCORES

Official Basketball Box Score -- Game Totals -- Final Statistics BYU vs Chaminade

11-25-14 11:30 a.m. at Lahaina Civic Center, Maui, Hawaii

		Total	. 3-Ptr			oun								
##	Player	FG-FGA	FG-FGA	FT-FTA	Off	Def	Tot	PF	TP	Α	TO	Blk	Stl	Min
33	AUSTIN, Nate f	1-1	0-0	2-2	1	6	7	1	4	3	0	0	0	17
41	WORTHINGTON, Luke f	2-3	0-0	0-0	1	0	1	1	4	0	1	0	0	8
01	FISCHER, Chase g	10-14	10-13	0-0	0	0	0	2	30	3	0	0	1	23
03	HAWS, Tyler g	6-7	1-2	6-6	1	0	1	2	19	3	0	0	0	16
05	COLLINSWORTH, Kyle g	4-10	0-0	6-7	3	5	8	1	14	6	3	0	3	21
02	ELLIS, Jordan	0-0	0-0	0-0	0	2	2	0	0	1	0	0	0	5
10	ANDRUS, Ryan	0-0	0-0	0-0	0	1	1	0	0	0	1	0	0	3
12	SHARP, Josh	0-0	0-0	1-2	1	1	2	2	1	0	0	0	2	7
15	TOOLSON, Jake	3-9	2-5	0-0	0	2	2	0	8	1	0	0	0	12
20	WINDER, Anson	7-11	2-3	2-3	1	7	8	3	18	3	2	1	2	24
23	HALFORD, Skyler	1-4	1-2	0-0	1	0	1	2	3	4	3	0	2	10
24	BARTLEY IV, Frank	0-1	0-1	0-0	0	2	2	2	0	3	1	0	0	11
30	NIXON, Dalton	3-5	0-2	1-1	0	3	3	3	7	1	1	1	0	16
35	NEILSON, Isaac	2-5	1-1	0-0	2	3	5	2	5	0	0	0	0	15
44	KAUFUSI, Corbin	2-4	0-0	4-5	4	2	6	2	8	0	3	2	0	12
	Team				0	1	1							
	Totals	41-74	17-29	22-26	15	35	50	23	121	28	15	4	10	200

Deadball Rebounds 0 FG % 1st Half: 23-37 62.2% 2nd half: 18-37 48.6% Game: 41-74 55.4% 3FG % 1st Half: 41-8 77.8% 2nd half: 3-11 27.3% Game: 17-29 58.6% FT % 1st Half: 6-8 75.0% 2nd half: 16-18 88.9% Game: 22-26 84.6%

Chaminade 85 • 2-2

			lotai	. 3=PU			Jour								
##	Player		FG-FGA	FG-FGA	FT-FTA	Off	Def	Tot	PF	TP	Α	TO	Blk	Stl	Min
25	Eteuati, Frankie	f	3-8	0-1	2-4	1	4	5	2	8	1	0	2	0	19
05	Bailey, Lee	g	2-6	1-1	5-6	0	4	4	2	10	2	5	0	2	25
14	Kuany, Kuany	g	5-13	1-3	3-4	1	3	4	3	14	2	2	1	0	29
23	Hu, Kevin	q	2-5	1-2	3-5	0	0	0	4	8	0	2	0	1	14
33	Shastri, Kiran	q	4-11	3-10	5-6	0	2	2	1	16	1	2	1	2	26
01	Boyd, De'Von		1-3	0-1	2-2	0	0	0	0	4	0	0	1	0	6
02	Pu`ulei-Auld, Kahanu		2-5	0-1	0-0	1	1	2	2	4	1	1	0	2	11
03	Harper, James		2-6	1-1	1-3	2	2	4	1	6	1	1	0	0	15
10	Mathew, AJ		0-1	0-0	0-0	0	0	0	0	0	1	0	0	1	8
11	Ware, David		6-7	3-3	0-0	1	1	2	3	15	1	1	0	1	18
12	Rosen, Amu		0-0	0-0	0-0	0	1	1	2	0	0	0	0	0	4
15	Sakazaki, Michael		0-2	0-0	0-0	0	1	1	1	0	0	0	0	0	4
22	Louder, Michael		0-2	0-0	0-0	2	0	2	3	0	0	1	1	0	16
24	Pedroso, Oscar		0-3	0-2	0-0	0	0	0	0	0	0	0	0	1	5
	Team					8	3	11							
	Totals		27-72	10-25	21-30	16	22	38	24	85	10	15	- 6	10	200

FG % 1st Half: 14-36 38.9% 2nd half: 13-36 36.1% Game: 27-72 37.5% 3FG % 1st Half: 7-13 53.8% 2nd half: 3-12 25.0% Game: 10-25 40.0% FT % 1st Half: 8-16 50.0% 2nd half: 13-14 92.9% Game: 21-30 70.0%

Officials: Dick Cartnell, Wally Rutecki, Sean Hull Technical fouls: BYU-None. Chaminade-None. Attendance: 2400 Chase Fischer's 10 3 pointers ties EA Sports Maui Invitational record, tying Notre Dame's Kyle McAlarney (2008) and Chaminade's Christophe Varidel (2013) Fischer's 10 3 pointers also breaks BYU school record of 9 (Jimmer Fredette)

Score by periods	1st	2nd	Total
BYU	66	55	121
Chaminade	143	42	85

Official Basketball Box Score -- Game Totals -- Final Statistics PURDUE vs BYU 11-26-14 12 p.m. at Lahaina Civic Center, Maui, Hawaii

PURDUE 87 • 5-1

			Total	3-Ptr		Rel	boun	ds							
##	Player		FG-FGA	FG-FGA	FT-FTA	Off	Def	Tot	PF	TP	Α	TO	Blk	Stl	Min
12	Edwards, Vince	f	7-9	3-5	8-9	3	6	9	3	25	2	2	0	0	41
20	Hammons, A.J.	С	5-10	0-1	2-4	2	2	4	4	12	1	3	4	0	20
00	Octeus, Jon	g	4-10	0-2	0-0	2	2	4	4	8	3	2	2	1	34
21	Stephens, Kendall	g	1-9	1-5	1-2	1	4	5	1	4	1	2	1	1	32
35	Davis, Rapheal	g	4-10	0-1	10-11	0	4	4	3	18	1	4	0	2	35
01	Scott, Bryson		0-1	0-0	2-2	0	0	0	0	2	2	0	0	1	6
03	Thompson, P.J.		1-3	1-2	1-2	0	1	1	1	4	1	1	0	1	16
05	Smotherman, Basil		0-0	0-0	0-0	0	0	0	0	0	2	0	0	0	8
31	Mathias, Dakota		1-2	0-1	0-0	0	2	2	3	2	1	0	0	0	11
44	Haas, Isaac		4-5	0-0	4-6	1	1	2	4	12	0	2	1	0	22
	Team					3	4	7				1			
	Totals		27-59	5-17	28-36	12	26	38	23	87	14	17	8	6	225

FG % 1st Half: 14-28 50.0% 2nd half: 10-24 41.7% 0T: 3-7 3FG % 1st Half: 3-7 42.9% 2nd half: 2-9 22.2% 0T: 0-1 FT % 1st Half: 9-10 90.0% 2nd half: 19-26 73.1% 0T: 0-0

RVII 85 . 4-2

Deadball

Rebounds 3

			TOLAI	3=PU		Rei	Journ	us .							
##	Player		FG-FGA	FG-FGA	FT-FTA	Off	Def	Tot	PF	TP	Α	TO	Blk	StI	Min
33	AUSTIN, Nate	f	2-2	0-0	3-4	3	3	6	5	7	1	0	0	1	23
41	WORTHINGTON, Luke	f	0-1	0-0	3-4	1	2	3	5	3	1	1	0	1	20
01	FISCHER, Chase	9	2-11	2-11	1-2	0	3	3	1	7	2	3	0	1	38
03	HAWS, Tyler	9	9-19	1-3	13-14	0	5	5	0	32	2	2	3	0	40-
05	COLLINSWORTH, Kyle	9	3-10	0-1	3-4	1	3	4	4	9	8	4	1	6	40
20	WINDER, Anson		7-9	3-3	1-2	0	1	1	3	18	0	0	0	0	34
23	HALFORD, Skyler		0-1	0-1	0-0	0	0	0	1	0	0	1	0	0	2
24	BARTLEY IV, Frank		0-0	0-0	0-0	0	0	0	0	0	0	0	0	0	0+
30	NIXON, Dalton		1-2	1-1	0-0	1	0	1	3	3	0	0	0	0	6
35	NEILSON, Isaac		2-5	0-1	0-0	1	2	3	4	4	0	0	2	0	13
44	KAUFUSI, Corbin		1-2	0-0	0-2	1	3	4	4	2	0	0	1	0	9
	Team					3	0	3							
	Totals	Т	27-62	7-21	24-32	11	22	33	30	85	14	11	7	9	225

FG % 1st Half: 11-29 37.9% 2nd half: 15-28 53.6% OT: 1-5 20.0% Game: 27-62 43.5% Deadball 3FG % 1st Half: 3-10 30.0% 2nd half: 4-10 40.0% OT: 0-1 0.0% Game: 7-21 33.3% Rebounds FT% 1st Half: 10-16 6.5% 2nd half: 12-14 85.7% OT: 2-2 100.0 Game: 24-32 75.0% 5,2

Officials: Dick Cartnell, Wally Rutecki, Ryan Wells Technical fouls: PURDUE-None. BYU-None. Attendance: 2400

Score by periods	1st	2nd	ОТ	Total
PURDUE	40	41	6	87
BYU	35	46	4	85

Official Basketball Box Score -- Game Totals -- Final Statistics Eastern Kentucky vs BYU 11/29/14 7:35 pm at Provo, Utah, Marriott Center

Eastern Kentucky 76 • 4-1, 0-0 Total 3-Ptr

														- 1	
##	Player		FG-FGA	FG-FGA	FT-FTA	Off	Def	Tot	PF	TP	Α	TO	Blk	Stl	Min
02	WALDEN, Corey	*	3-9	0-4	9-10	2	0	2	4	15	7	5	0	2	36
05	McGLONE, Isaac	*	1-2	1-2	0-0	0	1	1	4	3	2	1	0	1	24
22	KNIPP, Timmy	*	4-6	2-4	0-0	1	4	5	0	10	1	2	1	1	27
32	POWELL, Ja'Mill	*	7-13	3-5	6-9	1	2	3	4	23	0	2	0	1	28
42	STUTZ, Eric	*	4-5	0-0	2-2	0	1	1	3	10	1	3	0	1	25
03	RICHARDSON, Denzel		1-4	0-1	0-0	1	2	3	0	2	0	2	0	0	17
04	MATTHEWS, Tommy		0-0	0-0	0-0	0	0	0	0	0	0	0	0	0	1
11	BABB-HARRISON, Jayle		2-5	1-3	0-0	0	2	2	2	5	1	2	0	0	14
13	NORL, Daniel		0-0	0-0	0-0	0	0	0	1	0	1	0	0	0	5
23	HOOD, Jonathan		1-4	1-4	0-0	0	0	0	0	3	0	0	0	0	11
33	MUFF, Deverin		1-1	1-1	2-2	0	2	2	2	5	0	0	3	2	12
	Team					0	2	2							
	Totals		24-49	9-24	19-23	5	16	21	20	76	13	17	4	8	200

Rebounds

Rehounds

FG % 1st Half: 11-21 52.4% 2nd half: 13-28 46.4% Game: 24-49 49.0% 3FG % 1st Half: 4-12 33.3% 2nd half: 5-12 41.7% Game: 9-24 37.5% FT % 1st Half: 4-4 10.00. 2nd half: 15-19 78.9% Game: 19-23 82.5% Deadball Rebounds 2

Total 3-Ptr

BYU 90 • 5-2, 0-0

			iotai	3=PU		Kei	Jour	lus							
##	Player		FG-FGA	FG-FGA	FT-FTA	Off	Def	Tot	PF	TP	Α	TO	Blk	Stl	Min
01	FISCHER, Chase	*	7-12	4-8	2-3	0	3	3	2	20	2	3	0	0	27
03	HAWS, Tyler	*	10-15	4-8	2-2	2	2	4	1	26	4	2	0	0	31
05	COLLINSWORTH, Kyle	*	3-5	1-1	4-5	1	3	4	2	11	5	4	0	3	23
33	AUSTIN, Nate	*	0-0	0-0	0-0	0	2	2	2	0	1	2	0	1	23
35	NEILSON, Isaac	*	0-1	0-0	0-0	2	1	3	1	0	0	1	0	0	8
02	ELLIS, Jordan		0-0	0-0	0-0	0	0	0	0	0	0	0	0	0	0+
12	SHARP, Josh		0-0	0-0	0-0	0	2	2	1	0	1	1	0	0	11
15	TOOLSON, Jake		0-1	0-1	0-0	0	1	1	1	0	1	0	0	0	6
20	WINDER, Anson		7-11	3-4	2-2	2	3	5	3	19	1	3	0	2	20
23	HALFORD, Skyler		3-8	3-6	0-0	0	2	2	1	9	4	3	0	0	19
24	BARTLEY IV, Frank		2-2	0-0	0-1	2	1	3	1	4	4	0	0	1	14
30	NIXON, Dalton		0-0	0-0	0-0	0	0	0	1	0	1	0	0	0	2
41	WORTHINGTON, Luke		0-0	0-0	1-2	1	1	2	3	1	0	0	0	1	16
	Team					0	1	1							
	Totals		32-55	15-28	11-15	10	22	32	19	90	24	19	0	8	200

FG % 1st Half: 12-24 50.0% 2nd half: 20-31 64.5% Game: 32-55 58.2% 3FG % 1st Half: 5-13 38.5% 2nd half: 19-15 66.7% Game: 15-28 53.6% FT % 1st Half: 3-5 60.0% 2nd half: 8-10 80.0% Game: 11-15 73.3% Deadball Rebounds

Officials: Richard Batsell, Marc Beasley, Casey McClellan Technical fouls: Eastern Kentucky-None. BYU-None. Attendance: 16770

Score by periods	1st	2nd	Total
Eastern Kentucky	30	46	76
BYU	32	58	90

Last FG - EKU 2nd-00:23, BYU 2nd-00:54. Largest lead - EKU by 3 1st-17:36, BYU by 25 2nd-10:45. EKU led for 04:11. BYU led for 31:18. Game was tied for 04:29.

Score tied - 6 times. Lead changed - 4 times.

Official Basketball Box Score -- Game Totals -- Final Statistics BYU vs Utah State

12/02/14 7:00 pm at Logan, Utah (Dee Glen Smith Spectrum)

Total 3-Ptr

BYU 91 • 6-2, 0-0 WCC

							J								
##	Player		FG-FGA	FG-FGA	FT-FTA	Off	Def	Tot	PF	TP	Α	TO	Blk	Stl	Min
33	AUSTIN, Nate	f	1-4	0-2	3-4	3	6	9	2	5	1	0	0	1	31
41	WORTHINGTON, Luke	f	2-6	0-0	0-2	3	3	6	4	4	0	0	0	0	25
01	FISCHER, Chase	g	1-9	1-5	0-0	1	2	3	1	3	1	0	0	1	17
03	HAWS, Tyler	g	10-19	3-8	12-13	2	4	6	3	35	2	2	0	1	32
05	COLLINSWORTH, Kyle	g	5-12	0-2	10-10	4	6	10	1	20	4	2	1	3	33
12	SHARP, Josh		1-2	0-0	0-0	1	0	1	0	2	0	0	0	0	9
20	WINDER, Anson		6-10	1-4	4-4	0	3	3	4	17	3	2	0	2	29
23	HALFORD, Skyler		0-2	0-2	4-4	1	3	4	4	4	2	0	0	1	20
24	BARTLEY IV, Frank		0-1	0-1	1-2	0	0	0	0	1	0	0	0	0	2
35	NEILSON, Isaac		0-1	0-1	0-0	0	0	0	0	0	0	0	0	0	1
44	KAUFUSI, Corbin		0-0	0-0	0-0	0	0	0	0	0	0	0	0	0	1
	Team					2	2	4							
	Totals		26-66	5-25	34-39	17	29	46	19	91	13	6	1	9	200

Rehounds

FG % 1st Half: 11-33 33.3% 2nd half: 15-33 45.5% Game: 26-66 39.4% 3F6 % 1st Half: 2-9 22.2% 2nd half: 3-16 18.8% Game: 52-5 20.0% FT% 1st Half: 7-9 77.8% 2nd half: 27-30 90.0% Game: 34-39 87.2%

Utah State 81 • 3-3, 0-0 MW

	,		Total	3-Ptr		Reb	our	ds							
##	Player		FG-FGA	FG-FGA	FT-FTA	Off	Def	Tot	PF	TP	Α	TO	Blk	StI	Min
13	COLLETTE, David	f	4-6	0-0	4-8	2	3	5	5	12	0	2	0	0	16
14	MOORE, Jalen	f	4-13	1-2	6-8	4	7	11	1	15	0	0	1	1	36
02	PERKINS, Darius	9	8-12	3-6	2-3	0	2	2	4	21	3	5	0	2	27
24		9	1-9	1-3	1-2	0	5	5	5	4	1	2	0	0	28
34	SMITH, Chris	9	7-10	3-5	8-9	0	3	3	3	25	4	1	0	1	37
01	NOMA'AEA, Viko		0-0	0-0	0-0	0	0	0	0	0	0	0	0	0	1
03	ORCHARD, Sam		0-1	0-0	0-0	0	1	1	0	0	0	0	0	0	4
05	PEARRE, Julion		0-3	0-0	0-0	0	0	0	1	0	1	2	0	0	11
20	BOLTON, Henry		0-0	0-0	0-0	0	1	1	2	0	2	0	0	0	11
30	HARRIS, Sean		2-3	0-0	0-0	1	1	2	3	4	1	1	1	0	22
50	JONES, Elston		0-0	0-0	0-0	0	1	1	2	0	1	0	0	0	7
	Team					0	2	2				2			
	Totals	7	26-57	8-16	21-30	7	26	33	26	81	13	15	2	4	200

Rebounds 4

Officials: R - Mike Reid, U1 - Daron White, U2 - Brett Nansel Technical fouls: BYU-HAWS, Tyler. Utah State-McGLASTON, Jojo. Attendance: 10270

Score by periods	1st	2nd	Total
BYU	31	60	91
Utah State	32	49	81

Last FG - BYU 2nd-03:17, USU 2nd-00:25. Largest lead - BYU by 14 2nd-03:17, USU by 5 2nd-19:09. BYU led for 22:42. USU led for 12:05. Game was tied for 05:13.

Off 2nd Fast T/O Chance Break 18 18 11 4 8 2

Score tied - 6 times. Lead changed - 11 times.

BYU BASKETBALL 2014-15 BOX SCORES

Official Basketball Box Score -- Game Totals -- Final Statistics Hawaii vs BYU

12/06/14 4:05 pm at Salt Lake City, EnergySolutions Arena

Hawaii 70 • 7-3, 0-0

			Total	3-Ptr		Rel	oun	ds							
##	Player		FG-FGA	FG-FGA	FT-FTA	Off	Def	Tot	PF	TP	Α	TO	Blk	Stl	Min
01	Nevels, Garrett	*	4-11	2-6	2-2	0	3	3	2	12	1	1	0	0	29
05	Bobbitt, Roderick	*	5-12	0-3	5-7	2	2	4	4	15	7	4	0	5	33
11	Smith, Quincy	*	1-5	0-0	2-2	1	2	3	1	4	1	1	0	1	26
23	Valdes, Aaron	*	8-14	2-2	6-8	3	4	7	4	24	2	2	0	1	33
25	Thomas, Mike	*	4-9	0-0	0-0	2	3	5	4	8	1	0	1	4	26
00	Fleming, Isaac		3-10	1-4	0-0	0	2	2	1	7	3	3	0	1	24
02	Filipovich, Niko		0-1	0-1	0-0	0	1	1	1	0	0	0	0	0	4
03	Jawato, Brandon		0-2	0-2	0-0	0	0	0	1	0	0	0	0	0	7
15	Jovanovic, Stefan		0-2	0-0	0-1	0	2	2	2	0	1	1	1	1	18
	Team					1	2	3							
	Totals		25-66	5-18	15-20	9	21	30	20	70	16	12	2	13	200

FG % 1st Half: 12-32 37.5% 2nd half: 13-34 38.2% Game: 25-66 37.9% Game 15-18 27.8% Game: 5-18 27.8% Game: 5-18 27.8% Game: 15-20 75.0%

Deadball

BYU 90 • 7-2, 0-0

			lotai	. 3-PLF		Rei	our	ius .							
##	Player		FG-FGA	FG-FGA	FT-FTA	Off	Def	Tot	PF	TP	Α	TO	Blk	Stl	Min
01	FISCHER, Chase	*	6-11	4-9	4-5	1	4	5	2	20	5	3	0	3	32
03	HAWS, Tyler	*	9-17	2-5	10-10	2	5	7	2	30	1	1	0	1	34
05	COLLINSWORTH, Kyle	*	8-14	1-2	2-4	2	10	12	1	19	10	6	2	1	35
33	AUSTIN, Nate	*	0-0	0-0	0-0	0	4	4	1	0	0	0	0	0	10
41	WORTHINGTON, Luke	*	0-1	0-0	0-0	0	1	1	3	0	0	0	0	0	12
02	ELLIS, Jordan		0-0	0-0	0-0	0	0	0	0	0	1	1	0	0	1
10	ANDRUS, Ryan		0-1	0-0	0-0	1	0	1	0	0	0	0	0	0	1
12	SHARP, Josh		1-1	0-0	0-0	0	0	0	1	2	0	0	0	0	2
15	TOOLSON, Jake		0-0	0-0	0-0	1	1	2	0	0	0	0	0	0	7
20	WINDER, Anson		4-10	2-6	1-2	1	4	5	3	11	6	2	1	2	31
23	HALFORD, Skyler		0-2	0-1	2-2	0	2	2	3	2	0	1	0	0	10
24	BARTLEY IV, Frank		0-1	0-1	2-2	0	1	1	1	2	0	1	0	0	6
30	NIXON, Dalton		0-1	0-0	0-0	0	1	1	1	0	0	0	0	0	2
35	NEILSON, Isaac		0-0	0-0	0-0	2	0	2	0	0	0	2	0	0	1
44	KAUFUSI, Corbin		1-1	0-0	2-2	2	2	4	3	4	0	2	0	1	16
	Team					1	1	2							
	Totals		29-60	9-24	23-27	13	36	49	21	90	23	19	3	8	200

FG % 1st Half: 14-34 41.2% 2nd half: 15-26 57.7% Game: 29-60 48.3% 3FG % 1st Half: 4-14 28.6% 2nd half: 5-10 50.0% Game: 9-24 37.5% FT % 1st Half: 5-6 83.3% 2nd half: 18-21 85.7% Game: 23-27 85.2%

Deadball Rebounds 1

Officials: Frank Harvey, Nate Harris, Scott Brown Technical fouls: Hawaii-None. BYU-None. Attendance: 13623

Score by periods	1st	2nd	Total
Hawaii	30	40	70
BYU	37	53	90

Last FG - UH 2nd-00:26, BYU 2nd-00:21. Largest lead - UH by 9 1st-06:23, BYU by 24 2nd-01:44. UH led for 10:24. BYU led for 27:30. Game was tied for 02:06. Points Paint T/O Chance Break Bench UH 38 22 11 4 7 BYU 34 12 14 16 21

Score tied - 3 times.

Official Basketball Box Score -- Game Totals -- Final Statistics Utah vs BYU 12/10/14 7:05 pm at Provo, Utah, Marriott Center

Utah 65 • 7-1, 0-0

			Total	3-Ptr		Rel	boun	ds							
##	Player		FG-FGA	FG-FGA	FT-FTA	Off	Def	Tot	PF	TP	Α	TO	Blk	Stl	Min
11	TAYLOR, Brandon	*	1-7	1-6	0-2	0	2	2	1	3	2	1	0	1	28
20	REYES, Chris	*	2-2	0-0	0-0	0	1	1	0	4	0	0	1	0	13
25	OGBE, Kenneth	*	2-5	0-0	3-3	1	3	4	1	7	1	1	0	0	22
42	POELTL, Jakob	*	3-5	0-0	0-3	1	6	7	1	6	0	4	2	0	27
55	WRIGHT, Delon	*	6-10	0-3	6-7	2	9	11	1	18	3	4	2	2	37
00	CHAPMAN, Brekkott		3-5	0-0	2-2	2	2	4	4	8	0	0	0	2	13
01	WRIGHT, Isaiah		1-2	0-1	0-0	0	0	0	1	2	1	1	0	0	8
14	TUCKER, Dakarai		1-6	1-4	2-4	0	6	6	1	5	1	2	1	0	27
31	BACHYNSKI, Dallin		0-1	0-0	5-6	1	1	2	1	5	0	1	0	0	16
35	KUZMA, Kyle		3-5	0-0	1-3	0	1	1	3	7	1	1	0	0	9
	Team					2	3	5							
	Totals		22-48	2-14	19-30	9	34	43	14	65	9	15	6	5	200

FG % 1st Half: 11-27 40.7% 2nd half: 11-21 52.4% Game: 22-48 45.8% GFG % 1st Half: 0-8 0.0% 2nd half: 2-6 33.3% Game: 2-14 14.3% FT% 1st Half: 8-10 80.0% 2nd half: 11-20 55.0 Game: 19-30 63.3%

Deadball ebounds

BYU 61 • 7-3, 0-0

			local	. J=PU		Rei	Journ	us .							
##	Player		FG-FGA	FG-FGA	FT-FTA	Off	Def	Tot	PF	TP	Α	TO	Blk	Stl	Min
01	FISCHER, Chase	*	1-5	1-5	0-0	0	0	0	4	3	1	1	0	0	22
03	HAWS, Tyler	*	9-22	3-5	2-3	2	6	8	3	23	1	2	1	0	39
05	COLLINSWORTH, Kyle	*	7-15	1-2	2-5	1	8	9	2	17	5	2	1	1	38
33	AUSTIN, Nate	*	0-0	0-0	0-0	0	0	0	0	0	0	0	0	0	0+
41	WORTHINGTON, Luke	*	0-1	0-0	2-2	1	1	2	2	2	1	1	0	1	12
12	SHARP, Josh		0-1	0-0	0-0	0	0	0	2	0	0	0	1	0	7
20	WINDER, Anson		4-8	2-5	0-0	2	2	4	3	10	2	0	0	2	32
23	HALFORD, Skyler		1-4	0-1	0-0	0	2	2	0	2	2	0	0	3	12
24	BARTLEY IV, Frank		1-3	0-1	0-0	1	0	1	1	2	0	1	0	0	10
35	NEILSON, Isaac		0-3	0-1	0-0	0	0	0	1	0	0	0	0	0	10
44	KAUFUSI, Corbin		1-3	0-0	0-0	1	0	1	3	2	0	0	0	1	18
	Team					2	2	4							
	Totals		24-65	7-20	6-10	10	21	31	21	61	12	7	3	8	200

FG % 1st Half: 12-28 42.9% 2nd half: 12-37 32.4% Game: 24-65 36.9% 3FG % 1st Half: 3-8 37.5% 2nd half: 4-12 33.3% Game: 7-20 35.0% FT% 1st Half: 4-6 6.7% 2nd half: 2-4 50.0% Game: 6-10 6.10 60.0%

Deadball Rebounds

Officials: Michael Reed, Michael Irving, Rick Batsell Technical fouls: Utah-None. BYU-None. Attendance: 20900

Score by periods	1st	2nd	Total
Utah	30	35	65
BYU	31	30	61

Paint T/O Chance Break Bench 32 13 7 6 27 26 24 10 8 16

> Score tied - 2 times. Lead changed - 3 times.

Official Basketball Box Score -- Game Totals -- Final Statistics BYU vs Weber State

BYU vs Weber State 12/13/14 7:05 p.m. at Ogden, Utah (Dee Events Center)

BYU 76 • 8-3

			Total	3-Ptr		Rel	ooun	ds							
##	Player		FG-FGA	FG-FGA	FT-FTA	Off	Def	Tot	PF	TP	Α	TO	Blk	Stl	Min
03	HAWS, Tyler	f	5-10	1-2	8-10	2	5	7	1	19	5	4	0	1	31
35	NEILSON, Isaac	f	5-9	4-5	1-2	1	5	6	4	15	0	0	1	2	26
41	WORTHINGTON, Luke	С	0-2	0-0	2-2	0	1	1	4	2	0	1	0	1	18
01	FISCHER, Chase	g	4-8	4-7	1-2	0	0	0	3	13	4	1	0	0	33
05	COLLINSWORTH, Kyle	g	1-2	0-0	0-0	0	2	2	4	2	2	4	0	1	19
20	WINDER, Anson		4-7	1-3	0-1	0	5	5	2	9	2	1	0	1	25
23	HALFORD, Skyler		2-3	1-1	0-0	2	3	5	2	5	3	1	0	1	20
24	BARTLEY IV, Frank		0-0	0-0	0-0	0	0	0	0	0	0	0	0	0	1
30	NIXON, Dalton		2-2	1-1	0-0	1	3	4	1	5	0	0	0	0	13
44	KAUFUSI, Corbin		2-3	0-0	2-2	2	2	4	4	6	0	4	0	1	14
	Team					0	0	0							
	Totals		25-46	12-19	14-19	8	26	34	25	76	16	16	1	8	200

FG % 1st Half: 12-21 57.1% 2nd half: 13-25 52.0% Game: 25-46 54.3% 3FG % 1st Half: 8-10 80.0% 2nd half: 4-9 44.4% Game: 12-19 63.2% FT % 1st Half: 7-9 77.8% 2nd half: 7-10 70.0% Game: 14-19 73.7%

Deadball Rebounds 2

Weber State 60 • 3-5

			lotal	3-Ptr		Rei	ooun	ıds							
##	Player		FG-FGA	FG-FGA	FT-FTA	Off	Def	Tot	PF	TP	Α	TO	Blk	Stl	Min
21	BOLOMBOY, Joel	f	2-6	0-1	5-6	3	4	7	0	9	1	1	1	0	31
35	HILL, Kyndahl	f	2-3	2-2	2-2	0	3	3	4	8	1	3	1	2	22
45	HAJEK, James	С	5-7	0-0	1-2	2	2	4	4	11	0	0	0	0	24
23	GITTENS, Richaud	g	3-9	0-1	0-0	0	3	3	2	6	1	3	0	1	31
30	SENGLIN, Jeremy	g	4-9	1-5	7-10	1	2	3	2	16	5	2	0	2	38
02	JOHNSON-COSTON, J.		2-8	0-0	0-0	2	0	2	2	4	0	1	0	1	19
03	HUNTER, Hayden		0-2	0-0	0-0	0	1	1	0	0	1	0	0	0	11
11	GOLDEN, Chris		1-7	0-3	4-4	0	1	1	3	6	2	0	0	0	21
22	RICHARDSON, Ryan		0-0	0-0	0-0	0	0	0	0	0	0	0	0	0	3
	Team					1	0	1							
	Totals		19-51	3-12	19-24	9	16	25	17	60	11	10	2	6	200

FG % 1st Half: 9-25 36.0% 2nd half: 10-26 38.5% Game: 19-51 37.3% 3FG % 1st Half: 1-6 16.7% 2nd half: 2-6 33.3% Game: 3-12 25.0% FT % 1st Half: 6-10 60.0% 2nd half: 13-14 92.9% Game: 19-24 79.2%

Deadball Rebounds 2

Officials: Brett Nansel, Wilson Holland, Michael Rapp Technical fouls: BYU-None. Weber State-None. Attendance: 10122

Score by periods	1st	2nd	Total
BYU	39	37	76
Weber State	25	35	60

Last FG - BYU 2nd-00:38, WSU 2nd-00:19. Largest lead - BYU by 20 2nd-03:59, WSU None. BYU led for 38:56. WSU led for 00:00. Game was tied for 01:04. | Normal | N

Score tied - 0 times. Lead changed - 0 times.

Official Basketball Box Score -- Game Totals -- Final Statistics Stanford vs BYU

12/20/14 9:05 pm at Provo, Utah, Marriott Center

Stanford 77 • 6-3, 0-0

			Total	3-Ptr		Rel	oour	ıds							
##	Player		FG-FGA	FG-FGA	FT-FTA	Off	Def	Tot	PF	TP	Α	TO	Blk	Stl	Min
04	Nastic, Stefan	*	8-14	0-0	4-4	3	6	9	4	20	1	3	0	0	33
05	Randle, Chasson	*	9-23	4-7	2-3	1	4	5	3	24	5	1	0	2	39
11	Pickens, Dorian	*	0-1	0-0	0-0	1	0	1	1	0	1	0	0	0	10
21	Brown, Anthony	*	3-7	0-3	0-0	0	6	6	3	6	2	5	0	1	30
22	Travis, Reid	*	7-11	0-0	1-2	4	2	6	2	15	2	3	1	2	26
01	Sanders, Christian		2-3	1-2	0-1	0	0	0	2	5	2	0	0	0	10
02	Cartwright, Robert		0-1	0-1	0-0	1	1	2	3	0	3	1	0	0	20
10	Humphrey, Michael		0-0	0-0	0-0	0	1	1	2	0	0	0	0	0	1
15	Allen, Marcus		0-0	0-0	0-0	0	1	1	2	0	0	0	0	0	4
25	Allen, Rosco		3-6	1-2	0-0	1	3	4	2	7	3	1	1	0	25
30	Verhoeven, Grant		0-0	0-0	0-0	0	0	0	0	0	1	0	0	0	2
	Team					0	1	1							
	Totals		32-66	6-15	7-10	11	25	36	24	77	20	14	2	5	200

FG % 1st Half: 16-33 48.5% 2nd half: 16-33 48.5% Game: 32-66 48.5% 3FG % 1st Half: 1-4 25.0% 2nd half: 5-11 45.5% Game: 6-15 40.0% FT % 1st Half: 2-2 100.0 2nd half: 5-8 62.5% Game: 7-10 70.0%

Rebound

BYU 79 • 9-3, 0-0

			lotal	3-Ptr		. Rei	ooun	ıds .							
##	Player		FG-FGA	FG-FGA	FT-FTA	Off	Def	Tot	PF	TP	Α	TO	Blk	Stl	Min
01	FISCHER, Chase	*	6-14	2-6	2-2	1	0	1	1	16	3	3	0	2	31
03	HAWS, Tyler	*	8-15	3-7	5-7	1	2	3	1	24	4	0	0	0	33
05	COLLINSWORTH, Kyle	*	6-12	0-0	3-4	3	7	10	3	15	7	5	0	2	34
35	NEILSON, Isaac	*	2-5	0-1	2-2	2	4	6	3	6	0	1	2	0	23
41	WORTHINGTON, Luke	*	1-1	0-0	3-4	1	1	2	3	5	0	1	0	0	23
15	TOOLSON, Jake		0-0	0-0	0-0	0	0	0	1	0	0	0	0	0	3
20	WINDER, Anson		3-8	1-5	6-10	0	4	4	0	13	2	2	0	0	27
23	HALFORD, Skyler		0-3	0-1	0-0	0	0	0	0	0	0	0	0	0	10
30	NIXON, Dalton		0-3	0-1	0-0	3	1	4	0	0	1	0	0	0	8
44	KAUFUSI, Corbin		0-0	0-0	0-0	0	2	2	2	0	0	0	1	0	8
	Team					4	3	7							
	Totals		26-61	6-21	21-29	15	24	39	14	79	17	12	3	4	200

FG % 1st Half: 14-32 43.8% 2nd half: 12-29 41.4% Game: 26-61 42.6% 3FG % 1st Half: 4-13 30.8% 2nd half: 2-8 25.0% Game: 6-21 28.6% FT % 1st Half: 4-5 80.0% 2nd half: 17-24 70.8% Game: 21-29 72.4%

Rebounds

Officials: Michael Irving, Gregory Nixon, Tom Nally Technical fouls: Stanford-None. BYU-None. Attendance: 13247

 Score by periods
 1st
 2nd
 Total

 Stanford
 35
 42
 77

 BYU
 36
 43
 79

Last FG - STAN 2nd-00:53, BYU 2nd-03:41. Largest lead - STAN by 2 2nd-16:51, BYU by 13 2nd-04:54. STAN led for 01:23. BYU led for 37:24. Game was tied for 01:09. | In Off 2nd Fast | Points Paint 7/0 Chance Break Bench | STAN 28 13 13 5 12 | BYU 30 22 25 9 13

Score tied - 4 times. Lead changed - 8 times. **BYU BASKETBALL 2014-15 BOX SCORES**

Official Basketball Box Score -- Game Totals -- Final Statistics 12/23/14 12:05 pm at Provo, Utah, Marriott Center

UMass 71 • 6-6, 0-0

			Total	3-Ptr		Rel	ooun	ds							
##	Player		FG-FGA	FG-FGA	FT-FTA	Off	Def	Tot	PF	TP	Α	TO	Blk	Stl	Min
01	ESHO, Maxie	*	5-7	0-0	6-8	3	6	9	5	16	0	2	0	0	28
02	GORDON, Derrick	*	3-8	0-1	1-3	0	5	5	4	7	3	2	0	1	40
04	HINDS, Jabarie	*	4-8	1-3	0-0	0	1	1	4	9	4	3	0	1	23
12	DAVIS, Trey	*	4-14	3-10	0-0	0	4	4	3	11	3	2	1	3	39
25	LALANNE, Cady	*	4-7	0-1	3-4	5	5	10	2	11	0	3	2	0	39
00	CLARK, Donte		6-12	0-4	2-2	0	3	3	3	14	3	2	0	2	29
11	BERGANTINO, Tyler		0-0	0-0	0-0	0	0	0	1	0	0	0	0	0	6
13	COLEMAN, Zach		0-2	0-2	0-0	0	1	1	0	0	0	0	0	0	8
23	ANDERSON, C.J.		1-1	1-1	0-0	0	2	2	3	3	1	1	0	1	13
	Team					0	1	1							
	Totals	7	27-59	5-22	12-17	8	28	36	25	71	14	15	3	8	225

FG % 1st Half: 10-27 37.0% 2nd half: 14-22 63.6% OT: 3.10 30.0% Game: 27-59 45.8% Deadball 3FG % 1st Half: 3-14 21.4% 2nd half: 0-2 0.0% OT: 2-6 33.3% Game: 5-22 22.7% Rebounds FT% 1st Half: 7-8 87-5% 2nd half: 4-7 57.1% OT: 1-2 50.0% Game: 12-17 0.0% 0-2 50.0%

Dobounde

Total 2 Dtr

BYU 77 • 10-3.0-0

			. Iotai	J-F LI		. IVE	Jour	ius .							
##	Player		FG-FGA	FG-FGA	FT-FTA	Off	Def	Tot	PF	TP	Α	TO	Blk	Stl	Min
01	FISCHER, Chase	*	3-12	2-8	0-0	0	1	1	1	8	2	1	0	2	35
03	HAWS, Tyler	*	2-9	0-3	0-1	0	3	3	0	4	2	0	0	0	27
05	COLLINSWORTH, Kyle	*	5-12	0-0	8-11	5	10	15	2	18	4	3	0	3	39
35	NEILSON, Isaac	*	2-4	0-2	0-0	2	3	5	1	4	0	2	1	1	14
41	WORTHINGTON, Luke	*	1-3	0-0	0-0	1	1	2	2	2	1	1	1	0	24
02	ELLIS, Jordan		0-0	0-0	0-0	0	0	0	0	0	0	0	0	0	0+
15	TOOLSON, Jake		0-0	0-0	0-0	0	0	0	0	0	0	0	0	0	2
20	WINDER, Anson		7-13	3-7	8-10	1	4	5	2	25	0	1	0	1	31
23	HALFORD, Skyler		1-2	0-0	6-6	0	1	1	1	8	1	2	0	0	11
24	BARTLEY IV, Frank		0-0	0-0	2-2	1	2	3	0	2	1	1	0	0	13
30	NIXON, Dalton		0-2	0-1	0-0	0	1	1	1	0	1	1	0	1	8
44	KAUFUSI, Corbin		2-2	0-0	2-2	1	0	1	3	6	0	0	1	2	21
	Team					2	1	3							
	Totals		23-59	5-21	26-32	13	27	40	13	77	12	12	3	10	225

FG % 1st Half: 13-34 38.2% 2nd half: 8-22 36.4% OT: 2-3 66.7% Game: 23-59 39.0% Deadball 3FG % 1st Half: 2-1 18.2% 2nd half: 3-9 33.3% OT: 0-1 0.0% Game: 5-21 23.8% Rebounds FT% 1st Half: 4-4 10.00 2nd half: 11-16 68.8% OT: 11-12 91.7% Game: 26-32 81.3% 1

Officials: Frank Harvey, Glen Mayberry, Klaus Endrissat Technical fouls: UMass-None. BYU-None. Attendance: 15789 Overtime

Score by periods	1st	2nd	ОТ	Total
UMass	30	32	9	71
BYU	32	30	15	77

Last FG - UMASS OT-00:05, BYU OT-00:56. Largest lead - UMASS by 7 1st-12:32, BYU by 7 OT-00:12. UMASS led for 19:14. BYU led for 18:00. Game was tied for 07:42.

Off 2nd Fast T/O Chance Break Bench 15 14 10 17 18 14 6 41

Score tied - 14 times. Lead changed - 18 times.

Official Basketball Box Score -- Game Totals -- Final Statistics Gonzaga vs BYU 12/27/14 4:05 pm at Provo, Utah, Marriott Center

Gonzaga 87 • 12-1, 1-0

			Total	3-Ptr		Rel	oour	ıds							
##	Player		FG-FGA	FG-FGA	FT-FTA	Off	Def	Tot	PF	TP	Α	TO	Blk	StI	Min
04	PANGOS, Kevin	*	6-11	5-8	4-6	1	1	2	5	21	7	1	0	2	38
05	BELL JR., Gary	*	1-5	1-3	0-1	0	7	7	3	3	3	2	1	1	23
22	WESLEY, Byron	*	5-12	0-1	5-6	2	8	10	3	15	3	0	0	2	29
24	KARNOWSKI, Przemek	*	4-6	0-0	1-2	2	8	10	4	9	3	2	1	0	33
33	WILTJER, Kyle	*	11-23	2-5	0-0	4	1	5	1	24	2	0	1	0	31
00	MELSON, Silas		3-5	0-1	0-0	0	1	1	2	6	0	1	0	1	8
03	DRANGINIS, Kyle		1-2	0-1	5-5	0	3	3	0	7	4	2	0	1	24
11	SABONIS, Domantas		1-1	0-0	0-1	0	0	0	3	2	0	2	0	0	14
	Team					1	1	2							
	Totals		32-65	8-19	15-21	10	30	40	21	87	22	10	3	7	200

FG % 1st Half: 17-34 50.0% 2nd half: 15-31 48.4% Game: 32-65 49.2% 3F6 % 1st Half: 2-9 22.2% 2nd half: 6-10 60.0% Game: 8-19 42.1% FT % 1st Half: 7-10 70.0% 2nd half: 8-11 72.7% Game: 15-21 71.2%

BYU 80 • 10-4, 0-1

			Total	3-Ptr		. Kei	oour	ıas į							
##	Player		FG-FGA	FG-FGA	FT-FTA	Off	Def	Tot	PF	TP	Α	TO	Blk	StI	Min
01	FISCHER, Chase	*	2-7	1-6	3-4	1	1	2	2	8	1	2	0	0	19
03	HAWS, Tyler	*	4-12	0-3	9-9	0	4	4	1	17	1	0	0	0	33
05	COLLINSWORTH, Kyle	*	5-11	1-2	2-3	2	8	10	1	13	10	4	0	1	31
35	NEILSON, Isaac	*	0-1	0-1	0-0	0	1	1	1	0	0	1	0	0	8
41	WORTHINGTON, Luke	*	0-1	0-0	2-2	1	1	2	5	2	0	0	0	1	15
15	TOOLSON, Jake		1-3	1-3	0-0	0	3	3	1	3	0	0	0	1	15
20	WINDER, Anson		5-14	0-4	7-8	0	3	3	2	17	0	2	0	1	34
23	HALFORD, Skyler		3-4	3-4	0-0	0	1	1	0	9	0	1	0	0	12
24	BARTLEY IV, Frank		1-2	1-2	3-3	1	2	3	1	6	1	1	0	0	11
44	KAUFUSI, Corbin		2-3	0-0	1-2	3	2	5	4	5	0	1	0	0	22
	Team					0	1	1							
	Totals		23-58	7-25	27-31	8	27	35	18	80	13	12	0	4	200

FG % 1st Half: 14-30 46.7% 2nd half: 9-28 32.1% Game: 23-58 39.7% 3FG % 1st Half: 5-12 41.7% 2nd half: 2-13 15.4% Game: 7-25 28.0% FT % 1st Half: 10-10 10.00 2nd half: 17-21 81.0% Game: 27-31 87.1%

Officials: Michael Greenstein, Tommy Nunez, Deldre Carr Technical fouls: Gonzaga-None. BYU-None. Attendance: 20900 Marriott Center sold out.

Score by periods	1st	2nd	Total
Gonzaga	43	44	87
BYU	43	37	80

Last FG - GON 2nd-01:04, BYU 2nd-00:18. Largest lead - GON by 16 1st-09:06, BYU by 6 2nd-15:28. GON led for 30:28. BYU led for 06:45. Game was tied for 02:47.

Off 2nd Fast T/O Chance Break 13 13 6 11 9 6

Score tied - 6 times. Lead changed - 6 times.

Official Basketball Box Score -- Game Totals -- Final Statistics Portland vs BYU

Total 3-Ptr

12/29/14 7:05 pm at Provo, Utah, Marriott Center

Portland 88 • 10-4, 1-1

			. I Utai	, J-FU		. IVE	Jour	ius .							
##	Player		FG-FGA	FG-FGA	FT-FTA	Off	Def	Tot	PF	TP	Α	TO	Blk	Stl	Min
01	PRESSLEY, Bryce	*	4-10	2-4	0-0	1	3	4	3	10	5	1	0	0	29
02	WINTERING, Alec	*	6-12	3-3	15-17	0	3	3	2	30	3	4	0	1	35
12	VAN DER MARS, Thoma	*	4-6	0-0	2-2	0	4	4	1	10	0	1	1	0	25
14	BARKER, Riley	*	5-6	0-0	0-0	3	5	8	5	10	1	0	3	2	24
52	GERUN, Volodymyr	*	6-10	0-0	2-2	2	3	5	4	14	1	3	0	0	27
05	TYSON, D'Marques		0-5	0-5	0-0	0	0	0	2	0	1	1	0	0	8
10	TODD, Jason		2-5	1-3	0-0	1	4	5	2	5	7	2	0	1	25
11	SHARP, Bobby		3-9	3-8	0-0	0	2	2	5	9	1	1	0	0	24
15	HARTWICH, Philipp		0-0	0-0	0-0	0	0	0	0	0	0	0	0	0	0+
24	TAYLOR, Gabe		0-0	0-0	0-0	0	0	0	1	0	0	0	0	0	3
	Team					3	2	5							
	Totals		30-63	9-23	19-21	10	26	36	25	88	19	13	4	4	200

Rehounds

FG % 1st Half: 11-27 40.7% 2nd half: 19-36 52.8% Game: 30-63 47.6% 3FG % 1st Half: 2-9 22.2% 2nd half: 7-14 50.0% Game: 9-23 39.1% FT % 1st Half: 13-14 92.9% 2nd half: 6-7 85.7% Game: 19-21 90.5% Deadball Rebounds

BYU 97 • 11-4, 1-1

ы	0 9/ 4 11-4, 1-1														
			Total	3-Ptr		Rel	boun	ds							
##	Player		FG-FGA	FG-FGA	FT-FTA	Off	Def	Tot	PF	TP	Α	TO	Blk	Stl	Min
01	FISCHER, Chase	*	5-7	2-3	4-4	1	2	3	2	16	2	2	0	2	27
03	HAWS, Tyler	*	8-20	1-5	7-8	1	4	5	2	24	6	1	0	2	35
05	COLLINSWORTH, Kyle	*	6-8	0-0	9-13	4	4	8	2	21	4	2	2	2	32
20	WINDER, Anson	*	10-14	2-4	0-0	0	2	2	2	22	3	2	0	2	30
41	WORTHINGTON, Luke	*	0-2	0-0	0-0	0	2	2	3	0	0	0	0	0	20
15	TOOLSON, Jake		0-2	0-2	0-0	0	2	2	0	0	0	0	0	0	9
23	HALFORD, Skyler		3-10	2-6	4-5	1	4	5	4	12	6	1	0	1	23
24	BARTLEY IV, Frank		0-0	0-0	0-0	0	0	0	0	0	0	0	0	0	0+
30	NIXON, Dalton		0-1	0-1	0-0	0	0	0	2	0	0	0	0	0	4
35	NEILSON, Isaac		0-0	0-0	0-0	0	0	0	0	0	0	0	0	0	2
44	KAUFUSI, Corbin		1-1	0-0	0-1	2	3	5	4	2	1	0	0	0	18
	Team					2	1	3							
	Totals		33-65	7-21	24-31	11	24	35	21	97	22	8	2	9	200

FG % 1st Half: 14-31 45.2% 2nd half: 19-34 55.9% Game: 33-65 50.8% 3FG % 1st Half: 4-14 28.6% 2nd half: 3-7 42.9% Game: 7-21 33.3% FT % 1st Half: 11-14 78.6% 2nd half: 13-17 76.5% Game: 24-31 77.4%

Deadball Rebounds 2

Officials: Michael Irving, Richard Batsell, Brett Nansel Technical fouls: Portland-None. BYU-None. Attendance: 17452

Score by periods	1st	2nd	Total
Portland	37	51	88
BYU	43	54	97
1-14			

Last FG - POR 2nd-00:06, BYU 2nd-00:46. Largest lead - POR by 5 1st-13:26, BYU by 22 2nd-10:10. POR led for 03:11. BYU led for 36:05. Game was tied for 00:28.

Off 2nd Fast T/O Chance Break Bench 6 6 0 14 22 12 16 14

Score tied - 0 times. Lead changed - 2 times.

Official Basketball Box Score -- Game Totals -- Final Statistics BYU vs Santa Clara

Total 3-Ptr

01/01/15 2 pm at Leavey Center, Santa Clara, Calif.

BYU 81 • 12-4, 2-1 WCC

		. I Otal	. J-FU		I.C.	Journ	ius .							
##	Player	FG-FGA	FG-FGA	FT-FTA	Off	Def	Tot	PF	TP	Α	TO	Blk	Stl	Min
41	WORTHINGTON, Luke f	2-3	0-0	0-0	1	2	3	3	4	0	0	0	0	16
01	FISCHER, Chase g	4-9	2-5	4-4	0	3	3	1	14	3	3	0	0	27
03	HAWS, Tyler g	5-9	0-2	4-5	1	2	3	0	14	3	1	0	1	24
05	COLLINSWORTH, Kyle g	3-9	0-0	2-2	4	11	15	1	8	6	2	0	3	29
20	WINDER, Anson g	3-8	2-7	0-1	0	3	3	2	8	0	2	0	0	17
02	ELLIS, Jordan	0-0	0-0	0-0	0	0	0	0	0	1	0	0	1	4
10	ANDRUS, Ryan	1-2	0-0	0-0	0	0	0	0	2	0	0	0	0	3
12	SHARP, Josh	0-1	0-0	0-0	0	2	2	1	0	1	0	0	0	6
15	TOOLSON, Jake	3-5	2-4	0-0	0	1	1	2	8	2	0	0	1	16
23	HALFORD, Skyler	2-3	2-3	2-2	0	0	0	0	8	1	1	0	0	12
24	BARTLEY IV, Frank	2-2	0-0	2-2	0	1	1	0	6	0	0	1	0	6
30	NIXON, Dalton	0-1	0-1	4-4	0	4	4	0	4	1	0	0	0	18
35	NEILSON, Isaac	0-1	0-0	1-2	1	1	2	2	1	0	0	0	0	8
44	KAUFUSI, Corbin	0-0	0-0	4-6	1	5	6	5	4	0	1	2	1	14
	Team				1	1	2							
	Totals	25-53	8-22	23-28	9	36	45	17	81	18	10	3	7	200

Rehounds

FG % 1st Half: 15-28 53.6% 2nd half: 10-25 40.0% Game: 25-53 47.2% 3FG % 1st Half: 2-8 25.0% 2nd half: 6-14 42.9% Game: 8-22 36.4% FT % 1st Half: 9-12 75.0% 2nd half: 14-16 87.5% Game: 23-28 82.1%

Santa Clara 46 • 6-8, 1-2 WCC

			Total	3-PLF		. Kei	Journ	us .							
##	Player		FG-FGA	FG-FGA	FT-FTA	Off	Def	Tot	PF	TP	Α	TO	Blk	Stl	Min
22	HUBBARD, Matt	f	4-11	0-3	1-4	1	2	3	2	9	0	2	0	0	23
43	KRATCH, Nate	f	0-1	0-0	1-3	2	2	4	4	1	1	1	0	1	25
03	CLARK, Brandon	g	4-14	2-9	2-2	0	3	3	2	12	1	2	0	1	22
20	JOHNSON, Denzel	g	3-12	1-4	0-0	0	2	2	1	7	3	0	0	2	30
23	BROWNRIDGE, Jared	g	4-10	2-5	0-0	1	3	4	1	10	6	2	0	1	29
00	EDWARDS, Stephen		0-3	0-0	0-0	0	1	1	0	0	1	0	0	0	12
01	WARDLOW, Evan		1-1	0-0	0-0	0	1	1	1	2	1	0	0	0	14
04	PUGH, Jarvis		0-0	0-0	0-0	0	1	1	1	0	0	0	0	0	6
05	RICHARD, Jalen		0-1	0-0	1-2	1	3	4	2	1	0	1	0	1	15
10	HEALY, Kai		1-2	1-2	0-0	0	0	0	1	3	0	1	0	0	13
42	ROMEO, Dominic		0-0	0-0	1-2	0	0	0	0	1	0	0	0	0	2
50	NDUMANYA, Emmanuel		0-1	0-0	0-2	1	3	4	4	0	0	2	0	0	9
	Team					1	0	1				1			
	Totals		17-56	6-23	6-15	7	21	28	19	46	13	12	0	6	200

FG % 1st Half: 8-28 28.6% 2nd half: 9-28 32.1% Game: 17-56 30.4% 3FG % 1st Half: 2-9 22.2% 2nd half: 4-14 28.6% Game: 6-23 26.1% FT % 1st Half: 4-9 44.4% 2nd half: 2-6 33.3% Game: 6-15 40.0%

Officials: Deidre Carr, Ken Ditty, Daryl Gelinas Technical fouls: BYU-None. Santa Clara-None. Attendance: 2375

Score by periods	1st	2nd	Total
BYU	41	40	81
Santa Clara	22	24	46

Last FG - BYU 2nd-00:55, SCU 2nd-02:44. Largest lead - BYU by 38 2nd-10:15, SCU None. BYU led for 38:58. SCU led for 00:00. Game was tied for 00:20.

Score tied - 0 times. Lead changed - 0 times.

BYU BASKETBALL SEASON STATS

THE STAT CREW SYSTEM BYU Combined Team Statistics (as of Jan 01, 2015) All games

RECORD:	OVERALL	HOME	AWAY	NEUTRAL
ALL GAMES	12-4	7-2	3-0	2-2
CONFERENCE	2-1	1-1	1-0	0-0
NON-CONFERENCE	10-3	6-1	2-0	2-2

				Total		3-Point		F-Throw		Rebounds												
##	Player	gp-gs	min	avg	fg-fga	fg%	3fg-fga	3fg%	ft-fta	ft%	off	def	tot	avg	pf	dq	а	to	blk	stl	pts	avg
03	HAWS, Tyler	16-16	503	31.4	110-232	.474	27-73	.370	98-111	.883	17	51	68	4.3	22	0	42	26	5	12	345	21.6
20	WINDER, Anson	16-2	428	26.8	84-158	.532	27-68	.397	37-52	.712	9	55	64	4.0	37	0	28	20	4	19	232	14.5
01	FISCHER, Chase	16-16	448	28.0	70-162	.432	46-114	.404	29-36	.806	5	28	33	2.1	29	0	40	31	1	15	215	13.4
05	COLLINSWORTH, Kyl	15-15	449	29.9	68-145	.469	5-13	.385	58-80	.725	35	89	124	8.3	34	0	84	52	7	34	199	13.3
23	HALFORD, Skyler	15-1	203	13.5	23-60	.383	14-35	.400	24-25	.960	5	18	23	1.5	21	0	34	19	0	8	84	5.6
35	NEILSON, Isaac	16-5	184	11.5	26-58	.448	7-20	.350	15-22	.682	21	26	47	2.9	26	0	4	8	8	7	74	4.6
44	KAUFUSI, Corbin	15-0	196	13.1	15-27	.556	0-0	.000	22-38	.579	23	28	51	3.4	44	1	2	15	8	6	52	3.5
41	WORTHINGTON, Luke	16-15	259	16.2	18-41	.439	0-0	.000	14-21	.667	17	21	38	2.4	47	2	3	11	1	8	50	3.1
15	TOOLSON, Jake	12-0	110	9.2	13-30	.433	11-24	.458	0-0	.000	2	21	23	1.9	8	0	9	2	0	7	37	3.1
33	AUSTIN, Nate	10-10	197	19.7	9-18	.500	1-5	.200	11-14	.786	15	41	56	5.6	22	2	9	3	2	7	30	3.0
30	NIXON, Dalton	13-0	114	8.8	12-30	.400	2-11	.182	7-7	1.000	7	18	25	1.9	15	0	10	3	1	2	33	2.5
24	BARTLEY IV, Frank	15-0	98	6.5	10-18	.556	1-7	.143	11-15	.733	5	17	22	1.5	6	0	18	9	3	5	32	2.1
12	SHARP, Josh	9-0	61	6.8	5-8	.625	0-0	.000	2-4	.500	6	6	12	1.3	10	0	3	1	2	3	12	1.3
10	ANDRUS, Ryan	5-0	24	4.8	2-5	.400	0-1	.000	1-2	.500	2	3	5	1.0	1	0	1	1	0	0	5	1.0
02	ELLIS, Jordan	6-0	26	4.3	1-1	1.000	0-0	.000	0-0	.000	0	2	2	0.3	1	0	3	1	0	1	2	0.3
	Team										28	17	45					1				
	Total	16	3300		466-993	.469	141-371	.380	329-427	.770	197	441	638	39.9	323	5	290	203	42	134	1402	87.6
	Opponents	16	3300		412-961	.429	107-316	.339	254-358	.709	161	386	547	34.2	345	7	224	239	59	110	1185	74.1

TEAM STATISTICS	BYU	OPP
SCORING	1402	1185
Points per game	87.6	74.1
Scoring margin	+13.6	-
FIELD ĞOALS-ATT	466-993	412-961
Field goal pct	.469	.429
3 POINT FG-ATT	141-371	107-316
3-point FG pct	.380	.339
3-pt FG made per game	8.8	6.7
FREE THROWS-ATT	329-427	254-358
Free throw pct	.770	.709
F-Throws made per game	20.6	15.9
REBOUNDS	638	547
Rebounds per game	39.9	34.2
Rebounding margin	+5.7	-
ASSISTS	290	224
Assists per game	18.1	14.0
TURNOVERŠ	203	239
Turnovers per game	12.7	14.9
Turnover margin	+2.3	-
Assist/turnover ratio	1.4	0.9
STEALS	134	110
Steals per game	8.4	6.9
BLOCKS	42	59
Blocks per game	2.6	3.7
ATTENDANČE	147404	43590
Home games-Avg/Game	9-16378	3-7589
Neutral site-Avg/Game	-	4-5206

Score by Periods	1st	2nd	OT	OT2	Totals
BYU	631	732	28	11	1402
Opponents	535	610	24	16	1185

Date	Opponent		Score	Att.
11/14/14	LONG BEACH STATE	W	95-90	16778
11/18/14	ARKANSAS-LITTLE ROCK	W	91-62	12469
11/19/14	SOUTHERN VIRGINIA	W	101-48	13099
11-24-14	vs SAN DIEGO STATE	Lo2	87-92	2400
11-25-14	vs Chaminade	W	121-85	2400
11-26-14	vs PURDUE	Lot	85-87	2400
11/29/14	EASTERN KENTUCKY	W	90-76	16770
12/02/14	at Utah State	W	91-81	10270
12/06/14	vs Hawaii	W	90-70	13623
12/10/14	UTAH	L	61-65	20900
12/13/14	at Weber State	W	76-60	10122
12/20/14	STANFORD	W	79-77	13247
12/23/14	UMASS	Wot	77-71	15789
* 12/27/14	GONZAGA	L	80-87	20900
* 12/29/14	PORTLAND	W	97-88	17452
* 01/01/15	at Santa Clara	W	81-46	2375

^{* -} Conference game

BYU BASKETBALL CONFERENCE STATS

THE STAT CREW SYSTEM BYU Combined Team Statistics (as of Jan 01, 2015) Conference games

RECORD:	OVERALL	HOME	AWAY	NEUTRAL
ALL GAMES	2-1	1-1	1-0	0-0
CONFERENCE	2-1	1-1	1-0	0-0
NON-CONFERENCE	0-0	0-0	0-0	0-0

					Total		3-Poi	nt	F-Thre	ow	F	Rebou	ınds									
##	Player	gp-gs	min	avg	fg-fga	fg%	3fg-fga	3fg%	ft-fta	ft%	off	def	tot	avg	pf	dq	а	to	blk	stl	pts	avg
03	HAWS, Tyler	3-3	92	30.7	17-41	.415	1-10	.100	20-22	.909	2	10	12	4.0	3	0	10	2	0	3	55	18.3
20	WINDER, Anson	3-2	81	27.0	18-36	.500	4-15	.267	7-9	.778	0	8	8	2.7	6	0	3	6	0	3	47	15.7
05	COLLINSWORTH, Kyl	3-3	92	30.7	14-28	.500	1-2	.500	13-18	.722	10	23	33	11.0	4	0	20	8	2	6	42	14.0
01	FISCHER, Chase	3-3	73	24.3	11-23	.478	5-14	.357	11-12	.917	2	6	8	2.7	5	0	6	7	0	2	38	12.7
23	HALFORD, Skyler	3-0	47	15.7	8-17	.471	7-13	.538	6-7	.857	1	5	6	2.0	4	0	7	3	0	1	29	9.7
24	BARTLEY IV, Frank	3-0	17	5.7	3-4	.750	1-2	.500	5-5	1.000	1	3	4	1.3	1	0	1	1	1	0	12	4.0
44	KAUFUSI, Corbin	3-0	54	18.0	3-4	.750	0-0	.000	5-9	.556	6	10	16	5.3	13	1	1	2	2	1	11	3.7
15	TOOLSON, Jake	3-0	40	13.3	4-10	.400	3-9	.333	0-0	.000	0	6	6	2.0	3	0	2	0	0	2	11	3.7
10	ANDRUS, Ryan	1-0	3	3.0	1-2	.500	0-0	.000	0-0	.000	0	0	0	0.0	0	0	0	0	0	0	2	2.0
41	WORTHINGTON, Luke	3-3	51	17.0	2-6	.333	0-0	.000	2-2	1.000	2	5	7	2.3	11	1	0	0	0	1	6	2.0
30	NIXON, Dalton	2-0	22	11.0	0-2	.000	0-2	.000	4-4	1.000	0	4	4	2.0	2	0	1	0	0	0	4	2.0
35	NEILSON, Isaac	3-1	18	6.0	0-2	.000	0-1	.000	1-2	.500	1	2	3	1.0	3	0	0	1	0	0	1	0.3
12	SHARP, Josh	1-0	6	6.0	0-1	.000	0-0	.000	0-0	.000	0	2	2	2.0	1	0	1	0	0	0	0	0.0
02	ELLIS, Jordan	1-0	4	4.0	0-0	.000	0-0	.000	0-0	.000	0	0	0	0.0	0	0	1	0	0	1	0	0.0
	Team										3	3	6									
	Total	3	600		81-176	.460	22-68	.324	74-90	.822	28	87	115	38.3	56	2	53	30	5	20	258	86.0
	Opponents	3	600		79-184	.429	23-65	.354	40-57	.702	27	77	104	34.7	65	3	54	35	7	17	221	73.7

TEAM STATISTICS	BYU	OPP
SCORING	258	221
Points per game	86.0	73.7
Scoring margin	+12.3	-
FIELD GOALS-ATT	81-176	79-184
Field goal pct	.460	.429
3 POINT FG-ATT	22-68	23-65
3-point FG pct	.324	.354
3-pt FG made per game	7.3	7.7
FREE THROWS-ATT	74-90	40-57
Free throw pct	.822	.702
F-Throws made per game	24.7	13.3
REBOUNDS	115	104
Rebounds per game	38.3	34.7
Rebounding margin	+3.7	-
ASSISTS	53	54
Assists per game	17.7	18.0
TURNOVERS	30	35
Turnovers per game	10.0	11.7
Turnover margin	+1.7	-
Assist/turnover ratio	1.8	1.5
STEALS	20	17
Steals per game	6.7	5.7
BLOCKS	5	7
Blocks per game	1.7	2.3
ATTENDANCE	38352	2375
Home games-Avg/Game	2-19176	1-2375
Neutral site-Avg/Game	-	0-0

Score by Periods	1st	2nd	Totals
BYU	127	131	258
Opponents	102	119	221

	Date	Opponent		Score	Att.
*	12/27/14	GONZAGA	L	80-87	20900
*	12/29/14	PORTLAND	W	97-88	17452
*	01/01/15	at Santa Clara	W	81-46	2375

^{* -} Conference game

Official Basketball Box Score -- Game Totals -- Final Statistics BYU vs San Francisco 01/16/14 6:00 p.m. at San Francisco, CA (Memorial Gymnasium)

BYU 83 • 12-7 (4-2 WCC)

			Total	3-Ptr		Rel	oun	ds							
##	Player		FG-FGA	FG-FGA	FT-FTA	Off	Def	Tot	PF	TP	Α	TO	Blk	Stl	Min
00	MIKA, Eric	*	4-9	0-0	3-4	2	2	4	5	11	0	1	1	0	24
03	HAWS, Tyler	*	5-10	1-1	4-5	0	0	0	4	15	1	3	0	0	31
05	COLLINSWORTH, Kyle	*	7-10	0-0	5-7	3	1	4	3	19	0	1	0	3	28
23	HALFORD, Skyler	*	3-9	1-3	11-12	0	3	3	3	18	1	2	0	3	31
33	AUSTIN, Nate	*	0-1	0-0	0-1	2	6	8	4	0	0	1	1	0	30
02	CARLINO, Matt		5-9	3-6	4-6	0	3	3	2	17	1	2	0	2	27
12	SHARP, Josh		1-3	0-0	1-2	1	4	5	1	3	1	0	1	0	21
20	WINDER, Anson		0-2	0-1	0-0	0	1	1	0	0	0	0	0	0	5
24	BARTLEY IV, Frank		0-0	0-0	0-0	0	0	0	1	0	1	0	0	0	3
	Team					1	0	1							
-	Totals		25-53	5-11	28-37	9	20	29	23	83	5	10	3	8	200

FG % 1st Half: 14-33 42.4% 2nd half: 11-20 55.0% Game: 25-53 47.2% Deadball 3FG % 1st Half: 4-8 50.0% 2nd half: 1-3 33.3% Game: 5-11 45.5% Rebounds FT% 1st Half: 2-6 31 83.3% 2nd half: 26-31 83.9% Game: 28-37 75.7% 4

San Francisco 76 • 11-8 (4-3 WCC)

			Total	3-Ptr		Rel	ooun	ıds ˌ							
##	Player		FG-FGA	FG-FGA	FT-FTA	Off	Def	Tot	PF	TP	Α	TO	Blk	Stl	Min
05	GLOVER, Matt	*	2-11	0-1	0-0	4	3	7	4	4	3	2	0	1	27
12	HOLMES, Avry	*	5-10	3-4	3-3	0	3	3	2	16	5	3	0	0	34
15	PINKINS, Kruize	*	5-10	0-0	4-8	4	3	7	5	14	0	3	0	0	27
23	TOLLET SEIV, MUNK	*	3-6	1-1	4-4	2	3	5	4	11	1	1	3	1	34
25	DICKERSON, Cole	*	10-16	1-3	5-6	5	9	14	3	26	2	5	0	0	34
10	ADAMS, Chris		0-1	0-1	0-0	0	1	1	2	0	2	0	0	0	18
32	DERKSEN, Tim		1-4	0-0	3-3	0	1	1	2	5	0	2	0	0	19
35	XU, Tao		0-2	0-0	0-0	0	0	0	2	0	0	0	1	0	7
	Team					1	1	2							
	Totals	7	26-60	5-10	19-24	16	24	40	24	76	13	16	4	2	200

FG % 1st Half: 14-32 43.8% 2nd half: 12-28 42.9% Game: 26-60 43.3% Deadball 3FG % 1st Half: 2-4 50.0% 2nd half: 3-6 50.0% Game: 5-10 50.0% Rebounds FT % 1st Half: 7-9 77.8% 2nd half: 12-15 80.0% Game: 19-24 79.2% 3

Officials: Greg Nixon, Kevin Brill, Tony Padilla Technical fouls: BYU-None. San Francisco-None. Attendance: 2137

 Score by periods
 1st
 2nd
 Total

 BYU
 34
 49
 83

 San Francisco
 37
 39
 76

Last FG - BYU 2nd-03:50, USF 2nd-00:31. Largest lead - BYU by 10 2nd-02:32, USF by 4 1st-10:48. BYU led for 22:36. USF led for 12:32. Game was tied for 04:52. Score tied - 8 times. Lead changed - 11 times. Official Basketball Box Score -- Game Totals -- Final Statistics San Francisco vs BYU 02/08/14 7:05 pm at Provo, Utah, Marriott Center

San Francisco 63 • 15-9, 8-4 WCC

			Total	3-Ptr		Rel	boun	ds							
##	Player		FG-FGA	FG-FGA	FT-FTA	Off	Def	Tot	PF	TP	Α	TO	Blk	Stl	Min
05	GLOVER, Matt	*	2-7	0-2	0-0	1	3	4	4	4	4	2	0	2	30
12	HOLMES, Avry	*	4-10	1-4	1-2	0	2	2	1	10	3	4	0	2	34
15	PINKINS, Kruize	*	3-6	0-0	1-2	1	3	4	4	7	0	1	1	1	24
23	TOLLEFSEN, Mark	*	4-7	0-1	4-5	1	2	3	5	12	1	0	0	0	21
25	DICKERSON, Cole	*	5-10	0-2	0-1	1	5	6	2	10	2	2	2	1	33
03	CHRISTIANSEN, Matt		0-2	0-0	0-0	0	0	0	3	0	0	0	0	0	11
10	ADAMS, Chris		1-3	1-2	0-0	0	4	4	4	3	1	2	0	0	22
11	HOFFMANN, Gavin		0-0	0-0	0-0	0	1	1	0	0	1	0	0	0	2
32	DERKSEN, Tim		7-8	3-3	0-1	1	2	3	2	17	3	2	0	1	23
	Team					0	2	2							
	Totals		26-53	5-14	6-11	5	24	29	25	63	15	13	3	7	200

FG % 1st Half: 13-30 43.3% 2nd half: 13-23 56.5% Game: 26-53 49.1% Game: 51-14 35.7% FT% 1st Half: 1-4 25.0% 2nd half: 5-7 71.4% Game: 6-11 54.5%

BYU 68 • 16-9, 8-4 WCC

			Total	3-Ptr		Rel	bour	ds .							
##	Player		FG-FGA	FG-FGA	FT-FTA	Off	Def	Tot	PF	TP	Α	TO	Blk	Stl	Min
00	MIKA, Eric	*	4-6	0-0	5-8	4	9	13	2	13	0	3	1	0	29
03	HAWS, Tyler	*	7-20	0-3	5-8	0	1	1	4	19	1	2	1	1	37
05	COLLINSWORTH, Kyle	*	8-15	1-2	2-8	3	5	8	3	19	4	3	0	2	33
23	HALFORD, Skyler	*	1-5	0-2	0-0	0	1	1	0	2	1	0	0	0	19
33	AUSTIN, Nate	*	2-4	0-0	0-0	8	8	16	2	4	0	4	1	0	35
02	CARLINO, Matt		3-9	3-7	2-4	0	1	1	2	11	9	0	0	3	28
12	SHARP, Josh		0-0	0-0	0-0	0	0	0	2	0	0	1	0	0	10
20	WINDER, Anson		0-1	0-0	0-0	0	0	0	0	0	0	0	0	0	3
24	BARTLEY IV, Frank		0-0	0-0	0-0	0	0	0	0	0	0	0	0	0	1
41	WORTHINGTON, Luke		0-0	0-0	0-1	3	0	3	1	0	0	0	0	0	5
	Team					2	2	4							
	Totals		25-60	4-14	14-29	20	27	47	16	68	15	13	3	6	200

FG % 1st Half: 12-31 38.7% 2nd half: 13-29 44.8% Game: 25-60 41.7% 3FG % 1st Half: 1-6 16.7% 2nd half: 3-8 37.5% Game: 4-14 28.6% FT% 1st Half: 7-12 53.3% 2nd half: 7-17 41.2% Game: 14-29 48.3%

Officials: Tommy Nunez, Horace Shields, Donald McAllister Technical fouls: San Francisco-None. BYU-None. Attendance: 18327

 Score by periods
 1st
 2nd
 Total

 San Francisco
 29
 34
 63

 BYU
 32
 36
 68

Last FG - USF 2nd-01:49, BYU 2nd-02:02. Largest lead - USF by 5 2nd-10:13, BYU by 7 1st-10:28. USF led for 11:31. BYU led for 25:21. Game was tied for 02:59. | In Off 2nd Fast | Points Paint T/O Chance Break Bench | USF 30 7 4 0 20 | BYU 30 13 16 6 11

Score tied - 4 times. Lead changed - 6 times.

Official Basketball Box Score -- Game Totals -- Final Statistics San Francisco vs BYU 03/10/14 8:00 PM at Orleans Arena (Las Vegas, Nev.)

San Francisco 77 ● 21-11

			Total	3-Ptr	oour	ıds									
##	Player		FG-FGA	FG-FGA	FT-FTA	Off	Def	Tot	PF	TP	Α	TO	Blk	Stl	Min
05	GLOVER, Matt	*	4-8	1-1	5-7	1	3	4	5	14	2	1	0	3	32
12	HOLMES, Avry	*	4-16	2-7	0-0	0	2	2	1	10	7	2	0	4	40-
15	PINKINS, Kruize	*	4-10	0-0	0-0	3	3	6	3	8	1	1	1	0	35
23	TOLLEFSEN, Mark	*	2-4	2-4	0-0	0	1	1	4	6	1	1	1	0	30
25	DICKERSON, Cole	*	7-15	2-6	4-8	4	6	10	3	20	3	1	0	0	40-
03	CHRISTIANSEN, Matt		2-2	0-0	1-2	1	1	2	0	5	0	2	0	0	8
10	ADAMS, Chris		1-4	1-2	0-0	1	1	2	0	3	0	0	0	0	12
32	DERKSEN, Tim		4-7	1-3	2-2	1	4	5	2	11	1	2	2	0	28
	Team					2	1	3							
	Totals		28-66	9-23	12-19	13	22	35	18	77	15	10	4	7	225

FG % 1st Half: 14-31 45.2% 2nd half: 10-26 38.5% OT: 4-9 44.4% Game: 28-66 42.4% Deadball 3FG % 1st Half: 5-12 41.7% 2nd half: 3-8 37.5% OT: 1-3 33.3% Game: 9-23 39.1% Rebounds FT % 1st Half: 4-8 50.0% 2nd half: 4-7 57.1% OT: 4-1 00.0.0 Game: 12-19 63.2% 3

BYU 79 • 23-10

			Total	3-Ptr	3-Ptr Rebounds										
##	Player		FG-FGA	FG-FGA	FT-FTA	Off	Def	Tot	PF	TP	Α	TO	Blk	Stl	Min
00	MIKA, Eric	*	4-7	0-0	3-4	4	6	10	2	11	2	2	0	0	34
03	HAWS, Tyler	*	5-19	0-2	14-14	3	1	4	1	24	2	4	0	1	41
05	COLLINSWORTH, Kyle	*	8-16	0-1	2-2	6	6	12	4	18	2	3	0	1	42
20	WINDER, Anson	*	5-7	2-2	3-5	0	5	5	4	15	1	0	0	0	34
33	AUSTIN, Nate	*	0-0	0-0	0-0	0	4	4	4	0	0	0	1	0	22
02	CARLINO, Matt		4-12	1-5	2-3	0	2	2	0	11	1	2	0	2	28
12	SHARP, Josh		0-0	0-0	0-0	0	1	1	3	0	1	1	1	0	13
23	HALFORD, Skyler		0-1	0-0	0-0	0	0	0	0	0	0	0	0	0	1
24	BARTLEY IV, Frank		0-0	0-0	0-0	0	1	1	1	0	0	0	0	0	3
41	WORTHINGTON, Luke		0-0	0-0	0-0	0	0	0	2	0	0	1	0	0	7
	Team					3	3	6							
	Totals		26-62	3-10	24-28	16	29	45	21	79	9	13	2	4	225

FG % 1st Half: 13-26 50.0% 2nd half: 10-28 35.7% OT: 3-8 37.5% Game: 26-62 41.9% Deadball 3FG % 1st Half: 1-5 20.0% 2nd half: 2-5 40.0% OT: 0-0 0.0% Game: 3-10 30.0% Rebounds FT % 1st Half: 8-9 88.9% 2nd half: 7-8 87.5% OT: 9-11 81.8% Game: 24-28 85.7% 2

Officials: Tommy Nunez, Greg Nixon, Deldre Carr Technical fouls: San Francisco-None. BYU-None. Attendance: 7898 2014 WCC Men's Basketball Tournament - Semifinals

 Score by periods
 1st
 2nd
 OT
 Total

 San Francisco
 37
 27
 13
 77

 BYU
 35
 29
 15
 79

Last FG - USF OT-00:11, BYU OT-00:41. Largest lead - USF by 3 2nd-15:30, BYU by 10 1st-13:09. USF led for 04:34. BYU led for 31:46. Game was tied for 08:20. | In Off 2nd Fast | Points | Paint T/O | Chance Break | Bench | USF | 38 | 6 | 14 | 0 | 19 | BYU | 38 | 12 | 16 | 2 | 11 |

Score tied - 6 times. Lead changed - 6 times. BYU BASKETBALL CAREER STATS VS. SANTA CLARA

Individual Career History vs San Francisco

Season Graps		AUSTIN, Nate																		
2011-14 2-0				Total		3-Point		F-Throws	s		Rebo	unds							- [Scoring
2012-13 2-0	Season	gp-gs	min/avg	fg-fga	pct	fg-fga	pct	ft-fta	pct	off	def	tot	avg	pf	fo	ast	to	blk	stl	pts avg
2015.14 3.3 8729.0 2.5 4.00 0.00 0.01 0.00 0.0 10 18 28 28 3.1 0.0 0.0 5 3 0.0 4 1.3	2011-12	2-0	34/17.0	5-8	.625	0-1	.000	0-2	.000	3	9	12	6.0	6	1	1	0	2	1	10 5.0
Total 7-3 14 12 13 14 15 15 15 15 15 15 15					I .															
Season Graps minks Min																			1	
Season gp-gs minfow For gs-fga pot gs	TOTAL	7-3	141/20.1	9-17	.529	0-2	.000	0-3	.000	14	29	43	6.1	19	1	1	6	5	1	18 2.6
Season Geograph Falson							В	ARTLEY IV	/, Fran	ık										
Season gp-gs minky Total 3-Point F-Throws Rebounds F-Throws Rebounds Season gp-gs minky F-Throws Season gp-gs minky F-Throws F-Throws Season gp-gs minky F-Throws F-Throws Season gp-gs minky F-Throws Season gp-gs minky				Total		3-Point		F-Throws	s		Rebo	unds								Scoring
Season gp-gs miniary Total 3-0 Total	Season	gp-gs	min/avg	fg-fga	pct	fg-fga	pct	ft-fta	pct	off	def	tot		pf	fo	ast	to	blk	stl	pts avg
Season gp-gs minlayg F-Throws F-Throws Rebounds F-Throws Rebounds Rebounds																-			- 1	
Season gp-gs min avg fg-fga pct fg-fga	TOTAL	3-0	7/2.3	0-0	.000	0-0	.000	0-0	.000	0	1	1	0.3	2	0	1	0	0	0	0 0.0
Season Gp-gs min/avg fg-fga pct fg-fga							CO	LLINSWO	rth, K	yle										
Season Graph Gra				Total		3-Point		F-Throws	s		Rebo	unds								Scoring
Total 3-3 103/34.3 23-41 561 1-3 33-30 9-17 529 12 12 24 8.0 10 0 6 7 0 6 56 18.7	Season	gp-gs	min/avg	fg-fga	pct	fg-fga	pct	ft-fta	pct	off	def	tot	avg	pf	fo	ast	to	blk	stl	pts avg
Season gp-gs min/avg Total gp-fgs pct Total gp-fgs pct Total fg-fgs pct Total fg-fgs pct Total gp-fgs pct Total g																				
Season gp-gs min/avg Fg-fga pct Fg-fga	TOTAL	3-3	103/34.3	23-41	.561	1-3	.333	9-17	.529	12	12	24	8.0	10	0	6	7	0	6	56 18.7
Season gp-gs min avg fg-fga pct p							ŀ	HALFORD,	Skyle	r										
Season gp-gs min/avg fg-fga pct Total S-200 11-12 917 0 4 4 1.3 3 0 2 2 0 3 20 6.7				Total		3-Point		F-Throws	s		Rebo	unds								Scoring
Total 3-2 51/17.0 4-15 267 1-5 200 11-12 9.17 0 4 4 4 1.3 3 0 2 2 0 3 20 6.7	Season		min/avg	fg-fga	pct	fg-fga	pct	ft-fta		off	def	tot			fo			blk	stl	pts avg
Season gp-gs min/avg fg-fga pct fg-fga pct fg-fga fg-fga pct pct																				
Season gp-gs min/avg fg-fga pct fg-fga	TOTAL	3-2	51/17.0	4-15	.267	1-5	.200	11-12	.917	0	4	4	1.3	3	0	2	2	0	3	20 6.7
Season GP-98 min/avg fg-fga pct fg-fga								HAWS, 1	Гуler											
2009-10				Total		3-Point		F-Throws	s		Rebo	unds								Scoring
2009-10	Season	gp-gs	min/avg	fg-fga	pct	fg-fga	pct	ft-fta	pct	off	def	tot	avg	pf	fo	ast	to	blk	stl	pts avg
2012-13 2-2 75/37.5 13-36 361 1-6 167 11-14 .766 1 7 8 4 4.0 5 0 5 2 0 0 0 38 19.0	2009-10		26/26.0		.625		.000	2-2	1.000	0	0	0	0.0	2	0	0	1	0	0	
Season gp-gs min/avg Fg-fga pct pct	2012-13	2-2	75/37.5	13-36		1-6	.167	11-14	.786	1	7	8	4.0		0	5	2	0	0	38 19.0
Season gp-gs min/avg Formation Forma					I .														2	
Total General Graphs Foundary Founda	TOTAL	6-6	210/35.0	35-93	.376	2-15	.133	36-43	.837	4	9	13	2.2	16	0	9	12	1	2	108 18.0
Season gp-gs min/avg fg-fga pct fg-fga pct fg-fga pct ft-fta pct off def tot avg pf fo ast to blk stl pts avg 2011-12 2-0 13/6.5 0-2 .000 0-0 .000 1-2 .500 0 0 0 0 0 0 0 2 0 0								SHARP,	Josh											
2011-12 2-0 13/6.5 0-2 .000 0-0 .000 1-2 .500 0 0 0 0 0 0 0 0 0	_									-				_	_					·
2012-13 2-2 58/29.0 5-7 7.714 0-0 0.000 2-3 667 7 9 16 8.0 3 0 1 3 0 1 12 6.0																				
2013-14 3-0 44/14.7 1-3 .333 0-0 .000 1-2 .500 1 5 6 2.0 6 0 2 2 2 2 0 3 1.0																			0	
Total G-12 Soo G-12 S																	ა ე		1	
Season gp-gs min/avg fg-fga pct fg-fga pct ft-fta pct off def tot avg pf fo ast to blk stl pts avg 2011-12 2-1 31/15.5 4-7 .571 1-1 1.000 4-4 1.000 0 8 8 4.0 6 0 4 3 0 1 13 6.5 2012-13 2-0 7/3.5 0-0 .000 0-0 .000 2-2 1.000 1 0.5 2 0 0 1 0 0 2 1.00 1 0.5 2 0 0 1 0 0 2 1.00 1 0													3.1			3	5		- 1	
Season gp-gs min/avg fg-fga pct fg-fga pct ft-fta pct off def tot avg pf fo ast to blk stl pts avg 2011-12 2-1 31/15.5 4-7 .571 1-1 1.000 4-4 1.000 0 8 8 4.0 6 0 4 3 0 1 13 6.5 2012-13 2-0 7/3.5 0-0 .000 0-0 .000 2-2 1.000 1 0.5 2 0 0 1 0 0 2 1.00 1 0.5 2 0 0 1 0 0 2 1.00 1 0	•	WINDER. Anson									•						·			
Season gp-gs min/avg fg-fga pct fg-fga pct ft-fta pct off def tot avg pf fo ast to blk stl pts avg 2011-12 2-1 31/15.5 4-7 .571 1-1 1.000 4-4 1.000 0 8 8 4.0 6 0 4 3 0 1 13 6.5 2012-13 2-0 7/3.5 0-0 .000 0-0 .000 2-2 1.000 1 0 1 0.5 2 0 0 1 0 0 0 2 1.0 2013-14 3-1 42/14.0 5-10 .500 2-3 .667 3-5 .600 0 6 6 2.0 4 0 1 0 0 0 15 5.0 10 10 1 10 10 10 10 1				Total		3-Point	I		1		Rebo	unds	I						1	Scoring
2011-12 2-1 31/15.5 4-7 .571 1-1 1.000 4-4 1.000 0 8 8 4.0 6 0 4 3 0 1 13 6.5	Season	ap-as	min/ava		pct		pct		- 1	off			ava	pf	fo	ast	to	blk	stl	_
2012-13 2-0 7/3.5 0-0 0.00 0-0 0.00 2-2 1.00 1 0 1 0.5 2 0 0 1 0 0 0 2 1.00 2013-14 3-1 42/14.0 5-10 5.00 2-3 667 3-5 600 0 6 6 2.0 4 0 1 0 0 0 15 5.0 TOTAL 7-2 80/11.4 9-17 529 3-4 750 9-11 818 1 14 15 2.1 12 0 5 4 0 1 30 4.3 WORTHINGTON, Luke																				
2013-14 3-1 42/14.0 5-10 5.00 2-3 667 3-5 600 0 6 6 2.0 4 0 1 0 0 0 15 5.0 TOTAL 7-2 80/11.4 9-17 529 3-4 750 9-11 818 1 14 15 2.1 12 0 5 4 0 1 30 4.3 WORTHINGTON, Luke Your Hindson, Luke Scoring Season gp-gs min/avg fg-fga pct fg-fga pct ft-fta pct off def tot avg pf fo ast to blk stl pts avg																			- 1	
WORTHINGTON, Luke WORTHINGTON, Luke Season gp-gs min/avg fg-fga pct fg-fga pct ff-fhrows Rebounds Rebounds gp-gs fg-fga pct fg-fga pct off def tot avg pf fo ast to blk stl pts avg 2013-14 2-0 12/6.0 0-0 .000 0-0 .000 0-1 .000 3 0 3 1.5 3 0 0 1 0		3-1		5-10	.500	2-3		3-5	.600	0	6	6	2.0	4	0	1		0	0	15 5.0
Season gp-gs min/avg fg-fga pct fg-fga pct ff-fta pct off def tot avg pf fo ast to blk stl pts avg 2013-14 2-0 12/6.0 0-0 .000 0-0 .000 0-1 .000 3 0 3 1.5 3 0 0 1 0 0 0 0 0	TOTAL	7-2	80/11.4	9-17	.529	3-4	.750	9-11	.818	1	14	15	2.1	12	0	5	4	0	1	30 4.3
Season gp-gs min/avg fg-fga pct fg-fga pct ft-fta pct off def tot avg pf fo ast to blk stl pts avg 2013-14 2-0 12/6.0 0-0 .000 0-0 .000 0-1 .000 3 0 3 1.5 3 0 0 1 0 0 0 0	WORTHINGTON, Luke																			
Season gp-gs min/avg fg-fga pct fg-fga pct ft-fta pct off def tot avg pf fo ast to blk stl pts avg 2013-14 2-0 12/6.0 0-0 .000 0-0 .000 0-1 .000 3 0 3 1.5 3 0 0 1 0 0 0 0 0				Total		3-Point		F-Throws	s		Rebo	unds								Scoring
2013-14 2-0 12/6.0 0-0 .000 0-0 .000 0-1 .000 3 0 3 1.5 3 0 0 1 0 0 0 0.0	Season	gp-qs	min/avg		pct		pct			off			avg	pf	fo	ast	to	blk	stl	_
	TOTAL							0-1							0		1		0	