GAME 1 | BYU at Nebraska | Saturday, Sept. 5 | 2:30 p.m. CDT | Lincoln, Neb. | Memorial Stadium | ABC | Cougar IMG Sports Network | www.BYUCougars.com



Date Day Opponent Time/Result TV/ 2:30 p.m. ABC 9/5 Sat at Nebraska 9/12 Sat Boise State 8:15 p.m. ESPN2 9/19 Sat at UCLA 7:30 p.m. FS1 9/26 Sat at Michigan TRA TRA 10/2 Fri Connecticut 8:15 p.m. ESPN2 10/10 Sat East Carolina TBA TBA 10/16 Fri Cincinnati 6 p.m. ESPN 10/24 Sat Wagner **BYUtv** 1 p.m. 11/6 Fri at San Jose State 8:30 p.m. CBSS 11/14 Sat vs. Missouri TBA TRA 11/21 Sat Fresno State TBA TBA 11/28 Sat at Utah State 1:30 p.m. CBSS All times local to site

WHAT ARE THEY SAYING?

"If you haven't had a chance to see Hill play, you should make a point to watch him and the Cougars this fall... that's why I find the Cougars to be one of the more fascinating teams to keep an eye on in 2015" Bruce Feldman, Fox Sports

"Physically, [Taysom Hill] is unbelievable. He's just so strong and he's also extremely fast. We had good calls on third-and-short and he just ran through you. He's a lot of fun to watch. He's kind of a fireball out there." Zac Spavital, Texas Tech assistant coach (Former Houston assistant)

"I think [Taysom Hill] will be the best quarterback on the field in virtually every matchup they play this year. He's got a lot of talent surrounding him on offense. If they can win and they can survive that early stretch of games ... I think all of a sudden this is a team that a lot of people will keep their eye on and a team that can potentially make a lot of noise in the postseason.' Jesse Palmer, ESPN Analyst

"How many QBs do you see with a knee brace running for 259 yards in a game, or hurdling over talented Texas defensive backs? The answer is none. Hill is a unique breed of guarterback. He's built like an All-American linebacker or safety, playing the quarterback position." Mitch Harper, Athlon Sports

TEAM COMPARISON

	(Final 2014)	
BYU	CATEGORY	NEB
37.1	Scoring Offense	37.8
27.5	Scoring Defense	26.4
25.0	First Downs	22.3
181.8	Rushing Off.	240.2
121.8	Rushing Def.	177.8
278.7	Passing Off.	212.1
269.7	Passing Def.	205.8
460.5	Total Offense	452.3
391.5	Total Defense	383.7
19.67	Kickoff Return	20.79
7.47	Punt Return	15.90
81.0	Penalties (YPG)	50.38
41.19	Net Punting	37.27
27:54	Time of Poss.	30:16
43.4%	3rd Down %	41.3%
65.2%	4th Down %	46.2%
27-159	Sacks-Yards	29-240
36-211	Sacks Allowed	22-129
88%	Blue Zone %	88.3%
84%	Opp. Blue Zone %	81.8%



Alma Mater Oregon St., 1988 Career Record 90-39 (.698) Record at BYU Same Mendenhall vs. NEB 0-0

GAME INFORMATION

TV.... ABC Sean McDonough (play-by-play), Chris Spielman (analyst), Todd McShay (sideline) Radio Cougar IMG Sports Network (KSL 1160 AM, 102.7 FM, KSL.com, BYUcougars.com, BYU Radio Sirius XM 143) Greg Wrubell (play-by-play), Marc Lyons (analyst), Nate Meikle (sideline) Opp. Radio KXSP 590 AM ESPN, KEZO K-92 92.3 FM TV pregame show BYUtv, 1:30 p.m. CST

SERIES INFORMATION

This is the first meeting between BYU and Nebraska



NEBRASKA (0-0, 0-0 BIG TEN) CORNHUSKERS

Head Coach	Mike Riley
Alma Mater	Alabama, 1975
Career Record	93-80 (.538)
Record at NEB	0-0
Riley vs. BYU	1-2

BYU STORYLINES

- BIG WINNERS. Both BYU and Nebraska are amongst the top in college football when it comes to total wins in the last 40 seasons. Nebraska ranks No. 1 since 1975 with 389 wins and BYU is No. 5 at 354.
- SEASON OPENERS. The Cougars are 56-32-2 in season openers since 1922. Opening in true road games, BYU has gone 22-20-1 on the road. Under Mendenhall, the Cougars are 2-2 playing their opener in someone else's house.
- MENDENHALL IN SEASON OPENERS. BYU opens the 2015 season against a current Power 5 team for the ninth time in 11 years under Mendenhall. The Cougars have matched up against Boston College, Arizona, Oklahoma, Washington, Ole Miss, Washington State and Virginia. BYU is 5-3 in openers against Power 5 teams under Mendenhall and 7-3 overall in openers.
- BYU VS. BIG TEN. BYU has played six teams from the current Big Ten in its history. The team has gone 3-7-1 in those games, with just three of them coming in the regular season and not in a bowl matchup. BYU has never played the Cornhuskers.
- UNFAMILIAR FAMILIARITY. Despite this being the first meeting between BYU and Nebraska, the two head coaches are familiar with each other. Though they didn't work together, both spent significant time as coaches at Oregon State. The two have faced off as head coaches three times. BYU holds a 2-1 advantage over Riley while at OSU. The Cougars topped the Beavers 44-20 in the 2009 Las Vegas Bowl and again in 2011 in Corvallis 38-28. OSU won the last meeting 42-24 in Provo in 2012.

BYU PROJECTED DEPTH CHART

			OFFENSE			
QB		4 12	Taysom Hill Tanner Mangum	6-2 6-3	234 210	Sr. Fr.
RB		24 26	Algernon Brown Nate Carter	6-1 5-9	235 189	Jr. Sr.
FB		45 36	Toloa'i Ho Ching Francis Bernard	6-1 6-0	240 235	So. Fr.
HB		87 6	Mitchell Juergens Trey Dye	5-10 5-9	182 175	Jr. So.
WR a	nd	10 13 80	Mitch Mathews Kurt Henderson Moroni Laulu-Pututau	6-6 6-1 6-4	215 180 190	Sr. Sr. Fr.
WR a	nd	19 5	Devon Blackmon Nick Kurtz	6-0 6-6	187 205	Sr. Jr.
IR		11 3	Terenn Houk Colby Pearson	6-5 6-0	225 204	Sr. Jr.
TE		88 85	Tanner Balderree Bryan Sampson	6-3 6-4	242 235	So. Jr.
LT		72 65	Ryker Mathews JJ Nwigwe	6-6 6-5	320 265	Sr. Fr.
LG		67 77	Kyle Johnson Jaterrius Gulley	6-4 6-2	303 340	Jr. Fr.
С		56 54	Tejan Koroma Parker Dawe	6-0 6-3	290 295	So. Jr.
RG	or	78 73	Tuni Kanuch Ului Lapuaho	6-3 6-7	330 330	So. So.
RT	or	73 75	Ului Lapuaho Brad Wilcox	6-7 6-7	330 287	So. Jr.
K KO P	or or	27 84 27 31 29	SPECIAL TEAM Trevor Samson Austin Brasher Austin Brasher Trevor Samson Jonny Linehan Rhett Almond	5-11 6-0 6-0 5-11 6-0 6-4	177 183 183 177 195 190	Sr. Jr. Jr. Sr. Jr. Fr.

		DEFENSE			
LE	90	Bronson Kaufusi	6-8	280	Sr.
	44	Remington Peck	6-4	275	Sr.
NT	91	Travis Tuiloma	6-2	300	Jr.
	94	Kesni Tausinga	6-1	302	So.
RE	62	Logan Taele	6-2	293	Sr.
	92	Graham Rowley	6-4	280	Sr.
SLB	4	Fred Warner	6-4	225	So.
	47	Scott Huntsman	6-4	220	Fr.
MLB	21	Harvey Langi	6-3	240	Jr.
	42	Austin Heder	6-2	242	Jr.
BLB	22	Manoa Pikula	6-1	235	Sr.
	46	Rhett Sandlin	6-3	230	Fr.
WLB	43	Jherremya Leuta-Douyere	e 6-0	230	Sr.
	31	Sae Tautu	6-4	246	Jr.
FC	7	Micah Hannemann	6-0	200	So.
	18	Michael Shelton	5-8	169	Fr.
BC	15	Michael Davis	6-2	195	Jr.
	5	Dayan Lake	5-11	190	Fr.
KAT	33	Eric Takenaka	5-11	205	Jr.
	2	Matt Hadley	6-0	195	So.
FS	12	Kai Nacua	6-2	213	Jr.
	20	Jordan Preator	6-0	183	So.
D0	0.4	SPECIAL TEAMS		045	
DS	64	Matt Foley	6-1	215	Jr.
H	87	Mitchell Juergens	5-10	182	Jr.
PR	33	Eric Takenaka	5-10	205	Jr.
KR	or 7	Micah Hannemann	6-0	200	So.
	28	Adam Hine	6-1	208	Jr.
	or 33	Eric Takenaka	5-10	205	Jr.

MEDIA INFORMATION-2

FOOTBALL CONTACTS

Football SIDBr	ett Pyne
Office	22-4912
Cell	67-1631
Emailbrett_pyne@	byu.edu
Assistant SID	nny Cox
Cell	29-3176
Email footballpr@	byu.edu
Assistant SID McK	ay Perry
Cell	33-7420
Email cougarpr@	byu.edu
Assistant SID Office	22-8999
Associate AD/Communications	Duff Tittle
Office	22-4910
Email duff_tittle@	byu.edu
Media Relations Main Office	22-8948
Media Relations Fax	
LaVell Edwards Stadium Press Box 801-42	
Website www.byucoug	ars.com
Twitter @BYUcougars, @BYUgar	
Facebook facebook.com/by	
Address 30 Smith Fieldhouse, Provo, U	T 84602

2015 QUICK FACTS

Location Provo, Utah 8	34602
Elevation	3 feet
Enrollment	9,672
FoundedOctober 15,	1875
Owned LDS C	hurch
Nickname Co	ugars
MascotCosmo the Co	ougar
Colors Dark Blue and	White
Stadium LaVell Edwards Sta	
SurfaceNatural	Grass
BYU President Kevin J Worthen (BYU,	
Athletics Director Tom Holmoe (BYU,	1983)
Head Coach Bronco Mendenhall (Oreg. St	
Seasons	th yr.
Career Record 90-39	(.697)
Record at BYU	` '
Defensive Set	
Offensive Set Multiple Form	
2015 Record	
2014 National Ranking	
2014 Record	
Offensive Starters Returning/Lost	
Other Offensive Returners with Starting Exp	
Defensive Starters Returning/Lost	
Other Defensive Returners with Starting Exp	8
Letterwinners Returning/Lost	47/28
Offensive Letterwinners Returning/Lost	23/14
Defensive Letterwinners Returning/Lost	23/11
Specialists Letterwinners Returning/Lost	. 1/3
National Championships	
Bowl Appearances.	33
Bowl Record 13	-19-1
Bowl Record under Mendenhall	
Last Bowl Appearance2014 Miami Beach	Bowl
L, 55-48 (2OT) vs. Mer	
Last Bowl Victory 2012 Poinsettia	
Bowl Appearance Streak 10 (6-4 re	
Bowl Win Streak.	
First Year of Football	
All-time Record	
All-time Home Record	(.684)
All-time Road Record	` '
All-time Neutral Record	` '
	· · · /
All-time Independent Record	(.640)
All-time Independent Record	` '

MEDIA AVAILABILITY AND POLICY

WEEKLY GAME NOTES

Thank you for your coverage of BYU football for the 2015 season. These game notes have been designed to provide local, regional and national media with useful information about the BYU football program, specific to this week's game. Additional information on BYU's history and tradition, along with much more in-depth team information can be found in your copy of the 2015 BYU Football Almanac. You can also find more information at BYUcougars.com. Should you need additional information such as photographs, video or additional almanacs, please contact the BYU Athletic Communications office at (801) 422-8948.

BYUtv PREGAME AND POSTGAME SHOWS

Watch the football pregame and postgame shows before every kickoff and after the game on BYUtv and byutv.org. Also tune into BYUtv and byutv.org for complete replays of every home game.

BYUCOUGARS.COM

Please visit byucougars.com for press releases, updated player and coach bios, statistics, game notes, press conference transcripts and schedules. With one of the best video players of any collegiate athletics website in the country, numerous videos of highlights, interviews and features are posted daily. The 2015 BYU Football Almanac is also available online in PDF at ww.byucougars.com/files/webalmanac.pdf

PRACTICES AND MEDIA AVAILABILITY

Members of the media will be invited to conduct interviews at the conclusion of select practices. Please give at least 24 hours notice with special requests. (PLEASE NOTE THE CALENDAR BELOW FOR MEDIA AVAIL-ABILITY FOR THE WEEK.)

ATHLETIC STAFF INTERVIEWS

Interview requests for director of athletics Tom Holmoe or any other member of the athletic administration should be directed to associate director of athletics Duff Tittle. Duff can be contacted at duff_tittle@byu.edu or at (801) 422-4910.

IN-GAME NOTES

To follow the most up-to-date notes and milestones during games, follow @BYUgamenotes on Twitter.

SOCIAL MEDIA

Bronco Mendenhall: @Bronco_BYU BYU Athletics: @BYUcougars Instagram: BYUcougars Facebook: BYU Football Use the hashtags #BYUatNEB #BYUFootball #GoCougs

POSTGAME MEDIA AVAILABILITY

After home games, postgame press conference will be conducted in the LaVell Edwards Stadium press room, located on the southeast end of the stadium next to the BYU locker room. At the descretion of the visiting team, opponent interviews will be conducted in the Blue Zone, near the opponent's locker room located on northwest end of the stadium. Coach Mendenhall and select players will be available following the NCAA mandatory cooling off period. Members of the media are invited to move from the press box down to the field and to the press room four minutes prior to the ending of the game. A direct video feed will also be sent to the press box from the BYU postgame press conference. A basic transcript of Mendenhal's comments from the postgame press conference will be provided. For road games, BYU will conduct interviews outside the locker room or in a location designated by the host school.

POLICY REMINDERS

Other than during the recognized interview time after practice sessions, press conferences and other organized media availability, interviews and information inquiries must be initiated and arranged through the Athletic Communications office prior to being conducted. Media members should not contact directly BYU players, coaches, support staff or other athletic department personnel for any reason. Some players may not be available at every practice depending on circumstances such as classes, exams or other obligations.

We support and maintain the philosophy that reports submitted via blog, Twitter or any other form of social media or mass communication should maintain the same standards of professional conduct, judgment and ethics as would any reports broadcast or published by your organization under the scrutiny of standard professional editorial guidelines and principles. We request your cooperation in our efforts to maintain a professional environment.

BYU MEDIA AVAILABILITY (subject to change)								
MON 8/31 Noon Weekly press birlefing - Bronco Menden- hall and select players available. Meet in football lobby (2nd floor Student Athlete Building).	TUE 9/1 10:10 a.m. Post-practice media availability - OFFENSE Assistant coaches and players available. Meet in football lobby (2nd floor Student Athlete Building). Cougar IMG Sports Network coach's show 7 p.m.	WED 9/2 10:10 a.m. Post-practice media availability - DEFENSE Assistant coaches and players available. Meet in football lobby (2nd floor Student Athlete Building).	THU 9/3 No media availability.	FRI 9/4 No media availability.	SAT 9/5 2:30 p.m. CDT Kickoff BYU at Nebraska Postgame media availability with Bronco Mendenhall and select players			



BYU IN 2014

BYU football achieved a 3-0 record against Power 5 conference schools and overcame a rash of midseason injuries to key players to finish the regular season with four-straight wins and an 8-5 record after a 10th-straight bowl appearance. In doing so, BYU became one of only 12 programs to earn a bowl invitation each of the last 10 years.

The Cougars scored more points in 2014 than they had since 2001. BYU also finished No. 14 in the nation scoring offense (37.1 points/game), No. 26 in total offense (460.5 yards/game), No. 15 in first downs (325), No. 20 in rushing defense (121.8 yards allowed/game) and No. 10 in net punting (41.19).

BYU finished a third straight season at 8-5 and had 10 players selected to the All-Independent Team, including returning players Mitch Mathews, Tejan Koroma, Bronson Kaufusi, Trevor Samson and Adam Hine. Koroma also earned five Freshman All-America awards.

BYU 2014 PLAYER HIGHLIGHTS • Christian Stewart QB (Graduated)

Stewart stepped into the starting role after Hill's injury in the middle of game five. He threw for 2,621 yards and 25 touchdowns in his eight and a half games as BYU's signal caller. Stewart threw for at least three touchdowns in six of his eight starts. He threw for a career-best five in a thrilling 42-35 win at Cal to conclude the regular season.

Mitch Mathews WR (Sr.)

Mathews came up just shy of 1,000 yards with 922 on 73 receptions and nine touchdowns. He had four 100-yard games and caught at least one touchdown in seven games. Mathews has caught a pass in 24 consecutive games.

Jordan Leslie WR (NFL Free Agency)

Leslie was the No. 2 receiver for BYU in just his one year on the team, accounting for 779 receiving yards on 55 catches. He snagged six touchdowns and caught at least one pass in all 13 games. He went over 100 yards receiving twice, including a season-best 155 and two touchdowns at Cal.

Bronson Kaufusi DL (Sr.)

Led BYU defense with 11.5 tackles for loss and 7.0 sacks in 2014. He posted multi-sack games against Connecticut and UNLV. Kaufusi also posted seven quarterback hurries and six pass breakups. He recovered a fumble in the season opener at Connecticut and forced another vs. Memphis in the bowl game.

NEBRASKA IN 2014

Nebraska won at least nine games for the seventh consecutive year in 2014 after going 9-4. The Huskers lost a 45-42 shootout battle to the USC Trojans in the Holiday Bowl.

Nebraska started the season hot, winning its first five games and finished 5-3 in conference play.

The Husker offense was one of the top units in the Big Ten and in the country, rolling up 37.8 points per game and 452.3 yards per game. Running back Ameer Abdullah ran for over 1,600 yards and 18 touchdowns en route to finishing his career as Nebraska's No. 2 rusher in school history. Abdullah was one of 10 winners of the Lowe's Senior Class Award.

Nebraska had 10 players named to the All-Big Ten Team and nine more honorable mentions. The Huskers also had 21 All-Academic Big Ten selections.

NEB. 2014 PLAYER HIGHLIGHTS • Ameer Abdullah RB (NFL Draft)

Abdullah was named a Second Team All-American by Walter Camp, CBS, Scout, Athlon, AP and Sports Illustrated after rushing for 1,611 yards and 19 touchdowns. He completed his Nebraska career as the only player to record three consecutve 1,000 yard seasons. Abdullah was drafted by the Detroit Lions in the second round of the NFL Draft.

• Tommy Armstrong QB (Jr.) Armstrong led the Husker offense with 3,400 yards of total offense. He threw 22 touchdowns , rushed for 705 yards and scored six rushing touchdowns. In the Holiday Bowl vs. USC, Armstrong posted career highs in passing yards (381), completions (32), attempts (51) and total offense (422) - all bowl records for Nebraska as well.

Jordan Westerkamp WR (Jr.)

Westerkamp started nine games and was second on the team with 44 receptions for 747 yards and five touchdowns. He made at least three catches seven times and had 100-yard receiving games against Florida Atlantic and Michigan State. He was an academic All-Big Ten selection in 2013 and 2014.

Maliek Collins DT (Jr.) Collins started every game in 2014 and led the Huskers in tackles for loss with 14, while ranking second on the team with 4.5 sacks and 13 quarterback hurries. Collins made 12 of his 14 TFL in Big Ten play or the bowl game and was at his best in the latter stages of the season, posting five or more tackles four times in the final six games.

NEBRASKA PLAYERS TO WATCH

17

13

28

45

14-47

4.5

33

GP	EFFIC	COMP	ATT	YDS	Y/A	PCT	LNG	INT	TD	R ATT	YDS	Y/A	LNG	TD
13	133.04	184	345	2,695	7.81	53.3	73	12	22	145	705	4.9	42	6
#2 IMANI CROSS RB 6-0 210 JR. THE WOODLANDS, TX THE WOODLANDS HS														
GP	RL	JSH	YDS	Y/A		LNG	TD	REC	C	YDS	Y/R	LN	IG	TD
11	1	84	985	5.4		50	12	30		343	11.4	9	2	2
#1 JORDAN WESTERCAMP WR 6-0 195 JR. LOMBARD, ILL MONTINI CATHOLIC HS GP REC YDS Y/R LNG TD														
										1				

0

0

0

0

0

13

0

0

LAST GAME/OPPONENT OUTLOOK-3

BYU VS. BIG TEN

llinois0-0
Indiana
lowa0-0-1
Maryland0-0
Michigan
Michigan State
Minnesota0-0
Nebraska0-0
Northwestern
Ohio State0-3
Penn State
Purdue
Rutgers0-0
Wisconsin
Total

NEBRASKA 2015 SCHEDULE

Date 9/5 9/12 9/19 9/26 10/3 10/10 10/17 10/24 10/31	Day Sat Sat Sat Sat Sat Sat Sat Sat Sat	Opponent BYU South Alabama at Miami Southern Miss at Illinois Wisconsin at Minnesota Northwestern at Purdue	2:30 p.m. 11 a.m. TBA TBA TBA TBA TBA
10/24	Sat	Northwestern	TBA
10/31 11/7	Sat Sat	at Purdue Michigan State	TBA TBA
11/14	Sat	at Rutgers	TBA
11/27	Fri	lowa	TBA
All time	s CT		

NEBRASKA IN THE NCAA (final 2014)

Total Offense
Total Defense
Passing Offense
Pass Defense
Passing Efficiency
Pass Efficiency Defense
Rushing Offense
Rushing Defense
Scoring Offense
Scoring Defense
First Downs
Third Down Conversions
Net Punting
Kickoff Returns
Turnover Margin
Sacks2.23 (55)
Tackles for loss
Sacks Allowed

BYU IN THE NCAA (final 2014)

	1 /
Total Offense	460.5 (26)
Total Defense	391.5 (56)
Passing Offense	278.7 (26)
Pass Defense	269.7 (112)
Passing Efficiency	139.74 (39)
Pass Efficiency Defense	121.49 (41)
Rushing Offense	181.8 (47)
Rushing Defense	121.8 (20)
Scoring Offense	
Scoring Defense	
First Downs	325 (15)
Third Down Conversions	43.4% (37)
Net Punting	41.19 (10)
Kickoff Returns	19.67 (93)
Turnover Margin	0.08 (66)
Sacks	2.08 (68)
Tackles for loss	
Sacks Allowed	2.77 (100)

INDEPENDENCE: YEAR SIX

The 12-game independent schedule features teams from 10 states and six conferences, including the American Athletic, Big Ten, Pac-12, Mountain West and SEC. BYU has four games scheduled against current Power 5 teams and seven against teams from the Group of 5 conferences. The 12 teams on the schedule had a record of 92-53 in 2014, with eight teams coming off bowl games in 2014.

The Cougars will play six home games, five road contests and one neutral site game in 2015. The home schedule consists of Boise State, UConn, East Carolina, Cincinnati, Wagner and Fresno State. The teams on the home schedule put together a record of 44-23, with four teams reaching bowl games in 2014. The road swing includes a big September with Nebraska, UCLA and Michigan. The Cougars visit San Jose State and Utah State with a game against Missouri at the Kansas City Chief's stadium in Kansas City, Mo. The road and neutral opponents combined for a 48-30 record in 2014, with four bowl games.

FLAG BEARERS

BYU has a tradition of selecting a player before each game to run the team flag and alumni flag. The team selects a former Cougar to carry out the alumni flag, along with the chosen current player who runs out with the current team flag. The team flag has been signed by each member of the team, while the alumni flag has been signed by each member of the team, while the alumni flag has been signed by former BYU payers. In 2011, the team added a special teams flag, donned by a vintage BYU logo adopted by the special teams, following the same protocol as the team flag with an exemplary special teams player being chosen to carry it each week.

TEAM CAPTAINS

Selected by their teammates, senior quarterback Taysom Hill and senior defensive end Bronson Kaufusi will serve as team captains for the 2015 season.

LAVELL EDWARDS STADIUM

LaVell Edwards Stadium with its 63,470-seat capacity is home to BYU football. Originally Cougar Stadium, it was built in 1964 and seated 30,000. It was expanded in 1982 to seat 65,000 permanent seats before official capacity became 64,045 after refurbishing the middle of the east section. The capacity now sits at 63,470 due to accomodations for wheelchair access. For the 2012 season the stadium featured new video walls and LED ribbons on the north and south end zone stands.

Stadium record: 225-69 (.765) 2014 stadium record: 4-2 (.667) Under Mendenhall: 49-11 (.817)

MISSIONS

Brigham Young University is owned and operated by The Church of Jesus Christ of Latter-day Saints. The missionary emphasis of the Church is perhaps one of its most recognized characteristics.

Since the organization of the Church in 1830, over one million missionaries have served. The Church operates missions around the world in 145 nations speaking 164 languages. More than 85,000 missionaries representing the Church are serving proselytizing missions in 406 missions around the world. Most of the Church's proselytizing missionaries are young men between the ages of 18 and 26. A substantial number of young women and older couples also serve proselytizing missions. Missionaries work long hours – seven days a week for two years (or 18 months for women and couples) – teaching the Gospel of Jesus Christ and participating in community service.

91 members of the 2015 team have served church missions. Members of the team have served in over 25 countries and six of the seven continents around the globe.

FIRESIDES

The BYU football team will participate in hour-long devotionals prior or team service activities the night before each game this season. The team will conduct devotionals before six games. These devotionals are referred to as "firesides" and are intended to help players, coaches and those who attend strengthen or gain a knowledge of our purpose here on earth. Firesides typically include a musical number from members of the team and talks from selected players, along with coach Bronco Mendenhall.

CDT
PDT
EDT
MDT
PST
CST
F

PRESEASON WATCH LISTS

Taysom Hill	Davey O'Brien Award, Wuerffel Trophy, Maxwell Award, Walter Camp Player of the Year, Manning Award, CFPA Awards National Performer of the Year, Johnny Unitas Golden Arm Award Top 30
Bronson Kaufusi	Allstate AFCA Good Works Nominee, Rotary Lombardi Award, Bronko Nagurski Trophy, Chuck Bednarik Award, Polynesian College FB Player of the Year
Travis Tuiloma	Outland Trophy, Bronko Nagurski Trophy
Ryker Mathews	Outland Trophy
Mitch Mathews	Biletnikoff Award
Manoa Pikula	Rotary Lombardi Award
Tejan Koroma	Rimington Trophy, Rotary Lombardi Award, Earl Campbell Award

		T 05	-
#	Associated Pre Team (1st place)	Record	- Preseason Votes
1	Ohio State (61)	0-0	1525
	TCU	0-0	1428
2 3 4	Alabama	0-0	1322
4	Baylor	0-0	1263
5	Michigan State	0-0	1256
6 7	Auburn Oregon	0-0 0-0	1192 1156
8	USC	0-0	1085
9	Georgia	0-0	991
10	Florida State	0-0	959
11	Notre Dame	0-0	873
12	Clemson	0-0	862
13 14	UCLA LSU	0-0 0-0	698 675
15	Arizona State	0-0	605
16	Georgia Tech	0-0	588
17	Ole Miss	0-0	563
18	Arkansas	0-0	410
19	Oklahoma	0-0	394
20	Wisconsin	0-0	393
21 22	Stanford Arizona	0-0 0-0	347 311
23	Boise State	0-0	240
24	Missouri	0-0	219
25	Tennessee	0-0	114

NATIONAL RANKINGS

Others receiving votes: Mississippi State 100, Texas A&M 61, Oklahoma State 46, Virginia Tech 42, Utah 36, Penn State 20, Louisville 12, Cincinnati 8, Nebraska 6, Kansas State 5, Florida 4, NC State 4, Texas 3, BYU 2, Northern Illinois 2, Michigan 2, California 1, Western Kentucky 1, West Virginia 1

	USA Today Coa	ches Poll	- Preseason
#	Team (1st place)		Votes
1	Ohio State (62)	14-1	1598
2	TCU (1)	12-1	1487
2 3 4	Alabama (1)	12-2	1452
4	Baylor	11-2	1365
5	Oregon	13-2	1260
6	Michigan State	11-2	1230
7	Auburn	8-5	1103
8	Florida State	13-1	1057
9	Georgia	10-3	1026
	USC Netro Demo	9-4	1014
	Notre Dame Clemson	8-5 10-3	883 838
	LSU	8-5	727
	UCLA	10-3	697
	Ole Miss	9-4	668
	Arizona State	10-3	577
	Georgia Tech	11-3	573
	Wisconsin	11-3	470
	Oklahoma	8-5	407
	Arkansas	7-6	377
	Stanford	8-5	365
22	Arizona	10-4	299
23	Missouri	11-3	229
	Boise State	12-2	190
25	Tennessee	7-6	166

Others receiving votes: Mississippi State 164, Texas A&M 149, Oklahoma State 89, Virginia Tech 70, Utah 40, Kansas State 37, Nebraska 27, Louisville 27, Minnesota 25, Penn State 20, South Carolina 18, Miami (FL) 16, Texas 8, Illinois 7, Duke 6, Air Force 5, Louisiana Tech 5, Marshall 4, Utah State 4, West Virginia 3, NC State 3, BYU 3, North Carolina 2, Florida 2, Georgia Southern 2, UCF 1, Cincinnati 1, Kentucky 1, Maryland 1, Michigan 1, Washington 1

INDEPENDENTS SNAPSHOT

BYU is one of three FBS Independent teams. Here is a look at how the Cougars and the five other independents did last year.

Team BYU	2014 8-5	Bowl Miami Beach vs. Memphis	Result L 55-48/2OT
Notre Dame	8-5	Music City vs. LSU	W 31-28
Army	4-8		

ROSTER-5	R	0	SТ	Е	R	-5
----------	---	---	----	---	---	----

NH	MERICAL ROSTER	2
No.	Name	Pos.
1	Davis, Akile * Simon, Micah *	WR DB
2	Canada, Squally *	RB
23	Hadley, Matthew Pearson, Colby	DB WR
4	Hill, Taysom	QB
4 5	Warner, Fred Kurtz, Nick	LB WR
5	Lake, Dayan * Dye, Trey	DB
6 7	Dye, Trey Hannemann, Micah	WR DB
7	Hoge, Beau *	QB
10 11	Mathews, Mitch Houk, Terenn	WR WR
12	Mangum, Tanner *	QB
12 13	Nacua, Kai Detmer Jr., Koy *	DB QB
13 15	Henderson, Kurt	WR DB
16	Davis, Michael Takitaki, Sione	LB
17	Badger, Chris Hill, McCoy	DB QB
18	Shelton, Michael	DB
18	Weeks, Josh * Blackmon, Devon	WR WR
17 18 18 19 19 20	Brent, Trevor *	DB
20 21	Preator, Jordan Langi, Harvey	DB LB
22	Noe, Connor	DB
22 23	Pikula, Manoa Shumway, Rickey *	LB WR
24	Anderson, Zayne *	DB
24 25	Brown, Algernon Kautai, Teu	RB LB
25 25 26 27	Shumway, Talon *	WR
26	Carter, Nate Samson, Trevor	RB K
27	Unga, Morgan	DB
28 28	Hine, Adam Powell, Sawyer	RB DB
29	Almond, Rhett *	P
30 30	Hansen, Colby Wadsworth, Mike	RB DB
31 31	Linehan, Jonny *	P LB
32	Tautu, Sae Burt, Riley *	RB
32 33	Welsh, Peter Takenaka, Eric *	RB DB
34	Moore, AJ	DB
35 36	Niumatalolo, Va'a Bernard, Francis *	LB RB
36	DeBeikes, Nathan *	LB
37 38	Jones, Grant Pau'u, Butch	DB LB
42	Heder, Austin	LB
43 44	Leuta-Douyere, Jherremy Peck, Remington	a LB DL
45	Ho Ching, Toloa'i	RB
45 46	Pulsipher, Adam Sandlin, Rhett	LB LB
47	Huntsman, Scott *	LB DL
48 49	Laulile, Tomasi Kaumatule, Moses	DL
50 51	Mo'unga, Tevita *	DL LB
52	Lesatele, Lene Jensen, Ryan	LB
53 54	Richardson, Creed Dawe, Parker	LB OL
55	Tofi, Felesi *	DL
56 56	Koroma, Tejan Newman, Zach	OL LB
57	Tanoai, LeRoy *	OL
58 59	Davis, Demetrius * Andrus, Roman	OL DL
60	Denucci, Darren *	OL
62 64	Taele, Logan Foley, Matt *	DL LS
65	Nwigwe, JJ *	OL
66 67	Mulitalo, Manu Johnson, Kyle	OL OL
68 70	Rawlinson, Brian	OL OL
71	Jimenez, Jacob * Hoyt, Austin	OL
72 73	Mathews, Ryker Lapuaho, Ului	OL OL
74	Hofheins, Figgs *	OL
75 77	Wilcox, Brad Gulley, Jaterrius	OL OL
78	Kanuch, Tuni	OL
80 82	Laulu-Pututau, Moroni * Ziolkowski, Jake	WR WR
83	Kessler, David	WR
84 85	Brasher, Austin Sampson, Bryan	K TE
86 87	Frey, Travis	WR WR
88	Juergens, Mitchell Cook, Tyler	LB
89 90	Balderree, Tanner Kaufusi, Bronson	TE DL
91	Tuiloma, Travis	DL
92 94	Rowley, Graham Tausinga, Kesni	DL DL
95	Savage, Cody *	DL
96 97	Ingersoll, Adam King, Theodore	DL TE

A	LPHABETICAL RO	STE	R			
No	.Name	Pos	. Ht.	Wt.	Yr.	Hometown/Last School
29	Almond, Rhett * Anderson, Zayne *	P DB	6-4 6-2	190 195	Fr. Fr.	Valencia, CA / Hart HS Stansbury Park, UT / Stansbury HS
	Andrus, Roman	DL	6-4	265	Fr.	El Dorado Hills, CA / Oak Ridge HS
17 89	Badger, Chris Balderree, Tanner	DB TE	6-0 6-3	195 242	Jr. So.	Provo, UT / Notre Dame Sherwood, OR / Sherwood HS
	Bernard, Francis *	RB WR	6-0 6-0	235 187	Fr. Sr.	Herriman, UT / Herriman HS
84	Blackmon, Devon Brasher, Austin	K	6-0	183	Jr.	Fontana, CA / Riverside City College Edmond, OK / Edmond HS
19 24	Brent, Trevor *	DB RB	5-10 6-1	172 235	Fr. Jr.	Balch Springs, TX / West Mesquite HS Magna, UT / Skyline HS
32		RB	6-1	195	Fr.	Mantua, UT / Box Elder HS
2 26	Canada, Squally *	RB RB	5-11 5-9	202 189	Fr. Sr.	Milpitas, CA / Washington State St. George, UT / Dixie HS
	Carter, Nate Cook, Tyler	LB	6-3	220	Fr.	Murrieta, CA / Vista Murrieta HS
1 58	Davis, Akile * Davis, Demetrius *	WR OL	6-2 6-4	196 275	Fr. Fr.	DeSoto, TX / DeSoto HS Pleasant Grove, UT / Pleasant Grove HS
15		DB	6-2	195	Jr.	Glendale, CA / Glendale HS
	Dawe, Parker DeBeikes, Nathan *	OL LB	6-3 6-2	295 196	Jr. Fr.	Pleasant Grove, UT / Pleasant Grove HS Thousand Oaks, CA / Thousand Oaks H
	Denucci, Darren *	OL	6-4	306	Jr.	Bountiful, UT / North Texas
13 6	Detmer Jr., Koy * Dye, Trey		5-10 5-9	180 172	Fr. So.	Somerset, TX / Somerset HS Abilene, TX / Cooper HS
64		LS	6-1	215	Fr.	Temecula, CA / Temecula Valley HS
86	Frey, Travis	WR OL	6-2 6-2	177 340	Jr.	Bountiful, UT / Utah State
77 2	Gulley, Jaterrius Hadley, Matthew	DB	6-0	195	Fr. So.	Hoover, AL / Hoover HS Connell, WA / Connell HS
7	Hannemann, Micah	DB	6-0	200	So.	Alpine, UT / Lone Peak HS
	Hansen, Colby Heder, Austin	RB LB	5-11 6-2	200 242	So. Jr.	Clarkston, WA / Clarkston HS Pleasant Grove, UT / Pleasant Grove HS
13	Henderson, Kurt	WR		190	Sr.	St. George, UT / Snow Canyon HS
$\frac{4}{17}$	Hill, Taysom Hill, McCoy	QB QB	6-2 6-6	234 235	Sr. So.	Pocatello, ID / Highland HS Sandy, UT / Jordan HS
28	Hine, Adam	RB	6-1	216	Sr.	Santa Clara, UT / Snow Canyon HS
45 74	Ho Ching, Toloa'i Hofheins, Figgs *	RB OL	6-1 6-4	240 280	So. So.	Sandy, UT / Alta HS Provo, UT / Timpview HS
7	Hoge, Beau *	QB	6-1	198	Fr.	Fort Thomas, KY / Highlands HS
$\frac{11}{71}$	Houk, Terenn	WR OL	6-5 6-8	225 263	Sr. Fr.	Enumclaw, WA / Enumclaw HS
	Hoyt, Austin Huntsman, Scott *	LB	6-4	203	Fr.	lone, CA / Argonaut HS Coppell, TX / Coppell HS
96	Ingersoll, Adam	DL	6-5	262	Jr.	Boise, ID / Centennial HS
52 70	Jensen, Ryan Jimenez, Jacob *	LB OL	6-3 6-5	220 286	Fr. Fr.	Sandy, UT / Alta HS Pflugerville, TX / Pflugerville HS
67	Johnson, Kyle	OL	6-4	303	Jr.	Sandy, UT / Jordan HS
37 87	Jones, Grant Juergens, Mitchell	DB WR	6-6 5-10	210 182	So. Jr.	Concord, CA / Ygnacio Valley High Scho Houston, TX / Langham Creek HS
78	Kanuch, Tuni	OL	6-3	330	So.	South Jordan, UT / Bingham HS
90 49	Kaufusi, Bronson Kaumatule, Moses	DL DL	6-8 6-2	280 245	Sr. Fr.	Provo, UT / Timpview HS South Jordan, UT / Bingham HS
25	Kautai, Teu	LB	6-1	228	Sr.	Arlington, TX / The Oakridge School
83 97	Kessler, David	WR TE	6-2 6-3	193 265	Jr. Jr.	Rancho Cucamonga, CA / Claremont HS
	King, Theodore Koroma, Tejan	OL	6-0	203	So.	San Jose, Calif. / Valley Christian School Allen, TX / Allen HS
5	Kurtz, Nick	WR		205	Jr.	El Cajon, CA / Grossmont College
5 21		DB LB	5-11 6-3	190 240	Fr. Jr.	Layton, UT / Northridge HS South Jordan, UT / Utah
73	Lapuaho, Ului	OL	6-7	330	So.	West Valley, UT / Hunter HS
	Laulile, Tomasi Laulu-Pututau, Moroni *	DL WR	6-4 6-4	280 190	Jr. Fr.	Westlake, CA / Westlake HS Hyrum, UT / Mountain Crest HS
51	Lesatele, Lene	LB	6-2	231	So.	Artesia, CA / Gahr HS
43 31	Leuta-Douyere, Jherrem Linehan, Jonny *	ya P	LB 6-0	6-0 195	230 Jr.	Sr. Garden Grove, CA / Servite HS Auckland, NZ / Takapuna Grammar
12	Mangum, Tanner *	QB	6-3	210	Fr.	Eagle, ID / Eagle HS
10 72	Mathews, Mitch Mathews, Ryker	WR OL	6-6 6-6	215 322	Sr. Sr.	Beaverton, OR / Southridge HS American Fork, UT / American Fork HS
50	Mo'unga, Tevita *	DL	6-3	340	Fr.	Murrieta, CA / Vista Murrieta HS
34 66		DB OL	5-10 6-4	185 368	Jr. Jr.	Murrieta, CA / Murrieta Valley HS
12	Nacua, Kai	DB	6-2	213	Jr.	West Valley, UT / Granger HS Las Vegas, NV / Liberty HS
		LB	6-2	230	So.	Alpine, UT / Lone Peak HS Annapolis, MD / Broadneck HS
		LB DB	6-2 6-2	229 190	So. Fr.	Mason, OH / Mason HS
	Nwigwe, JJ *	OL	6-5	265	Fr.	Rockwall, TX / Rockwall-Heath HS
38 3		LB WR	6-0 6-0	220 204	Fr. Jr.	Anaheim, CA / Servite HS Blackfoot, ID / Blackfoot HS
44	Peck, Remington	DL	6-4	275	Sr.	South Jordan, UT / Bingham HS
		LB DB	6-1 6-1	235 197	Sr. So.	South Jordan, UT / Bingham HS West Richland, WA / Richland HS
20	Preator, Jordan	DB	6-0	183	So.	Plain City, UT / Fremont HS
45		LB OL	6-1 6-7	222 285	Fr. So.	Temecula, CA / Temecula Valley HS Oologah, OK / Oologah-Talala HS
53	Richardson, Creed	LB	6-0	228	Fr.	Provo, UT / Timpview HS
		DL TE	6-4 6-4	280	Sr.	Waialua, HI / Waialua HS
27	Sampson, Bryan Samson, Trevor	K	5-11	235 177	Jr. Sr.	Pleasant Grove, UT / Pleasant Grove HS Fresno, CA / Fresno City College
	Sandlin, Rhett	LB	6-3	230	Fr.	Draper, UT / Alta HS
95 18		DL DB	6-6 5-8	245 169	Fr. Fr.	Lovell, WY / Lovell HS Raleigh, NC / Wakefield HS
23	Shumway, Rickey *	WR	6-2	197	Fr.	Provo, UT / Timpview HS
25 1		WR DB	6-3 6-1	205 187	Fr. Fr.	South Jordan, UT / Lone Peak HS Dallas, TX / Bishop Dunne HS
62	Taele, Logan	DL	6-2	293	Sr.	Columbus, OH / Dixie HS
33 16		DB LB	5-11 6-2	205 240	Jr. So.	Salt Lake City, UT / Snow College Fontana, CA / Heritage HS
57	Tanoai, LeRoy *	OL	6-5	290	Fr.	Sherman Oaks, CA / Notre Dame HS
94	Tausinga, Kesni	DL	6-1	302	So.	South Jordan, UT / Bingham HS
31 55	Tofi, Felesi *	LB DL	6-4 6-3	246 280	Jr. Fr.	Alpine, UT / Lone Peak HS Perris, CA / Perris HS
91	Tuiloma, Travis	DL	6-2	300	Jr.	Topeka, KS / Washburn Rural HS
27 30		DB DB	6-5 6-2	215 221	Fr. Sr.	Ogden, UT / Bonneville HS Orem, UT / Hawai'i
4	Warner, Fred	LB	6-4	225	So.	San Marcos, CA / Mission Hills HS
		WR RB	6-3 5-11	217 205	Fr. Jr.	Show Low, AZ / Show Low HS Bakersfield, CA / Bakersfield HS
75	Wilcox, Brad	OL	6-7	287	Jr.	Edmond, OK / North HS
			6-1 mers n	200 ot avai	Jr. lable for n	Island Lake, IL / Wauconda HS nedia interviews until after the first game

PRONUNCIATION GUIDE
Devon Blackmon Deh-VAHN
Taysom Hill
Adam Hine
Toloa'i Ho Ching
Terenn Houk
Bronson Kaufusi BRAWN-suhn Kaw-FOO-see
Teu Kautai
Tejan Koroma Tee-JAHN Koh-ROH-mah
Harvey Langi LONG-ee
Ului LapuahoOo-LOO-ee Lah-poo-AH-hoh
Tomasi Laulile Toh-MAH-see Lauw-LEE-lay
Jherremya Leuta-Douyere Jeremiah Lay-oo-tah
Kai Nacua. Kigh Nah-KOO-ah
Va'a Niumatalolo Vah-ah Nee-oo-MAH-TAH-loh-loh
Manoa Pikula Mah-NOH-ah Pee-KOO-lah
Jordan Preator
Graham RowleyROH-lee
Logan Taele
Sione Takitaki See-OH-nay TAH-kee-TAH-kee
Kesni Tausinga KEHZ-nee Tauw-SING-ah
Sae TautuSay Tauw-TOO
Travis TuilomaToo-ee-LOH-mah Jake ZiolkowskiZihl-KAUW-skee
Nathan DeBeikes Da-Bay-kes
Darren Denucci
Brian Fifita
Austin Heder Heed-er
Jacob Jimenez HIM-en-ez
Dayan Lake DIE-an
Moroni Laulu-Pututau More-oh-nigh
Lene Lesatele Len-AY LESS-uh-TELL-av
Jonny LinehanLIN-uh-han
Tevita Mo'UngaTeh-VEE-tah Mo-oong-ah
JJ Nwigwe En-WEEG-way
Butch Pau'u
Felisi TofiFell-EE-see TOE-fee
Morgan Unga
Coaches

Robert Anae	 		 		 			Ah-NIGH
Mark Atuaia	 		 		 			.Ah-too-igh-ah
Garett Tujague	 		 		 			TOO-jay
Frank Wintrich	 		 		 			WIN-trick



2015 GAME-BY-GAME STARTERS/SUPERLATIVES/SCORING DRIVES-6

BYU has more turnovers Opp. has more turnovers Turnovers are equal BYU scores 24 or more Opp. scores 24 or more BYU scores less than 24 Record in August Streak

Record in September

Record in October

Record in November

Vs. non-ranked teams

On Fox Sports On CBS Sports On BYUtv

Streak

Streak

Streak Vs. top-25 teams Streak

Streak On ESPN On ESPN2 On ESPNU On ESPN3 On ESPNWS On ABC On NBC

OFFENS	IVE ST	ARTER	S									2015 BYU SUPERLATIVES
GAME	QB	RB	RB/WR	WR	WR	WR/TE	LT	LG	C	RG	RT	Overall record
NEBRASKA												Home record
BOISE STATE UCLA												Current streak
MICHIGAN												Road record
UCONN												Current streak
EAST CAROLINA												Neutral record
CINCINNATI												Current streak
WAGNER SAN JOSE ST.												Day games
MISSOURI												Current streak
FRESNO STATE												Night games
UTAH STATE												Current streak
DEFENS	IVE ST	ARTEF	{S									Thursday games
GAME	DE	DT	DE	WLB	MLB	BLB	SLB	FC	FS	KS	BC	Current streak
NEBRASKA												Friday games
BOISE STATE												Current streak
UCLA MICHIGAN			-									BYU wins toss
UCONN												BYU loses toss
EAST CAROLINA												BYU scores first
CINCINNATI												Opp. scores first
WAGNER												BYU leads after 1Q
SAN JOSE ST. MISSOURI			-									BYU trails after 1Q
FRESNO STATE			1									Tied after 1Q
UTAH STATE												BYU leads at half
												BYU trails at half
2015 BYU	SCORING											Tied at the half
												BYU leads after 3Q
QTR OP	Ρ.	SCO	RING P	LAY					PLA	YS-YDS	-TOP	BYU trails after 3Q
-												
												Tied after 3Q
												BYU has more yards
												Opp. has more yards
												RVI I has more turnovers

BYU OFFENSE BY THE NUMBERS

the 2012 season.



20

BYU quarterback Taysom Hill has accounted for over 300 yards of total offense 10 times in his career.

Wide receiver Mitch Mathews has caught a pass in 24 consecutive games dating back to

BYU OFFENSE IN THE NCAA (2014) TEAM

Total Offense
Passing Offense
Rushing Offense
Scoring Offense
First Downs/Game
3rd Down Conversions
4th Down Conversions 65.2% (17)
Blue Zone Conversions
Time of Possession
Sacks Allowed/Game
Tackles for Loss Allowed/Game 5.23 (T-43)

INDIVIDUAL

Receiving Touchdowns Mitch Mathews, 9 (T-26)
Receiving Yards Mitch Mathews, 922 (50)
Jordan Leslie, 779 (77)
Receiving Yards/Game . Mitch Mathews, 70.9 (59)
Jordan Leslie, 59.9 (87)
Receptions/Game Mitch Mathews, 5.6 (32)
Passing Yards Christian Stewart, 2,621 (58)
Passing Touchdowns . Christian Stewart, 25 (T-25)

MAGIC NUMBERS RECORD UNDER MENDENHALL

Scores 24 points or more
Scores less than 24 points
Scores more than 30 61-5
Scores more than 40 41-3
Scores more than 50 14-1

OTHER OFFENSIVE PLAYERS TO WATCH

#19 Devon Blackmon, WR, Sr.

The transfer from Riverside City College, Devon Blackmon, returns punts as well as lines up as a receiver on offense. In 2014 he caught 10 passes for 130 yards and returned 12 punts for 68 yards.

#28 Adam Hine, RB, Sr.

Rushed for 154 yards and two touchdowns while adding seven receptions, 43 yards and another score. He was named to the Preseason Phil Steele All-Independent Second Team as a running back and the First Team as a kick returner. See more about Hine's kick return stats in the special teams section on page 12.

#5 Nick Kurtz, WR, R-Jr.

After redshirting the 2014 season due to injury, the highly touted junior college transfer will make his debut for the Cougars. Kurtz had more a dozen offers including USC, Oregon and LSU coming out of Grossmont College after recording 1,301 receiving yards and 18 touchdowns.

#3 Colby Pearson, WR, Jr.

After redshirting the 2014 season due to injury, the highly touted junior college transfer will make his debut for the Cougars. Kurtz had more a dozen offers including USC, Oregon and LSU coming out of Grossmont College after recording 1,301 receiving yards and 18 touchdowns.

#11 Terenn Houk, WR, Sr.

Houk recorded 21 receptions for 241 yards and two scores in 2014. He posted at least one reception in all 12 games played for the Cougars.

#72 Ryker Mathews, OL, Sr.

Mathews was named to the 2015 Outland Trophy Watch List. Has played in 33 games, starting 22. He can play tackle or guard.

37.1	BYU's average point total of 37.1 was No. 14 nationally in 201 BYU total since the 2001 team that averaged 46.8 points per s		s the highest
3.1 4	The Cougars converted for a score in the blue zone 88.14 per That number is the highest for BYU since 2009 when the offer the time in the blue zone.		
050	BYU ran 1,050 plays in 2014, No. 11 in the NCAA. The Couga in 2015 from the 2014 top 10. Fresno State (1,096), East Caro (1,060). Fresno State and Boise State played 14 games to BYD	olina (1,070) ar	nd Boise State
TAYSOM H	IILL QB 6-2 234 SR. POCATELLO, ID HIGHLAND HS		
	Named to watch lists for Maxwell, Walter Camp, Wuerffel, Manning, CFPA Player of the Year, Johnny Unitas and Davey O'Brien Award FBS Independent Offensive POW (9/1, 9/8, 9/15, 9/22) Finished the 2013 season ranked No. 3 in BYU history for most 'ushing yards in one season Only active player with 4,000 yards passing, 2,000 yards rushing	CAREER HIC Passing Yards Att Comp Passing TD Rush Att Rush YDS Rushing TD	GHS 417, @HOU (201 48, twi 29, HOU (201 4, @HOU (201 34, @HOU (201 259, Texas (201 3, twi

Att Comp Comp Assign To Active the field, both the field, both the both									417, @h 29, h 4, @h 34, @h	HOU (2013 48, twice HOU (2013 HOU (2013 HOU (2013 HOU (2013 exas (2013				
								3, twice						
GP	EFFIC	COMP	ATT	YDS	Y/A	PCT	LNG	INT	TD	ATT	YDS	Y/A	LNG	TD
5	141.67	88	132	975	7.4	66.7	56	3	7	87	460	5.3	30	8
#101	5 141.67 88 132 975 7.4 06.7 56 3 7 87 400 5.3 30 8 #10 IMITCH MATHEWS IWR 6-6 215 SR BEAVERTON OR SOUTHRIDGE HS													

5 | WR | 6-6 | 215 | SR. | BEAVERION, OR | SOUTHR

	• No. 2 receiving game in BYU history with 16 catches vs Nevada, the	CAREER HIGHS	
	most since Jay Miller set an NCAA record with 22 catches in 1973.	Receptions	16, NEV (2014)
	 Recorded career-best 186 yards against Nevada 	Receiving Yards Receiving TD	182, NEV (2014) 3, @USU (2013)
	Led receivers with 110 yards , four catches and two TDs vs. SSU	Long Reception	71, SSU (2014)
1	CFPA Wide Receiver Honorable Mention (10/20)	All-Purpose Yards	182, NEV (2014)
	Phil Steele All-Independent Team		

2014 RECEIVING STATS

	GP	REC	YDS	Y/R	LNG	TD			
	13	73	922	12.6	71	9			
#87 MITCHELL JUERGENS WR 5-10 182 JR. HOUSTON, TX LANGHAM CREEK HS									

Named to the 2015 Preseason Phil Steele All-Independent Team Career-best seven receptions for 107 yards and two touch- Career best seven receptions for 107 yards and two touch-	124 yards and four touchdowns Receptions 7, @Cal (2014) 1 to the 2015 Preseason Phil Steele All-Independent Team Receiving TD 2, @Cal (2014) -best seven receptions for 107 yards and two touch- at Cal Long Receptions 50, Virginia (2014)

2014 RECEIVING STATS

	GP	REC	YDS	Y/R	LNG	TD
[13	28	424	15.1	50	4

#24 | ALGERNON BROWN | RB | 6-1 | 235 | JR. | SALT LAKE CITY, UT | SKYLINE HS

2014 RECEIVI	• Tota per • Cau • Car	carry in 20 Jght four p	ushing yan 014 basses for		n 2014 sea ICF	averaging 4 ason open RUSHING ST/	ler	CAREEI Rushing Atte Rushing Yar Long Rush Rushing TD Receptions Receiving Ya Receiving Ya Long Recep All-purpose	ds 8 ards 44, D tion 25,	Memphis (2014) 0, @UCF (2014) 25, UNLV (2014) 1, (twice) 4, (twice) @UConn (2014) 1, @UConn (2014) 86, (twice)
GP	REC	YDS	Y/R	LNG	TD	ATT	YDS	Y/A	LNG	TD
9	14	139	9.9	25	1	68	324	4.8	25	0

#56 | TEJAN KOROMA | OL | 6-0 | 270 | SR. | SANTA CLARA, UT | SNOW CANYON HS

- Named to 2015 Rimington Trophy, Lombardi Award and Earl Campbell Award watch lists • Earned Freshman All-America honors in 2014 from FWAA, Phil Steele, 247Sports, ESPN and Sporting News
 - Only true freshman center to start every game at center in 2014
 - Took the most snaps of any offensive lineman at BYU in 2014
 - · Led BYU in pancake blocks as a true freshman

CHART TOPPERS

Rushing Yards (Career)
1. Harvey Unga
6. Jamaal Williams 2,526
7. Luke Staley
8. Peter Van Valkenberg 2,392
9. John Ogden
10. Tavsom Hill

Rushing Touchdowns (Career)

1. Luke Staley 41	
6. Waymon Hamilton 29	
8. Ronney Jenkins 24	
8. Pete Van Valkenburg	
9. Brian McKenzie	
9. Jamaal Williams	
11. Taysom Hill	,

QB Rushing Yards (Career)

1. Taysom Hill	. 2,140
2. Eldon Fortie	. 1,624
3. Virgil Carter	. 1,225
4. Steve Young	. 1,084

QB Passing Yards (Career)

1. Ty Detmer
12. Virgil Carter
13. Gary Sheide
14. Sean Covey
15. Brandon Doman
16. Taysom Hill

Passing Touchdowns (Career)

1. Ty Detmer	 	 	 	 	121
12. Virgil Carter	 	 	 	 	. 50
13. Gary Sheide	 	 	 	 	. 45
14. Brandon Doman	 	 	 	 	. 35
14. Riley Nelson	 	 	 	 	. 35
16. Taysom Hill	 	 	 	 	. 30

Total Offense (Career)

1. Ty Detmer
7. John Walsh
8. Kevin Feterik
9. Marc Wilson
10. Steve Sarkisian
11. Taysom Hill6,478

TD Responsible For [rush+pass TD] (Career)

1. Ty Detmer
10. Kevin Feterik
10. Gifford Nielsen
12. Steve Sarkisian
13. Gary Sheide
14. Taysom Hill 52

Receptions (Career)

34. Mitch Mathews 97	
33. Darren Handley	
32. Todd Watkins 101	
30. JD Falslev 102	
30. Harvey Unga	
1. Cody Hoffman	

Receiving Yards (Career)

34. Mitch Mathews 1,342
33. Trevor Molini
32. Casey Boyette
31. Chad Lewis1,376
30. K.O. Kealaluhi1,384
1. Cody Hoffman

Receiving Touchdowns (Career)

1. Cody Hoffman
14. Four tied
18. Margin Hooks 14
18. Bryce Doman
20. Mitch Mathews 13

THE BYU OFFENSE

- PICKING UP WHERE HE LEFT OFF. Coming off a season-ending injury, quarterback Taysom Hill is back under center for the Cougars. In the first four games for BYU of 2014, Hill was averaging 326 yards of total offense and responsible for 3.3 touchdowns per game. He was completing 66.7 percent of his passes before injury.
- SCORING IN THE OPENER. The Cougars have averaged 20.9 points in the season opener for the last 10 seasons under Bronco Mendenhall. In 8 out of the last 10 seasons, BYU has opened against a Power 5 team. The Cougars scored 35 in last year's opener against UConn.
- MOVING THE CHAINS BYU's offense averaged 25.0 first downs per game, tying for No. 12 in the nation.
- **TOTAL OFFENSE.** The offense averaged 460.5 yards per game in 2014, good for No. 28 nationally. BYU topped 500 total yards five times in the season, and posted 601 yards of total offense against Nevada for a season high.
- **TWIN TOWERS.** The wide receiver duo of Mitch Mathews and Nick Kurtz should be a force to be reckoned with. At 6-foot-6, Mathews was the top receiver in 2014 after accounting for 922 yards on 73 catches and nine touchdowns. Kurtz, at 6-foot-5, was one of the top junior college transfers is ready to go after sitting out last year with an injury. He grabbed 18 touchdowns and totaled 1,301 yards at Grossmont College. The two big wideouts are expected to be a matchup nightmare for opposing secondaries.
- OFFENSIVE LINE EXPERIENCE. BYU returns an experienced offensive line for 2015. The five projected starters for BYU have logged 68 starts between them and have played in 95 games. Offensive tackle Ryker Mathews has the most games under his belt with 22 starts in 33 games played.
- ROAD WARRIORS. BYU put up its best road scoring average since the 2009 season with 33.2 points per game in six road games in 2014. The 2009 squad put in 40.2 points per game.

OFFENSI	VE PLAYERS SEASON/C	AREER HIG	HS IN A GAME		
#3	COLBY PEARSON WR	#19 DEV	ON BLACKMON WR/PR	#87 MITCH	HELL JUERGENS WR/PR
Rec.	5, @Boise State/same	Rec.	2, UVa/same	Rec.	7, @Cal/same
Rec. Yds	109, @Boise State/	Rec. Yds	55, UVa/same	Rec. Yds	107, @Cal/same
	same	Rec. TD	0/same	Rec. TD	2, @Cal/same
Rec. TD	1, three times/same	Long Rec.	56, UVa/same	Long Rec.	50, UVa/same
Long Rec.	81, @Boise State/same	P Ret.	3, USU/same	P Ret.	3, @Texas/same
		P Ret. Yds	25, UVa/same	P Ret. Yds	26, @Texas/same
	#4 TAYSOM HILL QB	P Ret. TD	0/same	P Ret. TD	0/same
Comp.	28, @UConn/29, @HOU	Long P Ret	t. 25, UVa/same	Long P ret.	24, @UConn/same
	'13	#24 Al	LGERNON BROWN RB	K Ret.	3, Nevada/same
Attempts	36, @UConn/48, twice	Rushes	19, vs. Memphis/same	K Ret. Yds	66, Nevada/same
Pass Yds	308, @UConn/417, @	Rush Yds	80, @UCF/same	K Ret. TD	0/same
	HOU '13		0/1, twice	Long K Ret.	26, Houston/same
Pass TD	3, @UConn/4, @Hous-		25, UNLV/same		
	ton '13	Rec.	4, twice/same		
Long Pass	56, UVa/60, @USU '13	Rec. Yards	44, @UConn/same		
Rushes	26, Houston/34, @	Rec. TD	1@Cal/same		
	Houston '13	Long Rec.	25, twice/same		
Rush Yds	160, Houston/259, TEX				
	'13	÷	#26 NATE CARTER RB		
Rush TD	3, @Texas/3, twice		20, SSU/same		
Long Rush	30, @Texas/68, twice		117, SSU/same		
		Rush TD	1, SSU/same		
	MITCH MATHEWS WR	Long Rush	31, UNLV/same		
Rec.	16, Nevada/same				
Rec. Yds	182, Nevada/same		28 ADAM HINE RB/KR		
Rec. TD	2, twice/3, @USU '13		8, UNLV/12, @HOU '13		
Long Rec.	71, SSU/same	Rush Yds	45, UNLV/141, Idaho		
			State '13		
	11 TERENN HOUK WR		2, @Texas/same		
Rec.	4, @UConn/same	Long Rush	25, UNLV/		
Rec. Yds	58, @UConn/same	_	64, Idaho State '13		
Rec. TD	1, twice/same		3, @UConn/same		
Long Rec.	35, @UConn/same		25, @UConn/same		
		Rec. TD	1, @UConn/same		
	URT HENDERSON WR		9, @UConn/same		
Rec.	1, twice/1, seven times	K Het.	2, three times/3, @UVa		
Rec. Yds	33, MT/60, @USU '13		(13		
Rec. TD		K Ret. Yds	132, UVa/same		
Long Rec.	33, MT/60, @USU '13		1, UVa/same		
		Long K Ret	. 99, UVa/same		

BYU DEFENSE BY THE NUMBERS



The defense finished the 2014 season tied for 14th in the country in opponent yards per rush attempt with 3.28.

The Cougar defense totalled 69 pass breakups over the course of 2014, ranking No. 4 in the country.



Finishing in a tie at No. 22, BYU allowed 4.93 yards per play in 2014.



Bronson Kaufusi has 15.5 career sacks which is No. 4 at BYU since official defensive stats were kept in 2000.



20

20

BYU's rushing defense held opponents to an average of 121.8 yards per game in 2014, ranking 20th in the nation.

#90 | BRONSON KAUFUSI | DE | 6-8 | 280 | SR. | PROVO, UT | TIMPVIEW HS

narik Award, Polynesian College Football POY Award and is an Allstate Solo 8, UNL AFCA Good Works Nominee • Returns to D-line after playing LB in '14played DE in first two seasons- also played on basketball team as a freshman • Returns to D-line after playing LB in '14played DE in first two seasons- also played on basketball team as a freshman • Solo 8, UNL • Father is BYU DL coach-brother Corbin is center for BYU basketball • Content of the seasons- also played on basketball •														NLV (2014) NLV (2014) 3, twice 3, twice three times	
GP	SOLO	AST	TOT	TFL/Y	SACK	YDS	INT	YDS	FF	FR	FRYD	QBH	PBU	BLKD	
11	34	9	43	11.5/58	7.0	52	0	0	1	1	0	7	6	0	

MICHA	EL DAV	IS DB	6-2 18	89 JR.	GLEN	DALE,	CA GI						
ENSIVE ST	switcl • Has tl • Selec Team	n tố def he mos	ense in 2 t starts o	2013 of all cu	rrent BY	'U defe	nsive b	backs		Tackle: Solo	8	9, Ne	vada (2014) 8, twice 2, twice State (2013) 2, twice
SOLO	AST	TOT	TFL/YDS	SACK	YDS	INT	YDS	TD	FF	FR	FRYD	QBH	PBU
36	7	43	0	0.0	0	0	0	0	0	0	0	0	6
HARVE	Y LANG	i LB	6-3 24	0 JR.	SOUTH	JORD	AN. UT		VERSIT	Y OF U	ТАН		
Appeared in 12 games as a sophomore in his first season as a Cougar while also changing from running back to linebacker HIGH Tackles Solo Assisted Will help fill the void left by inside linebacker Zac Stout Is the cousin of BYU 2015 signee Motekiai Langi (6-8, 410-lb)											5, 4,	UCF (2014) UCF (2014) three times 	
SOLO	AST	TOT	TFL/Y	SACK	YDS	INT	YDS	FF	FR	FRYD	QBH	PBU	BLKD
11	3	14	0	0.0	0	0	0	0	0	0	0	0	0
RED W	ARNER	LB 6	-4 225	SO.	SAN MA	RCOS	.CA N	AISSIC	ON HILL	S HS			
											6, @ 5, @Uta	2UCF (2014) ah St (2014) 2UCF (2014)	
ENSIVE ST	Boise	State i	n 2014							Sacks		.,	
ENSIVE ST	Boise	State in	n 2014 TFL/Y	SACK	YDS	INT	YDS	TD	FF	Sacks	FRYD	-	
	Boise			SACK 0.0	YDS 0	INT	YDS 20	TD	FF		FRYD	-	
	ENSIVE ST SOLO 36 HARVE ENSIVE ST SOLO 11	Origin switcl Has ti Selec Team Solo AST 36 7 HARVEY LANC Aspea Coug Has e Will h Is the ENSIVE STATS SOLO AST 11 3 RED WARNER Playe les, o Earne	Originally rec switch to def Has the mos Selected to the Team Selected to the Team Selected to the Team Solo AST TOT 36 7 43 HARVEY LANGI LLB Originally rec Groups and the selected of the selec	Originally recruited to switch to defense in 1 - Has the most starts of - Selected to the Phil S Team TOT TFL/YDS 36 7 43 0 HARVEY LANGI [LB 6-3 24 O HARVEY LANGI [LB 6-3 24 O VIII help fill the void le - Has emerged as a void - Has emerged as a void - Is the cousin of BYU VIII help fill the void le - Is the cousin of BYU TOT TFL/Y 11 3 14 0 RED WARNER [LB 6-4 225 O Played in 10 games a les, one tackle for los - Earned letterman hor - Returned an intercep	Originally recruited to BYU a switch to defense in 2013 Has the most starts of all cu Selected to the Phil Steele P Team Team Solo AST TOT TFLYDS SACK G 7 43 0 0.0 HARVEY LANGI LB 6-3 240 JR. Organ while also changing Has emerged as a vocal leae Will help fill the void left by in Is the cousin of BYU 2015 s Solo AST TOT TFL/Y SACK 11 3 14 0 0.0 RED WARNER LB 6-4 225 SO. I Played in 10 games as a true les, one tackle for loss and a Earned letterman honors as Returned an interception 20	Originally recruited to BYU as a wide switch to defense in 2013 Has the most starts of all current BY Selected to the Phil Steele Presease Team Tot TFL/YDS SACK YDS General Starts Solo AST TOT TFL/YDS SACK YDS General Starts Solo AST TOT TFL/YDS SACK YDS General Starts Appeared in 12 games as a sophon Cougar while also changing from ru Has emerged as a vocal leader on t Will help fill the void left by inside line Is the cousin of BYU 2015 signee M Solo AST TOT TFL/Y SACK YDS Is the cousin of BYU 2015 signee M Played in 10 games as a true freshm les, one tackle for loss and an interce Earned letterman honors as a freshr Returned an interception 20 yards for	Originally recruited to BYU as a wide receives witch to defense in 2013. Has the most starts of all current BYU defended by the selected to the Phil Steele Preseason All-Integration and the philosophic starts of all current BYU defended by the selected to the Philosophic starts and the philosophic starts of all current BYU defended by the selected to the Philosophic starts and the philos	Originally recruited to BYU as a wide receiver, Dave switch to defense in 2013 Has the most starts of all current BYU defensive to Selected to the Phil Steele Preseason All-Indepent Team Solo AST TOT TFL/YDS SACK YDS INT YDS 36 7 43 0 0.0 0 0 0 HARVEY LANGI LB 6-3 240 JR. SOUTH JORDAN, UT ON Appeared in 12 games as a sophomore in his first Cougar while also changing from running back to • Has emerged as a vocal leader on the defense • Will help fill the void left by inside linebacker Zac S • Is the cousin of BYU 2015 signee Motekiai Langi of The Solo AST TOT TFL/Y SACK YDS INT YDS 11 3 14 0 0.0 0 0 0 RED WARNER LB 6-4 225 SO. SAN MARCOS, CA N Played in 10 games as a true freshman while record les, one tackle for loss and an interception • Earned letterman honors as a freshman • Returned an interception 20 yards for a touchdow	Originally recruited to BYU as a wide receiver, Davis ma switch to defense in 2013 Has the most starts of all current BYU defensive backs Selected to the Phil Steele Preseason All-Independent S Team Solo AST TOT TFL/YDS SACK YDS INT YDS TD 36 7 43 0 0.0 0 0 0 0 0 HARVEY LANGI LB [6-3 240 JR. SOUTH JORDAN, UT UNI Appeared in 12 games as a sophomore in his first sease Cougar while also changing from running back to lineba • Has emerged as a vocal leader on the defense • Will help fill the void left by inside linebacker Zac Stout • Is the cousin of BYU 2015 signee Motekiai Langi (6-8, 4) FNSIVE STATS SoLo AST TOT TFL/Y SACK YDS INT YDS FF 11 3 14 0 0.0 0 0 0 0 RED WARNER LB 6-4 225 SO. SAN MARCOS, CA MISSIO • Played in 10 games as a true freshman while recording les, one tackle for loss and an interception • Earned letterman honors as a freshman • Returned an interception 20 yards for a touchdown aga	 Has the most starts of all current BYU defensive backs Selected to the Phil Steele Preseason All-Independent Second Team ENSIVE STATS SOLO AST TOT TFL/YDS SACK YDS INT YDS TD FF 36 7 43 0 0.0 0 0 0 0 0 0 HARVEY LANGI LB [6-3] 240 J.R. [SOUTH JORDAN, UT UNIVERSIT Appeared in 12 games as a sophomore in his first season as a Cougar while also changing from running back to linebacker Has emerged as a vocal leader on the defense Will help fill the void left by inside linebacker Zac Stout Is the cousin of BYU 2015 signee Motekiai Langi (6-8, 410-lb) ENSIVE STATS SOLO AST TOT TFL/Y SACK YDS INT YDS FF FR 11 3 14 0 0.0 0 0 0 0 0 0 RED WARNER LB [6-4 225 SO. SAN MARCOS, CA MISSION HILLS Played in 10 games as a true freshman while recording 24 tack-les, one tackle for loss and an interception Earned letterman honors as a freshman Returned an interception 20 yards for a touchdown against 	Originally recruited to BYU as a wide receiver, Davis made the switch to defense in 2013 Has the most starts of all current BYU defensive backs Selected to the Phil Steele Preseason All-Independent Second Team Solo AST TOT TFL/YDS SACK YDS INT YDS TD FF FR Cougar while also changing from running back to linebacker Has emerged as a vocal leader on the defense Will help fill the void left by inside linebacker Zac Stout Is the cousin of BYU 2015 signee Motekiai Langi (6-8, 410-lb) Cougar while also changing from running back to linebacker Will help fill the void left by inside linebacker Zac Stout Is the cousin of BYU 2015 signee Motekiai Langi (6-8, 410-lb) Cougar while also changing from running back to linebacker Will help fill the void left by inside linebacker Zac Stout Is the cousin of BYU 2015 signee Motekiai Langi (6-8, 410-lb) Cougar while also changing from running back to linebacker Will help fill the void left by inside linebacker Zac Stout Is the cousin of BYU 2015 signee Motekiai Langi (6-8, 410-lb) Cougar while also changing from running back to linebacker Will help fill the void left by inside linebacker Zac Stout Is the cousin of BYU 2015 signee Motekiai Langi (6-8, 410-lb) CAR Sacks Solo RED WARNER LB (6-4 225 SO. SAN MARCOS, CA MISSION HILLS HS Played in 10 games as a true freshman while recording 24 tack- les, one tackle for loss and an interception Played in 10 games as a freshman Played in the denore time denore to interpereoretime 20 worde for to the denore to perform the denore to the denore to the denore to the denore to perform the denore to the denore t	Originally recruited to BYU as a wide receiver, Davis made the switch to defense in 2013 Has the most starts of all current BYU defensive backs Selected to the Phil Steele Preseason All-Independent Second Team Tot TFL/YDS SACK YDS INT YDS TD FF FR FRYD BU Sacks PBU PBU FF FR FRYD Assisted HARVEY LANGI LB 6-3 240 JR. SOUTH JORDAN, UT UNIVERSITY OF UTAH Cougar while also changing from running back to linebacker Has emerged as a vocal leader on the defense Will help fill the void left by inside linebacker Zac Stout Is the cousin of BYU 2015 signee Motekiai Langi (6-8, 410-lb) Tackles Solo RED WARNER LB 6-4 225 SO. SAN MARCOS, CA MISSION HILLS HS Played in 10 games as a true freshman while recording 24 tack- les, one tackle for loss and an interception Earned letterman honors as a freshman Detured a constrained on the derest Played in 10 games as a true freshman while recording 24 tack- Batwerded are interpreting 20 worde for a target of the determan Played in 10 games as a freshman Detured a constrained on worde for a target of the determan Played in 10 games as a freshman Detured on a constrained on your of the set on while recording 24 tack- Solo Assisted Tackles Solo Assisted The Solo Solo Solo Solo Solo Solo Solo Sol	 Originally recruited to BYU as a wide receiver, Davis made the switch to defense in 2013 Has the most starts of all current BYU defensive backs Selected to the Phil Steele Preseason All-Independent Second Team ENSIVE STATS Solo AST TOT TFL/YDS SACK YDS INT YDS TD FF FR PRYD QBH Sacks PBU Assisted TI, Idaho 3 7 43 0 0.0 0 0 0 0 0 0 0 0 0 0 0 0 0 CAREER HIGHS Sacks PBU ARRVEY LANGI LB 6-3 240 J.R. SOUTH JORDAN, UT UNIVERSITY OF UTAH Appeared in 12 games as a sophomore in his first season as a Cougar while also changing from running back to linebacker Has emerged as a vocal leader on the defense Will help fill the void left by inside linebacker Zac Stout Is the cousin of BYU 2015 signee Motekiai Langi (6-8, 410-lb) ENSIVE STATS Solo AST TOT TFL/Y SACK YDS INT YDS FF FR FRYD QBH PBU 11 3 14 0 0.0 0 0 0 0 0 0 0 0 0 0 0 0 0 0 0 0

Named to the preseason watch lists for the Outland Trophy and CAREER HIGHS 5. @UCF (2014) the Nagurski Award Tackles Solo 4, @UCF (2014) Selected to the Phil Steele Preseason All-Independent Defensive Assisted 2. twice (2014) Second Team 3, @UCF (2014) 0 (2014) Played in 13 games while starting 12 in 2014 Sacks TATE

ſ	GP	SOLO	AST	TOT	TFL/Y	SACK	YDS	INT	YDS	FF	FR	FRYD	QBH	PBU	BLKD
[11	16	5	21	4/5	0	0	0	0	0	0	0	0	0	0

DEFENSIVE NOTES-10

BYU DEFENSE IN THE NCAA (2014) TEAM

Total Defense
Scoring Defense
First Downs Allowed/Game 21.7 (T-80)
3rd Down Conversions
4th Down Conversions 60.7% (96)
Blue Zone Conversions
Sacks/Game 2.08 (T-68)
Tackles for Loss/Game 5.8 (T-64)
Turnovers Gained
Yards allowed per play 4.93 (T-22)
Passes broken up

INDIVIDUAL

Fumbles Recovered	Rob Daniel, 2 (T-43)
Passes Defended/Game	. Rob Daniel, 1.3 (T-19)
Sacks/GameBrons	on Kaufusi, 0.63 (T-44)

MAGIC NUMBERS **RECORD UNDER MENDENHALL**

Allows 24 points or less		78-11
Allows more than 24 points	••••••	12-28

OTHER DEFENSIVE PLAYERS TO WATCH

#12 Kai Nacua, LB, Jr.

Las Vegas native Kai Nacua looks to lead a revamped secondary following the departures of Craig Bills, Dallin Leavitt and Skye PoVey. In 2014, he tallied 40 tackles, 3.5 tackles for loss, two interceptions and three pass breakups.

#16 Sione Takitaki, LB, So.

Takitaki emerged as an athletic pass rusher, playing in 11 games while recording 19 tackles, four tackles for loss and three sacks on the season. His breakout game came against UCF when he had two sacks.

#20 Jordan Preator, DB, So.

As a redshirt freshman Preator helped tighten the BYU pass defense, playing in 12 games adding 22 tackles, two tackles for loss, one sack, one interception, one forced fumble and nine pass breakups.

#22 Manoa Pikula, LB, Sr.

As the leading returning tackler, Pikula provides some stability at linebacker. He was selected to the watch list for the Lombardi Award and to the Phil Steele Preseason All-Independent First Team.

#33 Eric Takenaka, DB, Jr.

#35 Eric Takenaka, pp, or. Transferring from Snow College, junior KAT Takenaka will look to fill roles left vacant by Leavitt, who transferred, and PoVey, who graduated. He finished second nationally with eight interceptions with a return average of 30 yards each, including a 100-yard TD return. He was second on the Snow squad with 55 tackles.

#42 Austin Heder, LB, Jr.

A junior linebacker, Heder provides depth in the defense. He played in 10 games in 2014, starting two.

#43 Jherremya Leuta-Douyere, LB, Sr.


JLD played in all 13 games as a junior, starting four. He forced two fumbles in 2014, including one on UConn's first play from scrimmage in the season opener.


#44 Remington Peck, DL, Sr.

A senior defensive end, Peck played in all 13 games and earned letterman honors in 2014. He had three tackles for loss with 1.5 sacks to go along with three hurries and one pass breakup. #62 Logan Taele, DL, Sr.

In 2012, Taele joined the program as walk-on on the scout team. Last season he recorded a career-high eight tackles in the Miami Beach Bowl against Memphis. He also notched three tackles, including a tackle for loss for a safety vs. Boise State. He is majoring in accounting. **#92 Graham Rowley, DL, Sr.**

Rowley was selected to the Phil Steele Preseason All-Independent Second Team. He recorded his first career forced fumble in the bowl game against Memphis. He played in all 13 games.







Sacks

3, @MT/same

THE BYU DEFENSE

• BYU's run defense has been dominant. At 121.8 rushing yards allowed per game, BYU ranked No. 20 in the country in 2014.

• In the past 10 seasons, BYU has finished ranked in the top 25 in various national statistical categories 65 times on defense. BYU ranked in the top 25 in defensive rushing yards per game, opponent rushing yards

per attempt, total opponent yards per play and total pass breakups.

• Lengthening the field. The Cougars allowed 40 rushing plays of 10 or more yards last season, ranking them in a tie at No. 2 in the nation with East Carolina and Oklahoma. For the 2013 season, BYU allowed opponents 54 run plays of 10 yards or more to rank No. 26 in the country.

BYU DE	EFENSE in Se	eason Openers 2005-14	
Pts Allowed/gm	13.8	Net Yds. Allowed/gm	290.4
First Downs/gm	16.5	Opp. Yds per play	4.47
Opp. Rush Yds./gm	86.5	Opp. 3rd Down Conv. Pct.	33%
Opp. Rush TDs	3	Opp. 4th Down Conv. Pct.	21%
Opp. Pass Yds./gm	203.9	Team Sacks	16
Opp. Pass TDs	8	Opp. Pass Efficiency	115.25

DEFENSIVE PLAYERS SEASON (2014) HIGHS/CAREER HIGHS IN A GAME

	#4 FRED WARNER LB	T 11	#31 SAE TAUTU LB		2 GRAHAM ROWLEY DL
Tackles	6, @UCF/same	Tackles	5, UVa/same		3, twice/3, three times
Solo	5, USU/same		4, UVa/same		2, four times/same
Assisted	2, @UCF/same		1, 4 times/1, 5 times		1, six times/3, UCF '11
TFL	1, USU/same	TFL	1, @Texas/same	TFL	1, UNLV/1.5, New Mexi-
Sacks	/same	Sacks	0/same		co St '11
	#12 KAI NACUA DB		#42 AUSTIN HEDER LB	Sacks	1, UNLV/1, three times
Tackles	14, @CAL/same	Tackles	5, @CAL/same	#	#94 KESNI TAUSINGA DL
Solo	9, @CAL/same	Solo	2, SSU/same	Tackles	1, SSU/same
Assisted	5, @CAL/same	Assisted	4, @CAL/same	Solo	/same
TFL	1.5, @CAL/2, ISU '13	TFL	/same	Assisted	1, SSU/same
Sacks	/same	Sacks	/same	TFL	0.5, SSU/same
	#15 MICHAEL DAVIS DB	#43.IHEF	REMYA LEUTA-DOUYERE LB	Sacks	0.5, SSU/same
Tackles		Tackles	6. UVa/same		
Solo		Solo	5, UVa/same		
Assisted	2, twice/same		4, @UConn/same	LAS	ST PLAYED IN 2012
TFL	/1, two times	TFL	1, twice/1.5, @UVa '13		#2 MATT HADLEY DB
Sacks	,	Sacks	/same	Tackles	4, Hawai'i '12/same
Guorio				Solo	3, Hawai'i '12/same
-	#16 SIONE TAKITAKI LB		4 REMINGTON PECK DL	Assisted	1, twice '12/same
Tackles	-,	Tackles	4, USU/7, Utah '13	TFL	0.5, Hawai'i '12 /same
Solo	3, SSU/same		2, four times/4, twice	Sacks	/same
Assisted	2, @UConn/same		2, twice/3, Utah '13		
TFL	2, @UCF/same	TFL	1.5, USU/same		MICAH HANNEMANN DB
Sacks	2, @UCF/same	Sacks	1, USU/1, five times	Tackles	1, Weber St. '12/same
				Colo	1 Mahar Ct 110/aama
	0 JORDAN PREATOR DB		48 TOMASI LAULILE DL	Solo Assisted	1, Weber St. '12/same
Tackles	5, twice/same	Tackles	2, three times/same	Assisted	/same
	5, twice/same 5, @Texas/same	Tackles Solo	2, three times/same 2, @MT/same	Assisted TFL	/same
Tackles Solo Assisted	5, twice/same 5, @Texas/same 1, twice/same	Tackles Solo Assisted	2, three times/same 2, @MT/same 2, @BSU/same	Assisted	/same
Tackles Solo Assisted TFL	5, twice/same 5, @Texas/same 1, twice/same 1, twice/same	Tackles Solo Assisted TFL	2, three times/same 2, @MT/same 2, @BSU/same 1, @MT/same	Assisted TFL	/same
Tackles Solo Assisted TFL Sacks	5, twice/same 5, @Texas/same 1, twice/same 1, twice/same 1, @Texas/same	Tackles Solo Assisted	2, three times/same 2, @MT/same 2, @BSU/same	Assisted TFL	/same
Tackles Solo Assisted TFL	5, twice/same 5, @Texas/same 1, twice/same 1, twice/same	Tackles Solo Assisted TFL	2, three times/same 2, @MT/same 2, @BSU/same 1, @MT/same	Assisted TFL	/same
Tackles Solo Assisted TFL Sacks	5, twice/same 5, @Texas/same 1, twice/same 1, twice/same 1, @Texas/same 3, UNLV/same	Tackles Solo Assisted TFL	2, three times/same 2, @MT/same 2, @BSU/same 1, @MT/same /same	Assisted TFL	/same
Tackles Solo Assisted TFL Sacks	5, twice/same 5, @Texas/same 1, twice/same 1, twice/same 1, @Texas/same 3, UNLV/same	Tackles Solo Assisted TFL Sacks Tackles	2, three times/same 2, @MT/same 2, @BSU/same 1, @MT/same /same #62 LOGAN TAELE DL	Assisted TFL	/same
Tackles Solo Assisted TFL Sacks PBU	5, twice/same 5, @Texas/same 1, twice/same 1, @Texas/same 3, UNLV/same #21 HARVEY LANGI LB	Tackles Solo Assisted TFL Sacks Tackles Solo	2, three times/same 2, @MT/same 2, @BSU/same 1, @MT/same /same #62 LOGAN TAELE DL 8, vs. Memphis/same	Assisted TFL	/same
Tackles Solo Assisted TFL Sacks PBU Tackles	5, twice/same 5, @Texas/same 1, twice/same 1, @Texas/same 3, UNLV/same #21 HARVEY LANGI LB 5, @UCF/same 4, @UCF/same	Tackles Solo Assisted TFL Sacks Tackles Solo	2, three times/same 2, @MT/same 2, @BSU/same 1, @MT/same /same #62 LOGAN TAELE DL 8, vs. Memphis/same 4, twice/same	Assisted TFL	/same
Tackles Solo Assisted TFL Sacks PBU Tackles Solo	5, twice/same 5, @Texas/same 1, twice/same 1, @Texas/same 3, UNLV/same #21 HARVEY LANGI LB 5, @UCF/same 4, @UCF/same	Tackles Solo Assisted TFL Sacks Tackles Solo Assisted	2, three times/same 2, @MT/same 2, @BSU/same 1, @MT/same /same #62 LOGAN TAELE DL 8, vs. Memphis/same 4, twice/same 5, @CAL/same	Assisted TFL	/same
Tackles Solo Assisted TFL Sacks PBU Tackles Solo Assisted	5, twice/same 5, @Texas/same 1, twice/same 1, @Texas/same 3, UNLV/same #21 HARVEY LANGI LB 5, @UCF/same 4, @UCF/same 1, three times/same	Tackles Solo Assisted TFL Sacks Tackles Solo Assisted TFL Sacks	2, three times/same 2, @MT/same 2, @BSU/same 1, @MT/same /same #62 LOGAN TAELE DL 8, vs. Memphis/same 4, twice/same 5, @CAL/same 1, twice/2, ISU '13 /1, ISU '13	Assisted TFL	/same
Tackles Solo Assisted TFL Sacks PBU Tackles Solo Assisted TFL	5, twice/same 5, @Texas/same 1, twice/same 1, @Texas/same 3, UNLV/same #21 HARVEY LANGI LB 5, @UCF/same 4, @UCF/same 1, three times/same /same	Tackles Solo Assisted TFL Sacks Tackles Solo Assisted TFL Sacks #90	2, three times/same 2, @MT/same 2, @BSU/same 1, @MT/same /same #62 LOGAN TAELE DL 8, vs. Memphis/same 4, twice/same 5, @CAL/same 1, twice/2, ISU '13 /1, ISU '13 BRONSON KAUFUSI LB	Assisted TFL	/same
Tackles Solo Assisted TFL Sacks PBU Tackles Solo Assisted TFL Sacks	5, twice/same 5, @Texas/same 1, twice/same 1, twice/same 1, @Texas/same 3, UNLV/same #21 HARVEY LANGI LB 5, @UCF/same 4, @UCF/same 1, three times/same /same #22 MANOA PIKULA LB	Tackles Solo Assisted TFL Sacks Tackles Solo Assisted TFL Sacks #90 Tackles	2, three times/same 2, @MT/same 2, @BSU/same 1, @MT/same /same #62 LOGAN TAELE DL 8, vs. Memphis/same 4, twice/same 5, @CAL/same 1, twice/2, ISU '13 /1, ISU '13 BRONSON KAUFUSI LB 9, UNLV/same	Assisted TFL	/same
Tackles Solo Assisted TFL Sacks PBU Tackles Solo Assisted TFL Sacks Tackles	5, twice/same 5, @Texas/same 1, twice/same 1, twice/same 1, @Texas/same 3, UNLV/same #21 HARVEY LANGI LB 5, @UCF/same 4, @UCF/same 1, three times/same /same #22 MANOA PIKULA LB 6, @BSU/same	Tackles Solo Assisted TFL Sacks Tackles Solo Assisted TFL Sacks #90 Tackles Solo	2, three times/same 2, @MT/same 2, @BSU/same 1, @MT/same /same #62 LOGAN TAELE DL 8, vs. Memphis/same 4, twice/same 5, @CAL/same 1, twice/2, ISU '13 /1, ISU '13 BRONSON KAUFUSI LB 9, UNLV/same 8, UNLV/same	Assisted TFL	/same
Tackles Solo Assisted TFL Sacks PBU Tackles Solo TFL Sacks Tackles Solo	5, twice/same 5, @Texas/same 1, twice/same 1, twice/same 1, @Texas/same 3, UNLV/same #21 HARVEY LANGI LB 5, @UCF/same 4, @UCF/same 1, three times/same /same #22 MANOA PIKULA LB 6, @BSU/same 4, twice/4, three times	Tackles Solo Assisted TFL Sacks Tackles Solo Assisted TFL Sacks #90 Tackles Solo Assisted	2, three times/same 2, @MT/same 2, @BSU/same 1, @MT/same /same #62 LOGAN TAELE DL 8, vs. Memphis/same 4, twice/same 5, @CAL/same 1, twice/2, ISU '13 /1, ISU '13 BRONSON KAUFUSI LB 9, UNLV/same 8, UNLV/same 2, twice/3, twice	Assisted TFL	/same
Tackles Solo Assisted TFL Sacks PBU Tackles Solo Assisted Tackles Solo Assisted	5, twice/same 5, @Texas/same 1, twice/same 1, twice/same 1, @Texas/same 3, UNLV/same #21 HARVEY LANGI LB 5, @UCF/same 4, @UCF/same 1, three times/same /same #22 MANOA PIKULA LB 6, @BSU/same 4, twice/4, three times 3, twice/4, @ ND '13	Tackles Solo Assisted TFL Sacks Tackles Solo Assisted TFL Sacks #90 Tackles Solo Assisted TFL	2, three times/same 2, @MT/same 2, @BSU/same 1, @MT/same /same #62 LOGAN TAELE DL 8, vs. Memphis/same 4, twice/same 5, @CAL/same 1, twice/2, ISU '13 /1, ISU '13 BRONSON KAUFUSI LB 9, UNLV/same 8, UNLV/same 2, twice/3, twice 3, UNLV/3, twice	Assisted TFL	/same
Tackles Solo Assisted TFL Sacks PBU Tackles Solo Assisted TFL Sacks Solo Assisted TFL	5, twice/same 5, @Texas/same 1, twice/same 1, twice/same 1, @Texas/same 3, UNLV/same #21 HARVEY LANGI LB 5, @UCF/same 4, @UCF/same 1, three times/same /same #22 MANOA PIKULA LB 6, @BSU/same 4, twice/4, three times 3, twice/4, @ ND '13 1, twice/2, @Nevada '13	Tackles Solo Assisted TFL Sacks Tackles Solo Assisted TFL Sacks #90 Tackles Solo Assisted TFL Sacks	2, three times/same 2, @MT/same 2, @BSU/same 1, @MT/same /same #62 LOGAN TAELE DL 8, vs. Memphis/same 5, @CAL/same 1, twice/2, ISU '13 BRONSON KAUFUSI LB 9, UNLV/same 8, UNLV/same 2, twice/3, twice 2, twice/2, three times	Assisted TFL	/same
Tackles Solo Assisted TFL Sacks PBU Tackles Solo Assisted Tackles Solo Assisted	5, twice/same 5, @Texas/same 1, twice/same 1, twice/same 1, @Texas/same 3, UNLV/same #21 HARVEY LANGI LB 5, @UCF/same 4, @UCF/same 1, three times/same /same #22 MANOA PIKULA LB 6, @BSU/same 4, twice/4, three times 3, twice/4, @ ND '13 1, twice/2, @Nevada '13 /1, three times	Tackles Solo Assisted TFL Sacks Tackles Solo Assisted TFL Sacks #90 Tackles Solo Assisted TFL Sacks	2, three times/same 2, @MT/same 2, @BSU/same 1, @MT/same /same #62 LOGAN TAELE DL 8, vs. Memphis/same 5, @CAL/same 1, twice/2, ISU '13 /1, ISU '13 BRONSON KAUFUSI LB 9, UNLV/same 8, UNLV/same 2, twice/3, twice 3, UNLV/3, twice 2, twice/2, three times 91 TRAVIS TUILOMA DL	Assisted TFL	/same
Tackles Solo Assisted TFL Sacks PBU Tackles Solo Assisted TFL Sacks Tackles Solo Assisted TFL Sacks	5, twice/same 5, @Texas/same 1, twice/same 1, twice/same 1, @Texas/same 3, UNLV/same #21 HARVEY LANGI LB 5, @UCF/same 4, @UCF/same 1, three times/same #22 MANOA PIKULA LB 6, @BSU/same 4, twice/4, three times 3, twice/4, @ ND '13 1, twice/2, @Nevada '13 /1, three times #25 TEU KAUTAI LB	Tackles Solo Assisted TFL Sacks Solo Assisted TFL Sacks #90 Tackles Solo Assisted TFL Sacks #10 Tackles	2, three times/same 2, @MT/same 2, @BSU/same 1, @MT/same /same #62 LOGAN TAELE DL 8, vs. Memphis/same 5, @CAL/same 1, twice/2, ISU '13 /1, ISU '13 BRONSON KAUFUSI LB 9, UNLV/same 8, UNLV/same 2, twice/3, twice 3, UNLV/3, twice 2, twice/2, three times 91 TRAVIS TUILOMA DL 5, @UCF/same	Assisted TFL	/same
Tackles Solo Assisted TFL Sacks PBU Tackles Solo Assisted TFL Sacks Tackles Solo Assisted TFL Sacks	5, twice/same 5, @Texas/same 1, twice/same 1, twice/same 1, @Texas/same 3, UNLV/same #21 HARVEY LANGI LB 5, @UCF/same 4, @UCF/same 1, three times/same /same 4, twice/4, three times 3, twice/4, @ ND '13 1, twice/2, @Nevada '13 /1, three times 5, HOU/same	Tackles Solo Assisted TFL Sacks Tackles Solo Assisted TFL Sacks #90 Tackles Solo Assisted TFL Sacks #10 Tackles Solo	2, three times/same 2, @MT/same 2, @BSU/same 1, @MT/same /same #62 LOGAN TAELE DL 8, vs. Memphis/same 5, @CAL/same 1, twice/2, ISU '13 /1, ISU '13 BRONSON KAUFUSI LB 9, UNLV/same 8, UNLV/same 2, twice/3, twice 3, UNLV/3, twice 2, twice/2, three times 91 TRAVIS TUILOMA DL 5, @UCF/same 4, @UCF/4, twice	Assisted TFL	/same
Tackles Solo Assisted TFL Sacks PBU Tackles Solo Assisted TFL Sacks Tackles Solo Assisted TFL Sacks	5, twice/same 5, @Texas/same 1, twice/same 1, twice/same 1, @Texas/same 3, UNLV/same #21 HARVEY LANGI LB 5, @UCF/same 4, @UCF/same 1, three times/same /same 4, twice/4, three times 3, twice/4, @ ND '13 1, twice/2, @Nevada '13 /1, three times #25 TEU KAUTAI LB 5, HOU/same 4, HOU/same	Tackles Solo Assisted TFL Sacks Solo Assisted TFL Sacks #90 Tackles Solo Assisted TFL Sacks #10 Tackles Solo Assisted TFL Sacks	2, three times/same 2, @MT/same 2, @BSU/same 1, @MT/same /same #62 LOGAN TAELE DL 8, vs. Memphis/same 5, @CAL/same 1, twice/2, ISU '13 /1, ISU '13 BRONSON KAUFUSI LB 9, UNLV/same 8, UNLV/same 2, twice/3, twice 3, UNLV/3, twice 2, twice/2, three times 91 TRAVIS TUILOMA DL 5, @UCF/same 4, @UCF/4, twice 2, three times/same	Assisted TFL	/same
Tackles Solo Assisted TFL Sacks PBU Tackles Solo Assisted TFL Sacks Tackles Solo Assisted TFL Sacks	5, twice/same 5, @Texas/same 1, twice/same 1, twice/same 1, @Texas/same 3, UNLV/same #21 HARVEY LANGI LB 5, @UCF/same 4, @UCF/same 1, three times/same /same 4, twice/4, three times 3, twice/4, @ ND '13 1, twice/2, @Nevada '13 /1, three times 5, HOU/same	Tackles Solo Assisted TFL Sacks Solo Assisted TFL Sacks #90 Tackles Solo Assisted TFL Sacks #10 Tackles Solo Assisted TFL Sacks	2, three times/same 2, @MT/same 2, @BSU/same 1, @MT/same /same #62 LOGAN TAELE DL 8, vs. Memphis/same 5, @CAL/same 1, twice/2, ISU '13 /1, ISU '13 BRONSON KAUFUSI LB 9, UNLV/same 8, UNLV/same 2, twice/3, twice 3, UNLV/3, twice 2, twice/2, three times 91 TRAVIS TUILOMA DL 5, @UCF/same 4, @UCF/4, twice	Assisted TFL	/same

BYU SPECIAL TEAMS BY THE NUMBERS



10

Junior Adam Hine was one of seven players last season to score at least one touchdown rushing, receiving and returning.



The Cougar coverage unit held opponents to 18.43 yards per kick return last season, ranking 18th in the nation.



85.7

18.43

Former punter Scott Arellano averaged 45.0 yards per punt in 2014, finishing ranked No. 8 in the country. The Cougars will turn to rugby All-American and newcomer Jonny Linehan for punt duties in 2015.

Senior kicker Trevor Samson finished the 2014 season with a field goal success rate of 85.7 percent. He attained a career-long distance of 45 yards in the bowl game against Memphis.

#87 | MITCHELL JUERGENS | WR/PR | 5-10 | 182 | SR. | HOUSTON, TX | LANGHAM CREEK HS

	Juergens emerged as a substantial contributor in 2014, becom-	CAREER HIGH	IS
1	ing the third leading receiver on the team in addition to stepping	Punt Returns	3, @Texas (2014)
	in to help out with punt return duties	Punt Return Yards	26, @Texas (2014)
6		Punt Return Avg	12, @UConn (2014)
2	Was awarded a scholarship following the conclusion of 2015 fall	Long Punt Return	24, @UConn (2014)
	camp	Kick Returns	3, Nevada (2014)
1	camp	Kick Return Yards	66, Nevada (2014)
		Long Kick Return	26, Houston (2014)
_		Kick Return Avg	26, Houston (2014)

2014 PUNTING RETURN STATS					KICK RETURN STATS						
	GP	ATT	YDS	Y/A	LNG	TD	KR	YDS	AVG	LNG	TD
	13	9	60	6.7	24	0	5	112	22.4	26	0

#28 | ADAM HINE | KR/RB | 6-1 | 216 | SR. | SANTA CLARA, UT | SNOW CANYON HS

Phil Steele Preseason All-Independent First Team as a kick returner and Second Team on offense

Phil Steele Preseason All-Independent First Team as a kick	CAREER HIGI	HS
returner and Second Team on offense	Kick Returns	6, Memphis (2014)
Scored touchdowns receiving, rushing and returning a kickoff,	Kick Return Yards	132, UVa (2014)
one of only seven FBS players to do so last season	Kick Return Avg	66.0, UVa (2014)
one of only seven FBS players to do so last season	Long Kick Return	99, UVa (2014)

24.5

99

45 yds, Memphis (2014)

8. SSU (2014)

14, SSU (2014)

540

Most Points

22

TD

one of only seven FBS players to do so last season • Returned a kickoff 99 yards for a touchdown vs. Virginia in 2014

014	PUNT RE	TURN ST	ATS			RUSHING	STATS				KICK RE	TURN ST	TS		
GP	ATT	YDS	Y/A	LNG	TD	ATT	YDS	Y/A	LNG	TD	KR	YDS	AVG	LNG	1

3.9

25

154

TREVOR SAMPSON | K | 5-11 | 177 | SR. | FRESNO, CA | FRESNO CITY COLLEGE

40

- Selected to the Phil Steele Preseason Special Teams All-Inde CAREER HIGHS pendent First Tean Longest FG Most PATs
 - Tallied 10 or more points four times last season including the Texas, Virginia and Memphis games
 - Made a career-long 45-yard FG in the bowl game vs. Memphis,

scoring 12 points 201

20

11

0

0

N/A

N/A

0

14 KICKOFF STATS			FIELD GOAL STATS						PAT STATS							
GP	NO	YDS	AVG	0-19	20-29	30-39	40-49	50+	FGM	FGA	PCT	XPM	XPA	PCT	PTS	
13	11	543	49.4	0-0	6-6	4-5	2-3	0-0	12	14	85.7	62	63	98.4	98	



BYU SP. TEAMS IN THE NCAA

(a	5 0	ונ	20	14
ΤI	E/	4	N	

TEAM
Yards/Punt Return
Yards/Kick Return
Punting Average
Net Punting
Kickoffs
Opponent Kick Returns
Opponent Punt Returns
Field Goal Percentage
Field Goals Made
PAT Kicking

INDIVIDUAL

Punt Yards/Game Scott Arellano, 238.9 (27)
Yards/Punt Scott Arellano, 45.0 (8)
Kickoff Ret. Yards/Game Adam Hine, 49.1 (T-46)
Yards/Kickoff Return Adam Hine, 24.5 (37)

OTHER SPECIAL TEAMERS

#7 Micah Hannemann, CB/PR, So.

Sophomore Micah Hannemann participated in spring ball after returning from his mission to Carlsbad, California. Last playing in 2012, he will contribute on punt return and at cornerback. His older brother Jacob plays for the Tennessee Smokies, a Double-A affiliate of the Chicago Cubs.

#19 Devon Blackmon, WR/PR, Sr.

Riverside City College transfer Devon Blackmon will be in his second season as a Cougar. He chipped in on punt return in 2014, averaging 5.7 yards per return with a long of 25.

#31 Jonny Linehan, P, Jr.


Junior Jonny Linehan joins the team after winning three consecutive national championships with BYU rugby. He takes over punting duties from 2014 Ray Guy Award Semifinalist Scott Arellano. He is married to current BYU soccer midfielder Marrissa Nimmer.

#33 Eric Takenaka, PR/KR/KAT, Jr.

Takenaka helped the Badgers to an 8-2 record and No. 8 national ranking at Snow College. He led the nation in kickoff return average at 44.1 yards per return.

SPECIAL TEAMS LOOK

With an emphasis on special teams, the 2011 squad adopted an "old school" Cougar logo to represent the special teams. The Cougar head with the cap became the face of the team, donning special teamers practice gear along with the special teams flag carried out each game by a selected special teams player.



BRONCO MENDENHALL HEAD COACH

YEARS AT BYU 11th year as head coach, 13th at BYU YEARS OVERALL

27th year

Entering his eleventh season as head coach at Brigham Young University, Bronco Mendenhall has restored the Cougars' reputa-tion as one of the nation's top college football programs. Taking over a BYU team that in 2005 was coming off three consecutive losing seasons, Mendenhall has guided his teams to 10 straight bowl appearances, two outright conference championships before football independence in 2011, and regular national top-25 rankings.

Under Mendenhall's leadership, BYU has earned a 90-39 record to rank 13th in total wins among all FBS teams since 2005. Mendenhall also ranks 13th in winning percentage at .698 among active coaches with at least five years of FBS experience.

The Cougars finished the 2014 season with an 8-5 record that included a 3-0 mark against Power 5 conference schools. Fueled by Heisman hopeful Taysom Hill, BYU won its first four games including a 41-7 win over then-No. 25 Texas. BYU then overcame a rash of midseason injuries to key players to finish the season with a 10th consecutive bowl game. In doing so, the Cougars became one of 12 programs to earn a bowl inviation in each of the last 10 years. Only Florida State (7) has achieved more than BYU's six bowl victories over that timeframe.

The Cougars set a program record with four consecutive bowl wins from 2009-12, helping Mendenhall become the first BYU head coach to win six bowls in a seven-year span. The Cougars received nine straight bowl invitations for the first time since a string of 17 consecutive bowl bids under Hall of Fame coach LaVell Edwards from 1978 through 1994. Mendenhall is the only coach in BYU football history to take his first 10 teams to a bowl game, and is winning at the same pace as the legendary Edwards. Through his 129 games as BYU head coach, Mendenhall has a record of 90-39-similar to Edwards 129-game mark of 93-35-1.

In 2006, Mendenhall was named the American Football Coach-es Association Region IV Coach of the Year following an 11-2 season. In addition, the Football Writers Association of America named Mendenhall one of nine finalists for the prestigious Eddie Robinson Coach of the Year Award.

He has also served as the defensive coordinator for much of his tenure as the head coach. BYU has consistently fielded one of the nation's strongest defenses under Mendenhall's direction. Mendenhall's defense excels at keeping opponents out of the end zone, averaging a No. 20 national ranking in scoring defense over the past eight of nine seasons, including three top-10 ratings. In 2012, the Cougars featured one of the greatest defenses in school history, allowing just 266.1 yards, including 86.9 rushing yards, and 14.0 points per game. Ranked No. 3 in total defense, No. 3 in scoring defense and No. 2 in rushing defense, the Mendenhall-coached unit held its first six opponents under 300 total yards (part of a streak of 12 consecutive such games dating back to 2011) and kept opposing offenses without a touchdown six times during the year. Adjusting to the team's up-tempo offense in 2013, BYU's defense ranked No. 12 in yards per play allowed despite defending more plays than all but four teams nationally. Only two teams that defended as many plays ranked better than the Cougars at defending their turf.

Another hallmark of Mendenhall's program has been the emphasis on balance and priorities in the many other facets of life outside of football. Reflecting that emphasis, BYU consistently received the most academic all-conference honorees each season as a conference member, while six Cougar student-athletes have earned seven Academic All-America citations under Mendenhall. Only four programs have had more Academic All-America citations during Mendenhall's tenure. In addition, BYU tops all FBS programs for the most selections to the NFF Hampshire Honor Society (3.2 GPA over college career) since the program began in 2007.

Mendenhall was elected in 2013 to the American Football Coaches Association Board of Trustees as the District 8 Representative and also serves on the Ethics Committee. He began his coaching career as a graduate assistant at his alma mater, Oregon State. He later coached at Snow College, Northern Arizona, became the youngest defensive coordinator in the Pac-10 at Oregon State, then went to Louisiana Tech and New Mexico before coming to BYU as a defensive coordinator in 2003

COACHING EXPERIENCE

Brigham Young (2003-present) Head coach (2005-present) Defensive Coordinator (2003-04)

New Mexico (1998-2002) Assistant Head Coach (2002) Defensive Coordinator; Secondary (1998-2002)

Louisiana Tech (1997) Secondary

Oregon State (1995-96) Defensive Coordinator; Secondary (1996) Defensive Line (1995)

Northern Arizona (1993-94) Co-Defensive Coordinator; Secondary (1994) Secondary (1993)

Snow College (1991-92) Defensive Coordinator; Secondary

Oregon State (1989-90) Graduate Assistant; Defensive Line

PLAYING CAREER

Two-year starter at Oregon State (1986-87); Played safety and linebacker; Team Captain ('87); Leo Gribkoff Memorial Award ('87) given to the most inspirational player; played at Snow College JC (1984-85) and was a Gridwire All-American; Team Čaptain; NJCAA National Champions (11-0); played at American Fork H.S. (1980-83)

EDUCATION

American Fork High School (1984) Oregon State (1988; B.S., Phys. Ed.) Oregon State (1990; Masters of Education, Exercise Physiology)

HOMETOWN Alpine, Utah

PERSONAL/FAMILY

Married to Holly Johnston of Missoula, Mont. They have three sons, Cutter, Breaker and Raeder. His older brother, Mat, played football at BYU from 1975-79, before spending four years in the NFL with the Washington Redskins. Another brother, Marty, was a former Mr. Utah bodybuilder. Mendenhall's father, Paul, was a defensive end at BYU from 1953-54

COACH MENDENHALL/COACHES NOTES-13

BYU OFFENSIVE STAFF

Off. coord./Asst. HC **Robert Anae (Field)** 2013-present BYU offensive coordinator, assistant head coach; 2011-12 Arizona offensive line coach and run game coordinator; 2005-10 BYU offensive coordinator, inside receivers coach; 2000-04 Texas Tech offensive line coach; 1997-98 UNLV offensive line and run game coordinator; 1996 Boise State offensive line coach; 1992-05 Ricks College offensive line coach; 1990-91 BYU offensive grad assistant; 1986-87 Hawai'i offensive grad assistant.

Quarterbacks	Jason Beck (Booth)
2013-present BYU quarterbac	cks coach; 2012 - Simon Fraser
offensive coordinator; 2009-1	1 Weber State quarterbacks
coach; 2008 LSU offensive int	ern; 2007 BYU offensive intern.
Duration Dealer	
Running Backs	Mark Atuaia (Field)

Running Backs 2013-present BYU running backs coach.

Garett Tujague (Field) Offensive Line

2013-present BYU offensive line coach; 2007-12 College of the Canyons head coach; 1998-06 College of the Canyons assistant head coach, offensive line coach.

Receivers

Guy Holliday (Field)

2013-present BYU receivers coach; 2008-12 UTEP wide receivers coach and recruiting coordinator; 2007 Cornell wide receivers coach; 2003-06 Mississippi State wide receivers coach; 2000-02 Wide receivers and tight ends coach; 1995, 1998-99 Alabama State offensive coordinator and receivers state: 1995: Alabama State quarterbacks coach: 1992-94 Tuskegee offensive coordinator and running backs coach; 1991 Clark-Atlanta running backs coach

Grad. Asst.	JD F	
Grad. Asst.	(Sp. Teams)	Kyle Vi

alslev (Booth) isciglia (Field)

BYU DEFENSIVE STAFF

Def. Coord./Secondary Nick Howell (Field)

2013-present BYU defensive coordinator and secondary coach; 2011-2012 BYU secondary coach and special teams coach; 2010 BYU outside linebackers coach; 2008-09 BYU defensive graduate assistant; 2007 BYU defensive intern; 2004-06 Ben Lomond High (Ogden, UT) head coach; 2003 Weber High (North Ogden, UT) defensive coordinator; 2002 Sky View High (Smithfield, UT) defensive line coach.

Defensive Line Steve Kaufusi (Field)

2002-present RYLL defensive line coach: 1997-01 Litah defensive ends coach; 1995-96 Utah defensive line coach; 1994 Utah graduate assistant.

Inside Linebackers

Paul Tidwell (Field)

2011-present BYU inside linebackers coach: 2005-10 BYU inside linebackers/recruiting coordinator; 2004 BYU special teams coordinator; 2002-03 BYU running backs/special teams coordinator; 2000-01 BYU running backs/recruiting coordinator; 1999-00 Louisiana Tech tight ends and special teams coach; 1998 Louisiana Tech defensive backs coach; 1995-97 Eastern Arizona Junior College head coach; 1988-94 Snow College head coach: 1984-87 Snow College defensive coordinator; 1979-83 North Sanpete (Mt. Pleasant, UT) head coach; 1978 Richfield High (Richfield, UT) head coach.

Out. LB /Sp. Teams Kelly Poppinga (Booth)

2013-present BYU outside linebackers and special teams coach; 2011-2012 BYU outside linebackers coach; 2010 BYU defensive graduate assistant and interim outside linebacker coach: 2009 BYU defensive intern

Grad, Asst. (Defense) Jan Jorgensen (Booth) Grad. Asst. (Defense) Shane Hunter (Booth)



TEAM OFFENSE SCORED 70 POINTS OR MORE: BYU: 2001, Tulane (W, 70-35) Opp: 2001, Hawaii (L, 72-45)

SCORED 60-69 POINTS: BYU: 2014, vs. SSU (W, 64-0) Opp: 2001, Hawaiii (L, 72-45)

SCORED 50-59 POINTS: BYU: 2013, Idaho State (W, 59-13) Opp: 2014, vs. Memphis (L, 55-48 2OT)

SCORED DOUBLE-DIGITS EVERY QUARTER:

BYU: 2009, 10, 14, 21, 14 at UNLV (W, 59-21) Opp: 2007, 14, 17, 14, 10 at Tulsa (L, 47-55)

DID NOT SCORE A TOUCHDOWN: BYU: 2010, at TCU (L, 3-31) Opp: 2014, vs. SSU (W, 64-0)

TOTAL OFFENSE 600 YARDS OR MORE: BYU: 2014, 601 vs. NEV (L, 42-35) Opp: 2014, 637 at Boise State (L, 55-30)

TOTAL OFFENSE 500-599 YARDS: BYU: 2014, 592 vs. UNLV (W, 42-23) Opp: 2014, 519 vs. UVa (W, 41-33)

TOTAL OFFENSE 200 YARDS OR LESS: BYU: 2012, 200 at Boise State (L, 7-6) Opp: 2014, 63 vs. SSU (W, 64-0)

PASSING 500 YARDS OR MORE: BYU: 2007, 537 at Tulsa (L, 47-55) Opp: 2001, 543 at Hawaii (L, 45-72)

PASSING 400-499 YARDS: BYU: 2014, 408 vs. NEV (L, 42-35) Opp: 2014, 410 at Boise State (L, 55-30)

PASSING 300-399 YARDS: BYU: 2014, 348 vs. Memphis (L, 55-48 2OT) Opp: 2014, 306 vs. Memphis (L, 55-48 2OT)

PASSING 51-100 YARDS: BYU: 2013, 98 at Nevada (W, 28-23) Opp: 2012, 40 at Georgia Tech (W, 41-17)

PASSING 50 YARDS OR LESS: BYU: 2003, 41 vs. Utah (L, 3-0) Opp: 2014, 40 vs. SSU (W, 64-0)

PASSING 10 COMPLETIONS OR LESS: BYU: 2012, 8 at Boise State (L, 7-6) Opp: 2014, 10 vs. SSU (W, 64-0)

PASSING 5 TOUCHDOWNS OR MORE: BYU: 2012, 6 at New Mexico State (W, 50-14) Opp: 2008, 5 at Utah (L, 48-24)

RUSHING 300 YARDS OR MORE: BYU: 2014, 323 vs Houston (W, 33-25) Opp: 2010, 409 at Air Force (L, 14-35)

RUSHING 200-299 Yards: BYU: 2014, 264 vs. SSU (W, 64-0) Opp: 2014, 227 at Boise State (L, 55-30)

RUSHING 51-100 YARDS: BYU: 2014, 77 vs. Memphis (L, 55-48 2OT) Opp: 2014, 63 at UCF (L, 31-24)

RUSHING 50 YARDS OR LESS: BYU: 2011, 11 vs. Utah (L, 54-10) Opp: 2014, 23 vs. SSU (W, 64-0)

RUSHING ZERO YARDS OR LESS: Opp: 2012, minus-5 vs. WSU (W, 30-6)

RUSHING 60 ATTEMPTS OR MORE: BYU: 2014, 62 vs Houston (W, 33-25) Opp: 2010, 65 at Air Force (L, 14-35)

RUSHING 50-59 ATTEMPTS: BYU: 2014, 62 vs. SSU (W, 64-0) Opp: 2014, 51 Memphis (L, 55-48 2OT)

RUSHING 4 TOUCHDOWNS OR MORE: BYU: 2014, 4 vs. SSU (W, 64-0) Opp: 2010, 4 vs. Air Force (L, 14-35) FIRST DOWNS 30 OR MORE: BYU: 2014, 38 vs. NEV (L, 42-35) Opp: 2014, 35 vs. UVa (W, 41-33)

FIRST DOWNS 10 OR LESS: BYU: 2010, 10 at TCU (L, 3-31) Opp: 2014, 6 vs. SSU (W, 64-0)

THIRD-DOWN CONVERSION 70% OR MORE: BYU: 2011, 71% (10/14) vs. New Mexico St (W, 42-7) Opp: 2005, 78% (7/9) at Wyoming (W, 35-21)

THIRD-DOWN CONVERSION 75% OR MORE: BYU: 2011, 79% (11/14) at Oregon State (W, 38-28) Opp: 2005, 78% (7/9) at Wyoming (W, 35-21)

THIRD-DOWN CONVERSION 80% OR MORE: BYU: 2010, 92% (12/13) vs. Colorado State (W, 49-10)

THIRD-DOWN CONVERSION 90% OR MORE: BYU: 2010, 92% (12/13) vs. Colorado State (W, 49-10)

INDIVIDUAL OFFENSE ALL-PURPOSE 200-299 YARDS:

BYU: 2013, J. Williams 226 at Nevada (W, 28-23) Opp: 2011, J. Poyer 222 at Oregon State (W, 38-28)

ALL-PURPOSE 300 YARDS OR MORE: BYU: 2007, A. Collie 366 at Tulsa (L, 47-55)

ALL-PURPOSE 2 PLAYERS 100 YARDS OR MORE: BYU: 2014, N. Carter 124, M. Mathews 110 vs. SSU (W, 64-0)

Opp: 2014, J. Craig 197, K. Malone 135 vs. Memphis (L, 55-48 2OT)

ALL-PURPOSE 3 PLAYERS 100 YARDS OR MORE:

BYU: 2014, M. Mathews 120, 116 P. Lasike, J. Leslie 101 vs. UNLV (W, 42-23) Opp: 2014, S. Williams-Rhodes 108, J. McNichols 128, J. Ajayi 144, T. Sperbeck 148, at Boise State (L, 55-30)

TOUCHDOWNS SCORED 4 OR MORE IN A QUARTER:

BYU: 1952, D. Felt (4 rushing) at San Jose State (L. 44-27) NCAA Record

TOUCHDOWNS SCORED 4 OR MORE IN A HALF: BYU: 2010, L. Ashworth (4 receiving) at CSU (W, 49-10)*

INDIVIDUAL PASSING PASSING 600 YARDS OR MORE:

BYU: 1993, J. Walsh 619 at Utah State (L, 56-58) Opp: Never

PASSING 500-599 YARDS: BYU: 2007, M. Hall 537 yds at Tulsa (L, 55-47) Opp: 2001, N. Rolovich 543 Hawaîi (L, 72-45)

PASSING 400-499 YARDS: BYU: 2014, C. Stewart 408 vs. NEV (L, 42-35) Opp: 2014, G. Hedrick 410 at Boise State (L, 55-30)

PASSING NO TOUCHDOWNS: BYU: 2014, T. Hill at Texas (W, 41-7) Opp: 2014, L. Prunty vs. SSU (W, 64-0)

PASSING 25-29 COMPLETIONS: BYU: 2014, C. Stewart 28 at Middle Tennessee (W, 27-7) Opp: 2014, C. Fajardo 26 vs. NEV (L, 42-35)

PASSING 30-39 COMPLETIONS: BYU: 2014, C. Stewart 39 vs. NEV (L, 42-35) Opp: 2014, J. Holman 30 at UCF (L, 31-24)

PASSING 40-49 COMPLETIONS: BYU: 2005, J. Beck 41 vs. Boston College (L, 3-20)

PASSING 50-59 ATTEMPTS: BYU: 2012, J. Lark 50 at New Mexico State (W, 50-14) Opp: 2014, J. Holman 51 at UCF (L, 31-24)

PASSING 60 ATTEMPTS OR MORE: BYU: 2014, C. Stewart 63 vs. NEV (L, 42-35)

PASSING 3 TOUCHDOWNS: BYU: 2014, C. Stewart 3 vs. Memphis (L, 55-48 2OT) Opp: 2014, D. Garretson 3 vs. USU (L, 35-20)

PASSING 4 TOUCHDOWNS: BYU: 2014, C. Stewart 4 vs. SSU (64-0) Opp: 2014, P. Lynch 4 vs. Memphis (L, 55-48 2OT)

PASSING 5 TOUCHDOWNS: BYU: 2012, J. Lark 6 at New Mexico State (W, 50-14)

PASSING 6 TOUCHDOWNS: BYU: 2012, J. Lark 6 at New Mexico State (W, 50-14)

THE LAST TIME . . . (OFFENSE)-14

PASSING 7 TOUCHDOWNS OR MORE: BYU: 2008, M. Hall 7 vs. UCLA (W, 59-0)

INDIVIDUAL RECEIVING RECEIVING 150-199 YARDS:

BYU: 2014, M. Mathews 182 vs. NEV (L, 42-35) Opp: 2013, D. Spencer 186 at HOU (W, 47-46)

RECEIVING 200 YARDS OR MORE: BYU: 2008, D. Pitta 213 vs. Northern Iowa (W, 41-17)

RECEIVING 10-14 RECEPTIONS: BYU: 2013, C. Hoffman 12 vs. Washington (L, 31-16) Opp: 2014, D. Spencer 10 vs. Houston (W, 33-25)

RECEIVING 15 RECEPTIONS OR MORE: BYU: 2014, M. Mathews 16 vs. NEV (L, 42-35)

10 RECEIVERS WITH AT LEAST 1 CATCH:

BYU: 2014, 10 vs. Memphis (L, 55-48 2OT) Opp: 2014, 11 vs. UVa (W, 41-33)

RECEIVING 3 TOUCHDOWNS:

BYU: 2013, Mitch Mathews 3 at Utah State (W, 31-14) Opp: 2007, C. Heinz 3 at Tulsa (L, 55-47)

RECEIVING 4 TOUCHDOWNS OR MORE:

BYU: 2012, C. Hoffman 5 at New Mexico State (W. 50-14)

RECEIVING 50-69 YARD TOUCHDOWN: BYU: 2014, M. Juergens 50 yards from T. Hill vs. UVa (W, 41 - 33Opp: 2013, D. Daniels 61 yards from T. Rees at Notre

Dame (L, 23-13)

RECEIVING 70-79 YARD TOUCHDOWN: BYU: 2014, M. Mathews 71 vs. SSU (W, 64-0) Opp: 2014, T. Sperbeck 78 at Boise State (L, 55-30)

RECEIVING 80 YARD or more TOUCHDOWN: BYU: 2014, C. Pearson 81 at Boise State (L, 55-30)

RECEIVING TWO 100-YARD RECEIVERS: BYU: 2014, J. Leslie 135, M. Mathews 117 vs. USU (L, 35-20)

INDIVIDUAL RUSHING

RUSHING 20-29 CARRIES: BYU: 2014, N. Carter 20, vs. SSU (W, 64-0) Opp: 2014, B. Hayes 22 vs. Memphis (L, 55-48 2OT)

RUSHING 30-34 CARRIES: BYU: 2013, T. Hill 31 vs. Washington (L, 31-16) Opp: 2012, D.J. Harper 31 at Boise State (L, 7-6)

RUSHING 35 CARRIES OR MORE: BYU: 1976, J. Blanc 36 vs. Wyoming (L, 29-34) Opp: 2003, J. Jones 35 at Notre Dame (L, 33-14)

RUSHING 100-149 YARDS: BYU: 2014, N. Carter 116 vs. SSU (W, 64-0) Opp: 2014, S. Murray-Lawrence vs. UNLV (W, 42-23)

RUSHING 150-199 YARDS: BYU: 2014, T. Hill 160 vs. Houston (W, 33-25) Opp: 2013, J. White 150 at Wisconsin (L, 27-17)

RUSHING 200 YARDS OR MORE: BYU: 2013, J. Williams 219 at Nevada (W, 28-23) Opp: 2001, H. Childs 237 vs. Colorado State (W, 56-34)

RUSHING TWO 100-YARD RUSHERS: BYU: 2014, T. Hill 160, J. Williams 139 vs. Houston (W, 33-25) Opp: 2012, Riddick 143, C. Wood 114 at Notre Dame (L, 17-14

RUSHING THREE 100-YARD RUSHERS: BYU: 2001, L. Staley 142, B. Doman 116, B. McDonald 110; vs. Tulane (W, 70-35)

RUSHING 5 TOUCHDOWNS OR MORE:

BYU: 2001, L. Staley 5 vs. Colorado State (W, 56-34)

RUSHING 4 TOUCHDOWNS:

BYU: 2005, C. Brown 4 vs. Air Force (W, 62-41) Opp: 2002, C. Harridge 4 Air Force (L, 52-9)

RUSHING 3 TOUCHDOWNS:

BYU: 2014, T. Hill 3 at Texas (W, 41-7) Opp: 2014, P. Lynch 3 vs. Memphis (L, 55-48 2OT)

RUSHING 50-69-YARD TOUCHDOWN: BYU: 2013, J. Williams 66 yards at Nevada (W, 28-23) Opp: 2014, S. Murray-Lawrence 68 yards vs. UNLV (W, 42-23)

RUSHING 70-YARD TOUCHDOWN OR MORE: BYU: 2013, J. Williams 70 yards vs. Idaho State (W, 59-13) Opp: 2011, P. McCarty 82 yards vs. Idaho (W, 42-7)

TEAM DEFENSE TACKLES 90-99:

BYU: 2013, 96 vs. Boise State (W, 37-20) Opp: 2014, 95 vs. Houston (W, 33-25)

TACKLES 100 OR MORE: BYU: 2009, 110 vs. Air Force (W, 38-21) Opp: 2013, 117 at Houston (W, 47-46)

TACKLES 3 WITH DOUBLE-DIGITS: BYU: 2013, U. Unga 17, S. Hadley 12, A. Fua 12 vs. Boise State (W, 37-20) Opp: 2014, J. McNeal 11, C. Garrett 10, E. Mitchell 10 vs. NEV (L, 42-35)

TACKLES 4 WITH DOUBLE-DIGITS: BYU: 2009, Denney 13, Johnson 11, Doman 11, Jorgensen 10 vs. Air Force (W, 38-21) Opp: 2013, Oliphant 16, Taylor 15, McDonald 13, Mathews 12, Stewart 10, McMillian 10 at HOU (W, 47-46)

SACKS 5 OR MORE: BYU: 2012, 5 at New Mexico State (50-14) Opp: 2014, 6 vs. NEV (L, 42-35)

TURNOVERS CAUSED 4-5: BYU: 2014, 5 vs. Memphis (L, 55-48 2OT) Opp: 2014, 4 vs. Memphis (L, 55-48 2OT)

TURNOVERS CAUSED 6 OR MORE: BYU: 2008, 6 vs. Wyoming (W, 44-0) Opp: 2011, 7 vs. Utah (L, 54-10)

INTERCEPTIONS 4 OR MORE: BYU: 2006, 4 vs. UNLV (W, 52-7) Opp: 2008, 5 at Utah (L, 24-48)

FUMBLES RECOVERED 3-4: BYU: 2014, 3 at Texas (W, 41-7) Opp: 2014, 3 vs. NEV (L, 42-35)

FUMBLES RECOVERED 5 OR MORE: Opp: 2011, 6 vs. Utah (L, 54-10)

FUMBLES FORCED 5 OR MORE: BYU: 2008, 5 vs. Northern Iowa (W, 41-17) Opp: 2011, 7 vs. Utah (L, 54-10)

SAFETY WAS SCORED: BYU: 2014, vs. SSU (W, 64-0) Opp: 2013, at Houston (W, 47-46)

INDIVIDUAL DEFENSE TACKLES 15 OR MORE:

BYU: 2013, U. Unga 19, C. Bills 15 at Notre Dame (L, 23-13) Opp: 2014, T. Plummer 17 at UCF (L, 31-24)

TACKLES FOR LOSS 4 OR MORE: BYU: 2012, K. Van Noy 4.5 at Utah (L, 24-21) Opp: 2014, T. Plummer 4.5 at UCF (L, 31-24)

SACKS 2: BYU: 2014, B. Kaufusi 2 vs. UNLV (W, 42-23) Opp: 2014, J. Dillon 2 vs. Memphis (L, 55-48 2OT)

SACKS 3: BYU: 2014, Teu Kautai 3 at Middle Tennessee (W, 27-7) Opp: 2014, M. Brown 3 at Texas (W, 41-7)

SACKS 4 OR MORE: BYU: 1999, S. Gali 4 vs. New Mexico (W, 31-7) Opp: 2008, J. Hughes 4 vs. TCU (L, 32-7)

INTERCEPTION RETURNED FOR A TD:

BYU: 2014, Z. Stout (19 yds) vs. Memphis (L, 55-48 2OT) Opp: 2013, D. Mathews at HOU (29 yds) (W, 47-46)

INTERCEPTIONS 2: BYU: 2010, A. Rich vs. UTEP (W, 52-24) Opp: 2013, T. Bates at HOU (W, 47-46)

INTERCEPTIONS 3 OR MORE: BYU: 2000, T. Smith vs. Wyoming (W, 19-7) FUMBLE WAS RETURNED FOR A TD:

BYU: 2012, K. Van Noy vs. San Diego State (N) (W, 23-6) Opp: 2012, M. Lee at Utah (L, 24-21)

FUMBLE FORCED 2: BYU: 2011, B. Ogletree 2 vs. Oregon St (W, 38-28)

Opp: 2012, K. Smith 2 at San Jose State (L, 20-14) FUMBLE RECOVERIES 3 OR MORE: BYU: 2005, J. Luettgerodt at Wyoming (W, 35-21)

SPECIAL TEAMS SCORED 15 OR MORE POINTS KICKING: BYU: 2013, J. Sorensen 16 vs. Texas (W, 40-21) Opp: 2014, I. Frye 15 vs. UVa (W, 41-33)

FIELD GOAL 40-49 YARDS: BYU: 2014, T. Samson 45 vs. Memphis (L, 55-48 2OT) Opp: 2014, J. Leiva 46 vs. UNLV (W, 42-23)

FIELD GOAL 50 YARDS OR MORE: BYU: 2006, J. McLaughlin 53 yards at Air Force (W, 33-14) Opp: 2013, J. Elliott 53 yards vs. Memphis (L, 55-48 2OT)

FIELD GOAL WAS BLOCKED: BYU: 2014, M. Mathews at UCF (L, 31-24) Opp: 2013, J. Jones at Notre Dame (L, 23-13)

FIELD GOAL BLOCKED FOR A TOUCHDOWN: BYU: 2001, R. Denney at SDSU (W, 59-21)

FIELD GOALS 4 OR MORE CONVERTED: BYU: 2013, J. Sorensen 4 vs. Texas (W, 40-21) Opp: 2014, I. Frye 4 vs. UVa (W, 41-33)

FIFLD GOAL GAME-WINNING: BYU: 2001, at Mississippi State (W, 41-38) Opp: 2006, at Arizona (L, 16-13)

PAT 10 OR MORE CONVERTED: BYU: 2001, M. Payne 10 vs. Tulane (W, 70-35)

BLOCKED A PAT: BYU: 2012, R. Tiavalea at San Jose State (L, 20-14) Opp: 2012, B. Yap vs. Hawaii (W, 47-0)

TWO-POINT PAT WAS CONVERTED: BYU: 2011, R. Nelson vs. TCU (L, 38-28) Opp: 2014, H. Henderson vs. NEV (L, 42-35)

KICKOFF RETURN TEAM 150 YARDS OR MORE: BYU: 2011, 167 vs. TCU (L, 38-28) Opp: 2014, 166 vs. Memphis (L, 55-48 2OT)

KICKOFF RETURN 100 TOTAL YARDS OR MORE: BYU: 2014, A. Hine 109 vs. Memphis (L, 55-48 2OT) Opp: 2014, J. Craig 132 vs. Memphis (L, 55-48 20T)

KICKOFF RETURN 50-99 YARDS: BYU: 2014, A. Hine 99 vs. UVa (W, 41-33) Opp: 2014, R. Hall 58 at UCF (L, 31-24)

KICKOFF RETURN 100 YARDS: BYU: 1996, J. Dye vs. UTEP (W, 40-18)

KICKOFF RETURN FOR A TOUCHDOWN: BYU: 2014, A. Hine vs. UVa (W, 41-33) Opp: 2013, J. Ross vs. Washington (L, 31-16)

PUNT RETURN TEAM 100 YARDS OR MORE: BYU: 2013, 107 vs. Mid. Tenn. (W, 37-10)

PUNT RETURN FOR A TD: BYU: 2013, J. Falslev vs. MTSU (W, 37-10) Opp: 2001, C. Owens at Hawaii (L, 72-45)

PUNT WAS BLOCKED:

BYU: 2012, by K. Van Noy at San Diego State (N) (W, 23-6)

Opp: 2013, by C. Milton Georiga Tech (W, 38-20)

PUNT BLOCKED FOR A TOUCHDOWN:

BYU: 2004, by G. Lovely at Air Force (W, 41-24) Opp: 2005, by C. Wells, TD by G. Rybak vs. Air Force (W, 62-41)

PUNT 60-69 YARDS: BYU: 2014, S. Arellano 61 vs. SSU (W, 64-0) Opp: 2014, A. Vozenilek 62 vs. UVa (W, 41-33)

PUNT 70-79 YARDS:

BYU: 2014, S. Arellano 76 at Boise State (L, 55-30) Opp: 2011, T. Campbell 73 at Ole Miss (W, 14-13)

THE LAST TIME . . . (DEFENSE, SPEC. TEAMS, GENERAL)-15

PUNT 80 YARDS OR MORE:

BYU: 2014, S. Arellano 81 at Middle Tennessee (W, 27-7)

PUNT AVERAGE 50 OR MORE (min. 3): BYU: 2014, S. Arellano 55.0 vs. UVa (W, 41-33) Opp: 2014, A. Vozenilek 50.7 vs. UVa (W, 41-33)

DID NOT PUNT DURING ENTIRE GAME: BYU: 2011, vs. San Jose State (W, 29-16)

GENERAL DEFEATED A RANKED OPPONENT: BYU: 2014, at No. 25 Texas (W, 41-7) Opp: 2014 vs USU (L, 35-20)

THE LAST TIME OVERTIME WAS PLAYED: BYU: 2014, vs. Memphis (L, 55-48 2OT)

TEAM WAS AHEAD AT HALF AND LOST: BYU: 2014, vs. Memphis (ahead 28-24, lost 55-48 2OT) Opp: 2014, vs. UVa (ahead 16-13, lost 41-33)

SHUTOUT BY OPPONENT IN FIRST HALF: BYU: 2013, at Nevada (W, 28-23) Opp: 2014, vs. SSU (W, 64-0)

SHUTOUT BY OPPONENT IN SECOND HALF: BYU: 2013, vs. Washington (L, 31-16) Opp: 2014, vs. SSU (W, 64-0)

SHUTOUT BY OPPONENT: BYU: 2003, vs. Utah (L, 3-0) Opp: 2014, vs. SSU (W, 64-0)


PENALTIES 10 OR MORE: BYU: 2014, 12 vs. UVa (W, 41-33) Opp: 2014, 12 vs USU (L, 35-20)

PENALTY YARDS 100 OR MORE: BYU: 2014, 133 vs. UVa (W, 41-33) Opp: 2014, 105 vs USU (L, 35-20)

PENALTIES 1 OR LESS: BYU: 2010, vs. Nevada (L, 13-27) Opp: 2011, vs. Tulsa (W, 24-21)

NO TURNOVERS: BYU: 2014 at Middle Tennessee (W, 27-7) Opp: 2014 vs. NEV (L, 42-35)

TIME OF POSSESSION 40 MINUTES OR MORE: BYU: 2010, 45:01 vs. San Diego State (W, 24-21) Opp: 2014, 40:55 vs. UVa (W, 41-33)



2014 BYU Cougars BYU Cougars Combined Team Statistics (Final) All games

Date Oppo Aug 29, 2014 at UC Sep 06, 2014 at UC Sep 11, 2014 HOUS Sep 20, 2014 VIRG Oct 03, 2014 UTAH Oct 09, 2014 at UC Oct 18, 2014 NEVA Oct 24, 2014 at Mic Nov 1, 2014 at Mic Nov 15, 2014 UNLV Nov 29, 2014 at Cal # Dec 22, 2014 vs Me	onn	Score W 35-10 W 41-7 W 33-25 W 41-33 L 20-35 L 24-31 L 30-55 W 27-7 W 42-23 W 64-0 W 42-35 L 48-55	35150 93463 57630 59023 64090 41547 56355 36752
Rushing WILLIAMS,Jamaal HILL,Taysom LASIKE,Paul BROWN,Algernon CARTER,Nate STEWART,Christian HINE,Adam MOORE,AJ LESLIE,Jordan MOORE,Hunter HILL,McCoy JUERGENS,Mitch Total Opponents	gp-gs att ga 7-5 109 52 5-5 87 54 13-10 79 33 8-0 46 29 11-8 82 32 11-1 40 15 1-0 10 66 13-13 3 33 1-0 5 22 13-14 6 22 13 567 272 13 483 185	Ioss net avg 10 518 4.8 12 82 460 5.3 12 7 364 4.6 12 8 324 4.8 13 3 290 6.3 12 8 324 4.8 13 3 290 6.3 11 158 163 2.0 19 5 154 3.8 12 0 62 6.2 14 0 34 11.3 19 2 27 5.4 19 2 27 5.4 13 0 33 8.8 13 0 23 3.8 13 0 23 3.8 14 361 2363 4.2	td lg avg/g 4 31 74.0 8 30 92.0 7 39 28.0 0 25 36.0 1 31 36.2 4 25 14.8 2 25 14.0 1 22 62.0 1 30 2.6 0 8 30.0 0 12 27.0 0 5 1.8 28 39 181.8 19 68 121.8
Passing STEWART, Christian HILL, Taysom HILL, McCoy Team Total Opponents	gp-gs emic c 11-8 138.98 5-5 141.67 1-0 213.40 9-0 0.00 13 139.74 13 121.49	99-348-9 57.2 2 88-132-3 66.7 9 2-2-0 100.0 0-1-0 0.0 89-483-12 59.8 3	yds td lg avg/g 621 25 83 238.3 975 7 56 195.0 27 0 19 27.0 0 0 0.0 0.0 623 32 83 278.7 506 25 78 269.7
Receiving MATHEWS, Mitch LESLIE, Jordan JUERGENS, Mitch LASIKE, Paul HOUK, Terenn MAHINA, Devin PEARSON, Colby BROWN, Algernon BLACKMON, Devon WILLIAMS, Jamaal HINE, Adam NELSON, Keanu DYE, Trey HENDERSON, Kurt APO, Ross Total Opponents	11-0 2 4	$\begin{array}{cccccccccccccccccccccccccccccccccccc$	avg/g 70.9 59.9 32.6 20.5 20.1 18.8 30.0 15.4 13.0 6.7 3.9 4.9 1.3 4.0 1.3 4.0 1.3 278.7 269.7
Field Goals SAMSON,Trevor	fg pct. 01-19 12-14 85.7 0-0	6-6 4-5 2-3	
Scoring SAMSON, Trevor MATHEWS, Mitch LASIKE, Paul HILL, Taysom LESLIE, Jordan WILLIAMS, Jamaal HINE, Adam JUERGENS, Mitch STEWART, Christian MAHINA, Devin PEARSON, Colby HOUK, Terenn STOUT, Zac NELSON, Keanu MOORE, AJ Total Opponents	td fg kicl - 12-14 62-6 9 - - 9 - - 8 - - 7 - - 4 - - 4 - - 4 - - 3 - - 3 - - 1 - - 1 - - 63 12-14 62-6 44 17-25 41-4	3	dxp saf pts - - 98 - - 54 - - 54 - - 48 - - 42 - - 24 - - 24 - - 24 - - 24 - - 18 - - 12 - 1 8 - - 6 - 3 482 - - 358
Score by Quarters BYU Cougars Opponents	<u>1st 2nd</u> 113 139 64 131	125 102 3	otal 482 358

Record: All games Conference Non-Conference	Overall 8-5 0-0 8-5	4	-2 -0 -2		way 4-2 0-0 4-2	Neutral 0-1 0-0 0-1		
Team Statistics FIRST DOWNS Rushing Passing Penalty RUSHING YARDAGE Rushing Attempts Average Per Rush Average Per Rush Average Per Game TDS Rushing PASSING YARDAGE Comp-Att-Int Average Per Pass Average Per Catch Average Per Catch Average Per Catch Average Per Game TDS Passing TOTAL OFFENSE Average Per Play Average Per Game KICK RETURNS: #-YA PUNT RETURNS: #-YA FUMBLES-LOST PENALTIES-Yards PUNTS-AVG TIME OF POSSESSIG 3RD-DOWN Conversi	ards ′ards ds DN/Game ons	9	111	BYU 322 144 16 2366 566 4. 181. 7. 2362 362 483-1. 7. 12. 278. 362 483-1. 7. 278. 30-12 30-22 14-24 30-11 27:52 89/200 15/2	530223728832557267544953045	OPP 282 87 164 31 1584 483 3.3 121.8 19 3506 318-549-14 6.4 11.0 269.7 25 5090 4.9 391.5 67-1235 24-224 12-61 22-12 89-783 81-39.8 32:06 85/223 17/28		
Interceptions NACUA,Kai POVEY,Skye FUA,Alani PREATOR,Jordan ALISA,Mike DANIEL,Robertson BILLS,Craig PIKULA,Manoa LAULIE,Tomasi STOUT,Zac WARNER,FRED	no. 2 2 1 1 1 1 1 1 1	57 0 30	avg 23.5 21.0 28.5 0.0 30.0 32.0 0.0 2.0 0.0 19.0 20.0	td 0 0 0 0 0 0 0 0 0 1 1	lg 32 27 37 0 30 32 0 2 0 19 20			
Punting ARELLANO,Scott	no. 69 3	yds a 106 45	vg l g 5.0 8	j tb 1 2	fc 21	i20 50+ blk 27 24 0		
Punt Returns BLACKMON,Devon JUERGENS,Mitch NELSON,Keanu LESLIE,Jordan KESSLER,David JUERGENS,Garrett Total Opponents	no. 12 9 6 1 1 1 30 24	yds 68 60 51 11 21 13 224 224	avg 5.7 6.7 8.5 11.0 21.0 13.0 7.5 9.3	td 0 0 0 0 0 0 0	lg 25 24 17 11 0 13 25 32			
Kick Returns HINE, Adam JUERGENS, Mitch LASIKE, Paul JUERGENS, Garrett DAVIS, Michael DYE, Trey LANGI, Harvey FUA, Alani PECK, Remington POVEY, Skye PIKULA, Manoa MAHINA, Devin Team Total Opponents	no. 22 5 5 3 2 1 1 1 1 1 1 1 49 67	yds 540 112 93 99 62 35 11 0 0 -4 0 0 16 0 964 1235	avg 24.5 22.4 18.6 19.8 20.7 17.5 11.0 0.0 -4.0 0.0 16.0 0.0 19.7 18.4	td 1 0 0 0 0 0 0 0 0 0 0 0 0 0 0 0 0 0 0	Ig 99 25 31 28 18 11 0 0 0 0 16 99 58			
All PurposegMATHEWS,Mitch13LESLIE,Jordan13HINE,Adam11LASIKE,Paul13JUERGENS,Mitc13Total13Opponents13	34 154 364 23 2363	rcv 922 779 43 267 424 3623 3506	0 60		ir 0 0 0 0 249 61	total avg/g 922 70.9 824 63.4 737 67.0 724 55.7 619 47.6 7423 571.0 6610 508.5		
Total Offense STEWART, Christian HILL, Taysom	g 11 5	plays 430 219	rush 163 460	pas 262 97	12	otal avg/g 784 253.1 435 287.0		

2014 BYU Cougars BYU Cougars Overall Defensive Statistics (Final) All games

				Та	ckles		Sacks	Pass d	efense		Fumbles		blkd	
##	Defensive Leaders	gp-gs	ua	а	tot	tfl/yds	no-yds	int-yds	brup	qbh	rcv-yds	ff	kick	saf
7	POVEY,Skye	13-7	55	23	78	4.0-10	1.0-5	2-42	5		1-0			
47	STOUT,Zac	12-10	43	20	63	7.5-13	1.0-2	1-19	1			1		1
20	BILLS,Craig	9-9	35	16	51	0.5-1		1-0	2					
22	PIKULA,Manoa	13-8	30	19	49	2.0-4		1-2	1			•		
0E	DANIEL,Robertson	12-10	38	6	44			1-32	14	1	2-0	1		
15	DAVIS,Michael	13-8	36	7	43				6					
2	LEAVITT,Dallin	11-4	31	12	43	3.5-10	1.5-6		2	1				
90	KAUFUSI,Bronson	11-10	34	9	43	11.5-58	7.0-52		6	7	1-0	1		
5	FUA,Alani	10-9	29	13	42	7.5-24	4.0-17	2-57	4	3		1		
12	NACUA,Kai	13-6	30	10	40	3.5-7		2-47	3					
43	LEUTA-DOUYERE, Jherr.	13-4	19	13	32	2.0-4			3	1		2		
62	TAELE,Logan	12-4	15	16	31	2.0-6			2	4				1
0B	JACKSON, Harvey	13-2	23	7	30	2.5-2	1.0-1		4	2	1-0			
42	ALISA,Mike	13-2	18	10	28	2.0-3	1.0-1	1-30	2	3		1		
91	TUILOMA, Travis	13-12	19	8	27	6.0-18				2				
44	PECK,Remington	13-9	14	10	24	3.0-5	1.5-3		1	3				
34	WARNER, FRED	10-4	17	7	24	1.0-7		1-20	1					
92	ROWLEY, Graham	13-8	17	6	23	2.0-9	1.0-8		1			1		
2J	PREATOR, Jordan	12-5	20	2	22	2.0-7	1.0-6	1-0	9			1		
25	KAUTAI,Teu	13-1	14	6	20	3.0-23	3.0-23		2	1		1		
99	JOHNSON, Marques	12-4	10	9	19	0.5-0								
53	TAKITAKI,Sione	11-0	15	4	19	4.0-27	3.0-25			3	1-0	1		
41	HEDER, Austin	10-2	7	11	18				1					
59	LANGI, Harvey	12-1	11	3	14									
35	FONUA,Kavika	11-0	11	3	14	1.0-1								
31	TAUTU,Sae	12-1	6	4	10	1.5-3								
6	JOHNSON, Jordan	5-3	6	3	9	1.0-1					1-0			
48	LAULILE, Tomasi	13-0	5	3	8	1.5-4		1-0		3	1-0			
17	BADGER, Chris	12-0	3	3	6						1-0			
30	WADSWORTH, Mike	13-0	4	1	5									
3G	HINDS, Troy	12-0	4	1	5									
2D	JUERGENS, Garrett	5-0	4		4									
3	PEARSON,Colby	9-2	2	1	3									
87	JUERGENS, Mitch	13-11	3		3									
82	ZIOLKOWSKI,Jake	9-0	2	1	3									
29	MIKKELSEN, Andrew	11-0	2	1	3									
97	KING, Theodore	1-0	3		3						1-0			
96	O'MARY,Kevin	13-0	2		2									
98	BALDERREE, Tanner	1-0		2	2	0.5-5	0.5-5				1-0			
24	BROWN,Algernon	9-0	1	1	2						1-0			
28	HINE,Adam	11-1	2		2									
71	LAPUAHO,Ului	11-8	2		2									
23	ARELLANO,Scott	13-0	2		2									
57	WESLEY, De'Ondre	13-13	1		1									
67	JOHNSON,Kyle	13-13	1	•	1			·						
75	WILCOX,Brad	13-0	1	·	1			·			•			
45	HO CHING, Toloa'i	8-0	1	•	1			•	•				•	•
51	NIUMATALOLO,Va'a	2-0	1	·	1						•	1		
94	TAUSINGA,Kesni	2-0		1	1	0.5-5	0.5-5	•	•		•	•	•	•
11	HOUK,Terenn	12-4	1	1	1	0.0 0	0.0 0		·				·	·
84	MAHINA, Devin	12-4	1	•	1			•	•				•	•
84 33	LASIKE,Paul	13-10	1		1	·	•	•	•		·		·	
33 9	LESLIE, Jordan	13-10	1	•	1	•			•	•		•		•
9 TM		9-0	1		1				·				1	·
1 M 83	KESSLER,David	9-0 3-0	I	•	I	•			•			1	1	
	MATHEWS, Mitch	3-0 13-13	·	•	·				•			·	1	I
10	Total	13-13	654	272	926	76-257	27-159		70	34	12-0	13	3	. 3
	IULAI	١J	004	212	920	/0-25/	21-159	14-249	70	34	12-0	ıئ	კ	3