G2 | Coppin State | Thursday, November 17, 2016 | 7 p.m. MST | Provo, Utah | Marriott Center | BYUtv | Cougar IMG Sports Network | www.BYUcougars.com

Kyle Chilton, BYU Athletic Communications | 0: 801-422-4909 | C: 801-372-2080 | kyle_chilton@byu.edu | 30 Smith Fieldhouse | Provo, UT | 84602

BYU 2016-17 SCHEDULE

	BX	U 2016-17 S	CHEDULE					
029	Sat	Seattle Pacific (Exh) BYUtv W,	102-82				
N9	Fri	BYU-Hawaii (Exh)	BYUtv W,	110-63				
N14	Mon	Princeton\$	ESPN2 W	82-73				
N17	Thu	Coppin State#	BYUtv	7 p.m.				
N19	Sat	Coastal Carolina#	BYUtv 7:3	30 p.m.				
N21	Mon	vs. Saint Louis#	ESPN3 6:3	30 p.m.				
N23	Wed	vs. Alabama/Valparaiso	# ESPN Networks	TBA				
N26	Sat	Utah Valley	BYUtv	TBA				
N30	Wed	vs. Utah State ^	BYUtv	7 p.m.				
D3	Sat	vs. USC+	ESPNU	5 p.m.				
D7	Wed	Weber State	BYUtv	7 p.m.				
D10	Sat	Colorado	ESPN2	8 p.m.				
D17	Sat	vs. Illinois@	B10 Network 8:	30 p.m.				
D20	Tue	Idaho State	BYUtv	7 p.m.				
D22	Thu	CSU Bakersfield	BYUtv	7 p.m.				
D29	Thu	Santa Clara*	BYUtv	7 p.m.				
D31	Sat	at Loyola Marymou	nt* ROOT RM	1 PM				
J5	Thu	at Saint Mary's*	ESPN Network	s TBA				
J7	Sat	Pacific*	BYUtv	7 p.m.				
J12	Thu	San Francisco*	BYUtv	7 p.m.				
J14	Sat	at San Diego*	Spectrum SN	7 p.m.				
J19	Thu	Pepperdine*	BYUtv	7 p.m.				
J21	Sat	at Pacific*	CSN BA/ROOT NW	3 p.m.				
J26	Thu	at Santa Clara*	ESPNU	8 p.m.				
J28	Sat	Loyola Marymount*		7 p.m.				
F2	Thu	Gonzaga*	ESPN2	9 p.m.				
F4	Sat	Portland*	BYUtv	7 p.m.				
F9	Thu	at Pepperdine*	ESPNU	8 p.m.				
F11	Sat	at San Francisco*	CSN CA/ROOT NW	8 p.m.				
F16	Thu	San Diego*	ESPNU	9 p.m.				
F18	Sat	Saint Mary's*	ESPN2	8 p.m.				
F23	Thu	at Portland*	ROOT RM	7 p.m.				
F25	Sat	at Gonzaga*	ESPN Network	s TBA				
M2-7		WCC Championships E	SPN Networks/BYL	Jtv TBA				
		-Off Marathon						
# MC	# MGM Grand Main Event							

^ at Vivint Smart Home Arena

+ Basketball Hall of Fame's 2016 Hoophall LA

@ State Farm Chicago Legends

* WCC Game

All times local to site

SOCIAL MEDIA



Website: www.BYUcougars.com Facebook: /BYUbasketball | /BYUcougars Twitter: @BYUbasketball | @BYUcougars Instagram: BYUcougars Vine: BYUcougars Hashtags: #BYUhoops #GoCougs

Follow @BYUgamenotes on Twitter for in-game Cougar achievements, milestones and notes.

GAME INFORMATION Coppin State (0-3, 0-0 MEAC) EAGLES Head Coach Michael Grant Alma Mater.....Malone, 1984

TV..... BYUtv TV Talent.....Dave McCann (play-by-play) Steve Cleveland (analyst)Spencer Linton (courtside) Radio Cougar IMG Sports Network . . KSL 102.7 FM/1160 AM, BYU Radio - Sirius XM 143 Radio Talent . . Robbie Bullough (play-by-play)Mark Durrant (analyst) SERIES INFORMATION Series Record First meeting





Head Coach	Dave Rose
Alma Mater	Houston, 1983
Career Record	
Record at BYU	Same

BYU STORYLINES

Record at Coppin State 17-48 (3rd)

- The 2016-17 season is BYU's 12th under coach Dave Rose, the program's all-time leader in winning percentage at 74.2. Rose is also second all-time in Cougar history with 284 career wins. He has led the Cougars to 11-straight 20-win seasons and 11-straight postseason appearances.
- •In Monday's 82-73 win over Princeton, 60 of BYU's points were scored by players who were not on the active roster in 2015-16. Sophomore Eric Mika (26 points) and freshman TJ Haws (20) scored 46 of those 60 points while Nick Emery (15) and Kyle Davis (7) combined for the 22 points scored by returning players. • Eric Mika made a splash in his first game since serving a mission for the LDS church, setting career highs in
- points (26) and rebounds (18) while tying the BYU record for offensive rebounds with nine.

BYU'S PROJECTED STARTING LINEUP (BASED ON STARTERS FROM PREVIOUS GAME)										
	#5 L.J. Rose	GP/GS	MPG	Pts	Reb	Ast	Stl	FG%	3PT%	FT%
	Guard	1/1	31.0	4.0	3.0	3.0	0.0	.167	.000	.500
1 5 7	6-3 200 Sr.	Last Game		,						
	Houston, Texas						and 5.3 as: ston mis			
1	Houston	16 because	•	110 3.5 0331	313 111 2013	-14 at 1100	31011 11113	Seu all Dut	two games	111 2013-
		GP/GS	MPG	Pts	Reb	Ast	Stl	FG%	3PT%	FT%
	#4 Nick Emery	1/1	37.0	15.0	8.0	4.0	3.0	.429	.143	1.000
6	Guard 6-2 185 So. Alpine, Utah Lone Peak HS	Notes: Nar scored in d	: Scored 1 ned to pres ouble figur	season All-V es in 14-sti	VCC Team . raight game	a watch l es All-WO	assists an list member CC Second 1 verall for 3s	r for the Jer Feam, All-W	ry West Awa CC Freshm	n ard has
P	#30 TJ Haws	GP/GS	MPG	Pts	Reb	Ast	Stl	FG%	3PT%	FT%
	Guard	1/1	35.0	20.0	2.0	1.0	3.0	.455	.500	.875
	6-4 170 Fr. Alpine, Utah Lone Peak HS	Notes: Is the state cham	he 4th BYU ipion (2011	freshman t , 2012, 201	o score 20 13, 2014) a	-plus points and a 2013	l 3 steals vs s in his Cou MaxPreps.c ppg) and 2	gar debut . com Nation	a four-tin al Champio	n at Lone
ALL THE	#21 Kyle Davis	GP/GS	MPG	Pts	Reb	Ast	Blk	FG%	3PT%	FT%
	Forward	1/1	23.0	7.0	5.0	0.0	2.0	.500	.000	.500
	6-8 225 Jr. Draper, Utah Utah State	doubles in 2	started all 2015-16	38 games p scored in d	olayed at BY ouble figure	/U has 16 es in 28 gan	. Princeton 6 multiblock nes score ne WCC Cor	ed 20-plus p	oints 4 tim	es WCC
1000	#12 Eric Mika	GP/GS	MPG	Pts	Reb	Ast	Blk	FG%	3PT%	FT%
6	Forward	1/1	34.0	26.0	18.0	3.0	2.0	.500	.000	.923
Car.	6-10 230 So. Alpine, Utah	Notes: Nan	ned to pres	eason All-V	VCC Team .	a watch l	ids, 12 mad ist member amed to the	for the Kare	em Abdul-J	abbar

scored in double figures 24 times and had 5 double-doubles. 📕 Lone Peak HS

OFF THE BYU B	BENCH							
No. Name	Pos.	Ht.	Wt.	Yr.	Pts.	Reb.	Hometown (Previous School)	Notes
2 Zach Frampton	G	6-3	185	Fr.	0.0	0.0	Highland, Utah (Lone Peak HS)	Helped Lone Peak capture the 2014 5A state title
3 Elijah Bryant	G	6-5	210	So.	5.0	6.0	Gwinnett, Georgia (Elon)	Totaled 5 points, 6 rebounds, 1 assist and 1 steal vs. Princeton, his BYU debut
10 Steven Beo	G	6-3	180	Fr.	0.0	0.0	Richland, Washington (Richland HS)	First-team all-state as a junior and senior
13 Colby Leifson	G	6-4	190	Fr.	0.0	0.0	Suwanee, Georgia (North Gwinnett HS)	Made 93 3s as a senior at North Gwinnett
15 Payton Dastrup	F	6-10	250	Fr.	0.0	0.0	Mesa, Arizona (Mountain View HS)	Two-time all-state honoree in Arizona
23 Yoeli Childs	F	6-8	225	Fr.	5.0	6.0	South Jordan, Utah (Bingham HS)	Debuted with 5 points, 6 rebounds and 1 block vs. Princeton
24 Davin Guinn	F	6-5	190	Jr.	0.0	0.0	Murrieta, California (UC Riverside)	Season highs of 9 points, 3 rebounds in 2015-16
31 Braiden Shaw	F	6-9	210	So.	0.0	0.0	Eagle, Idaho (Eagle HS)	Played in 19 games last season in 2015-16
40 Jamal Aytes	F	6-6	235	Jr.	0.0	0.0	San Diego, California (UNLV)	Season highs of 11 points, 6 rebounds in 2015-16
44 Corbin Kaufusi	С	6-10	260	Jr.	0.0	0.0	Provo, Utah (Timpview HS)	Started 23 games, had 42 blocks in 2015-16

44 Corbin Ka *Stats from previous school ^ Sitting out due to NCAA transfer rules

COACH DAVE ROSE

Career Highlights

- 284-99 overall record (second all-time at BYU in wins) for a BYU record .742 winning percentage
- Eighth among active coaches in the NCAA in career winning percentage
- Reached 200 career victories in his 259th game as a head coach, 15th fastest in NCAA history With 283 victories through 11 seasons is tied for fifth all-time for best career starts by wins in NCAA history
- With 257 victories through 10 seasons is sixth all-time for best career starts by wins in NCAA history
- With 232 victories through nine seasons is fifth all-time for best career starts by wins in NCAA history
- With 209 victories through first eight seasons is fourth all-time for best career starts by wins in NCAA history
- With 185 victories through first seven seasons is fourth all-time for best career starts by wins in NCAA history With 159 victories through first six seasons is tied for third all-time for best career starts by wins in NCAA history
- With 127 victories through five seasons is sixth all-time for best career starts by wins in NCAA history
- Streak of 11-consecutive 20-win seasons is tied for 12th all-time in NCAA history and tied for the sev-
- enth longest current streak
- Four Mountain West Conference regular season titles, a BYU record Three-time MWC Coach of the Year (2006, 2007, 2011)
- Two-time USBWA District VIII Coach of the Year (2006, 2011)
- Naismith Coach of the Year Finalist in 2011
- Honorable Mention for National Coach of the Year by Scout.com (2006)
- Eight trips to the NCAA tournament (a BYU record), including six-consecutive trips from 2007 to 2012 (a BYU record) and back-to-back appearances in 2014 and 2015
- Six-consecutive 25-win seasons (2006-11) and 11-consecutive 20-win seasons, both BYU records
- Holds top two spots for wins in a season in BYU history with 32 in 2010-11 and 30 in 2009-10 Only BYU coach to win at least 20 games in each of his first 11 seasons
- Took BYU to the Sweet 16 in 2011 for the first time since 1981
- Coached Jimmer Fredette, the 2011 Consensus National Player of the Year
- Has coached five conference players of the year (Keena Young, Lee Cummard, Jimmer Fredette, Tyler
- Haws, Kyle Collinsworth)
- Inducted into the Dixie State Athletics Hall of Fame on Sept. 14, 2013

Coaching Experience

- BYU Head Coach (2005-present)
- BYU Associate Head Coach (2000-2005)
- BYU Assistant Coach (1997-2000)
- Dixie State Head Coach (1990-1997)
- Dixie State Assistant Coach (1987-1990)
- Assistant coach at Pine View High School (1986-87)
- Head coach at Millard High School (1983-86)

Service

- A member of the National Coaches vs. Cancer Council
- Assisting with the Hope Lodge, a facility to be constructed in Salt Lake City to house families of cancer patients
- NABC Game Pillar Award for Service in 2008
- 63rd recipient of the Dale Rex Memorial Award
- Honorary Chair of the Children with Cancer Christmas Foundation
- Was the first coach in the state of Utah to participate in the American Cancer Society's nationwide Coaches vs. Cancer campaign
- Lobbied before Congress for more funding for cancer research in September 2010

Education

Houston (1983, B.A.)

Playing Career

- Played baseball and basketball at Dixie State College
- Played for Houston from 1980-83 (played in 1980-81 and 82-83, redshirted in 1981-82)
- Co-captain on the famous "Phi Slama Jama" team that featured Hakeem (then Akeem) Olajuwon and Clyde Drexler
- Helped Houston achieve a No. 1 ranking and reach the national championship game in 1983

Mission


Manchester England (1977-79)

Personal/Family

- Wife: Cheryl
- Children: Daughter Chanell and husband Brock Reichner, son Garrett and wife Brooke, daughter Taylor Dave and Cheryl Rose have eight grandchildren

POSE'S BYLL COACHING LEDGE

RUSE	ROSE S BTO COACHING LEDGER											
Season	Overall	Pct.	Home	Pct.	Away	Pct.	Neutral	Pct.	Conf.	Pct.	Tourney	NCAA/NIT
05-06	20-9	.690	14-1	.933	5-7	.417	1-1	.500	12-4	.750	0-1	0-1 NIT
06-07	25-9	.735	17-0	1.000	6-7	.462	2-2	.500	13-3	.813	2-1	0-1 NCAA
07-08	27-8	.771	16-0	1.000	8-5	.615	3-3	.500	14-2	.875	2-1	0-1 NCAA
08-09	25-8	.758	14-2	.875	9-3	.750	2-3	.400	12-4	.750	1-1	0-1 NCAA
09-10	30-6	.833	15-1	.938	10-4	.714	5-1	.833	13-3	.813	1-1	1-1 NCAA
10-11	32-5	.865	13-1	.929	10-1	.909	9-3	.750	14-2	.875	2-1	2-1 NCAA
11-12	26-9	.743	13-3	.813	8-3	.727	5-3	.625	12-4	.750	1-1	1-1 NCAA
12-13	24-12	.667	15-3	.833	7-5	.583	2-4	.333	10-6	.625	0-1	3-1 NIT
13-14	23-12	.657	14-1	.933	5-8	.385	4-3	.571	13-5	.722	2-1	0-1 NCAA
14-15	25-10	.714	13-3	.813	8-3	.727	4-4	.500	13-5	.722	2-1	0-1 NCAA
15-16	26-11	.703	16-2	.889	6-6	.500	4-3	.571	13-5	.722	2-1	3-1 NIT
16-17	1-0	1.000	1-0	1.000	0-0	.000	0-0	.000	0-0	.000	-	-
Totals	284-99	.742	161-17	.904	82-52	.612	41-30	.577	139-43	.764	14-11	10-11



CURRENT MOST CONSECUTIVE DIVISION I 20-WIN SEASONS

Coach, School	Years	No.
Mike Krzyzewski, Duke	1997-2016	20
Bill Self, Tulsa, Illinois, Kansas	1999-2016	18
Mark Few, Gonzaga	2000-2016	17
Thad Matta, Butler, Xavier, Ohio State	2001-2016	16
Rick Pitino, Louisville	2003-2016	14
Roy Williams, North Carolina	2005-2016	12
Dave Rose, BYU	2006-2016	11
Keith Dambrot, Akron	2006-2016	11
Steve Fisher, San Diego State	2006-2016	11

BEST CAREER STARTS BY WINS, 11 SEASONS								
Coach, School	Date	W	L	Pct.				
Roy Williams, Kansas	1989-99	305	72	.809				
Thad Matta, Butler, Xavier, OSU	2001-11	292	88	.768				
Mark Few, Gonzaga	2000-10	291	73	.799				
Jamie Dixon, Pittsburgh	2004-14	288	96	.750				
Dave Rose, BYU	2006-16	283	99	.741				
Sean Miller, Xavier, Arizona	2005-15	283	99	.741				
Everett Case, NC State	1947-57	280	71	.798				
Denny Crum, Louisville	1972-82	263	74	.780				
Jim Boeheim, Syracuse	1977-87	261	84	.757				
Nolan Richardson, Tulsa, Arkansas	1981-91	260	92	.739				

ROS	ROSE'S MILESTONE VICTORIES							
Win	Date	Opponent	Score	Record				
25	12/06/06	San Jose State	81-69	25-11 (.694)				
50	11/23/07	vs. No. 6 Louisville	78-76	50-18 (.735)				
75	11/20/08	North Florida	74-41	75-26 (.743)				
100	11/20/09	at Hawaii	83-65	100-34 (.746)				
125	03/06/10	at TCU	107-77	125-38 (.767)				
150	02/09/11	at Air Force	90-52	150-42 (.781)				
175	01/16/12	at San Diego	82-63	175-49 (.781)				
200	01/19/13	San Diego	74-57	200-59 (.772)				
225	02/06/14	Santa Clara	89-76	225-75 (.750)				
250	02/07/15	at Loyola Marymount	87-68	250-86 (.744)				
275	02/11/16	at San Francisco	114-89	275-96 (.741)				

BYU VS. COPPIN STATE

- Overall Series Record: First meeting BYU Record in Provo: 0-0
- BYU Record at Coppin State: 0-0 BYU Record at Neutral Sites: 0-0 BYU Record Under Dave Rose: 0-0

Series vs. Coppin State

First meeting

Coppin State's projected starting lineup

No.	Name	Ht.	Pos.	Ppg	Rpg
23	Joseph Gripper	6-1	G	4.0	1.7
22	Keith Shivers	6-4	G	2.7	2.3
3	Josh Treadwell	6-5	G/F	14.3	4.0
15	Blake Simpson	6-7	F	2.0	4.7
25	Terry Harris	6-8	F	7.3	5.7

Coppin State's last game

L, 59-89 at Coastal Carolina, 11/16/16

BYU	CATEGORY	CSU
1-0, 0-0	W-L	0-3, 0-0
7-3	Last 10	3-7
4-1	Last 5	1-4
82.0	PPG	63.0
73.0	Opp PPG	80.3
+9.0	Margin	-17.3
.400	FG%	.333
.375	FG% Def	.437
.250	3FG%	.325
4.0	3FG/Game	9.0
.286	Opp 3FG%	.307
.732	FT%	.615
51.0	RPG	38.0
38.0	Opp RPG	48.0
+13.0	Margin	-10.0
12.0	Assist/Game	9.3
13.0	TO/Game	11.7
11.0	Opp TO/Game	13.3
-2.0	Margin	+1.7
5.0	Blocks/Game	1.7
8.0	Steals/Game	5.0

BY THE NUMBERS

TJ Haws scored 20 points in the season opener against Princeton to become the fourth Δ Cougar in team history to score 20-plus in his BYU debut. The other Cougars to achieve the mark are Mike Rose (26 points), Shaw Bradley (23) and Russell Larson (21). The number of players Dave Rose has on the 2016-17 roster with extensive starting experience at the NCAA Division I level. Kyle Davis has started 80 career games, including all 37 for BYU last season and 43 between his freshman and sophomore seasons at Southern Utah and Utah State. Nick Emery started 32 games last season, Eric Mika started 29 games his freshman year and Corbin Kaufusi has 36 starts in two seasons. L.J. Rose started 44 games at Houston before transferring to BYU. The number of BYU players who were ranked in the top 100 of their respective recruiting classes, including: Yoeli Childs (53rd in 2016), Payton Dastrup (98th in 2014), Nick 6 Emery (45th in 2013), TJ Haws (67th in 2014), Eric Mika (28th in 2013) and L.J. Rose (63rd in 2012). The 2016-17 roster includes seven players who have lettered at BYU who have combined to earn eight letters for the Cougars. In Dave Rose's 12 seasons at the helm, this is his youngest season in total number of letters earned on the roster. The 2015-16 team is Rose's secondyoungest team with five returning players that had a combined nine letters. Rose's most experienced teams were in 2010-11 and 2014-15 as each had 17 letters earned entering the season. The number of offensive rebounds secured by Eric Mika against Princeton, tying the BYU single-game record. The record was previously set by four other Cougars with Ron Selleaze

being the most recent at Colorado State on Feb. 12, 1998.
BYU's average number of 3-point field goals per game in 2015-16, a program record. The Cougars hit a total of 330 3s for the season, also a program record.

11 The number of consecutive seasons BYU has won at least 20 games. BYU has also reached the postseason in 11-straight seasons. Both streaks are program records.

Eric Mika set a BYU single-season record with 93 offensive rebounds during his freshman season in 2013-14. Mika earned All-WCC Freshman Team honors that season before serving a mission for The Church of Jesus Christ of Latter-day Saints in Italy. He is a sophomore this season.

Nick Emery set a BYU freshman record with 97 3-pointers in 2015-16, also the fourth most all-time in a single season in school history. With 36 career games played, Emery is on track to become the second-fastest to 100 career 3s in BYU history. Chase Fischer made his 100th 3 at BYU in his 34th game as a Cougar.

284 Dave Rose (2005 to present) is second all-time in BYU basketball history with 284 career victories, behind only the great Stan Watts, who coached the Cougars to 371 wins from 1949 to 1972 and was inducted into the Naismith Memorial Basketball Hall of Fame in 1986.

THE BASKETBALL HALL OF FAME: HOOPHALL AWARDS

BYU has two players named to preseason watch lists for awards presented by The Basketball Hall of Fame. Nick Emery is a candidate for the Jerry West Award – presented to the nation's top shooting guard – and Eric Mika is a candidate for the Kareem Abdul-Jabbar Award – presented to the nation's top center.



LAST TIME OUT - MIKA'S DOUBLE-DOUBLE PUSHES BYU PAST PRINCETON 82-73

PROVO, Utah – A double-double from Eric Mika led BYU basketball to an 82-73 win over Princeton in the season opener at the Marriott Center on Monday night.

In his first game back from his mission, Mika reached career highs in points and rebounds with 26 and 18, respectively. Nine of his 18 rebounds came on the offensive end to tie the BYU single-game record. Mika also notched three assists, two blocks and a steal. True freshman TJ Haws scored 20 points in his BYU debut, shooting 5 of 11 from the field, including three treys. Sophomore Nick Emery added 15 points, eight rebounds, and a team-high four assists.

BYU (1-0) handled Princeton (0-1) in the paint, grabbing 50 rebounds to the Tigers' 38. Of the Cougars' 82 points, 30 came from the free throw line where they went 30 for 41.

Emery got the 2016-17 season and the game started with a 3-pointer. The Tigers responded with a 10-2 run to take the lead early in the first half. After a steal from Haws, Yoeli Childs hit a shot in the paint to spark the Cougars on a 6-0 run. A layup from Emery with 14:25 on the clock gave BYU the 11-10 lead.

Two perfect trips to the charity stripe for Mika tied up the game at 15-15 with 13:10 to play in the first half. The two teams traded buckets for a few minutes until the Cougars took charge. BYU scored 10 unanswered points, seven of which came from Haws, to go up 27-20 with eight minutes until the break.

With 4:50 left in the first half, Elijah Bryant took advantage of a Princeton missed dunk. He threw it ahead to Emery for the fast-break layup, extending the lead to 37-28. Emery found Kyle Davis for a layup with 58 seconds until the half to make it 44-35 in BYU's favor heading into the locker room.

Princeton came out of the break fired up, scoring four straight. The Tigers got within four points before Bryant made a layup to push it back to 48-42 with 16:24 to play. Just over a minute later, Emery dished the ball to Childs for the two-handed dunk, which forced Princeton to call a timeout with BYU up 53-45.

Clawing their way back into the game, the Tigers got within two points. Davis added two points back to the lead with the Cougars' first field goal in four minutes at the 7:55 mark, making it 63-59.

With 5:54 to play, Mika turned up the volume in the Marriott Center with a three-point play. His three points were part of BYU's 11-2 run over four minutes to push the lead to double digits, 74-64, with three minutes left in the game.

The Cougars had a 10-point lead with 2:20 to play after a free throw from Mika, but the Tigers kept the game competitive in the final minutes. However, free throw shooting down the stretch kept the lead intact, allowing BYU to close out the 81-73 win over Princeton.

QUICK FACTS

University Information Location: Provo, Utah 84602 Elevation: 4,553 feet Enrollment: 33,360 (Daytime) Founded: October 15, 1875 Owned: The Church of Jesus Christ of Latter-day Saints Nickname: Cougars Mascot: Cosmo Colors: Blue and White Arena (capacity): Marriott Center (18,987) Conference: West Coast Conference President: Kevin J Worthen (BYU, 1979) Athletic Director: Tom Holmoe (BYU, 1983) Athletic Website: BYUcougars.com Tickets: (801) 422-BYU1 or (800) 322-BYU1

2016-17 Preview

Lettermen Returning/Lost: 7/7 Newcomers: 7 Returning Redshirts: 1 Starters Returning/Lost: 4/2 Returning Scoring: 42.7% (1,322 of 3,093 pts) Returning Rebounding: 41.1% (623 of 1,514 reb) Returning Assists: 25.2% (154 of 611 ast) Returning Blocks: 60.5% (98 of 162) Returning Minutes: 40.3% (2,980 of 7,400)

2015-16 Review

Overall Record: 26-11 H/A/N Record: 16-2/6-6/4-3 Conference Record/Finish: 13-5 (3rd) 2016 Postseason: (3-1 in the NIT) Semifinals: Valparaiso - L, -94 2015 Final National Ranking: NR/NR

BYU Coaching Staff

Head Coach: Dave Rose Alma Mater (year): Houston (1983) Record at School (years): 284-99 (12th year) Career Division I Record (years): same Basketball Office Fax: (801) 422-5965 Associate Head Coach (Alma Mater, year) Tim LaComb (Utah, 2006) Assistant Head Coach (Alma Mater, year) Terry Nashif (BYU, 2005) Assistant Coach (Alma Mater, year) Quincy Lewis (Wagner, 1993) Dir. of Basketball Operations: Andrew May (BYU, 2010)

BYU History

First Year of Basketball: 1903 All-Time Record: 1765-1059 (.625) Winning Seasons: 89 (last 2015-16) Regular Season Conf. Championships: 29 (last 2010-11) Postseason Appearances (record): 41 (33-42) Total NCAA Appearances (record): 29 (15-32) Last NCAA Appearance: 2015

First Round: L vs. No. 11 seed Ole Miss, 90-94 Total NIT Appearances (Record): 12 (18-10) Last NIT Appearance: 2016 Result: Advanced to the semifinals

Media Relations

Men's Basketball Contact: Kyle Chilton Cell Phone: 801-372-2080 Office Phone: 801-422-4909 Email: kyle chilton@byu.edu

Media Information

Radio Station: Cougar IMG Sports Network/KSL 102.7 FM and 1160 AM Play-By-Play Announcer: Greg Wrubell Beat Writers: Jeff Call, Deseret News Darnell Dickson, Daily Herald Jay Drew, Salt Lake Tribune

Coastal Carolina		
vs. Saint Louis		
vs. Alabama/Valparaiso		
Utah Valley		
vs. Utah State		
vs. USC		
Weber State		
Colorado		
vs. Illinois		
Idaho State		
CSU Bakersfield		
Santa Clara		
at Loyola Marymount		
at Saint Mary's		
Pacific		
San Francisco		
at San Diego		
Pepperdine		
at Pacific		
at Santa Clara		
Loyola Marymount		
Gonzaga		

(1)

L.J. Rose

(2)

Nick Emery

(3)

TJ Haws

(4)

Kyle Davis

2016-17 BYU STARTING LINEUPS

Opponent

Princeton

Portland

San Diego Saint Mary's

at Pepperdine

at San Francisco

Coppin State

at Portland								
at Gonzaga								Τ
Won-Loss Records		(1)		(2)		(3)	(4)	
1-0		L.J. Ros	se	Nick Em	ery	TJ Haws	Kyle Davis	
GAMES PLAYED (RECORD)					GAN	IES STARTED ((RECORD)	
	2	016-17		Career			2016-17	
Corbin Kaufusi			70	(49-21)	Kyle Da	avis	1 (1-0)	
Kyle Davis]	1 (1-0)	38 (27-11)		Corbin	Kaufusi		
Nick Emery]	1 (1-0)	37	(26-11)	Nick En	nery	1 (1-0)	
Eric Mika]	1 (1-0)	34	(22-12)	Eric Mika		1 (1-0)	
Jamal Aytes]	1 (1-0)	2	3 (18-5)	TJ Haws		1 (1-0)	
Braiden Shaw			1	9 (17-2)	L.J. Rose		1 (1-0)	
Davin Guinn]	1 (1-0)	1	0 (9-1)				
Steven Beo]	1 (1-0)		1 (1-0)				
Elijah Bryant]	1 (1-0)		1 (1-0)				
Yoeli Childs]	1 (1-0)		1 (1-0)				
TJ Haws		1 (1-0)		1 (1-0)				
L.J. Rose		1 (1-0)		1 (1-0)				

STREAKS			LEADS AND DEFICITS	, BYU'S BIGGEST
Streak	2016-17	Overall	Halftime lead	9 (44-35 vs. Princeton, 11/14/16)
Current won/loss streak	1 win	same	Halftime lead lost in defeat	_
At home	1 win	4 wins	Halftime deficit	_
On the road		3 wins	Halftime deficit erased in victory	_
On a neutral floor		2 losses	Overall lead	11 (44-33 vs. Princeton, 11/14/16)
At home vs. Nonconference	1 win	12 wins	Margin of victory	9 (82-73 vs. Princeton, 11/14/16)
At home vs. WCC		1 loss	Margin of defeat	-
On the road vs. Nonconference		3 losses	Lead lost in defeat	_
On the road vs. WCC		3 wins	Overall deficit	
On a neutral floor vs. Nonconference		1 loss		
On a neutral floor vs. WCC		1 loss	Deficit overcome in victory	5 (5-10 vs. Princeton, 11/14/16)
At regular season tournament		2 wins		
At WCC Tournament		1 loss		
NCAA Tournament		3 losses		
At NIT		1 loss		
Games with a 3-point make	1 game	76 games		
Vs. In-state teams		2 wins		
At home vs. in-state teams		2 wins]	
On the road vs. in-state teams		1 loss]	

Rose vs. the state

BYU basketball coach Dave Rose has compiled a record of 34-9 vs. in-state opponents since taking over in 2005-06. He has the best winning percentage (.791) of any coach vs. in-state teams during that time and the most wins. This season, BYU plays Utah Valley at home on Nov. 26, Utah State at Vivint Smart Home Arena on Nov. 30 and Weber State at home on Dec. 7.

Opponent	W	L	Opponent	W	L	Opponent	W	L
Utah	12	6	Weber State	11	0	Utah Valley	1	0
Utah State	7	3	Southern Utah	3	0			

Season and home openers under Rose

With the season opening 82-73 win against Princeton, BYU is 11-1 in home openers and 9-3 in season openers under coach Dave Rose. Rose lost his first home opener (also the season opener in 2005) but has since won the last 11 home openers. BYU also lost season openers in 2006 at UCLA and 2011 at Utah State.

(5)

Eric Mika

(5)

Eric Mika

Career

38 (27-11) 36 (26-10)

33 (23-10)

30 (18-12)

1 (1-0)

1 (1-0)

AWARDS CANDIDATES

Elijah Bryant

- Averaged 14.2 points, 4.2 rebounds, 2.7 assists and 1.3 steals as a freshman at Elon
- Named the Colonial Athletic Conference Rookie of the Year and earned third-team All-CAA and CAA All-Rookie Team honors
- Named the CAA Rookie of the Week six times
- Registered a double-double with 15 points and 10 boards at William & Mary
- Scored a career-best 32 points at Drexel
- Totaled 25 points while hitting 6 3s and added 6 boards and 6 assists at home vs. William & Mary
- Prepped at New Hampton School in New Hampshire
- Averaged 13 points, 4 boards and 4 assists in 2013-14
- Led the Huskies to the NEPSAC AAA final

Kyle Davis

- WCC Player of the Week (Nov. 16)
- Named Academic All-West Coast Conference
- Received Silver Honors on the WCC Commissioner's Honor Roll
- Named to the NABC Honors Court
 Received the Academic Excellence Award at the team
- Received the Aca banquet
- Nationally was ranked 84th in total rebounds, 98th in total blocks, 109th in double-doubles, 137th in blocks per game and 155th in rebounds per game
- In the WCC was 3rd in blocks, 4th in field goal percentage, 5th in defensive rebounds, 6th in rebounding and 19th in scoring
- Finished the 2015-16 season 7th all-time for blocks in a single season at BYU
- Posted season highs of 23 points (Harvard), 20 rebounds (Utah Valley), 4 assists (twice), 3 steals (Pepperdine) and 4 blocks (twice)
- Scored in double figures 28 times, 20-plus points 4 times

Nick Emery

- Candidate for the Jerry West Award
- Preseason All-WCC
 All-WCC Second Team and All-WCC Freshman Team
- in 2015-16
 Nationally was 59th in 3-point field goals per game and 80th in 2 point field goal pergameters
- and 80th in 3-point field-goal percentage In all games was 10th in the WCC in scoring, 13th in assists, 3rd in free-throw percentage, 3rd in steals and 4th in 3-point field goals made
- BYU's freshman record holder for 3-point field goals in a season and single game, games with 3-plus 3s and games with 5-plus 3s
- Set the BYU freshman record with 37 points at San Francisco
- Tied the BYU single-game record with 10 3s at San Francisco
- In league games was first among WCC freshmen in scoring, 3-point field goals and steals and second in free-throw percentage
- Fourth in a single season in BYU history with 97 3-pointers

Eric Mika

- Candidate for the Kareem Abdul-Jabbar Award
- Preseason All-WCC
- Posted career highs of 26 points and 18 rebounds in BYU's opener against Princeton
- Tied the BYU single-game record with 9 offensive boards against Princeton
- Named to the WCC All-Freshman Team in 2013-14
- Received Silver Honors on the WCC Commissioner's Honor Roll
- Recorded the most offensive rebounds in a season at BYU (93) and averaged the 4th most offensive rebounds per game in a season (2.82)
- Posted season highs of 20 points (twice), 13 rebounds (San Francisco), 3 assists (Pacific), 3 steals (Pacific), 3 blocks (Weber State), 9 field goals made (Mount St. Mary's) and 11 free throws made (Oregon)
- Scored in double figures 24 times, 20-plus points twice, had double-figure rebounds 6 times and had 5 doubledoubles
- Averaged 11.8 points, 6.4 rebounds, 1.0 assists and 0.7 blocks and shot .527 from the field and .617 from the free throw line

NOTES AND STORYLINES

Dave Rose

BYU head coach Dave Rose has led the Cougars to one of the most successful eras in program history since taking over in 2005. His career record of 284-99 ranks him second in BYU history in total victories and first in winning percentage (.742). Rose has been named conference coach of the year three times, led the Cougars to four conference titles, eight NCAA tournament appearances, three NIT appearances, eight 25-win seasons and 11 20-win seasons. In 2010, he led BYU to its first NCAA tournament victory in 17 years and the Cougars won at least one postseason game in the next three seasons.

BYU and the Postseason

Under Dave Rose, BYU has reached the postseason in 11-straight seasons, a school record. The previous record was sixstraight seasons (1989-90 to 1994-95). During that time the Cougars have earned eight bids to the NCAA tournament and three to the NIT. The Cougars' eight NCAA tournament bids in the last 11 years are more than 217 NCAA Division I schools have since beginning their programs.

Things will be great when you shoot from downtown

In 2015-16 BYU set the team records for 3-pointers made in a single season, 3-pointers made per game and games with 10-plus 3-point field goals. See below for BYU's 3-point totals and averages under Dave Rose.

Season	Games Played	Games w/10- plus 3s	Total 3s	3s/Game	Season	Games Played	Games w/10- plus 3s	Total 3s	3s/Game
2005-06	29	5	202	7.0	2011-12	35	8	233	6.7
2006-07	34	7	256	7.5	2012-13	36	4	213	5.9
2007-08	35	11	285	8.1	2013-14	35	3	177	5.1
2008-09	33	8	238	6.8	2014-15	35	12	300	8.6
2009-10	36	9	292	8.1	2015-16	37	13	330	8.9
2010-11	37	11	312	8.4					

Rose among the nation's best

Dave Rose is 8th in career winning percentage among active NCAA Division I head coaches.

Rk	Coach	Yrs.	W	L	Pct.	Rk	Coach	Yrs.	W	L	Pct.
1	Mark Few, Gonzaga	18	468	111	.8083	9	Sean Miller, Arizona	13	309	108	.7410
2	Roy Williams, UNC	29	785	209	.7897	10	Rick Pitino, Louisville	32	747	262	.7403
3	John Calipari, Kentucky	25	622	185	.7708	11	Tim Cluess, Iona	11	238	88	.7301
4	Mike Krzyzewski, Duke	42	1045	321	.7650	12	Jamie Dixon, Pittsburgh	14	330	123	.7285
5	Steve Prohm, Iowa State	11	129	41	.7588	13	Shaka Smart, Texas	8	185	69	.7283
6	Bill Self, Kansas	24	592	189	.7580	14	Bruce Pearl, Auburn	22	490	185	.7259
7	Thad Matta, Ohio State	17	424	139	.7531	15	Jim Boeheim, Syracuse	41	885	342	.7213
8	Dave Rose, BYU	12	284	99	.7415						

Keeping up with the Cougars

BYU basketball has consistently ranked among the top offensive teams in the country since 2009. Since 2009, BYU is the only team in the country to be ranked among the top-15 in scoring each year. During that span, the Cougars finished second (2009-10, 2014-15), third (2013-14), seventh (2010-11), 12th (2012-13) and 13th (2011-12). In 2015-16, BYU averaged 83.6 points per game, 9th in the country.

Missions

Nine of BYU's players and four members of the coaching staff have served missions for The Church of Jesus Christ of Latter-day Saints. See the list below:

Players	Coaches
Payton Dastrup: Panama	Dave Rose: England
Kyle Davis: Detroit	Tim LaComb: Boston
Nick Emery: Germany	Andrew May: Washington, D.C.
Zach Frampton: Chile	Terry Nashif: Columbia, South Carolina
Davin Guinn: Mexico	
TJ Haws: France	
Corbin Kaufusi: South Korea	
Eric Mika: Italy	
Braiden Shaw: Sacramento, California	
L	1

From the gridiron to the hardwood

Junior forward Corbin Kaufusi is following in the footsteps of his brother Bronson this season as he is playing on the BYU football and basketball teams. Kaufusi is playing defensive end for Kalani Sitake in the fall and will switch back to playing forward for Dave Rose at the end of the football season. In his football debut against Arizona, Kaufusi had four solo tackles and one sack. In two years with the basketball team, Kaufusi has played in 70 games, started 36, and has averages of 4.6 points, 4.2 rebounds and 1.1 blocks per game.

Record-breaking brothers

Sophomore guard Nick Emery and freshman guard TJ Haws both have brothers who played for Dave Rose and set records during their BYU careers. Emery's brother Jackson played at BYU from 2005-06, 2008-11, and became BYU's record holder for steals in a season (101 in 2010-11) and career (249). Haws' older brother Tyler played from 2009-10, 12-15 and finished his career as BYU's all-time leading scorer with 2,720 career points.

Together again

Four members of the 2016-17 BYU basketball team – Nick Emery, TJ Haws, Eric Mika and Zach Frampton – and assistant coach Quincy Lewis are being reunited in 2016-17. Prior to coming to BYU, Lewis was the head coach at Lone Peak High School and in 2012-13, he had Emery, Haws, Mika and Frampton on his team. That season the Knights finished 26-1, won the Utah 5A state title and the MaxPreps.com National Championship. Emery, Haws and Mika were all named first-team all-state while Emery was named Mr. Basketball by the Deseret News and the Utah Gatorade Player of the Year.

BYU'S RECORD WHEN ... 16-17 H Venue A N Under Rose Overall 1-0 1-0 0-0 0-0 283-99 1-0 161-17 Home 0-0 Away 82-52 41-30 0-0 Neutra Ν Lead at the half/end of game. 16-17 Н А Under Rose 1-0 0-0 0-0 BYU leads at the half 1-0 233-28 Opponent leads at the half 0-0 0-0 0-0 0-0 42-65 Score tied at the half 0-0 0-0 0-0 0-0 9-6 BYU leads w/5 min left 1-0 1-0 0-0 0-0 267-9 0-0 0-0 0-0 0-0 Opponent leads w/5 min left 14-88 Score tied w/5 min left 0-0 0-0 0-0 0-0 3-2 BYU leads w/1 min left 1-0 1-0 0-0 0-0 278-2 0-0 0-0 0-0 0-0 3-91 Opponent leads w/1 min left Score tied w/1 min left 0-0 0-0 0-0 0-0 3-6 8-8 0-0 0-0 0-0 Game goes into overtime 0-0 BYU scores 16-17 Η Α Ν Under Rose 100-plus points 0-0 0-0 0-0 0-0 16-1 90-99 points 0-0 0-0 0-0 0-0 57-3 80-89 points 0-0 1-0 1-0 0-0 95-16 70-79 points 0-0 0-0 0-0 0-0 90-31 0-0 0-0 0-0 0-0 22-42 60-69 points 0-0 0-0 0-0 0-0 60 or less points 4-6 16-17 Opponent scores Н А Ν Inder Rose 100-plus points 0-0 0-0 0-0 0-0 2-3 90-99 points 0-0 0-0 0-0 0-0 4-11 80-89 points 0-0 0-0 0-0 0-0 21-37 70-79 points 1-0 1-0 0-0 0-0 65-39 60-69 points 0-0 0-0 0-0 0-0 116-9 50-59 points 0-0 0-0 0-0 0-0 55-0 50 or less points 0-0 0-0 0-0 0-0 21-0 BYU double figure scorers 16-17 Η Ν Under Rose Α One player in double figures 0-0 0-0 0-0 0-0 1-4 Two players in double figures 0-0 0-0 0-0 0-0 32-21 Three players in double figures 1-0 1-0 0-0 0-0 96-47 Four players in double figures 0-0 0-0 0-0 0-0 99-22 0-0 0-0 0-0 43-5 Five players in double figures 0-0 0-0 0-0 0-0 0-0 12-0 Six players in double figures Seven players in double figures 0-0 0-0 0-0 0-0 1-0 Н Ν Jnder Rose Shooting, rebounding and TOs 16-17 А BYU shoots 50% or better 0-0 0-0 0-0 0-0 126-10 Opponent shoots 50% or better 0-0 0-0 0-0 0-0 16-33 BYU outshoots opponent 1-0 1-0 0-0 0-0 229-19 0-0 0-0 0-0 0-0 54-78 Opponent outshoots BYU Teams shoot equal FG% 0-0 0-0 0-0 0-0 1-2 217-28 BYU outrebounds opponent 1-0 1-0 0-0 0-0 Opponent outrebounds BYU 0-0 0-0 0-0 0-0 54-64 BYU, opponent tie in rebounds 0-0 0-0 0-0 0-0 12-7 BYU has a positive TO margin 0-0 0-0 0-0 0-0 181-40 1-0 BYU has a negative TO margin 1-0 0-0 0-0 75-47 BYU, opponent tie in TOs 0-0 0-0 0-0 0-0 27-12 Wins, losses and rest 16-17 Н Ν Under Rose Α 0-0 Coming off a win 0-0 0-0 0-0 203-80 Coming off a loss 1-0 1-0 0-0 0-0 81-19 1-0 1-0 0-0 0-0 227-73 Two-plus days between games 0-0 0-0 One day between games 0-0 0-0 44-12 Playing the next day 0-0 0-0 0-0 0-0 13-14 Days Н Ν Under Rose 16-17 Α 1-0 0-0 Monday 1-0 0-0 8-4 Tuesday 0-0 0-0 0-0 0-0 38-10 Wednesday 0-0 0-0 0-0 0-0 54-15 0-0 0-0 0-0 0-0 Thursday 40-21 Friday 0-0 0-0 0-0 0-0 29-7 Saturday 0-0 0-0 0-0 0-0 115-42 Christmas Day 0-0 0-0 0-0 0-0 1-0

BYU'S RECORD V	THEN				
On television	16-17	Н	Α	Ν	Under Rose
All games on TV	1-0	1-0	0-0	0-0	247-93
On BYUtv	0-0	0-0	0-0	0-0	88-8
On ESPN	0-0	0-0	0-0	0-0	2-4
On ESPN2	1-0	1-0	0-0	0-0	15-20
On ESPNU	0-0	0-0	0-0	0-0	24-8
On ESPNEWS	0-0	0-0	0-0	0-0	1-0
On TWC/ROOT Sports	0-0	0-0	0-0	0-0	8-7
On truTV	0-0	0-0	0-0	0-0	1-4
On CBS	0-0	0-0	0-0	0-0	4-5
On Pac-12 Network	0-0	0-0	0-0	0-0	0-4
Top 25	16-17	H	A	N	Under Rose
vs. a top 25 opponent	0-0	0-0	0-0	0-0	12-27
as a top 25 team	0-0	0-0	0-0	0-0	57-16
Months	16-17	H	A	N	Under Rose
November	1-0	1-0	0-0	0-0	54-14
December	0-0	0-0	0-0	0-0	62-23
January	0-0	0-0	0-0	0-0	68-24
February	0-0	0-0	0-0	0-0	63-15
March	0-0	0-0	0-0	0-0	37-22
April	0-0	0-0	0-0	0-0	0-1
Margin of victory/defeat	16-17	H	A	N	Under Rose
1-4 points	0-0	0-0	0-0	0-0	31-27
5-9 points	1-0	1-0	0-0	0-0	49-29
10-15 points	0-0	0-0	0-0	0-0	74-25
16-19 points	0-0	0-0	0-0	0-0	32-13
20-29 points	0-0	0-0	0-0	0-0	55-5
30-39 points	0-0	0-0	0-0	0-0	28-0
40-49 points	0-0	0-0	0-0	0-0	9-0
	0-0	0-0	0-0	0-0	9-0 6-0
50 + points BYU points per possession	16-17	U-U H	0-0 A	0-0 N	Under Rose
>1.4					
	0-0	0-0	0-0	0-0	6-0
1.3-1.399	0-0	0-0	0-0	0-0	23-0
1.2-1.299	0-0	0-0	0-0	0-0	72-0
1.1-1.199	0-0	0-0	0-0	0-0	76-11
1.0-1.099	1-0	1-0	0-0	0-0	80-38
0.9-0.999	0-0	0-0	0-0	0-0	24-33
0.8-0.899	0-0	0-0	0-0	0-0	3-16
< 0.8	0-0	0-0	0-0	0-0	0-1
Opp points per possession	16-17	H	A	N	Under Rose
>1.4	0-0	0-0	0-0	0-0	0-0
1.3-1.399	0-0	0-0	0-0	0-0	0-2
1.2-1.299	0-0	0-0	0-0	0-0	3-18
1.1-1.199	0-0	0-0	0-0	0-0	13-40
1.0-1.099	0-0	0-0	0-0	0-0	63-32
0.9-0.999	1-0	1-0	0-0	0-0	91-6
0.8-0.899	0-0	0-0	0-0	0-0	61-1
<0.8	0-0	0-0	0-0	0-0	53-0
DUNKS					
	2	016-17	7		Career
Corbin Kaufusi		010-17			34
Eric Mika	-	0			
		0			23
Kyle Davis	-				13
Nick Emery		0			1
Yoeli Childs		1		_	1
BYU Opponents		1			
		0			

BYU'S RECORD WHEN/MISCELLANEOUS STATS

LATE GAME	FREE THROWS,	5:00-2:00
Player	Season	Career
Eric Mika	1-2 (.500)	10-16 (.625)
Corbin Kaufusi	0-0 (.000)	7-16 (.438)
Braiden Shaw	0-0 (.000)	2-4 (.500)
Kyle Davis	0-0 (.000)	7-12 (.583)
Nick Emery	0-0 (.000)	11-13 (.846)
Davin Guinn	0-0 (.000)	3-6 (.500)
TJ Haws	3-4 (.750)	3-4 (.750)
Yoeli Childs	0-2 (.000)	0-2 (.000)
Totals	4-8 (.500)	
Under Rose	706-973 (.726)	
LATE GAME	FREE THROWS,	2:00-0:00
Player	Season	Caraar
i layel	3692011	Career
Eric Mika	0-0 (.000)	2-3 (.667)
Eric Mika	0-0 (.000)	2-3 (.667)
Eric Mika Corbin Kaufusi	0-0 (.000) 0-0 (.000)	2-3 (.667) 3-5 (.600)
Eric Mika Corbin Kaufusi Braiden Shaw	0-0 (.000) 0-0 (.000) 0-0 (.000)	2-3 (.667) 3-5 (.600) 1-3 (.333)
Eric Mika Corbin Kaufusi Braiden Shaw Nick Emery	0-0 (.000) 0-0 (.000) 0-0 (.000) 2-2 (1.000)	2-3 (.667) 3-5 (.600) 1-3 (.333) 23-26 (.885)
Eric Mika Corbin Kaufusi Braiden Shaw Nick Emery Kyle Davis	0-0 (.000) 0-0 (.000) 0-0 (.000) 2-2 (1.000) 1-2 (.500)	2-3 (.667) 3-5 (.600) 1-3 (.333) 23-26 (.885) 6-9 (.669)
Eric Mika Corbin Kaufusi Braiden Shaw Nick Emery Kyle Davis Jamal Aytes Davin Guinn	0-0 (.000) 0-0 (.000) 0-0 (.000) 2-2 (1.000) 1-2 (.500) 0-0 (.000)	2-3 (.667) 3-5 (.600) 1-3 (.333) 23-26 (.885) 6-9 (.669) 3-4 (.750)
Eric Mika Corbin Kaufusi Braiden Shaw Nick Emery Kyle Davis Jamal Aytes	0-0 (.000) 0-0 (.000) 0-0 (.000) 2-2 (1.000) 1-2 (.500) 0-0 (.000) 0-0 (.000)	2-3 (.667) 3-5 (.600) 1-3 (.333) 23-26 (.885) 6-9 (.669) 3-4 (.750) 2-2 (1.000)
Eric Mika Corbin Kaufusi Braiden Shaw Nick Emery Kyle Davis Jamal Aytes Davin Guinn L.J. Rose	0-0 (.000) 0-0 (.000) 2-2 (1.000) 1-2 (.500) 0-0 (.000) 0-0 (.000) 1-2 (.500)	2-3 (.667) 3-5 (.600) 1-3 (.333) 23-26 (.885) 6-9 (.669) 3-4 (.750) 2-2 (1.000) 1-2 (.500)

2016-17 SCORI	NG BY F	IAI F (B	YU-OPP	ONENT)								
			FG %	2nd half	Margin	FC 9/	OT	Margin	FC 9/	Final	Margin	FC 9/
Opponent	1st half	Margin			Margin	FG %	OT	Margin	FG %	Final	Margin	FG %
Princeton	44-35	+9	46.4-36.1	38-38	0	34.4-38.9	-	-	-	82-73	+9	40.0-37.5
Coppin State												
Coastal Carolina												
vs. Saint Louis												
vs. Alabama/Valparaiso												
Utah Valley												
vs. Utah State												
vs. USC												
Weber State								-			-	
Colorado												
vs. Illinois												
Idaho State												
CSU Bakersfield												
Santa Clara												
at Loyola Marymount											-	
at Saint Mary's												
Pacific												
San Francisco												
at San Diego												
Pepperdine												
at Pacific												
at Santa Clara												
Loyola Marymount												
Gonzaga												
Portland												
at Pepperdine												
at San Francisco												
San Diego												
Saint Mary's												
at Portland												
								-			-	
at Gonzaga	44.05											
Totals												
	44-35	+9	46.4-36.1	38-38	0	34.4-38.9	-	-	-	82-73	+9	40.0-37.5
* Superlatives in bold					0	34.4-38.9	-	-	-	82-73	+9	40.0-37.5
					0	34.4-38.9	-	-	-	82-73	+9	40.0-37.5
* Superlatives in bold 2016-17 Offens	ive Treno	ds (BYU	-Oppone	nt)			– Fastbrea		Bench			
* Superlatives in bold 2016-17 Offens Opponent	ive Treno Points	d s (BYU /Paint	-Oppone Points	nt) Off TO	2nd Cha	nce Points	– Fastbrea 4	ak Points		Points	Big Run	Big Lead
* Superlatives in bold 2016-17 Offens Opponent Princeton	ive Treno	ds (BYU	-Oppone	nt)			– Fastbrea 4					
* Superlatives in bold 2016-17 Offens Opponent Princeton Coppin State	ive Treno Points	d s (BYU /Paint	-Oppone Points	nt) Off TO	2nd Cha	nce Points		ak Points		Points	Big Run	Big Lead
* Superlatives in bold 2016-17 Offens Opponent Princeton Coppin State Coastal Carolina	ive Treno Points	d s (BYU /Paint	-Oppone Points	nt) Off TO	2nd Cha	nce Points		ak Points		Points	Big Run	Big Lead
* Superlatives in bold 2016-17 Offens Opponent Princeton Coppin State Coastal Carolina vs. Saint Louis	ive Treno Points	d s (BYU /Paint	-Oppone Points	nt) Off TO	2nd Cha	nce Points		ak Points		Points	Big Run	Big Lea
* Superlatives in bold 2016-17 Offens Opponent Princeton Coppin State Coastal Carolina vs. Saint Louis vs. Alabama/Valparaiso	ive Treno Points	d s (BYU /Paint	-Oppone Points	nt) Off TO	2nd Cha	nce Points		ak Points		Points	Big Run	Big Lea
* Superlatives in bold 2016-17 Offens Opponent Princeton Coppin State Coastal Carolina vs. Saint Louis vs. Alabama,Valparaiso Utah Valley	ive Treno Points	d s (BYU /Paint	-Oppone Points	nt) Off TO	2nd Cha	nce Points		ak Points		Points	Big Run	Big Lea
* Superlatives in bold 2016-17 Offens Opponent Princeton Coppin State Coastal Carolina vs. Saint Louis vs. Alabama,Valparaiso Utah Valley	ive Treno Points	d s (BYU /Paint	-Oppone Points	nt) Off TO	2nd Cha	nce Points		ak Points		Points	Big Run	Big Lea
* Superlatives in bold 2016-17 Offens Opponent Princeton Coaptin State Coastal Carolina vs. Saint Louis vs. Alabama/Valparaiso Utah Valley vs. Utah State	ive Treno Points	d s (BYU /Paint	-Oppone Points	nt) Off TO	2nd Cha	nce Points		ak Points		Points	Big Run	Big Lea
* Superlatives in bold 2016-17 Offens Opponent Princeton Coapin State Coastal Carolina vs. Saint Louis vs. Alabama/Valparaiso Utah Valley vs. Utah State vs. USC	ive Treno Points	d s (BYU /Paint	-Oppone Points	nt) Off TO	2nd Cha	nce Points		ak Points		Points	Big Run	Big Lea
* Superlatives in bold 2016-17 Offens Opponent Princeton Coppin State Coastal Carolina vs. Saint Louis vs. Alabama/Valparaiso Utah Valley vs. Utah State vs. USC Weber State	ive Treno Points	d s (BYU /Paint	-Oppone Points	nt) Off TO	2nd Cha	nce Points		ak Points		Points	Big Run	Big Lea
* Superlatives in bold 2016-17 Offens Opponent Princeton Coastal Carolina vs. Saint Louis vs. Alabama/Valparaiso Utah Valley vs. Utah State vs. Utah State Colorado	ive Treno Points	d s (BYU /Paint	-Oppone Points	nt) Off TO	2nd Cha	nce Points		ak Points		Points	Big Run	Big Lea
* Superlatives in bold 2016-17 Offens Opponent Princeton Coastal Carolina vs. Saint Louis vs. Alabama/Valparaiso Utah Valley vs. Utah State vs. USC Weber State Colorado vs. Illinois	ive Treno Points	d s (BYU /Paint	-Oppone Points	nt) Off TO	2nd Cha	nce Points		ak Points		Points	Big Run	Big Lea
* Superlatives in bold 2016-17 Offens Opponent Princeton Coppin State Coastal Carolina vs. Saint Louis vs. Alabama/Valparaiso Utah Valley vs. Utah State vs. USC Weber State Colorado vs. Illinois Idaho State	ive Treno Points	d s (BYU /Paint	-Oppone Points	nt) Off TO	2nd Cha	nce Points		ak Points		Points	Big Run	Big Lea
* Superlatives in bold 2016-17 Offens Opponent Princeton Coppin State Coastal Carolina vs. Saint Louis vs. Alabama/Valparaiso Utah Valley vs. Utah State vs. USC Weber State Colorado vs. Illinois Idaho State CSU Bakersfield	ive Treno Points	d s (BYU /Paint	-Oppone Points	nt) Off TO	2nd Cha	nce Points		ak Points		Points	Big Run	Big Lea
* Superlatives in bold 2016-17 Offens Opponent Princeton Coastal Carolina vs. Saint Louis vs. Alabama/Valparaiso Utah Valley vs. Utah State vs. USC Weber State Colorado vs. Illinois Idaho State CSU Bakersfield Santa Clara	ive Treno Points	d s (BYU /Paint	-Oppone Points	nt) Off TO	2nd Cha	nce Points		ak Points		Points	Big Run	Big Lea
* Superlatives in bold 2016-17 Offens Deponent Princeton Coopsin State Coostal Carolina vs. Saint Louis vs. Alabama/Valparaiso Utah Valley vs. Utah State vs. USC Weber State Colorado vs. Ilinois Idaho State SSU Bakersfield Santa Clara	ive Treno Points	d s (BYU /Paint	-Oppone Points	nt) Off TO	2nd Cha	nce Points		ak Points		Points	Big Run	Big Lea
* Superlatives in bold 2016-17 Offens Deponent Princeton Coppin State Coastal Carolina vs. Saint Louis vs. Alabama/Valparaiso Utah Valley vs. Utah State vs. USC Weber State Colorado vs. Ilinois Idaho State SSU Bakersfield Santa Clara at Loyola Marymount	ive Treno Points	d s (BYU /Paint	-Oppone Points	nt) Off TO	2nd Cha	nce Points		ak Points		Points	Big Run	Big Lea
* Superlatives in bold 2016-17 Offens Dopponent Princeton Coastal Carolina vs. Saint Louis vs. Alabama/Valparaiso Utah Valley vs. Utah State vs. Utah State Colorado vs. Illinois Idaho State CSU Bakersfield Santa Clara at Loyola Marymount at Saint Mary's	ive Treno Points	d s (BYU /Paint	-Oppone Points	nt) Off TO	2nd Cha	nce Points		ak Points		Points	Big Run	Big Lea
* Superlatives in bold 2016-17 Offens Opponent Princeton Coastal Carolina vs. Saint Louis vs. Alabama/Valparaiso Utah Valley vs. Utah State vs. Utah State vs. Utah State Colorado vs. Illinois Idaho State CSU Bakersfield Santa Clara at Loyola Marymount at Saint Mary's Pacific	ive Treno Points	d s (BYU /Paint	-Oppone Points	nt) Off TO	2nd Cha	nce Points		ak Points		Points	Big Run	Big Lea
* Superlatives in bold 2016-17 Offens Doponent Princeton Coppin State Coastal Carolina vs. Saint Louis vs. Alabama/Valparaiso Utah Valley vs. Utah State Vs. USC Weber State Colorado vs. USC Weber State Colorado vs. USC SU Bakersfield Santa Clara at Loyola Marymount at Saint Mary's Pacific San Francisco	ive Treno Points	d s (BYU /Paint	-Oppone Points	nt) Off TO	2nd Cha	nce Points		ak Points		Points	Big Run	Big Lea
* Superlatives in bold 2016-17 Offens Dopponent Princeton Coopsin State Coosstal Carolina vs. Saint Louis vs. Alabama/Valparaiso Utah Valley vs. Utah State Vs. USC Weber State Colorado vs. UISC Weber State Colorado CSU Bakersfield Santa Clara at Loyola Marymount at Saint Mary's Pacific San Francisco at San Diego	ive Treno Points	d s (BYU /Paint	-Oppone Points	nt) Off TO	2nd Cha	nce Points		ak Points		Points	Big Run	Big Lea
* Superlatives in bold 2016-17 Offens Deponent Princeton Coastal Carolina vs. Saint Louis vs. Alabama/Valparaiso Utah Valley vs. Utah State Colorado vs. USC Weber State Colorado vs. Illinois Idaho State CSU Bakersfield Santa Clara at Loyola Marymount at Saint Mary's Pacific San Francisco at San Diego Pepperdine	ive Treno Points	d s (BYU /Paint	-Oppone Points	nt) Off TO	2nd Cha	nce Points		ak Points		Points	Big Run	Big Lea
* Superlatives in bold 2016-17 Offens Opponent Princeton Coastal Carolina vs. Saint Louis vs. Alabama/Valparaiso Utah Valley vs. Utah State vs. Utah State Vs. Utah State Colorado vs. Illinois Idaho State CSU Bakersfield Santa Clara at Loyola Marymount at Saint Mary's Pacific San Francisco at San Diego Pepperdine at Pacific	ive Treno Points	d s (BYU /Paint	-Oppone Points	nt) Off TO	2nd Cha	nce Points		ak Points		Points	Big Run	Big Lea
* Superlatives in bold 2016-17 Offens Opponent Princeton Coastal Carolina vs. Saint Louis vs. Saint Louis vs. Alabama/Valparaiso Utah Valley vs. Utah State vs. Utah State vs. Utah State Colorado vs. Illinois Idaho State CSU Bakersfield Santa Clara at Loyola Marymount at Saint Mary's Pacific San Francisco at San Diego Pepperdine at Pacific at Santa Clara	ive Treno Points	d s (BYU /Paint	-Oppone Points	nt) Off TO	2nd Cha	nce Points		ak Points		Points	Big Run	Big Lea
* Superlatives in bold 2016-17 Offens Opponent Princeton Coastal Carolina vs. Saint Louis vs. Saint Louis vs. Alabama/Valparaiso Utah Valley vs. Utah State vs. Utah State vs. Utah State Colorado vs. Illinois Idaho State CSU Bakersfield Santa Clara at Loyola Marymount at Saint Mary's Pacific San Francisco at San Diego Pepperdine at Pacific at Santa Clara	ive Treno Points	d s (BYU /Paint	-Oppone Points	nt) Off TO	2nd Cha	nce Points		ak Points		Points	Big Run	Big Lea
* Superlatives in bold 2016-17 Offens Opponent Princeton Coppin State Coastal Carolina vs. Saint Louis vs. Alabama,/Valparaiso Utah Valley vs. Utah State vs. Utah State vs. Utah State vs. Utah State Sail State Colorado vs. Illinois Idaho State CSU Bakersfield Santa Clara at Loyola Marymount at San Trancisco at San Diego Pepperdine at Santa Clara Loyola Marymount	ive Treno Points	d s (BYU /Paint	-Oppone Points	nt) Off TO	2nd Cha	nce Points		ak Points		Points	Big Run	Big Lea
* Superlatives in bold 2016-17 Offens Opponent Princeton Coppin State Coostal Carolina vs. Saint Louis vs. Alabama/Valparaiso Utah Valley vs. Utah State vs. USC Weber State Colorado vs. UISC Weber State Colorado vs. UISC Weber State Colorado vs. UISC Weber State Colorado vs. UISC Weber State Colorado vs. UIC Colorado santa Clara at Loyola Marymount at San Francisco at San Francisco at San Francisco at San Francisco at San Clara Loyola Marymount Sonzaga	ive Treno Points	d s (BYU /Paint	-Oppone Points	nt) Off TO	2nd Cha	nce Points		ak Points		Points	Big Run	Big Lea
* Superlatives in bold 2016-17 Offens Opponent Princeton Coastal Carolina vs. Saint Louis vs. Alabama/Valparaiso Utah Valley vs. Utah State Colorado vs. USC Weber State Colorado vs. Illinois Idaho State CSU Bakersfield Santa Clara at Loyola Marymount at Sant Mary's Pacific San Francisco at San Diego Pepperdine at Santa Clara Loyola Marymount Gonzaga Portland	ive Treno Points	d s (BYU /Paint	-Oppone Points	nt) Off TO	2nd Cha	nce Points		ak Points		Points	Big Run	Big Lea
* Superlatives in bold 2016-17 Offens Opponent Princeton Coastal Carolina vs. Saint Louis vs. Saint Louis vs. Alabama/Valparaiso Utah Valley vs. Utah State vs. Utah State vs. Utah State Colorado vs. Illinois Idaho State Colorado vs. Illinois CSU Bakersfield Santa Clara at Loyola Marymount at Saint Mary's Pacific San Francisco at San Diego Pepperdine at Pacific at Santa Clara Loyola Marymount Gonzaga Portland at Pepperdine	ive Treno Points	d s (BYU /Paint	-Oppone Points	nt) Off TO	2nd Cha	nce Points		ak Points		Points	Big Run	Big Lea
* Superlatives in bold 2016-17 Offens Opponent Princeton Coastal Carolina vs. Saint Louis vs. Alabama/Valparaiso Utah Valley vs. Utah State vs. Utah State vs. Utah State Colorado ws. Illinois Idaho State CSU Bakersfield Santa Clara at Loyola Marymount at Saint Mary's Peaperdine at Pacific San Francisco at San Diego Pepperdine at Pacific at Santa Clara Loyola Marymount Gonzaga Portland at Pepperdine at Pepperdine at Pepperdine at Pepperdine at Pepperdine at Pepperdine at Pepperdine at Pepperdine	ive Treno Points	d s (BYU /Paint	-Oppone Points	nt) Off TO	2nd Cha	nce Points		ak Points		Points	Big Run	Big Lea
* Superlatives in bold 2016-17 Offens Opponent Princeton Coppin State Coastal Carolina vs. Saint Louis vs. Alabama/Valparaiso Utah Valley vs. Utah State vs. USC Weber State Colorado vs. USC SU Bakersfield Santa Clara at Loyola Marymount at Saint Mary's Pacific San Francisco at San Diego Pepperdine at Santa Clara Loyola Marymount Gonzaga Portland at San Francisco San Diego	ive Treno Points	d s (BYU /Paint	-Oppone Points	nt) Off TO	2nd Cha	nce Points		ak Points		Points	Big Run	Big Lea
* Superlatives in bold 2016-17 Offens	ive Treno Points	d s (BYU /Paint	-Oppone Points	nt) Off TO	2nd Cha	nce Points		ak Points		Points	Big Run	Big Lead
* Superlatives in bold 2016-17 Offens Opponent Princeton Coastal Carolina vs. Saint Louis vs. Alabama/Valparaiso Utah Valley vs. Utah State vs. USC Weber State Colorado vs. USC Weber State Colorado vs. Ilinois Idaho State CSU Bakersfield Santa Clara at Loyola Marymount at Saint Mary's Pacific San Francisco at San Clara toyla Marymount at Santa Clara toyla Marymount Gonzaga Portland at San Francisco San Diego	ive Treno Points	d s (BYU /Paint	-Oppone Points	nt) Off TO	2nd Cha	nce Points		ak Points		Points	Big Run	Big Lead

at Gonzaga Totals Times Led, Record (W/L/T) Under Rose (W/L/T) * Superlatives in bold

32 30 1-0/0-0/0-0

186-36/81-61/17-2

13 8 1-0/0-0/0-0

13

22 12 1-0/0-0/0-0 22

0

4 1-0/0-0/0-0

225-39/51-54/8-6 177-46/88-48/19-5 206-53/47-31/31-15 163-36/114-59/7-3

10 30 0-0/1-0/0-0

ROSTER AND CAREER HIGHS

No.	Name	Pos.	Ht.	Wt.	Yr.	Hometown (Previous School)	
2	Zach Frampton	G	6-3	185	Fr.	Highland, Utah (Lone Peak HS)	
3	Elijah Bryant	G	6-5	210	So.	Gwinnett, Georgia (Elon)	
4	Nick Emery	G	6-2	185	So.	Alpine, Utah (Lone Peak HS)	_
5	L.J. Rose	G	6-3	200	Sr.	Houston, Texas (Houston)	
10	Steven Beo	G	6-3	180	Fr.	Richland, Washington (Richland HS)	_
12	Eric Mika	F	6-10	230	So.	Alpine, Utah (Lone Peak HS)	
13	Colby Leifson	G	6-4	190	Fr.	Suwanee, Georgia (North Gwinnett HS)	_
15	Payton Dastrup	F	6-10	250	Fr.	Mesa, Arizona (Mountain View HS)	- (
21	Kyle Davis	F	6-8	225	Sr.	Draper, Utah (Utah State)	
23	Yoeli Childs	F	6-8	225	Fr.	South Jordan, Utah (Bingham HS)	
24	Davin Guinn	G	6-5	190	Jr.	Murrieta, California (UC Riverside)	_ (
30	TJ Haws	G	6-4	170	Fr.	Alpine, Utah (Lone Peak HS)	_
31	Braiden Shaw	F	6-9	210	So.	Eagle, Idaho (Eagle HS)	_
40	Jamal Aytes	F	6-6	235	Jr.	San Diego, California (UNLV)	
44	Corbin Kaufusi	С	6-10	260	Jr.	Provo, Utah (Timpview HS)	_
		1.0.1		100	2)	·	

Head Coach: Dave Rose, 12th year (Houston, 1983) Associate Head Coach: Tim LaComb (Utah, 2006) Assistant Head Coach: Terry Nashif (BYU, 2005) Assistant Coach: Quincy Lewis (Wagner, 1993) Director of Basketball Operations: Andrew May (BYU, 2010) Coordinator of Player Development: Garrett Faucette (BYU, 2008) Graduate Assistant: Lee Cummard (BYU, 2009) Team Trainer: Robert Ramos (BYU, 1995) Strength and Conditioning Coach: Erick Schork (Springfield, 1995)

2015-16 SEASON AND CAREER HIGHS

Pronunciations

JAMAL AYTES ATE-s or 8's

Erick Schork SH-ork

YOELI CHILDS YO-lee

CORBIN KAUFUSI

KAW-foo-see

TERRY NASHIF NASH–if

ROBERT RAMOS RAY-mus

COLBY LEIFSON LAFE-son

BRAIDEN SHAW BRAY-den

#	Player		Points	Rebounds	Assists
3	Elijah Bryant	Season Career	5 vs. Princeton Same	6 vs. Princeton Same	1 vs. Princeton Same
4	Nick Emery	Season Career	15 vs. Princeton 37 at San Francisco (2015-16)	8 vs. Princeton 9 vs. San Diego (2015-16)	4 vs. Princeton 7 vs. MVSU (2015-16)
5	L.J. Rose	Season Career	5 vs. Princeton Same	3 vs. Princeton Same	3 vs. Princeton Same
12	Eric Mika	Season Career	26 vs. Princeton 26 vs. Princeton (2016-17)	18 vs. Princeton 18 vs. Princeton (2016-17)	3 vs. Princeton 3, twice, last vs. Princeton (2016-17)
21	Kyle Davis	Season Career	7 vs. Princeton 23 vs. Harvard (2015-16)	5 vs. Princeton 20 vs. Utah Valley (2015-16)	 4, twice, last vs. Central Michigan (2015-16)
23	Yoeli Childs	Season Career	5 vs. Princeton Same	6 vs. Princeton Same	– Same
24	Davin Guinn	Season Career	— 9 vs. San Diego (2015-16)	 3 vs. Portland (2015-16)	 1 vs. Santa Clara (2015-16)
30	TJ Haws	Season Career	20 vs. Princeton Same	2 vs. Princeton Same	1 vs. Princeton Same
31	Braiden Shaw	Season Career	— 3 vs. Adams State (2015-16)	— 3 vs. San Diego, vs. Portland (2015-16)	 1, 3 times, last vs. San Diego (2015-16)
40	Jamal Aytes	Season Career		1 vs. Princeton 6 vs. New Mexico (2015-16)	 1, 3 times, last at Santa Clara (2015-16)
44	Corbin Kaufusi	Season Career	— 17 at Long Beach State (2015-16)) 2 vs. San Diego (2015-16)

GEOGRAPHIC BREAKDOWN				
Arizona	Payton Dastrup			
California	Jamal Aytes Davin Guinn			
Georgia	Elijah Bryant Colby Leifson			
Idaho	Braiden Shaw			
Texas	L.J. Rose			
Utah	Yoeli Childs, Kyle Davis, Nick Emery, Zach Frampton, TJ Haws, Corbin Kaufusi, Eric Mika			
Washington	Steven Beo			

Kyle Davis Jamal Aytes Elijah Bryant Colby Leifs L.J. Rose Davin Guinn Nick Emery Steven Be Corbin Kaufusi Eric Mika Payton Dasi Braiden Shaw Yoeli Child				WN	CLASS BREAKDO
L.J. Rose Davin Guinn Nick Emery Steven Be Corbin Kaufusi Eric Mika Payton Dasi Braiden Shaw Yoeli Chika	n	Freshmen	Sophomores	Juniors	Seniors
	eo trup ds oton	Colby Leifson Steven Beo Payton Dastrup Yoeli Childs Zach Frampton	Nick Emery Eric Mika	Davin Guinn	
IJ Haws	ذ	TJ Haws			



HIGHLAND, UTAH LONE PEAK HS

2016	5-17 SEAS	SON HIGH	IS
PTS	-		
1st H	-		
2nd H	-		
REB	-		
AST	-		
STL	-		
BLK	-		
FGM	-		
FGA	-		
3PM	-		
3PA	-		
FTM	-		
FTA	-		
MISC	ELLANEC	OUS	
		16-17	Career
Double-I	Figure Points	-	-

Double-Figure Points	-	-
20-plus Points	-	-
Double-Figure Reb	-	-
Double-Doubles	-	-
3-plus Steals	-	-
3-plus Blocks	-	-
3-plus 3-point FG	-	-
Scoring Leader	-	-
Rebound Leader	-	-
Assist Leader	-	-

2016-17 SEASON - PPG: 0.0 RPG: 0.0 APG: 0.0 BPG: 0.0 SPG: 0.0 FG%: .000 3FG%: .000 FT%: .000 Before BYU Played for Quincy Lewis at Lone Peak High School

- As a senior in 2013-14 averaged 11.3 points, 6.8 rebounds, 3.3 assists and 2.5 steals per game while helping Lone Peak to a record of 23-3 overall and 11-1 in region play • Scored a career-best 24 against Pleasant Grove in the 5A state title
- game to help Lone Peak capture its fourth-straight state title

Personal

- Parents are Alan and Debbie Frampton
- Has three brothers and one sister
- His father Alan played one season at BYU in 1989-90
 Served a mission for The Church of Jesus Christ of Latter-day Saints in Chile

AST –																														
STL –				0.0	10.1	7.044		~ ^ ^ ^																						
BLK –					016-17	/ GAN		-					-			-	_		-											
FGM –					onent			ate	GS	Min	FG	FGA	Pct	3FG	FGA	Pct	FT	FTA	Pct		Def	TR	Avg	PF	FO	A	TO	Blk	Stl Pt	s Avg
FGA –					ceton		,	4/16						r					DN	P										
3PM -					pin State		11/1																							
3PA –					stal Caroli		11/1														_		_							
FTM -					Saint Loui		11/2																							
FTA –					Alabama/	Valparais															_		_							
					n Valley		11/2																							
MISCELLANE					Utah State	9	11/3														_	_	_							
	16-17		Career	vs. I			12/0																							
Double-Figure Points	-		-		er State		12/0														_		_							
20-plus Points	-		-		orado		12/1																							
Double-Figure Reb	-		-		llinois		12/1														_									
Double-Doubles	-		-		io State			0/16																						
3-plus Steals	-		-		Bakersfie	eld	12/2														_									
3-plus Blocks	-		_		ta Clara		12/2																							
3-plus 3-point FG	-		_		oyola Mar	/	12/3														_									
Scoring Leader	-		_		aint Mary	's	01/0																							
Rebound Leader	-		-	Paci	-		01/0																							
Assist Leader	-		_		Francisco)	01/1																							
ASSIST LEGUEL	_		-		an Diego		01/1																							
					perdine		01/1																							
					acific		01/2																_							
					anta Clara		01/2																							
					ola Marym	iount	01/2	-																						
					zaga		02/0																							
					land		02/0																							
					epperdine		02/0																							
					an Franci	SC0	02/1																							
					Diego		02/1	-																						
					nt Mary's		02/1																							
					ortland		02/2																							
					onzaga		02/2	5/17															_							
				Tota	ıls																									
CAREER STAT	ISTICS	(AL	L GAN	IES)	_					_	_	_					_		_	_										
Year GP		Min	Avg	FG	FGA	Pct	3FG	FGA	P	ct	FT	FTA	P	ct	Off	Def	T	R	Avg	PF	F	0	А		TO	B	k	Stl	Pts	Avg
2016-17	40		1.18	14	10,1	1.00	5.0	- an				1.1/			311		-					-	, (+	. 0			50	1.3	1.18
TOTAL																								+						
CAREER STAT	ISTICS	(CO	NFER	ENCE	GAM	ES)																								
Year GP	GS	Min	Avg	FG	FGA	Pct	3FG	FGA	P	ct 🛛	FT	FTA	P	ct 🗌	Off	Def	T	R	Avg	PF	F	0	А		TO	B	k	Stl	Pts	Avg
2016-17																														
TOTAL				_																										
									_		_				_			_					_		_					

ZACH FRAMPTON

ELIJAH BRYANT

BYU BASKETE	BALL																									Ξ	LIJA	H E	BRY	ANT
#3 • ELIJ	JAH BR	RYAN	ΝT	2	016-1	7 SEA	SON	— PF	PG: 5	0	RPG	i: 6.	0 A	PG: 1	L.O E	BPG:	0.0	SPO	G 1.	0 F	G%:	.1	67 3	BFG	%:	.00	0 F	Т%	: .7	50
6-5 • 210 ·	• SO • (GUAF	RD	In 2	2016-1	7 • Sop	homor	е																						
	Sec.	8				5 points	, 6 reb	ounds,	1 assis	t and	1 ste	eal vs.	Prince	eton, h	is															
1		4		B	BYU deb	out																								
		5		In 2	2015-1	6 • Rec	lshirt																							
	-	T				due to N		ansfer r	ules																					
12	0 (m			Pot	ore BY																									
		1				d 14.2 p	oints.	4.2 reb	ounds.	2.7 8	assist	s and	1.3 st	eals as	а															
				fr	reshmai	n at Elor	1																							
N	Ser 1					the Colo m All-C/							Year a	ind ea	rned															
1	100	1				the CAA						11015																		
			-			ed a dou	ıble-doı	uble wi	th 15 p	oints	and	10 bo	ards at	: Willia	m															
and the second	1				Mary	career-	host 30	nointe	at Dro	vol																				
	1					25 point					dded	6 boa	ards an	d 6 as	sists															
-				a	t home	vs. Will	iam &	Mary																						
GWINNE		RGIA				at New 13 poi																								
2	LON					Huskies					5 111 2	:015-	14																	
2016-17 SEAS	SON HIG	GHS						27																						
PTS 5 vs. Princeton					sonal	are Tyre	o and !	crack D	nart																					
1st H 2 vs. Princeton] • ٢	arefits	are Tyre	e anu l	sidel B	ıyarıl																					
2nd H 3 vs. Princeton	n — 11/14/16	i]																										
REB 6 vs. Princeton				_																										
AST 1 vs. Princeton				_																										
STL 1 vs. Princeton	1 – 11/14/16	j		20	016-1	7 GAN	IE-BY	-GAM	E																					
BLK – FGM 1 vs. Princeton	11/14/16				onent			ate		in F	G FG	A P	ct 3F0	G FGA	Pct	FT	FTA	Pct	Off	Def	TR /	Avg	PF F	0	A	T0	Blk	Stl	Pts	Avg
GA 6 vs. Princeton					iceton			14/16		5		_	67 0	_	.000	3	4	.750	2	4		6.0			1	1	0	1	5	5.0
PM -	1 - 11/14/10	,			pin State			17/16																						
PA 2 vs. Princeton	- 11/14/16	i			stal Caro			19/16												_						_				
TM 3 vs. Princeton	n — 11/14/16	i			Saint Lou			21/16		_	_	_	_	-							_	_		_		_		_		
TA 4 vs. Princeton	n — 11/14/16	i			h Valley	Valparaiso		23/16		-	-	-		-							-	-		-		-	_			
MISCELLANEC	DUS				Utah Stat	е		30/16			-			1																_
	16-17		Career		USC			03/16																						
Double-Figure Points	-		-		oer State			07/16																						
20-plus Points	-		-		orado			10/16														4								
Double-Figure Reb	-		-		Illinois			17/16			-	_										_						_		
Double-Doubles	-	_	-		10 State J Bakersfi	old		20/16			-	-										-								
3-plus Steals	-		-		ta Clara	GIU		22/16																						
3-plus Blocks	-	_	-		.oyola Ma	rymount		31/16																						
3-plus 3-point FG	-	_	-		Saint Mary			05/17																						
Scoring Leader Rebound Leader	-	_	-	Pac				07/17																						
Assist Leader	-	_	_		Francisc			12/17																						
100101 LEQUEL			-		San Diego			14/17			-	-													_			_		
					perdine Pacific			19/17 21/17			-											-								
					acific Santa Clar	a		26/17																						
					ola Maryn			28/17						1																
				-	zaga			02/17																						
					tland			04/17			T																			_
					Pepperdin			09/17						_																
					an Franc	ISCO		11/17			-																			_
					Diego nt Mary's			16/17 18/17			-			-								+		-						
					Portland			23/17			-																			
					Gonzaga			25/17																						_
				Tota	als				0 1	5	16	6 .1	67 0	2	.000	3	4	.750	2	4	6	6.0	2	0	1	1	0	1	5	5.0
CAREER STAT	ISTICS	(ALL	GAN	IES)																										
'ear GP		Min	Avg	FG	FGA	Pct	3FG	FGA	Pct	F	ΓI	FTA	Pct	Off	Det	f TI	R	Avg	PF		FO	А	T	0	Blk	<	Stl	Pt	ts	Avg
2016-17 1			15.0	1	6	.167	0	2	.000			4	.750	2	4	6	_	6.0	2	_	0	1	1	-	0	_	1	5		5.0
OTAL 1			15.0	1	6	.167	0	2	.000		_	4	.750	2	4	6		6.0	2	_	0	1	1	_	0		1	5		5.0
CAREER STAT				ENCE	GAN																									
Year GP		Vin	Avg	FG	FGA	Pct	3FG	FGA	Pct	F	T I I	FTA	Pct	Off	Det	f T	R	Avg	PF		FO	А	T	0	Blk	<	Stl	Pt	ts	Avg
2016-17				-u	- art	1.01	0.0	1 0/1	1.01	-		- 17 1	1.01		Del			1.16						-			50			
TOTAL																														
										1					-	- 1												-		-

NICK EMERY



WCC Freshman Team

Francisco

3-point field goals per game

Named the WCC Player of the Week (Feb. 15)

• The College Sports Madness All-High Major Freshman of the Year

Nationally was 23rd in 3-point field goal attempts, 25th in 3-point field goals made, 45th in field goal attempts, 59th in 3-point field goals per

game, 77th in field goals made, 80th in 3-point field goal percentage,

Nationally among freshmen was 6th in 3-point field goals per game,

In the WCC was 3rd in free-throw percentage, 3rd in steals, 4th in 3-point field goals made, 10th in scoring and 13th in assists

Tied the BYU single-game record for 3-point field goals with 10 at San

Finished the 2015-16 season 4th all-time in 3-pointers in a single sea-

Set the BYU freshman records for points in a single game, 3-pointers in

a single game, games scoring in double figures, 3-point field goals and

· Named to the WCC All-Tournament Team

90th in total points and 104th in steals

13th in scoring and 23rd in steals per game

son at BYU, 3rd in games with 3-plus 3-pointers

2016-17 SEASON HIGHS 15 vs. Princeton - 11/14/16 PTS 11 vs. Princeton - 11/14/16 1st H 4 vs. Princeton - 11/14/16 2nd H REB 8 vs. Princeton - 11/14/16 AST 4 vs. Princeton - 11/14/16 STL 3 vs. Princeton - 11/14/16 BLK FGM 6 vs. Princeton – 11/14 FGA 14 vs. Princeton - 11/1 3PM 1 vs. Princeton - 11/14 3PA 7 vs. Princeton – 11/14 2 vs. Princeton - 11/14 FTM FTA 2 vs. Princeton - 11/14 CAREER HIGHS 37 at San Francisco – 0 1st H 20 at San Francisco – O 2nd H 18 at Colorado – 12/12 9 vs. San Diego – 02/20 REB AST 7 vs. MVSU - 11/25/15 STL 5 vs. Pepperdine – 01/3 BLK 2 vs. Valparaiso – 03/2 FGM 13 at Santa Clara – 02/ FGA 21 at Santa Clara – 02/ 3PM 10 at San Francisco – (3PA 12 at San Francisco – (FTM 6, 3 times, last at San D FTA 8 at San Diego – 02/18 MISCELLANEOUS 16-

1(1

1 (1-

1 (1-

GS

32

1

33

GS

18

18

Double-Figure Points

20-plus Points Double-Figure Reb Double-Doubles 3-plus Steals

3-plus Blocks 3-plus 3-point FG Scoring Leader Rebound Leader Assist Leader

Year

2015-16

2016-17

2015-16

TOTAL

TOTAL

Year

CAREER STATISTIC

GP

36

1

37

GΡ

18

18

CAREER STATISTIC

2016-17 SEASON - PPG: 15.0 RPG: 8.0 APG: 4.0 BPG 0.0 SPG 3.0 FG%: .429 3FG%: .143 FT%: 1.000 2016-17 · Sophomore · Was second all-time among BYU freshmen for points, points per game, Scored 15 points and added 8 rebounds, 4 assists and 3 steals vs. field goals made, steals and steals per game Princeton • A candidate for the Jerry West Award Before BYU · Named to the All-WCC Preseason Team A four-year starter for Quincy Lewis at Lone Peak High School • A team captain As a senior, helped lead Lone Peak to 26-1 record, the 2012-13 MaxPreps.com National Title and the 5A Utah state title 2015-16 • Freshman Averaged 17.9 points, 3.8 rebounds, 3.7 assists, 2.9 steals as a senior Named to the All-West Coast Conference Second Team and the All-· Named a third-team All-American by MaxPreps.com

- Named the 2012-13 Mr. Basketball by the Deseret News, the 5A MVP by the Salt Lake Tribune, the Utah Gatorade Player of the Year and the Valley Player of the Year by the Daily Herald
- As a junior averaged 21.6 points, 3.4 threes, 4.0 rebounds, 2.3 assists and 2.4 steals and led Lone Peak to a 22-3 record, the 5A state title
 Named the 5A MVP by the Deseret News, first-team all-state by the
- Salt Lake Tribune and Valley Player of the Year by the Daily Herald
- As a sophomore led Lone Peak to a 24-1 record, the 5A state title
- Named the 5A MVP by the Deseret News, Utah Gatorade Player of the Year and first-team all-state by the Salt Lake Tribune

Personal

- Wife's name is Sarah
- Parents are Derek and Patti Emery

2

43 22

1

- Has two brothers, Alex and Jackson, and one sister, Annie
 Brother Jackson played at BYU (2005-06, 08-11) and is the program's
- Brother Jackson played at BYU (2005-06, 08-11) and is the program s
 all-time steals leader
- Served a mission for The Church of Jesus Christ of Latter-day Saints in Germany

/14/.	16		20	016-1	7 GAN	IE-BY	-GAN	ΛE																						
/14/1	16		Opp	onent		D)ate	GS	Min	FG	FGA	Pct	3FG	FGA	Pct	FT	FTA	Pct	Off I	Def	TR	Avg	PF	FO	Α	T0	Blk	Stl	Pts	Avg
1/14			Prir	iceton		11/	14/16	*	37	6	14	.429	1	7	.143	2	2	1.000	1	7	8	8.0	2	0	4	3	0	3	15	15.0
/14/1			Сор	pin State		11/	17/16																							
/14/1			Coa	stal Carol	ina		19/16																							
/14/1			VS.	Saint Loui	is	11/	21/16																							
/14/1			vs.	Alabama/	Valparaiso		23/16																							
14/1	10		Uta	h Valley			26/16																							
			vs.	Utah Stat	e		30/16																							
- 02	/11/16		VS.	USC			03/16																							
- 02	/11/16		Wet	oer State			07/16																							
12/1	15		Cole	orado			10/16																							
/20/	'16		VS.	Illinois			17/16																							
/15				10 State			20/16																							
1/30)/16		CSL	J Bakersfi	eld		22/16																							
3/29/	/16		San	ta Clara			29/16																							
	3/16		at L	oyola Mar	rymount		31/16																							
	3/16		at S	Saint Mary	's		05/17																							
	/11/16		Pac				07/17																							
	/11/16		San	Francisco	0		12/17																							
		2/18/16		San Diego			14/17																							
18/1	-	2,10,10		perdine			19/17																							
10/1	.0			Pacific			21/17																							
				Santa Clar			26/17																							
6-17	7	Career		ola Maryn	nount		28/17																							
(1-0))	33 (23-10		zaga			02/17																							
-		11 (9-2)		tland			04/17																							
-		0 (0-0)		Pepperdine			09/17																							
-		0 (0-0)		San Franci	SCO		11/17															_								
(1-0))	8 (5-3)		Diego			16/17																							
_		0 (0-0)		nt Mary's			18/17													_	_	_								
_		20 (13-7)		Portland			23/17																							
_		11 (9-2)	- at C	Gonzaga		02/2	25/17													-										
-		2 (2-0)	Tota	als				1	37	6	14	.429	1	7	.143	2	2	1.000	1	7	8	8.0	2	0	4	3	0	3	15	15.0
(1-0	0	5 (5-0)	-																											
																													_	
IC:	_	L GAN	_	50.4		050	50.4			CT.	ET.			0.11			TD							TO	D		0.1			
;	Min	Avg	FG	FGA	Pct	3FG	FGA	_		FT	FT		Pct	Off	Det	_	TR	Avg	PF	_	0	A		TO	BI		Stl	P		Avg
!	1132		203	478	.425	97	253	_	_	82	96	_	354	18	108	3 1	26	3.5	100	-	6	91		53	4		52	58	_	16.3
	37	37.0	6	14	.429	1	7	.14		2	2	_	000	1	7		8	8.0	2	_	0	4		3	0		3	1		15.0
	1169	31.6	209	492	.425	98	260	.3	77	84	98	3 .8	357	19	115	5 1	.34	3.6	102		6	95		56	4		55	60	00	16.2
ICS	S (C(ONFER	ENCE	E GAN	IES)																									
,	Min	Avg	FG	FGA	Pct	3FG	FGA	P	ct	FT	FT.	4 F	Pct	Off	Det	f	TR	Avg	PF	F	0	А		TO	BI	k	Stl	P	ts	Avg
	560	31.1	103	239	.431	49	126	.38	89	37	46	3. 8	304	8	49		57	3.2	49		2	43		22	1		25	29	92	16.2
\rightarrow		1					1				1					1									1	1		1		

560 31.1 103 239 .431 49 126 .389 37 46 .804 8 49 57 3.2 49

25 292 16.2

L.J. ROSE

	#5 • L.J. ROSE	2016-17 SEASO
6	5-3 • 200 • SR • GUARD	2016-17 • Senior
a		 A team captain Had 4 points, 3 rebo Before BYU
	HOUSTON, TEXAS HOUSTON	 Played three seasons Played in two games and 1.0 rebounds Played in two games Played in and starter 9.8 points, 2.5 rebo Scored a career-high Played in 28 games averaged 8.9 points, percent from the field free-throw line Led the American At assists per game Posted a double-dou Played his freshman
201	6-17 SEASON HIGHS	 Dished out a career- 2013
PTS	4 vs. Princeton - 11/14/16	Played his senior yea
1st H	-	Westbury Christian H
2nd H	A.u. Duinesten 11/14/10	 Earned TABC All-State

PIS	4 vs. Princeton	- 11/14/16	
1st H	-		
2nd H	4 vs. Princeton	- 11/14/16	
REB	3 vs. Princeton	- 11/14/16	
AST	3 vs. Princeton	- 11/14/16	
STL	-		
BLK	-		
FGM	1 vs. Princeton	- 11/14/16	
FGA	6 vs. Princeton	- 11/14/16	
3PM	-		
3PA	1 vs. Princeton	- 11/14/16	
FTM	2 vs. Princeton	- 11/14/16	
FTA	4 vs. Princeton	- 11/14/16	
MISC	ELLANEC	OUS	
		16-17	Career
Daubla I	Tiguro Dointo		

	16-17	Career
Double-Figure Points	-	-
20-plus Points	-	-
Double-Figure Reb	-	-
Double-Doubles	-	-
3-plus Steals	-	-
3-plus Blocks	-	-
3-plus 3-point FG	-	-
Scoring Leader	-	-
Rebound Leader	-	-
Assist Leader	-	-

CAREER STATISTICS (A

CAREER STATISTICS (C GΡ

DN — PPG: 4.0 RPG: 3.0 APG: 3.0 BPG: 0.0 SPG: 0.0 FG%: .167 3FG%: .000 FT%: .500 oounds and 3 assists vs. Princeton is at Houston

- s in 2015-16 and averaged 3.5 points, 2.0 assists
- es in 2015-16 due to injury
- ed 19 games as a junior in 2014-15 and averaged ounds and 5.3 assists
- h 25 points at South Florida on Feb. 17, 2015
- and started 25 as a sophomore in 2013-14 and , 2.5 rebounds and 5.5 assists while shooting 40.0 ld, 41.3 percent from 3 and 77.8 percent from the
- thletic Conference and was 29th in the nation in
- uble with 16 points and 10 assists at Central Florida season at Baylor in 2012-13
- -best 12 assists vs. Hardin-Simmons on Jan. 19,
- ar of high school for Russell Carr in 2011-12 at High School
- BC All-State honors while leading the Wildcats to a 29-4 record
- · Helped WCHS to the TAPPS-4A state championship game and earned All-Tournament honors

2016 17 CAME BY CAME

	2016-17 GA				7 GAN	IE-BY	-GAM	E																							
s. Princeton	n — 11/14/16	6		Орр	onent				GS	Min	FG	FGA	Pct	3FG	FGA	Pct	FT	FTA	Pct	Off	Def	TR	Avg	PF	FO	Α	TO	Blk	Stl	Pts	Avg
	$n - \frac{11}{14/16}$			Prin	iceton			.4/16	*	31	1	6	.167	0	1	.000	2	4	.500	0	3	3	3.0	2	0	3	2	0	0	4	4.0
5. 1 11100101	1 11/14/10	•		Сор	pin State			.7/16																							
e Princoton	n — 11/14/16	6		Coa	stal Caroli	na	11/1																								
	$n = \frac{11}{14}$			VS.	Saint Loui:	S	11/2	21/16																							
	1 - 11/14/10 1 - 11/14/10			VS.	Alabama/\	/alparaiso																									
		0		Uta	h Valley		11/2																								
LANE	DUS				Utah State)	11/3																								
	16-17		Career	VS.	USC		12/0	3/16																							
e Points	-		-	Web	oer State		12/0	07/16																							
ts	-		-	Colo	orado			.0/16																							
e Reb	-		_	VS.	Illinois		12/1	7/16																							
iles	-		-		10 State			20/16																							
5	-		_	CSL	J Bakersfie	eld	12/2	2/16																							
s	-		-		ta Clara			29/16																							
nt FG	-		-	at L	oyola Mar	ymount		1/16																							
er	-		-		Saint Mary'	's	01/0																								
Ider	<u> </u>			Pac	-		01/0																								
		_	-		Francisco)	01/1																								
r	-		-		San Diego		01/1																								
					perdine		01/1																								
					Pacific		01/2																								
					Santa Clara		01/2																								
					ola Marym	ount	01/2																								
					zaga		02/0																								
					tland		02/0	-																							
					Pepperdine		02/0																								
					San Francis	SCO	02/1																								
					Diego		02/1																								
					nt Mary's		02/1																								
					ortland		02/2																								
					Gonzaga		02/2	25/17																					_		
				Tota	als	_			1	31	1	6	.167	0	1	.000	2	4	.500	0	3	3	3.0	2	0	3	2	0	0	4	4.0
r stat	ISTICS	(AL	L GAN	IES)																											
GP	GS I	Min	Avg	FG	FGA	Pct	3FG	FGA	Po	ct	FT	FT	A F	Pct	Off	Det	f '	TR	Avg	PF		FO	A		TO	B	k	Stl	P	ts	Avg
1	1	31	31.0	1	6	.167	0	1	.00	00	2	4	.5	500	0	3		3	3.0	2		0	3		2	C)	0	4	i T	4.0
1	1	31	31.0	1	6	.167	0	1	.00	00	2	4	.5	500	0	3		3	3.0	2		0	3		2	0)	0	4	1	4.0
	ISTICS	(00)		ENC	GAM	ES)																									
GP		Min	Avg	FG	FGA	Pct	3FG	FGA	Po	ot	FT	FT	ΛΓ	Pct	Off	Det	: .	TR	Avg	PF		FO	A		TO	В		Stl	P	tc	Avg
GF	us I	IVIIII	Avg	FG	FGA	FUL	SEG	FGA		JL	TT.	FL		UL	UI	Del		IR	Avg			10	A		10	D	in	Su			Avg
										_				_		_											_		+	_	

- Named to ESPN RISE 2010 Underclass All-America team
- · Following freshman season played on U16 National Team, traveling to
- 2009 FIBA Americas U16 Championship in Mendoza, Argentina Team won gold medal against tournament-host Argentina
- Ranked nation's No. 61 recruit by Scout.com, No. 63 by ESPN, No. 70 by MaxPreps.com and No. 74 by Rivals.com

Personal _____

- Full name is Lynden Bernard Rose, Jr.
- Parents are Lynden Sr. and Marilyn Rose
- · Has one brother and one sister
- Brother Lynnard Rose plays football at Columbia · Father played at Houston from 1980 to 1982 and was a member of Phi Slama Jama with BYU coach Dave Rose
- Served an internship during the summer of 2013 with U.S. Representative AI Green
- · Majored in health at Houston

Year

TOTAL

Year 2016-17 TOTAL

2016-17

#10 • STEVEN BEO 6-3 • 180 • FR • GUARD

2016-17 • Freshman Made his BYU debut against Princeton

Parents are Jill and Anthony Beo

Before BYU

Personal

· Has two sisters

- A four-year letterwinner for Earl Streufert at Richland High School
 Averaged 26.7 points, 6.1 rebounds and 4.4 assists as a senior and led Richland to an 18-5 record, the Mid-Columbia Conference title and the district title

2016-17 SEASON - PPG: 0.0 RPG: 0.0 APG: 0.0 BPG: 0.0 SPG: 0.0 FG%: .000 3FG%: .000 FT%: .000

- As a junior led the state in scoring at 27.7 points per game and set a Richland High single-game record with 49 points against Wenatchee
- · As a junior and senior was named first-team all-state, was the Tri-City Herald All-Area Player of the Year and the Mid-Columbia Conference
- Player of the YearEarned 4A All-Tournament First Team honors while leading the Bombers to the quarterfinals of the 4A state tournament
- Started during his freshman and sophomore seasons and helped lead Richland to the state tournament each year
- As a sophomore helped the Bombers to a 25-1 record and a trip to the state title game
- · Named second-team all-conference and earned 4A All-Tournament First Team honors

2016	5-17 SEAS	SON HIGH	IS
PTS	-		
1st H	-		
2nd H	-		
REB	-		
AST	-		
STL	-		
BLK	-		
FGM	-		
FGA	-		
3PM	-		
3PA	-		
FTM	-		
FTA	-		
MISC	ELLANEC	OUS	
		16-17	Career
Double-I	Figure Points	-	-
20-plus	Points	-	_

RICHLAND, WASHINGTON RICHLAND HS

	16-1/	Career
Double-Figure Points	-	-
20-plus Points	-	-
Double-Figure Reb	-	-
Double-Doubles	-	-
3-plus Steals	-	-
3-plus Blocks	-	-
3-plus 3-point FG	-	-
Scoring Leader	-	-
Rebound Leader	-	-
Assist Leader	_	-

CAREER STA Year

CAREER STA Year

2016-17

2016-17 TOTAL

TOTAL

GP

1

1

GΡ

				1																											
				1																											
					_				_																						
				20	016-1	7 GAN	IE-BY																								
				Opp	onent				GS	Min	FG	FGA	Pct	3FG	FGA	Pct	FT	FTA	Pct	Off	Def	TR	Avg	PF	FO	Α	T0	Blk	Stl	Pts	Avg
					nceton			4/16		2	0	0	.000	0	0	.000	0	0	.000	0	0	0	0.0	1	0	0	0	0	0	0	0.0
					pin State			7/16																							
				Coa	istal Carol	ina		9/16																							
				vs.	Saint Loui	S	11/2	1/16																							
						Valparaiso		3/16																							
_	_			Uta	h Valley			6/16																							
E(DUS			VS.	Utah Stat	е	11/3	0/16																							
	16-	17	Career	VS.	USC		12/0	3/16																							
	-		-	Web	ber State		12/0	7/16																							
	-		-	Colo	orado		12/1	0/16																							
	<u> </u>		_	VS.	Illinois		12/1	7/16																							
	-		_	Idal	ho State		12/2	0/16																							
			_	- CSI	J Bakersfi	eld	12/2	2/16																							
					ita Clara			9/16																							
	-		-		oyola Mar	vmount		1/16																							
	-		-		Saint Mary	<u> </u>		5/17																							
	-		-	Pac		-		7/17																							
	-		-		Francisco	1	01/1																								
	-		-		San Diego	-		4/17																							
					perdine			9/17																							
					Pacific			1/17																							
					Santa Clar	а		6/17																							
					ola Maryn			8/17																			-				
					izaga	iount		2/17																							
					tland			4/17									_														
					Pepperdine	.		9/17																							
					San Franci			1/17				-					_			_							_				
					i Diego	500		6/17																							
					nt Mary's			8/17				-					_			_											
					Portland			3/17																							
					Gonzaga			5/17																						-	
				Tota	-		02/2	-	0	2	0	0	.000	0	0	.000	0	0	.000	0	0	0	0.0	1	0	0	0	0	0	0	0.0
					10					2	0		.000	0		.000	0	0	.000	U	0	0	0.0	-		0	U	•	U	•	0.0
41			L GAI							_																					
1	GS	Min	Avg	FG	FGA	Pct	3FG	FGA	Po	ct	FT	FT/	A F	Pct	Off	Det	-	TR	Avg	PF		FO	A		TO	BI	k	Stl	P	ts	Avg
I	0	2	2.0	0	0	.000	0	0	.00	00	0	0		000	0	0		0	0.0	1		0	0		0	C)	0	0) [0.0
	0	2	2.0	0	0	.000	0	0	.00	00	0	0	.(000	0	0		0	0.0	1		0	0		0	C)	0	0)	0.0
١T	ISTIC	S (CC	NEE	FNC	E GAN	IFS)																									
	GS	Min	Avg	FG	FGA	Pct	3FG	FGA	Po	\t	FT	FT/	ΔΙΓ	Pct	Off	Det	-	TR	Avg	PF		FO	A		TO	BI	k	Stl	P	te	Avg
	us	IVIIII	TV8	1 G	TUA	TU	510	TUA	- 10		11		· r	υ	011	Del		11	Λ\Å			10			10		IV.	30			AVB
															_																

#BYUhoops



LONE PEAK HS

2016	5-17 SEAS	Son High	IS
PTS	26 vs. Princeto	n — 11/14/16	
1st H	14 vs. Princeto	n — 11/14/16	
2nd H	12 vs. Princeto	n — 11/14/16	
REB	18 vs. Princeto	n — 11/14/16	
AST	3 vs. Princeton	- 11/14/16	
STL	1 vs. Princeton	- 11/14/16	
BLK	2 vs. Princeton	-11/14/16	
FGM	7 vs. Princeton	- 11/14/16	
FGA	14 vs. Princeto	n — 11/14/16	
3PM	-		
3PA	-		
FTM	12 vs. Princeto		
FTA	13 vs. Princeto	n — 11/14/16	
CAR	EER HIGH	S	
PTS	26 vs. Princeto	n — 11/14/16	
1st H	14 vs. Princeto	n — 11/14/16	
2nd H	16 vs. Pacific -	- 1/30/14	
REB	13 vs. San Frai	ncisco – 2/8/14	ļ
AST	3, twice, last v	s. Princeton – 1	1/14/16
STL	3 vs. Pacific –	1/30/14	
BLK	3 vs. Weber Sta	ate – 11/08/13	
FGM	9 vs. Mount St.	. Mary's – 11/1	5/13
FGA	16 vs. North Te	xas — 12/3/13	
3PM	-		
3PA	-		
FTM	12 vs. Princeto	n — 11/14/16	
FTA	16 vs. Oregon -	- 3/20/14	
MISC	ELLANEC	ous	
		16-17	Career
Double-	Figure Points	1 (1-0)	25 (16-9)

2016-17 SEASON - PPG: 26.0 RPG: 18.0 APG: 3.0 BPG: 2.0 SPG: 1.0 FG%: .500 3FG%: .000 FT%: .923 2016-17 · Sophomore Before BYU

- A candidate for the Kareem Abdul-Jabbar Award
- · Named to the All-WCC Preseason Team
- · Set career highs with 26 points, 18 rebounds, 12 made free throws vs. Princeton

2013-14 • Freshman

- Named to the WCC All-Freshman Team
- Received Silver Honors on the WCC Commissioner's Honor Roll · Ranked 87th in the nation in offensive rebounds per game
- · Ranked 3rd in the WCC in offensive rebounds, 9th in field goal percent-
- age, 14th in rebounding and 22nd in scoring Recorded the most offensive rebounds in a season at BYU (93) and averaged the 4th most offensive rebounds per game in a season (2.82)
- In the BYU record book for freshmen, recorded the 8th most points by a freshman (389), 3rd most double-figure scoring games (24); 4th most double-doubles (5), 3rd most double-digit rebound games (6), most offensive rebounds (93), 3rd most rebounds (211), 2nd most free throw attempts (180) and 5th most free throws made (111)
- Posted season highs of 20 points (twice), 13 rebounds (San Francisco), 3 assists (Pacific), 3 steals (Pacific), 3 blocks (Weber State), 9 field
- goals made (Mount St. Mary's) and 11 free throws made (Oregon) Scored in double figures 24 times, 20-plus points twice, had doublefigure rebounds 6 times and had 5 double-doubles
- · Led the team in rebounding 8 times and assists once
- · Averaged 11.8 points, 6.4 rebounds, 1.0 assists and 0.7 blocks and shot .527 from the field and .617 from the free throw line

- - Played for Quincy Lewis and helped lead Lone Peak to a 26-1 record, the 2012-13 MaxPreps.com National Title and the 5A Utah state title
 - · Named a third-team All-American by MaxPreps.com
 - · Named first-team all-state by the Deseret News and the Salt Lake
 - Tribune Averaged 16.4 points, 11.2 rebounds, 1.7 blocks 1.0 assists per game
 - and shot .671 from the field Earned MVP honors in the West Coast All-Star Classic as he scored a
 - game-high 28 points for the East Team Scored 24 points to lead the North to a 118-114 win over the South in
 - the Utah Valley All-Star game
- In the class of 2013 was ranked No. 28 by ESPN.com, No. 37 in Scout.com and No. 49 by Rivals.com
 - Ranked No. 3 among centers by ESPN.com and Scout.com
 - Ranked No. 14 among power forwards by Rivals.com
- · Played his freshman and sophomore seasons at The Waterford School in Salt Lake City
- Averaged 17.1 points, 12.2 rebounds and 3.9 blocks as a sophomore at Waterford

Personal

- Wife's name is Gabrielle
- Parents are Ron and Sue Mika
- · Has six siblings · Also recruited by Weber State, Utah State, Utah, Stanford and Boston College

			- 11/14			- 20	016-17	7 GAN	IE-BY	-GAN	1E																						
			-11/14/ -11/14				onent			ate	GS	Min	FG	FGA	Pct	3FG	FGA	Pct	FT	FTA	Pct	Off	Def	TR	Avg	PF	FO	A	TO	Blk	Stl	Pts	Avg
			<u> </u>				ceton			4/16	*	34	7	14	.500	0	0	.000	12	13	.923	9	9	18	18.0	2	0	3	2	2		26	26.0
3PM	14 VS.	FINICELO	11 - 11/1	4/10		Сор	pin State		11/1	7/16																							
-	-					- Coa	stal Caroli	na	11/1	9/16																							
3PA	-	D.1	. 11/1	4/10		VS.	Saint Loui:	s	11/2	21/16																							
			n - 11/1			vs.	Alabama/\	/alparaiso) 11/2	23/16																							
			n – 11/1	4/16		Uta	h Valley		11/2	26/16																							
CARE	ER	HIGH	S			VS.	Utah State	;	11/3	0/16																							
PTS	26 vs.	Princeto	n – 11/1	4/16		VS.	USC		12/0)3/16																							
1st H	14 vs.	Princeto	n — 11/1	4/16		Web	oer State		12/0	07/16																							
2nd H	16 vs.	Pacific -	- 1/30/14	Ļ		Colo	orado		12/1	.0/16																							
REB	13 vs.	San Frai	ncisco – 1	2/8/14		VS.	Illinois		12/1	7/16																							
AST	3, twic	e, last v	s. Princet	on – 11/	/14/16	Idał	10 State			20/16																							
STL	3 vs. P	Pacific –	1/30/14			CSL	l Bakersfie	eld	12/2	2/16																							
			ate – 11/	08/13			ta Clara			29/16																							
			Mary's -		13		oyola Mar			31/16																							
			xas - 12		-		aint Mary'	's)5/17																							
3PM	_					Pac				07/17																							
3PA	_						Francisco)		2/17																							
	12 vs.	Princeto	n — 11/1	4/16			an Diego			.4/17																							
			- 3/20/14				perdine			9/17																							
		<u> </u>					acific			21/17																					_		
MISC	ELL/	ANEC		_	-		anta Clara			26/17																							
			16-1		Career		ola Marym	ount		28/17																					_		
Double-F	-	oints	1 (1-	-	25 (16-9)		zaga		-)2/17																					_		
20-plus F			1 (1-		3 (3-0)		land			04/17																					_	_	
Double-F	<u> </u>		1 (1-	-	7 (5-2)		epperdine		-	9/17																					-	-	
Double-D			1 (1-	0)	6 (5-1)		an Francis Diego	sco		.1/17													_								_	-	
3-plus St			1 (1-	0)	1 (1-0)		nt Mary's			.8/17																					-	-	
3-plus Bl	locks		_		1 (1-0)		ortland			23/17													_									-	
3-plus 3-	-point F	G	-		0 (0-0)		ionzaga			25/17							_			-							_				-	-	
Scoring L	eader		1 (1-	0)	1 (1-0)	- Tota			02/2	.5/1/	1	34	7	14	.500	0	0	.000	12	13	.923	9	9	18	18.0	2	0	3	2	2	1	26	26.0
Rebound	Leader	r	1 (1-	0)	9 (4-5)	100	113				1	54	/	14	.500	0	0	.000	12	15	.323	5	5	10	10.0	2	0	5	2	2	1	20	20.0
Assist Le	eader		-		1 (1-0)																												
CARE	FR	STAT	ISTIC	S (AI	L GAN	IFS)																											
Year		GP	GS	Min	Avg	FG	FGA	Pct	3FG	FGA	P	et	FT	FT/		ct	Off	Def	- 1	TR	Avg	PF		FO	A		TO	B		Stl	Pt	te	Avg
2013-	14	33	29	844	25.6	139	264	.527	0	0	_		111	18		17	93	118		211	6.4	107	_	4	32		49	2		15	38		11.8
2013-		1	1	34	34.0	7	14	.527	0	0	_		12	13		23	93	9	_	18	18.0	2	-	4	32		49 2	2		15	20		26.0
TOTAL		34	30	878	25.8	146	278	.500	0	0			123	19			102	127		229	6.7	109)	4	35		2 51	2		16	41		12.2
					DNFER																												
Year		GP	GS	Min	Avg	FG	FGA	Pct	3FG	FGA	P	ct	FT	FT/		ct	Off	Def		TR	Avg	PF		FO	A		TO	B	k	Stl	Pt	ts	Avg
2013-	.14	16	13	396	24.8	58	108	.537	0	0	_	20	50	81	_	17	36	59	_	95	5.9	54		3	13	_	27	1		8	16	_	10.4
TOTAL		16	13	396	24.8	58	108	.537	0	0		20	50	81		17	36	59		95 95	5.9	54		3	13		27	1		8	16		10.4
TOTAL	- 1	10	10	220	24.0	50	1 100	.557	0	0	1.00	001	50	1 01	1.0	1/	50	1 39		55	5.5	1 34		5	1 13	, ,	21	1 L.	<u>د</u>	0	1 10		10.4

COLBY LEIFSON



SUWANEE, GEORGIA NORTH GWINNETT HS

2016-17 SEASON HIGHS

PTS	-		
1st H	-		
2nd H	-		
REB	-		
AST	-		
STL	-		
BLK	-		
FGM	-		
FGA	-		
3PM	-		
3PA	-		
FTM	-		
FTA	-		
MISC	ELLANEC	OUS	
		16-17	Career
Double-	Figure Points	-	-
00 1			

Double-Figure Points	-	-
20-plus Points	-	-
Double-Figure Reb	-	-
Double-Doubles	-	-
3-plus Steals	-	-
3-plus Blocks	-	-
3-plus 3-point FG	-	-
Scoring Leader	-	-
Rebound Leader	-	-
Assist Leader	-	-

Year 2016-17 TOTAL

2016-17 SEASON — PPG: 0.0	RPG: 0.0	APG: 0.0	BPG: 0.0	SPG: 0.0	FG%: .000	3FG%: .000	FT%: .000
Before BYU							
Prenned at North Gwinnett High School							

- repped North Gwin High Sci
- · Averaged 17 points, shot 41 percent from 3 and made 93 percent from
- Averaged 17 points, shot 41 percent from 3 and made 93 percent from the free-throw line as a senior.
 Made 93 3s as a senior, second all-time in a single season in Gwinnett County history
 Earned All-Gwinnett County and all-region first-team honors
 Played for the Atlanta All Stars during the AAU season
 Also recruited by High Point, Wofford, Gardner Webb and Tennessee Tech
- Tech

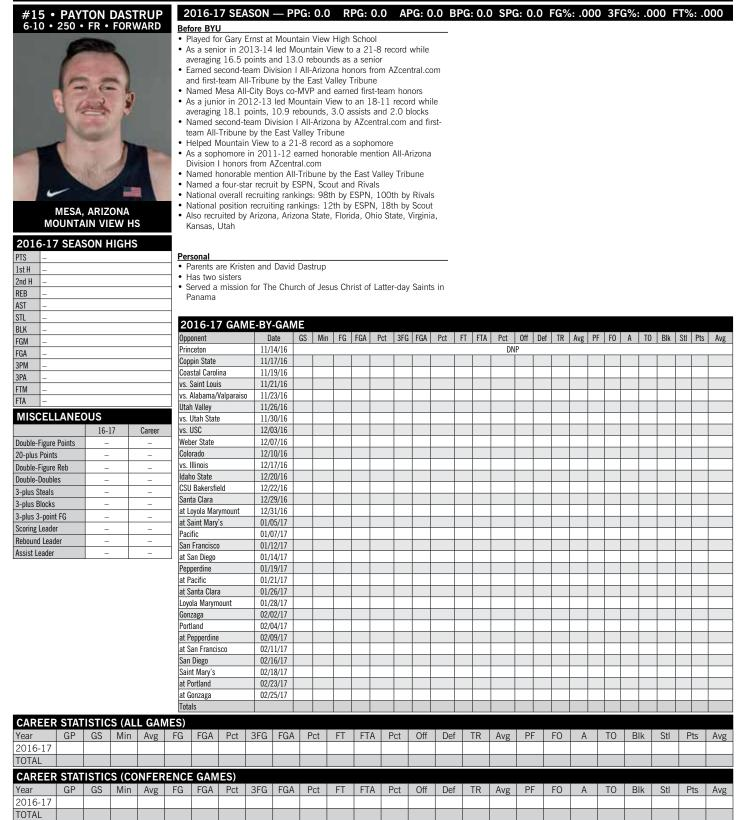
Personal [

- Parents are Ryan and Jennifer Leifson
 Has two brothers and one sister

ASI –				-																								
STL –				201	6-17 GA	MF-B	GAN	/F																				
BLK –				Oppone			Date		Min	EC	FGA	Pct	250	ECA	Pct	ET E	тл	Dot	0#	of T			E0	٨	TO	DIL	C+I	Pts Av
GM –				Princeto			/14/16	43	IVIIII	ru	TUA	ru j	JEG	TUA	ru	ri jr		DNF			n Av	g rr		м	10	DIK	Su I	
GA –				Coppin			14/10	1										DIN										
BPM –					Carolina		19/16				-	-					-					+-	+			\vdash		—
PA –				vs. Sain			21/16				_	_		_			_				_	+	_				_	_
TM –					ama/Valpara		23/16					-								_		+	_			\vdash		
TA –				Utah Va			26/16				_	_					_					+	-				_	_
VISCELLANE	วมร			vs. Utal	-		30/16					-		-								+-	+			\vdash		
		7	Comor	vs. USC			03/16				_			_							_	+	_				_	_
	16-17	/	Career								-									_		+				\vdash		
ouble-Figure Points	-		-	Weber S			07/16							_			_			_	_	_	_			\vdash	_	_
)-plus Points	-		-	Colorad			10/16										_			_	_	_				\vdash		
ouble-Figure Reb	-		-	vs. Illino			17/16				_			_							_	_	_					_
ouble-Doubles	-		-	Idaho S			20/16															-	4			$ \rightarrow $		
plus Steals	-		-		kersfield		22/16													_		+	+			\vdash	\rightarrow	\rightarrow
-plus Blocks	-		-	Santa C			29/16													_		+	4			$ \rightarrow $	-	_
-plus 3-point FG	-		_		a Marymoun		31/16													_		+	+	<u> </u>			\rightarrow	\rightarrow
coring Leader	-		_	at Saint	: Mary's		05/17																					
ebound Leader	-		_	Pacific			07/17															\perp						
ssist Leader	-	_	_	San Fra			12/17																					
SSIST LEQUEL	_		-	🔟 at San I			'14/17															\perp				\square		\rightarrow
				Pepperc			19/17																					
				at Pacif			21/17																					
				at Santa	a Clara		26/17																					
				Loyola N	Marymount		28/17																					
				Gonzaga	a	02/	02/17																					
				Portland	ł	02/	04/17																					
				at Pepp	erdine	02/	09/17																					
				at San F	Francisco	02/	'11/17																					
				San Die	go	02/	16/17																					
				Saint M	ary's	02/	/18/17																					
				at Portla	and	02/	23/17																					
				at Gonz	aga	02/	25/17																					
				Totals	-																							
AREER STAT	ISTIC	S (A1																										
						250	FOA		-+	FT			- +	04	Def	TO		A	DE			0	TO			CHI	D'	
ear GP	GS	Min	Avg	FG F	GA Pct	3FG	FGA	P	ct	FT	FTA	Po	ct	Off	Def	TF	(Avg	PF	FC	,	A	TO	B	IK	Stl	Pts	s Av
2016-17																									\square			\perp
OTAL																												
AREER STAT	ISTICS	s (CO	NFER	ENCE G	AMES)																							
ear GP		Min	Avg		GA Pct	3FG	FGA	P	ct	FT	FTA	Po	rt	Off	Def	TF	2	Avg	PF	FC		А	TO	B	lk	Stl	Pts	s Av
2016-17	45	WIIII	Avg			510	T U/			11				UII	Der		·	/ wg	11		/	7	10			30	16	710
2016-17						-									-	-								+	\rightarrow			_

#BYUhoops





Avg

7.0



UTAH STATE

2016-17 SEASON HIGHS 7 vs. Princeton - 11/14/16 PTS 4 vs. Princeton - 11/14/16 1st H 3 vs. Princeton - 11/14/16 2nd H REB 5 vs. Princeton - 11/14/16 AST STL BLK 2 vs. Princeton - 11/14/16

FGM 2 vs. Princeton - 11/14/16 FGA 4 vs. Princeton - 11/14/16 3PM 3PA FTM 3 vs. Princeton - 11/14/16 FTA 6 vs. Princeton - 11/14/16 **CAREER HIGHS**

23 vs. Harvard - 12/22/15 PTS 1st H 11 vs. UVU - 11/13/15 2nd H 19 vs. Harvard - 12/22/15 20 vs. UVU - 11/13/15 REB AST 4, twice, last vs. CMU - 12/18/15 3 at Pepperdine – 01/23/16 STL BLK 4, twice, last at Gonzaga – 01/14/16 FGM 10 vs. Harvard - 12/22/15 FGA 14 vs. Harvard - 12/22/15 3PM 1, 6 times, last vs. Pepperdine - 01/30/16 3PA 2 vs. UVU - 11/13/15 FTM 8 vs. San Francisco - 01/09/16 FTA 11 vs. San Francisco – 01/09/16

16-17

CAREER STATISTICS (ALL GAMES)

37 1001 27.1

1

38

GS

18

18

23

1024

Min Avg

446 24.8 82

446 24.8

GP

37

1

38

GP

18

18

Career

28 (21-7)

4 (1-3)

8 (6-2)

8 (6-2)

1 (0-1)

4 (3-1)

2 (1-1)

15 (12-3) 1(0-1)

GS | Min | Avg | FG | FGA |

23.0 2 4

26.9

STATISTICS (CONFERENCE GAMES)

Saint Mary's

at Portland

at Gonzaga

321

325

FGA

156

156

Totals

175

177

FG

82

02/18/17

02/23/17

02/25/17

3FG FGA Pct

15

15

FGA

7

7

Pct

545 7

500 0 0

.545

Pct

.526 2

.526

7

3FG

2

23

467

.000

467

Pct FT

.286 39 64

286

2

82

3

85

39 64

4

136

6

142

FTA

.500 0

FT FTA Pct Off Def

.603

.500 1

.599

Pct

.609

.609 33

0

85 191

86

Off

33

.000 3 6 .500 1 4 5 5.0 4

PF

92

4

96 1

47

FO

1

0 0

FO

1

А TO

46 69

46

А

20

20

TR Avg

7.5

5.0

7.4

Avg PF

5.7 47

276

5

103 5.7

4

195 281

Def TR

70 103

70

MISCELLANEOUS

Double-Figure Points

20-plus Points

Double-Doubles

3-plus Steals

3-plus Blocks

3-plus 3-point FG

Scoring Leader

Rebound Leader

Assist Leader

2015-16

2016-17

CAREER

2015-16

TOTAL

TOTAL

Year

Year

Double-Figure Reb

2016-17 · Senior · A team captain

- · Posted 7 points, 5 rebounds and 2 blocks against Princeton
- 2015-16 Junior
- WCC Player of the Week (Nov. 16)
- Named Academic All-West Coast Conference
- · Received the Academic Excellence Award at the team banquet · Nationally was ranked 84th in total rebounds, 98th in total blocks, 109th in double-doubles, 137th in blocks per game and 155th in rebounds per game
- In the WCC was 3rd in blocks, 4th in field goal percentage, 5th in defensive rebounds, 6th in rebounding and 19th in scoring
- Finished the 2015-16 season 7th all-time for blocks in a single season at BYU
- Posted season highs of 23 points (Harvard), 20 rebounds (Utah Valley), 4 assists (twice), 3 steals (Pepperdine) and 4 blocks (twice)
- Scored in double figures 28 times and 20-plus points 4 times · Had 8 double-doubles and 8 games with double-digit rebounds
- · Had 3-plus steals once and 3-plus blocks 4 times
- · Led the team in scoring twice, rebounds 15 times and assists once

In 2014-15 · Redshirt

Before BYU

Sat out 2014-15 due to NCAA transfer rules

· Started 27 of 29 games played in 2013-14 as a sophomore at Utah State

2016-17 GAME-BY-GAME

Opponent Date GS Min FG FGA Pct 3FG FGA Pct FT FT FTA Pct 0ff Def TR Avg PF F0 A T0 Blk Stl Pts * 11/14/16 23 2 4 .500 0 0 .000 3 6 .500 1 4 5 5.0 4 0 0 Princeton 3 2 0 7 Coppin State 11/17/16 Coastal Carolina 11/19/16 vs. Saint Louis 11/21/16 vs. Alabama/Valparaiso 11/23/16 Utah Vallev 11/26/16 vs. Utah State 11/30/16 vs. USC 12/03/16 12/07/16 Weber State Colorado 12/10/16 vs. Illinois 12/17/16 Idaho State 12/20/16 CSII Bakersfield 12/22/16 12/29/16 Santa Clara at Loyola Marymount 12/31/16 at Saint Mary's 01/05/17 Pacific 01/07/17 San Francisco 01/12/17 at San Diego 01/14/17 Pepperdine 01/19/17 at Pacific 01/21/17 at Santa Clara 01/26/17 Loyola Marymount 01/28/17 Gonzaga 02/02/17 Portland 02/04/17 at Pepperdine 02/09/17 02/11/17 at San Francisco San Diego 02/16/17

- Averaged 9.1 points and 7.6 rebounds, had a team-high 37 blocks and shot 50.3 percent from the field Posted 7 double-doubles and had season highs of 18 points, 15 rebounds (twice), 3 blocks (7 times) and 5 assists
- Played as a freshman at Southern Utah in 2010-11 prior to serving a two-year LDS mission
- Averaged 8.5 points, a team-high 5.3 rebounds and 1.0 block per game and shot 55.4 percent from the field
- Posted season highs of 21 points, 14 rebounds, 5 assists and 3 blocks Led Alta High School to the 5A state title and was named tournament MVP in 2010
- Averaged 18.5 points, 7.6 rebounds, 1.4 blocks, 1.5 steals and 1.3 assists as a senior
- Was named 2010 5A MVP and Region 4 MVP

Personal

- Parents are Mark and Debbie Davis · Wife's name is Kelli and they have a son, Graham
- · Has one brother and two sisters
- · Served a mission for The Church of Jesus Christ of Latter-day Saints in Detroit

#	B	YΙ	Jh	0	n	วร

0

7 7.0

Stl Pts Avg

7

446

439 | 11.9

Pts Avg

205 11.4

205 11.4

7.0

11.7

2

26

0

26

Stl

14

14

Blk

50

2

52

32

0 0

3

72

ΤO Blk

24 32

24

#23 • YOELI CHILDS 6-8 • 225 • FR • FORWARD	2016-17 SEASON — PPG: 5.0 RPG: 6.0 APG: 0.0 2016-17 • Freshman	 BPG: 1.0 SPG: 0.0 FG%: .400 3FG%: .000 FT%: .250 Mother is Kara Childs
	Debuted with 5 points, 6 rebounds and 1 block vs. Princeton	Has one brother
	Before BYU	_
	 Played for Jake Schroeder at Bingham High School As a senior in 2015-16 averaged 18.5 points, 10.7 rebounds and 2.4 	4
A CI	assists and led Bingham to a record of 24-2 overall and 12-0 in distri	
1000	play and the 5A state title • Named the 5A MVP by the Deseret News and first-team all-state by the	
	Salt Lake Tribune in 2016	le
	Played in the Ballislife All-American Game	
	 As a junior in 2014-15 averaged 16.4 points, 10.7 rebounds and 2.4 	
	assists and led Bingham to a record of 20-4 overall and 9-1 in district play and a trip to the 5A quarterfinals	l
	Named 5A first-team all-state by the Deseret News and the Salt Lake	
	Tribune in 2015	
	 As a sophomore in 2013-14 averaged 11.1 points and 5.3 rebounds while helping Bingham to the 5A quarterfinals 	

2016	5-17 SEAS	Son High	IS
PTS	5 vs. Princeton	- 11/14/16	
1st H	2 vs. Princeton	- 11/14/16	
2nd H	3 vs. Princeton	- 11/14/16	
REB	6 vs. Princeton	- 11/14/16	
AST	-		
STL	-		
BLK	1 vs. Princeton	- 11/14/16	
FGM	2 vs. Princeton	- 11/14/16	
FGA	5 vs. Princeton	- 11/14/16	
3PM	-		
3PA	-		
FTM	1 vs. Princeton	- 11/14/16	
FTA	4 vs. Princeton	- 11/14/16	
MISC	ELLANEC	DUS	
		16-17	Career
Double-F	igure Points	-	-
20-plus	Points	-	-
Double-I	igure Reb	-	-
Double-I	Doubles	-	-
2 1 . 0	i i.		

- SOUTH JORDAN, UTAH BINGHAM HS
- while helping Bingham to the 5A quarterfinalsNamed 5A third-team all-state by the Deseret News in 2014
- Ranked No. 53 in ESPN's top 100 for the class of 2016
- Named a four star recruit by ESPN and a three-star recruit by Scout Named a lot star restart by Let number and Rivals
 Ranked No. 16 nationally among centers by ESPN
 Named the No. 4 recruit in Utah by ESPN
 Also recruited by Oregon, Oregon State and Stanford
 Played for the Utah Prospects AAU team coached by Tim Davis

Personal

STL –					20	016-1		IE-RV	GAN	1E																						
		1 — 11/14				onent	GAN		ate	GS	Min	FG	FGA	Pct	3FG	ECA.	Pct	FT	FTA	Pct	Off	Def	TR	Avg	PF	FO	A	TO	Blk	Stl	Pts	Avg
		1 — 11/14				ceton			4/16	63	23	2	FGA 5	.400	0	PGA 0	.000	1	4 4	.250	011	6	6	Avg 6.0	2	0	A 0	10	DIK 1	0	5	Avg 5.0
	Princeto	1 — 11/14	/16			pin State		11/1			23	2	5	.400	0	0	.000	1	4	.230	0	0	0	0.0	2	0	0	-	1	0		5.0
3PM –						stal Carol	no.		9/16																					\vdash		
3PA –						Star Caror Saint Loui		11/2																								
		n — 11/14				Alabama/	-																							\vdash		
FTA 4 vs.	Princeto	1 — 11/14	/16			h Valley	vaiparaisu		26/16	_																						
MISCEL	LANE	ous				Utah State)		80/16																_							
		16-1	17	Career	VS.	USC		12/0)3/16																							
Double-Figure	Points	-		_	Web	oer State		12/0)7/16																							
20-plus Points	5	-		-	Colo	orado		12/1	.0/16																							
Double-Figure		-		_	VS.	Illinois		12/1	7/16																							
Double-Double		-		-	Idal	10 State		12/2	20/16																							
3-plus Steals		-		-	CSL	l Bakersfi	eld	12/2	2/16																							
3-plus Blocks		-		-	San	ta Clara		12/2	29/16																							
3-plus 3-point	FC.	-		_	at L	oyola Mar	ymount		1/16																							
Scoring Leade					at S	aint Mary	's)5/17																							
Rebound Lead		-			Pac				07/17																							
	ei	-		-		Francisco)		2/17																							
Assist Leader		-		-	at S	an Diego			.4/17																							
						perdine			9/17																							
						acific			21/17																							
						anta Clar			26/17																							
					<u> </u>	ola Marym	ount		28/17																							
						zaga		-	02/17																							
						land			04/17																							
						epperdine		-	9/17																					-		
						an Franci	SCO		1/17	_																						
						Diego			6/17																							
						nt Mary's 'ortland			.8/17 23/17	_																						
					-				25/17																							
					Tota	ionzaga		02/2	.5/17	0	23	2	5	.400	0	0	.000	1	4	.250	0	6	6	6.0	2	0	0	1	1	0	5	5.0
	0747		C (A)			115				U	23	Ζ	0	.400	0	U	.000	1	4	.200	U	0	0	0.0	2	U	U	1	1	0	. D	5.0
	GP			_		FGA	Pct	3FG	FGA	P	at	ГТ	FT/		ct	Off	D-f	: -	TR	Aur		-	FO	Δ		TO	BI		Stl		+0	Aug
Year	-	GS	Min	Avg	FG	-			-			FT	-			Off	Def			Avg	PF		-	A		TO	-			_		Avg
2016-17	1	0	23	23.0	2	5	.400	0	0	.00		1	4		50	0	6		6	6.0	2		0	0		1	1	-	0	_		5.0
TOTAL	1	0	23	23.0	2	5	.400	0	0	00.	00	1	4	.2	50	0	6		6	6.0	2		0	0		1	1		0	1 5	5	5.0
CAREER			S (CC	ONFER	ENC		ES)																									
Year	GP	GS	Min	Avg	FG	FGA	Pct	3FG	FGA	P	ct	FT	FTA	4 P	ct	Off	Def	f -	TR	Avg	PF	-	FO	A		TO	BI	k	Stl	P	ts	Avg
2016-17																																
TOTAL												_								_												

#24 • DA 6-5 • 190 •		GUI	NN			-17 SE/		— P	PG:	0.0	R	PG:	0.0	AP	PG: 0).0 B															
6-5 • 190 •	JR • F(ORW	ARD			' • Junior ction in th		on ope	ner ag	ainst	Princ	ceton						iervec Aexico	1 a mis o	sion	for T	he C	hurch	ı of J	esus	Chri	st of	Latte	r-day	/ Sai	nts ir
		-				• Sopha			. 6																						
				•	Played	in 9 gam	ies																								
12	16					season h Santa Cla					ego),	3 reb	ound	s (Poi	rtland), 1															
0	-2	2				9 points					shoc	oting 3	3 of 3	from	the f	ield															
11		1		R	efore B	VII																									
				•	Played	his fresh				River	side i	n 20	12-13	3																	
1000			~			in 20 ga ed 4.4 pc				and	addeo	1 R a	ccicte	3 bl	ncks :	and															
-		1			8 steal	s										and															
	150	1				e-year lette ta High So		er for I	Kurt R	uth a	and A	ndy F	Rucke	r at V	ista																
~				•	A two-	time first-		II-Leag	ue sel	ectio	n anc	l first-	team	All-Va	alley																
MURRIETA			NIA		selection First-te	on am All-Cl	F as a	senior	and s	econ	d-tear	n All-	CIF a	s a ju	inior																
UC RI	VERSI	DE				Aurrieta's ed 23.3 p						oonio																			
016-17 SEAS	ON HI	GHS	5			in track	JUIIILS a	inu 9.3	repo	unus	dS d	Seriic	л																		
S –				- •	Three-1	time Acad	emic A	II-Leag	ue																						
it H id H					ersonal																										
B –						s are Brac andfather				ege 1	from	1961	-63																		
T –						gle Scout		at nor		-90																					
1 <u> </u>						17 GAN			_																						
M –					pponent rinceton)ate 14/16	GS	Min 0	FG 0		Pct .000	3FG 0	FGA 0	Pct .000	FT 0	FTA 0	Pct .000	Off 0	Def O	TR 0	Avg 0.0	PF 0	F0 0	A 0	T0 0	Blk 0	Stl 0	Pts 0	A\ 0.
A –					oppin Sta	te		14/16		U	U	0	.000	0	0	.000	0	0	.000	U	U	0	0.0	U	0	U	U	0	U	0	0.
M – A –				Co	bastal Ca	rolina		19/16																							
- N					Saint Lo	ouis 1a/Valparais		21/16 23/16	_																						-
- 4					tah Valley			26/16																							
AREER HIGH					s. Utah St	tate		30/16	_			_						_													
'S 9 vs. San Diego t H –) - 02/20/1	16			s. USC eber Stat	e		03/16												_										_	-
d H 9 vs. San Diego	0 - 02/20/1	16			olorado			10/16																							
B 3 vs. Portland -					s. Illinois aho State			17/16 20/16	_			_						_													-
GT 1 vs. Santa Cla 1 vs. LMU – 01		/16			SU Baker			20/16												-										_	F
.K –	, 20, 10				anta Clara			29/16																							
M 3 vs. San Diego					: Loyola N : Saint Ma	Aarymount arv's		31/16 05/17	_			_													_					_	-
A 3, twice, last vs M 1 vs. San Diego			/20/16		acific	ary 5		07/17																							
PA 1, 3 times, last			2/25/16		an Franci			12/17																							
M 2, twice, last vs			25/16		: San Dieg epperdine			14/17 19/17																							
A 4 vs. San Diego		16		at	Pacific		01/	21/17																							
IISCELLANEC			0		Santa Cl			26/17																							
uble-Figure Points	16-17		Career _		oyola Mar onzaga	yillouilt		28/17 02/17																							
-plus Points	-		-	Po	ortland		02/	04/17																							
uble-Figure Reb	-		-		Pepperd San Frai			09/17																							
uble-Doubles olus Steals	-		-		an Diego	101300		16/17																							
plus Steals plus Blocks	_		_		aint Mary			18/17																							
olus 3-point FG	-		-		Portland Gonzaga			23/17 25/17																							F
oring Leader	-		-		otals		02/	-, -,	0	0	0	0	.000	0	0	.000	0	0	.000	0	0	0	0.0	0	0	0	0	0	0	0	0.
bound Leader sist Leader			-	-																											
AREER STAT		(A)																													
areek Stat		Min	Avg	FG		A Pct	3FG	FGA	Po	t I	FT	FT/	4 F	Pct	Off	Def	Т	R	Avg	PF	:	FO	A		TO	B	lk	Stl	P	ts	A١
015-16 9	0	26	2.9	4	10		1	3	.33		5	8		525	5	5		.0	1.1	1	_	0	1		1	(1	1	_	1.
016-17 1	0	0	0.0	0	0	.000	0	0	.00		0	0		000	0	0		0	0.0	0	_	0	0		0	0		0	_)	0.
OTAL 10	0	26	2.6	4	10		1	3	.33	33	5	8	.6	525	5	5	1	0	1.0	1		0	1		1	C)	1	1	4	1.
	SHOS	(C(DNFER			MES)	250	FGA	Po	,+	FT	FT/	۸ r	Pct	Off	Def	т	R	Avg	PF		FO	A		TO	B		Stl	P	tc	Δ,
		NA:	Δ		I FO				I PC	1	E I	- E1/	- I - F	- 111	TILL	LIPPT	1	RI	HVO	. Ph		CU .							- P		HV
CAREER STAT ear GP 015-16 8		Min 25	Avg 3.1	FG 4	FG/ 10	_	3FG 1	3	.33		5	8	_	525	5	5	_	.0	1.3	1	_	0	1		1			1	1	_	Av:

TJ HAWS

#30 • TJ HAWS 6-4 • 170 • FR • GUARD

ALPINE, UTAH LONE PEAK HS

2016-17 SEASON HIGHS

PTS	20 vs. Princeto	n — 11/14/16	
1st H	11 vs. Princeto	n — 11/14/16	
2nd H	9 vs. Princeton	- 11/14/16	
REB	2 vs. Princeton	- 11/14/16	
AST	1 vs. Princeton	- 11/14/16	
STL	3 vs. Princeton	- 11/14/16	
BLK	-		
FGM	5 vs. Princeton	- 11/14/16	
FGA	11 vs. Princeto	n — 11/14/16	
3PM	3 vs. Princeton	- 11/14/16	
3PA	6 vs. Princeton	- 11/14/16	
FTM	7 vs. Princeton	- 11/14/16	
FTA	8 vs. Princeton	- 11/14/16	
MISC	ELLANEC	OUS	
		16-17	Career
Double-F	igure Points	1 (1-0)	1 (1-0)
20-plus	Points	1 (1-0)	1 (1-0)
Double-F	Figure Reb	-	-
Double-I	Doubles	-	
3-plus S	teals	1 (1-0)	1 (1-0)
3-plus B	locks	-	-

1 (1-

3-plus 3-point FG

CAREER STATISTIC GP

1

CAREER STATISTIC GΡ GS

Year 2016-17

TOTAL

Year 2016-17 TOTAL

GS

1

1

Scoring Leader Rebound Leader Assist Leader

2016-17 SEASON - PPG: 20.0 RPG: 2.0 APG: 1.0 BPG: 0.0 SPG: 3.0 FG%: .455 3FG%: .500 FT%: .875 2016-17 • Freshman As a freshman in 2010-11 averaged 13.8 points and hit 46 3s as · Scored 20 points, hit 3 3-pointers and had 3 steals vs. Princeton Before BYU

- A four-time 5A Utah state champion (2011, 2012, 2013, 2014) and a 2013 MaxPreps.com National Champion playing for Quincy Lewis at Lone Peak High School
- Posted career totals of 1,896 points (18.4 ppg) and 264 3s
- As a senior in 2013-14 averaged 25.2 points, 3.5 rebounds, 5.2 assists and 1.8 steals and hit 95 3s while leading Lone Peak to a 23-3, 11-1 record in region play
- · Named the 2014 Mr. Basketball by the Deseret News and the 2014 Utah Gatorade Player of the Year
- Received first-team all-state honors from the Deseret News and the Salt Lake Tribune
- Named the 2014 Valley Player of the Year by the Daily Herald
 Earned 2014 5A Tournament MVP honors
- As a junior in 2012-13 averaged 17.1 points, 3.4 rebounds, 4.6 assists, 1.9 steals and hit 64 3s as Lone Peak finished 26-1 overall and 10-0 in region play
- Named the 2012-13 5A MVP by the Deseret News, first-team all-state by the Salt Lake Tribune and All-Valley Offensive MVP by the Daily Herald As a sophomore in 2011-12 averaged 17.4 points, 4.6 rebounds, 1.9 assists and 1.5 steals and hit 59 3s as Lone Peak finished 22-3 overall and 9-1 in region play
- Named first-team all-state by the Deseret News and the Salt Lake
- Tribune and All-Valley by the Daily Herald
- · Named the 2012 5A Tournament MVP

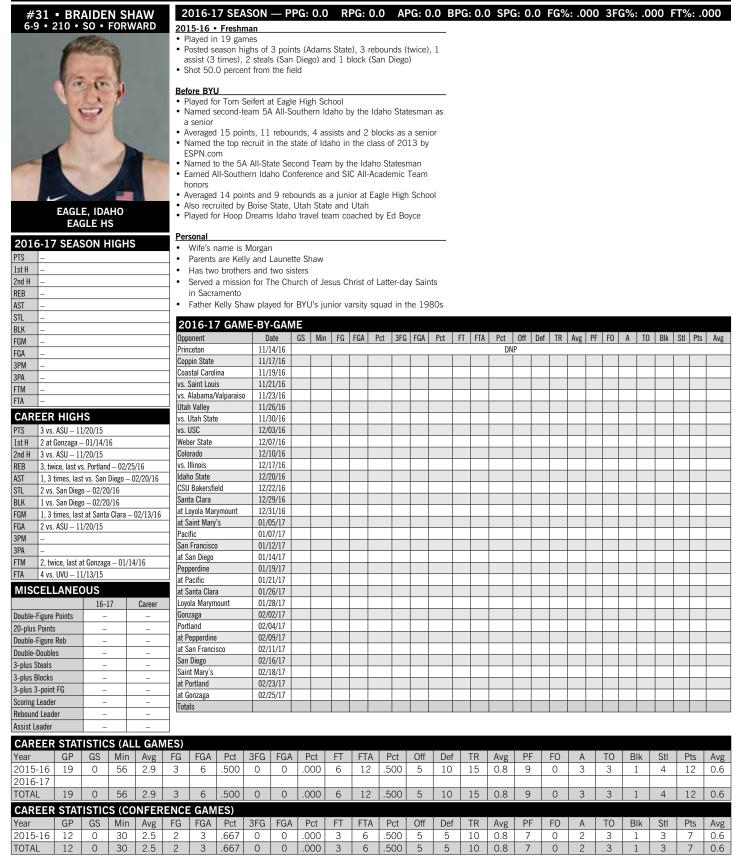
- Lake Tribune, all-valley by the Daily Herald and first-team all-Region 4 • Competed in the NBPA Top 100 camp during the summer of 2013
- National overall recruiting rankings: 67th by ESPN, 57th by Scout, 70th by Rivals
- National position recruiting rankings: 13th by ESPN, 14th by Scout · Played for DreamVision and Utah Reign during the AAU season

Personal

- · Wife's name is Lauren
- Parents are Marty and Tiffanie Haws
 Brother Tyler (2009-10, 12-15) is BYU's all-time leading scorer with 2,720 career points
- · His father Marty Haws played for BYU from 1986-90 and earned All-WAC honors
- · Served a mission for The Church of Jesus Christ of Latter-day Saints in France

14/	16		20)16-1	7 gan	/E-BY	-GAN	1E																						
14/	16			onent			ate		Min	FG	FGA	Pct	3FG	FGA	Pct	FT	FTA	Pct	Off	Def	TR	Avg	PF	FO	Α	TO	Blk	Stl	Pts	Avg
	/16			ceton		11/1	4/16	*	35	5	11	.455	3	6	.500	7	8	.875	1	1	2	2.0	4	0	1	1	0	3	20	20.0
/14 14/			Сор	pin State			7/16																							
			Coa	stal Carol	ina	11/1	19/16																							
14/			vs.	Saint Loui	is	11/2	21/16																							
14/				Alabama/	Valparais	0 11/2	23/16																							
14/	16		Utal	n Valley		11/2	26/16																							
			vs.	Utah Stat	е	11/3	30/16																							
6-1	7	Career	vs.	USC		12/0)3/16																							
(1-())	1 (1-0)	Web	er State		12/0)7/16																							
(1-(1 (1-0)	Colo	orado		12/1	10/16																							
-		_	vs.	Illinois		12/1	17/16																							
-		_	Idah	io State		12/2	20/16																							
(1-(1)	1 (1-0)	CSU	Bakersfi	eld	12/2	22/16																							
	,,	1 (1-0)	San	ta Clara		12/2	29/16																							
(1-(1)	1 (1-0)	at L	oyola Mar	rymount	12/3	81/16																							
	,,		at S	aint Mary	's	01/0)5/17																							
-	_	-	Pac	ific		01/0)7/17																							
-	_	-	San	Francisco	D	01/1	12/17																							
-		-	🗕 at S	an Diego		01/1	4/17																							
				perdine			19/17																							
			at P	acific			21/17																							
			at S	anta Clar	а		26/17																							
			Loyo	ola Marym	nount		28/17																							
				zaga)2/17																							
			Port	land			04/17																							
				epperdine)9/17																							
				an Franci	SCO		1/17																							
				Diego			16/17																							
				nt Mary's			18/17																							
				ortland			23/17																							
				onzaga		02/2	25/17																							
			Tota	lls				1	35	5	11	.455	3	6	.500	7	8	.875	1	1	2	2.0	4	0	1	1	0	3	20	20.0
C	S (AL	L GAN	/IES)																											
	Min	Avg	FG	FGA	Pct	3FG	FGA	Pc	t	FT	FT.	A F	Pct	Off	Det	f	TR	Avg	PF	:	FO	A		TO	BI	k	Stl	P	ts	Avg
	35	35.0	5	11	.455	3	6	.50	0	7	8	.8	75	1	1		2	2.0	4		0	1		1	C)	3	2	0	20.0
	35	35.0	5	11	.455	3	6	.50	0	7	8	.8	75	1	1		2	2.0	4		0	1		1	C)	3	2	0	20.0
C	S (CC	NFER	ENCE	GAN	IES)																									
	Min	Avg	FG	FGA	Pct	3FG	FGA	Pc	t	FT	FT.	A F	Pct	Off	Det	f	TR	Avg	PF		FO	A		TO	BI	lk 🛛	Stl	P	ts	Avg
																					_			_			_			
					1						1.00								1.1						1					

BRAIDEN SHAW



20 1.5

1

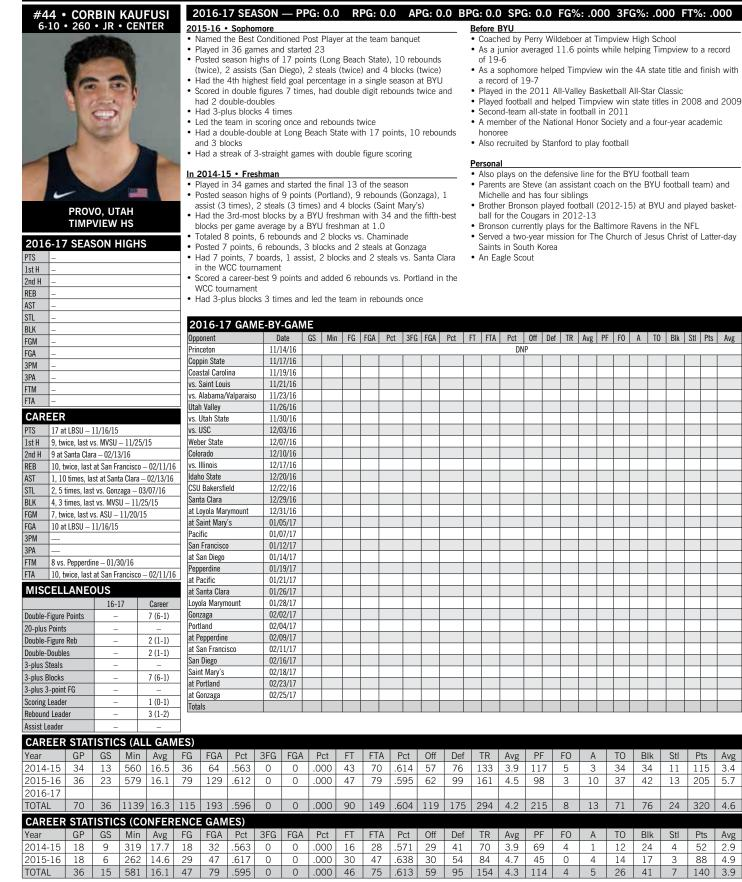
1

9

1

) • J/ 235 •				2	016-17	17 SE/ • Junior ion in th						PG: (0.0	AF	'G: (D.O B	 BPG: 0.0 SPG: 0.0 FG%: .000 3FG%: .000 FT%: .000 Played AAU ball for the Dream Vision, coached by Clayton Williams Named MVP at the adidas Exclusive Run Played for UNLV in the fall of 2013 and averaged 2.8 points in 9.3 														
63				<u>2</u> •	D15-16 Played i Posted s Mexico)	• Sopho n 22 ga season h , 1 steal of 5 from	more mes iighs of (Santa	11 po Clara)	ints (and	Adam 1 blo	is Sta	anta (Clara)				• F r <u>Per</u> • S • F	Played ninute rsonal Son of	for U s Frank x siblin	NLV ii din an	n the	fall (of 20	13 a	and a	avera							
		A		1		·	At the E from the	7 from iamond field	Head C								of 1	5															
	L	1	4			• Ir	Missed 2013-1	the seas .4 • Fre	on due shman/	Transf	fer	injur	y																				
S	SAN	DIEGO	D, CAL JNLV	LIFOF	RNIA		Transfer	he fall s red to B ICAA tra	YU in J	anuary		.4 and	d sat	out th	ie res	t of th	ne sea	ison															
2016 PTS	6-17	7 SEA	SON I	HIGH	S		efore BY Plaved f	U or Joedy	Gardne	er at J	Serra	Catho	olic H	ligh So	chool	in Sa	an Jua																
1st H 2nd H	-						Capistra	no, Calit nior, ave	f.					-																			
REB	- 1 vs -	. Princetor	n — 11/14	4/16		•	Named	to the A No. 66	II-ČIF So	uther	n Div	ision	4AA [·]	Team	y ESI	PN.co	om in	the															
STL BLK	-							2013 7 GAN	/IE-BY	GAN	1E																						
FGM	-						pponent			ate	GS	Min		FGA	Pct		FGA	Pct	FT	FTA	Pct				Avg		FO	Α	TO	Blk			-
FGA	-						rinceton oppin State			4/16		0	0	0	.000	0	0	.000	0	0	.000	0	1	1	1.0	0	0	0	0	0	0	0	
3PM 3PA	-						pastal Car			9/16																							t
5PA FTM	_						s. Saint Lo			1/16																							
FTA	-						s. Alabama tah Valley	/Valparais		3/16													_		_	_	_						-
CAR	EER	HIGH	łS				s. Utah Sta	te		0/10			_						_				-			-			<u> </u>				t
PTS	_	s. ASU – I				v	s. USC		12/0	3/16																							
1st H	_	Pacific -		<u>.</u>			eber State			7/16													_		_	_							╞
2nd H REB	_	. ASU – 13 . New Mex		/23/15			olorado 5. Illinois			0/16																-				-			┢
AST		times, las			- 02/13/		aho State			0/16																							
STL	_	. Santa Cl					SU Bakerst	ield		2/16													_		_	_	_						╞
BLK	_	Santa Cl		/07/16			anta Clara : Loyola Ma	rymount		9/16																-	_						┝
FGM FGA		. ASU – 13 . ASU – 13					Saint Mar			5/17																							
3PM	-		1/20/10				acific			7/17													_		_	_							L
3PA	-					[a	an Francis San Diego			2/17 4/17																-							┝
FTM	<u> </u>	/ice, last v				.5 P	epperdine	,		9/17																							t
FTA		vice, last v		/lexico -	12/23/1	a	Pacific			1/17																							
INIISC	,EL	LANE	15-	16	Caree		Santa Cla Syola Mary			6/17 8/17																_							┝
Double-	Figure	Points	1 (1		1 (1-0		onzaga	nounc		2/17																							F
20-plus			-		-	P	ortland			4/17																							L
Double-					-		Pepperdir San Franc			9/17 1/17		_											-			-				-	\square		F
Double-I 3-plus S		es	-		-		an Diego			6/17																							
3-plus B			-				aint Mary's			8/17																-					\square		L
3-plus 3	3-poin	t FG	-	-	-		Portland Gonzaga			3/17																-					H		F
Scoring			- 1/1		-	T	otals		52,2	.,	0	0	0	0	.000	0	0	.000	0	0	.000	0	1	1	1.0	0	0	0	0	0	0	0	
Rebound Assist L			1 (1		1 (1-0																												
		STAT																															
Year		GP	GS	Min	_	_	FGA	Pct	3FG	FGA	P	ct	FT	FTA	\ F	Pct	Off	Def	f 7	ΓR	Avg	PF	F	0	А	1	TO	BI	lk	Stl	P	'ts	
2015	-16	22	0	186		~	_	.538	0	0	_		11	22	_	00	11	24		35	1.6	29		0	3	_	16	1		1	6	_	
2016		1	0	0	0.0	_	0	.000	0	0	_	00	0	0		00	0	1	_	1	1.0	0	_	0	0	_	0	С		0	0		(
TOTA		23	0	186			52	.538	0	0	0.	00	11	22	.5	00	11	25		36	1.6	29		0	3		16	1		1	6	57	2
	33:			_			E GAN	_	0.5								6											Ē					
Year	1.0	GP 13	GS 0	Min		~	_	Pct	3FG	FGA	_	ct	FT	FTA		Pct	Off	Def	_	rr	Avg	PF	_	0	A	_	TO	BI		Stl	P	_	1
2015			1 (1	67	5.2	2 8	22	.364	0	0	1.0	00	4	7	1.5	71	6	13		19	1.5	9		0	1		9	1		1	1 2	0	1

TOTAL 13 0 67 5.2 8 22 .364 0 0 .000 4 7 .571 6 13 19 1.5 9 0



5 players scored in double figures 03/22/16 vs. Creighton, Seljaas 19, Davis 18, Emery 17, Fischer 15, Collinsworth 10

6 players scored in double figures 02/25/16 vs. Portland, Fischer 21, Emery 18, Collinsworth 14, Chatman 13, Davis 11, Seljaas 10

No players scored in double figures 02/21/05 at Air Force, 39-70 L

- One player recorded a double-double 11/14/16 vs. Princeton Eric Mika, 26 points, 18 rebounds
- Two players
 recorded a double-double

 01/21/16
 at Loyola Marymount

 Kyle Collinsworth, 10 points, 13 rebounds, 15 assists

 Kyle Davis, 14 points, 13 rebounds
- One player recorded a triple-double 03/16/16 vs. UAB Kyle Collinsworth, 19 points, 10 rebounds, 12 assists
- Two double-digit rebounders 01/21/16 at Loyola Marymount Davis 13, Collinsworth 13
- Six players had 5 or more rebounds 01/28/16 vs. LMU, Austin 7, Chatman 7, Fischer 6, K. Collinsworth 5, J. Hartsock 5, Seljaas 5
- Five players had 6 or more rebounds 11/20/10 vs. Chicago State, Abouo-8, K. Collinsworth-7, Rogers-7, Anderson-6, C. Collinsworth-6, Davies-6

Four players had 9 or more rebounds 12/30/06 vs. Seton Hall, Cummard-12, Plaisted-9 Young-9, Ainge-9

- Two players fouled out 12/22/15 vs. Harvard Nick Emery, Zac Seljaas
- Three or more players fouled out 01/03/09 vs. Wake Forest Chris Miles, Gavin MacGregor, Charles Abouo

A BYU player received a technical foul 12/02/15 at Utah, Nick Emery

An opponent player received a technical foul 02/27/16 vs. Gonzaga, Kyle Dranginis

BYU coach received a technical foul 03/10/15 vs. Gonzaga, Dave Rose

An opponent coach received a technical foul 01/29/15 vs. San Francisco, Rex Walters

A BYU player ejected from a game 12/02/15 at Utah, Nick Emery (flagrant 2 foul)

An opponent player ejected from a game 02/01/14~ vs. Saint Mary's, Garrett Jackson (flagrant 2 foul)

A coach ejected from the game 11/30/05 vs. Lamar (at Delta Center) Lamar coach Billy Tubbs (2 technical fouls)

AT LEAST two players scored 20+ points 11/14/16 vs. Princeton, Mika 26, Haws 20

Three players scored 20+ points 01/09/16 vs. San Francisco, Fischer 25, Emery 21, Seljaas 20

Four players scored 20+ points 01/13/79 vs. New Mexico, D. Ainge-27, Scott Runia-25, Devin Durrant-20, Alan Taylor-20

Two players scored 25+ points 11/28/15 vs. Belmont, Emery 27, Collinsworth 26

A player scored 30+ points 02/13/16 at Santa Clara, Nick Emery 31

A player scored 40+ points 12/23/15 vs. New Mexico, Chase Fischer 41

A player attempted 20 or more field goals 03/18/16 vs. Virginia Tech, Chase Fischer 20

A player had 5 or more steals 03/29/16 vs. Valparaiso, Collinsworth 5

A player had double-digit assists 03/18/16 vs. Virginia Tech, Kyle Collinsworth 10

A player made double-digit free throws 11/14/16 vs. Princeton, Eric Mika (12-13)

A player shot 100% at the free throw line (min. 8 atts) $02/06/16 \quad$ vs. Pacific, Chase Fischer (14-14)

A player shot 100% from the floor (min. 5 atts) 01/28/16 vs. LMU, Corbin Kaufusi (5-5)

A player shot 100% on threes (min. 3 atts) 12/25/15 vs. Northern Iowa, Zac Seljaas (3-3)

24

Did not make a three 03/08/14 vs. Loyola Marymount (0-12)

Last time opponent did not make a three 02/20/16 vs. San Diego (0-20)

BYU had six or fewer turnovers 01/07/16 vs. Santa Clara, 6

BYU committed 25-plus turnovers 12/15/07 vs. Pepperdine, 86-67 W (29)

BYU committed 11 or less team fouls in a game 01/21/12 at Pepperdine, 11

BYU scored 90 points 03/16/16 vs. UAB, 97

BYU scored 100 points 02/11/16 at San Francisco, 114

BYU scored 110 points 02/11/16 at San Francisco, 114

BYU scored less than 50 points in a game 1/15/08 at UNLV 41-70 L

Held opponent to less than 50 points in a game 02/20/16 vs. San Diego 91-33 W

BYU scored less than 40 points in a game 2/21/05 at Air Force 39-70 L

Held opponent to less than 40 points in a game 02/20/16 vs. San Diego 91-33 W

Shot 60% from the field 01/03/15 at San Francisco (.600) 33-55

Opponent shot 60% from the field 12/22/05 at Utah State (.600) 36-60

Shot 70% from the field in a half 02/20/16 vs. San Diego (.714) 20-28

Did not miss a 2-point FG attempt in a half 02/23/04 vs. Air Force, 13-13 inside the arc, (14-17, .824 overall)

Shot less than 30% from the field 02/21/05 at Air Force, (.280), 14-50

Shot 100% from the free throw line 11/26/11 vs. Wisconsin (11-11)

Shot 90% from the free throw line (at least 10 attempts) 12/25/15 vs. Northern Iowa, (.905), 19-21

Shot less than 50% from the free throw line 11/16/15 at Long Beach State, (.381), 8-21

Shot 60% on 3-pointers 02/11/16 at San Francisco (.630), 17-27

Shot 70% on 3-pointers 12/11/13 vs. Prairie View A&M (.714), 10-14

Opponent scored less than 20 points in the 1st half 02/20/16 vs. San Diego, 11 (39-11, 91-33 W)

Opponent scored less than 20 points in the 2nd half 01/10/13 vs. Pepperdine, 16 (46-16, 76-51 W)

BYU scored less than 20 points in the 1st half 02/21/05 at Air Force, 13 (BYU trailed 13-37)

BYU scored less than 20 points in the 2nd half 01/15/00 vs. Utah, 19

Opponent scored 50 or more points in a half 02/11/16 at San Francisco, 56 (2nd half)

BYU scored 50 or more points in the first half 03/16/16 vs. UAB, 51

BYU scored 50 or more points in the second half 03/22/16 vs. Creighton, 50

BYU scored 60 or more points in the first half 11/25/14 vs. Chaminade, 66

BYU scored 60 or more points in the second half 12/2/14 at Utah State, 60

Won by 60 or more points (largest margin ever) 12/22/06 vs. W. Oregon (62) 102-40

Won by 50 or more points 02/20/16 vs. San Diego (58) 91-33

Won by 40 or more points 02/20/16 vs. San Diego (58) 91-33

Won by 30 or more points 02/20/16 vs. San Diego (58) 91-33

Won by 25 or more points02/20/16vs. San Diego (58) 91-33Lost by 35-plus points

Lost by 35-plus points 11/22/04 vs. North Carolina (36) 86-50

#BYUhoops

Lost by 30-plus points 2/21/05 at Air Force (31) 39-70 THE LAST TIME

Lost by 25-plus points 01/15/08 at UNLV (29) 70-41

Played an overtime game 12/22/15 vs. Harvard, 82-85 L (OT)

Won in single overtime 12/23/14 vs. UMass, 77-71 W (OT)

Lost in overtime 12/22/15 vs. Harvard, 82-85 L (OT)

Played a double OT game 11/24/14 vs. San Diego State, 87-92 L (20T)

Played a triple OT game 01/23/14 at Portland, 114-110 L (30T)

Won 15-straight games 2009-10 (15)

Won 10-straight games 2010-11 (10)

Lost 3-straight games 2013-14 @ Oregon, @ LMU, @ Pepperdine

Lost 4-straight games 2013-14 @ Utah, @ Oregon, @ LMU, @ Pepperdine

Lost 5-straight games 2004-05 @ UNM, @ AFA, @ Utah, UNLV, vs. UNM (at MWC)

Lost 9-straight games 1997-98

Lost 10-straight games 1996-97 (21) - school record

Played an NCAA tournament game 03/20/14 vs. Oregon-NCAA 2nd Round, 68-87

Won an NCAA tournament game 03/13/12 vs. Iona-NCAA 1st Round, 78-72

Won two NCAA tournament games1980-81Princeton 60-51, UCLA 78-55, Notre Dame
51-50, then lost to Virginia 60-742010-11Wofford 74-66, Gonzaga 89-67

Won three NCAA Tournament games 1980-81 Princeton 60-51, UCLA 78-55, Notre Dame 51-50, then lost to Virginia 60-74

Played in the NIT 03/29/16 vs. Valparaiso, 70-72 L

Won an NIT game 03/22/16 vs. Creighton, 88-82 W

Won two NIT games 2015-16 UAB 97-79, Virginia Tech 80-77, Creighton 88-82

Won three NIT games 2015-16 Advanced to NIT semifinals 2012-13 Advanced to NIT semifinals 1965-66 NIT CHAMPIONS 1950-51 NIT CHAMPIONS

Won a conference tournament 2000-01

Won a regular season conference title 2010-11

Won a conference regular season outright 2007-08

Defeated a ranked team 02/04/16 vs. Saint Mary's (rv/25), 70-59

Defeated a ranked team at home 02/04/16 vs. Saint Mary's (rv/25), 70-59

Defeated a ranked team on the road 01/15/16 at Gonzaga (25/21), 69-68

Was ranked in the top 25 AP Poll 03/14/11 Ranked 10th

 Was ranked in the top 25 Coaches Poll

 03/29/11
 Ranked 13th

 Finished season ranked in the top 25 polls

 2010-11
 10th (AP), 13th (Coaches)

Official Basketball Box Score -- Game Totals -- Final Statistics Princeton vs BYU 11/14/16 8:01 p.m. at Provo, Utah, Marriott Center

Princeton 73 • 0-1

BΥL															
		44		32											
	iceton	35	38 7	73											
Sco	ore by periods	1st	2nd T	otal											
ect	cials: Michael Irving, Grego nnical fouls: Princeton-None ndance: 15926			Casas											
	6 % 1st Half: 2-11 18.29 % 1st Half: 16-18 88.99		d half: 2 d half: 14	2-5 40.0 1-23 60.9		ne: 4 ne: 3			.0% .2%					R	lebou 5
	6 % 1st Half: 13-28 46.49		d half: 11			ne: 2									Deadb
	Totals		24-60	4-16	30-41	14	38	52	19	82	12	13	5	8	20
	Team					0	3	3							
40	AYTES, Jamal		0-0	0-0	0-0	0	1	1	0	0	0	0	0	0	0-
24	GUINN, Davin		0-0	0-0	0-0	0	0	0	0	0	0	0	0	0	0-
23	CHILDS, Yoeli		2-5	0-0	1-4	0	6	6	2	5	0	1	1	0	2
10	BEO, Steven		0-0	0-0	0-0	0	0	0	1	0	0	0	0	0	
)3	BRYANT, Elijah		1-6	0-2	3-4	2	4	6	2	5	1	1	0	1	1
30	HAWS, TJ	*	5-11	3-6	7-8	1	1	2	4	20	1	1		3	3
2	DAVIS, Kyle	*	2-4	0-0	3-6	1	4	5	4	20	0	3	2	0	2
2	ROSE, L.J. MIKA, Eric	*	1-6 7-14	0-1	2-4	9	3	3 18	2	4 26	3	2	2	1	3
4	EMERY, Nick	*	6-14	1-7 0-1	2-2 2-4	1	7 3	8	2	15	4	3 2	0	3	3
#	Player	*						10t 8		15				3	Mi 3
	Diaman				FT-FTA				PF	тр		то	Blk	C -11	
5 Y	0 82 • 1-0		Total	3-Ptr		Deb	ooun	de							
F	5 % 1st Half: 13-36 36.10 5 % 1st Half: 6-21 28.60 7 % 1st Half: 3-4 75.00 U 82 • 1-0	% 2n		-36 38.9 -14 28.6 5-8 75.0	5% Gan	ne: 2 ne: 1 ne: 9	0-35	28	.6%	- 1					Deadt Lebou 1
	Totals		27-72	10-35	9-12	9	28	37	29	73	14	11	0	8	20
,	Team		1			2	0	2	_		2		5		
5	Brennan, Alec		0-1	0-0	0-0	1	0	1	1	0	0	0	0	0	-
31	Miller, Pete		2-4	0-0	1-2	2	3	5	2	5	1	0	0	0	
.3 .4	Rayner, Khyan		0-0	0-0	0-0	0	0	0	0	0	0	0		0	0-
2	Stephens, Myles Gladson, Will		0-0	1-1 0-0	2-2	0	1	1	1	7	0	1	0	1	1
)3	Cannady, Devin		6-14 2-4	4-10	2-2	1	5	6	4	18	1	1	0	1	3
2	Morales, Jose		0-1	0-0	0-0	0	0	0	0	0	0	1	0	0	
	Young, Aaron		0-0	0-0	0-0	0	0	0	0	0	0	0		0	
0	Brase, Hans	*	4-11	3-8	0-0	1	3	4	5	11	2	1	0	0	1
5	Cook, Steven	*	4-9	0-3	4-5	0	4	4	3	12	3	1	0	2	3
1	Caruso, Henry	*	5-9	1-3	0-0	1	5	6	4	11	1	1	0	3	2
0	Weisz, Spencer	*	2-10	1-7	0-0	1	7	8	2	5	4	2		0	3
·>		*	2-9	0-3	0-1	0	0	0	5	4	2	2	0	1	2
# 5	Player Bell, Amir				FT-FTA					TP			Blk		

THE STAT CREW SYSTEM BYU Combined Team Statistics (as of Nov 15, 2016) All games

		RECORD:			0	VERA	LL	н	ОМЕ		A۱	NAY			NEU	TRA	L	_				
		ALL GAMES				1-0			1-0		(D-0			0	-0		-				
		CONFERENC				0-0			0-0			0-0				-0						
		NON-CONFE	RENC	Έ		1-0			1-0		(0-0			0	-0						
					Tota	al	3-Poi	nt	F-Thr	ow		Rebou	nds									
##	Player	gp-gs	min	avg		fg%		3fg%	ft-fta	ft%	off	def	tot	avg	pf	dq	а	to	blk	stl	pts	avg
12	MIKA, Eric	1-1	34	34.0	7-14	.500	0-0	.000	12-13	.923	9	9	18	18.0	2	0	3	2	2	1	26	26.0
30	HAWS, TJ	1-1	35	35.0	5-11	.455	3-6	.500	7-8	.875	1	1	2	2.0	4	0	1	1	0	3	20	20.0
04	EMERY, Nick	1-1	37	37.0	6-14	.429	1-7	.143	2-2	1.000	1	7	8	8.0	2	0	4	3	0	3	15	15.0
21	DAVIS, Kyle	1-1	23	23.0	2-4	.500	0-0	.000	3-6	.500	1	4	5	5.0	4	0	0	3	2	0	7	7.0
23	CHILDS, Yoeli	1-0	23	23.0	2-5	.400	0-0	.000	1-4	.250	0	6	6	6.0	2	0	0	1	1	0	5	5.0
03	BRYANT, Elija	h 1-0	15	15.0	1-6	.167	0-2	.000	3-4	.750	2	4	6	6.0	2	0	1	1	0	1	5	5.0
05	ROSE, L.J.	1-1	31	31.0	1-6	.167	0-1	.000	2-4	.500	0	3	3	3.0	2	0	3	2	0	0	4	4.0
24	GUINN, Davin	1-0	0	0.0	0-0	.000	0-0	.000	0-0	.000	0	0	0	0.0	0	0	0	0	0	0	0	0.0
40	AYTES, Jamal	1-0	0	0.0	0-0	.000	0-0	.000	0-0	.000	0	1	1	1.0	0	0	0	0	0	0	0	0.0
10	BEO, Steven	1-0	2	2.0	0-0	.000	0-0	.000	0-0	.000	0	0	0	0.0	1	0	0	0	0	0	0	0.0
	Team										0	3	3									
	Total	1	200		24-60	.400	4-16	.250	30-41	.732	14	38	52	52.0	19	0	12	13	5	8	82	82.0
	Opponents	1	200		27-72	.375	10-35	.286	9-12	.750	9	28	37	37.0	29	2	14	11	0	8	73	73.0

TEAM STATISTICS	BYU	OPP
SCORING	82	73
Points per game	82.0	73.0
Scoring margin	+9.0	-
FIELD GOALS-ATT	24-60	27-72
Field goal pct	.400	.375
3 POINT FG-ATT	4-16	10-35
3-point FG pct	.250	.286
3-pt FG made per game	4.0	10.0
FREE THROWS-ATT	30-41	9-12
Free throw pct	.732	.750
F-Throws made per game	30.0	9.0
REBOUNDS	52	37
Rebounds per game	52.0	37.0
Rebounding margin	+15.0	-
ASSISTS	12	14
Assists per game	12.0	14.0
TURNOVERS	13	11
Turnovers per game	13.0	11.0
Turnover margin	-2.0	-
Assist/turnover ratio	0.9	1.3
STEALS	8	8
Steals per game	8.0	8.0
BLOCKS	5	0
Blocks per game	5.0	0.0
ATTENDANCE	15926	0
Home games-Avg/Game	1-15926	0-0
Neutral site-Avg/Game	-	0-0
Score by Periods 1st	2nd Totals	
BYU 44	38 82	
Opponents 35	38 73	

_	Date	Opponent		Score	Att.
	11/14/16	PRINCETON	W	82-73	15926

* - Conference game