

No. 22 All-Time Victories NCAA Division I • 2 National Titles (NIT 1951, 1966) • 26 Conference Titles • 21 NCAA Tournaments • 10 NIT Appearances 1 National Player of the Year • 2 Basketball Hall of Fame Inductees • 41 All-America Citations • 43 NBA Draft Selections • 100 All-Conference Citations

BYU COUGAR BASKET R Game 16 — BYU vs. TCU

2006-07 BYU SCHEDULE/RESULTS

NOVEMBER			
2 (Thurs.)	Brock Univ./Canada (Exh.)	90-49	W
8 (Wed.)	Univ. of Montevallo (Exh.)	92-63	W
15 (Wed.)	@ UCLA (FSN-Prime Ticket LA)	69-82	L
18 (Sat.)	ldaho State	(OT) 84-78	W
22 (Wed.)	Portland	79-50	W
24 (Fri.) 29 (Wed.)	Southern Utah (the mtn.) @ Boise State (KTVB)	80-61 68-72	W
29 (vveu.)	Bolse State (KTVB)	00-72	L
DECEMBER			
2 (Sat.)	@ Weber State (KJZZ-TV)	(OT) 73-69	W
6 (Wed.)	San Jose State (the mtn.)	81-69	w
9 (Sat.)	vs. Michigan State (ESPN2) @ Lamar	61-76	L
13 (Wed.)		(OT) 77-86 75-62	W
16 (Sat.) 22 (Fri.)	Utah State (the mtn.) Western Oregon	102-40	W
28-30	BYU Holiday Classic, Provo, Utah		vv
) Oral Roberts 76, Seton Hall 74		
(BYU vs. Liberty	73-59	W
29 (Fri.)	Seton Hall 85, Liberty 81		
	BYU vs. Oral Roberts	72-62	W
30 (Sat.)	Oral Roberts 90, Liberty 58		
	BYU vs. Seton Hall	77-68	W
JANUARY			
6 (Sat.)	San Diego State* (VERSUS)	80-58	w
10 (Wed.)	TCU* (the mtn.)	7 p.m.	MT
13 (Sat.)	@ UNLV* (the mtn.)	7 p.m	. PT
16 (Tues.)	Wyoming* (the mtn.)	6 p.m.	MT
20 (Sat.)	@ Colorado State* (the mtn.)	3:30 p.m.	MT
24 (Wed.)	@ New Mexico* (the mtn.)	8 p.m.	MT
27 (Sat.)	Air Force* (the mtn.)	4 p.m.	
31 (Wed.)	@ Utah* (the mtn.)	8 p.m.	MT
FEBRUARY			
3 (Sat.)	UNLV* (the mtn.)	3:30 p.m.	MT
6 (Tues.)	@ Wyoming* (the mtn.)	7 p.m.	MT
10 (Sat.)	@ TCU*	7 p.m	. CT
14 (Wed.)	New Mexico* (the mtn.)	7 p.m.	MT
21 (Wed.)	Colorado State* (the mtn.)	8 p.m.	
24 (Sat.)	@ San Diego State* (CSTV)	3 p.m	
27 (Tues.)	@ Air Force* (CSTV)	7 p.m.	MT
MARCH			
3 (Sat.)	Utah* (CSTV)	5:30 p.m.	MT
6-10	MWC Tournament (mtn, CSTV, V	'S.) Las Ve	gas
*denotes M	lountain West Conference game		
	-		

BYU'S PROBABLE STARTERS:

POS.	#	NAME	HT.	WT.	
F	З	Keena Young	6-6	215	
F/C	44	Trent Plaisted	6-11	245	
G	30	Lee Cummard	6-6	180	
G	23	Jimmy Balderson	6-6	205	
G	13	Austin Ainge	6-2	180	
BYU (DFF T	HE BENCH:			
POS.	#	NAME	HT.	WT.	
G	2	Mike Rose	6-3	185	
F/C	10	Vuk Ivanovic	6-10	250	
F	15	Fernando Malaman	6-9	220	

BYU HOSTS TCU WEDNESDAY

BYU (11-4, 1-0 MWC) will conclude its seven-game homestand Wednesday hosting TCU (10-4, 2-0 MWC) at 7 p.m. in the Marriott Center. The game will be televised on the MountainWest Sports Network (the mtn.), while the radio broadcast can be heard beginning with the pregame show at 6 p.m. on KSL Newsradio 102.7 FM and 1160 AM out of Salt Lake City or via the Internet at ksl.com. The Cougars have won their last six games, including a league-opening win against San Diego State last Saturday, and are tied for the nation's third-longest active home winning streak at 24 games. The Horned Frogs have won six of their last seven games, including MWC victories over New Mexico and Lltah

UP NEXT

BYU will play its first MWC road game of the season at UNLV on Saturday. The 7 p.m. PT tipoff will be televised on the MountainWest Sports Network (the mtn.).

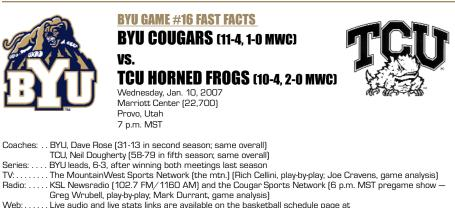
COUGAR OUICK HITS

- 2006 All-MWC Third Team forward Keena Young leads BYU this year in scoring (16.3) and is tied with 2006 Freshman All-American Trent Plaisted for top rebounding honors (71). Plaisted is second in scoring (11.5), while senior Austin Ainge leads BYU with 3.5 assists per game.

- With 24 straight wins in the Marriott Center, the Cougars are currently tied with Air Force for the third-longest active home winning streak in the nation. BYU is 10-0 at home this season after winning their last 14 home games of 2005-06.

- The Cougars have won their last six straight games, matching their longest winning streak from last year. BYU has not won seven straight games since the 2003-04 season.

- BYU was picked to finish second in the Mountain West Conference in the preseason MWC media poll behind reigning champion San Diego State.



. Live audio and live stats links are available on the basketball schedule page at www.byucougars.com/basketball_m/

	HT.	WT.	YR.	HOMETOWN / LAST TEAM
	6-6	215	Sr.	Beaumont, TX / South Plains College
	6-11	245	So.	San Antonio, TX / Clark HS
	6-6	180	So.	Mesa, AZ / Mesa HS
۱	6-6	205	Sr.	Magrath, Alberta / Magrath HS
	6-2	180	Sr.	Gilbert, AZ / Highland HS
	HT.	WT.	YR.	HOMETOWN / LAST TEAM
	6-3	185	Sr.	Houston, TX $/$ Spring Woods HS
	6-10	250	Jr.	Pancevo, Serbia / Seton Hill Univ.
an	6-9	220	Sr.	Limeira, Brazil / Arizona Western College

6-3 190 Jr. Alpine, Utah / Snow College

- 6-2 185 Jr. Bountiful, Utah / Dixie State College
- 45 Jonathan Tavernari 6-6 215 Fr. Sao Bernardo, Brazil / Bishop Gorman HS 4.3 F/C 50 Gavin MacGregor 6-9 235 So. Ridgecrest, Calif. / Burroughs HS

PPG RPG NOTE

16.3	7.1	MWC Player/Week, Jan. 2 — 21.3 ppg, 9.7 rpg in BYU Holiday Classic
11.5	7.1	Freshman All-American averaged 9.7 boards in BYU Holiday Classic
10.3	6.3	Shooting .519 from the floor, back-to-back double-doubles in last 2 games
9.6	3.8	Co-captain has 24 steals and has scored in double figures seven times
5.7	2.2	Second-year team captain had 16 pts, 9 rebounds, 3 assists vs. Seton Hal

PPG RPG NOTE

4.3

4.3	1.2	After scoring 11 points in first eight games has scored 45 in last seven
2.9	2.8	05-06 redshirt; had 4 rebounds, 4 blocks, 1 assist in 11 minutes vs. Seton Hall
3.2	2.7	Posted a career-high 10 rebounds at Lamar in a season-best 24 min.
4.2	1.1	05-06 redshirt; shooting .611 from floor, .600 on threes (12-of-20)
1.2	0.5	Transfer point has played in 12 games, has made 3-of-6 threes
4.3	1.7	Had career-high 17 points vs. Western Oregon and 7 boards vs. Liberty
1.4	0.4	Newcomer has played in five games, logging 3.6 minutes per game

www.bvucougars.com



20 Sam Burgess

24 Ben Murdock

G

G

Opponent Information

BYU SERIES RECORD VS. TCU

Overall Series Record: BYU leads 6-3 BYU Record in Provo: 4-1 (2-1 in the Marriott Center) BYU Record at TCU: 1-1 (2-1 in Daniel-Meyer Coliseum) BYU Record at Neutral Sites: 1-1 BYU Record Under Dave Rose: 2-0 BYU Record in Overtime Games: N1-0A Last Overtime Game: BYU won in Provo, 89-80 in 2006 Longest BYU Win Streak: 3 (1953-85, 1999-2006) Longest TCU Win Streak: 3 (1953-85, 1999-2006) Largest BYU Margin of Victory: 16, 91-74 in 1999 Largest TCU Margin of Victory: 40, 101-61 in 1997 Most Points Scored by BYU: 90 in 1999 Most Points Scored by TCU: 101 in 1997

Date	Opponent	Score	W/L						
12-11-53	TCU	59-48	Ŵ						
12-12-53	TCU	71-61	W						
12-12-60	TCU	74-65	W						
12-6-85	vs. TCU*	50-63	L						
1-16-97	at TCU	61-101	L						
2-13-97	TCU	80-92	L						
3-2-99	vs. TCU+	90-74	W						
1-25-06	TCU (OT)	89-80	W						
2-25-06	at TCU	81-72	W						
	*Kactus Klassic								
+WAC Tournament (Las Vegas)									

BYU SERIES RECORD VS. UPCOMING OPPONENTS

UNLV	BYU leads, 11-10
	Last year: split series with home wins
	Last result: BYU won 75-72 @ BYU
Wyoming	BYU leads, 94-69
vvyoning	Last year: BYU swept season series
	Last result: BYU won 74-68 @ Wyoming
	Last result. BTO won 74-06 @ Wyoming
Colorado State	BYU leads, 80-45
	Last year: BYU swept season series
	Last result: BYU won 77-69 @ BYU
New Mexico	BYU leads, 69-50
	Last year: BYU swept season series
	Last result: BYU won 76-68 @ BYU
Air Force	BYU leads, 43-12
	Last year: split series with home wins
	Last result: BYU won 65-59 @ BYU
	Last result. BTO won 03-33 @ BTO
Utah	Utah leads, 124-118
	Last year: Utah won 2 of 3 meetings
	Last result: Utah won 74-70 in Denver
Utah	Utah leads, 124-118 Last year: Utah won 2 of 3 meetings

LOOKING AT TCU

After finishing last in the Mountain West Conference last season, the Horned Frogs are off to a 2-0 league start and a 10-4 overall record having won six of their last seven games. TCU returns two starters and five letterwinners from last season's 6-25 team that won just two MWC games. The Horned Frogs have two players scoring in double figures this year led by University of California transfer Kevin Langford with 11.1 points per game. The 6-foot-8 sophomore forward shoots .541 from the field while adding 5.6 rebounds per game. second on the team. Junior guard Brent Hackett also scores in double figures with 10.6 ppg to go along with 2.2 rpg and 1.9 assists per contest. The Horned Frog rebounding effort is paced by junior forward Alvardo

2006-07 BYU Men's Basketball

BYU vs. TCU STATS COMPARISONS

Season Averages Overall (MWC rank overall)											
	BYU	TCU									
Points Scored/Game	76.7 (2nd)	63.4 (9th)									
Points Allowed/Game	66.1 (4th)	60.7 (2nd)									
Rebounds/Game	40.3 (1st)	35.5 (4th)									
Rebounds Allowed/Game	33.0 (4th)	33.5 (6th)									
Assists/Game	15.7 (4th)	12.9 (8th)									
Steals/Game	6.6 (T5th)	8.1 (2nd)									
Blocks/Game	3.9 (4th)	4.4 (3rd)									
Turnovers	14.9 (5th)	18.3 (9th)									
FG Percentage	.467 (7th)	.424 (9th)									
FG Percentage Defense	.415 (3rd)	.402 (1st)									
3FG Percentage	.373 (6th)	.342 (8th)									
3FG/Game	6.9 (5th)	6.3 (6th)									
3FG Percentage Defense	.340 (6th)	.324 (3rd)									
FT Percentage	.661 (8th)	.592 (9th)									

Parker with 6.0 rpg. Parker also adds 9.4 ppg and leads the MWC in blocked shots with 37 on the year, 2.6 per game. Senior Neil P. Dougherty, the son of TCU head coach Neil Dougherty, runs the point for the Horned Frogs and averages 3.14 assists per game while ranking fifth in the league in assist/turnover ratio with a 1.69 mark. As a team, TCU averages 63.4 ppg on .424 shooting from the field, including a .342 mark from three-point range, while allowing opponents to score 60.7 ppg on .402 shooting from the floor. The Horned Frogs outrebound their opponents 35.5-33.5. Head coach Neil Dougherty is in his fifth year at the helm of the TCU program with a 58-79 overall record.

TCU'S PROBABLE STARTERS

#	Name	Ht.	Wt.	Yr.	PPG	RPG
32	Kevin Langford	6-8	242	So.	11.1	5.6
33	Alvardo Parker	6-8	218	Jr.	9.4	6.0
2	Brent Hackett	6-2	203	Jr.	10.6	2.2
5	Neiman Owens	6-3	195	Jr.	6.4	5.5
13	Neil P. Dougherty	6-0	195	Sr.	3.3	2.9
RESERVE	S					
#	Name	Ht.	Wt.	Yr.	PPG	RPG
11	Ryan Wall	6-0	175	Jr.	8.1	1.6
12	Femi Ibikunle	6-9	260	Sr.	3.0	3.4
	32 33 2 5 13 RESERVE # 11	32 Kevin Langford 33 Alvardo Parker 2 Brent Hackett 5 Neiman Owens 13 Neil P. Dougherty RESERVES # 11 Ryan Wall	32 Kevin Langford 6-8 33 Alvardo Parker 6-8 2 Brent Hackett 6-2 5 Neiman Owens 6-3 13 Neil P. Dougherty 6-0 RESERVES # Name Ht. 11 Ryan Wall 6-0	32 Kevin Langford 6-8 242 33 Alvardo Parker 6-8 218 2 Brent Hackett 6-2 203 5 Neiman Owens 6-3 195 13 Neil P. Dougherty 6-0 195	32 Kevin Langford 6-8 242 So. 33 Alvardo Parker 6-8 218 Jr. 2 Brent Hackett 6-2 203 Jr. 5 Neiman Owens 6-3 195 Jr. 13 Neil P. Dougherty 6-0 195 Sr. RESERVES # Name Ht. Wt. Yr. 11 Ryan Wall 6-0 175 Jr.	32 Kevin Langford 68 242 So. 11.1 33 Alvardo Parker 6-8 218 Jr. 9.4 2 Brent Hackett 6-2 203 Jr. 10.6 5 Neiman Owens 6-3 195 Jr. 6.4 13 Neil P. Dougherty 6-0 195 Sr. 3.3 RESERVES # Name Ht. Wt. Yr. PPG 11 Ryan Wall 6-0 175 Jr. 8.1

TCU'S LAST OUTING — Hackett Delivers From Long Range as TCU Downs Utah

SALT LAKE CITY (Jan. 6, 2007) - Brent Hackett hit five 3-pointers and scored 20 points to lead TCU to a 71-68 win over Utah on Saturday. The Horned Frogs (10-4, 2-0 Mountain West) were 10-for-18 from 3-point range and won in Salt Lake City for the first time since 1958. TCU has already matched its MWC win total from last year; when the Frogs went 2-14 in their first season in the league. Utah (5-10,0-2) is off to its worst start since 1972. Kevin Langford added 16 points for TCU. Luke Nevil had 19 points and 12 rebounds to lead Utah, and Johnnie Bryant added 23 points. A 57-percent free-throw shooting team entering the game, the Frogs were 21-for-25 from the line Saturday. Hackett was 5-for-8 from 3-point range and Langford was 5for-5 on his free throws after starting the season 8-for-44. Ryan Wall of TCU was 4-for-4 from the freethrow line in the final 20 seconds to seal the win. Utah's Ricky Johns made a free throw with 1.2 seconds remaining and intentionally missed his second attempt, but the Utes could not get a shot off before the buzzer.

SERIES NOTES

The Cougars and Horned Frogs have met just nine times in the history of the two programs with BYU owning a 6-3 series lead. The series began with three straight Cougar victories, two in 1953 and one in 1960, before TCU was able to win three straight from 1985 to 1997. The two teams next met in the first round of the 1999 WAC Tournament in Las Vegas when BYU recorded a 90-74 win. Last season, the two schools met as members of the Mountain West Conference for the first time with BYU coming away with an 89-80 overtime win in the Marriott Center and then winning 81-72 at TCU. The Cougars are 4-1 against the Horned Frogs in Provo, 1-1 in Fort Worth and 1-1 on a neutral court.

QUOTING COACH ROSE

"We've got a really big game Wednesday against TCU. They're playing really well. Hopefully we'll be able to come out and play as well as we did on Saturday against San Diego State."

"TCU is a very, very good basketball team. It's a team that's got a lot of momentum and is playing really confident right now. It's also a team that will really fight you. Defensively, they're playing together and guarding guys so other teams are having a hard time shooting against them. That will be our challenge."

"Brent Hackett has really come along. He's a spark plug for their team. When he's playing well, they all feed off him. He's playing with a lot of energy and giving their team a lot of confidence right now."

www.bvucougars.com



LAST YEAR'S BOX — IN PROVO

	1 3 YLAK 3 125/06 7:07 pm at P				·IN		١U	VU										
VISI	TORS: TCU Horned Fro	ogs			_													
## 12 22 02 04 05 13 15 23 45	Player IBKUNLE, Ferni OHINWEZE, Chudi HACKETT, Brent MURRY, Nile OWENS, Neiman DOUGHERTY, Neil P. STUBBS, Judson ADAMS, Blake PIERCE, Art	f f g g	tot fg 1 6 4 1 2 5 3 0	fg fga 5 15 9 12 2 3 7 8 0	0 0 3 2 0 1 1 0	fga 0 7 5 0 1 1 4 0	0 4 3 8 1 0 1 3	fta 2 9 4 8 1 0 1 4	of 1 5 1 1 1 1 0	4 2 2 1 1 2 1	tot 5 7 3 2 1 2 3 1	.4 5 2 4 3 2 4 1 1	8 3	5 1 2 1 0	to 0552114 13		0 2 3 4 1 0 1 0	38 21 16 25 25 14
50	TAYLOR, Allen TEAM		0	0	0	0	0	0	0 4	2 3	2 7	0	0	0	0	0	0	7
	Totals		26	61	8	18	20	29	14	22	36	26	80	18	22	1	12	225
3-Pt	AL FG% 1st Half: 14-2 : FG% 1st Half: 6-11 irow % 1st Half: 7-9	54	.5%	21	nd Ha	alf: 2-4	4 50	.0%	0	T: 0-3	3 0.0	3%	Gam	e: 4	4.49	6 R8		BALL JNDS
HON	/IE TEAM: BYU Cougar	rs 1	1-6,3 tot		3-pt				ret	ooun	ds							
30 44 11 01 02 04 15 23 43	YOUNG, Keena CUMMARD, Lee PLASTED, Trent REICHNER, Brock AINGE, Austin BROADUS, Rashaun POSE, Mike EMERY, Jackson MALAMAN, Fernandi BALDERSON, Jimmy DAWES, Derek TEAM Totals	9 9	fg 2 7 3 1 4 0 4 3 0 27 27	fga 7 3 12 9 5 11 5 0 8 7 1 68	fg 0 2 0 3 1 3 0 0 1 1 0 1 1 0	fga 0 3 0 8 3 6 5 0 2 3 0 30	5 0 8 4 0 1 0 2 3 1 24	fta 6 0 8 4 0 2 0 2 4 2 2 8	of 1 0 2 0 1 0 1 1 0 5 19	de 2 4 8 1 0 1 0 4 2 1 3 26	tot 3 4 16 3 0 2 0 5 3 1 8 45	3 1 25	13 3 12 0 11 10 1 89	2 4 1 2 0 24	0 2 7 2 3 1 1 0 1 20		2 0 1 0 5 0 0 2 1 11	13 32 10 26 26 7 225
3-Pt	AL FG% 1st Half: 9-32 . FG% 1st Half: 3-16 irow % 1st Half: 8-8 *	18	8%	2nd	Half		54.	5%	OT	2-3	66.7	7%	Gam	e: 3	6.79	% R8		BALL JNDS
Tech Atte Sco TCL BYL	ials: Verne Harris, Kel nical fouls: TCU Horn Indance: 9106 re by Periods Horned Frogs I Cougars its in the paint-TC 32,6	ed F	roge	-Non 1st 41 29	e. B) 2nc 31 43	'U Co I OT 8 17	Tot 80 89	al		22.								
	chance points-TC 12,8																	

2nd chance points-TC 12,BY 14. Fast break points-TC 8,BY 2. Bench points-TC 27,BY 34. Score tied-5 times. Lead changes-8 times.

LAST YEAR'S BOX — IN FORT WORTH

2/25/06 /:00 p.m. at Daniel-Meyer Coliseum (Fort Worth

VISI	Tors: Byu 18-	7, 10-4 i	MM																
				tot	-fg	3-pt	;			reb	iouni	ds							
##	Player			fg	fga	fg	fga	ft	fta	of	de	tot	pf	tp	а	to	blk	s	min
03	YOUNG, Keen	а	f	4	11	Ő	Ő	7	10	3	1	4	3	15	1	1	1	1	27
44	PLAISTED, Tre	ent	С	6	12	0	0	5	10	6	12	18	3	17	0	5	2	0	36
01	BROADUS, Ra	shaun	q	5	8	1	2	5	8	1	4	5	3	16	4	4	0	0	24
04	EMERY, Jacks	on	ğ	0	2	0	1	1	2	1	2	3	3	1	0	1	0	2	21
11	REICHNER, Br	rack	ğ	2	7	2	5	1	2	0	0	0	0	7	3	2	0	2	21
02	ROSE. Mike		9	0	1	0	1	0	0	Ó.	Ō	0	0	0	Ó.	0	0	0	3
13	AINGE, Austin			0	1	0	1	2	2	0	2	2	0	2	6	2	0	2	17
15	MALAMAN, F	ernando		1	3	0	0	0	0	1	1	2	2	2	0	0	1	1	14
23	BALDERSON,	Jimmy		4	4	2	2	1	2	0	0	0	3	11	0	0	0	2	19
30	CUMMARD, L	.ee ´		3	5	1	3	3	4	0	3	3	4	10	1	0	0	0	18
	TEAM										1	1				1			
	Totals			25	54	6	15	25	40	12	26	38	21	81	15	16	4	10	200
TOT	AL FG%	1st Hal	lf: 1	1-30	36.	7%	2nc	l Hal	f: 14	24 5	58.3	%	Ga	ime: ·	46.3	3%	DEA	DBA	LL
3-Pt	: FG%	1st Hal	lf: 2	-82	5.0%	5	2nc	l Hal	f: 4-7	7 57.	1%		Ga	ime: -	40.0	0%	REB	OUN	IDS
FTh	row %	1st Hal	lf: 8	-15	53.3	96	2nc	l Hal	f: 17	-25	68.C	196	Ga	ime: I	62.5	5%	8		

HOME TEAM: TCU 5-23, 1-13 MWC

		tot	rfg –	3-p	t			ret	oun	ds							
## Player		fg	fga	fg	fga	ft	fta	of	de	tot	pf	tp	а	to	blk	s	min
15 STUBBS, Judson	f	5	9	1	2	2	3	5	7	12	5	13	2	5	1	0	28
45 PIERCE, Art	f	0	1	0	0	0	0	1	1	2	4	0	0	3	0	0	10
04 MURRY, Nile	g	10		3	8	2	2	0	1	1	4	25	5	2	0	2	33
05 OWENS, Neiman	g	5	7	3	3	0	2	0	4	4	4	13	3	2	0	2	37
13 DOUGHERTY, Neil	P.g	1	1	1	1	2	3	0	0	0	3	5	6	3	0	0	30
02 HACKETT, Brent		0	1	0	1	0	0	0	0	0	2	0	1	1	0	0	10
12 IBIKUNLE, Femi		0	2	0	0	1	4	1	3	4	1	1	0	2	0	0	8
20 MARKLEY, David		0	0	0	0	0	0	0	0	0	0	0	0	0	0	0	1
22 CHINWEZE, Chudi		6	10	0	0	3	7	1	4	5	3	15	1	2	1	0	25
23 ADAMS, Blake		0	5	0	1	0	0	0	2	2	1	0	0	0	0	1	14
50 TAYLOR, Allen		0	0	0	0	0	0	1	0	1	3	0	0	0	0	0	4
TEAM									2	2							
Totals		27	55	8	16	10	21	9	24	33	30	72	18	20	12	5	200
TOTAL FG% 1st	Half: 1	10-27	7 37.0	0%	2n	d Ha	lf: 17	-28	60.7	%	Ga	me: 4	19.1	%	DEA	DB/	ALL
3-Pt. FG% 1st	Half: 2	2-7 2	8.6%	i i	2n	d Ha	lf: 6-9	9 66	.7%		Ga	me: 5	50.C	196	REB	OUN	NDS
F Throw % 1st	Half: 6	6-12	50.0	%	2n	d Ha	lf: 4-9	3 44	.4%		Ga	me: 4	17.6	%	4		
				-													
Officials: Scott Thornle							ıg										
Technical fouls: BYU-BA	LUER	SUN	, Jimr	ny. T	CU-Ni	one.											
Attendance: 5646																	



Points in the paint-BY 30,TC 28. Points off turnovers-BY 17,TC 11. 2nd chance points-BY 10,TC 5. Fast break points-BY 9,TC 12. Bench points-BY 25,TC 16. Score tied-2 times. Lead changes-7 times

LAST YEAR IN PROVO — BYU RALLIES TO DEFEAT TCU

PROVO, Utah (Jan. 25, 2006) - BYU stormed back during the last minute of regulation to force overtime, and the Cougars outscored TCU 17-8 in the extra period, earning the 89-80 win and extending BYU's home win streak to nine games. Trent Plaisted had career and game highs of 22 points and 16 rebounds despite playing most of the game in foul trouble. Lee Cummard had just six points but hit the game-tying three with 10 seconds remaining in regulation. Brock Reichner was second on the team with 13 points while Rashaun Broadus had 12, Fernando Malaman and Keena Young had 11 apiece, and Jimmy Balderson added 10. Reichner also chipped in six assists. With the score tied at 57, Cummard hit a three, but then the Horned Frogs scored 13 of the next 14 points to go up 69-61. With less than one minute remaining, Reichner hit a three to cut the TCU lead to five, but Chinweze hit two free throws to push the lead back to seven at 71-64. Broadus hit a layup with 41.1 seconds remaining, and then the Cougars got the ball back, and Broadus hit a three to cut the lead to two. BYU quickly fouled Chinweze, who made 1-of-2 to put TCU up three. The Cougars quickly ran up the court but struggled to find an open man. Cummard eventually broke free and hit the game-tying three with 10 seconds left. After a series of timeouts, the Horned Frogs were unable to release the ball before the horn and the game went into overtime. TCU scored first but BYU went on a 10-2 run to go up by six at 82-76. Broadus and Reichner both hit threes during the run. Murry hit a three just at the one-minute mark to cut the lead to three at 82-79. The Cougars sealed the deal by scoring seven of the last eight points. The Cougars took a 19-14 lead early in the first half behind six points from Plaisted and threes by Reichner, Malaman and Austin Ainge. From there BYU went cold and TCU caught fire, scoring the next 13 points on 4-of-4 free-throw shooting and three shots from downtown. Plaisted continued his solid play by scoring six more before the half but the Horned Frogs continued to connect, taking a 41-29 lead into the break. BYU turned the tables on TCU to start the second half, going on a 10-3 run to cut the lead to five at 44-39. The Horned Frogs, who started the second period just 1-of-11 from the field, pushed the lead back to nine at 50-41 behind four free throws by Murray. The Cougars then went on another run, this time 14-2, to take a 55-52 lead.

WHAT WAS SAID AFTER THE GAME ...

BYU Head Coach Dave Rose

- "We had a bleak couple of minutes there but we came out positive and made the big plays."

- "Every game breeds new confidence. They are able to experience different things, and that builds confidence and builds the program. This was one of those games."

- "These types of games also build character, the character to win. That's something you can build on. Even though we had a tough half, you've got to give credit to the guys who made big plays."

- "We made a nice run in the second half. We made the big plays. We got confidence, and our team finally began to believe that we could win."

TCU Head Coach Neil Dougherty

"You've got to give credit to BYU; they made shots down the stretch and made the plays they had to make."
 "Our effort level was good enough to win, but when it came down to it we had to make a couple more plays to put it away. It was a great game."

LAST YEAR IN FORT WORTH — COUGARS VICTORIOUS IN FINAL ROAD GAME

FORT WORTH, Texas (Feb. 25, 2006) - The Cougars completed the season series sweep of TCU with an 81-72 win over the Horned Frogs in Daniel-Meyer Coliseum. BYU has now won eight of its last nine games beginning with an 89-80 overtime win against TCU in Provo, a game some have dubbed the "Marriott Center Miracle." In a first half reminiscent of the first matchup of the season between the two teams, the Cougars started out slow, missing their first five shots before Rashaun Broadus drained a three-pointer 2:35 into the game. The BYU shooting drought did not last long, however, as the Cougars made five of their next six baskets to take an early 14-10 lead. Down 20-16, TCU put together a 10-0 run as BYU did not score from the field for 3:29. From there, BYU put together a 12-2 spurt of its own to end the half and retake the lead at 32-28. BYU opened up its largest lead of the game to that point at 39-32 just two minutes into the second half thanks to four points from Broadus and a three-pointer from Brock Reichner. The Horned Frogs fought back with a 13-5 run to wrestle the lead away from the Cougars at 45-44. However, Balderson, making his first appearance of the second half, drained a three-pointer to spark a 7-0 BYU run that gave the Cougars a 51-45 advantage. Keena Young, who had a quiet first half after posting a career-high 20 points against SDSU, took over the game from there, recording seven straight points for BYU to help the Cougars maintain a six-point cushion. The two teams went back and forth over the next four minutes until four straight free throws gave the Cougars a 10-point lead at 68-58. TCU refused to go down without a fight, however, preventing BYU from pulling away by making shots down the stretch to keep the Cougars on their toes. A threepointer with a minute to play brought the Horned Frogs to within six at 76-70 and brought back memories of BYU's 11-3 run in the last minute of play to erase an eight-point deficit and force overtime in the first game between the two teams this season. But it was not to be for TCU as the Cougars showed why they are the league's hottest team in notching the 81-72 win. Plaisted put on a show against the Horned Frogs, leading BYU with 17 points and 18 rebounds, the most by a Cougar since Gary Trost pulled down 18 on Dec. 19, 1991. He was joined in double figures by Broadus with 16 points, Young with 15, Balderson with 11 and Lee Cummard with 10 points. Fourteen of Young's 15 points came in the second half. Austin Ainge came off the bench to lead BYU with six assists

WHAT WAS SAID AFTER THE GAME ...

BYU Head Coach Dave Rose

— "The game was kind of dysfunctional as far as flow when you consider all the free throws and the clock malfunctions. We were playing a little out of character, especially in the first half. The pace of how we played in second half was much better. It really helped us play better."

— "This game was really important for us. We wanted to go into the final week of the season in a position to get a piece of the Mountain West Conference Championship. We had to win tonight to do that. This win was big for our players and for our program at this point."

— "Trent was terrific tonight. From the get-go, he was active and tracking down balls. His six offensive rebounds were really huge for us. He's a special athlete."

TCU Head Coach Neil Dougherty

- "We weren't able to guard without fouling. Forty free throws is a large number. You've got to give them credit, they got us out of position. Plaisted is the best freshman in the conference.



MEDIA RELATIONS INFORMATION

MEDIA INTERVIEWS

Interviews must be scheduled through the BYU Athletic Communications office. While school is in session, player interviews will not be conducted until after practice. On the day of a game, no interviews will be conducted until after the game.

MEDIA RELATIONS CONTACTS

Basketball Media Relations Director: Brett Pyne Office: (801) 422-4912; Cell: (801) 367-1631 Email: brett_pyne@byu.edu

Assistant Basketball Media Relations: Jen Connery Office: (801) 422-8999; Cell: (208) 660-8875 Email: wvolleyball_sid@byu.edu

Associate AD/Communications: Duff Tittle Office: (801) 422-8948; Cell: (801) 372-4401 Email: duff_tittle@byu.edu

Athletic Communications Fax: (801) 422-0633 Mailing Address: 30 SFH, Provo, UT 84602-2239 Marriott Center Pressrow Phone: (801) 422-3675

2006-07 BYU QUICK FACTS

BYIL - IINIVERSITY INFO

Location: Provo, Utah 84602 Elevation: 4.553 feet Enrollment: 33,278 (Daytime) Founded: October 15, 1875 Owned: The Church of Jesus Christ of Latter-day Saints Nickname: Cougars Mascot: Cosmo Colors: Blue, White, and Tan Arena (capacity): Marriott Center (22,700) Conference: Mountain West President: Cecil O. Samuelson (Utah. 1966) Athletic Director: Tom Holmoe (BYU, 1983) Athletic Website: byucougars.com Tickets: 422-BYU1 or 1-800-322-BYU1

BYU COACHING STAFF

Head Coach: Dave Rose Alma Mater (year): Houston (1983) Record at School (years): 20-9 (entering 2nd year) Career Div. I record (years): same Office phone for head coach: Call SID Best time/day to reach coach: Call SID Basketball Office Fax: (801) 422-5965 Assistant Coaches (Alma Mater, year) Dave Rice (UNLV, 1991) John Wardenburg (BYU, 1986) Walter Roese (BYU-Hawaii, 1994) Dir. of Basketball Operations: Terry Nashif (BYU, 2005)

BYU TEAM INFO

2005-2006 Overall Becord: 20-9 Conference Record/Finish: 12-4 (T-2nd Mountain West) 2006 Postseason: NIT, O-1, lost at Houston, 77-67 2006 Final National Ranking: N/A Starters Returning/Lost: 4/1 Lettermen Returning/Lost: 9*/4 Newcomers: 6 * * includes 2005-06 redshirt who lettered in 2004-05*

**includes 2005-06 redshirt who transferred last year

BYU HISTORY

First Year of Basketball: 1903 Overall All-Time Record: 1501-969 (.608) Winning Seasons: 83 (last 2006) Conference Championships: 26 (last 2003) Postseason Appearances (record): 31 (23-32) Total NCAA Appearances (record): 21 (11-24) Last NCAA Appearance: 2004 Result: (0-1) Lost, NCAA First Round in Denver vs. Syracuse, 80-75 Total NIT Appearances (Record): 10 (12-8) Last NIT Appearance: 2006 Result: (0-1) lost at Houston, 77-67



BYU's LAST OUTING — Season Highs Boost Cougars over Aztecs

PROVO, Utah [Jan. 6, 2007] – In one of the most physical and intense games of the year, the BYU men's bas-ketball team began Mountain West Conference play Saturday by beating the defending MWC-champion San Diego State Aztecs in the Marriott Center, 80-58. BYU's Rashaun Broadus led all scorers with a season-high 19 points. Lee Cummard had his second double-double in as many games with 16 points, tying a career high, and 11 rebounds. Trent Plaisted finished with 13 points, and Keena Young with 12 points and eight boards. A triple from Broadus gave the Cougars a 5-2 lead at the 17-minute mark and, although the score was tied three more times in the next five minutes, BYU was successful in not allowing SDSU to take the lead for the rest of the game. A shoot-out began with just under 13 minutes to go as BYU senior Mike Rose dropped a three from the wing that was answered by a Richie Williams deep ball of his own. Rose pulled up from the opposite wing on the next possession, and the ball went in and out, but was tipped in by Cummard. Cummard got a steal on the next possession and was fouled hard going up for the fast-break lay-up. The Cougars took a 13-9 lead after he hit both free throws. With the score tied at 13 with 10 minutes to go in the half, Cummard added a three-point bucket to his six rebounds and gave his team a 16-13 lead. He continued his impressive first-half performance with a rebound and a steal on the next two Aztec possessions. Another shot from behind the arc for Cummard spread the Aztec defense, and Broadus was able to hit Fernando Malaman for a bucket underneath to give the Cougars a 25-17 lead with five minutes left in the first half. The BYU lead reached nine at 28-19 with 3:05 to go when Cummard rolled off a Malaman pick on the right wing and knocked down his third three of half. That lead went to 10 on a Balderson free throw and 12 on a lefthanded baby hook in the paint from Plaisted. Plaisted ended the half with a tough lay-up, getting bumped and going under the hoop to set the halftime score at 35-23. BYU came out of the break on a roll with free throws from Keena Young as well as a three-pointer and two free throws from Broadus to take the BYU lead to 42-25. That lead went to 44-25 on two more free throws from Young. BYU forced SDSU to run the shot clock to under 10 seconds as Heath attacked the lane and went to the line for two free ones. On the next SDSU possession Heath attacked again but was not as fortunate as Malaman sent Heath's effort back seven feet on a rejection. Following the Malaman rejection, the Aztecs tallied two steals in the next two Cougar possessions and lowered the lead to 11. Cummard proved just as relentless, however, as he hit an 18-footer from the baseline followed by a block on a Heath three-pointer. Plaisted blocked his fifth shot on a Lorrenzo Wade lay-up with just under 13 minutes remaining in the game, and Balderson followed by taking the BYU lead back to 16, 52-36, on a fast-break lay-up. SDSU looked to mount a comeback by getting a steal and layup on the full-court press, but Plaisted flushed those dreams with a monster, two-handed throw down on the next possession. The Cougars tied their season-high with nine blocks on yet another Plaisted rejection, taking his career high to six. Broadus went to the line with 7:58 to go in the game and sunk both attempts. BYU's lead reached 18 points with those and went to 20 on a Young tip-in. The real dagger, though, was Austin Ainge's three-point bucket from the left corner that followed, taking the score to 66-43 and capping a 10-0 BYU run. The Cougars opened up their largest lead of the game at 76-51 before sprinting to the 80-58 victory. Heath came into the game scoring 20 points or more in the last four games and more than 10 points in forty straight games. The seven-time MWC Player of the Week and all-time leading scorer for the Aztecs finished the game with 13 points and a season-high six turnovers.

WHAT WAS SAID AFTER THE GAME ... **BYU Head Coach Dave Rose**

"I thought that this game might have been our best team effort defensively this year. Defensively, we finished really well.

– "Lee (Cummard) did a great job on defense. He was great. He showed a lot of confidence. It was a great effort.

– "Tonight was probably Rashaun's (Broadus) best game of the season. He created a great pace. He was great on defense.'

San Diego State Head Coach Steve Fisher

- "We were not able to have poise when they got a couple runs going. The crowd carried them, and we reacted in a way that carried them."

"They gave us a good old-fashioned, back-of-the-shed licking. Some of that was BYU. They're a good team. But some of that was us."

BYU NOTES FROM LAST OUTING

Individual Career Highs: Lee Cummard - 16 points (tied); Trent Plaisted - 6 blocks.
 Individual Season Highs: Rashaun Broadus - 19 points.
 Team Season Highs: 11 blocks.

- BYU's win over $ilde{ ext{San}}$ Diego State extended its home winning streak to 24 games, which is tied for the thirdlongest active home victory streak in the nation. The Cougars are 10-0 at home this season.

The Cougars are also now 5-3 in Mountain West Conference openers, including a 4-1 mark at home and a

3-2 record when opening against SDSU. — BYU's 22-point win (80-58) marked its largest margin of victory in MWC play since a 29-point win (82-53) on Jan. 17, 2004 against Colorado State.

— With six straight victories over Utah State, Western Oregon, Liberty, Oral Roberts, Seton Hall and SDSU, the Cougars are enjoying their longest winning streak of the season and have tied their longest victory streak from last year.

BYU is now 11-1 when scoring at least 70 points and 10-0 when holding opponents under 70 points. — The Cougars are also 11-0 this season when outrebounding their opponents, posting a 43-28 advantage

against the Aztecs on the glass. – BYU's 25-point lead three times in the second half marked San Diego State's largest deficit of the season,

surpassing their 21-point deficit against No. 7 Arizona. with a 35-23 halftime advantage, the Cougars led at the break for the 11th time this season, enjoying

their fifth double-digit lead. BYU is now 10-1 when leading at the break

- Young's 12 points against the Aztecs marked the 14th time in BYU's 15 games he has scored in double figures.

- Cummard posted the second double-double of his career and his second straight with 16 points and 11 rebounds against the Aztecs. Cummard had 16 points and 12 rebounds in BYU's last outing against Seton Hall.

- Cummard also played well defensively, posting three steals and two blocks while holding the Aztecs' leading scorer Brandon Heath, who entered the game second in the MWC averaging 20.3 ppg, to just 13 points.

- Broadus scored in double figures for the fourth time this season with a season-high 19 points. After scoring just 11 points in BYU's first six games (1.8 ppg), senior Mike Rose has come on strong for the Cougars, scoring 45 points in the last seven games (6.4 ppg), including three against San Diego State.
 Plaisted posted his 14th and BYU's 23rd dunk of the season at the 11:06 mark in the second half.

With the score tied 13-13 at the 10:55 mark of the first half, BYU used a 7-0 run with baskets from Cummard (three-pointer), Broadus and Young to take a 20-13 lead, which the Cougars never relinquished.



BYU MARGIN OF VICTORY	/DEFEAT Nins	LOSSES
1 point		
2 points		
4 points	.1 (OT)	1
5 points		
6 points	.1 (UT)	
8 points		
9 points	.1	1 (OT
10 points		
11 points	1	
13 points	.1	1
14 points		
15 points 16-19 points	.1 (19)	
20-24 points	.1 (22)	
25-29 points	.1 (29)	
BYU STREAKS	06-07	OVERALI
Current won/loss streak At home	6 wins 10-0	same 24-0
On the road	0-1	same
On a neutral floor	0-1	0-2
At home vs. Nonconference At home vs. MWC	9-0 1-0	15-C 9-C
On the road vs. Nonconfere		same
On the road vs. MWC	0-0	2-0
On a neutral floor vs. Nonco On a neutral floor vs. MWC	inference O-1 O-0	same 0-4
at regular-season tourname		4-0
at MWC Tournament at NCAA Tournament	0-0	0-4
at NCAA Iournament at NIT	0-0 0-0	0-5 0-3
BYU'S 2006-07 RECORD V At home		10-0
On the road		1-3
On Television On the mtn		
On Versus		1-0
On ESPN2 On other local broadcast T\		
On Monday		0-0
On Tuesday		
On Wednesday On Thursday		
On Friday		3-0
On Saturday Coming off a win		
Coming off a loss		
Had two or more days betw	een last game	
Had only one day between la Playing the next day after a		
BYU scores 100 or more p		
BYU scores between 90-99		
BYU scores between 80-89 BYU scores between 70-79		
BYU scores between 60-69	points	0-3
BYU scores below 60 points	3	0-0
Opponent scores 90 or mo Opponent scores between 8	re points 30-89 points	ט-טט ר-פ
Opponent scores between 7	70-79 points	1-2
Opponent scores between 6		
Opponent scores between 5 Opponent scores below 50		
Opponent scores below 50 BYU leads at half		10-1
Opponent leads at half		
Score tied at half BYU leads with 5 minutes le	eft	
Opponent leads with 5 min.	left	1-4
Score tied with 5 minutes le BYU leads with 1 minute left	#t	
Opponent leads with 1 min.	left	
Score tied with 1 minute lef	t	1-1
Game goes into overtime . BYU shoots 50 % or better		
Opponent shoots 50 % or b	etter	1-2
BYU outshoots opponent .		10-1
Opponent outshoots BYU .		1-3
BYU outrebounds opponent Opponent outrebounds BYU		0-4
BYU and opponent tie in reb	ounds	0-0
vs. top-25 ranked opponent vs. 2006 conference cham		
vs. 2006 postseason teams		



BROADUS SUSPENDED FOR THE SEASON

On Monday, BYU men's basketball head coach Dave Rose suspended senior point guard Rashaun Broadus from the team for the remainder of the season. Broadus started in 11 of 15 games this season, averaging 6.1 points and 2.2 assists. Senior Austin Ainge, who has made seven starts this season and is averaging 5.7 points and a team-leading 3.5 assists, will replace him in the starting lineup while junior transfer Ben Murdock is expected to see more time in a reserve role. "Our basketball program at BYU has expectations of behavior and high standards that we've set for ourselves," Rose said. "Unfortunately, Rashaun Broadus made some decisions not in keeping with these standards, and I've decided to suspend him for the remainder of the season. He will not be playing or practicing with the team. The whole thing is very unfortunate. We have great confidence in the point guards we have. Austin (Ainge) has played very well and continues to play well. He is a very aggressive player who has a lot of experience. Ben (Murdock) will get more minutes than he's been getting. He's very competitive and has competed well in practice."

WINNING BIG

BYU's 22-point (80-58) win over San Diego State Saturday in the Marriott Center marked the Cougars' largest margin of victory in MWC play since a 29-point win (82-53) on Jan. 17, 2004 against Colorado State. BYU has won just seven games by 20 points or more in MWC play since the formation of the league prior to the 1999-2000 season.

VICTORY STREAKS

With six straight wins against Utah State, Western Oregon, Liberty, Oral Roberts, Seton Hall and San Diego State, the Cougars are currently enjoying their longest winning streak of the season and have tied their longest string of victories of last year. BYU has not won seven straight games since the 2003-04 season when the Cougars won nine straight. Earlier this year with wins against Idaho State, Portland and Southern Utah, the Cougars put together a three-game win streak, which ended with a loss at Boise State. BYU had several winning streaks last season, including its longest since the 2003-04 season at six straight victories. That streak was tied for the seventh-longest active winning streak in the nation. The Cougars' prior victory streaks last year included one four-game streak, two three-game streaks and two two-game streaks. BYU won 10 of its last 13 games last year.

ON THE ROAD

BYU's win at Weber State marked the Cougars' first road win of the season. BYU is 1-3 on the road this year with a season-opening loss at current No. 1 UCLA, a Nov. 29 setback at Boise State and an overtime defeat at Lamar. The Cougars lost their only neutral court so far this season with a loss against No. 25 Michigan State at The Palace of Auburn Hills in Auburn Hills, Mich. The victory over the Wildcats snapped a three-game road losing streak dating back to last year's season-ending defeat at Houston in the NIT and a five-game nonconference road losing streak since defeating Washington State last year in Spokane Arena on Nov. 22, 2005. BYU finished last year 6-8 away from home, including a 4-4 mark during MWC play.

BOUNCE BACK COUGARS

The Cougars' back-to-back losses vs. then-No. 25 Michigan State and at Lamar marked the first time under Dave Rose that BYU has lost consecutive regular-season games. Prior to the Lamar loss, BYU had bounced back from each of its two losses this season with wins, including back-to-back victories after their loss at Boise State on Nov. 29. BYU recovered from its season-opening loss at then No. 5 UCLA (now ranked No. 1 in the polls) with three straight wins. Last year with its 20-9 overall record, BYU suffered consecutive defeats only once – against Utah in the Mountain West Conference Tournament and at Houston in the NIT in the last two games of the year, having bounced back from each prior loss with a victory.

MAGIC NUMBER: 70

This year the Cougars are scoring 76.7 points and allowing 66.1 points. BYU is 10-0 when opponents score less than 70 points this year and 1-4 when they score 70 or more. BYU is 11-1 when it scores 70 or more points (exception at Lamar) and 0-3 when scoring less than 70. Last year BYU was 12-0 when holding opponents under 70 points and 8-9 when allowing opponents to surpass the 70-point threshold. Cougar foes averaged 71.7 points per game last year. BYU was also 17-4 when scoring last year, averaging 76.2 ppg, and scored 100 points in conference play for the first time since Feb. 10, 1994 in their home game against league-champion San Diego State.

CLEANING OFF THE GLASS

BYU is 11-0 this season when outrebounding its opponents and 0-4 when losing the battle of the boards. The Cougars lead the MWC in rebounding average (40.3) and rebounding margin (+7.3). Sophomore Trent Plaisted and senior Keena Young lead BYU as each averages 7.1 rpg. The Cougars have averaged 47.5 rebounds per game in their last four games, including back-to-back season-high efforts of 52 rebounds vs. Oral Roberts and then 55 against Seton Hall. BYU outrebounded the Pirates 55-34 as four Cougars had nine or more rebounds (Cummard 12, Young, Plaisted and Ainge 9). Cummard and Ainge achieved new career highs.

CLOSE CALLS

BYU is the only MWC team that has not had a game decided by three points or less this season. The Cougars have had some close games, however, as three games have required overtime this season. BYU is 2-1 in overtime with an 86-77 loss at Lamar on Dec. 13 and an 84-78 win against Idaho State on Nov. 18 and a 73-69 victory at Weber State on Dec. 2. This is the first season since 2001-02 that BYU has played multiple extra period games in one year (BYU was 0-3 in overtime that season). The Cougars' loss at Lamar ended a five-game overtime winning streak dating back to March 14, 2003, an 86-80 setback against Colorado State at the MWC Tournament. BYU is 50-45 [.526] all-time when playing past regulation.

VS. RANKED OPPONENTS

BYU is the only MWC team to face two ranked opponents during nonconference play. The Cougars lost 76-61 to then-No. 25 Michigan State (currently No. 24) at The Palace of Auburn Hills in Auburn Hills, Mich. BYU suffered a season-opening (82-69) loss at then-No. 5 UCLA (currently No. 1) on Nov. 15. BYU's last win over a ranked team came at the Delta Center (recently renamed EnergySolutions Arena) in Salt Lake City on Dec. 6, 2003 with a 76-71 victory vs. 25th-ranked Oklahoma State, who advanced to the Final Four that season.



INDIVIDUAL S	UPERLAT	IVES	
DOUBLE-FIGURE SCORING Keena Young Lee Cummard Jimmy Balderson Trent Plaisted Austin Ainge Rashaun Broadus Sam Burgess Mike Rose Vuk Ivanovic Jonathan Tavernari Fernando Malaman	06-07 14 8 7 7 4 4 3 1 1 1	05-06 17 25 2 10 N/A 2 N/A N/A 9	CAREER 40 10 33 32 19 14 3 16 1 1 1 9
DOUBLE-FIGURE REBOUNDING Keena Young Trent Plaisted Lee Cummard Fernando Malaman	4 2 1	2 6 -	9 8 2 1
20+ POINTS Keena Young Trent Plaisted Jimmy Balderson Mike Rose Austin Ainge Rashaun Broadus	3 2 1 - -	1 3 - - 1	4 5 5 2 1
DOUBLE-DOUBLES Keena Young Trent Plaisted Lee Cummard	4 2 2	2 6 -	7 8 2
DUNKS Trent Plaisted Lee Cummard Jimmy Balderson Keena Young Fernando Malaman BYU Opponents	14 5 2 1 1 23 14	33 7 2 3 2 49 53	47 12 5 4 3
3-POINTERS MADE Lee Cummard Austin Ainge Mike Rose Rashaun Broadus Sam Burgess Jimmy Balderson Jonathan Tavernari Fernando Malaman Ben Murdock BYU Opponents	22 19 15 14 12 10 6 3 3 104 88	17 17 18 34 N/A 32 N/A 18 N/A 202 176	39 76 117 48 22 87 6 21 3
CONSECUTIVE FREE THROWS Keena Young Rashaun Broadus Vuk Ivanovic Fernando Malaman Trent Plaisted Jimmy Balderson Sam Burgess Mike Rose Gavin MacGregor Austin Ainge Lee Cummard Ben Murdock Jonathan Tavernari	CURRENT 9 6 2 1 1 1 1 1 1 - - -	06-07 12 6 3 8 6 6 3 1 1 10 9 3 -	05-06 15 6 N/A 5 13 11 N/A 9 N/A 6 7 N/A N/A
LATE FREE THROWS 2:00-5:00 Austin Ainge 5-7 [.714] J. Balderson 2-3 [.667] R. Broadus 1-1 (1.000) Sam Burgess 1-3 [.333] Lee Cummard 1-2 [.500] Vuk Ivanovic 1-2 [.500] Gavin MacGregor 1-2 [.500] F. Malaman - Ben Murdock - Trent Plaisted 2-8 [.250] Mito Bero -	5-6 (4-5 (2-4 (1-2 (R 2:00 .833) .800) .500) - - - - - 500)	OVERTIME 3-4 (.750) 4-5 (.800) 3-4 (.750) - - 1-2 (.500)
Mike Rose – Jonathan Tavernari – Keena Young 2-3 (.667) BYU 16-29 (.551)		.000) - (.714) .708)	- - 3-3 (1.000) 14-18 (.778)

d'u

CONSISTENT COUGAR

BYU's most consistent player this year has been senior forward Keena Young, who has scored in double figures in 14 out of 15 games. He leads BYU in scoring (16.3), which is seventh in the league, and is tied for top rebounding honors with Trent Plaisted (71), fourth in the conference. The senior co-captain has led BYU in scoring six times and rebounding six times, including his career-high 16-rebound performance against Oral Roberts for his fourth double-double of the season (21 points). His 27 points at Weber State is the most by a Cougar since Dec. 13, 2003 (Rafael Araujo - 28).

VETERAN LEADERSHIP

Senior Austin Ainge is averaging a team-best 3.5 assists, fifth in the MWC, and is second on the team in three-pointers (19). He totaled a season-high 16 points with a career-best nine rebounds off the bench against Seton Hall. He scored 11 points off the bench– all in the first half – to give BYU early control of the game against Utah State. His 14 points – all in the second half – against Boise State fueled BYU's furious comeback attempt. Ainge has started seven games at the point and come off the bench in eight outings.

DOING IT ALL

Lee Cummard contributes across the box score and on the defensive end of the floor for BYU. In the Cougars' conference opener against San Diego State, he recorded his second straight double-double with 16 points and 11 rebounds while contributing 4 assists, 3 steals and 2 blocks. In the BYU Holiday Classic, he averaged 11.3 points, 9.0 rebounds and 3.3 assists while shooting .542 from the floor, .444 on threes and was perfect from the line. He was named to the altournament team. After coming one rebound away from the first double-double of his career against Oral Roberts with 13 points and a then career-high 9 rebounds to go along with 5 assists, he finished the Classic with career highs of 16 points and 12 rebounds vs. Seton Hall. He leads BYU with 22 treys. He has had at least one steal in 13 of 15 games. On the year, Cummard averages 10.3 points, 6.3 rebounds, 2.9 assists, 1.7 steals and 0.6 blocks while shooting .519 from the floor, .468 on threes and .833 from the line. He guards the opponent's top perimeter player. One of his defensive highlights was helping hold Utah State's leading shooter Jaycee Carroll, who ranked 22nd in the nation shooting .629, to just .308 shooting (4-for-13) and seven points below his average.

FOR STARTERS

BYU will change its starting lineup against TCU after using the same starting five in the last six games. Senior guard Austin Ainge will re-enter the starting lineup as a result of the suspension of Rashaun Broadus. Coach Rose has used four different starting lineups so far this year. The original starting lineup of the season included Broadus at the point, Lee Cummard and Jimmy Balderson on the wing, and Keena Young and Trent Plaisted in the post with Ainge a key player coming off the bench. That lineup was 7-1 overall on the year, with the loss being at current No. 1 UCLA in the season opener. Sophomore Lee Cummard and senior Keena Young have started every game this year, while sophomore Trent Plaisted has missed just one start because of injury. Broadus started 11 games and Ainge seven with the two points guards starting together on three occasions.

BYU STARTING LINEUP	s				
Opponent	(1)	(2)	(3)	(4)	(5)
@ No. 5 UCLA	Broadus	Cummard	Balderson	Young	Plaisted
ldaho State	Broadus	Cummard	Balderson	Young	Plaisted
Portland	Ainge	Cummard	Balderson	Young	Ivanovic
Southern Utah	Ainge	Cummard	Balderson	Young	Plaisted
@ Boise State	Ainge	Cummard	Balderson	Young	Plaisted
@ Weber State	Ainge	Cummard	Balderson	Young	Plaisted
San Jose State	Ainge	Broadus	Cummard	Young	Plaisted
vs. Michigan State	Ainge	Broadus	Cummard	Young	Plaisted
@ Lamar	Ainge	Broadus	Cummard	Young	Plaisted
Utah State	Broadus	Cummard	Balderson	Young	Plaisted
Western Oregon	Broadus	Cummard	Balderson	Young	Plaisted
Liberty	Broadus	Cummard	Balderson	Young	Plaisted
Oral Roberts	Broadus	Cummard	Balderson	Young	Plaisted
Seton Hall	Broadus	Cummard	Balderson	Young	Plaisted
San Diego State	Broadus	Cummard	Balderson	Young	Plaisted
TCU					
@ UNLV					
Wyoming					
© Colorado State					
New Mexico					
Air Force					
@ Utah					
UNLV					
Wyoming					
@ TCU					
New Mexico					
Colorado State					
@ San Diego State					
@ Air Force					
Utah					
WON-LOSS RECORDS/					
RECORD	(1)	(2)	(3)	(4)	(5)
7-1	Broadus	Cummard	Balderson	Young	Plaisted
1-0	Ainge	Cummard	Balderson	Young	Ivanovic
2-1	Ainge	Cummard	Balderson	Young	Plaisted
1-2	Ainge	Broadus	Cummard	Young	Plaisted

www.byucougars.com

2006-07 COUGAR GAME LEADERS

	J/ CUUGAK GA	ME LEAI	nek9
POINTS Name Keena Young Trent Plaisted Jimmy Balderson Rashaun Broadus Jonathan Tavernari Lee Cummard	# of Times 6 4 2 1 1 1	High 27 23 23 19 17 14	Game at Weber vs. MSU vs. ISU vs. SDSU vs. WOU vs. Portland
REBOUNDS Name Keena Young Trent Plaisted Lee Cummard Fernando Malaman Vuk Ivanovic	# of Times 6 3 1 1	High 16 12 12 10 9	Game vs. ORU vs. SUU vs. Seton Hall at Lamar vs. Portland
ASSISTS Name Austin Ainge Lee Cummard Rashaun Broadus Jimmy Balderson Trent Plaisted Keena Young Sam Burgess	# of Times 7 4 2 2 2 2 2 1	High ១០១ ១ ១ ១ ១ ១ ១ ១ ១ ១ ១	Game vs. ORU vs. SJSU, Lib at Lamar vs. Portland vs. Seton Hall at Boise St. vs. SUU

2006-07 OPPONENT GAME LEADERS

POINTS Name Akbar Abdul-Ahad	School Idaho State	Total 26	
REBOUNDS Name James Davis	School Lamar	Total 16	
ASSISTS Name Darren Collison	School UCLA	Total 10	
BLOCKS Name Shawn King	School Oral Roberts	Total 5	
STEALS Name David Schroeder Chris Session Brian Laing	School Idaho State Utah State Seton Hall	Total 5 5 5	

2006-07 SCORING BY HALF (BYII-OPPONENT)

):) **(**|)

BYU BASKETBALL ON TELEVISION

BYU's next televised game will be on Jan. 10 when BYU hosts TCU to cap a seven-game homestand. The game will be aired on the mtn. The Mountain West Conference's 2006-07 men's basketball television schedule features an unprecedented 99 games on national and regional television, including 65 of the 72 conference contests and all eight MWC Championship matchups. The television coverage provided by the MWC broadcast partners in 2006-07 is more than triple the national and regional telecasts MWC men's basketball has received in previous years. Seventy-five games will be shown on the MountainWest Sports Network (the mtn.), with 17 to be broadcast nationally on College Sports Television (CSTV) and seven on VERSUS (formerly OLN). BYU will have 18 regular-season games televised as part of the 2006-07 MWC television schedule, including three games on CSTV, one on VERSUS and 14 on the mtn. With the exception of a road game at TCU, BYU's entire conference schedule will be televised in 2007. BYU's nonconference games featured in the MWC broadcast schedule include home dates with Southern Utah (Nov. 24, 8 p.m. MT), San Jose State [Dec. 6, 7 p.m. MT] and Utah State (Dec. 16, 4 p.m. MT). While not part of the MWC television package, BYU's regular-season opener at 2006 NCAA runner-up UCLA on Nov. 15 was televised on Fox Sports Net Prime Ticket, while the BYU-Michigan State matchup on Dec. 9 at The Palace at Auburn Hills was carried on ESPN2. BYU's game at Boise State on Nov. 29 was aired on KTVB in Boise and the matchup with Weber State was carried in Utah on KJZZ-TV.

DEFENDING THE HOME COURT

With 24 straight wins in the Marriott Center, the Cougars currently are tied with Air Force for the thirdlongest active home victory streak in the nation. BYU has won its first 10 home games this season after going 14-1 at home last year including wins in its last 14 straight home contests.

Active Homecourt Winning Streaks (through games played Jan. 7, 2007)

Wins	Team		This year	Next home game
46	Gonzaga		6-0	Jan. 8 vs. Pepperdine
31	Connecticut		12-0	Jan. 10 vs. Marquette
24	BYU		10-0	Jan. 10 vs. TCU
24	Air Force		7-0	Jan. 9 vs. New Mexico
22	Memphis		9-0	Jan. 16 vs. UAB
21	George Washington	n	6-0	Jan. 13 vs. St. Bonaventure

HALFTIME REPORT

BYU has led at the half in 11 of the team's first 15 games. BYU's win over Seton Hall last Saturday marked the first time the Cougars have won this year after trailing at the break. The Cougars' 82-69 loss at UCLA after leading 39-36 at the half marked the first time since the 2004-05 season that BYU has lost when leading at the half. The Cougars are now 10-1 when leading at the half and 1-3 when trailing this season and have had a double-digit lead at the break five times. Last year, BYU was 14-0 when leading at the half, 5-9 when trailing and 1-0 when tied. Of the 14 games in which they led at the half, the Cougars led by double digits six times.

2006-07 SCURING BY H									
	FIRST HALF		FIELD GOAL %	SECOND HALF		FIELD GOAL %	FINAL	(Margin)	FIELD GOAL %
@ No. 5 UCLA	39-36	(+3)	66.7 -48.4	30- 46	(-16)	50.0-52.0	69-82	(-13)	57.8 -50.0
Idaho State	42-29	(+13)	60.7-39.3	26-39	(-13)	28.0-50.0	84 -78	(+6) OT	47.4-44.4
Portland	31-24	[+7]	34.4-30.4	48 -26	(+22)	54.8-21.9	79-50	(+29)	44.4-25.5
Southern Utah	41-23	(+18)	56.7-33.3	39-38	[+1]	47.1-48.0	80-61	(+19)	51.6-41.3
Boise State	25-40	(-15)	35.7 -51.7	43-32	(+11)	51.9-44.0	68-72	[-4]	43.6-48.1
@ Weber State	30-27	(+3)	42.9-50.0	34-37	(-3)	46.4-54.5	73-69	(+4) OT	44.4-50.0
San Jose State	36-28	(+8)	48.5-34.5	45-41	[+4]	47.1-44.4	81-69	(+12)	47.8-40.0
vs. Michigan State	30-36	(-6)	42.3-46.7	31-40	(-9)	41.4 -55.6	61-76	(-15)	41.8- 50.9
@ Lamar	30- 44	(-14)	34.5-51.5	42-28	[+14]	54.8-40.0	77- 86	(-9) OT	40.0-47.6
Utah State	38-28	(+10)	46.7-38.5	37-34	(+3)	56.0-34.3	75-62	(+13)	50.9-36.1
Western Oregon	51 -23	(+28)	59.4-30.8	51-17	(+34)	55.9-28.6	102 -40	• •	57.6-29.8
Liberty	29-25	[+4]	34.4-33.3	44-34	(+10)	59.3-46.4	73-59	(+14)	45.8-40.0
Oral Roberts	37-33	[+4]	42.4-42.4	35-29	(+6)	38.9-34.8	72-62	(+10)	40.6-39.3
Seton Hall	35-43	(-8)	40.0-46.2	42-25	[+17]	46.4-26.5	77-68	(+9)	42.9-37.0
San Diego State	35-23	(+12)	38.2-36.4	45-35	(+10)	60.9 -42.9	80-58	(+22)	47.4-40.0
TCU									
@ UNLV									
Wyoming									
© Colorado State									
New Mexico									
Air Force									
@ Utah									
UNLV									
Wyoming									
@ TCU									
New Mexico									
Colorado State									
San Diego State									
@ Air Force									
Utah									
SEASON TOTALS (avg. margin)	529-462	(+4.5)		592-501	(+6.1)		1151-992	(+10.6)	



www.bvucougars.com

BYU BASKETBALL ON KSL NEWSRADIO (102.7 FM and 1160 AM)

The "Voice of the Cougars" is KSL Newsradio

1160's Greg Wrubell. He is in his 11th season as the play-by-play voice of BYU basketball. Wrubell, also the voice of BYU football, is joined by former Cougar lettermen Mark Durrant or Russell Larson as color ana-



lysts. Durrant is in his 10th Greg Wrubell

year teaming with Wrubell while Larson returns for his second season as an analyst for select broadcasts. In addition to live coverage of every Cougar game, the following programs can be heard each week on KSL Newsradio.

COACH ROSE ON KSL NEWSRADIO ...

- Coach's Corner with Dave Rose Mondavs at 8:45 a.m.
- The Dave Rose Show
- Mondays from 7-8 p.m.

THE DAVE ROSE SHOW ON KSL-TV

BYU coach Dave Rose's television show airs on Sunday evenings at 11 p.m. on KSL-TV, channel 5 in Salt Lake City and will be rebroadcast on the mtn. (check weekly listings for scheduled air times).

COUGARS HELP CHILDREN WITH CANCER

For the eighth year, the BYU men's basketball team joined the Children with Cancer Christmas Foundation in an effort to raise money for families who have children with cancer and participate in the Foundation's annual Christmas party for those families. The Foundation collected monetary donations and any unwrapped toys to go directly towards a Christmas party for more than 90 families who have children with cancer living primarily in Utah County. A large portion of the money donated purchased hundreds of toys that enabled these parents to have gifts under the Christmas tree for their children. In addition to all of these toys, the party included free food and entertainment, such as games and ornament decorating, and local celebrities including Santa. Cosmo and the BYU men's basketball



Junior Vuk Ivanovic and the Cougars tried to help share some Christmas cheer with families who have children with cancer.

team. This is the eighth year BYU coaches, players and their families have volunteered for the Christmas party. BYU head coach Dave Rose served as honorary chairman for the second year. "This has always been a cause I feel strongly about," said BYU coach Dave Rose. "It has been such a positive experience for the coaches, players and families and is a tremendous opportunity for community members to be involved in brightening the holiday season for these children." Cheryl Rose, vice chairman of the Foundation and wife of coach Rose, discussed the challenges these families face financially and how the Foundation hopes to help these families now and in the future. "For many of these families, it is financially impossible to always have food on the table, a roof over their heads or even have Christmas," Cheryl Rose said. "We want to create a Christmas experience that they will never forget and hopefully in the future help families meet those basic needs that they can't on their own." Rose says that asking for donations has usually been difficult for her, but with such a meaningful cause it has been easy. It has enriched her life, which is something she hopes others will enjoy by contributing to these families. "It's a privilege for me to associate with these families," she said. "They are such an example to me. Even with all that they've been through, they have such a strength and passion for life. It's almost selfish on my part to be involved because I get so much out of it." This year's Christmas party was held on Dec. 20. For more information about donating to the Children With Cancer Christmas Foundation, contact Cheryl Rose at (801) 375-5768. Those interested can also visit the Foundation's website at www.christmas-foundation.org. "The support we get from the community makes this event possible," Cheryl Rose said. "We couldn't serve these children without the donations of time, money and gifts we receive"

2006-07 OFFENSIVE T	'RENDS (BY	/U-OPPONE	NT)									
	PTS/PAINT	(Margin)	PTS OFF T.O	. (Margin)	2ND CHANCE PTS	5 (Margin)	FASTBREAK PTS	(Margin)	BENCH PTS	6 (Margin)	BIG RUN	BIG LEAD
@ No. 5 UCLA	20- 36	(-16)	21- 35	[-14]	2-14	(-12)	4- 15	(-11)	28-16	(+12)	9-0/ 10-0	9/17
Idaho State	24-24	-	22-21	[+1]	16-13	(+3)	6-6	-	23-22	(+1)	8-0/ 10-0	16/8
Portland	34-10	(+24)	21-6	(+15)	25 -4	(+21)	2-0	(+2)	36-23	(+13)	10-0/5-0	31/-
Southern Utah	38-14	(+24)	16-15	[+1]	24-9	(+15)	4-0	(+4)	22-19	(+3)	15-0/4-0	31/-
@ Boise State	20-32	(-12)	7-13	(-6)	5-8	(-3)	2-2	-	8-9	(-1)	10-0/9-0	2/ 24
@ Weber State	38-26	(+12)	18-5	(+13)	23-8	(+15)	12-2	(+10)	16-26	(-10)	8-0/6-0	5/5
San Jose State	38-32	(+6)	28-18	(+10)	16- 20	[-4]	16 -8	(+8)	24- 35	(-9)	9-0/8-0	16/4
vs. Michigan State	26-32	(-6)	9-6	(+3)	9-14	(-5)	8-2	(+6)	12-25	(-13)	4-0/8-0	2/18
@ Lamar	28- 36	(-8)	19-20	(-1)	7-14	[-7]	8-0	(+8)	37-14	(+23)	7-0/ 10-0	3/17
Utah State	40- 36	[+4]	23-15	(+8)	14-10	(+4)	6-8	(-2)	23-17	[+7]	7-0/6-0	20/2
Western Oregon	44 -20	(+24)	40 -9	(+31)	21-7	(+14)	16 -2	(+14)	59 -9	(+50)	25-0 /4-0	68 /1
Liberty	37-28	(+9)	14-15	[-1]	11-8	(+3)	11-6	(+5)	24-17	[+7]	8-0/4-0	16/-
Oral Roberts	38-22	(+16)	14-19	(-5)	17-8	(+9)	12-6	(+6)	14-7	[+7]	14-0/8-0	10/10
Seton Hall	30-28	(+2)	11-26	(-15)	15-7	(+8)	0-12	(-12)	19-10	(+9)	8-0/8-0	9/10
San Diego State	30-22	(+8)	22-20	(+2)	17-6	(+11)	8-8	-	15-19	[-4]	9-0/5-0	25/2
TCU												
@ UNLV												
Wyoming												
© Colorado State												
New Mexico												
Air Force												
@ Utah												
UNLV												
@ Wyoming												
@ TCU												
New Mexico												
Colorado State												
@ San Diego State												
@ Air Force												
Utah												
SEASON TOTALS Times Led (BYU/Opp/Tie)	485-398 10/4/1	(+5.8)	285-243 9/6/0	(+2.8)	222-140 9/5/0	(+5.5)	117-77 9/3/3	(+2.7)	360-268 10/5/0	(+6.1)		



www.byucougars.com

2006-07 BYU Men's Basketball



2006-07 MWC STANDINGS (through 1-7-07)

		-	
	MWC	<u>Overall</u>	<u>Streak</u>
Air Force (No. 15/No. 18)	2-0	15-1	W-11
TCU	2-0	10-4	W-3
BYU	1-0	11-4	W-6
Wyoming	1-0	10-5	W-1
UNLV	1-1	14-3	L-1
Colorado State	1-1	11-3	W-1
San Diego State	0-2	11-5	L-2
New Mexico	0-2	11-6	L-3
Utah	0-2	5-10	L-4

IIPCOMING SCHEDIILE

<u>Tuesday, Jan. 9</u>	<u>Time</u>	ΤV
New Mexico at No. 15/18 Air Force	7 p.m	
Utah at Colorado State	7 p.m.	the mtn.
<u>Wednesday, Jan. 10</u>		
TCU at BYU	7 p.m.	the mtn.
UNLV at Wyoming	8 p.m.	CSTV

Saturday Jan 13

<u>Bataraay, Barr. 10</u>		
Colorado State at San Diego State	1 p.m.	CSTV
No. 15/18 Air Force at Wyoming	2 p.m.	the mtn.
BYU at UNLV	7 p.m.	the mtn.
Utah at New Mexico	7 p.m.	

2006-07 MWC PLAYERS OF THE WEEK

Nov. 13	Brandon Heath, Sr., G, San Diego State
Nov. 20	Brad Jones, Jr., G, Wyoming
Nov. 27	J.R. Giddens, Jr., G, New Mexico
Dec. 4	Dan Nwaelele, Sr., F, Air Force
	Jason Smith, Jr., C, Colorado State
Dec. 11	Wendell White, Sr., G, UNLV
Dec. 18	Brandon Heath, Sr., G, San Diego State
Dec. 26	Tony Danridge, Jr., G/F, New Mexico
Jan. 2	Keena Young, Sr., F, BYU
Jan. 8	Jason Smith, Jr., C, Colorado State
	Brent Hackett, Jr., G, TCU

PRESEASON MWC MEDIA POLL

School (First-place votes) Points
1. San Diego State (17) 192
2. BYU (1) 156
3. Air Force (3) 147
4. Utah 114
5. New Mexico 101
6. UNLV 99
7. Colorado State 68
8. Wyoming 51
9. TCU 27
Preseason All-MWC
Jacob Burtschi, Sr., F, Air Force

Trent Plaisted, So., F/C, BYU Jason Smith, Jr., F, Colorado State Mohamed Abukar, Sr., F, San Diego State Brandon Heath, Sr., G, San Diego State

Top Returning Player

Brandon Heath, Sr., G. San Diego State

Top Freshman Stephen Weigh, G/F, Utah



KEENA YOUNG NAMED MWC PLAYER OF THE WEEK (JAN 2)

COLORADO SPRINGS, Colo. (Jan. 2, 2007) - BYU senior Keena Young was named the Mountain West Conference Men's Basketball Player of the Week, marking his first career weekly honor. A 6-6 forward from Beaumont, Texas, Young was named tournament MVP at the BYU Holiday Classic as he led the Cougars to the title with victories over Liberty (73-59), Oral Roberts (72-62) and Seton Hall (77-68). He scored 17 points on 6-of-12 shooting against Liberty to open the Classic and followed with a career-high 16 rebounds to go along with 21 points scored versus Oral Roberts. Against the Golden Eagles, Young sank nine of his 13 shots from the floor, while his 16 rebounds is a team season-best. In the tournament finale against Seton Hall, he scored 18 of his season-high 26 points in the second half, helping BYU overcome an eight-point halftime deficit to claim the tournament crown. Young also added nine rebounds, a season-best tying three assists, while shooting 11-for-18 from the field and hitting all four of his free throw attempts. For the week, Young averaged 21.3 points and 9.7 rebounds per game, while shooting 60.5 percent (26-for-43) from the field and 75.0 percent (12-for-16) from the charity stripe.

IN THE FIRST SEVEN YEARS OF THE MWC ...

- BYU has had five 20-win seasons, leading all MWC schools along with Utah. UNLV has had three, Wyoming three, New Mexico, San Diego State and Air Force two and Colorado State none.

- BYU has had the league's top RPI three times, been second once and third on three occasions. The Cougars were third last year (67) behind Air Force (50) and San Diego State (56).

- BYU has played the toughest schedule on average of any team in the MWC (average strength of schedule rating the past seven years is 66, Utah is next at 78). BYU has had the league's toughest schedule in two of the past three seasons.

. - BYU has the second-most overall wins in the seven years of the MWC (137, Utah leads at 155). - BYU is also second in conference wins (60, Utah has 69).

- BYU has the second-most MWC regular-season titles (two) along with Wyoming (Utah leads with four). - BYU is one of six MWC teams to win the MWC Tournament title.

MWC TEAMS IN THE RPI

BYU is rated third among MWC teams in the most updated RPI ratings through Wednesday's league games. BYU is ranked No. 60 and No. 66 nationally in the most recent ratings. See ratings below.

<u>Team</u>	<u>RPIRatings.com (thru 1-7)</u>	<u>Warren Nolan (thru 1-7)</u>	<u>CBS Sportsline (thru 1-7)</u>
Air Force	9	8	6
UNLV	15	15	11
BYU	68	67	58
SDSU	88	90	84
Colorado State	94	94	111
New Mexico	123	109	116
Wyoming	134	143	169
TCU	152	151	136
Utah	200	199	200
MWC	7th	8th	

BYU IN THE MWC AND NCAA STATISTICAL RATINGS

MWC STATS	ALL	CONF	INDIVIDUAL	TOP BYU PLAYER - ALL	TOP BYU PLAYER - CONF.
Scoring Offense	2nd	3rd	Scoring	Keena Young - 7th	Rashaun Broadus - T7th
Scoring Defense	4th	1st	Rebounding	Plaisted, Young - T4th	Lee Cummard - T4th
Scoring Margin	3rd	1st	FG Percentage	Keena Young - 8th	Trent Plaisted - 3rd
FT Percentage	8th	7th	Assists	Austin Ainge - 5th	Broadus, Cummard - T3rd
FG Percentage	7th	4th	FT Percentage	Keena Young - 8th	Broadus, Young - T1st
FG Percentage Defense	3rd	3rd	Steals	Lee Cummard - 4th	Cummard - T1st
3FG Percentage	6th	3rd	3-FG Percentage	Sam Burgess - NR**	Rashaun Broadus - T5th
3FG Percentage Defense	e 6th	4th	3-FG Made/Game	Lee Cummard - NR	Broadus, Cummard - T6th
Rebounding Average	1st	T1st	Blocked Shots	Trent Plaisted - 7th	Trent Plaisted - 1st
Rebounds Allowed	4th	3rd	Assist/TO Ratio	Austin Ainge - 4th	Rashaun Broadus - T5th
Rebounding Margin	1st	T1st	Offensive Rebounds	Trent Plaisted - 3rd	Cummard, Young - T5th
Blocked Shots	4th	1st	Defensive Rebounds	Keena Young - 7th	Lee Cummard - T4th
Assists	4th	2nd		Ū.	
Steals	T5th	4th	MWC TEAM HIGHS	BYU RANK	TOTAL
	1001		mino i Lam muno	DIQ MAAR	TUTAL
Turnover Margin	4th	5th	Rebounds	1st (all)	55 vs. Seton Hall
Turnover Margin	4th	5th			55 vs. Seton Hall
Turnover Margin Assist/Turnover Ratio	4th 4th	5th 6th	Rebounds	1st (all)	55 vs. Seton Hall T2nd (conf) 43 vs. SDSU
Turnover Margin Assist/Turnover Ratio Offensive Rebounds	4th 4th 1st	5th 6th 3rd	Rebounds FG Attempts	1st (all) T2nd (all)	55 vs. Seton Hall T2nd (conf) 43 vs. SDSU 70 at Lamar
Turnover Margin Assist/Turnover Ratio Offensive Rebounds Defensive Rebounds	4th 4th 1st 1st	5th 6th 3rd 2nd	Rebounds FG Attempts FG Made	1st (all) T2nd (all) T2nd (all)	55 vs. Seton Hall T2nd (conf) 43 vs. SDSU 70 at Lamar 38 vs. Western Oregon
Turnover Margin Assist/Turnover Ratio Offensive Rebounds Defensive Rebounds	4th 4th 1st 1st	5th 6th 3rd 2nd T6th	Rebounds FG Attempts FG Made	1st (all) T2nd (all) T2nd (all)	55 vs. Seton Hall T2nd (conf) 43 vs. SDSU 70 at Lamar 38 vs. Western Oregon
Turnover Margin Assist/Turnover Ratio Offensive Rebounds Defensive Rebounds 3-FG Made/Game	4th 4th 1st 1st 5th	5th 6th 3rd 2nd T6th	Rebounds FG Attempts FG Made Blocked Shots	1st (all) T2nd (all) T2nd (all) 2nd (all), 1st (conf)	55 vs. Seton Hall T2nd (conf) 43 vs. SDSU 70 at Lamar 38 vs. Western Oregon 11 vs. SDSU
Turnover Margin Assist/Turnover Ratio Offensive Rebounds Defensive Rebounds 3-FG Made/Game NCAA STATS - TEAM	4th 4th 1st 1st 5th BYU RAM	5th 6th 3rd 2nd T6th	Rebounds FG Attempts FG Made Blocked Shots MWC PLAYER HIGHS	1st (all) T2nd (all) T2nd (all) 2nd (all), 1st (conf) BYU PLAYER - RANK (ALL/CONF)	55 vs. Seton Hall T2nd (conf) 43 vs. SDSU 70 at Lamar 38 vs. Western Oregon 11 vs. SDSU TOTAL
Turnover Margin Assist/Turnover Ratio Offensive Rebounds Defensive Rebounds 3-FG Made/Game NCAA STATS - TEAM Rebounding Margin	4th 4th 1st 1st 5th BYU RAI 26th	5th 6th 3rd 2nd T6th	Rebounds FG Attempts FG Made Blocked Shots MWC PLAYER HIGHS FG Made	1st (all) T2nd (all) T2nd (all) 2nd (all), 1st (conf) BYU PLAYEB - RANK (ALL/CONF) Young - T1st (all)	55 vs. Seton Hall T2nd (conf) 43 vs. SDSU 70 at Lamar 38 vs. Western Oregon 11 vs. SDSU TOTAL 11 at Weber, vs. Seton Hall
Turnover Margin Assist/Turnover Ratio Offensive Rebounds Defensive Rebounds 3-FG Made/Game NCAA STATS - TEAM Rebounding Margin Scoring Offense	4th 4th 1st 1st 5th BYU RAI 26th 58th	5th 6th 3rd 2nd T6th	Rebounds FG Attempts FG Made Blocked Shots MWC PLAYER HIGHS FG Made Rebounds	1st (all) T2nd (all) T2nd (all) 2nd (all), 1st (conf) BYU PLAYER - RANK (ALL/CONF) Young - T1st (all) Young - T2nd (all)	55 vs. Seton Hall T2nd (conf) 43 vs. SDSU 70 at Lamar 38 vs. Western Oregon 11 vs. SDSU TOTAL 11 at Weber, vs. Seton Hall 16 vs. Oral Roberts
Turnover Margin Assist/Turnover Ratio Offensive Rebounds Defensive Rebounds 3-FG Made/Game NCAA STATS - TEAM Rebounding Margin Scoring Offense Scoring Margin	4th 4th 1st 1st 5th BYU RAI 26th 58th 59th	5th 6th 3rd 2nd T6th	Rebounds FG Attempts FG Made Blocked Shots MWC PLAYER HIGHS FG Made Rebounds	1st (all) T2nd (all) T2nd (all) 2nd (all), 1st (conf) BYU PLAYER - RANK (ALL/CONF) Young - T1st (all) Young - T2nd (all)	55 vs. Seton Hall T2nd (conf) 43 vs. SDSU 70 at Lamar 38 vs. Western Oregon 11 vs. SDSU TOTAL 11 at Weber, vs. Seton Hall 16 vs. Oral Roberts
Turnover Margin Assist/Turnover Ratio Offensive Rebounds Defensive Rebounds 3-FG Made/Game NGAA STATS - TEAM Rebounding Margin Scoring Offense Scoring Margin Assists	4th 4th 1st 1st 5th BYU RAI 26th 58th 59th 73rd	5th 6th 3rd 2nd T6th	Rebounds FG Attempts FG Made Blocked Shots MWC PLAYER HIGHS FG Made Rebounds Blocked Shots	1st (all) T2nd (all) T2nd (all) 2nd (all), 1st (conf) BYU PLAYEB - RANK (ALL/CONF) Young - T1st (all) Young - T2nd (all) Plaisted - 2nd/1st	55 vs. Seton Hall T2nd (conf) 43 vs. SDSU 70 at Lamar 38 vs. Western Oregon 11 vs. SDSU TOTAL 11 at Weber, vs. Seton Hall 16 vs. Oral Roberts 6 vs. SDSU
Turnover Margin Assist/Turnover Ratio Offensive Rebounds Defensive Rebounds 3-FG Made/Game NCAA STATS - TEAM Rebounding Margin Scoring Offense Scoring Margin Assists FG Percentage	4th 4th 1st 1st 5th BYU RAI 26th 58th 59th 73rd 83rd	5th 6th 3rd 2nd T6th	Rebounds FG Attempts FG Made Blocked Shots MWC PLAYER HIGHS FG Made Rebounds Blocked Shots NGAA STATS - INDIVIDUAL	1st (all) T2nd (all) T2nd (all) 2nd (all), 1st (conf) BYU PLAYER - RANK (ALL/CONF) Young - T1st (all) Young - T2nd (all) Plaisted - 2nd/1st BYU PLAYER - RANK	55 vs. Seton Hall T2nd (conf) 43 vs. SDSU 70 at Lamar 38 vs. Western Oregon 11 vs. SDSU TOTAL 11 at Weber, vs. Seton Hall 16 vs. Oral Roberts 6 vs. SDSU TOTAL

**.600 (12-of-20) would rank first but doesn't meet the minimum 1.5 made per game



www.byucougars.com

COUGAR ROSTER BREAKDOWNS

BY POSITION

POINT GUARD Austin Ainge Rashaun Broadus Ben Murdock	6-2 6-0 6-2	Sr. Sr. Jr.	
WING Austin Ainge Jimmy Balderson Sam Burgess Jordan Cameron Lee Cummard Mike Rose Jonathan Tavernari Brock Zylstra	6-2 6-6 6-3 6-5 6-6 6-3 6-6 6-6	Sr. Sr. Jr. So. Sr. Fr.	
POST Vuk Ivanovic Gavin MacGregor Fernando Malaman Trent Plaisted Keena Young	6-10 6-9 6-9 6-11 6-6	Jr. So. Sr. So. Sr.	
BY CLASS			
SENIORS (6) Austin Ainge Jimmy Balderson Rashaun Broadus Fernando Malaman Mike Rose Keena Young	6 6 6	5-2 5-6 5-0 5-9 5-3 5-6	G G F G F
JUNIORS (3) Sam Burgess Vuk Ivanovic Ben Murdock	E	5-3 5-11 5-2	G C/F G
SOPHOMORES (3) Lee Cummard Gavin MacGregor Trent Plaisted	6	5-6 5-9 5-11	G/F F/C F/C
FRESHMEN (3) Jordan Cameron Jonathan Tavernari Brock Zylstra	6	6-5 6-6 6-6	G/F G/F G/F
BY STATE/COUNTRY			
ARIZONA (2) Austin Ainge Lee Cummard		ilbert 1esa	
CALIFORNIA (3) Jordan Cameron Gavin MacGregor Brock Zylstra	R	lewbury l idgecres a Verne	

HAWAII (1) Rashaun Broadus

Mililani

San Antonio

Houston Beaumont

Alpine

Bountiful

Limeira

Pancevo

Sao Bernardo

Magrath, Alberta

TEXAS (3) Trent Plaisted Mike Rose Keena Young

UTAH (2) Sam Burgess Ben Murdock

BRAZIL (2) Fernando Malaman Jonathan Tavernari

CANADA (1) Jimmy Balderson

SERBIA (1) Vuk Ivanovic

BREAKING THE LANGUAGE BARRIER

The presence of returned missionaries and international players on BYU's roster leads to a variety of languages that can be heard on the Cougar bench. Six players speak a language in addition to English, including Austin Ainge (Spanish), Fernando Malaman (Portuguese), Jimmy Balderson (Marshallese), Jonathan Tavernari (Portuguese), Vuk Ivanovic (Serbian) and Gavin MacGregor (Dutch). Two BYU assistant coaches also speak other languages as Walter Roese speaks Portuguese, and John Wardenburg speaks Dutch.

AINGE, BALDERSON, YOUNG SERVE AS TEAM CAPTAINS

Coach Rose and the Cougar coaching staff have announced this year's team captains, calling upon seniors Austin Ainge, Jimmy Balderson and Keena Young to lead this year's team. "I'm proud of the way these three players have developed and of their dedication to our team," said BYU head coach Dave Rose. "They are totally commitment to this program and have earned the respect and confidence of their teammates. They will provide us with good leadership as we work together as a team to achieve our goals." Ainge, a co-captain of last season's team, proved a valuable asset off the bench in 2005-06 after starting at the point guard spot and receiving All-Mountain West Conference honorable mention as a sophomore. Last season he ranked 11th in the MWC in assists while helping BYU lead the league in both scoring and assists. Balderson also provided a spark off the bench for the Cougars last season as he scored in double figures in 11 of the last 13 games and was the only player in the conference averaging more than 10 points per game off the bench with a 10.2 scoring average. Young led BYU in rebounding as a sophomore before becoming an All-MWC Third Team pick last year after starting the last 14 games of the year and ranking second on the team in rebounding (5.8 rpg) and third in scoring (10.3 ppg).

REDSHIRTS

Freshmen swingmen Jordan Cameron and Brock Zylstra are expected to redshirt this season. Fellow freshman Jonathan Tavernari sat out of BYU's first three games while a BYU-requested NCAA review of his two years of high school in the United States was being concluded. After the review was completed, Coach Rose announced the 6-foot-6 freshman forward from Sao Bernardo, Brazil, would not redshirt this season. He played in his first game on Nov. 24 when the Cougars hosted Southern Utah in the Marriott Center.

20-WIN SEASONS

With a win against New Mexico to conclude the regular season last year, the Cougars achieved their 29th 20-win season. BYU has averaged 20 wins every 2.7 years (BYU has played 78 seasons in which it has played at least 20 games in a season). BYU coach Dave Rose is the fifth Cougar head coach to reach 20 wins in his first season at the helm. He joins G. Ott Romney (20-10 in 1928-29), Stan Watts (22-12 in 1949-50), Ladell Anderson (20-11 in 1983-84) and Roger Reid (21-9 in 1989-90). Both Watts and Reid achieved six 20-win seasons in their BYU coaching careers while Romney posted five and Rose's predecessor, Steve Cleveland, achieved four.

20-win Seasons at BYU

Stan Watts had 6 seasons of 20 wins in 23 years of coaching Roger Reid had 6 seasons of 20 wins in 8 years of coaching G. Ott Romney had 5 seasons of 20 wins in 9 years of coaching Steve Cleveland had 4 seasons of 20 wins in 8 years of coaching Ladell Anderson had 3 season of 20 wins in 6 years of coaching Frank Arnold had 3 seasons of 20 wins in 8 years of coaching Boyd Milet had 1 season of 20 wins in 8 years of coaching Dave Rose has 1 season of 20 wins in 1 year of coaching

BYU AND MWC IN POSTSEASON

BYU has earned an invite to a postseason tournament in six of the seven years of the MWC, joining Utah in leading all MWC teams. BYU is second to Utah in NCAA appearances since the formation of the MWC (BYU has made three NCAA and three NIT while Utah has made five NCAA and one NIT). UNLV has received five invites (one NCAA, four NIT). New Mexico has received four (one NCAA, three NIT) while Wyoming has three (one NCAA, two NIT), San Diego State has three (two NCAA, one NIT) and Air Force has three (two NCAA and one NIT). Colorado State has been to one NCAA Tournament. TCU's first year was last season.

SEVEN MWC TOURNAMENTS, SIX DIFFERENT CHAMPIONS

San Diego State became the first team in the MWC to win the Tournament title twice with its victories in 2002 and 2006. New Mexico's win in 2005 marked the sixth Tournament winner in the first six years of the event. The only teams not to win an MWC title are Wyoming, Air Force and TCU, who made its MWC debut last season.

MWC TEAMS IN THE NCAA

In the first seven years of the MWC, eight of the nine conference members have advanced to the NCAA Tournament at least once. TCU is the lone team not to advance but the Horned Frogs played in the MWC for the first time last season. New Mexico became the last of the other MWC teams to earn a spot in the NCAA Tournament by winning the 2005 MWC Tournament. 2006 MWC-Champion San Diego State received the league's automatic bid last season while Air Force was selected as an at-large team (BYU was the other postseason MWC team last year, advancing to the NIT).

BYU FOREIGN PLAYERS BREAKDOWN BY COUNTRY

FINLAND (7) Timo Lampen Kari Liimo Veikko Vainio Kalevi Sarkalahti Jarmo Laitinen Timo Saarelainen Jarkko Ahlbom	Lahti, Finland Helsinki, Finland <i>Two-time All-WAC</i> Kotka, Finland Helsinki, Finland Tapiola, Finland Helsinki, Finland <i>All-WAC, WAC Player of</i> Rauma, Finland	1961 1969-71 1971-73 1975 1981-85 <i>the Year</i> 1996-98
CANADA (5) Tom Karren Bob Inglis Orville Fisher Phil Tollestrup Jimmy Balderson	Alberta, Canada Calgary, Canada Alberta, Canada Alberta, Canada Alberta, Canada	1952-54 1960, 62 1966-68 1970-72 2002, 05-pres.
BRAZIL (4) Rafael Araujo Luiz Lemes Fernando Malamar Jonathan Tavernar	Sao Paulo, Brazil MWC Player of the Yeal Two-time All-MWC, Two-time All-American Sao Paulo, Brazil Limeira, Brazil i Sao Bernardo, Brazil	2003-04 2003-04 2006-pres. 2007-pres.
YUGOSLAVIA (3) Kresimir Cosic Misho Ostarcevic Nick Nakic	Zadar, Yugoslavia Three-time All-WAC, Six-time All-American Zadar, Yugoslavia Zagreb, Yugoslavia	1971-73 1976-77 1977
SERBIA (1) Vuk Ivanovic	Pancevo, Serbia	2006-pres.
AUSTRALIA (1) Cory Reader	Brisbane, Australia	1994-95
NEW ZEALAND (1) Michael Tompson) Nelson, New Zealand	1997
BELGIUM (1) Sam Adams	Antwerp, Belgium	1991
ENGLAND (1) Fred Petty	Yorkshire, England	1972
HOLLAND (1) Paul Vos	Waalre, Holland	1978
MEXICO (1) John Hatch	Colonial Juarez, Mexico	1968

INTERNATIONAL PLAYERS AT BYU

 With the addition of freshman Jonathan Tavernari, 26 international players have played basketball at BYU. - The Cougars have had an international player on their varsity roster in 35 of the past 55 years - Another international player, Jean Carlos Otero from Colombia, signed with BYU in November.

- In the last five years, BYU has rostered six international players, including four on this season's team -Jimmy Balderson (Canada), Vuk Ivanovic (Serbia) and Fernando Malaman and Jonathan Tavernari (Brazil). - Foreign players at BYU have received eight all-conference citations, two conference player of the year awards (Timo Saarelainen - 1985, Rafael Araujo - 2004) and eight All-America citations (Kresimir Cosic -1972 and 1973, Rafael Araujo - 2004).

- According to a book about basketball in Finland by Mikko Simon, BYU has the distinction of being the first NCAA Division I school to have an overseas player on its roster when Timo Lampen, a native of Lahti, Finland, took the court for the Cougars in 1960-61.

- BYU also boasts the first foreign All-American in Kresimir Cosic, whose BYU jersey was retired on March 4, 2006. The Zadar, Yugoslavia, native played on the Cougar varsity team from 1971-73 and earned six All-America citations and three first-team All-Western Athletic Conference awards. He is the only BYU player to be inducted into the Basketball Hall of Fame. Cosic passed away in 1995.

- During the 2005 NCAA Men's Basketball Tournament, CBS Television analyst Billy Packer singled out Cosic during a discussion of the quality of international players now playing college basketball. Said Packer, "Kresimir Cosic, who played for BYU, was really the first great international player to play basketball in the United States.'

FOUR RECRUITS COMMIT TO BYU DURING NOVEMBER SIGNING PERIOD

PROVO, Utah (Nov. 19, 2006) - BYU men's basketball coach Dave Rose today announced that four players two from the high school ranks and two from junior colleges - have committed to attend BYU next season by signing national letters of intent during November's early signing period. Joining the Cougar program for the 2007-08 season will be 6-foot-9 forward Chris Collinsworth out of Provo (Utah) High School; 6-foot-2 combo guard Jimmer Fredette from Glens Falls (N.Y.) High School; 5-foot-10 point guard Lamont Morgan out of Saddleback Community College (Mission Viejo, Calif); and 6-foot-7 forward Jean Carlos Otero out of Miami-Dade College (Miami, Fla.). "We are excited about the early class," Rose said. "The common denominator is that all these guys come from winning programs and they are a key to that success. Since we are losing six seniors as well as others to missions after this year, it is important for us to address those changes, especially on the perimeter. This gives us a great start as we work toward completing our recruiting in the spring."

CHRIS COLLINSWORTH

An athletic player known for his versatility and soft shooting touch, Collinsworth earned first-team all-state honors last season after averaging 14.1 points, 6.5 rebounds and 3.3 assists per game for the 4A state runner-up Provo Bulldogs. He shot 56 percent from the field to help himself earn All-Valley Co-MVP honors by the Deseret Morning News, All-Valley First Team recognition by the Provo Daily Herald and first-team Region 7 accolades from a vote of area coaches. Showing his versatility, the 6-foot-9 forward has also played the point guard position. His inside-outside game has drawn comparisons to former BYU great Kresimir Cosic. Collinsworth received recruiting attention from schools such as North Carolina, Arizona State, West Virginia, USC and Oregon State in addition to several Mountain West Conference schools. "Chris has the ability to score in the post and on the perimeter," Rose said. "He is a tireless worker who brings a skill level that will be important to our transition offense. He's from right here in our backyard, and we are excited to have him join our program."

IIMMER FREDETTE

A talented scorer, Fredette averaged 29.3 points per game as a junior while leading Glens Falls High School to a 21-2 overall record and the state title game. A first-team all-state selection and the 2006 Times Union Player of the Year, Fredette is known for his outside shooting and playmaking ability. He made a team-leading 76 three-pointers last season while shooting 83 percent from the free-throw line and scoring more than 30 points in 12 of 23 games. The athletic combo guard also averaged 25 points for the Albany City Rocks AAU team over the summer, leading the squad to a third-place finish at AAU Nationals. An all-around athlete, he earned all-state honors as a wide receiver during his junior year before electing not to play football as a senior to concentrate on basketball. Utah, Syracuse, Wake Forest, Seton Hall, Marshall, Siena, George Mason, West Virginia, Virginia Tech and Penn State also recruited Fredette. "Jimmer is a terrific shooter who also has the ability to run a team," Rose said. "He is a very unselfish player and is very committed to hard work and getting better. He's a great addition to our team.'

LAMONT MORGAN

A sophomore this year at Saddleback Community College, Morgan is an extremely quick point guard and strong team leader. He is averaging 8.7 points, 4.7 assists and 3.0 steals per game so far this season after playing in all 31 games as a freshman to help the Gauchos to a 22-9 record. Morgan has excellent defensive abilities and shot 81 percent from the free-throw line last year. As a freshman he recorded season highs of 13 points and seven rebounds while leading the team in assists 11 times. Prior to playing at Saddleback, Morgan prepped at Diamond Ranch High School in Pomona, Calif., earning first-team all-league honors. "Lamont is a winner," Rose said. "He is a team-oriented point guard who provides great leadership and is very competitive. He is extremely quick with the ball. One of the things we really like about Lamont is his ability to defend. His experience will be counted on."

JEAN CARLOS OTERO

Otero is an athletic perimeter player with excellent size and strength. Known for his ability to penetrate, he is currently averaging 15.4 points, 5.2 rebounds and 2.0 assists while shooting 62 percent from the floor in his second year at Miami-Dade College. The 6-foot-7 swingman is also an excellent perimeter defender, often drawing the assignment to guard the opponent's top scorer. As a freshman at Miami-Dade, Otero averaged 8.4 points and 6.5 rebounds per game while shooting 48 percent from the floor. A native of Barranguilla, Colombia, Otero will be the 27th international player to play men's basketball at BYU. "Jean Carlos is an athletic wing player who can beat people off the dribble, penetrate and finish," Rose said. "He has good size and strength for a wing player. His perimeter defense is going to be counted on heavily."



Head Coach Dave Rose



A tireless worker, gifted motivator and strong strategist, Dave Rose guided BYU to a 20-win season while earning district and conference coach-of-the-year honors in his first season at the Cougar helm in 2005-06. Rose was named to succeed Steve Cleveland as BYU Men's Basketball Head Coach on April 11, 2005.

Rose received national notice for the outstanding job he did during his first season guiding the Cougars. Picked to finish last in the Mountain West Conference in the preseason poll of MWC media members, BYU instead earned a 20-9 record and NIT bid in 2005-06 under Rose's tutelage, including a 12-4 conference mark to tie for second place. Rose was named the USBWA District VIII Coach of the Year and received honor-

able mention for National Coach of the Year by Scout.com. He was named MWC Coach of the Year by the league's media and coaches and by CollegeInsider.com. ESPN analyst Bob Valvano called BYU "one of the great surprise teams in the country."

In a column on ESPN.com, Pat Forde listed Rose as one of the top first-year coaches in the nation, ranking Rose No. 3 overall among the nearly 40 first-year coaches in college basketball in 2005-06.

Rose, who served the prior eight seasons as Cleveland's lead assistant in Provo, was promoted to BYU's head job two days after Cleveland announced his resignation to take the head-coaching position at Fresno State. Rose served as BYU's associate head coach for five seasons and took over the Cougar program with 22 years of coaching experience, including 10 seasons as a head coach at the junior college and high school levels.

Since coming to Provo in 1997 with Cleveland, Rose played a vital role in rebuilding BYU's program from an inherited 1-25 team into a regular NCAA Tournament participant and 20-game winner. BVU has qualified for postseason play in six of the past seven seasons, including three NCAA bids, while claiming two MWC titles. As associate head coach, Rose fulfilled a variety of responsibilities under Coach Cleveland, and his efforts earned notice, such as being named the top assistant in the Mountain West Conference by Street & Smith in the 2004-05 College Basketball Preview.

Rose was the team's defensive coordinator and worked with the post players. He possesses a complete knowledge of the game and worked hard in developing the team's defensive game plans. An outstanding teacher, he coached defensive skill development and implemented the defensive game plan. BYU was the top defensive team in the Mountain West Conference two of the four seasons Rose oversaw the defense.

A strong evaluator of talent with a vast network of coaching connections across the A su ong evaluation of talent with a vast network of total ming connections and iss and set of the country, Rose managed BYU's recruiting efforts during his eight seasons as an assistant. Rose's success as a recruiter was evidenced by his being named one of the top 25 college basketball recruiters in 2004 by Rivals.com. Each year the Cougars have brought in talented newcomers to contribute to the BYU program. The 2004 class was rated No. 17 nationally and No. 3 in the West by Rivals.com. The 2000 recruiting class also ranked in the top 20 nationally.

Proving that Rose has excelled in recruiting and developing players, nine recruits have earned conference newcomer honors or a major conference award in their first season as a Cougar in the nine years Rose has been in Provo. Including Rafael Araujo being named the league's top newcomer by the MWC media members in 2003 (the MWC discontinued the newcomer award that year), six BYU players have been singled out as either the conference newcomer or freshman of the year. Most recently, Trent Plaisted was named the 2006 MWC Freshman of the Year. The following is the list of player honors earned the last nine seasons by Cougar recruits in their first seasons in Provo.

- Trent Plaisted (2005-06 MWC Freshman of the Year, 2nd-team AlHMWC) Mike Hall (2003-04 MWC Defensive Player of the Year, 3rd-team AlHMWC)
- Rafael Araujo (2002-03 Newcomer of the Year, MWC media poll, 3rd-team All-MWC)
- Jared Jensen (2001-02 MWC Co-Freshman of the Year)
- Trent Whiting (2000-01 MWC Newcomer Team, 2nd-team AlHMWC)
- Terrell Lyday (1999-2000 MWC Newcomer of the Year, AllTournament Team)
- Mark Bigelow (1998-99 WAC Freshman of the Year, Newcomer Team, 2nd-team All-WAC) Mekeli Wesley (1997-98 WAC Newcomer Team)
- Ron Selleaze (1997-98 WAC Newcomer of the Year, Newcomer Team, 2ndteam All-WAC)

Rose has also worked closely with scheduling. BYU has played many of the nation's top

teams over the past several years thanks in part to relationships Rose has developed with programs across the country. His efforts have helped the Cougars receive invita-tions to tournaments like the 2004 EA SPORTS Maui Invitational where BYU faced that season's NCAA Champion North Carolina.

Prior to coming to BYU, Rose was head coach at Dixie State College in St. George, Utah, where he compiled a 167-57 record in seven seasons. Rose guided six of his seven teams to national top-20 rankings, including a ranking as high as No. 2, while earning three conference titles. His peers honored him as the 1993 Scenic West Athletic Conference Coach of the Year. While at Dixie, Rose coached three NJCAA All-Americans as well as longtime NBA player Keon Clark. At BYU he has recruited and coached two NBA Draft picks in Rafael Araujo and Travis Hansen.

Before being promoted to the head coaching position at Dixie, Rose served as a Rebel assistant coach under Ken Wagner for three seasons. Rose coached multiple sports at Millard and Pine View high schools in Utah before joining the staff at Dixie. He was the head basketball coach at Millard for three years from 1983-86.



Rose becomes the 17th person to guide the Cougar basketball program since its first eason in 1903. He follows the coaching pedigree of Basketball Hall of Fame coach Stan Watts, who is BYU's all-time leader in coaching victories with a 371-254 record from 1949-72. Watts also coached at Millard High School and Dixie State College before coming to BYU.

PLAYING CARFER

Rose was a two-sport athlete at Dixie College before transferring to Houston, where he was a shooting guard and co-captain of the famous "Phi Slamma Jamma" team featuring Hakeem Olajuwon and Clyde Drexler. In 1983 his Houston team was ranked No. 1 nationally and finished second in the NCAA Tournament. At Houston, Rose played in 1980-81, redshirted in 1981-82 and played his final year in 1982-83.

At Dixie, Rose was first-team all-league in both basketball and baseball. Rose was also the Region 18 batting champion, hitting .421 as a center fielder. While playing basketball for Houston's Northbrook High School, he led the District 16AAAA in scoring, was selected first-team all-district and All-Greater Houston and was named team MVP.

PFRSONAL

A native of Houston, Texas, Rose and his wife Cheryl have three children and one granddaughter. Daughter Chanell played forward on the BYU women's basketball team from 2000-03 and is married to Brock Reichner, last year's lone senior on the BYU team. Rose's wife Cheryl is actively involved in helping families who have children with cancer as vice chairperson of the Children with Cancer Christmas Foundation. Rose follows Cleveland as the second returned missionary to serve as BYU men's basketball head coach. Rose served a full-time mission for The Church of Jesus Christ of Latter-day Saints in Manchester, England, from 1977-79 between his two years as a player at Dixie College. His son Garrett returned in August 2005 from a two-year mission in Little Rock, Ark., and married his wife Brooke in November 2006. Rose also has a daughter, Taylor, who is a sixth grader at Wasatch Elementary.

COMMUNITY SERVICE

Dave Rose was one of the first coaches in Utah to become involved with Coaches vs. Cancer while at Dixie State College. He helps the Children with Cancer Christmas Foundation and has been a volunteer coach for youth groups. He served on the Academic Excellence Committee at Dixie. Dave and his wife Cheryl were Chamber of Commerce Citizens of the Year in St. George. Cheryl is extremely committed to serving in the community. She received the Beacon of Hope Award in 2005. After Dave got her involved, she now serves as the Vice Chairperson for the Children with Cancer Christmas Foundation.

COMMENTING ON ROSE

"Dave Rose is one of the best coaches I have ever known. He is not only the best at preparing you to succeed against your opponent by preparing game plans but also the greatest motivator I have ever been around. He has a special way to communicate with The players and instill confidence that enables you to play at the highest level every game. When my career at BYU came to an end, he continued to help me choose an agent, go to NBA camps and NBA workouts and begin my professional career. He never stopped supporting and believing in me. I will always be grateful for what he has done for me and continues to do for me now.

- Travis Hansen, Former BYU Cougar and Atlanta Hawk, playing professinally in Russia

"I have never been around a coach who had a feel for what makes each player tick like Coach Rose. The game plans he prepared were usually right on, and if we executed them we won the game. He is a coach that you not only want to play for but also would sacrifice almost anything for. He has been one of the most influential people in my basketball career, and I will forever benefit from his lessons on basketball and life. I've never seen any other coach like him.

- Mark Bigelow, Former BYU Cougar, playing professionally in Spain

"Coach Rose is one of the main reasons why I came to BYU. He saw me play in junior college, and because of his great vision and recruiting skills, I came to BYU. I enjoyed work ing with Coach Rose. He taught me a lot. He's a great coach." – Rafael Araujo, Former BYU Cougar and current Utah Jazz center

"Major props to Dave Rose. BYU was 9-21 (in 2004-05), and Steve Cleveland left to take the Fresno State job. BYU was picked dead last by the media and in the coaches' polls, but (finished) tied for second place, with 20 wins overall." -- ESPN's Doug Gottlieb, on ESPN.com

WORTH NOTING

Dave Rose has a .739 winning percentage as a college head coach, including a 20-9 (.690) season in his first year at BYU and a 167-57 (.746) record in seven seasons at Dixie State College.

 BYU was the second-most improved team in the nation in 2005-06 under new coaching staff.

The BYU coaching staff has more than 50 years of combined coaching experience. The BYU coaching staff has playing experience in NCAA Final Fours, including a

National Championship, and professionally

The BYU coaching stafff has played with or coached 26 NBA players.

	ROSE DIV	ISION I COACH	ING LEDGER			
l	School	Season	Overall	MWC	MWC Tourney	NCAA/NIT
l	BYU	2005-06	20-9	12-4	0-1	0-1
l	BYU	2006-07	11-4	0-0	0-0	0-0
	DIVISIO	ON I TOTAL	31-13	12-4	0-1	0-1

www.bvucougars.com

2006-07 BYU NUMERICAL ROSTER

NO.	NAME	POS.	HT.	WT.	YR.	EXP.	HOMETOWN (PREVIOUS SCHOOL)
2	Mike Rose	G	6-3	185	Sr.	ЗL	Houston, Texas (Spring Woods HS)
З	Keena Young	F	6-6	215	Sr.	2L	Beaumont, Texas (South Plains College)
5	Jordan Cameron	G/F	6-5	220	Fr.	HS	Newbury Park, Calif. (Newbury Park HS)
10	Vuk Ivanovic	F/C	6-10	250	Jr.	RS	Pancevo, Serbia (Seton Hill University)
13	Austin Ainge	G	6-2	180	Sr.	ЗL	Gilbert, Ariz. (Highland HS)
15	Fernando Malaman	F	6-9	220	Sr.	1L	Limeira, Brazil (Arizona Western College)
20	Sam Burgess	G	6-3	190	Jr.	1L	Alpine, Utah (Snow College)
23	Jimmy Balderson	G	6-6	205	Sr.	ЗL	Magrath, Alberta (Magrath HS)
24	Ben Murdock	G	6-2	185	Jr.	TR	Bountiful, Utah (Dixie State College)
30	Lee Cummard	G	6-6	180	So.	1L	Mesa, Ariz. (Mesa HS)
31	Brock Zylstra	G/F	6-6	205	Fr.	HS	La Verne, Calif. (Bonita HS)
44	Trent Plaisted	F/C	6-11	245	So.	1L	San Antonio, Texas (Clark HS)
45	Jonathan Tavernari	G/F	6-6	215	Fr.	HS	Sao Bernardo, Brazil (Bishop Gorman HS)
50	Gavin MacGregor	F/C	6-9	235	So.	HS	Ridgecrest, Calif. (Burroughs HS)

Head Coach: Dave Rose, 2nd year (Houston, 1983)

Assistant Coaches: Dave Rice (UNLV, 1991); John Wardenburg (BYU, 1986); Walter Roese (BYU-Hawai'i, 1994)

Director of Basketball Operations: Terry Nashif (BYU, 2005)

Team Trainer: Robert Ramos (BYU, 1995)

PRONUNCIATION GUIDE

LEE CUMMARD come-MAHRD

VUK IVANOVIC VOO-k e-VAHN-oh-vich

FERNANDO MALAMAN mah-la-MAHN

TRENT PLAISTED

JONATHAN TAVERNARI tav-er-NAHR-e

KEENA YOUNG KEY-nah

BROCK ZYLSTRA ZIL-strah

TERRY NASHIF NASH-if

ROBERT RAMOS RAY-mus

WALTER ROESE

		2006-07 SEA	SON / CAREER HIGHS	
# 2	PLAYER ROSE, Mike <i>Career:</i>	POINTS 14 at Lamar <i>26 (twice), last vs. Santa Clara 04-</i> 05	REBOUNDS 3 vs. Liberty, vs. Oral Roberts, vs. Seton Hall 6 vs. San Diego St. (04-05)	ASSISTS 1 vs. Portland, vs. Liberty 6 vs. Southern Utah (03-04)
3	YOUNG, Keena	27 at Weber State	16 vs. Oral Roberts	3 (four times) last vs. Seton Hall
	<i>Career:</i>	same	same (also at Wyoming (05-06)	4 vs. UNLV (05-06), at Weber St. (04-05)
5	CAMERON, Jordan <i>Career:</i>	-	-	-
10	IVANOVIC, Vuk	10 vs. Western Oregon	9 vs. Portland	2 at Weber State
	Career:	<i>same</i>	same	same
13	AINGE, Austin	16 vs. Seton Hall	9 vs. Seton Hall	5 at UCLA, vs. Southern Utah, vs. Michigan St
	<i>Career:</i>	25 at Colorado St. (04-05)	same	8 (four times), last vs. Southern Utah (05-06)
15	MALAMAN, Fernando	7 vs. Portland	10 at Lamar	2 vs. Idaho State, vs. Portland
	<i>Career:</i>	1 <i>7 at Boise State (05-06)</i>	<i>same</i>	4 vs. Loyola Marymount (05-06)
20	BURGESS, Sam	13 vs. Portland	3 vs. Southern Utah, vs. Liberty	5 vs. Southern Utah
	<i>Career:</i>	same	same (also vs. MSUB, at Chaminade (04-05)	<i>same</i>
23	BALDERSON, Jimmy	23 vs. Idaho State	8 at Lamar	5 vs. Portland
	<i>Career:</i>	24 at Colorado State (05-06)	same (also vs. New Mexico (05-06)	same
24	MURDOCK, Ben	9 vs. Western Oregon	3 vs. Western Oregon	3 vs. Western Oregon
	<i>Career:</i>	<i>same</i>	<i>same</i>	<i>same</i>
30	CUMMARD, Lee <i>Career:</i>	16 vs. Seton Hall, vs. SDSU same	12 vs. Seton Hall same	5 vs. San Jose St., vs. Liberty, vs. ORU same (also at Houston (05-06)
31	ZYLSTRA, Brock <i>Career:</i>	-	-	-
44	PLAISTED, Trent <i>Career:</i>	23 vs. Michigan State same	12 vs. Southern Utah 18 at TCU (05-06)	5 vs. Seton Hall same
45	TAVERNARI, Jonathan	17 vs. Western Oregon	7 vs. Liberty	3 vs. Western Oregon
	<i>Career:</i>	same	<i>same</i>	-
50	MacGREGOR, Gavin	3 vs. Western Oregon	1 at Lamar, vs. Western Oregon	1 vs. San Jose St.
	Career:	same	same	same





MIKE ROSE 6-3 • 185 • senior • guard Houston, Texas

LAST GAME: Posted 3 points on 1-for-2 shooting from three-point range in 8 minutes against San Diego State.

TRACKING ROSE IN 2006-07: For the third consecutive game had a season-high 3 rebounds while adding 3 points vs. Seton Hall ... recorded 5 and 8 points, respectively, against Liberty and Oral Roberts in BYU's first two Holiday Classic games, also setting a season high with 3 rebounds in each contest ... hit a trey for the third straight game while recording 5 points, 1 rebound and 1 steal in 11 minutes vs. Western Oregon ... Posted 7 points on 2-for-5 shooting from three-point range in 12 minutes against Utah State ... scored a season-high 14 points on 4-for-7 shooting from three-point range and added 1 rebound at Lamar ... his hot three-point shooting sparked the Cougars during their comeback bid as he made back-to-back treys to cut a once 17-point lead to one at 53-52 and then hit another one from long range four minutes later to give BYU is first lead of the game at 60-57 ... played in the last minute against Michigan State, missing two free throws for the first time since Feb. 14, 2005 after going 9-for-9 from the line last season ... did not play against San Jose State ... played 4 minutes at Boise State, going 0-for-1 from the field ... played 9 minutes

with 2 rebounds against SUU ... played 11 minutes against Portland with 2 points and 1 assist ... played 11 minutes in BYU's home opener against Idaho State, grabbing 2 rebounds ... came off the bench to score 9 points on 3-for-3 shooting from three-point range in 15 minutes in BYU's season opener at No. 5 UCLA ... drained back-to-back three-pointers to cap a 9-0 Cougar run and give BYU is largest lead of the game at 29-20 ... scored 6 points to go along with 2 assists in 15 minutes during BYU's second exhibition game against Montevallo ... went 3-for-4 from three-point range to record 9 points while adding 1 rebound and 1 assist in the Cougars' exhibition opener against Brock University.

PLAYER SUMMARY: Rose is an excellent shooter out of Spring Woods High School in Houston, Texas, who led the Mountain West Conference in three-point percentage his freshman year (2003-04) and was fourth in the MWC with 56 threes as a sophomore. He was also fourth on the team in scoring average in 2004-05 with 7.7 points per game. With range well beyond the three-point arc, he utilizes a 37-inch vertical to shoot over taller defenders with a quick release and can dunk off either foot.

PERSONAL: Parents are Gordon and Sharon ... has two brothers ... ranked sixth in his class of 365 seniors ... was recruited by Houston, St. Louis, Utah State, Colorado State, Texas Christian, Texas A&M, Tennessee and Illinois ... is the nephew of BYU Head Coach Dave Rose ... married the former Angela Farrell on May 5, 2005 ... marketing management major.

Career		

	scaro i		·																							
	GP	GS	MIN	AVG	FG	FGA	PCT	3FG	3FGA	PCT	FT	FTA	PCT	OFF	DEF	TOT	AVG	PF	FO	Α	то	BLK	STL	PTS	AVG	W-L
TCU	2	0	13	6.5	0	6	.000	0	6	.000	0	0	.000	1	1	2	1.0	0	0	1	1	0	0	0	0.0	2-0

MIKE ROSE – 2006-0	07 Game	e-by-G	am	e																				CAREER HIGHS:
			то	TAL		3-	PTS					REBO	UNDS											
Opponent	Date	GS Min	FG F	GA	Pct	3FG F	GA	Pct	FT	FTA	Pct	Off	Def	Tot	Avg	PF F	-0	А	ТО	Blk	Stl	Pts	Avg	POINTS: 26 vs. SUU (2004),
at UCLA BRUINS	11/15/06	15	3	3	1.000	3	3	1.000	0	0	.000	0	0	0	0.0		0	0	2	0	0	9	9.0	vs. Santa Clara (2005)
IDAHO STATE BENGALS	11/18/06	11	0	3 4	.000 .250	0	3	.000	0	0	.000	0	2	2	1.0		0	0	0	0	0	0	4.5 3.7	. ,
PORTLAND PILOTS SOUTHERN UTAH THUNDERBIRDS	11/22/06 11/24/06	11 9	1 0	4	.250 .000	0	3	.000. .000.	0	U N	.000. .000.	0	0 2	0	0.7 1.0	-	0	1	1	0	0	2 0	2.8	FG MADE: 9 vs. SUU (2004)
at BOISE STATE BRONCOS	11/24/06	9	0	1	.000	n	1	.000	n	n	.000	n	2	2	0.8	0	n	n	n n	n	n	n	2.0	FG ATT: 16 vs. SUU (2004)
at WEBER STATE WILDCATS	12/02/06	Did Not	Plav		.000	0		.000	0	0	.000	0	0	0	0.0	0	0	0	0	0	0	0	L.L	· · /
SAN JOSE STATE SPARTANS	12/06/06	Did Not	Play																					FG %: 1.000 (4-4) vs. USC (2004)
vs No. 25 MICHIGAN ST. SPARTANS	12/09/06	0	0	0	.000.	0	0	.000	0	2	.000	0	0	0	0.7	0	0	0	0	0	0	0	1.8	3FG MADE: 8 vs. SUU (2004)
at LAMAR CARDINALS	12/13/06	21	5	8	.625	4	7	.571	0	0	.000	0	1	1	0.7	-	0	0	0	0	0	14	3.6	3FG ATT: 13 vs. SUU (2004)
UTAH STATE AGGIES	12/16/06	12	2	5	.400	2	5	.400	1	2	.500	0	0	0	0.6	0	0	0	1	0	0	7	4.0	· · · ·
WESTERN OREGON WOLVES LIBERTY FLAMES	12/22/06 12/28/06	11 9	2	3 4	.667 .500	1	2	.500 .333	0	0	.000. .000.	0	1	1	0.7 1.3	-	0	1	1 N	1	1 N	5 5	4.1 3.2	3FG %: 1.000 (4-4) vs. EVVU (2006)
OBAL BOBERTS GOLDEN FAGLES	12/29/06	15	3	9	.333	2	7	.286	0	n	.000	2	1	3	1.6	0	n	'n	n	n	n	8	3.9	FT MADE: 8 vs. Santa Clara (2005)
SETON HALL PIRATES	12/30/06	13	1	5	.200	1	3	.200	0	Ō	.000	0	3	3	1.3	-	0	0	Ō	0	1	3	4.4	FT ATT: 11 vs. Santa Clara (2005)
SAN DIEGO STATE AZTECS	01/06/07	8	1	2	.500	1	2	.500	0	0	.000	0	0	0	1.2	1	0	0	2	0	0	З	4.3	, , , , , , , , , , , , , , , , , , ,
																								FT %: 1.000 (4-4) at Wyoming (2005)
Totals		0 139	20	48	.417	15	40	.375	1	4	.250	2	13	15	1.2	9	0	2	7	1	2	56	4.3	REB: 6 vs. SDSU (2005)
Games played: 13																								ASSISTS: 6 vs. SUU (2004)
Points/game: 4.3 FG Pct: 41.7																								BLOCKS: 1 vs. Wyoming (2006),
3FG Pct: 37.5																								MSU-Billings (2005),
FT Pct: 25.0																								WOU (2004)
Rebounds/game: 1.2																								STEALS: 3 vs. Washington St. (2005)
Assists/game: 0.2																								υ , ,
Turnovers/game: 0.5																								MINUTES: 36 vs. SDSU, at CSU (2005)
Assist/turnover ratio: 0.3																								
Steals/game: 0.2 Blocks/game: 0.1																								
biology game. O.1																								

ROSE PREVI	OUS	YEAR	-BY-Y	EAR B	YU ST	IATS																				
YEAR	GP	GS	MIN	AVG	FG	FGA	PCT	3FG	FGA	PCT	FT	FTA	PCT	OFF	DEF	TOT	AVG	PF	FO	A	AVG	TO	BLK	STL	PTS	AVG
2003-04	26	0	206	7.9	34	81	.420	28	61	.459	6	12	.500	4	15	19	0.7	12	0	9	0.3	13	1	4	102	3.9
2004-05	30	7	580	19.3	77	181	.425	56	138	.406	21	32	.656	8	44	52	1.7	39	0	31	1.0	34	1	13	231	7.7
2005-06	22	0	198	9.0	21	67	.313	18	51	.353	9	9	1.000	З	12	15	0.7	14	0	14	0.6	7	1	4	69	3.1
Total	78	1	984	12.6	132	329	.401	102	250	.408	36	53	.679	15	71	86	1.1	65	0	54	0.7	54	3	21	402	5.1





KEENA YOUNG 6-6 • 215 • senior • forward Beaumont, Texas

LAST GAME: Contributed 12 points, 8 rebounds and 2 assists in 23 minutes against San Diego State despite being hampered by foul trouble in the second half.

TRACKING YOUNG IN 2006-07: Team co-captain ... ranks seventh in the MWC in scoring (16.3), tied for fourth in rebounding (7.1) and eighth in field-goal percentage (.557) ... earned MWC Player of the Week after scoring a game-high 26 points on 11-of-18 shooting with 9 rebounds vs. Seton Hall ... tallied 18 points in the second half to fuel BYU's comeback from an eight-point halftime deficit for the win ... named BYU Holiday Classic MVP after averaging 21.3 points and 9.7 rebounds to lead the Cougars to the title ... recorded his fourth double-double of the year against Oral Roberts with a career-high 16 rebounds and 21 points, both of which led the Cougars ... also led BYU in scoring against Liberty with 17 points to go along with 4 rebounds, 1 assist and 1 steal ... recorded his third double-double of the year with 10 points in 13 minutes vs. Western Oregon ... added 3 rebounds ... recorded his third double-double of the year with 15


points and 12 rebounds, tying his career high, to go along with 1 block and 1 steal in 33 minutes against Utah State ... played in his hometown for the first time since his high school playing days in BYU's last outing, scoring a team-high 19 points while adding 5 rebounds, 3 assists and 1 steal in 33 minutes at Lamar ... did not score in double figures for the first time this season against Michigan State, contributing 4 points and 3 rebounds in 21 minutes ... played just 6 first-half minutes after picking up two quick fouls ... scored 16 points against San Jose State while adding 7 rebounds and 2 assists in 29 minutes ... posted a career-high 27 points, the most by a Cougar since Dec. 13, 2003 (Rafael Araujo - 28), while adding a season-best 11 rebounds to record his second double-double of the season at Weber State ... also tied for team-high honors in assists with 3 ... scored 14 points on 7-for-13 shooting at Boise State while adding 4 rebounds and a team-leading 3 assist, a season best ... reached double figures for the fourth straight game with 16 points on 7-for-10 shooting from the floor and a 2-for-2 night at the line in 21 minutes vs. SUU ... scored 13 points to reach double figures for the fourth straight game while sharing team-high rebounding honors with 9 boards ... had a string of 12 consecutive free-throw makes dating back to last year come to an end, going 1-for-2 from the line ... recorded the fourth double-double of his career with season highs of 18 points and 10 rebounds in BYU's home opener against ladho State ... extended his free-throw streak to 11 straight makes with a 6-for-6 performance from the charity stripe ... led BYU with 16 points and 4 rebounds to go along with 13 points on 6-for-8 shooting against Montevallo and recording 12 points on 5-for-6 shooting against Brock University ... also pulled down four rebounds in each game.

PLAYER SUMMARY: Young is a 6-foot-6 swingman who was second on the team in shooting and rebounding last season while ranking third in scoring. He led the Cougars in rebounds in 2005 after transferring from South Plains College in Levelland, Texas, and has started 29 games over the past two years. He has a good mid-range game and is an effective slasher and post scorer who earned All-MWC Third Team honors last year.

PERSONAL: Parents are Cleveland and Lavella Young ... has one brother ... enjoys Playstation ... signed out of high school with Memphis along with classmate Kendrick Perkins but decided to attend South Plains College after Perkins chose to enter the 2003 NBA draft ... prior to signing with BYU he had verbally committed to Texas Tech ... sociology major.

YOUNG Career Totals vs. T GP GS TCU 2 2	CU MIN AVG 54 27.0	FG 7		PCT 3FG 3 189 0	FGA PCT	FT 12	FTA PCT 16 .750	OFF [DEF TOT 3 7	AVG PI		TO BLK STL PTS AVG W-L 1 2 3 26 13.0 2-0
Copponent at UCLA BRUINS IDAHO STATE BENISALS	Date 11/15/06 11/18/06	GS Min * 34 * 37	TOTAL FG FGA 6 8 6 10	3.F Pct 3FG F0 .750 0 .600 0	A Pct FT 0 .000 4 0 .000 6	4 1.0 6 1.0	REBOUINDS Pct Off Def 100 0 4 100 5 5	Tot Avg 4 4.0 10 7.0) 3 0) 3 0	A TO Blk 2 3 0 2 2 0	Stl Pts Avg 0 16 16.0 0 18 17.0	FG MADE: 11 at Weber State, vs.
PORTLAND PILOTS SOUTH-PRN UTAH THUNDERBIRDS at BOIES ESTATE BRONCOS at WEBER STATE WILDCATS SAN JOSE STATE SPARTANS vs No. 25 MOHIGAN ST. SPARTANS at LAMAR CARDINALS UTAH STATE AGBIES WESTERN OREGON WOLVES LIBERTY FLAMES ORAL ROBERTS GOLDEN EAGLES SETON HALL PIRATES SAN DIEGO STATE AZTECS	11/22/06 11/29/06 12/02/06 12/08/06 12/13/06 12/13/06 12/13/06 12/22/06 12/28/06 12/28/06 12/29/06 01/06/07	* 21 * 21 * 33 * 38 * 29 * 21 * 33 * 33 * 31 * 33 * 31 * 33 * 36 * 23	6 12 7 10 7 13 11 19 7 14 1 6 13 7 13 4 6 12 9 13 11 18 4 9	.500 0 .700 0 .538 0 .579 0 .500 0 .167 0 .462 0 .538 0 .667 0 .692 0 .611 0	0 .000 1 0 .000 2 0 .000 5 0 .000 5 0 .000 2 0 .000 2 0 .000 2 0 .000 1 0 .000 1 0 .000 1 0 .000 5 0 .000 5 0 .000 4 0 .000 4	2 1.0 1 .0 7 .7 2 1.0 2 1.0 8 .8 2 .5 2 1.0 6 .8 6 .5 4 1.0	500 4 5 300 0 1 3 714 5 6 3000 2 5 3000 1 2 375 1 4 500 2 10 300 1 2 333 1 3 500 7 9 300 3 6 300 3 6 300 4 4	9 77 1 6.0 4 5.6 11 6.5 7 6.6 3 6.1 5 6.0 12 6.6 3 6.3 4 71 16 81 9 7.0 8 71	3 0 5 1 5 2 5 2 6 4 1 3 0 5 1 0 1 3 0 5 1 1 1 1 1 1 1 1 1 1	0 0 1 0 0 1 0 0 3 3 0 0 3 2 0 0 0 3 0 0 2 3 0 0 3 1 0 0 3 1 0 0 1 3 0 0 1 3 0 0 3 5 0 0 2 3 0 0	0 13 15.7 0 16 15.8 1 14 154 0 27 17.3 0 16 17.1 0 4 155.9 1 15 15.9 1 15 15.9 1 15 15.8 0 10 15.3 1 15 15.8 0 10 15.3 1 17 16.5 0 21 17.0 0 26 16.6 0 12 16.3	FG ATT: 19 at Weber State (2007) FG %: 1.000 (3:3) at WSU (2006) 3FG MADE: - 3FG ATT: 2 vs. North Carolina (2005) 3FG %: .000 (0:2) vs. UNC (2005) FT MADE: 8 at Utah (2006) FT ATT: 10 at. TCU (2006)
Totals Games played: 15 Points/game: 16.3 FG Pt: 55.7 FT Pct: 52.8 Rebounds/game: 71 Assists/game: 14 Turnovers/game: 24 Assists/turnover ratio 06 Steals/game: 0.3 Blocks/game: 0.2	31/ 40/ 67	15 436	98 176	.557 0	0 .000 48		128 37 69	106 71			4 244 16.3	FT %: 1.000 (8-8) at Utah (2006)
YOUNG PREVIOUS Y YEAR GP GS 2004-05 25 15 2005-06 29 14 Total 78 5	MIN AV 5 555 22. 6 679 23.	G FG 2 74 4 113	FGA 149	PCT 3FG 497 0 523 0 401 102	FGA PCT 3 .000 1 .000 250 .408	31 73	FTA PC1 51 .608 94 .777 53 .679	OFF 56 66 15	DEF TOT 84 140 101 167 71 86	5.6 5.8	PF FO 1 41 0 17 62 0 32 65 0 54	7 0.7 23 17 15 179 72 2 1.1 43 11 18 299 10.3





VUK IVANOVIC 6-10 • 250 • junior • center/forward Pancevo, Serbia

LAST GAME: Posted 1 rebound in 6 minutes of action against San Diego State.

TRACKING IVANOVIC IN 2006-07: After not playing in the first two BYU Holiday Classic games, he recorded a career-high 4 blocks with 4 rebounds and 1 assist in 11 minutes vs. Seton Hall in the tournament finale ... made a difference immediately with a blocked shot and assist within his first minute on the floor ... scored a career-best 10 points while adding 6 rebounds and 1 assist in 14 minutes vs. Western Oregon ... did not play against Utah State ... played 3 minutes at Lamar, pulling down 2 rebounds ... played 3 minutes against Michigan State after missing the prior game with a sprained ankle ... did not play against San Jose State due to a sprained ankle ... dished out a season-best 2 assists to go along with 4 points on 2-for-2 shooting and 2 rebounds in 8 minutes at Weber State ... saw 8 minutes of action at Boise State, pulling down 1 rebound ... had 2 points and 2 rebounds while recording his first block and first assist of the year in 8 minutes vs. SUU ... started in place of Trent Plaisted and pulled down a personal-best 9 rebounds while scoring 7 points in 19 minutes

vs. Portland ... went 2-for-2 from the field and 3-for-4 from the free-throw line to score 7 points in BYU's home opener against Idaho State while adding 3 rebounds and 1 steal in 17 minutes ... saw his first regular-season action in a Cougar uniform at No. 5 UCLA, coming in at the 9:26 mark of the first half and finishing the game with 2 points and 1 rebound ... went 3-for-5 from the field to score 6 points while adding 2 rebounds in BYU's second exhibition game against Montevallo ... made his BYU debut in the Cougars' exhibition opener against Brock University, scoring 12 points on 6-of-9 shooting to go along with 7 rebounds and 1 assist.

PLAYER SUMMARY: Vuk Ivanovic is a 6-foot-10 forward/center from Pancevo, near Belgrade, Serbia, who sat out the 2005-06 season due to transfer rules. A skilled big man, he practiced with the team as a redshirt junior last season and has two years of eligibility remaining.

PERSONAL: Parents are Branislav and Bojana Matorkic Ivanovic ... has one brother ... father played professional basketball in Serbia and mother played professional handball and was a long jumper ... started playing basketball with his dad when he was 10 years old ... sports hero is Michael Schumacher ... enjoys Formula 1 Racing, chess, ping-pong and playing the piano ... recruited by USC, Pepperdine, Southern Mississippi and Colgate ... genetics and biotechnology major.

IVANOVIC Care	er Tot	als vs	. TCU																						
	GP	GS	MIN	AVG	FG	FGA	PCT	3FG	3FGA	PCT	FT	FTA	PCT	OFF	DEF	TOT	AVG	PF	FO	Α	то	BLK	STL PTS	AVG	W-L
First Meeting																									

Vuk Ivanovic – 200	6-07 Gai	me-by	y-Ga	m	B																			CAREER HIGHS:	
			TOT	TAL		3	-PTS					REBC	UNDS											POINTS: 10 vs. Western Oregor	
Opponent		GS Min	FG F			3FG I		Pct	FT			Off	Def	Tot	Avg	PF F		А				Pts	Avg	121	07)
at UCLA BRUINS	11/15/06	15	1	3	.333	0	0	.000	0	0	.000	0	1	1	1.0	3		-	0	0	0	2	2.0		5. j
IDAHO STATE BENGALS	11/18/06	17	2	2	1.000	0	0	.000	3	4	.750	0	З	3	2.0	0		0	2	0	1	7	4.5	FG MADE: 4 vs. WOU (2007)	
PORTLAND PILOTS	11/22/06	* 19	3	9	.333	0	0	.000	1	2	.500	2	7	9	4.3	-	0	0	3	0	0	7	5.3	FG ATT: 9 vs. Portland (2007)	
SOUTHERN UTAH THUNDERBIRDS	11/24/06	8	1	4	.250	0	0	.000. .000.	0	0	.000	1	1	2	3.8		0	1	1	1	0	2	4.5	FG ALL 9 VS. PORtand (2007)	
at BOISE STATE BRONCOS at WEBER STATE WILDCATS	11/29/06 12/02/06	8 8	0 2	2	.000 1.000	0	0	.000	0	U N	.000 .000	0	1	1	3.2 3.0		0 N	0 2	U 3	0	0	0	3.6 3.7	FG%: 1.000 (2-2) at Weber St., v	s. ISU
SAN JOSE STATE SPARTANS	12/06/06	Did Not	-	-	1.000	0	0	.000	0	0	.000	0	-	-	0.0		0	2	0	U	0	4	0.7		~~
vs No. 25 MICHIGAN ST. SPARTANS	12/09/06	3	п. П	0	.000	Ο	Ο	.000	Ο	Ο	.000	0	Π	0	2.6	0	0	0	0	Ο	Ο	0	3.1	(20	J/J
at LAMAR CARDINALS	12/13/06	3	0	0	.000	ō	ō	.000	ō	0	.000	2	0	2	2.5		0	0	1	0	ō	Ō	2.8	3FG MADE: -	
UTAH STATE AGGIES	12/16/06	Did Not	Play																						
WESTERN OREGON WOLVES	12/22/06	14	4	8	.500	0	0	.000	2	2	1.000	2	4	6	2.9	1	0	1	1	0	0	10	3.6	3FG ATT: -	
LIBERTY FLAMES	12/28/06	Did Not	Play																					3FG%:-	
ORAL ROBERTS GOLDEN EAGLES	12/29/06	Did Not																						Or O/u -	
SETON HALL PIRATES	12/30/06	11	0	3	.000	0	0	.000	0	0	.000 .000	0	4	4	3.0		0	1	1	4	0	0	3.2	FT MADE: 3 vs. ISU (2007)	
SAN DIEGO STATE AZTECS	01/06/07	6	0	1	.000	0	0	.000	0	0	.000	0	1	1	2.8	1	0	0	0	0	0	0	2.9	FT ATT: 4 vs. ISU (2007)	
Totals		1 112	13	34	.382	0	0	.000	6	8	.750	7	24	31	2.8	11	0	5	12	5	1	32	2.9	FT %: 1.000 (2-2) vs. WOU (200	J7]
Games played: 11																								REB: 9 vs. Portland (2007)	
Points/game: 2.9 FG Pct: 38.2																								ASSISTS: 2 at Weber St. (2007)	
FT Pct: 75.0																								STEALS: 1 vs. ISU (2007)	
Rebounds/game: 2.8 Assists/game: 0.5																								BLOCKS: 4 vs. Seton Hall (2007	j
Turnovers/game: 1.1																								MINUTES: 19 vs. Portland (200)	71
Assist/turnover ratio: 0.4																									,
Steals/game: 0.1																									
Blocks/game: 0.5																									





AUSTIN AINGE $6-2 \cdot 180 \cdot \text{senior} \cdot \text{guard}$ Gilbert, Ariz.

LAST GAME: Contributed 4 points, 3 rebounds and 2 assists in 18 minutes off the bench against San Diego State.

TRACKING AINGE IN 2006-07: Team co-captain ... ranks fifth in the MWC in assists (3.47) and fourth in assist/turnover ratio (1.79) ... in 27 minutes off the bench, he scored a season-high 16 points and grabbed a career-best 9 rebounds with 3 assists to help BYU defeat Seton Hall and earn the BYU Holiday Classic crown ... had a season-high 6 assists against Oral Roberts to go along with 2 rebounds and 1 steal while tying his season-high with 30 minutes of action ... played 16 minutes against Liberty, recording 4 assists ... had 3 points, 3 assists and 1 rebound in 10 minutes vs. Western Oregon ... contributed 11 points on 3-for-3 shooting from the field, including 1-for-1 from threepoint range, while adding 4 assists and 2 rebounds in 23 minutes against Utah State ... came off the bench early in the first half, scoring seven straight points to spark a 20-6 BYU run ... contributed 1 assist and 1 steal in a season-low six minutes of action at Lamar ... did not score for the first time this season against San Jose State, contributing 3 assists, 1 rebound and 1 steal in his fifth straight start . shared team-high honors with 3 assists while adding 2 points, 1 rebound and 1 steal at Weber State in his fourth straight start ... bet-

tered his previous season high with 14 points on 3-for-4 shooting from three-point range and 5-for-5 shooting from the free-throw line at Boise State in his third straight start while also added a season-high 4 rebounds and 2 assists ... made all five of his free throw shots with under five minutes to play during BYU's comeback bid ... started and scored a season-high 11 points on 4-of-5 shooting, including 3-for-4 accuracy from three-point range ... shared game-high honors with teammate Sam Burgess by equaling a season-high 5 assists in 20 minutes vs. SUU ... started and hit his lone field goal attempt, a trey, while dishing out 2 assists with 1 rebound in 17 minutes ... drained his first three three-point attempts in BYU's home opener against Idaho State and finished the night 3-for-5 from long range for 9 points while recording a team-leading 4 assists in 17 minutes off the bench ... came off the bench to lead BYU with 5 assists while adding 6 points and 1 rebound at No. 5 UCLA ... sparked the Cougars in the first half with a three-pointer to put BYU up 17-14 and another make from long range to spark a 9-0 Cougar run leading to BYU's largest lead of the game at 29-20 ... recorded 2 assists and 1 steal in BYU's second exhibition game against Montevallo ... started the Cougars' exhibition opener against Brock University, contributing across the board with 7 rebounds, 5 points, 3 assists and 1 steal in 14 minutes.

PLAYER SUMMARY: After being injured just prior to the start of his first two seasons, Ainge earned the starting point guard spot in 2004-05, finishing the year third in the MWC in assists and receiving All-MWC honorable mention honors. He was named a co-captain for the 2005-06 season and played a key role off the bench. Ainge has the ability to play either guard position and is a floor leader with an excellent understanding of the game. He is the son of former BYU All-American, NBA All-Star and Phoenix Suns head coach Danny Ainge, who is currently the executive director of basketball operations for the Boston Celtics.

PERSONAL: Parents are Danny and Michelle Ainge ... has three brothers and two sisters ... first cousin Eric is a quarterback at Tennessee ... served mission for The Church of Jesus Christ

Christ of Latte	er-day S	Saints	to the	e Don	ninica	n R	epublic	: ma	rriec	l wife (Crysta	l in 20)03 ar	nd th	ey ha	ave o	one so	on bor	n in 20	006	SO	ciolo	gy ma	ajor.							
AINGE Career T		s. TCl	J																												
TCU	GP 2	GS 1	MIN 30	AVG 15.0	F	G 1		PCT .167	3FG 1	3FGA 4	PCT .250	FT 2	FTA 2			OFF O	DEF 2	тот 2	AVG 1.0		Γ 1	FO 0	A 8	то 5	BLK O		L PTS			W-L 2-0	
AUSTIN AII	NGE –	- 20	06-0	7 Ga	me	-by	<i>ı</i> -Gan	ne																	CARI	ER H	IGHS	:			
							TOTAL			3-PTS				REBOL		- .					~										
Opponent at UCLA BRUINS			11 / '	Date 15/06	GS N	/iin 12	FG FGA	Pct .500	3FG 2		Pct F .667 (Pct .000	Off	Def 1	Tot 1	0	PFFO 10	A TO 5 3	Blk O	Sti	Pts 6	Avg 6.0		POIN	TS: 25	5 at 0	Colora	ado St	ate (2005	j]
IDAHO STATE BENGA	ALS			18/06		17	3 5	.600	3	-	.600 (.000	1	1	2		0 0	4 2	Ō	0	9	7.5		FGN	1ADE:	8 at I	Color	rado St	ate (200	51
PORTLAND PILOTS				2/06		17	1 1	1.000	1		000 0		.000	0	1	1		0 0	2 1	0	1	3	6.0							2005)	1
SOUTHERN UTAH TH at BOISE STATE BROM		RUS		24/06 29/06		20 25	45 34	.800 .750	3	4 4	.750 (.750 5		.000 1.000	0	1 4	1 4		10 20	52	0	0	11 14	7.3 8.6						```	· ·	
at WEBER STATE WI				12/06		27	1 6	.167	0		.000 0		.000	0	1	1		0 0	3 1	Ō	1	2	7.5		FG %	i: 1.00	10 (6-	6) vs.	. SDSL	J (2006)	
SAN JOSE STATE SPA vs No. 25 MICHIGAN		TANS		16/06 19/06		16 30	05	.000 .600	0		.000 (.500 (.000. 000.	1 0	0 5	1 5	1.6 2.0	10 20	32 52	0	1 2	0 7	6.4 6.5		3FG I	MADE	∃5a	t CSl	J (200)5)	
at LAMAR CARDINAL	LS		12/1	13/06	*	6 23	0 1	.000	0	1	.000 (.000 4	0	.000	0	0 2	0	1.8	00	1 1	0	1 0	0 11	5.8 6.3		3FG /	ATT: 9	at U	SU, C	SU (2	005)	
WESTERN OREGON				16/06 22/06		23 10	1 3	.333	1		.500 (.000	0	2	2		20	3 2	0	0	3	6.0		3FG (%: 1 .C)00 (4	1-4) v	/s. SDS	SU (2006)	j
LIBERTY FLAMES				28/06		16	0 2	.000	0		000 0		.000	0	0	0		0 0	4 1	0	0	0	4.9		FT M	ADE:	7 at l	JNLV	/ (200	5)	
ORAL ROBERTS GOLI SETON HALL PIRATES	S	E5	12/3	29/06 30/06	2	30 27	0 4 4 8	.000 .500	0 3	6	.000 (.500 5	58	.000 .625	0 0	2 9	2 9	2.1	1 0 1 0	63 34	0 0	1 0	0 16	4.3 5.9		FT AT	T: 8\	/s. Ut	ah St	tate (2	005)	
SAN DIEGO STATE AZ	ZTECS		01/0	06/07		18	1 3	.333	1	1 1	.000 ^	12	.500	0	3	3	2.2	1 0	2 2	0	0	4	5.7						•	, State (20	ודח
Totals					7 29	94	26 59	.441	19	41	.463 15	5 21	.714	2	31 ;	33	2.2 ′	15 0	52 29	0	7	86	5.7				•		(2007	•	5, 1
Games played: 15																													•	s. Souther	m
Points/game: 5.7																										510. 0	•		·		
FG Pct: 44.1 3FG Pct: 46.3																											U	tah (i	2006]		
FT Pct: 71.4																									BLOC	CKS: 1	(3 tii	mes)	last at	: CSU (20	J6)
Rebounds/game: 2.2	2																								STEA	LS: 4	at W	/eber	State	vs. SDSU	1
Assists/game: 3.5																														(2005)	
Turnovers/game: 1.9																									MINI	42 at	- LINI	Vior	ากรา		
Assist/turnover ratio Steals/game: 0.5	0: 1.8																								IVIII V.	קב מו		י נבי	JUJ		
Globaldy garrier die																															
AINGE PREV	VINIJe	VEA	R_RV	VEA		'II Q	тлте																								
YEAR	WIUUJ GP	GS	MIN	AV AV		u a FG	FGA	PCT	3FG	FG	N PC	т	T F	A	PCT	OF	F DE	F TO	T AV	G	PF	FO	A	AVG	т	'O B	IK S	TL	PTS	AVG	
2003-04	8	0	36	4.	-	4	8	.500	1						500	0			30.	-	6	0	6	0.8		6	1	0	10	1.3	
2004-05		0									0	-			200			-	J U.		0	0	J	0.0		-		5	10		
	30	23	831	27	-	97	226	.429	39	113	34	55	2 F	6.	788	11	1 7	78	8 2.	9	54	1	124	41	9	7	1 :	32	285	9.5	

65 86 .756 14 124 138 2.1

86 1 205 3.1 148

3 53 400 60

www.bvucougars.com

AINGE (

Total

67 27 1298 19.8 139 .425

57 160 .356

327



FERNANDO MALAMAN $6-9 \cdot 220 \cdot \text{senior} \cdot \text{forward}$ Limeira. Brazil

LAST GAME: Posted a season-high 3 blocks while adding 6 points, 4 rebounds, 1 assist and 1 steal in 19 minutes against San Diego State.

TRACKING MALAMAN IN 2006-07: Logged 4 minutes vs. Seton Hall ... scored 5 points against Oral Roberts, draining a three-pointer and going 2-for-2 from the free-throw line, to go along with 3 rebounds and 1 steal ... posted 2 points, 2 blocks and 1 rebounds against Liberty, marking the fourth time this year he has recorded 2 blocked shots in a game ... had 2 points and 4 rebounds in 14 minutes vs. Western Oregon ... played 10 minutes against Utah State, recording 5 points and 2 blocks ... pulled down a career-high 10 rebounds at Lamar while posting 5 points, 2 blocks and 1 steal in a season-best 24 minutes of action ... made his first three-pointer of the year after leading BYU in three-point percentage last season ... played 9 minutes against Michigan State, posting 2 rebounds and 1 blocked shot ... made his only shot attempt of the night while pulling down 4 rebounds in 15 minutes off the bench against San Jose State ... played 2 minutes at Weber State ... pulled down 2 rebounds and dished out 1 assist in 6 minutes at Boise State ... scored 6 points with 1 rebound and

1 assist, vs. SUU while registering a season-best 3 steals to share team-high honors with Jimmy Balderson ... made a career-high 5 free throws on a career-most 6 attempts while recording season highs of 7 points, 7 rebounds and 2 blocked shots vs. Portland ... went 3-for-5 from the field to score 6 points in BYU's home opener against Idaho State while adding 2 assists and 1 rebounds in 11 minutes ... made his only shot attempt of the night at No. 5 UCLA, recording 2 points and 1 rebound in 6 minutes ... contributed across the board in BYU's second exhibition game against Montevallo with 6 rebounds, 5 points, 2 assists, 1 block and 1 steal ... went 3-for-5 from the field in the Cougars' exhibition opener, recording 6 points, 2 rebounds, 1 block and 1 steal.


PLAYER SUMMARY: A power forward with shooting range on the perimeter, Fernando Malaman is a good athlete who runs the floor well and fits comfortably into BYU's up-tempo offense. He made 15 starts as a junior in 2005-06, shooting .525 from the floor to lead the Cougars, after transferring from Arizona Western College. Malaman is the third junior college transfer from Brazil to sign with the Cougars in recent years. Former Cougar All-American center Rafael Araujo also signed with BYU out of Arizona Western. Guard Luiz Lemes also played for the Cougars from 2002-04 after a two-year stint at Eastern Oklahoma State College.

PERSONAL: Parents are Hipolito and Eliana Scherrer Malaman ... has one brother and one sister ... sports hero is late Formula One driver Ayrton Senna ... began playing basketball at 11 years old ... enjoys chatting online with friends and family ... recruited by South Florida, San Diego and Southern Mississippi ... exercise science major.

MALAMAN Care	er To	tals vs	. TCU																							
	GP	GS	MIN	AVG	FG	FGA	PCT	3FG	3FGA	PCT	FT	FTA	PCT	OFF	DEF	TOT	AVG	PF	FO	Α	то	BLK	STL P	TS	AVG	W-L
TCU	2	0	40	20.0	5	11	.455	1	2	.500	2	2	1.000	2	5	7	2.5	5	0	1	0	1	1	13	6.5	2-0

ERNANDO MALAMA	N — 200	6-07	Gam	e-by-(Gam	e														(CAF	EER I	HIGH	S:			
			тот	4	5	3-PTS				REBO	OUNDS									F	POI	JTS: ^	17 vs	. BSU	1(200)6)	
pponent	Date	GS Min	FG F				Pct F	r fta	Pct			Tot	Avg	PF FO	А	TO E	3lk Stl	Pts	Avg	I	FGN	/ADE	:7v	s. BSI	U(20	061	
UCLA BRUINS	11/15/06	6	1	1 1.000			000 (.000	1	0	1	1.0	1 0	0	-	0 0	2	2.0						•		
IAHO STATE BENGALS	11/18/06	11	3	5 .600			000 0		.000	0	1	1	1.0	1 0	2		0 0	6	4.0		HG A	ALI: T	Iati	JINLV	(200	ьj	
ORTLAND PILOTS	11/22/06	23	1	3 .333			000 5		.833	4	3	7	3.0	30	2		2 0	7	5.0	F	FG 9	6: 1. 0	00 (2	2-2) a	it Hou	ston	NIT
DUTHERN UTAH THUNDERBIRDS	11/24/06	14 6	2 0	4 .500			000 2 000 (1.000	0	1	1	2.5 2.4	3 O O O	1	-	03	6 0	5.3 4.2							ſ	20061
: BOISE STATE BRONCOS : WEBER STATE WILDCATS	11/29/06 12/02/06	2	0	2 .000			000 (000 (.000	1	1	2	2.4	20	0		0 0	0	4.2 3.5								,
AN JOSE STATE SPARTANS	12/06/06	15	1	1 1.000			000 (.000	n	4	4	2.0	1 0	0			2	3.3		3FG	MAD	DE: 2	vs. B	SU, at	: WSI	J, vs.
No. 25 MICHIGAN ST. SPARTANS	12/09/06	.0	O	3 .000			000 0		.000	1	1	2	2.3	0 0	Ō	1	1 0	0	2.9					LMU	(200	6)	
LAMAR CARDINALS	12/13/06	24	1	5 .200) 1	з.	333 2	2 2	1.000	3	7	10	3.1	4 O	0	1	2 1	5	3.1		050	ATT			•		
TAH STATE AGGIES	12/16/06	10	2	4 .500) 1	2	500 0	0 (.000	0	0	0	2.8	5 1	0	0	2 0	5	3.3		3HG	AI I:	3 at	Lama	ar (20	JU/J,	vs. BSI
ESTERN OREGON WOLVES	12/22/06	14	1	1 1.000			000 0		.000	1	З	4	2.9	0 0	0		0 0	2	3.2					at W	SU, vs	s. LMI	J, SDS
BERTY FLAMES	12/28/06	9	1	5 .200			000 0		.000	1	0	1	2.3	1 0	0		2 0	2	3.8					we like	-oh N/		2006
RAL ROBERTS GOLDEN EAGLES	12/29/06	14	1	7 .143			333 2		1.000	0	3	3	2.3	2 0	0		0 1	5	3.9								
ETON HALL PIRATES	12/30/06	4	0	1 .000			000 (000 2		.000 .667	0	0	0 4	2.6	0 0	0	-	0031	0	3.0		3FG	%: .E	67 (2	2-3) ti	hree	times	, last v
N DIEGO STATE AZTECS	01/06/07	19	2	3 .667	7 0	υ.	000 2	2 3	.667	U	4	4	2.7	3 0	1	3	3 1	ь	3.2					Boise	e Stat	e(20	J6)
tals		0 180	16	45 .356	6 3	13 .	231 13	3 15	.867	12	28	40	2.7	26 1	7	10 '	12 6	48	3.2	F	FT N	/ADE	:5 vs	s.Port	land (2007	7]
ames played: 15																				F	FT A	JT: 6	vs.Pc	ortlan	d (20	1071	,
bints/game: 3.2																									•		
3 Pct: 35.6																							•			200	JbJ
FG Pct: 23.1																				F	REE	: 10 a	at Lar	nar (i	2007	']	
Pct: 86.7																					ASS	ISTS:	4 vs.	LML) (200	261	
ebounds/game: 2.7																				F	BLC	CKS.	6 vs	Weh	er St	ate (2	2006)
ssists/game: 0.5																										•	
rnovers/game: 0.7																				5	SIE	ALS: 4	4 vs. I	USU (2006	Ĵ	
ssist/turnover ratio: 0.7																				I	MIN	UTES	33	vs. B	SU (2	006)	
;eals/game: 0.4																										,	
ocks/game: 0.8																											
IALAMAN PREVIOUS		VEAD	DVII 4	TATO																							
ALAMAN PREVIOUS EAR GP GS		-YEAN VG FI		PCT	3FG	FGA	N PC	T	FT I	FTA	PCT	01	FF I	DEF T	TOT	AVG	PF	FO	A	AVG		TO	BLK	STL	PTS	AN	G
2005-06 29 15	626 2 [.]			.525	18	42					.696	2			06	3.7	74	1	24	0.8		35	29	24	204		
						40	+c																				

www.bvucougars.com



2004-05

Total

27

27

215 8.0 19 70 .271 10 33 .303

215

19

70 .271 10

8.0

1

1

SAM BURGESS 6-3 • 190 • junior • guard

Alpine, Utah

LAST GAME: Played 2 minutes against San Diego State, going 1-for-2 from the field to score 2 points.

TRACKING BURGESS IN 2006-07: Logged a season-low tying 2 minutes with 1 rebound vs. Seton Hall ... played just 3 minutes against Oral Roberts, scoring 1 point ... scored 12 points against Liberty on 4-for-6 shooting, including a 2-for-3 mark from three-point range, while tying his career high with 3 rebounds in 20 minutes ... was a perfect 4-for-4 from the floor, incluiding two treys, while scoring 10 points and adding 3 assists, 3 steals and 2 rebounds ... his 3 steals and 4 feld goals tied his career highs ... played 2 minutes against Utah State ... contributed 1 assist and 1 rebound in 5 minutes of action at Lamar ... made one of his two shot attempts to score 2 points against Michigan State while adding 2 rebounds and 1 assist in 10 minutes ... went 3-for-3 from the floor; including a three-pointer, to score 7 points against San Jose State while adding 1 assist in 10 minutes off the bench ... played 5 minutes at Weber State ... played 9 minutes at Boise State, recording 1 rebound ... scored 6 points and dished out a career-high 5 assists to share game-high honors with

teammate Austin Ainge while equaling his career-best 3 rebounds in 21 minutes vs. SUU ... scored a career-best 13 points, including a 9-0 individual scoring run with back-toback-to-back treys against Portland ... played 9 minutes in BYU's home opener against Idaho State, recording 1 point ... saw his first regular-season action since 2004-05 at No. 5 UCLA, scoring 9 points on 3-for-3 shooting from three-point range while adding 3 assists and 2 rebounds ... after entering the game early in the first half, he drained back-toback three-pointers to cap a 12-2 BYU run and give the Cougars their first lead of the game at 14-12 ... contributed 4 assists and 3 points in 10 minutes during BYU's second exhibition game against Montevallo ... recorded 2 points, 2 rebounds and 1 assist in the Cougars' exhibition opener against Brock University.

PLAYER SUMMARY: Burgess is a 6-foot-3, 190-pound shooting guard who played in 27 games for BYU in 2005 after spending one season at Snow College. He is an excellent shooter and good defender who sat out last year as a redshirt. He averaged 17.2 points per game during his one year at Snow College (Utah) prior to committing to BYU. After playing at Snow, he left to serve a two-year mission for The Church of Jesus Christ of Latter-day Saints in Spokane, Wash., returning in May 2004. As a freshman prior to his mission, he led the Scenic West Athletic Conference in three-point accuracy in 2001-02, making 49 percent (95-of-192) of his long-range attempts while shooting 53 percent overall from the floor. He shot 79 percent from the free-throw line. Burgess prepped at Lone Peak High School in Highland, Utah, where he was first-team all-state athlete in foot-ball, basketball and baseball.

PERSONAL: Parents are Andrew and Wealtha Burgess ... one of six children ... served a two-year mission for The Church of Jesus Christ of Latter-day Saints in Spokane, Wash. ... corporate finance major ... Academic All-MWC.

BURGESS Caree	r Tota	ls vs. '	TCU																							
First Meeting	GP	GS	MIN	AVG	FG	FGA	PCT	3FG	3FGA	PCT	FT	FTA	PCT	OFF	DEF	тот	AVG	PF	FO	Α	то	BLK	STL	PTS	AVG	W-L

Sam Burgess – 20	UO-U/ ui	aiiie-n	y-uai	lic															CAREER HIGHS:
			TOTAL		3-P	S			REB	OUNDS									POINTS: 13 vs. Portland (2007)
pponent	Date	GS Min	FG FGA	Pct	3FG FG	A Pct	FT FT	A P	ct Off	Def	Tot	Avg	PF FO	A 1	то в	lk Stl	Pts	Avg	FG MADE: 4 vs. Portland,
UCLA BRUINS	11/15/06	18	3 3	1.000	-	3 1.000	-	0.00		2	2	2.0	0 0	3		0 0	9	9.0	vs. WOU, vs. Liberty (2007)
AHO STATE BENGALS	11/18/06	9	0 1 4 8	.000 .500	0 3	000. 5.600		2 .50 3 .6F		0 2	0 2	1.0	10	-	2 0		1 13	5.0 7.7	
ORTLAND PILOTS OUTHERN UTAH THUNDERBIRDS	11/22/06 11/24/06	19 21	4 8 2 5	.500	3 1			3.66 3.33		2	2	1.3 1.8	2 0	5	-		13	7.7	FG ATT: 11 vs. Chaminade (2005)
BOISE STATE BRONCOS	11/29/06	9	0 0	.000		000. (00. 0		Ó	1	1.6	1 0	-	2	0 0	0	5.8	FG %: 1.000 (4-4) vs. WOU (2007)
WEBER STATE WILDCATS	12/02/06	5	0 0	.000	0	.000	0	0.00	0 0	0	0	1.3	1 0	0	1	0 0	0	4.8	3FG MADE: 3 at UCLA, vs. Portland
N JOSE STATE SPARTANS	12/06/06	10	33	1.000	1	1.000	-	0.00		0	0	1.1	1 0	1	0	0 0	7	5.1	
No. 25 MICHIGAN ST. SPARTANS	12/09/06	10	12	.500	0	.000	-	0.00		1	2	1.3	2 0	•	0	0 0	2	4.8	(2007), at AFA (2005)
AMAR CARDINALS	12/13/06	5	0 2	.000	0	000. 1		0.00		1	1	1.2	10	•	0	0 0 n n	0	4.2	3FG ATT: 6 vs. Chaminade (2005)
AH STATE AGGIES ESTERN OREGON WOLVES	12/16/06 12/22/06	2 19	00	.000 1.000	0 2	000.	-	00.00 20.9		0 2	0 2	1.1 1.2	00	0	0	00	0 10	3.8 4.4	. ,
FRTY FLAMES	12/28/06	20	4 6	.667		3 .667		2 1.00		2	3	1.3	3 0	n		0 0	12	61	3FG %: 1.000 (3-3) at UCLA,
AL ROBERTS GOLDEN EAGLES	12/29/06	3	0 0	.000	-	000. 0		2 .50		0	Ō	1.1	0 0	0	1	0 0	1	5.6	FT MADE: 3 vs. MSU-Billings, vs.
'ON HALL PIRATES	12/30/06	2	0 0	.000	0	.000	0	0.00	0 0	1	1	1.2	0 0	0	2	0 0	0	4.4	California (2005)
N DIEGO STATE AZTECS	01/06/07	2	12	.500	0	.000	0	0.00	0 0	0	0	1.1	1 0	0	0	0 0	2	4.2	FT ATT: 4 vs. MSU-Billings (2005)
als		0 154	22 36	.611	12 2	.600	71	4 .50	05	12	17	1.1	14 O	14 1	12	0 4	63	4.2	FT %: 1.000 (2-2) vs. Liberty (2007),
mes played: 15																			(3-3) vs. Cal (2005)
nts/game: 4.2																			REB: 3 vs. SUU, vs. Liberty (2007), vs
Pct: 61.1																			
9 Pct: 60.0 Pct: 50.0																			MSU-Billings, vs. Chaminade
-01 30.0																			(2005)
oounds/game: 1.1																			ASSISTS: 5 vs. SUU (2007)
sists/game: 0.9 novers/game: 0.8																			STEALS: 3 vs. WOU (2007),
sist/turnover ratio: 1.2																			MSU-Billings (2005)
eals/game: 0.3																			
																			BLOCKS: 3 vs. Chaminade (2005)
																			MINUTES: 26 vs. Chaminade (2005

9 11 .818

9 11

33 .303

9 15 24 0.9 36 0

9 15 24 0.9 36

.818

0

12 0.44

12 0.44

22 3 11 57 2.1

22

3 11 57

www.byucougars.com

2.1



JIMMY BALDERSON 6-6 • 205 • senior • guard Magrath, Alberta, Canada

LAST GAME: Contributed 5 points, 2 rebounds, 2 assists and 1 steal in 23 minutes against San Diego State.

TRACKING BALDERSON IN 2006-07: Team co-captain ... ranks sixth in the MWC in steals (1.60) ... had 3 points, 4 rebounds and 1 assist in 20 minutes in win over Seton Hall ... scored 12 points against Oral Roberts on 4-for-7 shooting from the field to go along with 3 rebounds and 1 steal ... posted 5 boards against Liberty while adding 6 points, 1 assist and 1 steal ... started and scored 13 points with 4 assists, 2 steals and 1 rebound in 23 minutes vs. Western Oregon ... started against Utah State for the first time in four games, contributing 10 points, 4 rebounds, 2 assists and 1 steal in 32 minutes ... scored 15 points on 7-for-14 shooting from the field at Lamar while tying his career high with 8 rebounds and adding 3 assists in 32 minutes off the bench ... recorded his first dunk of the season during BYU's 10-1 run after halftime ... posted 5 points, 4 rebounds, 1 assist and 1 steal in 24 minutes off the bench against Michigan State ... came off the bench for the first time this season against San Jose State, scoring 11 points to go along with 3 rebounds and 1 assist ... led the

team in scoring for the second time this season with 15 points on 5-for-8 shooting from the field, including a 3-for-5 mark from three-pont range, while adding 3 rebounds, 1 assist and 1 steal in 27 minutes at Boise State ... contributed 4 points, 3 rebounds and 2 assists along with a team-best 3 steals (shared with Fernando Malaman) in 18 minutes vs. SUU ... recorded career highs of 5 assists and 5 steals with a season-high 7 rebounds while adding 6 points vs. Portland ... led BYU with a season-high 23 points, including 6 in overtime, in the Cougars' home opener against Idaho State while adding a season-best 6 rebounds, 2 assists and 1 steal in his second straight start ... started BYU's season opener at No. 5 UCLA, going 4-for-5 from the field to score 9 points while adding 2 rebounds, 2 steals and 1 assist in 28 minutes ... led BYU with five assists while adding 6 points, 3 rebounds and 2 steals in BYU's second exhibition game against Montevallo ... contributed across the board in the Cougars' exhibition opener against Brock University with 2 points, 2 rebounds, 2 assists and 2 steals in 15 minutes.

PLAYER SUMMARY: Balderson is a 6-foot-6 guard who ranked fourth on the team in scoring and led all perimeter players in shooting last season. He led BYU in three-point percentage in 2005, making 16 starts after coming out of a planned redshirt year. A talented scorer, he has excellent range from the three-point arc and has good size. He led the Canadian National Development Team in scoring at the World University Games in Izmir, Turkey, in August 2005. During the eight-game tournament, he averaged 14.9 points and 4.1 rebounds while shooting 50 percent from the floor and 40 percent from three-point range. Balderson played in 27 of 30 games as a freshman reserve on BYU's 18-12 team that advanced to the second round of the 2002 NIT, logging 8.5 minutes per game while shooting .487 from the floor, .306 (11-of-36) on threes and .657 from the line. His 48.7 percent shooting from the floor led all BYU perimeter players.

PERSONAL: Parents are Wes and Lorraine Balderson ... one of seven children, three boys ... oldest brother was Canadian Interuniversity Player of the Year in Canada as shooting guard, while other brother played football at the University of Alberta ... served a two-year mission for The Church of Jesus Christ of Latter-day Saints in the Marshall Islands speaking Marshallese ... married his wife Hannah in 2005 ... economics major.

BALDERSON Career Totals v GP GS TCU 2 1	IS. TCU MIN AVG FG 45 22.5 7				TO BLK STL PTS AVG W4L O O 4 21 10.5 2-0
JIMMMY BALDERSON Opponent at UCLA BRUINS IDAHO STATE BENGALS PORTLAND PLOTS SOUTHERN UTAH THUNDERBIRDS at BOIES STATE BRONCOS at WEBER STATE WILDCATS SAN JOES STATE SPARTANS wis No. 25 MICHEAN ST. SPARTANS at LAMAR CARDINALS UTAH STATE AGGES WESTERN CORECON WOLVES LIBERTY FLAMES ORAL ROBERTS GOLDEN EAGLES SETION HALL PIRATES SAN DIEGO STATE AZTECS	- 2006-07 Ga Date 65 11/15/06 * 22 11/16/06 * 33 11/22/06 * 22 11/24/06 * 21 11/20/06 * 22 11/20/06 * 21 12/02/06 * 21 12/02/06 * 22 12/13/06 * 33 12/22/06 * 22 12/22/06 * 22 12/22/06 * 22 12/22/06 * 22 12/22/06 * 22 12/20/06 * 24 12/20/06 * 24 12/20/06 * 24 12/20/06 * 24 12/20/06 * 24 12/20/06 * 24 12/20/06 * 24 12/20/06 * 24 12/00/06 * 24	TUTAL 34PTS n FG FGA Pct: 3FG FGA 8 4 5 800 0 1 7 6 13 462 4 7 9 3 9 333 0 3 7 5 8 625 3 5 7 2 7 286 1 4 8 2 7 286 1 3 2 7 14 500 0 2 3 5 9 .556 0 1 4 2 7 286 1 3 2 3 8 375<0	Fit FT FA Pct Off Def Tot D00 1 1 1000 0 2 2 571 7 10 .7000 0 6 6 000 0 2 .000 0 7 7 000 0 2 .000 0 7 7 000 0 2 .000 1 2 3 600 2 2 .000 0 3 3 .000 50 2 4 .500 1 1 2 .000 333 0 1 .000 3 1 4 .000 333 0 1 .000 3 1 4 .000 000 1 3 .333 4 4 8 000 3 3 .000 1 4 5 .500 3 3<	Avg PF FO A TO Bk Sti Pts Avg 20 4 0 1 4 0 2 9 90 40 1 0 2 0 1 23 160 50 3 0 5 1 0 5 6 127 4.5 3 0 2 2 0 3 4 105 4.2 2 0 1 5 0 4 7 10.7 3.7 2 0 0 1 0 1 11 10.7 3.8 3 0 1 2 0 1 5 10.6 4.2 2 0 0 1 0 1 11 10.7 3.8 1 0 1 0 1 1 10.7 3.8 1 0 2 5 0	CAREER HIGHS: POINTS: 24 at Colorado State (2006) FG MADE: 8 vs. Fort Lewis (2002), at Colorado State (2006) FG ATT: 15 at UNLV (2005) FG % 1000 (4-4) at TCU (2006) 3FG MADE: 5 at UNLV, at USC (2005) 3FG ATT: 9 at UNLV (2005) 3FG % 1000 (2-2) vs. SDSU, at TCU, vs. CSU (2006) FT MADE: 7 vs. ISU (2007), at CSU, vs. UNM (2006) FT ATT: 10 vs. ISU (2007)
Totals Games played: 15 Points/game: 9.6 FG Pot: 411 3FG Pot: 22.7 FT Pot: 681 Rebounds/game: 3.8 Assists/game: 1.7 Turnovers/game: 1.9 Assist/turnover ratio: 0.9 Steals/game: 1.6 Blocks/game: 0.1	12 406	8 51 124 .411 10 44	227 32 47 .681 15 42 57	3.8 39 1 26 28 1 24 144 96	FT %: 1.000 (7-7) vs. UNM (2006) REB: 8 at Lamar (2007), vs. UNM (2006) ASSISTS: 5 vs. Portland (2007) BLOCKS: 2 vs. UNM at MWC (2005) STEALS: 5 vs. Portland (2007) MINUTES: 37 at Weber St. (2007), UNLV (2005)
BALDERSON PREVIOU YEAR GP GS 2001-02 27 0 2004-05 25 16 2005-06 29 10 Total 81 26	MIN AVG F 229 8.5 3 458 18.3 5	FG FGA PCT 3FG FI 17 76 .487 11 3 14 136 .397 34 8 17 206 .471 32 8	81 .420 26 42 .619 1 86 .372 71 89 .798 3		AVG TO BLK STL PTS AVG 0.4 15 1 9 108 4.0 0.8 37 2 10 168 6.7 1.5 34 4 27 297 102 0.9 86 7 46 573 7.1



www.byucougars.com



BEN MURDOCK 6-2 • 185 • junior • guard

Bountiful, Utah

LAST GAME: Played 2 minutes against San Diego State.

TRACKING MURDOCK IN 2006-07: Logged 3 minutes vs. Seton Hall in his lone action of the BYU Holiday Classic ... set personal highs in nearly every category, including 9 points, 3 rebounds, 3 assists and 1 steal in 17 minutes vs. Western Oregon ... went 2-for-3 on threes and 3-for-4 from the line ... played 3 minutes against Utah State, missing his only shot attempt but recording 1 steal ... recorded 3 points, 1 assist and 1 steal in 8 minutes at Lamar ... played 1 minute against Michigan State ... recorded 2 rebounds while dishing out 1 assist in 7 minutes off the bench against San Jose State ... played 2 minutes at Weber State ... did not play at Boise State ... logged 3 minutes and pulled down his first rebound of the year vs. SUU ... scored his first bucket and recorded his first assist for the Cougars in 8 minutes vs. Portland ... played 3 minutes in BYU's home opener against Idaho State ... saw one minute of late game action in BYU's season opener at No. 5 UCLA ... recorded 2 points, 1 rebound and 1 steal in 11 minutes in BYU's second exhibition game against Montevallo ... made his

Cougar debut in BYU's exhibition opener against Brock University, contributing 3 assists, 2 points and 2 rebounds.

PLAYER SUMMARY: A transfer from Dixie State College where he earned second-team All-Scenic West Athletic Conference and NJCAA Region 18 honors, Murdock is a good ballhandler who can drive the lane and create offensively with his quickness. His excellent range and solid perimeter shooting should make him a key contributor for the Cougars this year.

PERSONAL: Parents are J. Blake and Julie Murdock ... has two brothers and seven sisters ... enjoys golfing in his spare time ... served a mission for The Church of Jesus Christ of Latter-day Saints to Honolulu, Hawai'i ... wife Mindy ... recruited by Weber State ... financial services major.

MURDOCK Care	er To	tais vs	6. TCU																						
	GP	GS	MIN	AVG	FG	FGA	PCT	3FG	3FGA	PCT	FT	FTA	PCT	OFF	DEF	TOT	AVG	PF	FO	Α	то	BLK	STL PTS	AVG	W-L
First Meeting																									

Ben Murdock – 200	16-0/ Ga	ame-n	l y -G	iam	le																			CAR
			Т	OTAL		3	3-PTS					REBO	UNDS	3										
Opponent	Date	GS Min	FG	FGA	Pct	3FG	FGA	Pct	FT	FTA	Pct	Off	Def	Tot	Avg	PF	FO	А	TO	Blk	Stl	Pts	Avg	POIN
at UCLA BRUINS	11/15/06	1	0	0	.000	0	0	.000	0	0	.000	0	0	0	0.0	0	0	0	0	0	0	0	0.0	FOIL
IDAHO STATE BENGALS	11/18/06	3	0		.000	0	0	.000	0	0	.000	0	0	0	0.0	1	-	0	0	0	0	0	0.0	FG N
PORTLAND PILOTS	11/22/06	8	1	2	.500	0	0	.000	0	1	.000	0	0	0	0.0	0	0	1	0	0	0	2	0.7	FO 4
SOUTHERN UTAH THUNDERBIRDS	11/24/06	3	0	1	.000	0	0	.000	0	0	.000	0	1	1	0.3	1	0	0	0	0	0	0	0.5	FG A
at BOISE STATE BRONCOS	11/29/06	Did Not		-					-	-		-	-	-		-	-	-		-	-	-		FG%
at WEBER STATE WILDCATS	12/02/06	2	0	0	.000	0	0	.000	0	0	.000	0	0	0	0.2	0	0	0	0	0	0	0	0.4	
SAN JOSE STATE SPARTANS vs No. 25 MICHIGAN ST. SPARTANS	12/06/06 12/09/06	7 1	0	1 0	.000. 000.	0	0	.000. .000.	0	0	.000 .000	1 0	1 0	2 0	0.5 0.4	1 0	0 0	1 0	1 0	0	0 0	0	0.3 0.3	3FG
at LAMAR CARDINALS	12/09/06	8	1		.500	1	2	.000	0	0	.000	0	0	0	0.4	0		1	1	0	1	3	0.5	3FG
UTAH STATE AGGIES	12/16/06	3	0	1	.000	0	1	.000	0	0	.000	0	0	0	0.4	1	0	0	0	0	1	0	0.6	363
WESTERN OREGON WOLVES	12/22/06	17	2	3	.667	2	3	.667	3	4	.750	1	2	3	0.6	2	0	3	2	0	1	9	1.4	3FG9
LIBERTY FLAMES	12/28/06	Did Not		0		-	0	.00,	0		., 66		-	0	0.0	-	0	0	-	0		0		
ORAL ROBERTS GOLDEN EAGLES	12/29/06	Did Not																						FTIN
SETON HALL PIRATES	12/30/06	3	Ó	0	.000.	0	0	.000	0	0	.000	0	0	0	0.5	0	0	0	0	0	0	0	1.3	FTA
SAN DIEGO STATE AZTECS	01/06/07	2	0	0	.000	0	0	.000	0	0	.000	0	0	0	0.5	0	0	0	0	0	0	0	1.2	
																								FT %
Totals		0 58	4	10	.400	3	6	.500	3	5	.600	2	4	6	0.5	6	0	6	4	0	3	14	1.2	REB:
Games played: 12																								ASSI
Points/game: 1.2																								~00
FG Pct: 40.0																								STEA
3FG Pct: 50.0																								
FT Pct: 60.0																								
Rebounds/game: 0.5																								BLO
Assists/game: 0.5																								MIN
Turnovers/game: 0.3																								
Assist/turnover ratio: 1.5																								
Steals/game: 0.3																								

CAREER HIGHS:

NTS: 9 vs. Western Oregon (2007) MADE: 2 vs. WOU (2007) ATT: 3 vs. WOU (2007) %: .667 (2-3) vs. WOU (2007) G MADE: 2 vs. WOU (2007) GATT: 3 vs. WOU (2007) 3%: .667 (2-3) vs. WOU (2007) MADE: 3 vs. WOU (2007) ATT: 4 vs. WOU (2007) %: .750 (3-4) vs. WOU (2007) 3: 3 vs. WOU (2007) SISTS: 3 vs. WOU (2007) ALS: 1 (three times) last vs. WOU (2007) OCKS: -NUTES: 17 vs. WOU (2007)





CUMMARD Career Totals vs. TCU

20 00

MIN

LEE CUMMARD 6-6 • 180 • sophomore • guard Mesa, Ariz.

200 2004

LAST GAME: Recorded his second straight double-double with 16 points, tying his career high, and 11 rebounds against San Diego State while adding 4 assists ... also played well defensively, posting 3 steals and 2 blocks while holding the Aztecs' leading scorer Brandon Heath, who entered the game second in the MWC averaging 20.3 ppg, to just 13 points.

TRACKING CUMMARD IN 2006-07: Is fourth in the MWC in steals (1.67) and tied for 10th in rebounds (6.3) ... was named to the BYU Holiday Classic All-Tournament Team after recording his first career double-double with career highs of 16 points and 12 rebounds in 34 minutes vs. Seton Hall ... was 6-of:9 from the floor, 2-for-2 on threes and 2-for-2 from the line ... his 6 field goals equaled his career best achieved the night before vs. Oral Roberts ... averaged 11.3 points, 9.0 rebounds and 3.3 assists for the tournament while shooting. 542 from the floor, .444 on threes and a perfect 4-for-4 from the line ... came one rebound away from the first double-double of his career against Oral Roberts with 13 points and a then career-high 9 rebounds to go along with 5 assists ... also dished out 5 assists against Liberty while adding 6 rebounds, 5 points and 1 steal ... tied his then career-best 14 points on 5-of:6 shooting, making both trey attempts and both free throws, while adding 6 rebounds, a game-best 4 assists (tied with Jimmy Balderson) and 3 steals in 20 minutes vs. Western Oregon. ...

played an outstanding defensive game in a career-most 35 minutes against Utah State, pulling down 7 rebounds and holding USU's leading scorer Jaycee Carroll, who entered the game averaging 22.7 points per game on .629 shooting (ranked 22nd nationally), to 16 points on .308 shooting (4-for .13) from the field ... also added 3 points, 3 assists and 1 steal ... once again contributed across the board with 8 points, 6 rebounds, 4 assists and 2 steals in 31 minutes at Lamar ... scored in double figures for the third straight game with 10 points on .5for-6 shooting grom the field, 6 rebounds, 5 assists, 4 steals and 2 block in 30 minutes ... contributed across the board against San Jose State with 11 points on 5-for-6 shooting from the field, 6 rebounds, 5 assists, 4 steals and 2 blocked shots... his assists and blocks tied career highs while his steals were a personal best ... scored 12 points on 5-for-9 shooting from the field while adding 5 rebounds and 1 steal in 32 minutes at Weber State ... scored 9 points while setting career marks in three-pointers made (3) and attempted (5) at Boixe State in a career-most 34 minutes ... also added a team-high 5 rebounds, 1 assist and 1 steal ... played a team-high 8 points ... started and played a career-high 8 mile and scored a career-high 8 mile set. ... started and played a career-high 3 minutes in BYU's home opener against Idaho State, contributing across the board with 6 points, 6 rebounds, 3 assists, 2 steals and 1 block ... tated and recorded 9 points on 3-for-5 shooting from the field, including 2-for-3 from three-point range, at No. 5 UCLA while adding 3 rebounds, 2 assists and 1 block ... led BYU with 5 assists in the Cougars' second exhibition game against Montevallo to go along with 5 points, 2 rebounds and 1 block ... tateled 7 points in BYU's exhibition opener against Brock University while adding 3 rebounds, 2 assists and 1 block ... led BYU with 5 assists in the Cougars' second exhibition game against Montevallo to go along with 5 points, 2 rebounds and 1 blo

PLAYER SUMMARY: A member of BYU's 2004 top-20 recruiting class, Cummard is a good athlete with a natural feel for the game who contributed significantly for the Cougars in his first season, making 14 starts. Because of his all-around abilities, some experts rated Cummard as the top shooting guard prospect in the West in 2004. Known as a fierce competitor, Cummard has good ball-handling skills, excellent shooting range and the toughness to rebound and finish in traffic.

PERSONAL: Parents are David and Cheryl Cummard ... has five brothers ... married his wife Sarah in 2005 ... sports hero is Michael Jordan ... served as a missionary in Nashville, Tenn., in 2004 ... recruited by Arizona State, UCLA, Oregon, Oregon State, Stanford, Iowa State, Utah State, Utah, New Mexico, Miami, Gonzaga, Oklahoma State, San Diego State and Texas Tech.

DEE

50

AV/G \A/J

GP	GS	MIN	AVG	FG	FGA	PCT	3FG	3FGA	PCT	FT	FTA	PCT	OFF					PF FC		т		STL I		VG	W-L	
CU 2	1	37	18.5	5	8	.625	3	6	.500	3	4	.750	C		7	7 3.5	5	6 C	5	2	2 0	0	16 E	8.0	2-0	
EE CUMMARD	- 21	006-0	7 Ga	me-h	IV-Ga	me														יך	CARF	ER HIGH	IC.			
	-				y aa																UNITE	u	10.			
					TOTA			HPTS				REBOUND					_					0.46	s. SDSU			1 1 1 1
ponent UCLA BRUINS		11 / 1	Date 0 15/06	35 Min * 18	FG FG 3	A Po 5 .60			Pct FT 367 1	FTA 1	Pct 1.000	Off Def		Avg 3.0	PF FO 3 O	A T0) BI		s Avg 9 9.0							•
AHO STATE BENGALS			13/00 18/06	* 33		J .00			200 2	2	1.000	2 4	6	3.0 4.5	3 0	3 2	. 1		5 3.0 6 7.5		FGMA	1DE: 6 \	vs. Oral I	Robe	erts, Se	ton
IRTLAND PILOTS			2/06	* 18	_	6 .66			000 4	5	.800	1 1	2	3.7	5 1	1 0			4 9.7			Hall (20	307)			
UTHERN UTAH THUNDERE	BIRDS	11/2	4/06	* 32	3	8 .37	51	4 .	250 1	2	.500	4 4	8	4.8	1 0	4 2	2 0		8 9.3		FG AT	F: 13 vs.	. Oral Ro	oberi	ts (200	170
BOISE STATE BRONCOS			9/06	* 34	0	7 .42			500 0	0	.000	1 4	5	4.8	51	1 0) (9 9.2		FG %	833 (5-6) vs. 9	5 191	1 MOI	, í
WEBER STATE WILDCATS			12/06 16/06	* 32 * 30	-	9 .55 6 .83			333 1 300 0	1 0	1.000	1 4	5 6	4.8 5.0	4 O 3 O	0 1 5 2) 1 1 9 4 1	29.7 19.9		10 /4	.000 (0	J OJ V3. V	0000		
No. 25 MICHIGAN ST. SPAF	TANS	,	19/06	* 30		o .oo. 6 .66			500 U	1	1.000	1 2	0	3.U 4.8	5 1	3 1			0 9.9						•	07)
LAMAR CARDINALS	IIA II		13/06	* 31		8.37			250 1	2	.500	1 5	-	4.9	1 0	4 0	·		8 9.7		3FG N	IADE: 3	3 vs. SD3	SU, a	at Boise	e Stat
AH STATE AGGIES			6/06	* 35	1	5 .20	D 1	з ,	333 0	0	.000	0 7	7	5.1	1 0	3 1) 1	3 9.0						(20	07)
ESTERN OREGON WOLVES			2/06	* 20		6 .83			200 2	2	1.000	3 3	6	5.2	2 0	4 1	0		4 9.5		3FG A	IT: 6 vs	. SDSU,	, Oral	Rober	ts
BERTY FLAMES	1 50		8/06	* 26		2.50			167 0	2 0	1.000	1 5	6 9	5.8	30	5 (5 2			5 9.1						(2C	07)
RAL ROBERTS GOLDEN EAG TON HALL PIRATES	LES	,	!9/06 0/06	* 34 * 34	6 1 6	3.46 9.66			167 O	2	.000 1.000	3675	-	6.1 6.0	20	0 2			39.6 69.9			. 1000	າດດາ.	- D-	•	
AN DIEGO STATE AZTECS		,	16/07	* 36	5 1				500 2	4	.750	4 7		6.3	3 0	4 5			6 10.3) (2-2) v		rtiand,	VS.
		01/0	.0/ 0/	00	<u> </u>			σ.			.,	. ,		0.0	0 0		, .		0 10.0			Seton H	Hall (200	.07)		
als			1	5 443	56 10	8 .51	9 22	47 .	468 20	24	.833	32 63	95	6.3	42 3	44 19	9 5	9 25 15	4 10.3		FT MA	JDE: 4 v	/s. Portla	and ([2007]	, at
mes played: 15																						USU (2	.006)			
ints/game: 10.3																					FT ATT	: 5 vs. F	Portland	d, at l	JSU (2	006)
Pct: 51.9																					FT %	10001	(2-2) fou	ır tim	105	
G Pct: 46.8																							eton Ha			
Pct: 83.3																								•		
bounds/game: 6.3																							s. SJSU,			
sists/game: 2.9																						(2007)). at Hou	lston	HNIT (2	006)
rnovers/game: 1.3																					BLOCK	(S: 2 vs	s. SDSU,	, SJS	SU (200	07), vs
sist/turnover ratio: 2.3																					,	Weber	; at Hous	ston	-NIT (2	1000
eals/game: 1.7																							. SJSU (•	,
ocks/game: 0.6																								•		
																					MINU	1ES: 36	6 vs. SD9	50 (2	2007)	
																				_	-			_		_
UMMARD PREV		S YEAF	R-BY-																							
'EAR GP	GS	MIN	AVG	FG	FGA	PCT	3FG	FGA	PCT	F							VG		:0 A	A	NG TO	BLK	•	PTS	AVG	
2005-06 29	14	430	14.8	50	110	.455	17	43	.395	28	3 34	1.76	5 2	3 4	45	68 2	.3	58	0 45	1	1.6 31	12	16 <i>'</i>	143	4.9	

50 110 .455 17 43 .395 26 34 .765 23 45 68 2.3 58 0 45 1.6 31 12 16 143 4.9 29 14 430 14.8 50 110 .455 17 43 .395 26 34 .765 23 45 68 23 58 0 45 1.6 31 12 16 143 49



Total



PLAISTED Career Totals vs. TCU

TRENT PLAISTED 6-11 • 245 • sophomore • forward/center San Antonio, Texas

LAST GAME: Posted 13 points, 6 rebounds, 1 assist and a career-high 6 blocked shots in 30 minutes against San Diego State.

TRACKING PLAISTED IN 2006-07: Is tied for fourth in the MWC in rebounds (7.1) and is seventh in blocks (1.47) ... led BYU for the second time this year in assists, making a career-best 5 dishes for scores ... also had 9 rebounds, 6 points, 1 block and 1 steal in 29 minutes vs. Seton Hall ... averaged 9.7 points, 9.7 rebounds, 2.0 blocks and 1.7 assists during the BYU Holiday Classic ... recorded his second double-double of the season against Oral Roberts with 12 points and 11 rebounds ... came on board away from another double-double against Liberty as he contributed 11 points and 9 rebounds ... grabbed a game-high 8 rebounds with 6 points, 3 assists, 2 blocks and 1 steal in 19 minutes vs. Western Oregon ... posted a game-high 18 points on 8-for-12 shooting from the field to go along with 8 rebounds, a career-high-tying 4 assists, 3 blocks and 1 steal in 36 minutes against Utah State ... recorded 8 points, all during BYU's second-half come-back bid, while adding 6 rebounds and 1 blocked shot in 27 minutes at Lamar before fouling out with five second-half fouls ... was fouled on

a spectacular one-handed dunk and converted at the line to tie the score at 57-57 at the 9:24 mark. ... scored a career-high 23 points against Michigan State, making his first eight shots from the field and marking the first time in his career he has recorded 20+ points in back-to-back outings, while posting a team-high 7 rebounds in a career-best 37 minutes of action ... broke out for a season-high 20 points on 8-for-13 shooting against San Jose State while adding a team-leading 8 rebounds, 1 assist, 1 block and 1 steal despite being hampered by early foul trouble ... contributed 9 points, 6 rebounds and 2 assists in a season-high 35 minutes at Weber State ... scored 8 points while grabbing 4 rebounds and dishing out 1 assist in 27 minutes at Boise State while being hampered by foul trouble ... returned to the starting lineup with his first double-digit scoring game of the year and his first double-double of the season with a game-high 19 points and 12 rebounds while adding 2 steals and 1 assist ... made a career-most 9 field goals while going 9-for-12 from the floor and 1-for-1 at the line in 27 minutes vs. SUU ... did not start while nursing an ankle injury vs. Portland, scoring 6 points, of points and 2 blocks in BYU's home opener against ldaho State but was hobbled by an ankle injury suffered early in the game ... recorded the 35th dunk of his career on the game's opening possession ... contributed 7 points and a team-high 4 rebounds at No. 5 UCLA despite being constantly double-teamed ... led BYU with 20 points on 8-for-9 shooting from the field and 4-for-5 shooting from the free-throw line to go along with a game-high 9 rebounds and 3 blocks in the Cougars' second exhibition game against Montevallo ... scored 13 points and led BYU with 8 rebounds while adding 1 assist and 1 steal in the Cougars' exhibition opener against Brock University.

PLAYER SUMMARY: A 2006 Freshman All-American, Plaisted led BYU in scoring and rebounding last season, receiving Mountain West Conference Freshman of the Year honors. The left-handed forward/center received a medical redshirt in 2004-05 due to injury. Long and athletic, Plaisted runs the floor well and has a soft shooting touch. He can play the four or five position and is a good shot-blocker and solid rebounder. A first-team 5A Texas all-state selection from San Antonio's Clark High, where he averaged 22 points, 10 rebounds, 2 blocks and 2 assists, he has a running vertical of 41 inches, can touch 12-foot-2 and ran a 4.6 40-yard dash on grass wearing tennis shoes last summer.

PERSONAL: Parents are John and Sherry Plaisted ... is the youngest of five children, having three sisters and one brother ... among schools recruiting Plaisted were Florida State, Stanford, Kansas, Oklahoma State, Washington State, Texas A&M, Utah, Arkansas, New Mexico, Texas Tech and Vanderbilt ... economics major.

GP GS TCU 2 2	MIN 57	AVG 28.5	FG 13	FGA 24	PCT .542	3FG	3FGA O	PCT .000	FT 13	FTA 18	PCT .722	OFF 14	DEF 20	тот 34	AVG 17.0	PF 8	FO 1	A 1	TO 12	BLK 4	STL O		AVG 19.5	W-L 2-0	
TRENT PLAISTED -		07 G		-by-C Total FG FG4	L	34	PTS IGA I	Pct FT	FTA		EBOUND	G Tot	Avg F	PF FO	Α ΤΟ	Blk Sti	Pts	Avg		POINT			וווסחו	ודר	
at UCLA BRUINS	11/15	/06 *	25	3 7	7 .429	0	0.0	JO 1	4	.250	1 3	4	4.0	4 0	0 3	0 0	7	7.0					•		
IDAHO STATE BENGALS	11/18	/	25	2 3		0		2 00	4	.500	2 3	5		51	0 2	2 0	-	6.5		FG M4			•		
PORTLAND PILOTS SOUTHERN UTAH THUNDERBIRDS	11/22 11/24		14 27	26		0		002 001	4 1	.500 1.000	22 75	4 12		40 40	01 13	00	-	6.3 9.5		FG AT	: 15 at	Colora	ado St	ate (200)6)
at BOISE STATE BRONCOS	11/29		27	3 9		0		2 00		1.000	1 3	4		4 U 4 O	1 0	0 0		9.2		FG %:	1.000	(5-5) v	s. EW	U (2006	5)
at WEBER STATE WILDCATS	12/02		35	2 6		Ō		0 5	8	.625	2 4	6		3 0	2 2	0 0	-	9.2		3FG N		• •		- (,
SAN JOSE STATE SPARTANS	12/06		31	8 13	.615	0	0.0	00 4	6	.667	5 3	8	6.1	4 0	1 3	1 1	20	10.7		3FG IV	IADE: -				
vs No. 25 MICHIGAN ST. SPARTANS	12/09	/06 *	37	8 12	.667	0	0.0	JO 7	12	.583	0 7	7	6.3	4 0	0 1	0 0	23	12.3		3FG A	FT: -				
at LAMAR CARDINALS UTAH STATE AGGIES	12/13 12/16		27 36	3 8 8 12		0		2 OC 20 2	3 7	.667 .286	1 5 3 5	6 8		51 30	03	1 0	8 18	11.8 12.4		3FG %	i -				
WESTERN OREGON WOLVES	12/10		30 19	2 7		0		20 2	4	.500	4 4	8	0.1	20	4 4 3 1	2 1	6	11.8		FT MA	DF 8	/s TCl	11200	161	
LIBERTY FLAMES	12/28		28	5 9		0		00 1	2	.500	3 6	9		3 0	03	3 0		11.9		FT ATT			-	-	
ORAL ROBERTS GOLDEN EAGLES SETON HALL PIRATES	12/29 12/30		32 29	5 13 2 5		0		2002 2022	4 8	.500 .250	56 54	11 9		30 30	01 52	2 0	12 6	11.9 11.4					-	-	
SAN DIEGO STATE AZTECS	01/06		30	5 7		0		JU 2 DD 3	8	.230	2 4	9		30	52 13	6 0		11.4		FT %: '	1.000 ((8-8) \	/s. TCL	J (2006)	J .
JAN DEOU JIAIE AZIEUJ	01/00	/ 0/	00	5,	./14	0	0.0	50 5	U	.070	L 4	0	7.1	0 0	1 0	0 0	10	11.0		REB: 1	8 at TC	CU (20	106)		
Totals		14	422	67 129	9 .519	0	0.0	00 38	77	.494 4	43 64	107	7:1 5	42	18 32	22 6	172	11.5		ASSIS"	rS: 5 vs	s. Seto	n Hall	(2007)	
Games played: 15																				BLOCH	ς ενα		ווופחו	, י	
Points/game: 11.5																							•		
FG Pct: 51.9																				STEAL	5: 3 at	Colora	ado Sta	ate (200	J6)
FT Pct: 49.4																				MINU	TES: 37	⁷ vs. N	ISU (2	007)	
Rebounds/game: 71 Assists/game: 12 Turnovers/game: 21 Assist/turnover ratio: 0.6 Steals/game: 0.4 Blocks/game: 1.5																									
PLAISTED PREVIOUS YEAR GP G *2004:05 5 1 2005:06 29 22 Total 34 2	s min D 44 B 819	BY-YE Avg 8.8 28.2 25.4	AR B ' FG 0 144 144	YU ST Fga 3 276 279	ATS PCT .000 .522 .516	3FG 0 0	FGA O O	PCT .000 .000	F1 3 106 10 9	6 172	500 .500 .616	; 7	2 (3 3 19	8 1.6 9 6.9	2 105	FO 0 6	A 1 28 2 9	AV(0.2 1.0	2 2 1) 71	0 27	12	PTS 3 394 397	AVG 0.6 13.6 11.7	





JONATHAN TAVERNARI 6-6 • 215 • freshman • forward

Sao Bernardo, Brazil

LAST GAME: Played 2 minutes against San Diego State, recording 1 assist.

TRACKING TAVERNARI IN 2006-07: Did not play vs. Seton Hall ... missed his only shot attempt in 1 minutes of action against Oral Roberts ... scored 5 points against Liberty while pulling down a career-high 7 rebounds to go along with 1 assist, 1 block and 1 steal ... set or tied personal bests in 12 different categories against Western Oregon, including a game highs of 17 points, 4 steals and 2 blocks (shared with Trent Plaisted) ... went 7-for-8 from the floor, including 3-of-4 treys, while adding 3 assists and 2 rebounds in 20 minutes off the bench ... did not play against Utah State or at Lamar ... saw a 11 minutes of action against Michigan State, posting 5 points while adding 1 rebound and the first assist of his BYU career ... scored 4 points and pulled down 1 rebound in 7 minutes against San Jose State ... fin-ished with 2 points, 2 rebounds and 2 steals in 7 minutes at Weber State ... made an immediate impact upon entering the game midway

through the first half as he recorded the first two steals of his BYU career and made good on the first one with a fastbreak bucket ... played 7 minutes with 3 points and 1 rebound at Boise State in his second collegiate game ... saw his first action of the year with 3 points and 1 rebound in 7 minutes vs. SUU ... sat out the first three games while an NCAA review of his two years of high school in the United States was being completed ... averaged 7.0 points and 6.0 rebounds in 10.5 minutes of action in BYU's two exhibition games this season while making 4-of-7 three-point attempts.

PLAYER SUMMARY: Jonathan Tavernari, a 6-foot-6 forward, is a skilled perimeter player with great physical presence. The Brazilian native has deep range and an excellent shooting touch, leading the state of Nevada in scoring as a senior at Bishop Gorman High School with 22.1 points per game and receiving second-team all-state honors.

PERSONAL: Parents are Roberto and Thelma Tavernari ... got started playing basketball with his mom, who is a basketball coach in Brazil ... enjoys cooking ... also recruited by Pittsburgh, Virginia Tech, Washington State, Oregon State and Mississippi State ... pre-business management major.

TAVERNARI Career Totals vs. TCU

	GP	GS	MIN	AVG	FG	FGA	PCT	3FG	3FGA	PCT	FT	FTA	PCT	OFF	DEF	TOT	AVG	PF	FO	Α	то	BLK	STL PT	S A	VG	W-L
First Meeting																										

Jonathan Tavernar	i – 2006	6-07 Ga	am	e-b	y-Ga	me)																	CAREER
			т	DTAL		3	3-PTS					REBO	JUNDS	3										
Opponent	Date	GS Min	FG	FGA	Pct	3FG	FGA	Pct	FT	FTA	Pct	Off	Def	Tot	Avg	PF	FO	А	TO	Blk	Stl	Pts	Avg	POINTS: 1
at UCLA BRUINS	11/15/06	Did Not	Play (p	otentia	al redshir	t)									0								0	
IDAHO STATE BENGALS	11/18/06	Did Not	Play (p	otentia	al redshir	t)																		FG MADE
PORTLAND PILOTS	11/22/06	Did Not	Play (p	otentia	al redshir	t)																		
SOUTHERN UTAH THUNDERBIRDS	11/24/06	7	1	5	.200	1	3	.333	0	0	.000	0	1	1	1.0	1	0	0	0	0	0	3	3.0	
at BOISE STATE BRONCOS	11/29/06	7	1	5	.200	1	4	.250	0	0	.000	0	1	1	1.0	1	0	0	0	0	0	3	3.0	FG ATT: 8
at WEBER STATE WILDCATS	12/02/06	7	1	З	.333	0	2	.000	0	0	.000	0	2	2	1.3	1	0	0	0	0	2	2	2.7	FG%: .875
SAN JOSE STATE SPARTANS	12/06/06	7	2	5	.400	0	2	.000	0	0	.000	1	0	1	1.3	0	0	0	0	0	0	4	3.0	FG/a.0/
vs No. 25 MICHIGAN ST. SPARTANS	12/09/06	11	2	7	.286	1	4	.250	0	0	.000	0	1	1	1.2	1	0	1	0	0	0	5	3.4	
at LAMAR CAARDINALS	12/13/06	Did Not	Play																					3FG MAD
UTAH STATE AGGIES	12/16/06	Did Not	Play																					3FG IVIAL
WESTERN OREGON WOLVES	12/22/06	20	7	8	.875	3	4	.750	0	0	.000	1	1	2	1.3	0	0	З	0	2	4	17	5.7	
LIBERTY FLAMES	12/28/06	12	2	6	.333	0	3	.000	1	2	.500	3	4	7	2.6	0	0	1	0	1	1	5	6.2	
ORAL ROBERTS GOLDEN EAGLES	12/29/06	1	0	1	.000	0	0	.000	0	0	.000	0	0	0	2.2	0	0	0	1	0	0	0	5.2	3FG ATT:
SETON HALL PIRATES	12/30/06	Did Not	Play																					v
SAN DIEGO STATE AZTECS	01/06/07	2	0	0	.000	0	0	.000	0	0	.000	0	0	0	1.7	0	0	1	0	0	0	0	4.3	
																								3FG%:.75
Totals		0 74	16	40	.400	6	22	.273	1	2	.500	5	10	15	1.7	4	0	6	1	3	7	39	4.3	FT MADE
Games played: 9																								FT ATT: 2
Points/game: 4.3																								FI ALL 2
FG Pct: 40.0																								FT %: .50
3EG Pd: 273																								BEB: 7 vs
FT Pct: 50.0																								HED. 7 VS
1110000																								ASSISTS:
Rebounds/game: 1.7																								STEALS: 4
Assists/game: 0.7																								BLOOKS:
Turnovers/game: 0.1																								BLUUKS:
Assist/turnover ratio: 6.0																								MINUTES
Steals/game: 0.8																								
Blocks/game: 0.3																								

IREER HIGHS: DINTS: 17 vs. Western Oregon (2007)

DE: 7 vs. Western Oregon (2007) 8 vs. Western Oregon (2007) 375 (7-8) vs. Western Oregon (2007) ADE: 3 vs. Western Oregon (2007) T: 4 vs. MSU, at BSU, vs. Western Oregon (2007) .750 (34) vs. WOU (2007) DE: 1 vs. Liberty (2007) 2 vs. Liberty (2007) 500 (1-2) vs. Liberty (2007) vs. Liberty (2007) S: 3 vs. Western Oregon (2007) 3: 4 vs. Western Oregon (2007) S: 2 vs. Western Oregon (2007) ES: 20 vs. Western Oregon (2007)





GAVIN MACGREGOR 6-9 • 235 • sophomore • forward/center Ridgecrest, Calif.

LAST GAME: Did not play against San Diego State.

TRACKING MACGREGOR IN 2006-07: Did not play in the BYU Holiday Classic ... played a career-most 7 minutes with a personal-best 3 points and tied his high with 1 rebound against Western Oregon ... made his first trip to the free-throw line this season, going 1-for-2 ... did not play against Utah State ... played 3 minutes at Lamar, pulling down 1 rebound ... did not play against Michigan State ... recorded the first assist and first steal of his BYU career while posting 2 blocked shots in 3 minutes against San Jose State ... did not play at Weber State ... did not play at Boise State ... did not play at Boise State ... did not play against Portland, making his lone field goal attempt in 2 minutes vs. SUU ... did not play in BYU's first two regular season games ... saw his first action of the year against Portland, making his lone field goal attempt while blocking 2 shots in 3 minutes on the floor ... made his only shot attempt of the night in BYU's second exhibition game against Montevallo while adding 1 rebound ... made his Cougar debut in BYU's exhibition of the year, scoring 2 points to go along with 1 rebound and 1 steal in 8 minutes.

PLAYER SUMMARY: Gavin MacGregor gives the Cougars added depth and size in the post. A shot-blocking presence inside, the 6-foot-9 sophomore last played at Burroughs High School in Ridgecrest, Calif., in 2002, where he achieved career highs of 25 points, 26 rebounds and nine blocked shots. He served a Church two-year mission from 2003-2005.

PERSONAL: Parents are Tavish and Charisse MacGregor ... brother Nathan played basketball at Notre Dame de Namur ... served a mission for The Church of Jesus Christ of Latter-day Saints to Belgium and The Netherlands from 2003-05 ... plays the piano and the trombone ... business major.

MACGREGOR Career Totals vs. TCU

			FG	FGA	PCT	3FG	3FGA	PCT	FT	FTA	PCT	OFF	DEF	TOT	AVG	PF	FO	Α	то	BLK	STL PTS	AVG	W-L
First Meeting																							

Gavin MacGregor -	- 2006-0	7 Gai	ne-	by-	Gam	e																	CAREER HIGHS:
			Т	OTAL		3	-PTS					REBO	UNDS										
Opponent	Date	GS Min	FG	FGA	Pct	3FG	FGA	Pct	FT	FTA	Pct	Off	Def	Tot	Avg	PF FO	А	TO	Blk	Stl	Pts	Avg	POINTS: 3 vs. Western Oregon (2007)
at UCLA BRUINS	11/15/06	Did No																					FG MADE: 1 vs. Portland, SUU,
IDAHO STATE BENGALS	11/18/06	Did No				-	-		-			-	-	-			_	-		-	-		
PORTLAND PILOTS SOUTHERN UTAH THUNDERBIRDS	11/22/06 11/24/06	3		1	1.000 1.000	0	U N	.000. .000.	U N	U N	.000	U N	U N	U N	0.0		0	0	2	0	2	2.0 2.0	Western Oregon (2007)
BUUTHERIN UTAH THUNDERBIRDS BIT BOISE STATE BRONCOS	11/24/06	2 Did Na		1	1.000	U	U	.UUU	U	U	.000	U	U	U	0.0	υυ	U	U	U	U	2	2.0	FG ATT: 4 vs. Western Oregon (2007)
at WEBER STATE WILDCATS	12/02/06	Did No																					FG%: 1.000 (1-1) vs. Portland, SUU
SAN JOSE STATE SPARTANS	12/06/06	3		0	.000	0	0	.000	0	0	.000	0	0	0	0.0	1 O	1	0	0	1	0	1.3	
/s No. 25 MICHIGAN ST. SPARTANS	12/09/06	Did No	t Play																				(2007)
at LAMAR CARDINALS	12/13/06	3	-	0	.000	0	0	.000	0	0	.000	1	0	1	0.3	0 0	0	0	0	0	0	1.0	3FG MADE: -
UTAH STATE AGGIES	12/16/06	Did No			050	~	~			~			~		~ .		~		~	~	-		3FG ATT: -
WESTERN OREGON WOLVES LIBERTY FLAMES	12/22/06 12/28/06	7 Did No		4	.250	0	U	.000	1	2	.500	1	U	1	U.4	υυ	U	1	U	0	3	1.4	3FG%:-
DRAL ROBERTS GOLDEN EAGLES	12/28/06	Did No Did No																					
SETON HALL PIRATES	12/30/06	Did No																					FT MADE: 1 vs. Western Oregon
SAN DIEGO STATE AZTECS	01/06/07	Did No																					(2007)
																							FT ATT: 2 vs. Western Oregon (2007)
Totals		0 18	3	6	.500	0	0	.000	1	2	.500	2	0	2	0.4	1 0	1	1	2	1	7	1.4	υ (, ,
																							FT %: .500 (1-2) vs. Western Oregon
Games played: 5 Points/game: 1.4																							(2007)
G Pet: 50.0																							REB: 1 at Lamar, vs. Western Oregon
FT Pat: 50.0																							
																							(2007)
Rebounds/game: 0.4																							ASSISTS: 1 vs. SJSU (2007)
Assists/game: 0.2																							STEALS: 1 vs. SJSU (2007)
Turnovers/game: 0.2																							
Assist/turnover ratio: 1.0 Steals/oame: 0.2																							BLOCKS: 2 vs. SJSU, vs. Portland
Blocks/game: 0.4																							(2007)
,																							MINUTES: 7 vs. Western Oregon
																							(2007)



The Last Time ...

5 PLAYERS SCORED IN DOUBLE FIGURES 12/22/06 vs. W. Oregon, 102-40 W, Tavernari-17, Cummard-14, Balderson-13, Young-10, Burgess-10, Ivanovic-10

6 PLAYERS SCORED IN DOUBLE FIGURES 12/22/06 vs. W. Oregon, 102-40 W, Tavernari-17, Cummard-14, Balderson-13, Young-10, Burgess-10, Ivanovic-10

NO PLAYERS SCORED IN DOUBLE FIGURES 2/21/05 at Air Force, 39-70 L

A PLAYER RECORD A DOUBLE-DOUBLE 1/6/06 vs. San Diego State Lee Cummard, 16 points, 11 rebounds

TWO PLAYERS RECORD A DOUBLE-DOUBLE 12/29/06 vs. Oral Roberts Keena Young 21 points, 16 rebounds Trent Plaisted 12 points, 11 rebounds

TWO DOUBLE-DIGIT REBOUNDERS 12/29/06 vs. Oral Roberts Keena Young-16, Trent Plaisted-12

SIX PLAYERS HAD 5 OR MORE REBOUNDS 1/8/05 vs. San Diego State, Jensen-7, Hall-6, Rose-6 Meads-6, Ainge-6, Miles-5

FIVE PLAYERS HAD 6 OR MORE REBOUNDS 1/8/05 vs. San Diego State, Jensen-7, Hall-6, Rose-6 Meads-6, Ainge-6

FOUR PLAYERS HAD 9 OR MORE REBOUNDS 12/30/06 vs. Seton Hall, Curmmard-12, Plaisted-9 Young-9, Ainge-9

TWO PLAYERS FOULED OUT 1/28/06 at Colorado State Trent Plaisted, Brock Reichner

THREE OR MORE PLAYERS FOULED OUT 12/13/06 at Lamar Young, Balderson, Plaisted

A BYU PLAYER RECEIVED A TECHNICAL FOUL 12/22/06 vs. W. Oregon - Rashaun Broadus

AN OPPONENT PLAYER RECEIVED A TECHNICAL FOUL 12/29/06 vs. Oral Roberts - Marchello Vealy

A BYU COACH RECEIVED A TECHNICAL FOUL $11/24/06\;$ vs. SUU - Dave Rose

AN OPPONENT COACH RECEIVED A TECHNICAL FOUL 3/1/06 vs. Colorado State - CSU Coach Dale Layer

A PLAYER EJECTED FROM THE GAME 11/23/02 vs. Kansas State Travis Hansen (2 technical fouls)

A COACH EJECTED FROM THE GAME 11/30/05 vs. Lamar (at Delta Center) Lamar coach Billy Tubbs (2 tech. fouls)

AT LEAST TWO PLAYERS SCORED 20+ POINTS 1/28/06 at Colorado State Jimmy Balderson-24, Brock Reichner-23

THREE PLAYERS SCORED 20+ POINTS 1/16/03 vs. UNLV, Rafael Araujo-22, Mark Bigelow-21, Travis Hansen-20

 FOUR PLAYERS SCORED 20+ POINTS

 1/13/79
 vs. UNM, D. Ainge-27, Scott Runia-25, Devin Durrant-20, Alan Taylor-20

TWO PLAYERS SCORED 25+ POINTS 3/1/01 at New Mexico Terrell Lyday-26, Mekeli Wesley-25

A PLAYER SCORED 30+ POINTS 12/06/03 vs. Oklahoma State (at Delta Center) Rafael Araujo-32

A PLAYER ATTEMPTED 20 OR MORE FIELD GOALS 3/20/03 21, Travis Hansen vs. Connecticut (8-21) A PLAYER WITH 5 STEALS

11/25/06 vs. Portland – Jimmy Balderson

A PLAYER HAD DOUBLE-DIGIT ASSISTS 12/4/04 at USC, Terry Nashif - 10

A PLAYER MADE DOUBLE-DIGIT FREE THROWS 2/7/04 vs. UNLV, Mike Hall - (10-10)

A PLAYER 100% AT FT LINE (MIN. 8 ATTS) 2/8/06 at Utah - Keena Young (8-8)

A PLAYER 100% FROM FLOOR (MIN. 5 ATTS) 2/22/06 vs. San Diego State, Austin Ainge (6-6)

A PLAYER 100% ON TREYS (MIN. 3 ATTS) 11/15/06 at UCLA - Sam Burgess, Mike Rose (3-3)

DID NOT MAKE A TREY (314 STRAIGHT GAMES WITH 3) 11/22/96 vs. CS Fullerton (0-9)



LAST TIME OPPONENT DID NOT MAKE A TREY 12/16/06 $\,$ vs. Utah State (0-11)

BYU HAD SIX OR FEWER TURNOVERS 3/10/00 vs. Utah, 6

BYU COMMITTED 25-PLUS TURNOVERS 3/15/06 at Houston (NIT), 77-67 L (25)

BYU COMMITTED 11 OR LESS TEAM FOULS IN A GAME 12/7/00 vs. Florida International, 11 BYU SCORED 90 POINTS

12/22/06 vs. W. Oregon 102-40 W BYU SCORED 100 POINTS 12/22/06 vs. W. Oregon 102-40 W

BYU SCORED 110 POINTS 1/11/05 vs. MSU-Billings 110-70 W

BYU SCORED LESS THAN 50 POINTS IN A GAME 2/21/05 at Air Force 39-70 L

HELD OPPONENT TO LESS THAN 50 POINTS IN A GAME 12/22/06 vs. W. Oregon 102-40 W

BYU SCORED LESS THAN 40 POINTS IN A GAME

HELD OPPONENT TO LESS THAN 40 POINTS IN A GAME 2/3/03 vs. Air Force 65-33 W

SHOT 60% FG 12/27/05 vs. Eastern Washington, (.645), 40-62 OPPONENT SHOT 60% FG

12/22/05 at Utah State, (.600), 36-60

SHOT 70% FG IN A HALF 2/22/06 vs. SDSU, (.759), 22-29 DID NOT MISS A 2-POINT ATTEMPT IN A HALF 2/23/04 vs. Air Force, 13-13 inside the arc, (14-17, .824 overall)

overall) SHOT LESS THAN 30% FG 2/21/05 at Air Force, (.280), 14-50

SHOT 100% FT 1/4/05 at Saint Mary's, 3-3

SHOT 90% FT (at least 10 attempts) 11/29/06 at Boise State, (.900), 9-10

SHOT LESS THAN 50% FT 12/10/05 vs. Northern Kentucky, (.462), 6-13

SHOT 60% THREE-POINTERS 12/22/06 vs. W. Oregon, (.611), 11-18

SHOT 70% THREE-POINTERS 1/16/93 at Air Force, (.733), 11-15

OPPONENT SCORED LESS THAN 20 POINTS IN FIRST HALF 1/8/05 vs. SDSU, 19 (BYU led 28-19)

OPPONENT SCORED LESS THAN 20 POINTS IN SECOND HALF 12/22/06 vs. W. Oregon, 17 (SH, 51-17, BYU won 102-40)

BYU SCORED LESS THAN 20 POINTS IN THE FIRST HALF 2/21/05 at Air Force, 13 (BYU trailed 13-37)

BYU SCORED LESS THAN 20 POINTS IN THE SECOND HALF 1/15/00 vs. Utah, 19

OPPONENT SCORED 50 OR MORE POINTS IN A HALF 2/22/06 vs. San Diego State, 52 (second half)

BYU SCORED 50 OR MORE POINTS IN FIRST HALF 12/22/06 vs. W. Oregon, 51

BYU SCORED 50 OR MORE POINTS IN SECOND HALF 12/22/06 vs. W. Oregon, 51

BYU SCORED 60 OR MORE POINTS IN FIRST HALF 2/25/93 vs. Sacramento St., 62

BYU SCORED 60 OR MORE POINTS IN SECOND HALF 12/28/95 vs. Morgan St., 61

WON BY 50 OR MORE POINTS (largest marging ever) $12/22/06\,$ vs. W. Oregon (62) 102-40 W

WON BY 50 OR MORE POINTS (VS. DIV. I OPPONENT) 2/25/93 vs. Sacramento State (50) 128-78 W

WON BY 40 OR MORE POINTS 12/22/06 vs. W. Oregon (62) 102-40 W

WON BY 30 OR MORE POINTS 12/22/06 vs. W. Oregon (62) 102-40 W WON BY 25 OR MORE POINTS

12/22/06 vs. W. Oregon (62) 102-40 W LOST BY 35-plus POINTS 11/22/04 vs. North Carolina (36) 86-50 L

2006-07 BYU Men's Basketball

LOST BY 30-plus POINTS 2/21/05 at Air Force (31) 39-70 L

LOST BY 25-plus POINTS 1/21/06 at San Diego State (27) 88-61 L

PLAYED OVERTIME GAME

12/13/06 at Lamar, 86-77 L

WON IN SINGLE OVERTIME 12/02/06 at Weber State, 73-69 W

LOST IN OVERTIME 12/13/06 at Lamar, 86-77 L

PLAYED A DOUBLE OT GAME 3/5/88 vs. UTEP 80-83 L 20T

PLAYED A TRIPLE OT GAME 2/28/98 at UTEP 76-75 W 30T

WON 15 STRAIGHT GAMES 1987-88 (17)

WON 10 STRAIGHT GAMES

WON 9 STRAIGHT GAMES 2003-04

WON 6 STRAIGHT GAMES 2006-07 Utah St., W. Oregon, Liberty, Oral Roberts, Seton Hall, SDSU

LOST 3 STRAIGHT GAMES 2004-05 (three times) last time - @ New Mexico, @ Air Force, @ Utah

LOST 4 STRAIGHT GAMES 2004-05 © New Mexico, @ Air Force, @ Utah, UNLV

LOST 5 STRAIGHT 2004-05 © UNM, @ AFA, @ Utah, UNLV, vs. UNM (at MWC)

LOST 9 STRAIGHT 1997-98

LOST 10 STRAIGHT GAMES 1996-97 (21) - school record

WENT TO AN NCAA GAME 3/18/04 vs. Syracuse 75-80 L

WON AN NCAA GAME 3/18/93 vs. SMU 80-71 W Then lost to Kansas 76-90 in second round

WON TWO NCAA GAMES1980-81Princeton 60-51, UCLA 78-55, Notre Dame 51-
5050Then lost to Virginia 60-74 L

WON THREE NCAA GAMES1980-81Princeton 60-51, UCLA 78-55, Notre Dame 51-
5050Then lost to Virginia 60-74 L

WON FOUR NCAA GAMES Never

PLAYED IN THE NIT 2005-2006 Season

WON AN NIT GAME 3/14/02 vs. UC Irvine 78-55 W

WON TWO NIT GAMES 1999-00 Bowling Green 81-54, So. Illinois 82-57 Then lost to Notre Dame in quarterfinals

Won Three NIT Games 1965-66 NIT Champions 1950-51 NIT Champions

WON CONFERENCE TOURNEY 2000-01

WON CONFERENCE REGULAR SEASON 2002-03 - Tied with Utah

WON CONFERENCE REGULAR SEASON OUTRIGHT 1987-88

APPEARED ON ESPN 3/9/06 vs. Utah 74-70 L

APPEARED ON ESPN 2 12/09/06 vs. Michigan State 76-61 L

APPEARED ON CBS 3/15/03 vs. Syracuse 75-80 L

APPEARED ON ABC 1/22/05 vs. Air Force 49-52 L WAS RANKED IN THE TOP-25 AP POLL

3/8/93 Ranked 25th FINISHED SEASON RANKED IN THE TOP-25 POLL

387-88 Season - 19th (AP), 17th (UPI)

www.byucougars.com

BYU at No. 5 UCLA – Game #1

11/15/06 7:30 pm at Los An VISITORS: Brigham Young 0-1	igeles, CA (Pa	auley Pavil	ion)					
## Player G3 YOUNG, Keena f 44 PLAISTED, Trent c 11 BROADUS, Rashaun g 23 BALDERSON, Jimmy g 30 CUMMARD, Lee g 02 ROSE, Mike 10 IVANOVC, Vuk 13 ANDE, Austin 15 MALAMAN, Fernando 20 BURGESS, Sam 24 MURDCOK, Ben TEAM	tot-fg fga fg fg fga fg G 8 0 G 0 6 G 7 0 G 3 7 G 3 3 G 3 3 G 4 2 G 3 3 G 4 2 G 3 3 G 0 0 G 3 3 G 0 0 G 3 3 G 0 0 G 4 5	3-pt fga ft 0 4 0 1 2 0 1 1 3 1 3 0 0 0 3 0 0 0 3 0 0 0 15 7	fta of 4 0 4 1 0 0 1 0 0 0 0 0 0 0 0 0 0 0 0 0 0 0 0 0 0 0 10 3	rebound de tot 4 4 3 4 1 1 2 2 3 3 0 0 1 1 2 2 0 0 1 1 2 2 0 0 1 2 18 21	is pf tp 3 16 4 7 2 0 4 9 3 9 1 9 3 2 1 6 1 2 0 9 0 0 22 69	a to 2 3 3 5 1 4 2 2 0 5 3 0 5 3 0 0 3 1 0 0 16 23	blk s 0 0 0 1 0 2 1 0 0 0 0 0 0 0 0 0 0 0 0 0 0 0 0 0 0 0	25 28 28 18 15 15 15 12 6 18
TOTAL FG% 1st Half: 14 3-Pt. FG% 1st Half: 8-9 F Throw % 1st Half: 3-3	9 88.9%	2nd Half	: 12-24 5 : 2-6 33. : 4-7 57.1	3%	Game: 5 Game: 6 Game: 7	6.7%	deadi Reboi 1,1	
## Player 03 Shipp, Josh f 03 Shiph, a Moute, Luc Rif 14 Mata, Lorenzo c 02 Callison, Darren g 04 Affalo, Arron g 00 Westhrook, Russell 11 11 Wright, Ryan 12 12 Aboya, Afred 13 13 Keefe, James 20 14 TEAM TEAM	tot-fg fg fga fg 4 10 1 2 6 0 6 12 2 3 9 1 0 0 0 1 1 0 3 3 0 1 1 0 1 4 1 28 56 5	3-pt fga ft 4 0 10 0 0 4 2 4 2 0 0 0 0 3 0 3 0 15 21	2 1 2 1 4 1 0 0 5 2 0 1 0 0	$\begin{array}{cccccccccccccccccccccccccccccccccccc$	is pf tp 0 13 1 24 4 4 0 16 2 9 1 0 2 9 1 2 1 2 1 3 14 82	a to 0 2 2 3 0 2 10 1 4 2 0 0 0 1 0 2 0 0 0 0 16 13	blk s 0 1 2 3 1 0 0 1 0 2 0 0 0 0 0 0 0 0 0 0 3 7	21 38 34 2 3 16 6 14
TOTAL FG% 1 st Half: 15- 3-Pt. FG% 1 st Half: 1-E F Throw % 1 st Half: 5-S	3 12.5%	2nd Half	t: 13-25 5 t: 4-7 57:1 t: 16-21 7	1%	Game: 5 Game: 3 Game: 7	33.3%	Deadi Reboi 4,1	
Officials: Mark Reischling, Ranc Technical fouls: Brigham Young Attendance: 9297 Score by Periods 1st Brigham Young 39 UCLA 36 ID-451517			у					

Points in the paint-BY 20,UCLA 36. Points off turnovers-BY 21,UCLA 35. 2nd chance points-BY 2,UCLA 14. Fast break points-BY 4,UCLA 15. Bench points-BY 28,UCLA 16. Score tied-4 times. Lead changes-4 times.

RVII ve Idaho State _ Camo #2

/ISITORS: Idaho State Ben	gui	tot		3-р	t			reb	iouni	ds							
## Player		fg	fga		fga		fta			tot		tp	а		blk		min
45 Rhodes, Nicholas	С	0	1	0	0	0	0	1	4	5	1	0	0	2	3	0	16
03 Abdul-Ahad, Akbar	g	7	14 9	5 0	10	7	8	0	2 4	2 4	4 5	26 12		7 0	0	3	44 35
04 Kinghorn, Logan 30 Schroeder, David	9 q	5 3	9 18	2	2	2 3	3 4	3	4 3	6	э 1	12	1	1	1	5	30 45
31 Stucki, Matt	9 g	3	4	1	ź	0	ō	ō	3	3	4	7	1	ŝ	ò	ō	32
D1 Morgan, Amorrow	9	ñ	n.	ò	ō	ñ	ñ	ñ	ñ	ñ	o.	'n		ñ	ñ	ñ	2
20 Carson, Donnie		ō	2	ō	1	ō	ō	1	1	2	2	ō	ō	ō	ō	1	11
21 Monroe, Demetrius			0	0	0	0	0	0	0	0	1	0		0	0	0	5
23 Kilpatrick, Austin		1	1	1	1	0	0	0	0	0	0	3	1	1	0	0	3
32 O'Brien, Cory		1	1 13	0	0	0	0	0 5	0	0 5	1 3	2 17	2	0	0	0	3 29
12 Ofoegbu, John TEAM		8	13	U	U	1	3	3	3	о 6	5	17	2	3	1	1	29
Totals		28	63	9	23	13	18			33	22	78	6	17	5	12	225
TOTAL FG% 1st Half: 11-															44.4		DB
3-Pt. FG% 1st Half: 4-1					Half: 4					1-3					39.19		REB.
Throw % 1st Half: 3-4	/5	.U%	-	2nd H	Half: 5	-86	2.5%	C	UI:	5-6	53.3	96	Gan	ne: ,	72.29	%	0
HOME TEAM: BYU Cougar	s 1		,														
# Plaver		tot		3-р	t fga	f+	fta	of	do	os tot	pf	tp	а	to	blk	~	min
3 YOUNG, Keena	f	fg 6	10	fg O	O	6	6	5	5	10	3	18	2	2	0	n	37
30 CUMMARD, Lee	f	2	6	ō	3	2	2	2	4	6	3	6		2	1	2	33
14 PLAISTED, Trent	С	2	3	0	0	2	4	2	З	5	5	6		2		0	25
1 BROADUS, Rashaun		3	9	2	7	0	0	0	0	0	2	8		1		2	25
23 BALDERSON, Jimmy 22 ROSE, Mike	g	6 0	13 3	4 0	7 3	7 0	10 0	0	6 2	6 2	1	23 0		2 0	0	1	37 11
10 IVANOVIC. Vuk		2	2	0	0	3	4	0	3	3	ò	7		2		1	17
13 AINGE Austin			5	3	5	ö		1	1	2	ŏ	ģ		2		ò	17
15 MALAMAN, Fernando	э	З	5	0	1	0	0	0	1	1	1	6	2	1	0	0	11
20 BURGESS, Sam		0	1	0	1	1	2	0	0	0	1	1	0	2	0	0	9
24 MURDOCK, Ben		0	0	0	0	0	0	0	0	0	1	0	0	0	0	0	3
TEAM Totals		97	57	9	27	21	20	3	2	5 40	10	ол	15	1 17	2	6	225
	~~																
OTAL FG% 1st Half: 17- 3-Pt. FG% 1st Half: 3-1					Hair: 7 Half: 4					3-4 2-3 (47.4 33 3		DB REB.
Throw % 1st Half: 5-7					Half: 8					8-10							4
Officials: Bruce Hicks, Bill (Gra	cey,	Roos	 evelt	Brow	'n											
Technical fouls: Idaho Stat	e Bi	enga	als-No	one. E	BYU C	ouga	ars-N	one.									
Attendance: 8854	15	t2n	dOT	Tot	al												
Attendance: 8854 Score by Periods		39		78													
Score by Periods	58																
Attendance: 8854 Score by Periods daho State Bengals SYU Cougars		2 26	16	84													

BYU vs. Portland – Game #3 11/22/06 7:35pm at Marriott Center, Provo, U VISITORS: PORTLAND PILOTS 2-4

VIDI	TUHO, PUHI DAINU N	PILUI																	
			to	t-fg	3-pt	t			reb	oun	ds								
##	Player		fg	fga	fg	fga	ft	fta	of	de	tot	pf	tp	а	to	blk	s	min	
03	NIEDERMEYER, Et	han f	Ō	3	Ō	1	1	2	0	2	2	4	1	0	3	0	0	10	
34	WATSON, Sherrar	d f	2	8	0	5	4	4	1	4	5	З	8	0	3	0	1	26	
44	JONES. Jamie	f	2	10	0	0	4	4	1	3	4	З	8	0	3	0	0	24	
45	SULLIVAN, Ben	0	2	5	0	1	2	2	0	1	1	2	6	0	1	0	0	23	
15	McTEAR, Brian	(1 2	6	0	0	0	0	2	1	3	1	4	4	3	0	0	27	
02	FIELD, Kevin		í 1	4	0	0	2	2	5	6	11	3	4	0	3	1	0	23	
04	THOMPSON, Walt	er	2	6	1	3	0	0	0	2	2	1	5	0	0	0	0	12	
05	ITO, Taishi		2	5	2	4	0	0	0	0	0	1	6	0	1	0	0	22	
14	JACKSON, Chris		0	1	0	0	0	0	0	0	0	0	0	0	1	0	0	10	
24	EMERSON, Parker		0	4	0	1	6	9	2	3	5	З	6	0	1	0	0	13	
32	CARTER, Marcus		1	3	0	0	0	0	1	2	3	1	2	0	0	0	0	10	
	TEAM								1	2	3								
	Totals		14	1 55	3	15	19	23	13	26	39	22	50	4	19	1	1	200	
тот	ALFG% 1st	: Half	7-2	3 30.4	4%	2nd	Half	7-3	2 21	.9%		Gar	ne: 2	5.5	%	DEA		ALL	
		Half	1-6	16.79	6	2nd	Half	2.9	22	2%		Gar	ne: 2	0.0	%	RFF	BOU	NDS	
FTh	nrow % 1st	Half	9-1	2 75.0	- 0%	2nd	Half	10	11 9	0.99	6		ne: 8			2			
HOM	VE TEAM: BYU Cou	gars	2-1																
		•	to	t-fg	3-pt	t			reb	oun	ds								
##	Player		fg	fga	fg	fga	ft	fta	of	de	tot	pf	tp	а	to	blk	s	min	
03	YOUNG, Keena	f	6	12	Ő	Ő	1	2	4	5	9	З	13	0	0	1	0	21	
10	IVANOVIC, Vuk	0	3	9	0	0	1	2	2	7	9	2	7	0	3	0	0	19	
13	AINGE, Austin	ę		1	1	1	0	0	0	1	1	0	3	2	1	0	1	17	
23	BALDERSON, Jimr	my g		9	0	3	0	2	0	7	7	3	6	5	1	0	5	29	
30	CUMMARD, Lee	ę		6	2	2	4	5	1	1	2	5	14	1	0	1	1	18	
							0												

 3D
 CUMMARD.Lee
 g
 4
 6
 2
 4
 5
 1
 1
 2
 5
 14
 1
 0
 1
 1
 2
 5
 14
 1
 0
 1
 0
 0
 0
 0
 0
 0
 0
 0
 0
 0
 0
 0
 0
 0
 0
 0
 0
 0
 0
 0
 0
 0
 0
 0
 0
 0
 0
 0
 0
 0
 0
 0
 0
 0
 0
 0
 0
 0
 0
 0
 0
 0
 0
 0
 0
 0
 0
 0
 0
 0
 0
 0
 0
 0
 0
 0
 0
 0
 0
 0
 0
 0
 0
 0
 0
 0
 0
 0
 0
 0
 0
 0
 0
 0
 0
 0
 0
 0
 0
 0
 0
 0
 0
 18 11 23 19 8 14 3 Totals..... 28 63 6 15 17 28 17 30 47 22 79 14 9 6 8 200
 TOTAL F6%
 1st Half: 11-32 34.4%
 2nd Half: 17-31 54.8%
 Game: 44.4%
 DEADBALL

 3-Pt: F6%
 1st Half: 2-7 28.6%
 2nd Half: 48 50.0%
 Game: 40.0%
 REBOUNDS

 FThrow%
 1st Half: 7-10 70.0%
 2nd Half: 10-18 55.6%
 Game: 60.7%
 3

Officials: Mark Whitehead, Andy Rios, Jimmy Casas Technical fouls: PORTLAND PILOTS-None. BYU Caugars-None. Attendance: 8202 1st 2nd Total Score by Periods PORTLAND PILOTS 24 26 50 31 48 79 BYU Cougars

Points in the paint-POR 10,BY 34. Points off turnovers-POR 6,BY 21. 2nd chance points-POR 4,BY 25. Fast break points-POR 0,BY 2. Bench points-POR 23,BY 36. Score tied-0 times. Lead changes-0 times.

BYU vs. Southern Utah – Game #4

11/24/06 8:05 p.m. at Marriott VISITORS: Southern Litab 3:2

VIDI	iuna. auuulen	I ULUII C	⊃~⊂																	
				tot-	fg	3-pt				reb	ound	ts								
##	Player			fg	fga	fg	fga	ft	fta	of	de	tot	pf	tp	а	to	blk	s	min	
03	GRIEGO, Orlan	do	f	4	7	1	1	0	0	1	1	2	2	9	2	2	0	3	31	
04	ADEPOJU, Nu	rudeen	f	3	6	3	5	2	2	1	3	4	2	11	0	4	0	0	28	
23	SORENSON, T	ate	f	3	5	0	0	1	2	1	1	2	3	7	0	4	1	1	25	
05	BARNES, Stev	e	g	3	6	3	6	2	2	1	2	3	0	11	3	6	0	4	31	
24	ALLEN, Justin		ğ	1	3	0	0	2	4	0	0	0	1	4	0	0	1	0	18	
10	MAREK, David		-	1	1	1	1	2	2	0	0	0	1	5	2	0	0	0	9	
21	CARSON, Mar	'CUS		1	3	1	1	0	0	0	1	1	1	3	2	1	0	0	17	
22	COOPER, Swa	ney		2	7	0	0	1	4	4	1	5	1	5	0	3	0	1	14	
25	KANIS, Brad			0	3	0	0	2	2	0	2	2	1	2	0	1	1	0	10	
33	ABRAHAO, Ju	nior		1	5	1	4	1	2	1	4	5	4	4	0	1	0	0	17	
	TEAM																			
	Totals			19	46	10	18	13	20	9	15	24	16	61	9	22	3	9	200	
тот	AL EG%	1st Hal	£ 7	01.		v	2nd	Lafe	10.0		0.00	,	Cor	ne: 4	1 70	,	DFA			
	EG%	1st Hal					2nd					0		ne: 5					NDS	
	row %	1st Hal					2nd							ne: 6			3	000	NDO	
	IUW /u	1 St Hill	ı. O	100	JU.U:	nu -	c:IU	ı ıdll.	/- IL	, , 0	.070		Udl	IIC. 0	J.U	/11	J			

HOME TEAM: BYU Cougars 3-1

 HOME TEAM: BVU Cougers 3:1
 txdg
 3pt
 rebounds

 ##
 Player
 fg
 fg

 TOTAL F6%
 1st Half: 17:30 56.7%
 2nd Half: 16:34 471%
 Game: 51.6%
 DEADBALL

 3-PL: F6%
 1st Half: 4:10 40.0%
 2nd Half: 3:10 30.0%
 Game: 35.0%
 REBOUNDS

 F Throw %
 1st Half: 3:4 75.0%
 2nd Half: 4:6 66.7%
 Game: 70.0%
 2
 Game: 35.0% REBOUNDS Game: 70.0% 2
 Officials: Starley Reynolds, Eric Curry, Wison Holland

 Technical fouls: Southern Utah-None, BYU Cougars-TEAM.

 Attendance: BSS9

 Score by Periods

 Score by Periods

 Southern Utah

 Southern Utah

 20 38 61

 BYU Cougars

 BYU Cougars

Points in the paint/SUU 14,BY 38. Points off turnovers/SUU 15,BY 16. 2nd chance points/SUU 9,BY 24. Fast break points/SUU 0,BY 4. Bench points/SUU 19,BY 22. Score tied/0 times. Lead changes-0 times.

BYU at Boise State – Game #5

2006-07 BYU Men's Basketball

11/29/06 7:06 pm at Ta	СО	Bell	Aren	a (Bo	oise, II	D)										
VISITORS: BYU 3-2																
		tot	-fg	3-р	t			rel	ooun	ds						
## Player		fg	fga	fg	fga	ft	fta	of	de	tot	pf	tp	а	to	blk	s
03 YOUNG, Keena	f	7	13	0	0	0	1	1	3	4	1	14	3	3	0	1
44 PLAISTED, Trent	f	3	9	0	0	2	2	1	3	4	4	8	1	0	0	0
13 AINGE, Austin	g	3	4	3	4	5	5	0	4	4	2	14	2	2	0	0
23 BALDERSON, Jimmy	ġ	5	8	3	5	2	2	0	3	3	2	15	1	2	0	1
30 CUMMARD, Lee	ġ	3	7	3	5	0	0	1	4	5	5	9	1	0	0	1
01 BROADUS, Rashaun		2	4	1	2	0	0	0	2	2	3	5	1	1	0	0
02 ROSE, Mike		0	1	0	1	0	0	0	0	0	0	0	0	0	0	0
10 IVANOVIC, Vuk		0	2	0	0	0	0	0	1	1	1	0	0	0	0	0
15 MALAMAN, Fernando)	0	2	0	0	0	0	1	1	2	0	0	1	1	0	0
20 BURGESS, Sam		0	0	0	0	0	0	1	0	1	1	0	0	2	0	0
45 TAVERNARI, Jonathar	1	1	5	1	4	0	0	0	1	1	1	3	0	0	0	0
TEAM								1	2	3						

TEAM 24 55 11 21 9 10 6 24 30 20 68 10 11 0 3 200 Totals.....
 TOTAL FG%
 1st. Half: 10-28 35.7%
 2nd Half: 14-27 51.9%
 Game: 43.6%
 DEADBALL

 3-Pt. FG%
 1st. Half: 5-13 38.5%
 2nd Half: 64 75.0%
 Game: 52.4%
 REBOLINDS

 FThrow %
 1st. Half: 0-10.0%
 2nd Half: 9-9 100%
 Game: 90.0%
 0
 HOME TEAM: BOISE STATE 2:3 tot-fg 3-pt rebounds ## Player fg fga fg fga ft fta of de tot pf tp a to blk s min 20 Tedeman, Tivler f 3 8 2 5 0 0 2 2 0 8 4 1 1 0 27 ## 20

20	neucinari, r	yici		0	0	-	0	0	0	0	-	-	0	0	-			0	L/
22	Nelson, Mat	t	f	7	10	0	0	1	2	1	6	7	4	15	1	2	0	2	30
24	Larry, Reggi	е	f	5	7	1	1	1	2	2	6	8	1	12	0	2	1	0	28
03	Lane, Eric		g	2	6	1	4	5	8	2	2	4	0	10	2	2	1	1	32
05	Karl, Coby		g	6	13	3	6	3	5	2	5	7	1	18	4	1	0	1	35
02	Wilson, Keni	ny	-	1	1	1	1	2	2	0	0	0	0	5	0	1	0	0	9
04	Robinson, Se	eth		1	5	0	1	0	0	1	0	1	1	2	1	0	1	0	10
11	Thomas, Ant	thony		1	2	0	1	0	0	0	1	1	1	2	1	0	0	1	5
15	Bauscher; M	latt .		0	1	0	1	0	2	0	0	0	1	0	0	0	0	1	15
50	Cunningham	ı, Kurt		0	1	0	0	0	0	1	1	2	2	0	0	0	0	0	9
	TEAM										2	2							
	Totals			26	54	8	20	12	21	9	25	34	11	72	13	9	4	6	200
тот	AL FG%	1st Half	f: 15	-29	51.7	%	2nd	Half	E 11-	25 4	14.0	%	Ga	me: 4	18.1	%	DE	ADB	ALL
3-P	EG%	1st Half	5-	10.5	0.09	6	2nd	Half	E 3-1	0.30	1.0%		Ga	me: 4	10.0	%	RFI	BOU	NDS
FT	irow %	1st Half	5-1	8 62	2.5%		2nd	Half	f: 7-1	3 53	3.8%		Ga	me: 5	57.19	6	4,1		
Offi	ials: Randv N	AcCall. La	rrv	Spa	ulding	 J. Shi	awn L	ehial	h										

Officials: Randy McCall, Larry Spaulding, Shawr Technical fouls: BYU-None. BOISE STATE-None. Attendance: 5505 Score by Periods 1st 2nd Total

BYU BOISE STATE 25 43 68 40 32 72

Points in the paint-BY 20,BOISE 32. Points off turnovers-BY 7,BOISE 13. 2nd chance points-BY 5,BOISE 8. Fast break points-BY 2,BOISE 2. Bench points-BY 8,BOISE 9. Score tied-4 times. Lead changes-3 times.

BYU at Weber State – Game #6

VISITORS: Brigham Young 4-2	
Display Link Housey Let total Technology or Program fight fight fight fith fith Program fith Fith <th< td=""><td></td></th<>	
TOTAL F6% 1st Haif: 12:28 42.9% 2nd Haif: 13:28 46.4% DT. 37-742.9 Game: 44.4% DB 3-Pt: F6% 1st Haif: 16:16.7% 2nd Haif: 37 42.9% DT: 02:0.0 Game: 26.7% REB F Throw % 1st Haif: 16:16.83.3% 2nd Haif: 510 50.0% DT: 34 75.0 Game: 65.0% 5	
HOME TEAM: Weber State 4-4	
## Player totofg 3 pt. rebounds rebounds <thres< th=""> red</thres<>	
TOTAL F6% 1st Half: 12-24 50.0% 2nd Half: 12-22 54.5% OT: 24 50.0 Game: 52.0% DB 3-Pt: F6% 1st Half: 2-3 66.7% 2nd Half: 7-11 63.6% OT: 0-2 0.0 Game: 56.3% REB F Throw % 1st Half: 1-4 25.0% 2nd Half: 8-75.0% OT: 1-2 50.0 Game: 57.1% 1	
Officials: Eric Curry, Dhris Rastatter, Verne Harris Tachnical fouls: Brighem Young-None. Weber State-None. Attendance: 636 Score by Periods 1st Brighem Young 30 34 Brighem Young 30 34 Weber State 27 37 Points in the paint-BY 38.WEBER 26. Points of turnovers-BY 18.WEBER 5. 2nd chance points-BY 12.WEBER 2. Bench points-BY 16.WEBER 26. Score tied-17 times. Lead changes-7 times. 2nd score states.	



2006-07 Box Scores

BYU vs. San Jose State – Game #7 12/06/06 7:05 p.m. at Marriott Center, Provo, Utah VISITORS: San Jose State 1-7, 0-0 WAC 3-pt rebounds tot-fg Player 01 Pierce, Tim 22 Brown, Harry 44 Holloway, Lance 20 Buggs, Kevin 24 Hill, Jamon Richardson, Julian 04 11 Goins. Darion 21 Thomas, Devonte 32 Smith, Justonn 50 Barbary, Menelik 52 Wilson, Jerelle ΤΕΔΜ TEAM 26 65 7 24 10 14 16 21 37 19 69 15 18 4 7 200 Totals... TOTAL F3% 1st Half: 10-29 34.5% 2nd Half: 16-36 44.4% Game: 4D.0% DEADBALL 3-Pt. F6% 1st Half: 4-14 28.6% 2nd Half: 3-10 30.0% Game: 29.2% REBOUNDS F Throw % 1st Half: 4-5 80.0% 2nd Half: 6-9 66.7% Game: 71.4% 2 3-Pt. FG% F Throw % HOME TEAM: BYU Cougars 5-2, 0-0 MWC rebounds rebounds Player fig tot-fg 3-pt rebounds 03 30 44 01 13 15 20 BURGESS, Sam

23 10 27

0.4

s O min 29

4 1 0

1 0

0 1

'n

45 TAVERNA	RI, Jonathan	2	5	0	2	0	0	1	0	1	0	4	0	0	0	0	7
50 MACGRE	GOR, Gavin	0	0	0	0	0	0	0	0	0	1	0	1	0	0	1	3
TEAM								2	3	5							
Totals		32	67	4	16	13	15	16	25	41	20	81	17	15	3	8	200
TOTAL FG%	1st Half: 16	-33	48.5	%	2nd	l Half	f: 16-	34 4	7.1%	6	Gar	me: 4	47.89	16	DE	ADE	ALL
3-Pt. FG%	1st Half: 2-	11 18	3.2%		2nd	I Half	f: 2-5	40.	0%		Gar	me: 2	25.0	%	RE	BOL	INDS
F Throw %	1st Half: 2-	3 66	7%		2nd	l Half	f: 11-	12 9	1.79	6	Gar	me: 8	36.7	%	0		
								12 9	1.79	6	Gar	me: 8	36.7	96	0		
Officials: Wins																	
Technical fouls Attendance: 7		ice-ivi	one. I	Stu	Louga	ars-iv	ione.										

Score by Periods San Jose State 1st 2nd Total 28 41 69 36 45 81 BYU Cougars Points in the paint-SJSU 32,BY 38. Points off turnovers-SJSU 18,BY 29.

2nd chance points-SJSU 20,BY 16. Fast break points-SJSU 8,BY 16. Bench points-SJSU 35,BY 24. Score tied-1 time. Lead changes-2 times.

BYU vs. Michigan State – Game #8

12/09/06 3 p.m. VISITORS: BYU 5-3

23 BALDERSON, Jir 24 MURDOCK, Ben

tot-fg 3-pt rebounds fo fqa fq fqa ft fta of de tot pf tp a to blk s min ## Plaver

## Heyer 1 BROADUS, Rashaun f 13 AINOE, Austin f 44 PLASTED, Trent c 03 YOUNG, Keena g 02 CUMMANA Paranado 02 ROSE, Mike 01 NANDRC, Wak 15 MALAMAN, Fernando 20 BULDERSON, Jimmy 23 BALDERSON, Jimmy 24 MURDCOCK, Ben 15 TAVERNARI, Jonathan TEAM Totals	tg tga 2 7 3 5 8 1 6 6 0 0 3 2 7 0 2 7 23 55	tg 0 1 0 0 1 0 0 1 0 1 0 1 0 1 0	tga 3 2 0 2 0 2 0 2 0 3 0 3 0 4 17	tt 1 0 7 2 1 0 0 0 0 0 11	tta 4 0 12 2 1 2 0 0 1 0 0 22	of 1 0 0 1 1 0 0 1 1 3 0 0 2 10	de 257220011101224	tot 3 5 7 3 3 0 0 2 2 4 0 1 4 3 4	pt 2 2 4 3 5 0 0 2 1 0 1 20	tp 5 7 23 4 10 0 0 2 5 0 5 61	a 2 5 0 0 3 0 0 1 1 0 1 1 3	to 0 2 1 3 0 0 0 1 0 2 0 0 9	blk 0 0 0 1 0 0 1 0 0 0 0 0 0 0 0 0 0 0 0	s 0 2 0 0 3 0 0 0 1 0 0 1 0 0	min 24 30 37 21 30 0 3 9 10 24 1 11 200
TOTAL FG% 1st Half: 11-2 3-Pt. FG% 1st Half: 2-9 F Throw % 1st Half: 6-13	22.2%	6	2nd 2nd 2nd	Half		25.0	3%	6	Gar	ne: 4 ne: 2 ne: 5	3.5	%			ALL NDS
HOME TEAM: Michigan State : ## Player 11 Netzel. Drew f 14 Sutan, Boran f 00 Ilaok, Idong c 00 Ilaok, Idong c 01 Dentruh, Brandon 10 Tibalid, Bryan 10 Dentruh, Brandon 10 Tibalid, Bryan 15 Ducre, DeMarcus 22 Dehman, Isaiah 25 Wardius, Chnis 34 Naymick, Drew 41 Gray, Marquise 43 Hannon, Jacob TM Totals	9-2 tot:fg fg fga 7 17 4 10 3 3 2 4 0 0 0 0 3 4 0 0 0 2 7 12 0 0 29 57	3-pt fg 3001200010000 7		ft 52000002101011	fta 6522000320320320320320	of 0 3 1 0 0 0 0 0 0 0 0 0 0 0 0 0 0 0 0 0	ouni de 2 3 0 0 0 0 1 7 0 4 28	tot 2 11 3 4 0 0 0 0 1 0 1 12 0 7	pf 1 3 2 3 1 0 0 1 0 4 2 2 19	tp 22 10 7 6 0 0 9 1 0 15 0 76	a 721700030100 21	to 0 1 1 5 0 0 0 1 1 0 0 2 0 11	blk 1 0 0 0 0 0 0 0 0 0 0 0 2 2 0 5		min 38 31 10 33 12 1 5 31 13 23 1 23 200
TOTAL FG% 1st Half: 14-3 3-Pt. FG% 1st Half: 3-8 3 F Throw % 1st Half: 5-12	37.5%	_		Half	15-1 4-8 6-1	50.0	3%	-	Gar	ne: 5 ne: 4 ne: 4	3.8	%			ALL NDS
Officials: David Hall, Mark Whit Technical fouls: BYU-None. Mic Attendance: 11187 Score by Periods BYU Michigan State	chigan St 1st	ate-N	lone. Tota 61	ı											

Points in the paint-BY 26, MSU 32. Points off turnovers-BY 9, MSU 6. 2nd chance points-BY 9, MSU 14. Fast break points-BY 8, MSU 2. Bench points-BY 12, MSU 25. Score tied-2 times. Lead changes-2 times.



BYU at Lamar – Game #9 umont, Texas (Montagne Center) 12/13/06 7:05 p.m. at Bea VISITORS: BYU Cougars 5-4 3-pt tot-fg rebounds total G Gg Gg Fg F Player 03 YOUNG, Keena 44 PLAISTED, Trent 44 PLASTED, Frent f 3 0 2 3 1 5 6 5 8 0 3 1 01 BFADAURS, Beshaun 2 9 0 4 1 0 0 0 0 0 0 0 0 1 0</ 24 5 32 8 TEAM Totals... 28 70 7 25 14 21 14 29 43 23 77 19 14 3 6 225 TOTAL F6% 1st Half: 10:29:34:5% 2nd Half: 17:31:54.8% OE: 1-10:10:0% Game: 40:0% DB 3Pt: F6% 1st Half: 2:9:22:2% 2nd Half: 5-11:45:5% OE: 0:5:0.0% Game: 28:0% REB F1hrow % 1st Half: 2:9:22:2% 2nd Half: 5-11:45:5% OE: 0:5:0.0% Game: 28:0% REB F1hrow % 1st Half: 8:11:72:7% 2nd Half: 3:6:50:0% OE: 3:4:75:0% Game: 66:7% 3 HOME TEAM: Lamar Cardinals 4-6 dmals 46 rebounds for figs fig ## Player ridyer 33 Sanders, Lamar 42 Davis, James 21 Hopkins, Darren 23 Barrow, Matthew 31 Todd, Currye 34 Organization 41 25 42 Barrow, Matthew Todd, Currye 37 22 01 50 55 2 2 0 7 1 1 1 0 7 8 2 7 2 2 0 0 1 37 3 18 Chappell, Brandon Musa, Stephen Nwevo, Lawrence TFΔM Totals 30 63 9 21 17 31 14 32 46 17 86 23 15 4 8 225 TOTAL FG% 1st Halt. 17:33 51:5% 2nd Halt. 10:25 40.0% OT: 3:5 60.0% Game: 47:6% DB 3-Pt. FG% 1st Halt. 5:14 42:9% 2nd Halt. 1:5 20.0% OT: 2:2 100% Game: 42:9% REB FThrow % 1st Halt. 4:8 50.0% 2nd Halt. 7:15 46:7% OT: 6:8 75:0% Game: 54:8% 4 Difficials: Bill Kennedy, Mike Thibodeaux, Rick Randall Technical fouls: Brigham Young-None. Lamar University-None. Attendance: 3150 Score by Periods 1st 2nd 0T Total BYU Cougers 30 42 5 77 Lamar Cardinals 44 28 14 86 Points in the paint-BY 28,LU 36. Points off turnovers-BY 19,LU 20. 2nd chance points-BY 7,LU 14. Fast break points-BY 8,LU 0. Bench points-BY 37,LU 14. Score tied-6 times. Lead changed-8 times. BYU vs. Utah State – Game #10 12/16/06 4:06 pm at Provo, U VISITORS: Utah State Aggies 8-2 VISITORS: Utah State Aggies 8-2 Utafy 3-pit ## Pleyer fg fg fg fg fs ft 21 SESSION, Chris f f 1 0 0 0 0 24 PETERSON, Durnal f 6 1 0 0 0 0 40 DUCHARM, Stephenf 4 1 0 0 2 2 00 WATSON, Mikel g 3 0 1 2 2 0 ARROLL, Jaycee 3 0 <t rebounds a 0 0 2 4 6 1 12 0 0 0 2 2 4 6 1 12 0 0 0 0 2 2 4 0 1 12 0 2 2 1 5 6 2 10 0 1 2 2 3 4 7 2 8 8 3 4 7 3 16 0 1 1 2 2 4 2 5 2 0 0 1 1 2 2 0 0 1 1 1 2 2 0 0 1 1 1 2 2 2 0 1 1 1 2 2 2 0 1 1 1 2 2 2 1 1 1 2</t min 31 17 to 0 3 0 0 1 0 0 1 0 0 26 23 35 20 16 3 2 2 0 0 2 2 0 0 1 1 0 0 0 0 1 2 0 2 0 0 0 0 1 2 0 2 0 0 3 3 2 10 0 0 0 9 15 TEAM 22 61 0 11 18 20 10 25 35 21 62 7 14 2 13200 Totals..... TOTAL FG% 1st. Half. 10-26 38.5% 2nd Half. 12-35 34.3% Game: 36.1% DEADBALL 3-Pc. FG% 1st. Half. 0-4 0.0% 2nd Half. 0-7 0.0% Game: 0.0% REBUNDS F Throw % 1st. Half. 8-10 80.0% 2nd Half. 10-10 100% Game: 90.0% 1 REBOUNDS HOME TEAM: BYU Cougars 6-4 HOME TEAM: BYU Cougers 6-4 Coufg 3 pt rebounds rebounds s s b ## Player fg 33 32 36 14 35 12 23 10 2 3 0 0 0 0 0 1 TEAM 1 2 3 28 55 6 16 13 25 9 30 39 17 75 14 15 6 5 200 Totals..... TOTAL FG% 1st. Half: 14:30 46.7% 2nd Half: 14:25 56.0% Game: 50.9% DEADBALL 3-Pt: F6% 1st. Half: 3/1 27.3% 2nd Half: 35 60.0% Game: 57.9% REBOUNDS F Throw % 1st. Half: 7/14 50.0% 2nd Half: 6-11 54.5% Game: 52.0% 5 REBOUNDS Officials: David Hall, Stanley Reynolds, Mike Reed Technical fouls: Utah State Aggies-None. BYU Cougars-None. Attendance: 10335 Score by Periods Utah State Aggies 1st 2nd Total

28 34 62 38 37 75 Points in the paint-USU 36,BY 40. Points off turnovers-USU 15,BY 23. 2nd chance points-USU 10,BY 14. Fast break points-USU 8,BY 6. Bench points-USU 17,BY 23. Score tied-3 times. Lead changes-1 time.

BYU Cougars

Points in the paint-LU 28,BY 37. Points off turnovers-LU 15,BY 14. 2nd chance points-LU 8,BY 11. Fast break points-LU 6,BY 11. Bench points-LU 17,BY 24. Score tied-3 times. Lead changes-0 times.

2006-07 BYU Men's Basketball

										m	ie	#1	1						
03 24 05 20 04 12 22 23 25 34	Swerzbin,Ale DeWeese,Do Tesoro,Cody Krichevsky,B Hall,Larry McLaughlin,N Hoffman,Keit Blok,Tyler	ob x ominique rad Vlike th	f c q	fg 03404010002	fga 6 9 1 7 0 6 4 0 0 1 4	fg 0 0 0 0 0 0 0 0 0 0 0 0 0 0	fga 2 4 0 1 4 0 2 3 0 0 1 0		0 2 5 2 0 0 0 0 0 4	of 0 1 0 1 0 1 0 1 0 1 5	de 4 2 1 1 1 1 1 0 0 2 1	tot 4 3 1 1 2 1 2 2 0 0 3 6	25350202005	0 8 12 1 10 2 0 0 0 7		7 3 4 3 1 3 2 0 0 1 2	0 0 0 0 0 0 0 0 0	1 2 2 0 0 2 0 0 1 0 2	min 25 26 29 20 20 8 15 18 12 2 7 18 200
3-Pt	AL FG% . FG% row %	1st Hal	f: 1	-10 ·	10.09	6	2nd	Half	: 1-7	14.	3%		Gar	me: 1	1.89	36	RE		
HON	/IE TEAM: BYL	J Cougar	s7		fa	2 -				noł		de							
03 44 01 23 30 02 10 13 15 20 24 45	PLAISTED, Tr BROADUS, R BALDERSON CUMMARD, ROSE, Mike IVANOVIC, VL AINGE, Austin MALAMAN, I BURGESS, Si MURDOCK, E TAVERNARI,	rent lashaun l, Jimmy Lee Jk Fernando am Ben Jonathar	с 9 9	fg 4 2 0 5 5 2 4 1 1 4 2 7 1	fga 6749638314384	fg 000210102230	fga 0 2 1 2 2 0 2 3 4 0	2 2 0 3 2 0 2 0 0 0 3 0 1	240420202402	of 1 4 0 1 3 0 2 0 1 0 1 1 2	de 2 4 1 3 1 4 1 3 2 2 1 0 2	tot 3 8 1 1 6 1 6 1 4 2 3 2 1 4	3231221200200	10 6 13 14 5 10 3 2 10 9 17 3	0 3 4 4 0 1 3 0 3 3 0	2 1 1 1 1 1 2 0 1 2 0 1 2 0 1	02000000020	0 1 2 3 1 0 0 3 1 4 0	min 13 19 13 20 11 14 10 14 19 17 20 7 200
3-Pt	AL FG% . FG% row %	1st Hal	f: 6	96	6.7 %		2nd	Half	5-9	55.	6%	%	Gar	me: 8	51.19	16	RE		
Tech Rasi Atte Scor Wes BYU Poin 2nd	inical fouls: W haun. ndance: 8277 re by Periods stern Oregon I Cougars ts in the paint chance point	/estern C 7 Wolves t-WOU 2	Dreę	1si 23 51 Y 44	Wolve t 2nd 17 51 1. Poir	Tota 40 102 nts o	verzbi al 2 ff tur	n,Ale	rs-W	00 :	9,BY		RDA	DUS,					
R١		U 9,8Y 5	9.8	Scor	e tiec	HO tir	nes.	ead	cha			mes.							
12/	/U vs. Li 28/06 7:35	U 9,BY 5 iber p.m. at N	9. 9 1 y /lar	Scor	^{e tiec} Ga	HO tir	nes. I C #	.ead #1 2	chai			mes.							
12/ VIST ## 11 21 05 22 24 01 02 03 30	VU VS. L 28/06 7:35 TORS: Liberty Player HUBBARD, C MCLEAN, Ale SMITH, Anth BLAIR, Larry BREWINGTO HOLLAND, J JENKINS, B. BAKER, Tyler	U 9,BY 5 iber p.m. at N Flames 6 Darnien ex ony N, Dwigh ustin J. ussell	9.9 by Aar 3-5 f f g	6cor riott fg 0 7 0 4 5 0 2 2 0 2	e tiec Ga Cent Fga 2 13 6 16 9 0 3 2 0 4	HO tir HO tir Ler, P 3-pr 1 0 0 0 1 1 2 0 0 1 2 0 0 1 1 0 0 1 0 0 0 0 0 0 0 0 0 0 0 0 0	mes. C # rovo, t fga 0 2 5 1 0 2 5 1 0 1 2 0 0 0 1 2 0 0 1 0 0 0 0 0 0 0 0 0 0 0 0 0	Lead 11 Utal ft 0 2 3 0 2 0 0 0 0 0	fta 0 1 2 3 4 0 2 0 0 0	ret of 1 0 0 1 0 0 1	6 ti de 4 9 2 2 3 0 0 1 0 1 1	ds tot 5 10 3 2 4 0 0 1 0 2 2	1 2 1 2 1 2 1 4 1 2 0	0 14 12 14 0 7 6 0 4	2 1 4 1 0 2 0 0 0	1 3 0 2 0 2 0 2 0 1		0 1 1 1 1 0	min 30 34 30 32 8 12 8 1 14 200
12/ VIST ## 11 21 05 22 24 01 02 03 30 30 30 30 30 30 30 30 30	ZU VS. L 28/06 7:35 TORS: Liberty Player HUBBAND, I HUBBAND, I HUBAND, I BREWINGTO HOLLAND, J BNKINS, B. BAKER, Tyler MONPOE, R. PORTER, Rell TEAM Totals	U 9,BY 5 iber p.m. at N Flames 6 Damien ex ony N, Dwigh ustin J. Sssell 1 1 st Half: 1 1 st Half:	9.9 Mar 3-5 f g g g g 1-4	Con riott tot fg 0 7 0 4 5 0 2 2 0 2 22 7 3. 25.	e tiec Ga Cent fg 13 6 16 9 0 3 2 0 4 55 3.3% 0%	HO tir IIIII ier, P 3-pi fg 0 0 1 1 0 1 2 0 5	mes. C # rovo, t fga 0 2 5 1 0 2 5 1 0 1 2 0 0 1 2 0 1 2 0 0 1 2 0 0 1 2 0 0 1 2 0 0 1 2 1 2 0 0 1 2 1 1 2 1 1 2 1 1 2 1 1 2 1 1 2 1 1 2 1 1 2 1 1 1 2 1 1 1 1 2 1 1 2 1 1 2 1 1 2 1 2 1 1 1 2 1 1 1 2 1 1 1 2 1 1 2 1 1 2 1 1 2 1 1 1 1 1 1 1 1 1 1 1 1 1	Lead ft 0 2 3 0 0 0 10 Half Half	fta 0 1 2 3 4 0 2 0 0 1 2 3 4 0 2 0 0 1 2 3 4 0 2 0 0 1 2 3 4 0 2 0 1 1 2 3 4 0 2 0 1 1 2 3 4 0 2 0 1 1 2 1 1 2 1 1 2 1 1 2 1 1 2 1 1 2 1 1 2 1 1 2 1 1 2 1 1 2 1 1 2 1 1 2 1 1 2 1 1 2 1 1 2 1 1 2 1 1 2 1 1 2 1 2 1 1 2 1 1 2 1 1 2 1 1 2 1 2 1 1 2 1 1 2 1 1 2 1 2 1 2 1 2 1 2 1 1 2 1 2 1 2 1 1 2 1 2 1 1 2 1 1 2 1 1 2 1 2 1 1 2 1 1 2 1 2 1 2 1 1 2 1 1 2 1 1 2 1 1 2 1 1 2 1 1 2 1 1 2 1 2 1 2 1 1 2 1 1 2 1 1 2 1 1 2 1 1 2 1 1 2 1 1 2 1 1 2 1 1 2 1 1 2 1 1 2 1 1 2 1 1 2 1 1 2 1 1 1 2 1 1 2 1 1 2 1	ret of 1 1 0 0 0 1 1 6 28 2 57:1	6 ti boun de 4 9 2 3 0 1 1 2 3 0 1 1 2 3 0 1 1 2 3 0 1 1 2 3 0 1 1 2 3 0 1 1 2 3 0 1 1 1 2 3 0 1 1 1 1 1 1 1 1 1 1 1 1 1 1 1 1 1 1	ds tot 5 10 3 2 4 0 0 1 0 2 2 9	1 2 1 2 1 4 1 2 0 16 Gar Gar	0 14 2 12 14 0 7 6 0 4 59 me: ² 59	2 1 4 1 0 2 0 0 14 (0.0	1 3 3 0 2 0 2 0 2 0 1 12 18 8%	1 0 0 0 0 0 0 0 0 0 0 0 0 0 0 0 0 0 0 0	0 1 1 1 0 1 0 5 ADB	30 36 34 30 32 31 12 8 1 14 200 ALL
12/ VIST ## 11 21 05 22 4 01 02 03 30 33 30 33 TOTI 3.Pt F Th	ZU VS. L 28/06 7.35 TGRS: Liberty Player HUBBARD, E HUBBARD, E HUBBARD, E MOLEAN, Anth BREWINGTO HOLLAND, J BUAR, Larry BREWINGTO HOLLAND, J HOLLAND, J HO	U 9,8Y 5 iber p.m. at N Flames 6 Damien x ony IN, Dwigt ustin J. S seell 1 1 st Half: 1 st Half:	9.9 I <i>M</i> ar 5-5 f g g 1-4 6-6	Geon initiation fig 0 7 0 4 5 0 2 2 0 2 2 2 2 2 2 2 2 2 2 2 2 2 2 2	e tiec Ga Cent fg 13 6 16 9 0 3 2 0 4 55 3.3% 0% 0%	HO tir ier, P 3-pi fg 0 1 1 2 0 5	mes. 1 C # rovo, t fga 0 2 5 1 0 2 5 1 0 2 5 1 0 1 2 0 0 0 1 2 0 0 0 1 2 0 0 0 1 2 0 0 0 1 2 0 0 0 1 2 1 2 0 0 0 1 2 1 1 2 1 1 2 1 1 2 1 1 2 1 1 1 1 2 1 1 1 1 1 1 1 1 1 1 1 1 1	Lead ft 0 2 3 0 0 0 10 Half Half	fta 0 1 2 3 4 0 2 0 0 1 2 3 4 0 2 0 0 1 2 3 4 0 2 0 0 1 2 3 4 0 2 0 1 1 2 3 4 0 2 0 1 1 2 3 4 0 2 0 1 1 2 1 1 2 1 1 2 1 1 2 1 1 2 1 1 2 1 1 2 1 1 2 1 1 2 1 1 2 1 1 2 1 1 2 1 1 2 1 1 2 1 1 2 1 1 2 1 1 2 1 1 2 1 2 1 1 2 1 1 2 1 1 2 1 1 2 1 2 1 1 2 1 1 2 1 1 2 1 2 1 2 1 2 1 2 1 1 2 1 2 1 2 1 1 2 1 2 1 1 2 1 1 2 1 1 2 1 2 1 1 2 1 1 2 1 2 1 2 1 1 2 1 1 2 1 1 2 1 1 2 1 1 2 1 1 2 1 1 2 1 2 1 2 1 1 2 1 1 2 1 1 2 1 1 2 1 1 2 1 1 2 1 1 2 1 1 2 1 1 2 1 1 2 1 1 2 1 1 2 1 1 2 1 1 2 1 1 1 2 1 1 2 1 1 2 1	ret of 1 1 0 0 1 1 0 0 0 1 1 6 571 66.	6 ti 00un de 4 9 2 3 0 1 1 23 1 1 23 16.4' 1% 7%	ds tot 5 10 3 2 4 0 0 1 0 2 2 29 %	1 2 1 2 1 4 1 2 0 16 Gar Gar	0 14 2 12 14 0 7 6 0 4 59 me: ² 59	2 1 4 1 0 2 0 0 14 (0.0	1 3 3 0 2 0 2 0 2 0 1 12 18 8%	1 0 0 0 0 0 0 0 0 0 0 0 0 0 0 0 0 0 0 0	0 1 1 1 0 1 0 5 ADB	30 36 34 30 32 31 12 8 1 14 200 ALL
12/VIST ##11210522401020333 T07,025 FTh H0N ##0304401230213152045	(U US. L 28/06/35 TORS: Liberty Player HuBBARD, I MicLEAN, Ale SMITH, Anth BILAR, Larry BREWINSTO HOLLANO, J BACER, Tyler MONFOC, RL PORTER, RB ABACER, Tyler MONFOC, RL PORTER, RB ADARES, MICH RC 1000 RC 10	U 9,8Y 5 ibcrit Flames 6 Damien xony NN, Dwigh ustin 1. Sissell 1. 1. 1. 1. 1. 1. 1. 1. 1. 1.	9.5 Jy Aar5-5 f g g g 9-2-4 6-6 8 f c g g 9 0	Geon	e tiec Ga Cent .fg .ga 2.04 5.3.3% .fg 1.297642566 	HO tii IIIII 200 3.fg 0.001101200 5. 3.fg 0.10101020 5. 1.0020	mes. C ≠ fga 0 2 5 1 0 1 2 0 0 11 2 nd t fga 1 0 3 2 3 2 0 3 3	Lead ft 0 2 3 3 0 2 0 0 0 10 Half Half Half Half Half	tta 1 12340200 11234000 11234000 112340000 112340000 112340000 112340000 112340000 112340000 112340000 112340000 112340000 112340000 1123400000 1123400000 1123400000 1123400000 1123400000 1123400000 1123400000 11234000000 11234000000 11234000000 1123400000000000000000000000000000000000	nges ret of 1 1 0 0 1 1 0 0 1 1 0 0 1 1 0 0 1 1 0 0 0 1 1 0 0 0 1 1 0 0 0 1 1 0 0 0 1 1 0 0 0 1 1 0 0 0 1 1 0 0 0 0 1 1 0 0 0 1 1 0 0 0 1 1 0 0 0 1 1 0 0 0 1 1 0 0 0 1 1 0 0 0 1 1 0 0 0 1 1 0 0 0 1 1 0 0 0 1 1 0 0 0 1 1 0 0 0 1 1 0 0 0 1 1 0 0 0 1 1 0 0 0 1 1 0 0 0 1 1 0 0 0 0 1 1 0 0 0 0 1 1 0 0 0 0 1 1 0 0 0 0 1 1 0 0 0 1 1 0 0 0 1 1 0 0 0 1 1 0 0 0 1 1 0 0 0 1 1 0 0 0 1 1 0 0 0 1 1 0 0 0 1 1 0 0 1 1 0 0 1 1 0 0 1 1 0 0 1 1 0 0 1 1 0 0 1 1 0 0 1 1 0 0 1 1 0 1 0 1 0 0 1 1 1 0 1 1 1 0 1 1 1 1 1 0 1 1 1 1 1 1 1 1 1 1 1 1 1	6 ti 0000 de 4 9 2 2 3 0 0 1 0 1 1 2 3 46.44 1% 7% output de 3 5 6 2 4 3 0 0 2 4 0 0 2 4	ds tt 5 10 3 2 4 0 0 1 0 2 2 29 % ds tt 4 6 9 2 5 3 0 1 3 7	1 2 2 1 2 1 4 1 2 0 16 Gan Gan Gan Gan Gan Gan Gan Gan Gan Gan	0 14 2 12 14 0 7 6 0 4 5 9 me: 2 17 5 11 10 6 5 0 2 12 5	2144102000 14 10.05.5.33 a1502114001	1330202001 12 %%% to 3030101010	1 0 0 0 0 0 0 0 0 0 0 0 0 0 0 0 0 0 0 0	0 1 1 1 1 1 1 1 0 5 ADB BDU S 1 1 0 1 1 0 0 1 1 0 0 5 1 1 0 0 1 1 0 0 0 1 1 0 0 0 0 0 0 0 0 0 0 0 0 0	30 36 34 30 32 32 32 32 32 32 32 32 32 32 32 32 32
12/VIST #11 21 05 224 01 02 03 03 33 TOTAPE HON #103 04 01 23 02 13 15 20 45 TOTA	CU VS. L 28/06 735 TORS: Liberty HUBBARD, E MGLEAN, ABRAD, E MGLEAN, ABRAD, E BREWINGTO HOLLAND, J BAKER, Tyler MONROE, R. PORTER, Reil TEAM MONROE, R. PORTER, Reil TEAM MONROE, R. PORTER, Reil TEAM MONROE, R. PORTER, Reil TEAM MONROE, R. PORTER, Reil SACE, Tyler HOLLAND, TA BAKER, Tyler HOLLAND, TA BAKER, Tyler HOLLAND, TA BALDERSON ROSE, Mike ANINE, Austin BUADESS, SI TAVERINARI, TEAM MALAMAN, I BUADESS, SI TAVERINARI, TEAM	U 9,8Y 5 iberi p.m. at N Flames f Flames f amien x ony N. Dwigt ussell J. sussell 1 1st Half: 1st Half: 1st Half: Fernandk J. J. 1st Half: 1 Stataan 1 Stataan 1 Stataan Stat	9.2.5 9.2.4 9.2.4 9.2.4 9.2.4 9.2.4 9.2.4 9.2.4 9.2.4 9.2.5 9.5 9.5 9.5 9.5 9.5 9.5 9.5 9	Good Trio tot fg 0 7 0 4 5 0 2 2 0 2 2 3 3 5 1 0 4 tot fg 0 7 0 4 5 0 2 2 0 2 2 3 3 5 1 0 4 tot fg 6 1 5 4 2 2 0 1 4 2 2 7 3 2 3	e tiec Ga Cent fga 13 16 19 03 20 4 55 3.3% .55 .59 .42 56 6 59 .4.4%	HO tii MARENE P 10 0 0 1 1 0 1 2 0 0 5 3 fg 0 1 0 1 0 0 2 0 5 5 5 5 5 5 5 5 5 5 5 5 5 5 5 5	mes. C ≠ rovo, fga 0 2 5 1 0 1 2 2 1 2 1 2 2 1 2 2 1 2 2 1 2 2 1 2 2 1 2 2 1 2 2 1 2 2 1 2 2 1 2 2 1 2 2 1 2 2 1 2 2 2 2 2 2 2 2 2 2 2 2 2	Lead #12 Utal ft 0 0 2 3 3 0 2 0 0 0 10 Half Half Half Half Half Half Half Half Half	ta 1 2 3 4 0 2 0 0 1 2 3 4 0 2 0 0 0 1 2 3 4 0 2 0 0 0 2 2 0 0 0 2 2 2 0 0 2 2 2 0 0 2 2 2 0 0 2 2 2 0 0 2 2 2 0 0 2 2 2 0 0 2 2 2 0 0 2 2 2 0 0 2 2 2 0 0 2 2 2 0 0 2 2 2 0 0 2 2 2 0 0 2 2 2 0 0 2 2 2 0 0 0 0 2 2 2 0 0 0 0 2 2 2 0	nges ret of 1 1 0 0 1 1 0 0 1 1 0 0 1 1 0 0 1 1 0 0 0 1 0 0 1 0 0 0 1 0 0 0 1 0 0 0 1 0 0 0 1 0 0 0 1 0 0 0 1 0 0 0 0 1 0 0 0 1 0 0 0 1 0 0 0 1 0 0 0 1 0 0 0 1 0 0 0 1 0 0 0 1 0 0 0 1 0 0 0 1 0 0 0 1 0 0 0 0 1 0 0 0 1 0 0 0 1 0 0 0 0 1 0 0 0 1 0 0 0 1 0 0 0 0 1 0 0 0 0 0 0 0 0 0 0 0 0 0	6 ti 00000 de 4 9 2 2 3 0 0 1 1 2 3 10 0 2 4 3 0 0 0 0 0 0 0 0 0 0 0 0 0 0 0 0 0 0 0	ds tu 5 10 3 2 4 0 0 1 0 2 2 9 % ds tu 4 6 9 2 5 3 0 1 3 7 40 %	1 2 2 1 2 1 4 1 2 0 16 Gaa Gaa Gaa Gaa Gaa Gaa Gaa Gaa Gaa Gaa	0 14 2 14 0 7 6 0 4 5 9 me: 2 me: 2 me: 2 me: 2 17 5 11 0 7 6 0 4 5 9 me: 2 17 5 11 14 0 7 6 0 4 5 9 me: 2 17 10 5 10 10 10 10 10 10 10 10 10 10	2144102000 14 1005533 a1502114001 15 15.8	1330202001 12 %%%% to3030101010 9 %	1 0 0 0 0 0 0 0 0 0 0 0 0 0 0 0 0 0 0 0	0 1 1 1 0 1 1 0 5 ADB BOU 5 1 0 0 0 1 1 0 0 1 1 0 5 1 0 0 1 1 0 0 1 1 0 0 1 1 0 0 1 0 0 0 1 0 0 0 1 0 0 0 0 0 0 0 0 0 0 0 0 0	30 36 34 30 32 3 12 8 1 14 200 ALL 200 31 26 28 24 9 16 9 20 12 200 ALL
12/VIST ##11 21 52 24 01 20 30 33 TOP, Th H # 03 04 40 23 20 23 15 20 4 TOP, Th	(U US. L 28/06/23 TORS: Liberty Player HuBBADD, Michael A, Andre BLAIR, Larry BREWINSTO HOLLAND, JENKINS, B, BAKER, Tyler MONPOE, R, PORTER, RB MONPOE, RA PORTER, RB MONPOE, RA PORTER, RB MONPOE, RA MONPOE, RA	U 9,8Y 5 ibberi p.m. at N Flames (Damien x ony N. Dwigt N.	9.9.5 (y) 1 1 1 1 1 1 1 1	Geon	e tiec Ga Cent Jg fg 2 13 6 16 9 0 3 2 0 4 5 5 3.3% Jg fg 2 13 6 16 9 0 3 2 0 4 5 3.3% Jg fg 2 13 6 16 9 0 3 2 0 4 5 5 3.3% Jg fg 2 12 9 7 6 4 2 5 6 6 5 9 34.4% 2%	HO tii THE IS A STREET IN THE I	mes. C ≠ rovo, t fga 0 2 5 1 0 1 2 1 2 0 1 2 0 1 2 1 2 0 1 2 2 0 3 3 1 7 2 0 3 2 0 3 3 1 7 2 0 3 3 1 7 2 0 3 3 1 7 2 0 3 3 1 7 1 1 1 1 1 1 1 1 1 1 1 1 1	Lead Utal t 0 0 2 3 3 0 2 0 0 0 10 Hall	ta 1234020000 1234000000 1234000000000000000000000000000000000000	ret of 1 1 0 0 0 1 1 6 2571 2571 0 0 1 1 3 0 1 0 0 1 1 3 11 27 5 375	6 ti 0000 de 4 9 2 2 3 0 0 1 0 1 1 2 3 46.44 1 0 1 1 2 3 46.44 7 0 0 0 1 2 3 0 0 2 4 2 9 3 3 5 6 2 4 3 0 0 2 4 2 9 3 5 6 2 4 3 0 0 2 4 2 9 3 5 6 2 4 3 0 0 2 4 2 9 3 5 6 2 4 3 0 0 2 4 2 9 3 5 6 2 4 3 0 0 2 4 2 9 3 5 6 2 4 3 0 0 2 4 2 9 3 5 6 2 4 3 0 0 2 4 2 9 3 5 6 2 4 3 0 0 2 4 2 9 3 5 6 2 4 3 0 0 2 4 2 9 3 5 6 2 4 3 0 0 2 4 2 9 3 5 6 2 4 3 0 0 2 4 2 9 3 5 6 2 4 3 0 0 2 4 2 9 3 5 6 2 4 3 0 0 2 4 2 9 3 5 6 2 4 3 0 0 2 4 2 9 3 5 6 2 4 3 0 0 2 4 3 0 0 2 4 2 9 3 5 6 2 4 3 0 0 2 4 3 0 0 2 4 3 0 0 2 4 3 0 0 2 4 3 0 0 2 4 3 0 0 0 2 4 3 0 0 0 2 4 3 0 0 0 0 0 0 0 0 0 0 0 0 0 0 0 0 0 0	ds to 5 10 3 2 4 0 0 1 0 2 2 2 9 % ds to 4 6 9 2 5 3 0 1 3 7 4 0 %	1 2 2 1 2 1 4 1 2 0 16 Gaia Gaia 9 f 1 3 3 2 3 0 0 1 3 0 16 Gaia Gaia 16 Gaia	0 14 2 14 0 7 6 0 4 59 4 59 4 59 4 59 4 59 4 59 4 59 4 59 4 59 4 59 4 59 4 59 50 10 50 50 10 50 50 10 10 10 10 10 10 10 10 10 1	214410200014 1005533 a150211400115.89.4	1330202001 12 %%% to3030101010 9 %%%	1 0 0 0 0 0 0 0 0 0 0 0 0 0 0 0 0 0 0 0	0 1 1 1 0 1 1 0 5 ADB BOU 5 1 0 0 0 1 1 0 0 1 1 0 5 1 0 0 1 1 0 0 1 1 0 0 1 1 0 0 1 0 0 0 1 0 0 0 1 0 0 0 0 0 0 0 0 0 0 0 0 0	30 36 34 30 32 3 12 8 1 14 200 ALL 200 31 26 28 24 9 16 9 20 12 200 ALL
12/VIST ## 11 20522 401 022 033 03.4 11 20522 401 022 033 03.7 TO-Pt F HON ## 030 44 01 202 13 152 45 TO-Pt F HOR Scole BYU	(U VS. L 28/06 735 TORS: Liberty HUBBAPD, I MCLAN, Ale SMITH, Anth BHAR, Larry BREWINGTO HOLLAND, J BAKER, Tyler MONPOE, R. PORTER, Rel Totals. LAL FG% RE TEAM: BYL Player YOUNG, Keet CUMMARD, PLASTED, Totals. ANDE, Austin BRIADUS, R BURGES, SS. TAVERNARI, Tetals. TAVENARI, Tetals. TAVENARI, ANDE, Austin BURGES, SS.	U 9,8Y 5 Derriver of the second seco	9.9.5 (y) A Arra 5.5 f f g g g g g g g g g g g g g g g g g	Geon Triott tot 10 7 0 4 5 0 2 2 0 2 2 7 25.0 7 25.0 4 4 tot 10 7 0 4 5 0 2 2 0 2 2 7 25.0 7 25.0 4 tot 10 6 1 5 4 2 2 0 1 4 2 2 7 32 23.3 Ree	e tiec Gant Ag fg2 13 6 16 9 0 3 2 0 4 5 5 3.3% Ag fg4 2 13 6 16 9 0 3 2 0 4 5 5 3.3% Ag fg4 2 9 7 6 4 2 5 6 6 5 49,4% 30% Ag fg4 2 3% d, Br B B B B B B B B B B B B B B B B B B	HO tin MARE 3- Fg 0 0 0 1 1 0 1 2 0 0 5 3- Fg 0 0 0 0 1 1 0 1 2 0 0 5 - S Y - S Y - S Y	mes. C ≠ fga 0 0 2 5 1 0 1 2 0 0 11 2 0 0 1 2 2 0 0 3 3 17 2 0 0 3 2 10 2 2 0 3 3 17 2 0 0 3 17 0 2 0 3 0 17 0 12 0 0 0 17 0 12 0 0 0 17 0 12 0 0 0 17 0 12 0 0 0 0 0 0 0 0 0 0 0 0 0 0 0 0 0	Lead Lutai ft 0 0 2 2 3 3 0 2 0 0 0 10 Hala Hala Hala Hala Hala ft 5 2 1 1 2 0 0 0 2 2 1 14 Hala Hala Hala Hala Hala Hala Hala Hala Hala Hala	fta 0 1 2 3 4 0 2 0 0 1 2 3 4 0 2 0 0 1 2 3 4 0 2 0 0 0 2 2 2 0 0 0 2 2 2 0 0 0 0 2 2 2 0 0 0 0 2 2 2 0 0 0 0 2 2 2 0 0 0 0 2 2 2 0	ret of 1 1 0 0 0 1 1 6 2571 2571 0 0 1 1 3 0 1 0 0 1 1 3 11 27 5 375	6 ti 0000 de 4 9 2 2 3 0 0 1 0 1 1 2 3 46.44 1 0 1 1 2 3 46.44 7 0 0 0 1 2 3 0 0 2 4 2 9 3 3 5 6 2 4 3 0 0 2 4 2 9 3 5 6 2 4 3 0 0 2 4 2 9 3 5 6 2 4 3 0 0 2 4 2 9 3 5 6 2 4 3 0 0 2 4 2 9 3 5 6 2 4 3 0 0 2 4 2 9 3 5 6 2 4 3 0 0 2 4 2 9 3 5 6 2 4 3 0 0 2 4 2 9 3 5 6 2 4 3 0 0 2 4 2 9 3 5 6 2 4 3 0 0 2 4 2 9 3 5 6 2 4 3 0 0 2 4 2 9 3 5 6 2 4 3 0 0 2 4 2 9 3 5 6 2 4 3 0 0 2 4 2 9 3 5 6 2 4 3 0 0 2 4 2 9 3 5 6 2 4 3 0 0 2 4 2 9 3 5 6 2 4 3 0 0 2 4 3 0 0 2 4 2 9 3 5 6 2 4 3 0 0 2 4 3 0 0 2 4 3 0 0 2 4 3 0 0 2 4 3 0 0 2 4 3 0 0 0 2 4 3 0 0 0 2 4 3 0 0 0 0 0 0 0 0 0 0 0 0 0 0 0 0 0 0	ds to 5 10 3 2 4 0 0 1 0 2 2 2 9 % ds to 4 6 9 2 5 3 0 1 3 7 4 0 %	1 2 2 1 2 1 4 1 2 0 16 Gaia Gaia 9 f 1 3 3 2 3 0 0 1 3 0 16 Gaia Gaia 16 Gaia	0 14 2 14 0 7 6 0 4 59 4 59 4 59 4 59 4 59 4 59 4 59 4 59 4 59 4 59 4 59 4 59 50 10 50 50 10 50 50 10 10 10 10 10 10 10 10 10 1	214410200014 1005533 a150211400115.89.4	1330202001 12 %%% to3030101010 9 %%%	1 0 0 0 0 0 0 0 0 0 0 0 0 0 0 0 0 0 0 0	0 1 1 1 0 1 1 0 5 ADB BOU 5 1 0 0 0 1 1 0 0 1 1 0 5 1 0 0 1 1 0 0 1 1 0 0 1 1 0 0 1 0 0 1 0 0 0 1 0 0 0 0 0 0 0 0 0 0 0 0 0	30 36 34 30 32 3 12 8 1 14 200 ALL 200 31 26 28 24 9 16 9 20 12 200 ALL

www.byucougars.com

BYU vs. Oral Roberts – Game #13

12/29/06 7:35 p.m. at N VISITORS: Oral Roberts 6-		riott	Cent	er, P	rovo,	Utał	1										
	, 	tot	-fg	3-pt					oun								
## Player 23 OGUNDYE, Yemi 33 OGNEN, Caleb 33 GREEN, Caleb 33 KINS, Shawn 11 UIDERTY, Adam 15 SANGO, Kelvin 10 VEALY, Marchello 13 EHAMBE, Moses 2HAYNES, Ben 42 SPICER, Sylvester TEAM		0 7 1 8 3 2 1 0	fga 2 15 2 17 11 4 4 0 0	fg 0 0 4 2 0 0 0 0 0	fga 1 0 10 3 1 1 0 0	ft 7 4 0 1 0 0	fta 0 10 2 6 0 2 0 0 0 0 0	of 2 2 0 0 0 1 0 0	de 2 2 2 2 2 2 4 0 0 0	tot 2 13 4 2 3 2 5 0 0 0	pf 1 3 1 0 1 5 0 3	tp 21 24 8 4 3 0 0	1 2	to 4 4 1 1 1 1	blk 1 5 0 0 0 0 0	s 0 3 1 0 0 0	min 25 31 22 35 39 23 19 1 2 3
Totals		22	56	6	17	12	20	6	25	31	19	62	13	11	6	7	200
TOTAL FG% 1st Half: 3-Pt. FG% 1st Half: F Throw % 1st Half: 2	3-8	37.5	196	5	2nd	Half	8-2 3-9 10-	33.	3%		Gar	me: 3 me: 3 me: 6	5.3	%			ALL NDS
HOME TEAM: BYU Cougar	s 9-																
## Player 03 YOUNG, Keena 4 PLASTED, Trent 01 BPOADUS, Resteuu 38 BALCERSON, Jimmy 30 DJIMMARD, Lee 02 ROSE, Mas 02 DJIMES, Asstin 15 MALAMAN, Fernand 15 MALAMAN, Fernand 05 BURGES, Sam 45 TAVERNAR, Jonether TEAM	9	0 4 6 3 0 1 0	fg fga 13 2 7 13 9 4 7 0 1 69	0 0 1 1 2 0 1 0 0		ft 3 2 0 3 0 0 2 1 0 11	fta 6 4 0 2 0 0 2 2 0	of 7 5 0 1 3 2 0 0 0 0 1	9 6 1 2 6 1 2 3 0 0 3	tot 16 11 3 9 3 2 3 0 4	1 3 1 4 2 2 1 2 0 0		0 5 0 6 0 0 0	to 3 1 0 2 2 0 3 0 1 1 1 3		0 0 1 1 1 1 0	min 33 10 28 34 15 30 14 3 1 200
TOTAL FG% 1st Half: 3-Pt. FG% 1st Half: F Throw % 1st Half:	3-10	30	1.0%		2nd	Half	: 14.3 : 2-13 : 5-10	3 15	.4%		Gar	me: 4 me: 2 me: 6	1.7	%			ALL NDS
Officials: Mike Giarretano, Technical fouls: Oral Rober Attendance: 9397 Score by Periods Oral Roberts BYU Cougars BYU Holiday Classic Points in the paint-ORU 22	ts-V	EAL	Y, Ma 1st 33 37	2nd 29 35	llo. B' Tota 62 72	YÚ C											

Points in the paint-ORU 22,BY 38. Points off turnovers-ORU 19,BY 14. 2nd chance points-ORU 8,BY 17. Fast break points-ORU 6,BY 12. Bench points-ORU 7,BY 14. Score tied-2 times. Lead changes-7 times.

BYU vs. Seton Hall – Game #14

12/30/06 7:35 p.m. at Mar

12/30/06 7:35 p.m. at N VISITORS: Seton Hall 8-4	Mar	riott	Cent	er, P	rovo,	Utał	١										
## Player 14 LAING, Brian 23 GAINES, Stan 33 BILLMEIER, Grant 02 NUTTER, Jamar	c g	0 3 6 7 0 1 1	fga 16 5 4 16 14 0 1 9	0 0 2 0 0 1 1	fga 2 0 9	1 0 1 4 0 2 2	1 0 1 2	of 4 1 2 0 0 1 1	5 3 5 2 0 0 4 1 5	tot 5 7 6 2 2 0 0	3 4 4 0 1 3 2	5	4 0 1 3 7 0 0 0 0	3 0 1 3 0 0 0 0		5 1 1 3 2 0 0 2 1	min 38 15 23 33 37 1 7 29 17 200
TOTAL FG%1st Hal3-Pt. FG%1st HalF Throw %1st Hal	f: 2	-11 '	18.29	6	Ond	Lal	9-3 2-1 5-8	2 1 1	104		Gar	me: 3 me: 1 me: 7	67	14			ALL NDS
30 CUMMARD, Lee	f c g g	11 6 2 1 1 0 4 0 0	fga 18 9 5 8 6 5 8 6 5 3 8 1 0	0 2 0 1 0 1 0 3 0 0 0	fga 0 2 0 5 1 3	4 2 2 1 0 5 0 0 0	42822008000	of 3 7 5 0 0 0 0 0 0 0 0 0 0	654143490102	tot 9 12 9	1 1 2 4 2 0 1 0 0	tp 26 7 3 0 16 0 0 77	3 0 5 2 1 0 1 3 0 0 0	5 2 2 3 0 0 1 4 0 2 0	blk 0 1 0 4 0 0 5		min 36 34 29 13 11 27 4 2 3 200
TOTAL FG% 1st Ha 3-Pt. FG% 1st Ha F Throw % 1st Ha	lf: 5	-77	1.4%		2nd	Half	13 2-1 14	0 20	0.0%		Gar	me: 4 me: 4 me: 6	1.2	%			ALL NDS
Officials: Scott Thornley, N Technical fouls: Seton Hall Attendance: 10103 Score by Periods Seton Hall BYU BYU Holiday Classic Points in the paint-SHU 26	-No	ne. E	1st 43 35	2nd 25 42	, Tota 68 77	el	s-SH	U 2	6,BY	11.							

Points in the paint-SHU 28,87 30, Points on turnovers-SHU 28,87 11. 2nd chance points-SHU 7,87 15. Fast break points-SHU 12,87 0. Bench points-SHU 10,87 19. Score tied-4 times. Lead changes-3 times.

			tot	-fq	3-pt	:			ret	oun	ds							
## Player 31 WADE, Lor 33 SPAIN, Kyli 34 ABUKAR, I 101 HEATH, Br 21 THOMAS, 02 JOHNSON, 03 WILLIAMS 04 HABEL, Jee 05 PASTOREK 05 PASTOREK	e Mohamed andon Matt Jer'Vaughn , Richie rome	g	3 1 4 5 0 2	fga 10 2 10 13 0 2 4 8 1	0 0 1 2 0 0	fga 1 3 5 0 2 0 0	3 2 1 1 2 2	5 4 2 2 1 4	0 1 1 3 2	1 6 4 2 1 1	tot 1 1 7 5 2 5 3 2 0 2	1 4 3 2 2 3 2 2 3 2	tp 9 4 12 13 1 0 7 12 0	3 4 0 1	6 3 2 0	200002	1 0 3 1 0	min 29 22 35 30 18 25 22 11
Totals			20	50	4	11	14	27			28	19	58	9	21	6	10	200
TOTAL FG% 3-Pt. FG% F Throw %	1st Half: 8 1st Half: 2 1st Half: 5	-6 3	33.3	3%		2nd	Half	: 12 : 2-5 : 9-1	40.	0%		Gar	ne: 4 ne: 3 ne: 5	6.4	%		ADB BOU	ALL NDS
Home team: B	YU Cougars	s 1'							nak	oun	da							
## Player O3 YOUNG, Ka 30 CUMMARI 44 PLAISTED, 1 BROADUS 23 BALDERSC 29 ROSE, Mik 10 IVANOVIC, 10 IVANOVIC, 11 AINGE, Aus 15 MALAMAP 20 BURGESS, 24 MURDOCK 5 TAVERNAF TEAM Totals	D, Lee Trent Rashaun N, Jimmy Vuk stin J, Fernando Sam Sam J, Jonathan	9	4 5 5 6 2 1 0 1 2 1 0 0	fga 9 12 7 11 7 2 1 3 2 0	0 3 0 3 0 1 0 1 0 0 0 0	fga 0 6 0 5 2 2 0 1 0 1 0 1 7	4 3 4 1 0 1 2 0 0	20023000	of 4 4 2 1 1 0 0 0 0 0 3	de 4 7 4 2 1 0 1 3 4 0 0 2	tot 8 11 6 3 2	pf 4 3 4 2 1 1 3 1 0 2 3	13 19 5 3 0 4 6 2 0 0	4 0 2 1 0 1	2 1 2 0 2 3 0 0 0 0	600003000	0 3 0 2 1 0 0 1 0 0	min 23 36 30 31 23 6 18 19 2 2 2 200
TOTAL FG% 3-Pt. FG% F Throw %	1st Half: 1 1st Half: 5 1st Half: 4	-12	41.	7%		2nd	Half	: 14 : 3-5 : 14	60.	0%		Gar	ne: 4 ne: 4 ne: 6	7.19	6		ADB BOU	ALL NDS
Officials: Bill Gra Technical fouls: Attendance: 92 Score by Period	San Diego (90			ztecs 1st	-Non 2nd		'U Ca		·s-Ni	one.								

2nd chance points-SDSU 6,BY 17. Fast break points-SDSU 8,BY 8. Bench points-SDSU 19,BY 15. Score tied-4 times. Lead changes-1 time.



2006-07 BYU Cougars BYU Cougars Combined Team Statistics (as of Jan 06, 2007) All games

RECORD: ALL GAMES CONFERENCE NON-CONFEREN		••	OVE (11 (1- (10	0)		HOM (10- (1-0 (9-0	0))		(AW# 1-3 0-0 1-3	3)))			()	EU1 0-1 0-0	D)	T		
		tot.		3-P															
## Player GP-GS	MinAvg					FT-FTA													Avg
03 YOUNG, Keena 15-15				0-0		48-58	. 828	37			7.1					3		244	
44 PLAISTED, Trent 15-14	422 28.1	67-129	.519	0-0	.000	38-77	.494	43	64	107	7.1	54	2	18	32	22	6	172	11.5
30 CUMMARD, Lee 15-15	443 29.5	56-108	.519	22-47	.468	20-24	.833	32	63	95	6.3	42	3	44	19	9	25	154	10.3
23 BALDERSON, Jimmy 15-12		51-124	.411	10-44	.227	32-47	.681	15	42	57	3.8	39		26	28	1		144	9.6
01 BROADUS, Rashaun 15-11		32-93	.344	14-46		14-24	.583	8	21		1.9	30		33	30	0	9		6.1
13 AINGE, Austin 15-7	294 19.6			19-41	.463	15-21	.714	2	31		2.2		0	52	29	0	7		5.7
45 TAVERNARI, Jonathan 9-0	74 8.2		.400	6-22	.273	1-2	.500	5	10		1.7		0	6	1	3	7		4.3
02 ROSE, Mike 13-0	139 10.7			15-40	. 375	1-4	.250	2	13		1.2	9	0	2	7	1	2		4.3
20 BURGESS, Sam 15-0	154 10.3			12-20	. 600	7-14	.500	5	12		1.1		0	14	12	0	4		4.2
15 MALAMAN, Fernando 15-0 10 IVANOVIC, Vuk 11-1	180 12.0 112 10.2		.356 .382	3-13 0-0	.231	13-15 6-8	.867 .750	12 7	28 24		2.7 2.8	26 11	1	7 5	10 12	12 5	6 1		3.2 2.9
	18 3.6	3-6	. 502	0-0	.000	1-2	. 500	2	24		2.0		0	1	12	2	1		2.9
24 MURDOCK, Ben 12-0	58 4.8	4-10	.400	3-6	.500	3-5	. 600	2	4		0.4	6	0	6	4	0	3		1.4
TEAM	50 4.0	4 10	.400	5-0	. 500	5.2	. 000		26		3.5	0	U	0	2	v	5	14	1.2
Total 15	3076	424-908	.467	104-279	. 373	199-301	.661	198	407	605	40.3	289	8	235	223	58	99	1151	76.7
Opponents 15	3075			88-259		198-300													
TEAM STATISTICS		3Y 	0PI		DATE	S 		PONEN							/L 		CORE	ATTI	
SCORING	115	51	992	2	11/1	15/06	at No	. 5 U	ICLA	Brui	ns				L	69	9-82	92	297
Points per game	76.	7	66.1	-	11-1	18-06	ID	AHO S	TATE	BEN	GALS			W	01	. 84	1-78	88	854
Scoring margin	+10.		-	-	11/2	22/06	PC	RTLAN	D PI	LOTS				W	r	79	9-50		202
FIELD GOALS-ATT	424-90)8	353-851		· · · ·	24/06					HUNDER	RBIRD	S	W)-61		859
Field goal pct	.46		. 415			29/06	at Bo								L		3-72		505
3 POINT FG-ATT	104-27		88-259			02-06	at We							W			3-69		326
3-point FG pct	.37		. 340			06/06					SPARTA			W			L-69		729
3-pt FG made per game	6. 100.20		5.9		· · · ·	9/06	vs No			-		spart	ans	6	L	61 1.77	L-76	111	150
FREE THROWS-ATT	199-30 .66		198-300 .660		· · · ·	13/06 16/06	at La	mar u 'AH SI						W			5-62	103	
Free throw pct REBOUNDS	. 60		. 000		· · · ·	22/06					NOLVES	2		W			2-40		277
Rebounds per game	40.		33.0		· · · ·	28/06		BERTY			NOLVES	5		W			3-59		284
Rebounding margin	+7.				· · · ·	29/06					LDEN E	ZAGT.F	s	W			2-62		397
ASSISTS	23		190		· · · ·	30/06		TON H						W			7-68	101	
Assists per game	15.		12.7		· · · ·	06/07					AZTEO	cs		W)-58		290
TURNOVERS	22		243		•	YU Holida													
Turnovers per game	14.		16.2			onference	-												
Turnover margin	+1.	3	-	-			2												
Assist/turnover ratio	1.	1	0.8	3															
STEALS	<u>c</u>	99	122	2															
Steals per game	6.	6	8.1	_															
BLOCKS	5	58	49)															
Blocks per game	3.	9	3.3	3															
WINNING STREAK		6	-	-															
Home win streak		0	-	-															
ATTENDANCE	9033		35465																
Home games-Avg/Game Neutral site-Avg/Game	10-903		4-6070 1-1118																
-																			
SCORE BY PERIODS:			от 1 	otal															
BYU Cougars			30 -	1151															
Opponents			29 -	992															

2006-07 BYU Cougars BYU Cougars Combined Team Statistics (as of Jan 06, 2007) Conference games

RECORD: ALL GAMES CONFERENCE NON-CONFERENC			OVEF (1-0 (1-0 (0-0))		HOM (1-0 (1-0 (0-0))		(AWA 0 - 0 0 - 0))			()	EU1 0-0 0-0))	L	
-	MinAvg			3FG-FGA	Pct	FT-FTA		 Off			 Avg	PF	FO	A	то	Blk	Stl	Pts Avg
01 BROADUS, Rashaun 1-1	31 31.0	6-11	.545	 3-5	. 600	 4-4	1.000		2	3	3.0	4	0	 4	2	0	2	19 19.0
30 CUMMARD, Lee 1-1	36 36.0	5-12	.417	3-6	.500	3-4	.750	4	7	11	11.0	3	0	4	5	2	3	16 16.0
44 PLAISTED, Trent 1-1	30 30.0	5-7	.714	0-0	.000	3-8	.375	2	4	6	6.0	3	0	1	3	6	0	13 13.0
03 YOUNG, Keena 1-1	23 23.0	4-9	.444	0-0	.000	4-4	1.000	4	4	8	8.0	4	0	2	3	0	0	12 12.0
15 MALAMAN, Fernando 1-0	19 19.0	2-3	.667	0-0	.000	2-3	.667	0	4	4	4.0	3	0	1	3	3	1	6 6.0
23 BALDERSON, Jimmy 1-1	23 23.0	2-7	.286	0-2	.000	1-2	.500	1	1	2		2	0	2	1	0	1	5 5.0
13 AINGE, Austin 1-0	18 18.0	1-3	.333	1-1	1.000	1-2	.500	0	3	3	3.0	1	0	2	2	0	0	4 4.0
02 ROSE, Mike 1-0	8 8.0	1-2	.500	1-2	.500	0-0	.000	0	0	0	0.0	1	0	0	2	0	0	3 3.0
20 BURGESS, Sam 1-0	2 2.0	1-2	.500	0-1	.000	0-0	.000	0	0	0	0.0	1	0	0	0	0	0	2 2.0
24 MURDOCK, Ben 1-0	2 2.0	0-0	.000	0-0	.000	0-0	.000	0	0	0	0.0	0	0	0	0	0 0	0	0 0.0
10 IVANOVIC, Vuk 1-0	6 6.0 2 2.0	0-1 0-0	.000	0-0 0-0	.000	0-0 0-0	.000 .000	0	1 0	1 0	1.0 0.0	1 0	0 0	0 1	0 0	0	0	0 0.0 0 0.0
45 TAVERNARI, Jonathan 1-0 TEAM	2 2.0	0-0	.000	0-0	.000	0-0	.000	3	2	5	5.0	0	0	T	0	0	0	0 0.0
Total 1 Opponents 1	200 200	27-57 20-50	.474 .400	8-17 4-11	.471 .364	18-27 14-27	.667 .519	15 9	28 19		43.0 28.0	23 19	0 _	17 9	21 21	11 6	7 10	80 80.0 58 58.0
TEAM STATISTICS		Y	OPP		DATE			PONEN	T						/L	sc	ORE	ATTEND
	8		58		*01/0						AZTEO			- W				9290
SCORING	。 80.		58.0		•	U Holid			GU S	TALE	AZIEC	.5		w		80	-58	9290
Points per game Scoring margin	+22.		- 58.0			onferenc	-	SIC										
FIELD GOALS-ATT	27-5		20-50		- 00	mierenc	e game											
Field goal pct	.47		.400															
3 POINT FG-ATT	8-1	7	4-11															
3-point FG pct	.47	1	.364															
3-pt FG made per game	8.	0	4.0															
FREE THROWS-ATT	18-2	7	14-27															
Free throw pct	. 66		.519															
REBOUNDS	4		28															
Rebounds per game	43.		28.0															
Rebounding margin	+15.		-															
ASSISTS	1		9															
Assists per game TURNOVERS	17. 2		9.0 21															
Turnovers per game	21.		21.0															
Turnover margin	+0.																	
Assist/turnover ratio	0.		0.4															
STEALS		7	10															
Steals per game	7	0	10.0															
	7.	•																
BLOCKS	/. 1		6															
Blocks per game		1	6 6.0															
Blocks per game WINNING STREAK	1 11.	1 0 1	6.0															
Blocks per game WINNING STREAK Home win streak	1 11.	1 0 1 1	6.0 - -															
Blocks per game WINNING STREAK Home win streak ATTENDANCE	1 11. 929	1 0 1 1 0	6.0 - 0															
Blocks per game WINNING STREAK Home win streak ATTENDANCE Home games-Avg/Game	1 11.	1 0 1 1 0	6.0 - 0 0-0															
Blocks per game WINNING STREAK Home win streak ATTENDANCE	1 11. 929	1 0 1 1 0	6.0 - 0															
Blocks per game WINNING STREAK Home win streak ATTENDANCE Home games-Avg/Game	1 11. 929 1-929 1st	1 0 1 1 0 0	6.0 - 0 0-0															
Blocks per game WINNING STREAK Home win streak ATTENDANCE Home games-Avg/Game Neutral site-Avg/Game SCORE BY PERIODS:	1 11. 929 1-929 1st	1 0 1 1 0 0	6.0 - 0 0-0 0-0 Total															

2006-07 BYU Cougars BYU Cougars Combined Team Statistics (as of Jan 06, 2007) Home games

RECORD: ALL GAMES CONFERENCE NON-CONFEREN		• •	(10 (1-) (9-)	0)		HOM (10- (1-0 (9-0	0))		(AWA 0-0 0-0))			(0-0 0-0	D)			
			TALI																
-	MinAvg	FG-FG	A Pct	3FG-FGA	Pct	FT-FTA		Off	Def		Avg							Pts	
3 YOUNG, Keena 10-10				0-0		 30-36	. 833	29	50	79			0	10	24	3		164	
4 PLAISTED, Trent 10-9	271 27.1	48-87	.552	0-0	.000	21-48	.438	38	42	80	8.0	34	1	15	23	21	6	117	11.
0 CUMMARD, Lee 10-10	298 29.8	38-73	.521	14-30	.467	16-19	.842	28	45	73	7.3	24	1	34	17	7	18	106	10.
3 BALDERSON, Jimmy 10-9	260 26.0	31-83	.373	5-28	.179	26-36	.722	7	31	38	3.8	24	0	19	15	1	16	93	9.
1 BROADUS, Rashaun 10-8	201 20.1	22-56	. 393	11-31	.355	12-17	.706	6	13	19	1.9	20	0	20	16	0	7	67	6.
3 AINGE, Austin 10-3	194 19.4	17-39	.436	13-29	.448	10-16	. 625	2	20	22	2.2	10	0	36	20	0	3	57	5.
0 BURGESS, Sam 10-0	107 10.7	18-29	. 621	9-16	.563	7-14	.500	3	8	11	1.1	9	0	9	8	0	4	52	5.
5 TAVERNARI, Jonathan 6-0	49 8.2	12-25	.480	4-12	. 333	1-2	.500	5	6	11	1.8	1	0	5	1	3	5	29	4.
0 IVANOVIC, Vuk 6-1	75 12.5		.370	0-0	.000		.750	5	20	25			0	3	8	5	1		4.
5 MALAMAN, Fernando 10-0	133 13.3		.412	2-7		11-13	.846	6	19	25			1	6	7	9	5		4.
2 ROSE, Mike 9-0	99 11.0			8-29	.276		.500	2			1.6		0	2	5	1			3.
0 MACGREGOR, Gavin 4-0	15 3.8		.500	0-0	.000		.500	1			0.3		Ō	1	1	2			1.
4 MURDOCK, Ben 8-0	46 5.8		.375	2-4	.500		. 600	2	4	6			Ō	5	3	0	2		1.
TEAM								16			3.5		Ũ	5	1	Ŭ	-		
Total 10	2025					 145-218			289	439	43.9	185	3	165	149		72	803	80.
Opponents 10	2025		1.375			129-181													60.
TEAM STATISTICS		вұ	OPI		DAT			PONEI							¶∕L	s	CORE	ATTI	END
SCORING		 03	607			 18-06		AHO S							 7 01		4-78		 854
Points per game	80		60.7			22/06		RTLAN			JALIO			v			9-50		202
	+19					22/00					HUNDE	וסדסס	20	v)-61		202 859
Scoring margin					•	•.							5	v					729
FIELD GOALS-ATT	295-6 .4		214-571		•	06/06 16/06					SPART.	ANS		v			1-69 5-62		335
Field goal pct 3 POINT FG-ATT	-4 68-1		50-171			16/06 22/06		AH SI			NOLVE	~		v			2-40		277
		66	.292			22/00 28/06					NOLVE	5		v			3-59		284
3-point FG pct		.8	.292		•	•.		BERTY				PACTI	20	v			2-62		204 397
3-pt FG made per game	145-2		129-181			29/06					LDEN :	CAGU	-0	v			7-68		103
FREE THROWS-ATT						30/06		TON H				~~		v					290
Free throw pct		65	.713			06/07			2GU 3	TALE	AZTE	CS .			v	01	0-58	9.	290
REBOUNDS		39	315			YU Holida	-	SIC											
Rebounds per game	43		31.5		~ = C	onference	game												
Rebounding margin	+12																		
ASSISTS		65	100																
Assists per game	16		10.0																
	1		173																
Turnovers per game	14		17.3																
Turnover margin	+2		-																
Assist/turnover ratio		.1	0.6																
STEALS		72	89																
Steals per game		.2	8.9																
BLOCKS		52	29																
Blocks per game		.2	2.9)															
WINNING STREAK		10	-	-															
Home win streak		10	-																
ATTENDANCE	903		(
Home games-Avg/Game Neutral site-Avg/Game	10-90	33	0-0 0-0																
Meutral Site-Avy/Game		-	0-0	,															
SCORE BY PERIODS:	1st	2nd	OT 1	otal															

2006-07 BYU Cougars BYU Cougars Combined Team Statistics (as of Dec 13, 2006) Away/Neutral Games

RECORD: ALL GAMES. CONFERENCE NON-CONFEF	c			••	OVE (1- (0- (1-	0)		HOM (0-0 (0-0 (0-0)		(AWA 1-3 0-0 1-3	3)))			()	EU1 0-1 0-0))	L		
			-	TC FG-FC)TAL SA Pct	3FG-FG	A Pct	FT-FTA	Pct				•	PF	FO	A	то	Blk	Stl	Pts	Avg
03 YOUNG, Keena			31.8	31-59	.525	0-0	.000	18-22	.818		19	27	5.4	14	1	11	12	0	2	80	16.0
44 PLAISTED, Trent	5-5	151	30.2	19-42	.452	0-0	.000	17-29	.586	5	22	27	5.4	20	1	3	9	1	0	55	11.0
23 BALDERSON, Jimmy	5-3	148	29.6	20-41	. 488	5-16	.313	6-11	.545	8	11	19	3.8	15	1	7	13	0	8	51	10.2
30 CUMMARD, Lee	5-5	145	29.0	18-35	.514	8-17	.471	4-5	.800	4	18	22	4.4	18	2	10	2	2	7	48	9.6
13 AINGE, Austin	5-4	100	20.0	9-20	.450	6-12	.500	5-5	1.000	0	11	11	2.2	5	0	16	9	0	4	29	5.8
02 ROSE, Mike	4-0	40	10.0	8-12	.667	7-11	. 636	0-2	.000	0	1	1	0.3	1	0	0	2	0	0	23	5.8
01 BROADUS, Rashaun	5-3	137	27.4	10-37	.270	3-15	.200	2-7	.286	2	8	10	2.0	10	0	13	14	0	2	25	5.0
45 TAVERNARI, Jonathan	3-0	25	8.3	4-15	.267	2-10	.200	0-0	.000	0	4	4	1.3	3	0	1	0	0	2	10	3.3
20 BURGESS, Sam	5-0	47	9.4	4-7	.571	3-4	.750	0-0	.000	2	4	6	1.2	5	0	5	4	0	0	11	2.2
15 MALAMAN, Fernando	5-0	47	9.4	2-11	182	1-6	.167	2-2	1.000	6	9	15	3.0	7	0	1	3	3	1	7	1.4
10 IVANOVIC, Vuk	5-0	37	7.4	3-7	.429	0-0	.000	0-0	.000	2	4	6	1.2	6	0	2	4	0	0		
24 MURDOCK, Ben			3.0	1-2	.500	1-2	.500	0-0	.000	0	0	0	0.0	0	0	1	1	0	1	3	
50 MACGREGOR, Gavin	1-0	3	3.0	0-0	.000	0-0	.000	0-0	.000	1	0	1	1.0	0	0	0	0	0	0	0	0.0
TEAM										10	7	17	3.4	0			1				
Total		1051		129-28	8 448	36-93	387	54-83	.651	48 1	 118	166	33.2	104	5	70	74	6	27	348	69.6
Opponents		1050		139-28		38-88		69-119					36.0				70	20	33		77.0
TEAM STATISTICS			E	SY	OP	2	DATE	1	OP	PONEN	r					W	/L	sc	ORE	ATTE	IND
						-															
SCORING	• • •		34	8	38	5	11/1	5/06	at No	. 5 U	CLA	Bruiı	ns				L	69	-82	92	297
Points per game			69.	6	77.0)	11/2	9/06	at Bo	ise St	tate	Broi	ncos				L	68	-72	55	505
Scoring margin			-7.			-		2-06		ber St							OT		-69		326
FIELD GOALS-ATT		1	29-28		139-28		12/9			. 25 M		-		Spart	ans		L		-76	111	
Field goal pct			. 44		. 49		12/1	3/06	at La	mar Un	nive	rsity	7				LOT	77	-86	31	.50
3 POINT FG-ATT			36-9		38-8																
3-point FG pct			.38		. 432																
3-pt FG made per gam FREE THROWS-ATT			7. 54-8		7.0 69-11																
Free throw pct			.65		.58																
REBOUNDS			16		180																
Rebounds per game			33.		36.0																
Rebounding margin			-2.																		
ASSISTS				0	90)															
Assists per game			14.		18.0																
TURNOVERS			7	4	70)															
Turnovers per game			14.	8	14.0)															
Turnover margin			-0.	8		-															
Assist/turnover ratio	o		0.	9	1.3	3															
STEALS			2	27	33	3															
Steals per game			5.	4	6.0	5															
BLOCKS				6	20																
Blocks per game			1.		4.0)															
WINNING STREAK				0	-	-															
Home win streak				0		-															
ATTENDANCE			-	0	3546																
Home games-Avg/Game. Neutral site-Avg/Gam			0-	-0	4-6070 1-1118																
SCORE BY PERIODS:			1+	0 m -1																	
SCORE BI PERIODS:				2nd 		Total															
BYU Cougars Opponents			154 183	180 183	14 - 19 -	348 385															

2006-07 BYU Cougars BYU Cougars Combined Team Statistics (as of Jan 06, 2007) Games won

RECORD: ALL GAMES CONFERENCE NON-CONFERENC			OVE (11- (1-) (10-))		HOM (10- (1-0 (9-0	0))		(AWA 1-0 0-0 1-0))			(EU1 0-0 0-0))	T		
-	MinAvg	FG-FG		3FG-FGA	Pct			 0ff				PF	FO	A	то	Blk	Stl	Pts	Avg
)3 YOUNG, Keena 11-11				0-0	. 000	35-43	.814	34	56	90	8.2	26	0	13	26	3	2	191	17.4
4 PLAISTED, Trent 11-10	306 27.8	50-93	.538	0-0	.000	26-56	.464	40	46	86	7.8	37	1	17	25	21	6	126	11.5
30 CUMMARD, Lee 11-11	330 30.0	43-82	.524	15-33	.455	17-20	.850	29	49	78	7.1	28	1	34	18	7	19	118	10.7
23 BALDERSON, Jimmy 11-10	297 27.0	33-90	.367	6-32	.188	28-40	.700	8	32	40	3.6	27	0	20	20	1	20	100	9.1
)1 BROADUS, Rashaun 11-8	233 21.2	26-67	.388	13-35	.371	12-17	.706	7	14	21	1.9	22	0	21	18	0	8	77	7.0
3 AINGE, Austin 11-4	221 20.1	18-45	.400	13-31	.419	10-16	. 625	2	21	23	2.1	10	0	39	21	0	4	59	5.4
20 BURGESS, Sam 11-0	112 10.2		.621	9-16	.563	7-14	.500	3	8	11	1.0	10	0	9	9	0	4		
15 TAVERNARI, Jonathan 7-0	56 8.0		.464	4-14	.286	1-2	.500	5	8	13	1.9	2	0	5	1	3	7		4.4
0 IVANOVIC, Vuk 7-1	83 11.9		.414	0-0	.000	6-8	.750	5	22	27	3.9	6	0	5	11	5	1	30	4.3
5 MALAMAN, Fernando 11-0	135 12.3		.412	2-7		11-13	.846	6	19	25	2.3	21	1	6	7	9	5		3.7
02 ROSE, Mike 9-0	99 11.0		.333	8-29	.276	1-2	.500	2	12	14	1.6	8	0	2	5	1	2		3.7
50 MACGREGOR, Gavin 4-0	15 3.8		.500	0-0	.000	1-2	.500	1	0	1		1	0	1	1	2	1		1.8
24 MURDOCK, Ben 9-0	48 5.3	3-8	.375	2-4	.500	3-5	.600	2	4	6	0.7	6	0	5	3	0	2	11	1.2
TEAM								21	21	42	3.8	0			1				
Total 11	2250	323-683	3.473	72-201	. 358	158-238	.664	165	312	477	43.4	204	3	177	166	52	81	876	79.6
Opponents 11	2250	240-621	L .386	59-187	.316	137-195	.703	108	235	343	31.2	220	-	117	195	33	97	676	61.5
TEAM STATISTICS		ВҮ	OPE		DATH	6		PONEN							I/L		ORE	ATTE	END
SCORING		76	676			L8-06		AHO S									l-78	88	354
Points per game	79	. 6	61.5		11/2	22/06	PO	RTLAN	ND PI	LOTS				W	I	79	9-50	82	202
Scoring margin	+18	.2	-		11/2	24/06	SC	UTHEF	N UT	AH TH	IUNDEI	RBIRD	s	W	I	80)-61	88	359
FIELD GOALS-ATT	323-6	83	240-621		12-0	02-06	at We	ber S	State	Wild	lcats			Ŵ	ro i	73	8-69	63	326
Field goal pct	. 4	73	. 386		12/0	06/06	SA	N JOS	SE ST	ATE S	SPART/	ANS		W	I	81	-69	77	729
3 POINT FG-ATT	72-2	01	59-187		12/1	L6/06	UT	AH SI	ATE	AGGIE	s			W	I	75	5-62	103	335
3-point FG pct	.3		.316			22/06	WE	STERN	I ORE	GON V	OLVE	s		W			2-40		277
3-pt FG made per game		.5	5.4			28/06		BERTY						W			8-59		284
FREE THROWS-ATT	158-2		137-195			29/06		AL RC				EAGLE	s	Ŵ			2-62		397
Free throw pct	.6		.703		^12/3	· .		TON H						Ŵ			7-68	101	
REBOUNDS		77	343			06/07		N DIE	GO S	TATE	AZTE	cs		Ŵ	1	80)-58	92	290
Rebounds per game	43		31.2			(U Holida	-	SIC											
Rebounding margin	+12		-		* = Co	onference	game												
ASSISTS	16	77	117																
Assists per game TURNOVERS	10		10.6 195																
Turnovers per game	15		17.7																
Turnover margin	+2																		
Assist/turnover ratio		.1	0.6																
STEALS		81	97																
Steals per game		.4	8.8																
BLOCKS		52	33																
Blocks per game		.7	3.0																
WINNING STREAK		11	-																
Home win streak		10	-																
ATTENDANCE	903	30	6326																
Home games-Avg/Game	10-90	33	1-6326																
Neutral site-Avg/Game		-	0-0																
SCORE BY PERIODS:		2nd	от т	otal															
BYU Cougars		446	25 -	876															

2006-07 BYU Cougars BYU Cougars Combined Team Statistics (as of Dec 13, 2006) Games lost

RECORD: ALL GAMES CONFERENCE NON-CONFERENC		. (0-0	L)))		HOM (0-0 (0-0 (0-0))		(0 (0	WA)-3)-0)-3))			(0	EUT)-1)-0)-1))	L	
-	MinAvg F	TOTAL G-FGA Pct 3	3FG-FGA	Pct	FT-FTA	Pct	R Off D				PF	FO	A	TO E	31k S	Stl	Pts Avg
03 YOUNG, Keena 4-4		0-40 .500	0-0	.000	13-15	.867	3	13	16	4.0	12	1	8	10	0	2	53 13.3
44 PLAISTED, Trent 4-4	116 29.0 1	7-36 .472	0-0	.000	12-21	.571	3	18	21	5.3	17	1	1	7	1	0	46 11.5
23 BALDERSON, Jimmy 4-2	111 27.8 1	8-34 .529	4-12	. 333	4-7	.571	7	10	17			1	6	8	0	4	44 11.0
30 CUMMARD, Lee 4-4		3-26 .500	7-14	.500	3-4	.750		14			14	2	10	1	2	6	36 9.0
13 AINGE, Austin 4-3		8-14 .571	6-10	. 600	5-5	1.000		10		2.5	5	0	13	8	0	3	27 6.8
02 ROSE, Mike 4-0		8-12 .667	7-11	.636	0-2	.000	0	1	1	0.3	1	0	0	2	0	0	23 5.8
45 TAVERNARI, Jonathan 2-0		3-12 .250	2-8	.250	0-0	.000	0	2		1.0	2	0	1	0	0	0	8 4.0
01 BROADUS, Rashaun 4-3		6-26 .231	1-11	.091	2-7	.286	1 2	7 4	8	2.0 1.5	8	0 0	12 5	12 3	0 0	1 0	15 3.8
20 BURGESS, Sam 4-0 15 MALAMAN, Fernando 4-0		4-7 .571 2-11 .182	3-4 1-6	.750 .167	0-0 2-2	.000 1.000	2	4 9		3.8	4 5	0	1	3	3	1	11 2.8 7 1.8
24 MURDOCK, Ben 3-0		1-2 .500	1-0	.500	0-0	.000	0	0		0.0	0	0	1	1	0	1	3 1.0
10 IVANOVIC, Vuk 4-0		1-5 .200	0-0	.000	0-0	.000	2	2	4	1.0	5	0	Ō	1	õ	Ō	2 0.5
50 MACGREGOR, Gavin 1-0		0-0 .000	0-0	.000	0-0	.000	1	0		1.0	0	õ	õ	0	õ	õ	0 0.0
TEAM							5	5		2.5	0			1			
Total 4	826 10	1-225 .449		.410		. 651		95				5	58	57			275 68.8
Opponents 4			29-72	. 403	61-105			.02	152	38.0	61	-				25	316 79.0
TEAM STATISTICS	BY	OPP		DATE			PONENT							/L 		ORE	ATTEND
SCORING	275	316		11/1	5/06	at No	. 5 UC	LA B	ruin	S				L	69·	-82	9297
Points per game	68.8	79.0		· · · · ·	9/06		ise St							L		-72	5505
Scoring margin	-10.2	-		12/9			. 25 M		-		Spart	ans		L		-76	11187
FIELD GOALS-ATT	101-225	113-230		12/1	3/06	at La	mar Un	iver	sity					LOT	77	-86	3150
Field goal pct	.449	.491															
3 POINT FG-ATT 3-point FG pct	32-78 .410	29-72 .403															
3-pt FG made per game	8.0	7.3															
FREE THROWS-ATT	41-63	61-105															
Free throw pct	.651	.581															
REBOUNDS	128	152															
Rebounds per game	32.0	38.0															
Rebounding margin	-6.0	-															
ASSISTS	58	73															
Assists per game	14.5	18.3															
TURNOVERS	57	48															
Turnovers per game	14.3	12.0															
Turnover margin	-2.2	-															
Assist/turnover ratio	1.0 18	1.5 25															
STEALS Steals per game	4.5	6.3															
BLOCKS		16															
Blocks per game	1.5	4.0															
WINNING STREAK	0	-															
Home win streak	0	-															
ATTENDANCE	0	29139															
Home games-Avg/Game	0-0	3-5984															
Neutral site-Avg/Game	-	1-11187															
SCORE BY PERIODS:	1st 2		otal														
BYU Cougars			275														
Opponents			316														

2006-07 BYU Cougars BYU Cougars Category Leaders (as of Jan 06, 2007) All games

FG PERCENTAGE	FG	ATT	Pct
			<u> </u>
BURGESS, Sam		36	
YOUNG, Keena		176	
PLAISTED, Trent		129	
CUMMARD, Lee	56	108	.519
MACGREGOR, Gavin	3	6	.500
AINGE, Austin	26	59	.441
ROSE, Mike	20	48	.417
BALDERSON, Jimmy	51	124	.411
TAVERNARI, Jonathan.	16	40	.400
MURDOCK, Ben	4	10	.400
IVANOVIC, Vuk	13	34	.382
MALAMAN, Fernando	16	45	.356
3-POINT PERCENTAGE	3FG	ATT	Pct
BURGESS, Sam	12	20	. 600
-	3	6	
CUMMARD, Lee		47	
AINGE, Austin	19	41	
POSE Mike	_	40	

	46 304
BROADUS, Rashaun 14	10 .001
TAVERNARI, Jonathan. 6	22 .273
MALAMAN, Fernando 3	13 .231
BALDERSON, Jimmy 10	44 .227

FT PERCENTAGE	FT	ATT	Pct
MALAMAN, Fernando	13	15	.867
CUMMARD, Lee	20	24	.833
YOUNG, Keena	48	58	.828
IVANOVIC, Vuk	6	8	.750
AINGE, Austin	15	21	.714
BALDERSON, Jimmy	32	47	.681
MURDOCK, Ben	3	5	.600
BROADUS, Rashaun	14	24	.583
MACGREGOR, Gavin	1	2	.500
TAVERNARI, Jonathan.	1	2	.500
BURGESS, Sam	7	14	.500
PLAISTED, Trent	38	77	.494

POINTS	G	Pts	Pts/G
YOUNG, Keena	15	244	16.3
PLAISTED, Trent	15	172	11.5
CUMMARD, Lee	15	154	10.3
BALDERSON, Jimmy	15	144	9.6
BROADUS, Rashaun	15	92	6.1
AINGE, Austin	15	86	5.7
BURGESS, Sam	15	63	4.2
ROSE, Mike	13	56	4.3
MALAMAN, Fernando	15	48	3.2
TAVERNARI, Jonathan.	9	39	4.3
IVANOVIC, Vuk	11	32	2.9
MURDOCK, Ben	12	14	1.2

FIELD GOAL ATTEMPTS		Att	Att/G
YOUNG, Keena	15	176	11.7
	1 5	120	
PLAISTED, Trent BALDERSON, Jimmy	15	129	0.0
CUMMARD, Lee		108	7.2
BROADUS, Rashaun	15	93	6.2
FIELD GOALS MADE	G	Made	Made/G
YOUNG, Keena	15	98	6.5
PLAISTED, Trent			
CUMMARD, Lee	15	56	3.7
BALDERSON, Jimmy	15	51	3.4
BROADUS, Rashaun	15	32	2.1
3-POINT FG ATTEMPTS		Att	Att/G
CUMMARD, Lee		47	3.1
BROADUS, Rashaun		46 44	3.1
BALDERSON, Jimmy			
AINGE, Austin	15	41	2.7
ROSE, Mike	13	40	3.1
3-POINT FGS MADE	G	Made	Made/G
CUMMARD, Lee	15	22	1.5
AINGE, Austin	15	19	1.3
ROSE, Mike		15	
BROADUS, Rashaun			
BURGESS, Sam	15	12	
BURGESS, Sam	12	12	0.8
FREE THROW ATTEMPTS	G	Att	Att/G
PLAISTED, Trent	15	 77	 5.1
PLAISTED, Trent YOUNG, Keena	15 15	77 58	5.1 3.9
PLAISTED, Trent YOUNG, Keena BALDERSON, Jimmy	15 15 15 15	77 58 47	5.1 3.9 3.1
PLAISTED, Trent YOUNG, Keena BALDERSON, Jimmy BROADUS, Rashaun	15 15 15 15	77 58 47 24	5.1 3.9 3.1 1.6
PLAISTED, Trent YOUNG, Keena BALDERSON, Jimmy	15 15 15 15	77 58 47 24	5.1 3.9 3.1
PLAISTED, Trent YOUNG, Keena BALDERSON, Jimmy BROADUS, Rashaun	15 15 15 15 15 G	77 58 47 24 24	5.1 3.9 3.1 1.6
PLAISTED, Trent YOUNG, Keena BALDERSON, Jimmy BROADUS, Rashaun CUMMARD, Lee FREE THROWS MADE	15 15 15 15 15 G	77 58 47 24 24 24 Made	5.1 3.9 3.1 1.6 1.6 Made/G
PLAISTED, Trent YOUNG, Keena BALDERSON, Jimmy BROADUS, Rashaun CUMMARD, Lee FREE THROWS MADE	15 15 15 15 15 G 15	77 58 47 24 24 24 Made 48	5.1 3.9 3.1 1.6 1.6 Made/G
PLAISTED, Trent YOUNG, Keena BALDERSON, Jimmy BROADUS, Rashaun CUMMARD, Lee FREE THROWS MADE YOUNG, Keena PLAISTED, Trent	15 15 15 15 15 G 15	77 58 47 24 24 24 Made 48 38	5.1 3.9 3.1 1.6 1.6 Made/G
PLAISTED, Trent YOUNG, Keena BALDERSON, Jimmy BROADUS, Rashaun CUMMARD, Lee FREE THROWS MADE YOUNG, Keena PLAISTED, Trent CUMMARD, Lee	15 15 15 15 15 G 15 15	77 58 47 24 24 24 Made 48 38 20	5.1 3.9 3.1 1.6 1.6 Made/G 3.2 2.5 1.3
PLAISTED, Trent YOUNG, Keena BALDERSON, Jimmy BROADUS, Rashaun CUMMARD, Lee FREE THROWS MADE YOUNG, Keena PLAISTED, Trent CUMMARD, Lee BALDERSON, Jimmy	 15 15 15 15 15 15 15 15	77 58 47 24 24 24 Made 48 38 20 32	5.1 3.9 3.1 1.6 1.6 3.2 2.5 1.3 2.1
PLAISTED, Trent YOUNG, Keena BALDERSON, Jimmy BROADUS, Rashaun CUMMARD, Lee FREE THROWS MADE 	15 15 15 15 15 15 15 15 15	77 58 47 24 24 Made 48 38 20 32 14	5.1 3.9 3.1 1.6 1.6 3.2 2.5 1.3 2.1 0.9
PLAISTED, Trent YOUNG, Keena BALDERSON, Jimmy BROADUS, Rashaun CUMMARD, Lee FREE THROWS MADE YOUNG, Keena PLAISTED, Trent CUMMARD, Lee BALDERSON, Jimmy	15 15 15 15 15 15 15 15 15	77 58 47 24 24 Made 48 38 20 32 14	5.1 3.9 3.1 1.6 1.6 3.2 2.5 1.3 2.1 0.9
PLAISTED, Trent YOUNG, Keena BALDERSON, Jimmy BROADUS, Rashaun CUMMARD, Lee FREE THROWS MADE 	15 15 15 15 15 15 15 15 15 15 15 15	77 58 47 24 24 48 38 20 32 14 15	5.1 3.9 3.1 1.6 1.6 3.2 2.5 1.3 2.1 0.9
PLAISTED, Trent YOUNG, Keena BALDERSON, Jimmy BROADUS, Rashaun CUMMARD, Lee FREE THROWS MADE	15 15 15 15 15 15 15 15 15 15 15 15	77 58 47 24 24 47 24 24 48 38 20 32 14 15 Pts	5.1 3.9 3.1 1.6 1.6 3.2 2.5 1.3 2.1 0.9 1.0 Avg/G
PLAISTED, Trent YOUNG, Keena BALDERSON, Jimmy BROADUS, Rashaun CUMMARD, Lee FREE THROWS MADE	15 15 15 15 15 15 15 15 15 15 15 15	77 58 47 24 24 48 38 20 32 14 15 Pts 244 172	5.1 3.9 3.1 1.6 1.6 3.2 2.5 1.3 2.1 0.9 1.0 Avg/G 16.3 11.5
PLAISTED, Trent YOUNG, Keena BALDERSON, Jimmy BROADUS, Rashaun CUMMARD, Lee FREE THROWS MADE	15 15 15 15 15 15 15 15 15 15 15 15	77 58 47 24 24 48 38 20 32 14 15 Pts 244 172	5.1 3.9 3.1 1.6 1.6 3.2 2.5 1.3 2.1 0.9 1.0 Avg/G 16.3 11.5
PLAISTED, Trent YOUNG, Keena BALDERSON, Jimmy BROADUS, Rashaun CUMMARD, Lee FREE THROWS MADE	15 15 15 15 15 15 15 15 15 15 15 15 15 1	77 58 47 24 24 48 38 20 32 14 15 Pts 244 172 244	5.1 3.9 3.1 1.6 1.6 3.2 2.5 1.3 2.1 0.9 1.0 Avg/G 16.3 11.5 10.3
PLAISTED, Trent YOUNG, Keena BALDERSON, Jimmy BROADUS, Rashaun CUMMARD, Lee FREE THROWS MADE	15 15 15 15 15 15 15 15 15 15 15 15 15 1	77 58 47 24 24 48 38 20 32 14 15 Pts 244 172 154 144	5.1 3.9 3.1 1.6 1.6 3.2 2.5 1.3 2.1 0.9 1.0 Avg/G 16.3 11.5 10.3 9.6
PLAISTED, Trent YOUNG, Keena BALDERSON, Jimmy BROADUS, Rashaun CUMMARD, Lee FREE THROWS MADE	15 15 15 15 15 15 15 15 15 15 15 15 15 1	77 58 47 24 24 48 38 20 32 14 15 244 15 244 172 154 144 92	5.1 3.9 3.1 1.6 1.6 3.2 2.5 1.3 2.1 0.9 1.0 Avg/G 16.3 11.5 10.3 9.6 6.1
PLAISTED, Trent YOUNG, Keena BALDERSON, Jimmy BROADUS, Rashaun CUMMARD, Lee FREE THROWS MADE YOUNG, Keena PLAISTED, Trent CUMMARD, Lee BALDERSON, Jimmy BROADUS, Rashaun AINGE, Austin POINTS AVERAGE YOUNG, Keena PLAISTED, Trent CUMMARD, Lee BROADUS, Rashaun AINGE, Austin BALDERSON, Jimmy BROADUS, Rashaun AINGE, Austin	15 15 15 15 15 15 15 15 15 15 15 15 15 1	77 58 47 24 24 48 38 20 32 14 15 Pts 244 172 154 144 92 86	5.1 3.9 3.1 1.6 1.6 3.2 2.5 1.3 2.1 0.9 1.0 Avg/G 1.0 Avg/G 1.0 1.5 10.3 9.6 6.1 5.7
PLAISTED, Trent YOUNG, Keena BALDERSON, Jimmy BROADUS, Rashaun CUMMARD, Lee FREE THROWS MADE YOUNG, Keena PLAISTED, Trent CUMMARD, Lee BALDERSON, Jimmy BROADUS, Rashaun AINGE, Austin YOUNG, Keena POINTS AVERAGE BALDERSON, Jimmy BROADUS, Rashaun AINGE, Austin	15 15 15 15 15 15 15 15 15 15 15 15 15 1	77 58 47 24 24 48 38 20 32 14 15 15 244 172 154 144 92 86 39	5.1 3.9 3.1 1.6 1.6 3.2 2.5 1.3 2.1 0.9 1.0 Avg/G 1.0 Avg/G 16.3 11.5 10.3 9.6 6.1 5.7 4.3
PLAISTED, Trent YOUNG, Keena BALDERSON, Jimmy BROADUS, Rashaun CUMMARD, Lee FREE THROWS MADE YOUNG, Keena PLAISTED, Trent CUMMARD, Lee BALDERSON, Jimmy BROADUS, Rashaun AINGE, Austin POINTS AVERAGE	15 15 15 15 15 15 15 15 15 15 15 15 15 1	77 58 47 24 24 48 38 20 32 14 15 244 15 244 172 154 144 92 86 39 56	5.1 3.9 3.1 1.6 1.6 3.2 2.5 1.3 2.1 0.9 1.0 Avg/G 16.3 11.5 10.3 9.6 6.1 5.7 4.3 4.3
PLAISTED, Trent YOUNG, Keena BALDERSON, Jimmy BROADUS, Rashaun CUMMARD, Lee FREE THROWS MADE YOUNG, Keena PLAISTED, Trent CUMMARD, Lee BALDERSON, Jimmy BROADUS, Rashaun AINGE, Austin POINTS AVERAGE YOUNG, Keena PLAISTED, Trent CUMMARD, Lee BROADUS, Rashaun AINGE, Austin BALDERSON, Jimmy BROADUS, Rashaun AINGE, Austin BROADUS, Rashaun BUNGE, Austin BURGESS, Sam	15 15 15 15 15 15 15 15 15 15 15 15 15 1	77 58 47 24 24 48 38 20 32 14 15 244 15 244 172 154 144 92 86 39 56 63	5.1 3.9 3.1 1.6 1.6 3.2 2.5 1.3 2.1 0.9 1.0 Avg/G 16.3 11.5 10.3 9.6 6.1 5.7 4.3 4.3 4.3 4.2
PLAISTED, Trent YOUNG, Keena BALDERSON, Jimmy BROADUS, Rashaun CUMMARD, Lee FREE THROWS MADE YOUNG, Keena PLAISTED, Trent CUMMARD, Lee BALDERSON, Jimmy BALDERSON, Jimmy BROADUS, Rashaun AINGE, Austin YOUNG, Keena POINTS AVERAGE YOUNG, Keena PALAISTED, Trent CUMMARD, Lee POINTS AVERAGE	15 15 15 15 15 15 15 15 15 15 15 15 15 1	77 58 47 24 24 48 38 20 32 14 15 244 15 244 172 154 144 92 86 39 56 63 48	5.1 3.9 3.1 1.6 1.6 3.2 2.5 1.3 2.1 0.9 1.0 Avg/G 16.3 11.5 10.3 9.6 6.1 5.7 4.3 4.3 4.2 3.2
PLAISTED, Trent YOUNG, Keena BALDERSON, Jimmy BROADUS, Rashaun CUMMARD, Lee FREE THROWS MADE YOUNG, Keena PLAISTED, Trent CUMMARD, Lee BALDERSON, Jimmy BROADUS, Rashaun AINGE, Austin POINTS AVERAGE YOUNG, Keena PLAISTED, Trent CUMMARD, Lee BROADUS, Rashaun AINGE, Austin BALDERSON, Jimmy BROADUS, Rashaun AINGE, Austin BROADUS, Rashaun BUNGE, Austin BURGESS, Sam	15 15 15 15 15 15 15 15 15 15 15 15 15 1	77 58 47 24 24 48 38 20 32 14 15 244 15 244 172 154 144 92 86 39 56 63 48 32	5.1 3.9 3.1 1.6 1.6 3.2 2.5 1.3 2.1 0.9 1.0 Avg/G 16.3 11.5 10.3 9.6 6.1 5.7 4.3 4.3 4.2 3.2 2.9

2006-07 BYU Cougars BYU Cougars Category Leaders (as of Jan 06, 2007) All games

REBOUNDS	G	Reb	Reb/G
PLAISTED, Trent	15	107	7.1
YOUNG, Keena	15	106	
CUMMARD, Lee	15	95	6.3
BALDERSON, Jimmy	-	57	3.8
MALAMAN, Fernando			2.7
MAIMMAN, Fernando	13	40	2.7
REBOUND AVERAGE	G	Reb	Avg/G
PLAISTED, Trent	15	107	7.1
YOUNG, Keena	15	106	7.1
CUMMARD, Lee	15	95	
BALDERSON, Jimmy	15		
IVANOVIC, Vuk	11	31	
,			
OFFENSIVE REBOUNDS	G	No.	Avg/G
PLAISTED, Trent	15	43	2.9
YOUNG, Keena	15		2.5
CUMMARD, Lee		32	2.1
BALDERSON, Jimmy	15	15	
MALAMAN, Fernando	15		
DEFENSIVE REBOUNDS	G	No.	Avg/G
YOUNG, Keena			4.6
PLAISTED, Trent	-	-	4.3
CUMMARD, Lee		63	
BALDERSON, Jimmy	15	42	
AINGE, Austin	15	31	2.1
FOULS	G	No.	Per/G
PLAISTED, Trent	15		3.6
CUMMARD, Lee			
			2.0

CUMMARD, Lee..... 15 42 BALDERSON, Jimmy.... 15 39

YOUNG, Keena..... 15 38

BROADUS, Rashaun.... 15 30

CUMMARD, Lee..... 15

PLAISTED, Trent.... 15

BALDERSON, Jimmy.... 15 MALAMAN, Fernando... 15 YOUNG, Keena..... 15

FOULOUTS

2.6

2.5

G No.

3

2

1

1 1 2.0

ASSISTS	G	No.	A/G
AINGE, Austin	15	52	3.5
CUMMARD, Lee	15	44	2.9
BROADUS, Rashaun	15	33	2.2
BALDERSON, Jimmy	15	26	1.7
YOUNG, Keena	15	21	1.4
STEALS	G	No.	s/G
CUMMARD, Lee	15	25	1.7
BALDERSON, Jimmy	15	24	1.6
BROADUS, Rashaun	15	9	0.6
TAVERNARI, Jonathan.	9	7	0.8
	15	7	0.5
BLOCKED SHOTS	G	No.	Blk/G
PLAISTED, Trent		 22	 1.5
		12	0.8
MALAMAN, Fernando	15	9	0.8
CUMMARD, Lee	-	-	
IVANOVIC, Vuk	11	5	0.5
TAVERNARI, Jonathan. YOUNG, Keena	9 15	3 3	0.3 0.2
MINUTES	G	No.	Min/G
 CUMMARD, Lee	 15	443	 29.5
YOUNG, Keena		436	29.1
PLAISTED, Trent	15	422	28.1
BALDERSON, Jimmy	15	408	27.2
BROADUS, Rashaun	-	338	
TURNOVERS	G	No.	TO/G
101000 PERO			2.4
YOUNG, Keena		36	2.3
YOUNG, Keena PLAISTED, Trent	15	36 32	2.1
YOUNG, Keena PLAISTED, Trent	15		
YOUNG, Keena	15	32	2.1

2006-07 BYU Cougars BYU Cougars Overall/Conference Statistics (as of Jan 06, 2007) All games

										•									• .
SUMMARY	GP-GS M	in/G	FG%	3PT%	FT8	R/G	A/G	; STL	BLK	PTS/G	GP-GS	Min/G	FG%	ЗРТ%	FT%	R/G	A/G ST	L BLK	PTS/G
YOUNG, Keena		29.1	. 557	.000	.828	7.1	1.4	4	3	16.3	1-1	23.0	.444	000	1.000	8.0	2.0	0 0	12.0
PLAISTED, Trent			.519	.000	.494		1.2		22	11.5	1-1	30.0	.714	.000				06	13.0
CUMMARD, Lee			.519	.468	.833		2.9		9	10.3	1-1	36.0	.417	.500		11.0		3 2	16.0
BALDERSON, Jimmy			.411	.227	.681		1.7		1	9.6	1-1	23.0	.286	.000				1 0	5.0
BROADUS, Rashaun			.344	.304	.583		2.2		Ō	6.1	1-1	31.0	.545		1.000			2 0	19.0
AINGE, Austin			.441	.463	.714		3.5		ŏ	5.7	1-0	18.0	.333					0 0	4.0
TAVERNARI, Jonathan.			.400	.273	.500		0.7		3	4.3	1-0	2.0	.000	.000				0 0	0.0
ROSE, Mike			.417	.375	.250		0.2		1	4.3	1-0	8.0	.500	.500				0 0	3.0
BURGESS, Sam			.611	. 600	.500		0.9		Ō	4.2	1-0	2.0	.500	.000			0.0	0 0	2.0
MALAMAN, Fernando			.356	.231	.867		0.5		12	3.2	1-0	19.0	.667	.000				1 3	6.0
IVANOVIC, Vuk			. 382	.000	.750		0.5		5	2.9	1-0	6.0	.000	.000				0 0	0.0
MACGREGOR, Gavin			.502	.000	.500		0.2		2	1.4	10	0.0	.000	.000	.000	1.0	0.0	0 0	0.0
MURDOCK, Ben			.400	.500	. 600		0.5		0	1.2	1-0	2.0	.000	.000	.000	0.0	0.0	0 0	0.0
Total			.467	.373		40.3			58	76.7	1		.474	.471		43.0		7 11	80.0
Opponents			.415	.340		33.0			49	66.1	1		.400	.364		28.0	9.0 1		58.0
opponentes	10		. 110	. 540		55.0			-15	00.1	-		. 400			20.0	J.0 1	0 0	50.0
			c	VERALI	STAT	ISTIC	s			1	1		con	FEREN	CE STA	TISTIC	s		1
SCORING	FG-FG	A FG	8 3F	G-FGA	3PT%	FT -1	FTA 	FT%	PTS	PTS/G	FG-FG	A FG%		-FGA	3PT%	FT-FT	A FT%	PTS	PTS/G
YOUNG, Keena	98-17	6.55	7	0-0	.000	48-	58	. 828	244	16.3	4-9	. 444	0	-0	.000	4-4	1.000	12	12.0
PLAISTED, Trent	67-12	9.519	9	0-0	.000	38-	77	.494	172	11.5	5-7	.714	0	-0	.000	3-8	. 375	13	13.0
CUMMARD, Lee	56-10	8.519	92	2-47	.468	20-	24	.833	154	10.3	5-12	.417	3	-6	.500	3-4	.750	16	16.0
BALDERSON, Jimmy	51-12	4 .413	1 1	0-44	.227	32-	47	.681	144	9.6	2-7	.286	i 0	-2	.000	1-2	. 500	5	5.0
BROADUS, Rashaun	32-93	. 344	4 1	4-46	.304	14-	24	.583	92	6.1	6-11	.545	i 3	-5	.600	4-4	1.000	19	19.0
AINGE, Austin	26-59	. 441	L 1	9-41	.463	15-2	21	.714	86	5.7	1-3	. 333	1	-1 1	.000	1-2	. 500	4	4.0
TAVERNARI, Jonathan.	16-40	. 400)	6-22	.273	1-3	2	.500	39	4.3	0-0	.000	0	-0	.000	0-0	.000	0	0.0
ROSE, Mike	20-48	.41	71	5-40	.375	1-	4	.250	56	4.3	1-2	.500) 1	-2	.500	0-0	.000	3	3.0
BURGESS, Sam	22-36	.613	11	2-20	. 600	7-3	14	.500	63	4.2	1-2	.500	0	-1	.000	0-0	.000	2	2.0
MALAMAN, Fernando	16-45	. 35		3-13	.231	13-		.867	48	3.2	2-3	.667		-0	.000	2-3	. 667	6	6.0
IVANOVIC, Vuk	13-34	. 382		0-0	.000	6-		.750	32	2.9	0-1	.000	0	-0	.000	0-0	.000	0	0.0
MACGREGOR, Gavin	3-6	.500	D	0-0	.000	1-:	2	.500	7	1.4									
MURDOCK, Ben	4-10	. 400		3-6	.500	3-		. 600	14	1.2	0-0	.000		-0	.000	0-0	.000	0	0.0
Total				4-279		199-			1151	76.7	27-57			-17	.471	18-27		80	80.0
Opponents	353-85	1.41	58	8-259	.340	198-	300	. 660	992	66.1	20-50	.400) 4	-11	.364	14-27	.519	58	58.0
							-										-		
	•									•									•
TOTALS	O-REB D	-REB TO		PF	FO	A '	FO A	1/TO 1	Hi Pt:	s 	0-REB	D-REB T	OTAL	PF	FO	а т 	0 A/TO	H1 P1	
YOUNG, Keena	37	69	106	38	1	21	36	0.6	2	7	4	4	8	4	0	2	3 0.7	-	2
PLAISTED, Trent	43	64	107	54			32	0.6	2		2	4	6	3	0		3 0.3		.3
CUMMARD, Lee	32	63	95	42	3		19	2.3	1		4	7	11	3	õ		5 0.8		6
BALDERSON, Jimmy	15	42	57	39	1		28	0.9	2		1	1	2	2	0		1 2.0		5
BROADUS, Rashaun	8	21	29	30	0	33	30	1.1	19	9	1	2	3	4	0	4	2 2.0	-	9
AINGE, Austin	2	31	33	15	0	52	29	1.8	1	6	0	3	3	1	0	2	2 1.0		4
TAVERNARI, Jonathan.	5	10	15	4	0	6	1	6.0	1	7	0	0	0	0	0	1	0 0.0		0
ROSE, Mike	2	13	15	9	0	2	7	0.3	14	4	0	0	0	1	0	0	2 0.0		3
BURGESS, Sam	5	12	17	14	0	14	12	1.2	1:	3	0	0	0	1	0	0	0 0.0		2
MALAMAN, Fernando	12	28	40	26	1	7	10	0.7		7	0	4	4	3	0	1	3 0.3		6
IVANOVIC, Vuk	7	24	31	11	0	5	12	0.4	10	D	0	1	1	1	0	0	0 0.0		0
MACGREGOR, Gavin	2	0	2	1	0	1	1	1.0	:	3									
MURDOCK, Ben	2	4	6	6	0	6	4	1.5	:	9	0	0	0	0	0	0	0 0.0		0
Total	198	407	605	289	82	35 2	23	1.1	10	2	15	28	43	23		17 2		8	30
Opponents	158	337	495	281	- 1	90 2	43	0.8	8	6	9	19	28	19	0	92	1 0.4	!	58

2006-07 BYU Cougars BYU Cougars Team Game-by-Game (as of Jan 06, 2007) All games

TEAM STATISTICS

				tota	L	3-PTI	RSI				REBO	UNDS-								
Opponent	Date	Score	W/L	FG-FGA	Pct	3FG-FGA	Pct	FT-FTA	Pct	Off	Def	Tot	Avg	PF	A	то	Blk	Stl	Pts-	Avg
at No. 5 UCLA Bruins	11/15/06	69-82		26-45	.578	10-15	. 667	 7-10	.700	 ז	18		21.0	22	16	23		3		 69.0
IDAHO STATE BENGALS	11-18-06		Wot	27-57	. 474	9-27	. 333	21-28	.750	13	27		30.5		15	17	3	6		76.5
PORTLAND PILOTS	11/22/06		W	28-63	.444	6-15	.400	17-28	.607	17	30		36.0		14	9	6	8		77.3
SOUTHERN UTAH THUNDER			w	33-64	.516	7-20	. 350	7-10	.700	17	22		36.8		20	18	2	10		78.0
at Boise State Bronco			L	24-55	.436	11-21	. 524	9-10	. 900	6	24		35.4	20	10	11	0	-3		76.0
at Weber State Wildca			Wot	28-63	.444	4-15	.267	13-20	.650	15	23		35.8		12	17	0	9		75.5
SAN JOSE STATE SPARTA			W	32-67	. 478	4-16	.250	13-20	.867	16			36.6		17	15	3	8		76.3
vs No. 25 Michigan St		61-76	L	23-55	.418	4-10	.230	11-22	.500	10	23		36.2		13	9	2	6		74.4
2	12/9/08		_	23-55	.410	4-17 7-25	.235	11-22	. 667	14		-	37.0			9 14	2	6		74.4
at Lamar University			Lot											-			•	•		
UTAH STATE AGGIES	12/16/06		W	28-55	. 509	6-16	. 375	13-25	.520	9			37.2		14	15	6	5	75	74.7
WESTERN OREGON WOLVES			W	38-66	.576	11-18		15-22	.682	17			37.7		27	13	4	16		77.2
LIBERTY FLAMES	12/28/06		W	27-59	.458	5-17	.294	14-20	.700	11	29	40	37.9		15	9	9	4	73	76.8
ORAL ROBERTS GOLDEN E	12/29/06	72-62	W	28-69	.406	5-23	.217	11-17	.647	19	33	52	39.0	16	11	13	3	4	72	76.5
SETON HALL PIRATES	12/30/06	77-68	W	27-63	. 429	7-17	.412	16-26	.615	16	39	55	40.1	14	15	19	5	4	77	76.5
SAN DIEGO STATE AZTEC	01/06/07	80-58	W	27-57	.474	8-17	.471	18-27	.667	15	28	43	40.3	23	17	21	11	7	80	76.7
BYU Cougars		1151		424-908	.467	104-279	.373	199-301	.661	198	407	605	40.3	289	235	223	58	99	1151	76.7
Opponents		992		353-851	.415	88-259	.340	198-300	.660	158	337	495	33.0	281	190	243	49	122	992	66.1

Games played: 15 Points/game: 76.7 FG Pct: 46.7 3FG Pct: 37.3 FT Pct: 66.1 Rebounds/game: 40.3 Assists/game: 15.7 Turnovers/game: 14.9 Assist/turnover ratio: 1.1 Steals/game: 6.6 Blocks/game: 3.9

2006-07 BYU Cougars BYU Cougars Opponent Game-by-Game (as of Jan 06, 2007) All games

OPPONENT STATISTICS

				TOTA	L	3-PTE	RS				REBC	UNDS-	1							
Opponent	Date	Score	W/L	FG-FGA	Pct	3FG-FGA	Pct	FT-FTA	Pct	Off	Def	Tot	Avg	PF	A	то	Blk	Stl	Pts-	Avg
at No. 5 UCLA Bruins	11/15/06	69-82	L	28-56	.500	5-15	. 333	21-30	.700	14	17	31	31.0	14	16	13	3	7	82	82.0
IDAHO STATE BENGALS	11-18-06	84-78	Wot	28-63	.444	9-23	.391	13-18	.722	13	20	33	32.0	22	6	17	5	12	78	80.0
PORTLAND PILOTS	11/22/06	79-50	W	14-55	.255	3-15	.200	19-23	.826	13	26	39	34.3	22	4	19	1	1	50	70.0
SOUTHERN UTAH THUNDER	11/24/06	80-61	W	19-46	.413	10-18	.556	13-20	.650	9	15	24	31.8	16	9	22	3	9	61	67.8
at Boise State Bronco	11/29/06	68-72	L	26-54	.481	8-20	.400	12-21	.571	9	25	34	32.2	11	13	9	4	6	72	68.6
at Weber State Wildca	12-02-06	73-69	Wot	26-50	.520	9-16	.563	8-14	.571	7	21	28	31.5	21	17	22	4	8	69	68.7
SAN JOSE STATE SPARTA	12/06/06	81-69	W	26-65	.400	7-24	.292	10-14	.714	16	21	37	32.3	19	15	18	4	7	69	68.7
vs No. 25 Michigan St	12/9/06	61-76	L	29-57	.509	7-16	.438	11-23	.478	13	28	41	33.4	19	21	11	5	4	76	69.6
at Lamar University	12/13/06	77-86	Lot	30-63	.476	9-21	.429	17-31	.548	14	32	46	34.8	17	23	15	4	8	86	71.4
UTAH STATE AGGIES	12/16/06	75-62	W	22-61	.361	0-11	.000	18-20	.900	10	25	35	34.8	21	7	14	2	13	62	70.5
WESTERN OREGON WOLVES	12/22/06	102-40	W	14-47	.298	2-17	.118	10-13	.769	10	15	25	33.9	24	8	29	1	10	40	67.7
LIBERTY FLAMES	12/28/06	73-59	W	22-55	.400	5-11	.455	10-12	.833	6	23	29	33.5	16	14	12	1	5	59	67.0
ORAL ROBERTS GOLDEN E	12/29/06	72-62	W	22-56	. 393	6-17	.353	12-20	.600	6	25	31	33.3	19	13	11	6	7	62	66.6
SETON HALL PIRATES	12/30/06	77-68	W	27-73	.370	4-24	.167	10-14	.714	9	25	34	33.4	21	15	10	0	15	68	66.7
SAN DIEGO STATE AZTEC	01/06/07	80-58	W	20-50	.400	4-11	.364	14-27	.519	9	19	28	33.0	19	9	21	6	10	58	66.1
Opponents		992		353-851	.415	88-259	.340	198-300	.660	158	337	495	33.0	281	190	243	49	122	992	66.1
BYU Cougars		1151		424-908	.467	104-279	.373	199-301	.661	198	407	605	40.3	289	235	223	58	99	1151	76.7

Games played: 15 Points/game: 66.1 FG Pct: 41.5 3FG Pct: 34.0 FT Pct: 66.0 Rebounds/game: 33.0 Assists/game: 12.7 Turnovers/game: 16.2 Assist/turnover ratio: 0.8 Steals/game: 8.1 Blocks/game: 3.3

2006-07 BYU Cougars BYU Cougars Game-by-Game Points-Rebounds-Assists (as of Jan 06, 2007) All games

				01	02	03	10	13	15	20	23	24
Opponent	Date	Score	WL	BROADUS, R	ROSE, MIKE	YOUNG , KEE	IVANOVIC,	AINGE, AUS	MALAMAN, F	BURGESS, S	BALDERSON	MURDOCK, B
at No. 5 UCLA Bruins	11/15/06	69-82	L	0- 1- 3	9-0-0	16- 4- 2	2- 1- 0	6- 1- 5	2- 1- 0	9-2-3	9- 2- 1	0- 0- 0
IDAHO STATE BENGALS	11-18-06	84-78	WO	8- 0- 2	0- 2- 0	18-10- 2	7-3-0	9-2-4	6- 1- 2	1- 0- 0	23- 6- 2	0- 0- 0
PORTLAND PILOTS	11/22/06	79-50	W	4-4-2	2- 0- 1	13- 9- 0	7-9-0	3- 1- 2	7-7-2	13- 2- 0	6-7-5	2- 0- 1
SOUTHERN UTAH THUNDERE	311/24/06	80-61	W	3- 0- 1	0- 2- 0	16- 1- 0	2- 2- 1	11- 1- 5	6- 1- 1	6-3-5	4-3-2	0- 1- 0
at Boise State Broncos	s 11/29/06	68-72	L	5- 2- 1	0- 0- 0	14- 4- 3	0- 1- 0	14- 4- 2	0- 2- 1	0- 1- 0	15- 3- 1	DNP
at Weber State Wildcat	s12-02-06	73-69	WO	10- 2- 1	DNP	27-11- 3	4-2-2	2- 1- 3	0- 0- 0	0- 0- 0	7- 2- 1	0- 0- 0
SAN JOSE STATE SPARTAN	IS12/06/06	81-69	W	10- 4- 3	DNP	16- 7- 2	DNP	0- 1- 3	2-4-0	7- 0- 1	11- 3- 0	0- 2- 1
vs No. 25 Michigan St.	12/9/06	61-76	L	5-3-2	0- 0- 0	4-3-0	0- 0- 0	7- 5- 5	0- 2- 0	2- 2- 1	5-4-1	0- 0- 0
at Lamar University	12/13/06	77-86	OL	5-2-6	14- 1- 0	19- 5- 3	0- 2- 0	0- 0- 1	5-10- 0	0- 1- 1	15- 8- 3	3- 0- 1
UTAH STATE AGGIES	12/16/06	75-62	W	6- 3- 1	7- 0- 0	15-12- 0	DNP	11- 2- 4	5- 0- 0	0- 0- 0	10- 4- 2	0- 0- 0
WESTERN OREGON WOLVES	12/22/06	102-40	W	0- 1- 3	5- 1- 0	10- 3- 0	10- 6- 1	3- 1- 3	2-4-0	10- 2- 3	13- 1- 4	9-3-3
LIBERTY FLAMES	12/28/06	73-59	W	10- 2- 2	5- 3- 1	17- 4- 1	DNP	0- 0- 4	2- 1- 0	12- 3- 0	6- 5- 1	DNP
ORAL ROBERTS GOLDEN EA	AG12/29/06	72-62	W	0- 1- 0	8-3-0	21-16- 0	DNP	0- 2- 6	5- 3- 0	1- 0- 0	12- 3- 0	DNP
SETON HALL PIRATES	12/30/06	77-68	W	7- 1- 2	3- 3- 0	26- 9- 3	0- 4- 1	16- 9- 3	0- 0- 0	0- 1- 0	3- 4- 1	0- 0- 0
SAN DIEGO STATE AZTECS	3 01/06/07	80-58	W	19- 3- 4	3- 0- 0	12- 8- 2	0- 1- 0	4-3-2	6- 4- 1	2- 0- 0	5-2-2	0- 0- 0

				30	44	45	50
Opponent	Date	Score	WL	CUMMARD, L	PLAISTED,	TAVERNARI	MACGREGOR
at No. 5 UCLA Bruins	11/15/06	69-82	L	9-3-2	7-4-0	DNP	DNP
IDAHO STATE BENGALS	11-18-06	84-78	WO	6- 6- 3	6- 5- 0	DNP	DNP
PORTLAND PILOTS	11/22/06	79-50	W	14- 2- 1	6-4-0	DNP	2- 0- 0
SOUTHERN UTAH THUNDERB	111/24/06	80-61	W	8-8-4	19-12- 1	3- 1- 0	2- 0- 0
at Boise State Broncos	11/29/06	68-72	L	9- 5- 1	8- 4- 1	3- 1- 0	DNP
at Weber State Wildcat	s12-02-06	73-69	WO	12- 5- 0	9- 6- 2	2- 2- 0	DNP
SAN JOSE STATE SPARTAN	s12/06/06	81-69	W	11- 6- 5	20- 8- 1	4- 1- 0	0- 0- 1
vs No. 25 Michigan St.	12/9/06	61-76	L	10- 3- 3	23- 7- 0	5- 1- 1	DNP
at Lamar University	12/13/06	77-86	OL	8-6-4	8- 6- 0	DNP	0- 1- 0
UTAH STATE AGGIES	12/16/06	75-62	W	3- 7- 3	18- 8- 4	DNP	DNP
WESTERN OREGON WOLVES	12/22/06	102-40	W	14- 6- 4	6-8-3	17- 2- 3	3- 1- 0
LIBERTY FLAMES	12/28/06	73-59	W	5-6-5	11- 9- 0	5- 7- 1	DNP
ORAL ROBERTS GOLDEN EA	G12/29/06	72-62	W	13- 9- 5	12-11- 0	0- 0- 0	DNP
SETON HALL PIRATES	12/30/06	77-68	W	16-12- 0	6-9-5	DNP	DNP
SAN DIEGO STATE AZTECS	01/06/07	80-58	W	16-11- 4	13- 6- 1	0- 0- 1	DNP

2006-07 BYU Cougars BYU Cougars Game-by-Game Highs (as of Jan 06, 2007) All games

Opponent	Date	Score	WL	POINTS	REBOUNDS	ASSISTS	STEALS	BLOCKED SHOTS
at No. 5 UCLA Bruins	11/15/06	69-82	L	16-YOUNG, Keena	4-PLAISTED, Tre YOUNG, Keena	5-AINGE, Austin	2-BALDERSON, Ji	1-CUMMARD, Lee
IDAHO STATE BENGALS	11-18-06	84-78	WO	23-BALDERSON, Ji	10-YOUNG, Keena	4-AINGE, Austin	2-CUMMARD, Lee BROADUS, Rash	2-PLAISTED, Tre
PORTLAND PILOTS	11/22/06	79-50	W	14-CUMMARD, Lee	9-YOUNG, Keena IVANOVIC, Vuk	5-BALDERSON, Ji	5-BALDERSON, Ji	2-MALAMAN, Fern MACGREGOR, Ga
SOUTHERN UTAH THUNDERBIRD	0 11/24/06	80-61	W	19-PLAISTED, Tre	12-PLAISTED, Tre	5-AINGE, Austin BURGESS, Sam	3-MALAMAN, Fern BALDERSON, Ji	1-PLAISTED, Tre IVANOVIC, Vuk
at Boise State Broncos	11/29/06	68-72	L	15-BALDERSON, Ji	5-CUMMARD, Lee	3-YOUNG, Keena	1-YOUNG, Keena CUMMARD, Lee BALDERSON, Ji	None
at Weber State Wildcats	12-02-06	73-69	WO	27-YOUNG, Keena	11-YOUNG, Keena	3-YOUNG, Keena AINGE, Austin	4-BALDERSON, Ji	None
SAN JOSE STATE SPARTANS	12/06/06	81-69	W	20-PLAISTED, Tre	8-PLAISTED, Tre	5-CUMMARD, Lee	4-CUMMARD, Lee	2-CUMMARD, Lee
vs No. 25 Michigan St. Sp	12/9/06	61-76	L	23-PLAISTED, Tre	7-PLAISTED, Tre	5-AINGE, Austin	3-CUMMARD, Lee	1-MALAMAN, Fern CUMMARD, Lee
at Lamar University	12/13/06	77-86	OL	19-YOUNG, Keena	10-MALAMAN, Fern	6-BROADUS, Rash	2-CUMMARD, Lee	2-MALAMAN, Fern
UTAH STATE AGGIES	12/16/06	75-62	W	18-PLAISTED, Tre	12-YOUNG, Keena	4-PLAISTED, Tre AINGE, Austin	1-YOUNG, Keena CUMMARD, Lee BALDERSON, Ji PLAISTED, Tre MURDOCK, Ben	3-PLAISTED, Tre
WESTERN OREGON WOLVES	12/22/06	102-40	W	17-TAVERNARI, Jo	8-PLAISTED, Tre	4-BALDERSON, Ji CUMMARD, Lee	4-TAVERNARI, Jo	2-PLAISTED, Tre TAVERNARI, Jo
LIBERTY FLAMES	12/28/06	73-59	W	17-YOUNG, Keena	9-PLAISTED, Tre	5-CUMMARD, Lee	1-BROADUS, Rash CUMMARD, Lee YOUNG, Keena TAVERNARI, Jo	3-PLAISTED, Tre
ORAL ROBERTS GOLDEN EAGLE	12/29/06	72-62	W	21-YOUNG, Keena	16-YOUNG, Keena	6-AINGE, Austin	1-MALAMAN, Fern AINGE, Austin CUMMARD, Lee BALDERSON, Ji	2-PLAISTED, Tre
SETON HALL PIRATES	12/30/06	77-68	W	26-YOUNG, Keena	12-CUMMARD, Lee	5-PLAISTED, Tre		4-IVANOVIC, Vuk
SAN DIEGO STATE AZTECS	01/06/07	80-58	W	19-BROADUS, Rash	11-CUMMARD, Lee	4-CUMMARD, Lee BROADUS, Rash	3-CUMMARD, Lee	6-PLAISTED, Tre

BYU Cougars - TEAM GAME HIGHS

POINTS	102		vs Western Oregon Wolves (12/22/06)
	84		vs Idaho State Bengals (11-18-06)
	81		vs San Jose State Spartans (12/06/06)
	80		vs San Diego State Aztecs (01/06/07)
	80		vs Southern Utah Thunderbirds (11/24/06)
FIELD GOALS MADE	38		vs Western Oregon Wolves (12/22/06)
	33		vs Southern Utah Thunderbirds (11/24/06)
FIELD GOAL ATTEMPTS	70		at Lamar University (12/13/06)
	69		vs Oral Roberts Golden Eagles (12/29/06)
FIELD GOAL PERCENTAGE	.578	(26-45)	
	.576	(38-66)	vs Western Oregon Wolves (12/22/06)
3 PT FIELD GOALS MADE	11		vs Western Oregon Wolves (12/22/06)
	11		at Boise State Broncos (11/29/06)
3 PT FG ATTEMPTS	27		vs Idaho State Bengals (11-18-06)
	25		at Lamar University (12/13/06)
3 PT FG PERCENTAGE	.667	(10-15)	at No. 5 UCLA Bruins (11/15/06)
	.611		vs Western Oregon Wolves (12/22/06)
FREE THROWS MADE	21		vs Idaho State Bengals (11-18-06)
	18		vs San Diego State Aztecs (01/06/07)
FREE THROW ATTEMPTS	28		vs Portland Pilots (11/22/06)
	28		vs Idaho State Bengals (11-18-06)
FREE THROW PERCENTAGE	. 900	(9-10)	at Boise State Broncos (11/29/06)
	.867	(13-15)	vs San Jose State Spartans (12/06/06)
REBOUNDS	55		vs Seton Hall Pirates (12/30/06)
	52		vs Oral Roberts Golden Eagles (12/29/06)
ASSISTS	27		vs Western Oregon Wolves (12/22/06)
	20		vs Southern Utah Thunderbirds (11/24/06)
STEALS	16		vs Western Oregon Wolves (12/22/06)
	10		vs Southern Utah Thunderbirds (11/24/06)
BLOCKED SHOTS	11		vs San Diego State Aztecs (01/06/07)
	9		vs Liberty Flames (12/28/06)
TURNOVERS	23		at No. 5 UCLA Bruins (11/15/06)
	21		vs San Diego State Aztecs (01/06/07)
FOULS	23		vs San Diego State Aztecs (01/06/07)
	23		at Lamar University (12/13/06)
			-

Opponent - GAME HIGHS

POINTS	86		at Lamar University (12/13/06)
	82		at No. 5 UCLA Bruins (11/15/06)
	78		vs Idaho State Bengals (11-18-06)
	76		vs No. 25 Michigan St. Spartans (12/9/06)
	72		at Boise State Broncos (11/29/06)
FIELD GOALS MADE	30		at Lamar University (12/13/06)
	29		vs No. 25 Michigan St. Spartans (12/9/06)
FIELD GOAL ATTEMPTS	73		vs Seton Hall Pirates (12/30/06)
	65		vs San Jose State Spartans (12/06/06)
FIELD GOAL PERCENTAGE		(26 - 50)	at Weber State Wildcats (12-02-06)
		• •	vs No. 25 Michigan St. Spartans (12/9/06)
3 PT FIELD GOALS MADE	10	(,	vs Southern Utah Thunderbirds (11/24/06)
	-0-9		at Lamar University (12/13/06)
	9		at Weber State Wildcats (12-02-06)
	9		vs Idaho State Bengals (11-18-06)
3 PT FG ATTEMPTS	24		vs Seton Hall Pirates (12/30/06)
	24		vs San Jose State Spartans (12/06/06)
3 PT FG PERCENTAGE		(9-16)	at Weber State Wildcats (12-02-06)
		• •	vs Southern Utah Thunderbirds (11/24/06)
FREE THROWS MADE	21	(,	at No. 5 UCLA Bruins (11/15/06)
	19		vs Portland Pilots (11/22/06)
FREE THROW ATTEMPTS	31		at Lamar University (12/13/06)
	30		at No. 5 UCLA Bruins (11/15/06)
FREE THROW PERCENTAGE	. 900	(18-20)	vs Utah State Aggies (12/16/06)
	.833		vs Liberty Flames (12/28/06)
REBOUNDS	46	· · /	at Lamar University (12/13/06)
	41		vs No. 25 Michigan St. Spartans (12/9/06)
ASSISTS	23		at Lamar University (12/13/06)
	21		vs No. 25 Michigan St. Spartans (12/9/06)
STEALS	15		vs Seton Hall Pirates (12/30/06)
	13		vs Utah State Aggies (12/16/06)
BLOCKED SHOTS	6		vs San Diego State Aztecs (01/06/07)
	6		vs Oral Roberts Golden Eagles (12/29/06)
TURNOVERS	29		vs Western Oregon Wolves (12/22/06)
	22		at Weber State Wildcats (12-02-06)
	22		vs Southern Utah Thunderbirds (11/24/06)
FOULS	24		vs Western Oregon Wolves (12/22/06)
	22		vs Portland Pilots (11/22/06)
	22		vs Idaho State Bengals (11-18-06)

BYU Cougars - GAME LOWS

POINTS	61	vs No. 25 Michigan St. Spartans (12/9/06)
	68	at Boise State Broncos (11/29/06)
	69	at No. 5 UCLA Bruins (11/15/06)
	72	vs Oral Roberts Golden Eagles (12/29/06)
	73	at Weber State Wildcats (12-02-06)
	73	vs Liberty Flames (12/28/06)
FIELD GOALS MADE	23	vs No. 25 Michigan St. Spartans (12/9/06)
	24	at Boise State Broncos (11/29/06)
FIELD GOAL ATTEMPTS	45	at No. 5 UCLA Bruins (11/15/06)
	55	at Boise State Broncos (11/29/06)
	55	vs No. 25 Michigan St. Spartans (12/9/06)
	55	vs Utah State Aggies (12/16/06)
FIELD GOAL PERCENTAGE	.400 (28-70)	at Lamar University (12/13/06)
	.406 (28-69)	vs Oral Roberts Golden Eagles (12/29/06)
3 PT FIELD GOALS MADE	4	at Weber State Wildcats (12-02-06)
	4	vs San Jose State Spartans (12/06/06)
	4	vs No. 25 Michigan St. Spartans (12/9/06)
3 PT FG ATTEMPTS	15	at No. 5 UCLA Bruins (11/15/06)
	15	vs Portland Pilots (11/22/06)
	15	at Weber State Wildcats (12-02-06)
3 PT FG PERCENTAGE	.217 (5-23)	vs Oral Roberts Golden Eagles (12/29/06)
	.235 (4-17)	vs No. 25 Michigan St. Spartans (12/9/06)
FREE THROWS MADE	7	at No. 5 UCLA Bruins (11/15/06)
	7	vs Southern Utah Thunderbirds (11/24/06)
FREE THROW ATTEMPTS	10	at No. 5 UCLA Bruins (11/15/06)
	10	vs Southern Utah Thunderbirds (11/24/06)
	10	at Boise State Broncos (11/29/06)
FREE THROW PERCENTAGE		vs No. 25 Michigan St. Spartans (12/9/06)
		vs Utah State Aggies (12/16/06)
REBOUNDS	21	at No. 5 UCLA Bruins (11/15/06)
	30	at Boise State Broncos (11/29/06)
ASSISTS	10	at Boise State Broncos (11/29/06)
	11	vs Oral Roberts Golden Eagles (12/29/06)
STEALS	3	at No. 5 UCLA Bruins (11/15/06)
	3	at Boise State Broncos (11/29/06)
BLOCKED SHOTS	0	at Boise State Broncos (11/29/06)
	0	at Weber State Wildcats (12-02-06)
TURNOVERS	9	vs Portland Pilots (11/22/06)
	9	vs No. 25 Michigan St. Spartans (12/9/06)
	9	vs Liberty Flames (12/28/06)
FOULS	14	vs Seton Hall Pirates (12/30/06)
	16	vs Liberty Flames (12/28/06)
	16	vs Oral Roberts Golden Eagles (12/29/06)

Opponent - GAME LOWS

POINTS	40	vs Western Oregon Wolves (12/22/06)
101M10	50	vs Portland Pilots (11/22/06)
	58	vs San Diego State Aztecs (01/06/07)
	59	vs Liberty Flames (12/28/06)
	61	vs Southern Utah Thunderbirds (11/24/06)
FIELD GOALS MADE	14	vs Portland Pilots (11/22/06)
	14	vs Western Oregon Wolves (12/22/06)
FIELD GOAL ATTEMPTS	46	vs Southern Utah Thunderbirds (11/24/06)
FIELD GOAL ATTEMPTS	47	vs Western Oregon Wolves (12/22/06)
FIELD GOAL PERCENTAGE		5) vs Portland Pilots (11/22/06)
FIELD GOAL PERCENTAGE	•	7) vs Western Oregon Wolves (12/22/06)
3 PT FIELD GOALS MADE	.298 (14-4	vs Utah State Aggies (12/16/06)
5 FI FIELD GOALS MADE	2	vs Western Oregon Wolves (12/10/06)
3 PT FG ATTEMPTS	11	
3 PT FG ATTEMPTS	11	vs Utah State Aggies (12/16/06)
		vs Liberty Flames (12/28/06)
	11	vs San Diego State Aztecs (01/06/07)
3 PT FG PERCENTAGE		1) vs Utah State Aggies (12/16/06)
		7) vs Western Oregon Wolves (12/22/06)
FREE THROWS MADE	8	at Weber State Wildcats (12-02-06)
	10	vs San Jose State Spartans (12/06/06)
	10	vs Western Oregon Wolves (12/22/06)
	10	vs Liberty Flames (12/28/06)
	10	vs Seton Hall Pirates (12/30/06)
FREE THROW ATTEMPTS	12	vs Liberty Flames (12/28/06)
	13	vs Western Oregon Wolves (12/22/06)
FREE THROW PERCENTAGE		3) vs No. 25 Michigan St. Spartans (12/9/06)
		7) vs San Diego State Aztecs (01/06/07)
REBOUNDS	24	vs Southern Utah Thunderbirds (11/24/06)
	25	vs Western Oregon Wolves (12/22/06)
ASSISTS	4	vs Portland Pilots (11/22/06)
	6	vs Idaho State Bengals (11-18-06)
STEALS	1	vs Portland Pilots (11/22/06)
	4	vs No. 25 Michigan St. Spartans (12/9/06)
BLOCKED SHOTS	0	vs Seton Hall Pirates (12/30/06)
	1	vs Portland Pilots (11/22/06)
	1	vs Western Oregon Wolves (12/22/06)
	1	vs Liberty Flames (12/28/06)
TURNOVERS	9	at Boise State Broncos (11/29/06)
	10	vs Seton Hall Pirates (12/30/06)
FOULS	11	at Boise State Broncos (11/29/06)
	14	at No. 5 UCLA Bruins (11/15/06)

BYU Cougars - INDIVIDUAL GAME HIGHS

POINTS	27	YOUNG, Keena at Weber State Wildcats (12-02-06)
	26	YOUNG, Keena vs Seton Hall Pirates (12/30/06)
	23	PLAISTED, Trent vs No. 25 Michigan St. Spartans (12
	23	BALDERSON, Jimmy vs Idaho State Bengals (11-18-06)
	21	YOUNG, Keena vs Oral Roberts Golden Eagles (12/29/0
FIELD GOALS MADE	11	YOUNG, Keena vs Seton Hall Pirates (12/30/06)
	11	YOUNG, Keena at Weber State Wildcats (12-02-06)
FIELD GOAL ATT	19	YOUNG, Keena at Weber State Wildcats (12-02-06)
	18	YOUNG, Keena vs Seton Hall Pirates (12/30/06)
FG PCT (min 5 made)) TAVERNARI, Jonathan vs Western Oregon Wolves (12/22
) CUMMARD, Lee vs Western Oregon Wolves (12/22/06)
	.833 (5-6) CUMMARD, Lee vs San Jose State Spartans (12/06/06)
3 PT FG MADE	4	ROSE, Mike at Lamar University (12/13/06)
	4	BALDERSON, Jimmy vs Idaho State Bengals (11-18-06)
3 PT FG ATTEMPTS	7	ROSE, Mike vs Oral Roberts Golden Eagles (12/29/06)
	7	ROSE, Mike at Lamar University (12/13/06)
	7	BROADUS, Rashaun vs Idaho State Bengals (11-18-06)
	7	BALDERSON, Jimmy vs Idaho State Bengals (11-18-06)
3-PT FG PCT (min 2 made)	1.000 (3-3) BURGESS, Sam at No. 5 UCLA Bruins (11/15/06)
	1.000 (3-3) ROSE, Mike at No. 5 UCLA Bruins (11/15/06)
) CUMMARD, Lee vs Seton Hall Pirates (12/30/06)
) BURGESS, Sam vs Western Oregon Wolves (12/22/06)
	1.000 (2-2) CUMMARD, Lee vs Western Oregon Wolves (12/22/06)
	1.000 (2-2) CUMMARD, Lee vs Portland Pilots (11/22/06)
FREE THROWS MADE	7	YOUNG, Keena at Lamar University (12/13/06)
	7	PLAISTED, Trent vs No. 25 Michigan St. Spartans (12
	7	BALDERSON, Jimmy vs Idaho State Bengals (11-18-06)
FREE THROW ATT	12	PLAISTED, Trent vs No. 25 Michigan St. Spartans (12
	10	BALDERSON, Jimmy vs Idaho State Bengals (11-18-06)
FT PCT (min 3 made)	1.000 (6-6) YOUNG, Keena vs Idaho State Bengals (11-18-06)
	1.000 (5-5) BALDERSON, Jimmy vs San Jose State Spartans (12/06/
	1.000 (5-5) AINGE, Austin at Boise State Broncos (11/29/06)
	1.000 (4-4) BROADUS, Rashaun vs San Diego State Aztecs (01/06/0
	1.000 (4-4) YOUNG, Keena vs San Diego State Aztecs (01/06/07)
) YOUNG, Keena vs Seton Hall Pirates (12/30/06)
) YOUNG, Keena at No. 5 UCLA Bruins (11/15/06)
	1.000 (3-3) BALDERSON, Jimmy vs Oral Roberts Golden Eagles (12/
REBOUNDS	16	YOUNG, Keena vs Oral Roberts Golden Eagles (12/29/0
	12	CUMMARD, Lee vs Seton Hall Pirates (12/30/06)
	12	YOUNG, Keena vs Utah State Aggies (12/16/06)
	12	PLAISTED, Trent vs Southern Utah Thunderbirds (11/2
ASSISTS	6	AINGE, Austin vs Oral Roberts Golden Eagles (12/29/
	6	BROADUS, Rashaun at Lamar University (12/13/06)
STEALS	5	BALDERSON, Jimmy vs Portland Pilots (11/22/06)
	4	TAVERNARI, Jonathan vs Western Oregon Wolves (12/22
	4	CUMMARD, Lee vs San Jose State Spartans (12/06/06)
	4	BALDERSON, Jimmy at Weber State Wildcats (12-02-06)
BLOCKED SHOTS	6	PLAISTED, Trent vs San Diego State Aztecs (01/06/07
	4	IVANOVIC, Vuk vs Seton Hall Pirates (12/30/06)
TURNOVERS	6	BROADUS, Rashaun at Lamar University (12/13/06)
	5	CUMMARD, Lee vs San Diego State Aztecs (01/06/07)
	5	YOUNG, Keena vs Seton Hall Pirates (12/30/06)
	5	BALDERSON, Jimmy vs Utah State Aggies (12/16/06)

5	BALDERSON, Jimmy at Weber State Wildcats (12-02-06)
5	BROADUS, Rashaun at No. 5 UCLA Bruins (11/15/06)
5	MALAMAN, Fernando vs Utah State Aggies (12/16/06)
5	BALDERSON, Jimmy at Lamar University (12/13/06)
5	YOUNG, Keena at Lamar University (12/13/06)
5	PLAISTED, Trent at Lamar University (12/13/06)
5	CUMMARD, Lee vs No. 25 Michigan St. Spartans (12/9/
5	CUMMARD, Lee at Boise State Broncos (11/29/06)
5	CUMMARD, Lee vs Portland Pilots (11/22/06)
5	PLAISTED, Trent vs Idaho State Bengals (11-18-06)
	5 5 5 5 5 5 5 5 5