


MOUNTAIN WEST CONFERENCE REGULAR-SEASON CHAMPIONS

BYU MEN'S BASKETBALL



MWC QUARTERFINAL NOTES



Keena Young MWC Player of the Year All-MWC First Team



Dave Rose MWC Coach of the Year



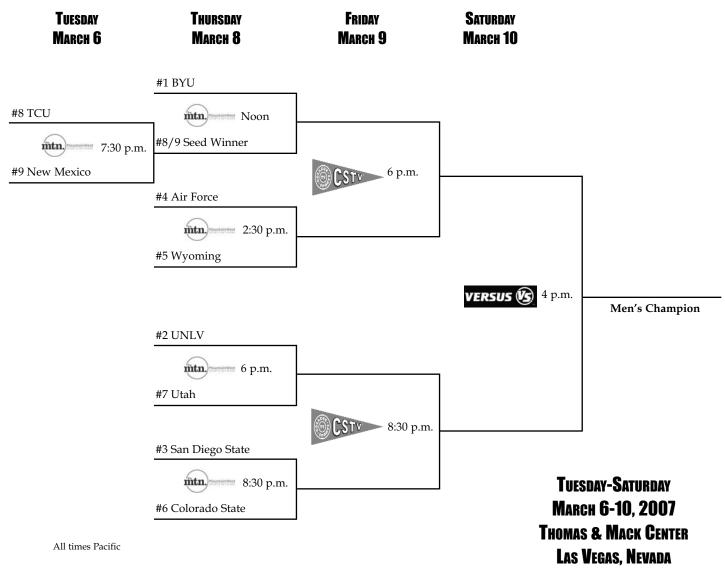
Jonathan Tavernari MWC Freshman of the Year





2007 Mountain West Conference Men's Basketball Championship







No. 22 All-Time Victories NCAA Division I • 2 National Titles (NIT 1951, 1966) • 27 Conference Titles • 21 NCAA Tournaments • 10 NIT Appearances 1 National Player of the Year • 2 Basketball Hall of Fame Inductees • 41 All-America Citations • 43 NBA Draft Selections • 104 All-Conference Citations

BYU COUGAR BASKETI R Game 31 — MWC Quarterfinals

2006-07 BYU SCHEDULE/RESULTS

NOVEMBER			
2 (Thurs.)	Brock Univ./Canada (Exh.)	90-49	W
8 (Wed.)	Univ. of Montevallo (Exh.)	92-63	W
15 (Wed.)	@ UCLA (FSN-Prime Ticket LA)	69-82	L
18 (Sat.)	ldaho State	(OT) 84-78	W
22 (Wed.)	Portland	79-50	W
24 (Fri.)	Southern Utah (the mtn.)	80-61	W
29 (Wed.)	@ Boise State (KTVB)	68-72	L
DECEMBER			
2 (Sat.)	@ Weber State (KJZZ-TV)	(OT) 73-69	W
6 (Wed.)	San Jose State (the mtn.)	81-69	W
9 (Sat.)	vs. Michigan State (ESPN2)	61-76	L
13 (Wed.)	@ Lamar	(OT) 77-86	L
16 (Sat.)	Utah State (the mtn.)	75-62	W
22 (Fri.)	Western Oregon	102-40	W
28-30	BYU Holiday Classic, Provo, Utah	l .	
28 (Thurs.) Oral Roberts 76, Seton Hall 74		
	BYU vs. Liberty	73-59	w
29 (Fri.)	Seton Hall 85, Liberty 81		
	BYU vs. Oral Roberts	72-62	w
30 (Sat.)	Oral Roberts 90, Liberty 58		
	BYU vs. Seton Hall	77-68	W
JANUARY			
6 (Sat.)	San Diego State* (VERSUS)	80-58	W
10 (Wed.)	TCU* (the mtn.)	89-65	W
13 (Sat.)	O UNLV* (the mtn.)	75-83	L
16 (Tues.)	Wyoming* (the mtn.)	89-81	W
20 (Sat.)	© Colorado State* (the mtn.)	78-90	L
24 (Wed.)	@ New Mexico* (the mtn.)	70-49	W
27 (Sat.)	Air Force* (the mtn.)	61-52	W
31 (Wed.)	@ Utah* (the mtn.)	76-66	W
FEBRUARY			
3 (Sat.)	UNLV* (the mtn.)	90-63	w
6 (Tues.)	@ Wyoming* (the mtn.)	77-73	
10 (Sat.)	@ TCU*	85-72	w
14 (Wed.)	New Mexico* (the mtn.)	96-83	w
21 (Wed.)	Colorado State* (the mtn.)	76-67	W
24 (Sat.)	@ San Diego State* (CSTV)	74-86	L
27 (Tues.)	@ Air Force* (CSTV)	62-58	W
MARCH			
3 (Sat.)	Utah* (CSTV)	85-62	\\/
6-10	MWC Tournament (mtn, CSTV, V		
8 (Thurs)		on PT (the m	-
S(mars)		5	

* denotes Mountain West Conference game

BYU'S PROBABLE STARTERS:

POS.	#	NAME	HT.	WT.
F	З	Keena Young	6-6	215
F/C	44	Trent Plaisted	6-11	245
G	30	Lee Cummard	6-6	180
G	23	Jimmy Balderson	6-6	205
G	13	Austin Ainge	6-2	180

BYU OFF THE BENCH:

POS.	#	NAME	HT.	WT.
G	2	Mike Rose	6-3	185
F/C	10	Vuk Ivanovic	6-10	250
F	15	Fernando Malaman	6-9	220
G	20	Sam Burgess	6-3	190
G	24	Ben Murdock	6-2	185
F	45	Jonathan Tavernari	6-6	215
F/C	50	Gavin MacGregor	6-9	235



NO. 23 BYU OPENS MWC OUARTERFINALS THURSDAY AT NOON

As the No. 1 seed, No. 23 BYU (23-7, 13-3 MWC) will play in the Mountain West Conference quarterfinals on Thursday at noon PT (1 p.m. MT) against the winner of Tuesday's play-in game between No. 8-seed TCU (12-16, 4-12 MWC) and No. 9-seed New Mexico (15-16, 4-12 MWC) and The game, which will be played at UNLV's Thomas & Mack Center, will be televised on the mtn. and can be heard live on the radio beginning with the pregame show at 11 a.m. PT (12 p.m. MT) on KSL Newsradio 102.7 FM and 1160 AM out of Salt Lake City or via the Internet at KSL.com. The Cougars earned the top seed in the MWC Tournament after winning their first regular-season outright title since 1987-88. They have won 18 of their last 21 games and are coming off an 85-62 win over Utah on Saturday to conclude the regular season.

IIP NEXT

If BYU wins, the Cougars will advance to the MWC semifinals and play the winner of Thursday's second quarterfinal between fourth-seeded Air Force and fifth-seeded Wyoming. BYU's semifinal game will be Friday at 6 p.m. and will be televised nationally on CSTV.

COUGAR OUICK HITS

- BYU won its first outright league title since 1987-88 with a 13-3 MWC record this season.

- Two-time MWC Coach of the Year Dave Rose is 43-16 overall at BYU and 25-7 in MWC play.

- The Cougars are ranked No. 23 in both the ESPN/USA Today Coaches Top 25 Poll and the AP Top 25 Poll. BYU entered the national rankings on Feb. 19 for the first time since 1993 at No. 21 in the AP Top 25 rankings and No. 22 in the Coaches Poll. Previously, BYU was last ranked on March 8, 1993 at No. 25 (AP).

- Coming off a win over Utah on Saturday, BYU has won 10 of its last 11 games, including three wins over ranked teams. BYU currently owns the nation's longest active home winning streak (31 games).

- MWC Player of the Year Keena Young leads BYU this year in scoring (171) and rebounding (6.2). All-MWC Second Team selection Trent Plaisted is second on the boards (6.1) and in scoring (12.2), while All-MWC honorable mention recipient senior Austin Ainge leads BYU with 4.27 assists per game.

- The Cougars lead the MWC in scoring (77.8), rebounding average (37.0), rebounding margin (+5.8) and assists (16.2) in overall play. In league games, in addition to finishing first in the standings, BYU led the conference in scor-ing (78.9), scoring margin (+9.7), field-goal percentage (.516), three-point shooting (.457), assists (16.75) and assist/turnover ratio (1.32).

- BYU has an RPI rating of 20 in the various RPI rankings. BYU is ranked No. 8 in the nation in three-point shooting, No. 20 in field-goal percentage, No. 25 in rebound margin, No. 29 in scoring and No. 30 in scoring margin. - The Cougars are 17-0 at home this season, 6-6 on the road and 0-1 on a neutral court.



Jr. Alpine, Utah / Snow College

Jr. Bountiful, Utah / Dixie State College

So. Ridgecrest, Calif. / Burroughs HS

BYU GAME #31 FAST FACTS

NO. 23 BYU COUGARS - #1 SEED (23-7, 13-3 MWC) VS.

TCU – #8 SEED / NEW MEXICO – #9 SEED

Thursday, March 8, 2007 Thomas & Mack Center (18,500) Las Vegas Noon PT (1 p.m. MT)

TV: the mtn. (James Bates - play-by-play, Blaine Fowler - color)

Radio:..... KSL Newsradio (102.7 FM/1160 AM) and the Cougar Sports Network (11 a.m. PT pregame show -Greg Wrubell, play-by-play; Mark Durrant, game analysis)

Web: Live video, live audio and live stats links are available at www.byucougars.com/basketball_m/

Y	R. HOMETOWN / LAST TEAM	PPG	RPG	NOTE
S	. Beaumont, Texas / South Plains College	17.1	6.2	Named MWC Player of the Year and NABC All-District 13 First Team
S	o. San Antonio, Texas / Clark HS	12.2	6.1	All-MWC Second Team honoree; 19 double-figure scoring outings
S	o. Mesa, Ariz. / Mesa HS	9.2	5.4	All- MWC Third Team; also averaging 2.9 apg, 1.5 spg and 0.9 bpg
S	r. Magrath, Alberta / Magrath HS	8.2	3.2	Co-captain has scored in double figures 12 times, including 11 pts. at AFA
S	r. Gilbert, Ariz. / Highland HS	7.8	3.0	All-MWC Honorable Mention; shooting 525 3FG% (1st) in MWC games
v		000	nn 0	NOTE
T	R. HOMETOWN / LAST TEAM	rru	RPG	NOTE
S	r. Houston, Texas / Spring Woods HS	6.0	1.3	Shooting .553 (21-for-38) from three-point range in last eight games
J	. Pancevo, Serbia / Seton Hill Univ.	2.2	2.3	05-06 redshirt is averaging 8.1 minutes in 22 games

- aames
- 2.2 2.3 05-06 redshirt is averaging 8.1 minutes in 22 games
- Sr. Limeira, Brazil / Arizona Western College 2.3 2.0 Averages 9.5 minutes in 24 games; had career-high 10 rebs. at Lamar
 - 4.0 1.4 Shooting .567 from floor in 10.8 minutes; career-best 15 points vs. Utah
 - 1.6 0.8 Transfer point is averaging 7.3 minutes in 27 outings; 2.15 A/TO ratio
- Fr. Sao Bernardo, Brazil / Bishop Gorman HS 7.2 2.8 Named MWC Freshman of the Year after scoring 8.3 ppg in MWC play 1.2 0.5 Newcomer has played in 11 games, logging 4.2 minutes per game



2007 MOUNTAIN WEST CONFEREN MEN'S BASKETBALL CHAMPIONSHIP PA	
Tuesday, March 6 — Opening Round 7:30 p.m. No. 8 TCU vs. No. 9 New Mexico	the mtn.
Thursday, March 8 — QuarterfinalsNoonNo. 1 BYU vs. 8/9 Winner2:30 p.m.No. 4 Air Force vs. No. 5 Wyoming	the mtn. the mtn.
6 p.m. No. 2 UNLV vs. No. 7 Utah 8:30 p.m. No. 3 SDSU vs. No. 6 Colorado St.	the mtn. the mtn.
Friday, March 9 — Semifinals6 p.m.Session 1 Quarterfinals Winners8:30 p.m.Session 2 Quarterfinals Winners	CSTV CSTV
Saturday, March 10 — Finals 4 p.m. Championship Game	VERSUS

MWC COMMUNICATIONS STAFF IN LAS VEGAS

The following MWC staff will be available throughout the tournament to provide assistance:

Javan Hedlund	(cell) 719-648-4027
Kim Melcher	(cell) 719-433-0681
Becky Motchan	(cell) 314-853-6487
Marlon Edge	(cell) 719-339-1558
Lauri Pyatt	(cell) 719-310-1102

MEDIA CREDENTIAL PICKUP

Credential pickup schedule for Cox Pavilion Media Center is below. No group pick-ups are allowed. Valid photo identification will be required and checked upon entrance to the arena

Tuesday, March 6	1 p.m. – 9 p.m.
Wednesday, March 7	Opens 9 a.m.
Thursday, March 8	Opens 9 a.m.
Friday, March 9	Opens 9 a.m.
Saturday, March 10	Opens 11 a.m.

MEDIA SHUTTLE SERVICE

There will be a complimentary media shuttle running daily between the South Point Hotel and the Cox Pavilion Media Center, beginning at 2 p.m. Tuesday, March 6. You must have a credential or be on the approved credential list to ride the shuttle.

Media Shuttle Schedule

Tuesday, March 6	2 p.m 11:30 p.m.
Wednesday, March 7	9 a.m 12:30 a.m.
Thursday, March 8	9 a.m 12:30 a.m.
Friday, March 9	9 a.m 12:30 a.m.
Saturday, March 10	10 a.m 9 p.m.



MEDIA INTERVIEWS

All interviews with BYU players or coaches must be scheduled through a BYU Athletic Communications contact. Postgame interviews will take place as noted below. Other interview requests, such as live television shots after a game, should be arranged in advance through a BYU Athletic Communications contact.

WEDNESDAY MEDIA AVAILABILITY

BYU will be conducting interviews with the mtn./CSTV on Wednesday from 5:30-6 p.m. at the Thomas & Mack Center. Other interviews can be conducted after that time in the main tunnel opposite Cox Arena.

PRACTICE SESSIONS

Per MWC Tournament policy, all practices will be closed to the public and media (including print or electronic media that may be traveling with the team). The producer, director and on-air talent from the mtn., CSTV, VERSUS and the MWC radio network will be allowed to watch the closed practice sessions. BYU will not practice at Cox Arena on Wednesday.

POSTGAME INTERVIEWS

Email: norma_collett@byu.edu LIVE RIGHTSHOLDERS: If requested, the winning coach, losing coach and winning student-athletes shall grant postgame interviews, not to exceed three minutes, to the Mtn., CSTV, VERSUS and the MWC radio network provided the network is still providing live coverage from the facility. The media coordinator will be responsible for terminating the three-minute interview period, not the television or radio network. If television or radio does not terminate the interview on time, they will not be granted live postgame interviews for the remainder of the tournament. Coaches and student-athletes who are not being interviewed by the Mtn., CSTV, VERSUS or the MWC radio network may conduct interviews with the institution's radio network. These interviews may not exceed two minutes. The Mtn., CSTV, VERSUS will have the first choice of individuals to interview, then the MWC radio network, then the institution's network. Additionally, the head coach has the option of conducting an interview with the institution's radio network-at the network's courtside seating location-during a two-

minute period after the conclusion of the initial three-minute period. The networks cannot inordinately delay the coaches' and student-athletes' return to the locker room. If the networks are not prepared to conduct live interviews immediately, it will be necessary for the interviews to be taped.

POSTGAME PRESS CONFERENCE: A minimum of two BYU players will attend the postgame press conference with BYU coach Dave Bose. The winning team's coach and players will be scheduled in the interview room first, then the losing team. After the championship game, the losing team will be scheduled first.

OPEN LOCKER ROOM: On game days, locker rooms will be open to the media for a minimum of 30 minutes after the cooling-off period ends, provided media representatives are present the entire time. Student-athletes who do not play in the game may depart earlier. All interviews at the facility must occur in the media interview room or locker room area. Regardless of any regular-season radio or television contracts, Coach Rose is first obligated to the entire media staffing the tournament and will report to the interview room for the postgame press conference as scheduled.

COOLING-OFF PERIOD: A "cooling-off period" has been established per NCAA rules for a coach to be with the student-athletes in the locker room after the game. The period begins when the coach enters the locker room immediately after the game or interview with the Mtn., CSTV, VERSUS, the MWC radio network and/or the institution's radio network. The period will be 10 minutes for the winning team before the locker room is open to media; 15 minutes for the losing team. A coach may shorten the cooling-off period, but may not extend it. If coaches or student-athletes conduct live postgame interviews, the waiting period could be extended from 15 up to 25 minutes for the losing team. In this instance, the losing team would have the option of opening the locker room sooner, keeping in mind that the press conference would take precedence and once the coach and student-athletes are requested to depart to the press conference, any current locker room interviews would be interrupted. Except for the Mtn., CSTV, VERSUS, MWC radio network and institutional radio personnel as noted above, no interviews may take place during the cooling-off period.

PHONE INTERVIEWS: Neither coaches nor student-athletes may conduct interviews via telephone until 30 minutes after the cooling-off period ends, or until after their postgame obligations to all media have been met, whichever comes later

MEDIA SERVICES

Statistics, notes and quotes will be made available in the media work room after each game. Wireless internet will be provided free of charge to all accredited media. Updated cumulative statistics and a full notes update will be provided the day of the game for each game BYU advances in the MWC Tournament.

BYU ATHLETIC COMMUNICATIONS CONTACTS IN LAS VEGAS

BYU ASSOC. AD COMMUNICATIONS

Duff Tittle Cell: 801-372-4401 Email: duff_tittle@byu.edu

BYU MEN'S BASKETBALL SID

Brett Pyne Cell: 801-367-1631 Email: brett_pyne@byu.edu

BYU ASST. SID

Jen Connerv Cell: 208-660-8875 Email: wvolleyball_sid@byu.edu

BYU WOMEN'S BASKETBALL SID

Norma Collett Cell: 801-372-0989

BYU CONFERENCE TOURNAMENT RESULTS

BIO CONI	FEKENGE I UUKNAMEN I KESUL	15
3/9/84	v. New Mexico (at El Paso)	55-64 L
3/04/85	Air Force (at Provo)	79-82 L
3/06/86	v. New Mexico	68-79 L
3/05/87	v. Air Force (in Alb.)	82-79 (OT) W
3/06/87	at New Mexico	86-93 L
3/10/88	Hawaii (in Provo)	76-74 W
3/11/88	UTEP	63-66 L
3/10/89		69-72 L
3/8/90		61-62 (OT) L
	v. CSU (in Laramie)	69-56 W
3/8/91		73-71 (OT) W
<u>3/9/91</u>		<u>51-49 (OT) W</u>
	v. Air Force (in Ft Collins)	72-51 W
3/13/92		75-62 W
<u>3/14/92</u>		<u>73-71 W</u>
	v. Hawaii (in SLC)	85-71 W
3/12/93		59-68 L
	v. Utah (in SLC)	96-65 W
3/11/94		87-72 W
<u>3/12/94</u>	<u>v. Hawaii</u>	<u>66-73 L</u>
3/9/95	v. CSU (in Albuquerque)	73-75 L
3/7/96	v. CSU (in Albuquerque)	84-100 L
3/3/98	v. Tulsa (in Las Vegas)	56-59 L
3/2/99	v. TCU (in Las Vegas)	90-74 W
3/4/99		a62-81 L
3/9/00		55-43 W
3/10/00		58-54 W
<u>3/11/00</u>		<u>56-79 L</u>
3/8/01	v. Air Force (in Las Vegas)	69-54 W
3/9/01		77-66 W
<u>3/10/01</u>		<u>6965 W</u>
3/7/02	v. San Diego State (in Las Vegas)	51-62 L
3/13/03		71-56 W
3/14/03		80-86 L
	v. Wyoming (in Denver)	79-74 W
3/12/04		51-54 L
	v. New Mexico	71-85 L
3/9/06	v. Utah	70-74 L

*tournament finals results are underscored

BYU Conference Tournament Breakdown

Conference Tournament Record19-19 (7-6 in MWC)
First Round Record
Second Round Record
Championship Finals Record
WAC Tournament Record
MWC Tournament Record
Tournament Record (NEUTRAL)
Tournament Record (HOME)
Tournament Record (AWAY)0-2

BYU Record in the Conference Tournament vs.

BYU Record in MWC Tournament as the ...

No. 1 Seed (2007)
No. 2 Seed (2001, 2003, 2004)
No. 3 Seed (2006)0-1
No. 4 Seed (2002)0-1
No. 5 Seed
No. 6 Seed (2000)
No. 7 Seed (2005)0-1
No. 8 Seed
No. 9 Seed

BYU Players Named to MWC All-Tournament Team
2000
2001
2002
2003
2004Rafael Araujo, Sr., Center
2005
2006

IN THE EIGHT YEARS OF THE MWC ...

 BYU has had six 20-win seasons, leading all MWC schools. To date, Utah has had five, UNLV four, Air Force, Wyoming and San Diego State three and New Mexico two.

BYU has had the league's top RPI three times, been second twice (including current RPI ratings) and third on three occasions. The Cougars were third last year (67) behind Air Force (50) and San Diego State (56).
 BYU has played the toughest schedule on average of any team in the MWC (BYU's average strength of schedule rating the first seven years the MWC was 66, followed by Utah at 78). So far this year, BYU's schedule is rated third behind Utah and UNLV. BYU had the league's toughest schedule in two of the previous three seasons.

- BYU has the second-most overall wins (160, Utah leads at 166).
- BYU is also second in conference wins (73, Utah has 75).
- BYU has the second-most MWC regular-season titles (three). Utah leads with four.
- BYU is one of six MWC teams to win the MWC Tournament title.

BYU IN THE TOURNAMENT

The Cougars have a 7-6 Mountain West Conference Tournament record. BYU advanced to the finals in the first two years of the MWC Tournament, winning the title over UNM in 2001 after losing to host UNLV in 2000. BYU has won its quarterfinals game in four of the seven MWC Tournaments but has failed to advance to the semifinals in the past two seasons. BYU has a 2-2 semifinals record and 1-1 finals record in MWC Tournament play. During the four previous years the MWC Tournament was played in Las Vegas (2000-2003), BYU posted a 6-3 tournament record, with two finals appearances and one title (2001). The Cougars won their quarterfinals matchup every year but one, losing to eventual-champion San Diego State in 2002. BYU had a 1-3 tournament record during the past three years when the championship was conducted in Denver. Overall, BYU has a 19-19 record in conference tournament games, which includes a 12-13 record in WAC Tournament games. BYU has played every MWC team except second-year member TCU in the MWC Tournament. BYU did face TCU in the 1999 WAC Tournament, recording a 90-74 upset.

MWC TITLE GOES THROUGH BYU

If the first six years of the Mountain West Tournament, BYU or the team that has knocked the Cougars out of the tournament won the title. Last year was the first time that trend did not continue as San Diego State won the title after BYU was knocked out by Utah in the quarterfinals. After losing in the title game to host UNLV at the inaugural MWC Tournament in 2000, BYU won the title in 2001. The next four years the Cougars were knocked out by the eventual champion. BYU was defeated by San Diego State in the 2002 quarterfinals before back-to-back semifinal losses to 2003-champion Colorado State and 2004-champion Utah. In 2005, New Mexico went on to win the title after defeating BYU in the quarterfinals.

SEVEN MWC TOURNAMENTS, SIX DIFFERENT CHAMPIONS

San Diego State became the first team in the MWC to win the Tournament title twice with its victories in 2002 and 2006. New Mexico's win in 2005 marked the sixth Tournament winner in the first six years of the event. The only teams not to win an MWC title are Wyoming, Air Force and TCU, who made its MWC debut last season.

BYU SEEDS AT MWC TOURNAMENT

BYU is the MWC Tournament's No. 1 seed for the first time. BYU has been the second seed three times (5-2 combined record in 2001, 2003 and 2004, including 2001 title). The 2006 Tournament was the first time that the Cougars have been the No. 3 seed in the MWC Tournament (first-round loss to Utah). The Cougars have also been the fourth seed once (suffering a first-round exit with loss to eventual-champion San Diego State in 2002), the sixth seed once (advanced to the finals in 2000) and the No. 7 seed once (2005 first-round loss to eventual-champion New Mexico).

FRUITS OF THE SEEDS

In the first seven years of the MWC Tournament, the teams with the No. 1 and No. 2 seeds boast the best overall record as each has recorded a 10-5 mark. The No. 4 teams have gone 8-7. The No. 6 seeds have a combined 7-6 record while their first-round opponent No. 3 seeds have a 6-6 record. Fifth-seeded teams are 4-6. The No. 8 seed has a 1-0 record in play-in games and a 2-6 record overall. The No. 9 seed is 0-1 in the play-in game after the MWC's first season with nine teams. The No. 7 team won for the first time in 2006 and now has a 2-7 record. Last season marked the first time the No. 7 seed has advanced past the first round and the first time neither the No. 2 nor No. 3 seed advanced to the semifinals. The Tournament title has been won by the top seed twice (UNLV in 2000 and San Diego State in 2006); the second seed twice (BYU in 2001 and New Mexico in 2005); the third seed once (Utah in 2004); the fifth seed once (San Diego State in 2002); and the sixth seed once (Colorado State in 2004).

BYU TOURNAMENT TITLES

BYU won the MWC Tournament title in 2001. BYU won WAC Tournament titles in 1991 and 1992. The Cougars' Kevin Nixon hit a dramatic three-quarter-court shot at the buzzer to defeat UTEP, 73-71, in Fort Collins, Colo., for the 1992 title. BYU won its first WAC Tournament title in 1991 with an overtime win over Utah. The Cougars also won the postseason conference playoff series in the Rocky Mountain Conference in 1924 (defeated Colorado College, 2-1) and 1933 (defeated Wyoming, 2-1).





POINTS

- 32, Terrell Lyday vs. Wyoming (3/9/01) 30. Mekeli Wesley vs. New Mexico (3/10/01) 25, Terrell Lyday vs. Air Force (3/8/01) 23, Terrell Lyday vs. New Mexico (3/9/00) 23, Mekeli Wesley vs. Wyoming (3/9/01) 22, Travis Hansen vs. Colorado State (3/14/03) 21, Mark Bigelow vs. Colorado State (3/14/03) 19, Mekeli Wesley vs. UNLV (3/11/00) 19, Rafael Araujo vs. New Mexico (3/13/03) 19, Jared Jensen vs. New Mexico (3/10/05) 18, Terrell Lyday vs. UNLV (3/11/00) 18, Luiz Lemes vs. Wyoming (3/11/04) 17, Keena Young vs. Utah (3/9/06) 17, Eric Nielsen vs. Utah (3/10/00) 17, Trent Whiting vs. Air Force (3/8/01) 17, Rafael Araujo vs. Wyoming (3/11/04) 16, Terrell Lyday vs. Utah (3/10/00) 15, Trent Plaisted vs. Utah (3/9/06)
- 15, Trent Whiting vs. New Mexico (3/10/01)
- 15, Mark Bigelow vs. San Diego State (3/7/02)

FIELD GOALS

- 11, Mekeli Wesley vs. New Mexico (3/10/01) 8, Mekeli Wesley vs. UNLV (3/11/00) 8, Terrell Lyday vs. Air Force (3/8/01) 8, Terrell Lyday vs. Wyoming (3/9/01) 8, Mekeli Wesley vs. Wyoming (3/9/01) 7, Trent Plaisted vs. Utah (3/9/06) 7. Terrell Lyday vs. New Mexico (3/9/00) 7, Eric Nielsen vs. Utah (3/10/00) 7, Mark Bigelow vs. Colorado State (3/14/03) 7, Travis Hansen vs. Colorado State (3/14/03) 7, Jared Jensen vs. New Mexico (3/10/05) 6, Keena Young vs. Utah (3/9/06) 6, Terrell Lyday vs. Utah (3/10/00) 6, Terrell Lyday vs. UNLV (3/11/00) 6, Trent Whiting vs. Air Force (3/8/01) 6, Rafael Araujo vs. New Mexico (3/13/03) 6, Rafael Araujo vs. Wyoming (3/11/04) 6, Luiz Lemes vs. Wyoming (3/11/04)
- 6, Rafael Araujo vs. Utah (3/12/04)

FIELD GOALS ATTEMPTED

- 19. Mekeli Wesley vs. UNLV (3/11/00)
- 18, Travis Hansen vs. Colorado State (3/14/03)
- 15, Terrell Lyday vs. New Mexico (3/9/00)
- 15, Terrell Lyday vs. Wyoming (3/9/01)
- 15, Travis Hansen vs. San Diego State (3/7/02)
- 15, Eric Nielsen vs. San Diego State (3/7/02)
- 14, Terrell Lyday vs. UNLV (3/11/00)
- 14, Terrell Lyday vs. Air Force (3/8/01)
- 14, Mekeli Wesley vs. Wyoming (3/9/01)
- 14, Mark Bigelow vs. Colorado State (3/14/03)
- 14, Mike Hall vs. New Mexico (3/10/05)

3-POINT FIELD GOALS

- 5, Terrell Lyday vs. Air Force (3/8/01)
- 4, Mekeli Wesley vs. Wyoming (3/9/01)
- 3, Trent Whiting vs. Air Force (3/8/01)
- 3, Terrell Lyday vs. Wyoming (3/9/01)
- 3. Trent Whiting vs. New Mexico (3/10/01)
- 3, Mark Bigelow vs. San Diego State (3/7/02)
- 3, Travis Hansen vs. New Mexico (3/13/03)
- 2, Jimmy Balderson vs. Utah (3/9/06) 2, Terrell Lyday vs. New Mexico (3/9/00)
- 2, Trent Whiting vs. Wyoming (3/9/01)
- 2, Mark Bigelow vs. Colorado State (3/14/03)



3-POINT FIELD GOALS ATTEMPTED

- 9, Mark Bigelow vs. San Diego State (3/7/02)
- 7. Terrell Lyday vs. Air Force (3/8/01)
- 6, Trent Whiting vs. Air Force (3/8/01)
- 6, Travis Hansen vs. New Mexico (3/13/03)
- 6, Mark Bigelow vs. Colorado State (3/14/03)
- 6. Kevin Woodberry vs. Colorado State (3/14/03)
- 6, Mark Bigelow vs. Wyoming (3/11/04)
- 6, Mike Hall vs. New Mexico (3/10/05)

FREE THROWS

13, Terrell Lyday vs. Wyoming (3/9/01) 8, Travis Hansen vs. Colorado State (3/14/03) 8, Derek Dawes vs. New Mexico (3/10/05) 7. Terrell Lyday vs. New Mexico (3/9/00) 7, Mekeli Wesley vs. Air Force (3/8/01) 7, Mekeli Wesley vs. New Mexico (3/10/01) 7, Rafael Araujo vs. New Mexico (3/13/03) 6, Mark Bigelow vs. San Diego State (3/7/02) 6, Mike Hall vs. Wyoming (3/11/04)

FREE THROWS ATTEMPTED

14, Terrell Lyday vs. Wyoming (3/9/01) 10, Terrell Lyday vs. New Mexico (3/9/00) 10, Travis Hansen vs. Colorado State (3/14/03) 10, Derek Dawes vs. New Mexico (3/10/05) 9, Mekeli Wesley vs. Air Force (3/8/01) 8. Terrell Lyday vs. Utah (3/10/00) 8, Mekeli Wesley vs. New Mexico (3/10/01) 8. Rafael Araujo vs. New Mexico (3/13/03) 8, Mike Hall vs. Wyoming (3/11/04) 7, Rafael Araujo vs. Colorado State (3/14/03) 7, Mark Bigelow vs. Colorado State (3/14/03) 7, Rafael Araujo vs. Wyoming (3/11/04) 7, Jared Jensen vs. New Mexico (3/10/05)

REBOUNDS

- 14, Rafael Araujo vs. Wyoming (3/11/04)
- 13, Rafael Araujo vs. New Mexico (3/13/03)
- 11, Eric Nielsen vs. New Mexico (3/9/00)
- 11, Eric Nielsen vs. San Diego State (3/7/02)
- 10, Rafael Araujo vs. Colorado State (3/14/03)
- 9, Eric Nielsen vs. Utah (3/10/00)
- 8, Mekeli Wesley vs. New Mexico (3/10/01)
- 8. Rafael Araujo vs. Utah (3/12/04) 7, Michael Vranes vs. New Mexico (3/9/00)
- 7. Nathan Cooper vs. Wyoming (3/9/01)
- 7, Travis Hansen vs. San Diego State (3/7/02)

ASSISTS

- 7, Austin Ainge vs. New Mexico (3/10/05)
- 6, Kevin Woodberry vs. Utah (3/12/04)
- 5, Michael Vranes vs. UNLV (3/11/00)
- 5, Trent Whiting vs. Air Force (3/8/01)
- 5, Trent Whiting vs. Wyoming (3/9/01) 5, Terrell Lyday vs. New Mexico (3/10/01)
- 5, Mark Bigelow vs. Colorado State (3/14/03)

BLOCKED SHOTS

- 3, Eric Nielsen vs. San Diego State (3/7/02)
- 2, Mekeli Wesley vs. Utah (3/10/00)
- 2, Eric Nielsen vs. Air Force (3/8/01)
- 2, Nathan Cooper vs. Wyoming (3/9/01)

- 2, Jimmy Balderson vs. New Mexico (3/10/05)

STEALS

- 3, Jimmy Balderson vs. Utah (3/9/06)
- 3, Keena Young vs. Utah 93/9/06)
- 3, Kevin Woodberry vs. New Mexico (3/13/03)
- 2, Rashaun Broadus vs. Utah (3/9/06)
- 2, Michael Vranes vs. New Mexico (3/9/00) 2, David Nielsen vs. UNLV (3/11/00)
- 2, Matt Montague vs. Air Force (3/8/01)
- 2, Mekeli Wesley vs. Wyoming (3/9/01)
- 2, Travis Hansen vs. New Mexico (3/10/01)
- 2, Matt Montague vs. San Diego State (3/7/02)
- 2, Eric Nielsen vs. San Diego State (3/7/02)
- 2, Luiz Lemes vs. New Mexico (3/13/03)
- 2, Rafael Araujo vs. Colorado State (3/14/03)
- 2, Rafael Araujo vs. Wyoming (3/11/04)
- 2, Mike Hall vs. Wyoming (3/11/04)
- 2, Luiz Lemes vs. Utah (3/12/04) 2, Mike Hall vs. New Mexico (3/10/05)

MINUTES

42, Travis Hansen vs. Colorado State (3/14/03) 41 Mark Bigelow vs. Colorado State (3/14/03) 40, Terrell Lyday vs. New Mexico (3/9/00) 40, Trent Whiting vs. Air Force (3/8/01) 40, Matt Montague vs. San Diego State (3/7/02) 39, Eric Nielsen vs. Utah (3/10/00) 39, Trent Whiting vs. New Mexico (3/10/01) 38. Terrell Lyday vs. Wyoming (3/9/01) 38, Trent Whiting vs. Wyoming (3/9/01)

CAREER POINTS (2000-2006)

Terrell Lyday – 125 Mekeli Wesley - 102 Mark Bigelow - 67 Rafael Araujo - 63 Fric Nielsen - 55 Travis Hansen – 46 Trent Whiting - 43 Luiz Lemes - 41 Mike Hall - 35 Jared Jensen – 30 Nathan Cooper - 22 Kevin Woodberry - 22 Jimmy Balderson - 20 Jake Shoff - 18 Keena Young - 17 Todd Christensen – 17 Trent Plaisted - 15 Matt Montague - 15 Austin Ainge - 10 Derek Dawes - 10 Dan Howard - 10 Michael Vranes - 10 Fernando Malaman - 9 Garner Meads - 9 Mike Rose - 8 Bashaun Broadus - 7 Terry Nashif - 7 Brock Reichner – 6 David Nielsen – 5

- 2. Kevin Woodberry vs. New Mexico (3/13/03)
- 2, Garner Meads vs. Utah (3/12/04)

2007 ALL-MWC TEAMS, POSTSEASON AWARDS

(selected by head coaches & selected media panel)





JONATHAN TAVERNARI **KEENA YOUNG**

Coach of the Year - Dave Rose, BYU Player of the Year - Keena Young, BYU Freshman of the Year - Jonathan Tavernari. BYU Defensive Player of the Year - Joel Anthony, UNLV

ALL-MOUNTAIN WEST FIRST TEAM

Keena Young, BYU, 6-6, 215, Sr., F. Beaumont, Texas (South Plains College) Brandon Heath, San Diego State, 6-4, 198, Sr., G, Los Angeles, Calif. (Westchester HS) Jason Smith, Colorado State, 7-0, 240, Jr., F, Kersey, Colo. (Platte Valley HS) Dan Nwaelele, Air Force, 6-5, 205, Sr., F, Bothell, Wash. (Inglemoor HS) Wendell White, UNLV, 6-6, 215, Sr., G, Los Angeles, Calif. (Antelope Valley College)

ALL-MOUNTAIN WEST SECOND TEAM

Brandon Ewing, Wyoming, 6-2, 190, So., G, Chicago, III. (Julian HS) Jacob Burtschi, Air Force, 6-6, 225, Sr., F, Chickasha, Okla. (Putnam City HS) Mohamed Abukar, San Diego State, 6-10, 216, Sr., F, San Diego, Calif. (University of Florida) Trent Plaisted, BYU, 6-11, 245, So., C, San Antonio, Texas (Clark HS) Wink Adams, UNLV, 6-0, 190, So., G, Houston, Texas (Gulf Shores Academy)

ALL-MOUNTAIN WEST THIRD TEAM

Kevin Kruger, UNLV, 6-2, 185, Sr., G, Marietta, Ga. (Arizona State)

Luke Nevill, Utah, 7-1, 265, So., C, Perth, Australia (Kell HS-Ga.)

Brad Jones, Wyoming, 6-0, 170, Jr., G, Marked Tree, Ark. (Fort Smith CC)

Lee Cummard, BYU, 6-6, 175, So., G, Mesa, Ariz. (Mesa HS) Tony Danridge, New Mexico, 6-5, 215, Jr., G,

San Bernardino, Calif. (Cajon HS)

HONORABLE MENTION

Air Force: Tim Anderson (Jr., G); Matt McCraw (Sr., G) BYU: Austin Ainge (Sr., G)

Colorado State: Corv Lewis (Sr. G) New Mexico: Darren Prentice (Jr., G); J.R. Giddens (Jr, G) SDSU: Jerome Habel (Jr., F); Lorrenzo Wade (So., F) TCU: Brent Hackett (Jr, G); Kevin Langford (So., F) Utah: Johnnie Bryant (Jr., G)

BYU'S SEES SIX HONORED WITH MWC ACCOLADES

The Mountain West Conference announced its 2006-07 men's basketball awards Monday. The league's nine men's head coaches along with selected media picked the all-conference teams, as well as the coach, player, freshman and defensive awards. BYU head coach Dave Rose captured Coach of the Year honors for the second straight year, while Cougar Keena Young was selected as the Player of the Year. BYU also brought home Freshman of the Year honors as Jonathan Tavernari earned the award, while UNLV's Joel Anthony was named Defensive Player of the Year. In addition to the four major awards, three All-MWC teams were announced as Young was named to the All-MWC First Team, **Trent Plaisted** received second-team honors and **Lee Cummard** was honored with a third-team selection. Cougar **Austin Ainge** received honorable mention. In all, BYU, Air Force and San Diego State each had four players recognized followed by UNLV and New Mexico with three and TCU, Utah, Wyoming and Colorado State with two.

DAVE ROSE — MWC COACH OF THE YEAR

- Became the first Cougar head coach to earn back-to-back league Coach of the Year honors including his selection last year

- Has guided BYU to consecutive 20-win seasons and the program's first national ranking since 1993

- With a 13-3 MWC record, BYU earned its first outright regular-season league championship since 1987-88 - The Cougars' current 23-7 overall record makes them just the sixth team in BYU history to record at least 23 regular-season wins

With a 25-7 record in Mountain West Conference games since taking the helm of the BYU program for the 2005-06 season, Rose is currently the winningest MWC coach in league play in the past two years
 BYU set or tied eight different MWC records this season

KEENA YOUNG — MWC PLAYER OF THE YEAR

- Became just the seventh player in BYU history to earn conference player of the year honors, joining John Fairchild (1964-65), Danny Ainge (1980-81), Devin Durrant (1982-83), Timo Saarelainen (1984-85), Michael Smith (1987-88), Mekeli Wesley (2000-01) and Rafael Araujo (2003-04) BYU's leading scorer (17.5 ppg) and rebunder (5.5 rpg) in conference play
 MWC Co-Player of the Week (Feb. 12)

- Ranked among the top 10 in the MWC in three statistical categories including scoring (fourth - 17.5 ppg), field-goal percentage (seventh - .557) and free-throw percentage (ninth - .800)

- Topped the 20-point scoring mark six times in league play including 29-point outings in each of BYU's two armes against Wyoming, the most points scored by a Cougar since Dec. 6, 2003 (Rafael Araujo – 32 pts) – Led BYU in scoring seven times and rebounding five times in league action, including posting one doubledouble, while shooting above .600 from the field in conference play six times.

JONATHAN TAVERNARI — MWC FRESHMAN OF THE YEAR

 Played in all 16 of BYU's league games, averaging 13.9 minutes per game, 8.3 ppg and 3.2 rpg while shooting .552 from the field, .451 on three-pointers and .737 from the free-throw line in MWC play - Was the top-scoring freshman in the MWC

- Scored in double figures in five outings, including a career-high 18 points three times
- Shot .500 or above from the field nine times and from three-point range five times

- Made his first six three-point shots against TCU, tying the BYU record for most consecutive three-pointers made in a single game, before missing his final attempt while adding 18 points

- His .857 three-point percentage (6-for-7) against TCU set an MWC freshman record

TRENT PLAISTED — ALL-MWC SECOND TEAM

- As BYU's second-leading scorer (12.9 ppg) and rebounder (5.1 rpg) in conference play, Plaisted started all 16 conference games, scoring in double figures in 12 of them MWC Co-Player of the Week honoree (Jan. 29)

NWC CO-haye of the Week holide (call, 23)
 Ranked among the top 15 in the MWC in four statistical categories in league play including field-goal percentage (sixth - .563), blocks (tied for fifth - 1.50), offensive rebounds (ninth - 2.25) and scoring (14th - 12.9 ppg)
 Topped the 20-point scoring mark twice in league action, including a career-high 27

points at Colorado State, while leading BYU in scoring twice, rebounds four times and blocks 10 times in MWC play

- Shot above .600 nine times in conference action, including five outings above .700 - His six blocked shots also set an MWC sophomore record in league games

LEE CUMMARD — ALL-MWC THIRD TEAM

- Ranked among the top 15 in the MWC in four statistical categories including eighth in steals (1.44), tied for ninth in assists (2.88), 11th in blocks (1.25) and tied for 12th in defensive rebounds (3.56)

 Scored in double figures five times in MWC play while averaging 8.6 ppg and leading BYU in scoring once, rebounds five times, assists four times, steals eight times and blocks eight times in league play

- Made 11 straight shots, including five three-pointers, during a four-game stretch - Often called upon to guard the opponent's top perimeter player. His defensive highlights include holding the MWC's all-time leading scorer Brandon Heath of SDSU to a season-low-tying 13 points - well below his scoring average - while ending Heath's string of four straight 20-point games in BYU's league opener

 In back-to-back road games, he held Wyoming's Brandon Ewing, the league's top scorer, to just eight points on 2-for-12 shooting and TCU's Brent Hackett to six points on 2-of-7 shooting while Cummard averaged 13.0 ppg on 77 percent shooting, 6.5 rpg, 3.0 apg, 3.0 bpg and 2.0 spg for the week

- Posted just the second double-double of his career with 16 points and 11 rebounds in BYU's conference opener against San Diego State

AUSTIN AINGE — ALL-MWC HONORABLE MENTION

- Took over the starting point guard role after the suspension of Rashaun Broadus following BYU's league opener, starting the last 15 games

- Led the MWC in three-point field-goal percentage (.525) while ranking third in assist/turnover ratio (1.81) in league play, fourth in assists (4.88 apg) and 10th in three-pointers made (2.00 per game)
 Scored in double figures eight times while averaging 9.5 ppg

- As BYU's leading assist man in conference play (4.88 apg), he led BYU in assists 11 times in league play, dishing out at least three assists in each MWC game he started - Shot at least .500 from the floor in nine contests, topping the .700 mark three times - Shot at least .500 from three-point range 10 times, helping BYU lead the league in that category



AUSTIN AINGE





TRENT PLAISTED



LEE CUMMARD

Potential Opponent—TCU

BYU SERIES RECORD VS. TCU

Overall Series Record: BYU leads 8-3 BYU Record in Provo: 5-1 (3-1 in the Marriott Center) BYU Record at TCU: 2-1 (2-1 in Daniel-Meyer Coliseum) BYU Record at Neutral Sites: 1-1 BYU Record Under Dave Rose: 4-0 BYU Record Under Dave Rose: 4-0 BYU Record in Overtime Games: 1-0 Last Overtime Game: BYU won in Provo, 89-80 in 2006 Longest BYU Win Streak: 5 (1999-Present) Longest TCU Win Streak: 5 (1999-Present) Largest BYU Margin of Victory: 24, 89-65 in 2007 Largest TCU Margin of Victory: 40, 101-61 in 1997 Most Points Scored by BYU: 90 in 1999 Most Points Scored by TCU: 101 in 1997

Date	Opponent	Score	W/L
12-11-53	TCU	59-48	W
12-12-53	TCU	71-61	W
12-12-60	TCU	74-65	W
12-6-85	vs. TCU*	50-63	L
1-16-97	at TCU	61-101	L
2-13-97	TCU	80-92	L
3-2-99	vs. TCU+	90-74	W
1-25-06	TCU (OT)	89-80	W
2-25-06	at TCU	81-72	W
1-10-07	TCU	89-65	W
2-10-07	at TCU	85-72	W
	*Kactus Klassic		
	+\A/AC Tourparport (I		

+WAC Tournament (Las Vegas)

LOOKING AT TCU

TCU (12-16, 4-12) is the No. 8 seed and will face No. 9-seed New Mexico Tuesday at 7:30 p.m. PT at the Thomas & Mack Center in Las Vegas. The Horned Frogs started league play 2-0 before suffering an 11-game losing skid started with a loss at BYU on Jan. 10. TCU rebounded to win two of its final three games with home wins over nationally ranked Air Force (71-66) and Wyoming (77-58) before a close road defeat at San Diego State (56-51) on Saturday. TCU has two starters and five letterwinners from last season's 6-25 team that won just two MWC games. Entering Tuesday's game, the Horned Frogs have two players scoring in double figures this year led by University of California transfer Kevin Langford at 13.1 points per game. The 6-foot-8 sophomore forward adds 5.7 rebounds per game, second on the team, and has posted 22 blocks on the year. Junior guard Brent Hackett also scores in double figures with 11.1 ppg to go along with 2.0 rpg and 1.8 assists per contest. The Horned Frog rebounding effort is paced by junior forward Alvardo Parker and junior guard Neiman Owens at 6.0 ppg. Parker also adds 9.1 ppg and is third in the MWC in blocked shots with 61 on the year, 2.1 per game. Senior Neil P. Dougherty, the son of TCU head coach Neil Dougherty, runs the point for the Horned Frogs and averages 2.6 assists per game. As a team, TCU averages 63.1 ppg on .413 shooting from the field, including a .332 mark from three-point range, while allowing opponents to score 66.9 ppg on .440 shooting from the floor. The Horned Frogs outrebound their opponents 34.2-33.9. Head coach Neil Dougherty is in his fifth year at the helm of the TCU program with a 60-91 overall record.

TCU'S PROBABLE STARTERS

Pos.	#	Name	Ht.	Wt.	Yr.	PPG	RPG
F	32	Kevin Langford	6-8	242	So.	13.1	5.7
F	33	Alvardo Parker	6-8	218	Jr.	9.1	6.0
G	2	Brent Hackett	6-2	203	Jr.	11.1	2.0
G	5	Neiman Owens	6-3	195	Jr.	6.4	6.0
G	13	Neil P. Dougherty	6-0	195	Sr.	3.5	2.4

TCU'S LAST OUTING — TCU DROPS CLOSE FINALE AT SDSU

SAN DIEGO – Mohamed Abukar converted a 3-point play late in the game to lift San Diego State to a 56-51 victory over TCU on Saturday. San Diego State (21-9, 10-6 Mountain West) also got two big baskets on consecutive possessions from Brandon Heath and Richie Williams. Heath hit a 15-foot jumper and Williams followed with a 3-pointer for a 51-48 lead with 4:47 left in the game. Abukar's basket came after he rebounded an air ball by Heath, scored the putback, and was fouled. He made the free throw for a 54-51 lead with 1:38 remaining in the team's last regular season game. Abukar also made two free throws with 11 seconds left to secure the victory after Neil Dougherty missed an open 3-point shot with 4 seconds left that would have tied the game. San Diego State, the conference's defending regular-season and tournament champion, won despite shooting just 32.8 percent. Heath, the Aztecs' leading scorer at 19.4 points, made just 5 of 18 shots as he scored 12 points. Abukar, averaging 16.1 points, hit four of 17 from the field and also finished with 12 points. Brent Hackett, led TCU (12-16, 4-12) with 16 points, including four 3-pointers.

SERIES NOTES

The Cougars and Horned Frogs have met just 11 times in the history of the two programs with BYU owning an 8-3 series lead including an 89-65 win in Provo and 85-72 victory in Fort Worth this season. The series began with three straight Cougar victories, two in 1953 and one in 1960, before TCU was able to win three straight from 1985 to 1997. The two teams next met in the first round of the 1999 WAC Tournament in Las Vegas when BYU recorded a 90-74 win, the first of five straight for the Cougars. Last season, the two schools met as members of the Mountain West Conference for the first time with BYU coming away with an 89-80 overtime win in the Marriott Center and then winning 81-72 at TCU. The Cougars are 5-1 against the Horned Frogs in Provo, 2-1 in Fort Worth and 1-1 on a neutral court.





THIS YEAR'S E	BO	X		IN	PF	łO	VO										
01/10/07 7:06 p.m. at N						Utał	1										
VISITORS: TCU Horned Fro	ogs		o, 2-1 :fa	MW 3-pt				rok	ooun	de							
## Player 22 LANGFORD, Kevin 33 PARKER, Alvardo 02 HACXET, Brent 05 OWENS, Nemiana 13 DOUGHERTY, Neil P, 36 EBIE, Jason 10 MORDNES, Marcites 10 BIK, Jason 11 WALL, Pana 12 IBIKUNLE, Femi 12 IBIKUNLE, Femi 23 ADANS, Blake TEAM Totalis	9 9	2521001203	12 4 11 2 4 0 3 9 7 4	0 2 0 0 0 0 0 0 0 0 0 0 0 0 0 0 0 0 0 0	2 0 0 4	6 1 5 0 1 0 1	83046202402	0 1 1 0 2 3	4 3 1 0 3 0 1 0 4 0 2 1	0 2 1 5 0 4 4	3 3 4 3 1 2 1 2 4 0 0	18 5 12 8 7 0 2 5		0 4 1 1 0	0 0 0 1 0 0	0 0 1 2 0 2 0 1	min 29 17 30 25 21 7 3 20 17 10 21 200
TOTAL FG% 1st Half: 3-Pt. FG% 1st Half: F Throw % 1st Half:	2-9	22	2%		2nd	Half	15 1-7 9-1	14.	3%		Ga	me: 3 me: 1 me: 5	18.8	%			ALL INDS
HOME TEAM: BYU Cougar	's 1	2-4,	2-01	wc													
	c g g p	3 1 2 7 3 4 2 2 0 1 6 1	fga 8 1 2 9 6 9 3 3 1 4 7	0 0 0 5 1 2 0 0 0 6 0	fga 0 0 7 2 5 0 1 2 7 0	0 2 1 1 0 3 0 0 0	0 3 5 2	of 1 1 0 1 0 0 1 1 2 0	1253022331401	tot 2 3 5 4 0 2 2 3 4 2 6 0 1	4 2 4 2 4 1 3 2 O 2 1 2	6 5 6 20 8 11 4 4 3 2	1 4 6 1 1 1 1 1 0	1 1 2 2 2 1 2 1 1 1 0 0	0 0 1 0 2	1 2 1 1 2 0 0 0 0 0	min 15 24 16 26 18 26 11 14 20 4 200
TOTAL FG% 1st Half: 3-Pt. FG% 1st Half: F Throw % 1st Half:	7-1	2 58	3.3%		2nd	Half	: 13 : 7-1 : 8-1	3 53	8.8%		Ga	me: 5 me: 5 me: 6	56.0	%			ALL INDS
Officials: David Hall, Kelly S Technical fouls: TCU Horne Attendance: 10806 Score by Periods TCU Horned Frogs BYU Cougars	ed F	rog	s-Non 1st 25 48	e. BY 2nd 40 41	Tota 65 89	el			_								

Points in the paint-TC 28,BY 24. Points off turnovers-TC 15,BY 7. 2nd chance points-TC 7,BY 13. Fast break points-TC 0,BY 6. Bench points-TC 15,BY 44. Score tied-1 time. Lead changes-1 time.

FIRST OUTING IN PROVO — HOT SHOOTING LIFTS COUGARS OVER HORNED FROGS

PROVO, Utah (Jan. 10, 2007) - The BYU men's basketball team tied a program record by hitting 14 threepointers on the way to defeating TCU Wednesday night, 89-65. The Cougars improved to 12-4 (2-0 MWC) on the season while TCU falls to 10-5 (2-1 MWC). The win was BYU's 25th consecutive victory at home, which is tied for the second-longest streak active win streak in the nation. BYU was led by starting point guard Austin Ainge and freshman Jonathan Tavernari as they combined for 38 points and together shot 11for-14 from three-point land. BYU set the up-tempo pace early on running TCU up and down the court. The Cougars converted on eight of their first 10 possessions and were led by Ainge's eight points during that run. BYU took a 17-5 advantage early on by forcing seven Horned Frog turnovers. TCU found out how difficult it is to win in Provo as the Horned Frogs trailed the Cougars 24-10 midway through the first half. Senior guard Mike Rose came off the bench to lift the Cougars by burying a deep three and nailing a mid-range jumper. Rose ended the night with 11 points. Aside from BYU's stellar shooting the Cougars' defensive pressure seemed to be too much for the Horned Frogs to handle as BYU held TCU to .241 shooting in the half. Tavernari gave the Cougars huge minutes off the bench blasting back-to-back triples to give BYU its biggest lead of the half, 33-17, with six minutes left. Rose ended the half with his hot shooting as he connected on a three-point play and hit a three as time expired to put BYU up 48-25. BYU came out of the locker room ready to end any sort of TCU comeback with a balanced offensive attack. Ainge and Jimmy Balderson hit from the outside while Trent Plaisted and Keena Young pounded the Horned Frogs down low. Though TCU allowed only one of the Cougar starters to score in double figures, the Horned Frogs had problems all night defending players that came off the BYU bench. Later in the second half Tavernari got all 10,806 fans in the Marriot Center screaming as he drilled back-to-back threes. His 18 points on 6-of-7 shooting was a career high. Ainge then decided to answer Tavernari's hot shooting by hitting back-to-back threes himself. Ainge's 20 points on the night was a season high and helped improve the Cougars' current win streak to seven games, the longest streak since the 2003-04 season.

WHAT WAS SAID AFTER THE GAME

BYU Head Coach Dave Rose

- "I think our guys responded really well to a unique style of play. We shot the ball really well."

- "We got started well. Austin (Ainge) got some big shots and gave us some confidence and a little bit of a lead early on."

- "The whole thing with Jonathan (Tavernari) is patience. He really gave our team a lift."
- "TCU was really physical, coming at us and contesting our shots. They're playing really well."

- "The whole situation in the last day or two was about opportunities, and I think Austin (Ainge) took advantage of his opportunity. I've got a lot of confidence in our players.

- "Now well go out and try to initiate some pressure during these next few games."

TCU Head Coach Neil Dougherty

— "My hat is off to what they did tonight. They had an unbelievable night offensively."

- "I like our guys. We had a lot going on over there on the bench with Kevin (Langford) in foul trouble and Alvardo Parker with the knee trouble combined with a very good BYU team to deal with.'

- "I know that our team is better. The conference is better. What I don't know yet is if our team has grown as much as the conference, and that is what we are trying to figure out."

— "The way they shot we may have had seven fouls apiece and still been up the creek."

- "We missed a lot of shots that could have sustained us offensively in the first half. We missed four or five shots around the rim, and that extra eight or ten points would have given us a much-needed boost."

BYU NOTES FROM FIRST OUTING IN PROVO THIS YEAR

Individual Career Highs: Jonathan Tavernari - 18 points.
 Individual Season Highs: Austin Ainge - 20 points, 6 assists (tied).

- Team Season Highs: Field-goal percentage - .593; First-half points against DI opponent - 48; Largest halftime lead against D1 opponent - 23; Three-pointers made - 14.

- BYU's win over TCU extended its home winning streak to 25 games, which is now tied for the secondlongest active home victory streak in the nation combined with a Connecticut home loss on Wednesday night. The Cougars are 11-0 at home this season..

- With seven straight victories over Utah State, Western Oregon, Liberty, Oral Roberts, Seton Hall, SDSU and TCU, the Cougars are enjoying their longest winning streak since winning nine straight games during the 2003-04 season.

- BYU's 24-point win (89-65) marked its largest margin of victory in MWC play since a 29-point win (82-53) on Jan. 17, 2004 against Colorado State.

— During their seven-game win streak, the Cougars are outscoring opponents by an average of 22.0 points per game with six of their seven wins coming by double digits (exception 9 vs. Seton Hall).

- BYU is now 12-1 when scoring at least 70 points in a game and 11-0 when holding opponents under 70 points. The Cougars have reached the 70-point mark in the last eight straight games and have scored 80+ points in their last two games.

With 14 three-pointers made in the game, BYU tied its program record in makes from beyond the arc. The Cougars also made 14 three-pointers on Dec. 28, 2003 against Southern Utah.

– With a 48-25 halftime advantage, the Cougars led at the break for the 12th time this season, enjoying their sixth double-digit lead. BYU is outscoring its opponents by an average of 5.7 points in the first period of play with a +10.4 point margin during the Cougars' seven-game winning streak. BYU is now 11-1 when leading at the break.

- All 12 of BYU'a active players saw action and scored against TCU.

- Jonathan Tavernari came up big for the Cougars against TCU, making his first six three-point attempts until a miss at the 6:19 mark in the second half. Tavernari scored a career-high 18 points in the win. - Ainge made an immediate impact in his first start since Dec. 13, scoring eight of BYU's first 17 points on 3-for-3 shooting from the field, including two three-pointers, to help the Cougars jump out to a 17-5 lead. Ainge scored 11 first-half points on 4-for-5 shooting, the second time this season he has reached double digits before the half. Ainge finished the game with a season-high 20 points on 7-for-9 shooting from the field including a 5-for-7 mark from three-point range.

- Vuk Ivanovic's bucket at the 9:21 mark of the first half marked his first points since scoring 10 on Dec. 22 against Western Oregon.

- Ben Murdock also made the most out of his seven first-half minutes, scoring at the 3:28 mark for the first time since Western Oregon



THIS YEAR'S BOX — IN FORT WORTH

02/10/07 7:00 p.m. at Daniel-Meyer Colis VISITORS: BYU Cougars 19-6, 9-2 MWC	eum
ttp://www.set/set/set/set/set/set/set/set/set/set/	$ \begin{array}{cccccccccccccccccccccccccccccccccccc$
Totals	11 16 23 7 23 30 20 85 16 15 4 8 200
TOTAL FG% 1st Half: 17-30 56.7% 3-Pt. FG% 1st Half: 2-7 28.6% F Throw % 1st Half: 5-7 71.4%	2nd Half: 15-22 68.2% Game: 61.5% DEADBALL 2nd Half: 3-4 75.0% Game: 45.5% REBOUNDS 2nd Half: 11-16 68.8% Game: 69.6% 4,1
HOME TEAM: TCU Horned Frogs 10-13, 2-9	
ttp://www.set/set/set/set/set/set/set/set/set/set/	rebounds 2 6 9 2 3 5 4 22 1 2 0 0 28 0 0 2 2 3 5 3 10 0 0 2 1 2 0 0 28 0 0 2 2 3 5 3 10 0 0 2 1 2 0 0 25 1 0 </td
TOTAL FG% 1st Half: 13-30 43.3% 3-Pt. FG% 1st Half: 2-10 20.0% F Throw % 1st Half: 1-4 25.0%	2nd Half: 13-24 54.2% Game: 48.1% DEADBALL 2nd Half: 4-6 66.7% Game: 37.5% REBOUNDS 2nd Half: 13-19 68.4% Game: 60.9% 4
Officials: Stanley Reynolds, Shawn Lehigh, R Technical fouls: BYU Cougars-None. TCU Ho Attendance: 4824 Score by Periods 1st 2nd	orned Frags-None.
	85

Points in the paint-BY 44,TC 34. Points off turnovers-BY 19,TC 16. 2nd chance points-BY 11,TC 8. Fast break points-BY 13,TC 4. Bench points-BY 25,TC 24. Score tied-3 times. Lead changes-4 times

THIS YEAR IN FORT WORTH — BYU CONTINUES WIN STREAK WITH VICTORY AT TCU

FORT WORTH, Texas (Feb. 10, 2007) - The Cougars maintained their hold on the top spot in the Mountain West Conference Saturday night with an 85-72 win over the TCU Horned Frogs in Fort Worth, Texas. The win, BYU's sixth straight overall and fourth consecutive on the road, improves the Cougars to 19-6 on the season and 9-2 in MWC play. BYU was led by Keena Young with 25 points, the third time in the last four games he has topped the 20-point mark. Lee Cummard and Trent Plaisted also scored in double figures with 16 and 11 points, respectively, while Cummard paced the Cougars on the boards with seven rebounds. Cummard's 7-for-9 shooting performance helped BYU shoot a season-high .615 (32-for-52) from the field. TCU scored the first bucket of the game with a three-pointer on the next possession, but Plaisted took control with back-to-back makes to spark a 9-0 Cougar run, including a jumper from Austin Ainge and a longrange bucket from Cummard. After falling behind 11-3, the Horned Frogs put together a 10-0 run to take a 13-11 lead. Cummard stopped the bleeding for the Cougars with a one-handed tip and then tied the game again off an assist from Ben Murdock after a TCU score. BYU got some bad news when Plaisted was forced to check out at the 13:03 mark with two fouls, but Young made up the difference in the post with three straight makes to put the Cougars up 21-15. TCU's Alvardo Parker ended the 6-0 Young run, but Mike Rose drained a three-pointer off a long pass from Jimmy Balderson to extend the BYU advantage to 24-17 with 9:51 left in the half. A three-point play from TCU followed by a layin on the next Horned Frog possession cut the lead to two at 24-22, but BYU's bench came up big with a drive and score from Jonathan Tavernari and a Vuk Ivanovic layin. Back-to-back makes from Cummard pushed the BYU advantage to 32-22. TCU's Brent Hackett ended the 8-0 Cougar run with a jumper at the 4:13 mark but was answered by Young, who reached double digits at 10 points with the layin. The Cougar dominance continued as they built a 41-29 halftime lead while holding the Horned Frogs to just three buckets in the last 8:32 of the period. Plaisted returned to the game in the second half to record a three-point play on the first Cougar possession, but a 5-O TCU spurt cut the lead back to 10 points at 44-34. Cummard continued his hot shooting with his sixth make in seven tries. However, Plaisted's luck ran out just seconds later as he picked up his fourth foul at the 16:38 mark and was forced to once again ride the pine. The two teams traded scores to a 49-38 Cougar lead until Murdock took a pass from Cummard and drained an open three-pointer and then answered a TCU score with a layin to put BYU up 54-40. Despite shooting percentages hovering around or above 50 percent for both teams, neither could find the basket from the floor over the next two minutes as TCU settled for two points from the free-throw line and BYU recorded three. Tavernari finally ended the drought with a three-point make at the 12:43 mark to give the Cougars a 59-42 lead. BYU continued to maintain a doubledigit advantage over the next several minutes thanks in part to its bench play and despite continual pressure from TCU, who refused to go without a fight. The Horned Frogs kept the Cougars shy of a blowout with clutch free-throw shooting, making six of seven over a two-minute period despite being held without a bucket from the field to keep the BYU lead at 12 points, 65-53. After withstanding the TCU spurt, the Cougars put together a 10-4 run of their own to take a 75-57 lead and all but put the game away with just over four minutes remaining. A flurry of three-pointers from the Horned Frogs proved too little too late as BYU recorded the 85-72 win.

WHAT WAS SAID AFTER THE GAME ...

BYU Head Coach Dave Rose

— "I'm really proud of our guys. This is a tough team to play against, especially here in this building. They get so many runs going. All the games that have been played in here have been close."

 "We recognized the defense they were in and spread the ball and took good shots. We shot well and played at a good pace. Anytime you shoot 60 percent, especially on the road, is a great night."
 "Right now, offensively, Keena (Young) is really, really consistent for us. I really think as good as Keena is, the fact that have not Taret is that other and with the they are to the too the in a neglecter of the second se

the fact that he's got Trent in that other post with guys that have to stay on him is really opening a lot of opportunities for Keena. Other teammates are doing a good job of giving him the ball where he can really operate and do a lot of good things."

BYU NOTES FROM LAST OUTING

Individual Career Highs: Lee Cummard - 7 field goals made (tied), 3 blocks (tied).

Team Season Highs: .615 shooting (32-of-52).

— With the 85-72 win at TCU, the Cougars improved to 9-2 in the Mountain West Conference, maintaining their first-place standing. BYU is alone atop the conference leader board in the second half of league play for the first time ever in the MWC.

 BYU has now won its last six straight games, coming just one win off their longest winning streak of the season.

— After losing five of their first six true road games this season, BYU has now won its last four games away from the Marriott Center, compiling a 5-5 road record. The Cougars are 4-2 on the road in conference play, the only team in the MWC with three road wins. With two games away from the Marriott Center left on the schedule (at SDSU, at Air Force), BYU has a chance to post a winning road record for the first time since 2002-03 when the Cougars went 6-5 overall on the road. Last season, BYU was 6-8 overall and 4-4 away from the Marriott Center.

- The Cougars have shot above 50 percent in their last five road games and in six of their last seven games overall, including a season-high .615 (32-for-52) mark against the Horned Frogs. BYU has also shot above 40 percent from three-point range in 10 of its last 12 games, with a .455 (5-for-11) mark at TCU

BYU is now 18-3 when scoring at least 70 points and 4-6 when allowing opponents to reach the 70-point threshold. The Cougars have scored at least 80 points nine times this season, going 9-0 in those games.
 With a 30-25 rebounding advantage against the Horned Frogs, the Cougars are now 18-0 when winning

the battle of the boards. — With a 41-29 advantage at the break, the Cougars enjoyed their 19th halftime lead of the season and their ninth in double figures, including a 48-25 first-half lead in the first meeting between the two teams. BYU has held opponents under 30 first-half points 14 times this year while topping the 40-point mark six times. Overall, the Cougars are 17-2 when leading at the break, 2-3 when trailing and 0-1 when tied this season.

 BYU's .567 (17-for-30) first-half shooting mark marked the fifth of six MWC road games in which the Cougars have shot at least 50 percent in the first period of play.
 Three Cougars scored in double figures at TCU, led by Keena Young's 23 points. BYU is 8-2 when led by

— Three Cougars scored in double figures at TCU, led by Keena Young's 23 points. BYU is 8-2 when led by Young and 9-3 when three players score in double figures. The Cougars are also 16-5 when Young scores in double figures, 12-3 when Trent Plaisted scores in double digits (11 points) and 9-2 when Lee Cummard reaches double digits (16 points).



TCU Horned Frogs Combined Team Statistics (as of Mar 05, 2007) TCU Stats vs. BYU

RECORD: ALL GAMES CONFERENCE. NON-CONFERE		•••	OVEI (0-2 (0-2 (0-0	2)		HOM (0-1 (0-1 (0-0))		(AWA 0-1 0-1 0-0)			()	EU1 0-0 0-0))	L		
		TOTAL	1	13-P	TSI				REBO	INDS-	1								
## Player GP-0	GS MinAvg					FT-FTA	Pot	Off				ਸ਼ਾਹ	FO	Δ	ΨO	B11-	S+1	Pts	Awa
	-										-								-
32 LANGFORD, Kevin 2-2		13-26	.500	2-2		12-17	.706	6	7		6.5	7		5	2	1	0		20.0
02 HACKETT, Brent 2-3		7-18	.389	2-7	.286	2-2	1.000	1	2			5	0	2	8	Ō	ŏ	18	9.0
12 IBIKUNLE, Femi 2-		6-12	.500	0-0	.000	6-12	.500	3	7	10	5.0	6	0	0	6	1	1	18	9.0
33 PARKER, Alvardo 2-2		7-10	.700	0-0	.000	1-5	.200	3	6		4.5	6	0	Ő	2	3	1	15	7.5
13 DOUGHERTY, Neil P 2-2		3-7	.429	2-5	.400	5-6	.833	2	4		3.0	1	0	1	1	0	2	13	6.5
05 OWENS, Neiman 2-2		4-6	.667	0-1	.000	4-4	1.000	2	0	2	1.0	8	1	3	4	ŏ	1	12	6.0
23 ADAMS, Blake 2-		4-12	.333	2-7	.286	1-2	.500	3	5		4.0	1	0	2	3	ŏ	1	11	
11 WALL, Ryan 2-		4-16	.250	1-7	.143	1-4	.250	1	1		1.0	4	0	5	0	1	4	10	5.0
22 MITCHEM, Keion 1-		4-10 0-4	.000	0-3	.000	0-0	.000	0	0	0		0	0	0	0	0	0	0	0.0
		0-4	.000	0-0	.000	0-0	.000	1	1			3	0	4	1	0	0 0	0	0.0
10 MORONES, Martiese 2-			.000		.000	0-0			0	2		2	0	4	1	0	0		
03 EBIE, Jason 2-0	0 8 4.0	0-0	.000	0-0	.000	0-2	.000	0	2				0	0		0	0	0	0.0
TEAM								5	2	'	3.5	0			0				
Total		48-115	417	0 22	 001	20 EA	E02		25	60	21 0	42			200	 c	10	127	
	400		.417	9-32	.281		. 593	27	35			43		22	28			137	
Opponents 2	400	64-106	.604	19-36	. 528	27-40	. 675	14	50	64	32.0	4 /	-	38	30	11	10	174	87.0
TEAM STATISTICS		°C	OPE		DATE			PONEN							/L		ORE	ATTE	
SCORING			174		*01/1			U Cou							L		-89	108	
Points per game			87.0		*02/1			U COU	-						L		-85		24
Scoring margin					•	U Holida			GARG						-	12	05	-0	23
FIELD GOALS-ATT			4-106			nference	-	SIC											
			.604		~ _ CO	merence	e game												
Field goal pct			19-36																
3 POINT FG-ATT			.528																
3-point FG pct			9.5																
3-pt FG made per game.			27-40																
FREE THROWS-ATT			. 675																
Free throw pct REBOUNDS		52	. 675																
			32.0																
Rebounds per game			52.0																
Rebounding margin																			
ASSISTS		2	38																
Assists per game			19.0																
		28	30																
Turnovers per game			15.0																
Turnover margin																			
Assist/turnover ratio.			1.3																
STEALS			16																
Steals per game			8.0																
BLOCKS		6	11																
Blocks per game			5.5	5															
WINNING STREAK		0	-	•															
Home win streak		0																	
ATTENDANCE			10806																
Home games-Avg/Game		24 1-	10806																
Neutral site-Avg/Game.		-	0-0)															
SCORE BY PERIODS:	1st	2nd I	otal																
TCU Horned Frogs	 54	 83 -	 137																

 TCU Horned Frogs.....
 54
 83
 137

 Opponents....
 89
 85
 174

BYU Cougars Combined Team Statistics (as of Mar 05, 2007) BYU stats vs. TCU

RECORD: ALL GAMES CONFERENCE. NON-CONFERE			OVEI (2-0 (2-0 (0-0	D)		HOM (1-0 (1-0 (0-0))		(AW# 1-0 1-0 0-0))				EU1 0-0 0-0))	L		
## Player GP-		g FG-FGA		3-P 3FG-FGA	Pct	FT-FTA		 Off			 Avg	PF	FO	A	то	Blk	Stl	Pts	Avg
03 YOUNG, Keena 2-			.524	0-0	.000	9-11	.818	3	5	8	4.0	5	0	1			2	31	15.5
13 AINGE, Austin 2-			.769	6-8	.750	2-3	.667	1	4	5		3	ō	10	5	Ō	3		14.0
45 TAVERNARI, Jonathan 2-			.800	6-7	.857	3-4	.750	2	7	9	4.5	4	0	1	2	0	1	25	12.5
30 CUMMARD, Lee 2-		5 8-10	.800	1-2	.500	4-5	.800	3	7	10	5.0	5	0	8	3	5	4	21	10.5
02 ROSE, Mike 2-	-0 47 23.	5 6-16	.375	4-11	.364	1-1	1.000	1	2	3	1.5	2	0	4	3	0	2	17	8.5
44 PLAISTED, Trent 2-	-2 33 16.	5 7-9	.778	0-0	.000	3-6	.500	1	8	9	4.5	8	0	4	1	2	1	17	8.5
20 BURGESS, Sam 2-	-0 22 11.	0 2-3	.667	0-1	.000	4-6	.667	1	4	5	2.5	2	0	2	1	0	1	8	4.0
15 MALAMAN, Fernando 1-	-0 14 14.	0 2-3	.667	0-1	.000	0-0	.000	0	3	3	3.0	2	0	1	2	1	0	4	4.0
23 BALDERSON, Jimmy 2-		5 3-8	.375	1-3	. 333	1-2	.500	0	0	0	0.0	5	0	4	4	0	1	8	4.0
24 MURDOCK, Ben 2-			. 429	1-3	. 333	0-1	.000	1	2	3		2	0	2	2	0	0		3.5
10 IVANOVIC, Vuk 2-			. 600	0-0	.000	0-1	.000	1	5	6		4	0	1	2	1	1	6	3.0
50 MACGREGOR, Gavin 2-	-0 10 5.	0 1-1	1.000	0-0	.000	0-0	.000	0	1	1		5	0	0	0	2	0	2	1.0
TEAM								0	2	2	1.0	0			0				
Total	400	64-106	. 604	19-36	. 528	27-40	. 675	14	50	64	32.0	47	0	38	30	11	16	174	87.0
Opponents 2	400	48-115		9-32	.281	32-54	. 593	27	35		31.0	43	-	22	28	6	10	137	68.5
TEAM STATISTICS		ВҮ	OPE	,	DATE	2	OI	PONEN	т						I/L	sc	ORE	ATT	END
SCORING		174	137		*01/1	•.		U HOF						W			-65	10	
Points per game		7.0 9 5	68.5		*02/1			U Hor	nea	Frog	5			W	1	80	-72	40	324
Scoring margin FIELD GOALS-ATT		8.5 106	48-115			U Holid	-	SIC											
Field goal pct		604	.417		CC	merence	e game												
3 POINT FG-ATT		-36	9-32																
3-point FG pct		528	.281																
3-pt FG made per game.		9.5	4.5																
FREE THROWS-ATT		-40	32-54																
Free throw pct		675	. 593	}															
REBOUNDS	•	64	62	2															
Rebounds per game	. 3	2.0	31.0)															
Rebounding margin	. +	1.0	-																
ASSISTS		38	22																
Assists per game		9.0	11.0																
TURNOVERS		30	28																
Turnovers per game		5.0	14.0																
Turnover margin Assist/turnover ratio.		1.0	-																
STEALS		1.3 16	0.8																
Steals per game		8.0	5.0																
BLOCKS		11	5.0																
Blocks per game		5.5	3.0																
WINNING STREAK		2	_																
Home win streak		1	-																
ATTENDANCE	. 10	806	4824	l															
Home games-Avg/Game	. 1-10	806	1-4824	ł															
Neutral site-Avg/Game.	•	-	0-0)															
SCORE BY PERIODS:		t 2nd	Total																
BYU Cougars		 9 85 -	174																
Opponents		4 83 -																	
- <u> </u>																			

BYU SERIES RECORD VS. NEW MEXICO Overall Series Record: BYU leads 71-50 BYU Record in Provo: 41-15 (26-12 in the Marriott Center) BYU Record in Albuquerque: 26-31 (18-26 in The Pit) BYU Record at Neutral Sites: 4-4 BYU Record under Dave Rose: 4-0 BYU Record in Overtime Games: 1-3 (1-1 Rd, 0-2 Hm) Last Overtime Game: 1994, lost in Provo, 82-84 Longest BYU Win Streak: 14 (1950-57) Longest New Mexico Win Streak: 5 (1996-98) Largest BYU Margin of Victory: 30, 92-62 two times in 1955 and 1959 Largest New Mexico Margin of Victory: 42, 74-32 and 90-48 in 1997 Most Points Scored by BYU: 100 in 1979 Most Points Scored by New Mexico: 102 in 1987 SERIES RESULTS (Since 1990) W/L Date Opponent Score 1-13-90 New Mexico 79-78 W 2-15-90 at New Mexico 51-60 L 72-65 W 1-12-91 New Mexico 2-14-91 at New Mexico 83-76 W 1-30-92 85-65 New Mexico W at New Mexico (OT) 2-22-92 84-95 L 1-4-93 New Mexico 70-56 W 76-79 3-6-93 at New Mexico L 3-12-93 vs. New Mexico+ 59-68 L 1-3-94 68-74 L at New Mexico 3-3-94 New Mexico (OT) 82-84 L 1-28-95 New Mexico 81-63 W 2-4-95 at New Mexico 74-72 W 1-25-96 at New Mexico 77-83 L 2-1-96 81-88 New Mexico L 2-3-97 at New Mexico 32-74 L 2-27-97 New Mexico 48-90 L 1-29-98 New Mexico 54-72 L 2-26-98 at New Mexico 83-62 W 68-78 1-30-99 at New Mexico L 2-25-99 New Mexico 64-85 L 1-29-00 69-78 at New Mexico L 2-17-00 New Mexico 74-78 L 3-9-00 vs. New Mexico^ 55-43 W 2-3-01 65-49 W New Mexico 3-1-01 at New Mexico 72-67 W 3-10-01 69-65 vs. New Mexico^ W 1-19-02 at New Mexico 58-73 L 2-16-02 New Mexico 68-62 W

80-64

91-81

71-56

63-65

88-71

68-53

72-91

71-85

77-71

76-68

70-49

96-83

W

W

W

L

W

W

L

L

W

W

\٨/

W

LOOKING AT NEW MEXICO

New Mexico (15-16, 4-12) is the No. 9 seed and will face No. 8-seed TCU Tuesday at 7:30 p.m. PT at the Thomas & Mack Center in Las Vegas. The Lobos began the season 9-2 but have since gone 6-14, including losses in their last four outings. Two of those defeats went to overtime as the Lobos are 1-3 in overtime games this year. Entering Tuesday's game vs. TCU, junior guard J.R. Giddens, a transfer from Kansas, leads the team and ranks eighth in the MWC in scoring at 16.1 points per game despite being hampered by injury. Giddens also adds 6.3 rebounds per contest, second on the team and tied for fourth in the league, and 2.3 assists. Junior forward Tony Danridge is second on the team in scoring at 12.7 pgg on .516 shooting from the field and is the only Lobo who has started in all 31 games this season. Senior forward Aaron Johnson paces the Lobos on the boards with 7.5 rpg, third in the MWC, and from the floor on .549 shooting from the field while contributing 6.5 ppg. Junior guard Darren Prentice is UNM's leading assist man with 3.3 apg to go along with 9.0 points and 2.1 rebounds per contest. Sophomore guard Chad Toppert averages 9.7 ppg on .474 shooting from the field, including a team-best .469 mark from three-point range. As a team, the Lobos are averaging 76.0 ppg on .461 shooting from the field, including a .378 mark from behind the arc, while holding opponents to 73.6 ppg on .466 shooting. UNM opponents hold a 34.9-33.7 rebounding edge over the Lobos. New Mexico head coach Ritchie McKay is 82-68 in his fifth season with the Lobos and 165-157 in his 11th year overall.

NEW MEXICO'S PROBABLE STARTERS

Pos.	#	Name	Ht.	Wt.	Yr.	PPG	RPG
G	15	J.R. Giddens	6-5	205	Sr.	16.1	6.3
G	24	Darren Prentice	6-1	170	Jr.	9.0	2.1
G	33	Chad Toppert	6-6	195	So.	9.7	2.6
F	00	Aaron Johnson	6-8	235	Sr.	6.5	7.5
F	32	Tony Danridge	6-5	215	Jr.	12.7	2.5

NEW MEXICO'S LAST OUTING — LOBOS FALL AT WYOMING TO END REGULAR SEASON

LARAMIE, Wyo. – Brandon Ewing scored 20 points in leading Wyoming over New Mexico 76-67 Saturday in a rematch of two teams that were involved in a brawl during their first meeting in January. Wyoming (16-14, 7-9 Mountain West Conference) got well ahead in the first half and New Mexico (15-16, 4-12) came no closer than nine points after that. Ewing hit all nine of his free throws, including four in the final minute to help keep the Lobos out of reach despite baskets by Tony Danridge and David Kanyinda. The Cowboys used an 18-4 run to go up 26-14 in the first half. The run began on a 3-pointer by Eric Platt that put the Cowboys ahead 11-10. In the final minutes of the first half, Ewing made two baskets and three free throws to give Wyoming a 37-24 lead at intermission. Early in the second half, Ewing scored another basket and two free throws for the Cowboys' widest lead of the game, 43-26. After Ewing, Platt scored 14 points and James Spencer had 13. Ike Okoye had eight rebounds. New Mexico was led by J.R. Giddens' 15 points. Giddens also had nine rebounds. Danridge had 13 points and Kanyinda 10 points. The Cowboys out-shot the Lobos 57 percent to 49 percent. A brawl broke out the last time the teams played, on Jan. 31 at New Mexico, and players from both teams were suspended for the game in Laramie: Wyoming's Brad Jones, as well as New Mexico's Jamaal Smith and Darren Prentice.

SERIES NOTES

This will be the 122nd game in the series that started in the 1949-50 season. The Cougars lead the series 71-50 after winning 70-49 at The Pit and 96-83 in Provo this season. BYU has won the last four games vs. the Lobos. The Cougars have won seven straight over UNM in the Marriott Center. New Mexico's last win in Provo was a 78-74 win in 2000, which was BYU's last loss in the Marriott Center prior to starting its school-record 44-game nation-leading homecourt victory string that was ended in 2003 by Utah. The Cougars are 16-26 in The Pit. Last year, BYU won 77-71 at The Pit to end the Lobos' 21-game home win streak and 76-68 in the Marriott Center. BYU had a four-game winning streak in the series halted with a season series split in 2004. The Cougars swept the season series in 2003 and defeated the Lobos in the opening round of the 2003 MWC Tournament. BYU has won 14 of the last 18 games in the series after New Mexico had won eight of the prior nine contests.



2-1-03

3-3-03

3-13-03

1-26-04

2-21-04

1-24-05

2-19-05

3-10-05

2-1-06

3-4-06

1-24-07

2-14-07

New Mexico

at New Mexico

vs. New Mexico

at New Mexico

New Mexico

New Mexico

at New Mexico

vs. New Mexico^

at New Mexico

at New Mexico

+WAC Tournament ^ MWC Tournament

New Mexico

New Mexico

THIS YEAR'S BOX — IN ALBUQUERQUE

01/10/07 7:00	5 p.m. at N	Лагі	riatt	Cent	er, P	rovo,			UE	n	ĮU	C						
VISITORS: TCU H	Horned Fro	ogs							nak		de							
## Player				fga	3-pt fg	fga			of		tot		tp	а		blk		min
32 LANGFORE 33 PARKER, A		f f	6 2	12 4	0	0	6 1	8 3	4	4 3	8 4	3 3	18 5	4 0	0	1 1	0	29 17
02 HACKETT, E	Brent	g	5 2	11 2	2	5 0	0 4	0 4		1 0	2	4 3		0	4	0	0 1	30 25
05 OWENS, N 13 DOUGHER		9 9	2	4	0	2	4 5	4 6	2	3	5	3	8 7	2	1	O	2	25 21
03 EBIE, Jasor 10 MORONES,			0	0 3	0	0	0	2	0	0	0 2	2	0	0	1 0	0	0	7 3
11 WALL, Rya	n		1	9	Ō	4	ō	2	1	0	1	2	2	0	0	1	2	20
12 IBIKUNLE, I 22 MITCHEM,				7 4	0 0	0 3	1 0	4 0	1 0	4 0	5 0	4 0	5 0		3 0	0	0	17 10
23 ADAMS, BI TEAM	ake		3	5	1	2	1	2	2	2	4 4	0	8	1	2	0	1	21
Totals			22	61	3	16	18	31			37	23	65	8	12	3	6	200
TOTAL FG%	1st Half:							15			36		me: 3				ADE	
3-Pt. FG% F Throw %	1st Half: 1st Half:							: 1-7 9-1					me: 1 me: 5			7	300	NDS
HOME TEAM: B	YU Cougar	's 1	2-4,	2-01	VIVIC	;												
## Player			tot fo		3-pt	t fga	ft	fta		ooun de	ds tot	nf	tp	а	to	blk	5	min
03 YOÚNG, Ke		f	зĭ	8	ŏ	ŏ	0	0	1	1	2	4	6	1	1	0	1	15
30 CUMMARE 44 PLAISTED,		f c	1 2	1 2	0 0	0 0	3 2	3 5	1 0	2 5	3 5	2 4	5 6	4 4	1 0	2	2 1	24 16
13 AINGE, Aus 23 BALDERSO		9	7 3	9 6	5 1	7 2	1 1	2	1 0	3 0	4 0	2	20 8	6 1	3 2	0	1	26 18
02 ROSE, Mike		9	4	9	2	5	1	1	0	2	2	1	11	1	2	ō	ż	26
10 IVANOVIC, 15 MALAMAN		5	2	3 3	0 0	0 1	0	0 0	0	2 3	2 3	3 2	4 4	1 1	1 2	0 1	0 0	11 14
20 BURGESS, 24 MURDOCK			0 1	1 4	0	1 2	3 0	4 0	1 1	3 1	4 2	0 2	3 2	1 1	1 1	0	0	12 14
45 TAVERNAR	l, Jonathai	n	6	7	6	7	ō	0	2	4	6	1	18	1	1	ō	0	20
50 MACGREGI TEAM	OR, Gavin		1	1	0	0	0	0	0	0 1	0 1	2	2	0	0	2	0	4
Totals			32	54	14	25	11	17	7	27	34	27	89	22	15	7	8	200
TOTAL FG% 3-Pt. FG%	1st Half: 1st Half:							: 13- 7-1					me: 5 me: 5					ALL NDS
F Throw %	1st Half:							8-1					me: E			2	500	NDO
Officials: David H																		
Technical fouls: Attendance: 10		ed H	rog	s-Non	ie. Bi	'U Ca	ugar	's-No	ne.									
Score by Period TCU Horned Fro	S				2nc 40	i Tota	al											
BYU Cougars	ifla				40 41													
Points in the pai	int-TC 28,E	3Y 2	4. F	oints	off t	urnov	ers-	TC 15	5,BY	7.								

2nd chance points-TC 7,BY 13. Fast break points-TC 0,BY 6. Bench points-TC 15,BY 44. Score tied-1 time. Lead changes-1 time

THIS YEAR AT NEW MEXICO — COUGARS WIN BIG AT NEW MEXICO

ALBUQUERQUE, N.M. (Jan. 24, 2007) - The Cougars put an end to their road woes Wednesday night with a resounding 70-49 win over the New Mexico Lobos at The Pit. The victory is BYU's first Mountain West Conference road win of the season and improves the Cougars to 14-6 overall and 4-2 in league play. The Lobos, who entered the game averaging 87 points per game at home, fall to 12-9 overall and 1-5 in confer ence action. BYU was led by true freshman Jonathan Tavernari, who tied his career high with 18 points on 7for-10 shooting from the field to go along with four rebounds and three steals. Trent Plaisted and Jimmy Balderson also scored in double figures with 11 and 10 points, respectively. Lee Cummard paced the Cougars on the boards with five rebounds, and Austin Ainge tied his career high with eight assists. As a team, the Cougars shot 52 percent from the field and 50 percent from three-point range, marking the seventh straight game BYU has topped the 40 percent mark from long range. New Mexico shot just 38 percent from the floor and 25 percent from behind the arc. The Cougars also outrebounded the Lobos, 30-29, improving to 13-0 when winning the battle of the boards. New Mexico's Tony Dandridge scored the Lobos' first eight points of the game and finished with a game-high 21, but BYU's guard play kept the game tight as Cummard, Balderson and Ainge answered each UNM score. After trading scores to a 10-9 Lobo lead, UNM got a steal and a score to take its largest lead of the game to that point at 12-9. Ainge finally ended a 4:25 Cougar drought as he jumped a three-pointer in transition to knot the score with 11:30 left to play. Vuk Ivanovic gave BYU the lead with an 18-footer to make it 14-12 but the advantage was short-lived as the Lobos answered on their next possession and the two teams traded buckets from there. With the Cougars trailing 19-18, Ivanovic added to the BYU highlight reel as he sent a behind-the-back pass to an open Tavernari who put up the easy layin underneath. The see-saw battle continued as the first half neared completion with both teams draining shots at will. Trailing 26-25, the Lobos drained a three-pointer to push the lead for either team past one point for the first time in almost six minutes, but Tavernari answered on the other end with a long-range make of his own to make the score 29-28 with 3:11 left to play in the half. The bucket proved big as the Cougars used it to spark an 11-0 run in the final three minutes of the half, taking a 37-28 lead into the locker room. After an opening bucket from the Lobos, BYU scored the next six points, including a three from Balderson to take a 43-30 lead. However, the Lobos answered with a 7-0 scoring run to cut the lead to just six points at 43-37 with 13:27 left to play. Tavernari, who provided a huge spark off the bench for BYU in the first half, did so again as he scored back-to-back buckets to end a 3:45 Cougar drought and push the lead back to double digits at 47-37. A New Mexico score had the Lobos thinking comeback but BYU was not about to let it happen as the Cougars went on an 8-0 run to take a 55-39 lead. Two minutes later, Mike Rose put the nail in the coffin with a three-point make to give the Cougars a 60-42 lead. New Mexico got no closer as BYU cruised to the 70-49 win.

WHAT WAS SAID AFTER THE GAME ...

BYU Head Coach Dave Rose

— "This was very much a team win from the starters to the guys who came off the bench. We did a lot of things really well. We got a nice run at the end of the first half to give us some confidence. They gave us a nice run back but we kept it going."

— "Austin (Ainge) was terrific tonight. He got involved scoring early and had eight assists with just one turnover. He was really able to run our offense. We knew that being able to get the ball into the post and play of the post men was going to be key, and he did that for us."

— "Tonight we had to guard the three-point line because that's their success. Our guys did a good job of staying out on them and making it tough for them. I thought we contested shots well."

— "Give a lot of credit to all the players that came in and really helped us. Jonathan (Tavernari) was terrific. The matchup was really well for him tonight defensively at the small forward spot. He came in for defensive purposes to get a bigger body in there and ended up hitting some shots."

BYU NOTES FROM THIS YEAR AT NEW MEXICO

- Individual Career Highs: Jonathan Tavernari - 18 points (tied). Austin Ainge - 8 assists (tied).

— Team Season Highs: Fewest points allowed against a Div. I opponent - 49

- BYU's win at New Mexico ended a four-game Cougar losing streak away from the Marriott Center. The Cougars have won two straight at UNM and have had success at The Pit in the past as BYU has ended three Lobo home win streaks during the all-time series. The Cougars have more wins at The Pit than any other UNM opponent.

— With a 21-point (70-49) win over the Lobos, the Cougars have now won three of their six Mountain West Conference games by at least 20 points, including a 24-point win over TCU (89-65) and a 22-point victory over San Diego State (80-58). BYU has won just nine games by 20 points or more in MWC play since the formation of the league prior to the 1999-2000 season.

The Cougars are now 14-3 when scoring at least 70 points and 2-6 when allowing opponents to surpass the 70-point threshold. The Cougars have scored at least 70 points in 12 straight games. New Mexico entered the game scoring 87 points per game at home but recorded a season-low 49 points against BYU.
 With a .500 (9-for-18) three-point shooting mark at UNM, BYU has now shot above .400 from behind the

arc in seven straight games and 11 on the season. The Cougars have shot above .500 in seven games.
 With a 30-29 rebounding advantage against the Lobos, the Cougars are now 13-0 when winning the battle of the boards.

— With the win at UNM coming after a loss at Colorado State, BYU has now bounced back from five of its six losses this season with wins. The Cougars have suffered back-to-back losses only twice in the last two years - once this season (vs. Michigan State, at Lamar) and once last season (vs. Utah at MWC Tournament and at Houston in the NIT).

- Leading 37-28 at UNM, BYU went into the locker room with a halftime lead for the 15th time this season. The Cougars have held opponents under 30 points in the first half 11 times this season and are now 13-2 when leading at the break. BYU is also 13-0 when leading at the five-minute mark and 13-0 when leading at the one-minute mark.

— The Cougars have put together incredible first-half shooting performances in their three MWC road games, including a .520 mark from the field and a .600 mark from three-point range against the Lobos. Including its games at UNLV and at Colorado State, BYU is shooting .551 from the floor and .727 from three-point range in the first half of play in league road contests. The Cougars have led at the break in two of those games and been tied in one.

- After getting just six points off the bench against Colorado State in their last game, the Cougars posted a 31-9 advantage off the bench over the Lobos. BYU has outscored its opponents from the bench in 14 games this season and been outscored in just six.





This Year in Provo

TUIC VEAD'C DOV

	JU	۸		10	l Pi	íU	ĽU										
02/14/07 7:06 p.m. at N						Utal	ı										
VISITORS: New Mexico Lol	DOS								nun	de							
## Plaver		tot fg	rg fga	3-р	t fga	f+	fto	of		os tot	pf	tp	а	to	blk	s	min
00 JOHNSON, Aaron	f	3	5	Ö	O	3	6	0	4	4	1	9	2	0	O	Ö	17
32 DANRIDGE, Tony	f	ō	4	ō	ō	2	2	ō	1	1	2	2	1	2	ō	ō	22
15 GIDDENS, J.R.	g	8	13	2	4	1	2	1	5	6	2	19	1	2	0	0	26
24 PRENTICE, Darren	g		9	2	6	0	0	2	1	3	2	6	5	0	0	0	20
33 TOPPERT, Chad 03 KANYINDA, David	g	2	5 2	2	4	0	0	1 0	5 0	6 0	3 0	6 5	1	0	0	0	26 5
10 SMITH, Jamaal			5	1	4	ŏ	Ö	ŏ	ŏ	ŏ	2	5	1	ò	ö	1	17
11 HENFIELD, Jeffrey		2	4	2	2	0	0	0	2	2	0	6	1	З	0	0	15
20 IMADIYI, Sean		1	1	0	0	0	0	1	0	1	0	2	0	0	0	0	3
21 KERSTEN, Ryan 30 MARTINEZ, Roman			7 3	1 1	2	4	5 0	0	0	0 1	1	13 3	3	0	0	0	19 8
41 WALTER, Kellen			2	2	ź	ň	n	'n	n	'n	'n	6	n	n	'n	n	9
53 FARIS, Daniel		ō	1	ō	ō	1	3	1	2	3	2	1	ō	ō	1	ō	13
TEAM																	
Totals		29	61	14	26	11	18	7	20	27	16	83	15	8	2	1	200
TOTAL FG% 1st Half: *	16-3	854	5.7%		2nd	Halt	: 13-	26 5	50.0	36	Ga	me: 4	17.59	16	DE	ADB	ALL
3-Pt. FG% 1st Half: 2							7-1					me: 5				BOU	NDS
F Throw % 1st Half: 2	2-3	66.7	7%		2nd	Halt	9-1	5 60	0.0%		Ga	me: 6	51.19	6	3		
HOME TEAM: BYU Cougar	's 2	0-6:	10-2	MW	C												
-		tot	-fg	3-р	t				oun								
## Player 03 YOUNG, Keena	,		fga		fga		fta	of		tot	pf	tp	а	to	blk	s	min
	f		16	0	0	1	2	3	6	9	1	23	3	2	0	1	30
30 CUMMARD, Lee	f	2	9	1	8	1	2	3 1 4	4	5	4	23 6	3	1	2	0	25
	f	2 6						1 4				23 6	3 1				
30 CUMMARD, Lee 44 PLAISTED, Trent 13 AINGE, Austin 23 BALDERSON, Jimmy	f c g	2 6 4 5	9 9 6 8	1 0 3 1	8 0 5 3	1 2 4 2	2 5 4 3	1 4 0 1	4 3 6 0	5 7 6 1	4 3 0 1	23 6 14 15 13	3 1 5 4	1 2 0 1	2 2 0 0	0 0 0 1	25 28 34 25
30 CUMMARD, Lee 44 PLAISTED, Trent 13 AINGE, Austin 23 BALDERSON, Jimmy 02 ROSE, Mike	f c g	2 6 4 5 4	9 9 6 8 9	1 0 3 1 4	8 0 5 3 7	1 2 4 2 0	2 5 4 3 0	1 4 0 1	4 3 6 0 2	5 7 6 1 3	4 3 0 1 2	23 6 14 15 13 12	3 1 5 4 3	1 2 0 1 0	2 0 0 0	0 0 1 0	25 28 34 25 19
30 CUMMARD, Lee 44 PLAISTED, Trent 13 AINGE, Austin 23 BALDERSON, Jimmy 02 ROSE, Mike 10 IVANOVIC, Vuk	f c g	2 6 4 5 4 0	9 9 6 8 9 0	1 0 3 1 4 0	8 0 5 3 7 0	1 2 4 2 0 0	2 5 4 3 0	1 4 0 1 1 0	4 3 6 2 1	5 7 6 1 3	4 3 0 1 2 1	23 6 14 15 13 12 0	3 1 5 4 3 0	1 2 0 1 0 0	2 2 0 0 0 0	0 0 1 0	25 28 34 25 19 7
30 CUMMARD, Lee 44 PLAISTED, Trent 13 AINGE, Austin 23 BALDERSON, Jimmy 02 ROSE, Mike 10 IVANDVIC, Vuk 20 BURGESS, Sam	f c g	2 6 4 5 4 0	9 9 6 8 9	1 0 3 1 4	8 0 5 3 7	1 2 4 2 0	2 5 4 3 0	1 4 0 1	4 3 6 0 2	5 7 6 1 3	4 3 0 1 2	23 6 14 15 13 12	3 1 5 4 3 0	1 2 0 1 0	2 0 0 0	0 0 1 0	25 28 34 25 19
30 CUMMÁRD, Lee 44 PLAISTED, Trent 13 AINGE, Austin 23 BALDERSON, Jimmy 02 ROSE, Mike 10 IVANDVIC, Vuk 02 BURGESS, Sam 24 MURDOCK, Ben 14 MURDOCK, Sam	f c g g	2 6 4 5 4 0 2	9 9 6 8 9 0 2	1 3 1 4 0	8 0 5 3 7 0	1 2 4 2 0 0 0	2 5 4 0 0 0	1 4 0 1 1 0 0 0	4 3 6 2 1 1 0 3	5 7 6 1 3 1 1 0 4	4 0 1 2 1 3	23 6 14 15 13 12 0 4	3 1 5 4 3 0 2	1 2 0 1 0 0 0	2 2 0 0 0 0 0 0	0 0 1 0 0	25 28 34 25 19 7 11
30 CUMMARD, Lee 44 PLAISTED, Trent 13 AINGE, Austin 23 BALDERSON, Jimmy 23 BALDERSON, Jimmy 20 BALDERSON, Jimmy 20 BURGESS, Sam 24 MURDOCK, Ben 45 TAVERNARI, Jonathan TEAM	f c g g	2 6 4 5 4 0 2 0 4	9 6 8 9 0 2 1 8	1 3 1 4 0 0 0	8 5 3 7 0 1 3	1 2 4 2 0 0 0 0	2 5 4 0 0 0 1	1 4 0 1 1 0 0 1 1	4 3 6 2 1 1 3 3	5 7 6 1 3 1 0 4 4	4 0 1 2 1 3 0	23 6 14 15 13 12 0 4 0 9	315430221	1 0 1 0 0 0	220000000000000000000000000000000000000		25 28 34 25 19 7 11 6 15
30 CUMMÁRD, Lee 44 PLAISTED, Trent 13 AINGE, Austin 23 BALDERSON, Jimmy 02 ROSE, Mike 10 IVANDVIC, Vuk 02 BURGESS, Sam 24 MURDOCK, Ben 14 MURDOCK, Sam	f c g g	2 6 4 5 4 0 2 0 4	9 9 6 8 9 0 2	1 3 1 4 0 0 0	8 0 5 3 7 0 1	1 2 4 2 0 0 0 0	2 5 4 0 0 0 1	1 4 0 1 1 0 0 1 1	4 3 6 2 1 1 0 3	5 7 6 1 3 1 0 4 4	4 0 1 2 1 3 0	23 6 14 15 13 12 0 4 0	315430221	1 0 1 0 0 0	2 0 0 0 0 0 0 0		25 28 34 25 19 7 11 6
30 CUMMARD, Lee 44 PLAISTED, Trent 13 AINGE, Austin 23 BALDERSDN, Jimmy 29 ROSE, Mick 10 WANDVIC, Vuk 20 BURGESS, Sam 40 WURDOCK, Ben 45 TWAERNARI, Jonathai TEAM Totals	f c g g n 19-3	2 6 4 5 4 0 2 0 4 38 8 5	9 9 6 8 9 0 2 1 8 68 0.0%	1 3 1 4 0 0 9	8 0 5 3 7 0 0 1 3 27 2nd	1 2 4 2 0 0 0 1 11 Hali	2 5 4 0 0 0 1 17 19	1 4 0 1 1 0 0 1 1 12 30 6	4 3 6 2 1 1 0 3 2 9 3.3	5 7 6 1 3 1 0 4 4 41 %	4 0 1 2 1 3 0 1 16 Ga	23 6 14 15 13 12 0 4 0 9 9 96 me: 5	3 1 5 4 3 0 2 2 1 24 5.9	1 2 0 1 0 0 0 1 7 %	2 2 0 0 0 0 0 0 0 0 0 0 0 0 0 0 0 0 0 0	0 0 1 0 0 0 0 2 ADB	25 28 34 25 19 7 11 6 15 200 ALL
30 CJIMMARD,Lee 44 PLAISTED Trent 3 AINCE, Austin 23 BALDERSON, Jimmy 29 ROSE, Mike 10 WAND/IC, Vuk 20 BURGESS, Sam 44 MURDICK, Ben 5 TaVERMAR, Jonathai TeAM Totals	f c g g g 19-3 3-14	2 4 5 4 0 2 0 4 38 8 5 4 2 0 4 38 5 4 2	9 9 6 8 9 0 2 1 8 68 0.0%	1 3 1 4 0 0 9	8 0 5 3 7 0 0 1 3 27 2nd 2nd	1 2 4 2 0 0 0 1 11 Hait Hait	2 5 4 3 0 0 0 1 17 195	1 4 0 1 1 0 0 1 1 12 30 6 323	4 3 6 2 1 1 0 3 29 3.3 3.1%	5 7 6 1 3 1 0 4 4 41 %	4 0 1 2 1 3 0 1 16 Ga Ga	23 6 14 15 13 12 0 4 0 9 9 9 6 me: 5 me: 5	3 1 5 4 3 0 2 2 1 24 5.9 33.3	120100001 7 %	2 2 0 0 0 0 0 0 0 0 0 0 0 0 0 0 0 0 0 0	0 0 1 0 0 0 0 2 ADB	25 28 34 25 19 7 11 6 15 200
30 CUMMARD, Lee 44 PLAISTED, Trent 13 AINGE, Austin 23 BALDERSDN, Jimmy 29 ROSE, Mick 10 WANDVIC, Vuk 20 BURGESS, Sam 40 WURDOCK, Ben 45 TWAERNARI, Jonathai TEAM Totals	f c g g g 19-3 3-14	2 4 5 4 0 2 0 4 38 8 5 4 2 0 4 38 8 5	9 9 6 8 9 0 2 1 8 68 0.0%	1 3 1 4 0 0 9	8 0 5 3 7 0 0 1 3 27 2nd 2nd	1 2 4 2 0 0 0 1 11 Hait Hait	2 5 4 0 0 0 1 17 19	1 4 0 1 1 0 0 1 1 12 30 6 323	4 3 6 2 1 1 0 3 29 3.3 3.1%	5 7 6 1 3 1 0 4 4 41 %	4 0 1 2 1 3 0 1 16 Ga Ga	23 6 14 15 13 12 0 4 0 9 9 96 me: 5	3 1 5 4 3 0 2 2 1 24 5.9 33.3	120100001 7 %	2 2 0 0 0 0 0 0 0 0 0 0 0 0 0 0 0 0 0 0	0 0 1 0 0 0 0 2 ADB	25 28 34 25 19 7 11 6 15 200 ALL
30 CJIMMARD, Lee 30 CJIMMARD, Lee 31 PALSER Trent 33 BALERSON, Jimmy 29 PASE Mike 10 WANOKC Vik 20 BURGESS, Sam 24 MURDOX, Ben 25 TAVERNAKI, Jonethan TOTAL F0% 1st Half: 3Pk, F0% 1st Half: Officials: Bruce Hicks, Rub	f g g 19-3 3-14 7-8 en l	2 6 4 5 4 0 2 0 4 38 5 4 2 0 4 38 5 42 87.5 Ram	9 9 6 8 9 0 2 1 8 68 0.0% 9% 0.0%	1 3 1 4 0 0 9	8 0 5 3 7 0 0 1 3 27 2nd 2nd 2nd	1 2 4 2 0 0 0 1 11 Hait Hait	2 5 4 0 0 0 1 17 19 3-1 3-1	1 4 0 1 1 0 1 12 30 6 3 23 44.	4 3 6 2 1 1 0 3 29 3.3 3.1%	5 7 6 1 3 1 0 4 4 41 %	4 0 1 2 1 3 0 1 16 Ga Ga	23 6 14 15 13 12 0 4 0 9 9 9 6 me: 5 me: 5	3 1 5 4 3 0 2 2 1 24 5.9 33.3	120100001 7 %	2 2 0 0 0 0 0 0 0 0 0 0 0 0 0 0 0 0 0 0	0 0 1 0 0 0 2 ADB	25 28 34 25 19 7 11 6 15 200 ALL
30 CJIMMARD, Lee 40 PLAISED Trent 13 AINCE: Austin 23 BALDERSON, Jimmy 29 PDSE, Mike 10 MAND/MC, Vuk 20 BURGESS, Sam 24 MURDDOC, Ben 45 TaVERTMARI, Jonetheir TOTAL FO% 1st Half: 9PF, F6% 1st Half: Officials: Bruce Hicks, Nuk Officials: Bruce Hicks, New Mexix	f g g 19-3 3-14 7-8 en l	2 6 4 5 4 0 2 0 4 38 5 4 2 0 4 38 5 42 87.5 Ram	9 9 6 8 9 0 2 1 8 68 0.0% 9% 0.0%	1 3 1 4 0 0 9	8 0 5 3 7 0 0 1 3 27 2nd 2nd 2nd	1 2 4 2 0 0 0 1 11 Hait Hait	2 5 4 0 0 0 1 17 19 3-1 3-1	1 4 0 1 1 0 1 12 30 6 3 23 44.	4 3 6 2 1 1 0 3 29 3.3 3.1%	5 7 6 1 3 1 0 4 4 41 %	4 0 1 2 1 3 0 1 16 Ga Ga	23 6 14 15 13 12 0 4 0 9 9 9 6 me: 5 me: 5	3 1 5 4 3 0 2 2 1 24 5.9 33.3	120100001 7 %	2 2 0 0 0 0 0 0 0 0 0 0 0 0 0 0 0 0 0 0	0 0 1 0 0 0 2 ADB	25 28 34 25 19 7 11 6 15 200 ALL
30 CJIMMARD, Lee 30 CJIMMARD, Les 31 PLAISED Trent 33 BALERSON Jimmy 29 BALERSON Jimmy 20 DUROSS Mee 10 NANOVC Vik 20 BURGESS Sam 24 MURDOX, Ken 15 TMERMARI, Jonathar TOTAL F0% 1st Half: 34b; EBYCS 1st Half: Officials: Bruce Hicks, Rub Technical fouls: New Mexix Tethnical fouls: New Mexix 1st Half:	f g g 19-3 3-14 7-8 en l	2 6 4 5 4 0 2 0 4 38 5 4 2 0 4 38 5 42 87.5 Ram	9 9 6 8 9 0 2 1 8 68 0.0% .9% .9% .005, Nor	1 3 1 4 0 0 9 4 1 ke f	8 0 5 7 0 1 2 1 2 1 2 1 2 1 2 1 2 1 2 1 2 1 2 1	1 2 4 2 0 0 0 1 11 Hali Hali	2 5 4 0 0 0 1 17 19 3-1 3-1	1 4 0 1 0 0 1 12 30 6 32 3 44.	4 3 6 2 1 1 0 3 29 3.3 3.1%	5 7 6 1 3 1 0 4 4 41 %	4 3 0 1 2 1 3 0 1 16 Ga Ga	23 6 14 15 13 12 0 4 0 9 9 9 6 me: 5 me: 5	3 1 5 4 3 0 2 2 1 24 5.9 33.3	120100001 7 %	2 2 0 0 0 0 0 0 0 0 0 0 0 0 0 0 0 0 0 0	0 0 1 0 0 0 2 ADB	25 28 34 25 19 7 11 6 15 200 ALL
30 CJIMMARD, Lee 40 PLAISED Trent 13 AINCE: Austin 23 BALDERSON, Jimmy 29 PDSE, Mike 10 MAND/MC, Vuk 20 BURGESS, Sam 24 MURDDOC, Ben 45 TaVERTMARI, Jonetheir TOTAL FO% 1st Half: 9PF, F6% 1st Half: Officials: Bruce Hicks, Nuk Officials: Bruce Hicks, New Mexix	f g g 19-3 3-14 7-8 en l	2 6 4 5 4 0 2 0 4 38 5 4 2 0 4 38 5 42 87.5 Ram	9 9 6 8 9 0 2 1 8 68 0.0% .9% .9% .005, Nor	1 3 1 4 0 0 9 9 1 ike F 2 no 2 no	8 0 5 3 7 0 0 1 3 27 2nd 2nd 2nd	1 2 4 2 0 0 0 1 11 Hali Hali	2 5 4 0 0 0 1 17 19 3-1 3-1	1 4 0 1 0 0 1 12 30 6 32 3 44.	4 3 6 2 1 1 0 3 29 3.3 3.1%	5 7 6 1 3 1 0 4 4 41 %	4 3 0 1 2 1 3 0 1 16 Ga Ga	23 6 14 15 13 12 0 4 0 9 9 9 6 me: 5 me: 5	3 1 5 4 3 0 2 2 1 24 5.9 33.3	120100001 7 %	2 2 0 0 0 0 0 0 0 0 0 0 0 0 0 0 0 0 0 0	0 0 1 0 0 0 2 ADB	25 28 34 25 19 7 11 6 15 200 ALL
30 CJIMMARD, Lee 30 CJIMMARD, Lee 41 PLASED Trent 33 BALDERSON, Jimmy 23 BALDERSON, Jimmy 20 PLGSE, Mike 10 MAND/KC, Wite 20 BURGES, Sam 24 MURDOCK, Ben 5 TWERFMARI, Jonathan Totals Totals TOTAL F0% 1st Half: 3PE, F0% 1st Half: TOfficials: Bruce Hicks, Rub Totalses, Rub Officials: Bruce Micks, Rub Technical fouls: New Mexit Attendance: 11112 Score by Periods	f g g 19-3 3-14 7-8 en l	2 6 4 5 4 0 2 0 4 38 5 4 2 0 4 38 5 42 87.5 Ram	9 9 6 8 9 0 2 1 8 68 0.0% 9% % 005, N 3-Nor 1st	1 3 1 4 0 0 9 9 4 1 ke F 9 2no 42	8 5 3 7 0 1 3 27 2nd 2nd 2nd 2nd 2nd 2nd 1 Tota	1 2 4 2 0 0 0 1 11 Hali Hali	2 5 4 0 0 0 1 17 19 3-1 3-1	1 4 0 1 1 0 1 12 30 6 3 23 44.	4 3 6 2 1 1 0 3 29 3.3 3.1%	5 7 6 1 3 1 0 4 4 41 %	4 0 1 2 1 3 0 1 16 Ga Ga	23 6 14 15 13 12 0 4 0 9 9 9 6 me: 5 me: 5	3 1 5 4 3 0 2 2 1 24 5.9 33.3	120100001 7 %	2 2 0 0 0 0 0 0 0 0 0 0 0 0 0 0 0 0 0 0	0 0 1 0 0 0 2 ADB	25 28 34 25 19 7 11 6 15 200 ALL

Points in the paint-NM 22,8Y 58. Points off turnovers-NM 6,8Y 11. 2nd chance points-NM 11,BY 10. Fast break points-NM 2,8Y 8. Bench points-NM 41,8Y 25. Score tied-2 times. Lead changes-4 times.

THIS YEAR IN PROVO — YOUNG LEADS FIVE COUGARS IN DOUBLE FIGURES AGAINST LOBOS

PROVO, Utah (Feb. 14, 2007) - The BYU Cougars improved on their home court winning streak by beating the New Mexico Lobos, 96-83, on Wednesday in front of a Marriott Center crowd of 11,112. The Cougars are currently tied for the nation's longest home winning streak. This was also BYU's seventh straight victory beginning with a victory at New Mexico on Jan. 24th. The Cougars improved to 20-6 overall and 10-2 in Mountain West Conference play. Five Cougars scored in double figures, led by Keena Young with 23 points, Austin Ainge with 15 points, Trent Plaisted with 14 points, Jimmy Balderson with 13 points and Mike Rose with 12 points. Young, the MWC Co-Player of the Week, started strong, scoring six of BYU's first eight points. Plaisted recorded his first block of the game with the score tied at 10-10. He went on to go one-fortwo from the charity strip, with just under 15 minutes to play. With 13:48 left in the first half Balderson and Ainge hit back-to-back three-pointers giving the Cougars a 17-10 lead before New Mexico's Kellen Walter got one of his own. Ainge recorded his first block of the season with BYU leading 25-19. With just under 10 minutes to play in the first half, Young scored his 10th point of the game, marking the 22nd time he has scored in double figures this season. Rose made his first points of the game from behind the arc with 6:18 to play in the half. After a trip to the free-throw line for the Lobos and a three-pointer from Jamaal Smith, BYU still led 34-28. Rose hit his second three of the night with 4:53 to play in the first half. Less than a minute later, his third three-pointer went down. A jumper by Young with 1:28 to play in the first half brought the score to 47-36. Going into the half the Cougars led 51-41. BYU began the second half with a three-pointer by Ainge, his third of the game. A one-handed dunk by J.R. Giddens brought the Lobos to within nine with 18:03 to play in the second half. With just over 15 minutes to play in the second half, New Mexico's Walter scored his team's ninth three-pointer of the game. The Lobos went on an 8-0 run before Plaisted capitalized on a three-point play and a dunk on the ensuing drive, giving the Cougars a 10-point lead. A pass from Lee Cummard resulted in a fast break lay-up by Sam Burgess with 10:14 to play in the game. Young went 1-for-2 from the freethrow line to put the Cougars up by 13. Cummard made his first bucket from behind the arc with 8:30 left in the second half, soon followed by his first blocked shot of the game. Young secured the rebound off of Plaisted's missed free throw to give the Cougars two points with under five minutes to play in the game. BYU's 20-point lead, the largest of the game, came with 4:20 on the clock. A saved turnover by Jonathan Tavernari resulted in a lay-up by Burgess. Giddens led New Mexico with 19 points, and Chad Toppert led the team with six rebounds. The Lobos had a .538 three-point shooting percentage, and each player who received plaving time scored.

WHAT WAS SAID AFTER THE GAME ...

BYU Head Coach Dave Rose

– "We did a good job attacking the ball, adjusting to the defenses they threw at us and sharing the ball. That was the key to the win tonight.'

— "It's a good team win against a tough team. They all seem like big accomplishments to us." — "I thought we got good balance tonight, especially scoring with five guys in double figures."

New Mexico Head Coach Ritchie McKay

- "I wasn't pleased with the way we defended. I wanted to see if we could wear them out and destroy their rhythm. It didn't work."

– "You will be hard pressed to find another team like this. That team doesn't have many weaknesses if any. I have a lot of respect for their program. I like their chances (at the MWC Tournament). - "I have a lot of respect for Keena (Young). He is a good player."

BYU NOTES FROM LAST OUTING

– Individual Career Highs: Austin Ainge – 1 block (tied); Keena Young – 11 field goals made (tied). - Individual Season Highs: Mike Rose - 3 assists (tied).

- Team Season Highs/Lows: Most points against Div. I - 96; Most first-half points - 51 (tied - also vs. Western Oregon); Most points in the paint - 58; Fewest turnovers - 7 (tied).

- The 23 combined three-pointers made (9 by BYU, 14 by UNM) are second most in the Marriott Center. - BYU's win over New Mexico extended its home winning streak to 29 games, which is currently tied for the longest active home victory streak in the nation. The Cougars are 15-0 at home this season and 401-116 (.776) all-time in the Marriott Center.

- With the win, BYU improved to 20-6 overall, the 30th 20-win season in program history. BYU head coach Dave Rose became the fourth Cougar head coach to win 20 games in each of his first two years (BYU finished 20-9 last season in Rose's first season at the helm, also recording the 20th win at home against New Mexico). However, Rose is the first Cougar head coach to win 20 games in each of his first two years after taking over a program with less than 13 wins the prior year. BYU was 9-21 in 2004-05 before Rose turned the program into the second-most improved team in the nation last year.

BYU has now won its last seven straight games, tying its longest winning streak of the season.

- The Cougars have shot above 50 percent in seven of their last eight games overall, including a .559 (38for-68) mark against the Lobos.

- BYU is now 19-3 when scoring at least 70 points and 5-6 when allowing opponents to reach the 70-point threshold. The Cougars have scored at least 80 points 10 times this season, going 10-0 in those games

- With a 41-27 rebounding advantage against the Lobos, the Cougars are now 19-0 when winning the battle of the boards, including a double-digit advantage eight times.

- Three-pointers have been key to the Cougars' success off the bench as Mike Rose has hit at least three from long range in five games this season including four against the Lobos. Austin Ainge has come off the bench and drained three shots from downtown twice, Jonathan Tavernari has done it three times and Sam Burgess has done it twice.

— With a 51-41 advantage at the break, the Cougars enjoyed their 20th halftime lead of the season and their 10th in double figures. BYU's 51-point first half tied its highest first-half scoring output of the year (also vs. Western Oregon). Overall, the Cougars are 18-2 when leading at the break.

 Five Cougars scored in double figures against New Mexico, led by Keena Young's 23 points, BYU is 9-2 when led by Young and 3-0 when five players score in double figures. The Cougars are also 17-5 when Young scores in double figures, 7-1 when Austin Ainge scores in double digits (15 points), 8-3 when Jimmy Balderson reaches double digits (13 points), 13-3 when Trent Plaisted scores in double figures (14 points) and 4-2 when Mike Rose reaches double digits (12 points).

 With 23 points against New Mexico. Young has now scored in double figures in 22 of 26 games this season including eight outings - and four of the last five - with at least 20 points. BYU is 17-5 when he scores in

www.bvucougars.com



New Mexico Combined Team Statistics (as of Mar 05, 2007) UNM Stats vs. BYU

RECORD: ALL GAMES CONFERENCE NON-CONFERENC		OVEI (0-2 (0-2 (0-0	2) 2)		HOM (0-1 (0-1 (0-0)		()	AWA 0-1 0-1 0-0	-) -)			(0	EUI 0-0 0-0 0-0)	G	
## Player GP-GS	MinAvg FG		3-P 3FG-FGA		FT-FTA] Off]			•	PF	FO	A	то	Blk S	Stl	Pts Avg
32 DANRIDGE, Tony 2-2		 3-20 .400	0-1	.000	7-8	.875	3	3	6	3.0	3	0	1	3	0	1	23 11.5
15 GIDDENS, J.R 2-1		3-18 .444	2-6	. 333	1-2	.500	1	7	8	4.0	4	0	2	4	0	0	19 9.5
33 TOPPERT, Chad 2-2	58 29.0 5	.625	4-6	. 667	0-0	.000	2	7	9	4.5	4	0	2	1	0	0	14 7.0
24 PRENTICE, Darren 2-2	51 25.5 5	5-18 .278	3-10	.300	0-0	.000	3	2	5	2.5	3	0	9	3	0	0	13 6.5
00 JOHNSON, Aaron 2-2	38 19.0 5	.625	0-0	.000	3-8	.375	2	9	11	5.5	2	0	2	3	0	0	13 6.5
21 KERSTEN, Ryan 2-1	36 18.0 4	-8.500	1-3	. 333	4-6	.667	0	0	0	0.0	3	0	4	2	0	0	13 6.5
11 HENFIELD, Jeffrey 2-0	31 15.5 4	l-7 .571	2-3	.667	0-0	.000	1	4	5	2.5	1	0	2	5	0	0	10 5.0
10 SMITH, Jamaal 2-0	29 14.5 3	3-11 .273	2-6	. 333	0-0	.000	1	0	1	0.5	4	0	2	0	0	1	8 4.0
41 WALTER, Kellen 2-0	12 6.0 2	2-3.667	2-3	.667	0-0	.000	0	0	0	0.0	1	0	0	1	0	0	6 3.0
03 KANYINDA, David 2-0		2-4 .500	1-2	.500	0-0	.000	0	1	1		0	0	0	1	0	0	5 2.5
20 IMADIYI, Sean 1-0		-1 1.000	0-0	.000	0-0	.000	1	0	1		0	0	0	0	0	0	2 2.0
30 MARTINEZ, Roman 2-0		-4 .250	1-2	.500	0-0	.000	1	0	1		2	0	1	0	1	1	3 1.5
53 FARIS, Daniel 2-0	24 12.0 1	4 .250	0-0	.000	1-3	. 333	2	4	6	3.0	4	0	0	0	2	1	3 1.5
TEAM							0	2	2	1.0	0			0			
Total	400 49	9-114 .430	18-42	429	16-27	. 593	17	39	56	28.0	31	0	25	23	3	4	132 66.0
Opponents 2			18-45	.400	20-28	.714	18	53		35.5	32	-	45	16	6	8	166 83.0
TEAM STATISTICS	NM	OPP		DATE			PONEN	T 						/L	sco		ATTEND
SCORING	132	166		*01/2		ву	υ							L	49-		13511
Points per game	66.0	83.0		*02/1	·	at BY		gars						L	83-		11112
Scoring margin	-17.0	_			U Holida												
FIELD GOALS-ATT	49-114	64-118			nference	-											
Field goal pct	.430	. 542				-											
3 POINT FG-ATT	18-42	18-45															
3-point FG pct	. 429	. 400															
3-pt FG made per game	9.0	9.0															
FREE THROWS-ATT	16-27	20-28															
Free throw pct	. 593	.714															
REBOUNDS	56	71															
Rebounds per game	28.0	35.5															
Rebounding margin	-7.5	-															
ASSISTS	25	45															
Assists per game	12.5	22.5															
TURNOVERS	23 11.5	16 8.0															
Turnovers per game Turnover margin	-3.5	8.0 -															
Assist/turnover ratio	-3.5	2.8															
STEALS	4	2.0															
Steals per game	2.0	4.0															
BLOCKS	3	6															
Blocks per game	1.5	3.0															
WINNING STREAK	0	-															
Home win streak	0	-															
ATTENDANCE	13511	11112															
Home games-Avg/Game	1-13511	1-11112															
Neutral site-Avg/Game	-	0-0															
SCORE BY PERIODS:	1st 2r	d Total															
New Mexico Opponents	69 6	53 - 132 78 - 166															

BYU Cougars Combined Team Statistics (as of Mar 05, 2007) BYU Stats vs. UNM

RECORD: ALL GAMES CONFERENCE NON-CONFEREN		. (VE 2-0 2-0 0-0)		HOM (1-0 (1-0 (0-0)		(AWA 1-0 1-0 0-0)			()	EUT 0-0 0-0)	L	
-	MinAvg		•	3FG-FGA	Pct		Pct		Def	Tot	Avg				то	Blk :	Stl	Pts Avg
03 YOUNG, Keena 2-2	52 26.0		. 625	0-0	.000	1-2	. 500	3		 12	6.0		0	4	2	0	2	31 15.5
45 TAVERNARI, Jonathan 2-0	39 19.5		.611	2-6	. 333	3-3	1.000	2	6		4.0			2	2	õ	3	27 13.5
44 PLAISTED, Trent 2-2	52 26.0		.733	0-0	.000	3-7	. 429	6	5		5.5		ō	4	2	3	0	25 12.5
13 AINGE, Austin 2-2	69 34.5		.583	5-9	. 556	4-4	1.000	Ő	9		4.5		ō	13	1	0	1	23 11.5
23 BALDERSON, Jimmy 2-2	56 28.0		.500	3-7	. 429	6-7	.857	1	3		2.0	1		7	3	Ō	2	23 11.5
02 ROSE, Mike 2-0	37 18.5		.462	6-11	.545	0-0	.000	1	4		2.5	3		3	0	Ō	0	18 9.0
20 BURGESS, Sam 2-0	24 12.0		.750	1-2	.500	2-2	1.000	0	2		1.0	4	ō	4	2	Ō	õ	9 4.5
30 CUMMARD, Lee 2-2	43 21.5		.273	1-9	.111	1-3	. 333	2	8		5.0	8	0	5	2	2	0	8 4.0
10 IVANOVIC, Vuk 2-0	13 6.5		.200	0-0	.000	0-0	.000	0	1		0.5		ō	1	0	1		2 1.0
24 MURDOCK, Ben 2-0	11 5.5		.000	0-1	.000	0-0	.000	0 0	0		0.0	1		2	1	0	õ	0 0.0
15 MALAMAN, Fernando 1-0	4 4.0		.000	0-0	.000	0-0	.000	1	Ō		1.0	0	ō	0	1	ō	õ	0 0.0
TEAM	1 1.0	• -		00				2	6		4.0	Ő	Ũ	Ũ	ō	Ŭ	Ũ	0 0.0
Total 2		64-118				20-28	.714	18	53			32		45		6		166 83.0
Opponents 2	400	49-114	.430	18-42	. 429	16-27	. 593	17	39	56	28.0	31	-	25	23	3	4	132 66.0
TEAM STATISTICS	ВУ		OPP		DATE			PONEN							/L		ORE	ATTEND
SCORING			132		*01/2			w Mex						- W			-49	13511
Points per game			66.0		*02/1	•.		W MEX		LOBOS				W			-83	11112
Scoring margin	+17.0		_			U Holid												
FIELD GOALS-ATT	64-118		9-114			nferenc												
Field goal pct	.542		.430				o gao											
3 POINT FG-ATT	18-45		18-42															
3-point FG pct	.400		. 429															
3-pt FG made per game	9.0		9.0															
FREE THROWS-ATT	20-28		16-27															
Free throw pct	.714		. 593															
REBOUNDS	71		56															
Rebounds per game	35.5		28.0															
Rebounding margin	+7.5		_															
ASSISTS	45		25															
Assists per game	22.5		12.5															
TURNOVERS	16	5	23															
Turnovers per game	8.0)	11.5															
Turnover margin	+3.5		-															
Assist/turnover ratio	2.8	3	1.1															
STEALS	8	3	4															
Steals per game	4.0)	2.0															
BLOCKS	e	5	3															
Blocks per game	3.0)	1.5															
WINNING STREAK	2	2	-															
Home win streak	1		-															
ATTENDANCE	11112	2 1	13511															
Home games-Avg/Game	1-11112	2 1-1	13511															
Neutral site-Avg/Game	-	-	0-0															
SCORE BY PERIODS:	1st		otal															
BYU Cougars			166															

 BYU Cougars
 88
 78
 166

 Opponents
 69
 63
 132

BYU SERIES RECORD VS. AIR FORCE

Overall Series Record: BYU leads 45-12 BYU Record in Provo: 23-4 (23-2 in the Marriott Center) BYU Record in Colorado Springs: 19-7 (all in Clune Arena) BYU Record at Neutral Sites: 3-1 BYU Record under Dave Rose: 3-1 BYU Record in Overtime Games: 2-0 Last Overtime Game: 1989, won at AFA, 89-88 Longest BYU Win Streak: 35 (1990-96) Longest Air Force Win Streak: 3 (2005-06) Largest Air Force Win Streak: 3, 103-68 in 1993 Largest Air Force Margin of Victory: 31, 70-36 in 2005 Most Points Scored by BYU: 110 in 1965 Most Points Scored by Air Force: 93 in 1987

SERIES RESULTS (Since 2000)

Date	Opponent	Score	W/L		
1-27-00	at Air Force	55-60	L		
3-2-00	Air Force	73-52	W		
2-1-01	Air Force	62-45	W		
3-3-01	at Air Force	51-50	W		
3-8-01	vs. Air Force^	69-54	W		
1-21-02	at Air Force	64-74	L		
2-18-02	Air Force	67-51	W		
2-03-03	Air Force	65-33	W		
3-01-03	at Air Force	56-43	W		
1-24-04	at Air Force	52-74	L		
2-23-04	Air Force	67-61	W		
1-22-05	Air Force	49-52	L		
2-21-05	at Air Force	39-70	L		
1-5-06	at Air Force	59-75	L		
2-4-06	Air Force	65-59	W		
1-27-07	Air Force	61-52	W		
2-27-07	at No. 20 Air Force	62-58	W		
^MWC Tournament (Las Vegas)					
*WAC Tournament (Provo)					

**WAC Tournament

+ WAC Tournament (Fort Collins)

BYU SERIES RECORD VS. WYOMING

Overall Series Record: BYU leads 96-69 BYU Record in Provo: 63-14 (31-5 in the Marriott Center) BYU Record in Laramie: 29-53 (12-14 in Arena Auditorium) BYU Record at Neutral Sites: 4-2 BYU Record at Neutral Sites: 4-2 BYU Record in Overtime Games: 1-3* (all in Laramie) *0-1 in 20T games (1981 in Laramie, 84-86) Last OT Game: 1981, lost in Laramie, 84-86 (20T) Longest BYU Win Streak: 12 (1972-77) Longest BYU Win Streak: 9 (1942-46) Largest BYU Margin of Victory: 35, 78-43 in 1966 Largest Wyoming Margin of Victory: 32, 63-31 in 1931 Most Points Scored by BYU: 102 in 1965 Most Points Scored by Wyoming: 107 in 1966

SERIES RESULTS (Since 2000)

SERIES RESULTS (SINCE 2000)				
Date	Opponent	Score	W/L	
1-20-00	Wyoming	87-78	W	
2-26-00	at Wyoming	70-85	L	
1-22-01	at Wyoming	78-85	L	
2-15-01	Wyoming	79-63	W	
3-9-01	vs. Wyoming^	77-66	W	
2-2-02	Wyoming	85-70	W	
2-28-02	at Wyoming	60-76	L	
2-8-03	at Wyoming	74-66	W	
3-6-03	Wyoming	69-50	W	
1-19-04	Wyoming	78-64	W	
2-14-04	at Wyoming	67-53	W	
3-11-04	vs. Wyoming^	79-74	W	
1-17-05	at Wyoming	71-83	L	
2-12-05	Wyoming	58-59	L	
1-18-06	Wyoming	80-67	W	
2-18-06	at Wyoming	74-68	W	
1-16-07	Wyoming	89-81	W	
2-6-07	at Wyoming	77-73	W	
	^MWC Tournament			

LOOKING AT AIR FORCE

Air Force (23-7, 10-6) enters the MWC Tournament as the No. 4 seed. The Falcons have been ranked as high as No. 11 nationally this year but just dropped out of both polls this week after suffering three straight defeats. The Falcons had their nation-leading (along with BYU) home victory streak come to an end in their last outing with a loss to BYU in Clune Arena. AFA registered nonconference wins this year over Stanford, Texas Tech and Wake Forest. Entering Wednesday's quarterfinal matchup with Wyoming, senior forward Dan Nwaelele leads AFA with 14.5 points per game on 53 percent shooting from the floor. Nwaelele, who is one of four Falcons who has started all 30 games for the Academy, shoots .472 from three-point range while making a team-best 67 triples. Senior forward Jacob Burtschi contributes 13.3 ppg on .498 shooting to go along with a team-best 5.6 rpg. Senior guard Matt McCraw is AFA's leading assist man at 2.9 apg while adding 11.0 ppg, third on the team, and 3.5 rpg. Senior center Nick Welch adds 9.8 ppg. Junior guard Tim Anderson tallies 9.1 ppg. As a team, the Falcons are averaging 69.2 ppg on .493 shooting from the field, including a .409 mark from three-point range, while holding opponents to 55.7 ppg on .426 shooting, including a .317 percentage from behind the arc. Falcon head coach Jeff Bzdelik is 47-14 in his second season at Air Force and 72-45 in his fourth year overall.

SERIES NOTES

BYU and Air Force have met 57 times, with BYU leading the series 45-12, including a 61-52 win over then-No. 13 Air Force in Provo this season and a 62-58 victory over the then 20th-ranked Falcons at Clune Arena – ending their nation-leading 30 game home winning streak the Cougars shared at the time (BYU now leads with 31 straight home wins). BYU has won the last three games in the series. The Cougars are 23-4 in Provo, 19-7 at Air Force and 3-1 at a neutral site. BYU owns a 3-1 advantage whenn the two teams have met in the conference tournament (1-0 in MWC Tournament with win in 2001). The Cougars have won three straight in conference tournament meetings since falling at home to the Falcons in the 1985 WAC Tournament preliminary-round game, 82-79. BYU has won 11 of the 17 games in the series since the inception of the Mountain West Conference, but the two teams have split the last eight outings. BYU has won 12 of the last 19 outings since winning a series-best 15 straight over the Falcons from 1990-96. Before their win this year, the Cougars had lost three straight in Clune Arena with their prior win coming March 1, 2003, the same year BYU last won the conference title (tied with Utah). AFA's three-point win at the Marriott Center in 2005 ended 13 straight Cougar wins in the Marriott Center since a 79-78 Falcon win in 1989.

LOOKING AT WYOMING

The Cowboys (16-14, 7-9) enter Wednesday's game vs. Air Force as the No. 5 seed. Wyoming has nonconference wins over two teams who defeated BYU this year in Boise State and Lamar. The Cowboys are led by sophomore guard Brandon Ewing, who paces the team and the league in scoring overall at 19.8 points per game. He adds 3.3 rebounds and 3.0 assists per contest. Junior guard Brad Jones is second on the team and third among MWC players in scoring at 17.6 ppg, while adding 5.0 rpg and a team-leading 4.5 assists per game (which ranks fourth overall among MWC players just ahead of Austin Ainge). Senior forward Daaron Brown paces the Cowboys on the boards at 7.0 per game while shooting a team-best .611 field-goal percentage toward his 9.8 scoring average. Junior guard James Spencer joins fellow perimeter players Ewing and Jones in double-digit socring with an 11.0 ppg average. As a team, the Cowboys average 73.8 ppg on .460 shooting from the field, including a .336 mark from three-point range, while holding opponents to 74.5 ppg on .452 shooting from the field. Wyoming has been slightly outrebounded (34.9-34.3) this year. Cowboy head coach Steve McClain is 156-114 in his ninth season at the helm.

SERIES NOTES

BYU and Wyoming have met 165 times. BYU leads the series 96-69. Wyoming has a 53-29 advantage in Laramie while BYU boasts a 63-14 record in Provo. BYU has a 4-2 edge on a neutral floor, including a 2-0 advantage in conference tournament play (MWC Tournament wins in 2001 and 2004). The Cougars have won the last four games and nine of the last 11 outings. Since the formation of the Mountain West Conference, BYU has won 13 of the 18 meetings. After Utah (244 games) and Utah State (224 games), BYU has faced Wyoming the third-most times in its history.



MEDIA RELATIONS INFORMATION

MEDIA INTERVIEWS

Interviews must be scheduled through the BYU Athletic Communications office. While school is in session, player interviews will not be conducted until after practice. On the day of a game, no interviews will be conducted until after the game.

MEDIA RELATIONS CONTACTS

Basketball Media Relations Director: Brett Pyne Office: (801) 422-4912; Cell: (801) 367-1631 Email: brett_pyne@byu.edu

Assistant Basketball Media Relations: Jen Connery Office: (801) 422-8999; Cell: (208) 660-8875 Email: wvolleyball_sid@byu.edu

Associate AD/Communications: Duff Tittle Office: (801) 422-8948; Cell: (801) 372-4401 Email: duff_tittle@byu.edu

Athletic Communications Fax: (801) 422-0633 Mailing Address: 30 SFH, Provo, UT 84602-2239 Marriott Center Pressrow Phone: (801) 422-3675

2006-07 BYU QUICK FACTS

BYU - UNIVERSITY INFO

Location: Provo, Utah 84602 Elevation: 4,553 feet Enrollment: 33,278 (Daytime) Founded: October 15, 1875 Owned: The Church of Jesus Christ of Latter-day Saints Nickname: Cougars Mascot: Cosmo Colors: Blue, White, and Tan Arena (capacity): Marriott Center (22,700) Conference: Mountain West President: Cecil O. Samuelson (Utah, 1966) Athletic Director: Tom Holmoe (BYU, 1983) Athletic Website: byucougars.com Tickets: 422-BYU1 or 1-800-322-BYU1

BYU COACHING STAFF

- Head Coach: Dave Rose Alma Mater (year): Houston (1983) Record at School (years): 20-9 (entering 2nd year) Career Div. I record (years): same Office phone for head coach: Call SID Best time/day to reach coach: Call SID Basketball Office Fax: (801) 422-5965 Assistant Coaches (Alma Mater, year) Dave Rice (UNLV, 1991) John Wardenburg (BYU, 1986) Walter Roese (BYU-Hawaii, 1994)
- Dir. of Basketball Operations: Terry Nashif (BYU, 2005)

BYU TEAM INFO

2005-2006 Overall Record: 20-9 Conference Record/Finish: 12-4 (T-2nd Mountain West) 2006 Postseason: NIT, 0-1, lost at Houston, 77-67 2006 Final National Ranking: N/A Starters Returning/Lost: 4/1 Lettermen Returning/Lost: 9*/4 Newcomers: 6** *includes 2005-06 redshirt who lettered in 2004-05 * * includes 2005-06 redshirt who transferred last year

BYU HISTORY

First Year of Basketball: 1903 Overall All-Time Record: 1501-969 (.608) Winning Seasons: 83 (last 2006) Conference Championships: 26 (last 2003) Postseason Appearances (record): 31 (23-32) Total NCAA Appearances (record): 21 (11-24) Last NCAA Appearance: 2004 Result: (0-1) Lost, NCAA First Round in Denver vs. Syracuse, 80-75 Total NIT Appearances (Record): 10 (12-8) Last NIT Appearance: 2006

Result: (0-1) lost at Houston, 77-67



BYU'S LAST OUTING — BYU WIN OVER UTAH EARNS MWC TITLE

PROVO, Utah (March 3, 2007) – Playing before a sellout crowd of 22,812, the BYU Cougars secured their position as the Mountain West Conference Champions on Saturday evening with an 85-62 victory against instate rival, University of Utah. With this win, the Cougars improved to 23-7 overall and 13-3 in conference play, winning their first outright MWC regular-season title. Six seniors were honored before the last home game of their careers, including Austin Ainge, Jimmy Balderson, Derek Dawes, Fernando Malaman, Mike Rose and Keena Young. BYU was led in scoring by Young and Sam Burgess with 15 points each. Also scoring in double figures was Trent Plaisted with 13 points and Ainge with 11 points. Young also led the team with nine rebounds. Utah got out to an early 6-1 lead before Young earned his first two points on the Cougars' possession following a Luke Nevill traveling call. A blocked shot by Plaisted was soon followed by a three-point play by Young with 16:28 to play in the first half, evening the score at 6-6. With 14:03 to play in the first half, the Cougars took their first lead of the game after a dunk by Plaisted. Lee Cummard increased BYU's lead to 13-9 by hitting his first three-pointer of the night. Utah's Johnnie Bryant hit a three-pointer, giving his team a one-point lead, before Balderson made one of his own with 10:15 left in the first half. A pass from Ainge to Burgess gave the Cougars a 21-20 lead. Burgess' make from behind the arc with just under seven minutes to play in the first half was soon followed by the same from Ainge. Young's make off the glass gave the Cougars a 29-21 lead. A three-pointer by Balderson with a minute to play in the half brought the score to 34-24. The fans were then brought to their feet when Ainge's fast break lay-up resulted in a three-point play. BYU held a 37-26 advantage to close the first half, which consisted of five lead changes. To open the second half of play, Plaisted went to 2-for-2 from the line after Nevill was called for his fourth foul. Plaisted recorded his second dunk of the night with 17:30 in the second half. After a missed jumper, Young pulled down his own rebound to bring the score to 44-29. Mike Rose scored his first points of the game on a three-pointer with 15:30 to go in the second half. Jonathan Tavernari increased the Cougar lead to 14 points when he made a lay-up on a pass from Young. Ainge followed with a three-pointer on the next possession. Balderson hit a three-pointer of his own with 13:30 in the second half. After a Balderson miss, Tavernari scored the rebound and laid it in, bringing the score to 57-35. Mike Rose capitalized on a three-point play with 10:46 to play in the second half. The Cougars' 15-0 run ended on a Utah free throw by Daniel Deane. With 8:40 to go in the second half Mike Rose found his second basket from behind the arc, bringing the score to 69-40, BYU's largest lead of the game. On Utah's next possession, Burgess recorded his first block of the season. A lay-in by Tavernari brought the Cougar lead to 73-49. A pair of free throws by Utah's Ricky Johns with just under five minutes to play in the game was followed by a score from Plaisted. A successful trip to the free-throw line put the Cougar's up two more points, bringing the lead to 81-57. Utah's Johns hit a late three-pointer with under two minutes to play. After a second trip to the free-throw line for Burgess, BYU was up 85-60 with 41 seconds to play in the game

WHAT WAS SAID AFTER THE GAME ...

BYU Head Coach Dave Rose

— "Obviously it was a well played game. I thought our team was really together tonight. There was balanced scoring, but I really thought we were able to handle the emotions of the night and stay together. - "One thing I do know is they deserve it. They've worked pretty hard. We got help from our bench. We got help from our starters. It was a team victory, and it's been that way all year.

Utah Head Coach Ray Giacoletti

"This has been a great rivalry. BYU is very deserving. Their group of seniors have come together and, with a few additions, they have all the pieces

"We just need to go and regroup for the Mountain West Conference Tournament."

BYU NOTES FROM LAST OUTING

Individual Career Highs: Sam Burgess - 15 points, 4 rebounds (tied); Austin Ainge - 1 block (tied); Keena Young - 4 assists (tied).

- BYU's win over Ùtah extended its home winning streak to 31 games, which is currently the longest active home victory streak in the nation. The Cougars went 17-0 at home this season and are 403-116 (.776) alltime in the Marriott Center.

— With the victory, BYU has secured its first outright MWC regular-season title and its first outright league crown since 1987-88. The Cougars have won 27 conference titles. This year marks the first time since 1978-79 that the men's basketball, women's basketball and football teams have all won outright league crowns in the same season.

BYU's season-high crowd of 22,812 vs. Utah marked the Cougars' second sellout this season (22,700 vs. then-No. 13 Air Force). Prior to this year, BYU had not sold out two games in a season since 1981-82 (vs. UNLV, vs. Utah). The attendance mark was also the 21st largest in Marriott Center history and the seventh largest for a BYU vs. Utah game. It was the largest crowd in MWC history. — With a record of 23-7 in the regular season, BYU became just the sixth team in program history to reach

23 wins prior to postseason play. No Cougar team had reached the 23-win mark in the regular season since 1992-93

The Cougars set a Mountain West Conference record in their final league game, finishing conference play with 1,263 total points to surpass SDSU's mark of 1,246 points set last season. BYU entered the game needing 69 points to set the record and finished with 85. The record was actually set on a three-point make The Cougars have also won the Old Oquirrh Bucket and the in-state basketball bragging rights that go

along with it for the first time since 2000-01 with a 5-0 record this season against in-state teams. BYU, which actually secured the Bucket with a win at Utah earlier this season, has claimed the Bucket eight times since 1975.

With the 85-62 (+23) win over Utah, BYU won five MWC games this season by more than 20 points, including a +27 (90-63) margin of victory against UNLV on Feb. 3, a 21-point (70-49) win at New Mexico on Jan. 24, a 24-point (89-65) win over TCU on Jan. 10 and a 22-point victory (80-58) over San Diego State to open MWC play. BYU has won just 11 games by 20 points or more in MWC play since the formation of the league prior to the 1999-2000 season. The Cougars had not beaten Utah by at least 20 points since March 10, 1994, a 96-65 win in the WAC Tournament. The last time BYU recorded a margin of victory that large over the Utes in Provo was Jan. 15, 1982 with a 74-51 win.
BYU is now 21-4 when scoring over 70 points and 19-0 when holding opponents under the 70-point threshold. The Cougars are also 11-0 this year when scoring at least 80 points.
With a 36-24 rebounding advantage against the Utes, the Cougars are now 22-1 when winning the battle for the battle for the state of the battle for the

of the boards

With a 37-26 advantage at the break, BYU enjoyed its 22nd halftime lead of the season and their 11th in double figures. Overall, BYU is 20-2 when leading at the break, 3-4 when trailing and 0-1 when tied.

 With 15 points against Utah, Young has now scored in double figures in 26 of 30 games this season, helping BYU go 20-6 in those games. Young scored 11 points on 5-for-5 shooting from the field in the first half.
 After Plaisted began the game with a free-throw make, Young scored seven straight points for BYU to spark a 13-3 run that gave the Cougars a 13-9 lead.



SEASONS	BYU HAS	5 BEEN RANKEI	
IN THE AP	POLL		

IN THE AP PULL	2. Kansas	2. Kansas
	Wisconsin	3. UCLA
SEASON HIGHEST RANKING	4. UCLA	Wisconsin
1950-51 11	5. Memphis	5. Memphis
1952-53 19	6. Florida	6. Florida
1955-56 5	7. Texas A&M	7. Texas A&M
1964-65 9	8. N. Carolina	8. N. Carolina
1965-66 6	9. Georgetown	9. Georgetown
1966-67 7	10. Nevada	10. Nevada
1970-71 20	11. Wash. St.	11. Pittsburgh
1971-72 6	12. Louisville	12. Wash. St.
1972-73 12	13. Pittsburgh	13. So. Illinois
1979-80 12	14. So. Illinois	14. Texas
1980-81 15	15. Texas	15. Louisville
1981-82 15	16. Oregon	16. Notre Dame
1987-88 4 (No. 2 UPI)	17. Maryland	17. Butler
1992-93 21	18. Marguette	18. Oregon
2006-07 21	19. Butler	19. Marquette
*BYU was ranked 14th in final 1957 UPI Poll but was	20. NotreDame	20. Maryland
unranked in AP. Additional rankings in other polls are	21. Duke	21. Duke
unable to be determined due to incomplete historical	22. Tennessee	22. Winthrop
in-season listings.	23. BYU	23. BYU 🤺

1. Ohio St

24. Winthrop

25. UNLV

FSPN/IISA TODAV

1. Ohio St

24. Virginia

25. UNLV

BYU BASKETBALL BEST SEASON RECORDS Through 30 and 31 games

SEASON (COACH) 3	O GAMES	31 GAMES	FINAL/POSTSEASON
1987-88 (Andersen)	25-5	26-5	26-6/NCAA
1991-92 (Reid)	24-6	25-6	25-7/NCAA
1980-81 (Arnold)	24-6	25-6	25-7/NCAA
2006-07 (Rose)	<u>23-7</u>	??	??
1950-51 (Watts)	23-7	24-7	28-9/NIT Title/NCAA
1992-93 (Reid)	23-7	24-7	25-9/NCAA
2002-03 (Cleveland)	23-7	23-8	23-9/NCAA
1929-30 (Romney)	23-7	n/a	23-7/n/ a
2000-01 (Cleveland)	22-8	23-8	24-9/NCAA
1994-95 (Reid)	22-8	22-9	22-10/NCAA
1952-53 (Watts)	22-8	n/a	22-8 / NIT
1993-94 (Reid)	21-9	22-9	22-10/NIT
2003-04 (Cleveland)	21-9	n/a	21-9/NCAA
1989-90 (Reid)	21-9	n/q	21-9/NCAA
1928-29 (Romney)	20-10	n/a	20-10/n/a

Other top records in seasons not totaling 30 games

SEASON (COACH)	30 GAMES	31 GAMES	FINAL/POSTSEASON
1979-80 (Arnold)	n/a	n/a	24-5/NCAA
1971-72 (Watts)	n/a	n⁄a	21-5/NCAA
1965-66 (Watts)	n/a	n/a	20-5/NIT Champs
1964-65 (Watts)	n/a	n/a	21-7/NCAA
1932-33 (Romney)	n/a	n/a	20-7/n/a
1978-79 (Arnold)	n/a	n/a	20-8/NCAA
2005-06 (Rose)	<u>n/a</u>	<u>n∕a</u>	<u>20-9/NIT</u>
1972-73 (Potter)	n/a	n/a	19-7/ -
1941-42 (Millett)	n/a	n/a	17-3/-
1916-17 (Roberts)	n/a	n/a	14-2/n/a
1911-12 (Roberts)	n/a	n/a	7-0/n/a
1910-11 (Henry Ros	e) n/a	n/a	8-0/ n/ a
1905-06 (Teetzel)	n/a	n/a	11-1/ n/a

BYU BASKETBALL MOST REGULAR-SEASON WINS

REG	. SEASON	CONF.	
SEASON (COACH)	RECORD	TOURNEY	FINAL/POSTSEASON
1987-88 (Andersen)	24-4	WAC 1-1	26-6/NCAA 1-1
1979-80 (Arnold)	24-4	n/a	24-5/NCAA 0-1
1950-51 (Watts)	24-7	n/a	28-9/NIT 3-0, NCAA 1-2
2006-07 (Rose)	<u>23-7</u>	MWC ??	· <u>??</u>
1992-93 (Reid)	23-7	WAC 1-1	25-9/NCAA 1-1
1929-30 (Romney)	23-7	n/a	23-7/ n/a
1980-81 (Arnold)	22-6	n/a	25-7/NCÁA 3-1
1991-92 (Reid)	22-6	WAC 3-0	25-7/NCAA 0-1
2002-03 (Cleveland)	22-7	MWC 1-1	23-9/NCAA 0-1
1952-53 (Watts)	22-7	n/a	22-8/NIT 0-1
1994-95 (Reid)	22-8	WAC O-1	22-10/NCAA 0-1
1971-72 (Watts)	21-4	n/a	21-5/NCAA 0-1
1964-65 (Watts)	21-5	n/a	21-7/NCAA 0-2
1989-90 (Reid)	21-7	WAC O-1	21-9/NCAA 0-1
2000-01 (Cleveland)	21-8	MWC 3-0	24-9/NCAA 0-1
1949-50 (Watts)	21-11	n/a	22-12/NC AA 1-1
2003-04 (Cleveland)	20-7	MWC 1-1	21-9/NCAA 0-1
1978-79 (Arnold)	20-7	n/a	20-8/NCAA 0-1
2005-06 (Rose)	20-7	MWC 0-1	20-9/NIT 0-1
1986-87 (Andersen)	20-9	WAC 1-1	21-11/NCAA 0-1
1928-29 (Romney)	20-10	n/a	20-10/ n/a
1948-49 (Millet)	20-12	n/a	21-13/ NAIB 1-1
1930-31 (Romney)	20-13	n/a	20-13/ n/a

BYU IN NATIONAL RANKINGS

BYU is ranked No. 23 in this week's ESPN/USA Today Top 25 Coaches Poll and AP Top 25 Poll. BYU entered the national rankings on Feb. 19 for the first time since 1993 as the Cougars were ranked No. 21 in the AP Top 25 Poll and No. 22 in the ESPN/USA Today Top 25 Poll. BYU was last ranked in the top 25 on March 8, 1993 when the Cougars were No. 25 in the AP Poll. BYU's No. 21 ranking equaled its highest ranking achieved during the 1992-93 season. BYU was ranked as high as No. 2 [UPI] and No. 4 (AP] in the 1987-88 season. BYU has been nationally ranked in the AP Poll during 15 seasons starting in 1950-51 when the Cougars wore the national title as NIT Champions (unable to determine other seasons when BYU could also have been ranked in other polls due to incomplete in-season historical listings). Four BYU opponents appear in this week's polls as UCLA is ranked No. 3 in the Coaches Poll and No. 4 in the AP Poll. UNLV is ranked No. 25 in both polls while Air Force is listed 29th (Coaches) and 35th (AP) and Michigan State is listed 39th in both polls.

COUGAR RECORD AMONG THE TOP IN SCHOOL HISTORY

BYU has a 23-7 record through 30 games this year. In the 105-year history of BYU men's basketball, only three teams of the 41 that played at least 30 games during a season earned a better record than this year's Cougar squad (noting that 64 teams did not total 30 games during the season, including the 20-5 NIT Championship team in 1965-66). Five other BYU teams have equaled the current Cougars' 23-7 start. (SEE CHART AT LEFT).

THE TOP OF THE MOUNTAIN

Instruct With a 13-3 Mountain West Conference record, BYU secured its first MWC title and its first outright league crown since 1987-88. The Cougars have won 27 conference titles. This year marks the first time since 1978-79 that the men's basketball, women's basketball and football teams have all won outright league crowns in the same season.

COACH ROSE OWNS TOP MWC MARK IN HIS TWO SEASONS

With a 25-7 record in Mountain West Conference games since taking the helm of the BYU program for the 2005-06 season, Dave Rose is currently the winningest MVVC coach in league play in the past two years. UNLV's Lon Kruger is 24-10 and SDSU's Steve Fisher is 23-9 while fellow second-year coach Jeff Bzdelik follows with a 22-10 conference record in his two seasons with the Falcons. In addition to a 13-3 league and 23-7 overall record this year, Rose was named the Mountain West Conference and USBWA District VIII Coach of the Year last season after coaching his team to a second-place MVVC finish at 12-4 — one game behind league-champion San Diego State — while turning a 9-21 team into a 20-9 success that proved to be the second-best improvement among all Division I programs.

20-WIN SEASONS

At 23-7 so far this season, BYU has achieved the program's 30th 20-win season, including two straight for Cougar head coach Dave Rose in his first two seasons at the helm. Last year, the Cougars finished 20-9. BYU has averaged 20 wins every 2.6 years (BYU has played 79 seasons in which it has played at least 20 games in a season). Rose became the fourth Cougar head coach to win 20 games in each of his first two years, joining G. Ott Romney, Stan Watts and Roger Reid. However, Rose is the first Cougar head coach to win 20 games in each of his first two years after taking over a program with less than 13 wins the prior year. BYU was 9-21 in 2004-05 before Rose turned the program into the second-most improved team in the nation last year.

20-Win Seasons at BYU

Stan Watts had 6 seasons of 20 wins in 23 years of coaching Roger Reid had 6 seasons of 20 wins in 8 years of coaching G. Ott Romney had 5 seasons of 20 wins in 9 years of coaching Steve Cleveland had 4 seasons of 20 wins in 8 years of coaching Ladell Anderson had 3 season of 20 wins in 6 years of coaching Prank Arnold had 3 seasons of 20 wins in 8 years of coaching Dave Rose has 2 seasons of 20 wins in 2 years of coaching Floyd Millet had 1 season of 20 wins in 8 years of coaching

CURRENT COUGARS RANK AMONG BEST EVER IN REGULAR-SEASON WINS

This year's BYU team is just the sixth Cougar squad to record its 23rd win prior to the end of the regular season, making it one of the best BYU teams in program history. The Cougar record for wins in the regular season is 24 achieved three times (SEE CHART AT LEFT)

REGULAR-SEASON BENCHMARKS FOR NCAA INVITES

Winning 20 or more games in the regular season has proven to be a significant indicator for receiving an invitation into the NCAA Tournament. Since the first NCAA Tournament in 1939, BYU has had 20 seasons with 20 regular-season wins, including this year's team. In the prior 19 seasons when this occurred, BYU earned a postseason invite each season, including 16 NCAA bids, three NIT berths (BYU played both NIT and NCAA in 1950-51) and one NAIB (1948-49) invite. In the modern era since the NCAA Tournament became the predominant championship over the NIT, BYU has had 15 seasons when it earned 20 or more wins during regular-season games (prior to starting the conference tournament). The Cougars have received an invite to play in the NCAA Tournament in 13 of those seasons (not including this year), with the lone exception being last year's 20-7 regular-season that fell to 20-8 with a loss at the MWC Tournament before receiving an NIT invitation. Including this year, BYU has reached 21 regular-season wins during 11 of those 15 seasons and has been invited to play in the NCAA Tournament in each of the prior 10 years.

VS. RANKED OPPONENTS

The Cougars are 3-2 in their games vs. ranked teams this year with a 62-58 victory at No. 20 Air Force, a 90-63 win over then-No. 25 UNLV, a 61-52 win over then-No. 13 Air Force, an 82-69 loss at then-No. 5 UCLA and a 76-61 neutral court loss against then-No. 25 Michigan State. The win at No. 20 Air Force was BYU's first win over a ranked team on the road since a win at No. 12 New Mexico on Feb. 26, 1998. The Cougars' victory over then-No. 25 UNLV marked the second consecutive BYU win over a ranked team in the Marriott Center, including a win over then-No. 13 Air Force the week before. Prior to that, BYU had not defeated a ranked opponent since beating then-No. 25 Oklahoma State 76-71 on Dec. 6, 2003 in Salt Lake City, BYU hadn't beaten a ranked team in the Marriott Center since Feb. 1, 1992 with an 80-63 win over No. 19 UTEP. BYU is 49-108 all-time against ranked opponents.





BYU MARGIN OF VICTORY/DEFEAT

	WINS	LOSSES
1 point		
2 points		
3 points		
4 points	3 (1-OT)	1
5 points		
6 points	1 (OT)	
7 points		
8 points		
9 points		
10 points		
11 points		
12 points	1	
13 points		
14 points		
15 points		1
16-19 points	• •	
20-24 points	•	
25-29 points	• •	
30-plus points	1 (62)	

BYU STREAKS	06-07	OVERALL
Current won/loss streak	2 wins	same
At home	17-0	31-0
On the road	1-0	same
On a neutral floor	O-1	0-2
At home vs. Nonconference	9-0	15-0
At home vs. MWC	8-0	16-0
On the road vs. Nonconference	0-1	same
On the road vs. MWC	1-0	same
On a neutral floor vs. Nonconference	0-1	same
On a neutral floor vs. MWC	0-0	0-4
at regular-season tournament	3-0	4-0
at MWC Tournament	0-0	0-3
at NCAA Tournament	0-0	0-5
at NIT	0-0	0-2

WINNING BIG

BYU has won five MWC games this season by more than 20 points, including a 23-point (85-62) victory over in-state rival Utah on Saturday, a +27 (90-63) margin of victory against UNLV on Feb. 3, a 21-point (70-49) win at New Mexico on Jan. 24, a 24-point (89-65) win over TCU on Jan. 10 and a 22-point victory (80-58) over San Diego State to open MWC play. The UNLV win marked BYU's largest margin of victory in MWC play since a 29-point win (82-53) on Jan. 17, 2004 against Colorado State. BYU has won just 11 games by 20 points or more in MWC play since the formation of the league prior to the 1999-2000 season.

CLOSE CALLS

BYU is the only MWC team that has not had a game decided by three points or less this season. The Cougars have had some close games, however, as three games have required overtime this year. BYU is 2-1 in overtime with an 86-77 loss at Lamar on Dec. 13 and an 84-78 win against Idaho State on Nov. 18 and a 73-69 victory at Weber State on Dec. 2. This is the first season since 2001-02 that BYU has played multiple extra period games in one year (BYU was 0-3 in overtime that season). The Cougars' loss at Lamar ended a five-game overtime winning streak dating back to March 14, 2003, an 86-80 setback against Colorado State at the MWC Tournament. BYU is 50-45 (.526) all-time when playing past regulation.

DEFENDING THE HOME COURT

With 31 straight wins in the Marriott Center, the Cougars currently own the nation's longest active home victory streak thanks to their win at Air Force last Tuesday, snapping the Falcons' 30-game home win streak. BYU won 17 home games this season after going 14-1 at home last year. BYU's last home loss was in last year's season opener against Loyola Marymount. BYU has since won 15 straight over nonconference opponents and has won 16 consecutive over MWC foes since losing its season finale in 2005 to UNLV. BYU is 403-116 (.776) all-time in the Marriott Center. The Cougars' longest home winning streak came from Feb 19, 2000 to Jan 16, 2003 when BYU won 44 straight in the Marriott Center.

Active	Homecourt Winning S	itreaks (thr	rough games played March 3, 2007)
Wins	Team	This year	Next home game

31	BYU	17-0	Next Season
29	Memphis	17-0	March 7 vs. First Round C-USA Tournament

ON THE ROAD

BYU has won five of its last six games on the road including wins at No. 20 Air Force (62-58), at TCU (85-72), at New Mexico (70-49), at Utah (76-66) and at Wyoming (77-73) and a loss at San Diego State (86-74). The Cougars' win in the Huntsman Center was their first since 1994, and their win at Air Force snapped the Falcons' 30-game home winning streak. BYU is 6-6 on the road this year and 5-3 in conference play with a season-opening loss at then-No. 5 UCLA, a Nov. 29 setback at Boise State, an overtime win at Weber State, an overtime defeat at Lamar and league losses at UNLV and at CSU. BYU was the only Mountain West Conference team with a winning record on the road in league play this year. The Cougars lost their only neutral court game so far this season with a loss against then-No. 25 Michigan State at The Palace of Auburn Hills in Auburn Hills, Mich. BYU finished last year 6-8 away from home, including a 4-4 mark during MWC play.

BYU STARTING LINEU	PS				
Opponent	(1)	(2)	(3)	(4)	(5)
@ No. 5 UCLA	Broadus	Cummard	Balderson	Young	Plaisted
Idaho State	Broadus	Cummard	Balderson	Young	Plaisted
Portland	Ainge	Cummard	Balderson	Young	Ivanovic
Southern Utah	Ainge	Cummard	Balderson	Young	Plaisted
Boise State	Ainge	Cummard	Balderson	Young	Plaisted
@ Weber State	Ainge	Cummard	Balderson	Young	Plaisted
San Jose State	Ainge	Broadus	Cummard	Young	Plaisted
vs. Michigan State	Ainge	Broadus	Cummard	Young	Plaisted
@ Lamar	Ainge	Broadus	Cummard	Young	Plaisted
Utah State	Broadus	Cummard	Balderson	Young	Plaisted
Western Oregon	Broadus	Cummard	Balderson	Young	Plaisted
Liberty	Broadus	Cummard	Balderson	Young	Plaisted
Oral Roberts	Broadus	Cummard	Balderson	Young	Plaisted
Seton Hall	Broadus	Cummard	Balderson	Young	Plaisted
San Diego State	Broadus	Cummard	Balderson	Young	Plaisted
TCU	Ainge	Cummard	Balderson	Young	Plaisted
@ UNLV	Ainge	Cummard	Balderson	Young	Plaisted
Wyoming	Ainge	Cummard	Balderson	Young	Plaisted
© Colorado State	Ainge	Cummard	Balderson	Young	Plaisted
@ New Mexico	Ainge	Cummard	Balderson	Young	Plaisted
Air Force	Ainge	Cummard	Balderson	Young	Plaisted
@ Utah	Ainge	Cummard	Balderson	Young	Plaisted
UNLV	Ainge	Cummard	Balderson	Young	Plaisted
Wyoming	Ainge	Cummard	Balderson	Young	Plaisted
@ TCU	Ainge	Cummard	Balderson	Young	Plaisted
New Mexico	Ainge	Cummard	Balderson	Young	Plaisted
Colorado State	Ainge	Cummard	Balderson	Young	Plaisted
@ San Diego State	Ainge	Cummard	Balderson	Young	Plaisted
@ Air Force	Ainge	Cummard	Balderson	Young	Plaisted
Utah	Ainge	Cummard	Balderson	Young	Plaisted
WON-LOSS RECORDS	/STARTING L	INEUPS			
RECORD	(1)	(2)	(3)	(4)	(5)
15-3	Ainge	Cummard	Balderson	Young	Plaisted
7-1	Broadus	Cummard	Balderson	Young	Plaisted
1-2	Ainge	Broadus	Cummard	Young	Plaisted
1-0	Ainge	Cummard	Balderson	Young	Ivanovic



VICTORY STREAK

BYU has won 10 of its last 11 games overall with victories over New Mexico (twice), Air Force (twice), Utah (twice), UNLV, Wyoming, TCU and Colorado State and a loss at SDSU. The Cougars had won eight straight prior to the SDSU loss, marking their longest victory streak since winning nine straight during the 2003-04 season and ranking tied for 10th nationally. The Cougars also won seven straight this year over Utah State, Western Oregon, Liberty, Oral Roberts, Seton Hall, San Diego State and TCU. Before coming to an end with a loss at UNLV on Jan. 13. that streak was tied for the 12th-longest active victory streak in the nation.

TRUE BLUE FANS

BYU averaged 12,703 fans this season, including the largest crowd in MWC history with 22,812 fans against Utah and another sellout crowd of 22,700 fans against then-No. 13 Air Force, marking the first time since 1981-82 that BYU has had multiple sellouts in the same year. The Cougars were second in the MWC in attendance behind New Mexico's 12,853 average. BYU has consistently ranked among the national attendance leaders. The Cougars averaged 11,069 fans in 2005-06, outdrawing the regular-season conference champions of 27 out of 31 conferences as well as over half of the teams in the Atlantic Coast, Big 12, Big East and Southeastern Conferences and all but Arizona in the Pacific-10 Conference. BYU also averaged more fans than 12 of the 16 NCAA Sweet Sixteen participants, including all of the Final Four teams.

FOR STARTERS

Coach Rose has used four different starting lineups this year but has gone with the same starting five in the last 15 games. Sophomore Lee Cummard and senior Keena Young have started every game this season, while sophomore Trent Plaisted has missed just one start because of injury. Jimmy Balderson has made 27 starts. Rashaun Broadus started 11 of 15 games before being suspended for the season. Austin Ainge has started 22 games.

2006-07 BYU Men's Basketball

Cougar Notes

BYU'S 2006-07 RECORD WHEN	
At home	
On the road	
On a neutral floor	
On Television	
On the mtn	
On Versus	
On CSTV	
On ESPN2	
On other local broadcast TV	
On Monday	
On Tuesday	
On Wednesday	
On Thursday	
On Friday	
On Saturday	
Coming off a win	
Had two or more days between last g	
Had only one day between last game	
Playing the next day after a game	
BYU scores 100 or more points	
BYU scores between 90-99 points .	
BYU scores between 80-89 points	
BYU scores between 70-79 points	
BYU scores between 60-69 points	
BYU scores below 60 points	
Opponent scores 90 or more points	
Opponent scores between 80-89 poir	nts
Opponent scores between 70-79 poir	nts
Opponent scores between 60-69 poir	nts12-0
Opponent scores between 50-59 poir	nts
Opponent scores below 50 points	
BYU leads at half	
Opponent leads at half	
Score tied at half	
BYU leads with 5 minutes left	
BYU leads with 5 minutes left Opponent leads with 5 min. left	
BYU leads with 5 minutes left Opponent leads with 5 min. left Score tied with 5 minutes left	
BYU leads with 5 minutes left Opponent leads with 5 min. left Score tied with 5 minutes left BYU leads with 1 minute left	
BYU leads with 5 minutes left Opponent leads with 5 min. left Score tied with 5 minutes left BYU leads with 1 minute left Opponent leads with 1 min. left	
BYU leads with 5 minutes left Opponent leads with 5 min. left Score tied with 5 minutes left BYU leads with 1 minute left Opponent leads with 1 min. left	
BYU leads with 5 minutes left Opponent leads with 5 min. left Score tied with 5 minutes left BYU leads with 1 minute left Opponent leads with 1 min. left Score tied with 1 minute left Game goes into overtime	
BYU leads with 5 minutes left Opponent leads with 5 min. left Score tied with 5 minutes left BYU leads with 1 minute left Opponent leads with 1 minute left Score tied with 1 minute left Game goes into overtime BYU shoots 50 % or better	
BYU leads with 5 minutes left Opponent leads with 5 min. left Score tied with 5 minutes left BYU leads with 1 minute left Opponent leads with 1 min. left Score tied with 1 minute left Game goes into overtime BYU shoots 50 % or better Opponent shoots 50 % or better	
BYU leads with 5 minutes left Opponent leads with 5 min. left Score tied with 5 minutes left Opponent leads with 1 min. left Score tied with 1 minute left Game goes into overtime BYU shoots 50 % or better Opponent shoots 50 % or better BYU outshoots opponent	
BYU leads with 5 minutes left Opponent leads with 5 min. left Score tied with 5 minutes left BYU leads with 1 minute left Opponent leads with 1 min. left Score tied with 1 minute left Game goes into overtime BYU shoots 50 % or better Opponent shoots 50 % or better Dyt autshoots 50 % or better Opponent outshoots BYU	
BYU leads with 5 minutes left Opponent leads with 5 min. left Score tied with 5 minutes left BYU leads with 1 minute left Opponent leads with 1 min. left Game goes into overtime BYU shoots 50 % or better Opponent shoots 50 % or better BYU outshoots S0 % or better BYU outshoots BYU BYU outrebounds opponent	
BYU leads with 5 minutes left Opponent leads with 5 min. left Score tied with 5 minutes left BYU leads with 1 minute left Opponent leads with 1 min. left Game goes into overtime BYU shoots 50 % or better Dyponent shoots 50 % or better BYU outshoots opponent Opponent outshoots BYU Dyponent outshoots BYU	
BYU leads with 5 minutes left Opponent leads with 5 min. left Score tied with 5 minutes left BYU leads with 1 minute left Score tied with 1 minute left Game goes into overtime BYU shoots 50 % or better Opponent shoots 50 % or better BYU outshoots opponent Dyonent outshoots BYU BYU outrebounds BYU Dyonent outrebounds BYU BYU and opponent tie in rebounds	
BYU leads with 5 minutes left Opponent leads with 5 min. left Score tied with 5 minutes left BYU leads with 1 minute left Opponent leads with 1 min. left Game goes into overtime BYU shoots 50 % or better Dyponent shoots 50 % or better BYU outshoots opponent Opponent outshoots BYU Dyponent outshoots BYU	
BYU leads with 5 minutes left Opponent leads with 5 min. left Score tied with 5 minutes left DyDuent leads with 1 minute left Score tied with 1 minute left Game goes into overtime BYU shoots 50 % or better Opponent shoots 50 % or better BYU outshoots 60% or better DyDuent outshoots BYU BYU outshoots BYU DyDuent outshoots BYU BYU and opponent tie in rebounds vs. top-25 ranked opponent	
BYU leads with 5 minutes left Opponent leads with 5 min. left Score tied with 5 minutes left Dyponent leads with 1 minute left Score tied with 1 minute left Game goes into overtime BYU shoots 50 % or better Opponent subshoots 50 % or better BYU outshoots opponent Dyponent outshoots BYU BYU outrebounds BYU BYU outrebounds BYU BYU and opponent tie in rebounds vs. top-25 ranked opponent vs. 2006 conference champions vs. 2006 postseason teams	22-0
BYU leads with 5 minutes left Opponent leads with 5 min. left Score tied with 5 minutes left BYU leads with 1 minute left Opponent leads with 1 min. left Game goes into overtime BYU shoots 50 % or better Opponent shoots 50 % or better BYU outshoots 60 % or better Opponent outshoots BYU BYU outshoots BYU Opponent outrebounds BYU Dyt and opponent tie in rebounds vs. top-25 ranked opponent vs. 2006 conference champions vs. 2006 postseason teams	
BYU leads with 5 minutes left Opponent leads with 5 min. left Score tied with 5 minutes left BYU leads with 1 minute left Opponent leads with 1 min. left Score tied with 1 minute left Game goes into overtime BYU shoots 50 % or better Opponent shoots 50 % or better BYU autshoots 60 % or better Opponent outshoots BYU BYU autshoots BYU BYU autshoots BYU BYU autshoots BYU BYU and opponent Sy and opponent tie in rebounds vs. 2006 conference champions vs. 2006 postseason teams LED IN SCORING BY: Keena Young	
BYU leads with 5 minutes left Opponent leads with 5 min. left Score tied with 5 minutes left BYU leads with 1 minute left Game goes into overtime BYU shoots 50 % or better Opponent shoots 50 % or better BYU outshoots opponent Opponent autshoots BYU BYU outrebounds opponent Opponent autrebounds BYU BYU and opponent tie in rebounds vs. 2006 conference champions vs. 2006 postseason teams LED IN SCORING BY: Keena Young Trent Plaisted	22-0
BYU leads with 5 minutes left Opponent leads with 5 min. left Score tied with 5 minutes left Dyponent leads with 1 minute left Score tied with 1 minute left Game goes into overtime BYU shoots 50 % or better Opponent subshoots 50 % or better BYU outshoots opponent Opponent outshoots BYU BYU outrebounds BYU BYU outrebounds BYU BYU and opponent tie in rebounds vs. top-25 ranked opponent vs. 2006 conference champions vs. 2006 postseason teams LED IN SCORING BY: Keena Young Trent Plaisted Lee Cummard	
BYU leads with 5 minutes left Opponent leads with 5 min. left Score tied with 5 minutes left BYU leads with 1 minute left Opponent leads with 1 min. left Score tied with 1 minute left Game goes into overtime BYU shoots 50 % or better Opponent stoots 50 % or better BYU outshoots opponent Opponent outshoots BYU BYU outrebounds BYU BYU outrebounds BYU BYU outrebounds BYU BYU and opponent tie in rebounds vs. top-25 ranked opponent vs. 2006 conference champions vs. 2006 postseason teams LED IN SCORING BY: Keena Young Trent Plaisted Lee Cummard Jonathan Tavernari	
BYU leads with 5 minutes left Opponent leads with 5 min. left Score tied with 5 minutes left BYU leads with 1 minute left Opponent leads with 1 min. left Game goes into overtime BYU shoots 50 % or better Opponent shoots 50 % or better BYU outshoots opponent Opponent outshoots BYU BYU outrebounds opponent Opponent outrebounds BYU BYU and opponent tie in rebounds vs. top-25 ranked opponent vs. 2006 conference champions vs. 2006 postseason teams LED IN SCORING BY: Keena Young Trent Plaisted Jonathan Tavernari Jimmy Balderson	
BYU leads with 5 minutes left Opponent leads with 5 min. left Score tied with 5 minutes left Dyponent leads with 1 minute left Game goes into overtime BYU leads with 1 minute left Game goes into overtime BYU shoots 50 % or better Dyponent shoots 50 % or better BYU outshoots opponent Opponent outshoots BYU BYU and opponent tie in rebounds vs. top-25 ranked opponent vs. 2006 conference champions vs. 2006 conference champions vs. 2006 postseason teams LED IN SCORING BY: Keena Young Trent Plaisted Lee Cummard Jonathan Tavenari Jimmy Balderson Austin Ainge	22-0
BYU leads with 5 minutes left Opponent leads with 5 min. left Score tied with 5 minutes left Dyponent leads with 1 minute left Game goes into overtime BYU shoots 50 % or better Opponent shoots 50 % or better BYU outshoots opponent Opponent outshoots BYU BYU outrebounds BYU BYU and opponent tie in rebounds vs. 2006 conference champions vs. 2006 postseason teams LED IN SCORING BY: Keena Young Trent Plaisted Lee Cummard Jonathan Tavernari Jimmy Balderson Mike Rose	
BYU leads with 5 minutes left Opponent leads with 5 min. left Score tied with 5 minutes left Dyponent leads with 1 minute left Game goes into overtime BYU leads with 1 minute left Game goes into overtime BYU shoots 50 % or better Dyponent shoots 50 % or better BYU outshoots opponent Opponent outshoots BYU BYU and opponent tie in rebounds vs. top-25 ranked opponent vs. 2006 conference champions vs. 2006 conference champions vs. 2006 postseason teams LED IN SCORING BY: Keena Young Trent Plaisted Lee Cummard Jonathan Tavenari Jimmy Balderson Austin Ainge	
BYU leads with 5 minutes left Opponent leads with 5 min. left Score tied with 5 minutes left BYU leads with 1 minute left Opponent leads with 1 min. left Game goes into overtime BYU shoots 50 % or better Opponent shoots 50 % or better BYU outshoots opponent Opponent outshoots BYU BYU outrebounds opponent Opponent outrebounds BYU BYU and opponent tie in rebounds vs. top-25 ranked opponent vs. 2006 conference champions vs. 2006 postseason teams LED IN SCORING BY: Keena Young Trent Plaisted Jonathan Tavernari Jimmy Balderson Austin Ainge Mike Rose Sam Burgess	22-0
BYU leads with 5 minutes left Opponent leads with 5 min. left Score tied with 5 minutes left Dyponent leads with 1 minute left Game goes into overtime BYU leads with 1 minute left Game goes into overtime BYU shoots 50 % or better Dyponent subshoots 50 % or better BYU outshoots opponent Opponent outshoots BYU BYU outrebounds BYU BYU outrebounds DyD BYU and opponent tie in rebounds vs. 2006 conference champions vs. 2006 postseason teams LED IN SCORING BY: Keena Young Trent Plaisted Lee Cummard Jonathan Tavernari Jimmy Balderson Austin Ainge Mike Rose	

Keena Young	20-6	9-3
Trent Plaisted	15-4	9-3
Lee Cummard	10-2	3-1
Jimmy Balderson		4-1
Austin Ainge	10-2	7-1
Jonathan Tavernari		4-1
Mike Rose		4-1
Sam Burgess		1-0
Vuk Ivanovic	1-0	0-0

# OF PLAYERS SCORE IN DOUBLE FIGURES:	06-07	MWC
One Player	0-1	0-0
Two Players	2-1	1-0
Three Players	10-3	5-1
Four Players	8-2	5-2
Five Players		1-0
Six Players	1-0	0-0



FROM DOWNTOWN

With 228 three-pointers made this season, BYU has set a new program record in that category, surpassing the mark of 214 set in 1992. The Cougars also set a school record with 15 three-pointers against UNLV on .682 (15-for-22) shooting from long range, the third time this season the Cougars have shot above .600 from downtown. BYU has shot above 40 percent from behind the arc 16 times on the season, including 10 of the last 12 games, and has made a least 10 treys in a game on seven occasions. The Cougars rank eighth nationally in three-point shooting (.409) and led the league in three-point percentage (.457) in MWC play. Cougar players rank first (Austin Ainge - .525) and second (Mike Rose - .471) in the league in three-point shooting percentage in MWC action. Rose tied the BYU individual record he set in 2003 with eight triples against UNLV.

BOUNCE BACK COUGARS

With the win at Air Force coming after a loss at San Diego State, BYU has now bounced back from six of its seven losses this year with wins, suffering backto-back defeats only once [vs. then-No. 25 Michigan State, at Lamar]. BYU won eight straight games after losing to Colorado State on Jan. 20, its longest win streak since the 2003-04 season. After suffering its first backto-back regular-season losses of the Dave Rose era with defeats against the Spartans and Cardinals, BYU responded with seven straight wins. Last year with its 20-9 overall record, BYU suffered consecutive defeats only once – against Utah in the Mountain West Conference Tournament and at Houston in the NIT in the last two games of the year, having bounced back from each prior loss with a victory.

MAGIC NUMBER: 70

This year the Cougars are scoring an MWC-leading 77.8 points and allowing 68.1 points. BYU is 19-0 when opponents score less than 70 points and 4-7 when they score 70 or more. BYU is 21-4 when it scores 70 or more points (exception at Lamar, at UNLV, at CSU and at SDSU) and 2-3 when scoring less than 70 with both wins coming against nationally ranked Air Force. The Cougars are also 11-0 this season when scoring at least 80 points. With its current scoring output, BYU is on pace to have its highest scoring average since 1996 (82.3 ppg) and highest scoring margin since 1992 (+10.6).

CLEANING THE GLASS

BYU is 22-1 this season when outrebounding its opponents and 1-6 when losing the battle of the boards. The Cougars lead the MWC in rebounding average (37.0) and rebounding margin (+5.8). BYU posted its largest margin of the season with a +22 (42-20) mark against then-No. 13 Air Force. Senior Keena Young is tied for sixth at 6.2 rpg while sophomore Trent Plaisted is ninth on the glass at 6.1 rpg. The Cougars recorded back-to-back season-high efforts of 52 rebounds vs. Oral Roberts and 55 against Seton Hall in the BYU Holiday Classic. BYU outrebounded the Pirates 55-34 as four Cougars had nine or more rebounds (Cummard 12, Young, Plaisted and Ainge 9).

PLAYER OF THE YEAR - KEENA YOUNG

Senior forward Keena Young has made noise this season for BYU as he proved to be the Cougars' go-to guy while earning Mountain West Conference Player of the Year honors. A consistent scoring threat and solid all-around performer for the Cougars, he finished fourth in the MWC in scoring (17.5) in league games while ranking seventh in field-goal percentage (.557) and ninth in free-throw percentage (.800). He has scored in double figures in 26 out of 30 games this year. He leads BYU in scoring overall (17.1), which ranks fourth among MWC players, and in rebounding (6.2), tied for sixth in the MWC. He is also fifth in the league in field-goal percentage (.560) and 10th in free-throw percentage (.806). The senior co-captain has led BYU in scoring 13 times and rebounding 12 times. He posted a career-high 29 points in each of his games against Wyoming this season (most since Dec. 6, 2003; Araujo - 32). He has scored at least 20 points in eight games, including five of the last nine.

VETERAN LEADERSHIP AT THE POINT - AUSTIN AINGE

Senior Austin Ainge is averaging a team-best 4.27 assists, fifth in the MWC, while ranking third in the conference with a 1.83 assist/turnover ratio. He averaged 4.88 apg in league play (4th) while leading the conference with .525 shooting from three-point range and ranking third with a 1.81 assist/turnover ratio. Ainge scored 17 points on 6-for-7 shooting from the field, including 3-for-4 from three-point range, against then-No. 25 UNLV while adding four assists and four rebounds. He posted a season-high 20 points on 7-for-9 shooting from the field, including a 5-for-7 mark from three-point range, to go along with six assists against TCU. He totaled 16 points with a career-best nine rebounds off the bench against Seton Hall. His 14 points - all in the second half – against Boise State fueled BYU's furious comeback attempt. He has tied his career high with eight assists three times in the last 11 games (at UNM, at Utah, vs. CSU).

DEFENSE, OFFENSE, DOING IT ALL - LEE CUMMARD

Sophomore Lee Cummard contributes across the box score and on the defensive end of the floor for BYU. On the year, Cummard averages 9.2 points, 5.4 rebounds, 2.9 assists, 1.5 steals and 0.9 blocks while shooting .551 from the floor, .450 on threes and .811 from the line. He ranks among the top 15 in the MWC in six statistical categories overall. In conference action, he was eighth in steals (1.44), tied for ninth in assists (2.88), 11th in blocks (1.25) and tied for 12th in defensive rebounds (3.56). He has had at least one steal in 23 of 30 games, including a career-high 5 steals against UNLV, and his hit a three-pointer in 23 of 30 games, including a career-high 5 steals against UNLV, and his hit a three-pointer in 23 of 30 games, including a career-high 5 steals against UNLV, and his hit a three-pointer in 23 of 30 games, including a career-high 5 steals against UNLV, and his hit a three-pointer in 23 of 30 games, including a career-high 5 steals against UNLV, and his hit a three-pointer in 23 of 30 games, including a career-high 5 steals against us game of the MWC's all-time scoring leader and reignsive highlights was excelling in the tough assignment to guard the MWC's all-time scoring leader and reigning MVP Brandon Heath of San Diego State. He held Heath to season-low-tying 13 points – well below his MWC No. 2-ranked 20.3 scoring average entering the game – helping end Heath's string of four straight games with 20 or more points. He held Wyoming's Brandon Ewing, the league's top scorer, to 8 points on 2of-12 shooting and TCU's Brent Hackett to 6 points on 2-of-7 shooting, while Cummard averaged 13.0 ppg on 77 percent shooting, 6.5 rpg, 3.0 apg, 3.0 bpk and 2.0 spg in those back-to-back road games. He also helped hold Utah State's leading shooter Jaycee Carroll, who ranked 22nd in the nation shooting .629, to just .308 shooting (4-for .13) and 7 points below his average.

SUPER SOPHOMORE - TRENT PLAISTED

Just one year removed from his Freshman All-American campaign, sophomore Trent Plaisted is once again contributing solid play for the Cougars. He is currently second on the team with 12.2 points per game on .538 shooting from the field, eighth in the MWC. He also ranks second for BYU and is ninth in the league with 6.1 rebounds per game while adding 1.33 blocks per game, eighth in the conference. Plaisted has scored in double figures in 19 games, helping the Cougars go 15-4 in those contests, while scoring at least 20 points in four outings. He has also reached double-digits on the boards in two games, posting two double-doubles on the year. He has led BYU in rebounds 10 times, scoring six times and assists twice. In league play, Plaisted was sixth in the MWC in field-goal percentage (.563), tied for fifth in blocks (1.55), ninth in offensive rebounds (2.25) and 14th in scoring (12.9).



2006-07	BYU	Men's	Basketball
---------	-----	-------	------------

Cougar Notes	\$	
)7 COUGAR G/	AME LEADERS
POINTS Name Keena Young Trent Plaisted Jonathan Tavernari Jimmy Balderson Austin Ainge Lee Cummard Mike Rose Rashaun Broadus Sam Burgess	# of Times 13 6 2 2 2 2 1 1 1	High Game 29 vs. Wyo, at Wyo. 27 at CSU 18 Three times 23 vs. ISU 20 vs. TCU 18 at UNLV 27 vs. UNLV 28 vs. SDSU 19 vs. SDSU
REBOUNDS Name Keena Young Trent Plaisted Lee Cummard Austin Ainge Vuk Ivanovic Jonathan Tavernari Fernando Malaman Jimmy Balderson	# of Times 12 10 7 4 2 2 2 1 1	HighGame16vs. ORU12vs. SUU12vs. Seton Hall8vs. AFA9vs. Portland7at SDSU10at Lamar5at Utah
ASSISTS Name Austin Ainge Lee Cummard Keena Young Rashaun Broadus Jimmy Balderson Trent Plaisted Ben Murdock Sam Burgess	# of Times 20 7 3 2 2 2 2 2 1	HighGame8Three times5Three times4vs. Utah6at Lamar5vs. Portland5vs. Seton Hall4vs. UNLV, at Wyo.5vs. SUU
2006-07 Points	7 OPPONENT G	GAME LEADERS
Name Brandon Heath	School SDSU	Total 30
REBOUNDS Name Daaron Brown	School Wyoming	Total 18
ASSISTS		

IT'S A TEAM GAME

BYU has shown balanced play in all aspects of the game this season as nine different Cougars have led the team in scoring and eight different players have led the team in rebounding and assists in its 30 games. Keena Young has led BYU the most in scoring and rebounding as he has paced the Cougars in points 13 times and rebounds 12 times. Austin Ainge is the Cougars' leading assist man with 20 games at the top of the assist category.

ROSE BECOMES EIGHTH COUGAR TO LEAD TEAM IN SCORING

Mike Rose became the eighth Cougar this year to lead the team in scoring during a game when he topped all scorers in BYU's win over then-No. 25 UNLV. Rose scored a career-high 27 points in 21 minutes off the bench to help BYU defeat the nationally ranked Rebels in the Marriott Center. He tied his own school record and equaled the season high by an MWC player this year (UNLV's Kevin Kruger) by making eight treys on 8of-10 accuracy. His eighth triple also set a new BYU team record of 15 threes in a game.

SCORING PRODUCTION/MARGINS

On the year, BYU averages 36.3 points in the first half and 40.4 points in the second half (and adds another 1.1 to its overall scoring average with overtime points to total 77.8 ppg). BYU outscores its opponents by 5.1 points in the first half, 4.6 points in the second half and 9.7 points overall.

TOPPING 50

BYU scored more than 50 points in a half for the fourth time this year with its 51-point first half against New Mexico. BYU equaled its highest first-half production with the outburst, matching the 51 points it scored against Western Oregon. The Cougars also scored 51 points in the second half against Western Oregon to total a season-high 102 points for the game. BYU's top scoring half of the year was a 52-point tally in the second half against Wyoming. All four 50-plus point scoring totals have come at home in the Marriott Center. BYU has allowed a 50-point half just once this year when Colorado State outscored the Cougars 53-39 in the second half in Fort Collins to give BYU its last defeat, 90-78, on Jan. 20.

40 OR MORE

BYU has scored 40 or more points in the first half seven times and reached 40 points during the second half of 17 games.

SCORING ON THE ROAD

BYU's top scoring first half on the road this year is 41 points at TCU, followed by 39 points in the first 20 minutes at nationally ranked UCLA and at Colorado Sate. BYU's top scoring second half on the road is 49 points at San Diego State followed by 46 points at Wyoming and 44 points at TCU. BYU also topped 40 points in the second half at Boise State (43), at Lamar (42) and at Utah (42). BYU's largest overall output on the road is its 85 points at TCU, followed by 78 points at Colorado State and 76 at Utah.

LEADING/TRAILING AT THE BREAK

BYU has led at the half in 22 of the team's first 30 games, including a double-digit lead 11 times. The Cougars outscore their opponents by an average of 5.1 points in the first period of play. BYU's win over Seton Hall marked the first time the Cougars have won this year after trailing at the break. The second breakthrough after trailing at the break came at Wyoming The Cougars also won at AFA after trailing at the half. BYU's 82-69 loss at UCLA after leading 39-36 at the half marked the first time since the 2004-05 season that BYU has lost when leading at the half. BYU also lost at CSU after leading 39-37 at the break. The Cougars are 20-2 when leading at the half, 3-4 when trailing and 0-1 when tied this season.

Colorado St. 2006-07 SCORING BY HALF (BYU-OPPONENT)

School

UCLA

School

Oral Roberts

Total

10

Total

5 5

Name

BLOCKS

Name

Shawn King

Stuart Creason

Darren Collison

2000-07 SCUNING DT N									
	FIRST HALF		FIELD GOAL %	SECOND HALF		FIELD GOAL %	FINAL	(Margin)	FIELD GOAL %
@ No. 5 UCLA	39-36	(+3)	66.7 -48.4	30-46	(-16)	50.0-52.0	69-82	(-13)	57.8-50.0
Idaho State	42-29	(+13)	60.7-39.3	26-39	(-13)	28.0-50.0	84-78	(+6) OT	47.4-44.4
Portland	31-24	(+7)	34.4-30.4	48-26	(+22)	54.8-21.9	79-50	(+29)	44.4-25.5
Southern Utah	41-23	(+18)	56.7-33.3	39-38	(+1)	47.1-48.0	80-61	(+19)	51.6-41.3
@ Boise State	25-40	(-15)	35.7-51.7	43-32	(+11)	51.9-44.0	68-72	[-4]	43.6-48.1
@ Weber State	30-27	(+3)	42.9-50.0	34-37	(-3)	46.4-54.5	73-69	(+4) OT	44.4-50.0
San Jose State	36-28	(+8)	48.5-34.5	45-41	(+4)	47.1-44.4	81-69	(+12)	47.8-40.0
vs. Michigan State	30-36	(-6)	42.3-46.7	31-40	(-9)	41.4-55.6	61-76	(-15)	41.8-50.9
@ Lamar	30- 44	(-14)	34.5-51.5	42-28	(+14)	54.8-40.0	77-86	(-9) OT	40.0-47.6
Utah State	38-28	(+10)	46.7-38.5	37-34	(+3)	56.0-34.3	75-62	(+13)	50.9-36.1
Western Oregon	51 -23	(+28)	59.4-30.8	51-17	(+34)	55.9-28.6	102 -40	(+62)	57.6-29.8
Liberty	29-25	[+4]	34.4-33.3	44-34	(+10)	59.3-46.4	73-59	(+14)	45.8-40.0
Oral Roberts	37-33	[+4]	42.4-42.4	35-29	(+6)	38.9-34.8	72-62	(+10)	40.6-39.3
Seton Hall	35-43	(-8)	40.0-46.2	42-25	(+17)	46.4-26.5	77-68	(+9)	42.9-37.0
San Diego State	35-23	(+12)	38.2-36.4	45-35	(+10)	60.9-42.9	80-58	(+22)	47.4-40.0
TCU	48-25	(+23)	65.5-24.1	41-40	[+1]	52.0-46.9	89-65	(+24)	59.3-36.1
@ UNLV	36-36	-	51.9-48.3	39-47	(-8)	38.2-48.3	75-83	(-8)	44.3-48.3
Wyoming	37-35	(+2)	36.8-43.8	52 -46	(+6)	54.2-42.4	89-81	(+8)	43.5-43.1
@ Colorado State	39-37	(+2)	61.5-47.1	39- 53	(-14)	50.0- 69.2	78- 90	(-12)	55.4-56.7
@ New Mexico	37-28	(+9)	52.0-48.1	33-21	(+12)	52.0-26.9	70-49	(+21)	52.0-37.7
Air Force	31-21	(+10)	44.4-36.4	30-31	(-1)	42.3-39.1	61-52	(+9)	43.4-37.8
@ Utah	34-27	[+7]	46.2-46.2	42-39	(+3)	58.1-57.1	76-66	(+10)	52.6-51.9
UNLV	49-34	(+15)	58.8-36.4	41-29	(+12)	56.0-36.0	90-63	(+27)	57.6-36.2
@ Wyoming	31-34	(-3)	50.0-48.3	46-39	[+7]	61.1-41.4	77-73	[+4]	54.3-44.8
@ TCU	41-29	(+12)	56.7-43.3	44-43	[+1]	68.2-54.2	85-72	(+13)	61.5 -48.1
New Mexico	51 -41	(+10)	50.0-45.7	45-42	(+3)	63.3-50.0	96-83	(+13)	55.9-47.5
Colorado State	37-28	(+9)	40.6-54.5	39-39	-	50.0-48.3	76-67	(+9)	44.6-51.0
@ San Diego State	25 -43	(-18)	36.0- 58.1	49-43	(+6)	51.5-57.1	74-86	(-12)	44.8- 57.6
@ Air Force	30-32	(-2)	52.2-50.0	32-26	(+6)	50.0-40.0	62-58	[+4]	51.1-45.5
Utah	37-26	(+11)	50.0-34.6	48-36	(+12)	69.2- 34.8	85-62	(+23)	59.3-34.7
SEASON TOTALS (avg. margin)	1092-938	(+5.1)		1212-1075	(+4.6)		2334-2042	2 (+9.7)	



BYU BASKETBALL ON KSL NEWSRADIO (102.7 FM and 1160 AM)

The "Voice of the Cougars" is KSL Newsradio

1160's Greg Wrubell. He is in his 11th season as the play-by-play voice of BYU basketball. Wrubell, also the voice of BYU football, is joined by former Cougar lettermen Mark Durrant or



Grea Wrubell

Russell Larson as color analysts. Durrant is in his 10th year teaming with Wrubell

while Larson returns for his second season as an analyst for select broadcasts. In addition to live coverage of every Cougar game, the following programs can be heard each week on KSL Newsradio.

COACH ROSE ON KSL NEWSRADIO ...

- Coach's Corner with Dave Rose
- Mondays at 8:45 a.m.
- The Dave Rose Show Mondays from 7-8 p.m.

THE DAVE ROSE SHOW

BYU coach Dave Rose's television show airs on Sunday evenings at 11 p.m. on KSL-TV, channel 5 in Salt Lake City and will be rebroadcast on Tuesdays at 5:30 p.m. and 10 p.m. MT on the mtn.

2000 07 OFFENGINE TRENDS (BVIL OPPONENT)

INSIDE GAME

Including a season-high 58 points in the paint against New Mexico (BYU outscored the Lobos 58-22 inside), BYU has won the points-in-the-paint statistic in 17 games this year, going a perfect 17-0 in those games. Including BYU's wins over Colorado State and Idaho State when the Cougars and their opponents scored the same number of points inside, BYU is 19-0 when not getting outscored in the key. The Cougars have a 4-7 record when they are outproduced in the paint. Thanks to the inside play of Keena Young and Trent Plaisted, BYU is outscoring its opponents by 4.3 points inside on average.

CREATING SCORING OPPORTUNITIES

BYU is 18-1 when creating more points off of turnovers than its opponents. The lone loss in those games was vs. Michigan State when BYU held a 9-6 points-off-of-turnovers advantage. BYU on average is scoring 2.4 more points off of miscues than its opposition. BYU is averaging 13.5 turnovers to its opponents' 14.0.

PUT BACKS

BYU owns a 20-1 record when generating more second-chance points in a game this year with the lone loss being at SDSU. BYU is 2-5 when it doesn't and 1-1 when the two teams have equaled each other in the category. BYU averages 11.8 offensive rebounds to its opponents' combined 10.1 average and has scored 4.6 more points per game off the offensive glass. Trent Plaisted leads BYU with 2.6 offensive boards per game, followed by Keena Young (2.3).

TRANSITION PLAY

With its uptempo philosphy, BYU has scored more fastbreak points than its opponents in 20 of 30 games and shared the same tally in four more. The Cougars are 18-2 when scoring more in transition (losses were backto-back defeats vs. Michigan State and at Lamar) and 3-1 when tying the category. BYU is 2-4 when it has been outpaced on the break.

MOMENTUM OFF THE BENCH

Three-point shooting off the bench has often given BYU momentum this season. Several different Cougars have come off the bench and hit three or more treys in Cougar wins this year. Austin Ainge made three treys against Idaho State and Seton Hall while coming off the bench. Sam Burgess nailed three triples in a win over Portland. Jonathan Tavernari connected six times from long range against TCU and three times at Utah and against Western Oregon to help fuel BYU victories. Mike Rose tied his school record with eight bombs against then-No. 25 UNLV to allow BYU to pull away. He then added four threes at Wyoming for 12 more points off the bench and four threes against New Mexico. BYU's bench has outscored opposing reserves 710-520 this year, giving BYU 6.3 more points of production per game from its second unit. BYU's bench has outscored the opponent bench in 22 of 30 games, going 18-4 in those games.

TAKING COMMAND

BYU has enjoyed a double-digit lead in 20 of 30 games this year, including a 20-plus point advantage during 10 of those games. The Cougars are 19-1 in games when they have led by 10 or more points with the lone loss being at UNLV where BYU led by 11 in the first half before falling. BYU has trailed by double figures in 10 games, including a season-high deficit of 24 points at Boise State. The Cougars fought back and had a chance to win against the Broncos before losing by four points. BYU is 4-7 in games it has trailed by 10 or more points, coming back to gain wins over Oral Roberts, Seton Hall, Wyoming and then-No. 20 Air Force. BYU has led the entire game in five contests (Portland, Southern Utah, Liberty, UNLV in Provo and Colorado State in Provo.)

2006-07 OFFENSIV			ENTJ									
	PTS/PAIN1	(Margin)	PTS OFF T.O	. (Margin)	2ND CHANCE PT	S (Margin)	FASTBREAK PT	S (Margin)	BENCH PTS	(Margin)	BIG RUN	BIG LEAD
@ No. 5 UCLA	20-36	(-16)	21- 35	[-14]	2-14	(-12)	4- 15	(-11)	28-16	(+12)	9-0/10-0	9/17
Idaho State	24-24	-	22-21	[+1]	16-13	(+3)	6-6	-	23-22	(+1)	8-0/10-0	16/8
Portland	34-10	(+24)	21-6	(+15)	25 -4	(+21)	2-0	(+2)	36-23	(+13)	10-0/5-0	31/-
Southern Utah	38-14	(+24)	16-15	(+1)	24-9	(+15)	4-0	[+4]	22-19	(+3)	15-0/4-0	31/-
Boise State	20-32	(-12)	7-13	(-6)	5-8	(-3)	2-2	-	8-9	[-1]	10-0/9-0	2/ 24
Weber State	38-26	(+12)	18-5	(+13)	23-8	(+15)	12-2	(+10)	16-26	(-10)	8-0/6-0	5/5
San Jose State	38-32	(+6)	28-18	(+10)	16- 20	[-4]	16 -8	(+8)	24- 35	(-9)	9-0/8-0	16/4
vs. Michigan State	26-32	(-6)	9-6	(+3)	9-14	(-5)	8-2	(+6)	12-25	(-13)	4-0/8-0	2/18
@ Lamar	28-36	(-8)	19-20	(-1)	7-14	[-7]	8-0	(+8)	37-14	(+23)	7-0/10-0	3/17
Utah State	40-36	[+4]	23-15	(+8)	14-10	[+4]	6-8	(-2)	23-17	[+7]	7-0/6-0	20/2
Western Oregon	44-20	(+24)	40 -9	(+31)	21-7	(+14)	16 -2	(+14)	59 -9	(+50)	25-0 /4-0	68 /1
Liberty	37-28	(+9)	14-15	(-1)	11-8	(+3)	11-6	(+5)	24-17	[+7]	8-0/4-0	16/-
Oral Roberts	38-22	(+16)	14-19	(-5)	17-8	(+9)	12-6	(+6)	14-7	[+7]	14-0/8-0	10/10
Seton Hall	30-28	(+2)	11-26	(-15)	15-7	(+8)	0-12	(-12)	19-10	(+9)	8-0/8-0	9/10
San Diego State	30-22	(+8)	22-20	(+2)	17-6	(+11)	8-8	-	15-19	[-4]	9-0/5-0	25/2
TCU	24-28	(-4)	7-15	(-8)	13-7	(+6)	6-0	(+6)	44-15	(+29)	8-0/5-0	28/2
@ UNLV	24-30	(-6)	11-14	(-3)	10-10	-	2-4	(-2)	23-20	(+3)	7-0/11-0	11/16
Wyoming	30-26	[+4]	19-15	[+4]	16-12	[+4]	4-2	(+2)	24-13	(+11)	17-0/5-0	17/10
© Colorado State	34-38	[-4]	16-16	-	5-13	(-8)	7-8	(-1)	6-23	(-17)	8-0/10-0	6/13
New Mexico	26-28	(-2)	14-10	[+4]	8-8	-	9-3	(+6)	31-9	(+22)	11-0/7-0	22/3
Air Force	32-20	(+12)	11-9	(+2)	14-0	(+14)	8-0	(+8)	6-0	(+6)	8-0/8-0	14/6
@ Utah	30-36	(-6)	13-7	(+6)	14-9	(+5)	2-2	-	25-14	(+11)	10-0/9-0	19/3
UNLV	25-24	(+1)	8-5	(+3)	16-14	(+2)	9-6	(+3)	41-28	(+13)	8-0/7-0	27/-
Wyoming	28-32	[-4]	10-10	-	13-9	[+4]	4-0	[+4]	22-12	(+10)	7-0/5-0	9/6
@ TCU	44-34	(+10)	19-16	(+3)	11-8	(+3)	13-4	(+9)	25-24	(+1)	9-0/10-0	19/2
New Mexico	58 -22	(+36)	11-6	(+5)	10-11	(-1)	8-2	(+6)	25-41	(-16)	9-0/8-0	20/3
Colorado State	36-36	-	23-10	(+13)	15-10	(+5)	12-4	(+8)	9-26	(-15)	7-0/7-0	15/-
@ San Diego State	24- 42	(-18)	16-20	[-4]	15-6	(+9)	0-8	(-8)	25-7	(+18)	9-0/ 18-0	-/23
@ Air Force	24-22	(+2)	14-10	[+4]	12-3	(+9)	7-0	[+7]	10-8	(+2)	8-0/9-0	5/11
Utah	40-20	(+20)	10-9	[+1]	10-6	[+4]	8-4	[+4]	34-12	(+26)	15-0/5-0	29/5
SEASON TOTALS Times Led (BYU/Opp/1 Record When (W/L/T)		(+4.3)	487-415 19/9/2 18-1/4-5/1-1	(+2.4)	404-266 21/7/2 20-1/2-5/1-1	(+4.6)	215-124 20/6/4 18-2/2-4/3-1	(+3.0)	710-520 22/8/0 18-4/5-3/0-0	(+6.3)		



INDIVIDUAL SUPERLATIVES

INDIVIDUAL S	UPERLAT	IVES	
DOUBLE-FIGURE SCORING Keena Young Trent Plaisted Jimmy Balderson Austin Ainge Lee Cummard Mike Rose Jonathan Tavernari Rashaun Broadus Sam Burgess Vuk Ivanovic Fernando Malaman	06-07 26 19 12 12 12 12 6 6 4 4 1 7	05-06 17 25 17 2 2 2 N/A 10 N/A N/A 9	CAREER 52 44 38 27 14 21 6 14 4 1 4 9
DOUBLE-FIGURE REBOUNDING Keena Young Trent Plaisted Lee Cummard Fernando Malaman	5 2 2 1	2 6 -	10 8 2 1
20+ POINTS Keena Young Trent Plaisted Jimmy Balderson Mike Rose Austin Ainge Lee Cummard Rashaun Broadus	9 4 1 1 1	1 3 - - 1	10 7 6 4 3 1 1
DOUBLE-DOUBLES Keena Young Trent Plaisted Lee Cummard	5 2 2	2 6 -	8 8 2
DUNKS Trent Plaisted Lee Cummard Jimmy Balderson Keena Young Fernando Malaman BYU Opponents	34 6 3 1 47 31	33 7 2 3 2 49 53	67 13 6 6 3
3-POINTERS MADE Austin Ainge Mike Rose Lee Cummard Jonathan Tavernari Jimmy Balderson Sam Burgess Rashaun Broadus Ben Murdock Fernando Malaman BYU Opponents	50 47 36 29 28 15 14 6 3 228 170	17 18 17 N/A 32 N/A 34 N/A 18 202 176	107 149 53 29 105 25 48 6 21
CONSECUTIVE FREE THROWS Mike Rose Sam Burgess Rashaun Broadus Austin Ainge Trent Plaisted Keena Young Lee Cummard Ben Murdock Jonathan Tavernari Gavin MacGregor Jimmy Balderson Fernando Malaman Vuk Ivanovic	CURRENT 8 6 3 2 1 1 1 1 1 1 - -	06-07 8 6 10 6 17 12 6 6 1 10 8 3	05-06 9 N/A 6 13 15 7 N/A N/A N/A 11 5 N/A
LATE FREE THROWS 2:00-5:00 Austin Ainge 11-15 [.733] J. Balderson 3-5 [.600] R. Broadus 1-1 [1.000] Sam Burgess 1-3 [.333] Lee Cummard 2-4 [.500] Vuk Ivanovic 1-2 [.500] Gavin MacGregor 1-2 [.500]	12-16 (5-9 (.556) .667) 	OVERTIME 3-4 (.750) 4-5 (.800) 3-4 (.750)
F. Malaman – Ben Murdock – Trent Plaisted 5-12 (.417) Mike Rose – Jonathan Tavernari – Keena Young 6-9 (.667) BYU 31-53 (.585)		.824)	



KEENA YOUNG NAMED TO NABC DISTRICT 13 FIRST TEAM

KANSAS CITY, Mo. (Feb. 28, 2007) – Senior forward Keena Young became the first BYU men's basketball player since Rafael Araujo in 2004 to be honored by the National Association of Basketball Coaches as one of the best players in the country. The NABC announced Wednesday its 2007 Division I All-District teams, naming Young to the District 13 First Team. In all, 150 student-athletes representing 15 districts were recognized as the nation's best men's collegiate basketball players as voted on by members of the NABC. Young leads Mountain West Conference regular-season champion BYU (22-7, 12-3 MWC) in scoring this season at 17:1 points per game while adding 6.1 rebounds per contest. He has scored in double figures in 25 of 29 games while topping 20 or more points on nine occasions and recording five double-doubles. He has posted season highs of 29 points, 16 rebounds, and three assists. Young is one of eight student-athletes to represent the MWC and one of three players



from a Utah university to earn all-district accolades this season. Joining Young on the District 13 First Team are Nevada's Nick Fazekas and San Diego State's Brandon Heath, who both earned first-team honors last year, along with Colorado State's Jason Smith and Air Force's Dan Nwaelele. District 13 Second Team members include Coby Karl of Boise State, Rodney Stuckey of Eastern Washington, Jacob Burtschi of Air Force, Brandon Ewing of Wyoming and Luke Nevill of Utah. UNLV's Wendell White was named to the District 15 Second Team, while Utah State's Jaycee Carroll was honored as a second-team member of District 14. Student-athletes selected to the all-district teams are now eligible for the NABC Division I All-America teams to be announced at the conclusion of the 2006-07 NCAA regular season. BYU players have received all-district recognition 82 times by the NABC since 1950.

YOUNG NAMED BYU HOLIDAY CLASSIC MVP

After leading the Cougars to an undefeated 3-0 record in the BYU Holiday Classic, senior co-captain Keena Young was named the Holiday Classic Most Valuable Player. Young led the Cougars to the title with victories over Liberty (73-59), Oral Roberts (72-62) and Seton Hall (77-68). He scored 17 points on 6-of-12 shooting against Liberty to open the Classic and followed with a career-high and team season-best 16 rebounds to go

along with 21 points versus Oral Roberts. In the tournament finale against Seton Hall, he scored 18 of his 26 points in the second half, helping BYU overcome an eight-point halftime deficit to claim the tournament crown. For the tournament, Young averaged 21.3 points and 9.7 rebounds per game, while shooting 60.5 percent (26-for-43) from the field and 75.0 percent (12-for-16) from the charity stripe.

CUMMARD NAMED TO BYU HOLIDAY Classic All-Tournament team

Lee Cummard was named to the BYU Holiday Classic All-Tournament Team after recording his first career doubledouble with career highs of 16 points and 12 rebounds in 34 minutes vs. Seton Hall. He was also 6-of-9 from the floor, 2for-2 on threes and 2-for-2 from the line He came one rebound away from the first double-double of his career against. Oral Roberts with 13 points and a then career-high 9 rebounds to go along with 5 assists. Cummard also dished out 5 assists against Liberty to open the Classic while adding 6 rebounds. 5 points and 1 steal. He averaged 11.3 points, 9.0 rebounds and 3.3 assists for the tournament while shooting .542 from the floor, .444 on threes and a perfect 4-for-4 from the line

COUGAR NOTABLES

- GOOD WINS
- * Oral Roberts (72-62) Mid-Continent Conference champion
- * Weber State (73-69) Big Sky Conference co-champion * Utah State (75-62) – 21-win team who defeated No. 9
- Nevada last week
- * San Diego State (80-58) defeated defending MWC champion and preseason No. 1 pick in league opener
- * Air Force (61-52) Air Force was ranked No. 13 at the time
- * UNLV (90-63) UNLV was tied for No. 25 at the time
- * at Air Force (62-58) Air Force was ranked No. 20 at the time, also ended the Falcons' 30-game home win streak

GOOD LOSSES

* at UCLA (69-82) – led at the half and trailed by two with just over six minutes to play vs. last year's national runner-up and this year's Pac-10 Champions/BYU was UCLA's closest nonconference home game in Pauley Pavilion, others lost by an average of 24.8 ppg/UCLA's overall margin of victory at home was 18.1 including Pac-10 play

- * vs. Michigan State (61-76) in Detroit
- * at UNLV (75-83)
- * at San Diego State (74-86)

NOTES

 $^{\ast}\mbox{Won}$ outright Mountain West regular-season title with 13-3 mark

*ls 18-3 since December 13, 2006

*Has a 6-6 record in true road games, including 5-3 in MWC play, and has won five of its last six road contests capped with a win at No. 20 Air Force to end the Falcons' nation-leading 30-game home victory streak

*Has won 31 straight in the Marriott Center, which is the longest home win streak nationally

 * Is 9-1 over last 10 games, including three wins over ranked teams

*Under second-year coach Dave Rose has registered second straight 20-win season and has six 20-win seasons in the last eight years

*Has six wins over teams with 20-win seasons

*Went 10-4 in non-conference play - only losses were at UCLA, Michigan State, Boise State and Lamar

*Ranks in the top 30 nationally in six statistical categories

MISSING/INJURED PLAYERS

*Starting point guard Rashaun Broadus was suspended for the season on Jan. 10. BYU has gone 12-3 since his departure.

www.byucougars.com



2006-07 FINAL MWC STANDINGS

	MWC	<u>Overall</u>	<u>Streak</u>
1. BYU* (No. 23/23)	13-3	23-7	W-2
2. UNLV	12-4	25-6	W-4
T3. San Diego State	10-6	21-9	W-1
T3. Air Force (No. 20/25)	10-6	23-7	L-3
5. Wyoming	7-9	16-14	W-1
T6. Colorado State	6-10	16-12	L-1
T6. Utah	6-10	11-18	L-1
T8. TCU	4-12	12-16	L-1
T8. New Mexico	4-12	15-16	L-4

UPCOMING SCHEDULE

*outright regular-season champion

March 6 (Tuesday)

<u>Iviai cii o [iuesuay]</u>		
MWC Tournament Opening Round		
#8 TCU vs. #9 New Mexico	7:30	the mtn.
March 8 (Thursday)		
MWC Tournament Quarterfinals		
Game 1 - #1 BYU vs. Winner of 8/9	Noon	the mtn.
Game 2 - #4 Air Force vs. #5 Wyoming	2:30	the mtn.
Game 3 - #2 UNLV vs. #7 Utah	6:00	the mtn.
Game 4 - #3 SDSU vs. #6 Colorado St.	8:30	the mtn.
March 9 (Friday)		
MWC Tournament Semifinals		
Game 1 - Winners of G1 and G2	6:00	CSTV
Game 2 - Winners of G3 and G4	8:30	CSTV
<u>March 10 (Saturday)</u>		
MWC Tournament Championship		

IVIVU Iournament Unampionship		
Game 1 - Winners of G1 and G2	4:00	VERSUS

2006-07 MWC PLAYERS OF THE WEEK

Nov. 13	Brandon Heath, Sr., G, San Diego State
Nov. 20	Brad Jones, Jr., G, Wyoming
Nov. 27	J.R. Giddens, Jr., G, New Mexico
Dec. 4	Dan Nwaelele, Sr., F, Air Force
	Jason Smith, Jr., C, Colorado State
Dec. 11	Wendell White, Sr., G, UNLV
Dec. 18	Brandon Heath, Sr., G, San Diego State
Dec. 26	Tony Danridge, Jr., G/F, New Mexico
Jan. 2	Keena Young, Sr., F, BYU
Jan. 8	Jason Smith, Jr., C, Colorado State
	Brent Hackett, Jr., G, TCU
Jan. 15	Brandon Ewing, So., G, Wyoming
Jan. 22	Luke Nevill, So., C, Utah
Jan. 29	Trent Plaisted, So., C, BYU
	Wink Adams, So., G, UNLV
Feb. 5	Tony Danridge, Jr., G/F, New Mexico
Feb. 12	Keena Young, Sr., F, BYU
	Joel Anthony, Sr., C, UNLV
Feb. 19	Brad Jones, Jr., G, Wyoming
Feb. 26	Jason Smith, Jr., C, Colorado State
	Brandon Heath, Sr., G, San Diego State
March 5	Kevin Kruger, Sr., G, UNLV

PRESEASON MWC MEDIA POLL

School (First-place votes) Points
1. San Diego State (17) 192
2. BYU (1) 156
3. Air Force (3) 147
4. Utah 114
5. New Mexico 101
6. UNLV 99
7. Colorado State 68
8. Wyoming 51
9. TCU 27

Preseason All-MWC

Jacob Burtschi, Sr., F, Air Force Trent Plaisted, So., F/C, BYU Jason Smith, Jr., F, Colorado State Mohamed Abukar, Sr., F, San Diego State Brandon Heath, Sr., G, San Diego State



KEENA YOUNG NAMED MWC CO-PLAYER OF THE WEEK (FEB 12)

BYU senior Keena Young and UNLV senior Joel Anthony were named the Mountain West Conference Men's Basketball Co-Players of the Week. Young, a 6-6 forward from Beaumont, Texas, led the Cougars to conference road wins at Wyoming (77-73) and TCU (85-72), helping BYU take sole possession of first place in the MWC standings. At Wyoming, Young tied his career high with 29 points on 10-of-14 shooting from the field, leading all scorers. He scored 19 of his 29 points in the second half, as BYU earned its first road win of the season when trailing at halftime. He also grabbed six rebounds in 32 minutes of action. He followed with a game-high 25 points (8-for-13 from the field) to go along with six boards against the Horned Frogs. He also collected a steal while shooting 9-of-11 (81.8 percent) from the charity stripe. For the week, Young averaged 27.0 points and 6.0 rebounds per game, while shooting 66.7 percent from the floor (18-for-27).

TRENT PLAISTED NAMED MWC CO-PLAYER OF THE WEEK (JAN 29)

BYU sophomore Trent Plaisted and UNLV sophomore Wink Adams were named the MWC Co-Players of the Week. Plaisted, a native of San Antonio, Texas, led BYU to a 2-0 conference record, including a road win at New Mexico (70-49) and an upset victory over No. 16 Air Force (61-52). At New Mexico, he scored 11 points on 5for-6 shooting from the field, while also grabbing four rebounds, dishing out three assists and blocking one shot. Against the 16th-ranked Falcons, Plaisted scored a game-high 22 points (9-for-12 from the field) with seven rebounds (six offensive). With 34 seconds remaining in the game and the Cougars up by three points, he knocked down two free throws to put the game away. On the week, Plaisted averaged 16.5 points on 77.8 per-cent shooting from the field (14-for-18), 5.5 rebounds and 2.0 assists per game.

YOUNG NAMED MWC PLAYER OF THE WEEK (JAN 2)

BYU senior Keena Young was named the MWC Player of the Week, marking his first career weekly honor. A 6-6 forward from Beaumont, Texas, Young was named tournament MVP at the BYU Holiday Classic as he led the Cougars to the title with victories over Liberty (73-59), Oral Roberts (72-62) and Seton Hall (77-68). He scored 17 points on 6-of-12 shooting against Liberty to open the Classic and followed with a career-high 16 rebounds to go along with 21 points scored versus Oral Roberts. Against the Golden Eagles, Young sank nine of his 13 shots from the floor, while his 16 rebounds is a team season-best. In the tournament finale against Seton Hall, he scored 18 of his season-high 26 points in the second half, helping BYU overcome an eight-point halftime deficit to claim the tournament crown. Young also added nine rebounds, a season-best tying three assists, while shooting 11-for-18 from the field and hitting all four of his free throw attempts. For the week, Young averaged 21.3 points and 9.7 rebounds per game, while shooting 60.5 percent (26-for-43) from the field and 75.0 percent (12-for-16) from the charity stripe.

MWC TEAMS IN THE RPI

BYU is rated second among MWC teams in the most updated RPI ratings through Saturday's final league games. BYU is ranked No. 20 nationally in the most recent ratings. See ratings below.

<u>Team</u>	RealTimeRPI.com (thru 3-4)	<u>Warren Nolan (thru 3-4)</u>	CBS Sportsline (thru 3-4)
UNLV	11	11	9
BYU	20	20	20
Air Force	25	24	21
SDSU	55	56	54
Colorado State	116	116	131
Wyoming	126	125	133
Utah	134	135	137
New Mexico	150	151	158
TCU	187	187	191
MWC	8th	8th	

BYU IN THE MWC AND NCAA STATISTICAL RATINGS

MWC STATS	ALL	CONF	INDIVIDUAL	TOP BYU PLAYER - ALL
Scoring Offense	1st	1st	Scoring	Keena Young - 4th
Scoring Defense	5th	4th	Rebounding	Keena Young - T6th
Scoring Margin	2nd	1st	FG Percentage	Keena Young - 5th
FT Percentage	7th	7th	Assists	Austin Ainge - 5th
FG Percentage	2nd	1st	FT Percentage	Keena Young - 10th
FG Percentage Defense	5th	5th	Steals	Lee Cummard - 8th
3FG Percentage	2nd	1st	3FG Percentage	Austin Ainge - 2nd
3FG Percentage Defense	a 3rd	2nd	3FG Made/Game	Mike Rose - 13th
Rebounding Average	1st	4th	Blocked Shots	Trent Plaisted - 8th
Rebounds Allowed	4th	3rd	Assist/TO Ratio	Austin Ainge - 3rd
Rebounding Margin	1st	2nd	Offensive Rebounds	Trent Plaisted - 4th
Blocked Shots	6th	4th	Defensive Rebounds	Keena Young - 11th
Assists	1st	1st		
Steals	6th	5th	MWC TEAM HIGHS	BYU RANK
Turnover Margin	5th	5th	Points	2nd (conf.)
Assist/Turnover Ratio	4th	1st	Rebounds	1st (all)
Offensive Rebounds	3rd	4th		T2nd (conf)
Defensive Rebounds	1st	3rd	FG Made	T2nd (all)
3-FG Made/Game	3rd	2nd		1st (conf)
,			3FG Made	T1st (conf)
			3FG Percentage	2nd (all), 1st (conf)
			Assists	2nd (conf)
			Blocked Shots	T2nd (conf)
NCAA STATS - TEAM	BYU RAI	(K		. ,
3FG Percentage	8th		MWC PLAYER HIGHS	BYU PLAYER - RANK (ALL/C
FG Percentage	20th		FG Made	Young - T2nd/T2nd
Rebounding Margin	25th			Plaisted - T2nd/T2n
Win/Loss Percentage	28th		3FG Made	Rose - T1st/T1st
Scoring Offense	29th		3FG Percentage	Tavernari - 2nd (conf
Scoring Margin	30th		FT Percentage	Cummard - T1st/T1
Assists per game	32nd		Assists	Ainge - T2nd (conf)
3FG Made	74th			0. (. L)
Turnovers per game	89th		NCAA STATS - INDIVIDUAL	BYU PLAYER - RANK
			FG Percentage	Keena Young - 42nd
			Points per game	Keena Young - 91st
				0

TOP BYIL PLAYER - CONE. Keena Young - 4th Keena Young - 11th Trent Plaisted - 6th Austin Ainge - 4th Keena Young - 9th Lee Cummard - 8th Austin Ainge - 1st Mike Rose - T8th Trent Plaisted - T5th Austin Ainge - 3rd Trent Plaisted - 9th Ainge, Cummard - T12th

96 vs. UNM 55 vs. Seton Hall

TOTAL

44 vs. Wyoming 38 vs. WOU, vs. UNM 38 vs. UNM 15 vs. UNLV .682 vs. UNLV 24 vs. UNM 11 vs. SDSU

11 at Colorado St.

1.000 (10-10) vs. CSU

8 at New Mexico, at Utah

8 vs. UNLV

.857 vs. TCU

ALL/CONF] TOTAL 11 (3 times) last vs. UNM

2nd T2nd st (conf) t/T1st nf

2nd .556 171 91st



TOTAL

WHAT OTHERS ARE SAYING ...

AIR FORCE HEAD COACH JEFF BZDELIK

"(Trent) Plaisted was tougher than our guys today. That comes from a strong will and a desire to win."

COLORADO STATE HEAD COACH DALE LAYER

"Give BYU credit. I thought Trent (Plaisted) and Keena (Young) were tremendous."

"Keena Young is, in my opinion, the best player in the league. He deserves to be Player of the Year. He'll get my vote. He's the guy who makes a great difference for BYU. He makes every big shot. He's scoring points against everybody in the league."

NEW MEXICO HEAD COACH RITCHIE MCKAY

"I have a lot of respect for Keena (Young). He is a good player."

"They way they share the ball is phenomenal. When you have an interior, exterior game and you handle pressure and you don't care who scores and you defend with toughness, I like their chances. That team doesn't have many weaknesses, if any."

SAN DIEGO STATE HEAD COACH STEVE FISHER

(on Cummard guarding reigning MWC MVP Brandon Heath) "Lee Cummard did a wonderful job on him."

"They have good players and an abundance of them. They can go deep into their bench. They are a good team, a very good team. They can be very hard to guard for 40 minutes."

SAN JOSE STATE HEAD COACH GEORGE NESSMAN

"Keena Young and Trent Plaisted were too much for us tonight. Trent battled and battled against us. He has an outstanding jump hook, he's physical and he gets to the rim and finishes."

SETON HALL HEAD COACH BOBBY GONZALEZ

"They have two great inside players. If you stop one, the other one is going to go off. Austin Ainge and those guys are also dangerous from three-point range."

SOUTHERN UTAH HEAD COACH BILL EVANS

"We could not stop (Trent) Plaisted. He is big and strong. We had no answer for him."

"Keena Young is a load. I think he is the most improved player on their team. He is a hard guard."

TCU HEAD COACH NEIL DOUGHERTY

"Lee Cummard can change a game with his defensive presence. Good basketball teams can do certain things to you, and what they did today was take our perimeter away."

UCLA HEAD COACH BEN HOWLAND

"There's no doubt in my mind that BYU is an NCAA Tournament team and will be in the field of 65 come March. If there's a better shooting team in the country, I'd like to see them. It was a hard-fought win against a very good team."

UNLV HEAD COACH LON KRUGER

"Mike Rose is a very good shooter. He shot great against us. He got some good looks and made some that were decently guarded, and that's what good shooters can do."

UTAH HEAD COACH RAY GIACOLETTI

"Keena Young may be the best player in the league right now. I don't know who can defend him or guard him — he just scores at will."

WYOMING HEAD COACH STEVE MCCLAIN

"The NBA has called me about (Plaisted). That's the improvement he's made. He's more aggressive and has an aggressive mentality."

"Cummard, what can you say bad about him? He gets every offensive rebound, and he's a hard matchup on the perimeter."



FOR THE RECORD

BYU TEAM RECORDS/MILESTONES

Homecourt Win Streak – BYU's current 31-game home winning streak ranks second all-time in program history behind the Cougars' 44-game home victory streak set from Feb. 19, 2000 to Jan. 16, 2003.

3-Pointers Made/Season – With 228 three-pointers made to date this year, BYU has set a new school record in that category, surpassing the old record of 214 three-pointers made in a season set in 1991-92.

3-Pointers Made/Game – With 15 three-pointers made against then-No. 25 UNLV, the Cougars set a new team record for threes made in a single game, surpassing the old mark of 14 set in 2003 and tied this season.

Largest Margin of Victory – BYU's 62-point (102-40) win over Western Oregon marked the Cougars' largest margin of victory, eclipsing the old record of 51 points set in 1967.

MWC TEAM RECORDS/MILESTONES

Total Points/Season – The Cougars set a Mountain West Conference record in their final league game, finishing conference play with 1,263 total points to surpass SDSU's mark of 1,246 points set last season.

Scoring Average/Season – BYU's current 77.8 scoring average in overall play is fourth all-time in MWC history behind the 2001-02 UNLV squad's 78.3 ppg average. Wyoming's 1999-00 team holds the record at 82.8 ppg while the 1999-2000 UNLV team's 82.2 ppg is second. BYU also finished league play tied for third all-time in MWC history for scoring average in conference games. The Cougars' 78.9 ppg tied Wyoming's 2000-01 average and trailed only UNLV's 1999-2000 mark of 80.9 ppg and the Cowboys' 2000-01 tally of 80.1 ppg.

Scoring Margin/Season – With a +9.7 scoring margin in overall play, BYU could rank fifth all-time in that category including Air Force's +13.5 mark this year, which would set the MWC record. The Cougars' +9.7 scoring margin in league play ranks second all-time in MWC history in that category. The 2004-05 Utah squad holds the record at +12.1.

Field-Goal Percentage/Season – The Cougars are currently shooting .492 from the field overall and are on pace to record BYU's best mark since 1994 and the fourth-best mark in MWC history behind New Mexico's .493 percentage set in 2004-05. In league play, BYU's .516 shooting percentage ranks second all-time only to Utah's .526 mark in 2004-05.

3-Point Field-Goal Percentage/Season – The Cougars are currently shooting .414 from three-point range overall and are on pace to record the second-best mark in MWC history behind Colorado State's .440 percentage set in 1999-2000. In league play, BYU's final .457 shooting percentage set a new MWC record, surpassing CSU's 1999-2000 mark of .436.

Field Goals Made/MWC Season – BYU's 459 made field goals in league play this season are a new MWC record, surpassing the old mark of 422 set by San Diego State last year.

3-Point Field Goals Made/MWC Season – The Cougars' 132 three-pointers made this year in league play is second all-time in MWC history. The record is 136 set by the Falcons in 2005-06.

Assists/MWC Season - BYU's 268 assists in league play tied the MWC record for dishes set by UNLV in 1999-2000.

BYU INDIVIDUAL RECORDS/MILESTONES

Games/Career – Jimmy Balderson has a chance to make a mark in the Cougar record books as he has played in 111 career games for BYU. Only 18 Cougars have played at least 115 games for BYU. With at least two games guaranteed (one regular season, one MWC Tournament), Balderson could add his name to that list depending on how BYU fares in tournament play.

Points/Career – Keena Young could become a member of the Cougars' elite 1000 Point Club. Young has scored 990 points in his three years at BYU and is 10 points away from becoming just the 36th Cougar to record at least 1000 career points. Young is averaging 17.1 ppg this year.

3-Pointers Made/Career – Mike Rose recently surpassed Andy Toolson for second place on BYU's all-time list of career three-pointers made. Rose has made 149 shots from long range in his four-year Cougar career, including 47 this season, surpassing Toolson's mark of 141.

Consecutive Games With a 3-Pointer/Season – Lee Cummard put together a streak of 13 straight games with a made three-pointer this season, tying for fifth on BYU's all-time list. Teammate Jimmy Balderson also recorded 13 consecutive games with a make from long range last season.

3-Pointers Made/Game – Mike Rose tied his own BYU record for three-pointers made in a game with eight bombs from downtown against then-No. 25 UNLV. Rose also hit eight three-pointers against Southern Utah in 2003 in his Cougar debut. Rose's performance against UNLV helped BYU set the team record for three-point makes in a game with 15.

Consecutive 3-Pointers Made/Game – True freshman Jonathan Tavernari had a spectacular night off the bench for BYU against TCU as he made his first six three-point attempts to tie the Cougar record of six consecutive three-point makes set by Nathan Call in 1991. Tavernari missed his last attempt to finish the night 6-of-7 (.857) from three-point range and score 18 points.

Free-Throw Percentage/Game – Lee Cummard's 10-for-10 performance from the free-throw line against Colorado State made him one of only 16 Cougars to go perfect from the charity stripe with a minimum of 10 attempts. Andy Toolson holds the highest number with a 14-for-14 night in 1989.

MWC INDIVIDUAL RECORDS

3FG Percentage/ Game (Freshman) – With a .857 (6-for-7) three-point shooting night against TCU, Jonathan Tavernari set the MWC freshman record for three-point efficiency in a game. Tavernari made his first six attempts, tying a BYU record, before missing his final shot from downtown to finish with 18 points.

Blocks/MWC Game (Sophomore) – Trent Plaisted's six blocked shots against San Diego State to open league play set an MWC sophomore record for blocks in a league game. UNLV's Joel Anthony set the MWC record this season with 13 blocks against TCU.



2006-07 BYU Men's Basketball

COUGAR ROSTER BREAKDOWNS

BY POSITION

POINT GUARD Austin Ainge Ben Murdock	6-2 6-2	Sr. Jr.	
WING Austin Ainge Jimmy Balderson Sam Burgess Jordan Cameron Lee Cummard Mike Rose Jonathan Tavernari Brock Zylstra	6-2 6-6 6-3 6-5 6-6 6-3 6-6 6-6	Sr. Sr. Jr. So. Sr. Fr. Fr.	
POST Vuk Ivanovic Gavin MacGregor Fernando Malaman Trent Plaisted Keena Young	6-10 6-9 6-9 6-11 6-6	Jr. So. Sr. So. Sr.	
BY CLASS			
SENIORS (5) Austin Ainge Jimmy Balderson Fernando Malaman Mike Rose Keena Young	6 6 6	5-2 5-6 5-9 5-3 5-6	G G F G F
JUNIORS (3) Sam Burgess Vuk Ivanovic Ben Murdock	6	5-3 1-11 5-2	G C/F G
SOPHOMORES (3) Lee Cummard Gavin MacGregor Trent Plaisted	6	5-6 5-9 1-11	G/F F/C F/C
FRESHMEN (3) Jordan Cameron Jonathan Tavernari Brock Zylstra	6	6-5 6-6 6-6	G/F G/F G/F
BY STATE/COUNTRY			
ARIZONA (2) Austin Ainge Lee Cummard		ilbert 1esa	
CALIFORNIA (3) Jordan Cameron Gavin MacGregor Brock Zylstra	R	ewbury F idgecrest a Verne	
TEXAS (3) Trent Plaisted Mike Rose Keena Young	Н	an Anton ouston eaumont	io
UTAH (2) Sam Burgess Ben Murdock		lpine ountiful	
BRAZIL (2)			

Fernando Malaman Jonathan Tavernari Limeira

Pancevo

Sao Bernardo

Magrath, Alberta

CANADA (1) Jimmy Balderson

SERBIA (1) Vuk Ivanovic **MWC TEAMS IN THE NCAA**

In the first seven years of the MWC, eight of the nine conference members have advanced to the NCAA Tournament at least once. TCU is the lone team not to advance but the Horned Frogs played in the MWC for the first time last season. New Mexico became the last of the other MWC teams to earn a spot in the NCAA Tournament by winning the 2005 MWC Tournament. 2006 MWC-Champion San Diego State received the league's automatic bid last season while Air Force was selected as an at-large team (BYU was the other postseason MWC team last year, advancing to the NIT).

BYU AND MWC IN POSTSEASON

BYU has earned an invite to a postseason tournament in six of the seven years of the MWC, joining Utah in leading all MWC teams. BYU is second to Utah in NCAA appearances since the formation of the MWC (BYU has made three NCAA and three NIT while Utah has made five NCAA and one NIT). UNLV has received five invites (one NCAA, four NIT). New Mexico has received four (one NCAA, three NIT) while Wyoming has three (one NCAA, two NIT), San Diego State has three (two NCAA, one NIT) and Air Force has three (two NCAA and one NIT). Colorado State has been to one NCAA Tournament. TCU's first year was last season.

SENIOR NIGHT

Six Cougar seniors were honored prior to the start of their final home game on Saturday against Utah as Austin Ainge, Jimmy Balderson, Mike Rose, Fernando Malaman, Derek Dawes and Keena Young each received senior blankets. "This is a wonderful class of seniors whose hard work and dedication have led us to a regular-season conference championship this year," said BYU head coach Dave Rose. "I want to thank them for their friendship, and I want them to know that they will always be a part of this Cougar basketball program."

COUGARS HELP CHILDREN WITH CANCER

For the eighth year, the BYU men's basketball team joined the Children with Cancer Christmas Foundation in an effort to raise money for families who have children with cancer and participate in the Foundation's annual Christmas party for those families. The Foundation collected monetary donations and any unwrapped toys to go directly towards a Christmas party for more than 90 families who have children with cancer living primarily in Utah County. A large portion of the money donated purchased hundreds of toys that enabled these parents to have gifts under the Christmas tree for their children. In addition to all of these toys, the party included free food and entertainment, such as games and ornament decorating, and local celebrities including Santa, Cosmo and the BYU men's basketball team. This is the eighth year BYU coaches, players and their families have volunteered for the Christmas party. BYU head coach Dave Rose served as honorary chairman for the second year. "This has always been a cause I feel strongly about," said BYU coach Dave Rose. "It has been such a positive experience for the coaches, players and families and is a tremendous opportunity for community members to be involved in brightening the holiday season for these children."

BREAKING THE LANGUAGE BARRIER

The presence of returned missionaries and international players on BYU's roster leads to a variety of languages that can be heard on the Cougar bench. Six players speak a language in addition to English, including Austin Ainge (Spanish), Fernando Malaman (Portuguese), Jimmy Balderson (Marshallese), Jonathan Tavernari (Portuguese), Vuk Ivanovic (Serbian) and Gavin MacGregor (Dutch). Two BYU assistant coaches also speak other languages as Walter Roese speaks Portuguese, and John Wardenburg speaks Dutch.

AINGE, BALDERSON, YOUNG SERVE AS TEAM CAPTAINS

Coach Rose and the Cougar coaching staff have announced this year's team captains, calling upon seniors Austin Ainge, Jimmy Balderson and Keena Young to lead this year's team. "I'm proud of the way these three players have developed and of their dedication to our team," said BYU head coach Dave Rose. "They are totally commitment to this program and have earned the respect and confidence of their teammates. They will provide us with good leadership as we work together as a team to achieve our goals." Ainge, a co-captain of last season's team, proved a valuable asset off the bench in 2005-06 after starting at the point guard spot and receiving All-Mountain West Conference honorable mention as a sophomore. Last season he ranked 11th in the MWC in assists while helping BYU lead the league in both scoring and assists. Balderson also provided a spark off the bench for the Cougars last season as he scored in double figures in 11 of the last 13 games and was the only player in the conference averaging more than 10 points per game off the bench with a 10.2 scoring average. Young led BYU in rebounding as a sophomore before becoming an All-MWC Third Team pick last year after starting the last 14 games of the year and ranking second on the team in rebounding (5.8 rpg) and third in scoring (10.3 ppg).

REDSHIRTS

Freshmen swingmen Jordan Cameron and Brock Zylstra are expected to redshirt this season. Fellow freshman Jonathan Tavernari sat out of BYU's first three games while a BYU-requested NCAA review of his two years of high school in the United States was being concluded. After the review was completed, Coach Rose announced the 6-foot-6 freshman forward from Sao Bernardo, Brazil, would not redshirt this season. He played in his first game on Nov. 24 when the Cougars hosted Southern Utah in the Marriott Center.

BROADUS SUSPENDED FOR THE SEASON

On Jan. 8, BYU men's basketball head coach Dave Rose suspended senior point guard Rashaun Broadus from the team for the remainder of the season. Broadus started in 11 of 15 games this season, averaging 6.1 points and 2.2 assists. Senior Austin Ainge replaced him in the starting lineup while junior transfer Ben Murdock will see more time in a reserve role. "Our basketball program at BYU has expectations of behavior and high standards that we've set for ourselves," Rose said. "Unfortunately, Rashaun Broadus made some decisions not in keeping with these standards, and I've decided to suspend him for the remainder of the season. He will not be playing or practicing with the team. The whole thing is very unfortunate. We have great confidence in the point guards we have. Austin (Ainge) has played very well and continues to play well. He is a very aggressive player who has a lot of experience. Ben (Murdock) will get more minutes than he's been getting. He's very competitive and has competed well in practice."



BYU FOREIGN PLAYERS BREAKDOWN BY COUNTRY

FINLAND (7) Timo Lampen Kari Liimo Veikko Vainio Kalevi Sarkalahti Jarmo Laitinen Timo Saarelainen Jarkko Ahlbom	Lahti, Finland Helsinki, Finland <i>Two-time All-WAC</i> Kotka, Finland Helsinki, Finland Tapiola, Finland Helsinki, Finland <i>All-WAC, WAC Player of</i> Rauma, Finland	1961 1969-71 1971-73 1975 1981-85 <i>the Year</i> 1996-98
CANADA (5) Tom Karren Bob Inglis Orville Fisher Phil Tollestrup Jimmy Balderson	Alberta, Canada Calgary, Canada Alberta, Canada Alberta, Canada Alberta, Canada	1952-54 1960, 62 1966-68 1970-72 2002, 05-pres.
BRAZIL (4) Rafael Araujo Luiz Lemes Fernando Malamar Jonathan Tavernar	Sao Paulo, Brazil MWC Player of the Yeal Two-time All-MWC, Two-time All-American Sao Paulo, Brazil Limeira, Brazil i Sao Bernardo, Brazil	2003-04 2003-04 2006-pres. 2007-pres.
YUGOSLAVIA (3) Kresimir Cosic Misho Ostarcevic Nick Nakic	Zadar, Yugoslavia Three-time All-WAC, Six-time All-American Zadar, Yugoslavia Zagreb, Yugoslavia	1971-73 1976-77 1977
SERBIA (1) Vuk Ivanovic	Pancevo, Serbia	2006-pres.
AUSTRALIA (1) Cory Reader	Brisbane, Australia	1994-95
NEW ZEALAND (1) Michael Tompson) Nelson, New Zealand	1997
BELGIUM (1) Sam Adams	Antwerp, Belgium	1991
ENGLAND (1) Fred Petty	Yorkshire, England	1972
HOLLAND (1) Paul Vos	Waalre, Holland	1978
MEXICO (1) John Hatch	Colonial Juarez, Mexico	1968

INTERNATIONAL PLAYERS AT BYU

 With the addition of freshman Jonathan Tavernari, 26 international players have played basketball at BYU. - The Cougars have had an international player on their varsity roster in 35 of the past 55 years - Another international player, Jean Carlos Otero from Colombia, signed with BYU in November.

- In the last five years, BYU has rostered six international players, including four on this season's team -Jimmy Balderson (Canada), Vuk Ivanovic (Serbia) and Fernando Malaman and Jonathan Tavernari (Brazil). - Foreign players at BYU have received eight all-conference citations, two conference player of the year awards (Timo Saarelainen - 1985, Rafael Araujo - 2004) and eight All-America citations (Kresimir Cosic -1972 and 1973, Rafael Araujo - 2004).

- According to a book about basketball in Finland by Mikko Simon, BYU has the distinction of being the first NCAA Division I school to have an overseas player on its roster when Timo Lampen, a native of Lahti, Finland, took the court for the Cougars in 1960-61.

- BYU also boasts the first foreign All-American in Kresimir Cosic, whose BYU jersey was retired on March 4, 2006. The Zadar, Yugoslavia, native played on the Cougar varsity team from 1971-73 and earned six All-America citations and three first-team All-Western Athletic Conference awards. He is the only BYU player to be inducted into the Basketball Hall of Fame. Cosic passed away in 1995.

- During the 2005 NCAA Men's Basketball Tournament, CBS Television analyst Billy Packer singled out Cosic during a discussion of the quality of international players now playing college basketball. Said Packer, "Kresimir Cosic, who played for BYU, was really the first great international player to play basketball in the United States.'

FOUR RECRUITS COMMIT TO BYU DURING NOVEMBER SIGNING PERIOD

PROVO, Utah (Nov. 19, 2006) - BYU men's basketball coach Dave Rose today announced that four players two from the high school ranks and two from junior colleges - have committed to attend BYU next season by signing national letters of intent during November's early signing period. Joining the Cougar program for the 2007-08 season will be 6-foot-9 forward Chris Collinsworth out of Provo (Utah) High School; 6-foot-2 combo guard Jimmer Fredette from Glens Falls (N.Y.) High School; 5-foot-10 point guard Lamont Morgan out of Saddleback Community College (Mission Viejo, Calif); and 6-foot-7 forward Jean Carlos Otero out of Miami-Dade College (Miami, Fla.). "We are excited about the early class," Rose said. "The common denominator is that all these guys come from winning programs and they are a key to that success. Since we are losing six seniors as well as others to missions after this year, it is important for us to address those changes, especially on the perimeter. This gives us a great start as we work toward completing our recruiting in the spring."

CHRIS COLLINSWORTH

An athletic player known for his versatility and soft shooting touch, Collinsworth earned first-team all-state honors last season after averaging 14.1 points, 6.5 rebounds and 3.3 assists per game for the 4A state runner-up Provo Bulldogs. He shot 56 percent from the field to help himself earn All-Valley Co-MVP honors by the Deseret Morning News, All-Valley First Team recognition by the Provo Daily Herald and first-team Region 7 accolades from a vote of area coaches. Showing his versatility, the 6-foot-9 forward has also played the point guard position. His inside-outside game has drawn comparisons to former BYU great Kresimir Cosic. Collinsworth received recruiting attention from schools such as North Carolina, Arizona State, West Virginia, USC and Oregon State in addition to several Mountain West Conference schools. "Chris has the ability to score in the post and on the perimeter," Rose said. "He is a tireless worker who brings a skill level that will be important to our transition offense. He's from right here in our backyard, and we are excited to have him join our program."

IIMMER FREDETTE

A talented scorer, Fredette averaged 29.3 points per game as a junior while leading Glens Falls High School to a 21-2 overall record and the state title game. A first-team all-state selection and the 2006 Times Union Player of the Year, Fredette is known for his outside shooting and playmaking ability. He made a team-leading 76 three-pointers last season while shooting 83 percent from the free-throw line and scoring more than 30 points in 12 of 23 games. The athletic combo guard also averaged 25 points for the Albany City Rocks AAU team over the summer, leading the squad to a third-place finish at AAU Nationals. An all-around athlete, he earned all-state honors as a wide receiver during his junior year before electing not to play football as a senior to concentrate on basketball. Utah, Syracuse, Wake Forest, Seton Hall, Marshall, Siena, George Mason, West Virginia, Virginia Tech and Penn State also recruited Fredette. "Jimmer is a terrific shooter who also has the ability to run a team," Rose said. "He is a very unselfish player and is very committed to hard work and getting better. He's a great addition to our team.'

LAMONT MORGAN

A sophomore this year at Saddleback Community College, Morgan is an extremely quick point guard and strong team leader. He is averaging 8.7 points, 4.7 assists and 3.0 steals per game so far this season after playing in all 31 games as a freshman to help the Gauchos to a 22-9 record. Morgan has excellent defensive abilities and shot 81 percent from the free-throw line last year. As a freshman he recorded season highs of 13 points and seven rebounds while leading the team in assists 11 times. Prior to playing at Saddleback, Morgan prepped at Diamond Ranch High School in Pomona, Calif., earning first-team all-league honors. "Lamont is a winner," Rose said. "He is a team-oriented point guard who provides great leadership and is very competitive. He is extremely quick with the ball. One of the things we really like about Lamont is his ability to defend. His experience will be counted on."

JEAN CARLOS OTERO

Otero is an athletic perimeter player with excellent size and strength. Known for his ability to penetrate, he is currently averaging 15.4 points, 5.2 rebounds and 2.0 assists while shooting 62 percent from the floor in his second year at Miami-Dade College. The 6-foot-7 swingman is also an excellent perimeter defender, often drawing the assignment to guard the opponent's top scorer. As a freshman at Miami-Dade, Otero averaged 8.4 points and 6.5 rebounds per game while shooting 48 percent from the floor. A native of Barranguilla, Colombia, Otero will be the 27th international player to play men's basketball at BYU. "Jean Carlos is an athletic wing player who can beat people off the dribble, penetrate and finish," Rose said. "He has good size and strength for a wing player. His perimeter defense is going to be counted on heavily."



Head Coach Dave Rose



A tireless worker, gifted motivator and strong strategist, Dave Rose has guided BYU to consecutive 20-win seasons and the program's first national ranking since 1993 after succeeding Steve Cleveland as BYU Men's Basketball Head Coach on April 11, 2005.

Rose earned 2007 MWC Coach of the Year honors and was district and conference coach-of-theyear in his first season at the Cougar helm in 2005-06. Taking over a 9-21 team, Rose's Cougar squad was picked to finish last in his first season in the Mountain West Conference (preseason poll of MWC media members) but BYU instead earned a 20-9 record and NIT bid in 2005-06 under Rose's tutelage, including a 12-4 conference mark to tie for second place. His team ranked second

nationally for the most improvement over the year before.

Rose was named the USBWA District VIII Coach of the Year and received honorable mention for National Coach of the Year by Scout.com. He was named MWC Coach of the Year by the league's media and coaches and by CollegeInsider.com. ESPN analyst Bob Valvano called BYU "one of the great surprise teams in the country." In a column on ESPN.com, Pat Forde listed Rose as one of the top first-year coaches in the nation, ranking Rose No. 3 overall among the nearly 40 first-year coaches in college basketball in 2005-06

Rose, who served the prior eight seasons as Cleveland's lead assistant in Provo, was promoted to BYU's head job two days after Cleveland announced his resignation to take the head-coaching position at Fresno State. Rose served as BYU's associate head coach for five seasons and took over the Cougar program with 22 years of coaching experience, including 10 seasons as a head coach at the junior college and high school levels.

Since coming to Provo in 1997 with Cleveland, Rose played a vital role in rebuilding BYU's program from an inherited 1-25 team into a regular NCAA Tournament participant and 20-game winner. BVU has qualified for postseason play in six of the past seven seasons, including three NCAA bids, while claiming two MWC titles. As associate head coach, Rose fulfilled a variety of responsibilities under Coach Cleveland, and his efforts earned notice, such as being named the top assistant in the Mountain West Conference by Street & Smith in the 2004-05 College Basketball Preview.

Rose was the team's defensive coordinator and worked with the post players. He possesses a complete knowledge of the game and worked hard in developing the team's defensive game plans. An outstanding teacher, he coached defensive skill development and implemented the defensive game plan. BYU was the top defensive team in the Mountain West Conference two of the four seasons Rose oversaw the defense

A strong evaluator of talent with a vast network of coaching connections across the country, Rose managed BYU's recruiting efforts during his eight seasons as an assistant. Rose's success as a recruiter was evidenced by his being named one of the top 25 col-lege basketball recruiters in 2004 by Rivals.com. Each year the Cougars have brought in talented newcomers to contribute to the BYU program. The 2004 class was rated No. 17 nationally and No. 3 in the West by Rivals.com. The 2000 recruiting class also ranked in the top 20 nationally.

Proving that Rose has excelled in recruiting and developing players, nine recruits have earned conference newcomer honors or a major conference award in their first season as a Cougar in the nine years Rose has been in Provo. Including Rafael Araujo being named the league's top newcomer by the MWC media members in 2003 (the MWC discontinued the newcomer award that year), six BYU players have been singled out as either the conference newcomer or freshman of the year. Most recently, Trent Plaisted was named the 2006 MWC Freshman of the Year. The following is the list of player honors earned the last nine seasons by Cougar recruits in their first seasons in Provo.

- Trent Plaisted (2005-06 MWC Freshman of the Year, 2nd-team All-MWC)
- Mike Hall (2003-04 MWC Defensive Player of the Year, 3rd-team AlHMWC) Rafael Araujo (2002-03 Newcomer of the Year, MWC media poll, 3rd-team AlHMWC)
- Jared Jensen (2001-02 MWC Co-Freshman of the Year)
- Trent Whiting (2000-01 MWC Newcomer Team, 2nd-team All-MWC)
- Terrell Lyday (1999-2000 MWC Newcomer of the Year, All-Tournament Team)
- Mark Bigelow (1998-99 WAC Freshman of the Year, Newcomer Team, 2nd-team All-WAC)
- Mekeli Wesley (1997-98 WAC Newcomer Team) Ron Sellezze (1997-98 WAC Newcomer of the Year, Newcomer Team, 2ndteam AlfWAC)

Rose has also worked closely with scheduling. BYU has played many of the nation's top teams over the past several years thanks in part to relationships Rose has developed with programs across the country. His efforts have helped the Cougars receive invitations to tournaments like the 2004 EA SPORTS Maui Invitational where BYU faced that season's NCAA Champion North Carolina.

Prior to coming to BYU. Rose was head coach at Dixie State College in St. George, Utah. where he compiled a 167-57 record in seven seasons. Rose guided six of his seven teams to national top-20 rankings, including a ranking as high as No. 2, while earning three conference titles. His peers honored him as the 1993 Scenic West Athletic Conference Coach of the Year. While at Dixie. Rose coached three NJCAA All-Americans as well as longtime NBA player Keon Clark. At BYU he has recruited and coached two NBA Draft picks in Rafael Araujo and Travis Hansen

Before being promoted to the head coaching position at Dixie, Rose served as a Rebel assistant coach under Ken Wagner for three seasons. Rose coached multiple sports at



Millard and Pine View high schools in Utah before joining the staff at Dixie. He was the head basketball coach at Millard for three years from 1983-86. Rose becomes the 17th person to guide the Cougar basketball program since its first season in 1903. He follows the coaching pedigree of Basketball Hall of Fame coach Stan Watts, who is BYU's all-time leader in coaching victories with a 371-254 record from 1949-72. Watts also coached at Millard High School and Dixie State College before coming to BYU.

PLAYING CAREER

Rose was a two-sport athlete at Dixie College before transferring to Houston, where he was a shooting guard and co-captain of the famous "Phi Slamma Jamma" team featuring Hakeem Olajuwon and Clyde Drexler. In 1983 his Houston team was ranked No. 1 nationally and finished second in the NCAA Tournament. At Houston, Rose played in 1980-81, redshirted in 1981-82 and played his final year in 1982-83.

At Dixie, Rose was first-team all-league in both basketball and baseball. Rose was also the Region 18 batting champion, hitting .421 as a center fielder. While playing basketball for Houston's Northbrook High School, he led the District 16AAAA in scoring, was selected first-team all-district and All-Greater Houston and was named team MVP.

PERSONAL

A native of Houston. Texas, Rose and his wife Chervl have three children and two grandchildren. Daughter Chanell played forward on the BYU women's basketball team from 2000-03 and is married to Brock Reichner, last year's lone senior on the BYU team. Rose's wife Cheryl is actively involved in helping families who have children with cancer as vice chairperson of the Children with Cancer Christmas Foundation. Rose follows Cleveland as the second returned missionary to serve as BYU men's basketball head coach. Rose served a full-time mission for The Church of Jesus Christ of Latter-day Saints in Manchester, England, from 1977-79 between his two years as a player at Dixie College. His son Garrett returned in August 2005 from a two-year mission in Little Rock, Ark., and married his wife Brooke in November 2006. Rose also has a daughter, Taylor, who is a sixth grader at Wasatch Elementary.

COMMUNITY SERVICE

Dave Rose was one of the first coaches in Utah to become involved with Coaches vs. Cancer while at Dixie State College. He helps the Children with Cancer Christmas Foundation and has been a volunteer coach for youth groups. He served on the Academic Excellence Committee at Dixie. Dave and his wife Cheryl were Chamber of Commerce Citizens of the Year in St. George. Cheryl is extremely committed to serving in the community. She received the Beacon of Hope Award in 2005. After Dave got her involved, she now serves as the Vice Chairperson for the Children with Cancer Christmas Foundation

COMMENTING ON BOSE

"Dave Rose is one of the best coaches I have ever known. He is not only the best at preparing you to succeed against your opponent by preparing game plans but also the greatest motivator I have ever been around. He has a special way to communicate with the players and instill confidence that enables you to play at the highest level every game. When my career at BYU came to an end, he continued to help me choose an agent, go to NBA camps and NBA workouts and begin my professional career. He never stopped supporting and believing in me. I will always be grateful for what he has done for me and continues to do for me now.

Travis Hansen, Former BYU Cougar and Atlanta Hawk, playing professinally in Russia

"I have never been around a coach who had a feel for what makes each player tick like Coach Rose. The game plans he prepared were usually right on, and if we executed them we won the game. He is a coach that you not only want to play for but also would sacrifice almost anything for. He has been one of the most influential people in my basketball career, and I will forever benefit from his lessons on basketball and life. I've never seen any other coach like him.

- Mark Bigelow, Former BYU Cougar, playing professionally in Spain

"Coach Rose is one of the main reasons why I came to BYU. He saw me play in junior college, and because of his great vision and recruiting skills, I came to BYU. I enjoyed work-ing with Coach Rose. He taught me a lot. He's a great coach." Rafael Araujo, Former BYU Cougar and current Utah Jazz center

"Major props to Dave Rose. BYU was 9-21 (in 2004-05), and Steve Cleveland left to take the Fresno State job. BYU was picked dead last by the media and in the coaches' polls, but (finished) tied for second place, with 20 wins overall." - ESPN's Doug Gottlieb, on ESPN.com

WORTH NOTING

 Dave Rose has a .742 winning percentage as a college head coach (210-73), including a 23-7 mark this year, a 20-9 (.690) season in his first year at BYU and a 167-57 (.746) record in seven seasons at Dixie State College.

• BYU was the second-most improved team in the nation in 2005-06 under Rose and his coaching staff.

• The BYU coaching staff has more than 50 years of combined coaching experience. The BYU coaching staff has playing experience in NCAA Final Fours, including a

National Championship, and professionally

• The BYU coaching staff has played with or coached 26 NBA players.

ROSE DIV	ISION I COACH	ING LEDGER			
School	Season	Overall	MWC	MWC Tourney	NCAA/NIT
BYU	2005-06	20-9	12-4	0-1	0-1
BYU	2006-07	23-7	13-3	0-0	0-0
DIVISIO	N I TOTAL	43-16	25-7	0-1	0-1

www.bvucougars.com

Assistant Coaches

2006-07 BYU Men's Basketball

DAVE RICE 2nd year (UNLV 1991)

Dave Rice joined the BYU coaching staff in May 2005. Rice has 16 years of coaching experience, including 14 seasons at the Division I level at BYU, UNLV and Utah State. As a player, Rice was a member of UNLV's 1989-90 National Championship and

1990-91 Final Four teams that won a school-record 45 consecutive games.

In his first season at BYU, he helped the Cougars become the nation's second-most improved team with a 20-9 overall record. BYU also led the Mountain West Conference in scoring and assists.

Rice came to BYU from Utah State University where he helped Coach Stew Morrill and the Aggies earn a 24-8 record, Big West Conference Tournament title and an NCAA Tournament bid in 2004-05. In his one season at Utah State, Rice's coaching duties included working with the offense and coaching the guards. In 2004-05, the Aggies led the nation in field-goal percentage (school-record .525) and ranked fourth nationally in scoring margin (+14.6), 10th in assists (17.2) and 20th in three-point field goal percentage (.391).

Rice spent 11 seasons as an assistant coach at UNLV, which is the second-longest tenure ever for an assistant in that program. During his time at UNLV as both a player and a coach, the Rebels had 12 players go on to play in the National Basketball Association, eight of whom were drafted in the first round, including six lottery picks. While in Las Vegas, Rice worked under four head coaches in Jerry Tarkanian, Tim Grgurich, Bill Bayno and Charlie Sponhour. In his last eight seasons at UNLV, the Runnin' Rebels received seven postseason invitations and averaged 20 wins per year.

In addition to his Division I experience, Rice served as an assistant coach for one season at Chaffey [Calif.] College in 1994, helping the Panthers to a 32-6 record and an appearance in the California State Final Four. He also spent one season at Claremont (Calif.) High School, where he was an assistant coach under his father Lowell, a long-time high school coach. That team went 21-7, winning the Baseline League Championship and reaching the CIF quarterfinals. Rice earned his bachelor's degree in political science from UNLV in 1991 and his MBA in 1993. He was also a two-time UNLV Scholar-Athlete of the Year and a Rhodes Scholar candidate.

Prior to playing at UNLV, Rice began his college career at Mt. San Antonio College in Walnut, Calif., where he earned All-South Coast Conference honors as a sophomore and was chosen from among more than 13,000 student-athletes as the 1989 California Junior College Scholar-Athlete of the Year. He graduated from Claremont High School. A native of Claremont, Calif., Rice and his wife Mindy have two sons, Travis (9) and Dylan (4).

COACH ROSE ON RICE:

"Dave has exceptional experience in all facets of coaching. He is an excellent recruiter and on-the-floor coach, as well as an outstanding teacher of the game. He has always been part of successful programs as both a player and a coach and has years of coaching experience in our league. He is also a tireless worker and a great person."

DAVE RICE COACHING EXPERIENCE:

- BYU, Assistant Coach, 2005-present
- Utah State, Assistant Coach, 2005
- •UNLV, Assistant Coach, 1992, 1995-2004
- Chaffey (Calif.) College, Assistant Coach, 1994
- Claremont (Calif.) High School, Assistant Coach, 1993



JOHN WARDENBURG 6th year (BYU 1986) John Wardenburg joined

the BYU coaching staff as an assistant coach in May 2001 and served four seasons under former BYU coach Steve Cleveland before being retained on the staff by current BYU head coach Dave Rose.

In 2005, he helped the Cougars become the nation's second-most improved team with a 20-9 overall record. BYU also led the Mountain West Conference in scoring and assists.

Wardenburg has 21 years of coaching experience. He came to BYU with 15 years of coaching experience at the high school and junior college levels. His primary responsibilities have included defensive skill development, game film preparation, summer basketball camp director, recruiting and assisting Coach Rose with defensive game plan preparation.

Wardenburg compiled a 105-62 record in seven years as a head coach at Payson High School (1988-93) and Pine View High School (1999-01) while guiding his teams to five league titles and seven state tournament berths. In those seven years, his teams earned three fifth-place state tournament finishes, one third-place finish and a 3A Utah State Championship with his 2001 Pine View team.

After Wardenburg's Payson teams claimed three league titles and posted a 76-43 overall record, he served as an assistant coach from 1993-97 at Dixie State College under current BYU head coach Dave Rose and helped the Rebels to a 95-31 record and a national ranking as high as No. 2. Wardenburg left coaching for two years to serve as Dixie's Director of Athletics. He returned to coaching as the head coach at Pine View High School in St. George where he recorded two highly successful seasons before joining BYU's staff in 2001.

Wardenburg's Pine View teams won the league title both seasons he was the coach while achieving a 29-19 record. Wardenburg earned 3A Coach of the Year honors in 2000 after coaching his team to a third-place state finish and was named Championship Coach of the Year in 2001 after guiding his team to the state title.

Born in Cedar Rapids, Iowa, Wardenburg was a multisport athlete at Kiel High School in Kiel, Wis. He served a mission for The Church of Jesus Christ of Latter-day Saints to The Netherlands from 1977-79 and earned a BA in political science from BYU in 1986 and an MA in health, physical education and recreation from Utah State in 1992.

Wardenburg and his wife Pam have four sons, Scott, Jonathan, Adam and Barrett, and one granddaughter.

COACH ROSE ON WARDENBURG:

"I have worked with John for many years, including our four years at Dixie College. I have a lot of confidence in John and in what he brings to our coaching staff. He is a tireless worker who loves the game. He has done a great job working with our defense since coming to BYU and has very good recruiting relationships with high school coaches."

JOHN WARDENBURG COACHING EXPERIENCE:

• BYU, Assistant Coach, 2001-present • Pine View (Utah) High School, Head Coach, 1999-2001

- Dixie College, Assistant Coach, 1993-97
- Payson (Utah) High School, Head Coach, 1988-93
 Pleasant Grove (Utah) High School, Assistant Coach, 1986-88

WALTER ROESE 2nd year (BYU-Hawai'i 1994)

Walter Roese was hired in June 2005 as an assistant coach under Coach Dave Rose, becoming the first Brazilian full-time assistant coach in NCAA Division I Men's Basketball.

With his outstanding knowledge of the game

and large international recruiting network, Roese is a valuable addition to the BYU coaching staff.

In 2005, he helped the Cougars become the nation's second-most improved team with a 20-9 overall record. BYU also led the Mountain West Conference in scoring and assists.

A 1994 Cum Laude graduate in International Business Administration from BYU-Hawai'i, Roese earned an MBA at BYU in 2003 before serving as BYU's director of basketball operations under former Cougar coach Steve Cleveland for two years.

Roese coached the Brazilian Junior National Team this past summer, helping his native country qualify for the 2007 World Cup. He also previously served as a volunteer assistant at BYU-Hawai'i under Ken Wagner after finishing his professional playing career.

A native of Novo Hamburgo in southern Brazil, Roese played seven years professionally in Brazil and Italy after graduating from BYU-Hawai'i. He still holds the Brazilian professional league record with 23 assists in a single game. He has represented the Brazilian National Team and professional clubs at four World Cup tournaments and several international champi onships in Europe, Asia and South and North America, winning state, national and South American championships. In 1986, he was Brazil's top-rated junior player. Roese has continued to excel as an athlete. In August of 2003, he hit a three-quarter-court shot at the buzzer to give Brazil a one-point victory in the semifinals of the Masters World Basketball Championships (ages 35-40) in Orlando, Fla., before leading Brazil to the title win over Russia

Roese has experience at nearly every level of the college game. Roese attended the University of Houston, West Texas A&M and BYU-Hawai'i while playing at the Division I, Division II and NAIA levels. He was the MVP of the Lone Star Conference in 1992 while playing at West Texas A&M and was a Scholar Athlete AII-American at BYU-Hawai'i. He served as a volunteer director of athletic marketing and assistant basketball coach at BYU-Hawai'i from 2000-01 before attending the Marriott School of Management at BYU to obtain his MBA degree.

Roese comes from an athletic family that has seen six members participate at the Olympic level in basketball, volleyball and tennis. Fluent in English, Spanish and Portuguese, Roese and his wife Monique are the parents of two children, Leonardo and Agatha.

COACH ROSE ON ROESE:

"Walter really understands the game. He has outstanding basketball knowledge and great recruiting ties. His rapport with the players in our program is excellent."

WALTER ROESE COACHING EXPERIENCE:

BYU, Assistant Coach, 2005-present
BYU-Hawai'i, Volunteer Assistant Coach, 2000-01





2006-07 BYU NUMERICAL ROSTER

NO.	NAME	POS.	HT.	WT.	YR.	EXP.	HOMETOWN (PREVIOUS SCHOOL)
2	Mike Rose	G	6-3	185	Sr.	3L	Houston, Texas (Spring Woods HS)
З	Keena Young	F	6-6	215	Sr.	2L	Beaumont, Texas (South Plains College)
5	Jordan Cameron	G/F	6-5	220	Fr.	HS	Newbury Park, Calif. (Newbury Park HS)
10	Vuk Ivanovic	F/C	6-10	250	Jr.	RS	Pancevo, Serbia (Seton Hill University)
13	Austin Ainge	G	6-2	180	Sr.	ЗL	Gilbert, Ariz. (Highland HS)
15	Fernando Malaman	F	6-9	220	Sr.	1L	Limeira, Brazil (Arizona Western College)
20	Sam Burgess	G	6-3	190	Jr.	1L	Alpine, Utah (Snow College)
23	Jimmy Balderson	G	6-6	205	Sr.	ЗL	Magrath, Alberta (Magrath HS)
24	Ben Murdock	G	6-2	185	Jr.	TR	Bountiful, Utah (Dixie State College)
30	Lee Cummard	G	6-6	180	So.	1L	Mesa, Ariz. (Mesa HS)
31	Brock Zylstra	G/F	6-6	205	Fr.	HS	La Verne, Calif. (Bonita HS)
44	Trent Plaisted	F/C	6-11	245	So.	1L	San Antonio, Texas (Clark HS)
45	Jonathan Tavernari	G/F	6-6	215	Fr.	HS	Sao Bernardo, Brazil (Bishop Gorman HS)
50	Gavin MacGregor	F/C	6-9	235	So.	HS	Ridgecrest, Calif. (Burroughs HS)

Head Coach: Dave Rose, 2nd year (Houston, 1983)

Assistant Coaches: Dave Rice (UNLV, 1991); John Wardenburg (BYU, 1986); Walter Roese (BYU-Hawai'i, 1994) Director of Basketball Operations: Terry Nashif (BYU, 2005)

Team Trainer: Robert Ramos (BYU, 1995)

PRONUNCIATION GUIDE

LEE CUMMARD cuh-MAHRD

VUK IVANOVIC VOO-k ee-VAHN-oh-vich

FERNANDO MALAMAN mah-la-MAHN

TRENT PLAISTED

JONATHAN TAVERNARI tah-ver-NAHR-ee

KEENA YOUNG KEY-nah

BROCK ZYLSTRA ZIL-strah

TERRY NASHIF NASH-if

ROBERT RAMOS RAY-mus

WALTER ROESE

		2006-07 \$	EASON / CAREER HIGHS	
# 2	PLAYER ROSE, Mike <i>Career:</i>	POINTS 27 vs. UNLV same	REBOUNDS 3 (five times) last vs. Utah 6 vs. San Diego St. (04-05)	ASSISTS 3 vs. Wyoming, at TCU, vs. UNM 6 vs. Southern Utah (03-04)
З	YOUNG, Keena <i>Career:</i>	29 vs. Wyoming, at Wyoming same	16 vs. Oral Roberts same (also at Wyoming (05-06)	4 vs. Utah 4 (also vs. UNLV (05-06), at Weber St. (04-05)
5	CAMERON, Jordan <i>Career:</i>	-	-	-
10	IVANOVIC, Vuk <i>Career:</i>	10 vs. Western Oregon same	9 vs. Portland <i>same</i>	2 at Weber State, at UNLV same
13	AINGE, Austin <i>Career:</i>	20 vs. TCU <i>25 at Colorado St. (04-05)</i>	9 vs. Seton Hall same	8 at UNM, at Utah same (six times)
15	MALAMAN, Fernando <i>Career:</i>	7 vs. Portland 1 <i>7 at Boise State (05-06)</i>	10 at Lamar <i>same</i>	2 vs. Idaho State, vs. Portland, at UNLV 4 vs. Loyola Marymount (05-06)
20	BURGESS, Sam <i>Career:</i>	15 vs. Utah same	4 vs. TCU, vs. Utah same	5 vs. Southern Utah same
23	BALDERSON, Jimmy <i>Career:</i>	23 vs. Idaho State 24 at Colorado State (05-06)	8 at Lamar same (also vs. New Mexico (05-06)	5 vs. Portland same
24	MURDOCK, Ben <i>Career:</i>	9 vs. Western Oregon <i>same</i>	3 vs. Western Oregon, vs. UNLV same	4 vs. UNLV, at Wyoming same
30	CUMMARD, Lee <i>Career:</i>	20 vs. Colorado State <i>same</i>	12 vs. Seton Hall same	5 vs. SJSU, vs. Liberty, vs. ORU, at UNLV same (also at Houston (05-06)
31	ZYLSTRA, Brock <i>Career:</i>	-	-	-
44	PLAISTED, Trent <i>Career:</i>	27 at Colorado St. same	12 vs. Southern Utah 18 at TCU (05-06)	5 vs. Seton Hall same
45	TAVERNARI, Jonathan <i>Career:</i>	18 vs. TCU, at UNM, at SDSU same	7 vs. Liberty, at SDSU same	3 vs. Western Oregon -
50	MacGREGOR, Gavin Career:	4 at Utah same	2 at Utah same	1 vs. San Jose St. <i>same</i>





MIKE ROSE 6-3 • 185 • senior • guard Houston, Texas

LAST GAME: Went 3-for-4 from the field to score 9 points against Utah while adding 3 rebounds in 17 minutes ... drained 2 three-pointers.

NOTABLE: Is seventh in the MWC in three-point shooting (.435) and second in league play (.471) ... with 47 triples this year. Rose ranks second on BYU's all-time list for most three-pointers with 149 ... as the season has progressed he has proven to be a significant scoring threat off the bench ... after scoring 11 points in the first eight games (1.4 ppg), he has scored 158 in the last 22 (7.2).

TRACKING ROSE IN 2006-07: Shot 4-for-7 from three-point range to score 12 points while tying season highs with 3 rebounds and 3 assists in 19 minutes against New Mexico ... contributed 6 points in 21 minutes at TCU while tying his season high with 3 assists and adding 1 rebound ... shot 4-for-6 from three-point range to score 12 points at Wyoming while adding 1 rebound and 1 assist in 24 minutes ... drained two of his three-pointers during a 12-2 Cougar scoring run in the second half that saw BYU take the lead at 54-49 for the first time since leading 17-16 ... tied the BYU individual record for three-pointers made in a game with 8 against then-No. 25 UNLV, equaling the mark he set in 2003, while scoring a career-high 27 points and adding 1 assist in 21 minutes ... shot 8-for-12 from the field, including 8-for-

10 from three-point range ... scored 6 points on 3-for-4 shooting from three-point range against then-No. 13 Air Force while adding 2 assists and 1 rebound in 19 minutes ... scored 6 points on 2-for-4 shooting from three-point range at New Mexico, adding 2 rebounds in 18 minutes ... posted 9 points and 2 rebounds against Wyoming to go along with season highs of 3 assists, 2 steals and 31 minutes ... scored in double figures for the third time this season and the second straight game with 12 points on 4-for-8 shooting from three-point range at UNLV ... scored in double figures for the second time this season with 11 points against TCU while adding 2 rebounds, 2 steals and 1 assist in a season-best 26 minutes ... posted 3 points on 1-for-2 shooting from three-point range in 8 minutes against San Diego State ... for the third consecutive game had a season-high 3 rebounds while adding 3 points vs. Seton Hall ... recorded 5 and 8 points, respectively, against Liberty and Oral Roberts in BYU's first two Holiday Classic games, also setting a season high with 3 rebounds in each contest ... hit a trey for the third straight game while recording 5 points, 1 rebound and 1 steal in 11 minutes w. Western Oregon ... posted 7 points on 2-for-5 shooting from three-point range in 12 minutes against Utah State ... scored a season-high 14 points on 4-for-7 shooting from three-point range and added 1 rebound at Lamar ... his hot three-point shooting sparked the Cougars during their comeback bid as he made back-to-back treys to cut a once 17-point lead to one at 53-52 and then hit another one from long range four minutes later to give BYU is first lead of the game at 60-57 ... played 11 minutes against Portland with 2 epoints and 1 assist ... played 11 minutes in BYU's season opener at No. 5 UCLA ... drained back-to-back three-pointers to cap a 9-0 Cougar run and give BYU its largest lead of the game at 29-20.

PERSONAL: Parents are Gordon and Sharon ... has two brothers ... ranked sixth in his class of 365 seniors ... was recruited by Houston, St. Louis, Utah State, Colorado State, Texas Christian, Texas A&M, Tennessee and Illinois ... is the nephew of BYU Head Coach Dave Rose ... married the former Angela Farrell on May 5, 2005 ... marketing management major.

ROSE CAREER TOTALS VS. TCU & NEW MEXICO

78 7 984

Total

12.6

132 329

.401 102 250

408 36 53 .679

	GP	GS	MIN	AVG	FG	FGA	PCT	3FG	3FGA	PCT	FT	FTA	PCT	OFF	DEF	TOT	AVG	PF	FO	Α	то	BLK	STL	PTS	AVG	W-L
TCU	4	0	60	15.0	6	22	.278	4	17	.235	1	1	1.000	2	З	5	1.3	2	0	5	4	0	2	17	4.3	4-0
New Mexico	7	0	111	15.9	19	35	.543	14	23	.609	2	2	1.000	4	11	13	1.9	9	0	9	5	0	1	56	8.0	4-3

MIKE ROSE – 2	006	-07 Ga	me	e-by-G	ame																				CAREE	R HIGH	S:			
							_																		POINTS	6: 27 vs	s. UNL	.V (200	17)	
Opponent			Date	GS Min	TOTAL FG FGA	Pct		-PTS	Pct	FT F	-ΤΔ			OUNDS Def	Tot	Ava	PF F	-0	Α ΤΓ	BI	St	Pts	Avq		FG MA	DE: 9 v	rs. SU	U (200	4)	
at No. 5 UCLA BRUINS		11/15		us iviin 15	3 3	1.000	3		1.000	0	0	.000		Dei	IUL O	Avy 0.0		-	0 2		. 00	PUS 9	Avg 9.0		FG ATT:	16 vs.	SUU	(2004)	1	
IDAHO STATE BENGALS		11/13	/	11	0 3	.000	0	3	.000	0	0	.000	0	2	2	1.0	-				-	0	4.5		FG %: 1	.000 r	441v	s. USC	, 12004	1
PORTLAND PILOTS		11/22		11	1 4	.250	Ö	3	.000	Ō	0	.000	Ö	Ō	Ō	0.7		-	1 C			2	3.7		3FG M					
SOUTHERN UTAH THUNDER	BIRDS	11/24		9	0 1	.000	0	1	.000	0	0	.000.	0	2	2	1.0	0	0	0 1		0	0	2.8		010101			/(2007		•
at BOISE STATE BRONCOS		11/29	/06	4	0 1	.000	0	1	.000	0	0	.000.	0	0	0	0.8	0	0	0 0) () 0	0	2.2		3FG AT					
at WEBER STATE WILDCATS		12/02	/06	Did Not	Play																							•		
SAN JOSE STATE SPARTANS		12/06		Did Not																					3FG %:					
vs No. 25 MICHIGAN ST. SPAR	RTANS	12/09		0	0 0	.000	0	0	.000	0	2	.000.	0	0	0	0.7		0	0 0	, ,		0	1.8		FT MAI				•	
at LAMAR CARDINALS		12/13		21	58	.625	4	7	.571	0	0	.000	0	1	1	0.7	0	-	0 0			14	3.6		FT ATT:					
UTAH STATE AGGIES		12/16		12	2 5	.400	2	5	.400	1	2	.500	0	0	0	0.6	0	-	01		, 0	7	4.0		FT %: 1	.000 (4	4-4) a	t Wyor	ning (2	005)
WESTERN OREGON WOLVES LIBERTY FLAMES	0	12/22 12/28		11 9	23	.667 .500	1	2	.500 .333	0	0	.000. .000.	0	1	1	0.7 1.3	_	0	о 1 1 г) 1 0	5 5	4.1 3.2		REB: 6	vs. SD	SU(2	005)		
OBAL BOBERTS GOLDEN FAG		12/28		9 15	2 4	.333	2	3 7	.333 .286	0	0	.000	2	ی 1	3	1.3	-	0		ן נ נ	-	с 8	3.2 3.9		ASSIST)	
SETON HALL PIBATES	JUEG	12/30		13	1 5	.333	1	3	.333	0	0	.000		3	3	1.0		0	n r		-	3	4.4		BLOCK					
SAN DIEGO STATE AZTECS		01/06		8	1 2	.500	1	2	.500	n	0	.000	n	Ő	Ő	1.2		-	0 2			3	4.3					Billings		51
TCU HORNED FROGS		01/10		26	4 9	.444	2	5	.400	1	1	1.000	Ō	2	2	1.2	1	0	1 2	2 0	2	11	4.8							J,
at UNLV Rebels		01/13		22	4 10	.400	4	8	.500	0	0	.000	0	1	1	1.2	1	0	0 0) () 0	12	5.3) (200		
WYOMING COWBOYS		01/16	/07	31	37	.429	1	5	.200	2	2	1.000	1	1	2	1.3	З	0	3 2	2 0) 2	9	5.5		STEALS					
at Colorado State Rams		01/20	/07	15	0 1	.000	0	0	.000	0	0	.000.	0	0	0	1.2	З	0	1 1) ()	0	5.2		MINUT	ES: 36	vs. Si	DSU, at	CSU (2	2005
at New Mexico Lobos		01/24		18	24	.500	2	4	.500	0	0	.000	0	2	2	1.2	1	0	0 0) (6	5.2							
NO. 13 AIR FORCE FALCONS		01/27		19	24	.500	2	4	.500	0	0	.000.	1	0	1	1.2	-	-	2 C	· ·		6	5.3							
at Utah Utes		01/31		11	0 4	.000	0	4	.000	0	0	.000.	0	1	1	1.2	0	0	0 0	· ·		0	5.0		SEASO	N-HIG	H POI	NTS:		
NO. 25 UNLV REBELS		02/03		21	8 12 4 6		8 4	10 6	.800	3 0	3 0	1.000	U N	0	0	1.1 11	2	0	1 0) () (27 12	6.0 6.3		First Ha	aff 15.	/s LIN	IV		
at Wyoming Cowboys at TCU Horned Frogs		02/06 02/10	/ -	24 21	2 7	.667 ,286	4	ь 6	.667 .333	U	0	.000	1	1	1	11	1	0	1 L 3 1	ji Ir	-	12	6.3		Second					
NEW MEXICO LOBOS		02/10	/ -	21 19	4 9	.200	4	7	.571	0	0	.000	1	2	3	1.2	2	0	а і З С		, 0	12	6.5		Game: 1					
COLORADO STATE RAMS		02/21		13	0 2		0	2	.000	-	0	.000	'n	1	1	1.2	_	-	0 C		-	0	6.3		Game:	27 VS.	UNLV			
at San Diego State Aztecs		02/24		18	0 3	.000	Ő	3	.000	-	0	.000	0	1	1	1.2	-	0	1 1		-	Ő	6.0							
at No. 20 Air Force Falcons		02/27		22	1 1	1.000	1	1	1.000	0	0	.000	Ō	3	3	1.3	2	0	 0 C) (0	3	5.9							
UTAH UTES		03/03	/07	17	3 4	.750	2	3	.667	1	1	1.000	0	З	3	1.3	2	0	0 2	2 0) 0	9	6.0							
																									Percen	tage N	/ linim	ums -		
Totals				0 436	57 131	.435	47	108	.435	8	11	.727	6	31	37	1.3	35	0 1	8 16	6 1	6	169	6.0		4 FG. 2	3FG.	3 FT I	Made		
																										.,				
			_				_		_			_	_	_	_	_	_	_	_	_	_	_				_				
ROSE PREVIOUS	S YEAI	R-BY-Y	EAR	BYU S	TATS																									
YEAR GP		MIN	AV		FGA	PCT	3FG	FØ		PCT	FI			PCT	0	FF	DEF	TOT		VG	PF	FO	A	AVG	i TO	BLK	STL	PTS	AVG	
2003-04 26	0	206	7.9	3 34	81	.420	28	E		159	6	; 1	-	.500		4	15	19	C).7	12	0	9	0.3	13	1	4	102	3.9	
2004-05 30	7	580	19.3	3 77	181	.425	56	13	.48	106	21	3	12	.656		8	44	52	1	1.7	39	0	31	1.C) 34	1	13	231	7.7	
2005-06 22	Ο	198	9.0	21	67	.313	18	F	51 .5	353	9		9 1	1.000		3	12	15	ſ).7	14	Π	14	0.E	; 7	1	4	69	31	
LOOD OD EE		.50	0.0			.010	10	-				_				_		10						0.0	<u> </u>	-	_		5.1	

15 71 86 11 65 0 54

0.7 54

3 21 402

www.bvucougars.com

5.1

Player Profiles



KEENA YOUNG 6-6 • 215 • senior • forward Beaumont, Texas

LAST GAME: Scored 15 points on 7-for-10 shooting against Utah while coming one rebound away from a double-double with 9 boards and tying his career high with 4 assists in 29 minutes.

NOTABLE: MWC Player of the Year ... team co-captain ... has led BYU in scoring 13 times and rebounding 12 times ... NABC All-District 13 First Team ... MWC Player of the Week (Jan. 2) and Co-Player of the Week (Feb. 12) ... named BYU Holiday Classic MVP.

TRACKING YOUNG IN 2006-07: Scored 12 points at then-No. 20 Air Force, including eight straight during a crucial second-half stretch, while adding 6 rebounds and a season-high-tying 3 assists in 31 minutes ... recorded 16 points, 2 assists and 1 rebound in 35 minutes at San Diego State ... scored over 20 points for the fourth straight game with 24 points against Colorado State on 10-for-15 shooting to go along with a team-best 6 rebounds and 1 assist in 29 minutes ... scored a game-high 23 points against New Mexico to go along with 9 rebounds and 1 assist in 29 minutes ... scored and tying his season high with 3 assists in 30 minutes ... led all scorers with 25 points at TCU while adding 6 rebounds and 1 steal in 28 minutes ... tied his career high with 29 points on 10-for-14 shooting from the

25 points at TCU while adding 6 rebounds and 1 steal in 28 minutes ... tied his career high with 29 points on 10-for-14 shooting from the field at Wyoming to go along with 6 rebounds in 32 minutes ... scored nine straight points for the Cougars in the second half to keep the game close after BYU fell behind 39-33 ... led BYU with 21 points at Utah to go along with 4 rebounds in 25 minutes ... recorded 17 points, 8 rebounds and 1 block in 35 minutes against then-No. 13 Air Force, scoring a bucket with a foul with 19 seconds remaining to seal the 61-52 BYU win ... contributed 18 points on 9-of-14 shooting, 2 rebounds and 1 steal in 33 minutes at Colorado State ... scored a career-high 29 points, the most scored by a Cougar since Dec. 6, 2003 (Rafael Araujo - 32 points), while adding 10 rebounds against Wyoming ... also recorded 3 assists and 2 steals in 31 minutes and shot 11-for-12 from the free-throw line, becoming the first BYU player to make double-digit free throws since Mike Hall went 10-for-10 on Feb. 7, 2004 ... scored 16 points of the unter 10 will adding 5 rebounds and 1 assist ... contributed 12 points, 8 rebounds and 2 assists in 23 minutes against San Diego State despite being hampered by foul trouble in the second half ... earned MWC Player of the Week after scoring a game-high 26 points on 11-of-18 shooting with 9 rebounds vs. Seton Hall ... tallied 18 points in the second half to fuel BYU's comeback from an eight-point halftime deficit for the win ... named BYU Holiday Classic MVP after averaging 21.3 points and 9.7 rebounds to lead the Cougars to the title ... posted a double-double against 0 real n 33 minutes against Utah State ... played in his hometown for the first time since his high school playing days, scoring a team-high 19 points while adding 5 rebounds, 3 assists and 1 steal in 33 minutes at Lamar ... scored 16 points and 2 rebounds and 12 rebounds to go along with 1 block and 1 steal in 33 minutes at Lamar ... scored 16 points against Uhay the year with 15 points and 12 rebounds and 2

PERSONAL: Parents are Cleveland and Lavella Young ... has one brother ... enjoys Playstation ... signed out of high school with Memphis along with classmate Kendrick Perkins but decided to attend South Plains College after Perkins chose to enter the 2003 NBA draft ... prior to signing with BYU he had verbally committed to Texas Tech ... sociology major.

YOUNG CAREER TOTALS VS. TCU & NEW MEXIC


	GP	GS	MIN	AVG	FG	FGA	PCT	3FG	3FGA	PCT	FT	FTA	PCT	OFF	DEF	TOT	AVG	PF	FO	Α	то	BLK	STL PTS	AVG	W-L
TCU	4	4	97	24.3	18	39	.462	0	0	.000	21	27	.778	7	8	15	3.8	12	0	5	6	2	5 57	14.3	4-0
New Mexico	5	4	154	30.8	31	52	.596	0	0	.000	8	12	.667	11	22	33	6.6	7	0	7	5	1	5 70	14.0	5-0

KEENA YOUNG - 2006-07 Game-by-Game

REENA TUUNU – ZUU	/V-V/ uaiiig-u	y-uaiiiG	5				Career Migno:
			0.0770				POINTS: 29 vs. Wyoming, at Wyoming
	D	TOTAL	3-PTS		REBOUNDS		(2007)
Opponent	Date GS Min	FG FGA 6 8	Pct 3FG FGA F		Off Def Tot Avg PF FO 0 4 4 4.0 3 0	A TO Blk Stl Pts Avg 2 3 0 0 16 16.0	FG MADE: 11 at Weber St., vs. SHU.
at No. 5 UCLA BRUINS IDAHO STATE BENGALS	11/15/06 * 34 11/18/06 * 37		./50 0 0.00		0 4 4 4.0 3 0 5 5 10 70 3 0		vs. UNM (2007)
PORTLAND PILOTS	11/18/06 * 37 11/22/06 * 21	6 12	.500 0 0 .00		4 5 9 77 3 0	2 2 0 0 18 17.0 0 0 1 0 13 15.7	
SOUTHERN UTAH THUNDERBIRDS	11/22/06 * 21		.700 0 0 .00		4 5 9 77 3 0	0 1 0 0 16 15.8	FG ATT: 19 at Weber State (2007)
at BOISE STATE BRONCOS	11/29/06 * 33		.538 0 0 .00		1 3 4 56 1 0	3 3 0 1 14 15.4	FG %: .750 (6-8) 3 times, last vs.
at WEBER STATE WILDCATS	12/02/06 * 38		.579 0 0 .00		5 6 11 65 2 0	3 2 0 0 27 173	UCLA (2007)
SAN JOSE STATE SPARTANS	12/06/06 * 29		.500 0 0 .00		2 5 7 66 4 0	2 3 0 0 16 171	3FG MADE: -
vs No. 25 MICHIGAN ST. SPARTANS	12/09/06 * 21	1 6	.167 0 0 .00		1 2 3 61 3 0	0 3 0 0 4 155	3FG ATT: 2 vs. North Carolina (2005)
at LAMAR CARDINALS	12/13/06 * 33		.462 0 0 .00		1 4 5 60 5 1	3 1 0 1 19 15.9	3FG % -
UTAH STATE AGGIES	12/16/06 * 33		.538 0 0 .00		2 10 12 66 1 0	0 2 1 1 15 15.8	
WESTERN OREGON WOLVES	12/22/06 * 13		.667 0 0 .00		1 2 3 63 3 0	0 2 0 0 10 15.3	FT MADE: 11 vs. Wyoming (2007)
LIBERTY FLAMES	12/28/06 * 31		.500 0 0 .00		1 3 4 71 1 0	1 3 0 1 17 165	FT ATT: 15 at Wyoming (2007)
ORAL ROBERTS GOLDEN EAGLES	12/29/06 * 33		.692 0 0 .00	0 3 6 .500	7 9 16 81 1 0	0 3 1 0 21 170	FT %: 1.000 (8-8) at Utah (2006)
SETON HALL PIRATES	12/30/06 * 36	11 18	.611 0 0 .00	0 4 4 1.000	3 6 9 70 1 0	3 5 0 0 26 16.6	REB: 16 vs. Oral Roberts (2007)
SAN DIEGO STATE AZTECS	01/06/07 * 23	4 9	.444 0 0 .00	0 4 4 1.000	4 4 8 71 4 0	2 3 0 0 12 16.3	ASSISTS: 4 at Weber State (2005),
TCU HORNED FROGS	01/10/07 * 15	3 8	.375 0 0 .00	000. 0 0 00	1 1 2 6.8 4 0	1 1 0 1 6 15.2	
at UNLV Rebels	01/13/07 * 20	6 13	.462 0 0 .00	0 4 4 1.000	2 3 5 6.6 4 0	1 2 0 0 16 15.6	vs. UNLV (2006)
WYOMING COWBOYS	01/16/07 * 31	9 16	.563 0 0 .00	0 11 12 .917	5 5 10 6.8 1 0	3 3 0 2 29 16.4	BLOCKS: 2 (6 times) last vs. SDSU
at Colorado State Rams	01/20/07 * 33	9 14	.643 0 0 .00	000. 0 0 00	1 1 2 6.6 1 0	0 1 0 1 18 16.5	(2006)
at New Mexico Lobos	01/24/07 * 22	4 8	.500 0 0 .00	000. 0 0 00	0 3 3 6.4 1 0	1 0 0 1 8 16.1	STEALS: 3 vs. Utah-MWC (2006)
NO. 13 AIR FORCE FALCONS	01/27/07 * 35	6 14	.429 0 0 .00	0 5 5 1.000	2686.520	0 4 1 0 17 16.1	MINUTES: 39 at UNLV (2005)
at Utah Utes	01/31/07 * 25	9 18	.500 0 0 .00	0034.750	4 0 4 6.4 2 0	0 1 0 0 21 16.3	
NO. 25 UNLV REBELS	02/03/07 * 21	4 9	.444 0 0 .00	00 1 2 .500	0 3 3 6.2 1 0	1 0 0 0 9 16.0	SEASON-HIGH POINTS:
at Wyoming Cowboys	02/06/07 * 32	10 14	.714 0 0 .00	0 9 15 .600	4 2 6 6.2 3 0	0 0 0 0 29 16.5	
at TCU Horned Frogs	02/10/07 * 28		.615 0 0 .00		2 4 6 6.2 1 0	0 4 0 1 25 16.9	First Half: 13 at Utah
NEW MEXICO LOBOS	02/14/07 * 30		.688 0 0 .00		3 6 9 6.3 1 0	3 2 0 1 23 171	Second Half: 21 vs. Wyoming
COLORADO STATE RAMS	02/21/07 * 29		.667 0 0 .00	000.00	3 3 6 6.3 3 0	1 4 0 0 24 17.4	Overtime: 4 at Lamar
at San Diego State Aztecs	02/24/07 * 35		.462 0 0 .00	1 1 1.000	0 1 1 6.1 4 0	2 2 0 0 16 17.3	Game: 29 (twice) vs. and at Wyoming
at No. 20 Air Force Falcons	02/27/07 * 31		.545 0 0 .00		2 4 6 6.1 3 0	32001217.1	Carrie. 23 (conce) vs. and ac v yor ming
UTAH UTES	03/03/07 * 29	7 10	.700 0 0 .00	0 1 1 1.000	2 7 9 6.2 2 0	4 3 0 1 15 171	
							Percentage Minimums -
Totals	30 852	206 368	.560 0 0 .00	0 100 124 .806	68 118 186 6.2 71 1	41 65 4 12 512 171	4 FG, 2 3FG, 3 FT Made
YOUNG PREVIOUS YEA	R-RY-YFAR RYI	STATS					
			010 TO TO	DOT 17 17			
YEAR GP GS	MIN AVG FG	FGA F	PCT 3FG FGA	PCT FT FT	TA PCT OFF DEF T	'OT AVG PF FO A I	IVG TO BLK STL PTS AVG

YEAR	GP	GS	MIN	AVG	FG	FGA	PCT	3FG	FGA	PCT	FT	FTA	PCT	OFF	DEF	TOT	AVG	PF	FO	A	AVG	TO	BLK	STL	PTS	AVG
2004-05	25	15	555	22.2	74	149	.497	0	3	.000	31	51	.608	56	84	140	5.6	41	0	17	0.7	23	17	15	179	7.2
2005-06	29	14	679	23.4	113	216	.523	0	1	.000	73	94	.777	66	101	167	5.8	62	0	32	1.1	43	11	18	299	10.3
Total	78	1	984	12.6	132	329	.401	102	250	.408	36	53	.679	15	71	86	1.1	65	0	54	0.7	54	3	21	402	5.1





VUK IVANOVIC 6-10 • 250 • junior • center/forward Pancevo, Serbia

LAST GAME: Posted 2 points and 2 rebounds in 6 minutes of action against Utah.

NOTABLE: BYU is 6-1 in games in which he has played double-digit minutes.

TRACKING IVANOVIC IN 2006-07: Played 2 minutes at San Diego State, recording 1 assist ... played 7 minutes against New Mexico, pulling down 1 rebound ... added 2 points, 4 rebounds, 1 block and 1 steal in 11 minutes off the bench at TCU ... contributed solid play for BYU in place of Trent Plaisted, who has hampered by foul trouble ... recorded 2 points and 2 rebounds in 3 minutes of action against then-No. 25 UNLV ... played 9 minutes at Utah, pulling down 5 rebounds while scoring 2 points ... played 6 minutes at New Mexico, recording 2 points, 1 assist and 1 block ... his only dish came on a behind-the-back pass to an open Jonathan Tavernari underneath the basket for an easy layin ... played 7 minutes at Colorado State, recording 2 points and 2 rebounds ... tied his career high with 2 assists at UNLV while adding

1 rebound in 2 minutes ... scored 4 points on 2-for-3 shooting from the field against TCU while adding 2 rebounds and 1 assist in 11 minutes ... posted 1 rebound in 6 minutes of action against San Diego State ... after not playing in the first two BYU Holiday Classic games, he recorded a career-high 4 blocks with 4 rebounds and 1 assist in 11 minutes vs. Seton Hall in the tournament finale ... made a difference immediately with a blocked shot and assist within his first minute on the floor ... scored a career-best 10 points while adding 6 rebounds and 1 assist in 14 minutes vs. Western Oregon ... played 3 minutes at Lamar; pulling down 2 rebounds ... played 3 minutes against Michigan State after missing the prior game with a sprained ankle ... did not play against San Jose State due to a sprained ankle ... dished out a season-best 2 assists to go along with 4 points on 2-for-2 shooting and 2 rebounds in 8 minutes at Weber State ... saw 8 minutes of action at Boise State, pulling down 1 rebound ... had 2 points and 2 rebounds while recording his first block and first assist of the year in 8 minutes vs. SUU ... started in place of Trent Plaisted and pulled down a personal-best 9 rebounds while scoring 7 points in 19 minutes vs. Portland ... went 2-for-2 from the field and 3-for-4 from the free-throw line to score 7 points in BYU's home opener against Idaho State while adding 3 rebounds and 1 steal in 17 minutes ... saw his first regular-season action in a Cougar uniform at No. 5 UCLA, coming in at the 9:26 mark of the first half and finishing the game with 2 points and 1 rebound.

PERSONAL: Parents are Branislav and Bojana Matorkic Ivanovic ... has one brother ... father played professional basketball in Serbia and mother played professional handball and was a long jumper ... started playing basketball with his dad when he was 10 years old ... sports hero is Michael Schumacher ... enjoys Formula 1 Racing, chess, ping-pong and playing the piano ... recruited by USC, Pepperdine, Southern Mississippi and Colgate ... genetics and biotechnology major.

IVANOVIC CAREER TOTALS VS. TCU & NEW MEXICO

						-																				
	GP	GS	MIN	AVG	FG	FGA	PCT	3FG	3FGA	PCT	FT	FTA	PCT	OFF	DEF	TOT	AVG	PF	FO	Α	то	BLK	STL	PTS	AVG	W-L
TCU	2	0	22	11.0	3	5	.600	0	0	.000	0	1	.000	1	5	6	3.0	4	0	1	2	1	1	6	3.0	2-0
New Mexico	2	0	13	6.5	1	5	.200	0	0	.000	0	0	.000	0	1	1	0.5	2	0	1	0	1	0	2	1.0	2-0

Vuk Ivanovic – 200	6-07 Ga l	me-by	y-Ga	am	e																			-	CAREER HIGHS:
			т	IATC			PTS					DED												P	POINTS: 10 vs. Western Oregon
Opponent	Date	GS Min	FG		Pct	3FG		Pct	FT	FTA	Pct	Off	Def	Tot	Avg	PF	EO	٨	то	Blk	Stl	Pts	Avq		(2007)
at No. 5 UCLA BRUINS	11/15/06	15	1	2	.333	0		.000	0	n	.000	01	1	100	Avg 1.0	3	0	ñ	0	0	0	2	2.0	R	G MADE: 4 vs. WOU (2007)
IDAHO STATE BENGALS	11/18/06	17	2	2	1.000	0	0	.000	3	4	.750	0	3	3	2.0	0	0	0	2	0	1	7	4.5		G ATT: 9 vs. Portland (2007)
PORTLAND PILOTS	11/22/06	* 19	3	9	.333	n	0	.000	1	2	.500	2	7	9	4.3	2	0	n	3	n	ņ	7	5.3		. ,
SOUTHERN UTAH THUNDERBIRDS	11/24/06	8	1	1	.250	0	n	.000	ņ	n	.000	1	1	2	3.8	1	0	1	1	1	0	2	4.5	F	'G%: .500 (4-8) vs. W. Oregon (2007)
at BOISE STATE BRONCOS	11/29/06	8	Ó	2	.000	n	0	.000	n	n	.000	Ö	1	1	3.2	1	Ő	'n	ò	ò	n	0	3.6	3	BFG MADE: -
at WEBER STATE WILDCATS	12/02/06	8	2	2	1.000	n	n	.000	n	n	.000	n	2	2	3.0	1	0	2	3	n	n	4	3.7	3	BFG ATT: -
SAN JOSE STATE SPARTANS	12/06/06	Did Not	-	-	1.000	0	0	.000	0	0	.000	0	-	-	0.0		0	-	0	0	0	-	0.7	-	BEG% -
vs No. 25 MICHIGAN ST. SPARTANS	12/09/06	3	п П	0	.000	Ω	Ω	.000	Π	Π	.000	Π	Ω	n	2.6	Ο	0	Π	Π	Π	Ο	Ο	3.1	-	
at LAMAR CARDINALS	12/13/06	3	n	n	.000	n	n	000	n	n	000	2	n	2	2.5	1	n	n	1	n	n	n	2.8	F	T MADE: 3 vs. ISU (2007)
LITAH STATE AGGES	12/16/06	Did Not	0	0	.000	5	0		5	0	.000	-	5	-	2.0		0	0		0	0	0	2.0	F	T ATT: 4 vs. ISU (2007)
WESTERN OREGON WOLVES	12/22/06	14	4	8	.500	0	0	.000	2	2	1.000	2	4	6	2.9	1	0	1	1	0	Ο	10	3.6		T %: .750 (3-4) vs. ISU (2007)
LIBERTY FLAMES	12/28/06	Did Not	Plav	-		-	-		-	-		_		-			-			-	-				
ORAL ROBERTS GOLDEN EAGLES	12/29/06	Did Not	.,																						REB: 9 vs. Portland (2007)
SETON HALL PIRATES	12/30/06	11	0	3	.000	0	0	.000	O	0	.000	Ο	4	4	3.0	0	0	1	1	4	O	0	3.2	A	ASSISTS: 2 at Weber St., at UNLV
SAN DIEGO STATE AZTECS	01/06/07	6	0	1	.000	0	0	.000	0	0	.000	0	1	1	2.8	1	0	0	0	0	0	0	2.9		(2007)
TCU HORNED FROGS	01/10/07	11	2	3	.667	0	0	.000	0	0	.000	0	2	2	2.8	3	0	1	1	0	0	4	3.0	e	STEALS: 1 vs. ISU, at TCU (2007)
at UNLV Rebels	01/13/07	2	0	0	.000	0	0	.000	0	0	.000	0	1	1	2.6	0	0	2	1	0	0	0	2.8		,
WYOMING COWBOYS	01/16/07	Did Not	Play																					B	BLOCKS: 4 vs. Seton Hall (2007)
at Colorado State Rams	01/20/07	7	1	2	.500	0	0	.000	0	0	.000	1	1	2	2.6	2	0	0	0	0	0	2	2.7	N	/INUTES: 19 vs. Portland (2007)
at New Mexico Lobos	01/24/07	6	1	5	.200	0	0	.000.	0	0	.000	0	0	0	2.4	1	0	1	0	1	0	2	2.7		
NO. 13 AIR FORCE FALCONS	01/27/07	Did Not	Play																						
at Utah Utes	01/31/07	9	1	3	.333	0	0	.000	0	0	.000	2	3	5	2.6	2	0	0	1	0	0	2	2.6		
NO. 25 UNLV REBELS	02/03/07	3	1	2	.500	0	0	.000	0	0	.000	1	1	2	2.5	2	0	0	0	0	0	2	2.6	9	EASON-HIGH POINTS:
at Wyoming Cowboys	02/06/07	3	0	1	.000.	0	0	.000	0	0	.000	0	0	0	2.4	0	0	0	0	0	0	0	2.4	E F	irst Half: 8 vs. Western Oregon
at TCU Horned Frogs	02/10/07	11	1	2	.500	0	0	.000	0	1	.000	1	З	4	2.5	1	0	0	1	1	1	2	2.4	G	Second Half: 5 vs. Portland
NEW MEXICO LOBOS	02/14/07	7	0	0	.000	0	0	.000	0	0	.000	0	1	1	2.4	1	0	0	0	0	0	0	2.3	-	
COLORADO STATE RAMS	02/21/07	Did Not	Play																					_	Vertime: 3 vs. Idaho State
at San Diego State Aztecs	02/24/07	2	0	0	.000	0	0	.000	0	0	.000	0	0	0	2.3	0	0	1	0	0	0	0	2.2	G	Game: 10 vs. Western Oregon
at No. 20 Air Force Falcons	02/27/07	Did Not	Play																						
UTAH UTES	03/03/07	6	1	2	.500	0	0	.000	0	1	.000	0	2	2	2.3	3	0	0	0	0	0	2	2.2		
Totals		1 179	21	54	.389	0	0	.000	6	10	.600	12	38	50	2.3	26	0	10	16	7	2	48	2.2		
																								P	Percentage Minimums –
																								4	1 FG. 2 3FG. 3 FT Made





AUSTIN AINGE 6-2 • 180 • senior • guard Gilbert, Ariz.

LAST GAME: Scored 11 points to go along with 4 rebounds, 4 assists, 1 steal and 1 block in 30 minutes against Utah.

NOTABLE: All-MWC Honorable Mention ... team co-captain ... led the league in three-point shooting (.525) and was third in assist/turnover ratio (1.81) in MWC play ... also third in assist/turnover ratio (1.83) and fifth in assists (4.27) overall ... has led BYU in assists 20 times.

TRACKING AINGE IN 2006-07: Made his first four attempts from three-point range while scoring 14 points and adding 6 rebounds, 5 assists and 2 steals in 31 minutes at then-No. 20 Air Force ... scored 17 points on 6-for-12 shooting from the field, including a 5-for-8 mark from three-point range, while adding 3 rebounds and 3 assists in 20 minutes at San Diego State ... tied his career high with 8 assists against New Mexico while adding 13 points, 4 rebounds and 1 steal in 36 minutes ... scored 15 points against New Mexico on 4-for-6 shooting from the field, including a 3-for-5 mark from three-point range, while dating a 3-for-5 mark from three-point range, while dating a 3-for-5 mark from the field, including a 3-for-5 mark from three-point range, while dating a 3-for-5 mark from three-point range, while dating a 3-for-5 mark from three-point range, while dating a 1-for-8 shooting from the field is a 3-for-5 mark from three-point range, while dating a 3-for-5 mark from three-point range, adding 1 rebounds and 5 assists in 20 minutes at TCU ... scored 17 points on 6-for-7 shooting from the field, including a 3-for-4 mark from three-point range, against then-No. 25

utes at TCU ... scored 17 points on 6-for-7 shooting from the field, including a 3-for-4 mark from three-point range, against then-No. 25 UNLV while adding 4 rebounds and 4 assists in 28 minutes ... tied his career high with 8 assists while helping BYU tally a season-low 7 turnovers at Utah (Ainge - 2) ... also added 5 rebounds, 2 points and 1 steal in 36 minutes ... came one rebound short of tying his career high with 8 bards to go along with 6 points and 5 assists in 34 minutes against then-No. 13 Air Force ... tied his career high with 8 assists with only one turnover at New Mexico while adding 8 points, 3 rebounds and 1 steal in 35 minutes ... shot 3-for-6 from the floor, including 2-for-4 from three-point range ... posted 6 assists at Colorado State while adding 4 rebounds and 1 steal in 25 minutes ... contributed 13 points with a 7-for-8 night from the free-throw line while adding 4 rebounds, 4 assists and 1 steal in 32 minutes against Wyoming ... made his first start in seven games against TCU, recording season highs of 20 points and 6 assists while shooting 7-for-9 (.778) from the field, including a 5-for-7 (.714) mark from three-point range, and adding 4 rebounds and 1 steal ... scored 8 of BYU's first 17 points in the game, helping the Cougars jump out to a 17-5 lead ... in 27 minutes off the bench, he scored a season-high 16 assists against Oral Roberts to go along with 2 rebounds with 3 assists to help BYU defeat Seton Hall and earn the BYU Holiday Classic crown ... had a season-high 6 assists against Oral Roberts to go along with 2 rebounds and 1 steal while adding 4 assists and 2 rebounds in 23 minutes of action ... played 16 minutes against Liberty, recording 4 assists ... contributed 11 points on 3-for-3 shooting from the field while adding 4 assists and 2 rebounds in 23 minutes of shorting from the free-throw line at Boise State while also added a season-high 4 rebounds and 2 assists ... made all five of his free throw shots with under five minutes to play during BYU's comeback bid ... starte


PERSONAL: Parents are Danny and Michelle Ainge ... has three brothers and two sisters ... first cousin Eric is a quarterback at Tennessee ... served mission for The Church of Jesus Christ of Latter-day Saints to the Dominican Republic ... married wife Crystal in 2003 and they have one son born in 2006 ... sociology major.

AINGE CAREER TOTALS VS. TCU & NEW MEXICO

GP GS	MIN	AVG	FG	FGA	PCT	3FG	3FG/	A P	ст	FT	FTA	P	СТ	OFF	DE	F	тот	AVG	I	PF	FO	Α	то	BLK	STL	PTS	AVG	W-L
TCU 4 3	87	21.8	11	19	.579	7	12	2 .5	83	4	5	.80	00	1		6	7	1.8		4	0	19	10	0	5	33	8.3	4-0
New Mexico 8 5	180	22.5	12	34	.353	8	23	3.3	48	5	6	.83	33	0	2	1	21	2.6		10	0	34	13	1	6	37	4.6	6-2
AUSTIN AINGE – 2	006-0	7 Gai	ne-b	y-Ga	me																						orado	State (2005)
				TOTA	AL.		3-PTS					REBOL	UNDS															State (2005)
Opponent		Date 0	S Min	FG FG	GA P	ct 3FG	FGA	Pct	FT F	-TA	Pct	Off	Def	Tot	Avg	PF F	0	A TO	Blk	Stl	Pts	Avg						. ,
at No. 5 UCLA BRUINS	11/1	15/06	12	2	4 .50	0 2	3	.667	0	0	.000	0	1	1	1.0	1	0	5 3	0	0	6	6.0						št. (2005)
IDAHO STATE BENGALS	11/1	18/06	17	3	5 .60	0 3	5	.600	0	0	.000	1	1	2	1.5	0	0	4 2	0	0	9	7.5						ISU (2006)
PORTLAND PILOTS	11/2	2/06	* 17	1	1 1.00	0 1	1	1.000	0	0	.000	0	1	1	1.3	0	0	2 1	0	1	З	6.0		3FG N	1ADE: !	5 vs. T	ĩCU, a	t SDSU (2007),
SOUTHERN UTAH THUNDERBIRDS		24/06	* 20	4	5 .80	0 3	4	.750	0	0	.000	0	1	1	1.3	1	0	52	0	0	11	7.3				at C	50 (2	0051
at BOISE STATE BRONCOS		9/06	* 25	З	4 .75			.750	5	5	1.000	0	4	4	1.8	2	0	2 2	0	0	14	8.6		360 /	rr o a			(2005)
at WEBER STATE WILDCATS	12/0	12/06	* 27	1	6 .16	67 C) 2	.000	0	0	.000	0	1	1	1.7	0	0	3 1	0	1	2	7.5						. ,
SAN JOSE STATE SPARTANS	12/0	16/06	* 16	0	5 .00	10 C) 3	.000	0	0	.000	1	0	1	1.6	1	0	32	0	1	0	6.4				•		DSU (2006)
vs No. 25 MICHIGAN ST. SPARTAN		19/06	* 30	З	5 .60	10 1	2	.500	0	0	.000	0	5	5	2.0	2	0	52	0	2	7	6.5		FT MA	DE: 7	vs. W	yomin	g (2007), at
at LAMAR CARDINALS		13/06	* 6	0	1 .00) 1	.000	0	0	.000	0	0	0	1.8	0	0	1 1	0	1	0	5.8				UNL	V (20	05)
UTAH STATE AGGIES		16/06	23	-	3 1.00		1	1.000	4	6	.667	0	2	2	1.8	0	0	4 1	0	0	11	6.3		FT ATT	8 vs.	Wvor	nina (2007), vs. Utah
WESTERN OREGON WOLVES		2/06	10	1	З.33	33 1	2	.500	0	0	.000	0	1	1	1.7		0	32	0	0	3	6.0					e (20	
LIBERTY FLAMES		28/06	16	-	2 .00			.000	0	0	.000	0	0	0	1.1	0	0	4 1	0	0	0	4.9		FT O/	1000		- t	,
ORAL ROBERTS GOLDEN EAGLES		9/06	30	0	4 .00			.000	0	0	.000	0	2	2	1.2		0	63	0	1	0	4.3				• •		se State (2007)
SETON HALL PIRATES		80/06	27		8 .50		6	.500	5	8	.625	0	9	9	2.1		0	34	0	0	16	5.9		REB: S	vs. Se	eton H	all (2C	107]
SAN DIEGO STATE AZTECS		06/07	18		з .33		1	1.000	1	2	.500	0	3	3	2.2		0	2 2	0	0	4	5.7		ASSIS	rs: 8 (7 tim	es) las	t vs. CSU2007)
TCU HORNED FROGS		10/07	* 26		9 .77			.714	1	2	.500	1	З	4	2.3	-	0	6 3	0	1	20	6.6		BLOCK	S:14	4 time	s) İləst	vs. Utah
at UNLV Rebels		13/07	* 26		5 .20		2	.500	0	1	.000	0	1	1	2.2	-	0	3 3	0	1	З	6.4			(-,	(2007)
WYOMING COWBOYS		16/07	* 32	2	4 .50		-	.667	7	8	.875	0	4	4	2.3	0	0	4 4	0	1	13	6.8		~~~ · ·	.		~	. ,
at Colorado State Rams		20/07	* 25	0	1 .00			.000	0	0	.000	0	4	4	2.4	-	0	62	0	1	0	6.4		SIEAL	5:4 at	: VVeb	er Sta	ate, vs. SDSU
at New Mexico Lobos		24/07	* 35	-	6 .50			.500	0	0	.000	0	З	3	2.5		0	8 1	0	1	8	6.5						(2005)
NO. 13 AIR FORCE FALCONS		27/07	* 34	-	9 .22		-	.333	0	0	.000	1	7	8	2.7		0	52	0	0	6	6.5		MIN: 4	2 at L	JNLV (2005	5]
at Utah Utes		31/07	* 36	0	1 .00			.000	2	3	.667	0	5	5	2.8		0	8 2	0	1	2	6.3						
NO. 25 UNLV REBELS		03/07	* 28	0	7 .85			.750	2	2	1.000	0	4	4	2.9	0	0	4 1	0	0	17	6.7		SEASC	N.HIG	H PA	INTC.	
at Wyoming Cowboys		06/07	* 27	-	3 .00) 2	.000	1	2	.500	0	1	1	2.8		0	32	0	0	1	6.5						
at TCU Horned Frogs	- /	10/07	* 31	3	4 .75		1	1.000	1	1	1.000	0	1	1	2.7		0	4 2	0	2	8	6.6		First H				
NEW MEXICO LOBOS		14/07	* 34		6 .68		-	.600	4	4	1.000	0	6	6	2.8	0	0	5 0	0	0	15	6.9		Secon	d Half:	14 at	Boise	State, at SDSU
COLORADO STATE RAMS		21/07	* 36	-	9 .55		5	.200	2	5	.400	0	4	4	2.9	-	0	8 4	0	1	13	71		Game:	20 vs	. TCU		
at San Diego State Aztecs		24/07	* 30		12 .50			.625	0	0	.000	1	2	3	2.9		0	3 6	0	0	17	7.5						
at No. 20 Air Force Falcons		27/07	* 31	-	9 .55			.667	0	0	.000	1	5	6	3.0	0	0	5 6	0	2	14	7.7						
UTAH UTES	U3/0	13/07	* 30	4	9 .44	4 2	6	.333	1	1	1.000	0	4	4	3.0	2	0	4 3	1	1	11	7.8		Perce	ataac	Minin		
Totals		2	2 755	74 15	53 .48	34 50	101	495	36	50	.720	6	85	91	3.0	41	0 12	28 70	1	19	234	7.8		4 FG.				
10000		-		7-# IC	.40	,- JL	, 101		00	00	.,20	0	00	01	0.0		0 10	_0 /0		10	204			4 FG, i	2 SFG	,3FI	Iviade	e

AINGE PREV	INGE PREVIOUS YEAR-BY-YEAR BYU STATS Ar gp gs min avg fg fga pct 3fg fga pct ft fta pct off def tot avg pf fo a avg to blk stl pts																									
YEAR	GP	GS	MIN	AVG	FG	FGA	PCT	3FG	FGA	PCT	FT	FTA	PCT	OFF	DEF	TOT	AVG	PF	FO	A	AVG	TO	BLK	STL	PTS	AVG
2003-04	8	0	36	4.5	4	8	.500	1	4	.250	1	2	.500	0	З	3	0.4	6	0	6	0.8	6	1	0	10	1.3
2004-05	30	23	831	27.7	97	226	.429	39	113	.345	52	66	.788	11	77	88	2.9	54	1	124	4.1	97	1	32	285	9.5
2005-06	29	4	431	14.9	38	93	.409	17	47	.362	12	18	.667	З	44	47	1.6	26	0	75	2.6	45	1	21	105	3.6
Total	67	27	1298	19.8	139	327	.425	57	160	.356	65	86	.756	14	124	138	2.1	86	1	205	3.1	148	3	53	400	6.0

www.byucougars.com



FERNANDO MALAMAN 6-9 • 220 • senior • forward Limeira, Brazil

LAST GAME: Played 5 minutes against Utah in the final home game of his BYU career.

NOTABLE: Has played double-digit minutes in 11 games, averaging 4.5 points and 3.5 rebounds in those games ... has led BYU in rebounds once with a career-high 10 at Lamar.

TRACKING MALAMAN IN 2006-07: Made his only shot attempt of the night to score 2 points in 4 minutes at Colorado State ... played 12 minutes at UNLV, recording 2 points, 2 assists, 1 rebound and 1 steal ... posted 4 points, 3 rebounds, 1 assist and 1 block in 14 minutes against TCU ... posted a season-high 3 blocks while adding 6 points, 4 rebounds, 1 assist and 1 steal in 19 minutes against San Diego State ... scored 5 points against Oral Roberts, draining a three-pointer and going 2-for-2 from the free-throw line, to go along with 3 rebounds and 1 steal ... posted 2 points, 2 blocks and 1 rebounds against Liberty, marking the fourth time this year he has recorded 2

blocked shots in a game ... had 2 points and 4 rebounds in 14 minutes vs. Western Oregon ... played 10 minutes against Utah State, recording 5 points and 2 blocks ... pulled down a career-high 10 rebounds at Lamar while posting 5 points, 2 blocks and 1 steal in a season-best 24 minutes of action ... made his first three-pointer of the year after leading BYU in three-point percentage last season ... played 9 minutes against Michigan State, posting 2 rebounds and 1 blocked shot ... made his only shot attempt of the night while pulling down 4 rebounds in 15 minutes off the bench against San Jose State ... pulled down 2 rebounds and dished out 1 assist in 6 minutes at Boise State ... scored 6 points with 1 rebound and 1 assist vs. SUU while registering a season-best 3 steals to share team-high honors with Jimmy Balderson ... made a career-high 5 free throws on a career-most 6 attempts while recording 7 points, 7 rebounds and 2 blocked shots vs. Portland ... went 3-for-5 from the field to score 6 points in BYU's home opener against Idaho State while adding 2 assists and 1 rebounds in 11 minutes ... made his only shot attempt of the night at No. 5 UCLA, recording 2 points and 1 rebound in 6 minutes.

PERSONAL: Parents are Hipolito and Eliana Scherrer Malaman ... has one brother and one sister ... sports hero is late Formula One driver Ayrton Senna ... began playing basketball at 11 years old ... enjoys chatting online with friends and family ... recruited by South Florida, San Diego and Southern Mississippi ... exercise science major.

MALAMAN CARE	ER TO	TALS I	IS. TCU	& NEW	MEXIC	;0																				
	GP	GS	MIN	AVG	FG	FGA	PCT	3FG	3FGA	PCT	FT	FTA	PCT	OFF	DEF	TOT	AVG	PF	FO	Α	то	BLK	STL	PTS	AVG	W-L
TCU	З	0	54	18.0	7	14	.500	1	3	.333	2	2	1.000	2	8	10	3.3	7	0	2	2	2	1	17	5.7	3-0
New Mexico	3	0	43	14.3	4	11	.364	1	2	.500	0	0	.000	1	9	10	3.3	6	0	2	2	2	1	9	3.0	3-0

FERNANDO MALAMA	IN – 200	0-07 0	all	10-	ny-a	aill	U																	CAREER HIGHS:
			π	DTAL		:	3-PTS					RFR	א וו											POINTS: 17 vs. BSU (2006)
Opponent	Date	GS Min		FGA	Pct			Pct	FT	FTA	Pct	Off		Tot	Avg	PF	FO	Δ	то	Blk	Stl	Pts	Avg	FG MADE: 7 vs. BSU (2006)
at No. 5 UCLA BRUINS	11/15/06	6	1	1	1.000	0	0	.000	0	0	.000	1	0	1	1.0	1	0	0	0	0	0	2	2.0	FG ATT: 11 at UNLV (2006)
IDAHO STATE BENGALS	11/18/06	11	3	5	.600	0	1	.000	0	0	.000	0	1	1	1.0	1	0	2	1	0	0	6	4.0	FG % .800 (4-5) vs. SUU, at CSU
PORTLAND PILOTS	11/22/06	23	1	З	.333	0	0	.000	5	6	.833	4	3	7	3.0	3	0	2	0	2	0	7	5.0	(2006)
SOUTHERN UTAH THUNDERBIRDS	11/24/06	14	2	4	.500	0	1	.000	2	2	1.000	0	1	1	2.5	3	0	1	З	0	З	6	5.3	. ,
at BOISE STATE BRONCOS	11/29/06	6	0	2	.000	0	0	.000	0	0	.000	1	1	2	2.4	0	0	1	1	0	0	0	4.2	3FG MADE: 2 vs. BSU, at WSU, vs.
at WEBER STATE WILDCATS	12/02/06	2	0	0	.000	0	0	.000	0	0	.000	0	0	0	2.0	2	0	0	0	0	0	0	3.5	LMU (2006)
SAN JOSE STATE SPARTANS	12/06/06	15	1	1	1.000	0	0	.000	0	0	.000	0	4	4	2.3	1	0	0	0	0	0	2	3.3	3FG ATT: 3 at Lamar (2007), vs. BS
vs No. 25 MICHIGAN ST. SPARTANS	12/09/06	9	0	3	.000	0	3	.000	0	0	.000	1	1	2	2.3	0	0	0	1	1	0	0	2.9	at WSU, vs. LMU, SDSU,
at LAMAR CARDINALS	12/13/06	24	1	5	.200	1	3	.333	2	2	1.000	3	7	10	3.1	4	0	0	1	2	1	5	3.1	vs. Utah-MWC (2006)
UTAH STATE AGGIES	12/16/06	10	2	4	.500	1 0	2	.500 .000	0	0	.000 .000	0	0	0	2.8 2.9	5 0	1 0	0	0	2 0	0	5 2	3.3 3.2	· · ·
WESTERN OREGON WOLVES LIBERTY FLAMES	12/22/06 12/28/06	14 9	1	1	1.000 .200	0	0	.000	0	U D	.000	1	3 0	4	2.9	1	U N	U N	U N	2	U N	2	3.2	3FG %: .667 (2-3) three times, last v
OBAL BOBERTS GOLDEN FAGLES	12/28/06	9 14	1	7	.200	1	3	.333	2	2	1.000	0	3	3	2.3		0	0	n	2	1	2	3.9	Boise State (2006)
SETON HALL PIRATES	12/30/06	4	0 0	1	.000	0	0	.000	0	Ő	.000	0	0	n	2.6	0	0	0	0	0	'n	0	3.0	FT MADE: 5 vs.Portland (2007)
SAN DIEGO STATE AZTECS	01/06/07	19	2	3	.667	0	n	.000	2	3	.667	0	4	4	2.7	3	0	1	3	3	1	6	3.2	FT ATT: 6 vs.Portland (2007)
TCU HOBNED FROGS	01/10/07	14	2	3	.667	Ő	1	.000	0	Ő	.000	ñ	3	3	2.7	2	0	1	2	1	n	4	3.3	FT % 1.000 (4-4) at USC (2006)
at UNLV Rebels	01/13/07	12	1	3	.333	0	0	.000	0	0	.000	1	0	1	2.6	2	0	2	1	0	1	2	3.2	
WYOMING COWBOYS	01/16/07	4	0	1	.000	0	1	.000	0	0	.000	1	1	2	2.6	2	0	0	1	0	0	0	3.0	REB: 10 at Lamar (2007)
at Colorado State Rams	01/20/07	4	1	1	1.000	0	0	.000	0	0	.000	0	0	0	2.4	0	0	0	0	0	0	2	2.9	ASSISTS: 4 vs. LMU (2006)
at New Mexico Lobos	01/24/07	4	0	1	.000	0	0	.000	0	0	.000	1	0	1	2.4	0	0	0	1	0	0	0	2.8	BLOCKS: 6 vs. Weber State (2006)
NO. 13 AIR FORCE FALCONS	01/27/07	Did Not	Play																					STEALS: 4 vs. CSU (2006)
at Utah Utes	01/31/07	1	0	0	.000	0	0	.000	0	0	.000	0	0	0	2.2	0	0	0	0	0	0	0	2.7	· · ·
NO. 25 UNLV REBELS	02/03/07	2	0	0	.000	0	0	.000	0	0	.000	0	0	0	2.1	0	0	0	0	0	0	0	2.5	MINUTES: 33 vs. BSU (2006)
at Wyoming Cowboys	02/06/07	1	0	0	.000	0	0	.000	0	2	.000	0	0	0	2.0	0	0	0	0	0	0	0	2.4	
at TCU Horned Frogs	02/10/07	Did Not																						SEASON-HIGH POINTS:
NEW MEXICO LOBOS	02/14/07	Did Not																						First Half: 6 vs. Idaho State
COLORADO STATE RAMS	02/21/07	Did Not	.,																					Second Half: 5 vs. Portland
at San Diego State Aztecs at No. 20 Air Force Falcons	02/24/07 02/27/07	Did Not Did Not																						
UTAH UTES	02/2//0/ 03/03/07	5	Рау П	1	.000	0	n	.000	Ο	Π	nnn	n	Π	п	2.0	1	Π	Π	Π	Π	п	0	2.3	Game: 7 vs. Portland
GIATOLO	00/00/0/	5	0		.000	0	0	.000	0	0	.000	0	0	0	2.0		J	0	J	U	0	U	L.U	
Totals		0 227	20	55	.364	3	15	.200	13	17	.765	15	32	47	2.0	33	1	10	15	13	7	56	2.3	Percentage Minimums -
																								4 FG, 2 3FG, 3 FT Made
																								., ,

MALAMAN PREVIOUS YEAR-BY-YEAR BYU STATS VFAR GP GS MIN AVG FG FGA PCT 3FG FGA FTA DEF TOT AVG PCT FT PCT OFF AVG PF FO A TO BLK STL PTS AVG 2005-06 29 15 626 216 85 162 525 18 42 429 16 23 696 27 79 106 3.7 74 1 24 08 35 29 24 204 70 Total 21.6 23 27 3.7 29 15 626 85 162 .525 18 42 .429 16 .696 79 106 74 1 24 0.8 35 29 24 204 7.0





BURGESS CAREER TOTALS VS. TCU & NEW MEXICO

SAM BURGESS

6-3 • 190 • junior • guard Alpine, Utah

LAST GAME: Scored a career-high 15 points on a perfect 5-for-5 performance from the field while tying his career mark with 4 rebounds and adding 1 assist and 1 block in 17 minutes against Utah.

NOTABLE: Has played double-digit minutes in 17 games this year, including 10 times in league play and the last eight straight outings ... has led BYU in assists once with a career-high 5 against Southern Utah and in scoring once (tied with Keena Young) with a personal-best 15 points.

TRACKING BURGESS IN 2006-07: Recorded 2 points in 14 minutes at then-No. 20 Air Force while providing hustle play off the bench ... provided solid play off the bench at San Diego State, recording 7 points, 2 rebounds, 2 assists and 2 steals in 21 minutes, tying his season high ... tallied 2 points, 2 assists, 1 rebound and 1 steal in 12 minutes against Colorado State ... went 2-for-2 from the floor against New Mexico to

score 4 points while adding 2 assists and 1 rebound in 11 minutes ... played 10 minutes at TCU, making both of his shots from the floor to score 5 points while adding 1 rebound, 1 assist and 1 steal ... posted 1 rebound and 1 assist in 13 minutes at Wyoming ... was counted on defensively to stop Wyoming's James Spencer who, after scoring 23 points, was held scoreless in the last seven minutes of the game ... contributed 3 points, 3 rebounds and 2 assists in 10 minutes against then-No. 25 UNLV ... notched 5 points, 2 assists and 1 rebound in 13 minutes at New Mexico, his most playing time in league action ... recorded 1 rebound in 3 minutes of action against Wyoming ... notched a career-high 4 rebounds against TCU while adding 3 points and 1 assist in 12 minutes ... scored 12 points against Liberty on 4-for-6 shooting, including a 2-for-3 mark from three-point range, while adding 3 rebounds in 20 minutes ... was a perfect 4-for-4 from the floor, including two treys, while scoring 10 points and adding 3 assists, 3 steals and 2 rebounds ... his 3 steals and 4 field goals tied his career highs ... made one of his two shot attempts to score 2 points against Michigan State while adding 2 rebounds and 1 assist in 10 minutes ,... went 3-for-3 from the floor, including a three-pointer, to score 7 points against San Jose State while adding 1 assist in 10 minutes off the bench ... scored 6 points, including a 9-0 individual scoring run with backto-back to-back treys against Portland ... played 9 minutes in BYU's home opener against Idaho State, recording 1 point ... saw his first regular-season action since 2004-05 at No. 5 UCLA, scoring 9 points on 3-for-3 shooting from three-point range while adding 3 assists and 2 rebounds ... after entering the game early in the first half, he drained backto-back three-pointers to cap a 12-2 BYU run and give the Cougars their first lead of the game at 14-12.

PERSONAL: Parents are Andrew and Wealtha Burgess ... one of six children ... served a two-year mission for The Church of Jesus Christ of Latter-day Saints in Spokane, Wash. ... corporate finance major ... Academic All-MWC.

	GP	GS	MIN	AVG	FG	FGA			3FG	3FGA		СТ	FT	FTA		ст	OFF	DEF		от	AVG	Р		•	Α	то	BLK	STL		AVG	W-L	
TCU	2	0	22	11.0	2	3		667	0	1		00	4	e		67	1	2		5	2.5		2	0	2	1	0	1	8	4.0	2-0	
lew Mexico	5	0	57	11.4	5	12	,	417	1	5	i .2	00	3	2	.7	50	2	2	1	6	1.2	1	3	0	6	6	0	2	14	2.8	3-2	
Sam Bur	rgess	- 20	06-0	7 Ga	me-b	ly-G	am	1e																			CARE			-		
						т	IATC		,	PTS					REBO		2										POINT			•		
Opponent				Date	GS Min		FGA	Pct	3FG		Pct	FT	FTA	Pct		Def	Tot	Avg	PF FO	۵ ۵	то	Blk	Stl	Pts	Avg		FG M4					
at No. 5 UCLA BF	RUINS		11/1		18		3	1,000	3	3	1000	n	0		0	2	2	2.0	0 0	3	1	0	n	9	9.0		FG AT	E 11 v:	s. Cha	minad	e (2005	j]
IDAHO STATE BEN			11/1		.0	0	1	.000	0	1	.000	1	2	.500	n	0	n	1.0	1 0	i n	2	n	n	1	5.0		FG %:	1.000	15-51	vs. Uta	h (2007	71
PORTLAND PILOT			11/2		19	4	8	.500	3	5	.600	2	3	.667	n	2	2	1.3	1 0	i n		n	1	13	7.7				• •		vs. Portla	
SOUTHERN UTAH		RIRDS	11/2		21	2	5	.400	1	3	.333	1	3	.333	2	1	3	1.8	2 0	5	1	n	n	6	73							
at BOISE STATE B		0	11/2		9	0	n	.000	n	n	.000	'n	n	.000	1	'n	1	1.6	1 0	i n	2	n	n	Ő	5.8				07), at i			
at WEBER STATE			12/0		5	n	0	.000	n	n	.000	n	n	.000	'n	n	'n	1.3	1 0	i n	1	n	n	Ő	4.8		3FG A	FT: 6ι	vs. Cha	amina	le (200	5)
SAN JOSE STATE			12/0		10	3	3	1.000	1	1	1.000	n	n	.000	n	n	n	1.1	1 0	, 0 1 1	'n	n	n	7	51		3FG %	: 1.00	0(3-3	3) at U	CLA	
vs No. 25 MICHIG		RTANS	12/0		10	1	2	.500	0	'n	.000	0	0	000	1	1	2	1.3	2 0	 . 1	n	n	n	2	4.8		FTMA					
at LAMAR CARDI		III AINO		3/06	5	O	2	.000	n	1	.000	n	n	.000	'n	1	1	1.2	1 0	, i 1 1	n	n	n	0	4.2							s. MSU-
UTAH STATE AGG				6/06	2	0	n	.000	0	O	.000	n	n	.000	n	'n	'n	11	n n	, , , n	n –	n	n	o	3.8		FIAH				2007 j, v	5. 11/20-
WESTERN OREGO			12/2		19	4	4	1.000	2	2	1.000	n	2	.000	n	2	2	12	00	, 3	1	n	3	10	4.4				gs (20			
LIBERTY FLAMES		,	12/2		20	4	6	.667	2	3	.667	2	2	1.000	1	2	3	1.3	3 0		1	n	n	12	6.1		FT %: '	1.000	(44)	vs. Uta	h (2007	7]
ORAL ROBERTS G			12/2		3	0	n	.000	0	n	.000	1	2	.500	'n	n	n	11	0 0	, 0 1 0	1	n	n	1	5.6		REB: 4	vs. T	JU vs	Utahí	20071	
SETON HALL PIRA			12/3		2	0	0	.000	0	0	.000	0 0	0	.000	n	1	1	12	0 0	, 0 1 0	2	0	n	0	4.4		ASSIS			•		
SAN DIEGO STATE			01/0		2	1	2	.500	0	1	.000	0	0	.000	n	'n	'n	11	1 0	, U	0	n	n	2	4.2					•		
TCU HORNED FR			01/0		12	0	1		n	1	000	3	4	.750	1	3	4	1.3	0 0		1	n	n	3	4.1		STEAL			•		
at UNLV Rebels	000		01/1		Did Not	-		.000	0		.000	0	4	./00		U	4	1.0	0 0			U	U	0	4.1			MSL	JBilling	js (200)5)	
WYOMING COWF	RUNS		01/1		3	П	1	.000	Ο	1	000	Π	Π	000	п	1	1	13	n n	n n	n	Π	Π	0	3.9		BLOCH	S:3\	vs. Cha	aminad	le (2005	5)
at Colorado State			01/2	·	Did Not	-		.000	0		.000	0	0	.000	U			1.0	0 0	, 0	0	0	U	U	0.0			IES 2	6vs (Thami	nade (20	1051
at New Mexico Lo			01/2		13	1 ridy	2	.500	1	2	.500	2	2	1.000	0	1	1	1.3	1 0	1 2	2	0	п	5	3.9		1011100		0 10.0			,00
NO. 13 AIR FORD			01/2		13	0	0	.000	0	0	.000	0	0	.000	n	1	1	1.3	0 0			0	1	0	3.9 3.7							
at Utah Utes	E FALCONO		01/2	·	Did Not	-	U	.000	U	U	.000	U	U	.000	U			1.0	υu		U	U		U	J./							
NO. 25 UNLV REE			02/0		10	1 ridy	2	.500	4	4	1.000	п	Π	000	4	0	3	14	n n		0	0	0	3	3.7		SEASO	JN-HI	GH PC	JINTS		
at Wyoming Cowl			02/0		13	л П	2	.000	0	1	.000	n	n	.000	1	2	1	1.4	2 0	/ 2 1	0	0	0	0	3.5		First H	lalf: 6	at UC	LA		
at TCU Horned Fr	,		02/0		10	2	2	1.000	0	'n	.000	1	2	.500	0	1	1	1.3	2 0	1 1	0	0	1	5	3.6						rty, vs. U	tob
NEW MEXICO LO			02/1		10	2	2	1.000	0	n	.000	n	2	.300	0	1	1	1.3	3 0		0	0	0	3 4	3.0 3.6						uy, vs. U	Judi I
COLORADO STATE			02/1		12	2	2	.250	0	3	.000	n	n	.000	0	1	1	1.3	2 0		1	0	1	2	3.5		Game	15 VS	s. Utar	า		
at San Diego Stat			02/2		21	3	6	.200	0	1	.000	1	1	1.000	0	0	2	1.3	20		1	0	0	2	3.5							
at No. 20 Air Ford						1	3	.333	0	0	.000	0	0	.000	2	0	2	1.3	2 0	יביי		U	2	2	3.6		Perce	ntade	e Minir	mums	-	
UTAH UTES	ce raicons		02/2 03/0		14 17	5	5	1.000	1	1	1.000	4	4	1.000	2	2	4	1.3	2 0		1	1	0	15	3.0 4.0		4 FG.	2 3FC	3.3E	T Mad	P	
UIAH UIES			U3/ U	6/0/	17	5	5	1.000			1.000	4	4	1.000	2	2	4	1.4	2 0		1		U	IJ	4.0		-1.0,	_ 0. 0	,	- IVICIC	Ŭ.	
Totals					0 291	38	67	.567	15	31	.484	18	27	.667	12	25	37	1.4	30 0	28	18	1	9 '	109	4.0							
BURGESS									070	-		007	_		-	D07				-			DF	-					V 67			
YEAR	GP		MIN	AV				PCT	3FG	-		PCT	-		TA	PCT	•••			TOT	AVG		PF	FO	A	AV						-
2004-05	27	1	215	8.0	J 19	7	U	.271	10	3	33 .3	303		9 '	11.	.818		9 '	15	24	0.9		36	0	12	0.44	4 22		3 11	5	7 2.1	

9

11 .818

9 15 24 0.9 36



27

1 215

8.0

70 .271 10 33 .303

19

Total

3 11 57 2.1

12 0.44 22

0

www.bvucougars.com



JIMMY BALDERSON 6-6 • 205 • senior • guard Magrath, Alberta, Canada

LAST GAME: Recorded 9 points on 3-for-4 shooting from three-point range to go along with 4 rebounds, 3 steals, 1 assist and 1 block in 27 minutes against Utah.

NOTABLE: Team co-captain ... BYU is 22-5 when he starts and 1-2 when he has come off the bench this year ... has led BYU in scoring and assists twice and rebounds once ... has scored in double figures in five of the last 11 games.

TRACKING BALDERSON IN 2006-07: Scored 11 points on 4-for-8 shooting from the field, including a 2-for-2 mark from three-point range, while adding 5 rebounds in 26 minutes at then-No. 20 Air Force ... tallied 3 rebounds and 1 assist in 14 minutes at San Diego State ... contributed 4 rebounds, 3 assists, 2 points and 1 steal in 17 minutes against Colorado State ... scored 13 points on 5-for-8 shooting from the field to go along with 4 assists, 1 rebound and 1 steal in 25 minutes against New Mexico ... scored is points in the first half, his highest first-half scoring output in 12 games (8 vs. Oral Roberts) ... recorded 2 points, 2 rebounds and 1 assist in 12 minutes against then-No. 25 UNLV ... scored 11 points at Utah on 4-for-7 shooting, including a 2-

for 4 mark from three-point range, while adding 5 rebounds, 3 steals and 2 assists ... sparked an 11-2 BYU run in the second half to help the Cougars take a commanding 62-44 lead ... contributed 5 rebounds, 2 points, 1 assist and 1 steal in 27 minutes against then-No. 13 Air Force ... scored 10 points at New Mexico to go along with 3 rebounds, 3 assists and 1 steal in 21 minutes ... tied his career high with 5 three-pointers made at Colorado State while contributing 21 points, 2 assists and 1 rebound in 34 minutes ... contributed 7 points, 6 rebounds and 1 assist in 20 minutes against Wyoming ... his only three-pointer of the night came with 1:34 left in the first half to give the Cougars their first tie of the game after the Cowboys had led by as many as 10 points ... scored 8 points against Crul Hoberts on 4for-7 shooting from the field to go along with 3 rebounds and 1 steal ... posted 5 boards against Liberty while adding 6 points, 1 assist and 1 steal ... scored 12 points against Oral Roberts on 4for-7 shooting from the field to go along with 3 rebounds and 1 steal ... scored 15 points, 4 rebounds, 2 assists and 1 rebound in 23 minutes w. Western Oregon ... started against Liberty while adding 6 points, 1 assist and 1 steal ... scored 13 points with 4 assists, 2 steals and 1 rebound in 23 minutes ... scored 15 points on 7-for-14 shooting from the field at Lamar while tying his career high with 8 rebounds and adding 3 assists in 32 minutes off the bench ... recorded his first dunk of the season during BYU's 10-1 run after halftime ... posted 5 points, 4 rebounds, 1 assist and 1 steal ... was a perfect 5-for-5 from the firet... came off the bench first time this season against San Jose State, scoring 11 points to go along with 3 rebounds and sease ... was a perfect 5-for-5 from the field, including a 3-for-5 mark from three-point range, while adding 3 rebounds, 1 assist and 1 steal in 24 minutes of from shooting from the field, including a 3-for-5 mark from three-point range, while adding 3 rebounds, 1 assis

PERSONAL: Parents are Wes and Lorraine Balderson ... one of seven children, three boys ... oldest brother was Canadian Interuniversity Player of the Year in Canada as shooting guard, while other brother played football at the University of Alberta ... served a two-year mission for The Church of Jesus Christ of Latter-day Saints in the Marshall Islands speaking Marshallese ... married his wife Hannah in 2005 ... economics major.

BALDERSON CAREER TOTALS VS. TCU & NEW MEXICO

	GP	GS	MIN	AVG	FG	FGA	PCT	3FG	3FGA	PCT	FT	FTA	PCT	OFF	DEF	TOT	AVG	PF	FO	Α	то	BLK	STL	PTS	AVG	W-L	
TCU	4	З	78	19.5	10	19	.526	4	8	.500	5	8	.625	1	2	3	0.8	11	0	6	4	0	5	29	7.8	4-0	
New Mexico	9	5	172	19.1	21	49	.429	8	25	.320	18	20	.900	4	19	23	2.6	11	0	13	11	2	4	68	7.6	6-3	
JIMMY BA	LDEF	rson	 - 20	06-0	7 Ga	me-l	by-Ga	me														CARE	ER HIG	iHS:			

																		POINTS: 24 at Colorado State (2006)
		TOTAL		3-PTS			F	REBOL	JNDS									FG MADE: 8 vs. Fort Lewis (2002), at
Dpponent	Date GS M	n FG FGA	Pct	3FG FGA	Pct FT	FTA	Pct	Off I	Def 1	Tot	Avg	PF FO	A TO	Blk	Stl	Pts	Avg	
at No. 5 UCLA BRUINS	11/15/06 * 2	B 4 5	.800	0 1	.000 1	1	1.000	0	2	2	2.0	4 0	1 4	0	2	9	9.0	Colorado State (2006)
IDAHO STATE BENGALS	11/18/06 * 3	7613	.462	4 7	.571 7	10	.700	0	6	6	4.0	1 0	22	0	1	23	16.0	FG ATT: 15 at UNLV (2005)
PORTLAND PILOTS	11/22/06 * 2		.333	0 3	.000 0	-	.000	0	7	7	5.0	3 0	51	0	5	6	12.7	FG %: 1.000 (4-4) at TCU (2006)
SOUTHERN UTAH THUNDERBIRDS	11/24/06 * 1		.400	0 2	.000 0	-	.000	1	2	3	4.5	3 0	22	0	З	4	10.5	3FG MADE: 5 at CSU (2007), at UNL
at BOISE STATE BRONCOS	11/29/06 * 2		.625	35	.600 2	2	1.000	0	0	3	4.2	2 0	12	0	1	15	11.4	at USC (2005)
at WEBER STATE WILDCATS	12/02/06 * 3	. – .	.286	1 4	.250 2		.500	1		2	3.8	3 0	1 5	0	4	7	10.7	3FG ATT: 9 at UNLV (2005)
SAN JOSE STATE SPARTANS	12/06/06 2		.231	06	.000 5	-	1.000	1	-	3	3.7	2 0	0 1	0	1	11	10.7	
vs No. 25 MICHIGAN ST. SPARTANS	12/09/06 2	. – .	.286	1 3	.333 0		.000	3	1	4	3.8	1 0	12	0	1	5	10.0	3FG %: 1.000 (2-2) vs. SDSU, at TCU,
at LAMAR CARDINALS	12/13/06 3		.500	0 3	.000 1	3	.333	4	4	8	4.2	5 1	3 0	0	0	15	10.6	vs. CSU (2006)
UTAH STATE AGGIES	12/16/06 * 3		.375	0 2	.000 4	6	.667	1	3	4	4.2	1 0	2 5	0	1	10	10.5	FT MADE: 7 vs. ISU (2007), at CSU, vs
WESTERN OREGON WOLVES	12/22/06 * 2		.556	0 1	.000 3	4	.750	1	0	1	3.9	1 0	4 0	0	2	13	10.7	UNM (2006)
LIBERTY FLAMES	12/28/06 * 2		.333 .571	02	.000 2	2	1.000 1.000	1		5 3	3.9 3.8	30	1 1	1	0	6 12	10.0 10.2	FT ATT: 10 vs. ISU (2007)
ORAL ROBERTS GOLDEN EAGLES SETON HALL PIRATES	12/29/06 * 2 12/30/06 * 2		.571	0 1	.500 3	3	.500	1	2	3 4	3.8 3.9	4 U 4 N	1 2	U	1	3	9,9	FT % 1.000 (7-7) vs. UNM (2006)
SAN DIEGO STATE AZTECS	12/30/06 * 2 01/06/07 * 2		.286	0 2	.000 1	2	.500	1	4	4 2	3.9 3.8	4 U 2 D	1 U	U	1	3 5	9.9 9.6	
TCU HORNED FROGS	01/10/07 * 1		.200	1 2	.000 1	2	.500	0		2	3.6	2 0	1 0	0	1	3	9.6 9.5	REB: 8 at Lamar (2007), vs. UNM
at UNLV Rebels	01/13/07 * 2		.000	0 0	.000 2	2	1.000	n	0	0	3.4	9 U 9 U	1 1	0	0	2	9.1	(2006)
WYOMING COWBOYS	01/16/07 * 2		.375	1 1	1,000 0	-	.000	1	0	6	3.5	5 1	1 9	0	n	7	8.9	ASSISTS: 5 vs. Portland (2007)
at Colorado State Barns	01/20/07 * 3		.538	5 8	.625 2	-	1.000	'n	1	1	3.4	3 0	2 1	n	n	21	9.6	BLOCKS: 2 vs. UNM at MWC (2005)
at New Mexico Lobos	01/24/07 * 3		.333	24	.500 4	-	1.000	n	3	3	3.4	0 0	3 2	0	1	10	9.6	STEALS: 5 vs. Portland (2007)
NO. 13 AIR FORCE FALCONS	01/27/07 * 2		.143	0 4	.000 0	0	.000	2	3	5	3.4	3 0	1 4	0	1	2	9,2	MINUTES: 37 at Weber St. (2007).
at Utah Utes	01/31/07 * 3		.571	2 4	.500 1	4	.250	0	5	5	3.5	0 0	2 1	Ō	3	11	9.3	
NO. 25 UNLV REBELS	02/03/07 * 1	6 2 6	.333	1 3	.333 0	0	.000	0	1	1	3.4	0 0	3 1	0	0	5	9.1	UNLV (2005)
at Wyoming Cowboys	02/06/07 * 1	2 1 3	.333	D 1	.000 0	0	.000	0	2	2	3.3	0 0	1 2	0	0	2	8.8	
at TCU Horned Frogs	02/10/07 * 1	5 0 2	.000	0 1	.000 0	0	.000	0	0	0	3.2	1 0	32	0	0	0	8.5	SEASON-HIGH POINTS:
NEW MEXICO LOBOS	02/14/07 * 2	558	.625	1 3	.333 2	3	.667	1	0	1	3.1	1 0	4 1	0	1	13	8.7	First Half: 9 (twice) at BSU, at Lamar
COLORADO STATE RAMS	02/21/07 * 1	7 0 0	.000	0 0	.000 2	2	1.000	0	4	4	3.1	1 0	3 1	0	1	2	8.4	Second Half: 18 at Colorado State
at San Diego State Aztecs	02/24/07 * 1	4 0 1	.000	0 0	.000 0	0	.000	1	2	3	3.1	0 0	0 3	0	1	0	8.1	Overtime: 6 vs. Idaho State
at No. 20 Air Force Falcons	02/27/07 * 2	548	.500	2 2	1.000 1	4	.250	4	1	5	3.2	1 0	0 2	0	0	11	8.2	
UTAH UTES	03/03/07 * 2	7 3 8	.375	34	.750 0	2	.000	1	3	4	3.2	1 0	1 0	1	3	9	8.2	Game: 23 vs. Idaho State
	27 74	1 86 209	.411	28 81	.346 47	72	.653	25	72 9	97	3.2	512	52 53	2	36	247	8.2	Percentage Minimums -

YEAR	GP	GS	MIN	AVG	FG	FGA	PCT	3FG	FGA	PCT	FT	FTA	PCT	OFF	DEF	TOT	AVG	PF	FO	A	AVG	TO	BLK	STL	PTS	AVG	
2001-02	27	0	229	8.5	37	76	.487	11	36	.306	23	35	.657	11	30	41	1.5	21	1	12	0.4	15	1	9	108	4.0	
2004-05	25	16	458	18.3	54	136	.397	34	81	.420	26	42	.619	10	47	57	2.3	42	З	19	0.8	37	2	10	168	6.7	
2005-06	29	10	634	21.9	97	206	.471	32	86	.372	71	89	.798	35	61	96	3.3	71	З	43	1.5	34	4	27	297	10.2	
Total	81	26	1321	16.3	188	418	.450	п	203	.379	120	166	.723	56	138	194	2.4	134	1	74	0.9	86	7	46	573	7.1	



BEN MURDOCK 6-2 • 185 • junior • guard

Bountiful, Utah

LAST GAME: Dished out 3 assists and posted 1 steal in 10 minutes against Utah.

NOTABLE: Has played in 27 of 30 games, logging double-digit minutes eight times ... is averaging 2.1 assists per game in the last eight contests.

TRACKING MURDOCK IN 2006-07: Tallied a career-high 2 steals to go along with 1 assist in 9 minutes at then-No. 20 Air Force ... played 10 minutes at San Diego State, recording 2 assists and 1 rebound ... posted 3 points on 3-for-4 shooting from the free-throw line while adding 1 rebound in 4 minutes against Colorado State ... played 6 minutes against New Mexico, dishing out 2 assists ... contributed solid play in 9 minutes at TCU, going 2-for-3 from the field, both tying career highs, to score 5 points while adding 1 rebound and 1 assist ... tied his career high with 4 assists while making both of his shot attempts to score 4 points and post 1 rebound in 13 minutes at Wyoming ...

dished out a career-high 4 assists against then-No. 25 UNLV while adding 3 rebounds, tying his career high, 2 assists and 1 steal in 12 minutes ... contributed 2 points, 1 rebound and 1 steal in 4 minutes at Utah ... played 6 minutes against then-No. 13 Air Force, recording 1 rebound and 1 steal ... played 15 minutes at Colorado State, recording 2 points, 2 assists and 1 rebound ... recorded 5 points and 2 rebounds in 8 minutes against Wyoming ... sparked a 7-0 BYU run upon entering the game at the 13:05 mark of the first half, turning a 10-point Cowboy lead (16-6) into a one-possession game at 16-13 ... contributed 3 points, 2 assists and 1 rebound in 14 minutes at UNLV ... played 14 minutes against TCU, recording 2 points, 2 rebounds and 1 assist ... played 2 minutes against San Diego State ... logged 3 minutes vs. Seton Hall in his lone action of the BYU Holiday Classic ... set personal highs in nearly every category, including 9 points, 3 rebounds, 3 assists and 1 steal in 17 minutes vs. Western Oregon ... went 2-for-3 on threes and 3-for-4 from the line ... played 3 minutes against Utah State, missing his only shot attempt but recording 1 steal ... recorded 3 points, 1 assist and 1 steal in 8 minutes at Lamar ... played 1 minute against Michigan State ... recorded 2 rebounds while dishing out 1 assist in 7 minutes off the bench against San Jose State ... played 2 minutes at Weber State ... logged 3 minutes and pulled down his first rebound of the year vs. SUU ... scored his first bucket and recorded his first assist for the Cougars in 8 minutes vs. Portland ... played 3 minutes against Idaho State ... saw one minute of late game action in BYU's season opener at No. 5 UCLA.

PERSONAL: Parents are J. Blake and Julie Murdock ... has two brothers and seven sisters ... enjoys golfing in his spare time ... served a mission for The Church of Jesus Christ of Latter-day Saints to Honolulu, Hawai'i ... wife Mindy ... recruited by Weber State ... financial services major.

MURDOCK CAREER TOTALS VS. TCU & NEW MEXICO

	GP	GS	MIN	AVG	FG	FGA	PCT	3FG	3FGA	PCT	FT	FTA	PCT	OFF	DEF	тот	AVG	PF	FO	Α	то	BLK	STL	PTS	AVG	W-L
TCU	2	0	23	11.5	З	7	.429	1	з	.333	0	1	.000	1	2	3	1.5	2	0	2	2	0	0	7	3.5	2-0
New Mexico	2	0	11	5.5	0	1	.000	0	1	.000	0	0	.000	0	0	0	0.0	1	0	2	1	0	0	0	0.0	2-0

Ben Murdock – 200	0-07 ua	IIIC-N	y-u	am	e																		CAREER HIGHS:
			т	IATC		з	PTS					REBOI											POINTS: 9 vs. Western Oregon (2007)
Opponent	Date	GS Min	FG		Pct	3FG		Pct	FT	FTA			Def	Tot	Avg	PF FC	I A	а то	Blk	Stl	Pts	Avg	FG MADE: 2 vs. WOU, at Wyoming, at
at No. 5 UCLA BRUINS	11/15/06	1	0	0	.000	0	0	.000	0	0	.000	0	0	0	0.0	0.0		0	0	0	0	0.0	TCU (2007)
IDAHO STATE BENGALS	11/18/06	3	Ō	Ō	.000	Ō	Ō	.000	Ō	Ō	.000	Ō	Ō	Ō	0.0	1 0		0	Ō	Ō	Ō	0.0	FG ATT: 3 vs. Wyoming, WOU, UNLV, at
PORTLAND PILOTS	11/22/06	8	1	2	.500	0	0	.000	0	1	.000	0	0	0	0.0	0 0	1	0	0	0	2	0.7	, <u> </u>
SOUTHERN UTAH THUNDERBIRDS	11/24/06	3	0	1	.000	0	0	.000	0	0	.000	0	1	1	0.3	1 C) 0	0	0	0	0.5	TCU (2007)
at BOISE STATE BRONCOS	11/29/06	Did Not	Play																				FG%:-
at WEBER STATE WILDCATS	12/02/06	2	0	0	.000	0	0	.000	0	0	.000	0	0	0	0.2	0 0) ()	0	0	0	0.4	3FG MADE: 2 vs. WOU (2007)
SAN JOSE STATE SPARTANS	12/06/06	7	0	1	.000	0	0	.000	0	0	.000	1	1	2	0.5	1 C	1	1	0	0	0	0.3	3FG ATT: 3 vs. WOU (2007)
vs No. 25 MICHIGAN ST. SPARTANS	12/09/06	1	0	0	.000	0	0	.000	0	0	.000	0	0	0	0.4	0 0	0) ()	0	0	0	0.3	3FG%: .667 (2-3) vs. WOU (2007)
at LAMAR CARDINALS	12/13/06	8	1	2	.500	1	2	.500	0	0	.000	0	0	0	0.4	0 0	1	1	0	1	3	0.6	
UTAH STATE AGGIES	12/16/06	3	0	1	.000	0	1	.000	0	0	.000	0	0	0	0.3	1 C	-) ()	0	1	0	0.6	FT MADE: 3 vs. WOU (2007)
WESTERN OREGON WOLVES	12/22/06	17	2	З	.667	2	З	.667	З	4	.750	1	2	3	0.6	2 0	1 3	3 2	0	1	9	1.4	FT ATT: 4 vs. WOU (2007)
LIBERTY FLAMES	12/28/06	Did Not																					FT % .750 (3-4) vs. WOU (2007)
ORAL ROBERTS GOLDEN EAGLES	12/29/06	Did Not	.,																				REB: 3 vs. WOU, UNLV (2007)
SETON HALL PIRATES	12/30/06	3	0	0	.000	0	0	.000	0	0	.000	0	0	0	0.5	0 0) ()	0	0	0	1.3	
SAN DIEGO STATE AZTECS	01/06/07	2	0	0	.000	0	0	.000	0	0	.000	0	0	0	0.5	0 0) ()	0	0	0	1.2	ASSISTS: 4 vs. UNLV, at Wyoming
TCU HORNED FROGS	01/10/07	14	1	4	.250	0	2	.000	0	0	.000	1	1	2	0.6	2 0	1	1	0	0	2	1.2	(2007)
at UNLV Rebels	01/13/07	14	1	2	.500	1	2	.500	0	0	.000	1	0	1	0.6	5 1		2 0	0	0	3	1.4	STEALS: 2 at Air Force (2007)
WYOMING COWBOYS	01/16/07	8	1	3	.333	1	2	.500	2	2	1.000	1	1	2	0.7	4 0		0	0	0	5	1.6	BLOCKS: -
at Colorado State Rams at New Mexico Lobos	01/20/07	15 5	0	1	.000. .000.	0	1	.000. .000.	2 0	2	1.000 .000	U N	1	1	0.8 0.7	1 0		2 1	U	U N	2 0	1.6 1.5	
AT INEW IVIEXICO LODOS	01/24/07 01/27/07	5	U N	U	.000	n	U N	.000	U N	U N	.000	U	U	U	0.7	1 0		J I	U	U	0	1.5	MINUTES: 17 vs. WOU (2007)
NU. 13 AIR FURLE FALLUINS at Utah Utes	01/27/07	ь 4	U N	1	.000	n	U N	.000	2	2	1.000	1	U	1	0.7				U	1	2	1.4	
At utan utes NO. 25 UNLV REBELS	01/31/07	4 12	1	0	.000	0	U N	.000	2	2	.000	1	1	3	0.9	2 0	-	J U	U	1	2	1.5	SEASON-HIGH POINTS:
at Wyoming Cowboys	02/03/07	12	2	2		0	n	.000	0	2	.000	0	2	1	0.9	20		+ 1	0	0	2	1.5	First Half: 3 (three times) last vs. Wyo.
at TCU Horned Froos	02/06/07	13	2	2	.667	1	1	1.000	n	1	.000	0	1	1	0.9	00		+ 2	0	n	4	1.8	
NEW MEXICO LOBOS	02/10/07	5	n	1	.000	0 0	1	.000	0	0 0	.000	0	n	0 0	0.5	00		, i	0	n	0	1.0	Second Half: 6 vs. Western Oregon
COLORADO STATE RAMS	02/21/07	4	n	1	.000	n	'n	.000	3	4	.750	n	1	1	0.8	00		1 0	0	n	3	1.7	Game: 9 vs. Western Oregon
at San Diego State Aztecs	02/24/07	10	n	1	.000	0	1	.000	0	n	.000	n	1	1	0.8	00) U	0	n	0	1.7	
at No. 20 Air Force Falcons	02/27/07	9	0	'n	.000	n	'n	.000	ñ	ñ	.000	n	Ö	, D	0.8	1 0	-	i n	n	2	Ő	1.6	
UTAH UTES	03/03/07	10	0	0	.000	0	0	.000	Ō	0	.000	0	0	0	0.8	0 0		3 1	0	1	0	1.6	
Totals		0 197	12	32	.375	6	16	.375	12	18	.667	7	14	21	0.8	25 1	25	3 13	П	9	42	1.6	Percentage Minimums -
						-														-			





LEE CUMMARD 6-6 • 180 • sophomore • guard Mesa, Ariz.

LAST GAME: Tallied 3 points, 3 assists and 2 rebounds in 17 minutes against Utah.

NOTABLE: All-MWC Third Team ... ranks among the top 15 in the MWC in six categories ... has made a three-pointer in 23 games, including a string of 13 straight (ended vs. TCU), and recorded a steal in 23 games ... named to the BYU Holiday Classic All-Tournament Team.

TRACKING CUMMARD IN 2006-07: Recorded 5 points, 2 assists, 1 steal and 1 block in 19 minutes at then-No. 20 Air Force ... posted a teamhigh 7 rebounds to go along with 6 points, 2 assists and 1 block in 26 minutes ... scored a career-high 20 points on 5-for-7 shooting from the field and a perfect 10-for-10 mark from the free-throw line to go along with 5 rebounds, 2 steals, 1 assist and 1 block in 37 minutes against Colorado State ... contributed 6 points, 5 rebounds, 3 assists and 2 blocks in 25 minutes against New Mexico ... went 7-for-9 from the field at TCU to score 16 points while adding a game-high 7 rebounds, 4 assists, 2 steals and 3 blocks, tying his career high, in 37 minutes, also tying his personal best ... contributed across the board with 10 points, 6 rebounds, 3 assists and 2 steals in 31 minutes at Wyoming ... had another solid outing with 7 points on 3-for-3 shooting, 6 rebounds, a career-high 5 steals, 4 assists and 1 block in

33 minutes against then-No. 25 UNLV ... contributed across the board at Utah, recording 8 points on 3-for-3 shooting from the field while adding 4 rebounds, 2 assists, 1 block and 1 steal in 36 minutes ... shot 3-for-3 from the field against then-No. 13 Air Force, recording 8 points, 6 rebounds, 2 assists and 2 steals in 30 minutes ... led BYU with 5 rebounds at New Mexico to go along with 2 points and 2 assists in 18 minutes ... tallied 6 points, 4 rebounds, 4 assists and 2 steals in 30 minutes accolorado State ... established career highs in points (18), field goals made (7), three-point field-goals made (4), assists (5 - tied) and minutes (37) at UNLV while adding 5 rebounds ... shot .778 (7-for-9) from the field and .800 (4-for-5) from three-point range ... recorded his second straight double-double with 16 points, tying his career high, and 11 rebounds against San Diego State while adding 4 assists ... also played well defensively, posting 3 steals and 2 blocks while holding the Aztecs' leading scorer Brandon Heath, who entered the game second in the MWC averaging 20.3 ppg, to just 13 points ... was named to the BYU Holiday Classic All-Tournament Team after recording his first career double-double with career highs of 16 points and 12 rebounds in 34 minutes vs. Seton Hall ... was 6-of-9 from the floor, 2-for-2 on threes and 2-for-2 from the line ... averaged 11.3 points, 9.0 rebounds to go along with 5 assists vs. Oral Roberts ... also dished out 5 assists against Liberty while adding 6 rebounds, 5 points and 1 steal ... tied his then career-high 9 rebounds to go along while adding 6 rebounds, 4 assists and 3 steals in 20 minutes vs. Western Oregon ... played an outstanding defensive game against Utah State, pulling down 7 rebounds and holding USU's leading scorer Jaycee Carroll, who entered the game averaging 22.7 points per game on .629 shooting (ranked 22nd nationally), to 16 points on .308 shooting (4-for-13) from the field ... contributed across the board with 8 points, 6 rebounds, 4 assists and 2 s

PERSONAL: Parents are David and Cheryl Cummard ... has five brothers ... married his wife Sarah in 2005 ... sports hero is Michael Jordan ... served as a missionary in Nashville, Tenn., in 2004 ... recruited by Arizona State, UCLA, Oregon, Oregon State, Stanford, Iowa State, Utah State, Utah, New Mexico, Miami, Gonzaga, Oklahoma State, San Diego State and Texas Tech.

CUMMARD CAREER TOTALS VS. TCU & NEW MEXICO

TCU	GP 4	GS 3	MIN 98	AVG 24.5	FG 13	FGA 18	PCT .722	3FG 4	3FGA 8	.50	0 7	9		PCT 778	OFF 3	DE 14	4	'OT 17	AVG 4.3	PF 11		0	А 13	то 5	BLK 5	4	PTS 37	AVG 9.3	W-L 4-0
New Mexico	4	3	69	17.3	6	17	.353	3	11	.27	3 1	3		333	5		9	14	3.5	10)	0	6	5	3	0	16	4.0	4-0
LEE CUMN	MARD	- 2	006-0)7 Ga	nme-l	by-Ga			3.PTS				REBO	JUNDS												S: 20	vs. Col		St. (2007) ICU (2007)
Opponent				Date	GS Min	FG FG	A Pct	3FG	FGA	Pct	FT FTA	Pct	Off	Def	Tot	Avg	PF FC) A	A TO	Blk	Stl F	Pts	Avg						. ,
at No. 5 UCLA BRI	UINS		11/	15/06	* 18	З	5 .600	2	3	.667	1 1	1.000	0	З	З	3.0	3 C) 2	2 1	1	0	9	9.0						ts (2007)
IDAHO STATE BEND	GALS		11/	18/06	* 33	2	6 .333	0	3	.000.	2 2	1.000	2	4	6	4.5	3 C) 3	32	1	2	6	7.5		FG %:	.833	(5-6) v	s. SJS	J, WOU
PORTLAND PILOTS	S		11/3	22/06	* 18	4	6 .667	2	2	1.000	4 5	.800	1	1	2	3.7	51	1	0	1	1	14	9.7						(2007)
SOUTHERN UTAH	THUNDEF	RBIRDS	11/3	24/06	* 32	З	8.375	1	4	.250	1 2	.500	4	4	8	4.8	1 C) 4	12	0	2	8	9.3		3FG M		⊿at I		• •
at BOISE STATE BR	RONCOS		11/1	29/06	* 34	3	7 .429	3	5	.600	0 0	.000	1	4	5	4.8	51	1	0	0	1	9	9.2					•	J (2007)
at WEBER STATE V	WILDCATS		12/1	02/06	* 32	5	9 .556	1	3	.333	1 1	1.000	1	4	5	4.8	4 C) () 1	0	1	12	9.7						
SAN JOSE STATE S	SPARTANS	;	12/1	06/06	* 30	5	6 .833	1	1	1.000	0 0	.000	З	3	6	5.0	3 C) 5	52	2	4	11	9.9		3FG %		•	,	
vs No. 25 MICHIGA	AN ST. SPA	RTANS	12/1	J9/06	* 30	4	6 .667	1	2	.500	1 1	1.000	1	2	З	4.8	51	- 3	3 0	1	3	10	9.9		á	at Uta	ah, vs. (2007]	
at LAMAR CARDIN	VALS		12/	13/06	* 31	3	8 .375	1	4	.250	1 2	.500	1	5	6	4.9	1 C) 4	1 0	0	2	8	9.7		FT MA	DE: 10	า _{งร (}	olorad	o St. (2007)
UTAH STATE AGGIE	S		12/	16/06	* 35	1	5 .200	1	3	.333	0 0	.000	0	7	7	5.1	1 C) 3	3 1	0	1	3	9.0						t (2007)
WESTERN OREGO	IN WOLVES	S	12/1	22/06	* 20	5	6 .833	2	2	1.000	2 2	1.000	З	3	6	5.2	2 0) 4	1 1	0	3	14	9.5						
LIBERTY FLAMES			12/1	28/06	* 26	1	2 .500	1	1	1.000	2 2	1.000	1	5	6	5.8	3 C) 5	5 0	1	1	5	9.1				•		SU (2007)
ORAL ROBERTS GO	OLDEN EA	GLES	12/1	29/06	* 34	6 1	3.462	1	6	.167	0 0	.000	З	6	9	6.1	2 0) 5	5 2	0	1	13	9.6		REB: 1				
SETON HALL PIRAT	TES		12/3	30/06	* 34	6	9 .667	2	2	1.000	2 2	1.000	7	5	12	6.0	1 C) (2	0	0	16	9.9		ASSIST	rs: 5 ('5 time	s) last	at UNLV
SAN DIEGO STATE	AZTECS		01/1	D6/07	* 36	5 1	2.417	3	6	.500	3 4	.750	4	7	11	6.3	3 C) 4	15	2	3	16 1	10.3			Ì			(2007)
TCU HORNED FRO)GS		01/	10/07	* 24	1	1 1.000	0	0	.000.	3 3	1.000	1	2	З	6.1	2 0) 4	1 1	2	2	5	9.9			·	<u>م ۱۸</u> ۸۸	o ot \A	/yo, at TCU
at UNLV Rebels			01/	13/07	* 37	7	9.778	4	5	.800	0 0	.000	2	3	5	6.1	2 0) 5	54	0	0	18 1	10.4		BLUUN	J. J V	is. vvy	U, at Vi	
WYOMING COWB	OYS		01/	16/07	* 26	0	4 .000	0	2	.000.	1 2	.500	0	3	З	5.9	4 C) 2	2 0	З	1	1	9.9						(2007)
at Colorado State F	Rams		01/3	20/07	* 30	2	5 .400	2	2	1.000	0 0	.000	0	4	4	5.8	3 C) 4	12	0	2	6	9.7		STEAL	5:5 v	s. UNL	.V (200]7]
at New Mexico Lob	205		01/	24/07	* 18	1	2 .500	0	1	.000	0 1	.000	1	4	5	5.8	4 C			0	0		9.3		ΜΙΝυΤ	TES: 3	7 at U	NLV, at	: TCU, vs. CS
NO. 13 AIR FORCE	FALCONS		01/	27/07	* 32	з	3 1.000	1	1	1.000	1 1	1.000	1	5	6	5.8	3 C) 2	2 1	0	2	8	9.2						(2007)
at Utah Utes			01/	31/07	* 36	-	3 1.000	-	2	1.000	0 0	.000	2	2	4	5.7	3 C		2 1	1	1		9.2						()
NO. 25 UNLV REB	ELS		02/1	3/07	* 33	З	3 1.000	1	1	1.000	0 0	.000	2	4	6	5.7	3 C	, –		1	5	7	9.1						
at Wyoming Cowbo	oys		02/1	J6/07	* 31	З	4 .750	1	2	.500	3 4	.750	1	5	6	5.7	3 C) 2	2 2	3	2	10	9.1						
at TCU Horned Fro	ogs		02/	10/07	* 37	7	9.778	1	2	.500	12	.500	2	5	7	5.8	3 C) 4	12	З	2	16	9.4		SEASO	N-HI	ii H PU	N15:	
NEW MEXICO LOB			02/	14/07	* 25	-	9 .222		8	.125	1 2	.500	1	4	5	5.7	4 C) 3	31	2	0		9.3		First H	alf: 13	l vs. Sa	an Diec	o State
COLORADO STATE	RAMS		02/	21/07	* 37	5	7.714	0	2	.000.	10 10	1.000	2	3	5	5.7	4 C) 1	12	1	2		9.7		Secon	d Half	12 vs	Color	ado State
at San Diego State			02/	24/07	* 26	-	5 .400	-		.000.	2 2	1.000	З	4	7	5.8	3 C			1	0	-	9.5		Overtin				
at No. 20 Air Force	e Falcons			27/07	* 19	-	4 .500		-	.000.	12	.500	0	0	0	5.6	3 C			1	1		9.4						
UTAH UTES			03/	03/07	* 17	1	2 .500	1	2	.500	0 0	.000	0	2	2	5.4	3 C) 3	3 0	0	0	3	9.2		Game:	20 vs	s. Coloi	rado S	tate
Totals					30 871	98 17	8 .551	36	80	.450	43 53	.811	50	113 1	163	5.4	89 3	8 86	6 41	27	45 2	75	9.2		Percer 4 FG, 2				
CUMMARI								3FG	Ff		07		TA	007	07)FF	707	8144		nr	F 0		814	. TO		/ 0T	DTO	AVG
YEAR	GP			AVG			PCT	ərti			••		TA	PCT	OF		DEF	TOT	AVG		••	FO	A	AVO		BLI		PTS	
2005-06	29	14	430	14.8	3 50	110	.455	17	4	3.3	95 2	6 3	34	.765	23	3 4	45	68	2.3	5	58	0	45	1.E	31	12	2 16	143	4.9

17 43 .395 26 34 .765 23 45 68 23 58 0 45 1.6 31 12



29 14 430 14.8 50 110 .455

Total

143 4.9

16

www.bvucougars.com



TRENT PLAISTED 6-11 • 245 • sophomore • forward/center San Antonio, Texas

LAST GAME: Scored 13 points against Utah to go along with 3 reboundeds, 1 assists, 1 block and 1 steal in 22 minutes.

NOTABLE: All-MWC Second Team ... has led BYU in rebounding 10 times, scoring six times and assists twice ... BYU is 154 when he scores in double figures this year ... named MWC Co-Player of the Week (Jan. 29) ... named to the BYU Holiday Classic All-Tournament Team.

TRACKING PLAISTED IN 2006-07: Posted 10 points, 5 rebounds, 3 blocks and 1 steal in 36 minutes at then-No. 20 Air Force ... tallied 10 points, 3 rebounds, 1 block and 1 steal in 25 minutes at San Diego State ... recorded 8 points, 2 rebounds and 1 steal in 37 minutes against Colorado State ... scored 14 points on 6-for-9 shooting in 28 minutes against New Mexico to go along with 7 rebounds, 1 assist and 2 blocks ... posted 11 points and 4 rebounds at TCU despite playing only 17 minutes due to foul trouble ... recorded 13 points, a team-high 7 rebounds and 1 assist in 34 minutes at Wyoming ... came one rebound away from a double-double with 11 points and a game-high 9 rebounds against then-No. 25 UNLV while adding 2 assists and 2 blocks in 34 minutes ... recorded 9 points on 4-for-6 shooting from the floor, 2 rebounds, 1 assist and 1 steal despite playing just 19 minutes at Utah due to foul trouble ... scored a game-high 22 points against

then-No. 13 Air Force on 9-for-12 shooting from the field while adding 7 rebounds, 1 assist and 1 block in 36 minutes. In drained two free throws with 35 seconds remaining to give BYU a 56-51 lead ... posted 11 points, 4 rebounds, 3 assists and 1 block in 24 minutes at New Mexico ... set career highs with 27 points, 11 field goals made and 16 field goals attempted at Colorado State ... also added 4 rebounds, 2 blocks and 1 steal in 30 minutes while recording 4 dunks ... recorded 15 points, 5 rebounds, 1 lock and 1 steal in 30 minutes against Wyoming ... posted 13 points, 9 rebounds, 3 assists and 2 blocks in 37 minutes at UNLV ... posted 13 points, 6 rebounds, 1 assist and a career-high 6 blocked shots in 30 minutes against San Diego State ... had 9 rebounds, a career-high 5 assists, 6 points, 1 block and 1 steal in 29 minutes vs. Seton Hall ... averaged 9.7 points, 9.7 rebounds, 2.0 blocks and 1.7 assists during the BYU Holiday Classic ... recorded a second double-double against Oral Roberts with 12 points and 11 rebounds ... came 1 board away from another double-double against. Liberty as he contributed 11 points and 9 rebounds ... grabbed a game-high 8 rebounds, 4 assists, 3 blocks and 1 steal in 38 minutes against. Utah State ... recorded a gainst Liberty as he contributed 11 points and 9 rebounds and 1 blocked shot in 27 minutes at Lamar before fouling out with five second-half fouls ... was fouled on a spectacular one-handed dunk and converted at the line to tie the score at 57-57 at the 9:24 mark.... scored a career-high 23 points against. Michigan State, making his first eight shots from the field and marking the first time in his career he has recorded 20+ points in backto-back outings, while post- ing a team-high 7 rebounds and 2 assist, 1 block and 1 steal ing a team-leading 8 rebounds, 1 assist, 1 block and 1 assist in 27 minutes at Boise State while being hampered by foul trouble ... returned to the starting lineup with his first double-digit scoring game of the year and his first double-double of

PERSONAL: Parents are John and Sherry Plaisted ... is the youngest of five children, having three sisters and one brother ... among schools recruiting Plaisted were Florida State, Stanford, Kansas, Oklahoma State, Washington State, Texas A&M, Utah, Arkansas, New Mexico, Texas Tech and Vanderbilt ... economics major.

PLAISTED CAREER TOTALS	VS. TCU &	R NEW M	EXICO																				
GP GS	MIN	AVG	FG	FGA	PCT 3	FG 3F	GA	PCT	FT	FTA	PCT	OFF	DEF	TOT	AVG	PF	FO	Α	то	BLK	STL PTS	AVG	W-L
TCU 4 4	00	22.5	20		606	0	0	.000.	16	24	.667	15	28	43	10.8	16	1	5	13	6	1 46		4-0
New Mexico 4 4	107	26.8	19	31 .	.613	0	0	.000	10	16	.625	9	11	20	5.0	16	1	6	5	4	1 48	12.0	4-0
TRENT PLAISTED -	2006	07.04	omo	hy C	omo															OADEED			
INENI FLAIDIED -	- 2000	-07 u	aiiig	-ny-u	aiiig																R HIGHS:		
				TOTAL		3.PT	S			R	FBOUND	5									: 27 at C	•	,
Opponent		Date GS	S Min	FG FGA	Pct	3FG FG4	-	t FT F	-TA		Off Def	Tot	Avg F	PF FO	Α ΤΟ	Blk Sti	Pts	Avg		FG MAE	DE: 11 at	CSU(20	107]
at No. 5 UCLA BRUINS	11/*	15/06 *	25	3 7	.429	0 0		0 1	4	.250	1 3	4		4 0	0 3	0 0		70		FG ATT:	16 at CS	U (2007)	ין
IDAHO STATE BENGALS	11/	18/06 *	25	2 3	.667	0 0	00. 0	0 2	4	.500	2 3	5	4.5	5 1	0 2	2 0	6	6.5					, (U (2006)
PORTLAND PILOTS	11/2	2/06	14	26	.333	0 0	00. 0	0 2	4	.500	2 2	4	4.3	4 0	0 1	0 0	6	6.3		3FG MA	•	J VO. L V	0 (2000)
SOUTHERN UTAH THUNDERBIRDS	5 11/a	4/06 *	27	9 12	.750	0 0	00. 0	0 1	1 1	1.000	75	12	6.3	4 0	1 3	1 2	19	9.5					
at BOISE STATE BRONCOS	11/2	9/06 *	27	3 9	.333	0 0	.OO. C	0 2	2 1	1.000	1 3	4	5.8	4 0	1 0	0 0	8	9.2		3FG ATT			
at WEBER STATE WILDCATS	12/0	12/06 *	35	26	.333	0 0	.OO. C	0 5	8	.625	2 4	6	5.8	3 0	2 2	0 0	9	9.2		3FG %:	-		
SAN JOSE STATE SPARTANS	12/0	16/06 *	31	8 13	.615	0 0	.00	04	6	.667	5 3	8	6.1	4 0	1 3	1 1	20	10.7		FT ΜΔΓ)E: 8 vs. 7	תכו ונכח	าคา
vs No. 25 MICHIGAN ST. SPARTAN	S 12/C	19/06 *	37	8 12	.667	0 0	.00	07	12	.583	0 7	7	6.3	4 0	0 1	0 0	23	12.3					
at LAMAR CARDINALS	12/1	13/06 *	27	38	.375	0 0	.00		3	.667	1 5	6	6.2	51	0 3	1 0	8	11.8			13 at CSI	•	,
UTAH STATE AGGIES	12/1	16/06 *	36	8 12	.667	0 0	.00 C	02	7	.286	3 5	8	6.4	3 0	4 4	3 1	18	12.4		FT %: 1.0	3-8) OOC	3) vs. TC	J (2006)
WESTERN OREGON WOLVES		22/06 *	19	27	.286	0 0			4	.500	4 4	8		2 0	3 1	2 1	6	11.8		REB: 18	at TCU (2006)	
LIBERTY FLAMES		28/06 *	28	5 9	.556	0 0			2	.500	36	9		3 0	03	3 0		11.9			3:5 vs. Se		ולטטלו
ORAL ROBERTS GOLDEN EAGLES		9/06 *	32	5 13	.385	0 0			4	.500	56	11		3 0	01	2 0	12	11.9			3: 6 vs. SI		
SETON HALL PIRATES	, -	80/06 *	29	25	.400	0 0			8	.250	5 4	9		3 0	52	1 1	6	11.4				•	,
SAN DIEGO STATE AZTECS	- / -)6/07 *	30	57	.714		00. (8	.375	2 4	6		3 0	1 3	6 0	13	11.5		STEALS	: 3 at Col	lorado S	tate (2006)
TCU HORNED FROGS	,	10/07 *	16	2 2	1.000		00. (5	.400	0 5	5		4 0	4 0	2 1	6	11.1		MINUTE	ES: 37 vs.	. MSU, a	t UNLV
at UNLV Rebels	,	13/07 *	37	5 13	.385	0 0			4	.750	27	9		3 0	32	2 0		11.2					(2007)
WYOMING COWBOYS		16/07 *	33	5 13	.385	0 0			9	.556	4 1	5		2 0	0 1	1 1	15	11.4					[2007]
at Colorado State Rams	,	20/07 *	30	11 16	.688		00. (13	.385	2 2	4	6.8	4 0	1 1	2 0		12.3					
at New Mexico Lobos	- /	24/07 *	24	56	.833		00. (2	.500	2 2	4	6.7	4 0	3 0	1 0	11	12.2					
NO. 13 AIR FORCE FALCONS		27/07 *	36	9 12	.750	0 0			7	.571	6 1 1 1	7	0.7	4 0	1 1	1 0		12.7		SEASON	V-HIGH P	OINTS:	
at Utah Utes	,	31/07 *	19	46 58	.667	0 0			2	.500		2		4 0	1 1	0 1	9	12.5		Firet Ha	lf 1/1 (trai	ico) Mich	n. St, at CSU
NO. 25 UNLV REBELS		13/07 *	34		.625		.00		6	.167		9	6.6	30	23	2 0		12.4					
at Wyoming Cowboys		16/07 *	34 17	59 57	.556	0 0	00. (00. (10	.300 1.000	4 3 1 3	4		51 40	12	0 0		12.5 12.4				•	last vs. AFA
at TCU Horned Frogs NEW MEXICO LOBOS	- /	10/07 *	28	5 /	.714				5	.400	1 3	4		4 U 3 O	1 2	2 0		12.4		Overtim	e: 1 at V	Veber St	ate
COLORADO STATE RAMS		14/07 * 21/07 *	28	69 312	.667				э З	.400	4 3	2		3 U 2 O	0 0	2 0	8	12.5		Game: 2	27 at CSL	U	
at San Diego State Aztecs	- /	21/07 * 24/07 *	30	3 12	.250				3 6		2 1	2		20	0 0	1 1	8 10	12.3					
at No. 20 Air Force Falcons	,	24/07 * 27/07 *	20	36	.429				5	.800	1 4	5		20	0 1	3 1	10	12.2					
UTAH UTES	- /	27/07 * 33/07 *	22	3 0	.300				5 8	.625	1 2	3		30	1 0	1 1		12.2					
UIAH UIES	U3/ L	Ja/U/ "	22	4 9	.444	υι	J .UU	0 3	0	.020	1 2	3	0.1	3 0	I U		13	12.2		Percent	tage Min	nimums	-
Totals		29	848	142 264	.538	0 0	00. 0	0 81 1	63	497 7	77 106	183	6.1 10	23	36 48	40 13	365	12.2		4 FG, 2	3FG, 3 F	T Made	
100010		20		112 201	.000	0.0		0 0	00	,		.00	0.1 10	2 0 .		10 10	000						
PLAISTED PREVIOU	S YEAR-	BY-YE	AR B	YU STA	TS																		
YEAR GP (S MIN	AVG	FG	FGA	PCT	3FG	FGA	PCT	FT	FTA	PC1	I OF	FF DE	F TO	T AVG	i PF	FO	A	AVE	G TO	BLK ST	TL PTS	AVG
*2004-05 5	0 44	8.8	0	3	.000.	0	0	.000	3	6	.500)	2 1	58	3 1.6	2	0	1	0.2	2 2	0	0 3	0.6
2005-06 29 2	9 819	28.2	144	276	.522	0	0	000	106	172	.616						6	28	1.0		27 1	 12 394	13.6
				270 279	.516	0	0	.000	100								e A		0.9				11.7
Total 34 2	29 863	25.4	144	2/9	.010	0	U	.000	109	178	.012		2 13	J 29	<i>i</i> 6.1	107	6	29	0.9	9 73	27 1	12 397	11./

*received medical redshirt

CAREER HIGHS:



JONATHAN TAVERNARI 6-6 • 215 • freshman • forward Sao Bernardo, Brazil

LAST GAME: Went 4-for-4 from the field to score 8 points while adding 3 rebounds, 1 assist and 1 steal in 15 minutes against Utah.

NOTABLE: Has played 20 minutes in three games this season, averaging 17.7 points in those three appearances ... made six consecutive three-point shots against TCU before missing his final attempt.

TRACKING TAVERNARI IN 2006-07: Notched 5 points and 3 rebounds in 12 minutes at then-No. 20 Air Force ... tied his career high with 18 points at San Diego State on 6-for-10 shooting from the field, including a 5-for-9 mark from three-point range, to go along with a careerbest-tying 7 rebounds and 2 steals in 17 minutes ... scored 17 points, including all 5 three-pointers, in a six-minute stretch in the second half during BYU's comeback bid, cutting a 21-point SDSU lead down to 10 points ... played 17 minutes against Colorado State, posting 4 points and 3 rebounds ... posted 9 points, 4 rebounds and 1 assist in 15 minutes against New Mexico ... went 2-for-3 from the field and 3-for-4 from the free-throw line to score 7 points at TCU while adding 3 rebounds and 1 steal in 15 minutes ... scored 6 points on a career-

high 6-for-6 free-throw shooting in the final 1:20 of the game at Wyoming ... played 10 total minutes ... contributed across the board with 7 points, 4 rebounds, 3 steals, 2 assists and 1 block in 19 minutes against then-No. 25 UNLV ... came one point shy of his career high with 17 points at Utah on 7-for-12 shooting while adding 1 rebound, 1 assist and 1 steal in 19 minutes ... provided a huge spark for BYU off the bench as he entered the game at the 12:01 mark of the first half and drained two of his first three attempts from three-point range to turn a 17-15 Utah lead into a 21-17 Cougar advantage and then added a layin moments later to score eight straight points for BYU ... contributed 4 rebounds and 1 assist in 10 minutes against then-No. 13 Air Force ... provided a huge spark for BYU off the bench at New Mexico, tying his career high with 18 points on 7-for-10 shooting from the field while adding 4 rebounds, 3 steals and 1 block in 24 minutes ... set career highs in field goals made (tied), field goal attempts, free throws made and minutes ... went 4-for-5 from the field, including a career-high 2-for-2 mark from three-point range, to score in double figures for the thrid time this season with 10 points against Wyoming while adding 6 rebounds in 12 minutes ... his second three-point make came with 3 seconds left in the first half to give BYU its first lead of the game at 37-35 after the Cowboys had led by as many as 10 points ... played 9 minutes at UNLY, going 2-for-4 from three-point range to score 6 points while adding 1 rebound ... scored a career-high 18 points on 6-for-7 shooting (.857) from three-point range against TCU while adding a team-leading 6 rebounds and 1 assist ... made his first six shots before missing late in the second half on an off-balance attempt from the corner ... played 2 minutes against San Diego State, recording 1 assist ... scored 5 points against Liberty while pulling down a career-high 7 rebounds to go along with 1 assist, 1 block and 1 steal ... set or tied personal bests in 12 different categories against Western Oregon, including game highs of 17 points, 4 steals and 2 blocks (shared with Trent Plaisted) ... went 7-for-8 from the floor, including 3-of-4 treys, while adding 3 assists and 2 rebounds in 20 minutes off the bench ... saw 11 minutes of action against Michigan State, posting 5 points while adding 1 rebound and the first assist of his BYU career ... scored 4 points and pulled down 1 rebound in 7 minutes against San Jose State ... finished with 2 points, 2 rebounds and 2 steals in 7 minutes at Weber State ... made an immediate impact upon entering the game midway through the first half as he recorded the first two steals of his BYU career and made good on the first one with a fastbreak bucket ... played 7 minutes with 3 points and 1 rebound at Boise State in his second collegiate game ... saw his first action of the year with 3 points and 1 rebound in 7 minutes vs. SUU ... sat out the first three games while an NCAA review of his two years of high school in the United States was being completed.


PERSONAL: Parents are Roberto and Thelma Tavernari ... got started playing basketball with his mom, who is a basketball coach in Brazil ... enjoys cooking ... also recruited by Pittsburgh, Virginia Tech, Washington State, Oregon State and Mississippi State ... pre-business management major.

TAVERNARI CARFER TOTALS VS. TOIL & NEW MEXICO

	GP	GS	MIN	AVG	FG	FGA	PCT	3FG	3FGA	PCT	FT	FTA	PCT	OFF	DEF	TOT	AVG	PF	FO	Α	то	BLK	STL	PTS	AVG	W-L
TCU	2	0	35	17.5	8	10	.800	6	7	.857	3	4	.750	2	7	9	4.5	4	0	1	2	0	1	25	12.5	2-0
New Mexico	2	0	39	19.5	11	18	.611	2	6	.333	З	З	1.000	2	6	8	4.0	2	0	2	2	0	3	27	13.5	2-0

Jonathan Tavernari – 2006-07 Game-by-Game

			π	ITAL		3	PTS					RFBC	UNDS										Р	'OINTS: 18 vs. TCU, at UNM, at SDSU
Opponent	Date	GS Min	FG	FGA	Pct	3FG	FGA	Pct	FT	FTA	Pct	Off	Def	Tot	Avg	PF FO	А	TO	Blk	Stl	Pts	Avg		(2007)
at No. 5 UCLA BRUINS	11/15/06	Did Not I	Play (p	otentia	al redshirt	;)									0							Ū	F	G MADE: 7 vs. Western Oregon, at
IDAHO STATE BENGALS	11/18/06	Did Not	Play (p	otentia	al redshirt	;]																		New Mexico, at Utah
PORTLAND PILOTS	11/22/06	Did Not I	Play (p	otentia	al redshirt	5]																		(2007)
SOUTHERN UTAH THUNDERBIRDS	11/24/06	7	1	5	.200	1	З	.333	0	0	.000	0	1	1	1.0	1 0	0	0	0	0	З	3.0		· · ·
at BOISE STATE BRONCOS	11/29/06	7	1	5	.200	1	4	.250	0	0	.000	0	1	1	1.0	1 0	0		0	0	3	3.0		G ATT: 12 at Utah (2007)
at WEBER STATE WILDCATS	12/02/06	7	1	З	.333	0	2	.000	0	0	.000	0	2	2	1.3	1 0	0		0	2	2	2.7	F	G%: .875 (7-8) vs. Western Oregon
SAN JOSE STATE SPARTANS	12/06/06	7	2	5	.400	0	2	.000	0	0	.000	1	0	1	1.3	0 0	0	-	0	0	4	3.0		(2007)
vs No. 25 MICHIGAN ST. SPARTANS	12/09/06	11	2	7	.286	1	4	.250	0	0	.000	0	1	1	1.2	1 0	1	0	0	0	5	3.4	3	FG MADE: 6 vs. TCU (2007)
at LAMAR CAARDINALS	12/13/06	Did Not	.,																					. ,
UTAH STATE AGGIES	12/16/06	Did Not	Play							-								_						FG ATT: 9 at SDSU (2007)
WESTERN OREGON WOLVES	12/22/06	20	7	8	.875	3	4	.750	0	0	.000	1	1	2	1.3	0 0	3	0	2	4	17	5.7	3	FG%: 1.000 (2-2) vs. Wyoming (2007)
LIBERTY FLAMES	12/28/06	12	2	6	.333	0	3	.000	1	2	.500	3	4	7	2.6	0 0	1	0	1	1	5	6.2	F	T MADE: 6 at Wyoming (2007)
ORAL ROBERTS GOLDEN EAGLES	12/29/06	1	0	1	.000	0	0	.000	0	0	.000	0	0	0	2.2	0 0	0	1	0	0	0	5.2		TATT: 6 at Wyoming (2007)
SETON HALL PIRATES	12/30/06	Did Not	Play	~		~	~		~	~		~	~	~				~	~	~	~	4.0		, , ,
SAN DIEGO STATE AZTECS	01/06/07	2	U	0	.000	U	U	.000	U	U	.000	U	4	U	1.7	0 0	1	U	U	U	0	4.3		T %: 1.000 (6-6) at Wyoming (2007)
TCU HORNED FROGS at UNIV Rebels	01/10/07 01/13/07	20 9	5	/	.857 .500	6	/	.857 .500	0	0	.000 .000	2 0	4	6	2.1 2.0	1030	1	1	0	0	18 6	5.7 5.7	R	1EB: 7 vs. Liberty, at SDSU (2007)
WYOMING COWBOYS	01/13/07	9 12	2	4	.300	2	4	.500	0	0	.000	2	4	, i	2.0	0 0	0	0	0	0	10	5.7 61	A	SSISTS: 3 vs. Western Oregon (2007)
at Colorado State Bams	01/16/07	7	4	2	.000	2	2	.000	0	0	.000	2	2	2	2.3	1 0	1	1	0	0	0	5.6	G	TEALS: 4 vs. Western Oregon (2007)
at New Mexico Lobos	01/20/07	24	7	10	.700	2	3	.667	2	2	1.000	1	3	2	2.3	1 0	1	1	0	3	18	0.0 6.5		
NO. 13 AIR FORCE FALCONS	01/27/07	10	'n	3	.000	n	3	.000	0	n	.000	'n	4	4	25	2 0	1	2	n	n	0	6.1		BLOOKS: 2 vs. Western Oregon (2007)
at Utah Utes	01/31/07	19	7	12	.583	3	7	.429	0	n	.000	n	1	1	2.4	1 0	1	0	n	1	17	6.8	N	/INUTES: 24 at New Mexico (2007)
NO. 25 UNIV BEBELS	02/03/07	19	3	7	.000	1	3	.333	ñ	1	.000	2	2	4	2.5	1 0	2	1	1	3	7	6.8		
at Wyoming Cowboys	02/06/07	10	n	1	.000	n	n	.000	6	6	1.000	n	0	'n	2.4	1 0	n	n	n	n	6	6.7	S	EASON-HIGH POINTS:
at TCU Horned Frogs	02/10/07	15	2	3	.667	0	ñ	.000	3	4	.750	Ő	3	3	2.4	3 0	0	1	0	1	7	6.7	-	irst Half: 10 (3 times) last at UNM
NEW MEXICO LOBOS	02/14/07	15	4	8	.500	ō	3	.000	1	1	1.000	1	3	4	2.5	1 0	1	1	Ō	Ó	9	6.9		. ,
COLORADO STATE RAMS	02/21/07	17	1	6	.167	1	5	.200	1	2	.500	1	2	3	2.5	1 0	0	2	0	0	4	6.7	S	econd Half: 17 at SDSU
at San Diego State Aztecs	02/24/07	17	6	10	.600	5	9	.556	1	2	.500	2	5	7	2.7	5 1	0	1	0	2	18	72	G	ame: 18 vs. TCU, at UNM, at SDSU
at No. 20 Air Force Falcons	02/27/07	12	2	5	.400	1	З	.333	0	0	.000	0	З	З	2.7	2 0	0	2	0	0	5	7.1		
UTAH UTES	03/03/07	15	4	4	1.000	0	0	.000	0	0	.000	2	1	З	2.8	1 0	1	1	0	1	8	7.2		
Totals		0 295	64	127	.504	29	73	.397	15	21	.714	18	48	66	2.8	28 1	15	15	4	18	172	7.2		Percentage Minimums –
																							4	FG, 2 3FG, 3 FT Made





GAVIN MACGREGOR 6-9 • 235 • sophomore • forward/center Ridgecrest, Calif.

LAST GAME: Posted 1 rebound in 5 minutes against Utah.

NOTABLE: Has scored in five of the 11 games in which he has played despite mostly limited action ... shooting 60 percent on his field-goal attempts ... has provided defensive toughness in the post off the bench.

TRACKING MACGREGOR IN 2006-07: Played 6 minutes at TCU, recording 1 rebound ... played 1 minute against then-No. 25 UNLV ... played a big role in BYU's win at Utah with his strong play as he established career highs in points (4), rebounds (2), field goals made (2), steals (1 - tied) and minutes (10) ... saw his first action since Dec. 22 with 2 points and 2 blocks in 4 minutes against TCU ... played a career-most 7 minutes with a personal-best 3 points and tied his high with 1 rebound against Western Oregon ... made his first trip to the free-throw line this season, going 1-for-2 ... played 3 minutes at Lamar, pulling down 1 rebound ... recorded the first assist and first steal of his BYU

career while posting 2 blocked shots in 3 minutes against San Jose State ... hit his lone field goal attempt in 2 minutes vs. SUU ... saw his first action of the year against Portland, making his lone field goal attempt while blocking 2 shots in 3 minutes on the floor.

PERSONAL: Parents are Tavish and Charisse MacGregor ... brother Nathan played basketball at Notre Dame de Namur ... served a mission for The Church of Jesus Christ of Latter-day Saints to Belgium and The Netherlands from 2003-05 ... plays the piano and the trombone ... business major.

MACGREGOR CAREER TOTALS VS. TCU & NEW MEXICO

Innouncaon of		IUINE	0 20.11	00 00 ML		NIUU																				
	GP	GS	MIN	AVG	FG	FGA	PCT	3FG	3FGA	PCT	FT	FTA	PCT	OFF	DEF	TOT	AVG	PF	FO	Α	то	BLK	STL	PTS	AVG	W-L
TCU	2	0	10	5.0	1	1	1.000	0	0	.000	0	0	.000	0	1	1	0.5	5	0	0	0	2	0	2	1.0	2-0
New Mexico	Di	id Not Pl	ау																							

Gavin MacGregor -	- 2006-0	17 Game	.hv.	.Cam	e																		CAREER HIGHS:
	2000 0		u y	uam	U																		
			TOTAL			PTS					DEBO	OUNDS											POINTS: 4 at Utah (2007)
Opponent	Date	GS Min F	G FGA	Pet	3FG		Prt	FT	FTΛ			Def		Δum	PF F	En	Δ	то	Blk	Stl	Pts	Ava	FG MADE: 2 at Utah (2007)
at No. 5 UCLA BRUINS	11/15/06	Did Not Play		1.00	0.0		1.00			1 00	OI1	DOI	100	Avg		0	~	10	Dire	00	100	Avg.	FG ATT: 4 vs. Western Oregon (2007)
IDAHO STATE BENGALS	11/18/06	Did Not Play																					FG% -
PORTLAND PILOTS	11/22/06	3	1 1	1.000	Ο	Ο	.000	Ο	Ο	.000	Ο	0	0	0.0	Ο	Ο	0	Ο	2	Ο	2	2.0	
SOUTHERN UTAH THUNDERBIRDS	11/24/06	2	1 1	1.000	0	0	.000	0	0	.000	0	0	0	0.0	0	0	0	0	0	0	2	2.0	3FG MADE: -
at BOISE STATE BRONCOS	11/29/06	Did Not Play																					3FG ATT: -
at WEBER STATE WILDCATS	12/02/06	Did Not Play	i																				3FG%:-
SAN JOSE STATE SPARTANS	12/06/06	3	0 0	.000	0	0	.000	0	0	.000	0	0	0	0.0	1	0	1	0	0	1	0	1.3	FT MADE: 1 vs. Western Oregon
vs No. 25 MICHIGAN ST. SPARTANS	12/09/06	Did Not Play	1																				0
at LAMAR CARDINALS	12/13/06	3	0 0	.000	0	0	.000	0	0	.000	1	0	1	0.3	0	0	0	0	0	0	0	1.0	(2007)
UTAH STATE AGGIES	12/16/06	Did Not Play	1																				FT ATT: 2 vs. Western Oregon (2007)
WESTERN OREGON WOLVES	12/22/06	7	1 4	.250	0	0	.000	1	2	.500	1	0	1	0.4	0	0	0	1	0	0	З	1.4	FT%-
LIBERTY FLAMES	12/28/06	Did Not Play	1																				REB: 2 at Utah (2007)
ORAL ROBERTS GOLDEN EAGLES	12/29/06	Did Not Play	1																				
SETON HALL PIRATES	12/30/06	Did Not Play	1																				ASSISTS: 1 vs. SJSU (2007)
SAN DIEGO STATE AZTECS	01/06/07	Did Not Play	1																				STEALS: 1 vs. SJSU, at Utah (2007)
TCU HORNED FROGS	01/10/07	4	1 1	1.000	0	0	.000	0	0	.000	0	0	0	0.3	2	0	0	0	2	0	2	1.5	BLOCKS: 2 vs. SJSU, vs. Portland, TCU
at UNLV Rebels	01/13/07	Did Not Play																					(2007)
WYOMING COWBOYS	01/16/07	Did Not Play																					
at Colorado State Rams	01/20/07	Did Not Play																					MINUTES: 10 at Utah (2007)
at New Mexico Lobos	01/24/07	Did Not Play																					
NO. 13 AIR FORCE FALCONS	01/27/07	Did Not Play																					
at Utah Utes	01/31/07		23	.667	0	0	.000	0	0	.000	2	0	2	0.6	1	0	0	0	1	1	4	1.9	SEASON-HIGH POINTS:
NO. 25 UNLV REBELS	02/03/07	-	0 0	.000	0	0	.000	0	0	.000	0	0	0	0.5	1	0	0	0	0	0	0	1.6	
at Wyoming Cowboys	02/06/07	Did Not Play				-		-							-	-	-		-	-	-		First Half: 2 at Utah
at TCU Horned Frogs	02/10/07	0	0.0	.000	0	0	.000	0	0	.000	U	1	1	0.6	3	0	0	U	0	U	0	1.4	Second Half: 3 vs. Western Oregon
NEW MEXICO LOBOS COLOBADO STATE BAMS	02/14/07	Did Not Play																					Game: 4 vs. Utah
	02/21/07	Did Not Play	/ n n	000	~	n		п	~		~	~	~	0.5	~	~	~	~	~	~	~	13	
at San Diego State Aztecs at No. 20 Air Force Falcons	02/24/07	2 Did Not Play	0 0	JUUU.	U	U	.000	U	U	.000	U	U	U	0.5	0	U	U	U	U	U	0	1.3	
at No. 20 Air Force Paicons UTAH UTES	02/27/07	Did Not Play 5	/ n n	.000	~		nnn		~	000	~			05	Π	~	п	~	п	~	п	12	
UIAHUIES	03/03/07	5	U U	.000	U	U	UUU.	U	U	.000	U	1	1	U.5	U	U	U	U	U	U	U	1.2	
Totals		0 46	6 10	.600	n	п	nnn	1	2	500	л	0	6	05	8	Π	1	1	5	0	13	1.2	
10000		0 40	0 10	.000	U	U	.000		Ē	.000	4	Ē	U	0.0	U	J	1		J	-	U.	L.C.	Percentage Minimums -
																							4 FG, 2 3FG, 3 FT Made





JORDAN CAMERON 6-5 • 220 • freshman • guard/forward Newbury Park, Calif.

PLAYER SUMMARY: A shooting guard/small forward from Newbury Park High School, Cameron is an athletic player known for his toughness and aggressive style of play. The McDonald's High School All-America nominee averaged 21.1 points per game as a senior at Newbury Park High School in California, earning Ventura County MVP honors and first-team all-state recognition.

BEFORE BYU: (NEWBURY PARK HIGH SCHOOL) McDonald's High School All-America nominee ... averaged 21.1 points, 7.3 rebounds, 3.1 assists, 3.0 steals and 0.8 blocks per game as a senior while shooting 46 percent from the field ... Marmonte League and Ventura County Basketball Coaches Association Player of the Year his senior year while ranking second in the league with 465 points and 66 steals ... also selected Division II first-team all-state ... named first-team Ventura County Star ... was among the county leaders in five categories ... scored 25 or more points nine times as a senior, including a career-best 37 points against Templeton ... honored as one of the top 16 players at the invitation-only West Coast All-Star Camp ... averaged 18.6 ppg, 6.6 rpg, 2.5 apg, 2.1 spg and 0.9 bpg as a junior ... scored 20 or more points 13

times, including a 34-point outing against South ... earned first-team All-Marmonte League, second-team All-Ventura County and first-team All-North Los Angeles Region accolades as a junior ... also earned all-league honors in football as a junior and a senior. **PERSONAL:** Parents are Stan and Cathy Cameron ... has one brother and two sisters ... sister Brynn plays basketball at USC and was named a 2005 Freshman All-American while brother Colby plays basketball at NPHS ... grandfather Jack Cravens played basketball and baseball at BYU (1957-59) ... hobbies include playing volleyball and football ... open major.



BROCK ZYLSTRA 6-6 • 205 • freshman • guard/forward La Verne, Calif.

PLAYER SUMMARY: Brock Zylstra is part of a competitive group of young wing players on the Cougar roster. The freshman has good size and is a proven all-around player out of Bonita High School in La Verne, Calif., where he averaged 22 points, 12 rebounds three steals and one block as a senior while earning his second Miramonte League MVP award.

BEFORE BYU: (BONITA HIGH SCHOOL) Averaged 22 points, 12 rebounds, three steals and one block per game as a senior at Bonita HS ... named first-team All-CIF as both a junior and a senior ... selected as the Most Valuable Player of the Miramonte League for the second year in a row and the league Player of the Year by the San Gabriel Valley Tribune in addition to being named first-team All-League by the Inland Valley Daily Bulletin as a senior ... also named the team MVP and school Athlete of the Year after breaking school records in scoring, three-pointers made and steals ... jersey retired following the 2005-06 season ... Miramonte League MVP as a junior ... also earned first-team All-San Gabriel Valley (Tribune) and second-team All-Inland Valley (Daily Bulletin) recognition ... multiple tournament MVP and all-tournament cita-

tions ... coached by Greg Eckler ... also named all-league twice in golf ... active in choir, Boy's Athletic Association and Letterman's Club ... named to the Principal's Honor Roll all four years ... received the Order of Merit for students above a 4.0 GPA and the President's Award for Educational Excellence ... Exemplary and Life member of the California Scholastic Federation.

PERSONAL: Parents are Dave and Maxine Zylstra ... dad played football and basketball in college ... began playing basketball at the age of five ... enjoys golf ... sports hero is Tiger Woods because no athlete in recent memory has dominated a sport like he has ... recruited by Yale, Harvard, UC Davis, UC Irvine, UC Santa Barbara and Dartmouth ... pre-business management major.



The Last Time ...

5 PLAYERS SCORED IN DOUBLE FIGURES 2/14/07 vs. New Mexico, 96-83 W, Young-23, Ainge-15, Plaisted-14, Balderson-13, Rose-12

6 PLAYERS SCORED IN DOUBLE FIGURES 12/22/06 vs. W. Oregon, 102-40 W, Tavernari-17, Cummard-14, Balderson-13, Young-10, Burgess-10, Ivanovic-10

NO PLAYERS SCORED IN DOUBLE FIGURES 2/21/05 at Air Force, 39-70 L

A PLAYER RECORD A DOUBLE-DOUBLE 1/16/07 vs. Wyoming Keena Young, 29 points, 10 rebounds

TWO PLAYERS RECORD A DOUBLE-DOUBLE 12/29/06 vs. Oral Roberts Keena Young 21 points, 16 rebounds Trent Plaisted 12 points, 11 rebounds

TWO DOUBLE-DIGIT REBOUNDERS 12/29/06 vs. Oral Roberts Keena Young-16, Trent Plaisted-12

SIX PLAYERS HAD 5 OR MORE REBOUNDS 1/8/05 vs. San Diego State, Jensen-7, Hall-6, Rose-6 Meads-6, Ainge-6, Miles-5

FIVE PLAYERS HAD 6 OR MORE REBOUNDS 1/8/05 vs. San Diego State, Jensen-7, Hall-6, Rose-6 Meads-6, Ainge-6

FOUR PLAYERS HAD 9 OR MORE REBOUNDS 12/30/06 vs. Seton Hall, Cummard-12, Plaisted-9 Young-9, Ainge-9

TWO PLAYERS FOULED OUT 1/28/06 at Colorado State Trent Plaisted, Brock Reichner

THREE OR MORE PLAYERS FOULED OUT 12/13/06 at Lamar Young, Balderson, Plaisted

A BYU PLAYER RECEIVED A TECHNICAL FOUL 12/22/06 vs. W. Oregon - Rashaun Broadus

AN OPPONENT PLAYER RECEIVED A TECHNICAL FOUL 2/6/07 at Wyoming - Brad Jones

A BYU COACH RECEIVED A TECHNICAL FOUL 11/24/06 vs. SUU - Dave Rose

AN OPPONENT COACH RECEIVED A TECHNICAL FOUL 3/1/06 vs. Colorado State - CSU Coach Dale Layer

A PLAYER EJECTED FROM THE GAME 11/23/02 vs. Kansas State Travis Hansen (2 technical fouls)

A COACH EJECTED FROM THE GAME 11/30/05 vs. Lamar (at Delta Center) Lamar coach Billy Tubbs (2 tech. fouls)

AT LEAST TWO PLAYERS SCORED 20+ POINTS 2/21/07 vs. Colorado State Keena Young-24, Lee Cummard-20

THREE PLAYERS SCORED 20+ POINTS 1/16/03 vs. UNLV, Rafael Araujo-22, Mark Bigelow-21, Travis Hansen-20

 FOUR PLAYERS SCORED 20+ POINTS

 1/13/79
 vs. UNM, D. Ainge-27, Scott Runia-25, Devin Durrant-20, Alan Taylor-20

TWO PLAYERS SCORED 25+ POINTS 3/1/01 at New Mexico Terrell Lyday-26, Mekeli Wesley-25

A PLAYER SCORED 30+ POINTS 12/6/03 vs. Oklahoma State (at Delta Center) Rafael Araujo-32

A PLAYER ATTEMPTED 20 OR MORE FIELD GOALS 3/20/03 21, Travis Hansen vs. Connecticut (8-21) A PLAYER WITH 5 STEALS

2/3/07 vs. UNLV - Lee Cummard A PLAYER HAD DOUBLE-DIGIT ASSISTS 12/4/04 at USC. Terry Nashif - 10

12/4/04 at USC, Terry Nashif - 10 A PLAYER MADE DOUBLE-DIGIT FREE THROWS 2/21/07 vs. Colorado State. Lee Cummard - (10-10)

A PLAYER 100% AT FT LINE (MIN. 8 ATTS) 2/21/07 vs. Colorado State, Lee Cummard - (10-10)

A PLAYER 100% FROM FLOOR (MIN. 5 ATT\$) 3/3/07 vs. Utah, Sam Burgess (5-5)

A PLAYER 100% ON TREYS (MIN. 3 ATTS) 11/15/06 at UCLA - Sam Burgess, Mike Rose (3-3)

DID NOT MAKE A TREY (329 STRAIGHT GAMES WITH 3) 11/22/96 vs. CS Fullerton (0-9)



LAST TIME OPPONENT DID NOT MAKE A TREY 12/16/06 $\,$ vs. Utah State (0-11)

BYU HAD SIX OR FEWER TURNOVERS 3/10/00 vs. Utah, 6

BYU COMMITTED 25-PLUS TURNOVERS 3/15/06 at Houston (NIT), 77-67 L (25)

BYU COMMITTED 11 OR LESS TEAM FOULS IN A GAME 12/7/00 vs. Florida International, 11

BYU SCORED 90 POINTS 2/14/07 vs. New Mexico 96-83 W BYU SCORED 100 POINTS

12/22/06 vs. W. Oregon 102-40 W BYU SCORED 110 POINTS

1/11/05 vs. MSU-Billings 110-70 W BYU SCORED LESS THAN 50 POINTS IN A GAME 2/21/05 at Air Force 39-70 L

HELD OPPONENT TO LESS THAN 50 POINTS IN A GAME

BYU SCORED LESS THAN 40 POINTS IN A GAME

HELD OPPONENT TO LESS THAN 40 POINTS IN A GAME 2/3/03 vs. Air Force 65-33 W

SHOT 60% FG 2/10/07 at TCU, (.615), 32-52

OPPONENT SHOT 60% FG 12/22/05 at Utah State, (.600), 36-60

SHOT 70% FG IN A HALF 2/22/06 vs. SDSU, (.759), 22-29

DID NOT MISS A 2-POINT ATTEMPT IN A HALF 2/23/04 vs. Air Force, 13-13 inside the arc, (14-17, .824 overall)

SHOT LESS THAN 30% FG 2/21/05 at Air Force, (.280), 14-50

SHOT 100% FT 1/4/05 at Saint Mary's, 3-3

SHOT 90% FT (at least 10 attempts) 11/29/06 at Boise State, (.900), 9-10

SHOT LESS THAN 50% FT 2/3/07 vs. UNLV, (.438), 7-16

SHOT 60% THREE-POINTERS 2/3/07 vs. UNLV, (.682), 15-22 Shot 70% Three-Pointers

1/16/93 at Air Force, (.733), 11-15 **OPPONENT SCORED LESS THAN 20 POINTS IN FIRST HALF** 1/8/05 vs. SDSU, 19 (BYU led 28-19)

OPPONENT SCORED LESS THAN 20 POINTS IN SECOND HALF 12/22/06 vs. W. Oregon, 17 (SH, 51-17, BYU won 102-40)

BYU SCORED LESS THAN 20 POINTS IN THE FIRST HALF 2/21/05 at Air Force, 13 (BYU trailed 13-37)

BYU SCORED LESS THAN 20 POINTS IN THE SECOND HALF

OPPONENT SCORED 50 OR MORE POINTS IN A HALF 1/20/07 at Colorado State, 53 (second half)

BYU SCORED 50 OR MORE POINTS IN FIRST HALF 2/14/07 vs. New Mexico, 51

BYU SCORED 50 OR MORE POINTS IN SECOND HALF 1/16/07 vs. Wyoming, 52

BYU SCORED 60 OR MORE POINTS IN FIRST HALF 2/25/93 vs. Sacramento St., 62

BYU SCORED 60 OR MORE POINTS IN SECOND HALF 12/28/95 vs. Morgan St., 61

WON BY 50 OR MORE POINTS (largest margin ever) $12/22/06\,$ vs. W. Oregon (62) 102-40 W

WON BY 50 OR MORE POINTS (VS. DIV. I OPPONENT) 2/25/93 vs. Sacramento State (50) 128-78 W

WON BY 40 OR MORE POINTS 12/22/06 vs. W. Oregon (62) 102-40 W

WON BY 30 OR MORE POINTS 12/22/06 vs. W. Oregon (62) 102-40 W

WON BY 25 OR MORE POINTS 2/3/07 vs. UNLV (27) 90-63 W

LOST BY 35-plus POINTS 11/22/04 vs. North Carolina (36) 86-50 L LOST BY 30-plus POINTS 2/21/05 at Air Force (31) 39-70 L

LOST BY 25-plus POINTS 1/21/06 at San Diego State (27) 88-61 L PLAYED OVERTIME GAME

2006-07 BYU Men's Basketball

12/13/06 at Lamar, 86-77 L

WON IN SINGLE OVERTIME 12/02/06 at Weber State, 73-69 W

LOST IN OVERTIME 12/13/06 at Lamar, 86-77 L

PLAYED A DOUBLE OT GAME 3/5/88 vs. utep 80-83 l 20t

PLAYED A TRIPLE OT GAME 2/28/98 at UTEP 76-75 W 30T

WON 15 STRAIGHT GAMES 1987-88 (17)

WON 10 STRAIGHT GAMES

WON 9 STRAIGHT GAMES 2003-04

WON 7 STRAIGHT GAMES 2006-07 Twice - last @ New Mexico, Air Force, @ Utah, UNLV, @ Wyoming, @ TCU, New Mexico, Colorado State

LOST 3 STRAIGHT GAMES 2004-05 (three times) last time - @ New Mexico, @ Air Force, @ Utah

last time - @ New Mexico, @ Air Force, @ Utał

LOST 4 STRAIGHT GAMES 2004-05 @ New Mexico, @ Air Force, @ Utah, UNLV

LOST 5 STRAIGHT 2004-05 @ UNM, @ AFA, @ Utah, UNLV, vs. UNM (at MWC) LOST 9 STRAIGHT

131 9 31 Kaigh i 397-98

LOST 10 STRAIGHT GAMES 1996-97 (21) - school record

WENT TO AN NCAA GAME 3/18/04 vs. Syracuse 75-80 L

WON AN NCAA GAME 3/18/93 vs. SMU 80-71 W Then lost to Kansas 76-90 in second round

WON TWO NCAA GAMES 1980-81 Princeton 60-51, UCLA 78-55, Notre Dame 51-50 Then lost to Virginia 60-74 L

WON THREE NCAA GAMES 1980-81 Princeton 60-51, UCLA 78-55, Notre Dame 51-50 Then lost to Virginia 60-74 L

WON FOUR NCAA GAMES

PLAYED IN THE NIT 2005-06 Season

WON AN NIT GAME 3/14/02 vs. UC Irvine 78-55 W

WON TWO NIT GAMES 1999-00 Bowling Green 81-54, So. Illinois 82-57 Then lost to Notre Dame in quarterfinals

Won Three NIT Games 1965-66 NIT Champions 1950-51 NIT Champions

WON CONFERENCE TOURNEY 2000-01

WON CONFERENCE REGULAR SEASON 2006-07

WON CONFERENCE REGULAR SEASON OUTRIGHT 2006-07

DEFEATED A RANKED TEAM 2/27/07 at Air Force (20/25), 62-58

DEFEATED A RANKED TEAM AT HOME 2/3/07 vs. UNLV (NR/25), 90-63

DEFEATED A RANKED TEAM ON THE ROAD 2/27/07 at Air Force (20/25), 62-58

WAS RANKED IN THE TOP-25 AP POLL 3/3/07 Ranked 23rd

WAS RANKED IN THE TOP-25 COACHES POLL 3/ 3/07 Ranked 23rd FINISHED SEASON RANKED IN THE TOP-25 POLL

1987-88 Season - 19th (AP), 17th (UPI)

www.bvucougars.com

BYU at No. 5 UCLA – Game #1

11/15/06 7:30 pm at Los Angeles, CA (Pa VISITORS: Brigham Young 0-1	uley Pavilion)		
Tester Bright Hours tot/5 Hayer fg fga fg 03 YOUNG, Keena fg 04 PLAISTE Trent c 01 BPCADUS, Rashaun g 0 02 BRJADERSN, Jimmy g 5 02 DUMARKAD, Lae g 3 5 02 ROSE, Mike 3 3 0 10 IMANOK, Vak 1 3 0 15 MALAMAN, Fernando 1 1 0 02 BURGES, Sam 3 3 3 15 MALAMAN, Fernando 0 0 0 Totals 26 45 10	$\begin{array}{cccccccccccccccccccccccccccccccccccc$	pf tp a to 3 16 2 3 4 7 0 3	blk s min 0 0 34 0 0 25 0 1 28 1 0 18 0 0 15 0 0 12 0 0 12 0 0 18 0 0 18 0 0 18 1 3 200
TOTAL FG% 1st Half: 14-21 66.7% 3-Pt. FG% 1st Half: 8-9 88.9% F Throw % 1st Half: 3-3 100%	2nd Half: 12-24 50.0% 2nd Half: 2-6 33.3% 2nd Half: 4-7 57.1%	Game: 57.8% Game: 66.7% Game: 70.0%	Deadball Rebounds 1,1
HOME TEAM: UCLA 1-0 ### Player fg fga fga fg 3 Shipp, Josh f 4 10 1 23 Mibah Moute, Luc Rif 7 10 0 14 Mata, Lorenz c 2 6 0 14 Mata, Lorenz c 2 6 0 12 Collison, Darren g 6 12 2 4 Affilda, Aroro g 3 9 1 10 Wright, Ryan 1 1 0 12 Aboya, Altred 3 3 0 13 Keefe, Jannes 1 1 0 12 Roby, Minel 1 4 1 TEAM Totals		ts pf tp a to 0 13 0 2 1 24 2 3 1 24 2 3 0 16 10 1 2 9 4 2 9 4 2 0 16 10 1 2 9 0 0 2 2 0 1 1 2 0 0 1 2 0 0 1 2 0 0 1 2 0 0 1 3 0 0 14 82 16 13	blk s min 0 1 32 2 3 34 1 0 21 0 1 38 0 2 34 0 0 2 0 0 2 0 0 3 0 0 16 0 0 14 3 7 200
TOTAL FG% 1st Half: 15-31 48.4% 3-Pt. FG% 1st Half: 1-8 12.5% F Throw % 1st Half: 5-9 55.6%	2nd Half: 13-25 52.0% 2nd Half: 4-7 57.1% 2nd Half: 16-21 76.2%	Game: 50.0% Game: 33.3% Game: 70.0%	DEADBALL REBOUNDS 4,1
Officials: Mark Reischling, Randy McCall, Bo Technical fouls: Brigham Young-None. UCLA Attendance: 9297 Socre by Peniods 1st 2nd Total Brigham Young 39 30 69 UCLA 36 46 82 ID451517			

Points in the paint-BY 20,UCLA 36. Points off turnovers-BY 21,UCLA 35. 2nd chance points-BY 2,UCLA 14. Fast break points-BY 4,UCLA 15. Bench points-BY 28,UCLA 16. Score tied-4 times. Lead changes-4 times.

BYU vs. Idaho State – Game #2

VISITORS: Idaho State Be	ngal	s 1-2	-														
	-	tot	-fg	3-pt					oun								
## Player		fg	fga	fg	fga	ft	fta	of	de	tot	pf	tp	а	to	blk	s	min
45 Rhodes, Nicholas	С	Ō	1	Ō	Ō	0	0	1	4	5	1	Ó	0	2	3	0	16
D3 Abdul-Ahad, Akbar	q	7	14	5	10	7	8	0	2	2	4	26	1	7	Ó	3	44
D4 Kinghorn, Logan		5	9	0	2	2	3	Ô.	4	4	5	12	Ο	Ο	0	2	35
30 Schroeder, David	ģ	3	18	2	7	3	4	3	3	6	1	11	1	1	1	5	45
31 Stucki, Matt	a	3	4	1	2	0	0	Ó	3	3	4	7	1	3	0	Ó	32
D1 Morgan, Amorrow	0	Ô.	Ο	Ο	0	0	0	Ô.	Ô.	0	0	Ο	Ο	Ô.	0	Ô.	2
20 Carson, Donnie		Ó	2	Ó	1	0	Ō	1	1	2	2	Ó	Ó	Ó	Ó	1	11
21 Monroe, Demetrius		0	0	0	0	0	0	0	0	0	1	0	0	0	0	0	5
23 Kilpatrick, Austin		1	1	1	1	ō	ō	ō	ō	ō	Ó	3	1	1	ō	õ	3
32 O'Brien, Cory		1	1	0	0	0	0	0	0	0	1	2	0	0	0	0	3
42 Ofoegbu, John		8	13	0	0	1	3	5	0	5	3	17	2	3	1	1	29
TEAM								3	3	6							
Totals		28	63	9	23	13	18	13	20	33	22	78	6	17	5	12	225
TOTAL FG% 1st Half: 11-	.28	20 2	196	2nd k	-lalf- 1	5.30	150	n %	ΠŦ	2.5	100	96	Gar	no: /	44.4	16	DB
3-Pt. FG% 1st Half: 4-1					Half: 4					1.3					39.19		RFR
					Half: 5					5-6					72.2		nco. 0
	175																
	1 75	.U%															
F Throw % 1st Half: 3-4			,														
F Throw % 1st Half: 3-4 HOME TEAM: BYU Couga		-1 tot	-fg	3-рі					ooun								
F Throw % 1st Half: 3-4 HOME TEAM: BYU Couga ## Player	rs 1	-1 tot fg	-fg fga	3-pi fg	fga		fta	of	de	tot	pf	tp	а		blk		min
= Throw % 1st Half: 3-4 HOME TEAM: BYU Couga ## Player D3 YOUNG, Keena	rs 1 f	-1 tot fg 6	-fg fga 10	3-pi fg O	fga O	6	6	of 5	de 5	tot 10	З	18	2	2	0	0	37
⁼ Throw % 1st Half: 3-4 HOME TEAM: BYU Couga ## Player 33 YOUNG, Keena 30 CUMMARD, Lee	rs 1 f	-1 tot fg 6 2	-fg fga 10 6	3-pi fg O O	fga O 3	6 2	6 2	of 5 2	de 5 4	tot 10 6	3 3	18 6	2 3	2 2	0 1	0 2	37 33
Throw % 1st Half: 3-4 HOME TEAM: BYU Couga ## Player 33 YOUING, Keena 30 CUIMMARD, Lee 14 PLAISTED, Trent	rs 1 f f c	-1 fg 6 2 2	-fg fga 10 6 3	3-p1 fg 0 0	fga O 3 O	6 2 2	6 2 4	of 5 2 2	de 5 4 3	tot 10 6 5	3 3 5	18 6 6	2 3 0	222	0 1 2	0 2 0	37 33 25
Throw % 1st Half: 3-4 HOME TEAM: BYU Couga ## Player 13 YOUNG, Keena 30 CUMMARD, Lee 14 PLAISTED, Trent 11 BROADUS, Rashaun	rs 1 f c g	-1 fg 6 2 3	-fg fga 10 6 3 9	3-pi fg 0 0 2	fga 0 3 0 7	6 2 2 0	6 2 4 0	of 5 2 2 0	de 5 4 3 0	tot 10 6 5 0	3 3 5 2	18 6 6 8	2 3 0 2	2 2 2 1	0 1 2 0	0 2 0 2	37 33 25 25
Throw % 1st Half: 3-4 HOME TEAM: BYU Couga ## Player 03 YOUNG, Keena 30 CUMMARD, Lee 14 PLAISTED, Trent 01 BROADUS, Rashaun 23 BALDERSON, Jimmy	rs 1 f c g	-1 fg 6 2 3 6	-fg fga 10 6 3 9 13	3-pi fg 0 0 2 4	fga 0 3 0 7 7	6 2 2 0 7	6 2 4 0 10	of 5 2 0 0	de 5 4 3 0 6	tot 10 6 5 0 6	3 3 5 2 1	18 6 6 8 23	2 3 0 2 2	2 2 2 1 2	0 1 2 0 0	0 2 0 2 1	37 33 25 25 37
Fhrow % 1st Half: 3-4 HOME TEAM: BYU Couga ## Player 03 YOUNG, Keena 30 CUMMARD, Lee 44 PLAISTED, Trent 11 BROADUS, Rashaunu 23 BALDERSON, Jimmy 24 ROSE, Mike	rs 1 f c g	-1 fg 6 2 3 6 0	-fg fga 10 6 3 9 13 3	3-pi fg 0 0 2 4 0	fga 0 3 0 7 7 3	6 2 2 0 7 0	6 2 4 0 10 0	of 5 2 0 0 0	de 5 4 3 0 6 2	tot 10 6 5 0 6 2	3 3 5 2 1 1	18 6 8 23 0	2 3 0 2 2 0	2 2 1 2 0	0 1 2 0 0	0 2 0 2 1 0	37 33 25 25 37 11
Fhrow % 1st Half: 3-4 HOME TEAM: BYU Couga ## Player 3 YOUING, Keena 30 CUMMMARD, Lee 44 PLAISTED, Trent 11 BRIADUS, Rashaun 23 BALDERSON, Jimmy 29 ROBE, Mike 0 WANDVIC, Vuk	rs 1 f c g	-1 fg 6 2 3 6 2 2 3 6 0 2	-fg fga 10 6 3 9 13 3 2	3-pi fg 0 0 2 4 0	fga 0 3 7 7 3 0	6 2 2 0 7 0 3	6 2 4 0 10 0 4	of 5 2 0 0 0 0	de 5 4 3 0 6 2 3	tot 10 6 5 0 6 2 3	3 3 5 2 1 1 0	18 6 8 23 0 7	2 3 0 2 2 0 0 2 0 0	2 2 2 1 2 0 2	0 1 0 0 0 0	0 2 0 2 1 0 1	37 33 25 25 37 11 17
Fhrow % 1st Half: 3-4 HOME TEAM: BYU Couge ## Player 33 YOUNG Keena 30 CUMMARD, Lee 4 PLASTED, Trent 11 BROADUS, Rashaun 38 ALDEFRON, Jimmy 22 ROSE, Mike 10 INANDVIC, Vuk 3 AINDEF, Austin	f f g g	-1 fg 6 2 2 3 6 0 2 3	-fg fga 10 6 3 9 13 2 5	3-p1 fg 0 2 4 0 3	fga 0 3 7 7 3 0 5	6 2 2 0 7 0 3 0	6 2 4 0 10 0 4 0	of 5 2 0 0 0 0	de 5 4 3 0 6 2 3 1	tot 10 6 5 0 6 2 3 2	3 3 5 2 1 0 0	18 6 8 23 0 7 9	23022004	22212022	0 1 2 0 0 0 0	0 2 0 2 1 0 1 0	37 33 25 25 37 11 17
F Throw % 1st Half: 3-4 HOME TEAM: BYU Couge 70UNG, Keena 30 CUMMARD, Lee 4 PLAISTED, Trent 31 BROADUS, Rashaun 32 BALDERSON, Jimmy 24 ROSE, Mike 10 IVANCVIC, Vuk 13 ANGE, Austin 15 MALAMAN, Fernand	f f g g	-1 fg 6 2 2 3 6 0 2 3 3	fg fga 10 6 3 9 13 2 5 5	3-pi fg 0 2 4 0 3 0	fga 0 3 0 7 7 3 0 5 1	6 2 2 0 7 0 3 0 0	6 2 4 0 10 0 4 0 0	of 5 2 0 0 0 0 1 0	de 5 4 3 0 6 2 3 1 1	tot 10 6 5 0 6 2 3 2 1	3 3 5 2 1 0 0	18 6 8 23 0 7 9 6	230220042	2 2 2 1 2 0 2 2 1	0 1 0 0 0 0 0	0 2 0 2 1 0 1 0 0	37 33 25 25 37 11 17 17 17
F Throw % 1st Half: 3-4 HOME TEAM: BYU Couge ## Player 33 YOLING, Keena 30 CUMING Keena 30 CUMING Keena 30 RALDERSD, Jimmy 22 ROSE, Mike 31 AINGE, Austin 31 AINGE, Austin 31 AINGE, Kustin 50 RURGESS, Sam	f f g g	-1 fg 6 2 2 3 6 0 2 3 3 0	fg fga 10 6 3 9 13 2 5 5 1	3-pi fg 0 2 4 0 3 0 0	fga 0 3 0 7 7 3 0 5 1 1	6 2 2 0 7 0 3 0 0 1	6 2 4 0 10 0 4 0 2	of 5 2 0 0 0 0 1 0 0	de 5 4 3 0 6 2 3 1 1 0	tot 10 6 5 0 6 2 3 2 1 0	3 5 2 1 0 0 1	18 6 8 23 0 7 9 6 1	2302200420	2221202212	0 1 2 0 0 0 0 0 0 0	0 2 0 2 1 0 1 0 0 0	37 33 25 25 37 11 17 17 17 9
F Throw % 1st Half: 3-4 HOME TEAM: BYU Couge ## Player 33 (OLINK, Keena 33 OLUMKARD, Lee 44 PLASTED, Trent 19 BROADUS, Rashaun 21 BROADUS, Rashaun 22 ADEFSKON, Jimmy 10 IVANCVIC, Vuk 13 IMALAMAN, Fernand 20 MURGESS, Sam 24 MURDROCK, Ben	f f g g	-1 fg 6 2 2 3 6 0 2 3 3	fg fga 10 6 3 9 13 2 5 5	3-pi fg 0 2 4 0 3 0	fga 0 3 0 7 7 3 0 5 1	6 2 2 0 7 0 3 0 0	6 2 4 0 10 0 4 0 0	of 5 2 0 0 0 0 1 0 0	de 5 4 3 0 6 2 3 1 1 0 0	tot 10 6 5 0 6 2 3 2 1 0	3 3 5 2 1 0 0	18 6 8 23 0 7 9 6	230220042	22212022120	0 1 0 0 0 0 0	0 2 0 2 1 0 1 0 0	37 33 25 25 37 11 17
F Throw % 1st Half: 3-4 HOME TEAM: BYU Couga ## Player 30 CUMMARD, Lee 44 PLASTED, Trent 10 BRQADUS, Reshaun 28 ROSE, Mike 10 INANDVIC, Vuk 31 AINGE, Austin 51 AINGE, Austin 51 AINGE, Austin 51 MIALAMAN, Fernand 20 BUIRGES, Sam 24 MURDDOK, Ben TEAM	f f g g	-1 tot 62236023300	fg fga 10 6 3 9 13 2 5 5 1 0	3-pi fg 0 2 4 0 3 0 0 0	fga 0 3 0 7 3 0 5 1 0 5	62207030010	6 2 4 0 10 4 0 2 0 2 0	of 5 2 0 0 0 0 1 0 0 3	de 5 4 3 0 6 2 3 1 1 0 2	tot 10 6 5 0 6 2 3 2 1 0 5 5	3 3 5 2 1 1 0 1 1 1	18 6 8 23 0 7 9 6 1 0	2 3 0 2 2 0 0 4 2 0 0	222120221201		0 2 0 2 1 0 1 0 0 0 0	37 33 25 25 37 11 17 17 17 3
F Throw % 1st Half: 3-4 HOME TEAM: BYU Couge ## Player 33 (OLINK, Keena 33 OLUMKARD, Lee 44 PLASTED, Trent 19 BROADUS, Rashaun 21 BROADUS, Rashaun 22 ADEFSKON, Jimmy 10 IVANCVIC, Vuk 13 IMALAMAN, Fernand 20 MURGESS, Sam 24 MURDROCK, Ben	f f g g	-1 tot 62236023300	fg fga 10 6 3 9 13 2 5 5 1	3-pi fg 0 2 4 0 3 0 0	fga 0 3 0 7 7 3 0 5 1 1	6 2 2 0 7 0 3 0 0 1	6 2 4 0 10 4 0 2 0 2 0	of 5 2 0 0 0 0 1 0 0	de 5 4 3 0 6 2 3 1 1 0 2	tot 10 6 5 0 6 2 3 2 1 0	3 3 5 2 1 1 0 1 1 1	18 6 8 23 0 7 9 6 1	2 3 0 2 2 0 0 4 2 0 0	22212022120		0 2 0 2 1 0 1 0 0 0 0	37 33 25 25 37 11 17 17 17 9
F Throw % 1st Helf: 3/4 HOWE TEAM: BYU Couge ## Player 33 YOUNG, Keena 30 CUMMARD, Lee 44 PLASTED, Trent 19 BROADUS, Reshaun 28 BRADERSON, Immy 10 IMANOR, Vik 10 IMANOR, Ban TEAM Totals	rs1 f c g g lo	-1 tot 6 2 3 6 0 2 3 6 0 2 3 0 0 2 7 60.7	fg fga 10 6 3 9 13 2 5 5 1 0 57 %	3-pi fg 0 2 4 0 3 0 0 9 2nd F	fga 0 3 0 7 7 3 0 5 1 1 0 27 4aff; 7	62207030010 21	6 2 4 0 10 0 4 0 2 2 8 28.0	of 5 2 2 0 0 0 0 1 0 3 13	de 5 4 3 0 6 2 3 1 1 0 2 27 0T;	tot 10 6 5 0 6 2 3 2 1 0 5 40 3 4	3 3 5 2 1 1 0 1 1 1 1 18 75.0	18 6 8 23 0 7 9 6 1 0 84 %	2 3 0 2 2 0 0 4 2 0 0 15 Gar	2 2 2 1 2 0 2 2 1 2 0 1 17 me:	0 1 2 0 0 0 0 0 0 0 0 0 0 0 0 0 0 0 0 0	02021010000	37 33 25 25 37 11 17 17 17 11 9 3 225 DB
F Throw % 1st Half: 3-4 HOME TEAM: BYU Couga ## Player 30 YUJNS Keena 30 CUMMARD, Lee 44 PLASTED, Trent 10 BRQADUS, Reshaun 28 ROSE, Mike 10 IAAIDCHC, Vuk 10 IAAIDCHC, Vuk 10 IAAIDCHC, Vuk 10 IAAIDCHC, Vuk 10 IAAIDCHC, Vuk 10 IAAIDCHC, Sen TEAM	rs 1 f f g g lo	-1 tot 6 2 3 6 0 2 3 6 0 2 3 0 0 2 7 60.7 0.09	fg fga 10 6 3 9 13 2 5 5 1 0 57 %	3-pi fg 0 2 4 0 2 4 0 3 0 0 9 2nd H 2nd H	fga 0 3 0 7 7 3 0 5 1 1 0 27	6 2 2 0 7 0 3 0 0 1 0 21 225 -14	6 2 4 0 4 0 2 2 8 2 8 .0 2 8 .0 2 8 .0 2 8 .0 2 8 .0 2 8 .0 2 8 .0 2 8 .0 2 2 8 .0 2 2 .0 2 .0	of 522000100313 13	de 5 4 3 0 6 2 3 1 0 2 27 0T; 0T;	tot 10 6 5 0 6 2 3 2 1 0 5 40	3 5 2 1 0 1 1 1 1 18 75.0 66.7	18 6 6 8 23 0 7 9 6 1 0 84 %%	2 3 0 2 2 0 4 2 0 4 2 0 0 4 2 0 0 4 2 0 0 4 2 0 0 4 2 0 0 4 2 0 0 4 2 0 0 4 2 0 0 4 2 0 0 5 0 0 4 2 0 0 0 5 0 0 0 5 0 0 0 0 0 0 0 0 0 0 0	2 2 2 1 2 0 2 2 1 2 0 1 2 0 1 7 7 7 7 7 7 7 7 7 7 7 7 7 7 7 7 7 7	0 1 2 0 0 0 0 0 0 0 0 0 0 0 0 0 0 0 0 0	02021010000 6 %%	37 33 25 25 37 11 17 17 17 3 225

Officials: Bruce Hicks, Bill Gracey, Roosevelt Brown Technical fouls: Idaho State Bengals-None. BYU Cougars-None.

Attendance: 8854		
Score by Periods	1st2ndOT	Total
Idaho State Bengals	29 39 10	78
BYU Cougars	42 26 16	84

Points in the paint-ISU 24,BY 24. Points off turnovers-ISU 21,BY 22.

2nd chance points-ISU 13,BY 16. Fast break points-ISU 6,BY 6. Bench points-ISU 22,BY 23. Score tied-5 times. Lead changes-2 times.

BYU vs. Portland – Game #3

11/22/D6 7:35pm at Marriott Center, Provo, UT VISITORS: PORTLAND PILOTS 2-4	
## Payer tothg 3 pt rebounds G3 NEDERWEYE Figs	
TOTAL FG% 1st Half. 7-23 30.4% 2nd Half. 7-32 21.9% Game: 25.5% DEADBALL 3-Pt. FG% 1st Half. 1-8 16.7% 2nd Half. 2-9 22.2% Game: 20.0% REDOUNDS F Throw % 1st Half. 9-12 75.0% 2nd Half. 10.11 90.3% Game: 82.6% 2	
HOME TEAM: BYU Cougars 2-1 tot-fg 3-pt rebounds	
## Player for solution of the solutio	
TOTAL F6% 1st Half: 11:32 34 4% 2nd Half: 17:31 54 8% Game: 44.4% DEADBALL 3-Pt: F6% 1st Half: 2-7 28.6% 2nd Half: 48 50.0% Game: 40.0% REBOUNDS F Throw % 1st Half: 7-10 70.0% 2nd Half: 10:18 55.6% Game: 60.7% 3	

Officials: Mark Whitehead, Andy Rios, Jimmy Casas Technical fouls: PORTLAND PILOTSNone. BYU Cougars-None. Attendance: 8202 1st 2nd Total Score by Periods PORTLAND PILOTS 24 26 50 31 48 79 BYU Cougars

Points in the paint-POR 10,BY 34. Points off turnovers-POR 6,BY 21. 2nd chance points-POR 4,BY 25. Fast break points-POR 0,BY 2. Bench points-POR 23,BY 36. Score tied-0 times. Lead changes-0 times.

BYU vs. Southern Utah – Game #4

11/24/06 8:05 p.m. at Marriott VISITORS: Southern Litab 3-2

VIOI	TOHO, DOULIER	II Ulali on																
			tot	-fg	3-pt	:			reb	iouni	ds							
##	Player		fg	fga	fg	fga	ft	fta	of	de	tot	pf	tp	а	to	blk	s	min
03	GRIEGO, Orlar	ndo f	4	7	1	1	0	0	1	1	2	2	9	2	2	0	3	31
04	ADEPOJU, Nu	rudeen f	3	6	3	5	2	2	1	3	4	2	11	0	4	0	0	28
23	SORENSON, T	ate f	3	5	0	0	1	2	1	1	2	3	7	0	4	1	1	25
05	BARNES, Stev	/e ç	13	6	3	6	2	2	1	2	3	0	11	3	6	0	4	31
24	ALLEN, Justin	· .	j 1	3	0	0	2	4	0	0	0	1	4	0	0	1	0	18
10	MAREK, David	i	1	1	1	1	2	2	0	0	0	1	5	2	0	0	0	9
21	CARSON, Mar	'CUS	1	3	1	1	0	0	0	1	1	1	3	2	1	0	0	17
22	COOPER, Swa	ney	2	7	0	0	1	4	4	1	5	1	5	0	3	0	1	14
25	KANIS, Brad		0	3	0	0	2	2	0	2	2	1	2	0	1	1	0	10
33	ABRAHAO, Ju	inior	1	5	1	4	1	2	1	4	5	4	4	0	1	0	0	17
	TEAM																	
	Totals		19	46	10	18	13	20	9	15	24	16	61	9	22	3	9	200
	AL FG%	1st Half:				2nd	Half	: 12-3	25 4	8.0	16	Gar	ne: 4	1.39	6	DE/	1DB	ALL
3-P	t. FG%	1st Half:	3-56	60.0%	ć	2nd	Half	: 7-1	3 53	.8%		Gar	ne: 5	5.6	%	REE	30U	NDS
FTł	nrow %	1st Half:	6-10	60.0	%	2nd	Half	: 7-10	D 70	1.0%		Gar	ne: 6	5.0	%	3		

 F Innov %
 1 st Halt E-10 BUD%
 2 ren Hait /-10 //0.0%
 Genne: B5.0%
 3

 HOME TEAM: BYU Cougers 3-1
 todg
 spt
 rebounds
 TOTAL F6%
 1st Half: 17:30 56.7%
 2nd Half: 16:34 47!%
 Game: 51.6%
 DEADBALL

 3-Pc. F6%
 1st Half: 410 400%
 2nd Half: 3-10 30.0%
 Game: 35.0%
 REBOUNDS

 FThrow %
 1st Half: 34 75.0%
 2nd Half: 4-6 66.7%
 Game: 70.0%
 2

 Officials: Starley Reynolds, Eric Curry, Wison Holland

 Technical fouls: Southern Utah-None, BYU Cougars-TEAM.

 Attendance: BSS9

 Score by Periods

 Score by Periods

 Southern Utah

 Southern Utah

 20 38 61

 BYU Cougars

 41

 39

Points in the paint/SUU 14,BY 38. Points off turnovers/SUU 15,BY 16. 2nd chance points/SUU 9,BY 24. Fast break points/SUU 0,BY 4. Bench points/SUU 19,BY 22. Score tied-0 times. Lead changes-0 times.

2006-07 BYU Men's Basketball

BYU at Boise State – Game #5

BYU at Boise 11/29/06 7:06 pm at Ta VISITORS: BYU 3-2					jal Dise, I)#	5									
## Player O3 YOUNG Keena 44 PLASTED Trent 13 AINGE Austin 23 BALDERSON, Jimmy 30 CUMWARD, Lee 01 BRDADUS, Rashaun 20 ROSE, Mike 10 IVANDVIC, Vuk 10 IVANDVIC, Vuk 10 IVANDVIC, Vuk 10 IVANDVIC, Vuk 10 MALAMAN Fernand 20 BURGESS Sam 45 TAVERNARI, Jonatha TEAM Totals	n : 10	1-28	fga 13 9 4 7 4 1 2 2 0 5 55 35.7	'%	fga 0 4 5 2 1 0 0 4 21 2 1 2 1 0 0 4 21		fta 1 2 5 2 0 0 0 0 0 0 0 0 0 0 0 0 0 0 0 0 0	of 1 1 0 1 0 1 0 1 1 0 1 1 0 1 27 5	3 4 3 4 2 0 1 2 24 31.99	tot 4 4 4 3 5 2 0 1 2 1 1 3 30	Ga	tp 14 8 14 15 9 5 0 0 0 0 3 68 me: 4 me: 4	43.6	1%	DE	ADB	min 33 27 25 27 34 20 4 8 6 9 7 200 XALL NDS
F Throw % 1st Half HOME TEAM: BOISE STAT			0%		2nd	l Hal	f: 9-9	100	0%		Ga	me: 9	90.0	196	0		
## Player 20 Tiedeman, Tyler 22 Nelson Matt 24 Larry, Fleggie 23 Lane, Eric 26 Karl, Caby 29 Wilson, Kenny 20 Wilson, Kenny 20 Robinson, Seth 11 Thomas, Anthony 20 Robinson, Seth 11 Thomas, Anthony 20 Robinson, Seth 11 Thomas, Anthony 10 Bauscher, Matt 50 Cunningham, Kurt TEAM Totalis	f f g g f: 15	tot fg 7 5 2 6 1 1 0 2 6 2 9 2 9	fga 8 10 7 6 13 1 5 2 1 1 5 4 5 1.7	%	fga 5 0 1 4 6 1 1 1 1 0 20 2nc	i Hal	fta 0 2 2 8 5 2 0 2 0 2 0 2 0 2 0 2 0 2 0 2 0 1 11- 11- 11- 11- 11- 11- 11- 11- 11-	of 0 1 2 2 2 0 1 0 0 1 0 0 1 9 252	2 6 6 2 5 0 1 2 25 1 2 25 14.0	tot 2 7 8 4 7 0 1 1 0 2 2 3 4 %	Ga	tp 8 15 12 10 18 5 2 2 0 72 72 me: 4	48.1	96		0 2 0 1 1 0 1 1 0 6 ADB	min 27 30 28 32 35 9 10 5 15 9 200 ALL NDS
F Throw % 1st Hal	f: 5-	8 62	2.5%		2nc	d Hal	f: 7-1	3 53	3.8%	5	Ga	me: 1	+0.u 57:19	170	4,1	buu	NUS
Technical fouls: BYU-None Attendance: 5505 Score by Periods BYU BOISE STATE Points in the paint-BY 20, 2nd chance points-BY 5,E Bench points-BY 8.BDISE	BOIS	DISE 1s 25 40 5E 3 E 8.	STAT t 2nd t 43 t 32 2. Pt Fast	E-No d Tot 68 72 bints brea	ne. al off tu k poir	rnov nts-B	ers-B	BOIS	E 2.								
BYU at Webe 12/02/05 705 p.m. st. VISITORS: Brighern Young ## Player 03 YOUNG, Keena 44 PLAISTED, Trent 13 ANCE, Austin 23 BAILDERSON, Januar 0 CLIMMARD, Lee 01 BROADUS, Reshaun 10 VANDOVC, Vuk 15 MALAMAN, Fernand 10 VANDOVC, Vuk 15 MALAMAN, Fernand 10 UNADOX, Ben 44 MURDOX, Ben 45 TAVERNARI, Jonathe TCAM Totals	Dgdi 4-2 f c g g g g n	en, l tot fg 11 2 5 4 2 0 0 1 2 2 2 2 2	JT - 1 fg 19 6 7 9 11 2 0 0 3 63	fg 0 1 2 0 0 0 0 0 0 0 0 0 0 0		s Cer t ft 5 5 0 2 1 0 0 0 0 0 0 0 1 3	fta 7 8 0 4 1 0 0 0 0 0 0 0 0 0	rei of 5 2 0 1 1 0 0 0 5 15	00un de 6 4 1 2 0 2 2 2 3	ds tot 11 6 1 2 5 2 2 0 0 2 7 38 7 38					blk 0 0 0 0 0 0 0 0 0 0 0 0 0 0 0 0 0 0 0		min 38 35 27 32 32 32 32 2 2 7 225 DB
3-Pt. FG% 1st Half: 1-6 F Throw % 1st Half: 5-6					Half: Half:					n: 0-2 n: 3-4					26.7 65.0		REB 5
HOME TEAM: Weber Stat ## Player 11 Valeika, Arturas 22 Henry, Dan 24 Patten, David 23 Van Brockin, Brody 25 Silveira, Juan Pablo 03 Turner, Eric 04 Harris, Dezmon 31 Davis, Davin 04 Panos, Steve 44 Billings, Tyler TEAM Totals	f f c g g	tot fg 7 4 2 1 3 0 2 1 0 6	fg fga 12 9 3 1 7 1 4 3 7 50	1 0 1 2 0 1 0 3	t 1 2 0 1 6 0 2 0 0 3 16	ft 0 0 0 4 0 1 0 3 8	fta 0 1 0 6 0 3 0 4 14		3 3 4 1 2 1 1 0 2 1	ds tot 4 5 4 2 2 1 1 2 2 8	3 5 1 1 1 2 1 1	tp 9 4 3 12 6 2 0 18 69	2 2 3 4 2 1 1 0 2	5303142202		1 1 2 1 0 1 0 1	min 35 27 24 32 12 17 14 8 22 225
TOTAL FG% 1st Half: 12 3-Pt. FG% 1st Half: 2-3 5 Throw % 1st Half: 1/	B 66	6.7%		2nd	Half:	7-11	63.6	5%	0	T: 2-4 T: 0-2 T: 1-2	2 0.0		Ga	me:	52.0 56.3	3%	DB REB 1
F Throw % 1st Half: 1-4 Officials: Eric Curry, Chris	Ras				Half:		∕o.U'	70	U	i: 1-≥	: 30.	U	69	ne:	57:1	70	1
Technical fouls: Brigham \					1 101 1 1	5											

2nd chance points-BY 23,WEBER 8. Fast break points-BY 12,WEBER 2. Bench points-BY 16,WEBER 26. Score tied-17 times. Lead changes-7 times.



2006-07 Box Scores

BYU vs. San Jose State – Game #7 12/06/06 7:05 p.m. at Marriott Center, Provo, Utah VISITORS: San Jose State 1-7, 0-0 WAC 3-pt rebounds tot-fg Player 01 Pierce, Tim 22 Brown, Harry 44 Holloway, Lance 20 Buggs, Kevin 24 Hill, Jamon Richardson, Julian 04 11 Goins. Darion 21 Thomas, Devonte 32 Smith, Justonn 50 Barbary, Menelik 52 Wilson, Jerelle ΤΕΔΜ TEAM 26 65 7 24 10 14 16 21 37 19 69 15 18 4 7 200 Totals... TOTAL F3% 1st Half: 10-29 34.5% 2nd Half: 16-36 44.4% Game: 4D.0% DEADBALL 3-Pt. F6% 1st Half: 4-14 28.6% 2nd Half: 3-10 30.0% Game: 29.2% REBOUNDS F Throw % 1st Half: 4-5 80.0% 2nd Half: 6-9 66.7% Game: 71.4% 2 3-Pt. FG% F Throw % HOME TEAM: BYU Cougars 5-2, 0-0 MWC rebounds rebounds Player fig tot-fg 3-pt rebounds 03 30 44 01 13 15 20 BURGESS, Sam

23 10 27

0.4

s O min 29

4 1 0

1 0

0 1

'n

45 TAVERNA	RI, Jonathan	2	5	0	2	0	0	1	0	1	0	4	0	0	0	0	7
50 MACGRE	GOR, Gavin	0	0	0	0	0	0	0	0	0	1	0	1	0	0	1	3
TEAM								2	3	5							
Totals		32	67	4	16	13	15	16	25	41	20	81	17	15	3	8	200
TOTAL FG%	1st Half: 16	-33	48.5	%	2nd	l Half	f: 16-	34 4	7.1%	6	Gar	me: 4	47.89	16	DE	ADE	ALL
3-Pt. FG%	1st Half: 2-	11 18	3.2%		2nd	I Half	f: 2-5	40.	0%		Gar	me: 2	25.0	%	RE	BOL	INDS
F Throw %	1st Half: 2-	3 66	7%		2nd	l Half	f: 11-	12 9	1.79	6	Gar	me: 8	36.7	%	0		
								12 9	1.79	6	Gar	me: 8	36.7	96	0		
	Officials: Winston Stith, Mike Giarratano																
	echnical fouls: San Jose Stat attendance: 7729				Louga	ars-iv	ione.										

Score by Periods San Jose State 1st 2nd Total 28 41 69 36 45 81 BYU Cougars Points in the paint-SJSU 32,BY 38. Points off turnovers-SJSU 18,BY 29.

2nd chance points-SJSU 20,BY 16. Fast break points-SJSU 8,BY 16. Bench points-SJSU 35,BY 24. Score tied-1 time. Lead changes-2 times.

BYU vs. Michigan State – Game #8

12/09/06 3 p.m. VISITORS: BYU 5-3

23 BALDERSON, Jir 24 MURDOCK, Ben

tot-fg 3-pt rebounds fo fqa fq fqa ft fta of de tot pf tp a to blk s min ## Plaver

## Heyer 1 BROADUS, Rashaun f 13 AINOE, Austin f 44 PLASTED, Trent c 03 YOUNG, Keena g 02 CUMMANA Paranado 02 ROSE, Mike 01 NANDRC, Wak 15 MALAMAN, Fernando 20 BULDERSON, Jimmy 23 BALDERSON, Jimmy 24 MURDCOCK, Ben 15 TAVERNARI, Jonathan TEAM Totals	tg tga 2 7 3 5 8 1 6 6 0 0 3 2 7 0 2 7 23 55	tg 0 1 0 0 1 0 0 1 0 1 0 1 0 1 0	tga 3 2 0 2 0 2 0 2 0 3 0 3 0 4 17	tt 1 0 7 2 1 0 0 0 0 0 11	tta 4 0 12 2 1 2 0 0 1 0 0 22	of 1 0 0 1 1 0 0 1 1 3 0 0 2 10	de 257220011101224	tot 3 5 7 3 3 0 0 2 2 4 0 1 4 3 4	pt 2 2 4 3 5 0 0 2 1 0 1 20	tp 5 7 23 4 10 0 0 2 5 0 5 61	a 2 5 0 0 3 0 0 1 1 0 1 1 3	to 0 2 1 3 0 0 0 1 0 2 0 0 9	blk 0 0 0 1 0 0 1 0 0 0 0 0 0 0 0 0 0 0 0	s 0 2 0 0 3 0 0 0 1 0 0 1 0 0 0	min 24 30 37 21 30 0 3 9 10 24 1 11 200
TOTAL FG% 1st Half: 11-2 3-Pt. FG% 1st Half: 2-9 F Throw % 1st Half: 6-13	22.2%	6	2nd 2nd 2nd	Half		25.0	3%	6	Gar	ne: 4 ne: 2 ne: 5	3.5	%			ALL NDS
HOME TEAM: Michigan State : ## Player 11 Netzel. Drew f 14 Sutan, Boran f 00 Ilaok, Idong c 00 Ilaok, Idong c 01 Dentruh, Brandon 10 Tibalid, Bryan 10 Dentruh, Brandon 10 Tibalid, Bryan 15 Ducre, DeMarcus 22 Dehman, Isaiah 25 Wardius, Chnis 34 Naymick, Drew 41 Gray, Marquise 43 Hannon, Jacob TM Totals	9-2 tot:fg fg fga 7 17 4 10 3 3 2 4 0 0 0 0 3 4 0 0 0 2 7 12 0 0 29 57	3-pt fg 3001200010000 7		ft 52000002101011	fta 65220003203203203202320	of 0 3 1 0 0 0 0 0 0 0 0 0 0 0 0 0 0 0 0 0	ouni de 2 3 0 0 0 0 1 7 0 4 28	tot 2 11 3 4 0 0 0 0 1 0 1 12 0 7	pf 1 3 2 3 1 0 0 1 0 4 2 2 19	tp 22 10 7 6 0 0 9 1 0 15 0 76	a 721700030100 21	to 0 1 1 5 0 0 0 1 1 0 0 2 0 11	blk 1 0 0 0 0 0 0 0 0 0 0 0 2 2 0 5		min 38 31 10 33 12 1 5 31 13 23 1 23 200
TOTAL FG% 1st Half: 14-3 3-Pt. FG% 1st Half: 3-8 3 F Throw % 1st Half: 5-12	37.5%	_		Half	15-1 4-8 6-1	50.0	3%	-	Gar	ne: 5 ne: 4 ne: 4	3.8	%			ALL NDS
Officials: David Hall, Mark Whit Technical fouls: BYU-None. Mic Attendance: 11187 Score by Periods BYU Michigan State	chigan St 1st	ate-N	lone. Tota 61	ı											

Points in the paint-BY 26, MSU 32. Points off turnovers-BY 9, MSU 6. 2nd chance points-BY 9, MSU 14. Fast break points-BY 8, MSU 2. Bench points-BY 12, MSU 25. Score tied-2 times. Lead changes-2 times.



BYU at Lamar – Game #9 umont, Texas (Montagne Center) 12/13/06 7:05 p.m. at Bea VISITORS: BYU Cougars 5-4 3-pt tot-fg rebounds total G Gg Gg Fg F Player 03 YOUNG, Keena 44 PLAISTED, Trent 44 PLASTED, Frent f 3 0 2 3 1 5 6 5 8 0 3 1 01 BFADAURS, Beshaun 2 9 0 4 1 0 0 0 0 0 0 0 0 1 0</ 24 5 32 8 TEAM Totals... 28 70 7 25 14 21 14 29 43 23 77 19 14 3 6 225 TOTAL F6% 1st Half: 10:29:34:5% 2nd Half: 17:31:54.8% OE: 1-10:10:0% Game: 40:0% DB 3Pt: F6% 1st Half: 2:9:22:2% 2nd Half: 5-11:45:5% OE: 0:5:0.0% Game: 28:0% REB F1hrow % 1st Half: 2:9:22:2% 2nd Half: 5-11:45:5% OE: 0:5:0.0% Game: 28:0% REB F1hrow % 1st Half: 8:11:72:7% 2nd Half: 3:6:50:0% OE: 3:4:75:0% Game: 66:7% 3 HOME TEAM: Lamar Cardinals 4-6 dmals 46 rebounds for figs fig ## Player ridyer 33 Sanders, Lamar 42 Davis, James 21 Hopkins, Darren 23 Barrow, Matthew 31 Todd, Currye 34 Organization 41 25 42 Barrow, Matthew Todd, Currye 37 22 01 50 55 2 2 0 7 1 1 1 0 7 8 2 7 2 2 0 0 1 37 3 18 Chappell, Brandon Musa, Stephen Nwevo, Lawrence TFΔM Totals 30 63 9 21 17 31 14 32 46 17 86 23 15 4 8 225 TOTAL FG% 1st Halt. 17:33 51:5% 2nd Halt. 10:25 40.0% OT: 3:5 60.0% Game: 47:6% DB 3-Pt. FG% 1st Halt. 6:14 42:9% 2nd Halt. 1:5 20.0% OT: 2:2 100% Game: 42:9% REB FThrow % 1st Halt. 4:8 50.0% 2nd Halt. 7:15 46:7% OT: 6:8 75:0% Game: 54:8% 4 Difficials: Bill Kennedy, Mike Thibodeaux, Rick Randall Technical fouls: Brigham Young-None. Lamar University-None. Attendance: 3150 Score by Periods 1st 2nd 0T Total BYU Cougers 30 42 5 77 Lamar Cardinals 44 28 14 86 Points in the paint-BY 28,LU 36. Points off turnovers-BY 19,LU 20. 2nd chance points-BY 7,LU 14. Fast break points-BY 8,LU 0. Bench points-BY 37,LU 14. Score tied-6 times. Lead changed-8 times. BYU vs. Utah State – Game #10 12/16/06 4:06 pm at Provo, U VISITORS: Utah State Aggies 8-2 VISITORS: Utah State Aggies 8-2 Utafy 3-pit ## Pleyer fg fg fg fg fs ft 21 SESSION, Chris f f 1 0 0 0 0 24 PETERSON, Durnal f 6 1 0 0 0 0 40 DUCHARM, Stephenf 4 1 0 0 2 2 00 WATSON, Mikel g 3 0 1 2 2 0 ARROLL, Jaycee 3 0 <t rebounds a 0 0 2 4 6 1 12 0 0 0 2 2 4 6 1 12 0 0 0 0 2 2 4 6 1 12 0 2 2 1 5 2 10 0 1 2 1 5 2 10 0 1 2 1 3 4 7 2 8 8 3 4 7 2 1 1 2 2 4 2 5 2 0 0 1 1 2 2 0 0 1 1 2 2 2 0 1 1 2 2 2 0 1 1 1 2 2 2 2 0 1 1 2 2 2 2 0 1 < min 31 17 to 0 3 0 0 1 0 0 1 0 0 26 23 35 20 16 3 2 2 0 0 2 2 0 0 1 1 0 0 0 0 1 2 0 2 0 0 0 0 1 2 0 2 0 0 3 3 2 10 0 0 0 9 15 TEAM 22 61 0 11 18 20 10 25 35 21 62 7 14 2 13200 Totals..... TOTAL FG% 1st. Half. 10-26 38.5% 2nd Half. 12-35 34.3% Game: 36.1% DEADBALL 3-Pc. FG% 1st. Half. 0-4 0.0% 2nd Half. 0-7 0.0% Game: 0.0% REBUNDS F Throw % 1st. Half. 8-10 80.0% 2nd Half. 10-10 100% Game: 90.0% 1 REBOUNDS HOME TEAM: BYU Cougars 6-4 HOME TEAM: BYU Cougers 6-4 Coufg 3 pt rebounds rebounds s s b ## Player fg 33 32 36 14 35 12 23 10 2 3 0 0 0 0 0 1 TEAM 1 2 3 28 55 6 16 13 25 9 30 39 17 75 14 15 6 5 200 Totals..... TOTAL FG% 1st. Half: 14:30 46.7% 2nd Half: 14:25 56.0% Game: 50.9% DEADBALL 3-Pt: F6% 1st. Half: 3/1 27.3% 2nd Half: 35 60.0% Game: 57.9% REBOUNDS F Throw % 1st. Half: 7/14 50.0% 2nd Half: 6-11 54.5% Game: 52.0% 5 REBOUNDS Officials: David Hall, Stanley Reynolds, Mike Reed Technical fouls: Utah State Aggies-None. BYU Cougars-None. Attendance: 10335 Score by Periods Utah State Aggies 1st 2nd Total

28 34 62 38 37 75 Points in the paint-USU 36,BY 40. Points off turnovers-USU 15,BY 23. 2nd chance points-USU 10,BY 14. Fast break points-USU 8,BY 6. Bench points-USU 17,BY 23. Score tied-3 times. Lead changes-1 time.

BYU Cougars

Points in the paint-LU 28,BY 37. Points off turnovers-LU 15,BY 14. 2nd chance points-LU 8,BY 11. Fast break points-LU 6,BY 11. Bench points-LU 17,BY 24. Score tied-3 times. Lead changes-0 times.

2006-07 BYU Men's Basketball

	/U vs. V									m	ie	#1	1						
	22/06 7:05 TORS: Wester			/olve	es 3-8	3		ente	r)										
03 24 05 20 04 12 22 23 25 34	Player Schmidt, Ryan Kuhns, Travis Mitchell, Jaco Swerzbin, Ale DeWeese, Dc Tesoro, Cody Krichevsky, B Hall, Larry McLaughlin, M Hoffman, Keit Blok, Tyler Arrington, Ad TEAM Totals	ob x ominique rad Vlike th	f f g g	tot fg 0 3 4 0 4 0 1 0 0 2 14	fg 1 1 1 1 1 1 1 1 1 1 4 1 4 7 1 4 7 1 4 7 1 4 7 1 4 7 1 4 7 1 4 7 1 4 7 1 4 7 1 4 7 1 7 7 1 7 7 1 7 7 1 7 7 7 7	3-pi fg 0 0 0 0 0 0 0 0 0 0 0 0 0 0 0 0 0 0	t fga 2 4 0 1 4 0 2 3 0 0 1 0 1 7 7	ft 2 4 1 0 0 0 0 3 10	fta 0 2 5 2 0 0 0 0 0 0 0 0 0 0 0 0 0 0 0 0	of 0 1 0 1 0 1 0 1 0 0 1 5	de 4 2 1 1 1 1 1 0 0 2 1 5	tot 4 3 1 1 2 1 2 2 0 0 3 6	pf 2 5 3 5 0 2 0 2 0 5 2 4	tp 0 8 12 1 0 0 0 0 7 40	a 2 1 2 0 3 0 0 0 0 0 0 8	to 7 3 4 3 1 3 2 0 0 1 2 29	blk 0 0 0 0 0 0 0 1	1 2 2 0 0 2 0 0 1 0 2	min 25 26 29 20 20 8 15 18 12 7 18 200
3-Pt	AL FG% . FG% row %	1st Hal 1st Hal 1st Hal	f: 1	-10 ·	10.09	6	2nd	Half	6-2 1-7 4-5	14.	3%		Gar	me: 2 me: 1 me: 7	1.89	36		ADB BOU	ALL NDS
HON	/IE TEAM: BYL	J Cougar	s7		fa	3-pt				noł		de							
03 44 01 23 30 02 10 13 15 20 24 45	Player YOUNG, Keel PLAISTED, Tr BROADUS, FI BALDERSON CUMMARD, ROSE, Mike IVANOVIC, V. AINGE, Austai MALAMAN I, BUIRGESS, SI MURDOCK, FI TAVERNARI, MACGREGOF TEAM Totals	rent lashaun l, Jimmy Lee Jk Fernando am Ben Jonathar	9	4 2 0 5 5 2 4 1 4 2 7 1	rig fga 6 7 4 9 6 3 8 3 1 4 3 8 4 66	fg 000210102230	fga 0 0 2 1 2 2 0 2 0 2 3 4 0 18	ft 2 2 0 3 2 0 2 0 0 3 0 1 15	fta 2 4 0 4 2 0 2 0 0 2 4 0 2 2 2 2 2 2 2 2 2 2 2 2 2 2 2 2 2 2 2	of 1 4 0 1 3 0 2 0 1 0 1 1 2	2 4 1 0 3 1 4 1 3 2 2 1 0 2	^{ds} tot 3 8 1 1 6 1 6 1 4 2 3 2 1 4 43	pf 3 2 3 1 2 2 1 2 0 0 2 0 0 18	tp 6 0 13 14 5 10 3 2 10 9 17 3 102	a 3 4 4 0 3 3 0 3 3 0 27	to 2 1 1 0 1 1 2 0 1 2 0 1 2 0 1 3		0 1 2 3 1 0 0 3 1 4 0	min 13 19 13 20 11 14 10 14 19 17 20 7 200
3-Pt	AL FG% . FG% row %	1st Hal 1st Hal 1st Hal	f: 6	96	6.7%		2nd	Half	19 5-9	55.	6%	%	Gar	me: 5 me: 6 me: 6	51.19	16		ADB BOU	ALL NDS
Tech Rasi Atte Scor Wes BYU Poin 2nd	ials: Rick Bat: nical fouls: W haun. ndance: 8277 re by Periods stern Oregon I Cougars ts in the paint chance points-WOI	/estern C 7 Wolves t-WOU 2	Dreę	1si 23 51 Y 44	Wolve t 2nd 17 51 1. Poir	Tota 40 102 nts o	verzbi al 2 ff tur	n,Ale	rs-W	00 :	9,BY		RDA	DUS,					
R١		U 9,8Y 5	9.8	Scor	e tiec	HO tir	nes.	ead	cha			mes.							
12/	/U vs. Li 28/06 7:35	U 9,BY 5 iber p.m. at N	9. 9 1 y /lar	Scor	^{e tiec} Ga	HO tir	nes. I C #	.ead #1 2	chai			mes.							
12/ VIST ## 11 21 05 22 24 01 02 03 30	/U vs. L	U 9,BY 5 iber p.m. at N Flames 6 Darnien ex ony N, Dwigh ustin J. ussell	9.9 by Aar 3-5 f f g	6cor riott fg 0 7 0 4 5 0 2 2 0 2	e tiec Ga Cent	HO tir HO tir Ler, P 3-pr 1 0 0 0 1 1 2 0 0 1 2 0 0 1 1 0 0 1 0 0 0 0 0 0 0 0 0 0 0 0 0	nes. C # rovo,	Lead 11 Utal ft 0 2 3 0 2 0 0 0 0 0	chai	ret of 1 0 0 1 0 0 1	6 ti de 4 9 2 2 3 0 0 1 0 1 1	ds tot 5 10 3 2 4 0 0 1 0 2 2	- 1 2 2 1 2 1 4 1 2 0	tp 0 14 2 12 14 0 7 6 0 4 59	a 2 1 4 4 1 0 2 0 0 1 4	to 133020201 12	blk 1 0 0 0 0 0 0 0 1	0 1 1 1 1 0	min 30 34 30 32 8 12 8 12 14 200
12/ VIST ## 11 21 05 22 24 01 02 03 30 30 30 30 30 30 30 30 30	ZU VS. L 28/06 7:35 TORS: Liberty Player HUBBAND, I HUBBAND, I HUBAND, I BREWINGTO HOLLAND, J BNKINS, B. BAKER, Tyler MONPOE, R. PORTER, Rell TEAM Totals	U 9,BY 5 iber p.m. at N Flames 6 Darnien ex ony N, Dwigh ustin J. ussell	9.9 Mar 3-5 f g g g g g 1-4	Con riott tot fg 0 7 0 4 5 0 2 2 0 2 22 7 3. 25.	e tiec Ga Cent fg 13 6 16 9 0 3 2 0 4 55 3.3% 0%	HO tir IIIII ier, P 3-pi fg 0 0 1 1 0 1 2 0 5	mes. C # rovo, t fga 0 2 5 1 0 2 5 1 0 1 2 0 0 1 2 0 1 2 0 0 1 2 0 0 1 2 0 0 1 2 0 0 1 2 1 2 0 0 1 2 1 1 2 1 1 2 1 1 2 1 1 2 1 1 1 2 1 2 1 1 2 1 1 2 1 1 2 1 1 2 1 1 2 1 1 2 1 1 2 1 2 1 1 1 2 1 2 1 1 2 1 1 2 1 2 1 1 2 1 2 1 2 1 1 2 1 1 2 1 1 2 1 1 1 1 1 1 1 1 1 1 1 1 1	Lead ft 0 2 3 0 0 0 10 Half Half	fta 0 1 2 3 4 0 2 0 0 1 2 3 4 0 2 0 0 1 2 3 4 0 2 0 0 1 2 3 4 0 2 0 1 1 2 3 4 0 2 0 1 1 2 3 4 0 2 0 1 1 2 1 1 2 1 1 2 1 1 2 1 1 2 1 1 2 1 1 2 1 1 2 1 1 2 1 1 2 1 1 2 1 1 2 1 1 2 1 1 2 1 1 2 1 1 2 1 1 2 1 1 2 1 2 1 1 2 1 1 2 1 1 2 1 1 2 1 2 1 1 2 1 1 2 1 1 2 1 2 1 2 1 2 1 2 1 1 2 1 2 1 2 1 1 2 1 2 1 1 2 1 1 2 1 1 2 1 2 1 1 2 1 1 2 1 2 1 2 1 1 2 1 2 1 1 2 1 1 2 1 1 2 1 1 2 1 1 2 1 2 1 2 1 2 1 1 2 1 1 2 1 1 2 1 1 2 1 1 2 1 1 2 1 1 2 1 1 2 1 1 2 1 1 2 1 1 2 1 1 2 1 1 2 1 1 2 1 1 1 1 1 2 1 1 1 2 1	ret of 1 1 0 0 0 1 1 6 28 2 57:1	6 ti boun de 4 9 2 3 0 1 1 2 3 0 1 1 2 3 0 1 1 2 3 0 1 1 2 3 0 1 1 2 3 0 1 1 2 3 0 1 1 1 2 3 0 1 1 1 1 1 1 1 1 1 1 1 1 1 1 1 1 1 1	ds tot 5 10 3 2 4 0 0 1 0 2 2 9	1 2 1 2 1 4 1 2 0 16 Gar Gar	0 14 12 14 0 7 6 4	2 4 4 1 2 0 0 14 (5.5	1 3 3 0 2 0 2 0 2 0 1 12 18 8%	1 0 0 0 0 0 0 0 0 0 0 0 0 0 0 0 0 0 0 0	0 1 1 1 0 1 0 5 ADB	30 36 34 30 32 3 12 8 1 14 200
12/ VIST ## 11 21 05 22 4 01 02 03 30 33 30 33 TOTI 3.Pt F Th	ZU VS. L 28/06 7:35 TGRS: Liberty Player HUBBARD, I HUBBARD, I HUBARD, I BREWINGTO HOLLAND, J BRIAR, Larry BREWINGTO HOLLAND, J ENKINS, B. BAKER, Tyler MONPOE, R. PORTER, Rell TEAM Totals	U 9,8Y 5 iber p.m. at N Flames 6 Damien x ony IN, Dwigt ustin J. S seell 1 1 st Half: 1 st Half:	9.9 I <i>M</i> ar 5-5 f g g 1-4 6-6	Geon initiation fig 0 7 0 4 5 0 2 2 0 2 2 2 2 2 2 2 2 2 2 2 2 2 2 2	e tiec Ga Cent fg 13 6 16 9 0 3 2 0 4 55 3.3% 0% 0%	HO tir ier, P 3-pi fg 0 1 1 2 0 5	mes. 1 C # rovo, t fga 0 2 5 1 0 2 5 1 0 2 5 1 0 1 2 0 0 0 1 2 0 0 0 1 2 0 0 0 1 2 0 0 0 1 2 0 0 0 1 2 1 0 0 0 1 2 1 2 0 0 0 1 2 1 1 2 1 1 2 1 1 2 1 1 1 2 1 1 1 2 1 1 1 1 1 1 1 1 1 1 1 1 1	Lead ft 0 2 3 0 0 0 10 Half Half	fta 0 1 2 3 4 0 2 0 0 12 3 4 0 0 12 3 4 0 0 12 3 4 0 0 12 3 4 0 0 12 3 4 0 0 12 3 4 0 0 12 12 12 12 12 12 12 12 12 12 12 12 12	ret of 1 1 0 0 1 1 0 0 0 1 1 6 571 66.	6 ti 00un de 4 9 2 3 0 1 1 23 1 1 23 16.4' 1% 7%	ds tot 5 10 3 2 4 0 0 1 0 2 2 29 %	1 2 1 2 1 4 1 2 0 16 Gar Gar	0 14 2 12 14 0 7 6 0 4 59 me: ² 59	2 4 4 1 2 0 0 14 (5.5	1 3 3 0 2 0 2 0 2 0 1 12 18 8%	1 0 0 0 0 0 0 0 0 0 0 0 0 0 0 0 0 0 0 0	0 1 1 1 0 1 0 5 ADB	30 36 34 30 32 31 12 8 1 14 200 ALL
12/VIST ##11210522401020333 T07,025 FTh H0N ##0304401230213152045	(U US. L 28/06/35 TORS: Liberty Player HuBBARD, I MicLEAN, Ale SMITH, Anth BILAR, Larry BREWINSTO HOLLANO, J BACER, Tyler MONFOC, RL PORTER, RB ABACER, Tyler MONFOC, RL PORTER, RB ADARES, MICH RC 1000 RC 10	U 9,8Y 5 ibcrit Flames 6 Damien xony NN, Dwigh ustin 1. Sissell 1. 1. 1. 1. 1. 1. 1. 1. 1. 1.	9.5 Jy Aar5-5 f g g g 9-2-4 6-6 8 f c g g 9 0	Geon	e tiec Ga Cent .fg .ga 2.04 5.3.3% .fg 1.297642566 	HO tii IIIII 200 3.fg 0.001101200 5. 3.fg 0.10101020 5. 1.0020	mes. C ≠ rovo, t fga 0 2 5 1 0 1 2 0 0 11 2 nd 2 nd t fga 1 0 3 2 3 2 0 3 3 3 3	Lead ft 0 2 3 3 0 2 0 0 0 10 Half Half Half Half Half	tta 1 12340200 112340200 112340200 112340200 112340200 112340200 112340200 112340200 112340200 112340200 112340200 112340200 112340200 112340200 112340200 112340200 112340200 112340200 112340200 1123400 11234000 11234000 11234000 11234000 11234000 11234000 11234000 11234000 112340000 1123400000000000000000000000000000000000	nges ret of 1 1 0 0 1 1 0 0 1 1 0 0 1 1 0 0 1 1 0 0 0 1 1 0 0 0 1 1 0 0 0 1 1 0 0 0 1 1 0 0 0 1 1 0 0 0 1 1 0 0 0 0 1 1 0 0 0 1 1 0 0 0 1 1 0 0 0 1 1 0 0 0 1 1 0 0 0 1 1 0 0 0 1 1 0 0 0 1 1 0 0 0 1 1 0 0 0 1 1 0 0 0 1 1 0 0 0 1 1 0 0 0 1 1 0 0 0 1 1 0 0 0 1 1 0 0 0 1 1 0 0 0 0 1 1 0 0 0 0 1 1 0 0 0 0 1 1 0 0 0 0 1 1 0 0 0 1 1 0 0 0 1 1 0 0 0 1 1 0 0 0 1 1 0 0 0 1 1 0 0 0 1 1 0 0 0 1 1 0 0 0 1 1 0 0 1 1 0 0 1 1 0 0 1 1 0 0 1 1 0 0 1 1 0 0 1 1 0 0 1 1 0 0 1 1 0 1 0 1 0 0 1 1 1 0 1 1 1 1 1 0 1 1 1 1 1 1 1 1 1 1 1 1 1	6 ti 0000 de 4 9 2 2 3 0 0 1 0 1 1 2 3 46.44 1% 7% output de 3 5 6 2 4 3 0 0 2 4 0 0 2 4	ds tt 5 10 3 2 4 0 0 1 0 2 2 29 % ds tt 4 6 9 2 5 3 0 1 3 7	1 2 2 1 2 1 4 1 2 0 16 Gan Gan Gan Gan Gan Gan Gan Gan Gan Gan	0 14 2 12 14 0 7 6 0 4 5 9 me: 2 17 5 11 10 6 5 0 2 12 5	2144102000 14 10.05.5.33 a1502114001	1330202001 12 %%% to 3030101010	1 0 0 0 0 0 0 0 0 0 0 0 0 0 0 0 0 0 0 0	0 1 1 1 1 1 1 1 0 5 ADB BDU S 1 1 0 0 1 1 0 0 1 1 0 0 5 1 1 0 0 1 1 0 0 0 1 1 0 0 0 0 0 0 0 0 0 0 0 0 0	30 36 34 30 32 32 32 32 32 32 32 32 32 32 32 32 32
12/VIST #11 21 05 224 01 02 03 03 33 TOTAPE HON #103 04 01 23 02 13 15 20 45 TOTA	CU VS. L 28/06 735 TORS: Liberty HUBBARD, E MGLEAN, ABRAD, E MGLEAN, ABRAD, E BREWINGTO HOLLAND, J BAKER, Tyler MONROE, R. PORTER, Reil TEAM MONROE, R. PORTER, Reil TEAM MONROE, R. PORTER, Reil TEAM MONROE, R. PORTER, Reil TEAM MONROE, R. PORTER, Reil SACE, Tyler HOLLAND, TA BAKER, Tyler HOLLAND, TA BAKER, Tyler HOLLAND, TA BALDERSON ROSE, Mike ANINE, Austin BUADESS, SI TAVERINARI, TEAM MALAMAN, I BUADESS, SI TAVERINARI, TEAM	U 9,8Y 5 iberi p.m. at N Flames f Flames f amien x ony N. Dwigt ussell J. sussell 1 1st Half: 1st Half: 1st Half: Fernandk J. J. 1st Half: 1 Stataan 1 Stataan 1 Stataan Stat	9.2.5 9.2.4 9.2.4 9.2.4 9.2.4 9.2.4 9.2.4 9.2.4 9.2.4 9.2.5 9.5 9.5 9.5 9.5 9.5 9.5 9.5 9	Good Trio tot fg 0 7 0 4 5 0 2 2 0 2 2 3 3 5 1 0 4 tot fg 0 7 0 4 5 0 2 2 0 2 2 3 3 5 1 0 4 tot fg 6 1 5 4 2 2 0 1 4 2 2 7 3 2 3	e tiec Ga Cent fga 13 16 19 03 20 4 55 3.3% .55 .59 .42 56 6 59 .4.4%	HO tii MARENE P 10 0 0 1 1 0 1 2 0 0 5 3 fg 0 1 0 1 0 0 2 0 5 5 5 5 5 5 5 5 5 5 5 5 5 5 5 5	mes. C ≠ rovo, fga 0 2 5 1 0 1 2 2 1 2 1 2 2 1 2 2 1 2 2 1 2 2 1 2 2 1 2 2 1 2 2 1 2 2 1 2 2 1 2 2 1 2 2 1 2 2 1 2 2 2 2 2 2 2 2 2 2 2 2 2	Lead #12 Utal ft 0 0 2 3 3 0 2 0 0 0 10 Half Half Half Half Half Half Half Half Half	ta 1 2 3 4 0 2 0 0 1 2 3 4 0 2 0 0 0 1 2 3 4 0 2 0 0 0 2 2 0 0 2 2 2 0 0 2 2 2 0 0 2 2 2 0 0 2 2 2 0 0 2 2 2 0 0 2 2 2 0 0 2 2 2 0 0 2 2 2 0 0 2 2 2 0 0 2 2 2 0 0 2 2 2 0 0 2 2 2 0 0 2 2 2 0 0 0 0 2 2 2 0 0 0 0 2 2 2 0 0 0 0 2 2 2 0 0 0 0 2 2 2 0 0 0 0 2 2 2 0	nges ret of 1 1 0 0 1 1 0 0 1 1 0 0 1 1 0 0 1 1 0 0 0 1 0 0 1 0 0 0 1 0 0 0 1 0 0 0 1 0 0 0 1 0 0 0 1 0 0 0 1 0 0 0 0 1 0 0 0 1 0 0 0 1 0 0 0 1 0 0 0 1 0 0 0 1 0 0 0 1 0 0 0 1 0 0 0 1 0 0 0 1 0 0 0 1 0 0 0 0 1 0 0 0 1 0 0 0 1 0 0 0 0 1 0 0 0 1 0 0 0 0 0 0 0 0 0 0 0 0 0	6 ti 00000 de 4 9 2 2 3 0 0 1 1 2 3 0 0 1 1 2 3 0 0 1 1 2 3 0 0 1 1 2 3 0 0 1 1 2 3 0 0 1 1 2 3 0 0 1 1 2 3 0 0 1 1 2 3 0 0 1 2 3 0 0 1 0 1 2 3 0 0 1 0 1 2 3 0 0 1 0 1 2 3 0 0 1 0 1 2 3 0 0 1 0 1 0 1 2 3 0 0 0 1 0 1 0 1 0 1 0 1 0 1 0 1 0 1 0 1 0 1 0 1 0 1 0 1 0 1 0 1 0 1 0 1 0 1 0 1 0 0 0 0 0 1 0 1 0 1 0 0 0 0 0 0 0 0 0 0 0 0 0	ds tu 5 10 3 2 4 0 0 1 0 2 2 9 % ds tu 4 6 9 2 5 3 0 1 3 7 40 %	1 2 2 1 2 1 4 1 2 0 16 Gaa Gaa Gaa Gaa Gaa Gaa Gaa Gaa Gaa Gaa	0 14 2 14 0 7 6 0 4 5 9 me: 2 me: 2 me: 2 me: 2 17 5 11 0 7 6 0 4 5 9 me: 2 17 5 11 14 0 7 6 0 4 5 9 me: 2 17 10 5 10 10 10 10 10 10 10 10 10 10	2144102000 14 1005533 a1502114001 15 15.8	1330202001 12 %%%% to3030101010 9 %	1 0 0 0 0 0 0 0 0 0 0 0 0 0 0 0 0 0 0 0	0 1 1 1 0 1 1 0 5 ADB BOU 5 1 0 0 0 1 1 0 0 1 1 0 5 1 0 0 1 1 0 0 1 1 0 0 1 1 0 0 1 0 0 0 1 0 0 0 1 0 0 0 0 0 0 0 0 0 0 0 0 0	30 36 34 30 32 3 12 8 1 14 200 ALL 200 31 26 28 24 9 16 9 20 12 200 ALL
12/VIST ##11 21 52 24 01 20 30 33 TOP, Th H # 03 04 40 23 20 23 15 20 4 TOP, Th	(U US. L 28/06/23 TORS: Liberty Player HuBBADD, Micken, And BLAIR, Larry BREWINSTO HOLLAND, JENKINS, B., BAKER, Tyler MONPOE, R., PORTER, RB MONPOE, RC MONPOE, RC	U 9,8Y 5 ibberi p.m. at N Flames (Damien x ony N. Dwigt N.	9.9.5 (y) 1 1 1 1 1 1 1 1	Geon	e tiec Ga Cent Jg fg 2 13 6 16 9 0 3 2 0 4 5 5 3.3% Jg fg 2 13 6 16 9 0 3 2 0 4 5 3.3% Jg fg 2 13 6 16 9 0 3 2 0 4 5 5 3.3% Jg fg 2 12 9 7 6 4 2 5 6 6 5 9 34.4% 2%	HO tii THE IS A STREET IN THE I	mes. C ≠ rovo, t fga 0 2 5 1 0 1 2 1 2 0 1 2 0 1 2 1 2 0 1 2 2 0 3 3 1 7 2 0 3 2 0 3 3 1 7 2 0 3 3 1 7 2 0 3 3 1 7 2 0 3 3 1 7 2 0 3 3 1 7 1 1 1 1 1 1 1 1 1 1 1 1 1	Lead Utal t 0 0 2 3 3 0 2 0 0 0 10 Hall	ta 1 2 3 4 0 2 0 0 1 2 3 4 0 2 0 0 1 2 3 4 4 7 6 1 2 3 4 4 7 6 2 2 4 2 0 0 2 2 2 0 0 2 2 2 0 0 2 2 2 0 0 0 2 2 2 0 0 0 2 2 2 0 0 0 2 2 2 0 0 0 2 2 2 0 0 0 2 2 2 0 0 0 2 2 2 0 0 0 0 2 2 2 0	ret of 1 1 0 0 0 1 1 6 2571 2571 0 0 1 1 3 0 1 0 0 1 1 3 11 27 5 375	6 ti 0000 de 4 9 2 2 3 0 0 1 0 1 1 2 3 46.44 1 0 1 1 2 3 46.44 7 0 0 0 1 2 3 0 0 2 4 2 9 3 3 5 6 2 4 3 0 0 2 4 2 9 3 5 6 2 4 3 0 0 2 4 2 9 3 5 6 2 4 3 0 0 2 4 2 9 3 5 6 2 4 3 0 0 2 4 2 9 3 5 6 2 4 3 0 0 2 4 2 9 3 5 6 2 4 3 0 0 2 4 2 9 3 5 6 2 4 3 0 0 2 4 2 9 3 5 6 2 4 3 0 0 2 4 2 9 3 5 6 2 4 3 0 0 2 4 2 9 3 5 6 2 4 3 0 0 2 4 2 9 3 5 6 2 4 3 0 0 2 4 2 9 3 5 6 2 4 3 0 0 2 4 2 9 3 5 6 2 4 3 0 0 2 4 2 9 3 5 6 2 4 3 0 0 2 4 2 9 3 5 6 2 4 3 0 0 2 4 3 0 0 2 4 2 9 3 5 6 2 4 3 0 0 2 4 3 0 0 2 4 3 0 0 2 4 3 0 0 2 4 3 0 0 0 2 4 3 0 0 0 2 4 3 0 0 0 0 0 0 0 0 0 0 0 0 0 0 0 0 0 0	ds to 5 10 3 2 4 0 0 1 0 2 2 2 9 % ds to 4 6 9 2 5 3 0 1 3 7 4 0 %	1 2 2 1 2 1 4 1 2 0 16 Gaia Gaia 9 f 1 3 3 2 3 0 0 1 3 0 16 Gaia Gaia 16 Gaia	0 14 2 12 14 0 7 6 0 4 59 me: 2 4 59 me: 2 4 5 17 5 11 0 6 5 0 2 12 5 73	214410200014 1005533 a150211400115.89.4	1330202001 12 %%% to3030101010 9 %%%	1 0 0 0 0 0 0 0 0 0 0 0 0 0 0 0 0 0 0 0	0 1 1 1 0 1 1 0 5 ADB BOU 5 1 0 0 0 1 1 0 0 1 1 0 5 1 0 0 1 1 0 0 1 1 0 0 1 1 0 0 1 0 0 0 1 0 0 0 1 0 0 0 0 0 0 0 0 0 0 0 0 0	30 36 34 30 32 8 12 8 14 200 ALL NDS 12 200 12 200
12/VIST ## 11 20522 401 022 033 03.4 11 20522 401 022 033 03.7 TO-Pt F HON ## 030 44 01 202 13 152 45 TO-Pt F HOR Scole BYU	(U US. L 28/06/23 TORS: Liberty Player HuBBADD, MidEAN, Ale SMITH, Athy BRAUNASID, Larry BREWINSTO HOLLAND, JENKINS, B, BAKER, Tyler MONPOE, R, PONTER, RB MONFOE, R, PONTER, RB MONFOE, R, PONTER, RB RC MONFOE, R, PONTER, RB RC MONFOE, R, PONTER, RB RC RC MONFOE, RA PONTER, RB RC RC MONFOE, RA PONTER, RB RC RC RC MONFOE, RC PONTER, RB RC RC RC RC RC RC RC RC RC RC RC RC RC	U 9,8Y 5 Derring p.m. et N. Parnet N. Parnet N. Damien x. ony N. Dwigt ustin ony N. Dwigt ustin v. Sissell 1 1 1 1 1 1 1 1 1 1 1 1 1	9.9.5 (y) A Arra 5.5 f f g g g g g g g g g g g g g g g g g	Geon Triott tot 10 7 0 4 5 0 2 2 0 2 2 7 25.0 7 25.0 4 4 tot 10 7 0 4 5 0 2 2 0 2 2 7 25.0 7 25.0 4 tot 10 6 1 5 4 2 2 0 1 4 2 2 7 32 23.3 Ree	e tiec Gant Ag fg2 13 6 16 9 0 3 2 0 4 5 5 3.3% Ag fg4 2 13 6 16 9 0 3 2 0 4 5 5 3.3% Ag fg4 2 9 7 6 4 2 5 6 6 5 49,4% 30% Ag fg4 2 3% d, Br B B B B B B B B B B B B B B B B B B	HO tin MARE 3- Fg 0 0 0 1 1 0 1 2 0 0 5 3- Fg 0 0 0 1 1 0 1 2 0 0 5 - S Y - S Y - S Y	mes. C ≠ fga 0 0 2 5 1 0 1 2 0 0 11 2 0 0 1 2 2 0 0 3 3 17 2 0 0 3 2 10 2 2 0 3 3 17 2 0 0 3 17 0 2 0 3 0 17 0 12 0 0 0 17 0 12 0 0 0 17 0 12 0 0 0 17 0 12 0 0 0 0 0 0 0 0 0 0 0 0 0 0 0 0 0	Lead Lutai ft 0 0 2 2 3 3 0 2 0 0 0 10 Hala Hala Hala Hala Hala Hala Hala Hala Hala Hala	fta 0 1 2 3 4 0 2 0 0 1 2 3 4 0 2 0 0 1 2 3 4 0 2 0 0 0 2 2 2 0 0 0 2 2 2 0 0 0 0 2 2 2 0 0 0 0 2 2 2 0 0 0 0 2 2 2 0 0 0 0 2 2 2 0	ret of 1 1 1 0 0 0 1 1 6 2571 2571 66: ret of 1 1 3 0 1 0 0 1 1 3 11 27 5 375	6 ti 0000 de 4 9 2 2 3 0 0 1 0 1 1 2 3 46.44 1 0 1 1 2 3 46.44 7 0 0 0 1 2 3 0 0 2 4 2 9 3 3 5 6 2 4 3 0 0 2 4 2 9 3 5 6 2 4 3 0 0 2 4 2 9 3 5 6 2 4 3 0 0 2 4 2 9 3 5 6 2 4 3 0 0 2 4 2 9 3 5 6 2 4 3 0 0 2 4 2 9 3 5 6 2 4 3 0 0 2 4 2 9 3 5 6 2 4 3 0 0 2 4 2 9 3 5 6 2 4 3 0 0 2 4 2 9 3 5 6 2 4 3 0 0 2 4 2 9 3 5 6 2 4 3 0 0 2 4 2 9 3 5 6 2 4 3 0 0 2 4 2 9 3 5 6 2 4 3 0 0 2 4 2 9 3 5 6 2 4 3 0 0 2 4 2 9 3 5 6 2 4 3 0 0 2 4 2 9 3 5 6 2 4 3 0 0 2 4 3 0 0 2 4 2 9 3 5 6 2 4 3 0 0 2 4 3 0 0 2 4 3 0 0 2 4 3 0 0 2 4 3 0 0 0 2 4 3 0 0 0 2 4 3 0 0 0 0 0 0 0 0 0 0 0 0 0 0 0 0 0 0	ds to 5 10 3 2 4 0 0 1 0 2 2 2 9 % ds to 4 6 9 2 5 3 0 1 3 7 4 0 %	1 2 2 1 2 1 4 1 2 0 16 Gaia Gaia 9 f 1 3 3 2 3 0 0 1 3 0 16 Gaia Gaia 16 Gaia	0 14 2 14 0 7 6 0 4 59 4 59 4 59 4 59 4 59 4 59 4 59 4 59 4 59 4 59 4 59 4 59 50 10 50 50 10 50 50 10 10 50 10 10 10 10 10 10 10 10 10 1	214410200014 1005533 a150211400115.89.4	1330202001 12 %%% to3030101010 9 %%%	1 0 0 0 0 0 0 0 0 0 0 0 0 0 0 0 0 0 0 0	0 1 1 1 0 1 1 0 5 ADB BOU 5 1 0 0 0 1 1 0 0 1 1 0 5 1 0 0 1 1 0 0 0 1 1 0 0 1 1 0 0 0 1 0 0 0 1 0 0 0 0 0 0 0 0 0 0 0 0 0	30 36 34 30 32 3 12 8 1 14 200 ALL 200 31 26 28 24 9 16 9 20 12 200 ALL

www.byucougars.com

2006-07 Box Scores

BYU vs. Oral Roberts - Game #13

12/29/06 7:35 p.r VISITORS: Oral Robe		rriott	: Cent	ter, P	rovo,	Utał	1										
## Player 30 GGUNDYE, Yem 30 GREEN, Caleb 33 KING, Shawn 11 TUTT, Ken 11 LIBERTY, Adam 05 SANGO, Kelvin 10 VEALY, Marchel 13 EHAMBE, Mose 32 HAYNES, Ben 42 SPICER, Sylvest TEAM	f c g lo s	fg 0 7 1 8 3 2 1	fga 2 15 2 17 17 4 4 0 0	3-pi fg 0 0 4 2 0 0 0 0 0	t fga 0 10 3 1 1 0 0	ft 7 4 0 1 0 0	fta 0 10 2 6 0 2 0 0 0 0		2 10 2 2 3 2	ds tot 13 4 2 3 2 5 0 0	pf 1 5 1 0 1 5 0 3	tp 21 24 8 4 3 0 0	a 1 1 1 1 2 0 0	0 4 0 4 0 1	blk 1 0 0 0 0 0 0	s 0 3 0 3 1 0 0 0 0	min 25 31 22 35 39 23 19 1 2 3
Totals		22	56	6	17	12	20	6	25	31	19	62	13	11	6	7	200
3-Pt. FG% 1st	Half: 14 Half: 34 Half: 24	3 37.5	5%		2nd	Half	8-2 3-9 10-	33.	3%		Gar	me: 3 me: 3 me: 6	35.3	%			BALL JNDS
HOME TEAM: BYU C	ougars			0													
 ## Player O3 YOUNG, Keena 44 PLAISTED, Tren 18 ROADUS, Ras 23 BALDERSON, Ji 30 CUMMARD, Le 22 ROSE, Mike 13 AINGE, Austin 15 MALAMAN, Fer 20 BURDESS, Sam 45 TAVERNARI, Joi TEAM Totals	t o naun g mmy g e g nando	fg 9 4 6 3 0 4 6 3 0 1 0	;fg fga 13 2 7 13 9 4 7 0 1 69	0 0 1 1 2 0 1 0 0	t fga 0 1 2 6 7 4 3 0 0 2 3	ft 3 2 0 3 0 0 2 1 0 11	fta 6 4 0 3 0 0 2 2 0 17	of 75013200001	9 6 1 2 6 1 2 3 0 0 3	tot 16 11 3 9 3 2 3 0 4	2 1 2 0	tp 21 12 12 13 8 0 5 1 0 72	0 5 0 6 0 0	3 1 2 2 0 3 0 1 1	120000000000000000000000000000000000000	0 0 1 1 0 1 0 0	min 33 32 10 28 34 15 30 14 3 1 200
	Half: 14						14					me: 4					BALL
3-Pt. FG% 1st	Half: 3- Half: 6-	10 30	0.0%		2nd	Half	2-1 5-1	3 15	i.4 %		Gar	me: 2 me: 6	21.7	%			INDS
Officials: Mike Giarra Technical fouls: Oral Attendance: 9397 Score by Periods Oral Roberts BYU Cougars BYU Holiday Classic			Y, Ma 1st	arche 2no 29	illo. B i Tota	YUÍC	Couga	ars-N	lone								
Points in the paint-O	RU 22,E									14.							

2nd chance points-ORU 8,BY 17. Fast break points-ORU 6,BY 12. Bench points-ORU 7,BY 14. Score tied-2 times. Lead changes-7 times.

BYU vs.	Seton	Hall _	Game	<i>±</i> 1Δ

12/30/06 7:35 p.m. at Marriott Center, Provo, Utah VISITORS: Seton Hall 8-4
 Marma
 Central France, Utani

 totMg
 3.pt
 rebounds

 fig
 fig< ## Player
14 LAING, Brian
23 GAINES, Stan
23 BILL/BER, Grant
15 HARVEY, Eugene
15 HARVEY, Eugene
10 MARSHALL, Carl
21 MESSY, Mani
22 GAUSE, Paul
32 DAVIS, Larry TEAM
Totals.____ Totals.....
 TOTAL FG%
 1st Half: 18:39 46.2%
 2nd Half: 9:34 26.5%
 Game: 37.0%
 DEADBALL

 3-Pc. FG%
 1st Half: 2:11
 18:2%
 2nd Half: 2:13
 15:4%
 Game: 16.7%
 REBOUNDS

 F Throw %
 1st Half: 5:6
 83:3%
 2nd Half: 2:8
 62:5%
 Game: 71.4%
 2

 HOME TEAM: BYU 10-4
 Tating
 Spt.
 rebounds
 rebounds
 str
 b
 k
 s
 n
 b
 k
 s
 n
 b
 k
 s
 n
 b
 k
 s
 n
 n
 n
 n
 n
 n
 n
 n
 n
 n
 n
 n
 n
 n
 n
 n
 n
 n
 n
 n
 n
 n
 n
 n
 n
 n
 n
 n
 n
 n
 n
 n
 n
 n
 n
 n
 n
 n
 n
 n
 n
 n
 n
 n
 n
 n
 n
 n
 n
 n
 n
 n
 n
 n
 n
 n
 n
 n
 n
 n
 n
 n
 n
 n
 n
 n
 n
 n
 n
 n
 n
 n
 n
 n
 n
 n
 n
 n
 n
 n
 n
 n
 n
 n</th HOME TEAM: BYU 10-4
 TOTAL F6%
 1st Half: 14:35 40.0%
 2nd Half: 13:28 46.4%
 Game: 42.9%
 DEADBALL

 3-Pc. F6%
 1st Half: 57 71.4%
 2nd Half: 2:10 20.0%
 Game: 41.2%
 REBOUNDS

 FThrow %
 1st Half: 52 10.0%
 2nd Half: 14:24 58.3%
 Game: 61.5%
 5

 Officials: Scott Thornley, Mike Read, Brian Shelley

 Technical fuds: Seton Hall-None. BYU-None.

 Attendance: 10103

 Score by Periods

 Score by Periods

 Seton Hall

 43

 25

 BYU

 BYU

 BYU Holiday Clessic
 1st 2nd Total 43 25 68 35 42 77 Points in the paint-SHU 28,8Y 30. Points off turnovers-SHU 26,8Y 11. 2nd chance points-SHU 7,8Y 15. Fast break points-SHU 12,8Y 0. Bench points-SHU 10,8Y 19. Score tied-4 times. Lead changes-3 times.

	Player				-fg fga		fga		fta		ooun de	tot	pf	tp	а		blk	s	mir
31 33	WADE, Lo SPAIN, Kvl	rrenzo e	f f	3	10 2	0 0	1	3	5 4	0	1 1	1 1	1	9 4	1 0	2	2 0	1	25
34	ABUKAR,	Mohamed	f	4	10	1	3	3	4	1	6	7	3	12	0	3	2	Ó	35
	HEATH, Br THOMAS,		9	5 0	13	2 0	5 0	1	2	1 0	4 2	5 2	2	13 1		6 3	0	3 1	3C 18
02	JOHNSON,	Jer/Vaughn	9	0	2	0	0	Ó	1	З	2	5	3	0	Ó	2	0	0	8
	WILLIAMS HABEL, Je			2 5	4	1 0	2 0	2	4 5	2 1	1 1	3 2	2 0	7 12	1 0	0	0 2	3 1	25
04	PASTORE	C, Jon		0	1	Ö	Ö	Ō	0	0	Ó	0	2	0	Ö	1	ō	Ó	11
	TEAM Totals			20	50	4	11	14	97	1	1	2 28	10	50	0	21	6	10	200
						4													
3-Pt	AL FG% :. FG% irow %	1st Half: 8 1st Half: 2 1st Half: 5	2-6	33.3	3%		2nd 2nd 2nd	Half	2-5	40.	0%		Gar	ne: 4 ne: 3 ne: 5	36.4	%		ADE BOU	ALL
HON	/IE TEAM: E	YU Cougar	s 1																
##	Player			tot fa	-tg fga	3-pt fg	fga	ft	fta		ooun de	ds tot	of	tp	а	to	blk	s	mir
	YOÚNG, K		f	4	9	0	Ő	4	4 4	4	4	8	4	12	2 4	3	0	0	23 36
	CUMMAR PLAISTED,		f c	5 5	12 7	3 0	6 0	3 3	4 8	2	7 4	11 6	3 3	16 13	4	5 3	2 6	3 0	30
01	BROADUS	, Rashaun	g	6	11	3	5	4	4	1	2	3	4	19	4	5	0	2	31
23 02	BALDERSO ROSE, Mik	un, Jimmy e	g	2	7 2	0 1	2	1 0	2 0	1 0	1 0	2 0	2 1	5 3	2 0	1 2	0	1 0	23
10	IVANOVIC,	Vuk		0	1	0	0	0	0	0	1	1	1	0	0	0	0	0	E
15	AINGE, Au MALAMAI	V, Fernando	D	1 2	3 3	1 0	1 0	1 2	2 3	0	3 4	3 4	1 3	4 6	2 1	2 3	0 3	0 1	18 19
20	BURGESS,	Sam		1	2	0	1	0	0	0		Ó	1	2	0	0	0	0	2
24 45	MURDOCH	N, Derr RI, Jonathar	n	0 0		0 0	0	0 0	0	0 0	0	0 0	0 0	0	0 1	0	0 0	0	2
	TEAM						17	40		3	2	5			4-				
	Totals				57		17					43							
3-Pt	AL FG% :. FG% irow %	1st Half: 1 1st Half: 5 1st Half: 4	5-12	41.	7%		2nd 2nd 2nd	Half	3-5	60.	0%		Gar	ne: 4 ne: 4 ne: 6	17:19	6			ALL NDS
Offic	cials: Bill Gr	acey, Stanle	ey F	leyna	olds, I	 Vlike	Giarn	atan	0										
Tech	nnical fouls: Indance: 92	San Diego	Śta	ité A	ztecs	s-Non	e. BY	U Co	ougai	rs-Ni	one.								
Sco	re by Period	ds					Tota												
	Diego Stat I Cougars	e Aztecs			23 35	35 45	58 80												
	ts in the pa																		
01/	/U vs. 10/07 7:0	6 p.m. at N	/ari	riott	Cent	er, Pi	ovo, I	Utah	I										
01/ VISI	10/07 7:0 TORS: TCU	6 p.m. at N	/ari	riott 10-5 tot	Cent 5, 2-1 -fg	er, Pr MW 3-pt	rovo, I C				ooun		of			ha	bill:		
01/ VISI ## 32	10/07 7:0 TORS: TCU Player LANGFORI	6 p.m. at N Horned Fro D, Kevin	/ari ogs f	riott 10-5 tot fg 6	Cent 5, 2-1 fg fga 12	er, Pr MW 3-pt fg O	fga O	ft 6	fta 8	of 4	de 4	tot 8	pf 3	tp 18	a 4	to O	blk 1	0	min 29
01/ VISI ## 32 33	10/07 7:0 TORS: TCU Player LANGFORI PARKER, /	16 p.m. at N Horned Fro D, Kevin Alvardo	/lari ogs f f	riott 1D-5 tot fg 6 2	Cent 5, 2-1 fg fga 12 4	er, Pr MW 3-pt fg 0 0	fga O	ft 6 1	fta 8 3	of 4 1	de 4 3	tot 8 4	3 3	18 5	4 0	0	1 1	0	29 17
01/ VISI ## 32 33 02 05	10/07 7:0 TORS: TCU Player LANGFORI PARKER, A HACKETT, OWENS, N	6 p.m. at N Horned Fro D, Kevin Alvardo Brent Jeiman	/lari ogs f f g q	riott 10-5 fg 6 2 5 2	Cent 5, 2-1 fg 12 4 11 2	er; Pr MW 3-pt fg 0 2 0	fga 0 5 0	ft 6 1 0 4	fta 8 3 0 4	of 4 1 1 2	de 4 3 1 0	tot 8 4 2 2	3 3 4 3	18 5 12 8	4 0 0 2	0 0 4 1	1 1 0 0	0 0 0 1	29 17 30 25
01/ VISI ## 32 33 02 05 13	10/07 7:0 TORS: TCU Player LANGFORI PARKER, A HACKETT, OWENS, N DOUGHER	6 p.m. at N Horned Fro D, Kevin Alvardo Brent Jeiman TY, Neil P.	/lari ogs f f g q	riott 10-5 fg 6 2 5 2 1	Cent 5, 2-1 fg 12 4 11 2 4	er; Pr MW 3-pt fg 0 2 0 0	fga C 5 0 2	ft 6 1 4 5	fta 8 3 0 4 6	of 4 1 2 2	de 4 3 1 0 3	tot 8 4 2 5	3 3 4 3 1	18 5 12 8 7	4 0 2 1	0 0 4 1	1 0 0 0	0 0 1 2	29 17 30 25 21
01/ VISI ## 32 33 02 05 13 03 10	10/07 7:0 TORS: TCU Player LANGFORI PARKER, A HACKETT, OWENS, N DOUGHER EBIE, Jaso MORONES	6 p.m. at N Horned Fro Alvardo Brent Jeiman TY, Neil P. n S, Martiese	f f g g	riott 10-5 fg 6 2 5 2 1 0	Cent 5, 2-1 fg 12 4 11 2 4 0 3	er; Pr MW 3-pt fg 0 2 0 0 0 0	fga 0 5 0 2 0 0 0 0 0 0 0	ft 6 1 0 4 5 0 0	fta 8 3 4 6 2 0	of 4 1 2 2 0 1	de 4 3 1 0 3 0 1	tot 8 4 2 2 5 0 2	3 3 4 3 1 2 1	18 5 12 8 7 0 0	4 0 2 1 0 0	0 4 1 1 0	1 0 0 0 0	0 0 1 2 0	29 17 30 25 21 7 3
01/ VISI ## 32 33 02 05 13 03 10 11	10/07 7:0 TORS: TCU Player LANGFORI PARKER, A HACKETT, OWENS, N DOUGHER EBIE, Jaso MORONES WALL, Rys	6 p.m. at N Horned Fro Alvardo Brent leiman TY, Neil P. n S, Martiese an	f f g g	riott 10-5 10 10 10 10 10 10 10 10	Cent 5, 2-1 fg 12 4 11 2 4 0 3 9	er, Pr MW 3-pt 6 0 2 0 0 0 0 0	fga 0 5 0 2 0 4	ft 6 1 0 4 5 0 0 0	fta 8 3 0 4 6 2 0 2	of 4 1 2 2 0 1	de 4 3 1 0 3 0 1 0	tot 8 4 2 2 5 0 2 1	3 3 4 3 1 2 1 2	18 5 12 8 7 0 2	4 0 2 1 0 0 0	0 4 1 1 0 0	1 0 0 0 0	001202	29 17 30 25 21 7 3 20
01/ VIST ## 32 33 02 05 13 03 10 11 12 22	10/07 7:0 TORS: TCU Player LANGFORI PARKER, J HACKETT, OWENS, N DOUGHER EBIE, Jaso MORONES WALL, Rys IBIKUNLE, MITCHEM,	6 p.m. at N Horned Fro Vvardo Brent leiman TY, Neil P. n 5, Martiese an Femi , Keion	f f g g	riett 10-5 tot fg 6 2 5 2 1 0 0 1 2 0	Cent 5, 2-1 fga 12 4 11 2 4 0 3 9 7 4	er, Pr MW 3-pt 0 0 0 0 0 0 0 0 0 0 0 0 0 0 0 0 0	fga 0 5 0 2 0 4 0 3	ft 6 1 0 4 5 0 0 1 0	fta 8 3 0 4 6 2 0 2 4 0	of 4 1 2 2 0 1 1 0	de 4 3 1 0 3 0 1 0 4 0	tot 8 4 2 2 5 0 2 1 5 0	3 3 4 3 1 2 1 2 4 0	18 5 12 8 7 0 0 2 5 0	4 0 2 1 0 0 0 0 0	0 4 1 1 0 3 0	1 0 0 0 1 0		29 17 30 25 21 7 3 20 17 10
01/ VIST ## 32 33 02 05 13 03 10 11 12 22	10/07 7:0 TORS: TCU PIAYER PARKER, A HACKET, OWENS, N DOUGHER EBIE, Jaso MORONES WALL, Rys IBIKUNLE, MITCHEM, ADAMS, B	6 p.m. at N Horned Fro Vvardo Brent leiman TY, Neil P. n 5, Martiese an Femi , Keion	f f g g	riott 10-5 tot fg 6 2 5 2 1 0 1 2	Cent 5, 2-1 fga 12 4 11 2 4 0 3 9 7 4	er, Pi MW 3-pt fg 0 2 0 0 0 0 0	fga 0 5 0 2 0 4 0	ft 6 1 0 4 5 0 0 1	fta 8 3 0 4 6 2 0 2 4	of 4 1 2 2 0 1 1 0 2	de 4 3 1 0 3 0 1 0 4 0 2	tot 8 4 2 2 5 0 2 1 5 0 4	3 3 4 3 1 2 1 2 4	18 5 12 8 7 0 2 5	4 0 2 1 0 0 0 0	0 4 1 1 0 3	1 0 0 0 0 1	0012020	29 17 30 25 21 7 3 20 17
01/ VIST ## 32 33 02 05 13 03 10 11 12 22	10/07 7:0 TORS: TCU Player LANGFORI PARKER, J HACKETT, OWENS, N DOUGHER EBIE, Jaso MORONES WALL, Rys IBIKUNLE, MITCHEM,	6 p.m. at N Horned Fro Jvardo Brent Jeiman TY, Neil P. n S, Martiese an Femi Keion Iake	f f g g	riott 10-5 tot fg 6 2 5 2 1 0 0 1 2 0 3	Cent 5, 2-1 fga 12 4 11 2 4 0 3 9 7 4 5	er, Pr MW 3-pt 0 0 0 0 0 0 0 0 0 0 0 0 0 0 0 0 0	fga 0 5 0 2 0 4 0 3	ft 6 1 0 4 5 0 0 1 0 1	fta 8 3 0 4 6 2 0 2 4 0 2	of 4 1 2 2 0 1 1 0 2 3	de 4 3 1 0 3 0 1 0 4 0	tot 8 4 2 2 5 0 2 1 5 0 4 4	3 3 4 3 1 2 1 2 4 0 0	18 5 12 8 7 0 0 2 5 0	4 0 2 1 0 0 0 0 1	0 4 1 1 0 3 0 2	1 0 0 0 1 0 0	0 0 1 2 0 2 0 1	29 17 30 25 21 7 3 20 17 10
01/ VIST ## 32 33 02 05 13 03 10 11 12 23 TOT 3-Pt	10/07 7:0 TORS: TCU Player LANGFORI PARKER, & HACKETT, OWENS, N. DOUGHER EBIE, Jaso MORONES WALL, Rys IBIKUNLE, MITCHEM ADAMS, B TEAM	6 p.m. at N Horned Fro Jvardo Brent Jeiman TY, Neil P. n S, Martiese an Femi Keion Iake	Aan ogs f f g g g 7-2 2-9	riott 10-5 tot fg 6 2 5 2 1 0 0 1 2 0 3 22 9 24 22.	Cent 5, 2-1 fg 12 4 11 2 4 12 4 12 4 12 4 5 5 61 4.1% 2%	er, Pr MW 3-pt 0 0 0 0 0 0 0 0 0 0 0 0 0 0 0 0 0 0 0	fga 0 0 5 0 2 0 4 0 3 2	ft 6 1 0 4 5 0 0 1 0 1 18 Half	fta 8 3 0 4 6 2 0 2 4 0 2 31 ::15;	of 4 1 2 2 0 1 1 2 2 0 1 1 1 0 2 3 18 32 4 32 4	de 4 3 1 0 3 0 1 0 4 0 2 1 9 4 6.9 3%	tot 8 4 2 2 5 0 2 1 5 0 4 4 37	3 3 4 3 1 2 4 0 2 3 Gar Gar	18 5 12 8 7 0 0 2 5 0 8	4 0 2 1 0 0 0 0 1 8 8 6.1 9 8 8 8 8 8	0 4 1 1 0 3 0 2 12 %	1 0 0 0 1 0 0 0 0 0 0 0 0 0 0 0 0 0 0 0	0 0 1 2 0 0 2 0 0 1 6 ADE	29 17 25 21 7 3 20 17 10 21
01/ VIST ## 32 33 02 05 13 02 05 13 02 05 13 03 10 11 12 23 TOT 3-Pt F Th	10/07 7:0 TORS: TCU Player LANGFORI PARKER, / HACKET, OWENS, N DOUGHER EBIE, Jaso WALL, Rye IBIKUNLE, MITCHEM, ADAMS, B TEAM Totals AL FG% FG% Irow %	6 p.m. at N Horned Fro D, Kevin Jvardo Brent leiman TY, Neil P. n , Martiese an Ferni , Keion lake 1st Half: 1st Half:	/am ogs f g g g 7-2 9-1	riott 10-5 fg 6 2 5 2 1 0 0 1 2 0 3 22 9 24 2 75	Cent 5, 2-1 fg 12 4 11 2 4 11 2 4 12 3 9 7 4 5 61 4,1% 2% 5,0%	er, Pi MW 3-pt 0 0 0 0 0 0 0 0 0 0 0 0 0 0 0 0 0 0 0	fga 0 5 0 2 0 4 0 3 2 16 2nd	ft 6 1 0 4 5 0 0 1 0 1 18 Half	fta 8 3 0 4 6 2 0 2 4 0 2 31 ::15;	of 4 1 2 2 0 1 1 2 2 0 1 1 1 0 2 3 18 32 4 32 4	de 4 3 1 0 3 0 1 0 4 0 2 1 9 4 6.9 3%	tot 8 4 2 2 5 0 2 1 5 0 4 4 37	3 3 4 3 1 2 4 0 2 3 Gar Gar	18 5 12 8 7 0 0 2 5 0 8 65 me: 3 me: 1	4 0 2 1 0 0 0 0 1 8 8 6.1 9 8 8 8 8 8	0 4 1 1 0 3 0 2 12 %	1 0 0 0 0 0 0 0 0 0 0 0 0 0 0 0 0 0 0 0	0 0 1 2 0 0 2 0 0 1 6 ADE	29 17 30 25 21 7 3 20 17 10 21 200 ALL
01/ VISI ## 32 33 02 53 30 20 5 13 02 05 13 02 05 13 02 05 13 02 05 13 02 05 13 02 5 7 3 Pt F Th HON	10/07 7:0 TORS: TCU Player LANGFORI PARKER, I HADKETT, OWENS, N DOUGHER EBIE, Jaso MORONES WALL, Rye IBIKUNLE, MITCHEM, ADAMS, B TEAM Totals AL FG% IFG% IFG% IFG%	6 p.m. at N Horned Fro D, Kevin Jvardo Brent leiman TY, Neil P. n , Martiese an Ferni , Keion lake 1st Half: 1st Half:	Aan ogs f g g g 7-2 9-1	riott. 5 10-5 10-5 10-5 10-5 10-5 10-5 20-3 22-2 2-4, tot	Centi 5,2-1 fga 12 4 11 2 4 0 3 9 7 4 5 61 4,1% 2% 5,0% 201	er, Pr MW 3-pt 0 0 0 0 0 0 0 0 0 0 0 0 0 0 0 0 0 0 0	ovo, I fga 0 5 0 2 0 4 0 3 2 16 2nd 2nd	ft 6 1 0 4 5 0 0 1 0 1 18 Half Half	fta 8 3 0 4 6 2 0 2 4 0 2 31 :15: : 9-1: : 9-1:	of 4 1 2 2 0 1 1 2 2 0 1 1 2 2 0 1 1 1 2 3 18 32 4 3 2 4 7 7 7 8 47 7 9 47 7 7 8 7 8 7 8 7 7 9 47 7 9 47 7 9 47 7 9 47 7 9 47 7 9 9 47 9 9 9 9	de 4 3 1 0 3 0 1 0 4 0 2 1 19 46.9 3% 24%	tot 84225021504437 %	3 3 4 3 1 2 4 0 0 23 Gar Gar Gar	18 5 12 8 7 0 0 2 5 0 8 65 me: 1 me: 5	4 0 2 1 0 0 0 1 8 8 6.1 9 8 8 8 1 9 8 8 1 9	00411100302 12 %%%%	1 0 0 1 0 0 0 0 0 0 0 0 0 0 0 0 0 0 0 0	0 0 1 2 0 2 0 0 1 6 ADE BOU	29 17 30 25 21 7 3 20 17 10 21 200 ALL NDS
01/ VISF ## 32 33 02 513 02 513 02 05 13 02 05 13 02 05 13 02 05 13 02 05 13 02 05 13 02 05 13 02 5 7 3 Pt F Th H H H H H H H H H H H H H H H H H H	10/07 7:0 TORS: TCU Player LANGFORI PARKER, J HACKETT, OWENS, N DOUGHER EBIE, Jaso DUGHER EBIE, Jaso MORONES WALL, RS MICHEM, ADAMS, B TEAM Totals AL FG% : FG% irow % ME TEAM: E Player	6 pm. et N Horned Fro D, Kevin Nvardo Brent leiman TY, Neil P. n S, Martiese n Femi Keion lake 1st Half: 1st Half: 1st Half: YU Cougar	/ann ags f f g g g g g 7-2 -9.1 	riott.51 10-51 10-52 1001203 22 22.27 24, tot fg	Cent 5,2-1 fga 12 4 11 2 4 0 3 9 7 4 5 61 4.1% 2% 5.0% 20 1 fga 2% fga 2% fga 12 4 12 4 12 4 12 4 5 5.0%	er, Pr MW 5pt 0 2 0 0 0 0 0 0 1 3 /WC 5pt 0 3 pt 1 3	owo, I C fga 0 5 0 2 0 2 0 2 0 2 0 2 0 2 0 2 0 2 0 2	ft 6 1 0 4 5 0 0 0 1 0 1 18 Half Half Half	fta 8 3 0 4 6 2 0 2 4 0 2 31 :15: : 9-1: : 9-1:	of 4 1 2 2 0 1 1 2 2 0 1 1 2 2 0 1 1 1 2 3 18 32 4 3 2 4 7 7 7 8 47 7 9 47 7 7 8 7 8 7 8 7 7 9 47 7 9 47 7 9 47 7 9 47 7 9 47 7 9 9 47 9 9 9 9	de 4 3 1 0 3 0 1 0 4 0 2 1 19 46.9 3% 24%	tot 84225021504437 %	3 3 4 3 1 2 4 0 2 3 Gar Gar Gar Gar	18 5 12 7 0 0 2 5 0 8 6 5 me: 3 me: 1 1 me: 5 5 6 5 12 8 7 0 0 2 5 0 8 6 5 12 8 7 0 0 2 5 0 8 6 5 12 8 7 0 0 2 5 0 8 7 0 0 2 5 0 8 7 0 0 2 5 0 8 7 0 0 2 5 0 8 7 0 0 2 5 0 8 7 0 0 2 5 0 8 7 0 0 2 5 0 8 7 0 0 2 5 0 8 8 7 0 0 2 5 0 8 7 0 0 2 5 0 8 8 7 0 0 2 5 0 8 8 7 0 0 2 5 0 8 8 7 0 0 2 5 0 8 8 7 0 8 7 0 8 7 0 8 7 0 8 8 8 8 7 0 8 8 7 0 1 8 7 0 1 8 7 0 8 8 7 0 8 7 0 8 8 8 8 7 0 8 8 8 8	4 0 2 1 0 0 0 0 1 8 36.1° 8.8° 8.8°	00411100302 12 %%% to	1 0 0 0 1 0 0 0 0 0 0 0 0 0 0 0 0 0 0 0	0 0 1 2 0 0 2 0 0 1 6 0 0 1 6 0 0 1 0 0 0 1 2 0 0 1 2 0 0 0 1 2 0 0 1 2 0 0 1 2 0 0 1 2 0 0 1 2 0 0 1 2 0 0 1 2 0 0 1 1 2 0 0 1 1 2 0 0 1 1 2 0 0 1 1 2 0 0 1 1 2 0 0 1 1 2 0 0 1 1 2 0 0 0 1 1 2 0 0 0 1 1 2 0 0 0 1 1 2 0 0 0 1 1 2 0 0 0 1 1 2 0 0 0 1 1 2 0 0 0 1 1 1 0 0 1 1 1 0 0 0 1 1 1 1	29 17 30 25 21 7 3 20 17 10 21 200 4LL NDS min 15
UI/VIST ## 32 33 02 05 13 03 10 11 22 23 TOT 3-Pt F Th HON ## 30	10/07 2:0 TORS: TCU Player LANGFORI PARKER, I HACKETT, DOUGHER EBIE, Jaso WENS, N MORONES WALL, Rys IBIKUNLE, MICTHEM ADAMS, B TEAM Totals ROW % //E TEAM: E Player YOUNG, K C UIMMARS, B	6 pm. at N Horned Fro D, Kevin Avardo Brent Jeiman TY, Neil P. n , Martiese an Femi Keion lake 1st Half: 1st Half: 1st Half: YUI Cougar sena D Lee	/am bgs f g g g g g 7-2-9 9-1 f f	riott. 5 10 tot fg 6 2 5 2 1 0 0 1 2 0 3 22 22 75 4, tot g 3 1	Centify 5, 2-1 fg 12 4 12 4 12 4 12 4 12 4 12 4 12 4 12	er, Pr MW 3-pt 000000000000000000000000000000000000	owo, I C fga 0 5 0 2 0 0 4 0 3 2 16 2nd 2nd 2nd 2nd 0 0 0 0 0 0 0 0 0 0 0 0 0 0 0 0 0 0 0	ft 6 1 0 4 5 0 0 1 0 1 18 Half Half Half	fta 8 3 0 4 6 2 0 2 4 0 2 31 :15: : 9-1: : 9-1:	of 4 1 2 2 0 1 1 2 2 0 1 1 2 2 0 1 1 1 2 3 18 32 4 3 2 4 7 7 7 8 47 7 9 47 7 7 8 9 47 7 9 47 7 9 47 7 9 47 7 9 47 7 9 47 7 9 47 9 9 47 9 9 9 9	de 4 3 1 0 3 0 1 0 4 0 2 1 19 46.9 3% 24%	tot 84225021504437 %	3 3 4 3 1 2 4 0 0 23 Gar Gar Gar Gar	18 5 12 7 0 0 2 5 0 8 6 5 me: 1 12 8 7 0 0 2 5 0 8 65 me: 2 12 8 7 0 0 2 5 0 8 65 5 12 8 7 0 0 2 5 0 8 65 12 8 7 0 0 2 5 0 8 7 0 0 2 5 0 8 7 0 0 2 5 0 8 7 0 0 2 5 0 8 7 0 8 7 0 0 2 5 0 8 7 0 0 2 5 0 8 7 0 0 2 5 0 8 7 0 8 7 0 0 2 5 0 8 7 0 8 7 0 0 2 5 0 8 7 1 8 7 18 8 7 18 18 18 18 18 18 18 18 18 18 18 18 18	4 0 2 1 0 0 0 1 8 86.1 88.9 88.1 88.1 9 88.1 9 88.1 9 88.1 9 88.1 9 88.1 9 88.1 9 88.1 9 88.1 9 88.1 9 88.1 9 84.1 84.1 9 84.1 84.1 84.1 9 84.1 9 84.1 9 84.1 9 84.1 9 84.1 9 84.1 9 84.1 84.1 84.1 84.1 84.1 84.1 84.1 84.1	0041110030212 %%% to11	1 0 0 0 1 0 0 0 0 0 0 0 0 0 0 0 0 0 0 0	0 0 1 2 0 0 2 0 0 1 6 8 0 0 1 6 8 0 0 1 2 0 0 0 1 2 0 0 1 2 0 0 0 1 2 0 0 1 2 0 0 1 2 0 0 1 2 0 0 1 2 0 0 1 2 0 0 0 1 2 0 0 1 2 0 0 1 2 0 0 0 1 1 0 0 1 2 0 0 0 1 2 0 0 0 1 1 0 0 0 1 1 0 0 0 0	29 17 30 25 21 7 3 20 17 10 21 200 21 200 21 200 4ALL NDS 44LL 15 24
UI/VIST ## 32 33 02 05 13 02 00 11 12 22 0 05 13 00 10 11 12 22 0 0 10 11 12 23 0 0 10 11 12 23 0 10 10 11 12 23 0 10 10 11 12 23 0 10 10 11 12 23 0 10 10 11 12 23 0 10 11 12 23 10 10 11 12 23 10 10 11 12 23 10 10 11 12 23 10 10 11 12 23 10 11 12 23 10 10 11 12 23 10 11 12 23 10 11 12 23 10 11 12 23 10 11 11 12 23 10 11 11 22 13 10 11 12 23 10 11 11 12 23 10 11 11 12 23 10 11 11 12 23 10 11 11 12 2 13 10 11 11 12 23 10 11 11 12 2 11 11 12 11 11 12 11 11 12 11 11	10/07 2:0 TORS: TCU Player LANGFOR, L HACKETT, OWENS, N. DOUGHER EBIE, Jaso MORONE EBIE, Jaso MORONE IBIKUINLE, MITCHEM, ADAMS, B TEAM Totals AL FG% IF G% IF TEAM: E Player YOUNG, KI CUMMA, KI CUMA, KI CUMA	6 pm. at N Horned Fro D, Kevin Jvardo Brent Jeiman TY, Neil P. n S, Martiese an Femi Keion lake 1st Half: 1st Half: 1st Half: YUI Cougar eena D, Lee Trent stin	Aan ogs f g g g g 7-2 9-1 f c a	int to the second secon	Centify fga fga 12 4 11 2 4 0 3 9 7 4 5 6 1 4,1% 5 0 % 1 2 9 7 4 5 6 1 4,1% 5 2.0 1 fga 12 4 12 4 0 3 9 7 4 5 6 6 14 12 4 12 4 12 4 12 4 12 4 12 4 12	er; Pr MV 3 fg 0 0 2 0 0 0 0 0 1 3 //// 3 fg 0 0 0 5	rovo, I C fga 0 5 0 2 0 4 0 3 2 16 2 nd 2 nd 2 nd 2 7	ft 6 1 0 4 5 0 0 0 1 0 1 18 Half Half Half	fta 8 3 0 4 6 2 0 2 4 0 2 3 1 5 3 1 5 2 1 5 2 1 5 2 1 5 1 1 1 1 1 1 1 1 1 1 1 1 1	of 4 1 1 2 2 0 1 1 1 0 2 3 18 32 4 7 14.3 9 47 of 1 1 0 1	de 4 3 1 0 1 0 4 0 2 1 19 46.9° 3% 3% 3% 4% 4% 1 2 5 3	tot 84225021504437 % ds tot 2354	.3 3 4 3 1 2 4 0 2 3 Gar Gar Gar Gar 4 2 4 2 4 2 4 2	18 5 12 7 0 0 2 5 0 8 6 5 me: 3 12 8 7 0 0 2 5 0 8 6 5 me: 3 12 8 7 0 0 2 5 0 8 6 5 12 8 7 0 0 2 5 0 8 6 5 12 8 7 0 0 2 5 0 8 6 5 12 8 7 0 0 2 5 0 8 7 0 0 2 5 0 8 6 5 12 8 7 0 0 2 5 0 8 12 8 7 0 0 2 5 0 8 12 8 7 0 0 2 5 0 8 12 8 12 8 12 8 12 12 8 12 12 12 8 12 12 12 12 12 12 12 12 12 12 12 12 12	4 0 2 1 0 0 0 1 8 8 8 1 8 8 1 1 4 4 6	00411100302 12 %%% t01103	1 1 0 0 0 1 0 0 0 1 0 0 0 1 0 0 0 1 0 0 0 0 1 0 0 0 0 1 0	0 0 0 0 0 0 0 0 0 0 0 0 0 0 0 0 0 0 0	29 17 30 25 21 7 3 20 21 7 3 20 21 20 21 20 21 20 21 20 21 7 3 20 20 4 20 8 4 15 24 15 24 26 26 26 26 27 20 27 20 20 27 20 20 27 20 20 20 20 20 20 20 20 20 20 20 20 20
UI/VIST ## 32 33 02 05 13 02 00 11 12 22 0 05 13 00 0 13 00 0 11 12 22 0 13 00 0 11 12 23 0 0 10 11 12 23 0 10 10 11 12 23 0 10 10 11 12 23 0 10 10 11 12 23 0 10 10 11 12 23 0 10 10 11 12 23 0 10 11 12 23 10 10 11 12 23 10 10 11 12 23 10 11 12 23 10 11 12 23 10 11 12 23 10 11 12 23 10 11 12 23 10 11 11 12 23 10 11 11 12 23 10 11 11 12 23 10 11 11 12 23 10 11 11 12 23 10 11 11 12 23 10 11 11 12 23 10 11 11 12 23 10 11 11 12 23 10 11 11 12 12 11 11 12 11 11 12 11 11 12 11 11	10/07 2:0 TORS: TCU Player LANGFOR, L HACKETT, OWENS, N. DOUGHER EBIE, Jaso MORONE EBIE, Jaso MORONE IBIKUINLE, MITCHEM, ADAMS, B TEAM Totals AL FG% IF G% IF TEAM: E Player YOUNG, KI CUMMA, KI CUMA, KI CUMA	6 pm. at N Horned Fro D, Kevin Jvardo Brent Jeiman TY, Neil P. n S, Martiese an Femi Keion lake 1st Half: 1st Half: 1st Half: YUI Cougar eena D, Lee Trent stin	Aan ogs f g g g g 7-2 9-1 f c a	int to the second secon	Centify fga fga 12 4 11 2 4 0 3 9 7 4 5 6 1 4,1% 5 0 % 1 2 9 7 4 5 6 1 4,1% 5 2.0 1 fga 12 4 12 4 0 3 9 7 4 5 6 6 14 12 4 12 4 12 4 12 4 12 4 12 4 12	er; Pr MV 3 fg 0 0 2 0 0 0 0 0 1 3 //// 3 fg 0 0 0 5	fga 0 0 5 0 2 0 0 4 0 3 2 16 2nd fga 0 0 7 2	ft 6 1 0 4 5 0 0 0 1 0 1 18 Half Half Half	fta 8 3 0 4 6 2 0 2 4 0 2 3 1 5 3 1 5 2 1 5 2 1 5 2 1 5 5 2 1 5 5 1 1 1 1 1 1 1 1 1 1 1 1 1	of 4 1 2 2 0 1 1 2 2 0 1 1 2 2 3 2 4 7 1 2 2 0 1 1 2 2 0 1 1 2 2 0 1 1 1 0 2 3 1 8 4 7 1 1 2 2 0 1 1 1 0 2 3 1 8 4 7 1 1 0 2 3 1 8 4 7 1 1 0 2 1 1 1 0 2 1 1 1 0 2 1 1 1 0 2 1 1 1 0 1 1 1 0 1 1 1 0 1 1 1 1 1 0 1 1 1 1 1 1 1 1 1 1 1 1 1	de 4 3 1 0 1 0 4 0 2 1 19 46.9° 3% 3% 3% 4% 4% 1 2 5 3	tot 84225021504437 % ds tot 2354	.3 3 4 3 1 2 4 0 0 2 3 Gar Gar pf 4 2 4 2 4 2 4	18 12 18 10 18 18 18 18 18 18 18 18 18 18 18 18 18	4 0 2 1 0 0 0 1 8 8 8 1 8 8 1 1 4 4 6	00411100302 12 %%% t01103	1 1 0 0 0 1 0 0 0 1 0 0 0 1 0 0 0 1 0 0 0 0 1 0 0 0 0 1 0	0 0 0 0 0 0 0 0 0 0 0 0 0 0 0 0 0 0 0	29 17 30 25 21 7 3 20 21 7 3 20 21 20 21 20 21 20 21 20 21 20 21 20 21 20 21 20 21 20 21 20 21 20 21 21 20 21 21 20 21 21 20 21 21 20 21 21 20 21 21 20 21 20 21 20 21 20 21 20 21 20 20 21 20 20 20 20 20 20 20 20 20 20 20 20 20
01/VISI ## 32 33 02 5 3 02 5 3 02 5 3 02 5 3 02 5 3 02 5 3 02 5 3 02 5 13 0 10 11 12 22 3 10 10 11 12 22 3 10 10 11 12 22 3 10 10 11 12 22 3 10 10 111 12 22 3 10 10 10 11 12 22 10 10 10 10 10 10 10 10 10 10 10 10 10	10/07 72/C TICHS TCU Player Harker, LANFFOR PAREER, LANFFOR WORNS, N DOUGHER EIEI, Jaso WORNS, N DOUGHER EIEI, Jaso WORNS, N DOUGHER EIEI, Jaso MORONE WILL PK MICHEN MICHEN ADAMS, B ADAMS, B ADAMS, B ADAMS, B ADAMS, B ADAMS, B ADAMS, B ADAMS, B ALLERS, MICHEN EIEI, MANDAL, MANDAL, MANDAL, MANDAL,	6 pm. st. N. Horned Frv Horned Frv Wardo Brent Hirman P. n N. Martiese Mart	Androgs ff999 7-2-9-1 ffc99 9	1005tt fg 6 2 5 2 1 0 0 1 2 0 3 2 2 2 2 t fg 3 1 2 7 3 4 2	Cent 5,2-1 fga 12 4 1 2 4 0 3 9 7 4 5 6 1 4,1% 5,0% 1 2 9 6 9 3	er, Pr MW 3-fg 0 0 2 0 0 0 0 0 0 1 3 WC pt M 3-fg 0 0 0 5 1 2 0	fga 0 0 5 0 2 0 0 4 0 3 2 16 2nd fga 0 0 7 2 5 0 0 7 2 5 0	ft 6 1 0 4 5 0 0 0 1 0 1 18 Half Half Half	fta 8 3 0 4 6 2 0 2 4 0 2 3 1 5 3 1 5 2 1 5 2 1 5 2 1 5 5 2 1 5 5 1 1 1 1 1 1 1 1 1 1 1 1 1	of 4 1 1 2 2 0 1 1 1 0 2 3 18 32 4 7 14.3 9 47 of 1 1 0 1	de 4 3 1 0 1 0 4 0 2 1 19 46.9° 3% 3% 3% 4% 4% 1 2 5 3	tot 84225021504437 % ds tot 2354	.3 3 4 3 1 2 4 0 0 2 3 Gar Gar Gar Gar Gar Gar	18 5 12 7 0 0 2 5 0 8 6 5 8 7 0 0 2 5 0 8 6 5 8 7 0 0 2 5 0 8 6 5 8 7 0 0 2 5 0 8 6 5 8 7 0 0 2 5 0 8 6 5 8 7 0 0 2 5 0 8 7 0 0 2 5 0 8 8 7 0 0 2 5 0 8 7 0 0 2 5 0 8 8 7 0 0 2 5 0 8 8 7 0 0 2 5 0 8 8 7 0 0 2 5 0 8 8 7 0 0 2 5 0 8 8 7 0 8 8 8 7 0 0 2 5 0 8 8 7 0 8 8 7 0 8 8 8 7 0 8 8 8 8 8 8	4 0 2 1 0 0 0 1 8 8 8 1 8 8 1 1 4 4 6	00411100302 12 %%% t01103	1 1 0 0 0 1 0 0 0 1 0 0 0 1 0 0 0 1 0 0 0 0 1 0 0 0 0 1 0	0 0 0 0 0 0 0 0 0 0 0 0 0 0 0 0 0 0 0	29 17 30 25 21 7 3 20 17 10 21 20 21 20 21 20 21 7 3 20 20 20 20 20 20 20 20 20 20 20 20 20
UI/VIST ## 323 025 13 03 10 11 222 TOTA F Th HON ## 03 30 44 13 202 10 15	10/07/20 TORS TCU Player LANGFOR PARIER, LANGFOR PARIER, LEBI, Jaso DOUGHER EBI, Jaso MORDNE EBI, MORDNE EBI, Jaso MORDNE EBI, MORDNE EBI, MORDNE	6 pm et N te Homed From et N te Homed From et N te Homed From Vaverdo D, Kevin Wardo Heiman TY, Neil P. n Martisse Martisse Martisse Statisse Statisse Martisse Statisse Martisse Statisse Martiss	Androgs f f g g g g g g 7-2-9-1 f f c g g g g	1010-5tt fg 6 2 5 2 1 0 0 1 2 0 3 2 2 2 2 tt fg 3 1 2 7 3 4 2 2 2 tt fg 3 1 2 7 3 4 2 2	Cent 5,2-1 fga 12 4 1 2 4 0 3 9 7 4 5 6 1 4,1% 5,0% 8 1 2 9 6 9 3 3	er, Pr MW 3-fg 0 0 2 0 0 0 0 0 1 3 WCpt 9 0 0 5 1 2 0 0	fga 0 0 5 0 2 0 0 4 0 3 2 16 2nd 16 0 0 7 2 5 0 1	ft 6 1 0 4 5 0 0 0 1 0 1 18 Half Half Half	fta 8 3 0 4 6 2 0 2 4 0 2 31 11-7-1: 9 fta 0 3 5 2 2 1 0 0	of 4 1 1 2 2 0 1 1 1 0 2 3 18 32 4 32 4 9 47 ret of 1 1 0 0 0 0	de 4 3 1 0 4 0 2 1 9 4 6.9 3% 4% 0 1 2 5 3 0 2 2 3 % 4% 0 0 1 0 2 1 9 % 4% 0 2 1 9 % 4% 0 2 1 9 % 4% 0 2 1 9 % 4 3 0 1 0 2 1 0 2 1 9 % 4 3 0 1 0 2 1 0 2 1 0 2 1 0 2 1 0 2 1 0 2 1 0 2 1 0 2 1 0 2 1 0 2 1 0 2 1 0 2 1 0 2 1 0 2 1 0 2 2 1 0 2 2 1 0 2 2 1 0 2 2 1 0 2 2 1 2 3 0 2 2 1 2 3 3 2 2 2 3 3 3 2 3 3 3 3 3 3 3	tot 8 4 2 2 5 0 2 1 5 0 4 4 3 % ds tt 2 3 5 4 0 2 2 3	.3 3 4 3 1 2 4 0 0 2 3 Gar Gar Gar Gar 6 4 2 4 2 4 1 3 2	18 5 12 7 0 0 2 5 0 8 6 5 8 7 0 0 2 5 0 8 6 5 8 7 0 0 2 5 0 8 6 5 8 7 0 0 2 5 0 8 7 0 0 2 5 0 8 7 0 0 2 5 0 8 7 0 0 2 5 0 8 7 0 0 2 5 0 8 7 0 0 2 5 0 8 7 0 0 2 5 0 8 7 0 0 2 5 0 8 7 0 0 2 5 0 8 7 0 0 2 5 0 8 8 7 0 0 2 5 0 8 8 7 0 0 2 5 0 8 8 7 0 0 2 5 0 8 8 7 0 8 8 7 0 0 2 5 0 8 8 8 8 8 7 0 8 8 8 8 7 8 8 7 8 8 7 8 8 7 8 8 8 7 8	4002100001 86.1 1887 1446111 1	00411100302 12 %%% t011032212	1 1 0 0 0 1 0 0 0 1 0 0 0 1 0 0 0 1 0 0 0 1 0 0 0 0 1 0 0 0 0 1 0 0 0 0 0 1 0 0 0 0 0 1 0	0 0 0 0 0 0 0 0 0 0 0 0 0 0 0 0 0 0 0	29 17 30 25 21 7 3 20 17 10 21 200 4 4 200 4 4 5 24 26 26 18 26 18 26 11 200 4 11 200 4 11 200 21 200 21 200 21 200 21 200 21 200 21 200 21 200 200
01/ VISIT ## 32 33 02 13 03 101/ 11 223 TOTA TOTA F Th H0N ## 33 02 11 12 23 TOTA SPC F Th H0N ## 30 24 120 24	10/07 20: TORS TCU Player LANGFOR PARIER, LANGFOR HACKET, LANGFOR HACKET, LANGFOR HACKET, LANGFOR HOLLS, LANGFO	16 pm. et h Homed Frv Nardoo D, Kevin Nardoo Brent Ieiman TY, Neil P. n Martisses Femi As Half: 1st Half:	And	1005tt fg 6 2 5 2 1 0 0 1 2 0 3 22 24 to fg 3 1 2 7 3 4 2 2 0 1	Cent 5,2-1 fga 12 4 11 2 4 0 3 9 7 4 5 6 1 4,1% 2,0% 12 9 6 9 3 3 1 4 12 9 6 9 3 3 1 4 12 9 7 4 5 6 12 9 7 4 5 6 12 9 7 4 5 9 7 4 5 9 7 4 5 9 7 4 5 9 7 4 5 9 7 4 5 9 7 4 5 9 7 4 5 9 7 4 5 9 7 4 5 9 7 4 5 9 7 4 5 9 7 4 5 9 7 4 5 9 7 4 5 5 9 7 4 5 9 7 4 5 5 9 7 4 5 9 7 4 5 9 7 4 5 9 7 4 5 5 9 7 4 5 5 9 7 4 5 5 7 4 5 7 4 5 5 7 9 7 4 5 5 7 4 5 7 4 5 7 9 7 4 5 5 7 7 4 5 7 7 9 7 4 5 7 7 9 7 4 5 7 7 9 7 7 9 7 7 4 5 7 7 9 7 7 9 7 8 9 7 7 9 7 9 7 12 9 7 9 7 9 7 9 7 9 7 9 7 9 7 9 7 9 7 9	er, Pr MW 3-fg 002000001 3 WCpt 9005120000	row, 1 C fga 0 5 0 2 0 0 4 0 3 2 16 2nd 2nd 2nd 2 12 5 0 1 2 5 0 1 2 5 0 2 5 0 2 0 0 5 0 2 0 0 5 0 2 0 0 5 0 2 0 0 5 0 2 0 0 5 0 2 0 0 5 0 2 0 0 5 0 2 0 0 5 0 2 0 0 5 0 2 0 0 5 0 2 0 0 5 0 2 0 0 5 0 2 0 0 0 5 0 2 0 0 0 5 0 2 0 0 0 5 0 2 0 0 1 5 0 2 0 0 0 5 0 2 0 0 0 5 0 2 0 0 0 1 5 0 2 0 0 1 5 0 2 0 0 1 5 0 1 5 0 2 0 0 1 2 0 0 2 1 1 1 2 1 1 2 1 1 2 1 1 2 1 1 1 2 1 1 2 1 1 2 1 1 2 1 1 1 2 1 1 1 1 2 1 1 1 1 1 1 1 1 1 1 2 1 1 1 1 1 1 1 1 1 1 1 2 1	ft 6 1 0 4 5 0 0 0 1 0 1 18 Half Half ft 0 3 2 1 1 1 0 0 3 0	fta 83046202402 31 53 11-71 fto 352210040	of 4 1 1 2 2 0 1 1 1 0 2 3 18 32 4 39 47 of 1 1 0 0 0 0 1 1 1 0 0 0 0 1 1	de 4 3 1 0 2 2 3 % 2 2 3 % 0 2 2 3 % 0 2 2 3 % 0 2 2 3 % 0 2 2 3 % 0 2 2 3 % 0 2 2 3 % 0 2 2 3 % 0 2 2 3 % 0 2 2 2 3 8 0 2 2 2 3 8 0 2 2 2 3 3 0 2 2 2 3 1 0 2 2 3 0 2 2 3 1 0 2 2 3 1 0 2 2 3 1 0 2 2 3 0 2 2 3 1 1 2 2 3 1 1 2 2 3 1 1 2 2 3 1 1 2 2 3 1 1 2 2 3 1 1 2 2 3 1 1 1 2 2 3 3 1 1 1 1 1 1 1 1 1 1 1 1 1	tot 8 4 2 2 5 0 2 1 5 0 4 4 37 % ds tot 2 3 5 4 0 2 2 3 4 2	.3343121240023 Gar pf 4242413202	18 5 12 7 0 0 2 5 0 8 6 5 8 12 8 7 0 0 2 5 0 8 6 5 8 12 8 7 0 0 2 5 0 8 6 5 8 7 0 0 2 5 0 8 6 5 8 7 0 0 2 5 0 8 6 5 8 7 0 0 2 5 0 8 6 5 8 7 0 0 2 5 0 8 7 0 0 2 5 0 8 1 8 7 0 0 2 5 0 8 1 8 1 8 1 8 1 8 1 8 1 8 1 8 1 8 1 8	400210001 8 36.1 9 88.8 9 18.8 1 144611111	00411100302 12 % % 101103221211	1 1 0 0 0 1 0 0 0 1 0 0 0 1 0 0 0 1 0 0 0 0 1 0	000120001 6 ADE BOU 5 120000	29 17 30 25 21 7 3 200 17 10 21 200 21 7 3 200 21 7 3 200 21 7 3 200 21 7 3 200 21 7 3 200 21 7 3 200 21 20 21 20 20 20 21 20 20 21 20 20 20 20 20 20 20 20 20 20 20 20 20
Image: Construction of the system Image: Construction of the system Image: Construction of the system Image: Construction of the system Image: Construction of the system Image: Construction of the system Image: Construction of the system Image: Construction of the system Image: Construction of the system Image: Construction of the system Image: Construction of the system Image: Construction of the system Image: Construction of the system Image: Construction of the system Image: Construction of the system Image: Construction of the system Image: Construction of the system Image: Construction of the system Image: Construction of the system Image: Construction of the system Image: Construction of the system Image: Construction of the system Image: Construction of the system Image: Construction of the system Image: Construction of the system Image: Construction of the system Image: Construction of the system Image: Construction of the system Image: Construction of the system Image: Construction of the system Image: Construction of the system Image: Construction of the system Image: Construction of the system Image: Construction of the system <td>10/07 20: TORS: TCU Player LANGFORI PAREER, LANGFORI PAREER, LANGFORI EBIE, Jaso DUGFER EBIE, Jaso UNGENE BIKUNE; BIKUNE; BIKUNE; ROTONE WALL MR HITCHEM ADAMS; RETEAM: E Player PLAISTED; RETEAM: E Player PLAISTED; MALAMAR MAREAAL BALDERS; MURDOC UNMAR MAREAAL BALDERS; MURDOC UNMAR MAREAAL BALDERS; MURDOC UNMAR MAREAAL BALDERS; MURDOC</td> <td>16 pm. at ht Horned Fro Horned Fro Wardo D, Kevin Brent Ieliman Ferni Kaion Isk Haift Stat Haift 1 st Haift 1 st Haift 1 st Haift 1 st Haift V/L Cougar V/L Cougar</td> <td>Mars f g g g 7-2-9-1 f f c g g n n</td> <td>1010-5td fg 6 2 5 2 1 0 0 1 2 0 3 2 2 2 2 4 td fg 3 1 2 7 3 4 2 2 0 1 6</td> <td>Cent 5,2-1 fg 12 4 11 2 4 0 3 9 7 4 5 6 1 4 12 9 7 4 5 6 1 20 fg 8 12 9 6 9 3 3 1 4 7 4 5 6 1 2 -0 1 2 4 5 2 -1 1 2 4 12 2 -1 12 4 12 9 7 4 5 12 9 7 12 9 7 9 7 4 5 12 9 7 4 5 12 9 7 4 5 12 9 7 4 5 12 9 7 12 9 12 9 12 9 12 9 12 9 12 9 12</td> <td>er, Pr MW 3 fg 0 0 2 0 0 0 0 0 1 3 W2 fg 0 0 0 5 1 2 0 0 0 0 6</td> <td>ovo, 1 G fga 0 5 0 2 0 0 4 0 3 2 16 2 nd 5 0 2 0 0 4 0 3 2 16 2 nd 0 0 7 2 5 0 1 2 0 0 7 2 5 0 2 0 0 4 0 3 2 16 16 16 0 0 7 2 5 0 2 0 0 7 2 0 0 0 7 2 2 0 0 7 2 0 0 7 2 0 0 0 7 2 0 0 0 7 2 0 0 0 0</td> <td>ft 6 1 0 4 5 0 0 0 1 0 1 18 Half Half Half</td> <td>fta 83046202402 31 5:17-71 fta 1-7-11 fta 1-7-11 fta 1-7-11 fta</td> <td>of 4 1 1 2 2 0 1 1 1 0 2 3 18 32 4 39 47 of 1 1 0 0 0 0 1 1 2 1 2 0 0 0 1 1 2</td> <td>de 4 3 1 0 2 1 0 2 1 0 2 1 0 2 1 0 2 1 0 2 1 0 2 1 0 2 1 0 2 1 0 2 1 0 2 1 0 2 1 0 2 1 0 2 1 0 2 1 0 2 1 0 2 1 0 2 2 3 % 2 2 3 % 2 2 3 % 2 2 3 % 2 2 3 % 2 2 3 % 2 2 3 % 2 2 3 % 2 2 3 % 2 2 3 % 2 2 3 % 2 2 3 % 2 2 3 % 2 2 3 % 2 2 2 3 3 4 3 % 2 2 2 3 3 4 3 % 2 2 2 3 3 4 3 8 3 1 4 8 3 8 3 8 3 1 4 8 3 8 3 1 4 8 3 1 4 8 3 1 4 8 3 1 4 8 3 1 4 8 3 1 4 8 3 1 4 8 3 1 4 8 3 1 4 8 3 1 4 8 3 1 4 8 8 8 8 8 8 8 8 8 8 8 8 8</td> <td>tt 8 4 2 2 5 0 2 1 5 0 4 4 37 % ds tt 2 3 5 4 0 2 2 3 4 2 6</td> <td>.3343121240023Gar pf42424132021</td> <td>18 5 12 8 7 0 0 2 5 0 8 6 5 8 7 0 0 2 5 0 8 6 5 8 7 0 0 2 5 0 8 6 5 8 7 0 0 2 5 0 8 7 0 0 2 5 0 8 7 0 0 2 5 0 8 7 0 0 2 5 0 8 7 0 0 2 5 0 8 7 0 0 2 5 0 8 7 0 0 2 5 0 8 7 0 0 2 5 0 8 7 0 0 2 5 0 8 7 0 0 2 5 0 8 7 0 0 2 5 0 8 7 0 8 7 0 0 2 5 0 8 8 7 0 0 2 5 0 8 8 7 0 0 2 5 0 8 8 7 0 8 8 8 8 8 8 8 8 8 8 8 8 8 8 8</td> <td>400210001 8 36.1 8 36.1 8 36.1 1 1 1 1 1 1 1 1 1 1 1 1 1 1 1 1 1 1</td> <td>00411100302 12 % % 1011032212111</td> <td>1 1 0 0 0 1 0 0 0 0 1 0 0 0 0 0 0 0 0 0</td> <td>000120001 6 ADE BOU 5 120000 1 2 00000</td> <td>29 17 30 25 21 7 3 200 10 21 200 200</td>	10/07 20: TORS: TCU Player LANGFORI PAREER, LANGFORI PAREER, LANGFORI EBIE, Jaso DUGFER EBIE, Jaso UNGENE BIKUNE; BIKUNE; BIKUNE; ROTONE WALL MR HITCHEM ADAMS; RETEAM: E Player PLAISTED; RETEAM: E Player PLAISTED; MALAMAR MAREAAL BALDERS; MURDOC UNMAR MAREAAL BALDERS; MURDOC UNMAR MAREAAL BALDERS; MURDOC UNMAR MAREAAL BALDERS; MURDOC	16 pm. at ht Horned Fro Horned Fro Wardo D, Kevin Brent Ieliman Ferni Kaion Isk Haift Stat Haift 1 st Haift 1 st Haift 1 st Haift 1 st Haift V/L Cougar V/L Cougar	Mars f g g g 7-2-9-1 f f c g g n n	1010-5td fg 6 2 5 2 1 0 0 1 2 0 3 2 2 2 2 4 td fg 3 1 2 7 3 4 2 2 0 1 6	Cent 5,2-1 fg 12 4 11 2 4 0 3 9 7 4 5 6 1 4 12 9 7 4 5 6 1 20 fg 8 12 9 6 9 3 3 1 4 7 4 5 6 1 2 -0 1 2 4 5 2 -1 1 2 4 12 2 -1 12 4 12 9 7 4 5 12 9 7 12 9 7 9 7 4 5 12 9 7 4 5 12 9 7 4 5 12 9 7 4 5 12 9 7 12 9 12 9 12 9 12 9 12 9 12 9 12	er, Pr MW 3 fg 0 0 2 0 0 0 0 0 1 3 W2 fg 0 0 0 5 1 2 0 0 0 0 6	ovo, 1 G fga 0 5 0 2 0 0 4 0 3 2 16 2 nd 5 0 2 0 0 4 0 3 2 16 2 nd 0 0 7 2 5 0 1 2 0 0 7 2 5 0 2 0 0 4 0 3 2 16 16 16 0 0 7 2 5 0 2 0 0 7 2 0 0 0 7 2 2 0 0 7 2 0 0 7 2 0 0 0 7 2 0 0 0 7 2 0 0 0 0	ft 6 1 0 4 5 0 0 0 1 0 1 18 Half Half Half	fta 83046202402 31 5:17-71 fta 1-7-11 fta 1-7-11 fta 1-7-11 fta	of 4 1 1 2 2 0 1 1 1 0 2 3 18 32 4 39 47 of 1 1 0 0 0 0 1 1 2 1 2 0 0 0 1 1 2	de 4 3 1 0 2 1 0 2 1 0 2 1 0 2 1 0 2 1 0 2 1 0 2 1 0 2 1 0 2 1 0 2 1 0 2 1 0 2 1 0 2 1 0 2 1 0 2 1 0 2 1 0 2 1 0 2 2 3 % 2 2 3 % 2 2 3 % 2 2 3 % 2 2 3 % 2 2 3 % 2 2 3 % 2 2 3 % 2 2 3 % 2 2 3 % 2 2 3 % 2 2 3 % 2 2 3 % 2 2 3 % 2 2 2 3 3 4 3 % 2 2 2 3 3 4 3 % 2 2 2 3 3 4 3 8 3 1 4 8 3 8 3 8 3 1 4 8 3 8 3 1 4 8 3 1 4 8 3 1 4 8 3 1 4 8 3 1 4 8 3 1 4 8 3 1 4 8 3 1 4 8 3 1 4 8 3 1 4 8 3 1 4 8 8 8 8 8 8 8 8 8 8 8 8 8	tt 8 4 2 2 5 0 2 1 5 0 4 4 37 % ds tt 2 3 5 4 0 2 2 3 4 2 6	.3343121240023Gar pf42424132021	18 5 12 8 7 0 0 2 5 0 8 6 5 8 7 0 0 2 5 0 8 6 5 8 7 0 0 2 5 0 8 6 5 8 7 0 0 2 5 0 8 7 0 0 2 5 0 8 7 0 0 2 5 0 8 7 0 0 2 5 0 8 7 0 0 2 5 0 8 7 0 0 2 5 0 8 7 0 0 2 5 0 8 7 0 0 2 5 0 8 7 0 0 2 5 0 8 7 0 0 2 5 0 8 7 0 0 2 5 0 8 7 0 8 7 0 0 2 5 0 8 8 7 0 0 2 5 0 8 8 7 0 0 2 5 0 8 8 7 0 8 8 8 8 8 8 8 8 8 8 8 8 8 8 8	400210001 8 36.1 8 36.1 8 36.1 1 1 1 1 1 1 1 1 1 1 1 1 1 1 1 1 1 1	00411100302 12 % % 1011032212111	1 1 0 0 0 1 0 0 0 0 1 0 0 0 0 0 0 0 0 0	000120001 6 ADE BOU 5 120000 1 2 00000	29 17 30 25 21 7 3 200 10 21 200 200
Image: Construction of the system Image: Construction of the system Image: Construction of the system Image: Construction of the system Image: Construction of the system Image: Construction of the system Image: Construction of the system Image: Construction of the system Image: Construction of the system Image: Construction of the system Image: Construction of the system Image: Construction of the system Image: Construction of the system Image: Construction of the system Image: Construction of the system Image: Construction of the system Image: Construction of the system Image: Construction of the system Image: Construction of the system Image: Construction of the system Image: Construction of the system Image: Construction of the system Image: Construction of the system Image: Construction of the system Image: Construction of the system Image: Construction of the system Image: Construction of the system Image: Construction of the system Image: Construction of the system Image: Construction of the system Image: Construction of the system Image: Construction of the system Image: Construction of the system Image: Construction of the system <td>10/07 20 TORS TOU Payer LANGFOR PARER , PARER , PAR</td> <td>16 pm. at ht Horned Fro Horned Fro Wardo D, Kevin Brent Ieliman Ferni Kaion Isk Haift Stat Haift 1 st Haift 1 st Haift 1 st Haift 1 st Haift V/L Cougar V/L Cougar</td> <td>Mars f g g g 7-2-9-1 f f c g g n n</td> <td>1005tt fg 6 2 5 2 1 0 0 1 2 0 3 22 24 to fg 3 1 2 7 3 4 2 2 0 1 6 1</td> <td>Cent 5,2-1 19 12 4 12 4 12 4 12 4 12 5 7 4 5 6 1 4 12 5 7 4 5 6 1 4 12 9 7 4 5 6 1 4 12 9 7 4 5 6 1 4 12 9 7 4 5 6 1 2 1 4 12 9 7 4 5 5 7 12 1 4 12 9 7 4 5 5 7 12 1 4 12 9 7 4 5 5 7 4 5 5 7 12 1 4 12 9 7 4 5 5 6 11 2 1 4 12 9 7 4 5 5 6 11 2 1 4 12 9 7 4 5 5 6 11 2 1 4 12 9 7 4 5 5 6 11 2 1 1 1 2 1 1 2 1 1 1 2 1 1 1 2 1 1 2 1 1 2 1 1 2 1 1 1 1 1 2 1 1 1 2 1</td> <td>er, Pr MW pt 9002000001 3 WC pt 900512000060</td> <td>rowo, 1 G fga 0 5 0 2 0 4 0 3 2 16 2 nd 2 nd 2 nd 2 nd 2 5 0 2 0 0 4 0 3 2 16 2 0 0 7 2 5 0 1 2 0 0 5 0 2 0 0 4 0 3 2 16 2 0 0 7 2 0 0 7 2 0 0 5 0 2 0 0 5 0 2 0 0 5 0 2 0 0 1 2 0 0 5 0 2 0 0 1 2 0 0 5 0 2 0 0 1 2 1 0 0 1 2 1 0 0 1 2 1 0 1 2 1 0 1 1 2 1 0 1 2 1 1 1 1</td> <td>ft 6 1 0 4 5 0 0 0 1 0 1 18 Half Half Half</td> <td>fta 83046202402 31 1-71 9 fta 035221004000</td> <td>of 4 1 1 2 2 0 1 1 1 0 2 3 18 2 3 3 14.3 9 47 ret of 1 1 0 0 0 0 1 1 2 0</td> <td>de 4 3 1 0 2 1 9 4 0 2 1 1 9 3 0 1 0 2 1 1 9 3 0 1 0 2 1 1 9 3 0 1 0 2 1 1 0 2 1 1 0 2 1 1 0 2 1 0 2 1 0 2 1 0 2 1 0 2 1 0 2 1 0 2 1 0 2 1 0 2 1 0 2 1 0 2 1 0 2 1 0 2 2 3 0 1 0 2 2 3 0 1 0 2 2 3 0 1 0 2 2 3 1 0 2 2 3 1 4 0 2 1 1 9 3 0 2 2 3 1 4 0 2 2 3 1 4 0 2 2 3 1 4 0 2 2 3 1 4 0 2 2 3 1 4 0 2 2 3 1 4 0 1 2 1 2 3 1 4 0 1 2 1 2 3 1 4 0 1 2 1 2 3 1 4 0 1 2 1 2 3 1 4 0 1 2 1 1 1 1 1 1 1 1 1 1 1 1 1</td> <td>tot 84225021504437 ds tot 2354022342601</td> <td>3343121240023 Gar pf 424241320212</td> <td>18512870025086531 me:: tp65628114432182</td> <td>400210001 8 36.19 88.89 18.89 18.4461111110</td> <td></td> <td>1 1 0 0 0 0 1 0 0 0 1 0 0 0 1 0 0 0 1 0 0 0 0 1 0 0 0 0 0 0 1 0</td> <td>0 0 1 2 0 0 2 0 0 1 6 8 0 0 1 2 0 0 2 0 0 1 2 0 0 2 0 0 1 2 0 0 2 0 0 1 2 0 0 2 0 0 1 2 0 0 2 0 0 1 2 0 0 0 1 2 0 0 0 0</td> <td>29 17 30 25 21 7 30 20 21 7 10 21 20 21 7 30 21 7 30 20 21 7 30 20 20 20 4 4LL 8 26 8 26 17 10 21 20 20 4 4LL 8 26 11 20 20 20 20 20 20 20 20 20 20 20 20 20</td>	10/07 20 TORS TOU Payer LANGFOR PARER , PARER , PAR	16 pm. at ht Horned Fro Horned Fro Wardo D, Kevin Brent Ieliman Ferni Kaion Isk Haift Stat Haift 1 st Haift 1 st Haift 1 st Haift 1 st Haift V/L Cougar V/L Cougar	Mars f g g g 7-2-9-1 f f c g g n n	1005tt fg 6 2 5 2 1 0 0 1 2 0 3 22 24 to fg 3 1 2 7 3 4 2 2 0 1 6 1	Cent 5,2-1 19 12 4 12 4 12 4 12 4 12 5 7 4 5 6 1 4 12 5 7 4 5 6 1 4 12 9 7 4 5 6 1 4 12 9 7 4 5 6 1 4 12 9 7 4 5 6 1 2 1 4 12 9 7 4 5 5 7 12 1 4 12 9 7 4 5 5 7 12 1 4 12 9 7 4 5 5 7 4 5 5 7 12 1 4 12 9 7 4 5 5 6 11 2 1 4 12 9 7 4 5 5 6 11 2 1 4 12 9 7 4 5 5 6 11 2 1 4 12 9 7 4 5 5 6 11 2 1 1 1 2 1 1 2 1 1 1 2 1 1 1 2 1 1 2 1 1 2 1 1 2 1 1 1 1 1 2 1 1 1 2 1	er, Pr MW pt 9002000001 3 WC pt 900512000060	rowo, 1 G fga 0 5 0 2 0 4 0 3 2 16 2 nd 2 nd 2 nd 2 nd 2 5 0 2 0 0 4 0 3 2 16 2 0 0 7 2 5 0 1 2 0 0 5 0 2 0 0 4 0 3 2 16 2 0 0 7 2 0 0 7 2 0 0 5 0 2 0 0 5 0 2 0 0 5 0 2 0 0 1 2 0 0 5 0 2 0 0 1 2 0 0 5 0 2 0 0 1 2 1 0 0 1 2 1 0 0 1 2 1 0 1 2 1 0 1 1 2 1 0 1 2 1 1 1 1	ft 6 1 0 4 5 0 0 0 1 0 1 18 Half Half Half	fta 83046202402 31 1-71 9 fta 035221004000	of 4 1 1 2 2 0 1 1 1 0 2 3 18 2 3 3 14.3 9 47 ret of 1 1 0 0 0 0 1 1 2 0	de 4 3 1 0 2 1 9 4 0 2 1 1 9 3 0 1 0 2 1 1 9 3 0 1 0 2 1 1 9 3 0 1 0 2 1 1 0 2 1 1 0 2 1 1 0 2 1 0 2 1 0 2 1 0 2 1 0 2 1 0 2 1 0 2 1 0 2 1 0 2 1 0 2 1 0 2 1 0 2 1 0 2 2 3 0 1 0 2 2 3 0 1 0 2 2 3 0 1 0 2 2 3 1 0 2 2 3 1 4 0 2 1 1 9 3 0 2 2 3 1 4 0 2 2 3 1 4 0 2 2 3 1 4 0 2 2 3 1 4 0 2 2 3 1 4 0 2 2 3 1 4 0 1 2 1 2 3 1 4 0 1 2 1 2 3 1 4 0 1 2 1 2 3 1 4 0 1 2 1 2 3 1 4 0 1 2 1 1 1 1 1 1 1 1 1 1 1 1 1	tot 84225021504437 ds tot 2354022342601	3343121240023 Gar pf 424241320212	18512870025086531 me:: tp65628114432182	400210001 8 36.19 88.89 18.89 18.4461111110		1 1 0 0 0 0 1 0 0 0 1 0 0 0 1 0 0 0 1 0 0 0 0 1 0 0 0 0 0 0 1 0	0 0 1 2 0 0 2 0 0 1 6 8 0 0 1 2 0 0 2 0 0 1 2 0 0 2 0 0 1 2 0 0 2 0 0 1 2 0 0 2 0 0 1 2 0 0 2 0 0 1 2 0 0 0 1 2 0 0 0 0	29 17 30 25 21 7 30 20 21 7 10 21 20 21 7 30 21 7 30 20 21 7 30 20 20 20 4 4LL 8 26 8 26 17 10 21 20 20 4 4LL 8 26 11 20 20 20 20 20 20 20 20 20 20 20 20 20
01/VISF ## 32 05 10 11 22 03 04/10 11 22 11 22 11 22 11 22 12 13 14 12 13 14 15 10 11 12 12 13 14 15 15 16 17 18 19 10 10 11 12 12 13 14 15 15 16 17 18 17 18 17 18	10/07 20 20 TORS TOU Payer LANGFOR PARKER, / PARKER, / PARKE	16 pm. at. 17 Noil P. Normad Fire Nardio Brent Iairnan Nardio Brent Iairnan Nardiose Fami Nardiose Nardio	Aarona Aa	10105tt fg 6 2 5 2 1 0 0 1 2 0 3 22 9 22 75 4, tt fg 3 1 2 7 3 4 2 2 0 1 6 1 32	Cent 5,2-1 /fg fga 4 112 4 0 3 9 7 4 5 6 1 2 9 6 9 3 3 1 4 7 1 5 4 12 9 6 9 3 3 1 4 7 1 5 5 6 1 2 9 7 4 5 6 1 2 9 7 4 5 6 12 9 7 4 5 5 7 12 12 9 7 4 5 5 7 9 7 4 5 5 7 9 7 4 5 5 7 9 7 4 5 5 7 9 7 4 5 5 7 9 7 4 5 5 7 9 7 4 5 5 7 9 7 4 5 5 7 9 7 4 5 5 7 7 9 7 4 5 5 7 7 9 7 4 5 5 7 7 9 7 4 5 5 7 7 9 7 4 5 5 7 7 9 7 4 5 5 7 7 9 7 4 5 5 7 7 9 7 4 5 5 7 7 9 7 4 5 5 7 7 9 7 4 5 5 7 7 9 7 4 5 5 7 7 12 7 7 9 7 7 9 7 7 7 7 9 7 7 9 7 7 7 9 7 7 7 9 7 7 9 7 7 7 7 7 9 7 7 7 7 7 7 7 9 7	er, Pr MW3fg 020000001 3 WCt fg 005120000001 14	owo, 1 C fga 0 5 0 2 0 0 4 0 3 2 16 2nd 2nd 2nd 2 fga 0 0 7 2 5 0 1 1 2 7 0 25	ft 6 1 0 4 5 0 0 0 1 0 1 18 Half Half Half	fta 83046202402 31 15: 9 fta 035221004000 17	of 4 1 1 2 2 0 1 1 1 0 2 3 18 2 4 32 4 3 7 1 1 0 0 0 0 1 1 2 0 7 7 1 0 0 0 0 1 1 2 0 7	de 4 3 1 0 2 1 9 4 0 2 1 9 4 0 2 1 9 4 0 2 1 9 4 0 2 1 9 4 0 2 1 1 9 4 1 9 4 1 9 4 1 9 4 1 9 4 1 9 4 1 9 4 1 9 1 9	tt 84225021504437 ds tt 23540223426013	.3 3 4 3 1 2 4 0 0 2 3 Gar 6 ar 6 4 2 4 2 4 2 1 2 2 7 2 7	1851287002508653128700250865312870025088531287002508853128289	4 0 0 2 1 0 0 0 0 1 8 36.1° a 1 4 4 6 1 1 1 1 1 1 0 22	00411100302 12 %%%% to110322121110 15	1 1 0 0 0 0 1 0 0 0 0 0 0 0 0 0 0 0 0 0	00012002001 6 ADE 800 s12211200000 8 800 s12212000000 8 800 s122000000000000000000000000000000000	29 17 30 25 21 7 3 200 17 10 21 200 4ALL NDS 46 18 26 18 26 11 14 200 4 200 200 200 200 200 200 200 200
01/VIST ##323302 0510310 11223 T07,3Pt H00 ##3200 10310 11223 T07,3Pt H00 ##3200 101/1223 T07,3Pt H00 ##3200 1015 20445 50 T07,000	10/07 20: TORS: TOU Payer LANGFOR PARICEN, 2 PARICEN, 2 MORDNE WALL, My MORDNE WALL, My MORDNE WALL, My AL, F6% AL, F6% AL, F6% MURDNE	16 pm. at. 17 Noil P. Normod From Neardo Grent Liernan Benet Liernan Narriese Senar Se	Aarages f f g g g g 7-2-9-1 f f c g g g n 19-17-1	1005tt 1005tt 1005tc 1001203 22 24 tot 10012734220161 32 95 201001203 22 24 tot 10012734220161 32 95 201001203 22 24 tot 10012734220161 32 95 201001203 22 24 tot 201001203 22 24 tot 20100120000000000000000000000000000000	Cent. 5,2-1 fg 12 4 12 5 5 5 12 12 12 12 12 12 12 12 12 12	er, Pr W3fg 020000001 3 W2fg 000512000060 14	row, 1 C fga 0 0 5 0 2 0 0 4 0 3 2 16 2 nd 2 nd 2 2 0 0 7 2 5 0 1 1 2 7 0 2 2 0 0 4 0 3 2 16 2 0 0 7 2 5 0 0 0 5 0 2 0 0 4 0 3 2 16 2 0 0 7 2 0 0 5 0 2 0 0 0 5 0 2 0 0 0 5 0 2 0 0 0 5 0 2 0 0 0 5 0 2 0 0 0 1 2 0 0 0 1 2 0 0 0 1 2 0 0 0 1 2 0 0 0 1 2 0 0 0 1 2 0 0 0 1 2 0 0 0 1 2 1 2	ft61045000101 18 HalfHalf HalfHalfHalf	fta 83046202402 31 157 11-71 fta 035221004000 17 137 7-11	of 4 1 1 2 2 0 1 1 1 0 2 3 18 2 3 14.3 9 47 of 1 1 0 1 0 0 0 1 1 2 0 7 25 53	de 4 3 1 0 1 0 4 0 2 1 9 4 0 2 1 9 3% 24% 0 1 2 5 3 0 2 2 3 3 1 4 0 1 2 5 3 0 2 2 3 3 1 4 0 1 2 5 3 0 2 2 3 3 1 4 0 2 3 0 1 0 2 3 0 1 0 2 3 0 1 0 2 3 0 1 0 2 3 0 1 0 2 3 0 1 0 2 3 0 1 0 2 3 0 1 0 2 3 0 1 0 2 3 0 1 0 2 3 0 1 0 2 3 3 3 1 0 2 3 3 3 3 3 3 3 3 3 3 3 3 3 3 3 3 3 3	tot 84225021504437 ds tt 235402234260134	.33431212400 23 Garage Pf424241320212 27 Gar	18 5 12 8 7 0 0 2 5 0 8 6 5 3 1 1 4 4 3 2 18 2 8 9 14 4 3 2 18 2 8 9 16 16 16 16 16 16 16 16 16 16 16 16 16	4 0 0 2 1 0 0 0 0 1 8 36.19 10 0 0 0 0 0 0 1 8 36.19 10 0 0 0 0 0 0 1 8 36.19 10 0 0 0 0 0 0 0 1 8 36.19 10 0 0 0 0 0 0 0 1 8 36.19 10 0 0 0 0 0 0 0 0 0 0 0 0 0 0 0 0 0 0	00411100302 12 % % to 110322121110 15 % %	1 1 0 0 0 0 1 0 0 0 1 0 0 0 1 0 0 0 1 0 0 0 1 0 0 0 0 1 0 0 0 0 1 0 0 0 0 0 1 0	00012002001 6 ADE 800 s12211200000 8 800 s12212000000 8 800 s122000000000000000000000000000000000	29 17 30 25 21 7 3 200 17 10 21 200 4ALL NDS 46 18 26 18 26 11 14 200 4 200 200 200 200 200 200 200 200
Image: Organization of the state o	10/07 20: TORN: TOU Payer LANGFOR PARKER, / PARKER, / PARKER	16 pm. at. 17 Noil P. Normad Fire Nardio Brent Iairnan Nardio Brent Iairnan Nardiose Fami Nardiose Nardio	Aarages f f g g g g 7-2-9-1 f f c g g g n 19-17-1	1005tt 1005tt 1005tc 1001203 22 24 tot 10012734220161 32 95 201001203 22 24 tot 10012734220161 32 95 201001203 22 24 tot 10012734220161 32 95 201001203 22 24 tot 201001203 22 24 tot 20100120000000000000000000000000000000	Cent. 5,2-1 fg 12 4 12 5 5 5 12 12 12 12 12 12 12 12 12 12	er, Pr W3fg 020000001 3 W2fg 000512000060 14	owo, 1 C fga 0 5 0 2 0 0 4 0 3 2 16 2nd 2nd 2nd 2 fga 0 0 7 2 5 0 1 1 2 7 0 25	ft61045000101 18 HalfHalf HalfHalfHalf	fta 83046202402 31 53 11-71 fta 035221004000 17 13-1 7-1	of 4 1 1 2 2 0 1 1 1 0 2 3 18 2 3 14.3 9 47 of 1 1 0 1 0 0 0 1 1 2 0 7 25 53	de 4 3 1 0 1 0 4 0 2 1 9 4 0 2 1 9 3% 24% 0 1 2 5 3 0 2 2 3 3 1 4 0 1 2 5 3 0 2 2 3 3 1 4 0 1 2 5 3 0 2 2 3 3 1 4 0 2 3 0 1 0 2 3 0 1 0 2 3 0 1 0 2 3 0 1 0 2 3 0 1 0 2 3 0 1 0 2 3 0 1 0 2 3 0 1 0 2 3 0 1 0 2 3 0 1 0 2 3 0 1 0 2 3 3 3 1 0 2 3 3 3 3 3 3 3 3 3 3 3 3 3 3 3 3 3 3	tot 84225021504437 ds tt 235402234260134	.33431212400 23 Garage Pf424241320212 27 Gar	18512870025086531 me:: tp65628114432182	4 0 0 2 1 0 0 0 0 1 8 36.19 10 0 0 0 0 0 0 1 8 36.19 10 0 0 0 0 0 0 1 8 36.19 10 0 0 0 0 0 0 0 1 8 36.19 10 0 0 0 0 0 0 0 1 8 36.19 10 0 0 0 0 0 0 0 0 0 0 0 0 0 0 0 0 0 0	00411100302 12 % % to 110322121110 15 % %	1 1 0 0 0 0 1 0 0 0 1 0 0 0 1 0 0 0 1 0 0 0 1 0 0 0 0 1 0 0 0 0 1 0 0 0 0 0 1 0	00012002001 6 ADE 800 s12211200000 8 800 s12212000000 8 800 s122000000000000000000000000000000000	29 17 30 25 21 7 3 200 17 10 21 200 4ALL NDS 46 18 26 18 26 11 14 200 4 200 200 200 200 200 200 200 200
01/VIST ##3233 VIST #3233 02011 1222 01/VIST #3233 02013 0111 1222 103-Pt.F HON #3344 1222 103-Pt.F 1222 11520 2445 107.3-Pt.F 0ffic -0ffic	10/07 20: TORN: TOU Payer LANGERG, J. PARER, J. PA	16 pm. at Nr Horned Fro Navardo Brent Leiman Jernen K. Keine Brent Jernen Hernen K. Keine Brent J. Star Star 1 st Haif. 1 st Haif.	Arranges f f g g g g 7-2-9-1 1 f f c g g g g 7-2-9-1 1 f f c g g g g n 19-17-15	1005tt 1055t 1001203 2 2275 4, tt fg312734220161 3 2260 Dick	Cent. 5, 2-1 fga 12 4 11 2 4 0 3 9 7 4 5 61 % 2 -0 1 fga 8 1 2 9 6 9 3 3 1 4 7 1 54 55% 3.3% Cart	er, Pr MV 3-fg 002000001 3 VVC 4 3-fg 00051200060 14 	rowo, 1 C fga 0 0 5 0 2 0 0 4 0 3 2 16 2 nd 2 2 nd 2 2 0 0 5 0 2 0 0 4 0 3 2 16 2 nd 2 2 0 0 4 0 3 2 16 2 2 0 0 5 0 2 0 2 0 2 0 2 2 0 2 0 2 2 0 0 2 2 0 0 2 2 0 0 2 2 0 0 2 2 0 0 2 2 0 0 2 2 0 0 2 2 0 0 2 2 0 2 2 0 0 2 2 0 2 2 0 2 2 0 2 2 0 2 2 0 0 2 2 2 0 2 2 0 2 2 2 0 2 2 2 0 2 2 2 0 2 2 2 2 2 0 2 2 2 2 2 0 2	ft 6 1 0 4 5 0 0 0 1 0 1 18 Half Half Half Half Half	fta 3 0 4 6 2 0 2 4 0 2 31 15-71 9 fta 0 3 5 2 2 1 0 0 4 0 0 0 17 13-11 17-11 17-11	of 4 1 1 2 2 0 1 1 1 0 2 3 18 32 4 3 14 3 7 18 3 14 3 7 18 3 18 3 2 4 3 18 3 14 3 1 1 0 0 0 0 1 1 2 0 7 5 5 5 6 6 1 1 0 1 0 0 0 0 1 1 2 0 7 5 5 5 6 6	de 4 3 1 0 1 0 4 0 2 1 9 4 0 2 1 9 3% 24% 0 1 2 5 3 0 2 2 3 3 1 4 0 1 2 5 3 0 2 2 3 3 1 4 0 1 2 5 3 0 2 2 3 3 1 4 0 2 3 0 1 0 2 3 0 1 0 2 3 0 1 0 2 3 0 1 0 2 3 0 1 0 2 3 0 1 0 2 3 0 1 0 2 3 0 1 0 2 3 0 1 0 2 3 0 1 0 2 3 0 1 0 2 3 3 3 1 0 2 3 3 3 3 3 3 3 3 3 3 3 3 3 3 3 3 3 3	tot 84225021504437 ds tt 235402234260134	.33431212400 23 Garage Pf424241320212 27 Gar	18 5 12 8 7 0 0 2 5 0 8 6 5 3 1 1 4 4 3 2 18 2 8 9 14 4 3 2 18 2 8 9 16 16 16 16 16 16 16 16 16 16 16 16 16	4 0 0 2 1 0 0 0 0 1 8 36.19 10 0 0 0 0 0 0 1 8 36.19 10 0 0 0 0 0 0 1 8 36.19 10 0 0 0 0 0 0 0 1 8 36.19 10 0 0 0 0 0 0 0 1 8 36.19 10 0 0 0 0 0 0 0 0 0 0 0 0 0 0 0 0 0 0	00411100302 12 % % to 110322121110 15 % %	1 1 0 0 0 0 1 0 0 0 1 0 0 0 1 0 0 0 1 0 0 0 1 0 0 0 0 1 0 0 0 0 1 0 0 0 0 0 1 0	00012002001 6 ADE 800 s12211200000 8 800 s12212000000 8 800 s122000000000000000000000000000000000	29 17 30 25 21 7 3 200 17 10 21 200 4ALL NDS 46 18 26 18 26 11 14 200 4 200 200 200 200 200 200 200 200
01/VIST ##3233025130301112223 T07xPt VIST #3233025130301112223 T07xPt HON #3233025130301112223 T07xPt HON #3030413202010524450 T3-Pt F HON #0304413202010524450 T07xPt F	10/07 27 20 TORS TOU Payer LANFERD PARER , PARER ,	16 pm. etc. Horned Free Horne	Arranges f f g g g g 7-2-9-1 1 f f c g g g g 7-2-9-1 1 f f c g g g g n 19-17-15	1005tt 1055t 1001203 2 2275 4, tt fg312734220161 3 2260 Dick	Cent. 5,2-1 fga 12 4 12 5 6 12 14 12 4 12 5 6 1 2 2 1 2 2 1 2 2 1 2 2 1 2 2 1 2 2 1 2 2 2 1 2 2 2 1 2 2 2 2 2 2 2 2 2 2 2 2 2	er, Pi MVt 3 fg 0 0 2 0 0 0 0 0 1 3 VV 3 fg 0 0 0 5 1 2 0 0 0 0 0 0 1 3 2 mell BY	ove I C fga 0 0 5 0 2 0 4 0 2 16 2 16 1 2 1 2 1 2 1 2 1 2 1 2 1 2 1 2 2 3 1 2 1 2 1 2 2 3 1 3 1 2 1 2 2 2 2 3 2 3 2 3 2 3 2 3 2 3 2 3 2 3 2 3 3 3 3 3 </td <td>ft61045000101 18 Half Half Half Half Half Half Half Half</td> <td>fta 3 0 4 6 2 0 2 4 0 2 31 15-71 9 fta 0 3 5 2 2 1 0 0 4 0 0 0 17 13-11 17-11 17-11</td> <td>of 4 1 1 2 2 0 1 1 1 0 2 3 18 32 4 3 14 3 7 18 3 14 3 7 18 3 18 3 2 4 3 18 3 14 3 1 1 0 0 0 0 1 1 2 0 7 5 5 5 6 6 1 1 0 1 0 0 0 0 1 1 2 0 7 5 5 5 6 6</td> <td>de 4 3 1 0 1 0 4 0 2 1 9 4 0 2 1 9 3% 24% 0 1 2 5 3 0 2 2 3 3 1 4 0 1 2 5 3 0 2 2 3 3 1 4 0 1 2 5 3 0 2 2 3 3 1 4 0 2 3 0 1 0 2 3 0 1 0 2 3 0 1 0 2 3 0 1 0 2 3 0 1 0 2 3 0 1 0 2 3 0 1 0 2 3 0 1 0 2 3 0 1 0 2 3 0 1 0 2 3 0 1 0 2 3 3 3 1 0 2 3 3 3 3 3 3 3 3 3 3 3 3 3 3 3 3 3 3</td> <td>tot 84225021504437 ds tt 235402234260134</td> <td>.33431212400 23 Garage Pf424241320212 27 Gar</td> <td>18 5 12 8 7 0 0 2 5 0 8 6 5 3 1 1 4 4 3 2 18 2 8 9 14 4 3 2 18 2 8 9 16 16 16 16 16 16 16 16 16 16 16 16 16</td> <td>4 0 0 2 1 0 0 0 0 1 8 36.19 10 0 0 0 0 0 0 1 8 36.19 10 0 0 0 0 0 0 1 8 36.19 10 0 0 0 0 0 0 0 1 8 36.19 10 0 0 0 0 0 0 0 1 8 36.19 10 0 0 0 0 0 0 0 0 0 0 0 0 0 0 0 0 0 0</td> <td>00411100302 12 % % to 110322121110 15 % %</td> <td>1 1 0 0 0 0 1 0 0 0 1 0 0 0 1 0 0 0 1 0 0 0 1 0 0 0 0 1 0 0 0 0 1 0 0 0 0 0 1 0</td> <td>00012002001 6 ADE 800 s12211200000 8 800 s12212000000 8 800 s122000000000000000000000000000000000</td> <td>29 17 30 25 21 7 3 200 17 10 21 200 4ALL NDS 46 18 26 18 26 11 14 200 4 200 200 200 200 200 200 200 200</td>	ft61045000101 18 Half Half Half Half Half Half Half Half	fta 3 0 4 6 2 0 2 4 0 2 31 15-71 9 fta 0 3 5 2 2 1 0 0 4 0 0 0 17 13-11 17-11 17-11	of 4 1 1 2 2 0 1 1 1 0 2 3 18 32 4 3 14 3 7 18 3 14 3 7 18 3 18 3 2 4 3 18 3 14 3 1 1 0 0 0 0 1 1 2 0 7 5 5 5 6 6 1 1 0 1 0 0 0 0 1 1 2 0 7 5 5 5 6 6	de 4 3 1 0 1 0 4 0 2 1 9 4 0 2 1 9 3% 24% 0 1 2 5 3 0 2 2 3 3 1 4 0 1 2 5 3 0 2 2 3 3 1 4 0 1 2 5 3 0 2 2 3 3 1 4 0 2 3 0 1 0 2 3 0 1 0 2 3 0 1 0 2 3 0 1 0 2 3 0 1 0 2 3 0 1 0 2 3 0 1 0 2 3 0 1 0 2 3 0 1 0 2 3 0 1 0 2 3 0 1 0 2 3 3 3 1 0 2 3 3 3 3 3 3 3 3 3 3 3 3 3 3 3 3 3 3	tot 84225021504437 ds tt 235402234260134	.33431212400 23 Garage Pf424241320212 27 Gar	18 5 12 8 7 0 0 2 5 0 8 6 5 3 1 1 4 4 3 2 18 2 8 9 14 4 3 2 18 2 8 9 16 16 16 16 16 16 16 16 16 16 16 16 16	4 0 0 2 1 0 0 0 0 1 8 36.19 10 0 0 0 0 0 0 1 8 36.19 10 0 0 0 0 0 0 1 8 36.19 10 0 0 0 0 0 0 0 1 8 36.19 10 0 0 0 0 0 0 0 1 8 36.19 10 0 0 0 0 0 0 0 0 0 0 0 0 0 0 0 0 0 0	00411100302 12 % % to 110322121110 15 % %	1 1 0 0 0 0 1 0 0 0 1 0 0 0 1 0 0 0 1 0 0 0 1 0 0 0 0 1 0 0 0 0 1 0 0 0 0 0 1 0	00012002001 6 ADE 800 s12211200000 8 800 s12212000000 8 800 s122000000000000000000000000000000000	29 17 30 25 21 7 3 200 17 10 21 200 4ALL NDS 46 18 26 18 26 11 14 200 4 200 200 200 200 200 200 200 200
01/VIST ##3233205133010112223 T07.25F VIST #3233205133010112223 T07.25F T03.Pbt H0N ##03304132302010152024455 T07.25F H0N ##0330413230201015204455	10/07 27 20 TORE TOU TORE TOU Payer LANFCRO PAREER, MANNE PAREER, MANNE PAREER, MANNE HACSETT, MACHINE BURINEE, HACSET, MICHAE MICHAE MICHAE MICHAE MICHAE MICHAE ANDER ANDER ANDER ANDER MICHAE Payer PLAISTED ANDER MICHAE	16 pm. etc. Normed Free Morned	Arranges f f g g g g 7-2-9-1 1 f f c g g g g 7-2-9-1 1 f f c g g g g n 19-17-15	1005tt 1055t 1001203 2 2275 4, tt fg312734220161 3 2260 Dick	Cent. 5,2-1 fga12 4 11 2 4 0 3 9 7 4 5 6 1 4,2% 2 0 0 4 1 2 4 2 0 3 9 7 4 5 6 1 4,2% 2 0 0 8 1 2 9 6 9 3 3 1 4 7 1 5 4 5,5% 3.0% Carthology 1 2 4 5 5 5 5	er, Pi MWt 3 fg 0 0 2 0 0 0 0 0 1 3 WC pt 9 0 0 5 1 2 0 0 0 6 0 14 6 e. BY	ovo, 1 C fga 0 0 5 0 2 0 0 4 0 3 2 16 2nd 2nd 2nd 2nd 0 0 7 2 5 0 1 1 2 7 0 5 2nd 2nd 2nd 2nd 2nd 2nd 2nd 2nd 2nd 2nd	ft61045000101 18 Half Half Half Half Half Half Half Half	fta 3 0 4 6 2 0 2 4 0 2 31 15-71 9 fta 0 3 5 2 2 1 0 0 4 0 0 0 17 13-11 17-11 17-11	of 4 1 1 2 2 0 1 1 1 0 2 3 18 32 4 3 14 3 7 18 3 14 3 7 18 3 18 3 2 4 3 18 3 14 3 1 1 0 0 0 0 1 1 2 0 7 5 5 5 6 6 1 1 0 1 0 0 0 0 1 1 2 0 7 5 5 5 6 6	de 4 3 1 0 1 0 4 0 2 1 9 4 0 2 1 9 3% 24% 0 1 2 5 3 0 2 2 3 3 1 4 0 1 2 5 3 0 2 2 3 3 1 4 0 1 2 5 3 0 2 2 3 3 1 4 0 2 3 0 1 0 2 3 0 1 0 2 3 0 1 0 2 3 0 1 0 2 3 0 1 0 2 3 0 1 0 2 3 0 1 0 2 3 0 1 0 2 3 0 1 0 2 3 0 1 0 2 3 0 1 0 2 3 3 3 1 0 2 3 3 3 3 3 3 3 3 3 3 3 3 3 3 3 3 3 3	tot 84225021504437 ds tt 235402234260134	.33431212400 23 Garage Pf424241320212 27 Gar	18 5 12 8 7 0 0 2 5 0 8 6 5 3 1 1 4 4 3 2 18 2 8 9 14 4 3 2 18 2 8 9 16 16 16 16 16 16 16 16 16 16 16 16 16	4 0 0 2 1 0 0 0 0 1 8 36.19 10 0 0 0 0 0 0 1 8 36.19 10 0 0 0 0 0 0 1 8 36.19 10 0 0 0 0 0 0 0 1 8 36.19 10 0 0 0 0 0 0 0 1 8 36.19 10 0 0 0 0 0 0 0 0 0 0 0 0 0 0 0 0 0 0	00411100302 12 % % to 110322121110 15 % %	1 1 0 0 0 0 1 0 0 0 1 0 0 0 1 0 0 0 1 0 0 0 1 0 0 0 0 1 0 0 0 0 1 0 0 0 0 0 1 0	00012002001 6 ADE 800 s12111200000 8 800 s12112000000 8 800 s121120000000000000000000000000000000	29 17 30 25 21 7 3 200 17 10 21 200 4ALL NDS 46 18 26 18 26 11 14 200 4 200 200 200 200 200 200 200 200
Image: Organization of the second system	10/07 27: TORS: TOU Payer PARKER, /, PARKER, /, PARKER, /, PARKER, /, PARKER, /, PARKER, /, PARKER, /, MORDNES WALL, PR MORDNES WALL, PR MALANAM MAGPRES BALDERS MURDDOC MALANAM MAGPRES BALDERS MURDDOC BURGESS MURDDOC BURGESS MURDDOC BURGESS MURDDOC MALANAM MAGPRES MURDDOC MALANAM MAGPRES MURDDOC MALANAM MAGPRES MURDDOC MALANAM MAGPRES MURDDOC MALANAM MAGPRES MURDDOC MALANAM MAGPRES MURDDOC MALANAM MAGPRES MURDDOC MALANAM MAGPRES MURDDOC MALANAM MAGPRES MURDDOC MALANAM MAGPRES MURDDOC MALANAM MAGPRES MURDDOC MALANAM MAGPRES MURDDOC MALANAM MAGPRES MURDDOC MALANAM MAGPRES MURDDOC MALANAM MAGPRES MURDDOC MALANAM MAGPRES MURDDOC MALANAM MAGPRES MURDDOC MALANAM MAGPRES MURDDOC MALANAM MAGPRES MALANAM MAGPRES MALANAM MAGPRES MALANAM MALAN	16 pm. etc. Normed Free Morned	Arranges f f g g g g 7-2-9-1 1 f f c g g g g 7-2-9-1 1 f f c g g g g n 19-17-15	1005tt 1055t 1001203 2 2275 4, tt fg312734220161 3 2260 Dick	Cent. 5,2-1 fga 12 4 12 5 12 12 12 12 12 12 12 12 12 12	er, Pi MVt 3 fg 0 0 2 0 0 0 0 0 1 3 VV 3 fg 0 0 0 5 1 2 0 0 0 0 0 0 1 3 2 mell BY	ove I G fga 0 5 0 5 0 5 0 5 0 5 0 5 0 5 0 5 0 2 0 4 0 7 <td>ft61045000101 18 Half Half Half Half Half Half Half Half</td> <td>fta 3 0 4 6 2 0 2 4 0 2 31 15-71 9 fta 0 3 5 2 2 1 0 0 4 0 0 0 17 13-11 17-11 17-11</td> <td>of 4 1 1 2 2 0 1 1 1 0 2 3 18 32 4 3 14 3 7 18 3 14 3 7 18 3 18 3 2 4 3 18 3 14 3 1 1 0 0 0 0 1 1 2 0 7 5 5 5 6 6 1 1 0 1 0 0 0 0 1 1 2 0 7 5 5 5 6 6</td> <td>de 4 3 1 0 1 0 4 0 2 1 9 4 0 2 1 9 3% 24% 0 1 2 5 3 0 2 2 3 3 1 4 0 1 2 5 3 0 2 2 3 3 1 4 0 1 2 5 3 0 2 2 3 3 1 4 0 2 3 0 1 0 2 3 0 1 0 2 3 0 1 0 2 3 0 1 0 2 3 0 1 0 2 3 0 1 0 2 3 0 1 0 2 3 0 1 0 2 3 0 1 0 2 3 0 1 0 2 3 0 1 0 2 3 3 3 1 0 2 3 3 3 3 3 3 3 3 3 3 3 3 3 3 3 3 3 3</td> <td>tot 84225021504437 ds tt 235402234260134</td> <td>.33431212400 23 Garage Pf424241320212 27 Gar</td> <td>18 5 12 8 7 0 0 2 5 0 8 6 5 3 1 1 4 4 3 2 18 2 8 9 14 4 3 2 18 2 8 9 16 16 16 16 16 16 16 16 16 16 16 16 16</td> <td>4 0 0 2 1 0 0 0 0 1 8 36.19 10 0 0 0 0 0 0 1 8 36.19 10 0 0 0 0 0 0 0 1 8 36.19 10 0 0 0 0 0 0 0 0 0 1 1 1 1 1 1 1 1 1</td> <td>00411100302 12 % % to 110322121110 15 % %</td> <td>1 1 0 0 0 0 1 0 0 0 3 DERE7 blk 0 2 2 0 0 0 1 0 0 0 2 7 DER</td> <td>00012002001 6 ADE 800 s12111200000 8 800 s12112000000 8 800 s121120000000000000000000000000000000</td> <td>29 17 30 25 21 7 3 200 17 10 21 200 4ALL NDS 46 18 26 18 26 11 14 200 4 200 200 200 200 200 200 200 200</td>	ft61045000101 18 Half Half Half Half Half Half Half Half	fta 3 0 4 6 2 0 2 4 0 2 31 15-71 9 fta 0 3 5 2 2 1 0 0 4 0 0 0 17 13-11 17-11 17-11	of 4 1 1 2 2 0 1 1 1 0 2 3 18 32 4 3 14 3 7 18 3 14 3 7 18 3 18 3 2 4 3 18 3 14 3 1 1 0 0 0 0 1 1 2 0 7 5 5 5 6 6 1 1 0 1 0 0 0 0 1 1 2 0 7 5 5 5 6 6	de 4 3 1 0 1 0 4 0 2 1 9 4 0 2 1 9 3% 24% 0 1 2 5 3 0 2 2 3 3 1 4 0 1 2 5 3 0 2 2 3 3 1 4 0 1 2 5 3 0 2 2 3 3 1 4 0 2 3 0 1 0 2 3 0 1 0 2 3 0 1 0 2 3 0 1 0 2 3 0 1 0 2 3 0 1 0 2 3 0 1 0 2 3 0 1 0 2 3 0 1 0 2 3 0 1 0 2 3 0 1 0 2 3 3 3 1 0 2 3 3 3 3 3 3 3 3 3 3 3 3 3 3 3 3 3 3	tot 84225021504437 ds tt 235402234260134	.33431212400 23 Garage Pf424241320212 27 Gar	18 5 12 8 7 0 0 2 5 0 8 6 5 3 1 1 4 4 3 2 18 2 8 9 14 4 3 2 18 2 8 9 16 16 16 16 16 16 16 16 16 16 16 16 16	4 0 0 2 1 0 0 0 0 1 8 36.19 10 0 0 0 0 0 0 1 8 36.19 10 0 0 0 0 0 0 0 1 8 36.19 10 0 0 0 0 0 0 0 0 0 1 1 1 1 1 1 1 1 1	00411100302 12 % % to 110322121110 15 % %	1 1 0 0 0 0 1 0 0 0 3 DERE7 blk 0 2 2 0 0 0 1 0 0 0 2 7 DER	00012002001 6 ADE 800 s12111200000 8 800 s12112000000 8 800 s121120000000000000000000000000000000	29 17 30 25 21 7 3 200 17 10 21 200 4ALL NDS 46 18 26 18 26 11 14 200 4 200 200 200 200 200 200 200 200

BYU vs. San Diego State – Game #15

BYII at IINIV – Game #17

B	13/07 7:0						nome												
VISI	TORS: BYU	12-5, 2-1 M	w	C	fe	2.0				noi	hour	de							
## 03	Player YOUNG K	eena , Trent stin DN, Jimmy D, Lee e Vuk Vuk V, Fernando S, Ben	f	fg 6	fga 13	fg	fga n	ft ⊿	fta ⊿	of o	de	tot	pf 4	tp 16	a 1	to 2	blk n	s	
44	PLAISTED	, Trent	c	5	13	Ö	Ö	3	4	2	7	9	3	16 13 3 2 18	3	2	2	0	
13 23	BALDERSI	stin DN, Jimmy	9 9	1	2	1 0	0	2	1	U	1 0	1 0	2	2	3	3	U	1 0	
30	CUMMAR	D, Lee	ġ	7	9 10	4	5	0	0	2	3	5	2 1	18 12	5	4	0	0	
10	IVANOVIC,	e Vuk		Ō	0	Ō	Ö	Ö	Ö	Ö	1	1	0	12 0 2	2	1	0	0	
15 24	MALAMA	N, Fernando K, Ben	0	1	10 0 3 2	0 1	0 2	0	0	1	0	1	2 5	2	2	1	0	1 0	
45	TAVERNAR TFAM	RI, Jonathar	n	2	4	2	4	0	1	0 5	1 1	1 6	3	6	0		0	0	
	Totals			27	61	12	21	9	12				24	75	19	14	2	2	
	AL FG%	1st Half: 1 1st Half: 6	14-2	27 5	1.9%		2nd 2nd					%		me: 4 me: 5			DE RE		3, 17
F Th	irow %	1st Half: 3 JNLV 15-4,	2-3	66.	7%		2nd							me: 7			n∟ 1	DUI	1
##	Player			tot fa	fg fna	3-pt fa	t fga	ft	fta		boun de	ds tot	of	tp	а	to	blk	s	
52	ESSENGU	E, Gaston	f	5	9 14	Ŏ	0 7		0 12	3	4 3	7 3	3 2	10 27 2	1	0	3	1	
03	UMEH, Mi	chael	9 9	Ó	3	Ō	3	2	2	0	1	1	1	2	1	2	Ó	Ó	
U5 20	WHITE, W	E, Gaston Vink chael /endell XE, Marcus	9 g	8	15 4	Ú O	0 2	3	8 4	2	1	10 3	2	21 3	2 4	2	Ŭ	2 1	
15	BAILEY, Co ANTHONY	orey	2	5	6	0	0	0	0 0	2	2 1	4 3	1 3	10 2 8	0	0	0	3 0	
31	TERRY, Cu	rtis		2	3	1	2	3	4	0	2	2	2	8	2	Õ	0	0	
45	DARGER, TEAM			Ō		0	1		0	0 2	2	2 4	1	0		0 1		0	
	Totals			28	58	5	15	22	30			39	17	83	11	11	7	8	1
	al FG% FG%	1st Half: 1 1st Half: 2				6	2nd 2nd	Half Half	14 3-8	29 4 37.9	48.3 5%	%	Ga Ga	me: 4 me: 3	18.3 33.3	% %	DE RE		
F Th	irow %	1st Half: 6	5-11	54	.5%	- ric O	2nd	Half	: 16-	19 8	34.2	%	Ga	me: 7	73.3	%	4		
Tech Atte	nnical fouls: Indance: 12	BYU-None. 1946			Vone.														
	re by Perio I					2nc 39 47	i Tota 75 83	el .											
		aint-BY 24,L	v-	<u> </u>					- vr	11.1	14								
		ints-BY 10,1																	
Ben	ch points-B																		
Ben	/U vs.	Wyor								8									
Ben 01/	/U vs. 16/07 6.0		Mar	riott 11-7	Cent 7, 2-2	er, P MW	rovo, C				boun	ds							
Ben 01/ VISIT ##	/U VS. 16/07 6:0 TORS: Wyo Player	WyOI 15 p.m. at N ming Cowb	Var oys	riott 11-3 tot	Cent 7, 2-2 :fg fna	ker, P MW 3-pt fn	rovo, IC t fga	Utał ft	1 fta	rel of		tot		tp	а	to	blk		
Ben 01/ VISI ## 20	/U vs. (16/07 6:0 TORS: Wyo Player SPENCER, TAYLOR, J	WyOI 15 p.m. at N ming Cowb	Var oys	riott 11-3 tot	Cent 7, 2-2 :fg fna	ker, P MW 3-pt fn	rovo, IC t fga 4 0	Utał ft O O	fta O O	rei of 0 2	de 1 6	tot 1 8	1 4	tp 7 4	a 0 2	to 2 0	blk D 2	0	
Ben 01/ VISF 20 40	/U vs. 16/07 6:0 TORS: Wyo Player SPENCER, TAYLOR, J BROWN, I	WyOI 15 p.m. at N ming Cowb	Var oys	riott 11-3 tot	Cent 7, 2-2 fg fna	er, P MW 3-pt fn	rovo, IC t fga 4	Utał ft O 4	fta O 5	rel of 2 8	de 1 6 10	tot 1 8 18	1 4	tp 7 4 22	a 0 2 0 6	to 2 0 4 1	blk 0 2 0 0	0	
Ben 01/ VIST 20 40 01 23	TU VS. 16/07 6:0 TORS: Wyo Player SPENCER, TAYLOR, J BROWN, I JONES, B EWING, B	Wyor 15 p.m. at N ming Cowb James oseph Daaron rad randon	Var oys	riott 11-3 fg 2 9 2 7	Cent 7, 2-2 :fg fga 10 4 17 12 12	ter, P MW 3-pi fg 1 0 0 1	rovo, C fga 4 0 3 6	Utał ft 0 4 9 7	fta 0 0 5 10	rei of 2 8 2 2	de 1 6 10 0 5	tot 1 8 18 2 7	1 4 3 5 4	7 4 22 13 22	0 2 0 6 4	2 0 4 1	0 2 0 0	0 1 3 2	
Ben 01/ VIST ## 20 40 01 23 03	/U vs. 16/07 6:0 TORS: Wyo Player SPENCER, TAYLOR, J BROWN, I	Wyon 15 p.m. at N ming Cowb James oseph Daaron radon a	Var oys	riott 11-7 fg 3 2 9 2 7 1	Cent 7, 2-2 fg 10 4 17 12 14 1	ter, P MW 3-pi fg 1 0 0 1	rovo, C fga 4 0 3 6	ft O 4 9	fta 0 0 5 10	rei of 2 8 2 2	de 1 6 10 0	tot 1 8 18 2 7	1 4 3 5	7 4 22 13	0 2 0 6 4 0	2 0 4 1	0 2 0 0	0 0 1 3	
Ben 01/ VIST ## 02 20 40 01 23 03 05 31	TU VS. 16/07 6:0 TORS: Wyo Player SPENCER, TAYLOR, J BROWN, I JONES, B EWING, B OKOYE, Ika DERMODY PLATL, EN	Wyon D5 p.m. at N ming Cowb Jaaron vad randon e (Ryan c	Var oys	riott 11-1 fg 2 9 2 7 1 0 3	Cent 7, 2-2 fg 10 4 17 12 14 1 1 1 4 1 4	ter, P MW 3-pi fg 1 0 0 1 0 1 0	rovo, IC fga 4 0 3 6 0 1 2	Utał ft 0 4 9 7 0 2	fta 0 5 10 11 0 3	rel of 2 2 2 1 0	de 1 6 10 0 5 0 0 0	tot 1 8 18 2 7 1 0 0	1 4 3 5 4 1 2 2	7 4 22 13 22 2 0 9	0 2 0 6 4 0 0 0	2 0 4 1 1 1 1	0 2 0 0 0 0 0	0 1 2 0 2	
Ben 01/ VIST ## 02 20 40 01 23 03 05 31 32	/U VS. 16/07 6: 1078: Wyo Player SPENCER, TAYLOR, J BROWN, I DOKES, I ROWN, I DOKES, I DOKES, I ROWN, I SONGON, I SONGON, I SONGON, I SONGON, I SONGON, I SONGON, I DOKES, I ROWN, I SONGON, I DOKES, I ROWN, I SONGON, I DOKES, I DOK	Wyon D5 p.m. at N ming Cowb Jaaron vad randon e (Ryan c	Mar oys f c g g	riott 11-1 fg 2 9 2 7 1 0 3	Cent 7, 2-2 :fg 10 4 17 12 14 1 1 1 4 0	ter, P MW 3-pi fg 1 0 0 1 0	rovo, IC fga 4 0 3 6 0 1	Utał ft 0 4 9 7 0	fta 0 5 10 11 0	ref 0 2 8 2 2 1 0	de 1 6 10 0 5 0 0	tot 1 8 18 2 7 1 0	1 4 3 5 4 1 2	7 4 22 13 22 2 0	0 2 0 6 4 0 0 0	2 0 4 1 1 1 1	0 2 0 0	0 1 3 2 0	
Ben 01/ VIST ## 02 20 40 01 23 03 05 31 32	TU VS. 16/07 6:0 TDRS: Wyo Player SPENCER, TAYLOR, J BROWN, I JONES, Br EWING, B EWING, B EWING, B EWING, B HOKDY, Ikt DERMODY PLATT, Eri NELSON,	Wyor J5 p.m. at N ming Cowb Jaaron vad randon a (Ryan c C Fravis JO, Bienveni	Mar oys f c g g	riott 11-5 10 10 10 10 10 10 10 10 10 10 10 10 10	Centi 7,2-2 fg 10 4 17 12 14 1 1 4 0 2	ter, P MW 3-pi fg 1 0 1 0 1 0 1 0	rovo, C fga 4 0 3 6 0 1 2 0	Utał ft 0 4 9 7 0 2 0 0	fta 0 5 10 11 0 3 0 0	rei of 2 2 2 2 1 0 0 0	de 1 6 10 5 0 0 0 1	tot 1 8 18 2 7 1 0 0 1	1 4 3 5 4 1 2 2 2 0	7 4 22 13 22 2 0 9 0 2	0206400000	2 4 1 1 1 0 0	0 2 0 0 0 0 0 0 0 0	0 1 3 2 0 2 0	
Ben 01/ VIST 40 01 20 40 01 23 05 31 32 45 TOT	TU VS. 16/07 6:0 TORS: Wyo Player SPENCER, TAYLOR, J BROWN, I BOKDYE, Ika DERMOD PLATT, ERI NELSON, ' SONGONE TEAM Totals	Wyon J5 p.m. at N ming Cowb James oseph Jaaron ad randon e (Ryan c Fravis J0, Bienveni 	Mar oys f c g g u	riott 11-: fg 2 9 2 7 1 0 3 0 1 28 0	Centi 7, 2-2 fg 10 4 17 12 14 1 1 4 0 2 65	ter, P MW 3-pi fg 1 0 0 1 0 0 1 0 0 3	rovo, C t fga 4 0 3 6 0 1 2 0 0 1 2 0 0 1 2 0 0 1 2 0 0 1 2 0 0	Utał ft 0 4 9 7 0 2 0 0 2 0 0 2 1 1 1 1 1 1 1 1 1 1 1 1	fta 0 5 10 11 0 3 0 29 29	rei of 2 8 2 2 1 0 0 0 0 15 33 4	de 1 6 10 5 5 0 0 1 23 42.4	tot 1 8 18 2 7 1 0 0 0 1 38 %	1 4 3 5 4 1 2 2 0 24 Ga	7 4 22 13 22 2 0 9 0 2 81 81 me: 4	0 2 6 4 0 0 0 12	2 4 1 1 1 0 0	0 2 0 0 0 0 0 0 0 0 0 0 0 0 0 0 0 0 0 0	0 1 3 2 0 2 0 0 0 8 8	:
Ben 01/ VIST 40 02 23 05 31 32 45 TOTI 3-Pt F Th	TO VS. 16/07 6.0 TOPS Wyo Player SPENCER TAYLOR, J BOOWN, I SONGOUS SONGOUS SONGOUS TEAM ILESON ICALS SONGOUS ICAL	Wyor 55 p.m. at A ming Cowb James oseph James Jaaron 2 Gravis Jo, Bienveni 1st Half: 1st Half:	Var oys f c g g u 14-3 5-9	riott 11-7 10 11-7 10 2 2 2 2 2 2 2 2 2 2 2 2 2 2 2 2 2 2	Central 7, 2-2 fga 10 4 17 12 14 1 1 4 0 2 65 13,89 6% 6%	ter, P MW 3-pi fg 1 0 1 0 1 0 3	rovo, C fga 4 0 3 6 0 1 2 0 0 16 2nd 2nd	Utał ft 0 4 9 7 0 2 0 0 2 2 0 0 2 2 1 1 1 1 1 1 1 1 1 1	fta 0 5 10 11 0 3 0 29 : 14- : 1-9	rei of 2 2 2 2 2 2 2 1 0 0 0 15 33 4 11.1	de 1 6 10 5 0 0 0 1 23 42.4	tot 1 8 18 2 7 1 0 0 0 1 38 %	1 4 3 5 4 1 2 2 2 0 24 Ga Ga	7 4 22 13 22 2 0 9 0 2 81	0 2 6 4 0 0 0 12 12 13.1°	2 4 1 1 1 0 1 1 0 1 1 0 0 1 1 1 0 0 1 1 1 0 0 1 1 1 0 0 1 1 1 0 0 0 1 1 1 1 0 0 0 0 0 0 0 0 0 0 0 0 0	0 2 0 0 0 0 0 0 0 0 0 0 0 0 0 0 0 0 0 0	0 1 3 2 0 2 0 0 2 0 0 8	:
Ben 01/ VIST 40 02 20 03 05 31 32 45 TOTA 3-Pt F Th HON	TO US. 15/07 66: 0765 Wyo Player SPENCER VINDE J DORNE IN DORNO IN D	Wyool X J5 pm. al. James aseph Daaron ad ranko Fravis D, Blenven 1 st Half. 1 st Half. 2	Var oys f c g g u 14-7 5-9 s 1	riott 11-7 11-7 10 11-7 10 10 10 10 10 10 11-7 10 10 11-7 10 10 11-7 10 10 11-7 10 10 11-7 10 10 10 10 10 10 10 10 10 10	Cent 7, 2-2 ifg 10 4 17 12 14 1 1 4 0 2 65 13.8% 6% 6% 3-1 I	ter; P MW 3-p ¹ 1 0 0 1 0 1 0 0 1 0 0 1 0 0 3 6 VWC 3-p ¹	rovo, C fga 4 0 3 6 0 1 2 0 0 16 2nd 2nd	Utał ft 0 4 9 7 0 2 0 0 2 0 0 2 2 1 Half Half	fta 0 5 10 5 10 0 29 14- 1-9 17-	rei of 2 8 2 2 1 0 0 0 15 33 2 11.1 20 8 rei	de 1 6 10 0 5 0 0 0 1 23 42.4 1% 35.0 boun	tot 1 8 18 2 7 1 0 0 1 38 % 4 8 %	1 4 3 5 4 1 2 2 2 0 24 Ga Ga	7 4 22 13 22 0 9 0 2 81 me: 2 81 me: 7	0 2 6 4 0 0 0 12 13.1° 18.8° 75.9	2 4 1 1 1 0 11 % % %	0 2 0 0 0 0 0 0 0 0 0 0 0 0 0 0 0 0 0 0	0 1 3 2 0 2 0 2 0 0 8 8 8 0 0 0 8 8 0 0	: 3/
Ben 01/ VIST 40 02 20 03 05 31 32 45 TOTA 3-Pt F Th HON	TO US. 15/07 66: 0765 Wyo Player SPENCER VINDE J DORNE IN DORNO IN D	Wyool X J5 pm. al. James aseph Daaron ad ranko Fravis D, Blenven 1 st Half. 1 st Half. 2	Var oys f c g g u 14-7 5-9 s 1	riott 11-7 11-7 10 11-7 10 10 10 10 10 10 11-7 10 10 11-7 10 10 11-7 10 10 11-7 10 10 10 10 10 10 10 10 10 10	Cent 7, 2-2 ifg 10 4 17 12 14 1 1 4 0 2 65 13.8% 6% 6% 3-1 I	ter; P MW 3-p ¹ 1 0 0 1 0 1 0 0 1 0 0 1 0 0 3 6 VWC 3-p ¹	rovo, C fga 4 0 3 6 0 1 2 0 0 16 2nd 2nd	Utał ft 0 4 9 7 0 2 2 0 0 2 2 Half Half Half Half	fta 0 5 10 3 0 29 14- 1-9 12 fta 12	rei of 2 2 2 2 2 2 2 2 2 2 2 1 0 0 0 15 33 2 111 2 0 8 2 2 1 0 0 0 15 33 2 1 5 5	de 1 6 10 0 5 0 0 0 1 23 42.4 1% 35.0 bounde 5	tot 1 8 18 2 7 1 0 0 1 38 % ds tot 10 0 1 38 % 10 10 10 10 10 10 10 10 10 10	1 4 3 5 4 1 2 2 2 0 24 Ga Ga Ga	7 4 22 13 22 0 9 0 2 81 me: 2 81 me: 7 tp	0 2 0 6 4 0 0 0 0 12 13.1° 18.8° 75.9 a 3	2 0 4 1 1 1 1 0 0 111 % % % to 3	0 2 0 0 0 0 0 0 0 0 0 0 0 0 0 0 0 0 0 0	0 1 2 0 2 0 2 0 0 8 8 8 0 0 2 0 0 8 8 8 0 0 2 0 0 2 0 0 2 0 0 2 0 0 2 0 0 2 0 0 2 0 0 2 0 0 2 0 0 2 0	: 3/
Ben 01/ VIST 40 02 20 03 05 31 32 45 TOTA 3-Pt F Th HON	TO US. 15/07 66: 0765 Wyo Player SPENCER VINDE J DORNE IN DORNO IN D	Wyool X J5 pm. al. James aseph Daaron ad ranko Fravis D, Blenven 1 st Half. 1 st Half. 2	Var oys f c g g u 14-7 5-9 s 1	riott 11-7 11-7 10 11-7 10 10 10 10 10 10 11-7 10 10 11-7 10 10 11-7 10 10 11-7 10 10 10 10 10 10 10 10 10 10	Cent 7, 2-2 ifg 10 4 17 12 14 1 1 4 0 2 65 13.8% 6% 6% 3-1 I	ter; P MW 3-p ¹ 1 0 0 1 0 1 0 0 1 0 0 1 0 0 3 6 VWC 3-p ¹	rovo, C fga 4 0 3 6 0 1 2 0 0 16 2nd 2nd	Utał ft 0 0 4 9 7 0 0 2 0 0 2 2 Half Half Half Half	fta 0 5 10 3 0 29 14- 1-9 fta 12 9	rei of 2 2 2 2 2 2 2 2 2 2 2 1 0 0 0 15 33 2 111 2 0 8 2 2 1 0 0 0 15 33 2 1 5 5	de 1 6 10 0 5 0 0 0 1 23 42.4 1% 35.0 bounde 5	tot 1 8 18 2 7 1 0 0 1 38 % ds tot 10 0 1 38 % 10 10 10 10 10 10 10 10 10 10	1 4 3 5 4 1 2 2 2 0 24 Ga Ga Ga 9 f 1 2	7 4 22 13 22 0 9 0 2 81 me: 2 81 me: 7 tp	0 2 0 6 4 0 0 0 0 12 13.1° 18.8° 75.9 a 3	2 0 4 1 1 1 1 0 0 111 % % % to 3	0 2 0 0 0 0 0 0 0 0 0 0 0 0 0 0 0 0 0 0	0 0 2 0 2 0 0 2 0 0 0 8 8 8 0 0 0 0 0 0	: 3/
Ben 01/ VIST 40 02 20 03 05 31 32 45 TOTA 3-Pt F Th HON	TO US. 15/07 66: 0765 Wyo Player SPENCER VINDE J DORNE IN DORNO IN D	Wyool X J5 pm. al. James aseph Daaron ad ranko Fravis D, Blenven 1 st Half. 1 st Half. 2	Var oys f c g g u 14-7 5-9 s 1	riott 11-7 11-7 10 11-7 10 10 10 10 10 10 11-7 10 10 11-7 10 10 11-7 10 10 11-7 10 10 10 10 10 10 10 10 10 10	Cent 7, 2-2 ifg 10 4 17 12 14 1 1 4 0 2 65 13.8% 6% 6% 3-1 I	ter; P MW 3-p ¹ 1 0 0 1 0 1 0 0 1 0 0 1 0 0 3 6 VWC 3-p ¹	rovo, C fga 4 0 3 6 0 1 2 0 0 16 2nd 2nd	Utał ft 0 0 4 9 7 0 0 2 0 0 22 Hali Hali Hali Hali	fta 0 5 10 11 0 3 0 29 14 19 14 12 9 8 0	rel of 2 2 2 2 1 0 0 0 15 33 4 0 111.1 20 8 2 1 12 0 1 0 15 12 12 12 12 12 12 12 12 12 12 12 12 12	de 1 6 10 5 0 0 1 23 42.4 1% 35.0 bounde 5 1 4 5	tot 1 8 18 2 7 1 0 0 0 1 38 % ds tot 10 5 4 6	143541222024 GaaGaa pf 1235	7 4 22 13 22 0 9 0 2 81 me: 2 9 0 2 81 me: 7 15 13 7	02064000012 121311 18.875.9 3041	204111100111 %%% to 3142	02000000000000000000000000000000000000	0 0 2 0 0 2 0 0 2 0 0 2 0 0 2 0 0 2 0 0 2 0 0 2 0 0 2 0 0 2 0 0 2 0 0 2 0 0 2 0 0 0 2 0 0 0 2 0	1
Ben 01/ VIST 40 02 20 03 05 31 32 45 TOTA 3-Pt F Th HON	TO US. 15/07 66: 0765 Wyo Player SPENCER VINDE J DORNE IN DORNO IN D	Wyor J5 pm. at M aming Cavb Sapan d Angan d Fravis J. A. Benven 1st Half: 1st Half: 1s	Var oys f c g g u 14-7 5-9 s 1	riott 11.5 1 tot 1 g 3 2 9 2 7 1 0 3 0 1 28 22 8. 3 tot 1 g 9 5 2 3 0 2 7 1 0 3 0 1 28 22 8. 5 tot 1 g 9 5 2 3 0	Central 7, 2-2 fg fga 10 4 17 12 4 1 1 4 0 2 5 6 5 13.8% 6% 6% 11 4 1 4 0 2 5 13.8% 6% 6% 11 4 4 8 4	ter; P MW 3-p ¹ 1 0 0 1 0 1 0 0 1 0 0 1 0 0 3 6 VWC 3-p ¹	rovo, C fga 4 0 0 3 6 0 1 2 0 0 16 2 nd 2 2 nd 2 12 2 12 2 12 2 12 2 12 2	Utał ft 0 4 9 7 0 0 2 0 0 22 Half Half Half Half ft 11 5 7 0 1	fta 0 5 10 11 0 29 14- 1-9 12 14- 1-9 12 14- 12 12 14- 12 12 14- 12 12 14- 12 12 12 12 12 12 12 12 12 12 12 12 12	rel of 2 8 2 2 1 0 0 0 15 33 4 2 0 8 111.1 20 8 111.1 20 8 1 0 1 0	de 1 6 10 0 0 0 1 23 42.4 1% 35.0 bounde 5 1 4 5 1 4 5 1 1 10 10 10 10 10 10 10 10	tot 1 8 18 2 7 1 0 0 0 1 38 % ds tot 5 4 6 3 2	143541222024 GaaGaa pf12354	7 4 22 2 0 9 0 2 81 me: 2 29 0 2 81 me: 7 15 13	020640000 12 13.1 18.8 25.9 a 3 0 4 1 2	20411110011 %%% to31420	020000002 2 DERE 1 blk 01003	0 0 2 0 2 0 0 2 0 0 2 0 0 2 0 0 2 0 0 2 0 0 2 0 0 2 0 0 2 0 0 2 0 0 2 0 0 2 0 0 2 0 0 0 2 0 0 0 2 0	34
Ben 01/VIST ## 02 040 01 23 03 245 TOTA 3-Pt HON ## 123 05 31 32 45 TOTA 3-Pt HON 40 123 05 31 32 45 TOTA 123 05 31 32 45 TOTA 123 05 31 32 45 TOTA 123 05 31 32 45 TOTA 123 05 31 32 45 TOTA 123 05 31 32 45 TOTA 123 05 31 32 45 TOTA 123 123 123 123 123 123 123 123	(U vs. 16/07 60 TOTRS Wyo Player BROWN I DERIMON DERIMON DERIMON DERIMON DERIMON DERIMON DERIMON DERIMON TEAM ALFO% FO% RESON VOLTAS, E PLAYER DERIMON MICE AND ANDE, AU BALDERS DERIMON MICE ANDE, AU BALDERS DERIMON MICE ANDE, AU BALDERS DERIMON MICE ANDE, AU BALDERS DERIMON MICE ANDE, AU BALDERS MICE ANDE, AU MICE ANDE MICE ANDE MI	Wyor J5 p.m. et M James oseph ad ananon e (Ayan crevis andon e travis (Ayan 1st Half: 1st Half:	Varoys ffcgg g u 14.7 5-9 f gg g g	riott 11.5 1 tot 1 g 3 2 9 2 7 1 0 3 0 1 28 22 8. 3 28. 5 5 tot 1 g 9 5 2 3 0 3	Cent 7,2-2 fga 10 4 7 12 4 1 1 4 0 2 5 8 8 % 6 % 3 .1 1 4 8 % 6 % 3 .1 1 4 8 % 6 % 3 .1 1 4 8 % 6 % 5 8 % 6 % 5 % 6 % 6 % 10 4 7 12 4 7 % 10 4 7 12 4 7 % 10 4 7 12 4 7 % 10 4 7 7 8 % 6 % 6 % 10 4 7 12 4 7 % 6 % 6 % 6 % 6 % 6 % 6 % 6 % 6 % 6 %	ter; P MW 3 fg 1 0 0 0 1 0 0 3 6 WW0 3 fg 0 0 2 1 0 1 0 1 0 0 1 0 0 1 0 0 1 0 0 1 0 0 0 0	rovo, C fga 4 0 3 6 0 1 2 0 0 1 2 nd 2 nd 2 nd 2 1 2 5 1 1 2 5 1 1 2 5 1 1 2 5 1 1 2 5 1 1 2 5 1 1 1 1 1 1 1 1 1 1 1 1 1	Utał ft 0 0 4 9 7 0 0 2 0 0 22 Half Half Half Half	fta 0 5 10 10 0 3 0 0 29 14- 1-9 12 12 14- 12 9 8 0 2 2 0	rel of 28221 000 15 3311 20 10 10 10 10 10 10	de 1 6 10 0 0 0 1 23 42.4 1% 35.0 bounde 5 1 4 5 1 4 5 1 1 10 10 10 10 10 10 10 10	tot 1 8 18 2 7 1 0 0 0 1 38 % ds tot 5 4 6 3 2	143541222024 GaaGa pf1235432	7 4 22 0 9 0 2 81 me: 2 13 22 0 9 0 2 81 me: 2 15 13 7 1 9 0	020640000 12 13.1° 18.8° 5.9 a 3 0 4 1 2 3 0	20411110011 %%% to3142021	0 2 0 0 0 0 0 0 0 0 0 0 0 0 0 0 0 0 0 0	0013200200 8 ADE BOU 10120	34
Ben 01/VIST ## 20 40 03 03 03 03 03 23 45 TOTA 3-Pt HON ## 03 44 12 30 22 03 03 05 12 23 05 12 23 23 23 24 5 12 20 23 23 24 5 12 20 23 23 24 5 12 20 23 23 24 5 12 23 23 24 5 12 23 23 24 5 12 23 23 24 5 12 23 23 24 5 12 24 12 23 23 24 5 12 24 12 23 23 24 5 12 24 12 23 23 24 5 12 24 12 23 24 5 12 24 12 23 24 5 12 24 12 23 24 23 24 23 24 23 24 23 24 23 24 23 24 23 24 24 23 24 24 23 24 24 23 24 24 23 24 24 23 24 24 23 24 24 23 24 24 23 24 24 23 24 24 23 24 24 23 24 24 23 24 24 23 24 24 23 24 24 23 24 24 24 23 24 24 24 24 24 24 24 24 24 24	/U vs. 16/07 60 TOTAS Wyo Player SPENCER, SWO PLATS, SWO PLATS, Eric SONGOLC ENWINE B ENWINE B E	Wyor J5 pm. et M James oseph ad ananon de ardon de ar de de de de de ar de de de de de de de de de de de de de	Var oys f c g g u 14-3 5-9 f f g g g g o	riott;11:1tot fg 3 2 9 2 7 1 0 3 0 1 28 228.5 3 tot fg 9 5 2 3 0 3 0 0 1	Cent 7,2-2 fga 10 4 17 12 11 1 1 4 0 2 6 5 8% 6% 3 1 1 4 8 4 7 1 1 3	ter; P MW 1001001003 6 WC 1002101001 001001 002101001	rovo, 10 10 12 10 10 10 10 10 10 10 10 10 10	Utah ft 0 0 4 9 7 0 0 2 2 Hall H Hall H 1 5 7 0 1 2 0 0 2	fta 0 0 5 10 1 1 0 0 3 0 0 29 14-9 8 0 2 2 0 0 2	rel of 2 8 2 2 1 0 0 0 15 4 0 1 0 1 0 1 2 0 1 1 0 0 1 2 0 1 1 0 0 1 1 0 0 1 2 0 1 0 1 0 1 0 1 0 1 0 1 0 1 0 1 0 1 0	de 1 6 10 0 0 0 1 23 42.4 1% 35.0 bound de 5 1 45 3 1 1 1 1 1 1 1 1 1 1 1 1 1	tot 1 8 18 2 7 1 0 0 0 1 38 % ds tot 10 5 4 6 3 2 2 1 2	143541222024 GaaGa pf123543204	7 4 22 9 9 2 81 22 9 0 2 81 29 15 3 7 1 9 0 5	020640000 12 131 ⁰ 18859 a 304123000	20411110011 %%% to314202100	02000000000000000000000000000000000000	0 0 2 0 2 0 0 2 0 0 2 0 0 2 0 0 2 0 0 2 0 0 2 0 0 2 0 0 2 0 0 2 0 0 2 0 0 2 0 0 2 0 0 2 0 0 2 0 0 2 0	34
Ben 01/VIST ## 20 40 03 03 03 03 03 23 45 TOTA 3-Pt HON ## 03 44 12 30 22 03 03 05 12 23 05 12 23 23 23 24 5 12 20 23 23 24 5 12 20 23 23 24 5 12 20 23 23 24 5 12 23 23 24 5 12 23 23 24 5 12 23 23 24 5 12 23 23 24 5 12 24 12 23 23 24 5 12 24 12 23 23 24 5 12 24 12 23 23 24 5 12 24 12 23 24 5 12 24 12 23 24 5 12 24 12 23 24 23 24 23 24 23 24 23 24 23 24 23 24 23 24 24 23 24 24 23 24 24 23 24 24 23 24 24 23 24 24 23 24 24 23 24 24 23 24 24 23 24 24 23 24 24 23 24 24 23 24 24 23 24 24 23 24 24 23 24 24 24 23 24 24 24 24 24 24 24 24 24 24	/U vs. 15/07 60 TORS Wyo Player SPENCER, SWO Player VINIS, B VINIS, B	Wyoor J5 p.m. et M mining Cowb James coseph James paron ad randon p Pravis paron 1 st Half: 1 st Half: 1 st Half: 1 st Half: 1 st Half: N, Jenven PN, Jenven N, Jenven N, Jenven R, Jenven Sam R, Jenven R,	Var oys f c g g u 14-3 5-9 f f g g g g o	riott;11:10 11:10 11:10 10:10	Cent 7,2-2 fga 14 17 11 1 1 4 0 2 6 5 8% 6% 3.fg 16 13 4 8 4 7 1 1 3 5	xer; PW MW fg 100010036 WW fg 00210012 10012	rovo, 10 10 10 10 10 10 10 10 10 10	Utah ft 0 0 4 9 7 0 0 2 0 0 2 2 Half Half Half Half	fta 0 5 10 10 0 2 9 14- 19 8 0 2 0 2 0 10 10 10 0 2 9 14- 19 8 0 2 0 0 0 0 0 0 0 0 0 0 0 0 0	rel of 282210000154010110121 201128 21118 20110121	de 1 6 10 0 5 0 0 0 0 1 23 42.4 10 0 0 0 0 0 0 0 0 0 0 0 0 0	tot 1 8 18 2 7 1 0 0 0 1 38 % ds tot 1 5 4 6 3 2 2 1 2 6 3	143541222024 GaaGa pf1235432040	7 4 22 9 9 2 81 me: 2 15 13 7 1 9 0 5 10	020640000 12 131 ¹ 1889 259 a 3041230000	204111100 11 %%% t03142021000	02000002 000002 0000000000000000000000	0013200200 8 ADE BOU 1 2 000 8 ADE 0 000	: ML
Ben 01/VIST 0220 0123 0231 022 0231 0232 035 0123 025 0123 035 012 020 0123 035 012 020 012 020 012 020 012 020 012 020 012 020 020	CU VS. 15/07 6 C TOTIS: Wyo Player SPENCER, SWO Player NELSON, SWO PLATT, E- VINIS, B CKTPK, Iko SNOONC TEAM LESON, SNOONC TEAM LESON, SNOONC TEAM LESON, SNOONC ALLESON, SNOONC	Wyoor i5 p.m. at M iming Cowb James coseph James corrais paron ad randon pravis pra	Mar oys ffcgg g u 14:75-9 f ggg g n	riott:11:10 11:10 11:10 10:10	Cent 7,2-2 fg fg10 4 17 11 4 1 4 0 2 6 5 8% 5% 3-1 1 5 62 13 8% 5% 13 8% 5% 13 8% 5% 13 8% 5% 13 8% 5% 13 8% 5% 13 8% 5% 13 8% 5% 13 8% 5% 13 8% 5% 13 14 17 12 14 17 12 14 17 12 14 17 12 14 17 12 14 17 12 14 17 12 14 17 12 14 17 12 14 17 12 14 17 15 16 16 16 16 16 16 16 16 16 16 16 16 16	يer; PW 3-fg 100010003 6 VW0-pl 100127	rovo, 10 12 14 10 16 16 12 10 12 12 12 12 12 12 12 12 12 12	Utah ft 0 0 4 9 7 0 0 2 0 0 2 2 Half Half Half ft 11 5 7 0 1 2 0 0 2 0 2 8	fta 00510110030029 14- 1-198022002035	ref of 28221000 15322 111.12 201112 1012110 1012110	de 1 6 10 0 5 0 0 0 1 23 42.4 35.0 0 1 23 42.4 35.0 0 0 1 23 12.4 13 5 0 0 0 1 23 12.4 13 10 0 0 0 0 0 0 0 0 0 0 0 0 0	tot 1 8 18 2 7 1 0 0 0 1 38 % ds tot 10 5 4 6 3 2 2 1 2 6 3 4 4	1435412220 24 GaGa pf1235432040 24	7 4 22 13 22 9 0 2 81 29 0 5 10 9 0 81 29 10 8 10 9 0 8 10 8 10 8 10 8 10 9 10 8 10 9 10 8 10 8	0206400000 12 13859 a 3041230000 13	20411110011 %%% to314202100013	02000000000000000000000000000000000000	0 1 3 2 0 2 0 2 0 2 0 2 0 2 0 2 0 2 0 2 0 0 0 0 0 0 0 0 0 0 0 0 0	: 14
Ben B1/VIST ## 020 05 312 45 TOTA 20 20 20 20 20 20 20 20 20 20	/U vs. 15/07 60 TORS Wyo Player SPENCER, SWO Player VINIS, B VINIS, B	Wyoor J5 p.m. et M mining Cowb James coseph James James Pravis Pravis Pravis D, Benven T st Half: 1 st Half: 1 st Half: 1 st Half: N, Jimmy D, Lee e stan N, Jimmy D, Lee (Sam R, Jonether R,	Mar oys f f c g g u 14:7 5-9 s 1 f g g g o n 14:1 5-12	riott: 11:11:15 11	Cent 7,2-2 fg fg 10 4 77 11 4 1 4 0 2 6 5 8% 6% 11 4 8 4 7 1 1 3 5 62 8% 7%	xer; P.W.3; fg 100010010036 WW0; fg 10001276 6	rovo, 10 10 10 10 10 10 10 10 10 10	Utah ft 0 0 4 9 7 0 0 2 2 Half Half Half Half Half	fta 0 5 101 10 0 2 9 4 19 8 0 2 2 0 0 2 0 3 5 13-5 13-5 13-5 13-5 13-5 13-5 13-5 13-5 13-5	rel of 2822100015 31111208 rel of 5401011216 245 40	de 1 6 10 5 0 0 1 23 42.4 1% 35.0 0 1 4 5 1 4 5 1 4 5 1 4 5 35.0 0 0 0 1 42.4 1% 35.0 0 0 0 1 23 42.4 1% 35.0 0 0 0 0 0 0 0 0 0 0 0 0 0	tot 1 8 18 2 7 1 0 0 0 1 38 % % ds tot 10 5 4 6 3 2 2 1 2 6 3 4 4 %	143541222024GaaGa pf123543204024GaaGa	7 4 22 13 22 0 9 0 2 81 me: 2 15 13 7 1 9 0 0 5 10 89 me: 2 10 10 89 10 5 10 89 10 5	020640000 12 1389 a 304123000 13 13.5 11.2	204111100 11 %%% to3142021000 13 %%%	02000000000000000000000000000000000000	0 1 3 2 0 2 0 2 0 2 0 2 0 2 0 2 0 2 0 2 0 0 0 0 0 0 0 0 0 0 0 0 0	:
BI01// VISIS 101// VISIS 101/	CU US. 16/07 6/0 TURS W/9 Player SPENCER. TAYLOR J. UJDNES B. VENNS B. DKOYE (UNINS	Wyoor J5 p.m. et N J5 p.m. et N James oseph ad ad arandon e Ryan C Ryan c renis Sarandon c Sarandon c Sarandon c Sarandon c Sarandon c Sarandon c Sarandon c Sarandon c Sarandon c Sarandon c Sarandon c Sarandon c Sarandon c Sarandon c Sarandon c Stat-Haif: 1 St Haif: 1 St Hai	Maroys f f c g g u 14:75.59 u 14:12.75.9 n 14:13	rio11; 1 tot fg 3 2 9 2 7 1 0 3 0 1 28 22 55 3; tof 9 5 2 3 0 3 0 0 1 4 27 38 410 8 2 40 8	Centry, 2-2 fg fg 10 4 7 12 14 1 1 4 0 2 6 5 89 66% 3-1 1 4 8 4 7 1 1 3 5 6 2 86.7% 10 6 7 7 8 1 1 1 1 1 1 1 1 1 1 1 1 1 1 1 1 1	xer; P.W.W0 3-pt 1 0 0 1 0 0 1 0 0 3 6 VVVC 1 0 0 1 0 0 1 0 0 1 0 0 1 0 0 1 0 0 1 0 0 1 0 0 1 0 0 1 0 0 1 0 0 1 0 0 1 0 0 1 0 0 1 0 0 1 0	rovo, 19 19 19 10 10 10 10 10 10 10 10 10 10	Utah ft 0 0 4 9 7 0 0 2 0 0 2 2 Half Half Half Half Half Half Half Half	fta 0 5 1 1 0 0 2 9 1 1 9 8 0 2 0 2 0 2 0 2 9 8 0 2 0 2 0 2 0 2 9 8 0 2 0 0 2 0 0 2 0 0 2 0 0 2 0 0 0 0 0 0 0 0 0 0 0 0 0	ref 0 2 8 2 2 1 0 0 0 15 23 111.2 ref 0 5 4 0 1 0 1 2 1 16 24 5 24 0 31 7	de 1 6 10 0 5 0 0 1 23 42.4 135.0 1 4 5 3 1 1 1 4 2 8 5 4.2 0% 77.49	tot 1 8 18 2 7 1 0 0 0 1 38 % ds tot 1 5 4 6 3 2 2 1 2 6 3 44 % %	143541222024GaGa pf123543204024GaGaGa	7 4 22 13 22 0 9 0 2 81 me: 2 15 13 7 1 9 0 0 5 10 89 me: 2 10 10 89 10 5 10 89 10 5	020640000 12 1389 a 304123000 13 13.5 11.2	204111100 11 %%% to3142021000 13 %%%	02000000000000000000000000000000000000	0 1 3 2 0 2 0 2 0 2 0 2 0 2 0 2 0 2 0 2 0 0 0 0 0 0 0 0 0 0 0 0 0	:
Ben 01/1 VISI 01/2 VISI 01/2 20 01/2 20 01/	CU US. 15/C7 DK: Wyo SPENCER, J SPENCER, J SPENCER	Wyoor James James oseph ad ad ad ad ad arandon c c reni saron ad ad ad ad ad ad ad ad ad ad ad ad ad	Maroys f f c g g u 14:75.59 u 14:12.75.9 n 14:13	rio11; 1 tot fg 3 2 9 2 7 1 0 3 0 1 28 22 55 3; tof 9 5 2 3 0 3 0 0 1 4 27 38 410 8 2 40 8	Cent 7,2-2-2 fga 10 4 77 11 1 1 1 4 0 2 6 5 89 66 6 6 1 1 4 8 4 7 1 1 3 5 6 89 5 7 7 8 7 7 7 7 7 8 7 7 7 7 7 7 7 7 7 7 7 8 7 7 8 7 7 8 7 7 8 7 7 7 7 7 7 7 7 8 7	xer; P.W.WV 3-p 1 0 0 0 1 0 0 0 1 0 0 0 1 0 0 0 1 0 0 0 1 0 0 0 0 0 1 0	rovo, 16 17 16 16 16 16 16 16 16 16 16 16	Utah ft 0 0 4 9 7 0 0 2 0 0 2 2 Hall Hal	fta 0 5 1 1 0 0 2 9 1 1 9 8 0 2 0 2 0 2 0 2 9 8 0 2 0 2 0 2 0 2 9 8 0 2 0 0 2 0 0 2 0 0 2 0 0 2 0 0 0 0 0 0 0 0 0 0 0 0 0	ref 0 2 8 2 2 1 0 0 0 15 23 111.2 ref 0 5 4 0 1 0 1 2 1 16 24 5 24 0 31 7	de 1 6 10 0 5 0 0 1 23 42.4 135.0 1 4 5 3 1 1 1 4 2 8 5 4.2 0% 77.49	tot 1 8 18 2 7 1 0 0 0 1 38 % ds tot 1 5 4 6 3 2 2 1 2 6 3 44 % %	143541222024GaGa pf123543204024GaGaGa	7 4 22 13 22 0 9 0 2 81 me: 2 15 13 7 1 9 0 0 5 10 89 me: 2 10 10 89 10 5 10 89 10 5	020640000 12 1389 a 304123000 13 13.5 11.2	204111100 11 %%% to3142021000 13 %%%	02000000000000000000000000000000000000	0 1 3 2 0 2 0 2 0 2 0 2 0 2 0 2 0 2 0 2 0 0 0 0 0 0 0 0 0 0 0 0 0	:
Ben B(1) 01// VISI ## 02 01/ VISI ## 02 01/ VISI ## 02 01/ VISI ## 01/ VISI ## 01/ VISI ## 12 02 04 01/ 12 03 12 05 12 05 12 05 12 05 12 05 12 12 12 12 12 12 12 12 12 12	CU US. 16/07 6/ 17075 W/9 Piayer Piayer Piayter Pia	Wyoor at Mining Cowb Jorne at Mining Cowb James coseph ad James ad James ad James James Al James Mining Cowb Jast Half: 1st Ha	Maroys f f c g g u 14:75.59 u 14:12.75.9 n 14:13	rio11; 1 tot fg 3 2 9 2 7 1 0 3 0 1 28 22 55 3; tof 9 5 2 3 0 3 0 0 1 4 27 38 410 8 2 40 8	Cent 7,2-2-2 fga 10 4 17 11 11 11 11 11 11 11 11 11	xer; P.W.WV 3-p 1 0 0 0 1 0 0 0 1 0 0 0 1 0 0 0 1 0 0 0 1 0 0 0 0 0 1 0	rovo, 10, fga 4003601200016200 16200 16200 120031251122 17200 10031251122 17200 10031251122 17200 1005	Utah ft 0 0 4 9 7 0 0 2 0 0 2 2 Hall Hal	fta 0 5 1 1 0 0 2 9 1 1 9 8 0 2 0 2 0 2 0 2 9 8 0 2 0 2 0 2 0 2 9 8 0 2 0 0 2 0 0 2 0 0 2 0 0 2 0 0 0 0 0 0 0 0 0 0 0 0 0	ref 0 2 8 2 2 1 0 0 0 15 23 111.2 ref 0 5 4 0 1 0 1 2 1 16 24 5 24 0 31 7	de 1 6 10 0 5 0 0 1 23 42.4 135.0 1 4 5 3 1 1 1 4 2 8 5 4.2 0% 77.49	tot 1 8 18 2 7 1 0 0 0 1 38 % ds tot 1 5 4 6 3 2 2 1 2 6 3 44 % %	143541222024GaGa pf123543204024GaGaGa	7 4 22 13 22 0 9 0 2 81 me: 2 15 13 7 1 9 0 0 5 10 89 me: 2 10 10 89 10 5 10 89 10 5	020640000 12 1389 a 304123000 13 13.5 11.2	204111100 11 %%% to3142021000 13 %%%	02000000000000000000000000000000000000	0 1 3 2 0 2 0 2 0 2 0 2 0 2 0 2 0 2 0 2 0 0 0 0 0 0 0 0 0 0 0 0 0	:

2006-07 BYU Men's Basketball

2006-07 Box Scores

VII at Colorado Ctato - Como //10

# Player		,	tot fg 9	fga	3-pt	fga			of				tp 18	a		blk N	s 1	min
3 YOUNG, Ke 44 PLAISTED,	Trent	С	11	16	0	0		0 13			4	1 4 2	27	1	1	2	Ó	33 30 25
3 AINGE, Aus 3 BALDERSC 80 CUMMARE 92 ROSE, Mike	N, Jimmy	9 9	7	13	5	8	2 0	2	0	4 1 4	1		21 6	2	2 1 2 1 0	0	Ó	20 34 30
12 ROSE, Mike), Lee 3	y	Ō	1	ō	0	0	0	0	0	0	3	Ö	1	1	Ö	0	15
15 MALAMAN	I, Fernandi	э	1	1	0	0	0	0	0	0	0	0	2	ō	Ō	õ	0	7
24 MURDOCK 45 TAVERNAR	., Ben I, Jonathar	n	0 0	2	0	1 2		2 0		1 2	1	1 1	2 0	2 1	1	0	0	15 7
TEAM Totals			31	56	7	13	9	17	3 7	2 18	5 25	20	78	17	1 11	2	4	200
TOTAL FG% 3-Pt. FG% F Throw %	1st Half: 1st Half: 1st Half:	3-3	DU.	U%		2nd 2nd 2nd	Half:	: 4-8	50.	0%		Gar	me: 5 me: 5 me: 5	53.8	%	DE. REI 3	ADB BOU	ALL NDS
HOME TEAM: C	olorado St	ate			-4, 4- 3-pt				rei	ooun	ds							
## Player 14 SMITH, Jas	son	f	fg 7	fga 9	fg n	fga O	ft 2	fta 2	of		tot	pf 3	tp 16	a 4		blk 1	s O	min 26
30 CREASON.	Stuart	С	4	5	0		0		З	5		4	8	1	2		0	30 34
D4 LEWIS, Cor 12 DENSON, T 33 GILLING, St D3 KILBY, Xavi	iy Tim	9 9	5	12	3	3	5 0 0	6	Ö	2	2	2	18 16	4	2	0	1	32 30
D3 KILBY, Xavi	er	y	2	2	0	0	Ō	0	1	2	3	3	4	0	1	0	1	12
05 SMITH, Tyle 13 ROBINSON	l, Freddy		2	5	1	0	0	Π	1	Π	1	1		0	0	1	1	12
23 AGUILAR, F TEAM				1 60		0			0	1	2		2					2
Totals TOTAL FG%	 1st Half:	16.1				17 2nd						_						
3-Pt. FG% F Throw %	1st Half: 1st Half:	5-1 0-3	1 45 0.0	i.5% %		2nd 2nd	Half: Half:	4-6	66.	7%		Gar	me: 5 me: 7	52.9	%	REI 2	BOU	ALL NDS
Officials: Bill Gra Technical fouls:	BYU-None.	on G . Co	leori lora	ge, Jii do St	m Da ate R	nner lams	None	Э.										
Attendance: 57 Score by Period				1st	2nd	Tota	al											
BYU	Domo			39 37	39 53	78 90												
Points in the pai 2nd chance poir	int-BY 34,0 nts-BY 5,C	S 13	3. Fa	ist br	eak p	points	BY 7	7,CS	8.									
Points in the pai 2nd chance poin Bench points-BY BYU at N D1/24/07 8:0	int-BY 34,(nts-BY 5,C (6,CS 23. (6,CS 23. 5 PM at T	S 1: Sco	3. Fa ore t	ist br ied-8	time	oints s. Lei Ga	BY 3 ad ch	7,CS 1angi	8. es-11) tim								
Points in the pai and chance points-By Bench points-By BYU at N 01/24/07 8:0 VISITORS: BYU '	int-BY 34,(nts-BY 5,C (6,CS 23. (6,CS 23. 5 PM at T	S 1: Sco	3. Fa pre t Pit, <i>P</i> tot	ist br ied-8 (buqu	reak p time: uerqu 3-pt	odints s. Lei Ga ie, Ni	BY 5 ad ch	7,CS iangi	8. es•11 #2 rel) tin ()	ds	nf	4		ta	bly		min
Points in the pai and chance points-By Bench points-By BPYU at N 01/24/07 8:0 VISITORS: BYU ## Player	int-BY 34,0 nts-BY 5,C Y 6,CS 23. I 6,CS 23. 5 PM at T 14-6, 4-2	S 13 Sco he F	3. Fa are t Pit, A tot 4	st br ied-8 (buqu fga 8	eak p time uerqu 3-pt fg 0	Ga Ga Ie, Ni iga O	BY 3 ad ch M ft O	7,CS hangi B #	8. es-11 #2 rel of 0	D tim	ds tot 3	1	8	1	0	0	1	min 22
Points in the pai 2nd chance points-BY Bench points-BY 01/24/07 8:0 VISITORS: BYU : ## Player 03 YOLING, Ke 44 PLAISTED, 13 ANGE, Aus	int-BY 34,(nts-BY 5,C 7 6,CS 23. 5 PM at T 14-6, 4-2 xena Trent stin	S 10 Soc he F	3. Fa prie t Pit, A fg 4 5 3	st br ied-8 CO lbuqu fga 8 6 6	reak p times uerqu 3-pt fg 0 2	Ga Ga ie, NI fga 0 4	BY 5 ad ch M ft 0 1 0	7,CS hangi fta 0 2 0	8. es-11 rel of 2 0) tim 0 0 0 0 0	ds tot 3 4 3	1 4 2	8 11 8	1 3 8	0 0 1	0 1 0	1 0 1	22 24 35
Points in the pa Prid chance points Bench points-BY BYU at N D1/24/07 8:0 VISITORS: BYU ## Player D3 YOLING, KAUSTED, D3 YOLING, KAUSTED, D3 ALDERGS 28 ADLERGS	int-BY 34,(nts-BY 5,C 7 6,CS 23. 5 PM at T 14-6, 4-2 sena Trent stin NJ, Jimmy	S 10 Sco he F f g q	3. Fa prie t Pit, A fg 4 5 3 2	st br ied-8 (buqu fga 6 6 6	reak p times uerqu 3-pt fg 0 2 2 0	00ints s. Lei S. Lei Ga Ie, NI 5 1 1 0 4 4 4 1	BY 5 ad ch M ft 0 1 0 4	7,CS hangi fta 0 2 4	8. es-11 of 2 0 0) tin 0 0	ds tot 3 4 3 3	1 2 0 4	8 11 8 10 2	1 3 8 3 2	0 0 1 2	0 1 0 0	1 0 1 1	22 24 35 31 18
Points in the pai 2nd chance points-BY Bench points-BY BYU at N 01/24/07 8:0 VISITORS: EYU ## Player 03 YOLING, Ke 4 PLAISTED 13 ANDE; Aus 23 BALDERSC 20 CUMMAR 12 OLINGE, Mike 10 VANDRC; 2	Int-BY 34,(Ints-BY 5,C) (6,CS 23, (6,CS 23, (6,CS 23, S PM at T 14-6, 4-2 eena Trent stin IV, Jimmy), Lee 2 Vuk	s 1: Sco f f g g	3. Fa bre t Pit, <i>A</i> fg 4 5 3 2 1 2 1	st br ied-8 (lbuqu lbuqu fga 6 6 2 4 5	uerqu 3-pt 1 2 2 2 2 2 2 2 2 2 2	00ints s. Lei s. Lei fga 0 4 4 1 4 0	BY 5 ad ch ft 0 4 0 0 0	7,CS iangi fta 0 2 0 4 1 0 0	8. es-11 of 0 2 0 1 0 0	0 tim de 3 2 3 4 2 0	les. ds tot 3 4 3 3 5 2 0	1 2 0 4 1	8 11 8 10 2 6 2	1 3 8 3 2 0 1	0 1 2 1 0 0	0 1 0 0 0 1	1 1 1 0 0	22 24 35 31 18 18 6
Colorado State Points in the pa 2nd chance points Bench points Bruch at N 01/24/07 BO VISTIORS FWU VISTIORS FWU VISTIORS FWU VISTIORS FWU 20 ADDES 20 CUMMARI 22 ADDES 30 CUMMARI 22 ADDES 30 CUMMARI 22 ADDES 30 CUMMARI 23 ADDES 30 CUMMARI 24 ADDES 30 CUMMARI 25 ADDES 30 CUMMARI 26 ADDES 30 CUMMARI 27 ADDES 30 CUMMARI 28 ADDES 30 CUMMARI 29 ADDES 30 CUMMARI 20 CUMARI 30 CUMMARI 20 CUMARI 30 CU	Int-BY 34,(Int-BY 36,CS 23, C 6,CS 23, C 6,CS 23, C 6,CS 23, C 6,CS 23, C 7, C 7	s 1: Sco f f g g	3. Fa bre t Pit, <i>A</i> fg 4 5 3 2 1 2 1	st br ied-8 Nbuqu fga 6 6 2 4 5 1	2 2 0 2 2 0 1	00ints s. Lei s. Lei fga 0 4 4 1 4 0 2	BY 5 ad ch M ft 0 1 0 4 0 0 2	7,CS hange fta 0 2 0 4 1 0 0 2	8. es-11 of 0 2 0 1 0 0	0 tim de 3 2 3 4 2 0	ds tot 3 4 3 3 5 2 0 1	1 2 0 4 1	8 11 8 10 2 6 2 0	1 3 8 3 2 0 1 0	0 1 2 1 0 1 2	0 1 0 0 0 1 0 0	1 1 1 0 0 0	22 24 35 31 18 18
Points in the pai 2nd chance points B Bench points B BYU at N 01/24/07 BO VISITORS: BYU ## Player 33 YOUNS, KASTED, 33 YOUNS, KASTED, 33 OUNS, MAR 10 IMANOVIC, 15 MALAMA 20 BURGESS, 24 MURPDOX	Int-BY 34, Ints-BY 56, f 6,CS 23. f 6,CS 23. f 6,CS 23. f 6,CS 23. f 6,CS 23. f 6,CS 23. f 7, CS 23. f	S 12 Sco he F f g g	3. Fa bret bret fg 4 5 3 2 1 2 1 0	st br ied-8 Nbuqu fga 6 6 2 4 5 1	reak p times Juerqu 3-pt fg 0 2 2 0 2 0 2 0 1 0	0011115 5. Let 5. Let 7. fga 0 4 4 1 4 0 2 0	HBY 5 ad ch M ft 0 1 0 4 0 0 2 0	7,CS iangi fta 2 0 4 1 0 0	8. es-11 f 0 2 0 1 0 1 0 1 0	0 tim de 3 2 3 4 2 0 0	ds tot 3 4 3 3 5 2 0 1 1	1 2 0 4 1 1 0	8 11 8 10 2 6 2 0 5 0	1383201020	0 1 2 1 0 1 2	0 1 0 0 0 1	1 1 1 0 0 0	22 24 35 31 18 18 6 4
Points in the pai 2nd chance points B Bench points B BYU at N 01/24/07 BO VISITORS: BYU ## Player 33 YOUNS, KASTED, 33 YOUNS, KASTED, 33 OUNS, MAR 10 IMANOVIC, 15 MALAMA 20 BURGESS, 24 MURPDOX	Int-BY 34, Ints-BY 56, f 6,CS 23. f 6,CS 23. f 6,CS 23. f 6,CS 23. f 6,CS 23. f 6,CS 23. f 7, CS 23. f	S 12 Sec f f g g g	3. Fa bre t bre t tot fg 4 5 3 2 1 2 1 0 1 0 7	st br ied-8 CO lbuqu .fg fga 6 6 6 2 4 5 1 2 0	2 2 0 2 0 1 0 2 2 0 0 1 0 2 2 0 0 1 0 2 2 0 0 0 1 0 2 2 0 0 0 1 0 2 2 0 0 0 1 0 2 2 0 0 0 1 0 0 2 0 0 0 0	0011115 5. Let 5. Let 7. fga 0 4 4 1 4 0 2 0	BY 5 ad ch M ft 0 1 0 4 0 0 0 2 0 2 0 2	7,CS hange fta 2 0 4 1 0 0 2 0 2 2 2	8. es-11 of 0 2 0 1 0 1 0 1 1 1	0 tim de 3 2 3 3 4 2 0 1 0 3 3	ds tot 3 4 3 3 5 2 0 1 1 0 4 4	1 2 0 4 1 0 1 1 1	8 11 2 6 2 0 5 0 18	1 3 2 0 1 0 2 0 1	0 1 2 1 0 1 2 1 1 1		1 1 0 0 0 0 0 3	22 24 35 31 18 6 4 13 5 24
Points in the pai 2nd chance points and Bench points and D1/24/07 BD VISITORS EYU 33 YOUNG, Ke 44 PLAISTED, 33 YOUNG, Ke 44 PLAISTED, 33 OUNG, Ke 43 PLAISTED, 33 OUNG, Ke 44 PLAISTED, 33 OUNG, Ke 45 ALDERSD 30 CUMMARD 76 ALDERSD 76	int BY 34,4, Ints BY 5,C 6,CS 23, IEWN 5 FM at 7 146, 4-2 sena Trent 1 147, 4-2 sena Trent 2 Sam 1, Jonathan 1, Jonathan 1, Jonathan	S 13 Soci f f g g g g s n 13-2	3. Fa prit, <i>A</i> fg 45321210107 2653 62.5	st br ied-8 CO Ubuqu fg 8 6 6 6 6 2 4 5 1 2 0 10 50 2.0%		Can S. Lei S. Lei Ga Ie, NI 5 fga 0 4 4 1 4 0 2 0 3 18 2nd	BY 5 ad ch M ft 0 1 0 4 0 0 0 2 0 2 0 2	tta 113-1 13-1	8. es-11 e es-11 es-11 e es-11 e e es-11 e es-11 e e e e e e e e e e e e e e e	D tim de 3 2 3 4 2 0 1 0 3 24 52.0 0 0 0 1 0 3 2 4 2 0 1 0 3 2 4 2 0 0 1 0 0 1 1 1 0 1 1 1 1 1 1 1 1 1 1 1 1 1	ds tot 3 4 3 3 5 2 0 1 1 0 4 4 3 0 %	1 4 2 4 1 1 1 1 1 6 Gar Gar	8 11 2 6 2 0 5 0 18	1 3 2 0 1 2 0 1 2 0 1 2 1 2 0 1 2 0 1 2 0 1 2 0 0 1 2 0 0 1 0 2 0 1 0 2 0 1 0 2 0 1 0 2 0 1 0 2 0 1 0 1	00121001211 9%%	0 1 0 0 1 0 0 1 0 0 0 2 2 0 0	1 1 1 0 0 0 0 3 6 ADB	22 24 35 31 18 18 6 4 13 5 24 200
Points in the pai 2nd chance points BN Bench points BN D1/24/07 B:0 VISITORS: BVU VISITORS: BVU VISITORS: BVU VISITORS: BVU VISITORS: BVI 23 BALDERSD 23 BALDERSD 23 CUMMARI 24 DELASTED, 15 MALDERSD 20 CUMMARI 27 ADEE, Mike 10 WANDOYC, 15 MALDERSD 20 CUMARI 27 ADEE, Mike 10 WANDOYC, 15 MALDERSD 20 CUMARI 27 ADEE, MIKE 10 WANDOYC, 15 MALDERSD 20 CUMARI 15 TAVETNAR TEAM TOTAL F6% 3Pk. F6% 6 Throw % HOME TEAM: N	Int.BY 34.4. Ints.BY 5.C. 6 C.S 23. 5 PM at T 14-6, 4-2 ena Trent titin N. Jimmy J. Lee Sam J. Jonathai Sam J. Jonathai 1. Jonathai 1. Jonathai 1. St Half: f 1. St Half: 1.	S 13 Sco f f g g g 13-2 5-8 5-7	2. Fabre t 2. The tot 2. Solution for the second	st br ied-8 Ubuq Ubuq 10 50 7% 1-5 7%	eak p time: uerqu 3-pt 9 3-pt 3-pt	Ca s. Les s. Les s. Les fga 0 4 4 1 4 0 2 4 4 1 4 0 2 0 3 18 2nd 2nd 2nd	BY 5 ad ch M ft 0 1 0 4 0 0 0 2 0 2 9 Half Half Half	7,CS hangi fta 0 2 0 4 1 0 0 2 0 2 11 :13; :3-4	8. es-11 of 0 0 0 1 0 0 0 1 0 0 0 1 0 0 0 0 1 0 0 0 0 0 1 0	C un de 3 2 3 3 4 2 0 1 0 3 3 4 2 0 0 1 0 3 3 2 4 5 2 0 0 0 %	ds tot 3 4 3 3 5 2 0 1 1 0 4 4 3 0 %	1 4 2 4 1 1 1 1 1 Gar Gar Gar	8 11 8 10 2 6 2 0 5 0 18 70 me: 5 70 me: 5 70	1 3 2 0 1 2 0 1 2 0 1 2 1 2 0 1 2 0 1 2 0 1 2 0 0 1 2 0 0 1 0 2 0 1 0 2 0 1 0 2 0 1 0 2 0 1 0 2 0 1 0 1	00121001211 9 %%%%	0 1 0 0 1 0 0 0 0 0 0 0 0 0 0 0 0 0 0 0	1 1 0 0 0 0 0 3 6 800	22 24 35 31 18 6 4 13 5 24 200 ALL
Points in the pai 2nd chance points BN Bench points BN D1/24/07 B-D VISTITORS: BVU VISTITORS: BV	Int-BY 34,4, Ints-BY 5,C (6,CS 23, (6,CS 23, (6,CS 23, (6,CS 23, (6,CS 23, (6,CS 23, (7,CS 23, (S 13 Scor he F f g g g g n 13-2 3-7 12	2. Fabre t 2. The tot 2. Solution for the second	st br ied-8 CO Ubuqu 10 50 2.0% 7% 1-5	eak p time: uerqu 3-pt 9 3-pt 3-pt	Canolints s. Lei s. Lei fga 0 4 4 1 4 0 2 0 4 4 1 4 0 2 2 nd 2 nd 2 nd	BY 5 ad ch M ft 0 1 0 4 0 0 0 2 0 2 9 Half Half Half	7,CS hangi fta 0 2 0 4 1 0 0 2 0 2 11 :13; :3-4	8. es-11 of 0 0 0 1 0 0 0 1 0 0 0 1 0 0 0 1 0 0 0 0 0 0 1 0	C un de 3 2 3 3 4 2 0 1 0 3 3 4 2 0 0 1 0 3 3 2 4 5 2 0 0 0 %	ds tot 3 4 3 3 5 2 0 1 1 0 4 4 3 0 % ds tot	1 4 2 4 1 1 1 1 1 Gar Gar Gar	8 11 2 6 2 0 5 0 18 70 70 18 70 8 8 8 70 18 70 18 8 70 18	1 3 2 0 1 2 0 1 2 0 1 2 1 2 0 1 2 0 1 2 0 1 2 0 0 1 2 0 0 1 0 2 0 1 0 2 0 1 0 2 0 1 0 2 0 1 0 2 0 1 0 1	00121001211 9 % % to	0 1 0 0 1 0 0 0 0 0 0 0 0 0 0 0 0 0 0 0	1 0 1 0 0 0 0 3 6 ADB BOU	22 24 35 31 18 6 4 13 5 24 200 ALL
Points in the pa 2nd chance points B Bench points B D1/24/07 8:0 VSBTORS ENU VSBTORS ENU VSBTORS ENU VSBTORS ENU VSBTORS ENU 33 AUEROS 30 AUEROS 30 AUEROS 30 AUEROS 30 AUEROS 40 AUEROS 30 AUEROS 30 AUEROS 30 AUEROS 30 AUEROS 40 AUEROS 30 AUEROS 40 AUEROS 4	Int-BY 34,4 Ints-BY 5,0 (6,CS 23, (6,CS 23, (6,CS 23, 5, 20, 20, 20, 20, 20, 20, 20, 20, 20, 20	S 13 Sco f f g g g n 13-2 5-7 12 f	3. Fabric tot prit, A tot fg 4 5 3 2 1 2 1 0 1 0 7 26 55.25.5 1. tot fg 2 8 -9, tot fg 2 8	st br ied-8 Ubuq Jbuq Jbuq Jbuq Jbuq Jbuq Jbuq Jbuq J		Can s. Lee Gan fga 0 4 4 1 4 0 2 4 4 1 4 0 2 2 1 8 2nd 2nd 2nd 2nd 2 1 8 1 8 1 8	BY 5 ad ch M ft 0 1 0 4 0 0 0 2 0 2 9 Half Half Half 5	7,CS hange fta 2041000202 11 13:4-11 :3-4 fta 20 20211 :13:1 :3-4	8. es-11 #2 ref of 0 2 0 0 1 0 0 1 1 6 5 5 0 40 7 75. ref of 2 3	D tim 0 0 0 0 0 0 0 0 0 0 0 0 0 0 0 0 0 0 0	ds tot 3 4 3 3 5 2 0 1 1 0 4 4 3 0 ds tot 7 5	1 4 2 0 4 1 1 1 1 1 Gar Gar Gar Gar 1 1	8 11 8 10 2 6 2 0 5 0 18 70 me: 5 0 18 70 me: 5 18 70 me: 5 4 2 1	1 3 8 2 0 1 2 0 2 0 1 2 0 2 0 0 2 0 0 2 0 0 3 1.8 2 0 0 0 3 1.8 2 0 0 0 0 0 0 0 0 0 0 0 0 0 0 0 0 0 0	00121001211 9 %% to 31	0 1 0 0 0 1 0 0 0 0 2 DE. REI 1,1 blk 0 0	1 0 0 0 0 0 0 0 0 0 0 0 0 0 0 0 0 0 0 0	22 24 35 31 18 18 6 4 13 5 24 200 ALL NDS 21 30
Points in the pai 2nd chance points BN Bench points BN 01/24/07 B:D VISTITORS: BVU VISTITORS: BV	Int-BY 34,1 Int-BY 5,C (6,CS 23, (6,CS 23, (6,	5 12 S S S S S S S S S S S S S S S S S S	3. Fabre t Xi, A tot fg 4 5 3 2 1 2 1 0 1 0 7 26 5 2.5 .7 .1 fg 2 8 0 3	ist br ied-8 COupur, fg fga 66624512010 500 2.0% 7% 5.5 fga 3.16 19	Lerqu Juerqu 3-pt 10220200102 9 3-pt 102 9 3-pt 102 9 3-pt 102 9 102 102 102 102 102 102 102 102	Can s. Lea s. Lea s. Lea fga 0 4 4 1 4 0 2 0 3 18 2nd 2nd 2nd 2nd 1 4 1 4	-BY; ad ch M ft 0 1 0 4 0 0 0 2 0 2 9 Half: Half: Half:	7,CS ange fta 0 2 0 4 1 0 0 2 0 2 11 13:4 11 3.4 11 13:4 11 13:4 11 13:4 11 13:4 11 13:4 11 13:4 11 13:4 11 10:5 10 10:5 10	8. es-11 f 0 0 1 0 1 0 1 0 1 0 1 0 1 0 1 0 1 0 1 0 0 1 0 0 1 0 0 1 0 0 1 0 0 1 0 0 0 1 0 0 0 0 1 0 0 0 0 0 0 0 0 0 0 0 0 0	0 un de 5 2 0 0 0 0 0 0 0 0 0 0 0 0 0 0 0 0 0 0	ds tot 3 4 3 3 5 2 0 1 1 0 4 4 3 0 % ds tot 7 5 0 2	1 4 2 0 4 1 1 0 1 1 1 1 Gar Gar Gar 9 f 1 2 1	8 11 8 10 2 6 2 0 5 0 18 70 me: 5 me: 5 18 me: 5 19 4 21 0 7	1 3 8 2 0 1 2 0 1 2 0 1 2 0 1 2 0 1 2 0 1 2 0 0 3 1.8 5 0 0 0 1 4	00121001211 9 %% to3123	0 1 0 0 0 1 0 0 0 0 2 DEL REI 1,1 blk 0 0 0 0	1 0 1 0 0 0 0 0 0 0 0 0 0 0 0 0 0 0 0 0	22 24 35 31 18 6 4 13 5 24 200 ALL NDS min 21 30 17 31
Points in the pai 2nd chance points BN Bench points BN D1/24/07 80 VISITORS EVU VISITORS EVU VISITORS EVU VISITORS EVU VISITORS EVU VISITORS EVU VISITORS EVU VISITORS EVU VISITORS AU 28 ADLEFRO 28 ADLEFRO 28 ADLEFRO 29 ADLEFRO 20 ADLEFRO 30 CLIMMARI 20 ADLEFRO 20 ADLEFRO 30 CLIMMARI 20 ADLEFRO 20 ADLEFRO 30 CLIMMARI 20 ADLEFRO 30 CLIMARI 20 ADLEFRO 30 CLIMARI 30 ADLEFRO 30 CLIMARI 30 ADLEFRO 30 ADLEFRO 3	IntEV 34.4. IntSP 5.C. 6.CS 23. (6.CS 23. 5.FM et 1. 5.FM et 1. 1446, 4.2 Herea Trent titin N. Jimmy J. Lee Wik J. Fernand I. Stehalf: 1.st Half: 1.st Hal	5 12 S S S S S S S S S S S S S S S S S S	3. Fabre t 2. The total sector of the secto	ist br ied-8 CO Ubuq fg fg 8 6 6 6 2 4 5 1 2 0 10 5 0 2 0 7 8 1 9 3 2 1 2 0 10 5 0 1 5 0 1 1 2 0 10 10 10 10 10 10 10 10 10	uerqu 3-pt 0 0 2 2 0 2 0 0 1 0 2 9 3-pt 1 0 2 2 0 2 0 0 1 0 2 9 3-pt 1 0 0 2 2 0 2 0 0 1 0 2 9 3-pt 1 0 0 1 2 0 0 1 2 0	Gan NI 5, Lea 18, NI 5, fga 0 4 4 1 4 0 2 2 0 3 18 2nd 2nd 2nd 2 1 4 2 1 4 2 1 4 2 1 4 2 1 4 2 1 4 2 1 4 2 1 4 2 1 4 2 1 4 2 1 4 2 1 4 2 1 5 1 8 1 8 1 8 1 8 1 8 1 8 1 8 1 8 1 8	BY 5 ad ch M ft 0 1 0 4 0 0 0 2 0 2 9 Half Half Half	7,CS ange fta 2 0 4 1 0 0 2 0 2 11 13-4 11 3 4 4 1 1 0 0 0 0 0 0 0 0 0 0 0 0 0 0 0 0 0 0 0	8. es-11 es-11 of 0 2 0 0 1 0 0 1 1 6 5 40 0 2 0 0 1 0 0 1 1 6 5 40 0 2 0 0 1 0 0 1 1 6 5 40 0 2 0 0 1 0 0 1 1 6 5 40 0 2 0 0 1 0 0 1 1 6 5 40 0 2 0 0 1 0 0 1 1 6 5 40 0 2 0 0 1 0 0 1 1 6 5 40 0 2 0 0 1 0 0 1 1 6 5 40 0 2 0 0 1 0 0 1 1 6 5 40 0 2 0 0 1 0 0 1 1 6 5 40 0 2 0 0 1 0 0 1 1 6 5 40 0 2 0 0 1 1 0 0 1 1 6 5 40 0 2 0 0 1 1 0 0 1 1 6 5 40 0 2 0 0 1 1 0 0 1 1 6 5 40 0 2 0 0 1 1 0 0 1 1 6 5 40 0 2 0 0 1 1 0 0 1 1 6 5 40 0 2 0 0 1 1 0 0 1 1 6 5 40 0 2 0 0 1 1 0 0 1 1 6 5 40 0 2 0 0 1 1 0 0 1 1 6 5 40 0 2 0 0 1 1 0 0 1 1 6 5 40 0 2 0 0 1 1 0 0 1 1 6 5 40 0 2 0 0 1 1 0 0 1 1 6 5 40 0 2 0 0 1 1 0 0 1 1 6 5 40 0 2 0 0 1 1 0 0 1 1 6 5 40 0 2 0 0 1 1 0 0 1 1 6 5 40 0 2 0 0 1 1 0 0 1 1 0 0 1 1 0 0 1 1 0	D unde 3 2 3 3 4 2 0 0 1 0 3 3 4 2 0 0 1 0 3 3 2 4 5 2 0 0 0 % 0 % 0 % 0 % 0 % 0 % 0 % 0 % 0	ds tot 3 4 3 3 5 2 0 1 1 0 4 4 3 0 % ds tot 7 5 0 2 3 1	1 4 2 0 4 1 1 0 1 1 1 1 Gau Gau Gau Gau Gau	8 11 8 10 2 6 2 0 5 0 18 70 me: 5 5 0 18 me: 5 5 0 18 tp 4 2 0 7 8 0	1 3 8 2 0 1 2 0 2 0 2 0 2 0 2 0 2 0 2 0 2 0 2	00121001211 9 %%% to312310	0 1 0 0 0 1 0 0 0 0 0 0 0 0 0 0 0 0 0	1 1 1 0 0 0 0 0 0 0 0 0 0 0 0 0	22 24 35 31 18 6 4 13 5 24 200 ALL NDS min 21 30 17 132 32 3
Points in the pai Pand chance points Bench points BY BYU at N D1/24/07 BO SWITCHS EVU SWITCHS EVU SWIT	Int-BY 34,4,1 Ints-BY 52,6 (6,CS 23, (6,CS 23, (7,6,CS	5 12 S S S S S S S S S S S S S S S S S S	3. Faire t Dit, A tot fg 4 5 3 2 1 2 1 0 1 0 7 26 5 2.5.7. 1 tot fg 2 8 0 3 3 0 1 2	ist br ied-8 COulburg Iga 86662451201050, Isg fga 86662451201050, Isg fga 316193263	eak pt time: 	Gans, NI , fga 0 4 4 1 4 0 2 1 1 4 2 1 2 1 4 2 1 2 1 4 2 1 4 2 1 2 1 4 2 1 2 1 1 1 1 1 1 1 1 1 1 1 1 1	BY 5 ad ch M ft 0 1 0 4 0 0 0 2 0 2 9 Half Half Half 0 0 0 0 0 0 0 0 0 0 0 0 0 0 0 0 0 0 0	7,CS angut fta 020410022021113:4-11	8. es-11 f 0 2 0 0 1 0 0 1 1 6 5 5 0 1 1 0 1 1 6 5 5 0 1 1 0	O unde 3 2 3 3 4 2 0 0 1 0 3 3 2 4 2 0 0 1 0 3 3 2 4 2 0 0 1 0 3 3 2 4 5 2 0 0 0 0 0 0 0 0 0 0 0 0 0 0 0 0 0 0	ds tot 3 4 3 3 5 2 0 1 1 0 4 4 3 0 ds tot 7 5 0 2 3 1 1 3	1 4 2 0 4 1 1 0 1 1 1 1 6 an Gan Pf 1 1 2 1 1 0 2 1	8 11 8 10 2 6 2 0 5 0 18 70 me: 5 8 19 4 2 1 0 7 8 0 3 4	1 8 2 0 1 2 0 1 2 0 1 2 0 1 2 0 0 1 2 0 0 1 2 0 0 1 2 0 0 1 2 0 0 1 2 0 0 1 2 0 1 0 2 0 0 1 0 2 0 0 1 0 2 0 0 1 0 2 0 0 1 0 2 0 0 0 0	00121001211 9 %%% to31231002	0 1 0 0 1 0 0 0 1 0 0 0 0 0 0 0 0 0 0 0 0 0	1 1 1 0 0 0 0 0 0 0 0 0 0 0 0 0	22 24 35 31 18 18 6 4 13 5 24 200 ALL NDS min 12 30 17 31 23 12 16
Points in the pai Points in the pai Bench points BN 01/24/07 B-D VISTICRS: BVV VISTICRS: BVV VISTICR	Int-BY 34,1 Int-BY 52,C (6,CS 23) (6,CS 23) (7, C,CS 23) (7, C,CS 23) (7, C,CS 23) (7, C,CS 23) (7, C, CS 23) (7, C, CS 23) (7, CS 2	5 12 S S S S S S S S S S S S S S S S S S	3. Fabre t 2. The fight of the	ist br ied-8 COupur, fg 98 66 62 4 5 1 2 0 10 5 0.0% 5.0% 5.1g 93 16 1 9 3 2 6 3 5 1	eak pt times 	Can, NI 5, Lei 14, 14, 14, 14, 14, 14, 14, 14, 14, 14,	BY 5 ad ch M ft 0 1 0 4 0 0 0 2 0 2 9 Half Half Half 0 0 0 0 0 0 0 0 0 0 0 0 0 0 0 0 0 0 0	TCS ange fta 0 2 0 4 1 0 0 2 0 2 11 13.4 11 3.4 11 13.4 11 13.4 11 10 0 0 0 0 0 0 0 0 0 0 0 0 0 0 0 0 0 0	8. es-11 rel of 200100116 2540 75. rel of 2301101 1 0 2 301101	D unde 3 2 3 3 4 2 0 0 1 0 3 3 2 4 5 2 0 0 % 0 % 0 % 0 % 0 % 0 % 0 % 0 % 0 %	ds tot 3 4 3 3 5 2 0 1 1 0 4 4 3 0 % ds tot 7 5 0 2 3 1 1	1 4 2 0 4 1 1 0 1 1 1 16 Gau Gau Gau Gau	8 11 8 10 2 6 2 0 5 0 18 70 me: 5 2 0 5 0 18 me: 5 2 0 7 8 0 3	1 3 8 2 0 1 2 0 2 0 1 2 1 2 2 0 3 1.8 3 2 0 1 4 1 0 1 4 1 0 1 4 1 0	00121001211 9 %%% t03123100220	0 1 0 0 1 0 0 0 0 0 0 0 0 0 0 0 0 0	1 0 1 0 0 0 0 0 0 0 0 0 0 0 0 0 0 0 0 0	22 24 35 31 18 6 4 13 5 24 200 ALL NDS min 13 00 17 31 29 3 12 16 13 11
Points in the pai Pand chance points BN Bench points BN D1/24/07 B-0. WIGTGRE, BVU WIGTGRE, BVU WIGTGRE, BVU WIGTGRE, BVU WIGTGRE, BVU WIGTGRE, BVU WIGTGRE, BVU WIGTGRE, BVU WIGTGRE, BVU BALANDAR DI VANTOR, KA BALANDAR DI VANTOR, KA DI VANTOR, KA DI VANTOR, KA DI VANTOR DI VA	int-BY 34,1 Ins-BY 5,C 6,CS 23. (6,CS 23. (6,CS 23. (7,CS 23.) (7,CS 23.) (7,	5 12 S S S S S S S S S S S S S S S S S S	Xiiii Kiiiii Kiiiii Kiiiii Kiiiii Kiiiii Kiiiii Kiiiii Kiiiii Kiiiii Kiiiiii Kiiiiii Kiiiiii Kiiiiiiii Kiiiiiiiiiiiiiiiiiiiiiiiiiiiiiiiiiiii	st br ied-8 CO Ubuqu Jg fg 8 6 6 6 2 4 5 1 2 0 10 5 0 % 5 0 % 5 1 9 3 2 6 3 5	eak pt times 	Gane, NI ; fga 0 0 4 4 1 4 0 0 2 0 3 18 2 nd 2 nd 1 1 4 2 1 2 1 2	BY; ad ch M ft 01040002 9 Half: Half: Half:	TCS angut fta 02041000202 11 13-14-11 13-4 113-4 113-4 11 13-4 11 13-4 11 13-4 11 13-4 11 13-4 11 13-4 11 13-4	8. es-11 of 200100116 2040 75. rel of 230110110 100116	O un de 3 2 3 3 4 2 0 0 1 0 3 3 2 4 2 0 0 0 0 0 0 0 0 0 0 0 0 0 0 0 0 0	ds tt 3 4 3 3 5 2 0 1 1 0 4 4 3 0 % ds tt 7 5 0 2 3 1 1 3 2	1 4 2 0 4 1 1 0 1 1 1 16 Gau Gau Gau Pf 1 1 2 1 1 0 2 1 2	8 11 8 10 2 6 2 0 5 0 18 70 me: 5 5 0 18 70 me: 5 5 0 18 0 3 4 0 10 7 8 0 3 4 0	1 8 2 0 1 2 0 2 0 1 2 0 2 0 1 2 0 0 2 0 1 2 0 0 2 0 1 2 0 0 2 0 1 2 0 0 2 0 1 2 0 0 2 0 1 2 0 0 1 0 2 0 1 0 2 0 1 0 2 0 1 0 2 0 1 0 2 0 1 0 2 0 1 0 2 0 1 0 2 0 1 0 2 0 1 0 2 0 1 0 2 0 1 0 2 0 1 0 2 0 1 0 2 0 1 0 2 0 0 1 0 2 0 0 1 0 2 0 0 1 0 2 0 0 1 0 2 0 0 1 0 2 0 0 1 0 2 0 0 0 1 0 0 0 0	00121001211 9 %%% t031231002201	0 1 0 0 0 1 0 0 0 0 0 0 0 0 0 0 0 0 0	1 1 1 0 0 0 0 0 0 0 0 0 0 0 0 0	22 24 35 31 18 18 6 4 13 5 24 200 ALL NDS min 21 0 17 31 32 3 12 6 13
Points in the pai 2nd chance points Bench points BY BYU at N 101/24/07 80 VISTICRE, SPU 33 YOUNG, Ke 44 PLAISTED 33 OLUNG, Ke 44 PLAISTED 33 OLUNG, Ke 44 PLAISTED 33 OLUNG, Ke 44 PLAISTED 33 OLUNG, Ke 45 TAVERNAR 20 BLORESS, 44 MURPIOCK 45 TAVERNAR TeAM Totals	int-BY 34,1 Ins-BY 5,C 6,CS 23. (6,CS 23. (6,CS 23. (7,CS 23.) (7,CS 23.) (7,	5 12 S S S S S S S S S S S S S S S S S S	Xii Xii Xiii K tot fg 4 5 5 5 62.2 1 0 7 26 55 55.5 2.9 1 0 0 3 0 1 0 0 1 2	ist.br ied-8 CO Ubuqu fg fg 866624512010 52.0% المجمع 193263511	Peak pt times 3-pt 9 3-pt 9 3-pt 9 000120100000	Cars, Lei s, Lei fga 0 0 4 4 1 4 0 0 2 0 3 18 2nd 2nd 2nd 2nd 2 1 2 1 2 1 2 1 2 1 2 1 2 1 2 1 2 1 2 1	BY; ad ch M ft0104000202 9 Half Half Half Half	7,CS ange fta 2 0 4 1 0 0 2 0 2 11 13-4 11 3 -4 1 1 2 0 1 0 0 0 0 0 0 0 0 0 0 0 0 0 0 0 0	8. 8. 10 10 10 10 10 10 10 10 10 10 10 10 10	0 0 0 0 0 0 0 0 0 0 0 0 0 0	ds. bt 3 4 3 3 5 2 0 1 1 0 4 4 3 3 6 bt 7 5 0 2 3 1 1 3 2 0 0	1 4 2 0 4 1 1 0 1 1 1 1 6 Gaa Gaa Gaa Gaa pf 1 1 2 1 1 0 2 1 2 1 1 2	8 11 8 10 2 6 2 0 5 0 18 70 me: 5 8 19 4 2 1 0 7 8 0 3 4 0 0 0 2	1 3 8 2 0 1 2 0 1 2 0 1 2 0 0 1 2 0 0 1 2 0 0 0 0 0 0 0 0 0 0 0 0 0	00121001211 9 %%% t0312310022010	0 1 0 0 1 0 0 1 0 0 0 0 0 0 0 0 0 0 0 0 0	1 1 1 0 0 0 0 0 0 0 0 0 0 0 0 0	22 24 35 31 18 18 6 4 13 5 24 200 ALL NDS min 1 30 17 31 2 3 12 16 13 11 3
Points in the pai Points in the pai Bench points BY BYU at N BYU A	int-BY 34,1 Ins-BY 5,C 6,CS 23. (6,CS 23. (6,CS 23. (7,CS 23.) (7,CS 23.) (7,	S 12:500 Social Score of the second s	XI it, A, A it, A, A, A, A it, A, A, A, A it, A, A, A, A, A it, A, A, A, A, A, A it, A,	st br ied-8 Cubuqu Ag fga 866624512010 50.0% I-5g fga 866624512010 50.0% I-5g fga 8161932635113 53 8.1%		Can I and a contract of the co	BY; ad ch M ft0104000202 9 Half Half Half Half	7,CS arrange fta 0 2 0 4 1 0 0 0 2 2 0 2 11 1 313; 3:34 fta 2 6 6 1 0 0 0 0 0 0 0 0 0 0 0 0 0 0 0 0 0	8. 8. 10 10 10 10 10 10 10 10 10 10 10 10 10	0 000000000000000000000000000000000000	ds tot 3 4 3 3 5 2 0 1 1 0 4 4 3 0 % ds tot 7 5 0 2 3 1 1 3 2 0 0 3 2 9	1 4 2 0 4 1 1 0 1 1 1 1 6 Gau Gau Gau Gau D1 1 2 1 1 2 1 2 1 2 1 2 1 5 Gau	8 11 8 10 2 6 2 0 5 0 18 70 me: 5 8 19 4 2 1 0 7 8 0 3 4 0 0 0 2	1 3 8 3 2 0 1 0 2 0 1 21 32 0 0 1 0 2 0 1 21 32 0 0 0 31.8° a 0 0 1 4 1 0 1 1 1 1 0 0 10 37.7°	00121001211 9 %%% 6312310022010 15 %	0 1 0 0 0 1 0 0 0 0 0 0 0 0 0 0 0 0 0	1 0 1 0 0 0 0 0 0 0 0 0 0 0 0 0 0 0 0 0	22 24 35 31 18 18 6 4 13 5 24 200 ALL NDS min 1 30 17 31 3 12 16 13 11 3 11 3 11

Attendance: 13511			
Score by Periods	1st	2nd	Total
BYU	37	33	70
New Mexico	28	21	49
Defense in the second RV OC MINA OO	- · ·		D/ 4

Points in the paint-BY 26,NM 28. Points off turnovers-BY 14,NM 10. 2nd chance points-BY 8,NM 8. Fast break points-BY 9,NM 3. Bench points-BY 31,NM 9. Score tied-5 times. Lead changes-17 times.

BYU vs. No. 13 Air Force – Game #21 01/27/07 4:06 p.m. at Marriott Center, Provo, Uta VISITORS: No. 13 Air Force Falcons 19-3, 6-2 MWC SITCRE No. 13 Air Force Factors 193, 52 to 50 tot 50 3-pt Player for for 50 5-7 2 BURTSCH Jacob f 3 7 2 NWAELELE, Dan f 5 13 2 WELCH, Nick c 4 8 0 3 MCGRAW, Natk g 4 10 3 ANDERSON, Tim g 1 0 0 0 1 TERST, Name 0 0 0 0 0 0 1 TEETS, Name 0 0 0 0 0 1 TEETS, Name 0 0 0 0 0 1</t pt rebounds ga ft. ft. ac of de tot pt pt a to bik s min 4 0 0 4 4 8 2 0 4 6 1 1 1 1 3 1 1 0 0 6 7 3 4 0 1 1 2 1 3 1 1 0 36 7 3 4 0 2 3 13 1 0 1 3 7 3 4 0 4 1 4 2 2 3 3 1 0 1 3 7 3 4 0 4 4 1 4 1 0 <t rebounds ## 21 34 45 05 12 10 24 24 42 JOHNSUN, 54 FRYE, John TEAM JOHNSON, Anwar 0 3 0 0 0 0 1 1 0</ 17 45 7 22 11 14 2 18 20 17 52 10 11 2 7 200 Totals..... TOTAL FG% 1st Half: 8-22 36.4% 3-Pt. FG% 1st Half: 3-12 25.0% F Throw % 1st Half: 2-2 100% 2nd Half: 9-23 39.1% 2nd Half: 4-10 40.0% 2nd Half: 9-12 75.0% Game: 37.8% Game: 31.8% Game: 78.6% DEADBALL REBOUNDS HOME TEAM: BYU Cougars 15-6, 5-2 MWC HOME TEAM: BYU Cougars 15:6, 52 M/UC outpdg 3pt rebounds rebounds ## Player fg 23 53 5 18 10 13 14 28 42 19 61 12 14 2 5 200 Totals..... TOTAL F6% 1st Half: 12-27 44.4% 2nd Half: 11-26 42.3% Game: 43.4% DEADBALL 3-PL: F6% 1st Half: 49 44.4% 2nd Half: 19 111% Game: 272% REBOUNDS FThrow % 1st Half: 34 75.0% 2nd Half: 79 77.8% Game: 76.9% 1 Officials: Chris Restatzer, Tim Gabutero, Technical fouls: No. 13 Air Force Falcone-Wone. BYU Cougars-None. Attendinoe: 22700 Score by Pierloids 1st. 2nd Total No. 13 Air Force Falcons 21 31 Stragers 31 30 61 BYU Cougars 31 30 61 Largest crowd since March 1, 2004 23rd largest crowd in Marriott Center history Points in the paint-AF 20,BY 32. Points off turnovers-AF 9,BY 11. 2nd chance points AF 0,BY 14. Fast break points AF 0,BY 8. Bench points AF 0,BY 6. Score tied-1 time. Lead changes-1 time. BYU at Utah – Game #22 01/31/07 8:05 PM at Salt Lake City, Utah (H VISITORS: Brigham Young 16-6, 6-2 MWC man Center) VISTORS:Brightem Young 156, 62 MWC rebounds ## Player fg fg fg fg fg fg ft ft of fde tot pf to a 3 YOUNG Kennen 6 18 0 0 1 4 2 21 0 3 YOUNG Kennen 6 9 0 1 0 1 2 1 1 2 4 21 0 44 PLASTED, Frant c 4 6 0 0 1 2 1 1 2 4 2 1 3 ANDE, Austin g 0 1 2 4 1 4 0 5 5 0 11 2 28 ALDERSON, Jimmy g 4 7 2 4 1 4 0 5 5 0 11 2 20 ROSE, Mixe 0 0 0 0 0 1 1 0< to blk s 1 0 0 1 0 1 2 0 1 1 0 3 1 1 1 0 0 0 1 0 0 0 0 1 25 19 36 30 5 0 2 0 0 0 1 1 17 1 0 0 1 1 4 0 0 1 1 19 10 TEAM 2 1 3 30 57 7 18 9 15 13 20 33 14 76 14 7 2 9 200 Totals..... TDTAL FG% 1 st Half: 12-26 46.2% 2 nd Half: 18-31 58.1% 3-Pc. FG% 1 st Half: 3-9 3.3% 2 nd Half: 4-9 44.4% F Throw % 1 st Half: 7-12 58.3% 2 nd Half: 2-3 66.7% Game: 52.6% DEADBALL Game: 38.9% REBOUNDS Game: 60.0% 3 F Throw % 1st Half: 7-12 58.3% Interfer Control Contro Control Control <t 24 33 29 10 32 17 22

 13
 WEICH, Stephnel
 3
 3
 1
 1
 0
 0
 2
 2
 2
 1
 1
 0
 0
 0
 0
 0
 0
 0
 0
 0
 0
 0
 0
 0
 0
 0
 0
 0
 0
 0
 0
 0
 0
 0
 0
 0
 0
 0
 0
 0
 0
 0
 0
 0
 0
 0
 0
 0
 0
 0
 0
 0
 0
 0
 0
 0
 0
 0
 0
 0
 0
 0
 0
 0
 0
 0
 0
 0
 0
 0
 0
 0
 0
 0
 0
 0
 0
 0
 0
 0
 0
 0
 0
 0
 0
 0
 0
 0
 0
 0
 0
 0
 0
 0
 0
 0
 0
 0
 0
 0
 0
 0
 0
 0
 0
 0
 0
 0
 0
 0
 0
 0
 0
 0
 0
 0

Points in the paint-BY 30,UT 36. Points off turnovers-BY 13,UT 7. 2nd chance points-BY 14,UT 9. Fast break points-BY 2,UT 2. Bench points-BY 25,UT 14. Score tied-4 times. Lead changes-3 times.

BYII vs. No. 25 IINLV – Game #23

2006-07 BYU Men's Basketball

BY 02/ VISIT	TORS: No. 25 (JINLV H	CDC		, 0, 0												
## 03	Player UMEH, Micha	el	f	tot fg 2	fg fga 3	3-pt fg 2	fga 3	ft O	fta O	ret of O	bour de O	ds tot O	рf З	tp 6	a 2	to O	blk O
52	ESSENGUE, G	aston	С	1	6	0	0	0	0	2	4	6	2	2	0	0	1
01 N2	ADAMS, Wink KRUGER, Kevi	(in	9 9	4	10 9	2 0	4 5	4 0	4 0	2	2	4 4	1 0	14 2	0 6	1 3	0
05	WHITE, Wend	iell		5	10	ō	0	1	2	0	5	5	0	11	0	1	Ō
15 20	BAILEY, Corey LAWRENCE, M	Marcus		0	0 1	0	0	0	0	0 1	1 0	1 1	1 0	0	0 1	0	0
24	ROUGEAU, Re	ne		1	1 6	0	0	0	0	0	23	25	0 2	2 12	0	0	0
31	ANTHONY, Jo TERRY, Curtis			3 3	ь 10	1	U 5	6 2	7 4	2 0	0	о О	1	9	1	4	õ
	SHAW, Matt DARGER, Joe			0 1	0	0 1	0 2	0 2	2	0 1	0 0	0 1	0 3	0 5	0 1	0	0 0
	TEAM				-					1		1					
TOTA		t Half: '		33		5	2nd		9-2	53	6.0%	6	Ga	63 me: (36.2	9%	3 DE
		it Half: 4 it Half: 6							: 2-8 : 9-1					me: 1 me: 1			RE 5
	/IE TEAM: BYU	Cougar	rs 1	tot	-fg	3-pt	t				bour						
	Player YOUNG, Keen	а	f	fg 4	fga 9	fg O	fga O	ft 1	fta 2	of O	de 3	tot 3	pf 1	tp 9	a 1	to O	blk O
44	PLAISTED, Tre	ent	f	5	8	0	0 4	1	6	3	6	9	3	11	2	3	2
23	AINGE, Austin BALDERSON,	Jimmv	9 q	6 2	7 6	3 1	4 3	2 0	2 0	0	4 1	4 1	0	17 5	4	1 1	0
30	CUMMARD, L ROSE, Mike	.ee	ġ	3	3 12	1 8	1 10	0 3	0 3	2 0	4 0	6 0	3 2	7 27	4 1	2 0	1 0
10	IVANOVIC, Vul	¢		1	2	0	0	0	0	1	1	2	2	2	0	0	0
15	MALAMAN, F BURGESS, Sa	ernandi	0	0 1	0 2	0 1	0 1	0 0	0	0 1	0 2	0 3	0	0 3	0 2	0	0
24	MURDOCK, B	en		1	3	Ó	Ó	0	2	1	2	3	2	2	4	1	0
	TAVERNARI, J MACGREGOR			3 0	7 0	1 0	3 0	0	1 0	2 0	2 0	4 0	1 1	7 0	2 0	1 0	1 0
	TEAM Totals			34	59	15	22	7	16	1 11	2	3 38	15	90	23	3 9	4
3-Pt.	.FG% 1s	it Half: 2 it Half: 9 it Half: 0	9-15	60	.0%	5	2nd	Half	: 14 : 6-7 : 7-1	85.	7%		Ga	me: 8 me: 6 me: 4	68.2	9%	DE RE 4
Offic	ials: Dick Cart	mell, Jir	n D	anne	er, Gr		urks										
Atte	nical fouls: No ndance: 1589		JLV	Reb					ars-l	Vone	э.						
	re by Periods					2nd 29	i Tota 63	el 🛛									
		ds															
BYU Point 2nd Benc	25 UNLV Rebe Cougars ts in the paint- chance points ch points-LV 28	LV 24,E -LV 14,E 3,BY 41	3Y 1 . Sc	i6. F ore	oints ast b tied-C	off t reak) time	point es. Le	s-LV ad c	6,BY hang	' 9. jes-C		es.					
BYU Point 2nd Benc BY 02/	Cougars ts in the paint- chance points ch points-LV 28 /U at W 06/07 7:05 p	LV 24,E -LV 14,E 3,BY 41 YOII	3Y 1 . Sc 111 Arer	16. F ore Ng	oints ast b tied-C	off t reak) time Ga	urnov point es. Le	s-LV ad c B #	6,BY hang ;2/	' 9. jes-C		es.					
BYU Point 2nd Benc BY 02/ VISIT	Cougars ts in the paint- chance points ch points-LV 28 /// at W /06/07 7:05 p TORS: BYU Cou	LV 24,E -LV 14,E 3,BY 41 YOII	3Y 1 . Sc 111 Arer	6. F ore па-А 8-2 tot	oints ast b tied-C udito	off t reak) time Ga rium, 3-pi	urnov point es. Le Mu Lara	s-LV ad c B # mie,	6,BY hang ‡2/ Wyc	r 9. jes-C I. n. rel) tim	ds					
BYU Point 2nd Benc BY 02/ VISIT ##	Cougars ts in the paint- chance points ch points-LV 28 /U at W /06/07 7:05 p TORS: BYU Cou Player	LV 24,E -LV 14,E 3,BY 41 . .m. at <i>I</i> ugars 11	3Y 1 . Sc 111 Arer	16. F ore na-A 8-2 tot fg	oints ast b tied-C	off t reak) time Ga rium,	urnov point es. Le Mara	s-LV ad c B #	6,BY hang ;2/	r 9. jes-C I. n. rel) tim		pf 3	tp 29	a O	to O	blk O
BYU Point 2nd Benc BY 02/ VISIT ## 03 44	Cougars ts in the paint- chance points th points-LV 28 /U at W 106/07 7:05 p TORS: BYU Cou Player YOUNG, Keen PLAISTED, Tre	LV 24,E -LV 14,E 3,BY 41 YOII 0.m. at <i>J</i> ugars 11 a ent	BY 1 . Sc 1 1 1 1 1 1 1 1 1 1 1 1 1 1 1 1 1 1 1	6. F ore 19 18-A 8-2 tot 10 5	oints ast b tied-C udito udito fg fga 14 9	off t reak) time rium, 3-pl fg 0	urnov point es. Le Lara t fga 0 0	s-LV ad c B # mie, ft 9 3	6,BY hang \$2 Wyc fta 15 10	' 9. jes-C rei of 4 4) tim bour de 2 3	ds tot 6 7	3 5	29 13	0 1	0 2	0 0
BYU Point 2nd Benc 02/ VISIT ## 03 44 13 23	Lougars ts in the paint- chance points ch points-LV 28 (U at W) 06/07 7:05 p TORS: BYU Cou Player YOUNG, Keen PLAISTED, Tr AINGE, Austin BALDERSON,	LV 24,E -LV 14,E 3,BY 41 9,BY 41 0,m. at <i>J</i> ugars 11 a ent Jimmy	BY 1 . Sc 1 1 1 1 1 1 1 1 1 1 1 1 1 1 1 1 1 1 1	6. F ore 19 10 10 5 0 1	oints ast b tied-C udito udito fg fga 14 9 3 3	off t reak) time Ga rium, 3-pi fg 0	urnov point es. Le Lara t fga O	s-LV ad c B # mie, ft 9	6,BY hang 12 Wyc fta 15 10 2 0	r 9. jes-C 1. rel of 4) tim de 2 3 1 2	ds tot 6	З	29 13 1 2	0 1 3 1	0 2 2 2	0
BYU Point 2nd Benc 02/ VISIT ## 03 44 13 23 30	Cougars ts in the paints chance points th points-LV 28 (U at W) (06/07 7:05 p (06/07 7:05 p) (06/07 9) (06/07 9	LV 24,E -LV 14,E 3,BY 41 9,BY 41 0,m. at <i>J</i> ugars 11 a ent Jimmy	BY 1 . Sc 1 1 1 1 1 1 1 1 1 1 1 1 1 1 1 1 1 1 1	6. F ore 18-A 8-2 tot fg 10 5 0 1 3	oints ast b tied-C udito fga 14 9 3 4	off t reak) time rium, 3-pi fg 0 0 0 0	urnov point es. Le Lara t fga 0 2 1 2	s-LV ad c mie, 1 0 3	6,BY hang \$2 Wyc fta 15 10 2 0 4	' 9. Jes-C of 4 0 1) tim bour de 2 3 1 2 5	ds tot 6 7 1 2 6	3 5 3 0 3	29 13 1 2 10	0 1 3 1 2	02222	0 0 0 3
BYU Point 2nd Benc 02/ VISIT ## 03 44 13 23 30 02 10	Cougars ts in the paint- chance points ch points-LV 29 (U at W) DB/07 705 p TORS: BYU Cou Player YUUNG, Keen PLAISTED, Trr AINGE, Austin BALDERSON, CUMMARD, L ROSE, Mike IVANOVIC, VI	LV 24,E -LV 14,E 3,BY 41 YOII o.m. at <i>J</i> ugars 11 a ent Jimmy .ee	3Y 1 . Sc 111 Arer 8-6, f c g g g g	16. F ore 19 18-A 8-2 tot 10 5 0 1 3 4 0	oints ast b tied-C udito udito fg fga 14 9 3 4 6 1	off ti reak) time) time 3-pi fg 0 0 0 1 4 0	urnov point es. Le Lara t fga 0 2 1 2 6 0	s-LV ad c mie, 9 3 1 0 3 0	6,BY hang \$2 Wyc fta 15 10 2 0 4 0 0	' 9. jes-C of 4 0 1 0 0) tim bour de 2 3 1 2 5 1 0	ds tot 6 7 1 2 6 1 0	3 5 3 0 3 1 0	29 13 1 2 10 12 0	0 1 3 1 2 1 0	0222200	0 0 0 3 0
BYU Point 2nd Benc 02/ VISIT ## 03 44 13 23 30 02 10 15	Cougars ts in the paint- chance points the points-LV 28 (U at W) (06/07 7.05 f TORS: BYU Cou- Player YOUNG, Keen PLAISTED, Trr AINGE, Austin BALDERSON, CUMMARD, L ROSE, Mke NANOVIC, Vui MALAMAN, F	LV 24,E -LV 14,E B,BY 41 yonn at A ugars 11 a ent Jimmy eee < ernandd	3Y 1 . Sc 111 Arer 8-6, f c g g g g	16. F ore 19 18-A 8-2 tot 10 5 0 1 3 4 0 0	inits ast b tied-C ifg fga 14 9 3 4 6 1 0	off ti reak) time Ga rium, fg 0 0 1 4 0 0	urnov point es. Le Lara t 12 0 2 1 2 6 0 0	s-LV ad c mie, 9 3 1 0 3 0 0 0	6,BY hang \$20 Wyc 15 10 2 0 4 0 2 2	'9. Jes-C rei of 4 0 1 0 0 0 0) tim bour de 2 3 1 2 5 1 0 0	ds tot 6 7 1 2 6 1 0 0	3 5 3 0 3 1 0 0	29 13 1 2 10 12 0 0	0 1 3 1 2 1 0 0	0 2 2 2 2 0 0 0	
BYU Point 2nd Benc 02/ VISIT ## 03 44 13 23 30 02 10 15 20 24	Cougars ts in the paint- chance points to points-tV 28 (U at W) (06/07 7.05 r) TORS: BYU Cou Player YOUNG, Keen PLAISTED, TX AINGE, Austin BALDERGON, CUMMARD, K ROSE, Mke WALAMAN, F BURGESS, Sa MURDOX, K	LV 24,E -LV 14,E B,BY 41 yom m. at <i>A</i> ygars 1: a a ent Jimmy ee c erenandid m en	3Y 1 . Sc 111 Arer 8-6, 9 9 9 9	16. F ore 18-A 10 5 10 5 10 5 1 3 4 0 2	oints ast b tied-C udito fga 14 9 3 4 6 1 0 3 2	off t reak) time Ga Ga Ga Ga C G C C C C C C C C C C C C	urnov point es. Le Lara t fga 0 2 1 2 6 0 1 0 1 0	s-LV ad c mie, 1 3 0 0 0 0	6,BY hang fta 15 10 2 0 4 0 2 0 0 2 0	'9. jes-C of 4 0 1 0 1 0) tim bour de 2 3 1 2 5 1 0 0 0	ds tot 6 7 1 2 6 1 0 0 1 1	3530310022	29 13 1 2 10 12 0 0 4	0 1 3 1 2 1 0 0 1 4	0 2 2 2 2 2 2 2 2 2 2 2 2 2 2 2 2 2 2 2	
BYU Point 2nd Benc 02/ VISIT ## 03 44 13 23 30 02 10 15 20 24 45	Cougars ts in the paint- chance points ch points-LV 28 (U at W 06/07 7:05 p TORS: BYU Cou Player YOUNG, Keen PLAISTED, Tr AINGE, Austin BALDERSON, CUMMARD, L ROSE, Mike NANDVIC, Vul MALAMAN, F BURGES, Sa	LV 24,E -LV 14,E B,BY 41 yom m. at <i>A</i> ygars 1: a a ent Jimmy ee c erenandid m en	3Y 1 . Sc 111 Arer 8-6, 9 9 9 9	IG. F ore 10 10 4 10 5 10 5 10 5 1 3 4 0 0 0	inits ast b tied-C ifg fga 14 9 3 4 6 1 0 3	off ti reak) time Ga rium, 3-pi fg 0 0 1 4 0 0 1 4 0 0	urnov point es. Le Lara C C C C C C C C C C C C C C C C C C	s-LV ad c mie, 1 3 1 0 3 0 0 0	6,BY hang \$20 Wyc fta 15 2 0 4 0 2 0 2 0	'9. jes-C of 4 0 1 0 0 1) tim de 2 3 1 2 5 1 0 0 1 0	ds tot 6 7 1 2 6 1 0 0 1 1 0	3 5 3 0 3 1 0 2	29 13 1 2 10 12 0 0 0	0 1 3 1 2 1 0 0 1	0 2 2 2 2 2 0 0 0 0	
BYU Point 2nd Benc 02/ VISIT ## 03 44 13 23 30 02 10 15 20 24 45	Cougars ts in the paint- chance points the points-the points- the points-the second second the points-the second second the second second second second players players, second second second players, second second second players, second second second the second	LV 24,E -LV 14,E B,BY 41 yom m. at <i>A</i> ygars 1: a a ent Jimmy ee c erenandid m en	3Y 1 . Sc 111 Arer 8-6, 9 9 9 9	IG. Fore IG. A 10 10 10 10 10 10 10 10 10 10	oints ast b tied-C udito fga 14 9 3 4 6 1 0 3 2	off t reak) time rium, 3-pi fg 0 1 4 0 0 1 4 0 0	Lara t fga 0 2 1 2 6 0 1 0 0 1 0 0	s-LV ad c ft 9 3 1 0 3 0 0 0 0 0 0 6	6,BY hang fta 15 10 2 0 4 0 2 0 0 2 0	'9. jes-C of 4 0 1 0 1 0 1 0) tim de 2 3 1 2 5 1 0 0 1 0 5	ds tot 671261001106	3 5 3 0 3 1 0 0 2 2 1	29 13 1 2 10 12 0 0 4	0 1 3 1 2 1 0 1 4 0	0222200020	
BYU Point 2nd Benc 02/ VISIT 41 32 30 02 10 15 20 24 45 TOTA 3-Pt:	Cougars ts in the paints chance points of points-1V 22 (U at W (U at W)) (U at W)) (U at W (U at W)) (U	LV 24,E -LV 14,E B,BY 41 yom m. at <i>A</i> ygars 1: a a ent Jimmy ee c erenandid m en	3Y 1 . Sc Arer 8-6, f c g g g g o n	16. F ore 10-A 8-2 tot fg 10 5 0 1 3 4 0 0 2 0 25.0 25.0 25.0 25.0	voints ast b tied-C /fg fga 14 9 3 4 6 1 0 3 2 1 4 6 1 0 3 2 1 4 6 0.0%	off t reak) time Ga rium, 3-pl fg 0 0 0 1 4 0 0 0 1 4 0 0 0 5	urnov point es. Le Lara t fga 0 2 1 2 6 0 0 1 2 0 1 2 0 0 1 2 0 0 1 2 0 0 1 2 0 0 1 2 0 0 1 2 0 0 1 2 1 2	s-LV ad c ft 9 3 0 0 0 0 6 22 Half Half	6,BY hang fta 15 10 2 0 4 0 2 0 6	79. jes-C of 4 0 1 0 1 1 18 6 75.	bour de 2 3 1 2 5 1 0 0 1 0 5 20 31.1% 0%	ds tot 7 1 2 6 1 0 0 1 1 0 6 1 3 1	3 5 3 0 3 1 0 2 2 1 20 Ga Ga	29 13 1 2 10 12 0 0 4 6	0 1 3 1 2 1 0 1 4 0 1 3 4.3 1 1.7		
BYU Point 2nd Benc BY 02/ VISIT ## 03 44 13 23 30 02 10 15 20 24 45 TOT/ 3-Pt. F Th	Cougars ts in the paints chance points of points-1V 22 (U at W (U at W)) (U at W)) (U at W (U at W)) (U	LV 24,E LV 14,E 3,BY 41 yonn yonn at <i>J</i> yagars 11 a ant Jimmy ee c ernandu m en onathai t Half: 1 t Half: 1 t Half: 2 ming C	3Y 1 . Sc Arrer 8-6, f c g g g o n 14-2 2-8 1-7 owb	IG. F ore IG. A 8-2 10 5 0 1 3 4 0 0 2 0 2 5 2 5 1 3 4 0 0 2 0 2 5 2 5 1 3 4 0 0 2 0 2 5 5 1 3 4 0 0 2 5 5 5 1 3 4 0 0 2 5 5 5 5 1 1 5 5 5 1 1 5 5 5 1 1 5 5 5 5 1 5	oints ast b tied-C infg fga 14 9 3 4 6 1 0 3 2 1 4 6 1 0 3 2 1 4 6 1 0 3 2 1 4 6 1 0 3 2 1 1 4 6 1 0 3 2 1 1 4 6 1 0 1 3 1 1 1 1 1 1 1 1 1 1 1 1 1 1 1 1	off ti reak) time Ga fg 0 0 0 1 4 0 0 0 1 4 0 0 0 5 5	Lara t fga 0 2 1 2 6 0 1 2 2 0 1 2 2 0 2 1 2 2 nd 2 nd 2 nd	s-LV ad c ft 9 3 1 0 3 0 0 0 6 22 Half Half Half	6,BY hang fta 15 2 0 4 0 2 0 4 0 2 0 6 39 :11- 3.4 :21-	79. jes-C 1 0 1 0 1 1 18 2 1 1 18 2 1 1 1 18 2 1 1 1 1 1 1 1 1 1 1 1 1 1	bour de 2 3 1 2 5 1 0 0 1 0 5 20 31.1% 0% 65.6	ds tot 67126100110631 %	35303100221 00221 GaaGa	29 13 1 2 10 12 0 4 6 77 me: { me: { me: {	0 1 3 1 2 1 0 1 4 0 1 3 4.3 1 1.7		
BYU Pointl 2nd Benc 02/VISIT 44 13 23 44 13 23 02 10 12 20 24 45 TOTZ 3-Pt: F Thi HOIV ##	Cougars ts in the paint- chance points chance points (U at W OB/07 705 ; TORS: BYL Coa Player YOUNG, Keen PLAISTED, ITA PLAISTED, ITA BURGESS, Sa BULDERSON, CUMMARD, I ROSE, Mike IVANOVIC, Wil MALAMAN, F BURGESS, Sa MURDOX, B TAVERNARI, J TEAM MURDOX, B TAVERNARI, S F, FG% 1s F, FG% 1s	LV 24,E LV 14,E 3,BY 41 yonn yonn at <i>J</i> yagars 11 a ant Jimmy ee c ernandu m en onathai t Half: 1 t Half: 1 t Half: 2 ming C	3Y 1 . Sc Arrer 8-6, f c g g g o n 14-2 2-8 1-7 owb	IG. F ore IG. A 8-2 10 5 0 1 3 4 0 0 2 0 2 5 2 5 1 3 4 0 0 2 0 2 5 2 5 1 3 4 0 0 2 0 2 5 5 1 3 4 0 0 2 5 5 5 1 3 4 0 0 2 5 5 5 5 1 1 5 5 5 1 1 5 5 5 1 1 5 5 5 5 1 5	oints ast b tied-C infg fga 14 9 3 4 6 1 0 3 2 1 4 6 1 0 3 2 1 4 6 1 0 3 2 1 4 6 1 0 3 2 1 4 6 1 0 3 2 1 5 9 8 9 14 9 3 14 9 3 15 10 10 10 10 10 10 10 10 10 10 10 10 10	off ti reak) time Ga fg 0 0 0 1 4 0 0 0 1 4 0 0 0 5 5	Lara t fga 0 2 1 2 6 0 1 2 2 0 1 2 2 0 2 1 2 2 nd 2 nd 2 nd	s-LV ad c ft 9 3 1 0 3 0 0 0 6 22 Half Half Half	6,BY hang fta 15 2 0 4 0 2 0 4 0 2 0 6 39 :11- 3.4 :21-	79. jes-C 1 0 1 0 1 1 18 2 1 1 18 2 1 1 1 18 2 1 1 1 1 1 1 1 1 1 1 1 1 1	bour de 2 3 1 2 5 1 0 0 1 0 5 20 31.1% 0% 65.6	ds tot 67126100110631 %	35303100221 00221 GaaGa	29 13 1 2 10 12 0 4 6 77 me: { me: { me: {	0 1 3 1 2 1 0 1 4 0 1 3 4.3 11.7 54.3 11.7 56.4 a	02222000020 10 10 10 10 10 10 10 10 10 10	
BYU Pointl 2nd Bence B 2//ST 44 13 23 30 02 15 24 45 TOTZ 3-Pc: F Thi HOW ## 02	Cougars ts in the paint. chance points chance points (U at W (U at W) (OB(07 7.05) (DR): BYU Co. (DR): BYU Co. (DR): Change (DR): Chang	LV 24,E LV 14,E 3,BY 41 yonn yonn at <i>J</i> yagars 11 a ant Jimmy ee c ernandu m en onathai t Half: 1 t Half: 1 t Half: 2 ming C	3Y 1 . Sc Arrer 8-6, f c g g g o n 14-2 2-8 1-7 owb	IG. F ore IG. A 8-2 10 5 0 1 3 4 0 0 2 0 2 5 2 5 1 3 4 0 0 2 0 2 5 2 5 1 3 4 0 0 2 0 2 5 5 1 3 4 0 0 2 5 5 5 1 3 4 0 0 2 5 5 5 5 1 1 5 5 5 1 1 5 5 5 1 1 5 5 5 5 1 5	oints ast b tied-C infg fga 14 9 3 4 6 1 0 3 2 1 4 6 1 0 3 2 1 4 6 1 0 3 2 1 4 6 1 0 3 2 1 4 6 1 0 3 2 1 5 9 8 9 14 9 3 14 9 3 15 10 10 10 10 10 10 10 10 10 10 10 10 10	off ti reak) time Ga fg 0 0 0 1 4 0 0 0 1 4 0 0 0 5 5	Lara t fga 0 2 1 2 6 0 1 2 2 0 1 2 2 0 2 1 2 2 nd 2 nd 2 nd	s-LV ad c ft 9 3 1 0 3 0 0 0 6 22 Half Half Half	6,BY hang fta 15 2 0 4 0 2 0 4 0 2 0 6 39 ::11- :3-4 :21-	79. jes-C 1 0 1 0 1 1 18 2 1 1 18 2 1 1 1 18 2 1 1 1 1 1 1 1 1 1 1 1 1 1	bour de 2 3 1 2 5 1 0 0 1 0 5 20 31.1% 0% 65.6	ds tot 67126100110631 %	35303100221 00221 GaaGa	29 13 1 2 10 12 0 4 6 77 me: { me: { me: {	0 1 2 1 0 1 4 0 13 13 14.3 14.3 11.7 156.4 0	02222000020 1000000 1000000 1000000 10000000 10000000 10000000 10000000 100000000	0 0 0 0 0 0 0 0 0 0 0 0 0 0 0 0 0 0 0
BYU Pointl 2nd Bence BY VISIT 413 23 300 24 44 13 23 300 21 15 20 24 45 TOTZ 3-Pt: F Thi HOW ## 03	Cougars ts in the paint- chance points chance points the points-LV 28 (U at W OB/07 705 p TORS: BYU Car Player YOUNS, Keen PLAISTED, ITA PLAISTED, ITA BALDERSON, CLIMMARD, L POSE, Mike NANOVIC, Wu BALDERSON, CLIMMARD, L ROSE, Mike NANOVIC, Wu MALAMAN, F SC, 15 SC, 15	LV 24,E LV 14,E B,BY 41 D.m. at <i>J</i> aggers 1: a ant Jimmy en onathai c c ernanddi m en onathai t Half: 1 t Half: 1 t Half: 2 ming C mes	3Y 1 . Sc Arer 8-6, f c g g g g g o n 14-2 2-8 1-7 owb f f	IG. F ore III. A.A. 8-2t fg10 5 0 1 3 4 0 0 2 0 25 25.0 1 3 4 0 0 2 0 25 25.0 1 3 4 0 0 2 0 2 5 2 5.0 1 3 4 0 0 2 0 2 5 2 5.0 1 3 4 0 0 2 1 3 4 0 2 1 3 4 0 2 1 3 4 0 2 1 3 4 1 3 4 0 2 2 5 2 5 1 3 4 1 3 1 3	oints ast b tied-C udito fga 14 9334610321 460.0% 13.1 fga 15	off t reak) time Ga 1, 4-6 5 1, 4-6 7 3 pl 1, 4-6 3 pl 1, 4-6 3 pl 1, 4-6 3 pl	urnov point es. Le Lara t fga 0 2 1 2 6 0 0 2 1 2 0 0 2 1 2 0 0 1 2 2 nd 2 nd 2 nd 2 nd 2 nd 2 nd 2 nd 2	s-LV aad c ft 9 3 1 0 3 0 0 0 0 6 22 Half Half Half	6,BY hang Wyc fta 15 10 2 0 4 0 2 0 6 39 ::11- 3.44 0 0 6 39 ::11- 5 4 0 0 6 39 :11- 5 10 2 0 1 11- 12 0 1 11- 12 0 11- 12 0 11- 12 12 11- 11-	⁷ 9. Jes-C of 4 4 0 1 0 1 1 1 1 8 6 7 5. 32 6 0 1 6 0 1 0 0 1 1 1 8 6 7 5. 32 6 0 1 0 0 0 1 0 0 0 1 0	bour de 2 3 1 2 5 1 0 0 5 2 0 0 1 0 5 5 6 5 .6 6 5 .6 6 5 .6 6 5 .6 7 1 0 0 1 0 5 5 1 0 0 1 0 5 5 1 0 0 5 5 1 0 0 0 1 0 5 1 0 0 0 5 1 0 0 0 1 0 0 0 0	ds tot 6 7 1 2 6 1 0 0 1 1 0 6 3 1 5 1 1 1	.3 5 3 0 2 2 1 20 Ga Ga Ga Ga Ga 4 3 4	29 13 1 2 10 0 4 6 77 me: { me: { 23 6 3	0 1 3 1 2 1 0 1 4 0 1 3 4 3 1 3 1 2 1 0 1 4 0 1 3 1 2 1 0 1 4 0 1 3 1 2 1 0 1 4 0 1 3 1 2 1 0 1 4 0 1 3 1 2 1 0 1 4 0 1 3 1 3 1 2 1 0 1 4 0 1 3 1 3 1 2 1 0 1 4 0 1 3 1 3 1 3 1 3 1 3 1 3 1 3 1 3 1 3 1 3 1 3 1 3 1 3 1 3 1 3 1 3 1 3 1 3 1 1 3 1 3 1 3 1 1 3 1 1 3 1 1 3 1 1 1 1 1 1 1 1 1 1 1 1 1	02222000020 10 9% 1% to 1 1 0	0 0 0 0 0 0 0 0 0 0 0 0 0 0 0 0 0 0 0
BYU Point Benc B VIST ## 03 44 13 23 30 02 10 15 20 24 45 TOTZ 3-Pt. F Th HOIV ## 03	Cougars ts in the paint- chance points chance points the points-LV 28 (U at W OB/07 705 p TORS: BYU Car Player YOUNS, Keen PLAISTED, ITA PLAISTED, ITA BALDERSON, CLIMMARD, L POSE, Mike NANOVIC, Wu BALDERSON, CLIMMARD, L ROSE, Mike NANOVIC, Wu MALAMAN, F SC, 15 SC, 15	LV 24,E LV 14,E B,BY 41 D.m. at <i>J</i> aggers 1: a ant Jimmy en onathai c c ernanddi m en onathai t Half: 1 t Half: 1 t Half: 2 ming C mes	3Y 1 . Sc Arer 8-6, f c g g g g g o n 14-2 2-8 1-7 owb f f	IG. F ore III. A.A. 8-2t fg10 5 0 1 3 4 0 0 2 0 25 25.0 1 3 4 0 0 2 0 25 25.0 1 3 4 0 0 2 0 2 5 2 5.0 1 3 4 0 0 2 0 2 5 2 5.0 1 3 4 0 0 2 1 3 4 0 2 1 3 4 0 2 1 3 4 0 2 1 3 4 0 2 1 3 4 0 2 2 5 2 5 1 3 4 1 3 4 0 2 2 5 2 5 1 3 4 1 3 4 0 2 2 5 2 5 1 3 4 1 3 1 3	oints ast b tied-C udito fga 14 9334610321 460.0% 13.1 fga 15	off time reak itime Ga 0 0 0 0 0 0 0 0 0 0 0 0 0 0 0 0 0 0	urnov point es. Le Lara t fga 0 2 1 2 6 0 0 2 1 2 0 0 2 1 2 0 0 1 2 2 nd 2 nd 2 nd 2 nd 2 nd 2 nd 2 nd 2	s-LV aad c ft 9 3 1 0 3 0 0 0 0 6 22 Half Half Half	6,BY hang Wyc fta 15 10 2 0 4 0 2 0 6 39 ::11- 3.44 0 0 6 39 ::11- 5 4 0 0 6 39 :11- 5 10 2 0 1 11- 12 0 1 11- 12 0 11- 12 0 11- 12 12 11- 11-	⁷ 9. Jes-C of 4 4 0 1 0 1 1 1 1 8 6 7 5. 32 6 0 1 6 0 1 0 0 1 1 1 8 6 7 5. 32 6 0 1 0 0 0 1 0 0 0 1 0 0 0 1 0 0 0 1 0	bour de 2 3 1 2 5 1 0 0 5 2 0 0 1 0 5 5 6 5 .6 6 5 .6 6 5 .6 6 5 .6 7 1 0 0 0 1 0 5 5 .6 7 1 0 0 0 1 0 5 5 .6 7 1 0 0 0 1 0 0 0 0 1 0 0 0 1 0 0 0 0 0	ds tot 6 7 1 2 6 1 0 0 1 1 0 6 3 1 5 1 1 1	.3 5 3 0 3 1 0 0 2 2 1 20 Ga Ga Ga Ga 6 4 3 4 5	29 13 1 2 10 0 4 6 77 me: { me: { 23 6 3	0 1 3 1 2 1 0 0 1 4 0 1 3 1 2 1 0 0 1 4 0 1 3 1 2 1 0 0 1 4 0 1 3 1 2 1 0 0 1 4 0 1 3 1 2 1 0 0 1 4 0 1 3 1 2 1 0 0 1 4 0 1 3 1 2 1 0 0 1 4 0 1 3 1 2 1 0 0 1 4 0 1 3 1 3 1 2 1 3 1 2 1 3 1 1 3 1 1 3 1 1 3 1 1 1 3 1 1 1 3 1 1 1 1 1 1 1 1 1 1 1 1 1	02222000020 10 %%%% to 1 1 0 3 3	0 0 0 0 0 0 0 0 0 0 0 0 0 0 0 0 0 0 0
BYU Point 2nd Benc 02/VISIT ## 03 44 13 20 24 45 02 24 45 TOTZ 3-Pt: F Thi HOIV ## 03 45 03 45 00 05	Cougars ts in the paint. chance points chance points (U at W 06/07.726; Floyer YOUNS, Keen Player YOUNS, Keen Player YOUNS, Keen Player AINGE, Austin BALDERSON. CLIMMARD, I ROSE, Mike WANOVIC, Wil MALAMAR P BURGSS, Sa MALAMAR P 156% 18; FOS 14, FG% 18; FG% 18; FG% 18; FG% 18; FG% 18; FG% 18; FG% 18; FG% 19; FG% 19; F	LV 24,E LV 14,E B,BY 41 D.m. at <i>J</i> aggers 1: a ant Jimmy en onathai c c ernanddi m en onathai t Half: 1 t Half: 1 t Half: 2 ming C mes	3Y 1 . Sc Arer 8-6, f c g g g g g o n 14-2 2-8 1-7 owb f f	16. F ore 19. A 2 2 tot fg 10 5 0 1 3 4 0 0 2 0 25 8 5.0 2 14.3 ovs tot fg 10 3 1 5 2 1	oints ast bitied udito fga 14 3 3 4 6 1 0 3 2 1 4 6 0.0% % 13-1: 5 3 14 2 1 2 1 2 1 4 6 10 3 2 1 4 6 0.0%	off t reak D time Ga Ga C C C C C C C C C C C C C C C C C	urnov point es. Le Lara t fga 0 2 1 2 6 0 0 1 0 2 2 nd 2 nd t fga 7 0 0 5 6 0	s-LV aad c mie, ft 9 3 1 0 3 0 0 0 0 6 22 Half Half Half Half	6,BY hang ftang Wyc fta 110 2 0 4 0 0 2 0 0 6 39 11- 12 0 1 12 0 1 12 0 1 12 0 1 12 0 1 12 0 1 12 0 1 12 0 12 0 12 10 12 0 12 10 12 0 12 10 12 0 12 11 10 12 10 12 10 12 10 12 10 12 10 12 10 12 10 12 10 12 10 12 10 12 10 12 10 12 10 12 10 10 12 10 10 10 10 10 10 10 10 10 10 10 10 10	⁷ 9. jes-C of 4 4 0 1 0 1 0 1 1 1 1 1 8 6 0 1 1 1 1 8 6 0 1 1 1 1 1 1 1 1 1 1 1 1 1 1 1 1 1 1	bour de 2 3 1 2 5 1 0 0 5 5 1 0 0 5 5 6 5 6 5 6 6 0 0 0 5 5 6 5 6 6 6 6	ds tot 67126100110631 % ds tot 511221	.3 5 3 0 3 1 0 0 2 2 1 20 Ga Ga Ga Pf 4 3 4 5 3 2	29 13 1 2 10 0 4 6 77 me: 4 me: 4 10 0 4 6 77 me: 4 12 0 0 4 6 77 me: 4 12 0 0 4 6 77 12 12 0 0 4 6 77 12 12 0 0 4 6 77 12 12 0 0 4 6 77 12 12 0 0 12 12 0 0 12 12 12 0 0 12 12 0 0 12 12 12 12 12 12 12 12 12 12 12 12 12	0 1 3 1 2 1 0 1 4 0 1 3 1 2 1 0 0 1 4 0 1 3 1 2 1 0 0 1 4 0 1 3 1 2 1 0 0 1 4 0 1 3 1 2 1 0 0 1 4 0 1 3 1 2 1 0 0 1 4 0 1 3 1 3 1 2 1 0 0 1 4 0 0 1 3 1 3 1 1 5 4 0 0 1 3 1 1 5 4 0 0 1 3 1 1 5 4 0 0 1 3 1 1 5 4 0 0 1 3 1 1 5 4 0 0 1 3 1 1 1 5 4 0 0 1 1 1 1 1 1 1 1 1 1 1 1 1	02222000020 10 %%%% to 1 1 0 3 3 0	0 0 0 0 0 0 0 0 0 0 0 0 0 0 0 0 0 0 0
BYU Point Bence BYU 2nd Bence VISIT ## 03 44 13 23 30 02/ VISIT 44 13 23 30 02 15 20 24 45 TOTZ 3-Pt: F Thi HOW ## 03 45 03 12 31 02 24 45	Cougars ts in the paint- chance points chance points the points-LV 28 (U at WW OB/07.765 p TORS: BYU Con TORS: BYU Con TORS: BYU Con TORS: BYU Con TORS: BYU Con TORS: BYU Con Player YOUNG, Keen PLAISTEO, TR ALDERSON, ALDERSON, CLIMMARD, I BALDERSON, ALDERSON, BALDERSON, BALDERSON, BALDERSON, TAKENARA, I BALDERSON, TAKENARA, I BALDERSON, TAKENARA, I SPENCER, Jas DIGTE, Ike SONODINDO, JONES, Brad EVINIG, Bran DERMODY, Ry LATT, Eric	LV 24,E LV 14,E, 3,BY 41 ygars 1 a a nnt Jimmy ee ernandd m en onathai t Half: 1 t Half: 1 t Half: 1 t Half: 2 ming C mes Bierven don	3Y 1 . Sc Arer 8-6, f c g g g g o n 14-2 2-8 1-7 owb f f u g g	IG. F ore III. A.A. 8-2t fg10 5 0 1 3 4 0 0 2 0 25 25.0 1 3 4 0 0 2 0 25 25.0 1 3 4 0 0 2 0 2 5 2 5.0 1 3 4 0 0 2 0 2 5 2 5.0 1 3 4 0 0 2 1 3 4 0 2 1 3 4 0 2 1 3 4 0 2 1 3 4 0 2 1 3 4 0 2 2 5 2 5 1 3 4 1 3 4 0 2 2 5 2 5 1 3 4 1 3 4 0 2 2 5 2 5 1 3 4 1 3 1 3	ointsb astb tied-C udito fgfa14 9 3 3 4 6 1 0 3 2 1 4 6 0.0% 13-11 fga 15 3 14 2 1 4 6 15 3 14 2 1 4 6	off the reak of th	urnov point es. Le fga 0 2 1 2 6 0 0 2 1 2 6 0 0 1 2 1 2 0 0 2 1 2 6 0 0 1 2 2 0 0 2 1 2 6 0 0 1 2 2 0 0 2 1 2 6 0 0 1 2 0 0 2 1 2 0 0 0 2 1 2 0 0 2 1 2 0 0 2 1 2 0 0 0 0 0 0 0 0 0 0 0 0 0 0 0 0 0 0 0	s-LV aad c mie, ft 9 3 1 0 3 0 0 0 0 6 22 Half Half Half Half	6,BY hang ftang Wyc fta15 10 2 0 4 0 2 0 6 39 11-4 0 2 0 6 39 11-2 12 6 11 2 0 4 0 0 2 0 6 39 11-2 12 0 12 0 12 0 12 0 12 0 12 0 12 0	⁷ 9. jes-C of 4 0 1 0 0 1 0 0 1 1 1 1 8 6 0 1 1 1 0 0 1 1 1 1 8 6 0 1 0 0 1 0 0 1 0 0 1 0 0 1 0 0 1 0 0 1 0 0 1 0 0 1 0 0 1 0 0 1 0 0 1 0 0 1 0 0 1 0 0 1 0 0 1 0 0 1 0 0 1 0 0 0 1 0 0 1 0 0 0 1 0 0 0 1 0 0 0 1 0 0 0 1 0 0 0 0 1 0 0 0 0 0 0 1 0	bour de 2 3 1 2 5 1 0 0 1 0 5 20 3 1.1% 0% 6 5.6 0 0 0 1 0 5 20 3 1.1% 0 0 5 1 0 0 1 0 5 1 0 0 0 1 0 5 1 0 0 0 1 0 5 1 0 0 0 1 0 0 0 1 0 0 0 0	ds tot 6 7 1 2 6 1 0 0 1 1 0 6 3 1 5 % ds tot 5 1 1 2 2 1 3	.3 5 3 0 3 1 0 0 2 2 1 20 Ga Ga Ga 9 f 4 3 4 5 3 2 2	29 13 1 2 10 0 4 6 77 me: 4 me: 4 10 0 4 6 77 me: 4 12 0 0 4 6 77 me: 4 12 0 0 4 6 77 12 12 0 0 4 6 77 12 12 0 0 4 6 77 12 12 0 0 4 6 77 12 12 0 0 4 6 77 12 12 0 0 12 12 12 12 12 12 12 12 12 12 12 12 12	0 1 3 1 2 1 0 1 4 0 1 3 1 2 1 0 0 1 4 0 1 3 1 2 1 0 0 1 4 0 1 3 1 2 1 0 0 1 4 0 1 3 1 2 1 0 0 1 4 0 1 3 1 2 1 0 0 1 4 0 1 3 1 3 1 2 1 0 0 1 4 0 1 3 1 1 3 1 1 3 1 1 3 1 1 3 1 1 1 3 1 1 1 1 1 1 1 1 1 1 1 1 1	02222000020 10 %%%% to 1 1 0 3 3 0 0	0 0 0 0 0 0 0 0 0 0 0 0 0 0 0 0 0 0 0
BYU Point 2nd Benc 02/ VIST ## 03 44 13 23 20 24 45 TOTZ 3-Pt: F Th HOIV ## 02 03 45 01 23 05 31 23	Cougars ts in the paint. chance points chance points (U at W 06/07.726; Floyer YOUNS, Keen Player YOUNS, Keen Player YOUNS, Keen PlasteD, Tra. BURGESS, Sa BURGESS, Sa Scher Strateges, Sa Scher Scher Strateges, Sa Scher Strateges, Sa Scher Scher Scher	LV 24,E LV 14,E, 3,BY 41 ygars 1 a a nnt Jimmy ee ernandd m en onathai t Half: 1 t Half: 1 t Half: 1 t Half: 2 ming C mes Bierven don	3Y 1 . Sc Arer 8-6, f c g g g g o n 14-2 2-8 1-7 owb f f u g g	16. Fe ma-A/2 tot fg10 5 0 1 3 4 0 0 0 2 0 25 85.03 1 5 2 1 2 2 1825.04.3 oystot fg10 3 1 5 2 1 2 2	ointsb astb tied-C udito fgfa14 9 3 3 4 6 1 0 3 2 1 4 6 0.0% 13-11 fga 15 3 14 2 1 4 6 15 3 14 2 1 4 6	off to reak reak off to reak off to reak	urnov point es. Le Lara t fga 0 2 1 2 6 0 0 1 0 2 2 nd 2 nd t fga 7 0 0 5 6 0	s-LV aad c mie, ft 9 3 1 0 3 0 0 0 0 6 22 Half Haalf Haaff Haaff	6,BY hang ftang Wyc fta 110 2 0 4 0 0 2 0 0 6 39 11- 12 0 1 12 0 1 12 0 1 12 0 1 12 0 1 12 0 1 12 0 1 12 0 12 0 12 10 12 0 12 10 12 0 12 10 12 0 12 11 10 12 10 12 10 12 10 12 10 12 10 12 10 12 10 12 10 12 10 12 10 12 10 12 10 12 10 12 10 10 12 10 10 10 10 10 10 10 10 10 10 10 10 10	^r 9. jes-C of 4 0 1 0 1 0 1 1 1 1 1 8 6 7 5. 6 0 1 1 0 1 1 0 1 1 1 1 8 6 7 5. 6 7 1 0 1 0 1 1 1 1 1 1 1 1 0 1 0 1 0 1 0	bour de 2 3 1 2 5 1 0 0 5 5 6 5 6 5 6 0 0 1 0 5 5 6 0 0 1 0 5 5 6 0 0 1 0 5 5 6 0 0 1 0 5 5 1 0 0 5 5 1 0 0 1 0 5 1 0 0 1 0 5 1 0 0 1 0 5 1 0 0 0 1 0 5 1 0 0 0 1 0 5 1 0 0 0 1 0 0 0 1 0 5 1 0 0 0 0	ds tot 67126100110631 % ds tot 5111221323	.35303100221 20 GaGa pf 43453223	29 13 1 2 10 0 4 6 77 me: 4 me: 4 10 0 4 6 77 me: 4 12 0 0 4 6 77 me: 4 12 0 0 4 6 77 12 12 0 0 4 6 77 12 12 0 0 4 6 77 12 12 0 0 4 6 77 12 12 0 0 12 12 0 0 12 12 12 0 0 12 12 0 0 12 12 12 12 12 12 12 12 12 12 12 12 12	0 1 3 1 2 1 0 1 4 0 1 3 1 2 1 0 1 4 0 1 3 1 2 1 0 0 1 4 0 1 3 1 2 1 0 0 1 4 0 1 3 1 2 1 0 0 1 4 0 1 3 1 3 1 2 1 0 0 1 4 0 1 3 1 1 3 1 1 3 1 1 1 1 1 1 1 1 1 1 1 1 1	02222000020 10 %%%% to 1 1 0 3 3 0 0 1	0 0 0 0 0 0 0 0 0 0 0 0 0 0 0 0 0 0 0
BYU Point 2nd Bence 2nd Bence 802/VISIT ## 03 44 13 20 24 45 707 24 45 707 24 45 707 24 5 20 24 5 707 24 5 707 24 5 707 24 5 707 24 5 707 24 5 707 24 70 70 707 70 70 707 70 70 707 70 70 707 70 70	Cougars ts in the paint- chance points chance points the points-LV 26 (U at WW 0B/07 7.05 ; TORS: BYU Cou TORS: BYU Cou TORS: BYU Cou Player YOUNG, Keen PUASTED, TH ANDER, Austin BALDERSON, CLIMMARD, I ROSE, Mike NANOVIC, Wu MALAMAN F, BALDERSON, CLIMMARD, I BALDERSON, TAVERINAEI, NANOVIC, WU MALAMAN F, TORSE Mike SONGONDC, B FIGS 15 FIGS 1	LV 24,E LV 14,E, 3,BY 41 ygars 1 a a nnt Jimmy ee ernandd m en onathai t Half: 1 t Half: 1 t Half: 1 t Half: 2 ming C mes Bierven don	3Y 1 . Sc Arer 8-6, f c g g g g o n 14-2 2-7 owb f f g g g g o l 14-2 2-7 owb g g	16. Fe ⁻ 19 a A 2 tot fg 10 5 0 1 3 4 0 0 2 0 2 5 5 0 1 3 1 5 2 1 2 2 2 6 5 0 1 3 1 5 2 1 2 2 2 6	ointsb astb tied-C udito fga 14 9 3 4 6 1 0 3 2 1 4 6 0.0% 13-1 1 fga 16 5 3 142 1 4 5 8 142 143 146 10 3 2 1 4 6 10 3 2 1 5 14 5 14 5 14 5 14 5 14 5 14 5 14	off the reak of th	Lara Lara t fga 0 2 1 2 6 0 0 1 2 2 nd 2 nd 1 2 2 nd 1 2 2 nd 1 2 nd 2 nd 1 2 nd 2 nd 1 2 nd 2 nd 1 2 nd 1 1 nd 1 1 nd 1 1 nd 1 1 nd 1 1 nd 1 1 nd 1 nd	s-LV aad c mile, ft 9 3 1 0 3 0 0 0 0 6 22 Half Half Half Half Half Half	6,BY hang Wyc fta 15 10 2 0 4 0 2 0 0 6 39 11-4 0 2 1 2 1 2 1 12 6 0 1 12 6 0 1 12 1 12 0 1 12 1 12 0 1 12 0 1 12 1 12 1 12 0 1 12 1 12 1 12 1 12 1 12 1 12 1 11 12 12	9. ces rels rel 4 4 0 0 1 0 0 1 1 18 6 75. 32 6 rel 6 0 1 1 1 0 0 2 12	bour 2 3 1 2 5 1 0 0 1 0 5 2 0 3 1 2 5 2 0 5 2 0 6 5 6 5 6 5 6 5 1 1 0 0 5 2 0 6 5 1 1 0 0 5 2 0 6 1 1 1 0 0 0 1 1 0 5 2 0 6 1 1 1 1 1 0 1 1 0 5 2 0 6 1 1 1 1 1 0 1 1 0 5 2 0 6 1 1 1 1 1 0 1 1 0 5 2 0 6 1 1 1 1 1 0 1 1 0	ds tot 67126100110631 % ds tot 5112213230	.3 5 3 0 3 1 0 0 2 2 1 20 GaaGa pf 4 3 4 5 3 2 2 3 26	29 13 1 2 10 12 0 0 4 6 77 me: { tp 23 6 3 21 8 2 6 4	0 1 3 1 2 1 0 0 1 4 0 1 3 1 2 1 0 0 1 4 0 1 3 1 2 1 0 0 1 4 0 1 3 1 2 1 0 0 1 4 0 0 1 3 1 2 1 0 0 1 4 0 0 1 3 1 2 1 0 0 1 4 0 1 3 1 3 1 2 1 0 0 1 1 3 1 1 1 3 1 1 1 3 1 1 1 1 1 1 1 1 1 1 1 1 1	02222000020 10 %%%% to11033001 9	00030000000000000000000000000000000000
BYU Point 2nd Bence B12nd Bence B12nd Bence B12nd Bence B12nd Bence VIST ## 03 44 13 23 00 24 45 10 15 20 24 45 TOT/2: 3-Pt: HOW ## 03 445 12 30 21 0 12 30 21 0 21 0 24 45 12 31 23 12 31 32 12	Cougars ts in the paint- chance points chance points the points-LV 28 (U at W OB/07 705 ; TORS: BYU Car Player YOUNS, Keen PLAISTED, ITA AINGE, Austin BALDERSON, CLIMMARD, I POSE, Mike NANDVIC, Wu BALDERSON, CLIMMARD, I ROSE, Mike NANDVIC, Wu MALAMAN, F TAVERNARI, SPENEER, Jan OKOYE, Ike SONGONDO, J DIORS, Bran DERMODY, Ph PLATI, Enci- NELSON, Trav TEAM Totals	LV 24,E LV 14,E J,BY 41 J,mmy Jgars 11 Jimmy ant Jimmy en onathan en onathan th Half: : th Half: :	3Y 1 3Y 1 Sc 2 1 1 1 2 2 3 3 9 9 9 9 9 9 9 9 9 9 9 9 9	16. F 19. a A 2 tt fg 10 5 0 1 3 4 0 0 0 2 0 25 52 14.3 28. 52 14.3 1 5 2 1 2 2 26 411.1 11. 1	oints base base base base base base base bas	off the reak of th	urnovintess. Le Lara Lara t fga 0 2 1 2 6 0 0 1 2 2 2 2 0 0 2 1 2 6 0 0 1 2 2 2 2 2 2 2 2 2 2 2 2 2 2 2 2 2	s-LV sad c mie, ft 9 3 1 0 3 0 0 0 0 6 22 Hall Hall Hall Hall	6,BY hang Wyc fta1510204002006391.12600112600019 ::3.34 :21- fta0011260019	9. celor de la construction de l	bour de 2 3 1 2 5 1 0 0 1 2 5 1 0 0 1 0 5 2 0 0 1 0 5 2 0 0 0 1 0 5 2 0 0 0 1 0 5 1 0 0 0 1 0 5 1 0 0 0 1 0 0 0 0 0 0 0 0 0 0 0 0 0	ds tot 67126100110631 % ds tot 51122132330 %	.3 5 3 0 3 1 0 0 2 2 1 2 0 Ga Ga ff 4 3 4 5 3 2 2 3 2 6 Ga Ga	29 13 1 2 10 12 0 0 4 6 77 me: 4 me: 4 me: 4 73 18 26 3 21 8 26 4 73	0 1 3 1 2 1 0 1 4 0 1 3 4 0 1 3 4 0 1 3 4 0 1 3 4 0 1 4 0 1 4 0 1 4 0 1 5 4 1 5 1 1 5 1 5 1 5 1 5 1 5 1 5 1 5 1 5 1 1 5 1 1 1 1 1 1 1 1 1 1 1 1 1	02222000020 10 5 56 56 56 56 56 56 56 56 56 56 56 56 56	0 0 0 0 0 0 0 0 0 0 0 0 0 0 0 0 0 0 0
BYU Point 2nd Bence BY U 2nd Bence BY U VISIT ## 03 44 13 23 002 / VISIT ## 03 44 13 23 002 10 12 02 24 5 TOTZ 3-Pt. The U ## 02 03 31 32 TOTZ 3-Pt. The U ## 02 05 31 32 TOTZ 3-Pt. The U 0 0 0 0 0 0 0 0 0 0 0 0 0 0 0 0 0 0	Cougars ts in the paint. chance points chance points (U at W (U at W (U at W) (O at	LV 24.E. LV 24.E. LV 14.E. S.BY 41 gars 1: a ent Jimmy ee c ernandu m ent t Half: 2 ming C mes Bierwen don thaf: t Half: 2 don thaf:	39 1 37 1 1 1 1 1 1 1 1 2 2 3 3 9 9 9 9 9 9 9 9 9 9 9 9 9	6. F. F. ore NU NU NU NU NU NU NU NU NU NU NU NU NU NU NU NU NU NU NU NU NU NU NU NU NU NU NU NU NU NU NU NU NU NU NU NU NU NU NU NU NU NU NU NU NU NU NU NU NU NU NU NU NU NU NU NU NU NU NU NU NU NU NU NU NU NU NU NU NU NU NU NU NU NU NU NU NU NU NU NU NU NU NU NU NU NU NU NU NU NU NU NU NU NU NU NU NU NU NU NU NU NU NU NU NU NU NU NU NU NU NU NU NU NU NU NU NU NU NU NU NU NU NU NU NU NU NU NU NU NU NU NU NU NU NU NU NU NU NU NU NU NU NU NU NU NU NU NU NU NU NU NU NU NU NU NU NU NU NU NU NU NU NU NU NU NU NU NU NU NU NU NU NU NU NU NU NU NU NU NU NU NU NU NU NU NU NU NU NU NU NU NU NU NU NU NU NU NU NU NU NU NU NU NU NU NU NU NU NU NU NU NU NU NU NU NU NU NU NU NU NU NU NU NU NU NU NU NU NU NU NU NU NU NU NU NU NU NU NU NU NU NU NU NU NU NU NU NU NU NU NU NU NU NU NU NU NU NU NU NU NU NU NU NU NU NU NU NU NU NU NU NU NU NU NU NU NU NU NU NU NU NU NU NU NU NU NU NU NU NU NU NU NU NU NU NU NU NU NU NU NU NU NU NU NU NU NU NU NU NU NU NU NU NU NU NU NU NU NU NU NU NU NU NU NU NU NU NU NU NU NU NU NU NU NU NU NU NU NU	oints base base base base base base base bas	off theak	urnov pointes Lara t fga 0 2 1 2 6 0 0 1 2 2 nd 2 nd 2 nd 2 nd 2 nd 2 nd 2 nd 2	s-LV saad f mie, ft9310300006 22 Half Half Half Half Half Half	6,BY hang Wyc fta110204002006 399.11-4 221 fta00112600 199.12-112- 112-112- 112-112- 112-112- 112-112-	¹ 9. [es-C] ¹ 9. [es-C] ¹ 10 0 1 0 0 1 1 18 [es-C] ¹ 1 1 0 0 1 1 1 18 [es-C] ¹ 1 1 0 0 1 1 1 0 0 2 12 2 3 3 13 18 10 0 1 1 1 0 0 2 12 2 3 3 13 18 10 0 1 1 1 0 0 1 1 0 0 1 1 0 0 1 1 0 0 1 1 0 0 1 1 0 0 1 1 0 0 1 1 0 0 1 1 0 0 1 1 0 0 1 1 0 0 1 1 0 0 1 1 0 0 1 1 0 0 1 1 0 0 1 0 0 1 0	bourn de 2 3 1 2 5 1 0 0 1 0 5 2 1 0 0 1 0 5 2 1 0 0 1 0 5 2 1 0 0 1 0 5 2 1 0 0 1 0 5 2 1 0 0 1 0 5 2 1 0 0 0 1 0 5 2 1 0 0 0 1 1 1 0 0 5 2 1 0 0 0 1 1 0 0 0 1 1 1 1 1 1 1 1 1 1 1 1 1	ds tot 67126100110631 % ds tot 51122132330 %	.3 5 3 0 3 1 0 0 2 2 1 2 0 Ga Ga ff 4 3 4 5 3 2 2 3 2 6 Ga Ga	29 13 1 2 10 0 4 6 77 me: 12 0 0 4 6 77 me: 12 0 0 4 6 77 8 2 6 3 21 8 2 6 4 73 me: 12 73 me: 12 73 8 2 6 73 73 73 73 73 73 73 73 74 73 74 74 75 75 75 75 75 75 75 75 75 75 75 75 75	0 1 3 1 2 1 0 1 4 0 1 3 4 0 1 3 4 0 1 3 4 0 1 3 4 0 1 4 0 1 4 0 1 4 0 1 5 1 5 1 5 1 1 1 1 1 1 1 1 1 1 1 1 1	02222000020 10 5 56 56 56 56 56 56 56 56 56 56 56 56 56	0 0 0 0 0 0 0 0 0 0 0 0 0 0 0 0 0 0 0
BYU Point 2nd Benc D2/VISIT ## 03 44 13 23 02 15 24 45 TOTZ 3-Pt. F Thi Office 12 02 12 12 12 12 12 12 12 12 12 1	Cougars ts in the paint- chance points chance points (U at W OB/07/705 ; TORS. BYL OCA Player YOUNG, Keen Player YOUNG, Keen Player AINGE, Austin BALDERSON, CLIMMARD, I ROSE, Mke BALDERSON, CLIMMARD, I BALDERSON, CLIMMARD, I ROSE, Mke WANDY, Walth MALAWAN, F BURGESS, Sa MURDOCK BALD SCALE, SA SCALE, SA SC	LV 24.E. LV 34.B. B.BY 41 S.LV 14.E. B.BY 41 yonn at J. a ant Jimmy dee c ernandd ernandon it Half: f: ming C mes Bienven is t Half: t Half: f: JU Coug U Coug U Coug	39 1 37 1 1 1 1 1 1 1 1 2 2 3 3 9 9 9 9 9 9 9 9 9 9 9 9 9	6. F. F. ore NU NU NU NU NU NU NU NU NU NU NU NU NU NU NU NU NU NU NU NU NU NU NU NU NU NU NU NU NU NU NU NU NU NU NU NU NU NU NU NU NU NU NU NU NU NU NU NU NU NU NU NU NU NU NU NU NU NU NU NU NU NU NU NU NU NU NU NU NU NU NU NU NU NU NU NU NU NU NU NU NU NU NU NU NU NU NU NU NU NU NU NU NU NU NU NU NU NU NU NU NU NU NU NU NU NU NU NU NU NU NU NU NU NU NU NU NU NU NU NU NU NU NU NU NU NU NU NU NU NU NU NU NU NU NU NU NU NU NU NU NU NU NU NU NU NU NU NU NU NU NU NU NU NU NU NU NU NU NU NU NU NU NU NU NU NU NU NU NU NU NU NU NU NU NU NU NU NU NU NU NU NU NU NU NU NU NU NU NU NU NU NU NU NU NU NU NU NU NU NU NU NU NU NU NU NU NU NU NU NU NU NU NU NU NU NU NU NU NU NU NU NU NU NU NU NU NU NU NU NU NU NU NU NU NU NU NU NU NU NU NU NU NU NU NU NU NU NU NU NU NU NU NU NU NU NU NU NU NU NU NU NU NU NU NU NU NU NU NU NU NU NU NU NU NU NU NU NU NU NU NU NU NU NU NU NU NU NU NU NU NU NU NU NU NU NU NU NU NU NU NU NU NU NU NU NU NU NU NU NU NU NU NU NU NU NU NU NU NU NU NU NU NU NU NU NU NU NU NU NU NU NU NU NU NU NU NU NU NU	oints base base base base base base base bas	off theak	urnov pointes Lara t fga 0 2 1 2 6 0 0 1 2 2 nd 2 nd 2 nd 2 nd 2 nd 2 nd 2 nd 2	s-LV saad f mie, ft9310300006 22 Half Half Half Half Half Half	6,BY hang Wyc fta110204002006 399.11-4 221 fta00112600 199.12-112- 112-112- 112-112- 112-112- 112-112-	¹ 9. [es-C] ¹ 9. [es-C] ¹ 10 0 1 0 0 1 1 18 [es-C] ¹ 1 1 0 0 1 1 1 18 [es-C] ¹ 1 1 0 0 1 1 1 0 0 2 12 2 3 3 13 18 10 0 1 1 1 0 0 2 12 2 3 3 13 18 10 0 1 1 1 0 0 1 1 0 0 1 1 0 0 1 1 0 0 1 1 0 0 1 1 0 0 1 1 0 0 1 1 0 0 1 1 0 0 1 1 0 0 1 1 0 0 1 1 0 0 1 1 0 0 1 1 0 0 1 1 0 0 1 0 0 1 0	bour de 2 3 1 2 5 1 0 0 1 0 5 2 0 0 1 0 5 2 0 0 0 1 0 5 2 0 0 0 6 4 5 1 1 1 0 3 2 1 1 8 41.44 3.39 34.64	ds tot 67126100110631 % ds tot 51122132330 %	.3 5 3 0 3 1 0 0 2 2 1 2 0 Ga Ga ff 4 3 4 5 3 2 2 3 2 6 Ga Ga	29 13 1 2 10 0 4 6 77 me: 12 0 0 4 6 77 me: 12 0 0 4 6 77 8 2 6 3 21 8 2 6 4 73 me: 12 73 me: 12 73 8 2 6 73 73 73 73 73 73 73 73 74 73 74 74 75 75 75 75 75 75 75 75 75 75 75 75 75	0 1 3 1 2 1 0 1 4 0 1 3 4 0 1 3 4 0 1 3 4 0 1 3 4 0 1 4 0 1 4 0 1 4 0 1 5 1 5 1 5 1 1 1 1 1 1 1 1 1 1 1 1 1	02222000020 10 5 56 56 56 56 56 56 56 56 56 56 56 56 56	0 0 0 0 0 0 0 0 0 0 0 0 0 0 0 0 0 0 0
BYU Point 2nd Benc VISIT ## 022/VISIT ## 022/VISIT 022/ 15 20 24 45 TOTZ 3-Pt. F Thi 03 45 03 23 05 15 20 24 45 TOTZ 3-Pt. F Thi Office Score F Thi Office Score Sco	Cougars ts in the paint. chance points chance points (U at W (U at W (U at W (U at W) (C at W	LV 24. E. LV 34. E. LV 34. E. JUNT, M. JUNT, M.	39 1 37 1 1 1 1 1 1 1 1 2 2 3 3 9 9 9 9 9 9 9 9 9 9 9 9 9	6. F. F. ore NU NU NU NU NU NU NU NU NU NU NU NU NU NU NU NU NU NU NU NU NU NU NU NU NU NU NU NU NU NU NU NU NU NU NU NU NU NU NU NU NU NU NU NU NU NU NU NU NU NU NU NU NU NU NU NU NU NU NU NU NU NU NU NU NU NU NU NU NU NU NU NU NU NU NU NU NU NU NU NU NU NU NU NU NU NU NU NU NU NU NU NU NU NU NU NU NU NU NU NU NU NU NU NU NU NU NU NU NU NU NU NU NU NU NU NU NU NU NU NU NU NU NU NU NU NU NU NU NU NU NU NU NU NU NU NU NU NU NU NU NU NU NU NU NU NU NU NU NU NU NU NU NU NU NU NU NU NU NU NU NU NU NU NU NU NU NU NU NU NU NU NU NU NU NU NU NU NU NU NU NU NU NU NU NU NU NU NU NU NU NU NU NU NU NU NU NU NU NU NU NU NU NU NU NU NU NU NU NU NU NU NU NU NU NU NU NU NU NU NU NU NU NU NU NU NU NU NU NU NU NU NU NU NU NU NU NU NU NU NU NU NU NU NU NU NU NU NU NU NU NU NU NU NU NU NU NU NU NU NU NU NU NU NU NU NU NU NU NU NU NU NU NU NU NU NU NU NU NU NU NU NU NU NU NU NU NU NU NU NU NU NU NU NU NU NU NU NU NU NU NU NU NU NU NU NU NU NU NU NU NU NU NU NU NU NU NU NU NU NU NU NU NU NU NU NU NU NU NU NU NU NU NU NU NU NU NU NU NU	oints batied C Judito Fig 19 3 3 4 6 1 0 3 2 1 4 6 0 0.0 % 1 4 6 1 0 3 2 1 4 6 1 0 3 2 1 4 6 8 3 1 1 2 1 4 3 5 8 8 3 % 3 4 6 1 0 3 2 1 4 6 1 0 3 2 1 4 6 8 3 1 1 2 1 4 3 5 8 8 3 % 3 7 7 9 8 1 3 1 1 2 1 4 3 5 8 8 3 % 3 7 7 9 8 1 3 1 1 2 1 4 3 5 8 1 3 %	off the control of th	urnov point es. Le Lara t fga 0 0 2 1 2 6 0 0 1 0 0 2 1 2 6 0 0 1 0 0 2 1 2 6 0 0 2 1 2 6 0 0 2 1 2 6 0 0 2 1 0 0 0 2 1 0 0 0 2 1 0 0 0 0	s-LV and c $f_{1,0}$ mile, ft 9 3 1 0 3 0 0 0 0 6 22 Hall Hall Hall Hall Hall Hall Hall Hall	6,BY hang Wyc fta110204002006 399.11-4 221 fta00112600 199.12-112- 112-112- 112-112- 112-112- 112-112-	¹ 9. [es-C] ¹ 9. [es-C] ¹ 10 0 1 0 0 1 1 18 [es-C] ¹ 1 1 0 0 1 1 1 18 [es-C] ¹ 1 1 0 0 1 1 1 0 0 2 12 2 3 3 13 18 10 0 1 1 1 0 0 2 12 2 3 3 13 18 10 0 1 1 1 0 0 1 1 0 0 1 1 0 0 1 1 0 0 1 1 0 0 1 1 0 0 1 1 0 0 1 1 0 0 1 1 0 0 1 1 0 0 1 1 0 0 1 1 0 0 1 1 0 0 1 1 0 0 1 1 0 0 1 0 0 1 0	bour de 2 3 1 2 5 1 0 0 1 0 5 2 0 0 1 0 5 2 0 0 0 1 0 5 2 0 0 0 6 4 5 1 1 1 0 3 2 1 1 8 41.44 3.39 34.64	ds tot 67126100110631 % ds tot 51122132330 %	.3 5 3 0 3 1 0 0 2 2 1 2 0 Ga Ga ff 4 3 4 5 3 2 2 3 2 6 Ga Ga	29 13 1 2 10 0 4 6 77 me: 12 0 0 4 6 77 me: 12 0 0 4 6 77 8 2 6 3 21 8 2 6 4 73 me: 12 73 me: 12 73 8 2 6 73 73 73 73 73 73 73 73 74 73 74 74 75 75 75 75 75 75 75 75 75 75 75 75 75	0 1 3 1 2 1 0 1 4 0 1 3 4 0 1 3 4 0 1 3 4 0 1 3 4 0 1 4 0 1 4 0 1 4 0 1 5 1 5 1 5 1 1 1 1 1 1 1 1 1 1 1 1 1	02222000020 10 5 56 56 56 56 56 56 56 56 56 56 56 56 56	0 0 0 0 0 0 0 0 0 0 0 0 0 0 0 0 0 0 0
BYU Point 2nd Benc BY/VIST ## 022/VIST ## 03 04 15 0224 45 TOTZ 3-Pt: 10 15 0224 45 TOTZ 3-Pt: 10 05 31 2 05 31 2 0 DTZ 12 0 DTZ 12 0 DTZ 12 0 DTZ 12 0 DTZ 12 0 DTZ 12 DTZ 2 DTZ 2 DTZ 2 DTZ 2 DTZ 2	Cougars ts in the paint- chance points chance points (D at W OB/07 7.76 ; TORS. BYL DOS Player YOUNG, Keen Player YOUNG, Keen Player AINGE, Austin BALDERSON, CLIMMARD, I ROSE, Mike BALDERSON, CLIMMARD, I ROSE, Mike WANDVIC, Wi MALAWAN F BURGSS, Sa MURDOCK, BALDERSON, CLIMMARD, I ROSE, Mike SONGONDO, J JONES, Bran Cottor, Bannow SPENCER, Jan OKOYE, Ike SONGONDO, 1 SPENCER, JAN SPENCER, JAN SPE	LV 24. E. LV 34. E. LV 34. E. JUNT, M. JUNT, M.	39 1 37 1 1 1 1 1 1 1 1 2 2 3 3 9 9 9 9 9 9 9 9 9 9 9 9 9	6. F. F. ore NU NU NU NU NU NU NU NU NU NU NU NU NU NU NU NU NU NU NU NU NU NU NU NU NU NU NU NU NU NU NU NU NU NU NU NU NU NU NU NU NU NU NU NU NU NU NU NU NU NU NU NU NU NU NU NU NU NU NU NU NU NU NU NU NU NU NU NU NU NU NU NU NU NU NU NU NU NU NU NU NU NU NU NU NU NU NU NU NU NU NU NU NU NU NU NU NU NU NU NU NU NU NU NU NU NU NU NU NU NU NU NU NU NU NU NU NU NU NU NU NU NU NU NU NU NU NU NU NU NU NU NU NU NU NU NU NU NU NU NU NU NU NU NU NU NU NU NU NU NU NU NU NU NU NU NU NU NU NU NU NU NU NU NU NU NU NU NU NU NU NU NU NU NU NU NU NU NU NU NU NU NU NU NU NU NU NU NU NU NU NU NU NU NU NU NU NU NU NU NU NU NU NU NU NU NU NU NU NU NU NU NU NU NU NU NU NU NU NU NU NU NU NU NU NU NU NU NU NU NU NU NU NU NU NU NU NU NU NU NU NU NU NU NU NU NU NU NU NU NU NU NU NU NU NU NU NU NU NU NU NU NU NU NU NU NU NU NU NU NU NU NU NU NU NU NU NU NU NU NU NU NU NU NU NU NU NU NU NU NU NU NU NU NU NU NU NU NU NU NU NU NU NU NU NU NU NU NU NU NU NU NU NU NU NU NU NU NU NU NU NU NU NU NU NU NU NU NU NU NU NU NU NU NU NU NU NU NU NU	oints batied C Judito Fig 19 3 3 4 6 1 0 3 2 1 4 6 0 0.0 % 1 4 6 1 0 3 2 1 4 6 1 0 3 2 1 4 6 8 3 1 1 2 1 4 3 5 8 8 3 % 3 4 6 1 0 3 2 1 4 6 1 0 3 2 1 4 6 8 3 1 1 2 1 4 3 5 8 8 3 % 3 7 7 9 8 1 3 1 1 2 1 4 3 5 8 8 3 % 3 7 7 9 8 1 3 1 1 2 1 4 3 5 8 1 3 %	off the control of th	urnov point es. Le Lara t fga 0 0 2 1 2 6 0 0 1 0 0 2 1 2 6 0 0 1 0 0 2 1 2 6 0 0 2 1 2 6 0 0 2 1 2 6 0 0 2 1 0 0 0 2 1 0 0 0 2 1 0 0 0 0	s-LV and c $f_{1,0}$ mile, ft 9 3 1 0 3 0 0 0 6 22 Hall Hall Hall Hall Hall Hall Hall Hall	6,BY hang Wyc fta110204002006 399.11-4 221 fta00112600 199.112-112 112	¹ 9. [es-C] ¹ 9. [es-C] ¹ 10 0 1 0 0 1 1 18 [es-C] ¹ 1 1 0 0 1 1 1 18 [es-C] ¹ 1 1 0 0 1 1 1 0 0 2 12 2 3 3 13 18 10 0 1 1 1 0 0 2 12 2 3 3 13 18 10 0 1 1 1 0 0 1 1 0 0 1 1 0 0 1 1 0 0 1 1 0 0 1 1 0 0 1 1 0 0 1 1 0 0 1 1 0 0 1 1 0 0 1 1 0 0 1 1 0 0 1 1 0 0 1 1 0 0 1 1 0 0 1 0 0 1 0	bour de 2 3 1 2 5 1 0 0 1 0 5 2 0 0 1 0 5 2 0 0 0 1 0 5 2 0 0 0 6 4 5 1 1 1 0 3 2 1 1 8 41.44 3.39 34.64	ds tot 67126100110631 % ds tot 51122132330 %	.3 5 3 0 3 1 0 0 2 2 1 2 0 Ga Ga ff 4 3 4 5 3 2 2 3 2 6 Ga Ga	29 13 1 2 10 0 4 6 77 me: 12 0 0 4 6 77 me: 12 0 0 4 6 77 8 2 6 3 21 8 2 6 4 73 me: 12 73 me: 12 73 8 2 6 73 73 73 73 73 73 73 73 74 73 74 74 75 75 75 75 75 75 75 75 75 75 75 75 75	0 1 3 1 2 1 0 1 4 0 1 3 4 0 1 3 4 0 1 3 4 0 1 3 4 0 1 4 0 1 4 0 1 4 0 1 5 1 5 1 5 1 1 1 1 1 1 1 1 1 1 1 1 1	02222000020 10 5 56 56 56 56 56 56 56 56 56 56 56 56 56	0 0 0 0 0 0 0 0 0 0 0 0 0 0 0 0 0 0 0



2006-07 BYU Cougars BYU Cougars Combined Team Statistics (as of Mar 03, 2007) All games

RECORD: ALL GAMES CONFERENCE NON-CONFEREN		OVERALL (23-7) (13-3) (10-4)	HOM (17- (8-0 (9-0	0))	Ċ	AWA 6-6 5-3 1-3	5) 3)			NEU7 (0-1 (0-0 (0-1	L)))	
## Player GP-GS	•	TAL 3-P	•		REBC			ישת	FO	3 110	D11- 0+1	Pts Avq
## Player GP-GS	MinAvg FG-FGA		Pct FT-FTA		Off Def		-		FO 	A 10	DIK SUI	PLS AVG
03 YOUNG, Keena 30-30	852 28.4 206-368	3.560 0-0	.000 100-124	.806	68 118	186	6.2	71	1	1 65	4 12	512 17.1
44 PLAISTED, Trent 30-29			.000 81-163	. 497	77 106	183	6.1	102	3	36 48	40 13	365 12.2
30 CUMMARD, Lee 30-30	871 29.0 98-178	3 .551 36-80	.450 43-53	.811	50 113	163	5.4	89	3	36 41	27 45	275 9.2
23 BALDERSON, Jimmy 30-27			.346 47-72	. 653	25 72	97		61			2 36	
13 AINGE, Austin 30-22				.720	6 85		3.0		0 1:		1 19	
45 TAVERNARI, Jonathan 24-0	295 12.3 64-12		.397 15-21	.714	18 48		2.8		1		4 18 0 9	
01 BROADUS, Rashaun 15-11 02 ROSE, Mike 28-0	436 15.6 57-131	.344 14-46 .435 47-108	.304 14-24 .435 8-11	.583 .727	8 21 6 31	29 37	1.9 1.3	30 35	0		1 6	
20 BURGESS, Sam 27-0	291 10.8 38-67	.567 15-31	.484 18-27	.667	12 25	37		30		28 18	1 9	
15 MALAMAN, Fernando 24-0	227 9.5 20-55	.364 3-15	.200 13-17	.765	15 32	47		33	1		13 7	
10 IVANOVIC, Vuk 22-1	179 8.1 21-54	.389 0-0	.000 6-10	. 600	12 38	50		26	0	LO 16	7 2	48 2.2
24 MURDOCK, Ben 27-0	197 7.3 12-32	.375 6-16	.375 12-18	.667	7 14	21	0.8	25	1 3	28 13	09	42 1.6
50 MACGREGOR, Gavin 11-0	46 4.2 6-10	.600 0-0	.000 1-2	.500	4 2	6	0.5	8	0	1 1	52	13 1.2
TEAM					47 51	98	3.3	0		4		
Total 30		1 .492 228-551		666	355 756	1111	37 0	579	12 4	36 405	105 187	2334 77 8
Opponents		31 .434 170-514										
TEAM STATISTICS	BY	OPP	DATE	OE	PONENT					W/L	SCORE	ATTEND
SCORING	2334	2042	11/15/06		. 5 UCLA					L	69-82	
Points per game	77.8	68.1	11-18-06		AHO STATE		GALS			W OI		
Scoring margin FIELD GOALS-ATT	+9.7 856-1741	- 729-1681	11/22/06 11/24/06		ORTLAND PI		ושתוווי	חסדפס	c	W W	79-50 80-61	
Field goal pct	.492	.434	11/29/06		ise State				5	" L	68-72	
3 POINT FG-ATT	228-551	170-514	12-02-06		ber State					w 01		
3-point FG pct	.414	.331	12/06/06		N JOSE ST			ANS		W	81-69	
3-pt FG made per game	7.6	5.7	12/9/06	vs No	. 25 Mich	nigan	St. S	Spart	ans	L	61-76	11187
FREE THROWS-ATT	394-592	414-603	12/13/06	at La	mar Unive	ersit	У			LOI	77-86	
Free throw pct	. 666	. 687	12/16/06		AH STATE					W	75-62	
REBOUNDS	1111	936	12/22/06		STERN ORE		WOLVE	S		W	102-40	
Rebounds per game	37.0	31.2	^12/28/06		BERTY FLA				~	W	73-59	
Rebounding margin ASSISTS	+5.8 486	376	^12/29/06 ^12/30/06		AL ROBERT			SAGLE	5	W W	72-62 77-68	
Assists per game	16.2	12.5	*01/06/07		N DIEGO S			CS		w	80-58	
TURNOVERS	405	421	*01/10/07		U HORNED					W	89-65	
Turnovers per game	13.5	14.0	*01/13/07	at UN	LV Rebels	3				L	75-83	12946
Turnover margin	+0.5	-	*01/16/07	WY	OMING CON	BOYS				W	89-81	12817
Assist/turnover ratio	1.2	0.9	*01/20/07		lorado St	ate 1	Rams			L	78-90	
STEALS	187	206	*01/24/07		w Mexico					W	70-49	
Steals per game	6.2	6.9	*01/27/07). 13 AIR	FORCI	E FAL	CONS		W	61-52	
BLOCKS	105	94	*01/31/07 *02/03/07	at Ut		י חוד ס	PT C			W	76-66	
Blocks per game WINNING STREAK	3.5 2	3.1	*02/03/07 *02-06-07). 25 UNLN roming Cow		619			W W	90-63 77-73	
Home win streak	17	-	*02/10/07	-	U Horned	-	s			W	85-72	
ATTENDANCE	205243	109290	*02/14/07		W MEXICO	-				w	96-83	
Home games-Avg/Game	17-12073	12-8175	*02/21/07		LORADO SI					W	76-67	
Neutral site-Avg/Game	_	1-11187	*02-24-07		N DIEGO S					L	74-86	
			*2/27/07		. 20 Air	Force	e Falo	cons		W	62-58	
SCORE BY PERIODS:	1st 2nd	OT Total	*03/03/07		AH UTES					W	85-62	22812
			^ = BYU Holida	-	SIC							
BYU Cougars Opponents		30 - 2334 29 - 2042	<pre>* = Conference</pre>	game								

2006-07 BYU Cougars BYU Cougars Combined Team Statistics (as of Mar 03, 2007) Conference games

RECORD: ALL GAMES CONFERENCE NON-CONFERENC		(1	ERALL 3-3) 3-3) -0)		HOM (8-0 (8-0 (0-0))		(AWA 5-3 5-3 0-0	3) 3)			()	0-0 0-0)			
-	MinAvg	TOTAL FG-FGA Pc	t 3FG-FG	A Pct	FT-FTA	Pct		Def	Tot	Avg								
1 BROADUS, Rashaun 1-1	31 31.0	 6-11 .54		. 600		1.000		2		3.0		0	 4	2	0	2		19.0
3 YOUNG, Keena 16-16	439 27.4	112-201 .55	7 0-0	.000	56-70	.800	35	53	88	5.5	37	0	22	32	1	8	280	17.5
4 PLAISTED, Trent 16-16			3 0-0	.000	46-94	.489	36	46	82	5.1	51	1	19	19	24	7	206	12.9
3 AINGE, Austin 16-15	479 29.9	49-97 .50	5 32-61	. 525	22-31	.710	4	57	61	3.8	27	0	78	43	1	12	152	9.5
0 CUMMARD, Lee 16-16	464 29.0	47-82 .57	3 17-39	.436	26-33	.788	22	57	79	4.9	50	0	46	27	20	23	137	8.0
5 TAVERNARI, Jonathan 16-0	223 13.9	48-87 .55	2 23-51	.451	14-19	.737	13	38	51	3.2	24	1	10	14	1	11	133	8.3
2 ROSE, Mike 16-0	305 19.1	38-85 .44	7 33-70	.471	7-7	1.000	4	18	22	1.4	27	0	16	11	0	4	116	7.3
3 BALDERSON, Jimmy 16-16	356 22.3	37-92 .40	2 18-39	.462	16-27	. 593	11	31	42	2.6	24	1	28	26	1	13	108	6.8
0 BURGESS, Sam 13-0	139 10.7	17-33 .51	5 3-12	.250	11-13	.846	7	13	20		17	0	14	6	1	5	48	3.'
4 MURDOCK, Ben 16-0	141 8.8	8-22 .36	4 3-10	. 300	9-13	. 692	5	10	15	0.9	19	1	22	9	0	6	28	1.8
5 MALAMAN, Fernando 10-0	66 6.6	6-13 .46		.000		.400	3	8	11	1.1	10	0	4	8	4	2	14	1.4
-	73 6.1	8-21 .38		.000		.000				1.7		0	5	4	2	1		1.3
0 MACGREGOR, Gavin 6-0	28 4.7	3-4 .75	0 0-0	.000	0-0	.000	2	2		0.7		0	0	0	3	1	6	1.0
TEAM							24	27	51	3.2	0			2				
		459-890 .51					172	377	549	34.3	313	4	268	203	58	95	1263	78.
Opponents 16 3	3200	396-880 .45	0 86-26	6.323	230-330	. 697	155	314	469	29.3	302	-	195	199	51	94	1108	69.2
TEAM STATISTICS	B		PP	DAT	E		PONEN							I/L		ORE	ATT	
SCORING	126		08		06/07					AZTE	cs		W			-58		290
Points per game	78.	9 69	.2	*01/	10/07	TC	U HOF	RNED	FROG	5			W	I	89	-65	10	806
Scoring margin	+9.	7	-	*01/	13/07	at UN	LV Re	ebels						L	75	-83	12	946
FIELD GOALS-ATT	459-89	0 396-8	80	*01/	16/07	WY	OMING	G COW	BOYS				W	I	89	-81	128	817
Field goal pct	.51	6.4	50	*01/	20/07	at Co	lorad	do St	ate 1	Rams				L	78	-90	5'	760
3 POINT FG-ATT	132-28				24/07	at Ne							W			-49		511
3-point FG pct	.45		23		27/07			AIR	FORCI	E FAL	CONS		W			-52		700
3-pt FG made per game	8.		. 4		31/07	at Ut							W	-		5-66		244
FREE THROWS-ATT	213-31				03/07		. 25						W	-		-63		899
Free throw pct	. 67		97		06-07	at Wy		-	-				W			-73		980
REBOUNDS	54		69		10/07	at TC			-				Ŵ			5-72		824
Rebounds per game	34.		.3		14/07		W MEX						W			5-83		112
Rebounding margin	+5.		-		21/07		LORAL			RAMS			W			5-67		767
ASSISTS	26		.95		24-07	at SA								. L		-86		414
Assists per game	16.		.2		7/07	at No			rorce	e ral	cons		W W			2-58		146 812
TURNOVERS	20: 12.		.99 .4		03/07 YU Holida		AH UI	123					Ň	1	85	-02	220	012
Turnovers per game Turnover margin	-0.2		-		onference	-	arc											
Assist/turnover ratio	-0		.0	~ _ C	Onterence	e game												
STEALS	9		94															
Steals per game	5.		.9															
BLOCKS	5		51															
Blocks per game	3.		.2															
WINNING STREAK		2	-															
Home win streak		8	_															
ATTENDANCE	12420		25															
Home games-Avg/Game	8-1552																	
Neutral site-Avg/Game			-0															
SCORE BY PERIODS:		2nd Tota	-															

2006-07 BYU Cougars BYU Cougars Combined Team Statistics (as of Mar 03, 2007) Games won

ALL GAMES CONFERENCE NON-CONFEREN			(13	-0) -0) -0)		(17- (8-0 (9-0)		(6-0 5-0 1-0))			Ċ	0-0 0-0	D)			
# Player GP-GS	MinAvg	•		3-F 3FG-FGA		FT-FTA	Pct	 0ff			 Avg	PF	FO	A	то	Blk	Stl	Pts	Av
3 YOUNG, Keena 23-23						 79-101	.782				7.0			30	 50	4		409	
4 PLAISTED, Trent 23-22					.000	57-119	.479	68	78	146		76	2	31	37		12		11.
0 CUMMARD, Lee 23-23					. 397		.809	42	88	130				65	31			209	
3 AINGE, Austin 23-16						31-44	.705	5	68	73	3.2			103	51		14		
3 BALDERSON, Jimmy 23-22						39-61	. 639	17	59	76	3.3	44		43	40	2			
5 TAVERNARI, Jonathan 19-0	244 12.8						.778	16	38	54		17	0	13	13		16	140	
1 BROADUS, Rashaun 11-8	233 21.2					12-17	.706				1.9	22	õ	21	18	0	8		7.
2 ROSE, Mike 21-0	341 16.2				.419	8-9	.889	6	28		1.6		õ	16	12	1	6	134	
0 BURGESS, Sam 22-0	228 10.4					17-26	.654	8	21		1.3		õ	21	14	1			4.
0 IVANOVIC, Vuk 15-1	139 9.3				.000	6-10	.600	9	34	43		19	õ	7	14	7	2		2.
5 MALAMAN, Fernando 18-0	166 9.2					11-15	.733	8	23	-	1.7		1	7			5		2.
4 MURDOCK, Ben 21-0	148 7.0					10-16	. 625	6	12		0.9	19	0	21	10	10	8		1.
0 MACGREGOR, Gavin 9-0	41 4.6	6-10			.000		.500	3	2		0.6		0	1	10	5	2		1.
TEAM	41 4.0	0-10	. 000	0-0	.000	1-2	. 500	34	41		3.3	0	0	-	2	5	2	15	1.
02						323-485						420					157	1020	
Total 23 Opponents 23	4650 4650					323-485 301-427													
TEAM STATISTICS		BY	OP		DATH			PONEN							W/L		CORE	ATT	
SCORING	183					 18-06		AHO S			TATIS				 N 01		1-78		 854
Points per game	79		63.			22/06		RTLAN						-	 N		9-50		202
Scoring margin	+15			-		24/06					HUNDE	RBTRI	bs		N)-61		859
FIELD GOALS-ATT	671-134		520-127		•	02-06	at We									r 73			326
Field goal pct	.50		.40			06/06					SPART	ANS			N		L-69		729
3 POINT FG-ATT	167-42		126-40		•	16/06		AH SI						v. V			5-62		335
3-point FG pct	.40		. 31			22/06					VOLVE:	s		V			2-40		277
3-pt FG made per game	7		5.			28/06		BERTY				-		V			3-59		284
FREE THROWS-ATT	323-48		301-42			29/06					LDEN 1	EAGLE	s		N		2-62		397
Free throw pct	. 60		.70		•	30/06		TON H						V			7-68		103
REBOUNDS	8		68		•	06/07					AZTE	CS		V)-58		290
Rebounds per game	39		29.			10/07		U HOF				00		v. V			9-65		806
Rebounding margin	+9		29.			16/07		OMING						v. V			9-81		817
ASSISTS	3'		25			24/07	at Ne			DOID				v v)-49		511
Assists per game	16		11.			27/07				FORCI	E FAL	CONS		v v			L-52		700
TURNOVERS	3(33			31/07	at Ut		AIN	I OIG	- I'MD	COND		v v			5-66		244
Turnovers per game	13		14.			03/07		. 25	TINTA	REBI	et.s				N		0-63		899
Turnover margin	+1		14.			06-07	at Wy				-110				N		7-73		980
Assist/turnover ratio	1		0.			10/07	at TC				-			v v			5-72		824
STEALS	1		15			14/07		W MEX		-					N		5-83		112
		.8	6.			· .		LORAL						v			5-67		767
Steals per game BLOCKS		. o 93		3	*2/2	21/07 7/07	at No					0079		V	-		2-58		146
		.0	2.))))))))))))))))))))))))))))))))))))))		'. ∠0 'AH U1		FOLG	- rai	COURS		v			5-62		812
Blocks per game		23	۷.	_		YU Holida			500					v	•	03	-02	22	012
Home win streak		23 L7		-		onference	-	310											
ATTENDANCE	20524		4903				game												
Home games-Avg/Game	17-120		6-817																
Neutral site-Avg/Game	17-120	-	0-017																
SCORE BY PERIODS:		2nd	OT	Total															

2006-07 BYU Cougars BYU Cougars Combined Team Statistics (as of Feb 24, 2007) Games lost

RECORD: ALL GAMES CONFERENCE NON-CONFEREN		··· (0-1 0-1 0-1	7) 3)		HOM (0-0 (0-0 (0-0)		(0-6 0-3 0-3	3)			(0-1 0-0 0-1))			
# Player GP-GS	MinAvg	TOTAL FG-FGA	•	•	•	FT-FTA		 0ff				PF	FO	A	то	Blk	Stl	Pts	Avç
3 YOUNG, Keena 7-7	209 29.9		 .513	0-0		21-23	 .913		18	24			 1	 11	15		 3	103	14 5
4 PLAISTED, Trent 7-7	208 29.7		.500	0-0	.000		.545	9	28	37	5.3		1	5	11	6	1		13.7
3 BALDERSON, Jimmy 7-5	180 25.7		.500	9-20	.450		.727		13	21	3.0		1	9	13	õ	5		9.6
0 CUMMARD, Lee 7-7	206 29.4		.533	13-22	.591		.833	8	25	33			2	21	10	3	8	66	
3 AINGE, Austin 7-6	154 22.0		.469	12-20	. 600		.833		17	18			0	25	19	0	5	47	
5 TAVERNARI, Jonathan 5-0	51 10.2		. 393	9-23	.391		. 333	2	10	12			1	2	2	Ō	2	32	
2 ROSE, Mike 7-0	95 13.6		.462	11-22	.500		.000	0	3	3			0	2	4	0	0		5.0
1 BROADUS, Rashaun 4-3	105 26.3	6-26	.231	1-11	.091	2-7	.286	1	7	8	2.0	8	0	12	12	0	1	15	3.8
0 BURGESS, Sam 5-0	63 12.6	7-13	.538	3-5	. 600	1-1	1.000	4	4	8	1.6	6	0	7	4	0	2	18	3.6
5 MALAMAN, Fernando 6-0	61 10.2	4-15	.267	1-6	.167	2-2	1.000	7	9	16	2.7	7	0	3	4	3	2	11	1.8
4 MURDOCK, Ben 6-0	49 8.2	2-6	. 333	2-6	. 333	2-2	1.000	1	2	3	0.5	6	1	7	3	0	1	8	1.3
0 IVANOVIC, Vuk 7-0	40 5.7	2-7	.286	0-0	.000	0-0	.000	3	4	7	1.0	7	0	3	2	0	0	4	0.6
0 MACGREGOR, Gavin 2-0	5 2.5	0-0	.000	0-0	.000	0-0	.000	1	0	1	0.5	0	0	0	0	0	0	0	0.0
TEAM								13	10	23	3.3	0			2				
Total 7		185-400							150	214	30.6	149	7	107	101	12	30	502	71.7
Opponents 7	1425	209-407	.514	44-113	. 389	113-176	. 642	83	170	253	36.1	109	-	123	82	31	52	575	82.1
TEAM STATISTICS		9Y	OPE		DAT	E 		PONEN							I/L		ORE	ATTE	
SCORING	50	2	575	5	11/	15/06	at No	. 5 U	CLA	Bruir	ns				L	69	-82	92	297
Points per game	71.	7	82.1	_	•	29/06	at Bo	ise S	tate	Bror	ncos				L	68	-72	55	505
Scoring margin	-10.		-			9/06	vs No			-		Spart	ans	3	L		-76	111	
FIELD GOALS-ATT	185-40		9-407		· · .	13/06	at La				7				LOT		-86		150
Field goal pct	.46		.514		· · .	13/07	at UN				_				L		-83	129	
3 POINT FG-ATT	61-13		4-113			20/07	at Co				Rams				L		-90		760
3-point FG pct	.45		.389			24-07 YU Holida	at SA		GUS	TATE					L	/4	-86	124	.14
3-pt FG made per game FREE THROWS-ATT	71-10		3-176			onferenc	-	SIC											
Free throw pct	.66		. 642		0	0	e guine												
REBOUNDS	21		253																
Rebounds per game	30.		36.1																
Rebounding margin	-5.	6	-	-															
ASSISTS	10	7	123	3															
Assists per game	15.	3	17.6	5															
TURNOVERS	10	1	82	2															
Turnovers per game	14.		11.7	1															
Turnover margin	-2.		-																
Assist/turnover ratio	1.		1.5																
STEALS		0	52																
Steals per game	4.		7.4																
BLOCKS Blocks per game	1.	.2 7	31 4.4																
WINNING STREAK		0	4.4																
Home win streak		0	_																
ATTENDANCE			60259)															
Home games-Avg/Game	0-		-8179																
Neutral site-Avg/Game	-		11187																
SCORE BY PERIODS:		2nd OT	Т	otal															
				502															

2006-07 BYU Cougars BYU Cougars Combined Team Statistics (as of Mar 03, 2007) Home games

RECORD: ALL GAMES CONFERENCE NON-CONFEREN			OVEI (17- (8-0) (9-0)	-0)))		HOMI (17-0) (8-0) (9-0)	0))		(AWA 0-0 0-0))			(EU1 0-0 0-0))			
-	MinAvg	FG-FG		3FG-FGA	Pct	FT-FTA	Pct		Def	Tot	Avg								
3 YOUNG, Keena 17-17				0-0		 53-63	.841				7.4				41	4		287	
4 PLAISTED, Trent 17-16	475 27.9	82-15	2.539	0-0	.000	42-91	.462	57	61	118	6.9	55	1	24	30	30	10	206	12.3
0 CUMMARD, Lee 17-17	492 28.9	53-10	2.520	18-46	.391	32-37	.865	35	68	103	6.1	47	1	53	24	16	30	156	9.2
3 AINGE, Austin 17-10				31-65	.477	27-38	.711	4	52	56	3.3	20	0	72	37	1	7	152	8.9
3 BALDERSON, Jimmy 17-16	410 24.1	48-12	6 .381	12-45	.267	31-45	. 689	12	47	59	3.5	39	1	33	26	2	23	139	8.2
1 BROADUS, Rashaun 10-8	201 20.1	22-56	. 393	11-31	.355	12-17	.706	6	13	19	1.9	20	0	20	16	0	7	67	6.'
2 ROSE, Mike 16-0	245 15.3			27-65	.415	8-9	.889	5	21		1.6	-			11	1		107	
5 TAVERNARI, Jonathan 13-0	157 12.1	34-65		14-35	.400	3-6	.500		26		3.2		0	11	9	4			6.5
0 BURGESS, Sam 17-0	173 10.2			11-23		14-22	.636		19		1.5			17		1			4.0
0 IVANOVIC, Vuk 10-1	102 10.2			0-0	.000		.667	6	26	-	3.2			4	9	5	1		3.4
5 MALAMAN, Fernando 14-0	158 11.3			2-9		11-13	.846		23		2.1			7		10			3.2
	106 7.1					8-13	.615	6	9		1.0			15	6	0	-	-	1.
	25 3.6	4-7	.571	0-0	.000	1-2	.500	1	1		0.3		0	1	1	4	1	9	1.3
TEAM									29		3.1				1				
Total 17	3425					248-365													
Opponents 17	3425	374-96	1 .389	91-300	.303	241-337	.715	167	353	520	30.6	337	-	175	254	47	126	1080	63.
TEAM STATISTICS		3Y	OPP		DATE	3		PONEN							I/L		CORE	ATTI	
SCORING	138		1080			18-06		ано з							r o i				854
Points per game		.7	63.5		11/2	22/06	PO	RTLAN	ID PI	LOTS				W	I	79	9-50	82	202
Scoring margin		.2	-		11/2	24/06	SO	UTHEF	N UI	AH TH	HUNDE	RBIRI	os	W	I	80	0-61	88	859
FIELD GOALS-ATT			374-961		12/0	06/06	SA	N JOS	SE SI	ATE S	SPART	ANS		W	I		L-69		729
Field goal pct			. 389			16/06		AH SI						W			5-62		335
3 POINT FG-ATT			91-300			22/06					OLVE	S		W			2-40		277
3-point FG pct			. 303			28/06		BERTY						Ŵ			3-59		284
3-pt FG made per game	7.		5.4			29/06					LDEN I	EAGLE	s	W W			2-62		397
FREE THROWS-ATT	248-36		241-337 .715			30/06		TON H				~~		N W	-		7-68)-58		103 290
Free throw pct REBOUNDS	. 6		. 715			06/07 10/07		U HOF			AZTE(LS		N W			9-65		290 806
Rebounds per game	41.		30.6			16/07		OMING			5			N W			9-81		817
Rebounding margin	+10					27/07					E FAL	CONS		W			L-52		700
ASSISTS	29		175			03/07		. 25				COND		Ŵ)-63		899
Assists per game	17.		10.3			14/07		W MEX						Ŵ			5-83		112
TURNOVERS	23		254			21/07		LORAL						W			5-67		767
Turnovers per game	13		14.9			03/07		AH UI						Ŵ			5-62		812
Turnover margin	+1					YU Holida													-
Assist/turnover ratio	1		0.7			onference	-	-											
STEALS	11		126				-												
Steals per game	6.	. 9	7.4																
BLOCKS	-	78	47																
Blocks per game	4.	. 6	2.8	1															
WINNING STREAK		L7	-																
Home win streak		L7	-																
ATTENDANCE	20524		0																
Home games-Avg/Game Neutral site-Avg/Game	17-1207	73	0-0 0-0																
-	_	• -																	
SCORE BY PERIODS:		2nd 	от т 	otal															

2006-07 BYU Cougars BYU Cougars Combined Team Statistics (as of Feb 27, 2007) Away/Neutral

RECORD: ALL GAMES CONFERENCE NON-CONFERENC			OVEI (6- (5-3 (1-4	3)		HOMI (0-0) (0-0) (0-0))		(AWA 6-6 5-3 1-3)			(EU1 0-1 0-0	L)))	L		
## Player GP-GS	MinAvg		Pct	3FG-FGA	Pct	FT-FTA		Off	Def	UNDS- Tot		PF		A		Blk	Stl	Pts	Avg
03 YOUNG, Keena 13-13				0-0		47-61	.770	23	37	60	4.6	33	1		24	0	5	225	17.3
44 PLAISTED, Trent 13-13	373 28.7	60-112	.536	0-0	.000	39-72	.542	20	45	65	5.0	47	2	12	18	10	3	159	12.2
30 CUMMARD, Lee 13-13			.592	18-34	. 529	11-16	. 688	15	45	60	4.6	42	2	33	17	11	15	119	9.2
23 BALDERSON, Jimmy 13-11			.458	16-36	. 444	16-27	. 593	13	25	38	2.9	22	1	19	27	0	13	108	8.3
45 TAVERNARI, Jonathan 11-0	138 12.5		.484	15-38	. 395	12-15	.800	3	22	25	2.3	20	1	4	6	0	9	87	7.9
13 AINGE, Austin 13-12			.443	19-36	. 528	9-12	.750	2	33	35	2.7		0	56	33	0	12	82	6.3
02 ROSE, Mike 12-0	191 15.9		.438	20-43	.465	0-2	.000	1	10	11	0.9	12	0	6	5	0	0	62	5.2
01 BROADUS, Rashaun 5-3	137 27.4	10-37	.270	3-15	.200	2-7	.286	2	8	10	2.0	10	0	13	14	0	2	25	5.0
20 BURGESS, Sam 10-0	118 11.8	11-23	.478	4-8	. 500	4-5	.800	5	6	11	1.1	14	0	11	7 7	0	3	30	3.0
24 MURDOCK, Ben 12-0	91 7.6	6-11	.545	3-7	. 429	4-5	.800	1	5	6 10	0.5	10	1	13	7	0 2	4 1		1.6
10 IVANOVIC, Vuk 12-0 15 MALAMAN, Fernando 10-0	77 6.4 69 6.9	7-20 4-16	.350	0-0 1-6	.000 .167	0-1 2-4	.000 .500	6 8	12 9	18 17	1.5 1.7	12 9	0 0	6 3	5	2	2		1.2 1.1
50 MACGREGOR, Gavin 4-0	21 5.3	2-3	.250	0-0	.000	2-4	.000	3	1	4	1.0	4	0	0	0	1	1	4	
TEAM	21 3.3	2 5		0 0		0.0		23	22		3.5	0	v	U	3	-	-	-	1.0
Total	2651	350-715	.490	99-223	. 444	146-227	.643	125	280	405	31.2	256	8	194	173	27	70	945	72.7
Opponents 13		355-720				173-266											80		74.0
TEAM STATISTICS		Y	OPP	•	DATE	c 		PONEN							I/L		ORE	ATTI	END
SCORING	94		962		11/1	L5/06	at No								L		9-82	92	297
Points per game	72.	7	74.0		· .	29/06	at Bo	ise S	State	Bron	cos				L		3-72		505
Scoring margin	-1.	3	-		12-0	02-06	at We	ber S	State	Wild	lcats			V	r o i	. 73	8-69	63	326
FIELD GOALS-ATT	350-71	5 3	355-720		12/9	9/06	vs No	. 25	Mich	igan	St.	Spart	tans	5	L	61	-76	111	187
Field goal pct	.49	0	. 493		12/1	L3/06	at La	mar (Jnive	rsity	,				LOI	· 77	-86	31	150
3 POINT FG-ATT	99-22	3	79-214		*01/1	L3/07	at UN	ILV Re	ebels						L	75	5-83	129	946
3-point FG pct	.44	4	.369)	*01/2	20/07	at Co			ate F	lams				L	78	8-90	5	760
3-pt FG made per game	7.		6.1		· · · · ·	24/07	at Ne		<ico< td=""><td></td><td></td><td></td><td></td><td>V</td><td></td><td></td><td>)-49</td><td>13</td><td></td></ico<>					V)-49	13	
FREE THROWS-ATT	146-22		173-266			31/07	at Ut			_				V			5-66	122	
Free throw pct	. 64		. 650			06-07	at Wy	-	-	-				V			7-73		980
REBOUNDS	40		416			L0/07	at TC			-	5			V			5-72		824
Rebounds per game	31.		32.0			24-07	at SA							-	. г		1-86	124	
Rebounding margin	-0.				*2/27	•	at No		Alr	Force	e rai	cons		V		62	2-58	6.	146
ASSISTS	19		201 15.5			(U Holida	-	SIC											
Assists per game TURNOVERS	14. 17		15.5		~ = 00	onference	yalle												
Turnovers per game	13.		12.8																
Turnover margin	-0.																		
Assist/turnover ratio	1.		1.2																
STEALS		0	80																
Steals per game	5.		6.2																
BLOCKS	2	7	47																
Blocks per game	2.	1	3.6	;															
WINNING STREAK		1	-																
Home win streak		0	-																
ATTENDANCE		0	109290																
Home games-Avg/Game Neutral site-Avg/Game	0-		12-8175 1-11187																
SCORE BY PERIODS:		2nd (от т	otal															
BYU Cougars Opponents	427		 14 - 19 -	945 962															

2006-07 BYU Cougars BYU Cougars Category Leaders (as of Mar 03, 2007) All games

FG PERCENTAGE	FG	ATT	Pct
MACGREGOR, Gavin	-	10	
BURGESS, Sam		67	.567
YOUNG, Keena		368	.560
CUMMARD, Lee		178	
PLAISTED, Trent	142	264	.538
TAVERNARI, Jonathan.	64	127	.504
AINGE, Austin	74	153	.484
ROSE, Mike	57	131	.435
BALDERSON, Jimmy	86	209	.411
IVANOVIC, Vuk	21	54	.389
MURDOCK, Ben	12	32	.375
MALAMAN, Fernando	20	55	.364
3-POINT PERCENTAGE	3.50	<u>አ</u> ጥጥ	Pot
AINGE, Austin	50	101	. 495
BURGESS, Sam	15	31	.484
CUMMARD, Lee	36	80	.450
ROSE, Mike	47	108	.435
TAVERNARI, Jonathan.	29	73	.397
MURDOCK, Ben	6	16	.375
BALDERSON, Jimmy	28	81	.346
BROADUS, Rashaun	14	46	.304
MALAMAN, Fernando	3	15	.200

POINTS	G	Pts	Pts/G
YOUNG, Keena	30	512	17.1
PLAISTED, Trent	30	365	12.2
CUMMARD, Lee	30	275	9.2
BALDERSON, Jimmy	30	247	8.2
AINGE, Austin	30	234	7.8
TAVERNARI, Jonathan.	24	172	7.2
ROSE, Mike	28	169	6.0
BURGESS, Sam	27	109	4.0
BROADUS, Rashaun	15	92	6.1
MALAMAN, Fernando	24	56	2.3
IVANOVIC, Vuk	22	48	2.2
MURDOCK, Ben	27	42	1.6

FIELD GOAL ATTEMPTS	G	Att	Att/G
YOUNG, Keena	30	368	12.3
PLAISTED, Trent	30	264	
BALDERSON, Jimmy	30	209	
			7.0
CUMMARD, Lee	30		5.9
AINGE, Austin	30	153	5.1
FIELD GOALS MADE	G	Made	Made/G
YOUNG, Keena	30	206	6.9
PLAISTED, Trent	30	142	4.7
CUMMARD, Lee	30	98	
BALDERSON, Jimmy	30	86	
AINGE, Austin	30		2.5
AINGE, AUSCIN	50	/-2	2.5
3-POINT FG ATTEMPTS	G	Att	Att/G
ROSE, Mike	28	108	3.9
AINGE, Austin		101	
BALDERSON, Jimmy	30	81	
CUMMARD, Lee			2.7
TAVERNARI, Jonathan.	24	73	3.0
3-POINT FGS MADE	G	Made	Made/G
AINGE, Austin	30	50	1.7
ROSE, Mike	28	47	1.7
CUMMARD, Lee	30		
TAVERNARI, Jonathan.			
BALDERSON, Jimmy	30	28	0.9
FREE THROW ATTEMPTS	G	Att	Att/G
PLAISTED, Trent	30	163	5.4
PLAISTED, Trent YOUNG, Keena	30 30	163 124	5.4 4.1
PLAISTED, Trent YOUNG, Keena BALDERSON, Jimmy	30 30 30 30	163 124 72	5.4 4.1 2.4
PLAISTED, Trent YOUNG, Keena BALDERSON, Jimmy CUMMARD, Lee	30 30 30 30 30	163 124 72 53	5.4 4.1 2.4 1.8
PLAISTED, Trent YOUNG, Keena BALDERSON, Jimmy	30 30 30 30 30	163 124 72	5.4 4.1 2.4 1.8
PLAISTED, Trent YOUNG, Keena BALDERSON, Jimmy CUMMARD, Lee	30 30 30 30 30 30	163 124 72 53 50	5.4 4.1 2.4 1.8
PLAISTED, Trent YOUNG, Keena BALDERSON, Jimmy CUMMARD, Lee AINGE, Austin FREE THROWS MADE	30 30 30 30 30 G	163 124 72 53 50 Made	5.4 4.1 2.4 1.8 1.7 Made/G
PLAISTED, Trent YOUNG, Keena BALDERSON, Jimmy CUMMARD, Lee AINGE, Austin FREE THROWS MADE YOUNG, Keena	30 30 30 30 30 G 30	163 124 72 53 50 Made 100	5.4 4.1 2.4 1.8 1.7 Made/G
PLAISTED, Trent YOUNG, Keena BALDERSON, Jimmy CUMMARD, Lee AINGE, Austin FREE THROWS MADE	30 30 30 30 30 G 30 30	163 124 72 53 50 Made 100 81	5.4 4.1 2.4 1.8 1.7 Made/G 3.3 2.7
PLAISTED, Trent YOUNG, Keena BALDERSON, Jimmy CUMMARD, Lee AINGE, Austin FREE THROWS MADE	30 30 30 30 30 G 30 30 30 30	163 124 72 53 50 Made 100 81 43	5.4 4.1 2.4 1.8 1.7 Made/G
PLAISTED, Trent YOUNG, Keena BALDERSON, Jimmy CUMMARD, Lee AINGE, Austin FREE THROWS MADE	30 30 30 30 30 G 30 30 30 30	163 124 72 53 50 Made 100 81 43 47	5.4 4.1 2.4 1.8 1.7 Made/G
PLAISTED, Trent YOUNG, Keena BALDERSON, Jimmy CUMMARD, Lee AINGE, Austin FREE THROWS MADE	30 30 30 30 30 G 30 30 30 30	163 124 72 53 50 Made 100 81 43 47	5.4 4.1 2.4 1.8 1.7 Made/G
PLAISTED, Trent YOUNG, Keena BALDERSON, Jimmy CUMMARD, Lee AINGE, Austin FREE THROWS MADE	30 30 30 30 30 30 30 30 30 30 30	163 124 72 53 50 Made 100 81 43 47 36	5.4 4.1 2.4 1.8 1.7 Made/G
PLAISTED, Trent YOUNG, Keena BALDERSON, Jimmy CUMMARD, Lee AINGE, Austin FREE THROWS MADE YOUNG, Keena PLAISTED, Trent CUMMARD, Lee BALDERSON, Jimmy AINGE, Austin POINTS AVERAGE	30 30 30 30 30 30 30 30 30 30 30 30	163 124 72 53 50 Made 100 81 43 47 36 Pts	5.4 4.1 2.4 1.8 1.7 Made/G 3.3 2.7 1.4 1.6 1.2
PLAISTED, Trent YOUNG, Keena BALDERSON, Jimmy CUMMARD, Lee AINGE, Austin FREE THROWS MADE YOUNG, Keena PLAISTED, Trent CUMMARD, Lee BALDERSON, Jimmy AINGE, Austin POINTS AVERAGE	30 30 30 30 30 30 30 30 30 30 30 30	163 124 72 53 50 Made 100 81 43 47 36 Pts 512	5.4 4.1 2.4 1.8 1.7 Made/G 3.3 2.7 1.4 1.6 1.2 Avg/G
PLAISTED, Trent YOUNG, Keena BALDERSON, Jimmy CUMMARD, Lee AINGE, Austin FREE THROWS MADE YOUNG, Keena PLAISTED, Trent BALDERSON, Jimmy AINGE, Austin POINTS AVERAGE YOUNG, Keena POINTS AVERAGE YOUNG, Keena	30 30 30 30 30 30 30 30 30 30 30 30 30 3	163 124 72 53 50 Made 100 81 43 47 36 Pts 512 365	5.4 4.1 2.4 1.8 1.7 Made/G
PLAISTED, Trent YOUNG, Keena BALDERSON, Jimmy CUMMARD, Lee AINGE, Austin FREE THROWS MADE YOUNG, Keena PLAISTED, Trent BALDERSON, Jimmy AINGE, Austin POINTS AVERAGE YOUNG, Keena POINTS AVERAGE CUMMARD, Lee	30 30 30 30 30 30 30 30 30 30 30 30 30 3	163 124 72 53 50 Made 100 81 43 47 36 Pts 512 365 275	5.4 4.1 2.4 1.8 1.7 Made/G
PLAISTED, Trent YOUNG, Keena BALDERSON, Jimmy CUMMARD, Lee AINGE, Austin FREE THROWS MADE YOUNG, Keena PLAISTED, Trent CUMMARD, Lee BALDERSON, Jimmy AINGE, Austin POINTS AVERAGE YOUNG, Keena	30 30 30 30 30 30 30 30 30 30 30 30 30 3	163 124 72 53 50 Made 100 81 43 47 36 Pts 512 365 275 247	5.4 4.1 2.4 1.8 1.7 Made/G
PLAISTED, Trent YOUNG, Keena BALDERSON, Jimmy CUMMARD, Lee AINGE, Austin FREE THROWS MADE YOUNG, Keena PLAISTED, Trent CUMMARD, Lee BALDERSON, Jimmy AINGE, Austin POINTS AVERAGE	30 30 30 30 30 30 30 30 30 30 30 30 30 3	163 124 72 53 50 Made 100 81 43 47 36 Pts 512 365 275 247 234	5.4 4.1 2.4 1.8 1.7 Made/G 3.3 2.7 1.4 1.6 1.2 Avg/G 17.1 12.2 9.2 8.2 7.8
PLAISTED, Trent YOUNG, Keena BALDERSON, Jimmy CUMMARD, Lee AINGE, Austin FREE THROWS MADE YOUNG, Keena PLAISTED, Trent CUMMARD, Lee BALDERSON, Jimmy AINGE, Austin POINTS AVERAGE YOUNG, Keena PAISTED, Trent POINTS AVERAGE YOUNG, Keena PLAISTED, Trent PLAISTED, Trent PLAISTED, Trent YOUNG, Keena YOUNG, Keena	30 30 30 30 30 30 30 30 30 30 30 30 30 3	163 124 72 53 50 Made 100 81 43 47 36 512 365 275 247 234 172	5.4 4.1 2.4 1.8 1.7 Made/G
PLAISTED, Trent YOUNG, Keena BALDERSON, Jimmy CUMMARD, Lee AINGE, Austin FREE THROWS MADE	30 30 30 30 30 30 30 30 30 30 30 30 30 3	163 124 72 53 50 Made 100 81 43 47 36 912 365 275 247 234 172 92	5.4 4.1 2.4 1.8 1.7 Made/G
PLAISTED, Trent YOUNG, Keena BALDERSON, Jimmy CUMMARD, Lee AINGE, Austin FREE THROWS MADE	30 30 30 30 30 30 30 30 30 30 30 30 30 3	163 124 72 53 50 Made 100 81 43 47 36 912 365 275 247 234 172 92 169	5.4 4.1 2.4 1.8 1.7 Made/G 3.3 2.7 1.4 1.6 1.2 Avg/G 17.1 12.2 9.2 8.2 7.8 7.2 6.1 6.0
PLAISTED, Trent YOUNG, Keena BALDERSON, Jimmy CUMMARD, Lee AINGE, Austin FREE THROWS MADE	30 30 30 30 30 30 30 30 30 30 30 30 30 3	163 124 72 53 50 Made 100 81 43 47 36 912 365 275 247 234 172 92 169	5.4 4.1 2.4 1.8 1.7 Made/G 3.3 2.7 1.4 1.6 1.2 Avg/G 17.1 12.2 9.2 8.2 7.8 7.2 6.1 6.0
PLAISTED, Trent YOUNG, Keena BALDERSON, Jimmy CUMMARD, Lee AINGE, Austin FREE THROWS MADE	30 30 30 30 30 30 30 30 30 30 30 30 30 3	163 124 72 53 50 Made 100 81 43 47 36 512 365 275 247 234 172 92 169 109	5.4 4.1 2.4 1.8 1.7 Made/G
PLAISTED, Trent YOUNG, Keena BALDERSON, Jimmy CUMMARD, Lee AINGE, Austin FREE THROWS MADE	30 30 30 30 30 30 30 30 30 30 30 30 30 3	163 124 72 53 50 Made 100 81 43 47 36 512 365 275 247 234 172 92 169 109 56	5.4 4.1 2.4 1.8 1.7 Made/G 3.3 2.7 1.4 1.6 1.2 Avg/G 17.1 12.2 9.2 8.2 7.8 7.2 6.1 6.0 4.0 2.3
PLAISTED, Trent YOUNG, Keena BALDERSON, Jimmy CUMMARD, Lee AINGE, Austin FREE THROWS MADE	30 30 30 30 30 30 30 30 30 30 30 30 30 3	163 124 72 53 50 Made 100 81 43 47 36 512 365 275 247 234 172 92 169 109 56 48	5.4 4.1 2.4 1.8 1.7 Made/G 3.3 2.7 1.4 1.6 1.2 Avg/G 17.1 12.2 9.2 8.2 7.8 7.2 6.1 6.0 4.0 2.3 2.2

2006-07 BYU Cougars BYU Cougars Category Leaders (as of Mar 03, 2007) All games

REBOUNDS	G	Reb	Reb/G
YOUNG, Keena	30	186	6.2
PLAISTED, Trent		183	
CUMMARD, Lee	30	163	5.4
BALDERSON, Jimmy	30	97	3.2
AINGE, Austin		91	
AINGE, AUSCIN	50	91	5.0
REBOUND AVERAGE	G	Reb	Avg/G
YOUNG, Keena	30	186	6.2
PLAISTED, Trent	30	183	6.1
CUMMARD, Lee	30	163	5.4
BALDERSON, Jimmy		97	3.2
AINGE, Austin	30	91	3.0
AINGE, AUSTIN	50	91	5.0
OFFENSIVE REBOUNDS	G	No.	Avg/G
PLAISTED, Trent	30		2.6
YOUNG, Keena		68	
CUMMARD, Lee	30	50	1.7
BALDERSON, Jimmy	30	25	0.8
TAVERNARI, Jonathan.	24	18	0.8
DEFENSIVE REBOUNDS	G	No.	Avg/G
YOUNG, Keena	30	118	3.9
CUMMARD, Lee	30	113	3.8
PLAISTED, Trent	30	106	3.5
AINGE, Austin	30	85	
BALDERSON, Jimmy		72	
DAIDERSON, CIMMY	50	72	2.7
FOULS	G		Per/G
PLAISTED, Trent	30	102	3.4
CUMMARD, Lee		89	
YOUNG, Keena		71	2.4
	30		
BALDERSON, Jimmy	30	61	2.0
AINGE, Austin	30	41	1.4
FOULOUTS	G	No.	
PLAISTED, Trent	30	3	
CUMMARD, Lee	30	3	
BALDERSON, Jimmy	30	2	
_	30	1	
	24	1	
MALAMAN, Fernando	24	1	
MURDOCK, Ben	24	1	
MORDOCK, Bell	21	Ŧ	

ASSISTS	G	No.	A/G
AINGE, Austin	30	128	4.3
CUMMARD, Lee	30	86	2.9
BALDERSON, Jimmy	30	52	1.7
YOUNG, Keena		41	1.4
PLAISTED, Trent		36	
STEALS	G	No.	s/G
CUMMARD, Lee	30	45	1.5
BALDERSON, Jimmy	30	36	1.2
AINGE, Austin	30	19	0.6
TAVERNARI, Jonathan.	24	18	0.8
PLAISTED, Trent		13	0.4
BLOCKED SHOTS	G	No.	Blk/G
PLAISTED, Trent	30	40	1.3
CUMMARD, Lee	30	27	0.9
MALAMAN, Fernando		13	
,		13	0.3
IVANOVIC, Vuk	22 11	5	0.3
MACGREGOR, Gavin	ΤT	5	0.5
MINUTES	G	No.	Min/G
CUMMARD, Lee	30	871	29.0
YOUNG, Keena	30	852	28.4
PLAISTED, Trent	30	848	28.3
AINGE, Austin	30	755	25.2
BALDERSON, Jimmy	30	741	24.7
Dimberry of the group of the gr	50	,	,
TURNOVERS	G	No.	TO/G
AINGE, Austin	30	70	2.3
YOUNG, Keena		65	
BALDERSON, Jimmy		53	1.8
PLAISTED, Trent	30	48	1.6
CUMMARD, Lee	30	40 41	1.4
COLINED' TEE	30	41	1.4

2006-07 BYU Cougars BYU Cougars Overall/Conference Statistics (as of Mar 03, 2007) All games

	I			OVERALI	STAT	ISTICS	s			1	1			con	FEREN	CE STA	TISTIC	:s			1
SUMMARY	GP-GS	Min/0	G F	G% ЗРТ%	FT%	R/G	A/(G STL	BLK	PTS/G	GP-0	S Mi	in/G	FG%	Зрт%	FT%	R/G	A/G	STL	BLK	PTS/G
YOUNG, Keena	30-30	28.4	4.5	60 .000	.806	6.2	1.	4 12	4	17.1	16-1	.6 2	27.4	. 557	.000	. 800	5.5	1.4	8	1	17.5
PLAISTED, Trent	30-29	28.3	3.5	38 .000	.497	6.1	1.3	2 13	40	12.2	16-1	.6 2	28.5	. 563	.000	. 489	5.1	1.2	7	24	12.9
CUMMARD, Lee	30-30	29.0	.5	51 .450	.811	5.4	2.	9 45	27	9.2	16-1	.6 2	29.0	. 573	.436	.788	4.9	2.9	23	20	8.6
BALDERSON, Jimmy	30-27	24.	7.4	11 .346	.653	3.2	1.	7 36	2	8.2	16-1	.6 2	22.3	. 402	.462	. 593	2.6	1.8	13	1	6.8
AINGE, Austin	30-22	25.2	2.4	84 .495	.720	3.0	4.3	3 19	1	7.8	16-1	.5 2	29.9	.505	.525	.710	3.8	4.9	12	1	9.5
TAVERNARI, Jonathan.	24-0	12.3	3.5	04 .397	.714	2.8	0.	6 18	4	7.2	16-0) 1	L3.9	. 552	.451	.737	3.2	0.6	11	1	8.3
BROADUS, Rashaun	15-11	22.5	5.3	44 .304	.583	1.9	2.3	29	0	6.1	1-1	. 3	31.0	. 545	.600	1.000	3.0	4.0	2	0	19.0
ROSE, Mike	28-0	15.0	6.4	35 .435	.727	1.3	0.	66	1	6.0	16-0) 1	L9.1	. 447	.471	1.000	1.4	1.0	4	0	7.3
BURGESS, Sam	27-0	10.8	3.5	67 .484	.667	1.4	1.	09	1	4.0	13-0) 1	L0.7	.515	.250	.846	1.5	1.1	5	1	3.7
MALAMAN, Fernando	24-0	9.5	5.3	64 .200	.765	2.0	0.	47	13	2.3	10-0)	6.6	. 462	.000	.400	1.1	0.4	2	4	1.4
IVANOVIC, Vuk	22-1	8.3	1.3	89 .000	.600	2.3	0.	52	7	2.2	12-0)	6.1	.381	.000	.000	1.7	0.4	1	2	1.3
MURDOCK, Ben	27-0	7.3	3.3	75 .375	.667	0.8	1.	09	0	1.6	16-0)	8.8	.364	.300	. 692	0.9	1.4	6	0	1.8
MACGREGOR, Gavin	11-0	4.2	2.6	00.000	.500	0.5	0.3	12	5	1.2	6-0)	4.7	.750	.000	.000	0.7	0.0	1	3	1.0
Total	30		. 4	92 .414	.666	37.0	16.3	2 187	105	77.8	16			.516	.457	. 670	34.3	16.8	95	58	78.9
Opponents	30		. 4	34 .331	.687	31.2	12.	5 206	94	68.1	16			. 450	.323	. 697	29.3	12.2	94	51	69.2
	•			OVERALI						1	•					CE STA					• .
SCORING	FG-1	FGA	FG%	3FG-FGA	3PT%	FT-E	TA.	FT%	PTS	PTS/G	FG-	FGA	FG%	3FG	-FGA	3PT%	FT-FT	'A I	?T%	PTS	PTS/G
YOUNG, Keena	206-3	368	. 560	0-0	.000	100-1	L24	. 806	512	17.1	112-	201	.557	0	-0	.000	56-70	. 6	300	280	17.5
PLAISTED, Trent	142-2	264	. 538	0-0	.000	81-1	L63	. 497	365	12.2	80-	·142	.563	0	-0	.000	46-94	.4	189	206	12.9
CUMMARD, Lee	98-3	178	. 551	36-80	.450	43-5	53	.811	275	9.2	47-	-82	.573	17	-39	.436	26-33	3.7	788	137	8.6
BALDERSON, Jimmy	86-3	209	. 411	28-81	.346	47-7	72	. 653	247	8.2	37-	92	.402	18	-39	. 462	16-27	.5	593	108	6.8
AINGE, Austin	74-3	153	. 484	50-101	.495	36-5	50	.720	234	7.8	49-	97	.505	32	-61	. 525	22-31	7	710	152	9.5
TAVERNARI, Jonathan.	64-3	127	. 504	29-73	. 397	15-2	21	.714	172	7.2	48-	-87	.552	23	-51	.451	14-19		737	133	8.3
BROADUS, Rashaun	32-	93	. 344	14-46	.304	14-2	24	. 583	92	6.1	6-	·11	.545	3	-5	. 600	4-4	1.0	000	19	19.0
ROSE, Mike	57-3	131	. 435	47-108	.435	8-1	L1	.727	169	6.0	38-	-85	.447	33	-70	.471	7-7	1.0	000	116	7.3
BURGESS, Sam	38-	67	. 567	15-31	.484	18-2	27	. 667	109	4.0	17-	-33	.515	3	-12	.250	11-13	٤. ٤	346	48	3.7
MALAMAN, Fernando	20-	55	. 364	3-15	.200	13-1	L7	.765	56	5 2.3	6-	·13	.462	0	-2	.000	2-5	. 4	100	14	1.4
IVANOVIC, Vuk	21-	54	. 389	0-0	.000	6-1	LO	. 600	48	2.2	8-	-21	.381	0	-0	.000	0-2	. 0	000	16	1.3
MURDOCK, Ben	12-3	32	. 375	6-16	.375	12-1	L8	. 667	42	1.6	8-	-22	.364	3	-10	.300	9-13	s.e	592	28	1.8
MACGREGOR, Gavin	6-3	10	. 600	0-0	.000	1-2	2	.500	13	1.2	3-	-4	.750	0	-0	.000	0-0	. 0	000	6	1.0
Total	856-3	1741	. 492	228-551	.414	394-5	592	. 666	2334	77.8	459-	890	.516	132	-289	. 457	213-31	.86	570 3	L263	78.9
Opponents	729-3	1681	. 434	170-514	.331	414-6	503	. 687	2042	68.1	396-	880	.450	86	-266	. 323	230-33	10.0	597 :	L108	69.2
				OVERALI	0.000.00	TONTOO					1			001	ייים	CE STA	mT 0 m T 0				
TOTALS	O-REB				FO			 А/ТО		•	•		-REB TO		PF					li Pt	
YOUNG, Keena	68	118	 3 1	 86 71	1	 41 é	 55	0.6	2	 9	3	 85	 53	 88	37	0	 22 3).7	2	9

IUIAIS			IOIAD		10	п	10	A/ 10 1	II FCS			IOIAD		10	А	10	A/ 10 II	I FUS
YOUNG, Keena	68	118	186	71	1	41	65	0.6	29	35	53	88	37	0	22	32	0.7	29
PLAISTED, Trent	77	106	183	102	3	36	48	0.8	27	36	46	82	51	1	19	19	1.0	27
CUMMARD, Lee	50	113	163	89	3	86	41	2.1	20	22	57	79	50	0	46	27	1.7	20
BALDERSON, Jimmy	25	72	97	61	2	52	53	1.0	23	11	31	42	24	1	28	26	1.1	21
AINGE, Austin	6	85	91	41	0	128	70	1.8	20	4	57	61	27	0	78	43	1.8	20
TAVERNARI, Jonathan.	18	48	66	28	1	15	15	1.0	18	13	38	51	24	1	10	14	0.7	18
BROADUS, Rashaun	8	21	29	30	0	33	30	1.1	19	1	2	3	4	0	4	2	2.0	19
ROSE, Mike	6	31	37	35	0	18	16	1.1	27	4	18	22	27	0	16	11	1.5	27
BURGESS, Sam	12	25	37	30	0	28	18	1.6	15	7	13	20	17	0	14	6	2.3	15
MALAMAN, Fernando	15	32	47	33	1	10	15	0.7	7	3	8	11	10	0	4	8	0.5	6
IVANOVIC, Vuk	12	38	50	26	0	10	16	0.6	10	5	15	20	16	0	5	4	1.3	4
MURDOCK, Ben	7	14	21	25	1	28	13	2.2	9	5	10	15	19	1	22	9	2.4	5
MACGREGOR, Gavin	4	2	6	8	0	1	1	1.0	4	2	2	4	7	0	0	0	0.0	4
Total	355	756	1111	579	12	486	405	1.2	102	172	377	549	313	4	268	203	1.3	96
Opponents	304	632	936	564	-	376	421	0.9	90	155	314	469	302	5	195	199	1.0	90

2006-07 BYU Cougars BYU Cougars Team Game-by-Game (as of Mar 03, 2007) All games

TEAM STATISTICS

				TOTA	L	3-PTI	RSI				REBC	UNDS-								
Opponent	Date	Score	W/L	FG-FGA	Pct	3FG-FGA	Pct	FT-FTA	Pct	Off	Def	Tot	Avg	PF	A	то	Blk	Stl	Pts-	Avg
at No. 5 UCLA Bruins	11/15/06	69-82	L	26-45	. 578	10-15	. 667	7-10	.700	3	18	21	21.0	22	16	23	1	3	69	69.0
IDAHO STATE BENGALS	11-18-06	84-78	Wot	27-57	.474	9-27	. 333	21-28	.750	13	27	40	30.5	18	15	17	3	6	84	76.5
PORTLAND PILOTS	11/22/06	79-50	W	28-63	.444	6-15	.400	17-28	.607	17	30	47	36.0	22	14	9	6	8	79	77.3
SOUTHERN UTAH THUNDER	11/24/06	80-61	W	33-64	.516	7-20	.350	7-10	.700	17	22	39	36.8	21	20	18	2	10	80	78.0
at Boise State Bronco	11/29/06	68-72	L	24-55	.436	11-21	.524	9-10	.900	6	24	30	35.4	20	10	11	0	3	68	76.0
at Weber State Wildca	12-02-06	73-69	Wot	28-63	.444	4-15	.267	13-20	.650	15	23	38	35.8	19	12	17	0	9	73	75.5
SAN JOSE STATE SPARTA	12/06/06	81-69	W	32-67	.478	4-16	.250	13-15	.867	16	25	41	36.6	20	17	15	3	8	81	76.3
vs No. 25 Michigan St	12/9/06	61-76	L	23-55	.418	4-17	.235	11-22	.500	10	24	34	36.2	20	13	9	2	6	61	74.4
at Lamar University	12/13/06	77-86	Lot	28-70	.400	7-25	.280	14-21	.667	14	29	43	37.0	23	19	14	3	6	77	74.7
UTAH STATE AGGIES	12/16/06	75-62	W	28-55	.509	6-16	.375	13-25	.520	9	30	39	37.2	17	14	15	6	5	75	74.7
WESTERN OREGON WOLVES	12/22/06	102-40	W	38-66	.576	11-18	.611	15-22	.682	17	26	43	37.7	18	27	13	4	16	102	77.2
LIBERTY FLAMES	12/28/06	73-59	W	27-59	.458	5-17	.294	14-20	.700	11	29	40	37.9	16	15	9	9	4	73	76.8
ORAL ROBERTS GOLDEN E	12/29/06	72-62	W	28-69	.406	5-23	.217	11-17	.647	19	33	52	39.0	16	11	13	3	4	72	76.5
SETON HALL PIRATES	12/30/06	77-68	W	27-63	. 429	7-17	.412	16-26	.615	16	39	55	40.1	14	15	19	5	4	77	76.5
SAN DIEGO STATE AZTEC	01/06/07	80-58	W	27-57	. 474	8-17	.471	18-27	.667	15	28	43	40.3	23	17	21	11	7	80	76.7
TCU HORNED FROGS	01/10/07	89-65	W	32-54	. 593	14-25	.560	11-17	.647	7	27	34	39.9	27	22	15	7	8	89	77.5
at UNLV Rebels	01/13/07	75-83	L	27-61	.443	12-21	.571	9-12	.750	13	18	31	39.4	24	19	14	2	2	75	77.4
WYOMING COWBOYS	01/16/07	89-81	W	27-62	.435	7-17	.412	28-35	.800	16	28	44	39.7	24	13	13	4	7	89	78.0
at Colorado State Ram	01/20/07	78-90	L	31-56	.554	7-13	.538	9-17	.529	7	18	25	38.9	20	17	11	2	4	78	78.0
at New Mexico	01/24/07	70-49	W	26-50	.520	9-18	.500	9-11	.818	6	24	30	38.5	16	21	9	2	6	70	77.6
NO. 13 AIR FORCE FALC	01/27/07	61-52	W	23-53	.434	5-18	.278	10-13	.769	14	28	42	38.6	19	12	14	2	5	61	76.8
at Utah	01/31/07	76-66	W	30-57	.526	7-18	.389	9-15	.600	13	20	33	38.4	14	14	7	2	9	76	76.8
NO. 25 UNLV REBELS	02/03/07	90-63	W	34-59	.576	15-22	. 682	7-16	.438	11	27	38	38.3	15	23	9	4	9	90	77.3
at Wyoming Cowboys	02-06-07	77-73	W	25-46	.543	5-12	.417	22-39	.564	11	20	31	38.0	20	13	10	3	2	77	77.3
at TCU Horned Frogs	02/10/07	85-72	W	32-52	.615	5-11	.455	16-23	.696	7	23	30	37.7	20	16	15	4	8	85	77.6
NEW MEXICO LOBOS	02/14/07	96-83	W	38-68	. 559	9-27	.333	11-17	.647	12	29	41	37.8	16	24	7	4	2	96	78.3
COLORADO STATE RAMS	02/21/07	76-67	W	25-56	.446	2-17	.118	24-31	.774	11	21	32	37.6	17	15	14	1	6	76	78.3
at SAN DIEGO STATE	02-24-07	74-86	L	26-58	.448	10-23	. 435	12-15	.800	11	19	30	37.4	20	13	19	2	6	74	78.1
at No. 20 Air Force F	2/27/07	62-58	W	24-47	.511	8-14	.571	6-12	.500	9	20	29	37.1	18	11	14	4	6	62	77.6
UTAH UTES	03/03/07	85-62	W	32-54	. 593	9-16	.563	12-18	.667	9	27	36	37.0	20	18	11	4	8	85	77.8
BYU Cougars		2334		856-1741	. 492	228-551	.414	394-592	.666	355	756	1111	37.0	579	486	405	105	187	2334	77.8
Opponents		2042		729-1681	.434	170-514	.331	414-603	.687	304	632	936	31.2	564	376	421	94	206	2042	68.1

Games played: 30 Points/game: 77.8 FG Pct: 49.2 3FG Pct: 41.4 FT Pct: 66.6 Rebounds/game: 37.0 Assists/game: 16.2 Turnovers/game: 13.5 Assist/turnover ratio: 1.2 Steals/game: 6.2 Blocks/game: 3.5

2006-07 BYU Cougars BYU Cougars Opponent Game-by-Game (as of Mar 03, 2007) All games

OPPONENT STATISTICS

				TOTA	G	3-PTH	RSI				REBC	UNDS-	1							
Opponent	Date	Score	W/L	FG-FGA	Pct	3FG-FGA	Pct	FT-FTA	Pct	Off	Def	Tot	Avg	PF	A	то	Blk	Stl	Pts-	Avg
at No. 5 UCLA Bruins		69-82	L	28-56	. 500	5-15	. 333	21-30	.700	14	17	31	31.0	14	16	13	3	7	82	82.0
IDAHO STATE BENGALS	11-18-06	84-78	Wot	28-63	.444	9-23	.391	13-18	.722	13	20	33	32.0	22	6	17	5	12	78	80.0
PORTLAND PILOTS	11/22/06	79-50	W	14-55	.255	3-15	.200	19-23	.826	13	26	39	34.3	22	4	19	1	1	50	70.0
SOUTHERN UTAH THUNDER	11/24/06	80-61	W	19-46	.413	10-18	.556	13-20	.650	9	15	24	31.8	16	9	22	3	9	61	67.8
at Boise State Bronco	11/29/06	68-72	L	26-54	.481	8-20	.400	12-21	.571	9	25	34	32.2	11	13	9	4	6	72	68.6
at Weber State Wildca	12-02-06	73-69	Wot	26-50	.520	9-16	.563	8-14	.571	7	21	28	31.5	21	17	22	4	8	69	68.7
SAN JOSE STATE SPARTA	12/06/06	81-69	W	26-65	.400	7-24	. 292	10-14	.714	16	21	37	32.3	19	15	18	4	7	69	68.7
vs No. 25 Michigan St	12/9/06	61-76	L	29-57	.509	7-16	. 438	11-23	.478	13	28	41	33.4	19	21	11	5	4	76	69.6
at Lamar University	12/13/06	77-86	Lot	30-63	.476	9-21	. 429	17-31	.548	14	32	46	34.8	17	23	15	4	8	86	71.4
UTAH STATE AGGIES	12/16/06	75-62	W	22-61	.361	0-11	.000	18-20	.900	10	25	35	34.8	21	7	14	2	13	62	70.5
WESTERN OREGON WOLVES	12/22/06	102-40	W	14-47	.298	2-17	.118	10-13	.769	10	15	25	33.9	24	8	29	1	10	40	67.7
LIBERTY FLAMES	12/28/06	73-59	W	22-55	.400	5-11	.455	10-12	.833	6	23	29	33.5	16	14	12	1	5	59	67.0
ORAL ROBERTS GOLDEN E	12/29/06	72-62	W	22-56	. 393	6-17	.353	12-20	.600	6	25	31	33.3	19	13	11	6	7	62	66.6
SETON HALL PIRATES	12/30/06	77-68	W	27-73	.370	4-24	.167	10-14	.714	9	25	34	33.4	21	15	10	0	15	68	66.7
SAN DIEGO STATE AZTEC	01/06/07	80-58	W	20-50	.400	4-11	.364	14-27	.519	9	19	28	33.0	19	9	21	6	10	58	66.1
TCU HORNED FROGS	01/10/07	89-65	W	22-61	.361	3-16	.188	18-31	.581	18	19	37	33.2	23	8	12	3	6	65	66.1
at UNLV Rebels	01/13/07	75-83	L	28-58	.483	5-15	. 333	22-30	.733	16	23	39	33.6	17	11	11	7	8	83	67.1
WYOMING COWBOYS	01/16/07	89-81	W	28-65	.431	3-16	.188	22-29	.759	15	23	38	33.8	24	12	11	2	8	81	67.8
at Colorado State Ram	01/20/07	78-90	L	34-60	.567	9-17	. 529	13-18	.722	11	23	34	33.8	17	22	12	8	7	90	69.0
at New Mexico	01/24/07	70-49	W	20-53	. 377	4-16	.250	5-9	.556	10	19	29	33.6	15	10	15	1	3	49	68.0
NO. 13 AIR FORCE FALC	01/27/07	61-52	W	17-45	.378	7-22	.318	11-14	.786	2	18	20	33.0	17	10	11	2	7	52	67.2
at Utah	01/31/07	76-66	W	28-54	.519	4-14	.286	6-10	.600	9	17	26	32.6	18	13	10	3	1	66	67.2
NO. 25 UNLV REBELS	02/03/07	90-63	W	21-58	.362	6-19	.316	15-21	.714	11	19	30	32.5	13	11	9	3	6	63	67.0
at Wyoming Cowboys	02-06-07	77-73	W	26-58	.448	5-21	.238	16-19	.842	12	18	30	32.4	26	11	9	4	4	73	67.2
at TCU Horned Frogs	02/10/07	85-72	W	26-54	.481	6-16	. 375	14-23	.609	9	16	25	32.1	20	14	16	3	4	72	67.4
NEW MEXICO LOBOS	02/14/07	96-83	W	29-61	. 475	14-26	. 538	11-18	.611	7	20	27	31.9	16	15	8	2	1	83	68.0
COLORADO STATE RAMS	02/21/07	76-67	W	26-51	.510	4-15	.267	11-16	.688	7	22	29	31.8	27	12	20	2	5	67	68.0
at SAN DIEGO STATE	02-24-07	74-86	L	34-59	.576	1-9	.111	17-23	.739	6	22	28	31.7	14	17	11	0	12	86	68.6
at No. 20 Air Force F	2/27/07	62-58	W	20-44	.455	7-18	. 389	11-15	.733	7	18	25	31.4	18	13	13	1	8	58	68.3
UTAH UTES	03/03/07	85-62	W	17-49	.347	4-15	.267	24-27	.889	6	18	24	31.2	18	7	10	4	4	62	68.1
Opponents		2042		729-1681	. 434	170-514	. 331	414-603	. 687	304	 632	936	31.2	564	376	421	94	206	2042	68.1
BYU Cougars		2334		856-1741	.492	228-551	.414	394-592	.666	355	756	1111	37.0	579	486	405	105	187	2334	77.8

Games played: 30 Points/game: 68.1 FG Pct: 43.4 3FG Pct: 33.1 FT Pct: 68.7 Rebounds/game: 31.2 Assists/game: 12.5 Turnovers/game: 14.0 Assist/turnover ratio: 0.9 Steals/game: 6.9 Blocks/game: 3.1

2006-07 BYU Cougars BYU Cougars Game-by-Game Points-Rebounds-Assists (as of Mar 03, 2007) All games

				01	02	03	10	13	15	20	23	24
Opponent	Date	Score	WL	BROADUS, R	ROSE, MIKE	YOUNG, KEE	IVANOVIC,	AINGE, AUS	MALAMAN, F	BURGESS, S	BALDERSON	MURDOCK, B
at No. 5 UCLA Bruins	11/15/06	69-82	 L	0- 1- 3	9- 0- 0	16- 4- 2	2- 1- 0	6-1-5	2- 1- 0	9-2-3	9-2-1	0- 0- 0
IDAHO STATE BENGALS	11-18-06	84-78	WO	8-0-2	0-2-0	18-10- 2	7-3-0	9-2-4	6-1-2	1- 0- 0	23- 6- 2	0- 0- 0
PORTLAND PILOTS	11/22/06	79-50	W	4-4-2	2-0-1	13- 9- 0	7-9-0	3-1-2	7-7-2	13- 2- 0	6-7-5	2-0-1
SOUTHERN UTAH THUNDERB	111/24/06	80-61	W	3- 0- 1	0-2-0	16- 1- 0	2-2-1	11- 1- 5	6- 1- 1	6-3-5	4-3-2	0- 1- 0
at Boise State Broncos	11/29/06	68-72	L	5- 2- 1	0- 0- 0	14-4-3	0- 1- 0	14- 4- 2	0- 2- 1	0- 1- 0	15- 3- 1	DNP
at Weber State Wildcat	s12-02-06	73-69	WO	10- 2- 1	DNP	27-11- 3	4-2-2	2-1-3	0- 0- 0	0- 0- 0	7- 2- 1	0- 0- 0
SAN JOSE STATE SPARTAN	s12/06/06	81-69	W	10- 4- 3	DNP	16- 7- 2	DNP	0- 1- 3	2-4-0	7- 0- 1	11- 3- 0	0- 2- 1
vs No. 25 Michigan St.	12/9/06	61-76	L	5-3-2	0- 0- 0	4-3-0	0- 0- 0	7-5-5	0-2-0	2-2-1	5-4-1	0- 0- 0
at Lamar University	12/13/06	77-86	OL	5-2-6	14- 1- 0	19- 5- 3	0-2-0	0- 0- 1	5-10- 0	0- 1- 1	15- 8- 3	3- 0- 1
UTAH STATE AGGIES	12/16/06	75-62	W	6- 3- 1	7-0-0	15-12- 0	DNP	11- 2- 4	5- 0- 0	0- 0- 0	10- 4- 2	0- 0- 0
WESTERN OREGON WOLVES	12/22/06	102-40	W	0- 1- 3	5- 1- 0	10- 3- 0	10- 6- 1	3- 1- 3	2-4-0	10- 2- 3	13- 1- 4	9-3-3
LIBERTY FLAMES	12/28/06	73-59	W	10- 2- 2	5-3-1	17- 4- 1	DNP	0-0-4	2- 1- 0	12- 3- 0	6- 5- 1	DNP
ORAL ROBERTS GOLDEN EA	G12/29/06	72-62	W	0- 1- 0	8-3-0	21-16- 0	DNP	0-2-6	5-3-0	1- 0- 0	12- 3- 0	DNP
SETON HALL PIRATES	12/30/06	77-68	W	7- 1- 2	3-3-0	26- 9- 3	0- 4- 1	16- 9- 3	0- 0- 0	0- 1- 0	3-4-1	0- 0- 0
SAN DIEGO STATE AZTECS	01/06/07	80-58	W	19- 3- 4	3- 0- 0	12- 8- 2	0- 1- 0	4-3-2	6-4-1	2- 0- 0	5-2-2	0- 0- 0
TCU HORNED FROGS	01/10/07	89-65	W	DNP	11- 2- 1	6- 2- 1	4-2-1	20-4-6	4-3-1	3-4-1	8- 0- 1	2-2-1
at UNLV Rebels	01/13/07	75-83	L	DNP	12- 1- 0	16- 5- 1	0- 1- 2	3-1-3	2-1-2	DNP	2- 0- 1	3- 1- 2
WYOMING COWBOYS	01/16/07	89-81	W	DNP	9-2-3	29-10- 3	DNP	13- 4- 4	0-2-0	0- 1- 0	7- 6- 1	5-2-0
at Colorado State Rams	01/20/07	78-90	L	DNP	0- 0- 1	18- 2- 0	2-2-0	0-4-6	2- 0- 0	DNP	21- 1- 2	2- 1- 2
at New Mexico	01/24/07	70-49	W	DNP	6-2-0	8-3-1	2- 0- 1	8-3-8	0- 1- 0	5-1-2	10- 3- 3	0- 0- 0
NO. 13 AIR FORCE FALCO	N01/27/07	61-52	W	DNP	6- 1- 2	17- 8- 0	DNP	6-8-5	DNP	0- 1- 0	2- 5- 1	0- 1- 0
at Utah	01/31/07	76-66	W	DNP	0- 1- 0	21- 4- 0	2- 5- 0	2- 5- 8	0- 0- 0	DNP	11- 5- 2	2- 1- 0
NO. 25 UNLV REBELS	02/03/07	90-63	W	DNP	27- 0- 1	9- 3- 1	2-2-0	17- 4- 4	0- 0- 0	3-3-2	5- 1- 3	2-3-4
at Wyoming Cowboys	02-06-07	77-73	W	DNP	12- 1- 1	29- 6- 0	0- 0- 0	1- 1- 3	0- 0- 0	0- 1- 1	2- 2- 1	4-1-4
at TCU Horned Frogs	02/10/07	85-72	W	DNP	6- 1- 3	25- 6- 0	2-4-0	8-1-4	DNP	5- 1- 1	0- 0- 3	5- 1- 1
NEW MEXICO LOBOS	02/14/07	96-83	W	DNP	12- 3- 3	23- 9- 3	0- 1- 0	15- 6- 5	DNP	4- 1- 2	13- 1- 4	0- 0- 2
COLORADO STATE RAMS	02/21/07	76-67	W	DNP	0- 1- 0	24- 6- 1	DNP	13- 4- 8	DNP	2- 1- 2	2-4-3	3- 1- 0
at SAN DIEGO STATE	02-24-07	74-86	L	DNP	0- 1- 1	16- 1- 2	0- 0- 1	17- 3- 3	DNP	7-2-2	0- 3- 0	0- 1- 2
at No. 20 Air Force Fa	12/27/07	62-58	W	DNP	3- 3- 0	12- 6- 3	DNP	14- 6- 5	DNP	2- 0- 0	11- 5- 0	0- 0- 1
UTAH UTES	03/03/07	85-62	W	DNP	9-3-0	15- 9- 4	2- 2- 0	11- 4- 4	0- 0- 0	15- 4- 1	9- 4- 1	0- 0- 3

				30	44	45	50
Opponent	Date	Score	WL	CUMMARD, L	PLAISTED,	TAVERNARI	MACGREGOR
at No. 5 UCLA Bruins	11/15/06	69-82	L	9-3-2	7-4-0	DNP	DNP
IDAHO STATE BENGALS	11-18-06	84-78	WO	6-6-3	6- 5- 0	DNP	DNP
PORTLAND PILOTS	11/22/06	79-50	W	14- 2- 1	6-4-0	DNP	2-0-0
SOUTHERN UTAH THUNDERB		80-61	W	8-8-4	19-12- 1	3- 1- 0	2- 0- 0
at Boise State Broncos		68-72	L	9- 5- 1	8- 4- 1	3- 1- 0	DNP
at Weber State Wildcat		73-69	WO	12- 5- 0	9-6-2	2-2-0	DNP
SAN JOSE STATE SPARTAN	s12/06/06	81-69	W	11- 6- 5	20- 8- 1	4- 1- 0	0- 0- 1
vs No. 25 Michigan St.	12/9/06	61-76	L	10- 3- 3	23- 7- 0	5- 1- 1	DNP
at Lamar University	12/13/06	77-86	OL	8-6-4	8-6-0	DNP	0- 1- 0
UTAH STATE AGGIES	12/16/06	75-62	W	3- 7- 3	18- 8- 4	DNP	DNP
WESTERN OREGON WOLVES	12/22/06	102-40	W	14- 6- 4	6-8-3	17- 2- 3	3- 1- 0
LIBERTY FLAMES	12/28/06	73-59	W	5-6-5	11- 9- 0	5- 7- 1	DNP
ORAL ROBERTS GOLDEN EA	G12/29/06	72-62	W	13- 9- 5	12-11- 0	0- 0- 0	DNP
SETON HALL PIRATES	12/30/06	77-68	W	16-12- 0	6-9-5	DNP	DNP
SAN DIEGO STATE AZTECS	01/06/07	80-58	W	16-11- 4	13- 6- 1	0- 0- 1	DNP
TCU HORNED FROGS	01/10/07	89-65	W	5-3-4	6-5-4	18- 6- 1	2- 0- 0
at UNLV Rebels	01/13/07	75-83	L	18- 5- 5	13- 9- 3	6- 1- 0	DNP
WYOMING COWBOYS	01/16/07	89-81	W	1-3-2	15- 5- 0	10- 6- 0	DNP
at Colorado State Rams	01/20/07	78-90	L	6-4-4	27- 4- 1	0- 2- 1	DNP
at New Mexico	01/24/07	70-49	W	2-5-2	11- 4- 3	18- 4- 1	DNP
NO. 13 AIR FORCE FALCO	N01/27/07	61-52	W	8-6-2	22- 7- 1	0-4-1	DNP
at Utah	01/31/07	76-66	W	8-4-2	9-2-1	17- 1- 1	4-2-0
NO. 25 UNLV REBELS	02/03/07	90-63	W	7-6-4	11- 9- 2	7-4-2	0- 0- 0
at Wyoming Cowboys	02-06-07	77-73	W	10- 6- 2	13- 7- 1	6-0-0	DNP
at TCU Horned Frogs	02/10/07	85-72	W	16- 7- 4	11- 4- 0	7-3-0	0- 1- 0
NEW MEXICO LOBOS	02/14/07	96-83	W	6-5-3	14- 7- 1	9-4-1	DNP
COLORADO STATE RAMS	02/21/07	76-67	W	20- 5- 1	8-2-0	4-3-0	DNP
at SAN DIEGO STATE	02-24-07	74-86	L	6-7-2	10- 3- 0	18- 7- 0	0- 0- 0
at No. 20 Air Force Fa	12/27/07	62-58	W	5-0-2	10- 5- 0	5-3-0	DNP
UTAH UTES	03/03/07	85-62	W	3-2-3	13- 3- 1	8-3-1	0-1-0

2006-07 BYU Cougars BYU Cougars Game-by-Game Highs (as of Mar 03, 2007) All games

Opponent	Date	Score	WL	POINTS	REBOUNDS	ASSISTS	STEALS	BLOCKED SHOTS
at No. 5 UCLA Bruins	11/15/06	69-82	L		4-PLAISTED, Tre YOUNG, Keena			
IDAHO STATE BENGALS	11-18-06	84-78	WO	23-BALDERSON, Ji	10-YOUNG, Keena	4-AINGE, Austin	2-CUMMARD, Lee BROADUS, Rash	2-PLAISTED, Tre
PORTLAND PILOTS	11/22/06	79-50	W	14-CUMMARD, Lee	9-YOUNG, Keena IVANOVIC, Vuk	5-BALDERSON, Ji	5-BALDERSON, Ji	2-MALAMAN, Fern MACGREGOR, Ga
SOUTHERN UTAH THUNDERBIRD	0 11/24/06	80-61	W	19-PLAISTED, Tre	12-PLAISTED, Tre	5-AINGE, Austin BURGESS, Sam	3-MALAMAN, Fern BALDERSON, Ji	1-PLAISTED, Tre IVANOVIC, Vuk
at Boise State Broncos	11/29/06	68-72	L	15-BALDERSON, Ji	5-CUMMARD, Lee	3-YOUNG, Keena	CUMMARD, Lee	None
at Weber State Wildcats	12-02-06	73-69	WO	27-YOUNG, Keena	11-YOUNG, Keena	3-YOUNG, Keena AINGE, Austin	BALDERSON, Ji 4-BALDERSON, Ji	None
SAN JOSE STATE SPARTANS	12/06/06	81-69	W	20-PLAISTED, Tre	8-PLAISTED, Tre	5-CUMMARD, Lee	4-CUMMARD, Lee	2-CUMMARD, Lee
vs No. 25 Michigan St. Sp	0 12/9/06	61-76	L	23-PLAISTED, Tre	7-PLAISTED, Tre	5-AINGE, Austin	3-CUMMARD, Lee	1-MALAMAN, Fern CUMMARD, Lee
at Lamar University	12/13/06	77-86	OL	19-YOUNG, Keena	10-MALAMAN, Fern	6-BROADUS, Rash	2-CUMMARD, Lee	2-MALAMAN, Fern
UTAH STATE AGGIES	12/16/06	75-62	W	18-PLAISTED, Tre	12-YOUNG, Keena	4-PLAISTED, Tre	1-YOUNG, Keena	3-PLAISTED, Tre
						AINGE, Austin	CUMMARD, Lee	
							BALDERSON, Ji	
							PLAISTED, Tre	
							MURDOCK, Ben	
WESTERN OREGON WOLVES	12/22/06	102-40	W	17-TAVERNARI, Jo	8-PLAISTED, Tre	4-BALDERSON, Ji CUMMARD, Lee	4-TAVERNARI, Jo	2-PLAISTED, Tre TAVERNARI, Jo
LIBERTY FLAMES	12/28/06	73-59	W	17-YOUNG, Keena	9-PLAISTED, Tre	5-CUMMARD, Lee	1-BROADUS, Rash	3-PLAISTED, Tre
							CUMMARD, Lee	
							YOUNG, Keena	
							TAVERNARI, Jo	
ORAL ROBERTS GOLDEN EAGLE	12/29/06	72-62	W	21-YOUNG, Keena	16-YOUNG, Keena	6-AINGE, Austin	1-MALAMAN, Fern	2-PLAISTED, Tre
							AINGE, Austin	
							CUMMARD, Lee	
CEMON UNIT DIDAMEC	12/30/06	77 60	5.7	26 YOUNG KAAPA			BALDERSON, Ji	A TUNNOUTC W-h
SETON HALL PIRATES	12/30/06	//-00	w	26-100NG, Reena	12-CUMMARD, Lee	5-PLAISTED, Tre	PLAISTED, Tre	4-IVANOVIC, VUK
							ROSE, Mike	
							BROADUS, Rash	
SAN DIEGO STATE AZTECS	01/06/07	80-58	W	19-BROADUS, Rash	11-CUMMARD, Lee	4-CUMMARD, Lee	3-CUMMARD, Lee	6-PLAISTED, Tre
						BROADUS, Rash		·
TCU HORNED FROGS	01/10/07	89-65	W	20-AINGE, Austin	6-TAVERNARI, Jo	6-AINGE, Austin	2-ROSE, Mike	2-PLAISTED, Tre
							CUMMARD, Lee	CUMMARD, Lee
								MACGREGOR, Ga
at UNLV Rebels	01/13/07	75-83	L	18-CUMMARD, Lee	9-PLAISTED, Tre	5-CUMMARD, Lee	1-AINGE, Austin	2-PLAISTED, Tre
							MALAMAN, Fern	
WYOMING COWBOYS	01/16/07	89-81	W	29-YOUNG, Keena	10-YOUNG, Keena	4-AINGE, Austin		3-CUMMARD, Lee
			_				ROSE, Mike	
at Colorado State Rams	01/20/07	78-90	L	27-PLAISTED, Tre		6-AINGE, Austin	2-CUMMARD, Lee	2-PLAISTED, Tre
					AINGE, Austin			
at New Mexico	01/24/07	70-49	w	18-TAVERNARI, Jo	PLAISTED, Tre	8-ATNCE Austin	3-TAVERNARI, Jo	1-01.ልተናምምቦ ምምን
at Hem Heated	51/27/07	10-19		15 IAVEANAAL, UU	CONTRACT, LEE	C AINGE, AUSCIII	S INVENTIAL, 00	IVANOVIC, Vuk
NO. 13 AIR FORCE FALCONS	01/27/07	61-52	w	22-PLAISTED. Tre	8-AINGE, Austin	5-AINGE. Austin	2-CUMMARD. Lee	1-YOUNG, Keena
	,, -, -,			· · · · · · · · · · · · · · · · · · ·		, .		,

2006-07 BYU Cougars BYU Cougars Game-by-Game Highs (as of Mar 03, 2007) All games

Opponent	Date	Score	WL	POINTS	REBOUNDS	ASSISTS	STEALS	BLOCKED SHOTS
at Utah	01/31/07	76-66	w	21-YOUNG, Keena	YOUNG, Keena 5-IVANOVIC, Vuk	8-AINGE, Austin	3-BALDERSON. Ji	PLAISTED, Tre
				,	BALDERSON, Ji	,	,	CUMMARD, Lee
					AINGE, Austin			
NO. 25 UNLV REBELS	02/03/07	90-63	W	27-ROSE, Mike	9-PLAISTED, Tre	4-MURDOCK, Ben	5-CUMMARD, Lee	2-PLAISTED, Tre
						CUMMARD, Lee		
						AINGE, Austin		
at Wyoming Cowboys	02-06-07	77-73	W	29-YOUNG, Keena	7-PLAISTED, Tre	4-MURDOCK, Ben	2-CUMMARD, Lee	3-CUMMARD, Lee
at TCU Horned Frogs	02/10/07	85-72	W	25-YOUNG, Keena	7-CUMMARD, Lee	4-CUMMARD, Lee	2-AINGE, Austin	3-CUMMARD, Lee
						AINGE, Austin	CUMMARD, Lee	
NEW MEXICO LOBOS	02/14/07	96-83	W	23-YOUNG, Keena	9-YOUNG, Keena	5-AINGE, Austin	1-YOUNG, Keena	2-CUMMARD, Lee
							BALDERSON, Ji	PLAISTED, Tre
COLORADO STATE RAMS	02/21/07	76-67	W	24-YOUNG, Keena	6-YOUNG, Keena	8-AINGE, Austin	2-CUMMARD, Lee	1-CUMMARD, Lee
at SAN DIEGO STATE	02-24-07	74-86	L	18-TAVERNARI, Jo	7-CUMMARD, Lee	3-AINGE, Austin	2-BURGESS, Sam	1-CUMMARD, Lee
					TAVERNARI, Jo		TAVERNARI, Jo	PLAISTED, Tre
at No. 20 Air Force Falco	2/27/07	62-58	W	14-AINGE, Austin	6-AINGE, Austin	5-AINGE, Austin	2-AINGE, Austin	3-PLAISTED, Tre
					YOUNG, Keena		MURDOCK, Ben	
UTAH UTES	03/03/07	85-62	W	15-YOUNG, Keena	9-YOUNG, Keena	4-AINGE, Austin	3-BALDERSON, Ji	1-PLAISTED, Tre
				BURGESS, Sam		YOUNG, Keena		BURGESS, Sam
								BALDERSON, Ji
								ATNCE Austin

AINGE, Austin

BYU Cougars - TEAM GAME HIGHS

POINTS	102		vs Western Oregon Wolves (12/22/06)
	96		vs New Mexico Lobos (02/14/07)
	90		vs No. 25 UNLV Rebels (02/03/07)
	89		vs Wyoming Cowboys (01/16/07)
	89		vs TCU Horned Frogs (01/10/07)
FIELD GOALS MADE	38		vs New Mexico Lobos (02/14/07)
	38		vs Western Oregon Wolves (12/22/06)
FIELD GOAL ATTEMPTS	70		at Lamar University (12/13/06)
	69		vs Oral Roberts Golden Eagles (12/29/06)
FIELD GOAL PERCENTAGE	.615	(32-52)	at TCU Horned Frogs (02/10/07)
			vs Utah Utes (03/03/07)
			vs TCU Horned Frogs (01/10/07)
3 PT FIELD GOALS MADE	15		vs No. 25 UNLV Rebels (02/03/07)
	14		vs TCU Horned Frogs (01/10/07)
3 PT FG ATTEMPTS	27		vs New Mexico Lobos (02/14/07)
	27		vs Idaho State Bengals (11-18-06)
3 PT FG PERCENTAGE	. 682	(15-22)	vs No. 25 UNLV Rebels (02/03/07)
	.667	(10-15)	at No. 5 UCLA Bruins (11/15/06)
FREE THROWS MADE	28		vs Wyoming Cowboys (01/16/07)
	24		vs Colorado State Rams (02/21/07)
FREE THROW ATTEMPTS	39		at Wyoming Cowboys (02-06-07)
	35		vs Wyoming Cowboys (01/16/07)
FREE THROW PERCENTAGE	.900	(9-10)	at Boise State Broncos (11/29/06)
	.867	(13-15)	vs San Jose State Spartans (12/06/06)
REBOUNDS	55		vs Seton Hall Pirates (12/30/06)
	52		vs Oral Roberts Golden Eagles (12/29/06)
ASSISTS	27		vs Western Oregon Wolves (12/22/06)
	24		vs New Mexico Lobos (02/14/07)
STEALS	16		vs Western Oregon Wolves (12/22/06)
	10		vs Southern Utah Thunderbirds (11/24/06)
BLOCKED SHOTS	11		vs San Diego State Aztecs (01/06/07)
	9		vs Liberty Flames (12/28/06)
TURNOVERS	23		at No. 5 UCLA Bruins (11/15/06)
	21		vs San Diego State Aztecs (01/06/07)
FOULS	27		vs TCU Horned Frogs (01/10/07)
	24		vs Wyoming Cowboys (01/16/07)
	24		at UNLV Rebels (01/13/07)

Opponent - GAME HIGHS

POINTS	90	at Colorado State Rams (01/20/07)
	86	at SAN DIEGO STATE (02-24-07)
	86	at Lamar University (12/13/06)
	83	vs New Mexico Lobos (02/14/07)
	83	at UNLV Rebels (01/13/07)
FIELD GOALS MADE	34	at SAN DIEGO STATE (02-24-07)
	34	at Colorado State Rams (01/20/07)
FIELD GOAL ATTEMPTS	73	vs Seton Hall Pirates (12/30/06)
	65	vs Wyoming Cowboys (01/16/07)
	65	vs San Jose State Spartans (12/06/06)
FIELD GOAL PERCENTAGE) at SAN DIEGO STATE $(02-24-07)$
) at Colorado State Rams (01/20/07)
3 PT FIELD GOALS MADE	14	vs New Mexico Lobos (02/14/07)
	10	vs Southern Utah Thunderbirds (11/24/06)
3 PT FG ATTEMPTS	26	vs New Mexico Lobos (02/14/07)
	24	vs Seton Hall Pirates (12/30/06)
	24	vs San Jose State Spartans (12/06/06)
3 PT FG PERCENTAGE) at Weber State Wildcats (12-02-06)
) vs Southern Utah Thunderbirds (11/24/06)
FREE THROWS MADE	24	vs Utah Utes (03/03/07)
	22	vs Wyoming Cowboys (01/16/07)
	22	at UNLV Rebels (01/13/07)
FREE THROW ATTEMPTS	31	vs TCU Horned Frogs (01/10/07)
	31	at Lamar University (12/13/06)
FREE THROW PERCENTAGE	.900 (18-20) vs Utah State Aggies (12/16/06)
) vs Utah Utes (03/03/07)
REBOUNDS	46	at Lamar University (12/13/06)
	41	vs No. 25 Michigan St. Spartans (12/9/06)
ASSISTS	23	at Lamar University (12/13/06)
	22	at Colorado State Rams (01/20/07)
STEALS	15	vs Seton Hall Pirates (12/30/06)
	13	vs Utah State Aggies (12/16/06)
BLOCKED SHOTS	8	at Colorado State Rams (01/20/07)
	7	at UNLV Rebels (01/13/07)
TURNOVERS	29	vs Western Oregon Wolves (12/22/06)
· · · · · · · · · · · · · · · · · · ·	22	at Weber State Wildcats (12-02-06)
	22	vs Southern Utah Thunderbirds (11/24/06)
FOULS	27	vs Colorado State Rams (02/21/07)
· · · · · · · · · · · · · · · · · · ·	26	at Wyoming Cowboys (02-06-07)
	-	

BYU Cougars - GAME LOWS

POINTS	61	vs No. 25 Michigan St. Spartans (12/9/06)
	61	vs No. 13 Air Force Falcons (01/27/07)
	62	at No. 20 Air Force Falcons (2/27/07)
	68	at Boise State Broncos (11/29/06)
	69	at No. 5 UCLA Bruins (11/15/06)
FIELD GOALS MADE	23	vs No. 25 Michigan St. Spartans (12/9/06)
	23	vs No. 13 Air Force Falcons (01/27/07)
FIELD GOAL ATTEMPTS	45	at No. 5 UCLA Bruins (11/15/06)
	46	at Wyoming Cowboys (02-06-07)
FIELD GOAL PERCENTAGE	.400 (28-70)	at Lamar University (12/13/06)
	.406 (28-69)	vs Oral Roberts Golden Eagles (12/29/06)
3 PT FIELD GOALS MADE	2	vs Colorado State Rams (02/21/07)
	4	at Weber State Wildcats (12-02-06)
	4	vs San Jose State Spartans (12/06/06)
	4	vs No. 25 Michigan St. Spartans (12/9/06)
3 PT FG ATTEMPTS	11	at TCU Horned Frogs (02/10/07)
	12	at Wyoming Cowboys (02-06-07)
3 PT FG PERCENTAGE	.118 (2-17)	vs Colorado State Rams (02/21/07)
	.217 (5-23)	vs Oral Roberts Golden Eagles (12/29/06)
FREE THROWS MADE	6	at No. 20 Air Force Falcons (2/27/07)
	7	at No. 5 UCLA Bruins (11/15/06)
	7	vs Southern Utah Thunderbirds (11/24/06)
	7	vs No. 25 UNLV Rebels (02/03/07)
FREE THROW ATTEMPTS	10	at No. 5 UCLA Bruins (11/15/06)
	10	vs Southern Utah Thunderbirds (11/24/06)
	10	at Boise State Broncos (11/29/06)
FREE THROW PERCENTAGE		vs No. 25 UNLV Rebels (02/03/07)
		at No. 20 Air Force Falcons (2/27/07)
	.500 (11-22)	vs No. 25 Michigan St. Spartans (12/9/06)
REBOUNDS	21	at No. 5 UCLA Bruins (11/15/06)
	25	at Colorado State Rams (01/20/07)
ASSISTS	10	at Boise State Broncos (11/29/06)
	11	vs Oral Roberts Golden Eagles (12/29/06)
	11	at No. 20 Air Force Falcons (2/27/07)
STEALS	2	at UNLV Rebels (01/13/07)
	2	at Wyoming Cowboys (02-06-07)
	2	vs New Mexico Lobos (02/14/07)
BLOCKED SHOTS	0	at Boise State Broncos (11/29/06)
	0	at Weber State Wildcats (12-02-06)
TURNOVERS	7	at Utah (01/31/07)
	7	vs New Mexico Lobos (02/14/07)
FOULS	14	vs Seton Hall Pirates (12/30/06)
	14	at Utah (01/31/07)

Opponent - GAME LOWS

49 at New Mexico (01/24/07) 50 vs Portland Pilots (11/22/06) 52 vs No. 13 Air Force Falcons (01/27/07) 58 vs San Diego State Aztecs (01/06/07) 58 at No. 20 Air Force Falcons (2/27/07) FIELD GOALS MADE 14 vs Portland Pilots (11/22/06) 14 vs Western Oregon Wolves (12/22/06) 14 vs Western Oregon Wolves (12/22/06) FIELD GOAL ATTEMPTS 44 at No. 20 Air Force Falcons (01/27/07) 45 vs No. 13 Air Force Falcons (01/27/07) 45 vs No. 13 Air Force Falcons (01/27/07) FIELD GOAL PERCENTAGE .255 (14-55) vs Portland Pilots (11/22/06) .298 (14-47) vs Western Oregon Wolves (12/22/06) .298 (14-47) vs Western Oregon Wolves (12/22/06) 3 PT FIELD GOALS MADE 0 vs Utah State Aggies (12/16/06) 1 at SAN DIEGO STATE (02-24-07) 3 PT FG ATTEMPTS	POINTS	40	77	s Western Oregon Wolves (12/22/06)
50vs Portland Pilots (11/22/06)52vs No. 13 Air Force Falcons (01/27/07)58vs San Diego State Aztecs (01/06/07)58at No. 20 Air Force Falcons (2/27/07)FIELD GOALS MADE1414vs Portland Pilots (11/22/06)14vs Western Oregon Wolves (12/22/06)FIELD GOAL ATTEMPTS4444at No. 20 Air Force Falcons (2/27/07)45vs No. 13 Air Force Falcons (01/27/07)FIELD GOAL PERCENTAGE255 (14-55) vs Portland Pilots (11/22/06).298 (14-47) vs Western Oregon Wolves (12/22/06).298 (14-47) vs Western Oregon Wolves (12/22/06)3 PT FIELD GOALS MADE0vs Utah State Aggies (12/16/06)1at SAN DIEGO STATE (02-24-07)3 PT FG ATTEMPTS	101R10	-		-
52vs No. 13 Air Force Falcons (01/27/07)58vs San Diego State Aztecs (01/06/07)58at No. 20 Air Force Falcons (2/27/07)FIELD GOALS MADE1414vs Portland Pilots (11/22/06)14vs Western Oregon Wolves (12/22/06)FIELD GOAL ATTEMPTS4444at No. 20 Air Force Falcons (2/27/07)45vs No. 13 Air Force Falcons (01/27/07)FIELD GOAL PERCENTAGE255 (14-55) vs Portland Pilots (11/22/06).298 (14-47) vs Western Oregon Wolves (12/22/06)3 PT FIELD GOALS MADE0vs Utah State Aggies (12/16/06)1at SAN DIEGO STATE (02-24-07)3 PT FG ATTEMPTS9at SAN DIEGO STATE (02-24-07)				
58vs San Diego State Aztecs (01/06/07)58at No. 20 Air Force Falcons (2/27/07)FIELD GOALS MADE1414vs Portland Pilots (11/22/06)14vs Western Oregon Wolves (12/22/06)FIELD GOAL ATTEMPTS4444at No. 20 Air Force Falcons (2/27/07)45vs No. 13 Air Force Falcons (01/27/07)FIELD GOAL PERCENTAGE255 (14-55) vs Portland Pilots (11/22/06).298 (14-47) vs Western Oregon Wolves (12/22/06)3 PT FIELD GOALS MADE0vs Utah State Aggies (12/16/06)1at SAN DIEGO STATE (02-24-07)3 PT FG ATTEMPTS9at SAN DIEGO STATE (02-24-07)				
58at No. 20 Air Force Falcons (2/27/07)FIELD GOALS MADE14vs Portland Pilots (11/22/06)14vs Western Oregon Wolves (12/22/06)FIELD GOAL ATTEMPTS44at No. 20 Air Force Falcons (2/27/07)45vs No. 13 Air Force Falcons (01/27/07)FIELD GOAL PERCENTAGE255 (14-55) vs Portland Pilots (11/22/06).298 (14-47) vs Western Oregon Wolves (12/22/06)3 PT FIELD GOALS MADE0vs Utah State Aggies (12/16/06)1at SAN DIEGO STATE (02-24-07)3 PT FG ATTEMPTS9at SAN DIEGO STATE (02-24-07)				
FIELD GOALS MADE14vs Portland Pilots (11/22/06)14vs Western Oregon Wolves (12/22/06)FIELD GOAL ATTEMPTS4444at No. 20 Air Force Falcons (2/27/07)45vs No. 13 Air Force Falcons (01/27/07)FIELD GOAL PERCENTAGE255 (14-55) vs Portland Pilots (11/22/06).298 (14-47) vs Western Oregon Wolves (12/22/06)3 PT FIELD GOALS MADE0vs Utah State Aggies (12/16/06)1at SAN DIEGO STATE (02-24-07)3 PT FG ATTEMPTS9at SAN DIEGO STATE (02-24-07)				-
14vs Western Oregon Wolves (12/22/06)FIELD GOAL ATTEMPTS4444at No. 20 Air Force Falcons (2/27/07)45vs No. 13 Air Force Falcons (01/27/07)FIELD GOAL PERCENTAGE255 (14-55) vs Portland Pilots (11/22/06).298 (14-47) vs Western Oregon Wolves (12/22/06)3 PT FIELD GOALS MADE0vs Utah State Aggies (12/16/06)1at SAN DIEGO STATE (02-24-07)3 PT FG ATTEMPTS9at SAN DIEGO STATE (02-24-07)	FIELD GOALS MADE			
FIELD GOAL ATTEMPTS44at No. 20 Air Force Falcons (2/27/07)45vs No. 13 Air Force Falcons (01/27/07)FIELD GOAL PERCENTAGE255 (14-55) vs Portland Pilots (11/22/06).298 (14-47) vs Western Oregon Wolves (12/22/06)3 PT FIELD GOALS MADE0vs Utah State Aggies (12/16/06)1at SAN DIEGO STATE (02-24-07)3 PT FG ATTEMPTS9at SAN DIEGO STATE (02-24-07)				• • • • •
45 vs No. 13 Air Force Falcons (01/27/07) FIELD GOAL PERCENTAGE .255 (14-55) vs Portland Pilots (11/22/06) .298 (14-47) vs Western Oregon Wolves (12/22/06) 3 PT FIELD GOALS MADE 0 vs Utah State Aggies (12/16/06) 1 at SAN DIEGO STATE (02-24-07) 3 PT FG ATTEMPTS 9 at SAN DIEGO STATE (02-24-07)	FIELD GOAL ATTEMPTS			-
FIELD GOAL PERCENTAGE255 (14-55) vs Portland Pilots (11/22/06) .298 (14-47) vs Western Oregon Wolves (12/22/06)3 PT FIELD GOALS MADE0vs Utah State Aggies (12/16/06) 1 at SAN DIEGO STATE (02-24-07)3 PT FG ATTEMPTS9at SAN DIEGO STATE (02-24-07)				• • • • •
.298 (14-47) vs Western Oregon Wolves (12/22/06) 3 PT FIELD GOALS MADE 0 vs Utah State Aggies (12/16/06) 1 at SAN DIEGO STATE (02-24-07) 3 PT FG ATTEMPTS 9 at SAN DIEGO STATE (02-24-07)	FIELD GOAL PERCENTAGE	-		
3 PT FIELD GOALS MADE 0 vs Utah State Aggies (12/16/06) 1 at SAN DIEGO STATE (02-24-07) 3 PT FG ATTEMPTS 9 at SAN DIEGO STATE (02-24-07)		•	•	
1 at SAN DIEGO STATE (02-24-07) 3 PT FG ATTEMPTS 9 at SAN DIEGO STATE (02-24-07)	3 PT FIELD GOALS MADE			
3 PT FG ATTEMPTS		1		
	3 PT FG ATTEMPTS	9		
		11	v	s Utah State Aggies (12/16/06)
11 vs Liberty Flames (12/28/06)		11		
11 vs San Diego State Aztecs (01/06/07)		11	v	s San Diego State Aztecs (01/06/07)
3 PT FG PERCENTAGE	3 PT FG PERCENTAGE	.000 ((0-11) v	s Utah State Aggies (12/16/06)
.111 (1-9) at SAN DIEGO STATE (02-24-07)		.111 (1	1-9) a	t SAN DIEGO STATE (02-24-07)
FREE THROWS MADE	FREE THROWS MADE	5	a	t New Mexico (01/24/07)
6 at Utah (01/31/07)		6	a	t Utah (01/31/07)
FREE THROW ATTEMPTS	FREE THROW ATTEMPTS	9	a	t New Mexico (01/24/07)
10 at Utah (01/31/07)		10	a	t Utah (01/31/07)
FREE THROW PERCENTAGE	FREE THROW PERCENTAGE	.478 (11	1-23) v	s No. 25 Michigan St. Spartans (12/9/06)
.519 (14-27) vs San Diego State Aztecs (01/06/07)		.519 (14	4-27) v	s San Diego State Aztecs (01/06/07)
REBOUNDS	REBOUNDS	20		
24 vs Southern Utah Thunderbirds (11/24/06)		24		
24 vs Utah Utes (03/03/07)		24		
ASSISTS 4 vs Portland Pilots (11/22/06)	ASSISTS	4		
6 vs Idaho State Bengals (11-18-06)		6	v	s Idaho State Bengals (11-18-06)
STEALS 1 vs Portland Pilots (11/22/06)	STEALS	1		
1 at Utah (01/31/07)		_		
1 vs New Mexico Lobos (02/14/07)		1		
BLOCKED SHOTS	BLOCKED SHOTS	-		
0 at SAN DIEGO STATE (02-24-07)		-		
TURNOVERS	TURNOVERS	-		
9 at Boise State Broncos (11/29/06)				
9 vs No. 25 UNLV Rebels (02/03/07)				
9 at Wyoming Cowboys (02-06-07)		-		
FOULS	FOULS			
13 vs No. 25 UNLV Rebels (02/03/07)		13	v	S NO. 25 UNLV Rebels (02/03/07)

BYU Cougars - INDIVIDUAL GAME HIGHS

POINTS	29	YOUNG, Keena at Wyoming Cowboys (02-06-07)
	29	YOUNG, Keena vs Wyoming Cowboys (01/16/07)
	27	ROSE, Mike vs No. 25 UNLV Rebels (02/03/07)
	27	PLAISTED, Trent at Colorado State Rams (01/20/07)
	27	YOUNG, Keena at Weber State Wildcats (12-02-06)
FIELD GOALS MADE	11	YOUNG, Keena vs New Mexico Lobos (02/14/07)
	11	PLAISTED, Trent at Colorado State Rams (01/20/07)
	11 11	YOUNG, Keena vs Seton Hall Pirates (12/30/06)
FIELD GOAL ATT	19	YOUNG, Keena at Weber State Wildcats (12-02-06) YOUNG, Keena at Weber State Wildcats (12-02-06)
FIELD GOAL ATT	18	YOUNG, Keena at Utah $(01/31/07)$
	18	YOUNG, Keena vs Seton Hall Pirates (12/30/06)
FG PCT (min 5 made)) BURGESS, Sam vs Utah Utes (03/03/07)
10 101 (mill 5 made)) TAVERNARI, Jonathan vs Western Oregon Wolves (12/22
3 PT FG MADE	8	ROSE, Mike vs No. 25 UNLV Rebels (02/03/07)
	6	TAVERNARI, Jonathan vs TCU Horned Frogs $(01/10/07)$
3 PT FG ATTEMPTS	10	ROSE, Mike vs No. 25 UNLV Rebels $(02/03/07)$
	9	TAVERNARI, Jonathan at SAN DIEGO STATE (02-24-07)
3-PT FG PCT (min 2 made)	-) ROSE, Mike at No. 5 UCLA Bruins (11/15/06)
- · · · · · · · · · · · · · · · · · · ·) BURGESS, Sam at No. 5 UCLA Bruins (11/15/06)
) BALDERSON, Jimmy at No. 20 Air Force Falcons (2/27/
	1.000 (2-2) CUMMARD, Lee at Utah (01/31/07)
	1.000 (2-2) CUMMARD, Lee at Colorado State Rams (01/20/07)
	1.000 (2-2) TAVERNARI, Jonathan vs Wyoming Cowboys (01/16/07)
	1.000 (2-2) CUMMARD, Lee vs Seton Hall Pirates (12/30/06)
	1.000 (2-2) BURGESS, Sam vs Western Oregon Wolves (12/22/06)
	1.000 (2-2) CUMMARD, Lee vs Western Oregon Wolves (12/22/06)
	1.000 (2-2) CUMMARD, Lee vs Portland Pilots (11/22/06)
FREE THROWS MADE	11	YOUNG, Keena vs Wyoming Cowboys (01/16/07)
	10	CUMMARD, Lee vs Colorado State Rams (02/21/07)
FREE THROW ATT	15	YOUNG, Keena at Wyoming Cowboys (02-06-07)
	13	PLAISTED, Trent at Colorado State Rams (01/20/07)
FT PCT (min 3 made)) CUMMARD, Lee vs Colorado State Rams (02/21/07)
) TAVERNARI, Jonathan at Wyoming Cowboys (02-06-07)
) YOUNG, Keena vs Idaho State Bengals (11-18-06)
) YOUNG, Keena vs No. 13 Air Force Falcons (01/27/07)
) BALDERSON, Jimmy vs San Jose State Spartans (12/06/
) AINGE, Austin at Boise State Broncos (11/29/06)
) BURGESS, Sam vs Utah Utes $(03/03/07)$
) YOUNG, Keena at SAN DIEGO STATE (02-24-07)) AINGE, Austin vs New Mexico Lobos (02/14/07)
) BALDERSON, Jimmy at New Mexico (01/24/07)
) YOUNG, Keena at UNLV Rebels (01/13/07)
) YOUNG, Keena vs San Diego State Aztecs (01/06/07)
) BROADUS, Rashaun vs San Diego State Aztecs (01/00/07)
) YOUNG, Keena vs Seton Hall Pirates (12/30/06)
) YOUNG, Keena at No. 5 UCLA Bruins (11/15/06)
) ROSE, Mike vs No. 25 UNLV Rebels (02/03/07)
) CUMMARD, Lee vs TCU Horned Frogs (01/10/07)
) BALDERSON, Jimmy vs Oral Roberts Golden Eagles (12/
REBOUNDS	16	YOUNG, Keena vs Oral Roberts Golden Eagles (12/29/0
	12	CUMMARD, Lee vs Seton Hall Pirates (12/30/06)
	12	YOUNG, Keena vs Utah State Aggies (12/16/06)

	12	PLAISTED, Trent
ASSISTS	8	AINGE, Austin w
	8	AINGE, Austin a
	8	AINGE, Austin a
STEALS	5	CUMMARD, Lee vs
	5	BALDERSON, Jimm
BLOCKED SHOTS	6	PLAISTED, Trent
	4	IVANOVIC, Vuk v
TURNOVERS	6	AINGE, Austin a
	6	AINGE, Austin a
	6	BROADUS, Rashau
FOULS	5	TAVERNARI, Jona
	5	PLAISTED, Trent
	5	BALDERSON, Jimm
	5	MURDOCK, Ben at
	5	MALAMAN, Fernar
	5	PLAISTED, Trent
	5	YOUNG, Keena at
	5	BALDERSON, Jimm
	5	CUMMARD, Lee vs
	5	CUMMARD, Lee at
	5	CUMMARD, Lee vs
	5	PLAISTED, Trent
	-	,

t vs Southern Utah Thunderbirds (11/2 vs Colorado State Rams (02/21/07) at Utah (01/31/07) at New Mexico (01/24/07) s No. 25 UNLV Rebels (02/03/07) my vs Portland Pilots (11/22/06) t vs San Diego State Aztecs (01/06/07 vs Seton Hall Pirates (12/30/06) at No. 20 Air Force Falcons (2/27/07) at SAN DIEGO STATE (02-24-07) un at Lamar University (12/13/06) athan at SAN DIEGO STATE (02-24-07) t at Wyoming Cowboys (02-06-07) my vs Wyoming Cowboys (01/16/07) t UNLV Rebels (01/13/07) ndo vs Utah State Aggies (12/16/06) t at Lamar University (12/13/06) t Lamar University (12/13/06) my at Lamar University (12/13/06) s No. 25 Michigan St. Spartans (12/9/ t Boise State Broncos (11/29/06) s Portland Pilots (11/22/06) PLAISTED, Trent vs Idaho State Bengals (11-18-06)

2006-07 BYU Men's Basketball BYU vs. Colorado State – Game #27

BYU at TCU – Game #25 02/10/07 700 pm at Daniel-Meyer Colliseum	BYU vs. Colorado State – Game #27 02/21/07 806 p.m. at Marriot Center, Provo, Utah
VISITORS: BYU Cougars 19-69; 2-2 MWC rebounds rebounds rebounds ## Player fg fga fg fg fga fg fg fga fg fg fga fg fg fga fga fga fga	VISITORS: Colorado State Learns 15:11.59 MWC rebounds rebounds rebounds ## Player fgs fgs </td
Totals	TOTAL F6% 1st Hait 12:22 54.5% 2nd Hait 14:29 48.3% Game: 51.0% DEADBALL 3-Pt: F5% 1st Hait 13:33% 2nd Hait 3:12 25.0% Game: 28.7% REBOUNDS F Throw % 1st Hait 3:35 60.0% 2nd Hait 8:11 72.7% Game: 68.8% 2 HOME TEAM: BYL Cougars 21-6, 11-2 MWC Cougars 21-6, 11-2 MWC Cougars 21-6, 11-2 MWC Cougars 21-6, 11-2 MWC
IDME TEAM: TCU Homed Frogs 10-13, 2-9 MWC tod/g 3pt rebunds ## Plager for for for for for to to the tot pf to a to blk s min 32 LANGFORD, Kevin f 7 14 2 6 9 2 3 5 4 22 1 0 0 28 33 PANKER, Namen f 5 6 0 0 2 2 3 5 4 2 1 0 0 2 2 3 5 4 2 1 0 0 2 2 3 5 4 2 1 0 0 2 2 3 5 4 2 1 0	$\begin{array}{cccccccccccccccccccccccccccccccccccc$
BYD vs. New Mexico – Game #26 C2/14/07 /26 p.m. at Marriotz Center, Provo, Utab VSITORS: New Mexico Loss 14-12, 34 MUK OJ OHNSON, Aaron f 35 0 34 rebounds ## Player fg fga fg fg fas fg fa	$\begin{array}{c} \text{BYU at San Diego State - Game #28}\\ \text{C}_{2/24, (J' 305 pn PST at Cox Arena at Azte Bowl [San Diego, CA)}\\ \text{VSTURE: BRIGHAM YOUNG 21-7 [113 MWC]}\\ \hline \text{VSTURE: BRIGHAM YOUNG 21-7 [113 WC]}\\ \hline \text{VSTURE: SAM DEGO STATE 208 [95 MWC]}\\ \hline \text{VSTURE: SAM DEGO STATE 208 [95 MWC]}\\ \hline \text{VOME TEAM: SAN DEGO STATE 208 [95 MWC]}\\ \hline \text{VOME TEAM: SAN DEGO STATE 208 [95 MWC]}\\ \hline \text{VSTURE: SAM DEGO STATE 208 [95 MWC]}\\ \hline \ \text{VSTURE: SAM DEGO STATE 208 [95 MWC]}\\ \hline \ \text{VSTURE: SAM DEGO STATE 208 [95 MWC]}\\ \hline \ \ \text{VSTURE: SAM DEGO STATE 208 [95 MWC]}\\ \hline \ \ \ \ \ \ \ \ \ \ \ $
444 PLAISIEL, Irent: c 6 9 0 2 5 4 3 7 3 14 1 2 2 28 13 AINCE, Austin g 4 6 6 1 5 0 1 3 14 1 2 20 28 13 AINCE, Austin g 4 6 6 1 5 0 0 3 14 1 2 20 0 0 1 3 4 1 0 0 0 0 1 1 3 4 1 0 1 1 3 4 1 0 <	Los WulLbacks, Home g 0 2 0 1 0 0 2 1 0 1 2 1 1 2 1 1 2 1 1 2 1 1 2 1 1 2 1 1 2 3 1 0 0 1 1 1 1 2 1 1 2 3 1 0 1 1 1 1 2 3 1 <th1< th=""> 1 1 1</th1<>

TOTAL F6% 1st Half: 12:22 54 5% 2nd Half: 14:29 48.3% Game: 51.0% DEADBALL 3*PL F6% 1st Half: 13 33.3% 2nd Half: 312 25.0% Game: 26.7% REBOUNDS FThrow% 1st Half: 35 60.0% 2nd Half: 8-11 72.7% Game: 68.8% 2 HOME TEAM: BYU Cougars 21-6, 11-2 MWC HOME TEAM: BYU Caugers 21:6, 11:2 MWC rebounds rebounds rebounds s rebounds ## Flaver fg fgs fg fg fg fg fg ft <tdf

Colorado State Hams BYU Cougars	 39 39	
BYU Ranked No. 21/22		

RVII at Can Diana State _ Came #98

RAN ar 2411 Might State – gaille #58
02/24/07 3:05 pm PST at Cox Arena at Aztec Bowl (San Diego, CA) VISITORS: BRIGHAM YOUNG 21-7 (11-3 MWC)
tot-fa 3-at rebounds
Player for gr
TEAM 2 2 Totals
TOTAL FG% 1 st Half: 9-25 36.0% 2nd Half: 17-33 51.5% Game: 44.8% DEADBALL 3-Pc FG% 1 st Half: 6-16.7% 2nd Half: 9-17 52.9% Game: 43.5% REBOUNDS F Throw% 1 st Half: 6-8 75.0% 2nd Half: 6-7 85.7% Game: 80.0% 2
HOME TEAM: SAN DIEGO STATE 20-8 (9-5 MWC)
taxLip 3 ptr. rebounds rebounds ## Player fg gg fg fg
Totals
TOTAL F6% 1st Half: 18.31 581% 2nd Half: 18.28 571% Game: 576% DEADBALL 3Pt: F6% 1st Half: 18 12.5% 2nd Half: 0-1 0.0% Game: 576% DEADBALL F Throw % 1st Half: 6-7 55.7% 2nd Half: 11-16 68.8% Game: 73.9% 6
Officials: Tim Gabutero, Mike Reed, Michael Irvin Technical fouls: BRIGHAM YOUNG-None. SAN DIEGO STATE-None.
Attendance: 12414 Score by Periods 1st: 2nd Total BRIGHAM YOUNG 25 49 74 SAN DIEGO STATE 43 86
Points in the paint-BY 24,SD 42. Points off turnovers-BY 16,SD 20. 2nd chance points-BY 15,SD 6. Fast break points-BY 0,SD 8. Bench points-BY 25,SD 7. Score tied-2 times. Lead changes-0 times.

BYU at No. 20 Air Force – Game #29 02/27/07 7:05 p.m. at USAFA, Colo. (Olune Arena) VISITORS: BYU 22-7, 12-3 MWC

VISITURS BYU 22-7, 12-3 ## Player O3 YOUNG, Keena 44 PLAISTED, Trent 13 AINEE, Austin 23 BALDERSDN, Jimmy OCLIMMARD, Lee 02 ROSE, Mixe 20 BURGESS, Sam 24 MUHDOX, Ben 45 TAVERIVARI, Jonatha TEAM Totals TOTAL FG% 1 st Half:	totfg fg fga f 6 11 c 3 6 g 5 9 g 4 8 g 2 4 1 1 1 3 0 0	0 0 0 0 4 6 2 2 0 2 1 1 0 0 1 3 8 14 6 2nd	$\begin{array}{cccccc} 0 & 1 \\ 4 & 5 \\ 0 & 0 \\ 1 & 4 \\ 1 & 2 \\ 0 & 0 \\ 0 & 0 \\ 0 & 0 \\ 0 & 0 \\ 0 & 0 \\ \end{array}$	24 50.0%	$\begin{array}{cccccccccccccccccccccccccccccccccccc$	$\begin{array}{cccccccccccccccccccccccccccccccccccc$
F Throw % 1st Half:	0-2 0.0%	2nd	Half: 6-1	0 60.0%	Game: 50.0%	2
HOME TEAM: No. 20 Air I	Force Falcons tot-fg fg fga	3-pt		rebounds of de tot	pf tp a to	blk s min
## Player 21 BURTSCHI, Jacob 34 NVWAELEL; Dan 45 WELCH, Nick 05 McCRAW, Matt 12 ANDERSON, Tim 24 TEETS, Ryan 42 JOHNSON, Anwar 54 FRYE, John TEAM Totals	f 6 11 f 4 12 c 1 2 g 1 5 g 5 9 1 3 2 2 0 0 20 44	1 4 2 5 0 1 0 3 3 4 1 1 0 0 0 0	2 3 4 5 2 2 0 0 2 4 0 0 1 1 0 0	$\begin{array}{cccccccccccccccccccccccccccccccccccc$	4 15 1 2 0 14 4 2 2 4 4 3 1 2 2 2 4 15 1 1 0 3 0 1 5 5 0 1 2 0 1 1 18 58 13 13	0 4 32 0 1 37 0 0 26 0 1 31 1 1 33 0 0 11 0 1 16 0 0 14
3-Pt. FG% 1st Half:	12-24 50.0% 3-7 42.9% 5-8 62.5%	2nd		0 40.0% 1 36.4% 85.7%	Game: 45.5% Game: 38.9% Game: 73.3%	DEADBALL REBOUNDS 1
Officials: Randy McCall, Br Technical fouls: BYU-None Attendance: 6146 Score by Periods BYU No. 20 Air Force Falcons	e. No. 20 Air F 1st 30	Force Falco 2nd Tota 32 62	ons-None			
Points in the paint-BY 24, 2nd chance points-BY 12,						
21 GREEN Shaun 20 NEVLL Luke 11 BIYANT, Johnnie 22 JOHNS, Ricky 03 GRANT, Chris 23 GRANT, Chris 25 DRCA, Luka 13 WEIGH, Skephen 13 WEIGH, Skephen 20 DEANE, Daniel 21 FOSTER, David TEAM Totalis	Marriott Cen 8, 6-10 MWU totfg fg fga f 2 7 f 3 12 c 3 6 g 5 9 g 3 7 0 1 0 1 0 0 0 3 1 3 0 0 17 49 9-26 34.6%	ter, Provo, 3-pt fg fga 0 1 0 5 0 0 3 5 1 3 0 0 0 0 0 0 0 0 0 0 0 1 0 0 0 0 0 1 0 0 0 0	Utah ft fta 1 1 3 3 1 2 5 5 4 4 0 0 0 0 2 2 8 10 0 0 24 27 Half: 8-2	3 34.8%	$\begin{array}{cccccccccccccccccccccccccccccccccccc$	0 0 31 0 1 37 0 0 15 0 2 4 0 0 3 0 0 14 0 0 21 0 0 21 0 0 2 0 4 200 DEADBALL
3-Pt. FG% 1st Half: F Throw % 1st Half:	2-7 28.6% 6-7 85.7%	2nd 2nd	Half: 2-8		Game: 26.7% Game: 88.9%	REBOUNDS 2
HOME TEAM: BYU Couga ## Player 33 YOUNS Keena 44 PLAISTED Trent 13 ANCE Austin 23 BALDERSON, Jimmy 30 CUMMARD, Leastin 29 RDSE, Mike 20 RDSE, Mike 20 RURGESS, Sam 20 MACROEOR, Gavin TEAM Totals	totfg fg fga f 7 10 c 4 9 g 3 8 g 1 2 3 4 g 1 2 3 4 lo 0 1 5 5 0 0 in 4 4 0 0	3-pt fg fga 0 0 2 6 3 4 1 2 2 3 0 0 1 1 0 0 1 1 0 0 0 0 0 0 0 0	1 1 5 8 1 1 0 2 0 0 1 1 0 1	$\begin{array}{cccccccccccccccccccccccccccccccccccc$	2 15 4 3 3 13 1 0 2 11 4 3 1 9 1 0 3 3 3 0 2 9 0 2 3 2 0 0 1 0 0 0 2 15 1 1	$\begin{array}{cccccccccccccccccccccccccccccccccccc$
TOTAL FG% 1st Half: 3-Pt. FG% 1st Half:	14-28 50.0% 5-10 50.0% 4-9 44.4%	2nd 2nd	Half: 18- Half: 4-6	26 69.2%	Game: 59.3% Game: 56.3%	DEADBALL
P Inflow % 1st Hait: Officials: Scott Thomley, E Technical fouls: Utah Utes Attendance: 22812 Score by Periods Utah Utes BYU Cougars Attendance: season high; Points in the paint-UT 20, 2nd chance points-UT 6.F Bench points-UT 7.287 '3	Sill Gracey, Da None. BYU (1st2ndTotz 26 36 62 37 48 85 second sellou BY 40. Points 37 10. Fast br	 rron Geor Cougars-No al ut of year (s off turnov reak points	ge previous vers-UT 9	was 22700) 9,BY 10. 8.	Jame, UO, / 70	

