

BYU COUGAR BASKETBALL

Game #18 - BYU @ New Mexico

2003-04 BYU SCHEDULE

6 (Thurs.) EA Sports All-Stars (exh.)

11 (Tues.) Northwest Sports (exh.)

21 (Fri.) Southern Utah

NOVEMBER

26 (Wed.) @ California (SWP-KJZZ)	46-47	L
29 (Sat.) UVSC	84-65	W
DECEMBER		
2 (Tues.) @ Boise State (SWP-KSL)	75-69	W
6 (Sat.) Oklahoma St. @ Delta Center	76-71	W
10 (Wed.) Western Oregon	92-56	W
13 (Sat.) Southern California	85-61	W
20 (Sat.) Weber State (SWP-KSL)	86-65	W
23 (Tues.) @ Utah State (KJZZ)	74-76	L
29-30 @ Cable Car Classic, Santa Clara,	Calif.	
29 (Mon.)vs. Idaho State	90-66	W
30 (Tues.) @ Santa Clara	68-66	W

JANUARY

2 (Fri.)	Saint Mary's (SWP-KSL)	70-55	W
7 (Wed.)	@ North Carolina State (ESPN2)	62-89	L
12 (Mon.)	*@ San Diego State (SWP-KSL)/	61-65	L
17 (Sat.)	*Colorado State (SWP-KSL)^	82-53	W
19 (Mon.)	*Wyoming (SWP-KSL)^	78-64	W
24 (Sat.)	*@ Air Force(SWP-KSL)^	52-74	L
26 (Mon.)	*@ New Mexico (ESPN)	10 p.m.	
31 (Sat.)	*@ Utah (ESPN+)^	1 p.m.	

FEBRUARY

7 (Sat.)	*UNLV (ESPN+)^	1 p.m.
9 (Mon.)	*San Diego State (ESPN)	10 p.m.
14 (Sat.)	*@ Wyoming (ESPN+)^	1 p.m.
16 (Mon.)	*@ Colorado State (ESPN)	10 p.m.
	*New Mexico (SWP-KSL)^	7 p.m.
23 (Mon.)	*Air Force (SWP-TBA)^	8:30 p.m.

MARCH

1 (Mon.)	*Utah (ESPN)	10 p.m.
6 (Sat.)	*@ UNLV (ABC)^	12:30 p.m.
11-13 MV	VC Tournament @ Pepsi	Center, Denver, Colo
	•	ECDN ECDN.

Times are local to site and subject to change ESPN+Plus games broadcast in Utah on KJZZ-TV ^ Game available via ESPN Full Court

BYU PLAYS AT NEW MEXICO MONDAY AT 10 P.M.

BYU (12-5, 2-2) faces the New Mexico Lobos (10-6, 1-2) Monday at 10 p.m. (MST) at The Pit in this week's nationally featured Mountain West Conference matchup on ESPN. The radio broadcast can be heard on KSL Newsradio 1160, beginning with a one-hour pregame show. KSL's Greg Wrubell will call the play-by-play action with Brian Santiago providing analysis. Live audio is available by selecting the basketball schedule page of the official BYU athletics website, byucougars.com. Live audio is also available on KSL.com, via BYU Radio on the Dish Network and at byuradio.org.

UP NEXT

TIME/RESULT

75-72 W

104-58 W

88-54 W

BYU plays at Utah Saturday at 1 p.m. (MST) in the featured MWC game on ESPN+ Plus (KJZZ-TVin Utah).

COUGAR CAPSULE

The Cougars (12-5) finished nonconference play with a 10-3 record including the Cable Car Classic title and wins over No. 25 Oklahoma State and the Pac-10's USC. The preseason favorite to win the Mountain West Conference, BYUis 2-2 in MWC play. BYU returns four starters from last year's 23-9 co-championship team that advanced to the NCAA Tournament. Four-year starter Mark Bigelow and fellow senior Rafael Araujo were both named to the Preseason All-MWC Team. Senior guard Kevin Woodberry and junior forward Jared Jensen were also starters last season but are primarily come off the bench this year, with Jensen currently out with an injury. Key newcomers include junior transfer Mike Hall and freshmen Mike Rose and Garner Meads. Araujo is averaging 19.7 points and 10.4 rebounds to lead BYU this year. Bigelow adds 13.1 points and 3.9 rebounds while Hall contributes 11.6 points and 3.7 rebounds. First-year starter Luiz Lemes leads the team in assists (4.5). As a team, the Cougars shoot .493 from the floor, including .365 on threes, and .720 from the line while scoring 74.6 points per game. BYUallows 64.5 points while the opposition has shot .451 from the field and .342 from behind the arc. BYU has an average rebounding advantage of 6.5.

GAME #18 FAST FACTS

BYU COUGARS (12-5, 2-2 MWC) @ NEW MEXICO LOBOS (10-6, 1-2 MWC)

MONDAY, JAN. 26, 2004 THE PIT/BOB KING COURT (18,018) ALBUQUERQUE, N.M. 10 p.m. (MST)

Coaches: .BYU, Steve Cleveland (120-83 in seventh year; same overall)

UNM, Ritchie McKay (20-24 in second year; 103-113 in eighth year overall)

Series: . . .BYU leads, 65-47; Last year: BYUswept the series and defeated the Lobos at the MWC Tourney

TV:ESPN

WT YR HOMETOWN (LAST TEAM)

Air Time: 10 p.m. (MST) Play-by-Play: Bob Carpenter Game Analyst: Jimmy Dykes

Radio: . . .KSL Newsradio 1160 AM (Cougar Sports Network)

Pregame Air Time: 9 p.m. (MST) Play-by-Play: Greg Wrubell Game Analyst: Brian Santiago

Web: Live audio links are available at byucougars.com/basketball_m/ (select 2003-04 schedule),

NOTE

on KSL.com and via BYU Radio on Dish Network and at byuradio.org.

DDC

BYU'S PROJECTED STARTERS:

POS # NAME

FUJ	. 77	INMIVIL	111.	WVI.	IIV.	HOWETOWN (LAST TEAM)	FFU	KFU	NOIL
F	3	Mark Bigelow	6-7	200	Sr.	Olympia, WA/Olympia HS	13.1	3.9	Four-year starter is school's No. 9 scorer all-time
F	41	Garner Meads	6-8	230	Fr.	Salt Lake City, UT / Brighton HS	3.9	2.7	Has 5 starts; had 13-point, 10-board vs. Wyoming
C	55	Rafael Araujo	6-11	280	Sr.	Sao Paulo, Brazil /Arizona Western College	19.7	10.4	Two-year starter having All-American-caliber season
G	1	Mike Hall	6-3	205	Jr.	San Bernardino, CA / Dixie State College	11.6	3.7	Transfer was NJCAA first-team All-American at Dixie State
G	4	Luiz Lemes	6-3	180	Sr.	Sao Paulo, Brazil / E. Okla. St. College	8.2	3.0	First-year starter adds team-best 4.5 assists per game
BYU	OFF	THE BENCH:							
POS	.#	NAME	HT.	WT.	YR.	HOMETOWN (LAST TEAM)	PPG	RPG	NOTE
G	0	Kevin Woodberry	6-0	170	Sr.	Phoenix, AZ / Dixie State College	5.2	1.7	Has made five starts; plays primarily the 2-guard spot
G	2	Mike Rose	6-2	180	Fr.	Houston, TX/Spring Woods HS	5.5	0.9	Set BYU record of 8 treys vs. SUU; shoots .489 on 3FG
F	5	Jake Shoff	6-9	265	Sr.	Alpine, UT / Weber State	1.7	2.6	Reserve post averages 11.2 minutes; 12 rebs at Santa Clara
G	10	Terry Nashif	5-10	165	Jr.	Vancouver, WA / Evergreen HS	1.3	1.2	Backup point (1 start) plays 9.1 minutes per game
G	13	Austin Ainge	6-2	180	Fr.	Gilbert, AZ / Highland HS	1.3	0.2	Missed first 9 games (injury); had 6 pts, 2 assts vs. CSU
G/F	15	Mike Dresser	6-5	195	Fr.	Sacramento, CA / Casa Roble HS	1.3	0.3	Walk-on added to roster since USC game; limited play
F	52	Jared Jensen	6-9	250	Jr.	West Haven, UT / Fremont HS	4.6	2.1	10 rbs vs. CSU; Injured back vs. Wyoming; out for road trip
G	14	Ricky Bower	6-4	185	Sr.	Meridian, ID / Wisconsin			Out (injured back), hasn't played; last year's top reserve
F	34	Joshua Burgess	6-8	230	So.	Irvine, CA / Irvine Valley College			Sitting out as transfer from Irvine Valley
C	43	Derek Dawes	6-11	265	So.	Salt Lake City, UT / Cottonwood HS			Redshirting; returned in August from two-year mission



BYU vs. NEW MEXICO SERIES BREAKDOWN

Overall Series Record: BYU leads 65-47

BYU Record in Provo: 42-16

BYU Record in Albuquerque: 22-31

BYU Record at Neutral Sites: 4-3

BYU Record under Steve Cleveland: 9-6

BYU Record in Overtime Games: 1-3 (1-1 Rd, 0-2 Hm)

Last Overtime Game: 1994, lost in Provo, 82-84

Longest BYU Win Streak: 14 (1950-57) Longest New Mexico Win Streak: 5 (1996-98)

Largest BYU Margin of Victory: 30, 92-62 two times in

1955 and 1959

Largest New Mexico Margin of Victory: 42, 74-32 in

١٨//١

1997

Most Points Scored by BYU: 100 in 1979

Most Points Scored by New Mexico: 102 in 1987

RECENT SERIES RESULTS

Date	Opponent		Score	W/L	
1-3-80	at New Mexico		75-63	W	
2-2-80	New Mexico		89-68	W	
1-15-81	at New Mexico		92-87	W	
2-21-81	New Mexico		78-72	W	
1-4-82	New Mexico		76-58	W	
3-6-82	at New Mexico		65-67	L	
1-29-83	New Mexico		66-48	W	
2-25-83	at New Mexico		70-71	L	
2-2-84	at New Mexico		86-73	W	
3-3-84	New Mexico		80-73	W	
3-9-84	vs. New Mexico+		55-64	L	
1-5-85	New Mexico		70-76	L	
2-7-85	at New Mexico		74-76	L	
1-4-86	at New Mexico		57-60	L	
2-14-86	New Mexico		74-67	W	
3-6-86	vs. New Mexico		68-79	L	
1-10-87	at New Mexico		89-102	L	
2-5-87	New Mexico		98-73	W	
3-6-87	at New Mexico**		86-93	L	
1-23-88	at New Mexico		89-82	W	
3-3-88	New Mexico		89-82	W	
1-5-89	at New Mexico		84-88	L	
2-18-89	New Mexico		90-79	W	
1-13-90	New Mexico		79-78	W	
2-15-90	at New Mexico		51-60	L	
1-12-91	New Mexico		72-65	W	
2-14-91	at New Mexico		83-76	W	
1-30-92	New Mexico		85-65	W	
2-22-92	at New Mexico	(OT)	84-95	L	
1-4-93	New Mexico		70-56	W	
3-6-93	at New Mexico		76-79	L	
3-12-93	vs. New Mexico**		59-68	L	
1-3-94	at New Mexico		68-74	L	
3-3-94	New Mexico	(OT)	82-84	L	
1-28-95	New Mexico		81-63	W	
2-4-95	at New Mexico		74-72	W	
1-25-96	at New Mexico		77-83	L	
2-1-96	New Mexico		81-83	L	
2-3-97	at New Mexico		32-74	L	
2-27-97	New Mexico		49-90	L	
1-29-98	New Mexico		54-72	L	
2-26-98	at New Mexico		83-62	W	
1-20-99	at New Mexico		68-78	L	
2-25-99	New Mexico		64-85	L	
1-29-00	at New Mexico		69-78	L	
2-17-00	New Mexico		74-78	L	
3-9-00	vs. New Mexico^		55-43	W	
2-3-01	New Mexico		65-49	W	
3-1-01	at New Mexico		72-67	W	
3-10-01	vs. New Mexico^		69-65	W	
1-19-02	at New Mexico		58-73	L	
2-16-02	New Mexico		68-62	W	
2-1-03	New Mexico		80-64	W	
3-3-03	at New Mexico		91-81	W	
3-13-03	vs. New Mexico^		71-56	W	
^ MWC To	urnament (Las Vega	s)			

NEW MEXICO LOBOS

New Mexico returns six lettermen from last year's team that finished 10-18 and has added some talented newcomers. The Lobos are 10-6 this year, including a 1-2 MWC mark. They are coming off a 70-54 win over Utah, ending the Utes nine-game winning streak. New Mexico has had a full roster now for 10 games since transfers Troy DeVries from Portland State and Danny Granger from Bradley became eligible to play. The Lobos are led by Granger who is scoring 21.4 points and pulling down 10.2 rebounds. Five Lobos score in double figures as Granger is supported in the scoring column by Javin Tindall (13.0), David Chiotti (12.8), DeVries (12.6) and Alfred Neale (10.1). As a team, the Lobos shoot .472 from the floor, .385 on threes, and .710 from the line to score 72.2 points per game. The Lobos are giving up 63.0 points while their opponents have combined to shoot .418 from the field and .344 from behind the arc. UNMhas a 3.6 advantage per game on the boards. In league play, the Lobos lost at Wyoming (82-77) and at home to Air Force (68-42) before defeating Utah Saturday.

UNM's LAST OUTING -- Led by Danny Granger, Lobos Down Utes, 70-54

ALBUQUERQUE, N.M. (AP) - Led by Danny Granger's 28 points, New Mexico (10-6, 1-2 MWC) defeated Utah, 70-54, Saturday to end the Utes nine-game victory streak. Granger was impressive against Utah (15-4, 3-1 MWC), hitting 10-of-16 shots while adding a team-high four assists. New Mexico coach Ritchie McKay used Granger at the point to start the Lobos' half-court offense. Granger responded by hitting a pair of 15-foot jumpshots and a 3-pointer in the game's first five minutes. Granger, who had six rebounds and no turnovers in 35 minutes on the court, was equally tough inside, scoring consistently over the taller Utes. And when the Utes tried to double-team Granger, he passed off to open teammates. The Lobos played a nearly flawless first half. They hit seven threes, shot 54 percent and had just one turnover en route to a 38-18 lead. Granger sparked a 9-0 run early in the second half with a left-handed bankshot and an off-balance layup that put the Lobos ahead 49-20 with 14:51 left in the game. At that point, Granger had outscored the Utes 23-22. Nick Jacobson led Utah with 20 points and Andrew Bogut added 13 points and 17 rebounds led Utah. Jacobson, who scored 15 of his points in the second half, led the Utes' only rally of the game, a 13-2 run that cut the Lobos' lead to 53-41 with 6:31 left. A three-pointer by Troy DeVries and three free throws by Granger sandwiched around a 3-pointer by Jacobson pushed the lead to 59-45. New Mexico finished with eight 3s against the second best defensive team in the country. The Utes came into the game giving up an average of 54 points a game. DeVries added 14 points and David Chiotti scored 13 for the Lobos.

NEW MEXICO'S PROJECTED STARTERS (BASED ON LAST GAME)

POS.	. #	NAME	HT.	WT.	YR.	PPG	RPG
F	21	Alfred Neale	6-5	200	Jr.	10.1	5.6
F	33	Danny Granger	6-8	220	Jr.	21.4	10.2
C	13	David Chiotti	6-9	240	So.	12.8	5.6
G	2	Troy DeVries	6-2	190	Jr.	12.6	3.3
G	11	Javin Tindall	5-11	165	Sr.	13.0	2.3

SERIES NOTES

This will be the 113th game in the series that started in the 1949-50 season. The Cougars lead the series 65-47. BYU has won the last four games in the series since its loss in The Pit in 2002. BYU swept the season series last year and defeated the Lobos in the opening round of the 2003 MWC Tournament. BYU has won in Albuquerque during both of MWC championship seasons. In addition to last year's victory, BYU won in Albuquerque in 2001 when the Cougars swept the UNM-AFA swing to finish the regular season in a three-way tie for first place along with Utah and Wyoming. BYU has won eight of the last nine games in the series after New Mexico had won eight of the prior nine contests. BYU's current string started when the Cougars upset the Lobos in the 2000 MWC Tournament as the No. 6 seed. New Mexico's last win in Provo was a 78-74 win in in 2000, which was BYU's last loss in the Marriott Center prior to starting its 44-game nation-leading homecourt victory string that was ended last year by Utah. It is still the last time any team from outside the state of Utah has beaten the Cougars in the Marriott Center. BYU coach Steve Cleveland is 9-6 vs. the Lobos.



## Player 01 BELL, Chad 13 CHIOTTI, I	Mexico 10										NΤ						
13 CHIOTTI, I		fg 0	fga 2	fg 0	fga 0	ft 0	fta 0	of 0	de 0	0	pf 5	tp 0	a 1	to 0	blk 1	0	min 20
00 WALTERS,		5	8 10	0	0	0	2	2	1	3	3 4	10 11	1	1 2	0	0	35 32
05 DOUGLAS,	Ruben g	5	19	3	9	5	8	4	7	11	1	18	5	7	0	0	39
11 TINDALL, 12 ASHCRAFT	Javin g Γ. Rvan	4 2	7	2	4	0	0	0	2	3	1	10 5	3	1	0	0	30 24
22 HART, Jeff		0	0	0	0	0	0	0	1	1	0	0	0	0	0	Ō	7
24 WILLIAMS 34 MONETTE	, Jamaal , Mikal	0	4 0	0	0	0	0	1 0	0	3	0	2	0	0	0	0	12 1
TEAM		91	52	6	15	8	13	1	2 20	3 29	20	56	19	2	1	0	200
Totals						-	13 f: 12	-						14	-	-	
FOTALFG% 3-Pt. FG% F Throw %	1st Half: 1st Half: 1st Half:	2-72	8.6%	•	2nd	Hal	lf: 12 lf: 4-8 lf: 8-1	3 50.	0%	6	Gar	ne: 4 ne: 4 ne: 6	10.09	%			BAL
HOME TEAM: F	SYU 23-7, 1																
## Player 03 BIGELOW,	Mark f	fg 5	fga 12	1g 0	fga 3	ft 4	fta 4	of 0	ae 3	tot 3	pf 3	tp 14	a 0	to 2	blk 0	0	min 31
52 JENSEN, Ja 55 ARAUJO, R			0 10	0	0	7	0 8	0 6	7	0 13	2	0 19	0 3	0	0 1	0 1	12 32
2 HANSEN, 7	Travis g	4	13	3	6	0	1	1	4	5	3	11	2	2	0	1	31
24 WOODBER 34 LEMES, Lui	₹Y, Keving iz	3 2	9	0	4	4	4	0	1 2	1 2	2	10 5	1	0 1	2	3 2	34 13
5 SHOFF, Jak	e	0	0	0	0	2	2	1	5	6	0	2	0	0	0	1	13
10 NASHIF, To 12 ROBERTS, 1		2 0	2 0	0	0	0	0 2	0	2 0	0	0	1	2 0	0	0	0	23 2
14 BOWER, Ri	cky	1	1	1	1	0	0	0	0	0	0	3	0	0	0	1	4
15 ALLEN, Joh 32 JEPSEN, Ba	rt	0	0	0	0	0	0	0	0	0	0 1	0	0	0	0	0	2
10 HOWARD, TEAM	Dan	1	1	Ö	Ö	Ö	Ö	Ö	0	0	Ô	2	Õ	Ö	Ö	Ö	2
Totals		24	51	4	16	19	23	8	1 25	33	17	71	12	7	3	9	200
TOTALFG%	1st Half:			ó			lf: 15			6		ne:					BAL
Pr. FG% Throw %	1st Half: 1st Half:		3.3%		2nd		lf: 2-7 lf: 14			6	Gar	ne: 8	25.09	%	REI 3	BOI	UND
New Mexico BYU	CT VE	ı n	20 25	36 46	56 71	Λ Ι											
BOX - LA: VISITORS: BYU		ſWC															
## Player 03 BIGELOW.	Mark f	fg	fga 7	fg 2	fga 4	ft 4	fta 4	of 0	de 1	tot 1	pf 5	tp 14	a 4	to 0	blk 0	s 1	min 29
55 ARAUJO, R	afael c	6	9	0	0	2	2	3	11	14	3	14	3	5	1	0	34
4 BOWER, Ri	cky g	7	15 3	0	4	12 0	12 0	2	2	4 0	4	26 2	1 0	1	0	2 0	37 9
4 WOODBER	RY. Keving	3	6	2	4	3	4	0	2	2	2	11	5	1	0	1	33 7
5 SHOFF, Jak	e	0	0	0	0	0	0	0	0	0	2	0	0	0	0	0	2
0 NASHIF, To 52 JENSEN, Ja	rry	7	3 10	1 0	2 0	0 5	0 6	0 3	3	3 6	0 3	3 19	7	0	0	0	21 28
TEAM Totals		30	55	5	17		28	1	2 25	3 34	1 21	91	22	1	1	5	200
FOTALFG% B-Pt. FG%	1st Half:	16-33 2-12 1	48.59	%	2nd 2nd	Hal Hal	lf: 14 lf: 3-5	-22 6 60.	3.69 0%	6	Gar Gar	ne: 5	54.59 29.49	%	DE RE	AD	BALI UND
F Throw % HOME TEAM: 1	1st Half:	4-4 10 to 10-)0% 16, 4	9 M	2nd WC	Hal	lf: 22	-24 9	91.79		Gai	ne: 9	92.99	%	0		
## Player 13 CHIOTTI, I		2	fga 4	0	fga 0	ft 1	fta 2	of 0	3	tot 3	pf 4	tp 5	2 2	to 1	blk 0	1	min 29
00 WALTERS, 05 DOUGLAS,	Mark g Ruben g		10 22	1	3 7	5 12	5 12	2	4	5 3	4	18 27	2	2	0	1	31 37
11 TINDALL,	Javin g	3	8	3	7 0	2	2	0	3	3	1	11	4	0	0	0	35
12 ASHCRAF 11 BELL, Chao	f, Ryang I	0	1	0	Õ	Õ	0	2	0	2	2	0	0	0	0	0	25 8
22 HART, Jeff 24 WILLIAMS		1	3 10	1	2	0 5	0	0	0	0	1	3 17	0	0	0	0	12 23
TEAM		-						2	3	5	1			1			
Totals		25		6	19	25	30	12	18	30	20	81	10	8	1	3	200
FOTALFG% B-Pt. FG% FThrow %	1st Half: 1st Half: 1st Half:	1-6 16	3.7%	%	2nd	Hal	lf: 12 lf: 5-1 lf: 17	13 38	3.5%		Gar	ne: 4 ne: 8 ne: 8	31.69	%	DE REI 2	AD BOI	BAL
			53 46	91 81					-								
New Mexico						0											
New Mexico BOX - LA		ew N	fga	fg	fga	ft	fta 0	of 0	de 4	tot 4	pf 3	tp 0	a 0	to 2	blk 1	s 0	min 23
New Mexico BOX - LA: VISITORS: Univ ## Player	eristy of N	fg	n		U.						4			4	0	2	33
New Mexico BOX - LA VISITORS: Univ ## Player 13 CHIOTTI, I 00 WALTERS,	eristy of N David f Mark g	fg 0 4	9	1	3	0	1	2	1	3		9	1				38
New Mexico BOX - LA VISITORS: Univ ## Player 13 CHIOTTI, I 00 WALTERS, 05 DOUGLAS, 11 TINDALL,	eristy of N David f Mark g Ruben g Javin g	fg 0 4 9	0						1 7 0	3 7 0	1 2	9 39 8	2 2	2	0	0	34
New Mexico BOX - LA VISITORS: Univ ## Player 13 CHIOTTI, I 00 WALTERS, 5 DOUGLAS, 11 TINDALL, 12 ASHCRAFI	eristy of N David f Mark g Ruben g Javin g L. Rvan e	fg 0 4 9 3	0 9 20 8 5	1 7 2 1	3 12 6 4	0 14 0 0	1 17 1 0	2 0 0 1	7 0 4	7 0 5	1 2 3	39 8 3	2 2 2	2	0	0	33
New Mexico BOX - LA VISITORS: Univ ## Player 13 CHIOTTI, I 05 DOUGLAS, 11 TINDALL, 12 ASHCRAF; 12 HART Jeff	eristy of N David f Mark g Ruben g Javin g F, Ryan g	fg 0 4 9 3 1 0	0 9 20 8 5 1	1 7 2 1 0 1	3 12 6 4 0	0 14 0 0 0 0	1 17 1 0 0 0	2 0 0 1 0	7 0 4 0 0	7 0 5 0	1 2 3 1	39 8 3 0 3	2 2 0 0	2 2 1 1	0 0 1 0	0 0 0 0	33 9 12
New Mexico BOX - LA VISITORS: Univ ## Player 130 WALTERS, 15 DOUGLAS, 11 TINDALL, 22 ASHCRAF 11 BELL, Chac 22 HART, Jeff 4 WILLIAMS 14 MONETTE,	eristy of N David f Mark g Ruben g Javin g [, Ryan g] , Jamaal Mikal	fg 0 4 9 3 1 0 1	0 9 20 8 5 1 1 3	1 7 2 1 0 1 0	3 12 6 4 0 1 0	0 14 0 0 0 0 0 0	1 17 1 0 0 0 0	2 0 0 1 0 0 0	7 0 4 0 0 0	7 0 5 0 0 0	1 2 3 1 1 1 0	39 8 3 0 3 0 2	2 2 2 0 0 0	2 1 1 0 0	0 0 1 0 0	0 0 0 0 1	33 9 12 7 3
New Mexico BOX - LA VISITORS: Univ ## Player 10 WALTERS, DOUGLAS, 11 TINDALL, 2 ASHCRAF 11 BELL, Chac 22 HARR, Jeff 44 WILLIAMS 14 MONETTE,	eristy of N David f Mark g Ruben g Javin g [, Ryan g] , Jamaal Mikal	fg 0 4 9 3 1 0	0 9 20 8 5 1 1 3	1 7 2 1 0 1	3 12 6 4 0 1	0 14 0 0 0 0 0	1 17 1 0 0 0 0	2 0 1 0 0 0 0	7 0 4 0 0	7 0 5 0 0 0	1 2 3 1 1	39 8 3 0 3	2 2 2 0 0	2 1 1 0	0 0 1 0	0 0 0 0	33 9 12 7
Wew Mexico BOX - LA VISITORS: Univ ## Player 30 CHIOTTI, I 00 WALTERS, 11 TINDALL, 12 ASHCRAF 13 BELL, Chac 12 HART, Jeff 4 WILLIAMS 44 WONETTE, 14 MCOWAN	eristy of N David f Mark g Ruben g Javin g r r r r r s Jamaal Mikal J Michael	fg 0 4 9 3 1 0 1 0	0 9 20 8 5 1 1 3	1 7 2 1 0 1 0	3 12 6 4 0 1 0	0 14 0 0 0 0 0 0	1 17 1 0 0 0 0	2 0 0 1 0 0 0	7 0 4 0 0 0	7 0 5 0 0 0 1 2	1 2 3 1 1 1 0	39 8 3 0 3 0 2	2 2 2 0 0 0	2 1 1 0 0	0 0 1 0 0	0 0 0 0 1	33 9 12 7 3
New Mexico BOX - LA VISITORS: Univ ## Player 13 CHOTTI, I 00 WALTERS, 15 DOUGLAS, 11 TINDALL, 22 ASHCRAF1 11 BELL, Chac 22 HART, Jeff 44 WILLIAMS 44 MONETTE, 24 MCCOWAN TEAM TOTALFG% -Pt. FG%	eristy of N David f Mark g Ruben g Javin g Javin g Jawaal Mikal J, Michael	fg 0 4 9 3 1 0 1 0 1 0 19	9 20 8 5 1 1 3 1 0 48	1 7 2 1 0 1 0 0 0 0	3 12 6 4 0 1 0 0 0 26 2nd 2nd	0 14 0 0 0 0 0 0 0 14 Hal	1 17 1 0 0 0 0 0 0 19	2 0 0 1 0 0 0 0 0 4 7	7 0 4 0 0 0 1 2 19 7.5%	7 0 5 0 0 0 1 2 4 26	1 2 3 1 1 0 1 17 Gan Gan	39 8 3 0 3 0 2 0 64 ne: 3 ne: 4	2 2 2 0 0 0 0 0 7	2 2 1 0 0 0 14	0 0 1 0 0 0 0 0	0 0 0 0 1 0 0 3	33 9 12 7 3 8
New Mexico BOX - LA: VISITORS: Univ## Player 13 CHIOTTI, I. 00 WALTERS, 05 DOUGLAS, 11 TINDALL, 12 ASHCRAF1 12 HARTI, Jeff 14 WILLIAMS 14 MONETTE, 12 McGWAN TEAM TOTALFC% 3-Pt. FG% HOME TEAM: HOME TEAM: H	eristy of N David f Mark g Ruben g lavin g , Ryan g , Jamaal Mikal J, Michael 1st Half: 1st Half:	fg 0 4 9 3 1 0 1 0 1 0 1 0 1 0 1 1 0 1 0 1 1 0 7 1 1 1 1	9 20 8 5 1 1 3 1 0 48 441.7 46.2% 55.6%	1 7 2 1 0 1 0 0 0 12 %	3 12 6 4 0 1 0 0 0 26 2nd 2nd 2nd 2nd	0 14 0 0 0 0 0 0 0 0 14 Hal Hal Hal	1 17 1 0 0 0 0 0 0 0 19 If: 9-1 If: 9-1	2 0 0 1 0 0 0 0 0 4 7	7 0 4 0 0 0 1 2 19 7.5%	7 0 5 0 0 0 1 2 4 26	1 2 3 1 1 1 0 1 17 Gai Gai	39 8 3 0 3 0 2 0 64 me: 4 me: 7	2 2 2 0 0 0 0 0 7 39.69 46.29 73.79	2 2 1 1 0 0 0 14 %	0 0 1 0 0 0 0 3 DE REI 0	0 0 0 0 1 0 0 3 AD	33 9 12 7 3 8 200 BALI
New Mexico BOX - LA' WISTIOSE UNI WISTIOSE UNI WISTIOSE UNI WISTIOSE UNI WISTIOSE UNI WISTIOSE UNI WISTIOSE DOUGLAS TINDALL, ASHCRAFI TINDALL, ASHCRAFI TINDALL, ASHCRAFI WILLIAMS TEAM TOTALS TOTALFG% -PL FG% THOW HOME TEAM: HE Player BOME TEAM: HE Player WISTIONE WISTION	eristy of N David f Mark g Ruben g lavin g f, Ryan g l , Jamaal Mikal J, Michael 1st Half: 1st Half: 1st Half: MIGHAM Mark f	fg 0 4 9 3 1 0 1 0 1 0 19 10-24 6-13 5-9 5 YOU fg 7	9 20 8 5 1 1 3 1 0 48 441.7 46.2% 55.6% fga 14	1 7 2 1 0 1 0 0 0 12 % Coup fg 4	3 12 6 4 0 1 0 0 0 26 2nd 2nd 2nd 2nd 2nd 2nd 8	0 14 0 0 0 0 0 0 0 14 Hal Hal 4-5, ft	1 17 1 0 0 0 0 0 0 0 19 1f: 9-1 ff: 6-1 fta 0	2 0 0 1 0 0 0 0 0 4 7 24 37 13 46 10 90	7 0 4 0 0 0 1 2 19 7.5% 3.2% 0.0%	7 0 5 0 0 0 1 2 4 26	1 2 3 1 1 1 0 1 17 Gai Gai Gai	39 8 3 0 3 0 2 0 64 me: 3 me: 4 tp 18	2 2 2 0 0 0 0 0 7 39.69 46.29 73.79	2 2 1 1 0 0 0 0 14 %	0 0 1 0 0 0 0 3 DE REI 0	0 0 0 0 1 0 0 3 AD BOI	33 9 12 7 3 8 200 BALI UND
New Mexico BOX - LA' VISTIORS UNIVERSITY OF THE PLANT IN	eristy of N David f Mark g Ruben g Javin g F, Ryan g J Jamaal Mikal J, Michael Ist Half: I	fg 0 4 9 3 1 0 1 0 19 10-24 6-13 5-9 5 YOU fg 7 5	9 20 8 5 1 1 3 1 0 48 441.7 46.2% JNG fga	1 7 2 1 0 1 0 0 0 12 % Coup	3 12 6 4 0 1 0 0 0 26 2nd 2nd 2nd 2nd gars 1 fga	0 14 0 0 0 0 0 0 0 14 Hal Hal 4-5, ft	1 17 1 0 0 0 0 0 0 0 19 1f: 9-1 1f: 9-1 1f: 9-1	2 0 0 1 0 0 0 0 4 7 24 37 13 46 10 90	7 0 4 0 0 0 1 2 19 7.5% 5.2% 0.0%	7 0 5 0 0 0 1 2 4 26	1 2 3 1 1 1 0 1 17 Gai Gai	39 8 3 0 3 0 2 0 64 me: 3 me: 4	2 2 2 0 0 0 0 0 7 7 39.69 46.29 73.79	2 2 1 1 0 0 0 0 14 %	0 0 1 0 0 0 0 3 DE REI 0	0 0 0 0 1 0 0 3 ADBOU	33 9 12 7 3 8 200 BALI UND
New Mexico BOX - LA' VISTIORS UNIVERSITY OF THE PLANT IN	eristy of N David f Mark g Ruben g Javin g Javin g Jamaal Mikal J, Michael Ist Half: Ist Half: Ist Half: Jathaff Jathaff BRIGHAM Mark f red f Jafael c Jaravis g	fg 0 4 9 3 1 0 1 0 1 0 1 0 1 0 1 0 1 0 1 0 7 5 9 9 7 5 1 7 7	9 20 8 5 1 1 3 1 0 48 441.7 46.2% 5.6% JNG fga 14 8 6	1 7 2 1 0 1 0 0 0 12 % Coup fg 4 0 0 2	3 12 6 4 0 1 0 0 0 26 2nd 2nd 2nd 2nd 5 6 2nd 2nd 3 6 6 6 7 8 8 9 9 9 9 9 9 9 9 9 9 9 9 9 9 9 9 9	0 14 0 0 0 0 0 0 0 14 Hal Hal 4-5, ft 0 5 1 3	1 17 1 0 0 0 0 0 0 0 19 1f: 9-1 1f: 9-1 1fta 0 5 2 4	2 0 0 1 0 0 0 0 4 7 24 37 13 46 10 90 of 1 2 1 3	7 0 4 0 0 0 1 2 19 7.5% 3.2% 0.0% de 4 3 5 2	7 0 5 0 0 0 1 2 4 26 tot 5 6 5	1 2 3 1 1 1 0 1 17 Gai Gai Gai Ppf 3 1 1 3	39 8 3 0 3 0 2 0 64 tp 18 15 3 19	2 2 2 0 0 0 0 0 7 39.69 46.29 73.79	2 2 1 1 0 0 0 0 14 %%	0 0 1 0 0 0 0 3 DE REI 0 blk 0 1 0	0 0 0 0 1 0 0 3 ADBOU	33 9 12 7 3 8 200 BALL UND min 31 26 19 29
New Mexico BOX - LA: VISTIORS: Univ: ## Player	eristy of N David f Mark g Ruben g Javin g Jav	fg 0 1 9 3 1 0 1 0 1 0 1 0 1 0 1 0 1 0 1 0 1 0 1	9 20 8 5 1 1 3 1 0 48 441.7 46.2 9 5.6% ING fga 14 1 1 3	1 7 2 1 0 1 0 0 0 12 % Coup fg 4 0 0 2 0 0	3 12 6 4 0 1 0 0 0 2 2 1 2 1 2 1 2 1 2 1 2 1 3 2 1 3 2 3 3 3 3	0 14 0 0 0 0 0 0 0 14 Hal Hal Hal 4-5, ft 0 5 1	1 17 1 0 0 0 0 0 0 19 1f: 9-4 lf: 6-1 fta 0 5 2 4 0	2 0 0 1 0 0 0 0 0 4 7 24 37 13 46 10 90 of 1 2 1 3 1 0 0 0 0 0 0 1	7 0 4 0 0 0 1 2 19 7.5% 3.2% 0.0% de 4 3 5 2 2 1	7 0 5 0 0 0 1 2 4 2 2 6 tot 5 5 6 6 5 3 1	1 2 3 1 1 1 0 1 1 1 7 Gan Gan Gan Gan 1 1 1 3 1 2	39 8 3 0 3 0 2 0 64 me: 3 me: 4 me: 7	2 2 2 0 0 0 0 0 7 39.69 46.29 73.79 a 4 1 2 3 3 1	2 2 1 1 0 0 0 0 14 % %	0 0 1 0 0 0 0 0 3 DE REI 0 0 0 0 0 0 0	0 0 0 0 1 0 0 3 ADBOU 8 3 1 1 1	33 9 12 7 3 8 200 BALLUND: min 31 26 19 29 14 11
New Mexico	eristy of N David f Mark g Ruben g lavin g f, Ryan g f, Ryan g l Jamaal Mikal l, Michael Ist Half: I	fg 0 4 9 3 1 0 1 0 1 0 1 0 1 0 1 0 1 0 1 0 1 0	9 20 8 5 1 1 3 1 0 48 441.7 46.2 9 5.6% IMG fga 14 11 1	1 7 2 1 0 1 0 0 0 12 % 6 Coup fg 4 0 0 2 0	3 12 6 4 0 1 0 0 0 2 2 1 2 1 2 1 2 1 2 1 2 1 2 1	0 14 0 0 0 0 0 0 0 14 Hal Hal Hal 4-5, ft 0 5 1 3	1 17 1 0 0 0 0 0 0 0 19 1f: 9-5 1f: 6-1 1ft 0 5 2 4 0 1	2 0 0 1 0 0 0 0 0 4 7 24 37 13 46 10 90 of 1 2 1 3 1	7 0 4 0 0 0 1 2 19 7.5% 3.2% 0.0% de 4 3 5 2 2 1	7 0 5 0 0 0 1 2 4 26 tot 5 5 6 5 3 1 0	1 2 3 1 1 1 0 1 17 Gar Gar Gar Gar 1 2 0	39 8 3 0 3 0 2 0 64 me: 3 me: 4 me: 7	2 2 2 0 0 0 0 0 7 39.69 46.29 73.79 a 4 1 2 3 3	2 2 1 1 0 0 0 0 14 %%	0 0 1 0 0 0 0 0 0 0 0 0 0 0 0 0 0 0 0 0	0 0 0 0 1 0 0 3 ADBOU 1 1 1	33 9 12 7 7 3 8 200 BALLUND. min 31 26 19 29 14 11 1
13 CHOTTI, I 13 CHOTTI, I 13 CHOTTI, I 14 CHOTTI, I 15 DOUGLAS, 15 DOUGLAS, 11 TINDALL, 12 ASHCRAFI 16 BELL, Chae 14 WILLIAM 15 MCOMPAT 16 MCOM	eristy of N David f Mark g Ruben g Javin g Jawaal Mikal J, Michael Ist Half: Ist Half: Ist Half: Irat Half: I	fg 0 4 4 9 3 1 0 1 0 1 0 1 1 0 1 1 0 1 1 0 1 1 0 1 1 0 1 1 0 1 0	0 9 20 8 5 1 1 3 1 0 48 441.7 46.2% 5.6% 11 1 1 3 0 1 7	1 7 2 1 0 1 0 0 0 12 % Coup fg 4 0 0 2 0 0 0 4	3 12 6 4 0 1 0 0 0 26 2nd 2nd 2nd 2nd 3 0 0 0 7	0 14 0 0 0 0 0 0 0 14 Hal Hal Hal 5, ft 0 5 1 0 2 2	1 17 1 0 0 0 0 0 0 0 0 0 19 lf: 9-5 lf: 6-1 lf: 9-1 3-1 fta 0 0 5 2 4 0 0 1 0 2 2 2	2 0 0 1 0 0 0 0 4 7 24 33 46 10 90 0 0 1 0 0 1 0 0 0 1 0 0 0 1 0 0 1 0 0 1 0 0 1 0 0 1 0 0 1 0 0 0 0	7 0 4 0 0 0 1 2 19 7.5% 6.2% 0.0% de 4 3 5 2 2 1 0 2 2 2 2 1 0 2 2 2 2 2 2 2 2 2 2	7 0 5 0 0 0 1 2 4 26 tot 5 5 6 6 5 3 1 0 3 2	1 2 3 1 1 1 0 1 17 Gan Gan Gan Gan 2 0 3 2	39 8 3 0 3 0 2 0 64 me: 3 me: 4 me: 7	2 2 2 0 0 0 0 0 7 39.69 46.29 73.79	2 2 1 1 0 0 0 0 14 % % to 2 1 2 3 1 0 0 0 1 1	0 0 1 0 0 0 0 0 0 0 0 0 0 0 0 0 0 0 0 0	0 0 0 0 1 0 0 3 ADBOU 8 3 0 1 1 1 0 0 0 0 0	33 9 12 7 3 8 200 BALLUND min 31 26 19 14 11 1 12 27
New Mexico	eristy of N David f Mark g Ruben g Javin g Jamaal Mikal J, Michael J St Half: J St Half	fg 0 0 1 4 9 3 3 1 0 1 0 1 0 1 0 1 0 1 0 10-24 6-13 5-9 5 1 7 7 5 1 0 0 4 0 0 4 0 2	0 9 20 8 5 1 1 3 1 0 48 441.7 46.2% 5.6% 14 8 6 11 1 3 0 1 7 1	1 7 2 1 0 1 0 0 0 12 % Course fg 4 0 0 2 0 0 0 0 4 0 1	3 12 6 4 0 1 0 0 0 26 2nd 2nd 2nd 2nd 3 0 0 0 7 0 0 0 2 6 1 0 0 0 0 0 0 0 0 0 0 0 0 0 0 0 0 0 0	0 14 0 0 0 0 0 0 14 Hall Hall Hall 4-5, ft 0 5 1 3 0 1 0 2 2 0 1	177 100 000 000 19 If: 9-3 If: 6-1 If: 9-1 3-1 60 102 220 1	2 0 0 1 0 0 0 0 0 4 7 24 37 13 46 10 90 0 1 2 1 3 1 0 0 0 0 0 0 0 0 0 0 0 0 0 0 0 0 0 0 0	7 0 4 0 0 0 1 2 19 7.5% 3.2% 0.0% de 4 3 5 2 2 1 0 2 2 2 4	7 0 5 0 0 0 1 2 4 2 6 tot 5 5 6 6 5 3 1 0 3 3 2 2 2 4	1 2 3 1 1 1 0 1 17 Gai Gai Gai Gai Gai 1 1 3 1 2 0 3 2 2 0 1	39 8 3 0 3 0 2 0 64 me: 3 15 3 19 0 3 0 2 14 0 6	2 2 2 0 0 0 0 0 7 39.65 46.25 73.75 a 4 1 2 3 3 1 0 0 1 3 1 0 0 1 2 0 1 2 0 1 0 1 2 0 1 0 1 0 1 0	2 2 1 1 0 0 0 14 % % to 2 1 2 3 1 0 0 1 1 0 1 0 1 1 0 1 1 0 1 1 0 1 1 1 1 0 1	0 0 1 0 0 0 0 0 0 0 0 0 0 0 0 0 0 0 0 0	0 0 0 0 1 0 0 3 ADBOU 8 3 0 1 1 1 0 0 0 0 0 0 0 0 0 0 0 0 0 0 0	33 9 12 7 7 3 8 8 2000 BALL UND 11 1 1 1 1 1 1 2 2 7 7 3 2 6
New Mexico BOX - LA: VISTIORS: UNIVISTORS: UNIVISTOR UNI	eristy of N David f Mark g Ruben g Javin g Jamaal Mikal J, Michael J St Half: J St Half	fg 0 4 4 9 3 1 0 1 0 1 0 1 1 0 1 10-24 6-13 5-9 5 1 7 5 1 7 0 1 0 0 0 0 0 0 0 0 0 0 0 0 0 0 0 0 0 0	9 20 8 5 1 1 3 1 0 48 141.7 46.2% fga 11 1 3 0 1 7 1	1 7 2 1 0 1 0 0 0 12 % Coup 4 0 0 0 0 4 0	3 12 6 4 0 1 0 0 0 26 2nd 2nd 2nd 2nd 3 0 0 0 0 7 0	0 14 0 0 0 0 0 0 0 14 Hall Hall 4-5, ft 0 5 1 0 2 2 0	177 1 0 0 0 0 0 0 0 19 lf: 9-1 lf: 9-1 fta 0 5 2 4 0 1 0 2 2 0	2 0 0 1 0 0 0 0 0 0 4 7 24 37 10 90 0 0 1 2 1 3 1 0 0 0 0 0 0 1 0 0 0 0 0 0 0 0 0 0 0 0	7 0 4 0 0 0 1 2 19 7.5% 3.2% 0.0% de 4 3 5 2 2 1 0 2 2 2 2 2 2 2 2 2 2 2 2 2 2 2 2	7 0 5 0 0 0 1 2 4 2 6 tot 5 5 6 6 5 3 1 1 0 3 2 2 2	1 2 3 1 1 1 0 1 17 Gara Gara Gara Pf 3 1 1 2 0 3 2 0	39 8 3 0 3 0 2 0 64 4 me: 3 me: 4 me: 7	2 2 2 0 0 0 0 0 7 39.69 46.29 73.79 a 4 1 2 3 3 1 0 1 1 3 0 1 0 1 1 3 1 0 1 1 0 1 1 0 1 1 0 1 0	2 2 1 1 0 0 0 14 % % to 2 1 2 3 1 0 0 1 1 0 0 1 0 1 0 1 0 1 0 0 1 0 1	0 0 1 0 0 0 0 0 3 DE REI 0 0 0 0 0 0 0 0 0 0 0 0 0 0 0 0 0 0 0	0 0 0 0 1 0 0 3 ADBOU	33 9 12 7 3 8 200 BALL UND 31 26 19 29 14 11 1 12 27 3
New Mexico BOX - LA VISTIORS: Univ STIP SIZE OF WALTERS, SI CHOTTI, 100 WALTERS, SI OLOUGH, SI CHOTTI, 100 WALTERS, SI CHOTTI, 100 WALTE	eristy of N Avid f Mark Ruben R Avid R R R R Avid R R R R Avid R R R R R R R R R R R R R R R R R R R	fg 0 0 1 9 10 1 10 1 10 1 10 1 10 1 10 1 1	0 9 20 8 5 1 1 3 1 0 48 441.7 46.2% 5.6% 14 8 6 11 1 3 0 1 7 1	1 7 2 1 0 1 0 0 0 12 % Course fg 4 0 0 2 0 0 0 0 4 0 1	3 12 6 4 0 1 0 0 0 26 2nd 2nd 2nd 2nd 3 0 0 0 0 0 2 6 1 7 0 0 0 0 0 0 0 0 0 0 0 0 0 0 0 0 0 0	0 14 0 0 0 0 0 0 0 0 14 Hall Hall 4-5, ft 0 2 2 2 0 1 0	1 17 1 0 0 0 0 0 0 19 19: 9-5 16: 9-1 16: 9-1 10 2 2 2 0 1 0 1 0 1 0 1 0 1 0 1 0 1 0	2 0 0 1 0 0 0 0 4 7 24 37 1 0 0 0 0 0 0 0 0 0 0 0 0 0 0 0 0 0 0	7 0 4 0 0 0 1 2 19 7.5% 3.2% 0.0% de 4 3 5 2 2 1 0 2 2 2 2 2 4 0 2 2 2 2 2 2 2 2 2 2 2 2	7 0 5 0 0 0 0 1 2 4 26 tot 5 5 6 6 5 3 1 0 0 3 2 2 2 4 0 2 3 3 8	1 2 3 1 1 1 0 1 17 Gai Gai Gai Gai 1 2 0 3 2 0 1 0 17	39 8 3 0 3 0 2 0 64 me: 3 me: 4 me: 7 18 15 3 0 2 14 0 6 0 8 0	2 2 2 0 0 0 0 0 0 7 39.69 46.29 73.79 4 1 2 3 3 1 0 1 3 0 2 0 0 1 2 0 1 0 2 0 1 0 2 0 2 0 0 1 0 2 0 2	2 2 1 1 0 0 0 0 14 %% % 1 2 3 1 0 0 0 1 1 0 0 1 0 1 0 1 0 1 0 1 0 1	0 0 1 0 0 0 0 0 0 0 0 0 0 0 0 0 0 0 0 0	0 0 0 0 1 0 0 3 ADBOU 8 3 0 1 1 1 0 0 0 0 0 0 0 0 0 0 0 0 0 0 0	33 9 12 7 7 3 8 8 2000 BALL UND 11 1 1 1 1 1 1 2 2 7 7 3 2 6
New Mexico	eristy of N Avid f Mark Ruben R Avid R R R R Avid R R R R Avid R R R R R R R R R R R R R R R R R R R	fg 0 4 9 3 1 0 1 0 1 0 1 0 1 0 1 0 1 0 1 0 1 0 1 0	0 9 20 8 5 1 1 3 1 0 48 441.7 46.2% 55.6% 11 1 3 0 17 1 1 3 0 5 5 1 1 1 3 0 1 1 1 1 3 0 1 1 1 1 3 0 1 1 1 1	1 7 2 1 0 0 0 0 12 % 6 Coug 4 0 0 0 0 0 11 0 0 0 11 0 11 %	3 12 6 4 0 1 0 0 0 2 2 2 2 1 2 2 1 2 2 3 2 3 0 1 5 0 0 0 0 0 0 0 0 0 0 0 0 0 0 0 0 0	0 14 0 0 0 0 0 0 14 Hall Hall Hall 4-5, ft 0 5 1 3 0 1 0 2 2 2 0 1 0 15 Hall Hall	1 17 1 0 0 0 0 0 0 19 19:16:6-1 16:9-1 17:0 18:0 19:0 19:0 19:0 19:0 19:0 19:0 19:0 19	2 0 0 1 0 0 0 0 4 7 7 13 3 46 10 90 0 1 0 0 0 0 2 1 1 2 1 3 1 0 0 0 0 2 1 1 2 1 3 1 0 0 1 0 0 0 0 2 1 1 1 2 9 4	7 0 4 0 0 0 1 2 19 7.5% 5.2% 0.0% de 4 3 5 2 2 1 0 2 2 2 2 4 0 2 7.44 1 1 2 2 4 1 2 2 4 1 2 2 4 2 4 2 4 4 2 4 4 4 4	7 0 5 0 0 0 1 2 4 2 6 tot 5 5 6 6 5 3 1 0 3 2 2 2 4 0 2 3 8 6	1 2 3 1 1 1 0 1 1 17 Gain Gain Gain Gain Gain Gain Gain Gain	39 8 3 0 3 0 2 0 64 tp 18 15 3 19 0 3 0 2 14 0 6 0	2 2 2 0 0 0 0 0 0 0 7 39.66 46.25 73.75 a 4 1 2 3 3 1 0 1 3 0 0 2 0 0 1 0 1 3 0 1 0 1 0 2 0 0 1 0 1 0 0 1 0 1 0 1 0 1	2 2 1 1 0 0 0 0 14 %% to 2 1 2 3 1 0 0 1 0 1 0 1 0 1 0 1 0 1 0 1 0 1 0	0 0 1 0 0 0 0 0 0 0 0 0 0 0 0 0 0 0 0 0	0 0 0 0 1 0 0 3 ADBOU 8 3 0 1 1 1 0 0 0 0 1 0 7 AD	33 9 12 7 3 8 200 BALL UND 31 26 19 29 14 11 1 12 27 3 26 1

AT MWC TOURNEY - BYU DEFEATS NEW MEXICO TO OPEN MWC TOURNAMENT

LAS VEGAS, Nev. (March 13, 2003) -- BYU turned it on in the second half to win its first-round game at the MWC Tournament, beating New Mexico for the third time of the season, 71-56. The Cougars (23-7) trailed much of the first half but took the lead at 21-20 with 1:07 to go before the half on a threepoint play by Rafael Araujo. The next trip down, Ricky Bower extended the lead to 25-20 on a three pointer. BYU enjoyed the five-point lead at the break. The Lobos regained the lead in the second half at 30-25 with 16:56 to play, but BYU went on a 14-0 run by holding the Lobos scoreless for over the next seven minutes. BYU was able to run and get some easy buckets by beating New Mexico up the court. Mark Bigelow finished the game with 14 points but was held without a trey for the first time since the game against UNLV earlier in the season on the same court. BYU looked to its big man throughout the game as Araujo grabbed the first lead of the game for the Cougars and helped the team hold it. He led BYU with 19 points and 13 rebounds including six at the offensive end. Senior Travis Hansen struggled from the floor, shooting just 4-for-13 and totaling 11 points. Hansen fulfilled his leadership role despite the scoring below his average. He kept the team focused in timeouts and made key shots when a bucket was needed. BYU shot 47 percent for the game compared to 40 percent for the Lobos. The Cougars struggled from behind the arc shooting just 25 percent, but did make 83 percent of their free throws on 19-for-23. Guard Kevin Woodberry turned in another great effort with 10 points, four assists, three steals, two blocks, and no turnovers. Several Cougars traded the responsibility of guarding MWC MVP Ruben Douglas. Bigelow, Hansen, Luiz Lemes and Woodberry all pitched in to control Douglas, holding him to just 18 points. For UNM Mark Walters scored 11 points and David Chiotti chipped in 10.

WHAT BYU COACH STEVE CLEVELAND HAD TO SAY AFTER THE MWC TOURNAMENT GAME LAST YEAR .

"Defensively we played solid the entire game but struggled a little in the first half. In the second half we did a much better job getting the ball inside. We have something to prove every time we play and we need to keep that in mind no matter where we play."

AT UNM - HANSEN LEADS FIVE COUGARS IN DOUBLE FIGURES

ALBUQUERQUE, N.M. (March 3, 2003)-BYU caps off its Mountain West Conference road season with a win over the Lobos of New Mexico 91-81, Monday night. With the win, the Cougars finish 5-2 away from home in the conference and pick up their 20th win of the season overall (20-7, 9-3 MWC). BYU held a three-point lead at the break, but went on a 16-4 run to open the half, extending the lead to 54-39. During the run, junior Mark Bigelow hit back-to-back treys and two free throws and Araujo had a transition jam inside to build the lead. The Cougars looked to lone senior Travis Hansen for big shots down the stretch to fight off attempted runs by the Lobos. Hansen led five Cougars in double figures with 26 points, including a perfect 12-for-12 from the line. Jared Jensen topped a new season-high in points with 19 along with six rebounds. He made many key buckets inside to quiet the raucous crowd of 15,741 at The Pit. Jensen scored 15 on the Lobos earlier this season in Provo. Araujo chipped in 14 points while grabbing 14 boards. The two big men scored 33 points on 13-of-19 shooting. Bigelow paced the run out of the gate in the second half before fouling out with 14 points. Kevin Woodberry added 11 points with five assists and just one turnover. BYU mixed defenses to try and contain UNM's Ruben Douglas. The Lobo guard scored 27 points, including 12-for-12 from the line to match Hansen for BYU in free throw accuracy. Cleveland wanted to limit Douglas' trips to the foul line after he helped the Lobos beat Utah Saturday by making 26 free throws. Mark Walters and Jamaal Williams scored 18 and 17 points respectively for New Mexico. The Cougar's defense came within 52 seconds of snapping Douglas' streak of 35 consecutive games with a three-pointer. He hit 1-of-7; the lone make came in the final minute of the game. BYU shot 63.6 percent in the second half to build the lead that they would never give up. The Cougars shot 54.5 percent from the field on the game and totaled the most points in a road game for BYU since 1994 at Air Force. BYU was 26-of-28 from the line for 93 percent.

WHAT BYU COACH STEVE CLEVELAND HAD TO SAY AFTER THE GAME AT UNM LAST YEAR .

"Travis has been our leader all season on and off the court and he made some big shots. It is a great time for our big men to play well. We just needed to get them some post touches, and we did that tonight."

AT BYU - DOUGLAS SCORES 39 BUT BALANCED COUGARS GET WIN

PROVO, Utah (February 1, 2003)--Four Cougars scored in double figures as BYU beat the University of New Mexico Lobos 80-64 Saturday at the Marriott Center, despite 39 points form Lobo guard Ruben Douglas. BYU improves to 14-5 on the season and 3-1 in MWC play. The Lobos drop to 1-4 in conference games and 7-11 overall. Travis Hansen led BYU with 19 points on 7-of-11 shooting. Mark Bigelow and Ricky Bower each connected on four three-pointers. Bigelow finished the game with 15 points and Bower added 14. Jared Jensen chipped in 15 and carried most of the load in the paint for BYU. Jensen was also perfect 5-for-5 from the line. The two teams combined to set a new Marriott Center record of 23 three-pointers made. For the Lobos, most of those came from senior Ruben Douglas who hit seven treys and was 14-of-17 from the line to go along with seven rebounds. Guards Mark Walters and Javin Tindall chipped in nine 17 Holl the line of go along with seven recounts. State where Years and eight points for the Lobos. Bigelow scored BYU's final eight points for the half to give the Cougars a 39-31 lead at the break. UNM's zone defense shut down the middle, holding BYU center Rafael Araujo scoreless in the first half. Araujo finished the game with just three points. Douglas and Walters scored 29 of the Lobos 31 first-half points. Douglas had 22 at the intermission including 5 threes. New Mexico cut the deficit to six early in the second half, but, following a timeout, BYU went on a 9-0 run to gain a 15-point lead. The run was sparked by two treys from Bower. The Lobos fought back, cutting the lead to nine, 71-62, with 3:47 to play on two free throws by Douglas. Following another timeout, the Cougars went on another 9-0 run highlighted by a breakaway jam by Hansen. The dunk extended the BYU lead to 18 at 80-62, with just over one minute left. BYU out-shot New Mexico 49.1 percent to 39.6 percent and out-rebounded the Lobos 38 to 26.

WHAT BYU COACH STEVE CLEVELAND HAD TO SAY AFTER THE GAME IN PROVO LAST YEAR ...

"We tried a lot of things on Ruben but they didn't work. In the second half, when we made our run, we doubled him and he missed a few. He may be the best player in our league."

WHAT UNM COACH RITCHIE MCKAY HAD TO SAY AFTER THE GAME IN PROVO LAST YEAR ..

"This was the best team we've played all year. There is not an offensive weakness out there—at least not that I could see."



2003-04 BYU NUMERICAL ROSTER

NO.	NAME	POS.	HT.	WT	YR.	HOMETOWN (PREVIOUS SCHOOL)
0	Kevin Woodberry	6-0	170	G	Sr.	Phoenix, AZ / Dixie State College
1	Mike Hall	6-3	205	G/F	Jr.	San Bernardino, CA / Dixie State College
2	Mike Rose	6-2	180	G	Fr.	Houston, TX/Spring Woods HS
3	Mark Bigelow	6-7	200	F/G	Sr.	Olympia, WA/Olympia HS
4	Luiz Lemes	6-3	180	G	Sr.	Sao Paulo, Brazil / E. Okla. St. College
5	Jake Shoff	6-9	265	F/C	Sr.	Alpine, UT / Weber State
10	Terry Nashif	5-10	165	G	Jr.	Vancouver, WA / Evergreen HS
13	Austin Ainge	6-2	180	G	Fr.	Gilbert, AZ / Highland HS
14	Ricky Bower	6-4	185	G	Sr.	Meridian, ID / Wisconsin
15	Mike Dresser	6-5	195	G/F	Fr.	Sacramento, CA / Casa Roble HS
34	Joshua Burgess	6-8	230	F	So.	Irvine, CA / Irvine Valley College
41	Garner Meads	6-8	230	F	Fr.	Salt Lake City, UT / Brighton HS
43	Derek Dawes	6-11	265	C	So.	Salt Lake City, UT / Cottonwood HS
52	Jared Jensen	6-9	250	F/C	Jr.	West Haven, UT / Fremont HS
55	Rafael Araujo	6-11	280	C	Sr.	Sao Paulo, Brazil /Arizona Western College

Head Coach: Steve Cleveland , UC Irvine, 1976

Associate Head Coach: Dave Rose, Houston, 1983

Assistant Coaches: Andy Toolson, BYU, 1990; John Wardenburg, BYU, 1986

Same

Director of Basketball Operations: Walter Roese, BYU-Hawaii, 1994

Team Trainer: Robert Ramos, BYU, 1995

MEDIA RELATIONS CONTACT INFO

Basketball Media Relations Contact: Brett Pyne

Office Phone: (801) 422-4912 Cell Phone: (801) 367-1631 Home Phone: (801) 796-6867 Email: brett_pyne@byu.edu

Assoc. AD/Media Relations Director: Duff Tittle

Office Phone: (801) 422-8948 Home Phone: (801) 227-0746 Email: duff_tittle@byu.edu

Media Relations Fax: (801) 422-0633 Pressrow Phone: (801) 378-3675

Mailing Address: 30 SFH, Provo, UT 84602-2239

INTERVIEWS/CREDENTIALS

through the media relations office.

# 0	PLAYER WOODBERRY, Kevin Career:	POINTS 14 vs. Southern Utah 17 at Colorado State (2003)	REBOUNDS 4 at Santa Clara 6 vs. Air Force, at Wyoming (2003)	ASSISTS 7 vs. Southern Utah same
1	HALL, Mike Career:	22 vs. Weber State same	8 vs. UVSC same	4 vs. W. Ore., vs. Weber St., vs. Wyoming same
2	ROSE, Michael Career:	26 vs. Southern Utah same	5 vs. Western Oregon same	6 vs. Southern Utah same
3	BIGELOW, Mark Career:	19 at Air Force 33 at Washington State (1998-99)	7 at NCState 14 (twice- 1998-99)	9 vs. Wyoming same
4	LEMES, Luiz Career:	20 vs. Idaho State(@ Cable Car) same	8 vs. USC same	9 vs. Oklahoma State, vs. Weber St. same
5	SHOFF, Jake Career:	4 (5 times) last vs. Wyoming 15 vs. Pepperdine (2003)	12 at Santa Clara 10 at Wyoming, vs. Colorado St. (2003)	2 vs. Weber St. same (also vs. Utah State (2003)
10	NASHIF, Terry Career:	6 vs. Western Oregon 11 at San Diego State (2003)	6 vs. CSU same	8 vs. Idaho State (@ Cable Car) 7 vs. UNLV, at UNM(2003)
13	AINGE, Austin Career:	6 vs. CSU same	1 vs. Idaho State (@ Cable Car) same	2 vs. CSU same
14	BOWER, Ricky Career:	BYU 14 vs. UNM/ Wisconsin (19)	5 vs. St. Bon., vs. SUU, AFA (2003)	5 vs. Air Force (2003)
15	DRESSER, Mike Career:	2 vs. Saint Mary's, vs. CSU same	1 vs. Wyoming same	1 vs. CSU same
41	MEADS, Garner Career:	13 vs. Wyoming same	10 vs. Wyoming same	1 (5 times) last vs. Wyoming same
43	DAWES, Derek Career:	 6 vs. Elon College (11/21/00)	7 vs. Elon College (11/21/00)	2 vs. Wyoming (2/15/01)
52	JENSEN, Jared Career:	10 at Utah State 20 at Air Force (2002)	10 vs. CSU same (3 times-Creighton, CSUN (2002)	1 vs. UVSC, USC, vs. ISU (@ Cable Car) 3 at San Diego State
55	ARAUJO, Rafael	32 vs. Oklahoma State	17 vs. Oklahoma State	4 at Utah State

Same, also 17 at San Fran. (2003)

SEASON / CAREER HIGHS



Career:

same

2003-04 ROSTER BREAKDOWN

STARTERS RETURNING (4)

Mark Bigelow F/G 6-7 (13.9 ppg, 3.7 rpg, 2.3 apg)
Rafael Araujo C 6-11 (12.0 ppg, 8.9 rpg, 1.2 apg)

Jared Jensen F/C 6-9 (7.5 ppg, 3.3 rpg)

Kevin Woodberry G 6-0 (6.3 ppg, 2.2 rpg, 2.5 apg)

STARTERS LOST (1)

Travis Hansen G Sr. (16.8 ppg, 4.8 rpg, 2.4 apg)

LETTERWINNERS RETURNING (9)

Mark Bigelow F/G 6-7 (13.9 ppg, 3.7 rpg, 2.3 apg)
Rafael Araujo C 6-11 (12.0 ppg, 8.9 rpg, 1.2 apg)

 $\mbox{ Jared Jensen } \qquad \mbox{ F/C } \mbox{ 6-9 } \mbox{ (7.5 ppg, 3.3 rpg)}$

Kevin Woodberry G 6-0 (6.3 ppg, 2.2 rpg, 2.5 apg) Ricky Bower G 6-4 (5.2 ppg, 1.4 rpg, 1.3 apg)

Jake Shoff F/C 6-9 (2.6 ppg, 3.0 rpg)

Terry Nashif G 5-10 (2.2 ppg, 1.6 rpg, 2.1 apg)

Luiz Lemes G 6-3 (1.7 ppg, 0.9 rpg)
*Derek Dawes C 6-11 (1.1 ppg, 2.0 rpg)

*returning from mission; stats from 2000-2001 season

LETTERWINNERS LOST (5)**

Travis Hansen G Sr. (16.8 ppg, 4.8 rpg, 2.4 apg)

 Dan Howard
 C
 Jr.
 (1.3 ppg, 0.9 rpg)

 Bart Jepsen
 F
 Jr.
 (0.9 ppg, 0.7 rpg)

 John Allen
 F
 So.
 (2.6 ppg, 1.3 rpg)

 Marc Roberts
 G
 6-3
 (1.7 ppg, 1.1 rpg)

** Roberts left team after sixth game

RETURNING 2001-02 REDSHIRTS (1)

 $Austin\ Ainge \qquad G \quad \ 6\text{-}1 \quad Fr.$

NEWCOMERS (4)

Mike Hall G 6-3 Jr.

(Signed out of Dixie State College)

Michael Rose G 6-1 Fr.

(Signed out of Spring Woods HS)

Garner Meads F 6-8 Fr.

(Returned from mission/finished redshirt

year in winter 2003)

Josh Burgess F 6-8 So.

(Walkon out of Irvine Valley College)

RETURNING FROM LDS CHURCH MISSIONS (2)

 $(Served\ mission\ in\ Edmonton,\ Alberta)$

(Served mission in New Hampshire)

ON LDS CHURCH MISSIONS (2)

Jimmy Balderson $\,G\,$ 6-6 $\,$ So. -- returns in 2004-05

(Served mission in Micronesia, Guam)

 $Sam\ Burgess \qquad G \quad \hbox{6-3}\quad So. -- \ returns\ in\ 2004-05$

 $(Served\ mission\ in\ Spokane,\ Wash.)$

BYU'S LAST OUTING - FALCONS NEARLY FLAWLESS IN WIN OVER BYU

UNITED STATES AIR FORCE ACADEMY, Colo. (Jan. 24, 2004) -- Air Force opened with a 12-2 run and didn't look back as the Falcons defeated BYU 74-52 Saturday to extend their victory streak to 11 games. A Clune Arena record crowd of 6,359 watched the Falcons play nearly flawless basketball. Air Force (13-2, 3-0) executed its "Princeton"-style offense to perfection in the first half, creating open three-point shots and layups. The Falcons hit 6-of-11 three-point attempts in the first half, while the Cougars struggled, hitting only 1-of-6 attempts. "They took us out of the game in the first 20 minutes," BYU coach Steve Cleveland said. "They gave us a good whooping. They shot 72 percent tonight. You can beat anyone shooting 72 percent." Air Force got on a roll early, gaining confidence that didn't leave them the whole game. The Falcons field goal percentage was their second-highest percentage ever and their best against a Division I opponent. The Falcons also played an aggressive match-up zone, which helped create six Cougar turnovers in the game's first eight minutes. During that stretch, Air Force extended its lead to 20-7. The Cougars would counter with a run of their own, cutting the lead to seven at 23-16, but Air Force put the game away with a 19-3 run to close the half with a 42-19 lead. BYU failed to score 20 points in the first half for the first time since scoring 15 points at Auburn on Nov. 23, 1998. Air Force held BYU's leading scorer, Rafael Araujo, to just four points in the first half, while Falcon center Nick Welch lit up the Cougars for 11 points in the first 20 minutes and totaled 20 points for the game, including two three-pointers. "Welch was the difference in the game tonight. He really stretched the defense," Cleveland said. "But all five of the guys on the floor can score and shoot so it makes it really hard to defend." Mark Bigelow opened the second half scoring five straight points to cut the Falcon lead to 18, but BYU would get no closer and Air Force would extend its final margin of victory

INJURY UPDATE

Junior forward/center Jared Jensen was injured (back) last Monday against Wyoming. He did not practiced this past week and did not make the trip to Air Force and New Mexico. His status will be further evaluated next week. Saturday's game against Air Force was the first Jensen has missed during his career. He had played in 78 straight games.

RECENT EFFORTS

Saturday against Air Force Mark Bigelow scored a season-high 19 points on 6-of-10 shooting. Against Wyoming last Monday, freshman Garner Meads recorded his first double-double with career highs of 13 points and 10 rebounds. Mark Bigelow dished out a career-best 9 assists. The prior game against CSU, Jared Jensen tied his career-high 10 rebounds, Terry Nashif set a new personal best of 6 rebounds, and Austin Ainge got his first extended playing time, logging 10 minutes and scoring a career-best 6 points while dishing out a high of 2 assists.

DETERMINED TO IMPROVE

Rafael Araujo was determined over the summer to improve his shooting, spending an hour each morning from 6-7 a.m. casting off shots at the Smith Fieldhouse. His improvement is evident in his shooting percentages this season. Last year he shot a solid .558 from the floor but this year he is making 60.5 percent of his attempts. He made three treys on .273 shooting last year from behind the arc while this year has already connected seven times on .389 shooting from long range. At the line, Araujo has already surpassed the number of free throws he made all of last season, when he went 70-for-109 (.642). He has upped his success rate at the charity stripe this year, having made 86-of-118 attempts (.729).

BIG NUMBERS

The Cougars have won their eight games at home this season by an average of 24 points. The closest final margin was last Monday's 14-point victory over Wyoming. BYU achieved its largest halftime lead of the season vs. CSU last Saturday, taking a 26-point advantage to the break. The Cougars also equaled their largest first-half scoring output of the season with 49 points. The most points BYU has scored in a half this year is 51 points in the second half against Idaho State at the Cable Car Classic. The Cougars' 29-point victory over CSU, however, is not the largest margin of victory for the Cougars in Mountain West play. Last year BYU defeated Air Force in Provo by 32 points, 65-33. BYU's largest margin of victory this season overall was a 36-point win over Western Oregon. On the losing side of the big numbers, BYU was down 23 points at the half on the way to suffering its largest margin of defeat in a Mountain West Conference regular season game with its 22-point setback at Air Force Saturday. The Falcons had their best shooting night ever against a Division I team (and second best against any team) at 72.5 percent.

CLEVELAND NOW FIFTH ON BYU VICTORY LIST; THIRD IN MARRIOTT CENTER WINS

With BYU's seventh win this season, Cougar head coach Steve Cleveland moved into fifth on BYU's career coaching victories list.He moved past Ladell Andersen (114-71 record from 1983-89). Cleveland now has a 120-83 record in his seventh season in Provo. Legendary Cougar coach Stan Watts has the most wins in school history with 372 triumphs from 1949-72. Ott Romney (1927-35) and Roger Reid (1989-96) both achieved 152 victories and Frank Arnold (1975-83) is fourth with 137 wins. Cleveland currently has the third-most wins in the Marriott Center with a 79-18 record in the Cougars' home arena. Reid has the most Marriott Center wins with 92, followed by Arnold with 81. Andersen is fourth with 71.

CLEVELAND GETTING IT DONE (2003 MWC COACH OF THE YEAR)

BYU coach Steve Cleveland was named MWC Coach of the Year in 2003. At 23-9 last year, BYU achieved its fourth straight postseason tournament invitation and third 20-win season in the last four years. Only eight BYU teams have ever achieved more wins in a season than last year's team. The BYU record for wins is 28 (9 losses) in 1951 when the Cougars won the national title as NIT champs. The 2002-03 season was Cleveland's third 20-win season in the last four years, including a 24-9 record in 2001. The only BYU coaches to have more 20-win seasons are Stan Watts (7) and Roger Reid (6). Cleveland joins Frank Arnold and Ladell Andersen with three 20-win seasons.





2003-04 BYU HONORS

Rafael Araujo – 2003 Cable Car Classic MVP Rafael Araujo – Sporting News Ntl Player of Week Rafael Araujo – Collegeinsider Ntl Player of Week Rafael Araujo – MWC Player of Week (twice) Mike Rose – BYU single-game 3-point record (8 treys) BYU– 2003 Cable Car Classic Champions



MWC PLAYERS OF THE WEEK

IVIVO	I LAILING OF THE WELK
Nov. 24	Andrew Bogut (Fr., F) Utah
Dec. 1	Aerick Sanders (Sr., F) SDSU
Dec. 8	Rafael Araujo (Sr., C) BYU
Dec. 15	Rafael Araujo (Sr., C) BYU
Dec. 22	Aerick Sanders (Sr., F) SDSU
Dec. 29	Danny Granger (Jr., F) UNM
Jan. 5	Aerick Sanders (Sr., F) SDSU
Jan. 12	Richard Chaney (So., F) Utah
Jan. 19	Nick Welch (So., C) Air Force

BYU IN THE MWC AND NCAA STATS

NCAA STATS (1-20-04)	RANK
FG Percentage	11th
Rebound Margin	19th
Scoring Margin	31st

MWC STATS (1-25-04)	0verall	LEAGUE
Scoring Offense	2nd	4th
Scoring Defense	4th	3rd
Scoring Margin	3rd	3rd
FT Percentage	1st	1st
FG Percentage	2nd	6th
FG Percentage Defense	8th	4th
3-FG Percentage	5th	5th
3-FG Percentage Defense	6th	6th
Rebounding Offense	6th	2nd
Rebounding Defense	3rd	3rd
Rebounding Margin	2nd	2nd
Blocked Shots	4th	5th
Assists	2nd	3rd
Steals	4th	4th
Turnover Margin	4th	5th
Assist/Turnover Ratio	4th	4th
Offensive Rebounds	3rd	4th
Defensive Rebounds	6th	2nd
3-FG Made/Game	4th	6th

MWC SINGLE-GAMEHIGH

3-FG Made/Game 8 by Mike Rose

ARAUJO RATES HIGH IN NATIONAL AND MWC STATISTICS

Senior center Rafael Araujo is sixth in the nation in rebounds, 20th in field goal percentage and 27th in scoring in the latest release of NCAAstatistics (Jan. 19). Among MWCplayers after Saturday's games, he is the top scorer and rates second in rebounds, offensive rebounds and defensive rebounds. He is fourth in field goal percentage, sixth in blocked shots, 12th in free throw percentage and 14th in steals.

ARAUJO NAMED CABLE CAR CLASSIC MVP

Araujo was named MVP of the Cable Car Classic after averaging 20.5 points and 11.5 rebounds and leading BYU to wins over Idaho State and host Santa Clara. Against Idaho State, he made 10-of13 shots, including his only three attempt, scored a team-high 23 points, added 11 rebounds, two blocks, two steals and one assist. Against host Santa Clara, he scored 18 points, all in the second half, against constant triple-teaming while dishing out three assists and grabbed 12 rebounds to help BYU win the Cable Car Classic. Araujo went 2-for-2 from behind the arc against the Broncos.

ARAUJO ACHIEVED DOUBLE-DOUBLE MARKS

Araujo has 10 double-doubles this year and 18 for his career. He tied an MWC record by posting five consecutive double-doubles starting with the UVSC game until his streak ended with his 23 points and 7 rebounds in 24 minutes against Weber State Saturday. He tied the Mountain West record held by former Wyoming Cowboy Uche Nsonwu-Amadi. Nsonwu-Amadi recorded five in a row from the last game of the 2001-02 season through his first four appearances in 2002-03. Araujo is the only MWC player to record five consecutive double-doubles in the same season. During his five-game double-double streak, Araujo averaged 26 points and 13.6 rebounds.

ARAUJO BECAME FIRST BACK-TO-BACK MWC WEEKLY PLAYER AWARD WINNER (DEC. 7-DEC. 13)

BYU senior center Rafael Araujo captured Mountain West Conference Men's Basketball Player of the Week honors for the second consecutive week after leading the Cougars to victories over Western Oregon (92-56) and Southern California (85-61). Araujo is the first MWCplayer to win the award on back-to-back weeks since the inception of the MWC in 1999-2000. This is Araujo's third career player of the week honor. In two games last week, Araujo, a Sao Paulo, Brazil (Arizona Western) native, averaged 21.5 points and 12.5 rebounds, while shooting 64 percent from the floor. He scored 15 points, grabbed 14 rebounds and blocked two shots in just 25 minutes of action against Western Oregon. In the 14-point victory over USC, Araujo netted 28 points, 11 boards and two steals. He hit 10-of-15 field goals, including a career-best two three pointers.

ARAUJO EARNED ESPNNATIONAL PLAYER SUPPORTING CAST RECOGNITION (DEC. 7-DEC. 13)

BYU senior center Rafael Araujo was regognized as one of the nation's top performers last week as supporting cast mention to ESPN's weekly national player honor. Araujo was one of seven players singled out by ESPN for outstanding play. ESPN also acknowledged it was the second consecutive week Araujo deserved the honor, stating, "OK, we admit we messed up by not including Araujo last week in the supporting cast." Araujo was named national player of the week that week by both the Sporting News and Collegeinsider.com.

ARAUJO EARNED NATIONAL, CONFERENCE PLAYER OF THE WEEK HONORS (NOV. 30-DEC. 6)

BYU senior center Rafael Araujo was named the National Player of the Week by The Sporting News and by Collegeinsider.com for the week of Nov. 30-Dec. 6 after recording two double-doubles in victories at Boise State (75-69) and against 25th-ranked Oklahoma State (76-71). He was also named the Mountain West Conference Player of the Week. He averaged 31.5 points and 15.5 rebounds, while shooting 71.4 percent from the floor and 76.7 percent from the free throw line. In the win at Boise State, Araujo scored 31 points and pulled down 14

rebounds. He made 10-of-13 attempts from the field and earned 14 trips to the free throw line, knocking down 11. In the victory over Öklahoma State at the Delta Center in Salt Lake City, Araujo scored a career-high 32 points and grabbed 17 rebounds. He made 10-of-15 field goals and 12-of-16 free throws on the day and scored 26 of the Cougars' 40 second half points. His 17 rebounds, one shy of the entire OSU team, led the way for BYU as it dominated the boards against the Cowboys, 44-

ARAUJO IN 30-30 CLUB

Rafael Araujo scored back-to-back, 30 points games with his 31 points at Boise State and career-best 32 points against No. 25 Oklahoma State at the Delta Center. Araujo became the first Cougar to accomplish the feat since Terrell Lyday scored 35 points in a win at Utah State and followed that with a 30-point effort in a win at UNLV in January 2000.

WHAT COACHES HAVE SAID ABOUT ARAUJO...

USC Head Coach Henry Bibby

"We haven't seen a player like Araujo. He's the best big guy I've seen since I've been in the Pac-10 nine years. We had no answer for him. He draws so much attention and scores in so many different ways; it's incredible. He can shoot the three, post up and is a good passer. There is no answer for him. He's an unbelievable player. You can't stop him one-on-one. He's too big, too smart and will take BYU a long way with Bigelow and other good players."

Oklahoma State Head Coach Eddie Sutton

"He's made remarkable progress since last year when we played him. We tried to button him down from behind near the basket, but once he got the ball and position he's just too big to get around and he had his way. In the first half, we held Araujo to six points, but in the second half he was just too good. He's an entirely different player (than last year). He's made remarkable progress. I watched lots of film on him and I couldn't believe how much niftier he is around the basket."

Weber State Head Coach Joe Cravens

'They've (BYU Cougars) got a lottery pick in the middle (Araujo)."

Utah State Head Coach Stew Morrill

"Obviously Rafael Araujo presents a tremendous challenge trying to figure out how to guard him. He's just so big and strong, with great hands. He's really improved himself as a player. He's staying out of foul trouble, which is a key item. He's also gained a lot of weight and a lot of strength. You start putting all those things together, more experience, more patience, staying out of foul trouble, and like a lot of junior college players he's in his second year. He was a real good player last year and now he's become a first-round (NBA) draft pick if not a lottery pick. He's elevated his game a ton in a lot of different ways. He's become much better at feeling and figuring out where the ball is going to be and how he can get the basketball."





BIGELOW HOLDS 3-POINT RECORD

PL	TREYS	PLAYER	YEARS
1	195	Mark Bigelow	99-02-03-04
2	141	Andy Toolson	85-88-89-90
3	129	Nick Sanderson	92-93
4	127	Terrell Lyday	00-01

BIGELOW MOVING UP SCORING LIST

BIGELOW MOVING UP SCORING LIST					
PL	P0INTS	PLAYER	YEARS		
1	2467	Danny Ainge	78-79-80-81		
2	2319	Michael Smith	84-87-88-89		
3	2285	Devin Durrant	79-80-83-84		
4	1885	Russell Larson	92-93-94-95		
5	1841	Fred Roberts	79-80-81-82		
6	1824	Jeff Chatman	85-86-87-88		
7	1740	Mekeli Wesley	98-99-00-01		
8	1652	Kenneth Roberts	91-94-95-96		
9	1534	Mark Bigelow	99-02-03-04		
10	1512	Kresimir Cosic	71-72-73		
11	1408	Jay Cheesman	74-75-76-77		
12	1388	Andy Toolson	85-88-89-90		
13	1375	Roland Minson	49-50-51		
14	1337	Marty Haws	87-88-89-90		
15	1317	Joe Nelson	47-48-49-50		
16	1299	Dick Nemelka	64-65-66		
17	1284	Alan Taylor	77-78-79-80		
18	1218	Doug Richards	72-73-74		
19	1205	Gary Trost	88-91-92-93		
20	1195	Eldon Brinley	28-29-30-31		
21	1156	Kari Liimo	67-68-69		
22	1150	Elwood Romney	30-31-32-33		
23	1143	Doug Howard	68-69-70		
24	1137	Travis Hansen	01-02-03		
25	1128	Steve Schreiner	89-90-91		
26	1117	Joe Richey	51-52-53		
27	1108	Gary Earnest	59-60-61		
28	1106	John Fairchild	64-65		
29	1105	Terrell Lyday	00-01		
30	1099	Mark Handy	74-75-76-77		
31	1084	Mel Hutchins	48-49-50-51		
32	1073	Randy Reid	93-94-95-96		
33	1051	Scott Runia	77-78-79-80		
34	1031	Bernie Fryer	71-72		
35	1015	Dave Eastis	59-60-61		

BIGELOW PASSES COSIC AS THE NO. 9 ALL-TIME SCORER AT BYU

Senior Mark Bigelow (1,534 points) moved past former Cougar great Kresimir Cosic into ninth place on BYU's all-time scoring list last Monday against Wyoming. Cosic scored 1,512 points in only three seasons from 1971-73. Bigelow moved out of a tie with Jay Cheesman (1,408 points from 1974-77) in 10th place against Utah State on Dec. 23. He surpassed current BYU assistant coach Andy Toolson (1,388 points from 1985, 88-90) against USC on Dec. 13 after overtaking Roland Minson (1,375 from 1949-51) against Western Oregon on Dec. 10.

BIGELOW RANKS FOURTH AT BYU FOR CONSECUTIVE GAMES STARTED

CONSECUTIVE GAMES STARTED

PL	PLAYER	GAMES
1	Jeff Chatman+	122
2	Fred Roberts	119
3	Devin Durrant	117
4	Mark Bigelow	105
5	Marty Haws	91
6	Mike Smith	90
7	Mekeli Wesley	71
8	Danny Ainge#	63

- + Chatman did not appear in the first three games of his freshman season. He started the fourth game and then played in and started every game thereafter
- # Ainge did not play in one game during the middle of his sophomore season. He started every game he appeared in during his career.

TOTAL GAMES STARTED

1017	AL UNIVILO DI AK I LU	
PL	PLAYER	GAMES
T1	Jeff Chatman*	122
	Randy Reid	122
3	Ken Řoberts	121
4	Fred Roberts*	119
5	Danny Ainge*	118
T6	Devin Durrant*	117
	Mike Smith	117
8	Mekeli Wesley	111
9	Mark Bigelow	106
T10	Marty Haws	102
	Eric Nielsen	102
* ind	icates players who started	d every game in which th

* indicates players who started every game in which they played

CONSECUTIVE GAMES PLAYED

PL	PLAYER	GAIVIES
1	Mark Durrant*	128
2	Ken Roberts*	126
3	Marty Haws*	123
T4	Jeff Chatman	122
	Nathan Cooper*	122
	Matt Montague*	122
	Eric Nielsen*	122
8	Fred Roberts*	119
9	Devin Durrant*	117
T10	Nate Call	107
	Mark Dissolans*	107

* indicates players who appeared in every game the team played during their careers

TOTAL GAMES PLAYED

T1 Nate Call Russell Larson 3 Mark Durrant 4 Ken Roberts 5 Randy Reid 6 Shane Knight 7 Marty Haws T8 Nate Cooper Eric Nielsen Jeff Chatman Matt Montague Mike Smith 13 Fred Roberts 14 Danny Ainge 15 Devin Durrant Mekell Wesley	
Russell Larson Mark Durrant Ken Roberts Randy Reid Shane Knight Marty Haws Nate Cooper Eric Nielsen Jeff Chatman Matt Montague Mike Smith Fred Roberts Devin Durrant Mekeli Wesley	AMES
3 Mark Durrant 4 Ken Roberts 5 Randy Reid 6 Shane Knight 7 Marty Haws 18 Nate Cooper Eric Nielsen Jeff Chatman Matt Montague Mike Smith 13 Fred Roberts 14 Danny Ainge 15 Devin Durrant Mekeli Wesley	129
4 Ken Roberts 5 Randy Reid 6 Shane Knight 7 Marty Haws T8 Nate Cooper Eric Nielsen Jeff Chatman Matt Montague Mike Smith 13 Fred Roberts 14 Danny Ainge 15 Devin Durrant 16 Mekeli Wesley	129
5 Randy Reid 6 Shane Knight 7 Marty Haws 18 Nate Cooper Eric Nielsen Jeff Chatman Matt Montague Mike Smith 13 Fred Roberts 14 Danny Ainge 15 Devin Durrant 16 Mekeli Wesley	128
6 Shane Knight 7 Marty Haws 18 Nate Cooper Eric Nielsen Jeff Chatman Matt Montague Mike Smith 13 Fred Roberts 14 Danny Ainge 15 Devin Durrant 16 Mekeli Wesley	126
6 Shane Knight 7 Marty Haws 18 Nate Cooper Eric Nielsen Jeff Chatman Matt Montague Mike Smith 13 Fred Roberts 14 Danny Ainge 15 Devin Durrant 16 Mekeli Wesley	125
7 Marty Haws 18 Nate Cooper Eric Nielsen Jeff Chatman Matt Montague Mike Smith 13 Fred Roberts 14 Danny Ainge 15 Devin Durrant Mekeli Wesley	124
T8 Nate Cooper Eric Nielsen Jeff Chatman Matt Montague Mike Smith 13 Fred Roberts 14 Danny Ainge 15 Devin Durrant 16 Mekeli Wesley	123
Eric Nielsen Jeff Chatman Matt Montague Mike Smith 13 Fred Roberts 14 Danny Ainge 15 Devin Durrant 16 Mekeli Wesley	122
Matt Montague Mike Smith 13 Fred Roberts 14 Danny Ainge 15 Devin Durrant 16 Mekeli Wesley	122
Mike Smith 13 Fred Roberts 14 Danny Ainge 15 Devin Durrant 16 Meeli Wesley ———	122
13 Fred Roberts 14 Danny Ainge 15 Devin Durrant 16 Mekeli Wesley	122
14 Danny Ainge 15 Devin Durrant 16 Mekeli Wesley	122
15 Devin Durrant 16 Mekeli Wesley	119
15 Devin Durrant 16 Mekeli Wesley	118
	117
	115
Mark Bigelow	107

FRESHMAN ROSE SETS THREE-POINT RECORD IN HIS COLLEGE DEBUT

It didn't take long for freshman Mike Rose to put his name in the BYU record book. In his college debut, the true freshman guard out of Houston set a new BYU single-game record with eight 3-pointers while scoring a game-high 26 points to lead the Cougars to an 88-54 win over Southern Utah University. His 26 points is the most scored by a BYU freshman since Mark Bigelow totaled 33 points at Washington State in 1998. Rose's eight 3-pointers broke the BYU record of seven threes in a game, previously set by Nick Sanderson (1992) and Danny Bower (1998). Rose's performance behind the arc was just shy of tying the Marriott Center's record of nine 3-pointers in a game held by Utah State's Jay Goodman (1990). Rose also dished out six assists with only one turnover and added two rebounds and one steal in his 22 minutes off the bench. He made 61.5 percent of his 3-point attempts, going 8-of-13 from behind the arc, and finished 9-for-16 (.563) overall from the floor against Southern Utah's match-up zone. He scored 17 points in 11 first-half minutes on 6-of-8 shooting, including 5-of-7 on threes. He broke the school record with 7:01 left in the second half on a three taken several feet behind the arc. He made 5-of-10 threes and scored 14 points in 18 minutes against Western Oregon and went 4-for-4, including 3-of-3 on threes, for 11 points in nine minutes vs. USC.

ROSE CAN PROVIDE INSTANT OFFENSE

Mike Rose can provide instant offense. After mostly late action in seven straight games prior to not playing at all at San Diego State, the true freshman got off the bench early against CSU and sparked BYU's decisive first-half run. He logged 11 minutes in the first half, scoring 10 points, and got the crowd in a frenzy hitting 3-of-4 long-range bombs. He played a season-high 23 minutes for the night. It was his second game of more than 20 minutes (other was 22 minutes in season opener when he scored 26 points and hit a BYU record 8 threes). He has only played double-digit minutes in six games but shares the team lead of 23 threes with senior Mark Bigelow. He has made his 23 threes while taking only 44 trey attempts and logging 10 minutes per game compared to Bigelow's 79 attempts in 30.4 minutes per game. Rose scored nine points in 19 minutes at Air Force Saturday.

ROBERTS DISCONTINUED PLAYING, DRESSER ADDED TO ROSTER

Junior Marc Roberts decided to discontinue playing basketball prior to BYU's game vs. USCdue to continued struggles with tendonitis in his knees. The walk-on guard appeared in 37 games with one start over his two-plus years with BYU, averaging 1.5 points and 0.8 rebounds in 5.3 minutes per game. This year Roberts was averaging 1.6 points and 1.4 rebounds in 8.6 minutes while playing in five of six games. With Ricky Bower out with an injury, the Cougars decided to add another walk-on player, Mike Dresser, to the roster for the USC game. Dresser is a 6-5, 195-pound freshman guard/forward from Sacramento, Caliif., who had been practicing with the team. He wears jersey No. 15 at home and No. 33 on the road.



BYU MARGIN OF VICTORY/DEFEAT	
	LOSSES
1 point	1
2 points	1
3 points	
4 points	1
6 points	
7 points	
8 points	
9 points	
10 points	
11 points	
13 points	
14 points	
14 points	
16-19 points	1/99
20-24 points	1 (22
30-plus points	
CURRENT BYU WIN/LOSS STREAKS	10
At home	13-
On a neutral floor	
At home vs. Nonconference	
At home vs. MWC	7-
On the road vs. Nonconference	0-
On the road vs. MWC On a neutral floor vs. Nonconference	
On a neutral floor vs. MWC	
on a nearth ricor to three contracts	
BYU'S 2003-04 RECORD WHEN	
At home	8-
On the road	
On Television	6-
On CBS	0-
On ESPN	0-
On ESPN2	0-
On ESPN+ Plus	0-
On Monday	
On Tuesday	2-
On Wednesday	1-
On Thursday	0-
On Friday	
Coming off a win	
Coming off a loss	3-
Had two or more days between last game	10-
Had only one day between last game	1-
BYU scores 100 or more points	0-
BYU scores between 90-99 points	2-
BYU scores between 80-89 points	5-
BYU scores between 70-79 points	4-
BYU scores between 60-69 points	1-1
Opponent scores 90 or more points	
Opponent scores between 80-89 points	0-
Opponent scores between 70-79 points	1-
Opponent scores between 60-69 points	
Opponent scores between 50-59 points Opponent scores below 50 points	4-1
BYU leads at half	
BYU leads at half	3-
Score tied at half	0-
BYU leads with 5 minutes left	11-
Opponent leads with 5 min. left Score tied with 5 minutes left	۰-۰۰ - 1
BYU leads with 1 minute left	
Opponent leads with 1 min. left	
Score tied with 1 minute left	1-
Game goes into overtime	
BYU shoots 50 % or better	-0 -ر2
BYU out shoots opponent	
BYU out shoots opponent	1-
BYU out rebounds opponent	10-
BYU and opponent tie in rebounds vs. top-25 ranked opponent	
vs. 2002 conference champions	
vs. 2002 postseason teams	4-

BYU IN THE POLLS

BYU did not receive any votes in this week's national polls. BYU was last ranked in the Top 25 during the 1992-93 season when the Cougars earned a No. 21 ranking. The last time BYU finished the year ranked was

WINNING MARGINS

BYU has played six games this year where the outcome was in question entering the final two minutes. The Cougars have gone 3-3 in those games. BYU lost those three games by a combined seven points. BYU's nine other wins have been by a margin of 14 or more points, with six being by more than 20 points, including two 30-plus point blowouts. BYU has suffered two blowout losses, a 27-point setback at North Carolina State and a 22-point defeat Saturday at Air Force. BYU is 11-0 when leading with five minutes remaining and 10-1 when holding the advantage with one minute on the second-half clock.

ON THE ROAD

BYUis 4-5 away from the Marriott Center this year with a 2-5 away record and a 2-0 neutral court mark. For the second straight season, the Cougarsplayed more nonconference games away from Provo than they did in the friendly confines of the Marriott Center. This year, BYUplayed six games at home and seven out-of-town contests while going 10-3 in nonconference. BYUwent 6-0 at home and 4-3 away from Provo, with a 2-0 neutral court mark and a 2-3 record in an opponent's arena. Among those games included a neutral court win over then No. 25 Oklahoma State; a win at now 9-2 Boise State; and a victory over host Santa Clara to win the Cable Car Classic. Last season BYUplayed seven home games and eight away from the Marriott Center while earning an 11-4 record before starting Mountain West Conference play. BYU finished 4-4 away from home last year during nonconference play. The Cougars went 3-1 on a neutral floor, including a 3-0 mark to win the Paradise Jam, and were 1-3 in true away games, with a win over Arizona State.

IN THE MARRIOTT CENTER

BYUis 8-0 at home this year and has won 13 straight overall in the Marriott Center. BYU has won 57 of its last 58 games at home and is 52-1 over in the past four seasons. BYU finished last season 13-1 at home in 2002-03. Lone senior Travis Hansen concluded his three seasons as a Cougar having lost only once at home. BYU earned a 44-1 record in Hansen's three years at BYU - the best three-year home record in school history. The second-best home record over three years was a 39-2 mark from 1979-81 in Danny Ainge's final three seasons. The 44-1 record over the prior three seasons is the school's best-ever three-year home record. BYU won a school-record 44 straight home games in the Marriott Center before losing to Utah, 79-75, on Jan. 25. The streak was the longest active streak in the country over parts the 2001-02 and 2002-03 seasons. BYU continues its string of nonconference home wins.

NONCONFERENCE VICTORY STREAK IN THE MARRIOTT CENTER

The Cougars have defeated 40 straight non-conference opponents in the Marriott Center since starting the streak with a 61-59 win over Utah State on Jan. 2, 1999. The last non-league foe to win in Provo was the California Bears, who edged BYU 71-70 on Dec. 19, 1998.

POST SCORING

Post players Rafael Araujo and Jared Jensen are in their second season as teammates. BYU is 4-1, 4-0 last season, when Araujo and Jensen both contribute 10 or more points in a game. The Cougars are 16-5, 10-2 this year, when Araujo leads the team in scoring and 12-6, 7-3 this season, when Araujo posts a double-double. BYUis 10-2 (0-1 this season) when Jared Jensen scores double-digit points from his forward slot.

COUGAR FANS SHOWING SUPPORT

BYUis ahead of last year's attendance pace with an average crowd of 13,991 after eight home games. Last year BYU averaged the 17th largest crowd in the nation overall at 14,468. The NCAA announced that BYU achieved the nation's largest average increase over the prior season in 2001-2002 (during the middle of the 2002 Winter Olympic Games in Salt Lake City). BYU's 22,702 attendance vs. CSU in its last home game last year was the largest crowd since 1992 and the 21st largest crowd in school history.

COUGARS CLAIM CABLE CAR CLASSIC TITLE, ARAUJO MVPSANTA CLARA, Calif. (Dec. 30, 2003) -- With its top three post players fouled out of the game, BYU looked to Mark Bigelow and he delivered a slashing bucket-and-one with 14.9 seconds remaining $\bar{\text{to}}$ lead the Cougars to a 68-66 win over host Santa Clara to claim the Cable Car Classic title at the Leavey Center. Senior center Rafael Araujo again loomed large, posting his eighth double-double in nine games with 18 points and 12 rebounds -- with all 18 points scored in the second half. Araujo was named the Cable Car Classic Most Valuable Player after combining for 41 points and 23 boards in the two Cougar wins. With its title this year, BYU won for the third time in four Cable Car appearances to tie the University of San Francisco for the second-most Cable Car Classic titles and the most of any non-Bay Area team. SCU leads with 13 titles and the Cougars have beaten the Broncos for each of their three titles. BYU also breaks SCU's six-

game winning streak in the tournament, as the Broncos won the previous two

TOP-25 OPPONENTS

Facing then No. 25 Oklahoma State, BYU played its first top-25 ranked team this season. The victory over the Cowboys was BYU's first over a top-25 team since an 81-76 victory over No. 13 Stanford on Dec. 22, 2001 at the Las Vegas Showdown.

RECORD AGAINST TOP TEAMS

BYUis 4-4 this year against teams that qualified for postseason last year (21-point win over Weber State at home; five-point win over No. 25 Oklahoma State on a neutral floor; 29-point win over CSU; 14-point win over Wyoming: two-point loss at Utah State; one-point loss at Cal, 27-point loss at North Carolina State, and four-point loss at SDSU). BYU finished last season with a 7-2 record against teams that were conference champions the prior season. BYU went 12-6 last year against teams that qualified for postseason play in 2002.

BYU RECORD WHEN ...

BYU SCORES: (CLEVELAND ERA) **Points** Record 100 or above 2-0 (1.000) 90-99 10-0 (1.000)

32-5 (.865) 80-89 39-18 (.684) 70-79 32-29 (.525) 60-69

BYU ALLOWS: (CLEVELAND ERA) Points Record 1-0 (1.000) 30 - 3940 - 4917-1 (.944)

39-4 (.907) 50-59 60-69 41-14 (.745) 70-79 18-37 (.327)





BYU BASKETBALL ON KSL

The "Voice of the Cougars" is KSL Newsradio 1160's Greg Wrubell. He is in his eighth season as the play-by-play voice of BYU basketball. Wrubell, also the voice of BYUfootball, is joined by color analyst Mark Durrant, a four-year BYU basketball letterman who graduated in 1995 as a three-time Academic All-WAC forward, or Brian Santiago, who was the WAC assist and three-point percentage leader at Fresno State. Durrant has been part of the KSL broadcast team for seven years while Santiago is in his third year providing analysis for select games. KSL Newsradio 1160 AMin Salt Lake City is the flagship of the Cougar Sports Network.

Listen online at	
Salt Lake City, Utah	KSL 1160 AM
St. George, Utah	KDXU 890 AM
Manti, Utah	KMXU 105.1 FM
Jerome, Idaho	KART 1400 AM
Boise, Idaho	KIOV 1450 AM
Blackfoot, Idaho	KPLV 105.5 FM
Idaho Falls, Idaho	KBLI 1620 AM
Las Vegas, Nevada	KSHP 1400 AM

CLEVELAND ON KSL ...

Coaches Corner Wednesdays at 8:40 a.m. Steve Cleveland Show Wednesdays 7-8 p.m.

2003-04 BYU STARTING LINEUPS

Орр.	PG	SG	SF	PF	C
SUU	Lemes	Woodberry	Bigelow	Jensen	Araujo
@ CAL	Lemes	Woodberry	Bigelow	Jensen	Araujo
UVSC	Lemes	Woodberry	Hall	Bigelow	Araujo
@ BSU	Lemes	Hall	Bigelow	Meads	Araujo
v. OSU	Lemes	Hall	Bigelow	Meads	Araujo
WOU	Lemes	Woodberry	Hall	Bigelow	Araujo
USC	Lemes	Hall	Bigelow	Jensen	Araujo
WSU	Lemes	Hall	Bigelow	Jensen	Araujo
@USU	Lemes	Hall	Bigelow	Jensen	Araujo
v.ISU	Lemes	Hall	Bigelow	Jensen	Araujo
@SCU	Lemes	Woodberry	Hall	Bigelow	Araujo
SMC	Lemes	Hall	Bigelow	Jensen	Araujo
@NCSU	Lemes	Hall	Bigelow	Jensen	Araujo
@ SDSU	Lemes	Hall	Bigelow	Meads	Araujo
CSU	Lemes	Hall	Bigelow	Meads	Araujo
Wyo	Lemes	Hall	Bigelow	Meads	Araujo
@ AFA	Nashif	Lemes	Hall	Bigelow	Araujo

BYU STARTING LINEUPS	RECORD
Lemes, Hall, Bigelow, Jensen, Araujo	4-2
Lemes, Hall, Bigelow, Meads, Araujo	4-1
Lemes, Woodberry, Hall, Bigelow, Araujo	3-0
Lemes, Woodberry, Bigelow, Jensen, Araujo	1-1
Nashif Lemes Hall Bigelow Araujo	0-1

BYU PICKED AS FAVORITE TO CLAIM 2004 MWC CROWN

Bigelow, Araujo selected to preseason All-MWC team

The Mountain West Conference released its men's basketball preseason media poll and all-conference team at the league's media day being held at the Denver Marriott Tech Center. The league media selected BYU to claim the Mountain West Conference men's basketball title with 144 total points and 13 of the possible 19 first-place votes. Utah was picked second with 138 points and was the only other team to garner first place votes with six. Defending MWC Tournament Champion Colorado State came in third with 107 points, followed by UNLV fourth with 97. Wyoming placed fifth with 73 points, followed by San Diego State (55), New Mexico (36), and Air Force (35). BYU has earned a share of the conference titles in 2001 and 2003, but this is the first time in more than 10 years the Cougars have been the preseason MWC favorites. The Cougars and Utes shared the conference's regular season crown last season with 11-3 records. BYU went 23-9 overall and fell to Connecticut in the first round of the NCAA Tournament. Utah finished the 2002-03 season 25-8, defeating Oregon in the first round of the NCAA Tournament before falling to Kentucky in the second round. The Mountain West Conference has sent six of its eight teams to the postseason each of the past two seasons and is the only league in the country to have sent 75 percent of its members to the postseason two straight years. BYU seniors Mark Bigelow and Rafael Araujo were selected to the preseason first-team All-MWC team. Other athletes picked were Utahs Tim Frost and Nick Jacobson, Air Force's Tim Keller and the top MWC returnee Matt Nelson from CSU.

BYU SCHEDULE INCLUDED ACC, BIG XII AND PAC-10 OPPONENTS

Potential matchups with six nonconference opponents that made the 2003 NCAA Tournament, including teams from the Atlantic Coast Conference, Big XII Conference and Pac-10 Conference, an appearance in the Cable Car Classic, and 15 overall contests against teams that qualified for postseason play last year highlight the 2003-04 BYU men's basketball schedule. "We look forward to what should be a very challenging schedule with more than half our games being against teams that qualified for postseason last year," BYU coach Steve Cleveland said. "We face some very talented teams during nonconference and every game is a battle during the Mountain West season."

COUGARS COMING OFF SUCCESSFUL SUMMER TOUR TO AUSTRALIA

Getting an early jump on the upcoming season, BYU participated in a six-game tour of Australia against professional teams in Sydney, Brisbane and Cairns. "Four years ago when we went to Europe it helped us get a head start on the season," BYU Coach Steve Cleveland said. "This was a nice opportunity to implement our system and give the players some good experience. Everyone got a chance to play significant minutes." BYU earned the first of four consecutive postseason tournament berths under Cleveland in 2000 after its summer 1999 trip to England, Croatia and Italy. The NCAA allows a foreign tour once every four years. The team was also allowed 10 additional practice days to prepare for the trip. All of last year's returning players were allowed to make the trip, including redshirt freshmen Austin Ainge and Garner Meads. Newcomers Mike Hall and Michael Rose, along with returning missionary Derek Dawes, were not eligible for the trip. The Cougars played six games in seven nights, posting a 4-2 record. Senior Mark Bigelow led the team, scoring 21.6 points in 27 minutes per game. Senior center Rafael Araujo added 14.0 ppg and a team-high 7.7 rpg in 20 minutes of action. Redshirt freshman Garner Meads scored 9.3 ppg and pulled down 6.0 rpg. The tour also includes visits to the Sydney Opera House, Taronga Zoo, Manly Beach and the Great Barrier Reef.

NBA DRAFT

BYU's lone departing senior in 2003, guard Travis Hansen, was selected 37th overall in 2003 NBADraft and has signed a two-year contract with the Atlanta Hawks. BYU rates second among Mountain West Conference teams with 42 NBA Draft selections after UNLV's 49.

WINNING BASKETBALL TRADITION

With its all-time record of 1462-936 (.610), BYU is the ranked 40th all-time in winning percentage among all Division I basketball programs. In terms of total wins, BYU is in the top 25. The Cougars have had 81 winning seasons in their 101 years of basketball and have made 29 postseason appearances, including 20 NCAA bids, and won 26 conference championships.

NCAA TOURNAMENT TRADITION

BYU appeared in its 20th NCAA Tournament with its at-large invite in 2003. BYU coach Steve Cleveland has guided the Cougars to the NCAA Tournament twice (in the last three years) in his six years at the helm since taking over a program that was 1-25 the season before his arrival. He has led BYU to postseason play in each of the last four years.

2002-03 RECAP

In 2002-03, BYU earned its fourth straight postseason berth and second NCAA bid in the last three years while claiming a share of the Mountain West Conference regular season title for the second time in the last three years. Playing among the nation's toughest schedules, including 11 different conferences on its non-league slate, the Cougars finished the year with a 23-9 overall record, going 11-4 through the pre-conference schedule before earning a share of the MWC regular season title with Utah at 11-3. The Cougars went 1-1 at the MWC Tournament before losing to No. 5-seed Connecticut at the NCAA Tournament in Spokane, Wash. BYU went 13-1 at home and 10-8 away, including a 4-3 neutral record and 6-5 road mark. The Cougars had the MWC's top defense and also won the preseason Paradise Jam title in St. Thomas, U.S. Virgin Islands. BYU was led by senior guard Travis Hansen, junior swingman Mark Bigelow and junior center Rafael Araujo. Hansen, one of two first-team All-MWC consensus players, led the team in scoring (16.8) and blocks (20) and was second in assists (2.4) and rebounds (4.8). Bigelow, a third-team All-MWC selection, was second in scoring (13.9), third in rebounding (3.7) and the team's top three-point shooter (63). Araujo, a third-team All-MWC pick, was the third-leading scorer (12.0) and top rebounder (8.9). Sophomore forward Jared Jensen, who received All-MWC honorable mention, added 7.5 points and 3.3 rebounds while JCtransfer Kevin Woodberry averaged 6.3 points and 2.5 assists at the point.





CLEVELAND ON RECRUITING CLASS

"I am very excited about this year's recruiting class," Cleveland said. "I believe this group of student-athletes represents a solid foundation for the program's success in the coming years."

ABOUT BURGESS ...

"David is an intelligent and strong low-post player who will have an immediate impact on our program," Cleveland said. "He is an aggressive rebounder and has a solid understanding of offensive low-post play. I'm excited about coaching David and helping him reach his full potential as a player."

ABOUT CUMMARD ...

"Lee is a versatile athlete who possesses outstanding offensive skills," Cleveland said. "He has great instincts on the floor and plays with a real passion for the game. I love his confidence and aggression level. Lee is a special player who will have a major role in our program."

ABOUT MILES ...

"Chris is an excellent defender and has developed into an outstanding shot-blocker," Cleveland said. "He runs the floor as well as any big man I've coached. Chris has shown real improvement with his offensive skill development and will be a major contributor in the program."

ABOUT PLAISTED ...

"I love Trent's ability to put the ball on the floor and attack the basket," Cleveland said. "He's left handed and very crafty around the basket. Trent will play on the perimeter and continue to develop his outside shooting skills. Trent is 6-foot-10 with great feet and has the potential to be an outstanding defender."

BYU LANDS TOP-20 RECRUITING CLASS

Four highly regarded high school recruits signed a letter-of-intent to play basketball at BYU during the November signing period. Rated one of the top-20 recruiting classes nationally and the third-best class in the West, BYU received official commitments from top prospects David Burgess (Irvine, Calif.), Lee Cummard (Mesa, Ariz.), Chris Miles (Provo, Utah) and Trent Plaisted (San Antonio, Texas).

DAVID BURGESS

Burgess is a 6-foot-10, 260-pound center considered one of the best big men in the country. He was the only high school player to compete on the USA Basketball World Championships Team that finished 7-1, losing only to eventual champion Australia, and went 5-0 to win the 2003 Global Games in Dallas. Burgess averaged 16.4 points, 12.4 rebounds and 2.6 blocks last year as a junior at Woodbridge High School in Irvine, Calif., leading the team to a 21-6 record. During the season, he recorded game highs of 31 points, 20 rebounds, eight assists, four steals and nine blocks. A Street & Smith All-America High Honorable Mention pick, Burgess was a 2003 All-CIF First Team selection and garnered 2003 league MVP and all-county honors. He was all-league and All-CIF as a sophomore while averaging 12 points, 10 rebounds and 2.5 blocks. Entering his senior season, he already has helped Woodbridge claim two CIF championships and one state crown. He played for the Southern California All-Stars during the summer and was an all-star and the leading rebounder at the adidas ABCD Camp. Among the many schools that recruited Burgess were Gonzaga, Louisville, Florida, UCLA, Kansas, Kentucky, Washington State and Utah.

LEE CUMMARD

Cummard is considered one of the top shooting guards in the West and has been rated the No. 1 prospect by some recruiting experts. The 6-foot-6, 175-pound wing player averaged 17 points and six rebounds as a junior last year at Mesa (Ariz.) High School while leading the Jackrabbits to the state tournament quarterfinals before a double-overtime loss. A good athlete with a natural feel for the game, he has all-around abilities and good leadership qualities. SI/CNN calls the versatile Cummard the fifth-best small forward in the West. Known as a fierce competitor, Cummard has good ball-handling skills, excellent shooting range and the toughness to rebound and finish in traffic. A Street & Smith All-America Honorable Mention, he was a member of the East Valley All-Region First Team as a junior after earning second-team honors as a sophomore. He was recruited by Arizona State, UCLA, Oregon, Oregon State, Stanford, Iowa State, Utah State, Utah, New Mexico, Miami, Gonzaga, Oklahoma State, San Diego State and Texas Tech.

CHRIS MILES

Miles is Utah's reigning 4A State MVP and 4A State Tournament MVP out of Timpview High School in Provo. The local standout averaged 11 points, eight rebounds and five blocks for a balanced Thunderbird team that won the state title in 2003 and is ranked No. 25 in the nation entering this season. He was invited to the NBA Players Camp during the summer, where he was rated No. 47 among the nation's top high school players. He has been ranked as high as the No. 2 post player in the West. A Street & Smith All-America High Honorable Mention selection, the 6-foot-10, 225-pound forward is a quick and versatile player, tough defender and outstanding shotblocker. He is on track to become the No. 2 all-time shot-blocker in Utah high school history during his senior season behind former BYU and current NBA center Shawn Bradley. Gonzaga, Utah State, Utah, Kansas, Oregon State, Connecticut, UCLA, Vanderbilt, Wyoming and Texas Tech also recruited Miles.

TRENT PLAISTED

Plaisted is a 6-foot-10, 220-pound forward who led Clark High School in San Antonio to the 2003 District 28-5A title and regional quarterfinals in Texas' largest classification. The only junior named to the All-District 28 First Team, Plaisted averaged 12.5 points and 5.5 rebounds as a junior while helping his team (which is preseason No. 2 in Texas this season) achieve a 31-7 record. A left-handed shooter and young player who just turned 17 in October, he has earned MVP honors at numerous tournaments and has been nominated for McDonald's All-America recognition. He averaged 18 points and 10 rebounds this summer on his AAU team, the San Antonio Bulls, where he was given the opportunity to play more on the perimeter. Rated the No. 10 player in Texas, Plaisted impressed at the Texas Elite Camp and made a national name for himself at the 2003 Kingwood Classic in Houston. Long and athletic, Plaisted runs the floor well and has a soft shooting touch to 18 feet. He is a good shot-blocker and solid rebounder. Among schools recruiting Plaisted were Florida State, Stanford, Kansas, Oklahoma State, Washington State, Texas A&M, Utah, Arkansas, New Mexico, Texas Tech, and Vanderbilt.

Player Name	Ht.	Wt.	Pos.	Hometown (High School)
David Burgess	6-10	260	C	Irvine, Calif. (Woodbridge High School)
Lee Cummard	6-6	175	G	Mesa, Ariz. (Mesa High School)
Chris Miles	6-10	225	F	Provo, Utah (Timpview High School)
Trent Plaisted	6-10	220	F	San Antonio Texas (Clark High School)




Steve Cleveland is in his seventh year at the helm of the Cougars in 2003-04. During his tenure at BYU, Cleveland has proven to be a first-rate recruiter, an excellent coach and player developer, and above all, a winner.

He was honored as the MWC Coach of the Year in 2002-03, as voted by the league's coaches and media members, after guiding BYU to a share of the MWC regular season title and a 23-9 record. He has guided BYU to four straight post-season appearances and three 20-win seasons in the last four years. Only two other BYU coaches have ever achieved more 20-win seasons.

In 2002, Cleveland coached BYU to a win over No. 13 Stanford and advanced to the second round of the NIT before losing at eventual champion Memphis despite having lost four starters and six of his top seven players from the prior season. In 2001, Cleveland guided BYU to its first NCAA tournament bid since 1995, its first conference regular season title since 1993 and its first conference tournament championship since 1992. While rebuilding a program that finished 1-25 before his arrival, he has posted records of 9-21, 12-16, 22-11, 24-9, 18-12 and 23-9. The 1999-2000, 2000-2001 and 2002-03 seasons all rank among of the school's best years ever in terms of wins. In fact, since BYU's first season in 1903, only five BYU teams have ever recorded more wins than the 24-9 team in 2000-01.

Cleveland has brought the magic of the Marriott Center back in Provo. BYU averaged 14,468 fans in 2002-03, including the largest crowd (22,702) since 1992. BYU had the nation's largest percentage increase in attendance in 2003. The



ries. In Cleveland's first year, BYU completed a rare sweep of New Mexico and UTEP on the road to earn a WAC tournament berth. The road sweep of New Mexico and UTEP was the first for BYU since 1990-91 and the 83-62 upset of No.15-ranked New Mexico in the Pit ended the Lobos' 41-game home winning streak. In Cleveland's second season the Cougars had a blowout win over UTEP before a 90-74 conference tournament upset victory over TCU to achieve BYU's first conference tournament win since 1994.

Cleveland's teams have advanced to the finals of the MWC tournament in two of the four seasons the event has been played, winning the title in 2001.

As a recruiter, Cleveland has made a similar impact on BYU's program. Cleveland's recruits have proven they are not only committed to Cleveland's vision but also are the kind of players to help make that vision a reality in Provo. Cleveland and his staff have been able to attract top talent from Utah and beyond.

Cleveland has a string of top conference newcomers. Six players have earned conference newcomer honors in Cleveland's six years as the Cougar coach, including four who have been singled out as either the conference newcomer or freshman of the year. He would have added his seventh newcomer award if you consider the MWC did not have the award in 2002-03, but JC transfer Rafael Araujo was named the Newcomer of the Year by the conference media members in a poll conducted by the Las Vegas Review-Journal.

- Rafael Araujo (2002-2003 Newcomer of the Year by MWC media poll)
- Jared Jensen (2001-2002 MWC Co-Freshman of the Year)
- Trent Whiting (2000-2001 MWC Newcomer Team, 2nd Team All-MWC)
- Terrell Lyday (1999-2000 MWC Newcomer of the Year, All-Tournament Team)
- Mark Bigelow (1998-99 WAC Freshman of the Year, Newcomer Team, 2nd Team All-WAC)
- Mekeli Wesley (1997-98 WAC Newcomer Team)
- Ron Selleaze (1997-98 WAC Newcomer of the Year, Newcomer Team, 2nd Team All-WAC)

In October 2001, Cleveland signed a multi-year contract extension with BYU. Before taking the helm with the Cougars on March 11, 1997, Cleveland compiled a 157-77 record at Fresno City College in Fresno, Calif. Cleveland was named coach of the year two times while at FCC and led the Rams to post-season playoffs in each of his seven seasons in Fresno. Cleveland coached 10 years at Fresno's Clovis West High School, compiling a 180-70 record.

PLAYING CAREER

Cleveland played college basketball at UC Irvine and was the Anteaters' MVP and leading scorer his senior season in 1975-76. Prior to attending UC Irvine, Cleveland was Fresno City College's Most Outstanding Player in 1973-74. Cleveland received a B.A. degree in social science from UC Irvine in 1976, and received a Master's in education administration from Fresno Pacific in 1979.

PERSONAL

Cleveland, 51, was born in the Los Angeles area and spent most of his life in Fresno, Calif. He served a full-time mission for the Church of Jesus Christ of Latter-day Saints to England from 1971-73. Cleveland was the first head basketball or football coach at BYU to have served a church mission. Cleveland and his wife Kip have three children: sons Casey (25) and Skyler (22) and daughter Katie (13).

		CL	.EVELA	ND'S BY	J LEDGER	
BRIGHAM YOUNG	UNIVERSI	TY				
Year	W	L	Pct.	Conf.	Conf. Tourney	NCAA/NIT
2003-04	12	5	.706	2-2		
2002-2003	23	9	.719	11-3 (T-	lst MWC) 1-1	0-1 NCAA
2001-2002	18	12	.600	7-7 (T-4t	h MWC) 0-1	1-1 NIT
2000-2001	24	9	.727	10-4 (T-	lst MWC) 3-0	0-1 NCAA
1999-2000	22	11	.667	7-7 (sixth	MWC) 2-1	2-1 NIT
1998-1999	12	16	.429	6-8 (fifth	WAC) 1-1	
1997-1998	9	21	.300	4-10 (sixt	h WAC) 0-1	
Totals	120	83	.591	47-41 (.5	34) 7-5 ((.583) 3-4 (.429)



MARK BIGELOW / 6-7 • 200 • senior • forward

SEASON NOTES: Bigelow has scored in doube figures in 14 of last 15 games, including a season-high 19 points Saturday at Air Force ... made his 100th career start at Santa Clara, scoring 14 points on 5-of10 shooting, including the game-winning three-point play ... moved past Cougar great Kresimir Cosic into ninth on BYU's all-time scoring list vs. Wyoming last Monday ... moved past Jay Cheesman as BYU's No. 10 scorer at Utah State on Dec. 23 ... entered the year with a career high of six assists and this season twice dished out six assists in a game (CSU and Weber State) before setting a new personal best with nine assists last Monday vs. Wyoming (with only one turnover) ... shares team-high honors of 23 triples with freshman Mike Rose.

PRESEASON CAPSULE: Bigelow is an MWC Player of the Year candidate ... He will be looked to as a leader as a four-year starter in 2003-04 ... He earned third-team All-MWC honors in 2002-03 as BYU's second-leading scorer (13.9) and was honorable mention All-MWC in 2001-02 ... He was BYU's leading scorer (15.0) and rebounder (6.3) and WAC Pacific Division Freshman of the Year and All-WAC Second Team in 1998-99 before going on a two-year LDS Church mission to Ft. Lauderdale, Fla. ... An excellent shooter and extremely intelligent player, Bigelow is BYU's all-time three-point leader and holds the record for consecutive games with a trey (22) ... A gifted offensive player who moves well without the ball and has a nice mid-range game, he can play either wing position for the Cougars



SUMMER TOUR IN AUSTRALIA: Bigelow averaged 21.6 ppg. 4.8 rpg, 2.0 apg and 1.2 spg in 27.2 minutes.

JUNIOR(2002-03): Third-team All-MWC honors in 2002-03 ... reached double digits in 24 games and was the second-leading scorer (13.9) and was third in rebounds (3.6), assists (2.3), steals (1.0) and blocks (0.4) ... scored a season-high 23 points, going 3-4 on threes, to lead BYU at Wyoming ... led BYU in scoring in 6 games ... had 21 points at CSU, the second time this season and fifth time of his career he has had back-to-back 20-point outings ... scored 21 points in each of the first two MWC games vs. UNLV and at SDSU ... averaged 15.5 ppg in MWC games ... tied a career-high 5 treys and became BYU's career three-point leader at SDSU, scoring 21 points on 8-16 shooting ... made 4 triples at Creighton (21 points). With BYU trailing 30-22, he made three consecutive treys to give BYU the lead at 31-30 ... made 10 straight points for BYU vs. USU; he also scored 10 straight BYU points at Creighton ... was MWC's top FT shooter in league play ... made a team-leading 63 threes ...made multiple threes in 18 games ...with 172 career treys he is BYU's career leader.

SOPHOMORE (2001-02): Bigelow earned honorable mention All-MWC recognition as BYU's second-leading scorer at 14.9 points per game ... one of three players to start all 30 games along with Travis Hansen and Matt Montague ... was fifth on the team with 2.7 rebounds per game and third with 1.5 assists per game ... was third on the team with 21 steals ... shot 43.5 percent from the floor and 80.3 percent from the free throw line ... led the team in three-pointers made with 65 on 42.2 percent shooting from behind the arc ... including his freshman season, set the BYU record with 22 consecutive games with a trey (set vs. UNLV in Provo) after making a three-pointer in each of the first 15 games of 2001-02 made two or more threes in 18 games, including a career-equaling 5 treys vs. Southern Utah ... had four threes vs. CSU in Provo, a conference-season high, and went 3-6 vs. UCI and 3-5 vs. Memphis in the 2002 NIT ... made a team-leading 2.2 threes per game ... scored at least 13 points in 23 of 30 games while reaching double digits 26 times ... had five games with 20 or more points, including a BYU season-high 31 to lead BYU to a win over Arizona State ... had a string of 14 straight double-digit games ... led BYU in scoring 12 times in 2001-02 ... had a season-high 7 rebounds against Weber State ... had 15 points in NIT win over UC Irvine ... drove through traffic for a monster dunk while scoring 17 points in NIT loss at eventual champion Memphis.

FRESHMAN (1998-99): He was the 1999 WAC Pacific Division Freshman of the Year, All-WAC Second Team and All-Newcomer Team in 1999 ... was BYU's leading scorer (15.0) and rebounder (6.3) ... reached double figures in 23 of 28 games, including 15 games with 15 or more points and nine games with 20 or more points ... had a career-high 33 points at Washington State and recorded highs of 14 rebounds against Denver and Cal State Northridge ... had four double-doubles, including 15 points, 14 rebounds vs. Denver, 14 points, 14 rebounds vs. Cal State Northridge ... 13 points, 1

BEFORE BYU: Prepped at Olympia High in Olympia, Wash....lettered four years ... was all-league, second team all-area, all-state by USA Today ... team captain ... led team to league and district championships ... top scorer in 3A state tournament as a senior ... named 3A state tournament MVP ... averaged 20 points, 4 assists and 8 rebounds per game ... coached by John Kiley (Washington).

PERSONAL: Born January 1980 in Olympia, Wash. ... parents are Michael and Judy ... likes water skiing and golf ... recruited by Utah, St. Joseph's, San Jose State, Oregon, Portand, UC Santa Barbara, Wyoming and Pepperdine ... married Terra Smith, a starter on BYU's women's soccer team, in summer 2002 ... economics major.

Mark Bigelow - 200	3-04 Ga	me	e-by	-Ga	ime			-PTS					DED	OUND	c									
Opponent SOUTHERN UTAH UNIVERSITY at Calliomia UTAH VALLEY STATE COLLEGE at BOISE STATE vs Oklahoma State University WESTERN OREGON SOUTHERN CALIFORNIA WEBBER STATE UNIVERSITY at Utah State vs Idaho State at Santa Clara SAINT MARY'S COLLEGE at NC State Wolfpack at SAN DIEGO STATE UNIV OF WYOMING at Alf Force	Date 11-21-03 11-26-03 11-26-03 11/29/03 12/20/03 12/10/03 12/10/03 12/13/03 12/20/03 12-23-03 Dec. 29 Dec. 30 01/02/04 01/12-04 01/17/03 1/19/04 1/24/04 1/24/04	GS * * * * * * * * * * * * * * * * * * *	Min 17 36 28 36 32 28 30 23 34 27 34 28 33 36 29 31 35	FGF 1 3 4 4 4 5 6 3 5 6 5 5 2 2 6		Pct .143 .333 .364 .364 .333 .556 .600 .300 .667 .300 .545 .455 .417 .333 .333 .600	3FGF 0 1 1 2 0 2 3 1 1 2 2 2 2 2 2 2 2 2 1		Pct .000 .500 .200 .200 .400 .000 .250 .400 .250 .400 .333 .286 .000 .400 .333	FT 3 0 3 5 8 8 3 2 2 1 2 3 4 4 4 2 7 4 6	FTA 3 0 4 6 8 4 2 2 5 4 4 4 4 3 10 4 8	Pct 1.000 .000 .750 .833 1.000 1.000 .200 .500 .750 1.000 1.000 .667 .700 1.000 1.000	Off 0 2 3 3 0 1 1 0 0 1 1 2 1 1 1 2 0 0 0	Def 2 3 2 3 4 4 3 1 1 2 2 3 6 4 2 4 5	Tot 25 5 3 5 4 4 1 1 3 3 5 7 5 4 4 4 5	Avg 2.0 3.5 4.0 3.8 4.0 4.0 4.0 3.6 3.3 3.3 3.3 3.4 3.7 3.8 3.8 3.8	PF 3 0 2 3 4 4 2 3 1 0 3 3 4 4 0 2 1 2 2	FO 0 0 0 0 0 0 0 0 0 0 0 0 0 0 0 0 0 0 0	A 3 1 2 2 2 2 3 3 6 4 4 3 1 1 2 4 4 1 6 9 0	TO 2 4 0 1 2 1 1 1 1 2 2 0 0 1 2 0 1 3	Blk 0 2 1 0 0 0 1 1 0 0 0 1 1 0 0 0 0 0 0 0	Stl 0 0 1 1 1 1 1 1 2 2 2 1 0 1 1 1 0 0 0	Pts 5 7 12 15 16 15 17 9 14 10 14 18 16 14 11 10 19	Avg 5.0 6.0 8.0 9.8 11.0 11.7 12.4 12.0 12.2 12.7 12.9 13.0 12.2 12.7 13.1
Totals BIGELOW vs		17	517	70	164	.427	23	79	.291	59	75	.787	15	51	66	3.9	35	0	51	24	9	13	222	13.1
New Mexico	Games - 7	7	30.6	36	71	.507	9	29	.310	19	22	.864	2	15	17	2.4	19	1	10	8	1	9	100	14.3

CAREER HIGHS:

POINTS: 33 at Washington St. FG MADE: 11 at Washington St. FG ATT: 20 at Wash. St., CSUN FG%: .800 (8-10) vs. UTEP 3FG MADE: 5 (3 times) last at San Diego State

3FG ATT: 10 vs. CSUN 3FG%: .750 (3-4) at Wash. St., at Wyo (2-8-03), vs. USC (2004)

FT MADE: 11 (twice)
FT ATT: 11 (twice)
FT %: 1.000 (11-11) (twice)

T %: 1.000 (11-11) (twice

REB: 14 (twice)

ASSISTS: 9 vs. Wyoming (2004) STEALS: 9 vs. Arizona (BYU record) BLOCKS: 3 at UCSB, v. Creighton MINUTES: 42 vs. Arizona

BIGELOW	CAR	EER	тот	ALS																						
YEAR	GP	GS	MIN	AVG	FG	FGA	PCT	3FG	FGA	PCT	FT	FTA	PCT	0FF	DEF	TOT	AVG	PF	F0	Α	AVG	T0	BLK	STL	PTS	AVG
1998-99	28	27	907	32.4	132	301	.439	44	113	.389	111	140	.793	34	141	175	6.3	67	3	57	2.0	76	13	38	419	15.0
2001-02	30	30	954	31.8	138	317	.435	65	154	.422	106	132	.803	14	68	82	2.7	66	2	44	1.5	62	11	21	447	14.9
2002-03	32	32	1025	32.0	145	332	.437	63	151	.417	93	112	.830	28	90	118	3.7	74	2	74	2.3	56	12	33	446	13.9
2003-04	17	17	517	30.4	70	164	.427	23	79	.291	59	75	.787	15	51	66	3.9	35	0	51	3.0	24	9	13	222	13.1
Career Totals	107	106	3403	31.8	485	1114	.435	195	497	.392	369	459	.804	91	350	441	4.1	242	7	226	2.1	218	45	105	1534	14.3



RAFAEL ARAUJO / 6-11 • 280 • senior • center

SEASON NOTES: An All-American candidate, Araujo was named Cable Car Classic MVP, and has won two MWC Player of the Week awards this season ... In the NCAA statistical rankings as of Jan. 20, he is 6th in the nation in rebounds, 20th in field goal percentage and 27th in scoring ... He leads the MWCin scoring and is second in rebounding ... He is making 39 percent of his three-point attempts ... He has shot 60 percent or better in 12 games, including topped 70 percent on four occasions ... Has recorded 10 double-doubles, including an MWC-record stretch of five straight double-double games ... He has topped 20 points eight times this year, including a gamehigh 24 last Monday vs. Wyoming ... He has 15 straight double-figures games ... After 11 straight games with at least 10 field goal attempts, he took eight and nine shots, respectively, in BYU's first two MWCgames before getting off 17 attempts vs. Wyoming ... He had his worst shooting night of the year last Monday against Wyoming, going 6-for-17 from the floor ... He also took a careerhigh 17 free throw attempts, equaling his personal high of 12 makes ... He got off only five shots at Air Force, making 4 on his way to 12 points ... Played career-best 38 minutes at Utah State, dishing out a career-high 4 assists ... He is the first BYU player to have back-to-back 30-point games since Terrell Lyday in January 2000 ... His strong play has earned national notice, being named National Player of the Week by Sporting News and by Collegeinsider.com and earning supporting cast national player recognition from ESPN ... He was featured on Dec. 24 on ESPN.com.



PRESEASON CAPSULE: Araujo is an MWC Player of the Year candidate ... He enters his second season at the Division I level with NBA-caliber potential ... He came to BYU after being one of the top-10 junior college players in the country, earning second-team

NJCAA All-America honors in 2001-02 at Arizona Western College, where he averaged 17.9 points and 10.7 rebounds ... He was third-team All-MWC as BYU's top rebounder (8.9) -- second among MWC players -- and third-leading scorer (12.0) last year ... He was second in steals (1.4 spg), third among all league players in MWC games ... A skilled and athletic center, he has the ability to be a dominating rebounder and top scoring threat ... He can both power and finesse with his size and strength and improving skill development ... He runs the floor well and has range on the perimeter ... He played on the Brazilian National Team at the 2002 World Basketball Championships in Indianapolis ... Considered top performer at the 2003 Pete Newell Big Man Camp in Las Vegas.

SUMMER TOUR IN AUSTRALIA: Araujo averaged 14.0 ppg, 7.7 rpg, 0.3 apg and 1.8 spg in 20.2 minutes.

JUNIOR (2002-03): Araujo was third-team All-MWC as BYU's top rebounder (8.9) and third-leading scorer (12.0) ... was second in the MWC in rebounds ... led BYU in scoring in nine games and has reached double-digit points in 18 games ... had double-digit rebounds in 13 games ... was second on the team in steals (1.4) and ranked third among all MWC players in thefts in league games ... after a tough outing in his first game of the year, BYU's big center showed his vast potential -- he was named MWC Player of the Week Dec. 30 after his 24 points and 17 rebounds at USF, also coming up with 3 steals, and then recorded game highs of 17 points and 7 rebounds on 8-11 shooting vs SUU ... followed that up with two double-doubles the next week: 19 points (8-11 shooting) and 11 boards vs. Pepperdine and 11 points (4-5 shooting) and 14 rebounds vs. Oklahoma St ... scored a career-best 31 points on 13-16 shooting at AFA, also adding 9 rebounds and a career-high 5 steals ... led BYU with 22 points and 15 rebounds vs. UNLV ... had a team-leading eight double-doubles and was one point or rebound from four other double-doubles, including 31 points and 9 rebounds at Air Force.

BEFORE BYU(BRAZILIAN NATIONAL TEAM): Played against NBA and other professional players on the Brazilian National Team at the 2002 World Basketball Championships in Indianapolis.

(ARIZONA WESTERN COLLEGE): Was one of the nation's top-10 junior college players and considered among the top big men ... earned second-team NJCAA All-America honors in 2001-02 ... as a sophomore led Arizona Western to a 28-3 record and No. 6 national ranking before losing in the finals of the NJCAA Region 1 Tournament ... scored 17.9 points and grabbed 10.7 rebounds for the Matadors while shooting 57 percent from the floor, 28 percent on threes (14-49 from three-point range) and 67 percent from the line ... was second-team all-region as a freshman in 2000-01 and a first-teamer and region MVP as a sophomore ... coached by Kelly Green. (HIGH SCHOOL): Attended Padre Anacleto High School.

PERSONAL: Born in August 1980 ... a native of Sao Paulo, Brazil ... parents are Tadeu and Neuza ... has one brother ... wife named Cheyenne ... enjoys playing soccer and big fan of Brazil's 2002 World Cup Champions ... dean's list student at Arizona Western ... recreation management major.

Rafael Araujo – 2003	3-04 Ga	me	e-by	-Ga	ame																			
Opponent SOUTHERN UTAH UNIVERSITY at California UTAH VALLEY STATE COLLEGE at BOISE STATE vs Oklahoma State University WESTERN OREGON SOUTHERN CALIFORNIA WEBER STATE UNIVERSITY at Utah State vs Idaho State at Santa Clara SAINT MARY'S COLLEGE at NC State Wolfpack at SAN DIECO STATE COLORADO STATE	Date 11-21-03 11-26-03 11/29/03 12/20/03 12/10/03 12/13/03 12/20/03 12-23-03 Dec. 29 Dec. 30 01/02/04 01/17/04 01-12-04	GS * * * * * * * * * * * * * * * * * * *	Min 23 18 26 31 32 25 34 24 38 28 29 32 36 29 26	T00 FG 5 4 4 6 6 10 10 6 6 10 11 7 7 10 6 8 8 8 4 4 6	OTAL FGA 8 6 13 13 15 10 15 14 11 13 10 18	Pct .625 .667 .462 .769 .667 .786 .636 .769 .600 .444 .533 .500	3FGF 0 0 1 0 0 0 2 0 0 1 2 1 0 0 0 0	0 1 3 0 0 0 5 1 0 1 2 4 0 0	Pct .000 .000 .000 .000 .000 .000 .000 .0	2 1 11 11 12 3 6 1 2 2 4 0 7 4 4	FTA 2 4 13 14 16 5 11 2 2 3 5 0 9 4 5 5 7	Pct 1.000 .250 .846 .750 .600 .545 .500 1.000 .667 .800 .000 .778	REE Off 1 4 4 4 4 6 4 3 3 3 1 4 4 1 3 3 5 3 2 2 4	80UND Def 4 3 8 10 11 10 8 4 9 7 11 6 5 10	Tot 5 7 12 14 17 14 11 7 10 11 12 9 10 13 9	Avg 5.0 6.0 9.5 11.0 11.5 11.4 10.9 10.8 10.9 10.8 10.7	2 5 0 2 3 1 1 3 3 3 5 3 4 2	FO 0 1 0 0 0 0 0 0 0 0 0 0 0 0 0 0 0 0 0	A 0 0 0 0 0 0 1 1 1 0 4 4 1 3 3 2 2 0 0 2 2 0	TO 1 2 1 6 2 4 6 6 5 6 2 5 2 5 2 5	Blk 0 0 0 1 1 2 2 0 1 5 0 0 0 1 1 2 2 1 5 0 0 0 1 1 0 1 0 1 0 1 0 1 0 1 0 1 0	Stl 1 0 1 3 0 0 2 2 2 2 0 0 1 0 0 0 2 2 2 2 2 0 0 1 0 0 0 2 2 2 2	Pts 12 9 244 31 32 15 28 23 16 23 18 17 23 12 16	Avg 12.0 10.5 15.0 19.0 21.6 20.5 21.6 21.3 21.1 21.3 21.0 20.7 20.8 20.2
UNIV OF WYOMING at Air Force Totals ARAUJO VS.	1/19/04 1/24/04	17	35 32 498	6 4 121	17 5 200	.353 .800 .605	0 0 7	0 0 18	.000 .000 .389	12 4 86	6 118	.706 .667 .729	3 55	5 3 121	9 6 176	10.6 10.4 10.4	3 4 47	2	3 0 19	60	3 0 18	3 0 19	24 12 335	20.2 19.7 19.7
New Mexico	Games - 3	3	28.3	13	25	.520	0	1	.000	10	12	.833	10	23	33	11.0	7	0	8	9	2	2	36	12.0

CAREER HIGHS:

POINTS: 32 vs. Okla. St. (2004) FG MADE: 13 at AFA (2003) FG ATT: 20 at USF (2003) FG%: .813 (13-16) at AFA (2003) 3FG MADE: 2 vs. USC, at Santa Clara (2004) 3FG ATT: 5 vs. USC (2004) 3FG%: 1.000 (2-2) at Santa Clara FT MADE: 12 vs. Okla. St., vs. Wyoming (2004) FT ATT: 17 vs. Wyoming (2004) FT %: 1.000 (4-4) (twice) last at SDSU (2004) REB: 17 at San Francisco (2003), vs. Okla. St. (2004) ASSISTS: 4 at Utah State (2004) STEALS: 5 at AFA (2003) BLOCKS: 5 vs. St .Mary's (2004) MINUTES: 38 at Utah State

(2004)

ARAUJO CA	ARE	ER T	ТОТА	LS																						
YEAR	GP	GS	MIN	AVG	FG	FGA	PCT	3FG	FGA	PCT	FT	FTA	PCT	0FF	DEF	TOT	AVG	PF	F0	Α	AVG	T0	BLK	STL	PTS	AVG
2002-03	32	32	802	25.1	155	278	.558	3	11	.273	70	109	.642	91	195	286	8.9	118	7	38	1.2	94	15	45	383	12.0
2003-04	17	17	498	29.3	121	200	.605	7	18	.389	86	118	.729	55	121	176	10.4	47	2	19	1.1	60	18	19	335	19.7
Career Totals	49	49	1300	26.5	276	478	.577	10	29	.345	156	227	.687	146	316	462	9.4	165	9	57	1.2	154	33	64	718	14.7



JARED JENSEN / 6-9 • 250 • junior • forward/center

SEASON NOTES: In part due his recovery from a hand injury, he has seen more limited playing time this season, topping more than 20 minutes in a game only three times after averaging 20 minutes or better his first two years ... He suffered another injury (back) last Monday vs. Wyoming after scoring four points in nine minutes ... He did not practice this past week and did not make the road trip (he will be evaluated again next week) ... He missed the first game of his career Saturday at Air Force after playing in 78 straight games for BYU, including 58 starts ... He played 22 minutes last Saturday vs. CSU, scoring 8 points and equaling a career-high 10 rebounds ... His 10 points at Utah State is is first double-figure game of the year ... Last year BYU had a 10-1 record when he reached double figures ... Finishes well when given the opportunity, shooting 58 percent from the floor for his career ... Last year vs. New Mexico, Jensen scored 19 points in Albuquerque and 15 in Provo during the regular season.

PRESEASON CAPSULE: Jensen is an all-conference candidate who earned All-MWC honorable mention in 2002-03 ... A talented offensive player in the low-post, he can receive almost any entry pass with exceptionally soft hands ... He earned MWC Co-Freshman of the Year honors in 2001-02 when he finished first in the Mountain West Conference with a team-leading 59.1 field goal percentage (sixth single-season best percentage in school history) ... Although he did not get as many touches as Rafael Araujo, Jensen took advantage of his opportunities last year, shooting .574 on the year to finish fourth on the team in scoring (7.5) ... He also was fourth in rebounding (3.3) ... He was fourth on the team in scoring and rebounding at 8.6 points per game and 3.5 rebounds per contest his freshman season ... Starting both years at BYU, he came to the Cougars as the most prized high school recruit from the state of Utah, earning the 2001 Deseret News Mr. Basketball Award, scoring 25.8 points and pulling down 13 rebounds per game at Fremont High School.



SUMMER TOUR IN AUSTRALIA: Jensen averaged 7.0 ppg, 6.7 rpg, 0.5 apg and 0.3 spg in 21.4 minutes.

SOPHOMORE (2002-2003): Jensen was All-MWC honorable mention in 2002-03 ... was fourth on the team in scoring (7.5) and fourth in rebounding (3.3) ... had 11 double figure scoring games ... started in 25 games ... had a season-high 19 points at UNM, making a career-best 7 field goals on 10 attempts ... had 18 points in 18 minutes on 6-for-6 shooting vs. Rice (first Cougar in nearly two years to be perfect with at least six attempts - Jake Shoff later went 6-6 vs. Pepperdine) ... scored 7 straight points vs. Rice to give BYU a 13-point lead as part of an 18-1 first-half run that blew open the game ... had his fourth straight double-digit scoring game at ASU and got BYU going early with 10 first-half points ... shot 50 percent or better in all but 8 games ... shot .574 on the year, which is the 13th best single-season percentage in shool history ... had the sixth best mark last year (.591) ... scored 12 points with 6 boards at UNLV, one of the few Cougars to have a good offensive game in Las Vegas ... played a career-low 5 minutes at AFA and did not attempt a field goal for the first time in his career (later had no attempts vs. UNM).

FRESHMAN (2001-2002): Jensen was named MWC Co-Freshman of the Year by the league's head coaches along with Wyoming's Jason Straight ... started 25 times while appearing in all 30 games as a true freshman ... finished first in the Mountain West Conference with a team-leading 59.1 field goal percentage, the sixth best percentage in school history ... was fourth on the team in scoring and rebounding at 8.6 points per game and 3.5 rebounds per contest ... averaged 10.2 points per game during league play ... recorded 13 double-figure scoring games, including perhaps the best game of his young career when he scored a career-high 20 points at Air Force, going 6-10 from the floor and 8-9 from the line while adding 7 rebounds and 2 steals ... had 18 points in 21 minutes at Colorado State ... was second on the team in free throw percentage, making 84.5 percent of his 97 attempts ... only top two scorers Travis Hansen and Mark Bigelow made more free throws ... had a career-best free throw percentage twice, including his 8-8 performance at Colorado State ... had his first career double-double with 13 points, 10 rebounds vs. CS Northridge ... also had a career-best 10 boards vs. Creighton ... led the team with 50 offensive rebounds (1.7 per game) ... averaged 20 minutes per game on the season ... played 20-plus minutes in 15 games ... played a season-high 32 minutes at UC Santa Barbara.

BEFORE BYU: Jensen earned the 2001 Deseret News Mr. Basketball Award after scoring 25.8 points and pulling down 13 rebounds per game as a senior at Fremont High School ... averaged 17 points and 10 rebounds per game as a junior when he also earned Salt Lake Tribune and Deseret News All-State honors ... earned Ogden Standard Examiner All-Area recognition three years and was the Standard Star player four times ... played center in high school as a four-year starter ... named team MVP ... was academic all-state and graduated with highest honors with 3.996 GPA ... coached by Bernie Graziano.

PERSONAL: Born March 1983 in Ogden, Utah ... parents are Arnold and Ruth Jensen ... started as a young child playing basketball with his parents ... recruited by

Jared Jensen – 2003-	04 Gan	ne-	by-	Gar	ne																			
Opponent SOUTHERN UTAH UNIVERSITY at California UTAH VALLEY STATE COLLEGE at BOISE STATE vs Oklahoma State University WESTERN OREGON SOUTHERN CALIFORNIA WEBER STATE UNIVERSITY at Utah State vs Idaho State at Santa Clara SAINT MARY'S COLLEGE at NC State Wolfpack at SAN DIEGO STATE COLORADO STATE UNIV OF WYOMING at Air Force Totals	Date 11-21-03 11-26-03 11-29-03 11-29-03 11-29-03 12/06-03 12/06-03 12/10/03 12/10/03 12/20/03 12/20/03 12-23-03 Dec. 29 Dec. 30 01/02/04 01/07/04 01/17/03 1/19/04 11/24/04	GS * * * * * * * * * * * * * * * * * * *	Min 16 21 16 8 5 12 16 23 12 17 14 15 7 11 22 9 DNP - In	FGF 1 0 0 3 0 2 1 1 1 5 2 3 0 1 1 1 2 2 2 2 2 1 1 1 2 2 2 2 1 1 1 2 2 2 2 1 1 1 2 2 2 1 1 1 2 2 2 1 1 1 2 2 2 1 1 1 2 2 2 1 1 1 2 2 2 1 1 1 2 2 2 1 1 1 1 2 2 2 1 1 1 1 2 2 2 1 1 1 1 2 2 2 1 1 1 1 2 2 2 1 1 1 1 2 2 2 1 1 1 1 2 2 2 1 1 1 1 2 2 2 1 1 1 1 1 2 2 2 1	FGA 1 2 0 4 0 3 3 3 7 7 3 5 1 1 5 4 3 3 4 5	Pct 1.000 .000 .000 .750 .000 .667 .333 .333 .714 .667 .600 .000 .200 .500 .667	3FG F 0 0 0 0 0 0 0 0 0 0 0 0 0 0 0 0 0 0	GGA 0 0 0 0 0 0 0 0 0 0 0 0 0 0 0 0 0 0	Pct .000 .000 .000 .000 .000 .000 .000 .0	FT 2 4 2 2 2 1 1 1 1 0 3 0 3 2 0 0 4 4 0 0 26	FTA 3 4 2 2 2 2 2 2 1 5 0 0 4 2 0 5 0 0 36	Pct .667 1.000 1.000 1.000 .500 .500 .500 .000 .750 1.000 .750 1.000 .000 .750 1.000 .000 .722	Offi 0 1 0 1 0 1 1 0 1 1 1 1 1 1 1 1 0 2 2 0 1 1 1	Def 2 1 1 0 0 0 0 3 3 3 0 0 1 1 1 8 8 1	Tot 2 2 1 1 1 0 1 3 3 4 4 1 1 2 2 1 1 1 1 0 1 1 3 3 3 3 3	Avg 2.0 1.7 1.5 1.2 1.4 1.8 1.7 1.6 1.6 1.6 2.1 2.1	PF 1 4 2 2 1 0 0 3 3 4 4 3 3 3 5 4 4 3 3 2 4 4 1 1	FO 0 0 0 0 0 0 0 0 0 0 0 0 0 0 0 0 0 0 0	A 0 0 1 0 0 0 0 1 0 0 0 0 1 0 0 0 0 0 0	TO 1 2 1 1 1 0 0 1 0 2 0 1 2 0 4 0 16	Blk 0 1 1 0 0 0 0 1 1 0 0 0 0 0 0 0 5	Stl 0 0 0 0 0 0 0 0 0 0 0 0 0 0 0 0 0 0 0	Pts 4 4 2 8 8 1 5 3 3 3 10 7 7 6 6 3 3 4 4 2 2 8 8 4	Avg 4.0 4.0 3.3 4.5 3.8 4.0 3.9 3.8 4.4 4.7 4.8 4.7 4.6
JENSEN VS. New Mexico	Games - 5	4	21.4	20	29	.690	0	0	.000	16	20	.800	8	8	16	3.2	9	0	3	3	2	1	56	11.2

				IS:	

POINTS: 20 at Air Force (2002) FG MADE: 7 at UNM FG ATT: 10 (3 times) last at UNM

FG%: 1.000 (6-6) vs. Rice

3FG MADE: --3FG ATT: --3FG%: --

FT MADE: 9 vs. SDSU FT ATT: 12 vs. SDSU

FT %: 1.000 (8-8) vs. AF A, at CSU (2002)

REB: 10 vs. CSU (2004), Creighton, CSUN (2002)

ASSISTS: 3 at San Diego State STEALS: 2 (5 times) last vs. CSU

BLOCKS: 2 (four times) MINUTES: 32 (3 times) last at UNLV (2002-03)

JENSEN (CARE	ER	TOT <i>P</i>	LS																						
YEAR	GP	GS	MIN	AVG	FG	FGA	PCT	3FG	FGA	PCT	FT	FTA	PCT	0FF	DEF	T0T	AVG	PF	F0	Α	AVG	T0	BLK	STL	PTS	AVG
2001-02	30	25	599	20.0	88	149	.591	0	0	.000	82	97	.845	50	56	106	3.5	73	3	6	0.2	27	13	18	258	8.6
2002-03	32	25	693	21.7	81	141	.574	0	0	.000	77	96	.802	39	66	105	3.3	99	6	14	0.4	32	9	8	239	7.5
2003-04	16	8	224	14.0	24	45	.533	0	0	.000	26	36	.722	11	22	33	2.1	40	1	3	0.2	16	5	2	74	4.6
Career Totals	78	58	1516	19.4	193	335	.576	0	0	.000	185	229	.808	100	144	244	3.1	212	10	23	0.3	75	27	28	571	7.3



MIKE HALL / 6-3 • 205 • junior • guard

SEASON NOTES: Hall has reached double figures in 10 of 17 games and has shot 50 percent or better in nine games ... He reached double-digits in nine of the first 11 games, also shooting 50 percent from the floor or better in nine of the first 11 contests, including topping 60 percent four times ... He has only reached double figures once in the last six games, however, totaling a team-high 15 points at SDSU ... He shoots 49 percent on the year ... He has shot below 50 percent in each of the last six games, only once topping 40 percent shooting ... He did not make a field goal for the first time this year and scored a season-low 2 points at Air Force Saturday ... Put down crowd-pleasing alley-oop slam from Mark Bigelow to stave off a Wyoming rally and build BYU momentum going into the half last Monday ... Had season-best 3 steals and scored 9 points vs. CSU ... Made season-high 3 treys at Santa Clara ... Scored careerhigh 22 points vs. Weber State on 8-of-12 shooting ... Third on the team in rebounding and scoring ... Strong offensive rebounder.



PRESEASON CAPSULE: A 6-foot-3 guard from San Bernardino, Calif., Hall is a transfer from Dixie State College entering his first year at BYU as a junior ... A first-team NJCAA All-American, he will play a role replacing the position vacated by graduated All-MWC guard Travis Hansen, who has signed with the Atlanta Hawks after selected in the NBA Draft ... Last season Hall earned Scenic West Athletic Conference and NJCAA Region 18 Player of the Year accolades and Region 18 Tournament MVP honors on his way to being recognized as a first-team NJCAA All-American ... An unselfish, team-oriented player, Hall is an aggressive, slashing offensive scorer, strong rebounder and solid defender.

BEFORE BYU (Dixie State College): Hall earned Scenic West Athletic Conference and NJCAA Region 18 Player of the Year and Athlete of the Year accolades and Region 18 Tournament MVP honors on his way to being recognized as a first-team NJCAA All-American ... led the Rebels to a 30-6 record and No. 3 national finish at the NJCAA Championships in Hutchinson, Kan. ... his 64 steals (1.8 spg) led the Rebels ... was the team's top scorer (15.5 ppg) while adding 5.1 rebounds and 2.3 assists ... shot 49.5 percent from the floor overall, including 23 threes on 31.1 percent shooting behind the arc ... shot 66.2 percent from the free throw line ... led Dixie in scoring 17 times while reaching double figures in 31 of 36 games ... topped 20 points on 10 occasions, including a 25-point effort against Utah Valley State College to lead the Rebels to the NJCAA Region 18 Tournament title ... recorded game highs of 28 points, 12 rebounds and seven assists and achieved three double-doubles ... led the team in steals in 14 times, assists 10 times, blocks nine times and in rebounds five times ... coached by Jeff Kidder.

(Pepperdine): Hall began his college career at Pepperdine University in 2000-2001, playing 18 games for Jan van Breda Kolff in his final season coaching the Waves ... recorded season highs of 10 points and three rebounds for the 22-9 Waves while playing 4.7 minutes per game and averaged 1.8 points and 0.9 rebounds ... spent a redshirt year at Utah Valley State College before transferring to Dixie after a coaching change at UVSC.

(Pacific High School): Hall was first-team all-state and all-league ... named league and team MVP ... averaged 23 points, six rebounds and 3 assists per game ... scored single-game high of 40 points ... a four-year letterwinner ... coached by Scott Smith.

PERSONAL: Born August 1982 in San Bernardino, Calif. ... parents are Clarance and Sharon Hogue ... brother Marcus Hall ... said he chose BYU because of good coaches, perfect fit for his position, good school, great community and fan support ... said the most influential people in his sports career are his stepfather and mother ... recreation management major.

DEDUI IVIDO

Mike Hall - 2003-04 Game-by-Game

					ILL			1 10						OUIVD										
Opponent	Date	GS	Min	FGF	GA	Pct	3FG I	FGA	Pct	FT	FTA	Pct	Off	Def	Tot	Avg	PF	F0	Α	TO	Blk	Stl	Pts	Avg
SOUTHERN UTAH UNIVERSITY	11-21-03		27	7	8	.875	1	1	1.000	1	1	1.000	5	1	6	6.0	0	0	1	2	0	2	16	16.0
at California	11-26-03		26	7	13	.538	0	2	.000	3	3	1.000	1	2	3	4.5	4	0	1	1	0	2	17	16.5
UTAH VALLEY STATE COLLEGE	11/29/03	*	33	7	14	.500	1	4	.250	4	5	.800	6	2	8	5.7	1	0	2	2	1	0	19	17.3
at BOISE STATE	12/2/03	*	26	2	4	.500	0	0	.000	3	5	.600	0	1	1	4.5	3	0	0	0	0	0	7	14.8
vs Oklahoma State University	12/06/03	*	24	3	8	.375	1	4	.250	3	4	.750	1	2	3	4.2	4	0	1	2	0	1	10	13.8
WESTERN OREGON	12/10/03	*	30	5	9	.556	0	2	.000	3	3	1.000	5	1	6	4.5	2	0	4	2	2	1	13	13.7
SOUTHERN CALIFORNIA	12/13/03	*	32	2	6	.333	1	4	.250	4	7	.571	2	1	3	4.3	1	0	3	5	0	0	9	13.0
WEBER STATE UNIVERSITY	12/20/03	*	29	8	12	.667	1	3	.333	5	5	1.000	3	2	5	4.4	1	0	4	1	1	2	22	14.1
at Utah State	12-23-03	*	36	6	10	.600	0	3	.000	3	4	.750	1	2	3	4.2	3	0	2	4	1	2	15	14.2
vs Idaho State	Dec. 29	*	35	6	9	.667	0	1	.000	3	3	1.000	3	3	6	4.4	0	0	2	4	0	2	15	14.3
at Santa Clara	Dec. 30	*	34	4	8	.500	3	5	.600	2	2	1.000	1	0	1	4.1	3	0	2	6	0	0	13	14.2
	01/02/04	*	33	2	9	.222	1	2	.500	0	2	.000	1	3	4	4.1	1	0	3	1	1	2	5	13.4
	01/07/04	*	32	1	4	.250	0	1	.000	2	2	1.000	0	2	2	3.9	4	0	0	2	0	0	4	12.7
	01-12-04	*	31	5	11	.455	2	3	.667	3	4	.750	1	3	4	3.9	0	0	1	3	1	2	15	12.9
	01/17/03	*	26	3	9	.333	1	3	.333	2	4	.500	2	2	4	3.9	3	0	0	1	0	3	9	12.6
UNIV OF WYOMING	1/19/04	*	34	3	8	.375	0	2	.000	0	0	.000	2	0	2	3.8	1	0	4	1	2	2	6	12.2
at Air Force	1/24/04	*	24	0	3	.000	0	0	.000	2	2	1.000	1	1	2	3.7	1	0	2	1	0	2	2	11.6
Totals		15	512	71	145	.490	12	40	.300	43	56	.768	35	28	63	3.7	32	0	32	38	9	23	197	11.6

2 DTC

HALL VS.

New Mexico

BYU CAREER HIGHS:

POINTS: 22 vs. Weber St. (2004) FG MADE: 8 vs. Weber St. (2004) FG ATT: 14 vs. UVSC (2004) FG%: .875 (7-8) vs. SUU (2004) 3FG MADE: 3 at SCU (2004) 3FG ATT: 5 at SCU (2004) 3FG%: .667 (2-3) at SDSU (2004) FT MADE: 5 vs . Weber St. (2004) FT ATT: 7 vs. USC (2004) FT %: 1.000 (5-5) vs. Weber St.

REB: 8 vs. UVSC (2004) ASSISTS: 4 (3 times) last vs.

Wyoming (2004) STEALS: 3 vs. CSU (2004)

(2004)

BLOCKS: 2 vs. WOU, vs.

Wyoming (2004)


MINUTES: 36 at Utah St. (2004)



LUIZ LEMES / 6-3 • 180 • senior • combo guard

SEASON NOTES: Steady player is key performer and leads team with 4.5 assists per game ... averaging only 2.0 assists over the last six games ... He did not have an assist for the first game this year last Monday vs. Wyoming, but scored 17 points, taking a careerhigh 10 shots ... Scored 12 points vs. CSU ... Has had seven double-digit points games, including five of the last eight ... Shoots 48 percent from the floor and 46 percent on threes ... The week of the Cable Car Classic he averaged 15.7 points and 5.3 assists in BYU's three wins, shooting 63 percent from the floor, 64 percent (7-for-11) on threes, and 83 percent from the line ... Had careerbest 3 steals and scored 17 points vs. Saint Mary's, including 15 second-half points to key BYU's win ... Had career-high 20 points vs. Idaho State at the Cable Car Classic ... Tied career-high (also Oklahoma State) with nine assists (and no turnovers) against Weber State while going 3-of-4 from the floor and adding one blocked shot and two steals ... Had career-best 8 rebounds vs. USC.

PRESEASON CAPSULE: Lemes could play a significant role for BYU as a senior ... A combo guard and with an excellent understanding of the game, Lemes saw limited action last year behind starter and current Atlanta Hawk Travis Hansen and sixth man Ricky Bower ... He made good contributions when given the opportunity, averaging 8.4 minutes overall in 27 appearances ... He worked hard during the summer and will play a role at the shooting guard position as well as the point ... He transferred from Eastern Oklahoma State College in Wilburton, Okla. where he earned first-team NJCAA All-Region 2 honors and led the Mountaineers to back-to-back Region 2 Tournament runner-up finishes with records of 23-8 and 25-7 ... Played point guard as a freshman before being moved to the wing because of his shooting ability (made 66 threes sophomore season from the wing) ... He will have the opportunity to contribute with his shooting skills in Hansen's absence.



SUMMER TOUR IN AUSTRALIA: Lemes averaged 6.7 ppg, 2.7 rpg, 2.5 apg and 0.7 spg in 23.6 minutes.

JUNIOR (2002-03): Lemes played mostly limited minutes but played a bigger role later in the year ... scored a career-high 9 points in BYU's MWC Tournament game vs. CSU, logging 25 minutes while playing solid defense and going 3-4 from the floor ... was 2-3 for 5 points in the prior game vs. UNM, adding 2 steals and 2 rebounds ... had significant playing time vs. SUU, Pepperdine, Rice, Air Force and New Mexico ... played 18 minutes with 3 points vs. Southern Utah ... scored 7 points vs. AFA in Provo ... played the point vs. Pepperdine and logged 21 minutes, starting the second half after hitting two threes during a 16-7 run to end the first half ... After not taking a shot in BYU's first three games, he logged 20 minutes in the home-opening win over Rice, scoring his first BYU points with 7 on 3-4 shooting ... in that game, he sparked BYU's decisive first-half run vs. Rice when he stole an Owl pass and went the length of the court for a layup for his first bucket ... on the next offensive possession, he connected on his first three-point attempt of the year giving the Cougars a 23-17 lead ... at Creighton, he had one assist and hit his only attempt, a trey, to start a 12-3 Cougar run that included four three-pointers, three by Mark Bigelow, to help BYU regain the lead at 31-30 in the first half ... hit a big shot at Utah to keep BYU close ... stepped up and hit a big jumper at UNM to help the Cougars hold off the Lobos.

BEFORE BYU(EASTERN OKLAHOMASTATE COLLEGE): Lemes earned first-team NJCAA All-Region 2 honors in 2001-02 ... led the Mountaineers to back-to-back Region 2 Tournament runner-up finishes with records of 23-8 and 25-7 in his two seasons ... as a freshman averaged nine points playing primarily the point ... played exclusively the wing as a sophomore because of his great shooting ability ... made 66 threes (2.1 per game) in 2001-02 ... shot 46.9 percent from the floor, 40 percent on threes, 76 percent from the free throw line ... was the team's second-leading scorer at 15.1 points per game ... led the team in steals (2.2) and was second in assists (3.6) while adding 2.9 rebounds per contest ... named to Pepsi Cola Invitational All-Tournament Team ... recipient of the school's Larry Storm Award ... coached by Jimmy

(HIĞH SCHOOL): Attended Externato J. Bonfiglioli High School where they did not have a high school team but played on Sao Paulo Junior State Team that won the Brazilian national title in 1996, 1998 and 1999 ... coached by Adriano Geraldes.

(BRAZILIAN JUNIOR NATIONAL TEAM): Played on Brazilian Junior National Team ... helped junior national team win the South America Championship in 1998 and finish third in the America Junior Championship ... placed eighth in the 1999 World Junior Championship ... coached by Aloisio Ferreira.

PERSONAL: Born in October 1980 ... native of Sao Paulo, Brazil ... parents are Celso Divino and Regina Inez Campos Lemes ... has three brothers ... father is a head coach in Brazil ... mother is a physcial education teacher ... brother Leandro plays basketball at San Jacinto junior college in Texas ... favorite event is World Cup soccer ... recreation management major with physical education minor.

Luiz Lemes – 2003-0	4 Gam	e-b	y-G	am	е																				
Opponent SOUTHERN UTAH UNIVERSITY at California UTAH VALLEY STATE COLLEGE at BOISE STATE so Oklahoma State University WESTERN OREGON SOUTHERN CALIFORNIA WEBER STATE UNIVERSITY at Utah State vs Idaho State at Samta Clara SAINT MARYS COLLEGE at NC State Wolfpack at SAN DIEGOS TATE COLORADO STATE UNIV OF WYOMING at Air Force	Date 11-21-03 11-28-03 11/29/03 12/20/03 12/10/03 12/10/03 12/13/03 12/20/03 12/20/03 12/20/03 12/20/04 10/07/04 01-12-04 01/17/04 1/24/04	GS * * * * * * * * * * * * * * * * * * *	Min 27 23 21 36 38 21 37 25 35 31 36 35 33 31 22 32 36	TO FGF 2 0 4 2 2 0 4 1 3 3 3 6 6 4 4 5 5 2 1 4 6 6 1	TAL 3 2 7 6 4 5 7 4 7 8 8 8 7 10 4	Pct .667 .000 .571 .333 .000 .800 .143 .750 .500 .625 .286 .250 .571 .600 .250	3FG 1 0 1 0 0 3 0 1 2 3 2 2 2 1 0 2 2 0	-PTS FGA 2 0 2 0 2 4 4 4 1 4 4 5 2 4 2 3 3 4 1 1	Pct .500 .000 .500 .000 .750 .000 1.000 .750 .400 1.000 .250 .000 .667 .500	FT 0 0 6 0 0 2 0 0 0 5 0 0 2 3 1	FTA 0 0 9 0 0 4 0 0 0 6 0 6 0 0 2 4 4 4	Pct .000 .000 .000 .000 .000 .000 .000 .0	REB0 Off 0 0 2 1 1 0 2 0 0 1 0 0 0 0 0 0 0 0 0 0	DUND. Def 1 2 1 3 2 3 6 4 3 3 1 2 2 2 4 4 1	S Tot 1 2 3 4 3 8 4 3 4 1 2 2 2 4 4 1 1	Avg 1.0 1.5 2.0 2.5 2.6 2.7 3.4 3.5 3.4 3.5 3.3 3.2 3.1 3.0 3.1 3.0	PF 2 1 3 2 0 1 3 1 3 1 2 2 2 0 1 2	FO 0 0 0 0 0 0 0 0 0 0 0 0 0 0 0 0 0 0 0	A 5 4 2 3 9 5 8 9 5 6 8 2 2 4 2 0 2	TO 3 3 2 2 3 0 0 3 0 0 2 5 5 0 3 3 3 3 5 5 2 1	Blk 0 0 0 0 1 0 0 0 1 1 0 0 0 0 0 0 0 0 0	Stl 0 1 2 0 0 0 0 2 2 1 1 3 1 1 0 2 2 1 1	Pts 5 0 15 4 0 13 2 7 8 20 10 17 5 2 12 17 3	Avg 5.0 2.5 6.7 6.0 4.8 6.2 5.6 6.0 7.4 7.6 8.2 7.7 8.0 8.6 8.2	
Totals LEMES VS.		17	519	48	101	.475	20	44	.455	24	35	.686	7	44	51	3.0	27	0	76	40	4	20	140	8.2	
New Mexico	Games - 3	0	10.3	4	8	.500	0	3	.000	2	3	.667	0	4	4	1.3	5	0	2	1	0	3	10	3.3	

CAREER HIGHS:

POINTS: 20 vs. ISU (2004) FG MADE: 6 vs. ISU, Wyoming (2004)

FG ATT: 10 vs. Wyoming (2004) FG%: .800 (4-5) vs. WOU (2004) 3FG MADE: 3 vs. WOU, ISU (2004) 3FG ATT: 5 at SCU (2004) 3FG%: .750 (3-4) vs. WOU, ISU

FT MADE: 6 vs. UVSC (2004) FT ATT: 9 vs. UVSC (2004) FT %: .833 (5-6) vs. Saint Mary's

(2004)REB: 8 vs. USC (2004) ASSISTS: 9 vs. Okla. St. (2004), vs. Weber St. (2004)

STEALS: 3 vs. Saint Mary's (2004) BLOCKS: 1 (5 times) last vs.

Saint Mary's (2004) MINUTES: 38 vs. Okla. St. (2004)

LEMES C	AREE	R T	0TAL	.s																						
YEAR	GP	GS	MIN	AVG	FG	FGA	PCT	3FG	FGA	PCT	FT	FTA	PCT	0FF	DEF	T0T	AVG	PF	F0	Α	AVG	T0	BLK	STL	PTS	AVG
2002-03	27	0	227	8.4	17	43	.395	7	21	.333	6	9	.667	1	22	23	0.9	18	0	11	0.4	6	2	8	47	1.7
2003-04	17	17	519	30.5	48	101	.475	20	44	.455	24	35	.686	7	44	51	3.0	27	0	76	4.5	40	4	20	140	8.2
Career Totals	44	17	746	17.0	65	144	.451	27	65	.415	30	44	.682	8	66	74	1.7	45	0	87	2.0	46	6	28	187	4.3



KEVIN WOODBERRY / 6-0 • 170 • senior • combo guard

SEASON NOTES: A starter last year (at point guard), he has started five games this year but is primarily coming off the bench playing the shooting guard slot ... Has three double-digit scoring games this year ... He has not scored in the last four games, having taken only seven combined shots ... Played a career-low nine minutes vs. Wyoming last Monday ... He was 5-of-6 from the floor vs. Weber State ... He has made 19 treys this year, fourth on the team ... Has tied career-high 2 blocks against both Oklahoma State and USC ... Had career-best 7 assists vs. SUU, adding season-high 14 points.

PRESEASON CAPSULE: Woodberry returns for his senior campaign after starting 26 of 32 games in his first season at BYU last year ... An excellent defender with good speed, he led the team with 46 steals (1.4 spg) while dishing out a team-high 80 assists (2.5 apg) ... He was fifth in scoring at 6.3 ppg ... He made 36 three-point shots (1.1 per game) last year ... He transferred from Dixie State College (St. George, Utah) where he helped the Rebels earn a 34-3 record and the 2002 NJCAA National Championship, earning second-team All-Scenic West Athletic Conference honors after leading the Rebels in assists (3.6), steals (2.0), three-point field goals (73) and free throw percentage (.815) ... He played at Portland as a freshman.

SUMMER TOUR IN AUSTRALIA: Woodberry averaged 7.8 ppg, 2.7 rpg, 1.8 apg and 1.8 spg in 23.1 minutes.

JUNIOR(2002-03): A solid defender, he started in 26 of 32 games and led BYU in assists (2.5) and steals (1.4) ... had his best game at CSU with 17 points, 5 assists and 5 steals ... also had 5 steals with a season-high 6 rebounds at Wyoming ... held Wyoming's Jay Straight to 2-10 shooting ... was effective when guarding Ruben Douglas, the nation's leading scorer, in BYU's MWC Tournament win ... had an 11-point, 5-assist effort at UNM ... struggled with his shot early but finished the year strong ... had 7 double figure scoring games, including three of the last six.

BEFORE BYU(DIXIE STATE): Woodberry helped Dixie State College (St. George, Utah) to a 34-3 record and the 2002 NJCAA National Championship ... named second-team All-Scenic West Athletic Conference ... led the Rebels in assists (3.6), steals (2.0), three-point field goals (73) and free throw percentage (.815) ... shot 41.2 percent from the floor, including 41 percent on threes, while averaging 11.4 points and 2.9 rebounds per contest ... came to Dixie after sitting out a year after his freshman season at Portland ... coached by Jeff Kidder.

(UNIVERSITY OF PORTLAND): Played in 28 games, including five starts ... had season-high 10 points vs. San Jose State and Loyola Marymount ... had eight points and season-best four assists in 20 minutes vs. Rice ... also had four assists vs. Loyola-Chicago and Loyola Marymount ... grabbed a season-high six rebounds vs. Seattle ... made a three in 16 games, including eight consecutive contests... played 20 minutes or more in nine games ... faced five teams who are on BYU's 2002-03 schedule, including Pepperdine, San Diego, San Francisco, Rice and Idaho State.

(HIGH SCHOOL): Prepped at Trevor G. Browne High School in Phoenix ... coached by Mike Ellsworth ... played for Arizona Stars club team coached by Brad Pinter.

PERSONAL: Born in September 1980 ... a Phoenix, Ariz., native ... mother is Betty Cole ... has two brothers worked in student government in high school ... health science major.

Kevin Woodberry – 2	003-04	G	ame	-by	-Ga	ıme																			
Opponent SOUTHERN UTAH UNIVERSITY at California UTAH VALLEY STATE COLLEGE at BOISE STATE vs Oklahoma State University WESTERN OREGON SOUTHERN CALIFORNIA WEBER STATE UNIVERSITY at Utah State vs Idaho State at Santa Clara SAINT MARYS COLLEGE at NC State Wolfpack at SAN DIEGO STATE UNIV OF WYOMING at Air Force	Date 11-21-03 11-26-03 11/29/03 12/2/03 12/06/03 12/10/03 12/10/03 12/20/03 12-23-03 12-23-03 12-23-03 0-c. 29 Dec. 30 01/02/04 01/07/04 01-12-04 01/17/03 1/19/04	GS * * *	Min 27 34 29 33 33 16 21 21 23 21 19 32 10 18 9 17	TO' FG 1 5 2 2 3 3 3 2 2 3 5 5 2 2 1 0 0 0 0 0 0 0 0 0 0 0 0 0 0 0 0 0	TAL FGA 8 9 4 4 6 6 4 6 3 7 6 0 6 3 1 1	Pct .625 .222 .500 .750 .500 .333 .750 .833 .667 .286 .167 .000 .333 .000 .000 .000 .000	3-3FG 1 2 2 0 2 1 2 3 3 3 1 1 1 0 0 0 0 0 0 0 0 0 0 0 0 0 0	PTS FGA 3 6 1 3 3 4 4 4 2 6 5 0 3 3 3 0 1 1	Pct .667 .333 .000 .750 .167 .200 .000 .000 .000 .000	FT : 2 0 0 0 0 0 0 0 0 0 0 0 0 0 0 0 0 0 0	FTA 2 1 0 0 0 0 2 0 2 0 0 4 0 0 0 0 0 0 0 0 0 0	Pct 1.000 .000 .000 .000 .000 .000 .000 .0	REB0 Off 1 0 0 0 0 1 0 0 1 1 1 0 0 1 1 1 0 0 1 0	DUND Def 0 3 0 2 0 2 1 3 3 0 2 1 3 0 0 0 0 0 0 0 0 0 0 0 0 0 0 0 0 0 0	S Tot 1 3 0 2 0 2 1 2 1 3 4 1 3 3 2 1 2 1 3 4 1	Avg 1.0 2.0 1.3 1.5 1.2 1.3 1.3 1.4 1.5 1.7 1.7 1.8 1.9 1.9	PF 1 0 4 1 2 2 3 2 2 2 1 2 2 0 0 2 0	FO 0 0 0 0 0 0 0 0 0 0 0 0 0 0 0 0 0 0 0	A 7 7 0 3 3 1 3 3 3 4 4 3 3 1 1 1 1 3 3 0 1 0 1 1 0 1 1	TO 2 2 2 3 1 1 2 2 1 1 2 0 0 1 0 0 0	Blk 0 1 0 0 2 0 2 0 0 0 0 0 0 0 0 0 0 0 0 0	Stl 1 1 1 1 2 1 1 1 0 3 0 0 0 0 0 0 0 0 0 0 0 0 0 0 0	Pts 14 6 4 8 7 6 11 13 5 5 3 2 5 0 0 0 0 0	Avg 14.0 10.0 8.0 8.0 7.8 7.5 8.0 8.6 8.2 7.9 7.5 7.0 6.8 6.4 5.6 5.6 5.2	
Totals	12201	5	384	32	76	.421	19	49	.388	6	11	.545	6	23	29	1.7	26	0	33	23	6	12	89	5.2	
WOODBERRY VS. New Mexico	Games - 3	2	31.0	8	18	.444	3	10	.300	8	9	.889	0	7	7	2.3	5	0	11	2	2	5	27	9.0	

CAREER HIGHS:

POINTS: 17 at CSU (2003) FG MADE: 6 at CSU (2003) FG ATT: 13 vs. St. Bon. (2003) FG%: .833 (5-6) vs. Weber St. (2004)

3FG MADE: 3 (6 times) last vs. Weber St. (2004)

3FG ATT: 9 at San Fran. (2003) 3FG%: .750 (3-4) vs USC (2004),

vs. Weber State (2004)

FT MADE: 4 vs.CSU, UNM(2003) FT ATT: 6 v.San Diego,USU(2003) FT %: 1.000 (4-4) vs. CSU, UNM

> (2003) r Force, at Wyoming

REB: 6 vs. Air Force, at Wyoming (2003)

ASSISTS: 7 vs. SUU (2004) STEALS: 5 at Wyoming, at CSU BLOCKS: 2 (3times) last v USC (2004) MINUTES: 36 vs. CSU (2003)

W00DBERI	RY C	ARI	EER 1	ГОТА	LS																					
YEAR	GP	GS	MIN	AVG	FG	FGA	PCT	3FG	FGA	PCT	FT	FTA	PCT	0FF	DEF	T0T	AVG	PF	F0	Α	AVG	T0	BLK	STL	PTS	AVG
2002-03	32	26	822	25.7	62	175	.354	36	113	.319	41	68	.603	6	65	71	2.2	52	0	80	2.5	57	8	46	201	6.3
2003-04	17	5	384	22.6	32	76	.421	19	49	.388	6	11	.545	6	23	29	1.7	26	0	33	1.9	23	6	12	89	5.2
Career Totals	49	31	1206	24.6	94	251	.375	55	162	.340	47	79	.595	12	88	100	2.0	78	0	113	2.3	80	14	58	290	5.9



MIKE ROSE / 6-2 • 180 • freshman • combo guard

SEASON NOTES: Rose can provided instant offense ... He set new BYUthree-point record with 8 treys against Southern Utah in his college debut, totaling 26 points ... He had 14 points, hitting 5 threes, against Western Oregon ... He was a perfect 4-for-4 from the floor, including 3-of-3 on treys for 11 points in nine minutes vs. USC ... He scored 10 points, all in his 11 first-half minutes when he made 3-of-4 treys, and played 22 minutes vs. CSU ... He has made 23 threes this year, sharing team-high honors with senior Mark Bigelow ... He is shooting .489 from behind the arc ... scored 9 points in 19 minutes at Air Force Saturday.

PRESEASON CAPSULE: Rose is an excellent shooting combo guard out of Spring Woods High School in Houston Texas ... A strong scoring threat, he has range well beyond the three-point arc, can create his own shot and score off the dribble ... He shot 48 percent on threes while leading all Texas 5A schools with 108 treys ... He averaged 21.8 points, 4.5 rebounds and 5.0 assists his senior season playing both the point and shooting guard positions ... He utilizes a 37-inch vertical to shoot over taller defenders with a quick release at top of his leap and can dunk off either foot ... He has played with and against many of the nation's top players as a four-year member of the Houston Hoops AAU team ... He could have an impact in his first season after deciding not to redshirt.



BEFORE BYU (Spring Woods HS): A four-year varsity starter, Rose averaged 21.8 points (5th in the All-Greater Houston Area), 4.5 rebounds and 5.0 assists as a senior splitting time between the point (15 games) and shooting guard (20 games) positions at Spring Woods High School in Houston ... being the team's biggest threat, he was moved from the point to the shooting guard spot to keep teams from double-teaming him at midcourt ... shot 52 percent from the floor, including 48 percent from three point range while leading Texas 5-A schools with 108 treys ... a preseason All Greater Houston First Team selection, he was named second-team All-State and first-team All-District 21 and first-team All-Region as a senior ... team MVP his junior and senior seasons, he was a three-time first-team All-District 21 5A selection after being named District 21 Freshman of the Year ... was the District 21 Don Coleman Scholarship winner ... his team finished 20-15 his final season ... helped team to second-place District 21 finishes as a sophomore and junior ... averaged 16.3 points, five rebounds and three assists playing shooting guard as a junior ... lettered in track once and was a four-time letterwinner in golf, earning team MVP honors his senior season;

(Houston Hoops AAU): Rose played four years on the Houston Hoops summer AAU team that features some of the nation's top recruits ... As the team's starting shooting guard, Rose averaged 14 points and helped the team earn a No. 1 national rating for much of the summer of 2002.

PERSONAL: Rose was born Oct. 18, 1984 ... parents are Gordon and Sharon ... has two brothers, Greg (21) and Jordan (16) ... ranked sixth in his class of 365 seniors ... was recruited by Houston, St. Louis, Utah State, Colorado State, Texas Christian, Texas A&M, Tennessee and Illinois ... is the nephew of BYU Associate Head Coach Dave Rose ... open major.

Mike Rose – 2003-04	Game-	by-Ga	me																			
			TOTA	AT.	3.1	PTS					RFR	OUND	S									
Opponent	Date	GS Min	FGFG		3FGF0		Pct	FT	FTA	Pct	Off	Def	Tot	Avg	PF	FO	Α	TO	Blk	Stl	Pts	Avg
SOUTHERN UTAH UNIVERSITY	11-21-03	22		16 .563		13	.615	0	0	.000	1	1	2	2.0	0		6	1	0	1	26	26.0
at California	11-26-03	4		0.000	ŏ	0	.000	ŏ	ŏ	.000	Ô	Ô	õ	1.0	ŏ	ŏ	ŏ	2	ŏ	Ô	Õ	13.0
UTAH VALLEY STATE COLLEGE	11/29/03	13	ĭ	2 .500	ő	ĭ	.000	ŏ	ŏ	.000	ŏ	1	ĭ	1.0	ő	ŏ	ŏ	2	ő	ŏ	2	9.3
at BOISE STATE	12/2/03	10	Ô	4 .000	ő	2	.000	ŏ	ŏ	.000	ŏ	Ô	Ô	0.8	ŏ	ŏ	ő	ñ	ŏ	ĭ	õ	7.0
vs Oklahoma State University	12/06/03		oaches d			~	.000			.000		•		0.0		•		•		•	Ü	7.0
WESTERN OREGON	12/10/03	18	5	10 .500	4	5	.800	0	0	.000	1	4	5	1.6	1	0	0	0	1	0	14	8.4
SOUTHERN CALIFORNIA	12/13/03	9	4	4 1.000	3	3	1.000	0	0	.000	0	0	0	1.3	1	0	0	1	0	0	11	8.8
WEBER STATE UNIVERSITY	12/20/03	8	0	2 .000	0	2	.000	1	3	.333	0	2	2	1.4	1	0	0	0	0	0	1	7.7
at Utah State	12-23-03	5	1	2 .500	1	2	.500	0	0	.000	0	0	0	1.3	0	0	0	0	0	0	3	7.1
vs Idaho State	Dec. 29	6	1	3 .333	1	3	.333	0	0	.000	1	1	2	1.3	0	0	0	1	0	0	3	6.7
at Santa Clara	Dec. 30	1	0	0 .000	0	0	.000	0	0	.000	0	0	0	1.2	0	0	0	0	0	0	0	6.0
SAINT MARY'S COLLEGE	01/02/04	2	0	1 .000	0	1	.000	0	0	.000	0	0	0	1.1	0	0	0	0	0	0	0	5.5
at NC State Wolfpack	01/07/04	6	1	2 .500	1	2	.500	0	0	.000	0	0	0	1.0	0	0	0	0	0	0	3	5.3
at San Diego Stafe	1-12-04		oaches d																			
COLORADŎ STATE	01/17/03	23	3	9 .333	3	6	.500	1	2	.500	0	1	1	1.0	2	0	2	0	0	0	10	5.6
UNIV OF WYOMING	1/19/04	4	0	0 .000	0	0	.000	0	0	.000	0	0	0	0.9	2	0	0	0	0	0	0	5.2
at Air Force	1/24/04	19	2	7 .286	2	7	.286	3	3	1.000	0	0	0	0.9	1	0	0	1	0	0	9	5.5
m . 1		0 150	07 /	00 405	00	4~	400	-		005		10	10	0.0		0					00	
Totals		0 150	27 6	32 .435	23	47	.489	5	8	.625	3	10	13	0.9	8	U	8	8	1	2	82	5.5
ROSE VS.																						

CAREER HIGHS:

POINTS: 26 vs. SUU (2004)
FG MADE: 9 vs. SUU (2004)
FG ATT: 16 vs. SUU (2004)
FG%: 1.000 (4-4) vs. USC (2004)
3FG MADE: 8 vs. SUU (2004)
3FG ATT: 13 vs. SUU (2004)
3FG%: 1.000 (3-3) vs. USC (2004)
FT MADE: 3 at AFA (2004)
FT ATT: 3 vs. Weber St., at AFA (2004)

FT %: 1.000 (3-3) at AFA (2004)

REB: 5 vs. WOU (2004) ASSISTS: 6 vs. SUU (2004) STEALS: 1 vs. SUU, at Boise State

(2004)

BLOCKS: 1 vs. WOU (2004) MINUTES: 23 vs. CSU (2004)



New Mexico

JAKE SHOFF / 6-9 • 265 • senior • forward/center

SEASON NOTES: Shoff has had limited minutes while coming back from injuries and getting into playing condition ... played 10 minutes, tying season-high 4 points vs. Wyoming after sitting out vs. CSU due to illness ... tied season-high four points and grabbed five rebounds in 14 minutes vs. SDSU ... had three rebounds, two on the offensive glass, in eight minutes at NC State ... made valuable contribution with four points and four rebounds in 18 minutes vs. Saint Mary's ... played crucial role in a season-high 28 minutes (BYU career best) at Santa Clara, grabbing a career-high 12 rebounds and equaling a season-best four points ... after 12 occasions when he made one steal in a game, Shoff tallied a career-best four thefts against his former team Weber State ... had career-best two blocks vs. USC while adding five rebounds and three points in 12 minutes.

PRESEASON CAPSULE: Shoff could be a significant factor in the post in 2003-04 ... He played in 30 of 32 games with two starts last season despite being hampered all season by a back injury ... A strong rebounder and underestimated offensive player, he shot 61 percent from the floor and averaged three rebounds in his 10 minutes per game last year while adding 2.6 ppg ... He is a transfer from Weber State University (Ogden, Utah) who sat out the 2001-02 season as a redshirt because of NCAA transfer rules ... A strong physical player inside, he was third in the nation in average rebounds per minute played in 2000-01 at Weber State ... Aggressive with good size and agility, he makes an impact on the game even when logging limited minutes ... If further injury problems don't persist, he should play a bigger role for the Cougars in his senior season.



SUMMER TOUR IN AUSTRALIA: Shoff averaged 4.5 ppg, 4.5 rpg, 0.2 apg and 0.8 spg in 15.3 minutes.

JUNIOR (2002-03): Shoff did not practice or play for the better part of the practice season due to back problems ... saw his first action vs. Kansas State and was active, pulling down four rebounds in his 13 minutes ... played in all games but the opener vs. Toledo and vs. Rice ... played double-digit minutes in 13 games ... got a start at Weber State and vs. UConn in the NCAA Tournament ... played a season-high 27 minutes at Wyoming and was key contributor to the win with 10 rebounds and 2-2 shooting ... had 10 boards vs. CSU and also played a key role at CSU, making a key play by going into the stands to save a ball late in the game, allowing BYU to use valuable time off the clock before Shoff finished the possession by drawing a foul and converted a free throw ... had 6 rebounds at CSU ... with starter Rafael Araujo in foul trouble against USD, Shoff scored 4 points with 1 rebound and 1 steal in 9 minutes while playing a key defensive role on USD center Jason Keep, helping hold USD's leading scorer nearly 11 points below his average ... was one of BYU's most effective players at USF, with 9 points, 3 rebounds in 9 minutes, on 2-3 shooting and a perfect 5-5 from the line ... set a personal-best 15 points on 6-for-6 shooting and 5 boards in just 12 minutes vs. Pepperdine.

REDSHIRT (2001-02): Shoff practiced with the team while redshirting due to transfer rules.

BEFORE BYU(WEBER STATE): Shoff started 19 of 28 games as a sophomore last year at Weber State, scoring 7.4 points and pulling down a team-best 6.0 rebounds ... shot 56 percent from the floor ... served a mission for the Church of Jesus Christ of Latter-day Saints to Honduras after his freshman year ... averaged 5.5 points and 4.6 rebounds his freshman season with the Wildcats.

4.6 rebounds his freshman season with the Wildcats.

(AMERICAN FORK HIGH SCHOOL): Shoff averaged 16 points, 10 rebounds and four assists his senior year at American Fork High School ... one of three players, including former Cougar teammate Jon Carlisle, to earn Region 4 Tri-Player of the Year honors.

PERSONAL: Born September 1978 in Biloxi, Miss. ... parents are Carl and Mary Ann Shoff... served two-year mission for the Church of Jesus Christ of Latter-day Saints to Honduras ... married the former Emily Criddle Oct. 26, 2001 ... son Zachary Jacob was born July 13, 2003 ... recruited by Utah, Pepperdine, Weber State, San Francisco, Utah State ... recreation management major.

Jake Shoff - 2003-04	1 Game-	by-Ga	me																				
			TO	ΓAI.		3.	PTS					REB	OUND	S									
Opponent	Date	GS Min	FGF	GA	Pct	3FG I		Pct	FT	FTA	Pct	Off	Def	Tot	Avg	PF	F0	Α	TO	Blk	Stl	Pts	Avg
SÖUTHERN UTAH UNIVERSITY	11-21-03	DNP - o	ut injur	гу											_								Ü
at California	11-26-03	10	0	1	.000	. 0	0	.000	0	0	.000	0	0	0	0.0	3	0	1	3	0	0	0	0.0
UTAH VALLEY STATE COLLEGE	11-29-03	DNP - c	oaches		on (rest		juries)		_				_									_	
at BOISE STATE	12/2/03	1	0	0	.000	0	0	.000	0	0	.000	0	0	0	0.0	1	0	0	0	0	0	0	0.0
vs Oklahoma State University	12/06/03	9	1	2	.500	0	0	.000	2	2	1.000	1	1	2	0.7	4	0	0	0	0	1	4	1.3
WESTERN OREGON	12/10/03	12	0	0	.000	0	0	.000	1	4	.250	1	0	1	0.8	2	0	0	1	0	1	1	1.3
SOUTHERN CALIFORNIA	12/13/03	12	0	0	.000	0	0	.000	3	4	.750	0	5	5	1.6	Į.	ņ	0	3	~	Ų.	3	1.6
WEBER STATE UNIVERSITY	12/20/03	13	0	0	.000	0	0	.000	0	0	.000	0	0	0	1.3	5	1	2	3	0	0	0	1.3
at Utah State vs Idaho State	12-23-03 Dec. 29	12	0	0	.000	0	0	.000	0	0	.000	0	0	2	1.1	2	Ü	0	0	0	0	0	1.1
at Santa Clara	Dec. 29 Dec. 30	28	2	5	.400	0	ő	.000	0	0	.000	2	10	12	2.4	5	1	0	1	1	1	4	1.3
SAINT MARYS COLLEGE	01/02/04	18	2	2	1.000	0	0	.000	0	1	.000	0	4	4	2.6	2	0	1	1	0	1	4	1.6
at NC State Wolfpack	01/02/04	8	õ	1	.000	0	0	.000	0	0	.000	2	1	3	2.6	3	ň	0	4	0	0	0	1.5
at SAN DIEGO STATE	01-12-04	14	ĭ	3	.333	ő	ő	.000	2	2	1.000	3	2	5	2.8	2	ŏ	1	1	ñ	ő	4	1.7
COLORADO STATE	01-17-04	DNP - il	lnoss	J	.000	U	Ü	.000	~	~	1.000	0	2	J	2.0	~	U		1	0	0	-1	1.7
UNIV OF WYOMING	1/19/04	10	2	3	.667	0	0	.000	0	2	.000	1	1	2	2.8	4	0	0	Ω	0	0	4	1.8
at Air Force	1/24/04	3	ñ	ŏ	.000	ŏ	ő	.000	ŏ	õ	.000	Ô	Ô	õ	2.6	Õ	ň	ŏ	ŏ	ŏ	ŏ	Õ	1.7
at im roice	112101				.000		•	.000	•		.000		•		2.0				•		•		
Totals		0 157	8	17	.471	0	0	.000	8	15	.533	11	25	36	2.6	36	2	6	15	3	8	24	1.7
SHOFF VS.																							
511011																							
New Mexico	Games - 3	0 5.3	0	0	.000	0	0	.000	2	2	1.000	1	5	6	2.0	2	0	0	0	0	1	2	0.7

BYU CAREER HIGHS:

POINTS: 15 vs. Pepperdine (2003) FG MADE: 6 vs. Pepperdine (2003) FG ATT: 6 vs. Pepperdine (2003) FG%: 1.000 (6-6) vs. Pepperdine

3FG MADE: --

3FG ATT: 1 vs. Air Force (2003) 3FG%: .000 (0-1) vs. AFA (2003) FT MADE: 5 at San Fran. (2003) FT ATT: 6 vs. Pepperdine (2003) FT %: 1.000 (5-5) at San Fran. (2003)

REB: 12 at Santa Clara (2004) ASSISTS: 2 vs. Utah State (2003),

vs. Weber State (2004)

STEALS: 4 vs. Weber State (2004) BLOCKS: 2 vs. USC (2004)

MINUTES: 28 at Santa Clara (2004)

SHOFF CARE	R	тот	TALS	;																						
YEAR (D1 SCHOOL)	GP	GS	MIN	AVG	FG	FGA	PCT	3FG	FGA	PCT	FT	FTA	PCT	0FF	DEF	T0T	AVG	PF	F0	Α	AVG	T0	BLK	STL	PTS	AVG
1997-98 (Weber St.)	27	5	433	16.0	57	101	.564	0	1	.000	35	54	.648			123	4.6	64	3	23	0.9	32	5	16	149	5.5
2000-01 (Weber St.)	28	19	475	17.0	74	132	.561	0	0	.000	58	89	.652	62	106	168	6.0	80	1	16	0.6	37	3	10	206	7.4
2002-03 (BYU)	30	2	314	10.4	28	46	.609	0	1	.000	21	33	.636	35	54	89	3.0	46	1	8	0.3	14	0	10	77	2.6
2003-04 (BYU)	14	0	157	11.2	8	17	.471	0	0	.000	8	15	.533	11	25	36	2.6	36	2	6	0.4	15	3	8	24	1.7
TOTAL	99	26	1379	13.9	166	296	.561	0	2	.000	122	191	.639			416	4.2	226	7	53	0.5	98	11	44	456	4.6

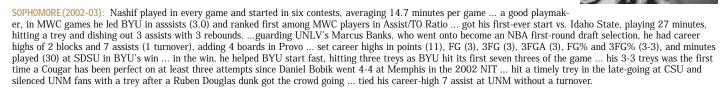


TERRY NASHIF / 5-10 • 165 • junior • point guard

SEASON NOTES: Nashif has appeared in every game, with one start, and played double-digit minutes in eight contests ... He started at Air Force and had 2 points, 2 steals and 1 assist in 13 minutes ... He had a career-best 6 rebounds and added 4 points and 3 assists in only 8 minutes on a sore ankle vs. CSU ... He provided a spark in 12 minutes at SDSU before leaving with an injured ankle ... He dished out a career-best 8 assists against Idaho State at the Cable Car Classic in 18 minutes ... He had season-high 21 minutes and 6 points vs. Western Oregon.

PRESEASON CAPSULE: Nashif is a solid floor leader with experience who will compete for playing time at the point ... He has been the primary backup the past two seasons ... He made six starts and averaged 14.7 minutes playing in all 32 games last year after averaging 2.9 minutes in 21 games his freshman season behind senior starter and BYU assist record-holder Matt Montague ... A smart player and good distributor of the ball, he led BYU in asssists (3.0) and ranked first among MWC players in Assist/TO Ratio during league games last year ... He averaged 2.2 assists overall while adding 2.1 ppg ... He has a nice shot from three-point range and is perhaps BYU's best ballhandler.

SUMMER TOUR IN AUSTRALIA: Nashif averaged 2.7 ppg, 1.2 rpg, 4.3 apg and 0.3 spg in 19.5 minutes.



FRESHMAN(2001-02): Nashif was the only true point guard backing up Matt Montague after the loss of Shawn Opunui to injury in the eighth game of the year ... with starter Matt Montague playing a team-high 37 minutes per game Nashif averaged 2.9 minutes while appearing in 21 games ... played one minute or less in nine games ... averaged 0.5 points, 0.4 rebounds and 0.5 assists per game ... equalled his season high playing 10 minutes vs. Southern Utah, recording a high of 3 rebounds ... played 10 minutes against Fort Lewis, and had 2 points and 3 assists ... had 3 points, going 3-6 from the line, while playing five minutes vs. CSUN ... set a career high with 4 points in 4 minutes at Wyoming, going 4-4 from the line, a career-best percentage and personal best in free throws made... scored two points on two free throws in 2 minutes vs. UC Irvine in the NIT First Round victory.

BEFORE BYU: Nashif was honorable mention All-USA by USA Today as a senior at Evergreen High School in Vancouver, Wash. ... lettered three times in basketball (sophomore-senior), twice in football (junior-senior) and once in tennis (senior) ... was named to the first-team all-state tournament team in 1999 while leading all players in assists at the state tournament ...was second-team all-state tournament as a junior ... selected KVAW radio Athlete of the Year and Columbian (Vancouver, Wash.) Player of the Year ... member of the all-league team ... led league in assists ... Evergreen's Defensive Player of the Year ... team captain ... played for Emerald City Pioneers AAU team the summer of 1998 ... was two-time all-league player in football and recognized as member of all-state game team as a senior ... received honors as Evergreen High School Student of the Year and Scholar Athlete of the Year ... maintained 4.0 GPA ... was Student Body President ... coached by John Triplett.

PERSONAL: Born July 1980 in Vancouver, Wash. ... parents are Bruce and Kathy Nashif ... served a mission for the Church of Jesus Christ of Latter-day Saints to Columbia, S.C., returning in July 2001 ... recruited by Harvard and Portland State ... physical education major.

Terry Nashif – 2003-	04 Gan	ne-	·by-(Gan	ne																				
Opponent SOUTHERN UTAH UNIVERSITY at California UTAH VALLEY STATE COLLEGE at BOISE STATE vs Oklahoma State University WESTERN OREGON SOUTHERN CALIFORNIA WEBER STATE UNIVERSITY at Utah State vs Idaho State ts Santa Clara SAINT MARYS COLLEGE at NC State Wolfback		GS	Min 13 14 16 5 1 21 4 13 2 18 1 3 3		ΓAL	Pct .000 1.000 .000 .000 .000 .000 .000 .0	3.3FGF 0 1 0 0 0 0 1 0 0 0 1 0 0 0	-PTS GA 0 1 2 0 0 2 0 1 0 3 0 1 2	Pct .000 1.000 .000 .000 .000 .000 .000 .0	FT 1 0 0 0 0 0 1 1 0 0 0	FTA 0 0 0 0 0 1 2 0 0 0 0 0 0 0 0 0 0 0 0 0	Pct .000 .000 .000 .000 .000 .500 .000 .500 .000	REB Off 0 0 0 0 0 0 0 0 0	OUND. Def 3 2 1 0 4 0 0 1 0 1	S Tot 3 2 1 0 0 4 0 1 0 1	Avg 3.0 2.5 2.0 1.5 1.2 1.7 1.4 1.2 1.1 1.1	PF 5 1 1 0 1 2 0 1 1 4 0 0 0 0	FO 1 0 0 0 0 0 0 0 0 0 0 0 0 0 0 0 0 0 0	A 1 2 1 0 0 3 1 2 0 8 0 0	TO 2 2 1 0 1 2 1 1 0 0 0 0 0 0 0	Blk 0 0 0 0 0 0 0 0 0 0 0 0 0 0 0 0 0 0 0	Stl 1 0 0 1 0 1 0 1 0 0 0 0 0	Pts 0 3 0 0 0 6 1 0 0 0 0 0 0 0 0	Avg 0.00 1.5 1.0 0.8 0.6 1.5 1.4 1.3 1.2 1.4 1.3	
at NA USEAN WORDS AT SAN DIECO STATE COLORADO STATE UNIV OF WYOMING at Air Force Totals	01/07/04 01-12-04 01/17/03 1/19/04 1/24/04	*	12 8 8 13	0 1 0 1	0 1 0 2	.000 .000 1.000 .000 .500	0 0 0 0	0 0 0 1	.000 .000 .000 .000 .000	2 2 0 0	2 2 0 0	1.000 1.000 1.000 .000 .000	0 0 0 1 0	1 6 0 0	0 1 6 1 0	1.0 1.0 1.3 1.3 1.2	1 1 0 2	0 0 0 0	2 3 1 1	0 0 0 0 0	0 1 0 0 0	1 1 0 2	2 4 0 2	1.1 1.3 1.3 1.3 1.3	
NASHIF VS. New Mexico	Games - 4	1	14.8	3	6	.500	1	2	.500	0	0	.000	1	7	8	2.0	1	0	12	1	0	1	7	1.8	

CAREER HIGHS:

POINTS: 11 at SDSU (2003) FG MADE: 3 vs. UCSB, at SDSU (2003)

FG ATT: 6 vs. UNLV (2003) FG%: 1.000 (3-3) at SDSU (2003) 3FG MADE: 3 at SDSU (2003) 3FG ATT: 3 at SDSU (2003), vs.

ISU at Cable Car (2004) 3FG%: 1.000 (3-3)at SDSU(2003)

FT MADE: 6 vs. Rice

FT ATT: 6 vs. CSUN (2002), Rice FT %: 1.000 (6-6) vs. Rice REB: 6 vs. CSU(2004) ASSISTS: 8 vs. Idaho State

at Cable Car (2004)


STEALS: 3 at AFA BLOCKS: 2 vs. UNLV MINUTES: 30 at SDSU (2003)

NASHIF C	AREI	ER 1	ГОТА	LS																						
YEAR	GP	GS	MIN	AVG	FG	FGA	PCT	3FG	FGA	PCT	FT	FTA	PCT	0FF	DEF	TOT	AVG	PF	F0	Α	AVG	T0	BLK	STL	PTS	AVG
2001-02	21	0	60	2.9	1	3	.333	0	2	.000	9	12	.750	0	9	9	0.4	9	0	10	0.5	9	0	2	11	0.5
2002-03	32	6	470	14.7	21	61	.344	10	26	.385	17	23	.739	5	47	52	1.6	43	0	68	2.1	23	3	18	69	2.2
2003-04	17	1	155	9.1	6	20	.300	3	13	.231	7	9	.778	2	19	21	1.2	20	1	25	1.8	10	1	9	22	1.3
Career Totals	70	7	685	9.8	28	84	.333	13	41	.317	33	44	.750	7	75	82	1.2	72	1	103	1.5	42	4	29	102	1.5



GARNER MEADS / 6-8 • 230 • redshirt freshman • forward

SEASON NOTES: Meads has five starts this year, including 3 of the last 4 games ... He came off the bench at Air Force, scoring 5 points and grabbing 5 rebounds in 11 minutes ... He recorded his first double-double with career highs of 13 points and 10 rebounds vs. Wyoming last Monday, going 6-for-9 from the floor while equaling his career-high 26 minutes ... He went 2-for-3 in 11 minutes vs. CSU, scoring 4 points with 2 rebounds ... He started and played well at SDSUwith a 10 points, going 4-of-6 from the floor, along with 4 rebounds while equaling a high of 26 minutes on the floor ... against Oklahoma State he had 7 rebounds, including a key offensive rebound, and 6 points while playing 26 minutes ... After that game he sat out the next game, vs. Western Oregon, and played only five minutes against USC, resting from an injury ... He returned to double-digit minutes with 19 minutes against Weber State, scoring a career-best seven points ... He has played double-digit minutes in 11 games this year, including five of the last six.



PRESEASON CAPSULE: A heavily recruited McDonald's All-American, Meads saw his first action as a Cougar during the team's summer trip to Australia in August ... He entered his first year with BYU in 2000-01 after selecting the Cougars over Stanford and Utah ... He suffered a punctured-lung injury the first week of practice and ended up deciding to redshirt ... He left to serve a two-year LDS Church mission at the semester, splitting his redshirt season between the fall of 2000 and the winter of 2003 ... He returned from his mission in

Edmonton, Alberta, Canada in February 2003 ... He is an outstanding student-athlete who has the potential to be a leader on and off the floor ... He has an opportunity to make an impact on the program this season with his strong work ethic and competitive desire ... He can bang inside but also has a nice mid-range game ... He averaged 21 points, 8.5 rebounds and 6 assists at Brighton HS.

SUMMER TOUR IN AUSTRALIA: Meads averaged 9.3 ppg, 6.0 rpg, 0.3 apg and 1.0 spg in 18.6 minutes.

REDSHIRT (2002-03): Meads had knee surgery after completing high school, which limited his basketball until late summer entering his first year at BYU ... suffered a punctured-lung injury the first week of practice and ended up deciding to redshirt, leaving to serve a two-year LDSChurch mission at the semester.

BEFORE BYU: Three-time all-state forward at Brighton High School ... was named a McDonald's All-American, Parade Magazine Third Team All-American and U.S. Team selection for the Capital Classic ... is one of only four Utah high school players to be invited to play in the McDonald's All-America game ... named the Salt Lake Tribune 5A MVP, Deseret News Utah Mr. Basketball, Gatorade Utah Player of the Year, Rival.com Utah Player of the Year, Utah Tipoff Club Frank Layden Player of the Year and Region III MVP as a senior... earned academic all-state and academic all-region honors ... selected first-team all-state as a junior and senior and second-team all-state as a sophomore ... three-time first-team all-region III selection and region MVP as a senior ... named to the all-tournament team at the Reno Invitational and selected to the Adidas Camp All-American Team ... three-year starter and four-year letterman ... averaged 15 points and 6 rebounds as a sophomore, 16.8 points and 7 rebounds as a junior and 21 points, 8.5 rebounds and 6 assists as a senior ... led Brighton High School to the 5A state championship game as a senior ... was a two-time team MVP ... prepped with fellow BYU recruit Jesse Pinegar ... coached by Jim Jimas ... listed by Pac-West Hoops as the top-rated power forward among seniors in the west and was rated by Midwest Hoops as the No. 2 center in the country behind only Zach Randolph ... recruited by schools including Stanford, Utah, Syracuse, Kentucky, UCLA, Arizona and Notre Dame.

PERSONAL: Born September 1981 in Salt Lake City ... parents are Garner and LeeAnn Meads ... has three sisters and two brothers ... enjoys playing the piano, cars, Sony PlayStation, swimming, water skiing and snow skiing ... was the student body historian at Brighton High his senior year and class vice president as a sophomore ... undeclared major but interested in business.

Garner	Meads –	2003-04	Game-by-Game
--------	---------	---------	--------------

					IAL			PIS						JUNL	S									
Opponent		GS	Min	FGF	GA	Pct	3FGF	GA	Pct	FT	FTA	Pct	Off	Def	Tot	Avg	PF	F0	A	TO	Blk	Stl	Pts	Avg
SÖUTHERN UTAH UNIVERSITY	11-21-03		14	1	1	1.000	0	0	.000	0	0	.000	0	3	3	3.0	2	0	0	2	1	0	2	2.0
at California	11-26-03		10	0	2	.000	0	0	.000	0	0	.000	0	1	1	2.0	2	0	1	0	0	0	0	1.0
UTAH VALLEY STATE COLLEGE	11/29/03		12	2	4	.500	0	0	.000	2	4	.500	0	1	1	1.7	0	0	0	0	0	1	6	2.7
at BOISE STATE	12/2/03	*	12	1	3	.333	0	0	.000	0	0	.000	1	2	3	2.0	4	0	0	1	1	0	2	2.5
vs Oklahoma State University	12/06/03	*	26	2	5	.400	0	0	.000	2	4	.500	3	4	7	3.0	3	0	1	1	0	0	6	3.2
WESTERN OREGON	12/10/03	Ι	NP - c	oaches	decis	ion (rest i	from inj	ury)																
SOUTHERN CALIFORNIA	12/13/03		5	0	1	.000	0 "	Ő	.000	0	0	.000	0	0	0	2.5	1	0	0	0	0	0	0	2.7
WEBER STATE UNIVERSITY	12/20/03		19	1	2	.500	0	0	.000	5	6	.833	1	3	4	2.7	3	0	0	1	0	0	7	3.3
at Utah State	12-23-03		8	1	1	1.000	0	0	.000	0	0	.000	1	1	2	2.6	1	0	0	2	0	0	2	3.1
vs Idaho State	Dec. 29		3	1	1	1.000	0	0	.000	0	0	.000	0	0	0	2.3	1	0	1	0	0	0	2	3.0
at Santa Clara	Dec. 30		2	0	0	.000	0	0	.000	0	0	.000	0	0	0	2.1	0	0	0	0	0	0	0	2.7
SAINT MARYS COLLEGE	01/02/04		13	0	1	.000	0	0	.000	2	3	.667	2	1	3	2.2	3	0	0	0	0	0	2	2.6
at NC State Wolfpack	01/07/04		8	1	2	.500	0	0	.000	0	0	.000	0	0	0	2.0	1	0	1	0	1	0	2	2.6
at SAN DIEGO STATE	01-12-04	*	26	4	6	.667	0	0	.000	2	2	1.000	2	2	4	2.2	3	0	0	3	1	0	10	3.2
COLORADO STATE	01/17/03	*	11	2	3	.667	0	0	.000	0	0	.000	1	1	2	2.1	5	1	0	0	0	0	4	3.2
UNIV OF WYOMING	1/19/04	*	26	6	9	.667	0	0	.000	1	3	.333	4	6	10	2.7	4	0	1	0	0	0	13	3.9
at Air Force	1/24/04		11	2	3	.667	0	0	.000	1	1	1.000	2	3	5	2.8	4	0	0	2	0	0	5	3.9
Totals		5	206	24	44	.545	0	0	.000	15	23	.652	17	28	45	2.8	37	1	5	12	4	1	63	3.9

MEADSVS.

New Mexico First Game

CAREER HIGHS:

POINTS: 13 vs. Wyoming (2004) FG MADE: 6 vs. Wyoming (2004) FG ATT: 9 vs. Wyoming (2004) FG%: .667 (6-9) vs. Wyoming

3FG MADE: -3FG ATT: -

3FG%: --

FT MADE: 5 vs. Weber St. (2004) FT ATT: 6 vs. Weber St. (2004) FT %: .833 (5-6) vs. Weber St.

REB: 10 vs. Wyoming (2004) ASSISTS: 1 (5 times) last vs.

Wyoming (2004) STEALS: 1 vs. UVSC (2004)

BLOCKS: 1 (4 times) last at SDSU (2004)

MINUTES: 26 vs. Okla. St.,

at SDSU. vs. Wyoming (2004)



AUSTIN AINGE / 6-2 • 180 • redshirt freshman • point guard

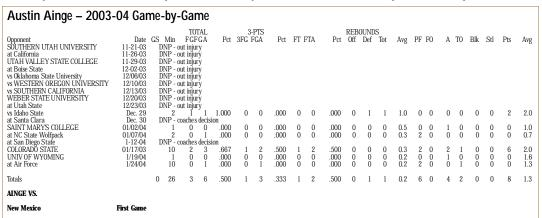
SEASON NOTES: After missing the first nine games with an injury, Ainge made his college debut, hitting his only shot to score two points and grabbing one rebound in two minutes vs. Idaho State at the Cable Car Classic ... He played one minute, dishing out one assist, in the late-going vs. Saint Mary's, and played two late minutes at NC State, missing his only attempt ... saw his first extended playing time vs. CSU, logging 10 minutes, including first-half action for the first time, while scoring a season-best 6 points on 2-of-3 shooting and adding 2 assists ... had one assist in one minute vs. Wyoming ... played 10 minutes at Air Force Monday.

CAPSULE: Ainge saw his first action as a Cougar during the team's summer trip to Australia in August ... He redshirted last year after returning from a two-year mission for the Church of Jesus Christ of Latter-day Saints in August 2002 ... A smart player and good leader, he is an outstanding three-point shooter ... A point guard with an excellent understanding of the game, he is the son of former BYU All-American, NBA All-Star, and Phoenix Suns head coach Danny Ainge, who is in his first season overseeing operations for the Boston Celtics as the team's executive director of basketball operations ... Austin prepped at Highland High Schol in Gilbert, Ariz. SUMMER TOUR IN AUSTRALIA: Ainge averaged 6.8 ppg, 2.8 rpg, 1.0 apg and 0.5 spg in 16.9 minutes.

REDSHIRT (2002-03): Ainge was a redshirt in 2002-03 after returning from a two-year mission for the Church of Jesus Christ of Latterday Saints in August ... broke his thumb the day before the team departed for the season-opening Paradise Jam in the U.S. Virgin Islands ... went to Phoenix for surgery instead of going on the trip ... returned to full participation in practice in January.

BEFORE BYU: Austin Ainge averaged 22 points, five rebounds and four assists as a senior point guard at Highland High School ... Fiesta Conference First Team and Conference MVP ... East Valley Region First Team and East Valley MVP ... second-team All-State ... as a junior, averaged 17 points, six rebounds and five assists ... An outstanding student with a 3.9 GPA ... earned honorable mention all-state honors as a junior while being named to the All-East Valley First Team ... A Street & Smith Preseason All-Phoenix First Team selection.

PERSONAL: Born September 1981.... parents are Danny and Michelle Ainge has three brothers and two sisters ... served mission for the Church of Jesus Christ of Latter-day Saints to the Dominican Republic ... married Crystal Bluth of Gilbert, Ariz., on April 26, 2003 ... political science major.



CAREER HIGHS:

POINTS: 6 vs. CSU (2004) FG MADE: 2 vs. CSU (2004) FG ATT: 3 vs. CSU (2004) FG%: .667 (2-3) vs. CSU (2004) 3FG MADE: 1 vs. CSU (2004) 3FG ATT: 2 vs. CSU (2004) 3FG%: .500 (1-2) vs. CSU (2004) FT MADE: -1 vs. CSU (2004) FT ATT: 2 vs. CSU (2004) FT %: .500 (1-2) vs. CSU (2004) REB: 1 vs. Idaho State (2004) ASSTS: 2 vs. CSU (2004) STEALS: --BLOCKS: -MIN: 10 vs. CSU, at AFA (2004)

MIKE DRESSER / 6-5 • 195 • freshman • guard/forward SEASON NOTES: Played in late-going against Weber State and Saint Mary's, scoring in each game ... added one steal vs. Saint Mary's ... had 2 points and 1 assist CSU ... had one rebound in his one minute vs. Wyoming ... wears no 15 at home and No. 33 on the road.

CAPSULE: Dresser is a walk-on player who was added to the roster for the USCgame after Marc Roberts decided to discontinue playing due to tendonitis in his knees ... Dresser joined the team after walk-on tryouts in the fall but had only practiced with the team before dressing the USCgame ... He is a sophomore academically, in his second year at BYU ... full name is Jon Michael Dresser ... when he first came to practice he was told he would be called Jon because there were already two other Mikes on the team; however, Araujo kept calling him "Joe" and others called him both Jon and Mike. Hence, Mike Hall started referring to him as "Mike/Jon", which prompted assistant coach Wardenburg to one day call him "slash" during practice -- that name finally stuck as he is now known simply as "slash." BEFORE BYU: Dresser was a three-year starter and four-year varsity player at Casa Roble High School in Sacramento, Calif ... He averaged 20 points and 11 rebouds his senior season ... was second-team all-city as a junior and senior and was the Capital Athletic League MVP as a junior. PERSONAL: Born October 1983 ... parents are Jon and Lana ... father was a 6-foot-2 guard at BYU from 1966-69, appearing in 45 varsity games in three years after playing in 14 contests as a freshman ... was student body president and class valedictorian at Casa Roble HS.

Mike Dresser – 2003	-04 Gan	ne-b	y-G	am	е																			
_	_			TOTAI			PTS				_	REBO										_		
Opponent vs SOUTHERN CALIFORNIA	Date 12/13/03	GS M		GFG/ ches de		3FG F	GA	Pct	FT I	FTA	Pct	Off	Def	Tot	Avg	PF	FO	Α	10	Blk	Stl	Pts	Avg	ı
WEBER STATE UNIVERSITY	12/20/03	DINI	2	0 (0	0	.000	1	2	.500	0	0	0	0.0	0	0	0	0	0	0	1	1.0	
at Utah State	12/23/03			hes de	rision																			
vs Idaho State	Dec. 29 Dec. 30			hes de																				
at Santa Clara SAINT MARYS COLLEGE	01/02/04	DINI	' - coad 1	hes de	1.000	0	0	.000	0	0	.000	0	0	0	0.0	0	0	0	0	0	1	2	1.5	
at NC State Wolfpack	01/07/04			hes de	ision .	Ü	Ü	.000	Ü	Ü	.000	Ü	Ü	Ü	0.0	Ü	0	Ü	Ü	Ü	1	~	1.0	
at San Diego State	1-12-04	DNF		hes de				000			000			0	0.0						0			
COLORADŎ STATE UNIV OF WYOMING	01/17/03 1/19/04		5	1 2	.500	0	0	.000	0	0	.000	0	0	0	0.0	0	0	0	0	0	0	2	1.7 1.3	ı
at Air Force	1/24/04	DNF	- coa	hes de		U	U	.000	U	U	.000	U	1	1	0.3	U	U	U	U	U	U	U	1.3	
			_	_			_															_		ı
Totals		0	9	2 3	.667	0	0	.000	1	2	.500	0	1	1	0.3	0	0	1	0	0	1	5	1.3	ı
DRESSER VS.																								
New Mexico	First Game																							ı
New Mexico	rust Game																							ı

CAREER HIGHS:

POINTS: 2 vs. CSU(2004) FG MADE: 1 vs. SMC, CSU (2004) FG ATT: 2 vs. CSU (2004) FG%: .500 (1-2) vs. CSU (2004) 3FG MADE: --3FG ATT: --3FG%: -

FT MADE: 1 vs. Weber St (2004) FT ATT: 2 vs. Weber St. (2004) FT %: .500 (1-2) vs. Weber St. (2004)

REB:

ASSISTS: 1 vs. CSU(2004) STEALS: 1 vs. St. Mary's (2004) BLOCKS: -

MINUTES: 5 vs. CSU(2004)



THE LAST TIME ...
5 PLAYERS SCORE IN DOUBLE FIGURES
12/10/03 vs. WOU Araujo (15),
Bigelow (15), Rose (14), Hall (13), Lemes (13)

6 PLAYERS SCORE IN DOUBLE FIGURES

11/24/99 vs. SUU 92-64 W, Lyday 15, Wesley 14, Rivers 14, Vranes 13, Nielsen 12, Cooper 10

A PLAYER RECORD A DOUBLE-DOUBLE

vs. Wyoming Garner Meads, 13 points, 10 rebounds

TWO PLAYERS RECORD A DOUBLE-DOUBLE

1/23/99

vs. CS Northridge Mark Bigelow 23 points, 11 rebounds Nathan Cooper 15 points, 10 rebounds

TWO DOUBLE-DIGIT REBOUNDERS

at Santa Clara (Cable Car Classic) Rafael Araujo-12, Jake Shoff-12

TWO OR MORE PLAYERS FOULED OUT

at Santa Clara (Cable Car Classic) Araujo, Jensen, Shoff

THREE OR MORE PLAYERS FOULED OUT 12/30/03 at Santa Clara (Cable Car Classic) Araujo, Jensen, Shoff

A PLAYER EJECTED FROM THE GAME

11/23/02

vs. Kansas State Travis Hansen (2 technical fouls)

A BYU PLAYER RECEIVED A TECHNICAL FOUL

vs. CSU - Jared Jensen

A BYUCOACH RECEIVED A TECHNICAL FOUL at UNM - Steve Cleveland

AN OPPONENTCOACH RECEIVED A TECHNICAL FOUL 12/13/03 vs USC - USCcoach Henry Bibby

AN OPPONENTPLAYER RECEIVED A TECHNICAL FOUL

vs. CSU - CSU's Ronnie Clark

AT LEAST TWO PL AYERS SCORED 20+ POINTS 12/29/03

vs. ISU at Cable Car Rafael Araujo-23, Luiz Lemes-20

THREE PLAYERS SCORED 20 + POINTS 1/16/03 vs. UNLV Rafael Araujo-22 Mark Bigelow-21; Travis Hansen-20

FOUR PLAYERS SCORED 20+ POINTS
1/13/79 vs. UNM D.Ainge-27; Scott Runia-25; Devin Durrant-20; Alan Taylor-20.

TWO PLAYERS SCORED 25 + POINTS 3/1/01

at New Mexico Terrell Lyday-26; Mekeli Wesley-25

A PLAYER SCORED 30 + POINTS

vs. Oklahoma State (at Delta Center) 12/06/03

Rafael Araujo-32

PLAYER ATTEMPTED 20 OR MORE FIELD GOALS

21, Travis Hansen vs. Connecticut (8-21)

A PLAYER WITH 5 STEALS

at Air Force - Rafael Araujo

A PLAYER HAD DOUBLE-DIGIT ASSISTS

3/14/02 vs. UC Irvine

Matt Montague-12

A PLAYER MADE DOUBLE-DIGIT FREE THROWS vs. Oklahoma State (at Delta Center)

Rafael Araujo - 12-of-16

A PLAYER 100% AT FT LINE (MIN. 8 ATTS)

at UNM - Travis Hansen (12-12)

A PLAYER 100% FROM FLOOR (MIN. 5 ATTS)

vs. Pepperdine Jake Shoff (6-6)

A PLAYER 100% ON TREYS (MIN. 3 ATTS)

12/13/03 vs. USC – Mike Rose (3-3) NO PLAYER MAKE A TREY

11/22/96 vs. CS Fullerton (0-9)

BYU SCORED 100 POINTS

2001-02 vs. Fort Lewis 101-53 W

BYU SCORED 90 POINTS

12/29/03 vs. ISUat Cable Car 90-66 W

BYU SCORED 110 POINTS

 $1/28/95\ vs.$ Morgan State 110-69 W

BYU SCORED LESS THAN 50 POINTS IN A GAME 11/26/03 at Cal 46-47 L

HELD OPPONENT TO LESS THAN 50 POINTS IN A GAME

11/26/03 at Cal 46-47 L

BYU SCORED LESS THAN 40 POINTS IN A GAME 2/3/97 @ New Mexico 32-74 L

HELD OPPONENT TO LESS THAN 40 POINTS IN A GAME

12/23/03 at Utah State 62.0 percent

OPPONENT SHOT 60% FG

1/24/04 @ Air Force 72.5 percent

SH0T 100% FT

1955 vs. Wichita St. 12-for-12

SHOT 90% FT

11/21/03 vs. SUU 92.3 percent 12-for-13

SHOT LESS THAN 50% FT

12/23/03 @ Utah State 43.8 percent (7-16)

SHOT 60% THREE-POINTERS

11/22/02 vs. Toledo @Paradise Jam 61.5 percent 8-for-13

SHOT 70% THREE-POINTERS

@ Air Force 73.3 percent 11-for-15

FEWEST TURNOVERS

3/10/00 vs. Utah, 6

FEWEST TEAM FOULS IN A GAME 12/7/00 vs. Florida International 11

SCORED LESS THAN 20 POINTS IN THE FIRST HALF 1/24/04 @ Air Force, 19 (trailed 19-42)

SCORED LESS THAN 20 POINTS IN THE SECOND HALF 1/15/00 vs. Utah. 19

SCORED OVER 50 POINTS IN FIRST HALF

SCORED OVER 50 POINTS IN SECOND HALF

12/29/03 vs. ISU at Cable Car, 51

SCORED OVER 60 POINTS IN FIRST HALF

2/25/93 vs. Sacramento St. 62

SCORED OVER 60 POINTS IN SECOND HALF 12/28/95 vs. Morgan St. 61

ALLOWED OVER 50 POINTS IN A HALF

12/23/03 at Utah State - 51 (first half)

WON BY 50 POINTS

2/25/93 vs. Sacramento State (50) 128-78 W

WON BY 40 POINTS

12/12/01 vs. Fort Lewis (48) 101-53 W

12/10/03 vs. Western Oregon (36) 92-56 W

1/17/04 vs. CSU (29) 82-53 W

LOST BY 25 POINTS

1/7/04 @ NC State (27) 89-62 L

WON IN SINGLE OVERTIME 1/26/95 vs. UTEP 95-89 W

LOST IN OVERTIME

3/14/03 vs. CSU at MWC 80-86 L

PLAYED A DOUBLE OT GAME

3/5/88 vs. Utep 80-83 L 20T

PLAYED A TRIPLE OT GAME (LAST OTWIN ALSO)

2/28/98 @ Utep 76-75 W 30T

WON 15 STRAIGHT GAMES

1987-88 (17)

WON 10 STRAIGHT GAMES 1992-93 (13)

WON 7 STRAIGHT GAMES

2001-02 (8)

WON 6 STRAIGHT GAMES 2003-04

LOST 3 STRAIGHT GAMES

2001-02 @ Wyoming, @CSU, @ SDSU

LOST 5 STRAIGHT

1997-98 (9)

LOST 10 STRAIGHT GAMES

1996-97 (21) - school record

WENT TO AN NCAA GAME

3/20/03 vs. Connecticut 53-58 L

WON AN NCAA GAME

vs. SMU 80-71 W 3/18/93

Then lost to Kansas 76-90 in second round

1980-81 Princeton 60-51, UCLA 78-55, Notre Dame 51-50 Then lost to Virginia 60-74 L

WON THREE NCAA GAMES

WON TWO NCAA GAMES

Same as above

WON FOUR NCAA GAMES

Never

PLAYED IN THE NIT 2001-2002 Season

WON AN NIT GAME vs. UC Irvine 78-55 W 3/14/02

WON TWO NIT GAMES

1999-00 Bowling Green 81-54, So. Illinois 82-57 Then lost to Notre Dame in quarterfinals

WON THREE NIT GAMES 1965-66 NIT CHAMPIONS 1950-51 NIT CHAMPIONS

WON CONFERENCE TOURNEY

2000-01

WON CONFERENCE REGULAR SEASON 2002-03 Tied with Utah

WON CONFERENCE REGULAR SEASON OUTRIGHT

1987-88

APPEARED ON ESPN 2/24/03 @ Utah 64-71 L

APPEARED ON ESPN 2 1/7/04 @ NC State, 89-62 L

APPEARED ON ESPN+PLUS 3/14/03 vs. Colorado Sate 80-86 L (OT)

APPEARED ON CBS 3/15/01 vs. Connecticut 53-58 L

1992-93 Season Ranked 21st

WAS RANKED IN THE TOP-25 AP POLL

FINISHED SEASON RANKED IN THE TOP-25 POLL 1987-88 Season 19th (AP), 17th (UPI)

LAST TIME OPPONENT DID NOT MAKE A TREY

12/14/02 Utah State (0-5)



##		iern Utah U	HIV															
	Player		tot	-fg fga	3-p	t fga	ft	fta		oun de		nf	tp	a	to	blk		min
	NEWSOM, I		6	9	0	0	2	2	2	4	6	pf 2	14	1	2	0	4	35
33 40	PALMER, D WARREN, F	Pavid f Robbie c	6	10 2	5	8	2	3	1 2	2	2	3	18 4	0	7	0	1	28 18
12	BAKER, Jase	on g	3	7	0	1	3	5	0	0	0	0	9	2	3	0	1	24
0 11	JANES, Ran OLSOVSKY	id g '. Lubor	0	2	0	1	0	0	1	2	2	2 0	0	0	2	0	0	28 6
12	GAINEY, Ti	im	2	3	0	1	0	0	1	1	2	3	4	1	0	0	1	20
3 5	MARTINI, J RENSCH, D		0	0 4	0	0	0	0 2	0	2	2	0 1	0	2	0 1	0	1	3 17
0	SIKANDER	, Khalil	0	0	0	0	0	0	0	0	0	0	0	0	0	0	0	2
34 50	ALDER, Dre SCHOUTEN		0	2	0	0	0 1	0 3	0	0	0	0 4	0 3	0 1	1	0	0	3 16
•	TEAM Totals			41	5	12	11	19	1 8		1 21		54	8	24			200
-Pt	FALFG% FG% FGW %	1st Half: 9 1st Half: 2 1st Half: 2	-19 4 -5 40	7.4% 1.0%		2nd 2nd	Hal Hal	lf: 10 lf: 3-7 lf: 9-1	-22 4 7 42.	15.59 9%	%	Ga Ga	me:	46.3 41.7	% %	DE	ΑĽ	BAL
					orcit			11. 5-	10 31	J.J /C		Ga	IIIC.	31.3	70	-		
	ME TEAM: E	ивнаш 10	tot	-fg	3-p	ť				our								
## 03	Player BIGELOW,	Mark f	fg 1	fga 7	fg 0	fga 6	ft 3	fta 3	of 0	de 2	tot 2	pf 3	tp 5	a 3	to 2	blk 0	s 0	min 17
2	JENSEN, Jan	red f	1	1	0	0	2	3	0	2	2	1	4	0	1	0	0	16
5 0	ARAUJO, R WOODBERF	afael c	5	8	0	0	2	2	1	4 0	5 1	2	12 14	0 7	1 2	0	1	23 27
4	LEMES, Lui	z g	2	3	1	2	0	0	0	1	1	2	5	5	3	0	0	27
2	HALL, Mike ROSE, Mike	e	7	8 16	1	1 13	1 0	1	5 1	1	6	0	16 26	1 6	2	0	2	27 22
0	NASHIF, Te	erry	0	1	0	0	0	0	0	3	3	5	0	1	2	0	1	13
2	ROBERTS, N MEADS, Ga		1	2	0	1	0	2 0	0	3	3	1 2	2	2 0	2	0 1	1	14 14
	TEAM Totals			55	12	26		13	3		3 31		88		18		7	200
יחי	TALFG%	 1st Half: 1						13 lf: 16					me:					BAL
-Pt	. FG% irow %	1st Half: 7 1st Half: 7	-14	50.09	6	2nd	Hal	lf: 16 lf: 5-: lf: 5-:	12 4	1.7%		Ga	me: me: me:	46.2	%			UND
, i.e	ham Young																	
Fres Poin 2nd Ben 11-2 VIS	shman Mike ints in the pai chance point chance points SU /U @ (6-03 7:00 at FTORS: Brigh	int-SUU 16, its-SUU 2,B IU 9,BY48. S Califor Haas Pavilie Iaam Young	PY3 Y14. Score	4. Po Fasi e tiec lerke -fg fga	Ga ley, G	off to ak po mes. CA t fga	irno pints Lea e i	rvers i-SUI d ch	-SUI U 2,1 aange	U 15 BY6. es-0	,BY2 time	27. s.	tp	a	to 4	blk		min 36
Point Ind Ben 1-2/ISI	chman Mike ints in the pai chance point chance points SU /U @ (6-03 7:00 at FTORS: Bright Player BIGELOW, JENSEN, Jan	int-SUU 16, its-SUU 2,B iU 9,BY48. S Califor Haas Pavilie iam Young Mark f red f	PY3 Y14. Score On, E 1-1 tot fg 3 0	4. Po Fasi e tiec lerke -fg fga 9	Ga ley, (3-p) fg 1	off to ak po mes. CA t fga 2 0	e ift	rvers S-SUI d ch	-SUI 2,1 2,1 2,1 2,1 2,1 2,1 2,1 2,1 2,1 2,1	U 15 BY6. es-0 de 3 1	,BY2 time	pf 0 4	tp 7 4	a 1 0	2	2	0	36 21
res loin nd len 1-2 ISI # 3 2	thman Mike its in the paid chance points SU /U @ (6-03 7:00 at H TTORS: Brigh Player BIGELOW, JENSEN, Jal ARAUJO, R	int-SUU 16, its-SUU 2,B iU 9,BY48. S Califor Haas Pavilie iam Young Mark f red f afael c	PY3 Y14. Score On, E 1-1 tot fg 3 0 4	4. Po Fasi e tiec lerke -fg fga 9 2 6	Ga ley, 0 3-pi fg 1 0	off to ak po mes. CA t fga 2	e ints	rvers S-SUI d ch	reli of 2 1 4	U 15 BY6. es-0 de 3 1 3	,BY2 time ds tot 5 2 7	pf 0 4 5	tp 7 4 9	a 1 0 0	4 2 2	2 1 0	0	36 21 18
Poir and Ben 1-2 /ISI 3 2 5 0 4	thman Mike its in the pair chance point chance points SU (U @ (6-03 7:00 at ItTORS: Bright Player BIGELOW, JENSEN, Jan ARAUJO, R WOODBERF LEMES, Lai	int-SUU 16, its-SUU 2,B its-SUU 16,B its-SUU 2,B its-SUU 3,B	PY3 Y14. Score Don, E 1-1 tot fg 3 0 4 2 0	4. Po Fasi e tiec lerke -fg fga 9 2 6 9 2	Galley, 0	off to ak po mes. CA t fga 2 0 1 6 0	e ift 0 4 1 0 0	rvers -SUI d ch d ch fta 0 4 4 1 0	relt of 2 1 4 0 0	U 15 BY6. es-0 de 3 1 3 3 2	,BY2 time ds tot 5 2 7 3 2	pf 0 4 5 0 1	tp 7 4 9 6 0	a 1 0 0 0 4	2 2 2 3	2 1 0 1	0 0 0 1	36 21 18 34 23
Point and Sen 1-2/ISI 1-2 5 0 14 1	shman Mike its in the pair chance point chance point chance points SU George G	int-SUU 16, its-SUU 2,B its-SUU 3,B its-SUU 4,B its-SUU 2,B its-Suu 4,B its-Su	PY3 Y14. Score On, E 1-1 tot fg 3 0 4 2 0 7	4. Po Fasile tied Perke -fg fga 9 2 6 9 2	Galley, Constant of the consta	off tu ak po mes. CA t fga 2 0 1 6 0 2	e in ft 0 4 1 0 0 3	rvers -SUI d ch d ch fta 0 4 4 1 0 3	rel: 0 0 1	U 15 BY6. es-0 de 3 1 3 3 2 2	,BY2 time ds tot 5 2 7 3 2 3	pf 0 4 5 0 1 4	tp 7 4 9 6 0 17	a 1 0 0 0 4 1	2 2 2 3 1	2 1 0 1 0 0	0 0 1 1 2	36 21 18 34 23 26
Presson 1-2 1-2 1-2 1-2 1-2 1-2 1-2 1-2 1-2 1-2	thman Mike : ats in the paid chance point chance point chance point chance point chance point chance points. SU /U @ (6-03 7:00 at l TITORS: Bright Player BIGELOW, BIENSEN, JARAUJO, R WOODBERT LEMES, Lui HALL, Mike ROSE, Mike SHOFF, Jake	int-SUU 16, sts-SUU 2,B U 9,BY48. SUU 9,BY	PY3 Y14. Score Dn, E 1-1 tot fg 3 0 4 2 0 7 0 0	4. Po Fasi e tiec lerke -fg fga 9 2 13 0	Ga ley, 0 3-pi fg 1 0 0 0 0	off to hak pomes.	e ift 0 4 1 0 0 3 0 0	fta 0 4 1 0 3 0 0	ret of 2 1 4 0 0 1 0 0 0	U 15 BY6. es-0 de 3 1 3 2 2 0 0	,BY2 time tot 5 2 7 3 2 3 0	pf 0 4 5 0 1 4 0 3	tp 7 4 9 6 0 17 0 0	a 1 0 0 4 1 0 1	4 2 2 2 3 1 2 3	2 1 0 1 0 0 0	0 0 1 1 2 0	36 21 18 34 23 26 4
Press Point Pnd Ben 11-2 /ISI 13 12 15 10 10 11 10 12 10 10	thman Mike : ats in the pai chance point chance points-SU /U @ (6-03 7:00 at lf TTORS: Brigh Player BIGELOW, JENSEN, Jan ARAUJO, R WOODBERS, Lui HALL, Mike ROSE, M	int-SUU 16, sts-SUU 2,B U 9,BY48. S Califor Haas Pavilinam Young Mark fred frafael c Ary, Keving iz g e e e e e e e e e e e e e e e e e e e	PY3 Y14. Score On, E 1-1 tot fg 3 0 4 2 0 7 0 0 1	4. Po Fasi e tiec Pierke -fg fga 9 2 6 9 2 13	Galley, Construction of the construction of th	off to hak pomes. CA t fga 2 0 1 6 0 2 0 0	e ift 0 4 1 0 0 3 0 0 0 0	fta 0 4 4 1 0 3 0 0 0 0	relt of 2 1 4 0 0 0 0 0 0	U 15 BY6. es-0 de 3 1 3 2 2 0 0 2	,BY2 time ds tot 5 2 7 3 2 3 0 0 2	pf 0 4 5 0 1 4 0 3 1	tp 7 4 9 6 0 17 0 0 3	a 1 0 0 4 1 0 1 2	2 2 2 3 1 2 3 2	2 1 0 1 0 0 0 0	0 0 1 1 2 0 0	36 21 18 34 23 26 4 10
Point and Ben 1-2/ISI 12 15 10 12 15 10 2	shman Mike its in the pai chance point chance point chance point chance point chance point chance points. SU /U @ (6-03.700 at It TrORS: Brigh Player BIGELOW, JENSEN, Jan ARAULO, R WOODBERS, Lut HALL, Mike ROSE, Mike SOSE, Mike SHOFF, Jak NASHIF, T ROBERTS, 2, MEADS, G MEADS, MEADS, G MEAD	int-SUU 16, tis-SUU 2,B U 9,BY48. S Califor Haas Paviliam Young Mark f red f fafael c c YY, Keving iz g e e e e e e e e e e e e e e e e e e	PY3 Y14. Score Dn, E 1-1 tot fg 3 0 4 2 0 7 0 0	4. Po Fasi e tiec lerke -fg fga 9 2 6 9 2 13 0	Ga ley, 0 3-pi fg 0 0 0 0	off to hak pomes.	e ift 0 4 1 0 0 3 0 0	fta 0 4 1 0 3 0 0	relt of 2 1 4 0 0 0 0 0 0 0	U 15 BY6. es-0 de 3 1 3 2 2 0 0 2 0	,BY2 time ds tot 5 2 7 3 2 3 0 0 2 0	pf 0 4 5 0 1 4 0 3	tp 7 4 9 6 0 17 0 0	a 1 0 0 4 1 0 1	4 2 2 2 3 1 2 3	2 1 0 1 0 0 0	0 0 1 1 2 0	36 21 18 34 23 26 4 10 14
res oir nd en 1-2 TS 4 1 2 5 0 4 1 2 5 0 2 5	shman Mike its in the pai chance point solution of the points SU (U @ (16-03 7:00 at HTTORS: Bright Player BIGELOW, JENSEN, Jan ARAUJO, R. WOODBERF, LEMES, Lui HALL, Mike ROSE, Mike SHOFF, Jak NASHIF, Te ROBERTIS, MEADS, GETEAM	int-SUU 16, tis-SUU 2,B U 9,BY48. SUU 9,BY	PY3 Y14. Score Dn, E 1-1 tot fg 3 0 4 2 0 7 0 0 1	4. Po Fasi e tiec e tiec lerke -fg fga 9 2 6 9 2 13 0 1	Ga ley, 0 3-pi fg 1 0 0 0 0 0	off to hak pomes. CA t fga 2 0 1 6 0 2 0 0	e ift 0 4 1 0 0 3 0 0 0 0 0	#22 fta 0 4 4 1 0 3 0 0 0 0 0	relation of the control of the contr	U 15 BY6. es-0 de 3 1 3 2 2 0 0 2	,BY2 time ds tot 5 2 7 3 0 0 2 0	pf 0 4 5 0 1 4 0 3 1 0 2	tp 7 4 9 6 0 17 0 0 3 0	a 1 0 0 4 1 0 1 2 0 1	4 2 2 3 1 2 3 0	2 1 0 1 0 0 0 0 0	0 0 1 1 2 0 0 0	36 21 18 34 23 26 4 10 14
Point Band Band Band Band Band Band Band Band	shman Mike its in the paid chance point solution in the paid chance point he points SU (U @ (6-03 7-00 at 1 TTORS: Bright Player BIGELOW, IENSEN, Jan ARAUIO, R WOODBERS LEMES, Lui HALL, Mike ROSE, Mike SHOFF, Jak NASHIF, T ROBERTIS, 1 TEOM MEADS, Ga TEAM Totals	int-SUU 16, tis-SUU 2,B U 9,BY48. SUU 9,BY	PY3 Y14. Score Dn, E 1-1 tot fg 3 0 4 2 0 7 0 0 1 0 0 1 0 0 1 0 0 0 0 0 0 0 0 0	4. Po Fasi e tiec 1 — lerke -fg 9 2 6 9 2 13 0 1 1 0 2 45	Galey, 0 3-pr fg 1 0 0 2 0 0 1 0 0 4 2nd	off to ak pomes. CA t fga 2 0 1 6 0 2 0 0 1 0 0 12 1 Hali Hali	e ft 0 4 1 0 0 3 0 0 0 0 8 6:11 6:1-5	fta 0 4 4 1 0 3 0 0 0 0 0 12 -25 4 5 20.0	relt of 2 1 4 0 0 0 0 0 2 10 4.0%	U 15 BY6. BY6. Gai 1 3 2 2 0 0 2 0 1 2 19 6Gai	ds tot 5 2 7 3 2 3 0 0 2 0 1 4 29 me: 3	pf 0 4 5 0 1 4 4 0 3 1 0 2 2 20 37.89	tp 7 4 9 6 0 17 0 0 3 0 0 46 %	a 1 0 0 0 4 1 0 1 2 0 1 1 0 0 1 0	4 2 2 2 3 1 2 3 2 0 0 21 EAD	2 1 0 1 0 0 0 0 0	0 0 0 1 1 2 0 0 0 0 0 4	36 21 18 34 23 26 4 10 14 4
Fres Poir 2nd Ben Ben B11-2 VISI ## 03 52 55 50 04 01 02 05 10 12 11 11 11 11 11 11 11 11 11 11 11 11	shman Mike its in the paid chance point solution in the paid chance point he points SU (U @ (6-03 7-00 at 1 TTORS: Bright Player BIGELOW, IENSEN, Jan ARAUIO, R WOODBERS LEMES, Lui HALL, Mike ROSE, Mike SHOFF, Jak NASHIF, T ROBERTIS, 1 TEOM MEADS, Ga TEAM Totals	int-SUU 16, its-SUU 2, BU 9, BY48. SUU 9, BY	PY3 Y14. Score Dn, F 1-1 tot fg 3 0 4 2 0 7 0 0 1 0 0 17 0 42.9 87.5	4. Po Fast Fast Ferke -fg fga 9 2 6 9 2 1 1 0 2 45 0%	Ga breath of the state of the s	off to ak pomes. CA t fga 2 0 1 6 0 2 0 0 1 1 1 Hali Hali	e ft 0 4 1 0 0 3 0 0 0 0 8 6:11 6:1-5	fta 0 4 4 1 0 3 0 0 0 0 0 12 -25 4 5 20.0	rel: of 2 1 4 0 0 0 0 0 0 2 10 4.09 0%	U 15 BY6. BY6. Ses-0 de 3 1 3 2 2 0 0 2 0 1 2 19 6Gai Ga	ds tot 5 2 7 3 2 3 0 0 2 0 1 4 29 me: 3 me:	pf 0 4 5 0 1 4 4 0 3 1 0 2 2 20 37.89	tp 7 4 9 6 0 17 0 0 3 0 0 46 %	a 1 0 0 4 1 1 2 0 1 1 1 0 DI RE	4 2 2 2 3 1 2 3 2 0 0 21 EAD	2 1 0 1 0 0 0 0 0 0 0 4	0 0 0 1 1 2 0 0 0 0 0 4	36 21 18 34 23 26 4 10 14 4
Presson B 11-2 //ISI 13-3 / ISI 1	shman Mike its in the paid its interest in the p	int-SUU 16, its-SUU 2, BU 9, BY48. SU 16, BY4	PY3 Y14. Score Dn, E 1-1 tot fg 3 0 4 2 0 7 0 0 1 0 0 17 0 30. 42.9 87.5	4. Po Fasts e tiec 1 — lerke -fg fga 9 2 6 9 2 13 0 1 1 0 2 45 0% % fg fga	Galey, 0 3-pi f 1 0 0 2 0 0 1 0 2 0 4 2 0 3-pi f g 1 3-pi f g 1 3-pi f g	off to ak pomes. CA t fga 2 0 1 6 0 2 0 0 1 0 0 12 Hali Hali	e ft 0 4 1 0 0 3 0 0 0 0 0 8 ft 11 6 ft 1 - 6 ft	fta 0 4 4 1 0 3 0 0 0 0 0 12 -25 4 5 20.0 fta	rel: 00 0 0 0 0 0 0 0 0 0 0 0 0 0 0 0 0 0	U 15 BY6. BY6. SS-0 O 0 1 2 0 0 2 0 1 2 1 9 Gaa Ga	,BY2 time ds tot 5 2 7 3 2 3 0 0 1 4 29 me: 3 me:: me::	pf 0 4 5 0 1 4 0 3 1 0 2 20 37.89 33.39 66.79	tp 7 4 9 6 0 17 0 0 3 0 0 46 6 % 6 % 6 %	a 1 0 0 0 4 1 1 2 0 1 1 1 0 DI RE 2,1	4 2 2 2 3 1 2 3 2 0 0 21 EAD	2 1 0 1 0 0 0 0 0 0 0 4 blk	0 0 1 1 2 0 0 0 0 4 LDS	36 21 18 34 23 26 4 10 14 4 10 200
Pressed in the second s	shman Mike its in the paid its interest in the pai	Int-SUU 18. ISSUU 28. ISSUU 28. ISSUU 29. ISSU	PY3 Y14. Score Dn, E 1-1 tot fg 3 0 4 2 0 7 0 0 1 0 0 4 2.0 7 0 0 4 2.0 1 0 1 0 1 0 1 0 1 0 1 0 1 0 1 0 1 0 1	4. Po Fasts e tiec 1 — lerke -fg fga 9 2 6 9 2 13 0 1 1 0 2 45 0% % -fg fga 7	Galey, 0 3-pi fg 1 0 0 1 2 0 0 4 2 0 3-pi fg 0 0 3-pi fg 0 0 0 0 0 0 0 0 0 0 0 0 0 0 0 0 0 0	off to take pomes. CA t fga 2 0 1 6 0 2 0 0 1 1 Hali Hali Hali t fga 1	e ft 0 4 1 0 0 3 0 0 0 0 0 8 6: 11 6: 1 - 6:	fta 0 4 4 1 0 0 0 0 0 0 12 -25 4 5 20.0 fta 1	-SUI J. 2,1 J. 2,1 J. 2,1 J. 2,1 J. 2,1 J. 2,1 J. 2,1 J. 2,1 J. 3,1 J. 4,0 J. 3,1 J. 4,0 J. 3,1 J. 4,0 J. 3,1 J. 4,0 J. 3,1 J. 4,0 J. 4,0 J. 5,1 J. 6,1 J. 6	U 15 BY6. BY6. Ss-0 de 3 1 3 3 2 2 0 0 2 0 1 2 1 9 6 Ga Ga	ds tot 5 2 7 3 2 3 0 0 2 0 1 4 29 me: 3 me: 1 ds tot 1	pf 0 4 5 0 1 4 0 3 1 0 2 2 20 37.89 33.39 666.79	tp 7 4 9 6 0 17 0 0 3 0 0 46 % % tp 4	a 1 0 0 0 4 1 0 1 2 0 1 1 10 DI RE 2,1	4 2 2 2 2 3 1 2 3 2 0 0 0 21 EAD	2 1 0 1 0 0 0 0 0 0 0 4 DBAI UNI	0 0 0 1 1 2 0 0 0 0 0 4 LDS	36 21 18 34 23 26 4 10 14 4 10 200
Present Bloom Bloo	shman Mike its in the paid its interest in the paid its inter	Int-SUU 18. SUU 2. BY 48. SUU 2. BY 48. SUU 2. BY 48. SUU 2. BY 48. SUU 3. SUU	PY3 Y14. Score Dn, E 1-1 tot fg 3 0 4 2 0 7 0 0 1 0 0 1 0 0 0 1 0 0 0 0 0 0 0 0	4. Po Fasts e tiec 1 — lerke -fg fga 9 2 6 9 2 13 0 1 1 0 2 45 0% % -fg fga 7 10	Galey, 0 3-pi f 1 0 0 2 0 0 1 0 2 0 4 2 0 3-pi f g 1 3-pi f g 1 3-pi f g	off to take poor poor poor poor poor poor poor poo	ft 0 4 1 0 0 3 0 0 0 0 0 8 6: 11 6: 1-4 6: 1-4 2	fta 0 4 4 1 0 3 0 0 0 0 0 12 -25 4 5 20.0 fta 1 8 2	reli of 2 1 4 0 0 0 0 0 2 10 4.0% 1 5 4	U 15 BY6. BY6. Ses-0 O 2 0 1 2 19 6Gas Ga Ga Ge 0 6 5	,BY2 time ds tot 5 2 7 3 2 3 0 0 1 4 29 me:: me:: tds tot 1 11 9	pf 0 4 5 0 1 4 0 3 1 0 2 2 20 37.89 33.39 666.79	tp 7 4 9 6 0 17 0 0 3 0 0 46 6 % 6 % 6 %	a 1 0 0 0 4 1 1 2 0 1 1 1 0 DI RE 2,1	4 2 2 2 2 3 1 2 3 2 0 0 2 1 EBO	2 1 0 1 0 0 0 0 0 0 0 0 4 DBAI UNI	0 0 1 1 2 0 0 0 0 4 LDS	36 21 18 34 23 26 4 10 14 4 10 200 min 27 25 34
Present Bloom Bloo	shman Mike its in the paid its interest in the paid its inter	Int-SUU 18. SUU 2. BY 48. SUU 2. BY 48. SUU 2. BY 48. SUU 2. BY 48. SUU 3. SUU	PY3 Y14. Score Dn, E 1-1 tot fg 3 0 4 2 0 7 0 0 1 0 0 1 0 0 0 1 0 0 0 0 0 0 0 0	4. Po Fasts e tiec 1 — lerke -fg fga 9 2 6 9 2 13 0 1 1 0 2 45 0% % -fg fga 7 10	Garage States St	off to ak pomes. CA t fga 2 0 1 6 0 2 0 0 1 12 Hali Hali t fga 1 0 7 2	e ft 0 4 1 0 0 3 0 0 0 0 0 8 ft 11 ft 1-4 2 2	fta 0 4 4 1 0 3 0 0 0 0 0 12 -25 4 5 20.0 fta 1 8 2 2	relation of 1 to 1	U 15 BY6.2s-0 oounde 3 1 3 3 2 2 0 0 1 2 1 9 6 Gaa Ga O 6 5 0	,BY2 time ds tot 5 2 7 3 2 3 0 0 2 0 1 4 29 me: 3 me: 1 11 9 0	pf 0 4 5 0 1 4 0 3 1 0 2 2 20 37.89 33.39 66.79 pf 2 2 3 0	tp 7 4 9 6 0 17 0 0 3 0 0 46 6 % 6 tp 4 18 6 9	a 1 1 0 0 0 4 1 1 2 0 1 1 1 0 DE RE 2,1 1 3	4 2 2 2 3 1 2 3 2 0 0 21 EAD 2 4 4 1	2 1 0 1 0 0 0 0 0 0 0 0 4 DBAI UNI	0 0 0 1 1 2 0 0 0 0 0 4 LDS	36 21 18 34 23 26 4 10 14 4 10 200 min 27 25 34 31
Preserved and the second secon	shman Mike its in the paid its interest in the paid its int	Int SUU 1,8 SUU 2,8 SUU 3,9 SY48. IS SUU 2,9 SY48. IS SUU 3,9 SY48. IS SUU	PY3 Y14. Score Dn., E 1-tot fg 3 0 4 2 0 7 0 0 1 0 0 1 0 0 1 0 0 1 0 1 0 1 0 0 1 0 0 1 0 0 1 1 0 0 1 1 0 1 0 1 0 1 0 1 0 0 1 0 1 0 1 0 1 0 1 0 1 1 0 0 1 0 1 0 0 1 0 1 0 1 0 1 0 1 0 1 0 1 0 1 0 1 0 1 0 1 0 1 0 1 0 1	4. Po Fasts e tiec 1 — ierke -fg 9 2 6 9 2 13 0 1 1 0 2 45 0% % -fg fg a 7 10 13 7 1 3	Galey, 0 3-pi fg 0 0 0 1 0 0 0 1 0 0 0 0 0 0 0 0 0 0 0	off to take positive process of the positive process o	e ft 0 4 1 0 0 3 0 0 0 0 0 8 ft 11 ft 1 4 2 2 2 2 0	#22 fta 0 4 4 1 0 0 0 0 0 12 -25 4 25 0 0 4 25 5 0 0 1 2 2 2 0 0 0 0 0 0 0 0 0 0 0 0 0 0	reliange of 2 1 4 0 0 0 0 0 2 10 4.09 3% of 1 5 4 0 1 0 0 1 0 0 0 1 5 4 0 1 0 0 1 0 0 0 1 0 0 0 0 0 0 0 0 0 0	U 15 BY6. es-0 oour de 3 1 3 3 2 2 0 0 2 0 1 2 1 9 6 Gaa Ga Ga O 6 5 0 1 0 0 1 0 0 0 0 0 0 0 0 0 0 0 0 0 0	ds tot 5 2 7 3 2 3 0 0 2 0 1 4 29 me: 3 tot 1 11 9 0 2 0	pf 0 4 5 0 1 4 0 3 1 0 2 2 20 37.89 33.33 666.79 pf 2 2 3 0 3 2 2	tp7496017003300 466% tp4186922	a 1 0 0 0 4 1 1 2 0 1 1 1 0 DI RE 2,1 1 3 2 0	4 2 2 2 3 1 2 3 2 0 0 21 EBO 2 4 4 1 2 1	2 1 0 1 0 0 0 0 0 0 0 0 4 DBAI UNI 1 0 2 0 0	0 0 0 1 1 2 0 0 0 0 0 4 LDS	36 21 18 34 23 26 4 10 14 4 10 200 min 27 25 34 31 29 17
Point HO 22 22 22 22 22 22 22 22 22 22 22 22 22	shman Mike its in the paid that its interest in the paid tha	Int SUU 1,8 SUU 2,8 SUU 3,9 SY48. IS SUU 2,9 SY48. IS SUU 3,9 SY48. IS SUU	PY3 Y14. Score Dn., E 1-tot fg 3 0 4 2 0 7 0 0 1 0 0 1 0 0 1 0 0 1 0 1 0 1 0 0 1 0 0 1 0 0 1 1 0 0 1 1 0 1 0 1 0 1 0 1 0 0 1 0 1 0 1 0 1 0 1 0 1 1 0 0 1 0 1 0 0 1 0 1 0 1 0 1 0 1 0 1 0 1 0 1 0 1 0 1 0 1 0 1 0 1 0 1	4. Po Fasts e tiec 1 — ierke -fg 9 2 6 9 2 13 0 1 1 0 2 45 0% % -fg fg a 7 10 13 7 1 3	Garage State	off tuak pomes. CA t fga 2 0 1 6 0 2 0 1 1 Hali Hali Hali Hali 1 0 7 2 0 1 2	e ft 0 4 1 0 0 3 0 0 0 0 0 8 ft 11 ft 1 - 4 2 2 2 0 0	fta 0 4 4 1 0 3 0 0 0 0 12 -25 4 5 20.0 fta 1 8 2 2 2 0 0	rel: of 2 1 4 0 0 0 0 0 2 10 4.09 0 0 1 5 4 0 0 1 0 0 0 0 0 0 0 0 0 0 0 0 0 0 0 0	U 15 BY6. ess-0 ooun de 3 1 3 3 2 2 0 0 2 0 1 2 1 9 6 Gaa Ga 0 6 0 1	ds tot 5 2 7 3 2 3 0 0 2 0 1 4 29 me: 3 me: 1 11 9 0 2 0 4	pf 0 4 5 0 1 4 0 3 1 0 2 2 20 37.893 66.79 pf 2 2 3 0 3 2 1	tp7 4 9 6 0 17 0 0 3 0 0 46 6 6 6 6 6 6 6 6 6 6 6 6 6 6 6 6	a 1 0 0 0 4 1 1 2 0 1 1 1 0 DI RE 2,1 1 3 2 0 0 0	4 2 2 2 3 1 2 3 2 0 0 2 1 EBO 2 4 4 1 2 1 0	2 1 0 1 0 0 0 0 0 0 0 0 0 0 0 0 0 0 0 0	0 0 0 1 1 2 0 0 0 0 0 0 4 LDS	36 21 18 34 23 26 4 10 14 4 10 200 min 27 25 34 31 29 17 14
Press of the control	thman Mike its in the pai chance poin chance point chan	Int-SUU 18. SUU 2. BY48. SUU 3.	PY3 Y14. Score Dn, E 1-1 tot fg 3 0 4 2 0 7 0 0 1 1 0 0 4 2.0 7 0 0 1 1 0 1 0 1 1 1 1 1 1 1 1 1 1 1	4. Po Fasile tier Fasile tier Figure 1 - Figure 2 - Figure 2 - Figure 2 - Figure 3 - Fig	Garage State	off tuak pomes. CA t fga 2 0 1 6 0 2 0 0 1 12 1 Hali Hali Hali Hali 1 0 7 2 0 0 1 2 0	troopints Lea e ft 0 4 1 0 0 3 0 0 0 0 0 0 0 8 ft 11 ft 1 - 4 ft 0 4 2 2 2 0 0 0 0 0 0 0 0 0 0 0 0 0 0 0	fta 0 4 4 1 0 3 0 0 0 0 0 12 -25 4 5 20.0 4 2 5 .0 0 0 0 0 0 0	-SUU 2,1, ange rel of 2 1 4 0 0 1 0 0 0 2 10 9 15 4 0 1 0 1 0 0 0 0 1 5 4 0 1 0 0 0 0 0 0 0 0 0 0 0 0 0 0 0 0 0	U 15 BY6. ess-0 ooun de 3 1 3 3 2 2 0 0 2 0 1 2 1 9 6 Gai Ga Ga Ga Ga O 0 1 0 0 0 0 0 0 0 0 0 0 0 0 0 0 0 0 0	,BY2 time ds tot 5 2 7 3 2 3 0 0 2 0 1 4 29 me: ds tot 1 11 9 0 2 0 4 0 0	pf 0 4 5 0 1 4 0 3 1 0 2 2 20 37.89 333.33 666.79 pf 2 2 3 0 3 2 1 0 1	tp7496017003300466%6 tp41869224000	a 1 0 0 0 4 1 1 2 0 1 1 1 0 DI RE 2,1 1 3 2 0 0 1 1 0 0 1 1 0	4 2 2 2 3 1 2 3 2 0 0 21 to 2 4 4 1 2 1 0 0 0	2 1 0 1 0 0 0 0 0 0 0 0 0 0 0 0 0 0 0 0	0 0 0 1 1 2 0 0 0 0 0 4 LCS 1 1 2 1 0 0 2 1 0 0 0	36 21 18 34 23 26 4 10 200 200 200 min 27 25 34 31 29 17 14 3 3
Press of the control	shman Mike its in the paid its interest in the paid its inter	Int SUU 1,8 SUU 2,8 W 19,948 .: Califor I alas Pavilio am Young Mark f rered f af a f a f a f a f a f a f a f a f a	PY3 Y14. Score On, E 1-1 tot fg 3 0 4 2 0 7 0 0 0 1 0 0 1 0 0 1 0 1 0 1 2 0 0 0 0 0	4. Po Fasile e tiec 1 — lerke -fgga 9 2 6 9 2 13 0 1 1 0 2 45 0% % -fgga 7 10 13 7 1 3 6 0 0 1	Galey, 6 1 1 0 1 1 1 1 1 1 1 1 1 1 1 1 1 1 1 1	off tuak pomes. CA t fga 2 0 1 6 0 2 0 0 1 0 0 12 Hali Hali Hali Hali 1 0 7 2 0 1 2 0 1 2 0 1 1 2 0 1 1 2 0 1 1 2 0 1 1 2 0 1 1 2 0 1 1 2 0 1 1 3 0 1 1 4 1 5 0 6 0 7 1 7 2 8 0 8 0 8 0 8 0 8 0 8 0 8 0 8 0 8 0 8 0	troopints Lea e ft 0 4 1 0 0 3 0 0 0 0 0 0 8 ft 11 ft 1 - 4 1 2 2 2 0 0 0 0 2	## 2 fta 0 4 4 1 0 3 0 0 0 0 0 12 -25 4 4 25.0 fta 1 8 2 2 2 0 0 0 0 2	-SUU 2,1 anger of 2 1 4 0 0 0 0 0 2 10 4.09 3 3 4 0 1 0 1 0 0 0 0 1 5 4 0 1 0 0 0 0 0 0 0 0 0 0 0 0 0 0 0 0 0	U 15 BY6. ess-0 ooun de 3 1 3 2 2 0 0 2 0 1 2 1 9 6 Gai Gai Gai Gai Gai Gai Gai Gai Gai Gai	ds tot 5 2 7 3 2 3 0 0 2 0 1 4 2 9 me: 3 me: 1 11 9 0 2 0 4 0 0 4	pf 0 4 5 0 1 4 0 3 1 0 2 2 20 37.893 33.39 366.79 pf 2 2 3 0 3 2 1 0 1 1	tp749601700300 466 6% tp41869224002	a 1 0 0 0 4 1 1 0 1 1 2 0 1 1 1 0 0 1 3 2 0 0 0 1 1 0 1 1 0 1	4 2 2 2 3 1 2 3 2 0 0 21 EBO 1 2 4 4 1 2 1 0 0 0 2 2	2 1 0 1 0 0 0 0 0 0 0 0 0 0 0 0 0 0 0 0	0 0 0 1 1 2 0 0 0 0 0 4 LDS	36 21 18 34 23 26 4 10 14 4 10 200 min 27 25 34 31 29 17 14 3 3 3 13
Press of the control	shman Mike its in the paid its interest in the paid its inter	Int SUU 18. SSUU 28.	PY3 Y14. Score Pi-1 tot fg 3 0 4 2 0 7 0 0 1 0 0 1 0 0 1 0 0 1 0 0 0 0 0 0	4. Po Fasile tied 1 — lerke fgga 9 2 1 0 2 45 0% % fgga 7 10 13 7 1 3 6 0 0 1 3	Galey, 0 3-pr fg 1 0 0 2 2 0 0 0 1 0 0 0 0 0 0 0 0 0 0 0	off to take poor t	e ft 0 4 1 0 0 3 0 0 0 0 0 0 8 ft 11 5 ft 1 - 5	#2 fta 0 4 4 1 0 3 0 0 0 0 0 12 -25 4 5 20.1 1 8 2 2 2 0 0 0 0 2 0 0 2 0	-SUI 2,1, ange of 2 1 4 0 0 0 0 2 10 4.0%)% relation of 1 5 4 0 1 0 0 0 3	U 15 BY6. BY6. es-0 de 3 1 3 3 2 2 0 0 2 0 1 2 1 0 6 Gai Gai Gai Gai Gai Gai Gai Gai Gai Gai	ds tot 5 2 7 3 2 3 0 0 2 0 1 4 2 9 me: 3 tot 1 11 1 9 0 2 0 4 4 0 0 0 4 4 3 1	pf 0 4 5 0 1 4 4 0 3 1 0 2 2 20 37.89 333.33 666.75 pf 2 2 3 0 3 2 1 0 1 1 0	tp7 4 9 6 0 17 0 0 3 0 0 46 6 % 6 4 18 6 9 2 2 4 0 0 2 0	a 1 1 0 0 0 4 1 1 2 0 0 1 1 3 2 2 0 0 0 1 1 1 1	4 2 2 2 3 1 2 3 2 0 0 2 4 4 1 2 1 0 0 0 0 0 0 0 0 0 0 0 0 0 0 0 0 0	2 1 0 1 0 0 0 0 0 0 0 0 0 0 0 0 0 0 0 0	0 0 0 1 1 2 0 0 0 0 0 0 4 LCS 1 1 2 1 0 0 0 0 0 0 0 0 0 0 0 0 0 0 0 0	36 21 18 34 23 26 4 10 14 4 10 200 min 27 25 34 31 3 3 13 4 4
Press of the control	thman Mike its in the pai chance poin chance point chan	Int SUU 18. SSUU 28.	PY3 Y14. Score Pi-1 tot fg 3 0 4 2 0 7 0 0 1 0 0 1 0 0 1 0 0 1 0 0 0 0 0 0	4. Po Fasile e tiec 1 — lerke -fgga 9 2 6 9 2 13 0 1 1 0 2 45 0% % -fgga 7 10 13 7 1 3 6 0 0 1	Galey, 6 1 1 0 1 1 1 1 1 1 1 1 1 1 1 1 1 1 1 1	off tuak pomes. CA t fga 2 0 1 6 0 2 0 0 1 0 0 12 Hali Hali Hali Hali 1 0 7 2 0 1 2 0 1 2 0 1 1 2 0 1 1 2 0 1 1 2 0 1 1 2 0 1 1 2 0 1 1 2 0 1 1 3 0 1 1 4 1 5 0 6 0 7 1 7 2 8 0 8 0 8 0 8 0 8 0 8 0 8 0 8 0 8 0 8 0	e ft 0 4 1 0 0 3 0 0 0 0 0 0 8 ft 11 5 ft 1 - 5	## 2 fta 0 4 4 1 0 3 0 0 0 0 0 12 -25 4 4 25.0 fta 1 8 2 2 2 0 0 0 0 2	-SUI 2,1, ange of 2 1 4 0 0 0 0 2 10 4.0%)% relation of 1 5 4 0 1 0 0 0 3	U 15 BY6. BY6. Ses-0 O 1 2 0 1 2 0 1 2 1 9 6 Gai Ga 0 0 0 0 0 0 0 0 0 0 0 0 0 0 0 0 0 0	ds tot 5 2 7 3 2 3 0 0 2 0 1 4 2 9 me: 3 tot 1 11 1 9 0 2 0 4 4 0 0 0 4 4 3 1	pf 0 4 5 0 1 4 0 3 1 0 2 2 20 37.893 33.39 366.79 pf 2 2 3 0 3 2 1 0 1 1	tp7 4 9 6 0 17 0 0 3 0 0 46 6 % 6 4 18 6 9 2 2 4 0 0 2 0	a 1 0 0 0 4 1 1 0 0 1 2 0 1 1 3 2 0 0 0 1 1 1 9	4 2 2 2 3 1 2 3 2 0 0 2 1 2 3 2 0 0 0 2 1 1 2 1 0 0 0 0 0 0 0 0 0 0 0	2 1 0 1 0 0 0 0 0 0 0 0 0 0 0 0 0 0 0 0	0 0 0 1 1 2 0 0 0 0 0 0 4 4 LDS	36 21 18 34 4 23 26 4 10 14 4 10 200 min 27 25 34 31 29 17 14 3 3 13 4 4
B) 11-2-25 Freight Properties of the Control of the	shman Mike its in the paid that its interest in the paid tha	Int SUU 18. SSUU 28. SSUU 29. BY48.: U 9. BY48.: Haas Pavilio Mark f fered f fed f fed f fed f fed f fed f fed f f f f	P14 Score 1 tot fg 3 0 4 2 0 7 0 0 1 1 0 0 17 0 30.9 87.5 -1 tot fg 2 7 2 3 0 0 1 2 2 4 5 1 2 5 5 1 1 2 5 5 1 1 2 5 5 1 1 2 5 5 1 1 2 5 5 1 1 2 5 5 1 1 2 5 5 1 1 2 5 5 1 1 2 5 5 1 1 2 5 5 1 1 1 1	4. Passe Fassiece level for the first factor of the first factor of the first factor of the factor o	Garage Market Ma	off to tak poor to	Trio intition in the control in the	# 2 fta 0 0 0 12 -25 4 5 20.0 1 1 8 2 2 0 0 0 0 1 7 29 24 6 0.09	SU1 2,1 2,2 1 1 4.00 0 0 0 0 0 0 0 0 0 0 0 0 0 0 0 0 0	U 15 18 8 7 6 6 Gaia 6 6 5 5 0 1 1 2 0 0 0 4 4 0 0 0 6 6 Gaia 6 6 6 6 6 6 6 6 6 6 6 6 6 6 6 6 6 6	ds tot 5 2 7 3 2 3 0 0 2 0 1 4 2 9 0 4 2 9 0 4 3 1 3 5 me::	pf 0 4 5 0 1 4 0 3 1 0 2 20 37.89 333.39 66.79 pf 2 2 3 0 3 2 1 0 0 1 1 1 0 15 333.39 7.1%	tp749601700300 466%6 tp4186922400020 47	a 1 1 0 0 0 0 0 4 1 1 2 2 0 0 1 1 3 3 2 2 0 0 0 1 1 1 1 9 DDI	4 2 2 2 3 1 2 3 2 0 0 2 1 2 3 2 0 0 0 2 1 1 2 1 0 0 0 0 0 0 0 0 0 0 0	2 1 0 1 0 0 0 0 0 0 0 0 0 0 0 0 0 0 0 0	0 0 0 1 1 2 0 0 0 0 0 0 4 LDS	36 21 18 34 26 4 10 14 4 4 10 200 min 27 25 34 31 33 13 4

11/29/03 7:05 p.m	Itah V				tate	e C	oll	eg	e -	- 0	ar	ne	#	3			
## Player 22 BELL, Jon 45 RAVENBERC 10 TOOLSON, R 24 PRICE, Ronni 32 THOMAS, Ph 46 SHARP, Morg 23 WESLEY, Rus 25 HECK, David 30 LEE, Carl 40 CELESTINE, TEAM	f G, Brett c tyan g ie g erre g gan ssell l	tot fg 4 0 2 8 4 1 1 2 2 0	fga 10 1 9 17 5 3 4 4 0	3-p fg 0 0 1 4 0 0 0 0	fga 0 0 5 8 0 2 0 1 0	0 2 6 4 0 0 0	fta 0 0 2 7 4 0 0 0 0 0 0	of 2 0 1 0 0 1 4 1 0 0 4	de 2 3 1 2 1 0 1 3 1 2 1 1 7 1 7 1 7	tot 4 3 2 2 1 1 5 4 1 2 5	pf 4 3 1 1 0 5 4 3 3 5	tp 8 0 7 266 12 2 2 4 4 0 0 cr	a 0 0 2 2 1 0 1 2 2 1	2 0 3 5 2 1 2 0 1	bll 0 1 0 0 0 0 1 0 0 0 0 0 0 0 0 0 0 0 0	3 0 0 0 1 0 1 2 0	min 22 10 36 39 19 13 17 17 17
3-Pt. FG%	1st Half: 1 1st Half: 4 1st Half: 1	0-22 -7 5	7.1%		2nd	Ha Ha	13 lf: 14 lf: 1-! lf: 0-	-34 4 9 11.	41.2° 1%		Ga	me: me: me:	42.9 31.3	%	DE		200 BALI UND:
HOME TEAM: Bri	igham Yo	ung	Univ	/ersit	ty 2-1												
## Player 01 HALL, Mike 03 BIGELOW, M 55 ARAUJO, Rat 00 WOODBERRY 04 LEMES, Luiz 02 ROSE, Mike 10 NASHIF, Ten 12 ROBERTS, M 41 MEADS, Garr 152 JENSEN, Jare TEAM Totals	fael c /, Kevin g g ry arc ner d	fg 7 4 6 2 4 1 0 0 2 0	-fg fga 14 11 13 4 7 2 2 1 4 0	3-p fg 1 1 0 1 0 0 0 0 0	fga 4 5 3 1 2 1 2 0 0	0 0 0 0 2 2	fta 5 4 13 0 9 0 0 0 4 2	ret of 6 3 4 0 2 0 0 1 0 0 2 18	2 8 0 1 1 1 2 1 1	tot 8 5 12 0 3 1 1 3 1 3	pf 1 2 0 4 3 0 1 0 0 2	tp 19 12 24 4 15 2 0 6 2	a 2 2 0 3 2 0 1 0 0 1	2 0 1 2 2 2 1 0 0	blk 1 1 0 0 0 0 0 0 0 1	s s 0 1 1 1 2 0 0 0 0 1 0 0 6	min 33 28 26 29 21 13 16 6 12 16
3-Pt. FG%	1st Half: 1 1st Half: 3 1st Half: 1	-13	23.19	6	2nd	Hal	lf: 13 lf: 1-: lf: 16	5 20.	0%		Ga	me:	22.2	%			BAL! UND
Brigham Young U Points in the pain 2nd chance points Bench points-UVS	t-UVSC 2 s-UVSC 9,	BY2	Fa	st br	reak j	poin	ts-U	VSC	0,B	Y4.							
DVII @ D	nico S	C+n	ŧ.	,	Car	n o	. 4	٠,									
BYU @ B 12/2/03 7:35 pm a VISITORS: BRIGH	at The Pav	/ilio	n at l														
12/Z/03 7:35 pm : VISITORS: BRIGH ## Player 3 BIĞELOW, M 41 MEADS, Gari 55 ARAUIO, Raf 01 HALL, Mike 04 LEMES, Luiz 00 WOODBERRY 02 ROSE, Mike 05 SHOFF, Jake 05 NASHIF, Teri 12 ROBERTS, M 52 JENSEN, Jare- TEAM	at The Pav HAM YOU Iark f ner f fael c g g g,',Kevin	vilion ING tot fg 4 1 10 2 2 3 0 0 0 3	n at l 3-1 -fg fga 11 3 13 4 6 4 0 0 0	Boise 3-p	t fga 5 0 0 0 0 3 2 0 0 0 0 0 0	ft 5 0 111 3 0 0 0 0 0 0 2	fta 6 0 14 5 0 0 0 0 0	ID) reł	3 2 10 1 3 2 0 0 0 0 0	tot 3 3 14 1 4 2 0 0 0 0 1 2	pf 3 4 2 3 2 1 0 1 0 0 1 1 17	tp 15 2 31 7 4 8 0 0 0 0 8 8 75	a 2 0 0 0 3 1 0 0 0 0 0 0 0 6	1 1 6 0 2 3 0 0 0 0 1 1	blk 0 1 1 0 0 0 0 0 0 0	s s 1 0 3 0 0 1 1 0 0 0 7	min 36 12 31 26 36 33 10 1 5 2 8
12/Z/03 7:35 pm : VISITORS: BRIGH ## Player 03 BIGELOW, M 41 MEADS, Gara 05 ARAUJO, Raf 01 HALL, Mike 04 LEMES, LOODERRY 07 WOODBERRY 08 WOODBERRY 08 NASHIF 12 ROBERTS, M 12 ROBERTS, M 15 IENSEN, Jare 17 TEAM Totals	at The Pay HAM YOU fark f ner f fael c g g f /, Kevin ry arc d . Ist Half: 1 Ist Half: 1	vilion JNG tot fg 4 1 10 2 2 3 0 0 0 3 25 2-23	n at l 3-1 -fg fga 11 3 13 4 6 4 4 0 0 0 4 49	3-p fg 2 0 0 0 0 2 0 0 4	e State t fga 5 0 0 0 0 0 3 2 0 0 0 0 0 0 0 10 2 nd 2 2 nd 2 2 nd 2 2 nd 2 2 nd 3 2 nd 3 2 2 nd 3 2 n	ft 5 0 111 3 0 0 0 0 0 2 21 Hall Hall	fta 6 0 14 5 0 0 0 0 0 0 2 27	ID) rel of 0 1 4 0 1 0 0 0 1 1 8 -26 4 25	de 3 2 10 1 3 2 0 0 0 0 1 22 550.0%	tot 3 3 14 1 4 2 0 0 0 0 1 2 30 66	4 2 3 2 1 0 1 0 0 1 17 Ga Ga	15 2 31 7 4 8 0 0 0 0 0 8 75 me:	2 0 0 0 3 1 0 0 0 0 6 51.0'	1 1 6 0 2 3 0 0 0 0 1 1 15	0 1 1 0 0 0 0 0 0 0 0 0	1 0 3 0 0 1 1 0 1 0 7	36 12 31 26 36 33 10 1 5 2 8 8 200 BALL
12/Z/03 7:35 pm : VISITORS: BRIGH ## Player 03 BIGELOW, M 41 MEADS, Gara 05 ARAUJO, Raf 01 HALL, Mike 04 LEMES, LOODEREN 05 SHOFF, Jake 05 SHOFF, Jake 07 NASHIF, Ten 12 ROBERTS, M 15 JENSEN, Jare 17 TALFG 3-PL, FG% 3-PL, FG%	at The Pay HAM YOU fark f ner f fael c g g g,', Kevin ry arc d	vilion ING fg 4 1 10 2 2 3 0 0 0 3 25 2-23 1-6 5 5 2-14	n at l 3-1 -fg fga 11 3 13 4 6 4 4 0 0 0 4 49 49 85.7	3-p fg 2 0 0 0 0 2 0 0 4	e State t fga 5 0 0 0 0 0 3 2 0 0 0 0 0 0 0 10 2 nd 2 2 nd 2 2 nd 2 2 nd 2 2 nd 3 2 nd 3 2 2 nd 3 2 n	ft 5 0 111 3 0 0 0 0 0 2 21 Hall Hall	fta 6 0 14 5 0 0 0 0 0 2 27	ID) rel of 0 1 4 0 1 0 0 0 1 1 8 -26 4 25	de 3 2 10 1 3 2 0 0 0 0 1 22 550.0%	tot 3 3 14 1 4 2 0 0 0 0 1 2 30 66	4 2 3 2 1 0 1 0 0 1 17 Ga Ga	15 2 31 7 4 8 0 0 0 0 8 75 me:	2 0 0 0 3 1 0 0 0 0 6 51.0'	1 1 6 0 2 3 0 0 0 0 1 1 15	0 1 1 0 0 0 0 0 0 0 0	1 0 3 0 0 1 1 0 1 0 7	36 12 31 26 36 33 10 1 5 2 8 8 200 BALL
12/Z/03 7:35 pm : VISITORS: BRIGH ## Player 03 BIGGLOW. M 11 MEADS. Gart 55 ARAUJO, Rai 01 HALL, Mike 04 LEMES, Luiz 00 WOODBERRY 07 ROSENTS. M 12 ROSENTS. M 15 JENSEN, Jare TEAM Totals. TOTALFG% 3-Pt. FG% F Throw % HOME TEAM: BC ## Player 15 Haynes, Aaro 45 Ellis, Jason 10 Defares, Brya 04 Skiffer, Joe 20 Nabors, Book 03 Lane, Eric 20 Nabors, Book 03 Lane, Eric 20 Nabors, Book 11 Avgerinos, K 21 Blackburn, Je 35 Harris, Franc TEAM 12 ROSENTS. M 13 Harris, Franc TEAM 14 ROSENTS. M 15 Haynes, Aaro 15 Haynes, Aaro 16 Skiffer, Joe 17 Lane, Eric 18 Hayer 18 Hayer 19 Nabors, Book 19 Lane, Eric 19 Nabors, Book 11 Avgerinos, K 11 Blackburn, Je 18 Harris, Franc TEAM 18 Harris, Franc TEAM 18 Harris, Franc TEAM 18 HARRIS 18 H	at The Pavalan You Ham You Haw	vilion tot fg 4 1 10 2 2 3 0 0 0 0 3 25 2-23 1-2 5 14 0 8 0	n at l 3-1 -fg fga 11 3 13 4 6 4 4 0 0 0 4 49 2:52.2 0.0% 185.7	Boise p fg 2 0 0 0 2 0 0 0 0 4 % % 3-pg 0 0 2 0 0 0 2 0 0 0 2 0 0 0 2 0 0 0 2 0 3 0	e State t fga 5 0 0 0 3 2 0 0 0 2 0 0 2 0 0 10 2 0 t fga 0 0 1 5 0 1 5 1	e (Bound of the control of the contr	fta 6 0 14 5 0 0 0 0 0 2 27 If: 13 If: 1	ID) relation of 0 1 4 0 0 0 0 0 0 1 1 8 8 25.13 65 0 0 2 4 2 2 0 0 1 0 0 2 2 0 0 2 0 0 2 0 0 2 0 0 0 2 0	de 3 2 10 1 3 2 0 0 0 0 1 22 550.0% 9.2%	tot 3 3 14 1 4 2 0 0 0 0 1 2 3 3 0 6 6 5 1 0 2 1 3 3 0 5	4 2 3 2 1 0 1 0 0 1 17 Ga Ga Ga Ga 15 2 2 0 1 0 1 5 2 0 1 0 1 0 1 0 1 0 1 0 1 0 1 0 1 0 1 0	15 2 31 7 4 8 0 0 0 0 0 0 0 8 75 me:: tp 5 13 13 2 0 2 0 2 0 0 2 0 0 0 0 0 0 0 0 0 0 0	2 0 0 0 3 1 0 0 0 0 0 40.0 77.8 a 0 2 2 2 3 0 0 0	1 1 6 0 2 3 0 0 0 0 1 1 1 5 % % * * * * * * * * * * * * * * * * *	0 1 1 0 0 0 0 0 0 0 0 0 0 0 0 0 0 0 0 0	1 0 3 0 0 1 1 0 0 7 7 CAD BOO 0 0 1 1 0 0 0 1 1 0 0 0 1 1 0 0 0 1 1 0 0 0 1 1 0 0 0 0 1 1 0 0 0 0 1 1 0	36 12 31 266 36 33 10 1 5 5 2 8 8 200 BALI UND 144 30 344 35 5 8 7 25 9 30 8
12/Z/03 7:35 pm : VISITORS: BRIGH ## Player 03 BIGELOW, M 41 MEADS, Gar 141 MEADS, Gar 161 HALL Mike 04 LEMES, Luiz 00 WOODBERRY 07 ROSERRY 08 NASHIF, Ten 12 ROBERTS, M 12 IFNSEN, Jare 12 ROBERTS, M 15 IFNSEN, Jare 15 HAY 1618, Jare 15 HAY 1618, Jare 15 HAY 1618, Jare 15 Haynes, Aar 16 HIII, Jason 10 Defares, Brya 10 Skiffer, Joe 10 Nabnts, Book 11 Avgerinos, Kc 21 Blackburn, Le 10 Nabors, Book 11 Avgerinos, Kc 21 Blackburn, Le 11 Avgerinos, Kc 21 Blackburn, Le 21 Blackburn, Le 22 Nabors, Book 33 Lane, Eric 55 Karl, Coby 31 Harris, Franc 17EAM 17618	at The Paval AM YOU dark fer fer feel feel feel feel feel feel f	vilion tot fg 4 1 10 2 2 3 0 0 0 0 3 25 2-233 t-6.5 6 2-14 TE 3- tot fg 2 5 5 0 0 1 4 0 8 0 25 5-28	n at l 3-1 1-fg fga 111 3 13 4 6 4 4 0 0 0 0 4 4 49 552.2 0.0% 1 552.3 1 1 2 8 1 13 1 1 5 8 1 13 1 5 8	Boise Pfg 2 0 0 0 0 2 0 0 0 0 4 % % 3-fg 0 0 0 2 0 0 0 7 %	e Stat t fga 5 0 0 0 0 3 2 0 0 0 0 0 10 2nd 2nd t fga 0 0 4 0 0 1 5 0 5 1 16 2nd	e (B) ft 5 0 111 3 0 0 0 0 0 2 21 Haal Haal 1 2 0 0 2 2 1 0 12 Haal 1 1 2 1 1 1 1 1 1 1 1 1 1 1 1 1 1 1 1	fta 6 0 0 0 0 0 0 0 2 27 fts 13 lf: 1-1 lf: 9-1 17 lf: 10 17 lf: 1	relt of 0 1 4 0 1 0 0 0 0 0 1 1 1 8 8 -26 : 4 25.13 6 0 0 1 0 0 1 0 1 0 2 1 2 1 2 1 2 1 2	de 3 2 10 1 3 2 0 0 0 0 0 1 222 0 0 0 0 5 4 3 1 0 0 1 1 2 2 0 3 3 2 0 3 3 3 3 3	tot 3 3 14 1 4 2 0 0 0 0 1 2 30 6 5 1 0 2 1 3 0 5 5 32	4 2 3 2 1 0 0 1 1 7 Ga Ga Ga Ga 2 2 0 1 5 2 0 1 5 2 0 1 5 2 0 1 5 2 0 1 5 2 0 1 5 2 0 0 1 5 2 0 0 1 5 2 0 0 1 5 2 0 0 0 1 0 0 1 0 0 0 0 0 0 0 0 0 0 0 0	15 2 31 7 4 8 0 0 0 0 0 8 75 me:: tp 5 13 13 2 0 0 0 0 0 0 0 0 0 0 0 0 0 0 0 0 0 0	2 0 0 0 3 1 0 0 0 0 0 0 0 0 0 77.8 a 0 2 2 3 0 0 0 0 0 1 2 0 0 0 0 0 0 0 0 0 0 0 0 0	1 1 6 0 2 3 0 0 0 0 0 1 1 1 5 8 % 8 6 0 2 0 4 0 0 2 0 4 0 0 2 0 4 0 0 2 0 4 0 0 0 0	0 1 1 0 0 0 0 0 0 0 0 0 0 0 0 0 0 0 0 0	1 0 3 0 0 1 1 0 0 0 7 (ADD BO) 1 0 0 0 1 1 0 0 0 1 1 0 0 0 1 1 0 0 0 1 1 1 0 0 3 (ADD BO)	36 12 31 266 36 33 10 1 5 2 8 8 200 BALL UND 14 30 34 35 8 8 77 25 5 9 30 8 8 200 BALL BALL BALL BALL BALL BALL BALL BA
12/Z/03 7:35 pm : VISITORS: BRIGH ## Player 03 BIGELOW, M 41 MEADS, Gar 04 HEMES, Luiz 00 WOODBERRY 02 ROSE, MISSE, SIGNER, SI	at The Pade AMAM YOU Gark f f fener	vilion tot fg 4 1 10 2 2 3 0 0 0 0 3 25 2-23 4-6 5 2-14 TE 3- tot fg 2 5 5 0 0 1 4 0 8 0 25 5-28 1-10 1 1-10 1 1 1 1 1 1 1 1 1 1 1 1 1 1	n at l 3-1 3-1 1-fg fga f11 3 13 14 6 4 4 0 0 0 4 49 49 452.2 0.0% 185.7 1 -fg fga 1 1 1 5 8 1 1 5 8 1 1 5 8 1 1 5 8 1 1 5 1 2 8 1 1 1 5 1 2 8 1 1 1 5 1 2 8 1 1 1 5 1 2 8 1 1 1 5 1 2 8 1 1 1 1 5 1 2 8 1 1 1 1 1 1 1 1 1 1 1 1 1 1 1 1 1	Boise 3-pp fg 2 0 0 0 0 2 0 0 0 0 4 % % 3-pp fg 0 0 2 0 0 0 0 2 0 0 0 0 2 0 3 0 7 8% 6 Rand	t fga 5 0 0 0 0 3 2 0 0 0 0 0 2 ndd	e (Bo ft 5 0 111 3 0 0 0 0 0 0 2 21 Haal Haal Haal Haal Haal Haal Haal Haa	fta 6 0 14 5 0 0 0 0 0 2 27 ftf: 13 lf: 1 1 lf: 10 lf: 2 - 2 1 1 lf: 10 lf: 4 - 1 lf: 4	relation of the control of the contr	de 3 2 100 1 3 2 0 0 0 0 0 1 22 0 0 0 0 5 4 3 1 0 1 1 2 0 3 20 0 3 3 3 3 3 6 % 1 %	tot 3 3 14 1 4 2 0 0 0 0 1 2 3 3 0 6 ds tot 0 7 8 5 1 0 2 1 3 0 5 3 3 2 6	4 2 3 2 1 0 1 0 0 1 1 7 Ga Ga Ga Ga 2 2 2 0 1 5 2 2 0 1 5 2 2 0 1 5 2 2 2 0 1 5 2 2 0 0 1 5 2 2 0 0 1 5 2 2 2 0 0 0 0 0 0 0 0 0 0 0 0 0 0 0 0	15 2 31 7 4 8 0 0 0 0 0 8 75 tp 5 13 13 2 2 2 2 2 2 0 6 9	2 0 0 0 3 1 0 0 0 0 0 0 0 0 0 0 77.8 a 0 2 2 3 0 0 0 0 0 1 2 0 0 0 0 0 0 0 0 0 0 0 0 0	1 1 6 0 2 3 0 0 0 0 1 1 1 5 % % to 6 0 3 1 0 0 2 0 4 0 16 % %	0 1 1 0 0 0 0 0 0 0 0 0 0 0 0 0 0 0 0 0	1 0 3 0 0 1 1 0 0 0 7 (ADD BO) 1 0 0 0 1 1 0 0 0 1 1 0 0 0 1 1 0 0 0 1 1 1 0 0 3 (ADD BO)	36 12 31 266 36 33 10 1 5 5 2 8 8 200 BALI UND 14 30 34 35 8 8 7 7 25 9 30 8 8 200
12/Z/03 7:35 pm : VISITORS: BRIGH ## Player 03 BIGGLOW, M 11 MEADS, Gar 155 ARAUJO, Rai 01 HALL, Mike 04 LEMES, Luiz 00 WOODBERRY 07 ROSE, Mike 05 SHOFF, Jake 05 SHOFF, Jake 12 ROBERTS, M 152 JENSEN, Jare 12 ROBERTS, M 154 JENSEN, Jare 154 Player 15 Haynes, And 154 Ellis, Jason 01 Defares, Brya 04 Skiffer, Joe 20 Nabors, Book 10 Lane, Eric 21 Blackburn, Jen 23 Harris, Franc 15 Hayres, And 24 Skiffer, Joe 29 Nabors, Book 20 Nabors, Book 21 Blackburn, Jen 25 Harris, Franc 15 Hayres, And 16 Skiffer, Joe 20 Nabors, Book 21 Blackburn, Jen 25 Harris, Franc 16 Harris, Franc 17 Harris, Franc 17 Harris, Franc 18 Harris,	at The Pad IAM YOU Lark f fee fee fee fee fee fee fee fee fee	/ilion/INGG tot fg 4 1 10 2 2 3 0 0 0 0 3 25 2-23 1-6 5 12-14 TE 3- tot fg 2 5 5 - 28 1-9 5 1-10 1 1 1 1 1 1 1 1 1 1 1 1 1 1 1 1 1	n at l 3-1 3-1 1-fg fga f11 3 13 14 6 4 4 0 0 0 4 49 49 452.2 0.0% 185.7 1 -fg fga 1 1 1 5 8 1 1 5 8 1 1 5 8 1 1 5 8 1 1 5 1 2 8 1 1 1 5 1 2 8 1 1 1 5 1 2 8 1 1 1 5 1 2 8 1 1 1 5 1 2 8 1 1 1 1 5 1 2 8 1 1 1 1 1 1 1 1 1 1 1 1 1 1 1 1 1	Boise 3-p fg 2 0 0 0 2 0 0 0 0 4 4 % 3-p fg 0 0 2 0 0 0 0 2 0 3 0 7 8% 6 Randd-Nor	t fga 5 0 0 0 0 3 2 0 0 0 0 0 2 ndd	e (Bo ft 5 0 111 3 0 0 0 0 0 0 2 21 Haal Haal Haal Haal Haal Haal Haal Haa	fta 6 0 14 5 0 0 0 0 0 2 27 ftf: 13 lf: 1 1 lf: 10 lf: 2 - 2 1 1 lf: 10 lf: 4 - 1 lf: 4	relation of the control of the contr	de 3 2 100 1 3 2 0 0 0 0 0 1 22 0 0 0 0 5 4 3 1 0 1 1 2 0 3 20 0 3 3 3 3 3 6 % 1 %	tot 3 3 14 1 4 2 0 0 0 0 1 2 3 3 0 6 ds tot 0 7 8 5 1 0 2 1 3 0 5 3 3 2 6	4 2 3 2 1 0 1 0 0 1 1 7 Ga Ga Ga Ga 2 2 2 0 1 5 2 2 0 1 5 2 2 0 1 5 2 2 2 0 1 5 2 2 0 0 1 5 2 2 0 0 1 5 2 2 2 0 0 0 0 0 0 0 0 0 0 0 0 0 0 0 0	15 2 31 7 4 8 0 0 0 0 8 75 me:: tp 5 13 13 2 0 2 12 2 0 0 0 0 0 0 0 0 0 0 0 0 0 0	2 0 0 0 3 1 0 0 0 0 0 0 0 0 0 0 77.8 a 0 2 2 3 0 0 0 0 0 1 2 0 0 0 0 0 0 0 0 0 0 0 0 0	1 1 6 0 2 3 0 0 0 0 1 1 1 5 % % to 6 0 3 1 0 0 2 0 4 0 16 % %	0 1 1 0 0 0 0 0 0 0 0 0 0 0 0 0 0 0 0 0	1 0 3 0 0 1 1 0 0 0 7 (ADD BO) 1 0 0 0 1 1 0 0 0 1 1 0 0 0 1 1 0 0 0 1 1 1 0 0 3 (ADD BO)	36 12 31 266 36 33 10 1 5 2 8 200 BAL UND 14 30 34 35 8 77 25 9 30 8 8

	VS. Ol 3 4:08 PM : 2S: Oklaho	at Delt ma Sta	ta C	ent Univ	versi	alt I ty 4- 3-p	1	City,	UT		nte		_	Ga	Ш	e i	#:)	
# Play				fg	fga	fg	fga	ft	fta	of	de	tot	pf	tp	a	to	blk		min
	FARLIN, I		f	5	8	0	0	2	3	0	2	2	5	12	2	0	0	1	28
	LER, Jason CAS, John	1	f g	2	3 6	0	0 3	0	0	0	2	3	5 1	8	0	1	1	0	23 24
	SIK, Danie		g	5	9	2	5	6	6	0	4	4	1	18	8	1	0	2	37
ALI	EN, Tony		g	6	15	0	3	3	9	0	3	3	3	15	2	2	0	2	36
	YN, Frans AHAM, Jo	w		1 2	2	0	0	0	0	1	1	2	4	5	0	1	0	0	8 10
	AHAM, St			1	1	0	0	0	Õ	0	2	2	2	2	0	0	0	0	11
WE.	ATHERSP	OON,	J.	1	2	0	0	1	1	0	0	0	0	3	1	0	0	0	12
MO TEA	NDS, Davi	d		1	3	0	0	0	0	0	0	0	2	2	0	1	0	0	11
	ils			27	52	3	11	14	22	1	17	18	27	71	13	8	1	6	200
OTALI Pt. FG		st Half st Half				%			lf: 12 lf: 1-6			%		me:					BALI UND:
Throw	% 1:	t Hali	f: 7-	13 5	3.8%		2nd	Hal	f: 7-9	77.	8%			me:			4		
	EAM: Brig	gham '	You	tot	-fg	3-p	ť				oun								
# Play	er ELOW, Ma	rk	f	fg 4	fga 12	fg 0	fga 5	ft 8	fta 8	of 1	de 4	tot 5	pf 4	tp 16	a 2	to 2	bll 0	1	min 32
	ADS, Garn		f	2	5	0	0	2	4	3	4	7	3	6	1	1	0	0	26
	AUJO, Rafa	iel	c	10		0	0	12	16	6	11	17	3	32	0	2	1	0	32 24
	LL, Mike MES, Luiz		g	3	8	1	4	3	4	1	2	3	4 0	10 0	9	3	0	1	38
) Wo	ODBERRY,	Kevin	5	3	6	1	3	0	0	Ô	Õ	0	2	7	3	1	2	2	33
	OFF, Jake			1	2	0	0	2	2	1	1	2	4	4	0	0	0	1	9
NA:	SHIF, Terr SEN, Jarec	y		0	0	0	0	0	0	0	0	0	1	0	0	1	0	0	1 5
TEA	M ls			23	52	2	14	28	36	3 16	4 28	7 44	21		16	13	4	5	200
OTALF -Pt. FG' Throw Officials	% 1 % 1 :David Ha	st Hal st Hal st Hal st Hal	f: 2- f: 1: mie	10 2 2-16 Dia	75.0 75.0 con,	6 % Kerr	2nd 2nd y Sitt	Hal Hal on	f: 12 f: 0- f: 16	20 8	% 30.09 	%	Ga	me: me: me:	14.3	%			BALI UND:
	l fouls: Ok ty-None.	lahom	ıa S	tate	Uni	versi	ty-N	one.	Brig	han	Yo	ung							
ttenda	nce: 16285					_													
core by	Periods	ivorci	itv		1st 39	2nc	l Tota 71	al											
	Young Un				36	40	76												
klahon			AST	2,B	Y15.	Fast	brea	ık pı	oints	-OK	LAS	T 6,1	BY2.						
Oklahon righam oints ir nd chai	the paint nce points- oints-OKL																		
oklahon righam oints ir nd chai ench po 2/10/0	vs. W	AST 14	er	n Yo	Or oung	e g	on versi	(ty	Ga	m	e 7	#6							
oklahon righam oints ir nd chai ench po 2/10/0	vs. W	AST 14	er	n Yo 5-2	oung	Uni	versi	— (Ga		e 7								
BYU 2/10/0 TSITOR	VS. W 3 7:00 pm : S: Western	AST 14	er than	n Yo 5-2 tot fg	oung fg fga	Uni 3-p fg	versi t fga	ty ft	fta	rel of	our de	ıds tot	pf	tp	a	to	ыы		min
BYU 2/10/0 ISITOR # Play 4 KEI	VS. W 3 7:00 pm : 2S: Western 2F: LY, Sean	AST 14	er han on	n Yo 5-2 tot fg 8	oung fg fga 16	Uni 3-p fg 4	versi t fga 6	ty ft 1	fta 3	rel of 1	our de 8	ıds tot 9	pf 4	21	2	4	1	1	36
iklahon righam oints ir nd chai ench p	VS. W 3 7:00 pm s S: Western LIX, Sean LING, Eva	/est at Brig n Oreg	er ghan gon f f	n Yo 5-2 tot fg	oung fg fga	Uni 3-p fg	versi t fga	ty ft	fta	rel of	our de	ıds tot	pf	tp 21 3 3					
klahon righam oints ir nd chai ench po # Play # Play 1 KIE 2 KIE 0 TY?	VS. W 3 7:00 pm : S: Western ver LIY, Sean LING, Eva VER, Kevir SON, Chris	est t Brig o Oreg	er har on f	n Yo 5-2 tot fg 8 1 1 2	fg fga 16 3 2 6	3-p fg 4 1 0 2	t fga 6 2 1 6	ft 1 0 1	fta 3 0 2	reh of 1 0 0	de 8 1 0	tot 9 1 0 2	pf 4 3 1 4	21 3 3 6	2 0 2 0	4 2 3 1	1 1 0 0	1 0 2 1	36 30 32 27
klahon igham igham d chai ench pi 2/10/0 /SITOR Flay KEE KEE KEE KEE KEE KEE KEE KEE KEE KE	VS. W 3 7:00 pm : S: Western Ver LIY, Sean LING, Eva VER, Kevir OON, Chris /, Robert	/est at Brig o Oreg	er char con f f g g	n Yo 5-2 tot fg 8 1 1 2	fga 16 3 2 6	3-p fg 4 1 0 2	t fga 6 2 1 6 5	ft 1 0 1 0 9	fta 3 0 2 0 9	reh of 1 0 0 0 2	de 8 1 0 2	1 ds tot 9 1 0 2	pf 4 3 1 4 3	21 3 3 6 23	2 0 2 0 3	4 2 3 1 3	1 0 0 0	1 0 2 1	36 30 32 27 35
klahon righam oints ir nd char ench po 8 8 9 10/10/0 10/12 1	VS. W 3 7:00 pm : S: Western ver LIY, Sean LING, Eva VER, Kevir SON, Chris	/est at Brig o Oreg	er char con f f g g	n Yo 5-2 tot fg 8 1 1 2	fg fga 16 3 2 6	3-p fg 4 1 0 2	t fga 6 2 1 6	ft 1 0 1	fta 3 0 2	reh of 1 0 0	de 8 1 0	tot 9 1 0 2	pf 4 3 1 4	21 3 3 6	2 0 2 0	4 2 3 1	1 1 0 0	1 0 2 1	36 30 32 27
klahon righam oints ir nd chai ench po # Play 4 KEI 9 TYP 0 OLS 0 DAY 1 HA	VS. W 3 7:00 pm :S: Western :Er LIV, Sean LING, Eva EER, Kevir ON, Chris ', Robert CCHERSO! MMERS, D, LLIGAN, T	/est AST 1-	er char con f f g g	n Yo 5-2 tot fg 8 1 1 2 7 0 0	fg fga 16 3 2 6 17 0 5	3-p fg 4 1 0 2 0 0	versi fga 6 2 1 6 5 0 2	ft 1 0 1 0 9 0 0 0	fta 3 0 2 0 9 0 0	relt of 1 0 0 0 2 0 0 0 0	de 8 1 0 2 3 0 1	1 0 2 5 0 1 0	pf 4 3 1 4 3 0 0	21 3 6 23 0 0	2 0 2 0 3 0 0	4 2 3 1 3 1 0 0	1 0 0 0 0 0	1 0 2 1 1 0 0	36 30 32 27 35 7 14 2
BYU BYU BYU BYU BYU BYU BYU BYU	VS. W 3 7:00 pm : S: Western Ver, Kevir SON, Chris (, Robert CCHERSO) MERS, D LLIGAN, T LL, Larry	/est at Brig n Oreg	er char con f f g g	n Yo 5-2 tot fg 8 1 1 2 7 0 0	fg fga 16 3 2 6 17 0 5 0	Uni 3-p fg 4 1 0 2 0 0 0	t fga 6 2 1 6 5 0 2 0 0	ft 1 0 1 0 9 0 0 0 0 0 0	fta 3 0 2 0 9 0 0 0	relt of 1 0 0 0 2 0 0 0 0 0	00ur de 8 1 0 2 3 0 1 0	tot 9 1 0 2 5 0 1 0	pf 4 3 1 4 3 0 0 1 1	21 3 6 23 0 0 0	2 0 2 0 3 0 0 0 3	4 2 3 1 3 1 0 0	1 0 0 0 0 0 0	1 0 2 1 1 0 0 0	36 30 32 27 35 7 14 2
BYU 33YU 34 KEI 4 KEI 5 TYY 4 KEI 5 TYY 4 HU 5 SUM 4 HU 5 SUM 6 BAH 8 BAH	VS. W 3 7:00 pm :S: Western :Er LIV, Sean LING, Eva EER, Kevir ON, Chris ', Robert CCHERSO! MMERS, D, LLIGAN, T	/est at Brig n Oreg	er than ton f g g g g is	n Yo 5-2 tot fg 8 1 1 2 7 0 0	fg fga 16 3 2 6 17 0 5	3-p fg 4 1 0 2 0 0	versi fga 6 2 1 6 5 0 2	ft 1 0 1 0 9 0 0 0	fta 3 0 2 0 9 0 0	relt of 1 0 0 0 2 0 0 0 0	de 8 1 0 2 3 0 1	1 0 2 5 0 1 0	pf 4 3 1 4 3 0 0	21 3 6 23 0 0	2 0 2 0 3 0 0	4 2 3 1 3 1 0 0	1 0 0 0 0 0	1 0 2 1 1 0 0	36 30 32 27 35 7 14 2

20 OLSO	N, Chris	g	2	6	2	6	0	0	Õ	2	2	4	6	0	1	0	1	27
30 DAY.	Robert	g	7	17	0	5	9	9	2	3	5	3	23	3	3	0	1	35
	CHERSON, Ch	ris	0	0	0	0	0	0	0	0	0	0	0	0	1	0	0	7
12 SUM	MERS, Drew		0	5	0	2	0	0	0	1	1	0	0	0	0	0	0	14
14 HAL	LIGAN, Tony		0	0	0	0	0	0	0	0	0	1	0	0	0	0	0	2
22 HAL	L, Larry		0	0	0	0	0	0	0	0	0	1	0	3	0	0	0	5
34 BAR	JHART, Jeff		0	1	0	0	0	0	0	0	0	0	0	1	1	0	0	3
44 BRA	JTIGAM, Day	e	0	1	0	0	0	0	0	1	1	2	0	0	0	0	0	4
50 MED	FORD, Ryan		0	0	0	0	0	0	0	0	0	1	0	0	1	0	1	5
TEA!	Л								1	1	2							
Totals			19	51	7	22	11	14	4	17	21	20	56	11	16	2	6	200
TOTALFO								f: 8-2					me: 3					BALL
3-Pt. FG%								lf: 3-1					me: 3				BOI	UNDS
F Throw 9	6 1st Ha	lf: 4	-5 80	.0%		2nd	Hal	f: 7-9	77.	8%		Ga	me: î	/8.69	%	2		
HOME TI	AM: Brigham	Yo																
				-fg	3-p					oun								
## Playe	r		fg	fga	tg	fga	ft				tot			a		blk		min
	LOW, Mark UJO, Rafael	f	6	9 10	0	5	3	4 5	0 4	4 10	4 14	2	15 15	2	1	2	1	28 25
			2	6	2	4	0	0	0	2	2		6			0	1	16
00 WOO	DBERRY, Kev L. Mike		5	9	0	2	3	3		1	6	2	13		1 2	2	1	16 30
		g	4	5	3	4	2	4	0	3	3	1			0	0	0	30 21
	ES, Luiz L Mike	g	5	5 10	4	5	0	0	1	4	5	1	13 14	0	0	1	0	18
	F. Jake		0	0	0	0	1	4	1	0	1	2	14	0	1	0	1	12
	HF, Terry		2	4	1	2	1	1	0	4	4	2	6	3	2	0	1	21
	RTS. Marc		1	3	0	2	2	4	1	0	1	0	4	1	0	0	0	17
	EN. Jared		2	3	0	0	1	2	1	0	1	0	5	0	0	0	0	12
TEA!			4	3	U	U	1	۷	1	1	2	U	3	U	U	U	U	12
	·1		39	59	12	24	16	27	14	29	43	13	92	19	11	6	5	200
l			32	00	16	24	10	21	14	23	13	13	JL	13	-11		J	200
TOTALFO	% 1st Ha	df: 1	8-33	54.5	%	2nd	Hal	f: 14	-26 5	3.89	6	Ga	me:	54.29	%	DE	AD	BALL
3-Pt. FG%								f: 5-8					me:					UNDS
F Throw 9								f: 10			6		me: 5			7		

Officials: Dick Cartmell, Duane Allen, Roosevelt Brown
Technical fouls: Western Oregon-None. Brigham Young University-None.
Attendance: 10334
Score by Periods 1st2nd Total
Western Oregon 30 26 56
Brigham Young University 49 43 92

Points in the paint-WOU 12,BY39. Points off turnovers-WOU 7,BY14. 2nd chance points-WOU 0,BY20. Fast break points-WOU 0,BY6. Bench points-WOU 0,BY30. Score tied-1 time. Lead changes-2 times.



Points in the paint-BY24,CAL26. Points off turnovers-BY14,CAL13. 2nd chance points-BY10,CAL13. Fast break points-BY4,CAL6. Bench points-BY20,CAL8. Score tied-2 times. Lead changes-9 times.

BYU vs. Southern California – Game #7	BYU @ Utah State — Game #9 12-23-03 8:05 pm at Logan, Ulah (Dee Clen Smith Spectrum)	BYU @ Santa Clara (Cable Car Classic) – Game #11 Dec. 30 8:00 p.m. at Santa Clara, Calif.
VISITORS: Southern California 3.3 "rebounds" ## Player	VISITORS: Brigham Young 7-2 Tol-fg 3-pt Tol-fg 3-pt	VISITORS: Brigham Young 9-2 Tot-fg 3-pt rebounds Tot-fg 3-pt rebounds Tot-fg 5ga fg fga ft fta of de tot pf tp a to blk s min 1 HALL, Mike f 4 8 3 5 2 2 1 0 1 3 13 13 2 6 0 0 34 4 1 2 3 3 14 1 2 0 2 3 3 3 3 4 1 2 0 2 3 3 3 3 3 3 4 1 2 0 2 3 3 3 3 3 3 3 3 3
3-Pt. FG% 1st Half: 2-8 25.0% 2nd Half: 3-12 25.0% Game: 25.0% REBOUNDS F Throw % 1st Half: 3-9 33.3% 2nd Half: 1-5 20.0% Game: 28.6% 2 HOME TEAM: Brigham Young University 6-1 tot-fg 3-pt rebounds	TOTALFG% 1st Half: 19-23 43.5% 2nd Half: 21-27 77.8% Game: 62.0% DEADBALL 3-Pt. FG% 1st Half: 19-11.1% 2nd Half: 4-6 66.7% Game: 33.3% REBOUNDS FThrow	TOTALFG% Ist Half: 19-29 34.5% 2nd Half: 19-23 65.2% Game: 48.1% DEADBALL 3-Pt. FG% Ist Half: 41.23.3% 2nd Half: 5-9 55.6% Game: 48.9% REBOUNDS FThrow % Ist Half: 2-2 100% 2nd Half: 7-9 77.8% Game: 81.8% 0 HOME TEAM: Santa Clara 8-6
## Player	Teh Teh	## Player
TOTALFG% 1st Half: 13-25 52.0% 2nd Half: 14-26 53.8% Game: 52.9% DEADBALL 3-Pt FG% 1st Half: 8-14 57.1% 2nd Half: 4-10 40.0% Game: 50.0% REBOUNDS FThrow % 1st Half: 11-19 57.9% 2nd Half: 8-11 72.7% Game: 63.3% 5	TOTALFC% 1st Half: 8-30 60.0% 2nd Half: 8-20 40.0% Game: 52.0% DEADBALL S1Half: 6-10 60.0% 2nd Half: 2-4 50.0% Game: 52.1% DEADBALL S1Half: 6-10 60.0% 2nd Half: 7-10 70.0% Game: 80.0% 1	TOTALFG% 1st Half: 13-30 43.3% 2nd Half: 2-20 35.0% Game: 40.0% DEADBALL 3-PL FG% 1st Half: 2-63 33.3% 2nd Half: 3-83 75.5% Game: 35.7% REBOUNDS FTBrow% 1st Half: 8-11 72.7% 2nd Half: 3-19 68.4% Game: 70.0% 2
Officials: Bill Gracey, Greg Burks, Shawn Lehigh Technical fouls: Southern California-TEAM. Brigham Young University-None. Attendance: 15688 Score by Periods 1st 2nd Total Southern California 31 30 61 Brigham Young University 45 40 85 Points in the paint-SOCAL32,BY28. Points off turnovers-SOCAL15,BY27.	Officials: Dick Cartmell (R), Randy McCall (U), Bob Staffen (U) Technical fouls: Brigham Young-None. Utah State-None. Attendance: 10270 Score by Periods 1st2nd Total Brigham Young 25 49 74 Utah State 51 25 76	Officials: Ken Ditty, Sam Haddad, Brian Rood Technical fouls: Brigham Young-TEAM. Santa Clara-None. Attendance: 2418 Score by Periods Ist2nd Total Brigham Young 26 42 68 Santa Clara 36 30 66 ID-246347
2nd chance points-SOCAL 11,BY9. Fast break points-SOCAL14,BY7. Bench points-SOCAL61,BY26. Score tied-5 times. Lead changes-5 times.	Points in the paint BY30,UTAHST 24. Points off turnovers BY22,UTAHST 15. 2nd chance points-BY6,UTAHST 7. Fast break points-BY0,UTAHST 0. Bench points-BY 11,UTAHST 20. Score tied-1 time. Lead changes-0 times.	Cable Car Classic, Championship Game Points in the paint-BY24,SCU 20. Points off turnovers-BY10,SCU 21. 2nd chance points-BY3,SCU 10. Fast break points-BY4,SCU 4. Bench points-BY10,SCU 16. Score tied-8 times. Lead changes-13 times.
BYU vs. Weber State – Game #8 12/20/03/07 at Brigham Young University VISTODS: Weber State Linguistry 5.4	BYU vs. Idaho State (Cable Car Classic) – Game #10 Dec. 29 8:00 p.m. at Santa Clara, Calif. UNITYDE: Petident Wanter 9.	BYU vs. Saint Mary's – Game #12
12/20/03 707 at Brigham Voung University VISITORS: Weber State University 5-4	Dec. 29 8:00 p.m. at Santa Clara. Calif.	$ \begin{array}{c ccccccccccccccccccccccccccccccccccc$
$ \begin{array}{cccccccccccccccccccccccccccccccccccc$	Dec. 29 8:00 p.m. at Santa Clara, Calif.	01 / 02 / 04 7:06 p.m. at Provo, UT
12/20/03 70 7 a Brigham Voung University VISTIORS: Weber State University 5-4 VISTIORS: Webe	Dec. 29 8:00 p.m. at Santa Clara. Calif.	Fig. 2 Fig. 2 Fig. 3 F
12/20/03 707 at Brigham Young University VISTIORS: Weber State University 5-4 VISTIORS: Webe	Dec. 29 8:00 p.m. at Santa Clara. Calif.	01 (02 04 7:06 p.m. at Provo, UT
12/20/03 707 at Brigham Young University VISITORS: Weber State University VISITORS: Weber State University 5-4	Dec. 29 8:00 p.m. at Santa Clara. Calif.	
12/20/03 707 at Brigham Young University VISTIORS: Weber State University 5-4 VISTIORS: Webe	Dec. 29 8:00 p.m. at Santa Clara. Calif.	OF Companies OF C



	ITORS: BYŪ	Cougars	10		-fg	3-р				rel	our	ıds							
##	Plaver				fga			ft	fta			tot	nf	tp	a	to	blk	s	min
01	HALL, Mik		*	1	4	0	1	2		0	2	2	4	4	0	2	0	0	32
03			*	5	11	2	6	4	4	1	6	7	0	16	4	1	0	0	33
04	LEMES, Lui	z	*	2	7	1	4		0				2	5	2	3	0	1	33
52	JENSEN, Jan	ed	*	1	1	0			2					4			0	0	7
	ARAUJO, R		*		15							10						0	36
00	WOODBER							0	0	1	2	3	2	5	3	2	0	0	32
02	ROSE, Mike			1	2	1		0				0		3	0	0	0	0	6
05					1							3		0		4		0	8
	NASHIF, Te				2							0		0			0		3
	AINGE, Au				1		0	0					2		0	0		0	2
41	MEADS, Ga	rner		1	2	0	0	0	0	0	0	0	1	2	1	0	1	0	8
	TEAM										1	1				1			
	Totals			21	52	5	18	15	17	10	20	30	20	62	12	17	1	1	200
	ΓALFG%	1st Hal							f: 10					me:					BALI
	t. FG%	1st Ha							f: 3-1					me:				BO	UND:
F T	nrow %	1st Ha	lf: 1	0-11	90.9	%	2nd	Hal	lf: 5-6	83.	3%		Ga	me:	88.2	%	1		
НО	ME TEAM: N	IC State	W	olfpa	ick 8	-2													
					-fg	3-p	t				oun								
##	Player			fg	fga	fg	fga	ft	fta	of	de		pf	tp	a	to	blk		min
03	Evtimov, Ili		*	5	7	3	4	0	0	1	1	2	4	13	5		0	2	29
14	Atsur, Engir		٠	4			3	0				1	2		2			1	20
23	Sherrill, Sco		*		4		1		6				2	9	2			0	22
24	Hodge, Julii		*		15							4		23					
54			*		11							9		15					31
04	O'Donnell, !			2	5	1	4		1				1					0	20
	McCoy, Chr				1			0					0			0		0	1
13	Bennerman,							0					1	2				0	12
21	Watkins, Le				6				2		4			7		1		1	
	Roach, Will				0			0			1			0				0	1
32	Collins, Jord			1	2	0	0	0	0		0	2	0	2	0	0	1	0	11 1
34	Simons, Add	ım		1	1	U	U	U	U	2	2	4	U	۷	U	U	U	U	1
	Totals			34	58	8	21	13	17			29	18	89	26	7	2	8	200
																		-	
	FALFG% LFG%	1st Ha							f: 15 f: 2-9			%		me:					BALI
	hrow %	1st Ha							f: 2-8 f: 9-1					me: . me: '			1	50	UND
r 11	III OW 70	151 1741	11. 4	-0 00). 1 70		LIIU	па	1. 9-1	1 0	1.070		Ga	me.	10.3	70	1		
~ ~	icials: Karl H																		
	hnical fouls: I	SYU Cor	uga	rs-N	one.	NC	State	Wo	lfpac	k-N	one								
Tecl			0																
Tecl Atte	endance: 125	18	0		2nd	Tot:	al												
Tecl Atte Sco	endance: 1254 re by Periods	18	0	1st	2nd 28	Tota 62	al												
Tecl Atte Scor BYU	endance: 125	18	0	1st	28		al												

Points in the paint-BY32,NCSTATE 42. Points off turnovers-BY7,NCSTATE 28. 2nd chance points-BY 11,NCSTATE 4. Fast break points-BY4,NCSTATE 4. Bench points-BY10,NCSTATE 19. Score tied-1 time. Lead changes-1 time.

BYU @ San Diego State - Game #14 (MWC #1)

01-12-04 7:06 pm PST at Cox Arena at Aztec Bowl (San Diego, CA) VISITORS: BRIGHAM YOUNG 10-4; 0-1 MWC

			tot-	-fg	3-pt				reb	oun	ds							
##	Player		fg	fga	fg	fga	ft	fta	of	de	tot	pf	tp	a	to	blk	s	min
03	BIĞELOW, Mark f	Ē	5	12	2	7	2	3	1	4	5	2	14	1	2	1	1	36
41	MEADS, Garner f	f	4	6	0	0	2	2	2	2	4	3	10	0	3	1	0	26
55	ARAUJO, Rafael	0	4	8	0	0	4	4	3	10	13	4	12	0	5	0	0	29
01	HALL, Mike	g	5	11	2	3	3	4	1	3	4	0	15	1	3	1	2	31
04	LEMES, Luiz	g	1	4	0	2	0	0	0	2	2	2	2	4	3	0	0	31
00	WOODBERRY, Kevin		0	3	0	3	0	0	0	3	3	0	0	0	0	0	1	10
05	SHOFF, Jake		1	3	0	0	2	2	3	2	5	2	4	1	1	0	0	14
10	NASHIF, Terry		0	0	0	0	2	2	0	1	1	1	2	2	0	1	1	12
52	JENSEN, Jared		1	5	0	0	0	0	0	1	1	2	2	0	0	0	0	11
	TEAM								1	1	2							
	Totals		21	52	4	15	15	17	11	29	40	16	61	9	17	4	5	200

HOME TEAM: SAN DIEGO STATE 10-6; 1-0 MWC

		tot	-fg			reb	oun	ds									
##	Player	fg	fga	fg	fga	ft	fta	of	de	tot	pf	tp	a	to	blk	S	min
03	WALTON, Chris f	5	13	2	4	0	0	1	5	6	4	12	1	0	1	0	32
34	SANDERS, Aerick f	7	13	0	0	4	6	6	1	7	5	18	0	0	3	1	32
42	SLAUGHTER, Marcusf	1	3	0	1	1	2	2	3	5	2	3	2	1	0	1	30
01	HEATH, Brandon g	4	16	3	10	2	4	2	3	5	2	13	0	3	0	2	31
02	STOKES, Wesley g	7	13	1	3	0	0	1	3	4	1	15	7	3	0	2	37
00	JOHNSON, Tommy	0	2	0	1	0	0	0	0	0	1	0	1	0	0	0	10
15	SHARPER, John	0	1	0	1	0	0	0	1	1	0	0	1	0	0	2	14
20	DAVIS, Trimaine	1	1	0	0	2	2	0	0	0	1	4	1	0	0	0	5
33	MANKER, Chris	0	4	0	0	0	0	0	2	2	0	0	1	0	0	0	9
	TEAM							2	2	4							
	Totals	25	66	6	20	9	14	14	20	34	16	65	14	7	4	8	200

TOTALFG% 3-Pt. FG% F Throw %	1st Half: 12-31 38.7% 1st Half: 2-7 28.6% 1st Half: 5-7 71.4%	2nd Half: 13-35 37.1% 2nd Half: 4-13 30.8% 2nd Half: 4-7 57.1%	Game: 37.9% Game: 30.0% Game: 64.3%	DEADBALL REBOUNDS 3,1

Officials: Randy McCall, Eddie Jackson, Kelly Self
Technical fouls: BRICHAM YOUNG-None. SAN DIEGO STATE-None.
Attendance: 1907.
Score by Periods
1st2nd Total
BRICHAM YOUNG 33 28 61
SAN DIEGO STATE 31 34 65

Points in the paint-BY26,SD 26. Points off turnovers-BY8,SD 27. 2nd chance points-BY10,SD 16. Fast break points-BY0,SD 2. Bench points-BY8,SD 4. Score tied-7 times. Lead changes-9 times.

BYU vs. Colorado State - Game #15 (MWC #2)

01/17/03 7:07 pm at Brigham Young University VISITORS: Colorado State 8-7, 0-2 tot-fg 3-pt

		tot	-tg	3-p	τ			reb	our	ıas							
##	Player	fg	fga	fg	fga	ft	fta	of	de	tot	pf	tp	a	to	blk	s	min
13	ROBINSON, Freddy f	7	13	ĭ	3	1	1	0	5	5	2	16	0	0	0	1	26
42	WILLIAMS, Matt f	4	10	0	0	4	8	0	7	7	3	12	2	4	2	2	29
01	STEVENS, Derrick g	2	7	1	4	0	0	0	2	2	2	5	1	2	0	1	33
10	RAKIECKI, Jon g	0	10	0	10	2	2	2	2	4	3	2	1	2	0	1	27
20	CLARK, Ronnie g	1	4	0	0	1	4	2	2	4	4	3	1	3	0	1	14
02	LOHREY, Brian	0	0	0	0	0	0	0	0	0	0	0	1	0	0	0	2
04	BALL, Nick	0	2	0	1	0	0	0	1	1	2	0	0	0	0	0	10
11	THOMASSON, Phillip	3	5	0	1	2	3	0	1	1	1	8	1	2	0	1	16
22	JOHNSON, Shelton	1	5	1	3	0	0	0	1	1	2	3	0	1	0	0	24
34	VERWERS, Stephen	2	3	0	0	0	0	1	2	3	5	4	0	0	0	0	15
54	NELSON, Matt	0	0	0	0	0	0	0	0	0	0	0	0	0	0	0	4
	TEAM							2	2	4							
	Totals	20	59	3	22	10	18	7	25	32	24	53	7	14	2	7	200

TOTALFG%	1st Half: 9-29 31.0%	2nd Half: 11-30 36.7%	Game: 33.9%	DEADBALL
3-Pt. FG%	1st Half: 1-11 9.1%	2nd Half: 2-11 18.2%	Game: 13.6%	REBOUNDS
F Throw %	1st Half: 4-8 50.0%	2nd Half: 6-10 60.0%	Game: 55.6%	5

HOME TEAM: Brigham Young University 11-4, 1-1 tot-fg 3-pt

			w	-1g	3-b	L			ren	oun	us							
##	Player		fg	fga	fg	fga	ft	fta	of	de	tot	pf	tp	a	to	blk	S	min
03	BIĞELOW, Mark	f	2	6	0	3	7	10	2	2	4	ì	11	6	0	1	1	29
41	MEADS, Garner	f	2	3	0	0	0	0	1	1	2	5	4	0	0	0	0	11
55	ARAUJO, Rafael	c	6	9	0	1	4	5	2	7	9	2	16	2	2	1	2	26
01	HALL, Mike	g	3	9	1	3	2	4	2	2	4	3	9	0	1	0	3	26
04	LEMES, Luiz	g	4	7	2	3	2	2	0	4	4	0	12	2	5	0	2	22
00	WOODBERRY, Kevin		0	1	0	0	0	0	0	2	2	0	0	1	1	1	0	18
02	ROSE, Mike		3	9	3	6	1	2	0	1	1	2	10	2	0	0	0	23
10	NASHIF, Terry		1	1	0	0	2	2	0	6	6	1	4	3	0	0	1	8
13	AINGE, Austin		2	3	1	2	1	2	0	0	0	2	6	2	1	0	0	10
15	DRESSER, Mike		1	2	0	0	0	0	0	0	0	0	2	1	0	0	0	5
52	JENSEN, Jared		2	4	0	0	4	5	2	8	10	4	8	0	4	0	1	22
	TEAM									2	2							
	Totals		26	54	7	18	23	32	9	35	44	20	82	19	14	3	10	200

TOTALFG%	1st Half: 15-27 55.6%	2nd Half: 11-27 40.7%	Game: 48.1%	DEADBALL
3-Pt. FG%	1st Half: 6-10 60.0%	2nd Half: 1-8 12.5%	Game: 38.9%	REBOUNDS
F Throw %	1st Half: 13-18 72.2%	2nd Half: 10-14 71.4%	Game: 71.9%	3

Officials: Scott Thornley, Duane Allen, Milt Stowe Technical fouls: Colorado State-CLARK, Ronnie. Brigham Young University-JENSEN, Jared.
Attendance: 17061
Score by Periods
1st 2nd Total
Colorado State
23 30 53
Brigham Young University 49 33 82

Points in the paint-CS 16,BY28. Points off turnovers-CS 12,BY14. 2nd chance points-CS 5,BY10. Fast break points-CS 2,BY 11. Bench points-CS 15,BY39. Score tied-1 time. Lead changes-4 times.

BYU vs. Wyoming – Game #16 (MWC #3) 1/19/04 8:37 pm at Brigham Young University VISITORS: Univ of Wyoming 8 8, 1:2 totolog 3-pt rebounds

		LUI	-1g	2-h	ι			ien	oui	lus							
##	Player	fg	fga	fg	fga	ft	fta	of	de	tot	pf	tp	a	to	bll	S	min
25	RIES, Joe f	1	2	0	0	0	0	0	0	0	ì	2	0	2	0	0	11
31	CORREA, Mory f	2	6	0	0	2	4	3	2	5	3	6	2	3	1	1	33
03	STRAIGHT, Jay g	7	13	2	6	4	4	0	5	5	4	20	3	6	0	1	31
05	HENRY, Tim g		6	0	1	1	2	1	0	1	2	5	2	3	0	0	31
23	ADAMS, David g	6	9	4	6	3	5	4	4	8	5	19	2	0	0	0	31
00	MAKUN, Omoniyi	0	2	0	0	0	0	0	0	0	2	0	0	0	1	0	7
04	SHERRELL, Dion	0	2	0	0	2	2	0	1	1	1	2	0	0	0	0	9
13	DUNN, Alex	5	6	0	0	0	0	0	4	4	4	10	0	2	0	0	20
20	ROTTINGHAUS, David	1 0	1	0	0	0	0	0	1	1	0	0	1	0	0	0	9
24	WATSON, Mikel	0	2	0	1	0	0	0	0	0	0	0	0	1	0	0	9
32	WILDENBORG, Ryan	0	1	0	0	0	0	1	2	3	4	0	0	0	0	1	9
	TEAM																
	Totals	23	50	6	14	12	17	9	19	28	26	64	10	17	2	3	200

TOTALFG%	1st Half: 11-25 44.0%	2nd Half: 12-25 48.0%	Game: 46.0%	DEADBALL
3-Pt. FG%	1st Half: 4-6 66.7%	2nd Half: 2-8 25.0%	Game: 42.9%	REBOUNDS
F Throw %	1st Half: 5-7 71.4%	2nd Half: 7-10 70.0%	Game: 70.6%	1

HOME TEAM: Brigham Young University 12-4, 2-1

			tot	-tg	3-pt					oun	ıds							
##	Player		fg	fga	fg	fga	ft	fta	of	de	tot	pf	tp	a	to	blk	s	min
03	BIGELOW, Mark	f	2	6	2	5	4	4	0	4	4	2	10	9	1	0	0	31
41	MEADS, Garner	f	6	9	0	0	1	3	4	6	10	4	13	1	0	0	0	26
55	ARAUJO, Rafael	c	6	17	0	0	12	17	4	5	9	3	24	3	5	3	3	35
01	HALL, Mike	g	3	8	0	2	0	0	2	0	2	1	6	4	1	2	2	34
04	LEMES, Luiz	g	6	10	2	4	3	4	0	4	4	1	17	0	2	0	2	32
00	WOODBERRY, Kevi	n	0	1	0	1	0	0	1	0	1	2	0	0	0	0	0	9
02	ROSE, Mike		0	0	0	0	0	0	0	0	0	2	0	0	0	0	0	4
05	SHOFF, Jake		2	3	0	0	0	2	1	1	2	4	4	0	0	0	0	10
10	NASHIF, Terry		0	0	0	0	0	0	1	0	1	0	0	1	0	0	0	8
13	AINGE, Austin		0	0	0	0	0	0	0	0	0	0	0	1	0	0	0	1
15	DRESSER, Mike		0	0	0	0	0	0	0	1	1	0	0	0	0	0	0	1
52	JENSEN, Jared		2	3	0	0	0	0	0	1	1	1	4	0	0	0	0	9
	TEAM								2		2							
	Totals		27	57	4	12	20	30	15	22	37	20	78	19	9	5	7	200

					DEADBAL REBOUND 6
--	--	--	--	--	-------------------------

Officials: David Hall, Kelly Self, Bob Staffen Officials: David rain, Rein's Jen, 1905 statient Technical fouls: Univ of Wyoming-None. Brigham Young University-None. Attendance: 14229 Score by Periods 1st 2nd Total

| Autonomore: 14229 | Score by Periods | 1st | 2nd | Total | | Univ of Wyoming | 31 | 33 | 64 | | Brigham Young University | 37 | 41 | 78 |

Points in the paint-WY20,BY38. Points off turnovers-WY 11,BY20. 2nd chance points-WY4,BY16. Fast break points-WY4,BY6. Bench points-WY12,BY8. Score tied-2 times. Lead changes-1 time.

BYU @ Air Force – Game #17 (MWC #4) 1/24/04/407 p.m. at Clune Arena – USAFA, Colo. VISITORS: BYU 12-5, 2-2 MWC

ı			tot	-fg	3-p	t			reb	oun	ıds							
ı	##	Player	fg	fga	fg	fga	ft	fta	of	de	tot	pf	tp	a	to	blk	s	min
ı	01	HALL, Mike f	0	3	0	0	2	2	1	1	2	ì	2	2	1	0	2	24
ı	03	BIGELOW, Mark f	6	10	1	3	6	8	0	5	5	2	19	0	3	0	0	35
ı	55	ARAUJO, Rafael c	4	5	0	0	4	6	3	3	6	4	12	0	4	0	0	32
ı	04	LEMES, Luiz g	1	4	0	1	1	4	0	1	1	2	3	2	1	0	1	36
ı	10	NASHIF, Terry g	1	2	0	1	0	0	0	0	0	2	2	1	0	0	2	13
ı	00	WOODBERRY, Kevin	0	2	0	1	0	0	0	0	0	0	0	1	0	0	0	17
ı	02	ROSE, Mike	2	7	2	7	3	3	0	0	0	1	9	0	1	0	0	19
ı	05	SHOFF, Jake	0	0	0	0	0	0	0	0	0	0	0	0	0	0	0	3
ı	13	AINGE, Austin	0	1	0	1	0	0	0	0	0	2	0	0	1	0	0	10
ı	41	MEADS, Garner	2	3	0	0	1	1	2	3	5	4	5	0	2	0	0	11
ı		TEAM								1	1							
ı		Totals	16	37	3	14	17	24	6	14	20	18	52	6	13	0	5	200

TOTALFG%	1st Half: 5-17 29.4%	2nd Half: 11-20 55.0%	Game: 43.2%	DEADBALL
3-Pt. FG%	1st Half: 1-6 16.7%	2nd Half: 2-8 25.0%	Game: 21.4%	REBOUNDS
F Throw %	1st Half: 8-12 66.7%	2nd Half: 9-12 75.0%	Game: 70.8%	4

HOME TEAM: Air Force 13-2, 3-0 MWC

			tot	-fg	3-pt i				rebounds									
##	Player		fg	fga	fg	fga	ft	fta	of	de	tot	pf	tp	a	to	blk	S	min
10	KŮHLE, A.J.	f	4	5	2	2	4	4	0	1	1	ì	14	4	2	0	0	37
33	GERLACH, Joel	f	2	3	0	1	1	1	1	3	4	4	5	1	2	0	1	26
45	WELCH, Nick	c	9	10	2	2	0	3	0	4	4	2	20	5	1	2	3	34
11	KELLER, Tim	g	4	9	2	5	2	3	0	2	2	1	12	2	1	0	0	32
15	HOOD, Antoine	g	5	7	1	3	0	1	0	3	3	2	11	3	1	0	3	32
05	McCRAW, Matt		0	0	0	0	0	0	0	1	1	1	0	0	0	0	0	6
14	JENKINS, Marcus		2	2	1	1	0	0	0	0	0	1	5	0	1	0	0	7
20	DILLINGER, Jared		1	1	0	0	0	0	0	0	0	0	2	0	0	0	0	3
21	BURTSCHI, Jacob		1	2	0	1	0	0	0	1	1	3	2	1	0	0	0	11
24	TEETS, Ryan		0	0	0	0	0	0	0	2	2	0	0	1	1	0	0	3
34	NWAELĔLE, Dan		0	0	0	0	0	0	0	1	1	0	0	0	0	0	0	3
40	PETERSON, David		0	0	0	0	0	0	0	0	0	0	0	0	1	0	0	3
42	BUCHANAN, Calel)	1	1	1	1	0	0	0	0	0	1	3	0	0	0	0	3
	TEAM								1		1							
	Totals		29	40	9	16	7	12	2	18	20	16	74	17	10	2	7	200

TOTALFG%	1st Half: 16-22 72.7%	2nd Half: 13-18 72.2%	Game: 72.5%	DEADBALL
3-Pt. FG%	1st Half: 6-11 54.5%	2nd Half: 3-5 60.0%	Game: 56.3%	REBOUNDS
F Throw %	1st Half: 4-6 66.7%	2nd Half: 3-6 50.0%	Game: 58.3%	0

Officials: Stanley Reynolds, Randy McCall, Shawn Lehigh Technical fouls. BYÜ-None. Air Force-None. Attendance: 8359 (new Clune Arena record) Score by Periods 1st2nd Total BYU 19 33 52 Air Force 42 32 74

Points in the paint-BY8,AF 34. Points off turnovers-BY15,AF 18. 2nd chance points-BY5,AF 2. Fast break points-BY0,AF 0. Bench points-BY14,AF 12. Score tied-0 times. Lead changes-0 times.



2003-04 BYU Cougars BYU Cougars Combined Team Statistics (as of Jan 24, 2004) All games

RECORD: ALL GAMES CONFERENCE NON-CONFEREN		. (2-2	-5) 2)		HOMI (8-0) (2-0) (6-0)))		(AWA 2-5 0-2 2-3	5) 2)			(EU1 2-(0-(2-()	L		
	1-	TOTAL	3-PT	'S				-REBO	UNDS-									
## Player GP-GS	MinAvg F	G-FGA Pct	3FG-FGA	Pct	FT-FTA	Pct	Off	Def	Tot	Avg	PF	FO	A	то	Blk	Stl	Pts	Avg
55 ARAUJO, Rafael 17-17			7-18	.389		.729		121	176	10.4			19	60			335	
03 BIGELOW, Mark 17-17		70-164 .427	23-79	.291	59-75	.787	15	51	66	3.9	35	0	51	24	9	13		13.1
01 HALL, Mike 17-15		11-145 .490	12-40	.300	43-56	.768	35	28				0	32	38	9	23		11.6
04 LEMES, Luiz 17-17 02 ROSE, Mike 15-0	519 30.5 4 150 10.0 2	18-101 .475 27-62 .435	20-44 23-47	. 455 . 489	24-35 5-8	. 686 . 625	7 3	44 10	51 13	3.0 0.9	27 8	0	76 8	40 8	4 1	20 2	140 82	8.2 5.5
00 WOODBERRY, Kevin 17-5		32-76 .421	19-49	.388	6-11	. 545	6	23	29	1.7	26	0	33	23	6	12	89	5.2
52 JENSEN, Jared 16-8		24-45 .533	0-0	.000	26-36	.722	11	22	33	2.1	40	1	3	16	5	2		4.6
41 MEADS, Garner 16-5	206 12.9 2		0-0	.000	15-23	. 652	17	28			37	1	5	12	4	1		3.9
05 SHOFF, Jake 14-0	157 11.2	8-17 .471	0-0	.000	8-15	.533	11	25	36	2.6	36	2	6	15	3	8	24	1.7
12 ROBERTS, Marc 5-0	43 8.6	2-6 .333	0-3	.000	4-6	. 667	2	5	7	1.4	1	0	3	2	0	1	8	1.6
13 AINGE, Austin 6-0	26 4.3	3-6 .500	1-3	. 333	1-2	.500	0	1	1	0.2	6	0	4	2	0	0	8	1.3
10 NASHIF, Terry 17-1		6-20 .300	3-13	.231	7-9	.778	2	19		1.2		1	25	10	1	9		1.3
15 DRESSER, Mike 4-0	9 2.3	2-3 .667	0-0	.000	1-2	.500	0	1	1		0	0	1	0	0	1	5	1.3
TEAM							19 	21	40	2.4	1 			2				
Total 17	3400 43	88-889 .493	108-296	.365	285-396	.720	183	399	582	34.2	316	7	266	252	60	111	1269	74.6
Opponents 17	3400 40	1-890 .451	93-272	.342	201-294	. 684	143	328	471	27.7	345	-	215	255	31	122	1096	64.5
TEAM STATISTICS	ву	OPP		DATE	: 		PPONEN							W/L		CORE	ATTE	š N D
SCORING	1269	1096			21-03		OUTHER				SITY			7 7		3-54	137	786
Points per game	74.6	64.5			26-03	at Ca							-	L		5-47	106	
Scoring margin	+10.2	_			29/03		'AH V		STAT	re co	LLEGE	3	V	N		-65	136	
FIELD GOALS-ATT	438-889	401-890		12/2	2/03	at BC	DISE S	STATE	:				V	N	75	-69	69	808
Field goal pct	.493	. 451		12/0	06/03	vs Ok	lahon	na St	ate (Jnive	rsity	7	V	Ñ	76	5-71	162	285
3 POINT FG-ATT	108-296	93-272		12/1	.0/03	WE	ESTERN	ORE	GON				V	Ň	92	2-56	103	334
3-point FG pct	.365	. 342			.3/03		OUTHER							N		5-61	156	
3-pt FG made per game	6.4	5.5			20/03		EBER S		UNIV	ERSI'	ľY		V	N -		5-65	127	
FREE THROWS-ATT	285-396	201-294		Dec.	23-03	at Ut								I. N		l-76)-66	102	270 903
Free throw pct	.720 582	.684 471		&Dec.		at Sa								N N		3-66		118
Rebounds per game	34.2	27.7			2/04		AINT N			TEGE				7)-55	138	
Rebounding margin	+6.5	-			7/04	at NO								L		2-89	125	
ASSISTS	266	215		*01-1		at SA								L		-65	102	
Assists per game	15.6	12.6		*01/1			LORAL						V	N	82	2-53	176	61
TURNOVERS	252	255		*1/19	0/04	UN	NIV OF	WYO	MING				V	Ñ	78	8-64	142	229
Turnovers per game	14.8	15.0		*1/24	1/04	at Ai	r For	ce						L	52	2-74	63	359
Turnover margin	+0.2	-																
Assist/turnover ratio	1.1	0.8																
STEALS	111	122																
Steals per game	6.5	7.2																
Blocks per game	60 3.5	31																
Blocks per game WINNING STREAK	0	1.8																
Home win streak	8	_																
ATTENDANCE	111927	77588																
Home games-Avg/Game	8-13991	7-8486																
Neutral site-Avg/Game	-	2-9094																
SCORE BY PERIODS:	1st 2	2nd Total																
BYU Cougars		556 - 1269 526 - 1096																

2003-04 BYU Cougars BYU Cougars Combined Team Statistics (as of Jan 24, 2004) Conference games

RECORD:		OVERALL	ном		AWAY		NEUT		
ALL GAMES		(2-2)	(2-0		(0-2)		(0-0	-	
CONFERENCE		(2-2)	(2-0	-	(0-2)		(0-0)	
NON-CONFERENC	E	(0-0)	(0-0)	(0-0)		(0-0)	
	I 1100		ma 1		DEDOUBLD				
## D1		'AL 3-P'			REBOUNDS		3 50 5	311- O±1	D4 - 3
## Player GP-GS	MinAvg FG-FGA	Pct 3FG-FGA	Pct FT-FTA	PCT O	Off Def Tot	Avg PF FO	A TO E	STK SET	Pts Avg
55 ARAUJO, Rafael 4-4	122 30.5 20-39	.513 0-1	.000 24-32	.750	12 25 37	9.3 13 0	5 16	4 5	64 16.0
03 BIGELOW, Mark 4-4	131 32.8 15-34	.441 5-18	.278 19-25	.760		4.5 7 0		2 2	54 13.5
04 LEMES, Luiz 4-4	121 30.3 12-25	.480 4-10	.400 6-10	. 600	0 11 11		8 11	0 5	34 8.5
01 HALL, Mike 4-4	115 28.8 11-31	.355 3-8	.375 7-10	.700	6 6 12		7 6	3 9	32 8.0
41 MEADS, Garner 4-3	74 18.5 14-21	.667 0-0	.000 4-6	. 667	9 12 21		1 5	1 0	32 8.0
02 ROSE, Mike 3-0	46 15.3 5-16	.313 5-13	.385 4-5	.800	0 1 1		2 1	0 0	19 6.3
52 JENSEN, Jared 3-0	42 14.0 5-12	.417 0-0	.000 4-5	.800	2 10 12		0 4	0 1	14 4.7
05 SHOFF, Jake 3-0	27 9.0 3-6	.500 0-0	.000 2-4	.500	4 3 7		1 1	0 0	8 2.7
13 AINGE, Austin 3-0	21 7.0 2-4	.500 1-3	.333 1-2	.500		0.0 4 0	3 2	0 0	6 2.0
10 NASHIF, Terry 4-1	41 10.3 2-3	.667 0-1	.000 4-4	1.000	1 7 8		7 0	1 4	8 2.0
15 DRESSER, Mike 2-0	6 3.0 1-2	.500 0-0	.000 0-0	.000	0 1 1		1 0	0 0	2 1.0
00 WOODBERRY, Kevin 4-0	54 13.5 0-7	.000 0-5	.000 0-0	.000	1 5 6		2 1	1 1	0 0.0
TEAM					3 4 7		0		
Total4	800 90-200		.305 75-103		41 100 141 3				273 68.2
Opponents 4	800 97-215	.451 24-72	.333 38-61	. 623	32 82 114 2	3.5 82 -	48 48	10 25	256 64.0
TEAM STATISTICS	ву	OPP	DATE	OPPO	NENT		W/L	SCORE	ATTEND
SCORING	273	256	*01-12-04		DIEGO STATE		L	61-65	10293
Points per game	68.2	64.0	*01/17/03		RADO STATE		₩	82-53	17661
Scoring margin	+4.3	- 07 015	*1/19/04		OF WYOMING		₩ -	78-64	14229
FIELD GOALS-ATT	90-200	97-215	*1/24/04	at Air	rorce		L	52-74	6359
Field goal pct	.450	. 451							
3 POINT FG-ATT	18-59 .305	24-72 .333							
<pre>3-point FG pct 3-pt FG made per game</pre>	4.5	6.0							
FREE THROWS-ATT	75-103	38-61							
Free throw pct	.728	. 623							
REBOUNDS	141	114							
Rebounds per game	35.2	28.5							
Rebounding margin	+6.8	-							
ASSISTS	53	48							
Assists per game	13.3	12.0							
TURNOVERS	53	48							
Turnovers per game	13.3	12.0							
Turnover margin	-1.2	-							
Assist/turnover ratio	1.0	1.0							
STEALS	27	25							
Steals per game	6.8	6.3							
BLOCKS	12	10							
Blocks per game	3.0	2.5							
WINNING STREAK	0	-							
Home win streak	2	-							
ATTENDANCE	31890	16652							
Home games-Avg/Game Neutral site-Avg/Game	2-15945 -	2-8326 0-0							
SCORE BY PERIODS:	1st 2nd	Total							
BYU Cougars		273							
Opponents									

2003-04 BYU Cougars BYU Cougars Game-by-Game Points-Rebounds-Assists (as of Jan 24, 2004) All games

				00	01	02	03	04	05	10	12	13
Opponent	Date	Score	WL	WOODBERRY	HALL, MIKE	ROSE, MIKE	BIGELOW, M	LEMES, LUI	SHOFF, JAK	NASHIF, TE	${\tt ROBERTS}$, ${\tt M}$	AINGE, AUS
SOUTHERN UTAH UNIVERS	IT11-21-03	88-54	W	14- 1- 7	16- 6- 1	26- 2- 6	5- 2- 3	5- 1- 5	DNP	0- 3- 1	4- 3- 2	DNP
at California	11-26-03	46-47	L	6- 3- 0	17- 3- 1	0- 0- 0	7- 5- 1	0- 2- 4	0- 0- 1	3- 2- 2	0- 0- 0	DNP
UTAH VALLEY STATE COL	LE11/29/03	84-65	W	4- 0- 3	19- 8- 2	2- 1- 0	12- 5- 2	15- 3- 2	DNP	0- 1- 1	0- 3- 0	DNP
at BOISE STATE	12/2/03	75-69	W	8- 2- 1	7- 1- 0	0- 0- 0	15- 3- 2	4- 4- 3	0- 0- 0	0- 0- 0	0- 0- 0	DNP
vs Oklahoma State Uni	ve12/06/03	76-71	W	7- 0- 3	10- 3- 1	DNP	16- 5- 2	0- 3- 9	4- 2- 0	0- 0- 0	DNP	DNP
WESTERN OREGON	12/10/03	92-56	W	6- 2- 3	13- 6- 4	14- 5- 0	15- 4- 2	13- 3- 5	1- 1- 0	6- 4- 3	4- 1- 1	DNP
SOUTHERN CALIFORNIA	12/13/03	85-61	W	11- 1- 4	9- 3- 3	11- 0- 0	17- 4- 3	2- 8- 8	3- 5- 0	1- 0- 1	DNP	DNP
WEBER STATE UNIVERSITY	Y 12/20/03	86-65	W	13- 2- 3	22- 5- 4	1- 2- 0	9- 1- 6	7- 4- 9	0- 0- 2	0- 1- 2	DNP	DNP
at Utah State	12-23-03	74-76	L	5- 1- 1	15- 3- 2	3- 0- 0	14- 1- 4	8- 3- 5	0- 0- 0	1- 0- 0	DNP	DNP
vs Idaho State	Dec. 29	90-66	W	5- 3- 1	15- 6- 2	3- 2- 0	10- 3- 3	20- 4- 6	0- 2- 1	3- 1- 8	DNP	2- 1- 0
at Santa Clara	Dec. 30	68-66	W	3- 4- 1	13- 1- 2	0- 0- 0	14- 3- 1	10- 1- 8	4-12- 0	0- 0- 0	DNP	DNP
SAINT MARY'S COLLEGE	01/02/04	70-55	W	2- 1- 1	5- 4- 3	0- 0- 0	18- 5- 2	17- 2- 2	4- 4- 1	0- 1- 0	DNP	0- 0- 1
at NC State Wolfpack	01/07/04	62-89	L	5- 3- 3	4- 2- 0	3- 0- 0	16- 7- 4	5- 2- 2	0- 3- 0	0- 0- 0	DNP	0- 0- 0
at SAN DIEGO STATE	01-12-04	61-65	L	0- 3- 0	15- 4- 1	DNP	14- 5- 1	2- 2- 4	4- 5- 1	2- 1- 2	DNP	DNP
COLORADO STATE	01/17/03	82-53	W	0- 2- 1	9- 4- 0	10- 1- 2	11- 4- 6	12- 4- 2	DNP	4- 6- 3	DNP	6- 0- 2
UNIV OF WYOMING	1/19/04	78-64	W	0- 1- 0	6- 2- 4	0- 0- 0	10- 4- 9	17- 4- 0	4- 2- 0	0- 1- 1	DNP	0- 0- 1
at Air Force	1/24/04	52-74	L	0- 0- 1	2- 2- 2	9- 0- 0	19- 5- 0	3- 1- 2	0- 0- 0	2- 0- 1	DNP	0- 0- 0

				15	41	52	55
Opponent	Date	Score	WL	${\tt DRESSER,M}$	MEADS, GAR	${\tt JENSEN,JA}$	ARAUJO,RA
SOUTHERN UTAH UNIVERSI	T11-21-03	88-54	W	DNP	2- 3- 0	4- 2- 0	12- 5- 0
at California	11-26-03	46-47	L	DNP	0- 1- 1	4- 2- 0	9- 7- 0
UTAH VALLEY STATE COLL	E11/29/03	84-65	W	DNP	6- 1- 0	2- 1- 1	24-12- 0
at BOISE STATE	12/2/03	75-69	W	DNP	2- 3- 0	8- 1- 0	31-14- 0
vs Oklahoma State Univ	e12/06/03	76-71	W	DNP	6- 7- 1	1- 0- 0	32-17- 0
WESTERN OREGON	12/10/03	92-56	W	DNP	DNP	5- 1- 0	15-14- 1
SOUTHERN CALIFORNIA	12/13/03	85-61	W	DNP	0- 0- 0	3- 3- 1	28-11- 1
WEBER STATE UNIVERSITY	12/20/03	86-65	W	1- 0- 0	7- 4- 0	3- 4- 0	23- 7- 0
at Utah State	12-23-03	74-76	L	DNP	2- 2- 0	10- 1- 0	16-10- 4
vs Idaho State	Dec. 29	90-66	W	DNP	2- 0- 1	7- 1- 1	23-11- 1
at Santa Clara	Dec. 30	68-66	W	DNP	0- 0- 0	6- 2- 0	18-12- 3
SAINT MARY'S COLLEGE	01/02/04	70-55	W	2- 0- 0	2- 3- 0	3- 1- 0	17- 9- 2
at NC State Wolfpack	01/07/04	62-89	L	DNP	2- 0- 1	4- 2- 0	23-10- 2
at SAN DIEGO STATE	01-12-04	61-65	L	DNP	10- 4- 0	2- 1- 0	12-13- 0
COLORADO STATE	01/17/03	82-53	W	2- 0- 1	4- 2- 0	8-10- 0	16- 9- 2
UNIV OF WYOMING	1/19/04	78-64	W	0- 1- 0	13-10- 1	4- 1- 0	24- 9- 3
at Air Force	1/24/04	52-74	L	DNP	5- 5- 0	DNP	12- 6- 0