

BYU COUGAR BASKETBALL

Game 19 — BYU @ New Mexico

2005-06 BYU SCHEDULE/RESULTS

NOVEMBER			
4 (Fri.)	Victoria (exhibition)	81-54	W
10 (Thu.)	Seattle Pacific (exhibition)	86-72	W
18 (Fri.)	Loyola Marymount	71-83	L
22 (Tue.)	vs. Washington State (Spokane)	76-68	W
26 (Sat.)	Southern Utah	86-61	W
30 (Wed.)	vs. Lamar (Delta Center, SLC)	97-74	W
DECEMBER			
3 (Sat.)	@USC	68-74	L
7 (Wed.)	Boise State	80-77	W
10 (Sat.)	Northern Kentucky	65-46	W
17 (Sat.)	Weber State (SWP-KSL)	80-54	W
22 (Thu.)	@Utah State (KJZZ-TV)	80-91	L
27 (Tue.)	Eastern Washington	97-66	W
30 (Fri.)	Tulsa	68-49	W
JANUARY			

5 (Thu.) *@Air Force (ESPN2) 59-75 7 (Sat.) *Utah (ESPN+, EFC) 72-60 ۱۸/ 11 (Wed.) *@UNLV (SWP, EFC) 72-82 18 (Wed.) *Wyoming (SWP, EFC) 80-67 W 88-61 21 (Sat.) *@San Diego St. (SWP, EFC) 25 (Wed.) *TCU 89-80 OT-W

*@Colorado State

28 (Sat.) **FEBRUARY** 1 (\A/ad)

i (vvcu.)	eracas inicaido (ovar, Er o)	7 P.III.
4 (Sat.)	*Air Force (ESPN+)	1 p.m.
8 (Wed.)	*@Utah (KJZZ-TV, EFC)	7 p.m.
11 (Sat.)	*UNLV (ESPN2)	6 p.m.
18 (Sat.)	*@Wyoming (SWP)	3 p.m.
22 (Wed.)	*San Diego State (SWP)	7 p.m.
25 (Sat.)	*@TCU	7 p.m.

*@New Mexico (SWP EEC)

MARCH

1 (Wed.)	*Colorado State	7 p.m.
4 (Sat.)	*New Mexico (SWP, EFC)	7 p.m.
9-11	MWC Tournament in Denve	r (ESPN, ESPN+

Game times are local to site and subject to change SWP denotes SportsWest Productions telecast EFC denotes game available via ESPN Full Court *denotes Mountain West Conference game

BYU TRAVELS TO NEW MEXICO WEDNESDAY

BYU (12-6, 4-3 MWC) continues its travels with a trip to New Mexico (12-8, 3-4 MWC) for a Wednesday night matchup with the Lobos. The Cougars are coming off their first conference road win of the year and back-to-back league victories while the Lobos have dropped their last two games, both on the road, but are 12-0 at home this season and own the nation's No. 4 homecourt winning streak at 21 games. The 7:07 p.m. tip will be broadcast on Comcast channel 3 in Utah and on KASY UPN-50 in Albuquerque as well as natinally via ESPN Full Court. The radio braodcast can be heard on KSL Newsradio. [102.7 FM/1160 AM] and the Cougar Sports Network.

BYU returns home to begin the second half of Mountain West Conference play on Saturday against Air Force in the ESPN Regional Game of the Week. The 1 p.m. tip-off can be seen live in Utah on ESPN+ (KJZZ-14). BYU is offering a "1dollar at 1 p.m." ticket promotion with all seats above the concourse priced at \$1.

COUGAR OUICK HITS

- Cougar head coach Dave Rose is 12-6 in his first year at the helm after eight years as BYU's lead assistant. The Cougars were picked to finish ninth in the Mountain West Conference in the league's preseason media poll. BYU is currently tied for fourth in the MWC with Wyoming with a 4-3 conference record.

— BYU is 12-6 overall, including 9-1 at home, and has won nine straight in the Marriott Center. The Cougars are 2-5 away and 1-0 at a neutral site. BYU scores an MWC-leading 771 ppg and shoots .466 from the field, including .376 from long range and .715 from the line, second in the league. Cougar opponents average 71.1 points on .438 shooting, .340 from three and .724 from the line. BYU pulls down 35.6 rebounds per game, 2.0 more than its opponents. The Cougars dish out an MWC-leading 17.2 assists per game.

– Redshirt freshman forward/center Trent Plaisted leads BYU in scoring (13.1), followed by senior guard Brock Reichner (10.9). Plaisted is also the Cougars' top rebounder (5.6) followed by junior forward Keena Young (5.4). Junior point guard Rashaun Broadus is second in the MWC in assists (4.12) followed by junior combo guard Austin Ainge (3.11), who is seventh. Ten Cougars are logging 10 minutes or more per game.

— Among BYU's returning players, honorable mention All-MWC guard Austin Ainge was the team's second-leading.

scorer and top assist man last year, and forward Keena Young was BYU's leading rebounder. Other returners with starting experience last year include swingman Jimmy Balderson, who led Canada in scoring at the World University Games this summer; center Derek Dawes, who made 13 starts in the middle last year; and guard Mike Rose, who made seven starts last year and averaged 7.7 points while making a team-leading 56 treys. Lone senior Brock Reichner made two starts late last year after mostly limited action during the season.

GAME #19 FAST FACTS

BYU COUGARS (12-6, 4-3 MWC)

L

HT. WT. YR. HOMETOWN / LAST TEAM

86-84

NEW MEXICO LOBOS (12-8, 3-4 MWC)

Wednesday, Feb. 1, 2006 The Pit/Bob King Court (18,018) Albuquerque, N.M.

7:07 p.m. MST

Coaches: .. BYU, Dave Rose (12-6 in first year; same overall)

UNM, Ritchie McKay (62-47 in fourth year; 145-136 in 10 years overall)

PPG RPG NOTE

BYU leads 67-50 after dropping two of three meetings last year, including an MWC Quarterfinal loss SportsWest - Comcast local channel 3 in Utah, KASY UPN-50 in Albuquerque and ESPN Full Court

(Mike Powers, play-by-play; Craig Hislop, game analysis)

KSL Newsradio (102.7 FM/1160 AM) and the Cougar Sports Network (6 p.m. MST pregame show -

Greg Wrubell, play-by-play; Russell Larson, game analysis)

Live audio and live stats broadcasts are available at www.byucougars.com/basketball_m/

BYU'S PROBABLE STARTERS:

	-										
	F	3	Keena Young	6-6	205	Jr.	Beaumont, TX / South Plains College	8.4	5.4	Second on the team and 6th in the MWC shooting .552	
	F/C	44	Trent Plaisted	6-11	245	Fr.	San Antonio, TX / Clark HS	13.1	5.6	MWC Player of the Week after avg. 18.5 points and 11.5 rebounds	
	G	30	Lee Cummard	6-6	175	Fr.	Mesa, AZ / Mesa HS	5.8	2.5	Freshman has started the last nine games, shooting .474/floor	
	G	1	Rashaun Broadus	6-0	195	Jr.	Mililani, HI / Western Nebraska CC	8.1	3.1	Returned as starter at CSU for 15th start; 2nd in MWC in assists (4.12)	
	G	11	Brock Reichner	6-4	205	Sr.	Provo, UT / Salt Lake Community College	10.9	2.6	Lone senior has scored 23 at Colorado State Saturday	
BYU OFF THE BENCH:											
	POS.	#	NAME	HT.	WT.	YR.	HOMETOWN / LAST TEAM	PPG	RPG	NOTE	
		_	NATE D	0.0	405	In	Houston, TX / Spring Woods HS	4.1	0.8	Logging 10.4 minutes per game; led BYU with 56 treys last year	
	G	2	Mike Rose	6-2	185	UI.	risassari, rity opring tresastris	7.1	0.0	Logging 10.4 minutes per game, led bit o with 30 tileys last year	
	G G	4	Jackson Emery	6-3	175	Fr.	Alpine, UT / Lone Peak HS	2.9	1.3	Utah HS Mr. Basketball in 2005; solid defender on the perimeter	
	_	4		6-3			. ,			, ,	
	G	4 13	Jackson Emery	6-3 6-2	175	Fr.	Alpine, UT / Lone Peak HS	2.9	1.3	Utah HS Mr. Basketball in 2005; solid defender on the perimeter	
	G	4 13 15	Jackson Emery Austin Ainge Fernando Malaman	6-3 6-2 6-9	175 180	Fr. Jr.	Alpine, UT / Lone Peak HS Gilbert, AZ / Highland HS	2.9 3.8 8.5	1.3 1.5	Utah HS Mr. Basketball in 2005; solid defender on the perimeter Season-high 12 points in start vs. Wyo.; 3.1 assists is 7th in MWC	
	G G F	4 13 15	Jackson Emery Austin Ainge Fernando Malaman	6-3 6-2 6-9	175 180 215	Fr. Jr. Jr.	Alpine, UT / Lone Peak HS Gilbert, AZ / Highland HS Limeira, Brazil / Arizona Western College Magrath, Alberta / Magrath HS	2.9 3.8 8.5	1.3 1.5 4.1 3.2	Utah HS Mr. Basketball in 2005; solid defender on the perimeter Season-high 12 points in start vs. Wyo.; 3.1 assists is 7th in MWC Started the first 15 games; leads team shooting .563, 4th in MWC	



DVILVE NEW MEVICO CTATICTICAL COMPADICON

BYU SERIES RECORD VS. NEW MEXICO

Overall Series Record: BYU leads 67-50

BYU Record in Provo: 39-15 (22-12 in the Marriott Center)

BYU Record in Albuquerque: 24-31 (14-26 in The Pit)

BYU Record at Neutral Sites: 4-4

BYU Record under Dave Rose: 0-0

BYU Record in Overtime Games: 1-3 (1-1 Rd, 0-2 Hm)

Last Overtime Game: 1994, lost in Provo, 82-84

Longest BYU Win Streak: 14 (1950-57)

Longest New Mexico Win Streak: 5 (1996-98) Largest BYU Margin of Victory: 30, 92-62 two times in

1955 and 1959

Largest New Mexico Margin of Victory: 42, 74-32 in 1997

Most Points Scored by BYU: 100 in 1979

Most Points Scored by New Mexico: 102 in 1987

RECENT SERIES RESI II TS

RECENT SER	RIES RESULTS		
Date	Opponent	Score	W/L
2-2-84	at New Mexico	86-73	W
3-3-84	New Mexico	80-73	W
3-9-84	vs. New Mexico+	55-64	L
1-5-85	New Mexico	70-76	L
2-7-85	at New Mexico	74-76	L
1-4-86	at New Mexico	57-60	L
2-14-86	New Mexico	74-67	W
3-6-86	vs. New Mexico	68-79	L
1-10-87	at New Mexico	89-102	L
2-5-87	New Mexico	98-73	W
3-6-87	at New Mexico+	86-93	L
1-23-88	at New Mexico	89-82	W
3-3-88	New Mexico	89-82	W
1-5-89	at New Mexico	84-88	L
2-18-89	New Mexico	90-79	W
1-13-90	New Mexico	79-78	W
2-15-90	at New Mexico	51-60	L
1-12-91	New Mexico	72-65	W
2-14-91	at New Mexico	83-76	W
1-30-92	New Mexico	85-65	W
2-22-92	at New Mexico (OT)	84-95	Ĺ
1-4-93	New Mexico	70-56	W
3-6-93	at New Mexico	76-79	Ĺ
3-12-93	vs. New Mexico+	59-68	Ē
1-3-94	at New Mexico	68-74	Ē
3-3-94	New Mexico (OT)	82-84	Ĺ
1-28-95	New Mexico	81-63	W
2-4-95	at New Mexico	74-72	W
1-25-96	at New Mexico	77-83	L
2-1-96	New Mexico	81-83	Ĺ
2-3-97	at New Mexico	32-74	Ē
2-27-97	New Mexico	48-90	Ĺ
1-29-98	New Mexico	54-72	Ĺ
2-26-98	at New Mexico	83-62	w
1-30-99	at New Mexico	68-78	L
2-25-99	New Mexico	64-85	Ĺ
1-29-00	at New Mexico	69-78	Ĺ
2-17-00	New Mexico	74-78	Ĺ
3-9-00	vs. New Mexico^	55-43	W
2-3-01	New Mexico	65-49	W
3-1-01	at New Mexico	72-67	W
3-10-01	vs. New Mexico^	69-65	W
1-19-02	at New Mexico	58-73	L
2-16-02	New Mexico	68-62	W
2-01-03	New Mexico	80-64	W
3-03-03	at New Mexico	91-81	W
3-03-03	vs. New Mexico	71-56	W
1-26-04	at New Mexico	63-65	L
2-21-04	New Mexico	88-71	W
1-24-05	New Mexico	68-53	W
2-19-05	at New Mexico	72-91	L VV
3-10-05	vs. New Mexico^	72-91 71-85	Ĺ
	Tournament	/ 1-00	L

^{*}Conference Tournament

LOOKING AT NEW MEXICO

The Lobos are currently 12-8 overall and 3-4 in the Mountain West Conference with wins against Colorado State, TCU and Air Force, New Mexico has dropped its last two games, at San Diego State and UNLV, but is 12-0 at home this season. owning the nation's fourth-longest home winning streak at 21 games. The 2005 MWC Tournament Champions are without the services of Third Team All-American and NBA First Round Draft pick Danny Granger but return two starters and eight letterwinners from last year's 26-7 team. Senior guard Mark Walters leads the Lobos and is fifth in the league averaging 16.3 points per game. The 2005 All-MWC honorable mention honoree also paces New Mexico in assists (55) and steals (42) while coming in second in rebounds with 5.1 per contest. His 2.1 steals per game ranks third in

BYU VS. NEW MEXICO STATISTICAL COMPARISON										
Season Averages (MWCR	ank)									
	BYU	UNM								
Points Scored/Game	77.1 (1st)	66.7 (6th)								
Points Allowed/Game	71.1 (8th)	63.7 (2nd)								
Rebounds/Game	35.6 (4th)	29.1 (8th)								
Assists/Game	17.2 (1st)	13.3 (6th)								
Steals/Game	6.6 (7th)	7.1 (6th)								
Blocks/Game	4.0 (3rd)	1.8 (9th)								
Turnover Margin	14.9 (3rd)	12.2 (2nd)								
FG Percentage	.466 (4th)	.464 (6th)								
FG Percentage Defense	.438 (6th)	.461 (9th)								
3FG Percentage	.376 (4th)	.345 (6th)								
3FG/Game	7.0 (2nd)	6.4 (5th)								

.715 (2nd)

.697 (5th)

the conference. Senior forward David Chiotti is second on the team with 12.8 ppg on .553 shooting from the field, fifth in the league. Chiotti, a Third Team All-MWC pick last season, leads New Mexico with 6.2 rebounds per game, which is eighth in the MWC. Chiotti has also recorded 18 blocks on the season, eighth in the conference. Sophomore guard/forward Tony Danridge is third on the team in both scoring and rebounding (tied) with 9.9 points and 2.8 reboounds per game, respectively, while shooting .527 from the floor Overall, New Mexico averages 66.7 points per game on .464 shooting from the field, including .345 from three-point range and .697 from the free-throw line. The Lobos allow just 63.7 points per game, second in the MWC, on 461 shooting from the floor, 341 from beyond the arc and 729 from the charity stripe. New Mexico opponents outrebound the Lobos 30.7 to 29.2. UNM head coach Ritchie McKay is 62-47 in his fourth year with the Lobos and 145-136 in 10 years overall.

FT Percentage

UNM'S PROBABLE STARTERS

Pos.	#	Name	Ht.	Wt.	Yr.	PPG	RPG
F	13	David Chiotti	6-9	250	Jr.	12.8	6.2
F	50	Kyle Prochaska	6-6	205	Jr.	4.2	2.8
G	5	Mark Walters	6-2	225	Sr.	16.3	5.1
G	21	Ryan Kersten	6-1	195	Fr.	5.9	2.1
G	32	Tony Danridge	6-5	205	So.	9.9	2.8

NEW MEXICO'S LAST OUTING — Lobos Come Up Short at UNLV

LAS VEGAS — Wendell White scored a career-high 16 points to lead UNLV over New Mexico 67-56 Saturday night. White, a junior guard, went 8-of-10 from the field and the Rebels used a 12-0 run to pull away late. New Mexico did not score in the final 5:03. JoVan Adams had 13 points and six rebounds for UNLV, while Louis Amundson added 12 points and 8 rebounds. The Rebels out-rebounded New Mexico 35-24. After the Lobos took their first and only lead of the second half at 56-55 with 5:03 left, the Rebels took the lead for good on a White field goal with 4:23 left. David Chiotti led New Mexico with 13 points. Mark Walters added 11 points and 7 rebounds. UNLV shot 26-of-50 (52 percent), while the Lobos were 22-of-53 (42 percent). UNLV ended the first half with an 11-4 run and led 37-32 at halftime

SERIES NOTES

This will be the 118th game in the series that started in the 1949-50 season. The Cougars lead the series 67-50. BYU dropped two of three meetings last season, winning 68-53 at home but falling 91-72 at The Pit and 85-71 in the quarterfinals of the MWC Tournament in Denver. BYU had a four-game winning streak in the series halted with a season series split in 2004. The Cougars swept the season series in 2003 and defeated the Lobos in the opening round of the 2003 MWC Tournament. BYU has won 10 of the last 14 games in the series after New Mexico had won eight of the prior nine contests. BYU has won five straight over UNM in the Marriott Center. New Mexico's last win in Provo was a 78-74 win in 2000, which was BYU's last loss in the Marriott Center prior to starting its school-record 44-game nation-leading homecourt victory string that was ended in 2003 by Utah. BYU is 14-26 in the Pit.

FACING HOMECOURT STREAKS AT THE PIT

The Lobos currently hold the fourth-longest homecourt winning streak in the nation with 21 straight wins at The Pit, but BYU is no stranger to streaks at New Mexico. On Feb. 26, 1998, the Cougars upset the then-No. 15 Lobos 83-62 at The Pit to end UNM's 41-game home winning streak, which was second in the nation. The Cougars came into the game 2-10 in the WAC while the Lobos were 11-1. BYU senior Justin Weidauer scored 22 points while freshman Mekeli Wesley contributed 19 and junior Danny Bower finished with 17.

ROSE AT THE PIT

BYU head coach Dave Rose is also no stranger to The Pit. Rose was a member of the 1983 Houston team that played in the NCAA Final Four at The Pit, including the championship game against Jim Valvano's North Carolina State team. Rose's Cougars defeated Louisville, 94-81, to advance to the NCAA Championship game, losing 54-52 to NC State.

QUOTING BYU HEAD COACH DAVE ROSE ...

"Mark Walters has made himself a very good player over the course of the season. Chiotti has done the same. Those two guys have been starting since their freshman year. They played on a great team last year and are carrying the load this year. Those are the two guys that we have to look out for."

"I think this is a great opportunity for us. Playing at The Pit can be a lot of fun. It's a great atmosphere and a great place to play basketball. It's a good shooting arena, and the fans are close so it should be fun for our team. We just want to go in there and play well."

"We need to play tough, hit big shots and make big plays. New Mexico plays a lot of zone so we'll spend some time working on that.



⁺WAC Tournament

[^] MWC Tournament

LAST YEAR'S BOX — IN ALBUQUERQUE 02/19/05 705 PM MST at The Pit: Albuquerque, NM VISITORS: BYU 9-17, 3-8 MWC tp a to blk 5 3 1 1 6 1 2 0 19 2 1 1 9 4 3 0 1 0 4 0 0 0 0 0 0 0 2 0 0 4 1 2 0 fg fga fg f 2 2 0 c 3 7 0 g 6 12 2 g 3 9 2 fta of de tot 2 1 1 2 0 2 4 6 7 1 1 2 2 0 0 0 fga ft 0 1 0 0 5 5 5 1 pf 4 3 2 2 DAWES, Derek HALL, Mike AINGE, Austin 0 2 0 2 1 2 1 2 0 0 0 0 0 0 0 0 1 2 1 2 1 2 0 0 0 0 0 0 0 0 0 0 1 2 0 2 2 2 2 0 0 1 1 23 BALDERSON, Jimmy 2 0 0 0 0 1 0 BURGESS, Joshua 10 NASHIF, Terry 12 REICHNER, Brock BURGESS, Sam JENSEN, Jared TEAM 2 3 0 0 1 2 2 0 2 3 5 0 2 0 2 9 10 0 0 2 2 2 3 5 4 20 0 2 1 1 27 49 6 16 12 19 11 14 25 21 72 17 17 3 9 200 1st Half: 12-25 48.0% 2nd Half: 15-24 62.5% 1st Half: 3-8 37.5% 2nd Half: 3-8 37.5% 2nd Half: 7-13 53.8% HOME TEAM: New Mexico 19-6, 6-4 MWC tot-fg 3-pt fg fga fg 6 13 0 4 5 3 7 9 2 ## Player 13 CHIOTTI, David 21 NEALE, Alfred 33 GRANGER, Danny fga ft fta of de tot pf O 4 6 3 2 5 2 4 4 4 1 4 5 O 3 4 4 2 1 3 1 tp a to blk 16 2 1 0 15 0 0 0 20 5 1 0 15 5 3 0 7 3 1 1 1 0 1 0 min 26 29 25 s 1 0 2 1 g 5 9 g 3 3 0 0 2 4 0 0 02 DEVRIES, Troy 05 WALTERS, Mark 00 OSBY, Bambale 2 0 0 1 4 0 4 4 1 2 0 0 0 0 0 0 6 1 0 4 0 5 1 0 2 0 2 3 1 0 33 31 1 4 0 2 2 0 0 0 0 WALTER, Kellen 20 WALL, Ryan 22 HART, Jeff 24 PRENTICE, Da 1 0 2 0 0 1 0 0 1 1 0 2 0 5 1 3 0 0 1 4 0 1 0 0 PRENTICE, Darren 25 HARDEN, Blake 32 DANRIDGE, Tony TEAM 31 50 13 19 16 23 8 14 22 14 91 22 12 1 10200 1st Half: 19:25 76.0% 2nd Half: 19:25 48.0% Geme: 62.0% DEADBALL 1st Half: 7-9 77.8% 2nd Half: 6-10 60.0% Geme: 68.4% REBOUNDS 1st Half: 6-11 54.5% 2nd Half: 10-12 83.3% Geme: 69.6% 3 Officials: Verne Harris, Randy McCall, Mark Reischling Technical fouls: BYU-None. New Mexico-GRANGER, Danny.

LAST YEAR'S BOX — IN PROVO

32 40 72 51 40 91

Points in the paint-BY 34,NM 32. Points off turnovers-BY 10,NM 19. 2nd chance points-BY 15,NM 11. Fast break points-BY 6,NM 4. Bench points-BY 32,NM 18. Score tied-0 times. Lead changes-0 times

01/24/05 8:07 PM at Marriott VISITORS: New Mexico 14:5, 1:3

Attendance: 16087 Score by Periods BYU

New Mexico

			to	t-fg	3-р	t			reb	oun	ds							
##	Player		fg	fga	fg	fga	ft	fta	of	de	tot	pf	tp	а	to	blk	s	min
13	CHIOTTI, David	d 1	f 2	3	Ő	Ő	0	2	1	3	4	Ö	4	1	1	1	0	11
21	NEALE, Alfred	1	f 5	15	1	5	1	1	3	3	6	3	12	2	1	0	0	33
02	DEVRIES, Troy	,	g 2	5	2	4	0	0	0	3	3	2	6	0	2	0	0	30
03	COLLINS, Kris		g 2	5	0	1	3	6	1	3	4	1	7	4	3	0	1	33
05	WALTERS, Ma	ark	g 3	12	1	2	2	2	0	2	2	4	9	0	0	0	2	32
00	OSBY, Bambal	le	0	1	0	0	0	0	0	1	1	1	0	0	2	0	0	8
20	WALL, Ryan		- 1	1	0	0	0	0	0	1	1	2	2	0	0	0	1	9
22	HART, Jeff		0	0	0	0	0	0	0	0	0	0	0	0	0	0	0	1
24	PRENTICE, Da	irren	- 1	2	1	1	0	0	0	0	0	1	3	0	0	0	0	5
25	HARDEN, Blak	æ	0	0	0	0	1	2	0	2	2	0	1	1	2	0	0	10
32	DANRIDGE, To	ny	- 1	5	0	0	0	0	2	3	5	1	2	0	0	0	0	15
35	PHALER, Sear	n	1	6	0	2	5	5	2	1	3	0	7	1	0	0	0	13
	TEAM								1	2	3							
	Totals		18	55	5	15	12	18	10	24	34	15	53	9	11	1	4	200
TO	TAL FG%	1st Half:	10-2	9 34.	5%	2nd	Half	8-2	6 30	0.8%		Ga	ne: 3	32.7	%	DEA	ADB	BALL
3-6	t. FG%	1st Half:	4-7 5	7.1%		2nd	Half	: 1-8	12.5	5%		Ga	ne: 3	33.3	%	REE	30U	INDS
F1	hrow %	1st Half:	1-42	5.0%		2nd	Half	: 11-	14 7	8.69	6	Ga	ne: 6	66.7	%	4		

HOME TEAM: Brigham Young 7-13, 1-4																		
		•	tot	-fg	3-pt				reb	oun	ds							
##	Player		fg	fga	fg	fga	ft	fta	of	de	tot	pf	tp	а	to	blk	s	min
03	YOUNG, Keena	f	6	8	0	0	2	3	2	5	7	3	14	0	0	1	1	36
23	BALDERSON, Jim	my f	0	4	0	2	0	0	0	3	3	1	0	0	2	0	0	11
43	DAWES, Derek	· c	6	7	0	0	2	2	4	6	10	4	14	2	1	4	1	32
01	HALL, Mike	g	7	18	1	6	1	3	3	5	8	1	16	2	0	0	1	38
13	AINGE, Austin	g	0	6	0	4	0	0	0	4	4	4	0	8	2	0	1	23
02	ROSE, Mike		7	12	5	9	2	2	1	2	3	1	21	1	1	0	1	29
10	NASHIF, Terry		0	1	0	1	3	4	0	2	2	0	3	3	1	0	1	12
12	REICHNER, Brock		0	0	0	0	0	0	0	0	0	0	0	0	0	0	0	1
20	BURGESS, Sam		0	2	0	1	0	0	0	1	1	1	0	1	1	0	0	8
41	MEADS, Garner		0	0	0	0	0	0	0	0	0	0	0	1	0	0	0	3
54	MILES, Chris		0	0	0	0	0	0	0	1	1	1	0	0	2	0	0	7
	TEAM								1		1							
	Totals		26	58	6	23	10	14	11	29	40	16	68	18	10	5	6	200
					201						,	_			.,			
		Half: 1				2nd					-		ne: 4		-	DEA		
		Half: 2			%	2nd							ne: 2				BUL	INDS
F 11	row % 1st	Half: 3	13 1	JU%		2nd	Halt:	/-1	1 63	.6%		Gar	ne: 7	1.49	6	1		

Officials: Bob Staffen, Stanley Reynolds, Mark Whitehead Technical fouls: New Mexico-None. Brigham Young-None. Attendance: 12161 Score by Periods 1st 2nd Total New Mexico 25 28 53 Brigham Young 32 35 68

Brigham Young

Points in the paint-NM 26,BY 34. Points off turnovers-NM 9,BY 17. 2nd chance points-NM 7,BY 11. Fast break points-NM 0,BY 10. Bench points-NM 15,BY 24. Score tied-0 times. Lead changes-1 time.

LAST YEAR IN ALBUQUERQUE — LOBOS SHOOT BY COUGARS

ALBUQUERQUE, N.M. (Feb. 19, 2005) - It was a tough night for the Cougars in New Mexico as sharp shooting and phenomenal play by Danny Granger gave the Lobos a 91-72 victory in the Pit to avoid a Cougar season sweep. Granger led the Lobos with 20 points, three rebounds and five assists, as New Mexico connected on 31-of-50 shots to shoot 62 percent from the field. Despite the loss, the Cougars shot an outstanding 55 percent from the field, with center Jared Jensen scoring on nine of his 10 shots to finish the game with 20 points and five rebounds. It was all Lobos in the first half with Danny Granger leading the way. The first basket came from a deep three-pointer by Granger to begin a 7-0 run as New Mexico never trailed. Jensen carried the Cougars as long as he could, scoring 10 points on 4-4 shooting, but foul trouble took Jensen out of the game. Without Cougar forwards Garner Meads and Keena Young, who were both out due to injury, BYU had no answer for Granger. The senior forward finished the half with 12 points, including a 2-point basket at the buzzer. New Mexico went into halftime with a 54-35 advantage and the largest lead of the half at 19 points. The Cougars finished the half shooting 48 percent from the field, while the Lobos shot an astonishing 76 percent from the floor. The hot shooting continued for the Lobos in the second half, never allowing the Cougars to crawl their way back into the game. Cougar guard Brock Reichner got his first start of a half this season and delivered for the Cougars during his 17 minutes of play, hitting a deep three-pointer to give BYU its first points of the second half. Jensen continued to battle in the post, adding another 10 points. With the loss against the Lobos, the Cougars have now dropped their eighth league game and are currently in seventh place, one game ahead of the Colorado State Rams, with a 3-8 record.

WHAT FORMER BYU COACH STEVE CLEVELAND HAD TO SAY AFTER THE GAME AT UNM LAST YEAR "New Mexico played and shot the ball very well tonight. With how they played, we couldn't have beaten them no matter how well we shot. Jared (Jensen) was just exhausted after the game. He missed practice this week with the flu. He helped us be more efficient offensively with his play inside. He did a very nice job tonight. I give Chris Miles credit. He was put in a difficult position with Keena (Young) and Garner (Meads) not able to play. (Danny) Granger is a mismatch for him. Chris also hit his two shots and did some nice things.

LAST YEAR IN PROVO — DAWES LEADS BYU TO FIRST MWC VICTORY

PROVO, Utah (Jan. 24, 2005) - A career night for sophomore center Derek Dawes sparked BYU to a 68-53 win over New Mexico Monday at the Marriott Center, the Cougars' first Mountain West Conference victory of the season. The win improved BYU's record to 7-13 overall and 1-4 in the MWC while the Lobos dropped to 14-5 and 1-3. Dawes set career-highs in points and blocks with 14 and five while he tied a career-high with 10 rebounds. It was also his first career double-double. Sophomore forward Keena Young tied his career-high with 14 points and added seven rebounds. Sophomore guard Mike Rose led all scorers with 21 points while senior guard Mike Hall added 16. Sophomore guard Austin Ainge also tied his career-high with eight assists. Alfred Neale was the high scorer for New Mexico with 12 points, the only Lobo in double figures. Mark Walters was second on the team with nine points. Neale was also the top Lobo on the glass, collecting six boards. For the game, BYU shot 44.8 percent (26-58) and limited the Lobos to 32.7 percent (18-55) shooting. The Cougars scored 17 points on 11 New Mexico turnovers and won the battle of the boards, 40-34. The Lobos took their only lead of the night when Troy DeVries hit a three pointer for the game's opening basket. After Dawes hit the Cougars' first basket, Young scored to give BYU the lead for good. Dawes was strong throughout the first period, scoring eight points, grabbing six rebounds and blocking two shots. He hit two free throws to give BYU its biggest lead of the half at 24-16. The Lobos cut into the Cougar lead as Neale ran off five consecutive points to cut the lead to 24-22. But BYU would not allow the Lobos to get any closer as the Cougars ended the half on a 9-3 run to go into the locker room up 33-25. Rose capped the run with a three-pointer in the waning seconds of the first frame. Young was the high man of the half, finishing with 11 points and four rebounds. Rose and Hall each contributed seven while Ainge dished out four assists. As New Mexico came out cold to start the second period, missing its first five shots, BYU kept pushing. Dawes kept the Cougar run alive with a dunk on the opening possession, and Ainge connected with Hall on a fast break layup moments later to extend the advantage to 12 at 37-25. Another layup by Dawes pushed the BYU lead to 14. With a 16-point cushion at 42-26, the Cougars opened the door for the Lobos to make a run. New Mexico took advantage, scoring 12 straight points to get back into the game at 42-38. However, Rose kept New Mexico at bay, connecting from beyond the arc to spark a 13-4 BYU run and adding back-to-back treys to put the Cougars up 55-42. The lead was enough for BYU to coast to the 68-53 win.

WHAT FORMER BYU COACH STEVE CLEVELAND HAD TO SAY AFTER THE GAME IN PROVO LAST YEAR "We're preparing next year's team in the process. We've got some guys who haven't played a lot. Dawes is our future, but he just needs playing time. The effort has been there the last two games but the execution needs to improve. This group of guys is a special group of people. They found a way to win and they'll do it again."




LAST YEAR'S BOX — MWC TOURNAMENT (QUARTERFINALS) 03-10-05 7:00 pm at Denver, Colorado (Pep VISITORS: Brigham Young University 9-21 totfg 3-pt fg fga fg 5 14 1 7 13 0 2 6 1 2 6 1 of de tot pf 2 1 3 3 3 3 6 2 2 3 5 4 0 5 5 1 fga 6 0 2 4 tp 13 19 6 5 Player HALL, Mike JENSEN, Jared REICHNER, Brock s 2 1 0 2 5 1 0 AINGE, Austin 23 BALDERSON, Jimmy g 2 02 ROSE, Mike 2 10 NASHIF, Terry 1 2 6 1 2 3 1 1 5 1 0 3 0 0 0 0 0 0 2 0 0 0 0 0 0 3 3 2 3 3 1 3 1 1 2 10 NASHIF, Terry 20 BURGESS, Sam 2 0 1 1 0 0 0 0 41 MEADS, Garner 1 4 0 0 8 10 5 1 6 0 0 0 0 0 0 0 0 0 0 0 3 2 5 43 DAWES, Derek 54 MILES, Chris 3 10 0 1 1 1 1 0 0 1 0 0 TFAM 23 63 6 22 19 24 19 23 42 20 71 13 14 4 5 200 1st Half: 11-28 39.3% 1st Half: 4-12 33.3% 1st Half: 2-2 100% 2nd Half: 12-35 34.3% 2nd Half: 2-10 20.0% 2nd Half: 17-22 77.3% HOME TEAM: University of New Mexico 24-6 3-pt fg 0 4 tot-fg fg fga 4 9 5 7 7 13 Player CHIOTTI, David NEALE, Alfred GRANGER, Danny of de tot 0 2 2 2 5 7 3 5 8 0 1 1 0 4 4 0 1 1 fga O 5 3 02 DEVRIES, Troy 05 WALTERS, Ma 00 OSBY, Bambal 01 WALTER, Kelle 20 WALL, Ryan 0 DEVRIES, Troy WALTERS, Mark 33 31 7 3 4 0 3 0 0 0 0 OSBY, Bambale WALTER, Kellen 2 4 2 2 1 0 1 0 0 0 0 0 0 0 0 0 0 0 0 0 4 7 0 0 0 1 1 0 0 0 0 0 22 24 25 HART Jeff PRENTICE, Darren HARDEN, Blake DANRIDGE, Tony 35 PHALER, Sean TEAM Totals... 28 53 10 18 19 28 7 25 32 20 85 26 12 5 10 200 1st Half: 14-30 46,7% 2nd Half: 14-23 60,9% Game: 52.8% DEADBALL 1st Half: 48 50,0% 2nd Half: 6-10 60,0% Game: 55.6% REBOUNDS 1st Half: 7-9 77.8% 2nd Half: 12-19 63,2% Game: 67.9% 4 TOTAL FG% Officials: Scott Thornley, Eric Curry, Mike Giarrantano Technical fouls: Brigham Young University-None. University of New Mexico-None. Attendance: 8249 Score by Periods Brigham Young University University of New Mexico 28 43 71 39 46 85 Points in the paint-BY 26,NM 30. Points off turnovers-BY 10,NM 14. 2nd chance points-BY 12,NM 5. Fast break points-BY 0,NM 6. Bench points-BY 23,NM 20. Score tied-4 times. Lead changes-6 times

LAST YEAR AT MWC TOURNAMENT — Cougars Defeated by Lobos at MWC

DENVER (March 10, 2005) - BYU's season of ups and downs finally came to an end as the Cougars fell to the Mountain West Conference's hottest team, New Mexico, 85-71 in the Pepsi Center at the MWC Tournament. New Mexico has now won seven straight games and is 24-3 with star player Danny Granger in the lineup. The Cougars fought hard early in the first half, building their largest lead at the 16:30 mark to take a 9-4 advantage. Jared Jensen dominated the Lobos in the post, scoring eight of his 19 points to keep the Cougars' lead for over eight minutes of the half. The Lobos eventually heated up from the three-point line thanks to Alfred Neale, who finished the half 3-for-3 from beyond the arc. Neale's final three and 11th point came late in the half, giving New Mexico a 14-point lead. Fortunately for BYU, Brock Reichner would answer right back to Neale's three-pointer, connecting on a deep three to send the Cougars into the locker time at halftime down 11 points, 39-28. In the second half, senior Mike Hall delivered a three-point basket to bring the Cougars to within eight of the Lobos. That would be as close as BYU would get as New Mexico's Granger caught fire, scoring 23 points. The Cougars' effort never slacked throughout the contest. With 12 minutes remaining in the game, BYU would make one final run to bring its deficit to within 11 points. New Mexico put a halt to BYU's run and ended its shooting drought, going on a 6-0 run of its own to take away any hopes for the Cougars advancing to the next round of the MWC Tournament. In addition to Jensen's team-high 19 points, senior Mike Hall scored 13 in the final game of his BYU career, and Derek Dawes added 10. Dawes and Jensen also led the Cougar rebounding effort with six boards each. Jensen finished his four-year BYU career tied for second all-time in career field goal percentage with a 56.7 percent shooting mark. The Cougars finished the game shooting 39 percent to the Lobos 47 percent shooting from the field. As the No. 7 seed, BYU's loss to No. 2-seed New Mexico gives the Cougars a 9-21 overall record to finish the 2004-2005 season.

WHAT FORMER BYU COACH STEVE CLEVELAND HAD TO SAY AFTER THE TOURNAMENT GAME LAST YEAR "New Mexico is a very good basketball team. They're a completely different team with Granger in the lineup. They're really talented and playing with confidence. They're just a better basketball team than we are right now. They're playing with a purpose, like we were last year. Ritchie McKay has put together a very special team and I wish them the best. I want to see them win this Tournament. I'm really proud of our effort. We had a lot of spirit, fight and energy tonight. We competed, but they were just better than us."



Trent Plaisted earned BYU's first MWC Player of the Week award Monday for his performances against TCU and Colorado State last week.

PLAISTED NAMED MWC PLAYER OF THE WEEK

COLORADO SPRINGS, Colo. (Jan. 30, 2006) – BYU forward/center Trent Plaisted was named Mountain West Conference Men's Basketball Player of the Week. This is the first weekly honor of the season and career for Plaisted.

A 6-11 freshman from San Antonio, Texas, Plaisted led the Cougars to conference wins over TCU (89-80 OT) and Colorado State (86-84) last week, establishing career highs in eight different categories in the process. Against TCU, he recorded his second career double-double, scoring a career-high 22 points and pulling down a career-best 16 rebounds. Plaisted, who entered the game shooting 66.7 percent from the free throw line, knocked down all eight of his shots from the stripe while also tying a personal-best in blocked shots (two). Against Colorado State, he scored 15 points and grabbed seven rebounds, setting career highs in assists and steals (three each) along the way.

For the week, Plaisted averaged 18.5 points, 11.5 rebounds, 2.0 assists, 1.5 blocks and 1.5 steals per game, while shooting 51.9 percent (14-for-27) from the field and 90.0 percent (9-for-10) from the free-throw stripe. He leads BYU in scoring (13.1 points per game) and rebounding (5.6 rebounds per game) this season, ranking 10th in the conference in both categories.

MWC Men's Basketball Players of the Week:
Nov. 21 Justin Williams, Sr., F/C, Wyoming
Nov. 28 Jason Smith, So., F, Colorado State
Dec. 5 Antoine Hood, Sr., G, Air Force
Dec. 12 Marcus Slaughter, Jr., F, San Diego State
Dec. 19 Kyle Spain, Fr., F, San Diego State
Dec. 26 Michael Harrison, Jr., F, Colorado State
Justin Williams, Sr., F/C, Wyoming
Jan. 2 John Frye, Jr., C, Air Force
Jan. 9 Dan Nwaelele, Jr., F, Air Force
Jan. 16 Brandon Heath, Jr., G, San Diego State
Brandon Ewing, Fr., G, Wyoming
Jan. 23 Marcus Slaughter, Jr., F, San Diego State

Jan. 30 Trent Plaisted, Fr., F/C, BYU



COUGAR ROSTER BREAKDOWN

STARTERS RETURNING (4)

 Name
 Pos.
 Yr.
 2004-05 Stats

 Austin Ainge
 G
 Jr.
 9.5 ppg, 2.9 rpg, 4.1 apg

 Keena Young
 F
 Jr.
 7.2 ppg, 5.6 rpg

 Jimmy Balderson
 G
 Jr.
 6.7 ppg, 2.3 rpg

 Derek Dawes
 C
 Jr.
 4.9 ppg, 4.6 rpg

STARTERS LOST (3)

 Mike Hall
 G
 Sr.
 13.9 ppg, 3.5 rpg

 Jared Jensen
 C
 Sr.
 8.5 ppg, 4.1 rpg

 *Garner Meads
 F
 So.
 4.4 ppg, 4.3 rpg

OTHER LETTERWINNERS RETURNING (3)

 Mike Rose
 G
 Jr.
 7.7 ppg, 1.7 rpg

 Brock Reichner
 G
 Sr.
 2.5 ppg, 1.5 rpg

 Sam Burgess
 G
 Jr.
 2.1 ppg, 0.9 rpg

OTHER LETTERWINNERS LOST (2)

**Chris Miles F Fr. 2.7 ppg, 2.3 rpg #Joshua Burgess F Jr. 0.6 ppg, 0.4 rpg

REDSHIRTS RETURNING (2)

David Burgess C Fr. (Transferred Dec. 2005)

^ Jermaine Odjegba F Fr. Trent Plaisted F Fr.

NEWCOMERS (5)

 Rashaun Broadus
 G
 6-0
 195
 Jr.

 Lee Cummard
 G
 6-6
 175
 Fr.

 Jackson Emery
 G
 6-3
 175
 Fr.

 "Vuk Ivanovic
 C
 6-10
 250
 Jr.

 Fernando Malaman
 F
 6-9
 215
 Jr.

- * playing career ended due to injury, staying in school to finish degree
- ** Leaving school to serve a two-year LDS Church mission # walk-on player decided to discontinue playing, staying in school to finish degree
- $\ ^{}$ returned from two-year mission, redshirted on 2003 team $\ ^{}$ must sit out 2005-06 season due to transfer rules

BY POSITION

POINT GUARD			
Austin Ainge	6-2	Jr.	
Rashaun Broadus	6-0	Jr.	
Brock Reichner	6-4	Sr.	
SHOOTING GUARD			
Austin Ainge	6-2	Jr.	
Jimmy Balderson	6-6	Jr.	
Sam Burgess	6-3	Jr.	
Lee Cummard	6-6	Fr.	
Jackson Emery	6-3	Fr.	
Brock Reichner	6-4	Sr.	
Mike Rose	6-3	Jr.	
SMALL FORWARD	0.0		
Jimmy Balderson	6-6	Jr.	
Lee Cummard	6-6	Fr.	
Jermaine Odjegba	6-7	Fr.	
Brock Reichner	6-4	Sr.	
Keena Young	6-6	Jr.	
POWER FORWARD			
Fernando Malaman	6-9	.lr	
Trent Plaisted	6-11	Fr	
Keena Young	6-6	Jr.	
%Vuk Ivanovic	6-10	Jr.	
	0		
CENTER			
Derek Dawes	6-11	Jr.	
Trent Plaisted	6-11	Fr.	

6-10 Jr

%must sit out this season due to transfer rules

BYU's LAST OUTING — Balderson, Reichner Lead BYU To Road Win

FORT COLLINS, Colo. (Jan. 28, 2006) – The Cougars snapped their seven-game MWC road losing streak Saturday night with an 86-84 win over Colorado State in Moby Arena thanks to big nights from Jimmy Balderson and Brock Reichner. Balderson finished with a career-high 24 points on 8-for-12 shooting from the floor while Reichner added 23 points on 6-of-10 shooting from the field and a perfect 7-of-7 mark from the free-throw line before fouling out. Trent Plaisted added 15 points and a team-high seven rebounds, and Fernando Malaman contributed 10 points. BYU started the game slow, making just one of its first eight shots while watching the Rams drain seven of their first eight and jump out to a 17-6 lead. Reichner singlehandedly kept the Cougars in the game, scoring BYU's first 10 points until Malaman stroked a three-pointer at the 12:21 mark. The Cougars recorded six turnovers in the first 4:40, resulting in 11 CSU points. With his team, down 11, junior Austin Ainge entered the game at the point guard spot and got the Cougar offense clicking, as BYU went on a 30-11 run over the next seven minutes to take a 36-28 lead. The run featured 12 points from Balderson and two dunks from Plaisted, including a spectacular one-handed slam off of an alleyoop pass from Austin Ainge on the fastbreak. The Rams attempted a comeback late in the first half as they held BYU to just one field goal in 5:42 to take a 39-38 advantage. But the lead was short-lived as the Cougars scored five of the next six points to take a 43-41 lead into the locker room at the half. Colorado State made the first bucket of the second half to retake the lead, but Balderson made quick work of the Rams from there, scoring six points during a 12-4 run to give BYU a 55-47 lead. Colorado State battled back at the free-throw line with a 9-2 spurt featuring five makes from the stripe to cut the lead to just one point at 57-56. But the Cougars answered right back with an 13-2 run to take their largest lead of the game at 70-58 with 10 minutes to play. However, BYU went cold from the floor from there, going 7:21 without a field goal and allowing the Rams to take their first lead since the opening bucket of the half at 78-77 with 2:56 left to play. With the fans going wild, Reichner stroked a three-pointer on the other end to give the Cougars an 80-78 advantage. The Rams threatened again with two free-throw opportunities but could not convert the second shot, allowing Rashaun Broadus to drain a three-pointer off the fastbreak for a four-point cushion with just under two minutes to play. Colorado State sank two free throws but Balderson converted a layin to maintain BYU's lead. But Colorado State was not going down easily, stroking a three-pointer on its next trip down the floor to cut the lead to one point with 55 seconds left to play. A turnover by Balderson gave the Rams the chance play for the win with 33 seconds left but a missed jumper and a subsequent rebound by Malaman with 14 seconds to play took the wind out of the Rams' sails.

WHAT WAS SAID AFTER THE GAME ...

BYU Head Coach Dave Rose

- "Jimmy really stepped up tonight, and Brock played like a leader and settled things down. Trent made the big plays we needed. Those are the guys that we need to play well in order to win, and they did for us tonight. They made the big plays when we needed them."
- "Trent's dunk was spectacular. When Austin let that pass go, I thought it would be our eighth or ninth turnover. I never thought he would make the dunk. To see it go down like that was amazing. It was one of the best dunks I've ever seen in my experience at any level."
- "This has been a big week for our team. We got down early tonight, but we've shown that we have the character to overcome challenges and have good results. Both teams played hard tonight and left everything out there on the floor. I'm just proud of our guys for finishing it off and getting the win."
- "I really believe that this win had a lot to do with our win on Wednesday night against TCU. You can just see the guys start to believe that they can win games. There's just a feeling in this group that it's going to happen."
- "The press gave us some problems early but once we figured it out, it actually helped us because we were able to attack it and break it and then score out of it. Our quickness gave us an advantage."

BYU NOTES FROM LAST OUTING

- Individual Career Highs: Jimmy Balderson 24 points; Brock Reichner 4 steals; Trent Plaisted 3 assists.
- Team Season Highs/Lows: Steals 17; Highest Field Goal Percentage Allowed in the First Half .650.
- The Cougars' win at CSU snaps a seven-game MWC road losing streak dating back to Feb. 5, 2005.
- BYU's 57 percent mark from three-point range marks the first time in conference play that the Cougars have shot over 40 percent from beyond the arc. BYU shot over 40 percent from three-point range in five of its 11 nonconference games.
- With a 51 percent mark from the field, BYU had its best shooting night in conference play and its best since a 64.5 percent performance against Eastern Washington.
- BYU's 43 first-half points against Colorado State marks just the third time this season that the Cougars have scored at least 40 in the first half.
- The Cougars' two-point halftime lead (43-41) at CSU marks the first time in five games that BYU has had a lead at the half. On the season, the Cougars are 9-0 when leading at the half and enjoy an average halftime lead of 10.7 points.
- Junior Jimmy Balderson followed up a 10-point outing against TCU with a career-high 24 points at CSU, marking the eighth time this season he has scored in double figures and the 17th time in his career. Balderson entered the CSU game averaging 7.6 ppg.
- Trent Plaisted threw down his 19th and 20th dunks of the season on back-to-back slams in the first half, including a one-handed throwdown off an ally-oop pass from Austin Ainge, and added his 21st dunk of the year in the second half. As a team, the Cougars have recorded 31 dunks on the year.
- Senior walk-on Brock Reichner, who entered the game averaging 10.2 points per contest, scored BYU's first 10 points of the game until Fernando Malaman hit a three-pointer with 12:21 left in the first half. Reichner finished with 23 points before fouling out.
- Reichner also went 7-for-7 from the free-throw line against the Rams, bringing his consecutive free-throws made streak to 19.
- The Cougars began the game 1-for-8 from the field while allowing the Rams to make seven of their first eight shots and jump out to a 17-6 lead.
- After allowing the Rams to record 11 of their first 14 points off of Cougar turnovers, BYU outscored Colorado State 19-2 off of turnovers, including 16 straight, to finish the first half with a 19-13 advantage.
- Junior Austin Ainge made an immediate impact upon entering the game at the 15:19 mark of the first half with BYU down 17-6. With Ainge at the point, the Cougars went on a 30-11 run over the next seven minutes. After taking a 36-28 lead with 7:12 left in the first half, BYU made just one basket in the next 5:42, allowing CSU to go on a 10-2 run and take a 39-38 lead.
- After enjoying their largest lead of the game at 70-58, the Cougars did not make a basket from the field for 7:21, allowing CSU to take a 78-77 lead.



%Vuk Ivanovic

BYU MARGIN OF VICTORY/DEFEAT WINS		LOSSES
1 point 2 points 1 3 points 1 4 points 1 4 points 5 points 5 points 6 points 7 points 1 9 points 1 10 points 1 10 points 1 1 10 points 1 1 14 points 1 1 4 points 1 1 2 points 1 5 points 1 5 points 1 5 points 1 5 points 1 1 2 2 2 2 2 2 2 2 2 2 3 0 plus points 1 1 3 1 3 1		1
CURRENT BYU STREAKS	05-06	Overall
Current won/loss streak At home On the road On a neutral floor At home vs. Nonconference At home vs. MWC On the road vs. Nonconference On the road vs. MWC On a neutral floor vs. Nonconference On a neutral floor vs. MWC at regular-season tournament at MWC Tournament at NCAA Tournament at NIT	2 wins 9-0 1-0 6-0 3-0 0-2 1-0 0-0 0-0 0-0 0-0	same same same same same same same same
BYU'S 2005-06 RECORD WHEN At home		0.4
On the road On a neutral floor On Television On ESPN On ESPN2 On ESPN2 On SPN+Plus On ABC On CBS On SportsWest On other local broadcast TV On Monday On Tuesday On Wednesday On Wednesday On Thursday On Friday On Saturday Coming off a loss Had two or more days between last game Playing the next day after a game BYU scores between 90-99 points BYU scores between 80-89 points BYU scores between 80-69 points BYU scores between 60-69 points BYU scores between 80-89 point BYU scores between 80-89 point BYU scores between 80-89 points BYU scores between 60-69 points BYU scores between 60-69 points BYU scores between 80-89 point Opponent scores between 70-79 poin Opponent scores between 50-59 poin Opponent scores between 50-59 poin Opponent scores below 50 points BYU leads at half BYU leads with 5 minutes left Opponent leads with 5 minutes left BYU leads with 1 minute left Score tied with 5 minutes left BYU leads with 1 minute left Game goes into overtime BYU shoots 50 % or better Opponent shoots 50 % or better BYU outshoots 50 % or better BYU outshoots 50 % or better BYU and opponent Opponent outrebounds BYU BYU and opponent tie in rebounds vs. 2005 conference champions vs. 2005 conference champions	ame	25 104 100 100 100 100 100 100 100 100 100

COMEBACK COUGARS

With its 12-6 overall record, BYU has yet to suffer consecutive defeats this season, having bounced back from each loss with victory. BYU had alternated wins and losses since beginning league play before getting backto-back wins against TCU at home and Colorado State on the road. BYU's three conference road defeats have been against the MWC's top three teams in the standings in San Diego State, UNLV and Air Force. The Cougars have achieved four winning streaks this year — two three-game streaks and two two-game streaks. A win at New Mexico would extend BYU's current winning streak to three games.

MAGIC NUMBER: 70

BYU is 8-0 this season when holding opponents under 70 points and 4-6 when allowing opponents to surpass the 70-point threshold. Cougar foes are currently averaging 71.1 points per game. BYU is also 10-3 when scoring 70 or more points and 2-3 when falling below the 70-point mark. The Cougars lead the league in scoring, averaging 77.1 ppg.

ON THE BOARDS

BYU stepped up on the boards in its three games prior to Colorado State, outrebounding its opponents by an average of 5.3 rpg, 41.3 to 36.0. Prior to a +9 rebounding margin against TCU, BYU outrebounded the league's top two rebounding teams in Wyoming (43-38) and SDSU (38-34). The Cougars are 6-3 this season when outrebounding opponents and are second in the MWC in rebounding in conference play (36.3) and third in rebounding margin (+2.4) in conference play.

FOR STARTERS

Overall this year, eight players have started while Coach Dave Rose has used six starting lineups. Junior Rashaun Broadus reappeared in the starting lineup against Colorado State while junior Keena Young made his third start of the season. Trent Plaisted has started each game while Fernando Malaman has started every game but the last three, Brock Reichner has started 17 games, Broadus 15 games, Jimmy Balderson nine games and Austin Ainge four games. Lee Cummard has nine starts, the last nine games. The majority of BYU's starting lineups have featured two freshmen (Plaisted and Cummard), two junior transfers (Broadus and Malaman) and one senior (Reichner). Reichner is the only one of the five to have started a Division I game prior to this season. He made two starts late last year in his first season at BYU. Five Cougars who started between seven and 23 games on last year's team (Ainge, 23 starts; Balderson, 16 starts; Young, 15 starts, Derek Dawes, 13 starts; Mike Rose, 7 starts; have primarily been coming off the bench.

BYU STARTING LINEU	PS								
Opponent	(1)	(2)	(3)	(4)	(5)				
Loyola Marymount	Broadus	Ainge	Balderson	Malaman	Plaisted				
Washington State	Broadus	Reichner	Balderson	Malaman	Plaisted				
Southern Utah	Broadus	Reichner	Balderson	Malaman	Plaisted				
vs. Lamar	Broadus	Reichner	Balderson	Malaman	Plaisted				
USC	Broadus	Reichner	Balderson	Malaman	Plaisted				
Boise State	Broadus	Reichner	Balderson	Malaman	Plaisted				
Northern Kentucky	Broadus	Reichner	Balderson	Malaman	Plaisted				
Weber State	Broadus	Reichner	Balderson	Malaman	Plaisted				
Utah State	Broadus	Reichner	Balderson	Malaman	Plaisted				
Eastern Washington	Broadus	Reichner	Cummard	Malaman	Plaisted				
Tulsa	Broadus	Reichner	Cummard	Malaman	Plaisted				
@ Air Force	Broadus	Reichner	Cummard	Malaman	Plaisted				
Utah	Broadus	Reichner	Cummard	Malaman	Plaisted				
@ UNLV	Broadus	Reichner	Cummard	Malaman	Plaisted				
l .		Reichner	Cummard	Malaman	Plaisted				
Wyoming	Ainge	Reichner	Cummard		Plaisted				
San Diego State TCU	Ainge	Reichner	Cummard	Young	Plaisted				
© Colorado State	Ainge			Young					
	Broadus	Reichner	Cummard	Young	Plaisted				
New Mexico									
Air Force									
@ Utah									
UNLV									
@ Wyoming									
San Diego State									
@ TCU									
Colorado State									
New Mexico									
WON-LOSS RECORDS	/STARTING L	INEUP							
RECORD	(1)	(2)	(3)	(4)	(5)				
0-1	Broadus	Ainge	Balderson	Malaman	Plaisted				
6-2	Broadus	Reichner	Balderson	Malaman	Plaisted				
3-2	Broadus	Reichner	Cummard	Malaman	Plaisted				
1-0	Ainge	Reichner	Cummard	Malaman	Plaisted				
1-1	Ainge	Reichner	Cummard	Young	Plaisted				
1-0	Broadus	Reichner	Cummard	Young	Plaisted				
2005-06 RECORD WI	HEN								
Trent Plaisted starts		12-6 (18 sta	erts)						
Brock Reichner starts	;	12-5 (17 sta	,						
Rashaun Broadus star	rts	10-5 (15 sta	,						
Fernando Malaman st		10-5 (15 sta							
Jimmy Balderson star		6-3 (9 start							
Lee Cummard starts		6-3 (9 start	,						
Austin Ainge starts		2-2 (4 start	•						
Keena Young starts		2-1 (3 start	•						
Nacina roung starts			٠,						



COUGAR MILESTONES

CAREER Name Austin Ainge Jimmy Balderson Derek Dawes Trent Plaisted Mike Rose Mike Rose	Category Assists Free Throws Free Throws Field Goals Minutes Rebounds	Needs 14 12 17 14 38	To Reach 200 100 100 100 1,000
SEASON Name Brock Reichner Keena Young Fernando Malaman BYU BYU BYU	Category Points Rebounds Rebounds Field Goals Points Fans	Needs 3 2 26 6 113 5,553	To Reach 200 100 100 500 1,500 100,000
ALL-TIME Name BYU BYU	Category MC Games Wins	Needs 3 7	To Reach 500 1,500

\$1 AT 1 P.M.

Tickets to BYU's game against Air Force on Saturday will be available for just \$1 for seats above the concourse level. "Our goal is to pack the Marriott Center by providing our fans an opportunity to come and watch a very good and exciting BYU basketball team," said BYU Marketing Director Tony Jewkes. "This is a very important conference game against an excellent Air Force team." The game tips off at 1 p.m.

MAKING NOISE

Trent Plaisted improved his play in the last four games, averaging 9.3 boards while scoring 16.5 points. Prior to that, Plaisted was averaging 12.1 points and 4.5 rebounds per game. The redshirt freshman is now averaging 13.1 points and 5.6 rebounds per contest. As a team, BYU has shot 81.0 percent (81-of-100) from the line in its last four games, improving its season percentage to 71.5 percent. BYU is now second overall in the MWC in free-throw percentage and first in league play (.792).

BYU REDSHIRTS: SAM BURGESS, VUK IVANOVIC

Junior guard Sam Burgess is redshirting this season. The 6-foot-3 guard from Alpine, Utah, is one of nine juniors on the roster this year. Fellow junior Vuk Ivanovic will also redshirt while he sits out the season due to NCAA transfer rules.

TRANSFERRED: DAVID BURGESS

David Burgess, a 6-foot-10 redshirt freshman center, announced on Dec. 15 that he was transferring from BYU to complete his eligibility. BYU granted his request for a release. Burgess appeared in three of seven games this year, averaging 0.7 points and 1.7 rebounds. Said Burgess, "I thoroughly enjoyed my time at BYU and I think Coach Rose is an unbelievable coach but his system just isn't a good fit for me personally. When I signed, Coach Cleveland's system was a half-court offense, which fits me better as a player. I was excited for Coach Rose to be named the coach and I worked hard to lose some weight and try to prepare myself for his system but it's just not the best fit for me." Burgess has since announced he will transfer to Gonzaga.

SCORING FOR THE COUGARS

BYU is averaging an MWC-leading 77.1 ppg led by redshirt freshman Trent Plaisted's 13.1 points per game. Six different Cougars have led the team in scoring in BYU's first 18 games. Plaisted has led BYU seven times (20 at USC, 13 vs. Southern Utah, 19 vs. Boise State, 15 vs. Weber State, 16 vs. Tulsa, 17 vs. Wyoming and 22 vs. TCU), and junior Keena Young has led the team four times (12 vs. Northern Kentucky, 15 vs. Eastern Washington, 16 at Air Force and 16 at San Diego State) while junior Jimmy Balderson has led the team three times (18 vs. Loyola Marymount, 21 vs. Lamar and 24 at Colorado State), senior Brock Reichner has led the team twice (18 at Washington State and 26 at Utah State) and juniors Rashaun Broadus (17 vs. Utah) and Fernando Malaman (13 at UNLV) have led the Cougars once. Eleven different Cougars have had a double-digit scoring outing for BYU this year (all except Jermaine Odjegba, high of 2).

HALFTIME REPORT

With its win against Colorado State, BYU is now 9-0 when leading at the half and 3-6 when trailing with all three wins coming at home. The Cougars' average halftime lead is 10.7 points, and they have led by double digits six times. BYU has been more impressive in the second half this season. The Cougars have outscored their opponents in the second period of play in all but four games this year (42-41 vs. Loyola Marymount, 45-42 at UNLV, 46-37 at San Diego State, 43-43 at Colorado State). BYU averages 5.7 more second-half points than its opponents.

SCORING BY HALF (BYL	J-OPPONENT)							
	FIRST HALF	(Margin)	FIELD GOAL %	SECOND HALF	(Margin)	FIELD GOAL %	FINAL	(Margin)	FIELD GOAL %
Loyola Marymount	30-41	(-11)	42.9-48.7	41-42	(- 1)	40.6-46.2	71-83	(-12)	41.7-47.7
Washington State	34-30	(+4)	56.5-62.5	42-38	(+4)	54.2-50.0	76-68	(+8)	55.3-54.8
Southern Utah	37-25	(+12)	50.0-36.0	49 -36	(+13)	66.7- 25.0	86-61	(+25)	58.5-30.6
v. Lamar	48-35	(+13)	65.5-40.0	49 -39	(+10)	48.5-41.7	97 -74	(+23)	56.5-40.8
@ USC	26-34	(-8)	39.1-34.5	42-40	(+2)	36.1-48.0	68-74	(-6)	37.3-40.7
Boise State	36-44	(-8)	38.7-51.4	44-33	(+11)	48.6-44.8	80-77	(+3)	43.9-48.4
Northern Kentucky	35-23	(+12)	65.2-41.7	30-23	(+7)	46.2-33.3	65- 46	(+19)	55.1-37.8
Weber State	36-22	(+14)	43.3-25.8	44-32	(+12)	45.2-31.4	80-54	(+26)	44.3-28.8
@ Utah State	32- 47	(-15)	41.4-63.3	48-44	[+4]	50.0-56.7	80- 91	(-11)	46.0- 60.0
Eastern Washington	53 -34	(+19)	71.9 -42.4	44-32	(+12)	56.7-31.0	97 -66	(+31)	64.5 -37.1
Tulsa	38- 21	(+17)	41.9-29.4	30 -28	(+2)	44.4-30.8	68-49	(+19)	43.1-30.2
@ Air Force	23 -42	(-19)	36.0-55.6	36-33	(+3)	44.1-47.4	59 -75	(-16)	40.7-52.2
Utah	34-30	(+4)	40.6-37.9	38-30	(+8)	50.0-44.0	72-60	(+12)	45.0-40.7
@ UNLV	30-37	(-7)	45.5-48.3	42-45	(-3)	40.6-50.0	72-82	(-10)	42.6-49.2
Wyoming	36-38	(-2)	40.0-51.9	44-29	(+15)	44.4-25.8	80-67	(+13)	41.9-37.9
@ San Diego State	24-42	(-18)	37.0-39.4	37- 46	(-9)	37.5- 66.7	61-88	(-27)	37.3-51.7
TCU	29-41	(-12)	28.1-50.0	43-31	(+12)	46.7-37.5	89-80	(+9) OT	39.7-42.6
@ Colorado State	43-41	(+2)	48.4- 65.2	43-43	(0)	53.8-52.0	86-84	(+2)	50.9-58.3
New Mexico									
Air Force									
@ Utah									
UNLV									
Wyoming									
San Diego State									
@ TCU									
Colorado State									
New Mexico									
SEASON TOTALS (avg. margin) 624-627	(-0.17)		746-644	(+5.7)		1387-1279	(+6.0)	



BYU BASKETBALL ON KSL NEWSRADIO

(102.7 FM and 1160 AM)

The "Voice of the Cougars" is KSL Newsradio 1160's Greg Wrubell. He is in his 10th season as the play-by-play voice of BYU basketball. Wrubell, also the voice of BYU foot-



Greg Wrubell

ball, is joined by former Cougar lettermen
Mark Durrant and Russell Larson (for select
broadcasts) as color analysts. Durrant has
been part of the KSL broadcast team for nine
years while Larson is in his first season as an
analyst. In addition to live coverage of every
Cougar game, the following programs can be
heard each week on KSL Newsradio.

COACH ROSE ON KSL NEWSRADIO ...

- Coach's Corner with Dave Rose
 Mondays at 8:45 a.m.
- The Dave Rose Show
 Mondays from 7-8 p.m.

THE DAVE ROSE SHOW ON KSL-TV

BYU coach Dave Rose's weekly television show airs each Sunday evening at 11 p.m. on KSL-TV, channel 5 in Salt Lake City.

BYU AT THE POINT

BYU's Rashaun Broadus (4.12 apg) and Austin Ainge (3.11 apg) rank second and seventh, respectively, among Mountain West Conference players in assists per game this season while helping the Cougars lead the MWC in team assists at 17.2 apg. Broadus and Ainge have combined for 88 assists compared to 43 turnovers in BYU's 12 wins while totaling 38 assists and 28 turnovers in the Cougars' six defeats. Broadus has 49 assists and 28 turnovers in the wins with 21 assists and 19 turnovers in the losses. Ainge boasts 39 assists to only 15 turnovers in the victories while totaling 17 assists and 9 turnovers in defeats. With his overall 56 assists to 24 turnovers, Ainge leads the conference in assist/turnover ratio at 2.33 while Broadus ranks fourth (1.49). In BYU's season-opening loss to Loyola Marymount the two guards combined for six assists and five turnovers, and in the loss at USC they totaled seven assists and five turnovers. Broadus and Ainge showed marked improvement in the Cougars' win at Washington State, where the two combined to dish out 10 assists while committing only two turnovers, as each posted a line of a game-high 5 assists with only one turnover. In BYU's victory over Southern Utah, they combined for 13 assists with only one turnover, as Ainge tied a career high with 8 assists without a turnover and Broadus had 3 assists and one turnover while scoring 11 points. Against Lamar, Broadus dished out a career-best 9 assists, including an assist on BYU's first six baskets, while Ainge added two assists to help BYU achieve 22 assists for the second straight game. Broadus recorded a team-high 6 assists against Boise State and the two combined for 7 assists (4 Ainge, 3 Broadus) and only 1 turnover (Broadus) vs. Northern Kentucky and 7 assists (4 Ainge, 3 Broadus) and only 2 turnovers vs. Weber State. Ainge had 7 assists without a turnover at USU while Broadus had 8 assists and 4 turnovers while scoring a career-best 21 points. Broadus tied a careerbest 9 assists while Ainge added 4 to fuel BYU to a season-high 29 assists vs. Eastern Washington. In conference play, Ainge has 16 assists and 13 turnovers while Broadus has 14 assists and 19 turnovers. As a team, BYU has made an assist on 62.7 percent of its field goals this season.

BYU IN THE POST

Trent Plaisted (13.1) leads BYU in scoring while fellow post players Fernando Malaman (8.5) and Keena Young (8.4) are third and fourth, respectively. Plaisted (12.3) and Young (10.3) rank first and third, respectively, in league games. Overall, Malaman is shooting a team-best .563 (63-of-112), fourth in the league. Young, who has made 55.2 percent (58-of-105) of his shots, and Plaisted, who has converted 53.4 percent (86-of-161) of his attempts, rank sixth and 10th, respectively, among MWC players in field goal percentage. Derek Dawes is making .436 (17-of-39). Malaman also boasts a team-leading 50.0 percent success rate (14-of-28) from behind the three-point arc.

BYU ON THE WING

Senior Brock Reichner has started the last 17 games at 2-guard and is second on the team in scoring at 10.9 ppg, including a team-high 32 threes, while junior Jimmy Balderson started the first nine games at small forward and is third in scoring at 8.5 ppg with 12 treys. Balderson scored a career-high 24 points at Colorado State while Reichner added 23. BYU's two freshman wings are playing significant roles. Lee Cummard has started in place of Balderson the last nine games and is averaging 5.8 points in 15.6 minutes while shooting 47.4 percent from the floor. Jackson Emery is shooting 41.3 percent from the floor and has made nine triples while averaging 2.9 points in 9.3 minutes. He has also been a solid defender for the Cougars, often helping guard the opponent's top perimeter player. Junior Mike Rose plays 10.4 minutes in the rotation on the wing, averaging 4.1 points, including 18 treys.

COUGAR OFFENSE

BYU's 77.1 points per game are coming in a variety of ways as the Cougars outscore their opponents in every statistical category on the season. BYU has scored 49 more points in the paint this season, outpacing its opponents underneath in eight games, tying in three and being outscored in seven. The Cougars have also capitalized on opponent miscues in their 18 games to date, scoring 21 more points off of turnovers while outscoring foes in that category in nine games, tying in one and being outscored in eight. BYU enjoys a 38-point advantage in second-chance points, partly due to the Cougars' +2.0 rebounding margin, as BYU has outscored opponents in that category in 10 games. The Cougars' largest advantage, however, comes on the fastbreak as BYU has only been outscored on the break in five games this year, with a 181-119 margin.

OFFENSIVE TRENDS (•	•	DTC OFF TO	(1) (1) (1)	OND CHANCE E	TC (Manaia)	EACTEDEAL D	TC (Manaia)	LADCECT DUN	LADCECTLEAD
	PTS/PAIN	ı (ıvıargın)	PTS OFF T.C	i. (iviarginj	2ND CHANCE P		FASTBREAK P	15 (Iviargin)	LARGEST RUN	LARGEST LEAD
Loyola Marymount	28-28		18-21		11-16	(- 5)	8-4		8-0/ 15-0	7/13
@ Washington State	24-22		18-12		4-6		8-0		8-0/5-0	9/-
Southern Utah	31-4		15-17		10-7		9-0		10-0/7-0	32/2
v. Lamar	38-39		21-18		13-6		20-13		10-0/7-0	27/-
@ USC	22-22		13-15		18-11		2-0		9-0/7-0	8/18
Boise State	40-43		16-16		14-10		6-13		9-0/8-0	12/10
Northern Kentucky	33-16		28-14	(+14)	2-5		15-2	(+13)	9-0/10-0	20/-
Weber State	28-22		14-8		9-4		12-2		10-0/5-0	26/2
@ Utah State	20- 52	(- 32)	15-19		12-13		29-20		9-0/9-0	-/22
Eastern Washington	53 -20	(+33)	18-17		6-8		21-10		14-0 /6-0	36/-
Tulsa	26-8		24-10	(+14)	9-8		8-2		9-0/5-0	27/-
@ Air Force	16-20		6-11		22 -7	(+15)	2-4		8-0/11-0	-/26
Utah	24-22		12-3		14-7		4-0		7-0/6-0	12/6
@ UNLV	28-44	•	7-19		19-15		6-16	(-10)	9-0/10-0	3/18
Wyoming	42-28		21-8		10-12		14-2		13-0/6-0	16/3
@ San Diego State	30-36		5-22	(-17)	16- 18		5-15	(-10)	5-0/11-0	3/ 29
TCU	24-32		22- 30		14-12		2-8		10-0/13-0	9/15
@ Colorado State	32-32		30 -22		12-12		10-8		11-0/11-0	12/11
SEASON TOTALS	539-490		303-282		215-177		181-119			



2005-06 INDIVIDUAL SUPERLATIVES								
Double-Figure Scoring Trent Plaisted Brock Reichner Keena Young Jimmy Balderson Fernando Malaman Rashaun Broadus Mike Rose Austin Ainge Lee Cummard Derek Dawes Jackson Emery	05-06 14 12 8 7 5 2 1 1 1	Career 14 12 17 17 5 15 14 1						
Double-Figure Rebounding Trent Plaisted Keena Young Derek Dawes	2 1 -	2 4 3						
20+ Points Jimmy Balderson Trent Plaisted Brock Reichner Rashaun Broadus Mike Rose Austin Ainge	2 2 2 1 -	4 2 2 1 3 2						
Double-Doubles Trent Plaisted Keena Young Derek Dawes	2 1 -	2 2 1						
Dunks Trent Plaisted Lee Cummard Keena Young Fernando Malaman Derek Dawes Jimmy Balderson BYU Opponents	21 4 3 2 1 - 31 29	21 4 3 2 8 1 -						
3-Pointers Made Brock Reichner Rashaun Broadus Mike Rose Fernando Malaman Jimmy Balderson Lee Cummard Austin Ainge Jackson Emery	32 21 18 14 12 11 9	38 21 102 14 57 11 49						
Consecutive Free Throws Brock Reichner Mike Rose* Lee Cummard Fernando Malaman Jimmy Balderson Jermaine Odjegba* Derek Dawes Keena Young Trent Plaisted Austin Ainge Jackson Emery Rashaun Broadus * Indicates players who are pe	Season 19 9 7 5 11 2 9 14 13 6 6 4 4 erfect from the	Current 19 9 7 3 2 2 1 e line						

SOUR OF INDIVIDING CLIDED VLINES



2005-06 MWC STANDINGS (as of Sunday, Jan. 29)

<u>Team</u>	MWC	<u>Overall</u>	<u>Streak</u>
San Diego State	7-1	14-6	W-6
Air Force	5-2	17-3	W-1
UNLV	5-2	11-8	W-1
BYU	4-3	12-6	W-2
Wyoming	4-3	11-9	L-1
New Mexico	3-4	12-8	L-2
Utah	2-5	9-9	W-1
Colorado State	1-6	12-8	L-4
TCU	1-6	5-16	L-2

UPCOMING MWC SCHEDULE

February 1 [Wednesday] COLORADO STATE at AIR FORCE, 7 p.m. BYU at NEW MEXICO, 7 p.m.

BYU at NEW MEXICO, 7 p.m.
UTAH at WYOMING, 7 p.m.
UNLV at TCU, TBA

February 4 (Saturday)
AIR FORCE at BYU, 1 p.m.
UTAH at NEW MEXICO, 4 p.m.
WYOMING at UNLV, 6 p.m.
SAN DIEGO ST. at COLORADO ST., 7 p.m.

SportsWest KJZZ

ESPN+Plus

ESPN2 SportsWest

BYU IN THE MWC AND NCAA STATISTICAL RATINGS

l	MWC STATS	ALL	CONF	INDIVIDUAL	TOP BYU PLAYER - ALL	TOP BYU PLAYER - CONF.
I	Scoring Offense	1st	2nd	Scoring	Trent Plaisted - 10th	Trent Plaisted - 17th
I	Scoring Defense	8th	8th	Rebounding	Trent Plaisted - 10th	Trent Plaisted - 4th
I	Scoring Margin	3rd	6th	FG Percentage	Fernando Malaman - 4th	Keena Young - 8th
I	FT Percentage	2nd	1st	Assists	Rashaun Broadus - 2nd	Brock Reichner - T13th
I	FG Percentage	4th	8th	FT Percentage	Trent Plaisted - 15th	Brock Reichner - 3rd
I	FG Percentage Defense	6th	7th	Steals	Rashaun Broadus - NR	Rashaun Broadus - T11th
I	3FG Percentage	4th	4th	3-FG Percentage	Fernando Malaman - NR	Brock Reichner - 4th
I	3FG Percentage Defense	e6th	8th	3-FG Made/Game	Brock Reichner - 14th	Brock Reichner - 8th
I	Rebounding Offense	4th	2nd	Blocked Shots	Fernando Malaman - 5th	Trent Plaisted - T7th
I	Rebounding Defense	5th	8th	Assist/TO Ratio	Austin Ainge - 1st	Brock Reichner - NR
I	Rebounding Margin	5th	3rd	Offensive Rebounds	Trent Plaisted - 12th	Trent Plaisted - 4th
I	Blocked Shots	3rd	t-3rd	Defensive Rebounds	Keena Young - T13th	Trent Plaisted - T7th
I	Assists	1st	3rd		Trent Plaisted - T13th	
I	Steals	7th	6th			
I	Turnover Margin	4th	5th	MWC TEAM HIGHS - ALL	BYU RANK	TOTAL
I	Assist/Turnover Ratio	2nd	4th	FG Made	T2nd	40 vs. Eastern Wash.
I	Offensive Rebounds	6th	2nd	Assists	1st	29 vs. Eastern Wash.
I	Defensive Rebounds	2nd	4th	Steals	T1st	17 at Colorado St.
I	3-FG Made/Game	2nd	4th			
I				MWC PLAYER HIGHS - ALL	BYU PLAYER - RANK	TOTAL
١	NCAA STATS	BYU RAM	IK .	3FG Made	Brock Reichner - T2nd	6 at Utah State
١	Assists/Game	39th		3FG Percentage	Mike Rose - T1st	1.000 (4-4) vs. EWU
١	FG Percentage	54th		Assists	Rashaun Broadus - T1st	9 (twice)
١	Scoring Offense	60th				

WEEKLY MWC TELECONFERENCE

Coach Rose will participate in a weekly Mountain West Conference Coaches Teleconference each Monday morning at 10 a.m. MST during the conference season. Out-of-town media are encouraged to participate in the weekly teleconferences to obtain comments from Coach Rose about each week's happenings.

Time	Speaker
10:00 a.m. MT	Moderator opens call
10:02 a.m. MT	Steve Fisher, San Diego State
10:10 a.m. MT	Dave Rose, BYU
10:18 a.m. MT	Dale Layer, Colorado State
10:26 a.m. MT	Ritchie McKay, New Mexico
10:34 a.m. MT	Neil Dougherty, TCU
10:42 a.m. MT	Lon Kruger, UNLV
10:50 a.m. MT	Ray Giacoletti, Utah
10:58 a.m. MT	Jeff Bzdelik, Air Force
11:06 a.m. MT	Steve McClain, Wyoming



BYU TO RETIRE COSIC JERSEY

In an historic event, BYU will retire the uniform of the late Kresimir Cosic on March 4, 2006, during the final regular season home game against New Mexico. The former Cougar great becomes the second BYU men's basketball player to have his jersey retired, joining Danny Ainge.



"Cosic was a great ambassador for both BYU and the game of basketball," said BYU Director of Athletics Tom Holmoe. "His accomplishments on and off the basketball court have impacted the lives of many worldwide. This honor is a well-deserved tribute to a great man."

During his career at BYU, Cosic used his versatile insideoutside game to lead the Cougars in scoring (23.3 points per game) and rebounding (12.8 rebounds per game) as a junior and again as a senior (20.2 ppg, 9.5 rpg). His unselfish attitude also helped him to lead his team in assists

He ranks second on BYU's all-time rebounding list with 919, an average of 11.6 per game, and fourth all-time with a 19.1 career scoring average while recording a BYU-record 47 double-doubles. Behind the play of Cosic, the Cougars won two WAC titles and reached the NCAA Regional Tournament in 1971 and 1972. Cosic was a three-time first-team All-WAC selection and earned All-American accolades following his junior season. He likely would have been a four-year award winner but freshmen were not allowed to play on varsity.

Upon graduation, Cosic became very involved with basketball throughout Europe. He played on four Olympic teams with his native land of Yugoslavia, winning a gold medal in 1980 and two silver medals in 1968 and 1976. He ended his career as the all-time Croatian scoring leader and went on to coach the Yugoslavian National Team for many years.

In September of 1992, Cosic was appointed as the Croatian Deputy Ambassador to the United States. He and his family lived in Washington D.C where he performed his diplomatic duties in the same excellent manner in which he played basketball.

DANNY AINGE HONORED WITH PRESTIGIOUS 2006 NCAA SILVER ANNIVERSARY AWARD

Former BYU basketball great
Danny Ainge was one of six
recipients of the 2006 NCAA
Silver Anniversary Award, presented Saturday, Jan. 7, at the
NCAA Honors Celebration in
Indianapolis. He was presented
the award by former Cougar AllAmerican quarterback Gifford

Nielsen, who received the award in 2003.

Ainge is the third former BYU student-athlete to receive the prestigious award, joining current BYU Faculty Representative Larry EchoHawk (Football, 1970), who was honored in 1995, and Nielsen (Football, 1978).

The award recognizes former student-athletes who completed successful collegiate careers in various sports 25 years ago and went on to excel in their chosen professions. Silver Award winners are selected by the NCAA Honors Committee, which comprises eight athletics administrators at member institutions and nationally distinguished citizens who are former student-athletes.

COUGARS ADD ATHLETICISM DURING EARLY SIGNING PERIOD

Three high school players — Jordan Cameron, a 6-foot-5 swingman from Newbury Park, Calif., Noah Hartsock, a 6-foot-8 power forward from Bartlesville, Okla., and Luiz de Toledo, a 6-foot-7, 220-pound forward from Araraquara, Brazil — signed national letters of intent to play basketball for the Cougars during November's early signing period. BYU increased the program's athleticism with its new additions.

JORDAN CAMERON

A shooting guard/small forward from Newbury Park High School, Jordan Cameron is an athletic player known for his toughness and aggressive style of play. Despite being consistently double-teamed, he averaged a team-leading 18.6 points for coach Steve Johnson's team as a junior last season while adding 6.6 rebounds, three assists and two steals per game to earn first-team All-Marmonte League, second-team All-Ventura County and first-team All-North Los Angeles Region accolades.

With 4.6 40-yard-dash speed and a 39-inch vertical leap, Cameron has earned notice with his athletic play, including being honored as one of the top 16 players at the invitation-only West Coast All-Star Camp.

Showing his athleticism and versatility, Cameron earned all-league honors in football as a junior even though he didn't start playing football until halfway through the season. He pulled in eight touchdown receptions in just five games last year and is on his way to all-league recognition this season as one of the top 15 receivers in the state. To date, he has pulled in 63 receptions, including 11 touchdown catches, for 889 yards to average 98.8 yards per game.

"Jordan is a very competitive, intense player," BYU coach Dave Rose said. "He is an explosive athlete who really knows how to use his athleticism as a scorer."

LUIZ de TOLFDO

An extremely athletic player with excellent size, Luiz de Toledo is a high school senior at Modesto Christian High School, a central California power that went 28-7 last year and finished second in Northern California. Modesto Christian coach Gary Porter has had players sign in recent years with schools such as Kentucky, California, Washington and Oregon State.

This is de Toledo's second year at Modesto Christian, although he had to sit out his first season after arriving from Brazil. His home in Brazil is near the border of the Western Paulista Plateau, approximately 150 miles from Sao Paulo.

BYU has signed four Brazilian players in recent years. The Cougars signed center Rafael Araujo and guard Luiz Lemes in their 2002 class and current Cougar forward Fernando Malaman committed to BYU last spring. Araujo went on to earn All-America honors and become an NBA lottery pick, while Lemes was the Cougars' assist leader on their 2004 NCAA team and is now playing professionally in Brazil. Malaman is a junior in his first year at BYU.

"Luiz is an excellent addition to our program," BYU coach Dave Rose said. "He adds great athleticism to our team. Our staff is excited that Luiz has chosen BYU."

NOAH HARTSOCK

Hartsock averaged 19.9 points and 9.9 rebounds to lead coach Tim Bart's Bartlesville High School team to a 25-3 record and the 6-A state championship game last season. A McDonald's High School All-America nominee, Hartsock was named the Frontier Conference Player of the Year while earning first-team all-state because

A highly skilled offensive player with strong post moves, Hartsock has a soft touch from midrange and a solid stroke behind the three-point arc. He has excellent quickness and strength to complement his size. An Oklahoma Tipoff magazine Fab 5 pick, Hartsock received several tournament MVP awards during the summer playing for the Oklahoma Adidas Pump and Run team.

Hartsock plans to serve a two-year mission for The Church of Jesus Christ of Latter-day Saints before enrolling at BYU. He is the brother-in-law of All-Mountain West Conference BYU women's volleyball player Lindsy Hartsock.

"Noah has great size and can really run for a big guy," BYU coach Dave Rose said. "He is a good scorer in the post, can step out and knock down shots on the perimeter and is a great free-throw shooter."

BYU RECRUITS ROSTER INFORMATION

Jordan Cameron	G/F	6-5	185	Newbury Park, Calif. / Newbury Park HS
Luiz de Toledo	F	6-7	220	Araraquara, Brazil / Modesto Christian High School,
Noah Hartsock	F	6-8	200	Bartlesville, Okla. / Bartlesville HS





Dave Rose was named to succeed Steve Cleveland as BYU Men's Basketball Head Coach on April 11, 2005.

Rose, who has served the past eight seasons as Cleveland's lead assistant, was promoted to BYU's head job two days after Cleveland announced his resignation to take the head-coaching position at Fresno State. A tireless worker, gifted motivator and strong strategist, Rose served as associate head coach the past five seasons and takes over the BYU program with 22 years of coaching experience, including 10 seasons as a head coach at the junior college and high school levels.

Since coming to Provo in 1997 along with

Steve Cleveland, Rose has played a vital role in rebuilding BYU's program from an inherited 1-25 team into a regular NCAA Tournament participant and 20-game winner. BYU has qualified for postseason play five of the past six seasons, including three NCAA bids, while claiming two MWC titles. As associate head coach, Rose fulfilled a variety of responsibilities under coach Cleveland and his efforts earned notice, such as being named the top assistant in the Mountain West Conference by Street & Smith in the 2004-05 College Basketball Preview,

Rose was the team's defensive coordinator and worked with the post players. He possesses a complete knowledge of the game and worked hard in developing the team's defensive game plans. An outstanding teacher, he coached defensive skill development and implemented the defensive game plan. With Rose overseeing the defense, BYU has been the top defensive team in the Mountain West Conference two of the past four seasons.

A strong evaluator of talent with a vast network of coaching connections across the country, Rose has managed BYU's recruiting efforts the past eight seasons. Rose's success as a recruiter is evidenced by his being named one of the top 25 college basketball recruiters in 2004 by Rivals.com. Each year the Cougars have brought in talented newcomers to contribute to and take advantage of the BYU program. The 2004 class was rated No. 17 nationally and No. 3 in the West by Rivals.com. The 2000 recruiting class also ranked in the top-20 nationally.

Proving that Rose has excelled in recruiting and developing players, eight recruits have earned conference newcomer honors or a major conference award in their first season as a Cougar in the eight years Rose has been in Provo. Including Rafael Araujo being named the league's top newcomer by the MWC media members in 2003 (the MWC discontinued the newcomer award that year), five BYU players have been singled out as either the conference newcomer or freshman of the year. Most recently, Mike Hall was named the 2004 MWC Defensive Player of the Year. Below is the list of player honors earned the last eight seasons by Cougar recruits in their first seasons in Provo.

Mike Hall (2003-04 MWC Defensive Player of the Year, third-team All-MWC)

Rafael Araujo (2002-2003 Newcomer of the Year/MWC media poll, third-team All-MWC)

Jared Jensen (2001-2002 MWC Co-Freshman of the Year)

Trent Whiting (2000-2001 MWC Newcomer Team, second-team All-MWC)
Terrell Lyday (1999-2000 MWC Newcomer of the Year, All-Tournament Team)

Mark Bigelow (1998-99 WAC Freshman/Year, Newcomer Team, second-team All-WAC)

Mekeli Wesley (1997-98 WAC Newcomer Team)

Ron Selleaze (1997-98 WAC Newcomer of the Year, Newcomer Team, second-team All-WAC)

Rose has also worked closely with scheduling. BYU has played many of the nation's top teams over the past several years, thanks in part to relationships Rose has developed with programs across the country. His efforts have helped the Cougars receive invitations to tournaments like the 2004 EA SPORTS Maui Invitational, where BYU faced eventual NCAA Champion North Carolina.

Prior to coming to BYU, Rose was head coach at Dixie College in St. George, Utah. Rose compiled a 167-57 record in seven seasons as head coach at Dixie. Rose guided six of his seven teams to national top-20 rankings, including a ranking as high as No. 2, while earning three conference titles. His peers honored him as the 1993 Scenic West Athletic Conference Coach of the Year. While at Dixie, Rose coached three NJCAA All-Americans as well as longtime NBA player Keon Clark. At BYU he recruited and coached two future NBA Draft picks in Rafael Araujo and Travis Hansen.

Before being promoted to the head coaching position at Dixie, Rose served as a Rebel assistant coach under Ken Wagner for three seasons. Rose coached multiple sports

at Millard and Pine View high schools in Utah before joining the staff at Dixie. He was the head basketball coach at Millard for three years from 1983-86. Rose becomes the 17th person to guide the Cougar basketball program since its first season in 1903. He follows the coaching pedigree of Basketball Hall of Fame coach Stan Watts, who is BYU's all-time leader in coaching victories with a 372-254 record from 1949-1972 and also coached at Millard High School and Dixie State College before coming to BYU.

PLAYING CAREER

Rose was a two-sport athlete at Dixie College before transferring to Houston, where he was a shooting guard and co-captain of the famous "Phi Slamma Jamma" team featuring Hakeem Olajuwon and Clyde Drexler. In 1983 his Houston team was ranked No. 1 nationally and finished second in the NCAA tournament. At Houston, Rose played in 1980-81, redshirted in 1981-82, and played his final year in 1982-83.

At Dixie, Rose was first team all-league in both basketball and baseball. Rose was also the Region 18 batting champion hitting .421 as a center fielder. While playing basketball for Houston's Northbrook High School, he led the District 16AAAA in scoring, was selected first team all district and All-Greater Houston, and was named team MVP.

PERSONAL

A native of Houston, Texas, Rose, 47, is married to the former Cheryl Lang and they have three children and one granddaughter. Daughter Chanell played forward on the BYU women's basketball team from 2000-2003 and is married to Brock Reichner, who is a guard on the BYU team. Rose's wife Cheryl is actively involved in helping families who have children with cancer as vice chairperson of the Children with Cancer Christmas Foundation. Rose follows Cleveland as the second returned missionary to serve as BYU men's basketball head coach. Rose served a full-time mission for The Church of Jesus Christ of Latter-day Saints in Manchester, England, from 1977-79 between his two years as a player at Dixie College. His son Garrett returns in August 2005 from his two-year mission in Little Rock, Ark.

COMMUNITY SERVICE

Dave Rose was one of the first coaches in Utah to become involved with Coaches vs. Cancer while at Dixie State College. He helps the Children with Cancer Christmas Foundation and has been a volunteer coach for youth groups. He served on the Academic Excellence Committee at Dixie. Dave and his wife Cheryl were Chamber of Commerce Citizens of the Year in St. George. Cheryl is extremely committed to serving in the community. She received the Beacon of Hope Award in 2005. After Dave got her involved, she now serves as the Vice Chairperson for the Children with Cancer Christmas Foundation. She served on the Utah State Substance Abuse Committee of Higher Education and was on the Washington County Substance Abuse Prevention Team. She spoke across the region about substance abuse while fulfilling an appointment by the U.S. Department of Education as the Regional Coordinator for the Network of Colleges and Universities Committee to the Elimination of Drug and Alcohol Abuse on Campus, serving Utah, Arizona and Nevada. Cheryl has also served on the Women's Conference Board, including a stint as Chairwoman in 1995. Other involvements have included the Washington County Fair Queen Pageant Committee and being the longtime chairwomen for the Miss Santa Clara Pageant.

COMMENTING ON ROSE

"Dave Rose is one of the best coaches I have ever known. He is not only the best at preparing you to succeed against your opponent by preparing game plans but also the greatest motivator I have ever been around. He has a special way to communicate with the players and instill confidence that enables you to play at the highest level every game. When my career at BYU came to an end, he continued to help me choose an agent, go to NBA camps and NBA workouts and begin my professional career. He never stopped supporting and believing in me. I will always be grateful for what he has done for me and continues to do for me now."

- Travis Hansen, Former BYU Cougar and Atlanta Hawk, who played in Spain last year

"I have never been around a coach who had a feel for what makes each player tick like Coach Rose. The game plans he prepared were usually right on, and if we executed them we won the game. He is a coach that you not only want to play for but also would sacrifice almost anything for. He has been one of the most influential people in my basketball career, and I will forever benefit from his lessons on basketball and life. I've never seen any other coach like him."

- Mark Bigelow, Former BYU Cougar, currently playing professionally in Spain

"Coach Rose is one of the main reasons why I came to BYU. He saw me play in junior college, and because of his great vision and recruiting skills, I came to BYU. I enjoyed working with Coach Rose. He taught me a lot. He's a great coach."

- Rafael Araujo, Former BYU Cougar and current Toronto Raptor

ROSE DIVISION I COACHING LEDGER

School	Season	Overall	MWC	MWC Tourney	NCAA/NIT
BYU	2005-06	12-6	4-3	0-0	0-0



2005-06 BYU NUMERICAL ROSTER

NO.	NAME	POS.	HT.	WT	YR.	EXP.	HOMETOWN / PREVIOUS SCHOOL
1	Rashaun Broadus	G	6-0	195	Jr.	TR	Mililani, Hawaii / Western Nebraska CC
2	Mike Rose	G	6-3	185	Jr.	2L	Houston, Texas / Spring Woods HS
3	Keena Young	F	6-6	205	Jr.	1L	Beaumont, Texas / South Plains College
4	Jackson Emery	G	6-3	175	Fr.	HS	Alpine, Utah / Lone Peak HS
10	Vuk Ivanovic	F/C	6-10	250	Jr.	TR	Pancevo, Serbia and Montenegro / Seton Hill University
11	Brock Reichner	G	6-4	205	Sr.	1L	Provo, Utah / Salt Lake Community College
13	Austin Ainge	G	6-2	180	Jr.	2L	Gilbert, Ariz. / Highland HS
15	Fernando Malaman	F	6-9	215	Jr.	TR	Limeira, Brazil / Arizona Western College
20	Sam Burgess	G	6-3	190	Jr.	1L	Alpine, Utah / Snow College
23	Jimmy Balderson	G	6-6	200	Jr.	2L	Magrath, Alberta / Magrath HS
30	Lee Cummard	G	6-6	175	Fr.	HS	Mesa, Ariz. / Mesa HS
41	Jermaine Odjegba	F	6-7	190	Fr.	RS	West Palm Beach, Fla. / Palm Beach Gardens HS
43	Derek Dawes	С	6-11	275	Jr.	2L	Salt Lake City, Utah / Cottonwood HS
44	Trent Plaisted	F	6-11	245	Fr.	RS	San Antonio, Texas / Clark HS

Head Coach: Dave Rose, 1st year (Houston, 1983)

Assistant Coaches: Dave Rice (UNLV, 1991); John Wardenburg (BYU, 1986);

Walter Roese (BYU-Hawaii, 1994)

Director of Basketball Operations: Terry Nashif (BYU, 2005)

Team Trainer: Robert Ramos (BYU, 1995)

PRONUNCIATION GUIDE

RASHAUN BROADUS bro-dus

LEE CUMMARD come-MAHRD

VUK IVANOVIC VOO-k e-VAHN-oh-vich

FERNANDO MALAMAN mah-la-MAHN

JERMAINE ODJEGBA oh-JEHG-bah

TRENT PLAISTED PLAY-sted

BROCK REICHNER RICH-ner

KEENA YOUNG KEY-nah

TERRY NASHIF NASH-if

ROBERT RAMOS RAY-mus

WALTER ROESE row-EESE

SEASON / CAREER HIGHS

# 1	PLAYER BROADUS, Rashaun Career:	POINTS 21 at Utah State same	REBOUNDS 8 at USC same	ASSISTS 9 vs. Lamar, Eastern Washington same
2	ROSE, Mike <i>Career:</i>	12 vs. Loyola Marymount, Eastern Wash. 26 (twice) last vs. Santa Clara 04-05	2 vs. LMU, SUU, Lamar, TCU 6 vs. San Diego St. 04-05	3 vs. Eastern Washington 6 vs. Southern Utah 03-04
3	YOUNG, Keena <i>Career:</i>	16 vs. Wyoming, at Air Force, at SDSU same	11 at Air Force same (also vs. Air Force 04-05)	3 vs. Lamar, TCU 4 at Weber St. 04-05
4	EMERY, Jackson Career:	10 vs. Southern Utah same	6 vs. Northern Kentucky same	5 vs. Northern Kentucky same
11	REICHNER, Brock Career:	26 at Utah State same	6 at San Diego St. same	6 vs. Eastern Washington, TC same
13	AINGE, Austin Career:	12 vs. Wyoming 25 at Colorado St. 04-05	4 vs. Southern Utah, Weber State, Utah 7 vs. Santa Clara 04-05	8 vs. Southern Utah same (also vs. NC St., MSUB, UNM 04-05)
15	MALAMAN, Fernando Career:	17 at Boise State same	8 vs. Wyoming same	4 vs. Loyola Marymount same
23	BALDERSON, Jimmy Career:	24 at Colorado State same	7 vs. Loyola Marymount same (also at UNLV, vs. Wyoming 04-05)	3 vs. Wyoming, Southern Utah 4 at USC 04-05
30	CUMMARD, Lee Career:	13 vs. Wyoming same	7 at Utah State same	4 vs. Wyoming same
41	ODJEGBA, Jermaine Career:	2 vs. Lamar same	2 vs. Southern Utah same	1 vs. Eastern Washington same
43	DAWES, Derek <i>Career:</i>	10 vs. Northern Kentucky 14 vs. UNM 04-05	7 vs. Weber State 10 (3 times) last vs. UNM 04-05	2 vs. Southern Utah same (also vs. Wyo. 00-01, vs. UNM 04-05)
44	PLAISTED, Trent Career:	22 vs. TCU same	16 vs. TCU same	3 at Colorado State same





RASHAUN BROADUS 6-0 • 195 • junior • guard Mililani, Hawaii

LAST OUTING: Recorded 6 points on 2-for-3 shooting from three-point range at Colorado State while adding 2 assists and one steal.

TRACKING BROADUS IN 2005-06: Currently second in the MWC at 4.12 assists per game and ranks fourth in assist/turnover ratio [1.49] ... came off the bench to record 12 points on 3-for-6 shooting from three-point range against TCU, adding a career-high 5 steals ... posted 5 points and one assist in the last minute of regulation during BYU's 11-3 run to force overtime and then hit the Cougars' first shot of overtime, a three-pointer ... tied his career high with 3 three-pointers while scoring 9 points and recording 1 rebound, 1 assist and 1 steal in 23 minutes at UNLV ... scored a team-high 17 points while contributing 6 rebounds and 3 assists in a career-high 36 minutes against Utah ... scored the Cougars' first 6 points of the game and 10 of their first 15 ... dished out a team-high 4 assists at Air Force while contributing 2 points and 4 rebounds ... had 2 points, 2 assists, 4 rebounds and 1 steal in 25 minutes vs. Tulsa ... tied his career-best 9 assists with 7 points, 3 rebounds and 2 steals in 27 minutes vs. Eastern Washington ... scored a career-best 21 points on 7-of-11 shoot-

ing, while adding 8 assists, 2 steals and 1 rebound in 31 minutes at Utah State ... his 7 field goals and 4 free throws were career marks while his 3 triples and 2 steals tied personal bests ... had 6 points on 2-for-3 shooting from three-point range while contributing 3 assists and 2 rebounds against Weber State ... had 7 points, 4 rebounds, 3 assists and 1 steal in 31 minutes against Northern Kentucky ... tied his career high with 11 points against Boise State while adding 7 rebounds, 6 assists and his first blocked shot of the season ... grabbed a career-best 8 rebounds and dished out 5 assists at USC ... dished out a career-best 9 assists, including an assist on each of BYU's first six buckets, while adding a career-high 4 rebounds with 7 points and 1 steal in 23 minutes vs. Lamar in the Delta Center in Salt Lake City ... scored a career-high 11 points with 3 rebounds and 3 treys on perfect 3-for-3 shooting from behind the arc and 4-of-6 accuracy from the floor vs. SUU ... started at Washington State, scoring 6 points in 23 minutes while dishing out five assists, tying for team-high honors ... earned the starting nod at the point in BYU's season opener vs. Loyola Marymount, scoring nine points ... after ankle sprain, he played in the second of BYU's two exhibition games, coming off the bench.

PLAYER SUMMARY: A good ballhandler who can create offensively with his quickness, Rashaun Broadus should be a significant contributor to the Cougars this year as a play-caller, scoring threat and solid defender. Broadus comes to BYU from Western Nebraska Community College were he led his team with 14.6 points per game while making a team-best 57 three-point shots.

PERSONAL: Born in August 1984 in Seattle ... parents are William and Teresa Broadus ... has one brother, William Jr., who also plays basketball at Western Nebraska ... sports hero is Michael Jordan ... enjoys playing X-Box and football ... recruited by Houston, Colorado State, Wyoming, Montana and Portland State ... sociology major.

BROADUS Career Totals vs. New Mexico

GP GS MIN AVG FG FGA PCT 3FG 3FGA PCT FT FTA PCT OFF DEF TOT AVG PF FO A TO BLK STL PTS AVG W-L New Mexico First Meeting

RASHAUN BROADUS	2005	-O	6 G	ama	2-h	v-Ca	me																	
אסטאסוום אוטאווכאוו	- 2 003	-0	U U	alliv	-D	y-02		•																
				TC	TAL		3	3-PTS					REBO	DUNDS	3									
Opponent	Date	GS	Min	FG	FGA	Pct	3FG	FGA	Pct	FT	FTA	Pct	Off	Def	Tot	Avg	PF	FO	Α	TO	Blk	Stl	Pts	Avg
LOYOLA MARYMOUNT LIONS	11-18-05	*	30	4	13	.308	1	3	.333	0	0	.000	0	1	1	1.0	3	0	3	2	0	2	9	9.0
at Washington State Cougars	11/22/05	*	23	2	5	.400	1	2	.500	1	2	.500	0	2	2	1.5	3	0	5	1	0	1	6	7.5
SOUTHERN UTAH THUNDERBIRDS	11-26-05	*	23	4	6	.667	3	3	1.000	0	1	.000	0	3	3	2.0	1	0	3	1	0	1	11	8.7
vs Lamar Cardinals	11-30-05	*	23	3	5	.600	0	1	.000	1	2	.500	0	4	4	2.5	2	0	9	5	0	1	7	8.3
at USC Trojans	12/03/05	*	34	1	8	.125	1	5	.200	0	0	.000	1	7	8	3.6	1	0	5	4	0	0	3	7.2
BOISE STATE BRONCOS	12/07/05	*	31	4	9	.444	0	1	.000	3	7	.429	0	7	7	4.2	2	0	6	3	1	0	11	7.8
NORTHERN KENTUCKY NORSE	12-10-05	*	31	3	8	.375	1	5	.200	0	0	.000	0	4	4	4.1	1	0	3	1	0	1	7	7.7
WEBER STATE WILDCATS	12-17-05	*	23	2	6	.333	2	3	.667	0	0	.000	0	2	2	3.9	1	0	3	2	0	0	6	7.5
at Utah State Aggies	12-22-05	*	31	7	11	.636	3	6	.500	4	6	.667	0	1	1	3.6	2	0	8	4	0	2	21	9.0
EASTERN WASHINGTON EAGLES	12-27-05	*	27	3	7	.429	0	2	.000	1	1	1.000	0	3	3	3.5	1	0	9	2	0	2	7	8.8
TULSA GOLDEN HURRICANE	12-30-05	*	25	0	7	.000	0	3	.000	2	2	1.000	1	3	4	3.5	2	0	2	3	0	1	2	8.2
at Air Force	1/5/06	*	25	1	7	.143	0	2	.000	0	0	.000	0	4	4	3.6	0	0	4	5	0	0	2	7.7
UTAH UTES	1-7-05	*	36	8	13	.615	1	3	.333	0	0	.000	1	5	6	3.8	1	0	3	4	0	2	17	8.4
at UNLV	01/11/06	*	23	3	7	.429	3	5	.600	0	0	.000	0	1	1	3.6	0	0	1	1	0	1	9	8.4
WYOMING COWBOYS	1-18-06		INP-S	uspend	led																			
at SAN DIEGO STATE	1-21-06		19	1	6	.167	0	2	.000	0	1	.000	1	1	2	3.5	2	0	0	3	0	0	2	8.0
TCU HORNED FROGS	1-25-06		32	4	11	.364	3	6	.500	1	2	.500	0	0	0	3.3	2	0	4	3	0	5	12	8.3
at Colorado State	1-28-06	*	22	2	5	.400	2	3	.667	0	2	.000	0	0	0	2.2	2	0	2	3	0	1	6	8.0
Totals		15	458	52	134	.388	21	55	.382	13	26	.500	4	48	52	3.1	26	0	70	47	1	20	138	8.1
Games played: 17																								
Points/game: 8.1																								
FO.D 00.0																								

CAREER HIGHS:

POINTS: 21 at USU (2006)

FG MADE 8 vs. Utah (2006)
FG ATT: 13 vs. LMU, Utah (2006)
FG%: .667 (4-6) vs. SUU (2006)
3FG MADE: 3 vs. SUU, at USU, UNLV,
TCU (2006)
3FG ATT: 6 at USU, vs. TCU (2006)
3FG%: 1.000 (3-3) vs. SUU (2006)
FT MADE: 4 at USU (2006)
FT ATT: 7 vs. BSU (2006)
FT %: .667 (4-6) at USU (2006)
PEB: 8 at USC (2006)
BLOCKS: 1 vs. BSU (2006)
STEALS: 5 vs. TCU (2006)
MINUTES: 36 at Utah (2006)



FG Pct: 38.8

3FG Pat: 38.2 FT Pat: 50.0

Rebounds/game: 3.1 Assists/game: 4.1 Turnovers/game: 2.8 Assist/turnover ratio: 1.5 Steals/game: 1.2 Blocks/game: 0.1



MIKE ROSE 6-3 • 185 • junior • guard Houston, Texas

LAST OUTING: Did not play at Colorado State.

TRACKING ROSE IN 2005-06: His 18 treys is third on the team ... recorded 2 rebounds and 1 assist in 10 minutes against TCU ... went 1-for-2 from three-point range to score 3 points in 10 minutes at San Diego State ... recorded his first block of the season while contributing 1 rebound in 8 minutes against Wyoming ... played 13 minutes at UNLV, scoring 3 points on 1-of-2 three-point shooting while adding 1 rebound and 1 assist ... came off the bench for 15 minutes against Utah and made his first two three-point attempts, finishing with 8 points on 2-for-3 shooting from the field and 2-for-2 shooting from the free throw line ... scored 6 points on 2-for-4 shooting from three-point range in 9 minutes off the bench at Air Force while also recording 1 assist ... scored 3 points with 1 rebound, 1 assist and 1 steal in 15 minutes vs. Tulsa ... tied season-high 12 points on 4-of-5 shooting, including a perfect 4-for-4 night from behind the arc, while adding 3 assists and 1 rebound in 11 minutes vs. Eastern Washington ... scored 8 points while going a perfect 3-for-3 from the free throw line and added 1 rebound and 1 assist against Weber State ... recorded 2 assists, twing his season high, in 6 minutes of play against Northern

Kentucky ... played 8 minutes off the bench against Boise State, making 1-of-2 three-point attempts to record 3 points while adding 1 steal ... scored 3 points and grabbed 2 rebounds in nine minutes off the bench vs. Lamar in the Delta Center ... scored 5 points and grabbed 2 rebounds in 13 minutes off the bench vs. SUU ... recorded his 14th career double-figure scoring game with 12 points vs. Loyola Marymount in the season opener.

PLAYER SUMMARY: Rose is an excellent shooter out of Spring Woods High School in Houston, Texas who led the Mountain West Conference in three-point percentage his freshman year (2003-04) and was fourth in the MWC with 56 threes as a sophomore. He was also fourth on the team in scoring average last year with 7.7 points per game. With range well beyond the three-point arc, he utilizes a 37-inch vertical to shoot over taller defenders with a quick release and can dunk off either foot.

PERSONAL: Rose was born October 1984 ... parents are Gordon and Sharon ... has two brothers, Greg (22) and Jordan (17) ... ranked sixth in his class of 365 seniors ... was recruited by Houston, St. Louis, Utah State, Colorado State, Texas Christian, Texas A&M, Tennessee and Illinois ... is the nephew of BYU Head Coach Dave Rose ... married the former Angela Farrell on May 5, 2005 ... marketing management major.

ROSE Career Totals vs. New Mexico

	GP	GS	MIN	AVG	FG	FGA	PCT	3FG	3FGA	PCT	FT	FTA	PCT	OFF	DEF	TOT	AVG	PF	FO	Α	TO	BLK	STL PTS	AVG	W-L	
New Mexico	5	0	74	14.8	13	22	.591	10	16	.625	2	2	1.000	3	7	10	2.0	6	Ω	6	5	Ω	1 38	7.6	2-3	

MIKE ROSE – 2005-	06 Gam	e-by-0	San	ne																			
			TC	OTAL		(3:PTS					REBO	UNDS	3									
Opponent	Date	GS Min	FG	FGA	Pct	3FG	FGA	Pct	FT	FTA	Pct	Off	Def	Tot	Avg	PF	FO	Α	TO	Blk	Stl	Pts	Avg
LOYOLA MARYMOUNT LIONS	11-18-05	21	4	9	.444	2	4	.500	2	2	1.000	1	1	2	2.0	2	0	0	1	0	0	12	12.0
at Washington State Cougars	11/22/05	3	0	2	.000	0	1	.000	0	0	.000	1	0	1	1.5	0	0	0	1	0	0	0	6.0
SOUTHERN UTAH THUNDERBIRDS	11-26-05	13	1	2	.500	1	2	.500	2	2	1.000	0	2	2	1.7	0	0	2	1	0	0	5	5.7
vs Lamar Cardinals	11-30-05	9	1	3	.333	1	2	.500	0	0	.000	0	2	2	1.8	1	0	0	0	0	0	3	5.0
at USC Trojans	12/03/05	13	1	6	.167	1	5	.200	0	0	.000	0	0	0	1.4	2	0	0	1	0	1	3	4.6
BOISE STATE BRONCOS	12/07/05	8	1	4	.250	1	2	.500	0	0	.000	0	0	0	1.2	0	0	0	0	0	1	3	4.3
NORTHERN KENTUCKY NORSE	12-10-05	6	0	1	.000	0	1	.000	0	0	.000	0	0	0	1.0	0	0	2	0	0	0	0	3.7
WEBER STATE WILDCATS	12-17-05	8	2	5	.400	1	4	.250	3	3	1.000	0	1	1	1.0	1	0	1	0	0	0	8	4.3
at Utah State Aggies	12-22-05	4	0	1	.000	0	1	.000	0	0	.000	0	0	0	0.9	1	0	0	0	0	0	0	3.8
EASTERN WASHINGTON EAGLES	12-27-05	11	4	5	.800	4	4	1.000	0	0	.000	0	1	1	0.9	0	0	3	1	0	0	12	4.6
TULSA GOLDEN HURRICANE	12-30-05	15	1	5	.200	1	4	.250	0	0	.000	0	1	1	0.9	0	0	1	0	0	1	3	4.5
at Air Force	1/5/06	9	2	4	.500	2	4	.500	0	0	.000	0	0	0	0.8	1	0	1	0	0	0	6	4.6
UTAH UTES	1-7-05	15	2	3	.667	2	3	.667	2	2	1.000	0	0	0	0.8	0	0	2	0	0	0	8	4.8
at UNLV	01/11/06	13	1	2	.500	1	2	.500	0	0	.000	0	1	1	0.8	0	0	1	1	0	0	3	4.7
WYOMING COWBOYS	1-18-06	8	0	2	.000	0	0	.000	0	0	.000	0	1	1	0.8	1	0	0	0	1	0	0	4.4
at SAN DIEGO STATE	1-21-06	10	1	2	.500	1	2	.500	0	0	.000	0	0	0	0.8	2	0	0	0	0	0	3	4.3
TCU HORNED FROGS	1-25-06	10	0	5	.000	0	5	.000	0	0	.000	1	1	2	0.8	0	0	1	1	0	0	0	4.1
at Colorado State	1-28-06	DNP-Co	ach's d	lecision	1																		
Totals		0 176	21	61	.344	18	46	.391	9	9	1.000	3	11	14	0.8	11	0	14	7	1	3	69	4.1
Games played: 17																							
Points/game: 4.1																							
FG Pct: 34.4																							
3FG Pct: 39.1																							
FT Pat: 100.0																							
Rebounds/game: 0.8																							
Assists/game: 0.8																							
Turnovers/game: 0.4																							
Assist/turnover ratio: 2.0																							
Steals/game: 0.2																							
Planks / same: 01																							

CAREER HIGHS:

POINTS: 26 vs. SUU (2004),

vs. Santa Clara (2005)

FG MADE: 9 vs. SUU (2004)

FG ATT: 16 vs. SUU (2004)

FG%: 1.000 (44) vs. USC (2004)

3FG MADE: 8 vs. SUU (2004)

3FG ATT: 13 vs. SUU (2004)

3FG%: 1.000 (44) vs. EWU (2006)

FT MADE: 8 vs. Santa Clara (2005)

FT ATT: 11 vs. Santa Clara (2005)

FT %: 1.000 (3-3) vs. Weber, (4-4) at

Wyoming (2005), (2-2)

vs. Utah (2006)

REB: 6 vs. SDSU (2005)

ASSISTS: 6 vs. SUU (2004)

BLOCKS: 1 vs. Wyoming (2006),

MSU-Billings (2005),

WOU (2004)


STEALS: 3 vs. Washington St. (2005)

MINUTES: 36 vs. SDSU, at CSU (2005)

ROSE PRIOR	YEA	R-BY	-YEAR	BYU S	STATS	3																				
YEAR	GP	GS	MIN	AVG	FG	FGA	PCT	3FG	FGA	PCT	FT	FTA	PCT	OFF	DEF	TOT	AVG	PF	F0	A	AVG	TO	BLK	STL	PTS	AVG
2003-04	26	0	206	7.9	34	81	.420	28	61	.459	6	12	.500	4	15	19	0.7	12	0	9	0.3	13	1	4	102	3.9
2004-05	30	7	580	19.3	77	181	.425	56	138	.406	21	32	.656	8	44	52	1.7	39	0	31	1.0	34	1	13	231	7.7
TWO-YEAR TOTAL	56	7	786	14.0	111	262	.424	84	199	.422	27	44	.614	12	59	71	1.3	51	0	40	0.7	47	2	17	333	6.0



Blocks/game: 0.1



KEENA YOUNG 6-6 • 205 • junior • forward Beaumont, Texas

LAST OUTING: Tied his career high with 2 steals while posting 3 points and 2 rebounds at Colorado State in his third start of the season.

TRACKING YOUNG IN 2005-06: Second on the team in rebounding average at 5.4 boards per game ... fourth in the league shooting a teambest .570 ... is shooting 36-for-61 (.590) in the last nine games while averaging 10.0 points ... has scored in double figures in eight games this year, including seven of the last 12 outings ... has led BYU in scoring in four games ... posted 11 points and 3 rebounds while tying his career high with 2 steals against TCU in his second start of the season ... made his first start of the season at San Diego State, tying his career high with 16 points on 6-for-8 shooting from the field and 4-for-4 shooting from the free-throw line ... tied his career high with 16 points on 5-for-8 shooting from the field and 6-for-7 shooting from the free throw line against Wyoming, adding 6 rebounds, 1 assist and 1 block in 25 minutes off the bench ... went 3-for-6 from the field to score 6 points against Utah while recording 4 rebounds and 1 assist in 20 minutes off the bench ... recorded his first double-double of the season and the second of his career with a career-best 16 points and a career-high-tying 11 rebounds off the bench at Air Force ... made his first 7 shots against the Falcons, finishing 8-for-11 (.727) on

the night ... shared game-high rebounding honors with 6 boards, while adding 5 points on 2-for-2 shooting in 13 minutes vs. Tulsa ... scored a career-high 15 points on 6-of-9 shooting from the floor and 3-of-4 accuracy from the line while adding a game-high 8 rebounds with 1 block and 1 steal in 21 minutes vs. Eastern Washington ... had achieved his previous career high of 14 points four times ... grabbed a season-high 9 rebounds and tied career-best 2 blocks while adding 6 points in 20 minutes at Utah State ... tied his season high with 12 points on 50 percent shooting (4-for-8) while adding 4 rebounds and 2 assists in 20 minutes off the bench against Weber State ... led all Cougars with a season-high 12 points on 4-of-6 shooting from the field and 4-of-4 shooting from the free-throw line against Northern Kentucky while adding a season-best 6 rebounds ... scored 4 points on 2-of-4 shooting while adding 1 rebound in just 7 minutes off the bench against Boise State ... had an active night with 6 rebounds, 3 points, 1 assist, 1 block and 1 steal off the bench at USC ... had season highs of 10 points, 8 rebounds and 3 assists in 18 minutes vs. his hometown school, Lamar University ... his 8 boards lead BYU ... led BYU with 5 rebounds while adding 4 points and a career-tying 2 steals in 15 minutes of action vs. SUU ... went 3-for-3 from the field while scoring 8 points and adding 4 rebounds in 21 minutes off the bench at Washington State ... started the two exhibition games before coming off the bench in the season opener against Loyola Marymount to contribute 3 rebounds. 1 assist and 1 blocked shot.

PLAYER SUMMARY: Young is a 6-foot-6 forward who led the Cougars in rebounds last season after transferring from South Plains College in Levelland, Texas. He started 15 games last year but missed the last five contests due to injury. He averaged 7.2 ppg while recording one double-double while leading the team in rebounds 10 times. He has a good midrange game and is an effective slasher. He should contribute at both the three and four positions.

PERSONAL: Born April 1985 in Beaumont, Texas ... son of Cleveland and Lavella Young ... has one brother, Torri ... enjoys Playstation ... signed out of high school with the University of Memphis along with classmate Kendrick Perkins but decided to attend South Plains College after Perkins chose to enter the 2003 NBA draft ... prior to signing with BYU he had verbally committed to Texas Tech ... sociology major.

YOUNG Career Totals vs. New Mexico

GS MIN AVG FG FGA PCT 3FG 3FGA PCT FT FTA DEF TOT TO BLK STL PTS New Mexico 360 14 N 36 6 .750 0 0 .000 2 3 .667 7.0 1-0 8

KEENA YOUNG – 200)5-06 Game-l	oy-Game			CAREER HIGHS:
		TOTAL	3.PTS	REBOUNDS	POINTS: 16 vs. Wyoming, at Air Force,
Opponent	Date GS Min 11-18-05 9		3FG FGA Pct FT FTA	Pct Off Def Tot Avg PF FO A TO Blk Stl Pts Avg	at SDSU (2006)
LOYOLA MARYMOUNT LIONS at Washington State Cougars	11/22/05 21	3 3 1.000	0 0 .000 2 2	1.000 1 3 4 3.5 4 0 0 2 0 0 8 4.0	FG MADE: 8 at Air Force (2006)
SOUTHERN UTAH THUNDERBIRDS vs. Lamar Cardinals	11-26-05 15 11-30-05 18	2 3 .667 4 9 444	0 0 000. 1 0	0.000 0 5 5 4.0 4 0 0 2 0 2 4 4.0	FG ATT: 12 at UNLV, vs. Chaminade
at USC Trojans	12/03/05 26	1 4 .250	0 0 .000 1 2	.500 2 4 6 5.2 2 0 1 1 1 1 3 5.0	(2005)
BOISE STATE BRONCOS NORTHERN KENTUCKY NORSE	12/07/05 7 12-10-05 23	2 4 .500 4 6 .667	0 0 .000 0 0	.000 1 0 1 4.5 0 0 1 0 0 0 4 4.8 1.000 2 4 6 4.7 3 0 0 2 0 0 12 5.9	FG %: 1.000 (3-3) at WSU (2006)
WEBER STATE WILDCATS at Utah State Aggies	12-17-05 20 12-22-05 20	4 8 .500 2 6 .333	0 0 .000 4 6	.667 1 3 4 4.6 3 0 2 1 0 0 12 6.6 667 3 6 9 51 3 0 0 2 2 0 6 6.6	3FG MADE: -
EASTERN WASHINGTON EAGLES TULSA GOLDEN HURRICANE	12-27-05 21 12-30-05 13	6 9 .667 2 2 1.000	0 0 .000 3 4	.750 3 5 8 5.4 2 0 0 1 1 1 15 7.4 .500 2 4 6 5.5 3 0 0 2 0 1 5 72	3FG ATT: 2 vs. North Carolina (2005)
at Air Force	1/5/06 26	8 11 .727	0 0 .000 0 0	.000 5 6 11 5.9 2 0 1 1 1 2 16 7.9	3FG %: .000 (0-2) vs. N.Carolina(2005)
UTAH UTES at UNLV	1-7-05 20 01/11/06 24	3 6 .500 2 5 .400	0 0 000. 0 0	.000 0 4 4 5.8 1 0 1 0 0 0 6 7.8	FT MADE: 6 vs. Wyoming (2006)
WYOMING COWBOYS at SAN DIEGO STATE	1-18-06 25 1-21-06 * 27	5 8 .625 6 8 .750	0 0 .000 6 7	.857 3 3 6 56 1 0 1 0 1 0 16 81 1000 4 5 9 58 2 0 0 5 0 0 16 86	FT ATT: 8 vs. MSU-Billings (2005)
TCU HORNED FROGS	1-25-06 * 27	3 7 .429	0 0 .000 5 6	1.000 4 5 9 5.8 2 0 0 5 0 0 16 8.6 .833 1 2 3 5.6 4 0 3 0 1 2 11 8.7	FT %: 1.000 (4-4) vs. NKU, at Weber St
at Colorado State	1-28-06 * 21	1 5 .200	0 0 .000 1 4	.250 0 2 2 5.4 3 0 0 3 0 2 3 8.4	(2005), at SDSU (2006)
Totals	3 363	58 105 .552	0 1 .000 35 46	.761 32 66 98 5.4 44 0 16 28 8 11 151 8.4	REB: 11 at Air Force (2006),
Games played: 18					vs. Air Force (2005)
Points/game: 8.4 FG Pat: 55.2					ASSISTS: 4 at Weber State (2005)
3FG Pat: 0.0					BLOCKS: 2 (5 times) last at USU
FT Pct: 76.1 Rebounds/game: 5.4					(2006)
Assists/game: 0.9 Turnovers/game: 1.6					STEALS: 2 (9 times) last at Colorado
Assist/turnover ratio: 0.6					State (2006)
Steals/game: 0.6 Blocks/game: 0.4					MINUTES: 39 at UNLV (2005)

YOUNG PRIOR YEAR-BY-YEAR BYU STATS	
------------------------------------	--

YFAR MIN AVG GP GS FG FGA PCT 3FG FGA PCT FT FTA PCT OFF DFF TOT AVG PF FO A AVG TO BIK STI PTS AVG 2004-05 25 15 555 222 74 149 497 Π nnn 31 51 608 56 84 140 56 41 Π 17 Π7 23 17 3 15 179 72





JACKSON EMERY 6-3 • 175 • freshman • guard Alpine, Utah

LAST OUTING: Played 2 minutes at Colorado State, posting 1 block.

TRACKING EMERY IN 2005-06: Made an immediate impact upon entering the game at San Diego State with 12 minutes left in the second half, recording a steal and then draining a three-pointer on the other end ... finished with 3 points, 1 rebound and 1 steal in 8 minutes ... recorded 1 rebound, 1 assist and 1 block in 8 minutes off the bench against Wyoming ... contributed 2 points, 1 rebound, 1 assist and a career-high 2 steals in 9 minutes off the bench at UNLV ... contributed 4 points, 4 rebounds and 2 assists in 17 minutes off the bench at Air Force ... had 2 points, hitting his only shot, with 3 rebounds, 2 assists and 1 block in 10 minutes vs. Eastern Washington ... scored 8 points in 12 minutes at USU, hitting two threes ... had 2 points, 4 rebounds, 1 assist and 1 block in 16 minutes off the bench against Weber State ... went perfect from the floor with 3-for-3 shooting, including 2-of-2 from three-point range, to score 8 points against Northern Kentucky while setting career marks in rebounds (6), assists (5), blocks (1) and minutes (22) ... helped stage BYU's comeback

effort at USC, scoring 9 points in 9 minutes, all in the second half, adding 1 steal and 1 rebound ... made 3-of-6 shots, including 1-of-3 treys, and was 2-for-2 from the line ... after airmailing a trey attempt, he responded by hitting a clutch three on his next attempt with 2:14 left to cut USC's once 18-point second-half lead to two at 63-61 ... again responded in the clutch with two free throws with 1:08 left to bring the USC lead back to two at 68-66 ... had 2 points and his first rebound of the season in a season-high 16 minutes vs. Lamar in the Delta Center while helping guard the Cardinals' top scorer Alan Daniels ... scored a career-best 10 points in nine minutes, all in the second half, on 3-of-4 shooting, including 2-for-3 on treys, vs. SUU ... scored the first points of his BYU career on a three-pointer during 10 minutes off the bench at Washington State ... helped with the assignment to guard WSU's leading scorer Josh Okognon, who scored only five points, 17 below his average entering the game ... made his college debut against Loyola Marymount in the season opener, missing a trey attempt in two minutes of action off the bench.

PLAYER SUMMARY: Known for his competitiveness and clutch play, Jackson Emery is a quick player and solid defender with outstanding leaping ability. A good shooter from long range, he also has the athleticism and creativity to convert inside when going to the basket. He has the ability to contribute in his first season after being named the top player in Class 4A from the state of Utah in 2005.

PERSONAL: Born in June 1987 in Salt Lake City, Utah ... parents are Derek and Patti Emery ... has two brothers, Nick and Alex, and one sister, Annie ... sports hero Michael Jordan ... began playing basketball with his dad as a child ... enjoys March Madness and reading Harry Potter ... recruited by Utah, Princeton, Air Force, Utah State, Weber State, Snow College, Westminster, UVSC and Dixie State College ... undecided major.

EMERY Career Totals vs. New Mexico

GP GS MIN AVG FG FGA PCT 3FG 3FGA PCT FT FTA PCT OFF DEF TOT AVG PF FO A TO BLK STL PTS AVG W-L New Mexico First Meeting

			тс	πΔΙ		2	3.PTS					RFRO	UNDS	:									
Opponent	Date	GS Min	FG	FGA	Pct	3FG	FGA	Pct	FT	FTA	Pct	Off	Def	Tot	Avq	PF	FO	Α	TO	Blk	Stl	Pts	Ava
LOYOLA MARYMOUNT LIONS	11-18-05	2	0	1	.000	0	1	.000	0	0	.000	0	0	0	0.0	0	0	0	1	0	0	0	0.0
at Washington State Cougars	11/22/05	10	1	1	1.000	1	1	1.000	0	0	.000	0	0	0	0.0	1	0	0	0	0	0	3	1.5
SOUTHERN UTAH THUNDERBIRDS	11-26-05	9	3	4	.750	2	3	.667	2	2	1.000	0	0	0	0.0	2	0	0	1	0	0	10	4.3
vs Lamar Cardinals	11-30-05	16	1	3	.333	0	2	.000	0	0	.000	1	0	1	0.3	4	0	0	0	0	0	2	3.8
at USC Trojans	12/03/05	9	3	6	.500	1	3	.333	2	2	1.000	1	0	1	0.4	2	0	0	2	0	1	9	4.8
BOISE STATE BRONCOS	12/07/05	11	0	2	.000	0	1	.000	0	0	.000	0	0	0	0.3	1	0	0	1	0	0	0	4.0
NORTHERN KENTUCKY NORSE	12-10-05	22	3	3	1.000	2	2	1.000	0	0	.000	0	6	6	1.1	1	0	5	2	1	0	8	4.6
WEBER STATE WILDCATS	12-17-05	16	1	4	.250	0	3	.000	0	0	.000	2	2	4	1.5	0	0	1	1	1	0	2	4.3
at Utah State Aggies	12-22-05	12	3	8	.375	2	5	.400	0	0	.000	0	1	1	1.4	2	0	0	0	0	0	8	4.7
EASTERN WASHINGTON EAGLES	12-27-05	10	1	1	1.000	0	0	.000	0	0	.000	1	2	3	1.6	1	0	2	2	1	0	2	4.4
TULSA GOLDEN HURRICANE	12-30-05	2	0	0	.000	0	0	.000	0	0	.000	0	0	0	1.5	0	0	0	0	0	0	0	4.0
at Air Force	1/5/06	17	1	3	.333	0	1	.000	2	3	.667	2	2	4	1.7	2	0	2	0	0	0	4	4.0
UTAH UTES	1-7-05	2	0	1	.000	0	1	.000	0	0	.000	0	0	0	1.5	0	0	0	0	0	0	0	3.7
at UNLV	01/11/06	9	1	4	.250	0	2	.000	0	0	.000	1	0	1	1.5	1	0	1	0	0	2	2	3.6
WYOMING COWBOYS	1-18-06	8	0	2	.000	0	1	.000	0	0	.000	0	1	1	1.5	1	0	1	1	1	0	0	3.3
at SAN DIEGO STATE	1-21-06	8	1	3	.333	1	3	.333	0	0	.000	1	0	1	1.4	_	0	0	0	0	1	3	3.3
TCU HORNED FROGS	1-25-06	2	0	0	.000	0	0	.000	0	0	.000	0	0	0	1.4	2	0	0	1	0	0	0	3.1
at Colorado State	1-28-06	2	0	0	.000	0	0	.000	0	0	.000	0	0	0	1.3	0	0	0	0	1	0	0	2.9
Totals		0 167	19	46	.413	9	29	.310	6	7	.857	9	14	23	1.3	20	0	12	12	5	4	53	2.9
Games played: 18 Points/game: 2.9 FG Pct: 41.3 3FG Pct: 31.0 FT Pct: 85.7																							

CAREER HIGHS: POINTS: 10 vs. SUU (2006) FG MADE: 3 (4 times) last at USU (5006) FG ATT: 8 at USU (2006) FG%: 1.000 (3-3) vs. NKU (2006) 3FG MADE: 2 vs. NKU, SUU, at USU (5006) 3FG ATT: 5 at USU (2006) 3FG%: 1.000 (2-2) vs. NKU (2006) FT MADE: 2 vs. SUU, at USC, at AFA (2006)FT ATT: 3 at Air Force (2006) FT %: 1.000 (2-2) vs. SUU, at USC (5006) REB: 6 vs. NKU (2006) ASSISTS: 5 vs. NKU (2006) BLOCKS: 1 (5 times) last vs. Colorado State (2006) STEALS: 2 at UNLV (2006) MINUTES: 22 vs. NKU (2006)



Rebounds/game: 1.3

Assist/turnover ratio: 1.0 Steals/game: 0.2

Assists/game: 0.7 Turnovers/game: 0.7

Blocks/game: 0.3



BROCK REICHNER 6-4 • 205 • senior • guard Provo, Utah

LAST OUTING: Scored 23 points at Colorado State on 6-of-10 shooting from the floor, including 4-for-6 from three-point range, and 7-for-7 shooting from the free-throw line while adding 5 rebounds, 5 assists and a career-high 4 steals in a career-best 36 minutes

TRACKING REICHNER IN 2005-06: Co-captain along with Austin Ainge ... has made his last 19 straight free throws ... has 12 double-digit scoring games this season, including nine of the last 11 and the last five straight ... second on the team overall in scoring at 10.9 ppg ... tied his career high with 6 assists while adding 13 points, including 4-of-4 shooting from the free-throw line, 3 rebounds and 1 steal against TCU ... drained his first 3 three-point shots at San Diego State, finishing with 11 points on 3-for-4 shooting from beyond the arc, a career-high 6 rebounds and 2 assists ... went 8-for-9 from the free-throw line while scoring 10 points and contributing 3 rebounds, 3 assists and

high 6 rebounds and 2 assists ... went 8-for-9 from the free-throw line While scoring 10 points and contributing 3 rebounds, 3 assists and 1 block against Wyoming ... was one of only two Cougars to score in double figures at UNLV as he contributed 10 points on 2-for-6 shooting from the free-throw line while adding 4 rebounds and 1 assist ... played a career-high 34 minutes against Utah, scoring 5 points and tying his season high with 4 rebounds while adding 3 assists and 2 steals ... held Utah's leading scorer, Bryant Markson, to just 4 points, 11 below his season average ... recorded 13 points and 3 rebounds while tying his career-high with 32 minutes at Air Force ... scored BYU's first 7 points in the game with a free throw and backto-back three-pointers ... dished out a game-high 5 assists and recorded the first block of his career while adding 7 points, 3 rebounds and 2 steals in 26 minutes vs. Tulsa ... dished out a career-best 6 assists while scoring 12 points with 2 rebounds in 28 minutes vs. Eastern Washington ... scored a career-best 6 points matched Mike Rose (26 points Santa Clara, 12/31/04 and vs. Southern Utah, 11/21/03) for the most points scored by a Cougar since All-American center Rafael Araujo (28, 31, and 32 points in 2003-04) ... scored his 26 points on 10-of-13 shooting, including 6-of-8 three-pointers, all career marks, while his six triples are the most by a BYU player since Mike Rose made six treys on Dec. 8, 2004 against Boise State ... also held Utah State's leading scorer Jaycee Carroll six points below his season average ... scored 13 points on 5-of-6 shooting from the floor and 2-for-2 accuracy from the line, adding 1 assist in 24 minutes vs. Weber State ... tied his career high with 5 assists while adding 4 points and 1 rebound in 27 minutes against Northern Kentucky ... recorded 12 points on 3-of-4 shooting from three-point here point here begins to the the game at 46-46 and then picking up a steal and dishing out an assist to Jimmy Balderson, who went up for the layup that turned ... seconds later, after Boise State head coach Greg Graham was whistled for a technical foul, Reichner converted one-of-two from the line and then drained another three-pointer to give the Cougars a 53-48 advantage ... started and scored 7 points with 1 rebound and a career-high 3 assists vs. Lamar in the Delta Center ... his lone trey was from behind the NBA line and part of 4-for-4 three-point shooting by the Cougars to start the game and jump out to an early lead ... made his second start, scoring 17 points with 4 rebounds in 19 minutes vs. SUU. ... made his first start of the season and scored a team- and career-high 18 points at Washington State while holding WSU's leading scorer Josh Akognon to just 5 points, 17 points below his average entering the game ... went 0-2 from the floor with 1 assist against Loyola Marymount in seven minutes.

PLAYER SUMMARY: A 6-foot-4 guard, Reichner contributed solid play for BYU down the stretch last season after transferring from Salt Lake Community College, where he averaged 10.5 points and was the leading free-throw shooter in the Scenic West Athletic Conference at 87 percent. Reichner adds to BYU's backcourt a solid shooter and hardsed defender and rebounder. He is the lone senior on the team in 2005-06.

PERSONAL: Reichner was born July 1981 in Rexburg, Idaho ... parents are Mark and Irene Reichner ... married to Chanell Rose, who was a member of the BYU women's basketball team (2000-2003) and is the daughter of BYU head coach Dave Rose ... has a daughter named Annie Rose ... youngest of three brothers and two sisters ... brother David played at Utah and was an assistant coach at San Jose State ... served a two-year mission for The Church of Jesus Christ of Latter-day Saints in the Portugal Lisbon South mission from October 2000 to December 2002 ... international relations major.

REICHNER Career Totals vs. New Mexico

FG FGA PCT PCT PCT OFF DEF STL PTS MIN AVG FTA TOT AVG AVG GS 8 .375 .500 .500 2.0

BROCK REICHNER -	2005-06 Gai	me-by-	Game												CAREER HIGHS:
		TOTAL	3	HPTS		R	EBOUNDS	3							
Opponent	Date GS Mir		Pct 3FG				Off Def	Tot	Avg	PF FO	A TO		tl Pts	Avg	POINTS: 26 at USU (2006)
LOYOLA MARYMOUNT LIONS at Washington State Cougars	11-18-05 7 11/22/05 * 30	02	.000 0 .600 3	1 .000 5 .600		.000 .500	0 0	1	0.0 0.5	1 0	1 1		0 0 3 18	0.0 9.0	FG MADE: 10 at USU (2006)
SOUTHERN UTAH THUNDERBIRDS	11-26-05 * 19	4 8	.500 3	4 .750	0 0 0	.000	1 3	4	1.7	0 0	1 0	0	0 11	9.7	, ,
vs Lamar Cardinals	11-30-05 * 17		.400 1	2 .500		1.000	0 1	1	1.5	1 0	3 5	0	0 7	9.0	FG ATT: 13 at USU (2006)
at USC Trojans BOISE STATE BRONCOS	12/03/05 * 13 12/07/05 * 23		.250 0 .429 3	1 .000 6 .500		.000 .750	0 1 n 4	1	1.4 1.8	3 O	1 1	0 n	1 2 1 12	7.6 8.3	FG %: .833 (5-6) vs. Weber St. (2006)
NORTHERN KENTUCKY NORSE WEBER STATE WILDCATS	12-10-05 * 27 12-17-05 * 24	2 7	.286 O	3 .000	0 0	.000	0 1	1	1.7	1 0	5 1	0	0 4	7.7 8.4	3FG MADE: 6 at USU (2006)
at Utah State Aggies	12-22-05 * 29	10 13	.769 6	8 .750	0 2	.000	0 1	1	1.4	4 0	2 2	0	0 26	10.3	3FG ATT: 8 at USU, vs. TCU (2006)
EASTERN WASHINGTON EAGLES TULSA GOLDEN HURRICANE	12-27-05 * 28 12-30-05 * 28		.556 0 .429 1	2 .000		1.000 .000	0 2	2	1.5 1.6	1 0	6 3 5 0	_	0 12	10.5 10.2	3FG%: .750 (6-8) at USU (2005), (3-4)
at Air Force UTAH UTES	1/5/06 * 32 1-7-05 * 34		.417 2 .400 1	4 .500 2 .500		.500 .000	3 0	3	1.8 1.9	3 O	0 2	0	0 13	10.4 10.0	at SDSU (2006)
at UNLV	01/11/06 * 26		.333 1	4 .250		.833	2 2	4	2.1	3 0	1 2		0 10	10.0	FT MADE: 8 vs. Wyoming (2006)
WYOMING COWBOYS	1-18-06 * 26		.167 0	3 .000		.889 nnn	1 2	3	2.1 2.4	3 0	3 0	1	0 10	10.0	FT ATT: 9 vs. Wyoming (2006)
at SAN DIEGO STATE TOU HORNED FROGS	1-21-06 * 27 1-25-06 * 32		.500 3 .333 3	4 .750 8 .375		1000	2 1	3	2.4	2 D	6 P	n	0 11 1 13	10.1 10.2	, , ,
at Colorado State	1-28-06 * 36		.600 4	6 .667		1.000	2 3	5	2.6	5 1	5 2	0	4 23	10.9	FT %: 1.000 (7-7) at Colorado State,
Totals	17 456	64 134	.478 32	68 .47	1 37 47	.787	14 32	46	2.6	42 1	50 24	2 1	4 197	10.9	(4-4) vs. TCU (2006)
															REB: 6 at SDSU (2006)
Games played: 18 Points/game: 10.9															ASSISTS: 6 vs. EWU, vs. TCU (2006)
FG Pct: 47.8															BLOCKS: 1 vs. Wyomiing, Tulsa (2006)
3FG Pat: 47.1 FT Pat: 78.7															STEALS: 4 at Colorado State (2006)
Rebounds/game: 2.6															· · ·
Assists/game: 2.8 Turnovers/game: 1.3															MINUTES: 36 at Colorado State
Tarriovoro, garrio. 1.0															(SUUR)

(2006)

REICHNER PRIOR YEAR-BY-YEAR BYU STATS

YFAR AVG FG FGA GP GS MIN PCT 3FG FGA PCT FT FTA OFF TOT AVG TO BIK STI PTS AVG PCT DFF PF FO. A AVG 2004-05 11.9 25 .400 8 Π7 2 143 10 ĥ 12 500 4 10 .400 4 14 18 15 14 Π ĥ 30 25



Assist/turnover ratio: 2.1 Steals/game: 0.8 Blocks/game: 0.1



AUSTIN AINGE 6-2 • 180 • junior • guard Gilbert, Ariz.

LAST OUTING: Led BYU with 6 assists while recording 5 points, 2 steals, 1 rebound and 1 block in 21 minutes at Colorado State.

TRACKING AINGE IN 2005-06: Co-captain along with Brock Reichner ... leads the conference in assist/turnover ratio at 2.33 and is seventh among MWC players at 3.11 assists per game ... finished with 3 points and 2 assists in his fourth start of the season, a 13-minute outing against TCU ... made his third start of the season and his second straight at San Diego State, contributing 4 points on 2-for-4 shooting, 1 rebound and 1 assist in 21 minutes ... started in place of Rashaun Broadus and scored a season-high 12 points on 5-for-11 shooting while recording 3 rebounds, 2 assists and 2 steals ... went 2-for-3 from three-point range to score 6 points while recording 3 rebounds and 2 assists in 21 minutes off the bench at UNLV ... his first three-point make gave BYU its first lead of the game at 14-12 ... came off the bench to score 6 points while contributing 2 assists in 15 minutes at Air Force ... scored 5 points on 2-of-3 shooting with 1 rebound and

1 assist in 15 minutes vs. Tulsa ... had 4 assists, 2 steals, 2 rebounds and 1 point in 13 minutes vs. Eastern Washington ... dished out 7 assists without a turnover in 22 minutes at Utah State, while adding a season-high 3 steals ... sparked BYU after coming off the bench in the first half with 3 of his 4 assists, including a no-look pass to set up Trent Plaisted on the break ... added 4 rebounds and 2 points in 17 minutes vs. Weber State ... scored 3 points while adding 4 assists in 16 minutes against Northern Kentucky ... scored a season-high 8 points, including 2 treys, with 3 rebounds and 2 assists in 13 minutes vs. Lamar in the Delta Center ... dished out a career-equaling 8 assists without a turnover in 16 minutes off the bench vs. SUU, including a perfectly timed cross-court pass to Jackson Emery at the basket for a Cougar fast-break score ... added 6 points, 4 rebounds and 2 steals while shooting 3-for-4 from the floor. ... came off the bench to share team-high honors with 5 assists while adding 2 points and 1 rebound in 17 minutes at Washington State ... his lone bucket of the game was a driving move in the paint to give BYU a 34-30 lead at the half ... made his 24th career start, but first as the shooting quard, in BYU's season opener vs. Loyola Marymount.

PLAYER SUMMARY: After being injured just prior to the start of his first two seasons, Ainge earned the starting point guard spot in 2004-05, finishing the year third in the MWC in assists and receiving All-MWC honorable mention honors. The top returning scorer for the Cougars, Ainge has the ability to play either guard position and is a floor leader with an excellent understanding of the game. He is the son of former BYU All-American, NBA All-Star and Phoenix Suns head coach Danny Ainge, who is currently the executive director of basketball operations for the Boston Celtics.

PERSONAL: Born September 1981.... parents are Danny and Michelle Ainge ... has three brothers and two sisters ... first cousin Eric is a quarterback at Tennessee ... served mission for The Church of Jesus Christ of Latter-day Saints to the Dominican Republic ... married Crystal Bluth of Gilbert, Ariz., on April 26, 2003 ... sociology major.

AINGE Career Totals vs. New Mexico

GP GS MIN AVG FG FGA PCT 3FG 3FGA PCT FTA PCT OFF DEF TOT AVG FO TO BLK STL PTS AVG W-L New Mexico 3 91 22.8 21 .238 3 13 .231 .500 Ω 9 9 2.3 Ω 20 3 14 3.5

AUSTIN AINGE – 200	05-06 Ga	am	ıe-b	y-G	am	ne																		
				TO	OTAL		3	3:PTS					REBO	DUNDS	3									
Opponent	Date	GS	Min	FG	FGA	Pct	3FG	FGA	Pct	FT	FTA	Pct	Off	Def	Tot	Avg	PF	FO	Α	TO	Blk	Stl	Pts	Avg
LOYOLA MARYMOUNT LIONS	11-18-05	*	21	1	2	.500	0	0	.000	2	3	.667	0	3	3	3.0	1	0	3	3	0	0	4	4.0
at Washington State Cougars	11/22/05		17	1	2	.500	0	0	.000	0	1	.000	0	1	1	2.0	0	0	5	1	0	0	2	3.0
SOUTHERN UTAH THUNDERBIRDS	11-26-05		16	3	4	.750	0	0	.000	0	0	.000	0	4	4	2.7	1	0	8	0	0	2	6	4.0
vs Lamar Cardinals	11-30-05		13	3	6	.500	2	3	.667	0	0	.000	1	2	3	2.8	0	0	2	2	0	0	8	5.0
at USC Trojans	12/03/05		7	0	0	.000	0	0	.000	0	0	.000	0	0	0	2.2	0	0	2	1	0	0	0	4.0
BOISE STATE BRONCOS	12/07/05		9	0	2	.000	0	1	.000	0	0	.000	0	1	1	2.0	0	0	0	1	0	0	0	3.3
NORTHERN KENTUCKY NORSE	12-10-05		16	1	3	.333	1	2	.500	0	0	.000	0	0	0	1.7	0	0	4	0	0	0	3	3.3
WEBER STATE WILDCATS	12-17-05		17	1	5	.200	0	4	.000	0	0	.000	0	4	4	2.0	1	0	4	0	0	0	2	3.1
at Utah State Aggies	12-22-05		22	1	5	.200	0	1	.000	0	0	.000	0	0	0	1.8	1	0	7	0	0	3	2	3.0
EASTERN WASHINGTON EAGLES	12-27-05		13	0	2	.000	0	1	.000	1	2	.500	1	1	2	1.8	1	0	4	2	0	2	1	2.8
TULSA GOLDEN HURRICANE	12-30-05		15	2	3	.667	1	2	.500	0	0	.000	0	1	1	1.7	3	0	1	1	0	0	5	3.0
at Air Force	1/5/06		15	2	6	.333	0	1	.000	2	2	1.000	0	0	0	1.6	1	_	2	0	0	0	6	3.3
UTAH UTES	1-7-05		7	0	1	.000	0	1	.000	0	0	.000	0	0	0	1.5			1	0	0	1	0	3.0
at UNLV	01/11/06		21	2	4	.500	2	3	.667	0	0	.000	0	3	3	1.6	1	_	2	3	0	0	6	3.2
WYOMING COWBOYS	1-18-06	*	32	5	11	.455	2	5	.400	0	0	.000	0	3	3	1.7	3	0	2	3	0	2	12	3.8
at SAN DIEGO STATE	1-21-06	*	21	2	4	.500	0	2	.000	0	0	.000	0	1	1	1.6	1	0	1	2	0	0	4	3.8
TCU HORNED FROGS	1-25-06	*	13	1	5	.200	1	3	.333	0	0	.000	0	0	0	1.5	1	0	2	3	0	0	3	3.8
at Colorado State	1-28-06		21	1	5	.200	0	2	.000	3	4	.750	0	1	1	1.5	3	0	6	2	1	2	5	3.8
Totals		4	296	26	70	.371	9	31	.290	8	12	.667	2	25	27	1.5	18	0	56	24	1	12	69	3.8
Games played: 18																								
Points/game: 3.8																								
FG Pct. 37.1																								
3FG Pat: 29.0																								
FT Pct: 66.7																								
Rebounds/game: 1.5																								
Assists/game: 3.1																								
T / 10																								

ro IVIADE. o al Culurado State (2003)
FG ATT: 14 at Colorado St. (2005)
FG%: .667 (6-9) vs. Utah State (2005)
3FG MADE: 5 at CSU (2005)
3FG ATT: 9 at Utah State,
at CSU (2005)
3FG%: .800 (4-5) vs. SUU (2005)
FT MADE: 7 at UNLV (2005)
FT ATT: 8 vs. Utah State (2005)
FT %: 1.000 (4-4) vs. Santa Clara,
at CSU (2005)
REB: 7 vs. Santa Clara (2005)
ASSISTS: 8 (4 times) last vs. SUU
(2006)
BLOCKS: 1 (three times) last at CSU

(2006)

POINTS: 25 at Colorado State (2005)

CAREER HIGHS:

AINGE PRIOF	R YE	\R-B\	-YEAF	R BYU	STAT	S																				
YEAR	GP	GS	MIN	AVG	FG	FGA	PCT	3FG	FGA	PCT	FT	FTA	PCT	OFF	DEF	TOT	AVG	PF	F0	A	AVG	TO	BLK	STL	PTS	AVG
2003-04	8	0	36	4.5	4	8	.500	1	4	.250	1	2	.500	0	3	3	0.4	6	0	6	8.0	6	1	0	10	1.3
2004-05	30	23	831	27.7	97	226	.429	39	113	.345	52	66	.788	11	77	88	2.9	54	1	124	4.1	97	1	32	285	9.5
TWO-YEAR TOTAL	38	23	867	22.8	101	234	.432	40	117	.342	53	68	.779	11	80	91	2.4	60	1	130	3.4	103	2	32	295	7.8




Turnovers/game: 1.3

Blocks/game: 0.1

Assist/turnover ratio: 2.3 Steals/game: 0.7 STEALS: 4 at Weber State.

MIN: 42 at UNLV (2005)

vs. SDSU (2005)



FERNANDO MALAMAN 6-9 • 215 • junior • forward Limeira, Brazil

LAST OUTING: Tied his career highs with 4-of-5 shooting from the field and 3 steals at Colorado State while adding 10 points, 3 rebounds, 1

TRACKING MALAMAN IN 2005-06: Shoots .500 (14-for-28) on treys, leading the team ... ranks fourth among MWC players in field goal percentage (.562) and fifth in blocked shots (1.22) ... leads BYU in blocks (22) ... recorded 11 points, 5 rebounds and 1 assist off the bench against TCU ... pulled down a career-high 8 rebounds against Wyoming while scoring 8 points and ending his three-point scoring drought with a three-point make in the first half ... led BYU with 13 points and a career-high 7 rebounds in 20 minutes at UNLV, going 6-for-11 from the field ... went 4-for-6 from the field to score 8 points against Utah while adding 1 rebound in 20 minutes ... contributed across the board at Air Force with 4 points, 4 rebounds, 2 assists, 1 steal and 1 block ... had his fourth double-figure scoring game with 10 points while contributing across the board with 3 rebounds, 2 assists, 2 blocks and 1 steal in 28 minutes vs Tulsa ... scored 14 points on 6-of-8 shooting, with 5 rebounds, 2 assists, 1 block and 1 steal in 28 minutes vs. Eastern Washington ... had career highs of 6 blocks (most by a

BYU player since Shawn Bradley in 1991-92) and 6 rebounds along with 5 points, hitting his only trey, in 23 minutes vs. Weber State ... scored 7 points on 3-of-5 shooting, including a make on his only three-point attempt of the game, while adding 4 rebounds, 2 steals, 1 assist and a 4 blocks against Northern Kentucky ... recorded career-highs of 17 points, 3 blocks and 33 minutes while going 7-for 10 from the field against Boise State and tying his career best with five rebounds ... scored 7 points in a season-low 17 minutes at USC with 4 rebounds, 1 block and 1 steal ... took only two shots, making his lone three attempt with 1:41 left to cut USC's once 18-point second-half lead to 1 point at 65-64 ... took his first free throws of the year and went a perfect 4-for-4, including two pressure makes with 23 seconds left to bring BYU back to within two points at 70-68 ... scored 4 points on 2-for-3 shooting with 2 steals and 1 rebound in 23 minutes vs. Lamar in the Delta Center ... did not attempt a trey for the first time this year. ... scored 9 points on 4for 5 shooting with 4 rebounds and 1 steal in 27 minutes vs. SUU ... started and went 6-for 8 from the field while scoring a career-high 14 points and adding a team-high 5 rebounds at Washington State ... against Loyola Marymount, assisted a Trent Plaisted dunk with a quick interior pass on a break and fed Mike Rose on a backdoor cut for an easy layin for 2 of his 4 team-leading assists ... came off the bench in BYU's two exhibitions before earning the start in BYU's first regular-season game.

PLAYER SUMMARY: A power forward with shooting range on the perimeter, Fernando Malaman is a good athlete who runs the floor well and should fit well into BYU's up-tempo offense. He is a junior transfer from Arizona Western College, where he was named a second-team NJCAA Region I and Arizona Community College Athletic Conference pick while helping the Matadors win the ACCAC and Region I titles and earn the No. 1 ranking in the final regular-season poll. Malaman is the third junior college transfer from Brazil to sign with the Cougars in recent years. Former Cougar All-American center Rafael Araujo also signed with BYU out of Arizona Western. Guard Luiz Lemes also played for the Cougars from 2002-04 after a two-year stint at Eastern Oklahoma State College.

PERSONAL: Born in April 1982 in Limeira, Brazil ... parents are Hipolito and Eliana Scherrer Malaman ... has one brother, Felipe, and one sister, Carolina ... sports hero is late Formula One driver Ayrton Senna ... began playing basketball at 11 years old ... enjoys chatting online with friends and family ... recruited by South Florida, San Diego and Southern Mississippi ... exercise science major.

MALAMAN Career Totals vs. New Mexico

GP GS MIN 3FG 3FGA PCT DEF TOT TO BLK STL PTS AVG New Mexico First Meeting

																						_	
FERNANDO MALAMA	N – 200	5-06	Game-	by-C	am	е																	CAREER HIGH
			TOTAL		3-	PTS					REBO	UNDS	;										POINTS: 17 vs
Opponent		GS Min	FG FGA	Pct			Pct	FT I			Off	Def	Tot	Avg	PF FO	Α	TO	Blk	Stl	Pts	Avg		FG MADE: 7 vs
LOYOLA MARYMOUNT LIONS	11-18-05	* 30	2 6	.333	2	3	.667	0	0	.000	0	4	4	4.0	3 0	4	1	1	1	6	6.0		
at Washington State Cougars	11/22/05	* 31	6 8	.750	2	3	.667	0	0	.000	0	5	5	4.5	4 0	1	1	0	3	14	10.0		FG ATT: 11 at I
SOUTHERN UTAH THUNDERBIRDS	11-26-05	* 27	4 5	.800	1	1	1.000	0	0	.000	2	2	4	4.3	2 0	0	2	0	1	9	9.7		FC0/- 000 (4)
vs Lamar Cardinals	11-30-05	* 23	2 3	.667	0	0	.000	0	0	.000	0	1	1	3.5	2 0	0	2	0	2	4	8.3		FG%: .800 (4-
at USC Trojans	12/03/05	* 17	1 2	.500	1	1	1.000	4	4	1.000	0	4	4	3.6	2 0	0	1	1	1	7	8.0		
BOISE STATE BRONCOS	12/07/05	* 33	7 10	.700	2	3	.667	1	2	.500	2	3	5	3.8	1 0	1	0	3	0	17	9.5		
NORTHERN KENTUCKY NORSE WEBER STATE WILDCATS	12-10-05 12-17-05	* 23 * 23	3 5 2 5	.600 .400	7	1	1.000	0	0	.000	1 0	3	4 6	3.9 4.1	1 0	1	2	4	2	7 5	9.1 8.6		3FG MADE: 2
		* 20		.500	1	1	.000		0	.000		6	4	4.1		4	2	6 2	0	4			
at Utah State Aggies EASTERN WASHINGTON EAGLES	12-22-05 12-27-05	* 28	2 4 6 8	.750	0	0 2	.500	0 1	0	1.000	0	4	5	4.1	0 0 4 0	2	2	2	0	14	8.1 8.7		
TULSA GOLDEN HURRICANE	12-30-05	* 28	5 9	.556	0	1	.000	Ö	1	.000	2	1	3	4.2	2 0	2	2	2	1	10	8.8		3FG ATT: 3 vs
at Air Force	1/5/06	* 27	2 6	.333	0	2	.000	0	0	.000	0	4	4	4.1	3 0	2	0	1	1	4	8.4		
UTAH UTES	1-7-05	* 20	4 6	.667	0	1	.000	0	0	.000	1	0	1	3.8	3 0	0	1	0	0	8	8.4		
at UNLV	01/11/06	* 20	6 11	.545	0	2	.000	1	3	.333	5	2	7	4.1	3 0	1	3	0	0	13	8.7		3FG%: .667 (2
WYOMING COWBOYS	1-18-06	* 24	2 8	.250	1	2	.500	3	4	.750	2	6	8	4.3	3 0	Ö	2	0	1	8	8.7		م) /100. 100/ و
at SAN DIEGO STATE	1-21-06	11	1 3	.333	n	2	.000	n	n	.000	0	1	1	4.1	2 0	1	2	0	n	2	8.3		
TCU HORNED FROGS	1-25-06	26	4 8	.500	1	2	.500	2	2	1.000	1	4	5	4.2	3 0	1	ō	0	0	11	8.4		
at Colorado State	1-28-06	26	4 5	.800	1	1	1.000	1	1	1.000	1	2	3	4.1	3 0	1	1	1	3	10	8.5		FT MADE: 4 at
																							FT ATT: 4 vs. \
Totals		15 437	63 112	.563	14	28	.500	13	18	.722	18	56	74	4.1	44 0	18	24	22	17	153	8.5		FT%: 1.000 (4
Games played: 18																							F1 %. 1.000 (2
Points/game: 8.5																							
FG Pct: 56.3																							DED O M
3FG Pat: 50.0																							REB: 8 vs. W
FT Pat: 72.2																							ASSISTS: 4 vs.
Rebounds/game: 4.1																							
Assists/game: 1.0																							BLOCKS: 6 vs
Turnovers/game: 1.3																							STEALS: 3 at \
Assist/turnover ratio: 0.8 Steals/game: 0.9																							
																							A AIR II ITTO, OO

HS:

s. BSU (2006) vs. BSU (2006) NNTA(5009) 1-5) vs. SUU, at Colorado State (2006) 2 vs. BSU, at WSU, vs. TWR15009J s. BSU. at WSU. vs. LMU (2006) [2-3] 3 times, last vs. Boise State (2006) at USC (2006)

Wyoming, at USC (2006) (4-4) at USC, (2-2) vs. TCU, (1-1) at CSU (2006)

/yoming (2006)

s. LMU (2006) s. Weber State (2006)

WSU, at CSU (2006)

MINUTES: 33 vs. BSU (2006)



Blocks/game: 1.2



JIMMY BALDERSON 6-6 • 200 • junior • guard Magrath, Alberta, Canada

LAST OUTING: Scored a career-high 24 points at Colorado State, going 8-for-12 from the floor and 7-of-8 from the line while adding 4 rebounds, 2 assists and 2 steals off the bench.

TRACKING BALDERSON IN 2005-06: Has had eight double-digit scoring nights this year and 17 for his career ... scored 10 points, all after half-time, in BYU's overtime win against TCU, also contributing 3 rebounds, 2 assists and 2 steals ... contributed across the board at San Diego State, recording 4 points, 4 rebounds, 2 assists and 1 steal in 14 minutes off the bench ... recorded 5 rebounds, 4 points, 3 assists and 1 steal in 19 minutes off the bench against Wyoming ... went 2-for-4 from the field and 1-for-1 from the free-throw line to score 6 points in 10 minutes off the bench at UNLV ... made both of his shots from the floor and went 1-for-1 from the free throw line to score 5 points against Utah while contributing 2 rebounds in 9 minutes of play off the bench ... came off the bench for the second straight game with 7 points, 2 rebounds, 2 assists and 1 steal in 17 minutes vs. Tulsa ... has gone 4-of-6 from behind the arc in last two games off

the bench to improve his percentage to .273 ... came off the bench for the first time this year against Eastern Washington, contributing a solid overall game with 11 points, 5 rebounds, 2 steals, 1 assist and 1 block in 18 minutes, hitting a season-high 3 treys (3-for-4) ... had 5 rebounds, 3 points and 2 assists in 17 minutes vs. Weber State ... scored 10 points while adding 4 assists, 3 rebounds and 1 steal in 29 minutes against Boise State ... scored 13 points with 6 rebounds and 1 assist at USC in a season-high 32 minutes ... scored a BYU season-high 21 points in 22 minutes vs. Lamar on 7-of-10 shooting from the floor, including 2-for-3 treys, and a career-best 5-for-5 night from the line ... added 2 rebounds, 1 assist and 1 steal ... one of his threes was from NBA distance during an early run to help BYU take control. ... dished out a season-high 3 assists while adding 3 points, 2 rebounds and 1 steal in 20 minutes vs. SUU ... scored 12 points while adding 4 rebounds at Washington State ... led BYU with 18 points and career-tying 7 rebounds in 23 minutes vs. Loyola Marymount, adding 2 assists and 1 blocked shot ... scored seven straight Cougar points during a second half run to cut LMU's lead to three points ... it was the fifth time he has led the team in scoring and the second time he has led the Cougars in rebounds during his career.

PLAYER SUMMARY: Balderson is a 6-foot-6 guard who led the Cougars in three-point percentage last season, making 16 starts after coming out of a planned redshirt year. A talented scorer, he has excellent range from the three-point arc and has good size. He led the Canadian National Development Team in scoring at the World University Games in Izmir, Turkey, in August. During the eight-game tournament, Balderson averaged 14.9 points and 4.1 rebounds while shooting 50 percent from the floor and 40 percent from three-point range. Balderson played in 27 of 30 games as a freshman reserve on BYU's 18-12 team that advanced to the second round of the 2002 NIT, logging 8.5 minutes per game while shooting .487 from the floor, .306 (11-of-36) on threes and .657 from the line. His 48.7 percent shooting from the floor led all BYU perimeter players.

PERSONAL: Born August 1983 in Magrath, Alberta, Canada ... parents are Wes and Lorraine Balderson ... one of seven children, three boys ... oldest brother was Canadian Interuniversity Player of the Year in Canada as shooting guard, while other brother currently plays football at the University of Alberta ... served a two-year mission for The Church of Jesus Christ of Latter-day Saints in the Marshall Islands speaking Marshallese ... married the former Hannah Skidmore on Sept. 8, 2005 ... economics major.

BALDERSON Career Totals vs. New Mexico

GP GS MIN AVG FG FGA PCT 3FG 3FGA PCT FT FTA PCT 0FF DEF TOT AVG PF FO A TO BLK STL PTS AVG W-L New Mexico 5 3 59 11.8 4 18 .222 1 9 .111 1 2 .500 0 10 10 2.0 6 0 0 8 2 0 10 2.0 2.3

JIMMY BALDERSON	- 2005 -	06	Ga	me	-by	-Gar	ne																	
				TC	TAL		;	3.PTS					REBO	OUNDS	3									
Opponent	Date	GS	Min	FG	FGA	Pct	3FG	FGA	Pct	FT	FTA	Pct	Off	Def	Tot	Avg	PF	FO	Α	TO	Blk	Stl	Pts	Avg
LOYOLA MARYMOUNT LIONS	11-18-05	*	23	6	13	.462	1	4	.250	5	6	.833	2	5	7	7.0	5	1	2	3	1	0	18	18.0
at Washington State Cougars	11/22/05	*	28	4	9	.444	1	4	.250	3	4	.750	1	3	4	5.5	3	0	1	2	0	1	12	15.0
SOUTHERN UTAH THUNDERBIRDS	11-26-05	*	20	1	2	.500	0	1	.000	1	2	.500	0	2	2	4.3	2	0	3	2	0	1	3	11.0
vs Lamar Cardinals	11-30-05	*	22	7	10	.700	2	3	.667	5	5	1.000	1	1	2	3.8	1	0	1	1	0	1	21	13.5
at USC Trojans	12/03/05	*	32	4	12	.333	1	6	.167	4	6	.667	2	4	6	4.2	4	0	1	2	0	0	13	13.4
BOISE STATE BRONCOS	12/07/05	*	29	4	11	.364	0	4	.000	2	4	.500	1	2	3	4.0	3	0	4	3	0	1	10	12.8
NORTHERN KENTUCKY NORSE	12-10-05	*	11	1	2	.500	0	1	.000	0	2	.000	0	1	1	3.6	2	0	0	1	0	1	2	11.3
WEBER STATE WILDCATS	12-17-05	*	17	1	3	.333	0	2	.000	1	2	.500	1	4	5	3.8	2	0	2	0	0	0	3	10.3
at Utah State Aggies	12-22-05	*	5	0	2	.000	0	2	.000	0	0	.000	0	1	1	3.4	2	0	0	0	0	0	0	9.1
EASTERN WASHINGTON EAGLES	12-27-05		18	4	6	.667	3	4	.750	0	0	.000	1	4	5	3.6	1	0	1	1	1	2	11	9.3
TULSA GOLDEN HURRICANE	12-30-05		17	2	6	.333	1	2	.500	2	2	1.000	0	2	2	3.5	2	0	2	1	0	1	7	9.1
at Air Force	1/5/06		8	0	3	.000	0	2	.000	0	0	.000	0	1	1	3.3	1	0	0	1	0	0	0	8.3
UTAH UTES	1-7-05		9	2	2	1.000	0	0	.000	1	1	1.000	2	0	2	3.2	0	0	0	0	0	0	5	8.1
at UNLV	01/11/06		10	2	4	.500	1	3	.333	1	1	1.000	0	0	0	2.9	2	0	0	0	0	0	6	7.9
WYOMING COWBOYS	1-18-06		19	1	4	.250	0	1	.000	2	2	1.000	4	1	5	3.1	3	0	3	0	0	1	4	7.7
at SAN DIEGO STATE	1-21-06		14	1	6	.167	0	2	.000	2	2	1.000	3	1	4	3.1	0	0	2	2	0	1	4	7.4
TCU HORNED FROGS	1-25-06		26	3	7	.429	1	3	.333	3	4	.750	1	2	3	3.1	3	0	2	0	0	2	10	7.6
at Colorado State	1-28-06		35	8	12	.667	1	2	.500	7	8	.875	0	4	4	3.2	1	0	2	2	0	2	24	8.5
Totals		9	343	51	114	.447	12	46	.261	39	51	.765	19	38	57	3.2	37	1	26	21	2	14	153	8.5
Games played: 18																								
Points/game: 8.5																								
FG Pct: 44.7																								
3FG Pat: 26.1																								
FT Pat: 76.5																								
Rebounds/game: 3.2																								
Assists/game: 1.4																								
Turnovers/game: 1.2																								

CAREER HIGHS:
POINTS: 24 at Colorado State (2006)
FG MADE: 8 vs. Fort Lewis (2002), at
Colorado State (2006)
FG ATT: 15 at UNLV (2005)
FG%: 1.000 (2-2) vs. Utah (2006)
3FG MADE: 5 at UNLV, at USC (2005)
3FG ATT: 9 at UNLV (2005)
3FG%: .750 (3-4) vs. Utah (2005)
vs. EWU (2006)
FT MADE: 7 at Colorado State (2006)
FT ATT: 8 at Colorado State (2006)
FT %: 1.000 (5-5) vs. Lamar; (2-2) vs.
Wyoming, at SDSU, (1-1)
vs. Utah (2006)
REB: 7 (4 times) last vs. LMU (2006)
ASSISTS: 4 vs. BSU (2006), at USC
(2005)
BLOCKS: 2 vs. UNM at MWC (2005)
STEALS: 3 vs. Wyoming (2005),
vs. Fort Lewis (2002)
MIN: 37 at UNLV (2005)

BALDERSON	PRIC	R YE	AR-B	Y-YEAF	R BYL	J STA	TS																			
YEAR	GP	GS	MIN	AVG	FG	FGA	PCT	3FG	FGA	PCT	FT	FTA	PCT	OFF	DEF	TOT	AVG	PF	FO	Α	AVG	TO	BLK	STL	PTS	AVG
2001-02	27	0	229	8.5	37	76	.487	11	36	.306	23	35	.657	11	30	41	1.5	21	1	12	0.4	15	1	9	108	4.0
2004-05	25	16	458	18.3	54	136	.397	34	81	.420	26	42	.619	10	47	57	2.3	42	3	19	0.8	37	2	10	168	6.7
TWO-YEAR TOTAL	52	16	687	13.2	91	212	429	45	117	.385	49	77	.636	21	77	98	1.9	63	4	31	0.6	52	3	19	276	5.3



Assist/turnover ratio: 1.2

Steals/game: 0.8 Blocks/game: 0.1



LEE CUMMARD 6-6 • 175 • freshman • guard Mesa, Ariz.

LAST OUTING: Recorded 2 assists in 6 minutes at Colorado State.

TRACKING CUMMARD IN 2005-06: Has increased rebounding production from 1.4 boards over the first seven games to a 3.0 average in the last 11 contests ... went 2-for-3 from three-point range against TCU to record 6 points while adding 4 rebounds and tying his career high with 4 assists in 19 minutes ... hit the game-tying three-pointer with 10 seconds remaining in regulation to force overtime ... recorded 4 points and 4 rebounds in his seventh straight start of the season at San Diego State ... finished with a career-high 13 points against Wyoming on 5-for-8 shooting from the field while also setting career marks in assists with 4 and steals with 3 ... tied his career high with 9 points on 3-for-4 shooting from both the field and the free-throw line in 19 minutes at UNLV while contributing 2 rebounds and 2 assists ... made his fourth straight start against Utah, contributing 6 points, 3 rebounds, 2 assists and 2 steals in 17 minutes ... started and scored 3 points, making his only three-point attempt of the night, at Air Force while also contributing 3 rebounds and 1 assist ... started for the second straight game vs. Tulsa, sharing game-high rebounding honors with 6 boards while adding 5 points and 2 assists in a sea-

son-high 20 minutes ... made his first career start vs. Eastern Washington, scoring 8 points on 4-of-7 shooting (both season highs) with 1 rebound and 1 assist in 14 minutes ... his 7 rebounds at USU set a new career mark as he was particularly active on the offensive glass, keeping five Cougar possessions alive and gave BYU's offensive a lift in the early going with some put-back baskets ... scored 6 of his 8 points in the first half when he had 4 offensive boards and also set personal highs of 4-of-5 free throws ... tied season-high 9 points and set career bests of 3 steals and 2 blocks while adding 3 rebounds and 2 assists in 14 minutes vs. Weber State ... scored 4 points on 2-for-3 shooting with 1 steal in a season-low 7 minutes vs. Northern Kentucky ... went scoreless for the first time this season in 9 minutes of play against Boise State while adding 1 assist ... scored 5 points on 2-of-4 shooting with 2 rebounds and 1 assist in 11 minutes off the bench at USC ... tied his career-best 9 points on 3-of-4 shooting, while adding 3 rebounds vs. Lamar in the Delta Center ... also contributed a career-high 3 assists and his first steal of the season vs. Lamar ... recorded career highs of 9 points and 4 rebounds with 2 assists and 19 minutes vs. SUU ... Brought the Cougar crowd to their feet when he blocked and brought down an SUU layin attempt in one motion and then started the BYU fast break the other way ... made his college debut, logging 16 minutes off the bench with 3 points vs. Loyola Marymount, hitting a trey on 1-for-2 shooting ... was BYU's second-leading scorer in exhibition play starting both games and averaging 15.5 points ... scored a team-best 23 points against Victoria.

PLAYER SUMMARY: A member of BYU's 2004 top-20 recruiting class, Cummard is a good athlete with a natural feel for the game who could contribute significantly for the Cougars in his first season. Because of his all-around abilities, some experts rated Cummard as the top shooting guard prospect in the West in 2004. Known as a fierce competitor, Cummard has good ball-handling skills, excellent shooting range and the toughness to rebound and finish in traffic. He delayed his enrollment until this season because of an LDS Church mission.

PERSONAL: Born in March 1985 in Mesa, Ariz. ... parents are David and Cheryl Cummard ... has five brothers, David, Jon, Stephen, Parker and Lance ... married the former Sarah Mabry on August 17, 2005 in Mesa, Ariz. ... sports hero is Michael Jordan ... served as a missionary in Nashville, Tenn., in 2004 ... recruited by Arizona State, UCLA, Oregon, Oregon State, Stanford, Iowa State, Utah State, Utah, New Mexico, Miami, Gonzaga, Oklahoma State, San Diego State and Texas Tech ... undecided major.

CUMMARD Career Totals vs. New Mexico

GP GS MIN AVG FG FGA PCT 3FG 3FGA PCT FT FTA PCT OFF DEF TOT AVG PF FO A TO BLK STL PTS AVG W-L New Mexico First Meeting

LEE CUMMARD – 20	05-06 G	an	ne-l	oy-(Gan	ne																		
				т	IATO		3	3-PTS					RFRC	UNDS										
Opponent	Date	GS	Min	FG	FGA	Pct	3FG	FGA	Pct	FT	FTA	Pct	Off	Def	Tot	Avq	PF	FO	Α	то	Blk	Stl	Pts	Avq
LOYOLA MARYMOUNT LIONS	11-18-05		16	1	2	.500	1	1	1.000	0	0	.000	0	0	0	0.0	1	0	0	1	1	0	3	3.0
at Washington State Cougars	11/22/05		10	1	2	.500	1	2	.500	0	0	.000	0	1	1	0.5	1	0	1	1	0	0	3	3.0
SOUTHERN UTAH THUNDERBIRDS	11-26-05		19	3	6	.500	1	2	.500	2	4	.500	2	2	4	1.7	2	0	2	0	1	0	9	5.0
vs Lamar Cardinals	11-30-05		18	3	4	.750	1	1	1.000	2	2	1.000	0	3	3	2.0	2	0	3	1	0	1	9	6.0
at USC Trojans	12/03/05		11	2	4	.500	1	2	.500	0	1	.000	1	1	2	2.0	4	0	1	1	0	0	5	5.8
BOISE STATE BRONCOS	12/07/05		9	0	3	.000	0	1	.000	0	0	.000	0	0	0	1.7	0	0	1	0	0	0	0	4.8
NORTHERN KENTUCKY NORSE	12-10-05		7	2	3	.667	0	0	.000	0	0	.000	0	0	0	1.4	1	0	0	0	0	1	4	4.7
WEBER STATE WILDCATS	12-17-05		14	3	6	.500	1	3	.333	2	4	.500	2	1	3	1.6	2	0	2	1	2	3	9	5.3
at Utah State Aggies	12-22-05		18	2	6	.333	0	2	.000	4	5	.800	5	2	7	2.2	2	0	1	2	0	0	8	5.6
EASTERN WASHINGTON EAGLES	12-27-05	*	14	4	7	.571	0	1	.000	0	0	.000	0	1	1	2.1	4	0	1	2	0	0	8	5.8
TULSA GOLDEN HURRICANE	12-30-05	*	20	1	5	.200	1	3	.333	2	2	1.000	3	3	6	2.5	1	0	2	1	0	0	5	5.7
at Air Force	1/5/06	*	14	1	2	.500	1	1	1.000	0	0	.000	0	3	3	2.5	4	0	1	2	0	0	3	5.5
UTAH UTES	1-7-05	*	17	2	7	.286	1	5	.200	1	1	1.000	0	3	3	2.5	3	0	2	0	0	2	6	5.5
at UNLV	01/11/06	*	19	3	4	.750	0	0	.000	3	4	.750	1	1	2	2.5	1	0	2	0	0	0	9	5.8
WYOMING COWBOYS	1-18-06	*	27	5	8	.625	0	3	.000	3	3	1.000	0	2	2	2.5	2	0	4	2	1	3	13	6.3
at SAN DIEGO STATE	1-21-06	*	22	1	4	.250	0	0	.000	2	2	1.000	1	3	4	2.6	0	0	0	1	0	0	4	6.1
TCU HORNED FROGS	1-25-06	*	19	2	3	.667	2	3	.667	0	0	.000	0	4	4	2.6	2	0	4	2	0	0	6	6.1
at Colorado State	1-28-06	*	6	0	0	.000	0	0	.000	0	0	.000	0	0	0	2.5	1	0	2	3	0	0	0	5.8
Totals		9	280	36	76	.474	11	30	.367	21	28	.750	15	30	45	2.5	33	0	29	20	5	10	104	5.8
Games played: 18																								
Points/game: 5.8																								
FG Pct: 47.4																								
3FG Pat: 36.7																								
FT Pat: 75.0																								
Rebounds/game: 2.5																								
Assists/game: 1.6																								
Turnovers/game: 1.1																								
Assist/turnover ratio: 1.5																								

CAREER HIGHS: POINTS: 13 vs. Wyoming (2006)

FG MADE: 5 vs. Wyoming (2006)
FG ATT: 8 vs. Wyoming (2006)
FG%: .750 (3-4) vs. Lamar; at. UNLV
(2006)
3FG MADE: 2 vs. TCU (2006)
3FG ATT: 3 vs. Weber St., Tulsa, vs.
TCU (2006)
3FG%: 1,000 (1-1) vs. LMU, Lamar

FT MADE: 4 at USU (2006) FT ATT: 5 at USU (2006)

FT % 1.000 (3-3) vs. Wyoming, (2-2) at SDSU, (1-1) vs. Utah

(2006)

(2006)

REB: 7 at USU (2006)

ASSISTS: 4 vs. Wyoming, TCU (2006)

BLOCKS: 2 vs. Weber St. (2006)

STEALS: 3 vs. Wyoming, Weber St.

(2006)

MINUTES: 27 vs. Wyoming (2006)



Steals/game: 0.6 Blocks/game: 0.3



JERMAINE ODJEGBA 6-7 • 190 • freshman • forward West Palm Beach, Fla.

LAST OUTING: Did not play at Colorado State.

TRACKING ODJEGBA IN 2005-06: Missed the Utah and UNLV games while nursing an injury ... has appeared briefly in five games ... logged 1 minute vs. Tulsa ... had 1 assist in 2 minutes vs. Eastern Washington ... played briefly vs. Weber State, recording 1 steal and going 0-1 from three-point range, his first shot attempt of the year ... scored his first points as a Cougar with two free throws in his 2 minutes vs. Lamar in the Delta Center. ... saw his first action as a Cougar with 2 rebounds in 4 minutes vs. SUU.

PLAYER SUMMARY: Odjegba is a 6-foot-7, 190-pound small forward who joins the Cougars this season after serving a two-year LDS Church mission. He returned in June from his mission in Nashville, Tenn. Before his mission, he was a redshirt on BYU's 2002-03 MWC Co-Championship and NCAA Tournament team. An athletic player, Odjegba looks to return to his playing condition while giving the Cougars

another option on the court.

PERSONAL: Born in November 1983 in West Palm Beach, Florida ... parents are Jonathan and Gorotti Odjegba ... has one sister, Joy ... served a two-year mission for The Church of Jesus Christ of Latter-day Saints in Nashville, Tenn. ... sports hero is Michael Jordan because of his hard work and dedication to the game of basketball ... enjoys snowmobiling and March Madness ... recruited by Florida Southern, Tampa University and Stony Brook University ... marketing major.

ODJEGBA Career Totals vs. New Mexico

GP GS MIN AVG FG FGA PCT 3FG 3FGA PCT FT FTA PCT OFF DEF TOT AVG PF FO A TO BLK STL PTS AVG W-L New Mexico First Meeting

JERMAINE ODJEGBA	- 2005-	06 Ga	me	-by	-Ga	me																	
			TC	TAL		3	3-PTS					REBO	UNDS	;									
Opponent	Date	GS Min	FG	FGA	Pct	3FG	FGA	Pct	FT	FTA	Pct	Off	Def	Tot	Avg	PF	FO	Α	TO	Blk	Stl	Pts	Avg
LOYOLA MARYMOUNT LIONS	11-18-05	DNP-Co	ach's	decisio	n										_								_
at Washington State Cougars	11-22-05	DNP-Co	ach's	decisio	n																		
SOUTHERN UTAH THUNDERBIRDS	11-26-05	4	0	0	.000	0	0	.000	0	0	.000	0	2	2	2.0	2	0	0	1	0	0	0	0.0
vs Lamar Cardinals	11-30-05	2	0	0	.000	0	0	.000	2	2	1.000	0	0	0	1.0	0	0	0	1	0	0	2	1.0
at USC Trojans 12/03/05 DNP-Coach's decision BOISESTATE BRONDOS 12/7/05 DNP-Coach's decision																							
at USC Trojans 12/03/05 DNP-Coach's decision																							
BOISE STATE BRONDOS 12/7/05 DNP-Coach's decision NORTHERN KENTUCKY NORSE 12-10-05 DNP-Coach's decision																							
WEBER STATE WILDCATS	12-17-05	1	0	1	.000	0	1	.000	0	0	.000	0	0	0	0.7	0	0	0	1	0	1	0	0.7
BOISE STATE BRONDOS 12/7/05 DNP-Coach's decision NORTHERN KENTUCKY NORSE 12-1005 DNP-Coach's decision WEBER STATE WILDCATS 12-17-05 1 0 1 .000 0 1 .000 0 0 .000 0 0 0.7 0 0 0 1 0 1 at Utah State Agglies 12-22-05 DNP-Coach's decision																							
EASTERN WASHINGTON EAGLES	12-27-05	2	0	0	.000	0	0	.000	0	0	.000	0	0	0	0.5	0	0	1	0	0	0	0	0.5
TULSA GOLDEN HURRICANE	12-30-05	1	0	0	.000	0	0	.000	0	0	.000	0	0	0	0.4	0	0	0	0	0	0	0	0.4
at Air Force	1/5/06	DNP-Co	ach's o	decisio	n																		
UTAH	1-7-06	DNP-Inj	ury																				
at UNLV	1-11-06	DNP-Inj	ury																				
WYOMING COWBOYS	1-18-06	DNP-Co	ach's i	decisio	n																		
at SAN DIEGO STATE	1-21-06	DNP-Co	ach's (decisio	n																		
TCU HORNED FROGS	1-25-06	DNP-Co	ach's o	decisio	n																		
at Colorado State	1-28-06	DNP-Co	ach's (decisio	n																		
Totals		0 10	0	1	.000	0	1	.000	2	2	1.000	0	2	2	0.4	2	0	1	3	0	1	2	0.4

CAREER HIGHS:

POINTS: 2 vs. Lamar (2006)

FG MADE: -

FG ATT: 1 vs. Weber St. (2006)

FG%: -

3FG MADE:

3FG ATT: 1 vs. Weber St. (2006)

3FG%:

FT MADE: 2 vs. Lamar (2006)

FT ATT: 2 vs. Lamar (2006)

FT %: 1.000 (2-2) vs. Lamar (2006)

REB: 2 vs. SUU (2006)

ASSISTS: 1 vs. EWU (2006)

BLOCKS: -

STEALS: 1 vs. Weber St. (2006)

MINUTES: 4 vs. SUU (2006)

ODJEGBA PRIOR YEAR-BY-YEAR BYU STATS

YEAR GP GS MIN AVG FG FGA PCT 3FG FGA PCT FT FTA PCT OFF DEF TOT AVG PF FO A AVG TO BLK STL PTS AVG 2002-03 Redshirt



Games played: 5

Points/game: 0.4 FG Pct: 0.0

3FG Pct: 0.0 FT Pct: 100.0 Rebounds/game: 0.4 Assists/game: 0.2 Turnovers/game: 0.6 Assist/turnover ratio: 0.3 Steals/game: 0.2



DEREK DAWES6-11 • 275 • junior • center Salt Lake City, Utah

LAST OUTING: Played 1 minute at Colorado State, recording 1 rebound.

TRACKING DAWES IN 2005-06: Contributed 7 points on 7-of-8 shooting from the free-throw line at UNLV while recording 4 rebounds in 14 minutes off the bench ... went 5-for-6 from the free-throw line against Utah, recording 5 points, 2 assists and 2 blocks in 15 minutes off the bench ... provided a solid lift off the bench, going 4-for-4 to score 8 points while adding 2 rebounds in a season-high-tying 14 minutes vs. Tulsa ... scored 4 points on 2-of-3 shooting in 6 minutes vs. Eastern Washington ... had 2 rebounds and 2 blocks in 8 minutes at USU ... grabbed a season-high 7 rebounds and tied season-best 2 blocks while adding 5 points in 13 minutes vs. Weber State ... scored a season-high 10 points in 10 minutes off the bench vs. Northern Kentucky on 4-of-6 accuracy from the floor and 2-for-3 shooting from the line. ... had 4 points, 2 rebounds, 2 blocks and 1 steal in 14 minutes off the bench against Boise State ... scored 3 points, all from the free-throw line, with a season-high 2 rebounds and a career-equaling 1 steal (10th time he has recorded 1 steal in a game) in 11 minutes at USC ...

scored a season-high 8 points on 3-for-4 shooting while adding a career-equaling 1 steal along with 1 rebound and 1 assists in 12 minutes vs. Lamar in the Delta Center ... made his season debut after recovering from injury, scored 5 points with a career-tying 2 assists and 1 rebound in 12 minutes off the bench vs. SUU ... did not play due to injury in BYU's first two games.

PLAYER SUMMARY: One of the most sought-after centers in the West coming out of high school, Dawes started in 13 games last season and was second on the team in rebounds. He is an active player who runs the floor well, is a good free-throw shooter and has range to the three-point arc. He has good shot-blocking ability with great timing and good athleticism and size.

PERSONAL: Born October 1981 in Salt Lake City ... parents are Larry and Susan Dawes ... has two younger siblings, Cassidy 21 and Kelsey 16 ... is an Eagle scout ... graduated from Cottonwood High School ... served two-year mission for The Church of Jesus Christ of Latter-day Saints in New Hampshire ... recruited by Ohio State, Arizona State, Florida and San Diego State ... married the former Lauryn Christensen on July 28, 2005 ... public health education major.

DAWES Career Totals vs. New Mexico

	GP	GS	MIN	AVG	FG	FGA	PCT	3FG	3FGA	PCT	FT	FTA	PCT	OFF	DEF	TOT	AVG	PF	FO	Α	TO I	BLK	STL PTS	AVG	W-L	
New Mexico	4	2	70	17.5	10	19	.526	Ω	Ω	.000	10	12	.833	13	11	24	6.0	12	Π	3	5	5	3 30	7.5	2-2	

			TC	OTAL		3	HPTS					REBC	DUNDS	3									
Opponent	Date	GS Min	FG	FGA	Pct	3FG	FGA	Pct	FT	FTA	Pct	Off	Def	Tot	Avg	PF	FO	Α	TO	Blk	Stl	Pts	Αν
LOYOLA MARYMOUNT LIONS	11-18-05	DNP-In	jury																				
at Washington State Cougars	11-22-05	DNP-In	jury																				
SOUTHERN UTAH THUNDERBIRDS	11-26-05	12	2	2	1.000	0	0	.000	1	2	.500	1	0	1	1.0	4	0	2	0	0	0	5	5.0
vs Lamar Cardinals	11-30-05	12	3	4	.750	0	0	.000	2	2	1.000	0	1	1	1.0	0	0	1	1	0	1	8	6.5
at USC Trojans	12/03/05	11	0	0	.000	0	0	.000	3	4	.750	1	1	2	1.3	1	0	0	1	0	1	3	5.3
BOISE STATE BRONCOS	12/07/05	14	1	2	.500	0	0	.000	2	2	1.000	1	1	2	1.5	1	0	0	0	2	1	4	5.0
NORTHERN KENTUCKY NORSE	12-10-05	10	4	6	.667	0	0	.000	2	3	.667	0	0	0	1.2	2	0	0	0	0	0	10	6.0
WEBER STATE WILDCATS	12-17-05	13	1	4	.250	0	0	.000	3	3	1.000	0	7	7	2.2	0	0	0	1	2	0	5	5.8
at Utah State Aggies	12-22-05	8	0	1	.000	0	0	.000	0	0	.000	0	2	2	2.1	1	0	0	2	2	0	0	5.0
EASTERN WASHINGTON EAGLES	12-27-05	6	2	3	.667	0	0	.000	0	1	.000	0	0	0	1.9	1	0	0	0	0	0	4	4.9
TULSA GOLDEN HURRICANE	12-30-05	14	4	4	1.000	0	0	.000	0	2	.000	1	1	2	1.9	2	0	0	0	0	0	8	5.2
at Air Force	1/5/06	5	0	2	.000	0	0	.000	0	0	.000	2	0	2	1.9	0	-	0	0	0	0	0	4.7
UTAH UTES	1-7-05	15	0	4	.000	0	0	.000	5	6	.833	1	1	2	1.9	0	_	0	2	2	0	5	4.7
at UNLV	01/11/06	14	0	3	.000	0	0	.000	7	8	.875	2	2	4	2.1	0	0	0	1	0	0	7	4.9
WYOMING COWBOYS	1-18-06	DNP-In	ury																				
at SAN DIEGO STATE	1-21-06	13	0	3	.000	0	0	.000	0	0	.000	1	0	1	2.0	4	0	1	1	0	0	0	4.5
TCU HORNED FROGS	1-25-06	7	0	1	.000	0	0	.000	1	2	.500	0	1	1	1.9	1	0	0	1	0	1	1	4.3
at Colorado State	1-28-06	1	0	0	.000	0	0	.000	0	0	.000	1	0	1	1.9	2	0	0	0	0	0	0	4.0
Totals		0 155	17	39	.436	0	0	.000	26	35	.743	11	17	28	1.9	19	0	4	10	8	4	60	4.0
Games played: 15																							
Points/game: 4.0																							
FG Pct: 43.6																							
FT Pct: 74.3																							

CAREER HIGHS:

POINTS: 14 vs. New Mexico (2005) FG MADE: 6 vs. New Mexico (2005) FG ATT: 9 at Wyorning (2005) FG %: 1.000 (44) vs. Tulsa (2006) 3FG MADE: -3FG ATT: -

3FG %: -

FT MADE: 8 vs. UNM at MWC (2005)
FT ATT: 11 vs. SUU (2005)

FT %: 1.000 (3-3) at UNLV (2005)

REB: 10 vs. Stanford, at Saint Mary's, vs. New Mexico (2005)

ASSISTS: 2 (3 times) last vs. SUU

BLOCKS: 4 vs. UNM (2005)

STEALS: 1 (12 times) last vs. TCU

(2006)

MINUTES: 34 at Saint Mary's (2005)

DAWES PR	IOR YE	AR-E	BY-YE	AR BY	J STA	TS																				
YEAR	GP	GS	MIN	AVG	FG	FGA	PCT	3FG	FGA	PCT	FT	FTA	PCT	OFF	DEF	TOT	AVG	PF	FO	A	AVG	TO	BLK	STL	PTS	AVG
2000-01	23	1	155	6.7	8	22	.364	0	0	.000	10	15	.667	19	27	46	2.0	25	0	2	0.1	9	8	1	26	1.1
2004-05	29	13	501	17.3	48	111	.432	0	0	.000	47	71	.662	49	84	133	4.6	66	3	11	0.4	39	25	7	143	4.9
TWO-YEAR TOTA	L 52	14	656	12.6	56	133	.421	0	0	.000	57	86	.663	68	111	179	3.4	91	3	13	0.3	48	33	8	169	3.3



Rebounds/game: 1.9

Turnovers/game: 0.7 Assist/turnover ratio: 0.4

Assists/game: 0.3

Steals/game: 0.3 Blocks/game: 0.5



TRENT PLAISTED 6-11 • 245 • freshman • forward San Antonio, Texas

LAST OUTING: Scored 15 points with seven rebounds in BYU's win at Colorado State, while setting career highs of three assists and three steals against the Rams ... with BYU trailing by nine at Moby Arena, the redshirt freshman scored eight points during a 15-4 Cougar run that gave the Cougars the lead ... recorded back-to-back dunks during the run, giving BYU the lead and the momentum with a crowd-awing one-handed jam off a fast-break ally-oop pass from Austin Ainge.

TRACKING PLAISTED IN 2005-06: Leads the team in scoring with 13.1 ppg and rebounding this season at 5.6 rebounds per game ... ranks 10th among MWC players in field goal percentage (.534) ... has scored in double figures in 14 of 18 games and led BYU in scoring in seven games ... the Cougars are 11-3 when he scores in double figures and 1-3 when he does not ... had a career night against TCU with 22 points and 16 rebounds, his second double-double of the year ... became the first player since Mike Hall to go 8-for-8 from the free-throw line ... scored in double figures in a league road game for the first time this season with 12 points at San Diego State while adding 6 rebounds and tying his career high in assists with 2 ... led BYU with 17 points while contributing 8 rebounds against Wyoming, including two dunks ... bounced back from a five-point performance at Air Force, a season-low, to score in double figures for the 10th time this year with 12 points while leading BYU with 7 rebounds and dishing out a career-high 2 assists against Utah ... went 2-for-3 from the floor at Air Force, propers while thing career highs with 2 blacks and 1 assists led BYU is experien with 16 points while the species against 11 likes against 5 force recording 5 points with 16 points while the species with 16 points while the species against 11 likes against 5 force recording 5 points while the floor at Air 11 percentage force recording 5 points while the floor at Air 11 percentage force recording 5 points while the floor at Air 11 percentage force recording 5 points while the floor at Air 11 percentage force recording 5 points while the floor at Air 11 percentage force recording 5 points while the floor at Air 11 percentage force recording 5 points while the floor at Air 11 percentage force recording 5 points while the floor at Air 11 percentage force recording 5 points while the floor at Air 11 percentage force recording 5 points while the floor at Air 11 percentage force for the floor at Air 12 points while the floor at Air 12 po

two dunks ... bounced back from a five-point performance at Air Force, a season-low, to score in double figures for the 10th time this year with 12 points while leading BYU with 7 rebounds and dishing out a career-high 2 assists against Utah ... went 2-for-3 from the floor at Air Force, recording 5 points while tying career highs with 2 blocks and 1 assist ... led BYU in scoring with 16 points against Tulsa, going 5-for-10 from the floor while tying career highs with 6 free throws (6-for-8), 2 blocks and 1 assist ... led BYU in scoring with 16 points against Tulsa, going 5-for-10 from the floor while tying career highs with 6 free throws (6-for-8), 2 blocks and 1 assist ... led BYU in scoring with 16 points against Tulsa, going 5-for-10 from the floor while tying career highs with 6 free throws (6-for-8), 2 blocks and 1 assist ... led BYU in scoring for the third time in four games and the fourth time season-low 5 points with 2 rebounds and 1 block in season-high 31 minutes at USU ... led BYU in scoring for the third time in four games and the fourth time overall this year, scoring 15 points with 2 rebounds and 1 block in season-high 31 minutes at USU ... led BYU in scoring for the third time in four games and the fourth time overall this year, scoring 15 points to pace the Cougars against Weber State while adding 5 rebounds and 1 assist in 24 minutes. ... scored 8 points, the first time he has not reached double figures, on 4-of-5 shooting from the floor in 24 minutes vs. Northern Kentucky ... added 3 rebounds and 1 steal ... recorded the first BYU double-double of the season against Boise State with 19 points and a career-high 10 rebounds in 25 minutes of play while going 7-for-12 from the floor ... recorded a career-high 20 points with 9 rebounds and tied his career-best 1 assist while adding 1 block in 27 minutes and 4-of-5 free throws ... scored 16 points on 6-of-9 field goals and 4-of-5 free throws while adding 1 acareer-high 7 rebounds and 1 assist (tied career best) in 21 minutes vs. SUU. ... started an

PLAYER SUMMARY: Plaisted is a 6-foot-11, 245-pound left-handed forward who should contribute significantly this season after receiving a medical redshirt last year due to injury. Long and athletic, Plaisted runs the floor well and has a soft shooting touch to 18 feet. He could play the three, four or five position and is a good shot-blocker and solid rebounder. A first-team 5A Texas all-state selection from San Antonio's Clark High, where he averaged 22 points, 10 rebounds, 2 blocks and 2 assists, he has a running vertical of 41 inches, can touch 12-foot-2 and ran a 4.6 40-yard dash on grass wearing tennis shoes this summer.

PERSONAL: Born in October 1986 in California ... hails from San Antonio, Texas ... parents are John and Sherry Plaisted ... is the youngest of five children, having three sisters and one brother ... among schools recruiting Plaisted were Florida State, Stanford, Kansas, Oklahoma State, Washington State, Texas A&M, Utah, Arkansas, New Mexico, Texas Tech and Vanderbilt ... pre-business management major.

PLAISTED Career Totals vs. New Mexico

GP GS MIN AVG FG FGA PCT 3FG 3FGA PCT FT FTA PCT OFF DEF TOT AVG PF FO A TO BLK STL PTS AVG W-L New Mexico First Meeting

TRENT PLAISTED - 2	2005-06	Gá	ame	e-by	/-G	ame	!																	
				TO	OTAL		3	PTS					REBO	DUNDS	3									
Opponent	Date	GS	Min	FG	FGA	Pct	3FG	FGA	Pct	FT	FTA	Pct	Off	Def	Tot	Avg	PF	FO	Α	TO	Blk	Stl	Pts	Avg
LOYOLA MARYMOUNT LIONS	11-18-05	*	30	6	8	.750	0	0	.000	5	6	.833	2	2	4	4.0	4	0	0	3	0	1	17	17.0
at Washington State Cougars	11/22/05	*	27	2	5	.400	0	0	.000	6	8	.750	1	0	1	2.5	4	0	1	5	0	2	10	13.5
SOUTHERN UTAH THUNDERBIRDS	11-26-05	*	21	4	9	.444	0	0	.000	5	9	.556	1	3	4	3.0	1	0	1	3	2	0	13	13.3
vs Lamar Cardinals	11-30-05	*	25	6	9	.667	0	0	.000	4	5	.800	0	7	7	4.0	2	0	0	2	2	0	16	14.0
at USC Trojans	12/03/05	*	27	8	13	.615	0	0	.000	4	9	.444	6	3	9	5.0	5	1	1	2	1	0	20	15.2
BOISE STATE BRONCOS	12/07/05	*	26	7	12	.583	0	0	.000	5	8	.625	4	6	10	5.8	4	0	0	3	1	0	19	15.8
NORTHERN KENTUCKY NORSE	12-10-05	*	24	4	5	.800	0	0	.000	0	4	.000	0	3	3	5.4	4	0	0	3	0	1	8	14.7
WEBER STATE WILDCATS	12-17-05	*	24	5	8	.625	0	0	.000	5	8	.625	3	2	5	5.4	3	0	1	2	0	0	15	14.8
at Utah State Aggies	12-22-05	*	31	2	6	.333	0	0	.000	1	4	.250	0	2	2	5.0	4	0	0	2	1	0	5	13.7
EASTERN WASHINGTON EAGLES	12-27-05	*	22	5	5	1.000	0	0	.000	1	2	.500	0	5	5	5.0	4	0	0	1	0	0	11	13.4
TULSA GOLDEN HURRICANE	12-30-05	*	24	5	10	.500	0	0	.000	6	8	.750	0	2	2	4.7	3	0	1	0	2	1	16	13.6
at Air Force	1/5/06	*	22	2	3	.667	0	0	.000	1	4	.250	0	0	0	4.3	3	0	1	3	2	0	5	12.9
UTAH UTES	1-7-05	*	25	4	12	.333	0	0	.000	4	5	.800	0	7	7	4.5	4	0	2	0	1	0	12	12.8
at UNLV	01/11/06	*	21	1	4	.250	0	0	.000	1	1	1.000	0	4	4	4.5	5	1	0	3	0	0	3	12.1
WYOMING COWBOYS	1-18-06	*	31	7	13	.538	0	0	.000	3	4	.750	1	7	8	4.7	5	1	0	4	0	0	17	12.5
at SAN DIEGO STATE	1-21-06	*	28	4	12	.333	0	0	.000	4	6	.667	4	2	6	4.8	4	0	2	2	1	0	12	12.4
TCU HORNED FROGS	1-25-06	*	31	7	12	.583	0	0	.000	8	8	1.000	8	8	16	5.5	5	1	1	7	2	0	22	13.0
at Colorado State	1-28-06	*	30	7	15	.467	0	0	.000	1	2	.500	4	3	7	5.6	5	1	3	0	1	3	15	13.1
Totals		18	469	86	161	.534	0	0	.000	64	101	.634	34	66	100	5.6	69	5	14	45	16	8	236	13.1

Games played: 18
Points/game: 13.1
FG Pct: 53.4
FT Pct: 63.4
Rebounds/game: 5.6
Assists/game: 0.8
Turnovers/game: 2.5
Assist/turnover ratio: 0.3
Steals/game: 0.4
Blocks/game: 0.9

CAREER HIGHS:

FG MADE: 8 at USC (2006)
FG ATT: 15 at Colorado State (2006)
FG % 1.000 (5:5) vs. EWU (2006)

POINTS: 22 vs. TCU (2006)

3FG MADE: -3FG ATT: -

3FG%: -

FT MADE: 8 vs. TCU (2006) FT ATT: 8 vs. TCU (2006)

FT%: 1.000 (8-8) vs. TCU (2006)

REB: 16 vs. TCU (2006)

ASSISTS: 2 vs. Utah, at SDSU (2006)

BLOCKS: 2 at AFA, vs. SUU, Lamar,

Tulsa, TCU (2006)

STEALS: 3 at Colorado State (2006) MINUTES: 31 vs. Wyoming, at USU, vs. TCU (2006)

PLAISTED PRIOR YEAR-BY-YEAR BYU STATS

YFAR GS MIN AVG FG FGA GP PCT 3FG FGA PCT FT FTA PCT OFF DFF TOT AVG A AVG TO BIK STI PTS AVG PF FO. *2004-05 5 44 8.8 3 .000 0 0 .000 3 6 2 6

*received medical redshirt



5 PLAYERS SCORED IN DOUBLE FIGURES 1/18/06 vs. Wyoming 80-67 W, Plaisted-17 Young-16, Cummard-13, Ainge-12, Reichner-10

6 PLAYERS SCORED IN DOUBLE FIGURES 1/25/06 vs. TCU, 89-80 W (OT), Plaisted-22, Reichner-13, Broadus-12, Malaman-11, Young-11, Balderson-10

NO PLAYERS SCORED IN DOUBLE FIGURES 2/21/05 at Air Force, 39-70 L

A PLAYER RECORD A DOUBLE-DOUBLE

1/25/06 vs. TCU Trent Plaisted, 22 points, 16 rebounds

TWO PLAYERS RECORD A DOUBLE-DOUBLE

1/23/99 vs. CS Northridge Mark Bigelow 23 points, 11 rebounds Nathan Cooper 15 points, 10 rebounds

TWO DOUBLE-DIGIT REBOUNDERS

12/30/03 at Santa Clara (Cable Car Classic) Rafael Araujo-12, Jake Shoff-12

SIX PLAYERS HAD 5 OR MORE REBOUNDS

vs. San Diego State, Jensen-7, Hall-6, Rose-6 Meads-6, Ainge-6, Miles-5

FIVE PLAYERS HAD 6 OR MORE REBOUNDS

vs. San Diego State, Jensen-7, Hall-6, Rose-6 Meads-6, Ainge-6

TWO PLAYERS FOULED OUT

at Colorado State Trent Plaisted, Brock Reichner

THREE OR MORE PLAYERS FOULED OUT 2/26/05 at Utah Ainge, Balderson, Reichner

A BYU PLAYER RECEIVED A TECHNICAL FOUL 3/5/05 vs. UNLV - Austin Ainge, Mike Hall

AN OPPONENT PLAYER RECEIVED A TECHNICAL FOUL 3/5/05 vs. UNLV - Jerel Blassingame

A BYU COACH RECEIVED A TECHNICAL FOUL

AN OPPONENT COACH RECEIVED A TECHNICAL FOUL

1/18/06 vs Wyoming - Wyo. Coach Steve McClain

A PLAYER EJECTED FROM THE GAME

11/23/02 vs. Kansas State Travis Hansen (2 technical fouls)

A COACH EJECTED FROM THE GAME 11/30/05 vs. Lamar (at Delta Center) Lamar coach Billy Tubbs (2 tech. fouls)

AT LEAST TWO PLAYERS SCORED 20+ POINTS

1/28/06 at Colorado State Jimmy Balderson-24, Brock Reichner-23

THREE PLAYERS SCORED 20+ POINTS

vs. UNLV, Rafael Araujo-22, Mark Bigelow-21, Travis Hansen-20

FOUR PLAYERS SCORED 20+ POINTS

vs. UNM, D. Ainge-27, Scott Runia-25, Devin Durrant-20, Alan Taylor-20

TWO PLAYERS SCORED 25+ POINTS

at New Mexico Terrell Lyday-26, Mekeli Wesley-25

A PLAYER SCORED 30+ POINTS 12/06/03 vs. Oklahoma State (at Delta Center) Rafael Araujo-32

A PLAYER ATTEMPTED 20 OR MORE FIELD GOALS 3/20/03 21, Travis Hansen vs. Connecticut [8-21]

A PLAYER WITH 5 STEALS

5/06 vs. TCU - Rashaun Broadus

A PLAYER HAD DOUBLE-DIGIT ASSISTS

at USC Terry Nashif - 10

A PLAYER MADE DOUBLE-DIGIT FREE THROWS

vs. UNLV Mike Hall - (10-10)

A PLAYER 100% AT FT LINE (MIN. 8 ATTS) 1/25/05 vs. TCU - Trent Plaisted (8-8)

A PLAYER 100% FROM FLOOR (MIN. 5 ATTS)

12/27/05 vs. Eastern Washingtor Trent Plaisted (5-5)

A PLAYER 100% ON TREYS (MIN. 3 ATTS) 12/27/05 vs. EWU - Mike Rose (4-4)

DID NOT MAKE A TREY (288 STRAIGHT GAMES WITH 3)

LAST TIME OPPONENT DID NOT MAKE A TREY 12/14/02 Utah State [0-5]

BYU HAD SIX OR FEWER TURNOVERS 3/10/00 vs. Utah, 6

BYU COMMITTED 25-PLUS TURNOVERS 1/4/05 at Saint Mary's, 72-51 L (25)

BYU COMMITTED 11 OR LESS TEAM FOULS IN A GAME

BYU SCORED 90 POINTS

12/27/05 vs. Eastern Washington, 97-66 W

BYU SCORED 100 POINTS 1/11/05 vs. MSU-Billings 110-70 W

BYU SCORED 110 POINTS1/11/05 vs. MSU-Billings 110-70 W

BYU SCORED LESS THAN 50 POINTS IN A GAME 2/21/05 at Air Force 39-70 L

 $\begin{array}{lll} \textbf{HELD OPPONENT TO LESS THAN 50 POINTS IN A GAME} \\ 2/14/05 & \text{vs. Colorado State} & 50\text{-}49 \text{ W} \end{array}$

BYU SCORED LESS THAN 40 POINTS IN A GAME 2/21/05 at Air Force 39-70 L

HELD OPPONENT TO LESS THAN 40 POINTS IN A GAME

SHOT 60% FG 12/27/05 vs, Eastern Washington, (.645), 40-62

OPPONENT SHOT 60% FG 12/22/05 at Utah State (.600), 36-60

SHOT 70% FG IN A HALF 12/27/05 vs. EWU, (.719), 23-32

DID NOT MISS A 2-POINT ATTEMPT IN A HALF

2/23/04 vs. Air Force, 13-13 inside the arc, (14-17), .824 overall)

SHOT LESS THAN 30% FG

at Air Force, (.280), 14-50

SHOT 100% FT 1/4/05 @ Saint Mary's, 3-3

SH0T 90% FT (at least 10 attempts) 11/30/05 vs. Lamar, (.909), 20-22

SHOT LESS THAN 50% FT

12/10/05 vs. Northern Kentucky, (.462), 6-13

SHOT 60% THREE-POINTERS 11/26/05 vs. SUU, (.647), 11-17

SHOT 70% THREE-POINTERS 1/16/93 @ Air Force, [.733], 11-15

OPPONENT SCORED LESS THAN 20 POINTS IN FIRST HALF SDSU, 19 (BYU led 28-19)

SCORED LESS THAN 20 POINTS IN THE FIRST HALF

SCORED LESS THAN 20 POINTS IN THE SECOND HALF 1/15/00 vs. Utah, 19

SCORED OVER 50 POINTS IN FIRST HALF 12/27/05 vs. Eastern Washington, 53

SCORED OVER 50 POINTS IN SECOND HALF 1/11/05 vs. MSU-Billings, 53

SCORED OVER 60 POINTS IN FIRST HALF

SCORED OVER 60 POINTS IN SECOND HALF 12/28/95 vs. Morgan St., 61

ALLOWED OVER 50 POINTS IN A HALF

2/19/05 at New Mexico, 51 (first half)

WON BY 50 OR MORE POINTS 2/25/93 vs. Sacramento State [50] 128-78 W

WON BY 40 OR MORE POINTS1/11/05 vs. MSU-Billings (40) 110-70 W

WON BY 30 OR MORE POINTS 12/27/05 vs. Eastern Washington (31) 97-66 W

WON BY 25 OR MORE POINTS

26/05 vs. Weber State (26) 80-54 W

LOST BY 35-plus POINTS 11/22/04 vs. North Carolina (36) 86-50 L

LOST BY 30-plus POINTS 2/21/05 @ Air Force (31) 39-70 L

LOST BY 25-plus POINTS 1/21/06 @ San Diego State (27) 88-61 L

PLAYED OVERTIME GAME 1/25/06 vs. TCU, 89-80 W

WON GAME IN SINGLE OVERTIME 1/25/06 vs. TCU, 89-80 W

LOST IN OVERTIME 3/14/03 vs. CSU at MWC 80-86 L

PLAYED A DOUBLE OT GAME 3/5/88 vs. UTEP 80-83 L 20T

PLAYED A TRIPLE OT GAME 2/28/98 @ UTEP 76-75 W 30T

WON 15 STRAIGHT GAMES

WON 10 STRAIGHT GAMES 1992-93 (13)

WON 9 STRAIGHT GAMES

WON 6 STRAIGHT GAMES 2003-04 (twice)

LOST 3 STRAIGHT GAMES

2004-05 (three times) last time - @ New Mexico, @ Air Force, @ Utah

LOST 4 STRAIGHT GAMES 2004-05 @ New Me @ New Mexico, @ Air Force, @ Utah, UNLV

LOST 5 STRAIGHT 2004-05 @ UNIM, @ AFA, @ Utah, UNLV, vs. UNIM (at MWC)

LOST 9 STRAIGHT 1997-98

LOST 10 STRAIGHT GAMES 1996-97 (21) - school record

WENT TO AN NCAA GAME vs. Syracuse 75-80 L

WON AN NCAA GAME 3/18/93 vs. SMU 80-71 W Then lost to Kansas 76-90 in second round

WON TWO NCAA GAMES 1980-81 Princeton 60-51, UCLA 78-55, Notre Dame 51-50 Then lost to Virginia 60-74 L

WON THREE NCAA GAMES 1980-81 Princeton 60-51, UCLA 78-55, Notre Dame 51-50 Then lost to Virginia 60-74 L

WON FOUR NCAA GAMES

PLAYED IN THE NIT

WON AN NIT GAME 3/14/02 vs. UC Irvine 78-55 W

WON TWO NIT GAMES
1999-00 Bowling Green 81-54, So. Illinois 82-57
Then lost to Notre Dame in quarterfinals

WON THREE NIT GAMES 1965-66 NIT CHAMPIONS 1950-51 NIT CHAMPIONS

WON CONFERENCE TOURNEY

WON CONFERENCE REGULAR SEASON 2002-03 - Tied with Utah

WON CONFERENCE REGULAR SEASON OUTRIGHT

APPEARED ON ESPN 1/31/05 vs. Utah 72-58 L

APPEARED ON ESPN 2 1/5/06 at Air Force 59-75 L

APPEARED ON ESPN+PLUS vs. Utah 72-60 W 1/7/06

APPEARED ON CBS 3/15/03 vs. Syracuse 75-80 L

APPEARED ON ABC 1/22/05 vs. Air Force 49-52 L

WAS RANKED IN THE TOP-25 AP POLL March 8, 1993 - Ranked 25th

FINISHED SEASON RANKED IN THE TOP-25 POLL

987-88 Season - 19th (AP), 17th (UPI)

BYU vs. Loyola Marymount - Game #1

11-18-05 /:05 p.m. VISITORS: LMU 1-0 to blk 3 2 2 0 fga O O fg f 9 c 6 fga 14 10 fg O fta of de tot 6 3 7 10 4 5 5 10 a 1 0 tp 22 15 11 5 19 KNIGHT, Matthew 1 0 31 33 AYER, Chris WORTHY, Brandon g 2 g 2 g 7 10 0 6 0 12 3 0 2 1 1 0 4 1 0 0 1 00 04 13 0 1 32 25 33 14 6 8 2 0 0 2 4 1 1 1 2 3 2 0 0 0 1 0 0 MILLER, Adoyah WARDROP, Wes 0 3 0 03 PEGRAM, Daryl 05 MONTGOMERY, John 0 2 2 2 KANNE, Chris DERIC, Marko ZIRI, Jon HAYWOOD, John BROWN Du

1st Half: 19-39 48.7% 2nd Half: 12-26 46.2% 1st Half: 1-8 12.5% 2nd Half: 2-5 40.0% 1st Half: 2-4 50.0% 2nd Half: 16-20 80.0% TOTAL EG% Game: 47.7% DEVDDVII Game: 23.1% Game: 75.0% REBOUNDS

HOME TEAM: BYU Cougars 0-1

of de tot 0 4 4 2 5 7 2 2 4 0 1 1 fg fga fg 2 6 2 6 13 1 fga 3 4 ft 0 5 5 0 fta 0 6 6 pf 3 5 4 3 1 2 2 0 tp 6 18 17 9 4 12 0 0 s 1 0 1 2 MALAMAN, Fernando f 30 30 30 21 21 21 7 BALDERSON, Jimmy f PLAISTED, Trent BROADUS, Rashaun 0 0 AINGF, Austin 0 0 2 0 0 0 1 0 4 0 1 0 0 0 5 0 0 0 3 0 0 00000 ROSE, Mike YOUNG Keena 0 0 3 0 FMFRY Jackson 0 1 0 REICHNER Brock CUMMARD, Lee BURGESS, David 1 2 0 3 0 ò ò 25 60 7 17 14 17 24 34 23 71 14 19 5 4 200

1st Half: 12-28 42.9% 2nd Half: 13-32 40.6% 1st Half: 3-10 30.0% 2nd Half: 4-7 57.1% 2nd Half: 11-13 84.6% Game: 41.7% Game: 41.2% Game: 82.4% 3-Pt. FG% F Throw %

Officials: Randy McCall, Mark Whitehead, Kelly Self Technical fouls: LMU-None. BYU Cougars-None. Attendance: 9826

1st 2nd Total Score by Periods LMU 41 42 83 30 41 71 BYU Cougars

Points in the paint-LMU 28,BY 28. Points off turnovers-LMU 21,BY 18. 2nd chance points-LMU 16,BY 11. Fast break points-LMU 4,BY 8. Bench points-LMU 11,BY 17. Score tied-2 times. Lead changes-1 time.

BYU at Washington State - Game #2

			tot	-fg	3-pt	t			reb	oun	ds							
##	Player		fg	fga	fg	fga	ft	fta	of	de	tot	pf	tp	а	to	blk	S	min
15	MALAMAN, Fernando) f	6	8	2	3	0	0	0	5	5	4	14	1	1	0	3	31
44	PLAISTED, Trent	С	2	5	0	0	6	8	1	0	1	4	10	1	5	0	2	27
01	BROADUS, Rashaun	g	2	5	1	2	1	2	0	2	2	3	6	5	1	0	1	23
11	REICHNER, Brock	g	6	10	3	5	3	6	0	1	1	0	18	0	0	0	3	30
23	BALDERSON, Jimmy	g	4	9	1	4	3	4	1	3	4	3	12	1	2	0	1	28
02	ROSE, Mike	-	0	2	0	1	0	0	1	0	1	0	0	0	1	0	0	3
03	YOUNG, Keena		3	3	0	0	2	2	1	3	4	4	8	0	2	0	0	21
04	EMERY, Jackson		1	1	1	1	0	0	0	0	0	1	3	0	0	0	0	10
13	AINGE, Austin		1	2	0	0	0	1	0	1	1	0	2	5	1	0	0	17
30	CUMMARD, Lee		1	2	1	2	0	0	0	1	1	1	3	1	1	0	0	10
	TEAM								1	1	2							
	Totals	26	47	9	18	15	23	5	17	22	20	76	14	14	0	10	200	

TOTAL EG% 1st Half: 13-23 56.5% 2nd Half: 13-24 54.2% Game: 55.3% ΠΕΔΠΡΔΙΙ 2nd Half: 4-8 50.0% 2nd Half: 12-18 66.7%

HOME TEAM: Washington State 1-1

rebounds
of de tot
2 3 5
0 1 1
0 4 4
0 0 0
0 0 0
0 1 1
0 3 3
1 2 3
0 2 2 Player Clark, Ivory Henry, Chris fg fga f 8 10 c 0 0 g 2 8 g 3 7 fga 0 0 7 ft fta
7 10
0 0
0 0
4 4
1 3
0 0
3 4
0 0
0 0 pf tp 0 23 5 0 1 5 0 13 4 7 1 3 3 9 3 4 5 fg 0 0 1 3 tp 23 0 5 13 34 20 30 38 24 6 14 Akognon, Josh Low, Derrick 3 / 3 4 1 2 3 5 1 4 2 2 4 3 0 0 0 0 0 2 0 1 1 0 1 1 0 Weaver, Kyle Matthews, Chris Baynes, Aron 0 1 0 1 0 2 0 3 1 1 0 0 0 0 Green, Randy 23 Chavers, Antonio TFAM 1 3 4 23 42 7 19 15 21 4 19 23 21 68 13 17 1 4 200

TOTAL FG% 1st Half: 10-16 62.5% 2nd Half: 13-26 50.0% Game: 54.8% DEADBALL 3-Pt. FG% 1st Half: 3-8 37.5% 2nd Half: 4-11 36.4% Game: 36.8% REBOUNDS 1st Half: 7-10 70.0% 2nd Half: 8-11 72.7% Game: 71.4%

Officials: Randy McCall, Mike Littlewood, Brian Shelley Technical fouls: BYU-None. Washington State-None.

Attendance: 3138 Score by Periods

1st 2nd Total 34 42 76 30 38 68

Points in the paint-BY 24,WASHST 22. Points off turnovers-BY 18,WASHST 12. 2nd chance points-BY 4,WASHST 6. Fast break points-BY 8,WASHST 0. Bench points-BY 16,WASHST 20. Score tied-1 time. Lead changes-0 times.

BYU vs. Southern Utah - Game #3

11-26-05 7:05 p.m. at PROVO, Utah VISITORS: SUU 0-5, 0-0 Mid-Con

de tot pf
1 1 4
3 5 3
1 1 4
2 2 1
4 5 1 fga ft 0 7 0 2 fta of 8 0 4 2 4 0 5 1 0 0 fg fga fg 2 6 0 0 5 0 tp 11 2 10 s 2 0 a 0 40 JANES, Nate 50 BONFIM, Fernando 23 20 03 UHEGWU, Henry 05 BARNES, Steve 22 ALLEN, Justin 10 MAREK, David 12 CRUM, Dax g 2 7 g 2 7 g 3 7 0 0 4 3 1 2 4 3 2 0 0 1 2 5 0 3 5 2 0 0 0 0 0 23 28 28 9 0 0 0 0 0 23 DAVIS, Eli 30 JANES, Ra 33 ABRAHAO 41 BONZANO 2 0 0 6 0 0 0 4 6 4 0 0 2 3 0 9 3 4 2 6 1 1 0 1 0 0 1 0 1 0 0 0 4 8 1 1 3 0 2 1 0 2 1 3 1 4 3 3 JANES Band ARRAHAO, Junior RΩNZΔNΩ Esteban 15 49 9 20 22 31 8 20 28 20 61 10 13 1 8 200

2nd Half: 6-24 25.0% 2nd Half: 3-6 50.0% 2nd Half: 21-29 72.4% Game: 30.6% Game: 45.0% Game: 71.0% TOTAL EGS 1st Half 9-25 36.0% 1st Half: 6-14 42.9% 1st Half: 1-2 50.0%

HOME TEAM: BYU Cougars 2-1, 0-0 MWC

tot-fg de tot pf
2 4 2
2 2 2
3 4 1
3 3 1
3 4 0 ft O fg fga 4 5 fg 1 fga 1 of 2 0 1 0 1 0 0 0 2 0 0 BALDERSON, Jimmy f PLAISTED, Trent c 23 44 01 11 02 20 21 23 19 13 0 3 4 2 BROADUS, Rashaun g REICHNER, Brock 0 ROSE, Mike 03 04 13 3 4 4 0 2 0 1 0 0 0 2 2 0 0 2 4 0 0 5 0 4 YOUNG Keena 0 0 0 0 0 0 1 0 3 0 2 10 FMFRY Jackson AINGF, Austin 0 CLIMMARD Lee 3 6 2 4 BLIRGESS David ODJEGBA, Jermaine DAWES, Derek TEAM 41 43 0 0 2 2 31 53 11 17 13 22 7 29 36 22 86 22 13 3 7 200

TOTAL FG% 3-Pt. FG% F Throw % 1st Half: 13-26 50.0% 2nd Half: 18-27 66.7% 1st Half: 5-8 62.5% 2nd Half: 6-9 66.7% 1st Half: 6-11 54.5% 2nd Half: 7-11 63.6% Game: 58.5% Game: 64.7% Game: 59.1%

Officials: Winston Stith, Roosevelt Brown, Doran Gotschall Technical fouls: SUU-None. BYU Cougars-None. Attendance: 8926

1st 2nd Total Score by Periods SUU 25 36 61 BYU Cougars 37 49 86

Points in the paint-SUU 4,BY 31. Points off turnovers-SUU 17,BY 15. 2nd chance points-SUU 7,BY 10. Fast break points-SUU 0,BY 9. Bench points-SUU 22,BY 39. Score tied-1 time. Lead changes-4 times.

BYU vs. Lamar - Game #4

ft fta of 10 12 4 0 0 1 0 0 0 0 0 1 fg fga 6 20 7 11 0 2 1 2 de tot pf 5 9 2 1 2 3 2 2 2 1 2 1 fga 8 0 0 2 fg 1 0 tp 23 14 5 0 0 Daniels, Alan Fairley, Thomas 36 23 16 28 0 Goodwin, Josh Chappell, Brandon 23 03 11 Barrow, Matthew McThay, Brandon 13 0 0 18 0 29 7 0 0 0 0 0 0 0 20024 0 0 11 0 20 21 20 Beard, Nashid 21 43 Whittle, Blake 2 9 0 4 0 Grant, Jason TFAM 2 2 4 2 16 18 34 20 74 19 19 6 29 71 4 18 12 18 Totals.

Game: 40.8% Game: 22.2% Game: 66.7% TOTAL EG% 1st Half: 14-35 40.0% 2nd Half: 15-36 41.7% 1st Half: 1-8 12.5% 2nd Half: 3-10 30.0% REBOUNDS 1st Half: 6-8 75.0% 2nd Half: 6-10 60.0%

HOME TEAM: BYU Cougars 3-1

tot-fg fg fga ? 3 ? 10 . 9 (5 0 ## Player

15 MALAMAN, Fernando f
23 BALDERSON, Jimmy f
44 PLAISTED, Trent c
01 BROADUS, Rashaun g
11 BRICHNER, Brock g
02 BOSS Mike fga 0 3 0 1 2 2 0 2 3 1 0 0 0 ft 0 5 4 fta 0 5 5 2 2 0 2 0 2 of 0 1 0 0 0 4 1 1 0 tp 4 21 16 7 7 6lk 0 0 0 0 0 0 to 2 1 2 5 5 0 0 0 2 1 1 2 7 4 1 2 8 1 3 3 1202002 2 5 1 1 3 1 4 9 0 1 3 0 3 6 2 3 4 1 0 1 0 0 0 0 3 4 0 ROSE, Mike 2 4 0 2 3 1 4 0 2 3 10 0 0 YOUNG, Keena EMERY, Jackson AINGE, Austin 30 CUMMARD, Lee 5 5 1 0 0 1 0 1 2 0 0 0 0 1 0 34 BURGESS, David 41 ODJEGBA, Jermaine 0 43 DAWES, Derek TEAM Totals. 35 62 7 14 20 22 9 29 38 16 97 22 20 2 6 200

TOTAL EG% 1st Half: 19-29 65.5% 2nd Half: 16-33 48.5% Game: 56.5% Game: 50.0% Game: 90.9% 2nd Half: 14-14 100% 1st Half: 6-8 75.0%

1st2ndTotal 35 39 74 48 49 97 BYU Cougars

Points in the paint-LU 39,BY 38. Points off turnovers-LU 18,BY 21. 2nd chance points-LU 6,BY 13. Fast break points-LU 13,BY 20. Bench points-LU 16,BY 42. Score tied-0 times. Lead changes-0 times

BYU at USC - Game #5

12/03/05 7:30 p.m. at Los Ange VISITORS: BYU 3-2

fta of 4 0 9 6 de tot pf 4 4 2 3 9 5 7 8 1 1 1 3 4 6 4 fga tp 7 20 a 0 1 1 8 4 12 0 0 0 0 4 6 0 0 1 2 2 2 0 0 0 1 3 4 3 2 13 4 0 1 0 2 0 1 0 1 1 5 1 1 0 2 0 2 34 13 32 13 26 1 0 1 8 1 6 0 6 0 1 0 1 1 23 02 03 BALDERSON, Jimmy q 6 5 0 0 ROSE, Mike 6 4 1 0 4 YOUNG, Keena 3 6 1 3 0 0 0 0 2 4 1 2 0 0 0 0 0 1 0 0 1 2 1 2 2 9 0 0 4 5 1 3 2 0 1 0 1 0 1 0 04 EMERY, Jackson 13 AINGE, Austin 9 0 2 1 0 1 0 0 1 1 30 CUMMARD, Le 43 DAWES, Derek CLIMMARD. Lee TFΔM 22 59 6 23 18 28 16 25 41 26 68 12 17 3 6 200

1st Half: 9-23 39.1% 1st Half: 2-10 20.0% 1st Half: 6-8 75.0% 2nd Half: 13-36 36.1% 2nd Half: 4-13 30.8% 2nd Half: 12-20 60.0%

Player
01 Young, Nick
42 Cromwell, RouSean
03 Stewart, Lodrick
12 Francis, Ryan rebounds fta of de tot pf 2 2 0 2 2 4 3 5 8 5 0 2 3 5 4 10 0 1 1 0 fg fga 6 15 fg 1 fga 1 tp 14 min 32 19 33 33 34 20 6 3 11 0 5 0 0 4 4 5 4 0 3 3 9 17 4 3 3 Pruitt, Gabe 1 3 9 1 9 10 3 N'diave. Abdoulave Odzic, Sead 2 3 1 2 1 2 0 1 1 2 1 1 2 3 2 0 0 1 14 15 Barr, Jeremy TFAM 22 54 6 15 24 29 10 22 32 22 74 12 16 1 8 200

1st Helf: 10-29 34.5% 2nd Helf: 12-25 48.0% 1st Helf: 3-11 27.3% 2nd Helf: 3-4 75.0% 1st Helf: 11-13 84.6% 2nd Helf: 13-16 81.3% Game: 40.7% Game: 40.0% Game: 82.8%

Officials: Bruce Hicks, Michael Eggers, Tony Padilla Technical fouls: BYU-None. USC-None. Attendance: 2007 Score by Periods 1st 2nd Total

26 42 68 34 40 74

Points in the paint-BY 22,USC 22. Points off turnovers-BY 13,USC 15. 2nd chance points-BY 18,USC 11. Fast break points-BY 2,USC 0. Bench points-BY 23,USC 16. Score tied-1 time. Lead changes-3 times.

BYU vs. Boise State - Game #6

fg f 7 f 6 g 3 g 4 fta of de tot 0 0 5 5 2 0 5 5 2 0 3 3 4 1 3 4 Player ROBINSON, Seth BANKS, Tez LANE, Eric KARL, Coby to blk 0 0 0 0 3 0 4 1 fga 9 11 fg 1 0 fga 1 0 tp 15 13 9 14 13 0 4 min 22 21 28 31 34 15 10 20 04 25 03 05 8 11 10 2 5 1 2 1 2 3 3 1 13 0 0 0 0 0 0 0 0 0 0 0 2 0 0 1 2 5 1 2 1 2 3 1 4 6 1 4 0 0 1 6 7 4 5 5 0 0 0 0 0 0 1 2 3 1 4 1 1 0 0 0 0 0 1 2 1 0 0 2 3 5 1 6 7 17 8 10 6 34 40 20 77 15 02 12 BAUSCHER, Matt 1 0 0 1 0 WILSON, Kenny LLOYD, Kareen TIEDEMAN, Tyler CUNNINGHAM, Kurt 55 HALLBERG, Colin 0 0 0 0 0 TFAM 31 64 7 17 8 19 15 1 4 200

1st Half 18-35 51.4% 2nd Half 13-29 44.8% Game: 48.4% DEADRALL TOTAL EG% 1st Half: 6-10 60.0% 1st Half: 2-3 66.7%

HOME TEAM: BYU Cougars 4-2

2 tot-fg fg fga 7 10 4 11 ; 7 12 g 4 9 rebounds
fta of de tot
2 2 3 5
4 1 2 3
8 4 6 10
7 0 7 7
4 0 4 4
0 0 0 0
0 1 0 1
0 0 0 0 Player MALAMAN, Fernando f BALDERSON, Jimmy f PLAISTED, Trent c BROADUS, Rashau g fga 3 4 0 fg 2 0 0 tp 17 10 19 11 12 3 4 0 a 1 4 0 6 5 0 1 0 min 33 29 26 31 23 8 7 11 9 3 7 1 4 2 4 0 2 0 2 REICHNER, Brock 3 1 0 0 6 2 0 3 0 0 0 3 0 0 1 0 0 0 0 1 0 0 0 YOUNG, Keena 0 2 0 1 0 0 0 2 0 1 0 0 0 3 0 1 0 0 1 2 0 0 2 2 EMERY, Jackson AINGE, Austin 0 0 0 1 1 2 3 4 7 30 CUMMARD, Lee 43 DAWES, Derek 0 0 1 0 0 1 4 0 0 2 0 9 14 TEAM 29 66 6 19 16 27 12 28 40 15 80 18 13 7 4 200

1st Half: 12-31 38.7% 2nd Half: 17-35 48.6% 1st Half: 3-8 37.5% 2nd Half: 3-11 27.3% 1st Half: 9-15 60.0% 2nd Half: 7-12 58.3% TOTAL EG% Game: 43.9% 3-Pt. FG% F Throw %

Officials: Bill Kennedy, Rick Hertzell, Eric Curry
Technical fouls: Boise State Broncos-TEAM. BYU Cougars-None.
Attendance: 3347
Score by Periods 1st 2nd Total
Boise State Broncos 44, 33, 77
BYU Cougars 36, 44, 80

Points in the paint-BSU 43,BY 40. Points off turnovers-BSU 16,BY 16. 2nd chance points-BSU 10,BY 14. Fast break points-BSU 13,BY 6. Bench points-BSU 13,BY 11. Score tied-3 times. Lead changes-1 time.



BYU vs. Northern Kentucky - Game #7

12-10-05 7:05 p.m. at Marriott Center, Provo, Ut VISITORS: Northern Kentucky Norse 6-1

			tot	-fg	3-pt	;			reb	oun	ds							
##	Player		fg	fga	fg	fga	ft	fta	of	de	tot	pf	tp	а	to	blk	S	min
05	Humphrey, Vincent	f	3	7	1	4	2	3	0	2	2	5	9	0	3	0	0	25
42	Reinhardt, Kevin	f	0	2	0	0	0	0	1	0	1	0	0	0	1	0	1	5
34	Ludgood, Gavin	С	8	11	0	0	1	4	0	8	8	5	17	0	2	0	0	32
10	Bibbins, Scott	g	0	1	0	0	0	0	1	0	1	0	0	0	1	0	0	12
32	McFarland, David	g	0	1	0	1	0	0	0	2	2	1	0	3	0	0	0	20
12	Lies, David		0	0	0	0	0	0	0	0	0	0	0	0	0	0	0	0+
15	Finnell, Billy		0	3	0	3	0	0	0	4	4	1	0	3	5	0	1	21
21	Morton, Harrison		3	6	1	2	2	2	0	3	3	2	9	1	3	0	1	23
22	Hawkins, Mark		0	1	0	1	0	0	0	0	0	2	0	0	1	0	0	6
30	Kimmey, Mike		1	5	0	4	0	0	0	2	2	0	2	1	2	0	1	22
33	Schappell, Kevin		2	8	2	4	2	2	1	2	3	1	8	3	1	1	2	29
40	Rasso, Travis		0	0	0	0	1	2	0	0	0	1	1	0	0	0	0	5
	TEAM								3	1	4							
	Totalo		17	45	4	40	0	40	0	94	20	40	40	44	40	4	0	200

TOTAL FG% 3-Pt. FG% F Throw %
 1st Half: 10:24 41.7%
 2nd Half: 7:21 33.3%
 Game: 378%
 DEADBALL

 1st Half: 3:9 33.3%
 2nd Half: 1:10 10.0%
 Game: 211%
 REBOUNDS

 1st Half: 0:2 0.0%
 2nd Half: 8:11 72.7%
 Game: 61.5%
 2

HOME TEAM: BYU Cougars 5-2

##	Player		fg	fga	fg	fga	ft	fta	of	de	tot	pf	tp	а	to	blk	S	min	
15	MALAMAN, Fernando	o f	3	5	1	1	0	0	1	3	4	1	7	1	2	4	2	23	
23	BALDERSON, Jimmy	f	1	2	0	1	0	2	0	1	1	2	2	0	1	0	1	11	
44	PLAISTED, Trent	С	4	5	0	0	0	4	0	3	3	4	8	0	3	0	1	24	
01	BROADUS, Rashaun	g	3	8	1	5	0	0	0	4	4	1	7	3	1	0	1	31	
11	REICHNER, Brock	g	2	7	0	3	0	0	0	1	1	1	4	5	1	0	0	27	
02	ROSE, Mike		0	1	0	1	0	0	0	0	0	0	0	2	0	0	0	6	
03	YOUNG, Keena		4	6	0	0	4	4	2	4	6	3	12	0	2	0	0	23	
04	EMERY, Jackson		3	3	2	2	0	0	0	6	6	1	8	5	2	1	0	22	
13	AINGE, Austin		1	3	1	2	0	0	0	0	0	0	3	4	0	0	0	16	
30	CUMMARD, Lee		2	3	0	0	0	0	0	0	0	1	4	0	0	0	1	7	
43	DAWES, Derek		4	6	0	0	2	3	0	0	0	2	10	0	0	0	0	10	
	TEAM									3	3								
	Totals		27	49	5	15	6	13	3	25	28	16	65	20	12	5	6	200	

TOTAL EG% 1st Half: 15-23 65.2% 2nd Half: 12-26 46.2% Game: 55.1% DEADBALL 1st Half: 3-6 50.0% 2nd Half: 2-9 22.2% Game: 33.3% REBOUNDS 1st Half: 2-4 50.0% 2nd Half: 4-9 44.4% Game: 46.2% 2

Officials: Greg Burks, Michael Irving, Brian Shelley Technical fouls: Northern Kentucky Norse-None. BYU Cougars-None.

Attendance: 7205 1st 2nd Total Score by Periods Northern Kentucky Norse 23 23 46 35 30 65 BYU Cougars

Points in the paint-NKU 16,BY 33. Points off turnovers-NKU 14,BY 28. 2nd chance points-NKU 5,BY 2. Fast break points-NKU 2,BY 15. Bench points-NKU 20,BY 37. Score tied-0 times. Lead changes-0 times

BYU vs. Weber State - Game #8

12-17-05 6:06 p.m. at Marriott Center, I VISITORS: Weber State 3-6, 0-0 Big Sky

			tot			t			reb	oun	ds							
##	Player		fg	fga	fg	fga	ft	fta	of	de	tot	pf	tp	а	to	blk	S	min
21	PAJEVIC, Nedim	f	2	7	0	0	4	4	1	2	3	5	8	1	0	0	0	27
22	HENRY, Dan	f	2	9	0	1	0	1	0	1	1	3	4	2	1	0	1	21
33	PATTEN, David	С	4	17	1	1	3	6	2	5	7	1	12	0	1	2	2	29
01	RIGGS, Coric	g	8	15	0	1	3	3	2	2	4	1	19	0	1	1	0	29
10	COX, Brett	g	1	1	1	1	0	0	0	2	2	4	3	1	0	0	0	19
00	SHELTON, Chauncey		1	5	0	0	0	2	2	2	4	2	2	0	1	0	0	17
02	COVINGTON, Nick		0	7	0	4	4	4	2	3	5	1	4	2	3	0	0	27
03	EMADI, Matt		0	1	0	0	0	0	0	2	2	1	0	1	0	0	0	9
12	SPARROW, Ty		0	0	0	0	0	0	0	0	0	1	0	0	0	0	0	1
14	BARISIC, Danko		1	1	0	0	0	0	0	1	1	0	2	0	2	0	0	3
31	THOMAS, Chris		0	1	0	1	0	0	0	0	0	0	0	0	1	0	1	1
40	BURRIS, Clint		0	2	0	1	0	0	2	2	4	3	0	0	3	0	0	17
	TEAM								4	4	8							
	Totals		19	66	2	10	14	20	15	26	41	22	54	7	13	3	4	200

TOTAL FG%	1st Half: 8-31 25.8%	2nd Half: 11-35 31.4%	Game: 28.8%	DEADBALL
	1st Half: 1-4 25.0%	2nd Half: 1-6 16.7%	Game: 20.0%	REBOLINOS
F Throw %	1st Half: 5-9 55.6%	2nd Half: 9-11 81.8%	Cumo. Ec.oro	3

HOME TEAM: BYU Cougars 6-2, 0-0 MWC

			tot	-fg	3-pt	;			reb	oun	ds							
##	Player		fg	fga	fg	fga	ft	fta	of	de	tot	pf	tp	а	to	blk	S	min
15	MALAMAN, Fernando	o f	2	5	1	1	0	0	0	6	6	3	5	0	2	6	0	23
23	BALDERSON, Jimmy	f	1	3	0	2	1	2	1	4	5	2	3	2	0	0	0	17
44	PLAISTED, Trent	С	5	8	0	0	5	8	3	2	5	3	15	1	2	0	0	24
01	BROADUS, Rashaun	g	2	6	2	3	0	0	0	2	2	1	6	3	2	0	0	23
11	REICHNER, Brock	g	5	6	1	2	2	2	0	0	0	3	13	1	0	0	0	24
02	ROSE, Mike		2	5	1	4	3	3	0	1	1	1	8	1	0	0	0	8
03	YOUNG, Keena		4	8	0	0	4	6	1	3	4	3	12	2	1	0	0	20
04	EMERY, Jackson		1	4	0	3	0	0	2	2	4	0	2	1	1	1	0	16
13	AINGE, Austin		1	5	0	4	0	0	0	4	4	1	2	4	0	0	0	17
30	CUMMARD, Lee		3	6	1	3	2	4	2	1	3	2	9	2	1	2	3	14
41	ODJEGBA, Jermaine		0	1	0	1	0	0	0	0	0	0	0	0	1	0	1	1
43	DAWES, Derek		1	4	0	0	3	3	0	7	7	0	5	0	1	2	0	13
	TEAM								2	3	5							
	Totals		27	61	6	23	20	28	11	35	46	19	80	17	11	11	4	200

1st Half: 13-30 43.3% 2nd Half: 14-31 45.2% Game: 44.3% DEADBALL 1st Half: 3-10 30.0% 2nd Half: 3-13 23.1% Game: 26.1% REBOUNDS 1st Half: 7-12 58.3% 2nd Half: 13-16 81.3% Game: 71.4% 5 TOTAL EG%

Officials: Eric Curry, Ruben Ramos, Chris Rastatter
Technical fouls: Weber State-None. BYU Cougars-None.
Attendance: 8524
Score by Periods 1st 2nd Total 1st 2nd Total 22 32 54 36 44 80 Weber State BYU Cougars

Points in the paint-WEBER 22,BY 28. Points off turnovers-WEBER 8,BY 14. 2nd chance points-WEBER 4,BY 9. Fast break points-WEBER 2,BY 12. Bench points-WEBER 8,BY 38. Score tied-2 times. Lead changes-4 times.

BYU at Utah State - Game #9

			tot	fg	3-pt	;			reb	oun	ds							
##	Player		fg	fga	fg	fga	ft	fta	of	de	tot	pf	tp	а	to	blk	s	min
15	MALAMAN, Fernando	f	2	4	0	0	0	0	0	4	4	0	4	1	0	2	0	20
23	BALDERSON, Jimmy	f	0	2	0	2	0	0	0	1	1	2	0	0	0	0	0	5
44	PLAISTED, Trent	С	2	6	0	0	1	4	0	2	2	4	5	0	2	1	0	31
01	BROADUS, Rashaun	g	7	11	3	6	4	6	0	1	1	2	21	8	4	0	2	31
11	REICHNER, Brock	g	10	13	6	8	0	2	0	1	1	4	26	2	2	0	0	29
02	ROSE, Mike		0	1	0	1	0	0	0	0	0	1	0	0	0	0	0	4
03	YOUNG, Keena		2	6	0	0	2	3	3	6	9	3	6	0	2	2	0	20
04	EMERY, Jackson		3	8	2	5	0	0	0	1	1	2	8	0	0	0	0	12
13	AINGE, Austin		1	5	0	1	0	0	0	0	0	1	2	7	0	0	3	22
30	CUMMARD, Lee		2	6	0	2	4	5	5	2	7	2	8	1	2	0	0	18
43	DAWES, Derek		0	1	0	0	0	0	0	2	2	1	0	0	2	2	0	8
	TEAM								3	1	4							
	Totale		20	63	11	25	11	OΠ	11	91	30	22	RΠ	10	1/1	7	5	onn

TOTAL FG% 3-Pt. FG% F Throw %
 1st Half: 12-29 41.4%
 2nd Half: 17-34 50.0%
 Game: 46.0%
 DEADBALL

 1st Half: 2-13 15.4%
 2nd Half: 9-12 75.0%
 Game: 44.0%
 REBOUNDS

 1st Half: 6-7 85.7%
 2nd Half: 5-13 38.5%
 Game: 55.0%
 6

HOME TEAM: Utah State Aggies 6-3 tot-fg 3-pt

##	Player		fg	fga	fg	fga	ft	fta	of	de	tot	pf	tp	а	to	blk	S	min	
04	Harris, Nate	f	11	15	Ő	Ő	5	8	2	4	6	1	27	5	4	0	1	35	
	Peterson, Durrall	f	3	6	1	3	0	0	1	2	3	3	7	1	0	0	0	17	
03	Matheus, Cass	С	8	11	0	0	2	5	2	9	11	2	18	0	0	2	0	30	
02	Pak, David	g	2	6	0	2	2	2	0	2	2	3	6	11	4	0	1	23	
20	Carroll, Jaycee	g	5	7	3	4	0	0	0	1	1	4	13	4	1	0	0	31	
21	Session, Chris		4	7	0	0	1	2	3	6	9	3	9	3	2	0	1	23	
23	Huber, Chris		1	2	1	2	1	2	0	0	0	3	4	3	0	0	1	26	
30	Spicer, Chaz		2	6	0	0	3	3	0	1	1	1	7	0	1	0	0	15	
	TEAM									1	1								
	Totals		36	60	5	11	14	22	8	26	34	20	91	27	12	2	4	200	

TOTAL EG%
 1st Half: 19:30 63:3%
 2nd Half: 17:30 56.7%
 Geme: 60.0%
 DEADBALL

 1st Half: 46 66:7%
 2nd Half: 1:5 20.0%
 Geme: 45.5%
 REBOUNDS

 1st Half: 5:9 55.6%
 2nd Half: 9:13 69.2%
 Geme: 63.6%
 2;1

Officials: Scott Thornley, Michael Irving, Eric Curry
Technical fouls: Brigham Young-None. Utah State AggiesTEAM.
Attendance: 9251
Score by Periods 1st. 2nd Total 1st 2nd Total 32 48 80 47 44 91 Brigham Young Utah State Aggies

Points in the paint-BY 20,UTAHST 52. Points off turnovers-BY 15,UTAHST 19. 2nd chance points-BY 12,UTAHST 13. Fast break points-BY 29,UTAHST 20. Bench points-BY 24,UTAHST 20. Score tied-0 times. Lead changes-0 times.

BYU vs. Eastern Washington - Game #10

12-27-05 7:05 p.m. at Marriott Center, Provo, Utah VISITORS: Eastern Washington Eagles 5-6,0-0 Big Sky

			tot	-fg	3-pt	;			reb	oun	ds							
##	Player		fg	fga	fg	fga	ft	fta	of	de	tot	pf	tp	а	to	blk	s	min
32	BEITINGER, Jake	f	3	4	0	1	1	2	2	3	5	4	7	0	4	1	0	15
34	WILLIAMS, Kellen	f	6	11	1	1	2	2	1	3	4	0	15	3	1	0	1	26
03	STUCKEY, Rodney	g	6	21	1	5	6	10	1	3	4	0	19	4	2	0	3	29
05	PENONCELLO, Matt	g	0	4	0	3	0	0	0	2	2	2	0	1	2	0	0	24
10	SMITH, Deuce	g	4	11	0	2	4	4	2	3	5	0	12	0	1	0	2	29
11	BEKKERING, Henry		0	1	0	0	1	2	0	0	0	1	1	0	1	1	1	17
20	HUMPHREY, Rhett		1	3	0	2	0	0	0	1	1	3	2	2	1	0	2	17
23	ZUMWALT, Neal		2	5	1	3	2	2	0	1	1	3	7	2	0	0	0	17
44	RISPER, Derek		1	2	0	0	1	2	1	1	2	1	3	3	1	0	3	26
	TEAM								3	2	5				1			
	Totals		23	62	3	17	17	24	10	19	29	14	66	15	14	2	12	200

TOTAL FG%	1st Half: 14-33 42.4%	2nd Half: 9-29 31.0%	Game: 37.1%	DEADBALL
3-Pt. FG%	1st Half: 2-7 28.6%	2nd Half: 1-10 10.0%	Game: 17.6%	REBOUNDS
F Throw %	1st Half: 4-6 66.7%	2nd Half: 13-18 72.2%	Game: 70.8%	4
LICINIE TENNI- DV	/I Courage 7.2.0.0 MM/C			

AM: BYU Cougars 7-3,0-0 MWC tot-fo 3-ot

			tot	-tg	3-pi	Ē.			ret	oun	as							
##	Player		fg	fga	fg	fga	ft	fta	of	de	tot	pf	tp	а	to	blk	S	min
15	MALAMAN, Fernando	f	6	8	1	2	1	1	1	4	5	4	14	2	2	1	1	28
30	CUMMARD, Lee	f	4	7	0	1	0	0	0	1	1	4	8	1	2	0	0	14
44	PLAISTED, Trent	С	5	5	0	0	1	2	0	5	5	4	11	0	1	0	0	22
01	BROADUS, Rashaun	g	3	7	0	2	1	1	0	3	3	1	7	9	2	0	2	27
11	REICHNER, Brock	g	5	9	0	2	2	2	0	2	2	1	12	6	3	0	0	28
02	ROSE, Mike		4	5	4	4	0	0	0	1	1	0	12	3	1	0	0	11
03	YOUNG, Keena		6	9	0	0	3	4	3	5	8	2	15	0	1	1	1	21
04	EMERY, Jackson		1	1	0	0	0	0	1	2	3	1	2	2	2	1	0	10
13	AINGE, Austin		0	2	0	1	1	2	1	1	2	1	1	4	2	0	2	13
23	BALDERSON, Jimmy		4	6	3	4	0	0	1	4	5	1	11	1	1	1	2	18
41	ODJEGBA, Jermaine		0	0	0	0	0	0	0	0	0	0	0	1	0	0	0	2
43	DAWES, Derek		2	3	0	0	0	1	0	0	0	1	4	0	0	0	0	6
	TEAM									3	3				1			
	Totals		40	62	8	16	9	13	7	31	38	20	97	29	18	4	8	200

1st Half: 23-32 71.9% 2nd Half: 17-30 56.7% Game: 64.5% DEADBALL TOTAL FG% 3-Pt. FG% 1st Half: 4-7 57:1% 2nd Half: 4-9 44:4% 1st Half: 3-5 60.0% 2nd Half: 6-8 75.0% Game: 50.0% REBOUNDS F Throw % Game: 69.2%

Officials: Bill Gracey, Riok Betsell, Martin Cota
Technical fouls: Eastern Washington Eagles-None. BYU Cougars-None.
Attendance 9870
Soore by Periods
1st 2nd Total
Eastern Washington Eagles
34 32 66
BYU Cougars
53 44 97

Points in the paint-EWU 20,8Y 53. Points off turnovers-EWU 17,BY 18. 2nd chance points-EWU 8,BY 6. Fast break points-EWU 10,BY 21. Bench points-EWU 13,BY 45. Score tied-2 times. Lead changes-0 times.

BYU vs. Tulsa - Game #11

12-30-05 7:05 p.m. at Marriott Center, Provo, Ut VISITORS: Tulsa Golden Hurricane 4-7,0-0

			tot	-fg	3-р	t			reb	oun	ds							
##	Player		fg	fga	fg	fga	ft	fta	of	de	tot	pf	tp	а	to	blk	S	min
12	WHEATLEY, Bishop	f	0	2	0	0	5	6	1	4	5	1	5	1	1	0	0	26
15	CROW, Darold	f	2	6	1	2	2	2	1	5	6	5	7	1	6	0	0	28
41	RAMSDELL, Charles	f	1	6	1	4	4	4	1	5	6	3	7	0	5	0	0	27
45	MITCHELL, Sam	С	1	3	0	0	1	2	0	3	3	2	3	0	1	0	0	13
05	McDADE, Brett	g	2	11	0	4	7	7	0	3	3	3	11	3	6	1	2	34
01	JAMES, Deion		0	0	0	0	0	0	0	1	1	0	0	0	0	0	0	5
02	WALLACE, Chris		1	4	0	2	0	0	0	3	3	0	2	1	1	0	0	24
13	YOUNG, Kyle		0	0	0	0	0	0	0	1	1	1	0	0	0	0	0	3
22	HANSON, Antonio		3	4	1	2	0	0	1	0	1	1	7	2	1	0	1	13
50	PRICE, Anthony		3	7	0	0	1	2	2	2	4	3	7	0	2	0	1	27
	TEAM								2	1	3							
	Totals		13	43	3	14	20	23	8	28	36	19	49	8	23	1	4	200

TOTAL FG% 3-Pt. FG% F Throw %
 1st Half: 5-17 29.4%
 2nd Half: 8-26 30.8%
 Game: 30.2%
 DEADBALL

 1st Half: 1-6 16.7%
 2nd Half: 2-8 25.0%
 Game: 21.4%
 REBOUNDS

 1st Half: 10-12 83.3%
 2nd Half: 10-11 90.9%
 Game: 87.0%
 2

HOME TEAM: BYU Cougars 8-3,0-0

##	Player		fg	fga	fg	fga	ft	fta	of	de	tot	pf	tp	а	to	blk	S	min
15	MALAMAN, Fernando	o f	5	9	0	1	0	1	2	1	3	2	10	2	2	2	1	28
30	CUMMARD, Lee	f	1	5	1	3	2	2	3	3	6	1	5	2	1	0	0	20
44	PLAISTED, Trent	С	5	10	0	0	6	8	0	2	2	3	16	1	0	2	1	24
01	BROADUS, Rashaun	g	0	7	0	3	2	2	1	3	4	2	2	2	3	0	1	25
11	REICHNER, Brock	g	3	7	1	3	0	1	0	3	3	2	7	5	0	1	2	26
02	ROSE, Mike		1	5	1	4	0	0	0	1	1	0	3	1	0	0	1	15
03	YOUNG, Keena		2	2	0	0	1	2	2	4	6	3	5	0	2	0	1	13
04	EMERY, Jackson		0	0	0	0	0	0	0	0	0	0	0	0	0	0	0	2
13	AINGE, Austin		2	3	1	2	0	0	0	1	1	3	5	1	1	0	0	15
23	BALDERSON, Jimmy		2	6	1	2	2	2	0	2	2	2	7	2	1	0	1	17
41	ODJEGBA, Jermaine		0	0	0	0	0	0	0	0	0	0	0	0	0	0	0	1
43	DAWES, Derek		4	4	0	0	0	2	1	1	2	2	8	0	0	0	0	14
	TEAM									2	2				1			
	Totals		25	58	5	18	13	20	9	23	32	20	68	16	11	5	8	200

1st Half: 13:31 41:9% 2nd Half: 12:27 44.4% Game: 43:1% DEADBALL 1st Half: 24:0 20:0% 2nd Half: 38:37:5% Game: 27:8% REBOUNDS 1st Half: 10:12 83:3% 2nd Half: 38:37:5% Game: 65:0% 3 TOTAL FG% 3-Pt. FG% F Throw %

Officials: David Hall, Mike Thibodeaux, Mike Eggers Technical fouls: Tulsa Golden Hurricane-None. BYU Cougars-None. Attendance: 9522 Score by Periods

1st 2nd Total 21 28 49 38 30 68 Tulsa Golden Hurricane BYU Cougars

Points in the paint-TUL 8,BY 26. Points off turnovers-TUL 10,BY 24. 2nd chance points-TUL 8,BY 9. Fast break points-TUL 2,BY 8. Bench points-TUL 16,BY 28. Score tied-0 times. Lead changes-0 times.

BYU at Air Force - Game #12

1/5/06 9:05 p.m. at USAFA, LOIU. - LOUIL - VISITORS: BYU 8-4, 0-1 MWC tot-fg 3-pt

##	Player	fg	fga	fg	fga	ft	fta	of	de	tot	pf	tp	а	to	blk	S	min
15	MALAMAN, Fernando f	2	6	0	2	0	0	0	4	4	3	4	2	0	1	1	27
44	PLAISTED, Trent f	2	3	0	0	1	4	0	0	0	3	5	1	3	2	0	22
01	BROADUS, Rashaun g	1	7	0	2	0	0	0	4	4	0	2	4	5	0	0	25
11	REICHNER, Brock g	5	12	2	4	1	2	3	0	3	3	13	0	2	0	0	32
30	CUMMARD, Lee g	1	2	1	1	0	0	0	3	3	4	3	1	2	0	0	14
02	ROSE, Mike	2	4	2	4	0	0	0	0	0	1	6	1	0	0	0	9
03	YOUNG, Keena	8	11	0	0	0	0	5	6	11	2	16	1	1	1	2	26
04	EMERY, Jackson	1	3	0	1	2	3	2	2	4	2	4	2	0	0	0	17
13	AINGE, Austin	2	6	0	1	2	2	0	0	0	1	6	2	0	0	0	15
23	BALDERSON, Jimmy	0	3	0	2	0	0	0	1	1	1	0	0	1	0	0	8
43	DAWES, Derek	0	2	0	0	0	0	2	0	2	0	0	0	0	0	0	5
	TEAM							5		5							
	Totals	24	59	5	17	6	11	17	20	37	20	59	14	14	4	3	200

1st Half: 9-25 36.0% 2nd Half: 15-34 44.1% 1st Half: 3-9 33.3% 2nd Half: 2-8 25.0% 1st Half: 2-4 50.0% 2nd Half: 4-7 57.1% Game: 40.7% DEADBALL Game: 29.4% REBOUNDS Game: 54.5% 2 TOTAL EG% 3-Pt. FG% F Throw %

HOME TEAM: Air Force 13-1, 1-0 MWC

			tot	-rg	3-pt				rec	oun	JS								
##	Player		fg	fga	fg	fga	ft	fta	of	de	tot	pf	tp	а	to	blk	s	min	
21	BURTSCHI, Jacob	f	6	7	2	2	0	3	0	5	5	3	14	3	3	0	1	32	
34	NWAELELE, Dan	f	5	9	2	6	8	8	2	4	6	4	20	4	2	0	2	31	
54	FRYE, John	С	1	3	0	1	2	4	2	2	4	3	4	2	1	2	1	30	
05	McCRAW, Matt	g	3	10	2	8	1	2	0	3	3	2	9	3	0	0	3	40	
15	HOOD, Antoine	g	7	11	3	5	5	5	0	4	4	3	22	3	3	1	1	37	
10	HENKE, Andrew		0	1	0	0	0	0	0	0	0	0	0	0	2	0	0	4	
12	ANDERSON, Tim		2	5	2	3	0	0	1	1	2	0	6	1	0	1	0	20	
33	WALKER, Ben		0	0	0	0	0	0	0	0	0	0	0	0	0	0	0	1	
35	HOLUM, Marc		0	0	0	0	0	0	0	0	0	0	0	1	0	0	0	5	
	TEANA								4	0	9								

TOTAL EG% 1st Half: 15-27 55.6% 2nd Half: 9-19 47.4% Game: 52.2% DEADBALL 3-Pt. FG% F Throw % 1st Half: 8-16 50.0% 2nd Half: 3-9 33.3% Game: 44.0% REBOUNDS 1st Half: 4-6 66.7% 2nd Half: 12-16 75.0% Game: 72.7% 2

24 46 11 25 16 22 6 21 27 15 75 17 11 4 8 200

Officials: Scott Thornley, David Hall, Ruben Ramos Technical fouls: BYU-None. Air Force-None. Attendance: 3626 1st 2nd Total 23 36 59 42 33 75

Points in the paint-BY 16 AF 20. Points off turnovers-BY 6 AF 11. 2nd chance points-BY 22 AF 7. Fast break points-BY 2, AF 4. Bench points-BY 32 AF 6. Score tied-0 times. Lead changes-0 times.



BYU vs. Utal	h – Game #13
1-7-05 1:05 p.m. at M	arriott Center, Provo, Utah

VISI	TORS: Utah Utes 8-5,	1-1																	
			tot	-fg	3-pt	t			reb	oun	ds								
##	Player		fg	fga	fg	fga	ft	fta	of	de	tot	pf	tp	а	to	blk	s	min	
20	MARKSON, Bryant	f	1	7	Ō	1	2	4	2	3	5	2	4	2	1	0	0	33	
30	JACKSON, Chris	С	1	1	0	0	0	0	0	4	4	3	2	0	3	0	0	10	
01	BRYANT, Johnnie	g	9	17	4	8	1	1	0	0	0	1	23	1	4	0	1	36	
02	BORHA, Lawrence	g	2	7	0	0	0	0	0	2	2	0	4	2	1	0	0	18	
03	GRANT, Chris	g	1	1	1	1	1	2	1	2	3	3	4	5	2	0	0	25	
21	GREEN, Shaun	-	2	4	2	4	0	0	2	3	5	4	6	2	0	0	0	22	
32	JOHNS, Ricky		1	4	1	2	0	0	0	1	1	0	3	1	0	0	0	18	
50	NEVILL, Luke		5	12	0	0	4	7	2	7	9	4	14	2	2	3	0	30	
51	LANGVAD, Jonas		0	1	0	0	0	0	0	4	4	0	0	2	0	0	0	8	
	TEAM								1		1								

TOTAL FG%	1st Half: 11-29 37.9%	2nd Half: 11-25 44.0%	Game: 40.7%	DEADBALL
3-Pt. FG%	1st Half: 3-8 37.5%	2nd Half: 5-8 62.5%	Game: 50.0%	REBOUNDS
F Throw %	1st Half: 5-7 71.4%	2nd Half: 3-7 42.9%	Game: 57.1%	4

22 54 8 16 8 14 8 26 34 17 60 17 13 3 1 200

HOME TEAM: BYU Cougars 9-4, 1-1 tot-fg 3-pt

##	Player		fg	fga	fg	fga	ft	fta	of	de	tot	pf	tp	а	to	blk	S	min
15	MALAMAN, Fernando	o f	4	6	Ő	1	0	0	1	0	1	3	8	0	1	0	0	20
30	CUMMARD, Lee	f	2	7	1	5	1	1	0	3	3	3	6	2	0	0	2	17
44	PLAISTED, Trent	С	4	12	0	0	4	5	0	7	7	4	12	2	0	1	0	25
01	BROADUS, Rashaun	q	8	13	1	3	0	0	1	5	6	1	17	3	4	0	2	36
11	REICHNER, Brock	q	2	5	1	2	0	0	2	2	4	3	5	3	0	0	2	34
02	ROSE, Mike		2	3	2	3	2	2	0	0	0	0	8	2	0	0	0	15
03	YOUNG, Keena		3	6	0	0	0	0	0	4	4	1	6	1	0	0	0	20
04	EMERY, Jackson		0	1	0	1	0	0	0	0	0	0	0	0	0	0	0	2
13	AINGE, Austin		0	1	0	1	0	0	0	0	0	0	0	1	0	0	1	7
23	BALDERSON, Jimmy		2	2	0	0	1	1	2	0	2	0	5	0	0	0	0	9
43	DAWES, Derek		0	4	0	0	5	6	1	1	2	0	5	0	2	2	0	15
	TEAM								2	4	6							
	Totals		27	60	5	16	13	15	9	26	35	15	72	14	7	3	7	200

TOTAL FG%	1st Half: 13-32 40.6%	2nd Half: 14-28 50.0%	Game: 45.0%	DEADBALL
3-Pt. FG%	1st Half: 1-9 11.1%	2nd Half: 4-7 57:1%	Game: 31.3%	REBOUNDS
F Throw %	1st Half: 7-8 87.5%	2nd Half: 6-7 85.7%	Game: 86.7%	0

Officials: Randy McCall, John Higgins, Shawn Leading Technical fouls: Utah Utes-None. BYU Cougars-None. Attendance: 13142
Score by Periods 1st. 2nd Total
Utah Utes 30 30 60 1st 2nd Total 30 30 60 34 38 72 BYU Cougars

Points in the paint-UT 22,BY 24. Points off turnovers-UT 3,BY 12. 2nd chance points-UT 5,BY 14. Fast break points-UT 0,BY 4. Bench points-UT 23,BY 24. Score tied-4 times. Lead changes-15 times.

BYU at UNLV - Game #14

01/11/06 7:00 PM at Tarkanian Court, Thomas & Mack Center VISITORS: BYU 9-5, 1-2 MWC

VIGITUDO, DTO 373, TE IVIVVI															
	tot-fg	3-pt				reb	oun	ds							
## Player	fg fga	fg	fga	ft	fta	of	de	tot	pf	tp	а	to	blk	S	min
15 MÁLAMAN, Fernando f	6 11	ŏ	ž	1	3	5	2	7	3	13	1	3	0	0	20
30 CUMMARD, Lee f	3 4	0	0	3	4	1	1	2	1	9	2	0	0	0	19
44 PLAISTED, Trent f	1 4	0	0	1	1	0	4	4	5	3	0	3	0	0	21
O1 BROADUS, Rashaun g	3 7	3	5	Ω	Ω	Π	1	1	Ω	9	1	1	Ω	1	23
11 REICHNER, Brock g	2 6	1	4	5	6	2	2	4	3	10	1	2	ō	Ó	26
02 ROSE, Mike	1 2	1	2	0	0	0	1	1	0	3	1	1	0	0	13
O3 YOUNG, Keena	2 5	0	0	0	0	0	3	3	4	4	2	4	0	0	24
04 EMERY, Jackson	1 4	0	2	0	0	1	0	1	1	2	1	0	0	2	9
13 AINGE, Austin	2 4	2	3	0	0	0	3	3	1	6	2	3	0	0	21
23 BALDÉRSON, Jimmy	2 4	1	3	1	1	0	0	0	2	6	0	0	0	0	10
43 DAWES, Derek	0 3	0	0	7	8	2	2	4	0	7	0	1	0	0	14
TEAM						2	2	4							
Totals	23 54	8	21	18	23	13	21	34	20	72	11	18	0	3	200
TOTAL FG% 1st Half: 1	0-22 45.	5%	2nd	l Hal	f: 13	32	40.6	196	Ga	me:	42.6	3%	DE	AΠ	BALL
3-Pt. FG% 1st Half: 4	-8 50.09	2nd Half: 4-13			-13 30.8%			Game: 38.1% REBOL			UNDS				

1st Half: 4-8 50.0% 2nd Half: 4-13 30.8% Game: 38.1% 1st Half: 6-8 75.0% 2nd Half: 12-15 80.0% Game: 78.3%

HOME TEAM: UNLV 8-6, 2-0 MWC

			tot	-tg	3-pt				reb	oun	ds							
##	Player		fg	fga	fg	fga	ft	fta	of	de	tot	pf	tp	а	to	blk	s	min
22	AMUNDSON, Louis	f	7	12	0	0	7	9	4	6	10	2	21	3	4	0	2	29
31	TERRY, Curtis	f	3	7	1	4	0	0	0	2	2	3	7	5	0	0	1	36
41	VILLEPIGUE, Dustin	f	4	8	0	0	3	4	1	7	8	2	11	1	0	0	0	30
01	ADAMS, Jo'Van	g	9	11	2	4	3	4	0	1	1	3	23	4	3	0	5	34
13	PETRIMOULX, Jason	g	2	7	0	4	3	4	0	2	2	2	7	6	2	0	1	27
05	WHITE, Wendell		3	7	0	0	3	3	3	1	4	1	9	1	1	0	0	12
11	MORGAN, Ricky		1	3	1	1	1	1	1	0	1	2	4	1	0	0	0	13
33	JOHNSON, Jerome		0	0	0	0	0	0	0	0	0	0	0	0	0	0	0	2
45	DARGER, Joe		0	3	0	2	0	0	1	1	2	2	0	0	0	0	0	10
52	ESSENGUE, Gaston		0	1	0	0	0	0	0	2	2	3	0	0	1	0	0	7
	TEAM								2		2				1			
	Totals		29	59	4	15	20	25	12	22	34	20	82	21	12	0	9	200

TOTAL FG%	1st Half: 14-29 48.3%	2nd Half: 15-30 50.0%	Game: 49.2%	DEADBALL
3-Pt. FG%	1st Half: 3-9 33.3%	2nd Half: 1-6 16.7%	Game: 26.7%	REBOUNDS
F Throw %	1st Half: 6-10 60.0%	2nd Half: 14-15 93.3%	Game: 80.0%	2

Officials: Verne Harris, Tom O'Neill, Mark Whitehead Technical fouls: BYU-TEAM. UNLV-None. Attendance: 9130

1st 2nd Total 30 42 72 37 45 82

Points in the paint-BY 28,LV 44. Points off turnovers-BY 7,LV 19. 2nd chance points-BY 19,LV 15. Fast break points-BY 6,LV 16. Bench points-BY 28,LV 13. Score tied-3 times. Lead changes-4 times.

BYU vs. Wyoming - Game #15

	oo no pini de man					, 000												
VISI	TORS: Wyoming Cowbo	oys	10-8	3,3-2														
			tot	fg	3-pt	t			reb	oun	ds							
##	Player		fg	fga	fg	fga	ft	fta	of	de	tot	pf	tp	а	to	blk	S	min
02	WILLIAMS, Justin	f	7	11	Ō	Ō	7	9	4	9	13	1	21	0	3	8	1	32
05	LEWIS, Kevin	f	1	5	0	3	0	0	1	3	4	2	2	2	1	1	0	23
15	LEVEN, Steve	f	4	15	2	8	2	3	0	0	0	5	12	0	2	1	0	32
54	WABBINGTON, Derek	С	1	3	0	0	1	3	1	0	1	2	3	2	2	1	0	19
23	EWING, Brandon	g	7	14	2	5	5	6	0	4	4	2	21	4	4	0	0	36
01	JONES, Brad		0	1	0	0	2	4	1	1	2	2	2	2	3	0	2	18
14	EBERT, James		1	4	0	1	0	0	1	0	1	3	2	0	0	0	0	10
34	ANDERSON, Chris		1	1	0	0	1	2	2	2	4	4	3	0	0	0	0	13
40	BROWN, Daaron		0	4	0	0	1	2	2	2	4	3	1	0	1	0	0	17
	TEAM								2	3	5							
	Totals		22	58	4	17	19	29	14	24	38	24	67	10	16	10	3	200

TOTAL FG%	1st Half: 14-27 51.9%	2nd Half: 8-31 25.8%	Game: 37.9%	DEADBALL
3-Pt. FG%	1st Half: 4-7 57:1%	2nd Half: 0-10 0.0%	Game: 23.5%	REBOUNDS
F Throw %	1st Half: 6-10 60.0%	2nd Half: 13-19 68.4%	Game: 65.5%	3

HOME TEAM: BYU Cougars 10-5,2-2

HUI	VIE TEAIVI: BYU Gougar	SI	2,0-ل	2														
			tot	fg	3-pt	;			reb	oun	ds							
##	Player		fg	fga	fg	fga	ft	fta	of	de	tot	pf	tp	а	to	blk	S	min
15	MALAMAN, Fernando	o f	2	8	1	2	3	4	2	6	8	3	8	0	2	0	1	24
30	CUMMARD, Lee	f	5	8	0	3	3	3	0	2	2	2	13	4	2	1	3	27
44	PLAISTED, Trent	С	7	13	0	0	3	4	1	7	8	5	17	0	4	0	0	31
11	REICHNER, Brock	g	1	6	0	3	8	9	1	2	3	3	10	3	0	1	0	26
13	AINGE, Austin	g	5	11	2	5	0	0	0	3	3	3	12	2	3	0	2	32
02	ROSE, Mike	-	0	2	0	0	0	0	0	1	1	1	0	0	0	1	0	8
03	YOUNG, Keena		5	8	0	0	6	7	3	3	6	1	16	1	0	1	0	25
04	EMERY, Jackson		0	2	0	1	0	0	0	1	1	1	0	1	1	1	0	8
23	BALDERSON, Jimmy		1	4	0	1	2	2	4	1	5	3	4	3	0	0	1	19
	TEAM								3	3	6							
	Totals		26	62	3	15	25	29	14	29	43	22	80	14	12	5	7	200

TOTAL FG%	1st Half: 14-35 40.0%	2nd Half: 12-27 44.4%	Game: 41.9%	DEADBALL
3-Pt. FG%	1st Half: 2-9 22.2%	2nd Half: 1-6 16.7%	Game: 20.0%	REBOUNDS
F Throw %	1st Half: 6-8 75.0%	2nd Half: 19-21 90.5%	Game: 86.2%	2

Officials: Bob Staffen, Bill Gracey, Mike Giarretano
Technical fouls: Wyoming Cowboys-TEAM. BYU Coi
Attendance: 9979
Score by Periods 1st. 2nd Total
Wyoming Cowboys 38 29 67
BYU Cougars 36 44 80

Points in the paint-WY 28,BY 42. Points off turnovers-WY 8,BY 21. 2nd chance points-WY 12,BY 10. Fast break points-WY 2,BY 14. Bench points-WY 8,BY 20. Score tied-7 times. Lead changes-11 times.

BYU at San Diego State - Game #16

1-21-06 7:07 p.m. at Cox Arena : VISITORS: BYU 10-6 (2-3 MWC)

			tot	-fg	3-pt	;			reb	oun	ds							
##	Player		fg	fga	fg	fga	ft	fta	of	de	tot	pf	tp	а	to	blk	S	min
03	YOUNG, Keena	f	6	8	Ő	Ő	4	4	4	5	9	2	16	0	5	0	0	27
44	PLAISTED, Trent	С	4	12	0	0	4	6	4	2	6	4	12	2	2	1	0	28
11	REICHNER, Brock	g	4	8	3	4	0	0	1	5	6	4	11	2	1	0	0	27
13	AINGE, Austin	g	2	4	0	2	0	0	0	1	1	1	4	1	2	0	0	21
30	CUMMARD, Lee	g	1	4	0	0	2	2	1	3	4	0	4	0	1	0	0	22
01	BROADUS, Rashaun	-	1	6	0	2	0	1	1	1	2	2	2	0	3	0	0	19
02	ROSE, Mike		1	2	1	2	0	0	0	0	0	2	3	0	0	0	0	10
04	EMERY, Jackson		1	3	1	3	0	0	1	0	1	0	3	0	0	0	1	8
15	MALAMAN, Fernando)	1	3	0	2	0	0	0	1	1	2	2	1	2	0	0	11
23	BALDERSON, Jimmy		1	6	0	2	2	2	3	1	4	0	4	2	2	0	1	14
43	DAWES, Derek		0	3	0	0	0	0	1	0	1	4	0	1	1	0	0	13
	TEAM								1		1							
	Totals		22	59	5	17	12	15	17	19	36	21	61	9	19	1	2	200

IOTAIS	22 39	э	17	12	10	17	19	36	21	ы	9	19	1	2 2	UU	
TOTAL FG% 3-Pt. FG% - Throw %	1st Half: 10-27 37.0 1st Half: 2-5 40.09 1st Half: 2-4 50.09	5	2nd	Half Half Half	3-1	2 25	5.0%		Gar	ne: 3 ne: 8 ne: 8	29.4	%	REB	DBA OUN		

HOME TEAM: SAN DIEGO STATE 12-6 (5-1 MWC)

			m.	19	O.hr				ICL	uuiii	20							
##	Player		fg	fga	fg	fga	ft	fta	of	de	tot	pf	tp	а	to	blk	S	min
33	SPAIN, Kyle	f	1	3	0	1	2	4	1	1	2	3	4	1	1	0	1	18
34	ABUKAR, Mohamed	f	7	11	0	0	1	1	3	2	5	2	15	0	0	0	3	31
42	SLAUGHTER, Marcus	f	4	10	0	0	9	10	3	11	14	0	17	3	0	1	2	33
01	HEATH, Brandon	g	8	15	3	9	7	7	2	4	6	2	26	4	2	0	1	35
03	WILLIAMS, Richie	g	2	5	0	1	0	0	1	1	2	3	4	3	3	0	5	34
00	HOERNER, Brett		1	1	0	0	0	0	1	0	1	0	2	0	0	0	0	2
15	SHARPER, John		6	11	4	9	0	0	0	2	2	2	16	2	0	0	0	28
20	DAVIS, Trimaine		1	2	0	0	0	2	0	0	0	2	2	0	1	0	1	11
24	MOGRATH, Tim		0	1	0	0	0	0	0	0	0	0	0	0	0	0	0	3
30	LAMB, Chris		1	1	0	0	0	0	0	0	0	0	2	0	0	0	0	1
50	CAMARA, Mohamed		0	0	0	0	0	0	0	0	0	0	0	2	0	1	0	4
	TEAM								1	1	2				1			
	Totals		31	60	7	20	19	24	12	22	34	14	88	15	8	2	13	200

TOTAL FG%	1st Half: 13-33 39.4%	2nd Half: 18-27 66.7%	Game: 51.7%	DEADBALL
3-Pt. FG%	1st Half: 2-11 18.2%	2nd Half: 5-9 55.6%	Game: 35.0%	REBOUNDS
E Theory 0/	1 at 1 lalf 44 40 0750/	Ond Half-E D CO EI/	Come: 70.00/	2

Officials: Rick Batsell, Duane Allen, Ronnie Hernandez

Officials: Rick Batsell, Duane Allen, Ronnie Hernand Technical fouls: BYU-None, SAN DIEGO STATE-None. Attendance: 11287
Score by Penods 1st. 2nd Total
BYU 24 37 61
SAN DIEGO STATE 42 48 88
ID-353121

Points in the paint-BY 30,SD 36. Points off turnovers-BY 5,SD 22. 2nd chance points-BY 16,SD 18. Fast break points-BY 5,SD 15. Bench points-BY 14,SD 22. Score tied-3 times. Lead changes-1 time.

BYU vs. TCU - Game #17

	10 V3. 100 -				, π	.,												
01/	'25/06 7:07 pm at P	rovo), U1															
VISI	TORS: TCU Horned Fro	ogs	5-15	5,1-5														
		-	tot	-fg	3-р	t			reb	oun	ds							
##	Player		fg	fga	fg	fga	ft	fta	of	de	tot	pf	tp	а	to	blk	S	min
12	IBIKUNLE, Femi	f	1	5	Ō	Ō	0	2	1	4	5	4	2	0	0	0	0	13
22	CHINWEZE, Chudi	f	6	15	0	0	4	9	5	2	7	5	16	1	5	1	2	33
02	HACKETT, Brent	g	4	9	3	7	3	4	0	3	3	2	14	5	5	0	3	33
04	MURRY, Nile	g	4	12	2	5	8	8	1	2	3	4	18	5	2	0	4	38
05	OWENS, Neiman	g	1	2	0	0	1	1	1	1	2	3	3	1	1	0	1	21
13	DOUGHERTY, Neil P.		2	3	1	1	0	0	0	1	1	2	5	3	1	0	0	16
15	STUBBS, Judson		5	7	1	1	0	0	1	1	2	4	11	2	4	0	1	25
23	ADAMS, Blake		3	8	1	4	1	1	1	2	3	1	8	1	1	0	0	25
45	PIERCE, Art		0	0	0	0	3	4	0	1	1	1	3	0	3	0	1	14
50	TAYLOR, Allen		0	0	0	0	0	0	0	2	2	0	0	0	0	0	0	7
	TEAM								4	3	7							
	Totals		26	61	8	18	20	29	14	22	36	26	80	18	22	1	12	225

TOTAL FG% 1st Half: 14-28 50.0% 2nd Half: 9-24 37.5% 0T: 38 33.3% Game: 42.6% DEADBALL 3-Pt. FG% 1st Half: 6-11 54.5% 2nd Half: 24 50.0% 0T: 03 0.0% Game: 44.4% REBOUNDS FThrow% 1st Half: 7-9 77.8% 2nd Half: 11-18 61.1% 0T: 22 10.0% Game: 69.0% 4

HOME TEAM: BYU Cougars 11-6,3-3

			tot	-fg	3-pt	t			reb	oun	ds							
##	Player		fg	fga	fg	fga	ft	fta	of	de	tot	pf	tp	а	to	blk	S	mi
03	YOUNG, Keena	f	3	7	Ō	Ō	5	6	1	2	3	4	11	3	0	1	2	2
30	CUMMARD, Lee	f	2	3	2	3	0	0	0	4	4	2	6	4	2	0	0	19
44	PLAISTED, Trent	С	7	12	0	0	8	8	8	8	16	5	22	1	7	2	0	3
11	REICHNER, Brock	g	3	9	3	8	4	4	2	1	3	2	13	6	2	0	1	3
13	AINGE, Austin	g	1	5	1	3	0	0	0	0	0	1	3	2	3	0	0	1
01	BROADUS, Rashaun		4	11	3	6	1	2	0	0	0	2	12	4	3	0	5	3
02	ROSE, Mike		0	5	0	5	0	0	1	1	2	0	0	1	1	0	0	10
04	EMERY, Jackson		0	0	0	0	0	0	0	0	0	2	0	0	1	0	0	- 1
15	MALAMAN, Fernando	0	4	8	1	2	2	2	1	4	5	3	11	1	0	0	0	2
23	BALDERSON, Jimmy		3	7	1	3	3	4	1	2	3	3	10	2	0	0	2	2
43	DAWES, Derek		0	1	0	0	1	2	0	1	1	1	1	0	1	0	1	
	TEAM								5	3	8							
	Totals		27	68	11	30	24	28	19	26	45	25	89	24	20	3	11	22!

TOTAL FG% 1st Haif: 9:32 281% 2nd Haif: 14:30 46.7% 0T: 4:5 66.7% Game: 39.7% DEADBALL 3-Pt. FG% 1st Haif: 3:16 18.8% 2nd Haif: 6:11 54.5% 0T: 2:3 66.7% Game: 36.7% REBOUNDS F Throw% 1 st Haif: 8:8 10.0% 2nd Haif: 9:12 75.0% 0T: 7:8 87.5% Game: 35.7% 4

Officials: Verme Harris, Kelly Self, Ruben Ramos Technical fouls: TOU Horned Frogs-None. BYU Cougars-None. Attendance: 9106 Score by Periods 1st. 2nd OT Total

TCU Horned Frogs BYU Cougars 41 31 8 80 29 43 17 89

Points in the paint-TC 32,BY 24. Points off turnovers-TC 30,BY 22. 2nd chance points-TC 12,BY 14. Fast break points-TC 8,BY 2. Bench points-TC 27,BY 34. Score tied-5 times. Lead changes-8 times.

BYU at Colorado State - Game #18

	28/06 /:05 p.m. at F TORS: BYU 12-6, 4-3			is, Co	10. [1	Vloby.	arer	naj					
			tot	-fg	3-р	t			reb	oun	ds		
##	Player		fg	fga	fg	fga	ft	fta	of	de	tot	pf	
03	YOUNG, Keena	f	1	5	Ő	Ő	1	4	0	2	2	3	
11	DI AICTED Tropt	f	7	15	Π	Ω	1	2	4	2	7	5	

##	Player		fg	fga	fg	fga	ft	fta	of	de	tot	pf	tp	а	to	blk	S	min
03	YOUNG, Keena	f	1	5	0	0	1	4	0	2	2	3	3	0	3	0	2	21
44	PLAISTED, Trent	f	7	15	0	0	1	2	4	3	7	5	15	3	0	1	3	30
01	BROADUS, Rashaun	g	2	5	2	3	0	2	0	0	0	2	6	2	3	0	1	22
11	REICHNER, Brock	g	6	10	4	6	7	7	2	3	5	5	23	5	2	0	4	36
30	CUMMARD, Lee	g	0	0	0	0	0	0	0	0	0	1	0	2	3	0	0	6
04	EMERY, Jackson		0	0	0	0	0	0	0	0	0	0	0	0	0	1	0	2
13	AINGE, Austin		1	5	0	2	3	4	0	1	1	3	5	6	2	1	2	21
15	MALAMAN, Fernando)	4	5	1	1	1	1	1	2	3	3	10	1	1	1	3	26
23	BALDERSON, Jimmy		8	12	1	2	7	8	0	4	4	1	24	2	2	0	2	35
43	DAWES, Derek		0	0	0	0	0	0	1	0	1	2	0	0	0	0	0	1
	TEAM									1	1				1			
	Totals		29	57	8	14	20	28	8	16	24	25	86	21	17	4	17	200

3-Pt. FG% 1st Half: 3-6 50.0% 2nd Half: 5-8 62.5% Game: 57.1% REBOUN F Throw % 1st Half: 10-11 90.9% 2nd Half: 10-17 58.8% Game: 71.4% 3		1st Half: 3-6 50.0%		Game: 57:1%	DEADBAL REBOUND 3
---	--	---------------------	--	-------------	-------------------------

HOME TEAM: Colorado State 12-8, 1-6 MWC

ı				tot	-fg	3-p	t			reb	oun	ds							
	##	Player		fg	fga	fg	fga	ft	fta	of	de	tot	pf	tp	а	to	blk	S	min
	14	SMITH, Jason	f	8	11	1	1	6	8	2	7	9	2	23	4	8	4	0	31
	55	HARRISON, Michael	f	3	3	0	0	3	3	1	3	4	4	9	1	3	3	0	26
	04	LEWIS, Cory	g	6	13	1	3	3	5	0	2	2	4	16	8	3	0	3	34
	32	MORRIS, Micheal	g	1	4	0	1	2	4	4	3	7	4	4	4	2	1	3	24
ı	33	GILLING, Stephan	g	4	7	3	6	0	0	0	0	0	3	11	1	1	0	2	28
ı	01	MORRIS, Sean		1	4	0	1	0	0	0	0	0	1	2	2	1	0	1	7
	03	HARRIS, Chris		0	0	0	0	0	0	0	3	3	0	0	0	2	0	0	6
ı	13	ROBINSON, Freddy		1	1	0	0	0	0	0	0	0	0	2	0	1	0	1	8
ı	21	PATTERSON, Andrew		1	2	1	1	0	0	0	1	1	2	3	0	0	0	1	13
	30	CREASON, Stuart		3	3	0	0	8	11	0	4	4	4	14	1	3	0	0	23
ı		TEAM								2	2	4							
ı		Totals		28	48	6	13	22	31	9	25	34	24	84	21	24	8	11	200

TOTAL FG%	1st Half: 15-23 65.2%	2nd Half: 13-25 52.0%	Game: 58.3%	DEADBALL
3-Pt. FG%	1st Half: 3-7 42.9%	2nd Half: 3-6 50.0%	Game: 46.2%	REBOUNDS
F Throw %	1st Half: 8-13 61.5%	2nd Half: 14-18 77.8%	Game: 71.0%	4

Officials: Jim Stupin, Tim Gabutero, Greg Burks
Technical fouls: BYU-None. Colorado State-None.
Attendance: 4043
Score by Periods 1st 2nd Tote
BYU 43 43 86
Colorado State 41 43 84

1st 2nd Total 43 43 86 41 43 84

Points in the paint-BY 32,CS 32. Points off turnovers-BY 30,CS 22. 2nd chance points-BY 12,CS 12. Fast break points-BY 10,CS 8. Bench points-BY 39,CS 21. Score tied-6 times. Lead changes-7 times.



2005-06 BYU Basketball BYU Cougars Combined Team Statistics (as of Jan 28, 2006) All games

RECORD: ALL GAMES CONFERENCE NON-CONFEREN			OVE: (12 (4- (8-	3)		HOM (9-1 (3-0 (6-1)		(AWA 2-5 1-3 1-2	5) 3)			(EU1 1-0 0-0))	L		
		TOT	AL	3-P	TS				-REBO	UNDS									
## Player GP-GS	MinAvg	FG-FGA			Pct	FT-FTA	Pct	Off	Def	Tot	Avg	PF	FO	A	TO	B1k 	Stl	Pts	Avg
44 PLAISTED, Trent 18-18	469 26.1	86-161	.534	0-0	.000	64-101	. 634	34	66	100	5.6	69	5	14	45	16	8	236	13.1
11 REICHNER, Brock 18-17		64-134		32-68	. 471		.787	14	32	46			1		24	2	14	197	
23 BALDERSON, Jimmy 18-9	343 19.1			12-46		39-51	.765	19	38	57			1				14	153	8.5
15 MALAMAN, Fernando 18-15		63-112		14-28		13-18	.722	18	56	74		44	0	18	24			153	8.5 8.4
03 YOUNG, Keena 18-3 01 BROADUS, Rashaun 17-15	363 20.2 458 26.9	58-105 52-134		0-1 21-55	.000	35-46 13-26	.761 .500	32 4	66 48	98 52		44 26	0	16 70	28 47	8 1	11 20	151 138	8.1
30 CUMMARD, Lee 18-9	280 15.6		.474		.367		.750	15	30	45		33	0		20	5	10	104	5.8
02 ROSE, Mike 17-0		21-61	.344	18-46	.391	9-9	1.000	3	11	14		11	0	14	7	1	3	69	4.1
43 DAWES, Derek 15-0	155 10.3	17-39	.436	0-0	.000	26-35	.743	11	17	28	1.9	19	0	4	10	8	4	60	4.0
13 AINGE, Austin 18-4	296 16.4	26-70	.371	9-31	.290	8-12	. 667	2	25	27	1.5	18	0	56	24	1	12	69	3.8
04 EMERY, Jackson 18-0	167 9.3	19-46	.413	9-29	.310	6-7	. 857	9	14	23	1.3	20	0	12	12	5	4	53	
34 BURGESS, David 3-0	15 5.0	1-6	.167	0-0	.000	0-0	.000	2	3	5	1.7	2	0	0	1	1	0	2	
41 ODJEGBA, Jermaine 5-0	10 2.0	0-1	.000	0-1	.000	2-2	1.000	0	2	2		2	0	1	3	0	1	2	0.4
TEAM								34 	36 	70	3.9	0 			3				
Total 18	3625	494-105	9 .466	126-335	.376	273-382	.715	197	444	641	35.6	367	7	310	269	72	118	1387	77.1
Opponents 18	3625	441-100	7 .438	101-297	.340	296-409	.724	180	424	604	33.6	351	-	275	282	52	130	1279	71.1
TEAM STATISTICS		BY	OP		DATE	3		PONE							W/L		CORE	ATTI	
SCORING	138		127			18-05					r LIO	NS			L		-83		826
Points per game	77.		71.	L	#11/2	22/05					e Cou			V	N	76	-68		138
Scoring margin	+6.	. 0	-	-	11-2	26-05	SC	OUTHER	RN UT	'AH T	HUNDE	RBIRI	os	V	N	86	-61	89	926
FIELD GOALS-ATT	494-105	59 4	41-100	7	11-3	30-05	vs La	amar (Cardi	nals				V	N	97	7-74	83	383
Field goal pct	. 46		. 43			03/05		SC Tro	-						L		3-74		007
3 POINT FG-ATT	126-33		101-29			07/05		DISE S							N)-77		347
3-point FG pct	.37		.340 5.0			10-05 17-05		EBER S			KY NOI	RSE			N 		5-46)-54		205 524
3-pt FG made per game FREE THROWS-ATT	7. 273-38		296-409			22-05		ah Si						,	W L)-91		251
Free throw pct	.71		.72			27-05					TON E	AGLES	S	V	7 7		7-66		870
REBOUNDS	64		604			30-05					RRICAL				N		3-49		522
Rebounds per game	35.	. 6	33.	5	*1/5/	/06	at Ai	r Fo	rce						L	59	75	36	626
Rebounding margin	+2.	1		-	*1-7-	-05	יט	'AH U'	res					V	N	72	2-60	133	142
ASSISTS	31	LO	27	5	*01/1	11/06	at U	1TA							L		2-82		130
Assists per game	17.		15.3		*1-18			OMINO						V	Ν _		-67		979
TURNOVERS	26		282		*1-21			N DIE							L T		-88		287 106
Turnovers per game Turnover margin	14. +0.		15.		*1-25 *1/28			O HOE			5				V OT		9-80 5-84		106 043
Assist/turnover ratio	1.		1.0		•	laved at				.a.ce				,	•	00	, 54	-21	, = 3
STEALS	11		130			onferenc	-												
Steals per game	6.		7.2		-		J												
BLOCKS	7	12	52	2															
Blocks per game	4.	. 0	2.9	9															
WINNING STREAK		2	-	-															
Home win streak		9		- -															
ATTENDANCE	9444		5086																
Home games-Avg/Game Neutral site-Avg/Game	10-944	-	7-6069 1-8383																
SCORE BY PERIODS:		2nd	OT !	Total															
			15	1207															
BYU Cougars			17 -	1387															
Opponents	627	644	8 -	1279															

2005-06 BYU Basketball BYU Cougars Combined Team Statistics (as of Jan 28, 2006) Conference games

RECORD:		OVERALL	HOM	E	AWAY	NEUTRAL						
ALL GAMES		(4-3)	(3-0)	(1-3)	(0-0)						
CONFERENCE		(4-3)	(3-0	-	(1-3)	(0-0)						
NON-CONFEREN		(0-0)	(0-0		(0-0)	(0-0)						
		AL 3-P			OUNDS							
## Player GP-GS	MinAvg FG-FG		Pct FT-FTA	Pct Off Def	-	'FO A TO Blk Stl	Pts Avg					
44 PLAISTED, Trent 7-7	188 26.9 32-71	.451 0-0	.000 22-30	.733 17 31	48 6.9 31	. 4 9 19 7 3	86 12.3					
11 REICHNER, Brock 7-7	213 30.4 23-56	.411 14-31	.452 25-28	.893 13 15	28 4.0 23	3 1 20 9 1 7	85 12.1					
03 YOUNG, Keena 7-3	170 24.3 28-50	.560 0-0	.000 16-21	.762 13 25	38 5.4 17	0 8 13 3 6	72 10.3					
15 MALAMAN, Fernando 7-4	154 22.0 23-47	.489 3-12	.250 7-10	.700 10 19	29 4.1 20	0 6 9 2 5	56 8.0					
01 BROADUS, Rashaun 6-4	157 26.2 19-49	.388 9-21	.429 1-5	.200 2 11	13 2.2 7	0 14 19 0 9	48 8.0					
23 BALDERSON, Jimmy 7-0	121 17.3 17-38	.447 3-13	.231 16-18	.889 10 9	19 2.7 10	0 9 5 0 6	53 7.6					
30 CUMMARD, Lee 7-7	124 17.7 14-28	.500 4-12	.333 9-10	.900 2 16			41 5.9					
13 AINGE, Austin 7-3	130 18.6 13-36	.361 5-17	.294 5-6	.833 0 8			36 5.1					
02 ROSE, Mike 6-0	65 10.8 6-18	.333 6-16	.375 2-2	1.000 1 3			20 3.3					
43 DAWES, Derek 6-0	55 9.2 0-13	.000 0-0	.000 13-16	.813 7 4		0 1 5 2 1						
04 EMERY, Jackson 7-0	48 6.9 3-13	.231 1-8	.125 2-3	.667 4 3	7 1.0 6		9 1.3					
TEAM				18 13		1						
Total 7		.425 45-130				5 107 107 20 50						
Opponents 7	1425 182-386	5 .472 48-124	.387 124-174	./13 /5 162	237 33.9 140	- 119 106 29 57	536 /6.6					
TEAM STATISTICS	ВУ	OPP	DATE	OPPONENT		W/L SCORE	ATTEND					
SCORING		536	*1/5/06	at Air Force		L 59-75	3626					
Points per game	74.1	76.6	*1-7-05	UTAH UTES		W 72-60						
Scoring margin	-2.4	-	*01/11/06	at UNLV		L 72-82						
FIELD GOALS-ATT		182-386	*1-18-06	WYOMING CO	WBOYS	W 80-67						
Field goal pct	. 425	. 472	*1-21-06	at SAN DIEGO		L 61-88						
3 POINT FG-ATT	45-130	48-124	*1-25-06	TCU HORNED		W OT 89-80	9106					
3-point FG pct	.346	.387	*1/28/06	at Colorado S		W 86-84						
3-pt FG made per game	6.4	6.9	# = Played at									
FREE THROWS-ATT		124-174	* = Conference	_								
Free throw pct	.792	.713		-								
REBOUNDS	254	237										
Rebounds per game	36.3	33.9										
Rebounding margin	+2.4	-										
ASSISTS	107	119										
Assists per game	15.3	17.0										
TURNOVERS	107	106										
Turnovers per game	15.3	15.1										
Turnover margin	-0.1	-										
Assist/turnover ratio	1.0	1.1										
STEALS	50	57										
Steals per game	7.1	8.1										
BLOCKS	20	29										
Blocks per game	2.9	4.1										
WINNING STREAK		-										
Home win streak	3	-										
ATTENDANCE	32227	28086										
Home games-Avg/Game	3-10742	4-7022										
Neutral site-Avg/Game	_	0-0										
SCORE BY PERIODS:	1st 2nd	OT Total										
BYU Cougars		17 - 519										
Opponents		8 - 536										
-FF	,											

2005-06 BYU Basketball BYU Cougars Category Leaders (as of Jan 28, 2006) All games

FG PERCENTAGE		ATT	Pct	FIELD GOAL ATTEMPTS G		Att/G
MALAMAN, Fernando		112	.563	PLAISTED, Trent 18	161	8.9
YOUNG, Keena		105	.552	REICHNER, Brock 18	134	7.4
PLAISTED, Trent		161	.534	BROADUS, Rashaun 17	134	7.9
REICHNER, Brock		134	.478	BALDERSON, Jimmy 18	114	6.3
CUMMARD, Lee		76	.474	MALAMAN, Fernando 18	112	6.2
		114	.447	MALAMAN, Felhando 16	112	0.2
BALDERSON, Jimmy	17		.436	ETELD COME MADE C	Wada	Mada/C
DAWES, Derek	19			FIELD GOALS MADE G		-
EMERY, Jackson BROADUS, Rashaun	_	_	.413			
,		134	.388	PLAISTED, Trent 18	86	4.8
AINGE, Austin		70 61	.371	REICHNER, Brock 18	64	3.6
ROSE, Mike	21		.344	MALAMAN, Fernando 18	63	3.5
BURGESS, David	1	6	.167	YOUNG, Keena 18	58	3.2
				BROADUS, Rashaun 17	52	3.1
3-POINT PERCENTAGE		ATT	Pct	3-POINT FG ATTEMPTS G		Att/G
MALAMAN, Fernando	14	28	.500	REICHNER, Brock 18	68	3.8
REICHNER, Brock	32	68	.471	BROADUS, Rashaun 17	55	3.2
ROSE, Mike	18	46	.391	ROSE, Mike	46	2.7
BROADUS, Rashaun	21		.382	BALDERSON, Jimmy 18	46	2.6
CUMMARD, Lee	11	30	.362	AINGE, Austin 18	31	1.7
EMERY, Jackson	9	29	.310	minor, maseim 10	31	±.,
AINGE, Austin	9	31	.290	3-POINT FGS MADE G	Mado	Mado/G
BALDERSON, Jimmy	12		.261	5-FOINI FGS MADE G		-
ODJEGBA, Jermaine		1	.000	REICHNER, Brock 18	32	1.8
YOUNG, Keena	0		.000	BROADUS, Rashaun 17	21	1.2
100NG, Reena	U	_	.000	ROSE, Mike	18	1.1
				MALAMAN, Fernando 18	14	0.8
				BALDERSON, Jimmy 18	12	0.8
				BALDERSON, UTIMITY 10	12	0.7
FT PERCENTAGE	FT	ATT	Pct	FREE THROW ATTEMPTS G	Att	Att/G
FT PERCENTAGE ROSE, Mike	FT 		Pct 1.000	FREE THROW ATTEMPTS G PLAISTED, Trent 18	Att 101	Att/G 5.6
		 9				
ROSE, Mike	9	 9	1.000	PLAISTED, Trent 18	101	5.6
ROSE, Mike ODJEGBA, Jermaine	9 2	9 2 7	1.000	PLAISTED, Trent 18 BALDERSON, Jimmy 18	101 51	5.6 2.8
ROSE, Mike ODJEGBA, Jermaine EMERY, Jackson	9 2 6	9 2 7 47	1.000 1.000 .857	PLAISTED, Trent 18 BALDERSON, Jimmy 18 REICHNER, Brock 18	101 51 47	5.6 2.8 2.6
ROSE, Mike ODJEGBA, Jermaine EMERY, Jackson REICHNER, Brock	9 2 6 37 39	9 2 7 47 51	1.000 1.000 .857	PLAISTED, Trent 18 BALDERSON, Jimmy 18 REICHNER, Brock 18 YOUNG, Keena 18	101 51 47 46	5.6 2.8 2.6 2.6
ROSE, Mike ODJEGBA, Jermaine EMERY, Jackson REICHNER, Brock BALDERSON, Jimmy	9 2 6 37 39	9 2 7 47 51	1.000 1.000 .857 .787	PLAISTED, Trent 18 BALDERSON, Jimmy 18 REICHNER, Brock 18 YOUNG, Keena 18 DAWES, Derek 15	101 51 47 46 35	5.6 2.8 2.6 2.6
ROSE, Mike ODJEGBA, Jermaine EMERY, Jackson REICHNER, Brock BALDERSON, Jimmy YOUNG, Keena	9 2 6 37 39 35 21	9 2 7 47 51 46 28	1.000 1.000 .857 .787 .765	PLAISTED, Trent 18 BALDERSON, Jimmy 18 REICHNER, Brock 18 YOUNG, Keena 18 DAWES, Derek 15	101 51 47 46 35	5.6 2.8 2.6 2.6 2.3
ROSE, Mike ODJEGBA, Jermaine EMERY, Jackson REICHNER, Brock BALDERSON, Jimmy YOUNG, Keena	9 2 6 37 39 35 21	9 2 7 47 51 46 28 35	1.000 1.000 .857 .787 .765 .761	PLAISTED, Trent 18 BALDERSON, Jimmy 18 REICHNER, Brock 18 YOUNG, Keena 18 DAWES, Derek 15	101 51 47 46 35	5.6 2.8 2.6 2.6 2.3
ROSE, Mike ODJEGBA, Jermaine EMERY, Jackson REICHNER, Brock BALDERSON, Jimmy YOUNG, Keena CUMMARD, Lee DAWES, Derek	9 2 6 37 39 35 21 26 13	9 2 7 47 51 46 28 35 18	1.000 1.000 .857 .787 .765 .761 .750 .743 .722	PLAISTED, Trent	101 51 47 46 35 Made	5.6 2.8 2.6 2.6 2.3 Made/G
ROSE, Mike	9 2 6 37 39 35 21 26 13	9 2 7 47 51 46 28 35 18	1.000 1.000 .857 .787 .765 .761 .750 .743	PLAISTED, Trent 18 BALDERSON, Jimmy 18 REICHNER, Brock 18 YOUNG, Keena 18 DAWES, Derek 15 FREE THROWS MADE G PLAISTED, Trent 18	101 51 47 46 35 Made	5.6 2.8 2.6 2.6 2.3 Made/G
ROSE, Mike	9 2 6 37 39 35 21 26 13 8	9 2 7 47 51 46 28 35 18 12	1.000 1.000 .857 .787 .765 .761 .750 .743 .722	PLAISTED, Trent	101 51 47 46 35 Made 64 37	5.6 2.8 2.6 2.6 2.3 Made/G
ROSE, Mike	9 2 6 37 39 35 21 26 13 8	9 2 7 47 51 46 28 35 18 12	1.000 1.000 .857 .787 .765 .761 .750 .743 .722 .667	PLAISTED, Trent	101 51 47 46 35 Made 64 37	5.6 2.8 2.6 2.6 2.3 Made/G 3.6 2.1 0.7
ROSE, Mike	9 2 6 37 39 35 21 26 13 8	9 2 7 47 51 46 28 35 18 12	1.000 1.000 .857 .787 .765 .761 .750 .743 .722 .667	PLAISTED, Trent	101 51 47 46 35 Made 64 37 13 35	5.6 2.8 2.6 2.6 2.3 Made/G 3.6 2.1 0.7 1.9
ROSE, Mike	9 2 6 37 39 35 21 26 13 8	9 2 7 47 51 46 28 35 18 12 101 26	1.000 1.000 .857 .787 .765 .761 .750 .743 .722 .667 .634	PLAISTED, Trent	101 51 47 46 35 Made 64 37 13 35 13	5.6 2.8 2.6 2.6 2.3 Made/G 3.6 2.1 0.7 1.9 0.8
ROSE, Mike ODJEGBA, Jermaine EMERY, Jackson REICHNER, Brock BALDERSON, Jimmy YOUNG, Keena CUMMARD, Lee DAWES, Derek MALAMAN, Fernando AINGE, Austin PLAISTED, Trent BROADUS, Rashaun	9 2 6 37 39 35 21 26 13 8 64 13	9 2 7 47 51 46 28 35 18 12 101 26	1.000 1.000 .857 .765 .761 .750 .743 .722 .667 .634 .500	PLAISTED, Trent	101 51 47 46 35 Made 	5.6 2.8 2.6 2.6 2.3 Made/G 3.6 2.1 0.7 1.9 0.8 2.2
ROSE, Mike ODJEGBA, Jermaine EMERY, Jackson REICHNER, Brock BALDERSON, Jimmy YOUNG, Keena CUMMARD, Lee DAWES, Derek MALAMAN, Fernando AINGE, Austin PLAISTED, Trent BROADUS, Rashaun POINTS PLAISTED, Trent PLAISTED, Trent	9 2 6 37 39 35 21 26 13 8 64 13	9 2 7 47 51 46 28 35 18 12 101 26	1.000 1.000 .857 .787 .765 .761 .750 .743 .722 .667 .634 .500	PLAISTED, Trent	101 51 47 46 35 Made 	5.6 2.8 2.6 2.6 2.3 Made/G 3.6 2.1 0.7 1.9 0.8 2.2
ROSE, Mike ODJEGBA, Jermaine EMERY, Jackson REICHNER, Brock BALDERSON, Jimmy YOUNG, Keena CUMMARD, Lee DAWES, Derek MALAMAN, Fernando AINGE, Austin PLAISTED, Trent BROADUS, Rashaun POINTS PLAISTED, Trent PLAISTED, Trent PLAISTED, Trent POINTS PLAISTED, Trent PLAISTED, Trent PLAISTED, Trent PLAISTED, Trent PLAISTED, Trent PLAISTED, Trent	9 2 6 37 39 35 21 26 13 8 64 13	9 2 7 47 51 46 28 35 18 12 101 26	1.000 1.000 .857 .787 .765 .761 .750 .743 .722 .667 .634 .500	PLAISTED, Trent	101 51 47 46 35 Made 	5.6 2.8 2.6 2.6 2.3 Made/G 3.6 2.1 0.7 1.9 0.8 2.2 Avg/G
ROSE, Mike ODJEGBA, Jermaine EMERY, Jackson REICHNER, Brock BALDERSON, Jimmy YOUNG, Keena CUMMARD, Lee DAWES, Derek MALAMAN, Fernando PLAISTED, Trent BROADUS, Rashaun PLAISTED, Trent PLAISTED, Trent BROADUS, Rashaun	9 2 6 37 39 35 21 26 13 8 64 13	9 2 7 47 51 46 28 35 18 12 101 26	1.000 1.000 .857 .787 .765 .761 .750 .743 .722 .667 .634 .500 Pts/G	PLAISTED, Trent	101 51 47 46 35 Made 	5.6 2.8 2.6 2.6 2.3 Made/G 3.6 2.1 0.7 1.9 0.8 2.2 Avg/G 13.1 10.9 8.5
ROSE, Mike ODJEGBA, Jermaine EMERY, Jackson REICHNER, Brock BALDERSON, Jimmy YOUNG, Keena CUMMARD, Lee DAWES, Derek MALAMAN, Fernando PLAISTED, Trent BROADUS, Rashaun PLAISTED, Trent PLAISTED, Trent BROADUS, Rashaun PLAISTED, Trent PLAISTED, Trent BROADUS, Rashaun	9 2 6 37 39 35 21 26 13 8 64 13	9 2 7 47 51 46 28 35 18 12 101 26 Pts 236 197 153 153	1.000 1.000 .857 .787 .765 .761 .750 .743 .722 .667 .634 .500 Pts/G	PLAISTED, Trent	101 51 47 46 35 Made 	5.6 2.8 2.6 2.6 2.3 Made/G 3.6 2.1 0.7 1.9 0.8 2.2 Avg/G 13.1 10.9 8.5 8.5
ROSE, Mike ODJEGBA, Jermaine EMERY, Jackson REICHNER, Brock BALDERSON, Jimmy YOUNG, Keena CUMMARD, Lee DAWES, Derek MALAMAN, Fernando AINGE, Austin PLAISTED, Trent BROADUS, Rashaun POINTS PLAISTED, Trent PLAISTED, Trent REICHNER, Brock MALAMAN, Fernando BALDERSON, Jimmy YOUNG, Keena	9 2 6 37 39 35 21 26 13 8 64 13	9 2 7 47 51 46 28 35 18 12 101 26 Pts 236 197 153 153	1.000 1.000 .857 .787 .765 .761 .750 .743 .722 .667 .634 .500 Pts/G	PLAISTED, Trent	101 51 47 46 35 Made 	5.6 2.8 2.6 2.6 2.3 Made/G 3.6 2.1 0.7 1.9 0.8 2.2 Avg/G 13.1 10.9 8.5 8.5 8.4
ROSE, Mike ODJEGBA, Jermaine EMERY, Jackson REICHNER, Brock BALDERSON, Jimmy YOUNG, Keena CUMMARD, Lee DAWES, Derek MALAMAN, Fernando PLAISTED, Trent BROADUS, Rashaun PLAISTED, Trent PLAISTED, Trent BROADUS, Rashaun PLAISTED, Trent PLAISTED, Trent PLAISTED, Trent PLAISTED, Trent REICHNER, Brock MALAMAN, Fernando BALDERSON, Jimmy YOUNG, Keena BROADUS, Rashaun	9 2 6 37 39 35 21 26 13 8 64 13	9 2 7 47 51 46 28 35 18 12 101 26 Pts 236 197 153 151 138	1.000 1.000 .857 .787 .765 .761 .750 .743 .722 .667 .634 .500 Pts/G	PLAISTED, Trent	101 51 47 46 35 Made 	5.6 2.8 2.6 2.6 2.3 Made/G 3.6 2.1 0.7 1.9 0.8 2.2 Avg/G 13.1 10.9 8.5 8.5 8.4 8.1
ROSE, Mike ODJEGBA, Jermaine EMERY, Jackson REICHNER, Brock BALDERSON, Jimmy YOUNG, Keena CUMMARD, Lee DAWES, Derek MALAMAN, Fernando AINGE, Austin PLAISTED, Trent BROADUS, Rashaun PLAISTED, Trent PLAISTED, Trent REICHNER, Brock MALAMAN, Fernando BALDERSON, Jimmy YOUNG, Keena BROADUS, Rashaun CUMMARD, Lee	9 2 6 37 39 35 21 26 13 8 64 13 G 18 18 18 18 18 18	9 2 7 47 51 46 28 35 18 12 101 26 Pts 236 197 153 151 138 104	1.000 1.000 .857 .787 .765 .761 .750 .743 .722 .667 .634 .500 Pts/G	PLAISTED, Trent	101 51 47 46 35 Made 	5.6 2.8 2.6 2.6 2.3 Made/G 3.6 2.1 0.7 1.9 0.8 2.2 Avg/G 13.1 10.9 8.5 8.5 8.4 8.1 5.8
ROSE, Mike DJEGBA, Jermaine EMERY, Jackson REICHNER, Brock BALDERSON, Jimmy YOUNG, Keena DAWES, Derek MALAMAN, Fernando AINGE, Austin PLAISTED, Trent BROADUS, Rashaun PLAISTED, Trent REICHNER, Brock MALAMAN, Fernando BALDERSON, Jimmy YOUNG, Keena BROADUS, Rashaun CUMMARD, Lee AINGE, Austin	9 2 6 37 39 35 21 26 13 8 64 13 G 18 18 18 18 18 18 18	9 2 7 47 51 46 28 35 18 12 101 26 Pts 236 197 153 151 138 104 69	1.000 1.000 .857 .787 .765 .761 .750 .743 .722 .667 .634 .500 Pts/G 13.1 10.9 8.5 8.4 8.1 5.8 3.8	PLAISTED, Trent	101 51 47 46 35 Made 64 37 13 35 13 39 Pts 236 197 153 153 151 138 104 69	5.6 2.8 2.6 2.3 Made/G 3.6 2.1 0.7 1.9 0.8 2.2 Avg/G 13.1 10.9 8.5 8.5 8.4 8.1 5.8 4.1
ROSE, Mike DJEGBA, Jermaine EMERY, Jackson REICHNER, Brock BALDERSON, Jimmy YOUNG, Keena CUMMARD, Lee DAWES, Derek MALAMAN, Fernando AINGE, Austin PLAISTED, Trent BROADUS, Rashaun PLAISTED, Trent REICHNER, Brock MALAMAN, Fernando BALDERSON, Jimmy YOUNG, Keena BROADUS, Rashaun CUMMARD, Lee AINGE, Austin ROSE, Mike	9 2 6 37 39 35 21 26 13 8 64 13 G 18 18 18 18 18 17 18 18	9 2 7 47 51 46 28 35 18 12 101 26 Pts 236 197 153 151 138 104 69 69	1.000 1.000 1.000 .857 .765 .761 .750 .743 .722 .667 .634 .500 Pts/G 13.1 10.9 8.5 8.4 8.1 5.8 3.8 4.1	PLAISTED, Trent 18 BALDERSON, Jimmy 18 REICHNER, Brock 18 YOUNG, Keena 18 DAWES, Derek 15 FREE THROWS MADE G PLAISTED, Trent 18 REICHNER, Brock 18 MALAMAN, Fernando 18 BROADUS, Rashaun 17 BALDERSON, Jimmy 18 POINTS AVERAGE G PLAISTED, Trent 18 REICHNER, Brock 18 MALAMAN, Fernando 18 BALDERSON, Jimmy 18 YOUNG, Keena 18 BROADUS, Rashaun 17 CUMMARD, Lee 18 ROSE, Mike 17 DAWES, Derek 15	101 51 47 46 35 Made 64 37 13 35 13 39 Pts 236 197 153 151 138 104 69 60	5.6 2.8 2.6 2.6 2.3 Made/G 3.6 2.1 0.7 1.9 0.8 2.2 Avg/G 13.1 10.9 8.5 8.5 8.4 8.1 5.8 4.1 4.0
ROSE, Mike DJEGBA, Jermaine EMERY, Jackson REICHNER, Brock BALDERSON, Jimmy YOUNG, Keena DAWES, Derek MALAMAN, Fernando AINGE, Austin PLAISTED, Trent BROADUS, Rashaun PLAISTED, Trent REICHNER, Brock MALAMAN, Fernando BALDERSON, Jimmy YOUNG, Keena BROADUS, Rashaun CUMMARD, Lee AINGE, Austin ROSE, Mike DAWES, Derek	9 2 6 37 39 35 21 26 13 8 64 13 G 18 18 18 18 18 17 18 18 17	9 2 7 47 51 46 28 35 18 12 101 26 Pts 236 197 153 151 138 104 69 69 60	1.000 1.000 1.000 .857 .765 .761 .750 .743 .722 .667 .634 .500 Pts/G 13.1 10.9 8.5 8.4 8.1 5.8 3.8 4.1 4.0	PLAISTED, Trent	101 51 47 46 35 Made 64 37 13 35 13 39 Pts 236 197 153 153 151 138 104 69 60 69	5.6 2.8 2.6 2.6 2.3 Made/G 3.6 2.1 0.7 1.9 0.8 2.2 Avg/G 13.1 10.9 8.5 8.5 8.4 8.1 5.8 4.1 4.0 3.8
ROSE, Mike	9 2 6 37 39 35 21 26 13 8 64 13 G 18 18 18 18 17 18 18 17 18 18	9 2 7 47 51 46 28 35 18 12 101 26 Pts 236 197 153 151 138 104 69 60 53	1.000 1.000 1.000 .857 .765 .761 .750 .743 .722 .667 .634 .500 Pts/G 13.1 10.9 8.5 8.4 8.1 5.8 3.8 4.1 4.0 2.9	PLAISTED, Trent	101 51 47 46 35 Made 64 37 13 35 13 39 Pts 236 197 153 153 151 138 104 69 60 69 53	5.6 2.8 2.6 2.6 2.3 Made/G 3.6 2.1 0.7 1.9 0.8 2.2 Avg/G 13.1 10.9 8.5 8.5 8.4 8.1 5.8 4.1 4.0 3.8 2.9
ROSE, Mike DJEGBA, Jermaine EMERY, Jackson REICHNER, Brock BALDERSON, Jimmy YOUNG, Keena DAWES, Derek MALAMAN, Fernando AINGE, Austin PLAISTED, Trent BROADUS, Rashaun PLAISTED, Trent REICHNER, Brock MALAMAN, Fernando BALDERSON, Jimmy YOUNG, Keena BROADUS, Rashaun CUMMARD, Lee AINGE, Austin ROSE, Mike DAWES, Derek	9 2 6 37 39 35 21 26 13 8 64 13 G 18 18 18 18 17 18 18 17 18 18 17 18 18 17 18 18 17 18 18 18 17 18 18 18 18 18 18 18 18 18 18 18 18 18	9 2 7 47 51 46 28 35 18 12 101 26 Pts 236 197 153 151 138 104 69 69 60	1.000 1.000 1.000 .857 .765 .761 .750 .743 .722 .667 .634 .500 Pts/G 13.1 10.9 8.5 8.4 8.1 5.8 3.8 4.1 4.0	PLAISTED, Trent	101 51 47 46 35 Made 64 37 13 35 13 39 Pts 236 197 153 153 151 138 104 69 60 69	5.6 2.8 2.6 2.6 2.3 Made/G 3.6 2.1 0.7 1.9 0.8 2.2 Avg/G 13.1 10.9 8.5 8.5 8.4 8.1 5.8 4.1 4.0 3.8

2005-06 BYU Basketball

BYU Cougars Category Leaders (as of Jan 28, 2006) All games

REBOUNDS	G	Reb	Reb/G	ASSISTS		No.	A/G
PLAISTED, Trent		100	5.6	BROADUS, Rashaun		70	4.1
YOUNG, Keena	18	98	5.4	AINGE, Austin	18	56	3.1
MALAMAN, Fernando	18	74	4.1	REICHNER, Brock	18	50	2.8
BALDERSON, Jimmy	18	57	3.2	CUMMARD, Lee	18	29	1.6
BROADUS, Rashaun	17	52	3.1	BALDERSON, Jimmy	18	26	1.4
REBOUND AVERAGE	G	Reb	Avg/G	STEALS	G	No.	s/G
PLAISTED, Trent	18	100	5.6	BROADUS, Rashaun	17	20	1.2
YOUNG, Keena	18	98	5.4	MALAMAN, Fernando	18	17	0.9
MALAMAN, Fernando	18	74	4.1	REICHNER, Brock	18	14	0.8
BALDERSON, Jimmy	18	57	3.2	BALDERSON, Jimmy	18	14	0.8
BROADUS, Rashaun	17	52	3.1	AINGE, Austin	18	12	0.7
OFFENSIVE REBOUNDS	G	No.	Avg/G	BLOCKED SHOTS	G	No.	Blk/G
PLAISTED, Trent	18	34	1.9	MALAMAN, Fernando	18	22	1.2
YOUNG, Keena	18	32	1.8	PLAISTED, Trent	18	16	0.9
BALDERSON, Jimmy	18	19	1.1	DAWES, Derek	15	8	0.5
MALAMAN, Fernando		18	1.0	YOUNG, Keena		8	0.4
CUMMARD, Lee		15	0.8	EMERY, Jackson		5	0.3
•				CUMMARD, Lee		5	0.3
DEFENSIVE REBOUNDS	G	No.	Avg/G	·			_
PLAISTED, Trent	18	 66	3.7	MINUTES	G 	No.	•
YOUNG, Keena		66	3.7	PLAISTED, Trent	18	469	26.1
MALAMAN, Fernando		56	3.1	BROADUS, Rashaun		458	26.9
BROADUS, Rashaun		48	2.8	REICHNER, Brock		456	25.3
BALDERSON, Jimmy		38	2.1	MALAMAN, Fernando		437	24.3
Diabancon, caming		50		YOUNG, Keena		363	20.2
FOULS		No.	Per/G	TURNOVERS		No.	TO/G
PLAISTED, Trent		 69	3.8	BROADUS, Rashaun		47	2.8
MALAMAN, Fernando		44	2.4	PLAISTED, Trent		45	2.5
YOUNG, Keena		44	2.4	YOUNG, Keena		28	1.6
REICHNER, Brock		42	2.3	MALAMAN, Fernando		24	1.3
BALDERSON, Jimmy		37	2.1	AINGE, Austin		24	1.3
		٠.		REICHNER, Brock		24	1.3
FOULOUTS		No.		,	-		
PLAISTED, Trent		 5					
BALDERSON, Jimmy		1					
REICHNER, Brock		1					
ILLICINEIN, DIOCK	10	_					

2005-06 BYU Basketball BYU Cougars Overall/Conference Statistics (as of Jan 28, 2006) All games

	1			-OVERAL	T. STAT	TSTICS	s			1			CON	IFEREN	CE STA	ттетт	cs			1
SUMMARY	GP-GS			G% 3PT%		R/G						Min/G	FG%			R/G				
PLAISTED, Trent	10_10	 26.1	53	34 .000	.634	5.6	0.8	. 8	 16	13.1	7-7	 26.9	.451	.000	.733	 6.9	1.3	 3	 7	12.3
REICHNER, Brock		25.3			.787			-	2	10.9	7-7	30.4	.411	.452				7	1	12.1
BALDERSON, Jimmy		19.1			.765				2	8.5	7-0	17.3	.447	.231				6	0	7.6
MALAMAN, Fernando					.722				22	8.5	7-4	22.0	.489	.251					2	8.0
•		24.3																	3	
YOUNG, Keena		20.2					0.9		8	8.4	7-3	24.3	.560	.000				6 9	0	10.3
BROADUS, Rashaun		26.9							1	8.1	6-4	26.2	.388	.429				-	•	8.0
CUMMARD, Lee		15.6			.750				5	5.8	7-7	17.7	.500	.333					1	5.9
ROSE, Mike		10.4			1.000		0.8		1	4.1	6-0	10.8	.333		1.000			0	1	3.3
DAWES, Derek		10.3			.743		0.3		8	4.0	6-0	9.2	.000	.000					2	2.2
AINGE, Austin		16.4					3.1		1	3.8	7-3	18.6	.361	.294				5	1	5.1
EMERY, Jackson		9.3			.857		0.7		5	2.9	7-0	6.9	.231	.125	. 667	1.0	0.6	3	2	1.3
BURGESS, David		5.0							1	0.7										
ODJEGBA, Jermaine		2.0			1.000		0.2		0	0.4	_									
Total			. 4 6			35.6			72	77.1	7		. 425	.346		36.3				74.1
Opponents	18		. 43	38 .340	.724	33.6	15.3	130	52	71.1	7		. 472	.387	.713	33.9	17.0	57	29	76.6
				OVERAL																٠.
SCORING	FG-E	FGA	FG%	3FG-FGA	3PT%	FT-1	FTA 	FT%	PTS	PTS/G	FG-F	GA FG	3FG	-FGA	3PT%	FT-F	TA 	FT% 	PTS	PTS/G
PLAISTED, Trent	86-1	161 .	534	0-0	.000	64-3	101	. 634	236	13.1	32-7	1 .451	L O	-0	.000	22-3	ο.	733	86	12.3
REICHNER, Brock	64-1	134 .	478	32-68	.471	37-4	47	.787	197	10.9	23-5	6 .411	14	-31	. 452	25-2		893	85	12.1
BALDERSON, Jimmy	51-1		447	12-46	.261	39-		.765	153	8.5	17-3			-13	.231	16-1		889	53	7.6
MALAMAN, Fernando	63-1		563	14-28	.500	13-		.722	153	8.5	23-4			-12	.250	7-1		700	56	8.0
YOUNG, Keena	58-1		552	0-1	.000	35-4		.761	151	8.4	28-5			-0	.000	16-2		762	72	10.3
BROADUS, Rashaun	52-1		388	21-55	.382	13-2		.500	138	8.1	19-4			-21	.429	1-5		200	48	8.0
CUMMARD, Lee	36-7		474	11-30	.367	21-2		.750	104	5.8	14-2			-12	.333	9-1		900	41	5.9
ROSE, Mike	21-6		344	18-46	.391	9-9		.000	69	4.1	6-1				.375	2-2		000	20	3.3
DAWES, Derek	17-3		436	0-0	.000	26-3		.743	60	4.0	0-1			-0	.000	13-1		813	13	2.2
AINGE, Austin	26-7		371	9-31	.290	8-3		.667	69	3.8	13-3			-17	.294	5-6		833	36	5.1
EMERY, Jackson	19-4		413	9-29	.310	6-		.857	53	2.9	3-1			8	.125	2-3		667	9	1.3
BURGESS, David	1-6		167	0-0	.000	0-0		.000	2	0.7	3 1.	.23.		. 0	.125	2 3	•	007	,	1.5
ODJEGBA, Jermaine	0-1		000	0-1	.000	2-2		.000	2	0.4										
Total		1059 .		126-335		273-3			1387	77.1	178-4	19 .425	. 45	-130	346	118-1	10	792	519	74.1
Opponents		1007 .		101-297		296-4			1279	71.1	182-3			-124		124-1		713	536	76.6
opponents	441-1	1007.	430	101-297	. 340	290-	409	. /24	12/3	/1.1	102-3	.4/2	- 40	-124	. 30 /	124-1	/··	113	330	70.0
	1			OVERAL	T. STAT	TSTTC	s			1	1		CON	IFEREN	CE STA	ттетт	cs			1
TOTALS	O-REB								Hi Pts		•	D-REB T			FO		TO A			•
DIATCHED Mant		 66		 00 69	 5	14 4	 45	0.3			17	 31	 48	31		9	 19	 0.5		2
PLAISTED, Trent		32			1			2.1	20	_		31 15	48 28	23	_	20		0.5 2.2		3
REICHNER, Brock	14										13				1					
BALDERSON, Jimmy	19	38		57 37	1			1.2	24		10	9	19	10	0	9		1.8		4
MALAMAN, Fernando	18	56		74 44	0			0.8	1'		10	19	29	20	0	6		0.7		.3
YOUNG, Keena	32	66		98 44	0			0.6	10		13	25	38	17	0			0.6		6
BROADUS, Rashaun	4	48		52 26	0			1.5	2:		2	11	13	7	0			0.7		7
CUMMARD, Lee		30		45 33	0			1.5	13		2	16	18	13	0			1.5		.3
ROSE, Mike	3	11		14 11	0	14		2.0	12		1	3	4	4	0	5		2.5		8
DAWES, Derek	11	17		28 19	0			0.4	10		7	4	11	7	0	1		0.2		7
AINGE, Austin	2	25		27 18	0			2.3	12		0	8	8	10	0			1.2	1	2
EMERY, Jackson		14		23 20	0			1.0	10		4	3	7	6	0	4	2	2.0		4
BURGESS, David	2	3		5 2	0	0		0.0		2										
ODJEGBA, Jermaine	0	2		2 2	0	1		0.3		2										
Total	197	444		41 367				1.2	91		97	157	254	148				1.0		9
Opponents	180	424	1 60	04 351	- 2	75 28	82	1.0	9:	1	75	162	237	140	2 1	.19 1	06	1.1	8	8

2005-06 BYU Basketball BYU Cougars Team Game-by-Game (as of Jan 28, 2006) All games

TEAM STATISTICS

				TOTA	5	3-PTF	RS				-REBC	UNDS	-							
Opponent	Date	Score	W/L	FG-FGA	Pct	3FG-FGA	Pct	FT-FTA	Pct	Off	Def	Tot A	vg	PF	A	TO	Blk	Stl	Pts-	Avg
LOYOLA MARYMOUNT LION		 71-83		25-60	.417	 7-17	.412		.824	10		34 34		 23	14	19	 5	4	71	71.0
at Washington State C		76-68	w	26-47	.553	9-18	.500		. 652	5		22 28		20	14	14	0	10	76	73.5
SOUTHERN UTAH THUNDER		86-61	w	31-53	. 585	11-17	.647	13-22	.591	7		36 30		22	22	13	3	7	86	77.7
vs Lamar Cardinals	11-30-05		w	35-62	.565	7-14	.500	20-22	.909	9		38 32	•	16	22	20	2	6	97	82.5
at USC Trojans	12/03/05	68-74	L	22-59	.373	6-23	.261	18-28	.643	16		41 34		26	12	17	3	6	68	79.6
BOISE STATE BRONCOS	12/07/05	80-77	w	29-66	.439	6-19	.316		.593	12		40 35		15	18	13	7	4	80	79.7
NORTHERN KENTUCKY NOR		65-46	w	27-49	.551	5-15	.333	6-13	.462	3		28 34			20		5	6	65	77.6
	12-17-05	80-54	w	27-61	.443	6-23	.261	20-28	.714	11		46 35		19	17		11	4	80	77.9
at Utah State Aggies		80-91	" L	29-63	.460	11-25	.440		.550	11		32 35		22	19	14	7	5	80	78.1
EASTERN WASHINGTON EA		97-66	W	40-62	. 645	8-16	.500	9-13	.692	7		38 35		20	29	18	4	8	97	80.0
TULSA GOLDEN HURRICAN		68-49	w	25-58	. 431	5-18	.278	13-20	.650	9		32 35		20	16	11	5	8	68	78.9
at Air Force	1/5/06	59-75	L	24-59	.407	5-17	.294	6-11	.545	17		37 35		20	14	14	4	3	59	77.2
UTAH UTES	1-7-05	72-60	W	27-60	.450	5-16	.313	13-15	.867	9		35 35		20 15	14	7	3	7	72	76.8
at UNLV	01/11/06	72-82	w L	27-60	.426	8-21	.313	18-23	.783	13		34 35		15 20	11	18	0	3	72	76.5
			_														•	_	80	
WYOMING COWBOYS	1-18-06	80-67	W	26-62	. 419	3-15	.200		.862	14		43 35		22	14	12	5	7		76.7
at SAN DIEGO STATE	1-21-06	61-88	L	22-59	.373	5-17	.294		.800		19	36 35		21	9	19	1	2		75.8
TCU HORNED FROGS	1-25-06	89-80	Wot	27-68	.397	11-30	.367		.857	19		45 36		25	24		3	11	89	76.5
at Colorado State	1/28/06	86-84	W	29-57	.509		.571		.714	-	16	24 35		25		17	_	17		77.1
BYU Cougars		1387		494-1059						197		641 35							1387	77.1
Opponents		1279		441-1007													52	130	1279	71.1

Games played: 18
Points/game: 77.1
FG Pct: 46.6
3FG Pct: 37.6
FT Pct: 71.5

Rebounds/game: 35.6
Assists/game: 17.2
Turnovers/game: 14.9
Assist/turnover ratio: 1.2

Steals/game: 6.6 Blocks/game: 4.0

2005-06 BYU Basketball BYU Cougars Opponent Game-by-Game (as of Jan 28, 2006) All games

OPPONENT STATISTICS

				TOTA1	i	3-PTI	RS				REBO	UNDS-								
Opponent	Date	Score	W/L	FG-FGA	Pct	3FG-FGA	Pct	FT-FTA	Pct	Off	Def	Tot	Avg	PF	A	TO	Blk	Stl	Pts-	Avg
LOYOLA MARYMOUNT LION	11-18-05	71-83	L	31-65	. 477	3-13	.231	18-24	.750	14	26	40	40.0	15	15	15	4	8	83	83.0
at Washington State C	11/22/05	76-68	W	23-42	.548	7-19	.368	15-21	.714	4	19	23	31.5	21	13	17	1	4	68	75.5
SOUTHERN UTAH THUNDER	11-26-05	86-61	W	15-49	.306	9-20	.450	22-31	.710	8	20	28	30.3	20	10	13	1	8	61	70.7
vs Lamar Cardinals	11-30-05	97-74	W	29-71	.408	4-18	.222	12-18	. 667	16	18	34	31.3	20	19	19	6	11	74	71.5
at USC Trojans	12/03/05	68-74	L	22-54	.407	6-15	.400	24-29	.828	10	22	32	31.4	22	12	16	1	8	74	72.0
BOISE STATE BRONCOS	12/07/05	80-77	W	31-64	. 484	7-17	.412	8-10	.800	6	34	40	32.8	20	19	15	1	4	77	72.8
NORTHERN KENTUCKY NOR	12-10-05	65-46	W	17-45	.378	4-19	.211	8-13	.615	6	24	30	32.4	18	11	19	1	6	46	69.0
WEBER STATE WILDCATS	12-17-05	80-54	W	19-66	.288	2-10	.200	14-20	.700	15	26	41	33.5	22	7	13	3	4	54	67.1
at Utah State Aggies	12-22-05	80-91	L	36-60	. 600	5-11	. 455	14-22	. 636	8	26	34	33.6	20	27	12	2	4	91	69.8
EASTERN WASHINGTON EA	12-27-05	97-66	W	23-62	.371	3-17	.176	17-24	.708	10	19	29	33.1	14	15	14	2	12	66	69.4
TULSA GOLDEN HURRICAN	12-30-05	68-49	W	13-43	.302	3-14	.214	20-23	.870	8	28	36	33.4	19	8	23	1	4	49	67.5
at Air Force	1/5/06	59-75	L	24-46	. 522	11-25	.440	16-22	.727	6	21	27	32.8	15	17	11	4	8	75	68.2
UTAH UTES	1-7-05	72-60	W	22-54	.407	8-16	.500	8-14	.571	8	26	34	32.9	17	17	13	3	1	60	67.5
at UNLV	01/11/06	72-82	L	29-59	. 492	4-15	.267	20-25	.800	12	22	34	33.0	20	21	12	0	9	82	68.6
WYOMING COWBOYS	1-18-06	80-67	W	22-58	.379	4-17	.235	19-29	. 655	14	24	38	33.3	24	10	16	11	3	67	68.5
at SAN DIEGO STATE	1-21-06	61-88	L	31-60	.517	7-20	.350	19-24	.792	12	22	34	33.4	14	15	8	2	13	88	69.7
TCU HORNED FROGS	1-25-06	89-80	Wot	26-61	. 426	8-18	.444	20-29	.690	14	22	36	33.5	26	18	22	1	12	80	70.3
at Colorado State	1/28/06	86-84	W	28-48	.583	6-13	. 462	22-31	.710	9	25	34	33.6	24	21	24	8	11	84	71.1
Opponents		1279		441-1007		101-297	.340	296-409	.724	180	424	604	33.6	351	275	282	52	130	1279	71.1
BYU Cougars		1387		494-1059	.466	126-335	.376	273-382	.715	197	444	641	35.6	367	310	269	72	118	1387	77.1

Games played: 18
Points/game: 71.1
FG Pct: 43.8
3FG Pct: 34.0

FT Pct: 72.4

Rebounds/game: 33.6
Assists/game: 15.3
Turnovers/game: 15.7
Assist/turnover ratio: 1.0

Steals/game: 7.2 Blocks/game: 2.9

2005-06 BYU Basketball BYU Cougars Game-by-Game Points-Rebounds-Assists (as of Jan 28, 2006) All games

				01	02	03	04	11	13	15	23	30
Opponent	Date	Score	WL	BROADUS, R	ROSE, MIKE	YOUNG, KEE	EMERY, JAC	REICHNER,	AINGE, AUS	MALAMAN, F	BALDERSON	CUMMARD, L
LOYOLA MARYMOUNT LIONS	3 11-18-05	71-83	L	9- 1- 3	12- 2- 0	0- 3- 1	0- 0- 0	0- 0- 1	4- 3- 3	6- 4- 4	18- 7- 2	3- 0- 0
at Washington State Co	ou11/22/05	76-68	W	6- 2- 5	0- 1- 0	8- 4- 0	3- 0- 0	18- 1- 0	2- 1- 5	14- 5- 1	12- 4- 1	3- 1- 1
SOUTHERN UTAH THUNDERS	311-26-05	86-61	W	11- 3- 3	5- 2- 2	4- 5- 0	10- 0- 0	11- 4- 1	6- 4- 8	9- 4- 0	3- 2- 3	9- 4- 2
vs Lamar Cardinals	11-30-05	97-74	W	7- 4- 9	3- 2- 0	10- 8- 3	2- 1- 0	7- 1- 3	8- 3- 2	4- 1- 0	21- 2- 1	9- 3- 3
at USC Trojans	12/03/05	68-74	L	3- 8- 5	3- 0- 0	3- 6- 1	9- 1- 0	2- 1- 1	0- 0- 2	7- 4- 0	13- 6- 1	5- 2- 1
BOISE STATE BRONCOS	12/07/05	80-77	W	11- 7- 6	3- 0- 0	4- 1- 1	0- 0- 0	12- 4- 5	0- 1- 0	17- 5- 1	10- 3- 4	0- 0- 1
NORTHERN KENTUCKY NORS	SE12-10-05	65-46	W	7- 4- 3	0- 0- 2	12- 6- 0	8- 6- 5	4- 1- 5	3- 0- 4	7- 4- 1	2- 1- 0	4- 0- 0
WEBER STATE WILDCATS	12-17-05	80-54	W	6- 2- 3	8- 1- 1	12- 4- 2	2- 4- 1	13- 0- 1	2- 4- 4	5- 6- 0	3- 5- 2	9- 3- 2
at Utah State Aggies	12-22-05	80-91	L	21- 1- 8	0- 0- 0	6- 9- 0	8- 1- 0	26- 1- 2	2- 0- 7	4- 4- 1	0- 1- 0	8- 7- 1
EASTERN WASHINGTON EAG	SL12-27-05	97-66	W	7- 3- 9	12- 1- 3	15- 8- 0	2- 3- 2	12- 2- 6	1- 2- 4	14- 5- 2	11- 5- 1	8- 1- 1
TULSA GOLDEN HURRICANE	12-30-05	68-49	W	2- 4- 2	3- 1- 1	5- 6- 0	0- 0- 0	7- 3- 5	5- 1- 1	10- 3- 2	7- 2- 2	5- 6- 2
at Air Force	1/5/06	59-75	L	2- 4- 4	6- 0- 1	16-11- 1	4- 4- 2	13- 3- 0	6- 0- 2	4- 4- 2	0- 1- 0	3- 3- 1
UTAH UTES	1-7-05	72-60	W	17- 6- 3	8- 0- 2	6- 4- 1	0- 0- 0	5- 4- 3	0- 0- 1	8- 1- 0	5- 2- 0	6- 3- 2
at UNLV	01/11/06	72-82	L	9- 1- 1	3- 1- 1	4- 3- 2	2- 1- 1	10- 4- 1	6- 3- 2	13- 7- 1	6- 0- 0	9- 2- 2
WYOMING COWBOYS	1-18-06	80-67	W	DNP	0- 1- 0	16- 6- 1	0- 1- 1	10- 3- 3	12- 3- 2	8- 8- 0	4- 5- 3	13- 2- 4
at SAN DIEGO STATE	1-21-06	61-88	L	2- 2- 0	3- 0- 0	16- 9- 0	3- 1- 0	11- 6- 2	4- 1- 1	2- 1- 1	4- 4- 2	4- 4- 0
TCU HORNED FROGS	1-25-06	89-80	WO	12- 0- 4	0- 2- 1	11- 3- 3	0- 0- 0	13- 3- 6	3- 0- 2	11- 5- 1	10- 3- 2	6- 4- 4
at Colorado State	1/28/06	86-84	W	6- 0- 2	DNP	3- 2- 0	0- 0- 0	23- 5- 5	5- 1- 6	10- 3- 1	24- 4- 2	0- 0- 2

				34	41	43	44
Opponent	Date	Score	WL	BURGESS,D	ODJEGBA, J	DAWES, DER	PLAISTED,
LOYOLA MARYMOUNT LIONS	11-18-05	71-83	L	2- 3- 0	DNP	DNP	17- 4- 0
at Washington State Co	u11/22/05	76-68	W	DNP	DNP	DNP	10- 1- 1
SOUTHERN UTAH THUNDERB	I11-26-05	86-61	W	0- 0- 0	0- 2- 0	5- 1- 2	13- 4- 1
vs Lamar Cardinals	11-30-05	97-74	W	0- 2- 0	2- 0- 0	8- 1- 1	16- 7- 0
at USC Trojans	12/03/05	68-74	L	DNP	DNP	3- 2- 0	20- 9- 1
BOISE STATE BRONCOS	12/07/05	80-77	W	DNP	DNP	4- 2- 0	19-10- 0
NORTHERN KENTUCKY NORS	E12-10-05	65-46	W	DNP	DNP	10- 0- 0	8- 3- 0
WEBER STATE WILDCATS	12-17-05	80-54	W	DNP	0- 0- 0	5- 7- 0	15- 5- 1
at Utah State Aggies	12-22-05	80-91	L	DNP	DNP	0- 2- 0	5- 2- 0
EASTERN WASHINGTON EAG	L12-27-05	97-66	W	DNP	0- 0- 1	4- 0- 0	11- 5- 0
TULSA GOLDEN HURRICANE	12-30-05	68-49	W	DNP	0- 0- 0	8- 2- 0	16- 2- 1
at Air Force	1/5/06	59-75	L	DNP	DNP	0- 2- 0	5- 0- 1
UTAH UTES	1-7-05	72-60	W	DNP	DNP	5- 2- 0	12- 7- 2
at UNLV	01/11/06	72-82	L	DNP	DNP	7- 4- 0	3- 4- 0
WYOMING COWBOYS	1-18-06	80-67	W	DNP	DNP	DNP	17- 8- 0
at SAN DIEGO STATE	1-21-06	61-88	L	DNP	DNP	0- 1- 1	12- 6- 2
TCU HORNED FROGS	1-25-06	89-80	WO	DNP	DNP	1- 1- 0	22-16- 1
at Colorado State	1/28/06	86-84	W	DNP	DNP	0- 1- 0	15- 7- 3

2005-06 BYU Basketball BYU Cougars Game-by-Game Highs (as of Jan 28, 2006) All games

Opponent	Date	Score	WL	POINTS	REBOUNDS	ASSISTS	STEALS	BLOCKED SHOTS
LOYOLA MARYMOUNT LIONS	11-18-05	71-83	L	18-BALDERSON, Ji	7-BALDERSON, Ji	4-MALAMAN, Fern	2-BROADUS, Rash	1-BURGESS, Davi MALAMAN, Fern BALDERSON, Ji CUMMARD, Lee YOUNG, Keena
at Washington State Couga	11/22/05	76-68	W	18-REICHNER, Bro	5-MALAMAN, Fern	5-AINGE, Austin BROADUS, Rash	3-REICHNER, Bro MALAMAN, Fern	None
SOUTHERN UTAH THUNDERBIRD	11-26-05	86-61	W	13-PLAISTED, Tre	5-YOUNG, Keena	8-AINGE, Austin	2-YOUNG, Keena AINGE, Austin	2-PLAISTED, Tre
vs Lamar Cardinals	11-30-05	97-74	W	21-BALDERSON, Ji	8-YOUNG, Keena	9-BROADUS, Rash	2-MALAMAN, Fern	2-PLAISTED, Tre
at USC Trojans	12/03/05	68-74	L	20-PLAISTED, Tre	9-PLAISTED, Tre	5-BROADUS, Rash	1-ROSE, Mike REICHNER, Bro EMERY, Jackso DAWES, Derek MALAMAN, Fern YOUNG, Keena	1-MALAMAN, Fern YOUNG, Keena PLAISTED, Tre
BOISE STATE BRONCOS	12/07/05	80-77	W	19-PLAISTED, Tre	10-PLAISTED, Tre	6-BROADUS, Rash	1-BALDERSON, Ji REICHNER, Bro DAWES, Derek ROSE, Mike	3-MALAMAN, Fern
NORTHERN KENTUCKY NORSE	12-10-05	65-46	W	12-YOUNG, Keena	6-EMERY, Jackso YOUNG, Keena	5-EMERY, Jackso REICHNER, Bro	2-MALAMAN, Fern	4-MALAMAN, Fern
WEBER STATE WILDCATS	12-17-05	80-54	W	15-PLAISTED, Tre	7-DAWES, Derek	4-AINGE, Austin	3-CUMMARD, Lee	6-MALAMAN, Fern
at Utah State Aggies	12-22-05	80-91	L	26-REICHNER, Bro	9-YOUNG, Keena	8-BROADUS, Rash	3-AINGE, Austin	2-YOUNG, Keena MALAMAN, Fern DAWES, Derek
EASTERN WASHINGTON EAGLES	12-27-05	97-66	W	15-YOUNG, Keena	8-YOUNG, Keena	9-BROADUS, Rash	2-AINGE, Austin BROADUS, Rash BALDERSON, Ji	
TULSA GOLDEN HURRICANE	12-30-05	68-49	W	16-PLAISTED, Tre	6-CUMMARD, Lee YOUNG, Keena	5-REICHNER, Bro	2-REICHNER, Bro	2-PLAISTED, Tre MALAMAN, Fern
at Air Force	1/5/06	59-75	L	16-YOUNG, Keena	11-YOUNG, Keena	4-BROADUS, Rash	2-YOUNG, Keena	2-PLAISTED, Tre
UTAH UTES	1-7-05	72-60	W	17-BROADUS, Rash	7-PLAISTED, Tre	3-REICHNER, Bro BROADUS, Rash	2-BROADUS, Rash REICHNER, Bro CUMMARD, Lee	2-DAWES, Derek
at UNLV	01/11/06	72-82	L	13-MALAMAN, Fern	7-MALAMAN, Fern	2-YOUNG, Keena CUMMARD, Lee AINGE, Austin	2-EMERY, Jackso	None
WYOMING COWBOYS	1-18-06	80-67	W	17-PLAISTED, Tre	8-PLAISTED, Tre MALAMAN, Fern	4-CUMMARD, Lee	3-CUMMARD, Lee	1-EMERY, Jackso YOUNG, Keena REICHNER, Bro ROSE, Mike CUMMARD, Lee
at SAN DIEGO STATE	1-21-06	61-88	L	16-YOUNG, Keena	9-YOUNG, Keena	2-PLAISTED, Tre BALDERSON, Ji REICHNER, Bro	1-EMERY, Jackso BALDERSON, Ji	1-PLAISTED, Tre
TCU HORNED FROGS	1-25-06	89-80	WO	22-PLAISTED, Tre	16-PLAISTED, Tre	6-REICHNER, Bro	5-BROADUS, Rash	2-PLAISTED, Tre
at Colorado State	1/28/06	86-84	W	24-BALDERSON, Ji	7-PLAISTED, Tre	6-AINGE, Austin	4-REICHNER, Bro	1-AINGE, Austin PLAISTED, Tre MALAMAN, Fern

BYU Cougars - TEAM GAME HIGHS

POINTS	97 97	vs Eastern Washington Eagles (12-27-05) vs Lamar Cardinals (11-30-05)
	89	vs TCU Horned Frogs (1-25-06)
	86	at Colorado State (1/28/06)
	86	vs Southern Utah Thunderbirds (11-26-05)
FIELD GOALS MADE	40	vs Eastern Washington Eagles (12-27-05)
	35	vs Lamar Cardinals (11-30-05)
FIELD GOAL ATTEMPTS	68	vs TCU Horned Frogs (1-25-06)
	66	vs Boise State Broncos (12/07/05)
FIELD GOAL PERCENTAGE		vs Eastern Washington Eagles (12-27-05)
	.585 (31-53)	vs Southern Utah Thunderbirds (11-26-05)
3 PT FIELD GOALS MADE	11	vs TCU Horned Frogs (1-25-06)
	11	at Utah State Aggies (12-22-05)
	11	vs Southern Utah Thunderbirds (11-26-05)
3 PT FG ATTEMPTS	30	vs TCU Horned Frogs (1-25-06)
	25	at Utah State Aggies (12-22-05)
3 PT FG PERCENTAGE	.647 (11-17)	vs Southern Utah Thunderbirds (11-26-05)
	.571 (8-14)	at Colorado State (1/28/06)
FREE THROWS MADE	25	vs Wyoming Cowboys (1-18-06)
	24	vs TCU Horned Frogs (1-25-06)
FREE THROW ATTEMPTS	29	vs Wyoming Cowboys (1-18-06)
	28	at Colorado State (1/28/06)
	28	vs TCU Horned Frogs (1-25-06)
	28	vs Weber State Wildcats (12-17-05)
	28	at USC Trojans (12/03/05)
FREE THROW PERCENTAGE	.909 (20-22)	vs Lamar Cardinals (11-30-05)
	.867 (13-15)	vs Utah Utes (1-7-05)
REBOUNDS	46	vs Weber State Wildcats (12-17-05)
	45	vs TCU Horned Frogs (1-25-06)
ASSISTS	29	vs Eastern Washington Eagles (12-27-05)
	24	vs TCU Horned Frogs (1-25-06)
STEALS	17	at Colorado State (1/28/06)
	11	vs TCU Horned Frogs (1-25-06)
BLOCKED SHOTS	11	vs Weber State Wildcats (12-17-05)
	7	at Utah State Aggies (12-22-05)
	7	vs Boise State Broncos (12/07/05)
TURNOVERS	20	vs TCU Horned Frogs (1-25-06)
	20	vs Lamar Cardinals (11-30-05)
FOULS	26	at USC Trojans (12/03/05)
	25	at Colorado State (1/28/06)
	25	vs TCU Horned Frogs (1-25-06)

Opponent - GAME HIGHS

POINTS	91	at Utah State Aggies (12-22-05)
	88	at SAN DIEGO STATE (1-21-06)
	84	at Colorado State (1/28/06)
	83	vs Loyola Marymount Lions (11-18-05)
	82	at UNLV (01/11/06)
FIELD GOALS MADE	36	at Utah State Aggies (12-22-05)
	31	at SAN DIEGO STATE (1-21-06)
	31	vs Boise State Broncos (12/07/05)
	31	vs Loyola Marymount Lions (11-18-05)
FIELD GOAL ATTEMPTS	71	vs Lamar Cardinals (11-30-05)
	66	vs Weber State Wildcats (12-17-05)
FIELD GOAL PERCENTAGE	.600 (36-60)	at Utah State Aggies (12-22-05)
	.583 (28-48)	at Colorado State (1/28/06)
3 PT FIELD GOALS MADE	11	at Air Force (1/5/06)
	9	vs Southern Utah Thunderbirds (11-26-05)
3 PT FG ATTEMPTS	25	at Air Force (1/5/06)
	20	at SAN DIEGO STATE (1-21-06)
	20	vs Southern Utah Thunderbirds (11-26-05)
3 PT FG PERCENTAGE	.500 (8-16)	vs Utah Utes (1-7-05)
	.462 (6-13)	at Colorado State (1/28/06)
FREE THROWS MADE	24	at USC Trojans (12/03/05)
	22	at Colorado State (1/28/06)
	22	vs Southern Utah Thunderbirds (11-26-05)
FREE THROW ATTEMPTS	31	at Colorado State (1/28/06)
	31	vs Southern Utah Thunderbirds (11-26-05)
FREE THROW PERCENTAGE	.870 (20-23)	vs Tulsa Golden Hurricane (12-30-05)
	.828 (24-29)	at USC Trojans (12/03/05)
REBOUNDS	41	vs Weber State Wildcats (12-17-05)
	40	vs Boise State Broncos (12/07/05)
	40	vs Loyola Marymount Lions (11-18-05)
		_

at Utah State Aggies (12-22-05) at Colorado State (1/28/06)

at SAN DIEGO STATE (1-21-06)

vs Wyoming Cowboys (1-18-06)

at Colorado State (1/28/06)

at Colorado State (1/28/06)

vs TCU Horned Frogs (1-25-06)

at Colorado State (1/28/06)

vs Wyoming Cowboys (1-18-06)

vs TCU Horned Frogs (1-25-06)

vs Eastern Washington Eagles (12-27-05)

vs Tulsa Golden Hurricane (12-30-05)

at UNLV (01/11/06)

27

21 21

13 12

12

11

8

24

23

26

24

24

ASSISTS.....

STEALS.....

BLOCKED SHOTS.....

TURNOVERS.....

FOULS.....

	BYU Cougars	- GAME LOWS
POINTS	59	at Air Force (1/5/06)
	61	at SAN DIEGO STATE (1-21-06)
	65	vs Northern Kentucky Norse (12-10-05)
	68	at USC Trojans (12/03/05)
	68	vs Tulsa Golden Hurricane (12-30-05)
FIELD GOALS MADE	22	at USC Trojans (12/03/05)
	22	at SAN DIEGO STATE (1-21-06)
FIELD GOAL ATTEMPTS	47	at Washington State Cougars (11/22/05)
	49	vs Northern Kentucky Norse (12-10-05)
FIELD GOAL PERCENTAGE	.373 (22-59)	at USC Trojans (12/03/05)
		at SAN DIEGO STATE (1-21-06)
3 PT FIELD GOALS MADE	3	vs Wyoming Cowboys (1-18-06)
	5	vs Northern Kentucky Norse (12-10-05)
	5	vs Tulsa Golden Hurricane (12-30-05)
	5	at Air Force (1/5/06)
	5	vs Utah Utes (1-7-05)
	5	at SAN DIEGO STATE (1-21-06)
3 PT FG ATTEMPTS	14	vs Lamar Cardinals (11-30-05)
	14	at Colorado State (1/28/06)
3 PT FG PERCENTAGE		vs Wyoming Cowboys (1-18-06)
		at USC Trojans (12/03/05)
	.261 (6-23)	vs Weber State Wildcats (12-17-05)
FREE THROWS MADE	6	vs Northern Kentucky Norse (12-10-05)
	6	at Air Force (1/5/06)
FREE THROW ATTEMPTS	11	at Air Force (1/5/06)
	13	vs Northern Kentucky Norse (12-10-05)
	13	vs Eastern Washington Eagles (12-27-05)
FREE THROW PERCENTAGE		vs Northern Kentucky Norse (12-10-05)
		at Air Force (1/5/06)
REBOUNDS	22	at Washington State Cougars (11/22/05)
	24	at Colorado State (1/28/06)
ASSISTS	9	at SAN DIEGO STATE (1-21-06)
	11	at UNLV (01/11/06)
STEALS	2	at SAN DIEGO STATE (1-21-06)
	3	at Air Force (1/5/06)
	3	at UNLV (01/11/06)
BLOCKED SHOTS	0	at Washington State Cougars (11/22/05)
	0	at UNLV (01/11/06)
TURNOVERS	7	vs Utah Utes (1-7-05)
	11	vs Weber State Wildcats (12-17-05)
	11	vs Tulsa Golden Hurricane (12-30-05)
FOULS	15	vs Boise State Broncos (12/07/05)

15 vs Utah Utes (1-7-05)

Opponent - GAME LOWS

POINTS	46	vs Northern Kentucky Norse (12-10-05)
	49	vs Tulsa Golden Hurricane (12-30-05)
	54	vs Weber State Wildcats (12-17-05)
	60	vs Utah Utes (1-7-05)
	61	vs Southern Utah Thunderbirds (11-26-05)
FIELD GOALS MADE	13	vs Tulsa Golden Hurricane (12-30-05)
	15	vs Southern Utah Thunderbirds (11-26-05)
FIELD GOAL ATTEMPTS	42	at Washington State Cougars (11/22/05)
	43	vs Tulsa Golden Hurricane (12-30-05)
FIELD GOAL PERCENTAGE		vs Weber State Wildcats (12-17-05)
	.302 (13-43)	vs Tulsa Golden Hurricane (12-30-05)
3 PT FIELD GOALS MADE	2	vs Weber State Wildcats (12-17-05)
	3	vs Loyola Marymount Lions (11-18-05)
	3	vs Eastern Washington Eagles (12-27-05)
	3	vs Tulsa Golden Hurricane (12-30-05)
3 PT FG ATTEMPTS	10	vs Weber State Wildcats (12-17-05)
	11	at Utah State Aggies (12-22-05)
3 PT FG PERCENTAGE	.176 (3-17)	vs Eastern Washington Eagles (12-27-05)
	.200 (2-10)	vs Weber State Wildcats (12-17-05)
FREE THROWS MADE	8	vs Boise State Broncos (12/07/05)
	8	vs Northern Kentucky Norse (12-10-05)
	8	vs Utah Utes (1-7-05)
FREE THROW ATTEMPTS	10	vs Boise State Broncos (12/07/05)
	13	vs Northern Kentucky Norse (12-10-05)
FREE THROW PERCENTAGE	.571 (8-14)	vs Utah Utes (1-7-05)
	.615 (8-13)	vs Northern Kentucky Norse (12-10-05)
REBOUNDS	23	at Washington State Cougars (11/22/05)
	27	at Air Force (1/5/06)
ASSISTS	7	vs Weber State Wildcats (12-17-05)
	8	vs Tulsa Golden Hurricane (12-30-05)
STEALS	1	vs Utah Utes (1-7-05)
	3	vs Wyoming Cowboys (1-18-06)
BLOCKED SHOTS	0	at UNLV (01/11/06)
	1	at Washington State Cougars (11/22/05)
	1	vs Southern Utah Thunderbirds (11-26-05)
	1	at USC Trojans (12/03/05)
	1	vs Boise State Broncos (12/07/05)
	1	vs Northern Kentucky Norse (12-10-05)
	1	vs Tulsa Golden Hurricane (12-30-05)
	1	vs TCU Horned Frogs (1-25-06)
TURNOVERS	8	at SAN DIEGO STATE (1-21-06)
	11	at Air Force (1/5/06)
FOULS	14	vs Eastern Washington Eagles (12-27-05)
	14	at SAN DIEGO STATE (1-21-06)

BYU Cougars - INDIVIDUAL GAME HIGHS

POINTS	26	REICHNER, Brock at Utah State Aggies (12-22-05)
	24	BALDERSON, Jimmy at Colorado State (1/28/06)
	23	REICHNER, Brock at Colorado State (1/28/06)
	22	PLAISTED, Trent vs TCU Horned Frogs (1-25-06)
	21	BROADUS, Rashaun at Utah State Aggies (12-22-05)
	21	BALDERSON, Jimmy vs Lamar Cardinals (11-30-05)
FIELD GOALS MADE	10	REICHNER, Brock at Utah State Aggies (12-22-05)
	8	BALDERSON, Jimmy at Colorado State (1/28/06)
	8	BROADUS, Rashaun vs Utah Utes (1-7-05)
	8	YOUNG, Keena at Air Force (1/5/06)
	8	PLAISTED, Trent at USC Trojans (12/03/05)
FIELD GOAL ATT	15	PLAISTED, Trent at Colorado State (1/28/06)
	13	PLAISTED, Trent vs Wyoming Cowboys (1-18-06)
	13	BROADUS, Rashaun vs Utah Utes (1-7-05)
	13	REICHNER, Brock at Utah State Aggies (12-22-05)
	13	PLAISTED, Trent at USC Trojans (12/03/05)
	13	BALDERSON, Jimmy vs Loyola Marymount Lions (11-18-0
TO DOM (''' E Is)	13	BROADUS, Rashaun vs Loyola Marymount Lions (11-18-0
FG PCT (min 5 made)		PLAISTED, Trent vs Eastern Washington Eagles (12-27
3 PT FG MADE		REICHNER, Brock vs Weber State Wildcats (12-17-05)
3 PT FG MADE	6 4	REICHNER, Brock at Utah State Aggies (12-22-05)
	4	REICHNER, Brock at Colorado State (1/28/06) ROSE, Mike vs Eastern Washington Eagles (12-27-05)
3 PT FG ATTEMPTS	8	REICHNER, Brock vs TCU Horned Frogs (1-25-06)
5 PI FG ATTEMPTS	8	REICHNER, Brock at Utah State Aggies (12-22-05)
3-PT FG PCT (min 2 made)		ROSE, Mike vs Eastern Washington Eagles (12-27-05)
5-F1 FG FC1 (MIII 2 Made)		BROADUS, Rashaun vs Southern Utah Thunderbirds (11-
		EMERY, Jackson vs Northern Kentucky Norse (12-10-05
FREE THROWS MADE	8	PLAISTED, Trent vs TCU Horned Frogs (1-25-06)
FREE THROWS FIADE	8	REICHNER, Brock vs Wyoming Cowboys (1-18-06)
FREE THROW ATT	9	REICHNER, Brock vs Wyoming Cowboys (1-18-06)
	9	PLAISTED, Trent at USC Trojans (12/03/05)
	9	PLAISTED, Trent vs Southern Utah Thunderbirds (11-2
FT PCT (min 3 made)	-	PLAISTED, Trent vs TCU Horned Frogs (1-25-06)
		REICHNER, Brock at Colorado State (1/28/06)
		BALDERSON, Jimmy vs Lamar Cardinals (11-30-05)
		REICHNER, Brock vs TCU Horned Frogs (1-25-06)
		YOUNG, Keena at SAN DIEGO STATE (1-21-06)
		YOUNG, Keena vs Northern Kentucky Norse (12-10-05)
		MALAMAN, Fernando at USC Trojans (12/03/05)
	1.000 (3-3)	CUMMARD, Lee vs Wyoming Cowboys (1-18-06)
		ROSE, Mike vs Weber State Wildcats (12-17-05)
	1.000 (3-3)	DAWES, Derek vs Weber State Wildcats (12-17-05)
REBOUNDS	16	PLAISTED, Trent vs TCU Horned Frogs (1-25-06)
	11	YOUNG, Keena at Air Force (1/5/06)
ASSISTS	9	BROADUS, Rashaun vs Eastern Washington Eagles (12-2
	9	BROADUS, Rashaun vs Lamar Cardinals (11-30-05)
STEALS	5	BROADUS, Rashaun vs TCU Horned Frogs (1-25-06)
	4	REICHNER, Brock at Colorado State (1/28/06)
BLOCKED SHOTS	6	MALAMAN, Fernando vs Weber State Wildcats (12-17-05
	4	MALAMAN, Fernando vs Northern Kentucky Norse (12-10
TURNOVERS	7	PLAISTED, Trent vs TCU Horned Frogs (1-25-06)
FOULS	5	PLAISTED, Trent at Colorado State (1/28/06)