

## BYU COUGAR BASKETBALL

Game #20 - BYU vs. UNLV

#### 2003-04 BYU SCHEDULE

6 (Thurs.) EA Sports All-Stars (exh.)

11 (Tues.) Northwest Sports (exh.)

19 (Mon.)\*Wyoming (SWP-KSL)^

26 (Mon.)\*@ New Mexico (ESPN)

31 (Sat.) \*@ Utah (ESPN+)^

24 (Sat.) \*@ Air Force(SWP-KSL)^

21 (Fri.) Southern Utah

**NOVEMBER** 

()			
26 (Wed.)	@ California (SWP-KJZZ)	46-47	L
29 (Sat.)	UVSC	84-65	W
DECEMBE	ER		
2 (Tues.)	@ Boise State (SWP-KSL)	75-69	W
6 (Sat.)	Oklahoma St. @ Delta Center	76-71	W
10 (Wed.)	Western Oregon	92-56	W
13 (Sat.)	Southern California	85-61	W
20 (Sat.)	Weber State (SWP-KSL)	86-65	W
23 (Tues.)	@ Utah State (KJZZ)	74-76	L
29-30	@ Cable Car Classic, Santa Clara,	Calif.	
29 (Mon.)v	vs. Idaho State	90-66	W
30 (Tues.)	@ Santa Clara	68-66	W
<b>JANUARY</b>	<b>'</b>		
2 (Fri.)	Saint Mary's (SWP-KSL)	70-55	W
7 (Wed.)	@ North Carolina State (ESPN2)	62-89	L
12 (Mon.)	*@ San Diego State (SWP-KSL)^	61-65	L
17 (Sat.)	*Colorado State (SWP-KSL)^	82-53	W

#### **FEBRUARY**

7 (Sat.)	*UNLV (ESPN+)^	1 p.m.
9 (Mon.)	*San Diego State (ESPN)	10 p.m.
14 (Sat.)	*@ Wyoming (ESPN+)^	1 p.m.
16 (Mon.)	*@ Colorado State (ESPN)	10 p.m.
21 (Sat.)	*New Mexico (SWP-KSL)^	7 p.m.
23 (Mon.)	*Air Force (SWP-TBA)^	8:30 p.m.

#### MARCH

1 (Mon.) \*Utah (ESPN) 10 p.m. \*@ UNLV (ABC)^ 12:30 p.m. 6 (Sat.) 11-13 MWC Tournament @ Pepsi Center, Denver, Colo. ESPN. ESPN+

Times are local to site and subject to change ESPN+ Plus games broadcast in Utah on KJZZ-TV ^ Game available via ESPN Full Court

#### BYU HOSTS UNLV SATURDAY AT 1 P.M.

BYU (12-7, 2-4 MWC) hosts UNLV (12-6, 3-3 MWC) Saturday at 1 p.m. (MST) in the Mountain West Conference game of the week on ESPN+ Plus (KJZZ-TVin Utah). The game is available pay-per-view via ESPN Full Court. The radio broadcast can be heard on KSLNewsradio 1160, beginning with a one-hour pregame show. KSL's Greg Wrubell will call the play-by-play action with Mark Durrant providing analysis. Live audio and live stats are available by selecting the basketball schedule page of the official BYU athletics website, byucougars.com. Live audio is also available on KSL.com, via BYU Radio on the Dish Network and at byuradio.org.

TIME/RESULT

75-72 W

104-58 W

88-54 W

78-64 W

52-74 L

63-65 L

56-64 L

BYU hosts San Diego State Monday at 10 p.m. (MST) on ESPN to begin the second half of the MWCseason.

#### **COUGAR CAPSULE**

The Cougars (12-7, 2-4) finished nonconference play with a 10-3 record, including the Cable Car Classic title and wins over No. 25 Oklahoma State and the Pac-10's USC. BYUhas played eight of its last 11 games on the road, going 5-6. The preseason favorite to win the Mountain West Conference, BYU returns four starters from last year's 23-9 co-championship team that advanced to the NCAA Tournament. Four-year starter Mark Bigelow and fellow senior Rafael Araujo were both named to the Preseason All-MWC Team. Senior guard Kevin Woodberry and junior forward Jared Jensen were also starters last season but are primarily come off the bench this year, with Jensen having missed the last three games with an injury. Key newcomers include junior transfer Mike Hall and freshmen Mike Rose and Garner Meads. Araujo is averaging 19.2 points and 10.3 rebounds to lead BYU this year. Bigelow adds 13.2 points and 4.1 rebounds while Hall contributes 11.9 points and 3.5 rebounds. First-year starter Luiz Lemes leads the team in assists (4.3). As a team, the Cougars shoot .484 from the floor, including .361 on threes, and .724 from the line while scoring 73.1 points per game. BYUallows 64.5 points while the opposition has shot .451 from the field and .345 from behind the arc. BYU has an average rebounding advantage of 6.0.

#### GAME #20 FAST FACTS (MWC GAME #7)

#### BYU COUGARS (12-7, 2-4 MWC) vs. UNLV Rebels (12-6, 3-3 MWC)

SATURDAY, FEB. 7, 2004 MARRIOTT CENTER (22,700) PROVO, UTAH 1:04 p.m. (MST)

Coaches: .BYU, Steve Cleveland (120-85 in seventh year; same overall)

UNLV, Charlie Spoonhour (54-28 in third year; 373-199 in 19th year overall) .UNLV leads, 8-7; Last year: The two teams split the series, both winning at home 

Available nationally via ESPN Full Court

Air Time: 1 p.m. (MST) Play-by-Play: Rich Waltz Game Analyst: Irv Brown

.KSL Newsradio 1160 AM (Cougar Sports Network) Radio: . .

Pregame Air Time: Noon (MST) Play-by-Play: Greg Wrubell Game Analyst: Mark Durrant

Live audio and stats links are available at byucougars.com/basketball\_m/ (select 2003-04 schedule); Web: . . . live audio also available on KSL.com and via BYU Radio on Dish Network and at byuradio.org.

BYU'S PI	ROJECTED STARTERS:
DOC //	BLA B A E

טוט	3 FI	OJECILO SIAKILKS.							
P <sub>0</sub> S	.#	NAME	HT.	WT.	YR.	HOMETOWN (LAST TEAM)	PPG	RPG	NOTE
F	3	Mark Bigelow	6-7	200	Sr.	Olympia, WA/Olympia HS	13.2	4.1	Four-year starter coming off season-high 22 points
F	41	Garner Meads	6-8	230	Fr.	Salt Lake City, UT / Brighton HS	4.3	2.8	Has 7 starts; coming off 10-point game at Utah
C	55	Rafael Araujo	6-11	280	Sr.	Sao Paulo, Brazil /Arizona Western College	19.2	10.3	Second-year starter having All-American-caliber season
G	1	Mike Hall	6-3	205	Jr.	San Bernardino, CA / Dixie State College	11.9	3.5	Transfer was NJCAA first-team All-American at Dixie State
G	4	Luiz Lemes	6-3	180	Sr.	Sao Paulo, Brazil / E. Okla. St. College	7.6	3.1	First-year starter adds team-best 4.3 assists per game
BYU	0FF	THE BENCH:							
P0S	.#	NAME	HT.	WT.	YR.	HOMETOWN (LAST TEAM)	PPG	RPG	NOTE
G	0	Kevin Woodberry	6-0	170	Sr.	Phoenix, AZ / Dixie State College	5.2	1.6	Has made five starts; averages 22.6 minutes mostly at 2-guard
G	2	Mike Rose	6-2	180	Fr.	Houston, TX/Spring Woods HS	5.1	0.8	Set BYU record of 8 treys vs. SUU; shoots .489 on 3FG
F	5	Jake Shoff	6-9	265	Sr.	Alpine, UT / Weber State	1.8	2.6	Reserve post avg. 11.1 minutes; had 12 rebs at Santa Clara
G	10	Terry Nashif	5-10	165	Jr.	Vancouver, WA / Evergreen HS	1.2	1.2	Backup point missed the Utah game (mononucleosis)
G	13	Austin Ainge	6-2	180	Fr.	Gilbert, AZ / Highland HS	1.3	0.2	Missed first 9 games (injury); 4.3 minutes in six games
G/F	15	Mike Dresser	6-5	195	Fr.	Sacramento, CA / Casa Roble HS	1.3	0.3	Walk-on added to roster since USCgame; limited play
F	52	Jared Jensen	6-9	250	Jr.	West Haven, UT / Fremont HS	4.6	2.1	10 rbs vs. CSU; out last three games (back) - status is day-to-day
G	14	Ricky Bower	6-4	185	Sr.	Meridian, ID / Wisconsin			Out (injured back), hasn't played; last year's top reserve
F	34	Joshua Burgess	6-8	230	So.	Irvine, CA / Irvine Valley College			Sitting out as transfer from Irvine Valley
C	43	Derek Dawes	6-11	265	So	Salt Lake City LIT / Cottonwood HS			Redshirting: returned in August from two-year mission



#### BYU vs. UNLV SERIES BREAKDOWN

Overall Series Record: UNLV leads, 8-7

BYU Record in Provo: 5-2

BYU Record in Las Vegas: 2-6

BYU Record at Neutral Sites: 0-0

BYU Record under Steve Cleveland: 5-6

BYU Record in Overtime Games: 1-0 (1-0 in Las Vegas) Last Overtime Game: 1981, won in 20T in LV, 92-90

Longest BYU Win Streak: 2 (1981, 2000)

Longest UNLV Win Streak: 4 (1981-98) Largest BYU Margin of Victory: 28, 91-63 in 2001

Largest UNLV Margin of Victory: 23, 79-56 in 2000 Most Points Scored by BYU: 92 in 1981

Most Points Scored by UNLV: 90 in 1981

#### **RECENT SERIES RESULTS**

Date	Opponent		Score	W/L
1-3-81	at UNLV	(20T)	92-90	W
2-6-81	UNLV		86-77	W
12-5-81	UNLV		63-66	L
2-12-82	at UNLV		50-52	L
1-22-98	at UNLV		63-76	L
2-21-98	UNLV		76-84	L
1-10-00	at UNLV		77-75	W
2-19-00	UNLV		83-82	W
3-11-00	at UNLV (1	MWC Tourn	.)56-79	L
1-15-01	UNLV		91-63	W
2-10-01	at UNLV		56-68	L
1-15-02	UNLV		60-47	W
2-9-02	at UNLV		70-73	L
1-16-03	UNLV		85-77	W
2-14-03	at UNLV		54-61	L

#### **UNLV REBELS**

UNLV returns four letterwinners, including three starters, from last year's team that finished 21-11 overall, tied for third in the Mountain West Conference with an 8-6 leage record, and advanced to the NITfor the second consecutive year. This year UNLV is off to a 12-6 record overall and a 3-3 league mark. Heading into conference play, the Rebels had won eight of 10 games. In MWCplay, the Rebels have won three of their last four games, including Monday's home victory over previously unbeaten league-leader Air Force. UNLV is 9-3 at home this year and 3-3 away, with a 2-1 home record in MWCplay and a 1-2 road ledger. UNLV's league win on the road came at Wyoming. The Rebels lost at SDSU and fell in overtime at CSU. The Rebels' other league win at the Thomas & Mack was over New Mexico as UNLV swept its last two games. Utah defeated the Rebels in Las Vegas to open MWCplay. The Runnin'Rebels are led in scoring and rebounding by 6-7 junior forward Odartey Blankson, who is averaging a double-double of 17.1 ppg and 10.6 rpg. He is currently tied for second nationally for the most double-double games this season with 12 -- one more than BYU's Rafael Araujo. Two other players average double figures in scoring with 6-7 junior swingman Romel Beck averaging 14.0 ppg and 6-8 senior forward J.K. Edwards adding 13.5 ppg. Edwards is second on the team in rebounding at 6.1 rpg after missing the first six games of the year to a suspension. Louis Amundson, a 6-9 sophomore forward, is third on the team in rebounding, pulling down 5.4 boards and adding 6.3 points while primarily coming off the bench. The UNLV starting back court includes point guard Jerel Blassingame, a 5-10 junior, who is perhaps the quickest player in the league and adds 9.6 points and 5.7 assists, and 6-2 senior guard Demetrius Hunter, who contributes 8.5 points and has a team-leading 31 treys on a team-best .348 three-point shooting. As a team, the Rebels are shooting .482 from the floor but only .320 from long range. They are making free throws at a .686 clip. UNLV opponents have combined to shoot .427 from the field and .317 on threes. The Rebels are scoring 75.0 points and allowing 68.8. Opponents have a slight edge over UNLV on the boards at 35.1 to UNLV's 34.4. UNLV coach Charlie Spoonhour is in his third year coaching the Rebels and has a 54-28 mark. He is 373-199 in his 19th year overall at the Division Ilevel. He has led 13 teams to postseason tournaments, including eight NCAA Tournament appearances.

#### UNLV's LAST OUTING -- Rebels Hand League-Leading Falcons First MWCDefeat

LAS VEGAS -- J.K. Edwards scored a game-high 19 points to lead UNLV past Air Force 63-50 Monday night. Edwards made 9-of-11 shots against the Falcons. Edwards received help from Jerel Blassingame, who had 11 points and seven assists, and Demetrius Hunter, who added 10 points. UNLV's Odartey Blankson had eight points and 15 rebounds. The Falcons dropped their first league game and had its 13-game victory streak come to an end. Air Force (15-3, 5-1) was led by A.J. Kuhle and Nick Welch with 13 points apiece. After Air Force jumped to an 11-2 lead, the Rebels went on a 14-0 run, leading 16-11 with 8:13 until half-time. The Falcons cut the UNLV lead to 18-17, but the Rebels ended the half on a 13-2 run, holding Air Force to no field goals in the final 6:19 of the half. The Falcons were out-rebounded 19-5 in the half. UNLV out-rebounded the Falcons 41-20 for the game. Air Force never got closer than 42-36 in the second half. For the game, the Rebels were 12-of-18 from the foul line for 66.7 percent, while the Falcons were 4-of-9 for 44.4 percent. UNLV outscored the Falcons in the paint 40-22 and on second-chance points 22-6.

#### **UNLV'S PROJECTED STARTERS (BASED ON LAST GAME)**

POS.	#	NAME	HT.	WT.	YR.	PPG	RPG
F	0	Odartey Blankson	6-7	220	Jr.	17.1	10.6
F	5	J.K. Edwards	6-8	250	Sr.	13.5	6.1
F/G	3	Romel Beck	6-7	185	Jr.	14.0	2.3
G	1	Demetrius Hunter	6-2	205	Sr.	8.5	1.6
G	10	Jerel Blassingame	5-10	170	Jr.	9.6	1.9

#### **SERIES NOTES**

This will be the 16th meeting between the two schools dating back to 1981. The series has been a close one with UNLV currently holding a one-game edge at 8-7. The two teams have split the regular season series with home wins the past three years. BYU last won in Vegas and went on to sweep the two regular season meetings in 1999-2000. The Rebels came back that year to achieved their largest margin of victory over BYU (23 points) to win the 2000 MWC tournament title at the Thomas & Mack Center. BYU is 5-2 in Provo against UNLV and 2-6 in Las Vegas against the Rebels. BYU has won five of the nine games as MWC opponents.



#### **BOX - LAST YEAR IN PROVO** 01/16/03 7:06 PM at Marriott Center, BYU PROVO UT VISITORS: UNLV 11-3, 0-1 Player to fg JOHNSON, Dalron f 7 EDWARDS, J.K. c 3 HUNTER, Demetriusg 4 BANKS, Marcus g 5 LEWIS, Jernaine g 0 TURNER, Ernest 9 PEARSON, Omari 1 BIGGBY Lamar 1 fga ft fta 5 8 8 0 1 1 4 0 0 2 6 6 6 3 2 2 3 0 0 0 1 2 0 0 0 0 0 5 5 0 0 0 0 2 1 BIGBY, Lamar PETERS, James KNOCHE, Jon TEAM 3 1 4 24 57 6 17 23 24 9 22 31 24 77 11 13 1 7 200 1st Half: 11-30 36.7% 2nd Half: 13-27 48.1% 1st Half: 1-8 12.5% 2nd Half: 5-9 55.6% TOTALEG% F Throw % 1st Half: 10-11 90 9% 2nd Half: 13-13 100% tp 21 11 22 20 2 2 Player BIGELOW, Mark JENSEN, Jared ARAUJO, Rafael HANSEN, Travis NASHIF, Terry SHOFF, Jake BOWER, Ricky ALLEN, John 34 27 30 35 25 12 20 ALLEN, John 0 0 WOODBERRY, Kevin 0 1 TEAM 26 55 6 12 27 33 13 25 38 24 85 15 12 3 7 200 1st Half: 13-28 46.4% 2nd Half: 13-27 48.1% Game: 47.3% DEADBALL 1st Half: 5-8 62.5% 2nd Half: 14-25.0% Game: 50.0% REBOUNDS 1st Half: 12-12 100% 2nd Half: 15-21 71.4% Game: 81.8% 0

Officials: Scott Thornley, Greg Burks, Randy McCall Technical fouls: UNLV-None. BRIGHAM YOUNG Cougars-None Attendance: 17812

Points in the paint-LV 14,BY24. Points off turnovers-LV 17,BY22. 2nd chance points-LV 10,BY15. Fast break points-LV 7,BY4. Bench points-LV 17,BY9. Score tied-1 time. Lead changes-1 time.

#### **BOX - LAST YEAR IN LAS VEGAS**

reb fga fg fga ft fta of 14 0 6 2 2 3 9 0 0 2 3 4 3 0 0 2 3 3 tp 4 12 6 18 9 0 JENSEN, Jared ARAUJO, Rafael HANSEN, Travis 5 0 5 2 WOODBERRY, Keving LEMES, Luiz SHOFF, Jake NASHIF, Terr BOWER, Ricky ALLEN, John TEAM 19 55 5 20 11 15 17 30 47 19 54 13 23 3 4 200 1st Half: 11-29 37.9% 1st Half: 3-11 27.3% 1st Half: 2-3 66.7% 2nd Half: 8-26 30.8% 2nd Half: 2-9 22.2% 2nd Half: 9-12 75.0% HOME TEAM: UNLV 15-7, 4-4 MWC tot-fg fg fga 6 12 2 7 4 7 Player JOHNSON, Dalron f PETERS, James f EDWARDS, JK c fga ft fta of 2 6 7 2 0 1 2 2 0 1 3 3 5 9 19 4 0 3 2 1 19 5 2 1 3 1 4 0 2 0 2 0 2 0 0 0 0 0 0 0 0 3 0 0 0 0 0 2 1 0 0 0 0 0 0 0 0 0 BANKS, Marcus g LEWIS, Jermaine g HUNTER, Demetrius 14 11 7 0 0 0 TURNER, Ernest PEARSON, Omari 0 0 0 0 0 0 0 BIGBY, Lamar TEAM Totals.... 22 55 4 16 13 20 10 21 31 16 61 11 12 3 11 200 TOTALEG% 1st Half: 10-24 41 7% 2nd Half: 12-31 38 7% Game: 40 0% DEADRALL 3-Pt. FG% F Throw % 1st Half: 2-8 25.0% 1st Half: 5-8 62.5% 2nd Half: 2-8 25.0% 2nd Half: 8-12 66.7% Officials: Scott Thornley, Mark Whitehead, Shawn Lehigh Technical fouls: BYU-None. UNLV-PETERS, James. Attendance: 13414 Score by Periods 1st 2nd Total BYU 27 27 54 | Statistics provided by Jim Shaffer & crew (702) 896-5677 statman@winning.com

Points in the paint-BY22,LV 30. Points off turnovers-BY6,LV 22. 2nd chance points-BY 11,LV 11. Fast break points-BY2,LV 4. Bench points-BY5,LV 5. Score tied-7 times. Lead changes-6 times.

#### AT BYU - COUGARS OPENED MWC PLAY WITH WIN IN PROVO

PROVO, Utah (Jan. 16, 2002) -- The BYU basketball team took a 15-7 lead seven minutes into the game, and the intensity didn't let up until the final buzzer. BYU extended its home-winning streak to 44 as the Cougars beat UNLV 85-77 Thursday. With their first Mountain West Conference game of the season, the Cougars are 1-0 in conference play and 12-4 overall. UNLV came into the game with the best overall record in the conference, but they dropped to 11-3 overall and 0-1 in the conference. BYU head coach Steve Cleveland said, Three BYU players scored 20 points or more for the first time under Coach Cleveland. Rafael Araujo led the charge with 22 points and 15 rebounds. Junior Mark Bigelow scored 21 and senior Travis Hansen marked up 20. In the first half, Bigelow knocked down four three pointers on five attempts. Bigelow's 140 career three pointers have brought him only one three-pointer away from tying BYU's individual career three-point record. Araujo lit up the crowd with several commanding dunks. On one UNLV possession, Araujo stole the ball under the Rebel's basket and then finished the play with a backboard-shaking slam. At the half, the Cougars led by 10 and maintained a solid lead throughout the second half until a pair of Marcus Banks' free throws brought UNLV within five, with three minutes remaining in the game. UNLV senior Dalron Johnson led all scorers with 25 points, including three treys. BYU's defense held Banks, who is second in scoring in the conference (19.0), to four points in the first half and only 5-for-14 field goals on the game. In his first game in the Marriott Center last year, Banks was held to 1-for-8 on field goals.

#### WHAT COACH STEVE CLEVELAND HAD TO SAY AFTER THE FIRST MEETING IN PROVO LAST YEAR ..

"What pleased me most about tonight's game was that we took care of the basketball. We were unselfish with the ball, and we had as good an execution offensively as we have had all year. Whether on the road or at home, every game is going to be like this. I was happy with the improvement that I saw on the team, and that is the most positive thing about it all. To win the basketball game makes it all even better."

#### AT UNLV - POOR SHOOTING, TURNOVERS DOOM COUGARS

LAS VEGAS, Nev. (February 14, 2003) -- The UNLV Runnin' Rebels didn't show any love to BYU Valentine's night in Las Vegas, handing the Cougars their first conference road loss of the season 61-54. BYU played well defensively and out-rebounded UNLV 47-31 on the night, but its 23 turnovers were the most since the team lost at Creighton 74-64 earlier this season. BYU held UNLV to 40 percent shooting in their own gym, including 25 percent from behind the three-point arc. The Cougars' poor shooting and a season-high-equaling 23 turnovers led to their lowest scoring output of the season. BYU shot a seasonlow 34.5 percent as a team from the field and 25 percent from the three-point line. Marcus Banks and Dalron Johnson led UNLV with 19 points apiece. Johnson did most of his scoring before intermission, while Banks took over in the second half. Travis Hansen led BYU with 18 points. The only other Cougar in double figures was Jared Jensen with 12 points. Cleveland said the team looked tired, having played their third game in seven days. The game was tied at 27 after one half, and featured six lead changes and six ties. UNLV scored first in the second half, and never trailed the rest of the game. The Rebels pushed the lead to 16 in the second half before the Cougars cut it to seven to end the game. Junior forward Mark Bigelow was held scoreless in the first half, and finished the game with only four points, on 1-14 shooting (0-6 three pointers). Bigelow came in shooting 45 percent from the floor and 51 percent on threes in league games, and 44 percent on field goals and 48 percent on threes overall. The loss drops BYU to 6-2 in conference play and 17-6 overall.

#### WHAT BYU COACH STEVE CLEVELAND HAD TO SAY AFTER THE GAME IN LAS VEGAS LAST YEAR ..

"Turnovers and missed shots are a bad combination; you can't do that on the road and expect to win. We haven't practiced very much this week, and obviously it caught up with us tonight."



#### 2003-04 BYU NUMERICAL ROSTER

NO.	NAME	POS.	HT.	WT	YR.	HOMETOWN (PREVIOUS SCHOOL)
0	Kevin Woodberry	6-0	170	G	Sr.	Phoenix, AZ / Dixie State College
1	Mike Hall	6-3	205	G/F	Jr.	San Bernardino, CA / Dixie State College
2	Mike Rose	6-2	180	G	Fr.	Houston, TX/Spring Woods HS
3	Mark Bigelow	6-7	200	F/G	Sr.	Olympia, WA/Olympia HS
4	Luiz Lemes	6-3	180	G	Sr.	Sao Paulo, Brazil / E. Okla. St. College
5	Jake Shoff	6-9	265	F/C	Sr.	Alpine, UT / Weber State
10	Terry Nashif	5-10	165	G	Jr.	Vancouver, WA / Evergreen HS
13	Austin Ainge	6-2	180	G	Fr.	Gilbert, AZ / Highland HS
14	Ricky Bower	6-4	185	G	Sr.	Meridian, ID / Wisconsin
15	Mike Dresser	6-5	195	G/F	Fr.	Sacramento, CA / Casa Roble HS
34	Joshua Burgess	6-8	230	F	So.	Irvine, CA / Irvine Valley College
41	Garner Meads	6-8	230	F	Fr.	Salt Lake City, UT / Brighton HS
43	Derek Dawes	6-11	265	C	So.	Salt Lake City, UT / Cottonwood HS
52	Jared Jensen	6-9	250	F/C	Jr.	West Haven, UT / Fremont HS
55	Rafael Araujo	6-11	280	C	Sr.	Sao Paulo, Brazil /Arizona Western College

Head Coach: Steve Cleveland , UC Irvine, 1976

Associate Head Coach: Dave Rose, Houston, 1983

Assistant Coaches: Andy Toolson, BYU, 1990; John Wardenburg, BYU, 1986

Director of Basketball Operations: Walter Roese, BYU-Hawaii, 1994

Team Trainer: Robert Ramos, BYU, 1995

#### **MEDIA RELATIONS CONTACT INFO**

Basketball Media Relations Contact: Brett Pyne

Office Phone: (801) 422-4912 Cell Phone: (801) 367-1631 Home Phone: (801) 796-6867 Email: brett\_pyne@byu.edu

Assoc. AD/Media Relations Director: Duff Tittle

Office Phone: (801) 422-8948 Home Phone: (801) 227-0746 Email: duff\_tittle@byu.edu

Media Relations Fax: (801) 422-0633 Pressrow Phone: (801) 378-3675

Mailing Address: 30 SFH, Provo, UT 84602-2239

#### INTERVIEWS/CREDENTIALS

through the media relations office.

	SEASON / CAREER HIGHS								
# 0	PLAYER WOODBERRY, Kevin Career:	POINTS 14 vs. Southern Utah 17 at Colorado State (2003)	REBOUNDS 4 at Santa Clara 6 vs. Air Force, at Wyoming (2003)	ASSISTS 7 vs. Southern Utah same					
1	HALL, Mike Career:	22 vs. Weber State same	8 vs. UVSC same	4 vs. W. Ore., vs. Weber St., vs. Wyoming same					
2	ROSE, Michael Career:	26 vs. Southern Utah same	5 vs. Western Oregon same	6 vs. Southern Utah same					
3	BIGELOW, Mark Career:	22 at Utah 33 at Washington State (1998-99)	9 at New Mexico 14 (twice- 1998-99)	9 vs. Wyoming same					
4	LEMES, Luiz Career:	20 vs. Idaho State(@ Cable Car) same	8 vs. USC same	9 vs. Oklahoma State, vs. Weber St. same					
5	SHOFF, Jake Career:	4 (6 times) last at Utah 15 vs. Pepperdine (2003)	12 at Santa Clara 10 at Wyoming, vs. Colorado St. (2003)	2 vs. Weber St. same (also vs. Utah State (2003)					
10	NASHIF,Terry Career:	6 vs. Western Oregon 11 at San Diego State (2003)	6 vs. CSU same	8 vs. Idaho State (@ Cable Car) 7 vs. UNLV, at UNM(2003)					
13	AINGE, Austin Career:	6 vs. CSU same	1 vs. Idaho State (@ Cable Car) same	2 vs. CSU same					
14	BOWER, Ricky Career:	 BYU 14 vs. UNM/ Wisconsin (19)	 5 vs. St. Bon., vs. SUU, AFA (2003)	5 vs. Air Force (2003)					
15	DRESSER, Mike Career:	2 vs. Saint Mary's, vs. CSU same	1 vs. Wyoming same	1 vs. CSU same					
41	MEADS, Garner Career:	13 vs. Wyoming same	10 vs. Wyoming same	1 (7 times) last at Utah same					
43	DAWES, Derek Career:	 6 vs. Elon College (11/21/00)	 7 vs. Elon College (11/21/00)	 2 vs. Wyoming (2/15/01)					
52	JENSEN, Jared Career:	10 at Utah State 20 at Air Force (2002)	10 vs. CSU same (3 times-Creighton, CSUN (2002)	1 vs. UVSC, USC, vs. ISU (@ Cable Car) 3 at San Diego State					
55	ARAUJO, Rafael Career:	32 vs. Oklahoma State Same	17 vs. Oklahoma State Same, also 17 at San Fran. (2003)	4 at Utah State same					



#### **COUGAR ROSTER BREAKDOWN**

#### STARTERS RETURNING (4)

Mark Bigelow F/G 6-7 (13.9 ppg, 3.7 rpg, 2.3 apg)
Rafael Araujo C 6-11 (12.0 ppg, 8.9 rpg, 1.2 apg)

Jared Jensen F/C 6-9 (7.5 ppg, 3.3 rpg)

Kevin Woodberry G 6-0 (6.3 ppg, 2.2 rpg, 2.5 apg)

#### STARTERS LOST (1)

Travis Hansen G Sr. (16.8 ppg, 4.8 rpg, 2.4 apg)

#### **LETTERWINNERS RETURNING (9)**

Mark Bigelow F/G 6-7 (13.9 ppg, 3.7 rpg, 2.3 apg) Rafael Araujo C 6-11 (12.0 ppg, 8.9 rpg, 1.2 apg) F/C 6-9 (7.5 ppg, 3.3 rpg) Jared Jensen Kevin Woodberry G 6-0 (6.3 ppg, 2.2 rpg, 2.5 apg) Ricky Bower G 6-4 (5.2 ppg, 1.4 rpg, 1.3 apg) Jake Shoff F/C 6-9 (2.6 ppg, 3.0 rpg) Terry Nashif G 5-10 (2.2 ppg, 1.6 rpg, 2.1 apg) Luiz Lemes G 6-3 (1.7 ppg, 0.9 rpg) C 6-11 (1.1 ppg, 2.0 rpg) \*Derek Dawes \*returning from mission; stats from 2000-2001 season

#### LETTERWINNERS LOST (5)\*\*

 Travis Hansen
 G
 Sr.
 (16.8 ppg, 4.8 rpg, 2.4 apg)

 Dan Howard
 C
 Jr.
 (1.3 ppg, 0.9 rpg)

 Bart Jepsen
 F
 Jr.
 (0.9 ppg, 0.7 rpg)

 John Allen
 F
 So.
 (2.6 ppg, 1.3 rpg)

 Marc Roberts
 G
 6-3
 (1.7 ppg, 1.1 rpg)

\*\* Roberts left team after sixth game

#### RETURNING 2001-02 REDSHIRTS (1)

Austin Ainge G 6-1 Fr.

#### NEWCOMERS (4)

Mike Hall G 6-3 Jr.

(Signed out of Dixie State College)

Michael Rose G 6-1 Fr.

(Signed out of Spring Woods HS)

Garner Meads F 6-8 Fr.

(Returned from mission/finished redshirt

year in winter 2003)

Josh Burgess F 6-8 So.

(Walkon out of Irvine Valley College)

#### RETURNING FROM LDS CHURCH MISSIONS (2)

(Served mission in Edmonton, Alberta) nwes C 6-11 255 So. 1L

Derek Dawes C 6-11 255 So. 1L (Served mission in New Hampshire)

#### ON LDS CHURCH MISSIONS (2)

 $\label{eq:continuous} Jimmy\ Balderson \quad G \quad \ \ 6\text{--}6 \quad So. \ \text{--} \ returns\ in\ 2004-05$ 

(Served mission in Micronesia, Guam)

Sam Burgess G 6-3 So. -- returns in 2004-05

 $(Served\ mission\ in\ Spokane,\ Wash.)$ 

#### GAME 19 RECAP - UTES EARN COMEBACK WIN OVER BYU

SALT LAKE CITY (Jan. 31, 2004) -- Utah's Nick Jacobson and Andrew Bogut each scored 21 points and the Utes held BYU to just one field goal in the final six minutes as Utah overcame a 15-point halftime deficit to earn a 64-56 victory Saturday afternoon at the Huntsman Center. "We played well in the first half," BYU coach Steve Cleveland said. "We were able to stop them from getting second and third shots, but we weren't able to stop them from getting second and third opportunities in the second half." The Cougars jumped out to a 15-point lead in the first half behind the shooting of Mark Bigelow and Garner Meads. Bigelow scored 14 points in the first half on 5-5 shooting, including three 3-pointers, while Meads added 10 points. BYU used runs of 10-2 and 11-4 to build its lead in the first 20 minutes with Utah never leading, but the Utes came out of the locker room in the second half fired up behind the 3-point shooting of Jacobson and the inside play of Bogut. After a Mike Hall basket to open the second half, the Utes exploded for a 15-4 run to cut the BYU lead to six at 40-34. Utah would take its first lead of the game on a Jacobson 3-point basket with 7:16 remaining. Utah would take the lead for good a few of minutes later on another 3-pointer by Jacobson, who finished the game with five triples, four in the second half. Then the Utes turned up the defensive pressure, holding BYU to just six points over the final four minutes. "In the last five minutes (of the game) they got their confidence back," Cleveland said. "And we weren't able to counter." Bigelow finished with a season-high 22 points to lead BYU, while Rafael Araujo added a team-high nine boards. Bogut pulled down a game-high 12 rebounds for Utah and also had an excellent game defensively, helping hold Araujo, who entered the game with a league-leading 19.8 scoring average, to just eight points. BYU forward Jared Jensen missed his third straight game with a back injury, and Cougar backup point guard Terry Nashif was not able to play, out with mononucleosis. With the loss, BYU falls to 2-4 in conference and 12-7 overall, while Utah improves to 4-2 in conference and 16-5 overall. The Cougars have lost three games in a row for the first time since a three-game skid in 2002. BYU has played eight of its last 11 games on the road, including the last three contests. The Cougars will play five of their final eight regular-season games in Provo.

#### GAME 18 RECAP - COUGARS LOSE WILD ONE AT NEW MEXICO

ALBUQUERQUE, N.M. (Jan. 26, 2004) -- In five seconds of playing time, the Cougars went from the highest of highs to the lowest of lows Monday night, losing a tight contest at New Mexico, 65-63. In an incredible finish, BYU guard Kevin Woodberry tipped in a Cougar miss to tie the game with 3.8 seconds left. A technical foul was then called on the Cougars as Mark Bigelow came onto the court from the bench to celebrate the shot, sending the Lobos' Troy DeVries to the line for two free shots (later scrutiny on video tape showed a whistle was blown after the Woodberry bucket, which prompted Bigelow onto the court; however, the officials did not acknowledge the whistle and consequently Bigelow was called for the technical foul). Amazingly, DeVries missed both attempts, leaving the game tied with 3.8 seconds still on the clock. But inbounding the ball near midcourt thanks to the technical foul, UNM executed a well-placed inbounds pass over the out-stretched hands of Rafael Araujo and into the hands of New Mexico's Danny Granger, who scored the game-winning lay-up. Without any timeouts, BYU launched an unsuccessful desperation shot from the Cougar backcourt as time expired. "It was a difficult game to lose, one in which I thought we played very well and put ourselves in a position to win," said BYU coach Steve Cleveland. "I'm disappointed in losing, but I'm not disappointed in this basketball team." Cleveland has every reason to respect his team's effort. The Cougars outrebounded the Lobos 35-28 and outshot them, going 23-52 (.442) from the field. Turnovers, which have plagued the Cougars during the season, were actually even, with each team losing the ball just nine times. Against a New Mexico team that blew out Utah by 16 points just two days before, BYU kept the score tight, with 14 ties and 18 lead changes. "Almost everything that we wanted to do and that we challenged our team to do happened," said Cleveland. Rafael Araujo continued his dominance, scoring 21 points and grabbing 11 rebounds to pick up his 11th double-double of the season. Mike Hall also came up big for the Cougars, scoring 21 points, his second-largest scoring output of the season. No other Cougars scored in double figures. Kevin Woodberry came off the bench for eight points, including two big three-point shots in the first half and the game-tying shot with 3.8 seconds left. Mark Bigelow set a new season-high in rebounds as he pulled down nine boards. New Mexico's Granger, a 6-8 forward, led all scorers with 27 points. Hall and Araujo started BYU off right by scoring 15 of the Cougars' first 18 points. BYU went into the locker room at the half down just one point, 33-32, but missed two scoring opportunities at the line by failing to convert front-ends. Araujo scored 10 in the first half and Hall had nine points. With the loss, the Cougars fall to 2-3 in the Mountain West Conference and 12-6 overall. The Lobos improve to 2-2 in the MWC and 11-6 overall.

#### LAST WEEK (vs. New Mexico and Utah) ...

Mark Bigelow shared the team lead in points with Mike Hall and Rafael Araujo, averaging 14.5 points. He added 6.0 rebounds and 2.0 assists while shooting 45 percent from the floor and 44.4 percent from behind the three-point arc. He was perfect from the free throw line last week (7-7). Bigelow scored a season-high 22 points at Utah on 7-for-11 shooting. Bigelow pulled down a season-high nine rebounds at New Mexico.

Rafael Araujo again averaged a double-double last week (14.5 ppg, 10.0 rpg). His 21-point, 11-rebound effort at New Mexico was his 11th double-double of the year.

 $Kevin\ Woodberry\ saw\ more\ playing\ time.\ During\ his\ 22.5\ minutes\ per\ game,\ he\ went\ 4-for-7\ from\ the\ floor\ and\ 2-of-3\ on\ threes.\ He\ had\ not\ played\ 20\ minutes\ in\ any\ of\ the\ four\ prior\ games.$ 

 $Luiz\ Lemes\ averaged\ only\ 2\ points\ per\ game\ while\ going\ 1-for-8\ from\ the\ floor,\ including\ 0-for-4\ on\ threes.$ 

 $\label{thm:continuous} \mbox{Jared Jensen missed both games due to a back injury he sustained against Wyoming. Terry Nashif did not play at Utah (mononucleosis).}$ 

BYUshot only 41 percent from the floor in its two games while scoring 59.5 points per game. The Cougars shot 32 percent from behind the arc.





#### 2003-04 MWC STANDINGS

2003-04 IVIVIC STAINDINGS						
<u>Team</u>	<b>MWC</b>	<u>Overall</u>				
Air Force	5-1	15-3				
Utah	4-2	16-5				
UNLV	3-3	12-6				
San Diego State	3-3	12-9				
Colorado State	3-3	11-8				
BYU	2-4	12-7				
New Mexico	2-4	11-8				
Wyoming	2-4	9-10				

#### 2003-04 MWC PLAYERS OF THE WEEK

Nov. 24	Andrew Bogut (Fr., F) Utah
Dec. 1	Aerick Sanders (Sr., F) SDSU
Dec. 8	Rafael Araujo (Sr., C) BYU
Dec. 15	Rafael Araujo (Sr., C) BYU
Dec. 22	Aerick Sanders (Sr., F) SDSU
Dec. 29	Danny Granger (Jr., F) UNM
Jan. 5	Aerick Sanders (Sr., F) SDSU
Jan. 12	Richard Chaney (So., F) Utah
Jan. 19	Nick Welch (So., C) Air Force
Jan. 26	Danny Granger (Jr., F) UNM
Feb. 2	Jay Straight (Jr., G) Wyoming

#### FREQUENT FLYERS RETURN HOME

BYU hasn't been home much over the past six weeks. The Cougars just ended a stretch where they played eight of 11 games on the road. BYU went 5-6 in those games, including its last three straight MWC losses. The last time BYU lost three games in a row was a three-game road skid during MWC play in 2002. The Cougars will play five of their final eight regular-season games in Provo beginning with Saturday's game against UNLV.

#### **RECENT NOTABLES**

Last Saturday at Utah, Mark Bigelow scored a season-high 22 points on 7-of-11 shooting, including three triples. Bigelow pullled down a season-high nine rebounds the prior outing at New Mexico. Mike Hall scored 21 points, one below his season-high, and Rafael Araujo recorded his 11th double-double (21 points, 11 rebounds) against the Lobos. Bigelow scored a 19 points on 6-of-10 shooting at Air Force. Freshman Carner Meads recorded his first double-double with career highs of 13 points and 10 rebounds vs. Wyoming. Bigelow dished out a career-best 9 assists vs. the Cowboys. Against CSU, Jared Jensen tied his career-high 10 rebounds, Terry Nashif set a new personal best of 6 rebounds, and Austin Ainge got his first extended playing time, logging 10 minutes and scoring a career-best 6 points while dishing out a high of 2 assists.

#### IN JURY LIPDATE

Junior forward Jared Jensen has missed the last three games with a back injury he suffered against Wyoming. His status is day-to-day. This is the first time Jensen has missed a game during his career, with the Air Force game ending a string of 78 straight games played, including 58 starts. Cougar backup point guard Terry Nashif missed the Utah game with mononucleosis and is listed as week-to-week. The status of both players for Saturday's game against UNLV is undetermined. The Cougars have played the entire season without guard Ricky Bower, who was the team's sixth man last year with five starts. He has been out with a back injury.

#### RIG NUMBERS

The Cougars have won their eight games at home this season by an average of 24 points. The closest final margin was their 14-point victory over Wyoming. BYU achieved its largest halftime lead of the season vs. CSU, taking a 26-point advantage to the break. The Cougars also equaled their largest first-half scoring output of the season with 49 points. The most points BYU has scored in a half this year is 51 points in the second half against Idaho State at the Cable Car Classic. The Cougars' 29-point victory over CSU, however, is not the largest margin of victory for the Cougars in Mountain West play. Last year BYU defeated Air Force in Provo by 32 points, 65-33. BYU's largest margin of victory this season overall was a 36-point win over Western Oregon. On the losing side of the big numbers, BYU was down 23 points at the half on the way to suffering its largest margin of defeat in a Mountain West Conference regular-season game with its 22-point setback at Air Force. The league-leading Falcons had their best shooting night ever against a Division I team (and second best against any team) at 72.5 percent.

#### HOME AND AWAY

BYU is averaging 61.9 points in true away games while shooting .450 from the floor, .323 on threes, and .750 from the line. BYU has lost by an average of 6.4 points in away games, giving up 68.3 points while earning a 2-7 record. Including BYU's two neutral court wins, BYU averages 65.7 points and allows 68.4 points away from home while shooting .462 on field goals, including .317 on threes, and .751 on free throws. At home where the Cougars are 8-0, BYU averages 83.1 points while giving up just 59.1. The Cougars shoot .511 in the Marriott Center, including .409 on threes, and .698 from the line. One big difference on the road has been the scoring output of BYU point guard Luiz Lemes. In eight home games where he is averaging 27.5 minutes, he has scored 11.0 ppg while shooting .569 from the floor and .545 (12-22) on threes. In nine true away games he has averaged 32.7 minutes while scoring 4.0 ppg and shooting .304 from the floor and .250 (5-20) on threes. Including the two neutral court games, he is averaging 4.5 points, shooting .345 and .308 (8-26) in 33.0 minutes. Araujo averages 19.9 ppg at home and 16.7 in true away games. Players who have scored more in true away games for BYU include Mark Bigelow (14.2 away, 12.1 at home) and Jared Jensen (5.7 away, 4.0 at home).

#### BYU IN THE MWC AND NCAA STATISTICAL RATINGS

ı	DIO IN THE MINC	AND	INCAA 3	IAHSHCAL KAHI	NG3	
ı	NCAA STATS (2-3-04)	RANK		INDIVIDUAL	RANKED BYUPL AYER	
ı	FG Percentage	18th		Scoring	Rafael Araujo - 42nd	
ı	Rebound Margin	25th		Rebounding	Rafael Araujo - 9th	
	· ·			FG Percentage	Rafael Araujo - 37th	
	MWC STATS (2-3-04)	ALL	CONF	INDIVIDUAL	TOP BYU PLAYER - ALL	TOP BYU PLAYER - CONF.
ı	Scoring Offense	3rd	6th	Scoring	Rafael Araujo - 1st	Rafael Araujo - 4th
ı	Scoring Defense	3rd	3rd	Rebounding	Rafael Araujo - 3rd	Rafael Araujo - 2nd
ı	Scoring Margin	3rd	4th	FG Percentage	Rafael Araujo - 8th	Garner Meads - 2nd
ı	FT Percentage	1st	2nd	Assists	Luiz Lemes - 4th	Mark Bigelow - 4th
ı	FG Percentage	3rd	7th	FT Percentage	Mark Bigelow - 4th	Mark Bigelow - 6th
ı	FG Percentage Defense	8th	4th	Steals	Mike Hall - 7th	Mike Hall - T2nd
ı	3-FG Percentage	5th	5th	3-FG Percentage	Mike Rose - 2nd	Mark Bigelow - 14th
ı	3-FG Percentage Defense	6th	5th	3-FG Made/Game	Mike Rose - 12th	Mark Bigelow - T8th
ı	Rebounding Offense	7th	4th	Blocked Shots	Rafael Araujo - T6th	Rafael Araujo - T9th
ı	Rebounding Defense	1st	3rd	Assist/TO Ratio	Luiz Lemes - 2nd	Mark Bigelow - 1st
ı	Rebounding Margin	2nd	2nd	Offensive Rebounds	Rafael Araujo - 2nd	Rafael Araujo - T3rd
ı	Blocked Shots	T4th	T4th	Defensive Rebounds	Rafael Araujo - 2nd	Rafael Araujo - 4th
ı	Assists	6th	5th			
ı	Steals	5th	5th			
ı	Turnover Margin	3rd	4th			
ı	Assist/Turnover Ratio	4th	4th			

## CLEVELAND NOW FIFTH ON BYU VICTORY LIST; THIRD IN MARRIOTT CENTER WINS

With BYU's seventh win this season, Cougar head coach Steve Cleveland moved into fifth on BYU's career coaching victories list.He moved past Ladell Andersen (114-71 record from 1983-89). Cleveland now has a 120-85 record in his seventh season in Provo. Legendary Cougar coach Stan Watts has the most wins in school history with 372 triumphs from 1949-72. Ott Romney (1927-35) and Roger Reid (1989-96) both achieved 152 victories and Frank Arnold (1975-83) is fourth with 137 wins. Cleveland currently has the third-most wins in the Marriott Center with a 79-18 record in the Cougars' home arena. Reid has the most Marriott Center wins with 92, followed by Arnold with 81. Andersen is fourth with 71.

#### CLEVELAND WAS 2003 MWCCOACH OF THE YEAR

BYU coach Steve Cleveland was named MWC Coach of the Year in 2003. At 23-9 last year, BYU achieved its fourth straight postseason tournament invitation and third 20-win season in the last four years. Only eight BYU teams have ever achieved more wins in a season than last year's team. The BYU record for wins is 28 (9 losses) in 1951 when the Cougars won the national title as NIT champs. The 2002-03 season was Cleveland's third 20-win season in the last four years, including a 24-9 record in 2001. The only BYU coaches to have more 20-win seasons are Stan Watts (7) and Roger Reid (6). Cleveland joins Frank Arnold and Ladell Andersen with three 20-win seasons.



Offensive Rebounds

Defensive Rebounds

3-FG Made/Game

5th 3rd

7th 3rd



#### 2003-04 BYU HONORS

Rafael Araujo - Wooden Award Midseason Top 30 Rafael Araujo - 2003 Cable Car Classic MVF Rafael Araujo - Sporting News Ntl Player of Week Rafael Araujo – Collegeinsider Ntl Player of Week Rafael Araujo - MWC Player of Week (twice) Mike Rose - BYU single-game 3-point record (8 treys) BYU- 2003 Cable Car Classic Champions

#### MIDSEASON WOODEN AWARD TOP 30 LIST

Rafael Araujo, 6-11, Sr., C, BYU Andre Barrett, 5-10, Sr., G, Seton Hall Travis Diener, 6-1, Jr., G, Marquette Ike Diogu, 6-8, So., F, Arizona State Chris Duhon, 6-1, Sr., G, Duke B.J. Elder, 6-4, Jr., G/F, Georgia Tech Andre Emmett, 6-5, Sr., F, Texas Tech Gerald Fitch, 6-3, Sr., G, Kentucky Matt Freije, 6-9, Sr., F, Vanderbilt Francisco Garcia, 6-7, So., F, Louisville Ryan Gomes, 6-8, Jr., F, Providence Ben Gordon, 6-2, Jr., G, Connecticut Devin Harris, 6-3, Jr., G, Wisconsin Julius Hodge, 6-6, Jr., G, North Carolina State Kris Humphries, 6-8, Fr., F, Minnesota Andre Iguodala, 6-6, So., F, Arizona Luke Jackson, 6-7, Sr., F, Oregon David Lee, 6-8, Jr., F, Oregon Matt Lottich, 6-4, Sr., G, Stanford Jason Maxiell, 6-7, Jr., F, Cincinnati Sean May, 6-9, So., F/C, North Carolina Jameer Nelson, 6-1, Sr., G, St. Joseph's \*Emeka Okafor, 6-9, Jr., F/C, Connecticut Julius Page, 6-3, Sr., G, Pittsburgh Chris Paul, 6-0, Fr., G, Wake Forest Lawrence Roberts, 6-9, Jr., F, Mississippi State Romain Sato, 6-5, Sr., G, Xavier Wayne Simien, 6-8, Jr., F, Kansas Ronny Tariaf, 6-10, Jr., F, Gonzaga Hakim Warrick, 6-9, Jr., F, Syracuse

\*indicates player who was a 2002-03 John R. Wooden Award All-American

#### WHAT COACHES HAVE SAID ABOUT ARAUJO...

"We haven't seen a player like Araujo. He's the best big guy I've seen since I've been in the Pac-10 nine years. We had no answer for him. He draws so much attention and scores in so many different ways; it's incredible. He can shoot the three, post up and is a good passer. There is no answer for him. He's an unbelievable player. You can't stop him one-on-one. He's too big, too smart and will take BYU a long way with Bigelow and other good players."

#### **Oklahoma State Head Coach Eddie Sutton**

"He's made remarkable progress since last year when we played him. We tried to button him down from behind near the basket, but once he got the ball and position he's just too big to get around and he had his way. In the first half, we held Araujo to six points, but in the second half he was just too good. He's an entirely different player (than last year). He's made remarkable progress. I watched lots of film on him and I couldn't believe how much niftier he is around the basket.

#### **Weber State Head Coach Joe Cravens**

"They've (BYU Cougars) got a lottery pick in the middle (Araujo)."

#### **Utah State Head Coach Stew Morrill**

"Obviously Rafael Araujo presents a tremendous challenge trying to figure out how to guard him. He's just so big and strong, with great hands. He's really improved himself as a player. He was a real good player last year and now he's become a first-round (NBA) draft pick if not a lottery pick. He's elevated his game a ton in a lot of different ways. He's become much better at feeling and figuring out where the ball is going to be and how he can get the basketball."

#### ARAUJO SELECTED TO WOODEN AWARD MIDSEASON TOP 30 LIST

Senior Rafael Araujo has been selected as one of the top-30 candidates for the Wooden Award Player of the Year and All-America Team by the John R. Wooden Award Midseason Committee. On March 30, the 10-player Wooden All-America Team will be announced. One member of the team will be selected April 10 to receive the Wooden Award as the nation's "Most Outstanding Collegiate Basketball Player of the Year." BYU's Danny Ainge was recognized as the nation's top player in 1981 when he received the Wooden Award.

#### MWC, ARAUJO RANK AMONG NATIONAL DOUBLE-DOUBLE LEADERS

Araujo has 11 double-doubles this year and 19 for his career. His 11 double-double games is the third-most double-double games nationally by a player this season, two behind national-leader Emeka Okafor of Connecticut (13). UNLV's Odartey Blankson, Minnesota's Kris Humphries, Louisiana Tech's Paul Millsap and Mississippi State's Lawrence Roberts are tied for second with 12 double-doubles. Three of the top 11 double-double leaders in the country hail from the Mountain West Conference (Blankson tied for second, Araujo tied for sixth, and Andrew Bogut of Utah tied for ninth). The Mountain West is the only conference in the country to have four or more players averaging a double-double. The MWC is also the only conference to have four or more players averaging 10 or more rebounds per game. Araujo tied an MWC record by posting five consecutive double-doubles starting with the UVSC game until his streak ended with his 23 points and 7 rebounds in 24 minutes against Weber State Saturday. He tied the Mountain West record held by former Wyoming Cowboy Uche Nsonwu-Amadi. Nsonwu-Amadi recorded five in a row from the last game of the 2001-02 season through his first four appearances in 2002-03. Araujo is the only MWC player to record five consecutive double-doubles in the same season. During his five-game double-double streak, Araujo averaged 26 points and 13.6 rebounds.

#### ARAUJO RATES HIGH IN NATIONAL AND MWC STATISTICS

Senior center Rafael Araujo is ninth in the nation in rebounds, 37th in field goal percentage and 42nd in scoring in the latest release of NCAAstatistics (Feb. 3). Among MWCplayers after Monday's games, he is the top scorer and rates second in offensive rebounds and defensive rebounds and third in total rebounds, tied for sixth in blocked shots and eighth in field goal percentage.

#### ARAUJO NAMED CABLE CAR CLASSIC MVP

Araujo was named MVP of the Cable Car Classic after averaging 20.5 points and 11.5 rebounds and leading BYU to wins over Idaho State and host Santa Clara. Against Idaho State, he made 10-of13 shots, including his only three attempt, scored a team-high 23 points, added 11 rebounds, two blocks, two steals and one assist. Against host Santa Clara, he scored 18 points, all in the second half, against constant triple-teaming while dishing out three assists and grabbed 12 rebounds to help BYU win the Cable Car Classic. Araujo went 2-for-2 from behind the arc against the Broncos.

#### ARAUJO BECAME FIRST BACK-TO-BACK MWC WEEKLY PLAYER AWARD WINNER (DEC. 7-DEC. 13)

BYU senior center Rafael Araujo captured Mountain West Conference Men's Basketball Player of the Week honors for the second consecutive week after leading the Cougars to victories over Western Oregon (92-56) and Southern California (85-61). Araujo is the first MWC player to win the award on back-to-back weeks since the inception of the MWC in 1999-2000. This is Araujo's third career player of the week honor. In two games last week, Araujo, a Sao Paulo, Brazil (Arizona Western) native, averaged 21.5 points and 12.5 rebounds, while shooting 64 percent from the floor. He scored 15 points, grabbed 14 rebounds and blocked two shots in just 25 minutes of action against Western Oregon. In the 14-point victory over USC, Araujo netted 28 points, 11 boards and two steals. He hit 10-of-15 field goals, including a career-best two three pointers.

#### ARAUJO EARNED ESPNNATIONAL PLAYER SUPPORTING CAST RECOGNITION (DEC. 7-DEC. 13)

BYU senior center Rafael Araujo was regognized as one of the nation's top performers last week as supporting cast mention to ESPN's weekly national player honor. Araujo was one of seven players singled out by ESPN for outstanding play. ESPN also acknowledged it was the second consecutive week Araujo deserved the honor, stating,

"OK, we admit we messed up by not including Araujo last week in the supporting cast." Araujo was named national player of the week that week by both the Sporting News and Collegeinsider.com.

#### ARAUJO EARNED NATIONAL, MWC PLAYER OF THE WEEK HONORS (NOV. 30-DEC. 6)

BYU senior center Rafael Araujo was named the National Player of the Week by The Sporting News and by Collegeinsider.com for the week of Nov. 30-Dec. 6 after recording two double-doubles in victories at Boise State (75-69) and against 25th-ranked Oklahoma State (76-71). He was also named the Mountain West Conference Player of the Week. He averaged 31.5 points and 15.5 rebounds, while shooting 71.4 percent from the floor and 76.7 percent from the free throw line. In the win at Boise State, Araujo scored 31 points and pulled down 14 rebounds. He made 10-of-13 attempts from the field and earned 14 trips to the free throw line, knocking down 11. In the victory over Oklahoma State at the Delta Center in Salt Lake City, Araujo scored a career-high 32 points and grabbed 17 rebounds. He made 10-of-15 field goals and 12of-16 free throws on the day and scored 26 of the Cougars' 40 second half points. His 17 rebounds, one shy of the entire OSU team, led the way for BYU as it dominated the boards against the Cowboys, 44-18.

#### ARAUJO IN 30-30 CLUB

Rafael Araujo scored back-to-back, 30 points games with his 31 points at Boise State and career-best 32 points against No. 25 Oklahoma State at the Delta Center. Araujo became the first Cougar to accomplish the feat since Terrell Lyday scored 35 points in a win at Utah State and followed that with a 30-point effort in a win at UNLV in January 2000.





#### **BIGELOW HOLDS 3-POINT RECORD**

PL	TREYS	PLAYER	YEARS
1	199	Mark Bigelow	99-02-03-04
2	141	Andy Toolson	85-88-89-90
3	129	Nick Sanderson	92-93
4	127	Terrell Lyday	00-01

#### **BIGELOW MOVING UP SCORING LIST**

BIG	ELOW MO	DVING UP SCORI	NG LIST
PL	POINTS	PLAYER	YEARS
1	2467	Danny Ainge	78-79-80-81
2	2319	Michael Smith	84-87-88-89
3	2285	Devin Durrant	79-80-83-84
4	1885	Russell Larson	92-93-94-95
5	1841	Fred Roberts	79-80-81-82
6	1824	Jeff Chatman	85-86-87-88
7	1740	Mekeli Wesley	98-99-00-01
8	1652	Kenneth Roberts	91-94-95-96
9	1563	Mark Bigelow	99-02-03-04
10	1512	Kresimir Cosic	71-72-73
11	1408	Jay Cheesman	74-75-76-77
12	1388	Andy Toolson	85-88-89-90
13	1375	Roland Minson	49-50-51
14	1337	Marty Haws	87-88-89-90
15	1317	Joe Nelson	47-48-49-50
16	1299	Dick Nemelka	64-65-66
17	1284	Alan Taylor	77-78-79-80
18	1218	Doug Richards	72-73-74
19	1205	Gary Trost	88-91-92-93
20	1195	Eldon Brinley	28-29-30-31
21	1156	Kari Liimo	67-68-69
22	1150	Elwood Romney	30-31-32-33
23	1143	Doug Howard	68-69-70
24	1137	Travis Hansen	01-02-03
25	1128	Steve Schreiner	89-90-91
26	1117	Joe Richey	51-52-53
27	1108	Gary Earnest	59-60-61
28	1106	John Fairchild	64-65
29	1105	Terrell Lyday	00-01
30	1099	Mark Handy	74-75-76-77
31	1084	Mel Hutchins	48-49-50-51
32	1073	Randy Reid	93-94-95-96
33	1051	Scott Runia	77-78-79-80
34	1031	Bernie Fryer	71-72
35	1015	Dave Eastis	59-60-61

#### BIGELOW PASSES COSIC AS THE NO. 9 ALL-TIME SCORER AT BYU

Senior Mark Bigelow (1,563 points) moved past former Cougar great Kresimir Cosic into ninth place on BYU's all-time scoring list against Wyoming. Cosic scored 1,512 points in only three seasons from 1971-73. Bigelow moved out of a tie with Jay Cheesman (1,408 points from 1974-77) in 10th place against Utah State on Dec. 23. He surpassed current BYU assistant coach Andy Toolson (1,388 points from 1985, 88-90) against USC on Dec. 13 after overtaking Roland Minson (1,375 from 1949-51) against Western Oregon on Dec. 10.

## BIGELOW RANKS FOURTH AT BYU FOR CONSECUTIVE GAMES STARTED

#### CONSECUTIVE GAMES STARTED

PL	PLAYER	GAMES
1	Jeff Chatman+	122
2	Fred Roberts	119
3	Devin Durrant	117
4	Mark Bigelow	107
5	Marty Haws	91
6	Mike Smith	90
7	Mekeli Wesley	71
8	Danny Ainge#	63

- + Chatman did not appear in the first three games of his freshman season. He started the fourth game and then played in and started every game thereafter
- # Ainge did not play in one game during the middle of his sophomore season. He started every game he appeared in during his career.

#### TOTAL CAMES STADTE

101	AL GAIVIES STAKTED	
PL	PLAYER	GAMES
T1	Jeff Chatman*	122
	Randy Reid	122
3	Ken Řoberts	121
4	Fred Roberts*	119
5	Danny Ainge*	118
T6	Devin Durrant*	117
	Mike Smith	117
8	Mekeli Wesley	111
9	Mark Bigelow	108
T10	Marty Haws	102
	Eric Nielsen	102
* ind	icates players who started	l every game in which the

\* indicates players who started every game in which they played

#### CONSECUTIVE GAMES PLAYED

PL	PLAYER	GAIVIES
1	Mark Durrant*	128
2	Ken Roberts*	126
3	Marty Haws*	123
T4	Jeff Chatman	122
	Nathan Cooper*	122
	Matt Montague*	122
	Eric Nielsen*	122
8	Fred Roberts*	119
9	Devin Durrant*	117
10	Mark Bigelow*	109
11	Nate Call	107

 $\ensuremath{^*}$  indicates players who appeared in every game the team played during their careers

#### **TOTAL GAMES PLAYED**

PL	PLAYER	GAMES
T1	Nate Call	129
	Russell Larson	129
3	Mark Durrant	128
4	Ken Roberts	126
5	Randy Reid	125
6	Shane Knight	124
7	Marty Haws	123
T8	Nate Cooper	122
	Eric Nielsen	122
	Jeff Chatman	122
	Matt Montague	122
	Mike Smith	122
13	Fred Roberts	119
14	Danny Ainge	118
15	Devin Durrant	117
16	Mekeli Wesley	115
	Mark Bigelow	109

#### FRESHMAN ROSE SETS THREE-POINT RECORD IN HIS COLLEGE DEBUT

It didn't take long for freshman Mike Rose to put his name in the BYU record book. In his college debut, the true freshman guard out of Houston set a new BYU single-game record with eight 3-pointers while scoring a gamehigh 26 points to lead the Cougars to an 88-54 win over Southern Utah University. His 26 points is the most scored by a BYU freshman since Mark Bigelow totaled 33 points at Washington State in 1998. Rose's eight 3-pointers broke the BYU record of seven threes in a game, previously set by Nick Sanderson (1992) and Danny Bower (1998). Rose's performance behind the arc was just shy of tying the Marriott Center's record of nine 3-pointers in a game held by Utah State's Jay Goodman (1990). Rose also dished out six assists with only one turnover and added two rebounds and one steal in his 22 minutes off the bench. He made 61.5 percent of his 3-point attempts, going 8-of-13 from behind the arc, and finished 9-for-16 (.563) overall from the floor against Southern Utah's match-up zone. He scored 17 points in 11 first-half minutes on 6-of-8 shooting, including 5-of-7 on threes. He broke the school record with 7:01 left in the second half on a three taken several feet behind the arc. He made 5-of-10 threes and scored 14 points in 18 minutes against Western Oregon and went 4-for-4, including 3-of-3 on threes, for 11 points in nine minutes vs. USC.

#### **ROSE CAN PROVIDE INSTANT OFFENSE**

Mike Rose can provide instant offense. After mostly late action in seven straight games prior to not playing at all at San Diego State, the true freshman got off the bench early against CSU and sparked BYU's decisive first-half run. He logged 11 minutes in the first half, scoring 10 points, and got the crowd in a frenzy hitting 3-of-4 long-range bombs. He played a season-high 23 minutes for the night. It was his second game of more than 20 minutes (other was 22 minutes in season opener when he scored 26 points and hit a BYU record 8 threes). He has only played double-digit minutes in six games but his 23 triples is second on the team behind Mark Bigelow. He ranks second in three-point percentage among MWC players.

#### ROBERTS DISCONTINUED PLAYING, DRESSER ADDED TO ROSTER

Junior Marc Roberts decided to discontinue playing basketball prior to BYU's game vs. USCdue to continued struggles with tendonitis in his knees. The walk-on guard appeared in 37 games with one start over his two-plus years with BYU, averaging 1.5 points and 0.8 rebounds in 5.3 minutes per game. This year Roberts was averaging 1.6 points and 1.4 rebounds in 8.6 minutes while playing in five of six games. With Ricky Bower out with an injury, the Cougars decided to add another walk-on player, Mike Dresser, to the roster for the USC game. Dresser is a 6-5, 195-pound freshman guard/forward from Sacramento, Caliif., who had been practicing with the team. He wears jersey No. 15 at home and No. 33 on the road.



BYU MARGIN OF VICTORY/DEFEAT WINS	LOSSES
1 point	2
3 points	
4 points	1
5 points	
4 points	
7 points	
8 points	1
9 points	
10 points	
12 points	
13 points	
13 points	
15 points	
16-19 points 1 (19)	
20-24 points	1(22)
25-29 points	1 (27
30-plus points	
CURRENT BYU WIN/LOSS STREAKS	
At home	12.0
On the road	13-C
On a neutral floor	
At home vs. Nonconference	40-0
At home vs. MWC	7-0
On the road vs. Nonconference	0-1
On the road vs. MWC	0-4
On a neutral floor vs. Nonconference	2-0
On a neutral floor vs. MWC	0-1
BYU'S 2003-04 RECORD WHEN	
At home	9.0
On the road	2-7
On a neutral floor	2-(
On Television	
On CBS	
On ESPN	0-1
On ESPN	0-1
On ESPN+ Plus	0-1
On ABC	0-0
On SportsWest	5-3
On Monday	1-1
On Monday	
On Wednesday	
On Thursday	
On Thursday On Friday	2-0
On Saturday	5-2
Coming off a win	8-3
Coming off a loss	3-3
Had two or more days between last game	10-6
Had only one day between last game Playing the next day after a game	l - l
BYU scores 100 or more points	1-0
RVI scores between 90.99 points	2-0
BYU scores between 90-99 points BYUscores between 80-89 points BYU scores between 70-79 points	5-0
BYU scores between 70-79 points	4-1
BYU scores between 60-69 points	1-3
BYUscores below 60 points	0-3
Opponent scores 90 or more points Opponent scores between 80-89 points	0-0
Opponent scores between 80-89 points	0-1
Opponent scores between 70-79 points	1-2
Opponent scores between 60-69 points Opponent scores between 50-59 points	/-3
Opponent scores below 50 points	<del>4</del> -€
BYU leads at half	9-2
Opponent leads at half	3-5
Opponent leads at half	0-0
BYU leads with 5 minutes left	11-0
Opponent leads with 5 min. left	0-6
Score tied with 5 minutes left	1-1
BYU leads with 1 minute left	10-1
Opponent leads with 1 min. left	
Score tied with 1 minute left	
Game goes into overtime	6. 1
BYU shoots 50 % or better	2-3
BYU out shoots opponent	11-3
BYU out shoots opponent	1-4
BYU out rebounds opponent	10-3
Opponent out rebounds BYU	2-3
BYU and opponent tie in rebounds	0-1
vs. top-25 ranked opponent	1-0
vs. 2002 conference champions	∠-1 1 ⊏
vs. 2002 posiseason teams	4-0

#### **COUGAR OPPONENTS**

BYU opponents have a combined 233-49 (.610) record this year, with MWC teams totaling an 86-49 (.637) mark and nonconference teams tallying a 147-100 (.595) record. The seven teams to beat BYUthis year have a combined 92-40 (.697) record.

#### **CLOSE CALLS**

BYU has played seven games this year where the outcome was in question entering the final minute. The Cougars have gone 3-4 in those games. BYU lost the four close games by a combined nine points. BYU's nine other wins have been by a margin of 14 or more points, with six being by more than 20 points, including two 30-plus point blowouts. BYU has suffered two blowout losses, a 27-point setback at North Carolina State and a 22-point defeat at Air Force. BYUis 11-0 when leading with five minutes remaining and 11-1 when holding the advantage or is tied with one minute on the second-half clock.

#### ON THE ROAD

BYUis 4-7 away from the Marriott Center this year with a 2-7 away record and a 2-0 neutral court mark. BYU has played eight of its last 11 games on the road. For the second straight season, the Cougarsplayed more nonconference games away from Provo than they did in the friendly confines of the Marriott Center. This year, BYUplayed six games at home and seven out-of-town contests while going 10-3 in nonconference. BYUwent 6-0 at home and 4-3 away from Provo, with a 2-0 neutral court mark and a 2-3 record in an opponent's arena. Among those games included a neutral court win over then No. 25 Oklahoma State; a win at Boise State; and a victory over host Santa Clara to win the Cable Car Classic. Last season BYUplayed seven home games and eight away from the Marriott Center while earning an 11-4 record before starting Mountain West Conference play. BYU finished 4-4 away from home last year during nonconference play. The Cougars went 3-1 on a neutral floor, including a 3-0 mark to win the Paradise Jam, and were 1-3 in true away games, with a win over Arizona State.

#### IN THE MARRIOTT CENTER

BYUis 8-0 at home this year and has won 13 straight overall in the Marriott Center. BYU has won 57 of its last 58 games at home and is 52-1 over in the past four seasons. BYU finished last season 13-1 at home in 2002-03. Lone senior Travis Hansen concluded his three seasons as a Cougar having lost only once at home. BYU earned a 44-1 record in Hansen's three years at BYU – the best three-year home record in school history. The second-best home record over three years was a 39-2 mark from 1979-81 in Danny Ainge's final three seasons. The 44-1 record over the prior three seasons is the school's best-ever three-year home record. BYU won a school-record 44 straight home games in the Marriott Center before losing to Utah, 79-75, on Jan. 25. The streak was the longest active streak in the country over parts the 2001-02 and 2002-03 seasons. BYU continues its string of nonconference home wins.

#### NONCONFERENCE VICTORY STREAK IN THE MARRIOTT CENTER

The Cougars have defeated 40 straight non-conference opponents in the Marriott Center since starting the streak with a 61-59 win over Utah State on Jan. 2, 1999. The last non-league foe to win in Provo was the California Bears, who edged BYU 71-70 on Dec. 19, 1998.

#### **COUGAR FANS SHOWING SUPPORT**

BYUis ahead of last year's attendance pace with an average crowd of 13,991 after eight home games. Last year BYU averaged the 17th largest crowd in the nation overall at 14,468. The NCAA announced that BYU achieved the nation's largest average increase over the prior season in 2001-2002 (during the middle of the 2002 Winter Olympic Games in Salt Lake City). BYU's 22,702 attendance vs. CSU in its last home game last year was the largest crowd since 1992 and the 21st largest crowd in school history.

#### COUGARS CLAIM CABLE CAR CLASSIC TITLE, ARAUJO MVP

SANTA CLARA, Calif. (Dec. 30, 2003) -- With its top three post players fouled out of the game, BYU looked to Mark Bigelow and he delivered a slashing bucket-and-one with 14.9 seconds remaining to lead the Cougars to a 68-66 win over host Santa Clara to claim the Cable Car Classic title at the Leavey Center. Senior center Rafael Araujo again loomed large, posting his eighth double-double in nine games with 18 points and 12 rebounds -- with all 18 points scored in the second half. Araujo was named the Cable Car Classic Most Valuable Player after combining for 41 points and 23 boards in the two Cougar wins. With its title this year, BYU won for the third time in four Cable Car appearances to tie the University of San Francisco for the second-most Cable Car Classic titles and the most of any non-Bay Area team. SCU leads with 13 titles and the Cougars have beaten the Broncos for each of their three titles. BYU also breaks SCU's six-game winning streak in the tournament, as the Broncos won the previous two titles.

#### **TOP-25 OPPONENTS**

Facing then No. 25 Oklahoma State, BYUplayed its first top-25 ranked team this season. The victory over the Cowboys was BYU's first over a top-25 team since an 81-76 victory over No. 13 Stanford on Dec. 22, 2001 at the Las Vegas Showdown.

#### RECORD AGAINST TOP TEAMS

BYUis 4-5 this year against teams that qualified for postseason last year (21-point win over Weber State at home; five-point win over No. 25 Oklahoma State on a neutral floor; 29-point win over CSU; 14-point win over Wyoming; two-point loss at Utah State; one-point loss at Cal, 27-point loss at North Carolina State, four-point loss at SDSU and eight-point setback at Utah). BYU finished last season with a 7-2 record against teams that were conference champions the prior season. BYU went 12-6 last year against teams that qualified for postseason play in 2002.

#### BYU RECORD WHEN ...

### BYU SCORES: (CLEVELAND ERA) Points Record

Points	Record
100 or above	2-0 (1.000)
90-99	10-0 (1.000)
80-89	32-5 (.865)
70-79	39-18 (.684)
60-69	32-30 (.516)

#### BYU ALLOWS: (CLEVELAND ERA)

POHILS	Record
30-39	1-0 (1.000)
40-49	17-1 (.944)
50-59	39-4 (.907)
60-69	41-16 (.719)
70-79	18-37 (.327)





#### BYU BASKETBALL ON KSL

The "Voice of the Cougars" is KSL Newsradio 1160's Greg Wrubell. He is in his eighth season as the play-by-play voice of BYU basketball. Wrubell, also the voice of BYUfootball, is joined by color analyst Mark Durrant, a four-year BYU basketball letterman who graduated in 1995 as a three-time Academic All-WAC forward, or Brian Santiago, who was the WAC assist and three-point percentage leader at Fresno State. Durrant has been part of the KSL broadcast team for seven years while Santiago is in his third year providing analysis for select games. KSL Newsradio 1160 AMin Salt Lake City is the flagship of the Cougar Sports Network.

Listen online at	KSL.com
Salt Lake City, Utah	KSL 1160 AM
St. George, Utah	KDXU 890 AM
Manti, Utah	.KMXU 105.1 FM
Jerome, Idaho	KART 1400 AM
Boise, Idaho	KIOV 1450 AM
Blackfoot, Idaho	.KPLV 105.5 FM
Idaho Falls, Idaho	KBLI 1620 AM
Las Vegas, Nevada	.KSHP 1400 AM

#### CLEVELAND ON KSL ...

#### 2003-04 BYU STARTING LINEUPS

Opp.	PG	SG	SF	PF	C
SUU	Lemes	Woodberry	Bigelow	Jensen	Araujo
@ CAL	Lemes	Woodberry	Bigelow	Jensen	Araujo
UVSC	Lemes	Woodberry	Hall	Bigelow	Araujo
@ BSU	Lemes	Hall	Bigelow	Meads	Araujo
v. OSU	Lemes	Hall	Bigelow	Meads	Araujo
WOU	Lemes	Woodberry	Hall	Bigelow	Araujo
USC	Lemes	Hall	Bigelow	Jensen	Araujo
WSU	Lemes	Hall	Bigelow	Jensen	Araujo
@USU	Lemes	Hall	Bigelow	Jensen	Araujo
v.ISU	Lemes	Hall	Bigelow	Jensen	Araujo
@SCU	Lemes	Woodberry	Hall	Bigelow	Araujo
SMC	Lemes	Hall	Bigelow	Jensen	Araujo
@NCSU	Lemes	Hall	Bigelow	Jensen	Araujo
@ SDSU	Lemes	Hall	Bigelow	Meads	Araujo
CSU	Lemes	Hall	Bigelow	Meads	Araujo
Wyo	Lemes	Hall	Bigelow	Meads	Araujo
@ AFA	Nashif	Lemes	Hall	Bigelow	Araujo
@ UNM	Lemes	Hall	Bigelow	Meads	Araujo
@ Utah	Lemes	Hall	Bigelow	Meads	Araujo

BYU STARTING LINEUPS	RECORD
Lemes, Hall, Bigelow, Meads, Araujo	4-3
Lemes, Hall, Bigelow, Jensen, Araujo	4-2
Lemes, Woodberry, Hall, Bigelow, Araujo	3-0
Lemes, Woodberry, Bigelow, Jensen, Araujo	1-1
Nashif, Lemes, Hall, Bigelow, Araujo	0-1

#### BYU WAS PRESEASON MEDIA FAVORITE TO CLAIM 2004 MWC CROWN

Bigelow, Araujo were selected to preseason All-MWC team

The Mountain West Conference released its men's basketball preseason media poll and all-conference team at the league's media day being held at the Denver Marriott Tech Center. The league media selected BYU to claim the Mountain West Conference men's basketball title with 144 total points and 13 of the possible 19 first-place votes. Utah was picked second with 138 points and was the only other team to garner first place votes with six. Defending MWC Tournament Champion Colorado State came in third with 107 points, followed by UNLV fourth with 97. Wyoming placed fifth with 73 points, followed by San Diego State (55), New Mexico (36), and Air Force (35). BYU has earned a share of the conference titles in 2001 and 2003, but this is the first time in more than 10 years the Cougars have been the preseason MWC favorites. The Cougars and Utes shared the conference's regular season crown last season with 11-3 records. BYU went 23-9 overall and fell to Connecticut in the first round of the NCAA Tournament. Utah finished the 2002-03 season 25-8, defeating Oregon in the first round of the NCAA Tournament before falling to Kentucky in the second round. The Mountain West Conference has sent six of its eight teams to the postseason each of the past two seasons and is the only league in the country to have sent 75 percent of its members to the postseason two straight years. BYU seniors Mark Bigelow and Rafael Araujo were selected to the preseason first-team All-MWC team. Other athletes picked were Utahs Tim Frost and Nick Jacobson, Air Force's Tim Keller and the top MWC returnee Matt Nelson from CSU.

#### BYU SCHEDULE INCLUDED ACC, BIG XII AND PAC-10 OPPONENTS

Potential matchups with six nonconference opponents that made the 2003 NCAA Tournament, including teams from the Atlantic Coast Conference, Big XII Conference and Pac-10 Conference, an appearance in the Cable Car Classic, and 15 overall contests against teams that qualified for postseason play last year highlight the 2003-04 BYU men's basketball schedule. "We look forward to what should be a very challenging schedule with more than half our games being against teams that qualified for postseason last year," BYU coach Steve Cleveland said. "We face some very talented teams during nonconference and every game is a battle during the Mountain West season."

#### COUGARS COMING OFF SUCCESSFUL SUMMER TOUR TO AUSTRALIA

Getting an early jump on the upcoming season, BYU participated in a six-game tour of Australia against professional teams in Sydney, Brisbane and Cairns. "Four years ago when we went to Europe it helped us get a head start on the season," BYU Coach Steve Cleveland said. "This was a nice opportunity to implement our system and give the players some good experience. Everyone got a chance to play significant minutes." BYU earned the first of four consecutive postseason tournament berths under Cleveland in 2000 after its summer 1999 trip to England, Croatia and Italy. The NCAA allows a foreign tour once every four years. The team was also allowed 10 additional practice days to prepare for the trip. All of last year's returning players were allowed to make the trip, including redshirt freshmen Austin Ainge and Garner Meads. Newcomers Mike Hall and Michael Rose, along with returning missionary Derek Dawes, were not eligible for the trip. The Cougars played six games in seven nights, posting a 4-2 record. Senior Mark Bigelow led the team, scoring 21.6 points in 27 minutes per game. Senior center Rafael Araujo added 14.0 ppg and a team-high 7.7 rpg in 20 minutes of action. Redshirt freshman Garner Meads scored 9.3 ppg and pulled down 6.0 rpg. The tour also includes visits to the Sydney Opera House, Taronga Zoo, Manly Beach and the Great Barrier Reef.

#### **NBA DRAF**1

BYU's lone departing senior in 2003, guard Travis Hansen, was selected 37th overall in 2003 NBA Draft and has signed a two-year contract with the Atlanta Hawks. BYU rates second among Mountain West Conference teams with 42 NBA Draft selections after UNLV's 49.

#### WINNING BASKETBALL TRADITION

With its all-time record of 1462-938 (.609), BYU is the ranked 40th all-time in winning percentage among all Division I basketball programs. In terms of total wins, BYU is in the top 25. The Cougars have had 81 winning seasons in their 101 years of basketball and have made 29 postseason appearances, including 20 NCAA bids, and won 26 conference championships.

#### NCAA TOURNAMENT TRADITION

BYU appeared in its 20th NCAA Tournament with its at-large invite in 2003. BYU coach Steve Cleveland has guided the Cougars to the NCAA Tournament twice (in the last three years) in his six years at the helm since taking over a program that was 1-25 the season before his arrival. He has led BYU to postseason play in each of the last four years.

#### 2002-03 RECAP

In 2002-03, BYU earned its fourth straight postseason berth and second NCAA bid in the last three years while claiming a share of the Mountain West Conference regular season title for the second time in the last three years. Playing among the nation's toughest schedules, including 11 different conferences on its non-league slate, the Cougars finished the year with a 23-9 overall record, going 11-4 through the pre-conference schedule before earning a share of the MWC regular season title with Utah at 11-3. The Cougars went 1-1 at the MWC Tournament before losing to No. 5-seed Connecticut at the NCAA Tournament in Spokane, Wash. BYU went 13-1 at home and 10-8 away, including a 4-3 neutral record and 6-5 road mark. The Cougars had the MWC's top defense and also won the preseason Paradise Jam title in St. Thomas, U.S. Virgin Islands. BYU was led by senior guard Travis Hansen, junior swingman Mark Bigelow and junior center Rafael Araujo. Hansen, one of two first-team All-MWC consensus players, led the team in scoring (16.8) and blocks (20) and was second in assists (2.4) and rebounds (4.8). Bigelow, a third-team All-MWC selection, was second in scoring (13.9), third in rebounding (3.7) and the team's top three-point shooter (63). Araujo, a third-team All-MWC pick, was the third-leading scorer (12.0) and top rebounder (8.9). Sophomore forward Jared Jensen, who received All-MWC honorable mention, added 7.5 points and 3.3 rebounds while JCtransfer Kevin Woodberry averaged 6.3 points and 2.5 assists at the point.





#### **CLEVELAND ON RECRUITING CLASS**

"I am very excited about this year's recruiting class," Cleveland said. "I believe this group of student-athletes represents a solid foundation for the program's success in the coming years."

#### ABOUT BURGESS ...

"David is an intelligent and strong low-post player who will have an immediate impact on our program," Cleveland said. "He is an aggressive rebounder and has a solid understanding of offensive low-post play. I'm excited about coaching David and helping him reach his full potential as a player."

#### ABOUT CUMMARD ...

"Lee is a versatile athlete who possesses outstanding offensive skills," Cleveland said. "He has great instincts on the floor and plays with a real passion for the game. I love his confidence and aggression level. Lee is a special player who will have a major role in our program."

#### ABOUT MILES ...

"Chris is an excellent defender and has developed into an outstanding shot-blocker," Cleveland said. "He runs the floor as well as any big man I've coached. Chris has shown real improvement with his offensive skill development and will be a major contributor in the program."

#### ABOUT PLAISTED ...

"I love Trent's ability to put the ball on the floor and attack the basket," Cleveland said. "He's left handed and very crafty around the basket. Trent will play on the perimeter and continue to develop his outside shooting skills. Trent is 6-foot-10 with great feet and has the potential to be an outstanding defender."

#### **BYU LANDS TOP-20 RECRUITING CLASS**

Four highly regarded high school recruits signed a letter-of-intent to play basketball at BYU during the November signing period. Rated one of the top-20 recruiting classes nationally and the third-best class in the West, BYU received official commitments from top prospects David Burgess (Irvine, Calif.), Lee Cummard (Mesa, Ariz.), Chris Miles (Provo, Utah) and Trent Plaisted (San Antonio, Texas).

#### **DAVID BURGESS**

Burgess is a 6-foot-10, 260-pound center considered one of the best big men in the country. He was the only high school player to compete on the USA Basketball World Championships Team that finished 7-1, losing only to eventual champion Australia, and went 5-0 to win the 2003 Global Games in Dallas. Burgess averaged 16.4 points, 12.4 rebounds and 2.6 blocks last year as a junior at Woodbridge High School in Irvine, Calif., leading the team to a 21-6 record. During the season, he recorded game highs of 31 points, 20 rebounds, eight assists, four steals and nine blocks. A Street & Smith All-America High Honorable Mention pick, Burgess was a 2003 All-CIF First Team selection and garnered 2003 league MVP and all-county honors. He was all-league and All-CIF as a sophomore while averaging 12 points, 10 rebounds and 2.5 blocks. Entering his senior season, he already has helped Woodbridge claim two CIF championships and one state crown. He played for the Southern California All-Stars during the summer and was an all-star and the leading rebounder at the adidas ABCD Camp. Among the many schools that recruited Burgess were Gonzaga, Louisville, Florida, UCLA, Kansas, Kentucky, Washington State and Utah.

#### LEE CUMMARD

Cummard is considered one of the top shooting guards in the West and has been rated the No. 1 prospect by some recruiting experts. The 6-foot-6, 175-pound wing player averaged 17 points and six rebounds as a junior last year at Mesa (Ariz.) High School while leading the Jackrabbits to the state tournament quarterfinals before a double-overtime loss. A good athlete with a natural feel for the game, he has all-around abilities and good leadership qualities. SI/CNN calls the versatile Cummard the fifth-best small forward in the West. Known as a fierce competitor, Cummard has good ball-handling skills, excellent shooting range and the toughness to rebound and finish in traffic. A Street & Smith All-America Honorable Mention, he was a member of the East Valley All-Region First Team as a junior after earning second-team honors as a sophomore. He was recruited by Arizona State, UCLA, Oregon, Oregon State, Stanford, Iowa State, Utah State, Utah, New Mexico, Miami, Gonzaga, Oklahoma State, San Diego State and Texas Tech.

#### **CHRIS MILES**

Miles is Utah's reigning 4A State MVP and 4A State Tournament MVP out of Timpview High School in Provo. The local standout averaged 11 points, eight rebounds and five blocks for a balanced Thunderbird team that won the state title in 2003 and is ranked No. 25 in the nation entering this season. He was invited to the NBA Players Camp during the summer, where he was rated No. 47 among the nation's top high school players. He has been ranked as high as the No. 2 post player in the West. A Street & Smith All-America High Honorable Mention selection, the 6-foot-10, 225-pound forward is a quick and versatile player, tough defender and outstanding shotblocker. He is on track to become the No. 2 all-time shot-blocker in Utah high school history during his senior season behind former BYU and current NBA center Shawn Bradley. Gonzaga, Utah State, Utah, Kansas, Oregon State, Connecticut, UCLA, Vanderbilt, Wyoming and Texas Tech also recruited Miles.

#### TRENT PLAISTED

Plaisted is a 6-foot-10, 220-pound forward who led Clark High School in San Antonio to the 2003 District 28-5A title and regional quarterfinals in Texas' largest classification. The only junior named to the All-District 28 First Team, Plaisted averaged 12.5 points and 5.5 rebounds as a junior while helping his team (which is preseason No. 2 in Texas this season) achieve a 31-7 record. A left-handed shooter and young player who just turned 17 in October, he has earned MVP honors at numerous tournaments and has been nominated for McDonald's All-America recognition. He averaged 18 points and 10 rebounds this summer on his AAU team, the San Antonio Bulls, where he was given the opportunity to play more on the perimeter. Rated the No. 10 player in Texas, Plaisted impressed at the Texas Elite Camp and made a national name for himself at the 2003 Kingwood Classic in Houston. Long and athletic, Plaisted runs the floor well and has a soft shooting touch to 18 feet. He is a good shot-blocker and solid rebounder. Among schools recruiting Plaisted were Florida State, Stanford, Kansas, Oklahoma State, Washington State, Texas A&M, Utah, Arkansas, New Mexico, Texas Tech, and Vanderbilt.

Player Name	Ht.	Wt.	Pos.	Hometown (High School)
David Burgess	6-10	260	C	Irvine, Calif. (Woodbridge High School)
Lee Cummard	6-6	175	G	Mesa, Ariz. (Mesa High School)
Chris Miles	6-10	225	F	Provo, Utah (Timpview High School)
Trent Plaisted	6-10	220	F	San Antonio Texas (Clark High School)




Steve Cleveland is in his seventh year at the helm of the Cougars in 2003-04. During his tenure at BYU, Cleveland has proven to be a first-rate recruiter, an excellent coach and player developer, and above all, a winner.

He was honored as the MWC Coach of the Year in 2002-03, as voted by the league's coaches and media members, after guiding BYU to a share of the MWC regular season title and a 23-9 record. He has guided BYU to four straight post-season appearances and three 20-win seasons in the last four years. Only two other BYU coaches have ever achieved more 20-win seasons.

In 2002, Cleveland coached BYU to a win over No. 13 Stanford and advanced to the second round of the NIT before losing at eventual champion Memphis despite having lost four starters and six of his top seven players from the prior season. In 2001, Cleveland guided BYU to its first NCAA tournament bid since 1995, its first conference regular season title since 1993 and its first conference tournament championship since 1992. While rebuilding a program that finished 1-25 before his arrival, he has posted records of 9-21, 12-16, 22-11, 24-9, 18-12 and 23-9. The 1999-2000, 2000-2001 and 2002-03 seasons all rank among of the school's best years ever in terms of wins. In fact, since BYU's first season in 1903, only five BYU teams have ever recorded more wins than the 24-9 team in 2000-01.

Cleveland has brought the magic of the Marriott Center back in Provo. BYU averaged 14,468 fans in 2002-03, including the largest crowd (22,702) since 1992. BYU had the nation's largest percentage increase in attendance in 2003. The



ries. In Cleveland's first year, BYU completed a rare sweep of New Mexico and UTEP on the road to earn a WAC tournament berth. The road sweep of New Mexico and UTEP was the first for BYU since 1990-91 and the 83-62 upset of No.15-ranked New Mexico in the Pit ended the Lobos' 41-game home winning streak. In Cleveland's second season the Cougars had a blowout win over UTEP before a 90-74 conference tournament upset victory over TCU to achieve BYU's first conference tournament win since 1994.

Cleveland's teams have advanced to the finals of the MWC tournament in two of the four seasons the event has been played, winning the title in 2001.

As a recruiter, Cleveland has made a similar impact on BYU's program. Cleveland's recruits have proven they are not only committed to Cleveland's vision but also are the kind of players to help make that vision a reality in Provo. Cleveland and his staff have been able to attract top talent from Utah and beyond.

Cleveland has a string of top conference newcomers. Six players have earned conference newcomer honors in Cleveland's six years as the Cougar coach, including four who have been singled out as either the conference newcomer or freshman of the year. He would have added his seventh newcomer award if you consider the MWC did not have the award in 2002-03, but JC transfer Rafael Araujo was named the Newcomer of the Year by the conference media members in a poll conducted by the Las Vegas Review-Journal.

- Rafael Araujo (2002-2003 Newcomer of the Year by MWC media poll)
- Jared Jensen (2001-2002 MWC Co-Freshman of the Year)
- Trent Whiting (2000-2001 MWC Newcomer Team, 2nd Team All-MWC)
- Terrell Lyday (1999-2000 MWC Newcomer of the Year, All-Tournament Team)
- Mark Bigelow (1998-99 WAC Freshman of the Year, Newcomer Team, 2nd Team All-WAC)
- Mekeli Wesley (1997-98 WAC Newcomer Team)
- Ron Selleaze (1997-98 WAC Newcomer of the Year, Newcomer Team, 2nd Team All-WAC)

In October 2001, Cleveland signed a multi-year contract extension with BYU. Before taking the helm with the Cougars on March 11, 1997, Cleveland compiled a 157-77 record at Fresno City College in Fresno, Calif. Cleveland was named coach of the year two times while at FCC and led the Rams to post-season playoffs in each of his seven seasons in Fresno. Cleveland coached 10 years at Fresno's Clovis West High School, compiling a 180-70 record.

#### PLAYING CAREER

Cleveland played college basketball at UC Irvine and was the Anteaters' MVP and leading scorer his senior season in 1975-76. Prior to attending UC Irvine, Cleveland was Fresno City College's Most Outstanding Player in 1973-74. Cleveland received a B.A. degree in social science from UC Irvine in 1976, and received a Master's in education administration from Fresno Pacific in 1979.

#### PERSONAL

Cleveland, 51, was born in the Los Angeles area and spent most of his life in Fresno, Calif. He served a full-time mission for the Church of Jesus Christ of Latter-day Saints to England from 1971-73. Cleveland was the first head basketball or football coach at BYU to have served a church mission. Cleveland and his wife Kip have three children: sons Casey (25) and Skyler (22) and daughter Katie (13).

		CL	.EVELA	ND'S BY	J LEDGER	
BRIGHAM YOUNG	UNIVERSI	TY				
Year	W	L	Pct.	Conf.	Conf. Tourney	NCAA/NIT
2003-04	12	7	.632	2-4		
2002-2003	23	9	.719	11-3 (T-	lst MWC) 1-1	0-1 NCAA
2001-2002	18	12	.600	7-7 (T-4t	h MWC) 0-1	1-1 NIT
2000-2001	24	9	.727	10-4 (T-	lst MWC) 3-0	0-1 NCAA
1999-2000	22	11	.667	7-7 (sixth	MWC) 2-1	2-1 NIT
1998-1999	12	16	.429	6-8 (fifth	WAC) 1-1	
1997-1998	9	21	.300	4-10 (sixt	h WAC) 0-1	
Totals	120	85	.585	47-43 (.5	22) 7-5 (.5	583) 3-4 (.429)



#### MARK BIGELOW / 6-7 • 200 • senior • forward

SEASON NOTES: Bigelow has scored in doube figures in 15 of last 17 games, including a season-high 22 points last Saturday at Utah ... ranks first among MWC players in league games in assist/turnover ratio and is fourth in assists ...made his 100th career start at Santa Clara, scoring 14 points on 5-of10 shooting, including the game-winning three-point play ... has moved past Cougar great Kresimir Cosic into ninth on BYU's all-time scoring list vs. Wyoming ... moved past Jay Cheesman as BYU's No. 10 scorer at Utah State on Dec. 23 ... entered the year with a career high of six assists and this season twice dished out six assists in a game (CSU and Weber State) before setting a new personal best with nine assists vs. Wyoming (with only one turnover) ... had season-high 9 rebounds at UNM ... has team-leading 27 triples but only shooting .307 on treys.

PRESEASON CAPSULE: Bigelow is an MWC Player of the Year candidate ... He will be looked to as a leader as a four-year starter in 2003-04 ... He earned third-team All-MWC honors in 2002-03 as BYU's second-leading scorer (13.9) and was honorable mention All-MWC in 2001-02 ... He was BYU's leading scorer (15.0) and rebounder (6.3) and WAC Pacific Division Freshman of the Year and All-WAC Second Team in 1998-99 before going on a two-year LDS Church mission to Ft. Lauderdale, Fla. ... An excellent shooter and extremely intelligent player, Bigelow is BYU's all-time three-point leader and holds the record for consecutive games with a trey (22) ... A gifted offensive player who moves well without the ball and has a nice mid-range game, he can play either wing position for the Cougars SUMMER TOUR IN AUSTRALIA: Bigelow averaged 21.6 ppg, 4.8 rpg, 2.0 apg and 1.2 spg in 27.2 minutes.

3

JUNIOR(2002-03): Third-team All-MWC honors in 2002-03 ... reached double digits in 24 games and was the second-leading scorer (13.9) and was third in rebounds (3.6), assists (2.3), steals (1.0) and blocks (0.4) ... scored a season-high 23 points, going 3-4 on threes, to lead BYU at Wyoming ... led BYU in scoring in 6 games ... had 21 points at CSU, the second time this season and fifth time of his career he has had back-to-back 20-point outings ... scored 21 points in each of the first two MWC games vs. UNLV and at SDSU ... averaged 15.5 ppg in MWC games ... tied a career-high 5 treys and became BYU's career three-point leader at SDSU, scoring 21 points on 8-16 shooting ... made 4 triples at Creighton (21 points). With BYU trailing 30-22, he made three consecutive treys to give BYU the lead at 31-30 ... made 10 straight points for BYU vs. USU; he also scored 10 straight BYU points at Creighton ... was MWC's top FT shooter in league play ... made a team-leading 63 threes ...made multiple threes in 18 games ...with 172 career treys he is BYU's career leader.

SOPHOMORE (2001-02): Bigelow earned honorable mention All-MWC recognition as BYU's second-leading scorer at 14.9 points per game ... one of three players to start all 30 games along with Travis Hansen and Matt Montague ... was fifth on the team with 2.7 rebounds per game and third with 1.5 assists per game ... was third on the team with 21 steals ... shot 43.5 percent from the floor and 80.3 percent from the free throw line ... led the team in three-pointers made with 65 on 42.2 percent shooting from behind the arc ... including his freshman season, set the BYU record with 22 consecutive games with a trey (set vs. UNLV in Provo) after making a three-pointer in each of the first 15 games of 2001-02 ... made two or more threes in 18 games, including a career-equaling 5 treys vs. Southern Utah ... had four threes vc. CSU in Provo, a conference-season high, and went 3-6 vs. UCI and 3-5 vs. Memphis in the 2002 NIT ... made a team-leading 2.2 threes per game ... scored at least 13 points in 23 of 30 games while reaching double digits 26 times ... had five games with 20 or more points, including a BYU season-high 31 to lead BYU to a win over Arizona State ... had a string of 14 straight double-digit games ... led BYU in scoring 12 times in 2001-02 ... had a season-high 7 rebounds against Weber State ... had 15 points in NIT win over UC Irvine ... drove through traffic for a monster dunk while scoring 17 points in NIT loss at eventual champion Memphis.

FRESHMAN (1998-99): He was the 1999 WAC Pacific Division Freshman of the Year, All-WAC Second Team and All-Newcomer Team in 1999 ... was BYU's leading scorer (15.0) and rebounder (6.3) ... reached double figures in 23 of 28 games, including 15 games with 15 or more points and nine games with 20 or more points ... had a career-high 33 points at Washington State and recorded highs of 14 rebounds against Denver and Cal State Northridge ... had four double-doubles, including 15 points, 14 rebounds vs. Denver, 14 points, 14 rebounds vs. Cal State Northridge ... 13 points, 10 rebounds at Utah, and 23 points, 11 rebounds at Fresno State ... came close to additional double-doubles in four games, including 24 points, 9 steals vs. Arizona ... 22 points, 9 rebounds vs. California, 20 points, 9 rebounds at San Diego State, and 20 points, 8 rebounds in WAC Tournament upset of TCU ... his nine steals against Arizona set a BYU record.

BEFORE BYU: Prepped at Olympia High in Olympia, Wash....lettered four years ... was all-league, second team all-area, all-state by USA Today ... team captain ... led team to league and district championships ... top scorer in 3A state tournament as a senior ... named 3A state tournament MVP ... averaged 20 points, 4 assists and 8 rebounds per game ... coached by John Kiley (Washington).

PERSONAL: Born January 1980 in Olympia, Wash. ... parents are Michael and Judy ... likes water skiing and golf ... recruited by Utah, St. Joseph's, San Jose State, Oregon, Portand, UC Santa Barbara, Wyoming and Pepperdine ... married Terra Smith, a starter on BYU's women's soccer team, in summer 2002 ... economics major.

Mark Bigelow - 2003-0	4 Gai	me	-by-																					
Opponent   SOUTHERN UTAH UNIVERSITY   11   12   12   12   13   14   14   14   14   14   14   15   15			Min 17 36 28 36 32 28 30 23 34 27 34 28 33 36 29 31	TC	TAL FGA 7 9 11 11 12 9 10 10 9 10 10 11 11 12 6 6	Pct .143 .333 .364 .333 .556 .600 .300 .545 .455 .415 .333 .333 .333	3-3FGF 0 1 1 2 0 2 3 1 1 2 1 2 2 2 2 0 0 2	PTS 6 2 5 5 5 4 5 4 5 6 7 3 5	Pct .000 .500 .200 .400 .000 .400 .250 .400 .333 .286 .000 .400	FT 3 0 3 5 5 8 3 2 2 2 1 2 3 3 4 4 4 2 7 4	FTA 3 0 4 6 8 4 2 2 5 4 4 4 4 3 10 4	Pct 1.000 .000 .750 .833 1.000 1.000 .200 .500 1.000 1.000 667 770 1.000	REBO Off 0 2 3 0 1 0 0 1 1 2 1 1 2 2 0 0	OUND Def 2 3 2 3 4 4 3 1 1 2 2 3 6 4 2 4	S Tot 2 5 5 3 5 4 4 1 1 3 3 5 7 5 4 4	Avg 2.0 3.5 4.0 3.8 4.0 4.0 4.0 3.6 3.3 3.3 3.4 3.7 3.8 3.8 3.8	PF 3 0 2 3 4 4 2 3 1 0 3 3 3 4 0 2 1 2	FO 0 0 0 0 0 0 0 0 0 0 0 0 0 0 0 0 0 0 0	A 3 1 2 2 2 2 2 3 6 6 4 3 1 2 2 4 1 6 6 9	TO 2 4 0 0 1 1 1 1 1 1 2 2 2 0 0 1 2 0 0 1	Blk 0 2 1 0 0 1 1 0 0 1 1 0 1 1 0 0 1 1 1 0 0 1 1 1 0 0 1 1 1 1 0 0 1 1 1 1 0 0 1 1 1 1 0 0 1 1 1 1 0 0 1 1 1 1 0 0 1 1 1 1 0 0 1	Stl 0 0 0 1 1 1 1 1 2 2 2 1 0 0 1 1 0 0 1 1 0	Pts 5 7 12 15 16 15 17 9 14 10 14 18 16 14 11 10	Avg 5.0 6.0 8.0 9.8 11.0 11.7 12.4 12.0 12.2 12.0 12.2 12.7 13.0 12.9 13.0
at Air Force 1 at New Mexico 01	1/19/04 1/24/04 1-26-04 1/31/04	*	35 32 37	6 2 7	10 9 11	.600 .222 .636	1 1 3	3 4 5	.333 .250 .600	6 2 5	8 2 5	.750 1.000 1.000	0 3 0	5 6 3	5 9 3	3.8 3.9 4.2 4.1	2 5 1	0 1 0	0 3 1	3 0 2	0 0 0 1	0 1 0	19 7 22	13.1 12.7 13.2
Totals		19	586	79	184	.429	27	88	.307	66	82	.805	18	60	78	4.1	41	1	55	26	10	14	251	13.2
BIGELOW vs. UNLV Gar	<b>mes</b> - 4	4	35.5	14	46	.304	9	23	.391	17	19	.895	4	11	15	3.8	6	0	9	13	2	3	54	13.5

#### **CAREER HIGHS**:

POINTS: 33 at Washington St. FG MADE: 11 at Washington St. FG ATT: 20 at Wash. St., CSUN FG%: .800 (8-10) vs. UTEP 3FG MADE: 5 (3 times) last at San Diego State (2003)

3FG ATT: 10 vs. CSUN 3FG%: .750 (3-4) at Wash. St., at Wyo (2-8-03), vs. USC (2004)

FT ATT: 11 (twice) FT %: 1.000 (11-11) (twice)

REB: 14 (twice)

FT MADE: 11 (twice)

ASSISTS: 9 vs. Wyoming (2004) STEALS: 9 vs. Arizona (BYU record) BLOCKS: 3 at UCSB, v. Creighton MINUTES: 42 vs. Arizona

1998-99 28 27 907 32.4 132 301 .439 44 113 .389 111 140 .793 34 141 175 6.3 67 3 57 2.0 76 13 2001-02 30 30 954 31.8 138 317 .435 65 154 .422 106 132 .803 14 68 82 2.7 66 2 44 1.5 62 1 2002-03 32 32 1025 32.0 145 332 .437 63 151 .417 93 112 .830 28 90 118 3.7 74 2 74 2.3 56 13	BI	GELOW (	CAR	EER	TOT.	ALS																						
2001-02 30 30 954 31.8 138 317 .435 65 154 .422 106 132 .803 14 68 82 2.7 66 2 44 1.5 62 12 2002-03 32 32 1025 32.0 145 332 .437 63 151 .417 93 112 .830 28 90 118 3.7 74 2 74 2.3 56 12 2002-03	YEA	AR .	GP	GS	MIN	AVG	FG	FGA	PCT	3FG	FGA	PCT	FT	FTA	PCT	0FF	DEF	T0T	AVG	PF	F0	Α	AVG	T0	BLK	STL	PTS	AVG
2002-03 32 32 1025 32.0 145 332 .437 63 151 .417 93 112 .830 28 90 118 3.7 74 2 74 2.3 56 12	199	98-99	28	27	907	32.4	132	301	.439	44	113	.389	111	140	.793	34	141	175	6.3	67	3	57	2.0	76	13	38	419	15.0
	200	01-02	30	30	954	31.8	138	317	.435	65	154	.422	106	132	.803	14	68	82	2.7	66	2	44	1.5	62	11	21	447	14.9
2003-04 19 19 586 30.8 79 184 .429 27 88 .307 66 82 .805 18 60 78 4.1 41 1 55 2.9 26 10	200	02-03	32	32	1025	32.0	145	332	.437	63	151	.417	93	112	.830	28	90	118	3.7	74	2	74	2.3	56	12	33	446	13.9
	200	03-04	19	19	586	30.8	79	184	.429	27	88	.307	66	82	.805	18	60	78	4.1	41	1	55	2.9	26	10	14	251	13.2
Career Totals 109 108 3472 31.9 494 1134 .436 199 506 .393 376 466 .807 94 359 453 4.2 248 8 230 2.1 220 4	Care	eer Totals	109	108	3472	31.9	494	1134	.436	199	506	.393	376	466	.807	94	359	453	4.2	248	8	230	2.1	220	46	106	1563	14.3



#### RAFAEL ARAUJO / 6-11 • 280 • senior • center

SEASON NOTES: An All-American candidate, Araujo was named Cable Car Classic MVP, and has won two MWCPlayer of the Week awards this season ... In the NCAAstatistical rankings as of Feb. 3, he is 9th in the nation in rebounds, 37th in field goal percentage and 42nd in scoring ... He leads the MWCin scoring and is third in rebounding ... He has shot 60 percent or better in 12 games, including topped 70 percent on four occasions ... Has recorded 11 double-doubles, tied for sixth nationally ... He has topped 20 points nine times this year, including 21 points at New Mexico ... He had 16 straight double-figure scoring games until his 8 points at Utah on a season-worst 3-15 shooting ... He also took a career-high 17 free throw attempts vs. Wyoming, equaling his personal high of 12 makes ... BYU is 5-0 this year when he attempts double-digit free throws ... He got off only five shots at Air Force, making 4 on his way to 12 points ... Played career-best 38 minutes at Utah State, dishing out a career-high 4 assists ... He is the first BYUplayer to have back-to-back 30-point games since Terrell Lyday in January 2000 ... His strong play has earned national notice, being named National Player of the Week by Sporting News and by Collegeinsider.com and earning supporting cast national player recognition from ESPN.

PRESEASON CAPSULE: Araujo is an MWC Player of the Year candidate ... He enters his second season at the Division I level with NBA-caliber potential ... He came to BYU after being one of the top-10 junior college players in the country, earning second-team NJCAA All-America honors in 2001-02 at Arizona Western College, where he averaged 17.9 points and 10.7 rebounds ... He was third-team All-MWC as BYU's top rebounder (8.9) -- second among MWC players -- and third-leading scorer (12.0) last year ... He was second in steals (1.4 spg), third among all league players in MWC games ... A skilled and athletic center, he has the ability to be a dominating rebounder and top scoring

55

threat ... He can both power and finesse with his size and strength and improving skill development ... He runs the floor well and has range on the perimeter ... He played on the Brazilian National Team at the 2002 World Basketball Championships in Indianapolis ... Considered top performer at the 2003 Pete Newell Big Man Camp in Las Vegas.

SUMMER TOUR IN AUSTRALIA: Araujo averaged 14.0 ppg, 7.7 rpg, 0.3 apg and 1.8 spg in 20.2 minutes.

JUNIOR (2002-03): Araujo was third-team All-MWC as BYU's top rebounder (8.9) and third-leading scorer (12.0) ... was second in the MWC in rebounds ... led BYU in scoring in nine games and has reached double-digit points in 18 games ... had double-digit rebounds in 13 games ... was second on the team in steals (1.4) and ranked third among all MWC players in thefts in league games ... after a tough outing in his first game of the year, BYU's big center showed his vast potential -- he was named MWC Player of the Week Dec. 30 after his 24 points and 17 rebounds at USF, also coming up with 3 steals, and then recorded game highs of 17 points and 7 rebounds on 8-11 shooting vs SUU ... followed that up with two double-doubles the next week: 19 points (8-11 shooting) and 11 boards vs. Pepperdine and 11 points (4-5 shooting) and 14 rebounds vs. Oklahoma St ... scored a career-best 31 points on 13-16 shooting at AFA, also adding 9 rebounds and a career-high 5 steals ... led BYU with 22 points and 15 rebounds vs. UNLV ... had a team-leading eight double-doubles and was one point or rebound from four other double-doubles, including 31 points and 9 rebounds at Air Force.

BEFORE BYU(BRAZILIAN NATIONAL TEAM): Played against NBA and other professional players on the Brazilian National Team at the 2002 World Basketball Championships in Indianapolis.

(ARIZONA WESTERN COLLEGE): Was one of the nation's top-10 junior college players and considered among the top big men ... earned second-team NJCAA All-America honors in 2001-02 ... as a sophomore led Arizona Western to a 28-3 record and No. 6 national ranking before losing in the finals of the NJCAA Region 1 Tournament ... scored 17.9 points and grabbed 10.7 rebounds for the Matadors while shooting 57 percent from the floor, 28 percent on threes (14-49 from three-point range) and 67 percent from the line ... was second-team all-region as a freshman in 2000-01 and a first-teamer and region MVP as a sophomore ... coached by Kelly Green.

(HIGH SCHOOL): Attended Padre Anacleto High School.

PERSONAL: Born in August 1980 ... a native of Sao Paulo, Brazil ... parents are Tadeu and Neuza ... has one brother ... wife named Cheyenne ... enjoys playing soccer and big fan of Brazil's 2002 World Cup Champions ... dean's list student at Arizona Western ... recreation management major.

#### Rafael Araujo – 2003-04 Game-by-Game 3-PTS Pet 3FG FGA 625 0 0 0 667 0 1 1 769 0 0 0 6667 0 0 0 6667 0 0 1 667 0 1 789 1 1 600 2 2 789 1 1 REBOUNDS Date 11-21-03 11-26-03 11/29/03 12/2/03 12/06/03 GS Min \* 23 \* 18 \* 26 \* 31 \* 32 \* 24 \* 24 \* 28 \* 29 \* 36 \* 29 \* 35 \* 32 \* 36 \* 33 \* 36 \* 33 \* 36 \* 33 \* 36 \* 33 5 8 4 6 6 13 10 13 10 15 6 10 10 15 11 14 10 13 6 10 8 18 8 15 4 8 9 6 17 4 5 9 19 3 15 PF FO 2 0 5 1 0 0 0 2 0 3 0 0 1 0 0 3 0 0 3 0 0 4 0 0 4 0 Pts 12 9 24 31 32 15 28 23 16 23 18 17 23 12 16 24 12 21 Opponent SOUTHERN UTAH UNIVERSITY at California UTAH VALLEY STATE COLLEGE at BOISE STATE vs Okkahoma State University WESTERN OREGON SOUTHERN CALIFORNIA WEBER STATE UNIVERSITY at Itah State FT FTA Avg 12.0 10.5 15.0 19.0 21.6 20.5 21.6 21.8 21.1 21.3 21.0 20.7 20.8 20.2 19.9 20.2 19.7 19.8 19.2 1.000 .250 .846 .786 .750 .600 5.0 6.0 8.0 9.5 11.0 11.5 11.4 10.9 10.8 10.8 625 667 462 769 667 600 667 786 636 769 600 444 533 500 667 353 800 474 200 .000 .000 .333 .000 .000 2 1 11 11 12 3 6 1 2 2 4 4 0 7 4 4 1 12 4 3 2 2 4 3 8 10 11 10 8 4 9 7 11 6 5 10 7 5 3 9 5 2 4 13 14 16 5 11 2 2 3 5 0 9 4 5 1 0 1 3 0 0 2 2 2 2 0 12 14 17 14 11 7 10 12/10/03 2 0 1 1 2 1 .400 .000 .000 .545 .500 1.000 12/13/03 12/20/03 1 0 4 1 3 2 2 0 0 2 3 0 0 1 at Utah State 12-23-03 vs Idaho State at Santa Clara Dec. 29 Dec. 30 01/02/04 1.000 .667 .800 .000 .778 1.000 .800 .706 .667 11 12 9 10 13 9 6 11 9 SAINT MARYS COLLEGE .250 .000 .000 .000 .000 .000 .000 10.8 10.7 10.9 10.7 10.6 10.4 10.4 10.3 SAINT MARYS COLLE at NC State Wolfpack at SAN DIECO STATE COLORADO STATE UNIV OF WYOMING at Air Force at New Mexico at Utah 5 17 6 4 3 .750 .667 5 01/31/04 133 234 .568 7 21 .333 .728 61 135 196 10.3 54 2 19 Totals 19 567 91 125 20 68 ARAILIO VS. LINIV **Games -** 2 2 26.5 12 18 .667 0 0 .000 4 7 .571 9 16 25 12.5 7 0 1 7 1 3 28 14.0

#### **CAREER HIGHS:**

POINTS: 32 vs. Okla. St. (2004) FG MADE: 13 at AFA (2003) FG ATT: 20 at USF (2003) FG%: .813 (13-16) at AFA (2003) 3FG MADE: 2 vs. USC, at Santa Clara (2004) 3FG ATT: 5 vs. USC (2004) 3FG%: 1.000 (2-2) at Santa Clara FT MADE: 12 vs. Okla. St., vs. Wyoming (2004) FT ATT: 17 vs. Wyoming (2004) FT %: 1.000 (4-4) (twice) last at SDSU (2004) REB: 17 at San Francisco (2003), vs. Okla. St. (2004) ASSISTS: 4 at Utah State (2004) STEALS: 5 at AFA (2003) BLOCKS: 5 vs. St. Mary's (2004) MINUTES: 38 at Utah State (2004)

ARAUJO CA	ARE	ER 1	ΓΟΤΑ	LS																						
YEAR	GP	GS	MIN	AVG	FG	FGA	PCT	3FG	FGA	PCT	FT	FTA	PCT	0FF	DEF	TOT	AVG	PF	F0	Α	AVG	T0	BLK	STL	PTS	AVG
2002-03	32	32	802	25.1	155	278	.558	3	11	.273	70	109	.642	91	195	286	8.9	118	7	38	1.2	94	15	45	383	12.0
2003-04	19	19	567	29.8	133	234	.568	7	21	.333	91	125	.728	61	135	196	10.3	54	2	20	1.1	68	19	24	364	19.2
Career Totals	51	51	1369	26.8	288	512	.563	10	32	.313	161	234	.688	152	330	482	9.5	172	9	58	1.1	162	34	69	747	14.6



#### JARED JENSEN / 6-9 • 250 • junior • forward/center

SEASON NOTES: He missed the last three games due to a back sprain he suffered against Wyoming ... He is listed day-to-day, with his status for Saturday undetermined ... He missed the first game of his career at Air Force after playing in 78 straight games for BYU, including 58 starts ... In part due his recovery from an earlier hand injury, he has seen more limited playing time this season, topping more than 20 minutes in a game only three times after averaging 20 minutes or better his first two years ... He played 22 minutes vs. CSU, scoring 8 points and equaling a career-high 10 rebounds ... His 10 points at Utah State is is first double-figure game of the year ... Last year BYU had a 10-1 record when he reached double figures ... Finishes well when given the opportunity, shooting 58 percent from the floor for his career.

PRESEASON CAPSULE: Jensen is an all-conference candidate who earned All-MWC honorable mention in 2002-03 ... A talented offensive player in the low-post, he can receive almost any entry pass with exceptionally soft hands ... He earned MWC Co-Freshman of the Year honors in 2001-02 when he finished first in the Mountain West Conference with a team-leading 59.1 field goal percentage (sixth single-season best percentage in school history) ... Although he did not get as many touches as Rafael Araujo, Jensen took advantage of his opportunities last year, shooting .574 on the year to finish fourth on the team in scoring (7.5) ... He also was fourth in rebounding (3.3) ... He was fourth on the team in scoring and rebounding at 8.6 points per game and 3.5 rebounds per contest his freshman season ... Starting both years at BYU, he came to the Cougars as the most prized high school recruit from the state of Utah, earning the 2001 Deseret News Mr. Basketball Award, scoring 25.8 points and pulling down 13 rebounds per game at Fremont High School.



SUMMER TOUR IN AUSTRALIA: Jensen averaged 7.0 ppg, 6.7 rpg, 0.5 apg and 0.3 spg in 21.4 minutes.

SOPHOMORE (2002-2003): Jensen was All-MWC honorable mention in 2002-03 ... was fourth on the team in scoring (7.5) and fourth in rebounding (3.3) ... had 11 double figure scoring games ... started in 25 games ... had a season-high 19 points at UNM, making a career-best 7 field goals on 10 attempts ... had 18 points in 18 minutes on 6-for-6 shooting vs. Rice (first Cougar in nearly two years to be perfect with at least six attempts - Jake Shoff later went 6-6 vs. Pepperdine) ... scored 7 straight points vs. Rice to give BYU a 13point lead as part of an 18-1 first-half run that blew open the game ... had his fourth straight double-digit scoring game at ASU and got BYU going early with 10 first-half points ... shot 50 percent or better in all but 8 games ... shot .574 on the year, which is the 13th best single-season percentage in shool history ... had the sixth best mark last year (.591) .. scored 12 points with 6 boards at UNLV, one of the few Cougars to have a good offensive game in Las Vegas ... played a career-low 5 minutes at AFA and did not attempt a field goal for the first time in his career (later had no attempts vs. UNM).

FRESHMAN (2001-2002): Jensen was named MWC Co-Freshman of the Year by the league's head coaches along with Wyoming's Jason Straight ... started 25 times while appearing in all 30 games as a true freshman ... finished first in the Mountain West Conference with a team-leading 59.1 field goal percentage, the sixth best percentage in school history was fourth on the team in scoring and rebounding at 8.6 points per game and 3.5 rebounds per contest ... averaged 10.2 points per game during league play ... recorded 13 doublefigure scoring games, including perhaps the best game of his young career when he scored a career-high 20 points at Air Force, going 6-10 from the floor and 8-9 from the line while adding 7 rebounds and 2 steals ... had 18 points in 21 minutes at Colorado State ... was second on the team in free throw percentage, making 84.5 percent of his 97 attempts ... only top two scorers Travis Hansen and Mark Bigelow made more free throws ... had a career-best free throw percentage twice, including his 8-8 performance at Colorado State . had his first career double-double with 13 points, 10 rebounds vs. CS Northridge ... also had a career-best 10 boards vs. Creighton ... led the team with 50 offensive rebounds (1.7 per game) ... averaged 20 minutes per game on the season ... played 20-plus minutes in 15 games ... played a season-high 32 minutes at UC Santa Barbara. BEFORE BYU: Jensen earned the 2001 Deseret News Mr. Basketball Award after scoring 25.8 points and pulling down 13 rebounds per game as a senior at Fremont High School ... averaged 17 points and 10 rebounds per game as a junior when he also earned Salt Lake Tribune and Deseret News All-State honors ... earned Ogden Standard Examiner All-Area recognition three years and was the Standard Star player four times ... played center in high school as a four-year starter ... named team MVP ... was academic all-state and graduated with highest honors with 3.996 GPA ... coached by Bernie Graziano.

PERSONAL: Born March 1983 in Ogden, Utah ... parents are Arnold and Ruth Jensen ... started as a young child playing basketball with his parents ... recruited by Stanford, Utah, Weber State ... construction management major.

Jared Jensen – 2003	-04 Gan	ne-by	-Gar	ne																			
Opponent SOUTHERN UTAH UNIVERSITY at California UTAH VALLEY STATE COLLEGE at BOISE STATE vs Oklahoma State University WESTERN ORBCON SOUTHERN CALIFORNIA WEBER STATE UNIVERSITY at Utah State vs Idaho State at Santa Clara SAINT MARYS COLLEGE at NC State Wolfpack at SAN DIEGO STATE COLORADO STATE UNIV OF WYOMING at Air Force at New Mexico at INew Mexico at Utah	Date 11-21-03 11-26-03 11/29/03 12/206/03 12/13/03 12/13/03 12/13/03 12/23-03 Dec. 29 Dec. 30 01/02/04 01/07/04 01-12-04 01/17/03 1/19/04 1/24/04 1/26/04 1/31/04	GS Min * 16 * 21 166 8 5 122 * 16 * 23 * 17 14 * 15 * 7 11 222 9 DNP - D	Injury	FGA 1 2 0 4 0 3 3 3 7 3 5 1 1 5 4 3	Pct 1.000 .000 .000 .000 .750 .000 .667 .333 .3714 .667 .000 1.000 .200 .500	3FGF 0 0 0 0 0 0 0 0 0 0 0 0 0	GA 0 0 0 0 0 0 0 0 0 0 0 0 0 0 0 0 0 0 0	Pct .000 .000 .000 .000 .000 .000 .000 .0	FT 2 4 2 2 1 1 1 1 0 3 3 0 3 2 0 0 4 4 0	FTA 3 4 2 2 2 2 2 2 2 1 5 0 4 2 0 5 0	Pct .667 1.000 1.000 .500 .500 .500 .500 .000 .600 .000 .750 1.000 .000 .000 .000 .000 .000 .000 .	Offi 0 1 0 1 0 1 0 1 1 0 1 1 1 1 1 1 1 1 1	Def 2 1 1 0 0 0 0 3 3 3 0 0 1 1 1 8 8 1	Tot 2 2 1 1 0 0 1 3 3 4 1 1 2 2 1 1 10 1 1	Avg 2.0 2.0 1.7 1.5 1.2 1.4 1.8 1.7 1.6 1.6 1.6 1.6 2.1 2.1	PF 1 4 2 1 0 0 3 4 3 3 5 4 4 3 2 4 4 1	FO 0 0 0 0 0 0 0 0 0 0 0 0 0 0 0 0 0 0 0	A 0 0 0 1 0 0 0 0 0 0 0 0 0 0 0	TO 1 2 1 1 1 0 0 0 1 0 2 0 0 1 2 0 0 4 0	Blk 0 1 1 0 0 0 0 1 0 0 0 0 0 0 0 0 0 0 0	Stl 0 0 0 0 0 0 0 0 0 0 0 0 0 0 0 0 0 0 0	Pts 4 4 2 8 1 5 3 3 3 10 7 7 6 6 3 3 4 2 8 8 4	Avg 4.0 4.0 3.3 4.5 3.8 4.0 3.9 3.8 4.4 4.7 4.6 4.4 4.7 4.6
Totals		8 224	24	45	.533	0	0	.000	26	36	.722	11	22	33	2.1	40	1	3	16	5	2	74	4.6
JENSEN VS. UNLV	Games - 4	4 24.8	3 17	30	.567	0	0	.000	9	11	.818	15	9	24	6.0	11	1	1	5	1	2	43	10.8

#### **CAREER HIGHS:**

POINTS: 20 at Air Force (2002)

FG MADE: 7 at UNM

FG ATT: 10 (3 times) last at UNM

FG%: 1.000 (6-6) vs. Rice

3FG MADE: --3FG ATT: --

3FG%: ---

FT MADE: 9 vs. SDSU FT ATT: 12 vs. SDSU

FT %: 1.000 (8-8) vs. AFA, at

CSU (2002)

REB: 10 vs. CSU (2004),

Creighton, CSUN (2002)

ASSISTS: 3 at San Diego State

STEALS: 2 (5 times) last vs. CSU

BLOCKS: 2 (four times)

MINUTES: 32 (3 times) last at UNLV (2002-03)

JENSEN C	ARE	ER	TOTA	LS																						
YEAR	GP	GS	MIN	AVG	FG	FGA	PCT	3FG	FGA	PCT	FT	FTA	PCT	0FF	DEF	TOT	AVG	PF	F0	Α	AVG	T0	BLK	STL	PTS	AVG
2001-02	30	25	599	20.0	88	149	.591	0	0	.000	82	97	.845	50	56	106	3.5	73	3	6	0.2	27	13	18	258	8.6
2002-03	32	25	693	21.7	81	141	.574	0	0	.000	77	96	.802	39	66	105	3.3	99	6	14	0.4	32	9	8	239	7.5
2003-04	16	8	224	14.0	24	45	.533	0	0	.000	26	36	.722	11	22	33	2.1	40	1	3	0.2	16	5	2	74	4.6
Career Totals	78	58	1516	19.4	193	335	.576	0	0	.000	185	229	.808	100	144	244	3.1	212	10	23	0.3	75	27	28	571	7.3



#### MIKE HALL / 6-3 • 205 • junior • guard

SEASON NOTES: Hall has reached double figures in 11 of 19 games and has shot 50 percent or better in 10 games ... He reached double-digits in nine of the first 11 games, also shooting 50 percent from the floor or better in nine of the first 11 contests, including topping 60 percent four times ... He has only reached double figures twice in the last eight games, however, totaling a team-high 15 points at SDSU before sharing teamhigh honors with a 21-point effort at New Mexico ... He shoots 47.9 percent on the year ... He shot below 50 percent six straight games, only once topping 40 percent shooting, before making 7-of-13 shots at UNM ... He went 3-11 at Utah ... He did not make a field goal for the first time this year and scored a season-low 2 points at Air Force ... Put down crowd-pleasing alley-oop slam from Mark Bigelow to stave off a Wyoming rally and build BYU momentum going into the half ... Had season-best 3 steals and scored 9 points vs. CSU ... Made season-high 3 treys at Santa Clara ... Scored career-high 22 points vs. Weber State on 8-of-12 shooting ... Third on the team in rebounding and scoring ... Strong offensive rebounder.



PRESEASON CAPSULE: A 6-foot-3 guard from San Bernardino, Calif., Hall is a transfer from Dixie State College entering his first year at BYU as a junior ... A first-team NJCAA All-American, he will play a role replacing the position vacated by graduated All-MWC guard Travis Hansen, who has signed with the Atlanta Hawks after selected in the NBA Draft ... Last season Hall earned Scenic West Athletic Conference and NJCAA Region 18 Player of the Year accolades and Region 18 Tournament MVP honors on his way to being recognized as a first-team NJCAA All-American ... An unselfish, team-oriented player, Hall is an aggressive, slashing offensive scorer, strong rebounder and solid defender.

BEFORE BYU (Dixie State College): Hall earned Scenic West Athletic Conference and NJCAA Region 18 Player of the Year and Athlete of the Year accolades and Region 18 Tournament MVP honors on his way to being recognized as a first-team NJCAA All-American ... led the Rebels to a 30-6 record and No. 3 national finish at the NJCAA Championships in Hutchinson, Kan. ... his 64 steals (1.8 spg) led the Rebels ... was the team's top scorer (15.5 ppg) while adding 5.1 rebounds and 2.3 assists ... shot 49.5 percent from the floor overall, including 23 threes on 31.1 percent shooting behind the arc ... shot 66.2 percent from the free throw line ... led Dixie in scoring 17 times while reaching double figures in 31 of 36 games ... topped 20 points on 10 occasions, including a 25-point effort against Utah Valley State College to lead the Rebels to the NJCAA Region 18 Tournament title ... recorded game highs of 28 points, 12 rebounds and seven assists and achieved three double-doubles ... led the team in steals in 14 times, assists 10 times, blocks nine times and in rebounds five times ... coached by Jeff Kidder.

(Pepperdine): Hall began his college career at Pepperdine University in 2000-2001, playing 18 games for Jan van Breda Kolff in his final season coaching the Waves ... recorded season highs of 10 points and three rebounds for the 22-9 Waves while playing 4.7 minutes per game and averaged 1.8 points and 0.9 rebounds ... spent a redshirt year at Utah Valley State College before transferring to Dixie after a coaching change at UVSC.

(Pacific High School): Hall was first-team all-state and all-league ... named league and team MVP ... averaged 23 points, six rebounds and 3 assists per game ... scored single-game high of 40 points ... a four-year letterwinner ... coached by Scott Smith.

PERSONAL: Born August 1982 in San Bernardino, Calif. ... parents are Clarance and Sharon Hogue ... brother Marcus Hall ... said he chose BYU because of good coaches, perfect fit for his position, good school, great community and fan support ... said the most influential people in his sports career are his stepfather and mother ... recreation management major.

Opponent SOUTHERN UTAH UNIVERSITY at California UTAH VALLEY STATE COLLEGE at BOISE STATE	Date 11-21-03 11-26-03 11/29/03 12/2/03	GS *	Min 27 26 33 26		OTAL FGA 8 13	Pct .875 .538 .500	3FGI 1 0 1	PTS FGA 1 2 4	Pct 1.000 .000 .250 .000	FT 1 3 4 3	FTA 1 3 5	Pct 1.000 1.000 .800 .600	REBO Off 5 1 6	OUND Def 1 2 2	Tot 6 3 8	Avg 6.0 4.5 5.7	PF 0 4 1	F0 0 0	A 1 1 2	TO 2 1 2 2 0	Blk 0 0 1	Stl 2 2 0	Pts 16 17 19	Avg 16.0 16.5 17.3 14.8
vs Oklahoma State University	12/06/03	*	24	3	8	.375	1	4	.250	3	4	.750	1	2	3	4.5 4.2	4	Õ	1	2	0	1	10	13.8
WESTERN OREGON SOUTHERN CALIFORNIA	12/10/03 12/13/03	*	30 32	5	9	.556	0	2	.000	3	3 7	1.000	5	1	6	4.5 4.3	2	0	4	2 5	2	1	13	13.7 13.0
WEBER STATE UNIVERSITY	12/20/03	*	29	8	12	.667	1	3	.333	5	5	1.000	3	2	5	4.4	1	Ŏ	4	1	1	2	22	14.1
at Utah State vs Idaho State	12-23-03 Dec. 29	*	36 35	6	10 9	.600 .667	0	1	.000	3	3	1.000	3	3	3 6	4.2 4.4	3	0	2	4	0	2	15 15	14.2 14.3
at Santa Clara SAINT MARYS COLLEGE	Dec. 30 01/02/04	*	34	4	8	.500	3	5	.600	2	2	1.000	1	0	1	4.1 4.1	3	0	2	6	0	0	13	14.2 13.4
at NC State Wolfpack	01/07/04	*	32	1	4	.250	0	1	.000	2	2	1.000	0	2	2	3.9	4	0	0	2	0	õ	4	12.7
at SAN DIEGO STATE COLORADO STATE	01-12-04 01/17/03	*	31 26	5 3	11 9	.455	2	3	.667 .333	3	4	.750 .500	1 2	3	4	3.9 3.9	0	0	1	3	1	2	15 9	12.9 12.6
UNIV OF WYOMING	1/19/04	*	34	3	8	.375	0	2	.000	0	0	.000	2	Ō	2	3.8	1	Õ	4	1	2	2	6	12.2
at Air Force at New Mexico	1/24/04 01-26-04	*	24 38	7	3 13	.000 .538	2	3	.000 .667	5	2 8	1.000 .625	1	1	2	3.7 3.6	2	0	3	0	0	0	2 21	11.6 12.1
at Utah	01/31/04	*	34	3	11	.273	0	2	.000	2	2	1.000	0	1	1	3.5	4	0	1	2	1	2	8	11.9
Totals		17	584	81	169	.479	14	45	.311	50	66	.758	36	30	66	3.5	38	0	36	40	10	25	226	11.9

**BYU CAREER HIGHS:** 

POINTS: 22 vs. Weber St. (2004) FG MADE: 8 vs. Weber St. (2004) FG ATT: 14 vs. UVSC (2004) FG%: .875 (7-8) vs. SUU (2004) 3FG MADE: 3 at SCU (2004) 3FG ATT: 5 at SCU (2004) 3FG%: .667 (2-3) at SDSU,

at New Mexico (2004) FT MADE: 5 vs .Weber St.,

at New Mexico (2004) FT ATT: 8 at New Mexico (2004)

FT %: 1.000 (5-5) vs. Weber St.

(2004)

REB: 8 vs. UVSC (2004)

ASSISTS: 4 (3 times) last vs. Wyoming (2004)

STEALS: 3 vs. CSU (2004)

BLOCKS: 2 vs. WOU, vs.

Wyoming (2004) MINUTES: 38 at New Mexico

(2004)



HALL VS. UNIX


Mike Hall - 2003-04 Game-by-Game

First Game

#### LUIZ LEMES / 6-3 • 180 • senior • combo guard

SEASON NOTES: Lemes leads team with 4.3 assists per game ... He did not have an assist for the first game this year vs. Wyoming, but scored 17 points, taking a career-high 10 shots ... Has had seven double-digit points games ... Shoots 45 percent from the floor and 42 percent on threes ... The week of the Cable Car Classic he averaged 15.7 points and 5.3 assists in BYU's three wins, shooting 63 percent from the floor, 64 percent (7-for-11) on threes, and 83 percent from the line ... Had career-best 3 steals and scored 17 points vs. Saint Mary's, including 15 second-half points to key BYU's win ... Had career-high 20 points vs. Idaho State at the Cable Car Classic ... Tied career-high (also Oklahoma State) with nine assists (and no turnovers) against Weber State while going 3-of-4 from the floor and adding one blocked shot and two steals ... Had career-best 8 rebounds vs. USC.

PRESEASON CAPSULE: Lemes could play a significant role for BYU as a senior ... A combo guard and with an excellent understanding of the game, Lemes saw limited action last year behind starter and current Atlanta Hawk Travis Hansen and sixth man Ricky Bower ... He made good contributions when given the opportunity, averaging 8.4 minutes overall in 27 appearances ... He worked hard during the summer and will play a role at the shooting guard position as well as the point ... He transferred from Eastern Oklahoma State College in Wilburton, Okla. where he earned first-team NJCAA All-Region 2 honors and led the Mountaineers to back-to-back Region 2 Tournament runner-up finishes with records of 23-8 and 25-7 ... Played point guard as a freshman before being moved to the wing because of his shooting ability (made 66 threes sophomore season from the wing) ... He will have the opportunity to contribute with his shooting skills in Hansen's absence.



SUMMER TOUR IN AUSTRALIA: Lemes averaged 6.7 ppg, 2.7 rpg, 2.5 apg and 0.7 spg in 23.6 minutes.

JUNIOR (2002-03): Lemes played mostly limited minutes but played a bigger role later in the year ... scored a career-high 9 points in BYU's MWC Tournament game vs. CSU, logging 25 minutes while playing solid defense and going 3-4 from the floor ... was 2-3 for 5 points in the prior game vs. UNM, adding 2 steals and 2 rebounds ... had significant playing time vs. SUU, Pepperdine, Rice, Air Force and New Mexico ... played 18 minutes with 3 points vs. Southern Utah ... scored 7 points vs. AFA in Provo ... played the point vs. Pepperdine and logged 21 minutes, starting the second half after hitting two threes during a 16-7 run to end the first half ... After not taking a shot in BYU's first three games, he logged 20 minutes in the home-opening win over Rice, scoring his first BYU points with 7 on 3-4 shooting ... in that game, he sparked BYU's decisive first-half run vs. Rice when he stole an Owl pass and went the length of the court for a layup for his first bucket ... on the next offensive possession, he connected on his first three-point attempt of the year giving the Cougars a 23-17 lead ... at Creighton, he had one assist and hit his only attempt, a trey, to start a 12-3 Cougar run that included four three-pointers, three by Mark Bigelow, to help BYU regain the lead at 31-30 in the first half ... hit a big shot at Utah to keep BYU close ... stepped up and hit a big jumper at UNM to help the Cougars hold off the Lobos.

\*\*BEFORE BYU(EASTERN OKLAHOMASTATE COLLEGE)\*\*: Lemes earned first-team NJCAA All-Region 2 honors in 2001-02 ... led the Mountaineers to back-to-back Region 2

Tournament runner-up finishes with records of 23-8 and 25-7 in his two seasons ... as a freshman averaged nine points playing primarily the point ... played exclusively the wing as a sophomore because of his great shooting ability ... made 66 threes (2.1 per game) in 2001-02 ... shot 46.9 percent from the floor, 40 percent on threes, 76 percent from the free throw line ... was the team's second-leading scorer at 15.1 points per game ... le

al title in 1996, 1998 and 1999 ... coached by Adriano Geraldes. (BRAZILIAN JUNIOR NATIONAL TEAM): Played on Brazilian Junior National Team ... helped junior national team win the South America Championship in 1998 and finish third in

the America Junior Championship ... placed eighth in the 1999 World Junior Championship ... coached by Aloisio Ferreira.

PERSONAL: Born in October 1980 ... native of Sao Paulo, Brazil ... parents are Celso Divino and Regina Inez Campos Lemes ... has three brothers ... father is a head coach in Brazil ... mother is a physical education teacher ... brother Leandro plays basketball at San Jacinto junior college in Texas ... favorite event is World Cup soccer ... recreation management major with physical education minor.

Luiz Lemes – 2003-	04 Cam	ا_م	ω_C	`am	10																			
Luiz Leilles - 2003-	u4 Ualli	C-1	Jy-C	all	IC																			
Opponent SOUTHERN UTAH UNIVERSITY at California UTAH VALLEY STATE COLLEGE at BOISE STATE st Oklahoma Scate University WESTERN ORECON SOUTHERN CALIFORNIA WEBER STATE UNIVERSITY at Utah State vs Idaho State at Santa Clara SAINT MARYS COLLEGE at NC State Wolfpack at SAN DIEGO STATE COLLORADO STATE UNIV OF WYOMING at AIF Force at New Mexico at Utah	Date 11-21-03 11-26-03 11-26-03 11/29003 12/2003 12/10-03 12/10-03 12/2003 12/2003 12/2003 12/2003 12/2003 12/2003 12/2003 12/2003 12/2003 12/2004 01/17/03 11/1904 1/2404 01/31/04	GS * * * * * * * * * * * * * * * * * * *	Min 27 23 21 36 38 21 37 25 35 31 36 35 31 22 36 34 30		OTAL FGA 3 2 7 6 4 5 7 4 7 8 8 8 8 7 4 7 10 4 4	Pct .667 .000 .571 .333 .000 .800 .143 .750 .500 .625 .286 .250 .571 .600 .250 .000 .250	3 3 F G F 1 0 1 0 0 3 0 0 1 2 2 2 1 0 0 0 0 0 0 0 0 0 0 0 0 0	PTS 2 0 2 0 2 4 4 4 1 4 4 5 2 4 4 2 3 3 4 1 2 2 2	Pct .500 .000 .500 .000 .750 .000 .750 .400 1.000 .250 .000 .000 .000 .000 .000 .000	FT 0 0 6 0 0 0 2 0 0 0 5 0 0 2 3 1 1 2 0	FTA 0 0 9 0 0 4 0 0 0 6 0 0 2 4 4 2 0 0	Pct .000 .000 .000 .000 .000 .000 .000 .0	REB Off 0 0 2 1 1 0 2 0 0 0 0 0 0 0 0 0 0 0 0 0	OUND Def 1 2 1 3 2 2 3 6 4 4 3 3 1 2 2 2 4 4 4 1 6 1 1	S Tot 1 2 3 4 4 3 3 4 4 1 2 2 2 4 4 4 1 6 6 1	Avg 1.0 1.5 2.0 2.5 2.6 2.7 3.4 3.5 3.3 3.2 3.1 3.0 3.2 3.1	PF 2 1 3 2 0 1 3 1 1 2 2 2 0 1 2 0 0 0	F0 0 0 0 0 0 0 0 0 0 0 0 0 0 0 0 0 0 0	A 5 4 2 3 3 9 5 8 9 5 5 6 8 2 2 4 4 2 0 2 4 1	TO 3 3 2 2 3 0 3 0 2 5 0 3 3 3 3 5 5 2 1 2 0	Blk 0 0 0 0 1 1 0 0 0 1 1 0 0 0 0 0 0 0 0	Stl 0 1 2 0 0 0 0 2 2 1 1 3 1 1 0 2 2 2 1 1 2 2	Pts 5 0 15 4 0 13 2 7 8 20 10 17 5 2 12 17 3 2 2	Avg 5.0 2.5 6.7 6.0 4.8 6.2 5.6 5.6 6.0 7.4 7.6 8.2 7.7 8.0 8.2 7.9 7.6
Totals		19	583	49	109	.450	20	48	.417	26	37	.703	7	51	58	3.1	27	0	81	42	4	23	144	7.6
LEMES VS. UNIV	Games - 1	0	2.0	0	1	.000	0	1	.000	Ω	Λ	.000	0	0	0	0.0	0	0	Ω	0	Ω	0	0	0.0
LEMES VS. UNLY	Gantes -	U	2.0	0		.000	U		.000	U	U	.000	U	U	U	0.0	U	U	U	U	U	U	U	0.0

#### **CAREER HIGHS:**

POINTS: 20 vs. ISU (2004) FG MADE: 6 vs. ISU, Wyoming (2004) FG ATT: 10 vs. Wyoming (2004)

FG%: .800 (4-5) vs. WOU (2004) 3FG MADE: 3 vs. WOU, ISU (2004) 3FG ATI: 5 at SCU (2004) 3FG%: .750 (3-4) vs. WOU, ISU

FT MADE: 6 vs. UVSC (2004) FT ATT: 9 vs. UVSC (2004)

FT %: .833 (5-6) vs. Saint Mary's (2004)

REB: 8 vs. USC (2004) ASSISTS: 9 vs. Okla. St. (2004), vs. Weber St. (2004)

STEALS: 3 vs. Saint Mary's (2004) BLOCKS: 1 (5 times) last vs.

Saint Mary's (2004) MINUTES: 38 vs. Okla. St. (2004)

LEMES CA	REE	R T	OTAL	.s																						
YEAR	GP	GS	MIN	AVG	FG	FGA	PCT	3FG	FGA	PCT	FT	FTA	PCT	0FF	DEF	T0T	AVG	PF	F0	Α	AVG	T0	BLK S	STL	PTS	AVG
2002-03	27	0	227	8.4	17	43	.395	7	21	.333	6	9	.667	1	22	23	0.9	18	0	11	0.4	6	2	8	47	1.7
2003-04	19	19	583	30.7	49	109	.450	20	48	.417	26	37	.703	7	51	58	3.1	27	0	81	4.3	42	4	23	144	7.6
Career Totals	46	19	810	17.6	66	152	.434	27	69	.391	32	46	.696	8	73	81	1.8	45	0	92	2.0	48	6	31	191	4.2



#### KEVIN WOODBERRY / 6-0 • 170 • senior • combo guard

SEASON NOTES: A starter last year (at point guard), he has started five games this year at shooting guard and is primarily coming off the bench playing the shooting guard slot ... Has three double-digit scoring games this year ... Has seen more time in the last two games after playing less than 20 minutes in the prior four outings ... He had 8 points on 3-of-3 shooting at UNM, including a soaring, game-tying tipin with 3.8 seconds remaining ... He had not scored in the prior four games with more limited time and took only seven combined shots in those four games ... Played a career-low nine minutes vs. Wyoming ... He was 5-of-6 from the floor vs. Weber State ... He has made 19 treys this year, fourth on the team ... Has tied career-high 2 blocks against both Oklahoma State and USC ... Had career-best 7 assists vs. SUU, adding season-high 14 points.

PRESEASON CAPSULE: Woodberry returns for his senior campaign after starting 26 of 32 games in his first season at BYU last year ... An excellent defender with good speed, he led the team with 46 steals (1.4 spg) while dishing out a team-high 80 assists (2.5 apg) ... He was fifth in scoring at 6.3 ppg ... He made 36 three-point shots (1.1 per game) last year ... He transferred from Dixie State College (St. George, Utah) where he helped the Rebels earn a 34-3 record and the 2002 NJCAA National Championship, earning second-team All-Scenic West Athletic Conference honors after leading the Rebels in assists (3.6), steals (2.0), three-point field goals (73) and free throw percentage (.815) ... He played at Portland as a freshman.



SUMMER TOUR IN AUSTRALIA: Woodberry averaged 7.8 ppg, 2.7 rpg, 1.8 apg and 1.8 spg in 23.1 minutes.

JUNIOR(2002-03): A solid defender, he started in 26 of 32 games and led BYU in assists (2.5) and steals (1.4) ... had his best game at CSU with 17 points, 5 assists and 5 steals ... also had 5 steals with a season-high 6 rebounds at Wyoming ... held Wyoming's Jay Straight to 2-10 shooting ... was effective when guarding Ruben Douglas, the nation's leading scorer, in BYU's MWC Tournament win ... had an 11-point, 5-assist effort at UNM ... struggled with his shot early but finished the year strong ... had 7 double figure scoring games, including three of the last six.

BEFORE BYU(DIXIE STATE): Woodberry helped Dixie State College (St. George, Utah) to a 34-3 record and the 2002 NJCAA National Championship ... named second-team All-Scenic West Athletic Conference ... led the Rebels in assists (3.6), steals (2.0), three-point field goals (73) and free throw percentage (.815) ... shot 41.2 percent from the floor, including 41 percent on threes, while averaging 11.4 points and 2.9 rebounds per contest ... came to Dixie after sitting out a year after his freshman season at Portland ... coached by Jeff Kidder.

(UNIVERSITY OF PORTLAND): Played in 28 games, including five starts ... had season-high 10 points vs. San Jose State and Loyola Marymount ... had eight points and season-best four assists in 20 minutes vs. Rice ... also had four assists vs. Loyola-Chicago and Loyola Marymount ... grabbed a season-high six rebounds vs. Seattle ... made a three in 16 games, including eight consecutive contests... played 20 minutes or more in nine games ... faced five teams who are on BYU's 2002-03 schedule, including Pepperdine, San Diego, San Francisco. Rice and Idaho State.

(HIGH SCHOOL): Prepped at Trevor G. Browne High School in Phoenix ... coached by Mike Ellsworth ... played for Arizona Stars club team coached by Brad Pinter.

PERSONAL: Born in September 1980 ... a Phoenix, Ariz., native ... mother is Betty Cole ... has two brothers ... ... worked in student government in high school ... health science major.

Kevin Woodberry – 2	2003-04	Gam	e-by-(	Same																	
Opponent SOUTHERN UTAH UNIVERSITY at California UTAH VALLEY STATE COLLEGE at BOISE STATE vs Oklahoma State University WESTERN ORECON SOUTHERN CALIFORNIA WEBER STATE UNIVERSITY at Utah State vs Idaho State at Santa Clara SAINT MARYS COLLEGE at NC State Wolfpack at SAN DIEGO STATE COLORADO STATE COLORADO STATE UNIV OF WYOMING at Air Force at New Mexico at Utah	Date 11-21-03 11-26-03 11-26-03 12/2003 12/2003 12/10/03 12/10/03 12/10/03 12/10/03 12/20/03 12/20/03 12/20/03 12/20/03 12/20/03 12/20/04 01/07/04 01/12-04 01/17/03 1/19/04 1/24/04 01-26-04 01/31/04	GS Min * 27 * 34 * 29 * 33 33 * 16 21 21 23 21 * 21 19 32 10 10 18 9 9 177 24 21	TOTAL FGFGA 5 8 2 9 2 4 3 4 3 6 2 6 0 0 0 0 1 0 1 0 2 3 3 1 4	Pet 8 .625 .625 .625 .625 .625 .625 .625 .625	2 2 0 2 1 2 3 3 3 1 1 0 0 0 0 0 0 0 0 0 0 0 0 0 0 0	GA F 3 .6 6 .33 .6 1 .0 3 .6 3 3 4 .5 7 4 .7 7 4 .7 7 2 .5 6 .1 1 5 .2 0 .0 3 3 3 3 .0 0 .0 0 .0	67 2 33 00 00 0 667 0 333 0 00 0 550 2 550 0 00 0 00 0 00 0 00 0	1 0 0 0 2 0 2 0 0 4 0 0 0 0 0 0 0 0 0 0 0	Pct 1.000 .000 .000 .000 .000 .000 .000 .0		DUNDS Def 0 3 0 2 0 2 0 2 1 3 3 0 2 1 0 0 1 0	S Tot 1 3 0 2 0 2 1 2 1 3 3 4 4 1 3 3 3 2 1 0 2 0 0 2 0 0 0 0 0 0 0 0 0 0 0 0 0	Avg 1.0 2.0 1.3 1.5 1.2 1.3 1.3 1.4 1.5 1.7 1.7 1.8 1.9 1.8 1.7 1.7	PF 1 0 4 1 2 2 3 3 2 2 2 2 1 2 2 2 0 0 2 0 1 3	FO 0 0 0 0 0 0 0 0 0 0 0 0 0 0 0 0 0 0 0	A 7 0 3 1 3 3 4 4 3 1 1 1 1 1 3 0 0 1 0 1 0 1	TO 2 2 2 3 3 1 1 2 2 2 1 1 2 2 0 0 1 0 0 0 1 0	Blk 0 1 0 0 2 0 0 0 0 0 0 0 0 0 0 0 0 0 0 0	Stl 1 1 1 1 2 1 1 1 0 3 3 0 0 0 0 0 1 0 0 0 1 0 0 0 1 0 0 0 0	Pts 14 6 4 8 7 6 11 13 5 5 3 3 2 2 5 0 0 0 0 0 8 8 2	Avg 14.0 10.0 8.0 8.0 7.8 7.5 8.6 8.2 7.9 7.5 7.0 6.8 6.4 5.9 5.6 5.2 5.4 5.2
Totals		5 429	36 83	.434	21	52 .4	04 6	11	.545	7	24	31	1.6	30	0	34	24	6	13	99	5.2
WOODBERRY VS. UNIV	<b>Games -</b> 2	1 22.5	3 9	.333	3	5 .60	00 2	5	.400	0	3	3	1.5	5	0	2	5	1	2	11	5.5

#### **CAREER HIGHS:**

POINTS: 17 at CSU (2003) FG MADE: 6 at CSU (2003) FG ATT: 13 vs. St. Bon. (2003) FG%: .833 (5-6) vs. Weber St. (2004) 3FG MADE: 3 (6 times) last vs.

Weber St. (2004)

3FG ATT: 9 at San Fran. (2003) 3FG%: .750 (3-4) vs. USC (2004), vs. Weber State (2004)

FT MADE: 4 vs.CSU, UNM(2003) FT ATT: 6 v.San Diego,USU(2003) FT %: 1.000 (4-4) vs. CSU, UNM

(2003)

REB: 6 vs. Air Force, at Wyoming (2003)

ASSISTS: 7 vs. SUU (2004) STEALS: 5 at Wyoming, at CSU BLOCKS: 2 (3 times) last v USC (2004) MINUTES: 36 vs. CSU (2003)

W00DBERF	RY C	ARE	ER 1	гота	LS																					
YEAR	GP	GS	MIN	AVG	FG	FGA	PCT	3FG	FGA	PCT	FT	FTA	PCT	0FF	DEF	T0T	AVG	PF	F0	Α	AVG	T0	BLK	STL	PTS	AVG
2002-03	32	26	822	25.7	62	175	.354	36	113	.319	41	68	.603	6	65	71	2.2	52	0	80	2.5	57	8	46	201	6.3
2003-04	19	5	429	22.6	36	83	.434	21	52	.404	6	11	.545	7	24	31	1.6	30	0	34	1.8	24	6	13	99	5.2
Career Totals	51	31	1251	24.5	98	258	.380	57	165	.345	47	79	.595	13	89	102	2.0	82	0	114	2.2	81	14	59	300	5.9



#### MIKE ROSE / 6-2 • 180 • freshman • combo guard

SEASON NOTES: Rose can provided instant offense ... He set new BYUthree-point record with 8 treys against Southern Utah in his college debut, totaling 26 points ... He had 14 points, hitting 5 threes, against Western Oregon ... He was a perfect 4-for-4 from the floor, including 3-of-3 on treys for 11 points in nine minutes vs. USC ... He scored 10 points, all in his 11 first-half minutes when he made 3-of-4 treys, and played 22 minutes vs. CSU ... He has made 23 threes this year, second on the team ... He is shooting .489 from behind the arc, which ranks second among MWCplayers ... scored 9 points in 19 minutes at Air Force.

PRESEASON CAPSULE: Rose is an excellent shooting combo guard out of Spring Woods High School in Houston Texas ... A strong scoring threat, he has range well beyond the three-point arc, can create his own shot and score off the dribble ... He shot 48 percent on threes while leading all Texas 5A schools with 108 treys ... He averaged 21.8 points, 4.5 rebounds and 5.0 assists his senior season playing both the point and shooting guard positions ... He utilizes a 37-inch vertical to shoot over taller defenders with a quick release at top of his leap and can dunk off either foot ... He has played with and against many of the nation's top players as a four-year member of the Houston Hoops AAU team ... He could have an impact in his first season after deciding not to redshirt.



BEFORE BYU (Spring Woods HS): A four-year varsity starter, Rose averaged 21.8 points (5th in the All-Greater Houston Area), 4.5 rebounds and 5.0 assists as a senior splitting time between the point (15 games) and shooting guard (20 games) positions at Spring Woods High School in Houston ... being the team's biggest threat, he was moved from the point to the shooting guard spot to keep teams from double-teaming him at midcourt ... shot 52 percent from the floor, including 48 percent from three point range while leading Texas 5-A schools with 108 treys ... a preseason All Greater Houston First Team selection, he was named second-team All-State and first-team All-District 21 and first-team All-Pistrict 21 and senior ... team MVP his junior and senior seasons, he was a three-time first-team All-District 21 5A selection after being named District 21 Freshman of the Year ... was the District 21 Don Coleman Scholarship winner ... his team finished 20-15 his final season ... helped team to second-place District 21 finishes as a sophomore and junior ... averaged 16.3 points, five rebounds and three assists playing shooting guard as a junior ... lettered in track once and was a four-time letterwinner in golf, earning team MVP honors his senior season;

(Houston Hoops AAU): Rose played four years on the Houston Hoops summer AAU team that features some of the nation's top recruits ... As the team's starting shooting guard, Rose averaged 14 points and helped the team earn a No. 1 national rating for much of the summer of 2002.

PERSONAL: Rose was born Oct. 18, 1984 ... parents are Gordon and Sharon ... has two brothers, Greg (21) and Jordan (16) ... ranked sixth in his class of 365 seniors ... was recruited by Houston, St. Louis, Utah State, Colorado State, Texas A&M, Tennessee and Illinois ... is the nephew of BYU Associate Head Coach Dave Rose ... open major.

Mike Rose – 2003-04	4 Game-	·by-Ga	me																					
			TO	ΓAL		3.	PTS					RFR	OUND	S										
Opponent	Date	GS Min	FGF		Pct	3FGF		Pct	FT I	FTA		Off	Def	Tot	Avg	PF	FO.	Α	TO	Blk	Stl	Pts	Avg	
SOUTHERN UTAH UNIVERSITY	11-21-03	22	9	16	.563	8	13	.615	0	0	.000	1	1	2	2.0	0	0	6	1	0	1	26	26.0	
at California	11-26-03	4	ŏ	0	.000	ŏ	0	.000	ŏ	ŏ	.000	Ô	Ô	õ	1.0	ŏ	ŏ	ŏ	2	ŏ	Ô	Õ	13.0	
UTAH VALLEY STATE COLLEGE	11/29/03	13	ĩ	2	.500	Õ	ĩ	.000	Õ	Õ	.000	Õ	ĩ	ĩ	1.0	Õ	Õ	Õ	2	Õ	Õ	2	9.3	
at BOISE STATE	12/2/03	10	0	4	.000	0	2	.000	0	0	.000	0	0	0	0.8	0	0	0	0	0	1	0	7.0	
vs Oklahoma State University	12/06/03	DNP - c	oaches	decis	ion																			
WESTERN OREGON	12/10/03	18	5	10	.500	4	5	.800	0	0	.000	1	4	5	1.6	1	0	0	0	1	0	14	8.4	
SOUTHERN CALIFORNIA	12/13/03	9	4	4	1.000	3	3	1.000	0	0	.000	0	0	0	1.3	1	0	0	1	0	0	11	8.8	
WEBER STATE UNIVERSITY	12/20/03	8	0	2	.000	0	2	.000	1	3	.333	0	2	2	1.4	1	0	0	0	0	0	1	7.7	
at Utah State	12-23-03	5	1	2	.500	1	2	.500	0	0	.000	0	0	0	1.3	0	0	0	0	0	0	3	7.1	
vs Idaho State	Dec. 29	6	1	3	.333	1	3	.333	0	0	.000	1	1	2	1.3	0	0	0	1	0	0	3	6.7	
at Santa Clara	Dec. 30	1	0	0	.000	0	0	.000	0	0	.000	0	0	0	1.2	0	0	0	0	0	0	0	6.0	
SAINT MARY'S COLLEGE	01/02/04	2	0	1	.000	0	1	.000	0	0	.000	0	0	0	1.1	0	0	0	0	0	0	0	5.5	
at NC State Wolfpack	01/07/04	6	,1	, 2	.500	1	2	.500	0	0	.000	0	0	0	1.0	0	0	0	0	0	0	3	5.3	
at San Diego State	1-12-04	DNP - c						***			F00				1.0							10	- 0	
COLORADO STATE	01/17/03	23	3	9	.333	3	6	.500	1	2	.500	0	1	1	1.0	2	0	2	0	0	0	10	5.6	
UNIV OF WYOMING	1/19/04	4	0	0	.000	0	0	.000	0	0	.000	0	Ü	0	0.9	2	0	0	0	0	0	0	5.2	
at Air Force	1/24/04	19 3	2	0	.286	2	0	.286	3	3	1.000	0	Ü	0	0.9	1	0	0	0	0	0	9	5.5	
at New Mexico	01-26-04					U	U	.000	0	0	.000	U	U	0	0.8	1	0	1	U	U	U	0	5.1	
at Utah	1-31-04	DNP - c	oacnes	decisi	ion																			
Totals		0 153	27	62	.435	23	47	.489	5	8	.625	3	10	13	0.8	9	0	9	8	1	2	82	5.1	
POCE III INIII	T																							
ROSE VS. UNLV	First Game																							

#### **CAREER HIGHS:**

POINTS: 26 vs. SUU (2004)
FG MADE: 9 vs. SUU (2004)
FG ATT: 16 vs. SUU (2004)
FG%: 1.000 (4-4) vs. USC (2004)
3FG MADE: 8 vs. SUU (2004)
3FG ATT: 13 vs. SUU (2004)
3FG%: 1.000 (3-3) vs. USC (2004)
FT MADE: 3 at AFA (2004)
FT ATT: 3 vs. Weber St., at AFA (2004)

FT %: 1.000 (3-3) at AFA (2004)

REB: 5 vs. WOU (2004)
ASSISTS: 6 vs. SUU (2004)
STEALS: 1 vs. SUU, at Boise State

(2004) BLOCKS: 1 vs. WOU (2004)

BLOCKS: 1 vs. WOU (2004) MINUTES: 23 vs. CSU (2004)



. . . . . . .

#### JAKE SHOFF / 6-9 • 265 • senior • forward/center

SEASON NOTES: Shoff has had limited minutes while coming back from injuries and getting into playing condition ... played 16 minutes at Utáh with Jared Jensen missing the game, scoring a season-high 4 points for the sixth time this year, including 2-for-2 shooting while adding 3 rebounds ... played 10 minutes with 4 points vs. Wyoming after sitting out vs. CSU due to illness ... tied season-high four points and grabbed five rebounds in 14 minutes vs. SDSU ... had three rebounds, two on the offensive glass, in eight minutes at NCState ... made valuable contribution with four points and four rebounds in 18 minutes vs. Saint Mary's ... played crucial role in a season-high 28 minutes (BYU career best) at Santa Clara, grabbing a career-high 12 rebounds and equaling a season-best four points ... after 12 occasions when he made one steal in a game, Shoff tallied a career-best four thefts against his former team Weber State ... had career-best two blocks vs. USC while adding five rebounds and three points in 12 minutes.

PRESEASON CAPSULE: Shoff could be a significant factor in the post in 2003-04 ... He played in 30 of 32 games with two starts last season despite being hampered all season by a back injury ... A strong rebounder and underestimated offensive player, he shot 61 percent from the floor and averaged three rebounds in his 10 minutes per game last year while adding 2.6 ppg ... He is a transfer from Weber State University (Ogden, Utah) who sat out the 2001-02 season as a redshirt because of NCAA transfer rules ... A strong physical player inside, he was third in the nation in average rebounds per minute played in 2000-01 at Weber State ... Aggressive with good size and agility, he makes an impact on the game even when logging limited minutes ... If further injury problems don't persist, he should play a bigger role for the Cougars in his senior season.



SUMMER TOUR IN AUSTRALIA: Shoff averaged 4.5 ppg, 4.5 rpg, 0.2 apg and 0.8 spg in 15.3 minutes.

JUNIOR (2002-03): Shoff did not practice or play for the better part of the practice season due to back problems ... saw his first action vs. Kansas State and was active, pulling down four rebounds in his 13 minutes ... played in all games but the opener vs. Toledo and vs. Rice ... played double-digit minutes in 13 games ... got a start at Weber State and vs. UConn in the NCAA Tournament ... played a season-high 27 minutes at Wyoming and was key contributor to the win with 10 rebounds and 2-2 shooting ... had 10 boards vs. CSU and also played a key role at CSU, making a key play by going into the stands to save a ball late in the game, allowing BYU to use valuable time off the clock before Shoff finished the possession by drawing a foul and converted a free throw ... had 6 rebounds at CSU ... with starter Rafael Araujo in foul trouble against USD, Shoff scored 4 points with 1 rebound and 1 steal in 9 minutes while playing a key defensive role on USD center Jason Keep, helping hold USD's leading scorer nearly 11 points below his average ... was one of BYU's most effective players at USF, with 9 points, 3 rebounds in 9 minutes, on 2-3 shooting and a perfect 5-5 from the line ... set a personal-best 15 points on 6-for-6 shooting and 5 boards in just 12 minutes vs. Pepperdine.

REDSHIRT (2001-02): Shoff practiced with the team while redshirting due to transfer rules.

BEFORE BYU(WEBER STATE): Shoff started 19 of 28 games as a sophomore last year at Weber State, scoring 7.4 points and pulling down a team-best 6.0 rebounds ... shot 56 percent from the floor ... served a mission for the Church of Jesus Christ of Latter-day Saints to Honduras after his freshman year ... averaged 5.5 points and 4.6 rebounds his freshman season with the Wildcats.

(AMERICAN FORK HIGH SCHOOL): Shoff averaged 16 points, 10 rebounds and four assists his senior year at American Fork High School ... one of three players, including former Cougar teammate Jon Carlisle, to earn Region 4 Tri-Player of the Year honors.

PERSONAL: Born September 1978 in Biloxi, Miss. ... parents are Carl and Mary Ann Shoff... served two-year mission for the Church of Jesus Christ of Latter-day Saints to Honduras ... married the former Emily Criddle Oct. 26, 2001 ... son Zachary Jacob was born July 13, 2003 ... recruited by Utah, Pepperdine, Weber State, San Francisco, Utah State ... recreation management major.

			TO	ΆL			PTS					REB	OUND	S									
pponent		GS_Min	FG I		Pct	3FG F	GA	Pct	FT	FTA	Pct	Off	Def	Tot	Avg	PF	F0	Α	TO	Blk	Stl	Pts	I
ÚTHERN UTAH UNIVERSITY California	11-21-03 11-26-03	DNP - o	ut injui O	y 1	.000	0	0	.000	0	0	.000	0	0	0	0.0	3	0	1	3	0	0	0	(
TAH VALLEY STATE COLLEGE	11-29-03	DNP - o	oaches	decisi		rom inj	uries)		-	-		-	-	-		-	-	-	-	-	-	-	
BOISE STATE	12/2/03	1	0	0	.000	0 "	0	.000	0	0	.000	0	0	0	0.0	1	0	0	0	0	0	0	(
Oklahoma State University	12/06/03	9	1	2	.500	0	0	.000	2	2	1.000	1	1	2	0.7	4	0	0	0	0	1	4	
ESTERN OREGON OUTHERN CALIFORNIA	12/10/03 12/13/03	12 12	0	0	.000	0	0	.000	3	4	.250 .750	0	0 5	1 5	0.8 1.6	2	0	0	0	0	0	3	
EBER STATE UNIVERSITY	12/13/03	12	0	0	.000	0	0	.000	0	0	.750	0	0	0	1.6	5	0	0	3	0	4	0	
Utah State	12-23-03	7	0	ő	.000	ő	0	.000	ő	0	.000	ő	ő	ő	1.1	2	Ô	õ	0	0	0	0	
Idaho State	Dec. 29	12	ŏ	ŏ	.000	ŏ	ŏ	.000	ŏ	ŏ	.000	ĭ	ĭ	2	1.3	2	ŏ	ĭ	1	ŏ	ŏ	ŏ	
Santa Clara	Dec. 30	28	2	5	.400	0	0	.000	0	0	.000	2	10	12	2.4	5	1	0	1	1	1	4	
AINT MARYS COLLEGE	01/02/04	18	2	2	1.000	0	0	.000	0	1	.000	0	4	4	2.6	2	0	1	1	0	1	4	
NC State Wolfpack SAN DIFGO STATE	01/07/04 01-12-04	8 14	0	1	.000	0	0	.000	0	0	.000 1.000	2	1 2	3	2.6 2.8	3	0	0	4	0	0	0	
DLORADO STATE	01-12-04	DNP - il	lnoce	3	.333	U	U	.000	۵	۷	1.000	3	۵	3	۵.٥	۷	U	1	1	U	U	4	
NIV OF WYOMING	1/19/04	10	2	3	.667	0	0	.000	0	2	.000	1	1	2	2.8	4	0	0	0	0	0	4	
Air Force	1/24/04	3	õ	ŏ	.000	ŏ	ŏ	.000	ŏ	õ	.000	Ô	Ô	0	2.6	0	ŏ	0	0	ŏ	0	Ô	
New Mexico	01-26-04	4	0	0	.000	0	0	.000	0	1	.000	0	2	2	2.5	2	0	0	0	1	0	0	
Utah	01/31/04	16	2	2	1.000	0	0	.000	0	0	.000	2	1	3	2.6	0	0	0	0	0	0	4	
als		0 177	10	19	.526	0	0	.000	8	16	.500	13	28	41	2.6	38	2	6	15	4	8	28	

#### **BYU CAREER HIGHS:**

POINTS: 15 vs. Pepperdine (2003) FG MADE: 6 vs. Pepperdine (2003) FG ATT: 6 vs. Pepperdine (2003) FG%: 1.000 (6-6) vs. Pepperdine

3FG MADE: --

3FG ATT: 1 vs. Air Force (2003) 3FG%: .000 (0-1) vs. AFA (2003) FT MADE: 5 at San Fran. (2003) FT ATT: 6 vs. Pepperdine (2003) FT %: 1.000 (5-5) at San Fran. (2003)

REB: 12 at Santa Clara (2004) ASSISTS: 2 vs. Utah State (2003),

vs. Weber State (2004)

STEALS: 4 vs. Weber State (2004) BLOCKS: 2 vs. USC (2004)

MINUTES: 28 at Santa Clara (2004)

SHOFF CAR	EER	T0T	TALS	;																						
YEAR (D1 SCHOOL)	GP	GS	MIN	AVG	FG	FGA	PCT	3FG	FGA	PCT	FT	FTA	PCT	0FF	DEF	T0T	AVG	PF	F0	Α	AVG	T0	BLK	STL	PTS	AVG
1997-98 (Weber S	t.) 27	5	433	16.0	57	101	.564	0	1	.000	35	54	.648			123	4.6	64	3	23	0.9	32	5	16	149	5.5
2000-01 (Weber S	t.) 28	19	475	17.0	74	132	.561	0	0	.000	58	89	.652	62	106	168	6.0	80	1	16	0.6	37	3	10	206	7.4
2002-03 (BYU)	30	2	314	10.4	28	46	.609	0	1	.000	21	33	.636	35	54	89	3.0	46	1	8	0.3	14	0	10	77	2.6
2003-04 (BYU)	16	0	177	11.1	10	19	.526	0	0	.000	8	16	.500	13	28	41	2.6	38	2	6	0.4	15	4	8	28	1.8
TOTAL	101	26	1399	13.9	168	298	.564	0	2	.000	122	192	.635			421	4.2	228	7	53	0.5	98	12	44	460	4.6



#### TERRY NASHIF / 5-10 • 165 • junior • point guard

SEASON NOTES: Nashif did not play at Utah Saturday (mononucleosis) ... his status is week-to-week ... He has played double-digit minutes in eight contests ... He started at Air Force and had 2 points, 2 steals and 1 aassist in 13 minutes ... He had a career-best 6 rebounds and added 4 points and 3 assists in only 8 minutes on a sore ankle vs. CSU ... He provided a spark in 12 minutes at SDSUbefore leaving with an injured ankle ... He dished out a career-best 8 assists against Idaho State at the Cable Car Classic in 18 minutes ... He had season-high 21 minutes and 6 points vs. Western Oregon.

PRESEASON CAPSULE: Nashif is a solid floor leader with experience who will compete for playing time at the point ... He has been the primary backup the past two seasons ... He made six starts and averaged 14.7 minutes playing in all 32 games last year after averaging 2.9 minutes in 21 games his freshman season behind senior starter and BYU assist record-holder Matt Montague ... A smart player and good distributor of the ball, he led BYU in asssists (3.0) and ranked first among MWC players in Assist/TO Ratio during league games last year ... He averaged 2.2 assists overall while adding 2.1 ppg ... He has a nice shot from three-point range and is perhaps BYU's best ballhandler.

SUMMER TOUR IN AUSTRALIA: Nashif averaged 2.7 ppg, 1.2 rpg, 4.3 apg and 0.3 spg in 19.5 minutes.

SOPHOMORE (2002-03): Nashif played in every game and started in six contests, averaging 14.7 minutes per game ... a good playmaker, in MWC games he led BYU in asssists (3.0) and ranked first among MWC players in Assist/TO Ratio ... got his first-ever start vs. Idaho State, playing 27 minutes, hitting a trey and dishing out 3 assists with 3 rebounds. ...guarding UNLV's Marcus Banks, who went onto become an NBA first-round draft selection, he had career highs of 2 blocks and 7 assists (1 turnover), adding 4 boards in Provo ... set career highs in points (11), FG (3), 3FG (3), 3FGA (3), FG% and 3FG% (3-3), and minutes played (30) at SDSU in BYU's win ... in the win, he helped BYU start fast, hitting three treys as BYU hit its first seven threes of the game ... his 3-3 treys was the first time a Cougar has been perfect on at least three attempts since Daniel Bobik went 4-4 at Memphis in the 2002 NIT ... hit a timely trey in the late-going at CSU and silenced UNM fans with a trey after a Ruben Douglas dunk got the crowd going ... tied his career-high 7 assist at UNM without a turnover.

FRESHMAN(2001-02): Nashif was the only true point guard backing up Matt Montague after the loss of Shawn Opunui to injury in the eighth game of the year ... with starter Matt Montague playing a team-high 37 minutes per game Nashif averaged 2.9 minutes while appearing in 21 games ... played one minute or less in nine games ... averaged 0.5 points, 0.4 rebounds and 0.5 assists per game ... equalled his season high playing 10 minutes vs. Southern Utah, recording a high of 3 rebounds ... played 10 minutes against Fort Lewis, and had 2 points and 3 assists ... had 3 points, going 3-6 from the line, while playing five minutes vs. CSUN ... set a career high with 4 points in 4 minutes at Wyoming, going 4-4 from the line, a career-best percentage and personal best in free throws made... scored two points on two free throws in 2 minutes vs. UC Irvine in the NIT First Round victory.

BEFORE BYU: Nashif was honorable mention All-USA by USA Today as a senior at Evergreen High School in Vancouver, Wash. ... lettered three times in basketball (sophomore-senior), twice in football (junior-senior) and once in tennis (senior) ... was named to the first-team all-state tournament team in 1999 while leading all players in assists at the state tournament ... was second-team all-state tournament as a junior ... selected KVAW radio Athlete of the Year and Columbian (Vancouver, Wash.) Player of the Year ... member of the all-league team ... led league in assists ... Evergreen's Defensive Player of the Year ... team captain ... played for Emerald City Pioneers AAU team the summer of 1998 ... was two-time all-league player in football and recognized as member of all-state game team as a senior ... received honors as Evergreen High School Student of the Year and Scholar Athlete of the Year ... maintained 4.0 GPA ... was Student Body President ... coached by John Triplett.

PERSONAL: Born July 1980 in Vancouver, Wash. ... parents are Bruce and Kathy Nashif ... served a mission for the Church of Jesus Christ of Latter-day Saints to Columbia, S.C., returning in July 2001 ... recruited by Harvard and Portland State ... physical education major.

Terry Nashif – 2003	-04 Gan	ne-by-	Gan	ne																				
Opponent SOUTHERN UTAH UNIVERSITY at California UTAH VALLEY STATE COLLEGE at BOISE STATE vs Oklahoma State University WESTERN ORECON SOUTHERN CALIFORNIA WEBER STATE UNIVERSITY at Utah State vs Idaho State at Santa Clara SAINT MARY'S COLLEGE at NC State Wolfpack at SAN DIEGO STATE COLORADO STATE UNIV OF WYOMING at Air Force at New Mexico at Utah	Date 11-21-03 11-28-03 11/2903 12/2903 12/0803 12/1903 12/1903 12/1903 12/1903 12/2903 12/2903 12/2903 12/2904 11/07/04 11/24/04 11/24/04 11/24/04 11/24/04 11-31-04	GS Min 13 14 16 5 1 21 4 13 2 18 8 1 3 3 3 12 8 8 * 13 DNP - C	FGF 0 1 0 0 0 2 0 0 0 0 1 0 0 0 0 1 0 0 0 0	1 1 2 0 0 0 4 1 2 0 3 0 1 2 0 1 0 1 0 1 0 1 0 1 0 1 0 1 0 1 0	Pct .000 .000 .000 .000 .000 .000 .000 .0	3-3FGF 0 1 0 0 0 0 1 0 0 0 0 1 0 0 0 0 0 0 0 0	PTS GA 0 1 2 0 0 2 0 1 0 3 3 0 0 1 2 0 0 0 0 1 0 0 0 0 0 0 0 0 0 0 0	Pct .000 1.000 .000 .000 .000 .000 .000 .0	FT 0 0 0 0 0 0 1 1 1 0 0 0 0 0 0 2 2 2 0 0 0 0	FTA 0 0 0 0 0 0 1 2 0 0 0 0 0 0 0 0 0 0 0 0	Pct .000 .000 .000 .000 .000 .000 .000 .0	REB Off 0 0 0 0 0 0 0 0 0 0 0 0 0 0 0 0 0 0	OUND Def 3 2 1 0 0 0 4 4 0 0 0 1 1 0 1 6 0 0 0 0 0 0 0 0 0 0 0 0	S Tot 3 2 1 0 0 0 4 0 1 0 1 0 1 6 1 0 0 0	Avg 3.0 2.5 2.0 1.5 1.2 1.7 1.4 1.2 1.1 1.0 1.0 1.3 1.3 1.2 1.2	PF 5 1 1 0 1 2 0 1 1 4 4 0 0 0 0 1 1 1 0 0 2 0	FO 1 0 0 0 0 0 0 0 0 0 0 0 0 0 0 0 0 0 0	A 1 2 1 0 0 0 3 1 1 2 0 0 8 0 0 0 0 2 3 1 1 0 0 0 0 0 0 0 0 0 0 0 0 0 0 0 0 0	TO 2 2 1 0 1 2 1 1 0 0 0 0 0 0 0 0 0 0 0 0	Blk 0 0 0 0 0 0 0 0 0 0 0 0 0 0 0 0 0 0 0	Stl 1 0 0 1 0 1 0 1 0 0 0 1 1 0 0 0 0 1 1 0	Pts 0 3 0 0 0 0 6 1 0 0 0 0 2 4 0 0 2 0	Avg 0.0 1.5 1.0 0.8 0.6 1.5 1.4 1.3 1.2 1.4 1.3 1.2 1.1 1.1 1.1 1.3 1.3	
Totals		1 162	6	21	.286	3	13	.231	7	9	.778	2	19	21	1.2	20	1	25	10	1	9	22	1.2	
NASHIF VS. UNLV	Games - 4	1 10.8	1	6	.167	0	0	.000	0	0	.000	0	6	6	1.5	7	0	11	4	2	1	2	0.5	

#### **CAREER HIGHS:**

POINTS: 11 at SDSU (2003) FG MADE: 3 vs. UCSB, at SDSU (2003)

FG ATT: 6 vs. UNLV (2003) FG%: 1.000 (3-3) at SDSU (2003) 3FG MADE: 3 at SDSU (2003) 3FG ATT: 3 at SDSU (2003), vs.

ISU at Cable Car (2004) 3FG%: 1.000 (3-3)at SDSU(2003)

FT MADE: 6 vs. Rice

FT ATT: 6 vs. CSUN (2002), Rice FT %: 1.000 (6-6) vs. Rice REB: 6 vs. CSU(2004)

ASSISTS: 8 vs. Idaho State

at Cable Car (2004)


STEALS: 3 at AFA BLOCKS: 2 vs. UNLV MINUTES: 30 at SDSU (2003)

NASHIF C	AREI	ER 1	ГОТА	LS																						
YEAR	GP	GS	MIN	AVG	FG	FGA	PCT	3FG	FGA	PCT	FT	FTA	PCT	0FF	DEF	TOT	AVG	PF	F0	Α	AVG	T0	BLK	STL	PTS	AVG
2001-02	21	0	60	2.9	1	3	.333	0	2	.000	9	12	.750	0	9	9	0.4	9	0	10	0.5	9	0	2	11	0.5
2002-03	32	6	470	14.7	21	61	.344	10	26	.385	17	23	.739	5	47	52	1.6	43	0	68	2.1	23	3	18	69	2.2
2003-04	18	1	162	9.0	6	21	.286	3	13	.231	7	9	.778	2	19	21	1.2	20	1	25	1.4	10	1	9	22	1.2
Career Totals	71	7	692	9.7	28	85	.329	13	41	.317	33	44	.750	7	75	82	1.2	72	1	103	1.5	42	4	29	102	1.4



#### GARNER MEADS / 6-8 • 230 • redshirt freshman • forward

SEASON NOTES: Meads has seven starts this year, including five of the last six games ... He ranks second among MWC players in field goal percentage in MWC games ... He has played double-digit minutes in 13 games this year, including seven of the last eight ... He scored 10 points at Utah, all in the first half, and added 5 rebounds, 1 assist, 1 steal and 1 blocked shot while logging a career-best 29 minutes ... He came off the bench at Air Force, scoring 5 points and grabbing 5 rebounds in 11 minutes ... He recorded his first double-double with career highs of 13 points and 10 rebounds vs. Wyoming, going 6-for-9 from the floor in 26 minutes ... He went 2-for-3 in 11 minutes vs. CSU, scoring 4 points with 2 rebounds ... He started and played well at SDSUwith a 10 points, going 4-of-6 from the floor, along with 4 rebounds in 26 minutes on the floor ... against Oklahoma State he had 7 rebounds, including a key offensive rebound, and 6 points while playing 26 minutes ... After that game he sat out the next game, vs. Western Oregon, and played only five minutes against USC, resting from an injury ... He returned to double-digit minutes with 19 minutes against Weber State, scoring a seven points.



PRESEASON CAPSULE: A heavily recruited McDonald's All-American, Meads saw his first action as a Cougar during the team's summer trip to Australia in August ... He entered his first year with BYU in 2000-01 after selecting the Cougars over Stanford and Utah ... He suffered a punctured-lung injury the first week of practice and ended up deciding to redshirt ... He left to serve a two-year LDS Church mission at the semester,

splitting his redshirt season between the fall of 2000 and the winter of 2003 ... He returned from his mission in Edmonton, Alberta, Canada in February 2003 ... He is an outstanding student-athlete who has the potential to be a leader on and off the floor ... He has an opportunity to make an impact on the program this season with his strong work ethic and competitive desire ... He can bang inside but also has a nice mid-range game ... He averaged 21 points, 8.5 rebounds and 6 assists at Brighton HS.

SUMMER TOUR IN AUSTRALIA: Meads averaged 9.3 ppg, 6.0 rpg, 0.3 apg and 1.0 spg in 18.6 minutes.

REDSHIRT (2002-03): Meads had knee surgery after completing high school, which limited his basketball until late summer entering his first year at BYU ... suffered a punctured-lung injury the first week of practice and ended up deciding to redshirt, leaving to serve a two-year LDSChurch mission at the semester.

BEFORE BYU: Three-time all-state forward at Brighton High School ... was named a McDonald's All-American, Parade Magazine Third Team All-American and U.S. Team selection for the Capital Classic ... is one of only four Utah high school players to be invited to play in the McDonald's All-America game ... named the Salt Lake Tribune 5A MVP, Deseret News Utah Mr. Basketball, Gatorade Utah Player of the Year, Rival.com Utah Player of the Year, Utah Tipoff Club Frank Layden Player of the Year and Region III MVP as a senior ... earned academic all-region honors ... selected first-team all-state as a junior and senior and second-team all-state as a sophomore ... three-time first-team all-region III selection and region MVP as a senior ... named to the all-tournament team at the Reno Invitational and selected to the Adidas Camp All-American Team ... three-year starter and four-year letterman ... averaged 15 points and 6 rebounds as a sophomore, 16.8 points and 7 rebounds as a junior and 21 points, 8.5 rebounds and 6 assists as a senior ... led Brighton High School to the 5A state championship game as a senior ... was a two-time team MVP ... prepped with fellow BYU recruit Jesse Pinegar ... coached by Jim Jimas ... listed by Pac-West Hoops as the top-rated power forward among seniors in the west and was rated by Midwest Hoops as the No. 2 center in the country behind only Zach Randolph ... recruited by schools including Stanford, Utah, Syracuse, Kentucky, UCLA, Arizona and Notre Dame.

PERSONAL: Born September 1981 in Salt Lake City ... parents are Garner and LeeAnn Meads ... has three sisters and two brothers ... enjoys playing the piano, cars, Sony PlayStation, swimming, water skiing and snow skiing ... was the student body historian at Brighton High his senior year and class vice president as a sophomore ... undeclared major but interested in business.

Garner Meads – 200	3-04 Game-by-Gan	ne				
Opponent SOUTHERN UTAH UNIVERSITY at California UTAH VALLEY STATE COLLEGE at BOISE STATE vs Okahoma State University WESTERN OREGON SOUTHERN CALIFORNIA WEBER STATE UNIVERSITY at Utah State vs Idaho State at Santa Clara SANT MARYS COLLEGE at NC State Wolfpack at SAN DIECO STATE UNIV OF WYOMING at Air Force	122/03 * 12 1 120603 * 26 2 121003 DNP - coaches de 1211303 DNP - coaches de 121303 19 1 1223-03 8 1 Dec. 29 3 1 Dec. 29 3 1 Dec. 30 2 0 010/204 13 0 01107/04 8 1 01-12-04 * 26 4 01/17/03 * 11 2 1/19/04 * 26 6 1/24/04 11 2	Text 3FG FGA 1.000 0 0 2.000 0 0 3.500 0 0 4.500 0 0 5.500 0 0 5.500 0 0 6.5500 (rest from injury) 0.000 0 0 6.5500 0 0 1.1.000 0 0 1.1.000 0 0 1.	Pct FT FTA .000 0 0 0 .000 2 4 .000 0 0 .000 2 4 .000 0 5 6 .000 0 0 .000 0 0 .000 0 0 .000 0 0 .000 0 0 .000 0 0 .000 0 0 .000 0 0 .000 0 0 .000 0 0 .000 1 1 .000 1 1	REBOUNDS Port Off Def Tot .000 0 3 3 .000 0 1 1 .500 0 1 1 .500 0 1 2 3 .500 3 4 7 .000 1 2 3 .500 0 0 0 .000 1 2 3 .500 0 0 0 .000 0 0 0 .000 0 0 0 .000 0 0 0 .000 0 0 0 .000 0 0 0 .000 0 0 0 .000 0 0 0 .000 0 0 0 .000 0 0 0 .000 0 0 0 .000 0 0 0 .000 0 0 0 .000 0 0 0 .000 0 0 0 .000 0 0 0 .000 0 0 0 .000 0 0 0 .000 0 0 0 .000 1 1 2 .000 1 1 2 .333 4 6 5 .500 0 5	$\begin{array}{cccccccccccccccccccccccccccccccccccc$	$ \begin{array}{cccccccccccccccccccccccccccccccccccc$
at New Mexico at Utah		3 .667 0 0 3 .500 0 1	.000 0 0 .000 4 5	.000 0 0 0 .800 3 2 5	2.6 5 1 1 2.8 2 0 1	1 0 0 4 3.9 1 1 1 10 4.3
Totals  MEADS VS. UNIV	7 257 29 5	3 .547 0 1	.000 19 28	.679 20 30 50	2.8 44 2 7 14	4 5 2 77 4.3

#### **CAREER HIGHS:**

POINTS: 13 vs. Wyoming (2004) FG MADE: 6 vs. Wyoming (2004) FG ATT: 9 vs. Wyoming (2004) FG%: .667 (6-9) vs. Wyoming

3FG MADE: --

3FG ATT: 1 at Utah (2004) 3FG%: .000 (0-1) at Utah (2004) FT MADE: 5 vs. Weber St. (2004) FT ATT: 6 vs. Weber St. (2004) FT %: .833 (5-6) vs. Weber St.

REB: 10 vs. Wyoming (2004) ASSISTS: 1 (7 times) last at

Utah (2004) STEALS: 1 (twice) last at Utah

(2004) BLOCKS: 1 (5 times) last at

Utah (2004) MINUTES: 29 at Utah (2004)



AUSTIN AINGE / 6-2 • 180 • redshirt freshman • point guard

SEASON NOTES: After missing the first nine games with an injury, Ainge made his college debut, hitting his only shot to score two points and grabbing one rebound in two minutes vs. Idaho State at the Cable Car Classic ... He played one minute, dishing out one assist, in the late-going vs. Saint Mary's, and played two late minutes at NC State, missing his only attempt ... saw his first extended playing time vs. CSU, logging 10 minutes, including first-half action for the first time, while scoring a season-best 6 points on 2-of-3 shooting and adding 2 assists ... had one assist in one minute vs. Wyoming ... played 10 minutes at Air Force ... He has not playd inthe last two games.


CAPSULE: Ainge saw his first action as a Cougar during the team's summer trip to Australia in August ... He redshirted last year after returning from a two-year mission for the Church of Jesus Christ of Latter-day Saints in August 2002 ... A smart player and good leader, he is an outstanding three-point shooter ... A point guard with an excellent understanding of the game, he is the son of former BYU All-American, NBA All-Star, and Phoenix Suns head coach Danny Ainge, who is in his first season overseeing operations for the Boston Celtics as the team's executive director of basketball operations ... Austin prepped at Highland High Schol in Gilbert, Ariz.

SUMMER TOUR IN AUSTRALIA: Ainge averaged 6.8 ppg, 2.8 rpg, 1.0 apg and 0.5 spg in 16.9 minutes.

REDSHIRT (2002-03): Ainge was a redshirt in 2002-03 after returning from a two-year mission for the Church of Jesus Christ of Latter-day Saints in August ... broke his thumb the day before the team departed for the season-opening Paradise Jam in the U.S. Virgin Islands ... went to Phoenix for surgery instead of going on the trip ... returned to full participation in practice in January.

BEFORE BYU: Austin Ainge averaged 22 points, five rebounds and four assists as a senior point guard at Highland High School ... Fiesta Conference First Team and Conference MVP ... East Valley Region First Team and East Valley MVP ... second-team All-State ... as a junior, averaged 17 points, six rebounds and five assists ... An outstanding student with a 3.9 GPA ... earned honorable mention all-state honors as a junior while being named to the All-East Valley First Team ... A Street & Smith Preseason All-Phoenix First Team selection.

PERSONAL: Born September 1981.... parents are Danny and Michelle Ainge .... has three brothers and two sisters ... served mission for the Church of Jesus Christ of Latter-day Saints to the Dominican Republic ... married Crystal Bluth of Gilbert, Ariz., on April 26, 2003 ... political science major.



### CAREER HIGHS:

POINTS: 6 vs. CSU (2004)
FG MADE: 2 vs. CSU (2004)
FG ATT: 3 vs. CSU (2004)
FG:: .667 (2-3) vs. CSU (2004)
3FG MADE: 1 vs. CSU (2004)
3FG ATT: 2 vs. CSU (2004)
3FG%: .500 (1-2) vs. CSU (2004)
FT MADE: -1 vs. CSU (2004)
FT ATT: 2 vs. CSU (2004)
FT %: .500 (1-2) vs. CSU (2004)
FT %: .500 (1-2) vs. CSU (2004)
ASSTS: 2 vs. CSU (2004)
ASSTS: 2 vs. CSU (2004)
STEALS: BLOCKS: MIN: 10 vs. CSU, at AFA (2004)

#### MIKE DRESSER / 6-5 • 195 • freshman • guard/forward

SEASON NOTES: Played in late-going against Weber State and Saint Mary's, scoring in each game ... added one steal vs. Saint Mary's ... had 2 points and 1 assist vs. CSU ... had one rebound in his one minute vs. Wyoming ... has not played in the last three games ... wears No. 15 at home and No. 33 on the road.

CAPSULE: Dresser is a walk-on player who was added to the roster for the USCgame after Marc Roberts decided to discontinue playing due to tendonitis in his knees ... Dresser joined the team after walk-on tryouts in the fall but had only practiced with the team before dressing the USCgame ... He is a sophomore academically, in his second year at BYU ... full name is Jon Michael Dresser ... when he first came to practice he was told he would be called Jon because there were already two other Mikes on the team; however, Araujo kept calling him "Joe" and others called him both Jon and Mike. Hence, Mike Hall started referring to him as "Mike/Jon", which prompted assistant coach Wardenburg to one day call him "slash" during practice -- that name finally stuck as he is now known simply as "slash."

BEFORE BYU: Dresser was a three-year starter and four-year varsity player at Casa Roble High School in Sacramento, Calif ... He averaged 20 points and 11 rebouds his senior season ... was second-team all-city as a junior and senior and was the Capital Athletic League MVP as a junior.

PERSONAL: Born October 1983 ... parents are Jon and Lana ... father was a 6-foot-2 guard at BYU from 1966-69, appearing in 45 varsity games in three years after playing in 14 contests as a freshman ... was student body president and class valedictorian at Casa Roble HS.

Mike Dresser – 2003	3-04 Gar	ne-b	y-Gar	ne																		
Opponent		GS_Mir		GA Pct		PTS GA	Pct	FT	FTA	Pct	REBO Off	UND Def	S Tot	Avg	PF	F0	Α '	го	Blk	Stl	Pts	Avg
vs SOUTHERN CALIFORNIA WEBER STATE UNIVERSITY at Utah State	12/13/03 12/20/03 12/23/03	2	coaches coaches	0 .000	0	0	.000	1	2	.500	0	0	0	0.0	0	0	0	0	0	0	1	1.0
vs Idaho State at Santa Clara SAINT MARYS COLLEGE	Dec. 29 Dec. 30 01/02/04		coaches - coaches		0	0	.000	0	0	.000	0	0	0	0.0	0	0	0	0	0	1	2	1.5
at NC State Wolfpack at San Diego State COLORADO STATE	01/07/04 1-12-04 01/17/03		coaches		0	0	.000	0	0	.000	0	0	0	0.0	0	0	1	0	0	0	2	1.7
UNIV OF WYOMING at Air Force	1/19/04 1/24/04	DNP	0 - coaches	0 .000 lecision		0	.000	ő	0	.000	ő	1	1	0.3	ő	Ö	0	Ö	ő	0	Õ	1.3
at New Mexico at Utah	1-26-04 1-31-04	DNP	coaches - coaches	decision																		
Totals		0 9	2	3 .667	0	0	.000	1	2	.500	0	1	1	0.3	0	0	1	0	0	1	5	1.3
DRESSER VS. UNIV	First Game																					

#### **CAREER HIGHS:**

POINTS: 2 vs. CSU(2004)
FG MADE: 1 vs. SMC, CSU (2004)
FG ATT: 2 vs. CSU (2004)
FG%: .500 (1-2) vs. CSU (2004)
3FG MADE: -3FG ATT: 3FG%: --

FT MADE: 1 vs. Weber St (2004) FT ATT: 2 vs. Weber St. (2004) FT %: .500 (1-2) vs. Weber St. (2004)

REB: -

ASSISTS: 1 vs. CSU(2004) STEALS: 1 vs. St. Mary's (2004) BLOCKS: --

MINUTES: 5 vs. CSU(2004)



#### RICKY BOWER / 6-4 • 185 • senior • guard

CAPSULE: Bower was expected to play a key role for the Cougars in his senior season but has not been able to play due to a back injury ... He was the Cougars' primary reserve, including five starts, last season despite being slowed by a back injury ... He had back surgery after the season ... He is a transfer from the University of Wisconsin who sat out using a redshirt year in 2001-02 because of NCAA transfer rules ... An excellent shooter, he was the team's top percentage shooter (of players with significant minutes) from three-point range (.439) and the free throw line (.875) last year ... He shot 44 percent from three-point range and 81 percent from the line at Wisconsin ... He played some point but was primarily a wing ... He has an outstanding knowledge of the game and possesses good leadership skills.

SUMMER TOUR IN AUSTRALIA: Bower averaged 4.4 ppg, 1.4 rpg, 2.8 apg and 0.6 spg in 19.4 minutes.

JUNIOR (2002-03): Slowed by preseason injuries, Bower was still a primary reserve on the perimeter and made 5 starts ... starting vs. AFA in Provo, he had a season-best 5 assists while equaling a season-high 5 rebounds with 5 points ... his first start was vs. St. Bonaventure, helping handle the Bonnies pressure defense ... made 13 consecutive free throws over eight games before missing the second of four attempts vs. SUU ... went 6-6 from the line late vs. Utah State to keep the Cougars on top ... his trey with 1:49 left against SUU was BYU's 14th of the game, setting a new school record ... had 5 rebounds, 4 assists and 9 points vs. SUU ... was the sub of the game with 9 points and 2 assists in 15 minutes vs. Oklahoma State ... hit a big shot in the corner at ASU ... had five double-figure scoring games, including a season-high 14 points vs. New Mexico in Provo ... made 4 treys vs. UNM, equaling his season high that he achieved in only 10 minutes vs. Idaho State while scoring 13 points ... made multiple threes in eight games ... played 20 or more minutes in 14 games.



REDSHIRT (2001-02): Bower practiced with the team while redshirting due to transfer rules.

BEFORE BYU(UNIVERSITY OF WISCONSIN): Bower shot 44 percent from three-point range and 81 percent from the line at Wisconsin ... hit six three-pointers vs. Temple and was named ESPN's Player of the Game ... selected player of the game vs. Ohio State ... served a two-year mission to Poland for the Church of Jesus Christ of Latter-day Saints prior to playing at Wisconsin.

(RICKS COLLEGE): Bower played his freshman season at Ricks College in Rexburg, Idaho ...was named Region 18 MVP ... averaged 16 points and made 48 percent of his three-point attempts.

(SKYVIEW HIGH SCHOOL): Bower was named the Idaho's Mr. Basketball as a senior at Skyview High, averaging 26.7 points, 6.4 rebounds and 5.7 assists per game.

PERSONAL: Born April 1978 in Caldwell, Idaho ... parents are Susan and the late Wayne Bower; stepfather is Robert Carlson ... brother Danny played basketball at BYU (1997-99) ... served a two-year mission to Poland for the Church of Jesus Christ of Latter-day Saints ... recruited by Texas, Northwestern, Utah State, Vanderbilt, Wisconsin, Utah... accounting major.

## Ricky Bower — 2003-04 Game-by-Game TOTAL 3-PTS REBOUNDS Opponent Date GS Min FGFGA Pct 3FGFGA Pct FT FTA Pct Off Def Tot Avg PF FO A TO Blk Stl Pts Avg SOUTHERN UTAH UNIVERSITY 1:21-03 DNP - out injury

SOUTHERN CHAIT CIVITYERSHIT	11-21-03	DINE - Out Injury
at California	11-26-03	DNP - out injury
UTAH VALLEY STATE COLLEGE	11-29-03	DNP - out injury
at Boise State	12-02-03	DNP - out injury
vs Oklahoma State University	12/06/03	DNP - out injury
vs WESTERN OREGON UNIVERSITY	12/10/03	DNP - out injury
vs SOUTHERN CALIFORNIA	12/13/03	DNP - out injury
WEBER STATE UNIVERSITY	12/20/03	DNP - out injury
at Utah State	12/23/03	DNP - out injury
vs Idaho State	Dec. 29	DNP - out injury
at Santa Clara	Dec. 30	DNP - out injury
SAINT MARY'S COLLEGE	01/02/04	DNP - out injury
at NC State Wolfpack	01/07/04	DNP - out injury
at San Diego State	1-12-04	DNP - out injury
COLORADŎ STATE	1-17-04	DNP - out injury
UNIV OF WYOMING	1/19/04	DNP - out injury
at Air Force	1-24-04	DNP - out injury
at New Mexico	1-26-04	DNP - out injury
at Utah	1-31-04	DNP - out injury
		, ,

#### **BYU CAREER HIGHS:**

POINTS: 14 vs. New Mexico FG MADE: 4 (four times) last vs. New Mexico FG ATT: 8 at Creighton FG%: .667 (2-3) vs. Toledo 3FG MADE: 4 vs. ISU, UNM 3FG ATT: 7 vs. ISU. UNM 3FG%: 1.000 (2-2) v. Toledo FT MADE: 7 vs. Kansas State FT ATT: 8 vs. Kansas State FT %: 1.000 (6-6) vs. Utah State REB: 5 (3 times) last vs. AFA ASSISTS: 5 vs. AFA STEALS: 2 (three times) last at USF BLOCKS: 1 (3 times) last at AFA MINUTES: 31 (twice) last vs. SDSU

#### **BOWER CAREER TOTALS**

YEAR (D1 SCHOOL)	GP	GS	MIN	AVG	FG	FGA	PCT	3FG	FGA	PCT	FT	FTA	PCT	0FF	DEF	T0T	AVG	PF	F0	Α	AVG	T0	BLK	STL	PTS	AVG
2000-01 (Wisconsi	n) 21	0	293	14.0	28	63	.444	22	50	.440	13	16	.813	8	16	24	1.1	37	0	6	0.3	14	1	5	91	4.3
2002-03 (BYU)	32	5	562	17.6	44	99	.444	29	66	.439	49	56	.875	7	38	45	1.4	46	0	43	1.3	28	3	17	166	5.2
Career Totals	53	5	855	16.1	72	162	.444	51	116	.440	62	72	.861	15	54	69	1.3	83	0	49	0.9	42	4	22	257	4.9



#### DEREK DAWES / 6-11 • 255 • sophomore • center

19 points, 14 rebounds and 8 blocked shots per game his senior year.

CAPSULE: Dawes is a redshirt in 2003-04 after returning from a two-year LDS Church mission in August ... One of the most sought-after centers in the West, he appeared in 23 of 33 games on BYU's 2001 MWC Championship team ... He is an active player who runs the floor well and is a good free throw shooter ... He has outstanding shot blocking ability with great timing and good athleticism and size.

FRESHMAN (2000-01): Dawes appeared in 23 games, with one start, on BYU's 24-9 MWC Championship team ... averaged 1.1 points and 2.0 rebounds in 6.7 minutes per game ... shared team-high honors with a season-best 7 rebounds in season-opening win over Elon College, also adding a season-high 6 points on 3-5 shooting in 12 minutes ... had 3 points and 4 rebounds in 7 minutes in win over Santa Barbara ... contributed 3 rebounds in MWC semifinal victory over Wyoming ... grabbed a rebound in 20 of 23 appearances despite some limited minutes ... had at least 3 boards in eight games ... scored in 10 games.

BEFORE BYU: A first-team Deseret News and Salt Lake Tribune All-State center his senior year at Salt Lake's Cottonwood High School ...

Deseret News 5A Defensive Player of the Year in 2000 ... was the second leading scorer in Utah 5A class his senior year ... honorable mention All-American ... toured Europe for three weeks with USA Basketball in August of 1999 ... rated among top-10 centers who attended the invitation-only Nike Camp ... was an honorable mention selection on the Bob Gibbons All-Tournament Team ... led Cottonwood High to back-to-back Region 1 titles in 1999 and 2000 ... Named Region 1, Most Valuable Player as the regions leading scorer and rebounder as a senior ... set school rebounding and blocked shots records at Cottonwood ... coached by Blair Martineau ... averaged

PERSONAL: Born October 1981 in Salt Lake City ... parents are Larry and Susan Dawes ... has two younger siblings, Cassidy 20 and Kelsey 15 ... is an Eagle scout ... graduated from Cottonwood High School ... served two-year mission for the Church of Jesus Christ of Latter-day Saints in New Hampshire ... recruited by Ohio State, Arizona State, Florida and San Diego State ... undeclared major.



#### **CAREER HIGHS:**

POINTS: 6 vs Elon College (11/21/00) FG MADE: 3 vs Elon College (11/21/00) FG ATT: 5 vs Elon College (11/21/00) FG %: .600 (3-5) vs. Elon College (11/21/00)

3FG ATT: -

FT MADE: 3 vs Idaho (01/02/01) FT ATT: 4 (twice) last vs Texas A & M-Corpus Christi (01/06/01)

FT %: .750 (3-4) vs. Idaho (01/02/01)
REB: 7 vs Elon College (11/21/00)
ASSISTS: 2 vs Wyoming (02/15/01)
STEALS: 1 vs San Diego St. (01/13/01)
BLOCKS: 2 at Arizona St. (12-02-00)
MINUTES: 15 (twice) vs Wyoming
(03/09/01) at Utah (02/24/01)

#### **DAWES CAREER TOTALS**

YEAR	GP	GS	MIN	AVG	FG	FGA	PCT	3FG	FGA	PCT	FT	FTA	PCT	0FF	DEF	T0T	AVG	PF	F0	Α	AVG	T0	BLK STL	PTS	AVG
2000-01	23	1	155	6.7	8	22	.364	0	0	.000	10	15	.667	19	27	46	2.0	25	0	2	0.1	9	8 1	26	1.1
Career Totals	23	1	155	6.7	8	22	.364	0	0	.000	10	15	.667	19	27	46	2.0	25	0	2	0.1	9	8 1	26	1.1

#### JOSH BURGESS / 6-8 • 230 • sophomore • forward

CAPSULE: Burgess joins the team this fall as a sophomore after playing at Irvine Valley College in 2003 ... He will practice with the team while siting out due to transfer rules ... He is an aggressive rebounder who adds depth in the post.

BEFORE BYU (Irvine Valley College): Burgess played in all 30 games, including five starts, in 2002-03 ... averaged 1.4 points and 2.0 rebounds as the backup center on the 21-9 (10-4 in league play) Lasers ... averaged 3.0 points and 2.6 rebounds in his five starts ... scored a high of six points in four different games, including six-point, four-rebound, two-assist effort against Glendal ... grabbed a season-high five offensive rebounds and six total rebounds against Canyons ... had season-best two assists in three games ... earned Dean's List academic honors ... coached by Jerry Hernandez.

(BYU-Hawaii): Redshirted at Division II BYU-Hawaii in 2000 ... coached by Ken Wagner.

(Woodbridge HS): Burgess earned all-league and all-city honors as a senior ... was the Warriors' MVP his senior year after averaging 18 points, eight rebounds and one block ... coached by John Halagan.



PERSONAL: Burgess was born March 1981 in Sandy, Utah ... parents are Kenneth and Sandi Burgess ... has three brothers and one sister ... brother Chris played at Duke and Utah and plays professionally overseas ... brother David is high school senior ... sister Angela played on BYU's women's basketball team from 1998-99 ... served a two-year mission for the Church of Jesus Christ of Latter-day Saints in San Pablo, Philippines from August 2000 to July 2002 ... fitness and wellness management major.

#### MARC ROBERTS / 6-3 • 200 • junior • guard

Roberts played two-plus years as a walk-on athlete before deciding to disontinue playing prior to the USCgame this year due to severe tendonitis in his knees ...He played in five of six games this season ... He had career highs of 6 points, 3 rebounds, 2 assists, 1 block, 1 steal and 17 minutes ... His 17 minute-high was his last game, vs. Western Oregon, when he totaled four points to equal his season-high also scored against Southern Utah.

#### MARC ROBERTS CAREER TOTALS

YEAR	GP	GS	MIN	AVG	FG	FGA	PCT	3FG	FGA	PCT	FT	FTA	PCT	0FF	DEF	T0T	AVG	PF	F0	Α	AVG	T0	BLK	STL	PTS	AVG
1999-2000	21	1	90	4.3	8	15	.533	0	2	.000	14	18	.778	1	9	10	0.5	8	0	8	0.4	13	1	2	30	1.4
2002-03	11	0	63	5.7	3	11	.273	0	3	.000	13	18	.722	5	7	12	1.1	16	1	3	0.3	11	0	2	19	1.7
2003-04	5	0	43	8.6	2	6	.333	0	3	.000	4	6	.667	2	5	7	1.4	1	0	3	0.6	2	0	1	8	1.6
Career Totals	37	1	196	5.3	13	32	.406	0	8	.000	31	42	.738	8	21	29	0.8	25	1	14	0.4	26	1	5	57	1.5



THE LAST TIME ...
5 PLAYERS SCORE IN DOUBLE FIGURES
12/10/03 vs. WOU Araujo (15),
Bigelow (15), Rose (14), Hall (13), Lemes (13)

6 PLAYERS SCORE IN DOUBLE FIGURES 11/24/99 vs. SUU 92-64 W, Lyday 15, Wesley 14, Rivers 14, Vranes 13, Nielsen 12, Cooper 10

A PLAYER RECORD A DOUBLE-DOUBLE

1/26/04

at UNM Rafael Araujo, 21 points, 11 rebounds

TWO PLAYERS RECORD A DOUBLE-DOUBLE

vs. CS Northridge Mark Bigelow 23 points, 11 rebounds Nathan Cooper 15 points, 10 rebounds

TWO DOUBLE-DIGIT REBOUNDERS

at Santa Clara (Cable Car Classic) Rafael Araujo-12, Jake Shoff-12 12/30/03

TWO PLAYERS FOULED OUT

at UNM Meads, Bigelow

THREE OR MORE PLAYERS FOULED OUT

12/30/03

at Santa Clara (Cable Car Classic) Araujo, Jensen, Shoff

A PLAYER EJECTED FROM THE GAME

vs. Kansas State Travis Hansen (2 technical fouls)

A BYU PLAYER RECEIVED A TECHNICAL FOUL

at UNM - Mark Bigelow

A BYUCOACH RECEIVED A TECHNICAL FOUL

at UNM - Steve Cleveland

AN OPPONENTCOACH RECEIVED A TECHNICAL FOUL 12/13/03 vs USC - USCcoach Henry Bibby

AN OPPONENTPLAYER RECEIVED A TECHNICAL FOUL 1/17/04 vs. CSU - CSU's Ronnie Clark

AT LEAST TWO PLAYERS SCORED 20+ POINTS

Rafael Araujo-21, Mike Hall-21

THREE PLAYERS SCORED 20 + POINTS 1/16/03 vs. UNLV Rafael Araujo-22 Mark Bigelow-21; Travis Hansen-20

FOUR PLAYERS SCORED 20 + POINTS vs. UNM D. Ainge-27; Scott Runia-25; Devin Durrant-20; Alan Taylor-20. 1/13/79

TWO PLAYERS SCORED 25 + POINTS

at New Mexico Terrell Lyday-26; Mekeli Wesley-25

A PLAYER SCORED 30 + POINTS

vs. Oklahoma State (at Delta Center) 12/06/03

Rafael Araujo-32

PLAYER ATTEMPTED 20 OR MORE FIELD GOALS

3/20/03 21, Travis Hansen vs. Connecticut (8-21)

A PLAYER WITH 5 STEALS 2/8/03 at Air Force – Rafael Araujo

A PLAYER HAD DOUBLE-DIGIT ASSISTS

vs. UC Irvine Matt Montague-12

A PLAYER MADE DOUBLE-DIGIT FREE THROWS 12/06/03 vs. Oklahoma State (at Delta Center)

Rafael Araujo - 12-of-16

A PLAYER 100% AT FT LINE (MIN. 8 ATTS)

at UNM - Travis Hansen (12-12) 3/2/02

A PLAYER 100% FROM FLOOR (MIN. 5 ATTS)

1/02/03 vs. Pepperdine Jake Shoff (6-6)

A PLAYER 100% ON TREYS (MIN. 3 ATTS)

12/13/03 vs. USC - Mike Rose (3-3)

NO PLAYER MAKE A TREY 11/22/96 vs. CS Fullerton (0-9)

BYU SCORED 100 POINTS

vs. Fort Lewis 101-53 W

BYU SCORED 90 POINTS

12/29/03 vs. ISUat Cable Car 90-66 W

BYU SCORED 110 POINTS

1/28/95 vs. Morgan State 110-69 W

BYU SCORED LESS THAN 50 POINTS IN A GAME

11/26/03 at Cal 46-47 L

HELD OPPONENT TO LESS THAN 50 POINTS IN A GAME

11/26/03 at Cal 46-47 L

BYU SCORED LESS THAN 40 POINTS IN A GAME

2/3/97 @ New Mexico 32-74 L

HELD OPPONENT TO LESS THAN 40 POINTS IN A GAME

2/3/03 vs. Air Force 65-33 W

**SHOT 60% FG** 

12/23/03 at Utah State 62.0 percent

OPPONENT SHOT 60% FG

1/24/04 @ Air Force 72.5 percent

SH0T 100% FT

1955 vs. Wichita St. 12-for-12

SH0T 90% FT

11/21/03 vs. SUU 92.3 percent 12-for-13

SHOT LESS THAN 50% FT 12/23/03 @ Utah State 43.8 percent (7-16)

SHOT 60% THREE-POINTERS

11/22/02 vs. Toledo @Paradise Jam 61.5 percent 8-for-13

SHOT 70% THREE-POINTERS

@ Air Force 73.3 percent 11-for-15

FEWEST TURNOVERS

3/10/00 vs. Utah, 6

FEWEST TEAM FOULS IN A GAME 12/7/00 vs. Florida International, 11

OPPONENT SCORED LESS THAN 20 POINTS IN FIRST HALF

1/31/04 @ Utah, 19 (BYUled 34-19)

SCORED LESS THAN 20 POINTS IN THE FIRST HALF 1/24/04 @ Air Force, 19 (trailed 19-42)

SCORED LESS THAN 20 POINTS IN THE SECOND HALF

1/15/00 vs. Utah. 19

SCORED OVER 50 POINTS IN FIRST HALF 11/30/02 vs. Rice, 56

SCORED OVER 50 POINTS IN SECOND HALF

12/29/03 vs. ISU at Cable Car, 51

SCORED OVER 60 POINTS IN FIRST HALF 2/25/93 vs. Sacramento St. 62

SCORED OVER 60 POINTS IN SECOND HALF 12/28/95 vs. Morgan St. 61

ALLOWED OVER 50 POINTS IN A HALF

12/23/03 at Utah State - 51 (first half)

WON BY 50 POINTS

2/25/93 vs. Sacramento State (50) 128-78 W

WON BY 40 POINTS

12/12/01 vs. Fort Lewis (48) 101-53 W

WON BY 30 POINTS

12/10/03 vs. Western Oregon (36) 92-56 W

WON BY 25 POINTS

1/17/04 vs. CSU (29) 82-53 W LOST BY 25 POINTS

1/7/04 @ NC State (27) 89-62 L

WON IN SINGLE OVERTIME 1/26/95 vs. UTEP 95-89 W

LOST IN OVERTIME 3/14/03 vs. CSU at MWC 80-86 L PLAYED A DOUBLE OT GAME

3/5/88 vs. Utep 80-83 L 20T

PLAYED A TRIPLE OT GAME (LAST OTWIN ALSO)

2/28/98 @ Utep 76-75 W 30T

WON 15 STRAIGHT GAMES 1987-88 (17)

**WON 10 STRAIGHT GAMES** 

1992-93 (13)

**WON 7 STRAIGHT GAMES** 

2001-02 (8)

WON 6 STRAIGHT GAMES

2003-04

LOST 3 STRAIGHT GAMES 2004 @ AFA, @ UNM, @ Utah

LOST 4 STRAIGHT GAMES

1999 Fresno St., @ UTEP, @ UNM, Utah

LOST 5 STRAIGHT

**LOST 10 STRAIGHT GAMES** 

1996-97 (21) - school record

WENT TO AN NCAA GAME

vs. Connecticut 53-58 L 3/20/03

**WON AN NCAA GAME** 3/18/93 vs. SMU 80-71 W

Then lost to Kansas 76-90 in second round

WON TWO NCAA GAMES 1980-81 Princeton 60-51, UCLA 78-55, Notre Dame 51-50 Then lost to Virginia 60-74 L

WON THREE NCAA GAMES

WON FOUR NCAA GAMES

PLAYED IN THE NIT 2001-2002 Season

WON AN NIT GAME

vs. UC Irvine 78-55 W

WON TWO NIT GAMES

1999-00 Bowling Green 81-54, So. Illinois 82-57 Then lost to Notre Dame in quarterfinals

WON THREE NIT GAMES

1965-66 NIT CHAMPIONS 1950-51 NIT CHAMPIONS

WON CONFERENCE TOURNEY

WON CONFERENCE REGULAR SEASON

WON CONFERENCE REGULAR SEASON OUTRIGHT

APPEARED ON ESPN

1/26/04 @ UNM 63-65 L

APPEARED ON ESPN 2 1/7/04 @ NC State, 89-62 L

APPEARED ON ESPN+PLUS 1/31/04 @ Utah, 56-64 L

APPEARED ON CBS

3/15/01 vs. Connecticut 53-58 L

WAS RANKED IN THE TOP-25 AP POLL 1992-93 Season Ranked 21st

FINISHED SEASON RANKED IN THE TOP-25 POLL 1987-88 Season 19th (AP), 17th (UPI)

LAST TIME OPPONENT DID NOT MAKE A TREY 12/14/02 Utah State (0-5)

11-21	<b>'U vs. \$</b> 1-03 7:00 PM	at Brighan	n Yo	ung	Univ	ersit	y											
## 24 33 40 112 12 30 01 002 003 10 10 134 550 10 10 10 10 10 10 10 10 10 10 10 10 10	Player NEWSOM, I PALMER, D WARREN, R BAKER, Jass JANES, Ran- OLSOVSKY, GAINEY, Ti RENSCH, D SIKANDER, Dre SCHOUTEN TEAM	DeAngelof avoid f Robbie c on g d g , Lubor m eff allas , Khalil	tot fg 6 6 1 3 0 0 2 0 0 0 1	-fg	70-1-p fg 0 5 0 0 0 0 0 0 0 0 0 5	fga 0 8 0 1 1 1 1 0 0 0 0	ft 2 1 2 3 0 2 0 0 0 0 1 1 11	fta 2 3 2 5 0 2 0 0 2 0 0 3 19	rel of 2 1 2 0 1 0 0 0 0 0 1 8	4 2 0 0 2 2 1 0 2 0 0 0	tot 6 3 2 0 3 2 2 0 2 0 0 0 1 21	pf 2 3 2 0 2 0 3 0 1 0 0 4	tp 14 18 4 9 0 2 4 0 0 0 0 3	a 1 0 1 2 0 0 1 0 2 0 0 1 1 8	to 2 7 3 3 2 2 0 0 1 0 1 3 24	blk 0 0 1 0 0 0 0 0 0	4 1 0 1 0 1 1 1 1 0 0 0 0 0	min 35 28 18 24 28 6 20 3 17 2 3 16
TOT. 3-Pt.	Totals ALFG% . FG% row %	 1st Half: 9 1st Half: 2 1st Half: 2	-19 4 -5 40	7.4% 1.0%		2nd 2nd	Ha Ha	If: 10 If: 3-7 If: 9-1	-22 7 42.	45.5° .9%	%	Ga Ga	me: me:	46.3 41.7	% %	DE	AD	BAL UND
## 1 03 1 52 1 55 00 04 01 02 10 12 41	Player BIGELOW, I JENSEN, Jar ARAUJO, R. WOODBERR LEMES, Lui: HALL, Mike ROSE, Mike NASHIF, Te ROBERTS, M MEADS, Ga TEAM Totals	Mark f ed f afael c Y, Keving z g e erry Marc rmer	tot	-fg fga 7 1 8 8 3 8 16 1 2	3-p fg 0 0 0 2 1 1 8 0 0 0 12	y 1-0 t fga 6 0 0 3 2 1 13 0 1 0	ft 3 2 2 2 0 1 0 0 2 0	fta 3 3 2 2 0 1 0 0 2 0	reb of 0 0 1 1 0 5 1 0 0 0 3 1 1 1	de 2 2 4 0 1 1 1 3 3 3 3 3 20	tot 2 2 5 1 1 6 2 3 3 3 3 3 3 3 3 3 1	pf 3 1 2 1 2 0 0 5 1 2	tp 5 4 12 14 5 16 26 0 4 2	a 3 0 0 7 5 1 6 1 2 0	to 2 1 1 2 3 2 1 2 2 2 2 18	blk 0 0 0 0 0 0 0 0	s 0 0 1 1 0 2 1 1 1 0 7	min 17 16 23 27 27 27 27 22 13 14 14
3-Pt.	ALFG% FG% row %	1st Half: 1 1st Half: 7 1st Half: 7	-14	50.0%	ó	2nd	Ha	lf: 16 lf: 5-1 lf: 5-1	12 4	1.7%		Ga	me: me: me:	46.2	%			BAL
Brigh Fresh Point	ham Young U hman Mike I ts in the pair	Rose set ne nt-SUU 16,	BY3	<ol><li>Po</li></ol>	32 42 ingle	-gan off to	ne re	vers	-SU	U 15	BY2	-poi !7.	nters	š.				
Brigh Fresh Point 2nd Benc	ham Young U hman Mike I its in the pair chance point th points-SU	University Rose set ne nt-SUU 16, ts-SUU 2,B U 9,BY48.	BY3 Y14. Scon	46 YU si 4. Po Fast e tiec	32 42 ingle ints bre 1-0 ti	54 88 -gam off to ak po mes.	ne re urno oints Lea	vers SUI d ch	-SU U 2, ang	U 15 BY6.	,BY2	7.	nters	š.				
Brigh Fresh Point 2nd (Benc Benc By 11-26 VIST) ## 03 552 555 000 04 01 002 110 112 41	ham Young U hman Mike I ts in the pair chance poin ch points-SU	University  Rose set nent-SUU 16, ts-SUU 2,BU 19,BY48.  Califor laas Paviliam Young  Mark f red f afafael c Y, Kevin g Z g Entry Marc rner	PY3 Sy14. Score Don, B 1-1 tot fg 3 0 4 2 0 7 0 0 1	46 YU si 4. Po Fast e tiec	32 42 ingle ints bre 1-0 ti	54 88 e-gam off to ak po mes.	ne re urno oints Lea	vers SUI d ch	-SU U 2, ang	U 15 BY6. es-0 de 3 1 3 3 2 2 0 0 2 0 1 2	ds tot 5 2 7 3 2 3 0 0 2 0 1 4	pf 0 4 5 0 1 4 0 3 1 0 2	tp 7 4 9 6 0 17 0 0 3 0 0 46	a 1 0 0 0 4 1 0 1 2 0 1	to 4 2 2 2 3 1 2 3 2 0 0 0 21	blk 2 1 0 0 0 0 0 0 0 0 4	s 0 0 0 1 1 2 0 0 0 0 0 0 4	36 21 18 34 23 26 4 10 14 4
Brigh Fresh Point 2nd Benc BY 11-26 VIST ## 600 003 52 55 00 04 01 02 05 10 12 41 TOT. 3-Pt. F Thi	ham Young Uman Mike Is to in the pain chance poin chance points. SU  YU @ (6-03 7:00 at F. TORS: Brigh Player BIGELOW, 1 JENSEN, Jar ARAUJO, R. WOODBERR LEMPS, Luit HALL, Mike SHOFF, Jake SHOFF, Jake SHOFF, Jake SHOFF, Jake SHOFF, Jake SHOFF, Jake Jake SHOFF, Jake Jake Jake Jake Jake Jake Jake Jake	University Rose set ne	BY3 Y14. Score In E In E In E In E In E In E In E In E	46 YU si 4. Po 4. Fast 4 e tiec  Gerke  -fg 6 g 2 6 9 2 13 0 1 1 0 2 45 0%	32 42 ingle ints i bre il-0 ti ley, 0 0 0 0 0 1 0 0 4 2 2 2 0 0 4	54 88 gamoff to ak po mes. CA t fga 2 0 1 6 0 2 0 0 1 0 0	ft 0 4 1 0 0 0 0 0 0 0 0 0 8 ft 11 ft 1-1	rvers i-SUI d ch  # 2  fta 0 4 1 0 3 0 0 0 12 -25 4 5 20.0	rel of 2 1 4 0 0 0 0 0 2 10 14.09 0%	U 15 BY6. es-0 Oour de 3 1 3 2 2 0 0 2 0 1 2 19 6Ga Ga	nds tot 5 2 7 3 0 0 2 0 1 4 29	pf 0 4 5 0 1 4 0 3 1 0 2 2 20 37.89	tp 7 4 9 6 0 17 0 0 3 0 0 46 %	a 1 0 0 0 4 1 0 1 2 0 1 1 0 1 0	4 2 2 2 2 3 1 2 3 2 0 0 0	2 1 0 1 0 0 0 0 0 0	0 0 0 1 1 2 0 0 0 0 0 4	min 36 21 18 34 23 26 4 10 14 4 10 200
Bright Fresh Point 2nd 6 Benc By B1-26 VIST ## 003 552 500 004 001 002 005 10 12 441 15 002 003 30 30 30 30 30 555	ham Young Uhman Mike Its in the paid chance point chance	Dilversity Rose set ne tris SU 16, 18  Califor  Las SUU 2, B  Las SUU 2, B  Las SUU 2, B  Las SUU 2, B  Las SUU 3, B  Las SUU 3, B  Las Suu 4, B  Las Suu 4, B  Las Suu 5, B  Las Suu 6, B  Las Suu 6, B  Las Suu 7, Rovin g  Las Suu 6, B  Las Suu 7, Rovin g  Las Suu 7,	BY3.4Y14. Score  nia  on, E 1-1 totg 3 0 4 2 0 7 0 0 1 0 0 17 0 30.42.9 87.5 -1 tot fg 2 7 2 3 0 1 2 0 0 0 0	46 YU set 4. Po Faste e tiec — e fg fga 9 2 6 9 2 13 0 1 1 0 2 45 0% % — fg fga 7 10 13 7 1 3 6 0 0 1 3	32 42 42 42 ingle ints bre 1-0 ti 1-0	5488	e re	rvers si-SUI d ch   # 2   fta	-SUU 2.; angs rel of 2 1 4 0 0 0 0 2 10 0 0 0 0 2 10 0 1 5 4 0 0 1 0 0 0 3	U 15 BY6. es-0 Oour de 3 1 3 2 2 0 0 2 0 1 2 19 6Ga Ga Ga Ga 0 0 1 0 1 0 0 1 0 0 1 0 0 1 0 0 1 0	ds tot 5 2 7 3 2 3 0 0 2 2 0 1 4 29 29 me::me:	pf 0 4 5 0 1 4 0 3 1 0 2 2 20 37.89 33.33 666.79 pf 2 2 3 0 3 2 1 0 1 1 0	tp7 4 9 6 0 17 0 0 3 0 0 46 6 % tp 4 18 6 9 2 2 4 0 0 2 0	a a 1 0 0 0 0 4 4 1 1 10 DI RE 2,1 3 2 0 0 1 1 3 2 2 0 0 1 1 1 1 1 1 1 1 1 1 1 1 1 1 1 1	4 2 2 2 3 1 2 3 2 0 0 0 21 EADO 2 4 4 1 2 1 0 0 0 0 2 1 1	2 1 0 1 0 0 0 0 0 0 0 0 0 0 0 0 0 0 0 0	0 0 0 1 1 2 0 0 0 0 0 0 0 4 	36 21 18 34 23 26 4 4 10 200 200 200 34 31 32 31 34
Bright Fresh Bright Fresh Bright Fresh Brown Benck Brown Benck Brown Benck Brown Bro	ham Young U hman Mike Is sin the paid chance poin ch points-SU  CU  CU  CU  CU  CU  CU  CU  CU  CU	Dilversity Rose set net net SUI 16. Its SUI 2. R. Salifor  Califor  Las Pavilia  Mark f ed f c f dafael c g g  Ed f dafael c g	BY36.	46 st. 4. Po. Fasts — Gerke – fg a 9 2 6 9 2 13 0 1 1 0 2 4 5 0% % — fg a 7 10 3 6 0 0 1 3 51 5.5%	32 42 42 42 42 42 42 42 42 42 42 42 42 42	54 88 88 60 60 60 60 60 60 60 60 60 60 60 60 60	the reference of the re	# 2 fta 0 0 0 0 0 12 -25 4 5 20.1 fta 1 8 2 2 2 0 0 0 0 2 0 17 29 24 6 0.0 6	SUU 2., SUU 2.	U 15 18 18 18 18 18 18 18 18 18 18 18 18 18	ds tot 5 2 7 3 2 3 0 0 2 2 0 1 4 2 9 2 0 4 2 9 0 4 3 1 3 5 me:	pf 0 4 5 0 1 4 0 0 3 1 0 2 2 2 0 3 3 3 3 3 6 6 6 . 7 9 1 1 1 0 1 5 3 3 3 3 3 7 . 1 %	tp7496017003300 466 % 6 4186922400020 47	a 1 1 0 0 0 0 1 1 2 2 0 1 1 1 0 0 0 1 1 1 2 2 0 0 0 1 1 1 1	4 2 2 2 3 1 2 3 2 0 0 2 1 2 3 2 0 0 2 4 4 1 1 2 1 0 0 0 0 0 0 0 0 0 0 0 0 0 0 0 0	2 1 0 1 0 0 0 0 0 0 0 0 0 0 0 0 0 0 0 0	0 0 0 1 1 2 0 0 0 0 0 4 LDS s 1 1 2 1 0 0 0 0 0 8 L	36 21 18 34 23 26 4 10 14 4
Bright Fresh Point Bence BY 11-26 VIST 11-26	ham Young U hman Mike Is sin the paid chance poin ch points-SU  CU  CU  CU  CU  CU  CU  CU  CU  CU	University Rose set net to SU 16. ts SUU 2. R  Califor  Log 18 ts SUU 2. R  Log 28 ts SUU 2. R  Log 38 ts SUU 2. R  Log 48 ts	BY3Y14. Second in the second i	44. Post 44.	32 42 42 42 42 42 42 42 42 42 42 42 42 42	54 88 88 CA t fga 2 0 1 6 0 0 1 1 1 1 1 1 1 1 1 1 1 1 1 1 1	e rie receirment in the rie receirment in the rie receirment in the rie receirment in the rie rie rie rie rie rie rie rie rie ri	wers si-SUU d chi	rel of 2 2 1 1 4 0 0 0 0 0 0 0 0 0 0 0 0 0 0 0 0 0	U 15 18 18 18 18 18 18 18 18 18 18 18 18 18	ds tot 5 2 7 3 2 3 0 0 2 2 0 1 4 2 9 2 0 4 2 9 0 4 3 1 3 5 me:	pf 0 4 5 0 1 4 0 0 3 1 0 2 2 2 0 3 3 3 3 3 6 6 6 . 7 9 1 1 1 0 1 5 3 3 3 3 3 7 . 1 %	tp7496017003300 466 % 6 4186922400020 47	a 1 1 0 0 0 0 4 1 1 0 0 1 1 1 1 1 1 1 1 1	4 2 2 2 3 1 2 3 2 0 0 2 1 2 3 2 0 0 2 4 4 1 1 2 1 0 0 0 0 0 0 0 0 0 0 0 0 0 0 0 0	2 1 0 1 0 0 0 0 0 0 0 0 0 0 0 0 0 0 0 0	0 0 0 1 1 2 0 0 0 0 0 4 LDS s 1 1 2 1 0 0 0 0 0 8 L	36 21 18 34 23 26 4 4 10 200 200 200 34 31 32 31 34

BYU vs. Utah 11/29/03 7:05 p.m. at Mai	rrio	ott C	ente	r	au		UII	٠y	С-	- (	ıdı		77	3			
VISITORS: Utah Valley St		Co tot-		0-3 3-p	t			rel	our	ds							
## Player			fga		fga	ft	fta			tot	pf	tp	a	to	blk	s	min
	f	4	10	0	Õ	0	0	2	2	4	4	8	0	2	0	3	22
45 RAVENBERG, Brett			1	0	0	0	0	0	3	3	3	0	0	0	1	0	10
10 TOOLSON, Ryan 24 PRICE, Ronnie		2	9 17	1	5 8	6	2 7	1	1 2	2	1	7 26	2	3 5	0	0	36 39
24 PRICE, Ronnie 32 THOMAS, Pierre	g	4	5	0	0	4	4	0	1	1	0	12	1	2	0	0	19
32 THOMAS, FIETE 34 SHARP, Morgan	8	1	3	0	2	0	0	1	0	1	5	2	0	1	0	1	13
23 WESLEY, Russell		1	3	0	0	0	0	4	1	5	4	2	1	2	0	0	17
25 HECK, David		2	4	0	1	0	0	1	3	4	3	4	2		1	1	17
30 LEE, Carl			4	0	0	0	0	0	1	1	3	4	2	1	0	2	13
40 CELESTINE, Clem		0	0	0	0	0	0	0 4	2	5	5	0	1	0	0	0	14
TEAM Totals		24	56	5	16	12	13		1 17		29	65	11	16	9	7	200
10(dis		24	30	J	10	12	13	13	17	30	23	03	11	10	L	'	200
TOTALFG% 1st Half							lf: 14			%	Ga	me:	42.9	%			BALI
3-Pt. FG% 1st Half							lf: 1-9					me:				BOI	UNDS
F Throw % 1st Half	: 12	2-13	92.3	%	2nd	Ha	lf: 0-0	0.0	1%		Ga	me:	92.3	%	1		
HOME TEAM: Brigham Y	You	ıng	Univ	ersi	v 2-1												
			-fg	3-p				reb	our	ds							
## Player		fg	fga	fg	fga	ft	fta			tot		tp	a		blk		min
	f	7	14	1	4	4	5	6	2	8	1	19	2	2	1	0	33
3 BIGELOW, Mark			11	1	5	3	4	3	2	5	2	12	2	0	1	1	28
55 ARAUJO, Rafael 00 WOODBERRY, Kevin			13 4	1	3	11 0	13 0	4	8	12 0	0 4	24 4	0	1 2	0	1	26 29
14 LEMES, Luiz	g	4	7	1	2	6	9	2	1	3	3	15	2	2	0	2	21
02 ROSE, Mike	g	1	2	0	1	0	0	0	1	1	0	2	0	2	0	0	13
10 NASHIF, Terry		0	2	0	2	0	0	0	i	i	1	Õ	1	ĩ	0	0	16
12 ROBERTS, Marc			1	Õ	Õ	0	Ö	1	2	3	Ô	0	Ô	0	Ö	Õ	6
41 MEADS, Garner			4	0	0	2	4	0	1	1	0	6	0	0	0	1	12
52 JENSEN, Jared		0	0	0	0	2	2	0	1	1	2	2	1	1	1	0	16
TEAM								2	1	3							
Totals		26	58	4	18	28	37	18	20	38	13	84	11	11	3	6	200
TOTALFG% 1st Half	F 15	3.31	41 0	%	2nd	Hol	lf: 13	-97	18 19	16	Co	me:	14 9	%	DE	ΔD	BALI
3-Pt. FG% 1st Half							ir: 13 lf: 1-3			·U		me: i me: i					UNDS
Throw % 1st Half	f: 12	2-15	80.0	%			f: 16			6		me:			5		
Officials: Duane Allen, Ke								he:	17								
lechnical fouls: Utah Vall University-None.	ey	stat	e CO	mege	-1E/	uVI.	origi	ııdM	10	ıng							
Attendance: 13624																	
Score by Periods			1st	2nc	l Tota	al											
Utah Valley State College			36	29													
Brigham Young Universit	y		41	43	84												
Dointe in the neint LIVEC	90	DV	94 E	laint	o ott	*****		no II	vec	10.1	voc						
Points in the paint-UVSC 2nd chance points-UVSC	0 1	1,D I DV9	34. F	et b	s on	noin	te II	VSC	UBC	10,1 V4	0143						
Bench points-UVSC 12,BY	Y 10	l. So	ore t	ied-	3 tim	es. I	.ead	chai	nges	-7 tii	mes.						
,																	
, , , , , , , , , , , , , , , , , , ,																	
,																	
,																	
,																	
,																	
	c	ita	te :	_ (	Gar	ne											
BYU @ Boise							· #	<sup>4</sup> 4									
BYU @ Boise 12/2/03 7:35 pm at The P	avi	ilior	at I				· #	<sup>4</sup> 4									
BYU @ Boise 12/2/03 7:35 pm at The P	Pavi DUI	ilior	1 at I 3-1		Stat		· #	<b>4</b> (ID)	oour	ıds							
BYU @ Boise 12/2/03 7:35 pm at The P VISITORS: BRIGHAM YO	Pavi OUI	ilior NG tot-	n at I 3-1 -fg	Boise 3-p	Stat	e (B	· #	4 (ID)		ds tot	pf	tp	a	to	blk	s	min
BYU @ Boise 12/2/03 7:35 pm at The P VISITORS: BRIGHAM YO ## Player 133 BIGELOW, Mark	Pavi DUI	ilior NG tot-	1 at I 3-1 fg fga 11	Boise 3-p	Stat t	e (Be	e ## oise, fta 6	4 (ID)	de 3	tot 3	3	tp 15	a 2	to 1	blk 0	1	36
BYU @ Boise 12/2/03 7:35 pm at The P VISITORS: BRIGHAM YO ## Player 03 BIGELOW, Mark 41 MEADS, Garner	Pavi DUI f f	ilior NG tot- fg 4	1 at I 3-1 -fg fga 11 3	3-p fg	Stat t fga	e (Bo	# ## pise, fta 6 0	F4 ID) reh of	de 3 2	tot 3 3	4	15 2					
BYU @ Boise 12/2/03 7:35 pm at The P VISTIORS: BRICHAM YC ## Player 03 BIGELOW, Mark 41 MEADS, Garner 5 ARAUJO, Rafael	Pavi DUI f f c	ilior NG tot- fg 4 1 10	1 at I 3-1 -fg fga 11 3	3-p fg 2 0	Stat t fga 5	e (Be	e ## oise, fta 6	F4 ID) rel: of 0 1 4	de 3 2	tot 3	2	15	2	1 1 6	0	1	36
BYU @ Boise 12/2/03 7:35 pm at The P VISITORS: BRIGHAM YO ## Player 03 HEADS, Garner 55 ARAUJO, Rafael 01 HALL, Mike	Pavi DUI f f c	ilior NG tot- fg 4 1 10 2	n at I 3-1 -fg fga 11 3 13 4	3-p fg 2 0 0	t fga 5 0 0	ft 5 0 11 3	tta 6 0 14 5	reh of 0 1 4 0	de 3 2 10	tot 3 3 14 1	4 2 3	15 2 31 7	2 0 0 0	1 1 6 0	0 1 1 0	1 0 3 0	36 12 31 26
BYU @ Boise 12/2/03 7:35 pm at The P VISTIORS: BRICHAM YC ## Player 133 BIGELOW, Mark 41 MEADS, Garner 55 ARAUJO, Rafael 101 HALL, Mike 94 LEMES, Luiz	Pavi DUI f f c g	ilior NG tot- fg 4 1 10	n at I 3-1 -fg fga 11 3 13	3-p fg 2 0	Stat t fga 5 0	ft 5 0	## ## fta 6 0 14	F4 ID) rel: of 0 1 4	de 3 2 10 1 3	tot 3 3 14	2	15 2 31	2 0 0	1 1 6	0 1 1	1 0 3	36 12 31
BYU @ Boise 12/2/03 7:35 pm at The P VISITORS: BRIGHAM YO ## Player 03 BIGELOW, Mark 41 MEADS, Garner 55 ARAUJO, Rafael 11 HALL, Mike 04 ILEMES, Luiz 00 WOODBERRY, Kevin	Pavi DUI f f c g	ilior NG tot- fg 1 10 2 2 3	n at I 3-1 -fg fga 11 3 13 4 6 4	3-p fg 2 0 0 0 0	fga 5 0 0 0 0 3	ft 5 0 11 3	tta 6 0 14 5	F4 ID) rel: of 0 1 4 0 1 0	de 3 2 10 1 3 2	tot 3 3 14 1 4 2	4 2 3	15 2 31 7	2 0 0 0	1 6 0 2 3	0 1 1 0	1 0 3 0	36 12 31 26
BYU @ Boise 12.72.703 7:35 pm at The P VISTIORS: BRICHAM YC ## Player 133 BIGELOW, Mark 14 MEADS, Garner 55 ARAUJO, Rafael 11 HALL, Mike 14 LEMES, LUÍZ 100 WOODBERRY, Kevin 12 ROSE, Mike	Pavi DUI f f c g	ilior NG tot- fg 1 10 2 2 3 0	n at I 3-1 -fg fga 11 3 13 4 6 4	3-p fg 2 0 0 0 2	fga 5 0 0 0 0 2	ft 5 0 111 3 0 0	fta 6 0 14 5 0 0	F4 ID) rel: of 0 1 4 0 1 0 0	de 3 2 10 1 3 2 0	tot 3 3 14 1 4 2 0	4 2 3 2 1 0	15 2 31 7 4 8 0	2 0 0 0 3 1	1 6 0 2 3	0 1 1 0 0 0	1 0 3 0 0 1 1	36 12 31 26 36 33 10
BYU @ Boise 12/2/03 7:35 pm at The P VISITORS: BRIGHAM YO ## Player 03 BIGELOW, Mark 41 MEADS, Garner 55 ARAUJO, Rafael 01 HALL, Mike 44 LEMES, Luiz 00 WOODBERY, Kevin 02 ROSE, Mike 05 SHOFF, Jake	Pavi DUI f f c g	ilior NG tot- fg 4 1 10 2 2 3 0	1 at I 3-1 -fg fga 11 3 13 4 6 4 0	3-p fg 2 0 0 0 2 0	fga 5 0 0 0 0 2	ft 5 0 111 3 0 0 0 0	fta 6 0 14 5 0 0 0 0	F4 ID) rel: of 0 1 4 0 1 0 0 0 0	de 3 2 10 1 3 2 0 0	tot 3 3 14 1 4 2 0 0	4 2 3 2 1 0 1	15 2 31 7 4 8 0 0	2 0 0 0 3 1 0	1 6 0 2 3 0	0 1 1 0 0 0 0	1 0 3 0 0 1 1 0	36 12 31 26 36 33 10
BYU @ Boise 12.72.703 7:35 pm at The P 12.72.703 7:35 pm at The P 13.70 BIGELOW, Mark 14 MEADS, Garner 15 ARAUJO, Rafael 11 HALL, Mike 14 LEMES, LUG 10 WOODBERRY, Kevin 12 ROSE, Mike 15 SHOFF, Jake 10 NASHIF, Terry	Pavi DUI f f c g	ilior NG tot- fg 4 1 10 2 2 2 3 0 0	n at I 3-1 -fg fga 11 3 13 4 6 4 0	3-p fg 2 0 0 0 2 0	s State  t fga 5 0 0 0 3 2 0 0	ft 5 0 111 3 0 0 0 0 0 0	fta 6 0 14 5 0 0 0	reb of 0 1 4 0 0 0 0 0 0	de 3 2 10 1 3 2 0 0	tot 3 3 14 1 4 2 0 0	4 2 3 2 1 0 1 0	15 2 31 7 4 8 0 0	2 0 0 3 1 0 0	1 6 0 2 3 0 0	0 1 1 0 0 0 0 0	1 0 3 0 0 1 1 0	36 12 31 26 36 33 10 1
BYU @ Boise 12/2/03 7:35 pm at The P VISITORS: BRIGHAM YC ## Player 38 BIGELOW, Mark 41 MEADS, Garner 55 ARAUJO, Rafael 01 HALL, Mike 00 WOODBERRY, Kevin 02 ROSE, Mike 05 SHOFF, Jake 10 NASHIF, Terry 12 ROBERTS, Marc	Pavi DUI f f c g	ilior NG tot- fg 4 1 10 2 2 3 0 0 0	1 at I 3-1 fg fga 11 3 13 4 6 4 0 0	3-p fg 2 0 0 0 2 0 0	sState t fga 5 0 0 0 3 2 0 0 0 0 0	ft 5 0 111 3 0 0 0 0 0 0 0	fta 6 0 14 5 0 0 0 0 0 0 0	F4 ID) rel: of 0 1 4 0 1 0 0 0 0 0 0	de 3 2 10 1 3 2 0 0 0	tot 3 3 14 1 4 2 0 0 0	4 2 3 2 1 0 1 0 0	15 2 31 7 4 8 0 0 0	2 0 0 3 1 0 0 0	1 6 0 2 3 0 0 0	0 1 1 0 0 0 0 0 0	1 0 3 0 0 1 1 0 1	36 12 31 26 36 33 10 1 5
BYU @ Boise 12.22.03 7.35 pm at The P VISITORS: BRIGHAM YC ## Player 13 BIGELOW, Mark 14 MEADS, Garner 55 ARAUJO, Rafael 11 HALL, Mike 10 WOODBERRY, Kevin 12 ROSE, Mike 15 SHOFF, Jake 10 NASHIF, Terry 12 ROBERTS, Marc 2 JENSEN, Jared	Pavi DUI f f c g	ilior NG tot- fg 4 1 10 2 2 2 3 0 0	n at I 3-1 -fg fga 11 3 13 4 6 4 0	3-p fg 2 0 0 0 2 0	s State  t fga 5 0 0 0 3 2 0 0	ft 5 0 111 3 0 0 0 0 0 0	fta 6 0 14 5 0 0 0	F4 ID) rel: 0 1 0 0 0 0 0 0 1	de 3 2 10 1 3 2 0 0 0 0 0 0	tot 3 3 14 1 4 2 0 0 0 0	4 2 3 2 1 0 1 0	15 2 31 7 4 8 0 0	2 0 0 3 1 0 0	1 6 0 2 3 0 0 0	0 1 1 0 0 0 0 0	1 0 3 0 0 1 1 0	36 12 31 26 36 33 10 1
BYU @ Boise 12/2/03 7:35 pm at The P VISITORS: BRICHAM YC ## Player ## Player ## BADS, Garner 55 ARAUIO, Rafael 10 HALL, Mike 10 LEMES, Luiz 100 WOODBERRY, Kevin 105 SHOFF, Jake 105 SHOFF, Jake 107 NASHIF, Terry 12 ROBERTS, Marc 12 ROBERTS, Marc 12 ROBERTS, Marc 12 ROBERTS, Marc 15 JENSEN, Jared 15 TEAM	Pavi DUI f f c g	ilior NG tot- fg 4 1 10 2 2 3 0 0 0 0 3	1 at I 3-1 fg fga 11 3 13 4 6 4 0 0 0	3-p fg 2 0 0 0 2 0 0 0 0 0 0 0 0 0 0 0 0 0 0	t fga 5 0 0 0 0 0 0 0 0 0 0 0 0 0 0 0 0 0 0	ft 5 0 111 3 0 0 0 0 0 0 2	fta 6 0 14 5 0 0 0 0 0 2	F4 ID) rel: of 0 1 4 0 0 0 0 0 1 1 1	de 3 2 10 1 3 2 0 0 0 0 0 1	tot 3 3 14 1 4 2 0 0 0 0 1 2	4 2 3 2 1 0 1 0 0 1	15 2 31 7 4 8 0 0 0 0 8	2 0 0 0 3 1 0 0 0 0	1 1 6 0 2 3 0 0 0 0 1 1	0 1 1 0 0 0 0 0 0	1 0 3 0 0 1 1 0 1 0	36 12 31 26 36 33 10 1 5 2 8
BYU @ Boise 12/2/03 735 pm at The P VISTORS: BRIGHAM YC ## Player 03 BIGELOW, Mark 41 MEADS, Garner 53 ARAUJO, Rafael 01 HALL, Mike 01 WOODBERRY, Kevin 02 WOODBERRY, Kevin 03 NOSHIR, Terry 12 ROSE, Mike 12 ROSE, Mike 13 FORTY, Jake 10 NASHIR, Terry 12 ROBERTS, Marc 2 JENSEN, Jared	Pavi DUI f f c g	ilior NG tot- fg 4 1 10 2 2 3 0 0 0	1 at I 3-1 fg fga 11 3 13 4 6 4 0 0 0	3-p fg 2 0 0 0 2 0 0	sState t fga 5 0 0 0 3 2 0 0 0 0 0	ft 5 0 111 3 0 0 0 0 0 0 2	fta 6 0 14 5 0 0 0 0 0 0 0	F4 ID) rel: 0 1 0 0 0 0 0 0 1	de 3 2 10 1 3 2 0 0 0 0 0 1	tot 3 3 14 1 4 2 0 0 0 0	4 2 3 2 1 0 1 0 0	15 2 31 7 4 8 0 0 0 0 8	2 0 0 3 1 0 0 0	1 6 0 2 3 0 0 0	0 1 1 0 0 0 0 0 0	1 0 3 0 0 1 1 0 1	36 12 31 26 36 33 10 1 5
BYU @ Boise 12/2/03 7:35 pm at The P VISTIORS: BRICHAM YC ## Player ## Player ## BADS, Garner 55 ARAUJO, Rafael 10 HALL, Mike 04 LEMES, Luiz 100 WOODBERRY, Kevin 102 ROSE, Mike 105 SHOPF, Jake 105 SHOPF, Jake 107 ROSERTS, Marc 107 ROSERTS, Marc 108 TEAM 106 TEAM 107 TOTAL 108	Pavi DUI f f c g	ilior NG tot- fg 4 1 10 2 2 3 0 0 0 0 3	1 at I 3-1 fg fga 11 3 13 4 6 4 4 0 0 0 4	3-p fg 2 0 0 0 0 2 0 0 0 4	t fga 5 0 0 0 0 3 2 0 0 0 0 0 10	ft 5 0 111 3 0 0 0 0 0 2 21	fta 6 0 14 5 0 0 0 0 0 2 27	reb of 0 1 4 0 0 0 0 0 0 1 1 8	de 3 2 10 1 3 2 0 0 0 0 1 222	tot 3 3 14 1 4 2 0 0 0 0 1 2 30	4 2 3 2 1 0 1 0 0 1	15 2 31 7 4 8 0 0 0 0 8 75	2 0 0 0 3 1 0 0 0 0 0	1 1 6 0 2 3 0 0 0 0 1 1 15	0 1 1 0 0 0 0 0 0 0 0	1 0 3 0 0 1 1 0 1 0 0 7	36 12 31 26 36 33 10 1 5 2 8
BYU  Boise  12/2/03 7:35 pm at The P  VISTIORS: BRICHAM YC  ## Player  ## Player  ## BADS, Garner  55 ARAUJO, Rafael  01 HALL, Mike  04 LEMES, Luiz  00 WOODBERRY, Kevin  02 ROSE Mike  05 SHOFF, Jake  10 NASHIF, Terry  12 ROBERTS, Mare  52 JENSEN, Jared  TEAM  Totals	Pavi DUI f f c g g	ilior NG tot- fg 4 1 10 2 2 3 0 0 0 0 3 25-23 6 50	1 at I 3-1 -fg -fga 11 3 13 4 6 4 4 0 0 0 4 49 52.2 0.0%	3-p fg 2 0 0 0 2 0 0 0 4 %	t fga 5 0 0 0 0 3 2 0 0 0 0 10 2nd 2nd	ft 5 0 111 3 0 0 0 0 0 2 21 Hai Hai	## ## poise, fta 6 0 14 5 0 0 0 0 2 2 27 If: 13 If: 1-4	F4 ID) rel: of 0 1 4 0 0 0 0 1 1 8 -26 4 25.	de 3 2 100 1 3 2 0 0 0 0 0 1 22 50.0%	tot 3 3 14 1 4 2 0 0 0 0 1 2 30	4 2 3 2 1 0 1 0 0 1 17 Garanto	15 2 31 7 4 8 0 0 0 0 8	2 0 0 0 3 1 0 0 0 0 0	1 1 6 0 2 3 0 0 0 0 1 1 15	0 1 1 0 0 0 0 0 0 0 0 0 2 D E	1 0 3 0 0 1 1 0 1 0 7	36 12 31 26 36 33 10 1 5 2 8 200
BYU  Boise  12/2/03 7:35 pm at The P  VISTIORS: BRICHAM YC  ## Player  ## Player  ## BADS, Garner  55 ARAUJO, Rafael  01 HALL, Mike  04 LEMES, Luiz  00 WOODBERRY, Kevin  02 ROSE Mike  05 SHOFF, Jake  10 NASHIF, Terry  12 ROBERTS, Mare  52 JENSEN, Jared  TEAM  Totals	Pavi DUI f f c g g	ilior NG tot- fg 4 1 10 2 2 3 0 0 0 0 3 25-23 6 50	1 at I 3-1 -fg -fga 11 3 13 4 6 4 4 0 0 0 4 49 52.2 0.0%	3-p fg 2 0 0 0 2 0 0 0 4 %	t fga 5 0 0 0 0 3 2 0 0 0 0 10 2nd 2nd	ft 5 0 111 3 0 0 0 0 0 2 21 Hai Hai	fta 6 0 14 5 0 0 0 0 2 27 lf: 13	F4 ID) rel: of 0 1 4 0 0 0 0 1 1 8 -26 4 25.	de 3 2 100 1 3 2 0 0 0 0 0 1 22 50.0%	tot 3 3 14 1 4 2 0 0 0 0 1 2 30	4 2 3 2 1 0 1 0 0 1 1 7 Gal	15 2 31 7 4 8 0 0 0 0 0 8 75 me::	2 0 0 0 3 1 0 0 0 0 0 6	1 1 6 0 2 3 0 0 0 0 1 1 15	0 1 1 0 0 0 0 0 0 0 0 0	1 0 3 0 0 1 1 0 1 0 7	36 12 31 26 36 33 10 1 5 2 8 200
BYU  Boise  12/2/03 7:35 pm at The P  VISTIORS: BRICHAM YC  ## Player  ## Player  ## BLONG Rafael  10 HALL Mike  10 HALL Mike  10 HOODBERRY, Kevin  10 WOODBERRY, Kevin  10 NASHIF, Terry  12 ROBERTS, Mare  25 JENSEN, Jared  TEAM  Totals	f f c g g	ilior NG tot- fg 4 1 10 2 2 3 0 0 0 0 3 25 2-23 6 50 2-14	n at I 3-1 fg fga 11 3 13 4 6 4 4 0 0 0 4 49 52.2 0.0%	3-p fg 2 0 0 0 2 0 0 0 4 %	t fga 5 0 0 0 0 3 2 0 0 0 0 10 2nd 2nd	ft 5 0 111 3 0 0 0 0 0 2 21 Hai Hai	## ## poise, fta 6 0 14 5 0 0 0 0 2 2 27 If: 13 If: 1-4	F4 ID) rel: of 0 1 4 0 0 0 0 1 1 8 -26 4 25.	de 3 2 100 1 3 2 0 0 0 0 0 1 22 50.0%	tot 3 3 14 1 4 2 0 0 0 0 1 2 30	4 2 3 2 1 0 1 0 0 1 1 7 Gal	15 2 31 7 4 8 0 0 0 0 0 8 75 me:	2 0 0 0 3 1 0 0 0 0 0 6	1 1 6 0 2 3 0 0 0 0 1 1 15	0 1 1 0 0 0 0 0 0 0 0 0 2 D E	1 0 3 0 0 1 1 0 1 0 7	36 12 31 26 36 33 10 1 5 2 8 200
BYU  Boise  12/2/03 7:35 pm at The P  VISTIORS: BRICHAM YC  ## Player  ## Player  ## BLONG Rafael  10 HALL Mike  10 HALL Mike  10 HOODBERRY, Kevin  10 WOODBERRY, Kevin  10 NASHIF, Terry  12 ROBERTS, Mare  25 JENSEN, Jared  TEAM  Totals	Pavi DUI f f c g g	ilior NG tot- fg 4 1 10 2 2 3 0 0 0 0 3 2-2-23 6-50 2-14 E 3-	n at I 3-1 fg fga 11 3 13 4 6 4 4 0 0 0 4 49 52.2 0.0%	3-p fg 2 0 0 0 2 0 0 0 4 %	s State t fga 5 0 0 0 0 3 2 0 0 0 0 10 2nd 2nd 2nd	ft 5 0 111 3 0 0 0 0 0 2 21 Hai Hai	## ## poise, fta 6 0 14 5 0 0 0 0 2 2 27 If: 13 If: 1-4	rel: 0 1 4 0 0 0 0 0 1 1 8 8 4 25. 13 69	de 3 2 10 1 3 2 0 0 0 0 1 22 50.0% 00.2%	tot 3 3 14 1 4 2 0 0 0 0 1 2 30	4 2 3 2 1 0 1 0 0 1 1 7 Gal	15 2 31 7 4 8 0 0 0 0 0 8 75 me:	2 0 0 0 3 1 0 0 0 0 0 6	1 1 6 0 2 3 0 0 0 0 1 1 15	0 1 1 0 0 0 0 0 0 0 0 0 2 D E	1 0 3 0 0 1 1 0 1 0 7	36 12 31 26 36 33 10 1 5 2 8 200
BYU @ Boise  12/2/03 7:35 pm at The P  VISTIORS: BRICHAM YC  ## Player  33 BIGELOW, Mark  41 MEADS, Garner  55 ARAUJO, Rafael  01 HALL, Mike  04 LEMES, Luiz  00 WOODBERRY, Kevin  02 ROSE, Mike  05 SHOFF, Jake  10 NASHIF, Terry  12 ROBERITS, Marc  21 JENSEN, Jared  TEAM  Totals	Pavi DUI f f c g g f: 12 f: 3- f: 12 ATI	ilior NG tot- fg 4 1 10 2 2 3 0 0 0 0 3 2- 2-23 6 50 2-14 E 3- tot-	n at I 3-1 -fg fga 11 3 13 4 6 4 4 0 0 0 4 49 52.2 0.0% 85.7	3-p fg 2 0 0 0 2 0 0 0 4 % % 3-p	t fga 5 0 0 0 0 3 2 0 0 0 0 10 2nd 2nd t	ft 5 0 111 3 0 0 0 0 0 2 21 Haal Haal	fta 6 0 14 5 0 0 0 0 2 27 lf: 13 lf: 9-1	F4 1D) rel: of 0 1 4 0 0 0 0 1 1 8 -26 1 3 68	de 3 2 10 1 3 2 0 0 0 0 1 22 50.0% 00.2%	tot 3 3 14 1 4 2 0 0 0 0 1 2 300 66	4 2 3 2 1 0 1 0 0 1 17 Gan Gan	15 2 31 7 4 8 0 0 0 0 8 75 me:	2 0 0 0 3 1 0 0 0 0 0 6 51.0 77.8	1 1 6 0 2 3 0 0 0 0 1 1 15 %	0 1 1 0 0 0 0 0 0 0 0 0 2 DE RE 3,1	1 0 3 0 0 1 1 0 1 0 7 AD	36 12 31 26 36 33 10 1 5 2 8 200 BALL UND:
BYU @ Boise 12/2/03 7:35 pm at The P VISITORS: BRIGHAM YC ## Player 38 BIGELOW, Mark 41 MEADS, Garner 55 ARAUJO, Rafael 610 HALL, Mike 610 HALL, Mike 610 HOODBERRY, Kevin 610 WOODBERRY, Kevin 610 NASHIF, Terry 612 ROSE, Mike 615 SHOFF, Jake 616 TRAM 617 TRAM 618	Pavi DUI f f c g g	ilior NG tot- fg 4 1 10 2 2 3 0 0 0 3 25 2-23 6 50 2-14 E 3- tot- fg	n at I 3-1 -fg fga 11 3 13 4 6 4 4 0 0 0 4 49 552.2 50.0% 85.7	3-p fg 2 0 0 0 2 0 0 0 2 0 0 4 %	t fga 5 0 0 0 0 3 2 0 0 0 0 0 10 2nd 2nd 2nd t fga	ft 5 0 111 3 0 0 0 0 0 2 21 Haal Haal	fta 6 0 14 5 0 0 0 0 2 27 If: 13 if: 1-4 if: 9-1	rel: 0 0 1 4 0 0 0 0 0 0 1 1 8 -26 5 13 68	de 3 2 10 1 3 2 0 0 0 0 1 22 50.0% Oour de	tot 3 3 14 1 4 2 0 0 0 0 1 2 30 66	4 2 3 2 1 0 1 0 0 1 17 Gai Gai	15 2 31 7 4 8 0 0 0 0 0 8 75 me:	2 0 0 0 3 1 0 0 0 0 6 51.0 77.8	1 1 6 0 2 3 0 0 0 0 1 1 15 %	0 1 1 0 0 0 0 0 0 0 0 2 DE RE 3,1	1 0 3 0 0 1 1 0 0 7 (AD)	36 12 31 26 36 33 10 1 5 2 8 200 BALL UND:
BYU @ Boise  12/2/03 7:35 pm at The P  VISTIORS: BRICHAM YC  ## Player  133 BIGELOW, Mark  141 MEADS, Garner  55 ARAUJO, Rafael  101 HALL, Mike  104 LEMES, Luiz  100 WOODBERRY, Kevin  105 ROSE, Mike  105 SHOFF, Jake  105 NASHIF, Terry  112 ROBERTS, Marc  2 JENSEN, Jared  TEAM  TOTALFC%  1st Half  3-PL FG%  1st Half  HOME TEAM: BOISE ST/  ## Player  15 Haynes, Aaron	Pavi DUI f f c g g f: 12 f: 3- f: 12 ATI	ilior NG tot- fg 4 1 10 2 2 3 0 0 0 3 25 2-23 6 50 2-14 E 3- tot- fg 2	n at I 3-1 fg fga 11 3 13 4 6 4 4 0 0 0 4 49 52.2 52.2 11 13 4 6 4 11 13 13 4 6 11 13 13 14 16 16 17 17 18 18 18 18 18 18 18 18 18 18	3-p fg 2 0 0 0 2 0 0 0 2 0 0 4 %	s State t fga 5 0 0 0 0 3 2 0 0 0 0 0 2nd 2nd 2nd t fga 0 t fga 0 0	ft 5 0 111 3 0 0 0 0 2 21 Haal Hall	fta 6 0 14 5 0 0 0 0 2 27 If: 13 If: 1-4 If: 9-1	F4 ID) rel: of 0 1 4 0 0 0 0 0 1 1 8 8 -26 5 4 25. 13 69 of 0	de 3 2 10 1 3 2 0 0 0 0 1 22 50.0% 00.2%	tot 3 3 14 1 1 4 2 0 0 0 0 1 2 300 66	4 2 3 2 1 0 0 1 1 7 Gai Gai	15 2 31 7 4 8 0 0 0 0 0 8 75 me::	2 0 0 0 3 1 0 0 0 0 0 6 51.0 77.8	1 1 6 0 2 3 0 0 0 0 1 1 15 %	0 1 1 0 0 0 0 0 0 0 0 0 0 2 ERE 3,1	1 0 3 0 0 1 1 0 0 7 AD BOO	36 12 31 26 36 33 10 1 5 2 8 200 BALLUND:
BYU @ Boise 12/2/03 7:35 pm at The P 12/2/03 7:35 pm at The P 13/2/03 Player 13 BIGELOW, Mark 14 MEADS, Garner 15 ARAUIO, Rafael 16 HALL, Mike 16 HALL, Mike 16 HOPF, Jake 17 HALL, Mike 18 HOPF, Jake 19 HOPF, JAKE	Pavi DUI f f c g g	ilior NG tot- fg 4 1 10 2 2 3 0 0 0 3 25 2-23 6 50 2-14 E 3- tot- fg 2 5	n at I 3-1 -fg fga 11 3 13 4 6 4 4 0 0 0 4 49 52.2 52.2 1,0 1,0 1,0 1,0 1,0 1,0 1,0 1,0 1,0 1,0	3-p fg 2 0 0 0 0 2 0 0 0 0 4 % 3-p fg 0 0 0 0 0 0 0 0 0 0 0 0 0 0 0 0 0 0	t fga 5 0 0 0 0 3 2 0 0 0 0 10 2nd 2nd 2nd t fga 0 0 0 0	ft 5 0 111 3 0 0 0 0 2 21 Haal Hall 1 3	fta 6 0 14 5 0 0 0 0 2 27 If: 13 if: 1-4 12 4	F4 ID) rel: of 0 1 4 0 0 0 0 0 1 1 8 -26 5 13 68 rel: of 0 2	de 3 2 10 1 3 2 0 0 0 0 0 1 22 2 50.0% Oour de 0 5	tot 3 3 14 1 4 2 0 0 0 0 0 1 2 3 3 0 6 6	4 2 3 2 1 0 0 1 1 7 Gai Gai Gai	15 2 31 7 4 8 0 0 0 0 8 75 me::	2 0 0 0 3 1 0 0 0 0 0 6 51.0 77.8	1 1 6 0 2 3 0 0 0 0 1 1 15 %	0 1 1 0 0 0 0 0 0 0 0 0 0 0 2 ERE 3,1	1 0 3 0 0 1 1 0 0 7 AD BOO	36 12 31 26 36 33 10 1 5 5 2 8 200 BALL UND:
BYU @ Boise  12/2/03 7:35 pm at The P  VISTIORS: BRICHAM YC  ## Player  13 BIGELOW, Mark  14 MEADS, Garner  5 ARAUJO, Rafael  10 HALL, Mike  10 HALL, Mike  10 HOODBERRY, Kevin  12 ROSE Mike  15 SHOFF, Jake  10 NASHIF, Terry  12 ROBERTS, Marc  2 JENSEN, Jared  TEAM  Totals	Pavid DUI f f c g g f: 12 f: 3- f: 12 f f g	ilior NG tot- fg 4 1 10 2 2 3 0 0 0 3 25 2-23 6-50 2-14 E-3- tot- fg 2 5 5	n at I 3-1 -fg fga 11 3 13 4 6 4 4 0 0 0 4 4 9 52.2 9 15 15 16 17 18 18 18 18 18 18 18 18 18 18 18 18 18	3-p fg 2 0 0 0 0 2 0 0 0 0 4 % 3-p fg 0 0 2 0 0 0 2 0 0 0 0 0 0 0 0 0 0 0 0	t fga 5 0 0 0 0 3 2 0 0 0 0 2nd 2nd 2nd t fga 0 0 4	ft 5 0 11 3 0 0 0 0 2 21 Hai Hal Hal	fta 6 0 0 0 0 2 27 fts 13 ff: 1-4 2 4 2	rel: 0 0 0 0 0 1 1 8 4 25. 13 68 rel: 0 0 2 4	de 3 2 10 1 3 2 0 0 0 0 0 1 22 2 50.0% Oour de 0 5 4	tot 3 3 14 1 4 2 0 0 0 0 1 2 30	4 2 3 2 1 0 0 1 1 7 Gai Gai Gai	15 2 31 7 4 8 0 0 0 0 8 75 me:: tp 5 13 13	2 0 0 0 3 1 0 0 0 0 0 6 51.0 77.8	1 1 6 0 2 3 0 0 0 0 0 1 1 15 % % %	0 1 1 0 0 0 0 0 0 0 0 0 0 2 DERES 3,1	1 0 3 0 0 1 1 0 0 7 (AD) BOI	36 12 31 26 36 36 33 10 1 5 5 2 8 200 BALI UNDS
BYU @ Boise  12/2/03 7:35 pm at The P  VISTIORS: BRICHAM YC  ## Player  13 BIGELOW, Mark  14 MEADS, Garner  5 ARAUJO, Rafael  10 HALL, Mike  10 HALL, Mike  10 HOODBERRY, Kevin  12 ROSE Mike  15 SHOFF, Jake  10 NASHIF, Terry  12 ROBERTS, Marc  2 JENSEN, Jared  TEAM  Totals	Pavid DUI ffcgg f: 12 f: 3- f: 12 ffgg	ilior NG tot- fg 4 1 10 2 2 3 0 0 0 3 25 2-23 6 50 2-14 E 3- tot- fg 2 5 5 0	n at I 3-1 -fg fga 11 3 13 4 6 4 4 0 0 0 4 4 9 52.2 1,0% 85.7 1 -fga 11 3 13 4 6 4 4 4 9 10 10 10 10 10 10 10 10 10 10 10 10 10	3-p fg 2 0 0 0 2 0 0 0 4 % % 3-p fg 0 0 2 0 0 0 0 0 0 0 0 0 0 0 0 0 0 0 0	t fga 5 0 0 0 0 3 2 0 0 0 0 10 2nd 2nd t fga 0 0 0 4 0	ft 5 0 11 3 0 0 0 0 2 21 Haal Hall 1 3 1 2	## ## poise, fta 6 0 14 5 0 0 0 0 2 27 If: 13 aff: 1-4 2 4 2 2	rel: 0 1 0 0 0 0 1 1 8 4 25.5 13 68 rel: of 0 2 4 2	de 3 2 100 1 3 2 0 0 0 0 0 1 222 550.0% OOUR de 0 5 4 3	tot 3 3 14 1 4 2 0 0 0 0 1 2 30 6 6 6 6 6 8 5 5	4 2 3 2 1 0 1 0 0 1 17 Gai Gai Gai Gai	15 2 31 7 4 8 0 0 0 0 8 75 me: tp 5 13 13 2	2 0 0 0 3 1 0 0 0 0 0 0 6 51.0 40.0 77.8	1 1 6 0 2 3 0 0 0 0 1 1 15 % %	0 1 1 0 0 0 0 0 0 0 0 0 0 2 DE RE 3,1	1 0 3 0 0 1 1 0 0 7 AD BOO 0 1 1 0 0 0 1 1 0 0 1 0 0 0 1	36 12 31 26 36 36 33 10 1 5 5 2 8 8 200 BALI UND:
BYU  Boise  12/2/03 7:35 pm at The P  VISTIORS: BRICHAM YC  ## Player  133 BIGELOW, Mark  141 MEADS, Garner  55 ARAUJO, Rafael  101 HALL, Mike  104 LEMES, Luiz  100 WOODBERRY, Kevin  107 ROSE, Mike  105 SHOFF, Jake  105 NASHIF, Terry  112 ROBERTS, Marc  25 JENSEN, Jared  TEAM  TOTALFC%  1st Half  1st Half  HOME TEAM: BOISE ST/  ## Player  15 Haynes, Aaron  15 Ellis, Jason  10 Defares, Bryan  10 Skiffer, Joe  10 Nabors, Booker	Pavid DUI ffcgg	ilior NG tot- fg 4 1 10 2 2 3 0 0 0 0 3 25 2-23 6-50 2-14 E 3- tot- fg 2 5 0 0 0 0 0 0 0 0 0 0 0 0 0 0 0 0 0 0	n at I 3-1 1-fg fga 11 3 13 4 6 4 4 0 0 0 4 49 52.2 9.0% 85.7 1 fga 85.7	3-pg 2 0 0 0 0 2 0 0 0 0 4 % 3-pg 0 0 2 0 0 0 0 0 0 0 0 0 0 0 0 0 0 0 0	s State t fga 5 0 0 0 0 3 2 0 0 0 0 2 nd 2 nd 2 nd 2 nd 4 0 0 0 0 0 0 0 0 0 0 0 0 0 0 0 0 0 0	ft 5 0 111 3 0 0 0 0 2 21 Haal Haal 1 2 0	fta 6 0 14 5 0 0 0 2 27 If: 13 if: 1-4 2 4 2 2 0	rel: 0 1 0 0 0 0 1 1 8 -26 5 4 25.13 69 0 2 4 2 0	de 3 2 100 1 3 2 0 0 0 0 0 1 222 50.0% Oour de 0 5 4 3 1	tot 3 3 14 1 4 2 0 0 0 0 1 2 300 66 66 5 1	4 2 3 2 1 0 1 0 0 1 17 Gai Gai Gai	15 2 31 7 4 8 0 0 0 0 8 75 me:: tp 5 13 13 2 0	2 0 0 0 0 0 0 0 0 0 0 0 0 0 40.0' 77.8	1 1 1 6 0 2 3 0 0 0 0 0 1 1 1 5 8 % 8 % 8 6 0 0 3 1 0 0 0 0 0 3 1 0 0 0 0 0 0 0 0 0	0 1 1 0 0 0 0 0 0 0 0 0 0 0 2 DE RE 3,1	1 0 3 0 0 1 1 0 0 7 AD BOO 1 0 0 0 1 0 0 0 0 1 0 0 0 0 0 0 0 0 0	36 12 31 26 36 33 31 00 1 5 2 8 200 BALL UNDS
BYU  Boise  12/2/03 7:35 pm at The P  VISTIORS: BRICHAM YC  ## Player  ## ROBERTS, Mare  ## Player  ## ROBERTS, Mare  ## TEAM  Totals	Pavid DUI f f f c g g f: 12 f: 3- f: 12 f f g g	ilior NG tot-fg 4 1 10 2 2 3 0 0 0 0 3 25 2-23 6-50 2-14 E 3-10 fg 2 5 5 0 0 1	n at I 3-1 -fg fga 11 3 13 4 6 4 4 0 0 0 4 49 52.2 9 15 15 15 17 18 18 18 18 18 18 18 18 18 18 18 18 18	3-p fg 2 0 0 0 0 2 0 0 0 0 4 % % 3-p fg 0 0 0 0 0 0 0 0 0 0 0 0 0 0 0 0 0 0	s State t fga 5 0 0 0 3 2 0 0 0 0 2 2 nd 2 2 nd 2 2 nd 4 0 0 1 1	ft 5 0 111 3 0 0 0 0 0 2 21 Haal Haal 1 2 0 0	fta 6 0 14 5 0 0 0 0 2 27 lf: 13 lf: 1-4 2 4 2 2 0 0	F4 1D) rel: of 0 1 4 0 1 0 0 0 1 1 8 -26: 425. 13 66 rel: 0 2 4 2 0 0	de 3 2 10 1 3 2 0 0 0 0 1 22 50.0% 0.2% coour de 0 5 4 3 1 0	tot 3 3 14 1 4 2 0 0 0 0 1 2 30 6 6 6 6 6 5 1 0	4 2 3 2 1 0 1 0 0 1 17 Gai Gai Gai 2 2 0 1	15 2 31 7 4 8 0 0 0 0 0 8 75 me:: tp 5 13 13 2 0 2	2 0 0 0 3 1 0 0 0 0 0 0 6 51.0 77.8	1 1 1 6 0 2 3 0 0 0 0 0 1 1 1 5 8 % 8 6 0 0 3 1 0 0 0 0 0 0 0 0 0 0 0 0 0 0 0 0	0 1 1 0 0 0 0 0 0 0 0 0 2 DE RE 3,1	1 0 3 0 0 1 1 0 0 7 7 ADD BOO 1 0 0 0 1 0 0 0 0 1 0 0 0 0 0 0 0 0 0	36 12 31 26 36 33 310 1 5 5 2 8 8 200 BALL UNDS min 14 30 34 35 8 7
BYU  Boise  12/2/03 7:35 pm at The P  12/2/03 7:35 pm at The P  12/2/03 7:35 pm at The P  13/2/03 7:35 pm at The P  13/2/03 7:35 pm at The P  13/2/03 ROSE Miss  14/2/04 LEMES, LUR  15/2/04 LEMES, LUR  16/2/04 LEMES, LUR  17/2/04 LEMES, LUR  18/2/04 LEMES, LUR  18/2/	Pavid DUI f f f c g g f: 12 f: 3- f: 12 f f g g	ilior NG tot-fg 4 1 10 2 2 3 0 0 0 0 3 25 2-23 6 50 2-14 E 3-tot-fg 2 5 5 0 0 1 4	n at I 3-1 1-fg fga 11 3 13 4 6 4 4 0 0 0 4 49 52.2 9.0% 85.7 1 fga 85.7	3-pg 2 0 0 0 0 2 0 0 0 0 4 % 3-pg 0 0 2 0 0 0 0 0 0 0 0 0 0 0 0 0 0 0 0	s State t fga 5 0 0 0 0 3 2 0 0 0 0 2nd 2nd 2nd t fga 0 0 0 0 0 0 0 0 0 0 0 0 0 0 0 0 0 0 0	ft 5 0 111 3 0 0 0 0 2 21 Haal Haal 1 2 0	fta 6 0 14 5 0 0 0 2 27 If: 13 if: 1-4 2 4 2 2 0	rel: 0 0 0 0 0 1 1 8 -26 5 4 25.13 69 0 2 4 2 0	de 3 2 100 1 3 2 0 0 0 0 0 1 222 50.0% Oour de 0 5 4 3 1	tot 3 3 14 1 4 2 0 0 0 0 1 2 30 6 6 6 6 6 5 1 0	4 2 3 2 1 0 1 0 0 1 17 Gai Gai Gai	15 2 31 7 4 8 0 0 0 0 8 75 me:: tp 5 13 13 2 0	2 0 0 0 3 1 0 0 0 0 0 0 6 51.0 77.8	1 1 6 0 2 3 0 0 0 0 1 1 1 5 % %	0 1 1 0 0 0 0 0 0 0 0 0 0 0 2 DE RE 3,1 blk 0 2 0 0 0 0	1 0 3 0 0 1 1 0 0 7 AD BOO 1 0 0 0 1 0 0 0 0 1 0 0 0 0 0 0 0 0 0	36 12 31 26 36 33 31 00 1 5 2 8 200 BALL UNDS
BYU  Boise  12/2/03 7:35 pm at The P  VISTIORS: BRICHAM YC  ## Player  133 BIGELOW, Mark  141 MEADS, Garner  55 ARAUJO, Rafael  101 HALL, Mike  104 LEMES, Lufz  105 WOODBERRY, Kevin  107 ROSE, Mike  105 SHOFF, Jake  105 NASHIF, Terry  112 ROBERTS, Marc  25 JENSEN, Jared  TEAM  TOTALFC%  1st Half  1st Half  1st Half  HOME TEAM: BOISE ST/  ## Player  15 Haynes, Aaron  16 Ellis, Jason  10 Defares, Bryan  14 Kiffer, Joe  20 Nabors, Booker  30 Lane, Eric  30 Nabors, Booker  31 Lane, Eric  35 Karl, Coby  11 Avgerinos, Kostas  11 Barkburn Jemaine	Pavid DUI f f f c g g	ilior NG tot-fg 4 1 10 2 2 3 0 0 0 0 3 25 4 2-23 6 50 2-14 E 3-tot-fg 2 5 5 0 0 1 4	n at I 3-1 3-1 fg fga 11 3 13 4 6 4 4 0 0 0 4 49 52.2 1.0% 85.7 1 fga 9 15 5 1 2 8 1	3-p fg 2 0 0 0 0 2 0 0 0 0 4 % % 3-p fg 0 0 2 0 0 0 2 0 0 0 2 0 0 0 2 0 0 0 2 0 0 0 2 0 0 0 2 0 0 0 2 0 0 0 2 0 0 0 2 0 0 0 2 0 0 0 2 0 0 0 2 0 0 0 2 0 0 0 2 0 0 0 2 0 0 0 2 0 0 0 2 0 0 0 2 0 0 0 0 2 0 0 0 0 2 0 0 0 0 2 0 0 0 0 2 0 0 0 0 2 0 0 0 0 2 0	s State t fga 5 0 0 0 3 2 0 0 0 10 2nd 2nd 2nd t fga 0 0 1 5 0 1 5 0 1 5 0	e (B) ft 5 0 11 3 0 0 0 0 0 2 21 Hail Hall Hall 2 0 0 2	fta 6 0 14 5 0 0 0 0 2 27 If: 13 if: 9-1 fta 2 4 2 2 0 0 2	F4 1D) reh of 0 1 4 0 0 0 0 0 1 1 1 8 -26 5 4 25.13 65 0 2 4 2 0 0 0 1 0	de 3 2 10 1 3 2 0 0 0 0 1 22 550.0% 0.2% de 0 5 4 3 1 0 1 1	tot 3 3 14 1 4 2 0 0 0 0 1 2 3 3 0 % 6 stot 0 7 8 5 1 1 0 2	4 2 3 2 1 0 1 0 0 1 1 7 Gai Gai Gai 2 2 0 1 5 2 0 1 5 2 0 1 0 1 0 1 0 1 0 1 0 1 0 1 0 1 0 1 0	15 2 31 7 4 8 0 0 0 0 0 8 75 me:: tp 5 13 13 2 0 2 12 12 12 13 13 13 14 15 15 16 16 17 18 18 18 18 18 18 18 18 18 18 18 18 18	2 0 0 0 3 1 0 0 0 0 0 0 6 51.0 77.8	1 1 6 0 2 3 0 0 0 0 1 1 1 5 % %	0 1 1 0 0 0 0 0 0 0 0 0 2 DE RE 3,1	1 0 3 0 0 1 1 0 0 0 7 ADD BOO 0 0 1 0 0 0 1	36 12 31 26 36 36 33 10 1 5 2 8 8 200 BALL UNDS min 14 30 34 35 8 8 7 7 5 9
BYU  Boise  12/2/03 7:35 pm at The P  VISTIORS: BRICHAM YC  ## Player  133 BIGELOW, Mark  141 MEADS, Garner  55 ARAUJO, Rafael  101 HALL, Mike  104 LEMES, Lufz  105 WOODBERRY, Kevin  107 ROSE, Mike  105 SHOFF, Jake  105 NASHIF, Terry  112 ROBERTS, Marc  25 JENSEN, Jared  TEAM  TOTALFC%  1st Half  1st Half  1st Half  HOME TEAM: BOISE ST/  ## Player  15 Haynes, Aaron  16 Ellis, Jason  10 Defares, Bryan  14 Kiffer, Joe  20 Nabors, Booker  30 Lane, Eric  30 Nabors, Booker  31 Lane, Eric  35 Karl, Coby  11 Avgerinos, Kostas  11 Barkburn Jemaine	Pavid DUI f f c g g f: 12 f: 3- f: 12 ATI	ilior NG tot-fg 4 1 10 2 2 3 0 0 0 0 3 25 2-23 6 50 2-14 E 3-tot-fg 2 5 5 0 0 1 4 0	n at I I 3-1 1-1 1-1 1-1 1-1 1-1 1-1 1-1 1-1 1-1	3-pfg 2 0 0 0 2 0 0 0 4 % % 3-pfg 0 2 0 0 0 2 0 0 0 2 0 0 0 2 0 0 0 2 0 0 0 2 0 0 0 2 0 0 0 2 0 0 0 2 0 0 0 2 0 0 0 2 0 0 0 2 0 0 0 0 2 0 0 0 0 2 0 0 0 0 2 0 0 0 0 2 0 0 0 0 2 0	s State t fga 5 0 0 0 3 2 0 0 0 10 2nd 2nd 2nd t fga 0 0 1 5	e (B) ft 5 0 11 3 0 0 0 0 0 2 21 Haal Haal Haal Haal	## ## pise, fta 6 0 14 5 0 0 0 0 2 27 fts 13 15: 1-4 2 2 0 0 2 2 2 3	F4 4 ID) ref: of 0 1 4 0 1 0 0 0 1 1 8 -26 5 425 13 69 0 2 4 2 0 0 1	de 3 2 100 1 3 2 0 0 0 0 0 1 22 550.0% 0.2% de 0 5 4 3 1 0 1 1 2	tot 3 3 14 1 4 2 0 0 0 0 1 2 30	4 2 3 2 1 0 1 0 0 1 17 Gai Gai Gai 9 1 5	15 2 31 7 4 8 0 0 0 0 0 0 8 75 me:: tp 5 13 13 2 0 2 12 2 2 2 2 2 2 2 2 2 2 2 2 2 2 2	2 0 0 0 3 1 0 0 0 0 0 0 6 51.0 77.8 a 0 2 2 2 3 0 1 2 0 1 2 0 1 2 0 0 1 0 1 2 0 0 1 0 1	1 1 6 0 2 3 0 0 0 0 1 1 1 5 % % * * * * * * * * * * * * * * * * *	0 1 1 0 0 0 0 0 0 0 0 0 0 2 DE RE 3,1 0 0 0 0 0 0 0 0 0 0 0 0 0 0 0 0 0 0 0	1 0 3 0 0 0 1 1 0 0 0 7 ADD BOO 0 0 0 0 0 0 0 0 0 0 0 0 0 0 0 0 0 0	36 12 31 26 36 33 10 1 5 2 8 8 200 BALL UNDS min 14 30 34 35 8 7 25
BYU  Boise  12/2/03 7:35 pm at The P  VISTIORS: BRICHAM YC  ## Player  133 BIGELOW, Mark  141 MEADS, Garner  55 ARAUJO, Rafael  101 HALL, Mike  104 LEMES, Lufz  105 WOODBERRY, Kevin  107 ROSE, Mike  105 SHOFF, Jake  105 NASHIF, Terry  112 ROBERTS, Marc  25 JENSEN, Jared  TEAM  TOTALFC%  1st Half  1st Half  1st Half  HOME TEAM: BOISE ST/  ## Player  15 Haynes, Aaron  16 Ellis, Jason  10 Defares, Bryan  14 Kiffer, Joe  20 Nabors, Booker  30 Lane, Eric  30 Nabors, Booker  31 Lane, Eric  35 Karl, Coby  11 Avgerinos, Kostas  11 Barkburn Jemaine	Pavid DUI f f c g g f: 12 f: 3- f: 12 ATI	ilior NG tot- fg 4 1 10 2 2 3 0 0 0 0 3 25 2-23 6 50 6 50 1 4 0 8	n at I I 3-1 1 3-1 1 1 3-1 1 1 3 1 1 3 1 1 3 1 4 6 4 4 4 0 0 0 4 4 4 9 1 5 2 . 2 8 1 1 1 3 1 3 1 2 8 1 1 3 1 3 1 1 3 1 5 1 2 8 1 1 3 1 3 1 3 1 1 3 1	3-pfg 2 0 0 0 2 0 0 0 0 4 % % 3-pfg 0 0 2 0 0 0 2 0 0 0 2 0 0 0 2 0 0 0 2 0 0 0 2 0 3	State  t fga 5 0 0 0 0 3 2 0 0 0 0 0 2 nd 2 nd 2 nd 4 0 0 0 1 5 0 0 5 5	e (B) ft 5 0 11 3 0 0 0 0 2 21 Hall Hall Hall 2 0 0 2 2 1	fta 6 0 14 5 0 0 0 0 2 2 27 ft 13 1f: 9-1 ft a 2 4 2 2 0 0 2 2 2	F4 ID) relation of 0 1 1 0 0 0 0 0 1 1 1 8 4 25.13 65 0 2 4 2 0 0 0 1 0 1	de 3 2 10 1 3 2 0 0 0 0 1 22 550.0% 0.2% de 0 5 4 3 1 0 1 1	tot 3 3 14 1 4 2 0 0 0 0 1 2 3 3 0 6 6 6 5 1 0 2 1	4 2 3 2 1 0 1 0 0 1 17 Gal Gal Gal	15 2 31 7 4 8 0 0 0 0 0 0 8 75 me:: tp 5 13 13 2 0 2 12 2 2 2 2 2 2 2 2 2 2 2 2 2 2 2	2 0 0 0 0 0 0 0 0 0 0 0 0 0 77.8	1 1 6 0 2 3 0 0 0 0 0 1 1 1 5 8 8 8 8 8 8 8 8 8 8 8 8 8 8 8 8	0 1 1 0 0 0 0 0 0 0 0 0 0 0 0 0 0 0 0 0	1 0 3 0 0 1 1 0 0 0 7 ADD BOO 0 0 1 0 0 0 1 1 1 0 0 0 1 1 1	36 12 31 266 36 36 33 10 1 5 2 8 200 BALL UNDS min 14 30 34 35 8 8 7 25 9 30
BYU   Boise  12/2/03 7-35 pm at The P  VISTIORS: BRICHAM YC  ## Player  13 BIGELOW, Mark  41 MEADS, Garner  55 ARAUJO, Rafael  01 HALL, Mike  04 LEMES, Luiz  00 WOODBERRY, Kevin  12 ROSE Mike  05 SHOFF, Jake  10 NASHIF, Terry  12 ROSEMIS, Mare  12 ROSEMIS, Mare  15 JRNSEN, Jared  TEAM  Totals	Pavid DUI f f c g g f: 12 f: 3- f: 12 f f g g g	ilior NG tot- fg 4 1 10 2 2 3 0 0 0 0 3 25 2-23 6 50 2-14 E 3- tot- fg 2 5 5 0 0 1 4 0 8 0	n at I 3-1 3-1 ffg fga 11 3 13 4 6 4 4 0 0 0 0 4 4 9 52.2 8 10 15 15 15 16 17 18 18 18 18 18 18 18 18 18 18 18 18 18	3-pfg 2 0 0 0 2 0 0 0 0 4 % % 3-pg 0 0 2 0 0 0 2 0 0 0 2 0 0 0 2 0 0 0 2 0 0 0 2 0 3 0	State  t fga 5 0 0 0 0 3 2 0 0 0 0 0 2 nd 2 nd 2 nd 4 0 0 0 1 5 0 0 5 5	e (B) ft 5 0 111 3 0 0 0 0 0 2 21 Hail Hall Hall 1 3 1 2 0 0 2 2 1 0	## ## pise, fta 6 0 14 5 0 0 0 0 2 27 fts 13 15: 1-4 2 2 0 0 2 2 2 3	F4 1D) rel: of 0 1 1 4 0 0 0 0 1 1 1 8 4 25.13 65 0 1 0 0 1 0 1 0 2 4 2 0 0 1 1 0 2	de 3 2 10 1 3 2 0 0 0 0 0 1 22 50.0% 0.2% 00 0 1 1 2 2 0 0 0 1 1 1 2 0 0	tot 3 3 14 1 4 2 0 0 0 0 1 2 30	4 2 3 2 1 0 1 0 0 1 17 Gal Gal Gal	15 2 31 7 4 8 0 0 0 0 8 75 me:: tp 5 13 13 2 0 2 12 2 0 0	2 0 0 0 3 1 0 0 0 0 0 0 40.0 77.8	1 1 6 0 2 3 0 0 0 0 0 1 1 1 5 8 8 8 8 8 8 8 8 8 8 8 8 8 8 8 8	0 1 1 0 0 0 0 0 0 0 0 0 0 0 0 0 0 0 0 0	1 0 3 0 0 1 1 0 0 0 7 ADD BOO 0 0 1 0 0 0 1 1 1 0 0 0 1 1 1	36 12 31 266 36 36 33 10 1 5 2 8 200 BALL UNDS min 14 30 34 35 8 8 7 25 9 30
BYU @ Boise 12.72.03 7:35 pm at The P VISTORS: BRIGHAM YC ## Player 133 BIGELOW, Mark 141 MEADS, Garner 153 ARAUJO, Rafael 101 HALL, Mike 105 SHOFF, Jake 105 NASHIF, Terry 12 ROSE, Mike 155 SHOFF, Jake 107 NASHIF, Terry 12 ROBERTS, Marc 2 JENSEN, Jared TEAM Totals.  TOTALFG% 1st Half HOME TEAM: BOISE ST ## Player 15 Haynes, Aaron 161 Defares, Bryan 161 Sidiffer, Joe 170 Nabors, Booker 170 Nabors, Bryan 170 Nabors, Booker 170 Nabors, Bryan 170 Nabors, Br	Pavid DUI f f c g g f: 12 f: 3- f: 12 f f g g g	ilior NG tot- fg 4 1 10 2 2 3 0 0 0 0 3 25 2-23 6-50 2-14 E 3- tot-fg 2 5 5 0 0 1 4 0 8 0 25	n at I 3-1 fg fga 11 3 13 4 6 4 4 0 0 0 4 4 9 52.2 2 0.0% 1 1 1 1 2 1 3 1 3 1 3 1 1 1 1 1 1 1 1 1	30-ise p fg 2 0 0 0 0 2 0 0 0 0 0 4 % % 3-p fg 0 0 2 0 0 0 2 0 3 0 7	t fga 5 0 0 0 0 0 10 2nd 2nd 2nd 15 0 0 1 5 0 1 5 1 16	e (B) ft 5 0 11 3 0 0 0 0 0 2 21 Haal Haal Haal Haal 12 0 0 2 2 1 0 12	fta 6 0 14 5 0 0 0 0 2 27 lf: 13 lf: 9-1 fta 2 4 2 2 2 0 0 2 2 3 3 0 17	F4 1D) relation of 0 1 1 0 0 0 0 1 1 1 8 -26 5 4 25. 13 68 0 0 2 4 2 0 0 1 1 0 2 12	de 3 2 10 1 3 2 0 0 0 0 0 1 22 50.0% 0 0 0 5 4 3 1 0 0 1 1 2 2 0 3 2 0 0	tot 3 3 14 1 4 2 0 0 0 0 1 2 3 3 0 6 5 1 0 2 1 3 0 5 5 3 2	4 2 3 2 1 0 0 1 1 7 Gaa Gaa 9 1 5 2 2 0 1 5 2 0 1 2 0 1 5 2 0 1 1 5 2 0 1 2 0 1 2 0 1 2 0 1 2 0 1 2 0 1 2 0 1 2 0 1 2 0 1 2 0 1 2 2 0 2 0	15 2 31 7 4 8 0 0 0 0 8 75 me:: tp 5 13 13 2 0 2 12 2 2 0 6 9	2 0 0 0 3 1 0 0 0 0 0 0 0 0 0 0 0 77.8	1 1 6 0 2 3 0 0 0 0 0 1 1 1 5 % % % * * * * * * * * * * * * * * * *	0 1 1 0 0 0 0 0 0 0 0 0 0 0 0 0 0 0 0 0	1 0 3 0 0 1 1 0 0 7 ADD BOO 0 0 1 1 0 0 0 3	36 12 31 26 36 33 10 1 5 2 8 200 BALL UNDS min 14 30 34 35 8 7 25 9 9 9 9 9 9 9 9 9 9 9 9 9 9 9 9 9 9
BYU   Boise  12/2/03 7-35 pm at The P  VISTIORS: BRICHAM YC  ## Player  14 MEADS, Garner  5 ARAUIO, Rafael  01 HALL, Mike  04 LEMES, Luiz  00 WOODBERRY, Kevin  12 ROSE Mike  15 SHOFF, Jake  10 NASHIB: Terry  12 ROBERTS, Marc  12 ROBERTS, Marc  12 ROBERTS, Marc  15 Half  15 Half  15 Half  15 Half  15 Half  15 Hayer  15 Hayer  15 Hayer  16 Hayer  17 Howns, Aaron  16 Ellis, Jason  18 Ellis, Jason  19 Elser  19 Hayer  10 Lefares, Bryan  10 Skiffer, Booker  10 Nabors, Booker  11 Hayer  11 Hayer  12 Hayer  13 Half  14 Half  15 Hayer  16 Hayer  17 Hayer  18 Half  18 Half  19 Hayer  19 Hayer  10 Hayer  10 Karl, Coby  11 Ayerinos, Kostas  21 Blackburn, Jermaine  5 Harris, Franco  15 Hayer  16 Hayer  16 Hayer  17 Hayer  18 Half	Pavid DUI f f f c g g f: 12 f f g g g	ilior NG tot- fg 4 1 10 2 2 3 0 0 0 0 3 25 2-23 6-50 0 2-14 E 3- tot- fg 2 5 5 0 0 1 4 0 8 0 25 5-28	n at I 3-1 fg fga 11 3 13 4 6 4 4 0 0 0 0 4 4 9 52.2 85.7 1 fg fga 3 9 15 5 1 2 8 1 13 1 1 5 8 1 13 1 1 5 8 1 1 1 1 5 1 1 1 1 1 1 1 1 1 1 1 1 1 1 1	30 ise 3-fg 2 0 0 0 0 2 0 0 0 0 0 4 % 3-fg 0 0 2 0 0 0 0 0 7 %	t fga 5 0 0 0 0 2 2 2 2 2 2 2 2 2 2 2 2 2 2 2	e (B) ft 5 0 11 3 0 0 0 0 0 2 21 Hail Hall Hall 1 3 1 2 0 0 2 2 1 0 12	# ## poise, fta 6 0 14 5 0 0 0 0 0 2 2 7 fta 13 if: 1 -4 2 2 0 0 2 2 3 0 17 lf: 10 10 10 10 10 10 10 10 10 10 10 10 10	Feb. 100 Profession of the second of the sec	de 3 2 10 1 3 2 0 0 0 0 0 1 22 50.0% 0 0 5 4 3 1 0 0 1 1 2 0 0 3 20 0 3 3 3 3	tot 3 3 14 1 4 2 0 0 0 0 1 2 3 3 0 6 5 1 0 2 1 3 0 5 5 3 2	4 2 3 2 1 0 1 1 0 0 1 1 1 7 Gal	15 2 31 7 4 8 0 0 0 0 8 75 me:: tp 5 13 13 2 0 0 0 0 0 0 0 0 0 0 0 0 0 0 0 0 0 0	2 0 0 0 3 1 0 0 0 0 0 0 0 0 0 0 0 0 0 0 0	1 1 6 0 2 3 0 0 0 0 0 1 1 1 5 0 8 0 8 0 0 0 1 0 0 0 0 1 0 0 0 0 1 0 0 0 0	0 1 1 0 0 0 0 0 0 0 0 0 0 0 0 0 0 0 0 0	1 0 3 0 0 1 1 0 0 7 7 ADD BOO 0 1 1 0 0 0 1 1 0 0 3 ADD	36 12 31 12 6 36 36 33 10 0 1 5 2 8 8 200 BALL UNDS min 14 30 34 35 8 7 7 25 9 30 8 200 BALL
BYU @ Boise 12.72.03 7.35 pm at The P VISTORS: BRIGHAM YC ## Player 13 BIGELOW, Mark 11 MEADS, Garner 53 ARAUJO, Rafael 11 HALL, Mike 12 HALL, Mike 15 SHOFF, Jake 10 NASHIF, Terry 12 ROSE, Mike 15 SHOFF, Jake 16 NASHIF, Terry 12 ROSERTS, Marc 2 JENSEN, Jared TEAM Totals.  **TOTALFG%** 1st Half HOME TEAM: BOISE ST/ ## Player 15 Haynes, Aaron 16 Haynes, Bryan 19 Skiffer, Joe 20 Nabors, Bryan 19 Skiffer, Joe 20 Nabors, Booker 13 Lane, Eric 15 Karl, Cobo, 11 Avgerinos, Kostas 21 Blackburn, Jermaine 15 Harris, Franco TEAM Totals.  **TOTALFG%** 1st Half 1st Hal	Pavious France Control of the Contro	ilior NG tot- fg 4 1 10 2 2 3 0 0 0 0 3 25 2-23 6 5 6 5 0 2 - 14 0 8 0 2 5 5 - 28 9 5 5	n at I 3-1 1-fg 111 3 13 13 14 6 4 4 4 0 0 0 4 4 9 15 2.2 8 5 1.2 8 1.3 1.3 1.3 1.3 1.4 6 4 4 4 0 0 0 1 1 1 1 1 1 1 1 1 1 1 1 1 1	30 ise 3-fg 2 0 0 0 0 2 0 0 0 0 0 4 % % 3-fg 0 0 2 0 0 0 0 7 %	t fga 5 0 0 0 0 2 nd 2 nd t fga 0 0 1 5 0 0 1 5 1 1 6 2 nd 2 nd	e (B) ft 5 0 111 3 0 0 0 0 0 0 2 21 Haal Hall Hall Hall Hall Hall Hall Hal	#poise, fta 0 14 5 0 0 0 0 2 27 ff: 13 if: 9-1 fta 2 4 2 2 0 0 2 2 3 0 17 if: 10 if: 2-7	Factor of the state of the stat	de 3 2 10 1 3 2 0 0 0 0 1 22 50.0% 9.2% 0 0 1 1 2 2 0 3 1 0 0 1 1 2 0 3 3 20 33.33 6%	tot 3 3 14 1 4 2 0 0 0 0 1 2 3 3 0 6 5 1 0 2 1 3 0 5 5 3 2	4 2 3 2 1 0 1 1 0 0 1 1 1 7 Gala Gala Gala Gala Gala Gala Gala Ga	15 2 31 7 4 8 0 0 0 0 0 8 75 me:: tp 5 13 13 2 0 2 12 2 2 0 0 0 0 0 0 0 0 0 0 0 0 0	2 0 0 0 3 1 0 0 0 0 0 0 0 0 0 0 0 0 0 0 0	1 1 6 0 2 3 0 0 0 0 1 1 1 5 5 % % to 6 0 3 1 0 0 2 0 4 0 16 % %	0 1 1 0 0 0 0 0 0 0 0 0 0 0 0 0 0 0 0 0	1 0 3 0 0 1 1 0 0 7 7 ADD BOO 0 1 1 0 0 0 1 1 0 0 3 ADD	36 12 31 12 6 36 36 33 10 0 1 5 2 8 8 200 BALL UNDS min 14 30 34 35 8 7 7 25 9 30 8 200 BALL
BYU  Boise 12.72.03 7:35 pm at The P VISITORS: BRIGHAM YC ## Player 133 BIGELOW, Mark 141 MEADS, Garner 153 ARAUJO, Rafael 101 HALL, Mike 105 SHOFF, Jake 105 NASHIF, Terry 12 ROSE, Mike 155 SHOFF, Jake 107 NASHIF, Terry 12 ROBERTS, Marc 2 JENSEN, Jared TEAM Totals  TOTALFG% 1st Half HOME TEAM: BOISE ST ## Player 15 Haynes, Aaron 16 Ellis, Jason 101 Defares, Bryan 105 Karl, Cobo 107 Nabors, Booker 108 Nabors, Booker 109 Nabors, Booker 109 Nabors, Booker 101 Legen 101 Legen 102 Nabors, Booker 103 Lane, Eric 105 Karl, Cobo 11 Avgerinos, Kostas 12 Blackburn, Jermaine 13 Harris, Franco TEAM Totals	Pavious France Control of the Contro	ilior NG tot- fg 4 1 10 2 2 3 0 0 0 0 3 25 2-23 6 5 6 5 0 2 - 14 0 8 0 2 5 5 - 28 9 5 5	n at I 3-1 1-fg 111 3 13 13 14 6 4 4 4 0 0 0 4 4 9 15 2.2 8 5 1.2 8 1.3 1.3 1.3 1.3 1.4 6 4 4 4 0 0 0 1 1 1 1 1 1 1 1 1 1 1 1 1 1	30 ise 3-fg 2 0 0 0 0 2 0 0 0 0 0 4 % % 3-fg 0 0 2 0 0 0 0 7 %	t fga 5 0 0 0 0 2 2 2 2 2 2 2 2 2 2 2 2 2 2 2	e (B) ft 5 0 111 3 0 0 0 0 0 0 2 21 Haal Hall Hall Hall Hall Hall Hall Hal	#poise, fta 0 14 5 0 0 0 0 2 27 ff: 13 if: 9-1 fta 2 4 2 2 0 0 2 2 3 0 17 if: 10 if: 2-7	Factor of the state of the stat	de 3 2 10 1 3 2 0 0 0 0 1 22 50.0% 9.2% 0 0 1 1 2 2 0 3 1 0 0 1 1 2 0 3 3 20 33.33 6%	tot 3 3 14 1 4 2 0 0 0 0 1 2 3 3 0 6 5 1 0 2 1 3 0 5 5 3 2	4 2 3 2 1 0 1 1 0 0 1 1 1 7 Gala Gala Gala Gala Gala Gala Gala Ga	15 2 31 7 4 8 0 0 0 0 8 75 me:: tp 5 13 13 2 0 0 0 0 0 0 0 0 0 0 0 0 0 0 0 0 0 0	2 0 0 0 3 1 0 0 0 0 0 0 0 0 0 0 0 0 0 0 0	1 1 6 0 2 3 0 0 0 0 1 1 1 5 5 % % to 6 0 3 1 0 0 2 0 4 0 16 % %	0 1 1 0 0 0 0 0 0 0 0 0 0 0 0 0 0 0 0 0	1 0 3 0 0 1 1 0 0 7 7 ADD BOO 0 1 1 0 0 0 1 1 0 0 3 ADD	36 12 31 26 33 33 10 1 5 2 8 200 BALL UNDS 14 30 34 35 8 7 25 9 30 8 20 8
BYU  Boise  12/2/03 7:35 pm at The P  VISTIORS: BRIGHAM YC  ## Player  ## Player  5 ARAUJO, Rafael  01 HALL, Mike  04 LEMES, Luiz  05 WOODBERRY, Kevin  05 ROSE, Mike  05 SHOFF, Jake  10 NASHIF, Terry  12 ROBERTS, Marc  27 JENSEN, Jared  TEAM  Totals	Pavious 6	ilior NG total 10 2 2 3 0 0 0 0 3 25 2-23 6-50 2-14 E 3-total 2 5 5 0 0 1 4 0 8 0 25 Harris H	n at I 3-1 -fg ffg ffga 11 3 14 6 4 4 0 0 0 4 4 4 9 5 5 2.2 2 8 5 1 1 1 5 1 1 5 1 1 5 1 1 5 1 5 1 1 5 5 5 5 5 5 5 5 5 5 5 5 5 5 5 5 5 5 5 5	3-pr fg 2 0 0 0 2 0 0 0 0 4 % % 3-pr fg 0 0 2 0 0 0 0 7 % & Rand	t fga 5 0 0 0 0 3 2 0 0 0 0 0 0 10 2nd 2nd 2nd t fga 0 0 0 1 16 2nd	e (B) ft 5 0 111 3 0 0 0 0 0 0 2 21 Haal Haal Haal Haal Haal Haal Haal Haa	##e ##e fta 6 0 0 0 0 0 0 2 27 ftf: 13 1 ftf: 9-1 1 ftf: 2-2 2 0 0 2 2 2 3 0 17 ftf: 14-1 1 ftf: 4-1 1 1 1 1 1 1 1 1 1 1 1 1 1 1 1 1 1 1	rete of 0 0 1 1 1 0 0 0 0 0 0 1 1 1 8 25. 33 6 6 6 6 7 2 2 6 6 7 2 2 8 2 7 2 8 5 7 7 2 8 8 5 7 7 2 8 8 7 7 7 2 8 8 7 7 2 8 7 7 2 8 7 7 2 8 8 7 7 2 8 7 7 2 8 7 7 2 8 7 7 2 8 7 7 2 8 7 7 2 8 7 7 2 8 7 7 2 8 7 7 2 8 7 7 2 8 7 7 2	de 3 2 10 1 3 2 0 0 0 0 1 22 0 0 0 0 5 4 3 1 0 1 1 2 0 3 20 0 33.33 6% 11%	tot 3 3 14 1 4 2 0 0 0 0 1 2 30 % 6 dds tot 0 7 8 5 1 0 2 1 3 0 0 5 3 32 % 6	4 2 3 2 1 0 1 1 0 0 1 1 1 7 Gala Gala Gala Gala Gala Gala Gala Ga	15 2 31 7 4 8 0 0 0 0 0 8 75 me:: tp 5 13 13 2 0 2 12 2 2 0 0 0 0 0 0 0 0 0 0 0 0 0	2 0 0 0 3 1 0 0 0 0 0 0 0 0 0 0 0 0 0 0 0	1 1 6 0 2 3 0 0 0 0 1 1 1 5 5 % % to 6 0 3 1 0 0 2 0 4 0 16 % %	0 1 1 0 0 0 0 0 0 0 0 0 0 0 0 0 0 0 0 0	1 0 3 0 0 1 1 0 0 7 7 ADD BOO 0 1 1 0 0 0 1 1 0 0 3 ADD	36 12 31 12 6 36 36 33 10 0 1 5 2 8 8 200 BALL UNDS min 14 30 34 35 8 7 7 25 9 30 8 200 BALL
BYU  Boise  12.72.03 7.35 pm at The P  VISITORS: BRIGHAM YC  ## Player  13 BIGELOW, Mark  41 MEADS, Garner  53 ARAUJO, Rafael  10 HALL, Mike  10 WOODBERRY, Kevin  10 WOODBERRY, Kevin  11 ROBERTS, Marc  12 ROSE, Mike  15 SHOFF, Jake  10 NASHIF, Terry  12 ROBERTS, Marc  12 ROBERTS, Marc  12 ROBERTS, Marc  15 HAIF  15 HAIF  15 HAIF  15 HAIF  16 HOME TEAM: BOISE ST/  ## Player  16 Haynes, Aaron  17 Ellis, Jason  10 Defares, Bryan  10 Lefares, Bryan  11 Skiffer, Joe  20 Nabors, Booker  21 Avgerinos, Kostas  21 Blackburn, Jermaine  25 Harris, Franco  TEAM  Totals	Pavious 6	ilior NG total 10 2 2 3 0 0 0 0 3 25 2-23 6-50 2-14 E 3-total 2 5 5 0 0 1 4 0 8 0 25 Harris H	n at I 3-1 -fg ffg ffga 11 3 14 6 4 4 0 0 0 4 4 4 9 5 5 2.2 2 8 5 1 1 1 5 1 1 5 1 1 5 1 1 5 1 5 1 1 5 5 5 5 5 5 5 5 5 5 5 5 5 5 5 5 5 5 5 5	3-pr fg 2 0 0 0 2 0 0 0 0 4 % % 3-pr fg 0 0 2 0 0 0 0 7 % & Rand	t fga 5 0 0 0 0 3 2 0 0 0 0 0 0 10 2nd 2nd 2nd t fga 0 0 0 1 16 2nd	e (B) ft 5 0 111 3 0 0 0 0 0 0 2 21 Haal Haal Haal Haal Haal Haal Haal Haa	##e ##e fta 6 0 0 0 0 0 0 2 27 ftf: 13 1 ftf: 9-1 1 ftf: 2-2 2 0 0 2 2 2 3 0 17 ftf: 14-1 1 ftf: 4-1 1 1 1 1 1 1 1 1 1 1 1 1 1 1 1 1 1 1	rete of 0 0 1 1 1 0 0 0 0 0 0 1 1 1 8 25. 33 6 6 6 6 7 2 2 6 6 7 2 2 8 2 7 2 8 5 7 7 2 8 8 5 7 7 2 8 8 7 7 7 2 8 8 7 7 2 8 7 7 2 8 7 7 2 8 8 7 7 2 8 7 7 2 8 7 7 2 8 7 7 2 8 7 7 2 8 7 7 2 8 7 7 2 8 7 7 2 8 7 7 2 8 7 7 2 8 7 7 2	de 3 2 10 1 3 2 0 0 0 0 1 22 0 0 0 0 5 4 3 1 0 1 1 2 0 3 20 0 33.33 6% 11%	tot 3 3 14 1 4 2 0 0 0 0 1 2 30 % 6 dds tot 0 7 8 5 1 0 2 1 3 0 0 5 3 32 % 6	4 2 3 2 1 0 1 1 0 0 1 1 1 7 Gala Gala Gala Gala Gala Gala Gala Ga	15 2 31 7 4 8 0 0 0 0 0 8 75 me:: tp 5 13 13 2 0 2 12 2 2 0 0 0 0 0 0 0 0 0 0 0 0 0	2 0 0 0 3 1 0 0 0 0 0 0 0 0 0 0 0 0 0 0 0	1 1 6 0 2 3 0 0 0 0 1 1 1 5 5 % % to 6 0 3 1 0 0 2 0 4 0 16 % %	0 1 1 0 0 0 0 0 0 0 0 0 0 0 0 0 0 0 0 0	1 0 3 0 0 1 1 0 0 7 7 ADD BOO 0 1 1 0 0 0 1 1 0 0 3 ADD	36 12 31 26 33 33 10 1 5 2 8 200 BALL UNDS 14 30 34 35 8 7 25 9 30 8 20 8
BYU  Boise  12/2/03 7:35 pm at The P  VISTIORS: BRICHAM YC  ## Player  13 BIGELOW, Mark  41 MEADS, Garner  55 ARAUJO, Rafael  10 HALL, Mike  40 LEMES, Luiz  40 WOODBERRY, Kevin  20 WOODBERRY, Kevin  21 ROSERRIS, Marc  55 HOFF, Jake  10 NASHIF. Terry  12 ROBERTS, Marc  52 JENSEN, Jared  TEAM  Totals	Pavident State Sta	ilior NG tot-fg 4 1 10 2 2 3 0 0 0 0 3 25 2-23 6 5 0 2 -14 4 0 8 0 25 5 -28 9 5 5 -10 8 0 Harry OU	n at I 3-11 -fg fga 111 3 13 4 6 4 4 0 0 0 0 4 4 9 52.2 2 0.0% 85.7 1 1 2 8 8 1 1 3 1 3 1 3 1 3 1 3 1 1 1 1 1 1 1	3-pg fg 0 0 0 0 0 0 4 % 3-pg 0 0 0 0 0 7 % 6 Cando	t fga 5 0 0 0 3 2 2 0 0 0 0 10 2 ndd	e (B) ft 5 0 111 3 0 0 0 0 0 0 2 21 Haal Haal Haal Haal Haal Haal Haal Haa	##e ##e fta 6 0 0 0 0 0 0 2 27 ftf: 13 1 ftf: 9-1 1 ftf: 2-2 2 0 0 2 2 2 3 0 17 ftf: 14-1 1 ftf: 4-1 1 1 1 1 1 1 1 1 1 1 1 1 1 1 1 1 1 1	rete of 0 0 1 1 1 0 0 0 0 0 0 1 1 1 8 25. 33 6 6 6 6 7 2 2 6 6 7 2 2 8 2 7 2 8 5 7 7 2 8 8 5 7 7 2 8 8 7 7 7 2 8 8 7 7 2 8 7 7 2 8 7 7 2 8 8 7 7 2 8 7 7 2 8 7 7 2 8 7 7 2 8 7 7 2 8 7 7 2 8 7 7 2 8 7 7 2 8 7 7 2 8 7 7 2 8 7 7 2	de 3 2 10 1 3 2 0 0 0 0 1 22 0 0 0 0 5 4 3 1 0 1 1 2 0 3 20 0 33.33 6% 11%	tot 3 3 14 1 4 2 0 0 0 0 1 2 30 % 6 dds tot 0 7 8 5 1 0 2 1 3 0 0 5 3 32 % 6	4 2 3 2 1 0 1 1 0 0 1 1 1 7 Gala Gala Gala Gala Gala Gala Gala Ga	15 2 31 7 4 8 0 0 0 0 0 8 75 me:: tp 5 13 13 2 0 2 12 2 2 0 0 0 0 0 0 0 0 0 0 0 0 0	2 0 0 0 3 1 0 0 0 0 0 0 0 0 0 0 0 0 0 0 0	1 1 6 0 2 3 0 0 0 0 1 1 1 5 5 % % to 6 0 3 1 0 0 2 0 4 0 16 % %	0 1 1 0 0 0 0 0 0 0 0 0 0 0 0 0 0 0 0 0	1 0 3 0 0 1 1 0 0 7 7 ADD BOO 0 1 1 0 0 0 1 1 0 0 3 ADD	36 12 31 12 6 36 36 33 10 0 1 5 2 8 8 200 BALL UNDS min 14 30 34 35 8 7 7 25 9 30 8 200 BALL
BYU  Boise 12.72.03 7.35 pm at The P VISITORS: BRIGHAM YC ## Player 13 BIGELOW, Mark 14 MEADS, Garner 53 ARAUJO, Rafael 10 HALL, Mike 10 WOODBERRY, Kevin 10 WOODBERRY, Kevin 11 ANGHIF, Terry 12 ROBERTS, Marc 22 JENSEN, Jared TEAM Totals  **TFEAM Totals **TFThrow % Ist Half HOME TEAM: BOISE ST/ ## Player 15 Haynes, Aaron 15 Ellis, Jason 10 Defares, Bryan 10 Ellis, Jason 10 Defares, Bryan 11 Avgerinos, Kostas 21 Blackburn, Jermaine 22 Nabors, Booker 23 Sartin,	Pavide Control of the	ilior NG tot- fg 4 1 10 2 2 3 0 0 0 0 3 25 2-23 6 50 2-14 E 3- tot- fg 2 5 5 0 0 1 4 0 8 0 25 -28 5-28 5-10 8 1 1 4 0 8 1 1 1 1 1 1 1 1 1 1 1 1 1 1 1 1 1 1	n at I 3-1 fg fga 11 3 13 4 6 4 4 0 0 0 0 4 4 9 52.2 2 0.0% 8 5.7 1 1 1 1 2 8 8 1 1 1 1 1 1 1 1 1 1 1 1 1	3-p fg 2 0 0 0 0 2 0 0 0 0 4 % % 3-p fg 0 0 2 0 0 7 % € € and 6-Nor	t fga 5 0 0 0 3 2 2 0 0 0 0 10 2 ndd	e (B) ft 5 0 111 3 0 0 0 0 0 0 2 21 Haal Haal Haal Haal Haal Haal Haal Haa	##e ##e fta 6 0 0 0 0 0 0 2 27 ftf: 13 1 ftf: 9-1 1 ftf: 2-2 2 0 0 2 2 2 3 0 17 ftf: 14-1 1 ftf: 4-1 1 1 1 1 1 1 1 1 1 1 1 1 1 1 1 1 1 1	rete of 0 0 1 1 1 0 0 0 0 0 0 1 1 1 8 25. 33 6 6 6 6 7 2 2 6 6 7 2 2 8 2 7 2 8 5 7 7 2 8 8 5 7 7 2 8 8 7 7 7 2 8 8 7 7 2 8 7 7 2 8 7 7 2 8 8 7 7 2 8 7 7 2 8 7 7 2 8 7 7 2 8 7 7 2 8 7 7 2 8 7 7 2 8 7 7 2 8 7 7 2 8 7 7 2 8 7 7 2	de 3 2 10 1 3 2 0 0 0 0 1 22 0 0 0 0 5 4 3 1 0 1 1 2 0 3 20 0 33.33 6% 11%	tot 3 3 14 1 4 2 0 0 0 0 1 2 30 % 6 dds tot 0 7 8 5 1 0 2 1 3 0 0 5 3 32 % 6	4 2 3 2 1 0 1 1 0 0 1 1 1 7 Gala Gala Gala Gala Gala Gala Gala Ga	15 2 31 7 4 8 0 0 0 0 0 8 75 me:: tp 5 13 13 2 0 2 12 2 2 0 0 0 0 0 0 0 0 0 0 0 0 0	2 0 0 0 3 1 0 0 0 0 0 0 0 0 0 0 0 0 0 0 0	1 1 6 0 2 3 0 0 0 0 1 1 1 5 5 % % to 6 0 3 1 0 0 2 0 4 0 16 % %	0 1 1 0 0 0 0 0 0 0 0 0 0 0 0 0 0 0 0 0	1 0 3 0 0 1 1 0 0 7 7 ADD BOO 0 1 1 0 0 0 1 1 0 0 3 ADD 3	36 12 31 26 36 33 10 1 5 2 8 200 BALL UNDS min 14 30 34 35 8 7 25 9 9 9 9 9 9 9 9 9 9 9 9 9 9 9 9 9 9
BYU  Boise  12/2/03 7:35 pm at The P  VISITORS: BRICHAM YC  ## Player  33 BIGELOW, Mark  44 MEADS, Garner  55 ARAUJO, Rafael  01 HALL, Mike  04 LEMES, Luiz  00 WOODBERRY, Kevin  20 ROSE, Mike  05 SHOFF, Jake  10 NASHIF, Terry  12 ROBERTS, Marc  27 JENSEN, Jared  TEAM  TOTALFC%  1st Half  1st Half  HOME TEAM: BOISE ST/  ## Player  10 Nabris, Aaron  45 Ellis, Jason  10 Defares, Bryan  46 Skiffer, Joe  20 Nabors, Booker  30 Lane, Eric  50 Karl, Coby  11 Avgerinos, Kostas  21 Blackburn, Jermaine  35 Harris, Franco  TEAM  Totals	Pavident Control of the Control of t	ilior NG total NG   1	n at I 3-1 1fg fga 11 3 13 4 6 4 4 0 0 0 0 4 4 9 5 2.2 2 8 5 1.5 1 1 1 1 1 1 1 1 1 1 1 1 1 1 1 1 1	3-pg 2 0 0 0 2 0 0 0 0 4 % 3-pg 0 0 2 0 0 0 0 7 % 6 Randel-Nor 75	t fga 5 0 0 0 3 2 2 0 0 0 0 10 2 ndd	e (B) ft 5 0 111 3 0 0 0 0 0 0 2 21 Haal Haal Haal Haal Haal Haal Haal Haa	##e ##e fta 6 0 0 0 0 0 0 2 27 ftf: 13 1 ftf: 9-1 1 ftf: 2-2 2 0 0 2 2 2 3 0 17 ftf: 14-1 1 ftf: 4-1 1 1 1 1 1 1 1 1 1 1 1 1 1 1 1 1 1 1	rete of 0 0 1 1 1 0 0 0 0 0 0 1 1 1 8 25. 33 6 6 6 6 7 2 2 6 6 7 2 2 8 2 7 2 8 5 7 7 2 8 8 5 7 7 2 8 8 7 7 7 2 8 8 7 7 2 8 7 7 2 8 7 7 2 8 8 7 7 2 8 7 7 2 8 7 7 2 8 7 7 2 8 7 7 2 8 7 7 2 8 7 7 2 8 7 7 2 8 7 7 2 8 7 7 2 8 7 7 2	de 3 2 10 1 3 2 0 0 0 0 1 22 0 0 0 0 5 4 3 1 0 1 1 2 0 3 20 0 33.33 6% 11%	tot 3 3 14 1 4 2 0 0 0 0 1 2 30 % 6 dds tot 0 7 8 5 1 0 2 1 3 0 0 5 3 32 % 6	4 2 3 2 1 0 1 0 0 1 17 Gala Gala Gala Gala Gala Gala Gala Gal	15 2 31 7 4 8 0 0 0 0 0 8 75 me:: tp 5 13 13 2 0 2 12 2 2 0 0 0 0 0 0 0 0 0 0 0 0 0	2 0 0 0 3 1 0 0 0 0 0 0 0 0 0 0 0 0 0 0 0	1 1 6 0 2 3 0 0 0 0 1 1 1 5 5 % % to 6 0 3 1 0 0 2 0 4 0 16 % %	0 1 1 0 0 0 0 0 0 0 0 0 0 0 0 0 0 0 0 0	1 0 3 0 0 1 1 0 0 7 7 ADD BOO 0 1 1 0 0 0 1 1 0 0 3 ADD 3	36 12 31 12 6 36 36 33 10 0 1 5 2 8 8 200 BALL UNDS min 14 30 34 35 8 7 7 25 9 30 8 200 BALL
BYU  Boise  12/2/03 7:35 pm at The P  12/2/03 7:35 pm at The P  12/2/03 7:35 pm at The P  13/2/03 7:35 pm at The P  13/2/03 7:35 pm at The P  13/2/03 7:35 pm at The P  13/2/04 Richard  14/2/04 Richard  15/2/04	Pavident Control of the Control of t	ilior NG tot- fg 4 1 10 2 2 3 0 0 0 0 3 25 2-23 6 50 2-14 E 3- tot- fg 2 5 5 0 0 1 4 0 8 0 25 -28 5-28 5-10 8 1 1 4 0 8 1 1 1 1 1 1 1 1 1 1 1 1 1 1 1 1 1 1	n at I 3-1 1fg fga 11 3 13 4 6 4 4 0 0 0 0 4 4 9 5 2.2 2 8 5 1.5 1 1 1 1 1 1 1 1 1 1 1 1 1 1 1 1 1	3-p fg 2 0 0 0 0 2 0 0 0 0 4 % % 3-p fg 0 0 2 0 0 7 % € € and 6-Nor	t fga 5 0 0 0 3 2 2 0 0 0 0 10 2 ndd	e (B) ft 5 0 111 3 0 0 0 0 0 0 2 21 Haal Haal Haal Haal Haal Haal Haal Haa	##e ##e fta 6 0 0 0 0 0 0 2 27 ftf: 13 1 ftf: 9-1 1 ftf: 2-2 2 0 0 2 2 2 3 0 17 ftf: 14-1 1 ftf: 4-1 1 1 1 1 1 1 1 1 1 1 1 1 1 1 1 1 1 1	rete of 0 0 1 1 1 0 0 0 0 0 0 1 1 1 8 25. 33 6 6 6 6 7 2 2 6 6 7 2 2 8 2 7 2 8 5 7 7 2 8 8 5 7 7 2 8 8 7 7 7 2 8 8 7 7 2 8 7 7 2 8 7 7 2 8 8 7 7 2 8 7 7 2 8 7 7 2 8 7 7 2 8 7 7 2 8 7 7 2 8 7 7 2 8 7 7 2 8 7 7 2 8 7 7 2 8 7 7 2	de 3 2 10 1 3 2 0 0 0 0 1 22 0 0 0 0 5 4 3 1 0 1 1 2 0 3 20 0 33.33 6% 11%	tot 3 3 14 1 4 2 0 0 0 0 1 2 30 % 6 dds tot 0 7 8 5 1 0 2 1 3 0 0 5 3 32 % 6	4 2 3 2 1 0 1 0 0 1 17 Gala Gala Gala Gala Gala Gala Gala Gal	15 2 31 7 4 8 0 0 0 0 0 8 75 me:: tp 5 13 13 2 0 2 12 2 2 0 0 0 0 0 0 0 0 0 0 0 0 0	2 0 0 0 3 1 0 0 0 0 0 0 0 0 0 0 0 0 0 0 0	1 1 6 0 2 3 0 0 0 0 1 1 1 5 5 % % to 6 0 3 1 0 0 2 0 4 0 16 % %	0 1 1 0 0 0 0 0 0 0 0 0 0 0 0 0 0 0 0 0	1 0 3 0 0 1 1 0 0 7 7 ADD BOO 0 1 1 0 0 0 1 1 0 0 3 ADD 3	36 12 31 26 33 33 10 1 5 2 8 200 BALL UNDS 14 30 34 35 8 7 25 9 30 8 20 8
BYU  Boise  12/2/03 7:35 pm at The P  12/2/03 7:35 pm at The P  12/2/03 7:35 pm at The P  13/2/03 7:35 pm at The P  13/2/03 7:35 pm at The P  13/2/03 7:35 pm at The P  13/2/04 Richard  14/2/04 Richard  15/2/04	Pavident Control of the Control of t	ilionNG totg 4 1 1 2 2 2 3 0 0 0 0 0 3 2 5 2 6 6 6 6 1 1 4 0 8 0 0 1 1 1 1 1 1 1 1 1 1 1 1 1 1 1 1	n at I 3-1 fg fga 11 3 11 3 12 4 6 4 4 4 0 0 0 0 4 4 4 0 0 0 0 1 1 1 1 1 1	3-p fg 2 0 0 0 0 2 0 0 0 0 0 4 % % 3-p fg 0 0 2 0 0 0 0 2 0 0 0 0 0 2 0 0 0 0 0	t fga 5 0 0 0 3 2 0 0 0 0 10 2nd	ft 5 0 0 11 11 13 0 0 0 0 0 0 0 0 2 2 11 Haal Hall Hall Hall Hall Hall Hall H	### fta	ret of 0 1 1 0 0 0 0 0 1 1 1 8 8 2 125.26 12 12 12 12 12 12 12 12 12 12 12 12 12	de 3 2 10 1 3 2 2 0 0 0 0 1 22 550.00 0 5 4 3 1 1 1 2 2 0 3 20 6 % 1 1%	tot 3 3 14 1 4 2 0 0 0 0 1 2 3 0 0 7 8 5 5 1 0 2 2 1 3 0 0 5 3 3 2 %	4 2 3 2 1 0 0 1 17 Gala Gala Gala Gala Gala Gala Gala Gal	15 2 31 7 4 8 0 0 0 0 8 75 tp 5 13 13 2 0 2 2 2 2 0 0 0 0	2 0 0 0 0 0 3 1 0 0 0 0 0 0 0 6 6 51.0 0 2 2 2 3 3 0 0 1 1 2 2 0 0 0 0 0 1 10 1 3 1 3 1 3 .8 8 1 3 .8	1 1 6 0 2 3 0 0 0 0 1 1 1 5 5 % % to 6 0 3 1 0 0 2 0 4 0 16 % %	0 1 1 0 0 0 0 0 0 0 0 0 0 0 0 0 0 0 0 0	1 0 3 0 0 1 1 0 0 7 7 ADD BOO 0 1 1 0 0 0 1 1 0 0 3 ADD 3	36 12 31 26 33 33 10 1 5 2 8 200 BALL UNDS 14 30 34 35 8 7 25 9 30 8 20 8
BYU  Boise  12.72.03 7.35 pm at The P  VISITORS: BRIGHAM YC  ## Player  38 BIGELOW, Mark  41 MEADS, Garner  53 ARAUJO, Rafael  10 HALL, Mike  40 HALL, Mike  40 LEMES, LUR Rafael  10 HALL, Mike  50 SHOFF, Jake  10 NASHIF, Terry  12 ROBERTS, Marc  22 JENSEN, Jared  TEAM  Totals	Pavident Control of the Control of t	ilionNG 4 1 1 1 2 2 2 3 3 0 0 0 0 0 3 3 25 5 26 5 6 5 6 5 6 5 5 5 0 0 1 4 4 0 0 8 8 0 0 2 5 5 -28 8 3 9 3 3 4 3 1SEE	1 at I 3-1 1 fg fg a 11 3 13 4 6 4 4 0 0 0 4 49 5 5 2 .2 5 0.0% 8 5 .7 1 fg fg a 3 9 1 5 1 2 8 1 1 3 1 1 1 5 1 1 2 8 1 1 1 1 1 1 1 1 1 1 1 1 1 1 1	3-pg 2 0 0 0 2 0 0 0 0 4 % % 3-pg 6 0 0 2 0 0 0 7 % 6 Rand Nor 755 69 8. Po	t fga 5 0 0 0 0 3 2 0 0 0 0 0 10 2nd	ft 5 0 1 1 3 0 0 0 0 0 0 2 2 2 1 Ha Ha Hal Hal Hal Hal Hal Hal Hal Hal H	### ### ### ### ### ### ### ### ### ##	reb of 0 0 1 1 8 8 4 25.3 3 6 8 7 12 12 12 12 12 12 12 12 12 12 12 12 12	de 3 2 10 1 3 2 0 0 0 0 1 22 0 0 0 0 5 4 3 1 1 2 2 0 3 33.3° 6% 6% 1% 1 1 2 1 2 1 1 1 2 1 1 1 2 1 1 1 2 1 1 1 1 2 1 1 1 1 2 1 1 1 1 1 2 1	tot 3 3 14 1 4 2 0 0 0 0 1 2 30 0 % 6 dds tot 0 7 8 5 1 0 2 1 3 0 5 3 3 2 % 6 19,86	4 2 3 2 1 0 0 1 17 Gata Gata Gata Gata Gata Gata Gata Gat	15 2 31 7 4 8 0 0 0 0 8 75 tp 5 13 13 2 0 2 2 2 2 0 0 0 0	2 0 0 0 0 0 3 1 0 0 0 0 0 0 0 6 6 51.0 0 2 2 2 3 3 0 0 1 1 2 2 0 0 0 0 0 1 10 1 3 1 3 1 3 .8 8 1 3 .8	1 1 6 0 2 3 0 0 0 0 1 1 1 5 5 % % to 6 0 3 1 0 0 2 0 4 0 16 % %	0 1 1 0 0 0 0 0 0 0 0 0 0 0 0 0 0 0 0 0	1 0 3 0 0 1 1 0 0 7 7 ADD BOO 0 1 1 0 0 0 1 1 0 0 3 ADD 3	36 12 31 26 33 33 10 1 5 2 8 200 BALL UNDS 14 30 34 35 8 7 25 9 30 8 20 8
BYU  Boise  12/2/03 7:35 pm at The P  VISITORS: BRICHAM YC  ## Player  33 BIGELOW, Mark  44 MEADS, Garner  53 ARAUJO, Rafael  10 HALL, Mike  40 LEMES, LIV, Revin  60 WOODBERRY, Kevin  70 NASHIF, Terry  12 ROBERTS, Marc  12 FOSER, Jared  TEAM  TOTALFC% Ist Half  5-PI, FG% Ist Half  15 Haynes, Aaron  45 Ellis, Jason  10 Defares, Bryan  45 Kiffer, Joe  20 Nabors, Booker  35 Harris, Franco  TEAM  TOTALFC% Ist Half  15 Haynes, Kostas  21 Blackburn, Jermaine  55 Karl, Coby  11 Avgerinos, Kostas  21 Blackburn, Jermaine  55 Harris, Franco  TEAM  TOTALFC% Ist Half  57 Hrrow % Ist Half  FThrow F	Pavident Control of the Control of t	iliorNG 4 1 1 1 2 2 2 3 0 0 0 0 0 3 3 25 2-23 2 2 2 2 2 2 2 2 3 1 tot-fg 2 2 5 5 5 0 0 0 1 4 4 0 8 8 0 2 5 5 5 2 8 8 0 1 1 4 1 1 1 1 1 1 1 1 1 1 1 1 1 1 1 1	1 at H 3-11 ffgg ffga 111 3 13 4 6 4 4 4 0 0 0 4 4 49 5 2.2 2 0.0% 8 5.7 1 ffg ffga 3 9 1 5 1 1 2 8 1 1 3 1 1 5 8 6 8 6 8 6 8 6 8 6 8 7 9 8 7 9	3-pg 2 0 0 0 2 0 0 0 0 4 % 3-pg 0 0 2 0 0 0 0 7 % 6 Andri Tot 7 69 8. Po	t fga 5 0 0 0 0 3 2 0 0 0 0 0 2 ndd	ft 5 0 0 1 13 3 0 0 0 0 0 0 0 2 2 2 1 1 1 2 2 2 2 1 1 0 1 12 2 2 2	### ### ### ### ### ### ### ### ### ##	ret of 0 0 1 1 4 0 0 0 0 0 0 0 1 1 1 8 8 2 125.3 3 6 1 1 0 0 1 1 0 0 1 1 0 0 1 1 0 1 1 1 0 1	de 3 2 2 1 1 3 2 2 2 0 0 0 0 0 0 0 0 1 2 22 2 2 2 2 2	tot 3 3 14 1 4 2 0 0 0 0 1 2 3 3 0 % 6 dds tot tot 0 7 8 5 1 0 2 1 3 0 5 3 3 2 % 6 see.	4 2 3 2 1 0 1 0 0 1 17 Gaia Gaia Gaia Gaia Gaia Gaia Gaia Gai	15 2 31 7 4 8 0 0 0 0 8 75 13 13 2 0 0 0 0 0 0 0 0 0 0 0 0 0 0 0 0 0 0	2 0 0 0 0 0 3 1 0 0 0 0 0 0 0 6 6 51.0 0 2 2 2 3 3 0 0 1 1 2 2 0 0 0 0 0 1 10 1 3 1 3 1 3 .8 8 1 3 .8	1 1 6 0 2 3 0 0 0 0 1 1 1 5 5 % % to 6 0 3 1 0 0 2 0 4 0 16 % %	0 1 1 0 0 0 0 0 0 0 0 0 0 0 0 0 0 0 0 0	1 0 3 0 0 1 1 0 0 7 7 ADD BOO 0 1 1 0 0 0 1 1 0 0 3 ADD 3	36 12 31 26 33 33 10 1 5 2 8 200 BALL UNDS 14 30 34 35 8 7 25 9 30 8 20 8
BYU  Boise  12/2/03 7:35 pm at The P  VISTORS: BRIGHAM YC  ## Player  13 BIGELOW, Mark  14 MEADS, Garner  15 ARAUIO, Rafael  10 HALL, Mike  10 HALL, Mike  10 HALL, Mike  11 LEMES, LUR  12 ROSE, Mike  15 SHOFF, Jake  10 NASHIF, Terry  12 ROBERTS, Marc  22 JENSEN, Jared  TEAM  Totals.  TOTALFG%  1st Half  3-Pt. FC%  1st Half  2st Half	Pavident Control of the Control of t	iliorNG 4 1 1 1 2 2 2 3 0 0 0 0 0 3 3 25 2-23 2 2 2 2 2 2 2 2 3 1 tot-fg 2 2 5 5 5 0 0 0 1 4 4 0 8 8 0 2 5 5 5 2 8 8 0 1 1 4 1 1 1 1 1 1 1 1 1 1 1 1 1 1 1 1	1 at H 3-11 ffgg ffga 111 3 13 4 6 4 4 4 0 0 0 4 4 49 5 2.2 2 0.0% 8 5.7 1 ffg ffga 3 9 1 5 1 1 2 8 1 1 3 1 1 5 8 6 8 6 8 6 8 6 8 6 8 7 9 8 7 9	3-pg 2 0 0 0 2 0 0 0 0 4 % 3-pg 0 0 2 0 0 0 0 7 % 6 Andri Tot 7 69 8. Po	t fga 5 0 0 0 0 3 2 0 0 0 0 0 2 ndd	ft 5 0 0 1 13 3 0 0 0 0 0 0 0 2 2 2 1 1 1 2 2 2 2 1 1 0 1 12 2 2 2	### ### ### ### ### ### ### ### ### ##	ret of 0 0 1 1 4 0 0 0 0 0 0 0 1 1 1 8 8 2 25.5 2 25.2 2 2 2 2 2 2 2 2 2 2 2 2 2	de 3 2 2 1 1 3 2 2 2 0 0 0 0 0 0 0 0 1 2 22 2 2 2 2 2	tot 3 3 14 1 4 2 0 0 0 0 1 2 3 3 0 % 6 dds tot tot 0 7 8 5 1 0 2 1 3 0 5 3 3 2 % 6 see.	4 2 3 2 1 0 1 0 0 1 17 Gaia Gaia Gaia Gaia Gaia Gaia Gaia Gai	15 2 31 7 4 8 0 0 0 0 8 75 13 13 2 0 0 0 0 0 0 0 0 0 0 0 0 0 0 0 0 0 0	2 0 0 0 0 0 3 1 0 0 0 0 0 0 0 6 6 51.0 0 2 2 2 3 3 0 0 1 1 2 2 0 0 0 0 0 1 10 1 3 1 3 1 3 .8 8 1 3 .8	1 1 6 0 2 3 0 0 0 0 1 1 1 5 5 % % to 6 0 3 1 0 0 2 0 4 0 16 % %	0 1 1 0 0 0 0 0 0 0 0 0 0 0 0 0 0 0 0 0	1 0 3 0 0 1 1 0 0 7 7 ADD BOO 0 1 1 0 0 0 1 1 0 0 3 ADD 3	36 12 31 12 6 36 36 33 10 0 1 5 2 8 8 200 BALL UNDS min 14 30 34 35 8 7 7 25 9 30 8 200 BALL
BYU  Boise  12/2/03 7:35 pm at The P  VISITORS: BRICHAM YC  ## Player  33 BIGELOW, Mark  44 MEADS, Garner  53 ARAUJO, Rafael  10 HALL, Mike  40 LEMES, LIV, Revin  60 WOODBERRY, Kevin  70 NASHIF, Terry  12 ROBERTS, Marc  12 FOSER, Jared  TEAM  TOTALFC% Ist Half  5-PI, FG% Ist Half  15 Haynes, Aaron  45 Ellis, Jason  10 Defares, Bryan  45 Kiffer, Joe  20 Nabors, Booker  35 Harris, Franco  TEAM  TOTALFC% Ist Half  15 Haynes, Kostas  21 Blackburn, Jermaine  55 Karl, Coby  11 Avgerinos, Kostas  21 Blackburn, Jermaine  55 Harris, Franco  TEAM  TOTALFC% Ist Half  57 Hrrow % Ist Half  FThrow F	Pavident Control of the Control of t	iliorNG 4 1 1 1 2 2 2 3 0 0 0 0 0 3 3 25 2-23 2 2 2 2 2 2 2 2 3 1 tot-fg 2 2 5 5 5 0 0 0 1 4 4 0 8 8 0 2 5 5 5 2 8 8 0 1 1 4 1 1 1 1 1 1 1 1 1 1 1 1 1 1 1 1	1 at H 3-11 ffgg ffga 111 3 13 4 6 4 4 4 0 0 0 4 4 49 5 2.2 2 0.0% 8 5.7 1 ffg ffga 3 9 1 5 1 1 2 8 1 1 3 1 1 5 8 6 8 6 8 6 8 6 8 6 8 7 9 8 7 9	3-pg 2 0 0 0 2 0 0 0 0 4 % 3-pg 0 0 2 0 0 0 0 7 % 6 Andri Tot 7 69 8. Po	t fga 5 0 0 0 0 3 2 0 0 0 0 0 2 ndd	ft 5 0 0 1 13 3 0 0 0 0 0 0 0 2 2 2 1 1 1 2 2 2 2 1 1 0 1 12 2 2 2	### ### ### ### ### ### ### ### ### ##	ret of 0 0 1 1 4 0 0 0 0 0 0 0 1 1 1 8 8 2 25.5 2 25.2 2 2 2 2 2 2 2 2 2 2 2 2 2	de 3 2 2 1 1 3 2 2 2 0 0 0 0 0 0 0 0 1 2 22 2 2 2 2 2	tot 3 3 14 1 4 2 0 0 0 0 1 2 3 3 0 % 6 dds tot tot 0 7 8 5 1 0 2 1 3 0 5 3 3 2 % 6 see.	4 2 3 2 1 0 1 0 0 1 17 Gaia Gaia Gaia Gaia Gaia Gaia Gaia Gai	15 2 31 7 4 8 0 0 0 0 8 75 13 13 2 0 0 0 0 0 0 0 0 0 0 0 0 0 0 0 0 0 0	2 0 0 0 0 0 3 1 0 0 0 0 0 0 0 6 6 51.0 0 2 2 2 3 3 0 0 1 1 2 2 0 0 0 0 0 1 10 1 3 1 3 1 3 .8 8 1 3 .8	1 1 6 0 2 3 0 0 0 0 1 1 1 5 5 % % to 6 0 3 1 0 0 2 0 4 0 16 % %	0 1 1 0 0 0 0 0 0 0 0 0 0 0 0 0 0 0 0 0	1 0 3 0 0 1 1 0 0 7 7 ADD BOO 0 1 1 0 0 0 1 1 0 0 3 ADD 3	36 12 31 12 6 36 36 33 10 0 1 5 2 8 8 200 BALL UNDS min 14 30 34 35 8 7 7 25 9 30 8 200 BALL

## 23	<b>YU VS. (</b> 06/03 4:08 PI ITORS: Okla	10ma Sta	ite								oun	de							
23	Player			tot-	fga	3-pt	fga	ft	fta		de		pf	tp	a	to	blk	s	min
	MCFARLIN		f	5	8	0	0	2	3	0	2	2	5	12	2	0	0	1	28
33	MILLER, Ja		f	2	3	0	0	0	0	0	3	3	5	4	0	1	1	0	23
15 20	LUCAS, Joh		g	3 5	6 9	1 2	3 5	1 6	1 6	0	2	2	1	8 18	0 8	1	0	1 2	24
	BOBIK, Dar ALLEN, To		g	6		0	3	3	9	0	3	3	3	15	2	9	0	2	36
	STEYN, Fra	ns	g	1		0	0	0	0	1	1	2	4	2	õ	1	0	0	
14	GRAHAM.	Joev		2	3	0	0	1	2	0	0	0	4	5	0	1	0	0	10
21 25	GRAHAM, WEATHER	Stephen	ı	1	1	0	0	0	0	0	2	2	2	2	0	0	0	0	11
	MONDS, D		J.	1	3	0	0	0	0	0	0	0	2	2	0	1	0	0	11
	TEAM																		
	Totals			27	52	3	11	14	22	1	17	18	27	71	13	8	1	6	200
TOT	ΓALFG%	1st Half	f: 15	-27	55.6	%	2nd	Hal	f: 12	-25 4	18.09	6	Ga	me: 5	51.9	%	DE	ΑD	BAL
	. FG% nrow %	1st Hali 1st Hali							lf: 1-0 lf: 7-9					me: f			RE 4	BO	UNI
HO	ME TEAM: F	righam	You	ıng	Univ	ersit	y 4-1					,							
##	Player				tg fga	3-pi	fga	ft	fta		oun de		pf	tp	a	to	blk	ç	mir
03	BIĞELOW,	Mark	f	4	12 12	0	5 5	8	8	1	4	5	4	16	2	2	0	1	32
41	MEADS, Ga	arner	f	2	5	0	0	2	4	3	4	7	3	6	1	1	0	0	26
55 01	ARAUJO, R HALL, Mik		c	10 3	15 8	0	0 4	12	16 4	6	11 2	17 3	3	32 10	0	2	1	0	32 24
01 04	LEMES, Lui		g	0		0	2	0	0	1	2	3	0	0	9	3	1	0	38
00	WOODBERI	₹Y, Kevin	٥	3		1	3	0	Õ	0	0	0	2	7	3	1	2	2	33
	SHOFF, Jak	е		1	2	0	0	2	2	1	1	2	4	4	0	0	0	1	
10 52	NASHIF, To JENSEN, Ja	erry		0	0	0	0	0	0	0	0	0	1	0	0	1	0	0	1
J.	TEAM	icu		U	U	U	0	•	-	3	4	7		•	U	•	U	U	
	Totals			23	52	2	14	28	36	16	28	44	21	76	16	13	4	5	200
Offi Tech Univ	nrow % icials: David nnical fouls: 0 versity-None	Oklahom	nie	Di	kon,	Kerr	2nd y Sitt ty-No	on					Ga	me: î	17.0	70	4		
Atte	endance: 162	35																	
Op.	re by Periods ahoma State	Universi	ite		1st 39	2nd 32	Tota 71	tl											
Brig	tham Young	Universi	ty		36	40	76												
Ben	chance poin ch points-Ol	ILAST 14	4,B	Y12.	Scor	re tie	d-16	time	es. L	ead	char	iges-	11 ti	mes					
B۱	/U vs. '	West	er	'n	0r	ego	on <sub>.</sub>	- 1	ud	Ш	t 1	<i>+</i> 0							
12/	10/03 7:00 pt	m at Brig	ha	n Y	Or oung	ego Uni	on versi	ty	υa	1110	₽ 7	<i>+</i> 0							
VISI	10/03 7:00 pi ITORS: West	m at Brig	ha	n Yo 5-2 tot	oung -fg	Uni 3-pi	versi	ty		reb	oun	ds							
12/: VISI ##	10/03 7:00 pt ITORS: West Player	m at Brig ern Oreg	hai on	n Yo 5-2 tot	oung fg fga	Uni 3-pi fg	versi fga	ty ft	fta	reb		ds	pf 4	tp 21	a 2	to 4	blk 1		
12/: VISI ## 24	10/03 7:00 pi ITORS: West Player KELIY. Seai	m at Brig ern Oreg n	ha	n Yo 5-2 tot fg	oung -fg	Uni 3-pi	versi	ty	fta	reh of	oun de	ds tot	pf 4 3	tp 21 3	a 2 0	to 4 2	blk 1	s 1 0	36
12/: VISI ## 24 42 10	10/03 7:00 pi ITORS: West Player KELIY, Sear KIELING, E TYNER, Ke	m at Brig ern Oreg n Evan vin	ghan gon f f g	n Yo 5-2 tot fg 8 1	oung fga 16 3 2	3-pi fg 4 1	rersi fga 6 2 1	ft 1 0 1	fta 3 0 2	reh of 1 0	oun de 8 1	ds tot 9 1	4 3 1	21 3 3	0 2	4 2 3	1 1 0	1 0 2	36 30 32
## 24 42 10 20	10/03 7:00 pi ITORS: West Player KELIY, Sear KIELING, E TYNER, Ke OLSON, Ch	m at Brig ern Oreg n Evan vin ris	ghan gon f f g	n Ye 5-2 tot fg 8 1 1 2	fg fga 16 3 2 6	3-pt fg 4 1 0 2	fga 6 2 1 6	ft 1 0 1 0	fta 3 0 2	reh of 1 0 0	oun de 8 1 0	ds tot 9 1 0	4 3 1 4	21 3 3 6	2 0 2 0	4 2 3 1	1 1 0 0	1 0 2 1	36 30 32 27
## 24 42 10 20 30	10/03 7:00 pt TTORS: West Player KELIY, Seat KIELING, E TYNER, Ke OLSON, Ch DAY, Rober	m at Brig ern Oreg ivan vin eris t	han f f g g	n Ye 5-2 tot fg 8 1 2 7	oung fga 16 3 2	3-pi fg 4 1 0 2	fga 6 2 1 6 5	ft 1 0 1 0 9	fta 3 0 2 0 9	reh of 1 0 0 0	oun de 8 1 0 2	ds tot 9 1 0 2	4 3 1	21 3 6 23	2 0 2 0 3	4 2 3 1 3	1 1 0	1 0 2	36 30 32 27 35
12/: VISI ## 24 42 10 20 30 04 12	10/03 7:00 pi TORS: West Player KELLY, Sea KIELING, E TYNER, KE OLSON, Ch DAY, Rober HUTCHERS SUMMERS,	m at Brig ern Oreg Evan vin eris t EON, Chri Drew	han f f g g	n Ye 5-2 tot fg 8 1 1 2 7	oung fga 16 3 2 6 17 0	3-pt fg 4 1 0 2	fga 6 2 1 6 5 0	ft 1 0 1 0	fta 3 0 2 0 9 0	reh of 1 0 0 0 2 0	oun de 8 1 0	ds tot 9 1 0 2 5 0	4 3 1 4 3	21 3 3 6	2 0 2 0	4 2 3 1 3 1 0	1 0 0 0	1 0 2 1	36 30 32 27 35 7
12/: VISI ## 24 42 10 20 30 04 12 14	10/03 7:00 pi TORS: West Player KELLY, Sear KIELING, E TYNER, Ke OLSON, Ch DAY, Rober HUTCHERS SUMMERS, HALLIGAN	m at Brig ern Oreg Evan vin eris t ON, Chri Drew J, Tony	han f f g g	n Ye 5-2 tot fg 8 1 1 2 7 0 0	-fg fga 16 3 2 6 17 0 5	3-pi fg 4 1 0 2 0 0	fga 6 2 1 6 5 0 2	ft 1 0 1 0 9 0 0 0 0	fta 3 0 2 0 9 0 0	rel: of 1 0 0 0 2 0 0	oun de 8 1 0 2 3 0 1	ds tot 9 1 0 2 5 0 1	4 3 1 4 3 0 0	21 3 6 23 0 0	2 0 2 0 3 0 0 0	4 2 3 1 3 1 0 0	1 0 0 0 0 0	1 0 2 1 1 0 0	36 32 27 35 7 14
12/: VISI ## 24 42 10 20 30 04 12 14 22	10/03 7:00 pt TORS: West Player KELIY, Seat KIELING, E TYNER, Ke OLSON, Ch DAY, Rober HUTCHERS HALLIGAN HALL, Larr	m at Brig ern Oreg Evan vin uris t GON, Chri Drew J, Tony y	han f f g g	n Yo 5-2 tot fg 8 1 1 2 7 0 0	fg fga 16 3 2 6 17 0 5 0 0	3-pt fg 4 1 0 2 0 0 0	fga 6 2 1 6 5 0 2 0	ft 1 0 1 0 9 0 0 0 0 0	fta 3 0 2 0 9 0 0 0	rel: of 1 0 0 0 2 0 0 0	0 de 8 1 0 2 3 0 1 0	ds tot 9 1 0 2 5 0 1 0 0	4 3 1 4 3 0 0 1 1	21 3 6 23 0 0 0	2 0 2 0 3 0 0 0 3	4 2 3 1 3 1 0 0	1 0 0 0 0 0 0	1 0 2 1 1 0 0 0	36 30 32 27 35 7 14
12/2 VISI ## 24 42 10 20 30 04 12 14 22 34	10/03 7:00 pi TORS: West Player KELLY, Sear KIELING, E TYNER, Ke OLSON, Ch DAY, Rober HUTCHERS SUMMERS, HALLIGAN	m at Brig ern Oreg Evan vin uris t GON, Chri Drew J, Tony y	ghan gon f g g g is	n Ye 5-2 tot fg 8 1 1 2 7 0 0	-fg fga 16 3 2 6 17 0 5	3-pi fg 4 1 0 2 0 0	fga 6 2 1 6 5 0 2	ft 1 0 1 0 9 0 0 0 0	fta 3 0 2 0 9 0 0	rel: of 1 0 0 0 2 0 0	oun de 8 1 0 2 3 0 1	ds tot 9 1 0 2 5 0 1	4 3 1 4 3 0 0	21 3 6 23 0 0	2 0 2 0 3 0 0 0	4 2 3 1 3 1 0 0	1 0 0 0 0 0	1 0 2 1 1 0 0	36 30 32 27 35 7 14 2
12/: VISI ## 24 42 10 20 30 04 12 14 22 34 44	10/03 7:00 pt TTORS: West Player KELLY, Seat KIELING, E TYNER, Ke OLSON, Ch DAY, Rober HUTCHERS SUMMERS, HALLIGAN HALL, Larr BARNHAR BRAUTIGA MEDFORD	m at Brig ern Oreg ivan vin rris t iON, Chri Drew J, Tony y T, Jeff M, Dave	ghan gon f g g g is	n Yo 5-2 tot fg 8 1 1 2 7 0 0 0	oung fga 16 3 2 6 17 0 5 0 0	3-pi fg 4 1 0 2 0 0 0 0	fga 6 2 1 6 5 0 2 0 0 0	ft 1 0 1 0 9 0 0 0 0 0 0 0	fta 3 0 2 0 9 0 0 0	reh of 1 0 0 0 2 0 0 0 0 0 0 0 0 0	0 de 8 1 0 2 3 0 1 0 0 0 1 0	ds tot 9 1 0 2 5 0 1 0 0 1 0 0	4 3 1 4 3 0 0 1 1	21 3 6 23 0 0 0 0	2 0 2 0 3 0 0 0 3 1	4 2 3 1 3 1 0 0 0	1 0 0 0 0 0 0 0	1 0 2 1 1 0 0 0 0 0	36 30 32 27 35 7 14 2 5
## 24 42 10 20	10/03 7:00 pt TORS: West Player KELLY, Seat KIELING, E TYNER, Ke OLSON, Ch DAY, Rober HUTCHERS SUMMERS, HALLIGAN HALL, Lart BARNHAR BRAUTIGA	m at Brig ern Oreg ivan vin rris t ON, Chri Drew I, Tony y T, Jeff M, Dave	ghan gon f g g g is	n Ye 5-2 tot fg 8 1 1 2 7 0 0 0 0	oung fg fga 16 3 2 6 17 0 5 0 1 1	3-pi fg 4 1 0 2 0 0 0 0	fga 6 2 1 6 5 0 2 0 0	ft 1 0 1 0 9 0 0 0 0 0 0 0 0 0	fta 3 0 2 0 9 0 0 0 0	reh of 1 0 0 0 2 0 0 0 0 0 0 0 0	0 de 8 1 0 2 3 0 1 0 0 0 1 0 1	ds tot 9 1 0 2 5 0 1 0 0 1	4 3 1 4 3 0 0 1 1 0 2	21 3 6 23 0 0 0 0 0	2 0 2 0 3 0 0 0 0 3 1 0	4 2 3 1 3 1 0 0 0 1	1 0 0 0 0 0 0 0 0	1 0 2 1 1 0 0 0 0 0	min 36 30 32 27 35 7 14 2 5 3 4 5

REBOUNDS F Throw % 1st Half: 4-5 80.0% 2nd Half: 7-9 77.8% Game: 78.6% 2 | HOME TEAM: Brigham Young University 5-1 | Table 1876 |

Officials: Dick Cartmell, Duane Allen, Roosevelt Brown
Technical fouls: Western Oregon-None. Brigham Young University-None.
Attendance: 10334
Score by Periods
1st2nd Total
Western Oregon
20 26 56
Brigham Young University
49 43 92

Points in the paint-WOU 12,BY39. Points off turnovers-WOU 7,BY14. 2nd chance points-WOU 2,BY20. Fast break points-WOU 0,BY6. Bench points-WOU 0,BY30. Score tied-1 time. Lead changes-2 times.



Points in the paint-BY24,CAL26. Points off turnovers-BY14,CAL13. 2nd chance points-BY10,CAL13. Fast break points-BY4,CAL6. Bench points-BY20,CAL8. Score tied-2 times. Lead changes-9 times.

BYU vs. Southern California – Game #7 12/13/03 7/05 PM at Brigham Young University VISTIORS: Southern California 3-3	BYU @ Utah State — Game #9 12:23-08 805 pm at Logan, Utah (Dee Glen Smith Spectrum) VISTIORS: Brigham Young 7-2	BYU @ Santa Clara (Cable Car Classic) – Game #11 Dec. 30 800 p.m. at Santa Clara, Calif. VISITORS: Righam Young 92
## Player   10-fig 3-pt   rebounds   12-pt   1	## Player   rebounds   rebounds	## Player
HOME TEAM: Brigham Young University 6-1 tot-fg 3-pt rebounds ## Player fg fga fg fa ft fa of de tot pf tp a to blk's min	F Throw % 1st Half: 4-9 44.4% 2nd Half: 3-7 42.9% Game: 43.8% 3,1  HOME TEAM: Utah State 6-1 tot-fg 3-pt rebounds	FThrow %
03 BIĞELOW, Mark f 6 10 3 4 2 2 1 3 4 3 17 3 1 1 0 30  52 ENSEN, Jaced f 1 3 0 0 1 2 0 3 3 3 3 1 1 0 1 0 16  55 ARAUO, Rafael c 10 15 2 5 6 6 11 3 8 11 1 28 1 6 0 2 34  01 HALL, Mike g 2 6 1 4 4 7 2 1 3 1 9 3 5 0 0 32  04 LEMES, Luiz g 17 0 4 0 0 2 6 8 3 2 8 3 0 2 37  00 WOODBERRY, Kevin 3 4 3 4 2 2 1 0 1 3 11 4 2 2 1 2 1  02 ROSE, Mike 4 3 3 0 0 0 0 0 0 1 11 0 1 0 0 9  05 SHOFF, Jake 0 0 0 0 3 4 0 5 5 1 3 0 0 2 0 12  05 SHOFF, Jake 0 1 0 0 0 3 4 0 5 5 1 3 0 0 2 0 12  10 NASHIF, Terry 0 1 0 0 0 1 2 0 0 0 0 1 1 10 0 0 5  11 MEADS, Garner 0 1 0 0 0 0 0 0 0 1 10 0 0 0 0 0 0 5  12 TEAM 10 1 2 2 1 19 6 5 200	## Player	## Player   Mark   MiSEN, Travis   fg   fga fg   fga ft   fta of   de tot   pf   pa   to   blk s   min
TOTALFC%         1st Half: 13-25 52,0%         2nd Half: 14-26 53,8%         Game: 52,9%         DEADBALL           3-Pl. FC%         1st Half: 81-457,1%         2nd Half: 41-04 0,0%         Game: 50,0%         REBOUNDS           F Throw %         1st Half: 11-19 57,9%         2nd Half: 8-11 72.7%         Game: 63,3%         5	Totals	Totals
Officials: Bill Gracey, Greg Burks, Shawn Lehigh Technical fouls: Southern California-TEAM. Brigham Young University-None. Attendance: 15688 Score by Periods 1st 2nd Total Southern California 31 30 61 Brigham Young University 45 40 85	Officials: Dick Cartmell (R), Randy McCall (U), Bob Staffen (U) Technical fouls: Brigham Young-None. Utah State-None. Attendance: 10270 Score by Periods 1st2nd Total Brigham Young 25 49 74	Officials: Ken Ditty, Sam Haddad, Brian Rood Technical fouls: Brigham Young-TEAM. Santa Clara-None. Attendance: 2418 Score by Periods 1st2nd Total Brigham Young 26 42 68
Points in the paint-SOCAL32,BY28. Points off turnovers-SOCAL15,BY27. 2nd chance points-SOCAL11,BY9. Fast break points-SOCAL14,BY7. Bench points-SOCAL61,BY26. Score tied-5 times. Lead changes-5 times.	Utah State 51 25 76  Points in the paint-BY30,UTAHST 24, Points off turnovers-BY22,UTAHST 15. 2nd chance points-BY6,UTAHST 7. Fast break points-BY0,UTAHST 0.  Bench points-BY 11,UTAHST 20. Score tied-1 time. Lead changes-0 times.	Santa Clara 1D-246347 Cable Car Classic, Championship Game Points in the paint-BY24,SCU 20. Points off turnovers-BY10,SCU 21. 2nd chance points-BY3,SCU 10. Fast break points-BY4,SCU 4. Bench points-BY10,SCU 16. Score tied-8 times. Lead changes-13 times.
BYU vs. Weber State – Game #8 12/20/03/747 at Brigham Young University VISTODS: Weber State Injury 15/5/5/4	BYU vs. Idaho State (Cable Car Classic) – Game #10  Dec 20 8:00 p.m. at Santa Clara, Calif. USETIODE: Barbat Santa Clara, Calif.	BYU vs. Saint Mary's – Game #12
12/20/03 707 at Brigham Young University VISITORS: Weber State University 5-4	Dec. 29 8:00 p.m. at Santa Clara, Calif.   VISITORS: Brigham Young 8-2	01/02/04 7.06 p.m. at Provo, UT
11/20/03 707 at Brigham Young University VISITORS: Weber State University 5-4   rebounds   reboun	Dec. 29 8:00 p.m. at Santa Clara, Calif.	01/02/04 7.06 p.m. at Provo, UT
12/20/03 707 at Brigham Young University VISITORS: Weber State University VISITORS: Weber State University 5-4   Fig. 22   1	Dec. 29 8:00 p.m. at Santa Clara, Calif.	International Content
12/20/03 70 7a Brigham Young University VISTIORS: Weber State University 5-4  ## Plaver	Dec. 29 8:00 p.m. at Santa Clara, Calif.   VISITORS: Brigham Young \$2 \)   ## Player	International Content
12/20/03 707 at Brigham Young University VISITORS: Weber State University 5-4   Flaver   University 5-4	Dec. 29 8:00 p.m. at Santa Clara, Calif.   VISITORS: Brigham Young   S2	DI CORP (1947 Prior)
12/20/03 707 at Brigham Young University VISTORS: Weber State University 5-4   Flavor VISTORS: Web Flavor VISTORS:	Dec. 29 8:00 p.m. at Santa Clara, Calif.   VISITORS: Brigham Young	DI CORP (1976)   DI CORP   DI CORP



BYU @ North Carolina State – Game #13 01/07/04 8:00pm at RBC Center - Raleigh, NC VISITORS: BYU Cougars 10-3	BYU vs. Colorado State – Game #15 (MWC #2) 01/17/037/07 pm at Brigham Young University VISITORS: Colorado State 8-7, 0-2	BYU @ Air Force – Game #17 (MWC #4)  1/24/04 407 p.m. at Clune Arena – USAFA, Colo.  VISITORS: BYU 12-5, 2-2 MWC
## Player   for fig figs ig g   fig a   fit flat of   fit	## Player   fot-fig 3-pt   rebounds   fot-fig 3-pt   fot-fig 3-pt	
TOTALFG%         1st Half: 11-21 52.4%         2nd Half: 10-31 32.3%         Game: 40.4%         DEADBALL           3-Pt FG%         1st Half: 2-6 33.3%         2nd Half: 3-12 25.0%         Game: 27.8%         REBOUNDS           F Throw%         1st Half: 10-11 90.9%         2nd Half: 5-6 83.3%         Game: 88.2%         1	TOTALFC%         1st Half: 9:29 31.0%         2nd Half: 11:30 36.7%         Game: 33.9%         DEADBALL           3-Pt. FC%         1st Half: 1:11 9.1%         2nd Half: 2:11 18.2%         Game: 13.6%         REBOUNDS           F Throw%         1st Half: 4-8 50.0%         2nd Half: 6:10 60.0%         Game: 55.6%         5	TOTALPG%   ISH Fair: 5-17-28-4%   Zind Hair: 1-2-03-0.0%   Game: 43-2%   DEALDSALL
HOME TEAM: NC State Wolfpack 8-2	## Player   10-2	## Player   for fig. 3 pt   rebounds   rebounds   rebounds   fig. 3 pt   rebounds   rebo
TOTALFC% Ist Half: 612 50.0% 2nd Half: 51-26 57.7% Game: 58.6% DEADBALL 3-Pt. FG% Ist Half: 612 50.0% 2nd Half: 2-9 22.2% Game: 38.1% REBOUNDS FThrow % Ist Half: 4-6 66.7% 2nd Half: 9-11 81.8% Game: 78.5% 1	TOTALFG% 1st Half: 15-27 55.6% 2nd Half: 11-27 40.7% Game: 48.1% DEADBALL 3-Pt. FG% 1st Half: 6-10 60.0% 2nd Half: 11-87 24.7% Game: 38.9% REBOUNDS FThrow% 1st Half: 13-18 72.2% 2nd Half: 10-14 71.4% Game: 71.9% 3	TOTALFC% 1st Half: 16-22 72.7% 2nd Half: 31-8 72.2% Game: 72.5% DEADBALL 3-Pt. FC% 1st Half: 6-11 54.5% 2nd Half: 3-5 60.0% Game: 56.3% REBOUNDS FTbrow% 1st Half: 46 66.7% 2nd Half: 3-5 60.0% Game: 58.3% 0
Officials: Karl Hess, Larry Rose, Ray Natili Technical fouls: BYU Cougars-None. NC State Wolfpack-None. Attendance: 12548 Score by Periods Ist2nd Total BYU Cougars 34 28 62 NC State Wolfpack 48 41 89 ID-215187	Officials: Scott Thornley, Duane Allen, Milt Stowe           Technical fouls: Colorado State-CLARK, Ronnie. Brigham Young           University: FINSEN, Jared.           Attendance: 17661           Score by Periods         1st           Colorado State         23           Brigham Young University         49           33         82	Officials: Stanley Reynolds, Randy McCall, Shawn Lehigh Technical fouls: BYU-None. Air Force-None. Attendance: 6359 (new Clune Arena record) Score by Periods 1st2nd Total BYU 19 33 52 Air Force 42 32 74
Points in the paint-BY32,NCSTATE 42. Points off turnovers-BY7,NCSTATE 28. 2nd chance points-BY 11,NCSTATE 4. Fast break points-BY4,NCSTATE 4. Bench points-BY10,NCSTATE 19. Score tied-1 time. Lead changes-1 time.	Points in the paint-CS 16,BY28. Points off turnovers-CS 12,BY14. 2nd chance points-CS 5,BY10. Fast break points-CS 2,BY 11. Bench points-CS 15,BY39. Score tied-1 time. Lead changes-4 times.	Points in the paint-BYS,AF 34. Points off turnovers-BY15,AF 18. 2nd chance points-BYS,AF 2. Fast break points-BY0,AF 0. Bench points-BY14,AF 12. Score tied-0 times. Lead changes-0 times.
BYU @ San Diego State — Game #14 (MWC #1) 01-12-04 7:06 pm PST at Cox Arena at Aziec Bowl (San Diego, CA) VISTORS: BRIGHAM YOUNC 10-4;0-1 MWC	BYU vs. Wyoming – Game #16 (MWC #3) 1/19/04 837 pm at Brigham Young University VISTIORS: Univ of Wyoming 48, 1-2	BYU @ New Mexico – Game #18 (MWC #5) 01-26-04 10:05 PM MST at The Pit/Bob King Court VISITORS: PW U1-26, 2-3
## Player   for fig.	Technology   Tec	Telephone   Tele
TOTALFG% 1st Half: 12-27-44.4% 2nd Half: 9-25 36.0% Game: 40.4% DEADBALL 3-Pt. FC% 1st Half: 3-7 42.9% 2nd Half: 1-8 12.5% Game: 26.7% REBOUNDS F Throw% 1st Half: 6-7 85.7% 2nd Half: 9-10 90.0% Game: 88.2% 1	TEAM Totals	TOTALFG%   Ist Half: 12-31 38.7%   2nd Half: 11-21 52.4%   Game: 44.2%   DEADBALL 3-Pt. FC%   Ist Half: 4-10 40.0%   2nd Half: 1-3 33.3%   Game: 38.5%   REBOUNDS   FThrow%   Ist Half: 4-6 66.7%   2nd Half: 8-11 72.7%   Game: 70.6%   2
HOME TEAM: SAN DIEGO STATE 10-6; 1-0 MWC    ## Player	FThrow   Start Halfs > 771.4%   2nd Halfs > 10.700   Game   70.6%   Start Halfs > 771.4%   2nd Halfs > 10.700   Game   70.6%   Start Halfs > 771.4%   2nd Halfs > 10.700   Game   70.6%   Start Halfs > 771.4%   Start Halfs > 71.6700   Start Halfs	HOME TEAM: New Mexico 11-6, 2-2
Technical fouls: BRIGHAM YOUNG-None. ŠAN DIEGO STATE-None. Attendance: 10293 Score by Periods Ist2nd Total BRIGHAM YOUNG 33 28 61	TOTALFG% 1st Half: 15-31 48.4% 2nd Half: 12-26 46.2% Game: 47.4% DEADBALL 3-Pt. PC% 1st Half: 3-8 37.5% 2nd Half: 1-4 25.0% Game: 33.3% REBOUNDS F1Throw % 1st Half: 4-6 66.7% 2nd Half: 16-24 66.7% Game: 66.7% 6	Officials: Dick Cartmell, Lonnie Dixon, Bob Staffen Technical fouls: BYU-BIGELOW, Mark. New Mexico-None. Attendance: 15540 Score by Periods 1st2nd Total BYU 2921 69
SAN DIEGO STATE 31 34 65  Points in the paint-BY26,SD 26. Points off turnovers-BY8,SD 27. 2nd chance points-BY10,SD 16. Fast break points-BY0,SD 2. Bench points-BY8,SD 4. Score tied-7 times. Lead changes-9 times.	Officials: David Hall, Kelly Self, Bob Staffen Technical fouls: Univ of Wyoming-None. Brigham Young University-None. Attendance: 14229 Score by Periods 1st 2nd Total Univ of Wyoming 31 33 64 Brigham Young University 37 41 78	BYU 32 31 63 New Mexico 33 32 65 Points in the paint-BY35,NM 24. Points off turnovers-BY7,NM 10. 2nd chance points-BY12,NM 5. Fast break points-BY5,NM 4. Bench points-BY8,NM 8. Score tied-15 times. Lead changes-16 times.
	Points in the point WV90 BV99 Points off turnovers WV 11 BV90	

Points in the paint-WY20,BY38. Points off turnovers-WY 11,BY20. 2nd chance points-WY4,BY16. Fast break points-WY4,BY6. Bench points-WY12,BY8. Score tied-2 times. Lead changes-1 time.



BYU @ Utah — 01/31/04 1:04 P.M. at Hunts VISITORS: BYU 12-7, 2-4 M	sman Cen WC	ter - Sal	19 ( t Lake	City, U	tah	ŧ6)						
## Player 03 BIGELOW, Mark f 41 MEADS, Garner f 55 ARAUJO, Rafael c 01 HALL, Mike g 04 LEMES, Luiz g 00 WOODBERPY, Vevin 05 SHOFF, Jake TEAM Totals	fg fga 7 11 3 6 3 15 3 11 1 4 1 4 2 2	3 5	5 4 2 2 2 2 2 0 0 0 0 0 0	reb fta of 5 0 5 3 3 4 2 0 0 0 0 0 0 2 6	3 3 2 5 5 9 1 1 1 1 0 0 1 3 1 7	1 2 4 4 0 3 0	22 10 8 8 2 2	1 1 1 1 1 1 0	2 1 3 2	1 1 0 1	0 1 4 2	min 37 29 33 34 30 21 16
TOTALFG% 1st Half: 1 3-Pt. FG% 1st Half: 3 F Throw % 1st Half: 5	-7 42.9%	9n	4 Half	7-26 26 0-5 0.0 8-10 80	0/	Ca	me:	37.7% 25.0% 86.7%	6			BALL UNDS
HOME TEAM: Utah 16-5, 4-		3-pt		rah	ounds							
54 FROST, Tim c g 11 DRISDOM, Tim g 15 JACOBSON, Nick g 02 OLSEN, Josh 05 HAWKINS, Justin 20 MARKSON, Bryant 30 JACKSON, Chris TEAM Totals	fg fga 9 13 1 3 1 7 5 7 7 15 0 0 1 2 0 1 1 3	fg fgs fgs 1 2 0 1 0 2 1 2 5 8 0 0 0 1 0 0 0 7 16	2 : 0 : 0 : 0 : 0 : 0 : 0 : 0 : 0 : 0 :	fta of 3 3 0 4 0 3 3 2 2 0 0 0 0 0 0 1 0 0 0 3 3 13	de to 9 12 0 4 0 3 5 7 1 1 1 1 0 0 2 3 0 0 2 2 20 33	2 2 3 4 2 0 1 1 1 1 1 1 1 1 1 1 1 1 1 1 1 1 1 1	21 2 2 14 21 0 2 0 2	3 0 3 2 0 0 0 0 0	3 1 1 4 0 0 0 2 1	2 1 0 0 0 0 0 1 0	0 1 0 1 0 0 0 0 0	min 34 33 29 30 37 7 9 10 11
TOTALFG% 1st Half: 9 3-Pt. FG% 1st Half: 1 F Throw % 1st Half: 0	7 14.3%	2n	d Half:	16-28 5 6-9 66. 7-8 87.	7%	Ga	me:	19.0% 13.8% 87.5%	ó			BALL UNDS
Officials: Scott Thornley, Ra Technical fouls: BYU-None. Attendance: 14413 Score by Periods		ie.	Dannei									
BYU Utah  Points in the paint-BY12.UT	34 22 19 45	56 64										

Points in the paint-BY12,UT 18. Points off turnovers-BY17,UT 9. 2nd chance points-BY16,UT 22. Fast break points-BY0,UT 0. Bench points-BY6,UT 4. Score tied-1 time. Lead changes-5 times.



# 2003-04 BYU Cougars BYU Cougars Combined Team Statistics (as of Jan 31, 2004) All games

RECORD: ALL GAMES CONFERENCE NON-CONFEREN	(12- (2-4	OVERALL HOME (12-7) (8-0) (2-4) (2-0) (10-3) (6-0)					AWAY (2-7) (0-4) (2-3)						EU1 2-( 0-( 2-(						
	1	-TOTAL	3-PI	rs				-REBO	UNDS-										
## Player GP-GS	MinAvg FG	-FGA Pct	3FG-FGA	Pct	FT-FTA	Pct	Off	Def	Tot	Avg	PF	FO	A	то	Blk	Stl	Pts	Avg	
55 ARAUJO, Rafael 19-19			7-21	.333	91-125	.728		135		10.3			20	68		24		19.2	
03 BIGELOW, Mark 19-19 01 HALL, Mike 19-17		-184 .429 -169 .479	27-88 14-45	.307 .311	66-82 50-66	.805 .758	18 36	60 30	78 66	4.1 3.5	41 38	1 0	55 36	26 40	10 10	14 25		13.2 11.9	
04 LEMES, Luiz 19-19		-109 .479	20-48	.417		.703	7	51	58	3.1		0	81	42	4	23	144	7.6	
00 WOODBERRY, Kevin 19-5	429 22.6 36		21-52	.404	6-11	. 545	7	24		1.6	30	0	34	24	6	13	99	5.2	
02 ROSE, Mike 16-0	153 9.6 27		23-47	. 489	5-8	. 625	3	10	13	0.8	9	0	9	8	1	2	82	5.1	
52 JENSEN, Jared 16-8	224 14.0 24	-45 .533	0-0	.000	26-36	.722	11	22	33	2.1	40	1	3	16	5	2	74	4.6	
41 MEADS, Garner 18-7	257 14.3 29	-53 .547	0-1	.000	19-28	. 679	20	30	50	2.8	44	2	7	14	5	2	77	4.3	
05 SHOFF, Jake 16-0	177 11.1 10		0-0	.000	8-16	.500	13	28		2.6	38	2	6	15	4	8	28	1.8	
12 ROBERTS, Marc 5-0		-6 .333	0-3	.000	4-6	. 667	2	5	7		1	0	3	2	0	1	8	1.6	
13 AINGE, Austin 6-0		-6 .500	1-3	. 333	1-2	.500	0	1	1	0.2	6	0	4	2	0	0	8	1.3	
15 DRESSER, Mike 4-0		-3 .667	0-0	.000	1-2	.500	0	1	1	0.3	0	0	1	10	0	1	5	1.3	
10 NASHIF, Terry 18-1 TEAM	162 9.0 6	-21 .286	3-13	.231	7-9	.778	2 27	19 23	50	1.2 2.6	20 1	1	25	10 2	1	9	22	1.2	
Total19	3800 481	-994 .484	116-321	.361	310-428	.724	207	439	646	34.0	349	9	284	269	65	124	1388	73.1	
Opponents 19	3800 446	-988 .451	106-307	.345	227-329	. 690	161	371	532	28.0	378	-	234	276	42	128	1225	64.5	
TEAM STATISTICS	ву	OPP		DATE			PONE							W/L		ORE	ATTE	END	
SCORING	1388	1225			21-03		OUTHER				SITY			N		3-54	137	786	
Points per game	73.1	64.5			26-03		lifor							L		5-47	106		
Scoring margin	+8.6	_			29/03		UTAH VALLEY STATE COLLEGE					3				-65			
FIELD GOALS-ATT	481-994	446-988		12/2	2/03	at BO	at BOISE STATE						7	N	75	-69	69	6908	
Field goal pct	.484	. 451		12/0	06/03	vs Oklahoma State University					7	7	Ñ	76	5-71	162	285		
3 POINT FG-ATT	116-321	106-307			10/03	WE	ESTERN	ORE	GON					Ñ		2-56	103		
3-point FG pct	.361	. 345			13/03		OUTHER							N		5-61	156		
3-pt FG made per game	6.1	5.6			20/03		BER S		UNIV	ERSI'	ľY		,	λī -		5-65	127		
FREE THROWS-ATT Free throw pct	310-428 .724	227-329 .690		Dec.	23-03		ah St laho S						,	L V		l-76 )-66	102	270 903	
REBOUNDS	646	532		&Dec.			inta (							N N		3-66		418	
Rebounds per game	34.0	28.0			2/04		AINT N			LEGE				 N		)-55			
Rebounding margin	+6.0				7/04		Stat							L		2-89	125		
ASSISTS	284	234		*01-1			AN DIE		-					L	61	-65	102	293	
Assists per game	14.9	12.3		*01/1	17/03	cc	LORAL	O ST	'ATE				7	N	82	2-53	176	561	
TURNOVERS	269	276		*1/19	0/04	UN	NIN OF	WYO	MING				1	N	78	8-64	142	229	
Turnovers per game	14.2	14.5		*1/24			r For							L		2-74		359	
Turnover margin	+0.4	-		*01-2			w Mes	rico						L		8-65	155		
Assist/turnover ratio	1.1	0.8		*01/3	31/04	at Ut	ah							L	56	5-64	144	113	
STEALS	124	128																	
Steals per game	6.5	6.7 42																	
BLOCKS	65 3.4	2.2																	
Blocks per game WINNING STREAK	0	2.2																	
Home win streak	8	_																	
ATTENDANCE	111927	107541																	
Home games-Avg/Game	8-13991	9-9928																	
Neutral site-Avg/Game	-	2-9094																	
SCORE BY PERIODS:	1st 2n																		
BYU Cougars																			

# 2003-04 BYU Cougars BYU Cougars Combined Team Statistics (as of Jan 31, 2004) Conference games

RECORD:	OVERALL	HOM	A	YAW	NEUTRAL							
ALL GAMES	(2-4)	(2-0	)	(0-	-4)	(0-0)						
CONFERENCE	(2-4)	(2-0	-	- <b>4</b> )		(0-0)						
NON-CONFEREN		(0-0)	(0-0		-	-o)		(0-0				
		( /	,,,,	•	•	- ,		•	•			
	TOI	AL   3-P	rs		REBOUN	DS						
## Player GP-GS	MinAvg FG-FGA	Pct 3FG-FGA	Pct FT-FTA	Pct	Off Def T		PF FO	A TO	Blk Stl	Pts Avg		
55 ARAUJO, Rafael 6-6	191 31.8 32-73	.438 0-4	.000 29-39	.744	18 39	57 9.5	20 0	6 24	5 10	93 15.5		
03 BIGELOW, Mark 6-6	200 33.3 24-54	.444 9-27	.333 26-32	.813		30 5.0	13 1	20 8	3 3	83 13.8		
01 HALL, Mike 6-6	187 31.2 21-55	.382 5-13	.385 14-20	.700		15 2.5	11 0	11 8	4 11	61 10.2		
41 MEADS, Garner 6-5	125 20.8 19-30	.633 0-1	.000 8-11	.727		26 4.3	23 2	3 7	2 1	46 7.7		
04 LEMES, Luiz 6-6	185 30.8 13-33	.394 4-14	.286 8-12	. 667		18 3.0	5 0	13 13	0 8	38 6.3		
02 ROSE, Mike 4-0	49 12.3 5-16	.313 5-13	.385 4-5	.800	0 1	1 0.3	6 0	3 1	0 0	19 4.8		
52 JENSEN, Jared 3-0	42 14.0 5-12	.417 0-0	.000 4-5	.800		12 4.0	7 0	0 4	0 1	14 4.7		
05 SHOFF, Jake 5-0	47 9.4 5-8	.625 0-0	.000 2-5	.400		12 2.4	8 0	1 1	1 0	12 2.4		
				.500	0 0	0 0.0		3 2	0 0	6 2.0		
13 AINGE, Austin 3-0					2 6			3 2				
00 WOODBERRY, Kevin 6-0	99 16.5 4-14	.286 2-8	.250 0-0	.000						10 1.7		
10 NASHIF, Terry 5-1	48 9.6 2-4	.500 0-1	.000 4-4	1.000	1 7	8 1.6	4 0	7 0	1 4	8 1.6		
15 DRESSER, Mike 2-0	6 3.0 1-2	.500 0-0	.000 0-0	.000	0 1	1 0.5	0 0	1 0	0 0	2 1.0		
TEAM					11 6	17 2.8	0	0				
Total6		3 .436 26-84	.310 100-135				107 3			392 65.3		
Opponents6	1200 142-313	3 .454 37-107	.346 64-96	. 667	50 125 1	75 29.2	115 -	67 69	21 31	385 64.2		
TEAM STATISTICS	BY	OPP	DATE		PPONENT			W/L	SCORE	ATTEND		
SCORING	392	385	*01-12-04	at SA	N DIEGO STA	TE		L	61-65	10293		
Points per game	65.3	64.2	*01/17/03	CO	LORADO STAT	E		W	82-53	17661		
Scoring margin	+1.2	-	*1/19/04	UN	IIV OF WYOMI	NG		W	78-64	14229		
FIELD GOALS-ATT	133-305	142-313	*1/24/04	at Ai	r Force			L	52-74	6359		
Field goal pct	. 436	. 454	*01-26-04	at New Mexico				L	63-65	15540		
3 POINT FG-ATT	26-84	37-107	*01/31/04 at		ah			L	56-64	14413		
3-point FG pct	.310	.346										
3-pt FG made per game	4.3	6.2										
FREE THROWS-ATT	100-135	64-96										
Free throw pct	.741	. 667										
REBOUNDS	205	175										
Rebounds per game	34.2	29.2										
Rebounding margin	+5.0	_										
ASSISTS	71	67										
Assists per game	11.8	11.2										
TURNOVERS	70	69										
Turnovers per game	11.7	11.5										
Turnover margin	-0.2	-										
Assist/turnover ratio	1.0	1.0										
STEALS	40	31										
Steals per game	6.7	5.2										
BLOCKS	17	21										
Blocks per game	2.8	3.5										
WINNING STREAK	0	3.3										
Home win streak	2	_										
		46605										
ATTENDANCE	31890	46605										
Home games-Avg/Game	2-15945	4-11651										
Neutral site-Avg/Game	-	0-0										
	4											
SCORE BY PERIODS:	1st 2nd	Total										
BYU Cougars		392										
Opponents	179 206 -	- 385										