

BYU COUGAR BASKETBALL

Game #22 – BYU @ Wyoming

2003-04 BYU SCHEDULE

NOVEMBER	TIME/RESULT
6 (Thurs.) EA Sports All-Stars (exh.)	75-72 W
11 (Tues.) Northwest Sports (exh.)	104-58 W
21 (Fri.) Southern Utah	88-54 W
26 (Wed.)@ California (SWP-KJZZ)	46-47 L
29 (Sat.) UVSC	84-65 W
DECEMBER	
2 (Tues.) @ Boise State (SWP-KSL)	75-69 W
6 (Sat.) Oklahoma St. @ Delta Cent	
10 (Wed.) Western Oregon	92-56 W
13 (Sat.) Southern California	85-61 W
20 (Sat.) Weber State (SWP-KSL)	86-65 W
23 (Tues.) @ Utah State (KJZZ)	74-76 L
29-30 @ Cable Car Classic, Santa	ı Clara, Calif.
29 (Mon.)vs. Idaho State	90-66 W
30 (Tues.) @ Santa Clara	68-66 W
JANUARY	
2 (Fri.) Saint Mary's (SWP-KSL)	70-55 W
7 (Wed.) @ North Carolina State (ES	SPN2) 62-89 L
12 (Mon.)*@ San Diego State (SWP	-KSL)^ 61-65 L
17 (Sat.) *Colorado State (SWP-KSI	L)^ 82-53 W
19 (Mon.)*Wyoming (SWP-KSL)^	78-64 W
24 (Sat.) *@ Air Force(SWP-KSL)^	52-74 L
26 (Mon.)*@ New Mexico (ESPN)	63-65 L
31 (Sat.) *@ Utah (ESPN+)^	56-64 L
FEBRUARY	
7 (Sat.) *UNLV (ESPN+)^	64-61 W
9 (Mon.) *San Diego State (ESPN)	83-69 (OT) W
14 (Sat.) *@ Wyoming (ESPN+)^	1 p.m.
16 (Mon.)*@ Colorado State (ESPN)	
21 (Sat.) *New Mexico (SWP-KSL)^	
23 (Mon.)*Air Force (SWP-TBA)^	8:30 p.m.
MARCH	
1 (Mon.) *Utah (ESPN)	10 p.m.
6 (Sat.) *@ UNLV (ABC)^	12:30 p.m.
11-13 MWC Tournament @ Pepsi Cen E	iter, Denver, Colo. SPN, ESPN+
Times are local to site and subject to c	hange

ESPN+ Plus games broadcast in Utah on KJZZ-TV ^ Game available via ESPN Full Court

BYU'S PROJECTED STARTERS

DIU	3 PK	UJECIED STARTERS:				
POS	.#	NAME	HT.	WT.	YR.	HOMETOWN (LAST T
F	3	Mark Bigelow	6-7	200	Sr.	Olympia, WA/Olym
F	41	Garner Meads	6-8	230	Fr.	Salt Lake City, UT
С	55	Rafael Araujo	6-11	280	Sr.	Sao Paulo, Brazil /
G	1	Mike Hall	6-3	205	Jr.	San Bernardino, CA
G	4	Luiz Lemes	6-3	180	Sr.	Sao Paulo, Brazil /
BYU	OFF 1	The Bench:				
POS	.#	NAME	HT.	WT.	YR.	HOMETOWN (LAST T
G	0	Kevin Woodberry	6-0	170	Sr.	Phoenix, AZ / Dixie
G	2	Mike Rose	6-2	180	Fr.	Houston, TX/Spring
F	5	Jake Shoff	6-9	265	Sr.	Alpine, UT / Weber
G	10	Terry Nashif	5-10	165	Jr.	Vancouver, WA / E
G	13	Austin Ainge	6-2	180	Fr.	Gilbert, AZ / Highla
G/F	15	Mike Dresser	6-5	195	Fr.	Sacramento, CA / C
F	52	Jared Jensen	6-9	250	Jr.	West Haven, UT / F
G	14	Ricky Bower	6-4	185	Sr.	Meridian, ID / Wise
F	34	Joshua Burgess	6-8	230	So.	Irvine, CA / Irvine

BYU FACES WYOMING SATURDAY IN LARAMIE

BYU (14-7, 4-4 MWC) travels to face Wyoming (9-12, 2-6 MWC) at 1 p.m. (MST) in the Mountain West Conference game of the week on ESPN+ Plus (KJZZ-14 in Salt Lake City). The radio broadcast can be heard on KSLNewsradio 1160, beginning with a one-hour pregame show. Live audio is available online by selecting the basketball schedule page of the official BYU athletics website, byucougars.com. Live audio is also available on KSL.com, via BYU Radio on the Dish Network and at byuradio.org.

UP NFXT

BYU plays at Colorado State Monday at 10 p.m. (MST) in the weekly featured MWCgame on ESPN.

COUGAR CAPSULE

The Cougars (14-7, 4-4) finished nonconference play with a 10-3 record, including the Cable Car Classic title and wins over No. 25 Oklahoma State and the Pac-10's USC. BYU has played its last two games at home after playing eight of its prior 11 games on the road, going 5-6 in those games. The preseason favorite to win the Mountain West Conference, BYUis currently tied for third with New Mexico. BYU returns four starters from last year's 23-9 cochampionship team that advanced to the NCAA Tournament. Four-year starter Mark Bigelow and fellow senior Rafael Araujo were both named to the Preseason All-MWC Team. Senior guard Kevin Woodberry and junior forward Jared Jensen were starters last season but are primarily come off the bench this year. Key newcomers include junior transfer Mike Hall and freshmen Mike Rose and Garner Meads. Araujo is averaging 18.5 points and 10.2 rebounds to lead BYU this year. Bigelow adds 13.0 points and 4.0 rebounds while Hall contributes 12.5 points and 3.6 rebounds. First-year starter Luiz Lemes leads the team in assists (4.5). As a team, the Cougars shoot .477 from the floor, .341 on threes, and .736 from the line while scoring 73.1 points per game. BYUallows 64.5 points while the opposition has shot .447 from the field and .348 from behind the arc. BYU has an average rebounding advantage of 6.2.

GAME #22 FAST FACTS (MWC GAME #9)

BYU COUGARS (14-7, 4-4 MWC) @ WYOMING COWBOYS (9-12, 2-6 MWC)

SATURDAY, FEB. 14, 2004 ARENA-AUDITORIUM (15,028) LARAMIE, WYO. 1 p.m. (MST)

Coaches:	.BYU, Steve Cleveland (122-85 in seventh year; same overall) Wyoming, Steve McClain (109-64 in sixth year; same overall)
Series:	.BYU leads, 90-67 First meeting: BYUdefeated the Cowboys, 78-64, on Jan. 19 in Provo
TV:	.ESPN+ Plus (KJZZ-TV-14 in Salt Lake City, Utah)
	Available nationally via ESPN Full Court
	Air Time: 1 p.m. (MST)
	Play-by-Play: Rich Waltz
	Game Analyst: Irv Brown
Radio:	.KSL Newsradio 1160 AM (Cougar Sports Network)
	Pregame Air Time: Noon (MST)
	Play-by-Play: Greg Wrubell
	Game Analyst: Brian Santiago
Web:	Live audio links are available at byucougars.com/basketball_m/ (select 2003-04 schedule); on KSL.com; and via BYU Radio on the Dish Network and at byuradio.org.

HT.	WT.	YR.	HOMETOWN (LAST TEAM)	PPG	RPG	NOTE
6-7	200	Sr.	Olympia, WA/Olympia HS	13.0	4.0	Four-year starter hit big shot late in regulation vs. SDSU
6-8	230	Fr.	Salt Lake City, UT / Brighton HS	5.0	3.1	Has 9 starts, coming off career-high 19-point game vs. SDSU
6-11	280	Sr.	Sao Paulo, Brazil /Arizona Western College	18.5	10.2	Second-year starter having All-American-caliber season
6-3	205	Jr.	San Bernardino, CA / Dixie State College	12.5	3.6	Transfer was NJCAA first-team All-American at Dixie State
6-3	180	Sr.	Sao Paulo, Brazil / E. Okla. St. College	7.8	3.2	First-year starter adds team-best 4.5 assists per game
	14/7	VD		DDC	000	NOTE
HT.	WT.	YR.	HOMETOWN (LAST TEAM)	PPG	RPG	NOTE
6-0	170	Sr.	Phoenix, AZ / Dixie State College	5.3	1.5	Has made five starts; averages 21.6 minutes mostly at 2-guard
6-2	180	Fr.	Houston, TX/Spring Woods HS	4.6	0.8	Set BYU record of 8 treys vs. SUU; shoots .460 on 3FG
6-9	265	Sr.	Alpine, UT / Weber State	1.8	2.7	Reserve post provides good energy, size, avg. 11.3 minutes
5-10	165	Jr.	Vancouver, WA / Evergreen HS	1.2	1.2	Missed last three games (mononucleosis); status is probable
6-2	180	Fr.	Gilbert, AZ / Highland HS	1.4	0.4	Missed first 9 games (injury); has appeared in 7 games
6-5	195	Fr.	Sacramento, CA / Casa Roble HS	1.3	0.3	Walk-on added to roster since USC game; limited play
6-9	250	Jr.	West Haven, UT / Fremont HS	4.2	2.2	Returned for last two games after being injured vs. Wyoming
6-4	185	Sr.	Meridian, ID / Wisconsin			Out for year (injured back); was last year's top reserve
6-8	230	So.	Irvine, CA / Irvine Valley College			Sitting out as transfer from Irvine Valley
6-11	265	So.	Salt Lake City, UT / Cottonwood HS			Redshirting; returned in August from two-year mission

www.byucougars.com



43 Derek Dawes

BYU vs. WYOMING SERIES BREAKDOWN

Overall Series Record: BYU leads 90-67 BYU Record in Provo: 61-13 BYU Record in Laramie: 26-52 BYU Record at Neutral Sites: 3-2 BYU Record at Neutral Sites: 3-2 BYU Record in Overtime Games: 1-3* (all in Laramie) *0-1 in 20T games (1981 in Laramie, 84-86) Last OT Game: 1981, lost in Laramie, 84-86 (20T) Longest BYU Win Streak: 12 (1972-77) Longest Wyoming Win Streak: 9 (1942-46) Largest BYU Margin of Victory: 32, 63-31 in 1931 Most Points Scored by BYU: 102 in 1965 Most Points Scored by Wyoming: 107 in 1966

RECENT SERIES RESULTS

Data	Onnonont	15	Coore	10//1
Date	Opponent		Score	W/L
1-18-80	Wyoming		53-56	L
2-23-80	at Wyoming		39-30	W
1-24-81	Wyoming	(0.0TT)	84-70	W
2-26-81	at Wyoming	(20T)	84-86	L
1-9-82	at Wyoming		42-61	L
1-23-82	Wyoming		25-27	L
1-22-83	at Wyoming		82-64	W
3-12-83	Wyoming		54-41	W
1-26-84	Wyoming		74-61	W
1-25-84	at Wyoming		55-56	L
1-24-85	Wyoming		78-65	W
2-28-85	at Wyoming		66-78	L
2-20-86	at Wyoming		56-66	L
3-1-86	Wyoming		62-65	L
1-3-87	Wyoming		77-74	W
2-21-87	at Wyoming		67-63	W
1-13-88	at Wyoming		83-67	W
2-11-88	Wyoming		78-69	W
2-23-89	at Wyoming		65-72	L
3-2-89	Wyoming		71-67	W
1-20-90	at Wyoming		65-60	W
2-22-90	Wyoming		75-64	W
1-19-91	at Wyoming		80-86	L
1-26-91	Wyoming		72-77	L
1-16-92	Wyoming		68-59	W
1-23-92	at Wyoming		67-72	L
1-30-93	at Wyoming		77-64	W
2-6-93	Wyoming		75-62	W
1-27-94	Wyoming		82-66	W
2-3-94	at Wyoming		65-79	L
1-21-95	at Wyoming		58-52	W
2-11-95	Wyoming		78-72	W
1-18-96	Wyoming		84-75	W
2-10-96	at Wyoming		81-71	W
1-4-97	at Wyoming		61-89	L
2-8-97	Wyoming		60-72	L
1-17-98	Wyoming		60-41	W
2-14-98	at Wyoming		54-77	L
1-20-2000	, 0			W
2-26-00	5 0		87-78 70-85	L
1-22-01	at Wyoming			L
	at Wyoming		78-85	
2-15-01	Wyoming	^	79-63	W W
3-9-01	vs. Wyoming		77-66	
2-2-02	Wyoming		85-70	W
2-28-02	at Wyoming		60-76	L
2-8-03	at Wyoming		74-66	W
3-6-03	Wyoming		69-50	W
1-19-04	Wyoming		78-64	W
^ MWC T	ournament			

WYOMING COWBOYS

Wyoming returns eight lettermen and three starters from last years 21-11 team that finished third in the Mountain West Conference with an 8-6 record and advanced to the second round of the NIT. This year the Cowboys have a 9-12 record and are 2-6 in MWC play. The Cowboys have lost five of its last six games starting with BYU's win over the Cowboys in Provo. Wyoming has dropped eight of 10 overall. The Cowboys are 8-3 at home, 0-9 away and 1-0 on a neutral floor. Wyoming is led by its guard tandem of junior Jay Straight (5-11, 178), who leads the team at 16.5 points and 3.7 assists while adding 3.7 rebounds, and senior David Adams (6-2, 185) chips in 10.5 points and 4.0 rebounds. Senior forward Mory Correa (6-9, 222) adds 8.3 points and a team-best 5.4 boards. Senior forward Joe Ries (6-8, 225) scores 7.6 points and grabs 4.8 rebounds. Junior center Alex Dunn (7-0, 240) is the team's fourth-leading scorer at 8.1 points and third-leading rebounder at 4.6 boards per game, primarily coming off the bench. Senior swingman David Rottinghaus (6-5, 195) is again a starter for Wyoming Coach Steve McClain after Orem native, Mountain View High School and Salt Lake Community College product Tim Henry (6-5, 185) decided to leave the program after starting in 17 of 19 games and averaging 5.7 points. Rottinghaus adds 3.2 points and 1.8 rebounds. As a team, the Cowboys shoot .450 from the floor, .361 on threes, and .668 from the line while scoring 71.3 points per game. Wyoming opponents have averaged 68.5 points on .423 shooting, including .323 from behind the arc. The Cowboys have a 2.0 advantage per game on the glass.

WYOMING'S LAST OUTING -- COWBOYS FALL TO LOBOS IN ALBUQUERQUE

ALBUQUERQUE, N.M. - Danny Granger scored 30 points before being knocked out of the game by a blow to the chin and New Mexico was nearly flawless at the free throw line in an 87-75 win over Wyoming Monday night. Granger matched his season high point total by hitting 9 of 13 shots, including 11 of 13 free throws. New Mexico (13-8, 4-4 MWC) hit 29 of 31 free throws. Wyoming (9-12, 2-6) was led by Jay Straight with 19 points. Granger, who also had 30 points against Wyoming in an 82-77 win by the Cowboys in Laramie last month, was hit while trying to block a shot by Wyoming forward Joe Ries with 43 seconds left in the game. Granger, the leading scorer in the Mountain West Conference, lay on the court for several minutes. After trying unsuccessfully to get to his feet, the groggy Granger had to be helped off by teammates. New Mexico went up 14-0 as Wyoming failed to score on its first 10 possessions. The Cowboys missed several shots in that stretch and had seven turnovers before Mikel Watson hit a 3-pointer with 13:19 left in the first half. Wyoming, which finished with a season-high 11 3-pointers, steadily chipped away at the deficit by hitting eight 3s in the first half. The Cowboys hit their last five shots from behind the arc in the first half, but New Mexico still managed a 40-30 halftime lead. A field goal by Straight with 16:28 left got Wyoming within 44-41, but that was a close as Wyoming would come. New Mexico point guard Javin Tindall hit a 3-pointer and after Cowboy David Rottinghaus was called for a charge, Lobo Alfred Neale hit a 3-pointer. The two 3s kicked off a 15-3 run by New Mexico that made it 59-44 with 12:44 left. Wyoming cut the deficit to 61-54 with a 10-2 run that included seven points by Omoniyi Makun and a 3-pointer by Watson, but New Mexico stayed in front with its free throw shooting. David Chiotti added 20 points and Neale had 17 for New Mexico. The Cowboys lost for the eighth time in their last 10 games.

WYOMING'S PROJECTED STARTERS (based on last game)

POS.	#	NAME	HT.	WT.	YR.	PPG	RPG
F	25	Joe Ries	6-8	225	Sr.	7.6	4.8
F	31	Mory Correa	6-9	222	Sr.	8.3	5.4
G/F	20	David Rottinghaus	6-5	195	Sr.	3.2	1.8
G	3	Jay Straight	5-11	178	Jr.	16.5	3.7
G	23	David Adams	6-2	185	Sr.	10.5	4.0

SERIES NOTES

This will be the 158th meeting between the two schools. BYU leads the series 90-67, including its 78-64 win in Provo on Jan. 19. The Cougars swept the season series last year for the first time since 1996. BYU has won seven of 10 meetings between the two schools since the formation of the Mountain West Conference. BYU has won six of the last seven overall, including its win in Laramie last season. That victory ended five straight losses to the Cowboys at Arena-Auditorium. BYU's prior win in Laramie was an 81-71 triumph on Feb. 10, 1996. The two teams split the season series with home wins in 2002, 2001, 2000 and 1998. They did not meet in 1999. Wyoming swept the series in 1997 during BYU's 1-25 season to end four straight BYU wins in 1995 and 1996. After Utah (235 games) and Utah State (220 games), BYU has faced Wyoming the third-most times in its history. Wyoming has a 52-26 advantage in Laramie while BYU boasts a 61-13 record in Provo. BYU has won six straight in Provo since Steve Cleveland took over as head coach. Wyoming's last win in the Marriott Center was on Feb. 8, 1997 (72-60) during the Cougars' 1-25 season. Steve Cleveland is 8-4 vs. Wyoming.

COUGARS LOOK TO REPEAT RARE FRONT RANGE SWEEP

With its wins over Wyoming and Colorado State last year, BYU swept the Front Range road trip for the first time since the 1992-93 season when BYU won 70-63 at CSU and then 77-64 at Wyoming. BYU finished the 1992-93 season with a 25-9 record, tied for the WAC title and advanced to the NCAA tournament, going 1-1 with a win over SMU before a loss to Kansas. Last year BYU tied for the league title and advanced to the NCAA tournament before a 5-point loss to Connecticut. Last year was also the first time since the 1992-93 Front Range sweep that BYU even won the first of the two games on the trip. Wyoming had won five straight times over BYU in Laramie and CSU had won six straight games over the Cougars in Moby Arena prior to last season. BYU's prior victory in Laramie was in 1996 and its prior win in Fort Collins was in 1994.



	ITORS: Univ of	or wyonin	tot	-fg	3-p					oun								
##				fga		fga					tot			a				min
25	RIES, Joe	f	1	2	0	0	0	0	0	0	0	1	2	0	2	0	0	11
31	CORREA, M	lory f		6	0	0	2	4	3	2	5	3	6	2	3	1	1	33
03	STRAIGHT,	Jay g	7 2	13 6	2 0	6	4	4 2	0 1	5 0	5 1	42	20 5	3 2	6 3	0	1	31 31
05 23	HENRY, Tim ADAMS, Da	l g	6	9	4	1	3	5	4	4		5	5 19		0	0	0	31
00	MAKUN, Or	nonivi	0	2	0	0	0	0		0		2	0	õ	0	1	0	7
04	SHERRELL.		0		0	0	2	2		1		ĩ	2	0	0	0	0	9
13	DUNN, Alex			6	õ	õ	õ	õ		4		4	10		2	õ	Ő	20
20	ROTTINGH/					ŏ		õ		i		ò	0	ĭ	õ	ő	ŏ	9
24	WATSON, M	likel	0	2	0	1	0	0	0	0	0	0	0	0	1	0	0	9
32	WILDENBO TEAM	RG, Ryan	0	1	0	0	0	0	1	2	3	4	0	0	0	0	1	9
	Totals		23	50	6	14	12	17	9	19	28	26	64	10	17	2	3	200
	FALFG%	1st Half: 1						f: 12-			6		me:					BALL
	t. FG%	1st Half: 4						f: 2-8					me:				BO	UNDS
FT	nrow %	1st Half: 5	5-77	1.4%		2nd	Hal	f: 7-1	10 70).0%		Ga	me:	70.6	%	1		
HO	ME TEAM: BI	righam Yo					4, 2-	1			,							
	DI			-fg	3-p		•	۵.		oun		- 6				ьp		
## 03	Player	Mark f	ig 2	fga 6	fg 2	fga	it 4	fta 4	ot 0	de 4	tot 4	pt 2	tp 10	a 9		blk 0	S 0	min 31
03 41	BIGELOW, M MEADS, Gai		6	9	0	5	4	4	4	4		4	10	9	1	0	0	31 26
41 55	ARAUJO, Ra			9 17	0	0			4	5	9	4	24	3	5	3	3	20 35
01	HALL. Mike	naei c	3	8	0	2	0	0	2			1	6	4	1	2	2	34
04	LEMES, Luiz	5 7 0	6	10	2	4	3	4	õ	4		1	17	0	2	õ	2	32
	WOODBERH	Y. Kevin	Ő	1	õ	1	0			0		2	0	ő	õ	ő	õ	9
02	ROSE, Mike			0	0	0	0	Ō	0	0	0	2	Ō	Ō	0	Ō	Ō	4
05	SHOFF, Jake		2	3	0	0	0	2	1	1	2	4	4	0	0	0	0	10
10	NASHIF, Ter	rry	0		0	0	0	0	1	0	1	0	0	1	0	0	0	8
	AINGE, Aus		0		0	0		0	0		0	0	0	1	0	0	0	1
15	DRESSER, M			0		0		0		1	1	0	0	0	0	0	0	1
52	JENSEN, Jar	ed	2	3	0	0	0	0	0	1	1	1	4	0	0	0	0	9
	TEAM Totals		97	57	4	12	20	30	2	22	2 37	20	78	19	9	5	7	200
me					-										-	-	Ċ	
		1st Half: 1			%			f: 12-			6		me:					BALL
		1st Half: 3 1st Half: 4						f: 1-4 f: 16-			v		me: me:			RE 6	RO	UNDS
r 1		1St Fidil. 4	-0 00). 1 70		2110	па	1. 10	-24	JO.73	10	Gđ	me.	00.7	70	0		
	icials: David H											N						
	hnical fouls: U endance: 1422		omi	ng-iv	one.	Brigi	nam	rou	ng (Jniv	ersit	y-in	one.					
	endance: 1422 re by Periods			1et	2n-	l Tota	a											
	re by Periods v of Wyoming			31			11											
	sham Young U			37														
Juli	ii iouilg t	versity		51		10												
	nts in the pair										Y20.							
	chance poin	+- 11/3/4 DS	/10	Foot	huno	k noi	inte	WVA	I RV	8								

BOX - LAST YEAR IN LARAMIE

2-8-03 1:07 pm at Arena Auditorium, Laramie, Wyoming VISITORS: Brigham Young 18-5 (5-1 MW/C)

Player BIGELOW, Mark IENSEN, Jared MANUO, Rafael HANSEN, Travis WOODBERRY, Kev SHOFF, Jake NASHIF, Terry BOWER, Ricky EOWER, Ricky EOFSEN, Bart TEAM Totals	g	fg 7 8 6 0 2 0 1 1		3 0 1 1 0 0 0	fga 4 0 1 5 1 0 3	6 4 0 2 0	6 6 0	of 1 2 2 1 2 3 0	1 5 1 4 7 0	tot 2 3 7 2	2 5 4 3 1	tp 23 10 17 15 0 4 0	0	0 0 3 4	blk 0 0 1 0 0 0	s 0 1 1 1 5 0 0	min 35 20 24 35 27 27 27
BIĞELOW, Mark IENSEN, Jared ARAUIO, Rafael HANSEN, Travis WOODBERRY, Kev SHOFF, Jak, Kev SHOFF, Jak, Kev SHOFF, Jak, Kev NASHIF, Terry BOWER, Ricky BOWER, Ricky IESSEN, Bart TEAM Totals	f c g	7 3 8 6 0 2 0 1 1	13 7 11 19 2 2 1 5	fg 3 0 1 1 0 0 0 1	fga 4 0 1 5 1 0 3	6 4 0 2 0 0 0	6 6 2 0 2 0 2	1 2 1 2 3 0	1 5 1 4 7 0	2 3 7 2 6 10	2 5 4 3 1 3	23 10 17 15 0 4	2 0 1 3 0	0 0 3 4 3 1	0 0 1 0 0	0 1 1 1 5 0	35 20 24 35 27 27
ENSEN, Jared ARAUJO, Rafael HANSEN, Travis WOODBERRY, Kev SHOFF, Jake NASHIF, Terry BOWER, Ricky EPSEN, Bart TEAM Totals	f c g	7 3 8 6 0 2 0 1 1	13 7 11 19 2 2 1 5	3 0 1 1 0 0 0 1	0 1 5 1 0 0 3	4 0 2 0 0 0	6 0 2 0 2 0	2 2 1 2 3 0	1 5 1 4 7 0	3 7 2 6 10	2 5 4 3 1 3	23 10 17 15 0 4	0 0 1 3 0	0 3 4 3 1	0 0 1 0 0	1 1 1 5 0	20 24 35 27 27
ARAUJÓ, Rafael HANSEN, Travis WOODBERRY, Kev SHOFF, Jake NASHIF, Terry BOWER, Ricky IEPSEN, Bart TEAM Totals	cg	8 6 0 2 0 1 1	11 19 2 2 1 5	1 1 0 0 0 1	1 5 1 0 0 3	0 2 0 0 0	0 2 0 2 0	2 1 2 3 0	5 1 4 7 0	7 2 6 10	4 3 1 3	17 15 0 4	0 1 3 0	3 4 3 1	0 1 0 0	1 1 5 0	24 35 27 27
ARAUJÓ, Rafael HANSEN, Travis WOODBERRY, Kev SHOFF, Jake NASHIF, Terry BOWER, Ricky IEPSEN, Bart TEAM Totals	g	8 6 0 2 0 1 1	11 19 2 2 1 5	1 1 0 0 0 1	1 5 1 0 0 3	0 2 0 0 0	0 2 0 2 0	2 1 2 3 0	1 4 7 0	7 2 6 10	4 3 1 3	17 15 0 4	0 1 3 0	3 4 3 1	0 1 0 0	1 5 0	35 27 27
HANSEN, Travis WOODBERRY, Kev SHOFF, Jake NASHIF, Terry BOWER, Ricky IEPSEN, Bart TEAM TEAM Totals	g	6 0 2 0 1	19 2 2 1 5	1 0 0 0 1	5 1 0 0 3	2 0 0 0	2 0 2 0	1 2 3 0	1 4 7 0	2 6 10	3 1 3	15 0 4	1 3 0	4 3 1	1 0 0	1 5 0	35 27 27
WOODBERRY, Kev SHOFF, Jake NASHIF, Terry BOWER, Ricky IEPSEN, Bart TEAM Totals ALFG% 1st Ha		0 2 0 1 1	2 2 1 5	0 0 0 1	1 0 0 3	0 0 0	0 2 0	2 3 0	4 7 0	6 10	1 3	0 4	3 0	3 1	0	5 0	27 27
SHOFF, Jake NASHIF, Terry BOWER, Ricky IEPSEN, Bart IEAM Totals		2 0 1 1	2 1 5	0 0 1	0 0 3	0 0	2 0	3 0	7 0	10	3	4	Ō	1	Ō	Ō	27
NASHIF, Terry BOWER, Ricky EPSEN, Bart IEAM Totals		0 1 1	1 5	0 1	0 3	0	0	0	0								
BOWER, Rický EPSEN, Bart TEAM Totals ALFG% 1st Ha		1 1	5	1	3												
EPSEN, Bart TEAM Totals ALFG% 1st Ha		1				U					1						13
TEAM Totals ALFG% 1st Ha		-	z					0	0	0	1	3 2	0	0	0	0	10
Fotals ALFG% 1st Ha				3	0	0	0	0	1	1	z	z	0	0	0	0	9
ALFG% 1st Ha								4	2	6							
		28	62	6	14	12	16	15	22	37	ZZ	74	10	11	1	8	200
EC0/ 1 at Ha	lf: 1	3-33	39.49	%	2nd	Hal	f: 15	-29 5	51.79	6	Ga	me: 4	15.29	%	DE	AD	BALL
	lf: 5	-114	15.5%		2nd	Hal	f: 1-3	3 33.	3%		Gai	me: 4	12.9	%	RE	30	UNDS
ow % 1st Ha	lf: 4	-6 66	i.7%		2nd	Hal	f: 8-1	0 80).0%		Ga	me: 7	5.09	%	2		
IE TEAM: Wyomir	g 16	6-5 (4)	2 n				roh	unc	le.					
Diaman		6			fere			of	de				~	**	երե		
	c				iga												24
																	15
																	37
																	39
	g																38
																	22
																	16
	s	0	0	0	0	0	0	0	1	1		0	0	1	0	0	3
CORREA, Mory		0	0	0	0	0	0	0	0	0	2	0	0	0	0	1	3
WILDENBORG, Ry	an	0	0	0	0	0	0	0	1	1	0	0	0	0	1	1	3
ГЕАМ									1	1							
Totals		18	47	6	14	24	30	10	21	31	17	66	11	13	3	6	200
ALECO/ 1-411-	16.7	00	1 00/		01	11.1	c 11	or 1	4.00	,	C			v	DE	A T	DATI
										0							
										,						50	UND
"ow % Ist Ha	lt: I	1-14	/8.6	%	znd	Hai	1:13	-16 8	\$1.35	6	Gai	me: 8	\$0.0	%	3		
	layer COTINGHAUS, D. 21ES, Joe SSONWU-AMADI ICHARDSON, D. ICHARDSON, D. ICHARDSON, J. DAMS, David ACMILLIAN, Chri JOAREA, Mory UNDANS, David ACMILLIAN, Chri JOREA, Mory ULDENBORG, BY TEAM VILDENBORG, SI TALFOR, 1st Ha SG% 1st Ha	laver (OTTINCHAUS, D. f. IES, Joe f. SSONWI-JAMADI C. (SCHARISON, D. g. TRAIGHT, Jay g UDNN, Alex (CMILLIAN, Chris (ORREA, Mory VILDENBORG, Ryan EAM totals LIPG% 1st Half: C% 1st Half:	layer fg QOTTINGHAUS, D. f 2 QOTTINGHAUS, D. f 6 UBS, Joe f US, Joe t US, Joe t UNN, Alex 1 DAMS, David 2 (CMILLIAN, Chris 0 ORREA, Mory 0 VILDENBORG, Ryan 0 EAM 0 DAG 1st Half: 7-22 C% 1st Half: 7-42 C% 1st Half: 7-42 OW 1st Half: 1-14	tot-1 layer fg fga (0TTINGHAUS, D, f 2 RES, Joe f 0 SUBNU-AMADI c 7 SignWu-AMADI c 7 Comparison 0 0 EAM 1 8 LFG% Ist Half: 74.29.18 C% Ist Half: 74.29.49 www Ist Half: 1-14.78.6	Tot-fg Tot-fg Haver f figs fig g (figs fig f g (figs fig g g (fig fig g g (fig fig g g (fig fig g g (fig fig <td>$\begin{array}{cccccccccccccccccccccccccccccccccccc$</td> <td>$\begin{tabular}{ c c c c c c c c c c c c c c c c c c c$</td> <td>$\begin{tabular}{ c c c c c c c c c c c c c c c c c c c$</td> <td>$\begin{tabular}{ c c c c c c c c c c c c c c c c c c c$</td> <td>$\begin{array}{cccccccccccccccccccccccccccccccccccc$</td> <td>$\begin{array}{c c c c c c c c c c c c c c c c c c c$</td> <td>$\begin{array}{cccccccccccccccccccccccccccccccccccc$</td> <td>$\begin{tabular}{ c c c c c c c c c c c c c c c c c c c$</td> <td>$\begin{array}{cccccccccccccccccccccccccccccccccccc$</td> <td>$\begin{array}{cccccccccccccccccccccccccccccccccccc$</td> <td>$\begin{array}{cccccccccccccccccccccccccccccccccccc$</td> <td>$\begin{array}{cccccccccccccccccccccccccccccccccccc$</td>	$ \begin{array}{cccccccccccccccccccccccccccccccccccc$	$\begin{tabular}{ c c c c c c c c c c c c c c c c c c c$	$\begin{tabular}{ c c c c c c c c c c c c c c c c c c c$	$\begin{tabular}{ c c c c c c c c c c c c c c c c c c c$	$\begin{array}{cccccccccccccccccccccccccccccccccccc$	$\begin{array}{c c c c c c c c c c c c c c c c c c c $	$ \begin{array}{cccccccccccccccccccccccccccccccccccc$	$\begin{tabular}{ c c c c c c c c c c c c c c c c c c c$	$\begin{array}{cccccccccccccccccccccccccccccccccccc$	$ \begin{array}{cccccccccccccccccccccccccccccccccccc$	$ \begin{array}{cccccccccccccccccccccccccccccccccccc$	$\begin{array}{cccccccccccccccccccccccccccccccccccc$

THIS YEAR AT BYU - MEADS, BIGELOW SET CAREER MARKS IN WIN OVER WYOMING

PROVO, Utah (Jan. 19, 2004) -- Monday night's game at the Marriott Center saw both freshman Garner Meads and senior Mark Bigelow set career marks as the BYU men's basketball team (12-4, 2-1) defeated Wyoming (8-8, 1-2) 78-64. Meads became the first Cougar besides senior Rafael Araujo to record a double-double this season as he recorded his first career double-double, posting 13 points and pulling down 10 rebounds in 26 minutes, career highs in both categories for the forward. Bigelow contributed 10 points on the night, which were good enough to move him past Kresimir Cosic for No. 9 on the alltime BYU scoring list. He also set a career high in assists with nine dishes on the night. In all, four of the five Cougar starters scored in double figures led by senior Rafael Araujo who was active in every part of the game with 24 points, nine rebounds, three assists, three steals and three blocked shots. Senior guard Luiz Lemes contributed 17 points on 6-10 shooting and was 2-4 from behind the three-point line. Midway through the second half Cougar junior Jared Jensen went down with an injury as he fell to the floor trying to get a rebound and Araujo fell on top of him. Early reports indicate a sprained back and it is uncertain how long he will be out. In the first half, Wyoming jumped out to the early lead in the game after a three-point shot by Jay Straight that put the Cowboys up 2-5. The lead didn't last long as the Cougars used an 18-2 run to take a commanding lead in the first period. After the run the Cougars struggled to hold the lead as the Cowboys battled their way back into the ball game and closed the gap with another three-pointer this time by David Adams that tied the game up at 29-29 with 2:30 left in the half. The Cougars responded by outscoring the Cowboys 8-2 in the final minutes of the half, capping it off with a block by Araujo that sent the ball out to Bigelow. Bigelow raced down the court and found Michael Hall for an alley-oop dunk that brought the Marriott Center to its feet with 16 second left in the half. Meads came out strong for the Cougars in the second half, scoring the team's first six points of the half to put BYU up 43-34. With 11:53 left in the game, Bigelow hit a three pointer to put the Cougars up 50-43 and lifted him past Cosic on the career-scoring list. Wyoming made several attempts to get back in the game and take the lead, but the Cougars continued to pull away from the Cowboys, largely behind the team's free throw shooting, as BYU preserved its perfect 8-0 record at home this season and won the game 78-64. Araujo set a career-high in free throw attempts and free throws made as he went 12-17 from the line. Cleveland knows the margin of victory could have been greater had the team shot better than 66 percent on 27-57 shooting from the stripe.

WHAT BYU COACH STEVE CLEVELAND HAD TO SAY AFTER THE GAME IN PROVO THIS YEAR ..

"Offensively they (BYU players) did exactly what I wanted them to do. Hopefully we will continue that kind of offense throughout the season. We did miss some free throws, but other than that we played well."

LAST YEAR AT WYOMING - COUGAR EARNED VICTORY IN LARAMIE FOR THE FIRST TIME SINCE 1996

LARAMIE, Wyo. (Feb. 8, 2003) - BYU coach Steve Cleveland got his first win in Laramie Saturday as the Cougars (16-5, 5-1) defeated the Wyoming Cowboys (16-5, 4-2) 74-66 in a battle for first place in the Mountain West Conference. Utah (5-1) defeated Colorado State (3-3) in Fort Collins later Saturday night to share the conference lead with the Cougars. The third largest crowd to ever assemble in Arena-Auditorium, 15,418, saw the Cougars break a five-game losing streak in Laramie dating back to 1996. Last season the Cougars lost in part due to the team's poor rebounding, but Saturday the Cougars out rebounded the Cowboys 37-21. Three players who came up big were juniors Mark Bigelow and Rafael Araujo and senior Travis Hansen. Hansen finished the game with 15 points including two crucial free throws in the final minute, as did Bigelow, who turned in another impressive game with a season-high 23 points that led all scores. Araujo chipped in 17 points and pulled down seven rebounds. Entering the game ranked fifth nationally in threepoint percentage, BYU had another nice game from behind the arc, shooting an 42.9 percent, and was a solid 45.2 percent overall from the field. Junior Kevin Woodberry started at point guard for the Cougars and finished with five steals, the first time a Cougar has had five thefts since Matt Montague did more than a year ago against San Francisco. At halftime the Cougars led the Cowboys by seven at 35-28, and had managed to out rebound Wyoming 21-15. BYU took an early 10-4 lead. BYU trailed once, at 12-11, and the Cowboys came close to taking the lead again when Wyoming guard David Adams connected on a three-point shot and was fouled by Bigelow. After the foul shot the Cowboys had tied the game at 16-16. The Cougars came roaring back and pushed their lead up to 10 at 29-19, the team's largest lead of the half with 5:23 left in the half thanks to a Bigelow three-pointer. BYU led by seven at the half. In the second half the Cougars came out strong and extended their lead to 41-28, but Araujo picked up his fourth foul in the first two minutes of the second half and sat for the next nine minutes. The Cowboys and the Cougars battled back and forth throughout the half. With Araujo out, Wyoming took the ball into the paint again and again. Jared Jensen picked up his fifth foul with 12:20 remaining with the Cougars still up by 10 at 52-42. Jake Shoff and Bart Jepsen took over the job of defending the lane until Araujo returned to the game with just over eight minutes left to play in the game. Wyoming's Uche Nsonwu-Amadi led a Cowboy comeback after being down 62-52 and brought the Cowboys to within five. With just over two minutes left in the game the momentum seemed to have shifted to the Cowboys after finally getting the game to within one possession at 66-63. But clutch foul shooting from Bigelow and Hansen as well as two steals, including a Woodberry theft, kept the Cougars on top.

WHAT BYU HEAD COACH STEVE CLEVELAND HAD TO SAY IN LARAMIE LAST YEAR ...

"Last year was a competitive game and the year before we were up 16 or 17 and couldn't finish it off. Tonight we were up and as things started slipping away one guy after another came up big for the team. I told Travis and Mark that we aren't going to win anywhere in this leagues unless they play well every night. (Travis) is driven and he wants to win. He is willing to give everything every night. Nobody can every question his effort for this team. "



2003-04 BYU NUMERICAL ROSTER

N0.	NAME	POS.	HT.	WТ	YR.	HOMETOWN (PREVIOUS SCHOOL)
0	Kevin Woodberry	6-0	170	G	Sr.	Phoenix, AZ / Dixie State College
1	Mike Hall	6-3	205	G/F	Jr.	San Bernardino, CA / Dixie State College
2	Mike Rose	6-2	180	G	Fr.	Houston, TX/Spring Woods HS
3	Mark Bigelow	6-7	200	F/G	Sr.	Olympia, WA/Olympia HS
4	Luiz Lemes	6-3	180	G	Sr.	Sao Paulo, Brazil / E. Okla. St. College
5	Jake Shoff	6-9	265	F/C	Sr.	Alpine, UT / Weber State
10	Terry Nashif	5-10	165	G	Jr.	Vancouver, WA / Evergreen HS
13	Austin Ainge	6-2	180	G	Fr.	Gilbert, AZ / Highland HS
14	Ricky Bower	6-4	185	G	Sr.	Meridian, ID / Wisconsin
15	Mike Dresser	6-5	195	G/F	Fr.	Sacramento, CA / Casa Roble HS
34	Joshua Burgess	6-8	230	F	So.	Irvine, CA / Irvine Valley College
41	Garner Meads	6-8	230	F	Fr.	Salt Lake City, UT / Brighton HS
43	Derek Dawes	6-11	265	С	So.	Salt Lake City, UT / Cottonwood HS
52	Jared Jensen	6-9	250	F/C	Jr.	West Haven, UT / Fremont HS
55	Rafael Araujo	6-11	280	С	Sr.	Sao Paulo, Brazil /Arizona Western College

Head Coach: Steve Cleveland, UC Irvine, 1976 Associate Head Coach: Dave Rose, Houston, 1983 Assistant Coaches: Andy Toolson, BYU, 1990; John Wardenburg, BYU, 1986 Director of Basketball Operations: Walter Roese, BYU-Hawaii, 1994 Team Trainer: Robert Ramos, BYU, 1995

MEDIA RELATIONS CONTACT INFO

Basketball Media Relations Contact: Brett Pyne Office Phone: (801) 422-4912 Cell Phone: (801) 367-1631 Home Phone: (801) 796-6867 Email: brett_pyne@byu.edu Assoc. AD/Media Relations Director: Duff Tittle Office Phone: (801) 422-8948 Home Phone: (801) 422-0746 Email: duff_tittle@byu.edu Media Relations Fax: (801) 422-0633 Pressrow Phone: (801) 378-3675 Mailing Address: 30 SFH, Provo, UT 84602-2239

INTERVIEWS/CREDENTIALS

All interviews and credentials must be arranged through the media relations office.

SEASON / CAREER HIGHS

		JEAJUN /	CAREER HIGHS	
# 0	PLAYER WOODBERRY, Kevin Career:	POINTS 14 vs. Southern Utah 17 at Colorado State (2003)	REBOUNDS 4 at Santa Clara 6 vs. Air Force, at Wyoming (2003)	ASSISTS 7 vs. Southern Utah same
1	HALL, Mike Career:	22 vs. Weber State same	8 vs. UVSC same	4 vs. W. Ore., vs. Weber St., vs. Wyoming same
2	ROSE, Michael Career:	26 vs. Southern Utah same	5 vs. Western Oregon same	6 vs. Southern Utah same
3	BIGELOW, Mark Career:	22 at Utah 33 at Washington State (1998-99)	9 at New Mexico 14 (twice- 1998-99)	9 vs. Wyoming same
4	LEMES, Luiz Career:	20 vs. Idaho State(@ Cable Car) same	8 vs. USC same	10 vs. UNLV same
5	SHOFF, Jake Career:	4 (7 times) last at Utah 15 vs. Pepperdine (2003)	12 at Santa Clara 10 at Wyoming, vs. Colorado St. (2003)	2 vs. Weber St. same (also vs. Utah State (2003)
10	NASHIF, Terry Career:	6 vs. Western Oregon 11 at San Diego State (2003)	6 vs. CSU same	8 vs. Idaho State (@ Cable Car) 7 vs. UNLV, at UNM(2003)
13	AINGE, Austin Career:	6 vs. CSU same	2 vs. San Diego State same	2 vs. CSU same
14	BOWER, Ricky Career:	 BYU 14 vs. UNM/ Wisconsin (19)	 5 vs. St. Bon., vs. SUU, AFA (2003)	 5 vs. Air Force (2003)
15	DRESSER, Mike Career:	2 vs. Saint Mary's, vs. CSU same	1 vs. Wyoming same	1 vs. CSU same
41	MEADS, Garner Career:	19 vs. San Diego State same	10 vs. Wyoming same	1 (7 times) last at Utah same
43	DAWES, Derek Career:	 6 vs. Elon College (11/21/00)	 7 vs. Elon College (11/21/00)	 2 vs. Wyoming (2/15/01)
52	JENSEN, Jared Career:	10 at Utah State 20 at Air Force (2002)	10 vs. CSU same (3 times-Creighton, CSUN (2002)	1 vs. UVSC, USC, vs. ISU (@ Cable Car) 3 at San Diego State
55	ARAUJO, Rafael Career:	32 vs. Oklahoma State Same	17 vs. Oklahoma State Same, also 17 at San Fran. (2003)	4 at Utah State, vs. SDSU same



RPI RANKINGS

The current RPI rankings as of Thursday, February 12, 2004 (from ESPN Insider daily RPI) list BYU second among MWC teams at No. 44.

38 - Utah 44 - BYU 56 - Air Force 83 - UNLV 99 - San Diego State 104 - New Mexico 106 - Colorado State 111 - Wyoming

COUGAR ROSTER BREAKDOWN

STARTERS RETURNING (4)

Mark Bigelow	F/G	6-7	(13.9 ppg, 3.7 rpg, 2.3 apg)
Rafael Araujo	С	6 - 11	(12.0 ppg, 8.9 rpg, 1.2 apg)
Jared Jensen	F/C	6-9	(7.5 ppg, 3.3 rpg)
Kevin Woodberry	G	6-0	(6.3 ppg, 2.2 rpg, 2.5 apg)
, , , , , , , , , , , , , , , , , , ,			118, 18, 18,

STARTERS LOST (1)

Travis Hansen	G	Sr.	(16.8 ppg, 4.8 rpg, 2.4 apg)
---------------	---	-----	------------------------------

LETTERWINNERS RETURNING (9)

Mark Bigelow	F/G	6-7	(13.9 ppg, 3.7 rpg, 2.3 apg)
Rafael Araujo	С	6-11	(12.0 ppg, 8.9 rpg, 1.2 apg)
Jared Jensen	F/C	6-9	(7.5 ppg, 3.3 rpg)
Kevin Woodberry	G	6-0	(6.3 ppg, 2.2 rpg, 2.5 apg)
Ricky Bower	G	6-4	(5.2 ppg, 1.4 rpg, 1.3 apg)
Jake Shoff	F/C	6-9	(2.6 ppg, 3.0 rpg)
Terry Nashif	G	5 - 10	(2.2 ppg, 1.6 rpg, 2.1 apg)
Luiz Lemes	G	6-3	(1.7 ppg, 0.9 rpg)
*Derek Dawes	С	6-11	(1.1 ppg, 2.0 rpg)
*returning from mis	ssion	stats	from 2000-2001 season

LETTERWINNERS LOST (5)**

Travis Hansen	G	Sr.	(16.8 ppg, 4.8 rpg, 2.4 apg)	
Dan Howard	С	Jr.	(1.3 ppg, 0.9 rpg)	
Bart Jepsen	F	Jr.	(0.9 ppg, 0.7 rpg)	
John Allen	F	So.	(2.6 ppg, 1.3 rpg)	
Marc Roberts	G	6-3	(1.7 ppg, 1.1 rpg)	
** Roberts left team after sixth game				

RETURNING 2001-02 REDSHIRTS (1)

Austin Ainge G 6-1 Fr.

NEWCOMERS (4)

G 6-3 Jr.
(Signed out of Dixie State College)
G 6-1 Fr.
(Signed out of Spring Woods HS)
F 6-8 Fr.
(Returned from mission/finished redshirt
year in winter 2003)
F 6-8 So.
(Walkon out of Irvine Valley College)

RETURNING FROM LDS CHURCH MISSIONS (2)

Garner Meads	F	6-8	215	Fr.	HS
	(Se	rved n	nission in	n Edmonton,	Alberta)
Derek Dawes	С	6-11	255	So.	1L
	(Se	erved n	nission ii	n New Hamr	shire)

ON LDS CHURCH MISSIONS (2)

Jimmy Balderson	G	6-6	So returns in 2004-05
	(Se	rved n	nission in Micronesia, Guam)
Sam Burgess	G	6-3	So returns in 2004-05
	(Se	rved n	nission in Spokane, Wash.)

GAME 21 RECAP - MEADS CAREER NIGHT HELPS COUGARS DEFEAT AZTECS IN OVERTIME

PROVO. Utah (Feb. 9, 2004) -- It took overtime and a 16-0 run but the Cougars captured their second-consecutive conference win on Monday night at home against the San Diego Aztecs with an 83-69 win on ESPN's Big Monday. With the win the Cougars improved to 4-4 in Mountain West play and 14-7 overall while the Aztecs fell to 3-5 in MWC play and 12-11 overall. Senior Rafael Araujo was unusually quiet on offense for the night as he finished with seven points, six rebounds and four assists. What wasn't quiet about Araujo was his defense. "In the end, Rafa got a huge defensive ballgame going," BYU head coach Steve Cleveland said. "It's nice to win a game when he's not scoring 25 points a game." Five Cougars scored in double figures to lead the way for BYU, mostly off the open looks that many Cougars got as the Aztecs focused their defense on Araujo. "When Rafa gets as much attention as he does, it frees up other guys and Meads took care of that," said Cleveland. Redshirt freshman Garner Meads benefited greatly from the free looks as he recorded a career-high 19 points while junior Mike Hall finished two points short of his career high with 20 points on the night. Seniors Mark Bigelow, Luiz Lemes and Kevin Woodberry were the other Cougars to score in double figures with 10, 11 and 10, respectively. On defense, the Cougars held the Azecs leading scorer, Brandon Heath, to only three points on the night. That's down a great deal from his usual 16.7 points per game average. San Diego opened up the game with a 7-0 run, which the Cougars followed with a 5-0 run of their own. BYU's first lead of the game came with 16:34 left in the half as Hall stole the ball and dribbled the length of the court for a slam-dunk and put the Cougars up 10-9. Araujo picked up his second foul only five minutes into the game and sat out the remainder of the half, entering intermission without having attempted a shot. With Araujo on the bench, the other big men were called on to fill up the middle, and Shoff responded by tying his season high of four points in 13 minutes of action in the half. Shoff scored the final basket of the half for the Cougars to keep BYU ahead of the Aztecs, 30-29, going into the break. The second half started with the Cougars going on a 9-0 run, capped with a dunk by Meads as he rebounded Bigelow's missed three-point attempt. BYU lead by as many as 10 at 58-48 with 7:52 left to play in the game, but the Aztecs went on a 9-1 run and made it a two-point game at 59-57 with 5:16 left to play. With 49 seconds left in regulation, Heath gave the Aztecs a two-point lead at 65-67. The Cougars came down the court and Bigelow spotted up from the right-hand corner and buried a jumper to tie the game at 67 apiece with 35 second left in the game. Heath brought the ball up for the Aztecs and dribbled down the clock and threw up a last second shot with the Lemes in his face that bounced around the rim and fell off with no time left, sending the game into overtime. From the opening tip in the overtime the Cougars looked like a completely different team as they dominated the Aztecs up and down the floor. Hall took the opening tip-off in for a two-handed jam with only five seconds ticking off the clock. BYU stopped the Aztecs on their end of the floor, came down the court and Lemes nailed a three-pointer to give BYU a 72-67 lead. The Cougars never looked back in the overtime as they went on a 16-0 run, not allowing the Aztecs a single basket until there was under a minute left. BYU went on to win 83-69.

POSTGAME NOTES ...

in steals with five.

-- BYU went into overtime for the first time since an 86-80 OT loss to Colorado State in the MWC tournament last year. Prior to Monday's victory, the Cougars had lost four straight overtime contests. BYU's last overtime victory came at Florida International on Dec. 23, 1999. The Cougars last played in an overtime game at home on Nov. 28, 1998, losing to the Arizona 78-74. BYU's last home win in overtime before Monday was on Jan. 26, 1995, against UTEP. Monday's game was BYU's fifth overtime game against the Aztecs, with BYUnow holding a 3-2 edge in those games, including a 2-1 mark in Provo. The last overtime game between the two schools was an SDSU win in Provo in 1997 (89-86) during BYU's 1-25 season. -- With the victory BYU improves to 10-0 in the Marriott Center this season. Overall the Cougars have won 14 in-a-row at home and 59 of their last 60.

-- Steve Cleveland moved into second on the all-time Marriott Center wins list, passing Ladell Andersen with his 82nd win at home.

-- Garner Meads set a season and career high in points with 19. His previous career high of 13 came against Wyoming.

-- The Cougars had five players score in double figures for the first time since Western Oregon on Dec. 10, 2003. Scoring in double figures for BYU were Mark Bigelow (10), Garner Meads (19), Mike Hall (20), Luiz Lemes (11) and Kevin Woodberry (10).

Mike Hall extended his free throw streak to 18 consecutive free throws made before missing an attempt with 8:39 left in regulation. The streak dated back to the Cougars game at New Mexico.
 Hall's 20 points were two shy of his career-high of 22 set against Weber State. Hall also set a career-high

GAME 20 RECAP/NOTES – HALL'S HEROICS HELP COUGARS EDGE UNLV

PROVO, Utah (Feb. 4, 2004) -- Mike Hall's block of Demetrius Hunter and two free throws with 2.7 seconds left helped the Cougars seal a 64-61 victory over UNLV at the Marriott Center. "I thought it (the block) was a great individual effort," Coach Steve Cleveland said. "Someone has to make plays at the end to win a close game. I thought it was the most meaningful play of the game." Cleveland said he was pleased with his team's performance, even though the game wasn't very pretty. He said he felt his team showed a lot of toughness and resolve in winning the close contest.

-- Luiz Lemes led BYU with 10 assists setting a personal career high. The last time a BYU player had double-digit assists was in 2002 when Cougar all-time assist leader Matt Montague had 12 vs. UC Irvine.

-- Mike Hall (10-10) and Luiz Lemes (4-4) both shot 100 percent from the line against UNLV. Hall's last two free throws helped seal the win after his defensive stop (blocked shot) at the other end. Hall became the first Cougar to shoot 100 percent from the line on a minimum of eight attempts since Travis Hansen went 12-12 at New Mexico in 2002.

-- The win over UNLV was the first home game this season that was decided by less than 14 points.

-- BYU managed to win over UNLV despite its worst shooting night of the season from behind the arc. Luiz Lemes opened BYU's scoring with a trey but that would end up being the only triple made by the Cougars Saturday. BYU went 1-15 (6.7 percent) -- the Cougars lowest percentage in theMarriott Center by a Steve Cleveland team and the lowest shooting percentage overall since going 1-16 (6.2 percent) at Colorado State on Jan. 20, 2001 in a loss. The last time BYU did not make a trey in a game was the year before Cleveland's arrival when BYU went 0-9 against Cal State Fullerton on Nov. 22, 1996 during the team's 1-25 season.





2003-04 MWC STANDINGS

<u>Team</u>	MWC	<u>Overall</u>
Air Force	7-1	17-3
Utah	6-2	18-5
BYU	4-4	14-7
New Mexico	4-4	13-8
UNLV	3-5	12-8
San Diego State	3-5	12-11
Colorado State	3-5	11-10
Wyoming	2-6	9-12

2003-04 MWC PLAYERS OF THE WEEK

Nov. 24	Andrew Bogut (Fr., F) Utah
Dec. 1	Aerick Sanders (Sr., F) SDSU
Dec. 8	Rafael Araujo (Sr., C) BYU
Dec. 15	Rafael Araujo (Sr., C) BYU
Dec. 22	Aerick Sanders (Sr., F) SDSU
Dec. 29	Danny Granger (Jr., F) UNM
Jan. 5	Aerick Sanders (Sr., F) SDSU
Jan. 12	Richard Chaney (So., F) Utah
Jan. 19	Nick Welch (So., C) Air Force
Jan. 26	Danny Granger (Jr., F) UNM
Feb. 2	Jay Straight (Jr., G) Wyoming
Feb. 9	J.K. Edwards (Jr., F) UNLV

FREQUENT TRAVELERS

BYU returns to the road -- this time literally as the Cougars are busing to face Wyoming Saturday and Colorado State Monday. They will fly home from Denver on Tuesday. The Cougars have played eight of their last 13 games on the road, ending an 8-of-11 stretch with its home games last weekend vs. UNLV and SDSU. BYU went 5-6 in those games, including its first three-game losing skid since MWC play of 2002. The Cougars have traditionally finished strong under Steve Cleveland to earn postseason bids and have shared the conference title in two of the last three years. Last year BYU swept the Front Range trip to Wyoming and Colorado State for the first time since 1993.

PLAYER PERFORMANCE NOTABLES

Freshman Garner Meads had a career-high 19 points along with 8 boards vs. SDSU. Mike Hall recorded a personal-best 5 steals while scoring 20 points. He extended his free-throw streak to 18 straight before a miss, going 8-for-9 on the night. Against UNLV, Luiz Lemes recorded a career-high 10 assists, while Rafael Araujo posted his 12th double-double. At Utah, Mark Bigelow scored a season-high 22 points on 7-of-11 shooting, including three triples. Bigelow pullled down a season-high nine rebounds the prior outing at New Mexico. Mike Hall also scored 21 points, one below his season-high, and Araujo recorded a double-double (21 points, 11 rebounds) against the Lobos. Bigelow scored a 19 points on 6-of-10 shooting at Air Force. Meads recorded his first double-double with career highs of 13 points and 10 rebounds vs. Wyoming. Bigelow dished out a career-best 9 assists vs. the Cowboys. Against CSU, Jared Jensen tied his career-high 10 rebounds, Terry Nashif set a new personal best of 6 rebounds, and Austin Ainge got his first extended playing time, logging 10 minutes and scoring a career-best 6 points while dishing out a high of 2 assists.

INJURY UPDATE

Cougar backup point guard Terry Nashif has missed the past three games with mononucleosis and is listed as day-to-day but could make his return to the court Saturday at Wyoming. The Cougars have played the entire season without guard Ricky Bower, who was the team's sixth man last year with five starts, due to a back injury.

BIG NUMBERS

The Cougars have won at home this year by an average of 20.9 points. Last Saturday's three-point win over UNLV is the only home game in the Marriott Center, where BYU is 10-0 this year, with a final margin of less than 14 points. The Cougars, however, did win in overtime over SDSU by 14 and played a close game against Wyoming before the final margin of 14 points. BYU achieved its largest halftime lead of the season vs. CSU, taking a 26-point advantage to the break. The Cougars also equaled their largest first-half scoring output of the season with 49 points. The most points BYU has scored in a half this year is 51 points in the second half against Idaho State at the Cable Car Classic. The Cougars' 29-point victory over CSU, however, is not the largest margin of victory for the Cougars in Mountain West play. Last year BYU defeated Air Force in Provo by 32 points, 65-33. BYU's largest margin of victory this season overall was a 36-point win over Western Oregon. On the losing side of the big numbers, BYU was down 23 points at the half on the way to suffering its largest margin of defeat in a Mountain West Conference regular-season game with its 22-point setback at Air Force. The leagueleading Falcons had their best shooting night ever against a Division I team (and second best against any team) at 72.5 percent.

HOME AND AWAY

BYU is averaging 61.9 points in true away games while shooting .450 from the floor, .323 on threes, and .750 from the line. BYU has lost by an average of 6.4 points in away games, giving up 68.3 points while earning a 2-7 record. Including BYU's two neutral court wins, BYU averages 65.7 points and allows 68.4 points away from home while shooting .462 on field goals, including .317 on threes, and .751 on free throws. At home where the Cougars are 10-0, BYU averages 81.2 points while giving up just 60.3. The Cougars shoot .492 in the Marriott

BYU IN THE MWC AND NCAA STATISTICAL RATINGS

NCAA STATS (2-10-04)	RANK		INDIVIDUAL	RANKED BYU PLAYER
Rebound Margin	17th		Scoring	Rafael Araujo - 57th
FG Percentage	26th		Rebounding	Rafael Araujo - 10th
FT Percentage	31st		FG Percentage	Rafael Araujo - 32nd
MWC STATS (2-10-04)	All	CONF	INDIVIDUAL	TOP BYU PLAYER - ALL
Scoring Offense	3rd	5th	Scoring	Rafael Araujo - 1st
Scoring Defense	3rd	3rd	Rebounding	Rafael Araujo - 3rd
Scoring Margin	3rd	3rd	FG Percentage	Rafael Araujo - 7th
FT Percentage	1st	1st	Assists	Luiz Lemes - 3rd
FG Percentage	3rd	6th	FT Percentage	Mark Bigelow - 4th
FG Percentage Defense	8th	4th	Steals	Araujo, Hall - T5th
3-FG Percentage	6th	8th	3-FG Percentage	Mike Rose - 4th
3-FG Percentage Defense	7th	5th	3-FG Made/Game	Mark Bigelow - 15th
Rebounding Offense	5th	2nd	Blocked Shots	Rafael Araujo - 7th
Rebounding Defense	3rd	3rd	Assist/TO Ratio	Luiz Lemes - 3rd
Rebounding Margin	2nd	2nd	Offensive Rebounds	Rafael Araujo - 2nd
Blocked Shots	4th	5th	Defensive Rebounds	Rafael Araujo - 3rd
Assists	2nd	4th		
Steals	4th	2nd		
Turnover Margin	3rd	3rd		
Assist/Turnover Ratio	4th	4th		
Offensive Rebounds	3rd	2nd		
Defensive Rebounds	6th	T2nd		

7th 6th

TOP BYU PLAYER - CONF. Rafael Araujo - 6th Rafael Araujo - T3rd Garner Meads - 2nd Luiz Lemes - 5th Make Hall - 6th Hall, Araujo - T1st

Mark Bigelow - T15th Rafael Araujo - T9th Mark Bigelow - 2nd Rafael Araujo - 2nd Rafael Araujo - 3rd

Center, including .362 on threes, and .725 from the line. One big difference on the road has been the scoring output of BYU point guard Luiz Lemes. In 10 home games where he is averaging 29.2 minutes, he has scored 10.8 ppg while shooting .486 from the floor and .469 (15-32) on threes. In nine true away games he has averaged 32.7 minutes while scoring 4.0 ppg and shooting .304 from the floor and .250 (5-20) on threes. Including the two neutral court games, he is averaging 4.5 points, shooting .345 and .308 (8-26) in 33.0 minutes. Araujo averages 18.4 ppg at home and 16.7 in true away games. Among players who have scored more in true away games for BYU include Mark Bigelow (14.2 away, 12.0 at home) and Jared Jensen (5.7 away, 3.4 at home).

CLEVELAND MOVED INTO TIE FOR SECOND WITH 81ST MARRIOT CENTER WIN VS. SDSU MONDAY

Cougar head coach Steve Cleveland moved into a tie for the second-most Marriott Center wins with BYU's victory over SDSU Monday. He has an 81-18 record in the Cougars' home arena. He tied Frank Arnold for second at 81 victories. Roger Reid has the most Marriott Center wins with 92. Ladell Andersen is fourth with 71. With BYU's seventh win this season, Cleveland moved into fifth on BYU's career coaching victories list. He moved past Ladell Andersen (114-71 record from 1983-89). Cleveland now has a 122-85 record in his seventh season in Provo. Legendary Cougar coach Stan Watts has the most wins in school history with 372 triumphs from 1949-72. Ott Romney (1927-35) and Roger Reid (1989-96) both achieved 152 victories and Frank Arnold (1975-83) is fourth with 137 wins.



3-FG Made/Game



2003-04 BYU HONORS

Rafael Araujo - Wooden Award Midseason Top 30 Rafael Araujo - 2003 Cable Car Classic MVF Rafael Araujo - Sporting News Ntl Player of Week Rafael Araujo - Collegeinsider Ntl Player of Week Rafael Araujo - MWC Player of Week (twice) Mike Rose - BYU single-game 3-point record (8 treys) BYU- 2003 Cable Car Classic Champions

MIDSEASON WOODEN AWARD TOP 30 LIST

Rafael Araujo, 6-11, Sr., C, BYU Andre Barrett, 5-10, Sr., G, Seton Hall Travis Diener, 6-1, Jr., G, Marquette Ike Diogu, 6-8, So., F, Arizona State Chris Duhon, 6-1, Sr., G, Duke B.J. Elder, 6-4, Jr., G/F, Georgia Tech Andre Emmett, 6-5, Sr., F, Texas Tech Gerald Fitch, 6-3, Sr., G, Kentucky Matt Freije, 6-9, Sr., F, Vanderbilt Francisco Garcia, 6-7, So., F, Louisville Ryan Gomes, 6-8, Jr., F, Providence Ben Gordon, 6-2, Jr., G, Connecticut Devin Harris, 6-3, Jr., G, Wisconsin Julius Hodge, 6-6, Jr., G, North Carolina State Kris Humphries, 6-8, Fr., F, Minnesota Andre Iguodala, 6-6, So., F, Arizona Luke Jackson, 6-7, Sr., F, Oregon David Lee, 6-8, Jr., F, Oregon Matt Lottich, 6-4, Sr., G, Stanford Jason Maxiell, 6-7, Jr., F, Cincinnati Sean May, 6-9, So., F/C, North Carolina Jameer Nelson, 6-1, Sr., G, St. Joseph's *Emeka Okafor, 6-9, Jr., F/C, Connecticut Julius Page, 6-3, Sr., G, Pittsburgh Chris Paul, 6-0, Fr., G, Wake Forest Lawrence Roberts, 6-9, Jr., F, Mississippi State Romain Sato, 6-5, Sr., G, Xavier Wayne Simien, 6-8, Jr., F, Kansas Ronny Tariaf, 6-10, Jr., F, Gonzaga Hakim Warrick, 6-9, Jr., F, Syracuse

*indicates player who was a 2002-03 John R. Wooden Award All-American

WHAT COACHES HAVE SAID ABOUT ARAUJO...

USC Head Coach Henry Bibby "We haven't seen a player like Araujo. He's the best big guy I've seen since I've been in the Pac-10 nine years. We had no answer for him. He draws so much attention and scores in so many different ways; it's incredible. He can shoot the three, post up and is a good passer. There is no answer for him. He's an unbeliev-able player. You can't stop him one-on-one. He's too big, too smart and will take BYU a long way with Bigelow and other good players."

Oklahoma State Head Coach Eddie Sutton

"He's made remarkable progress since last year when we played him. We tried to button him down from behind near the basket, but once he got the ball and posi-tion he's just too big to get around and he had his way. In the first half, we held Araujo to six points, but in the second half he was just too good. He's an entirely different player (than last year). He's made remarkable progress. I watched lots of film on him and I couldn't believe how much niftier he is around the basket.

Weber State Head Coach Joe Cravens

"They've (BYU Cougars) got a lottery pick in the middle (Araujo)."

Utah State Head Coach Stew Morrill

'Obviously Rafael Arauly presents a tremendous challenge trying to figure out how to guard him. He's just so big and strong, with great hands. He's really improved himself as a player. He was a real good player last year and now he's become a first-round (NBA) draft pick if not a lottery pick. He's elevated his game a ton in a lot of different ways. He's become much better at feeling and figuring out where the ball is going to be and how he can get the basketball."

ARAUJO SELECTED TO WOODEN AWARD MIDSEASON TOP 30 LIST

Senior Rafael Araujo has been selected as one of the top-30 candidates for the Wooden Award Player of the Year and All-America Team by the John R. Wooden Award Midseason Committee. On March 30, the 10-player Wooden All-America Team will be announced. One member of the team will be selected April 10 to receive the Wooden Award as the nation's "Most Outstanding Collegiate Basketball Player of the Year." BYU's Danny Ainge was recognized as the nation's top player in 1981 when he received the Wooden Award.

ARAUJO RANKS AMONG NATIONAL DOUBLE-DOUBLE LEADERS

Araujo has 12 double-double games this year and 19 for his career. His 12 double-double games is tied for sixth nationally. Araujo tied an MWC record by posting five consecutive double-doubles starting with the UVSC game until his streak ended with his 23 points and 7 rebounds in 24 minutes against Weber State. During his five-game double-double streak, Araujo averaged 26 points and 13.6 rebounds.

Double-Doubles, Division I Players Only (Through Games of 02/11/04) Source: STATS, Inc.

1.	Emeka Okafor, Connecticut	15
2.	Paul Millsap, Louisiana Tech	14
3.	Odartey Blankson, UNLV	13
	Kris Humphries, Minnesota	13
	Jaime Lloreda, Louisiana State	13
6.	Rafael Araujo, Brigham Young	12
	Lawrence Roberts, Mississippi St	12
8.	Andrew Bogut, Utah	11
	Nigel Dixon, W Kentucky	11
	Danny Gathings, High Point	11
	Bryant Matthews, Virginia Tech	11
	Leon Powe, California	11
	Cuthbert Victor, Murray State	11
	Keith Waleskowski, Dayton	11
	Curtis Withers, Charlotte	11

ARAUJO RATES HIGH IN NATIONAL AND MWC STATISTICS

Senior center Rafael Araujo is 10th in the nation in rebounds in the latest release of NCAAstatistics (Feb. 10). Among MWCplayers after Monday's games, he is the top scorer and rates second in offensive rebounds, third defensive rebounds and in total rebounds, and is seventh in blocked shots and field goal percentage. He is tied for fifth in steals with teammate Mike Hall, with the Cougar duo leading all MWCplayers in steals in league games.

ARAUJO NAMED CABLE CAR CLASSIC MVP

Araujo was named MVP of the Cable Car Classic after averaging 20.5 points and 11.5 rebounds and leading BYU to wins over Idaho State and host Santa Clara. Against Idaho State, he made 10-of13 shots, including his only three attempt, scored a team-high 23 points, added 11 rebounds, two blocks, two steals and one assist. Against host Santa Clara, he scored 18 points, all in the second half, against constant triple-teaming while dishing out three assists and grabbed 12 rebounds to help BYU win the Cable Car Classic. Araujo went 2-for-2 from behind the arc against the Broncos.

ARAUJO BECAME FIRST BACK-TO-BACK MWC WEEKLY PLAYER AWARD WINNER (DEC. 7-DEC. 13)

BYU senior center Rafael Araujo captured Mountain West Conference Men's Basketball Player of the Week honors for the second consecutive week after leading the Cougars to victories over Western Oregon (92-56) and Southern California (85-61). Araujo is the first MWCplayer to win the award on back-to-back weeks since the inception of the MWC in 1999-2000. This is Araujo's third career player of the week honor. In two games last week, Araujo, a Sao Paulo, Brazil (Arizona Western) native, averaged 21.5 points and 12.5 rebounds, while shooting 64 percent from the floor. He scored 15 points, grabbed 14 rebounds and blocked two shots in just 25 minutes of action against Western Oregon. In the 14-point victory over USC, Araujo netted 28 points, 11 boards and two steals. He hit 10-of-15 field goals, including a career-best two three pointers

ARAUJO EARNED ESPNNATIONAL PLAYER SUPPORTING CAST RECOGNITION (DEC. 7-DEC. 13)

BYU senior center Rafael Araujo was regognized as one of the nation's top performers last week as supporting cast mention to ESPN's weekly national player honor. Araujo was one of seven players singled

out by ESPN for outstanding play. ESPN also acknowledged it was the second consecutive week Araujo deserved the honor, stating, "OK, we admit we messed up by not including Araujo last week in the supporting cast." Araujo was named national player of the week that week by both the Sporting News and Collegeinsider.com.

ARAUJO EARNED NATIONAL, MWC PLAYER OF THE WEEK HONORS (NOV. 30-DEC. 6)

BYU senior center Rafael Araujo was named the National Player of the Week by The Sporting News and by Collegeinsider.com for the week of Nov. 30-Dec. 6 after recording two double-doubles in victories at Boise State (75-69) and against 25th-ranked Oklahoma State (76-71). He was also named the Mountain West Conference Player of the Week. He averaged 31.5 points and 15.5 rebounds, while shooting 71.4 percent from the floor and 76.7 percent from the free throw line. In the win at Boise State, Araujo scored 31 points and pulled down 14 rebounds. He made 10-of-13 attempts from the field and earned 14 trips to the free throw line, knocking down 11. In the victory over Oklahoma State at the Delta Center in Salt Lake City, Araujo scored a career-high 32 points and grabbed 17 rebounds. He made 10-of-15 field goals and 12of-16 free throws on the day and scored 26 of the Cougars' 40 second half points. His 17 rebounds, one shy of the entire OSU team, led the way for BYU as it dominated the boards against the Cowboys, 44-18.

ARAUJO IN 30-30 CLUB

Rafael Araujo scored back-to-back, 30 points games with his 31 points at Boise State and career-best 32 points against No. 25 Oklahoma State at the Delta Center. Araujo became the first Cougar to accomplish the feat since Terrell Lyday scored 35 points in a win at Utah State and followed that with a 30-point effort in a win at UNLV in January 2000.



GAMES

128

126

123

122

122

122

122

119

117

111

107

GAMES

129

129

128

126

125

124

123

122

122

122

122

122

119

118

117

115

111

* indicates players who appeared in every game the team

CONSECUTIVE GAMES PLAYED PLAYER

Mark Durrant*

Ken Roberts*

Marty Haws*

Jeff Chatman

Eric Nielsen^{*}

Fred Roberts*

Devin Durrant*

Mark Bigelow*

Nate Call

played during their careers

TOTAL GAMES PLAYED PLAYER

Russell Larson

Mark Durrant Ken Roberts

Randy Reid

Shane Knight

Marty Haws

Nate Cooper

Eric Nielsen

Mike Smith

Fred Roberts

Danny Ainge

Devin Durrant

Mekeli Wesley

Mark Bigelow

Jeff Chatman

Matt Montague

Nate Call

Nathan Cooper*

Matt Montague*

			1
BIGE	ELOW HOI	LDS 3-POINT RECO	RD
PL	TREYS	PLAYER	YEARS
1	199	Mark Bigelow	99-02-03-04
2	141	Andy Toolson	85-88-89-90
3	129	Nick Sanderson	92-93
4	127	Terrell Lyday	00-01
PIC		VING UP SCORING	IET
PL	POINTS	PLAYER	YEARS
г с 1	2467	Danny Ainge	78-79-80-81
2	2319	Michael Smith	84-87-88-89
3	2285	Devin Durrant	79-80-83-84
4	1885	Russell Larson	92-93-94-95
4 5	1885	Fred Roberts	79-80-81-82
6	1824	Jeff Chatman	85-86-87-88
7	1740	Mekeli Wesley	98-99-00-01
8	1652	Kenneth Roberts	91-94-95-96
9	1586	Mark Bigelow	99-02-03-04
10	1512	Kresimir Cosic	71-72-73
11	1408	Jay Cheesman	74-75-76-77
12	1388	Andy Toolson	85-88-89-90
13	1375	Roland Minson	49-50-51
14	1337	Marty Haws	87-88-89-90
15	1317	Joe Nelson	47-48-49-50
16	1299	Dick Nemelka	64-65-66
17	1284	Alan Taylor	77-78-79-80
18	1218	Doug Richards	72-73-74
19	1205	Gary Trost	88-91-92-93
20	1195	Eldon Brinley	28-29-30-31
21	1156	Kari Liimo	67-68-69
22	1150	Elwood Romney	30-31-32-33
23	1143	Doug Howard	68-69-70
24	1137	Travis Hansen	01-02-03
25	1128	Steve Schreiner	89-90-91
26	1117	Joe Richey	51-52-53
27	1108	Gary Earnest	59-60-61
28	1106	John Fairchild	64-65
29	1105	Terrell Lyday	00-01
30	1099	Mark Handy	74-75-76-77
31	1084	Mel Hutchins	48-49-50-51
32	1073	Randy Reid	93-94-95-96
33	1051	Scott Runia	77-78-79-80
34	1031	Bernie Fryer	71-72
35	1015	Dave Eastis	59-60-61

ROBERTS DISCONTINUED PLAYING; DRESSER ADDED TO ROSTER

Junior Marc Roberts decided to discontinue playing basketball prior to BYU's game vs. USCdue to continued struggles with tendonitis in his knees. The walk-on guard appeared in 37 games with one start over his two-plus years with BYU, averaging 1.5 points and 0.8 rebounds in 5.3 minutes per game. This year Roberts was averaging 1.6 points and 1.4 rebounds in 8.6 minutes while playing in five of six games. With Ricky Bower out with an injury, the Cougars decided to add another walk-on player, Mike Dresser, to the roster for the USC game. Dresser is a 6-5, 195-pound freshman guard/forward from Sacramento, Caliif., who had been practicing with the team. He wears jersey No. 15 at home and No. 33 on the road.

BIGELOW PASSED COSIC AS THE NO. 9 ALL-TIME SCORER AT BYU

Senior Mark Bigelow (1,586 points) moved past former Cougar great Kresimir Cosic into ninth place on BYU's all-time scoring list against Wyoming in Provo. Cosic scored 1,512 points in only three seasons from 1971-73. Bigelow moved out of a tie with Jay Cheesman (1,408 points from 1974-77) in 10th place against Utah State on Dec. 23. He surpassed current BYU assistant coach Andy Toolson (1,388 points from 1985, 88-90) against USC on Dec. 13 after overtaking Roland Minson (1,375 from 1949-51) against Western Oregon on Dec. 10.

PL

1 2

3

T4

8

9

10

11

T1

3

4 5

6

T8

13

14

15

16

	SECUTIVE GAMES ST PLAYER	GAMES
°L	Jeff Chatman+	122
	Fred Roberts	119
	Devin Durrant	115
	Mark Bigelow	109
	Marty Haws	91
	Marty Haws Mike Smith	90
	Mekeli Wesley	71
	Danny Ainge#	63
		ed every game he appeared in
urin T OT	g his career. AL GAMES STARTED	
lurin F OT PL	g his career. AL GAMES STARTED PLAYER	GAMES
lurin F OT PL 1	g his career. AL GAMES STARTED PLAYER Jeff Chatman*	GAMES 122
urin T OT L 1	g his career. AL GAMES STARTED PLAYER Jeff Chatman* Randy Reid	GAMES 122 122
urin '0T . '1	g his career. AL GAMES STARTED PLAYER Jeff Chatman* Randy Reid Ken Roberts	GAMES 122 122 121
urin T OT L 1	g his career. AL GAMES STARTED PLAYER Jeff Chatman* Randy Reid Ken Roberts	GAMES 122 122 121 119
urin T OT L 1	g his career. AL GAMES STARTED PLAYER Jeff Chatman* Randy Reid Ken Roberts Fred Roberts* Danny Ainge*	GAMES 122 122 121 119 118
urin T OT L 1	g his career. AL GAMES STARTED PLAYER Jeff Chatman* Randy Reid Ken Roberts Fred Roberts* Danny Ainge* Devin Durrant*	GAMES 122 122 121 119 118 117
urin OT L 1	g his career. AL GAMES STARTED PLAYER Jeff Chatman* Randy Reid Ken Roberts Fred Roberts* Danny Ainge* Devin Durrant* Mike Smith	GAMES 122 122 121 119 118 117 117
iurin r ot i i i i i i i i i i i i i i i i i i i	g his career. AL GAMES STARTED PLAYER Jeff Chatman* Randy Reid Ken Roberts Fred Roberts* Danny Ainge* Devin Durrant* Mike Smith Mekeli Wesley	GAMES 122 122 121 119 118 117
lurin F OT PL 71 8 1 5 5	g his career. AL GAMES STARTED PLAYER Jeff Chatman* Randy Reid Ken Roberts Fred Roberts* Danny Ainge* Devin Durrant* Mikke Smith Mekeli Wesley Mark Bigelow	GAMES 122 122 121 119 118 117 117 111

Eric Nielsen 102 * indicates players who started every game in which they

played

MWCADDRESSES END OF BYU-UNM GAME

COLORADO SPRINGS, Colo. (Feb. 5, 2004) -- Following a thorough analysis of all available information, including a review of multiple sources of visual and audio evidence, the Mountain West Conference has determined that an inadvertent whistle did occur near the conclusion of the BYU vs. New Mexico men's basketball contest played on Monday, January 26 in Albuquerque. The inadvertent whistle apparently prompted BYU student-athlete Mark Bigelow to enter the playing floor from the bench area and interfere with an opposing player -- thus resulting in a technical foul against the Cougars. Had the inadvertent whistle been immediately recognized, play would have been halted and Mr. Bigelow's action would not have prompted a technical foul. In response to these circumstances, the Conference has released an official from his next two MWC officiating assignments this season. In addition, the official will not be eligible for assignment to the MWC Basketball Championships. The MWC has also communicated directly with all appropriate individuals from the two participation institutions. The Montain West Conference expects the highest level of performance and conduct from each of its constituents. These standards cannot be compromised," said MWC commissioner Craig Thompson. "While this is an unfortunate situation, the game officials must be held to the same degree of accountability as the student-athletes, coaches and administrators.

FRESHMAN ROSE SETS THREE-POINT RECORD IN HIS COLLEGE DEBUT

It didn't take long for freshman Mike Rose to put his name in the BYU record book. In his college debut, the true freshman guard out of Houston set a new BYU single-game record with eight 3-pointers while scoring a game-high 26 points to lead the Cougars to an 88-54 win over Southern Utah University. His 26 points is the most scored by a BYU freshman since Mark Bigelow totaled 33 points at Washington State in 1998. Rose's eight 3-pointers broke the BYU record of seven threes in a game, previously set by Nick Sanderson (1992) and Danny Bower (1998). Rose's performance behind the arc was just shy of tying the Marriott Center's record of nine 3-pointers in a game held by Utah State's Jay Goodman (1990). Rose also dished out six assists with only one turnover and added two rebounds and one steal in his 22 minutes off the bench. He made 61.5 percent of his 3-point attempts, going 8-of-13 from behind the arc, and finished 9-for-16 (.563) overall from the floor against Southern Utah's match-up zone. He scored 17 points in 11 first-half minutes on 6-of-8 shooting, including 5-of-7 on threes. He broke the school record with 7:01 left in the second half on a three taken several feet behind the arc.

ROSE CAN PROVIDE INSTANT OFFENSE

Mike Rose can provide instant offense. The true freshman got off the bench early against CSU in Provo and sparked BYU's decisive first-half run. He logged 11 minutes in the first half, scoring 10 points, and got the crowd in a frenzy hitting 3-of-4 long-range bombs. He played a season-high 23 minutes for the night. It was his second game of more than 20 minutes (other was 22 minutes in season opener when he scored 26 points and hit a BYU record 8 threes). He made 5-of-10 threes and scored 14 points in 18 minutes against Western Oregon and went 4-for-4, including 3-of-3 on threes, for 11 points in nine minutes vs. USC. He has only played double-digit minutes in six games but his 23 triples is tied for second on the team behind Mark Bigelow's 27. He ranks fourth in three-point percentage in all games among MWC players.



BYU MARGIN OF VICTORY/DEFE	AT LOSSES
1 point	1
2 points	
3 points	
4 points	
5 points 1	
6 points 1	
7 points	
8 points	1
9 points	
10 points	
11 points	
12 points	
13 points	
14 points	
15 points	
16-19 points	
20-24 points	
25-29 points	
30-plus points	36)

CURRENT BYU WIN/LOSS STREAKS ...

At home
On the road
On a neutral floor
At home vs. Nonconference
At home vs. MWC
On the road vs. Nonconference
On the road vs. MWC
On a neutral floor vs. Nonconference
On a neutral floor vs. MWC

BYU'S 2003-04 RECORD WHEN ...

At home	
On the road	2-7
On a neutral floor	2-0
On Television	8-7
On CBS	0-0
On ESPN	1-1
On ESPN2	0-1
On ESPN+ Plus	1-1
On ABC	0-0
	5-3
On other local broadcast TV	.1-1
On Monday	3-2
On Tuesday	
On Wednesday	
On Thursday	
On Friday	0-0
On Saturday	0-2
Coming off a win	9-3
Coming off a loss	4-3
Had two or more days between last game	.11-6
Had only one day between last game Playing the next day after a game	2-1
Playing the next day after a game	1-0
BYU scores 100 or more points	0-0
BYU scores between 90-99 points	2-0
BYU scores between 80-89 points	6-0
BYU scores between 70-79 points	4-1
BYU scores between 80-89 points BYU scores between 70-79 points BYU scores between 60-69 points	2-3
BYU scores below 60 points	0-3
Opponent scores 90 or more points Opponent scores between 80-89 points Opponent scores between 70-79 points	
Opponent scores between 80-89 points	0-1
Opponent scores between 70-79 points	.1-2
Opponent scores between 60-69 points	.9-3
Opponent scores between 50-59 points	4-0
Opponent scores below 50 points	0-1
BVI leads at half	11_2
BYU leads at half	3.5
Score tied at half	3-5
Score tied at half	12 0
Opponent leads with 5 min. left	.13-0
	0-0
Score tied with 5 minutes left	1 - 1
BYU leads with 1 minute left	.11-1
Opponent leads with 1 min. left	1-6
Score tied with 1 minute left	
	1-0
BYU shoots 50 % or better	6-1
Opponent shoots 50 % or better	2-3
BYU out shoots opponent	.13-3
Opponent out shoots BYU	1-4
BYU out rebounds opponent	.12-3
BYU out rebounds opponent Opponent out rebounds BYU BYU and opponent tie in rebounds	2-3
BYU and opponent tie in rebounds	0-1
vs. top-25 ranked opponent	.1-0
vs. top-25 ranked opponent	
vs. 2002 postseason teams	6-5
	0 0

CLOSE CALLS

BYU has played nine games this year where the outcome was in question entering the final minute. The Cougars have gone 5-4 in those games, including an overtime win over SDSU Monday and a 64-61 win last Saturday against UNLV. BYU's four losses in close games have come by a combined nine points. BYU's nine other wins have been by a margin of 14 or more points, with six being by more than 20 points, including two 30-plus point blowouts. BYU has suffered two blowout losses, a 27-point setback at North Carolina State and a 22-point defeat at Air Force. BYU is 13-0 when leading with five minutes remaining and 13-1 when holding the advantage or it is tied with one minute left in the game.

COUGAR OPPONENTS HAVING STRONG SEASONS

BYUhas played two of the nation's hottest teams this year, handing 18-2 Oklahoma State one of its two losses and losing by two points at 19-1 Utah State. The seven teams to beat BYUthis year have a combined 105-42 (.714) record. Of those seven teams, all have a winning record and all but one (San Diego State) is in the top 3 in its league standings with five of the six being either first or second.

ON THE ROAD

BYUis 4-7 away from the Marriott Center this year with a 2-7 away record and a 2-0 neutral court mark. BYU has played eight of its last 11 games on the road. For the second straight season, the Cougarsplayed more nonconference games away from Provo than they did in the friendly confines of the Marriott Center. This year, BYUplayed six games at home and seven out-of-town contests while going 10-3 in nonconference. BYUwent 6-0 at home and 4-3 away from Provo, with a 2-0 neutral court mark and a 2-3 record in an opponent's arena. Among those games included a neutral court win over then No. 25 Oklahoma State; a win at Boise State; and a victory over host Santa Clara to win the Cable Car Classic. Last season BYUplayed seven home games and eight away from the Marriott Center while earning an 11-4 record before starting Mountain West Conference play. BYU finished 4-4 away from home last year during nonconference play. The Cougars went 3-1 on a neutral floor, including a 3-0 mark to win the Paradise Jam, and were 1-3 in true away games, with a win over Arizona State.

IN THE MARRIOTT CENTER

BYUis 10-0 at home this year and has won 15 straight overall in the Marriott Center. BYU has won 59 of its last 60 games at home and is 54-1 over the past four seasons. BYU finished last season 13-1 at home. Lone senior Travis Hansen concluded his three seasons as a Cougar having lost only once at home. BYU earned a 44-1 record in Hansen's three years at BYU – the best three-year home record in school history. The second-best home record over the prior three seasons is the school's best-ever three-year home record. BYU won a school-record 44 straight home games in the Marriott Center before losing to Utah, 79-75, on Jan. 25. The streak was the longest active streak in the country over parts the 2001-02 and 2002-03 seasons. BYU continues its string of nonconference home wins.

NONCONFERENCE VICTORY STREAK IN THE MARRIOTT CENTER

The Cougars have defeated 40 straight non-conference opponents in the Marriott Center since starting the streak with a 61-59 win over Utah State on Jan. 2, 1999. The last non-league foe to win in Provo was the California Bears, who edged BYU 71-70 on Dec. 19, 1998.

COUGAR FANS SHOWING SUPPORT

BYUis averaging 14,067 after 10 home games this year. Last year BYU averaged the 17th largest crowd in the nation overall at 14,468. The NCAA announced that BYU achieved the nation's largest average increase over the prior season in 2001-2002 (during the middle of the 2002 Winter Olympic Games in Salt Lake City). BYU's 22,702 attendance vs. CSU in its last home game last year was the largest crowd since 1992 and the 21st largest crowd in school history.

COUGARS CLAIM CABLE CAR CLASSIC TITLE, ARAUJO MVP

SANTA CLARA, Calif. (Dec. 30, 2003) -- With its top three post players fouled out of the game, BYU looked to Mark Bigelow and he delivered a slashing bucket-and-one with 14.9 seconds remaining to lead the Cougars to a 68-66 win over host Santa Clara to claim the Cable Car Classic title at the Leavey Center. Senior center Rafael Araujo again loomed large, posting his eighth double-double in nine games with 18 points and 12 rebounds -- with all 18 points scored in the second half. Araujo was named the Cable Car Classic Most Valuable Player after combining for 41 points and 23 boards in the two Cougar wins. With its title this year, BYU won for the third time in four Cable Car appearances to tie the University of San Francisco for the second-most Cable Car Classic titles and the most of any non-Bay Area team. SCU leads with 13 titles and the Cougars have beaten the Broncos for each of their three titles. BYU also breaks SCU's six-game winning streak in the tournament, as the Broncos won the previous two titles.

TOP-25 OPPONENTS

Facing then No. 25 Oklahoma State, BYU played its first top-25 ranked team this season. The victory over the Cowboys was BYU's first over a top-25 team since an 81-76 victory over No. 13 Stanford on Dec. 22, 2001 at the Las Vegas Showdown.

RECORD AGAINST TOP TEAMS

BYUis 6-5 this year against teams that qualified for postseason last year (21-point win over Weber State at home; five-point win over No. 25 Oklahoma State on a neutral floor; 29-point win over CSU; 14-point win over Wyoming; three-point win over UNLV; 14-point OTwin over SDSU; two-point loss at Utah State; one-point loss at Cal, 27-point loss at North Carolina State, four-point loss at SDSU and eight-point setback at Utah). BYU finished last season with a 7-2 record against teams that were conference champions the prior season. BYU went 12-6 last year against teams that qualified for postseason play in 2002.

BYU RECORD WHEN ...

BYU SCORES: (CL	EVELAND ERA)
Points	Record
100 or above	2-0 (1.000)
90-99	10-0 (1.000)
80-89	33-5 (.868)
70-79	39-18 (.684)
60-69	33-30 (.529)
BYU ALLOWS: (CI	EVELAND ERA)
Points	Record
30-39	1-0 (1.000)
40-49	17-1 (.944)
50-59	39-4 (.907)
60-69	42-17 (.712)
70-79	18-37 (.327)





BYU BASKETBALL ON KSL

The "Voice of the Cougars" is KSL Newsradio 1160's Greg Wrubell. He is in his eighth season as the play-by-play voice of BYU basketball. Wrubell, also the voice of BYUfootball, is joined by color analyst Mark Durrant, a four-year BYU basketball letterman who graduated in 1995 as a three-time Academic All-WAC forward, or Brian Santiago, who was the WAC assist and three-point percentage leader at Fresno State. Durrant has been part of the KSL broadcast team for seven years while Santiago is in his third year providing analysis for select games. KSL Newsradio 1160 AMin Salt Lake City is the flagship of the Cougar Sports Network.

Listen online at	KSL.com
Salt Lake City, Utah	KSL 1160 AM
St. George, Utah	KDXU 890 AM
Manti, Utah	KMTI 650 AM
Delta, Utah	KNAK 540 AM
Idaho Falls, Idaho	KZNI 1260 AM

CLEVELAND ON KSL ...

Coaches Corner	Wednesdays at 8:40 a.m.
Steve Cleveland Show	Wednesdays 7-8 p.m.

2003-04 BYU STARTING LINEUPS

Opp.	PG	SG	SF	PF	С
SUU	Lemes	Woodberry	Bigelow	Jensen	Araujo
@ CAL	Lemes	Woodberry	Bigelow	Jensen	Araujo
UVSC	Lemes	Woodberry	Hall	Bigelow	Araujo
@ BSU	Lemes	Hall	Bigelow	Meads	Araujo
v. OSU	Lemes	Hall	Bigelow	Meads	Araujo
WOU	Lemes	Woodberry	Hall	Bigelow	Araujo
USC	Lemes	Hall	Bigelow	Jensen	Araujo
WSU	Lemes	Hall	Bigelow	Jensen	Araujo
@USU	Lemes	Hall	Bigelow	Jensen	Araujo
v.ISU	Lemes	Hall	Bigelow	Jensen	Araujo
@SCU	Lemes	Woodberry	Hall	Bigelow	Araujo
SMC	Lemes	Hall	Bigelow	Jensen	Araujo
@NCSU	Lemes	Hall	Bigelow	Jensen	Araujo
@ SDSU	Lemes	Hall	Bigelow	Meads	Araujo
CSU	Lemes	Hall	Bigelow	Meads	Araujo
Wyo	Lemes	Hall	Bigelow	Meads	Araujo
@ AFA	Nashif	Lemes	Hall	Bigelow	Araujo
@ UNM	Lemes	Hall	Bigelow	Meads	Araujo
@ Utah	Lemes	Hall	Bigelow	Meads	Araujo
UNLV	Lemes	Hall	Bigelow	Meads	Araujo
UNLV	Lemes	Hall	Bigelow	Meads	Araujo

BYU STARTING I	LINEUPS
----------------	---------

Lemes, Hall, Bigelow, Meads, Araujo	3-3
Lemes, Hall, Bigelow, Jensen, Araujo	1-2
Lemes, Woodberry, Hall, Bigelow, Araujo	3-0
Lemes, Woodberry, Bigelow, Jensen, Araujo	1-1
Nashif, Lemes, Hall, Bigelow, Araujo)-1

RECORD

BYU WAS PRESEASON MEDIA FAVORITE TO CLAIM 2004 MWC CROWN

Bigelow, Araujo were selected to preseason All-MWC team

The Mountain West Conference released its men's basketball preseason media poll and all-conference team at the league's media day being held at the Denver Marriott Tech Center. The league media selected BYU to claim the Mountain West Conference men's basketball title with 144 total points and 13 of the possible 19 first-place votes. Utah was picked second with 138 points and was the only other team to garner first place votes with six. Defending MWC Tournament Champion Colorado State came in third with 107 points, followed by UNLV fourth with 97. Wyoming placed fifth with 73 points, followed by San Diego State (55), New Mexico (36), and Air Force (35). BYU has earned a share of the conference titles in 2001 and 2003, but this is the first time in more than 10 years the Cougars have been the preseason MWC favorites. The Cougars and Utes shared the conference's regular season crown last season with 11-3 records. BYU went 23-9 overall and fell to Connecticut in the first round of the NCAA Tournament. Utah finished the 2002-03 season 25-8, defeating Oregon in the first round of the NCAA Tournament before falling to Kentucky in the second round. The Mountain West Conference has sent six of its eight teams to the postseason each of the past two seasons and is the only league in the country to have sent 75 percent of its members to the postseason two straight years. BYU seniors Mark Bigelow and Rafael Araujo were selected to the preseason first-team All-MWC team. Other athletes picked were Utahs Tim Frost and Nick Jacobson, Air Force's Tim Keller and the top MWC returnee Matt Nelson from CSU.

BYU SCHEDULE INCLUDED ACC, BIG XII AND PAC-10 OPPONENTS

Potential matchups with six nonconference opponents that made the 2003 NCAA Tournament, including teams from the Atlantic Coast Conference, Big XII Conference and Pac-10 Conference, an appearance in the Cable Car Classic, and 15 overall contests against teams that qualified for postseason play last year highlight the 2003-04 BYU men's basketball schedule. "We look forward to what should be a very challenging schedule with more than half our games being against teams that qualified for postseason last year," BYU coach Steve Cleveland said. "We face some very talented teams during nonconference and every game is a battle during the Mountain West season."

COUGARS HAD SUCCESSFUL SUMMER TOUR TO AUSTRALIA IN AUGUST

Getting an early jump on the upcoming season, BYU participated in a six-game tour of Australia against professional teams in Sydney, Brisbane and Cairns. "Four years ago when we went to Europe it helped us get a head start on the season," BYU Coach Steve Cleveland said. "This was a nice opportunity to implement our system and give the players some good experience. Everyone got a chance to play significant minutes." BYU earned the first of four consecutive postseason tournament berths under Cleveland in 2000 after its summer 1999 trip to England, Croatia and Italy. The NCAA allows a foreign tour once every four years. The team was also allowed 10 additional practice days to prepare for the trip. All of last year's returning players were allowed to make the trip, including redshirt freshmen Austin Ainge and Garner Meads. Newcomers Mike Hall and Michael Rose, along with returning missionary Derek Dawes, were not eligible for the trip. The Cougars played six games in seven nights, posting a 4-2 record. Senior Mark Bigelow led the team, socring 21.6 points in 27 minutes per game. Senior center Rafael Araujo added 14.0 ppg and a team-high 7.7 rpg in 20 minutes of action. Redshirt freshman Garner Meads scored 9.3 ppg and pulled down 6.0 rpg. The tour also includes visits to the Sydney Opera House, Taronga Zoo, Manly Beach and the Great Barrier Reef.

NBA DRAFT

BYU's lone departing senior in 2003, guard Travis Hansen, was selected 37th overall in 2003 NBADraft and has signed a two-year contract with the Atlanta Hawks. BYU rates second among Mountain West Conference teams with 42 NBA Draft selections after UNLV's 49.

WINNING BASKETBALL TRADITION

With its all-time record of 1464-938 (.609), BYU is the ranked 40th all-time in winning percentage among all Division I basketball programs. In terms of total wins, BYU is in the top 25. The Cougars have had 81 winning seasons in their 101 years of basketball and have made 29 postseason appearances, including 20 NCAA bids, and won 26 conference championships.

NCAA TOURNAMENT TRADITION

BYU appeared in its 20th NCAA Tournament with its at-large invite in 2003. BYU coach Steve Cleveland has guided the Cougars to the NCAA Tournament twice (in the last three years) in his six years at the helm since taking over a program that was 1-25 the season before his arrival. He has led BYU to postseason play in each of the last four years.

2002-03 RECAP

In 2002-03, BYU earned its fourth straight postseason berth and second NCAA bid in the last three years while claiming a share of the Mountain West Conference regular season title for the second time in the last three years. Playing among the nation's toughest schedules, including 11 different conferences on its non-league slate, the Cougars finished the year with a 23-9 overall record, going 11-4 through the pre-conference schedule before earning a share of the MWC regular season title with Utah at 11-3. The Cougars went 1-1 at the MWC Tournament before losing to No. 5-seed Connecticut at the NCAA Tournament in Spokane, Wash. BYU went 13-1 at home and 10-8 away, including a 4-3 neutral record and 6-5 road mark. The Cougars had the MWC's top defense and also won the preseason Paradise Jam title in St. Thomas, U.S. Virgin Islands. BYU was led by senior guard Travis Hansen, junior swingman Mark Bigelow and junior center Rafael Araujo. Hansen, one of two first-team All-MWC consensus players, led the team in scoring (16.8) and blocks (20) and was second in assists (2.4) and rebounds (4.8). Bigelow, a third-team All-MWC selection, was second in scoring (13.9), third in rebounding (3.7) and the team's top three-point shooter (63). Araujo, a third-team All-MWC plock, was the third-leading scorer (12.0) and top rebounder (8.9). Sophomore forward Jared Jensen, who received All-MWC honorable mention, added 7.5 points and 3.3 rebounds while JCtransfer Kevin Woodberry averaged 6.3 points and 2.5 assists at the point.





CLEVELAND ON RECRUITING CLASS

"I am very excited about this year's recruiting class," Cleveland said. "I believe this group of student-athletes represents a solid foundation for the program's success in the coming years."

ABOUT BURGESS ...

"David is an intelligent and strong low-post player who will have an immediate impact on our program," Cleveland said. "He is an aggressive rebounder and has a solid understanding of offensive low-post play. I'm excited about coaching David and helping him reach his full potential as a player."

ABOUT CUMMARD ...

"Lee is a versatile athlete who possesses outstanding offensive skills," Cleveland said. "He has great instincts on the floor and plays with a real passion for the game. I love his confidence and aggression level. Lee is a special player who will have a major role in our program."

ABOUT MILES ...

"Chris is an excellent defender and has developed into an outstanding shot-blocker," Cleveland said. "He runs the floor as well as any big man I've coached. Chris has shown real improvement with his offensive skill development and will be a major contributor in the program."

ABOUT PLAISTED ...

"I love Trent's ability to put the ball on the floor and attack the basket," Cleveland said. "He's left handed and very crafty around the basket. Trent will play on the perimeter and continue to develop his outside shooting skills. Trent is 6-foot-10 with great feet and has the potential to be an outstanding defender."

BYU LANDS TOP-20 RECRUITING CLASS

Four highly regarded high school recruits signed a letter-of-intent to play basketball at BYU during the November signing period. Rated one of the top-20 recruiting classes nationally and the third-best class in the West, BYU received official commitments from top prospects David Burgess (Irvine, Calif.), Lee Cummard (Mesa, Ariz.), Chris Miles (Provo, Utah) and Trent Plaisted (San Antonio, Texas).

DAVID BURGESS

Burgess is a 6-foot-10, 260-pound center considered one of the best big men in the country. He was the only high school player to compete on the USA Basketball World Championships Team that finished 7-1, losing only to eventual champion Australia, and went 5-0 to win the 2003 Global Games in Dallas. Burgess averaged 16.4 points, 12.4 rebounds and 2.6 blocks last year as a junior at Woodbridge High School in Irvine, Calif., leading the team to a 21-6 record. During the season, he recorded game highs of 31 points, 20 rebounds, eight assists, four steals and nine blocks. A Street & Smith All-America High Honorable Mention pick, Burgess was a 2003 All-CIF First Team selection and garnered 2003 league MVP and all-county honors. He was all-league and All-CIF as a sophomore while averaging 12 points, 10 rebounds and 2.5 blocks. Entering his senior season, he already has helped Woodbridge claim two CIF championships and one state crown. He played for the Southern California All-Stars during the summer and was an all-star and the leading rebounder at the adidas ABCD Camp. Among the many schools that recruited Burgess were Gonzaga, Louisville, Florida, UCLA, Kansas, Kentucky, Washington State and Utah.

LEE CUMMARD

Cummard is considered one of the top shooting guards in the West and has been rated the No. 1 prospect by some recruiting experts. The 6-foot-6, 175-pound wing player averaged 17 points and six rebounds as a junior last year at Mesa (Ariz.) High School while leading the Jackrabbits to the state tournament quarterfinals before a double-overtime loss. A good athlete with a natural feel for the game, he has all-around abilities and good leadership qualities. SI/CNN calls the versatile Cummard the fifth-best small forward in the West. Known as a fierce competitor, Cummard has good ball-handling skills, excellent shooting range and the toughness to rebound and finish in traffic. A Street & Smith All-America Honorable Mention, he was a member of the East Valley All-Region First Team as a junior after earning second-team honors as a sophomore. He was recruited by Arizona State, UCLA, Oregon, Oregon State, Stanford, Iowa State, Utah State, Utah, New Mexico, Miami, Gonzaga, Oklahoma State, San Diego State and Texas Tech.

CHRIS MILES

Miles is Utah's reigning 4A State MVP and 4A State Tournament MVP out of Timpview High School in Provo. The local standout averaged 11 points, eight rebounds and five blocks for a balanced Thunderbird team that won the state title in 2003 and is ranked No. 25 in the nation entering this season. He was invited to the NBA Players Camp during the summer, where he was rated No. 47 among the nation's top high school players. He has been ranked as high as the No. 2 post player in the West. A Street & Smith All-America High Honorable Mention selection, the 6-foot-10, 225-pound forward is a quick and versatile player, tough defender and outstanding shotblocker. He is on track to become the No. 2 all-time shot-blocker in Utah high school history during his senior season behind former BYU and current NBA center Shawn Bradley. Gonzaga, Utah State, Utah, Kansas, Oregon State, Connecticut, UCLA, Vanderbilt, Wyoming and Texas Tech also recruited Miles.

TRENT PLAISTED

Plaisted is a 6-foot-10, 220-pound forward who led Clark High School in San Antonio to the 2003 District 28-5A title and regional quarterfinals in Texas' largest classification. The only junior named to the All-District 28 First Team, Plaisted averaged 12.5 points and 5.5 rebounds as a junior while helping his team (which is preseason No. 2 in Texas this season) achieve a 31-7 record. A left-handed shooter and young player who just turned 17 in October, he has earned MVP honors at numerous tournaments and has been nominated for McDonald's All-America recognition. He averaged 18 points and 10 rebounds this summer on his AAU team, the San Antonio Bulls, where he was given the opportunity to play more on the perimeter. Rated the No. 10 player in Texas, Plaisted impressed at the Texas Elite Camp and made a national name for himself at the 2003 Kingwood Classic in Houston. Long and athletic, Plaisted runs the floor well and has a soft shooting touch to 18 feet. He is a good shot-blocker and solid rebounder. Among schools recruiting Plaisted were Florida State, Stanford, Kansas, Oklahoma State, Washington State, Texas A&M, Utah, Arkansas, New Mexico, Texas Tech, and Vanderbilt.

Player Name	Ht.	Wt.	Pos.	Hometown (High School)
David Burgess	6-10	260	С	Irvine, Calif. (Woodbridge High School)
Lee Cummard	6-6	175	G	Mesa, Ariz. (Mesa High School)
Chris Miles	6-10	225	F	Provo, Utah (Timpview High School)
Trent Plaisted	6-10	220	F	San Antonio, Texas (Clark High School)



Steve Cleveland is in his seventh year at the helm of the Cougars in 2003-04. During his tenure at BYU, Cleveland has proven to be a first-rate recruiter, an excellent coach and player developer, and above all, a winner.

He was honored as the MWC Coach of the Year in 2002-03, as voted by the league's coaches and media members, after guiding BYU to a share of the MWC regular season title and a 23-9 record. He has guided BYU to four straight postseason appearances and three 20-win seasons in the last four years. Only two other BYU coaches have ever achieved more 20-win seasons.

In 2002, Cleveland coached BYU to a win over No. 13 Stanford and advanced to the second round of the NIT before losing at eventual champion Memphis despite having lost four starters and six of his top seven players from the prior season. In 2001, Cleveland guided BYU to its first NCAA tournament bid since 1995, its first conference regular season title since 1993 and its first conference tournament championship since 1992. While rebuilding a program that finished 1-25 before his arrival, he has posted records of 9-21, 12-16, 22-11, 24-9, 18-12 and 23-9. The 1999-2000, 2000-2001 and 2002-03 seasons all rank among of the school's best years ever in terms of wins. In fact, since BYU's first season in 1903, only five BYU teams have ever recorded more wins than the 24-9 team in 2000-01.

Cleveland has brought the magic of the Marriott Center back in Provo. BYU averaged 14,468 fans in 2002-03, including the largest crowd (22,702) since 1992. BYU had the nation's largest percentage increase in attendance in 2003. The

Cougars owned the nation's longest homecourt victory streak for much of the 2002 and 2003 seasons until it finally ended at 44 games. BYU has won 49 of its last 50 games at home, including back-to-back unbeaten seasons of 15-0 and 16-0 in 2001 and 2002.

> Cleveland's teams have traditionally been prepared to play their best at the end of the season. BYU went 5-2 in March in 2002-03 and earned its second conference regular season title and NCAA bid in the last three years. BYU has been to the postseason four straight years. In 2001-02 BYU won in the first round of the NIT before losing at eventual NIT champion Memphis. In

2000-01, BYU won five straight games on the road to secure a share of the MWC regular season title and earn the automatic NCAA bid by claiming the MWC Tournament in Las Vegas. The Cougars won six of their last eight games the prior season, including two MWC tournament wins and two NIT victories. In Cleveland's first year, BYU completed a rare sweep of New Mexico and UTEP on the road to earn a WAC tournament berth. The road sweep of New Mexico and UTEP was the first for BYU since 1990-91 and the 83-62 upset of No.15-ranked New Mexico in the Pit ended the Lobos' 41-game home winning streak. In Cleveland's second season the Cougars had a blowout win over UTEP before a 90-74 conference tournament upset victory over TCU to achieve BYU's first conference tournament win since 1994.

Cleveland's teams have advanced to the finals of the MWC tournament in two of the four seasons the event has been played, winning the title in 2001.

As a recruiter, Cleveland has made a similar impact on BYU's program. Cleveland's recruits have proven they are not only committed to Cleveland's vision but also are the kind of players to help make that vision a reality in Provo. Cleveland and his staff have been able to attract top talent from Utah and beyond.

Cleveland has a string of top conference newcomers. Six players have earned conference newcomer honors in Cleveland's six years as the Cougar coach, including four who have been singled out as either the conference newcomer or freshman of the year. He would have added his seventh newcomer award if you consider the MWC did not have the award in 2002-03, but JC transfer Rafael Araujo was named the Newcomer of the Year by the conference media members in a poll conducted by the Las Vegas Review-Journal.

- Rafael Araujo (2002-2003 Newcomer of the Year by MWC media poll)
- Jared Jensen (2001-2002 MWC Co-Freshman of the Year)
- Trent Whiting (2000-2001 MWC Newcomer Team, 2nd Team All-MWC)
- Terrell Lyday (1999-2000 MWC Newcomer of the Year, All-Tournament Team)
- Mark Bigelow (1998-99 WAC Freshman of the Year, Newcomer Team, 2nd Team All-WAC)
- Mekeli Wesley (1997-98 WAC Newcomer Team)
- Ron Selleaze (1997-98 WAC Newcomer of the Year, Newcomer Team, 2nd Team All-WAC)

In October 2001, Cleveland signed a multi-year contract extension with BYU. Before taking the helm with the Cougars on March 11, 1997, Cleveland compiled a 157-77 record at Fresno City College in Fresno, Calif. Cleveland was named coach of the year two times while at FCC and led the Rams to post-season playoffs in each of his seven seasons in Fresno. Cleveland coached 10 years at Fresno's Clovis West High School, compiling a 180-70 record.

PLAYING CAREER

Cleveland played college basketball at UC Irvine and was the Anteaters' MVP and leading scorer his senior season in 1975-76. Prior to attending UC Irvine, Cleveland was Fresno City College's Most Outstanding Player in 1973-74. Cleveland received a B.A. degree in social science from UC Irvine in 1976, and received a Master's in education administration from Fresno Pacific in 1979.

PERSONAL

Cleveland, 51, was born in the Los Angeles area and spent most of his life in Fresno, Calif. He served a full-time mission for the Church of Jesus Christ of Latter-day Saints to England from 1971-73. Cleveland was the first head basketball or football coach at BYU to have served a church mission. Cleveland and his wife Kip have three children: sons Casey (25) and Skyler (22) and daughter Katie (13).

CLEVELAND'S BYU LEDGER

BRIGHAM YOUNG	UNIVERSI	ТҮ					
Year	W	L	Pct.	Conf.	Conf. Tou	rney	NCAA/NIT
2003-04	14	7	.667	4-4			
2002-2003	23	9	.719	11-3 (T-	1st MWC)	1-1	0-1 NCAA
2001-2002	18	12	.600	7-7 (T-4	th MWC) (0-1	1-1 NIT
2000-2001	24	9	.727	10-4 (T-	1st MWC)	3-0	0-1 NCAA
1999-2000	22	11	.667	7-7 (sixtl	n MWC)	2-1	2-1 NIT
1998-1999	12	16	.429	6-8 (fifth	WAC)	1-1	
1997-1998	9	21	.300	4-10 (six	th WAC) (0-1	
Totals	122	85	.589	49-43 (.5		7-5 (.583)	3-4 (.429)



MARK BIGELOW / 6-7 • 200 • senior • forward

SEASON NOTES: Bigelow made a clutch, game-tying baseline jumper with 33 seconds left to force overtime against SDSU ... He is second in assist/tournover ratio in MWC games ... he has scored in doube figures in 17 games, including a season-high 22 points at Utah ... made his 100th career start at Santa Clara, scoring 14 points on 5-of10 shooting, including the game-winning three-point play ... has moved past Cougar great Kresimir Cosic into ninth on BYU's all-time scoring list vs. Wyoming ... moved past Jay Cheesman as BYU's No. 10 scorer at Utah State on Dec. 23 ... entered the year with a career high of six assists and this season twice dished out six assists in a game (CSU and Weber State) before setting a new personal best with nine assists vs. Wyoming (with only one turnover) ... had season-high 9 rebounds at UNM ... BYU's career three-point leader has a team-leading 27 triples but is shooting uncharacteristic .281 on treys (41 percent first three years) and did not make a three in back-to-back games for the first time in his career in BYU's last two games ... he passed on a three to dribble in a few feet and hit the game-tying jumper vs. SDSU in the closing moments ... Bigelow is the school's three-point recolder holder in career triples (199) and consecutive games with a trey (22) ... Bigelow is also No. 1 in threes attempted (514), No. 10 in field goal attempts (1157), No. 8 in free throws made (383) and No. 11 in free throw attempted (475).



PRESEASON CAPSULE: Bigelow is an MWC Player of the Year candidate ... He will be looked to as a leader as a four-year starter in 2003-04 ... He earned third-team All-MWC honors in 2002-03 as BYU's second-leading scorer (13.9) and was honorable mention All-MWC in 2001-02 ... He was BYU's leading scorer (15.0) and rebounder (6.3) and WAC Pacific Division Freshman of the Year and All-WAC Second Team in

1998-99 before going on a two-year LDS Church mission to Ft. Lauderdale, Fla. ... An excellent shooter and extremely intelligent player, Bigelow is BYU's all-time three-point leader and holds the record for consecutive games with a trey (22) ... A gifted offensive player who moves well without the ball and has a nice mid-range game, he can play either wing position for the Cougars SUMMER TOUR IN AUSTRALIA: Bigelow averaged 21.6 ppg, 4.8 rpg, 2.0 apg and 1.2 spg in 27.2 minutes. JUNIOR(2002-03): Third-team All-MWC honors in 2002-03 ... reached double digits in 24 games and was the second-leading scorer (13.9) and was third in rebounds (3.6), assists (2.3), steals (1.0) and blocks (0.4) . scored a season-high 23 points, going 3-4 on threes, to lead BYU at Wyoming ... led BYU in scoring in 6 games ... had 21 points at CSU, the second time this season and fifth time of his career he has had back-to-back 20-point outings ... scored 21 points in each of the first two MWC games s... that 21 points at CSD, the second time time time second time tinto time second time time second time second tin top FT shooter in league play ... made a team-leading 63 threes ...made multiple threes in 18 games ...with 172 career treys he is BYU's career leader. SOPHOMORE(2001-02): Bigelow earned honorable mention All-MWC recognition as BYU's second-leading scorer at 14.9 points per game ... one of three players to start all 30 games along with Travis Hansen and Matt Montague ... was fifth on the team with 2.7 rebounds per game and third with 1.5 assists per game ... was third on the team with 21 steals ... shot 43.5 percent from the floor and 80.3 percent from the free throw line ... led the team in three-pointers made with 65 on 42.2 percent shooting from behind the arc ... including his freshman season, set the BYU record with 22 consecutive games with a trey (set vs. UNLV in Provo) after making a three-pointer in each of the first 15 games of 2001-02 made two or more threes in 18 games, including a career-equaling 5 treys vs. Southern Utah ... had four threes vs. CSU in Provo, a conference-season high, and went 3-6 vs. UCI and 3-5 vs. Memphis in the 2002 NIT ... made a team-leading 2.2 threes per game ... scored at least 13 points in 23 of 30 games while reaching double digits 26 times ... had five games with 20 or more points, including a BYU season-high 31 to lead BYU to a win over Arizona State ... had a string of 14 straight double-digit games ... led BYU in scoring 12 times in 2001-02 ... had a season-high 7 rebounds against Weber State ... had 15 points in NIT win over UC Irvine ... drove through traffic for a monster dunk while scoring 17 points in NIT loss at eventual champion Memphis. FRESHMAN (1998-99): He was the 1999 WAC Pacific Division Freshman of the Year, All-WAC Second Team and All-Newcomer Team in 1999 ... was BYU's leading scorer (15.0) and rebounder (6.3) ... reached double figures in 23 of 28 games, including 15 games with 15 or more points and nine games with 20 or more points ... had a career-high 33 points at Washington State and recorded highs of 14 rebounds against Denver and Cal State Northridge ... had four double-doubles, including 15 points, 14 rebounds vs. Denver, 14 points, 14 rebounds vs. Cal State Northridge ... 13 points, 10 rebounds at Utah, and 23 points, 11 rebounds at Fresno State ... came close to additional double-doubles in four games, including 24 points, 9 steals vs. Arizona ... 22 points, 9 rebounds vs. California, 20 points, 9 rebounds at San Diego State, and 20 points, 8 rebounds in WAC Tournament upset of TCU ... his nine steals against Arizona set a BYU record. BEFORE BYU: Prepped at Olympia High in Olympia, Wash....lettered four years ... was all-league, second team all-area, all-state by USA Today ... team captain ... led team to league and district championships ... top scorer in 3A state tournament as a senior ... named 3A state tournament MVP ... averaged 20 points, 4 assists and 8 rebounds per game ... coached by John Kiley (Washington). PERSONAL: Born January 1980 in Olympia, Wash. ... parents are Michael and Judy ... likes water skiing and golf ... recruited by Utah, St. Joseph's, San Jose State, Oregon, Portand, UC Santa Barbara, Wyoming and Pepperdine ... married Terra Smith, a starter on BYU's women's soccer team, in summer 2002 ... economics major.

Mark Bigelow - 2003				TO)TAL			3-PTS						BOUNI													CAREER HIGHS:
Opponent SOUTHERN UTAH UNIVERSITY at California UTAH VALLEY STATE COLLEGE at BOISE STATE vs Oklahoma State University WESTERN ORECON SOUTHERN CALLFORNIA WEBER STATE UNIVERSITY at Utah State vs Idaho State at Samta Clara SAINT MARYS COLLEGE at NC State Wolfpack at SAN DIEGO STATE COLORADO STATE UNIV OF WYOMING at Air Force at New Mexico at New Mexico at Utah	Date 11.2-103 11.2603 11.2903 12/2003 12/1003 12/1003 12/1003 12/2003	GS**************	Min 17 36 28 30 23 34 27 34 28 30 23 34 27 34 28 33 36 29 31 35 32 37 36 36 36 36 36 37 36 36 36 36 37 37 36 36 36 37 37 36 36 37 37 37 37 36 37 37 37 37 37 37 37 37 37 37 37 37 37	$\begin{array}{c} FG \\ 1 \\ 3 \\ 4 \\ 4 \\ 4 \\ 5 \\ 6 \\ 3 \\ 6 \\ 3 \\ 5 \\ 6 \\ 5 \\ 5 \\ 2 \\ 2 \\ 6 \\ 2 \\ 7 \\ 4 \\ 4 \\ 4 \\ \end{array}$	FGA 7 9 11 12 9 10 10 10 10 10 10 10 10 11 11 12 6 6 10 9 11 12 11 12 11	Pct .143 .364 .364 .364 .300 .600 .300 .667 .300 .545 .415 .333 .600 .222 .636 .333 .364	3FG 0 1 2 2 0 2 3 3 1 1 2 2 2 2 2 0 2 2 1 1 1 3 0 0 0 2 2 0 2 0 2 0 2 0 2 3 3 1 1 1 2 0 0 2 3 3 1 1 1 2 0 0 2 3 3 1 1 1 2 0 0 2 0 2 0 2 0 2 1 1 1 1 2 0 2 0	6 2 5 5 5 5	Pct .000 .200 .400 .750 .200 .250 .400 .250 .400 .250 .400 .333 .286 .000 .400 .333 .286 .000 .000 .000	FT 3 0 3 5 5 8 8 3 2 2 2 1 2 3 4 4 4 2 7 7 4 6 2 5 5 2	$\begin{array}{c} 4\\ 6\\ 8\\ 4\\ 2\\ 2\\ 5\\ 4\\ 4\\ 4\\ 4\\ 4\\ 4\\ 3\\ 10\\ 4\\ 8\\ 2\\ 5\\ 6\end{array}$.750 .833 1.000 .750 1.000 .200 .500 .750 1.000 1.000 1.000 1.000 .750 1.000 1.000 1.000	$\begin{array}{c} 0 \\ 2 \\ 3 \\ 0 \\ 1 \\ 0 \\ 1 \\ 0 \\ 1 \\ 2 \\ 1 \\ 1 \\ 2 \\ 0 \\ 0 \\ 3 \\ 0 \end{array}$	Def 23322 34443 1112223366442245566332211	Tot 2 5 5 3 5 5 3 5 5 4 4 1 1 3 3 3 5 7 7 5 4 4 5 9 3 4 1	Avg 2.0 3.5 4.0 4.0 4.0 3.6 3.3 3.3 3.3 3.3 3.3 3.3 3.3 3.3 3.3	$\begin{array}{c} 3 \\ 0 \\ 2 \\ 3 \\ 4 \\ 2 \\ 3 \\ 1 \\ 0 \\ 3 \\ 3 \\ 4 \\ 0 \\ 2 \\ 1 \\ 2 \\ 2 \\ 5 \\ 1 \\ 3 \end{array}$	0 0 0 0 0 0 0 0 0 0 0	A 3 1 2 2 2 2 3 6 4 3 1 2 4 1 6 9 0 3 1 0 5	$\begin{array}{c} \text{TO} \\ 2 \\ 4 \\ 0 \\ 1 \\ 2 \\ 1 \\ 1 \\ 1 \\ 2 \\ 2 \\ 0 \\ 1 \\ 2 \\ 0 \\ 1 \\ 2 \\ 2 \\ 2 \\ 2 \\ 2 \\ 2 \\ 2 \\ 2 \\ 2$	Blk 0 2 1 1 0 0 1 1 1 0 0 1 1 0 0 1 1 1 0 0 0 0 1 1 2 0 0	Stl 0 0 1 1 1 1 1 1 1 1 0 1 1 2 2 1 1 0 1 1 1 2 2 2 1 0 1 1 1 0 0 1 1 0 0 2 2 2	Pts 5 7 12 15 16 15 17 9 14 10 14 14 11 10 9 7 22 13 10	Avg 5.0 6.0 9.8 11.0 12.2 12.0 12.2 12.7 12.9 13.0 12.9 12.7 13.1 12.7 13.2 13.2 13.0		H H H H H H	POINTS: 33 at Washington St. FG MADE: 11 at Washington St. FG ATT: 20 at Wash. St., CSUN FG%: .800 (8-10) vs. UTEP 3FG MADE: 5 (3 times) last at San Diego State (2003) 3FG ATT: 10 vs. CSUN 3FG%: .750 (3-4) at Wash. St., at Wyo (2-8-03), vs. USC (2004) FT MADE: 11 (twice) FT ATT: 11 (twice) FT %: 1.000 (11-11) (twice) REB: 14 (twice)
Totals			658		207	.420	27	96	.281	73		.802		63	83	4.0		1	60	30	12	18	274	13.0		A	ASSISTS: 9 vs. Wyoming (2004)
BIGELOW vs. Wyoming	Games - 5	5	32.6	29	53	.547	10	22	.455	11	11	1.000	6	11	17	3.4	13	0	16	6	1	2	79	15.8		I	STEALS: 9 vs. Arizona (BYU record) BLOCKS: 3 at UCSB, v. Creighton MINUTES: 42 vs. Arizona (1998)
			_		_																						
BIGELOW YEAR-BY			FG	-	à	РСТ	3F(GF	GA	PC ⁻	г	FT F	TA	PC.	т)FF	DEF	Т	от	AV	'G	PF	F) A	A AVG		TO BLK STL PTS AVG

DIGLEOW	DIOLLOW ILAR-DI-ILAR JIAIJ																										
YEAR	GP	GS	MIN	AVG	FG	FGA	PCT	3FG	FGA	PCT	FT	FTA	РСТ	0FF	DEF	TOT	AVG	PF	F0	Α	AVG	Т0	BLK S	TL	PTS	AVG	
1998-99	28	27	907	32.4	132	301	.439	44	113	.389	111	140	.793	34	141	175	6.3	67	3	57	2.0	76	13	38	419	15.0	
2001-02	30	30	954	31.8	138	317	.435	65	154	.422	106	132	.803	14	68	82	2.7	66	2	44	1.5	62	11	21	447	14.9	
2002-03	32	32	1025	32.0	145	332	.437	63	151	.417	93	112	.830	28	90	118	3.7	74	2	74	2.3	56	12	33	446	13.9	
2003-04	21	21	658	31.3	87	207	.420	27	96	.281	73	91	.802	20	63	83	4.0	48	1	60	2.9	30	12	18	274	13.0	



RAFAEL ARAUJO / 6-11 • 280 • senior • center

SEASON NOTES: An All-American candidate, Araujo was named Cable Car Classic MVP, and has won two MWCPlayer of the Week awards this season ... In the NCAA statistical rankings as of Feb. 10, he is 10th in the nation in rebounds ... He leads the MWCin scoring and is third in rebounding in all games ... He has shot 60 percent or better in 13 games, including topped 70 percent on five occasions ... Has recorded 12 double-doubles, tied for sixth nationally ... He has topped 20 points nine times this year ... He had string of 16 straight double-figure scoring games until his 8 points at Utah ... He took a career-high 17 free throw attempts vs. Wyoming, equaling his personal high of 12 makes ... BYU is 5-0 this year when he attempts double-digit free throws ... He got off only five shots at Air Force, making 4 on his way to 12 points ... Played career-best 38 minutes at Utah State, dishing out a career-high 4 assists ... Had 4 assists vs. SDSU, including a behind-the-back beauty to a posting Garner Meads ... He is the first BYUplayer to have back-to-back 30-point games since Terrell Lyday in January 2000 ... His strong play has earned national notice, being named National Player of the Week by Sporting News and by Collegeinsider.com and earning supporting cast national player recognition from ESPN.

PRESEASON CAPSULE: Araujo is an MWC Player of the Year candidate ... He enters his second season at the Division I level with NBA-caliber potential ... He came to BYU after being one of the top-10 junior college players in the country, earning second-team NJCAA All-America honors in 2001-02 at Arizona Western College, where he averaged 17.9 points and 10.7 rebounds ... He was third-team All-MWC as BYU's top rebounder (8.9) -- second among MWC players -- and third-leading scorer (12.0) last year ... He was second in steals (1.4 spg), third among all league players in MWC games ... A skilled and athletic center, he has the ability to be a dominating rebounder and top scoring

threat ... He can both power and finesse with his size and strength and improving skill development ... He runs the floor well and has range on the perimeter ... He played on the Brazilian National Team at the 2002 World Basketball Championships in Indianapolis ... Considered top performer at the 2003 Pete Newell Big Man Camp in Las Vegas.

SUMMER TOUR IN AUSTRALIA: Araujo averaged 14.0 ppg, 7.7 rpg, 0.3 apg and 1.8 spg in 20.2 minutes. JUNIOR (2002-03): Araujo was third-team All-MWC as BYU's top rebounder (8.9) and third-leading scorer (12.0) ... was second in the MWC in rebounds ... led BYU in scoring in nine games and has reached double-digit points in 18 games ... had double-digit rebounds in 13 games ... was second on the team in steals (1.4) and ranked third among all MWC players in thefts in league games ... after a tough outing in his first game of the year, BYU's big center showed his vast potential -- he was named MWC Player of the Week Dec. 30 after his 24 points and 17 rebounds at USF, also coming up with 3 steals, and then recorded game highs of 17 points and 7 rebounds on 8-11 shooting vs SUU ... followed that up with two double-doubles the next week: 19 points (8-11 shooting) and 11 boards vs. Pepperdine and 11 points (4-5 shooting) and 14 rebounds vs. Oklahoma St ... scored a careerbest 31 points on 13-16 shooting at AFA, also adding 9 rebounds and a career-high 5 steals ... led BYU with 22 points and 15 rebounds vs. UNLV ... had a team-leading eight double-doubles and was one point or rebound from four other double-doubles, including 31 points and 9 rebounds at Air Force.

BEFORE BYU(BRAZILIAN NATIONAL TEAM): Played against NBA and other professional players on the Brazilian National Team at the 2002 World Basketball Championships in Indianapolis.


(ARIZONA WESTERN COLLEGE): Was one of the nation's top-10 junior college players and considered among the top big men ... earned second-team NJCAA All-America honors in 2001-02 ... as a sophomore led Arizona Western to a 28-3 record and No. 6 national ranking before losing in the finals of the NJCAA Region 1 Tournament ... scored 17.9 points and grabbed 10.7 rebounds for the Matadors while shooting 57 percent from the floor, 28 percent on threes (14-49 from three-point range) and 67 percent from the line ... was second-team all-region as a freshman in 2000-01 and a first-teamer and region MVP as a sophomore ... coached by Kelly Green.

(HIGH SCHOOL): Attended Padre Anacleto High School.

PERSONAL: Born in August 1980 ... a native of Sao Paulo, Brazil ... parents are Tadeu and Neuza ... has one brother ... wife named Cheyenne ... enjoys playing soccer and big fan of Brazil's 2002 World Cup Champions ... dean's list student at Arizona Western ... recreation management major.

Rafael Araujo – 2000 Opponent SOUTHERN UTAH UNIVERSITY at California UTAH VALLEY STATE COLLEGE at BOISE STATE WESTERN ORECON WESTERN ORECON SOUTHERN CALIFORNIA WEBER STATE UNIVERSITY at Utah State at Santa Clara at Santa Clara at Santa Clara at Santa Clara at SAN DIECO STATE UNIV OF WYOMING at AIr Force at New Mexico at Utah		te GS 33 * * * * * * * * * * * * * * * * * *	5	-Game TOTAL FG FGA 5 8 4 6 6 13 10 15 6 10 10 15 11 14 7 11 10 13 6 10 8 18 8 18 8 15 4 8 8 6 9 6 17 4 5 9 19 3 15	Pct .625 .667 .462 .769 .667 .786 .667 .786 .667 .789 .600 .444 .533 .500 .667 .353 .800 .474 .200		PTS GA P 0 0.00 1 000 3 .33 0 0.00 0 .00 0 .00 1 1.00 2 1.00 2 1.00 4 .25 0 0.00 1 0.00 1 0.00 1 0.00 2 0.00 1 0.00 1 0.00 1 0.00 1 0.00 1 0.00 1 0.00 1 0.00 1 0.00 1 0.00 0 0.000 0 0.000 0 0.00000000	$ \begin{bmatrix} 0 & 1 \\ 3 & 11 \\ 0 & 11 \\ 0 & 12 \\ 0 & 6 \\ 0 & 1 \\ 0 & 2 \\ 0 & 6 \\ 0 & 1 \\ 0 & 2 \\ 0 & 0 \\ 0 & 2 \\ 0 & 0 \\ 0 & 0 \\ 0 & 1 \\ 0 & 12 \\ 0 & 3 \\ 0 & 3 \\ \end{bmatrix} $	$ \begin{array}{cccccccccccccccccccccccccccccccccccc$		$ \begin{array}{cccccccccccccccccccccccccccccccccccc$		Avg 5.0 6.0 9.5 11.0 11.5 10.8 10.8 10.8 10.8 10.9 10.8 10.7 10.9 10.7 10.7 10.7 10.7 10.7 10.7 10.7 10.7		$ \begin{array}{c} 0 \\ 1 \\ 0 \\ 0 \\ 0 \\ 0 \\ 0 \\ 0 \\ 0 \\ 0 \\ 0 \\ 0$	$\begin{array}{c} A & TO \\ 0 & 1 \\ 0 & 0 \\ 0 & 1 \\ 0 & 0 \\ 1 \\ 1 \\ 0 \\ 1 \\ 0 \\ 1 \\ 2 \\ 2 \\ 2 \\ 2 \\ 2 \\ 2 \\ 2 \\ 2 \\ 3 \\ 0 \\ 1 \\ 3 \\ 2 \\ 2 \\ 2 \\ 3 \\ 0 \\ 1 \\ 3 \\ 2 \\ 2 \\ 2 \\ 3 \\ 0 \\ 1 \\ 3 \\ 3 \\ 0 \\ 1 \\ 3 \\ 3 \\ 0 \\ 1 \\ 3 \\ 1 \\ 3 \\ 1 \\ 3 \\ 2 \\ 2 \\ 2 \\ 2 \\ 3 \\ 1 \\ 3 \\ 1 \\ 3 \\ 1 \\ 3 \\ 1 \\ 1 \\ 1$	Blk 0 0 1 1 2 0 1 1 2 1 5 0 0 1 3 0 1 3 0 1 0	Stl 1 0 1 3 0 0 2 2 2 2 0 1 0 0 2 3 0 1 4	9 24 31 32 15 28 23 16 23 18 17 23 12 16	Avg 12.0 10.5 15.0 21.6 20.5 21.6 21.8 21.1 21.3 21.0 20.7 20.8 20.7 20.8 20.2 19.9 20.2 19.9 20.2 19.7 19.8 19.2		POIN FG M FG A FG%: 3FG I 3FG A 3FG FT M	ADE: TT: 20 .813 MADE ATT: 4 6: 1.00 ADE: T: 17	2 vs. 13 a (13- (13- (13- (13- (13- (13- (13- (13-	Okla. at AFA JSF (2 16) at vs. US vs. US USC 2-2) at s. Okl oming Vyom	SC, at ara (20 (2004) t Santa (20 a. St. g (2004) ing (20	(2003) (2003) (04) (04) (04) (vs. (4) (04)
UNIX SAN DIEGO STATE Totals ARAUJO VS. Wyoming	01/07/0 2/09/0 Games -	14 * 14 * 21	31 27 625	9 16 3 4 145 254 19 39	.563 .750 .571	0 0 7 2	1 .00 3 .00 2 .00 24 .25 2 1.00	0 0 0 1 02 92 1	0 2 27	.000 .500	3 1 2 66 14	10 13 4 6	10.2 10.2 10.2 8.3	3 4 61	0 0 2 2	1 3 4 1 4 72 5 11	1 0 20 3	4 3 31 6	18 7 389	19.1 19.1 18.5 18.5 17.7		REB: ASSI STEA BLOC	17 at STS: LS: 5 KS: 5	SDS San vs. (4 at vs. S at A 5 vs.	SU (2 Fran Okla. Utah SDSU SA (2 St .N	cisco (2 St. (20 State, J (2004 2003)	2003), 104) 4) (2004)
ARAUJO YEAR-BY YEAR GP GS 2002-03 32 32 2003-04 21 21	MIN 802 2	ST/ AVG 25.1 29.8	ATS FG 155 145	FGA 278 254	PCT .558 .571	3FG 3 7	FGA 11 24	PCT .273 .292	FT 70 92	FT/ 109 127	9.6	PCT (142 124	DFF 91 66	DEF 195 149	TOT 286 215) 1	PF 18 61	F0 7 2	A 38 24	AVG 1.2 1.1	T0 94 72	BLK 15 20	STL 45 31	PTS 383 389	AVG 12.0 18.5	





www.byucougars.com

JARED JENSEN / 6-9 • 250 • junior • forward/center

SEASON NOTES: He returned for the past two games after missing the prior three games due to a back sprain he suffered against Wyoming in Provo ... He missed the first game of his career at Air Force after playing in 78 straight games for BYU, including 58 starts ... In part due his recovery from an earlier hand injury, he has seen more limited playing time this season, topping more than 20 minutes in a game only three times after averaging 20 minutes or better his first two years ... He played 22 minutes vs. CSU, scoring 8 points and equaling a career-high 10 rebounds ... His 10 points at Utah State is is first double-figure game of the year ... Last year BYU had a 10-1 record when he reached double figures ... Finishes well when given the opportunity, shooting 58 percent from the floor for his career.

PRESEASON CAPSULE: Jensen is an all-conference candidate who earned All-MWC honorable mention in 2002-03 ... A talented offensive player in the low-post, he can receive almost any entry pass with exceptionally soft hands ... He earned MWC Co-Freshman of the Year honors in 2001-02 when he finished first in the Mountain West Conference with a team-leading 59.1 field goal percentage (sixth single-season best percentage in school history) ... Although he did not get as many touches as Rafael Araujo, Jensen took advantage of his opportunities last year, shooting .574 on the year to finish fourth on the team in scoring (7.5) ... He also was fourth in rebounding (3.3) ... He was fourth on the team in scoring and rebounding at 8.6 points per game and 3.5 rebounds per contest his freshman season ... Starting both years at BYU, he came to the Cougars as the most prized high school recruit from the state of Utah, earning the 2001 Desert News Mr. Basketball Award, scoring 25.8 points and pulling down 13 rebounds per game at Fremont High School.

SUMMER TOUR IN AUSTRALIA: Jensen averaged 7.0 ppg, 6.7 rpg, 0.5 apg and 0.3 spg in 21.4 minutes.

SOPHOMORE (2002-2003): Jensen was All-MWC honorable mention in 2002-03 ... was fourth on the team in scoring (7.5) and fourth in rebounding (3.3) ... had 11 double figure scoring games ... started in 25 games ... had a season-high 19 points at UNM, making a career-best 7 field goals on 10 attempts ... had 18 points in 18 minutes on 6-for-6 shooting vs. Rice (first Cougar in nearly two years to be perfect with at least six attempts - Jake Shoff later went 6-6 vs. Pepperdine) ... scored 7 straight points vs. Rice to give BYU a 13-point lead as part of an 18-1 first-half run that blew open the game ... had his fourth straight double-digit scoring game at ASU and got BYU going early with 10 first-half points ... shot 50 percent or better in all but 8 games ... shot .574 on the year, which is the 13th best single-season percentage in shool history ... had the sixth best mark last year (.591) ... scored 12 points with 6 boards at UNLY, one of the few Cougars to have a good offensive game in Las Vegas ... played a career-low 5 minutes at AFA and did not attempt a field goal for the first time in his career (later had no attempts vs. UNM).

SFRESHMAN (2001-2002): Jensen was named MWC Co-Freshman of the Year by the league's head coaches along with Wyoming's Jason Straight ... started 25 times while appearing in all 30 games as a true freshman ... finished first in the Mountain West Conference with a team-leading 59.1 field goal percentage, the sixth best percentage in school history ... was fourth on the team in scoring and rebounding at 8.6 points per game and 3.5 rebounds per contest ... averaged 10.2 points per game during league play ... recorded 13 double-figure scoring games, including perhaps the best game of his young career when he scored a career-high 20 points at Air Force, going 6-10 from the floor and 8-9 from the line while adding 7 rebounds and 2 steals ... had 18 points in 21 minutes at Colorado State ... was second on the team in free throw percentage, making 84.5 percent of his 97 attempts ... only top two scorers Travis Hansen and Mark Bigelow made more free throws ... had a career-best free throw percentage twice, including his 8-8 performance at Colorado State

... had a categorist reaction of the first categorist raises and wark bigerow nade more the first categorist reaction of the first categorist raises and wark bigerow nade more first categorist raises and wark bigerow nade more first categorist raises and wark bigerow nade more first categorist. The first categorist raises and wark bigerow nade more first categorist raises and wark bigerow nade more first categorist. The first categorist raises and wark bigerow nade more first categorist. The first categorist raises and wark bigerow nade more first categorist. The first categorist raises and wark bigerow nade more first categorist. The first categorist raises are benefit with 13 points, 10 rebounds vs. CS Northridge ... also had a categorist. The boards vs. Creighton ... led the team with 50 offensive rebounds (1.7 per game) ... averaged 20 minutes per game on the season ... played 20-plus minutes in 15 games ... played a season-high 32 minutes at UC Santa Barbara. **BEFORE BYU:** Jensen earned the 2001 Deseret News Mr. Basketball Award after scoring 25.8 points and pulling down 13 rebounds per game as a senior at Fremont High School ... averaged 17 points and 10 rebounds per game as a junior when he also earned Salt Lake Tribune and Deseret News All-State honors ... earned Ogden Standard Examiner All-Area recognition three years and was the Standard Star player four times ... played center in high school as a four-year starter ... named team MVP ... was academic all-state and graduated with highest honors with 3.996 GPA ... coached by Bernie Graziano.

PERSONAL: Born March 1983 in Ogden, Utah ... parents are Arnold and Ruth Jensen ... started as a young child playing basketball with his parents ... recruited by Stanford, Utah, Weber State ... construction management major.

Jared Jensen – 2	2003-	-04 G	am	e-by	-Ga	me																		CAI	REE	RH	IGHS	5:	
Opponent SOUTHERN UTAH UNIVERSI at California UTAH VALLEY STATE COLLE at California at BOISE STATE vs Oklahoma State University WESTERN ORGON SOUTHERN CALIFORNIA WEBER STATE UNIVERSITY at Utah State vs Idaho State at NC State UNIPACK AL NO STATE UNIV OF WYOMING at AIF FORC at NC State Wolfpack at NC State Wolfpack at AIF FORC at AIF State UNIV OF WYOMING at AIF FORC at Utah UNIV SAN DIEGO STATE	GE	11-2: 11-20 11/29 12/0 12/10 12/10 12/12 12/20 12/20 12-2: Dec	3-03 2/03 2/03 3/04 4/04 4/04 3/04 3/04	S Mir * 16 * 21 16 8 5 12 * 16 * 23 * 12 * 16 * 23 * 12 * 16 * 23 * 12 * 16 * 23 * 12 * 16 * 21 * 16 * 23 * 12 * 16 * 12 * 16 * 12 * 16 * 12 * 17 * 16 * 12 * 16 * 12 * 17 * 16 * 12 * 17 * 16 * 12 * 17 * 16 * 12 * 16 * 12 * 17 * 16 * 12 * 17 * 16 * 12 * 16 * 12 * 16 * 12 * 17 * 16 * 12 * 16 * 12 * 17 * 16 * 12 * 17 * 17 * 17 * 17 * 17 * 17 * 17 * 17	() () () () () () () () () () () () () ($\begin{array}{cccccccccccccccccccccccccccccccccccc$	Pct 1.000 .000 .750 .000 .667 .333 .333 .714 .660 .000 1.000 .200 .500 .667 1.000 .000		0. 0 0. 0 0. 0 0. 0 0. 0 0. 0 0. 0 0. 0	00 2 00 2 00 2 00 2 00 2 00 2 00 2 00 2		Pct .667 1.000 1.000 .500 .500 .500 .500 .000 .600 .000 .755 1.000 .000 .800 .000	$\begin{array}{cccccccccccccccccccccccccccccccccccc$	Def 2 1 0 0 0 3 3 0 0 1 1 8 1 2 2	$\begin{array}{c} 2 \\ 2 \\ 1 \\ 1 \\ 0 \\ 1 \\ 3 \\ 4 \\ 1 \\ 2 \\ 1 \\ 2 \\ 1 \\ 10 \\ 1 \end{array}$	2.0 2.0 1.7 1.5 1.2 1.2 1.4 1.8 1.7 1.6 1.6 1.6 1.6 1.6 1.6 2.1 2.1	$\begin{array}{c} F & FO \\ 1 & 0 \\ 2 & 0 \\ 1 & 0 \\ 2 & 0 \\ 1 & 0 \\ 0 & 0 \\ 3 & 0 \\ 3 & 0 \\ 3 & 0 \\ 3 & 0 \\ 3 & 0 \\ 1 & 0 \\ 2 & 0 \\ 1 & 0 \\ 2 & 0 \\ 2 & 0 \\ 1 & 0 \\ 2 & 0 \\ 2 & 0 \\ 2 & 0 \\ 1 & 0 \\ 2 & 0 \\ 2 & 0 \\ 1 & 0 \\ 2 & 0 \\ 1 & 0 \\ 2 & 0 \\ 1 & 0 \\ 2 & 0 \\ 1 & 0 $	A 0 1 0 0 0 1 0 0 0 1 0 0 0 0 0 0 0 0 0	TO BI 1 2 1 1 1 0 0 0 1 0 2 0 1 2 0 4 0 1 0 1 0 1 0 2 0 1 2 0 1 2 0 1 2 0 1 1 0 0 1 0 2 0 1 0 1 0 1 0 1 0 1 0 1 0 1 0 1	k Stl 0 0 0 1 0 0 0 0 0 0 0 0 0 0 0 0 0 0 0 0 0 0 1 0 0 0 0 0 0 0 0 0 0 0 0 1 0 0 0 0 0 0 0	4 2 8 1 5 3 3 10 7 6 3 4 2 8 4 2 8 4	Avg 4.0 3.3 4.5 3.8 4.4 4.7 4.8 4.7 4.6 4.4 4.7 4.6		FG I FG / FG% 3FG 3FG FT M FT / FT / FT 9 REE	MADI ATT: 6: 1.0 MAI ATT: %: MADE ATT: 6: 1.0 3: 10	E: 7 a 10 (3 00 (6 DE: E: 9 v 12 vs 000 (a CS vs. C	at UN times 3-6) v: - s. SDS 8-8) v SU (2) SU (2)	s) last a s. Rice SU SU s. AF A, 202) 004),	t UNM
Totals				8 245	25	5 47	.532	0	0.0	00 20	36	.722	13	26	39 3	2.2 4	4 1	3	17	62	76	4.2			0			(2002) Diego S	tate
JENSEN VS. Wyoming		Game	s - 5	4 16.	2 11	1 22	.500	0	0.0	00 4	8 10	.800) 4	5	91	1.8 1	62	0	2	2 2	30	6.0		STE BL0	ALS: CKS:	2 (5 2 (f S: 32	times four ti 2 (3 ti	s) last v	s. CSU t at
JENSEN YEAR	-BY-'	YEAF	R S1	TAT	5																		J L			_			
YEAR GP	GS	MIN	AVG	F	G F	GA	PCT	3FG	FGA	PC	Т	FT	FTA	PCT	0FF	DE	FΤ	0T	AVG	PF	FC	A	AVG	Т0	BLK	STL	PTS	AVG	
2001-02 30	25	599	20.0	8	8 1	49	.591	0	0	.00	0	82	97	.845	50	5	6 1	06	3.5	73	3	6	0.2	27	13	18	258	8.6	
2002-03 32	25	693	21.7	8	1 1	41	.574	0	0	.00	0	77	96	.802	39	6	6 1	05	3.3	99	6	5 14	0.4	32	9	8	239	7.5	
2003-04 18	8	245	13.6	2	5	47	.532	0	0	.00	0	26	36	.722	13	2	6	39	2.2	44	1	3	0.2	17	6	2	76	4.2	





MIKE HALL / 6-3 • 205 • junior • guard

SEASON NOTES: Hall scored 20 points, adding 5 rebounds and a career-best 5 steals vs SDSUMonday, getting a 16-0 BYU run rolling in overtime by taking the OTtip all the way in for a dunk ... He has reached double figures in 13 of 21 games and has shot 50 percent or better in 11 games ... He reached double-digits in nine of the first 11 games, also shooting 50 percent from the floor or better in nine of the first 11 contests, including topping 60 percent four times ... He has reached double figures four times in the last 10 games, scoring 16 vs. UNLV, totaling a teamhigh 15 points at SDSU, sharing team-high honors with a 21-point effort at New Mexico, and scoring a team-leading 20 vs. SDSU ... He shoots 46.9 percent on the year ... He did not make a field goal for the first time this year and scored a season-low 2 points at Air Force ... Put down crowd-pleasing alley-oop slam from Mark Bigelow to stave off a Wyoming rally and build BYU momentum going into the half ... Had 3 steals and scored 9 points vs. CSU ... Made season-high 3 treys at Santa Clara ... Scored career-high 22 points vs. Weber State on 8-of-12 shooting ... Third on the team in rebounding and scoring ... Strong offensive rebounder.



PRESEASON CAPSULE: A 6-foot-3 guard from San Bernardino, Calif., Hall is a transfer from Dixie State College entering his first year at BYU as a junior ... A first-team NJCAA All-American, he will play a role replacing the position vacated by graduated All-MWC guard Travis Hansen, who has signed with the Atlanta Hawks after selected in the NBA Draft ... Last season Hall earned Scenic West Athletic Conference and NJCAA Region

18 Player of the Year accolades and Region 18 Tournament MVP honors on his way to being recognized as a first-team NJCAA All-American ... An unselfish, team-oriented player, Hall is an aggressive, slashing offensive scorer, strong rebounder and solid defender.

BEFORE BYU (Dixie State College): Hall earned Scenic West Athletic Conference and NJCAA Region 18 Player of the Year and Athlete of the Year accolades and Region 18 Tournament MVP honors on his way to being recognized as a first-team NJCAA All-American ... led the Rebels to a 30-6 record and No. 3 national finish at the NJCAA Championships in Hutchinson, Kan. ... his 64 steals (1.8 spg) led the Rebels ... was the team's top scorer (15.5 ppg) while adding 5.1 rebounds and 2.3 assists ... shot 49.5 percent from the floor overall, including 23 threes on 31.1 percent shooting behind the arc ... shot 66.2 percent from the free throw line ... led Dixie in scoring 17 times while reaching double figures in 31 of 36 games ... topped 20 points on 10 occasions, including a 25-point effort against Utah Valley State College to lead the Rebels to the NJCAA Region 18 Tournament title ... recorded game highs of 28 points, 12 rebounds and seven assists and achieved three double-doubles ... led the team in steals in 14 times, assists 10 times, blocks nine times and in rebounds five times ... coached by Jeff Kidder.

(Pepperdine): Hall began his college career at Pepperdine University in 2000-2001, playing 18 games for Jan van Breda Kolff in his final season coaching the Waves ... recorded season highs of 10 points and three rebounds for the 22-9 Waves while playing 4.7 minutes per game and averaged 1.8 points and 0.9 rebounds ... spent a redshirt year at Utah Valley State College before transferring to Dixie after a coaching change at UVSC.

(Pacific High School): Hall was first-team all-state and all-league ... named league and team MVP ... averaged 23 points, six rebounds and 3 assists per game ... scored single-game high of 40 points ... a four-year letterwinner ... coached by Scott Smith.

PERSONAL: Born August 1982 in San Bernardino, Calif. ... parents are Clarance and Sharon Hogue ... brother Marcus Hall ... said he chose BYU because of good coaches, perfect fit for his position, good school, great community and fan support ... said the most influential people in his sports career are his stepfather and mother ... recreation management major.

Mike Hall – 2003-04	Game-I	oy-Ga	me																				YU CAREER HIGHS:
Opponent SUUTHERN UTAH UNIVERSITY at California UTAH VALLEY STATE COLLEGE at BOISE STATE volume State University WESTERN ORECON SOUTHERN CALIFORNIA WEDER STATE UNIVERSITY at Utah State vs Idaho State at Santa Clara SAINT MARYS COLLEGE SAINT MARYS COLLEGE at NC State Wolfpack at SAN DIEGO STATE UNIV OF WYOMING at AF force at URA thew Mexico at Utah UNIV	Date 11.21.03 11.26.03 11/2903 12/2003 12/1003 12/1003 12/2003 12/2003 12/2003 12/2003 12/2003 12/2003 12/2003 12/2003 12/2003 12/2003 12/2004 12/2004 12/2004 12/2004 12/2004 12/2004 12/2004 12/2004 12/2005 12/2000	GS Min 27 26 33 26 27 26 27 26 27 20 33 27 20 33 32 29 30 32 32 32 33 32 33 32 33 32 33 32 33 32 33 32 33 32 32	$\begin{array}{c} \text{TOTAL}\\ \text{FG FCA}\\ 7 & 8\\ 7 & 13\\ 7 & 14\\ 2 & 4\\ 3 & 8\\ 5 & 9\\ 2 & 6\\ 8 & 12\\ 6 & 10\\ 6 & 2\\ 9\\ 4 & 8\\ 2 & 6\\ 1 & 4\\ 5 & 11\\ 3 & 8\\ 0 & 3\\ 1 & 4\\ 5 & 11\\ 3 & 8\\ 0 & 3\\ 1 & 3\\ 3 & 11\\ 3 & 13\\ 6 & 10\end{array}$	Pct .875 .538 .500 .500 .550 .556 .333 .667 .600 .667 .500 .667 .220 .250 .455 .333 .375 .500 .607 .500 .607 .500 .500 .607 .500 .607 .500 .607 .500 .607 .500 .607 .500 .607 .500 .607 .500 .607 .500 .607 .500 .607 .500 .607 .500 .607 .607 .600 .607 .600 .607 .500 .607 .600 .607 .500 .607 .500 .607 .600 .607 .600 .607 .600 .607 .600 .607 .600 .607 .600 .607 .600 .607 .600 .607 .600 .607 .600 .607 .500 .607 .500 .607 .500 .607 .600 .607 .600 .607 .500 .607 .500 .607 .500 .607 .500 .607 .500 .607 .500 .607 .500 .607 .500 .607 .600 .607 .500 .607 .500 .607 .500 .607 .500 .607 .500 .607 .500 .607 .000 .607 .500 .000 .607 .000 .607 .000 .222 .200 .000 .227 .000 .000 .227 .000 .233 .337 .373 .375 .237 .000 .227 .000 .000 .000 .000 .000 .00	$\begin{array}{c} 3\text{-PTS} \\ 3\text{FG} \ \text{FGA} \\ 1 \ 1 \\ 0 \ 2 \\ 1 \ 4 \\ 0 \ 0 \\ 0 \\ 1 \ 4 \\ 0 \\ 2 \\ 1 \\ 4 \\ 1 \\ 3 \\ 0 \\ 1 \\ 2 \\ 1 \\ 2 \\ 1 \\ 3 \\ 0 \\ 1 \\ 2 \\ 0 \\ 1 \\ 2 \\ 0 \\ 0$	Pct 1.000 .000 .250 .000 .250 .333 .000 .000 .600 .500 .000 .667 .333 .000 .000 .667 .000 .667 .000 .000	FT 1 3 4 4 3 3 3 4 5 3 3 3 2 0 2 3 2 0 2 5 2 10 8	FTA 1 35 5 4 3 7 5 4 3 2 2 2 4 4 0 2 8 2 10 9	Pct 1.000 1.000 .800 .750 1.000 .750 1.000 1.000 1.000 .500 .000 1.000 .500 .000 1.000 .825 1.000 .825 1.000 .889	REB Off 5 1 6 0 1 5 2 3 1 1 3 1 1 0 1 2 2 1 1 0 3 2	OUND2 Def 1 2 2 1 2 1 2 1 2 1 2 1 2 2 3 0 3 2 3 2 0 1 1 1 1 1 1 2 3 2 3 2 0 3 2 3 2 0 3 2 3 2 3 2 3 2 3	S Tot 6 3 8 1 3 6 3 5 3 6 1 4 2 2 2 1 4 5 5	Avg 6.0 5.7 4.5 4.2 4.3 4.4 4.4 4.4 4.1 3.9 3.9 3.9 3.9 3.9 3.3 5 3.5 3.6	PF 1 0 4 1 3 4 2 1 1 3 0 3 1 4 0 3 1 1 2 4 0 2 4 0 2 4 1 1 2 4 1 2 4 1 1 2 4 1 2 4 2 1 1 2 4 2 1 1 1 2 4 2 1 1 2 4 2 1 1 2 4 2 1 1 2 4 2 1 1 2 4 2 1 1 2 4 2 1 1 1 2 4 2 1 1 1 2 4 2 1 1 1 2 4 2 1 1 1 2 4 2 1 1 1 2 4 2 1 1 1 2 4 2 1 1 1 2 4 2 1 1 1 2 4 2 1 1 2 4 2 1 1 2 4 2 4 2 1 1 2 4 2 4 2 4 2 1 1 2 4 4 4 4 4 4 4 4 4 4 4 4 4	F0 0 0 0 0 0 0 0 0 0 0 0 0 0 0 0 0 0 0	A 1 1 2 0 1 4 3 4 2 2 3 0 1 0 4 2 3 1 2 2	TO 2 1 2 0 2 2 5 1 4 4 6 1 2 3 1 1 1 0 2 1 4	Blk 0 0 1 0 2 0 1 1 0 0 2 0 1 1 0 0 1 0 1 0	Stl 2 2 0 0 1 1 0 2 2 2 0 2 0 2 3 2 2 0 2 1 5	Pts 16 17 19 7 10 13 9 22 5 15 13 5 4 15 9 6 2 21 8 6 2 21 8 6 20	Avg 16.0 16.5 17.3 14.8 13.8 13.7 13.0 14.1 14.2 14.3 14.2 13.4 12.7 12.9 12.6 12.2 11.6 12.1 11.9 12.5	F F 3 3 3 F F F	OINTS: 22 vs. Weber St. (2004) G MADE: 8 vs. Weber St. (2004) G ATE: 14 vs. UVSC (2004) G ATE: 14 vs. UVSC (2004) FG MADE: 3 at SCU (2004) FG ATE: 5 at SCU (2004) FG%: .667 (2-3) at SDSU, at New Mexico (2004) T MADE: 10 vs. UNLV (2004) T ATE: 10 vs. UNLV (2004) T %: 1.000 (10-10) vs. UNLV (2004) 2EB: 8 vs. UVSC (2004)
Totals		19 657	90 192	.469	14 49	.286	68	85	.800	41	34	75	3.6	40	0	40	45	11	31	262	12.5	A	SSISTS: 4 (3 times) last vs. Wyoming (2004)
HALL VS. WYOMING	Games - 1	1 34.0	38	.375	02	.000	0	0	.000	2	0	2	2.0	1	0	4	1	2	2	6	6.0	В	STEALS: 5 vs. SDSU (2004) BLOCKS: 2 vs. WOU, vs. Wyoming (2004) MINUTES: 41 vs. SDSU (2004)



LUIZ LEMES / 6-3 • 180 • senior • combo guard

SEASON NOTES: Lemes leads team with 4.5 assists per game ... Had 11 points, 5 rebounds, 4 assists vs. SDSUMonday ... Became first Cougar with a double-digit assist games since BYU's all-time assist leader Matt Montague in 2002, totaling a career-best 10 assists vs. UNLV, adding nine points ... He did not have an assist for the first game this year vs. Wyoming, but scored 17 points ... Has had eight double-digit points games ... The week of the Cable Car Classic he averaged 15.7 points and 5.3 assists in BYU's three wins, shooting 63 percent from the floor, 64 percent (7-for-11) on threes, and 83 percent from the line ... Had career-best 3 steals and scored 17 points vs. Saint Mary's, including 15 second-half points to key BYU's win ... Had career-high 20 points vs. Idaho State at the Cable Car Classic ... Had with nine assists (also Oklahoma State) and no turnovers against Weber State while going 3-of-4 from the floor and adding one blocked shot and two steals ... Had career-best 8 rebounds vs. USC.

PRESEASON CAPSULE: Lemes could play a significant role for BYU as a senior ... A combo guard and with an excellent understanding of the game, Lemes saw limited action last year behind starter and current Atlanta Hawk Travis Hansen and sixth man Ricky Bower ... He made good contributions when given the opportunity, averaging 8.4 minutes overall in 27 appearances ... He worked hard during the summer and will play a role at the shooting guard position as well as the point ... He transferred from Eastern Oklahoma State College in Wilburton, Okla. where he earned first-team NJCAA All-Region 2 honors and led the Mountaineers to back-to-back Region 2 Tournament runner-up finishes with records of 23-8 and 25-7 ... Played point guard as a freshman before being moved to the wing because of his shooting ability (made 66 threes sophomore season from the wing) ... He will have the opportunity to contribute with his shooting skills in Hansen's absence.

SUMMER TOUR IN AUSTRALIA: Lemes averaged 6.7 ppg, 2.7 rpg, 2.5 apg and 0.7 spg in 23.6 minutes.

JUNIOR (2002-03): Lemes played mostly limited minutes but played a bigger role later in the year ... scored a career-high 9 points in BYU's MWC Tournament game vs. CSU, logging 25 minutes while playing solid defense and going 3-4 from the floor ... was 2-3 for 5 points in the prior game vs. UNM, adding 2 steals and 2 rebounds ... had significant playing time vs. SUU, Pepperdine, Rice, Air Force and New Mexico ... played 18 minutes with 3 points vs. Southern Utah ... scored 7 points vs. AFA in Provo ... played the point vs. Pepperdine and logged 21 minutes, starting the second half after hitting two threes during a 16-7 run to end the first half ... After not taking a shot in BYU's first three games, he logged 20 minutes in the home-opening win over Rice, scoring his first BYU points with 7 on 3-4 shooting ... in that game, he sparked BYU's decisive first-half run vs. Rice when he stole an Owl pass and went the length of the court for a layup for his first bucket ... on the next offensive possession, he connected on his first three-point attempt of the year giving the Cougars a 23-17 lead ... at Creighton, he had one assist and hit his only attempt, a trey, to start a 12-3 Cougar run that included four three-pointers, three by Mark Bigelow, to help BYU regain the lead at 31-30 in the first half ... hit a big shot at Utah to keep BYU close ... stepped up and hit a big jumper at UNM to help the Cougars hold off the Lobos. **BEFORE BYU(EASTERN_OKLAHOMASTATE COLLEGE):** Lemes earned first-team NJCAA All-Region 2 honors in 2001-02 ... led the Mountaineers to back-to-back Region 2 Tournament runner-up finishes with records of 23-8 and 25-7 in his two seasons ... as a freshman averaged nine points playing primarily the point ... played exclusively the wing as a sophomore because of his great shooting ability ... made 66 threes (2.1 per game) in 2001-02 ... led the Mountaineers to back-to-back Region 2 more throw line ... was the team's second-leading scorer at 15.1 points per game ... led the team in steals (2.2) and wa


al title in 1996, 1998 and 1999 ... coached by Adriano Geraldes. (BRAZILIAN JUNIOR NATIONAL TEAM): Played on Brazilian Junior National Team ... helped junior national team win the South America Championship in 1998 and finish third in

the America Junior Championship ... placed eighth in the 1999 World Junior Championship ... coached by Aloisio Ferreira. **PERSONAL**: Born in October 1980 ... native of Sao Paulo, Brazil ... parents are Celso Divino and Regina Inez Campos Lemes ... has three brothers ... father is a head coach in Brazil ... mother is a physical education teacher ... brother Leandro plays basketball at San Jacinto junior college in Texas ... favorite event is World Cup soccer ... recreation management major with physical education minor.

Cuiz Lemes – 2003- Opponent SOUTHERN UTAH UNIVERSITY at California UTAH VALLEY STATE COLLEGE at BOISE STATE vs Oklahoma State University WESTERN OREGON SOUTHERN OREGON WEBER STATE UNIVERSITY at Utah State vs Idaho State at Satta Clara SAINT MARYS COLLEGE	-04 Gam Date 11-21-03 11-26-03 11/29/03 12/2/03 12/10/03 12/13/03 12/20/03 12/22/03 12/22/03 12/22/03 12/22/03 12/22/03 12/22/03 12/22/03 12/22/03 12/22/03 12/22/03 12/22/03 12/22/03 12/22/03 12/22/03 12/22/03 12/22/03 12/20/20 10/20/20 12/20 12/		Min 27 23 21 36 38 21 37 25 35 31 36		TAL	Pct .667 .000 .571 .333 .000 .800 .143 .750 .429 .750 .500 .625	3FG 1 0 1 0 3 0 1 2 3 2 2	B-PTS FGA 2 0 2 0 2 4 4 1 4 5 2	Pct .500 .000 .000 .000 .750 .000 1.000 .500 .750 .400	FT 1 0 6 0 0 2 0 0 5 0 5	FTA 0 9 0 4 0 0 6 0 6	Pct .000 .000 .667 .000 .000 .500 .000 .000 .000 .833 .000 .833	REB0 Off 0 2 1 1 0 2 0 0 0 1 0 0	DUND Def 1 2 1 3 2 3 6 4 3 1 2	S Tot 2 3 4 3 8 4 3 8 4 3 4 1	Avg 1.0 2.5 2.6 2.7 3.4 3.5 3.4 3.5 3.2		FO 0 0 0 0 0 0 0 0 0 0 0 0 0 0	A 5 4 2 3 9 5 8 9 5 6 8 9	TO 1 3 2 2 3 0 3 0 2 5 0 3	Blk 0 0 1 0 1 0 1 0 0	Stl 0 1 2 0 0 2 2 1 2 1 2 3	Pts 5 0 15 4 0 13 2 7 8 20 10 17	Avg 5.0 2.5 6.7 6.0 4.8 6.2 5.6 5.8 6.0 7.4 7.6 84	CAREER HIGHS: POINTS: 20 vs. ISU (2004) FG MADE: 6 vs. ISU, Wyoming (2004) FG ATT: 11 vs. SDSU (2004) FG%: .800 (4-5) vs. WOU (2004) 3FG MADE: 3 vs. WOU, ISU (2004) 3FG ATT: 5 (3 times) last vs. SDSU (2004) 3FG%: .750 (3-4) vs. WOU, ISU
SAINT MARY S COLLEGE at NC State Wolfpack at SAN DIECO STATE COLORADO STATE UNIV OF WYOMING at Air Force at New Mexico at Utah UNIV SAN DIECO STATE Totals	01/02/04 01/07/04 01-12-04 01/17/03 1/19/04 1/24/04 01-26-04 01/31/04 02/07/04 2/09/04	* * * * * * * *	35 33 31 22 32 36 34 30 35 37 655	5 2 1 4 6 1 0 1 2 4 55	8 7 4 7 10 4 4 4 4 10 11 130	.625 .286 .250 .571 .600 .250 .250 .200 .364 .423	2 1 0 2 2 0 0 0 1 2 2 3	4 2 3 4 1 2	1.000 .250 .000 .667 .500 .000 .000 .000 .200 .400	5 0 2 3 1 2 0 4 1 31	6 0 2 4 4 2 0 4 2 4 2 4 3	.833 .000 .000 1.000 .750 .250 1.000 .000 1.000 .500	0 0 0 0 0 0 0 0 1 8	$ \begin{array}{c} 2 \\ 2 \\ 4 \\ 4 \\ 1 \\ 6 \\ 1 \\ 4 \\ 4 \\ 59 \\ 59 \\ 59 \\ 59 \\ 59 \\ 59 \\ 50 \\ 50 \\ 50 \\ 50 \\ 50 \\ 50 \\ 50 \\ $	2 2 4 1 6 1 4 5 67	3.2 3.1 3.0 3.1 3.1 3.0 3.2 3.1 3.1 3.1 3.2 3.2 3.2	2 2 0 1 2 0 0 3 3	000000000000000000000000000000000000000	2 4 2 0 2 4 1 10 4 95	3 3 5 2 1 2 0 4 6 52	1 0 0 0 0 0 0 0 0 0 0 1 5		17 5 2 12 17 3 2 2 9 11 164	8.4 8.2 7.7 8.0 8.6 8.2 7.9 7.6 7.7 7.8 7.8	(2004) FT MADE: 6 vs. UVSC (2004) FT ATT: 9 vs. UVSC (2004) FT %: 1.000 (4-4) vs. UNLV (2004) REB: 8 vs. USC (2004) ASSISTS: 10 vs. UNLV (2004) STEALS: 3 vs. Saint Mary's (2004)
LEMES VS. Wyoming	Games - 2					.545	2	5	.400	3	4	.750	0	5	5	2.5	1	0	0	2	0	3	17	8.5	BLOCKS: 1 (6 times) last vs. SDSU (2004) MINUTES: 38 vs. Okla. St. (2004)

LEMES YE	AR-	BY-Y	/EAR	STAT	ΓS																				
YEAR	GP	GS	MIN	AVG	FG	FGA	PCT	3FG	FGA	PCT	FT	FTA	PCT	0FF	DEF	TOT	AVG	PF	F0	Α	AVG	Т0	BLK STL	PTS	AVG
2002-03	27	0	227	8.4	17	43	.395	7	21	.333	6	9	.667	1	22	23	0.9	18	0	11	0.4	6	2 8	47	1.7
2003-04	21	21	655	31.2	55	130	.423	23	58	.397	31	43	.721	8	59	67	3.2	33	0	95	4.5	52	5 26	164	7.8





KEVIN WOODBERRY / 6-0 • 170 • senior • combo guard

SEASON NOTES: A starter last year (at point guard), he has started five games this year at shooting guard and is primarily coming off the bench playing the shooting guard slot ... Has four double-digit scoring games this year, including 10 points in 14 minutes vs. SDSUMonday ... Made a high-flying, come-from-behind block vs. UNLV to start a BYU fast break and get the crowd going ... He had 8 points on 3-of-3 shooting at UNM, including a soaring, game-tying tipin with 3.8 seconds remaining ... Played a career-low nine minutes vs. Wyoming ... He was 5-of-6 from the floor vs. Weber State ... He has made 23 treys this year, shooting 40 percent behind the arc ... Has tied career-high 2 blocks against both Oklahoma State and USC ... Had career-best 7 assists vs. SUU, adding season-high 14 points.

PRESEASON CAPSULE: Woodberry returns for his senior campaign after starting 26 of 32 games in his first season at BYU last year ... An excellent defender with good speed, he led the team with 46 steals (1.4 spg) while dishing out a team-high 80 assists (2.5 apg) ... He was fifth in scoring at 6.3 ppg ... He made 36 three-point shots (1.1 per game) last year ... He transferred from Dixie State College (St. George, Utah) where he helped the Rebels earn a 34-3 record and the 2002 NJCAA National Championship, earning second-team All-Scenic West Athletic Conference honors after leading the Rebels in assists (3.6), steals (2.0), three-point field goals (73) and free throw percentage (.815) ... He played at Portland as a freshman.



JUNIOR(2002-03): A solid defender, he started in 26 of 32 games and led BYU in assists (2.5) and steals (1.4) ... had his best game at CSU with 17 points, 5 assists and 5 steals ... also had 5 steals with a season-high 6 rebounds at Wyoming ... held Wyoming's Jay Straight to 2-10 shooting ... was effective when guarding Ruben Douglas, the nation's leading scorer, in BYU's MWC Tournament win ... had an 11-point, 5-assist effort at UNM ... struggled with his shot early but finished the year strong ... had 7 double figure scoring games, including three of the last six.

BEFORE BYU(DIXIE_STATE): Woodberry helped Dixie State College (St. George, Utah) to a 34-3 record and the 2002 NJCAA National Championship ... named second-team All-Scenic West Athletic Conference ... led the Rebels in assists (3.6), steals (2.0), three-point field goals (73) and free throw percentage (.815) ... shot 41.2 percent from the floor, including 41 percent on threes, while averaging 11.4 points and 2.9 rebounds per contest ... came to Dixie after sitting out a year after his freshman season at Portland ... coached by Jeff Kidder.

(UNIVERSITY OF PORTLAND): Played in 28 games, including five starts ... had season-high 10 points vs. San Jose State and Loyola Marymount ... had eight points and season-best four assists in 20 minutes vs. Rice ... also had four assists vs. Loyola-Chicago and Loyola Marymount ... grabbed a season-high six rebounds vs. Seattle ... made a three in 16 games, including eight consecutive contests... played 20 minutes or more in nine games ... faced five teams who are on BYU's 2002-03 schedule, including Pepperdine, San Diego, San Francisco, Rice and Idaho State.

(HIGH SCHOOL): Prepped at Trevor G. Browne High School in Phoenix ... coached by Mike Ellsworth ... played for Arizona Stars club team coached by Brad Pinter.

PERSONAL: Born in September 1980 ... a Phoenix, Ariz., native ... mother is Betty Cole ... has two brothers worked in student government in high school ... health science major.

WESTERN OREGON 12/1003 * 16 2 6 333 2 4 500 0 0 0 1 1 1 3 1 0 1 6 7.5 SUTTHERN CALIFORNIA 12/1003 21 5 6 833 3 4 750 2 1000 1 1 1 3 0 4 2 1 1 8.6 WEBERS TATE UNIVERSITY 122303 23 2 3 667 1 2 0.000 0 1 1 1 3 2 0 1 1 0 5 7.9 3 8.6 7.9 3 1 0 0 0 0 0 0 0 0 0 0 3 3 7.5 3 4 7.5 0 0 0 0 0 0 3 3 3 3 3 0 0 0 0 0 0 0 0 0 0 0 0 0 0 1 0	Kevin Woodberry –	Date 11-21-03 11-26-03 11/29/03 12/2/03 12/2/03	GS * *	Min 27 34 29 33 33	*-by- TOTA FGFC 2 2 3 3	AL	Pct .625 .222 .500 .750 .500	3- 3FG F 2 0 2 1	PTS FGA 3 6 1 3 3	Pct .667 .333 .000 .667 .333	FT F 2 0 0 0	TA 2 1 0 0	Pct 1.000 .000 .000 .000 .000	REB0 Off 1 0 0 0 0	DUNDS Def 0 3 0 2 0	S Tot 1 3 0 2 0	Avg 1.0 2.0 1.3 1.5 1.2	PF 1 0 4 1 2	F0 0 0 0 0	A 7 0 3 1 3	T0 2 2 2 3 1	Blk 0 1 0 2	Stl 1 1 1 2	Pt	4 1 3 1 4	Avg 14.0 10.0 8.0 7.8	CAREER HIGHS: POINTS: 17 at CSU (2003) FG MADE: 6 at CSU (2003) FG ATT: 13 vs. St. Bon. (2003) FG%: .833 (5-6) vs. Weber St. (2004)
W00DBERRY VS. Wyoming Games - 3 2 21.0 2 9 .222 1 6 .167 0 0 .000 3 6 9 3.3 5 0 5 5 0 7 5 1.7 REB: 6 vs. Air Force, at Wy (20 ASSISTS: 7 vs. SUU (2004 STEALS: 5 at Wyoming, at BLOCKS: 2 (3times) bast v USC MINUTES: 36 vs. CSU (20 ASSIST)	WESTERN ORECON SOUTHERN CALIFORNIA WEBER STATE UNIVERSITY at Utah State vs Idaho State vs Idaho State SAINT MARYS COLLEGE at NC State Wolfpack at SAN DIEGO STATE COLORADO STATE UNIV OF WYOMING at Air Force at New Mexico at Utah UNIV	12/10/03 12/13/03 12/20/03 12/23-03 Dec. 29 Dec. 30 01/02/04 01/07/04 01/17/03 1/19/04 1/24/04 01/31/04 02/07/04	*	16 21 23 21 21 19 32 10 18 9 17 24 21 11			.333 .750 .833 .667 .286 .167 .000 .333 .000 .000 .000 .000 1.000 .250 .500		6 5 0 3 0 1 1	.500 .750 .750 .500 .167 .200 .000 .333 .000 .000 .000 .000 1.000 .000	2 0 0 0 2 0 0 0 0 0 0 0 0 0 0 0 0 0		.000 1.000 .000 .000 .000 .000 .000 .00				$\begin{array}{c} 1.3 \\ 1.3 \\ 1.4 \\ 1.3 \\ 1.5 \\ 1.7 \\ 1.7 \\ 1.8 \\ 1.9 \\ 1.9 \\ 1.8 \\ 1.7 \\ 1.6 \\ 1.6 \\ 1.6 \end{array}$	2 3 2 2 2 2 2 2 2 2 2 2 2 2 2 2 2 2 2 2				0	3 0 0 0 1 0 0 0 0 1 0 1 0		55325000	7.5 8.0 8.6 8.2 7.9 7.5 7.0 6.8 6.4 5.9 5.6 5.2 5.4 5.2 5.1	Weber St (2004) 3FG ATT: 9 at San Fran. (2003) 3FG%: .750 (3-4) vs.USC (2004), vs. Weber State (2004) FT MADE: 4 (3 times) last vs.
WUUUUUUUUUUUUUUUUUUUUUUUUUUUUUUUUUUUUU	Totals		5	454	39	89	.438	23	57	.404	10	16	.625	7	25	32	1.5	31	0	34	24	8	14	11	1	5.3	(2003) REB: 6 vs. Air Force, at Wyoming
W00DBERRY YEAR-BY-YEAR STATS	WOODBERRY VS. Wyoming	Games - 3	2	21.0	2	9	.222	1	6	.167	0	0	.000	3	6	9	3.3	5	0	5	5	0	7	ł	5	1.7	(2003) ASSISTS: 7 vs. SUU (2004) STEALS: 5 at Wyoming, at CSU BLOCKS: 2 (3times) kst v USC (2004) MINUTES: 36 vs. CSU (2003)
WOODBERRY YEAR-BY-YEAR STATS																											
YEAR GP GS MIN AVG FG FGA PCT 3FG FGA PCT FT FTA PCT OFF DEF TOT AVG PF FO A AVG TO BLK STL PTS AVG																											

41

10

.404

57

68 .603

16 .625

6 65 71 2.2 52 0

7

25 32



2002-03

2003-04

32 26

21 5

822 25.7

454 21.6


62 175

39 89

.354 36 113 .319

.438

23



8 46 201

8 14 111 5.3

6.3

80 2.5 57

24

34 1.6

31 0

1.5

MIKE ROSE / 6-2 • 180 • freshman • combo guard

SEASON NOTES: Rose can provided instant offense ... He set new BYUthree-point record with 8 treys against Southern Utah in his college debut, totaling 26 points ... He had 14 points, hitting 5 threes, against Western Oregon ... He was a perfect 4-for-4 from the floor, including 3-of-3 on treys for 11 points in nine minutes vs. USC ... He scored 10 points, all in his 11 first-half minutes when he made 3-of-4 treys, and played 22 minutes vs. CSU ... scored 9 points in 19 minutes at Air Force ... He has made 23 threes this year, tied for second on the team ... He is shooting .460 from behind the arc, which ranks third among MWCplayers.

PRESEASON CAPSULE: Rose is an excellent shooting combo guard out of Spring Woods High School in Houston Texas ... A strong scoring threat, he has range well beyond the three-point arc, can create his own shot and score off the dribble ... He shot 48 percent on threes while leading all Texas 5A schools with 108 treys ... He averaged 21.8 points, 4.5 rebounds and 5.0 assists his senior season playing both the point and shooting guard positions ... He utilizes a 37-inch vertical to shoot over taller defenders with a quick release at top of his leap and can dunk off either foot ... He has played with and against many of the nation's top players as a four-year member of the Houston Hoops AAU team ... He could have an impact in his first season after deciding not to redshirt.

BEFORE BYU (Spring Woods HS): A four-year varsity starter, Rose averaged 21.8 points (5th in the All-Greater Houston Area), 4.5 rebounds and

5.0 assists as a senior splitting time between the point (15 games) and shooting guard (20 games) positions at Spring Woods High School in Houston ... being the team's biggest threat, he was moved from the point to the shooting guard spot to keep teams from double-teaming him at midcourt ... shot 52 percent from the floor, including 48 percent from three point range while leading Texas 5-A schools with 108 treys ... a preseason All Greater Houston First Team selection, he was named second-team All-State and first-team All-District 21 and first-team All-Region as a senior ... team MVP his junior and senior seasons, he was a three-time first-team All-District 21 5A selection after being named District 21 Freshman of the Year ... was the District 21 Don Coleman Scholarship winner ... his team finished 20-15 his final season ... helped team to second-place District 21 finishes as a sophomore and junior ... averaged 16.3 points, five rebounds and three assists playing shooting guard as a junior ... lettered in track once and was a four-time letterwinner in golf, earning team MVP honors his senior season;

(Houston Hoops AAU): Rose played four years on the Houston Hoops summer AAU team that features some of the nation's top recruits ... As the team's starting shooting guard, Rose averaged 14 points and helped the team earn a No. 1 national rating for much of the summer of 2002.

PERSONAL: Rose was born Oct. 18, 1984 ... parents are Gordon and Sharon ... has two brothers, Greg (21) and Jordan (16) ... ranked sixth in his class of 365 seniors ... was recruited by Houston, St. Louis, Utah State, Colorado State, Texas Christian, Texas A&M, Tennessee and Illinois ... is the nephew of BYU Associate Head Coach Dave Rose ... open major.

Mike Rose – 2003-0)4 Game-	by-Ga	ame]
1			TOTAL		2	PTS					REBO		2										
Opponent	Date	GS Min	FG FG				Pct	FT F	TΛ	Pct		Def	Tot	Avg	PF I	70	А	TO	Blk	Stl	Pts	Avg	
SOUTHERN UTAH UNIVERSITY	11-21-03	22	9 10		8	13	.615	0	0	.000	1	1	2	2.0		0	6	1	0	1	26	26.0	
at California	11-26-03	- 4	ŏ		ŏ	0	.000	ŏ	ŏ	.000	Ô	Ô	õ	1.0	ŏ	ŏ	ŏ	2	ŏ	Ô	~ŭ	13.0	
UTAH VALLEY STATE COLLEGE	11/29/03	13	1 i		ŏ	ĭ	.000	ŏ	ŏ	.000	ŏ	ĭ	ĭ	1.0	ŏ	ŏ	ŏ	$\tilde{2}$	ŏ	ŏ	2	9.3	
at BOISE STATE	12/2/03	10	0 4		õ	2	.000	Õ	Ő	.000	õ	Ō	Ō	0.8	Õ	Õ	Õ	Ő	Õ	1	Ö	7.0	
vs Oklahoma State University	12/06/03	DNP -	coaches de	cision																			
WESTERN OREGON	12/10/03	18	5 10	.500	4	5	.800	0	0	.000	1	4	5	1.6	1	0	0	0	1	0	14	8.4	
SOUTHERN CALIFORNIA	12/13/03	9	4 4		3	3	1.000	0	0	.000	0	0	0	1.3	1	0	0	1	0	0	11	8.8	
WEBER STATE UNIVERSITY	12/20/03	8	0 1		0	2	.000	1	3	.333	0	2	2	1.4	1	0	0	0	0	0	1	7.7	
at Utah State	12-23-03	5	1 1		1	2	.500	0	0	.000	0	0	0	1.3	0	0	0	0	0	0	3	7.1	
vs Idaho State	Dec. 29	6	1 3		1	3	.333	0	0	.000	1	1	2	1.3	0	0	0	1	0	0	3	6.7	
at Santa Clara	Dec. 30	1	0 (0	0	.000	0	0	.000	0	0	0	1.2	0	0	0	0	0	0	0	6.0	
SAINT MARYS COLLEGE	01/02/04	2	0	1 .000	0	1	.000	0	0	.000	0	0	0	1.1		0	0	0	0	0	0	5.5	
at NC State Wolfpack	01/07/04	6	,1 ,1		1	2	.500	0	0	.000	0	0	0	1.0	0	0	0	0	0	0	3	5.3	
at San Diego State COLORADO STATE	1-12-04		coaches de		0	0	r00	1	0	500	0	1	1	1.0	0	0	0	0	0	0	10	5.0	
UNIV OF WYOMING	01/17/03 1/19/04	23 4	3 9		3 0	6 0	.500 .000	1	2 0	.500	0 0	0	0	1.0 0.9	2 2	0	2 0	0 0	0	0	10 0	5.6 5.2	
at Air Force	1/19/04	4 19	2		2	7	.000	3	3	1.000	0	0	0	0.9	ĩ	0	ő	1	ő	0	9	5.2 5.5	
at New Mexico	01-26-04	19		000	õ	ó	.280	0	0	.000	0	0	0	0.9	1	0	1	0	0	0	0	5.1	
at Utah	1-31-04		coaches de		0	0	.000	0	0	.000	0	0	0	0.0	1	0	1	0	0	0	0	J.1	
UNLV	02/07/04	6	0	1 .000	0	1	.000	0	0	.000	1	0	1	0.8	0	0	0	2	0	1	0	4.8	
SAN DIEGO STATE	2/09/04	4	Ő S		ŏ	2	.000	ŏ	ŏ	.000	Ô	ŏ	Ô	0.8		ŏ	ŏ	õ	ő	Ô	ŏ	4.6	
DIE DIE do DIATE	2/00/04	-		.000	0	~	.000	0	0	.000	0	0	0	0.0	0	0	0	0	0	0	0	4.0	
Totals		0 163	27 6	5.415	23	50	.460	5	8	.625	4	10	14	0.8	9	0	9	10	1	3	82	4.6	
[
ROSE VS. WYOMING	GAMES - 1	0 4.0	0 (.000 O	0	0	.000	0	0	.000	0	0	0	0.0	2	0	0	0	0	0	0	0.0	
1																							
1																							
1																							
1																							
1																							

CAREER HIGHS:

POINTS: 26 vs. SUU (2004) FG MADE: 9 vs. SUU (2004) FG ATT: 16 vs. SUU (2004) FG%: 1.000 (4-4) vs. USC (2004) 3FG MADE: 8 vs. SUU (2004) 3FG ATT: 13 vs. SUU (2004) 3FG%: 1.000 (3-3) vs. USC (2004) FT MADE: 3 at AFA (2004) FT ATT: 3 vs. Weber St., at AFA (2004) FT %: 1.000 (3-3) at AFA (2004) REB: 5 vs. WOU (2004) ASSISTS: 6 vs. SUU (2004)

ASSISTS: 6 vs. SUU (2004) STEALS: 1 vs. SUU, at Boise State, vs. UNLV(2004) BLOCKS: 1 vs. WOU (2004) MINUTES: 23 vs. CSU (2004)



www.byucougars.com

JAKE SHOFF / 6-9 • 265 • senior • forward/center

SEASON NOTES: Shoff has had limited minutes while coming back from injuries and getting into playing condition ... played 10 or more minutes in 11 games ... filled void in the middle with Araujo playing only five minutes in the first half vs. SDSU ... scored 4 points (season high for the seventh time this year) and added 4 rebounds, three on the offensive glass, in 15 minutes, taking a season-high 5 shots ... played 12 minutes vs. UNLV, grabbing three boards and scoring one point ... played 16 minutes at Utah with Jared Jensen missing the game, scoring 4 points, including 2-for-2 shooting while adding 3 rebounds ... played 10 minutes with 4 points vs. Wyoming after sitting out vs. CSU due to illness ... tied season-high four points and grabbed five rebounds in 14 minutes vs. SDSU ... had three rebounds, two on the offensive glass, in eight minutes at NCState ... made valuable contribution with four points and four rebounds in 18 minutes vs. Saint Mary's ... played crucial role in a season-high 28 minutes (BYU career best) at Santa Clara, grabbing a career-high 12 rebounds and equaling a season-best four points ... after 12 occasions when he made one steal in a game, Shoff tallied a career-best four thefts against his former team Weber State ... had career-best two blocks vs. USC while adding five rebounds and three points in 12 minutes.

PRESEASON CAPSULE : Shoff could be a significant factor in the post in 2003-04 ... He played in 30 of 32 games with two starts last season despite being hampered all season by a back injury ... A strong rebounder and underestimated offensive player, he shot 61 percent from the floor and averaged three rebounds in his 10 minutes per game last year while adding 2.6 ppg ... He is a transfer from Weber State University (Ogden, Utah) who sat out the 2001-02 season as a redshirt because of NCAA transfer rules ... A strong physical player inside, he was third in the nation in average rebounds per minute played in 2000-01 at Weber State ... Aggressive with good size and agility, he makes an impact on the game even when logging limited minutes ... If further injury problems don't persist, he should play a bigger role for the Cougars in his senior season.

SUMMER TOUR IN AUSTRALIA: Shoff averaged 4.5 ppg, 4.5 rpg, 0.2 apg and 0.8 spg in 15.3 minutes.

JUNIOR (2002-03): Shoff did not practice or play for the better part of the practice season due to back problems ... saw his first action vs. Kansas State and was active, pulling down four rebounds in his 13 minutes ... played in all games but the opener vs. Toledo and vs. Rice ... played double-digit minutes in 13 games ... got a start at Weber State and vs. UConn in the NCAA Tournament ... played a season-high 27 minutes at Wyoming and was key contributor to the win with 10 rebounds and 2-2 shooting ... had 10 boards vs. CSU and also played a key role at CSU, making a key play by going into the stands to save a ball late in the game, allowing BYU to use valuable time off the clock before Shoff finished the possession by drawing a foul and converted a free throw ... had 6 rebounds at CSU ... with starter Rafael Araujo in foul trouble against USD, Shoff scored 4 points with 1 rebound and 1 steal in 9 minutes while playing a key defensive role on USD center Jason Keep, helping hold USD's leading scorer nearly 11 points below his average ... was one of BYU's most effective players at USF, with 9 points, 3 rebounds in 9 minutes, on 2-3 shooting and a perfect 5-5 from the line ... set a personal-best 15 points on 6-for-6 shooting and 5 boards in just 12 minutes vs. Pepperdine.

REDSHIRT (2001-02): Shoff practiced with the team while redshirting due to transfer rules.

BEFORE BYU(WEBER STATE): Shoff started 19 of 28 games as a sophomore last year at Weber State, scoring 7.4 points and pulling down a team-best 6.0 rebounds ... shot 56 percent from the floor ... served a mission for the Church of Jesus Christ of Latter-day Saints to Honduras after his freshman year ... averaged 5.5 points and 4.6 rebounds his freshman season with the Wildcats.


(AMERICAN FORK HIGH SCHOOL): Shoff averaged 16 points, 10 rebounds and four assists his senior year at American Fork High School ... one of three players, including former Cougar teammate Jon Carlisle, to earn Region 4 Tri-Player of the Year honors.

PERSONAL: Born September 1978 in Biloxi, Miss. ... parents are Carl and Mary Ann Shoff... served two-year mission for the Church of Jesus Christ of Latter-day Saints to Honduras ... married the former Emily Criddle Oct. 26, 2001 ... son Zachary Jacob was born July 13, 2003 ... recruited by Utah, Pepperdine, Weber State, San Francisco, Utah State ... recreation management major.

Jake Shoff - 2003-04	Game-	by-Ga	me																		BYU CAREER HIGHS:
Opponent SUTHERN UTAH UNIVERSITY at California UTAH VALLEY STATE COLLEGE at BOISE STATE vs Oklahoma State University WESTERN OREGON SUUTHERN CALLFORNIA WEBER STATE UNIVERSITY at Utah State vs Idaho State at Santa Clara SAINT MARY'S COLLEGE at NC State Wolfpack at SAN DIEGO STATE UNIV OF WYOMING at Air Force at New Mexico at Utah UNIV		GS Min DNP - 0 10	TOTAL FGFGA out injury 0 1 coaches deci 0 0 0 0 0 0 0 0 0 0 0 0 0 0 0 0 0 0 0	.000	3-PTS 3FGFGA 0 0 rom injuries) 0 0 0 0 0 0 0 0 0 0 0 0 0 0 0 0 0 0 0	.000	FT 0 2 1 3 0 0 0 0 0 0 0 0 0 0 0 0 0 0 0 0 0 0	FTA 0 2 4 4 0 0 0 0 1 0 2 2 0 1 0 2 0	Pct .000 1.000 .250 .750 .000 .000 .000 .000 1.000 1.000 .000	REB ⁰ Off 0 1 1 0 0 0 2 3 1 0 0 2 3 1 0 0 2 1 3	0UND Def 0 0 1 0 5 0 0 1 10 4 1 2 1 2 1 2 1		Avg 0.0 0.7 0.8 1.6 1.3 1.1 1.3 1.1 2.4 2.6 2.6 2.8 2.6 2.5 2.6 2.5 2.6 2.7	PF F0 3 0 1 0 2 0 1 0 2 0 5 1 2 0 5 1 2 0 2 0 4 0 0 0 2 0 1 0 2 0 0 1 2 0 0 2 0 0 2 0 0 2 0 1 2 0 0 2 0 0 2 0 0 2 0 0 0 2 0 0 0 1 0 0 0 1 0 0 0 2 0 0 0 1 0 0 0 2 0 0 0 1 0 0 0 1 0 0 0 1 0 0 0 1 0 0 0 0		A TO 1 3 0 0 0 0 0 1 0 0 0 0 1 1 0 1 1 1 0 4 1 1 0 0 0 0 0 0 0 0 0 0 0 0 0 0	0 0 0 2 0 0 0 0 0 0 0 0 0 0 0 0 0 0 0 0	tl 0 0111004000111000000000000000000000000	Pts 0 4 1 3 0 0 0 4 4 0 4 4 0 4 4 1 4	Avg 0.0 0.0 1.3 1.3 1.6 1.3 1.1 1.0 1.3 1.1 1.0 1.3 1.5 1.7 1.8 1.7 1.8 1.7 1.8 1.7 1.8 1.7 1.8 1.7 1.8 1.7 1.8 1.8 1.8 1.8 1.1 1.1 1.1 1.6 1.3 1.3 1.3 1.3 1.3 1.3 1.3 1.1 1.6 1.3 1.1 1.6 1.3 1.1 1.6 1.3 1.1 1.6 1.3 1.1 1.1 1.1 1.6 1.3 1.1 1.1 1.1 1.1 1.1 1.1 1.1 1.1 1.1	POINTS: 15 vs. Pepperdine (2003) FG MADE: 6 vs. Pepperdine (2003) FG ATT: 6 vs. Pepperdine (2003) FG%: 1.000 (6-6) vs. Pepperdine (2003) 3FG MADE: - 3FG ATT: 1 vs. Air Force (2003) 3FG%: .000 (0-1) vs. AFA (2003) FT MADE: 5 at San Fran. (2003) FT ATT: 6 vs. Pepperdine (2003) FT %: 1.000 (5-5) at San Fran. (2003) REB: 12 at Santa Clara (2004)
Totals SHOFF VS. Wyoming	Games - 3	0 204 0 18.0	12 25 6 10	.480 .600	0 0 0 0	.000 .000	9 0	18 4	.500	17 7	31 10	48 17	2.7 5.7	42 2 11 0)	6 15 0 1	4 0	-	33 12	1.8 4.0	ASSISTS: 2 vs. Utah State (2003), vs. Weber State (2004) STEALS: 4 vs. Weber State (2004) BLOCKS: 2 vs. USC (2004) MINUTES: 28 at Santa Clara (2004)

SHOFF YEAF	R-BY	-YE	AR S	бтат	S																					
YEAR (D1 SCHOOL)	GP	GS	MIN	AVG	FG	FGA	PCT	3FG	FGA	PCT	FT	FTA	PCT	0FF	DEF	TOT	AVG	PF	F0	Α	AVG	Т0	BLK	STL	PTS	AVG
1997-98 (Weber St	.) 27	5	433	16.0	57	101	.564	0	1	.000	35	54	.648			123	4.6	64	3	23	0.9	32	5	16	149	5.5
2000-01 (Weber St.) 28	19	475	17.0	74	132	.561	0	0	.000	58	89	.652	62	106	168	6.0	80	1	16	0.6	37	3	10	206	7.4
2002-03 (BYU)	30	2	314	10.4	28	46	.609	0	1	.000	21	33	.636	35	54	89	3.0	46	1	8	0.3	14	0	10	77	2.6
2003-04 (BYU)	18	0	204	11.3	12	25	.480	0	0	.000	9	18	.500	17	31	48	2.7	42	2	6	0.3	15	4	8	33	1.8

Player	Profiles





TERRY NASHIF / 5-10 • 165 • junior • point guard

SEASON NOTES: Nashif has not played in the past three games (mononucleosis) and is listed week-to-week ... He has played double-digit minutes in eight contests ... He started at Air Force and had 2 points, 2 steals and 1 aassist in 13 minutes ... He had a career-best 6 rebounds and added 4 points and 3 assists in only 8 minutes on a sore ankle vs. CSU ... He provided a spark in 12 minutes at SDSUbefore leaving with an injured ankle ... He dished out a career-best 8 assists against Idaho State at the Cable Car Classic in 18 minutes ... He had season-high 21 minutes and 6 points vs. Western Oregon.

PRESEASON CAPSULE: Nashif is a solid floor leader with experience who will compete for playing time at the point ... He has been the primary backup the past two seasons ... He made six starts and averaged 14.7 minutes playing in all 32 games last year after averaging 2.9 minutes in 21 games his freshman season behind senior starter and BYU assist record-holder Matt Montague ... A smart player and good distributor of the ball, he led BYU in assists (3.0) and ranked first among MWC players in Assist/TO Ratio during league games last year ... He averaged 2.2 assists overall while adding 2.1 ppg ... He has a nice shot from three-point range and is perhaps BYU's best ballhandler.

SUMMER TOUR IN AUSTRALIA: Nashif averaged 2.7 ppg, 1.2 rpg, 4.3 apg and 0.3 spg in 19.5 minutes.

SOPHOMORE (2002-03): Nashif played in every game and started in six contests, averaging 14.7 minutes per game ... a good playmaker, in MWC games he led BYU in assists (3.0) and ranked first among MWC players in Assist/TO Ratio ... got his first-ever start vs. Idaho State,

playing 27 minutes, hitting a trey and dishing out 3 assists with 3 rebounds. ...guarding UNLV's Marcus Banks, who went onto become an NBA first-round draft selection, he had career highs of 2 blocks and 7 assists (1 turnover), adding 4 boards in Provo ... set career highs in points (11), FG (3), 3FG (3), 3FGA (3), FG% and 3FG% (3-3), and minutes played (30) at SDSU in BYU's win ... in the win, he helped BYU start fast, hitting three treys as BYU hit its first seven threes of the game ... his 3-3 treys was the first time a Cougar has been perfect on at least three attempts since Daniel Bobik went 4-4 at Memphis in the 2002 NIT ... hit a timely trey in the late-going at CSU and silenced UNM fans with a trey after a Ruben Douglas dunk got the crowd going ... tied his career-high 7 assist at UNM without a turnover.

FRESHMAN(2001-02): Nashif was the only true point guard backing up Matt Montague after the loss of Shawn Opunui to injury in the eighth game of the year ... with starter Matt Montague playing a team-high 37 minutes per game Nashif averaged 2.9 minutes while appearing in 21 games ... played one minute or less in nine games ... averaged 0.5 points, 0.4 rebounds and 0.5 assists per game ... equalled his season high playing 10 minutes vs. Southern Utah, recording a high of 3 rebounds ... played 10 minutes against Fort Lewis, and had 2 points and 3 assists ... had 3 points, going 3-6 from the line, while playing five minutes vs. CSUN ... set a career high with 4 points in 4 minutes at Wyoming, going 4-4 from the line, a career-best percentage and personal best in free throws made... scored two points on two free throws in 2 minutes vs. UC Irvine in the NIT First Round victory.


BEFORE BYU: Nashif was honorable mention All-USA by USA Today as a senior at Evergreen High School in Vancouver, Wash. ... lettered three times in basketball (sophomore-senior), twice in football (junior-senior) and once in tennis (senior) ... was named to the first-team all-state tournament team in 1999 while leading all players in assists at the state tournament ...was second-team all-state tournament as a junior ... selected KVAW radio Athlete of the Year and Columbian (Vancouver, Wash.) Player of the Year ... member of the all-league team ... led league in assists ... Evergreen's Defensive Player of the Year ... team captain ... played for Emerald City Pioneers AAU team the summer of 1998 ... was two-time all-league player in football and recognized as member of all-state game team as a senior ... received honors as Evergreen High School Student of the Year and Scholar Athlete of the Year ... maintained 4.0 GPA ... was Student Body President ... coached by John Triplett.

PERSONAL: Born July 1980 in Vancouver, Wash. ... parents are Bruce and Kathy Nashif ... served a mission for the Church of Jesus Christ of Latter-day Saints to Columbia, S.C., returning in July 2001 ... recruited by Harvard and Portland State ... physical education major.

5	8-04 Gam	,																		CAREER HIGHS:
Opponent SUTHERN UTAH UNIVERSITY at California UTAH VALLEY STATE COLLEGE at BOISE STATE so Oklahoma State University WESTERN OR BCON SOUTHERN CALIFORNIA WEBER STATE UNIVERSITY at Utah State so Utah State stata Cara SAINT MARY SC COLLEGE at NC State Wolfpack at SAN DIEGO STATE UNIV OF WYOMING at Air Force at New Mexico at Utah UNIV SAN DIEGO STATE	Date 11-21-03 11-26-03 11/29/03 12/206/03 12/10/03 12/13/03 12/20003 12/20003 12/20003 12/20003 12/20003 01/02/04 01/07/04 01/07/04 01/17/03 1/19/04 01/17/03 1/19/04 01/2-26-04 2-7-04 2-9-04	DNP - c	TOTAL FGFGA 0 1 1 0 0 0 0 0 0 0 0 0 0 0 0 0 1 0 0 1 0 0 1 0 1 0 1 0 0 1 0 1 0 1 0 1 0 1 1 1 0 1 1 1 0 1 1 1 1 1 1 1	.000 1.000 .000	3-PTS 3FGFGA 0 0 0 1 1 0 2 0 0 0 1 2 0 0 0 1 2 0 0 0 1 2 0 0 0 1 3 0 0 0 1 3 0 0 0 1 3 0 0 0 0 1 1 0 2 0 0 0 0 0 1 1 0 0 0 0 0 0 0 0 0 0 0 0 0	Pct .000 1.000 .000 .000 .500 .000 .000 .00	FT F1 0 0 0 0 1 1 0 0 0 0 0 0 0 0 0 0 0 0 0	$ \begin{array}{cccccc} A & P_{C} \\ 0 & .00 \\ 0 & .00 \\ 0 & .00 \\ 0 & .00 \\ 1 & 1.00 \\ 2 & .50 \\ 0 & .00 \\ 2 & .50 \\ 0 & .00 \\ 2 & .50 \\ 0 & .00 \\ 0 & .00 \\ 0 & .00 \\ 0 & .00 \\ 0 & .00 \\ 0 & .00 \\ 0 & .00 \\ 0 & .00 \\ 0 & .00 \\ \end{array} $	$\begin{array}{cccccccccccccccccccccccccccccccccccc$	30UNI Def 3 2 1 0 0 0 0 4 0 0 0 0 0 1 1 0 1 0 1 0 0 0 0	Tot 3 2 1 0 0 4 0 1 0 1 0 1 0 1 0 1 0 1 0 1 0 1 0 1 0 1 0 1 0 1 0 1 0 1 0 0 1 0 1 0 0 1 0 1 0 0 1 0 1 0 0 1 1 1 1 1 1 1 1 1 1 1 1 1	Avg 3.0 2.5 1.2 1.7 1.4 1.2 1.2 1.1 1.1 1.1 1.0 1.3 1.2 1.2	PF FC 5 1 0 1 0 2 0 0 0 1 0 1 0 1 0 1 0 0 0 0 0 0 0 0 0 0	$ \begin{array}{c} 1 \\ 2 \\ 1 \\ 0 \\ 0 \\ 3 \\ 1 \\ 2 \\ 0 \\ 8 \\ 0 \\ 0 \\ 2 \\ 3 \\ 1 \end{array} $	$ \begin{array}{c} 1 \\ 0 \\ 1 \\ 2 \\ 1 \\ 1 \\ 0 \\ 0 \\ 0 \\ 0 \\ 0 \\ 0 \\ 0 \\ 0 \\ 0 \\ 0$	Blk 0 0 0 0 0 0 0 0 0 0 0 0 0 0 0 0 0 0 0	Stl 1 0 1 0 1 0 1 0 1 0 0 0 1 1 0 0 0 0 1 1 0 0 0 0 0 0 0 0 0 0 1 0	Pts 0 3 0 0 0 6 1 0 1 3 0 0 0 2 4 0 2 0	Avg 0.0 1.5 1.0 0.6 1.5 1.4 1.3 1.2 1.4 1.3 1.2 1.1 1.1 1.3 1.3 1.2	POINTS: 11 at SDSU (2003) FG MADE: 3 vs. UCSB, at SDS (2003) FG ATT: 6 vs. UNLV (2003) FG%: 1.000 (3-3) at SDSU (200 3FG MADE: 3 at SDSU (2003) 3FG ATT: 3 at SDSU (2003), vs. ISU at Cable Car (2004) 3FG%: 1.000 (3-3) at SDSU(200 FT MADE: 6 vs. Rice FT ATT: 6 vs. CSUN (2002), R FT %: 1.000 (6-6) vs. Rice
Totals		1 162	6 21	.286	3 13	.231	7	9.77	82	19	21	1.2	20 1	25	10	1	9	22	1.2	REB: 6 vs. CSU(2004)
NASHIF VS. Wyoming	Games - 4	09.0	14	.250	0 0	.000	5	5 1.00	01	0	1	0.3	5 0	7	1	0	1	7	1.8	ASSISTS: 8 vs. Idaho State at Cable Car (2004) STEALS: 3 at AFA BLOCKS: 2 vs. UNLV MINUTES: 30 at SDSU (2003)


NASHIF Y	'EAR	-BY-	YEAF	R STA	TS																					
YEAR	GP	GS	MIN	AVG	FG	FGA	PCT	3FG	FGA	PCT	FT	FTA	PCT	0FF	DEF	TOT	AVG	PF	F0	Α	AVG	Т0	BLK	STL	PTS	AVG
2001-02	21	0	60	2.9	1	3	.333	0	2	.000	9	12	.750	0	9	9	0.4	9	0	10	0.5	9	0	2	11	0.5
2002-03	32	6	470	14.7	21	61	.344	10	26	.385	17	23	.739	5	47	52	1.6	43	0	68	2.1	23	3	18	69	2.2
2003-04	18	1	162	9.0	6	21	.286	3	13	.231	7	9	.778	2	19	21	1.2	20	1	25	1.4	10	1	9	22	1.2





GARNER MEADS / 6-8 • 230 • redshirt freshman • forward

SEASON NOTES: Meads has nine starts this year, including seven of the last eight games ... He is second in field goal percentage among MWC players in league games ... He played a career-best 34 minutes vs. SDSU, scoring a personal-best 19 points on 7-of-11 shooting, including an aggressive one-handed slam through traffic in transition, and added 8 rebounds ... He has played double-digit minutes in 15 games this year, including nine of the last 10 ... He scored 10 points at Utah, all in the first half, and added 5 rebounds, 1 assist, 1 steal and 1 blocked shot while logging 29 minutes ... He came off the bench at Air Force, scoring 5 points and grabbing 5 rebounds in 11 minutes ... He recorded his first double-double with career highs of 13 points and 10 rebounds vs. Wyoming, going 6-for-9 from the floor in 26 minutes ... He went 2-for-3 in 11 minutes vs. CSU, scoring 4 points with 2 rebounds ... He started and played well at SDSU with a 10 points, going 4-of-6 from the floor, along with 4 rebounds in 26 minutes on the floor ... against Oklahoma State he had 7 rebounds, including a key offensive rebound, and 6 points while playing 26 minutes ... After that game he sat out the next game, vs. Western Oregon, and played only five minutes against USC, resting from an injury.



PRESEASON CAPSULE: A heavily recruited McDonald's All-American, Meads saw his first action as a Cougar during the team's summer trip to Australia in August ... He entered his first year with BYU in 2000-01 after selecting the Cougars over Stanford and Utah ... He suffered a punc-

tured-lung injury the first week of practice and ended up deciding to redshirt ... He left to serve a two-year LDS Church mission at the semester, splitting his redshirt season between the fall of 2000 and the winter of 2003 ... He returned from his mission in Edmonton, Alberta, Canada in February 2003 ... He is an outstanding student-athlete who has the potential to be a leader on and off the floor ... He has an opportunity to make an impact on the program this season with his strong work ethic and competitive desire ... He can bang inside but also has a nice mid-range game ... He averaged 21 points, 8.5 rebounds and 6 assists at Brighton HS.

SUMMER TOUR IN AUSTRALIA: Meads averaged 9.3 ppg, 6.0 rpg, 0.3 apg and 1.0 spg in 18.6 minutes.

REDSHIRT (2002-03): Meads had knee surgery after completing high school, which limited his basketball until late summer entering his first year at BYU ... suffered a puncturedlung injury the first week of practice and ended up deciding to redshirt, leaving to serve a two-year LDSChurch mission at the semester.

BEFORE BYU: Three-time all-state forward at Brighton High School ... was named a McDonald's All-American, Parade Magazine Third Team All-American and U.S. Team selection for the Capital Classic ... is one of only four Utah high school players to be invited to play in the McDonald's All-America game ... named the Salt Lake Tribune 5A MVP, Deseret News Utah Mr. Basketball, Gatorade Utah Player of the Year, Rival.com Utah Player of the Year, Utah Tipoff Club Frank Layden Player of the Year and Region III MVP as a senior... earned academic all-region honors ... selected first-team all-state as a junior and selor and second-team all-state as a sophomore ... three-time first-team all-region III selection and region MVP as a senior ... named to the all-tournament team at the Reno Invitational and selected to the Addias Camp All-American Team ... three-year starter and four-year letterman ... averaged 15 points and 6 rebounds as a sophomore, 16.8 points and 7 rebounds as a junior and 21 points, 8.5 rebounds and 6 assists as a senior ... led Brighton High School to the 5A state championship game as a senior ... was a two-time team MVP ... prepped with fellow BYU recruit Jesse Pinegar ... coached by Jim Jimas ... listed by Pac-West Hoops as the top-rated power forward among seniors in the west and was rated by Midwest Hoops as the No. 2 center in the country behind only Zach Randolph ... recruit ed by schools including Stanford, Utah, Syracuse, Kentucky, UCLA, Arizona and Notre Dame.

PERSONAL: Born September 1981 in Salt Lake City ... parents are Garner and LeeAnn Meads ... has three sisters and two brothers ... enjoys playing the piano, cars, Sony PlayStation, swimming, water skiing and snow skiing ... was the student body historian at Brighton High his senior year and class vice president as a sophomore ... undeclared major but interested in business.

Garner Meads – 200)3-04 Ga	me-by	-Gan	ne																		CAREER HIGHS:	
Opponent SOUTHERN UTAH UNIVERSITY at California UTAH VALLEY STATE COLLEGE at BOISE STATE vs Oklahoma State University WESTERN OREGON	11-21-03 11-26-03 11/29/03 12/2/03 12/06/03 12/10/03	GS Min 14 10 12 * 12 * 26 DNP - co	TOTAI FGFGA 1 1 0 2 2 4 1 3 2 5 0 aches dec	A Pct 1 1.000 2 .000 4 .500 3 .333 5 .400 cision (rest f	3-PTS 3FG FGA 0 0 0 0 0 0 0 0 0 0 0 0 0 0	Pct .000 .000 .000 .000 .000	FT 0 2 0 2	4	.000 .000 .500 .000 .500		0UND: Def 3 1 1 2 4	S Tot 3 1 1 3 7	Avg 3.0 2.0 1.7 2.0 3.0	PF 2 2 0 4 3	FO 0 0 0 0	A 7 0 1 0 1	TO 1 2 0 1 1	Blk 1 0 1 1 0	Stl 0 1 0 0	Pts 2 0 6 2 6	Avg 2.0 1.0 2.7 2.5 3.2	⁰ ⁷ ⁷ ⁷ ⁷ ⁷ ⁷ ⁷ ⁷ ⁶ ⁷	
SOUTHERN CALIFORNIA WEBER STATE UNIVERSITY at Utah State vs Idaho State at Santa Clara SAINT MARY'S COLLECE at NC State Wolfpack at SAN DIECO STATE COLORADO STATE UNIV OF WYOMING at Air Force at New Mexico at Utah UNIV UNIV SAN DIECO STATE	12/13/03 12/20/03 12/23/03 Dec. 23/0 01/02/04 01/07/04 01/17/03 1/19/04 01/26/04 01/26/04 01/26/04 01/26/04 01/20/04	5 19 8 3 2 13 8 * 26 * 11 * 26 11 * 22 * 29 * 29 * 34	0 1 1 2 1 1 1 1 0 0 1 2 4 6 2 2 3 6 1 2 7 1 1	$\begin{array}{cccccccccccccccccccccccccccccccccccc$	$\begin{array}{c} 0 & 0 \\$.000 .000 .000 .000 .000 .000 .000 .00	$ \begin{array}{c} 0 \\ 5 \\ 0 \\ 0 \\ 2 \\ 0 \\ 2 \\ 0 \\ 1 \\ 1 \\ 0 \\ 4 \\ 1 \\ 5 \\ \end{array} $	$\begin{array}{c} 0 \\ 6 \\ 0 \\ 0 \\ 3 \\ 0 \\ 2 \\ 0 \\ 3 \\ 1 \\ 0 \\ 5 \\ 2 \\ 5 \end{array}$.000 .833 .000 .000 .667 .000 1.000 .000 .333 1.000 .000 .800 .500 1.000	$\begin{array}{c} 0 \\ 1 \\ 1 \\ 0 \\ 2 \\ 0 \\ 2 \\ 1 \\ 4 \\ 2 \\ 0 \\ 3 \\ 1 \\ 5 \end{array}$	$\begin{array}{c} 0 \\ 3 \\ 1 \\ 0 \\ 0 \\ 1 \\ 0 \\ 2 \\ 1 \\ 6 \\ 3 \\ 0 \\ 2 \\ 3 \\ 3 \end{array}$	${ \begin{smallmatrix} 0 & 4 \\ 2 & 0 \\ 0 & 3 \\ 0 & 4 \\ 2 \\ 10 \\ 5 \\ 0 \\ 5 \\ 4 \\ 8 \\ 8 \\ \end{smallmatrix} $	$\begin{array}{c} 2.5\\ 2.7\\ 2.6\\ 2.3\\ 2.1\\ 2.2\\ 2.0\\ 2.2\\ 2.1\\ 2.7\\ 2.8\\ 2.6\\ 2.8\\ 3.1\\ \end{array}$	$ \begin{array}{c} 1 \\ 3 \\ 1 \\ 1 \\ 0 \\ 3 \\ 1 \\ 3 \\ 5 \\ 4 \\ 4 \\ 5 \\ 2 \\ 4 \\ 4 \\ 4 \\ 5 \\ 2 \\ 4 \\ 4 \\ 4 \\ 5 \\ 2 \\ 4 \\ 4 \\ 4 \\ 5 \\ 2 \\ 4 \\ 4 \\ 5 \\ 2 \\ 4 \\ 4 \\ 5 \\ 2 \\ 4 \\ 4 \\ 5 \\ 2 \\ 4 \\ 4 \\ 5 \\ 2 \\ 4 \\ 4 \\ 5 \\ 2 \\ 4 \\ 4 \\ 5 \\ 2 \\ 4 \\ 4 \\ 5 \\ 2 \\ 4 \\ 4 \\ 5 \\ 2 \\ 4 \\ 4 \\ 5 \\ 2 \\ 4 \\ 4 \\ 5 \\ 2 \\ 4 \\ 4 \\ 5 \\ 2 \\ 4 \\ 4 \\ 5 \\ 2 \\ 4 \\ 4 \\ 5 \\ 2 \\ 4 \\ 4 \\ 5 \\ 2 \\ 4 \\ 4 \\ 5 \\ 2 \\ 4 \\ 4 \\ 5 \\ 2 \\ 4 \\ 4 \\ 5 \\ 2 \\ 4 \\ 4 \\ 5 \\ 2 \\ 4 \\ 5 \\ 7 \\ 3 \\ 5 \\ 7 \\ $	$\begin{array}{c} 0 \\ 0 \\ 0 \\ 0 \\ 0 \\ 0 \\ 0 \\ 1 \\ 0 \\ 0 \\$	$\begin{array}{c} 0 \\ 0 \\ 0 \\ 1 \\ 0 \\ 0 \\ 1 \\ 0 \\ 1 \\ 1 \\$	$\begin{array}{c} 0 \\ 1 \\ 2 \\ 0 \\ 0 \\ 0 \\ 0 \\ 0 \\ 2 \\ 1 \\ 1 \\ 2 \\ 2 \end{array}$	$\begin{smallmatrix} 0 \\ 0 \\ 0 \\ 0 \\ 0 \\ 0 \\ 1 \\ 1 \\ 0 \\ 0 \\$	$\begin{array}{c} 0 \\ 0 \\ 0 \\ 0 \\ 0 \\ 0 \\ 0 \\ 0 \\ 0 \\ 0 $	${ \begin{smallmatrix} 0 & 7 \\ 2 & 2 \\ 0 & 2 \\ 2 & 10 \\ 4 & 13 \\ 5 & 4 \\ 10 & 3 \\ 19 \\ 19 \\ \\ $	$\begin{array}{c} 2.7\\ 3.3\\ 3.1\\ 3.0\\ 2.7\\ 2.6\\ 3.2\\ 3.2\\ 3.9\\ 3.9\\ 3.9\\ 4.3\\ 4.2\\ 5.0\\ \end{array}$	3 3FG ATT: 1 at Utah (2004) 9 3FG%: .000 (0-1) at Utah (200 6 FT MADE: 5 vs. Weber St, vs 5DSU (2004) SDSU (2004) 9 FT ATT: 6 vs. Weber St (2004) 9 FT %: 1.000 (5-5) vs. SDSU (2004) 9 REB: 10 vs. Wyoming (2004)	.)
Totals		9 320	37 66	3 .561	0 1	.000	25	35	.714	26	36	62	3.1	52	2	7	18	6	3	99	5.0	ASSISTS: 1 (7 times) last at Utah (2004) STEALS: 1 (3 times) last vs. S	DSU
MEADS VS. WYOMING	Games-1	1 26.0	6 9	9 .667	0 0	.000	1	3	.333	4	6	10	10.0	4	0	1	0	0	0	13	13.0	0 (2004 BLOCKS: 1 (6 times) last vs. UNLV (2004) MINUTES: 34 vs. SDSU (200	,



....

AUSTIN AINGE / 6-2 • 180 • redshirt freshman • point guard

SEASON NOTES: After missing the first nine games with an injury. Ainge made his college debut, hitting his only shot to score two points and grabbing one rebound in two minutes vs. Idaho State at the Cable Car Classic ... saw his first extended playing time vs. CSU in Provo, logging 10 minutes, including first-half action for the first time, while scoring a season-best 6 points on 2-of-3 shooting and adding 2 assists ... had one assist in one minute vs. Wyoming ... played 10 minutes at Air Force ... played well in four first-half minutes vs. SDSU.

CAPSULE: Ainge saw his first action as a Cougar during the team's summer trip to Australia in August ... He redshirted last year after returning from a two-year mission for the Church of Jesus Christ of Latter-day Saints in August 2002 ... A smart player and good leader, he is an outstanding three-point shooter ... A point guard with an excellent understanding of the game, he is the son of former BYU All-American, NBA All-Star, ing three-point shooter ... A point guard with an excellent understanding of the game, he is the son of former BYO All-American, NDA All-Star, and Phoenix Suns head coach Danny Ainge, who is in his first season overseeing operations for the Boston Celtics as the team's executive director of basketball operations ... Austin prepped at Highland High Schol in Gilbert, Ariz. SUMMER TOUR IN AUSTRALIA: Ainge averaged 6.8 ppg, 2.8 rpg, 1.0 apg and 0.5 spg in 16.9 minutes. REDSHIRT (2002-03): Ainge was a redshirt in 2002-03 after returning from a two-year mission for the Church of Jesus Christ of Latter-day Saints in August ... broke his thumb the day before the team departed for the season-opening Paradise Jam in the U.S. Virgin Islands ... went to Departing for enverous instead of enjoy on the trip.

Phoenix for surgery instead of going on the trip ... returned to full participation in practice in January. BEFORE BYU: Austin Ainge averaged 22 points, five rebounds and four assists as a senior point guard at Highland High School ... Fiesta

Conference First Team and Conference MVP ... East Valley Region First Team and East Valley MVP ... second-team All-State ... as a junior,

averaged 17 points, six rebounds and five assists ... An outstanding student with a 3.9 GPA ... earned honorable mention all-state honors as a junior while being named to the All-East Valley First Team ... A Street & Smith Preseason All-Phoenix First Team selection.

PERSONAL: Born September 1981.... parents are Danny and Michelle Ainge has three brothers and two sisters ... served mission for the Church of Jesus Christ of Latter-day Saints to the Dominican Republic ... married Crystal Bluth of Gilbert, Ariz., on April 26, 2003 ... political science major.

Austin Ainge – 2003-04 Game-by-Game

Player Profiles

Austin Ainge – 2003-	04 Gan	ne-by	-Gai	me																				C	CAREER HIGHS:
Opponent SOUTHEEN UTAH UNIVERSITY at California UTAH VALLEY STATE COLLEGE at Boise State workahoma State University weSTERTO NGEGON UNIVERSITY vs SOUTHEEN CALIFORNIA UNIVERSITY UNIVERSITY	Date 11-21-03 11-26-03 11-29-03 12-02-03 12/06/03 12/10/03 12/10/03	DNP - DNP - DNP - DNP - DNP - DNP - DNP -	FGF out inju out inju out inju out inju out inju out inju out inju	ry ry ry ry ry ry ry ry	Pct	3- 3FGF	PTS GA	Pct	FT I	TA		REBO Off			Avg	PF	FO	A	TO	Blk	Stl	Pts	Avg	F F S	POINTS: 6 vs. CSU (2004) FG MADE: 2 vs. CSU (2004) FG ATT: 3 vs. CSU (2004) FG%: .667 (2-3) vs. CSU (2004) BFG MADE: 1 vs. CSU (2004) BFG ATT: 2 vs. CSU (2004)
WEBER STATE UNIVERSITY at Utah State at Santa Cara SAINT MARYS COLLEGE at NC State Wolfpack at San Diego State COLORADO STATE UNIV OF WYOMING at Air Force at New Mexico	12/20/03 12/23/03 Dec. 29 Dec. 30 01/02/04 01/07/04 1-12-04 01/17/03 1/19/04 1/24/04 1-26-04	DNP - 2 DNP - 1 2 DNP - 10 1 10	coaches 0 coaches 2 0	rý 1 s decisic 0 1 s decisic 3 0 1	.000 .000 on .667 .000 .000	0 0 1 0 0	0 0 0 2 0 1	.000 .000 .000 .500 .000 .000	0 0 1 0 0	0 0 2 0 0	.000 .000 .000 .500 .000 .000	0 0 0 0 0 0	1 0 0 0 0 0	1 0 0 0 0 0	1.0 0.5 0.3 0.3 0.2 0.2	0 2 2 0 2	0 0 0 0 0	0 1 0 2 1 0	0 0 1 1	0 0 0 0 0	0 0 0 0 0	2 0 0 6 0 0	2.0 1.0 0.7 2.0 1.6 1.3	3 F F F	FGW: 100 (1-2) vs. CSU (2004) TI MADE: -1 vs. CSU (2004) TI ATT: 2 vs. CSU (2004) TI ATT: 2 vs. CSU (2004) TI %500 (1-2) vs. CSU (2004) REB: 2 vs. SDSU (2004) ASSTS: 2 vs. CSU (2004)
at Utah UNLV SAN DIEGO STATE Totals	1-26-04 1-31-04 2-7-04 2/09/04	DNP -	coaches coaches 1	s decisio	on	0 1 0	1 4 0	.000 .250 .000	0 1 0	0 2 0	.000 .500 .000	0 0 0	2 3 0	2 3 0	0.4 0.4 0.0	0 6 0	0 0 0	1 5 1	2 4 0	0 0 0	0 0 0	2 10 0	1.4 1.4 0.0	S E	STEALS: - BLOCKS: - MIN: 10 vs. CSU, at AFA (2004)

MIKE DRESSER / 6-5 • 195 • freshman • guard/forward

SEASON NOTES: Played in late-going against Weber State and Saint Mary's, scoring in each game ... added one steal vs. Saint Mary's ... had 2 points and 1 assist vs one rebound in his one minute vs. Wyoming ... has not played in the last five games ... wears No. 15 at home and No. 33 on the road.

CAPSULE: Dresser is a walk-on player who was added to the roster for the USC game after Marc Roberts decided to discontinue playing due to tendonitis in his knees ... Dresser joined the team after walk-on tryouts in the fall but had only practiced with the team before dressing the USCgame ... He is a sophomore academically, in his second year at BYU ... full name is Jon Michael Dresser ... when he first came to practice he was told he would be called Jon because there were already two other Mikes on the team; however, Araujo kept calling him "Joe" and others called him both Jon and Mike. Hence, Mike Hall started referring to him as "Mike/Jon", which prompted assistant coach Wardenburg to one day call him "slash" during practice -- that name finally stuck as he is now known simply as "slash."

BEFORE BYU: Dresser was a three-year starter and four-year varsity player at Casa Roble High School in Sacramento, Calif ... He averaged 20 points and 11 rebouds his senior season ... was second-team all-city as a junior and senior and was the Capital Athletic League MVP as a junior.

PERSONAL: Born October 1983 ... parents are Jon and Lana ... father was a 6-foot-2 guard at BYU from 1966-69, appearing in 45 varsity games in three years after playing in 14 contests as a freshman ... was student body president and class valedictorian at Casa Roble HS.

Mike Dresser – 2003-04 G	ame-by-Ga	me							CAREER HIGHS:
	TO	TAL	3-PTS		RFB	OUNDS			POINTS: 2 vs. CSU(2004)
	ate GS Min FG I	FGA Pct 3F		Pct FT FTA	Pct Off		Avg PF FO A	TO Blk Stl Pts Avg	FG MADE: 1 vs. SMC, CSU (2004)
vs SOUTHERN CALIFORNIA 12/13/0 WEBER STATE UNIVERSITY 12/20/0			0 0 0	00 1 2	.500 0	0 0	00 0 0 0	0 0 0 1 1.0	FG ATT: 2 vs. CSU (2004)
WEBER STATE UNIVERSITY 12/20/ at Utah State 12/23/			0 0 .0	00 1 2	.500 0	0 0	0.0 0 0 0	0 0 0 1 1.0	· /
vs Idaho State Dec. 2	29 DNP - coaches	s decision							FG%: .500 (1-2) vs. CSU (2004)
at Santa Clara Dec. 3					000 0	0 0		0 0 1 0 17	3FG MADE:
SAINT MARY'S COLLEGE 01/02/0 at NC State Wolfpack 01/07/0		1 1.000	0.00.0	00 0 0	.000 0	0 0	0.0 0 0 0	0 0 1 2 1.5	3FG ATT: -
at San Diego State 1-12-0									3FG%:
COLORADŎ STATE 01/17/0		2 .500	0.00.0	00 0 0	0 000. 0 000.	0 0	$\begin{array}{cccccccccccccccccccccccccccccccccccc$	0 0 0 2 1.7	FT MADE: 1 vs. Weber St (2004)
UNIV OF WYOMING 1/19/0 at Air Force 1/24/0		0 .000	0 0 .0	00 0 0	.000 0	1 1	0.3 0 0 0	0 0 0 0 1.3	· · · ·
at New Mexico 1-26-0									FT ATT: 2 vs. Weber St. (2004)
at Utah 1-31-									FT %: .500 (1-2) vs. Weber St. (2004)
UNLV 2-7-(SAN DIEGO STATE 2-9-(REB: -
SAN DIEGO STATE 2-9-0	04 DIVP - coaciles	Guecision							
Totals	0 9 2	3 .667	0.00	00 1 2	.500 0	1 1	0.3 0 0 1	0 0 1 5 1.3	ASSISTS: 1 vs. CSU(2004)
									STEALS: 1 vs. St. Mary's (2004)
DRESSER VS. WYOMING GAMES -	-1 0 1.0 0	0 .000	0 0 .0	00 0 0	.000 0	1 1	1.0 0 0 0	0 0 0 0 0.0	BLOCKS:
	1 0 110 0	0 1000	0 0 10		1000 0	• •			MINUTES: 5 vs. CSU(2004)







RICKY BOWER / 6-4 • 185 • senior • guard

CAPSULE: Bower was expected to play a key role for the Cougars in his senior season but has not been able to play due to a back injury ... He was the Cougars' primary reserve, including five starts, last season despite being slowed by a back injury ... He had back surgery after the season ... He is a transfer from the University of Wisconsin who sat out using a redshirt year in 2001-02 because of NCAA transfer rules ... An excellent shooter, he was the team's top percentage shooter (of players with significant minutes) from three-point range (.439) and the free throw line (.875) last year ... He shot 44 percent from three-point range and 81 percent from the line at Wisconsin ... He played some point but was primarily a wing ... He has an outstanding knowledge of the game and possesses good leadership skills.

SUMMER TOUR IN AUSTRALIA: Bower averaged 4.4 ppg, 1.4 rpg, 2.8 apg and 0.6 spg in 19.4 minutes.

JUNIOR (2002-03): Slowed by preseason injuries, Bower was still a primary reserve on the perimeter and made 5 starts ... starting vs. AFA in Provo, he had a season-best 5 assists while equaling a season-high 5 rebounds with 5 points ... his first start was vs. St. Bonaventure, helping handle the Bonnies pressure defense ... made 13 consecutive free throws over eight games before missing the second of four attempts vs. SUU ... went 6-6 from the line late vs. Utah State to keep the Cougars on top ... his trey with 1:49 left against SUU was BYU's 14th of the game, setting a new school record ... had 5 rebounds, 4 assists and 9 points vs. SUU ... was the sub of the game with 9 points and 2 assists in 15 minutes vs. Oklahoma State ... hit a big shot in the corner at ASU ... had five double-figure scoring games, including a season-high 14 points vs. New Mexico in Provo ... made 4 treys vs. UNM, equaling his season high that he achieved in only 10 minutes vs. Idaho State while scoring 13 points ... made multiple threes in eight games ... played 20 or more minutes in 14 games.

REDSHIRT (2001-02): Bower practiced with the team while redshirting due to transfer rules.

BEFORE BYU(UNIVERSITY OF WISCONSIN): Bower shot 44 percent from three-point range and 81 percent from the line at Wisconsin ... hit six three-pointers vs. Temple and was named ESPN's Player of the Game ... selected player of the game vs. Ohio State ... served a two-year mission to Poland for the Church of Jesus Christ of Latter-day Saints prior to playing at Wisconsin.

(RICKS COLLEGE): Bower played his freshman season at Ricks College in Rexburg, Idaho ...was named Region 18 MVP ... averaged 16 points and made 48 percent of his three-point attempts.

(SKYVIEW HIGH SCHOOL): Bower was named the Idaho's Mr. Basketball as a senior at Skyview High, averaging 26.7 points, 6.4 rebounds and 5.7 assists per game.

PERSONAL: Born April 1978 in Caldwell, Idaho ... parents are Susan and the late Wayne Bower; stepfather is Robert Carlson ... brother Danny played basketball at BYU (1997-99) ... served a two-year mission to Poland for the Church of Jesus Christ of Latter-day Saints ... recruited by Texas, Northwestern, Utah State, Vanderbilt, Wisconsin, Utah... accounting major.

Ricky Bower – 2003-04 Gar	ame-by-Game		BYU CAREER HIGHS:
Opponent Date SUUTHERN UTAH UNIVERSITY 11-21-03 at California 11-28-03 at California 11-28-03 at Bais State 12/06/03 vs WESTERN ORECON UNIVERSITY 12/1030 ws WESTERN ORECON UNIVERSITY 12/1030 ws UESTERN ORECON UNIVERSITY 12/2030 ws UBAIstane State University 12/20613 ws UBAIstane State University 12/2063 ws UBAIstane State University 12/2063 ws UBAIstate 12/23/03 we Elex STATE UNIVERSITY 12/2003 ws GUTHERN (ALIFORNIA 12/13/03 we Babo State 10/2040 at NC State Wolfmack 01/02040 at NC State Wolfmack 01/02040 at NC State Wolfmack 01/02040 at NC State Wolfmack 1-17.04 UNIV OF WYOMING 1/3104 at New Macico 1-26.04 at New Macico 1-26.04 at New Macico 1-26.04 at New Macico 1-3104 Al New Macico 2.9.04 <	03 DNP - out injury 03 DNP - out injury 04 DNP - out injury	REBOUNDS Pct Off Def Tot Avg PF FO A TO Blk Stl Pts A	 POINTS: 14 vs. New Mexico FG MADE: 4 (four times) last vs. New Mexico FG ATT: 8 at Creighton FG%: .667 (2-3) vs. Toledo 3FG MADE: 4 vs. ISU, UNM 3FG ATT: 7 vs. ISU, UNM 3FG%: 1.000 (2-2) v. Toledo FT MADE: 7 vs. Kansas State FT ATT: 8 vs. Kansas State FT %: 1.000 (6-6) vs. Utah State REB: 5 (3 times) last vs. AFA ASSISTS: 5 vs. AFA STEALS: 2 (three times) last at USF BLOCKS: 1 (3 times) last at AFA MINUTES: 31 (twice) last vs. SDSU

BOWER CAR	EER	то	TAL	S																						
YEAR (D1 SCHOOL)	GP	GS	MIN	AVG	FG	FGA	РСТ	3FG	FGA	PCT	FT	FTA	PCT	0FF	DEF	TOT	AVG	PF	F0	Α	AVG	Т0	BLK S	STL	PTS	AVG
2000-01 (Wisconsin) 21	0	293	14.0	28	63	.444	22	50	.440	13	16	.813	8	16	24	1.1	37	0	6	0.3	14	1	5	91	4.3
2002-03 (BYU)	32	5	562	17.6	44	99	.444	29	66	.439	49	56	.875	7	38	45	1.4	46	0	43	1.3	28	3	17	166	5.2
Career Totals	53	5	855	16.1	72	162	.444	51	116	.440	62	72	.861	15	54	69	1.3	83	0	49	0.9	42	4	22	257	4.9





DEREK DAWES / 6-11 • 255 • sophomore • center

CAPSULE: Dawes is a redshirt in 2003-04 after returning from a two-year LDS Church mission in August ... One of the most sought-after centers in the West, he appeared in 23 of 33 games on BYU's 2001 MWC Championship team ... He is an active player who runs the floor well and is a good free throw shooter ... He has outstanding shot blocking ability with great timing and good athleticism and size.

FRESHMAN (2000-01): Dawes appeared in 23 games, with one start, on BYU's 24-9 MWC Championship team ... averaged 1.1 points and 2.0 rebounds in 6.7 minutes per game ... shared team-high honors with a season-best 7 rebounds in season-opening win over Elon College, also adding a season-high 6 points on 3-5 shooting in 12 minutes ... had 3 points and 4 rebounds in 7 minutes in win over Santa Barbara ... contributed 3 rebounds in MWC semifinal victory over Wyoming ... grabbed a rebound in 20 of 23 appearances despite some limited minutes ... had at least 3 boards in eight games ... scored in 10 games.

BEFORE BYU: A first-team Deseret News and Salt Lake Tribune All-State center his senior year at Salt Lake's Cottonwood High School ... Deseret News 5A Defensive Player of the Year in 2000 ... was the second leading scorer in Utah 5A class his senior year ... honorable mention All-American ... toured Europe for three weeks with USA Basketball in August of 1999 ... rated among top-10 centers who attended the invitation-only Nike Camp ... was an honorable mention selection on the Bob Gibbons All-Tournament Team ... led Cottonwood High to back-to-back Region 1 titles in 1999 and 2000 ... Named Region 1, Most Valuable Player as the regions leading scorer and rebounder as a senior ... set school rebounding and blocked shots records at Cottonwood ... coached by Blair Martineau ... averaged 19 points, 14 rebounds and 8 blocked shots per game his senior year.

PERSONAL: Born October 1981 in Salt Lake City ... parents are Larry and Susan Dawes ... has two younger siblings, Cassidy 20 and Kelsey 15 ... is an Eagle scout ... graduated from Cottonwood High School ... served two-year mission for the Church of Jesus Christ of Latter-day Saints in New Hampshire ... recruited by Ohio State, Arizona State, Florida and San Diego State ... undeclared major.



FG MADE: 3 vs Elon College (11/21/00) FG ATT: 5 vs Elon College (11/21/00) FG %: .600 (3-5) vs. Elon College (11/21/00) 3FG ATT: -FT MADE: 3 vs Idaho (01/02/01) FT ATT: 4 (twice) last vs Texas A & M-Corpus Christi (01/06/01) FT %: .750 (3-4) vs. Idaho (01/02/01) REB: 7 vs Elon College (11/21/00) ASSISTS: 2 vs Wyoming (02/15/01) STEALS: 1 vs San Diego St. (01/13/01) BLOCKS: 2 at Arizona St. (12-02-00) MINUTES: 15 (twice) vs Wyoming (03/09/01) at Utah (02/24/01)

DAWES CAREER TOTALS

DAVLOUP			VIAL																								
YEAR	GP	GS	MIN	AVG	FG	FGA	PCT	3FG	FGA	PCT	FT	FTA	PCT	0FF	DEF	TOT	AVG	PF	F0	Α	AVG	Т0	BLK	STL	PTS	AVG	
2000-01	23	1	155	6.7	8	22	.364	0	0	.000	10	15	.667	19	27	46	2.0	25	0	2	0.1	9	8	1	26	1.1	
Career Totals	23	1	155	6.7	8	22	.364	0	0	.000	10	15	.667	19	27	46	2.0	25	0	2	0.1	9	8	1	26	1.1	

JOSH BURGESS / 6-8 • 230 • sophomore • forward

CAPSULE: Burgess joins the team this fall as a sophomore after playing at Irvine Valley College in 2003 ... He will practice with the team while siting out due to transfer rules ... He is an aggressive rebounder who adds depth in the post.

BEFORE BYU (Irvine Valley College): Burgess played in all 30 games, including five starts, in 2002-03 ... averaged 1.4 points and 2.0 rebounds as the backup center on the 21-9 (10-4 in league play) Lasers ... averaged 3.0 points and 2.6 rebounds in his five starts ... scored a high of six points in four different games, including six-point, four-rebound, two-assist effort against Glendal ... grabbed a season-high five offensive rebounds and six total rebounds against Canyons ... had season-best two assists in three games ... earned Dean's List academic honors ... coached by Jerry Hernandez.

(BYU-Hawaii): Redshirted at Division II BYU-Hawaii in 2000 ... coached by Ken Wagner.

(Woodbridge HS): Burgess earned all-league and all-city honors as a senior ... was the Warriors' MVP his senior year after averaging 18 points, eight rebounds and one block ... coached by John Halagan.

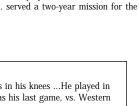
PERSONAL: Burgess was born March 1981 in Sandy, Utah ... parents are Kenneth and Sandi Burgess ... has three brothers and one sister ... brother Chris played at Duke and Utah and plays professionally overseas ... brother David is high school senior ... sister Angela played on BYU's women's basketball team from 1998-99 ... served a two-year mission for the Church of Jesus Christ of Latter-day Saints in San Pablo, Philippines from August 2000 to July 2002 ... fitness and wellness management major.

MARC ROBERTS / 6-3 • 200 • junior • guard

Roberts played two-plus years as a walk-on athlete before deciding to disontinue playing prior to the USCgame this year due to severe tendonitis in his knees ... He played in five of six games this season ... He had career highs of 6 points, 3 rebounds, 2 assists, 1 block, 1 steal and 17 minutes ... His 17 minute-high was his last game, vs. Western Oregon, when he totaled four points to equal his season-high also scored against Southern Utah.

MARC RO	BERT	'S C	AREE	R TO	TAL	S																				
YEAR	GP	GS	MIN	AVG	FG	FGA	PCT	3FG	FGA	PCT	FT	FTA	PCT	0FF	DEF	TOT	AVG	PF	F0	Α	AVG	Т0	BLK S	STL	PTS	AVG
1999-2000	21	1	90	4.3	8	15	.533	0	2	.000	14	18	.778	1	9	10	0.5	8	0	8	0.4	13	1	2	30	1.4
2002-03	11	0	63	5.7	3	11	.273	0	3	.000	13	18	.722	5	7	12	1.1	16	1	3	0.3	11	0	2	19	1.7
2003-04	5	0	43	8.6	2	6	.333	0	3	.000	4	6	.667	2	5	7	1.4	1	0	3	0.6	2	0	1	8	1.6
Career Totals	37	1	196	5.3	13	32	.406	0	8	.000	31	42	.738	8	21	29	0.8	25	1	14	0.4	26	1	5	57	1.5





THE LAST TIME ... 5 PLAYERS SCORE IN DOUBLE FIGURES 2/9/04 vs. SDSU Hall (20), Meads (19), Lemes (11), Bigelow (10), Woodberry (10) 6 PLAYERS SCORE IN DOUBLE FIGURES 11/24/99 vs. SUU 92-64 W, Lyday 15, Wesley 14, Rivers 14, Vranes 13, Nielsen 12, Cooper 10 A PLAYER RECORD A DOUBLE-DOUBLE 2/7/04 vs. UNLV Rafael Araujo, 18 points, 13 rebounds TWO PLAYERS RECORD A DOUBLE-DOUBLE vs. CS Northridge Mark Bigelow 23 points, 11 rebounds 1/23/99Nathan Cooper 15 points, 10 rebounds TWO DOUBLE-DIGIT REBOUNDERS at Santa Clara (Cable Car Classic) Rafael Araujo-12, Jake Shoff-12 12/30/03 TWO PLAYERS FOULED OUT at UNM Meads, Bigelow 1/26/04
 THREE OR MORE PLAYERS FOULED OUT

 12/30/03
 at Santa Clara (Cable Car Classic)

 Araujo, Jensen, Shoff
 A PLAYER EJECTED FROM THE GAME 11/23/02 vs. Kansas State Travis Hansen (2 technical fouls) A BYU PLAYER RECEIVED A TECHNICAL FOUL 1/26/04 at UNM - Mark Bigelow A BYUCOACH RECEIVED A TECHNICAL FOUL 3/3/03 at UNM - Steve Cleveland AN OPPONENTCOACH RECEIVED A TECHNICAL FOUL 12/13/03 vs USC - USCcoach Henry Bibby AN OPPONENTPLAYER RECEIVED A TECHNICAL FOUL 1/17/04 vs. CSU - CSU's Ronnie Clark AT LEAST TWO PLAYERS SCORED 20 + POINTS 1/26/04 at UNM Rafael Araujo-21, Mike Hall-21
 THREE PLAYERS SCORED 20 + POINTS

 1/16/03
 vs. UNLV
 Rafael Araujo-22

 Mark Bigelow-21; Travis Hansen-20
 FOUR PLAYERS SCORED 20+ POINTS 1/13/79 vs. UNM D. Ainge-27; Scott Runia-25; Devin Durrant-20; Alan Taylor-20. TWO PLAYERS SCORED 25+ POINTS 3/1/01 at New Mexico Terrell Lyday-26; Mekeli Wesley-25

A PLAYER SCORED 30 + POINTS 12/06/03 vs. Oklahoma State (at Delta Center) Rafael Araujo-32

PLAYER ATTEMPTED 20 OR MORE FIELD GOALS 3/20/03 21, Travis Hansen vs. Connecticut (8-21)

A PLAYER WITH 5 STEALS 2/9/04 vs. SDSU – Mike Hall

A PLAYER HAD DOUBLE-DIGIT ASSISTS 2/7/04 vs. UNLV Luiz Lemes-12

A PLAYER MADE DOUBLE-DIGIT FREE THROWS 2/7/04 vs. UNLV Mike Hall - 10-of-10

A PLAYER 100% AT FT LINE (MIN. 8 ATTS) 3/2/02 at UNLV - Mike Hall (10-10)

A PLAYER 100% FROM FLOOR (MIN. 5 ATTS) 1/02/03 vs. Pepperdine Jake Shoff (6-6)

A PLAYER 100% ON TREYS (MIN. 3 ATTS) 12/13/03 vs. USC -Mike Rose (3-3)

NO PLAYER MAKE A TREY 11/22/96 vs. CS Fullerton (0-9) **BYU SCORED 100 POINTS** 2001-02 vs. Fort Lewis 101-53 W

BYU SCORED 90 POINTS 12/29/03 vs. ISUat Cable Car 90-66 W

BYU SCORED 110 POINTS 1/28/95 vs. Morgan State 110-69 W

BYU SCORED LESS THAN 50 POINTS IN A GAME $11/26/03 \mbox{ at } Cal \mbox{ } 46\text{-}47 \mbox{ L}$

HELD OPPONENT TO LESS THAN 50 POINTS IN A GAME $11/26/03 \mbox{ at Cal} \ 46\text{-}47 \mbox{ L}$

BYU SCORED LESS THAN 40 POINTS IN A GAME 2/3/97 @ New Mexico 32-74 L

Held opponent to less than 40 points in a game $2/3/03~{\rm vs.}$ Air Force $65{\text{-}}33~{\rm W}$

SHOT 60% FG 12/23/03 at Utah State 62.0 percent

OPPONENT SHOT 60% FG 1/24/04 @ Air Force 72.5 percent

SHOT 100% FT 1955 vs. Wichita St. 12-for-12

SHOT 90% FT 11/21/03 vs. SUU 92.3 percent 12-for-13

SHOT LESS THAN 50% FT 12/23/03 @ Utah State 43.8 percent (7-16)

SHOT 60% THREE-POINTERS 11/22/02 vs. Toledo @Paradise Jam 61.5 percent 8-for-13

SHOT 70% THREE-POINTERS @ Air Force 73.3 percent 11-for-15

FEWEST TURNOVERS 3/10/00 vs. Utah, 6

FEWEST TEAM FOULS IN A GAME 12/7/00 vs. Florida International, 11

OPPONENT SCORED LESS THAN 20 POINTS IN FIRST HALF 1/31/04 @ Utah, 19 (BYUled 34-19)

SCORED LESS THAN 20 POINTS IN THE FIRST HALF 1/24/04 @ Air Force, 19 (trailed 19-42)

SCORED LESS THAN 20 POINTS IN THE SECOND HALF $1/15/00~\mbox{vs.}$ Utah, 19

SCORED OVER 50 POINTS IN FIRST HALF 11/30/02 vs. Rice, 56

SCORED OVER 50 POINTS IN SECOND HALF 12/29/03 vs. ISU at Cable Car, 51

SCORED OVER 60 POINTS IN FIRST HALF 2/25/93 vs. Sacramento St. 62

SCORED OVER 60 POINTS IN SECOND HALF 12/28/95 vs. Morgan St. 61

ALLOWED OVER 50 POINTS IN A HALF 12/23/03 at Utah State - 51 (first half)

WON BY 50 POINTS 2/25/93 vs. Sacramento State (50) 128-78 W

WON BY 40 POINTS 12/12/01 vs. Fort Lewis (48) 101-53 W

WON BY 30 POINTS 12/10/03 vs. Western Oregon (36) 92-56 W

WON BY 25 POINTS 1/17/04 vs. CSU (29) 82-53 W

LOST BY 25 POINTS 1/7/04 @ NC State (27) 89-62 L

PLAYED OVERTIME GAME 2/9/04 vs. SDSU 83-69 W

WON GAME IN SINGLE OVERTIME 2/9/04 vs. SDSU 83-69 W

LOST IN OVERTIME 3/14/03 vs. CSU at MWC 80-86 L

PLAYED A DOUBLE OT GAME 3/5/88 vs. Utep 80-83 L 20T

PLAYED A TRIPLE OT GAME 2/28/98 @ Utep 76-75 W 30T

WON 15 STRAIGHT GAMES 1987-88 (17)

WON 10 STRAIGHT GAMES 1992-93 (13)

WON 7 STRAIGHT GAMES 2001-02 (8)

WON 6 STRAIGHT GAMES 2003-04

LOST 3 STRAIGHT GAMES 2004 @ AFA, @ UNM, @ Utah

LOST 4 STRAIGHT GAMES 1999 Fresno St., @ UTEP, @ UNM, Utah

LOST 5 STRAIGHT 1998 (9)

LOST 10 STRAIGHT GAMES 1996-97 (21) - school record

WENT TO AN NCAA GAME 3/20/03 vs. Connecticut 53-58 L

WON AN NCAA GAME 3/18/93 vs. SMU 80-71 W Then lost to Kansas 76-90 in second round

WON TWO NCAA GAMES 1980-81 Princeton 60-51, UCLA 78-55, Notre Dame 51-50 Then lost to Virginia 60-74 L

WON THREE NCAA GAMES Same as above

WON FOUR NCAA GAMES

PLAYED IN THE NIT 2001-2002 Season

WON AN NIT GAME 3/14/02 vs. UC Irvine 78-55 W

WON TWO NIT GAMES 1999-00 Bowling Green 81-54, So. Illinois 82-57 Then lost to Notre Dame in quarterfinals

WON THREE NIT GAMES 1965-66 NIT CHAMPIONS 1950-51 NIT CHAMPIONS

WON CONFERENCE TOURNEY 2000-01

WON CONFERENCE REGULAR SEASON 2002-03 Tied with Utah

WON CONFERENCE REGULAR SEASON OUTRIGHT 1987-88

APPEARED ON ESPN 2/9/04 vs. SDSU 83-69 W

APPEARED ON ESPN 2 1/7/04 @ NC State, 89-62 L

APPEARED ON ESPN+PLUS 2/7/04 vs. UNLV, 64-61 L

APPEARED ON CBS 3/15/01 vs. Connecticut 53-58 L

WAS RANKED IN THE TOP-25 AP POLL 1992-93 Season Ranked 21st

FINISHED SEASON RANKED IN THE TOP-25 POLL 1987-88 Season 19th (AP), 17th (UPI)

LAST TIME OPPONENT DID NOT MAKE A TREY 12/14/02 Utah State (0-5)



RVI Lus Southorn Litah - Como #1	RVII ve Litah Vallav State College Came #2
BYU vs. Southern Utah – Game #1 11-21-03 7:00 PM at Brigham Young University VISITORS: Southern Utah University 0-1 versity for 1 and 1	BYU vs. Utah Valley State College – Game #3 11/29/03 7:05 p.m. at Marriott Center VISITORS: Utah Valley State College 0:3 visitor content of the content
$ \begin{array}{c c c c c c c c c c c c c c c c c c c $	$ \begin{array}{c c c c c c c c c c c c c c c c c c c $
Totals 19 41 5 12 11 19 8 13 21 17 54 8 24 1 10 200 TOTALFG% 1st Half: 9-19 47.4% 2nd Half: 10-22 45.5% Game: 46.3% DEADBALL 3.04 3.04 10 200 TOTALFG% 1st Half: 2-5 40.0% 2nd Half: 10-22 45.5% Game: 41.7% REBOUNDS FThrow % 1st Half: 2-5 66.7% 2nd Half: 9-16 66.3% Game: 41.7% REBOUNDS	TOTALFC% 1st Half: 10-22 45.5% 2nd Half: 14-34 12.% Game: 42.9% DEADBALL 3-Pt: FG% 1st Half: 4-75.1% 2nd Half: 10-11.1% Game: 31.3% REBOUNDS F Throw % 1st Half: 12-13 92.3% 2nd Half: 10-01.0% Game: 92.3% 1 HOME TEAM: Brigham Young University 2-1 1 1 1 1 1
HOME TEAM: Brigham Young University 1-0	tot-fg 3-pt rebounds ## Player fg fga fg fga ft fta of de tot pf tp a to blk s min
$\begin{array}{c c c c c c c c c c c c c c c c c c c $	$\begin{array}{c c c c c c c c c c c c c c c c c c c $
F Throw % 1st Half: 7-8 87.5% 2nd Half: 5-5 100% Game: 92.3% 0	Officials: Duane Allen, Kenneth Wilson, Kim Nielsen Technical fouls: Utah Valley State College-TEAM. Brigham Young
Officials: Bill Gracey, Verne Harris, Eddie Jackson Technical Routs: Southern Utah University-None. Brigham Young University-None. Attendance: 13786 Score by Periods 1st 2nd Total Southern Utah University 22 32 54 Brigham Young University 46 42 88	University-None. Attendance: 13824 Score by Periods 1st 2nd Total Utah Valley State College 36 29 65 Brigham Young University 41 43 84 Points in the paint-UVSC 20,BY34. Points off turnovers-UVSC 10,BY25.
Freshman Mike Rose set new BYU single-game record with eight 3-pointers. Points in the paint-SUU 16,BY34. Points off turnovers-SUU 15,BY27. 2nd chance points-SUU 2,BY14. Fast break points-SUU 2,BY66. Bench points-SUU 9,BY48. Score tied-0 times. Lead changes-0 times.	2nd chance points-UVSC 9.BY22. Fast break points-UVSC 0.BY4. Bench points-UVSC 12,BY10. Score tied-3 times. Lead changes-7 times.
BYU @ California – Game #2 11-26-03 7:00 at Haas Pavilion, Berkeley, CA VISITORS: Brigham Young 1-1 tot-fg 3-pt rebounds	BYU @ Boise State – Game #4 12/2/03 7:35 pm at The Pavilion at Boise State (Boise, ID) VISITORS: BRIGHAM VOUNG 3-1 torfg 3-pt rebounds
$ \begin{array}{c ccccccccccccccccccccccccccccccccccc$	$ \begin{array}{c ccccccccccccccccccccccccccccccccccc$
TOTALFC% 1st Half: 6-20 30.0% 2nd Half: 11-25 44.0%Game: 37.8% DEADBALL 3-Pt. FC% 1st Half: 3-74 29% 2nd Half: 1-5 20.0% Game: 33.3% REBOUNDS F Throw % 1st Half: 7-8 87.5% 2nd Half: 1-4 25.0% Game: 66.7% 2,1	TOTALFG% 1st Half: 12-23 52.2% 2nd Half: 13-26 50.0% Game: 51.0% DEADBALL 3-Pt: FC% 1st Half: 54-56.00% 2nd Half: 14-25.0% Game: 40.0% REBOUNDS F Throw % 1st Half: 12-14 85.7% 2nd Half: 34-36.92% Game: 77.8% 3,1
$ \begin{array}{c c c c c c c c c c c c c c c c c c c $	HOME TEAM: BOISE STATE 3-1 rebounds rebounds ## Player fg fg fg fg fa rebounds Thapse, Aaron fg fg fg fg rebounds rebounds Thapse, Aaron f 3 0 d d blk s min State Stat
TOTALFG% Ist Half: 10-22 45.5% 2nd Half: 7-29 24.1% Game: 33.3% DEADBALL 3-PL: FG% Ist Half: 1-81 2.5% 2nd Half: 0-60.0% Game: 7.1% REBOUNDS F Throw % Ist Half: 2-86.7% 2nd Half: 10-14 71.4% Game: 70.6% 4	3-Pt. FG% 1st Half: 5-9 55.6% 2nd Half: 2-7 28.6% Game: 43.8% REBOUNDS F Throw % 1st Half: 8-10 80.0% 2nd Half: 4-7 57.1% Game: 70.8% 3
Officials: Mark Reischling, Verne Harris, Michael Irving	Officials: Bill Gracey, Verne Harris, Randy McCall Technical fouls: BRIGHAM YOUNG-None, BOISE STATE-None, Attendance: 6808
Technical fouls: Brigham Young-None. California-None. Attendance: 10604 Score by Periods 1st2nd Total Brigham Young 22 24 46 California 23 24 47	Score by Periods 1st2nd Total BRICHAN VOUNG 39 36 75 BOISE STATE 43 26 69 Points in the paint-BY32 BOISEST 28. Points off turnovers-BY19,BOISEST 11. 11

Points in the paint-BY32, BOISEST 28. Points off turnovers-BY19, BOISEST 11. 2nd chance points-BY7,BOISEST 9. Fast break points-BY4,BOISEST 4. Bench points-BY16,BOISEST 36. Score tied-5 times. Lead changes-2 times.

BYU vs. Oklahoma	St.	(Delta Center)	– Game #5
12/06/03 4:08 PM at Delta Center	- Salt	Lake City, UT	

12/06/03 4:08 PM at Delta VISITORS: Oklahoma State	Univ	versi	ty 4-	1	City,	UT			į							
## Player 23 MCFARLIN, Ivan f 35 MLLER, Jason f 15 LUCAS, John g 20 BOBK, Daniel g 24 ALLEN, Tony g 44 STEYN, Frans 14 GRAHAM, Joey 12 GRAHAM, Joey 12 GRAHAM, Stephen 25 WEATHERSPOON, J 20 MONDS, David TEAM Totals TOTALFC% 1st Half. 24 Half.	5 2 3 5 6 1 2 1 1 1 2 7 5-27 5-27 -5 40	fga 8 3 6 9 15 2 3 1 2 3 52 55.6' 0%	0 0 1 2 0 0 0 0 0 0 0 0 0 0 0 0 0 0 0 0	fga 0 3 5 3 0 0 0 0 0 0 11 2nd 2nd	2 0 1 6 3 0 1 0 1 0 1 0 1 4 Hal	fta 3 0 1 6 9 0 2 0 1 0 2 0 1 0 2 2 0 1 0 2 2 0 1 0 2 1 0 1 1 6 9 0 2 0 1 1 6 9 0 2 0 1 1 6 9 0 2 0 1 1 6 9 0 1 1 6 9 0 1 1 6 9 0 1 1 6 9 0 1 1 6 9 0 1 1 6 9 0 1 1 6 9 0 1 1 6 9 0 1 1 6 9 0 1 1 6 9 0 1 1 6 9 0 1 1 6 9 0 1 1 6 9 0 1 1 6 9 0 1 1 6 9 0 1 1 6 9 0 1 1 1 6 9 0 1 1 1 1 1 1 1 1 1 1 1 1 1 1 1 1 1 1	of 0 0 0 0 0 0 0 0 0 0 0 0 0 0 0 0 0 0 0	2 3 2 4 3 1 0 2 0 0 17 17 18.09 7%	tot 2 3 2 4 3 2 0 2 0 0 2 0 0 18	Ga Ga	tp 12 4 8 18 15 2 5 2 3 2 71 me: me:	27.3	0 1 1 2 1 1 0 0 1 8 %		1 0 1 2 0 0 0 0 0 0 0 0 0 0 0 0 0 0 0 0	min 28 23 24 37 36 8 10 11 12 11 200 BALL UNDS
F Throw % 1st Half: 7				2nd	Hal	f: 7-9					me:			4		
HOME TEAM: Brigham Yo ## Player 03 BICELOW, Mark f 41 MEADS, Garner f 55 RARAUO, Rafael c 01 HALL, Mike g 04 LEMES, Luiz g 04 UCODEREKY, Kevin 05 SHOFF, Jake 10 NASHIF, Terry 52 IENSEN, Jared TEAM Totals	tot- fg 4 2 10 3 0 3 1 0 0		3-p		ft 8 2 12 3 0 2 0 1	fta 8 4 16 4 0 2 0 2 36	of 1 3 6 1 1 0 1 0 3	4 4	tot 5 7 17 3 0 2 0 0 7	4 3 4 0 2 4 1 0	tp 6 32 10 7 4 0 1	a 2 1 0 1 9 3 0 0 0 0 1 6	to 2 1 2 2 3 1 0 1 1 1 3	0 0 1 0 1 2 0 0 0	s 1 0 1 0 2 1 0 0 5	min 32 26 32 24 38 33 9 1 5 200
TOTALFG% 1st Half: 1 3-Pt. FG% 1st Half: 2	2-10 2	20.0%	5	2nd	Hal	f: 12 f: 0-4	4 0.0	1%		Ga	me: me:	14.3	%	RE		BALL UNDS
F Throw % 1st Half:						f: 16	-20 8	80.09	%	Ga	me:	77.8	%	4		
Officials: David Hall, Lonn Technical fouls: Oklahoma: University-None. Attendance: 16285 Score by Periods Oklahoma State University Brigham Young University Points in the paint-OKLAS Bench points-OKLAST 14,1	State Т 34, Г 2,В	Univ 1st 39 36 BY30 Y15.	2nc 32 40 Fast	ty-N 1 Tota 71 76 ints	one. al off t	urno	vers -OK	s-OK	LAS ST 6,	BY2.						
BYU vs. Weste 12/10/03 7:00 pm at Bright VISTIORS: Western Oregor ## Player 24 KELLY, Sean f 42 KELLNG, Evan f 42 KELLNG, Evan f 10 TYNER, Kevin g 90 DAY, Robert g 91 DAY, Robert g 91 HULTCHERSON, Chris 2 SUMMERS, Drew 14 HALLIGAN, Tony 24 HALL, Larry 14 BRAYITGAM, Dave 50 MEDFORD, Ryan TEAM	m Yo 5-2 tot-	oung	Uni 3-p	versi	ty	fta 3 0 2 0 9 0 0 0 0 0 0 0 0 0 0 0	ret of 0 0 0 0 0 0 0 0 0 0 0 0 0 0	de 8 1 0 2 3 0 1 0 0 1 0 0 1 0	tot 9 1 0 2 5 0 1 0 0 1 0 0 1 0	pf 4 3 1 4 3 0 1 1 0 2 1	tp 21 3 6 23 0 0 0 0 0 0 0 0 0 0	a 2 0 2 0 3 0 0 0 3 1 0 0 0 3	to 4 2 3 1 3 1 0 0 1 0 1 0 1	blk 1 0 0 0 0 0 0 0 0 0 0 0 0	s 1 0 2 1 1 0 0 0 0 0 0 1	min 36 30 32 27 35 7 14 2 5 3 4 5
12/10/03 7:00 pm at Bright viSiTORS: Western Oregon ## Player 24 KELLY, Sean 12 KELLY, Sean 12 KELLY, Sean 12 KELLY, Sean 10 TYNER, Kevin 20 LSON, Chris 30 DAY, Robert 12 SUMMERS, Drew 14 HALL, GAN, Tony 24 BACHTGAM, Dave 14 BRATIGAM, Dave 50 MEDFORD, Ryan TEAM Totals	m Yo 15-2 tot- fg 8 1 2 7 0 0 0 0 0 0 0 0 19	fg fga 16 3 2 6 17 0 5 0 0 1 1 0 5 0 0 5 1 5 0 0 5 1 0 5 1 0 5 1 0 5 0 0 5 1 0 5 0 0 5 0 1 5 0 1 5 0 1 5 0 1 5 1 5	Uni 3-p fg 4 1 0 2 0 0 0 0 0 0 0 0 7	versi t fga 6 2 1 6 5 0 2 0 0 0 0 0 0 0 2 2 2 2 2 2 2 2 2 2	ty ft 1 0 1 0 9 0 0 0 0 0 0 1 1	fta 3 0 2 0 9 0 0 0 0 0 0 0 1 4	ret of 1 0 0 2 0 0 0 0 0 0 0 1 4	de 8 1 0 2 3 0 1 0 0 1 0 1 1 7	tot 9 1 0 2 5 0 1 0 0 1 0 2 2 1 0 2 2 1	pf 4 3 1 4 3 0 1 1 0 2 1 20	21 3 6 23 0 0 0 0 0 0 0 0 0 0 56	2 0 2 0 3 0 0 0 3 1 0 0 1 1 0 0	4 2 3 1 3 1 0 0 0 1 0 1 16	1 1 0 0 0 0 0 0 0 0 0 0 0 0 0 0 0 0 0 0	1 2 1 1 0 0 0 0 0 0 1 6	36 30 32 27 35 7 14 2 5 3 4 5 200
12/10/03 700 pm at Bright VISITORS: Western Oregon ## Player 24 KELLY, Sean f 10 TYNER Kevin g 20 OLSON. Chris & 30 DAY, Robert & 20 OLSON. Chris & 30 DAY, Robert & 20 OLSON. Chris & 30 DAY, Robert & 21 SUMMERS. Drew 14 HALLIGAN, Tony 21 HALL, Lary 14 BRAUTIGAM, Dave 50 MEDFORD, Ryan TEAM Totals	m Yo 15-2 tot- fg 1 2 7 0 0 0 0 0 0 19 11-25 4-11	oung fga 16 3 2 6 17 0 5 0 1 1 0 5 1 44.0 36.4%	Uni 3-p fg 4 102000000 7 %	versi t fga 6 2 1 6 5 0 2 0 0 0 0 0 0 0 0 0 2 2 0 0 0 0 0 0	ty ft 1 0 1 0 0 0 0 0 0 0 0 0 1 1 Hal	fta 3 0 2 0 9 0 0 0 0 0 0 0 0 0 1 4 : 1 4 : : :	ret of 1 0 0 0 0 0 0 0 0 0 0 0 0 0 0 0 0 0 0	oour de 8 1 0 2 3 0 1 0 0 1 1 7 0.8%	tot 9 1 0 2 5 0 1 0 0 1 0 2 21	pf 4 3 1 4 3 0 1 1 0 2 1 20 Ga Ga	21 3 6 23 0 0 0 0 0 0 0 0 0 0 0 0 0 0 0 0 0 0	2 0 2 0 3 0 0 0 3 1 0 0 0 11 37.3' 31.8'	4 2 3 1 3 1 0 0 0 1 0 1 16 %	1 1 0 0 0 0 0 0 0 0 0 0 0 0 0	1 0 2 1 1 0 0 0 0 0 0 0 1 6	36 30 32 27 35 7 14 2 5 3 4 5
12/10/03 700 pm at Brights VISITORS: Western Oregor ## Player 24 KELLY, Sean f 22 KELLY, Sean f 24 KELLY, Sean f 20 USON, Chris g 20 DJX, Robert g 30 DJX, Robert g 30 DJX, Robert g 30 DJX, Robert g 30 DJX, Robert g 31 DJX, Robert g 31 DJX, Robert g 32 DJX, Robert g 34 HALLIGAN, Tony 34 BRAYINGAN, Dave 35 MEDFORD, Ryan TEAM Totals	m Yo 15-2 tot- fg 8 1 2 7 0 0 0 0 0 0 0 0 0 19 11-25 8 1-2 7 0 0 0 0 0 1 1 2 7 0 0 0 0 0 0 0 0 0 0 0 0 0	oung fg fga 16 3 2 6 17 0 5 0 1 1 0 5 1 3 6 44.0 36.4% 0.0% Univ	Uni 3-p fg 4 1 0 2 0 0 0 0 0 0 0 0 0 0 0 0 0	versi t fga 2 1 6 5 0 2 0 0 0 0 0 0 0 0 2 2 0 0 0 0 0 0 2 2 2 0 0 0 0 0 0 0 2 2 2 2 2 0 0 0 0 0 0 0 2 2 2 1 5 5 0 2 2 0 2 0 2 0 2 0 5 5 0 2 0 0 2 0 0 2 0 0 2 0 0 0 0	ty ft 1 0 1 0 0 0 0 0 0 0 0 0 1 1 Hal	fta 3 0 2 0 9 0 0 0 0 0 0 0 0 1 4 ff: 8-3	ret of 1 0 0 2 0 0 0 0 0 0 0 0 0 0 0 0 0 1 4 26 3(1 1 2 5 77.	oour de 8 1 0 2 3 0 1 0 0 1 1 7 0.8% 7.3%	tot 9 1 0 2 5 0 1 0 0 0 1 0 2 2 1 0 2 2 1	pf 4 3 1 4 3 0 1 1 0 2 1 20 Ga Ga	21 3 6 23 0 0 0 0 0 0 0 0 0 0 0 0 0 0 0 0 0 0	2 0 2 0 3 0 0 0 3 1 0 0 0 11 37.3' 31.8'	4 2 3 1 3 1 0 0 0 1 0 1 16 %	1 1 0 0 0 0 0 0 0 0 0 0 0 0 0	1 0 2 1 1 0 0 0 0 0 0 0 1 6	36 30 32 27 35 7 14 2 5 3 4 5 200 BALL
12/10/03 700 pm at Brights VISITORS: Western Oregor ## Player 24 KELLIN, Evan f 42 KIELIN, Evan f 42 KIELIN, Evan f 42 KIELIN, Evan f 40 TYNER, Kevin g 40 DAY, Robert g 40 DAY, Robert g 40 HUTCHERSON, Chris 40 DAY, Robert g 41 HALLICAN, Tony 41 BALTICAM, Dave 50 MEDFORD, Ryan TEAM 1044 BRAUTICAM, Dave 50 MEDFORD, Ryan TEAM 1044 BRAUTICAM, Dave 50 MEDFORD, Ryan 164 BALTICAM, Barbard 50 KIELOW, Mark f 51 ARAULO, Rafael c 60 WOODBERRY, Keving 61 HALL, Mark J 51 Kore, Jake 62 KIOF, Jake 63 KIOF, Jake 64 LEMES, Luiz g 63 KIOF, Jake 64 SHOF, Jake 64 SHOF, Jake 64 SHOF, Jake 75 KIOF, Jake 72 ROBERTS, Marc 52 KIOF, Jake	$\begin{array}{c} {\rm m~Ye}_{0} \\ {\rm m~Ye}_{1} \\ {\rm 5-2} \\ {\rm tot}_{-} \\ {\rm fg} \\ {\rm 8} \\ {\rm 1} \\ {\rm 1} \\ {\rm 2} \\ {\rm 7} \\ {\rm 0} \\ $	oung fg fg 16 3 2 6 17 0 5 0 0 1 1 0 5 1 44.0 36.49 0.0% Univ fg a 9 10 6 9 5 10 0 4 3 3	Uni 3-p fg 4 102000000 0007% ersit fg 2 020340100	versit t fga 6 2 1 6 2 0 0 0 22 2nd 2nd 2nd 2nd 5 0 22 2nd 2nd 5 0 2 2nd 2 2nd 2 2 2 2 2 2 2 2	ty ft 1 0 9 0 0 0 0 0 0 0 0 0 0 0 0 0 0 0 0 0	fta 3 0 2 0 9 0 0 0 0 0 0 0 0 0 0 0 0 0 0 0 0	ret of 1 0 0 0 0 0 0 0 0 0 0 0 0 0 0 0 0 0 0	oourr de 8 1 0 2 3 0 1 0 0 0 1 0 1 0 1 1 7.3% 8% 0 2 1 0 0 0 1 0 1 0 0 0 0 1 0 0 0 0 0 1 0 0 0 0 0 0 0 0 0 0 1 0 0 0 0 0 1 0	ds tot 9 1 0 2 5 0 1 0 0 0 1 0 2 2 1 ds tot 4 1 2 6 3 5 1 4 1 1 2	pf 4 3 1 4 3 0 0 1 1 0 2 1 2 0 Gaa Gaa pf 2 1 2 2 1 1 2 2 0 0	21 3 6 23 0 0 0 0 0 0 0 0 0 0 0 0 0	2 0 2 0 3 0 0 0 3 1 0 0 0 3 1 0 0 11 3 7.3' 3 1.8' 78.6' 2 1 3 4 5 0 0 3 1 0 0 0 3 1 0 0 0 0 3 1 0 0 0 0 0	423131000101 16 %%% to1412001200	1 1 0 0 0 0 0 0 0 0 0 0 0 0 0	1 0 2 1 1 0 0 0 0 0 0 0 0 0 0 0 0 0 0 0	36 30 32 27 35 7 14 2 5 3 4 5 200 BALL UNDS BALL UNDS 28 25 16 30 21 18 22 11 18 22 117 12
12/10/03 700 pm at Bright VISITORS: Western Oregon ## Player 24 KELLY, Sean f 20 USION, Chris g 20 OLSON, Chris g 20 OLSON, Chris g 20 DAY, Robert, Chris 30 DAY, Robert, Statu 31 DAY, Robert, Statu 32 UNITCHERSON, Reven 34 RARNHART, Jeff 44 RRAUIGAM, Dave 50 MEDFORD, Ryan TEAM TOTALFC% 1st Half: 55 ARAUJO, Rafael c 30 SIGCELOW, Mark f 55 ARAUJO, Rafael c 30 KGELOW, Mark f 55 ARAUJO, Rafael c 30 WOODERRY, Keving 30 HALL, Mike g 30 HALL, Mike g 30 HALD, Mike f 30 NASHIF, Zerry 12 ROSE, Mike 32 JENSEN, Jared TEAM TOTALFC% 1st Half:	$\begin{array}{c} {\rm m~Ye}_{0} \\ {\rm m~Ye}_{1} \\ {\rm 5-2} \\ {\rm tot}_{-} \\ {\rm fg} \\ {\rm 8} \\ {\rm 1} \\ {\rm 1} \\ {\rm 2} \\ {\rm 7} \\ {\rm 0} \\ $	oung fg fga 16 3 2 6 17 0 5 0 0 1 1 0 5 10 0 5 10 0 4 44.0 % 9 10 6 9 5 10 0 4 3 3 5 9 5 10 5 5 10 5 10 5 10 5 10 5 10 5 1	U 3-fg 4 1 0 2 0 0 0 0 0 0 7 % 6 ersitp 2 0 2 0 3 4 0 1 0 0 12 %	versi t fga 6 2 1 6 5 0 2 0 0 0 0 0 2 2 0 0 0 0 0 0 0 0 0 0 0 0 0	ty ft 1 0 9 0 0 0 0 0 0 0 0 0 0 0 0 0 0 0 0 0	fta 3 0 2 0 0 0 0 0 0 0 0	ref of 1 0 0 0 0 0 0 0 0 0 0 0 0 0	oound de 8 1 0 2 3 0 1 0 0 1 0 1 0 1 0 1 0 1 0 0 0 1 1 7.3% 8% 0 2 1 0 0 0 1 0 0 1 0 0 0 1 0 0 0 1 0 0 0 1 0 0 0 0 1 0 0 0 0 1 0 0 0 0 1 0 0 0 0 1 0 0 0 0 1 0 0 0 0 0 1 0 0 0 0 0 1 0 0 0 0 0 1 0	$ \begin{array}{c} \text{ds} \ \text{tot} \\ 9 \\ 1 \\ 0 \\ 2 \\ 5 \\ 0 \\ 1 \\ 0 \\ 2 \\ 21 \\ 0 \\ 0 \\ 1 \\ 0 \\ 2 \\ 21 \\ 0 \\ 1 \\ 2 \\ 3 \\ 5 \\ 1 \\ 4 \\ 1 \\ 2 \\ 43 \\ \end{array} $	pf 4 3 1 4 3 0 0 1 1 0 2 1 20 Gaa Gaa pf 2 1 2 2 1 1 2 2 0 0 13	21 3 6 23 0 0 0 0 0 0 0 0 0 0 0 0 0	2 0 2 0 3 0 0 0 3 1 0 0 111 37.3' 311.8' 78.6' 78.6' 78.6' 1 3 1 0 0 3 1 0 0 11 9 19	4 2 3 1 3 1 0 0 0 1 0 1 16 % % 10 1 4 1 2 0 0 1 2 0 0 11	1 1 0 0 0 0 0 0 0 0 0 0 0 0 0	1 0 2 1 1 0 0 0 0 0 0 0 0 0 0 0 0 0 0 0	36 30 32 27 35 7 14 2 5 3 4 5 200 BALL UNDS 8 8 21 16 30 21 18 12 21 17
12/10/03 700 pm at Brights VISITORS: Western Oregon ## Player 24 KELLV, Sean f 10 TYNER, Kevin g 20 DLSON, Chris g 21 ALL, Larry 34 BRAYHCAR, Derw 14 HALLIGAN, Toay 22 HALL, Larry 34 BRAYHCAR, Derw 14 HALLIGAN, Toay 22 HALL, Larry 34 BRAYHCAR, Derw 14 BRAYHCAR, Derw 14 BRAYHCAR, Derw 21 HALL, MEN, Derw 36 BEFORD, Ryan TEAM TOTALFC% 1st Half: 3-PL FC% 1st Half: 5 ARAUD, Rafad c 5 SHOFF, Jake 10 NASHIP, Terry 12 ROBERTS, Marc 22 ROSE, Marc S 21 ROSEN, MARC S 21	m Y $_{0}$ 15-2 tott- fg 8 1 1 2 7 0 0 0 0 0 0 0 0 0 0 0 0 0 0 0 0 0 0	oung fg fga 16 3 2 6 17 0 5 0 0 1 1 0 5 0 0 0 1 1 0 5 0 0 0 1 1 0 5 0 0 0 1 1 0 5 0 0 0 1 1 0 5 0 0 0 1 1 0 5 0 0 0 1 1 0 5 0 0 0 1 1 0 5 0 0 0 1 1 0 5 0 0 0 1 1 0 5 0 0 0 1 1 0 5 0 0 0 1 1 0 5 0 0 0 1 1 0 5 0 0 0 1 1 0 5 0 0 0 1 1 0 5 0 0 0 1 1 0 5 0 0 0 1 1 0 5 0 0 0 0	Uni p fg 4 1 0 2 0 0 0 0 0 0 7 % 6 ersitp 2 0 2 0 3 4 0 1 0 0 12 %	versit t fga 6 2 16 5 0 2 0 0 0 22 2 0 0 0 22 2 0 0 0 22 2 0 0 0 2 2 0 0 0 2 2 2 0 0 0 0 2 2 2 2 2 0 0 0 2 2 2 2 2 2 2 2	ty ft 1 0 1 0 9 0 0 0 0 0 0 0 0 0 0 0 0 0 0 0	fta 30 20 90 00 00 00 00 00 00 00 00 00 00 00 00	ret of 1 0 0 0 0 0 0 0 0 0 0 0 0 0 0 0 0 0 0	oour de 8 1 0 2 3 0 1 0 0 1 1 7 3 % 8% 10 0 0 1 17 7 3% 8% 0 10 0 1 17 7 3% 8% 0 1 0 0 1 1 7 3% 0 1 0 0 1 1 0 0 1 0 1 0 1 0 1 0 0 1 0 0 1 0 0 1 0 0 1 0 0 1 0 0 1 0 0 1 0 0 1 0 0 0 1 0 0 0 1 0 0 0 1 0 0 0 1 0 0 0 0 1 0 0 0 0 1 0	ds tot 9 1 0 2 5 0 1 0 0 0 1 0 2 21 ds tot 4 1 4 2 6 3 5 1 4 1 1 2 4 3 %	pf 4 3 1 4 3 0 0 1 1 0 2 1 2 0 Gaa Ga Ga f 2 1 2 2 1 1 2 2 0 0 1 3 Gaa Ga Ga Ga	21 3 6 23 0 0 0 0 0 0 0 0 0 0 0 0 0	2 0 2 0 3 0 0 0 3 1 0 0 111 3 7.3'' 3 1.8'' 78.6'' a 2 1 3 4 5 0 0 3 1 0 0 19 5 4.2' 50.0''	4 2 3 1 3 1 0 0 0 1 0 1 16 %%% to 1 4 1 2 0 0 1 2 0 0 11 %%	1 1 0 0 0 0 0 0 0 0 0 0 0 0 0	1 0 2 1 1 0 0 0 0 0 0 0 0 0 0 0 0 0 0 0	36 30 32 27 35 7 14 2 5 3 4 5 200 BALL UNDS BALL UNDS BALL UNDS 21 18 22 11 18 22 200 21 12 200 21 22 200 21 22 23 27 25 20 20 22 27 25 20 20 22 27 35 20 20 20 20 20 20 20 20 20 20 20 20 20
12/10/03 700 pm at Brights VISITORS: Western Oregon ## Player 24 KELLY, Sean f 10 TYNER, Kevin g 20 OLSON, Chris g 20 DJX, Robert g 30 DJX, Robert g 31 DJX, Robert g 32 DJX, Robert g 33 DJX, Robert g 32 DJX, Robert g 32 DJX, Robert g 32 DJX, Robert g 33 DJX, Robert g 34 DJX, Ro	$\begin{array}{c} \mathrm{m} \ \mathrm{Ye}_{0} \\ \mathrm{m} \ \mathrm{Ye}_{0} \\ \mathrm{tot}_{15-2} \\ \mathrm{tot}_{15-2} \\ \mathrm{tot}_{15-2} \\ \mathrm{fg} \\ \mathrm{s} \\$	oung fgg fga 16 3 2 6 17 0 5 0 0 11 0 5 10 0 10 0 5 10 0 10 1	Uni :pp 3 fg 4 1 0 2 0 0 0 0 0 0 0 0 0 0 0 0 0 0 0 0 0	versi t fga 6 2 1 6 2 1 6 5 0 2 2 0 0 0 0 2 2 2 nd 2 nd 2 nd 2 nd 2	ty ft 1 0 9 9 0 0 0 0 0 0 0 0 0 0 0 1 11 14 14 12 1 1 6 16 14 14 12 2 1 1 16 16 14 14 14 14 14 14 14 14 14 14 14 14 14	fta 3 0 2 0 0 0 0 0 0 0 0 0 0 0 0 0	ret of 1 0 0 0 0 0 0 0 0 0 0 0 0 0 0 0 0 0 0 0	bour de 8 8 1 0 2 3 0 0 1 0 0 1 0 0 1 0 0 1 0 1 0 0 1 0 0 1 0 0 1 0 0 1 0 0 1 0 0 1 0	ds tot 9 1 0 2 5 0 1 0 2 21 1 0 0 2 21 1 1 0 2 21 1 1 2 5 1 0 0 0 1 0 2 21 1 1 2 5 1 1 2 5 1 1 2 5 1 1 2 5 1 1 2 5 1 1 2 21 1 1 2 4 1 1 2 4 3 5 1 1 2 4 3 5 1 1 2 4 3 5 1 4 1 2 4 3 5 1 4 1 2 4 3 5 1 4 1 2 4 3 5 1 4 1 2 4 3 5 1 4 1 2 4 3 5 1 4 1 2 4 3 5 1 4 1 2 4 3 5 1 4 1 1 2 4 3 5 1 4 1 1 2 5 5 1 4 1 1 2 5 5 1 4 3 5 5 1 4 3 5 5 1 4 3 5 5 1 4 3 5 5 1 4 3 5 5 1 4 3 5 5 1 1 2 5 5 1 1 1 2 5 5 1 1 1 2 5 1 1 2 5 1 1 2 5 1 1 2 5 1 1 2 5 1 1 1 2 5 1 1 1 2 5 1 1 1 2 1 1 2 1 1 2 1 1 2 1 1 2 2 1 1 1 2 2 1 1 2 2 1 1 2 2 2 1 1 2 2 2 2 3 3 3 3 3 3 3 3	pf 4 3 1 4 3 0 0 0 1 1 1 0 2 2 1 2 0 Ga Ga Ga Ga 1 2 2 0 1 1 2 2 2 1 1 2 2 2 0 0 1 13 Ga Ga Ga Ga M.Nor	21 3 6 23 0 0 0 0 0 0 0 0 0 0 0 0 0	2 0 2 0 3 0 0 0 3 1 0 0 111 3 7.3'' 3 1.8'' 78.6'' a 2 1 3 4 5 0 0 3 1 0 0 19 5 4.2' 50.0''	4 2 3 1 3 1 0 0 0 1 0 1 16 %%% to 1 4 1 2 0 0 1 2 0 0 11 %%	1 1 0 0 0 0 0 0 0 0 0 0 0 0 0	1 0 2 1 1 0 0 0 0 0 0 0 0 0 0 0 0 0 0 0	36 30 32 27 35 7 7 14 2 5 3 4 5 5 200 BALL 200 BALL 21 17 12 200 BALL



Points in the paint-BY24,CAL26. Points off turnovers-BY14,CAL13. 2nd chance points-BY10,CAL13. Fast break points-BY4,CAL6. Bench points-BY20,CAL8. Score tied-2 times. Lead changes-9 times.

BYU @ Santa Clara (Cable Car Classic) - Game #11

 $\begin{array}{ccccc} rebounds\\ of & de & tot\\ 1 & 0 & 1\\ 1 & 2 & 3\\ 1 & 11 & 12\\ 1 & 3 & 4\\ 0 & 1 & 1\\ 0 & 0 & 0\\ 2 & 10 & 12\\ 0 & 0 & 0\\ 2 & 10 & 12\\ 0 & 0 & 0\\ 1 & 1 & 2\\ 2 & 2 \end{array}$

25 52 9 21 9 11 7 30 37 25 68 15 16 2 4 200

rehound

20 50 5 14 21 30 7 22 29 16 66 12 10 0

rebounds

5

0 0 0

15 21 36 23 55 4

2nd Half: 6-25 24.0%

0

pf 5 tp 8

1 5 8 6

1 4 3

to 4 3 5 blk s

02

0 0 1

000

ő

0 0 0

21 2 3 200

DEADBALL REBOUNDS

fga ft fta of 1 2 2 2 1 4 4 2 0 2 2 2

õ

1st Half: 10-29 34.5% 2nd Half: 15-23 65.2% Game: 48.1% DEADBALL

2nd Half: 5-9 55.6% 2nd Half: 7-9 77.8%

mir

28 1

2 14

7 200

DEADBALL

REBOUNDS

REBOUNDS 0

rebound

pf 3 tp 13 a 2

6 0 0 0

Game: 42.9% Game: 81.8%

Game: 40.0%

Game: 35.7% Game: 70.0%

Dec. 30 8:00 p.m. at Santa Clara, Calif. VISITORS: Brigham Young 9-2

HALL, Mike f BIGELOW, Mark f ARAUJO, Rafael c WOODBERRY, Kevin g LEMES, Luiz g ROSE, Mike SHOFF, Jake NASHIE Terry

NASHIF, Terry MEADS, Garner

JENSEN, Jared

HOME TEAM: Santa Clara 8-6

NIÉSEN, Travis HOWELL, Jim PATRICK, J.R. BAILEY, Kyle PERKINS, Doron ROHE, Brandon DENISON, Sean BORCHART, Scott ROHDE, Ethan TIBBETS, Linden TEAM Totals.

Totals

Attendance: 2418 Score by Periods

Score by Period Brigham Young Santa Clara ID-246347

TOTALFG%

3-Pt. FG% F Throw %

TEAM

TOTALFG%

3-Pt. FG% F Throw %

Player

41 NIESEN Travis

Totals

Play

01 HALL. Mike

tot-fø

fg fga 4 8

tot-fg

3-nt

1st Half: 13-30 43.3% 2nd Half: 7-20 35.0%

1st Half: 2-6 33.3% 2nd Half: 3-8 37.5% 1st Half: 8-11 72.7% 2nd Half: 13-19 68.4%

1st Half: 4-12 33.3%

1st Half: 2-2 100%

f

g

Officials: Ken Ditty, Sam Haddad, Brian Rood Technical fouls: Brigham Young-TEAM. Santa Clara-None.

26 42 68 36 30 66

Cable Car Classic, Championship Game

01/02/04 7:06 p.m. at Provo, UT VISITORS: Saint Mary's College 8-6

ADJIWANOU, Fredericf 2 4 ROWLAND, EJ. g 2 12 HERR, Tyler g ?

Player KICKERT, Daniel

HERR, Tyler g SANDERS, Jonathang

POOLE, Chase BOREMAN, Jordan

RHALIMI. Reda

RHALIMI, Reda COLLINS, Brett SHOLBERG, Blake MARIGNEY, Paul TEAM Totals.....

14

50 02

TOTALFG%

3-Pt. FG% F Throw %

Player

LEMES, Luiz

SHOFF, Jake NASHIF, Terry

WOODBERRY, Kevin ROSE, Mike

##

03 52

1st2nd Total

Points in the paint-BY24,SCU 20. Points off turnovers-BY10,SCU 21. 2nd chance points-BY9,SCU 10. Fast break points-BY4,SCU 4. Bench points-BY10,SCU 16. Score tied-8 times. Lead changes-13 times

BYU vs. Saint Mary's – Game #12

tot-fg fg fga 3 7

6 7

0 0 0

0

ň

3-pt

fg 0

0 0

0 0 0 1 0 3 2 2 0

19 53 3 13 14 16

fg 3

BYU vs. Southern California - Game #7 12/13/03 7:05 PM at Brigham Young Univers nia 3-3 tot-fg 3-pi fg fga fg 0 1 0 0 4 0 5 6 0 4 5 2 4 11 0 6 8 1 2 11 0 rohounds $\begin{array}{c} \text{of de} \\ 0 & 1 \\ 0 & 3 \\ 4 & 4 \\ 0 & 2 \\ 2 & 4 \\ 0 & 2 \\ 1 & 0 \end{array}$ ## fga 0 3 0 2 3 3 3 4 2 ft fta 0 1 1 3 0 0 2 1 1 3 0 0 1 3 0 0 1 3 0 0 to blk s 1 0 0 tp 0 a 0 0 3 0 Player CURTIS, Nick STEWART, Lodrick MCMILLAN, Jeff ONEIL, Rory CRAVEN, Errick STEWART, Rodrick CRAVEN Derrick 02 03 0 0 1 0 0 0 0 0 03 05 21 22 23 4 5 11 8 11 1 10 10 9 14 18 39 22 33 25 19 55 55 01 04 00 6 2 1 0 0 6 8 3 02 05 10 24 CRAVEN, Derrick FARMER, Desmon 0 1 33 44 1 1 2 0 26 11 DAY, Quinton TEAM 41 $\begin{smallmatrix}&&2&3&5\\26&57&5&20&4&14&9&22&31&23&61&14&19&1&13&200\end{smallmatrix}$ Totals ... TOTALFG% 1st Half: 13-23 56.5% 2nd Half: 13-34 38.2% 2nd Half: 3-12 25.0% Game: 45.6% DEADBALI 3-Pt. FG% 1st Half: 2-8 25.0% 1st Half: 3-9 33.3% Game: 25.0% REBOUNDS 2nd Half: 1-5 20.0% F Throw % Game: 28.6% HOME TEAM: Brigham Young University 6-1 tot-fg fg fga 6 10 1 3 3-µ fg 3 tot 4 3 blk s pf 3 3 tp 17 3 fga ft 4 2 0 1 5 6 4 4 4 0 4 2 3 0 0 3 0 1 0 0 Player to 1 0 mir a 3 1 03 52 BIGELOW Mark 1 0 30 16 34 32 37 21 9 12 4 5 0 IENSEN Jared 1 3 10 15 2 6 1 7 11 3 8 1 0 55 01 04 28 9 2 0 0 0 2 0 32 42 15 20 02 1 3 8 4 0 0 g 11 11 00 02 1 0 05 10 41 3 1 0 04 23 31 44 2 0 0 0000 1 0 1 1 0 1 0 1 2 3 27 51 12 24 19 30 10 28 38 17 85 21 19 6 5 200 Totals..... 1st Half: 13-25 52.0% 2nd Half: 14-26 53.8% Game: 52.9% Game: 50.0% DEADBALL TOTALFG% REBOUNDS 3-Pt. FG% 1st Half: 8-14 57.1% 2nd Half: 4-10 40.0% 1st Half: 11-19 57.9% 2nd Half: 8-11 72.7% F Throw % Game: 63.3% Officials: Bill Gracey, Greg Burks, Shawn Lehigh Technical fouls: Southern California-TEAM. Brigham Young University-None. Attendance: 15688 1st 2nd Total Score by Periods Southern California 31 30 61 45 40 85 Brigham Young University Points in the paint-SOCAL32, BY28. Points off turnovers-SOCAL15, BY27. 2nd chance points-SOCAL 11,BY9. Fast break points-SOCAL14,BY7. Bench points-SOCAL61,BY26. Score tied-5 times. Lead changes-5 times. BYU vs. Weber State – Game #8 12/20/03 7:07 at Brigham Young University VISITORS: Weber State University 5-4 tot-fg fg fga 4 6 1 7 6 12 3-pt rebounds t 2 0 2 fta of de 1 3 0 6 2 3 2 0 1 tot 3 5 ft blk s Player SPARROW, Nic fg 0 0 1 pf 4 tp 9 7 15 a 1 to 3 mir 02 50 41 1 5 2 0 0 0 18 29 25 03 52 55 DANLEY, Patrick f 3 3 1 0 $^{1}_{3}$ 0 0 ALLRED, Lance -HAMILTON, John g ALLRED, Lance 22 55 18 2 5 2 3 2 2 3 2 3 6 01 04 00 02 05 9 3 3 3 0 0 0 1 6 0 0 3 2 2 0 0 0 0 0 0 0 0 0 0 2 2 3 0 2 1 2 2 0 2 1 0 2 0 0 0 0 0 0 0 4 0000 29 19 10 6 DAVIS, Ryan JACKSON, Anthony 0 1 003 00 03 04 FMADI Matt 0 0 1 2 0 1 JENKINS, Jamaal 23 COX, Brett GOODELL, Troy NIPARAVICIUS, Matas 3 4 0 0 2 0 10 11 12 11 10 13 41 2 2 0 0 5 0 23 TEAM 23 50 5 16 14 18 7 18 25 21 65 14 15 0 3 200 Totals. 2nd Half: 15-25 60.0% TOTALFG% 1st Half: 8-25 32.0% Game: 46.0% DEADBALL 1st Half: 2-10 20.0% 1st Half: 6-9 66.7% 3-Pt. FG% F Throw % 2nd Half: 3-6 50.0% 2nd Half: 8-9 88.9% Game: 31.3% Game: 77.8% REBOUNDS 2 HOME TEAM: Brigham Young University 7-1 tot-fg fg fga 3 10 3-pi fg 1 rebounds $\begin{array}{ccccccc} \text{rebounds} \\ \text{of} & \text{de} & \text{tot} \\ 0 & 1 & 1 \\ 1 & 3 & 4 \\ 3 & 4 & 7 \\ 3 & 2 & 5 \\ 0 & 4 & 4 \\ 0 & 2 & 2 \\ 0 & 2 & 2 \\ 0 & 0 & 0 \\ 1 & 0 & 1 \end{array}$ to blk s 1 0 1 1 0 0 1 1 2 ft 2 31 34 Player fga 5 0 1 3 fta 2 2 5 0 0 3 0 0 2 6 pf 1 tp 9 mir a 6 0 4 9 3 BIGELOW, Mark 03 23 23 24 29 25 21 8 13 13 4 0 2 2 42 11 23 52 55 JENSEN, Jared ARAUJO, Rafael 3 14 0 0 1 3 23 22 7 13 11 01 HALL, Mike 12 04 LEMES Luiz 4 0 02 2 05 10 1 4 2 0 1 2 1 5 00 WOODBERRY Kevin 3 0 0 0 0 WOODBERRY, F ROSE, Mike SHOFF, Jake NASHIF, Terry DRESSER, Mike MEADS, Garner TEAM 5 6 0 2 0 0 0 2 0 0 1 2 02 05 10 1 0 0 0 0 0 0 0 1 0 0 022 03 04 15 21 32 33 15 0 0 1 0 0 0 0 1 0 2 19 5 3 MEAD: TEAM Totals... 32 55 6 17 16 22 9 22 31 22 86 26 11 3 12 200 1st Half: 17-29 58.6% 1st Half: 2-7 28.6% 1st Half: 2-3 66.7% 2nd Half: 15-26 57.7% 2nd Half: 4-10 40.0% 2nd Half: 14-19 73.7% Game: 58.2% Game: 35.3% DEADBALL REBOUNDS TOTALFG% 3-Pt. FG% F Throw % Game: 72.7% Officials: Bob Staffen, Bobby McRoy, Roosevelt Brown Technical fouls: Weber State University-None. Brigham Young University-None. Attendance: 12778 1st 2nd Total 24 41 65 38 48 86 Score by Periods Weber State University Brigham Young University

Points in the paint-WEBER 22.BY44, Points off turnovers-WEBER 6.BY22. 2nd chance points-WEBER 8,BY3. Fast break points-WEBER 0,BY12. Bench points-WEBER 14,BY22. Score tied-1 time. Lead changes-1 time.

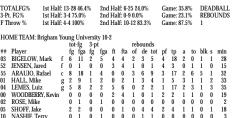
BYU @ Utah State - Game #9 12-23-03 8:05 pm at Logan, Utah (Dee Glen Smith Spectrum) VISITORS: Brigham Young 7-2 $\begin{array}{c} \text{,} \text{,} \text{,} \text{bee} \\ \hline \text{for fg} & 3\text{-}\text{I}\text{-}\\ \text{fg} & \text{fg} & \text{fg} \\ \text{f} & 9 & 1 & 4\\ \text{f} & 5 & 7 & 0 & 0\\ 7 & 11 & 0 & 0\\ 6 & 10 & 0 & 3\\ 3 & 7 & 2 & 4\\ 3 & 3 & 1\\ 2 \end{array}$ rebounds Plave fta to 1 Ыk ft 1 2 3 0 0 0 0 1 0 pf 0 3 3 3 2 0 2 1 1 а 4 tp 14 10 16 15 8 5 BIGELOW Mark 1 5 1 2 4 0 2 0 0 2 0 2 0 34 12 38 36 35 23 BIGELOW, Mark f JENSEN, Jared f ARAUJO, Rafael c HALL, Mike g LEMES, Luiz g WOODBERRY, Kevin POCE Mike ROSE, Mike $\begin{array}{ccc}
 1 & 2 \\
 0 & 0 \\
 0 & 0 \\
 1 & 1
 \end{array}$ 2 0 0 0 0 0 0 0 0 0 0 0 1 2 0 0 0 SHOFF, Jake NASHIF, Terry MEADS, Garner 2 TEAM 31 50 5 15 7 16 4 17 21 18 74 16 12 5 9 200 Totals ... TOTALFG% 1st Half: 10-23 43.5% 2nd Half: 21-27 77.8% Game: 62.0% DEADBALL 3-Pt. FG% F Throw % 1st Half: 1-9 11.1% 2nd Half: 4-6 66.7% 2nd Half: 3-7 42.9% Game: 33.3% Game: 43.8% REBOUNDS 1st Half: 4-9 44.4% 3.1 HOME TEAM: Utah State 6-1 tot-fg 3-pt rebounds de tot 1 1 4 7 3 3 1 2 ## Player 30 Williams, Jason pf 2 tp 3 a 0 f 19 Williams, Jason Nelson, Spencer Ahmad, Mike Butler, Cardell Brown, Mark Harvey, Quenton Harris, Nate Huber, Chris McVey, Ian Evans, Chad TEAM Totals. f 5 c 2 g 8 g 2 1 19 4 1 2 0 0 25 23 33 36 7 4 3 3 4 0 0 2 3 19 10 2 4 3 6 0 0 0 4 3 11 31 21 3 1 0 0 2 0 1 6 0 0 23 26 50 8 14 16 20 9 21 30 16 76 18 15 1 8 200 Totals TOTALFG% 1st Half: 18-30 60.0% 2nd Half: 8-20 40.0% Game: 52.0% DEADBALI 1st Half: 6-10 60.0% 2nd Half: 2-4 50.0% 1st Half: 9-10 90.0% 2nd Half: 7-10 70.0% Game: 57.1% Game: 80.0% REBOUNDS 3-Pt. FG% F Throw % 1 Officials: Dick Cartmell (R), Randy McCall (U), Bob Staffen (U) Technical fouls: Brigham Young-None. Utah State-None. Attendance: 10270 Score by Periods 1st2nd Total 25 49 74 51 25 76 Brigham Young Utah State Points in the paint-BY30,UTAHST 24. Points off turnovers-BY22,UTAHST 15. 2nd chance points-BY6,UTAHST 7. Fast break points-BY0,UTAHST 0. Bench points-BY 11,UTAHST 20. Score tied-1 time. Lead changes-0 times. BYU vs. Idaho State (Cable Car Classic) – Game #10 Dec. 29 8:00 p.m. at Santa Clara, Calif VISITORS: Brigham Young 8-2 rebounds fta of de to 4 1 2 3 5 1 0 1 3 4 7 11 tot-fg fg fga 3 10 2 3 fga ft 5 2 0 3 1 2 de tot pf 2 3 3 0 1 3 7 11 3 $\begin{array}{cccc} to & blk & s \\ 2 & 0 & 2 \\ 2 & 0 & 1 \\ 6 & 2 & 2 \end{array}$ fg 2 tp 10 7 23 а 3 BIGELOW, Mark 27 17 28 0 JENSEN, Jared ARAUJO, Rafael 10 13 1 6 4 3 15 20 5 HALL, Mike 9 8 7 03 3 5 0 1 2 6 6 2 1 6 3 0 3 0 0 3 6 0 0 3 1 0 1 0 0 0 0 35 31 21 6 LEMES, Luiz 0 0 0 WOODBERRY, Kevin ROSE Mike 3 2 02 0 SHOFF Jake ŏ 12 0 1 0 0 SHOFF, Jake NASHIF, Terry AINGE, Austin MEADS, Garner TEAM Totals..... 0000 0 0 0 0 0 0 4 0 1 18 2 3 1 1 0 000 23 15 21 14 23 37 33 58 9 19 90 24 22 2 10 200 2nd Half: 20-30 66.7% 2nd Half: 4-7 57.1% 2nd Half: 7-8 87.5% Game: 56.9% Game: 39.1% Game: 71.4% TOTALFG% 1st Half: 13-28 46.4% DEADBALL 3-Pt. FG% F Throw % 1st Half: 5-16 31.3% 1st Half: 8-13 61.5% REBOUNDS 1 HOME TEAM: Idaho State 3-8 tot-fg 3-p fg fga fg 5 7 0 2 4 1 3-pt rebounds fga ft 0 0 1 0 6 3 1 5 2 1 0 0 0 0 0 0 0 0 1 0 de tot 2 3 1 1 Player fta of 1 1 0 0 0 0 5 0 8 0 2 0 0 0 0 0 0 0 0 0 0 1 0 0 0 1 pf 3 1 to 2 2 blk s tp 10 5 4 22 11 3 0 a 1 min HENRY, Scott D'AMORE, Doug 3 1 36 13 1 0 0 0 0 1 2 1 D AMORE, Doug SMITH, Jesse GARDNER, Jeff POOLE, Marquis LEWIS, Arzelle THOMAS, Maurice 19 32 31 6 10 0 5 8 2 0 0 0 0 0 0 015 0 1 5 1 2 3 10 0 0 0 2 1 2 3 0 0 1 2 8 3 0 1 6 1 2 0 0 0 0 0 1 1 0 4 16 1 0 0 0 1 0 1 3 Ô õ THOMAS, Mauric JORDAN, Che' REDE, Nate KEY, Sale' BRADLEY, Aaron TEAM Totals..... 1 0 0 0 0 21 0 3 0 0 4 0 5 0 23 25 48 7 11 9 16 4 16 20 17 66 17 22 2
 1st Half: 12-24 50.0%
 2nd Half: 13-24 54.2%

 1st Half: 2-4 50.0%
 2nd Half: 5-7 71.4%

 1st Half: 1-3 33.3%
 2nd Half: 8-13 61.5%
 Game: 52.1% DEADBALL Game: 63.6% REBOUNDS Game: 56.3% 3 TOTALFG% REBOUNDS 3 3-Pt. FG% F Throw % Officials: Bob Sitov, Melvin Landry, Scott Harris Technical fouls: Brigham Young-ARAUJO, Rafael. Idaho State-None. Attendance: 1903 Score by Periods 1st2nd Total Brigham Young Idaho State 39 51 90 27 39 66

First Round, Cable Car Classic

Points in the paint-BY44,IDAHOST 32. Points off turnovers-BY39,IDAHOST 29. 2nd chance points-BY10,IDAHOST 4. Fast break points-BY8,IDAHOST 10. Bench points-BY15,IDAHOST 14. Score tied-1 time. Lead changes-0 times.



13 AINGE	Austin	0	0	0	0	0	0	0	0	0	0	0	1	0	0	0	1
15 DRESSE	R. Mike	1	1	0	0	0	0	0	0	0	0	2	0	0	0	1	1
41 MEADS	. Garner	0	1	0	0	2	3	2	1	3	3	2	0	0	0	0	13
TEAM								1	1	2							
Totals		24	53	6	15	16	24	11	21	32	20	70	12	13	9	9	200
TOTALFG%	1st Half	: 12-27	44.4	1%	2nd	Hal	f: 12	-26 4	16.29	6	Ga	me:	45.3	%	DE	EAD	BALL
3-Pt. FG%	1st Half	: 4-10	40.09	%	2nd	Hal	f: 2-	5 40.	0%		Ga	me:	40.0	%	RE	BO	UNDS
F Throw %	1st Half	7-10	70.09	%	2nd	Hal	f: 9-1	14 64	1.3%		Ga	me:	66.7	%	4		
								Brig	 ham	Yo	ing						
Score by Per			1st	2nc	d Tota	1											
Saint Mary's			33	22													

Sai Brigham Young University 35 35 70

Points in the paint-SMC 28,BY26. Points off turnovers-SMC 12,BY24. 2nd chance points-SMC 12,BY10. Fast break points-SMC 2,BY4. Bench points-SMC 18,BY10. Score tied-5 times. Lead changes-7 times.

01/07/0	I @ North 04 8:00pm at RBC	Center			tate	- (Game	#13	}		
## Pla 01 HÅ 03 BIG 04 LE 55 AR 00 WC 02 RO 05 SH 10 NA 13 AI 14 ME TE/	ALL, Mike SELOW, Mark MES, Luiz VSEN, Jared AUIO, Rafael OODBERRY, Kevi SSE, Mike OFF, Jake OFF, Jake OFF, Jake OFF, Jake SAIDS, Garner AM ials	tot- fg * 1 * 2 * 1 * 8 in 2 0 0 0	fga fg fga fg 11 2 7 1 1 0 15 0 6 1 2 1 1 0 2 0 1 0 2 0 52 5	fga 1 6 4 0 3 2 0 2 0 0 1 8	ft ft 2 2 4 4 0 0 2 2 7 9 0 0 0 0 0 0 0 0 0 0 0 0 0 0 15 1 Half:	ta of 0 1 0 1 5 1 0 2 0 0 0 7 10	de tot 2 2 6 7 2 2 1 2 5 10 2 3 0 0 1 3 0 0 1 1 20 30	pf tp 4 4 0 16 2 5 3 4 3 23 2 5 0 3 3 0 0 0 2 0 1 2 20 62 Game: 4	$\begin{array}{cccccccccccccccccccccccccccccccccccc$	blk s 0 0 0 1 0 0 0 0 0 0 0 0 0 0 0 0 0 0 1 0 1	32 33 37 36 32 6 8 3 2 8 200
3-Pt. FG F Throw	% 1st Hal	f: 2-6 33 f: 10-11	.3%	2nd	Half: Half:	3-12 2	5.0%	Game: 2 Game: 8	7.8%	REBO 1	UNDS
## Play 03 Evt 14 Ats 23 She 24 Ho 54 Me 04 OT 10 Mc 13 Ben 21 Wat 22 Roo 32 Col 34 Sim TE/	TEAM: NC State yer timov, Ilian sur, Engin errill, Scooter dge, Julius Jvin, Marcus Donnell, Mike Coy, Chris nnerman, Camero tkins, Levi ach, Will Ilins, Jordan nons, Adam AM ials	tot- fg * 5 * 4 * 2 * 9 * 7 2 0 0 1 2 0 1	$\begin{array}{cccccccccccccccccccccccccccccccccccc$	t fga 4 3 1 2 3 4 1 0 3 0 0 0 0 2 1	ft ft 0 0 5 6 5 5 0 1 1 1 0 0 0 0 2 2 0 0 0 0 0 0 0 0 13 1	ta of 1 0 1 0 1 0 0 0 0 0 0 2 0 2	bounds de tot 1 2 1 1 0 1 4 4 8 9 0 0 0 0 0 0 0 0 4 4 1 1 0 2 1 1 2 2 29	pf tp 4 13 2 10 2 9 0 23 2 15 1 6 0 1 2 3 7 1 0 2 0 2 1 0 2 2 0 2 1 89	a to 5 0 2 0 2 3 6 1 3 0 1 1 0 0 1 0 5 1 1 0 0 1 0 0 26 7	blk s 0 2 0 1 0 0 0 4 1 0 0 0 0 0 0 0 0 0 1 0 0 0 2 8	min 29 20 22 35 31 20 1 12 17 1 11 11 1 200
TOTALI 3-Pt. FG F Throw	3% 1st Hal	f: 19-32 f: 6-12 5 f: 4-6 66	0.0%	2nd	Half: Half: Half:	2-9 22.	2%	Game: 5 Game: 5 Game: 7	8.1%	DEAD REBO	
Technica Attenda Score by BYU Co NC Stat ID-2151: Points in 2nd chai Bench p BYUU 01-12-04	te Wolfpack 87 in the paint-BY32 ince points-BY 11 points-BY10,NCS J @ San I 4 7:06 pm PST at	igars-No 1st 34 48 NCSTA NCSTA TATE 19 Diego Cox Are	one. NC 2nd Tot 28 62 41 89 TE 42. I TE 4. Fa 0. Score 1 0. Sta na at A:	State al Points ist bre tied-1 te – ztec B	off tu ak po time. 1 - Ga owl (S	rnove ints-B Lead o	rs-BY7,N Y4,NCST hanges-	ATE 4. l time.		#1)	
VISITOI	RS: BRIGHAM Y	OUNG 1 tot-	10-4; 0-1 fg 3-p	MW0 t	2	rel	ounds	<i>.</i> .			
41 ME 55 AR 01 HA 04 LE 00 WC	ŠELOW, Mark EADS, Garner EAUJO, Rafael ALL, Mike MES, Luiz OODBERRY, Kevi	f 5 f 4 c 4 g 5 g 1	fga fg 12 2 6 0 8 0 11 2 4 0	fga 7 0 0 3	ft fi 2 3 2 2 4 4 3 4	1 2 3	de tot 4 5 2 4 10 13	pf tp 2 14 3 10 4 12	a to 1 2 0 3 0 5	$ \begin{array}{ccc} 1 & 1 \\ 1 & 0 \\ 0 & 0 \end{array} $	min 36 26
10 NA 52 JEN TE/	OFF, Jake ASHIF, Terry ASEN, Jared AM als	1 0	3 0 0 0 5 0	2 3 0 0 0 15	0 0 0 0 2 2 2 2 0 0 15 1	0 0 3 0 0 1	$ \begin{array}{r} 3 & 4 \\ 2 & 2 \\ 3 & 3 \\ 2 & 5 \\ 1 & 1 \\ 1 & 1 \\ 1 & 2 \\ 29 & 40 \\ \end{array} $	0 15 2 2 0 0 2 4 1 2 2 2 16 61	1 3 4 3 0 0 1 1 2 0 0 0 9 17	$ \begin{array}{cccccccccccccccccccccccccccccccccccc$	29 31 31 10 14 12 11 200
10 NA 52 JEN TE/	ASHIF, Terry VSEN, Jared AM als FG% 1st Hal % 1st Hal	1 0 1 21 f: 12-27 f: 3-7 42.	3 0 0 0 5 0 52 4 44.4% 9%	3 0 0 15 2nd 2nd	0 0 2 2 2 2 0 0 15 1 Half: Half:	0 3 0 1 7 11 9-25 3 1-8 12	2 2 3 3 2 5 1 1 1 1 1 2 29 40 5.0%	0 15 2 2 0 0 2 4 1 2 2 2 16 61 Game: 2 Game: 2	4 3 0 0 1 1 2 0 0 0 9 17 10.4% 26.7%	$\begin{array}{ccc} 0 & 0 \\ 0 & 1 \\ 0 & 0 \\ 1 & 1 \\ 0 & 0 \end{array}$	29 31 31 10 14 12 11 200 BALL
10 NA 52 JEN TE/ Tota 3-Pt. FG F Throw	ASHIF, Terry VSEN, Jared AM als FG% 1st Hal % 1st Hal	1 0 1 21 f: 12-27 f: 3-7 42. f: 6-7 85. GO STA	3 0 0 0 5 0 52 4 44.4% 9% 7% TE 10-6	3 0 0 15 2nd 2nd 2nd 2nd	0 0 2 2 2 2 0 0 15 1 Half: Half: Half:	0 3 0 1 7 11 9-25 3 1-8 12 9-10 9	2 2 3 3 2 5 1 1 1 2 29 40 5.0% 5.% 0.0%	0 15 2 2 0 0 2 4 1 2 2 2 16 61 Game: 4	4 3 0 0 1 1 2 0 0 0 9 17 10.4% 26.7%	0 0 0 1 0 0 1 1 0 0 4 5 DEAD	29 31 31 10 14 12 11 200 BALL
10 NA 52 JEN TEJ TottaLI 3-Pt.FG F Throw HOME ⁷ ## Play 03 WA 34 SAI 42 SL ⁴ 01 HE 02 STC 00 JOH 15 SHL 20 DA 33 MA TEJ	SHIF, Terry SIEN, Jared AM als FG% 1st Hal v% 1st Hal valuentER, Aerick AUCHTER, Maru AUCHTER, John VHSS, Tommay ARPER, John VNES, Trimaine NXKER, Chris AM	1 0 1 21 f: 12-27 f: 3-7 42. f: 6-7 85. GO STA tot- fg f 5 f 7 sf 1 g 4 g 7 0 0 1	3 0 0 0 5 0 52 4 44.4% 9% 7% TE 10-6 fg 3-F fga fg 3-F fga fg 3-F 13 0 3 0 16 3 13 1 2 0 1 0 1 0 1 0 4 0	3 0 0 15 2nd 2nd 2nd ; 1-0 N ot	0 0 0 2 2 2 2 2 0 0 0 15 1 Half: Half: Half: Half: MWC ft ft 0 0 4 6 6 1 2 2 4 0 0 0 0 0 0 2 2 0 0	0 0 3 0 1 7 11 9-25 3 1 -8 12 9-10 9 1 9-10 9 0 0 0 0 0 0 0 2	$\begin{array}{cccccccccccccccccccccccccccccccccccc$	0 15 2 2 0 0 0 2 4 1 2 2 2 16 61 Game: 2 Game: 2 Game: 8 7 4 12 5 18 2 3 2 13 1 15 1 0 0 0 1 4 0 0	4 3 0 0 1 1 2 0 0 0 9 17 0.4% 86.7% 88.2% a to 1 0 0 0 2 1 0 0 0 2 1 1 0 1 0 1 0 1 0 1 0 1 1 0 1 0	0 0 0 1 0 0 1 1 0 0 4 5 DEAD	29 31 31 10 14 12 11 200 BALL UNDS
10 NA 52 JEN TEL Tot: 3-Pt FG F Throw HOME ' ## Plat 03 WA 34 SAI 42 SL4 01 HE 02 STC 00 JOH 15 SHL 20 DA 33 MA TEL Tot ALI 3-Pt FG	SHIFL Terry SEEN, Jared AM als	1 0 1 21 f: 12-27.7 f: 3-7 42. f: 6-7 85. f: 6-7 85. f: 5 f: 5 f: 1 g: 4 g: 7 0 0 1 0 25 f: 12-27.28.	$\begin{array}{cccccccccccccccccccccccccccccccccccc$	3 0 0 15 2nd 2nd 2nd 2nd 3 1 1 0 0 20 20 2nd 2nd	0 0 0 2 2 2 2 2 0 0 0 15 1 Half: Hal	0 0 3 0 0 1 7 11 9-25 9-10 9 1-8 12 9-10 9 1 9-10 9 0 0 0 0 2 2 1 0 0 0 0 2 4 14 14 13 33 5	$\begin{array}{cccccccccccccccccccccccccccccccccccc$	$\begin{array}{cccccccccccccccccccccccccccccccccccc$	4 3 0 0 1 1 2 2 0 0 9 17 10.4% 66.7% 88.2% a to 0 0 2 1 1 0 0 0 2 1 1 0 1 0 1 0 1 0 1 0 1 0 1 0 1 0 3,7 3 3,1 0 1 0 1 0 3,7 3 1 0 1 0 3,7 3 1 0 0 0 9 17 1,7 4% 1,0 0 0 0 9 17 1,0 0 1,0 0000000000	0 0 0 0 1 0 0 1 1 1 0 0 4 5 DEAL REBO' 1 blk s 1 0 3 1 0 2 0 2 0 0 2 0 0 2 0 0 2 0 0 2 0 0 2 0 0 4 8 BCAL CAL CAL CAL CAL CAL CAL CAL	29 31 10 14 12 200 BALL UNDS 32 32 30 31 37 70 14 5 9 200 BALL
10 NA 52 IEN TEL Tot: TOTALL 3-Pt FG F Throw HOME' ## Pla' 03 Wa' 42 SL/ 01 HE 20 DA 33 MA 70 JO 15 Sth. 70 DA 15 Sth. 70 DA 70 DA 15 Sth. 70 DA 15 Sth. 70 DA 15 Sth. 70 DA 15 Sth. 70 DA 15 Sth. 70 DA 10 DA 15 Sth. 70 DA 10 DA	SHIE, Terry SER, Jared AM als	1 0 1 21 f: 12-27 / f: 3-7 42 f: 6-7 85. GO STA tofg f 5 f 7 sf 1 8 4 g 7 0 0 25 f: 12-311 f: 2-7 28. f: 5-7 71. 	3 0 0 5 0 52 4 44.4% 9% 7% TTE 10-6 fg 3-fg 13 2 13 0 3 10 3 13 1 2 0 1 0 1 0 1 0 4 0 66 6 6 38.7% 6% 4%	3 0 0 15 2nd 2nd 2nd 2nd 3 1 1 0 0 20 20 2nd 2nd 3 1 1 0 0 20 20 2nd 4 0 3 1 1 0 0 20 20 20 20 20 20 20 20 20 20 20 20	0 0 0 2 2 2 2 2 0 0 0 15 1 Half: : Half: : 4WC ft ft 0 0 0 4 6 1 2 2 4 0 0 0 0 2 2 0 0 9 1 Half: : Half: : Half: : Half: : Self	0 0 3 0 0 1 7 11 9-25 3 1-8 12 9-10 9 1 9-10 9 1 1 9 1 1 1 9 1 1 1 1 1 1 1 1 1 1 1 1 1	$\begin{array}{cccccccccccccccccccccccccccccccccccc$	$ \begin{array}{cccccccccccccccccccccccccccccccccccc$	4 3 0 0 1 1 2 2 0 0 9 17 10.4% 66.7% 88.2% a to 0 0 2 1 1 0 0 0 2 1 1 0 1 0 1 0 1 0 1 0 1 0 1 0 1 0 3,7 3 3,1 0 1 0 1 0 3,7 3 1 0 1 0 3,7 3 1 0 0 0 9 17 1,7 4% 1,0 0 0 0 9 17 1,0 0 1,0 0000000000	$\begin{array}{cccccccccccccccccccccccccccccccccccc$	29 31 10 14 12 200 BALL UNDS 32 32 30 31 37 70 14 5 9 200 BALL
10 NA 52 IET TTEL TOTALL 3-PL FG 52 IET TTEL TOTALL 3-PL FG 50 VA	SHIFL Terry SEEN, Jared AM als	1 0 1 21 f: 12-27. f: 3-742. GO STA f: 6-785. f: 785 f: 1 g 4 g 7 0 0 1 0 25 f: 12-31: f: 2-728. f: 5-771. Eddie J; f: 2-728. f: 5-742. f: 2-742. f: 2-772. f: 2-772.	3 0 0 0 0 0 0 0 0 0 0 0 0 0 0 0 0 0 0 0	3 0 0 15 2nd 2nd 2nd 3 1 1 0 0 20 2nd 2nd 2nd 2nd 8 3 1 1 0 0 20 2nd 8 2nd 10 3 1 1 0 0 20 20 20 20 20 20 20 20 20 20 20 20	0 0 0 2 2 2 2 2 0 0 0 15 1 Half: : Half: : 4WC ft ft 0 0 0 4 6 1 2 2 4 0 0 0 0 2 2 0 0 9 1 Half: : Half: : Half: : Half: : Self	0 0 3 0 0 1 7 11 9-25 3 1-8 12 9-10 9 1 9-10 9 1 1 9 1 1 1 9 1 1 1 1 1 1 1 1 1 1 1 1 1	$\begin{array}{cccccccccccccccccccccccccccccccccccc$	$ \begin{array}{cccccccccccccccccccccccccccccccccccc$	4 3 0 0 1 1 2 2 0 0 9 17 10.4% 66.7% 88.2% a to 0 0 2 1 1 0 0 0 2 1 1 0 1 0 1 0 1 0 1 0 1 0 1 0 1 0 3,7 3 3,1 0 1 0 1 0 3,7 3 1 0 1 0 3,7 3 1 0 0 0 9 17 1,7 4% 1,0 0 0 0 9 17 1,0 0 1,0 0000000000	0 0 0 0 1 0 0 1 1 1 0 0 4 5 DEAL REBO' 1 blk s 1 0 3 1 0 2 0 2 0 0 2 0 0 2 0 0 2 0 0 2 0 0 2 0 0 4 8 BCAL CAL CAL CAL CAL CAL CAL CAL	29 31 10 14 12 200 BALL UNDS 32 32 30 31 37 70 14 5 9 200 BALL

BYU vs. Colorado State – Game #15 (MWC #2) 01/17/03707 pm at Brigham Young University VISITORS: Colorado State 87, 0-2 tor fg 3-pt rebounds														
## Player 13 ROBINSON, Freddy f 42 WILLIAMS, Matt f 01 STEVENS, Detrick g 10 RAKIECKI, Jon g 20 CLARK, Ronnie g 20 CLARK, Ronnie g 20 CLARK, Ronnie g 21 CHREY, Brian 4 BALL, Nick 11 THOMASSON, Shelton 34 VERWERS, Stephen 54 NELSON, Matt TEAM	tot-fg fg fga 7 13 4 10 2 7 0 10 1 4 0 0 2 3 5 1 5 2 3 0 0 20 59	3-pt fg 1 0 1 0 0 0 0 0 1 0 0 3		ft ft 1 1 4 8 0 0 2 2 1 4 0 0 2 3 0 0 0 0 2 3 0 0 0 0 0 0 1 1 1 1 1 1 1 1 1 1 1 1 1 1 1	a of 0 0 2 2 0 0 0 0 0 1 0 2	de t 5 5 7 7 2 2 2 4 0 0 1 1 1 1 2 3 0 0 2 4 25 3	tot 5 7 2 1 1 1 1 1 1 3 3 0 4	2 3 2 3 4 0 2 1 2 5	tp 16 12 5 2 3 0 8 3 4 0 53	a 0 2 1 1 1 1 0 0 0 7	to 0 4 2 3 0 0 2 1 0 0 14 14	blk 0 2 0 0 0 0 0 0 0 0 2	s 1 2 1 1 1 1 0 0 1 0 0 7	min 26 29 33 27 14 2 10 16 24 15 4 200
TOTALFC% 1st Half: 9-29 31.0% 2nd Half: 11-30 36.7% Game: 33.9% DEADBALL 3-Pt. FC% 1st Half: 1-11 9.1% 2nd Half: 2-11 18.2% Game: 13.8% REBOUNDS F Throw% 1st Half: 4-5 0.0% 2nd Half: 6-10 60.0% Game: 55.6% 5														
HOME TEAM: Brigham Young University 11-4, 1-1 tot-fg 3-pt rebounds														
## Player 03 BIGELOW, Mark f 41 MEADS, Garner f 55 ARAUIO. Rafael c 01 HALL Mike g 04 LEMES, Luiz g 00 WOODBERRY, Kevin 02 ROSE, Mike 10 NASHIF, Terry 13 AINGE, Austin 15 DRESSER, Mike 52 IENSEN, Jared TEAM	fg fga 2 6 2 3 6 9 3 9 4 7 0 1 3 9 1 1 2 3 1 2 2 4 26 54		fga 3 0 1 3 3 0 6 0 2 0 0 0 18	ft ft 7 10 0 0 4 5 2 4 2 2 0 0 1 2 2 2 1 2 0 0 4 5 2 3 3	ta of 0 2 1 2 0 0 0 0 0 0 0 2 0 0 0 0 0 2 0 0 0 0 0 0 0 0 0 0 0 0 0	de 1 2 4 1 2 7 9 2 4 4 2 2 4 4 2 2 4 4 4 2 2 4 6 0 0 0 0 8 1 2 2	tot 4 2 3 4 4 4 2 1 5 5 0 0 10 2	1 5 2 3 0 0 2 1 2 0 4	tp 11 4 16 9 12 0 10 4 6 2 8 8 82	a 6 0 2 1 2 3 2 1 0 19	to 0 2 1 5 1 0 0 1 0 4 14	blk 1 0 1 0 0 1 0 0 0 0 0 3	1 2 3 2 0 0 1 0 1 0 1	min 29 11 26 26 22 18 23 8 10 5 22 200
TOTALFG% 1st Half: 15 3-Pt. FG% 1st Half: 6- F Throw % 1st Half: 13	10 60.09	6	2nd	Half: 1 Half: 1 Half: 1	1-8 12.	5%		Gar Gar Gar	ne: 3	88.9	%			BALL UNDS
Officials: Scott Thornley, Dui Technical Iouis: Colorado Sta University-JENSEN, Jared. Attendance: 17661 Score by Periods Colorado State Brigham Young University Points in the paint-CS 16.BY 2nd chance points-CS 5.BY11 Bench points-CS 15.BY39. So	te-CLA 1st 23 49 28. Poin). Fast 1	RK, F 2nd 30 33 its of reak	Tota 53 82 f turi poin	ie. Brig Il novers ts-CS 1	-CS 12 2,BY 1	2,BY14 1.	4.							
Bench points-CS 15,BY39. Score tied-1 time. Lead changes-4 times. BYUU vs. Wyoming – Game #16 (MWC #3) 1/19/04 837 pm at Brigham Young University														
BYU vs. Wyomi 1/19/04 8:37 pm at Brigham VISITORS: Univ of Wyoming	Young	Univ 2	ersity	e #	16	(M	W	/C	#	3))			
1/19/04 8:37 pm at Brigham VISITORS: Univ of Wyoming ## Player 5 RIES, Joe f 31 CORREA, Mory f 03 STRAIGHT, Jay g 05 HENRY, Tim g 23 ADAMS, David 23 ADAMS, David 24 SHERREIL, Dion 13 DUNN, Alex 20 ROTTINCHAUS, David 24 WATSON, Mikel 24 WATSON, Mikel 24 WATSON, Mikel	Young	Univ 2 3-pt	ersity	e # ft ft ft 0 0 0 2 4 4 4 1 2 3 5 0 0 0 2 2 0 0 0 0 0 0 0 0 0 0 12 1	reb a of 3 0 1 4 0 0 0 0 0 1	(M oound de t 0 (0 2 5 5 5 5 5 6 1 1 4 4 8 0 (0 1 1 4 8 0 (0 2 5 5 5 1 1 0 1 1 4 8 0 (0 1 1 1 1 1 1 1 1 1 1 1 1 1 1 1	s tot 5 5 1 3 9 1 1 1 1 1 1 3 3	pf 1 3 4 2 5 2 1 4	tp 2 6 20 5 19 0 2 10 0 0 0	a 0 2 3 2 2 0 0 0 1 0 0	to 2 3 6 3 0 0 2 0 1 0 1 7	blk 0 1 0 0 1 0 0 0 0 0 2	s 0 1 1 0 0 0 0 0 0 1 3	min 11 33 31 31 31 7 9 20 9 9 9 9 9 9 9
1/19/04 8:37 pm at Brigham VISITORS: Univ of Wyomns ## Player 25 RIES, Joe f 31 CORREA, Mory f 03 STRAIGHT, Jay g 05 HENRY, Tim g 23 ADAMS, David g 00 MAKUN, Omoniy 4 SHERREIL, Dion 13 DUNN, Alex 20 ROTTINGHAUS, David 24 WAISON, Mikel 24 WAISON, Mikel 24 WAISON, Mikel	Young 8-8, 1- tot-fg fg fga 1 2 2 6 7 13 2 6 9 0 2 6 0 2 5 6 9 0 2 6 0 2 0 2 0 1 23 50 -25 44.0	Univo 2 fg 0 2 0 4 0 0 0 0 0 0 0 0 0 0 0 0 0 0 0 0	ersity fga 0 0 6 1 6 0 0 0 0 1 0 1 2 14 2nd	ft ft 0 0 2 4 4 4 1 2 3 5 0 0 2 2 0 0 0 0 0 0 0 0 0 0	reb a of 0 3 0 1 4 0 0 0 0 0 1 7 9	oound de t 0 (0 2 5 5 5 0 1 4 8 0 (0 1 1 4 4 1 1 0 (0 2 3 19 2 18.0%	s lot 5 1 3 0 1 4 1 0 3 2 8	pf 3 4 2 5 2 1 4 0 0 4	tp 2 6 20 5 19 0 2 10 0 0 64 ne: 4	a 0 2 3 2 2 0 0 0 1 0 0 1 0 0 10	to 2 3 6 3 0 0 2 0 1 0 17 %	0 1 0 0 1 0 0 0 0 0 0 0 2 DE	0 1 1 0 0 0 0 0 0 0 1 3 3	11 33 31 31 31 7 9 20 9 9 9 9
1/19/04 8:37 pm at Brigham VISITORS: Univ of Wyoming ## Player 25 RIES, loe f 31 CORREA. Mory f 31 CORREA. Mory f 32 ADAMS. David g 51 HENRY. Tim g 30 MAKUN, Omoniyi 30 MAKUN, Omoniyi 31 SHERREL, Dion 32 NOTHALS, David 32 NOTHALS, David 32 WILDENBORG, Ryan TEAM Totals	Young 8-8, 1- tot-fg fg fga 1 2 2 6 7 13 2 6 9 0 2 0 2 5 6 0 1 0 2 0 1 23 50 -25 44.0 6 66.7%	Univo 2 fg 0 2 0 4 0 0 0 0 0 0 0 0 0 0 0 0 0 0 0 0	ersity fga 0 0 6 1 6 0 0 0 0 1 0 1 2 nd 2nd	ft ft 0 0 2 4 4 4 1 2 3 5 0 0 2 2 0 0 0 0 0 0 0 0 12 1 Half: 1	reb a of 0 3 0 1 4 0 0 0 0 0 1 7 9 12-25 4 2-8 25.	oound de t 0 (2 5 5 5 5 0 1 4 8 0 (1 1 4 4 1 1 0 (2 3 19 5 18.0%	s tot 5 5 1 3 0 1 4 1 0 3 2 8	pf 1 3 4 2 5 2 1 4 0 0 4 26 Gan	tp 2 6 20 5 19 0 2 10 0 0 64 ee: 4 ne: 4	a 0 2 3 2 2 0 0 0 1 0 0 1 0 0 10	to 2 3 6 3 0 0 2 0 1 0 17 %	0 1 0 0 1 0 0 0 0 0 0 0 2 DE	0 1 1 0 0 0 0 0 0 0 1 3 3	11 33 31 31 31 7 9 20 9 9 9 9 9 9 9 200 8ALL
1/19/04 8:37 pm at Brigham VISTORS: Univ of Wyoming ## Player 25 RIES. Ioe of STRAIGHT, Jay g 10 CORREA Mary f 11 CORREA Mary f 03 STRAIGHT, Jay g 04 MAKUN, Omoniyi 04 SHERRELL, Dion 13 DUNN, Alex 20 ROTINCHAUS, David 21 WILDENBORG, Ryan TCALFG% 1st Half: 4- TOTALFG% 1st Half: 5- HOME TEAM: Brigham You ## Player 38 BGELOW, Mark f 14 MEADS, Carrer f 14 MEADS, Carrer f 14 MEADS, Carrer f 14 MEADS, Late g 00 WOODBERRY, Kevin 02 ROSTENBALE, LILE g 04 LEMES, Luiz g 05 WOODBERRY, Kevin 05 SHOFF, Jake 10 NASHLF, Terry 13 AINGE, Austin 15 DRESSER, Mike 25 IENSEN, Jared 15 DRESSER, Mike 20 TEAM	Young g 8-8, 1- tot-fg fg fga 2 2 6 7 13 2 2 6 6 9 0 2 0 2 0 2 0 2 0 2 0 1 2 3 50 0 2 0 1 2 5 6 0 1 0 1 2 5 6 0 1 0 1 2 5 6 0 1 0 1 0 3 8 5 0 3 0 1 0 3 0 1 0 3 0 1 0 3 0 1 0 1 0 1 0 3 0 1 0 1 0 1 0 3 0 1 0 1 0 1 0 3 0 3 0 1 0 3 0 3 0 1 0 3 0 3 0 3 0 3 0 3 0 3 0 3 0 3	Univ/ 2 3-pt fg 0 2 0 4 0 0 0 0 0 0 0 0 0 0 0 0 0	ersity fga 0 0 6 1 6 0 0 0 0 1 0 1 4 2nd 2nd 2nd 2nd	ft ft 0 0 0 2 4 4 4 1 2 3 5 0 0 2 2 2 0 0 0 0 0 0 0 0 0 0 0 0 12 1 Half: : Half: : 4, 2-1	reb a of 3 0 1 4 0 0 0 0 1 2-8 25. 7-10 7 4 2-8 25. 7-10 7 4 2 0 1 1 0 0 1 1 1 0 0 0 0 0 0 0 0 0 0 0	oound de t 0 (0 2 5 5 5 5 0 1 4 8 0 (0 1 1 4 4 1 1 0 (0 2 3 19 2 19 2 18.0% 00% 00.0%	s tot 5 5 1 3 3 2 8 tot 4 1 0 2 2 1 0 2 1 1 2 2 1 0 2 1 1 2 2 1 2 2 1 2 2 1 2 2 3 2 8 1 2 3 2 8 1 2 3 2 5 5 5 5 5 5 5 5 5 5 5 5 5 5 5 5 5	pf 13425214004 26 Gam pf 2431122400 0	$\begin{array}{c} tp \\ 2 \\ 6 \\ 20 \\ 5 \\ 19 \\ 0 \\ 2 \\ 10 \\ 0 \\ 0 \\ 64 \\ me: 4 \\ 6 \\ 17 \\ 0 \\ 0 \\ 4 \\ 0 \\ 0 \\ 4 \\ 0 \\ 0 \\ 4 \\ 0 \\ 0$	a 0 2 2 2 0 0 10 10 10 10 10 10 10 10 10 10 10 10 10 10 10 10 10 13	to 2 3 6 3 0 0 2 0 1 0 17 % % to 1 0 5 1 2 0 0 0 0 0 0 0 0 0 0 0 0 0 0 0 0 0 0	0 1 0 0 1 0 0 0 0 0 0 0 0 0 0 0 0 0 0 0	0 1 1 0 0 0 0 0 0 0 0 0 1 3 AD BOI	11 33 31 31 31 7 9 20 9 9 9 9 9 9 9 200 8ALL
1/19/04 8:37 pm at Brigham VISITORS: Univ of Wyoming ## Player 25 RIES, loe f 31 CORREA Mory f 31 CORREA Mory f 31 CORREA Mory f 32 ADAMS David g 32 ADAMS David g 33 ADAMS David g 34 ADAMS David g 34 ADAMS David g 35 ADAMS David g 36 ADAMS David g 37	Young $g(s,s,t) = 1$ for figs figs $f(s,t) = 1$ 2 6 7 13 2 6 6 9 0 2 6 6 9 0 2 5 6 6 9 0 2 5 0 1 0 2 3 50 0 2 0 1 0 0 0 0 0 0 0 0 0 0 0 0 0 0	Univo 2 3-pt fg 0 2 0 4 0 0 0 0 0 6 % /ersity fg 2 0 0 0 0 0 0 6 % //ersity fg 2 0 0 0 0 0 0 0 0 0 0 0 0 0 0 0	ersity fga 0 0 6 1 6 0 0 0 1 0 14 2nd 2nd 2nd 2nd 2 10 0 0 2 4 1 0 0 0 12	ft ft<	reb a of 0 3 0 1 4 0 0 0 0 0 0 1 1 2-8 2-8 2-5 4 2-8 2-5 4 2-8 2-5 4 2-8 2-5 4 0 0 0 0 0 0 0 0 0 0 0 0 0	$\begin{array}{c} \text{bound} \\ \text{de t} \\ 0 \\ 2 \\ 5 \\ 5 \\ 0 \\ 1 \\ 4 \\ 4 \\ 4 \\ 1 \\ 1 \\ 0 \\ 0 \\ 2 \\ 19 \\ 2 \\ 19 \\ 2 \\ 19 \\ 2 \\ 19 \\ 2 \\ 2 \\ 2 \\ 2 \\ 2 \\ 2 \\ 2 \\ 2 \\ 2 \\ $	s tot 551130144103328 stot 4109241102110211021337	pf 1 3 4 2 5 2 1 4 0 0 4 2 6 Gam pf 2 4 3 1 1 2 2 4 0 0 4 2 6 Gam pf 2 4 3 1 1 2 2 1 4 0 0 4 2 6 2 6 2 1 4 0 0 4 2 6 2 6 2 1 1 2 2 1 4 0 0 4 2 6 3 1 1 2 2 4 0 0 4 2 6 3 1 1 2 2 4 0 0 1 2 2 4 0 0 1 2 2 4 0 0 1 2 2 4 3 1 1 2 2 4 0 0 0 1 2 2 4 3 1 1 2 2 4 0 0 0 1 2 2 4 3 1 1 2 2 4 0 0 0 1 2 2 4 3 1 1 2 2 4 0 0 0 1 2 2 4 3 1 2 2 4 0 0 0 1 2 2 4 3 1 2 2 4 0 0 0 1 2 2 4 3 1 2 2 4 0 0 0 1 2 2 4 3 1 2 2 4 0 0 0 1 2 2 4 3 1 2 2 4 0 0 0 1 2 2 4 3 1 2 2 4 0 0 0 1 2 2 4 3 1 2 2 4 0 0 0 1 2 2 4 0 0 0 1 2 2 4 0 0 0 1 2 2 4 0 0 0 1 2 2 4 0 0 0 1 2 2 4 0 0 0 0 1 2 2 4 0 0 0 0 1 1 2 2 4 0 0 0 0 1 1 2 2 4 0 0 0 1 1 2 2 4 0 0 0 1 1 1 2 2 4 0 0 0 1 1 1 1 1 1 1 1 1 1 1 1 1	$\begin{array}{c} tp \\ 2 \\ 6 \\ 20 \\ 5 \\ 19 \\ 0 \\ 2 \\ 10 \\ 0 \\ 0 \\ 0 \\ 0 \\ 0 \\ 0 \\ 0 \\ 0 \\ $	$a \\ 0 \\ 2 \\ 3 \\ 2 \\ 2 \\ 0 \\ 0 \\ 1 \\ 0 \\ 0 \\ 1 \\ 0 \\ 0 \\ 1 \\ 0 \\ 0$	to 2 3 6 3 0 0 0 2 0 1 0 17 % % to 1 0 5 1 2 0 0 0 0 0 0 9	0 1 0 0 0 0 0 0 0 0 0 0 0 0 0	0 1 1 0 0 0 0 0 0 0 0 0 0 0 0 0	11 33 31 31 7 9 220 9 9 200 BALL UNDS Min 31 26 35 34 32 9 4 10 8 1 1 9 200 8 200 8 200 8 200 8 9 9 9 9 9 9 9 9 9 9 9 9 9
1/19/04 8:37 pm at Brigham VISTORS: Univ of Wyoming ## Player 25 RIES. Joe f 31 CORREN Mary f 31 CORREN Mary f 32 STRAIGHT, Jay g 33 ADAMS David g 34 MARN, Tim g 30 MAKUN, Omoniyi 30 MAKUN, Omoniyi 30 MAKUN, Omoniyi 30 MAKUN, Omoniyi 30 MAKUN, Omoniyi 30 MAKUN, Jake 20 ROTTNAHAS, David 24 WATSON, Mikel 24 WILDENBORG, Ryan TEAM Totals TOTALFG% 1st Half: 4 55 AGREW, Kark f 41 MEADS, Garner f 55 ARAUIO, Rafael c 31 HAIE, Jake 30 WOLOBERY, Kevin 41 MEADS, Garner f 55 ARAUIO, Rafael c 51 HALL, Mike g 41 MEADS, Garner f 51 HALL, Mike g 41 MEADS, Garner f 51 HALL, Mike g 41 MEADS, Garner f 51 HALL, Mike f 51 HALL, JANGE, Austin 15 DRSSER, Mike 32 IENSEN, Jared TEAM Totals TOTALFG% 1st Half: 4 54 HAIE, Jasthalf: 4 54 Half: 4 54 HAIE, Jasthalf: 4 55 HAIE, Jasthalf: 4 54 HAIE, Jasthalf: 4 54 HAIE, Jasthalf: 4 54 HAIE, Jasthalf: 4 54 HAIE, Jasthalf: 4 55 HAIE, Jasthalf: 4 54 HAIE, Jasthalf: 4 54 HAIE, Jasthalf: 4 54 HAIE, Jasthalf: 4 55 HAIE, Jasthalf: 4 54 HAIE, Jasthalf: 4 54 HAIE, Jasthalf: 4 54 HAIE, Jasthalf: 4 54 HAIE, Jasthalf: 4 55 HAIE, Jasthalf: 4 54 HAIE, Jasthalf: 4 55 HAIE,	Young 38-8, 1- 10-fig fig 38-8, 1- 10-fig fig 12 2 2 6 6 9 2 2 6 6 9 2 2 6 6 9 0 2 2 3 50 0 1 2 3 50 0 2 2 5 44.4 6 6 9 6 9 6 9 6 17 4 5 6 9 6 9 6 9 6 17 4 5 6 9 6 9 6 17 4 5 6 9 6 9 6 17 7 1.4% 6 6 9 6 10 0 1 2 3 50 0 0 0 0 2 3 3 17 5 5 6 6 7 7 1 4 5 4 6 9 6 9 6 10 0 1 2 3 50 0 0 0 0 0 0 0 0 0 0 0 0 0 0	Univ. 2 Spt 1 fg 0 0 2 0 4 0 0 0 0 6 % 2 0 4 0 0 0 0 6 % 3 fg 2 0 0 4 0 0 0 0 6 % 3 fg 2 0 0 0 0 0 0 0 0 0 0 0 0 0 0 0 0 0 0 0	ersity fga 0 0 6 1 6 0 0 0 1 2 nd 2 nd 2 nd 2 1 0 0 0 0 1 2 4 1 0 0 0 0 1 2 1 4 1 0 0 0 0 1 0 0 0 0 1 6 1 1 6 0 0 0 0 0	ft ft<	reb a of 0 3 0 1 4 0 0 0 0 1 1 2-8 25.4 2-8 25.7-10 70 rel a of 0 4 2-8 25. 7-10 70 rel 1 0 0 0 0 1 1 4 2-8 25.4 2-8 25. 7-10 70 1 1 1 0 0 0 0 0 0 0 0 0 0 0 0 0	$\begin{array}{c} \text{sound} \\ \text{de t} \\ 0 \\ 2 \\ 5 \\ 5 \\ 5 \\ 5 \\ 5 \\ 5 \\ 5 \\ 5 \\ 1 \\ 4 \\ 8 \\ 0 \\ 1 \\ 1 \\ 1 \\ 0 \\ 2 \\ 2 \\ 1 \\ 1 \\ 1 \\ 0 \\ 0 \\ 0 \\ 0 \\ 0 \\ 1 \\ 1$	s tot 0 55 1 1 3 0 1 4 1 0 3 2 8 stot 4 1 0 2 2 4 1 0 2 2 1 0 2 1 1 2 2 3 7	pf 1 3 4 2 5 2 1 4 0 0 4 26 Gam pf 2 4 3 1 1 2 2 4 0 0 0 1	$\begin{array}{c} tp \\ 2 \\ 6 \\ 20 \\ 5 \\ 19 \\ 0 \\ 2 \\ 10 \\ 0 \\ 0 \\ 64 \\ tp \\ 10 \\ 13 \\ 24 \\ 6 \\ 17 \\ 0 \\ 0 \\ 4 \\ 0 \\ 0 \\ 4 \\ 78 \\ me: 4 \\ 10 \\ 10 \\ 10 \\ 10 \\ 10 \\ 10 \\ 10 \\ $	a = 0 = 2 = 3 = 2 = 0 = 0 = 0 = 0 = 0 = 0 = 0 = 0 = 0	$t_{2} = 100000000000000000000000000000000000$	0 1 0 0 0 0 0 0 0 0 0 0 0 0 0	0 1 1 0 0 0 0 0 0 0 0 0 0 0 0 0	11 33 31 31 31 31 31 31 31 20 9 9 9 200 BALLL NNDS min 31 26 8 8 11 31 31 31 31 31 31 31 31 31
1/19/04 8:37 pm at Brigham VISTYORS: Univ of Wyoming ## Player 25 RIES, loe f 31 CORREA.Mory f 31 CORREA.Mory f 31 CORREA.Mory f 31 CORREA.Mory f 31 CORREA.Mory f 32 ADAMS, David J 32 ADAMS, David J 32 ADAMS, David J 43 CORREAL, Davin 32 ODUNN, Alex 30 OMAKUN, Omoniyi 44 SHERRELL, Dion 32 OUNN, Alex 20 ROTTINEDBORG, Ryan TEAM Totals	Young 38-8, 1- tot-fg fg fg 3 1 2 2 2 6 9 2 7 1 2 2 6 9 0 2 0 2 0 2 0 2 0 2 0 2 0 2 0 2	Univ.2 3-pt fg 0 0 2 0 4 0 0 0 0 0 0 0 0 0 0 0 0 0	ersity fga 0 6 6 1 6 0 0 0 0 1 2 nd 2 nd 2 nd 2 nd 2 1 0 0 0 0 1 0 0 1 0 0 0 0 0 1 0 0 0 0	ft ft ft 0 0 2 4 4 4 4 1 2 1 2 3 5 0 0 0 0 0 0 0 1 2 3 5 1 2 0 0 0 0 0 0 0 0 0 0 0 0 0 0 0 1 1 3 14 1 3 12 1 1 3 12 1 1 3 14 4 1 3 12 1 0	reb a of 3 0 1 4 0 0 0 0 1 1 2-25 4 2-8 25. 7-10 70 reb 2-8 25. 7-10 70 7 7 9 12-25 4 2-8 25. 7-10 70 1 1 0 0 0 0 0 0 0 0 0 0 0 0 0	$\begin{array}{c} \text{ oound} \\ \text{de t} \\ 0 \\ 0 \\ 2 \\ 5 \\ 5 \\ 5 \\ 6 \\ 0 \\ 1 \\ 1 \\ 4 \\ 4 \\ 4 \\ 6 \\ 1 \\ 1 \\ 1 \\ 1 \\ 0 \\ 0 \\ 0 \\ 0 \\ 0 \\ 0$	s tot 05511300141003328 stot 410021001112237	pf 1 3 4 2 5 2 1 4 0 0 4 2 6 Gam pf 2 4 3 1 1 2 2 4 0 0 4 2 6 Gam pf 2 4 3 1 1 2 2 4 0 0 0 4 2 6 Gam f Gam Gam f Gam f Gam f Gam f Gam f Gam f Gam f Gam f Gam Gam f Gam Gam f G	tp 2 6 20 5 19 0 0 2 10 0 0 64 tp 10 10 12 24 6 17 0 0 4 78 re: : :	a = 0 = 2 = 3 = 2 = 0 = 0 = 0 = 0 = 0 = 0 = 0 = 0 = 0	$t_{2} = 100000000000000000000000000000000000$	0 1 0 0 0 0 0 0 0 0 0 0 0 0 0	0 1 1 0 0 0 0 0 0 0 0 0 0 0 0 0	11 11 33 31 31 7 9 20 9 9 200 BALL UNDS min 31 26 35 34 4 1 9 200 8 8 1 1 9 20 9 9 9 9 9 9 9 9 9 9 9 9 9
1/19/04 8:37 pm at Brigham VISTORS: Univ of Wyoming ## Player 25 RIES. Joe f 11 CORREA Mary f 12 CORREA Mary f 13 CORREA Mary f 13 CORREA Mary f 14 CORREA Mary f 15 CORREA Mary f 15 CORREA Mary f 16 CORREA Mary f 17 CORREA Mary f 18 DUNN, Alex 19 ROTINGHALS, David 24 WALDENBORG, Ryan TEAM TOTALFG% 1st Half: 4- TOTALFG% 1st Half: 5- HOME TEAM: Brigham You ## Player 03 BIGELOW, Mark f 14 MEADS, Garner f 14 MEADS, Garner f 14 MEADS, Carner f 10 HALL, Mike g 00 WOODBERY, Kevin 02 ROSE Mike 03 BIGELOW, Mark f 14 MEADS, Carner f 16 HALL, Mike g 00 WOODBERY, Kevin 13 ADRESER, Mike 14 DEADS, Lange 16 DRESSER, Mike 15 DRESSER, Mike 26 IENSEN, Jared TArkow <td>Young 38-8, 1- tot-fg fg fg 3 1 2 2 2 6 9 2 7 1 2 2 6 9 0 2 0 2 0 2 0 2 0 2 0 2 0 2 0 2</td> <td>Univ. 2 S-pti fg 0 0 2 0 4 0 0 0 0 0 0 0 0 0 0 0 0 0</td> <td>ersity fga 0 0 6 1 6 0 0 0 1 0 1 4 2nd 2nd 2nd 2nd 2nd 2nd 2 1 0 0 0 2 4 1 0 0 0 1 2 2 4 1 0 0 0 1 2 2 4 1 0 0 0 1 6 1 6 0 0 0 0 1 6 1 6 0 0 0 0</td> <td>ft ft ft 0 0 2 4 4 4 4 1 2 1 2 3 5 0 0 0 0 0 0 0 1 2 3 5 1 2 0 0 0 0 0 0 0 0 0 0 0 0 0 0 0 1 1 3 14 1 3 12 1 1 3 12 1 1 3 14 4 1 3 12 1 0</td> <td>reb a of 3 0 1 4 0 0 0 0 1 1 2-25 4 2-8 25. 7-10 70 reb 2-8 25. 7-10 70 7 7 9 12-25 4 2-8 25. 7-10 70 1 1 0 0 0 0 0 0 0 0 0 0 0 0 0</td> <td>$\begin{array}{c} \text{ oound} \\ \text{de t} \\ 0 \\ 0 \\ 2 \\ 5 \\ 5 \\ 5 \\ 6 \\ 0 \\ 1 \\ 1 \\ 4 \\ 4 \\ 4 \\ 6 \\ 1 \\ 1 \\ 1 \\ 1 \\ 0 \\ 0 \\ 0 \\ 0 \\ 0 \\ 0$</td> <td>s tot 05511300141003328 stot 410021001112237</td> <td>pf 1 3 4 2 5 2 1 4 0 0 4 2 6 Gam pf 2 4 3 1 1 2 2 4 0 0 4 2 6 Gam pf 2 4 3 1 1 2 2 4 0 0 0 4 2 6 Gam f Gam Gam f Gam f Gam f Gam f Gam f Gam f Gam f Gam f Gam Gam f Gam Gam f G</td> <td>tp 2 6 20 5 19 0 0 2 10 0 0 64 tp 10 10 12 24 6 17 0 0 4 78 re: : :</td> <td>a = 0 = 2 = 3 = 2 = 0 = 0 = 0 = 0 = 0 = 0 = 0 = 0 = 0</td> <td>$t_{2} = 100000000000000000000000000000000000$</td> <td>0 1 0 0 0 0 0 0 0 0 0 0 0 0 0</td> <td>0 1 1 0 0 0 0 0 0 0 0 0 0 0 0 0</td> <td>11 11 33 31 31 7 9 20 9 9 200 BALL UNDS min 31 26 35 34 4 1 9 200 8 8 1 1 9 20 9 9 9 9 9 9 9 9 9 9 9 9 9</td>	Young 38-8, 1- tot-fg fg fg 3 1 2 2 2 6 9 2 7 1 2 2 6 9 0 2 0 2 0 2 0 2 0 2 0 2 0 2 0 2	Univ. 2 S-pti fg 0 0 2 0 4 0 0 0 0 0 0 0 0 0 0 0 0 0	ersity fga 0 0 6 1 6 0 0 0 1 0 1 4 2nd 2nd 2nd 2nd 2nd 2nd 2 1 0 0 0 2 4 1 0 0 0 1 2 2 4 1 0 0 0 1 2 2 4 1 0 0 0 1 6 1 6 0 0 0 0 1 6 1 6 0 0 0 0	ft ft ft 0 0 2 4 4 4 4 1 2 1 2 3 5 0 0 0 0 0 0 0 1 2 3 5 1 2 0 0 0 0 0 0 0 0 0 0 0 0 0 0 0 1 1 3 14 1 3 12 1 1 3 12 1 1 3 14 4 1 3 12 1 0	reb a of 3 0 1 4 0 0 0 0 1 1 2-25 4 2-8 25. 7-10 70 reb 2-8 25. 7-10 70 7 7 9 12-25 4 2-8 25. 7-10 70 1 1 0 0 0 0 0 0 0 0 0 0 0 0 0	$\begin{array}{c} \text{ oound} \\ \text{de t} \\ 0 \\ 0 \\ 2 \\ 5 \\ 5 \\ 5 \\ 6 \\ 0 \\ 1 \\ 1 \\ 4 \\ 4 \\ 4 \\ 6 \\ 1 \\ 1 \\ 1 \\ 1 \\ 0 \\ 0 \\ 0 \\ 0 \\ 0 \\ 0$	s tot 05511300141003328 stot 410021001112237	pf 1 3 4 2 5 2 1 4 0 0 4 2 6 Gam pf 2 4 3 1 1 2 2 4 0 0 4 2 6 Gam pf 2 4 3 1 1 2 2 4 0 0 0 4 2 6 Gam f Gam Gam f Gam f Gam f Gam f Gam f Gam f Gam f Gam f Gam Gam f Gam Gam f G	tp 2 6 20 5 19 0 0 2 10 0 0 64 tp 10 10 12 24 6 17 0 0 4 78 re: : :	a = 0 = 2 = 3 = 2 = 0 = 0 = 0 = 0 = 0 = 0 = 0 = 0 = 0	$t_{2} = 100000000000000000000000000000000000$	0 1 0 0 0 0 0 0 0 0 0 0 0 0 0	0 1 1 0 0 0 0 0 0 0 0 0 0 0 0 0	11 11 33 31 31 7 9 20 9 9 200 BALL UNDS min 31 26 35 34 4 1 9 200 8 8 1 1 9 20 9 9 9 9 9 9 9 9 9 9 9 9 9

BYU @ Air Force – Game #17 (MWC #4) 1/24/04407 p.m. at Clune Arena – USAFA, Colo. VISITORS: BYU 12-5, 22 MWC tof-g 3-pt rebounds

## Player		tot fg	fga	3-p fg	fga	ft	fta	of	oour de	tot	pf	tp	a	to	bl		min
01 HALL, Mike 03 BIGELOW, Mark	f f	6	3 10	0	0	2	2 8	1	1	25	1	2 19	2	1	0	2	24 35
55 ARAUJO, Rafael 04 LEMES, Luiz 10 NASHIF, Terry	c g	4 1 1	5 4 2	0 0 0	0 1 1	4 1 0	6 4 0	3 0 0	3 1 0	6 1 0	4 2 2	12 3 2	0 2 1	4 1 0	0 0 0	0 1 2	32 36 13
10 NASHIF, Terry 00 WOODBERRY, Kevi 02 ROSE, Mike	g	02	27	0 2	1 7	03	03	0	0	0	0 1	09	1 0	0 1	0	0 0	13 17 19
05 SHOFF, Jake 13 AINGE, Austin		0 0	0	0 0	0	0	0	0	0	0	02	0	0	0	0	0	3 10
41 MEADS, Garner TEAM		2	3	Ö	Ō	1	1	2	3 1	5 1	4	5	Ö	2	Ö	Ő	11
Totals		16	37	3	14	17	24	6	14	20		52	6		0	5	200
TOTALFG% 1st Hal 3-Pt. FG% 1st Hal F Throw % 1st Hal	lf: 1	-61	6.7%		2nd	Hal	f: 11 f: 2-4 f: 9-1	8 25.	0%		Ga	me: me: me:	21.4	%			BALL
HOME TEAM: Air Force	13	tot	-fg	3-p			_		oour								
	f	4	fga 5	2	fga 2	4	fta 4	0	de 1	1	pf 1	tp 14	a 4	to 2	blk 0	0	min 37
45 WELCH, Nick	f c	29	3 10	0 2	1	1	1	1	3	4	42	5 20	1 5	2	02	1	26 34
15 HOOD, Antoine	g g	4 5	9 7	2	5 3	2 0	3 1	0	2	2 3	1 2	12 11	23	1	0	03	32 32
05 McCRAW, Matt 14 JENKINS, Marcus		0 2	0 2	0 1	0 1	0 0	0	0	1 0	1 0	1	0 5	0	0 1	0	0	6 7
20 DILLINGER, Jared 21 BURTSCHI, Jacob		1 1	1 2	0 0	0 1	0 0	0 0	0 0	0 1	0 1	0 3	2 2	0 1	0 0	0 0	0 0	3 11
24 TEETS, Ryan 34 NWAELELE, Dan		0 0	0 0	0 0	0 0	0 0	0 0	0 0	2 1	2 1	0 0	0 0	1 0	1 0	0 0	0 0	3 3
40 PETERSON, David 42 BUCHANAN, Caleb	,	0 1	0 1	0 1	0 1	0 0	0 0	0 0	0 0	0 0	0 1	0 3	0 0	1 0	0 0	0 0	3 3
TEAM Totals		29	40	9	16	7	12	1 2		1 20		74	17	10		7	200
TOTALFG% 1st Half 3-Pt. FG% 1st Half	f: 6-	11 5	4.5%		2nd	Hal	f: 13 f: 3-:	5 60.	0%	%	Ga	me: me:	56.3	%			BALL UNDS
F Throw % 1st Half Officials: Stanley Reynold				[cCa			f: 3-6		0%		Ga	me:	38.3	70	U		
Technical fouls: BYU-Nor Attendance: 6359 (new C	ne.	Air	Force	e-No	ne.		Len	-6n									
Score by Periods BYU		1st	12nd 33	Tota 52	al												
Air Force		42	32	74													
Points in the paint-BY8,	AF	34 F	Point	s off	turr	IOVE	rs-RY	¥15	AF 1	8							
2nd chance points-BY5,A Bench points-BY14,AF 12	AF :	2. Fa	ıst br	eak	poin	ts-B'	Y0,A	F 0.									
BYU @ New 01-26-04 10:05 PM MST a	at T							#	18	(1	ЛV	VC	; #	≠5)		
01-26-04 10:05 PM MST a VISITORS: BYU 12-6, 2-3	at T	he P tot	Pit∕B -fg	ob K 3-p	ing (t	Cour	t	rel	oour	ıds							
01-26-04 10:05 PM MST a VISITORS: BYU 12-6, 2-3 ## Player 03 BIGELOW, Mark	f f	he F tot- fg 2	-fg fga 9	ob K 3-p fg 1	ing (t fga 4	ft 2	t fta 2	rel of 3	oour de 6	ids tot 9	pf 5	tp 7	a 3	to 0	blł O	1	min 32
01-26-04 10:05 PM MST a VISITORS: BYU 12-6, 2-3 ## Player 03 BIGELOW, Mark 41 MEADS, Garner 55 ARAUJO, Rafael	at T	he F tot- fg 2 9	rit/B -fg fga 9 3 19	ob K 3-p fg 1 0 0	t fga 4 0 2	ft 2 0 3	t fta 2 0 4	rel of 3 0 2	oour de 6 0 9	ids tot 9 0 11	pf 5 5 3	tp 7 4 21	a 3 1 0	to 0 1 5	bli 0 0 1	1 0 1	32 22 36
01-26-04 10:05 PM MST a VISITORS: BYU 12-6, 2-3 ## Player 03 BIGELOW, Mark 41 MEADS, Garner 55 ARAUJO, Rafael 01 HALL, Mike 04 LEMES, Luiz	f f c g g	he F tot- fg 2 2	-fg fga 9 3	ob K 3-p fg 1 0	t fga 4 0	ft 2 0	t fta 2 0	rel of 3 0	oour de 6 0	ids tot 9 0	pf 5 5	tp 7 4	a 3 1	to 0 1	ЫН 0 0	1 0	32 22
01-26-04 10:05 PM MST a VISITORS: BYU 12-6, 2-3 ## Player 03 BIGELOW, Mark 41 MEADS, Garner 5 ARAUJO, Rafael 01 HALL, Mike 04 LEMES, Luiz 00 WOODBERRY, Kevi	f f c g g	he P tot fg 2 9 7 0 3	rit/B fga 9 3 19 13 4 3	ob K 3-p fg 1 0 2 0 2 2	t fga 4 0 2 3 2 2	ft 2 0 3 5 2 0	t fta 2 0 4 8 2 0	rel of 3 0 2 1 0 1	oour de 6 9 1 6 1	tot 9 0 11 2 6 2	pf 5 3 2 0 1	tp 7 4 21 21 2 8	a 3 1 3 4 0	to 0 1 5 0 2 1	bli 0 0 1 0 0 0	1 0 1 0 1	32 22 36 38 34 24
01-26-04 10:05 PM MST a VISITORS: BYU 12-6, 2-3 ## Player 03 BIGELOW, Mark 41 MEADS, Garner 55 ARAUJO, Rafael 01 HALL, Mike 04 LEMES, Luiz 00 WOODBERRY, Kevi 02 ROSE, Mike 05 SHOFF, Jake	f f c g g	he F tot fg 2 9 7 0 3 0 0	Pit/B fga 9 3 19 13 4 3 0 0	ob K 3-p fg 1 0 2 0 2 0 2 0 2 0	t fga 4 0 2 3 2 2 0 0	ft 2 0 3 5 2 0 0 0	t fta 2 0 4 8 2 0 0 1	rel of 3 0 2 1 0 1 0 0	oour de 6 9 1 6 1 0 2	ids tot 9 0 11 2 6 2 0 2	pf 5 3 2 0 1 2	tp 7 4 21 2 8 0 0	a 3 1 3 4 0 1 0	to 0 1 5 0 2 1 0 0	blk 0 1 0 0 0 1	1 0 1 1 1 0 0 0	32 22 36 38 34 24 3 4
01-26-04 1005 PM MST a VISITORS: BYU 12-6, 2-3 ## Player 03 BIGELOW, Mark 41 MEADS, Garner 05 ARAUO, Rafael 01 HALL, Mike 04 LEMES, Luiz 00 WOODBERRY, Kevi 02 ROSE, Mike 05 SHOFF, Jake 10 NASHIF, Terry TEAM	f f c g g	he F tot fg 2 9 7 0 3 0 0 0	rit/B fga 9 3 19 13 4 3 0 1 1 1 1 3	ob K 3-p fg 1 0 2 0 2 0 2 0 0 0	t fga 4 2 3 2 2 0 0 0	ft 2 0 3 5 2 0 0 0 0 0	t fta 2 0 4 8 2 0 1 0 1 0	rel of 3 0 2 1 0 1 0 0 0 0 2	oour 6 0 9 1 6 1 0 2 0 1	tot 9 0 11 2 6 2 0 2 0 3	pf 5 3 2 0 1 1 2 0	tp 7 4 21 2 8 0 0 0	a 3 1 0 3 4 0 1 0 0	to 0 1 5 0 2 1 0 0 0 0	bll 0 0 1 0 0 0 1 0	1 0 1 1 1 0 0 0	32 22 36 38 34 24 3 4 7
01-26-04 1005 PM MST a VISITORS: BYU 12-6, 2-3 ## Player 30 BIGELOW, Mark 41 MEADS, Garner 55 ARAUDO, Rafael 01 HALL, Mike 40 LEMES, Luiz 00 WOODBERRY, Kevi 02 ROSE, Mike 55 SHOFF, Jake 10 NASHIF, Terry TEAM Totals	f f c g g n	he F tot: fg 2 9 7 0 3 0 0 2 3 0 0 2 3	Pit/B -fg 9 3 19 13 4 3 0 0 1 52	ob K 3-p fg 1 0 2 0 2 0 2 0 5	t fga 4 0 2 3 2 2 0 0 0 13	ft 2 0 3 5 2 0 0 0 0 12	t fta 2 0 4 8 2 0 1 0 1 0 1 7	rel of 2 1 0 1 0 0 2 9	de 6 9 1 6 1 0 2 0 1 26	ids tot 9 0 11 2 6 2 0 2 0 3 35	pf 5 3 2 0 1 1 2 0 1 9	tp 7 4 21 2 8 0 0 0 63	a 3 1 0 3 4 0 1 0 0 1 2	to 0 1 5 0 2 1 0 0 0 0 9	bll 0 0 1 0 0 0 0 1 0 2	1 0 1 0 1 1 0 0 0 4	32 22 36 38 34 24 3 4 7 200
01-26-04 1005 PM MST a ## Player ## Player 03 BIGELOW, Mark 14 MEADS, Garner 55 ARAUJO, Rafael 01 HALL, Mike 04 LEMES, Luiz 00 WOODBERRY, Kevi 02 ROSE, Mike 05 SHOFF, Jake 10 NASHHF, Terry TEAM Totals TOTALFG% 1st Hal 3-Pt FG% 1st Hal	f f g g n	he F tot fg 2 9 7 0 3 0 0 2 3 0 0 2 3 2 -31 -10	Pit/B -fg 9 3 19 13 4 3 0 1 52 1 38.7 40.09	ob K 3-p fg 1 0 2 0 2 0 2 0 2 0 5 %	ing (t fga 4 0 2 3 2 2 0 0 0 13 2 13	Cour ft 2 0 3 5 2 0 0 0 0 12 12 12	t fta 2 0 4 8 2 0 1 0 1 0 1 7 17 17 17	rel of 3 0 2 1 0 1 0 0 2 9 9 -21 ilf: 1	de 6 0 9 1 6 1 0 2 0 1 26 52.49 -3 33	ds tot 9 0 11 2 6 2 0 2 0 3 35 %	pf 5 3 2 0 1 1 2 0 19 Ga	tp 7 4 21 2 8 0 0 6 3 me: Ga	a 3 1 0 3 4 0 1 0 1 2 12 44.2 me:	to 0 1 5 0 2 1 0 0 0 0 9 % 38.5	bll 0 0 1 0 0 0 1 0 2 DE	1 0 1 0 1 1 0 0 0 4	32 22 36 38 34 24 3 4 7 200
01-26-04 10:05 PM MST at VISITORS: BYU 12-6, 2-3 ## Player 03 BIGELOW, Mark 41 MEADS, Garner 05 ARAUO, Rafael 01 HALL, Mike 04 LEMES, Luiz 00 WOODBEREY, Kevi 04 LEMES, Luiz 00 WOODBEREY, Kevi 05 SHOFF, Jake 10 NASHIF, Terry TEAM Totals	f f g g n	he F tot- fg 2 9 7 0 3 0 0 2 3 0 0 2 3 2 -31 -10 - 6 6	Pit/B -fg fga 9 3 19 13 4 3 0 1 52 38.7 40.09 6.7% 6, 2-2	ob K 3-p fg 1 0 2 0 2 0 0 5 % 6 2 0 0 5 %	ing (t fga 4 0 2 3 2 2 0 0 0 13 2 13	Cour ft 2 0 3 5 2 0 0 0 0 0 12 12 14al 2nd	t fta 2 0 4 8 2 0 1 0 1 0 1 7 1 7 1 7 1 7 1 7 1 7 1 7 1	rel of 3 0 2 1 0 1 0 0 2 9 9 -21 ilf: 1	de 6 0 9 1 6 1 0 2 0 1 26 52.49 -3 33	ds tot 9 0 11 2 6 2 0 2 0 3 35 %	pf 5 3 2 0 1 1 2 0 19 Ga Ga	tp 7 4 21 2 8 0 0 0 63 me: Ga me:	a 3 1 0 3 4 0 1 0 1 2 12 44.2 me:	to 0 1 5 0 2 1 0 0 0 0 9 % 38.5	bli 0 1 0 0 0 1 0 2 DE	1 0 1 0 1 1 0 0 0 4	32 22 36 38 34 24 3 4 7 200
01-26-04 1005 PM MST a ## Player ## Player 03 BIGELOW, Mark 41 MEADS, Garner 53 ARAUO, Rafael 01 HALL, Mike 04 LEMES, Luiz 00 WOODBEREY, Kevi 02 ROSE, Mike 05 SHOFF, Jake 10 NASHIF, Terry TEAM TOTALFC% 1st Hal 3-PL FC% 1st Hal REBOUNDS FThrow % 1st Hal HOME TEAM: New Mex ## Player	f f g g n	he P fg 2 9 7 0 3 0 0 2 3 0 0 2 3 1 -10 -6 6	Pit/B -fg fga 9 3 19 13 4 3 0 1 52 138.7 40.09 6.7% 6, 2-2 tot=1 fga	ob 3-fg 100202000 5 % 2-fg fg	fing (t fga 2 2 0 0 13 2nd 2nd fga	Cour ft 2 0 3 5 2 0 0 0 0 0 12 12 14al 2nd 2nd 2nd 12 14al 3-p ft	t fta 2 0 4 8 2 0 1 0 17 17 17 17 17 17 17 17 17 17 17 17 17	rel of 3 0 2 1 0 1 0 0 2 9 -21 ilf: 1 11 7 5 of	de 6 9 1 6 1 0 2 0 1 26 52.4 9 1 26 52.4 9 1 26 52.4 9 1 0 2 0 1 26 52.4 9 1 0 2 0 1 0 2 0 1 0 2 0 1 0 2 0 1 0 2 0 0 9 1 0 0 9 1 0 0 9 1 0 0 9 1 0 0 9 1 0 0 9 1 0 0 9 1 0 0 9 1 0 0 2 0 0 9 1 0 0 2 0 0 1 0 0 2 0 0 1 0 0 2 0 0 1 0 0 2 0 0 1 0 0 2 0 0 1 0 0 1 0 0 1 0 0 1 0 0 0 0	ds tot 9 0 11 2 6 2 0 2 0 3 35 % .3% reb tot	pf 5 3 2 0 1 2 0 19 Ga Ga	tp 7 4 21 2 8 0 0 63 me: Ga me: tp	a 3 1 0 3 4 0 1 0 0 12 44.2 me: 70.6	to 0 1 5 0 2 1 0 0 0 9 % 38.5 %	bll 0 0 1 0 0 0 0 1 0 2 DE i% 2	1 0 1 1 0 0 0 4 EAD	32 22 36 38 34 24 3 4 7 200 BALL
01-26-04 1005 PM MST a ## Player 03 BIGELOW, Mark 41 MEADS, Garner 53 ARAUO, Rafael 01 HALL, Mike 04 LEMES, Luiz 00 WOODBERRY, Kevi 00 WOODBERRY, Kevi 00 WOODBERRY, Kevi 00 NASHHF, Terry TEAM TOTALFCS 1st Hal 3-PL FCS 1st Hal 3-PL FCS 1st Hal REBOUNDS F Throw % 1st Hal HOME TEAM: New Mex ## Player 13 CH10TTI, David 21 NEALE, Alfred	f f c g g n lf:1 lf:4 f f c f f	he P fg 2 9 7 0 3 0 0 2 3 0 0 2 3 1 -10 -6 6	Pit/B -fg fga 9 3 19 13 4 3 0 1 52 38.7 40.09 6.7% 6, 2-2 tot=	ob 3-fg 100202000 5 % 2-fg fg	ing (t fga 2 3 2 0 0 13 2nd 2nd	Cour ft 2 0 3 5 2 0 0 0 0 0 12 12 14al 2nd 14al 2nd 14al 2nd	t fta 2 0 4 8 2 0 1 0 17 17 17 17 17 17 17 17 17 17 17 17 17	rel of 3 0 2 1 0 1 0 0 2 9 -21 : 117:	de 6 9 1 6 1 0 2 0 1 26 52.4 9 1 26 52.4 9 1 26 52.4 9 1 0 2 0 1 26 52.4 9 1 0 2 0 1 0 2 0 1 0 2 0 1 0 2 0 1 0 2 0 0 9 1 0 0 9 1 0 0 9 1 0 0 9 1 0 0 9 1 0 0 9 1 0 0 9 1 0 0 9 1 0 0 2 0 0 9 1 0 0 2 0 0 1 0 0 2 0 0 1 0 0 2 0 0 1 0 0 2 0 0 1 0 0 2 0 0 1 0 0 1 0 0 1 0 0 1 0 0 0 0	ds tot 9 0 11 2 6 2 0 2 0 3 35 % % ******************************	pf 5 3 2 0 1 2 0 19 Ga Ga	tp 7 4 21 2 8 0 0 63 me: Ga me: tp	a 3 1 0 3 4 0 1 0 12 44.2 me: 70.6	to 0 1 5 0 2 1 0 0 0 9 % 38.5 %	bll 0 0 1 0 0 0 1 0 0 1 0 2 DE 8% 2	1 0 1 1 0 0 0 4 EAD	32 22 36 38 34 24 3 4 7 200 BALL
01-26-04 1005 PM MST a +# Player 03 BIGELOW. Mark 41 MEADS, Garner 55 ARAUJO, Rafael 01 HALL, Mike 04 LEMES, Luiz 00 WOODBERPK, Kevi 02 ROSE, Mike 55 SHOFF, Jake 10 NASHIF, Terry TEAM TOTALFG% Ist Hal 3-PL FC% Ist H	at T f f c g g n lf: 1 lf: 4 cicco f f	he P tot fg 2 9 7 0 3 0 0 2 3 2 -31 -10 -6 6 11- fg 3 1 7	Pit/B -fg fga 9 3 19 13 4 3 0 1 52 38.7 40.09 6.7% 6, 2-2 tot-1 fga 10 4 12	ob K 3 fg 1 0 0 2 0 2 0 0 5 % 2 fg fg 0 0 0 0 0	ing (t fga 2 2 0 0 0 13 2nd fga 2 2 2 0 0 0 13 2 2 13 2 2 0 0 0 2 2 2 0 0 2 2 2 0 0 0 2 2 2 2 0 0 0 2 2 2 2 2 2 2 2 0 0 0 2	Cour ft 2 0 3 5 2 0 0 0 0 0 12 14al 2nd 14al 3-p ft 3 0 13	t fta 2 0 4 8 2 0 1 0 17 17 17 17 17 17 17 17 17 17 17 17 17	rel of 3 0 2 1 0 1 0 0 2 9 -21 1 117 7 0 0 0 3	de 6 9 1 6 1 2 0 1 26 5 2.4% -3 33 2.7% de 5 5 5	ds tot 9 0 11 2 6 2 0 2 0 3 35 % .3% reb tot 5 5 8	pf 5 3 2 0 1 2 0 19 Ga Ga 0 0 19 4 3	tp 7 4 21 2 8 0 0 63 me: Ga me: 1s tp 9 2 27	a 3 1 0 3 4 0 1 0 12 44.2 me: 70.6 a 2 1 3	to 0 2 1 0 0 9 % 38.5 % to 0 2 1	bll- 0 0 0 0 0 0 0 0 0 0 0 0 0 0 0 0 0 0	1 0 1 0 0 0 4 EAD	32 22 36 38 34 24 3 4 7 200 BALL min 37 28 37
01-26-04 10:05 PM MST a +# Player 4# Player 03 BIGELOW. Mark 41 MEADS, Garner 55 ARAUJO, Rafael 01 HALL, Mike 04 LEMES, Luiz 00 WOODBERPK, Kevi 02 ROSE, Mike 05 SHOFF, Jake 10 NASHIF, Terry TEAM TOTALFG% Ist Hal 3-PL FC% Ist Hal 3-	f f c g g n lf:1 lf:4 f f c f f	he P tot fg 2 9 7 0 3 0 0 2 3 2 -31 -10 -6 6 11-1 fg 3 1 7 2 5	Pit/B -fg fga 9 3 19 13 4 3 0 0 1 52 40.09 6.7% 6, 2-2 tot-1 fga 10 4 2 8 7 4 10 13 4 3 0 0 1 52 tot-1 10 12 13 4 13 14 15 15 15 15 15 15 15 15 15 15	ob K 3-pg 100202000 5 % 2 fg fg 00013	ing (t fga 2 2 2 0 0 2 2 2 0 0 0 13 2 2 0 0 13 2 2 0 0 13 2 2 0 0 0 13 2 2 3 6	Cour ft 2 0 3 5 2 0 0 0 0 12 Hal 2 nd 2 14 13 0 13 0 1	t fta 2 0 4 8 2 0 0 1 0 17 17 17 17 17 17 17 17 17 17 17 17 0 1 10 0 4	rel of 3 0 2 1 0 0 2 9 -21 1 11 7 0 0 0 2 9 -21 1 11 7 2 0 0 0 3 0 0 0 0 2 9	de 6 0 9 1 6 1 0 2 0 1 26 5 5 2.7% de 5 5 0 3	ds tot 9 0 11 2 6 2 0 2 0 3 35 % 35 5 8 0 3	pf 5 3 2 0 1 2 0 19 Ga Ga Ga 0 0 19 4 3 0	tp 7 4 21 2 8 0 0 63 me: Ga me: 1s tp 9 2 27 5 14	a 3 1 0 3 4 0 1 0 0 12 44.2 me: 70.6 a 2 1 3 0 3	to 0 1 5 0 2 1 0 0 0 9 % 38.5 % to 0 2 1 3	blk 0 0 1 0 0 0 1 0 0 1 0 2 DE 3% 2 blk 0 1 6 0 0	1 0 1 0 0 0 4 EAD	32 22 36 38 24 7 200 BALL BALL 8 37 28 37 22 34
01-26-04 10:05 PM INST 3 +# Player 03 BIGELOW. Mark 41 MEADS, Garner 55 ARAUJO, Rafael 01 HALL, Mike 04 LEMES, Luiz 00 WOODBERPK, Kevi 02 ROSE, Mike 05 SHOFF, Jake 10 NASHIF, Terry TEAM TOTALEG% Ist Hal 3-PL FG% Ist	at T f f c g g n lf:1 lf:4 f f g	he F tot- fg 2 9 7 0 3 0 0 2 3 2-31 - 10 - 6 6 11- fg 3 1 7 2 5 2 0	Pit/B ² fga 9 3 19 13 4 3 0 1 52 138.7 4 40.09 6.7% 6, 2-2 tot-1 fga 10 4 12 9 6 2	ob X ⁻ pg 1 0 0 2 0 2 0 0 0 5 % 2 fg fg 0 0 0 1 3 2 0	ing C t fga 2 2 2 0 0 2 2 2 0 0 0 13 2 nd fga 2 2 13 2 2 0 0 0 13 2 2 3 6 4 2 2 3 6 4 2 2 3 6 4 2 2 3 2 2 0 0 0 1 2 2 2 0 0 2 2 2 0 0 0 2 2 2 2	Cour ft 2 0 3 5 2 0 0 0 0 0 0 0 0 0 12 12 13 0 13 0 1 2 0	t fta 2 0 4 8 2 0 1 0 17 ff: 111 d Ha ff: 8-: 16 5 0 16 0 4 2 0	rel of 3 0 2 1 0 1 0 0 2 9 9 -21 1 117 7 0 0 0 3 0 0 0 1 0 0 1 0 0 2 9 9 -21 1 0 0 2 1 0 0 0 2 1 0 0 0 2 1 0 0 0 2 1 0 0 0 2 1 0 0 0 2 1 0 0 0 2 1 0 0 0 2 1 0 0 0 2 1 1 0 0 0 2 1 0 0 0 2 1 0 0 0 2 1 0 0 0 2 1 1 1 1	de 6 0 9 1 6 1 0 2 0 1 26 5 5 2.7% de 5 5 0 3 1 0 2 0 1 26 5 2.4% 5 5 0 3 3 3 3 3 3 3 3 3 3 3 3 3	ds tot 9 0 11 2 6 2 0 2 0 3 35 % .3% reb tot 5 5 8 0 3 2 0 2 0 2 0 2 0 3 5 %	pf 5 3 2 0 1 2 0 19 Ga 0 2 0 19 Ga 0 2 0 1 3 0 0 1	tp 7 4 21 2 8 0 0 0 63 me: Ga me: 15 14 8 0	a 3 1 0 3 4 0 1 0 0 12 44.2 me: 70.6 a 2 1 3 0 3 1 1	to 0 1 5 0 2 1 0 0 0 9 % 38.5 % to 0 2 1 1 3 0 0 2 1 1 3 0 0	bll 0 0 1 0 0 0 1 0 0 1 0 2 DE 3% 2 0 1 6 0 0 0 0	1 0 1 0 0 0 4 EAD	32 22 36 38 34 24 7 200 BALL BALL 8 37 22 34 37 22 34 39
01-26-04 10:05 PM MST = VISITORS: BYU 12-6, 2-3 ## Player 03 BIGELOW, Mark 41 MEADS, Garner 05 ARAUO, Rafael 01 HALL, Mike 04 LEMES, Luiz 200 00 WOODBERRY, Kevi 00 WOODBERRY, Kevi 00 NASHH, Ferry TEAM 01 NASHH, Ferry TEAM 01 NASHH, Ferry TFAM 01 NASHH, Ferry TFAM 01 NASHH, Ferry TFAM 01 NASHH, Ferry TFAM 13 CHIOTT, David 13 PH FC% 1st Hal REBOUNDS FHrow % 1st Hal HOME TEAM: New Mex ## Player 13 CHIOTT, David 13 NEALE, Aired 33 CRANGER, Danny 00 WALTERS, Mark 02 DEVRIES, Troy 11 TINDALL, Javin 12 ASHCART, Ryan 23 MILES, Lenny	at T f f c g g n lf:1 lf:4 f f g	he F tot fg 2 9 7 0 3 0 0 2 3 1 -10 -6 6 11-1 fg 3 1 7 2 5 2 0 0 0 0 0 0 0 0 0 0 0 0 0 0 0 0 0	${\rm Pit}/{\rm B}^{2}$ ${\rm Figa}$ ${\rm 9}$ ${\rm 3}$ ${\rm 19}$ ${\rm 13}$ ${\rm 4}$ ${\rm 3}$ ${\rm 0}$ ${\rm 0}$ ${\rm 1}$ ${\rm 52}$ ${\rm 138.7}$ ${\rm 40.09}$ ${\rm 6.7\%}$ ${\rm 6.7\%}$ ${\rm 6.6, 2-2}$ ${\rm tot}^{-1}$ ${\rm figa}$ ${\rm 10}$ ${\rm 4}$ ${\rm 12}$ ${\rm 4}$ ${\rm 9}$ ${\rm 6}$ ${\rm 20}$ ${\rm 0}$ ${\rm 0}$ ${\rm 0}$ ${\rm 1}$ ${\rm 10}$ ${\rm 0}$ ${\rm 10}$ ${\rm 0}$ ${\rm 10}$ ${\rm 0}$ ${\rm 10}$ ${\rm 0}$ ${\rm 10}$ ${\rm 10}$	ob 3 fg 1 0 0 2 0 2 0 0 0 5 % gfg fg 0 0 0 1 3 2 0 0 0	ing C t fga 2 2 0 0 2 2 2 0 0 0 13 2 nd fga 0 2 2 3 6 4 2 0 0 0 0 0 0 0 0 0 0 0 0 0 0 0 0 0 0	Cour ft 2 0 3 5 2 0 0 0 0 12 14al 2 no 12 13 0 13 0 12 0 0 0	t fta 2 0 4 8 2 0 0 1 0 17 17 17 17 17 17 17 17 17 17 17 17 17	rel of 3 0 2 1 0 1 0 0 2 9 9 -21 1 1177 0 0 0 3 0 0 0 1 0 0 0 0 0 0 0 0 0 0 0 0	de 6 9 1 6 1 2 6 5 2.4 5 5 5 5 0 3 1 0 0 0 0 0	ds tot 9 0 11 2 6 2 0 2 0 3 35 % 3.3% reb tot 5 5 8 0 3 2 0 0 0 0	pf 5 3 2 0 1 2 0 19 Ga Ga 0 2 0 19 4 4 3 3 0 0 1 0 1	tp 7 4 21 2 8 0 0 63 me: Ga me: 1s tp 9 2 27 5 14 8 0 0 0	a 3 1 0 3 4 0 1 0 0 12 44.2 me: 70.6 a 2 1 3 0 3 1 0 0 1 0 0 1 2 1 0 0 0 1 0 0 0 1 0 0 0 0 0 0 0 0 0 0 0 0 0	to 0 1 5 0 2 1 0 0 0 9 % 38.5 % to 0 2 1 3 0 0 0 0 0 0 0 0 0 0 0 0 0	bll 0 1 0 0 0 0 1 0 2 DE 3% 2 bll 0 1 6 0 0 0 0 0 0 0 0	1 0 1 0 0 0 4 EAD 5 5 1 1 0 1 1 0 0 0 0 0 0 0 0 0 0 0 1 0	32 22 36 38 38 34 4 7 200 BALL BALL BALL 9 9 0+ 6
01-26-04 10:05 PM MST 3 ## Player 03 BIGELOW, Mark 41 MEADS, Garner 53 ARAUO, Rafael 01 HALL, Mike 04 LEMES, Luiz 00 WOODBERRY, Kevi 02 ROSE, Mike 05 SHOFF, Jake 10 NASHF, Ferry TEAM TOTALFC% 1st Hal 3-PL FC% 1st Hal 3-PL FC% 1st Hal 3-PL FC% 1st Hal REBOUNDS FHrow% 1st Hal HOME TEAM: New Mex ## Player 13 CHIOTTI, David 11 NEALE, Aired 33 GRANGER, Danny 11 TINDALL, Javin 12 ASHCRAFT, Ryan 24 MLRT, Jeft 35 MLRS, Lenny 35 BENSON, Justin TEAM	at T f f c g g n lf:1 lf:4 f f g	he F tot: fg 2 9 7 0 3 0 0 2 3 1 7 2 5 2 0 0 0 0 2 3 1 7 2 5 2 0 0 0 0 2 3 1 7 2 5 2 0 0 0 0 2 3 0 0 0 2 2 9 7 0 3 0 0 0 0 2 2 9 7 0 3 0 0 0 0 0 2 2 9 7 0 3 0 0 0 0 0 0 0 0 0 0 0 0 0 0 0 0 0	Pit/B ² fga 9 3 19 13 4 3 0 0 1 52 52 52 52 52 52 52 52 52 52 52 52 52	ob 3 fg 1 0 0 2 0 2 0 0 0 5 % (fg fg 0 0 0 1 3 2 0 0 0 0 0 0 0 0 0 0 0 0 0 0 0 0 0 0	ing C t fga 2 2 0 0 2 2 2 0 0 0 13 2 nd 2 2 0 0 0 13 2 nd 2 2 0 0 0 13 2 2 0 0 0 13 2 2 0 0 0 0 13 2 2 0 0 0 0 0 0 0 0 0 0 0 0 0 0 0 0 0	Cour ft 2 0 3 5 2 0 0 0 0 12 2 0 0 0 12 12 14 13 0 13 0 1 2 0 0 0 0 12 0 0 0 0 0 0 0 0 0 0 0	t fta 2 0 4 8 2 0 0 1 0 17 17 17 17 17 17 17 17 17 17 17 17 17	rel of 3 0 2 1 0 1 0 2 9 9 -21 1 1177 0 0 0 2 9 9 11177 0 0 0 0 1 0 0 0 1 0 0 1 0 0 2 1 0 1 0 0 2 1 0 0 2 1 0 0 2 1 0 0 2 1 0 0 2 1 0 0 2 1 0 0 2 1 0 0 2 1 0 0 2 1 0 0 2 1 0 0 0 2 9 9 9 9 9 9 9 9 9 9 9 9 9 9 9 9	de 6 0 9 1 6 1 0 2 0 1 2 6 1 0 2 0 1 2 6 1 0 2 0 1 2 6 1 0 2 0 1 2 6 5 5 2 4 5 5 5 0 3 3 3 3 3 3 3 3 3 1 0 2 0 1 0 2 0 1 0 2 0 3 3 3 3 3 3 3 3 3 3 3 3 3	ds tot 9011262020335 %.3% reb tot 55803200014	pf 5 3 2 0 1 2 0 19 Ga Ga 0 10 1 0 1 0 1 1 1 1 0	tp 7 4 21 2 8 0 0 63 Ga me: Ga me: 15 14 8 0 0 0 0 0 0 0	a 3 1 0 3 4 0 1 0 12 44.2 me: 70.6 a 2 1 3 0 3 1 1 0 0 0 1 2 0 0 1 0 0 0 1 2 0 0 0 1 2 0 0 0 0	to 0 1 5 0 2 1 0 0 0 9 % 38.5 % to 0 2 1 1 3 0 0 0 0 1 1	bll 0 1 0 0 0 0 0 0 0 0 0 0 0 0 0	1 0 1 0 0 0 4 EAD	32 22 36 38 34 24 7 200 BALL BALL BALL 200 BALL 200 BALL 200 BALL 200 BALL 200 BALL 200 BALL 200 BALL
01-26-04 10:05 PM MST a ## Player 03 BIGELOW, Mark 41 MEADS, Garner 53 ARAUO, Rafael 01 HALL, Mike 04 LEMES, Luiz 00 WOODBERRY, Kevi 00 WOODBERRY, Kevi 00 WAODBERRY, Kevi 10 NASHH, Furry TEAM TOTALFCS 1st Hal 3-PL FCS 1st Hal 3-PL FCS 1st Hal 3-PL FCS 1st Hal 3-PL FCS 1st Hal PHOME TEAM: New Mex ## Player 13 CHIOTTI, David 21 NEALE, Alfred 33 GRANGER, Danny 11 TINDALL, Javin 12 ASHCRAFT, Ryan 22 HART, Jeff 23 MILES, Lenny 23 MILES, Lenny 24 MEXES, Lenny 25 BENSON, Justin 17 Totals	at T f f c g g n lf:14 lf:4 dico f f f g g	he F tot- fg 2 9 7 0 3 0 0 2 3 2 9 7 0 3 0 0 2 3 2 9 7 0 3 0 0 2 3 2 9 7 0 3 0 0 2 2 9 7 0 3 0 0 0 2 2 9 7 0 3 0 0 0 2 2 9 7 0 3 0 0 0 2 2 9 7 0 3 0 0 0 0 0 2 2 9 7 0 3 0 0 0 0 0 0 2 2 9 7 0 3 0 0 0 0 0 0 0 0 0 0 0 0 0 0 0 0 0	Pit/B fg fg 3 19 3 13 4 3 0 0 1 52 138.7 4 0 0 1 52 138.7 4 0 0 6, 2-2 fg a 10 4 12 4 9 6 2 0 0 0 4 7 4 7 4 7 8 9 3 19 13 4 3 0 0 13 14 3 0 0 13 14 3 19 13 14 3 0 0 13 14 3 19 13 14 3 0 0 1 13 14 3 19 13 14 3 0 0 1 13 14 3 19 13 14 3 0 0 1 13 14 3 19 13 14 3 0 0 1 1 13 14 13 14 13 14 13 19 13 14 13 19 13 14 13 19 13 14 13 19 13 14 13 19 13 14 13 19 13 14 13 19 13 19 13 19 13 10 11 13 19 13 10 11 13 11 13 19 13 19 13 19 13 19 13 19 13 19 13 10 11 13 14 13 19 13 19 13 19 13 19 13 19 13 19 13 19 11 13 19 13 19 13 19 13 19 13 19 13 19 13 10 10 11 13 14 13 19 10 11 10 10 10 10 10 10 10 10 10 10 10	ob 8 pg 100202000 5 % gg fg 0001320000 6	ing (t fga 0 2 2 0 0 0 13 2 2 0 0 0 13 2 2 0 0 0 13 2 2 0 0 0 13 2 2 0 0 0 13 2 1 0 0 1 2 2 0 0 0 1 2 2 0 0 0 0 1 1 1 1 1 1 1 1 1 1 1 1 1	Cour ft 2 0 3 5 2 0 0 0 0 0 12 14 al 2 ne 13 0 1 2 0 0 0 1 2 0 0 0 12 12 12 12 12 12 12 12 12 12 12 12 12	t fta 2 0 4 8 2 0 0 1 0 17 17 17 17 17 17 17 17 17 17 17 17 17	rel of 3 0 2 1 0 2 9 9 -21 1 11 7 0 0 0 2 9 9 -21 1 0 0 0 2 9 9 -21 1 0 0 0 0 2 9 9 -21 1 0 0 0 2 1 0 0 0 2 1 0 0 1 0 0 2 1 0 0 0 2 9 9 -21 1 0 0 0 2 1 0 0 0 2 9 9 -21 1 0 0 0 0 0 2 9 9 -21 1 0 0 0 0 0 0 0 0 0 0 0 0 0 0 0 0 0 0	de 6 9 1 6 1 2 0 1 2 6 1 2 0 1 2 6 5 5 2 4 5 5 5 5 0 3 3 3 3 3 3 3 3 5 5 5 5 5 5 5 5 5 5 5 5 5	ds tot 9011262020335 	pf 5 3 2 0 1 2 0 19 Ga Ga Ga 0 1 4 3 3 0 0 1 1 1 1 7	tp 7 4 21 2 8 0 0 6 3 me: Ga me: 5 14 8 0 0 0 6 5 4 8 0 0 0 6 3 5 4 2 2 7 5 4 8 0 0 0 6 3 8 9 2 27 5 4 8 0 0 0 6 3 8 9 2 7 5 4 8 0 0 0 6 8 8 9 1 8 1 8	a 3 1 0 3 4 0 1 2 44.2 me: 70.6 a 2 1 3 0 3 1 1 0 0 0 11 1 0 0 11 11	to 0 1 5 0 2 1 0 0 0 9 % 38.5 % to 0 2 1 1 3 0 0 0 0 1 1 9	bll- 0 0 1 0 0 0 0 0 0 0 0 0 0 0 0 0 0 0 0	1 0 1 0 0 4 EAD 5 5 1 1 0 1 1 0 0 0 4 5 1 1 0 0 0 4 5 1 1 0 0 0 4 5 1 1 0 0 0 0 4 5 1 1 0 0 0 0 0 0 0 0 0 0 0 0 0 0 0 0 0	32 22 36 38 34 24 7 200 BALL 9 0+ 6 4 200
01-26-04 10:05 PM MST 3 ## Player 03 BIGELOW, Mark 41 MEADS, Garner 53 ARAUO, Rafael 01 HALL, Mike 04 LEMES, Luiz 00 WOODBERRY, Kevi 02 ROSE, Mike 05 SHOFF, Jake 10 NASHF, Ferry TEAM TOTALFC% 1st Hal 3-PL FC% 1st Hal 3-PL FC% 1st Hal 3-PL FC% 1st Hal REBOUNDS FThrow % 1st Hal HOME TEAM: New Mex ## Player 13 CHIOTTI, David 11 NEALE, Aired 33 GRANGER, Danny 11 TINDALL, Javin 12 ASHCRAFT, Ryan 24 MLRT, Jeft 35 MLRS, Lenny 35 BENSON, Justin TEAM	tt T f f c g g n lif: 1 lif: 4 lif: 4 lif: 4 lif: 4 lif: 4 lif: 4 lif: 4 lif: 4 lif: 1 lif: 1 lif: 1 lif: 1 lif: 1 lif: 4 lif: 4	he F tot- fg 2 9 7 0 3 0 0 2 3 0 0 2 2 9 7 0 3 0 0 2 2 9 7 0 3 0 0 0 2 2 9 7 0 3 0 0 0 2 2 3 0 0 0 2 2 3 0 0 0 2 2 3 0 0 0 2 2 3 0 0 0 0 2 2 3 0 0 0 0 0 0 0 0 0 0 0 0 0	Pit/B- fg fga 9 3 19 13 4 3 0 0 1 52 52 52 13 8.7% 6, 2-2 tot- fga 10 6, 2-2 tot- fga 10 4 12 4 9 6 2 0 0 4 7 3 8.5% 20 5 2 52 52 52 52 52 52 52 52 52 52 52 52	ob 3-fg100202000 5 % 2fgf90001320000 6 %	ing (t fga 4 0 2 2 0 0 13 2 13 2 0 0 13 2 2 0 0 13 2 2 0 0 0 13 2 2 0 0 0 13 2 2 0 0 0 13 2 2 0 0 0 13 2 2 0 0 0 13 2 2 0 0 0 13 2 1 0 0 13 2 1 0 0 13 2 2 0 0 0 0 13 2 2 0 0 0 0 13 2 2 0 0 0 0 13 2 2 0 0 0 0 13 2 2 0 0 0 13 2 2 0 0 0 13 2 2 0 0 0 13 2 2 0 0 0 0 13 2 2 0 0 0 13 2 2 13 1 1 1 1 1 1 1 1 1 1 1 1 1	Cour ft 2 0 3 5 2 0 0 0 0 12 14al 2 nd 14al 3-p ft 3 0 1 2 0 0 1 2 0 0 1 2 0 0 1 2 14al 1 2 0 0 0 1 2 12 14al 1 2 0 0 0 0 12 14al 12 0 0 0 0 0 0 0 0 12 14 14 12 10 0 0 0 0 0 0 0 12 14 14 14 14 1 1 1 1 1 1 1 1 1 1 1 1	t fta 2 0 4 8 2 0 0 1 0 17 17 17 17 17 17 17 17 17 17 17 17 17	rel of 3 0 2 1 0 0 2 9 -21 1 0 0 2 9 -21 1 11 7 0 0 0 2 9 -21 1 0 1 0 0 2 9 -21 1 0 0 2 9 -21 1 0 0 2 9 -21 1 0 0 2 9 -21 1 0 0 2 9 -21 1 0 0 2 9 -21 1 0 0 2 9 -21 1 0 0 0 2 9 -21 1 0 0 0 2 9 -21 1 0 0 0 0 2 9 -21 1 0 0 0 0 2 9 -21 1 0 0 0 0 2 9 -21 1 0 0 0 0 0 0 0 2 9 21 1 	oounde 6 9 1 6 1 0 2 0 1 2 6 5 5 2.4% de 5 5 5 0 3 1 0 0 1 3 23 47.6%	ids tot 9011262020335 %	pf 5 3 2 0 1 2 0 19 Ga Ga 0 1 2 0 19 Ga 0 10 1 1 17 Ga Ga	tp 7 4 21 2 8 0 0 63 Ga me: Ga me: 15 14 8 0 0 0 0 0 0 0	a 3 1 0 3 4 0 1 0 0 12 me: 70.6 a 2 1 3 0 3 1 1 0 0 3 1 1 0 0 0 11 44.2 me: 70.6 a 2 1 3 0 3 1 1 0 0 0 12 40 12 70.6 0 12 70.6 0 12 70.6 0 12 70.6 0 12 70.6 0 12 70.6 0 12 70.6 0 12 70.6 0 11 70.6 0 12 70.6 0 12 70.6 0 12 70.6 0 12 70.6 0 11 10 0 0 12 70.6 0 11 10 0 0 12 70.6 0 11 10 10 0 0 11 10 10 0 0 11 10 10 0 10 1	to 0 1 5 0 2 1 0 0 0 9 % 38.5 % to 0 2 1 1 3 0 0 0 1 1 9 % %	blli 0 0 1 0 0 0 1 0 2 DE 5% 2 1 6 0 0 0 0 0 0 0 0 0 0 0 0 0 0 0 0 0 0	1 0 1 0 0 0 4 EAD 5 5 1 1 0 0 1 1 0 0 0 4 5 7 1 0 0 0 4 5 7 1 0 0 0 0 4 5 7 1 1 0 0 0 0 0 4 5 7 1 1 0 0 0 0 0 0 0 0 0 0 0 0 0 0 0 0 0	32 22 36 38 34 24 7 200 BALL
01-26-04 10:05 PM MST = 4# Player 03 BIGELOW, Mark 41 MEADS, Garner 53 RACUO, Rafael 01 HALL, Mike 04 LEMES, Luiz Evol 00 WOODBERRY, Keil 00 WOODBERRY, Keil 00 WOODBERRY, Keil 01 NASHH, Ferry TEAM TOTALFC% 1st Hal REBOUNDS F Throw % 1st Hal HOME TEAM: New Mex ## Player 13 CHIOTTI, David 21 NEALE, Alfred 33 GRANGER, Danny 11 TINDALL, Javin 12 NSHCR, Tray 11 TINDALL, Javin 12 NSHCR, Tray 11 TINDALL, Javin 12 NSHCR, Tray 11 TINDALL, Javin 12 ASHCRAFT, Ryan 23 MILES, Lenny 25 BENSON, Justin TEAM TOTALFC% 1st Hal 70TALFC% 1st Hal 70TALFC% 1st Hal 70TALFC% 1st Hal 70TALFC% 1st Hal 70TALFC% 1st Hal	tt T T T T T T T T T T T T T T T T T T	he F tot- fg 2 9 7 0 3 0 0 2 3 0 0 2 3 0 0 2 3 0 0 2 3 0 0 0 2 3 0 0 0 2 3 0 0 0 2 3 0 0 0 2 3 0 0 0 2 2 3 0 0 0 0	Pit/B- -fg fga 9 3 19 13 4 3 0 0 1 52 38.7 40.09 6.7% 6.2-2 tot-1 fga 10 4 9 6.7% 6.2-2 10 4 9 6.2-2 10 4 12 4 9 6 2 0 0 4 10 11 4 10 10 10 10 10 10 10 10 10 10	ob 3-fg1 00202000 5 % (gfg0001320000 6 % (%) Be	t fga 2 2 0 0 13 2 2 0 0 0 13 2 2 0 0 0 13 2 2 0 0 0 13 2 2 0 0 0 13 2 2 0 0 0 13 2 2 0 0 0 13 2 2 2 0 0 0 13 2 2 2 0 0 0 0 13 2 2 2 0 0 0 0 13 2 2 2 0 0 0 0 13 2 2 2 0 0 0 0 13 2 2 2 0 0 0 0 13 2 2 2 0 0 0 0 13 2 2 2 0 0 0 0 13 2 2 2 0 0 0 0 13 2 2 2 0 0 0 0 13 2 2 2 0 0 0 0 13 2 2 2 0 0 0 0 13 2 2 2 0 0 0 0 0 13 2 2 2 0 0 0 0 0 0 0 0 0 0 0 0 0 0 0 0	Cour ft 2 0 3 5 2 0 0 0 0 12 14 al 3-p ft 3 0 1 2 0 0 0 12 14 al 13 0 1 2 0 0 0 12 14 al 13 0 1 2 0 0 0 0 12 14 14 14 14 14 14 14 14 14 14 14 14 14	t fta 20048200110 17 ff: 111 d Ha ff: 8-:: tfta 5016042000 27 ff: 10- ff: 10- ff: 11- 16 000000000000000000000000000000000	rel of 3 0 2 1 0 0 0 2 9 -21 1 0 0 0 2 9 -21 1 11 7 0 0 0 2 9 -21 1 0 0 0 2 9 -21 1 0 0 0 2 9 -21 1 0 0 0 2 9 -21 1 0 0 0 2 9 -21 1 0 0 0 2 9 -21 1 0 0 0 2 9 -21 1 0 0 0 2 9 -21 1 0 0 0 2 9 -21 1 0 0 0 2 9 -21 1 0 0 0 2 9 -21 1 0 0 0 2 9 -21 1 0 0 0 2 9 -21 1 0 0 0 0 2 9 -21 	de 6 0 9 1 2 0 2 2 3 3 2 2 3 3 2 2 3 3 2 2 3 3 3 2 2 3 3 3 3 3 3 3 3 3 3 3 3 3	ids tot 9011262020335 %	pf 5 3 2 0 1 2 0 19 Ga Ga 0 1 2 0 19 Ga 0 10 1 1 17 Ga Ga	tp 7 4 21 2 8 0 0 6 3 me: Ga me: 5 14 8 0 0 6 5 14 8 0 0 6 5 me: 14 8 0 0 6 3 me: 14 12 1 2 8 0 0 0 6 3 me: 14 1 1 2 1 2 1 2 1 2 1 2 1 2 1 2 1 2 1	a 3 1 0 3 4 0 1 0 0 12 me: 70.6 a 2 1 3 0 3 1 1 0 0 3 1 1 0 0 0 11 44.2 me: 70.6 a 2 1 3 0 3 1 1 0 0 0 12 40 12 70.6 0 12 70.6 0 12 70.6 0 12 70.6 0 12 70.6 0 12 70.6 0 12 70.6 0 12 70.6 0 11 70.6 0 12 70.6 0 12 70.6 0 12 70.6 0 11 70.6 0 11 70.6 0 11 70.6 0 11 70.6 0 11 70.6 0 11 70.6 0 11 70.6 0 11 70.6 0 11 70.6 0 11 70.6 0 11 70.6 0 11 70.6 0 11 70.6 0 11 70.6 0 11 70.6 0 70.6 0 11 70.6 0 11 70.6 0 11 70.6 0 11 70.6 0 11 70.6 0 70.6 0 70.6 10 70.6 70.6	to 0 1 5 0 2 1 0 0 0 9 % 38.5 % to 0 2 1 1 3 0 0 0 1 1 9 % %	bill 0 1 0 0 0 0 0 0 0 0 0 0 0 0 0 0 0 0 0	1 0 1 0 0 0 4 EAD 5 5 1 1 0 0 1 1 0 0 0 4 5 7 1 0 0 0 4 5 7 1 0 0 0 0 4 5 7 1 1 0 0 0 0 0 4 5 7 1 1 0 0 0 0 0 0 0 0 0 0 0 0 0 0 0 0 0	32 22 36 38 34 24 7 200 BALL
01-26-04 10:05 PM MST = 4# Player 4# Player 03 BIGELOW, Mark 41 MEADS, Garner 55 ARAUJO, Rafael 04 LEMES, Luiz 00 WOODBERRY, Kevi 02 ROSE Mike 05 SHOFF, Jake 10 NASHIF, Terry TEAM TOTALFG% 1st Hal 3-PL FC% 1st Hal 3-PL FC% 1st Hal 3-PL FC% 1st Hal 3-PL FC% 1st Hal 7-DTALFG% 1st Hal REBOUNDS F Throw % 1st Hal HOME TEAM: New Mex ## Player 13 CHIOTT, David 21 NEALE, Alfred 33 GRANGER, Danny 00 WALTERS, Mark 20 DEVRES, Toy 11 TINDALL, Javin 12 ASHCRAFT, Ryan 23 MELES, Lenny 23 MELES, Lenny 25 BENSON, Justin TEAM TOTALFG% 1st Hal 3-PL FC% 1st Hal 5-PL FL SAME SAME SAME SAME SAME SAME SAME SAME	tt T T T T T T T T T T T T T T T T T T	he F tot g2 2 97 0 3 0 0 2 -31 -10 -6 6 11-1 fg 3 1 7 2 5 2 0 0 0 0 2 -20 0 0 0 2 -20 0 0 0 0 0 2 -31 -7 0 3 0 0 0 0 2 -31 -7 0 2 -6 -6 -6 -6 -6 -6 -6 -6 -6 -6 -6 -6 -6	Pit/B- -fg fga 9 19 13 4 3 0 0 1 52 138.7 40.09 6.7% 6, 2-2 tot- fga 10 6 4 2 0 0 4 12 4 9 6 2 0 0 13 4 3 0 0 13 4 3 0 0 13 4 3 0 0 13 4 3 0 13 4 3 0 14 15 15 15 15 15 15 15 15 15 15	ob 3·fg1 00202000 5 % ggfg0001320000 6 % m.rk.	ing (t fga 4 0 2 2 0 0 0 13 2 2 0 0 0 13 2 2 0 0 0 13 2 2 0 0 0 13 2 2 0 0 0 13 2 2 0 0 0 13 2 2 0 0 0 13 2 2 0 0 0 13 2 10 10 10 10 10 10 10 10 10 10	Cour ft 2 0 3 5 2 0 0 0 0 12 14 al 3-p ft 3 0 1 2 0 0 0 12 14 al 13 0 1 2 0 0 0 12 14 al 13 0 1 2 0 0 0 0 12 14 14 14 14 14 14 14 14 14 14 14 14 14	t fta 20048200110 17 ff: 111 d Ha ff: 8-:: tfta 5016042000 27 ff: 10- ff: 10- ff: 11- 16 000000000000000000000000000000000	rel of 3 0 2 1 0 0 0 2 9 -21 1 0 0 0 2 9 -21 1 11 7 0 0 0 2 9 -21 1 0 0 0 2 9 -21 1 0 0 0 2 9 -21 1 0 0 0 2 9 -21 1 0 0 0 2 9 -21 1 0 0 0 2 9 -21 1 0 0 0 2 9 -21 1 0 0 0 2 9 -21 1 0 0 0 2 9 -21 1 0 0 0 2 9 -21 1 0 0 0 2 9 -21 1 0 0 0 2 9 -21 1 0 0 0 2 9 -21 1 0 0 0 0 2 9 -21 	de 6 0 9 1 2 0 2 2 3 3 2 2 3 3 2 2 3 3 2 2 3 3 3 2 2 3 3 3 3 3 3 3 3 3 3 3 3 3	ids tot 9011262020335 %	pf 5 3 2 0 1 2 0 19 Ga Ga 0 1 2 0 19 Ga 0 10 1 1 17 Ga Ga	tp 7 4 21 2 8 0 0 6 3 me: Ga me: 5 14 8 0 0 6 5 14 8 0 0 6 5 me: 14 8 0 0 6 3 me: 14 12 1 2 8 0 0 0 6 3 me: 14 1 1 2 1 2 1 2 1 2 1 2 1 2 1 2 1 2 1	a 3 1 0 3 4 0 1 0 0 12 me: 70.6 a 2 1 3 0 3 1 1 0 0 3 1 1 0 0 0 11 44.2 me: 70.6 a 2 1 3 0 3 1 1 0 0 0 12 40 12 70.6 0 12 70.6 0 12 70.6 0 12 70.6 0 12 70.6 0 12 70.6 0 12 70.6 0 12 70.6 0 11 70.6 0 12 70.6 0 12 70.6 0 12 70.6 0 11 70.6 0 11 70.6 0 11 70.6 0 11 70.6 0 11 70.6 0 11 70.6 0 11 70.6 0 11 70.6 0 11 70.6 0 11 70.6 0 11 70.6 0 11 70.6 0 11 70.6 0 11 70.6 0 11 70.6 0 70.6 0 11 70.6 0 11 70.6 0 11 70.6 0 11 70.6 0 11 70.6 0 70.6 0 70.6 10 70.6 70.6	to 0 1 5 0 2 1 0 0 0 9 % 38.5 % to 0 2 1 1 3 0 0 0 1 1 9 % %	bill 0 1 0 0 0 0 0 0 0 0 0 0 0 0 0 0 0 0 0	1 0 1 0 0 0 4 EAD 5 5 1 1 0 0 1 1 0 0 0 4 5 7 1 0 0 0 4 5 7 1 0 0 0 0 4 5 7 1 1 0 0 0 0 0 4 5 7 1 1 0 0 0 0 0 0 0 0 0 0 0 0 0 0 0 0 0	32 22 36 38 34 24 7 200 BALL
01-26-04 10:05 PM MST = VISITORS: BYU 12-6, 2-3 ## Player 4# Player 03 BIGELOW, Mark 11 MEADS, Garner 55 ARAUJO, Rafael 04 LEMES, Luiz 00 WOODBERRY, Kevi 02 ROSE, Mike 05 SHOFF, Jake 10 NASHIF, Terry TEAM TOTALFG% 1st Hal 3-PL FC% 1st Hal 12 CHIOTT, David 11 CHIOTT, David 21 NEALE, Alfred 31 GRANCER, Dany 00 WALTERS, Mark 22 DEVRES, Toy 11 TINDALL, Javin 12 ASHCAFT, Ryan 23 MELSE, Lenny 25 BENSON, Justin TEAM TOTALFG% 1st Hal 3-PL FC% 1st Hal 3-PL	tt T T T T T T T T T T T T T T T T T T	he F tot-fg22970300023300002330000233172520000230000231172520000200002000000200000000000000000	Pit/B- -fg 19 19 13 4 3 0 0 1 52 138.7 40.09 6.7% 6.2-2 tot- 10 4 12 10 4 9 6 2 0 0 4 12 13 4 3 13 4 3 13 4 3 10 13 4 3 0 12 13 4 3 10 13 4 3 10 13 4 3 10 13 4 13 4 3 0 0 1 13 4 13 4 13 4 13 4 13 4 13 4 13 14 13 14 13 16 17 16 16 10 10 10 10 10 10 10 10 10 10	ob 3·fg1 00202000 5 % ggfg0001320000 6 % m.rk.	ing (t fga 4 0 2 2 0 0 0 13 2 2 0 0 0 13 2 2 0 0 0 13 2 2 0 0 0 13 2 2 0 0 0 13 2 2 0 0 0 13 2 2 0 0 0 13 2 2 0 0 0 13 2 10 10 10 10 10 10 10 10 10 10	Cour ft 2 0 3 5 2 0 0 0 0 12 14 al 3-p ft 3 0 1 2 0 0 0 12 14 al 13 0 1 2 0 0 0 12 14 al 13 0 1 2 0 0 0 0 12 14 14 14 14 14 14 14 14 14 14 14 14 14	t fta 20048200110 17 ff: 111 d Ha ff: 8-:: tfta 5016042000 27 ff: 10- ff: 10- ff: 11- 16 000000000000000000000000000000000	rel of 3 0 2 1 0 0 0 2 9 -21 1 0 0 0 2 9 -21 1 11 7 0 0 0 2 9 -21 1 0 0 0 2 9 -21 1 0 0 0 2 9 -21 1 0 0 0 2 9 -21 1 0 0 0 2 9 -21 1 0 0 0 2 9 -21 1 0 0 0 2 9 -21 1 0 0 0 2 9 -21 1 0 0 0 2 9 -21 1 0 0 0 2 9 -21 1 0 0 0 2 9 -21 1 0 0 0 2 9 -21 1 0 0 0 2 9 -21 1 0 0 0 0 2 9 -21 	de 6 0 9 1 2 0 2 2 3 3 2 2 3 3 2 2 3 3 2 2 3 3 3 2 2 3 3 3 3 3 3 3 3 3 3 3 3 3	ids tot 9011262020335 %	pf 5 3 2 0 1 2 0 19 Ga Ga 0 1 2 0 19 Ga 0 10 1 1 17 Ga Ga	tp 7 4 21 2 8 0 0 6 3 me: Ga me: 5 14 8 0 0 6 5 14 8 0 0 6 5 me: 14 8 0 0 6 3 me: 14 12 1 2 8 0 0 0 6 3 me: 14 1 1 2 1 2 1 2 1 2 1 2 1 2 1 2 1 2 1	a 3 1 0 3 4 0 1 0 0 12 me: 70.6 a 2 1 3 0 3 1 1 0 0 3 1 1 0 0 0 11 44.2 me: 70.6 a 2 1 3 0 3 1 1 0 0 0 12 40 12 70.6 0 12 70.6 0 12 70.6 0 12 70.6 0 12 70.6 0 12 70.6 0 12 70.6 0 12 70.6 0 11 70.6 0 12 70.6 0 12 70.6 0 12 70.6 0 11 70.6 0 11 70.6 0 11 70.6 0 11 70.6 0 11 70.6 0 11 70.6 0 11 70.6 0 11 70.6 0 11 70.6 0 11 70.6 0 11 70.6 0 11 70.6 0 11 70.6 0 11 70.6 0 11 70.6 0 70.6 0 11 70.6 0 11 70.6 0 11 70.6 0 11 70.6 0 11 70.6 0 70.6 0 70.6 10 70.6 70.6	to 0 1 5 0 2 1 0 0 0 9 % 38.5 % to 0 2 1 1 3 0 0 0 1 1 9 % %	bill 0 1 0 0 0 0 0 0 0 0 0 0 0 0 0 0 0 0 0	1 0 1 0 0 0 4 EAD 5 5 1 1 0 0 1 1 0 0 0 4 5 7 1 0 0 0 4 5 7 1 0 0 0 0 4 5 7 1 1 0 0 0 0 0 4 5 7 1 1 0 0 0 0 0 0 0 0 0 0 0 0 0 0 0 0 0	32 22 36 38 34 24 7 200 BALL BALL BALL 200 BALL 200 BALL 200 BALL 200 BALL 200 BALL 200 BALL 200 BALL
01-26-04 10:05 PM MST 3 +# Player 4# Player 03 BIGELOW, Mark 41 MEADS, Garner 55 ARAUJO, Rafael 04 LEMES, Luiz 00 WOODBERRY, Kevi 02 ROSE, Mike 03 SHOFF, Jake 10 NASHIF, Terry TFAM TOTALFG% 1st Hal 3-Pt FC% 1st Hal 12 CHIOTT, David 13 CHIOTT, David 13 CHIOTT, David 13 CHIOTT, David 12 ASHCRAFT, Ryan 24 ASHCRFT, Ryan 25 BENSON, Justin TEAM TOTALFG% 1st Hal 3-Pt FC%	tt T f f c g g g n lf: 1 lf: 4 lf: 4 lf: 4 lf: 4 lf: 4 lf: 4 lf: 4 lf: 1 lf: 1 lf: 1 lf: 4 lf: 4 lf: 4 lf: 1 lf: 1 lf: 1 lf: 4 lf: 4	he P he Y tot fg 2 2 2 9 9 7 0 0 3 0 0 0 0 2 3 3 1 11-1 1 7 2 2 5 2 0 0 0 0 0 2 2 3 1 17.7 2 5 2 0 0 0 0 0 0 0 0 0 0 0 0 0 0 0 0 0	Pit/B- fga 9 3 19 13 4 3 0 0 1 52 138.7 40.09 6.7% 6, 2-2 tot- fga 10 6.7% 6, 2-2 tot- fga 10 38.5' 20.0% 100 4 12 138.5' 20.0% 100 138.5' 20.0% 100 100 100 100 100 100 100 1	ob 3-fg100202000 5 % ggfg0001320000 6 % المرابع BN T6365 المرابع Angle	ing 0 t fga 4 0 2 3 2 2 0 0 13 2 2 0 0 13 2 2 0 0 13 2 2 0 0 13 2 2 0 0 0 13 2 2 2 0 0 0 13 2 2 2 0 0 0 13 2 2 2 0 0 0 13 2 2 2 0 0 0 0 13 2 2 2 0 0 0 0 13 2 2 2 0 0 0 0 13 2 2 2 0 0 0 0 13 2 2 2 0 0 0 0 0 13 2 2 2 0 0 0 0 0 0 0 13 2 2 2 0 0 0 0 0 0 0 0 0 0 0 0 0 0 0 0	Cour ft 2 0 3 5 2 0 0 0 12 14 14 1 3 0 0 12 14 13 0 0 1 2 0 0 0 19 14 14 14 14 14 14 14 14 14 14 14 14 14	t fta 2 0 4 8 2 0 0 1 0 17 ff: 11 1 1 4 8 2 0 0 1 0 17 ff: 11 1 1 17 ff: 1 17 ff: 1 17 ff: 1 17 ff: 1 17 ff: 1 17 ff: 1 1 6 0 1 0 1 0 1 0 1 0 1 0 1 0 1 0 1 0	rel of 3 0 2 1 0 0 0 0 2 9 9 -21 1 0 0 0 0 2 9 9 -21 1 1 0 0 0 0 2 2 9 9 -21 1 1 0 0 0 0 2 2 9 9 9 -21 1 1 0 0 0 0 2 2 9 9 9 9 -21 1 0 0 0 0 2 2 9 9 9 9 9 -21 1 0 0 0 0 0 2 2 9 9 9 9 9 9 9 9 9 9 9 9 9	de 6 0 9 1 6 1 2 0 1 2 2 3 3 2 2 7% de 5 5 5 0 3 1 0 0 1 2 2 3 3 3 2 2 7% de 5 5 5 5 0 1 0 2 0 1 2 0 1 2 2 3 3 3 3 3 3 3 3 3 3 3 3 3	ds tot 9 0 11 2 6 2 0 2 0 3 35 35 7 reb tot 5 5 8 0 3 2 0 0 0 1 4 28	pf 5 3 2 0 1 2 0 19 Ga Ga 0 1 2 0 19 Ga 0 10 1 1 17 Ga Ga	tp 7 4 21 2 8 0 0 6 3 me: Ga me: 5 14 8 0 0 6 5 14 8 0 0 6 5 me: 14 8 0 0 6 3 me: 14 12 1 2 8 0 0 0 6 3 me: 14 1 1 2 1 2 1 2 1 2 1 2 1 2 1 2 1 2 1	a 3 1 0 3 4 0 1 0 0 12 me: 70.6 a 2 1 3 0 3 1 1 0 0 3 1 1 0 0 0 11 44.2 me: 70.6 a 2 1 3 0 3 1 1 0 0 0 12 40 12 70.6 0 12 70.6 0 12 70.6 0 12 70.6 0 12 70.6 0 12 70.6 0 12 70.6 0 12 70.6 0 11 70.6 0 12 70.6 0 12 70.6 0 12 70.6 0 11 70.6 0 11 70.6 0 11 70.6 0 11 70.6 0 11 70.6 0 11 70.6 0 11 70.6 0 11 70.6 0 11 70.6 0 11 70.6 0 11 70.6 0 11 70.6 0 11 70.6 0 11 70.6 0 11 70.6 0 70.6 0 11 70.6 0 11 70.6 0 11 70.6 0 11 70.6 0 11 70.6 0 70.6 0 70.6 10 70.6 70.6	to 0 1 5 0 2 1 0 0 0 9 % 38.5 % to 0 2 1 1 3 0 0 0 1 1 9 % %	bill 0 1 0 0 0 0 0 0 0 0 0 0 0 0 0 0 0 0 0	1 0 1 0 0 0 4 EAD 5 5 1 1 0 0 1 1 0 0 0 4 5 7 1 0 0 0 4 5 7 1 0 0 0 0 4 5 7 1 1 0 0 0 0 0 4 5 7 1 1 0 0 0 0 0 0 0 0 0 0 0 0 0 0 0 0 0	32 22 36 38 34 24 7 200 BALL
01-26-04 10:05 PM MST = VISITORS: BYU 12-6, 2-3 ## Player 4# Player 03 BIGELOW, Mark 11 MEADS, Garner 55 ARAUJO, Rafael 04 LEMES, Luiz 00 WOODBERRY, Kevi 02 ROSE, Mike 05 SHOFF, Jake 10 NASHIF, Terry TEAM TOTALFG% 1st Hal 3-PL FC% 1st Hal 12 CHIOTT, David 11 CHIOTT, David 21 NEALE, Alfred 31 GRANCER, Dany 00 WALTERS, Mark 22 DEVRES, Toy 11 TINDALL, Javin 12 ASHCAFT, Ryan 23 MELSE, Lenny 25 BENSON, Justin TEAM TOTALFG% 1st Hal 3-PL FC% 1st Hal 3-PL	tt T f f c g g g n lf:14 lf	he F he F tott fg 2 2 2 9 7 0 3 0 0 0 2 3 3 0 0 0 0 2 2 3 3 0 0 0 0	Pit/B -fg fga 9 3 19 13 4 3 0 0 1 52 38.7 40.09 6, 2-2 tot-1 fga 10 4 38.7 6, 2-2 tot-1 fga 0 4 38.5 20.0% 0 0 4 1 52 138.7 52 138.7 52 138.7 52 138.7 52 138.7 52 10 10 10 10 10 10 10 10 10 10	ob 3-fg 100202000 5 % gfgf00001320000 6 % % m.r.k To365 intrea	ing 0 t fga 4 0 2 3 2 2 0 0 13 2 2 0 0 13 2 2 0 0 13 2 2 0 0 13 2 2 0 0 13 2 2 2 0 0 13 2 2 2 0 0 13 2 2 2 0 0 13 2 2 2 0 0 0 13 2 2 2 0 0 0 13 2 2 2 0 0 0 13 2 2 2 0 0 0 13 2 2 2 0 0 0 13 2 2 2 0 0 0 13 2 2 2 0 0 0 13 2 2 2 0 0 0 0 13 2 2 2 2 0 0 0 0 13 2 2 2 2 0 0 0 0 13 2 2 2 2 0 0 0 0 13 2 2 2 2 0 0 0 0 13 2 2 2 2 0 0 0 0 13 2 2 2 2 0 0 0 0 13 2 2 2 2 0 0 0 0 13 2 2 2 2 0 0 0 13 2 2 2 2 0 0 0 13 2 2 2 2 0 0 0 0 13 2 2 2 2 2 0 0 0 0 1 13 2 2 2 2 2 0 0 0 0 1 13 2 2 2 2 0 0 0 0 1 13 2 2 2 2 3 6 4 2 2 2 2 2 2 3 6 4 2 2 2 3 6 4 2 2 2 3 6 4 2 2 2 3 6 4 2 2 2 3 6 4 2 2 0 0 0 0 0 1 13 2 2 2 2 3 6 4 2 2 0 0 0 0 0 0 0 1 13 2 2 2 2 3 6 4 2 2 0 0 0 0 0 0 1 1 1 1 1 1 1 1 1 1 1 1	ft 2 2 0 3 5 2 2 0 0 0 0 0 12 2 nu 0 0 0 0 12 2 nu 0 0 0 1 2 2 nu 13 3 0 1 2 2 0 0 0 0 0 11 2 2 nu 14 14 13 0 0 13 5 5 2 2 0 0 0 12 2 nu 12 2 nu 12 12 12 12 12 12 12 12 12 12 12 12 12	t fta 2 0 4 8 2 0 0 1 0 17 ff: 11 1 1 Ha 16: 8-: 1 fta 2 0 0 1 0 17 if: 11 1 d Ha 2 0 0 1 0 17 if: 11 1 d Ha 2 0 0 1 0 17 if: 1 1 d 1 8 2 0 0 1 0 1 0 1 0 1 0 1 0 1 0 1 0 1 0 1	rel of 3 0 2 1 1 0 0 0 0 0 2 9 9 -221 1 1 1 7 7 0 0 0 0 0 0 1 1 1 1 7 7 0 0 0 0	bour de 6 0 9 1 6 1 0 2 0 1 1 2 6 4 1 0 2 0 1 1 2 6 4 3 3 3 3 3 2 1 2 7 % de 5 5 5 5 0 3 3 1 1 0 0 0 1 3 2 3 3 2 3 3 1 0 0 0 0 1 3 2 3 3 2 3 3 1 0 0 0 0 1 3 3 2 3 3 1 0 0 0 0 1 3 3 2 3 3 1 0 0 0 0 1 3 3 2 3 3 1 0 0 0 0 1 3 3 2 3 3 1 0 0 0 0 0 1 1 3 3 2 3 3 1 0 0 0 0 0 0 0 0 0 0 0 0 0 0 0 0 0	ds tot 9 0 11 2 6 2 0 2 0 3 35 35 % 35 7 rebt 5 5 8 0 3 2 0 0 1 4 28 % 1 10.	pf 5 5 3 2 0 1 1 2 0 0 19 9 6 6 6 6 6 6 6 6 6 6 6 6 6 6 6 6 6	tp 7 4 21 2 8 0 0 6 3 me: Ga me: 5 14 8 0 0 6 5 14 8 0 0 6 5 me: 14 8 0 0 6 3 me: 14 12 1 2 8 0 0 0 6 3 me: 14 1 1 2 1 2 1 2 1 2 1 2 1 2 1 2 1 2 1	a 3 1 0 3 4 0 1 0 0 12 me: 70.6 a 2 1 3 0 3 1 1 0 0 3 1 1 0 0 0 11 44.2 me: 70.6 a 2 1 3 0 3 1 1 0 0 0 12 40 12 70.6 0 12 70.6 0 12 70.6 0 12 70.6 0 12 70.6 0 12 70.6 0 12 70.6 0 12 70.6 0 11 70.6 0 12 70.6 0 12 70.6 0 12 70.6 0 12 70.6 0 11 10 0 0 12 70.6 0 11 10 0 0 12 70.6 0 11 10 10 0 0 11 10 10 0 0 11 10 10 0 10 1	to 0 1 5 0 2 1 0 0 0 9 % 38.5 % to 0 2 1 1 3 0 0 0 1 1 9 % %	bill 0 1 0 0 0 0 0 0 0 0 0 0 0 0 0 0 0 0 0	1 0 1 0 0 0 4 EAD 5 5 1 1 0 0 1 1 0 0 0 4 5 7 1 0 0 0 4 5 7 1 0 0 0 0 4 5 7 1 1 0 0 0 0 0 4 5 7 1 1 0 0 0 0 0 0 0 0 0 0 0 0 0 0 0 0 0	32 22 36 38 34 24 7 200 BALL

BYU @ Utah – Game #19 (MWC #6) 01/31/04 104 P.M. at Huntsman Center - Salt Lake City, Utah VISTORS: BYU 127, 24 MWC	BYU vs. San Diego State – Game #21 (MWC #8) 2/09/04 10:05 pm at Provo, UT VISTIORS San Diego State 12:11, 3-5
$\begin{array}{c c c c c c c c c c c c c c c c c c c $	$\begin{array}{c ccccccccccccccccccccccccccccccccccc$
HOME TEAM: Utah 16-5, 4-2 MWC tot-fg 3-pt rebounds	TOTALFG% 1st Half: 11-23 47.8% 2nd Half: 12-22 54.5% Game: 46.2% DEADBALL 3-Pt. FG% 1st Half: 24 25.0% 2nd Half: 14-66.7% Game: 33.3% REBOUNDS FThrow% 1st Half: 54 83.3% 2nd Half: 13-76.9% Game: 78.9% 1ND
$\begin{array}{c c c c c c c c c c c c c c c c c c c $	$ HOME TEAM: Brigham Young University 14-7, 4-4 \\ tot-fg 3-pt rebounds \\ $
Officials: Scott Thornley, Randy McCall, Jim Danner Technical fouls: BYU-None. Utah-None. Attendance: 14413	TOTALFG% 1st Half: 11-27 40.7% 2nd Half: 12-26 46.2% Game: 47.5% DEADBALL 3-Pt. FG% 1st Half: 3-10 30.0% 2nd Half: 0-8 0.0% Game: 21.1% REBOUNDS FThrow % 1st Half: 5-77.1.4% Znd Half: 18-18.3% Game: 80.8% 1
Score by Periods 1 \$12,nd Total BVU 34 22 56 Utah 19 45 64 Points in the paint-BY12,UT 18. Points off turnovers-BY17,UT 9. 2nd chance points-BY16,UT 22. Fast break points-BY0,UT 0. Bench points-BY6,UT 4. Score tied-1 time. Lead changes-5 times.	Officials: Tom O'Neill, Shawn Lehigh, Eric Curry Technical fouls: San Diego State-None. Brigham Young University-None. Attendance: 11695 1st 2ndOT Total Score by Periods 1st 2ndOT Total Brigham Young University 30 37 16 83 Points in the paint-SD 22,BY46. Points off turnovers SD 21,BY24. 2nd chance points SD 10,BY10. Fast break points SD 8,BY15. Bench points SD 10,BY10. Fred threak chances 7 times. 3
Filtrow Ist I and 3 500% End I and 3 1 943.% Game: \$2.5% ALDOURLS FTrow Ist Half: 44 100% 2nd Half: 15 16 93.8% Game: \$2.5% ALDOURLS HOME TEAM: Brigham Young University 13-7, 3-4 5.7.34 State 10.000 State 10.000	
$ \begin{array}{c c c c c c c c c c c c c c c c c c c $	
TOTALFG% Ist Half: 12-31 38.7% 2nd Half: 9-27 33.3% Game: 36.2% DEADBALL 3-PL FC% Ist Half: 1-9 11.1% 2nd Half: 0-6 0.0% Game: 67% REBOUNDS F Throw % Ist Half: 6-6 100% 2nd Half: 1-18 83.3% Game: 87.5% 1	
Officials: Scott Thomley, Jim Stupin, Greg Burks Technical fouls: Nevada - Las Vegas-None. Brigham Young University-None. Attendance: 17047 Score by Periods 1st 2nd Total Nevada - Las Vegas 22 39 61 Brigham Young University 31 33 64	
Points in the paint-LV 21,BY26. Points off turnovers-LV 12,BY24. 2nd chance points-LV 6,BY16. Fast break points-LV 5,BY10. Rench points-LV & RY5. Score tied-4 times. Lead changes-9 times	

Bench points-LV 8,BY5. Score tied-4 times. Lead changes-9 times.



2003-04 BYU Cougars BYU Cougars Combined Team Statistics (as of Feb 10, 2004) All games

RECORD: ALL GAMES CONFERENCE NON-CONFEREN	OVE (14 (4- (10	4)	HOM (10- (4-0 (6-0	0))	AWAY (2-7) (0-4) (2-3)						(2	2-0 2-0 2-0))	L						
-	MinAvg	FG-FG	A Pct		Pct	FT-FTA		Off	Def		Avg								Avg	
55 ARAUJO, Rafael 21-21				7-24		92-127	.724		149					24	72				18.5	
03 BIGELOW, Mark 21-21	658 31.3	87-207	.420	27-96	.281	73-91	.802	20	63	83	4.0	48	1	60	30	12	18	274	13.0	
01 HALL, Mike 21-19	657 31.3	90-192	.469	14-49	.286	68-85	.800	41	34	75	3.6	40	0	40	45	11	31	262	12.5	
04 LEMES, Luiz 21-21	655 31.2	55-130	.423	23-58	. 397	31-43	.721	8	59	67	3.2	33	0	95	52	5	26	164	7.8	
00 WOODBERRY, Kevin 21-5	454 21.6	39-89	. 438	23-57	.404	10-16	. 625	7	25	32	1.5	31	0	34	24	8	14	111	5.3	
41 MEADS, Garner 20-9	320 16.0	37-66	.561	0-1	.000	25-35	.714	26	36	62	3.1	52	2	7	18	6	3	99	5.0	
02 ROSE, Mike 18-0	163 9.1	27-65	.415	23-50	.460	5-8	. 625	4	10	14	0.8	9	0	9	10	1	3	82	4.6	
52 JENSEN, Jared 18-8	245 13.6		.532	0-0	.000	26-36	.722	13	26	39		44		3	17	6	2		4.2	
05 SHOFF, Jake 18-0	204 11.3		.480	0-0	.000	9-18	.500	17	31	48				6	15	4	8		1.8	
12 ROBERTS, Marc 5-0	43 8.6	2-6	.333	0-3	.000	4-6	. 667	2	5		1.4	1		3	2	0	1	8		
13 AINGE, Austin 7-0	30 4.3	4-8	.500	1-4	.250	1-2	.500	0	3		0.4	6	0	5	4	0	0		1.4	
15 DRESSER, Mike 4-0	9 2.3	2-3	.667 .286	0-0	.000	1-2 7-9	.500	0 2	1 19	1	0.3	0 20	0 1	1 25	0 10	0 1	1 9	5	1.3 1.2	
10 NASHIF, Terry 18-1 TEAM	162 9.0	6-21	.286	3-13	.231	7-9	.778	32	25		2.7	20	T	25	2	T	9	22	1.2	
1EAM								-			2.1									
Total 21	4225	531-111	3 . 477	121-355	.341	352-478	.736	238	486	724	34.5	388	9	312	301	74	147	1535	73.1	
Opponents 21	4225					261-368														
TEAM STATISTICS		ЗҮ 	0P1		DATE	c 		PONE							/L 		ORE	ATT:		
SCORING	153	1535 1355			11-2	OUTHERN UTAH UNIVERSITY						W		88	-54	13	786			
Points per game	73	.1	64.5		11-26-03 at			at California							L	46	-47	10	604	
Scoring margin	+8	. 6	-	-	11/2	29/03	UI	'AH VZ	ALLEY	STAT	re coi	LEGE	2	W		84	-65	13	624	
FIELD GOALS-ATT	531-11:		88-1091	L	· · · · ·	2/03	at BC	DISE S	STATE					W			-69		908	
Field goal pct	. 41		. 441		· · · · ·	06/03	vs Ok				Jnive	rsity	?	W			-71		285	
3 POINT FG-ATT	121-3		118-339		· · · · ·	L0/03		WESTERN OREGON						W			-56		334	
3-point FG pct	.34		.348		· · · · ·	L3/03		UTHE						W			-61		688	
3-pt FG made per game	5 352-4		5.0 261-368			20/03 23-03	at Ut			UNIN	/ERSI1	ĽĬ		W	L		-65 -76			
FREE THROWS-ATT Free throw pct	.73		.709		Dec.									W			-66			
REBOUNDS	. 7.		593		&Dec.			vs Idaho State						W			-66	1903 2418		
Rebounds per game	34		28.2			02/04	at Santa Clara SAINT MARY'S COLLEGE							W			-55		827	
Rebounding margin	+6				· · .	07/04	at NC								L		-89		548	
ASSISTS	3:		251	L	*01-1		at SA			-					L		-65		293	
Assists per game	14		12.0		*01/1			LORAL						W			-53		661	
TURNOVERS	30	01	317	7	*1/19	9/04	UN	IV OF	WYC	MING				W		78	-64	14	229	
Turnovers per game	14	. 3	15.1	L	*1/24	1/04	at Ai	r Foi	rce						L	52	-74	6	359	
Turnover margin	+0	. 8	-	-	*01-2	26-04	at Ne	w Mez	<ico< td=""><td></td><td></td><td></td><td></td><td></td><td>L</td><td>63</td><td>-65</td><td>15</td><td>540</td></ico<>						L	63	-65	15	540	
Assist/turnover ratio	1	. 0	0.8	3	*01/3	31/04	at Ut	ah							L	56	-64	14	413	
STEALS	14		140		*02/0			IVADA			GAS			W			-61		047	
Steals per game	7		7.0		*2/09	9/04	SA	N DIE	EGO S	TATE				W	OT	83	-69	11	695	
BLOCKS		74	40																	
Blocks per game	3	.5	2.2	2																
WINNING STREAK		2	-	-																
Home win streak	1406	L0 59	107541	-																
Home games-Avg/Game	10-1406		9-9928																	
Neutral site-Avg/Game	10-1400	-	2-9094																	
SCORE BY PERIODS:		2nd	OT 1	Total																
			16	1525																
BYU Cougars Opponents		779 680	16 - 2 -	1535 1355																

2003-04 BYU Cougars BYU Cougars Combined Team Statistics (as of Feb 10, 2004) Conference games

RECORD: ALL GAMES CONFERENCE NON-CONFEREN		. (4- . (4-	4)			()	AWA 0-4 0-4 0-0)			NE (0 (0	L					
-	 MinAvg	TOTAL FG-FGA Pct	3-P1 3FG-FGA		FT-FTA	Pct					PF	FO	A	то е	Blk S	stl	Pts Avg
55 ARAUJO, Rafael	260 32.5 188 23.5	32-77 .416 30-78 .385	0-7 9-35 5-17 0-1 7-24 0-0 5-16 4-13 0-0 1-4	.000 .257 .294 .000 .292 .000 .313 .308 .000 .250	30-41 33-41 32-39 14-18 13-18 4-5 4-5 4-5 4-5 3-7 1-2	.732 .805 .821 .778 .722 .800 .800 .800 .429 .500	23 8 12 18 1 4 1 2 10 0	53 27 12 20 26 14 1 7 9 2	76 35 24 38 27 18 2 9 19 2	9.5 4.4 3.0 4.8 3.4 3.6 0.3 1.1 2.7 0.5	20 13 31 11 11 6 7	0 1 0 2 0 0 0 0 0 0 0 0	10 25 15 3 27 0 3 3 1 4	28 12 13 11 23 5 3 2 1 4	5 5 3	17 7 17 2 11 1 1 3 0 0	118 14.8 106 13.3 97 12.1 68 8.5 58 7.3 16 3.2 19 3.2 22 2.8 17 2.4 8 2.0
10 NASHIF, Terry 5-1	48 9.6	2-4 .500	0-1	.000		1.000	1	7	8	1.6	4	0	7	0	1	4	8 1.6
15 DRESSER, Mike 2-0 TEAM	6 3.0	1-2 .500	0-0	.000	0-0	.000	0 16	1 8	1 24	0.5 3.0	0 0	0	1	0 0	0	0	2 1.0
TLAM									24 	5.0							
Total		.83-424 .432 .84-416 .442	31-118 49-139		142-185 98-135	.768 .726	96 68	187 168		35.4 29.5		3 -				63 49	539 67.4 515 64.4
TEAM STATISTICS	BY	ζ ΟΡ		DATE		OP	PONEN	т						/L	sco		ATTEND
SCORING Points per game Scoring margin FIELD GOALS-ATT Field goal pct	539 67.4 +3.0 183-424 .432 21-119	4 64.) 4 184-41 2 .44	515 64.4 - 184-416 .442						TATE ATE MING				W W		61- 82- 78- 52- 63- 56-	-53 -64 -74 -65	10293 17661 14229 6359 15540 14413
3 POINT FG-ATT 3-point FG pct 3-pt FG made per game	31-118 .263 3.9	3.35 9.6.	3 1	*01/3 *02/0 *2/09	7/04		AN VADA N DIE			GAS			W W		56- 64- 83-	61	17047 11695
FREE THROWS-ATT Free throw pct REBOUNDS Rebounds per game Rebounding margin ASSISTS	142-185 .768 283 35.4 +5.9 99	372 3. 23 4. 29.	6 6 5 -														
Assists per game TURNOVERS Turnovers per game	12.4 102 12.8	10. 2 11	5 0														
Turnover margin Assist/turnover ratio STEALS Steals per game	+1.0 1.0 63 7.9	0 0. 3 4	9														
BLOCKS Blocks per game WINNING STREAK Home win streak	26 3.3 2 4	3 3. 2															
ATTENDANCE Home games-Avg/Game Neutral site-Avg/Game	60632 4-15158 -	2 4660	1														
SCORE BY PERIODS:	1st	2nd OT	Iotal														
BYU Cougars Opponents	265	258 16 - 283 2 -	539 515														