

Cougar Basketball

CONTACT INFORMATION

Basketball Media Relations Contact: Brett Pyne

Office Phone: (801) 422-4912 Cell Phone: (801) 367-1631 Home Phone: (801) 796-6867 Email: brett_pyne@byu.edu

Assoc. AD/Media Relations Director: Duff Tittle

Office Phone: (801) 422-8948 Home Phone: (801) 227-0746 Email: duff_tittle@byu.edu Media Relations Fax: (801) 422-0633 Pressrow Phone: (801) 378-3675

Mailing Address: 30 SFH, Provo, UT 84602-2239

2002-03 BYU SCHEDULE

NOVEMBER 2002

Nov. 22-	-25Paradise Jam @ U.S	5. Virgin Islands
Nov 22	v. Toledo	71-56 W
Nov 23	v. Kansas State	73-64 W
Noc 25	v. St. Bonaventure	66-57 W
Nov. 30	Rice	95-56 W

DECEMBER 2002

Dec. 4	@ Arizona State (FSN)	64-60 W
Dec. 7	@ Creighton	64-74 L
Dec. 11	San Diego	64-49 W
Dec. 14	Utah State (SWP)	66-56 W
Dec. 21	UC Santa Barbara	69-56 W
Dec. 23	@ San Francisco	72-84 L
Dec. 28	Southern Utah	93-60 W

84-68 W

JANUARY 2003 Jan. 2 Pepperdine

Jan. 4	Touchstone Energy All-College								
	Classic in Oklahoma City								
	v. Oklahoma State (ESPN2)	65-78	L						
Jan. 8	@ Weber State	69-75	L						
Jan. 11	Idaho State	77-58	W						
Jan. 16	UNLV (SWP)	85-77	W						
Jan. 20	@ San Diego State (SWP)	80-69	W						
Jan. 25	UTAH (ESPN+Plus)	75-79	L						
FEBRUAR	RY 2003								

LDNUAN	1 2003	
Feb. 1	New Mexico (ESPN+Plus)	80-64 W
Feb. 3	Air Force	65-33 W
Feb. 8	@ Wyoming (ESPN+Plus)	74-66 W
Feb. 10	@ Colorado State	77-68 W
Feb. 14	@ UNLV (SWP)	54-61 L
Feb. 17	San Diego State (SWP)	9:00 p.m.
Feb. 24	@ Utah (ESPN)	10:00 p.m

MARCH 2003

Mar. 1	@ Air Force (SWP)	4:00 p.m.
Mar. 3	@ New Mexico (SWP)	7:00 p.m.
Mar. 6	Wyoming (SWP)	7:00 p.m.
Mar. 8	Colorado State (SWP)	7:00 p.m.
Mar. 12-	15 MWC Tournament @ L	as Vegas

*Game times are local to site SWP - SportsWest Productions FSA - Fox Sports Net Arizona

GAME #24 FAST FACTS (MWC GAME #9)

BYU (17-6, 6-2 MWC) vs. SAN DIEGO STATE (12-9, 3-5 MWC)

MONDAY, FEB. 17, 2003 MARRIOTT CENTER (22,700) PROVO, UTAH

9:06 p.m. MST

Coaches: .BYU, Steve Cleveland (102-75 in sixth year; same overall)

SDSU, Steve Fisher (52-58 in fourth year; 236-140 in 12th year overall) .BYU leads, 36-15; Last: BYU won 80-69 in San Diego on Jan. 20, 2003

TV: SportsWest Productions (KJZZ in Utah; Cox 4 in San Diego)

Pay-per-view: ESPN FULLCOURT Satellite: Telstar 6 TRANSPONDER C-11

Play-by-Play: Dave McCann

Game Analyst: Craig Hislop

.KSL Newsradio 1160 AM (Cougar Sports Network) Radio: ..

Pregame Air Times: 8 p.m. MST Play-by-Play: Greg Wrubell Game Analyst: Mark Durrant

Web:Live audio links are available at byucougars.com/basketball_m/ (select 2002-03 schedule) and

on KSL.com and byuradio.org or via BYU Radio on Dish Network.

BYU'S PROBABLE STARTERS:

rus.	#	INAIVIE	п.	VV I.	IK.	FFU	KFU	
F	3	Mark Bigelow	6-7	195	Jr.	13.6	3.9	
F	52	Jared Jensen	6-9	250	So.	8.3	3.6	
С	55	Rafael Araujo	6-11	265	Jr.	11.2	8.9	
G	2	Travis Hansen	6-6	210	Sr.	16.5	4.8	2.7 apg
G	24	Kevin Woodberry	6-0	170	Jr.	6.0	2.1	2.3 apg
BYU I	RESER	RVES:						
POS.	#	NAME	HT.	WT.	YR.	PPG	RPG	
G	14	Ricky Bower	6-4	185	Jr.	6.1	1.7	
F	15	John Allen	6-7	215	So.	3.1	1.5	
F	5	Jake Shoff	6-9	265	Jr.	2.6	2.7	
G	10	Terry Nashif	5-10	165	So.	2.5	1.7	2.2 apg
G	12	Marc Roberts	6-3	205	So.	2.8	1.5	
G	4	Luiz Lemes	6-3	180	Jr.	1.5	0.7	
С	40	Dan Howard	7-0	225	Jr.	1.3	0.7	
F	32	Bart Jepsen	6-9	235	Jr.	1.2	0.9	

BYU HOSTS SAN DIEGO STATE MONDAY AT 9 P.M.

BYU (17-6, 6-2 MWC) returns from a three-game road swing to host San Diego State (12-9, 3-5 MWC) Monday at 9 p.m. MST in the Marriott Center. The game is a SportsWest telecast being broadcast in Utah on KJZZ-TV and in San Diego on Cox 4. It is also available pay-per-view via ESPN FULL COURT. The radio broadcast can be heard on KSL Newsradio 1160 and the Cougar Sports Network, beginning with a one-hour pregame show. KSL's Greg Wrubell will call the play-byplay action with Mark Durrant providing analysis. Live audio is available on the basketball page of the official BYU athletics website, byucougars.com, and on KSL.com and via BYU Radio on the Dish Network and at byuradio.org.

BYU is in second place in the MWC standings after going 2-1 on its recent road swing. Coming off its first conference road loss at UNLV Friday, the Cougars own 3-1 records on the road and at home in league games. The Aztecs have lost five of thier last six games, started with BYU's win in San Diego, after opening league play at 2-0. SDSU is 1-2 on the road in league games after falling at Utah Saturday night. BYU won the first meeting, 80-69, at Cox Arena on Jan. 20.

UP NEXT FOR BYU

BYU will have a week to prepare for its ESPN Big Monday rematch with instate rival and current MWC-leader Utah. The Cougars and Utes will tipoff at 10 p.m. on Monday, Feb. 24. Utah won the first meeting in Provo, 79-75, ending BYU's nation-leading 44-game homecourt victory streak. The Utes lead the overall series 117-116.



SERIES BREAKDOWN

Overall Series Record: BYU leads 36-15 BYU Record in Provo: 21-2

BYU Record in San Diego: 15-12

BYU Record at Neutral Sites: 0-1

BYU Record under Steve Cleveland: 9-2

BYU Record in Overtime Games: 2-2 (1-1 Rd, 1-1 Hm) Last Overtime Game: 1996-97, lost in Provo, 86-89

Longest BYU Win Streak: 11 (1990-95) Longest SDSU Win Streak: 3 (1941-77)

Largest BYU Margin of Victory: 40, 106-66 in 1982 Largest SDSU Margin of Victory: 19, 89-70 in 1985 Most Points Scored by BYU: 123 in 1980

Most Points Scored by BYU: 123 in 1980 Most Points Scored by SDSU: 104 in 1977

Date	Opponent	Score	W/L
12-19-41	at San Diego St.	45-49	L
12-20-41	at San Diego St.	40-42	L
12-23-77	at San Diego St.	88-104	L
2-3-79	San Diego State	88-80	W
3-2-79	at San Diego St.	96-95	W
1-24-80	at San Diego St.	123-91	W
3-1-80	San Diego State	114-81	W
1-8-81	San Diego State	84-73	W
2-14-81	at San Diego St.	72-73	L
1-28-82	at San Diego St.	66-80	L
2-27-82	San Diego State	106-66	W
1-14-83	San Diego State	96-74	W
2-12-83	at San Diego St.	69-67	W
1-20-84	at San Diego St.	75-79	L
2-16-84	San Diego St. (OT)94-92	W
1-12-85	at San Diego St.	70-89	L
1-31-85	San Diego State	71-77	L
1-11-86	San Diego State	82-70	W
2-6-86	at San Diego St.	81-71	W
1-15-87	San Diego State	94-82	W
2-26-87	at San Diego State	85-68	W
1-9-88	San Diego State	92-65	W
2-18-88	at San Diego St. (OT)	80-82	L
1-12-89	San Diego State	85-81	W
2-9-89	at San Diego St.	74-89	L
1-6-90	at San Diego St.	63-60	W
2-1-90	San Diego State	75-58	W
1-3-91	at San Diego State	73-61	W
2-7-91	San Diego State	75-55	W
1-6-92	at San Diego St.	89-59	W
2-29-92	San Diego State	98-78	W
1-21-93	San Diego State	76-64	W
2-13-93	at San Diego St.	80-73	W
1-20-94	at San Diego St. (OT)	83-82	W
2-10-94	San Diego State	101-87	W
1-12-95	San Diego State	66-57	W
2-18-95	at San Diego St.	52-58	L
1-13-96	at San Diego St.	76-83	L
2-15-96	San Diego State	81-68	W
12-31-96	San Diego St. (OT)86-89	L
11-14-97	at San Diego St.	73-59	W
1-14-99	at San Diego State	83-76	W
2-13-99	San Diego State	93-76	W
2-3-00	at San Diego State	72-50	W
3-4-00	San Diego State	67-50	W
1-13-01	San Diego State	79-50	W
2-12-01	at San Diego St.	69-66	W
1-12-02	San Diego State	75-64	W
2-11-02	at San Deigo St.	73-77	L
3-7-02	v. San Diego St. (MWC)	51-62	L
1-20-03	at San Diego St.	80-69	W

SAN DIEGO STATE AZTECS

San Diego State (12-9, 3-5 MWC) adds some talented newcomers to three returning starters and six lettermen from last year's 21-12 team that advanced to the NCAA tournament after winning the Mountain West Conference Tournament title. The Aztecs got off to their best start since 1996-97 at 11-4, including a 2-0 mark in the MWC, before losing five of their last six games, beginning with the loss to BYU in San Diego. The Aztecs started league play at 2-0 for the first time since the 1995-96 season (first time in seven seasons). The Aztecs completed the first half of Mountain West Conference play with a 3-4 record. Although below .500, it does represent the best start for San Diego State in the four-year history of the league. Coming off a loss at Utah Saturday, the Aztecs are now 4-3 on the road this season and have won seven of their last 11 road games. Throw in neutral site games and SDSU has won nine of the last 13 away from Cox Arena. The Aztecs haven't fared well in the state of Utah, however. Since the beginning of the 2001-02 season, San Diego State has defeated five of the seven Mountain West Conference opponents on their home court. The only two teams to escape the Aztecs are Utah and BYU. SDSU is a combined 3-46 in road games at Utah and BYU. The Aztecs have made the Salt Lake City-Provo road swing 21 times in the last 24 seasons and have lost 41 of those 43 games. Only twice have the Aztecs so much as split the trip - defeating BYU in the first game of the 1984-85 swing and winning at Utah in the first game of the 1981-82 trip and SDSU has never won both games. In fact, the Aztecs have never won the second game of the swing, going 0-21. The Aztecs sport one of the nation's most experienced backcourts in seniors Tony Bland and Deandre Moore. Both have played in more than 100 career games and are among the conference leaders in many categories. Bland scores a team-leading 16.0 ppg while Moore adds 8.0 ppg and 4.3 assists per outing. San Diego State's inside game is led by senior Mike Mackell. He averages a 15.7 ppg, and 4.8 rebounds. The reigning MWC Player of the Week, Aerick Sanders has started all 21 games this season at the power forward spot. The junior is third in the league in rebounding at 8.6 rpg and posts 6.6 ppg. He has produced 13 games with nine or more rebounds. The fifth starting spot had been largely determined by match-ups, being filled by wing players freshman Steve Sir and McDonald's All-American freshman Evan Burns or sophomores Tommy Johnson and Travis Hanour. SDSU scores 71.2 ppg while allowing 68.3. The Aztecs shoot .449 on field goals, including .347 on threes, and convert .676 from the free throw line. Defensively, the Aztecs surrender a .434 percentage to its opponents, including .352 on threes. On the boards, SDSU averages 36.4 to its opponents 30.5.

SDSU'S PROBABLE STARTERS

POS.	#	NAME	HT.	WT.	YR.	PPG	RPG	
F	34	Aerick Sanders	6-8	204	Jr.	6.6	8.6	
С	30	Mike Mackell	6-9	250	Sr.	15.7	4.8	
G	5	Travis Hanour	6-7	198	So.	3.6	3.3	
G	4	Tony Bland	6-5	201	Sr.	16.0	3.6	
G	1	Deandre Moore	5-10	191	Sr.	8.0	3.3	4.3 apg

SERIES TIDBITS

BYU leads the overall series 36-15. BYU won the first meeting this year in San Diego, 80-69, to end an Aztec two-game winning streak in the series. The Aztecs defeated BYU in last year's MWC tournament after winning in San Diego to end a BYU eight-game winning streak in the series. It was SDSU's first win since defeating the Cougars in Provo, 89-86 in overtime, on Dec. 31, 1996, during BYU's 1-25 season. BYU holds a 21-2 advantage in Provo and is 15-12 in San Diego, including a 5-1 mark in Cox Arena. BYU defeated the Aztecs 73-59 in the first game ever played in Cox Arena on Nov. 14, 1997. It was BYU coach Steve Cleveland's first game as the Cougars' coach. He is 9-2 against San Diego State.

SDSU COMING OFF LOSS AT UTAH SATURDAY

Britton Johnsen scored 21 and Marc Jackson added 17 as Utah defeated San Diego State 76-62 Saturday night to avenge its only conference loss (a 58-56 defeat at SDSU). Tony Bland led the Aztecs with 16 points, while Mike Mackell added 13 points and Deandre Moore contributed 10. Utah shot 50 percent from the floor and 43 percent on threes while the Aztecs shot 38 percent overall but 41 percent from beyond the three-point line.



BOX - THIS YEAR IN SAN DIEGO Player BIGELOW, Mark JENSEN, Jared ARAUJO, Rafael HANSEN, Travis NASHIF, Terry LEMES, Luiz SHOFF, Jake ROBERTS, Mark BOWER, Ricky WOODBERRY, Kevin 40 HOWARD, Dan TEAM 22 45 10 17 26 34 6 19 25 23 80 14 11 1 1st Half: 14-27 51.9% 2nd Half: 8-18 44.4% 1st Half: 8-10 80.0% 2nd Half: 2-7 28.6% 1st Half: 5-8 62.5% 2nd Half: 21-26 80.8% TOTALFG% 3-Pt. FG% F Throw % HOME TEAM: SAN DIEGO STATE 11-5/2-1 blk s min 3 1 25 1 0 30 0 0 34 1 0 38 0 0 14 0 0 6 0 0 17 0 0 9 0 1 4 0 0 22 Player fg SANDERS, Aerick f O MACKELL, Mike c 5 MOORE, Deandre g 3 BLAND, Tony g 8 HANOUR, Travis g 0 JOHNSON, Tommy SIR, Steve SHARPER, John DAVIS, Trimaine BURNS, Evan 22 MANKER, Chris TEAM Totals.... 23 49 7 16 16 22 13 21 34 26 69 9 19 5 2 200 1st Half: 10-19 52.6% 2nd Half: 13-30 43.3% 1st Half: 4-7 57.1% 2nd Half: 3-9 33.3% 1st Half: 7-10 70.0% 2nd Half: 9-12 75.0% Game: 46.9% DEADBALL Game: 43.8% REBOUNDS Game: 72.7% 0,1 TOTALFG% Officials: Stanley Reynolds, Lonnie Dixon, Duane Allen Technical fouls: BRICHAM YOUNG-None. SAN DIEGO STATE-None. Attendance: 840 Attendance: 840 SAN DIEGO STATE-None. SAN DIEGO STATE-None. SAN DIEGO STATE-None. SAN DIEGO STATE STATE-None. SAN DIEGO STATE SAN DIEGO STAT

Points in the paint-BY18,SD 20. Points off turnovers-BY31,SD 15. 2nd chance points-BY8,SD 13. Fast break points-BY7,SD 0. Bench points-BY19,SD 16. Score tied-0 times. Lead changes-2 times.

BOX - LAST YEAR'S GAME IN PROVO

01/12/02 4:07 at M	arriott Co	ente	r. Pro	ovo.	Utah												
VISITORS: San Die	go State	10-5	0-1	,													
	0		-fg	3-p	t			reb	our	ıds							
## Player		fg	fga		fga	ft	fta	of	de	tot	pf	tp	a	to	blk	s	min
02 SMÍTH, Brand		2	3	0	o	0	0	3	3	6	4	4	2	2	0	0	24
23 HOLCOMB, R	andy f	10	14	0	1	1	2	2	9	11	4	21	0	6	0	0	35
30 MACKELL, M		2	6	0	0		12	4	2	6	5	15	1	0	0	0	26
04 BLAND, Tony	h g	0	10	0	0	2	2	0	2	2	1	2	1	1	2	0	36
05 FAUX, Al	g	5	18	2	5	2	3	1	2	3	3	14	3	3	0	1	32
00 JOHNSON, To		0	0	0	0	0	0	0	0	0	0	0	0	0	0	0	1
01 MOORE, Dear		1	2	1	2	0	0	0	1	1	2	3	1	0	0	0	19
03 WALTON, Chi		0	1	0	0	1	2	0	2	2	2	1	2	0	0	0	11
10 KOVACIC, Ka	rlo		1	0	1	0	0	0	0	0	0	0	0	0	0	0	2
33 EPPS, Myron		0	0	0	0	0	0	0	1	1	1	0	0	0	0	0	5
34 SANDERS, AE	rick	1	2	0	0	2	2	0	2	2	4	4	0	1	0	1	9
TEAM								6	4	10							
Totals		21	57	3	9	19	23	16	28	44	26	64	10	13	2	2	200
momax nos:																	
TOTALFG%	1st Half						f: 10			%		me:					BALL
3-Pt. FG%	1st Half:						f: 1-3					me: 3				RO	UNDS
F Throw %	1st Hair	8-9	88.9	%	zna	Ha	f: 11	-14	8.6	%	Ga	me:	52.6	%	2		
HOME TEAM: BRI	CHAM	/OI	INIC	C	rone 1	11 9	1 0										
HOME LEAM, DKI	GHAM		-fg			11-3,	1-0	m.h	our	do							
## Plaver				3-p		G.	Đ.			tot	pf	tp	a	to	blk		min
03 BIGELOW, Ma	ark f	1g 5	13a	1g 1	fga 6	2	2	01	1	1	3	ιφ 13	2	2	0	1	29
25 NIELSEN, Eric		3	5	0	0	5	6	1	2	3	4	11	1	0	1	0	23
52 JENSEN, Jared		4	6	0	0	9	12	1	í	2	5	17	0	1	ņ	1	28
02 HANSEN, Tra		5	10	3	4	6	9	0	2	2	3	19	2	1	1	1	36
31 MONTAGUE,		2	5	1	2	3	4	0	8	8	1	8	6	3	Ô	3	39
20 BOBIK, Daniel		ñ	5	Ô	3	ő	0	0	2	2	i	0	0	1	1	0	17
22 BALDERSON,		0	0	0	0	0	0	0	0	0	0	0	0	0	0	0	1
32 JEPSEN, Bart	,,,,,,	3	4	Õ	1	1	2	2	Õ	2	2	7	Õ	0	1	0	19
	n	ō	1	0	0	0	0	1	3	4	1	0	1	0	0	0	8
42 CARLISLE, Jos	n	Ō	1	0	0	0	0	1 2	3	4	1	0	1	0	0	0	8
42 CARLISLE, Jos TEAM	n	-	1 49	5	0 16	0 26	0 35				20	0 75	1	-	0	6	8 200
42 CARLISLE, Joi	n	-	-	•	•		•	2	2	4	-	-	-	-	-	-	-
42 CARLISLE, Jos TEAM	n 1st Half	22	49	5	16	26	•	7	2 21	4 28	20	-	12	8	4	6	-
42 CARLISLE, Jos TEAM Totals		22	49 27 44	5	16 2nd	26 Hal	35	2 7 -22 4	2 21 15.5	4 28	20 Ga	75	12 14.9	8	4 DE	6 AD	200
42 CARLISLE, Joseph TEAM Totals	1st Half	22 : 12- : 4-1	49 27 44 1 36.	5 .4% 4%	16 2nd 2nd	26 Hal	35 f: 10 f: 1-5	2 7 -22 4 20.	2 21 45.59 0%	4 28 %	20 Ga Ga	75 me: 4	12 14.9 31.3	8	4 DE	6 AD	200 BALL

Officials: Jim Stupin, Bill Gracey, Milt Stowe Technical fouls: San Diego State-None. BRIGHAM YOUNG Cougars-None. Attendance: 19411 Score by Periods 1st 2nd Total

San Diego State 32 32 64 BRIGHAM YOUNG Cougars 39 36 75 LAST MEETING - BIGELOW LEADS BYU TO WIN IN SAN DIEGO

SAN DIEGO (January 20, 2003) -- BYU got a big night from Mark Bigelow as the Cougars beat the San Diego State Aztecs, 80-69, at Cox Arena Monday. With the win, the Cougars improved to 13-4 overall and 2-0 in MWC play. With 15:51 in the first half, Bigelow tied BYU assistant coach Andy Toolson with his 141st career three-pointer. Minutes later at 13:59, Bigelow became BYU's all-time leader on another bomb assisted from Terry Nashif following a steal by Rafael Araujo. Bigelow put down three more triples on the night to equal his single-game career high of five and bring his career total to 145 threes. BYU hit its first seven three-pointers and was 8-of-10 in the first half to build a lead as large as 19 points. After trailing 7-5 early, the Cougars went on a 25-4 run over the next seven minutes and earned its largest lead of the game at 30-11 on a Ricky Bower trey with 9:28 to play first half. SDSU fought back, outscoring BYU 20-11 the rest of the first half, including a Deandre Moore three just before the buzzer, to cut the Cougar lead to 10 at the break. The Aztecs out-rebounded BYU and held Araujo and Jared Jensen to 15 points combined with constant double and triple teaming, but could not overcome the Cougars' hot outside shooting. With Araujo on the bench in foul trouble, BYU looked to its perimeter shooting. The Cougars shot 10-17 from behind the arc for 58.8 percent for the game. Overall BYU shot 48.9 percent from the field. Bigelow scored over 20 points for the second straight game by equaling his season high of 21 points. For Bigelow, it's the fourth time in his career he has produced back-to-back 20-point games. Travis Hansen spent most of the game in foul trouble but played the last 10 minutes with four fouls. Hansen finished the game with 14 points and four rebounds. Guard Terry Nashif got the start again, guiding the Cougar offense and turning in a career-high 11 points on the strength of 3-for-3 threepoint shooting. BYU scored 80 points for the fourth time this season -- winning all four games. The Cougars are 26-4 under Cleveland when they score over 80 points. Senior guard Tony Bland led the Aztecs with 25 points. Center Mike Mackell took advantage in the paint while Araujo was on the bench scoring 18 points and grabbing six rebounds. The Aztecs dropped to 11-5 overall and 1-1 in MWC play.

WHAT BYU COACH STEVE CLEVELAND HAD TO SAY AFTER THE FIRST MEETING THIS YEAR ...

"We knew SDSU would double team the post and leave our shooters open. Anytime you score 80 points on the road that's pretty good in this league."

WHAT SDSU COACH STEVE FISHER HAD TO SAY AFTER THE FIRST MEETING THIS YEAR ... "We got whipped by a pretty good team tonight."

LAST YEAR IN PROVO - JENSEN LIFTS BYU TO WIN TO OPEN MWC

PROVO, Utah (Jan. 12, 2001) — BYU began its conference season with a solid 75-64 win over San Diego State in Provo. The Cougars (11-3, 1-0) trailed 4-0 early on but took the lead 5-4 at the 16:45 mark of the first half and never trailed again. San Diego (10-5, 0-1) stuck close to BYU, however, trailing only 63-59 with 3:18 remaining in the game. The Cougars secured the win with solid ball handling and 9-of-11 shooting from the free throw line in the last three minutes. BYU got a lift from the 19,411 fans who crowded into the Marriott Center. The Cougars were sparked by the solid play of center Jared Jensen, who contributed 17 points and played solid defense. The Cougars' scoring was balanced, headed by BYU guard Travis Hansen's 19 points. Mark Bigelow added 13 points and extended his streak of continuous games with a three pointer to 21, tying former Cougar Terrell Lyday's record set at the start of the 1999-2000 season. Eric Nielsen added 11 points while point guard Matt Montague led the team with eight rebounds and six assists. Montague also scored eight points, three of those coming from a stunning NBA-distance three pointer to beat the shot clock with 5:26 to play in the first half. The first half saw BYU consistently maintain a 10-point lead as the two teams battled back and forth throughout. The Cougars had a seven-point edge at halftime, a lead they pushed to 54-37 with 12 minutes remaining in the game. The Aztecs battled back with scrappy play and solid rebounding, grabbing a total of 44 rebounds against BYU's 28. Four consecutive points by Aztec forward Randy Holcomb, who led all scorers with 21 points, brought the Aztecs within four with 3:18 remaining, but they would not get any closer.

WHAT BYUCOACH STEVE CLEVELAND HAD TO SAY IN PROVO LAST YEAR ...

"The first thing that comes to mind is that tonight's game is the way a conference game is and this was a really, really good team that we played. They are talented, they are well coached and they are very difficult to guard. These are tough games and I just can't say enough about how important the last four or five minutes of ball possession meant to us. We got great energy from the crowd and we got a great effort from our iron men down the stretch. They have a lot of players that can hurt you, and Jared's (Jensen) effort tonight was probably the difference maker in the game."

WHAT SDSU COACH STEVE FISHER HAD TO SAY IN PROVO LAST YEAR ...

"We still had chances and I think we still have to do a better job — all of us. Against a good team like BYU, if you don't play close to your best, you're not going to win. At half-time we talked about the 'X' factor being Jensen. You can't let him get double figures in the first half."



2002-03 BYU NUMERICAL ROSTER

NO.	NAME	POS.	HT.	WT	YR.	EXP.	HOMETOWN (PREVIOUS SCHOOL)	PLAYER NOTE		
2	Travis Hansen	G/F	6-6	210	Sr.	2L	Orem, Utah (Utah Valley State College)	Leads in pts (16.5), assists (2.7); second in rebs (4.8)		
3	Mark Bigelow	F/G	6-7	195	Jr.	2L	Olympia, Wash. (Olympia HS)	Second-leading scorer (13.6) averaging 16.3 in MWC games		
4	Luiz Lemes	G	6-3	180	Jr.	TR	Sao Paulo, Brazil (E. Oklahoma State)	JC transfer averages 7.5 minutes in 19 of 23 games		
5	Jake Shoff	F/C	6-9	265	Jr.	TR	Alpine, Utah (Weber State)	Reserve shoots .613/FG; averaging 7.0 rebs last three games		
10	Terry Nashif	G	5-10	165	So.	1L	Vancouver, Wash. (Evergreen HS)	Started 6 straight games prior to coming off the bench in last 3		
12	Marc Roberts	G	6-3	205	So.	1L	Provo, Utah (Timpview HS)	Came off a redshirt to play in six of last 10 games		
14	Ricky Bower	G	6-4	185	Jr.	TR	Meridian, Idaho (Wisconsin)	Top reserve avg. 19.1 minutes and shoots .436 (3-FG), .896 (FT)		
15	John Allen	F	6-7	215	So.	1L	Houston, Texas (Mayde HS)	Reserve shooting .600 on threes and is 19-20 from the line		
24	Kevin Woodberry	G	6-0	170	Jr.	TR	Phoenix, Ariz. (Dixie State College)	Returned as starter last 3 games; hit 3 treys at UNLV		
32	Bart Jepsen	F	6-9	235	Jr.	2L	Roswell, N.M. (Roswell HS)	Avg. 4.4 minutes in 15 appearances; hit big shot at Wyo.		
40	Dan Howard	С	7-0	225	Jr.	2L	Kaysville, Utah (Davis HS)	Played in 18 games, averaging 7.2 minutes		
52	Jared Jensen	F/C	6-9	250	So.	1L	West Haven, Utah (Fremont HS)	2002 MWC Co-Freshman of the Year had 12 pts at UNLV		
55	Rafael Araujo	С	6-11	265	Jr.	TR	Sao Paulo, Brazil (Arizona Western College)	NJCAA All-American tops BYU in boards (8.9), second in steals (32)		
PL <i>P</i>	PLANNING TO REDSHIRT									
13	Austin Ainge	G	6-1	175	Fr.	HS	Gilbert, Ariz. (Highland HS)	Returned missionary will redshirt; now back from broken thumb		
34	Jermaine Odjegba	G	6-5	190	Fr.	HS	Lake Park, Fla. (Palm Beach Gardens HS)	True freshman will redshirt		

Head Coach: Steve Cleveland , UC Irvine, 1976 (sixth season)

Associate Head Coach: Dave Rose, Houston, 1983

Assistant Coaches: Andy Toolson, BYU, 1990; John Wardenburg, BYU, 1986

Director of Basketball Operations: Nate Call, BYU, 1993

	BYU PLAYER SEASON/CAREER HIGHS											
# 2	PLAYER HANSEN, Travis Career:	POINTS 27 at Colorado State 30 at Pepperdine (2002)	REBOUNDS 12 vs. St. Bonaventure, Utah 17 at Pepperdine (2002)	ASSISTS (^BLOCKS) 5 (three times) / ^ 3 vs. Utah same (four times) / same								
3	BIGELOW, Mark Career:	23 at Wyoming 33 at Washington State (1998-99)	8 vs. San Diego 14 (twice- 1998-99)	5 vs. San Diego, at UNLV 6 (twice-1998-99)/(9 steals,BYU record)								
4	LEMES, Luiz Career:	7 vs. Rice, Air Force same	2 vs. Rice, vs. Pepperdine same	2 vs. Rice same								
5	SHOFF, Jake Career:	15 vs. Pepperdine same	10 at Wyoming same	2 vs. Utah State same								
10	NASHIF, Terry Career:	11 at San Diego State same	5 vs. Rice same	7 vs. UNLV same								
12	ROBERTS, Marc Career:	6 at Weber State, vs. AFA same (twice)	3 at Weber State, vs. UNM, AFA same	2 vs. Idaho State same (also at Wyoming on 2-26-00)								
14	BOWER, Ricky Career:	14 vs. UNM BYU same/ Wisconsin (19)	5 vs. St. Bon., vs. SUU, AFA same	5 vs. Air Force same								
15	ALLEN, John Career:	8 at Arizona State, SUU 10 at Notre Dame (1999-00)	4 vs. St. Bonaventure, at UNLV same	2 vs. Southern Utah same /^ 1 vs. So. III. (99-00)								
24	WOODBERRY, Kevin Career:	17 at Colorado State same	6 vs. Air Force, at Wyoming same	6 vs. Utah State, SUU/(5 steals at Wyo.&CSU) same								
32	JEPSEN, Bart Career:	7 vs. Rice same (three times)	3 vs. Southern Utah, vs. Pepperdine 9 vs. Washington (1997-98)	- 2 - twice / ^ 3 vs. UTEP (1998-99)								
40	HOWARD, Dan Career:	11 vs. Toledo same	2 (five times) last vs. idaho St. 7 at SDSU (2002)	1 vs. Kansas State, at Creighton same (twice) /^ 2 - twice (2002)								
52	JENSEN, Jared Career:	18 vs. Rice 20 at Air Force (2002)	7 vs. Idaho State 10 vs. Creighton, CSUN (2002)	3 at San Diego State same/ ^ 2 (4 times)								
55	ARAUJO, Rafael Career:	24 at San Francisco same	17 at San Francisco same	3 (3 times)/^ 3 atASU/ (4 steals/ ISU,at CSU) same								





BYU BASKETBALL ON KSL

The "Voice of the Cougars" is KSL Newsradio 1160's Greg Wrubell. He is in his seventh season as the play-by-play voice of BYU basketball. Wrubell, also the voice of BYUfootball, is joined by color analyst Mark Durrant, a four-year BYU basketball letterman who graduated in 1995 as a three-time Academic All-WAC forward. KSL Newsradio 1160 AMin Salt Lake City is the flagship of the Cougar Sports Network. Network Stations are located in:

Salt Lake City, Utah	KSL 1160 AM
St. George, Utah	KDXU 890 AM
Manti, Utah	KMXU 105.1 FM
Jerome, Idaho	KART 1400 AM
Boise, Idaho	KIOV 1450 AM
Blackfoot, Idaho	.KPLV 105.5 FM
Idaho Falls, Idaho	KBLI 1620 AM
Las Vegas, Nevada	.KSHP 1400 AM

COACH CLEVELAND'S RADIO SHOW

BYU coach Steve Cleveland joins Sports Final host Bill Riley live each Wednesday from 7-8 p.m. on KSL Newsradio 1160 to talk Cougar basketball. The Steve Cleveland Show gives Cougar fans an opportunity to hear the coach discuss recent games and upcoming opponents. Bill Riley can be heard on Sports Final week nights from 7-9 p.m.

COACH CLEVELAND'S TV SHOW

BYU coach Steve Cleveland joins SportsBeat Sunday anchor Tom Kirkland each Sunday evening at 11:15 p.m. for the Steve Cleveland Show live on KSL-TV, channel 5. Coach Cleveland reviews the past week's games while looking ahead to the next outing. The 15-minute program also includes a feature on a BYUplayer.

2002-03 BYU STARTING LINEUPS

Opp.	<u>PG</u>	SG	SF	PF	<u>C</u>
v. Toledo	Woodberry	Hansen	Bigelow	Jensen	Araujo
v. KSU	Woodberry	Hansen	Bigelow	Jensen	Araujo
v. SBU	Woodberry	Bower	Bigelow	Hansen	Araujo
RICE	Woodberry	Hansen	Bigelow	Jensen	Araujo
@ASU	Woodberry	Hansen	Bigelow	Jensen	Araujo
@CU	Woodberry	Hansen	Bigelow	Jensen	Araujo
USD	Woodberry	Hansen	Bigelow	Jensen	Araujo
USU	Woodberry	Hansen	Bigelow	Jensen	Araujo
UCSB	Woodberry	Hansen	Bigelow	Jensen	Araujo
@USF	Woodberry	Hansen	Bigelow	Jensen	Araujo
SUU	Woodberry	Hansen	Bigelow	Jensen	Araujo
PEPP.	Woodberry	Hansen	Bigelow	Jensen	Araujo
v. OSU	Woodberry	Hansen	Bigelow	Jensen	Araujo
@ WSU	Woodberry	Hansen	Bigelow	Shoff	Araujo
ISU	Nashif	Hansen	Bigelow	Jensen	Araujo
UNLV	Nashif	Hansen	Bigelow	Jensen	Araujo
@ SDSU	Nashif	Hansen	Bigelow	Jensen	Araujo
Utah	Nashif	Hansen	Bigelow	Jensen	Araujo
UNM	Nashif	Hansen	Bigelow	Jensen	Araujo
AFA	Nashif	Bower	Bigelow	Hansen	Araujo
@Wyo.	Woodberry	Hansen	Bigelow	Jensen	Araujo
@CSU	Woodberry	Hansen	Bigelow	Jensen	Araujo
@UNLV	Woodberry	Hansen	Bigelow	Jensen	Araujo

BYUSTARTING LINEUP (RECORD)

BYU'S LAST GAME - POOR SHOOTING, TURNOVERS DOOM COUGARS

LAS VEGAS, Nev. (February 14, 2003) -- The UNLV Runnin' Rebels didn't show any love to BYU Valentine's night in Las Vegas, handing the Cougars their first conference road loss of the season 61-54. "Turnovers and missed shots are a bad combination; you can't do that on the road and expect to win," said BYU head coach Steve Cleveland. BYU played well defensively and outrebounded UNLV 47-31 on the night, but its 23 turnovers were the most since the team lost at Creighton 74-64 earlier this season. BYU held UNLV to 40 percent shooting in their own gym, including 25 percent from behind the three-point arc. The Cougars' poor shooting and a seasonhigh-equaling 23 turnovers led to their lowest scoring output of the season. BYU shot a seasonlow 34.5 percent as a team from the field and 25 percent from the three-point line. Marcus Banks and Dalron Johnson led UNLV with 19 points apiece. Johnson did most of his scoring before intermission, while Banks took over in the second half. Travis Hansen led BYU with 18 points. The only other Cougar in double figures was Jared Jensen with 12 points. Cleveland said the team looked tired, having played their third game in seven days. "We haven't practiced very much this week, and obviously it caught with us tonight," Cleveland said. The game was tied at 27 after one half, and featured six lead changes and six ties. UNLV scored first in the second half, and never trailed the rest of the game. The Rebels pushed the lead to 16 in the second half before the Cougars cut it to seven to end the game. Junior forward Mark Bigelow was held scoreless in the first half, and finished the game with only four points, on 1-14 shooting (0-6 three pointers). Bigelow came in shooting 45 percent from the floor and 51 percent on threes in league games, and 44 percent on field goals and 48 percent on threes overall. The loss drops BYU to 6-2 in conference play and 17-6 overall.

COUGAR BRIEFING

Led by senior guard Travis Hansen, junior swingman Mark Bigelow and junior center Rafael Araujo, the Cougars (17-6) earned an 11-4 non-conference record and are in second place in the MWC standings at 6-2. Hansen leads the team in scoring (16.5) and assists (2.7) and is second in rebounding (4.8), Bigelow is second in scoring (13.6), third in rebounding (3.9) and the team's top three-point shooter (50-111), while Araujo is the third-leading scorer (11.2) while ranking second in the MWC in rebounds (8.9). Sophomore forward Jared Jensen adds 8.3 points and 3.6 rebounds while the point has been shared between JC transfer Kevin Woodberry, who has started in 17 games and averages 6.0 points and 2.3 assists, and sophomore Terry Nashif, who has started the six games and had a career-best 11 points at San Diego State. Coach Cleveland has more talent on the bench this year. Wisconsin transfer junior guard Ricky Bower leads the reserves, averaging 6.1 points and shooting 44 percent from behind the arc. The Cougars shoot .469 from the floor, .408 on threes and an MWC-best .747 from the line. BYU is among the top MWC defensive teams, allowing .402 shooting, including .299 on threes. BYU scores 73.1 ppg while allowing 63.8. BYUis 10-1 at home and 7-5 away from the Marriott Center, including a 3-1 neutral record and 4-4 road mark. Cleveland has used five starting lineups. Sophomore guard Marc Roberts came out of a possible redshirt season after 13 games, playing at Weber State. Freshmen guards Austin Ainge and Jermaine Odjegba will redshirt.

WHO'S HOT

- Senior guard Travis Hansen scored a personal and BYU season-high 27 points while holding CSU forward and second-leading scorer Brian Greene to only two points in Monday's win in Fort Collins. and scored a team-leading 18 points at UNLV Friday. He has reached double-digit points in 19 straight games and in 22 of 23 games this year. He leads BYU in scoring overall at 16.5 and in league games at 18.8 ppg. He has 979 career points despite an injury-shortened first season at BYU as a sophomore. He needs 21 points to become the 35th Cougar to reach 1,000 points.
- Junior point guard Kevin Woodberry had a BYU season-high 5 steals in back-to-back games at Wyoming and CSU. His two steals late in the game at CSU helped seal the victory. He had a career-high 17 points at CSU, adding five assists along with his five steals. He also equaled his career-best 6 rebounds vs. the Cowboys with three assists. He converted 3-of-5 three-point shots at UNLV and scored nine points. After struggling to find his shot early in the season, he has been gradually improving his percentage. He is 6-11 (.545) on threes in the last two games and 9-17 (.529) overall in those two games. On the year he is now shooting .365 from the floor and .329 on threes.
- Junior forward Jake Shoff is pulling down 7.0 rebounds in the last three games.



BYU MARGIN OF VICTORY/DEFEAT WINS	LOSSES
1 point	
2 points	
3 points	
4 points	
5 points	
6 points	
7 points	
8 points	
9 points	
10 points	
11 points	
12 points	
13 points	
14 points	
15 points	
16-19 points	
20-24 points	
25-29 points	
BYU'S 2002-03 RECORD WHEN	

BYU'S 2002-03 RECORD WHEN ..

BYU'S 2002-03 RECORD WHEN	
At home	0-1
On the road	4-4
On a neutral floor	3-1
On Television	7-3
On ESPN	O-C
On ESPN2	0-1
On ESPN+Plus	2-1
On SportsWest	3-1
On Monday	4-1
On Tuesday	O-C
On Wednesday	2-1
On Thursday	 2-0
On Friday	1-1
On Saturday	8-3
Coming off a win	2-5
Coming off a win	2 - 0 3 - 1
Had two or more days between last game 13	3-4
Had only one day between last game	2-2
Playing the next day after a game	2-0
BYU scores 100 or more points	2-0 N_C
BYU scores between 90-99 points	2 n
DVI scores between 90 90 points	2-0 4 C
RVII scores between 70.70 points	4-U 5 2
PVII scores between 60 60 points	J-2 6 2
BYU scores between 80-89 points BYU scores between 70-79 points BYU scores between 60-69 points BYUscores below 60 points	ს-ა ი 1
Opponent scores 90 or more points	U- 1
Opponent scores between 90 90 points	U-U O 1
Opponent scores between 80-89 points	U-I 1 1
Opponent scores between 40-79 points	1-4 ก 1
Opponent scores between 60-69 points	5- I
Opponent scores below FO points	D-U
Opponent scores below 50 points	2-0
Opponent scores below 50 points	2-U
Opponent leads at half	4-0
Score tied at half	- -
BYU leads with 5 minutes left	/-U
Opponent leads with 5 min. left	U-6
BYU leads with 1 minute left	/-C
Opponent leads with 1 min. left	U-6
Score tied with 1 minute left	U-C
Game goes into overtime	D-C
BYU shoots 50 % or better	5-C
Opponent shoots 50 % or better	1-2
BYU out shoots opponent	6-1
Opponent out shoots BYU	1-5
BYU out rebounds opponent	3-4
Opponent out rebounds BYU	4-2
BYU and opponent tie in rebounds	O-C
vs. top-25 ranked opponent	O-C
vs. 2002 conference champions	
vs. 2002 postseason teams	8-4

NATIONAL POLLS

BYU received votes in both polls released earlier this week. In the ESPN/USA Today Coaches Poll, BYU is is 32nd with 13 points while Utah is rated 28th with 33 points. In the Associated Press Poll, BYU is ranked 41st with 8 points while Utah is 29th with 65 points. Two BYU opponents are in the top-25 of both polls. Oklahoma State was rated 13th (AP) and 14th (ESPN/USA Today) while Creighton was ranking 12th in both polls.

RPI AND SAGARIN RATINGS

BYU is the second-rated MWC team in the Sagarin and RPI rankings after its loss and Utah's win this weekend. The Sagarin Ratings through Saturday's results rank Utah 25th and BYU 26th. As a conference, the Mountain West has been rated as high as 6th but is currently ranked 7th, with the Pac-10 in the No. 6 ranking. In the RPI computed by CBS.Sportsline.com after Saturday's results, BYU has a No. 15 rating, just behind Utah at 14. In the RPI compiled weekly by Collegiate Basketball News, BYU is 15th, Utah 21st in the rating release Feb. 9.

MWC AND NCAA STATISTICS

BYU entered the week ranked 3rd nationally in three-point shooting (.417) before going 5-for-20 at UNLV Friday. BYU is ranked 23rd in free throw shooting (.747). In MWC stats, BYU entered the week ranked first or second in seven categories. BYU is the top MWC team in Scoring Margin (+10.0), FT% (.747), 3-FG% (.417), FG% Defense (.402), 3-FG% Defense (.301) and is second in FG% (.475) and steals (7.00). In conference-only stats, BYU is the top MWC team in seven categories and is second in eight others. BYU leads in Scoring Offense (76.6), Scoring Margin (+11.4), FT% (.780), FG% Defense (.409), 3-FG% (.487), Rebounding Offense (36.1) and Assists (14.3). BYU is second in FG% (.471), Rebounding Defense (30.1), Rebounding Margin (+6.0), Steals (7.57), Assist/TO Ratio (1.14), Offensive Rebounds (12.1), Defensive Rebounds (24.0) and 3-FG Made (7.9). Individual highlights in all games include Travis Hansen ranking 4th in scoring (16.4), Rafael Araujo being tied for second in rebounding (8.8) and Mark Bigelow (.476) being No. 1 and Ricky Bower (.453) No. 3 in 3-FG%. In MWC-only stats, Hansen (18.9) and Bigelow (18.0) rank 3rd and 4th in scoring, Araujo is second in rebounding (8.6), Bigelow is first in FT% (.958) and is second in 3-FG Made (3.29), Terry Nashif leads in Assist/TO Ratio (4.00) and is third in Assists (3.43). Bigelow and Kevin Woodberry are tied for third in steals (1.86).

COUGARS PLAY TOP MWC SCHEDULE, AMONG NATION'S TOUGHEST

BYU has achieved a 17-6 record playing the toughest schedule of any MWC team and among the tougest in the nation. Entering the week, BYU's schedule was rated 15th by Collegiate Basketball News and the 19th toughest in the nation by CBS.Sportsline.com's computer analysis. The Sagarin Ratings rank BYU's schedule No. 42. After BYU, the next toughest MWC schedule belongs to Utah (39th by Collegiate Basketball News, 45th by CBS Sportsline.com and 64th by Sagarin). Of the 22 teams BYU will face on its regular season schedule this year, 16 have a winning record entering the week while six have losing records. Six teams sit atop their league standings.

LOOKING AT THE 2002-03 SCHEDULE

This year's schedule features 17 games against teams who qualified for postseason play last year and included playing in the University of The Virgin Islands Paradise Jam (U.S. Virgin Islands) and Touchstone Energy AII-College Classic (Oklahoma City). BYU's non-conference schedule included teams from 10 different conferences. Overall, 12 teams earned postseason bids last season, seven advancing to the NCAA tournament and five playing in the NIT. Six teams earned a conference regular season or league tournament title and 12 placed in the top three in their league standings. The Cougars will play 14 regular season games in the Marriott Center. Excluding the MWC Tournament, BYU plays 15 road games, including 11 away contests and four neutral site games. The 2003 MWC Tournament takes

place March 12-15 at the Thomas and Mack Center in Las Vegas. The Pac-10, Big 12, Atlantic 10, Big Sky, Big West, Mid-American, Mid-Continent, Missouri Valley, West Coast and Western Athletic are represented on the non-league schedule.

70-POINT BAROMETER

BYU is 16-1 this year when holding opponents below 70 points but 1-5 when the opposition reaches the 70-point mark. In the five-plus season Steve Cleveland has been BYU's coach, the Cougars are 83-16 (.838) when holding opponents below 70 points. BYU's winning percentage drops off substantially when BYU opponents have scored between 70-79 points. BYU's record is 17-34 (.333) in those games during the Cleveland era.

MORE POINTS ON POINTS ...

	WHEN BYU SCORES:	(CLEVELAND ERA)
	Points	Record
	100 or above	2-0 (1.000)
	90-99	7-0 (1.000)
	80-89	27-4 (.871)
	70-79	34-17 (.667)
	60-69	29-26 (.527)
П	I	

WHEN BYU ALLOWS: (CLEVELAND ERA)

Points	Record
30-39	1-0 (1.000)
40-49	16-0 (1.000)
50-59	33-3 (.917)
60-69	33-13 (.717)
70-79	17-34 (.333)



THE LAST TIME BYU HAD ...

4 PLAYERS SCORE IN DOUBLE FIGURES

'03 at Wyoming Bigelow (23) Araujo (17), Hansen (15), Jensen (10) 2/8/03

5 PLAYERS SCORE IN DOUBLE FIGURES

12/28/00 at Weber State Wesley (18), Whiting (15), Lyday (14), Hansen (12), Nielsen (12)

A PLAYER RECORD A DOUBLE-DOUBLE

1/16/03 vs. Utah

Travis Hansen, 21 points, 12 rebounds

TWO PLAYERS RECORD A DOUBLE-DOUBLE

1/23/99

vs. CS Northridge Mark Bigelow 23 points, 11 rebounds Nathan Cooper 15 points, 10 rebounds

TWO DOUBLE-DIGIT REBOUNDERS

vs. St. Bonaventure (at Paradise Jam) Travis Hansen-12, Rafael Araujo-10

TWO PLAYERS FOULED OUT

1/20/03 at Colorado State Rafael Araujo and Jared Jensen

THREE PLAYERS FOULED OUT

12/22/00 vs. Iowa State (@Laie, Hawaii) Nate Knight , Mekeli Wesley, Trent Whiting

A PLAYER EJECTED FROM THE GAME

11/23/02 vs. Kansas State

Travis Hansen (2 technical fouls)

A PLAYER RECEIVED A TECHNICAL FOUL

11/23/02 at San Francsico - Travis Hansen

AT LEAST TWO PL AYERS SCORED 20+ POINTS

at CSU

Travis Hansen-27, Mark Bigelow 21

THREE PLAYERS SCORED 20+ POINTS

vs. UNLV Rafael Araujo-22 Mark Bigelow-21; Travis Hansen-20 1/16/03

FOUR PLAYERS SCORED 20+ POINTS

1/13/79 vs. UNM D.Ainge-27; Scott Runia-25; Devin Durrant-20; Alan Taylor-20.

TWO PLAYERS SCORED 25 + POINTS

at New Mexico

Terrell Lyday-26; Mekeli Wesley-25

A PLAYER SCORED 30+ POINTS

1/5/02 at Pepperdine

Travis Hansen-30

A PLAYER WITH 5 STEALS

2/8/03 at CSU - Kevin Woodberry

A PLAYER HAD DOUBLE-DIGIT ASSISTS

vs. UC Irvine 3/14/02 Matt Montague-12

A PLAYER 100% AT FT LINE (MIN. 8 ATTS)

at Colorado St. - Mark Bigelow (9-9) 3/2/02

A PLAYER 100% FROM FLOOR (MIN. 5 ATTS)

1/02/03 vs. Pepperdine Jake Shoff (6-6)

A PLAYER 100% ON TREYS (MIN. 3 ATTS)

at SDSU - Terry Nashif (3-3) 3/20/02

NO PLAYER MAKE A TREY

11/22/96 vs. CS Fullerton (0-9))

LAST TIME OPPONENT DID NOT MAKE A TREY

12/14/02 Utah State (0-5)

BIGGEST BYU SCORING RUN OF THE SEASON

12/11/02 vs. San Diego (18-0)

AT THIS POINT ...

BYU is 6-2 in league with a 3-1 home record and a 3-1 road mark. BYUwas 4-4 at this point last year and was 4-5 after nine games. BYU started 5-3 in 2001 and was 6-3 after nine games on the way to share a share of the regular season title at 10-4 with Wyoming and Utah. BYU was 4-4 at this point and 4-5 after nine games in 2000.

STREAKS

BYU had its four-game victory streak come to an end Friday with a loss at UNLV. It was the first loss since suffering a loss to Utah, which ended the Cougars' nation-leading 44-game homecourt victory streak. The Cougars won five straight games overall to open this season, the longest overall streak since winning eight straight games last year in preseason. The Cougars won four straight away from home (3 neutral, 1 away) to open the year. The four wins away from home was the team's best streak away from home since BYU's 2001 NCAA team won five consecutive games (2) away, 3 at the MWC tournament) in March 2001. BYU has lost back-to-back games only once this year (vs. Oklahoma State and at Weber State). BYU had defeated 18 straight MWCteams at home prior to the loss to Utah. The Cougars have won 34 straight home games over a non-conference opponents. BYU has made a three-point shot in 202 consecutive games since going 0-9 in a 75-67 loss to CS Fullerton on Nov. 22, 1996. Travis Hansen has scored in double figures in 19 straight games. Mark Bigelow's string of 12 straight games with a trey came to an end at UNLV. Bigelow has converted 18 straight free throws.

BYU ACHIEVES RARE FRONT RANGE ROAD SWEEP

With its wins over Wyoming and Colorado State, BYU swept the Front Range road trip for the first time since the 1992-93 season when BYU won 70-63 at CSU and then 77-64 at Wyoming. BYU finished the 1992-93 season with a 25-9 record, tied for the WAC title and advanced to the NCAA tournament, going 1-1 with a win over SMU before a loss to Kansas. This year was also the first time since the 1992-93 Front Range sweep that BYU even won the first of the two games on the trip. Wyoming had won five straight times over BYU in Laramie and CSU had won six straight games over the Cougars in Moby Arena prior to this season. BYU's last victory in Laramie was in 1996 and its last in Fort Collins was in 1994.

SHOOTING, REBOUNDING SUCCESS

BYU has out shot 17 of 23 opponents this year (except USF, OSU, Weber State, Utah, CSU, UNLV) but has been out shot in the last two games. BYUhas outrebounded 15 opponents (except Creighton, USU, USCB, SDSU, Utah, CSU). BYU has shot 45 percent or better in 17 games this year (losing only once twice at Creighton and vs. Utah). BYU had shot better than 45 percent in eight straight games until converting a season-low 34.5 percent at UNLV. BYU shot 58.3 percent vs. Idaho State, the fifth time this year, and fourth time at home, that BYU has shot better than 50 percent. BYU out boarded Idaho State 43-19, Air Force 55-21 and UNLV 47-31.

FROM THE LINE

BYU topped 80 percent free throw shooting for the eighth time this year by topping 90 percent shooting for the first time at CSU (19-21, .905). The Cougars have shot better than 70 percent in all but five games (.550 (11-20) vs. San Diego, .652 vs. AFA, .654 vs. Pepperdine, .657 at USF and .667 vs. Idaho State). Seven Cougars are shooting 70 percent or better from the line, with six topping 78 percent. John Allen made his first 19 straight until missing his last attempt vs. Utah (19-20), while Ricky Bower is shooting 89.6 percent (43-48). Mark Bigelow has made 18 straight free throws and is making 82.1 percent overall, including a team-leading .962 (25-26) in league games. BYU is shooting a MWC-leading 74.7 percent as a team.

FROM LONG RANGE

Six Cougars are making 43 percent or better on their three-point attempts. BYU is shooting 40.8 percent as a team on three-pointers. BYU entered the week ranked 3rd in the country in three-point shooting. BYU is 11-1 this year when shooting 40 percent or better from three-point range. The lone defeat was at Creighton, where BYU shot 41.2 percent. BYUhas shot 50 percent or better in nine games, topping 60 percent once in the season-opening win vs. Toledo (8-13, .615).

DEFENSIVE NOTABLES

BYU has held 14 opponents to 42 percent or lower shooting, and has held six opponents below 35 percent shooting, including holding Air Force to 21.6 percent, including 15.2 percent on threes. The Falcons came in ranked 8th in the nation in three-point shooting. BYU held Pepperdine, coming in shooting 47.1 percent, to its second-lowest percentage of the year at 34.5 percent. BYU held UCSB, a team that came in after seven games shooting 50.3 percent from the floor and 45.5 percent on threes, to 36.5 percent and 26.1 percent on threes. BYU has held 10 opponents this year to 60 points or less. BYU is 50-3 under Steve Cleveland when holding opponents below 60 points. BYU held Air Force to only 33 points, the lowest output vs. BYU since the Cougars beat Princeton 51-32 on Dec. 31, 1982. BYU held the Falcons to a Marriott Center record 10 points in the first half. BYUlost at UNLV because of its offensive struggles. The Cougars played well defensively, holding the high-scoring Rebels to 61 points on 40 percent shooting, including 25 percent on threes. On the year, BYU's defense yields a combined 63.8 points per game.





MWC PLAYERS OF THE WEEK

Nov. 25 -- Brian Greene (Sr., F), Colorado State Dec. 2 -- Marcus Banks (Sr., G), UNLV

Dec. 9 -- Ruben Douglas (Sr., G), New Mexico

Dec. 16 -- Dalron Johnson (Sr., F), UNLV

Dec. 23 -- Ronnie Clark (Sr., F), Colorado State

Dec. 30 -- Rafael Araujo (Jr., C), BYU

Jan. 6 -- Uche Nsonwu-Amadi (Sr., C), Wyoming

Jan. 13 -- Marcus Banks (Sr., G), UNLV

Jan. 20 -- Brian Greene (Sr., F), Colorado State

Feb. 3 -- Ruben Douglas (Sr., G), New Mexico Feb. 10 -- Aerick Sanders (Jr., F), San Diego State



BIGELOW SETS 3-POINT RECORD

PL	TREYS	PLAYER	YEARS
1	159	Mark Bigelow	99-02-03
2	141	Andy Toolson	85-88-89-90
3	127	Terrell Lyday	00-01

RIGELOW MOVING UP SCORING LIST

BIGE	LOW MC	OVING UP SCORI	NG LIST
PL	POINTS	PLAYER	YEARS
1	2467	Danny Ainge	78-79-80-81
2	2319	Michael Smith	84-87-88-89
3	2285	Devin Durrant	79-80-83-84
4	1885	Russell Larson	92-93-94-95
5	1841	Fred Roberts	79-80-81-82
6	1824	Jeff Chatman	85-86-87-88
7	1740	Mekeli Wesley	98-99-00-01
8	1652	Kenneth Roberts	91-94-95-96
9	1512	Kresimir Cosic	71-72-73
10	1408	Jay Cheesman	74-75-76-77
11	1388	Andy Toolson	85-88-89-90
12	1375	Roland Minson	49-50-51
13	1337	Marty Haws	87-88-89-90
14	1317	Joe Nelson	47-48-49-50
15	1299	Dick Nemelka	64-65-66
16	1284	Alan Taylor	77-78-79-80
17	1218	Doug Richards	72-73-74
18	1205	Gary Trost	88-91-92-93
19	1195	Eldon Brinley	28-29-30-31
20	1178	Mark Bigelow	99-02-03
21	1156	Kari Liimo	67-68-69
22	1150	Elwood Romney	30-31-32-33
23	1143	Doug Howard	68-69-70
24	1128	Steve Schreiner	89-90-91
25	1117	Joe Richey	51-52-53
26	1108	Gary Earnest	59-60-61
27	1106	John Fairchild	64-65
28	1105	Terrell Lyday	00-01
29	1099	Mark Handy	74-75-76-77
30	1084	Mel Hutchins	48-49-50-51
31	1073	Randy Reid	93-94-95-96
32	1051	Scott Runia	77-78-79-80
33	1031	Bernie Fryer	71-72
34	1015	Dave Eastis	59-60-61
	979	Travis Hansen	01-02-03

BYU EXTENDED NATION-BEST HOME STREAK TO 44 BEFORE ITS END

BYU won a school-record 44 straight home games in the Marriott Center before losing to Utah, 79-75, on Jan. 25. The streak was the longest active streak in the country over part of last season and this season. BYU's last home loss prior to the steak starting was on Feb. 17, 2000 when New Mexico edged the Cougars 78-74. BYU defeated 18 straight MWC teams during the streak, which began with an 83-82 win over UNLV on Feb. 19, 2000. BYU continues its string of non-conference home wins. The Cougars have defeated 34 straight nonconference opponents in the Marriott Center since starting the streak with a 61-59 win over Utah State on Jan. 2, 1999. The last non-league foe to win in Provo was the California Bears, who edged BYU 71-70 on Dec. 19, 1998. BYU went 16-0 at home last season and was 15-0 the prior year. BYU has had a perfect home record seven seasons since the Marriott Center opened for the 1971-72 season. The past two years, however, marks the first time it has happened in back-to-back seasons. Last year's team tied the BYU single-season record with 16 home wins and was only the fourth Cougar squad to win more than 14 home games in a season. The 1987-88 Ladell Andersen squad went 16-2.

BIGELOW SETS CAREER THREE-POINT RECORD AT SAN DIEGO STATE

Junior swingman Mark Bigelow equaled his career-best 5 triples in a game at San Diego State to surpass BYU assistant coach Andy Toolson (141) as BYU's career three-point leader. Bigelow now has 159 treys. Bigelow leads BYU with 50 threes this year while shooting a career-best 45 percent from long range. He has made a combined 42.2 percent (159-377) overall on threes.

BIGELOW, HANSEN MOVING UP SCORING CHARTS

Mark Bigelow become the 34th Cougar and only ninth junior to reach 1,000 career points vs. SUU. He is now 20th on BYU's scoring list with 1,178 points and needs 18 points to move into 19th place. Senior Travis Hansen has 979 career points despite an injury-shortened first season at BYU as a sophomore. He needs 21 points to become the 35th Cougar to reach 1,000 points.

ARAUJO NAMED MOUNTAIN WEST PLAYER OF THE WEEK ON DEC. 30

BYU junior center Rafael Araujo was named Mountain West Conference Player of the Week on Dec. 30. It was Araujo's first player of the week honor of his career. Araujo, from Sao Paulo, Brazil (Arizona Western), averaged 20.5 points and 12 rebounds and shot 61.3 percent (19-of-31) from the field and averaged two steals per game. In the 84-72 loss at San Francisco, Araujo recorded his first Division I double-double with career-highs of 24 points and 17 rebounds in 28 minutes of action. He went 11-for-20 from the field (55 percent) and registered a career-high three steals. The 17 boards and 11field goals are both currently tied for the second-highest output by an MWC player this year. Araujo led the Cougars in scoring for the second straight game with 17 points on 8-of-11 field goals and seven boards in the 93-60 win over Southern Utah.

COUGARS HOLD FALCONS TO RECORD-LOW 10 POINT HALF

BYU held Air Force to a Marriott Center record 10 points in the first half on Feb. 3, 2003. It is the lowest total scored in any half at the Marriott Center. It also tied an Air Force school record for fewest points in a half.

BYU SETS SCHOOL THREE-POINT RECORD IN WIN OVER SUU

BYU set a new school record for three-pointers made in a game, going 14-24 (.583) vs. Southern Utah's match-up zone. Seven Cougars made a trey with six players' only field goals being triples.

COUGARS, LOBOS SET MARRIOTT CENTER THREE-POINT RECORD

BYU and New Mexico combined on Feb. 1 to set a new Marriott Center record with 23 treys made in a game, topping the 22 treys of LaSalle and BYU in 1992. The Cougars made 11 triples while UNM made 12 to set the new Marriott Center mark.

COUGARS WIN PARADISE JAM TITLE

BYU started the season by winning the University of the Virgin Islands Paradise Jam title. Played in St.Thomas, the Paradise Jam featured six teams in a three-game format. BYU earned the title with wins over Toledo, Kansas State and St. Bonaventure. The Bonnies finished the second-year tournament 2-1 with a win over Virginia Tech, who also finished 2-1. Kansas State and Toledo went 1-2 and Michigan 0-3.

HANSEN, BIGELOW EARN PARADISE JAM AWARDS

Leading BYU to the University of the Virgin Islands Paradise Jam title, Travis Hansen and Mark Bigelow were named to the Paradise Jam All Tournament Team. Others selected to the team were Pervis Pasco of Kansas State, Nick Moore of Toledo, Terry Taylor of Virginia Tech and tournament MVP Marques Green of St. Bonaventure.

RECORD JAM DEFENSE

BYU set the Paradise Jam tournament record for fewest average points allowed by giving up only 59 points per game in its three tournament wins. The previous record was LaSalle's 62.7 points allowed over three tournament games last year. In the championship game, BYU held St. Bonaventure, who came into the title showdown having scored 91 and 89 points in its first two games, to 57 points and 28 percent shooting. BYU held Toledo to 34.6 percent shooting and 56 points and allowed only 40.4 percent shooting and 64 points by Kansas State. Combined, BYU's Paradise Jam opponents shot 33.9 percent from the floor, including 31.8 percent on threes.





MWC STANDINGS

<u>PI.</u>	<u>Team</u>	MWC	Overall
1.	Utah	7-1	19-4
2.	BYU	6-2	17-6
3.	Wyoming	5-3	17-6
4.	UNLV	4-4	15-7
5.	Colorado State	3-5	14-9
	San Diego State	3-5	12-9
7.	Air Force	2-6	11-10
	New Mexico	2-6	8-13

BYU - UNIVERSITY INFO

Location: Provo, Utah (84602) Founded: Oct. 15, 1875 Elevation: 4.553 feet Enrollment: 32,122 (daytime) Nickname: Cougars

Mascot: Cosmo

Colors: Dark Blue, White and Tan

Arena (Capacity): Marriott Center (22,700) Affiliation: NCAA Division I

Conference: Mountain West Conference President: Merrill J. Bateman (Utah, 1960) Men's Athletics Director: Q. Val Hale (BYU, 1981)

Athletic Website: byucougars.com Tickets: 378-BYU1 or 1-800-322-BYU1

BYU COACHING STAFF

Head Coach: Steve Cleveland Alma Mater (year): UC-Irvine (1976) Record at school (years): 102-75 (6th year) Career record (years): (same) Office phone for head coach: 801-378-3612 Best time/day to reach coach: Call SID Basketball Office Fax: (801) 378-5965 Assistant coaches (Alma Mater/year) Dave Rose (Houston, 1983) Andy Toolson (BYU, 1990) John Wardenburg (BYU, 1986) Director of Basketball Operations:

BYU TEAM INFO

2001-2002 Overall Record: 18-12 Conference record/finish: 7-7 (T-4th) 2002 Postseason: (1-1) NIT second round - lost at Memphis 2002 Final Ranking: N/A Starters Returning/Lost: 3/2 Lettermen Returning/Lost: 8/7 Redshirts Returning: 2 Newcomers: 5

Nate Call (BYU, 1993)

BYU HISTORY - CELEBRATING 100 YEARS

First Year of Basketball: 1903 Overall All-Time Record: 1444-928 (.609) Winning Seasons: 80 (last 2002) Conference Championships: 25 (last 2001) Postseason Appearances (record): 28 (23-29) Total NCAA Appearances (Record): 19 (11-22) Last NCAA Appearance: 2001 Result: (0-1) Lost, NCAA First Round in San

Diego vs. Cincinnati, 84-59 Total NIT Appearances (Record): 9 (12-7) Last NIT Appearance:2002

Result: (1-1) Def. UCIrvine, 78-53 Lost, at Memphis, 80-69

BYU PLAYED MAJORITY OF NON-CONFERENCE GAMES AWAY FROM HOME

BYU played eight games away from home and seven in the Marriott Center during the non-conference schedule, earning an 11-4 overall record with a perfect 7-0 home mark and a 4-4 record away from Provo. Wyoming was the only Mountain West team to play as many road games during the preseason as BYU. The Cowboys were also the only MWC team to win more non-league games away from home, going 5-3. The Cougars earned their 4-4 record playing the toughest non-league schedule of any MWC team. Air Force played seven road games, going 3-4; Utah played six, going 3-3; SDSU, UNLV and CSU all played half as many road games as BYU, earning 3-1, 3-1 and 0-4 records, respectively. New Mexico played the fewest road games, going winless in three games away from The Pit.

BYU ON THE ROAD

BYU is 4-4 on the road this year. Counting neutral court games, BYU is 7-5 away from the Marriott Center. With its three wins at the Paradise Jam - BYU achieved its first win streak away from home since the end of the 2001 season.

BYU VS. ITS CONFERENCE PEERS

BYU was picked to finish fourth this year in the Mountain West Conference by the league's media members. BYU has a won 58.5 percent (424-301) of its games all-time vs. MWC opponents. As an overall athletic program, BYU has dominated the Mountain West in its first three seasons, winning 63 percent of all MWC titles, including the 2001 men's basketball championship.

CLEVELAND'S CONFERENCE RECORD

BYU coach Steve Cleveland has a 40-38 conference record (WAC/MWC). He improved his conference (WAC/MWC) record above .500 at 38-37 with BYU's win over Air Force. Building since taking over BYU's 1-25 program, the Air Force win marked the first time since early in his first season that Cleveland has been above .500 in conference games overall. Cleveland improved BYU's conference record in each of his first four seasons and exceeded many expectations with only one returning starter on last year's team that finished fourth with a 7-7 record. Cleveland had a .500 conference record six times (1-1, 2-2, 29-29, 34-34, 36-36 and 37-37). Prior to the win over AFA, he had an overall winning conference record two other times (1-0, 2-1). In MWC games only, Cleveland is 27-20 (.574).

CELEBRATING 100 YEARS OF BYU BASKETBALL

BYU is celebrating 100 years of basketball. Since the first season of BYU basketball in 1903, BYU entered this season having achieved a 1444-928 (.609) overall record with 21 different coaches at the helm. The combined efforts of these men have provided the Cougars with 80 winning seasons in 100 years. BYU has won 25 conference titles and made 28 postseason tournament appearances with 19 NCAA bids and nine NIT berths. The Cougars won the 1951 and 1966 NIT titles and advanced to the Elite Eight of the NCAA tournament in 1981, highlighted by Danny Ainge's length-of-the-court dash to defeat Notre Dame at the buzzer. Ainge was named the nation's top player as the John Wooden Award and Eastman Award winner. Twenty-three players have received All-America recognition while NBA teams have selected a Cougar 41 times in its annual draft. BYU has the nation's 11th longest rivalry, dating back to 1909, against the University of Utah. BYU and Utah have the 10th longest rivalry in terms of games played with 233 contests. Utah leads the series for only the third time with its win this year, holding a one-game edge at 117-116. For more information on BYU's 100-year history, please consult the 2002-03 BYUmedia guide.

BYU AMONG TOP-40 All-TIME WINNINGEST BASKETBALL PROGRAMS

With its all-time record of 1444-928 (.609), BYU is the ranked 40th all-time in winning percentage among all Division I basketball programs. In terms of total wins, BYU is in the top 25. The Cougars have had 80 winning seasons in their 100-year basketball history and have made 28 postseason appearances, including 19 NCAA bids, and won 25 conference championships.

COMBO GUARD MICHAEL ROSE SIGNS WITH COUGARS

During the early signing period in November, BYU signed Michael Rose, a 6-foot-1 combo guard out of Spring Woods High School in Houston Texas. A four-year starter, Rose averaged 16.3 points, five rebounds and three assists playing shooting guard as a junior. A preseason All Greater Houston First Team selection, Rose is playing point guard his senior season. He earned first-team All-District 21 5A honors the past two seasons and was the team MVP in 2002. He helped his team to second-place District 21 finishes the past two years. In is first season, he was named District 21 Freshman of the Year. Rose has played four years on the Houston Hoops summer AAU team that also features top-five recruits Ndidi Eby and Kendrick Perkins. As the team's starting shooting guard, Rose averaged 14 points and helped the team earn a No. 1 national rating for much of the summer. Rose possesses a strong academic resume, ranking second in his class of 365 seniors. He was recruited by Houston, St. Louis, Utah State, Colorado State, Texas Christian, Texas A&M, Tennessee and Illinois. He is the nephew of BYU Associate Head Coach Dave Rose.



- **KEVIN WOODBERRY / 6-0 170 junior point guard** Woodberry is a point guard and good defender who helped Dixie State College (St. George, Utah) to a 34-3 record and the 2002 NJCAA National Championship, where he was a second-team All-Scenic West Athletic Conference selection, leading the Rebels in assists (3.6), steals (2.0), three-point field goals (73) and free throw percentage (.815)
- This year he started at the point in the first 14 games and returned to the lineup in the last three games. After committing 19 turnovers with only 10 assists in his first seven games, he has dished out 44 assists with 22 turnovers in the last 16 games.
- · He came off the bench in six games. Despite playing a season-low 12 minutes at SDSU, he played well, hitting a trey and converting another three-point play with bucket and foul, scoring 8 points, including career-best 3-3 FTs, with one assist.
- · He had a career-best 6 assists vs. Utah State and vs. SUU. He has had at least one assist in each of the last 16 games.
- He had his best game at CSU with 17 points, 5 assists and 5 steals. He also had 5 steals with 6 rebounds at Wyoming. He had 12 points and 6 assists with no turnovers vs. Utah State. Defensively, he held USU's Mark Brown, who entered the game with a 13.8 scoring average and had reached double figures in every game, to only two points and 1-8 shooting in 35 minutes. He held Wyoming's Jay Straight to 2-10 shooting.
- After struggling to find his shot early in the season, he has been gradually improving his percentage. He is 6-11 (.545) on threes in the last two games and 9-17 (.529) overall in those two games. On the year he is shooting .365 and .329 on threes.

Kevin Woodberry -	2002-03	G G	ame	e-by-Ga	ame									_									
Opponent vs Toldod vs Toldod vs Kansas State vs St. Bonaventure RICE at Arizona State at Creightion SAN DIEGO UTAH STATE UC SANTA BARBARA at Univ of San Francisco SOUTHERN UTAH UNIVERSITY PEPPERDINE vs Oklahoma State at Weber State IDAHO STATE UNIVERSITY OF UTAH UNIVERSITY OF NEW MEXICO AIR FORCE ACADEMY at Wyoming at Colorado State ut UNIVERSITY OF NEW MEXICO AIR FORCE ACADEMY at Wyoming at Colorado State ut UNIV	Date 11/22/02 11/23/02 11/25/02 11/30/02 11/30/02 12/04-02 12/11/02 12/11/02 12/11/02 12/11/02 12/21/02 01/02/03 01-04-03 01-04-03 01/16/03 01/25/03 02/01/03 02/03/03 2-8-03 2-10-03 22/14/03 22/14/03	GS * * * * * * * * * * * * * *	Min 29 29 19 31 15 31 32 22 31 19 17 27 26 14 16 17 27 27 27 26 14 26 17 27 27 27 27 27 27 27 27 27 27 27 27 27	TOTAL FG FGA 0 3 3 1 3 6 1 5 1 3 2 4 0 5 3 10 3 10 2 2 5 2 3 2 2 5 2 3 2 2 5 2 3 2 3 2 3 3 1 3 1 5 5 6 6 7 6 7 7 8 7 8 7 8 7 8 7 8 7 8 7 8 7 8 7 8 7	Pct 286 .000 .231 .500 .000 .333 .500 .667 .400 .286 .667 .400 .667 .333 .000 .667 .375	3FG 1 1 0 1 1 2 0 0 1 1 1 1 3 3 0 0 1 1 1 1 0 0 1 1 1 1	-PTSA 4 3 7 2 3 2 5 5 5 9 3 3 3 5 5 2 1 0 2 2 1 2 2 1 6 5	Pct 250 000 1143 1.000 .500 .333 .600 .000 .500 .000 .500 .000 .500 .500	FT 0 2 1 2 1 0 3 3 3 2 1 0 0 2 2 3 0 0 1 1 0 0 2 0	FTA 0 4 2 2 5 0 6 6 6 2 3 0 0 3 2 2 2 0 0 4 3 0 0 1 2 0 2 1	Pct .000 .500 .500 .500 .500 .500 .500 .50	Off 1 0 0 0 0 0 0 0 0 0 0 0 0 0 0 0 0 0 0	OUNDD Def 2 0 1 2 4 0 2 2 2 1 2 2 3 0 1 3 0 0 4 6 6 4 1 3	S Tot 3 0 1 2 4 0 2 3 1 2 2 2 3 0 1 4 0 0 1 0 4 6 6 6 1 3	3.0 1.5 1.3 1.5 2.0 1.7 1.7 1.7 1.9 1.8 1.8 1.9 1.8 1.7 1.9 1.8 1.7 1.9 1.8 1.7 1.9 1.6 1.7 1.7 1.9 1.9 1.9 1.9 1.9 1.9 1.9 1.9 1.9 1.9	PF 1 3 2 1 2 1 2 2 2 2 1 1 4 2 3 3 2 1 1 0 1 3 2 2	FO 0 0 0 0 0 0 0 0 0 0 0 0 0 0 0 0 0 0 0	A 1 3 2 0 4 0 0 6 1 3 6 4 1 3 2 1 1 2 2 3 3 5 1	023325310101240200011325	Blk 0 0 1 1 1 0 1 0 0 0 0 0 0 0 0 0 0 0 0	Stll 2 0 2 3 1 1 1 4 1 0 0 1 2 1 1 1 0 0 5 5 1	Pts 5 2 8 10 3 3 3 8 12 2 10 6 6 5 7 7 6 4 4 2 8 8 0 6 6 4 0 17 9	5.0 5.0 6.3 5.2 5.6 6.4 5.9 6.3 6.2 6.2 6.2 6.2 6.1 5.6 6.3 6.3 6.2 6.2 6.2 6.3 6.3 6.3 6.3 6.3 6.3 6.3 6.3 6.3 6.3
Totals		17	540	42 115	.365	25	76	.329	28	50	.560	5	44	49	2.1	39	0	54 4	11	6	35	137	6.0
Woodberry vs. San Diego State	Games - 1	0	12.0	2 3	.667	1	2	.500	3	3	1.000	0	1	1	1.0	2	0	1	0	0	1	8	8.0



CAREER HIGHS:

POINTS: 17 at Colorado State FG MADE: 6 at Colorado State FG ATT: 13 vs. St. Bonaventure FG%: .667 (6-9) at Colorado State 3FG MADE: 3 (4 times) last at UNLV 3FG ATT: 9 at San Francisco 3FG%: .667 (2-3) vs. SUU FT MADE: 3 vs. San Diego, Utah State, at SDSU FT ATT: 6 vs. San Diego, Utah State FT %: 1.000 (3-3) at SDSU REB: 6 vs. Air Force, at Wyoming ASSISTS: 6 vs. Utah State, SUU STEALS: 5 at Wyoming, at CSU BLOCKS: 1 (five times) MINUTES: 32 vs. Utah State

at Colorado State

- TRAVIS HANSEN / 6-6 210 senior guard/forward Hansen is an MWC Player of the Year candidate and BYU's lone senior. Athletic and explosive, he can create his own shot or knock down the three. Last year he was the team's best player when he led BYU in scoring (15.6) and rebounding (6.2), earning second-team All-MWC honors.
- Hansen's wife LaRee gave birth to their first child, Ryder Scott, on Jan. 23. He was 6 pounds, 8 ounces and 18 inches long.
 This year Hansen leads BYU in scoring (16.5) and assists (2.7) and is second in rebounding (4.8). He usually draws the assignment to guard the opponent's top perimeter player and is strong enough to also switch over and guard the four position. He held CSU's Brian Green to 2 points, more than 11 points below his average and shut down UNLV's Jermaine Lewis (2-11 for 4 points).
- He has had three of his top-five career assist games this season with a career-tying 5 assists vs. Toledo, UCSB and Pepperdine.
- He has scored in double figures a team-leading 22 times this year, including 19 straight games, and has led BYU in scoring 12 times, including the five of the last six games. He failed to score in double figures for the only time this year with 9 points vs. Rice,
- ending 11 straight double-digit games dating back to last season.

 He reached 20 points for the fifth time this year at CSU with a season-high 27 points. Against Utah, he made a career-best 14 free throws on 15 attempts while recording his second double-double (also 12 pts, 12 rbs vs. SBU) of the year with 12 boards. He added 4 assists, 2 steals and a career-high 3 blocks, including a crowd-pleasing swat a Britton Johnsen drive to the hoop
- He contributed in nearly every way vs. Pepperdine with 17 points, 6 boards, 5 assists, 2 blocks and 2 steals. One block was a spectacular rejection of a fast-break dunk attempt that Hansen controlled himself to keep the ball from going out of bounds.
- · He scored eight of BYU's final 12 points and assisted two of the other four points in a win at ASU, going 8-11 from the floor and 7-8 from the line to score a season-high 23 points. He made key plays in BYU's win at Wyoming.

Travis Hansen – 200)2-03 G	am	e-b		ame	;	3.	.PTS					REBI	OUNE	ns									
Opponent STORED ORDINATION ORDINATION	Date 11/22/02 11/23/02 11/25/02 11/25/02 11/25/02 11/30/02 12/04-02 12/11/02 12/11/02 12/21/02 12/21/02 12/21/02 12/21/02 12/25/03 01-04-03 01-04-03 01-04-03 01-04-03 01/25/03 02/01/00 02/000 02/000 02/000 02/000 02/000 02/000 02/000 02/000 02/000 02/0000	GS * * * * * * * * * * * * * * * * * * *	Min 32 28 35 21 30 27 30 35 34 29 25 36 32 266 27 35 31 34 29 23 35 32 39	FGF7 6 2 2 3 8 4 7 7 4 4 4 4 4 3 5 5 4 4 4 6 7 7 6 6 6 9 6		Pct 583 .545 .286 .429 .727 .667 .412 .364 .444 .308 .429 .333 .444 .3647 .467 .571 .375 .636 .750 .316 .600 .400	3FGF 2 2 0 0 1 0 0 0 2 1 1 0 0 2 1 1 2 2 1 2 1		Pct .667 1.000 .000 1.000 .000 .000 .500 .333 .000 .600 .000 .500 .667 .000 1.000 .667 1.000 .200	FT 658277333105377433346614322275	FTA 6 8 10 2 8 4 4 5 6 6 2 9 6 5 5 4 4 4 9 15 4 3 2 8 6	Pct 1.000 .625 .800 1.000 .875 .750 .600 .500 .833 .833 1.000 .778 .667 .600 .750 .667 .933 .750 .667 1.000 .875 .833	Off 4 1 6 2 0 0 3 1 2 2 0 0 0 3 1 4 3 3 1 4 3 3 1 4 3 3 1 4 3 3 1 4 3 3 1 4 3 3 1 4 3 3 1 4 3 3 1 4 3 3 1 4 3 3 1 4 3 3 1 4 3 3 1 4 3 3 1 4 3 3 1 4 3 3 1 4 3 3 1 4 3 3 1 4 3 3 3 1 4 3 3 1 4 3 3 1 4 3 3 1 4 3 3 1 4 3 3 1 4 3 3 1 3 3 1 3 3 1 3 3 1 3 1 3 3 3 3 3 3 3 3 3 3 3 3 3	Def 4 1 6 2 1 2 4 4 3 5 3 3 1 1 3 3 8 2 4 1 2 2	Tot 8 22 12 4 1 2 7 7 5 1 6 6 2 6 4 12 5 5 2 2 3 5 5	Avg 8.0 5.0 7.3 5.4 4.8 5.1 5.2 4.8 4.9 4.6 4.6 5.0 5.0 5.0 4.9 4.8 4.8	PF 3 2 1 2 3 5 2 3 4 4 5 1 3 5 5 5 1 3 4 4 4 3 2 3 4 3	F0 0 0 0 0 0 0 1 0 0 0 1 1 0 0 0 0 0 0 0	A 5 2 1 4 3 2 3 1 5 2 4 5 3 1 0 3 2 4 3 1 1 1 3 3	TO 2 1 8 1 5 4 4 2 3 2 2 1 5 3 3 2 4 2 4	Blk 0 0 1 1 1 0 0 0 2 1 0 0 0 0 3 3 0 1 1 1 1 1 1 1	Stl 0 0 1 1 1 0 1 2 0 2 1 1 1 1 1 1 1 1 1 1	Pts 22 19 12 9 9 23 11 17 13 19 13 12 17 14 12 16 15 27 18	Avg 22.0 20.5 17.7 15.5 17.0 16.1 15.8 15.5 15.5 15.5 15.5 15.5 15.5 15
Totals		23	705	119	253	.470	26	69	.377	115	145	.793	42	68	110	4.8	71	4	61	70	15	20	379	16.5
Hansen vs. San Diego State	Games - 5	5	28.0	18	46	.391	3	9	.333	19	28	.679	5	12	17	3.4	17	1	6	7	2	4	58	11.6



CAREER HIGHS:

POINTS: 30 at Pepperdine FG MADE: 10 at Utah St, Pepp. FG ATT: 19 at Pepperdine, at Wyo. FG%: .857 (6-7) at Weber St 3FG MADE: 3 (three times) last 3FG MADE: 3 (tillee tillies) last vs. SUU
3FG ATT: 6 vs. ASU (2001), at Weber State
3FG%: 1.000 (2-2) (four times) last vs. Air Force
FT MADE: 14 vs. Utah (1-25-03)
FT ATT: 15 (twice) last vs. Utah FT %: 1.000 (10-10) at Pepp. REB: 17 at Pepperdine ASSISTS: 5 (five times) last vs. Pepperdine STEALS: 3 vs. UCI, at Memphis BLOCKS: 3 vs. Utah (1-25-03) MINUTES: 43 at CSU



- Bigelow is an all-MWC candidate who was honorable mention All-MWC last year as a sophomore and WAC Pacific Division Freshman of the Year and All-WAC Second Team in 1998-99 as BYU's leading scorer (15.0) and rebounder (6.3).

 This year he has reached double digits in 17 games and is the second-leading scorer (13.6) and is third in rebounds (3.9).
- He scored a season-high 23 points, going 3-4 on threes, to lead BYU at Wyoming. He has led BYU in scoring in 5 games. He had 21 points at CSU, the second time this season and fifth time of his career he has had back-to-back 20-point outlings. He
- He tied a career-high 5 treys and became BYU's career three-point leader at SDSU, scoring 21 points on 8-16 shooting. He went 7-7 on FTs and made 4 treys with 21 points vs. UNLV.
- He made four triples at Creighton, scoring 21 points. With BYU trailing 30-22, he made three consecutive treys to give BYU the lead at 31-30. He made 10 straight points for BYU vs. USU; he also scored 10 straight BYU points at Creighton.
- He has a team-leading 50 threes. He has made multiple threes in 15 games this year, including eight straight games until going 0-6 at UNLV. He had his string of 12 straight games with a three also come to an end. With 159 career treys, Bigelow is BYU's career leader after passing current BYU assist coach Andy Toolson (141). He did not attempt a three for the first game of
- He had a season-high 8 rebounds and 5 assists vs. USD. He had 5 assists at UNLV. He has made 18 consecutive free throws.

Mark Bigelow - 2002	2-03 Ga	me	e-by		me		3	-PTS					DER	OUND	c									
Opponent vs Toledo vs Kansas State vs St. Bonaventure RICE at Arizona State at Creighton SAN DIEGO UTAH STATE UC SANTA BARBARA at Univ. of San Francisco SOUTHERN UTAH UNIVERSITY PEPPERDINE vs Oklahoma State at Weber State UDAHO STATE UNLV at San Diego State UNIVERISTY OF UTAH UNIVERISTY OF PEW MEXICO AIR FORCE ACADEMY at Wyoming at Colorado State at UNLV	Date 11/22/02 11/23/02 11/23/02 11/23/02 11/23/02 11/30/02 12/07-02 12/07-02 12/11/02 12/21/0	GS * * * * * * * * * * * * * * * * * * *	Min 33 35 24 22 30 38 31 34 26 31 36 31 36 31 36 37 37 38 38 39 31 31 31 31 31 31 31 31 31 31 31 31 31	FGF 2 6 4 4 7 2 7 3 5 5 4 4 1 4 5 3 2 2 3 5 8 6 7 2 7 5 1	6 12 7 10 6 16 7 10 10 9 6 9 7 112 5 11 116 13 14 6 13 16 14	Pct .333 .500 .571 .700 .333 .438 .429 .500 .400 .111 .667 .556 .429 .167 .600 .462 .500 .333 .538 .313 .071	3FG 1 3 1 1 2 0 4 1 1 2 2 3 3 0 4 4 5 5 3 3 4 4 2 2 3 2 0 0	FGA 1 5 3 4 0 8 2 6 7 4 6 6 3 3 4 4 6 6 6	Pct 1.000 .600 .333 .500 .000 .500 .333 .429 .000 .667 .333 .500 .200 .571 .556 .375 .500 .667 .750 .333 .000	FT 7 3 2 2 3 3 3 1 0 6 2 1 3 2 2 1 7 0 0 6 9 2	FTA 10 4 2 4 5 2 0 8 2 1 4 2 2 7 0 2 0 0 6 9 2	Pct 7000 7500 1.000 7500 1.000 7500 1.000 7500 1.000 7500 1.000 7500 1.000 1.000 1.000 1.000 1.000 1.000 1.000 1.000 1.000 1.000 1.000 1.000 1.000 1.000	Off 0 0 0 0 0 2 3 0 0 0 2 0 0 1 1 0 0 1 2 1 1 3	Def 5 3 2 1 2 4 5 4 3 2 2 0 2 3 3 5 3 3 5 5 4 5 1 3 3 3	Tot 5 3 2 1 2 6 8 4 3 4 4 5 5 5 7 2 4 6	Avg 5.0 4.0 3.2 3.3 2.8 2.6 3.2 3.9 3.8 3.5 3.5 3.5 3.5 3.5 3.5 3.6 3.7 3.8 3.8 3.9	PF 2 1 4 2 2 2 2 2 0 4 4 4 2 3 3 3 1 1 1 0 5 3 3 3 0 2 1 3	F0 0 0 0 0 0 0 0 0 0 0 0 0 0 0 0 0 0 0	A 3 4 2 2 1 2 5 0 0 2 3 3 3 2 1 3 2 0 3 4 2 2 1 5	TO 3 2 1 0 1 6 2 2 2 2 1 1 3 4 1 2 1 0 2 2 0 1 4	Blk 0 1 1 1 0 1 1 1 0 0 0 0 0 1 1 1 0 0 0 0 1 1	Stl 1 3 1 0 0 1 1 1 1 0 0 0 0 0 1 1 3 1 3 2 0 3 1 1	Pts 12 18 11 19 6 21 10 13 11 8 14 12 11 16 18 6 23 21 4	Avg 12.0 13.7 15.0 13.2 14.5 13.9 13.4 12.9 13.0 12.9 12.8 12.4 12.7 13.3 13.6 13.2 14.5 15.0 16.0 17.0 17.0 17.0 17.0 17.0 17.0 17.0 17
Totals		23	729	99	235	.421	50	111	.450	64	78	.821	18	71	89	3.9	50	1	52	43	10	24	312	13.6
Bigelow vs. San Diego State	Games - 6	6	33.5	33	82	.402	13	36	.361	16	20	.800	6	17	23	3.8	17	1	9	9	2	5	95	15.8



CAREER HIGHS:

POINTS: 33 at Washington St. FG MADE: 11 at Washington St. FG ATT: 20 at Wash. St., CSUN FG%: .800 (8-10) vs. UTEP 3FG MADE: 5 (3 times) last at San Diego State 3FG ATT: 10 vs. CSUN 3FG%: .750 (3-4) at Wash. St. at Wyoming (2-8-03)

FT MADE: 11 (twice) FT ATT: 11 (twice) FT %: 1.000 (11-11) (twice) REB: 14 (twice) ASSISTS: 6 (twice)

STEALS: 9 vs. Arizona (BYU record) BLOCKS: 3 at UCSB, v. Creighton MINUTES: 42 vs. Arizona

JARED JENSEN / 6-9 • 250 • sophomore • forward/center

- Jensen is an all-conference candidate who earned MWC Co-Freshman of the Year honors last year while finishing first in the Mountain West Conference with a team-leading 59.1 field goal percentage. He is a talented offensive player in the low-post.
- This year Jensen is fourth on the team in scoring (8.3) and fourth in rebounding (3.6).
- He has started in all but three games. He didn't start vs. AFA and vs. St. Bonaventure due to matchups with smaller lineups. He came off the bench vs. SBU to score a team-high 15 minutes with 6 rebounds, including many key plays in the final minutes. He also didn't start at Weber State and played only 14 minutes and equaled a season-low 2 points.
 He returned to the starting lineup vs. Rice and had 18 points in 18 minutes on 6-for-6 shooting (first Cougar in nearly two
- years to be perfect with at least six attempts Jake Shoff later went 6-6 vs. Pepperdine and Mark Bigelow 7-7 vs. UNLV).

 He scored 7 straight points vs. Rice to give BYU a 13-point lead as part of an 18-1 first-half run that blew open the game.
- He had his fourth straight double-digit scoring game at ASU and got BYU going early with 10 first-half points.
- He has shot 50 percent or better in 18 of 23 games.
- He had his worst shooting night of the season going 1-7 at SDSU but contributed with five points from the line, 3 rebounds and a career-high 3 assists.
- He had a season-high 7 boards vs. Idaho State.
- He scored 12 points with 6 boards at UNLV, one of the few Cougars to have a good offensive game vs. the Rebels Friday.
- He shoots .569. He is 31-45 (.689) in the Marriott Center this year.

Jared Jensen - 2002	2-03 Gar	ne-by	-Game																			
Opponent vs Toledo vs Toledo vs Kansas State vs St. Bonaventure RICE at Arizona State at Creightion SAN DIEGO UTAH STATE UC SANTA BARBARA at Univ of San Francisco SOUTHERN UTAH UNIVERSITY PEPPERDINE vs Oklahoma State at Weber State IDAHO STATE UNLV at San Diego State UNLV at San Diego State UNIVERISTY OF NEW MEXICO AIR FORCE ACADEMY at Wyoming at Colorado State ut UNLV	Date 11/22/00 11/23/00 11/23/00 11/25/00 11/25/00 11/25/00 11/30/00 12-044/02 12-07-00 12/11/10/00 12/21/00 10/26/00 01-04/00 01-04/00 01-04/00 01/25/00 01/	GS Min * 8 * 20 20 21 * 18 * 28 * 29 * 29 * 32 2 * 32 2 * 32 2 * 25 * 23 14 * 31 * 27 * 28 8 * 9 * 26 6 12 * 20 2 * 23 3 * 32 * 32	TOTAL FGFGA 1 3 1 2 4 4 7 7 6 6 6 6 6 6 6 6 6 6 7 1 1 1 1 1 1 1	Pct .333 .500 .571 1.000 .667 .600 .750 .500 .750 .500 .667 .500 .667 .500 .600 .429 .667 .556	3-F FC FC O O O O O O O O O O O O O O O O		Pct .000 .000 .000 .000 .000 .000 .000 .0	FT 0 6 7 6 0 0 3 1 5 3 2 4 0 2 0 1 5 5 2 5 5 4 4 0 2	FTA 0 8 8 8 0 3 2 2 5 4 4 4 4 0 2 2 2 2 6 6 6 2 5 4 4 6 0 3		Off 0 0 1 1 1 1 1 2 2 0 1 0 1 4 1 2 2 0 2 3 4	OUNDD Def 1 5 5 4 5 2 3 3 2 2 2 2 2 3 3 3 1 0 0 3 0 1 2 2 2	S Tot1 5 6 5 6 3 4 3 5 2 2 3 2 3 7 4 3 0 5 0 3 5 6	Avg 1.0 3.0 4.0 4.3 4.3 4.3 4.1 4.0 3.8 3.6 3.6 3.5 3.4 5.5 3.6	PF 5 4 2 1 1 4 1 1 4 3 5 3 5 3 3 0 5 2 4 1 4 5 5 3	FO 1 0 0 0 0 0 0 0 1 0 0 0 0 0 1 1 0 0 0 0 0 0 1 1 0	A T 0 0 0 0 0 1 1 0 0 0 0 1 0 0 0 0 0 0 0	010213011121012130211030	Blk 0 1 0 0 0 0 1 1 0 0 0 0 0 0 0 0 0 0 0	Stl 0 0 0 1 1 1 0 0 0 0 0 0 0 0 0 0 0 0 0	Pts 2 10 15 18 12 9 11 7 9 4 8 4 4 6 2 2 5 11 7 6 15 4 10 4 12	Avg 2.0 6.0 11.3 11.4 11.0 10.5 10.5 9.7 9.5 9.1 8.8 8.4 8.3 8.2 8.1 8.3 8.3
Totals		20 518	62 109	.569	0	0	.000	67	84	.798	30	53	83	3.6	73	6	9 2	27	7	5	191	8.3
Jensen vs. San Diego State	Games - 4	3 21.3	9 20	.400	0	0	.000	15	20	.750	5	4	9	2.3	11	1	3	5	2	1	33	8.3



CAREER HIGHS:

POINTS: 20 at Air Force (2002) FG MADE: 6 (5 times) last at ASU FG ATT: 10 vs. USF, at AFA FG%: 1.000 (6-6) vs. Rice 3FG MADF: -3FG ATT: -3FG%: FT MADE: 9 vs. SDSU FT ATT: 12 vs. SDSU FT %: 1.000 (8-8) vs. AFA, at CSU (2002) REB: 10 vs.Creighton, CSUN (2002) ASSISTS: 3 at San Diego State STEALS: 2 vs. (four times) BLOCKS: 2 (four times) MINUTES: 32 (3 times) last at UNLV 2002-03)



RAFAEL ARAUJO / 6-11 • 265 • junior • center

- Araujo earned second-team NJCAA All-America honors in at Arizona Western, averaging 17.9 points and 10.7 rebounds. He is a strong athlete with great leaping ability who is legitimate all-conference candidate in his first DivisionI season. He runs the floor well and has range on the perimeter. He was a Brazilian National Team member at the World Basketball Championships.

 • After a slow start in his first game this year, BYU's big center has shown continual improvement. He was named MWCPlayer
- of the Week Dec. 30 after recorded his first Division I double-double with career highs of 24 points and 17 rebounds at USF, also coming up with 3 steals, and then recorded game highs of 17 points and 7 rebounds on 8-11 shooting vs SUU. He followed that up with two double-doubles the next week: 19 points (8-11 shooting) and 11 boards vs. Pepperdine and 11 points (4-5 shooting) and 14 rebounds vs. Oklahoma St. He had a team-high 19 points and 9 rebounds at Weber St., making a career-best 7 FTs, and had a team-leading 17 points and 10 boards vs. Idaho St.
- · He led BYU with his fifth double-double, 22 points and 15 rebounds vs. UNLV. Constantly double-teamed at SDSU, he took only four shots for 8 points, adding 3 steals and career-high 3 assists. He had 19 points and 9 rebounds vs. Utah.

 • He has led BYU in scoring in six games and has reached double-digit points in 11 of the last 17 games. He has had double-
- digit rebounds in 10 games and leads BYU with 8.9 rpg, second among MWC players.

 He just missed another double-double playing just 18 minutes vs. AFA, pulling down 12 boards while adding 9 points. He had
- 17 points and 7 rebounds on 8-11 shooting at Wyoming and tied his season-high of 4 steals at CSU. He had 10 boards at UNLV.
- He has 32 steals, second to Kevin Woodberry's 35, and is shooting 59-93 (.634) at home.

Rafael Araujo – 2002	-03 Ga	me-	-by-	Ga	me		3-	PTS					RFR	OUNI)\$									
Opponent vs Toledo vs Karsas State vs St. Boraventure RICE at Arizona State at Creighton SAN DIEGO UTAH STATE UC SANTA BARBARA at Univ of San Francisco SOUTHERN UTAH UNIVERSITY PEPPERDINE vs Oklahoma State at Weber State IDAHO STATE UNIVERSITY OF PUTAH UNIVERSITY OF NEW MEXICO AIR FORCE ACADEMY at Wyoming at Colorado State UNIVERSITY OF HEW MEXICO AIR FORCE ACADEMY at Wyoming at Colorado State university of San State AURICE ACADEMY at Wyoming at Colorado State university of San State AURICE ACADEMY at Wyoming at Colorado State university of San State at UNIVERSITY OF SAN STATE AURICE	Date 11/22/02 11/23/02 11/23/02 11/25/02 11/25/02 11/30/02 12/04-02 12/04/02 12/11/02 12/11/02 12/12/02 12/23/02 12/23/02 10/02/03 01-04-03 01-04-03 01-04-03 01/02/03 02/03/0	GS * * * * * * * * * * * * * * * * * * *	Min 10 18 18 18 227 28 18 31 18 29 24 21 31 29 18 25 28 19 18 24 22 25 23	FGF 0 4 3 3 2 2 5 4 1 11 8 8 4 6 8 10 2 8 1 4 8 1 4 8 1 4 8 1 1 4 8 1 8 1 8 1 4 8 1 8 1	GA 5 5 5 4 6 4 7 7 2 20 11 11 5 14 15 6 9 11 4 3 3 11 4 3 11 11 11 11 11 11 11 11 11 11 11 11 1	Pct .000 .800 .750 .333 .500 .571 .571 .500 .550 .429 .667 .500 .530 .167 .444 .727 .250 .667	3FGF 0 0 0 0 0 0 0 0 0 0 0 0 0 0 0 0 0 0 0		Pct .000 .000 .000 .000 .000 .000 .000 .0	FT 1 1 0 5 2 1 2 4 2 1 3 3 7 1 2 4 4 3 1 1 0 0 0 2	FTA 2 2 1 0 6 2 2 2 2 4 7 7 3 5 5 5 10 2 2 4 6 6 6 2 4 4 0 0 3 3	Pct 500 500 1.000 1.000 1.000 1.000 1.000 1.000 1.000 1.000 1.000 500 500 500 500 500 667 500 667 667	Off 20312321083436360513223	Def 3 4 7 7 7 7 9 9 2 6 5 9 4 4 7 7 11 3 7 7 9 5 4 4 7 7	Tot 5 4 10 8 11 12 4 7 7 11 14 9 10 15 5 9 6 12 7 6 10	Avg 5.0 4.5 6.3 8.7.6 8.3 7.7 7.6 8.3 8.2 8.4 8.8 9.3 9.1 9.0 8.8 9.1 9.0 8.8 9.1	PF 5 5 4 4 4 4 4 4 4 4 4 4 4 5 4 1 2 2 4 5 3	F0 1 1 0 0 0 0 0 0 0 0 0 0 0 0 0 0 0 0 0	A 0 0 0 1 3 3 3 1 2 2 2 0 0 0 0 0 2 1 1 1 1 3 3 0 2 0 0 0 0 0 0 0 0 0 0 0 0 0 0 0 0	TO 4 3 0 3 3 5 3 2 3 5 5 3 2 5 2 3 2 6 3 2 2 3 2 5	Blk 1 0 2 0 3 3 1 0 0 1 0 0 0 0 1 0 0 0 0 0 0 0 0	Stl 0 1 0 3 1 1 1 2 0 0 0 3 1 1 1 1 2 4 3 3 3 0 1 0 1 4 0	Pts 1 9 7 6 9 6 111 100 6 24 17 19 11 11 19 17 22 8 19 3 9 17 2 6	Avg 1.0 5.7 5.8 6.4 6.3 7.4 7.2 8.9 10.4 10.5 11.5 12.1 11.9 11.9 11.9 11.5 11.9
Totals		23	548	105	185	.568	1	6	.167	47	78	.603	63	141	204	8.9	86	4	22	71	12	32	258	11.2
Araujo vs. San Diego State	Games - 1	1 2	5.0	2	4	.500	0	0	.000	4	6	.667	0	5	5	5.0	5	1	3	6	0	3	8	8.0



CAREER HIGHS:

POINTS: 24 at San Francisco FG MADE: 11 at San Francsico FG ATT: 20 at San Francisco FG%: .800 (4-5) vs. Kansas State, vs. Oklahoma State 3FG MADE: 1 at Wyoming 3FG ATT: 2 vs. Utah State, Utah

3FG%: 1.000 (1-1) at Wyoming FT MADE: 7 at Weber State FT ATT: 10 at Weber State FT %: 1.000 (4-4) vs. UCSB REB: 17 at San Francisco ASSISTS: 3 (3 times) last

at SDSU STEALS: 4 vs. Idaho State, at CSU BLOCKS: 3 at Arizona State MINUTES: 31 vs. USU, OSU

- RICKY BOWER / 6-4 185 junior combo guard
 Bower is a transfer from the University of Wisconsin who sat out last season because of NCAA transfer rules. He shot 44 percent from three-point range and 81 percent from the line at Wisconsin.
- This year he was slowed by preseason injuries but has been the primary reserve on the perimeter.
- An outstanding shooter, he is shooting 89.6 percent from the line, 43.6 percent on threes and 43.5 percent from the floor.
- He has two starts due to matchups. He started vs. Air Force and had a season-best 5 assists while equaling a season-high 5 rebounds with 5 points. He also started vs. St. Bonaventure, helping handle the Bonnies pressure defense.
 He made 13 consecutive free throws over eight games before missing the second of four attempts vs. SUU. He went 6-6 from
- the line late vs. Utah State to keep the Cougars on top.
- He had 5 rebounds, 4 assists and 9 points vs. SUU. His trey with 1:49 left was BYU's 14th of the game, a new school record.

- He had 5 reporting, 4 assists and 7 points vs. 300. This troy
 He hit a big shot in the corner at ASU during a BYU run.
 He was the sub of the game with 9 points and 2 assists in 15 minutes vs. Oklahoma State.
 He had his fifth double-figure scoring game with a season-high 14 points vs. New Mexico. He made 4 treys vs. UNM, equaling his season high achieved in only 10 minutes vs. Idaho State while scoring 13 points.
- He has made multiple threes in seven games. He has played 20 or more minutes in 11 games but has played more limited minutes in the last three games.

Ricky Bower - 2002-	03 Gam	ne-by-	Gan	ne																			
1		,	TOT			3-	PTS					REB(DUND	S									
Opponent	Date	GS Min	FGF		Pct	3FG F		Pct	FT	FTA	Pct	Off	Def	Tot	Avq	PF	F0	Α	TO	Blk	Stl	Pts	Ava
vs Toledo	11/22/02	23	2	3 .	667	2	2	1.000	4	4	1.000	1	2	3	3.Ŏ	2	0	1	2	0	0	10	10.Ŏ
vs Kansas State	11/23/02	19	0		000	0	0	.000	7	8	.875	Ó	4	4	3.5	1	Õ	ż	2	Ō	1	7	8.5
vs St. Bonaventure	11/25/02	* 31	ĭ		500	ĭ	ĭ	1.000	1	ž	.500	Õ	5	5	4.0	ż	Õ	ī	ī	Õ	Ó	4	7.0
RICE	11/30/02	17	1		333	Ò	1	.000	1	1	1.000	Ō	Ō	Ō	3.0	2	Ō	Ó	1	Ō	Ō	3	6.0
at Arizona State	12-04-02	16	i		500	Õ	i	.000	ò	ó	.000	Õ	ñ	ñ	2.4	3	ñ	2	i	0	2	2	5.2
at Creighton	12-07-02	29	4		500	ĭ	3	.333	Õ	ŏ	.000	Õ	ĭ	ĭ	2.2	ž	ñ	4	ż	Õ	5	9	5.8
SAN DIEGO	12/11/02	13	'n		000	ò	Õ	.000	Õ	ñ	.000	ñ	ò	ó	1.9	3	ñ	ó	ñ	ñ	ñ	Ó	5.0
UTAH STATE	12/14/02	13	1		500	ő	1	.000	6	6	1.000	Õ	ñ	ñ	1.6	Õ	ñ	1	2	ñ	1	8	5.4
UC SANTA BARBARA	12/21/02	26	3		600	1	3	.333	2	2	1.000	ñ	1	1	1.6	Õ	ñ	À	1	1	1	9	5.8
at Univ. of San Francisco	12/23/02	27	1		200	Ó	2	.000	2	2	1.000	1	ż	ż	1.7	2	ñ	3	Ò	Ó	ż	4	5.6
SOUTHERN UTAH UNIVERSITY	12/28/02	22	2		500	2	4	.500	3	1	.750	'n	5	5	2.0	3	Õ	Ã	1	Õ	1	9	5.9
PEPPERDINE	01/02/03	14	ñ		000	Õ	i	.000	2	2	1.000	ñ	Õ	ŏ	1.8	3	ŏ	2	ż	Õ	Ó	ź	5.6
vs Oklahoma State	01-04-03	15	2		286	2	4	.500	3	3	1.000	1	0	1	1.8	2	ñ	2	ō	Õ	1	9	5.8
at Weber State	01-08-03	19	3		600	2	3	.667	2	ž	1.000	i	3	À	1.9	2	ñ	ō	1	1	'n	10	6.1
IDAHO STATE	1/11/03	10	4		571	4	7	.571	1	5	.500	ò	ĭ	1	1.9	ō	ŏ	Õ	ż	ò	1	13	6.6
UNIV	01/16/03	20	ó		000	ó	ż	.000	3	4	.750	Õ	ó	ò	1.8	2	ñ	1	ō	Õ	ó	3	6.4
at San Diego State	01-20-03	23	1		500	1	2	.500	4	À	1.000	ñ	2	2	1.8	ñ	ñ	Ó	ñ	Õ	ñ	7	6.4
UNIVERSITY OF UTAH	01/25/03	29	4		571	ż	3	.667	Ö	ō	.000	1	1	2	1.8	2	ŏ	3	1	Õ	ŏ	10	6.6
UNIVERISTY OF NEW MEXICO	02/01/03	27	4		571	4	7	.571	2	2	1.000	ò	ż	2	1.8	2	ñ	3	i	Õ	Õ	14	7.0
AIR FORCE ACADEMY	02/03/03	* 25	ż		500	i	2	.500	ō	ñ	.000	1	4	5	2.0	1	ñ	5	ż	Õ	Õ	5	6.9
at Wyoming	2-8-03	10	1		200	i	3	.333	Õ	Õ	.000	Ó	Õ	ŏ	1.9	1	ŏ	Õ	ŏ	Õ	ŏ	3	6.7
at Colorado State	2-10-03	8	'n		000	ò	1	.000	Õ	ñ	.000	Õ	ñ	ñ	1.8	ż	ñ	1	ñ	ñ	0	ŏ	6.4
at UNLV	02/14/03	4	ő		000	Ő	2	.000	Ö	ő	.000	Ö	ŏ	ő	1.7	1	Ö	ò	1	Ő	Ö	ő	6.1
Totals		2 440	37	85 .	435	24	55	.436	43	48	.896	6	33	39	1.7	38	0	39	24	2	12	141	6.1
Bower vs. San Diego State	Games - 1	0 23.0	1	2 .	500	1	2	.500	4	4	1.000	0	2	2	2.0	0	0	0	0	0	0	7	7.0



BYU CAREER HIGHS:

POINTS: 14 vs. New Mexico FG MADE: 4 (four times) last vs. New Mexico FG ATT: 8 at Creighton FG%: .667 (2-3) vs. Toledo 3FG MADE: 4 vs. ISU, UNM 3FG ATT: 7 vs. ISU, UNM 3FG%: 1.000 (2-2) v. Toledo FT MADE: 7 vs. Kansas State FT ATT: 8 vs. Kansas State FT %: 1.000 (6-6) vs. Utah State REB: 5 (3 times) last vs. AFA ASSISTS: 5 vs. AFA STEALS: 2 (three times) last at USF BLOCKS: 1 vs. UCSB, at Weber St MINUTES: 31 vs. St. Bonaventure



JAKE SHOFF / 6-9 • 265 • junior • forward/center

- Shoff is a strong, physical inside player who transferred from Weber State (Ogden, Utah) and sat out last season as a redshirt because of NCAA transfer rules.
- This year Shoff did not practice or play for the better part of the practice season due to back problems. He saw his first action vs. Kansas State and was active, pulling down four rebounds in his 13 minutes.
- He has played double-digit minutes in 10 of the last 16 games, including his start at Weber State. He has played in 21 games.
- He played a season-high 27 minutes at Wyoming and was key contributor to the win with 10 rebounds and 2-2 shooting. He played 20 minutes at CSU and made a key play, going into the stands to save a ball late in the game. BYU used valuable time off the clock before he finished the position by drawing a foul and converted a free throw. He had 6 rebounds at CSU.
- With Rafael Araujo in first-half foul trouble against USD, Shoff scored 4 points with 1 rebound and 1 steal in 9 minutes while playing a key defensive role on USD center Jason Keep, helping hold USD's leading scorer boasting a huge 6-10, 280-pound frame, nearly 11 points below his average
- He was one of BYU's most effective player at USF, with 9 points, 3 rebounds in 9 minutes, on 2-3 shooting and a perfect 5-5 from the line. Against Pepperdine, he set a personal-best 15 points on 6-for-6 shooting and 5 boards in just 12 minutes.
- He is averaging 7.0 rebounds over the last three games.

Jake Shoff - 2002-03	Game-	-by-G	ame																				
		,	TC	TAL		3-	PTS					REB	DUND:	S									
Opponent	Date	GS Mi	n FGI	GA	Pct	3FG F	GA	Pct	FT	FTA	Pct	Off	Def	Tot	Avq	PF	F0	Α	TO	Blk	Stl	Pts	Avg
Opponent vs. Toledo	11/22/02	Did r	not play -	back											9								J
vs Kansas State	11/23/02	1	3 '0	2	.000	0	0	.000	0	0	.000	2	2	4	4.0	1	0	0	0	0	0	0	0.0
vs St. Bonaventure	11/25/02		2 1	2	.500	0	0	.000	0	0	.000	1	0	1	2.5	0	0	0	0	0	0	2	1.0
RICE	11/30/02	Did r	not play -	coach	es decisio	n																	
at Arizona State	12-04-02		2 ' '0	0	.000	0	0	.000	1	2	.500	1	1	2	2.3	0	0	1	0	0	0	1	1.0
at Creighton	12-07-02		1 0	0	.000	0	0	.000	0	0	.000	0	0	0	1.8	0	0	0	0	0	0	0	0.8
SAN DĬEGO	12/11/02		9 2	3	.667	0	0	.000	0	0	.000	1	0	1	1.6	1	0	0	1	0	1	4	1.4
UTAH STATE	12/14/02	1	7 1	3	.333	0	0	.000	1	2	.500	1	2	3	1.8	2	0	2	2	0	1	3	1.7
UC SANTA BARBARA	12/21/02		7 0	0	.000	0	0	.000	0	0	.000	0	1	1	1.7	3	0	0	1	0	0	0	1.4
at Univ. of San Francisco	12/23/02	1		3	.667	0	0	.000	5	5	1.000	2	1	3	1.9	4	0	0	0	0	1	9	2.4
SOUTHERN UTAH UNIVERSITY	12/28/02	1		1	1.000	0	0	.000	0	0	.000	0	3	3	2.0	2	0	0	0	0	0	2	2.3
PEPPERDINE	01/02/03	1		6	1.000	0	0	.000	3	6	.500	2	3	5	2.3	0	0	1	0	0	0	15	3.6
vs Oklahoma State	01-04-03	1		1	.000	0	0	.000	0	0	.000	0	2	2	2.3	1	0	1	2	0	1	0	3.3
at Weber State	01-08-03	* 1	0 0	0	.000	0	0	.000	0	0	.000	1	1	2	2.3	1	0	0	2	0	0	0	3.0
IDAHO STATE	1/11/03		6 0	0	.000	0	0	.000	0	0	.000	1	1	2	2.2	0	0	0	1	0	0	0	2.8
UNLV	01/16/03	1	2 0	0	.000	0	0	.000	2	2	1.000	0	2	2	2.2	1	0	0	1	0	0	2	2.7
at San Diego State	01-20-03		7 1	3	.333	0	0	.000	2	3	.667	1	0	1	2.1	3	0	1	0	0	1	4	2.8
UNIVERSÎTY OF UTAH	01/25/03		6 1	1	1.000	0	0	.000	0	0	.000	0	0	0	2.0	1	0	0	0	0	0	2	2.8
UNIVERISTY OF NEW MEXICO	02/01/03		1 0	0	.000	0	0	.000	0	0	.000	0	0	0	1.9	0	0	0	0	0	0	0	2.6
AIR FORCE ACADEMY	02/03/03		8 1	2	.500	0	1	.000	1	2	.500	2	1	3	1.9	1	0	0	1	0	0	3	2.6
at Wyoming	2-8-03	2		2	1.000	0	0	.000	0	2	.000	3	7	10	2.4	3	0	0	1	0	0	4	2.7
at Colorado State	2-10-03	2		1	1.000	0	0	.000	1	2	.500	2	4	6	2.6	2	0	0	0	0	1	3	2.7
at UNLV	02/14/03	1	7 0	1	.000	0	0	.000	0	0	.000	1	4	5	2.7	1	0	1	0	0	1	0	2.6
Totals		1 21	5 19	31	.613	0	1	.000	16	26	.615	21	35	56	2.7	27	0	7	12	0	7	54	2.6
Shoff vs. San Diego State	Games - 1	0 7.	0 1	3	.333	0	0	.000	2	3	.667	1	0	1	1.0	3	0	1	0	0	1	4	4.0




BYU CAREER HIGHS:

POINTS: 15 vs. Pepperdine
FG MADE: 6 vs. Pepperdine
FG ATT: 6 vs. Pepperdine
FG%: 1.000 (6-6) vs. Pepperdine
3FG MADE: 3FG ATT: 1 vs. Air Force
3FG%: .000 (0-1) vs. Air Force
FT MADE: 5 at San Francisco
FT ATT: 6 vs. Pepperdine
FT %: 1.000 (5-5) at San Francisco
REB: 10 at Wyoming
ASSISTS: 2 vs. Utah State
STEALS: 1 (6 times) last at UNLV
BLOCKS: MINUTES: 27 at Wyoming

DAN HOWARD / 7-0 • 225 • junior • center

- Howard played a key role in the second half of last season when he appeared in 21 games, including four starts, averaging 1.8 points and 2.2 rebounds in 9.5 minutes per game. He played in 14 games as a freshman in limited action. The tallest player on the roster, he plays with energy and has a nice touch for a big man, shooting 21-33 (.636) from the floor in his first two seasons, including 13-22 (.591) last year when he shared top field goal percentage honors with Jared Jensen.
- This year Howard played a key role vs. Toledo in the season-opener, coming off the bench for a career-high 11 points while starters Jared Jensen and Rafael Araujo were in foul trouble or ineffective. Howard set or equaled career bests in six different categories vs. Toledo (points, field goals, field goals attempted, free throws, free throws attempted and assists).
- He had a career-best 3 blocks in the second game vs. Kansas State.
- He played double-digit minutes in three of the first four games but has not done so since. He played nine minutes at CSU last Monday, including a big block late in the game.
- He went 2-4 vs. Rice, including a dunk, to score 4 points in 10 minutes.
- He scored 2 points with 3 rebounds in 9 minutes vs SUU. He had a follow-and-one three-point play at the end of the first half vs. Oklahoma State to bring BYUwithin five points at the break.
- He has appeared in 18 games. He has scored in five games (Toledo, Rice, SUU, OSU, ISU) this year and grabbed a rebound in eight contests (Toledo, Kansas State, Arizona State, SUU, Pepperdine, OSU, ISU, CSU).

Dan Howard - 2002	-03 Gam	ne-by-0	Gam	ne																			
0	D.I.	00 14:	T01		D.1		PTS	D.I			D.I		OŇŇD			DE			Τ0	DII	CII	Di.	
Opponent		GS Min	FGF			3FG F		Pct	FŢ	FTA	Pct	Off	Def	Tot	Avg		F0	A	TO	Blk	Stl	Pts	Avg
vs Toledo	11/22/02	21	4	6	.667	0	0	.000	3	5	.600	0	2	2	2.0	3	0	0	2	0		11	11.Ŏ
vs Kansas State	11/23/02	17	0	3	.000	0	0	.000	Ŏ	0	.000	ı	I	2	2.0	4	0	ı	1	3	0	0	5.5
vs St. Bonaventure	11/25/02	- 1	0	0	.000	0	0	.000	0	0	.000	0	0	0	1.3	- 1	0	0	- !	0	0	0	3.7
RICE	11/30/02	10	2	4	.500	0	0	.000	0	0	.000	Ü	0	0	1.0	- 1	0	0	- 1	- 1	0	4	3.8
at Arizona State	12-04-02	2	0	0	.000	0	0	.000	0	0	.000	1	1	2	1.2	- 1	0	0	0	0	0	0	3.0
at Creighton	12-07-02	6	0	1	.000	0	0	.000	0	0	.000	0	0	0	1.0	1	0	1	0	1	0	0	2.5
SAN DÏEGO	12/11/02	9	0	0	.000	0	0	.000	0	0	.000	0	0	0	0.9	1	0	0	0	0	0	0	2.1
UTAH STATE	12/14/02	5	0	1	.000	0	0	.000	0	0	.000	0	0	0	0.8	1	0	0	0	0	0	0	1.9
UC SANTA BARBARA	12/21/02	6	0	0	.000	0	0	.000	0	0	.000	0	0	0	0.7	0	0	0	0	0	0	0	1.7
at Univ. of San Francisco	12/23/02	7	0	0	.000	0	0	.000	0	0	.000	0	0	0	0.6	1	0	0	0	0	0	0	1.5
SOUTHERN UTAH UNIVERSITY	12/28/02	9	1	2	.500	0	0	.000	1	4	.250	0	2	2	0.7	1	0	0	0	0	0	3	1.6
PEPPERDINE	01/02/03	2	0	0	.000	0	0	.000	0	0	.000	1	0	1	0.8	0	0	0	1	0	0	0	1.5
vs Oklahoma State	01-04-03	6	1	1	1.000	0	0	.000	1	1	1.000	1	0	1	0.8	2	0	0	0	0	0	3	1.6
at Weber State	01-08-03	Did not	play - C	Coache	es decision	1																	
IDAH0 STATE	1/11/03	3	1	1	1.000	0	0	.000	0	0	.000	1	1	2	0.9	1	0	0	1	0	0	2	1.6
UNLV	01/16/03	Did not	play - C	Coache	s decision	1																	
at San Diego State	01-20-03	5	0	0	.000	0	0	.000	0	0	.000	0	0	0	0.8	0	0	0	1	1	0	0	1.5
UNIVERSITY OF UTAH	01/25/03	4	Õ	Ō	.000	Ō	Õ	.000	Ō	Ō	.000	Ō	Ō	Ō	0.8	Ō	Ō	Õ	1	Ó	Õ	Ō	1.4
UNIVERISTY OF NEW MEXICO	02/01/03	Did not	plav - (Coache	es decision	1																	
AIR FORCE ACADEMY	02/03/03	8	0	1	.000	0	0	.000	0	0	.000	0	0	0	0.7	1	0	0	1	0	0	0	1.4
at Wyoming	2/8/03		nlav - (`nache	s decision			.000			.000				0.7								
at Colorado State	2-10-03	9	0	1	.000	. 0	0	.000	0	0	.000	1	0	1	0.7	0	0	0	0	1	0	0	1.3
at UNLV	02/14/03	Did not	play - C	Coache	s decision	1		.000			.000		Ü		0.7			·				Ü	1.0
Totals		0 130	9	21	.429	0	0	.000	5	10	.500	6	7	13	0.7	19	0	2	10	7	1	23	1.3
Howard vs. San Diego State	Games - 4	1 12.8	6	7	.857	0	0	.000	2	2	1.000	6	7	13	3.3	8	1	0	3	1	1	14	3.5



CAREER HIGHS:

POINTS: 11 vs. Toledo FG: 4 vs. Toledo FGA: 6 vs. Toledo FG%: 1.000 (3-3) v. UCR (99-00), at SDSU

3FG MADE: --3FG ATT: --3FG%: ---

FT MADE: 3 vs. Toledo FT ATT: 5 vs. Toledo

FT %: 1.000 (2-2) (three times) REB: 7 at SDSU (2002) ASSISTS: 1 at CSU (2002), vs.

Kansas State STEALS: 1 (five times) BLOCKS: 3 vs. Kansas State MINUTES: 22 at CSU, v.UCI (2002)



JOHN ALLEN / 6-7 • 215 • sophomore • forward

- · Allen returned this summer from two-year mission in El Salvador. He is a good shooter who can play on the perimeter and has a nice feel inside. He played in 18 games as a freshman at BYU in 1999-2000, averaging 1.9 points and 1.2 rebounds.
- This year he played a career-high 23 minutes in BYU's season-opening win over Toledo.
- · He has played more or equaled his previous high of 14 minutes (vs. Notre Dame, 2000 NIT) in four games this year.
- He scored in each of the first five games, including a season-high 8 points at ASU, before going scoreless on 0-1 shooting at Creighton. He has scored in nine of the last 11 games he has played despite some limited minutes. He had 5 points in 5 minutes at UNLV Friday, including 2-2 shooting, and pulled down 4 rebounds.
- He did not play for the first time this year at SDSU and again at Wyoming.
- He is 9-15 on threes and has hit timely treys for BYUthis year. He hit a big three after coming in once Travis Hansen was ejected with BYU trailing vs. Kansas State. He was 3-4 at ASU and hit BYU's only three. He went 1-5 on the night but hit a three to end the half vs. San Diego, giving BYU momentum and bringing the Cougarsto within two points at the break.

 • He tied a season-high 8 points and had a career-best 2 assists vs. SUU in 12 minutes. He also set career highs in free throws
- made and attempted going 5-5 vs. SUU.
- He made his first 19 free throws (19-20 on the season) until missing his last attempt vs. Utah.

John Allen - 2002-03	Game	-by-	-Ga	me																				
		,		TO	TAL		3	-PTS					REB	OUND	S									
Opponent	Date	GS	Min	FG	FGA	Pct	3FGF	GA	Pct	FT	FTA	Pct	Off	Def	Tot	Ava	PF	F0	Α	TO	Blk	Stl	Pts	Ava
vs Toledo	11/22/02		23	2	4	.500	1	2	.500	0	0	.000	0	1	1	1.Ŏ	4	0	1	0	0	0	5	5.Ŏ
vs Kansas State	11/23/02		7	2	2	1.000	1	1	1.000	0	0	.000	0	1	1	1.0	3	0	0	0	0	0	5	5.0
vs St. Bonaventure	11/25/02		14	1	3	.333	1	1	1.000	2	ž	1.000	Ĩ.	3	4	2.0	2	Õ	Ō	Ō	Õ	Ō	5	5.0
RICE	11/30/02		17	Ó	ž	.000	Ô	1	.000	2	2	1.000	1	2	3	2.3	4	Ō	1	2	Ō	Ō	2	4.3
at Arizona State	12-04-02		19	3	4	.750	1	1	1.000	1	1	1.000	Ó	3	3	2.4	2	ō	1	0	ō	Ō	8	5.0
at Creighton	12-07-02		8	Õ	1	.000	Ô	Ó	.000	Ò	Ó	.000	Õ	ĩ	ĭ	2.2	2	Ō	Ó	ī	Ō	Ō	Ö	4.2
SAN DIEGO	12/11/02		6	ī	5	.200	1	2	.500	Ō	Õ	.000	1	1	2	2.1	0	Ō	Õ	Ó	Ō	Ō	3	4.0
UTAH STATE	12/14/02		2	Ó	Õ	.000	Ó	0	.000	Ō	Õ	.000	Ó	Ó	0	1.9	3	Ō	Õ	Ō	Ō	Ō	Õ	3.5
UC SANTA BARBARA	12/21/02		9	2	2	1.000	Ō	Ō	.000	Ō	Ō	.000	Õ	ĩ	ī	1.8	ĩ	Õ	Ĭ.	Õ	Ō	Ō	4	3.6
at Univ. of San Francisco	12/23/02		10	0	1	.000	Ō	Ō	.000	Ō	Ō	.000	Õ	Ó	Ó	1.6	Ó	Ō	0	1	Ō	ī	Ó	3.2
SOUTHERN UTAH UNIVERSITY	12/28/02		12	ī	ż	.500	1	ī	1.000	5	5	1.000	Õ	ī	1	1.5	4	Ō	2	1	Ō	Ó	8	3.6
PEPPERDINE	01/02/03		9	2	3	.667	Ó	1	.000	Ō	Õ	.000	Õ	2	2	1.6	1	Õ	1	1	Ō	Ĩ.	4	3.7
vs Oklahoma State	01-04-03		3	1	1	1.000	0	0	.000	0	0	.000	0	0	0	1.5	2	0	0	1	0	0	2	3.5
at Weber State	01-08-03		7	0	1	.000	0	0	.000	4	4	1.000	1	2	3	1.6	3	0	1	0	0	0	4	3.6
IDAHO STATE	1/11/03		5	1	1	1.000	1	1	1.000	2	2	1.000	1	0	1	1.5	1	0	1	0	0	0	5	3.7
UNLV	01/16/03		1	0	0	.000	0	0	.000	2	2	1.000	0	0	0	1.4	2	0	0	1	0	0	2	3.6
at San Diego State	01-20-03	Di	d not	plav -	Coach	es decisio	n																	
UNIVERSITY OF UTAH	01/25/03		7	0	0	.000	0	0	.000	1	2	.500	0	0	0	1.4	0	0	0	0	0	0	1	3.4
UNIVERISTY OF NEW MEXICO	02/01/03		3	0	1	.000	0	0	.000	0	0	.000	0	2	2	1.4	0	0	0	0	0	0	0	3.2
AIR FORCE ACADEMY	02/03/03		9	1	4	.250	1	3	.333	0	0	.000	0	3	3	1.5	0	0	0	0	0	0	3	3.2
at Wyoming	2/8/03	Di	d not	play -	Coach	es decisio	n																	
at Colorado State	2-10-03		2	· ´0	0	.000	0	0	.000	0	0	.000	0	0	0	1.4	0	0	0	1	0	0	0	3.1
at UNLV	02/14/03		5	2	2	1.000	1	1	1.000	0	0	.000	2	2	4	1.5	1	0	0	0	0	0	5	3.1
Totals		0	178	19	39	.487	9	15	.600	19	20	.950	7	25	32	1.5	35	0	9	9	0	2	66	3.1
Allen vs. San Diego State	Games - 2	0	5.0	0	1	.000	0	1	.000	1	2	.500	1	2	3	1.5	2	0	0	1	0	0	1	0.5
_																								



CAREER HIGHS:

POINTS: 10 at Notre Dame (3-22-00) FG MADE: 4 at Notre Dame (3-22-00) FG ATT: 5 at Notre Dame (3-22-00); vs. San Diego (12-11-02) FG%: .800 (4-5) at Notre Dame (3-22-00) 3FG MADE: 2 at Notre Dame (3-22-00) 3FG ATT: 3 at Notre Dame (3-22-00), vs. AFA (2-3-03) 3FG%: .667 (2-3) at Notre Dame (3-22-00) FT MADE: 5 vs. SUU FT ATT: 5 vs. SUU FT %: 1.000 (5-5) vs. SUU

REB: 4 vs. St. Bonaventure, at UNLV ASSISTS: 2 vs. SUU

STEALS: 1 at Fla. Intl. (12-23-99), at USF vs. Pepperdine BLOCKS: 1 vs. So. Illinois (3-20-00) MINUTES: 23 vs. Toledo

- **BART JEPSEN / 6-9 235 junior forward** Jepsen was one of seven players to appear in all 30 games last year. The redshirt junior has valuable experience and excellent athletic ability. He played as a freshman in Cleveland's first season in 1997-98 while playing in 27 of 30 games, with nine starts.
- This year Jepsen has played in 15 games. He has had mostly limited action. He missed his first game since his freshman season vs. St. Bonaventure. He had played in 32 straight games since not playing vs. Tulsa as a freshman in the 1998 WAC Tournament in Las Vegas.
- He grabbed three rebounds in back-to-back games vs. SUU and Pepperdine despite playing no more than seven minutes in either game. He scored 5 points and had 3 rebounds and 1 steal in 7 minutes vs. SUU after not seeing action in the two prior
- He played a season-high 12 minutes vs. Rice, going a career-best 3-3 and tying his career high with 7 points
- · He made the second three-pointer of his career and his first since his freshmen season in 1997-98 when he connected on his only attempt vs. Rice. He took only one three-pointer last year and is 1-2 this year. He is 2-12 on threes for his career.
- Against Creighton he came in and hit a jumper when Jared Jensen was forced out of the game momentarily to have an injury attended to.
- He went to the line for the first time this year vs. SUU, going 1-2.
- He hit a 15-foot jumper from the baseline on his only attempt vs. Air Force. He grabbed one offensive rebound.
 He hit a clutch shot late against Wyoming to halt a Cowboy run, playing nine minutes in the Cougar victory.

Bart Jepsen - 2002-	03 Game	e-by-G	ame																			
•		•	TOTAL			PTS					REBO											
Opponent		GS Min	FGFGA	Pct	3FG F		Pct	FT I	FTA	Pct	Off	Def	Tot	Avg		F0	Α	TO	Blk	StI	Pts	Avg
vs Toledo	11/22/02	4	0 1	.000	0	0	.000	0	0	.000	0	0	0	0.0	0	0	0	0	0	0	0	0.Ŏ
vs Kansas State	11/23/02	3	0 0	.000	0	0	.000	0	0	.000	0	0	0	0.0	1	0	0	1	0	0	0	0.0
vs St. Bonaventure	11/25/02		play - Coad		on																	
RICE	11/30/02	12	3 3	1.000	1	1	1.000	0	0	.000	1	1	2	0.7	1	0	0	1	0	1	7	2.3
at Arizona State	12-04-02	2	0 0	.000	0	0	.000	0	0	.000	0	0	0	0.5	0	0	0	0	0	0	0	1.8
at Creighton	12-07-02	3	1 3	.333	0	0	.000	0	0	.000	0	1	1	0.6	0	0	0	0	0	0	2	1.8
SAN DÎEGO	12/11/02	8	0 1	.000	0	1	.000	0	0	.000	1	0	1	0.7	1	0	0	1	0	0	0	1.5
UTAH STATE	12/14/02	1	0 0	.000	0	0	.000	0	0	.000	0	0	0	0.6	1	0	0	0	0	0	0	1.3
UC SANTA BARBARA	12/21/02		play - Coac																			
at Univ. of San Francisco	12/23/02	Did not	play - Coac	hes decision	on																	
SOUTHERN UTAH UNIVERSITY	12/28/02	7	´ 2 4	.500	0	0	.000	1	2	.500	1	2	3	0.9	2	0	0	0	0	1	5	1.8
PEPPERDINE	01/02/03	6	0 1	.000	0	0	.000	0	0	.000	0	3	3	1.1	0	0	0	0	0	0	0	1.6
vs Oklahoma State	01-04-03	2	0 0	.000	0	0	.000	0	0	.000	0	0	0	1.0	0	0	0	0	0	0	0	1.4
at Weber State	01-08-03	Did not	play - Coac	hes decision	on																	
IDAHO STATE	1/11/03	2	0 0	.000	0	0	.000	0	0	.000	0	1	1	1.0	0	0	0	0	1	0	0	1.3
UNLV	01/16/03	Did not	play - Coac	hes decision	on																	
at San Diego State	01-20-03		play - Coac																			
UNIVERSITY OF UTAH	01/25/03	Did not	play - Coac	hes decision	on																	
UNIVERISTY OF NEW MEXICO	02/01/03	1	' ´0 0	.000	0	0	.000	0	0	.000	0	0	0	0.9	0	0	0	0	0	0	0	1.2
AIR FORCE ACADEMY	02/03/03	6	1 1	1.000	0	0	.000	0	0	.000	1	0	1	0.9	1	0	0	1	0	0	2	1.2
at Wyoming	2-8-03	9	1 2	.500	Ō	Õ	.000	Ō	Ō	.000	Ò	ī	1	0.9	2	Ō	Ō	Ó	Ō	Õ	2	1.3
at Colorado State	2-10-03	0	0 1	.000	0	0	.000	0	0	.000	0	0	0	0.9	1	0	0	1	0	0	0	1.2
at UNLV	02/14/03	Did not	play - Coad	hes decisio	on -	-		_	-		-	-	-			-	-		_	-	-	
			, , ,																			
Totals		0 66	8 17	.471	1	2	.500	1	2	.500	4	9	13	0.9	10	0	0	5	1	2	18	1.2
Jepsen vs. San Diego State	Games - 3	0 8.3	3 6	.500	0	1	.000	1	2	.500	3	2	5	1.7	2	0	0	1	1	0	7	2.3



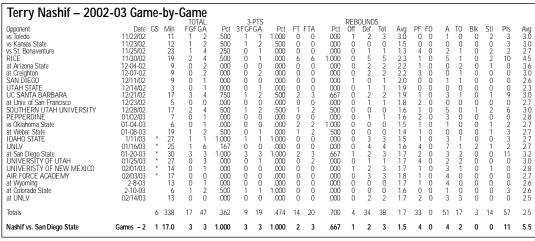
CAREER HIGHS:

POINTS: 7 at UNLV (98), v. SDSU (2002), vs. Rice FG MADE: 3 at UNLV (98), v. SDSU (02), v. Rice FG ATT: 8 at UNLV FG%: 1.000 (3-3) vs. Rice 3FG MADE: 1 at UNLV, vs. Rice 3FG ATT: 4 at UNLV (98) 3FG%: 1.000 (1-1) vs. Rice FT MADE: 4 vs. Air Force (98) FT ATT: 4 vs. Air Force (98) FT %: 1.000 (4-4) v. Air Force(98) REB: 9 vs. Washington ASSISTS: 2 (twice) STEALS: 2 (twice) BLOCKS: 3 vs. UTEP (98) MINUTES: 35 at Tulsa (98)



TERRY NASHIF / 5-10 • 165 • sophomore • point guard

- Nashif appeared in 21 of 30 games last year, averaging 2.9 minutes as a reserve behind senior point guard Matt Montague. A smart player and good distributor of the ball, he has a nice shot from three-point range and is perhaps BYU's best ballhandler.
- This year Nashif has played in every game and started in six. After averaging 27 minutes in his first four starts he played 14 minutes starting vs. UNM (3 assists and 3 rebounds) and 17 minutes vs. AFA (4 assists and 3 rebounds)
- He set career highs in points (11), field goals made (3), threes made (3), threes taken (3), field goal percentage and threepoint percentage (3-3), and minutes played (30) at SDSÚ in BYU's win. He helped BYU get out to a fast start, hitting three treys as BYU hit its first seven threes of the game. His 3-3 treys was the first time a Cougar has been perfect on at least three attempts since Daniel Bobik went 4-4 at Memphis in the 2002 NIT.
- · He got his first-ever start vs. Idaho State, playing 27 minutes, hitting a trey and dishing out 3 assists with 3 rebounds Guarding UNLV's Marcus Banks in Provo, he had career highs of 2 blocks and 7 assists (1 turnover), adding 4 boards.
- · He played 23 minutes vs. St. Bonaventure and had a key steal and bucket to help BYU claim the Paradise Jam title.
- He reached double figures for the first time with 10 points vs. Rice, adding a personal-best 5 rebounds with 5 assists and 2 steals. He sparked BYU off the bench vs UCSB and SUU with solid shooting and some crowd-pleasing passes.
- He played only six minutes but hit a big three in the late going in BYU's win at CSU. He had 3 assists and 3 TO at UNLV.





CAREER HIGHS:

POINTS: 11 at SDSU FG MADE: 3 vs. UCSB, at SDSU FG ATT: 6 vs. UNLV FG%: 1.000 (3-3) at SDSU 3FG MADE: 3 at SDSU 3FG ATT: 3 at SDSU 3FG%: 1.000 (3-3) at SDSU FT MADE: 6 vs. Rice FT ATT: 6 vs. CSUN (2002), Rice FT %: 1.000 (6-6) vs. Rice REB: 5 vs. Rice ASSISTS: 7 vs. UNLV STEALS: 2 (four times) last vs.

SUU

BLOCKS: 2 vs. UNLV MINUTES: 30 at SDSU

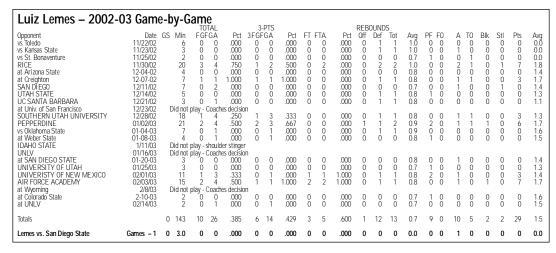
LUIZ LEMES / 6-3 • 180 • junior • combo guard
• A combo guard and good outside shooter, Lemes is a junior at BYU after transferring from Eastern Oklahoma State College in Wilburton, Okla. He earned first-team NJCAA All-Region 2 honors last season at EOSC, leading the Mountaineers to back-to-back Region 2 Tournament runnerup finishes with records of 23-8 and 25-7. He played point guard as a freshman before being moved to the wing to take advan-

tage of his shooting ability. He made 66 threes last season from the wing. This year Lemes has played mostly limited minutes. He saw his most extended action in MWC games with 15 minutes vs. Air Force and 11 minutes vs. New Mexico. He tied his career high of 7 points vs. AFA and scored 3 points after converting a three-point play off an Araujo assist vs. UNM. He received the most playing time this year vs. SUU, Pepperdine and Rice. He played 18 minutes with 3 points vs. Southern Utah after not appearing at USF.

• He played the point for the first time this season vs. Pepperdine and logged a season-high 21 minutes, starting the second half after hitting two threes during a 16-7 BYU run to end the half.

- After not taking a shot in BYU's first three games, he logged 20 minutes in the home-opening win over Rice, scoring his first points as a Cougar with 7 points on 3-4 shooting. He sparked BYU's decisive first-half run vs. Rice when he stole a Rice pass and went the length of the court for a layup for his first bucket. On the next offensive possession, he connected on his
- first three-point attempt of the year giving the Cougars a 23-17 lead.

 At Creighton, he had one assist and hit his only attempt, a trey, to start a 12-3 Cougar run that included four three-pointers, three by Mark Bigelow, to help BYUregain the lead at 31-30 in the first half.
- He is 6-14 on threes this year.





CAREER HIGHS:

POINTS: 7 vs. Rice, vs. Air Force FG MADE: 3 vs. Rice FG ATT: 4 vs. Rice, SUU, Pepperdine, Air Force FG%: .750 (3-4) vs. Rice 3FG MADE: 2 vs. Pepperdine 3FG ATT: 3 vs. SUU, Pepperdine 3FG%: .667 (2-3) vs. Pepperdine FT MADE: 2 vs. Air Force FT ATT: 2 vs. Rice, Air Force FT %: 1.000 (2-2) vs. Air Force REB: 2 vs. Rice, Pepperdine ASSISTS: 2 vs. Rice STEALS: 1 vs. Rice BLOCKS: 1 vs. Pepperdine, AFA MINUTES: 21 vs. Pepperdine



- MARC ROBERTS / 6-3 205 sophomore guard Returned this summer from a two-year mission in Argentina. He is an athletic player who has has one of the best vertical leaps on the team. He excited fans as a freshman with his slashing dunks. He is a good defender on the perimeter. He played in 21 games as a freshman with one start, while playing a limited 4.3 minutes per game.
- He considered a redshirt while getting back in playing condition after his missionary service and preseason knee surgery. He had his knee scoped in October and sat out the first 13 games as a potential redshirt player. He played his first game of the year at Weber State, equaling his career-high 6 points and setting a new personal-best 3 rebounds in 10 minutes vs. the Wildcats. He also equaled a career-best of 2 field goals and 2-2 field goal percentage.
- He tied a career-best 2 assists and played a career-high 14 minutes vs. Idaho State, surpassing the 11 minutes he played at UNLV in 2000
- He has played in fou MWC games but appeared only briefly at SDSU and CSU. He played 12 minutes vs. UNM, tying his career-high 3 rebounds while scoring 2 points. He followed with 3 boards and a career-tying 6 points vs. Air Force in 12 min-



Marc Roberts - 2002	2-03 Gar	me-by-	Game	!							050											
Opponent	Date	GS Min	TOTAL FGFGA	Pct :		PTS	Pct	FT	FΤΛ	Pct	Off KEB	OUND: Def	S Tot	Avg	PF	FΩ	Α	TO	Blk	Stl	Pts	Avq
vs Toledo	11/22/02			ipated redsh		UA	1 01		IIA	1 61	OII	DCI	iot	Avy		10		10	DIK	Ju	1 13	Avy
vs Kansas State	11/23/02	Did not i	olav - Antic	ipated redsh	nirt																	
vs St. Bonaventure	11/25/02			pated redsh																		
RICE	11/30/02			ipated redsh																		
at Arizona State	12-04-02	Did not i	olaý - Antic	ipated redsh	nirt																	
at Creighton	12-07-02	Did not p	olaý - Antici	ipated redsh	nirt																	
SAN DÍEGO	12/11/02	Did not p	olay - Antici	pated redsh	nirt																	
UTAH STATE	12/14/02	Did not p	olaý - Antic	ipated redsh	nirt																	
UC SANTA BARBARA	12/21/02			ipated redsh																		
at Univ. of San Francisco	12/23/02			pated redsh																		
SOUTHERN UTAH UNIVERSITY	12/28/02			pated redsh																		
PEPPERDINE	01/02/03			ipated redsh																		
vs Oklahoma State at Weber State	01-04-03 01-08-03	Dia not p	Diay - Antic 2 2	ipated redsh 1.000		0	.000	2	2	1.000	1	2	2	3.0	_	1	0	2	0	0	4	6.0
IDAHO STATE	1/11/03	14	0 2	.000	0	2	.000	3	4	.750	Ó	0	3	1.5	3	0	2	4	0	1	6 3	4.5
UNLV	01/16/03		Jay Coach	es decision		2	.000	3	4	.750	U	U	U	1.5	3	U	2	4	U	- 1	3	4.5
at San Diego State	01-20-03	O Did flot p	nay - cuaci	.000	0	0	.000	0	0	.000	0	0	0	1.0	0	0	0	0	0	0	0	3.0
UNIVERSITY OF UTAH	01/25/03			nes decision		U	.000	U	U	.000	U	U	0	1.0	0	U	0	U	0	U	0	3.0
UNIVERSITY OF NEW MEXICO	02/01/03	12	n 1	.000	0	0	.000	2	2	1.000	1	2	3	1.5	3	0	1	1	Ω	Λ	2	2.8
AIR FORCE ACADEMY	02/03/03	12	1 2	.500	Õ	Õ	.000	4	6	.667	1	2	3	1.8	2	ŏ	ò	1	Õ	ĭ	6	3.4
at Wyoming	2/8/03	Did not a	olav - Coach	nes decision																		
at Colorado State	2-10-03	2	0 0	.000	0	0	.000	0	0	.000	0	0	0	1.5	0	0	0	0	0	0	0	2.8
at UNLV	02/14/03	Did not p	olay - Coach	nes decision																		
Totals		0 50	3 8	.375	0	2	.000	11	14	.786	3	6	9	1.5	13	1	3	8	0	2	17	2.8
Roberts vs. San Diego State	Games - 3	0 1.7	0 0	.000	0	0	.000	2	2	1.000	0	1	1	0.3	0	0	1	3	0	0	2	0.7

CAREERHIGHS: POINTS: 6 at CSU (2-24-00), at Weber St.(1-8-03), vs. AFA (2-3-03) FG MADE: 2 (three) last at Weber State

FG ATT: 3 vs. UNLV (3-11-00), vs ISU FG%: 1.000 (2-2) three times, last at Weber 3FG MADE: 3FG ATT: 2 vs. Idaho State (1-11-03) FT MADE: 4 vs. Air Force (2-3-03) FT ATT: 6 vs. Air Force (2-3-03) FT %: .750 (3-4) vs. B. Green (3-15-00), vs. Idaho State REB: 3 at Weber State, vs. New Mexico, vs. Air Force (2-3-03) ASSISTS: 2 at Wyoming (2-26-00), vs. ISU STEALS: 1 (4 times) last vs. AFA (2-3-03)

BLOCKS: 1 vs. South Carolina St (12-18-99) MINUTES: 14 vs. Idaho State

Redshirting Players -

AUSTIN AINGE / 6-1 • 175 • freshman • point guard

- Ainge returned from a two-year mission for the Church of Jesus Christ of Latter-day Saints in August. A smart player and good leader, he is an outstanding three-point shooter. He is a point guard who has a total understanding of the game and distributes the ball to teammates when they are ready to score.
- He is the son of former BYU and NBA great and former Phoenix Suns coach Danny Ainge. He prepped at Highland High Schol in Gilbert, Ariz., prior to serving his mission.
- · Ainge will redshirt this year.
- He broke his thumb the day before the team departed for the Paradise Jam and had surgery in Phoenix. He returned to practice in January.



JERMAINE ODJEGBA / 6-5 • 190 • freshman • guard

- Jermaine Odjegba is a true freshman who prepped at Palm Beach Gardens High School in 2001-02.
- · He averaged 18 points, 8 rebounds and 5 assists while earning first-team all-conference and honorable mention all-state honors as a senior.
- · Odjegba will redshirt this year.






Steve Cleveland is in his sixth year at the helm of the Cougars. During his tenure at BYU, Cleveland has proven to be a first-rate recruiter, an excellent coach and player developer, and above all, a winner.

Last year Cleveland guiding BYU to its third postseason tournament appearance in the last three years, advancing to the second round of the NIT before losing at eventual champion Memphis. In 2001, Cleveland guided BYU to its first NCAA tournament bid since 1995, its first conference regular season title since 1993 and its first conference tournament championship since 1992. While rebuilding a program that finished 1-25 before his arrival, he has posted records of 9-21, 12-16, 22-11, 24-9 and 18-12. Last year's team earned a victory over No. 13 Stanford and advanced to the NIT despite having lost four starters, six of its top seven players and 75 percent of its point production from the year before.

The 1999-2000 and 2000-2001 seasons both rank among of the school's best years ever in terms of wins. In fact, since BYU's first season in 1903, only five BYU teams have ever recorded more wins than the 24-9 team in 2000-01 and only seven have improved upon the 22-11 record in 1999-2000.

Cleveland has brought the magic of the Marriott Center back in Provo. The Cougars enter the 2002-03 season with the nation's longest home victory streak



game home winning streak. In Cleveland's second season the Cougars had a blowout win over UTEP before a 90-74 conference tournament upset victory over TCU to achieve BYU's first conference tournament win since 1994.

Cleveland's teams have advanced to the finals of the MWC tournament in two of the three seasons the event has been played, winning the title in 2001.

As a recruiter, Cleveland has made a similar impact on BYU's program. Cleveland's recruits have proven they are not only committed to Cleveland's vision but also are the kind of players to help make that vision a reality in Provo. Cleveland and his staff have been able to attract top talent from Utah and beyond.

Cleveland has a string of top conference newcomers. Six players have earned conference newcomer honors in Cleveland's five years as the Cougar coach, including four who have been singled out as either the conference newcomer or freshman of the year.

- Jared Jensen (2001-2002 MWC Co-Freshman of the Year)
- Trent Whiting (2000-2001 MWC Newcomer Team, 2nd Team All-MWC)
- Terrell Lyday (1999-2000 MWC Newcomer of the Year, All-Tournament Team)
- Mark Bigelow (1998-99 WAC Freshman of the Year, Newcomer Team, 2nd Team All-WAC)
- Mekeli Wesley (1997-98 WAC Newcomer Team)
- Ron Selleaze (1997-98 WAC Newcomer of the Year, Newcomer Team, 2nd Team All-WAC)

In October 2001, Cleveland signed a multi-year contract extension with BYU. Before taking the helm with the Cougars on March 11, 1997, Cleveland compiled a 157-77 record at Fresno City College in Fresno, Calif. Cleveland was named coach of the year two times while at FCC and led the Rams to post-season playoffs in each of his seven seasons in Fresno. Cleveland coached 10 years at Fresno's Clovis West High School, compiling a 180-70 record.

PLAYING CAREER

Cleveland played college basketball at UC Irvine and was the Anteaters' MVP and leading scorer his senior season in 1975-76. Prior to attending UC Irvine, Cleveland was Fresno City College's Most Outstanding Player in 1973-74. Cleveland received a B.A. degree in social science from UC Irvine in 1976, and received a Master's in education administration from Fresno Pacific in 1979.

PERSONAL

Cleveland, 50, was born in the Los Angeles area and spent most of his life in Fresno, Calif. He served a full-time mission for the Church of Jesus Christ of Latter-day Saints to England from 1971-73. Cleveland was the first head basketball or football coach at BYU to have served a church mission. Cleveland and his wife Kip have three children: sons Casey (24) and Skyler (21) and daughter Katie (12).

		CLE	VELA	ND'S BYU LED	GER	
BRIGHAM Y	OUNG L	JNIVEF	RSITY			
Year	W	L	Pct.	Conf.	Conf. Tourney	NCAA/NIT
2002-2003	17	6	.739	6-2	-	-
2001-2002	18	12	.600	7-7 (T-4th MWC)	0-1	1-1 NIT
2000-2001	24	9	.727	10-4 (T-1st)	3-0	0-1 NCAA
1999-2000	22	11	.667	7-7 (sixth MWC)	2-1	2-1 NIT
1998-1999	12	16	.429	6-8 (fifth WAC)	1-1	
1997-1998	9	21	.300	4-10 (sixth WAC)	0-1	
Totals	102	75	.576	40-38 (.513)	6-4 (.600)	3-3 (.500)



BYU vs. Toledo	BYU vs. St. Bonaventure @ Paradise Jam — Game #3 11/28/08 813 p.m.AST at St. Thomas, U.S. Virgin Islands VISTIORS: St. Bonaventure 21	BYU @ Arizona State - Game #5 Brigham Young vs Arizona State Came F5 Brigham Young vs Arizona State Came F5 Brigham Young vs Arizona State Came F5 Brigham Young vs Arizona State Came Came
BYU vs. Kansas St.	BYU vs. Rice — Game #4 11/30/02 735 pm at Marriott Center, Provo, UT	BYU @ Creighton - Game #6 BYU Cougars vs Creighton 12-07-08 2-05 pm. at Omaha, Nebraska (Omaha Civic Auditorium)



BYU vs. Univ. of San Diego – Game #7 12/11/02 07:00 at Brigham Young University VISITORS: San Diego 4-3	BYU vs. UC Santa Barbara – Game #9 12/21/02 5:06 PM at Brigham Young University VISITORS: UC Santa Barbara 3-5	BYU vs. Southern Utah – Game #11 12/28/02 7:00 PM at Brigham Young University VISITORS: Southern Utah University 5-5
## Player rebounds ## Player ## Player	tol-fg 3-pt rebounds reboun	## Player tot-fg 3-pt rebounds fg fg fg fg fg fg ff fa fd of de tot pf tp a to blk s min fg fg fg fg fg fg fg fg ff fa of de tot pf tp a to blk s min fg
101 ALE C 3 3 3 3 3 3 3 3 2 2 2 2 2 2 2 2 2 2 2	TOTALFC% 1st Half: 8-27 29.6% 2nd Half: 11-25 44.0% Game: 36.5% DEADBALL 3-91. FC% 1st Half: 4-13 30.8% 2nd Half: 21-20 20.0% Game: 26.1% REBOUNDS FThrow 1st Half: 4-9 66.7% 2nd Half: 6-8 7.5% Game: 70.6 Game:	TOTALFC% Ist Half: 10-22 45.5% 2nd Half: 9-22 40.9% Game: 43.2% DEADBALL 3-Pt. FG% Ist Half: 1-2 50.0% 2nd Half: 0-5 0.0% Game: 14.3% REBOUNDS FThrow% Ist Half: 4-7 57.1% 2nd Half: 1-7 23 73.9% Game: 70.0% 0
## Player	HOME TEAM: BRIGHAM YOUNG Cougars 8-1 tot-fg 3-pt rebounds ## Player fg fga fg fga ft fta of de tot pf tp a to blk s min 03 BIGELOW, Mark f 4 10 3 7 0 0 0 0 3 3 3 4 11 0 2 1 0 0 26 52 EINSEN, Jared f 3 4 0 0 3 4 2 3 5 3 9 0 1 2 0 32 55 ARAUIQ Rafiele t 2 2 0 0 4 4 0 5 5 4 6 0 3 0 0 18 30 0 18 02 HANNSEN, Travis g 4 9 1 3 10 12 2 5 7 4 19 5 3 0 1 34 0 40 0 0 0 0 0 0 0 0 0 0 0 0 0 0 0 0	HOME TEAM: BRIGHAM YOUNG Cougars 9-2
BRIGHĂM YOUNG Cougars 26 38 64 Points in the paint-USD 8,BY24. Points off turnovers-USD 9,BY28.	UC Santa Barbara 26 30 56 BRIGHAM YOUNG Cougars 28 41 69	Score by Periods 1st 2nd Total Southern Utah University 25 35 60 BRIGHAM YOUNG Cougars 37 56 93
2nd chance points-USD 6,BY14. Fast break points-USD 0,BY0. Bench points-USD 16,BY7. Score tied-7 times. Lead changes-9 times.	Points in the paint-UCSB 12,BY14. Points off turnovers-UCSB 10,BY19. 2nd chance points-UCSB 9,BY1. Fast break points-UCSB 4,BY7. Bench points-UCSB 12,BY22. Score tied-4 times. Lead changes-11 times.	Points in the paint-SUU 14,BY30. Points off turnovers-SUU 4,BY23. 2nd chance points-SUU 12,BY9. Fast break points-SUU 4,BY5. Bench points-SUU 31,BY36. Score tied-0 times. Lead changes-1 time.
BYU vs. Utah State – Game #8 12/14/02 7:00 PM at Brigham Young University VISITORS: Utah State University 5:2	BYU @ San Francisco – Game #10 12/23/02 7:00 PM at San Francisco, CA VISTIORS. Brigham Young 8-2	BYU vs. Pepperdine – Game #12 01/02/03 7:05 PM at Brigham Young University VISITORS: Pepperdine 8-5
$ \begin{array}{c ccccccccccccccccccccccccccccccccccc$	12/23/07/700 PM at San Francisco, CA VISITIORS: Brigham Young 8-2 Integral PM 12 12 13 14 15 15 15 15 15 15 15	BYU vs. Pepperdine — Game #12
$ \begin{array}{c ccccccccccccccccccccccccccccccccccc$	12/23/02 7:00 PM at San Francisco, CA	VISITORS: Pepperdine 8-5 tot-fg 3-pt rebounds ## Player
12/14/02 7:00 PM at Brigham Young University VISITORS: Utah State University 5-2 VISITORS: University 5-2	12/23/07/700 PM at San Francisco, CA	VISITORS: Pepperdine 8-5 ## Player fg fga fg fga ft fta of de tot pf tp a to blk s min 30 ACKER. Alex 4 7 1 1 6 7 2 7 9 3 15 2 5 0 2 35 20 IOHNSON. Terrance* 3 13 0 5 2 3 3 1 4 0 8 2 1 0 1 35 22 MIGGINS. Immy 4 11 1 1 7 8 1 5 6 4 16 2 4 0 3 37 34 BRAZZLE Boomer 2 2 9 1 6 0 3 3 7 10 3 5 0 2 0 0 2 7 43 PATTEN. David 1 5 1 2 2 2 1 0 1 3 5 2 0 0 1 2 4 13 GRUBB. Derick 0 0 0 0 0 0 0 0 5 0 0 0 0 0 7 21 TURNER. Robert 3 8 0 1 2 4 1 1 2 5 8 2 0 0 0 1 2 22 WESTPHAL Mike 3 8 3 5 3 5 2 2 0 0 0 1 1 1 1 1 0 0 19 42 JOHNSON, Dustin TEAM TEAM TOTALFC% 1st Half: 2-9 22.7% 2nd Half: 9-27 33.3% Came: 33.3% Came: 33.3% Came: 33.3% REBOUNDS ## Player fg fga fg fga ft fta of de tot pf tp a to blk s min ## Player fg fga fg fga ft fta of de tot pf tp a to blk s min
12/14/02 7-90 PM at Brigham Young University VISITORS: Utah State University 5-2 ## Player	12/23/07/30 PM at San Francisco, CA VISITIORS: Brigham Young 8-2	VISITORS: Pepperdine 8-5 tot-fg 3-pt rebounds ## Player
12/14/02 7-00 PM at Brigham Young University VISITORS: Utah State University 5-2 ## Player	12/23/07/700 PM at San Francisco, CA VISITIORS. Brigham Young 18-2	VISITORS: Pepperdine 8-5 Tebounds Fig. 68 Fig. 6
12/14/02 7-00 PM at Brigham Young University VISITORS: Utah State University 5-2 ## Player	12/23/02 7:00 PM at San Francisco, CA	VISITORS: Pepperdine 8-5 tol-fg 3-pt rebounds fg fga fg fg fg fg fg f



14-03 5:30 p.m. at Ol	lah	oma				\II-	Col	lleç	je (Cla	ssi	с –	- G	ar	ne	#	£13
	. 0		-fg	3-p	t			reb	oun	ds							
Player						ft	fta	of	de	tot	pf	tp	a	to	blk	s	min
Jensen, Jared	f		4	0	0	2	2	0	2	2	3	6	0	1	0	0	23
Araujo, Rafael	С	4	5	0	0	3	5	3	11	14	4	11	2	5	0	1	31
Hancon Travic		4	9	2	4	4	6	ō	1	1	5	14	3	3	0	1	32
Bigelow, Mark	g	3	7	2	4	3	4	0	3	3	3	11	2	3	0	0	31
Woodberry, Kevin	g	2	7	1	5	2	2	0	0	0	1	7	1	4	0	1	27
Lemes, Luiz	0	0	1	0	1	0	0	0	1	1	0	0	0	0	0	0	7
Shoff, Jake		0	1	0	0	0	0	0	2	2	1	0	1	2	0	1	17
Nashif, Terry		0	1	0	0	2	2	0	0	0	1	2	1	0	0	1	6
		2	7	2	4	3	3	1	0	1	2	9	2	0	0	1	15
Allen, John		1	1	0	0	0	0	0	0	0	2	2	0	1	0	0	3
Jepsen, Bart		0	0	0	0	0	0	0	0	0	0	0	0	0	0	0	2
Howard, Dan		1	1	0	0	1	1	1	0	1	2	3	0	0	0	0	6
TEAM								4	1	5							
Totals		19	44	7	18	20	25	9	21	30	24	65	12	19	0	6	200
FALECO/ 1et I	1.16.	10.9	= 40	no/	9 n d	LLol	E 0 1	0.41	7 40/		C.		100	0/	DE	A D	DATI
										,						ьО	UIND
13t1	ian.	33.	10070		LIIG	1101	1. 10	20	0.07	U	ua	iiic.	50.0	/0	-		
ME TEAM: Oklahoi	na S																
																	33
Miller, Jason	t	0	3	0	0	1											30
Williams, Victor	g	3	7	0	1	2											25
Allen, Tony	g	7	14	2	4	6											
Sanders, Melvin	g	4	7	1	3	5											
weatherspoon, J.		1	۵	U	U	U											
		0	1	0	0	0	0	0				0	0	1	1	0	17
		26	51	3	R	93	31	q				78	1.4	11	9	10	200
101113		20	31	3	0	20	31	,	10	20	2.4	10	17		-	10	200
										6							
																BOI	UNDS
row % 1st F	Ialf:	7-7	100%		2nd	Hal	f: 16	-24 (66.79	6	Ga	me:	74.2	%	3		
	n Yo	ung	-Nor	ie. O	klaho	ma	State	-TE	AM.								
			104	2	Total	.1											
e by Periods					Tota	ш											
			30	35	65												
ham Young			9.5	40	70												
ahoma State	1			43		1	CI.		1	. P.	.1.0						
	hsto	ne I	nerg	y Al	l-Col	lege	Clas	sic a	at th	e For	d C	ente	r in				
	M-03 5:30 p.m. at Ob TrORS: Brigham You Player Jensen, Jared Araujo, Rafael Hansen, Travis Bigelow, Mark Woodberry, Kevin Lemes, Luiz Shoff, Jake Nashif, Terry Bower, Ricky Allen, John Jepsen, Bart Howard, Dan TEAM Totals	H403 S30 p.m. at Oklah TTORS: Brigham Young Player Jensen, Jared f Jensen, Jared f Jensen, Jared G Jensen, Jensen, Jensen Jen	M-43 5.30 p.m. at Oklahoma 10-3	M-43 5:30 p.m. at Oklahoma City TORS: Brigham Young 10-3 Fig. Fig. Player	M-03 5.30 p.m. at Oklahoma City, Okl TrORS: Brigham Young 10-3	M-G3 5:30 p.m. at Oklahoma City, Okla. Player fg 5g 5g 5g 5g 5g 19 5g 19 5g	Med 3 5 30 p.m. at Oklahoma City, Okla. TIORS: Brigham Young 10-3	Mean	M-43 5.30 p.m. at Oklahoma City, Okla. TIORS: Brigham Young 10-3 Player Fig. Fig. Fig. Fig. Fig. Fig. Fig. Player Fig. Fig. Fig. Fig. Fig. Player Fig. Fig. Fig. Fig. Player Fig. Fig. Fig. Fig. Player Fig. Fig. Fig. Player Fig. Fig. Fig. Player Fig. Fig. Fig.	H43 S30 p.m. at Oklahoma City, Okla. TIORS: Brigham Young 10-3	H43 S30 p.m. at Oklahoma City, Okla. TrORS: Brigham Young 10-3 Player	M-43 5.30 p.m. at Oklahoma City, Okla. TIORS: Brigham Young 10-3 Player	M-43 5.30 p.m. at Oklahoma City, Okla. TITORS. Brigham Young 10-3 Player	Med 3 3 0 p.m. at Oklahoma City, Okla. TIORS: Brigham Young 10-3	H43 530 p.m. at Oklahoma City. Okla. Trope Trope	M-43 5.30 p.m. at Oklahoma City, Okla. TITORS: Brigham Young 10-3 Player	TIORS: Brigham Young 103

Points in the paint-BY12, OKST 20. Points off turnovers-BY10, OKST 25. 2nd chance points-BY13, OKST 13. Fast break points-BY0, OKST 0. Bench points-BY16, OKST 6. Score tied-3 times. Lead changes-2 times.

BYU @ Weber State - Game #14

01-08-03 7:05pm at Dee Events Center -- Ogden, Utah VISITORS: Brigham Young University 10-4 University 10-tot-fig 3-pt fg fga fg 4 11 1 0 0 0 0 6 14 0 2 2 12 1 2 3 1 0 1 0 1 2 0 2 2 0 3 5 2 0 1 0 1 4 0 pt fga ft fla of de tot pf 6 3 5 3 3 6 5 5 0 0 0 1 1 2 2 1 0 7 10 6 3 9 4 5 2 2 1 5 6 1 2 1 2 0 0 1 1 4 tp 12 0 to blk s 5 1 0 2 0 0 HANSEN. Travis SHOFF, Jake ARAUJO, Rafael BIGELOW, Mark g WOODBERRY, Keving LEMES Luiz LEMES, Luiz NASHIF, Terry ROBERTS, Marc BOWER, Ricky ALLEN, John JENSEN, Jared TEAM Totals 21 55 5 18 22 31 15 23 38 30 69 7 18 4 5 Totals..... 1st Half: 7-23 30.4% 2nd Half: 14-32 43.8% Game: 38.2% 3-Pt. FG% F Throw % 1st Half: 2-8 25.0% 1st Half: 4-8 50.0% 2nd Half: 3-10 30.0% 2nd Half: 18-23 78.3% Game: 27.8% Game: 71.0% REBOUNDS 2

HOME TEAM: Weber State 10-5 tot-fg rebounds
fit fits of de tot
3 4 2 5 7
5 7 2 7 9
0 0 0 1 1
15 17 2 0 2
3 4 0 4 4
0 0 2 4 6
1 3 1 4 5
0 0 0 0 0
0 1 1 0 0 0
1 1 2 1 fg fga fg 2 5 0 4 7 0 0 4 0 11 16 0 fga ft 2 3 2 5 1 0 tp a 7 2 13 0 0 0 37 2 8 1 3 3 Plaver min 32 25 10 36 37 22 15 6 Player Sparrow, Nic f Ocokoljic, Slobodan f Bachmann, Stephan c Boyette, Jermaine g Hamilton, John g 2 11 1 1 1 1 1 0 1 0 0 0 0 3 4 0 Barton Brad Eyre, Talmadge Morrison, Stevie Danley, Pat TEAM Totals.....

 1st Half: 11-27 40.7%
 2nd Half: 12-22 54.5%
 Game: 46.9%

 1st Half: 18-12.5%
 2nd Half: 17-14.3%
 Game: 13.3%

 1st Half: 12-15 80.0%
 2nd Half: 15-21 71.4%
 Game: 75.0%
 3-Pt. FG% F Throw %

23 49 2 15 27 36 10 26 36 27 75 10 13 0 3 200

Officials: Michael Irving, Chris Rastatter, Byrne Haskins Technical fouls: Brigham Young University-None. Weber State-None. Attendance: 10820

1st 2nd Total 20 49 69 35 40 75 Brigham Young University Weber State

Points in the paint-BY20, WEBERST 32. Points off turnovers-BY12, WEBERST 21. 2nd chance points-BY12,WEBERST 9. Fast break points-BY4,WEBERST 10 Bench points-BY25,WEBERST 10. Score tied-1 time. Lead changes-2 times.

BYU vs. Idaho State - Game #15

1/11/03 7:05 p.m. at Provo, UT VISITORS: Idaho State

tp a 10 1 4 9 7 1 2 8 0 13 TEAM 3 3 23 53 5 16 7 13 8 11 19 15 58 16 12 0 9 200 Totals...

1st Half: 10-28 35.7% 2nd Half: 13-25 52.0% 1st Half: 2-9 22.2% 2nd Half: 3-7 42.9% Game: 43.4% DEADBALL Game: 31.3% REBOUNDS TOTALFG% F Throw % 1st Half: 1-2 50.0% 2nd Half: 6-11 54.5% Game: 53.8%

HOME TEAM: BRIGHAM YOUNG Cougars

1st Half: 10-18 55.6% 2nd Half: 18-30 60.0% Game: 58.3% DEADBALL Game: 56.3% REBOUNDS Game: 66.7% 0 TOTALEG% 3-Pt. FG% F Throw % 1st Half: 4-7 57.1% 2nd Half: 5-9 55.6% 1st Half: 10-14 71.4% 2nd Half: 2-4 50.0%

Officials: Greg Burks, Tim Giabutero, Ron Zetcher
Technical fouls: Idaho State-None. BRIGHAM YOUNG Cougars-None.
Attendance: 16078
Score by Periods 1st 2nd Total

23 35 58 34 43 77 BRIGHAM YOUNG Cougars

Points in the paint-IDAHOST 18,BY32. Points off turnovers-IDAHOST 17,BY15. 2nd chance points-IDAHOST 2,BY20. Fast break points-IDAHOST 2,BY8. Bench points-IDAHOST 27,BY27. Score tied-2 times. Lead changes-2 times.

BYU vs. UNLV – Game #16 (MWC Game #1) 01/16/03 7:06 PM at Marriott Center, BYU PROVO UT

VISITORS: UNLV 11-3, 0-1

4 2 3 0 0 0 0 LEWIS, Jermaine
TURNER, Ernest
PEARSON, Omari
BIGBY, Lamar
PETERS, James
KNOCHE, Jon
TEAM
Totals...... 24 57 6 17 23 24 9 22 31 24 77 11 13 1

Game: 42.1% Game: 35.3% Game: 95.8% 1st Half: 11-30 36.7% 2nd Half: 13-27 48.1% 3-Pt. FG% 1st Half: 1-8 12.5% 2nd Half: 5-9 55.6% F Throw% 1st Half: 10-11 90.9% 2nd Half: 13-13 100%

HOME TEAM: BRIGHAM YOUNG Cougars 12-4, 1-0

tot-fg 3-pt fg fga fg 5 11 4 3 5 0 de tot pf
3 3 0
3 4 5
9 15 4
3 6 3
4 4 4
2 2 1
0 0 2 tp a 21 2 11 0 22 1 20 3 2 7 2 0 3 1 BIGELOW, Mark f JENSEN, Jared f ARAUJO, Rafael c f 3 5 c 10 15 g 7 15 g 1 6 0 0 0 2 HANSEN, Travis NASHIF, Terry SHOFF Jake BOWER Ricky 26 55 6 12 27 33 13 25 38 24 85 15 12 3 7 200

1st Half: 13-28 46.4% 2nd Half: 13-27 48.1% 1st Half: 5-8 62.5% 2nd Half: 1-4 25.0% 2nd Half: 15-21 71.4% Game: 47.3% DEADBALL Game: 50.0% REBOUNDS Game: 81.8% 0 Officials: Scott Thornley, Greg Burks, Randy McCall
Technical fouls: UNLV-None. BRIGHAM YOUNG Cougars-None.

Score by Periods 33 44 77 43 42 85 BRIGHAM YOUNG Cougars

Points in the paint-LV 14,BY24, Points off turnovers-LV 17,BY22. 2nd chance points-LV 10,BY15. Fast break points-LV 7,BY4. Bench points-LV 17,BY9. Score tied-1 time. Lead changes-1 time.

BYU @ SDSU - Game #17 (MWC Game #2)

01-20-03 7:06 PM PST at Cox Arena at Aztec Bowl (San Diego, CA) VISITORS: BRIGHAM YOUNG 13-4/2-0

tot-fg 3-p fg fga fg 8 16 5 tp 21 7 8 14 11 0 4 0 BIGELOW, Mark JENSEN, Jared ARAUJO, Rafael ARAUJO, Rafael c HANSEN, Travis g NASHIF, Terry LEMES, Luiz SHOFF, Jake ROBERTS, Mark BOWER, Ricky WOODBERRY, Kevin HOWARD, Dan TEAM 22 45 10 17 26 34 6 19 25 23 80 14 11 1 10 200

1st Half: 14-27 51.9% 2nd Half: 8-18 44.4% 1st Half: 8-10 80.0% 2nd Half: 2-7 28.6% 1st Half: 5-8 62.5% 2nd Half: 21-26 80.8% Game: 48.9% Game: 58.8% Game: 76.5% 3-Pt. FG% F Throw %

HOME TEAM: SAN DIEGO STATE 11-5/2-1

to blk s min
4 3 1 25
2 1 0 30
3 0 0 34
3 1 0 38
2 0 0 14
0 0 0 6
3 0 0 0 17
1 0 0 9 pf tp 4 1 5 18 3 9 3 25 1 0 1 4 1 6 SANDERS, Aerick f MACKELL, Mike c 23 49 7 16 16 22 13 21 34 26 69 9 19 5 2 200 Totals.....

TOTALFG% 1st Half: 10-19 52.6% 2nd Half: 13-30 43.3% Game: 46.9% DEADBALL 3-Pt. FG% F Throw % 1st Half: 4-7 57.1% 2nd Half: 3-9 33.3% 1st Half: 7-10 70.0% 2nd Half: 9-12 75.0% Game: 43.8% REBOUNDS Game: 72.7% 0,1

Officials: Stanley Reynolds, Lonnie Dixon, Duane Allen Technical fouls: BRIGHAM YOUNG-None. SAN DIEGO STATE-None.

Attendance: 8497 Score by Periods 1st 2nd Total BRIGHAM YOUNG 41 39 80 31 38 69

SAN DIEGO STATE Points in the paint-BY18,SD 20. Points off turnovers-BY31,SD 15. 2nd chance points-BY8,SD 13. Fast break points-BY7,SD 0. Bench points-BY19,SD 16. Score tied-0 times. Lead changes-2 times

BYU vs. Utah — Game #18 (MWC Game #3) 01/25/03 1:00 PM at Brigham Young University VISITORS: University of Utah 14-4, 2-1

fga ft fta of de tot pf 4 3 4 1 2 3 1 4 1 6 4 8 12 4 4 2 3 1 3 4 3 3 0 0 0 1 1 0 fg fga 4 11 5 11 tp 13 12 16 6 JACOBSON, Nick f JOHNSEN, Britton f FROST, Tim DRISDOM, Tim 11 0 0 0 1 0 0 0 1 13 13 1 3 0 0 0 0 0 2 2 0 0 0 2 0 2 1 2 1 0 CATON, Trace JACKSON, Marc CHANEY, Richard MARKSON, Bryant JACKSON, Chris KOFORD, Cameron TEAM Totals.....

 TOTALFG%
 1st Half: 13-25 52.0%
 2nd Half: 12-26 46.2%
 Game: 49.0%
 DEADBALL

 3-Pt. FG%
 1st Half: 5-9 55.0%
 2nd Half: 2-9 22.2%
 Game: 38.9%
 REBOUNDS

 F Throw%
 1st Half: 9-15 60.0%
 2nd Half: 13-17 76.5%
 Game: 68.8%
 0

HOME TEAM: BRIGHAM YOUNG Cougars 13-5, 2-1

3-pt fg 3 0 tot-fg fg fga 6 13 2 2 fga ft fta of de tot pf 8 1 2 0 5 5 3 0 2 2 2 0 0 0 4 2 3 6 5 4 9 4 1 14 15 4 8 12 4 blk s min 1 1 39 0 0 9 0 0 28 3 2 34 0 0 27 0 0 3 0 0 6 tp 16 6 19 21 Player BIGELOW, Mark JENSEN, Jared ARAUJO, Rafael HANSEN, Travis 2 15 8 3 0 1 7 NASHIF, Terry LEMES, Luiz SHOFF, Jake 10 1 29 BOWER, Ricky ALLEN John WOODBERRY, Kevin HOWARD, Dan TEAM

24 51 6 16 21 29 13 20 33 24 75 14 14 4 3 200

Officials: Bill Gracey, Shawn Lehigh, Scott Thornley
Technical fouls: University of Utah-None. BRIGHAM YOUNG Cougars-None.
Attendance: 21412

1st 2nd Total Score by Periods University of Utah BRIGHAM YOUNG Cougars 40 39 79 37 38 75

Points in the paint-UT 26,BY26. Points off turnovers-UT 9,BY15. 2nd chance points-UT 14,BY19. Fast break points-UT 0,BY0. Bench points-UT 28,BY13. Score tied-6 times. Lead changes-8 times.



VIS																			
## 13	Player CHIOTTI, I	David	f	fg 0	fga 0	3-p fg 0	fga 0	ft 0	fta 0	of 0	our de 4	tot 4	pf 3	tp 0	a 0	to 2	bll 1	s 0	m
00 05	WALTERS,	Mark	g	4	9 20	1	3 12	0 14	1 17	2	1	3	4	9 39	1 2	4	0	2	
11	DOUGLAS, TINDALL,	Javin	g	3	8	2	6	0	1	0	0	0	2	8	2	2	0	0	:
12 01	ASHCRAFT BELL, Chao	i, kyan i	g	1 0	5 1	1 0	4 0	0	0	0	4 0	5 0	3 1	3 0	2 0		0 1	0	:
22 24	HART, Jeff WILLIAMS	, Jamaal		1	1	1 0	1	0	0	0	0	0	1	3 0	0	1 0	0	0	
34 42	MONETTE, McCOWAN	Mikal		1	1	0	0	0	0	0	1 2	1 2	0	2	0	0	0	0	
T.	TEAM Totals		ici		48	12	26	14	19	4		4 26		64	7	14		3	2
3-P	TALFG% t. FG% hrow %	1st Ha 1st Ha 1st Ha	lf: 6	0-24 -13	41.7 46.29	% 6	2nd	Hal Ha	f: 9-1 lf: 6-	24 3° 13 4	7.5% 6.2%		Ga Ga	me: me: me:	46.2	% %	DE	EAI)BA
	ME TEAM: I			OL.	ING	Cou	gars						-			,,,			
##	Player			fg	fga		fga			of		tot	pf 3	tp	a		bll		m
52	BIGELOW, JENSEN, Ja	red	f f	7 5	14 8	4 0	8	0 5	0 5	2	3	5 5	1	18 15	4	2	0 1	3 0	
55 02	ARAUJO, R HANSEN, 1	Travis	c g	7	6 11	0 2	0 3	3	2	1	5 2	6 5	1	3 19	2	2	0	1	
10	NASHIF, To LEMES, Lu	erry	g		1 3	0	0	0	0 1	1	2	3	1 2	0	3	1	0	1	
05 12	SHOFF, Jak ROBERTS, 1	e		0	0	0	0	0 2	0 2	0	0 2	0	0	0 2	0		0	0	
14	BOWER, Ri	cky		4	7	4	7	2	2	0	2	2	2	14	3	1	0	0	
15 24	ALLEN, Joh WOODBER	RY, Kev	in	0 2	3	0 1	0 2	0 1	0 1	0 0	2 4	2 4	0 1	0 6	0 2	1	0	0 1	
32	JEPSEN, Ba TEAM			0	0	0	0	0	0	2	0	2	0	0	0	0	0	0	
TO	Totals TALFG%	 1st Ha	lf: 14			11 %			17 lf: 13		27 14.89			80 me:				7 EAL	2 DBA
	t. FG% hrow %	1st Ha 1st Ha	lf: 6	-12	50.09	6	2nd	Ha	lf: 5-! lf: 10	9 55	6%		Ga	me: me:	52.4	%	RE 0	ВО	UN
Tecl	icials: Lonnie hnical fouls:	Univeri	Mik sty o	e G f N	iarra ew N	ntan Aexio	o, Ro co-No	n Ze one.	etche BRIO	r GH/	M.	YOU	NG	Cou	gars	-No	ne.		
Sco	endance: 109 re by Periods	3					2nd	Tot	al										
	iveristy of Ne IGHAM YOU			•		31 39	33	64 80											
Poir 2nd Ben	nts in the pail chance poir nch points-N!	int-NM nts-NM 5 M 5,BY2	8,BY 5. So	'14. core	Fast tied	brea -3 tii	nes.	ints Lead	NM l cha	2,B nge	Y6. s-11	time		Gar	ne	#	÷5))	
Poir 2nd Ben Ben	l chance poir nch points-N!	int-NM nts-NM 5 M 5,BY2 Air F m at Bri	8,BY 5. So Or o	ce n Y	Fast tied	Ga Uni	nes.	ints Lead	NM l cha	2,B nge	Y6. s-11	time		Sar	ne	#	÷5))	
Poir 2nd Ben 02/ VIS	YU vs. A 03/03 8:30 p ITORS: Air F	int-NM nts-NM 5,BY2 M 5,BY2 Air F m at Brig orce Ac	S,BY 5. So ghar ader	Ce n Y ny tot	Fast tied oung 10-9, fga	Ga Uni 1-5 3-p fg	mes.	ints- Lead ty	NM cha	2,B nge	Y6. s-11	time	C C	tp	a	to	ы	s	
Poir 2nd Ben 02/ VIS ## 33 32	YU vs. A 03.03 8:30 p EITORS: Air F Player GERLACH, BELLAIRS,	int-NM nts-NM 5,BY2 Air F m at Bri orce Ac Joel Tom	Sor or of the state of the stat	Ce n Y ny tot fg 1	Fast tied oung 10-9, -fg fga 6	Ga Uni 1-5 3-p fg 1	mes.	ints- Lead ty	NM cha	2,B' nge	Y6. s-11	ds tot 0 2	pf 1 4	tp 3 4	a 1 1	to 1	ЫН 1 1	s s 1	
Point 2nd Ben 02/VIS ## 33 32 10 11	YU VS. A '03/03 8:30 ps STORS: Air F Player GERLACH, BELLAIRS, KUHLE, A. KELLER, Ti	int-NM its-NM 5,BY2 Air F m at Brigorce According Joel Tom J.	8,BY 5. So or ghar ader	Ce n Y ny tot fg 1 1 0 3	Fast tied oung 10-9, -fg fga 6 5 6 10	Ga 3 Uni 1-5 3-p fg 1 0 0 3	mes.	ints- Leac ty ft 0 2 0	NM cha	2,B' nge rel of 0 0 0 0	Y6. s-11 NO oour de 0 2 1 1	time	pf 1 4 3 3 3	tp 3 4 0 9	a 1 1 2 1	to 1 1 0 3	bll- 1 1 0	1 1 2 0	
Poir 2nd Ben 02/ VIS ## 33 32 10	YU VS. / (03/03 8:30 p. ITORS: Air F Player GERLACH, BELLAIRS, KUHLE, A. JENKINS, V	int-NM tts-NM 5,BY2 Air F m at Bri orce Ac Joel Tom J im /ernard	Oroghar ader	Cen Y tot fg 1 1 0 3 0	Fast tied oung 10-9, -fg fga 6 5 6	Ga 3 tin 5 Uni 1-5 3-p fg 1 0 0 3 0	mes. t fga 4 3 3 7 2	ints- Leac ty ft 0 2 0	NM cha	2,B' nge	Y6. s-11 NO oour de 0 2 1	time	pf 1 4 3	tp 3 4 0	a 1 1 2 1 0	to 1 1 0 3 1	bll- 1 1 0	s 1 1 2	
Point 2nd Ben 02/VIS ## 33 32 10 11 22 14 15	I chance points-NN YU vs. A 03/03/03 8:30 ps itTORS: Air F Player GERLACH, BELLAIRS, KUHLE, A, KELLER, Ti JENKINS, V, HOOD, Am HOOD, Am	nit-NM nts-NM of 5,BY2 Air F m at Brigorce Accorder Joel Tom J. joen defined defined forces	Oroghan ader	14. core n Y ny tot fg 1 0 3 0 0 3	Fast tied oung 10-9, -fg fga 6 5 6 10 2 0 7	Ga 3 tin 5 Uni 1-5 3-p 1 0 0 3 0 0	mes. t fga 4 3 3 7 2 0 4	ty ft 0 2 0 0 1 3	fta 2 0 0 0 2 3	2,B nge	Y6. s-11 Oour de 0 2 1 1 1 0 5	ds tot 0 2 1 1 1 0 7	pf 1 4 3 3 1 0 3	tp 3 4 0 9 0	a 1 1 2 1 0 0	to 1 1 0 3 1 0 2	bll- 1 0 0 0 0	1 1 2 0 0 0 1	
Point 2nd Ben 02/VIS ## 33 32 10 11 22 14 15 35 40	I chance points-N! YU VS. / 03/03 8:30 pi ITORS: Air F Player GERLACH, BELLAIRS, KUHLE, A. KELLER, TI JENKINS, N JENKINS, N HOOD, An HOLUM, M PETERSON	Air F m at Brigore Ac Joel Tom J. im /ernard Marcus toine farc J.	Or ghar ader f	14. core OP ny tot fg 1 1 0 3 0 0 3 0 0 0	Fast tied	Ga 3 tin 3 Uni 1-5 3-p 1 0 0 0 0 0	mes. t fga 4 3 3 7 2 0 4 2 2 2	ty ft 0 2 0 0 1 3 0 0	fta 2 2 0 0 0 2 3 1 0	2,B'nge	Y6. s-11 Oour de 0 2 1 1 1 0 5 0 0 0	time ds tot 0 2 1 1 0 7 0 0	pf 1 4 3 3 1 0 3 0 4	tp 3 4 0 9 0 1 9 0	a 1 1 2 1 0 0 1 1 1	to 1 1 0 3 1 0 2 0	bll 1 1 0 0 0 0 0 0 0 0 0 0	s s 1 1 2 0 0 0 1 0 0 0	
Point 2nd Ben 22	YU vs. A 03/03 8:30 pi iTORS: Air F Player GERLACH, BELLAIRS, KUHLE, A. KELLER, Ti JENKINS, V JENKINS, M HOULM, M PETERSON BUCHANA	Air F m at Bri orce Ac Joel Tom J. im /ernard Marcus toine J. j. Air J.	Or ghar ader f	14. core n Y tot fg 1 1 0 3 0 0 3 0	Fast tied	Ga 3 tin 5 Uni 1-5 3-p 1 0 0 0 0 0	mes. t fga 4 3 3 7 2 0 4 2	## ty ft 0 0 0 1 3 0	fta 2 2 0 0 0 2 3 1	2,B'nge	Y6. s-11 Oour de 0 2 1 1 0 5 0 2 1	time ds tot 0 2 1 1 0 7 0 0 2 2 2	pf 1 4 3 3 1 0 3 0	tp 3 4 0 9 0 1 9	a 1 1 2 1 0 0 1 1	to 1 1 0 3 1 0 2	bll 1 1 0 0 0 0 0 0 0 0	1 1 2 0 0 0 1 0	
Point 2nd Ben 22 VIS ## 33 32 10 11 22 14 15 35 40 42	I chance points-NP YU VS. / 03/03 8:30 p. ITTORS: Air F Player GERLACH, BELLARS, KUHLE, A. KELLER, TI JENKINS, V HOOD, Ain HOLUM, M PETERSON BUCHANA	int-NM tts-NM ts-NM ts-N	Or ghar ader f	14. core n Y ny tot fg 1 0 3 0 0 3 0 0 3	Fast tied	Ga 3 tin 5 Uni 1-5 3-p 1 0 0 0 0 0	me versi t fga 4 3 7 2 0 4 2 2	ft 0 2 0 0 1 3 0 0 0 0	fta 2 2 0 0 0 2 3 1 0 0 0	2,B'nge	Y6. s-11 Oour de 0 2 1 1 0 5 0 2 1 2	time ds tot 0 2 1 1 0 7 0 0 2	pf 1 4 3 3 1 0 3 0 4 0 3	tp 3 4 0 9 0 1 9 0 0 0	a 1 1 2 1 0 0 1 1 0 0	to 1 1 0 3 1 0 2 0 1 0	bll- 1 0 0 0 0 0	s s 1 1 2 0 0 0 1 0 0 0 0	(
Point 2nd Ben B' 02/VIS ## 33 32 10 11 22 14 15 35 40 42 45 TO' 3-Pi	YU vs. A 03/03/03/8:30 p. 1TORS: Air F Player GERLACH, KUHLE, A. KUHLE, A. KELLER, TI JENKINS, V. HOOD, AIR PETERSON BUCHANA WELCH, N TEAM	int-NM tts-NM ts-NM ts-N	Oroghan den f c g g g b	14. core Ce n Y ny: tot fg 1 0 3 0 0 3 11 -20:	Fast tied	Gal (Unit 1-5 3-p 1 0 0 0 0 0 1 5	t fga 4 3 3 7 2 0 4 4 2 2 0 6 6 33 2nd 2nd	#ty ft 0 2 0 0 0 1 3 0 0 0 0 6 Hall Hall	fta 2 2 0 0 2 3 1 0 0 0 0	2,B anger rel of 0 0 0 0 0 0 0 1 3 6 6 31 2 18 10	Y6. s-11 NO oour de 0 2 1 1 0 5 0 2 1 2 1 2 15 3.7%	time ds tot 0 2 1 1 0 7 0 0 2 2 5 21	pf 1 4 3 3 1 0 3 0 4 0 3 22 Ga Ga	tp 3 4 0 9 0 1 9 0 0 0 7	a 1 1 2 1 0 0 1 1 0 0 7 21.6	to 1 1 0 3 1 0 2 0 1 0 0 9	bili 1 1 0 0 0 0 0 0 0 0 0 2 DH	s s 1 1 2 0 0 0 1 0 0 0 2	2 DB/
Point 2nd Ben 22	I chance points-NY VS. J 03/03 8:30 p. Player GERLACH, BELLAIRS, KUHLE, A. KELLER, TI JENKINS, N HOUD, An HOUD, An HOUD, An TOTAL TOTAL TOTAL TOTAL TOTAL TOTAL ME TOTAL ME TOTAL TOTAL TOTAL ME ME TOTAL TOTAL TOTAL TOTAL ME ME TOTAL TOTAL TOTAL ME ME TOTAL TOTAL TOTAL ME ME TOTAL TOTAL	int-NM ts-NM 1 M 5,BY2 Air F m at Bri, Tom J. Im Vernard Marcus toine fare I, David NN, Cale ick Ist Ha Ist Ha	Or Ogharader f c g g g b	14. core Ce n Y ny: tot fg 1 0 3 0 0 3 11 -20: 15: 3 0 COU	Fast tied ounge 10-9, -fg fga 6 5 6 10 2 0 7 2 2 1 10 51 20.0% ING -fg	Gal 3 Unii 1-5 3-p fg 0 0 0 0 0 1 5	mes. t fga 4 3 7 2 0 4 2 2 0 6 33 2nd 2nd gars	ft 0 2 0 0 0 0 0 6 Hall Hall Hall	fta 2 2 0 0 0 2 3 1 0 0 0 10 lf: 7-3 lf: 6-3 4-1	2,B inge	Y6. s-11 NO oour de 0 2 1 1 0 5 0 0 2 1 2 15 2 15 2 2 7%	time ds tot 0 2 1 1 1 0 7 7 0 0 2 2 5 21 1	pf 1 4 3 3 1 0 3 0 4 0 3 22 Ga Ga Ga	tp 3 4 0 9 0 1 9 0 0 7 33 me: me:	a 1 1 2 1 0 0 1 1 1 0 0 7 21.6 60.0	to 1 1 0 3 1 0 2 0 1 0 0 9	bll 1 1 0 0 0 0 0 0 0 0 0 2 DF RE 0	1 1 2 0 0 0 1 0 0 2 7 EAI	2 OB/ UN
Point 2nd Ben 2	I chance points-N2 YU VS. / 103/03 8:30 pt 103/03 8:30 pt 103/03 8:30 pt 104/03 8:30 pt 105/03	int-NM its-NM it	Oroghamader f c g g g b lf: 4- lf: 2- lf: 0- M Y	14. core Cen Y ny tot fg 1 0 3 0 0 0 3 11 20: 15 13 0. OUt fg 2 2	Fast tied	Gal 3 Unii 1-5 3-p fg 0 0 0 0 0 1 5	mes. t fga 4 3 7 2 0 4 2 2 0 6 33 2nd 2nd gars	ft 0 2 0 0 0 0 0 6 Hall Hall Hall	fta 2 2 0 0 0 2 3 1 0 0 0 10 lf: 7-: lf: 3-: lf: 6-:	2,B inge	Y6. s-11 NO oour de 0 2 1 1 0 5 0 0 2 1 2 15 2 15 2 2 7%	time ds tot 0 2 1 1 1 0 7 0 0 2 2 5 21	pf 1 4 3 3 1 0 3 0 4 0 3 22 Ga Ga Ga	tp 3 4 0 9 0 1 9 0 0 0 7 33 me:	a 1 1 2 1 0 0 1 1 0 0 7 21.6	to 1 1 0 3 1 0 2 0 1 0 0 9 % % %	bill 1 1 0 0 0 0 0 0 0 0 0 2 DF RE	1 1 2 0 0 0 1 0 0 2 7 EAI	2 OB. UN
Point 2nd Ben 2	I chance poir ch points-N2 YU vs. / 03/03/03/83/03/03/03/03/03/03/03/03/03/03/03/03/03	int-NM its-NM it	Oroghamader f c g g g b lf: 4- lf: 2- lf: 0- M Y	14. core Ce n Y ny tot fg 1 0 3 0 0 3 11 20: 15: 3 0 tot fg 2 4	Fast tied oung 10-9, -fg fga 6 5 6 10 2 0 7 2 2 1 10 51 20.0% ING -fg fga 6 9	Gall 1-5 3-p fg 1 0 0 0 0 0 1 5 66 66 Cou; 3-p fg 2 0	mes. mes. fraction in the property of the pr	## ty ft 0 2 0 0 0 1 3 0 0 0 0 6 Hall Hall Hall Hall 15-5, ft 0 1	fta 2 2 0 0 0 2 3 1 0 0 0 10 lf: 7: 3: lf: 6:-1 fta 0 4	2,B inge	Y6. s-11 NO oour de 0 2 1 1 0 0 2 1 2 1 2 15 2.6% 3.7% de 5 9	time ds tot 0 2 1 1 0 7 0 0 2 2 5 21 dds tot 7 12	pf 1 4 3 3 1 0 3 0 4 0 3 22 Gaa Gaa Ga	tp 3 4 0 9 0 1 9 0 0 7 7 33 me: me: tp 6 9	a 1 1 2 1 0 0 1 1 1 0 0 7 21.6 60.0	to 1 1 0 3 1 0 2 0 1 0 0 9 % % % to 2 2	bll 1 1 0 0 0 0 0 0 0 0 0 0 0 0 0 0 0 0 0	S 1 1 2 0 0 0 1 0 0 0 2 7 7 EAI (BO)	2 OB/ UN
Poil 2nd Ben 2	I chance points-N2 YU VS. / 103/03 8:30 pt 103/03 8:30 pt 103/03 8:30 pt 104/03 8:30 pt 105/03	int-NM its-NM it	OFO gharader f c g g g b	14. core CC n Y ny tot fg 1 1 0 3 0 0 0 3 11 20 : 15 : 3 0. (OLt tot fg 2 4 6 0 0 0 0 0 0 0 0 0 0 0 0 0 0 0 0 0 0	Fast tied — loung 10-9, -fg fga 6 5 6 10 2 0 7 2 2 1 10 51 20.0% ING -fg fga 6 9 8 0	Galling Gallin	mes. t fga 4 3 3 7 2 0 4 2 2 2 0 6 33 2nd 2nd 2nd 2nd 3 0 2 0 2 0 0 2 0 0 2 0 0 0 0 0 0 0 0 0	ty ft 0 2 0 0 0 0 6 Hall Hall Hall Hall Hall 15-5,	France 1	2,B nge rel of 0 0 0 0 0 0 0 1 3 6 31 2 18 10 7 85. rel of 2 3 1 0	Y6. s-11 NO oour de 0 2 1 1 1 0 5 0 0 2 1 2 15 2.6% 3.7% de 5 9 4 3	time tot 0 2 1 1 1 0 7 0 0 2 2 5 21 1 1 2 5 3	pf 1 4 3 3 1 0 3 0 4 0 3 22 Ga Ga Ga Ga 1	tp 3 4 0 9 0 1 9 0 0 0 7 33 me: me: tp 6 9 16 0	a 1 1 2 1 0 0 1 1 1 0 0 0 7 21.6 60.0	to 1 1 0 3 1 0 2 0 1 0 0 9 % % % to 2 2 3 0	bili 1 0 0 0 0 0 0 0 0 0 0 0 0 0 0 0 0 0 0	S 1 1 2 0 0 0 1 0 0 0 2 7 7 EAI (BO) 1 0 0 1 0 0 1 0 0 0 1 0 0 0 0 0 0 0 0	2 DB/ UN m
Poil 2nd Ben B' 02/S ## 33 32 10 11 22 14 15 340 442 45 TO' 3-Pi HO ## 03 550 210 114 04	I chance poir ch points-N2 YU VS. J 03/03 8:30 pt 103/03 8:30 pt 107/03 pt 107/0	int-NM sts-NM st	Oroghamader f c g g g b lf: 4- lf: 2- lf: 0- M Y	14. core Ce n Y tot fg 1 1 0 3 0 0 0 3 11 20 : 15 13 0. OUt tot fg 2 4 6 0 2 2	Fast tied	Gai United States of the control of	mes. frequency in the second	ty ft 0 2 0 0 0 0 6 Hall Hall Hall 15-5, ft 0 1 2 0 0 2	fta 2 2 0 0 2 3 1 0 0 0 10 fts 7-1 fts 3-1 ft 6 4 1 1 fta 0 4 3 0 0 2	2,B inge	Y6. s-11 NO oour de 0 2 1 1 1 0 5 0 0 2 1 2 15 2.6% 3.7% de 5 9 4	time to	pf 1 4 3 3 1 0 3 0 4 0 3 22 Ga Ga Ga Ga	tp 3 4 0 9 0 1 9 0 0 0 7 33 me: me: tp 6 9 16 0 5 7	a 1 1 2 1 0 0 1 1 1 0 0 0 7 21.6 60.0 1 4 5 1	to 1 1 0 3 1 0 2 0 1 0 0 9 %%% to 2 2 3 0 3 0	bili 1 0 0 0 0 0 0 0 0 0 0 0 0 0 1 1 0 0 0 1	S 1 1 2 0 0 0 0 1 0 0 0 2 7 EAI BO 0 0 0 0 0 0 0 0 0 0 0 0 0 0 0 0 0 0	2 OB/ UN
Point 2nd Ben 202/VIS ## 33 32 10 11 22 14 15 35 40 42 45 TO 55 02 10 14 04 05	I chance poir ch points-NY VU VS. J VOS. J	int-NM ts-NM vs. SBY2 Air F m at Bri, Torce Ac Joel Tom J. Imperment J. St. Hallst Ha	OFO gharader f c g g g b	14. core Ce n Y tot fg 1 1 0 3 0 0 0 3 11 20 : 15 13 0. OUt fg 2 4 6 0 2	Fast tied — loung, 1-fg 6 5 6 10 2 0 7 2 2 1 10 51 20.0% ING 6 9 8 0 4	Gallia Ga	mes. t fga 4 3 7 2 0 4 2 2 2 0 6 33 2 nd 2	ty ft 0 2 0 0 0 1 3 0 0 0 0 6 Hall Hall 15-5, ft 0 1 2 0 0	NM I cha 2 2 0 0 0 2 3 1 0 0 0 10 If: 7-: If: 3-: If: 6-: 4-1	2,B inge	Y6. s-11 NO oour de 0 2 1 1 0 5 0 0 2 1 2 15 0 0 4 3 4	time ds tot 0 2 1 1 1 0 7 0 0 2 2 5 21 1 1 2 5 3 3 5	pf 1 4 3 3 1 0 3 0 4 0 3 22 Ga Ga Ga Ff 0 2 2 1 1	tp 3 4 0 9 0 1 9 0 0 7 7 33 me: me: tp 6 9 16 0 5	a 1 1 2 1 0 0 1 1 1 0 0 0 7 21.6 60.0	to 1 1 0 3 1 0 2 0 1 0 0 9 %%% to 2 2 3 0 3 0	bll 1 1 0 0 0 0 0 0 0 0 0 0 0 0 0 0 0 0 0	S 1 1 2 0 0 0 1 0 0 0 2 7 7 EAI (BO) 1 0 0 0 0 0 0 0 0 0 0 0 0 0 0 0 0 0 0	2 DB/ UN m
Point 2nd Bern 2nd Bern 2nd Bern 2nd Bern 2nd Bern 2nd 2nd 2nd 2nd 2nd 2nd 2nd 2nd 2nd 2n	I chance poir ch points-NY VU VS. J 03/03 x3.0 x3.0 p 1170RS. Air F Player GERLACH, BELLAURS, KUHLE, A. KELLER, TI JENKINS, V JENKINS, V HOLOU, An HOLUM, M PETERSON BUCHANA WELCH, N TEAM TALPG% L FC% hrow % ME TEAM: F Player BIGELOW, ARAUJO, R HANSEN, 'NASHIF, Tı BOWER, RI LEMES, Lui SHOFF, Jak ROBERTS, LAI KROBERTS, LAI LEMES, LUI SHOFF, Jak ROBERTS, ALLEN, JOH ALLEN, JOH LEMES, LUI SHOFF, JAK ROBERTS, LAI LEMES, LUI SHOFF, JAK LUI LUI LUI LUI LUI LUI LUI LU	int-NM ts-NM vs. SBY2 AIF F m at Brit orce Ac Control of the Marcus Linux Control of	OFO ghainader f c g g g b	14. core 14. core 15. core 16. core 17. core 18. core 19. co	Fast tied — 1019,	Gallonia 3 o o o o o o o o o o o o o o o o o o	me versi t fga 4 3 3 7 2 0 4 2 2 0 6 33 2 nd 3 0 2 1 1 0 3	ty ft 0 2 0 0 0 0 0 6 Hall Hall Hall 15-5, ft 0 1 2 0 0 2 1 4 0	fta 2 2 0 0 0 2 3 1 0 0 0 10 ftf: 7-1 fta 0 4 3 0 0 2 2 6 0 0	2,B inge	Y6. s-11 No our de 0 2 1 1 1 0 5 0 0 2 1 2 15 2.6% 7% de 5 9 4 3 4 1 1 1 2 3	time ds tot 0 2 1 1 1 0 7 7 0 0 2 2 2 5 2 1 1 2 5 3 3 5 1 3 3 3 3 3	pf 1 4 3 3 1 0 3 0 4 0 3 22 Gaa Gaa Gaa pf 0 2 2 1 1 0 1 2 0	tp 3 4 0 9 0 0 0 7 33 me: me: tp 6 9 16 0 5 7 3 6 3	a 1 1 2 1 0 0 0 1 1 1 0 0 0 7 21.6 60.0 1 4 5 1 0 0 0 0	to 1 1 0 3 1 0 2 0 1 0 0 9 % % % to 2 2 3 0 3 0 1 1 0 0	bili 1 0 0 0 0 0 0 0 0 0 0 0 0 0 1 1 0 0 0 1 0	3 S 1 1 2 0 0 0 0 1 0 0 0 0 0 0 0 0 0 0 0 0	2 DB/ UN m
Point	I chance poir ch points-NY VU vs. J 03/03 x3 x30 p. 103/03 x30 p. 1170RS. Air F Player GERLACH, BELLAURS, KUHLE, A. KELLER, TI JENKINS, V JENKINS, V HOLOU, AN WELCH, N TEAM WELCH, N TEAM TOtals	int-NM hts-NM ths-NM th	OFO ghainader f c g g g b	CC Y 14 CONTROL OF THE CONTROL OF TH	Fast tied — 10-01-16	Gall 1-5 3-pfg 1 0 0 3 0 0 0 0 0 1 5 66 Cou; 2 0 2 0 1 1 0 0 1 1 0	me versi t fga 4 3 3 7 2 0 4 2 2 0 6 3 3 2 nd	ty ft 0 2 0 0 0 0 6 Hall Hall Hall Hall 15-5, ft 0 1 2 0 0 1 0 0 0 1 0 0 0 0 0 0 0 0 0 0	fta 2 2 0 0 0 2 3 1 0 0 0 10 ft 7 -: ft a 0 4 3 0 0 2 2 6 0 0 2 0 2 0 0 0 0 0 0 0 0 0 0	2,B inge rel of 0 0 0 0 0 0 2 0 0 0 1 3 6 10 7 85. rel of 2 3 1 0 0 2 1 0 0 1	Y6. s-11 Oour de 0 2 1 1 0 5 0 0 2 1 2 15 3.7% Oour de 5 9 4 3 4 1 1 2 3 6 0 0 0 0 0 0 0 0 0 0 0 0 0 0 0 0 0 0	time dds tot 0 2 1 1 1 0 7 0 0 0 2 2 5 2 1 1 3 3 3 5 1 3 3 3 6 1	pf 1 4 3 3 1 0 3 0 4 0 3 22 Gaa Gaa Gaa pf 0 2 2 1 1 0 0 1 2 0 0 0 1	tp 3 4 0 9 0 1 9 0 0 0 7 33 me: me: tp 6 9 16 0 5 7 3 6 3 4 2	a 1 1 2 1 0 0 0 1 1 0 0 0 7 21.6 60.0 0 1 4 5 1 0 0 0 0 3 0	to 1 1 0 2 0 1 0 0 9 % % % to 2 2 3 0 3 0 1 1 1 0 1 1	bll 1 1 0 0 0 0 0 0 0 0 0 1 1 0 0 0 0 0 0	S S 1 1 2 0 0 0 0 1 0 0 0 0 0 0 0 0 0 0 0 0	2 DB/ UN m
Point	I chance poir ch points-NY VU VS. J 03/03 8:30 p. Player GERLACH, BELLAIRS, KUHLE, A. KELLER, TI JENKINS, V JENKINS, V BUCHANA WELCH, N TEAM TOtals	int-NM hts-NM ths-NM th	OFO ghair for gggg b	14. core CC n Y tot fg 1 1 0 3 0 0 0 3 11 20 : 15 3 0. COU tot fg 2 4 6 0 2 2 1 1 1 1	Fast tied — (19 10 10 19	Gallonia 3-pg 1 0 0 0 0 0 1 5 66 Coup fg 2 0 2 0 1 1 0 0 1 1	me versi t fga 4 3 3 7 2 0 6 3 2 1 1 0 2 1 1 0 2 1 1 0 2 1 1 1 0 2 1 1 1 1	ty ft 0 2 0 0 0 1 3 0 0 0 0 6 Hall Hall Hall Hall Hall 15-5, ft 0 1 2 0 0 2 1 4 0 1	fta 2 2 0 0 0 2 3 1 0 0 0 10 lf: 7 -: lf: 6 -: l	2,B nge	Y6. s-11 NO oour de 0 2 1 1 0 5 0 0 2 1 2 15 2.6% 3.7% de 5 9 4 3 4 1 1 2 3 6	time ds tot 0 2 1 1 1 0 7 0 0 0 2 2 5 5 2 1 3 3 3 6 6 1 0 0 0	pf 1 4 3 3 1 0 3 0 4 0 3 22 Gaa Gaa Gaa pf 0 2 2 1 1 0 1 2 0 0	tp 3 4 0 9 0 0 0 7 33 me: me: tp 6 9 16 0 5 7 3 6 3 4	a 1 1 2 1 0 0 0 1 1 0 0 0 7 21.6 60.0 1 4 5 1 0 0 0 3	to 1 1 0 3 1 0 2 0 1 0 0 9 % % % to 2 2 3 0 3 0 1 1 0 1	bll 1 1 0 0 0 0 0 0 0 0 0 0 1 1 0 0 0 0 0	S S 1 1 2 0 0 0 0 1 0 0 0 0 0 0 0 0 0 0 0 0	2 DB/ UN
Point	I chance poin cho points-NY YU VS. J 03/03 8:30 p 103/03 8:30 p 107/03 8:30 p	int-NM sts-NM 1 M 5,8Y2 Air Fr m at Brit Orore Ac Joel Joel Joel Joel Joel Joel Joel Joe	OFO ghair for gggg b	14. COP 14. CO	Fast tied — 100 mg 10-9, -fg fg 6 5 6 10 2 0 7 2 2 1 10 51 20.3% ING -fg fg 6 9 8 0 4 4 2 2 4 3 1 1	Galling Coupper Couppe	me versi t fga 4 3 3 7 2 0 4 2 2 2 0 6 3 3 2 0 2 1 1 1 1 0 2 1 1 1 1 0 2 1 1 1 1 1	ty ft 0 2 0 0 0 0 0 6 Hall Hall Hall 15-5, ft 0 1 2 0 0 0 4	NM l cha l c	2,B nge	Y6. s-111 NO our de 0 2 1 1 1 0 5 0 0 2 1 2 15 3.7% 7% de 5 9 4 3 4 1 1 1 2 3 6 0 0 0 0	time ds tot 0 2 1 1 1 0 7 7 0 0 2 2 2 5 2 1 1 3 3 3 6 1 0 0 6 6	pf 1 4 3 3 1 0 3 0 4 0 3 22 Gaa Gaa Gaa pf 0 2 2 1 1 0 0 1 1 2 0 0 0 1 1	tp 3 4 0 9 0 0 0 7 7 33 me: me: tp 6 9 16 0 5 7 3 6 3 4 2 2 0 4	a 1 1 2 1 0 0 0 1 1 1 0 0 0 0 7 21.6 60.0 0 1 4 5 1 0 0 0 0 3 0 0 0 0 0 0 0	to 1 1 0 3 1 0 2 0 1 0 0 9 %%% to 2 2 3 0 3 0 1 1 0 0 1 1 1 1	bll 1 1 0 0 0 0 0 0 0 0 0 1 1 0 0 0 0 0 0	S 1 1 2 0 0 0 0 1 0 0 0 0 0 0 0 0 0 0 0 0	2 DB/ UN
Point Ben B'	I chance poin cho points-NY YU VS. J 03/03 8:30 p itrors: Air F Player GERLACH, GERLACH, GERLACH, HOLUM, HOLUM, HOLUM, HOLUM, TEAM TEAM: TALFG% L FG% L FG% ARAUIO, R HANSEN, NASHIP, TI BOWER, RI LEWES, LI LEWES, LI SHOPF, Jak ROBERTS, ALLEN, Job WOODBEER, LEWS, JENNEN, JENNEN, JENNEN, JENNEN, JENNEN, JENNEN, JENNEN, JENNE	int-NM sts-NM 1 M 5,8Y2 Air Fr m at Brit Orore Ac Joel Joel Joel Joel Joel Joel Joel Joe	Orrivation of the state of the	CC Y Y toto fg 1 1 1 0 0 0 3 3 0 0 0 0 2 1 1 -1 -2 4 7 7 7 .	Fast tied — (g. 1945) 195 19	Galia -3 tir Galia -3 tir Galia -3 tir Galia -3 -5 tir Galia -5 -7 tir Galia -	me versi t fga 4 3 3 7 2 0 4 2 2 2 0 6 3 3 2 nd 2 2 2 1 1 0 3 2 0 0 0 1 1 1 2 2 0 0 0 1	## ty ty ft 0 2 2 0 0 0 0 1 3 3 0 0 0 0 0 6 6 Hala Hal Hal 1 2 2 1 4 4 0 0 1 1 0 0 0 4 4 15 Hala Hal	fta 2 2 0 0 0 2 3 1 0 0 0 10 1ft 7 -: 1ft 3 0 4 3 0 0 2 2 2 6 0 2 2 0 0 4 2 3	2,B speech Control Con	Y6. s-111 VVIV VIV VIV VIV VIV VIV VIV	time ds tot 0 2 1 1 1 0 7 7 0 0 2 2 5 2 1 1 3 3 3 6 1 1 0 0 0 6 5 5 5 6	pf 1 4 3 3 1 0 3 0 4 0 3 3 22 GaaGa Ga Pf 0 2 2 1 1 0 0 1 1 2 0 0 0 1 1 4 15 GaaGa	tp 3 4 0 9 0 0 0 7 7 33 me: me: tp 6 9 16 0 5 7 3 6 3 4 2 2 0 4	a 1 1 2 1 0 0 0 1 1 0 0 0 7 7 21.6 60.0 0 1 4 5 1 0 0 0 0 3 0 0 0 0 1 6 46.7 57.1	to 1 1 0 3 1 0 2 0 1 0 0 9 %%% to 2 2 3 0 3 0 1 1 1 1 1 1 1 1 6 %%	bili 1 0 0 0 0 0 0 0 0 0 0 0 0 0 0 0 0 0 0	7 SAI 1 1 2 2 0 0 0 0 0 0 0 0 0 0 0 0 0 0 0 0	2 2 2 BBA
Point	I chance points-NY YU VS. J 03/03 8:30 p istrors: Air F Player GERLACH, BELLAIRS, KUHLE, A. KUHLE, A. HOOLD, An HOLUM, M PETERSON BUCHANNS, V IERKINS, V IERKINS, V BUCHANNS, V TEAM TEAM: F TALPG% L FC% ARAULO, R HANSEN, J TALPGW RAULO, R HANSEN, J TALLEN, bid WOODBER JENSEN, Ba HOWARD, JENSEN, Ba TEAM TEAM TOTAL TALIEN, bid TOTAL TO	int-NM uts-NM ut	Orricor f c g g g g b b f c g g g g	14. Ore CCC The state of the st	Fast tied — ignormal figure for the	brea 5 3 th brea 5 4 5 5 5 5 5 5 5 5 5 5 5 5 5 5 5 5 5	me versi t fga 4 3 3 7 2 0 4 4 2 2 0 6 6 33 2 nd 2	## ty ty ft 0 2 2 0 0 0 0 1 1 3 3 0 0 0 0 6 6 Hal Hal Hal 15-5, ft 0 0 0 2 2 1 4 0 0 0 4 15 Hal Hal Hal incredy	NM I cha l c	2,B nge	Y6. s-11 IVI VI VI VI VI VI VI VI VI	time dds tot 0 2 2 5 1 1 1 1 1 1 0 0 7 7 0 0 0 2 2 2 5 21 21 5 5 3 3 3 3 6 6 1 0 0 0 6 6 5 5 5 5 5 5 5 5 5 5 5 5 5 5 5	pf 1 4 3 3 3 3 1 1 0 0 3 3 3 0 4 4 0 0 3 3 22 2 2 1 1 1 0 0 0 1 1 1 1 4 4 1 15 Ga	tp 3 4 0 9 0 1 9 0 0 0 7 33 me: me: tp 6 9 16 0 5 7 3 6 3 4 2 0 4 65 me: me:	a 1 1 1 2 2 1 0 0 0 1 1 1 0 0 0 0 7 7 21.6.60.0 0 0 1 1 4 4 5 5 1 1 0 0 0 0 0 0 0 0 0 1 6 65.2	to 1 1 0 3 1 0 2 0 1 0 0 9 %%% to 2 2 3 0 3 0 1 1 1 1 1 1 1 1 6 %%	bili 1 0 0 0 0 0 0 0 0 0 0 0 0 1 1 0 0 0 0	7 CAIL 1 1 2 2 0 0 0 0 0 1 1 0 0 0 0 0 0 0 0 0	2 2 2 BBA
Point	I chance poir ch points-NY VU VS. J 03/03 8-30 p itrors. Air p Player GERIACH, BELLARIS, KUHLE, A. KELLER, TI JENKINS, V HOOD, An HOLUM, M PETERSON BUCHANA WELCH, N TEAM Totals	int-NM uts-NM ut	Orricor f c g g g g b b f c g g g g	14. Ore CCC The state of the st	Fast tied — ignormal figure for the	brea brea brea brea brea brea brea brea	mee wersi t fga 4 3 3 7 2 0 4 2 2 2 0 6 6 3 3 2 ndd 2	#tyy ft 0 0 2 2 1 4 0 0 1 15 Halal H	NM I cha character of the character of t	2,B nge	Y6. s-11 IVI VI VI VI VI VI VI VI VI	time dds tot 0 2 2 5 1 1 1 1 1 1 0 0 7 7 0 0 0 2 2 2 5 21 21 5 5 3 3 3 3 6 6 1 0 0 0 6 6 5 5 5 5 5 5 5 5 5 5 5 5 5 5 5	pf 1 4 3 3 3 3 1 1 0 0 3 3 3 0 4 4 0 0 3 3 22 2 2 1 1 1 0 0 0 1 1 1 1 4 4 1 15 Ga	tp 3 4 0 9 0 1 9 0 0 0 7 33 me: me: tp 6 9 16 0 5 7 3 6 3 4 2 0 4 65 me: me:	a 1 1 1 2 2 1 0 0 0 1 1 1 0 0 0 0 7 7 21.6.60.0 0 0 1 1 4 4 5 5 1 1 0 0 0 0 0 0 0 0 0 1 6 65.2	to 1 1 0 3 1 0 2 0 1 0 0 9 %%% to 2 2 3 0 3 0 1 1 1 1 1 1 1 1 6 %%	bili 1 0 0 0 0 0 0 0 0 0 0 0 0 1 1 0 0 0 0	7 CAIL 1 1 2 2 0 0 0 0 0 1 1 0 0 0 0 0 0 0 0 0	2 2 2 BBA

DVII @ Marming Come #21 (MMAC Come #4)												
BYU @ Wyoming — Game #21 (MWC Game #6) 2-8-03 1:07 pm at Arena Auditorium, Laramie, Wyoming VISITORS: Brigham Young 16-5 (5-1 MWC)												
tot-fg	$ \begin{array}{cccccccccccccccccccccccccccccccccccc$	$\begin{array}{cccccccccccccccccccccccccccccccccccc$										
TOTALFG% 1st Half: 13-33 39. 3-Pt. FG% 1st Half: 5-11 45.5 F Throw % 1st Half: 4-6 66.79	6% 2nd Half: 1-3 33.3%	Game: 45.2% DEADBALL Game: 42.9% REBOUNDS Game: 75.0% 2										
HOME TEAM: Wyoming 16-5 (4-2 to the state of	t-fg 3-pt rebo a fg fga ft fta of de tot 1 2 0 0 1 1 2 0 0 3 4 0 2 2 0 0 6 6 4 8 12	pounds pf tp a to blk s min 3 5 3 0 0 0 24 0 3 0 1 0 0 15 2 2 20 1 0 1 0 37 3 19 2 6 0 1 39										
03 STRAIGHT, Jay g 2 10 3 DUNN, Alex 1 1 3 23 ADAMS, David 2 5 24 MCMILLIAN, Chris 0 0 31 CORREA, Mory 0 0 32 WILDENBORG, Ryan 0 0	$\begin{array}{cccccccccccccccccccccccccccccccccccc$	$\begin{array}{cccccccccccccccccccccccccccccccccccc$										
Totals	3% 2nd Half: 11-25 44.0% % 2nd Half: 3-7 42.9%	17 66 11 13 3 6 200 Game: 38.3% DEADBALL Game: 42.9% REBOUNDS Game: 80.0% 3										
Officials: Jim Stupin, Jim Danner at Technical fouls: Brigham Young-Ne Attendance: 15418 Score by Periods Brigham Young Wyoming	nd Greg Burks one. Wyoming-None. 1st 2nd Total 35 39 74 28 38 66											
Points in the paint-BY20,WY14. Po 2nd chance points-BY17,WY10. Fa Bench points-BY9,WY 11. Score tie	st break points-BY0,WY0.											
BYU @ Colorado St. 2-10-03 7:00 p.m. at Fort Collins, Co VISITORS: Brigham Young 17-5 (6-	olo. (Moby Arena) 1 MWC)	VIVVC Game #7)										
## Player tol-fig 03 BIGELOW.mark f 5 03 BIGELOW.mark f 5 03 BIGELOW.mark f 5 03 BIGELOW.mark f 5 04 LEMEN.Jared f 2 02 HANSEN, Travis g 9 04 LEMES, Luiz 05 SHOFF, Jake 1 10 NASHIF, Terry 1 12 ROBERTS.Marc 0 14 BOWER, Ricky 0 12 BOWER, Ricky 0 13 JEPSEN, Bart 0 14 HOWARD, Daniel 1 1TEAM 1 1TEAM 1 1TEAM 1 1 TEAM 1 1 TOTALS	$ \begin{array}{cccccccccccccccccccccccccccccccccccc$	$\begin{array}{cccccccccccccccccccccccccccccccccccc$										
TOTALFG% 1st Half: 12-31 38 3-Pt. FG% 1st Half: 4-11 36.4 F Throw % 1st Half: 5-5 1009	4% 2nd Half: 4-8 50.0%	Game: 46.3% DEADBALL Game: 42.1% REBOUNDS Game: 90.5% 2										
## Player 5	3-pt rebounds a fg fga ft fta of de tot a fg fga fg	pf tp a to blk s min 3 2 0 2 0 0 0 222 1 9 1 1 23 3 16 2 4 1 1 0 38 2 18 1 1 2 1 2 1 2 1 2 1 2 1 2 1 2 1 2										
TOTALFG% 1st Half: 13-20 65 3-Pt. FG% 1st Half: 3-3 100% F Throw % 1st Half: 4-7 57.19	2nd Half: 3-9 33.3% 2nd Half: 14-20 70.0%	Game: 50.0% DEADBALL Game: 50.0% REBOUNDS Game: 66.7% 3										
Officials: Bill Gracey, Bob Staffen, I Technical fouls: Brigham Young-No Attendance: 5744 Score by Periods 1s												

Points in the paint-BY22,CS 32. Points off turnovers-BY21,CS 13. 2nd chance points-BY14,CS 7. Fast break points-BY8,CS 0. Bench points-BY6,CS 16. Score tied-4 times. Lead changes-4 times.

BYU @ UN 02/14/03 7:30 PM at	Thom	as &	Gar Mac	ne ck Ce	#;	23 Las	(N Veg	/IV	VC Nev.	G	am	ne -	#8	8)			
VISITORS: BYU 17-6,	6-2 M																
			-fg	3-p					our								
## Player			fga		fga					tot			a				min
03 BIĞELOW, Mark		1	14		6	2	2	3	3	6	3	4	5	4	1	1	36
52 JENSEN, Jared	f	5	9	0	0	2	3		2	6	3		0	0	0	0	32
55 ARAUJO, Rafael			3		0	2		3			3		0	5	0	0	23
02 HANSEN, Travi	g	6	15	1	5	5	6	3	2	5	3	18	3	4	1	1	39
24 WOODBERRY, K	eving	3	8	3	5	0	1	0	3	3	2	9	1	5	1	1	29
04 LEMES, Luiz			1	0	1	0	0	0	0	0	0	0	0	0	0	0	2
05 SHOFE lake		0	1	0	0	0	0	1	4	5	1	0	1	0	0	1	17
10 NASHIF, Terry		Õ	0	0	ō	0	0	ō	2	2	2	0	3	3	Õ	0	13
14 BOWER, Ricky		n	2	0	2	0	0	0	0	0	1	0	0	1	0	0	4
15 ALLEN, John		2			ĩ	0	Õ	2	2	4	i	5	0	Ô	0	0	5
TEAM		-	-	•	•	٠		ĩ	5	6	•	3	۰	1		U	3
Totals		19	55	5	20	11	15	•		47	19	54	13		3	4	200
TOTALFG% 1st	Half: 1	1_90	37 0	196	9nd	Hal	f: 8-	26.30	1 8%		Ca	me:	34.5	0/.	DE	ΔΓ	BALL.
	Half: 3						lf: 2-					me:					UNDS
	riaii. 3 Half: 2						lf: 9-					me:			2	ьо	UNDS
r miow /o ist	ian. a	-3 0	0.1 /0		LIIU	1114	n. 3-	12 1.	J.U /C		Ga	me.	13.3	/0	2		
HOME TEAM: UNLY	15-7,		MW -fg	С 3-р	t			rel	our	ıds							
## Player		fg	fga	fg		ft	fta	of	de	tot	pf	tp	a	to	blk	s	min
10 JOHNSON, Dalr	on f	6		1	2	6	7	2	2	4	ŝ	19	2	3	0	0	37
34 PETERS, James	f	2	7	0	0	1	2	2	1	3	4	5	1	2	0	3	36
55 EDWARDS, JK	С	4	7		0	1	3	3	7	10	5	9	2	2	2	3	26
03 BANKS Marcus	σ	6	14	2	5	5	7	0	2	2	1	19	5	2	1	3	40
03 BANKS, Marcus 05 LEWIS, Jermaine	g	2	11	0	6	0	Ò		5		1	4	0		0		38
01 HUNTER, Deme	trius	0	2	0	2	0	0			0	0	0	0	0	Õ	0	7
12 TURNER, Ernest				1			0	0	0	0	0	3	0	0	0	0	2
14 PEARSON, Oma			î		Ô		1	2		4	ñ	2	1	0	ñ	n	14
24 BIGBY, Lamar		0			0	0	0	õ	0	0	0	0	0	0	0	0	0+
TEAM		٠		U			v	1	2	3		v	٠	1		٠	01
Totals		22	55	4	16	13	20		21		16	61	11	12	3	11	200
TOTALEG% 1st	Half: 1	0-2	1417	7%	2nd	Hal	f: 12	-31 1	R 79	%	Ga	me:	40 P	%	DF	ΔD	BALL.
	Half: 2						lf: 2-1					me:					UNDS
	Half: 5						II. 2-6					me:			0	ьо	UNDS
r milow 70 ISt	11411;	,-o U	L.J 70	,	4110	пd	11. 0-	16 01	J. 170		Gä	me:	03.0	/0	U		
Officials: Scott Thorn Technical fouls: BYU-								igh									
Attendance: 13414			1-7	0	T.	.1											
Score by Periods				2nd		11											
BYU			27														
UNLV			27							_							
Statistics provided by	Jim S	naff	er &	crew	(702) 89	b-567	// st	atm	an@	winr	ung.	com				

Points in the paint-BY22,LV 30. Points off turnovers-BY6,LV 22. 2nd chance points-BY 11,LV 11. Fast break points-BY2,LV 4. Bench points-BY5,LV 5. Score tied-7 times. Lead changes-6 times.



2002-03 BYU MEN'S BASKETBALL BYU Cougars Combined Team Statistics (as of Feb 14, 2003) All games

RECORD: ALL GAMES CONFERENCE NON-CONFEREN		OVERALL (17-6) (6-2) (11-4)	HOM (10- (3-1 (7-0	0-1) (4-4) -1) (3-1)						NEU: (3-: (0-: (3-:	0)			
## Player GP-GS	TO MinAvg FG-FG	TAL 3-P	•		REBO			חדי	EO :	. по	D1ሎ C+	,	D+ a	7
THE FLAYER GF GS	_				OII DEI									
02 HANSEN, Travis 23-23	705 30.7 119-25	3 .470 26-69	.377 115-145	.793	42 68	110	4.8	71	4 6	70	15 2	0 :	379 1	.6.5
03 BIGELOW, Mark 23-23	729 31.7 99-23	5 .421 50-111	.450 64-78	.821	18 71	89	3.9	50	1 5	43	10 2	4 :	312 1	.3.6
55 ARAUJO, Rafael 23-23	548 23.8 105-18	5 .568 1-6	.167 47-78	. 603	63 141	204	8.9	86	4 2	71	12 3	2 :	258 1	.1.2
52 JENSEN, Jared 23-20			.000 67-84	.798	30 53	83	3.6	73	6					8.3
14 BOWER, Ricky 23-2	440 19.1 37-85	.435 24-55	.436 43-48	.896	6 33	39	1.7	38	0 3		2 1			6.1
24 WOODBERRY, Kevin 23-17			.329 28-50	.560	5 44	49	2.1	39	0 5		6 3			6.0
15 ALLEN, John 21-0	178 8.5 19-39	.487 9-15 .375 0-2	.600 19-20 .000 11-14	. 950	7 25 3 6	32 9	1.5	35		988		2 2		3.1 2.8
12 ROBERTS, Marc 6-0 05 SHOFF, Jake 21-1	50 8.3 3-8 215 10.2 19-31	.375 0-2 .613 0-1	.000 11-14 .000 16-26	.786 .615	21 35	56		13 27		7 12		2 7	54	
10 NASHIF, Terry 23-6	338 14.7 17-47	.362 9-19	.474 14-20	.700	4 34	38	1.7	33	0 5:		3 1			2.5
04 LEMES, Luiz 19-0	143 7.5 10-26	.385 6-14	.429 3-5	. 600	1 12	13	0.7	9	0 10		-	2	29	
40 HOWARD, Dan 18-0	130 7.2 9-21	.429 0-0	.000 5-10	.500	6 7	13	0.7	19		2 10		1		1.3
32 JEPSEN, Bart 15-0	66 4.4 8-17	.471 1-2	.500 1-2	.500	4 9	13	0.9	10	0 () 5	1 :	2	18	1.2
TEAM					44 43	87	3.8	1		3				
Total		71 .469 151-370			254 581	835	36.3	504	16 31	345	65 15	8 1	682 7	/3.1
Opponents		08 .402 114-381												
TEAM STATISTICS	ву	OPP	DATE		ONENT					W/L	SCOR		ATTEN	ID
SCORING	1682	1468	11/22/02	vs Tol				W	71-5		215	:3		
Points per game	73.1	63.8	11/23/02			e				w	73-6		247	
Scoring margin	+9.3	-	11/25/02	vs Kansas State vs St. Bonaventure						W	66-5		247	
FIELD GOALS-ATT	549-1171	486-1208	11/30/02	RICE						W	95-5	6	1332	<u> 2</u> 3
Field goal pct	.469	. 402	12-04-02	at Arizona State						W	64-6	0	710	15
3 POINT FG-ATT	151-370	114-381	12-07-02	at Cre	eighton					L	64-7	4	852	9
3-point FG pct	.408	. 299	12/11/02		DIEGO					W	64-4		1160	
3-pt FG made per game	6.6	5.0	12/14/02		H STATE			Y		W	66-5		1473	
FREE THROWS-ATT	433-580	382-541	12/21/02		SANTA BA					₩ _	69-5		1225	
Free throw pct	.747	.706	12/23/02		v. of Sa					L	72-8		397	
REBOUNDS	835 36.3	717 31.2	12/28/02 01/02/03		THERN UT.	AH UI	ATAEK:	SITI		W W	93-6 84-6		1292 1256	
Rebounds per game Rebounding margin	+5.1	-	01-04-03		ahoma St	2+0				w L	65-7		1803	
ASSISTS	319	242	01-08-03		er State	ace				L	69-7		1082	
Assists per game	13.9	10.5	1/11/03		HO STATE					W	77-5		1607	
TURNOVERS	345	341	*01/16/03	UNL						W	85-7		1781	
Turnovers per game	15.0	14.8	*01-20-03		DIEGO S	TATE				W	80-6	9	849	
Turnover margin	-0.2	_	*01/25/03	UNI	VERSITY	OF U	'AH			L	75-7	9	2141	.2
Assist/turnover ratio	0.9	0.7	*02/01/03	UNI	VERISTY	OF N	EW MEX	KICO		W	80-6	4	1091	.4
STEALS	158	139	*02/03/03		R FORCE A	CADE	ſΥ			W	65-3		1018	
Steals per game	6.9	6.0	*2-8-03	at Wyo	-					W	74-6		1541	
BLOCKS	65	55	*2-10-03		orado St	ate				W	77-6		574	
Blocks per game	2.8	2.4	*02/14/03	at UNL	ı۷					L	54-6	T	1341	4
WINNING STREAK	0	_												
Home win streak ATTENDANCE	2 153806	98639												
Home games-Avg/Game	11-13982	8-9188												
Neutral site-Avg/Game	-	4-6283												
SCORE BY PERIODS:	1st 2nd	Total												
BYU CougarsOpponents	773 909	 - 1682 - 1468												

2002-03 BYU MEN'S BASKETBALL BYU Cougars Overall/Conference Statistics (as of Feb 14, 2003) All games

	I			OVERAL	I. STAT	TSTICS	s			1	1		con	FEREN	CE ST	ATTST1	cs			1
SUMMARY	GP-GS			G% 3PT%		R/G						Min/G		3PT%						PTS/G
HANSEN, Travis	23-23	30.7	.4	70 .377	.793	4.8	2.7	20	15	16.5	8-8	32.2	.490	.440	.843	3 5.3	3 2.	5 10	 7	18.8
BIGELOW, Mark	23-23	31.7	.42	21 .450	.821	3.9	2.3	24	10	13.6	8-8	35.0	.398	.451	. 962	2 4.5	2.	4 14	2	16.3
ARAUJO, Rafael	23-23	23.8	.5	68 .167	. 603	8.9	1.0	32	12	11.2	8-8	24.0	.537	.333	. 520	8.8	0.	8 12	2	10.8
JENSEN, Jared	23-20	22.5	.5	69 .000	.798	3.6	0.4	5	7	8.3	8-7	22.1	.500	.000	. 84	1 3.3	3 0.	5 1	1	8.6
BOWER, Ricky		19.1	. 4	35 .436	.896	1.7	1.7	12	2	6.1	8-1	18.3	.387	.409	. 900	1.4	1 1.	6 0	0	5.3
WOODBERRY, Kevin	23-17	23.5		65 .329	.560	2.1	2.3	35	6	6.0	8-3	21.6	. 452	.474	. 692	2 2.6	2.	3 14	1	5.8
ALLEN, John	21-0	8.5	.4	87 .600	. 950	1.5	0.4	2	0	3.1	6-0	4.5	.429	.500	.750	1.5	0.	0 0	0	1.8
ROBERTS, Marc	6-0	8.3	3 .3	75 .000	.786	1.5	0.5	2	0	2.8	4-0	6.5	. 333	.000	. 750	1.5	0.	3 1	0	2.0
SHOFF, Jake	21-1	10.2	. 6	13 .000	. 615	2.7	0.3	7	0	2.6	8-0	12.3	. 600	.000	.54	3.4	0.	3 3	0	2.3
NASHIF, Terry	23-6	14.7	.3	62 .474	.700	1.7	2.2	14	3	2.5	8-5	18.1	.313	.800	.400	2.0	3.	4 2	2	2.0
LEMES, Luiz	19-0	7.5	3	85 .429	. 600	0.7	0.5	2	2	1.5	6-0	6.0	.375	.333	1.000	0.3	3 0.	5 0	1	1.7
HOWARD, Dan	18-0	7.2	. 4	29 .000	.500	0.7	0.1	1	7	1.3	4-0	6.5	.000	.000	.000	0.3	3 0.	0 0	2	0.0
JEPSEN, Bart	15-0	4.4	.4	71 .500	.500	0.9	0.0	2	1	1.2	4-0	4.0	.500	.000	.000	0.5	0.	0 0	0	1.0
Total	23		. 4	69 .408	.747	36.3	13.9	158	65	73.1	8		. 455	.451	.77	7 37.5	14.	1 57	18	73.8
Opponents	23		. 4	02 .299	.706	31.2	10.5	139	55	63.8	8		.408	.349	.739	30.3	10.	9 46	22	64.6
				OVERAL	L STAT	ISTIC	s						con	FEREN	CE ST	ATISTI	CS			1
SCORING	FG-E	FGA	FG%	3FG-FGA	3PT%	FT-1	FTA 	FT%	PTS	PTS/G	FG-E	'GA FG	3 F G	-FGA	3PT% 	FT-E	TA	FT%	PTS	PTS/G
HANSEN, Travis	119-2	253 .	470	26-69	.377	115-	145	.793	379	16.5	48-9	8 .490	11	-25	.440	43-5	51	. 843	150	18.8
BIGELOW, Mark	99-2	235 .	421	50-111	.450	64-	78	.821	312	13.6	41-1	.03 .398	23	-51	.451	25-2	26	. 962	130	16.3
ARAUJO, Rafael	105-1	L85 .	568	1-6	.167	47-	78	. 603	258	11.2	36-6	7 .53	' 1	-3	.333	13-2	25	.520	86	10.8
JENSEN, Jared	62-1	L09 .	569	0-0	.000	67-8	84	.798	191	8.3	21-4	2 .500	0	-0	.000	27-3	32	.844	69	8.6
BOWER, Ricky	37-8	35 .	435	24-55	.436	43-4	48	.896	141	6.1	12-3	.38	, 9	-22	.409	9-1	LO	. 900	42	5.3
WOODBERRY, Kevin	42-1	L15 .	365	25-76	.329	28-	50	.560	137	6.0	14-3	1 .452	2 9	-19	.474	9-1	L3	. 692	46	5.8
ALLEN, John	19-3	39.	487	9-15	. 600	19-2	20	. 950	66	3.1	3-7	.429) 2	-4	.500	3-4	ı	.750	11	1.8
ROBERTS, Marc	3-8	3.	375	0-2	.000	11-3	14	.786	17	2.8	1-3	.333	3 0	-0	.000	6-8	3	.750	8	2.0
SHOFF, Jake	19-3	31 .	613	0-1	.000	16-2	26	. 615	54	2.6	6-1	.600) 0	-1	.000	6-1	1	.545	18	2.3
NASHIF, Terry	17-4	17.	362	9-19	.474	14-2	20	.700	57	2.5	5-1	.6 .31	3 4	-5	.800	2-5	5	.400	16	2.0
LEMES, Luiz	10-2	26.	385	6-14	.429	3-5	5	. 600	29	1.5	3-8	.37	5 1	-3	.333	3-3	3 1	.000	10	1.7
HOWARD, Dan	9-2	21 .	429	0-0	.000	5-3	10	.500	23	1.3	0-2	.000) 0	-0	.000	0-0)	.000	0	0.0
JEPSEN, Bart	8-1	L7 .	471	1-2	.500	1-2	2	.500	18	1.2	2-4	.500) 0	-0	.000	0-0)	.000	4	1.0
Total	549-1	L171 .	469	151-370	.408	433-	580	.747	1682	73.1	192-4	22 .45	60	-133	.451	146-1	188	.777	590	73.8
Opponents	486-1	L208 .	402	114-381	.299	382-	541	.706	1468	63.8	164-4	02 .408	53	-152	.349	136-1	L8 4	.739	517	64.6
	•			OVERAL												ATISTI				
TOTALS	O-REB	D-REE	TOT	AL PF	FO 	A .	FO A	/TO E	Hi Pt:	5 	O-REE	D-REB	OTAL	PF	FO 	A 	TO	A/TO 	Hi Pt 	.s -
HANSEN, Travis	42	68	3 1:	10 71	4	61 '	70	0.9	2	7	17	25	42	26	0	20	24	0.8	2	7
BIGELOW, Mark	18	71	. :	89 50	1	52	43	1.2	2:	3	9	27	36	17	1	19	12	1.6	2	3
ARAUJO, Rafael	63	141	. 20	04 86	4	22 '	71	0.3	2	4	22	48	70	28	2	6	25	0.2	2	2
JENSEN, Jared	30	53	3 :	83 73	6	9 2	27	0.3	18	8	14	12	26	29	3	4	10	0.4	1	5
BOWER, Ricky	6	33	3 :	39 38	0	39 2	24	1.6	1	4	2	9	11	11	0	13	6	2.2	1	4
WOODBERRY, Kevin	5	44		49 39	0	54	41	1.3	1'	7	2	19	21	13	0	18	12	1.5	1	7
ALLEN, John	7	25	5 :	32 35	0	9	9	1.0	:	В	2	. 7	9	3	0	0	2	0.0		5
ROBERTS, Marc	3	6	5	9 13	1	3	8	0.4		6	2	4	6	5	0	1	2	0.5		6
SHOFF, Jake	21	35	i !	56 27	0	7	12	0.6	1	5	9	18	27	12	0	2	3	0.7		4
NASHIF, Terry	4	34	1 :	38 33	0	51	17	3.0	1:	1	2	14	16	15	0	27	9	3.0		1
LEMES, Luiz	1	12	2 :	13 9	0	10	5	2.0		7	C	2	2	4	0	3	0	0.0		7
HOWARD, Dan	6	7	, :	13 19	0	2	10	0.2	1:	1	1	. 0	1	1	0	0	3	0.0		0
JEPSEN, Bart	4	9)	13 10	0	0	5	0.0		7	1	. 1	2	4	0	0	2	0.0		2
Total	254	581	. 8:	35 504	16 3	19 34	45	0.9	9	5	102	198	300	168	6	L13 1	111	1.0	8	5
Opponents	252	465	7	17 506	- 2	42 34	41	0.7	84	4	82	160	242	170	4	87 1	14	0.8	7	9

2002-03 BYU MEN'S BASKETBALL BYU Cougars Team Game-by-Game (as of Feb 14, 2003) All games

TEAM STATISTICS

				TOTA	L	3-PTF	RS	REBOUNDS												
Opponent			-	FG-FGA									-						Pts-	Avg
	11/22/02		w		. 429			21-27			25	35 3					1		71	71.0
vs Kansas State	11/23/02	73-64	W	21-44	. 477	7-13	.538	24-34	.706	7	25	32 3	3.5	26	13	13	5	5	73	72.0
vs St. Bonaventure	11/25/02	66-57	W	20-50	.400	4-15	.267	22-27	.815	13	33	46 3	37.7	23	9	18	5	6	66	70.0
RICE	11/30/02	95-56	W	33-53	. 623	7-13	.538	22-27	.815	8	27	35 3	37.0	19	17	14	3	12	95	76.2
at Arizona State	12-04-02	64-60	W	23-45	.511	1-7	.143	17-24	.708	8	29	37 3	37.0	22	16	21	5	7	64	73.8
at Creighton	12-07-02	64-74	L	23-50	.460	7-17	.412	11-13	.846	7	27	34 3	86.5	21	11	23	4	6	64	72.2
SAN DIEGO	12/11/02	64-49	W	25-55	. 455	3-12	.250	11-20	.550	14	21	35 3	86.3	17	13	14	4	11	64	71.0
UTAH STATE UNIVERSITY	12/14/02	66-56	W	19-42	. 452	7-19	.368	21-29	.724	7	21	28 3	35.2	19	13	11	3	3	66	70.4
UC SANTA BARBARA	12/21/02	69-56	W	20-42	.476	6-20	.300	23-27	.852	4	25	29 3	84.6	21	14	13	5	3	69	70.2
at Univ. of San Franc	12/23/02	72-84	L	23-63	.365	3-17	.176	23-35	. 657	17	23	40 3	35.1	28	10	12	1	10	72	70.4
SOUTHERN UTAH UNIVERS	12/28/02	93-60	W	29-50	.580	14-24	.583	21-29	.724	8	25	33 3	84.9	22	25	10	1	7	93	72.5
PEPPERDINE	01/02/03	84-68	W	32-59	.542	3-15	.200	17-26	.654	9	31	40 3	35.3	25	21	12	3	6	84	73.4
vs Oklahoma State	01-04-03	65-78	L	19-44	. 432	7-18	.389	20-25	.800	9	21	30 3	84.9	24	12	19	0	6	65	72.8
at Weber State	01-08-03	69-75	L	21-55	.382	5-18	.278	22-31	.710	15	23	38 3	85.1	30	7	18	4	5	69	72.5
IDAHO STATE	1/11/03	77-58	W	28-48	. 583	9-16	.563	12-18	.667	16	27	43 3	35.7	14	13	19	3	8	77	72.8
UNLV	01/16/03	85-77	W	26-55	. 473	6-12	.500	27-33	.818	13	25	38 3	85.8	24	15	12	3	7	85	73.6
at SAN DIEGO STATE	01-20-03	80-69	W	22-45	. 489	10-17	.588	26-34	.765	6	19	25 3	35.2	23	14	11	1	10	80	73.9
UNIVERSITY OF UTAH	01/25/03	75-79	L	24-51	. 471	6-16	.375	21-29	.724	13	20	33 3	85.1	24	14	14	4	3	75	74.0
UNIVERISTY OF NEW MEX	02/01/03	80-64	W	27-55	.491	11-21	.524	15-17	.882	11	27	38 3	35.2	17	20	12	1	7	80	74.3
AIR FORCE ACADEMY	02/03/03	65-33	W	21-45	.467	8-14	.571	15-23	. 652	17	38	55 3	86.2	15	16	16	3	4	65	73.8
at Wyoming	2-8-03	74-66	W	28-62	. 452	6-14	.429	12-16	.750	15	22	37 3	86.2	22	10	11	1	8	74	73.9
at Colorado State	2-10-03	77-68	W	25-54	. 463	8-19	.421	19-21	.905	10	17	27 3	85.8	24	11	12	2	14	77	74.0
at UNLV	02/14/03			19-55	.345			11-15			30	47 3					3	_		73.1
BYU Cougars				549-1171																
Opponents		1468		486-1208	. 402	114-381	.299	382-541	.706	252	465	717 3	31.2	506	242	341	55	139	1468	63.8

Games played: 23 Points/game: 73.1 FG Pct: 46.9 3FG Pct: 40.8 FT Pct: 74.7 Rebounds/game: 36.3
Assists/game: 13.9
Turnovers/game: 15.0
Assist/turnover ratio: 0.9

Steals/game: 6.9 Blocks/game: 2.8

2002-03 BYU MEN'S BASKETBALL BYU Cougars Opponent Game-by-Game (as of Feb 14, 2003) All games

OPPONENT STATISTICS

				TOTA	L	3-PTF	RS				-REBC	UNDS							
Opponent	Date		•	FG-FGA									•						_
vs Toledo	11/22/02		w		.346				. 652		18	29 29.0			17		4	56	
vs Kansas State	11/23/02	73-64	W	21-52	.404	3-8	.375	19-31	.613	8	21	29 29.0	23	9	10	4	6	64	60.0
vs St. Bonaventure	11/25/02	66-57	W	18-64	.281	6-17	.353	15-22	. 682	16	20	36 31.3	3 24	7	11	2	8	57	59.0
RICE	11/30/02	95-56	W	18-54	.333	3-16	.188	17-22	.773	14	17	31 31.3	3 22	8	24	2	7	56	58.2
at Arizona State	12-04-02	64-60	W	26-63	.413	3-11	.273	5-15	.333	14	18	32 31.4	17	11	14	3	7	60	58.6
at Creighton	12-07-02	64-74	L	27-64	. 422	8-28	.286	12-18	.667	14	22	36 32.2	2 15	15	12	5	9	74	61.2
SAN DIEGO	12/11/02	64-49	W	14-42	.333	4-18	.222	17-23	.739	11	21	32 32.3	22	2 7	24	3	5	49	59.4
UTAH STATE UNIVERSITY	12/14/02	66-56	W	21-51	.412	0-5	.000	14-20	.700	13	19	32 32.3	24	12	14	2	4	56	59.0
UC SANTA BARBARA	12/21/02	69-56	W	19-52	.365	6-23	.261	12-17	.706	11	20	31 32.0	24	8	17	0	4	56	58.7
at Univ. of San Franc	12/23/02	72-84	L	29-57	.509	5-17	.294	21-27	.778	9	29	38 32.0	27	14	18	4	4	84	61.2
SOUTHERN UTAH UNIVERS	12/28/02	93-60	W	19-44	. 432	1-7	.143	21-30	.700	9	21	30 32.4	23	6	17	0	6	60	61.1
PEPPERDINE	01/02/03	84-68	W	20-58	.345	7-21	.333	21-29	.724	13	23	36 32.	26	11	13	0	7	68	61.7
vs Oklahoma State	01-04-03	65-78	L	26-51	.510	3-8	.375	23-31	.742	9	19	28 32.3	3 24	14	11	2	10	78	62.9
at Weber State	01-08-03	69-75	L	23-49	.469	2-15	.133	27-36	.750	10	26	36 32.0	27	10	13	0	3	75	63.8
IDAHO STATE	1/11/03	77-58	W	23-53	.434	5-16	.313	7-13	.538	8	11	19 31.	7 15	16	12	0	9	58	63.4
UNLV	01/16/03	85-77	W	24-57	.421	6-17	.353	23-24	.958	9	22	31 31.0	24	11	13	1	7	77	64.2
at SAN DIEGO STATE	01-20-03	80-69	W	23-49	.469	7-16	.438	16-22	.727	13	21	34 31.8	26	9	19	5	2	69	64.5
UNIVERSITY OF UTAH	01/25/03	75-79	L	25-51	.490	7-18	.389	22-32	.688	16	22	38 32.3	26	16	13	3	6	79	65.3
UNIVERISTY OF NEW MEX	02/01/03	80-64	W	19-48	.396	12-26	.462	14-19	.737	7	19	26 31.8	3 17	7	14	3	3	64	65.3
AIR FORCE ACADEMY	02/03/03	65-33	W	11-51	.216	5-33	.152	6-10	.600	6	15	21 31.3	3 22	2 7	9	2	7	33	63.7
at Wyoming	2-8-03	74-66	W	18-47	.383	6-14	.429	24-30	.800	10	21	31 31.2	2 17	11	13	3	6	66	63.8
at Colorado State	2-10-03	77-68	W	22-44	.500	6-12	.500	18-27	. 667	11	19	30 31.2	2 22	15	21	2	4	68	64.0
at UNLV	02/14/03				.400			13-20			21	31 31.2					11		63.8
Opponents		1468		486-1208															
BYU Cougars		1682		549-1171	.469	151-370	.408	433-580	.747	254	581	835 36.3	504	319	345	65	158	1682	73.1

Games played: 23 Points/game: 63.8 FG Pct: 40.2 3FG Pct: 29.9 FT Pct: 70.6 Rebounds/game: 31.2
Assists/game: 10.5
Turnovers/game: 14.8
Assist/turnover ratio: 0.7

Steals/game: 6.0 Blocks/game: 2.4

2002-03 BYU MEN'S BASKETBALL BYU Cougars Game-by-Game Points-Rebounds-Assists (as of Feb 14, 2003) All games

				02	03	04	05	10	12	14	15	24
Opponent	Date	Score	WL	HANSEN, TR	BIGELOW, M	LEMES, LUI	SHOFF, JAK	NASHIF, TE	ROBERTS,M	BOWER,RIC	ALLEN, JOH	WOODBERRY
vs Toledo	11/22/02	71-56	W	22- 8- 5	12- 5- 3	0- 1- 0	DNP	3- 3- 1	DNP	10- 3- 1	5- 1- 1	5- 3- 1
vs Kansas State	11/23/02	73-64	W	19- 2- 2	18- 3- 4	0- 1- 1	0- 4- 0	3- 0- 0	DNP	7- 4- 2	5- 1- 0	2- 0- 3
vs St. Bonaventure	11/25/02	66-57	W	12-12- 1	11- 2- 2	0- 0- 0	2- 1- 0	2- 1- 2	DNP	4- 5- 1	5- 4- 0	8- 1- 2
RICE	11/30/02	95-56	W	9- 4- 4	19- 1- 2	7- 2- 2	DNP	10- 5- 5	DNP	3- 0- 0	2- 3- 1	10- 2- 0
at Arizona State	12-04-02	64-60	W	23- 1- 3	6- 2- 1	0- 0- 0	1- 2- 1	0- 2- 0	DNP	2- 0- 2	8- 3- 1	3- 4- 4
at Creighton	12-07-02	64-74	L	11- 2- 2	21- 6- 2	3- 1- 1	0- 0- 0	0- 2- 0	DNP	9- 1- 4	0- 1- 0	3- 0- 0
SAN DIEGO	12/11/02	64-49	W	17- 7- 3	10- 8- 5	0- 0- 1	4- 1- 0	0- 1- 1	DNP	0- 0- 0	3- 2- 0	8- 2- 0
UTAH STATE UNIVERSITY	12/14/02	66-56	W	13- 4- 1	13- 4- 0	0- 1- 0	3- 3- 2	0- 1- 0	DNP	8- 0- 1	0- 0- 0	12- 3- 6
UC SANTA BARBARA	12/21/02	69-56	W	19- 7- 5	11- 3- 0	0- 1- 0	0- 1- 0	9- 2- 3	DNP	9- 1- 4	4- 1- 1	2- 1- 1
at Univ. of San Franci	.s12/23/02	72-84	L	13- 5- 2	8- 4- 2	DNP	9- 3- 0	0- 1- 0	DNP	4- 3- 3	0- 0- 0	10- 2- 3
SOUTHERN UTAH UNIVERSI	T12/28/02	93-60	W	12- 1- 4	14- 0- 3	3- 1- 1	2- 3- 0	6- 0- 5	DNP	9- 5- 4	8- 1- 2	6- 2- 6
PEPPERDINE	01/02/03	84-68	W	17- 6- 5	12- 2- 3	6- 2- 1	15- 5- 1	0- 1- 3	DNP	2- 0- 2	4- 2- 1	5- 3- 4
vs Oklahoma State	01-04-03	65-78	L	14- 1- 3	11- 3- 2	0- 1- 0	0- 2- 1	2- 0- 1	DNP	9- 1- 2	2- 0- 0	7- 0- 1
at Weber State	01-08-03	69-75	L	12- 6- 1	7- 6- 1	0- 0- 0	0- 2- 0	3- 0- 0	6- 3- 0	10- 4- 0	4- 3- 1	6- 1- 3
IDAHO STATE	1/11/03	77-58	W	16- 2- 0	9- 4- 3	DNP	0- 2- 0	3- 3- 3	3- 0- 2	13- 1- 0	5- 1- 1	4- 4- 2
UNLV	01/16/03	85-77	W	20- 6- 3	21- 3- 2	DNP	2- 2- 0	2- 4- 7	DNP	3- 0- 1	2- 0- 0	2- 0- 1
at SAN DIEGO STATE	01-20-03	80-69	W	14- 4- 2	21- 4- 0	0- 0- 1	4- 1- 1	11- 3- 3	0- 0- 0	7- 2- 0	DNP	8- 1- 1
UNIVERSITY OF UTAH	01/25/03	75-79	L	21-12- 4	16- 5- 3	0- 0- 0	2- 0- 0	0- 1- 2	DNP	10- 2- 3	1- 0- 0	0- 0- 2
UNIVERISTY OF NEW MEXI	C02/01/03	80-64	W	19- 5- 3	18- 5- 4	3- 1- 1	0- 0- 0	0- 3- 3	2- 3- 1	14- 2- 3	0- 2- 0	6- 4- 2
AIR FORCE ACADEMY	02/03/03	65-33	W	16- 5- 1	6- 7- 2	7- 1- 1	3- 3- 0	0- 3- 4	6- 3- 0	5- 5- 5	3- 3- 0	4- 6- 3
at Wyoming	2-8-03	74-66	W	15- 2- 1	23- 2- 2	DNP	4-10- 0	0- 0- 4	DNP	3- 0- 0	DNP	0- 6- 3
at Colorado State	2-10-03	77-68	W	27- 3- 3	21- 4- 1	0- 0- 0	3- 6- 0	3- 0- 1	0- 0- 0	0- 0- 1	0- 0- 0	17- 1- 5
at UNLV	02/14/03	54-61	L	18- 5- 3	4- 6- 5	0- 0- 0	0- 5- 1	0- 2- 3	DNP	0- 0- 0	5- 4- 0	9- 3- 1

				32	40	52	55
Opponent	Date	Score	WL	JEPSEN, BA	HOWARD, DA	JENSEN, JA	ARAUJO,RA
vs Toledo	11/22/02	71-56	W	0- 0- 0	11- 2- 0	2- 1- 0	1- 5- 0
vs Kansas State	11/23/02	73-64	W	0- 0- 0	0- 2- 1	10- 5- 0	9- 4- 0
vs St. Bonaventure	11/25/02	66-57	W	DNP	0- 0- 0	15- 6- 0	7-10- 1
RICE	11/30/02	95-56	W	7- 2- 0	4- 0- 0	18- 5- 0	6- 8- 3
at Arizona State	12-04-02	64-60	W	0- 0- 0	0- 2- 0	12- 6- 1	9-11- 3
at Creighton	12-07-02	64-74	L	2- 1- 0	0- 0- 1	9- 3- 0	6-12- 1
SAN DIEGO	12/11/02	64-49	W	0- 1- 0	0- 0- 0	11- 4- 1	11- 4- 2
UTAH STATE UNIVERSITY	12/14/02	66-56	W	0- 0- 0	0- 0- 0	7- 3- 1	10- 7- 2
UC SANTA BARBARA	12/21/02	69-56	W	DNP	0- 0- 0	9- 5- 0	6- 5- 0
at Univ. of San Franci	s12/23/02	72-84	L	DNP	0- 0- 0	4- 2- 0	24-17- 0
SOUTHERN UTAH UNIVERSI	T12/28/02	93-60	W	5- 3- 0	3- 2- 0	8- 2- 0	17- 7- 0
PEPPERDINE	01/02/03	84-68	W	0- 3- 0	0- 1- 0	4- 3- 1	19-11- 0
vs Oklahoma State	01-04-03	65-78	L	0- 0- 0	3- 1- 0	6- 2- 0	11-14- 2
at Weber State	01-08-03	69-75	L	DNP	DNP	2- 3- 0	19- 9- 1
IDAHO STATE	1/11/03	77-58	W	0- 1- 0	2- 2- 0	5- 7- 1	17-10- 1
UNLV	01/16/03	85-77	W	DNP	DNP	11- 4- 0	22-15- 1
at SAN DIEGO STATE	01-20-03	80-69	W	DNP	0- 0- 0	7- 3- 3	8- 5- 3
UNIVERSITY OF UTAH	01/25/03	75-79	L	DNP	0- 0- 0	6- 0- 0	19- 9- 0
UNIVERISTY OF NEW MEXI	C02/01/03	80-64	W	0- 0- 0	DNP	15- 5- 1	3- 6- 2
AIR FORCE ACADEMY	02/03/03	65-33	W	2- 1- 0	0- 0- 0	4- 0- 0	9-12- 0
at Wyoming	2-8-03	74-66	W	2- 1- 0	DNP	10- 3- 0	17- 7- 0
at Colorado State	2-10-03	77-68	W	0- 0- 0	0- 1- 0	4- 5- 0	2- 6- 0
at UNLV	02/14/03	54-61	L	DNP	DNP	12- 6- 0	6-10- 0