

BYU COUGAR BASKETBALL Game #26 – BYU vs. Utah

2003-04 BYU SCHEDULE

NOVEMBER	TIME/RESULT
6 (Thurs.) EA Sports All-Stars (exh.)	75-72 W
11 (Tues.) Northwest Sports (exh.)	104-58 W
21 (Fri.) Southern Utah	88-54 W
26 (Wed.)@ California (SWP-KJZZ)	46-47 L
29 (Sat.) UVSC	84-65 W
DECEMBER	
2 (Tues.) @ Boise State (SWP-KSL)	75-69 W
6 (Sat.) Oklahoma St. @ Delta Cente	er 76-71 W
10 (Wed.) Western Oregon	92-56 W
13 (Sat.) Southern California	85-61 W
20 (Sat.) Weber State (SWP-KSL)	86-65 W
23 (Tues.) @ Utah State (KJZZ)	74-76 L
29-30 @ Cable Car Classic, Santa	Clara, Calif.
29 (Mon.)vs. Idaho State	90-66 W
30 (Tues.) @ Santa Clara	68-66 W
JANUARY	
2 (Fri.) Saint Mary's (SWP-KSL)	70-55 W
7 (Wed.) @ North Carolina State (ES	
12 (Mon.)*@ San Diego State (SWP-	
17 (Sat.) *Colorado State (SWP-KSL	
19 (Mon.)*Wyoming (SWP-KSL)^	78-64 W
24 (Sat.) *@ Air Force(SWP-KSL)^	52-74 L
26 (Mon.)*@ New Mexico (ESPN)	63-65 L
31 (Sat.) *@ Utah (ESPN+)^	56-64 L
FEBRUARY	
7 (Sat.) *UNLV (ESPN+)^	64-61 W
9 (Mon.) *San Diego State (ESPN)	83-69 (OT) W
14 (Sat.) *@ Wyoming (ESPN+)^	67-53 W
16 (Mon.)*@ Colorado State (ESPN)	79-73 W
21 (Sat.) *New Mexico (SWP-KSL)^	88-71 W
23 (Mon.)*Air Force (SWP-TBA)^	67-61 W
MARCH	
1 (Mon.) *Utah (ESPN)	10 p.m.
6 (Sat.) *@ UNLV (ABC)^	12:30 p.m.
11-13 MWC Tournament @ Pepsi Cen	
	SPN, ESPN+
Times are least to site and arbitet to al	honzo
Times are local to site and subject to cl	
ESPN+ Plus games broadcast in Utah	JII KJZZ-I V

^ Game availa

BYU'S PROJECTE NAME

Mark

Garne

Rafae

Mike

Luiz I

NAME

POS. #

41

BYU OFF THE BEI P0S.#

2

5

10

15

52

14

34

43

F 3

F

С 55

G 1

G 4

G G 0

F G

G 13

F G F

С

G/F

NCH:	HT.	WT.	YR.	HOMETOWN (LAST TEAM)	PPG
Lemes	6-3	180	Sr.	Sao Paulo, Brazil / E. Okla. St. College	7.8
el Araujo Hall	6-11 6-3	280 205	Sr. Jr.	Sao Paulo, Brazil /Arizona Western College San Bernardino, CA / Dixie State College	18.4
er Meads	6-8	230	Fr.	Salt Lake City, UT / Brighton HS	4.7 18.4
Bigelow	6-7	200	Sr.	Olympia, WA/Olympia HS	13.7
ED STARTERS:	HT.	WT.	YR.	HOMETOWN (LAST TEAM)	PPG
able via ESPN l	Full Co	urt		audio also available on	
mes broadcast in	n Utah d	on KJZZ	Z-TV	Game Analyst: Mark Dur Web: Live stats and audio links	rant

Kevin Woodberry Phoenix, AZ / Dixie State College 6-0 170 Sr. 5.1 Houston, TX/Spring Woods HS Mike Rose 6-2 180 Fr. 4.5 Alpine, UT / Weber State 6-9 Jake Shoff 265 2.5Sr. Vancouver, WA / Evergreen HS Gilbert, AZ / Highland HS Terry Nashif 5-10 165 Jr. 1.1 Austin Ainge 6-2 180 Fr. 1.3 Sacramento, CA / Casa Roble HS Mike Dresser 6-5 195 Fr. 1.0 Jared Jensen 6-9 Jr. West Haven, UT / Fremont HS 250 4.0 **Ricky Bower** Meridian, ID / Wisconsin 6-4 185 Sr. Joshua Burgess 6-8 230 So. Irvine, CA / Irvine Valley College So. Salt Lake City, UT / Cottonwood HS Derek Dawes 6-11 265

RPG 3.7

3.0

10.1

3.6

3.2

RPG

1.8

0.8

2.5

1.2

0.4

0.2

2.1

NOTE
Four-year starter scored 21 points vs. Air Force
Has 13 starts, averages 6.8 ppg, 3.9 rpg in MWC games
Second-year starter having All-American season
NJCAA All-American is third-leading scorer and rebounder
First-year starter adds team-best 4.5 assists per game
NOTE
7 minutes vs. UNM was first action in a month (mononucleosis)
Missed first 9 games (injury); has appeared in 8 games
Injured during 3-game losing streak, BYU 6-0 since his return
Out for year (injured back); was last year's top reserve
Has made five starts; dished out game-high 6 assists vs. UNM Set BYU record of 8 treys vs. SUU; 3-4 treys vs. UNM Has made solid contributions during current winning streak 7 minutes vs. UNM was first action in a month (mononucleosis) Missed first 9 games (injury); has appeared in 8 games Walk-on added to roster since USC game; limited play



Redshirting; returned in August from two-year mission

Sitting out as transfer from Irvine Valley

www.byucougars.com

BYU HOSTS UTAH MONDAY AT 10 P.M.

Riding a six-game winning streak, BYU (18-7, 8-4 MWC) hosts the Utah Utes (20-7, 8-4 MWC) Monday at 10 p.m. (MST) in the Marriott Center. Tickets are still available at the BYUTicket Office or by calling 378-BYU1. The Cougars and Utes are tied for second in the Mountain West Conference standings with two games remaining. The radio broadcast of the game can be heard on KSLNewsradio 1160, beginning with a one-hour pregame show. Live audio and live stats are available online by selecting the basketball schedule page of the official BYU athletics website, byucougars.com. Live audio is also available on KSL.com, via BYU Radio on the Dish Network and at byuradio.org.

UP NEXT

BYU finishes the regular season at UNLV on Saturday, March 6, at 12:30 p.m. PST (1:30 p.m. MST) on ABC-TV.

COUGAR CAPSULE

The Cougars (18-7, 8-4) has won six straight games and are currently tied for second in the MWC standings. The preseason favorite to win the Mountain West Conference, BYU finished nonconference play with a 10-3 record, including the Cable Car Classic title and wins over nationally ranked Oklahoma State and the Pac-10's USC. BYU returns four starters from last year's 23-9 co-championship team that advanced to the NCAA Tournament. Four year starter Mark Bigelow and fellow senior Rafael Araujo were both named to the Preseason All-MWC Team. Senior guard Kevin Woodberry and junior forward Jared Jensen were starters last season but primarily come off the bench this year. Newcomers include junior transfer Mike Hall and freshmen Garner Meads, Mike Rose and Austin Ainge. Araujo is averaging 18.4 points and 10.1 rebounds to lead BYU this year. Bigelow adds 13.7 points and 3.7 rebounds while Hall contributes 12.5 points and 3.6 rebounds. First-year starter Luiz Lemes, a senior combo guard in his second year in Provo, leads the team in assists (4.5). As a team, the Cougars shoot a MWC-best .487 from the floor, .345 on threes, and .729 from the line while scoring 73.4 points per game. BYUallows 64.5 points while the opposition has shot .445 from the field and .340 from behind the arc. BYU has an average rebounding advantage of 6.1.

GAME #26 FAST FACTS (MWC GAME #13)

BYU COUGARS (18-7, 8-4 MWC) vs. UTAH UTES (20-7, 8-4 MWC)

Coaches:BYU, Steve Cleveland (126-85 in seventh year; same overall)	
Utah, Kerry Rupp (acting coach 5-2 in first season; third season overall at Utah)	
Series: Utah leads, 119-116; First meeting this year: Utah won 64-56 in Salt Lake City	
TV:ESPN	
Air Time: 10 p.m. (MST)	
Play-by-Play: Bob Carpenter	
Game Analyst: Jimmy Dykes	
Radio: KSL Newsradio 1160 AM (Cougar Sports Network)	
Pregame Air Time: 9 p.m. (MST)	
Play-by-Play: Greg Wrubell	
Game Analyst: Mark Durrant	
Web: Live stats and audio links are available at byucougars.com/basketball_m/ (select 2003-04 schedul audio also available on KSL.com and via BYU Radio on the Dish Network and at byuradio.	

BYU vs. UTAH SERIES BREAKDOWN

Overall Series Record: Utah leads, 119-116 BYU Record in Provo: 64-46 BYU Record in Salt Lake City: 46-70 BYU Record at Neutral Sites: 6-3 BYU Record under Steve Cleveland: 3-12 BYU Record in OT Games: 4-6* (1-1 Rd, 2-5 Hm, 1-0 Ntrl) *1-0 in 20T, 0-2 in 30T - all in Provo (from 1983-85) Last Overtime Game: 1991. won v. Utah @ WAC. 51-49 Longest BYU Win Streak: 8 (1909-12) Longest Utah Win Streak: 12 (1995-2000) Largest BYU Margin of Victory: 31 two times (1965, 94) Largest Utah Margin of Victory: 36, 85-49 (1997) Most Points Scored by BYU: 115 (1966) Most Points Scored by Utah: 106 two times (1962, 1963) **RECENT SERIES RESULTS** Date Opponent Score 1-20-79 at Utah 90-76

Date	Opponent		Score	W/L
1-20-79	at Utah		90-76	W
2-17-79	Utah		76-50	W
1-12-80	Utah		89-72	W
2-9-80	at Utah		83-82	W
1-31-81	at Utah		56-60	L
3-7-81	Utah		95-76	W
1-15-82	Utah		74-51	W
2-19-82	at Utah		61-68	L
2-5-83	at Utah		72-75	L
3-5-83	Utah	(30T)	62-64	L
1-14-84	Utah	(20T) 113	8-105	W
2-8-84	at Utah		82-79	W
1-26-85	at Utah		63-62	W
3-2-85	Utah	(30T)	85-86	L
1-25-86	Utah	()	87-69	W
2-22-86	at Utah		71-74	L
1-24-87	at Utah		80-70	W
2-14-87	Utah		58-65	L
2-4-88	Utah		82-64	W
2-27-88	at Utah		60-62	L
2-2-89	at Utah		86-90	L
2-25-89	Utah			W
			81-74	
1-25-90	Utah		65-49	W
2-10-90	at Utah	(077)	73-89	L
3-8-90	vs. Utah+	(OT)	61-62	L
2-16-91	at Utah		74-81	L
3-2-91	Utah	(OT)	71-72	L
3-9-91	vs. Utah	(OT)	51-49	W
2-20-92	Utah		58-56	W
3-7-92	at Utah		87-73	W
3-13-92	vs. Utah+		75-62	W
1-9-93	Utah		53-54	L
2-27-93	at Utah		83-89	L
1-8-94	at Utah		64-62	W
2-26-94	Utah		73-70	W
3-10-94	vs. Utah+		96-65	W
1-3-95	Utah		64-57	W
3-4-95	at Utah		79-87	L
1-2-96	at Utah		77-83	Ĺ
3-2-96	Utah		85-96	L
1-11-97	Utah		51-61	L
2-6-97	at Utah		49-85	L
1-10-98	Utah		43-83 61-71	L
2-5-98	at Utah		68-83	L
1-9-99	at Utah		54-75	L
2-6-99	Utah		46-71	L
3-4-99	vs. Utah (W.	AC Tour)	62-81	L
1-15-00	Utah		49-56	L
2-12-00	at Utah		62-77	L
3-10-00	vs. Utah (M	WC Trn)	58-54	W
1-29-01	Utah		69-61	W
2-24-01	at Utah		75-82	L
1-28-02	at Utah		66-71	L
2-23-02	Utah		63-61	W
1-25-03	Utah		79-75	L
2-24-03	at Utah		64-71	L
1/31/04	at Utah		56-64	L

UTAH UTES

W/L

The University of Utah Utes are 20-7 overall and tied with BYU for second in the Mountain West Conference standings at 8-4. Utah went 15-1 at home this year, and is 5-4 on the road and 0-2 on a neutral floor. The Utes just finished their regular season homestand with a two-point loss to league-leading Air Force followed by a 30-point blowout victory over New Mexico. The Utes are led by senior guard Nick Jacobson (6-4, 206). Jacobson, Utah's career three-point leader, leads the team in scoring at 16.3 points per game. Jacobson is joined by freshman forward Andrew Bogut (6-10, 233), who leads the team in rebounds per game at 10.0 and blocked shots with 38. Bogut is second on the team in scoring, averaging 12.6 points per game. Bogut is ranked eighth in the nation in field goal percentage and 15th in rebounding average. Sophomore forward Rich Chaney (6-4, 195) adds 9.6 points per game, and senior big man Tim Frost scores 8.5 points and is second on the team at 4.3 rebounds. Sophomore guard Tim Drisdom (6-2, 212) leads the team in assists at 3.5 apg. The Utes are known for their stifling half-court defense and are ranked second nationally in scoring defense behind Air Force. Utah also ranks fifth in rebounding margin, 14th in three-point percentage, and 20th in field goal percentage in the latest release of the NCAAstatisticcal leaders. Kerry Rupp, in his third season with the Utes as an assistant coach, has taken over as acting head coach since Rick Majerus' departure and has a 5-2 record. Rupp coached the Utes to victory against BYU in Salt Lake City in his first official win as the Utes coach. Last season in Provo he guided Utah to a win as Majerus missed the game to attend the funeral of former Ute great Andre Miller's step-father.

UTAH'S LAST OUTING -- UTES REBOUND FROM HOME LOSS BY BLOWING OUT NEW MEXICO

SALT LAKE CITY - Nick Jacobson tied his career-high with 28 points, including six treys, to lead Utah past New Mexico 73-43 Monday night. Jacobson tied his high of six 3-pointers in a game as the Utes (20-7, 8-4 Mountain West) reached 20 wins for the 12th time in the last 15 seasons. Andrew Bogut scored 20 points and had 14 rebounds and Tim Frost added 14 points as Utah shot 53 percent from the field, the Utes' best mark in their last 11 games. The Utes completed their home schedule with a 15-1 record and avoided their first back-to-back home losses since 1989 after losing to Air Force, 59-57, on Saturday. Despite playing his second straight subpar game, Danny Granger led the Lobos (13-11, 4-7) with 12 points as they dropped their 25th straight road game. Granger had a season-low nine points at BYU on Saturday and was just 4-of-11 against the Utes. Granger scored 28 points when the Lobos beat Utah 70-54 on January 24. Javin Tindall scored 10 points for New Mexico, which managed just 33 percent shooting and made just 7-of-17 from the line. Jacobson ended the first half on a 12-2 run. Utah acting head coach Kerry Rupp improved to 5-2 since Rick Majerus left the team and ended his 15-year career.

UTAH'S PROJECTED STARTERS

POS.	#	NAME	HT.	WT.	YR.	PPG	RPG
F	13	Richard Chaney	6-4	195	So.	9.6	4.0
F	4	Andrew Bogut	6-10	233	Fr.	12.6	10.0
С	54	Tim Frost	6-9	244	Sr.	8.5	4.3
G	11	Tim Drisdom	6-2	212	So.	6.3	3.7
G	15	Nick Jacobson	6-4	206	Sr.	16.3	1.7

SERIES NOTES

BYU and Utah will meet for the 236th time Monday. The series ranks 10th in the NCAA record book in terms of most games in a rivalry and is the 11th longest running rivalry dating back to 1909. Utah is the opponent that BYU has played the most in its history (235 games) and is BYU's second longest running series (Utah State series began in 1905 and includes 220 games). BYU won the inaugural game, 32-9 in Provo, on Jan. 23, 1909, and won again on March 5 of that year, 40-27, in SLC on its way to winning the first eight games against the Utes. Utah has won the last three meetings with its come-from-behind win in Salt Lake City this year and its season sweep last year. Last year in Provo the Utes victory ended BYU's nation-best 44-game homecourt victory streak. With its sweep of the season series last year Utah earned its third advantage in the long-running series and its first multi-game lead. The two prior occasions when Utah held an advantage in the overall series the Utes maintained only a single-game lead before the Cougars again evened the series. Utah swept the regular season series in 2000 to take its first lead (114-113) in the overall series since it began in 1909 and again held a onegame edge (116-115) in 2002 with its win in Salt Lake City. In the second game that year the Cougars staged second-half comeback from 21 points down to even the series again at 116-116. Prior to Utah's breakthrough in Provo last year, the two teams had split with home wins the prior two seasons. Utah has won five of the last eight games since BYU ended a string of 12 straight Utah wins, its longest in the series, with the Cougars' 58-54 win at the 2000 MWC tournament semifinals. The Utes have won 10 straight at the Huntsman Center. BYU's last win at Utah was a 64-62 victory on Jan. 8, 1994. That win started a four-game BYU winning streak that preceded Utah's 12-game streak. BYU has 64-46 record in Provo against the Utes, while Utah holds a 46-70 advantage in Salt Lake City. BYU has a 6-3 edge on a neutral floor.

THE OLD OQUIRRH BUCKET

The Old Oquirrh Bucket (named after the Oquirrh Mountains to the west of Salt Lake City) is the symbol of instate basketball supremacy in Utah. Each year the trophy is awarded to the instate college team (Utah, BYU, Southern Utah, Utah State and Weber State) which has the best won-loss record against instate competition. In 2001, BYU posted a 4-1 record against instate schools and brought home the bucket for the first time since 1994. BYU went 3-2 in 2002 as Utah State took the Bucket, thanks to its OT win over BYU. Utah won the Bucket last season. This year BYUis 2-2 with wins over Southern Utah and Weber State and Utah. State and Utah. The Aggies are also 2-1 with a win at Weber State and a loss at Utah. Utah has secured the bucke this year with its current 4-0 record with home wins over Southern Utah, Utah State and BYU and a road win at Weber State. Utah has won the Oquirrh Bucket 12 times, while BYUhas claimed seven Buckets since the first year in 1974-75. Utah State has won the instate battles six seasons and Weber State has earned the Bucket four times, the last time being in 2000.



41 MEADS 55 ARAUJ 01 HALL, 04 LEMES 00 WOOD 05 SHOFF TEAM Totals	, Luiz BERRY, Kev , Jake 		7 3 3 1 1 2 20	fga 11 6 15 11 4 2 53	3-p fg 0 0 0 0 0 0 3	fga 5 1 2 2 1 0 12	ft 5 4 2 2 0 0 0 13		0 3 4 0 0 2 6 15	3 2 5 1 1 0 1 1 14		pf 1 2 4 4 0 3 0 14		a 1 1 1 1 1 0 6	to 2 1 3 2 0 0 0 8	bll 1 0 1 0 0 0 0 3	0 1 2 2 0 0 9	min 37 29 33 34 30 21 16 200
TOTALFG% 3-Pt. FG% F Throw %	1st Ha 1st Ha	lf: 3 lf: 5	-7 42 -5 10	2.9%)0%		2nd	Hal	f: 7-1 f: 0-1 f: 8-1	5 0.0	1%		Ga	me: me: me:	25.0	%			BALL
13 CHANI 54 FROST, 11 DRISDO 15 JACOB 02 OLSEN 05 HAWK 20 MARKS	, Andrew EY, Richard Tim DM, Tim SON, Nick , Josh INS, Justin SON, Bryant DN, Chris	f c g	tot fg 1 5 7 0 1 0 1	-fg	3-p fg 1 0 1 5 0 0 0 7	t 2 1 2 2 8 0 1 0 0 16	ft 2 0 3 2 0 0 0 0 0 7	fta 3 0 3 2 0 0 0 0 8	of 3 4 3 2 0 0 1 0	00000 00 00 50 10 20 20	tot 12 4 3 7 1 1 0 3 0 2	pf 2 2 3 4 2 0 1 1 1 1	tp 21 2 2 14 21 0 2 0 2 64	a 3 2 0 0 0 0 0 0 8	to 3 1 1 4 0 0 2 1 12	bll 2 1 0 0 0 0 1 0 4	2 S S S S S S S S S S S S S S S S S S S	min 34 33 29 30 37 7 9 10 11 200
TOTALFG% 3-Pt. FG% F Throw %	1st Ha 1st Ha 1st Ha	lf: 1	-714	1.3%		2nd	Hal	f: 16 f: 6-! f: 7-!	9 66	.7%	%	Ga	me: me: me:	43.8	%			BALL UNDS
Officials: Sco Technical for Attendance: Score by Per BYU Utah	uls: BYU-No 14413 iods	ne.	Utal 1st 34 19 18.	h-No 2nd 22 45 Poir	ne. Tot 56 64 its o	al ff tur	nov	ers-E	SY17	,UT 0.	9.							
2nd chance	points-BY16	UT,									es.							
BOX - L 01/25/03 L: 01/25/03	points-BY16 s-BY6,UT 4. DOPM at Brij Jniversity of SON, Nick EN, Britton Tim JM, Tim i, Trace DN, Marc EY, Richard SON, Bryant DN, Chris D, Cameror	JUT Sco ghan Uta f c g	re ti m Y tot fg 2 2 2 1 2 0 1	ed-1 bung 4-4, 2	time PR Uni	e. Lea	ty ft 12 0 13 0 2 0 1		rel of 1 4 1 0 0 1 0 0 1 8	tim	nds tot 3 12 4 1 4 0 2 1 10	pf 1 4 3 0 4 1 4 3 3 3 2 6	tp 13 12 16 6 4 17 2 6 0 3 79	a 0 4 0 4 3 5 0 0 0 0 0 16	to 1 3 2 0 2 1 0 0 1 13	bll 0 0 1 0 0 0 1 0 1 3	s s 1 2 2 0 0 0 0 0 0 0 0 0 0 0 0 0 0 0 0 0	min 38 34 26 17 25 10 7 8 8 8 200
2nd chance Bench point 01/25/03 1:1 01/25/03	points-BY16 s-BY6,UT 4. DOPM at Bri Jniversity of SON, Nick EN, Britton Tim DM, Tim J, Trace DN, Marc EY, Richard SON, Bryant DN, Chris DD, Cameron	UT Sco f f c g g lf: 1 lf: 5	re ti m Y ah 1- fg 4 5 6 2 2 2 1 2 0 1 25 3-25 -95	ed-1 in the second sec	time Unii -1 -p fg 2 1 2 2 0 0 0 0 0 0 7 %	2 COV versi t fga 4 4 4 3 0 0 0 0 0 18 2nd	d ch ty ft 3 1 2 0 1 3 0 2 0 1 2 2 1 2 2 1 2 2 1 2 2 1 2 2 1 2 2 1 2 1 2 0 1 3 1 2 0 1 3 1 2 0 1 3 1 2 0 1 1 3 1 2 1 1 3 1 2 1 1 3 1 2 1 1 3 1 2 1 1 3 1 2 1 1 3 1 1 2 1 1 3 1 1 2 1 1 3 1 2 1 1 3 1 1 2 1 1 3 1 1 2 1 1 3 1 2 1 1 3 1 1 2 1 1 3 1 2 1 1 3 1 1 2 1 1 3 1 1 2 1 1 3 1 1 2 1 1 3 1 1 2 1 1 3 1 1 2 1 1 3 1 1 2 1 1 3 1 1 2 1 1 3 1 1 2 1 1 3 1 1 2 1 1 3 1 1 2 1 1 3 1 1 2 1 1 3 1 2 1 1 1 3 1 1 2 1 1 3 1 1 3 1 1 2 1 1 1 1	fta 4 6 3 0 13 0 2 2 2	rel of 1 4 1 0 0 1 8 16 -26 -922	tim de 2 8 3 1 1 3 0 2 2 2 2 2 46.2°	nds tot 12 1 1 4 0 2 1 10 38 %	1 4 3 0 4 1 4 3 3 3 26 Gai Gai	13 12 16 4 17 2 6 0 3	0 4 0 4 3 5 0 0 0 0 16 49.0 38.9	1 3 2 0 2 1 0 0 1 13 %	0 0 1 0 0 0 0 1 0 1 3 DE	1 2 2 0 0 0 0 0 0 0 0 0 0 0 0 0 0 0 0 0	38 34 26 17 27 25 10 7 8 8
15 JAČOB: 15 JAČOB: 31 JOHNS 54 FROST, 11 DRISDO 21 CATON 02 JACKS 20 JACKS 21 CATON 20 JACKS 21 CATON 20 JACKS 21 CATON 20 JACKS 21 CATON 20 JACKS 70TALFG% TEAM 70TALFG% SPLFG% FThrow % HOME TEA ## Playee 30 BICFL 30 BICFL 31 BOHNE 31 DOHNE 32 BIONE 31 BOHNE 32 BOHNE 33 CHANNE 34 HONE 35 SARAU 30 LEMESE 36 SHOFF. 30	points-BY16 s-BY6,UT 4. AST YL 10 PM at Bri Jniversity of SON, Nick Tim DM, Tim J, Trace DY, Richard TM, Tim J, Trace DY, Richard N, Chris D, Cameror JN, Chris D, Cameror JN, Chris D, Cameror M: BRIGHA M: BRIGHA W, Mark J, Jared O, Rafael N, Travis ERRY, Key John ERRY, Key RD, Dan	UT Score Analy Ut ffcgg life ffcgg ffcgg ffcgg ffcgg	re ti R m 1 to fg 4 5 6 2 2 2 1 2 0 1 25 3-25 -15 1 1 to fg 6 2 8 3 0 0 1 4 0 0 0 1 4 0 0 0	ed-1 bung 4-4, 2 fg 11 11 11 3 2 6 3 2 0 2 51 5,52,0 5,6% 60,0%	time Uni -1 3-p 2 2 0 0 0 0 0 0 0 0 0 0 0 0 0 0 0 0 0 0	2 COV versi t fga 4 4 3 0 0 0 0 0 0 18 2nd 2nd 2nd 2nd 2nd 2nd	$\begin{array}{c} \text{id cf} \\ \textbf{O} \\ \text{ty} \\ \text{ft} \\ 3 \\ 1 \\ 2 \\ 0 \\ 1 \\ 2 \\ 0 \\ 1 \\ 13 \\ 0 \\ 1 \\ 13 \\ 5 \\ \text{ft} \\ 1 \\ 2 \\ 3 \\ 14 \\ 0 \\ 0 \\ 1 \\ 0 \\ 0 \\ 1 \\ 0 \\ 0 \\ 0 \\ 1 \\ 0 \\ 0$	fta 4 6 3 0 2 2 2 3 2 f: 12 f: 12 f: 13 2 2 f: 12 f: 13 2 2 f: 12 f: 13 2 2 f: 12 f: 13 2 f: 12 f: 12 f: 13 2 f: 13 2 f: 14 1 f: 14 1 f: 15 1 f: 15 1 f 1 f: 15 1 f: 15 1 f 1 f 1 f: 15 1 f: 15 1 f 1 f 1 f 1 f 1 f 1 f 1 f 1 f 1 f 1	rel of 1 4 1 0 0 1 8 16 -26 -27 -77 rel of 0 0 5 4 0 0 0 1 0 0 3	tim de 2 8 3 1 1 3 0 2 22 22 46.2' 76.5' 76.5' 0 4 8 1 0 0 2 22 46.2' 5 0 1 0 0 2 22 46.2' 5 0 1 0 0 2 2 2 2 2 2 2 2 2 5 0 1 0 0 1 0 0 2 1 0 0 2 2 2 2 2 5 0 0 1 0 0 1 0 0 2 2 2 2 5 0 0 1 0 0 0 1 0 0 1 0 0 0 1 0 0 0 1 0 0 0 1 0 0 0 1 0 0 0 0 0 0 1 0 0 0 1 0 0 0 0 0 0 0 0 0 0 0 0 0	eds tot 3 12 4 1 1 4 0 0 2 1 10 38 %	1 4 3 0 4 1 4 3 3 3 2 6 Ga Ga Ga Ga Ga Ga Ga Ga 1 2 0 1 2 0 1 0 1 2 0 1 2 0 4 1 4 3 3 3 2 6 Ga Ga Ga Ga Ga Ga Ga Ga Ga Ga Ga Ga Ga	13 12 16 6 4 17 2 6 0 3 79 me:: tp 16 6 19 21 0 0 2 10 0 2 10 0 0 2 10 0 0 10 0 0 10 0 0 0 0 0 0 0 0 0 0 0 0 0	0 4 0 4 3 5 0 0 0 0 0 16 49.0 38.9 68.8 3 0 0 4 2 0 0 3 0 2 0	1 3 3 2 0 2 1 0 0 1 13 % % % % % to 0 2 3 5 2	0 0 1 0 0 0 1 0 1 3 DH RE 0 1 0 0 0 0 0 0 0 0 0 0 0 0 0 0 0 0 0	1 2 2 0 0 0 0 0 0 0 0 0 0 0 0 0 0 0 0 0	38 34 26 17 27 25 10 7 8 8 200 BALL
Znd chance Bench point Bench point 01/25/03 1: VISITORS: L ## Player 15 JACOB 15 JACOB 21 CATON 30 JACKS 30 JACKS 30 JACKS 21 CATON HOME TEA 41 Player 21 PANSF 21 PANSF 21 PANSF 22 JENSF 23 SHOFF 24 WOOD 24 WOOD 24 WOOD	points-BY16 s-BY6,UT 4. AST YE 10 PM at Bri Jniversity of SON, Nick EN, Britton Tim JM, Tim J, Trace DY, Richard SON, Ryant JN, Chris D, Cameror Ist Ha Ist Ha ERGHA W, Mark J, Jared O, Rafael N, Travis F, Terry Luiz Jake R, Ricky John SERRY, Kev RD, Dan	UTSco	R Y 1 R Y 1 1 2 0 1 2 5 2 2 2 1 2 0 1 2 5 3 - 25 5 7 OU 0 0 1 4 0 0 0 2 4 3 - 26 2 3 - 21 2 0 0 1 2 5 0 0 1 4 0 0 0 0 0 0 0 1 4 0 0 0 0 0 1 4 0 0 0 0 0 0 0 0 0 0 0 0 0 0 0	ed-1 IN 52.0 111 11 112 6 12 51 12 52.0 13 2 15 52.0 15 52.0 15 8 10 17 10 2 10 51 10 51	time PR Uni pf 2 1 2 2 0 0 0 0 0 7 % C 3 fg 3 0 0 1 0 0 0 2 0 0 0 6 %	2 OV versi t fga 4 4 4 3 0 0 0 0 0 1 8 0 2 nd 2 nd 2 nd 2 nd 1 0 0 2 1 1 0 0 2 1 1 0 0 2 1 1 0 2 1 0 1 2 nd 2 1 0 2 1 0 1 1 1 1 0 2 1 0 1 2 1 0 2 1 0 1 2 1 0 1 2 1 0 1 2 1 0 1 2 1 0 1 2 1 0 1 2 1 0 1 2 1 0 1 2 1 0 1 2 1 1 1 1	O ty ft 3 1 2 0 0 2 0 1 2 2 Hal Hal Hal Hal 0 0 1 0 0 1 0 0 1 0 0 1 0 0 1 0 0 1 0 0 1 0 0 1 0 0 1 0 0 1 0 0 0 1 0 0 0 1 0 0 0 0 1 0	fta fta 6 3 0 2 2 3 2 1 1 2 2 1 2 2 1 2 2 1 2 2 1 2 2 2 2 1 2 2 2 1 2 2 2 2 1 2 2 2 2 1 2 2 2 2 1 2 2 2 2 2 1 2 2 2 2 2 1 2 2 2 2 1 2 2 2 2 2 1 2 2 2 2 2 1 2 2 2 1 2 2 2 2 2 2 1 2 2 2 2 2 2 1 2 2 1 2 2 2 2 1 2 2 1 2 2 2 1 2 2 1 2 2 2 1 2 2 2 2 1 2 2 2 2 2 2 2 1 2 2 2 2 2 1 2 2 2 2 2 2 2 2 2 2 2 2 2	rei of 1 4 1 0 0 0 1 1 0 0 0 0 1 1 8 16 0 0 0 1 1 8 16 0 0 0 0 1 3 13 13 13 13 13 13 13 13 13 13 13 13	tim tim tim tim tim tim tim tim	ads tot 3 12 1 1 1 4 0 0 2 1 10 3 8 % ds tot 5 0 9 12 1 0 0 2 0 0 0 4 33 %	1 4 3 0 4 1 4 3 3 2 6 Ga Ga Ga Ga Ga Ga Ga Ga Ga Ga Ga Ga Ga	13 12 16 6 4 17 2 6 0 3 79 me:: tp 16 6 9 21 0 0 2 10 0 2 10 0 2 10 0 3 79 me:: tp 16 6 9 2 10 10 10 10 10 10 10 10 10 10	0 4 0 4 3 5 0 0 0 0 16 49.0 38.9 68.8 a 3 0 0 4 2 0 0 3 0 2 0 14 47.1 37.5	1332021001 13 %%% to 02352001001 14 %%	0 0 1 0 0 0 0 1 0 1 3 0 0 0 0 0 0 0 0 0	1 2 2 0 0 0 0 0 0 0 0 0 0 0 0 0 0 0 0 0	38 34 26 17 27 25 5 10 7 7 8 8 200 BALL UNDS BALL UNDS BALL UNDS BALL 27 3 6 6 29 7 14 4

THIS YEAR AT UTAH - UTES EARN COMEBACK WIN OVER BYU

SALT LAKE CITY (Jan. 31, 2004) -- Utah's Nick Jacobson and Andrew Bogut each scored 21 points and the Utes held BYU to just one field goal in the final six minutes as Utah overcame a 15-point halftime deficit to earn a 64-56 victory Saturday afternoon at the Huntsman Center. The Cougars jumped out to a 15-point lead in the first half behind the shooting of Mark Bigelow and Garner Meads. Bigelow scored 14 points in the first half on 5-5 shooting, including three 3-pointers, while Meads added 10 points. BYU used runs of 10-2 and 11-4 to build its lead in the first 20 minutes with Utah never leading, but the Utes came out of the locker room in the second half fired up behind the 3-point shooting of Jacobson and the inside play of Bogut. After a Mike Hall basket to open the second half, the Utes exploded for a 15-4 run to cut the BYU lead to six at 40-34. Utah would take its first lead of the game on a Jacobson 3-point basket with 7:16 remaining. Utah would take the lead for good a few of minutes later on another 3-pointer by Jacobson, who finished the game with five triples, four in the second half. Then the Utes turned up the defensive pressure, holding BYU to just six points over the final four minutes. Bigelow finished with a season-high 22 points to lead BYU, while Rafael Araujo added a team-high nine boards. Bogut pulled down a game-high 12 rebounds for Utah and also had an excellent game defensively, helping hold Araujo, who entered the game with a league-leading 19.8 scoring average, to just eight points. BYU forward Jared Jensen missed his third straight game with a back injury, and Cougar backup point guard Terry Nashif was not able to play, out with mononucleosis. With the loss, BYU falls to 2-4 in conference and 12-7 overall, while Utah improves to 4-2 in conference and 16-5 overall. The Cougars have lost three games in a row for the first time since a three-game skid in 2002. After playing eight of its last 11 games on the road, including the last three contests, BYU returns home to the Marriott Center Saturday to face UNLV at 1 p.m. The Cougars will play five of their final eight regular-season games in Provo.

WHAT BYU COACH STEVE CLEVELAND HAD TO SAY AFTER THE GAME IN SALT LAKE CITY THIS YEAR ..

"We played well in the first half. We were able to stop them from getting second and third shots, but we weren't able to stop them from getting second and third opportunities in the second half. In the last five minutes (of the game) they got their confidence back and we weren't able to counter."

LAST YEAR AT BYU - HOME VICTORY STREAK ENDS AS UTES PREVAIL

PROVO, Utah (January 25, 2003) -- BYU fell to the University of Utah at home last Saturday, 79-75, snapping the nation's longest homecourt winning streak at 44 games. On hand was the Cougars' largest crowd of the year -- 21,412. BYU's last loss in the Marriott Center was a 78-74 victory by New Mexico on Feb. 17, 2000. Utah guard Mark Jackson hit four free throws in the final 18.7 seconds to seal the victory for the Utes, who played the game without head coach Rick Majerus. The Utah coach was attending the funeral of former Utah player Andre Miller's stepfather. Jackson led Utah in scoring with 17 points, including 13-for-13 from the free throw line. In a game so closely played, neither team held a lead of more than seven points. It came down to the free throw line where the Utes eventually put the game away. The Utes held on to a three-point lead courtesy of a Nick Jacobson trey in the final seconds. Jacobson led the way for Utah in the first half, scoring the team's last seven points of the half. The second half was as tightly played as the first. The two teams traded buckets most of the final period leading up to the dramatic finish and Jackson's four charity tosses. The Cougars cut the Utah lead to two, 77-75, on a jam by Araujo, but had to foul and Jackson knocked down two more for the Utes. Travis Hansen led BYU with his second double-double of the season with 21 points and 12 rebounds. Hansen made a career-high 14 free throws, missing only once, making many of those late in the game to counter Ute baskets. Rafael Araujo was one rebound away from a double-double performance of his own with 19 points and nine boards. Mark Bigelow added three more treys and scored 16 points while Ricky Bower added 10. Utah big man Tim Frost scored 16 points including two big threes, stretching BYU's defense. Jacobsen finished with 13 and Britton Johnsen totaled 12 points and 12 rebounds. Utah freshman forward Bryant Markson played only seven minutes but scored six points in the second half to help the Utes stay on top. With the win Utah improves to 14-4 overall and 2-1 in the MWC. Utah also takes a one-game lead in the overall series record against BYU at 117-116.

WHAT BYU COACH STEVE CLEVELAND HAD TO SAY AFTER THE GAME IN PROVO LAST YEAR ...

"We tried a lot of things on Ruben but they didn't work. In the second half, when we made our run, we doubled him and he missed a few. He may be the best player in our league."

WHAT UTAH ASSISTANT COACH KERRY RUPP HAD TO SAY AFTER THE GAME IN PROVO LAST YEAR ...

"It felt really good to win this game. Coach Majerus did a great job putting together a game plan and the players executed it well."



2003-04 BYU NUMERICAL ROSTER

N0.	NAME	POS.	HT.	wт	YR.	HOMETOWN (PREVIOUS SCHOOL)
0	Kevin Woodberry	6-0	170	G	Sr.	Phoenix, AZ / Dixie State College
1	Mike Hall	6-3	205	G/F	Jr.	San Bernardino, CA / Dixie State College
2	Mike Rose	6-2	180	G	Fr.	Houston, TX/Spring Woods HS
3	Mark Bigelow	6-7	200	F/G	Sr.	Olympia, WA/Olympia HS
4	Luiz Lemes	6-3	180	G	Sr.	Sao Paulo, Brazil / E. Okla. St. College
5	Jake Shoff	6-9	265	F/C	Sr.	Alpine, UT / Weber State
10	Terry Nashif	5-10	165	G	Jr.	Vancouver, WA / Evergreen HS
13	Austin Ainge	6-2	180	G	Fr.	Gilbert, AZ / Highland HS
14	Ricky Bower	6-4	185	G	Sr.	Meridian, ID / Wisconsin
15	Mike Dresser	6-5	195	G/F	Fr.	Sacramento, CA / Casa Roble HS
34	Joshua Burgess	6-8	230	F	So.	Irvine, CA / Irvine Valley College
41	Garner Meads	6-8	230	F	Fr.	Salt Lake City, UT / Brighton HS
43	Derek Dawes	6-11	265	С	So.	Salt Lake City, UT / Cottonwood HS
52	Jared Jensen	6-9	250	F/C	Jr.	West Haven, UT / Fremont HS
55	Rafael Araujo	6-11	280	С	Sr.	Sao Paulo, Brazil /Arizona Western College

Head Coach: Steve Cleveland , UC Irvine, 1976 Associate Head Coach: Dave Rose, Houston, 1983 Assistant Coaches: Andy Toolson, BYU, 1990; John Wardenburg, BYU, 1986 Director of Basketball Operations: Walter Roese, BYU-Hawaii, 1994 Team Trainer: Robert Ramos, BYU, 1995

MEDIA RELATIONS CONTACT INFO

Basketball Media Relations Contact: Brett Pyne Office Phone: (801) 422-4912 Cell Phone: (801) 367-1631 Home Phone: (801) 796-6867 Email: brett_pyne@byu.edu Assoc. AD/Media Relations Director: Duff Tittle Office Phone: (801) 422-8948 Home Phone: (801) 422-0746 Email: duff_tittle@byu.edu Media Relations Fax: (801) 422-0633 Pressrow Phone: (801) 378-3675 Mailing Address: 30 SFH, Provo, UT 84602-2239

INTERVIEWS/CREDENTIALS

All interviews and credentials must be arranged through the media relations office.

SEASON / CAREER HIGHS

# 0	PLAYER WOODBERRY, Kevin Career:	POINTS 14 vs. Southern Utah 17 at Colorado State (2003)	REBOUNDS 5 at Wyoming 6 vs. Air Force, at Wyoming (2003)	ASSISTS 7 vs. Southern Utah same
1	HALL, Mike Career:	22 vs. Weber State same	8 vs. UVSC same	$4\ vs.\ W.$ Ore., vs. Weber St., vs. Wyoming same
2	ROSE, Michael	26 vs. Southern Utah	5 vs. Western Oregon	6 vs. Southern Utah
	Career:	same	same	same
3	BIGELOW, Mark	22 at Utah	9 at New Mexico	9 vs. Wyoming
	Career:	33 at Washington State (1998-99)	14 (twice- 1998-99)	same
4	LEMES, Luiz	20 vs. Idaho State(@ Cable Car)	8 vs. USC	10 vs. UNLV
	Career:	same	same	same
5	SHOFF, Jake	9 at Colorado State	12 at Santa Clara	2 vs. Weber St.
	Career:	15 vs. Pepperdine (2003)	10 at Wyoming, vs. Colorado St. (2003)	same (also vs. Utah State (2003)
10	NASHIF,Terry	6 vs. Western Oregon	6 vs. CSU	8 vs. Idaho State (@ Cable Car)
	Career:	11 at San Diego State (2003)	same	7 vs. UNLV, at UNM(2003)
13	AINGE, Austin	6 vs. CSU	2 vs. San Diego State	2 vs. CSU
	Career:	same	same	same
15	DRESSER, Mike	2 vs. Saint Mary's, vs. CSU	1 vs. Wyoming	1 vs. CSU
	Career:	same	same	same
41	MEADS, Garner Career:	19 vs. San Diego State same	10 vs. Wyoming same	1 (8 times) last vs. UNM same
52	JENSEN, Jared	10 at Utah State	10 vs. CSU	1 (4 times) last at Colorado State
	Career:	20 at Air Force (2002)	same (3 times-Creighton, CSUN (2002)	3 at San Diego State
55	ARAUJO, Rafael	32 vs. Oklahoma State	17 vs. Oklahoma State	4 at Utah State, vs. SDSU
	Career:	Same	Same, also 17 at San Fran. (2003)	same



RPI RANKINGS

As of Thursday, BYU is the top-rated MWCteam in RPI according to Collegiate Basketball News and CBSSportsline.com. BYU is 39th (Sportsline) and 42nd (CBN). The MWCis rated seventh as a league by CBN.

Collegiate Basketball News	CBSSportsline.com
42 - BYU	39 – BYU
43 – Utah	46 – Utah
62 – Air Force	74– Air Force
84 - UNLV	86 – UNLV
108 – San Diego State	103 – San Diego State
116 - New Mexico	116 - New Mexico
121 – Colorado State	121 – Wyoming
122 – Wyoming	127– Colorado State

COUGAR ROSTER BREAKDOWN

COUGAR RUSTER DREARDOWN						
STARTERS RETURN Mark Bigelow Rafael Araujo Jared Jensen Kevin Woodberry	F/G C F/C	6-7	(13.9 ppg, 3.7 rpg, 2.3 apg) (12.0 ppg, 8.9 rpg, 1.2 apg) (7.5 ppg, 3.3 rpg) (6.3 ppg, 2.2 rpg, 2.5 apg)			
STARTERS LOST (1))					
Travis Hansen	G	Sr.	(16.8 ppg, 4.8 rpg, 2.4 apg)			
LETTERWINNERS R			• •			
Mark Bigelow		6-7	(13.9 ppg, 3.7 rpg, 2.3 apg)			
Rafael Araujo	С	6-11				
Jared Jensen	F/C	6-9	(7.5 ppg, 3.3 rpg)			
Kevin Woodberry	G	6-0	(6.3 ppg, 2.2 rpg, 2.5 apg)			
Ricky Bower	G	6-4	(5.2 ppg, 1.4 rpg, 1.3 apg)			
Jake Shoff	F/C	6-9	(2.6 ppg, 3.0 rpg)			
Terry Nashif	G	5-10	(2.2 ppg, 1.6 rpg, 2.1 apg)			
Luiz Lemes	G	6-3	(1.7 ppg, 0.9 rpg)			
*Derek Dawes	С	6-11	(1.1 ppg, 2.0 rpg)			
*returning from mi	ssion	; stats	from 2000-2001 season			
Ŭ.						

LETTERWINNERS LOST (5)**

EET TERMINERO		(*)				
Travis Hansen	G	Sr.	(16.8 ppg, 4.8 rpg, 2.4 apg)			
Dan Howard	С	Jr.	(1.3 ppg, 0.9 rpg)			
Bart Jepsen	F	Jr.	(0.9 ppg, 0.7 rpg)			
John Allen	F	So.	(2.6 ppg, 1.3 rpg)			
Marc Roberts	G	6-3	(1.7 ppg, 1.1 rpg)			
** Roberts left team after sixth game						

RETURNING 2001-02 REDSHIRTS (1)

Austin Ainge G 6-1 Fr

NEWCOMERS (4)

Mike Hall	G 6-3 Jr.
	(Signed out of Dixie State College)
Michael Rose	G 6-1 Fr.
	(Signed out of Spring Woods HS)
Garner Meads	F 6-8 Fr.
	(Returned from mission/finished redshirt
	year in winter 2003)
Josh Burgess	F 6-8 So.
0	(Walkon out of Irvine Valley College)

RETURNING FROM LDS CHURCH MISSIONS (2)

Garner Meads	F	6-8	215	Fr.	HS
	(Se	rved m	ission	in Edmonton,	Alberta)
Derek Dawes	С	6-11	255	So.	1L
	(Se	rved m	ission i	in New Hamp	shire)

ON LDS CHURCH MISSIONS (2)

Jimmy Balderson	G	6-6	So returns in 2004-05
	(Se	rved m	nission in Micronesia, Guam)
Sam Burgess	G	6-3	So returns in 2004-05
°	(Se	rved m	nission in Spokane, Wash.)

GAME 25 RECAP - COUGARS KNOCK OFF FIRST-PLACE AIR FORCE

PROVO, Utah (Feb. 23, 2004) -- BYU kept its perfect home season intact Monday night, knocking off firstplace Air Force 67-61 at the Marriott Center. The Cougars' sluggish offense came to life late in the second half behind stellar performances from seniors Mark Bigelow and Rafael Araujo. Bigelow scored 21 points, including four free throws in the final 1:11 that sealed the win and moved him into eighth place on BYU's alltime scoring list. Araujo was a goliath in the paint, also notching 21 points on 9-of-10 shooting from the field. "Bigelow and Araujo played excellent games for us tonight," BYU head coach Steve Cleveland said. "It was a great college game for both teams." The win pushes the Cougars' winning streak to six games and improves their record to 18-7 (8-4 in the MWC). The Falcons fell to 19-5 (9-2 MWC). BYU has won 17 in a row at the Marriott Center and 61 out of its last 62. "Tonight the pressure was on them," Falcons coach Joe Scott said. They did a good job when they were down to come back." In the first half BYU sprinted to an early 6-0 lead. However, poor shooting and foul trouble for Araujo kept the Cougars' offense sputtering. BYU ended the half trailing 26-23, shooting 0-4 on threes and 5-10 on free throws. The second half started out in the same fashion until reserve guard Mike Rose hit a three-pointer six minutes in. His basket sparked a surge in the Cougar offense, with Bigelow tying the game at 41 on a baseline jumper with 11 minutes left. On the next possession, a driving lay-up by senior forward Jake Shoff gave BYU its first lead since the first half. The Cougars never trailed again. Steady shooting down the stretch iced the game for BYU. The Cougars shot a season-high 64 percent from the field, including a lights-out 82.4 percent in the second half when the Cougars made all 13 of their attempts from inside the three-point arc. BYU also sank 15-of-18 foul shots in the second half. BYU has historically dominated the match-up, taking 41 out of 50 games. However, times have changed as A

GAME 24 RECAP - HOT-SHOOTING COUGARS DOWN LOBOS

PROVO, Utah (Feb. 21, 2004) -- Rafael Araujo led four Cougars (17-7, 7-4) scoring in double figures with 18 points while grabbing eight rebounds as the Cougars defeated New Mexico (13-10, 4-6) 88-71 Saturday night in front of 18,367 screaming fans at the Marriott Center. The Lobos used an early 9-0 run to jump out to a seven-point lead before the Cougars outscored New Mexico 22-3 to give BYU the lead for good at 32-23. New Mexico would pull within two points just before the half before Luiz Lemes buried a three to put BYU up by five at the half. The Cougars shot well in the first half, hitting 53.6 percent of their shots, including 50 percent from behind the arc. BYU didn't cool off in the second half, opening the half on a 13-2 run to put the game out of reach. Senior forward Mark Bigelow helped ignite the Cougar run, scoring nine of his 16 points during the run. The Cougars finished the game shooting a red-hot 60 percent from the floor and a season-high 52.3 from three-point land. Fan-favorite Mike Rose entered the game in the second half and promptly hit three of his four attempts from three-point range for nine points. The Lobos and Cougars tied a Marriott Center record set last year by the same two teams with a combined 23 three-pointers. The Lobos went 14-of-32 (.438) while BYU finished 9-of-17 from long range. "Certainly, offensively I felt like we got the touches I wanted and we shot well," BYU coach Steve Cleveland said. "We had good movement." BYU also had an excellent game on the defensive end of the floor, holding the Lobos to just 41.1 percent from the floor. Mike Hall frustrated New Mexico's Danny Granger, who lit up the Cougars for 27 points in their previous meeting, holding him nearly 12 points below his average with just nine points. "I thought Mike Hall played extremely well," said Cleveland, who now has the second most victories by a BYU coach in the Marriott Center with an 82-18 record. "Guarding Granger is not easy and he responded really well. It was a solid win. It was exactly what we ne

ON A ROLL

BYUhas won six straight games, matching its longest victory streak of the season. The last time BYU won seven in a row was during the nonconference schedule of the 2001-02 season. BYUwon eight straight during that streak, including a win over No. 13 Stanford at the Las Vegas Showdown. BYU's current six-game victory streak is the longest for the Cougars during regular-season MWC play under Steve Cleveland.

HEATING UP AT HOME

BYU has posted back-to-back games of 60 percent or better shooting. The Cougars shot 60 percent against New Mexico followed by a season-high .639 night against Air Force Monday. Amazingly, the Cougars did not miss a single shot inside the three-point arc during the second half of the victory over league-leading Air Force. BYU shot 82.4 percent (14-17) from the floor in the second half, going 13-of-13 on two-point attempts. The Cougars went 1-for-4 on threes in the second half, with Mike Rose's trey being the only time on eight tries that BYUconnected from long range against the Falcons. Just two nights before, BYUshot a season-high .523 on threes against New Mexico. All five BYU starters are shooting 50 percent or better over the last two games. Mark Bigelow has been on fire, going 13-18 (.722), Rafeel Araujo is 16-23 (.696), Mike Hall 8-15 (.533), Luiz Lemes 4-8 (.500) and Garner Meads 3-4 (.750). Off the bench in the last two games, Mike Rose is 5-9 (.556), Jake Shoff is 3-3 (1.000), and Kevin Woodberry is 1-6 (.167) but has played well while seeing more time at the point. All other players did not attempt any shots the past two games.

MORE SHOOTING NUMBERS AT HOME

The Cougars have shot .509 while going 12-0 in the Marriott Center this year. Every player on the team but Terry Nashif (3-12, .250) shoots 45 percent or better from the floor at home. Guards Kevin Woodberry, Luiz Lemes and Mike Rose have the most significant increases in shooting percentages in the Marriott Center compared to BYU's road and neutral games. Woodberry has made 50 percent (21-42) at home compared to .343 (23-67) away from Provo. Lemes is successful on his Marriott Center attempts at a .488 (39-80) rate compared to .366 (26-71), while Rose shoots .482 (27-56) at home and .300 (6-20) away. BYUhas won by a margin of 19.3 points at home this year.

COUGARS PUSHING FOR POINTS

BYU has pushed the ball more during its current six-game winning streak. The Cougars averaged 3.7 fastbreak points to their opponents' 2.0 transition points over the first six MWC games, posting a 2-4 record. In the last six games -- all victories, BYUhas scored 11.5 points per game in transition, while opponents have averaged 3.3 fast-break points. Prior to the slower-paced Air Force game, BYU averaged 13.0 fast-break points in the five straight wins. Last Monday at CSU, BYUheld a 19-0 advantage in that category with several offensive explosions produced in transition. BYU's defense has helped start its break, coming up with double-digit steals in four of the last six games. BYUhas had three other games this season with 10 or more thefts (CSU in Provo, ISU and Weber State) and all were wins. BYUleads the MWC in steals in league play.





2003-04 MWC STANDINGS

Team	MWC	<u>Overall</u>
Air Force	9-2	19-5
Utah	8-4	20-7
BYU	8-4	18-7
UNLV	6-5	15-9
San Diego State	5-6	14-12
New Mexico	4-7	13-11
Colorado State	3-9	11-14
Wyoming	3-9	10-15

2003-04 MWC PLAYERS OF THE WEEK

Nov. 24	Andrew Bogut (Fr., F) Utah
Dec. 1	Aerick Sanders (Sr., F) SDSU
Dec. 8	Rafael Araujo (Sr., C) BYU
Dec. 15	Rafael Araujo (Sr., C) BYU
Dec. 22	Aerick Sanders (Sr., F) SDSU
Dec. 29	Danny Granger (Jr., F) UNM
Jan. 5	Aerick Sanders (Sr., F) SDSU
Jan. 12	Richard Chaney (So., F) Utah
Jan. 19	Nick Welch (So., C) Air Force
Jan. 26	Danny Granger (Jr., F) UNM
Feb. 2	Jay Straight (Jr., G) Wyoming
Feb. 9	J.K. Edwards (Jr., F) UNLV
Feb. 16	Mike Hall (Jr., G) BYU
	Tim Drisdom (So., G) Utah
Feb. 23	Rafael Araujo (Sr., C) BYU

7th 7th

LOOKING TO TURN THE TABLES

With its last two wins over New Mexico and Air Force, the Cougars have won the first two games of their threegame homestand facing the three teams that beat BYU during its season-worst three-game losing skid. This time the games are in the Marriott Center and the Cougars again have the services of forward/center Jared Jensen, who was out with a back injury during BYU's three straight road losses.

FOCUS ON FINISHING

With its current six-game victory streak, the Cougars have gone from a tie at the bottom of the MWC standings at 2-4 to a tie for second at 8-4. The Cougars have traditionally finished strong under Steve Cleveland to earn postseason bids. They have shared the conference title in two of the last three years. With its solid RPI rating, a strong finish to the regular season could put the Cougars in position to obtain another NCAA bid.

PLAYER PERFORMANCE NOTABLES

Rafael Araujo went 9-for-10 scoring 21 points while Mark Bigelow made 7-of-10 shots to also score 21 points in BYU's win over league-leading Air Force ... Mike Hall scored 16 points and held UNM's Danny Granger to shorts of a reason-high nine points in only 12 minutes at CSU, sparking a key BYU run with an offensive put-back off a free throw miss followed on the other end with a block to start a BYU break ... Rafael Araujo recorded his 13th double-double of the year against the Rams with 21 points and 12 boards ... Mark Bigelow made a season-high 4 treys on his way to a game-high 21 points at Wyoming ... Kevin Woodberry played a strong game, holding Jay Straight to five points on 2-0f-9 shooting twice blocking his three-point attempts. He added a season-high 5 rebounds with 6 points on the offensive end ... Freshman Garner Meads had a career-high 19 points along with 8 boards vs. SDSU ... Mike Hall recorded a personal-best 5 steals while scoring 20 points. He extended his free-throw streak to 18 straight before a miss, going 8-for-9 on the night ... Against UNLV, Luiz Lemes recorded a career-high 10 assists ... At Utah, Mark Bigelow scored a season-high 22 points on 7-of-11 shooting, including three triples. Bigelow pullled down a season-high nine rebounds the prior outing at New Mexico ... Mike Hall also scored 21 points, one below his season-high, and Araujo recorded a double-double (21 points, 11 rebounds) against the Lobos ... Bigelow scored a 19 points on 6-of-10 shooting at Air Force ... Meads recorded his first double-double with career highs of 13 points and 10 rebounds vs. Wyoming in Provo .. Bigelow dished out a career-best 9 assists vs. the Cowboys ... Against CSU, Jared Jensen tied his career-high 10 rebounds, Terry Nashif set a new personal best of 6 rebounds, and Austin Ainge got his first extended playing time, logging 10 minutes and scoring a career-best 6 points while dishing out a high of 2 assists

ARAUJO EARNS THIRD MWC PLAYER OF THE WEEK HONOR THIS SEASON (Feb. 16-22)

BYU senior center Rafael Araujo averaged 19.5 points and 10 rebounds last week to earn Mountain West Conference Player of the Week honors for the third time this season. He also averaged 2.0 steals and 1.5 blocks. Arayo, from Sao Paulo, Brazil, led BYU to two wins last week and helped extend the Cougars cur-rent win streak to five games. The victories came at Colorado State (79-73) and at home vs. New Mexico (88-71). Against New Mexico, Araujo had game highs of 18 points and eight rebounds in 27 minutes of action. He went 7-of-13 from the floor, and added three blocks. He recorded his 13th double-double of the year at Colorado State, scoring 21 points and grabbing 12 boards to lead BYU to a rare sweep of the Front Range road trip (CSU and Wyoming). Araujo's 13 double-doubles currently rank tied for fifth in the nation. Araujo came up with a game-high four steals against the Rams to help ignite a BYU fast break that produced a 19-0 advantage over the Rams in transition. He shot 7-of-17 from the floor and 7-of-10 from the line.

HALL NAMED MWC CO-PLAYER OF THE WEEK (Feb. 9-15)

BYU's Mike Hall and Utah's Tim Drisdom were named Co-Mountain West Conference Players of the Week Monday after leading their respective teams to 2-0 records last week. Hall, a junior guard from San Bernardino, Calif., shot 68.8 percent from the floor (11-of-16) and 82 percent from the free throw line (9-of-11), while averaging 16.5 points, three rebounds and three steals in two games last week. He scored a teamhigh 20 points in BYU's overtime win against San Diego State (83-69) last Monday. Hall connected on 6-of-10 field goals and 8-of-9 free throws, while grabbing five rebounds and recording a career-high five steals. He made 5-of-6 shots, including 2-of-3 treys, to score 13

DVILINETHE MINIC AND NEAR STATISTICAL DATINGS

BAO IN THE MMC	AND	NCAA S	IAIISIICAL RAII	NGS
NCAA STATS (2-24-04)	RANK		INDIVIDUAL	RANKED BYUPL AYER
Rebound Margin	18th		Scoring	Rafael Araujo - 56th
FG Percentage	13th		Rebounding	Rafael Araujo - 12th
Scoring Margin	38th		FG Percentage	Rafael Araujo - 30th
MWC STATS (2-24-04)	All	CONF	INDIVIDUAL	TOP BYU PLAYER - ALL
Scoring Offense	2nd	2nd	Scoring	Rafael Araujo - 2nd
Scoring Defense	3rd	3rd	Rebounding	Rafael Araujo - 3rd

Scoring Defense	3rd	3rd	Rebounding
Scoring Margin	2nd	2nd	FG Percentage
FT Percentage	1st	2nd	Assists
FG Percentage	1st	3rd	FT Percentage
FG Percentage Defense	8th	3rd	Steals
3-FG Percentage	4th	6th	3-FG Percentage
3-FG Percentage Defense	6th	3rd	3-FG Made/Game
Rebounding Offense	5th	3rd	Blocked Shots
Rebounding Defense	3rd	3rd	Assist/TO Ratio
Rebounding Margin	2nd	2nd	Offensive Rebounds
Blocked Shots	5th	4th	Defensive Rebounds
Assists	2nd	4th	
Steals	3rd	1st	
Turnover Margin	3rd	4th	
Assist/Turnover Ratio	4th	3rd	
Offensive Rebounds	4th	5th	
Defensive Rebounds	5th	2nd	



TOP BYU PLAYER - CONF. Rafael Araujo - 5th Rafael Araujo - 4th Rafael Araujo - 10th Luiz Lemes - 6th Mark Bigelow - 4th Rafael Araujo - 1st

Mark Bigelow - 12th Rafael Araujo - 8th Mark Bigelow - 3rd Rafael Araujo - 5th Rafael Araujo - T2nd points as BYU earned its first conference road win of the season at Wyoming Saturday, 67-53. A first-team NJCAA All-American at Dixie State College last year, Hall is BYU's thirdleading scorer and rebounder in his first season in Provo, helping the Cougars to their current 16-7 record. This is the first MWC Player of the Week honor for Hall.

BYU ACHIEVED RARE SUCCESS ON THE FRONT RANGE

BYUswept the Wyoming-CSU road trip for the second straight season. The last time BYU swept the Cowboys and Rams in back-to-back years was in 1971-72 and 1972-73. BYU last won at CSUin consecutive years 10 years ago during the 1992-93 and 1993-94 seasons. BYU last won consecutive trips to Wyoming in 1994-95 and 1995-96.

CLEVELAND NO. 2 ON MARRIOTT CENTER VICTORY LIST

Cougar head coach Steve Cleveland has guided BYU to the second-most Marriott Center wins. He needs 10 more Marriott Center wins to have the most ever by a BYUcoach. With his 83-18 record in the Cougars' home arena, he is currently second, having passed Frank Arnold's 81 victories with his win vs. New Mexico. Roger Reid has the most Marriott Center wins with 92. Ladell Andersen is fourth with 71. With BYU's seventh win this season, Cleveland moved into fifth on BYU's career coaching victories list. He moved past Ladell Andersen (114-71 record from 1983-89). Cleveland now has a 126-85 record in his seventh season in Provo. Legendary Cougar coach Stan Watts has the most wins in school history with 372 triumphs from 1949-72. Ott Romney (1927-35) and Roger Reid (1989-96) both achieved 152 victories and Frank Arnold (1975-83) is fourth with 137 wins.



3-FG Made/Game



MARK BIGELOW (6-7, 200, SR., F)

A four-year starter, Bigelow has scored in doube figures in 21 games, including a season-high 22 points at Utah ... He has led BYUin scoring six times, in assists seven games and in steals on five occasions ... He made 7-of-10 shots, including 7-of-8 inside the arc, to share game-high honors at 21 points with Rafael Araujo vs. Air Force, adding a team-high 5 assists ... Scored 13 second half points to finish with 16 on 6-of-8 shooting in win over New Mexico ... He led BYU to victory at Wyoming with a team-high 21 points, including a season-high 4 treys, while adding 3 steals and 3 assists ... He made a clutch, game-tying baseline jumper with 33 seconds left to force overtime against SDSU ... He is third in the MWC in assist/turnover ratio in MWC games ... made his 100th career start at Santa Clara, scoring 14 points on 5-of10 shooting, including the game-winning three-point play ... is the No. 8 all-time scorer at BYU ... entered the year with a career high of six assists and this season twice dished out six assists in a game (CSU and Weber State) before setting a new personal best with nine assists vs. Wyoming (with only one turnover) ... had season-high 9 rebounds at UNM ... BYU's career three-point leader has a team-leading 34 triples but is shooting uncharacteristic .298 on treys (41 percent first three years) ... Inside the arc, he has been deadly, making 57.6 percent (76-132) of his two-point attempts ... He passed on a three to dribble in a few feet and hit the game-tying jumper vs. SDSU in the closing moments ... Bigelow is the school's three-point recolder holder in career triples (206) and consecutive games with a trey on the recolder holder in career triples (206) and consecutive games with a trey on the close triples (206) and consecutive games with a trey on the recolder holder in career triples (206) and consecutive games with a tree on the recolder holder in career triples (206) and consecutive games with a tree on the constructive games with a tree on the constructive games with a tree on the co

(22) ... Bigelow is also No. 1 in threes attempted (532), No. 8 in field goal attempts (1196), No. 8 in free throws made (398) and No. 8 in free throw attempted (494) ... His 113 consecutive games started entering Monday's game ranks fourth on BYU's all-time list ... He ranks No. 8 in total games started at 114 and is No. 10 in consecutive games played (115) and No. 16 in total games played (115) ... He earned third-team All-MWC honors in 2002-03 as BYU's second-leading scorer (13.9) and was honorable mention All-MWC in 2001-02 ... He was BYU's leading scorer (15.0) and rebounder (6.3) and WAC Pacific Division Freshman of the Year and All-WAC Second Team in 1998-99 before going on a two-year LDS Church mission to Ft. Lauderdale, Fla.

RAFAEL ARAUJO (6-11, 280, SR, C)

A MWCPlayer of the Year and All-American candidate, Araujo has led BYU in scoring in 17 games, been the leading rebounder on 21 occasions, had a team-high steals 10 times and had the most assists in two contests ... He has 13 double-doubles, which is tied for sixth nationally ... He has topped 20 points 11 times this year and 30 points twice ... He has had 22 double-digit scoring games, including a string of 16 straight double-figure scoring games until his 8 points at Utah ... He was named Cable Car Classic MVP, and has won two MWCPlayer of the Week awards this season ... His strong play has earned national notice, being named National Player of the Week by Sporting News and by Collegeinsider.com and earning supporting cast national player recognition from ESPN ... In the latest NCAAstatistical rankings as of Feb. 24, he is 12th in the nation in reboundis ... He has the fourth-highest combined scoring and rebounding averages in the nation ... He ranks in the top-5 in five categories in the MWCstats and is top-10 in seven categories ... He is the league's No. 2 scorer and and is third in rebounding and is second in steals ... He is No. 1 in steals in MWCgames ... He has shot 60 percent or better in 14 games, including topped 70 percent on six occasions, including a career-best 9-of-10 vs. Air Force last Monday when he scored 21 points ... He is the first BYUplayer to have back-to-back 30-point games since Terrell Lyday in January 2000 ... He came to BYU after being one of the top-10 junior college players in the country, earning second-team NJCAA All-America honors in 2001-02 at Arizona Western



College, where he averaged 17.9 points and 10.7 rebounds ... He was third-team All-MWC as BYU's top rebounder (8.9) -- second among MWC players -- and third-leading scorer (12.0) last year.



LUIZ LEMES (6-3, 180, SR, G)

Starting every game this year, Lemes leads team with 4.5 assists per game ... BYU is 10-1 when Lemes gets five or more assists in a game, with the lone loss being at Utah State, where he had five assists ... BYUis 7-0 when he has six or more assists ... He has led BYU in assists 15 times this year, also having a team-high in steals six times and in blocks three times ... He is second among all MWC players in assist/turnover ratio and third in assists ... Has had nine double-digit points games and BYU is 9-0 in those games ... He became first Cougar with a double-digit assist games since BYU's all-time assist leader Matt Montague in 2002, totaling a career-best 10 assists v. UNLV, adding nine points ... He had career-best 3 steals and scored 17 points vs. Saint Mary's, including 15 second-half points to key BYU's win ... Had career-high 20 points vs. Idaho State at the Cable Car Classic ... He had nine assists (also Oklahoma State) and no turnovers against Weber State while going 3-of-4 from the floor and adding one blocked shot and two steals ... Grabbed a career-best 8 rebounds vs. USC ... He has played two years at BYU since transferring from Eastern Oklahoma State College in Wilburton, Okla. where he earned first-team NJCAA All-Region 2 honors and led the Mountaineers to back-to-back Region 2 Tournament runner-up finishes with records of 23-8 and 25-7

KEVIN WOODBERRY (6-0, 170, SR, G)

A starter last year (26 starts at point guard), he has started five games this year at shooting guard and is primarily coming off the bench playing the shooting guard slot but has seen more action at the point during BYU's current six-game winning streak... He has led BYU in assists three times this year, incluidng his 6 vs. UNM, and had the top steals and blocks outputs four times each ... He has made 25 treys this year ... He had a strong performance at Wyoming, holding Jay Straight to five points on 2-of-9 shooting, blocking two three-point attempts ... He has four double-digit scoring games this year ... Made a high-flying, come-from-behind block vs. UNLV to start a BYU fast break and get the crowd going ... He had 8 points on 3-of-3 shooting at UNM, including a soaring, game-tying tipin with 3.8 seconds remaining ... He was 5-of-6 from the floor vs. Weber State ... He had career-best 7 assists vs. SUU, adding season-high 14 points ... An excellent defender with good speed, he led the team with 46 steals (1.4 spg) last year while dishing out a team-high 80 assists (2.5 apg) ... He transferred from Dixie State College (St. George, Utah) where he helped the Rebels earn a 34-3 record and the 2002 NJCAA National Championship, earning second-team All-Scenic West Athletic Conference honors after leading the Rebels in assists (3.6), steals (2.0), three-point field goals (73) and free throw percentage (.815) ... He played at Portland as a freshman.





JAKE SHOFF (6-9, 265, SR, F/C)

Shoff has been limited the past two seasons due to injuries ... He has played 10 or more minutes in 14 games ... He has made eight of his last nine shots from the floor over the past four games and has been an emotional spark for the Cougars off the bench ... He was a difference maker at CSU in only 12 minute of action. He scored a season-high 9 points on 4-of-5 shoooting, grabbed 3 boards, including 2 to keep a possessions alive, and added one steal, one assist and one block . He sparked a key BYU run with the score tied 54-54. After a Mike Hall free throw made it 55-54, Shoff rebounded Hall's missed second shot and put it in to give the Cougars a three-point lead, then hustled to the other end to block a Matt Nelson shot down low, get the rebound and outlet to start a Cougar break that resulted in a Luiz Lemes layup to put BYUup by five points in a total of 27 seconds. BYU led the rest of the way to the win ... He played crucial role in a season-high 28 minutes (BYU career best) at Santa Clara, grabbing a career-hest two blocks vs. USC while adding five rebounds in his 10 minutes ... A strong rebounder and underestimated offensive player, he shot 61 percent from the floor and averaged three rebounds in his 10 minutes per game last year while adding 2.6 ppg ... He is a transfer from Weber State (Ogden, Utah) ... A strong physical player inside, he was third in the nation in average rebounds per minute played in 2000-01 at Weber State.

RICKY BOWER (6-4, 185, SR, G)

Bower was expected to play a key role for the Cougars in his senior season but has not been able to play due to a back injury ... Depending on the health of his back as he works through his injury, he may seek an additional year of eligibility from the NCAAdue to his season-ending injury ... Monday's game could also be his last as part of the Cougar team ... Last year he was the Cougars' primary reserve, including five starts, despite being slowed by a back injury ... An excellent shooter, he was the team's top percentage shooter (of players with significant minutes) from three-point range (.439) and the free throw line (.875) last year ... He is a transfer from the University of Wisconsin who sat out using a redshirt year in 2001-02 because of NCAA transfer rules ... He shot 44 percent from three-point range and 81 percent from the line at Wisconsin ... He played some point but was primarily a wing ... He has an outstanding knowledge of the game and possesses good leadership skills.





www.byucougars.com



2003-04 BYU HONORS

Rafael Araujo - NABCDistrict 13 First Team Rafael Araujo - Wooden Award Midseason Top 30 Rafael Araujo - 2003 Cable Car Classic MVP Rafael Araujo – Sporting News Ntl Player of Week Rafael Araujo – Collegeinsider Ntl Player of Week Rafael Araujo – MWC Player of Week (three times) Mike Hall - MWCPlayer of the Week Mike Rose - BYU single-game 3-point record (8 treys) BYU- 2003 Cable Car Classic Champions

MIDSEASON WOODEN AWARD TOP 30 LIST

Rafael Araujo, 6-11, Sr., C, BYU Andre Barrett, 5-10, Sr., G, Seton Hall Travis Diener, 6-1, Jr., G, Marquette Ike Diogu, 6-8, So., F, Arizona State Chris Duhon, 6-1, Sr., G, Duke B.J. Elder, 6-4, Jr., G/F, Georgia Tech Andre Emmett, 6-5, Sr., F, Texas Tech Gerald Fitch, 6-3, Sr., G, Kentucky Matt Freije, 6-9, Sr., F, Vanderbilt Francisco Garcia, 6-7, So., F, Louisville Ryan Gomes, 6-8, Jr., F, Providence Ben Gordon, 6-2, Jr., G, Connecticut Devin Harris, 6-3, Jr., G, Wisconsin Julius Hodge, 6-6, Jr., G, North Carolina State Kris Humphries, 6-8, Fr., F, Minnesota Andre Iguodala, 6-6, So., F, Arizona Luke Jackson, 6-7, Sr., F, Oregon David Lee, 6-8, Jr., F, Oregon Matt Lottich, 6-4, Sr., G, Stanford Jason Maxiell, 6-7, Jr., F, Cincinnati Sean May, 6-9, So., F/C, North Carolina Jameer Nelson, 6-1, Sr., G, St. Joseph's *Emeka Okafor, 6-9, Jr., F/C, Connecticut Julius Page, 6-3, Sr., G, Pittsburgh Chris Paul, 6-0, Fr., G, Wake Forest Lawrence Roberts, 6-9, Jr., F, Mississippi State Romain Sato, 6-5, Sr., G, Xavier Wayne Simien, 6-8, Jr., F, Kansas Ronny Tariaf, 6-10, Jr., F, Gonzaga Hakim Warrick, 6-9, Jr., F, Syracuse *indicates player who was a 2002-03 John R. Wooden Award All-American

WHAT COACHES HAVE SAID ABOUT ARAUJO... USC Head Coach Henry Bibby "We haven't seen a player like Araujo. He's the best big guy I've seen since I've been in the Pac-10 nine years. We had no answer for him. He draws so much attention and scores in so many different ways; it's incredible. He can shoot the three next up and ic a good pagear. There is no account for him. He'd an upblied three, post up and is a good passer. There is no answer for him. He's an unbeliev-able player. You can't stop him one-on-one. He's too big, too smart and will take BYU a long way with Bigelow and other good players."

Oklahoma State Head Coach Eddie Sutton

"He's made remarkable progress since last year when we played him. We tried to button him down from behind near the basket, but once he got the ball and posi-tion he's just too big to get around and he had his way. In the first half, we held Araujo to six points, but in the second half he was just too good. He's an entirely different player (than last year). He's made remarkable progress. I watched lots of film on him and I couldn't believe how much niftier he is around the basket.

Weber State Head Coach Joe Cravens

"They've (BYU Cougars) got a lottery pick in the middle (Araujo)."

Utah State Head Coach Stew Morrill

'Obviously Rafael Arauly presents a tremendous challenge trying to figure out how to guard him. He's just so big and strong, with great hands. He's really improved himself as a player. He was a real good player last year and now he's become a first-round (NBA) draft pick if not a lottery pick. He's elevated his game a ton in a lot of different ways. He's become much better at feeling and figuring out where the ball is going to be and how he can get the basketball."

ARAUJO NAMED TO NABC DISTRICT 13 FIRST TEAM

The National Association of Basketball Coaches (NABC) have announced the NABC Division I All-District Teams recognizing the country's best men's collegiate basketball student-athletes. The 150 student-athletes, from 15 districts, are now eligible for the NABC Division I All-American Team to be announced at the conclusion of the 2003-2004 season. BYU center Rafael Araujo was selected to the District 13 First Team. Last year BYU's Travis Hansen earned first-team honors. Former Cougar Mekeli Wesley was a first-teamer in 2001, the same year Terrell Lyday was a second-team selection.

DISTRICT 13

FIRST TEAM Rafael Araujo, Brigham Young Danny Granger, New Mexico Kirk Snyder, Nevada Nick Jacobson, Utah Aerick Sanders, San Diego State <u>SECOND TEAM</u> Michael Kuebler, Hawaii Matt Nelson, Colorado State Andrew Bogut, Utah Jason Erickson, Montana State Tim Keller, Air Force

ARAUJO SELECTED TO WOODEN AWARD MIDSEASON TOP 30 LIST

Senior Rafael Araujo has been selected as one of the top-30 candidates for the Wooden Award Player of the Year and All-America Team by the John R. Wooden Award Midseason Committee. On March 30, the 10-player Wooden All-America Team will be announced. One member of the team will be selected April 10 to receive the Wooden Award as the nation's "Most Outstanding Collegiate Basketball Player of the Year." BYU's Danny Ainge was rec-ognized as the nation's top player in 1981 when he received the Wooden Award.

ARAUJO AMONG NATION'S MOST PRODUCTIVE PLAYERS

Araujo has the fourth-highest combined scoring and rebounding averages among players nationally who are aver-aging a double-double this year. Kris Humphries of Minnesota, Emeka Okafor of Connecticut and Jaime Lloreda of Louisiana State are the only players averaging more combined points and rebounds than Araujo. Araujo has 13 double-double games this year (tied for sixth in Division I) and 20 for his career. Araujo tied an MWC record by posting five consecutive double-doubles starting with the UVSC game until his streak ended with his 23 points and 7 rebounds in 24 minutes against Weber State. During his five-game double-double streak, Araujo averaged 26 points and 13.6 rebounds.

ARAUJO LEADS NATION'S BIG CENTERS IN SCORING AND REBOUNDING

Araujo has the top scoring and rebounding averages of any of the nation's centers 6-11 or taller. Colorado's 7-foot David Harrison is second in scoring at 16.8 points, while Western Kentucky's 6-foot-11 Nigel Dixon is second to Araujo in rebounds at 10.0 boards per game.

ARAUJO RATES HIGH IN NATIONAL AND MWC STATISTICS

Senior center Rafael Araujo is 12th in the nation in rebounds in the latest release of NCAAstatistics (Feb. 24). He is in the top-10 in seven categories in the MWC, including five top-5 rankings. Among MWCplayers entering Saturday's games, he is No. 2 scorer, No. 2 in steals, No. 2 in defensive rebounds, No. 3 in total rebounds, No. 5 in offensive rebounds, No. 6 in field goal percentage, No. 9 in blocks, and No. 14 in free throwpercentage. Araujo leads all MWCplayers in steals in league games.

ARAUJO NAMED CABLE CAR CLASSIC MVP

Araujo was named MVP of the Cable Car Classic after averaging 20.5 points and 11.5 rebounds and leading BYU to the title with wins over Idaho State and host Santa Clara. Against ISU, he made 10-of13 shots, including his Against host Santa Clara, he scored a team-high 23 points, added 11 rebounds, two blocks, two steals and one assist. Against host Santa Clara, he scored 18 points, all in the second half, against constant triple-teaming while dishing out three assists and grabbed 12 rebounds. Araujo went 2-for-2 from behind the arc against the Broncos.

ARAUJO BECAME FIRST BACK-TO-BACK MWC WEEKLY PLAYER AWARD WINNER (DEC. 7-DEC. 13)

BYU senior center Rafael Araujo captured Mountain West Conference Men's Basketball Player of the Week honors for the second consecutive week after leading the Cougars to victories over Western Oregon (92-56) and Southern California (85-61). Araujo is the first MWCplayer to win the award on back-to-back weeks since the inception of the MWC in 1999-2000. It was Araujo's third career player of the week honor. In the two games, Araujo averaged 21.5 points and 12.5 rebounds, while shooting 64 percent. He scored 15 points, grabbed 14

rebounds and blocked two shots in just 25 minutes against Western Oregon. In the 14-point victory over USC, Araujo netted 28 points, 11 boards and two steals. He hit 10-of-15 field goals, including a career-best two treys

ARAUJO EARNED ESPN NATIONAL PLAYER SUPPORTING CAST RECOGNITION (DEC. 7-DEC. 13)

BYU senior center Rafael Araujo was regognized as one of the nation's top performers last week as supporting cast mention to ESPN's weekly national player honor. Araujo was one of seven players singled out by ESPN for outstanding play. ESPN also acknowledged it was the second consecutive week Araujo deserved the honor, stating, "OK, we admit we messed up by not including Araujo last week in the supporting cast." Araujo was named national player of the week that week by both the Sporting News and Collegeinsider.com.

ARAUJO EARNED NATIONAL, MWC PLAYER OF THE WEEK HONORS (NOV. 30-DEC. 6)

BYU senior center Rafael Araujo was named the National Player of the Week by The Sporting News and by Collegeinsider.com for the week of Nov. 30-Dec. 6 after recording two double-dou-News and by Collegensider com for the week of Nov. 30-Dec. 6 after recording two double-doubles in victories at Boise State (75-69) and against 25th-ranked Oklahoma State (76-71). He was also named the MWC Player of the Week. He averaged 31.5 points and 15.5 rebounds, while shooting 71.4 percent from the floor and 76.7 percent from the free throw line. In the win at Boise State, Araujo scored 31 points and pulled down 14 rebounds. He made 10-of-13 attempts from the field and earned 14 trips to the free throw line, knocking down 11. In the victory over Oklahoma State at the Delta Center in Salt Lake City, Araujo scored a career-high 32 points and grabbed 17 rebounds. He made 10-of-15 field goals and 12-of-16 free throws on the day and scored 26 of the Cougars' 40 second half points. His 17 rebounds, one shy of the entire OSU team, led the way for BYU as it dominated the boards against the Cowboys, 44-18.

ARAUJO IN 30-30 CLUB

Rafael Araujo scored back-to-back, 30 points games with his 31 points at Boise State and career-best 32 points against No. 25 Oklahoma State at the Delta Center.



GAMES

128 126

123

122

122

122

122

119

117

115

107

GAMES

129

129

128

126

125

124

123

122

122

122

122

122

119

118

117

115

115

* indicates players who appeared in every game the team

CONSECUTIVE GAMES PLAYED PLAYER

Mark Durrant*

Ken Roberts* Marty Haws*

Jeff Chatman

Eric Nielsen*

Fred Roberts*

Devin Durrant*

Mark Bigelow*

played during their careers

TOTAL GAMES PLAYED PLAYER

Russell Larson

Mark Durrant

Ken Roberts

Shane Knight

Marty Haws

Nate Cooper

Eric Nielsen

Jeff Chatman

Mike Smith

Fred Roberts

Danny Ainge

Devin Durrant

Mekeli Wesley

Mark Bigelow

Matt Montague

Randy Reid

Nate Call

Nate Call

Nathan Cooper*

Matt Montague*

BIGEL	OW HOLD	S 3-POINT RECORD)
PL	TREYS	PLAYER	YEARS
1	206	Mark Bigelow	99-02-03-04
2	141	Andy Toolson	85-88-89-90
3	129	Nick Sanderson	92-93
4	127	Terrell Lyday	00-01
RIGEI		NG UP SCORING LI	ят
PL	POINTS	PLAYER	YEARS
1	2467	Danny Ainge	78-79-80-81
2	2319	Michael Smith	84-87-88-89
3	2285	Devin Durrant	79-80-83-84
4	1885	Russell Larson	92-93-94-95
5	1885	Fred Roberts	79-80-81-82
6	1824	Jeff Chatman	85-86-87-88
7	1740	Mekeli Wesley	98-99-00-01
8	1740 1654	Mark Bigelow	99-02-03-04
9	1652	Kenneth Roberts	91-94-95-96
10	1512	Kresimir Cosic	71-72-73
10			74-75-76-77
12	1408 1388	Jay Cheesman	85-88-89-90
12	1375	Andy Toolson	49-50-51
13		Roland Minson	
14 15	1337	Marty Haws	87-88-89-90
	1317	Joe Nelson	47-48-49-50
16	1299	Dick Nemelka	64-65-66
17	1284	Alan Taylor	77-78-79-80
18	1218	Doug Richards	72-73-74
19	1205	Gary Trost	88-91-92-93
20	1195	Eldon Brinley	28-29-30-31
21	1156	Kari Liimo	67-68-69
22	1150	Elwood Romney	30-31-32-33
23	1143	Doug Howard	68-69-70
24	1137	Travis Hansen	01-02-03
25	1128	Steve Schreiner	89-90-91
26	1117	Joe Richey	51-52-53
27	1108	Gary Earnest	59-60-61
28	1106	John Fairchild	64-65
29	1105	Terrell Lyday	00-01
30	1099	Mark Handy	74-75-76-77
31	1084	Mel Hutchins	48-49-50-51
32	1073	Randy Reid	93-94-95-96
33	1051	Scott Runia	77-78-79-80
34	1031	Bernie Fryer	71-72
35	1015	Dave Eastis	59-60-61

ROBERTS DISCONTINUED PLAYING; DRESSER ADDED TO ROSTER

Junior Marc Roberts decided to discontinue playing basketball prior to BYU's game vs. USCdue to continued struggles with tendonitis in his knees. The walk-on guard appeared in 37 games with one start over his two-plus years with BYU, averaging 1.5 points and 0.8 rebounds in 5.3 minutes per game. This year Roberts was averaging 1.6 points and 1.4 rebounds in 8.6 minutes while playing in five of six games. With Ricky Bower out with an injury, the Cougars decided to add another walk-on player, Mike Dresser, to the roster for the USC game. Dresser is a 6-5, 195-pound freshman guard/forward from Sacramento, Caliif., who had been practicing with the team. He wears jersey No. 15 at home and No. 33 on the road.

BIGELOW MOVED INTO NO. 8 SPOT ON ALL-TIME SCORING LIST WITH 21 POINTS AGAINST AIR FORCE

Senior Mark Bigelow (1,654 points) surpassed Kenneth Roberts (1,652 points) and moved into eighth place on BYU's all-time scoring list with his 21-point effort vs. Air Force Monday. Bigelow moved past former Cougar great Kresimir Cosic into ninth place against Wyoming in Provo. Cosic scored 1,512 points in only three seasons from 1971-73. Bigelow moved out of a tie with Jay Cheesman (1,408 points) in 10th place against Utah State on Dec. 23. He surpassed current BYU assistant coach Andy Toolson (1,388 points from 1985, 88-90) against USC on Dec. 13 after overtaking Roland Minson (1,375 from 1949-51) against Western Oregon on Dec. 10.

PL

2

3

8

9

10

PL

T1

3

4

5

6

Τ8

13

14

15

16

T4

BIGELOW RANKS FOURTH AT BYU FOR CONSECUTIVE GAMES STARTED				
CONS	ECUTIVE GAMES ST	ARTED		
PL	PLAYER	GAMES		
1	Jeff Chatman+	122		
2	Fred Roberts	119		
3	Devin Durrant	117		
4	Mark Bigelow	113		
5	Marty Haws	91		
6	Mike Smith	90		
7	Mekeli Wesley	71		
8	Danny Ainge#	63		

+ Chatman did not appear in the first three games of his freshman season. He started the fourth game and then played in and started every game thereafter

Ainge did not play in one game during the middle of his sophomore season. He started every game he appeared in during his career.

TOTAL GAMES STARTED

PLAYER	GAMES
Jeff Chatman*	122
Randy Reid	122
Ken Roberts	121
Fred Roberts*	119
Danny Ainge*	118
Devin Durrant*	117
Mike Smith	117
Mark Bigelow	114
Mekeli Wesley	111
Marty Haws	102
Eric Nielsen	102
cates players who starte	d every game in which they
	•
	Jeff Chatman* Randy Reid Ken Roberts Fred Roberts* Davny Ainge* Devin Durrant* Mike Smith Mark Bigelow Mekeli Wesley Marty Haws Eric Nielsen cates players who starte

FRESHMAN ROSE SETS THREE-POINT RECORD IN HIS COLLEGE DEBUT

It didn't take long for freshman Mike Rose to put his name in the BYU record book. In his college debut, the true freshman guard out of Houston set a new BYU single-game record with eight 3-pointers while scoring a game-high 26 points to lead the Cougars to an 88-54 win over Southern Utah University. His 26 points is the most scored by a BYU freshman since Mark Bigelow totaled 33 points at Washington State in 1998. Rose's eight 3-pointers broke the BYU record of seven threes in a game, previously set by Nick Sanderson (1992) and Danny Bower (1998). Rose's performance behind the arc was just shy of tying the Marriott Center's record of nine 3-pointers in a game held by Utah State's Jay Goodman (1990). Rose also dished out six assists with only one turnover and added two rebounds and one steal in his 22 minutes off the bench. He made 61.5 percent of his 3-point attempts, going 8-of-13 from behind the arc, and finished 9-for-16 (.563) overall from the floor against Southern Utah's match-up zone. He scored 17 points in 11 first-half minutes on 6-of-8 shooting, including 5-of-7 on threes. He broke the school record with 7:01 left in the second half on a three taken several feet behind the arc.

ROSE CAN PROVIDE INSTANT OFFENSE

Mike Rose can provide instant offense. The true freshman got off the bench early against CSU in Provo and sparked BYU's decisive first-half run. He logged 11 minutes in the first half, scoring 10 points, and got the crowd in a frenzy hitting 3-of-4 long-range bombs. He played a season-high 23 minutes for the night. It was his second game of more than 20 minutes (other was 22 minutes in season opener when he scored 26 points and hit a BYU record 8 threes). He made 5-of-10 threes and scored 14 points in 18 minutes against Western Oregon and went 4-for-4, including 3-of-3 on threes, for 11 points in nine minutes vs. USC. He went 3-for-4 on treys for nine points in 12 minutes vs. UNM Saturday. He has only played double-digit minutes in eight games but he has 27 triples. He ranks first in three-point percentage in all games among MWC players.

COUGARS CLAIMED CABLE CAR CLASSIC TITLE

SANTA CLARA, Calif. (Dec. 30, 2003) -- With its top three post players fouled out of the game, BYU looked to Mark Bigelow and he delivered a slashing bucket-and-one with 14.9 seconds remaining to lead the Cougars to a 68-66 win over host Santa Clara to claim the Cable Car Classic title at the Leavey Center. Senior center Rafael Araujo again loomed large, posting his eighth double-double in nine games with 18 points and 12 rebounds -- with all 18 points scored in the second half. Araujo was named the Cable Car Classic Most Valuable Player after combining for 41 points and 23 boards in the two Cougar wins. With its title this year, BYU won for the third time in four Cable Car appearances to tie the University of San Francisco for the second-most Cable Car Classic titles and the most of any non-Bay Area team. SCU leads with 13 titles and the Cougars have beaten the Broncos for each of their three titles. BYU also breaks SCU's six-game winning streak in the tournament, as the Broncos won the previous two titles.



BYU MARGIN OF VICTORY/DEFEAT WINS	LOSSES
1 point	1
2 points	
3 points	
4 points	
5 points11	
6 points	
7 points	
8 points	
9 points	
10 points	
11 points	
12 points	
13 points	
14 points	
15 points	
16-19 points	
20-24 points	
25-29 points	
30-plus points	

CURRENT BYU WIN/LOSS STREAKS ...

At home
On the road
On a neutral floor
At home vs. Nonconference
At home vs. MWC
On the road vs. Nonconference
On the road vs. MWC
On a neutral floor vs. Nonconference
On a neutral floor vs. MWC

BYU'S 2003-04 RECORD WHEN ...

At home	
On the road	
On a neutral floor	
On Television	
On CBS	0-0
On ESPN	2-1
On ESPN	0-1
On ESPN+Plus	2-1
On ABC	0-0
On SportsWest	7-3
On other local broadcast TV	1-1
On Monday	5-2
On Tuesday	2-1
On Wednesday	1-2
On Thursday	0-0
On Friday	2-0
On Saturday	8-2
Coming off a win	.13-3
Coming off a loss	4-3
Had two or more days between last game	.13-6
Had only one day between last game Playing the next day after a game	4-1
Playing the next day after a game	1-0
BYU scores 100 or more points	0-0
BYU scores between 90-99 points BYU scores between 80-89 points	2-0
BYU scores between 80-89 points	7-0
BYU scores between 70-79 points BYU scores between 60-69 points	5-1
BYU scores between 60-69 points	4-3
BYU scores below 60 points	0-3
Opponent scores between 80-89 points Opponent scores between 80-89 points Opponent scores between 70-79 points Opponent scores between 60-69 points Opponent scores between 50-59 points	0-0
Opponent scores between 80-89 points	0-1
Opponent scores between 70-79 points	3-2
Opponent scores between 60-69 points	.10-3
Opponent scores between 50-59 points	5-0
Opponent scores below 50 points BYU leads at half Opponent leads at half	0-1
BYU leads at hair	.14-2
Opponent leads at half	4-5
BYU leads with 5 minutes left	0-0
Or a second based with 5 min left	.17-0
Opponent leads with 5 min. left	0-6
Score tied with 5 minutes left BYU leads with 1 minute left	151
Opponent leads with 1 min. left	1.10-1
Score tied with 1 minute left	2 0
Game goes into overtime	1_0
BYU shoots 50 % or better	1-0 9_1
Opponent shoots 50 % or better	2-3
BYLL out shoots opponent	16-3
BYU out shoots opponent	2-4
BYU out rebounds opponent	15-3
BYU out rebounds opponent	
BYU and opponent tie in rebounds	0-1
vs. top-25 ranked opponent	1-0
vs. top-25 ranked opponent	3-1
vs. 2002 postseason teams	8-5

CLOSE CALLS

BYU has played 11 games this year where the outcome was in question entering the final minute. The Cougars have gone 7-4 in those games. BYU's four losses in close games have come by a combined nine points. BYU's 10 other wins have been by a margin of 14 or more points, with six being by more than 20 points, including two 30-plus point blowouts. BYU has suffered two blowout losses, a 27-point setback at North Carolina State and a 22-point defeat at Air Force. BYU is 17-0 when leading with five minutes remaining and 17-1 when hold-ing the advantage or it is tied with one minute left in the game.

COUGAR OPPONENTS HAVING STRONG SEA SONS

BYUhas played two of the nation's hottest teams this year, handing No. 6 Oklahoma State (21-3) one of its three losses and losing by two points at No. 23 Utah State (22-2). The seven teams to beat BYU this year have a combined 117-55 (.680) record. Of those seven teams, four are in the top 2 in their league standings. In addition to Oklahoma State and Utah State, BYU opponent NCState is also ranked in the top 25, currently at No. 14 in AP and No. 19 in ESPN/USA Today coaches poll.

ON THE ROAD

BYUis 6-7 away from the Marriott Center this year with a 4-7 away record and a 2-0 neutral court mark. BYU played a stretch this year of 8-of-11 games on the road. For the second straight season, the Cougars played more nonconference games away from Provo than they did in the friendly confines of the Marriott Center. This year, BYUplayed six games at home and seven out-of-town contests while going 10-3 in nonconference. BYUwent 6-0 at home and 4-3 away from Provo, with a 2-0 neutral court mark and a 2-3 record in an opponent's arena. Among those games included a neutral court win over then No. 25 Oklahoma State; a win at Boise State; and a victory over host Santa Clara to win the Cable Car Classic. Last season BYUplayed seven home games and eight away from the Marriott Center while earning an 11-4 record before starting Mountain West Conference play. BYU finished 4-4 away from home last year during nonconference play. The Cougars went 3-1 on a neutral floor, including a 3-0 mark to win the Paradise Jam, and were 1-3 in true away games, with a win over Arizona State.

IN THE MARRIOTT CENTER

BYUis 12-0 at home this year and has won 17 straight overall in the Marriott Center. BYU has won 61 of its last 62 games at home and is 56-1 over the past four seasons. BYU finished last season 13-1 at home. Lone senior Travis Hansen concluded his three seasons as a Cougar having lost only once at home. BYU earned a 44-1 record in Hansen's three years at BYU – the best three-year home record in school history. The second-best home record over the prior three seasons is the school's best-ever three-year home record. BYU won a school-record 44 straight home games in the Marriott Center before losing to Utah, 79-75, on Jan. 25. The streak was the longest active streak in the country over parts the 2001-02 and 2002-03 seasons. BYU continues its string of nonconference home wins. BYU is currently 41-1 over the last three seasons.

NONCONFERENCE VICTORY STREAK IN THE MARRIOTT CENTER

The Cougars have defeated 40 straight non-conference opponents in the Marriott Center since starting the streak with a 61-59 win over Utah State on Jan. 2, 1999. The last non-league foe to win in Provo was the California Bears, who edged BYU 71-70 on Dec. 19, 1998.

COUGAR FANS SHOWING SUPPORT

BYUis averaging 14,682 after 12 home games this year. BYU had a season-high 18,367 attendance vs. New Mexico. Last year BYU averaged the 17th largest crowd in the nation overall at 14,468. The NCAA announced that BYU achieved the nation's largest average increase over the prior season in 2001-2002 (during the middle of the 2002 Winter Olympic Games in Salt Lake City). BYU's 22,702 attendance vs. CSU in its last home game last year was the largest crowd since 1992 and the 21st largest crowd in school history.

OVERTIME

BYU's win over San Diego State was the Cougars' first overtime game of the season. BYU's last OT game was an 86-80 OT loss to Colorado State in the MWC tournament last year. The Cougars had lost four straight overtime contests prior to beating SDSU. BYU's prior overtime victory came at Florida International on Dec. 23, 1999. The Cougars had last played in an overtime game at home on Nov. 28, 1998, losing to the Arizona 78-74. BYU's last home win in overtime before the SDSUvictory was on Jan. 26, 1995, against UTEP.

TOP-25 OPPONENTS

Facing then No. 25 Oklahoma State, BYUplayed its first top-25 ranked team this season. The victory over the (currently No. 6) Cowboys was BYU's first over a top-25 team since an 81-

76 victory over No. 13 Stanford on Dec. 22, 2001 at the Las Vegas Showdown.

RECORD AGAINST TOP TEAMS

BYUis 8-5 this year against teams that qualified for postseason last year (21-point win over Weber State at home; five-point win over then No. 25 Oklahoma State on a neutral floor; 29-point and six-point wins over CSU; two 14-point wins over Wyoming; three-point win over UNLV; 14-point OT win over SDSU; two-point loss at Utah State; one-point loss at Cal, 27-point loss at North Carolina State, four-point loss at SDSU and eight-point set-back at Utah). BYU finished last season with a 7-2 record against teams that were conference champions the prior season. BYU went 12-6 last year against teams that qualified for postseason play in 2002.

BYU RECORD	WHEN
· ·	CLEVELAND ERA) Record
100 or above	2-0 (1.000)
90-99 80-89	10-0 (1.000) 34-5 (.872)
70-79 60-69	40-18 (.690) 35-30 (.538)
	(ΓΙ ΕΛΕΙ ΔΝΟ ΕΒΔ)
Points	Record
30-39	1-0 (1.000)
40-49	17-1 (.944)
50-59	40-4 (.909)
	BYU SCORES: (I Points 100 or above 90-99 80-89 70-79 60-69 BYU ALLOWS: Points 30-39 40-49

43-17 (.717) 20-37 (.351)



60-69

70-79



BYU BASKETBALL ON KSL

The "Voice of the Cougars" is KSL Newsradio 1160's Greg Wrubell. He is in his eighth season as the play-by-play voice of BYU basketball. Wrubell, also the voice of BYUfootball, is joined by color analyst Mark Durrant, a four-year BYU basketball letterman who graduated in 1995 as a three-time Academic All-WAC forward, or Brian Santiago, who was the WAC assist and three-point percentage leader at Fresno State. Durrant has been part of the KSL broadcast team for seven years while Santiago is in his third year providing analysis for select games. KSL Newsradio 1160 AMin Salt Lake City is the flagship of the Cougar Sports Network.

Listen online at	KSL.com
Salt Lake City, Utah	KSL 1160 AM
St. George, Utah	KDXU 890 AM
Manti, Utah	KMTI 650 AM
Delta, Utah	KNAK 540 AM
Idaho Falls, Idaho	.KZNI 1260 AM

CLEVELAND ON KSL ...

Coaches Corner	Wednesdays at 8:40 a.m.
Steve Cleveland Show	Wednesdays 7-8 p.m.

2003-04 BYU STARTING LINEUPS

Opp.	PG	SG	SF	PF	С
SUU	Lemes	Woodberry	Bigelow	Jensen	Araujo
@ CAL	Lemes	Woodberry	Bigelow	Jensen	Araujo
UVSC	Lemes	Woodberry	Hall	Bigelow	Araujo
@ BSU	Lemes	Hall	Bigelow	Meads	Araujo
v. OSU	Lemes	Hall	Bigelow	Meads	Araujo
WOU	Lemes	Woodberry	Hall	Bigelow	Araujo
USC	Lemes	Hall	Bigelow	Jensen	Araujo
WSU	Lemes	Hall	Bigelow	Jensen	Araujo
@USU	Lemes	Hall	Bigelow	Jensen	Araujo
v.ISU	Lemes	Hall	Bigelow	Jensen	Araujo
@SCU	Lemes	Woodberry	Hall	Bigelow	Araujo
SMC	Lemes	Hall	Bigelow	Jensen	Araujo
@NCSU	Lemes	Hall	Bigelow	Jensen	Araujo
@ SDSU	Lemes	Hall	Bigelow	Meads	Araujo
CSU	Lemes	Hall	Bigelow	Meads	Araujo
Wyo	Lemes	Hall	Bigelow	Meads	Araujo
@ AFA	Nashif	Lemes	Hall	Bigelow	Araujo
@ UNM	Lemes	Hall	Bigelow	Meads	Araujo
@ Utah	Lemes	Hall	Bigelow	Meads	Araujo
UNLV	Lemes	Hall	Bigelow	Meads	Araujo
SDSU	Lemes	Hall	Bigelow	Meads	Araujo
@ Wyo	Lemes	Hall	Bigelow	Meads	Araujo
@ CSU	Lemes	Hall	Bigelow	Meads	Araujo
UNM	Lemes	Hall	Bigelow	Meads	Araujo
AFA	Lemes	Hall	Bigelow	Meads	Araujo

BYU STARTING LINEUPS

Lemes, Hall, Bigelow, Meads, Araujo 10-3
Lemes, Hall, Bigelow, Jensen, Araujo
Lemes, Woodberry, Hall, Bigelow, Araujo
Lemes, Woodberry, Bigelow, Jensen, Araujo 1-1
Nashif, Lemes, Hall, Bigelow, Araujo0-1

BYU WAS PRESEASON MEDIA FAVORITE TO CLAIM 2004 MWC CROWN

Bigelow, Araujo were selected to preseason All-MWC team

The Mountain West Conference released its men's basketball preseason media poll and all-conference team at the league's media day being held at the Denver Marriott Tech Center. The league media selected BYU to claim the Mountain West Conference men's basketball title with 144 total points and 13 of the possible 19 first-place votes. Utah was picked second with 138 points and was the only other team to garner first place votes with six. Defending MWC Tournament Champion Colorado State came in third with 107 points, followed by UNLV fourth with 97. Wyoming placed fifth with 73 points, followed by San Diego State (55), New Mexico (36), and Air Force (35). BYU has earned a share of the conference titles in 2001 and 2003, but this is the first time in more than 10 years the Cougars have been the preseason MWC favorites. The Cougars and Utes shared the conference's regular season crown last season with 11-3 records. BYU went 23-9 overall and fell to Connecticut in the first round of the NCAA Tournament. Utah finished the 2002-03 season 25-8, defeating Oregon in the first round of the NCAA Tournament before falling to Kentucky in the second round. The Mountain West Conference has sent six of its eight teams to the postseason each of the past two seasons and is the only league in the country to have sent 75 percent of its members to the postseason two straight years. BYU seniors Mark Bigelow and Rafael Araujo were selected to the preseason first-team All-MWC team. Other athletes picked were Utahs Tim Frost and Nick Jacobson, Air Force's Tim Keller and the top MWC returnee Matt Nelson from CSU.

BYU SCHEDULE INCLUDED ACC, BIG XII AND PAC-10 OPPONENTS

Potential matchups with six nonconference opponents that made the 2003 NCAA Tournament, including teams from the Atlantic Coast Conference, Big XII Conference and Pac-10 Conference, an appearance in the Cable Car Classic, and 15 overall contests against teams that qualified for postseason play last year highlight the 2003-04 BYU men's basketball schedule. "We look forward to what should be a very challenging schedule with more than half our games being against teams that qualified for postseason last year," BYU coach Steve Cleveland said. "We face some very talented teams during nonconference and every game is a battle during the Mountain West season."

COUGARS HAD SUCCESSFUL SUMMER TOUR TO AUSTRALIA IN AUGUST

Getting an early jump on the upcoming season, BYU participated in a six-game tour of Australia against professional teams in Sydney, Brisbane and Cairns. "Four years ago when we went to Europe it helped us get a head start on the season," BYU Coach Steve Cleveland said. "This was a nice opportunity to implement our system and give the players some good experience. Everyone got a chance to play significant minutes." BYU earned the first of four consecutive postseason tournament berths under Cleveland in 2000 after its summer 1999 trip to England, Croatia and Italy. The NCAA allows a foreign tour once every four years. The team was also allowed 10 additional practice days to prepare for the trip. All of last year's returning players were allowed to make the trip, including redshirt freshmen Austin Ainge and Garner Meads. Newcomers Mike Hall and Michael Rose, along with returning missionary Derek Dawes, were not eligible for the trip. The Cougars played six games in seven nights, posting a 4-2 record. Senior Mark Bigelow led the team, scoring 21.6 points in 27 minutes per game. Senior center Rafael Araujo added 14.0 ppg and a team-high 7.7 rpg in 20 minutes of action. Redshirt freshman Garner Meads scored 9.3 ppg and pulled down 6.0 rpg. The tour also includes visits to the Sydney Opera House, Taronga Zoo, Manly Beach and the Great Barrier Reef.

NBA DRAFT

BYU's lone departing senior in 2003, guard Travis Hansen, was selected 37th overall in 2003 NBA Draft and has signed a two-year contract with the Atlanta Hawks. BYU rates second among Mountain West Conference teams with 42 NBA Draft selections after UNLV's 49.

WINNING BASKETBALL TRADITION

With its all-time record of 1468-938 (.610), BYU is the ranked 40th all-time in winning percentage among all Division I basketball programs. In terms of total wins, BYU is in the top 25. The Cougars have had 81 winning seasons in their 101 years of basketball and have made 29 postseason appearances, including 20 NCAA bids, and won 26 conference championships.

NCAA TOURNAMENT TRADITION

BYU appeared in its 20th NCAA Tournament with its at-large invite in 2003. BYU coach Steve Cleveland has guided the Cougars to the NCAA Tournament twice (in the last three years) in his six years at the helm since taking over a program that was 1-25 the season before his arrival. He has led BYU to postseason play in each of the last four years.

2002-03 RECAP

RECORD

In 2002-03, BYU earned its fourth straight postseason berth and second NCAA bid in the last three years while claiming a share of the Mountain West Conference regular season title for the second time in the last three years. Playing among the nation's toughest schedules, including 11 different conferences on its non-league slate, the Cougars finished the year with a 23-9 overall record, going 11-4 through the pre-conference schedule before earning a share of the MWC regular season title with Utah at 11-3. The Cougars went 1-1 at the MWC Tournament before losing to No. 5-seed Connecticut at the NCAA Tournament in Spokane, Wash. BYU went 13-1 at home and 10-8 away, including a 4-3 neutral record and 6-5 road mark. The Cougars had the MWC's top defense and also won the preseason Paradise Jam title in St. Thomas, U.S. Virgin Islands. BYU was led by senior guard Travis Hansen, junior swingman Mark Bigelow and junior center Rafael Araujo. Hansen, one of two first-team All-MWC consensus players, led the team in scoring (16.8) and blocks (20) and was second in assists (2.4) and rebounds (4.8). Bigelow, a third-team All-MWC selection, was second in scoring (13.9), third in rebounding (3.7) and the team's top three-point shooter (63). Araujo, a third-team All-MWC pick, was the third-leading scorer (12.0) and top rebounder (8.9). Sophomore forward Jared Jensen, who received All-MWC honorable mention, added 7.5 points and 3.3 rebounds while JCtransfer Kevin Woodberry averaged 6.3 points and 2.5 assists at the point.





CLEVELAND ON RECRUITING CLASS

"I am very excited about this year's recruiting class," Cleveland said. "I believe this group of student-athletes represents a solid foundation for the program's success in the coming years."

ABOUT BURGESS ...

"David is an intelligent and strong low-post player who will have an immediate impact on our program," Cleveland said. "He is an aggressive rebounder and has a solid understanding of offensive low-post play. I'm excited about coaching David and helping him reach his full potential as a player."

ABOUT CUMMARD ...

"Lee is a versatile athlete who possesses outstanding offensive skills," Cleveland said. "He has great instincts on the floor and plays with a real passion for the game. I love his confidence and aggression level. Lee is a special player who will have a major role in our program."

ABOUT MILES ...

"Chris is an excellent defender and has developed into an outstanding shot-blocker," Cleveland said. "He runs the floor as well as any big man I've coached. Chris has shown real improvement with his offensive skill development and will be a major contributor in the program."

ABOUT PLAISTED ...

"I love Trent's ability to put the ball on the floor and attack the basket," Cleveland said. "He's left handed and very crafty around the basket. Trent will play on the perimeter and continue to develop his outside shooting skills. Trent is 6-foot-10 with great feet and has the potential to be an outstanding defender."

BYU LANDS TOP-20 RECRUITING CLASS

Four highly regarded high school recruits signed a letter-of-intent to play basketball at BYU during the November signing period. Rated one of the top-20 recruiting classes nationally and the third-best class in the West, BYU received official commitments from top prospects David Burgess (Irvine, Calif.), Lee Cummard (Mesa, Ariz.), Chris Miles (Provo, Utah) and Trent Plaisted (San Antonio, Texas).

DAVID BURGESS

Burgess is a 6-foot-10, 260-pound center considered one of the best big men in the country. He was the only high school player to compete on the USA Basketball World Championships Team that finished 7-1, losing only to eventual champion Australia, and went 5-0 to win the 2003 Global Games in Dallas. Burgess averaged 16.4 points, 12.4 rebounds and 2.6 blocks last year as a junior at Woodbridge High School in Irvine, Calif., leading the team to a 21-6 record. During the season, he recorded game highs of 31 points, 20 rebounds, eight assists, four steals and nine blocks. A Street & Smith All-America High Honorable Mention pick, Burgess was a 2003 All-CIF First Team selection and garnered 2003 league MVP and all-county honors. He was all-league and All-CIF as a sophomore while averaging 12 points, 10 rebounds and 2.5 blocks. Entering his senior season, he already has helped Woodbridge claim two CIF championships and one state crown. He played for the Southern California All-Stars during the summer and was an all-star and the leading rebounder at the adidas ABCD Camp. Among the many schools that recruited Burgess were Gonzaga, Louisville, Florida, UCLA, Kansas, Kentucky, Washington State and Utah.

LEE CUMMARD

Cummard is considered one of the top shooting guards in the West and has been rated the No. 1 prospect by some recruiting experts. The 6-foot-6, 175-pound wing player averaged 17 points and six rebounds as a junior last year at Mesa (Ariz.) High School while leading the Jackrabbits to the state tournament quarterfinals before a double-overtime loss. A good athlete with a natural feel for the game, he has all-around abilities and good leadership qualities. SI/CNN calls the versatile Cummard the fifth-best small forward in the West. Known as a fierce competitor, Cummard has good ball-handling skills, excellent shooting range and the toughness to rebound and finish in traffic. A Street & Smith All-America Honorable Mention, he was a member of the East Valley All-Region First Team as a junior after earning second-team honors as a sophomore. He was recruited by Arizona State, UCLA, Oregon, Oregon State, Stanford, Iowa State, Utah State, Utah, New Mexico, Miami, Gonzaga, Oklahoma State, San Diego State and Texas Tech.

CHRIS MILES

Miles is Utah's reigning 4A State MVP and 4A State Tournament MVP out of Timpview High School in Provo. The local standout averaged 11 points, eight rebounds and five blocks for a balanced Thunderbird team that won the state title in 2003 and is ranked No. 25 in the nation entering this season. He was invited to the NBA Players Camp during the summer, where he was rated No. 47 among the nation's top high school players. He has been ranked as high as the No. 2 post player in the West. A Street & Smith All-America High Honorable Mention selection, the 6-foot-10, 225-pound forward is a quick and versatile player, tough defender and outstanding shotblocker. He is on track to become the No. 2 all-time shot-blocker in Utah high school history during his senior season behind former BYU and current NBA center Shawn Bradley. Gonzaga, Utah State, Utah, Kansas, Oregon State, Connecticut, UCLA, Vanderbilt, Wyoming and Texas Tech also recruited Miles.

TRENT PLAISTED

Plaisted is a 6-foot-10, 220-pound forward who led Clark High School in San Antonio to the 2003 District 28-5A title and regional quarterfinals in Texas' largest classification. The only junior named to the All-District 28 First Team, Plaisted averaged 12.5 points and 5.5 rebounds as a junior while helping his team (which is preseason No. 2 in Texas this season) achieve a 31-7 record. A left-handed shooter and young player who just turned 17 in October, he has earned MVP honors at numerous tournaments and has been nominated for McDonald's All-America recognition. He averaged 18 points and 10 rebounds this summer on his AAU team, the San Antonio Bulls, where he was given the opportunity to play more on the perimeter. Rated the No. 10 player in Texas, Plaisted impressed at the Texas Elite Camp and made a national name for himself at the 2003 Kingwood Classic in Houston. Long and athletic, Plaisted runs the floor well and has a soft shooting touch to 18 feet. He is a good shot-blocker and solid rebounder. Among schools recruiting Plaisted were Florida State, Stanford, Kansas, Oklahoma State, Washington State, Texas A&M, Utah, Arkansas, New Mexico, Texas Tech, and Vanderbilt.

Player Name	Ht.	Wt.	Pos.	Hometown (High School)
David Burgess	6-10	260	С	Irvine, Calif. (Woodbridge High School)
Lee Cummard	6-6	175	G	Mesa, Ariz. (Mesa High School)
Chris Miles	6-10	225	F	Provo, Utah (Timpview High School)
Trent Plaisted	6-10	220	F	San Antonio, Texas (Clark High School)



Steve Cleveland is in his seventh year at the helm of the Cougars in 2003-04. During his tenure at BYU, Cleveland has proven to be a first-rate recruiter, an excellent coach and player developer, and above all, a winner.

He was honored as the MWC Coach of the Year in 2002-03, as voted by the league's coaches and media members, after guiding BYU to a share of the MWC regular season title and a 23-9 record. He has guided BYU to four straight post-season appearances and three 20-win seasons in the last four years. Only two other BYU coaches have ever achieved more 20-win seasons.

In 2002, Cleveland coached BYU to a win over No. 13 Stanford and advanced to the second round of the NIT before losing at eventual champion Memphis despite having lost four starters and six of his top seven players from the prior season. In 2001, Cleveland guided BYU to its first NCAA tournament bid since 1995, its first conference regular season title since 1993 and its first conference tournament championship since 1992. While rebuilding a program that finished 1-25 before his arrival, he has posted records of 9-21, 12-16, 22-11, 24-9, 18-12 and 23-9. The 1999-2000, 2000-2001 and 2002-03 seasons all rank among of the school's best years ever in terms of wins. In fact, since BYU's first season in 1903, only five BYU teams have ever recorded more wins than the 24-9 team in 2000-01.

Cleveland has brought the magic of the Marriott Center back in Provo. BYU averaged 14,468 fans in 2002-03, including the largest crowd (22,702) since 1992. BYU had the nation's largest percentage increase in attendance in 2003. The

Cougars owned the nation's longest homecourt victory streak for much of the 2002 and 2003 seasons until it finally ended at 44 games. BYU has won 49 of its last 50 games at home, including back-to-back unbeaten seasons of 15-0 and 16-0 in 2001 and 2002.

> Cleveland's teams have traditionally been prepared to play their best at the end of the season. BYU went 5-2 in March in 2002-03 and earned its second conference regular season title and NCAA bid in the last three years. BYU has been to the postseason four straight years. In 2001-02 BYU won in the first round of the NIT before losing at eventual NIT champion Memphis. In

> > 2000-01, BYU won five straight games on the road to secure a share of the MWC regular season title and earn the automatic NCAA bid by claiming the MWC Tournament in Las Vegas. The Cougars won six of their last eight games the prior season, including two MWC tournament wins and two NIT victo

ries. In Cleveland's first year, BYU completed a rare sweep of New Mexico and UTEP on the road to earn a WAC tournament berth. The road sweep of New Mexico and UTEP was the first for BYU since 1990-91 and the 83-62 upset of No.15-ranked New Mexico in the Pit ended the Lobos' 41-game home winning streak. In Cleveland's second season the Cougars had a blowout win over UTEP before a 90-74 conference tournament upset victory over TCU to achieve BYU's first conference tournament win since 1994.

Cleveland's teams have advanced to the finals of the MWC tournament in two of the four seasons the event has been played, winning the title in 2001.

As a recruiter, Cleveland has made a similar impact on BYU's program. Cleveland's recruits have proven they are not only committed to Cleveland's vision but also are the kind of players to help make that vision a reality in Provo. Cleveland and his staff have been able to attract top talent from Utah and beyond.

Cleveland has a string of top conference newcomers. Six players have earned conference newcomer honors in Cleveland's six years as the Cougar coach, including four who have been singled out as either the conference newcomer or freshman of the year. He would have added his seventh newcomer award if you consider the MWC did not have the award in 2002-03, but JC transfer Rafael Araujo was named the Newcomer of the Year by the conference media members in a poll conducted by the Las Vegas Review-Journal.

- Rafael Araujo (2002-2003 Newcomer of the Year by MWC media poll)
- Jared Jensen (2001-2002 MWC Co-Freshman of the Year)
- Trent Whiting (2000-2001 MWC Newcomer Team, 2nd Team All-MWC)
- Terrell Lyday (1999-2000 MWC Newcomer of the Year, All-Tournament Team)
- Mark Bigelow (1998-99 WAC Freshman of the Year, Newcomer Team, 2nd Team All-WAC)
- Mekeli Wesley (1997-98 WAC Newcomer Team)
- Ron Selleaze (1997-98 WAC Newcomer of the Year, Newcomer Team, 2nd Team All-WAC)

In October 2001, Cleveland signed a multi-year contract extension with BYU. Before taking the helm with the Cougars on March 11, 1997, Cleveland compiled a 157-77 record at Fresno City College in Fresno, Calif. Cleveland was named coach of the year two times while at FCC and led the Rams to post-season playoffs in each of his seven seasons in Fresno. Cleveland coached 10 years at Fresno's Clovis West High School, compiling a 180-70 record.

PLAYING CAREER

Cleveland played college basketball at UC Irvine and was the Anteaters' MVP and leading scorer his senior season in 1975-76. Prior to attending UC Irvine, Cleveland was Fresno City College's Most Outstanding Player in 1973-74. Cleveland received a B.A. degree in social science from UC Irvine in 1976, and received a Master's in education administration from Fresno Pacific in 1979.

PERSONAL

Cleveland, 51, was born in the Los Angeles area and spent most of his life in Fresno, Calif. He served a full-time mission for the Church of Jesus Christ of Latter-day Saints to England from 1971-73. Cleveland was the first head basketball or football coach at BYU to have served a church mission. Cleveland and his wife Kip have three children: sons Casey (25) and Skyler (22) and daughter Katie (13).

CLEVELAND'S BYU LEDGER

BRIGHAM YOUNG	UNIVERSI	ГҮ					
Year	W	L	Pct.	Conf.	Conf. Tour	ney	NCAA/NIT
2003-04	18	7	.720	8-4			
2002-2003	23	9	.719	11-3 (T-	1st MWC) 1	-1	0-1 NCAA
2001-2002	18	12	.600	7-7 (T-4	th MWC) 0)-1	1-1 NIT
2000-2001	24	9	.727	10-4 (T-	1st MWC) 3	3-0	0-1 NCAA
1999-2000	22	11	.667	7-7 (sixth	MWC) 2	2-1	2-1 NIT
1998-1999	12	16	.429	6-8 (fifth	WAC) 1	-1	
1997-1998	9	21	.300	4-10 (six	th WAC) ()-1	
Totals	126	85	.597	53-43 (.5	52) 7	-5 (.583)	3-4 (.429)



MARK BIGELOW / 6-7 • 200 • senior • forward

SEASON NOTES: Bigelow has scored in doube figures in 21 games, including a season-high 22 points at Utah ... He has led BYUin scoring six times, in assists seven games and in steals on five occasions ... He made 7-of-10 shots, including 7-of-8 inside the arc, to share game-high honors at 21 points with Rafael Araujo vs. Air Force, adding a team-high 5 assists ... Scored 13 second half points to finish with 16 on 6-of-8 shooting in win over New Mexico ... He led BYU to victory at Wyoming with a team-high 21 points, including a season-high 4 treys, while adding 3 steals and 3 assists ... He made a clutch, game-tying baseline jumper with 33 seconds left to force overtime against SDSU ... He is third in the MWC in assist/turnover ratio in MWC games ... made his 100th career start at Santa Clara, scoring 14 points on 5-of10 shoot-ing, including the game-winning three-point play ... is the No. 8 all-time scorer at BYU ... entered the year with a career high of six assists and this season twice dished out six assists in a game (CSU and Weber State) before setting a new personal best with nine assists vs. Wyoming (with only one turnover) ... had season-high 9 rebounds at UNM ... BYU's career three-point leader has a team-leading 34 triples but is shooting uncharacteristic .298 on treys (41 percent first three years) ... Inside the arc, he has been deadly, making 57.6 percent (76-132) of his two-point attempts ... He passed on a three to dribble in a few feet and hit the game-tying jumper vs. SDSU in the closing moments ... Bigelow is also No. 1 in threes attempted (532), No. 8 in field goal attempts (1196), No. 8 in free throws made (398) and No. 8 in free throw attempted (494).



PRESEASON CAPSULE: Bigelow is an MWC Player of the Year candidate ... He will be looked to as a leader as a four-year starter in 2003-04 ... He earned third-team All-MWC honors in 2002-03 as BYU's second-leading scorer (13.9) and was honorable mention All-MWC in 2001-02 ... He was BYU's leading scorer (15.0) and rebounder (6.3) and WAC Pacific Division Freshman of the Year and All-WAC Second Team in 1998-99 before going on a two-year LDS Church mission to Ft. Lauderdale, Fla. ... An excellent shooter and extremely intelligent player, Bigelow is BYU's all-time three-point leader and holds the record for consecutive games with a trey (22) ... A gifted offensive player who moves well without the ball and has a nice mid-range game, he can play either wing position for the Cougars SUMMER TOUR IN AUSTRALIA: Bigelow averaged 21.6 ppg, 4.8 rpg, 2.0 apg and 1.2 spg in 27.2 minutes. JUNIOR(2002-03): Third-team All-MWC honors in 2002-03 ... reached double digits in 24 games and was the second-leading scorer (13.9) and was third in rebounds (3.6), assists (2.3), steals (1.0) and blocks (0.4) ... scored a season-high 23 points, going 3-4 on threes, to lead BYU at Wyoming ... led BYU in scoring in 6 games ... had 21 points at CSU, the second time this season and fifth time of his career he has had back-to-back 20-point outings ... scored 21 points in each of the first two MWC games vs. UNLV and at SDSU ... averaged 15.5 ppg in MWC games ... tied a career-high 5 treys and became BYU's career three-point leader at SDSU, scoring 21 points on 8-16 shooting ... made 4 triples at Creighton (21 points). With BYU trailing 30-22, he made three consecutive treys to give BYU the lead at 31-30 ... made 10 straight points for BYU vs. USU; he also scored 10 straight BYU points at Creighton ... was MWC's top FT shooter in league play ... made a team-leading 63 threes ...made multiple threes in 18 games ...with 172 career treys he is BYU's career leader. SOPHOMORE (2001-02): Bigelow earned honorable mention All-MWC recognition as BYU's second-leading scorer at 14.9 points per game ... one of three players to start all 30 games along with Travis Hansen and Matt Montague ... was fifth on the team with 2.7 rebounds per game and third with 1.5 assists per game ... was third on the team with 21 steals ... shot 43.5 percent from the floor and 80.3 percent from the free throw line ... led the team in three-pointers made with 65 on 42.2 percent shooting from behind the arc ... including his freshman season, set the BYU record with 22 consecutive games with a trey (set vs. UNLV in Provo) after making a three-pointer in each of the first 15 games of 2001-02 made two or more threes in 18 games, including a career-equaling 5 treys vs. Southern Utah ... had four threes vs. CSU in Provo, a conference-season high, and went 3-6 vs. UCI and 3-5 vs. Memphis in the 2002 NIT ... made a team-leading 2.2 threes per game ... scored at least 13 points in 23 of 30 games while reaching double digits 26 times ... had five games with 20 or more points, including a BYU season-high 31 to lead BYU to a win over Arizona State ... had a string of 14 straight double-digit gamesled BYU in scoring 12 times in 2001-02 ... had a season-high 7 rebounds against Weber State ... had 15 points in NIT win over UC Irvine ... drove through traffic for a monster dunk while scoring 17 points in NIT loss at eventual champion Memphis. FRESHMAN (1998-99): He was the 1999 WAC Pacific Division Freshman of the Year, All-WAC Second Team and All-Newcomer Team in 1999 ... was BYU's leading scorer (15.0) and rebounder (6.3) ... reached double figures in 23 of 28 games, including 15 games with 15 or more points and nin recorded highs of 14 rebounds against Denver and Cal State Northridge ... had four double-doubles, including 15 points, 14 rebounds vs. Denver, 14 points, 14 rebounds vs. Cal State Northridge ... 13 points, 10 rebounds at Utah, and 23 points, 11 rebounds at Fresno State ... came close to additional double-doubles in four games, including 24 points, 9 steals vs. Arizona ... 22 points, 9 rebounds vs. California, 20 points, 9 rebounds at San Diego State, and 20 points, 8 rebounds in WAC Tournament upset of TCU ... his nine steals against Arizona set a BYU record. BEFORE BYU: Prepped at Olympia High in Olympia, Wash....lettered four years ... was all-league, second team all-area, all-state by USA Today ... team captain ... led team to league and district championships ... top scorer in 3A state tournament as a senior ... named 3A state tournament MVP ... averaged 20 points, 4 assists and 8 rebounds per game ... coached by John Kiley (Washington). PERSONAL: Born January 1980 in Olympia, Wash. ... parents are Michael and Judy ... likes water skiing and golf ... recruited by Utah, St. Joseph's, San Jose State, Oregon, Portand, UC Santa Barbara, Wyoming and Pepperdine ... married Terra Smith, a starter on BYU's women's soccer team, in summer 2002 ... economics major. Maule Dinal

WESTERN OREGON SOUTHERN CALFORNIA WEBER STATE UNIVERSITY at Ulah State si Idaho State at Santa Clara at Sant McRYS COLLECE at NC State Wolfpack at SAN DECO STATE COLORADO STATE UNIV OF WYOMING at Air Force at New Mexico at Ulah UNIV OF WYOMING at Air Force at Ostanto UNIV SAN DIECO STATE at Worming Cowhoys at Golrado State UNIV OF NEW MEXICO AIR FORCE ACADEMY Totals	12/06/03 12/10/03 12/13/03 12/23/03 12/23/03 12/23/03 12/23/03 Dec. 29 Dec. 30 01/02/04 01/07/04 01/07/04 01/26/04 01/26/04 01/26/04 02/21/04 02/23/04	* * * * * * * * * * * * * * * * * * *	$ 8 \\ 9 \\ 3 \\ 4 \\ 7 \\ 4 \\ 8 \\ 3 \\ 6 \\ 9 \\ 1 \\ 5 \\ 2 \\ 7 \\ 6 \\ 6 \\ 3 \\ 9 \\ 0 \\ 8 $	$\begin{array}{cccccccccccccccccccccccccccccccccccc$.364 .336 .600 .300 .545 .417 .333 .600 .222 .636 .333 .364 .583 .333 .750 .700 .447	$\begin{array}{cccccccccccccccccccccccccccccccccccc$.400 .000 .400 .250 .200 .250 .400 .250 .400 .333 .286 .000 .400 .333 .250 .600 .000 .600 .000 .571 .200 .500 .500 .298	5 8 3 2 2 1 2 3 4 4 2 5 5 2 3 3 2 7 88 1	$\begin{array}{cccccccccccccccccccccccccccccccccccc$	$ \begin{array}{cccccccccccccccccccccccccccccccccccc$	3 4 4 3 1 1 2 2 3 6 4 2 4 5 6 3 2 2 1 1 0 5 2 71	$ \begin{array}{c} 3 \\ 5 \\ 4 \\ 4 \\ 1 \\ 1 \\ 3 \\ 5 \\ 7 \\ 5 \\ 4 \\ 4 \\ 5 \\ 9 \\ 3 \\ 4 \\ 1 \\ 1 \\ 0 \\ 6 \\ 3 \\ 93 \end{array} $	3.8 4.0 4.0 3.6 3.3 3.3 3.3 3.3 3.3 3.3 3.3 3.3 3.3	$\begin{array}{cccccccccccccccccccccccccccccccccccc$	$ \begin{array}{c} 2 \\ 3 \\ 6 \\ 4 \\ 3 \\ 1 \\ 2 \\ 4 \\ 1 \\ 6 \\ 9 \\ 0 \\ 3 \\ 1 \\ 0 \\ 5 \\ 3 \\ \end{array} $	$ \begin{array}{c} 1\\2\\1\\1\\1\\2\\2\\0\\1\\2\\0\\2\\2\\2\\0\\5\\3\\3\end{array} $ 41	$\begin{array}{c} 0 \\ 0 \\ 1 \\ 1 \\ 0 \\ 1 \\ 0 \\ 0 \\ 1 \\ 1 \\$	$ \begin{array}{c} 1\\1\\0\\1\\1\\2\\2\\1\\0\\1\\1\\0\\2\\2\\3\\0\\0\\1\\22\end{array} $	$\begin{array}{c} 15\\ 16\\ 15\\ 9\\ 14\\ 10\\ 14\\ 18\\ 16\\ 14\\ 11\\ 10\\ 19\\ 7\\ 22\\ 13\\ 10\\ 21\\ 10\\ 10\\ 16\\ 21\\ 342 \end{array}$	$\begin{array}{c} 9.8\\ 11.0\\ 11.7\\ 12.4\\ 12.0\\ 12.2\\ 12.0\\ 12.2\\ 12.7\\ 13.0\\ 12.9\\ 13.0\\ 12.7\\ 13.1\\ 12.7\\ 13.2\\ 13.0\\ 13.4\\ 13.7\\ 13.7\\ 13.7\end{array}$
Totals BIGELOW all-time vs. Utah	Games - 8	25 78 8 34		110 246 34 71	.447 .479	34 114 16 32	.298 .500		10 .80 22 .86		71 33	93 38		57 1 20 2			12 3		342 103	13.7 12.9

IGELOW Y	(EAI	K-R	Y-YE#	AR SI	AIS	•																				
EAR	GP	GS	MIN	AVG	FG	FGA	PCT	3FG	FGA	PCT	FT	FTA	PCT	0FF	DEF	TOT	AVG	PF	F0	Α	AVG	Т0	BLK S	STL	PTS	AVG
998-99	28	27	907	32.4	132	301	.439	44	113	.389	111	140	.793	34	141	175	6.3	67	3	57	2.0	76	13	38	419	15.0
001-02	30	30	954	31.8	138	317	.435	65	154	.422	106	132	.803	14	68	82	2.7	66	2	44	1.5	62	11	21	447	14.9
02-03	32	32	1025	32.0	145	332	.437	63	151	.417	93	112	.830	28	90	118	3.7	74	2	74	2.3	56	12	33	446	13.9
003-04	25	25	788	31.5	110	246	.447	34	114	.298	88	110	.800	22	71	93	3.7	57	1	74	3.0	41	12	22	342	13.7
)	AR 98-99 01-02 02-03	AR GP 98-99 28 01-02 30 02-03 32	AR GP GS 98-99 28 27 01-02 30 30 02-03 32 32	AR GP GS MIN 98-99 28 27 907 01-02 30 30 954 02-03 32 32 1025	AR GP GS MIN AVG 98-99 28 27 907 32.4 01-02 30 30 954 31.8 02-03 32 32 1025 32.0	AR GP GS MIN AVG FG 98-99 28 27 907 32.4 132 01-02 30 30 954 31.8 138 02-03 32 32 1025 32.0 145	98-99 28 27 907 32.4 132 301 01-02 30 30 954 31.8 138 317 02-03 32 32 1025 32.0 145 332	AR GP GS MIN AVG FG FGA PCT 98-99 28 27 907 32.4 132 301 .439 01-02 30 30 954 31.8 138 317 .435 02-03 32 32 1025 32.0 145 332 .437	AR GP GS MIN AVG FG FGA PCT 3FG 98-99 28 27 907 32.4 132 301 .439 44 01-02 30 30 954 31.8 138 317 .435 65 02-03 32 32 1025 32.0 145 332 .437 63	AR GP GS MIN AVG FG FGA PCT 3FG FGA 98-99 28 27 907 32.4 132 301 .439 44 113 01-02 30 30 954 31.8 138 317 .435 65 154 02-03 32 32 1025 32.0 145 332 .437 63 151	AR GP GS MIN AVG FG FGA PCT 3FG FGA PCT 98-99 28 27 907 32.4 132 301 .439 44 113 .389 01-02 30 30 954 31.8 138 317 .435 65 154 .422 02-03 32 32 1025 32.0 145 332 .437 63 151 .417	AR GP GS MIN AVG FG FGA PCT 3FG FGA PCT FT 98-99 28 27 907 32.4 132 301 .439 44 113 .389 111 01-02 30 30 954 31.8 138 317 .435 65 154 .422 106 02-03 32 32 1025 32.0 145 332 .437 63 151 .417 93	AR GP GS MIN AVG FG FGA PCT 3FG FGA PCT FT FTA 98-99 28 27 907 32.4 132 301 .439 44 113 .389 111 140 01-02 30 30 954 31.8 138 317 .435 65 154 .422 106 132 02-03 32 32 1025 32.0 145 332 .437 63 151 .417 93 112	AR GP GS MIN AVG FG FGA PCT 3FG FGA PCT FT FTA PCT 98-99 28 27 907 32.4 132 301 .439 44 113 .389 111 140 .793 01-02 30 30 954 31.8 138 317 .435 65 154 .422 106 132 .803 02-03 32 32 1025 32.0 145 332 .437 63 151 .417 93 112 .803	AR CP CS MIN AVG FG FGA PCT 3FG FGA PCT FT FTA PCT OFF 98-99 28 27 907 32.4 132 301 .439 44 113 .389 111 140 .793 34 01-02 30 30 954 31.8 138 317 .435 65 154 .422 106 132 .803 14 02-03 32 32 1025 32.0 145 332 .437 63 151 .417 93 112 .830 28	AR GP GS MIN AVG FG FGA PCT 3FG FGA PCT FT FTA PCT OFF DEF 98-99 28 27 907 32.4 132 301 .439 44 113 .389 111 140 .793 34 141 01-02 30 30 954 31.8 138 317 .435 65 154 .422 106 132 .803 14 68 02-03 32 32 1025 32.0 145 332 .437 63 151 .417 93 112 .830 28 90	AR GP GS MIN AVG FG FGA PCT 3FG FGA PCT FT FTA PCT 0FF DEF TOT 98-99 28 27 907 32.4 132 301 .439 44 113 .389 111 140 .793 34 141 175 01-02 30 30 954 31.8 138 317 .435 65 154 .422 106 132 .803 14 68 82 02-03 32 32 1025 32.0 145 332 .437 63 151 .417 93 112 .830 28 90 118	AR GP GS MIN AVG FG FGA PCT 3FG FGA PCT FT FTA PCT 0FF DEF TOT AVG 98-99 28 27 907 32.4 132 301 .439 44 113 .389 111 140 .793 34 141 175 6.3 01-02 30 30 954 31.8 138 317 .435 65 154 .422 106 132 .803 14 68 82 2.7 02-03 32 32 1025 32.0 145 332 .437 63 151 .417 93 112 .830 28 90 118 3.7	AR GP GS MIN AVG FG FGA PCT 3FG FGA PCT FT FTA PCT OFF DEF TOT AVG PF 98-99 28 27 907 32.4 132 301 .439 44 113 .389 111 140 .793 34 141 175 6.3 67 01-02 30 30 954 31.8 138 317 .435 65 154 .422 106 132 .803 14 68 82 2.7 66 02-03 32 32 1025 32.0 145 332 .437 63 151 .417 93 112 .830 28 90 118 .37 74	AR GP GS MIN AVG FG FGA PCT SFG FGA PCT FT FTA PCT OFF DEF TOT AVG PF FO 98-99 28 27 907 32.4 132 301 .439 44 113 .389 111 140 .793 34 141 175 6.3 67 3 01-02 30 30 954 31.8 138 317 .435 65 154 .422 106 132 .803 14 68 82 2.7 66 2 02-03 32 32 1025 32.0 145 332 .437 63 151 .417 93 112 .830 28 90 118 3.7 74 2	AR GP GS MIN AVG FG FGA PCT 3FG FGA PCT FT FTA PCT OFF DEF TOT AVG PF O A 98-99 28 27 907 32.4 132 301 .439 44 113 .389 111 140 .793 34 141 175 6.3 67 3 57 01-02 30 30 954 31.8 138 317 .435 65 154 .422 106 132 .803 14 68 82 2.7 66 2 44 02-03 32 32 1025 32.0 145 332 .437 63 151 .417 93 112 .830 28 90 118 3.7 74 2 74	AR GP GS MIN AVG FG FGA PCT 3FG FGA PCT FT FTA PCT 0FF DEF TOT AVG PF FO A AVG 98-99 28 27 907 32.4 132 301 .439 44 113 .389 111 140 .793 34 141 175 6.3 67 3 57 2.0 01-02 30 30 954 31.8 138 317 .435 65 154 .422 106 132 .803 14 68 82 2.7 66 2 44 1.5 02-03 32 32 1025 32.0 145 332 .437 63 151 .417 93 112 .830 28 90 118 3.7 74 2 74 2.3	AR GP GS MIN AVG FG FGA PCT 3FG FGA PCT FT FTA PCT OFF DEF TO AVG PF FO A AVG TO 98-99 28 27 907 32.4 132 301 .439 44 113 .389 111 140 .793 34 141 175 6.3 67 3 57 2.0 76 01-02 30 30 954 31.8 138 317 .435 65 154 .422 106 132 .803 14 68 82 2.7 66 2 44 1.5 62 02-03 32 32 1025 32.0 145 332 .437 63 151 .417 93 112 .830 28 90 118 3.7 74 2 74 2.3 56	AR GP GS MIN AVG FG FGA PCT 3FG FGA PCT FT FTA PCT OFF DEF TOT AVG PF 60 A AVG TO BLK S 98-99 28 27 907 32.4 132 301 .439 44 113 .389 111 140 .793 34 141 175 6.3 67 3 57 2.0 76 13 01-02 30 30 954 31.8 138 317 .435 65 154 .422 106 132 .803 14 68 82 2.7 66 2 44 1.5 62 11 02-03 32 32 1025 32.0 145 332 .437 63 151 .417 93 112 .830 28 90 118 3.7 74 2 74 2.3	AR GP GS MIN AVG FG FGA PCT 3FG FGA PCT FT FTA PCT OFF DEF TOT AVG PF O A AVG TO BLK STL 98-99 28 27 907 32.4 132 301 .439 44 113 .389 111 140 .793 34 141 175 6.3 67 3 57 2.0 76 13 38 01-02 30 30 954 31.8 138 317 .435 65 154 .422 106 132 .803 14 68 82 2.7 66 2 44 1.5 62 11 21 02-03 32 32 1025 32.0 145 332 .437 63 151 .417 93 112 .830 28 90 118 3.7 74 2	AR GP GS MIN AVG FG FG PCT 3FG FGA PCT FT FTA PCT 0FF DEF TOT AVG PF FO A AVG TO BLK STL PTS 98-99 28 27 907 32.4 132 301 .439 44 113 .389 111 140 .793 34 141 175 6.3 67 3 57 2.0 76 13 38 419 01-02 30 30 954 31.8 138 317 .435 65 154 .422 106 132 .803 14 68 82 2.7 66 2 44 1.5 62 11 21 447 02-03 32 32 1025 32.0 145 332 .437 63 151 .417 93 112 .830 28 90 118



RAFAEL ARAUJO / 6-11 • 280 • senior • center

SEASON NOTES: An All-American candidate, Araujo has led BYU in scoring in 17 games, been the leading rebounder on 21 occasions, had a team-high steals 10 times and had the most assists in two contests ... He has 13 double-doubles, which is tied for sixth nationally ... He has topped 20 points 11 times this year and 30 points twice ... He has had 22 double-digit scoring games, including a string of 16 straight doublefigure scoring games until his 8 points at Utah ... He was named Cable Car Classic MVP, and has won two MWCPlayer of the Week awards this season ... His strong play has earned national notice, being named National Player of the Week by Sporting News and by Collegeinsider.com and earning supporting cast national player recognition from ESPN ... In the latest NCAAstatistical rankings as of Feb. 24, he is 12th in the nation in rebounds ... He has the fourth-highest combined scoring and rebounding averages in the nation ... He ranks in the top-5 in five categories in the MWCstats and is top-10 in seven categories ... He is the league's No. 2 scorer and and is third in rebounding and is second in steals ... He is No. 1 in steals in MWCgames ... He has shot 60 percent or better in 14 games, including topped 70 percent on six occasions, including a career-best 9-of-10 vs. Air Force last Monday when he scored 21 points ... He had team highs of 18 points, 8 rebounds vs. New Mexico and had a team-high 21 points and 12 rebounds at CSU, and added a nifty behind-the-back assist to a cutting Cougar for a layup ... He had a solid game at Wyoming with 12 points on 6-of-11 shooting, with 9 rebounds, 3 assists and 3 steals ... He took a career-high 17 free throw attempts vs. Wyoming in Provo, equaling his personal high of 12 makes ... BYU is 6-0 this year when he attempts double-digit free throws ... He got off only five shots at Air Force, making 4 on his way to 12 points ... Played career-best 38 minutes at Utah State, dishing out a career-high 4 assists ... Had 4 assists vs. SDSU, including a behind-the-back beauty to a posting Garner Meads ... He is the first BYUplayer to have back-to-back 30-point games since Terrell Lyday in January 2000.




PRESEASON CAPSULE: Araujo is an MWC Player of the Year candidate ... He enters his second season at the Division I level with NBA-caliber potential ... He came to BYU after being one of the top-10 junior college players in the country, earning second-team NJCAA All-America honors in 2001-02 at Arizona Western College, where he averaged 17.9 points and 10.7 rebounds ... He was third-team All-MWC as BYU's top rebounder (8.9) -- second among MWC players -- and third-leading scorer (12.0) last year ... He was second in steals (1.4 spg), third among all league players in MWC games ... A skilled and athletic center, he has the ability to be a dominating rebounder and top scoring threat ... He can both power and finesse with his size and strength and improving skill development ... He runs the floor well and has range on the perimeter ... He played on the Brazilian National Team at the 2002 World Basketball Championships in Indianapolis ... Considered top performer at the 2003 Pete Newell Big Man Camp in Las Vegas SUMMER TOUR IN AUSTRALIA: Araujo averaged 14.0 ppg, 7.7 rpg, 0.3 apg and 1.8 spg in 20.2 minutes. JUNIOR (2002-03): Araujo was third-team All-MWC as BYU's top rebounder (8.9) and third-leading scorer (12.0) ... was second in the MWC in rebounds ... led BYU in scoring in nine games and has reached double-digit points in 18 games ... had double-digit rebounds in 13 games ... was second on the team in steals (1.4) and ranked third among all MWC players in thefts in league games ... after a tough outing in his first game of the year, BYU's big center showed his vast potential -- he was named MWC Player of the Week Dec. 30 after his 24 points and 17 rebounds at USF, also coming up with 3 steals, and then recorded game highs of 17 points and 7 rebounds on 8-11 shooting vs SUU ... followed that up with two double-doubles the next week: 19 points (8-11 shooting) and 11 boards vs. Pepperdine and 11 points (4-5 shooting) and 14 rebounds vs. Oklahoma St ... scored a career-best 31 points on 13-16 shooting at AFA, also adding 9 rebounds and a career-high 5 steals ... led BYU with 22 points and 15 rebounds vs. UNLV ... had a team-leading eight double-doubles and was one point or rebound from four other double-doubles, including 31 points and 9 rebounds at Air Force. BEFORE BYU(BRAZILIAN NATIONAL TEAM): Played against NBA and other professional players on the Brazilian National Team at the 2002 World Basketball Championships in Indianapolis. (ARIZONA WESTERN COLLEGE): Was one of the nation's top-10 junior college players and considered among the top big men ... earned second-team NJCAA All-America honors in 2001-02 ... as a sophomore led Arizona Western to a 28-3 record and No. 6 national ranking before losing in the finals of the NJCAA Region 1 Tournament ... scored 17.9 points and grabbed 10.7 rebounds for the Matadors while shooting 57 percent from the floor, 28 percent on threes (14-49 from three-point range) and 67 percent from the line ... was second-team all-region as a freshman in 2000-01 and a first-teamer and region MVP as a sophonore ... coached by Kelly Green. (HIGH SCHOOL): Attended Padre Anacleto High School. PERSONAL: Born in August 1980 ... a native of Sao Paulo, Brazil ... parents are Tadeu and Neuza ... has one brother ... wife named Cheyenne ... enjoys playing soccer and big fan of Brazil's 2002 World Cup Champions ... dean's list student at Arizona Western ... recreation management major.

Rafael Araujo – 200 Opponent SOUTHERN UTAH UNIVERSITY at California UTAH VALLEY STATE COLLEGE at BOLSE STATE w Oklahoma State University WESTERN ORECON SOUTHERN CALIFORNIA SOUTHERN CALIFORNIA	Date 11-21-03 11-26-03 11/29/03 12/203 12/06/03 12/10/03 12/13/03	GS Min * 23 * 18 * 26 * 31 * 32 * 25 * 34	TOTAL FGFGA 5 8 4 6 6 13 10 13 10 15 6 10 10 15		3-PTS 6FGFGA 0 0 1 3 0 0 0 0 0 0 2 5 0 1	Pct .000 .000 .333 .000 .000 .000 .400 .000	$1 \\ 11 \\ 11 \\ 11 \\ 12 \\ 3 \\ 1$	2 1 4 13 14 16 5	REI Pct Off 000 1 250 4 846 4 786 4 786 4 750 6 600 4 545 3 500 3	4 3 8 10 11 10 8	Tot A 5 5 7 6 12 8 14 9 17 11 14 11 11 11	0 2 0 5 0 0 5 2 0 3 5 1 4 1	FO 4 0 (0 0 (0 0 (0 0 (0 0 (0 0 (0 0 (0 0	D 2 D 1	Blk Stl 0 1 0 0 1 3 1 0 2 0 2 2 1 2	Pts 12 9 24 31 32 15 28	Avg 12.0 10.5 15.0 19.0 21.6 20.5 21.6		CAREE POINTS FG MAI FG ATT: FG%: .9 3FG MA	: 32 v DE: 13 20 at 00 (9 DE: 2	s. Okla 3 at Al : USF -10) vs	FA (20 (2003 5. AFA (SC, at)) . (2004)
WEBER STATE UNIVERSITY at Utah State at Utah State at Santa Clara SAINT MARYS COLLEGE at NC State Wolfpack at SAN DIEGO STATE COLORADO STATE UNIV OF WYOMING at Air Force at New Mexico at Utah A New Mexico at Utah UNIV SAN DIEGO STATE at Cobrado State UNIV, OF NEW MEXICO AIR FORCE ACADEMY	12/20/03 12-23-03 Dec. 29 Dec. 30 01/02/04 01/17/03 1/19/04 01/17/03 1/19/04 01/17/03 1/19/04 01/26/04 02/07/04 2.09/04 2.14-04 02/21/04 02/21/04	$\begin{array}{cccccccccccccccccccccccccccccccccccc$	$\begin{array}{cccccccccccccccccccccccccccccccccccc$	$\begin{array}{c} .786\\ .636\\ .769\\ .600\\ .444\\ .533\\ .500\\ .667\\ .353\\ .800\\ .474\\ .200\\ .563\\ .750\\ .545\\ .412\\ .538\\ .900 \end{array}$	$\begin{array}{cccccccccccccccccccccccccccccccccccc$.000 .000 1.000 2.50 .000 .000 .000 .000 .000 .000	$ \begin{array}{c} 2 \\ 4 \\ 0 \\ 7 \\ 4 \\ 4 \\ 12 \\ 1 \\ 4 \\ 3 \\ 2 \\ 0 \\ 1 \\ 0 \\ 7 \\ 1 \\ 0 \\ 7 \\ 1 7 \\ 1 7 \\ 7 \\ 1 7 \\ 7 \\ 1 7 \\ 7 \\ 1 7 \\ 7 \\ 1 7 \\ 7 \\ 1 7 \\ 7 \\ 7 \\ 1 7 \\ 7 \\ 7 \\ 1 7 \\ 7 \\ 7 \\ 1 7 \\ 7 \\ 7 \\ 1 7 \\ 7 \\ 7 \\ 7 1 7 7 1 7 7 7 7 7 $	$\begin{array}{cccccccccccccccccccccccccccccccccccc$	$\begin{array}{cccccccccccccccccccccccccccccccccccc$	9 7 11 6 5 10 7 5 3 9 5 10 4 9 8 7	$\begin{array}{cccccccccccccccccccccccccccccccccccc$	8 3 3 5 3 8 9 5 3 3 4 9 7 9 7 2 3 4 9 7 6 4 4 3 4 3 4 4 3 5 2 2 4 4 2 2 2 2 2 2 2 2 2 2		$ \begin{array}{c} 2 \\ $	$\begin{array}{cccccccccccccccccccccccccccccccccccc$	21 8 18 7 12 21 18	21.8 21.1 21.3 21.0 20.7 20.8 20.2 19.9 20.2 19.9 19.8 19.2 19.1 18.5 18.2 18.3 18.3 18.4		3FG AT 3FG%: FT MAI FT ATT: FT %: 1 REB: 17	F: 5 v 1.000 DE: 12 W 17 vs .000 (S 7 at S	s. USC (2-2) : Vyomir . Wyon (4-4) (t DSU (C (200 at San (2 kla. St ng (20 ming (wice) 2004) ncisco	4) ta Clarc 2004) . , vs. 04) 2004) last at (2003)
Totals		25 738	174 305	.570	7 26	.269	106 14	17	.721 73	179	252 10	.1 75	2 2	9 79	23 40	461	18.4		ASSIST		at Utal s. SDS		· ·
ARAUJO all-time vs. Utah	Games - 3	3\28.7	17 42	.405	04	.000	6 1	.11	.545 11	13	24 8	.0 13	1 \$	27	05	40	13.3		STEALS BLOCKS MINUT	S: 5 v	s. St .l	Mary's	s (2004
ARAUJO YEAR-BY YEAR GP GS	-YEAR S Min AV		FGA	PCT :	3FG I	GA	РСТ	FT	FTA	РСТ	0FF	DEF	тот	AVG	PF	FO	A	AVG	TO B	lk sti	_ PTS	AVG	
2002-0332322003-042525	802 25. 738 29.		278 305	.558 .570	3 7		.273 .269	70 106	109 147	.642 .721	91 73	195 179	286 252	8.9 10.1	118 75	7 2	38 29	1.2 1.2		15 45 23 40		12.0 18.4	



JARED JENSEN / 6-9 • 250 • junior • forward/center

SEASON NOTES: Jensen returned for the past six games -- all wins -- after missing the prior three games -- all losses -- due to a back sprain he suffered against Wyoming in Provo ... BYU is 8-1 in MWCplay with Jensen suited up and and 0-3 without him ... He had 3 points and 2 rebounds in 9 minutes vs. New Mexico and had 6 points, 2 rebounds and 1 assist while playing solid defense in only 10 minutes at CSU Monday ... He also played only 10 minutes at Wyoming but hit two key free throws to help stave off a Cowboy run, his first free throw attempts since Jan. 17 vs. CSU ... He is 14-17 (.824) from the line in MWCgames ... He missed the first game of his career at Air Force after playing in 78 straight games for BYU, including 58 starts ... In part due his recovery from an earlier hand injury and most recently his back, he has seen more limited playing time this season, topping more than 20 minutes in a game only three times after averaging 20 minutes or better his first two years ... He played 22 minutes vs. CSU in Provo, scoring 8 points and equaling a career-high 10 rebounds ... His 10 points at Utah State is his first double-figure game of the year ... Last year BYU had a 10-1 record when he reached double figures ... A smart player with a total understanding of the BYU's team defensive scheme, he also finishes well when given the opportunity, shooting 58 percent from the floor for his career.



PRESEASON CAPSULE: Jensen is an all-conference candidate who earned All-MWC honorable mention in 2002-03 ... A talented offensive player in the low-post, he can receive almost any entry pass with exceptionally soft hands ... He earned MWC Co-Freshman of the Year honors in 2001-02 when he finished first in the Mountain West Conference with a team-leading 59.1 field goal percentage (sixth single-season best percentage in school history) ... Although he did not get as many touches as Rafael Araujo, Jensen took advantage of his opportunities last year,

shooting .574 on the year to finish fourth on the team in scoring (7.5) ... He also was fourth in rebounding (3.3) ... He was fourth on the team in scoring and rebounding at 8.6 points per game and 3.5 rebounds per contest his freshman season ... Starting both years at BYU, he came to the Cougars as the most prized high school recruit from the state of Utah, earning the 2001 Deseret News Mr. Basketball Award, scoring 25.8 points and pulling down 13 rebounds per game at Fremont High School. SUMMER TOUR IN AUSTRALIA: Jensen averaged 7.0 ppg, 6.7 rpg, 0.5 apg and 0.3 spg in 21.4 minutes.

SOPHOMORE (2002-2003): Jensen was All-MWC honorable mention in 2002-03 ... was fourth on the team in scoring (7.5) and fourth in rebounding (3.3) ... had 11 double figure scoring games ... started in 25 games ... had a season-high 19 points at UNM, making a career-best 7 field goals on 10 attempts ... had 18 points in 18 minutes on 6-for-6 shooting vs. Rice (first Cougar in nearly two years to be perfect with at least six attempts - Jake Shoff later went 6-6 vs. Pepperdine) ... scored 7 straight points vs. Rice to give BYU a 13-point lead as part of an 18-1 first-half run that blew open the game ... had his fourth straight double-digit scoring game at ASU and got BYU going early with 10 first-half points ... shot 50 percent or better in all but 8 games ... shot .574 on the year, which is the 13th best single-season percentage in shool history ... had the sixth best mark last year (.591) ... scored 12 points with 6 boards at UNLV, one of the few Cougars to have a good offensive game in Las Vegas ... played a career-low 5 minutes at AFA and did not attempt a field goal for the first time in his career (later had no attempts vs. UNM).

FRESHMAN (2001-2002): Jensen was named MWC Co-Freshman of the Year by the league's head coaches along with Wyoming's Jason Straight ... started 25 times while appearing in all 30 games as a true freshman ... finished first in the Mountain West Conference with a team-leading 59.1 field goal percentage, the sixth best percentage in school history ... was fourth on the team in scoring and rebounding at 8.6 points per game and 3.5 rebounds per contest ... averaged 10.2 points per game during league play ... recorded 13 double-figure scoring games, including perhaps the best game of his young career when he scored a career-high 20 points at Air Force, going 6-10 from the floor and 8-9 from the line while adding 7 rebounds and 2 steals ... had 18 points in 21 minutes at Colorado State ... was second on the team in free throw percentage, making 84.5 percent of his 97 attempts ... only top two scorers Travis Hansen and Mark Bigelow made more free throws ... had a career-best free throw percentage twice, including his 8-8 performance at Colorado State ... had his first career double-double with 13 points, 10 rebounds vs. CS Northridge ... also had a career-best 10 boards vs. Creighton ... led the team with 50 offensive rebounds

(1.7 per game) ... averaged 20 minutes per game on the season ... played 20-plus minutes in 15 games ... played a season-high 32 minutes at UC Santa Barbara.
BEFORE BVU: Jensen earned the 2001 Deseret News Mr. Basketball Award after scoring 25.8 points and pulling down 13 rebounds per game as a senior at Fremont High School ... averaged 17 points and 10 rebounds per game as a junior when he also earned Salt Lake Tribune and Deseret News All-State honors ... earned Ogden Standard Examiner All-Area recognition three years and was the Standard Star player four times ... played center in high school as a four-year starter ... named team MVP ... was academic all-state and graduated with highest honors with 3.996 GPA ... coached by Bernie Graziano.

PERSONAL: Born March 1983 in Ogden, Utah ... parents are Arnold and Ruth Jensen ... started as a young child playing basketball with his parents ... recruited by Stanford, Utah, Weber State ... construction management major.

				·															-						
Jared Jensen – 200				Gam	е															CA	REEF	S HI	IGHS	i:	
Opponent SOUTHERN UTAH UNIVERSITY	I 11-21)ate GS -03 *	Min 16	FGFG	A Pct 1 1.000	3FG FC	A P 0.00			Pct Off 67 0		Tot Av 2 2	vg PF	F0 A 0 0	TO BI	k Stl	Pts 4	Avg 4.0						Force (20	02)
at California UTAH VALLEY STATE COLLEGE	11-26 11/29	-03 *	21 16		2 .000	0	0.00	0 4	4 1.0 2 1.0	00 1	1	2 2	.0 4 .7 2	0 0 0 1	2	1 0 1 0	4	4.0 3.3			MADE				
at BOISE STATE vs Oklahoma State University	12/2	/03	8	3	4 .750 0 .000	Ŭ 0	0.00	0 2	2 1.0		Ō	1 1	.5 Î .2 0	0 0	1	0 0	8	4.5 3.8						s) last at 1	UNM
WESTERN OREGON	12/10	/03	12	2	3 .667	Õ	Õ .00	Õ Ī	2 .5	00 1	ŏ	1 1	.2 0	ŏ ŏ	0		5	4.0						s. Rice	
SOUTHERN CALIFORNIA WEBER STATE UNIVERSITY	12/13 12/20	/03 *	16 23	1	3 .333 3 .333	0 0	0.00	0 I	2 .5	00 0 00 1	3	4 1	.4 3 .8 4	0 1 0 0	0	1 0 0 0	3 3	3.9 3.8			MAD				
at Utah State vs Idaho State	12-23 Dec.		12	5 2	7 .714 3 .667	0	0.00			00 1 00 1	0		.7 3 .6 3	0 0 0 1	0	1 0 0 1	10 7	4.4 4.7			ATT:				
at Santa Clara SAINT MARYS COLLEGE	Dec 01/02	30	14 15	3	5 .600 1 .000	0	0.00			00 1 50 1	1		.6 5 .6 4	1 0	0	0 0	6	4.8 4.7			 :				
at NC State Wolfpack at SAN DIEGO STATE	01/07 01-12	/04 *	7 11	1	1 1.000 5 .200	0	0.00	Õ 2	2 1.0		Ĩ	2 1	.6 3 .6 2	0 0	2		4	4.6			MADE				
COLORADO STATE	01/17	/03	22	2	4 .500	Õ	0 .00	0 4	5 .8	00 2	8	10 2	.1 4	ŏ ŏ	4	ŏ ĭ	ĩ	4.7			ATT: 1				
UNIV OF WYOMING at Air Force	1/19 1/24	/04	9 DNP - Iı	njury	3 .667	0	0.00	0 0	0.0	00 0	1	1 2	.1 1	0 0	0	0 0	4	4.6		FT 9	%: 1.0	8) 00	8-8) v	s. AFA, a	at
at New Mexico at Utah	1/26		DNP - II DNP - II	njurý niurv																		CS	SU (2	002)	
UNLV SAN DIEGO STATE	02/07 2/09	/04	8 13	1	1 1.000 1 .000	0	0.00	0 0		00 1	22	$\begin{array}{ccc} 3 & 2 \\ 3 & 2 \end{array}$.1 2 .2 2	0 0	1	1 0	2	4.5 4.2		REE	3: 10 v	/s. C	SU (2	2004),	
at Wyoming Cowboys at Colorado State	2-14 02-16	-04	10 10	0	0 .000 2 .500	0	0.00	0 2	2 1.0 4 1.0	00 1	Õ	1 2	.1 2	0 0 0	ĩ	0 0 0 0	2	4.1 4.2		C	reight	on, (CSUN	(2002)	
UNIV. OF NEW MEXICO	02/21	/04	9 5		0 .000	Õ	0 .00	0 3	4 .7	50 0	2	2 2	.1 2		Ō		3	4.1		ASS	SISTS:	3 at	t San	Diego Sta	ate
AIR FORCE ACADEMY	02/23		0	Ū	0 .000	0				00 1	1	~ ~		0 0	~	0 0	1	4.0		STE	ALS:	2 (5	times	s) last vs.	CSU
Totals		8	3 279	26	49 .531	0	0.00	0 36 4	18 .7	50 16	30	46 2	.1 51	1 4	21	62	88	4.0		BLC	OCKS:	2 (f	òur ti	mes)	
																				MIN	JUTES	5: 32	2 (3 ti	mes) last	at
JENSEN all-time vs. Utah	Games	-4 3	3 13.3	8 1	4 .571	0	0.00	07	8.8	75 7	4	11 2.	.8 13	0 0	4	02	23	5.8				UI	NLV (2002-03)	
JENSEN YEAR-B	/-YEAF	ST.	ATS																						
YEAR GP GS	MIN	AVG	FG	FGA	PCT	3FG	FGA	PCT	FT	FTA	PCT	0FF	DEF	TOT	AVG	PF	F0	Α	AVG	Т0	BLK	STL	PTS	AVG	
2001-02 30 25	599	20.0	88	149	.591	0	0	.000	82	97	.845	50	56	106	3.5	73	3	6	0.2	27	13	18	258	8.6	
2002-03 32 25	693	21.7	81	141	.574	0	0	.000	77	96	.802	39	66	105	3.3	99	6	14	0.4	32	9	8	239	7.5	
2003-04 22 8	279	12.7	26	49	.531	0	0	.000	36	48	.750	16	30	46	2.1	51	1	4	0.2	21	6	2	88	4.0	



2003-04 BYU Men's Basketball

MIKE HALL / 6-3 • 205 • junior • guard

SEASON NOTES: Hall is third on the team in rebounding and scoring ... He has led BYUin scoring in four games, been the top rebounder once, dished out a team-high in assists twice, had the high in steals in nine games and the high in blocks six times ... He has had 16 double-figure scoring games, including five of the last six outings ... BYUIs 12-4 when he scores in double digits ... He was named MWC Co-Player of the Week on Feb. 16 for his play vs. SDSUand at Wyoming ... His dunk over Air Force's Nick Welch last Monday was the ESPN Play of the Day ... He had 16 points vs. New Mexico while holding Danny Granger to 9 points and 3 rebounds (Granger came in averaging 21 and 9) ... He had 14 points, 6 boards and 2 steals at CSU Monday and scored 13 points on 5-of-6 shooting, including 2-of-3 treys, at Wyoming ... He scored 20 points, adding 5 rebounds and a career-best 5 steals vs SDSU, getting a 16-0 BYU run rolling in overtime by taking the OTtip all the way in for a dunk ... He has shot 50 percent or better in 14 games ... He reached double-digits in nine of the first 11 games, also shooting 50 percent from the floor or better in nine of the first 11 contests, including topping 60 percent four times ... He totaled a team-high 15 points at SDSU, sharing team-high honors, and had a 21-point effort at New Mexico ... scored a team-leading 20 vs. SDSU ... He did not make a field goal for the first time this year and scored a season-low 2 points Air Force ... Put down crowd-pleasing alley-oop slam from Mark Bigelow to stave off a Wyoming rally in Provo and build BYU momentum going into the half ... Had 3 steals and scored 9 points vs. CSU ... Made season-high 3 treys at Santa Clara ... Scored career-high 22 points vs. Weber State on 8-of-12 shooting.



PRESEASON CAPSULE: A 6-foot-3 guard from San Bernardino, Calif., Hall is a transfer from Dixie State College entering his first year at BYU as a junior ... A first-team NJCAA All-American, he will play a role replacing the position vacated by graduated All-MWC guard Travis Hansen, who has signed with the Atlanta Hawks after selected in the NBA Draft ... Last season Hall earned Scenic West Athletic Conference and NJCAA Region 18 Player of the Year accolades and Region 18 Tournament MVP honors on his way to being recognized as a first-team NJCAA All-American ... An unselfish, team-oriented player, Hall is an aggressive, slashing offensive scorer, strong rebounder and solid defender.

BEFORE BYU (Dixie State College): Hall earned Scenic West Athletic Conference and NJCAA Region 18 Player of the Year and Athlete of the Year accolades and Region 18 Tournament MVP honors on his way to being recognized as a first-team NJCAA All-American ... led the Rebels to a 30-6 record and No. 3 national finish at the NJCAA Championships in Hutchinson, Kan. ... his 64 steals (1.8 spg) led the Rebels ... was the team's top scorer (15.5 ppg) while adding 5.1 rebounds and 2.3 assists ... shot 49.5 percent from the floor overall, including 23 threes on 31.1 percent shooting behind the arc ... shot 66.2 percent from the free throw line ... led Dixie in scoring 17 times while reaching double figures in 31 of 36 games ... topped 20 points on 10 occasions, including a 25-point effort against Utah Valley State College to lead the Rebels to the NJCAA Region 18 Tournament title ... recorded game highs of 28 points, 12 rebounds and seven assists and achieved three double-doubles ... led the team in steals in 14 times, assists 10 times, blocks nine times and in rebounds five times ... coached by Jeff Kidder.

(Pepperdine): Hall began his college career at Pepperdine University in 2000-2001, playing 18 games for Jan van Breda Kolff in his final season coaching the Waves ... recorded season highs of 10 points and three rebounds for the 22-9 Waves while playing 4.7 minutes per game and averaged 1.8 points and 0.9 rebounds ... spent a redshirt year at Utah Valley State College before transferring to Dixie after a coaching change at UVSC.

(Pacific High School): Hall was first-team all-state and all-league ... named league and team MVP ... averaged 23 points, six rebounds and 3 assists per game ... scored single-game high of 40 points ... a four-year letterwinner ... coached by Scott Smith.


PERSONAL: Born August 1982 in San Bernardino, Calif. ... parents are Clarance and Sharon Hogue ... brother Marcus Hall ... said he chose BYU because of good coaches, perfect fit for his position, good school, great community and fan support ... said the most influential people in his sports career are his stepfather and mother ... recreation management major.

Mike Hall – 2003-04	4 Game-by-(Game								BYU CAREER HIGHS:
Opponent SOUTHERN UTAH UNIVERSITY at California UTAH VALLEY STATE COLLECE at BOISE STATE ws OktAhoma State University WESTERN OREGON SOUTHERN CALIFORNIA WEBER STATE UNIVERSITY at Utah State vs Idaho State at Santa Clara SAINT MARYS COLLECE at NC State Wolfpack at Santa Clara SAINT MARYS COLLECE at NC State Wolfpack at AS MIDIECO STATE COLORADO STATE UNIV OF WYOMING at AF Force at New Nexico at Utah UNIV SAN DIECO STATE at Wonfpace Colorado at Utah UNIV SAN DIECO STATE at Wonfpace Colorado at Utah UNIV SAN DIECO STATE at Wonfpace Colorado AIR FORCE ACADEMY Totals	11-22-63 11-22-63 11/29/03 * 12/20/33 * 12/20/33 * 12/10/03 * 12/10/03 * 12/20/33 * 12/20/33 * 12/20/33 * 12/23/33 * 12/23/33 * 12/23/34 * 01/07/04 * 01-12-04 * 01/17/03 * 1/19/04 * 1/24/04 * 01/21-04 * 01/31/04 * 02/27/04 * 02/27/04 * 02/23/04 * 02/23/04 *		$ \begin{array}{ccccc} GA & Pet \\ 8 & 875 \\ 8 & 875 \\ 8 & 875 \\ 8 & 875 \\ 8 & 338 \\ 8 & 375 \\ 8 & 375 \\ 8 & 375 \\ 9 & 556 \\ 6 & 333 \\ 12 & 667 \\ 9 & 556 \\ 9 & 507 \\ 9 & 667 \\ 9 & 667 \\ 9 & 222 \\ 4 & 250 \\ 11 & 455 \\ 8 & 375 \\ 3 & 000 \\ 6 & 833 \\ 9 & 556 \\ 11 & 636 \\ 4 & 250 \\ 222 \\ 4 & 486 \\ \end{array} $	$\begin{array}{c} 3\text{-PTS} \\ 3\text{FGFGA} \\ 1 \\ 0 \\ 2 \\ 1 \\ 0 \\ 2 \\ 1 \\ 4 \\ 0 \\ 2 \\ 1 \\ 4 \\ 0 \\ 2 \\ 1 \\ 4 \\ 1 \\ 3 \\ 0 \\ 2 \\ 1 \\ 2 \\ 3 \\ 0 \\ 2 \\ 0 \\ 2 \\ 0 \\ 2 \\ 0 \\ 2 \\ 0 \\ 2 \\ 0 \\ 2 \\ 1 \\ 1 \\ 4 \\ 1 \\ 0 \\ 2 \\ 1 \\ 1 \\ 0 \\ 2 \\ 1 \\ 1 \\ 0 \\ 2 \\ 0 \\ 0$	Pet FT FTZ 1.000 1 1 2.500 4 2.500 4 2.500 3 2.500 3 2.500 3 2.500 3 2.500 3 2.500 3 2.500 4 3.333 5 5.600 0 2.500 0 3.600 2 2.500 0 3.600 2 2.500 0 2.500 0	A Pet 0 1 1.000 3 1.000 5 .600 6 .600 4 .750 3 1.000 7 .571 5 1.000 2 1.000 2 1.000 2 1.000 2 1.000 2 1.000 2 1.000 2 1.000 2 1.000 2 1.000 2 1.000 2 1.000 3 .625 2 1.000 3 .625 3 .625 3 .625	$\begin{array}{c c c c c c c c c c c c c c c c c c c $	$\begin{array}{cccccccccccccccccccccccccccccccccccc$	$ \begin{array}{cccccccccccccccccccccccccccccccccccc$	POINTS: 22 vs. Weber St. (2004) FG MADE: 8 vs. Weber St. (2004) FG ATT: 14 vs. UVSC (2004) FG ATT: 14 vs. UVSC (2004) FG ATT: 14 vs. UVSC (2004) AB FG%: 875 (7-8) vs. SUU (2004) AB AB AB AB AB FG ATT: 14 vs. UVSC (2004) AB AB
HALL all-time vs. Utah	Games - 1 1	34.0 3	11 .273	02	.000 2 2	2 1.000	0 1 1	1.0 4 0	1 2 1 2 8 3	MINUTES: 41 vs. SDSU (2004)



LUIZ LEMES / 6-3 • 180 • senior • combo guard

SEASON NOTES: Lemes leads team with 4.5 assists per game ... BYU is 10-1 when Lemes gets five or more assists in a game, with the lone loss being at Utah State, where he had five assists ... BYUis 7-0 when he has six or more assists ... He has led BYU in assists 15 times this year, also having a team-high in steals six times and in blocks three times ... He is second among all MWC players in assist/turnover ratio and third in assists ... Has had nine double-digit points games and BYU is 9-0 in those games ... He had 12 points, 5 assists, 3 rebounds vs. UNM and a steady 6 points, 5 rebounds and 6 assists at CSU after 9 points, 5 rebounds, 3 assists at Wyoming ... He had 11 points, 5 rebounds, 4 assists vs. SDSU ... He became first Cougar with a double-digit assist games since BYU's all-time assist leader Matt Montague in 2002, totaling a career-best 10 assists vs. UNLV, adding nine points ... He did not have an assist for the first game this year vs. Wyoming in Provo, but scored 17 points ... The week of the Cable Car Classic he averaged 15.7 points and 5.3 assists in BYU's three wins, shooting 63 percent from the floor, 64 percent (7-for-11) on threes, and 83 percent from the line ... He had career-best 3 steals and scored 17 points vs. Saint Mary's, including 15 second-half points to key BYU's win ... Had career-high 20 points vs. Idaho State at the Cable Car Classic ... He had nine assist (also Oklahoma State) and no turnovers against Weber State while going 3-of-4 from the floor and adding one blocked shot and two steals ... Grabbed a career-best 8 rebounds vs. USC.



PRESEASON CAPSULE: Lemes could play a significant role for BYU as a senior ... A combo guard and with an excellent understanding of the game, Lemes saw limited action last year behind starter and current Atlanta Hawk Travis Hansen and sixth man Ricky Bower ... He made good contributions when given the opportunity, averaging 8.4 minutes overall in 27 appearances ... He worked hard during the summer and

will play a role at the shooting guard position as well as the point ... He transferred from Eastern Oklahoma State College in Wilburton, Okla. where he earned first-team NJCAA All-Region 2 honors and led the Mountaineers to back-to-back Region 2 Tournament runner-up finishes with records of 23-8 and 25-7 ... Played point guard as a freshman before being moved to the wing because of his shooting ability (made 66 threes sophomore season from the wing) ... He will have the opportunity to contribute with his shooting skills in Hansen's absence.

SUMMER TOUR IN AUSTRALIA: Lemes averaged 6.7 ppg, 2.7 rpg, 2.5 apg and 0.7 spg in 23.6 minutes.

JUNIOR (2002-03): Lemes played mostly limited minutes but played a bigger role later in the year ... scored a career-high 9 points in BYU's MWC Tournament game vs. CSU, logging 25 minutes while playing solid defense and going 3-4 from the floor ... was 2-3 for 5 points in the prior game vs. UNM, adding 2 steals and 2 rebounds ... had significant playing time vs. SUU, Pepperdine, Rice, Air Force and New Mexico ... played 18 minutes with 3 points vs. Southern Utah ... scored 7 points vs. AFA in Provo ... played the point vs. Pepperdine and logged 21 minutes, starting the second half after hitting two threes during a 16-7 run to end the first half ... After not taking a shot in BYU's first three games, he logged 20 minutes in the home-opening win over Rice, scoring his first BYU points with 7 on 3-4 shooting ... in that game, he sparked BYU's decisive first-half run vs. Rice when he stole an Owl pass and went the length of the court for a layup for his first bucket ... on the next offensive possession, he connected on his first three-point attempt of the year giving the Cougars a 23-17 lead ... at Creighton, he had one assist and hit his only attempt, a trey, to start a 12-3 Cougar run that included four three-pointers, three by Mark Bigelow, to help BYU regain the lead at 31-30 in the first half ... hit a big shot at Utah to keep BYU close ... stepped up and hit a big jumper at UNM to help the Cougars hold off the Lobos. **BEFORE BYU(EASTERN OKLAHOMASTATE COLLEGE)**: Lemes earned first-team NJCAA All-Region 2 honors in 2001-02 ... led the Mountaineers to back-to-back Region 2 Tournament runner-up finishes with records of 23-8 and 25-7 in his two seasons ... as a freshman averaged nine points playing primarily the point ... played exclusively the wing as a sophomore because of his great shooting ability ... made 66 threes (2.1 per game) in 2001-02 ... shot 46.9 percent from the floor, 40 percent not threes, 76 percent from the free throw line was the tarm's second leading score at 15.1 noints per game... led the tea

throw line ... was the team's second-leading scorer at 15.1 points per game ... led the team in steals (2.2) and was second in assists (3.6) while adding 2.9 rebounds per contest ... named to Pepsi Cola Invitational All-Tournament Team ... recipient of the school's Larry Storm Award ... coached by Jimmy Voight. (HIGH SCHOOL): Attended Externato J. Bonfiglioli High School where they did not have a high school team but played on Sao Paulo Junior State Team that won the Brazilian nation-

(HIGH SCHOUL): Attended Externato J. Bonnighon High School where they did not have a high school team but played on Sao Paulo Junior State Team that won the Brazilian national title in 1996, 1998 and 1999 ... coached by Adriano Geraldes.

(BRAZILIAN JUNIOR NATIONAL TEAM): Played on Brazilian Junior National Team ... helped junior national team win the South America Championship in 1998 and finish third in the America Junior Championship ... placed eighth in the 1999 World Junior Championship ... coached by Aloisio Ferreira.

PERSONAL: Born in October 1980 ... native of Sao Paulo, Brazil ... parents are Celso Divino and Regina Inez Campos Lemes ... has three brothers ... father is a head coach in Brazil ... mother is a physical education teacher ... brother Leandro plays basketball at San Jacinto junior college in Texas ... favorite event is World Cup soccer ... recreation management major with physical education minor.

	Luiz Lemes – 2003-0 Opponent SOUTHERN UTAH UNIVERSITY at California UTAH VALLEY STATE COLLECE at BOISE STATE voltaboma State University WESTERN OREGON SOUTHERN (ALLFNNIA WEBER STATE UNIVERSITY at Utah State at Santa Clara SAINT MARYS COLLECE at NC State Wolfpack at SAN DIECO STATE UNIV OF WYOMING at AIr Force at New Mexico at Utah UNIV UNIV SAND BECO STATE UNIV OF WYOMING at Cobrado State UNIV OF NEW MEXICO AIR FORCE ACADEMY Totals LEMES all-time vs. Utah	Date GS 11-21-03 * 11/26/03 * 12/20/03 * 12/20/03 * 12/10/03 * 12/10/03 * 12/20/03 * 12/20/03 * 12/20/03 * 12/20/03 * 01/07/04 * 01/07/04 * 01/07/04 * 01/17/03 * 1/24/04 * 01/31/04 * 02/07/04 * 0/13/104 * 0/221/04 * 0/221/04 * 0/221/04 * 0/221/04 * 0/221/04 * 0/223/04 *	Min 27 23 21 36 38 32 21 37 25 31 35 33 31 32 22 32 32 33 33 33 33 33 34 30 35 337 30 35 337 30 35 337 30 35 337 37 30 35 33 31 36 35 33 31 35 35 33 31 35 35 33 31 35 35 33 31 35 35 33 31 35 35 35 31 35 35 33 31 35 35 33 31 35 35 33 31 35 35 33 31 35 35 33 31 35 35 33 31 35 35 33 31 35 35 33 31 35 35 33 31 32 22 35 33 31 32 35 33 31 32 32 32 32 32 32 32 32 32 33 33 33 32 32	TOTAL TOTAL FGFGA 3 0 2 4 7 2 6 0 4 4 5 1 7 6 8 5 8 2 7 6 10 1 4 1 4 1 14 1 14 1 14 1 14 1 1 3 7 3 6 1 2 65 151 2 7	Pct 667 000 5711 333 800 429 750 625 571 625 571 620 250 250 250 250 250 250 429 500 501 429 500 429 500 430 429 500 430	$\begin{array}{c} 1 \\ 0 \\ 0 \\ 3 \\ 0 \\ 1 \\ 2 \\ 3 \\ 2 \\ 2 \\ 1 \\ 0 \\ 2 \\ 2 \\ 0 \\ 0 \\ 1 \\ 2 \\ 1 \\ 0 \\ 3 \\ 0 \end{array}$		$\begin{array}{cccccccccccccccccccccccccccccccccccc$	FTA 0 9 0 0 4 0 0 6 0 0 6 0 0 2 4 4 2 2 1 4 2 52 0	Pct 000 000 000 000 000 000 000 000 000 0	REEC Off 0 2 1 1 0 2 0 0 1 0 0 0 0 0 0 0 0 0 0 0	$ \begin{array}{c} \text{Def} \\ 1 \\ 2 \\ 1 \\ 3 \\ 2 \\ 3 \\ 6 \\ 4 \\ 3 \\ 3 \\ 1 \\ 2 \\ 2 \\ 4 \\ 4 \\ 1 \\ 6 \\ 1 \\ 4 \\ 4 \\ 4 \\ 5 \\ 3 \\ 1 \\ \end{array} $	Tot 1 2 3 4 3 3 8 4 3 4 1 2 2 2 4 4 1 6 1 4 5 5 5 3 1 81	Avg 1.0 2.5 2.6 2.7 3.5 3.4 3.5 3.3 3.2 3.1 3.0 3.1 3.1 3.1 3.2 3.3 3.3 3.2 3.2 3.2 3.2 0.7	PF F0 2 0 3 0 2 0 0 0 1 0 3 0 2 0 0 0 1 0 2 0 0 0 0 1 0 2 0 0 0 0 0 0 0 0 0 0 0 0 0 0	A 5 4 2 2 3 9 9 5 6 6 8 8 2 2 4 4 2 0 2 2 4 4 2 0 2 2 4 1 100 4 3 3 6 5 3 3 112 112 1	TO 332230 30250 3335221 20462321 60 0	Blk 0 000011000111000000000000000000000000	Stl 0 1 2 0 0 0 0 2 2 1 2 1 2 1 2 2 1 2 2 1 2 2 1 2 2 1 2 2 1 2 2 1 2 2 1 2 2 1 2 2 1 2 2 1 2 2 1 3 1 0 0 0 2 2 2 1 3 1 0 0 2 2 2 1 3 1 0 0 2 2 2 1 3 1 0 2 2 1 3 1 0 2 2 1 3 1 0 2 2 1 3 1 0 2 2 1 3 1 0 2 2 1 3 1 0 2 2 1 3 1 0 2 2 1 3 1 2 2 1 3 1 2 2 1 3 1 2 2 1 3 1 2 2 1 1 2 2 1 3 1 2 2 1 3 2 2 1 1 2 2 1 1 2 2 1 1 2 2 1 1 2 2 2 1 1 2 2 2 1 1 2 2 2 1 1 3 2 2 1 1 2 2 2 1 1 3 2 2 1 1 2 2 2 1 1 3 2 2 1 1 2 2 2 1 1 3 2 2 1 1 3 2 2 1 1 3 2 2 1 1 3 2 2 1 1 3 2 2 1 1 3 2 3 3 3 3 3 3 3 3 3 3 3 3 3	Pts 5 0 15 4 0 13 2 7 8 20 10 17 5 2 2 2 12 17 3 2 2 9 11 9 6 12 4 195 4	Avg 2.5 6.7 6.0 5.8 6.0 5.8 6.0 5.8 6.0 7.4 7.6 7.7 8.4 8.2 7.9 7.6 7.7 7.8 7.8 8.0 7.8 7.8 8.0 7.8 7.8 8.0 7.8 8.0 7.8 7.8 7.8 8.0 7.8 7.8 7.8 7.8 7.8 7.8 7.8 7.8	CAREER HIGHS: POINTS: 20 vs. ISU (2004) FG MADE: 6 vs. ISU, Wyoming (2004) FG ATT: 11 vs. SDSU (2004) FG ATT: 11 vs. SDSU (2004) 3FG MADE: 3 (3 times) last vs. New Mexico (2004) 3FG ATT: 5 (3 times) last vs. SDSU (2004) 3FG%: .750 (3-4) 3 times - last vs. New Mexico (2004) FT MADE: 6 vs. UVSC (2004) FT MADE: 6 vs. UVSC (2004) FT %: 1.000 (4-4) vs. UNLV (2004) REB: 8 vs. USC (2004) ASSISTS: 10 vs. UNLV (2004) STEALS: 3 vs. Saint Mary's (2004) BLOCKS: 1 (6 times) last vs. SDSU (2004) MINUTES: 38 vs. Okla. St. (2004)
--	--	--	--	---	---	---	--	--	---	---	---	--	--	--	--	--	---	---	---	--	---	---


LEMES YE	EAR-	BY-Y	'EAR	STAT	L S																					
YEAR	GP	GS	MIN	AVG	FG	FGA	PCT	3FG	FGA	PCT	FT	FTA	PCT	0FF	DEF	TOT	AVG	PF	F0	Α	AVG	Т0	BLK S	STL	PTS	AVG
2002-03	27	0	227	8.4	17	43	.395	7	21	.333	6	9	.667	1	22	23	0.9	18	0	11	0.4	6	2	8	47	1.7
2003-04	25	25	782	31.3	65	151	.430	27	65	.415	38	52	.731	9	72	81	3.2	41	0	112	4.5	60	5	32	195	7.8



KEVIN WOODBERRY / 6-0 • 170 • senior • combo guard

SEASON NOTES: A starter last year (at point guard), he has started five games this year at shooting guard and is primarily coming off the bench playing the shooting guard slot but has seen more action at the point during BYU's current six-game winning streak ... He has led BYU in assists three times this year, incluiding his 6 vs. UNM, and had the top steals and blocks outputs four times each ... He has made 25 treys this year ... He played a strong floor game in BYU's win over Air Force ... He made a team-high two treys at CSU for six points, adding two assists, two rebounds and two steals ... He had a strong performance at Wyoming, holding Jay Straight to five points on 2-of-9 shooting, blocking two three-point attempts ... He had a strong performance at Wyoming, holding Jay Straight to five points on 2-of-9 shooting, blocking two three-point attempts ... He has four double-digit scoring games this year, including 10 points in 14 minutes vs. SDSU ... Made a high-flying, come-from-behind block vs. UNLV to start a BYU fast break and get the crowd going ... He had 8 points on 3-of-3 shooting at UNM, including a soaring, game-tying tipin with 3.8 seconds remaining ... Played a career-low nine minutes vs. Wyoming in Provo ... He was 5-of-6 from the floor vs. Weber State ... Has tied career-high 2 blocks against at Wyoming and vs. Oklahoma State and USC ... Had career-best 7 assists vs. SUU, adding season-high 14 points.

PRESEASON CAPSULE: Woodberry returns for his senior campaign after starting 26 of 32 games in his first season at BYU last year ... An excellent defender with good speed, he led the team with 46 steals (1.4 spg) while dishing out a team-high 80 assists (2.5 apg) ... He was fifth in scoring at 6.3 ppg ... He made 36 three-point shots (1.1 per game) last year ... He transferred from Dixie State College (St. George, Utah) where he helped the Rebels earn a 34-3 record and the 2002 NJCAA National Championship, earning second-team All-Scenic West Athletic Conference honors after leading the Rebels in assists (3.6), steals (2.0), three-point field goals (73) and free throw percentage (.815) ... He played at Portland as a freshman.



SUMMER TOUR IN AUSTRALIA: Woodberry averaged 7.8 ppg, 2.7 rpg, 1.8 apg and 1.8 spg in 23.1 minutes.

JUNIOR(2002-03): A solid defender, he started in 26 of 32 games and led BYU in assists (2.5) and steals (1.4) ... had his best game at CSU with 17 points, 5 assists and 5 steals ... also had 5 steals with a season-high 6 rebounds at Wyoming ... held Wyoming's Jay Straight to 2-10 shooting ... was effective when guarding Ruben Douglas, the nation's leading scorer, in BYU's MWC Tournament win ... had an 11-point, 5-assist effort at UNM ... struggled with his shot early but finished the year strong ... had 7 double figure scoring games, including three of the last six.

BEFORE BYU(DIXIE_STATE): Woodberry helped Dixie State College (St. George, Utah) to a 34-3 record and the 2002 NJCAA National Championship ... named second-team All-Scenic West Athletic Conference ... led the Rebels in assists (3.6), steals (2.0), three-point field goals (73) and free throw percentage (.815) ... shot 41.2 percent from the floor, including 41 percent on threes, while averaging 11.4 points and 2.9 rebounds per contest ... came to Dixie after sitting out a year after his freshman season at Portland ... coached by Jeff Kidder.

(UNIVERSITY OF PORTLAND): Played in 28 games, including five starts ... had season-high 10 points vs. San Jose State and Loyola Marymount ... had eight points and season-best four assists in 20 minutes vs. Rice ... also had four assists vs. Loyola-Chicago and Loyola Marymount ... grabbed a season-high six rebounds vs. Seattle ... made a three in 16 games, including eight consecutive contests... played 20 minutes or more in nine games ... faced five teams who are on BYU's 2002-03 schedule, including Pepperdine, San Diego, San Francisco, Rice and Idaho State.

(HIGH SCHOOL): Prepped at Trevor G. Browne High School in Phoenix ... coached by Mike Ellsworth ... played for Arizona Stars club team coached by Brad Pinter.

PERSONAL: Born in September 1980 ... a Phoenix, Ariz., native ... mother is Betty Cole ... has two brothers worked in student government in high school ... health science major.

AR	GP	GS	MIN	AVG	FG	FGA	PCT	3FG	FGA	PCT	FT	FTA	РСТ	0FF	DEF	TOT	AVG	PF	F0	Α	AVG	Т0	BLK	STL	PTS	AVG
02-03	32	26	822	25.7	62	175	.354	36	113	.319	41	68	.603	6	65	71	2.2	52	0	80	2.5	57	8	46	201	6.3
03-04	25	5	549	22.0	44	109	.404	25	68	.368	14	21	.667	10	35	45	1.8	33	0	48	1.9	29	10	16	127	5.1



200 200

MIKE ROSE / 6-2 • 180 • freshman • combo guard

SEASON NOTES: Rose can provided instant offense ...He is shooting .466 from behind the arc, tops among MWCplayers ...27 of his 33 field goals have been treys ... He had 6 points (one trey) in 13 minutes vs. Air Force and 9 points on 3-of-4 shooting from long range vs. New Mexico in 12 minutes ... He set new BYU three-point record with 8 treys against Southern Utah in his college debut, totaling 26 points ... He had 14 points, hitting 5 threes, against Western Oregon ... He was a perfect 4-for-4 from the floor, including 3-of-3 on treys for 11 points in nine minutes vs. USC ... He scored 10 points, all in his 11 first-half minutes when he made 3-of-4 treys, and played 22 minutes vs. CSU ... scored 9 points in 19 minutes at Air Force ... received his LDS Church mission call this week to serve in Venezuela. He will depart in June.



PRESEASON CAPSULE: Rose is an excellent shooting combo guard out of Spring Woods High School in Houston Texas ... A strong scoring threat, he has range well beyond the three-point arc, can create his own shot and score off the dribble ... He shot 48 percent on threes while leading all Texas 5A schools with 108 treys ... He averaged 21.8 points, 4.5 rebounds and 5.0 assists his senior season playing both the point and shooting guard positions ... He utilizes a 37-inch vertical to shoot over taller defenders with a quick release at top of his leap and can dunk off either foot ... He has played with and against many of the nation's top players as a four-year member of the Houston Hoops AAU team ... He could have an impact in his first season after deciding not to redshirt.

BEFORE BYU (Spring Woods HS): A four-year varsity starter, Rose averaged 21.8 points (5th in the All-Greater Houston Area), 4.5 rebounds and 5.0 assists as a senior splitting time between the point (15 games) and shooting guard (20 games) positions at Spring Woods High School in Houston ... being the team's biggest threat, he was moved from the point to the shooting guard spot to keep teams from double-teaming him at midcourt ... shot 52 percent from the floor, including 48 percent from three point range while leading Texas 5-A schools with 108 treys ... a preseason All Greater Houston First Team selection, he was named second-team All-State and first-team All-District 21 and first-team All-Region as a senior ... team MVP his junior and senior seasons, he was a three-time first-team All-District 21 5A selection after being named District 21 Freshman of the Year ... averaged 16.3 points, five rebounds and three assists playing shooting guard as a junior ... lettered in track once and was a four-time letterwinner in golf, earning team MVP honors his senior season;

(Houston Hoops AAU): Rose played four years on the Houston Hoops summer AAU team that features some of the nation's top recruits ... As the team's starting shooting guard, Rose averaged 14 points and helped the team earn a No. 1 national rating for much of the summer of 2002.

PERSONAL: Rose was born Oct. 18, 1984 ... parents are Gordon and Sharon ... has two brothers, Greg (21) and Jordan (16) ... ranked sixth in his class of 365 seniors ... was recruited by Houston, St. Louis, Utah State, Colorado State, Texas Christian, Texas A&M, Tennessee and Illinois ... is the nephew of BYU Associate Head Coach Dave Rose ... open major.

			TOT	AL		3	-PTS					REB	OUND	S									
Opponent	Date	GS Min	FGF	GA	Pct	3FG	FGA	Pct	FT I	FTA	Pct	Off	Def	Tot	Avg	PF	FO	А	TO	Blk	Stl	Pts	Avg
SOUTHERN UTAH UNIVERSITY	11-21-03	22	9	16	.563	8	13	.615	0	0	.000	1	1	2	2.0	0	0	6	1	0	1	26	26.0
at California	11-26-03	4	Ō	Ő	.000	Õ	Ő	.000	Õ	Õ	.000	Õ	Õ	Õ	1.0	Ő	Õ	Õ	2	Ő	Õ	0	13.0
JTAH VALLEY STATE COLLEGE	11/29/03	13	ĩ	2	.500	Õ	ĩ	.000	Õ	Õ	.000	Ő	1	Ĩ	1.0	Õ	Õ	Õ	2	Õ	Õ	2	9.3
at BOISE STATE	12/2/03	10	Ō	4	.000	Õ	2	.000	õ	Õ	.000	Ő	Ō	Ō	0.8	Ő	Õ	Õ	õ	Ő	ĩ	õ	7.0
s Oklahoma State University	12/06/03		coaches o	lecision		0	~	.000	0	0	.000	0	Ŭ	0	0.0	Ŭ	0	0	0	0	•	0	1.0
WESTERN OREGON	12/10/03	18	5	10	.500	4	5	.800	0	0	.000	1	4	5	1.6	1	0	0	0	1	0	14	8.4
SOUTHERN CALIFORNIA	12/13/03	9	4		1.000	3	3	1.000	ŏ	ŏ	.000	Ô	Ó	ŏ	1.3	i	ŏ	ŏ	ĩ	Ô	ŏ	ii	8.8
WEBER STATE UNIVERSITY	12/20/03	8	Ō	2	.000	ŏ	2	.000	ĭ	3	.333	ŏ	2	2	1.4	i	ŏ	ŏ	Ô	ŏ	ŏ	1	7.7
at Utah State	12-23-03	5	1	2	.500	ĭ	$\tilde{2}$.500	Ô	ŏ	.000	ŏ	õ	õ	1.3	Ô	ŏ	ŏ	ŏ	ŏ	ŏ	3	7.1
/s Idaho State	Dec. 29	ő	î	ĩ	.333	î	ã	.333	ŏ	ŏ	.000	ĭ	ĭ	2	1.3	ŏ	ŏ	ŏ	ĩ	ŏ	ŏ	3	6.7
at Santa Clara	Dec. 30	ĭ	Ô	ŏ	.000	Ô	ŏ	.000	ŏ	ŏ	.000	Ô	Ô	õ	1.2	ŏ	ŏ	ŏ	Ô	ŏ	ŏ	ŏ	6.0
SAINT MARY'S COLLEGE	01/02/04	2	ŏ	ĭ	.000	ŏ	ĭ	.000	ŏ	ŏ	.000	ŏ	ŏ	ŏ	1.1	ŏ	ŏ	ŏ	ŏ	ŏ	ŏ	ŏ	5.5
at NC State Wolfpack	01/07/04	õ	1	2	.500	ĭ	2	.500	ŏ	ŏ	.000	ŏ	ŏ	ŏ	1.0	ŏ	ŏ	ŏ	ŏ	ŏ	ŏ	3	5.3
at San Diego State	1-12-04		coaches o			1	~	.000	0	0	.000	0	0	0	1.0	0	0	0	0	0	0	0	0.0
COLORADO STATE	01/17/03	23	3	9	.333	3	6	.500	1	2	.500	0	1	1	1.0	2	0	2	0	0	0	10	5.6
INIV OF WYOMING	1/19/04	4	ŏ	ŏ	.000	ŏ	ŏ	.000	Ô	õ	.000	ŏ	Ô	Ô	0.9	$\tilde{2}$	ŏ	õ	ŏ	ŏ	ŏ	0	5.2
at Air Force	1/24/04	19	2	7	.286	2	7	.286	3	3	1.000	ŏ	ŏ	ŏ	0.9	ĩ	ŏ	ŏ	ĭ	ŏ	ŏ	9	5.5
at New Mexico	01-26-04	3	õ	ò	.000	õ	ò	.000	ŏ	ŏ	.000	ŏ	ŏ	ŏ	0.8	i	ŏ	ĭ	Ô	ŏ	ŏ	ŏ	5.1
at Utah	1-31-04		coaches o	lecision		0	0	.000	0	0	.000	0	0	0	0.0	•	0	•	0	0	0	0	0.1
JNLV	02/07/04	6	0	1	.000	0	1	.000	0	0	.000	1	0	1	0.8	0	0	0	2	0	1	0	4.8
SAN DIEGO STATE	2/09/04	4	ŏ	2	.000	ŏ	2	.000	ŏ	ŏ	.000	Ô	ŏ	Ô	0.8	ŏ	ŏ	ŏ	õ	ŏ	Ô	ŏ	4.6
	2-14-04	2	ŏ	õ	.000	ŏ	õ	.000	ŏ	ŏ	.000	ŏ	ŏ	ŏ	0.7	ŏ	ŏ	ŏ	ŏ	ŏ	ŏ	ŏ	4.3
at Wyoming Cowboys at Colorado State	02-16-04	5	ĭ	2	.500	ŏ	ĭ	.000	ŏ	2	.000	ŏ	ŏ	ŏ	0.7	ŏ	ŏ	ŏ	ĭ	ŏ	ŏ	2	4.2
JNIV. OF NEW MEXICO	02/21/04	12	3	5	.600	3	4	.750	ŏ	õ	.000	ŏ	2	2	0.8	1	ŏ	ŏ	1	ŏ	ŏ	õ	4.4
AIR FORCE ACADEMY	02/23/04	13	2	4	.500	1	3	.333	1	2	.500	ŏ	2	2	0.8	Ô	ŏ	ŏ	Ô	ŏ	ŏ	6	4.5
AIR FORCE ACADEM I	02/23/04	15	2	4	.300	1	5	.000	1	2	.500	0	~	2	0.0	0	0	0	0	0	0	0	4.5
lotals		0 195	33	76	.434	27	58	.466	6	12	.500	4	14	18	0.8	10	0	9	12	1	3	99	4.5
ROSE all-time vs. Utah	GAMES -	Did not pk	ıy in firs	t meet	ing thi	is year																	
					3																		

CAREER HIGHS:

POINTS: 26 vs. SUU (2004) FG MADE: 9 vs. SUU (2004) FG ATT: 16 vs. SUU (2004) FG%: 1.000 (4-4) vs. USC (2004) 3FG MADE: 8 vs. SUU (2004) 3FG ATT: 13 vs. SUU (2004) 3FG%: 1.000 (3-3) vs. USC (2004) FT MADE: 3 at AFA (2004) FT ATT: 3 vs. Weber St., at AFA (2004) FT %: 1.000 (3-3) at AFA (2004) FT %: 1.000 (2004) ASSISTS: 6 vs. SUU (2004) STEALS: 1 vs. SUU, at Boise State,

STEALS: 1 vs. SUU, at Boise Sta vs. UNLV(2004) BLOCKS: 1 vs. WOU (2004) MINUTES: 23 vs. CSU (2004)



JAKE SHOFF / 6-9 • 265 • senior • forward/center

SEASON NOTES: Shoff has had limited minutes while coming back from injuries and getting into playing condition ... He has played 10 or more minutes in 14 games ... He has made eight of his last nine shots from the floor over the past four games and has been an emotional spark for the Cougars off the bench ... He was a difference maker at CSU in only 12 minute of action. He scored a season-high 9 points on 4-of-5 shoooting, grabbed 3 boards, including 2 to keep a possessions alive, and added one steal, one assist and one block. He sparked a key BYU run with the score tied 54-54. After a Mike Hall free throw made it 55-54, Shoff rebounded Hall's missed second shot and put it in to give the Cougars a three-point lead, then hustled to the other end to block a Matt Nelson shot down low, get the rebound and outlet to start a Cougar break that resulted in a Luiz Lemes layup to put BYUup by five points in a total of 27 seconds. BYU led the rest of the way to the win ... He played a solid 22-minute contribution at Wyoming ... He filled a void in the middle with Araujo playing only five minutes in the first half vs. SDSU. He scored scored 4 points and added 4 rebounds, three on the offensive glass, in 15 minutes, taking a season-high 5 shots ... He played 12 minutes vs. UNLV, grabbing three boards and scoring one point ... He played 16 minutes at Utah with Jared Jensen missing the game, scoring 4 points, including 2-for-2 shooting while adding 3 rebounds ... He played 10 minutes with 4 points vs. Wyoming after sitting out vs. CSU due to illness ... He had four points and grabbed five rebounds in 14 minutes vs. SDSU ... He had three rebounds, two on the offensive glass, in eight minutes at NCState ... He made valuable contribution with four points and four rebounds in 18 minutes vs. Saint Mary's ... He played crucial role in a season-high 28 minutes (BYU career best) at Santa Clara, grabbing a career-high 12 rebounds and equaling a seasonbest four points ... After 12 occasions when he made one steal in a game, Shoff tallied a career-best four thefts against his former team Weber State ... He had a career-best two blocks vs. USC while adding five rebounds and three points in 12 minutes.



PRESEASON CAPSULE: Shoff could be a significant factor in the post in 2003-04 ... He played in 30 of 32 games with two starts last season despite being hampered all season by a back injury ... A strong rebounder and underestimated offensive player, he shot 61 percent from the floor and averaged three rebounds in his 10 minutes per game last year while adding 2.6 ppg ... He is a transfer from Weber State University (Ogden, Utah) who sat out the 2001-02 season as a redshirt because of NCAA transfer rules ... A strong physical player inside, he was third in the nation in average rebounds per minute played in 2000-01 at Weber State ... Aggressive with good size and agility, he makes an impact on the game even when logging limited minutes ... If further injury problems don't persist, he should play a bigger role for the Cougars in his senior season. SUMMER TOUR IN AUSTRALIA: Shoff averaged 4.5 ppg, 4.5 rpg, 0.2 apg and 0.8 spg in 15.3 minutes. JUNIOR (2002-03): Shoff did not practice or play for the better part of the practice season due to back problems ... saw his first action vs. Kansas State and was active, pulling down four rebounds in his 13 minutes ... played in all games but the opener vs. Toledo and vs. Rice ... played double-digit minutes in 13 games ... got a start at Weber State and vs. UConn in the NCAA Tournament ... played a season-high 27 minutes at Wyoming and was key contributor to the win with 10 rebounds and 2-2 shooting ... had 10 boards vs. CSU and also played a key role at CSU, making a key play by going into the stands to save a ball late in the game, allowing BYU to use valuable time off the clock before Shoff finished the possession by drawing a foul and converted a free throw ... had 6 rebounds at CSU ... with starter Rafael Araujo in foul trouble against USD, Shoff scored 4 points with 1 rebound and 1 steal in 9 minutes while playing a key defensive role on USD center Jason Keep, helping hold USD's leading scorer nearly 11 points below his average ... was one of BYU's most effective players at USF, with 9 points, 3 rebounds in 9 minutes, on 2-3 shooting and a perfect 5-5 from the line ... set a personal-best 15 points on 6-for-6 shooting and 5 boards in just 12 minutes vs. Pepperdine. REDSHIRT (2001-02): Shoff practiced with the team while redshirting due to transfer rules. BEFORE BYU(WEBER STATE): Shoff started 19 of 28 games as a sophomore last year at Weber State, scoring 7.4 points and pulling down a team-best 6.0 rebounds ... shot 56 percent from the floor ... served a mission for the Church of Jesus Christ of Latter-day Saints to Honduras after his freshman year ... averaged 5.5 points and 4.6 rebounds his freshman season with the Wildcats. (AMERICAN FORK HIGH SCHOOL): Shoff averaged 16 points, 10 rebounds and four assists his senior year at American Fork High School ... one of three players, including former Cougar teammate Jon Carlisle, to earn Region 4 Tri-Player of the Year honors. PERSONAL: Born September 1978 in Biloxi, Miss. . parents are Carl and Mary Ann Shoff... served two-year mission for the Church of Jesus Christ of Latter-day Saints to Honduras ... married the former Emily Criddle Oct. 26, 2001 ... son Zachary Jacob was born July 13, 2003 ... recruited by Utah, Pepperdine, Weber State, San Francisco, Utah State ... recreation management major.

Jake Shoff – 2003-0	4 Game-	by-Ga	me																			BYU CAREER HIGHS:
Opponent SNUTHERN UTAH UNIVERSITY at California UTAH VALLEY STATE COLLEGE at BOISE STATE so Oklahoma State University WESTERN OREGON SOUTHERN CALIFORNIA WEBER STATE UNIVERSITY at Utah State so Idaho State at Santa Clara SAINT MARYS COLLEGE at NC State Wolfpack at SAN DIEGO STATE COLORADO STATE COLORADO STATE COLORADO STATE COLORADO STATE COLORADO STATE UNIV OF WYOMING at New Mexico at Urah SAN DIEGO STATE UNIV SAN DIEGO STATE UNIV SAN DIEGO STATE at Coorado State at Coorado State at Coorado State UNIV OF NEW MEXICO AIR FORCE ACADEMY	Date 11-21-03 11-26-03 12/2003 12/2003 12/1003 12/1003 12/2004 12/2004	DNP - 0 10	1 0 0 0 2 2 0 1 1 1 1 0 2 0 0 2 1 4 1	A F 1 .00 ecision (rr 0 .00 2 .55 0 .00 0 .00 3 .33 3 .66	Pct 3FC 00 C est from 00 00 C 00 C) 0) (1) (1) (1) (1) (1) (1) (1) (1) (1) (1	Pct .000 .000 .000 .000 .000 .000 .000 .0	FT 1 0 2 1 3 0 0 0 0 0 0 0 0 0 0 0 0 0 0 0 0 0 0	FTA 0 2 4 4 4 0 0 0 1 0 2 0 1 0 2 0 1 0 2 1 0 2 1 0 2 1 0 0 0 0 1 0 0 0 0 0 0 0 0 0 0 0 0 0	Pct .000 1.000 .250 .000 .000 .000 .000 1.000 .000 .000	REB0 Off 0 0 1 1 0 0 0 0 1 2 0 0 2 3 1 0 0 2 3 1 0 0 2 3 0 0 2 0 0 0 1 1 0 0 0 0 0 0 0 0 0 0 0 0	OUNI Def 0 0 1 0 5 0 0 0 1 1 0 2 1 2 1 2 1 1 1 0 2 2	Tot 0 2 1 5 0 0 2 2 12 4 3 5 2 0 2 2 3 3 4 3 3 0	Avg 0.0 0.0 0.7 0.8 1.6 1.3 1.1 1.3 2.4 2.6 2.6 2.6 2.5 2.6 6 2.5 2.6 6 2.7 2.7 2.7 2.5	PF FO 3 0 1 0 2 0 5 1 2 0 2 0 3 0 2 0 3 0 2 0 3 0 2 0 3 0 0 0 0 0 1 0 1 0 1 0 1 0 1 0 1 0 1 0 1 0 1 0 1 0 1 0 1 0 1 0 1 0 1 0 1 0 1 0 1 0		A TO 1 3 0 0 0 0 0 0 0 0 0 0 0 0 0 0 0	Blk 0 0 0 0 0 0 0 0 0 0 0 0 0 0 0 0 0 0 0	Stl 0 1 1 0 4 0 0 1 1 0 0 0 0 0 0 0 0 0 0 0 0 0	Pts 0 4 1 3 0 0 0 4 4 4 0 4 4 4 0 4 4 1 4 4 9 4 4	Avg 0.0 1.3 1.3 1.6 1.3 1.1 1.3 1.5 1.7 1.8 1.7 1.6 1.8 1.7 1.6 1.8 1.7 1.6 2.3 2.4 2.5	POINTS: 15 vs. Pepperdine (2003) FG MADE: 6 vs. Pepperdine (2003) FG ATT: 6 vs. Pepperdine (2003) FG%: 1.000 (6-6) vs. Pepperdine (2003) 3FG MADE: - 3FG ATT: 1 vs. Air Force (2003) 3FG%: .000 (0-1) vs. AFA (2003) FT MADE: 5 at San Fran. (2003) FT ATT: 6 vs. Pepperdine (2003) FT %: 1.000 (5-5) at San Fran. (2003) REB: 12 at Santa Clara (2004) ASSISTS: 2 vs. Utah State (2003) vs. Weber State (2004)
Totals		0 259	20 3	34 .58	88 C	0 0	.000	14	23	.609	21	35	56	2.5	59 3	8	8 21	5	10	54	2.5	STEALS: 4 vs. Weber State (2004) BLOCKS: 2 vs. USC (2004)
SHOFF vs. Utah	Games - 3	0 10.0	4	4 1.0	00 () ()	.000	2	3	.667	3	2	5	1.6	20	(0 0	0	1	10	3.3	MINUTES: 28 at Santa Clara (200

SHOFF YEAR-B	-YE	AR S	TAT	S																					
YEAR (D1 SCHOOL) GP	GS	MIN	AVG	FG	FGA	PCT	3FG	FGA	PCT	FT	FTA	PCT	0FF	DEF	TOT	AVG	PF	F0	Α	AVG	Т0	BLK	STL	PTS	AVG
1997-98 (Weber St.) 27	5	433	16.0	57	101	.564	0	1	.000	35	54	.648			123	4.6	64	3	23	0.9	32	5	16	149	5.5
2000-01 (Weber St.) 28	19	475	17.0	74	132	.561	0	0	.000	58	89	.652	62	106	168	6.0	80	1	16	0.6	37	3	10	206	7.4
2002-03 (BYU) 30	2	314	10.4	28	46	.609	0	1	.000	21	33	.636	35	54	89	3.0	46	1	8	0.3	14	0	10	77	2.6
2003-04 (BYU) 22	0	259	11.8	20	34	.588	0	0	.000	14	23	.609	21	35	56	2.5	59	3	8	0.4	21	5	10	54	2.5



TERRY NASHIF / 5-10 • 165 • junior • point guard

SEASON NOTES: Nashif saw his first action, playing 7 minutes, vs. New Mexico after not playing in the prior five games, missing three straight with mononucleosis before not having his number called at Wyoming and CSU while still not 100 percnet ... He made a brief appearnance vs. Air Force Monday ... He has played double-digit minutes in eight contests ... He started at Air Force and had 2 points, 2 steals and 1 aassist in 13 minutes ... He had a career-best 6 rebounds and added 4 points and 3 assists in only 8 minutes on a sore ankle vs. CSU ... He provided a spark in 12 minutes at SDSUbefore leaving with an injured ankle ... He has led BYU in assists once this year, dishing out a career-best 8 assists against Idaho State at the Cable Car Classic in 18 minutes ... He had season-high 21 minutes and 6 points vs. Western Oregon.

PRESEASON CAPSULE: Nashif is a solid floor leader with experience who will compete for playing time at the point ... He has been the primary backup the past two seasons ... He made six starts and averaged 14.7 minutes playing in all 32 games last year after averaging 2.9 minutes in 21 games his freshman season behind senior starter and BYU assist record-holder Matt Montague ... A smart player and good distributor of the ball, he led BYU in asssists (3.0) and ranked first among MWC players in Assist/TO Ratio during league games last year ... He averaged 2.2 assists overall while adding 2.1 ppg ... He has a nice shot from three-point range and is perhaps BYU's best ballhandler.

SUMMER TOUR IN AUSTRALIA: Nashif averaged 2.7 ppg, 1.2 rpg, 4.3 apg and 0.3 spg in 19.5 minutes.

SOPHOMORE (2002-03): Nashif played in every game and started in six contests, averaging 14.7 minutes per game ... a good playmaker, in

MWC games he led BYU in assists (3.0) and ranked first among MWC players in Assist/TO Ratio ... got his first-ever start vs. Idaho State, playing 27 minutes, hitting a trey and dishing out 3 assists with 3 rebounds. ...guarding UNLV's Marcus Banks, who went onto become an NBA first-round draft selection, he had career highs of 2 blocks and 7 assists (1 turnover), adding 4 boards in Provo ... set career highs in points (11), FG (3), 3FG (3), 3FGA (3), FG% and 3FG% (3-3), and minutes played (30) at SDSU in BYU's win ... in the win, he helped BYU start fast, hitting three treys as BYU hit its first seven threes of the game ... his 3-3 treys was the first time a Cougar has been perfect on at least three attempts since Daniel Bobik went 4-4 at Memphis in the 2002 NIT ... hit a timely trey in the late-going at CSU and silenced UNM fans with a trey after a Ruben Douglas dunk got the crowd going ... tied his career-high 7 assist at UNM without a turnover.

FRESHMAN(2001-02): Nashif was the only true point guard backing up Matt Montague after the loss of Shawn Opunui to injury in the eighth game of the year ... with starter Matt Montague playing a team-high 37 minutes per game Nashif averaged 2.9 minutes while appearing in 21 games ... played one minute or less in nine games ... averaged 0.5 points, 0.4 rebounds and 0.5 assists per game ... equalled his season high playing 10 minutes vs. Southern Utah, recording a high of 3 rebounds ... played 10 minutes against Fort Lewis, and had 2 points and 3 assists ... had 3 points, going 3-6 from the line, while playing five minutes vs. CSUN ... set a career high with 4 points in 4 minutes at Wyoming, going 4-4 from the line, a career-best percentage and personal best in free throws made... scored two points on two free throws in 2 minutes vs. UC Irvine in the NIT First Round victory.


BEFORE BYU: Nashif was honorable mention All-USA by USA Today as a senior at Evergreen High School in Vancouver, Wash. ... lettered three times in basketball (sophomore-senior), twice in football (junior-senior) and once in tennis (senior) ... was named to the first-team all-state tournament team in 1999 while leading all players in assists at the state tournament ...was second-team all-state tournament as a junior ... selected KVAW radio Athlete of the Year and Columbian (Vancouver, Wash.) Player of the Year ... member of the all-league team ... led league in assists ... Evergreen's Defensive Player of the Year ... team captain ... played for Emerald City Pioneers AAU team the summer of 1998 ... was two-time all-league player in football and recognized as member of all-state game team as a senior ... received honors as Evergreen High School Student of the Year and Scholar Athlete of the Year ... maintained 4.0 GPA ... was Student Body President ... coached by John Triplett.

PERSONAL: Born July 1980 in Vancouver, Wash. ... parents are Bruce and Kathy Nashif ... served a mission for the Church of Jesus Christ of Latter-day Saints to Columbia, S.C., returning in July 2001 ... recruited by Harvard and Portland State ... physical education major.

Terry Nashif – 200	o o i ouri																							CAREER HIGHS:
Opponent SOUTHERN UTAH UNIVERSITY at California UTAH VALLEY STATE COLLEGE at BOISE STATE BOISE STATE Soldahoma State University WESTERN OREGON SOUTHERN CALIFORNIA WEBER STATE UNIVERSITY at Utah State at Santa Clara SAINT MARYS COLLEGE at Santa Clara SAINT MARYS COLLEGE at SAINT AGNERAL at SAINT OLIPACE STATE UNIV OF WYOMING at AIF force at New Mexico at Utah UNIV SAN DIEGO STATE UNIV SAN DIEGO STATE UNIV SAN DIEGO STATE At Woming Cowboys	Date 11-21-03 11-26-03 11/2903 12/2003 12/1003 12/1003 12/1303 12/22003 12/23-03 Dec. 29 Dec. 30 01/02/04 01/07/04 01/1703 1/1904 1/24/04 01-26-04 1-31-04 2-7-04 2-9-04 2-14-04	DNP - DNP -	FC 0 0 0 0 0 0 0 0 0 0 0 0 0 0 0 0 0 0 0	$ \begin{array}{c} 1\\2\\0\\4\\1\\2\\0\\1\\2\\0\\1\\0\\2\end{array} \end{array} $.000 1.000 .000 .000 .000 .000 .000 .00	3:FGF 0 1 0 0 0 0 1 0 0 0 0 0 0 0 0 0 0 0 0	PTS GGA 0 1 2 0 0 2 0 0 1 0 2 0 0 1 0 0 1 2 0 0 0 1 0 0 1 2 0 0 0 1 0 0 1 2 0 0 0 1 2 0 0 0 1 2 0 0 0 1 2 0 0 0 0	Pct .000 1.000 .000 .000 .500 .000 .000 .00	FT F 0 0 0 0 0 0 0 0 1 1 0 0 0 0 0 0 0 0 0	TA 0 0 0 0 0 1 2 0 0 0 0 0 0 0 0 0 0 0 0 0	Pct .000 .000 .000 .000 1.000 .500 .000 .00		DUND Def 3 2 1 0 0 4 0 0 4 0 0 0 1 0 1 0 1 0 1 0 0 0 0	S Tot 3 2 1 0 0 4 0 1 0 1 0 1 0 1 0 1 0 1 0 0 1 0 0 0	Avg 3.0 2.5 2.0 1.5 1.2 1.7 1.4 1.4 1.2 1.2 1.1 1.1 1.0 1.0 1.3 1.3 1.2 1.2	PF 1 5 1 1 0 1 2 0 1 1 1 2 0 0 1 1 1 4 0 0 0 1 1 1 0 2 0	FO 0 0 0 0 0 0 0 0 0 0 0 0 0 0 0 0 0 0 0	A 1 2 1 0 0 3 1 2 0 8 0 0 0 2 3 1 1 0	TO 22100121100000000000000000000000000000	Blk 0 0 0 0 0 0 0 0 0 0 0 0 0 0 0 0 0 0 0	Stl 1 0 0 0 1 0 0 0 1 0 0 0 0 0 0 0 0 0 0 0 0 0	Pts 0 3 0 0 0 6 1 0 1 3 0 0 0 2 4 0 2 0	Avg 0.0 1.5 1.0 0.8 0.6 1.5 1.4 1.3 1.2 1.4 1.3 1.2 1.1 1.1 1.3 1.3 1.3 1.2	POINTS: 11 at SDSU (2003) FG MADE: 3 vs. UCSB, at SI (2003) FG ATT: 6 vs. UNLV (2003) FG%: 1.000 (3-3) at SDSU (2 3FG MADE: 3 at SDSU (2003) 3FG ATT: 3 at SDSU (2003), v ISU at Cable Car (2004) 3FG%: 1.000 (3-3) at SDSU(2) FT MADE: 6 vs. Rice FT ATT: 6 vs. CSUN (2002), FT %: 1.000 (6-6) vs. Rice
at Colorado State UNIV. OF NEW MEXICO AIR FORCE ACADEMY	2-16-04 02/21/04 02/23/04		coach C	es decisi 0		0 0	0 0	.000 .000	0 0	0 0	.000 .000	0 0	2 0	2 0	1.2 1.2	$\begin{array}{c} 1 \\ 0 \end{array}$	0 0	1 0	0 0	0 0	0 0	0 0	1.2 1.1	REB: 6 vs. CSU(2004) ASSISTS: 8 vs. Idaho State
Totals		1 169	6	21	.286	3	13	.231	7	9	.778	2	21	23	1.2	21	1	26	10	1	9	22	1.1	at Cable Car (200 STEALS: 3 at AFA
NASHIF all-time vs. Utah	Games - 4	1 9.0	0	3	.000	0	1	.000	0	2	.000	0	2	2	0.5	5	0	2	4	0	0	0	0.0	BLOCKS: 2 vs. UNLV MINUTES: 30 at SDSU (2003)


YEAR	GP	GS	MIN	AVG	FG	FGA	PCT	3FG	FGA	PCT	FT	FTA	РСТ	0FF	DEF	TOT	AVG	PF	F0	Α	AVG	T0	BLK	STL	PTS	AVG	
2001-02	21	0	60	2.9	1	3	.333	0	2	.000	9	12	.750	0	9	9	0.4	9	0	10	0.5	9	0	2	11	0.5	
2002-03	32	6	470	14.7	21	61	.344	10	26	.385	17	23	.739	5	47	52	1.6	43	0	68	2.1	23	3	18	69	2.2	
2003-04	20	1	169	8.5	6	21	.286	3	13	.231	7	9	.778	2	21	23	1.2	21	1	26	1.3	10	1	9	22	1.1	





GARNER MEADS / 6-8 • 230 • redshirt freshman • forward

SEASON NOTES: The redshirt freshman has 13 starts this year, including 11 of the last 12 games ... He has played double-digit minutes in 18 games this year, including 12 of the last 14 ... He has four double-figure scoring games and one double-digit rebounding outing ... In MWC games, he is fifth on the team in scoring at 6.8 ppg, and he is second in rebounds at 3.9 rpg ... He shoots 60 percent in league games ... He has led BYU in rebounds in two games this year ... Logged 16 minutes vs. Air Force (3 points) ... He played only eight minutes but scored 6 points on 2-2 shooting from the floor and the line vs. UNM ... He had 5 points, including a powerful drive and one-handed slam in traffic, while adding 7 rebounds, 1 block and 1 steal at CSU ... He had a career-high 2 steals at Wyoming ... He played a career-best 34 minutes vs. SDSU, scoring a personal-best 19 points on 7-of-11 shooting, including an aggressive one-handed slam through traffic in transition, and added 8 rebounds ... He scored 10 points at Utah, all in the first half, and added 5 rebounds, 1 assist, 1 steal and 1 blocked shot while logging 29 minutes ... He came off the bench at Air Force, scoring 5 points and grabbing 5 rebounds in 11 minutes ... He recorded his first double-double with career highs of 13 points and 10 rebounds vs. Wyoming in Provo, going 6-for-9 from the floor in 26 minutes ... He went 2-for-3 in 11 minutes vs. CSU in Provo, scoring 4 points with 2 rebounds ... He started and played well at SDSUwith a 10 points, going 4-of-6 from the floor, along with 4 rebounds in 26 minutes on the floor ... against Oklahoma State he had 7 rebounds, including a key offensive rebound, and 6 points while playing 26 minutes ... After that game he sat out the next game, vs. Western Oregon, and played only five minutes against USC, resting from an injury.



PRESEASON CAPSULE: A heavily recruited McDonald's All-American, Meads saw his first action as a Cougar during the team's summer trip to Australia in August ... He entered his first year with BYU in 2000-01 after selecting the Cougars over Stanford and Utah ... He suffered a punctured-lung injury the first week of practice and ended up deciding to redshirt ... He left to serve a two-year LDS Church mission at the semester, splitting his redshirt season between the fall of 2000 and the winter of 2003 ... He returned from his mission in Edmonton, Alberta, Canada in February 2003 ... He is an outstanding student-athlete who has the potential to be a leader on and off the floor ... He has an opportunity to make an impact on the program this season with his strong work ethic and competitive desire ... He can bang inside but also has a nice mid-range game ... He averaged 21 points, 8.5 rebounds and 6 assists at Brighton HS.

SUMMER TOUR IN AUSTRALIA: Meads averaged 9.3 ppg, 6.0 rpg, 0.3 apg and 1.0 spg in 18.6 minutes.

REDSHIRT (2002-03): Meads had knee surgery after completing high school, which limited his basketball until late summer entering his first year at BYU ... suffered a puncturedlung injury the first week of practice and ended up deciding to redshirt, leaving to serve a two-year LDSChurch mission at the semester.

BEFORE BYU: Three-time all-state forward at Brighton High School ... was named a McDonald's All-American, Parade Magazine Third Team All-American and U.S. Team selection for the Capital Classic ... is one of only four Utah high school players to be invited to play in the McDonald's All-America game ... named the Salt Lake Tribune 5A MVP, Deseret News Utah Mr. Basketball, Gatorade Utah Player of the Year, Rival.com Utah Player of the Year, Utah Tipoff Club Frank Layden Player of the Year and Region III MVP as a senior... earned academic all-state and academic all-region honors ... selected first-team all-state as a junior and senior and second-team all-state as a sophomore ... three-time first-team all-region III selection and region MVP as a senior ... named to the all-tournament team at the Reno Invitational and selected to the Adidas Camp All-American Team ... three-year starter and four-year letterman ... averaged 15 points and 6 rebounds as a sophomore, 16.8 points and 7 rebounds as a junior and 21 points, 8.5 rebounds and 6 assists as a senior ... led Brighton High School to the 5A state championship game as a senior ... was a two-time team MVP ... prepped with fellow BYU recruit Jesse Pinegar ... coached by Jim Jimas ... listed by Pac-West Hoops as the top-rated power forward among seniors in the west and was rated by Midwest Hoops as the No. 2 center in the country behind only Zach Randolph ... recruited by schools including Stanford, Utah, Syracuse, Kentucky, UCLA, Arizona and Notre Dame.

PERSONAL: Born September 1981 in Salt Lake City ... parents are Garner and LeeAnn Meads ... has three sisters and two brothers ... enjoys playing the piano, cars, Sony PlayStation, swimming, water skiing and snow skiing ... was the student body historian at Brighton High his senior year and class vice president as a sophomore ... undeclared major but interested in business.

Garner Meads – 2003	-04 Ga	m	e-by	-Ga	me	•																			CAREER HIGHS:
Opponent SOUTHERN UTAH UNIVERSITY at California UTAH VALLEY STATE COLLECE at BOISE STATE vs Oklahoma State University WESTERN OREGON SOUTHERN CALIFORNIA WEBER STATE UNIVERSITY at Utah State at Santa Clara SAINT MARYS COLLEGE at NC State Wolfpack at SAN DIEGO STATE COLORADO STATE UNIV OF WYOMING at AF Force at New Mexico at Utah UNIV SAN DIEGO STATE at Woming Cowboys at Colarab State UNIV, OF NEW MEXICO AIR FORCE ACADEMY	Date 11-21-03 11-26-03 12/2003 12/2003 12/1003 12/1003 12/2003 12/2003 12/2003 12/2003 12/2003 12/2003 12/2003 12/2003 12/2003 11/2004 12/2004	*	$\begin{array}{c} \text{Min} & 14 \\ 14 \\ 10 \\ 12 \\ 26 \\ 5 \\ 19 \\ 8 \\ 3 \\ 2 \\ 13 \\ 8 \\ 26 \\ 11 \\ 22 \\ 29 \\ 234 \\ 20 \\ 25 \\ 8 \\ 16 \end{array}$	FG 1 0 2 1 2	1 2 4 3 5	Pct 1.000 .000 .500 .333 .400 on (rest fr .500 1.000 .000 .000 .667 .667 .667 .667 .667 .500 .667 .500	3-P 33FG F(0 0 0 0 0 0 0 0 0 0 0 0 0 0 0 0 0 0 0	GA 0 0 0 0 0 0	Pct .000 .000 .000 .000 .000 .000 .000 .0	FT 1 0 0 2 0 2 0 2 0 2 0 2 0 2 0 2 0 2 0 2 0	FTA 0 4 0 4 0 6 0 0 0 3 0 2 0 3 1 0 5 2 5 2 2 2 3	Pct .000 .000 .500 .000 .500 .000 .833 .000 .000 .000 .000 .333 1.000 .333 1.000 .800 .500 1.000 .500 1.000 .333		DUNDD Def 3 1 1 2 4 0 3 1 0 0 0 1 0 0 1 0 2 1 6 3 0 2 3 3 1 1 1 2 4 0 0 1 0 0 1 0 1 0 0 1 0 0 1 0 0 1 0 0 1 0	S Tot 3 1 1 3 7 7 0 4 2 0 0 3 0 4 2 10 5 0 5 4 8 1 7 1 0 0 3 0 4 2 10 0 3 0 4 2 10 0 3 0 10 0 3 0 10 0 10 0 10 0 0 0 0	Avg 3.0 2.0 1.7 2.0 3.0 2.5 2.7 2.6 2.3 2.1 2.2 2.1 2.7 2.8 2.6 2.8 2.6 2.8 2.6 2.8 3.0 3.0 2.2 3.1 3.0 3.0 2.0 3.0 2.0 3.0 2.0 3.0 3.0 3.0 3.0 3.0 3.0 3.0 3.0 3.0 3	$ \begin{array}{c} 2 \\ 0 \\ 4 \\ 3 \\ 1 \\ 1 \\ 0 \\ 3 \\ 1 \\ 3 \\ 5 \\ 4 \\ 4 \\ 5 \\ 2 \\ 4 \\ 4 \\ 2 \\ 3 \\ 3 \\ \end{array} $	$\begin{array}{c} FO \\ 0 \\ 0 \\ 0 \\ 0 \\ 0 \\ 0 \\ 0 \\ 0 \\ 0 \\ $	A 7 0 1 0 0 1 0 0 1 0 0 1 0 0 1 0 0 1 0 0 1 0 0 1 0 0 1 0 0 1 0 0 1 0 0 1 0 0 1 0 0 1 0 0 1 0 0 0 1 0 0 0 1 0 0 0 1 0 0 0 1 0 0 0 1 0 0 0 1 0 0 0 1 0 0 0 0 1 0 0 0 0 1 0 0 0 0 1 0 0 0 0 1 0 0 0 0 1 0 0 0 0 1 0 0 0 0 1 0 0 0 0 1 0 0 0 0 0 1 0 0 0 0 0 1 0	TO E 2 0 0 1 1 0 1 2 0 0 0 0 0 0 0 0 0 0 0 0 0 0 0	$\begin{array}{c} \text{Slk} \\ 1 \\ 0 \\ 0 \\ 1 \\ 0 \\ 0 \\ 0 \\ 0 \\ 0 \\ 0$	Stl 0 0 0 0 0 0 0 0 0 0 0 0 0 0 0 0 0 0 0	$\begin{array}{c} Pts \\ 2 \\ 0 \\ 6 \\ 2 \\ 6 \\ 0 \\ 7 \\ 2 \\ 2 \\ 0 \\ 2 \\ 2 \\ 0 \\ 10 \\ 4 \\ 13 \\ 5 \\ 4 \\ 10 \\ 3 \\ 19 \\ 0 \\ 5 \\ 6 \\ 3 \end{array}$	Avg 2.0 2.7 2.5 3.2 2.7 3.3 3.1 3.0 2.7 2.6 2.6 2.6 2.6 2.6 2.6 2.7 3.9 3.9 3.9 4.3 4.2 5.0 4.7 4.7 4.7 4.7 4.7 4.7 4.7 4.7 4.7 4.7	POINTS: 19 vs. SDSU (2004) FG MADE: 7 vs. SDSU (2004) FG ATI: 11 vs. SDSU (2004) FG ATI: 11 vs. SDSU (2004) FG%: .667 (6-9) vs. Wyoming (2004) 3FG MADE: - 3FG ATI: 1 at Utah (2004) 3FG%: .000 (0-1) at Utah (2004) FT MADE: 5 vs. Weber St. (2004) FT ATI: 6 vs. Weber St. (2004) FT %: 1.000 (5-5) vs. SDSU (2004) REB: 10 vs. Wyoming (2004) ASSISTS: 1 (8 times) last vs. New Mexico (2004) STEALS: 2 at Wyoming (2004)
Totals		13	389	42	76	.553	0	1	.000	29	44	.659	29	42	71	3.0	61	2	8 2	22	8	6	113	4.7	BLOCKS: 1 (8 times) last vs. New Mexico (2004)
MEADS all-time vs. Utah	Games-1	1	29.0	3	6	.500	0	1	.000	4	5	.800	3	2	5	5.0	2	0	1	1	1	1	10	10.0	MINUTES: 34 vs. SDSU (2004)



AUSTIN AINGE / 6-2 • 180 • redshirt freshman • point guard

SEASON NOTES: After missing the first nine games with an injury. Ainge made his college debut, hitting his only shot to score two points and grabbing one rebound in two minutes vs. Idaho State at the Cable Car Classic ... saw his first extended playing time vs. CSU in Provo, logging 10 minutes, including first-half action for the first time, while scoring a season-best 6 points on 2-of-3 shooting and adding 2 assists ... had one assist in one minute vs. Wyoming in Provo ... played 10 minutes at Air Force ... played well in four first-half minutes vs. SDSU ... played 6 minutes vs. New Mexico in his last action.

CAPSULE: Ainge saw his first action as a Cougar during the team's summer trip to Australia in August ... He redshirted last year after returning from a two-year mission for the Church of Jesus Christ of Latter-day Saints in August 2002 ... A smart player and good leader, he is an outstand-ing three-point shooter ... A point guard with an excellent understanding of the game, he is the son of former BYU All-American, NBA All-Star, and Phoenix Suns head coach Danny Ainge, who is in his first season overseeing operations for the Boston Celtics as the team's executive director of basketball operations ... Austin prepped at Highland High Schol in Gilbert, Ariz. SUMMER TOUR IN AUSTRALIA: Ainge averaged 6.8 ppg, 2.8 rpg, 1.0 apg and 0.5 spg in 16.9 minutes. REDSHIRT (2002-03): Ainge was a redshirt in 2002-03 after returning from a two-year mission for the Church of Jesus Christ of Latter-day Saints in August ... broke his thumb the day before the team departed for the season-opening Paradise Jam in the U.S. Virgin Islands ... went to Phoenix for surgery instead of going on the trip ... returned to full participation in practice in January. BEFORE BYU: Austin Ainge averaged 22 points, five rebounds and four assists as a senior point guard at Highland High School ... Fiesta



Conference First Team and Conference MVP ... East Valley Region First Team and East Valley MVP ... second-team All-State ... as a junior, averaged 17 points, six rebounds and five assists ... An outstanding student with a 3.9 GPA ... earned honorable mention all-state honors as a junior while being named to the All-East Valley First Team ... A Street & Smith Preseason All-Phoenix First Team selection. PERSONAL: Born September 1981.... parents are Danny and Michelle Ainge has three brothers and two sisters ... served mission for the Church of Jesus Christ of Latter-day Saints to the Dominican Republic ... married Crystal Bluth of Gilbert, Ariz., on April 26, 2003 ... political science major.

Austin Ainge – 2003 Opponent SOUTHEEN UTAH UNIVERSITY at California UTAH VALLEY STATE COLLEGE at Baise State vs Oklahoma State University vs WESTERN ORECON UNIVERSITY vs WESTERN ORECON UNIVERSITY vs SOUTHERN CALLFORNIA WEBER STATE UNIVERSITY at Uah State at Santa Clara SAINT MARYS COLLEGE at NC State Wolfpack at San Diego State COLORADO STATE UNIV OF WYOMING at Air Force at New Mexico at Uah UNIV SAN DIECO STATE UNIV SAN DIECO STATE at Wooring Combras	Date 11-21-03 11-29-03 12-29-03 12/19/03 12/19/03 12/19/03 12/20/04 12/20/0	GS Min F DNP-out i DNP-out i DNP-out i DNP-out i DNP-out i DNP-out i DNP-out i DNP-out i DNP-coat 1 DNP-coat 0 DNP-coat 1 0 DNP-coat 0 DNP-coat 1 0 DNP-coat 1 0 DNP-coat 1 0 0 DNP-coat 4	$\begin{array}{c} \mbox{TOTAL}\\ \mbox{"GFGA}\\ \mbox{injury}\\ \$	1.000 m .000 .000 m .667 .000 .000 m m .500	3 3FG 0 0 0 1 0 0	-PTS FGA 0 0 0 2 0 1 1	Pct .000 .000 .000 .000 .000 .000	FT 1 0 0 0 1 0 0	0 0 0 0 0 0 0			DUND Def 1 0 0 0 0 2		Avg 1.0 0.5 0.3 0.2 0.2 0.4	0	0 0 0 0 0	A 0 1 0 2 1 0 1	0 0 0 1 0 1 2	0 0 0 0 0 0 0	0 0 0 0 0 0 0 0	Pts 2 0 0 6 0 2 2	Avg 2.0 1.0 0.7 2.0 1.6 1.3 1.4	CAREER HIGHS: POINTS: 6 vs. CSU (2004) FG MADE: 2 vs. CSU (2004) FG ATT: 3 vs. CSU (2004) FG%: .667 (2-3) vs. CSU (2004) 3FG MADE: 1 vs. CSU (2004) 3FG ATT: 2 vs. CSU (2004) 3FG%: .500 (1-2) vs. CSU (2004) FT MADE: -1 vs. CSU (2004) FT ATT: 2 vs. CSU (2004) FT %: .500 (1-2) vs. CSU (2004) REB: 2 vs. SDSU (2004) REB: 2 vs. CSU (2004) STEALS: BL OCKS: 1 vs. New Maxico (2002)
at Utah UNLV	1-31-04 2-7-04	DNP - coac DNP - coac 4 DNP - coac DNP - coac	thes decisio thes decisio 1 2 thes decisio thes decisio 0 0	200 200 200 200 200 200 200 200 200 200	0	1 0	.000	0	0	.000	0	2	2	0.4 0.4	0	0 0	1	2	0 1	0 0	2 0	1.4 1.3	
Totals AINGE all-time vs. Utah		0 36 Did not play in	4 8	.500	1 is year	4	.250	1	2	.500	0	3	3	0.4	6	0	6	6	1	0	10	1.3	

MIKE DRESSER / 6-5 • 195 • freshman • guard/forward

SEASON NOTES: Played in late-going against Weber State and Saint Mary's, scoring in each game ... added one steal vs. Saint Mary's ... had 2 points and 1 assist vs. one rebound in his one minute vs. Wyoming in Provo ... saw first action after not playing in seven straight games with 3 minutes vs. UNM ... wears No. 15 at home and No. 33 on the road.

CAPSULE: Dresser is a walk-on player who was added to the roster for the USCgame after Marc Roberts decided to discontinue playing due to tendonitis in his knees ... Dresser joined the team after walk-on tryouts in the fall but had only practiced with the team before dressing the USCgame ... He is a sophomore academically, in his second year at BYU ... full name is Jon Michael Dresser ... when he first came to practice he was told he would be called Jon because there were already two other Mikes on the team; however, Araujo kept calling him "Joe" and others called him both Jon and Mike. Hence, Mike Hall started referring to him as "Mike/Jon", which prompted assistant coach Wardenburg to one day call him "slash" during practice -- that name finally stuck as he is now known simply as "slash."

BEFORE BYU: Dresser was a three-year starter and four-year varsity player at Casa Roble High School in Sacramento, Calif ... He averaged 20 points and 11 rebouds his senior season ... was second-team all-city as a junior and senior and was the Capital Athletic League MVP as a junior.

PERSONAL: Born October 1983 ... parents are Jon and Lana ... father was a 6-foot-2 guard at BYU from 1966-69, appearing in 45 varsity games in three years after playing in 14 contests as a freshman ... was student body president and class valedictorian at Casa Roble HS.

Mike Dresser – 2003-04 Game-by-Game

		·· ·· J																				VAREER HIGHS.
Opponent	Data C	S Min	TOTAL FG FGA	Pct	3- 3FG F	PTS	Pct	FT FI	ΓA	Pct		UNDS		Δυσ	PF FO	٨	то	BIF	Stl	Pte	Avg	POINTS: 2 vs. CSU(2004)
vs SOUTHERN CALIFORNIA	12/13/03		aches decision		oru r	GA	ru	FI F	IA	ru	UII	Der	101	Avg	FF FO	А	10	DIK	Ju	rus	Avg	FG MADE: 1 vs. SMC, CSU (2004)
WEBER STATE UNIVERSITY	12/20/03	2	0 0	.000	0	0	.000	1	2	.500	0	0	0	0.0	0 0	0	0	0	0	1	1.0	FG ATT: 2 vs. CSU (2004)
at Utah State vs Idaho State	12/23/03 Dec. 29		oaches decisior oaches decisior																			FG%: .500 (1-2) vs. CSU (2004)
at Santa Clara	Dec. 30		oaches decision	1	0	0	000	0	0	000	0	~	~	0.0	0 0	0	0	0		0		3FG MADE:
SAINT MARY'S COLLEGE at NC State Wolfpack	01/02/04 01/07/04	DNP - cc	aches decisior	1.000	0	0	.000	0	0	.000	0	0	0	0.0	0 0	0	0	0	1	Z	1.5	3FG ATT:
at San Diego State COLORADO STATE	1-12-04 01/17/03		oaches decision	1	0	0	000	0	0	000	0	0	0	0.0	0 0	1	0	0	0	0	17	3FG%:
UNIV OF WYOMING	1/19/04	5 1		.500 .000	0 0	0 0	.000. .000	0	0 0	.000. .000.	0	1	1	0.0 0.3	0 0	0	0	0	0	ő	1.7 1.3	FT MADE: 1 vs. Weber St (2004)
at Air Force at New Mexico	1/24/04 1-26-04		oaches decision oaches decision																			FT ATT: 2 vs. Weber St. (2004)
at Utah	1-31-04		oaches decision																			FT %: .500 (1-2) vs. Weber St. (2004)
UNLV SAN DIEGO STATE	2-7-04 2-9-04		oaches decision oaches decision																			REB: -
at Wyoming Cowboys	2-14-04		oaches decision																			
at Colorado State	2-16-04		oaches decisior																			ASSISTS: 1 vs. CSU(2004)
UNIV. OF NEW MEXICO AIR FORCE ACADEMY	02/21/04 02/23/04	3 DNP - co	0 0 Daches decisior	.000	0	0	.000	0	0	.000	0	0	0	0.2	0 0	0	0	0	0	0	1.0	STEALS: 1 vs. St. Mary's (2004)
										* • • •										-		BLOCKS:
Totals		0 12	2 3	.667	0	0	.000	1	2	.500	0	1	1	0.2	0 0	1	0	0	1	5	1.0	MINUTES: 5 vs. CSU(2004)
DRESSER all-time vs. Utah	GAMES - D	id not play	in first meet	ing this	s year																	· · ·



www.byucougars.com

CAREER HIGHS:

RICKY BOWER / 6-4 • 185 • senior • guard

CAPSULE: Bower was expected to play a key role for the Cougars in his senior season but has not been able to play due to a back injury ... He was the Cougars' primary reserve, including five starts, last season despite being slowed by a back injury ... He had back surgery after the season ... He is a transfer from the University of Wisconsin who sat out using a redshirt year in 2001-02 because of NCAA transfer rules ... An excellent shooter, he was the team's top percentage shooter (of players with significant minutes) from three-point range (.439) and the free throw line (.875) last year ... He shot 44 percent from three-point range and 81 percent from the line at Wisconsin ... He played some point but was primarily a wing ... He has an outstanding knowledge of the game and possesses good leadership skills.

SUMMER TOUR IN AUSTRALIA: Bower averaged 4.4 ppg, 1.4 rpg, 2.8 apg and 0.6 spg in 19.4 minutes.

JUNIOR (2002-03): Slowed by preseason injuries, Bower was still a primary reserve on the perimeter and made 5 starts ... starting vs. AFA in Provo, he had a season-best 5 assists while equaling a season-high 5 rebounds with 5 points ... his first start was vs. St. Bonaventure, helping handle the Bonnies pressure defense ... made 13 consecutive free throws over eight games before missing the second of four attempts vs. SUU ... went 6-6 from the line late vs. Utah State to keep the Cougars on top ... his trey with 1:49 left against SUU was BYU's 14th of the game, setting a new school record ... had 5 rebounds, 4 assists and 9 points vs. SUU ... was the sub of the game with 9 points and 2 assists in 15 minutes vs. Oklahoma State ... hit a big shot in the corner at ASU ... had five double-figure scoring games, including a season-high 14 points vs. New Mexico in Provo ... made 4 treys vs. UNM, equaling his season high that he achieved in only 10 minutes vs. Idaho State while scoring 13 points ... made multiple threes in eight games ... played 20 or more minutes in 14 games.

REDSHIRT (2001-02): Bower practiced with the team while redshirting due to transfer rules.

BEFORE BYU(UNIVERSITY OF WISCONSIN): Bower shot 44 percent from three-point range and 81 percent from the line at Wisconsin ... hit six three-pointers vs. Temple and was named ESPN's Player of the Game ... selected player of the game vs. Ohio State ... served a two-year mission to Poland for the Church of Jesus Christ of Latter-day Saints prior to playing at Wisconsin.

(RICKS COLLEGE): Bower played his freshman season at Ricks College in Rexburg, Idaho ...was named Region 18 MVP ... averaged 16 points and made 48 percent of his three-point attempts.

(SKYVIEW HIGH SCHOOL): Bower was named the Idaho's Mr. Basketball as a senior at Skyview High, averaging 26.7 points, 6.4 rebounds and 5.7 assists per game.

PERSONAL: Born April 1978 in Caldwell, Idaho ... parents are Susan and the late Wayne Bower; stepfather is Robert Carlson ... brother Danny played basketball at BYU (1997-99) ... served a two-year mission to Poland for the Church of Jesus Christ of Latter-day Saints ... recruited by Texas, Northwestern, Utah State, Vanderbilt, Wisconsin, Utah... accounting major.

Ricky Bower – 2003-04 G
Dpponent J SOUTHERN UTAH UNIVERSITY 11-21 SOUTHERN UTAH UNIVERSITY 11-21 at California 11-22 at California 11-22 at Baise State 22-03 so Vilahoma State University 12/01 is SUSTERN OREGON UNIVERSITY 12/11 WEBER STATE UNIVERSITY 12/12 WEBER STATE UNIVERSITY 12/22 is John State 12/22 is John State Dec SAINT MARYS COLLECE 01/00 at NC State Wolfpack 01/00 at NC State Wolfpack 01/01 at NC State Wolfpack 01/01 at NC State Wolfpack 01/02 JNIV OF WYOMING 1/11 JNIV OF WYOMING 1/14 At New Mextoo 1-22 At Uoah 1-33 JNIV 2-14 at Colorado State 2-16 UNIV OF NEW MEXCO 2-21 At COORADO STATE 2-12 JNIV OF NEW MEXCO 2-21 At COORADO STATE 2-14 At COORADO STATE 2-14 At COORADO STATE 2-14 At COORADO STATE 2-12 At COORADO STATE 2-12 At COORADO STATE 2-12

BOWER CAR	EER	то	TAL	S																						
YEAR (D1 SCHOOL)	GP	GS	MIN	AVG	FG	FGA	PCT	3FG	FGA	PCT	FT	FTA	PCT	0FF	DEF	TOT	AVG	PF	F0	Α	AVG	Т0	BLK	STL	PTS	AVG
2000-01 (Wisconsin)	21	0	293	14.0	28	63	.444	22	50	.440	13	16	.813	8	16	24	1.1	37	0	6	0.3	14	1	5	91	4.3
2002-03 (BYU)	32	5	562	17.6	44	99	.444	29	66	.439	49	56	.875	7	38	45	1.4	46	0	43	1.3	28	3	17	166	5.2
Career Totals	53	5	855	16.1	72	162	.444	51	116	.440	62	72	.861	15	54	69	1.3	83	0	49	0.9	42	4	22	257	4.9





DEREK DAWES / 6-11 • 255 • sophomore • center

CAPSULE: Dawes is a redshirt in 2003-04 after returning from a two-year LDS Church mission in August ... One of the most sought-after centers in the West, he appeared in 23 of 33 games on BYU's 2001 MWC Championship team ... He is an active player who runs the floor well and is a good free throw shooter ... He has outstanding shot blocking ability with great timing and good athleticism and size.

FRESHMAN (2000-01): Dawes appeared in 23 games, with one start, on BYU's 24-9 MWC Championship team ... averaged 1.1 points and 2.0 rebounds in 6.7 minutes per game ... shared team-high honors with a season-best 7 rebounds in season-opening win over Elon College, also adding a season-high 6 points on 3-5 shooting in 12 minutes ... had 3 points and 4 rebounds in 7 minutes in win over Santa Barbara ... contributed 3 rebounds in MWC semifinal victory over Wyoming ... grabbed a rebound in 20 of 23 appearances despite some limited minutes ... had at least 3 boards in eight games ... scored in 10 games.

BEFORE BYU: A first-team Deseret News and Salt Lake Tribune All-State center his senior year at Salt Lake's Cottonwood High School ... Deseret News 5A Defensive Player of the Year in 2000 ... was the second leading scorer in Utah 5A class his senior year ... honorable mention All-American ... toured Europe for three weeks with USA Basketball in August of 1999 ... rated among top-10 centers who attended the invitation-only Nike Camp ... was an honorable mention selection on the Bob Gibbons All-Tournament Team ... led Cottonwood High to back-to-back Region 1 titles in 1999 and 2000 ... Named Region 1, Most Valuable Player as the regions leading scorer and rebounder as a senior ... set school rebounding and blocked shots records at Cottonwood ... coached by Blair Martineau ... averaged 19 points, 14 rebounds and 8 blocked shots per game his senior year.

PERSONAL: Born October 1981 in Salt Lake City ... parents are Larry and Susan Dawes ... has two younger siblings, Cassidy 20 and Kelsey 15 ... is an Eagle scout ... graduated from Cottonwood High School ... served two-year mission for the Church of Jesus Christ of Latter-day Saints in New Hampshire ... recruited by Ohio State, Arizona State, Florida and San Diego State ... undeclared major.



Corpus Christi (01/06/01) FT %: .750 (3-4) vs. Idaho (01/02/01) REB: 7 vs Elon College (11/21/00) ASSISTS: 2 vs Wyoming (02/15/01) STEALS: 1 vs San Diego St. (01/13/01) BLOCKS: 2 at Arizona St. (12-02-00) MINUTES: 15 (twice) vs Wyoming (03/09/01) at Utah (02/24/01)

DAWES CAREER TOTALS

DAVES			VIA																							
YEAR	GP	GS	MIN	AVG	FG	FGA	PCT	3FG	FGA	PCT	FT	FTA	PCT	0FF	DEF	TOT	AVG	PF	F0	Α	AVG	Т0	BLK 3	STL	PTS	AVG
2000-01	23	1	155	6.7	8	22	.364	0	0	.000	10	15	.667	19	27	46	2.0	25	0	2	0.1	9	8	1	26	1.1
Career Totals	23	1	155	6.7	8	22	.364	0	0	.000	10	15	.667	19	27	46	2.0	25	0	2	0.1	9	8	1	26	1.1

JOSH BURGESS / 6-8 • 230 • sophomore • forward

CAPSULE: Burgess joins the team this fall as a sophomore after playing at Irvine Valley College in 2003 ... He will practice with the team while siting out due to transfer rules ... He is an aggressive rebounder who adds depth in the post.

BEFORE BYU (Irvine Valley College): Burgess played in all 30 games, including five starts, in 2002-03 ... averaged 1.4 points and 2.0 rebounds as the backup center on the 21-9 (10-4 in league play) Lasers ... averaged 3.0 points and 2.6 rebounds in his five starts ... scored a high of six points in four different games, including six-point, four-rebound, two-assist effort against Glendal ... grabbed a season-high five offensive rebounds and six total rebounds against Canyons ... had season-best two assists in three games ... earned Dean's List academic honors ... coached by Jerry Hernandez.

(BYU-Hawaii): Redshirted at Division II BYU-Hawaii in 2000 ... coached by Ken Wagner.

(Woodbridge HS): Burgess earned all-league and all-city honors as a senior ... was the Warriors' MVP his senior year after averaging 18 points, eight rebounds and one block ... coached by John Halagan.

PERSONAL: Burgess was born March 1981 in Sandy, Utah ... parents are Kenneth and Sandi Burgess ... has three brothers and one sister ... brother Chris played at Duke and Utah and plays professionally overseas ... brother David is high school senior ... sister Angela played on BYU's women's basketball team from 1998-99 ... served a two-year mission for the Church of Jesus Christ of Latter-day Saints in San Pablo, Philippines from August 2000 to July 2002 ... fitness and wellness management major.

MARC ROBERTS / 6-3 • 200 • junior • guard

Roberts played two-plus years as a walk-on athlete before deciding to disontinue playing prior to the USCgame this year due to severe tendonitis in his knees ... He played in five of six games this season ... He had career highs of 6 points, 3 rebounds, 2 assists, 1 block, 1 steal and 17 minutes ... His 17 minute-high was his last game, vs. Western Oregon, when he totaled four points to equal his season-high also scored against Southern Utah.

MARC ROB	BERT	'S C	AREE	R T0	TAL	.S																				
YEAR	GP	GS	MIN	AVG	FG	FGA	PCT	3FG	FGA	PCT	FT	FTA	PCT	0FF	DEF	TOT	AVG	PF	F0	Α	AVG	Т0	BLK	STL	PTS	AVG
1999-2000	21	1	90	4.3	8	15	.533	0	2	.000	14	18	.778	1	9	10	0.5	8	0	8	0.4	13	1	2	30	1.4
2002-03	11	0	63	5.7	3	11	.273	0	3	.000	13	18	.722	5	7	12	1.1	16	1	3	0.3	11	0	2	19	1.7
2003-04	5	0	43	8.6	2	6	.333	0	3	.000	4	6	.667	2	5	7	1.4	1	0	3	0.6	2	0	1	8	1.6
Career Totals	37	1	196	5.3	13	32	.406	0	8	.000	31	42	.738	8	21	29	0.8	25	1	14	0.4	26	1	5	57	1.5





THE LAST TIME ... 5 PLAYERS SCORE IN DOUBLE FIGURES 2/9/04 vs. SDSU Hall (20), Meads (19), Lemes (11), Bigelow (10), Woodber ry (10) 2001-02 6 PLAYERS SCORE IN DOUBLE FIGURES 11/24/99 vs. SUU 92-64 W, Lyday 15, Wesley 14, Rivers 14, Vranes 13, Nielsen 12, Cooper 10 A PLAYER RECORD A DOUBLE-DOUBLE 2/16/04 at Colorado State Rafael Araujo, 21 points, 12 rebounds TWO PLAYERS RECORD A DOUBLE-DOUBLE Nark Bigelow 23 points, 11 rebounds Nark Bigelow 25 points, 10 rebounds Nathan Cooper 15 points, 10 rebounds 1/23/99TWO DOUBLE-DIGIT REBOUNDERS 12/30/03 at Santa Clara (Cable Car Classic) Rafael Araujo-12, Jake Shoff-12 TWO PLAYERS FOULED OUT 2/23/04 vs. Air Force Hall, Shoff THREE OR MORE PLAYERS FOULED OUT at Santa Clara (Cable Car Classic) Araujo, Jensen, Shoff 12/30/03 A PLAYER EJECTED FROM THE GAME SH0T 100% FT vs. Kansas State Travis Hansen (2 technical fouls) 11/23/02 A BYU PLAYER RECEIVED A TECHNICAL FOUL 1/26/04 at UNM - Mark Bigelow A BYUCOACH RECEIVED A TECHNICAL FOUL at UNM - Steve Cleveland AN OPPONENTCOACH RECEIVED A TECHNICAL FOUL 12/13/03 vs USC - USCcoach Henry Bibby AN OPPONENTPLAYER RECEIVED A TECHNICAL FOUL 1/17/04 vs. CSU - CSU's Ronnie Clark AT LEAST TWO PLAYERS SCORED 20+ POINTS vs. Air Force Rafael Araujo-21, Mark Bigelow-21 2/23/04

 THREE PLAYERS SCORED 20 + POINTS

 1/16/03
 vs. UNLV
 Rafael Araujo-22

 Mark Bigelow-21; Travis Hansen-20

FOUR PLAYERS SCORED 20 + POINTS 1/13/79 vs. UNM D.Ainge-27; Scott Runia-25; Devin Durrant-20; Alan Taylor-20.

TWO PLAYERS SCORED 25+ POINTS

at New Mexico Terrell Lyday-26; Mekeli Wesley-25 3/1/01

A PLAYER SCORED 30 + POINTS 12/06/03 vs. Oklahoma State (at Delta Center) Rafael Araujo-32

PLAYER ATTEMPTED 20 OR MORE FIELD GOALS 21. Travis Hansen vs. Connecticut (8-21) 3/20/03

A PLAYER WITH 5 STEALS 2/9/04 vs. SDSU - Mike Hall

A PLAYER HAD DOUBLE-DIGIT ASSISTS 2/7/04 vs. UNLV Luiz Lemes-12

A PLAYER MADE DOUBLE-DIGIT FREE THROWS 2/7/04 vs. UNLV Mike Hall - 10-of-10

A PLAYER 100% AT FT LINE (MIN. 8 ATTS) 2/7/04 UNLV - Mike Hall (10-10)

A PLAYER 100% FROM FLOOR (MIN. 5 ATTS) vs. Pepperdine Jake Shoff (6-6) 1/02/03

A PLAYER 100% ON TREYS (MIN. 3 ATTS) 12/13/03 vs. USC – Mike Rose (3-3)

DID NOT MAKE A TREY vs. CS Fullerton (0-9) 11/22/96

LAST TIME OPPONENT DID NOT MAKE A TREY 12/14/02 Utah State (0-5)

BYU SCORED 100 POINTS vs. Fort Lewis 101-53 W

BYU SCORED 90 POINTS 12/29/03 vs. ISUat Cable Car 90-66 W

BYU SCORED 110 POINTS 1/28/95 vs. Morgan State 110-69 W

BYU SCORED LESS THAN 50 POINTS IN A GAME 11/26/03 at Cal 46-47 L

HELD OPPONENT TO LESS THAN 50 POINTS IN A GAME 11/26/03 at Cal 46-47 L

BYU SCORED LESS THAN 40 POINTS IN A GAME 2/3/97 @ New Mexico 32-74 L

HELD OPPONENT TO LESS THAN 40 POINTS IN A GAME 2/3/03 vs. Air Force 65-33 W

SHOT 60% FG 2/23/04 vs. Air Force, (.639) won, 67-61

OPPONENT SHOT 60% FG 1/24/04 @ Air Force 72.5 percent

SHOT 70% FG IN A HALF 2/23/04 vs. Air Force, (.824) 14-17 (13-13 inside the arc)

1955 vs. Wichita St. 12-for-12

SHOT 90% FT 11/21/03 vs. SUU 92.3 percent 12-for-13

SHOT LESS THAN 50% FT 12/23/03 @ Utah State 43.8 percent (7-16)

SHOT 60% THREE-POINTERS 11/22/02 vs. Toledo @Paradise Jam 61.5 percent 8-for-13

SHOT 70% THREE-POINTERS @ Air Force 73.3 percent 11-for-15

FEWEST TURNOVERS 3/10/00 vs. Utah, 6

FEWEST TEAM FOULS IN A GAME 12/7/00 vs. Florida International, 11

OPPONENT SCORED LESS THAN 20 POINTS IN FIRST HALF 1/31/04 @ Utah, 19 (BYUled 34-19)

SCORED LESS THAN 20 POINTS IN THE FIRST HALF 1/24/04 @ Air Force, 19 (trailed 19-42)

SCORED LESS THAN 20 POINTS IN THE SECOND HALF 1/15/00 vs. Utah, 19

SCORED OVER 50 POINTS IN FIRST HALF 11/30/02 vs. Rice. 56

SCORED OVER 50 POINTS IN SECOND HALF 12/29/03 vs. ISU at Cable Car, 51

SCORED OVER 60 POINTS IN FIRST HALF 2/25/93 vs. Sacramento St. 62

SCORED OVER 60 POINTS IN SECOND HALF 12/28/95 vs. Morgan St. 61

ALLOWED OVER 50 POINTS IN A HALF 12/23/03 at Utah State - 51 (first half)

WON BY 50 POINTS 2/25/93 vs. Sacramento State (50) 128-78 W

WON BY 40 POINTS 12/12/01 vs. Fort Lewis (48) 101-53 W

WON BY 30 POINTS 12/10/03 vs. Western Oregon (36) 92-56 W

WON BY 25 POINTS 1/17/04 vs. CSU (29) 82-53 W

LOST BY 25 POINTS 1/7/04 @ NC State (27) 89-62 L

PLAYED OVERTIME GAME 2/9/04 vs. SDSU 83-69 W

WON GAME IN SINGLE OVERTIME 2/9/04 vs. SDSU 83-69 W

LOST IN OVERTIME 3/14/03 vs. CSU at MWC 80-86 L

PLAYED A DOUBLE OT GAME 3/5/88 vs. Utep 80-83 L 20T

PLAYED A TRIPLE OT GAME 2/28/98 @ Utep 76-75 W 30T

WON 15 STRAIGHT GAMES 1987-88 (17)

WON 10 STRAIGHT GAMES 1992-93 (13)

WON 7 STRAIGHT GAMES 2001-02 (8)

WON 6 STRAIGHT GAMES 2003-04 (twice)

LOST 3 STRAIGHT GAMES 2004 @ AFA, @ UNM, @ Utah

LOST 4 STRAIGHT GAMES 1999 Fresno St., @ UTEP, @ UNM, Utah

LOST 5 STRAIGHT 1998(9)

LOST 10 STRAIGHT GAMES 1996-97 (21) - school record

WENT TO AN NCAA GAME vs. Connecticut 53-58 L 3/20/03

WON AN NCAA GAME vs. SMU 80-71 W 3/18/93 Then lost to Kansas 76-90 in second round

WON TWO NCAA GAMES 1980-81 Princeton 60-51, UCLA 78-55, Notre Dame 51-50 Then lost to Virginia 60-74 L

WON THREE NCAA GAMES Same as above

WON FOUR NCAA GAMES Never

PLAYED IN THE NIT 2001-2002 Season

WON AN NIT GAME 3/14/02 vs. UC Irvine 78-55 W

WON TWO NIT GAMES 1999-00 Bowling Green 81-54, So. Illinois 82-57 Then lost to Notre Dame in quarterfinals

WON THREE NIT GAMES 1965-66 NIT CHAMPIONS 1950-51 NIT CHAMPIONS

WON CONFERENCE TOURNEY

WON CONFERENCE REGULAR SEASON 2002-03 Tied with Utah

WON CONFERENCE REGULAR SEASON OUTRIGHT

APPEARED ON ESPN 2/16/04 at Colorado State, 79-73 W

APPEARED ON ESPN 2 1/7/04 @ NC State, 89-62 L

APPEARED ON ESPN+PLUS 2/7/04 @ Wyoming, 67-53 W

APPEARED ON CBS 3/15/01 vs. Connecticut 53-58 L

WAS RANKED IN THE TOP-25 AP POLL 1992-93 Season Ranked 21st

FINISHED SEASON RANKED IN THE TOP-25 POLL 1987-88 Season 19th (AP), 17th (UPI)



BYU vs. Southern Utah – Game #1 11-21-03 7:00 PM at Brigham Young University VISTIORS: Southern Utah University 0-1	BYU vs. Utah Valley State College – Game #3 11/29/03 7:05 p.m. at Marrioti Center VISITORS: Utah Valley State College 0-3
$\begin{array}{c c c c c c c c c c c c c c c c c c c $	$\begin{array}{c c c c c c c c c c c c c c c c c c c $
F Throw % 1st Half: 2-3 66.7% 2nd Half: 9-16 56.3% Game: 57.9% 2	HOME TEAM: Brigham Young University 2-1 tot-fg 3-pt rebounds ## Player fg fga fg fga ft fta of de tot pf tp a to blk s min
$ \begin{array}{c c c c c c c c c c c c c c c c c c c $	$ \begin{array}{c ccccccccccccccccccccccccccccccccccc$
Totals	TOTALFC% 1st Half: 13:31 (1.9% 2nd Half: 13:27 (8.1%) Game: 44.8% DEADBALL 3-PL FC% 1st Half: 3:13 (23.1%) 2nd Half: 15 20.0% Game: 22.2% REBOUNDS F Throw% 1st Half: 12:15 80.0% 2nd Half: 16:227 .2% Game: 75.7% 5
F Throw % 1st Half: 7-8 87.5% 2nd Half: 5-5 100% Game: 92.3% 0 Officials: Bill Gracey, Verne Harris, Eddie Jackson Technical Jouls: Southern Utah University-None. Brigham Young University-None. Attendance: 13786 Score by Periods 1st 2nd Total Southern Utah University 22 32 54 Brigham Young University 46 42 88 Freshman Mike Rose set new BYU single-game record with eight 3-pointers. Points in the paint-SUU 16/3/84. Points of turnovers-SUU 15, BY27.	Officials: Duane Allen, Kenneth Wilson, Kim Nielsen Technical Outs' Unh Valley State College-TEAM. Brigham Young University-None. Attendance: 1824 Score by Periods Utha Valley State College Berigham Young University 41 43 Points in the paint-UVSC 20.BY34. Points off turnovers-UVSC 10.BY25. 2nd chance points-UVSC 9.BY22. Fast break points-UVSC 0.BY4. Bench points-UVSC 10.BY Core (He-3 times. Lead changes-7 times.
Bench points-SUU 9,BY48. Score tied-0 times. Lead changes-0 times. BYU @ California – Game #2 11-26-03 7:00 at Haas Pavilion. Berkeley. CA VISITORS: Brigham Young 1-1 tot-fg 3-pt rebounds ## Player fg fg fg fg fg fg ft fa of de tot pf tp a to blk s min	BYU @ Boise State – Game #4 12/2/03 7.35 pm at The Pavilion at Boise State (Boise, ID) VISITORS: BRIGHAM YOUNG 3-1 tot-fg 3-pt rebounds ## Player fg a fg fg a ft fta of de tot pf tp a to blk s min
$\begin{array}{cccccccccccccccccccccccccccccccccccc$	$\begin{array}{c ccccccccccccccccccccccccccccccccccc$
TOTALFG% 1st Half: 6-20 30.0% 2nd Half: 11-25 44.0%Game: 37.8% DEADBALL 3*Pt FC% 1st Half: 3-742.9% 2nd Half: 1-5 20.0% Game: 33.3% REBOUNDS FTnrow % 1st Half: 3-742.9% 2nd Half: 1-4 25.0% Game: 68.7% 2,1 HOME TEAM: California 1-1 2 2 2 2 2	TOTALFG% 1st Half: 12-23 52.2% 2nd Half: 13-26 50.0% Game: 51.0% DEADBALL 3*Pt FG% 1st Half: 24 50.0% 2nd Half: 14 25.0% Game: 40.0% REBOUNDS FThrow % 1st Half: 12 48 5.7% 2nd Half: 913 69.2% Game: 77.8% 3.1 HOME TEAM: BOXE STATE 3-1 1 14 145.7% 14 14.7%
$ \begin{array}{c c c c c c c c c c c c c c c c c c c $	$ \begin{array}{c ccccccccccccccccccccccccccccccccccc$
TOTALFG% Ist Half: 10-22 45.5% 2nd Half: 7-29 24.1% Game: 3.3% DEADBALL 3-Pt. FG% Ist Half: 1-8 12.5% 2nd Half: 0-6 0.0% Game: 71.% REBOUNDS F Throw % 1st Half: 2-3 66.7% 2nd Half: 10-14 71.4%Game: 70.% 4	TOTALFG% 1st Half: 15-28 53.6% 2nd Half: 10-30 33.3% Game: 43.1% DEADBALL 3-Pt. FG% 1st Half: 5-9 55.6% 2nd Half: 2-7 28.6% Game: 43.8% REBOUNDS F Throw % 1st Half: 8-10 80.0% 2nd Half: 4-7 57.1% Game: 70.6% 3
Officials: Mark Reischling, Verne Harris, Michael Irving Technical fouls: Brigham Young-None. California-None. Attendance: 10004 Score by Periods 1st2nd Total Brigham Young 22 24 46	Officials: Bill Gracey, Verne Harris, Randy McCall Technical fouls: BRIGHAM YOUNG-None. BOISE STATE-None. Attendance: 6908 Score by Periods 1st2nd Total BRIGHAM YOUNG 39 675 BOISE STATE 43 26 69
California 23 24 47	Points in the paint-BY32,BOISEST 28. Points off turnovers-BY19,BOISEST 11. 2nd chance points-BY7,BOISEST 9. Fast break points-BY4,BOISEST 4.

-BY19.BOISEST 11. 2nd chance points-BY7,BOISEST 9. Fast break points-BY4,BOISEST 4. Bench points-BY16,BOISEST 36. Score tied-5 times. Lead changes-2 times

BYU vs. Oklahoma St. (Delta Center) – Game #5 12/06/03 408 PM at Delta Center - Salt Lake City, UT VISITORS: Oklahoma State University 4-1 toffg 3-pt rebounds

## 23	Player MCFARLIN		tot	-fg fga 8	3-p	t fga 0	ft 2	fta 3		oun de 2		pf 5	tp 12	a 2	to 0	blk 0	s 1	min 28
33 15 20	MILLER, Jas LUCAS, John	on f n g	2 3	3 6	0 1 2	03	01	0 1 6	0	3 2 4	3 2 4	5 1	4 8 18	0 0	1	1	0 1 2	23 24 37
20 24 04	BOBIK, Dani ALLEN, Ton STEYN, Frar	ıy g	5 6 1	9 15 2	2 0 0	5 3 0	6 3 0	9 0	0 0 1	4 3 1	4 3 2	1 3 4	18 15 2	8 2 0	1 2 1	0 0 0	20	36 8
14 21 25	GRAHAM, J GRAHAM, S	loey Stephen	2	3 1 2	0 0	0 0	1	20	0	0 2	02	4 2 0	5 2 3	0 0	1	0	0	10 11 12
25 32	WEATHERS MONDS, Da TEAM Totals	ivid	1 1 27	2 3 52	0 0 3	0 0 11	1 0 14	1 0 22	0 0 1	0 0 17	0 0 18	0 2 27	2	1 0 13	0 1 8	0 0 1	0 0 6	12 11 200
3-Pt	FALFG% . FG%	1st Half: 1 1st Half: 1 1st Half: 7	5-27 2-5 40	55.6').0%		2nd 2nd	Hal Hal	f: 12 f: 1-6 f: 7-9	-25 4 6 16.	1 8.0 9 7%		Gai Gai	me: { me: { me: (51.99 27.39	% %			BALL UNDS
HO	ME TEAM: B	righam Yo		Univ -fg	ersit 3-p				reb	oun	ds							
## 03	Player BIGELOW, !		fg 4	fga 12	fg 0	fga 5	ft 8	fta 8	of 1	de 4	tot 5	pf 4	tp 16	a 2	to 2	blk 0	1	min 32
41 55 01	MEADS, Gai ARAUJO, Ra HALL, Mike	afael c	2 10 3	5 15 8	0 0 1	0 0 4	2 12 3	4 16 4	3 6 1	4 11 2	7 17 3	3 3 4	6 32 10	1 0 1	1 2 2	0 1 0	0 0 1	26 32 24
04 00	LEMES, Luiz WOODBERR	z g	0 3	4 6	0 1	23	0	0 0	1 0	2	3 0	0 2	0 7	9 3	3 1	1 2	0 2	38 33
05 10 52	SHOFF, Jake NASHIF, Te JENSEN, Jar	e rry od	1 0 0	2 0 0	0 0 0	0 0 0	2 0 1	2 0 2	1 0 0	1 0 0	2 0 0	4 1 0	4 0 1	0 0 0	0 1 1	0 0 0	1 0 0	9 1 5
32	TEAM Totals			52	2	14		2 36	3	4 28	7	21			13		5	200
3-Pt	FALFG% . FG% wow %	1st Half: 1st Half: 1st Half:	2-10	20.09	6		Hal	f: 12 f: 0-4 f: 16	0.0	%		Gai	me: 4 me: 1 me: 1	14.3	%			BALL UNDS
Tech Uni	cials: David H mical fouls: C versity-None.)klahoma	ie Di State	xon, Uni	Kerr versi	y Sitt ty-No	on one.	Brig	ham	Yo	ung							
Scor Okl	endance: 1628 ee by Periods ahoma State U ham Young U	University		1st 39 36	2nd 32 40	Tota 71 76	d											
2nd	its in the pair chance point ch points-OK	ts-OKLAS	Г 2,В	Y15.	Fast	brea	k po	oints	-OK	LAS	T 6,1	BY2.						
12/	/U vs. \ 10/03 7:00 pn	n at Brigha	ım Y					Ga	m	e #	¥6							
12/ VIS	10/03 7:00 pn TORS: Weste	n at Brigha	ım Y 1 5-2 tot	oung -fg	Uni 3-p	versi t	ty		reb	oun	ds		tn	а	to	blk	\$	min
12/ VIS ## 24 42	10/03 7:00 pn ITORS: Weste Player KELLY, Sean KIELING, Ev	n at Brigha ern Oregoi 1 f van f	um Y 1 5-2 tot fg 8 1	oung fga 16 3	Uni 3-p fg 4 1	versi t fga 6 2	ft 1 0	fta 3 0	reb of 1 0	oun de 8 1	ds tot 9 1	pf 4 3	tp 21 3	a 2 0	to 4 2	blk 1 1	1 0	min 36 30
12/ VISI ## 24 42 10 20	10/03 7:00 pn TORS: Weste Player KELLY, Sean KIELING, E [,] TYNER, Kev OLSON, Chi	n at Brigha ern Oregou 1 f van f rin g ris g	im Y 15-2 fg 8 1 1 2	-fg fga 16 3 2 6	3-p fg 4 1 2	versi fga 6 2 1 6	ft 1 0 1 0	fta 3 0 2 0	reb of 1 0 0 0	oun de 8 1 0 2	ds tot 9 1 0 2	pf 4 3 1 4	21 3 3 6	2 0 2 0	4 2 3 1	1 1 0 0	1 0 2 1	36 30 32 27
12/ VIS ## 24 42 10 20 30 04	10/03 7:00 pn ITORS: Weste Player KELLY, Sean KIELING, E ¹ TYNER, Kev OLSON, Chi DAY, Robert HUTCHERSO	n at Brigha rrn Oregou van f rin g ris g ON, Chris	im Y 15-2 fg 8 1 1 2 7 0	-fg fga 16 3 2 6 17 0	Uni 3-p fg 4 1 0 2 0 0	versi fga 6 2 1 6 5 0	ft 1 0 1 9 0	fta 3 0 2 0 9 0	reb of 1 0 0 2 0	oun de 8 1 0 2 3 0	ds tot 9 1 0 2 5 0	pf 4 3 1 4 3 0	21 3 6 23 0	2 0 2 0 3 0	4 2 3 1 3 1	1 0 0 0 0	1 2 1 1 0	36 30 32 27 35 7
12/ VIS ## 24 42 10 20 30	10/03 7:00 pn TORS: Weste Player KELLY, Sean KIELING, E [*] TYNER, Kev OLSON, Chi DAY, Robert HUTCHERS0 SUMMERS, HALLIGAN	n at Brigha em Oregon van f rin g ris g ON, Chris Drew , Tony	im Y 15-2 fg 8 1 1 2 7	oung fga 16 3 2 6 17	Uni 3-p fg 4 1 0 2 0	versi fga 6 2 1 6 5	ft 1 0 1 9	fta 3 0 2 0 9	reb of 1 0 0 2	oun de 8 1 0 2 3	ds tot 9 1 0 2 5	pf 4 3 1 4 3	21 3 3 6 23	2 0 2 0 3	4 2 3 1 3	1 0 0 0	1 0 2 1 1	36 30 32 27 35
12/ VISI 24 42 10 20 30 04 12 14 22 34 44	10/03 7:00 pn TTORS: Weste Player KELLY, Sean KIELING, E- TYNER, Kev OLSON, Chu DAY, Robert HUTCHERSO SUMMERS, HALLJ, Larry BARNHARI BRAUTIGAI	n at Brigha rm Oregon van f rin g ris g DN, Chris Drew , Tony V , Jeff M, Dave	um Ya 5-2 tot fg 8 1 2 7 0 0 0 0 0 0 0 0	oung fga 16 3 2 6 17 0 5 0 1 1 1	Uni 3-p fg 4 1 0 2 0 0 0 0 0 0 0 0 0 0 0 0 0	versit t fga 6 2 1 6 5 0 2 0 0 0 0 0 0 0 0 0	ty ft 1 0 1 0 9 0 0 0 0 0 0 0	fta 3 0 2 0 9 0 0 0 0 0 0 0 0	reb of 1 0 0 2 0 0 0 0 0 0 0 0 0	oun de 8 1 0 2 3 0 1 0 0 1 0 0	ds tot 9 1 0 2 5 0 1 0 0 0 1	pf 4 3 1 4 3 0 1 1 0 2	21 3 6 23 0 0 0 0 0 0 0	2 0 2 0 3 0 0 0 3 1 0	4 2 3 1 3 1 0 0 0 1 0	1 0 0 0 0 0 0 0 0 0 0 0	1 0 2 1 1 0 0 0 0 0 0 0 0	36 30 32 27 35 7 14 2 5 3 4
12/ VISI ## 24 42 10 20 30 04 12 14 22 34	10/03 7:00 pn TTORS: Weste Player KELLY, Sean KIELING, E- TYNER, Kev OLSON, Chu DAY, Robert HUTCHERSS SUMMERS, HALLIGAN HALL, Larry BARNHARI BRAUTIGAN MEDFORD, TEAM	n at Brigha rm Oregon van f rin g ris g DN, Chris Drew , Tony Y , Jeff M, Dave Ryan	um Ya 5-2 tot fg 8 1 2 7 0 0 0 0 0 0 0 0 0 0	oung fga 16 3 2 6 17 0 5 0 0 1 1 0	3-p fg 4 0 2 0 0 0 0 0 0 0 0 0 0 0	versi fga 6 2 1 6 5 0 2 0 0 0 0 0 0	ty ft 1 0 1 0 9 0 0 0 0 0 0 0	fta 3 0 2 0 9 0 0 0 0 0 0 0 0	reh of 1 0 0 0 0 0 0 0 0 0 0 0 0 0 1	oun de 8 1 0 2 3 0 1 0 0 1 0 1 0	ds tot 9 1 0 2 5 0 1 0 0 0 1 0 2	pf 4 3 1 4 3 0 1 1 0 2 1	21 3 6 23 0 0 0 0 0 0 0 0	2 0 2 0 3 0 0 3 1 0 0	4 2 3 1 3 1 0 0 0 1 0 1	1 0 0 0 0 0 0 0 0 0 0 0	1 0 2 1 1 0 0 0 0 0 0	36 30 32 27 35 7 14 2 5 3 4 5
12/ VISI ## 24 42 10 20 30 04 12 14 22 34 44 50 TOT 3-Pt	10/03 700 pn (TORS: Weste Player KELLY, Sean KIELING, E TYNER, Kev OLSON, Ch DAY, Robert HUTCHERSS SUMMERS, HALLIGAN MEDFORD, TEAM Totals CALFG% .FG%	n at Brigha rm Oregon van f van f rin g gDN, Chris g DN, Chris g gDN, Chris g gDN, Chris g g DN, Chris g g DN, Chris g g DN, Chris g g DN, Chris g g DN, Chris g g DN, Chris g g g DN, Chris g g DN, Chris g g g DN, Chris g g g n, Chris g g g DN, Chris g g g DN, Chris g g g DN, Chris g g g DN, Chris g g g DN, Chris g g g DN, Chris g g g DN, Chris g g g DN, Chris g g g DN, Chris g g g g g g g g n g g g g g g g g g g	um Yi 5-2 tot fg 8 1 2 7 0 0 0 0 0 0 0 0 19 11-2: 4-11	-fg fga 16 3 2 6 17 0 5 0 1 1 0 5 1 5 44.0 36.49	Uni 3-p fg 4 102 00 00 00 0 0 0 0 0 0 0 0 0 0 0 0 0	versit t fga 6 2 1 6 5 0 2 0 0 0 0 0 0 0 0 2 2 0 0 0 0 0 2 2 2 2 2 2 2 2 2 2 2 2 0 0 0 0 2 2 2 2 0 0 2 2 0 2 2 0 2 2 0 0 2 2 0 0 2 0 0 2 2 0 0 2 0 0 0 2 0	ty ft 1 0 1 0 0 0 0 0 0 0 0 0 1 1 Hal Hal	fta 3 0 2 0 9 0 0 0 0 0 0 0 0 1 4 1 4 1 5 3-1	reb of 0 0 0 0 0 0 0 0 0 0 0 0 0 0 0 0 0 0	oun de 8 1 0 2 3 0 1 0 0 1 0 1 1 7 .8%	ds tot 9 1 0 2 5 0 1 0 0 0 1 0 2 21	pf 4 3 1 4 3 0 1 1 0 2 1 20 Gan Gan	21 3 6 23 0 0 0 0 0 0 0 0 0 0 0 0 0 0 0 0 0 0	2 0 2 0 3 0 0 0 3 1 0 0 0 11 37.35	4 2 3 1 3 1 0 0 0 1 0 1 16 %	1 0 0 0 0 0 0 0 0 0 0 0 0 0 0 0 0 0 0 0	1 0 2 1 1 0 0 0 0 0 0 0 1 6 AD	36 30 32 27 35 7 14 2 5 3 4
12/ VISI ## 24 42 10 20 30 04 12 14 22 34 44 50 TOT 3-Pt F TI	10/03/200 pn (TORS: Wester Player KELLY, Search KELLY, Search TYNER, Kev OLSON, Chu DAY, Robert HUTCHERSS SUMMERS, HALLIGAN HALL, Larry BARNHARK BRAUTIGAN MEDFORD, TEAM Totals YALFG%	n at Brigha rm Oregon van f rin g gris g DN, Chris Drew , Tony Y C, Jeff M, Dave Ryan 1st Half: 1st Half:	um Yi 15-2 tot fg 8 1 2 7 0 0 0 0 0 0 0 0 0 19 11-2; 4-11 4-58 ung	fg fga 16 3 2 6 17 0 5 0 1 1 0 5 1 5 44.0 36.4% 0.0% Univ	Uni 3-p fg 4 1 0 2 0 0 0 0 0 0 0 0 0 0 0 0 0 0 0 0 0	versit t fga 6 2 1 6 5 0 2 0 0 0 0 0 0 0 0 2 2 0 0 0 0 0 0 2 2 2 1 6 5 0 2 0 0 0 0 0 0 0 0 0 0 0 0 0	ty ft 1 0 1 0 0 0 0 0 0 0 0 0 1 1 Hal Hal	fta 3 0 2 0 9 0 0 0 0 0 0 0 1 4	reh of 1 0 0 0 0 0 0 0 0 0 0 0 0 0 0 0 0 0 0	oun de 8 1 0 2 3 0 1 0 1 17 0.8% 8%	ds tot 9 1 0 2 5 0 1 0 0 1 0 2 21	pf 4 3 1 4 3 0 1 1 0 2 1 20 Gan Gan	21 3 6 23 0 0 0 0 0 0 0 0 0 56 me: 3	2 0 2 0 3 0 0 0 3 1 0 0 0 11 37.35	4 2 3 1 3 1 0 0 0 1 0 1 16 %	1 0 0 0 0 0 0 0 0 0 0 0 0 0 0 0 0 0 0 0	1 0 2 1 1 0 0 0 0 0 0 0 1 6 AD	36 30 32 27 35 7 14 2 5 3 4 5 200 BALL
12/ VISI ## 24 42 10 20 30 04 12 14 22 34 450 TOT 3-Pt F TI HOI ##	10/03.700 pn ITORS: Weste Player KELLY, Sean KIELING, E TYNER, Kev OLSON, Ch DAY, Robert HUTCHERSS SUMMERS, HALLIGAN BARNHARI BARNHARI BARNHARI BARNHARI TEAM Totals TALFG% FG% IrOW % ME TEAM: BI Player	n at Brigha rm Oregoi van f van f rin g g DN, Chris Drew , Tony , , Jeff M, Dave Ryan 1st Half: 1st Half: 1st Half: 1st Half:	um Yi 15-2 tot fg 8 1 2 7 0 0 0 0 0 0 0 0 0 0 19 11-25 4-11 4-5 8 ung tot	-fg fga 16 3 2 6 17 0 5 0 1 1 0 51 5 44.0 36.49 0.0% Univ fga	Uni 3-p fg 4 1 0 2 0 0 0 0 0 0 0 0 0 0 0 0 0 7 % % versit 3-p fg 4 1 0 2 0 0 0 0 0 0 0 0 0 0 0 0 0 0 0 7 %	versit t fga 6 2 1 6 5 0 2 0 0 0 0 0 0 0 2 2 0 0 0 0 0 2 2 2 0 0 0 0 0 2 2 2 2 0 0 0 0 0 2 2 0 0 0 0 0 0 2 2 0 0 0 0 0 0 0 0 0 0 0 0 0	ty ft 1 0 9 0 0 0 0 0 0 0 0 1 1 Hal Hal Hal Hal	fta 3 0 2 0 9 0 0 0 0 0 0 0 0 14 if: 8-2 if: 3-1 if: 7-5 fta	reb of 1 0 0 2 0 0 0 0 0 0 0 0 0 0 0 0 0 0 0 1 4 2 6 30 0 0 0 0 0 0 0 0 0 0 0 0 0 0 0 0 0	oun de 8 1 0 2 3 0 1 0 0 1 1 7 .8% 8% 0 un de	ds tot 9 1 0 2 5 0 1 0 0 0 1 0 2 21 ds tot	pf 4 3 1 4 3 0 1 1 0 2 1 20 Gata Gata	21 3 6 23 0 0 0 0 0 0 0 0 0 0 0 0 0	2 0 2 0 3 0 0 0 3 1 0 0 11 37.39 31.89 31.	4 2 3 1 3 1 0 0 0 1 0 1 16 % %	1 1 0 0 0 0 0 0 0 0 0 0 0 0 0	1 0 2 1 1 0 0 0 0 0 0 0 0 0 0 1 6 AD BOO	36 30 32 27 35 7 14 2 5 3 4 5 200 BALL UNDS
12/ VISI ## 24 42 10 20 30 04 12 14 22 34 44 50 TOT 3-Pt F TI HO! ## 03 55	10/03.700 pn ITORS: Weste Player KELLY, Sean KIELING, E TYNER, Kev OLSON, Ch DAY, Robert HUTCHEBSS SUMMERS, HALLIGAN BARNHARI BARNHARI BARNHARI BARNHARI TOIAIS MEDFORD, TEAM TOIAIS METEAM: BI Player BIGELOW, N ARAULO, R	n at Brigha ern Oregou h f van f rin g gDN, Chris Drew , Tony , Zeff M, Dave Ryan 1st Half: 1st Half:	um Ye 15-2 tot fg 8 1 2 7 0 0 0 0 0 0 0 0 0 0 0 0 0	-fg fga 16 3 2 6 17 0 5 0 1 1 0 5 1 5 1 5 44.0 36.4% 0.0% Univ -fg	Uni 3-p fg 4 1 0 2 0 0 0 0 0 0 0 0 0 0 7 % * restit 3-p	versit t fga 6 2 1 6 5 0 2 0 0 0 0 0 0 0 2 2 0 0 0 0 0 0 2 2 2 0 0 0 0 0 0 2 2 1 6 5 0 2 0 0 0 0 0 0 0 0 0 0 0 0 0	ty ft 1 0 9 0 0 0 0 0 0 0 0 0 0 1 1 Hal Hal ft 3 3	fta 3 0 2 0 0 0 0 0 0 0 0 0 0 0 0 0 0 0 0 0	reb of 0 0 0 0 0 0 0 0 0 0 0 0 0 0 0 0 0 0	oum de 8 1 0 2 3 0 1 0 0 1 0 1 1 7 .8% 8% 0 0 1 0 1 7.3% 8% 0 0 1 0 1 0 1 0 1 0 1 0 1 0 0 0 1 0 0 0 1 0 0 0 1 0 0 0 1 0 0 0 1 0 0 0 1 0 0 0 0 1 0 0 0 0 1 0	ds tot 9 1 0 2 5 0 1 0 0 0 1 0 2 21 ds tot 4	pf 4 3 1 4 3 0 1 1 0 2 1 20 Gan Gan	21 3 6 23 0 0 0 0 0 0 0 0 0 0 0 0 0	2 0 2 0 0 0 3 0 0 0 3 1 0 0 3 1 0 0 3 1 0 0 3 1 0 0 3 1 0 0 3 1 0 0 3 1 0 0 3 1 0 0 3 1 0 0 3 1 0 0 3 1 0 0 3 1 0 0 3 1 0 0 3 1 0 0 3 1 0 0 0 3 1 0 0 0 3 1 0 0 0 3 1 0 0 0 3 1 0 0 0 3 1 0 0 0 0	4 2 3 1 3 1 0 0 0 1 0 1 16 %	1 1 0 0 0 0 0 0 0 0 0 0 0 0 0	1 0 2 1 1 0 0 0 0 0 0 0 0 0 1 6 AD BOI	36 30 32 27 35 7 4 2 5 3 4 5 200 BALL UNDS
12/ VISI ## 24 42 10 20 30 04 12 14 22 34 44 50 TOT 3-Pt F TI HO! ## 03	10/03.700 pn (TORS: Weste Player KELLY, Sean KELLY, Sean KELLY, Sean KELLY, Sean KELLY, Sean HALLGAN H	n at Bright m Oregor van f f van f f rin g g Stris 8 g Stris 9 g S	um Ye 15-2 tot fg 8 1 2 7 0 0 0 0 0 0 0 0 0 0 0 0 0	-fg fga 16 3 2 6 17 0 5 0 1 1 0 5 1 5 1 5 1 5 1 5 1 5 1 5 1	Uni 3-pg 4 10200000 0007 % wersitt 3-pg 20	versit t fga 6 2 1 6 5 0 2 0 0 0 0 0 0 2 2 0 0 0 0 0 0 2 2 1 6 5 0 2 0 0 0 0 0 0 0 0 0 0 0 0 0	ty ft 1 0 9 0 0 0 0 0 0 0 0 0 0 0 0 0 0 11 Hal Hal Hal Hal 3 3 0 3 2	fta 3 0 2 0 9 0 0 0 0 0 0 0 0 0 0 0 0 0	reb of 1 0 0 0 0 0 0 0 0 0 0 0 0 0 0 0 0 0 0	oun de 8 1 0 2 3 0 1 0 0 1 1 7 .3% 8% 0 0 1 0 1 7 .3% 8% 0 0 1 0 2 3 0 1 0 0 1 0 1 7 .3% 8% 0 1 0 2 3 0 1 0 0 1 0 2 3 0 1 0 0 1 0 0 1 0 0 1 0 0 1 0 0 1 0 0 1 0 0 1 0 0 1 0 0 1 0 0 0 1 0 0 0 1 0 0 0 1 0 0 0 1 0 0 0 0 0 1 0 0 0 0 1 0 0 0 0 0 1 0	ds tot 9 1 0 2 5 0 1 0 0 0 1 0 2 5 0 1 0 0 0 1 0 2 2 1 0 0 2 5 0 1 0 2 5 0 1 0 2 5 0 1 0 2 5 0 1 0 2 5 0 1 0 2 5 0 1 0 2 5 0 1 0 2 5 0 1 0 0 2 5 1 0 0 2 5 1 0 0 1 0 2 5 1 0 0 1 0 1 0 2 5 1 0 1 0 0 1 0 1 0 2 5 1 0 0 1 0 0 1 0 0 1 0 1 0 0 1 0 1 0 0 1 0 0 1 0 0 1 0 0 1 0 0 0 1 0 0 1 0 0 1 0 0 0 0 1 0 0 0 0 0 0 1 0	pf 4 3 1 4 3 0 1 1 0 2 1 20 Gan Gan 9 f 2 1	21 3 6 23 0 0 0 0 0 0 0 0 0 0 0 0 0	2 0 2 0 0 0 0 0 0 0 0 0 0 0 0 0 0 1 1 0 0 0 1 1 3 7.3 9 31.8 9 78.6 9 78.6 9 78.6 9 78.6 9 78.6 9 78.6 9 78.6 9 78.6 9 78.6 9 78.6 9 78.6 9 78.6 9 78.6 9 78.6 78.6 78.6 78.6 78.6 78.6 78.6 78.6	4 2 3 1 3 1 0 0 0 1 0 1 16 % % 1 4	1 1 0 0 0 0 0 0 0 0 0 0 0 0 0	1 0 2 1 1 0 0 0 0 0 0 0 0 0 0 0 0 0 1 6 AD BOO	36 30 32 27 35 7 14 2 5 3 4 5 200 BALL UNDS
12/ VISI ## 24 42 10 20 30 04 12 14 22 34 44 50 TOT 3-Ptf F TI HOI ## 03 55 00 01 04 02 05	10/03.700 pn (TORS: Weste Player KELLY, Sean KELLY, Sean KELLY, Sean KELLY, Sean KELLY, Sean HALLGAN H	n at Brighs, rm Oregou a f f van f g ris g SON, Chris Drew , Tony , Jeff Jeff Ist Half: Ist Half: Ist Half: Ist Half: Ist Half: Ist Half: Ist Half: Ist Half: St Half:	um Ye 15-2 tot fg 8 1 2 7 0 0 0 0 0 0 0 0 0 0 0 0 0	oung fgga 16 3 2 6 17 0 5 0 0 1 1 0 5 1 3 6 4 9 0 5 1 0 5 1 3 3 6 4 9 0 5 1 0 5 1 3 2 6 17 0 5 0 5 1 6 5 1 6 5 0 5 1 6 5 1 6 5 0 5 0 5 1 6 5 1 6 5 0 5 0 5 1 6 5 0 5 0 5 1 6 5 1 6 5 0 5 0 5 1 6 5 1 6 5 0 5 0 5 1 6 5 1 6 5 0 5 0 5 1 7 0 5 1 6 5 1 6 5 1 6 5 1 7 0 5 1 7 0 5 1 7 0 5 1 7 0 5 1 7 0 5 1 7 0 5 1 7 0 5 1 7 0 5 1 7 0 5 1 7 0 5 1 1 0 5 1 1 0 5 1 1 0 5 1 1 0 5 1 1 0 5 1 1 0 5 1 1 0 5 1 1 1 0 5 1 1 1 0 5 1 1 1 1	Uni 3-pg 4 1 0 2 0 0 0 0 0 0 7 % versitt 2 0 2 0 3 4 0 8 versitt 2 0 2 0 3 4 0	versiti fga = 6 2 1 6 2 0 0 0 0 0 0 22 2nd 2nd 5 0 2 2 2 1 1 1 1 2 0 0 0 0 0 0 0 2 2 1 1 1 1 1 1 1 1	ty ft 1 0 9 0 0 0 0 0 0 0 0 0 0 0 0 0 0 0 0 0	fta 3 0 2 0 9 0 0 0 0 0 0 0 0 0 0 0 0 0 0 0 0	reb of 1 0 0 0 0 0 0 0 0 0 0 0 0 0 0 0 0 0 0	oun de 8 1 0 2 3 0 1 0 0 1 0 1 0 1 0 1 0 1 17 .8% 8% oun de 4 10 2 1 3 4 0	ds tot 9 1 0 2 5 0 1 0 0 2 5 0 1 0 0 2 2 1 0 0 2 2 1 0 0 2 5 0 1 0 0 2 5 0 1 0 2 5 0 1 0 2 5 0 1 0 2 5 0 1 0 0 2 5 0 1 0 2 5 0 1 0 0 2 5 0 1 0 0 2 5 0 1 0 0 2 5 0 1 0 0 2 5 0 1 0 0 2 5 0 1 0 0 2 5 0 1 0 0 2 5 0 1 0 1 0 0 1 0 0 1 0 0 1 0 0 1 0 0 1 0 0 1 0 0 1 0 0 1 0 0 1 0 0 1 0 0 1 0 0 1 0 0 1 0 0 1 0 0 1 0 0 1 0 0 1 0 0 0 1 0 0 1 0 0 0 1 0 0 0 0 0 1 0	pf 4 3 0 1 1 0 2 1 20 Gata Gata Gata 1 2 2 1 2 2 1 2 2 1 2 2 1 2 2 1 2 2 1 2 2 1 2 2 1 2 2 1 2 2 1 2 2 1 2 2 1 2 2 1 2 2 1 2 2 1 2 2 1 2 2 1 2	21 3 6 23 0 0 0 0 0 0 0 0 0 0 0 0 0	2 0 2 0 3 0 0 0 3 1 0 0 0 3 1 0 0 0 3 1 0 0 0 3 1 0 0 0 3 1 0 0 0 3 1 0 0 0 3 1 0 0 0 0	423131000101 16 %%% to1412001	1 1 0 0 0 0 0 0 0 0 0 0 0 0 0	1 0 2 1 1 0 0 0 0 0 0 0 0 0 0 0 0 0 0 0	36 30 32 27 35 7 14 2 5 5 200 BALL UNDS BALL UNDS BALL 18 21 18 21 12
12/ VISI ## 24 42 10 20 30 41 22 34 44 50 TOT 3-Pt F TI HOI ## 03 55 00 01 04 02 05 10 12	10/03.700 pn (TORS: Weste Player KELLY, Sean KIELING, E TTNER, Key OLSON, Ch DAY, Robert HUTCHEESS SUMMERS, HALLLGAN HALL, Larry BARNTIGAN MEDFORD, TEAM TOtals CALFG% IFG% IFG% IFG% IFG% IFG% IFG% IFG/IFG/IFG/IFG/IFG/IFG/IFG/IFG/IFG/IFG/	n at Bright rm Oregori v f f van f f g g g g g g g g g g g g g g g g g g	$\begin{array}{c} \mathrm{m} \ \mathrm{Ye}_{1} \ 5-2 \\ \mathrm{fg} \\ 8 \\ 1 \\ 1 \\ 2 \\ 7 \\ 0 \\ 0 \\ 0 \\ 0 \\ 0 \\ 0 \\ 0 \\ 0 \\ 0$	oung fgfaa 16 3 2 6 17 0 5 0 0 1 1 0 5 1 3 6 4 4 0.0% Univ fga 9 10 6 9 5 10 0 4 3	Uni 3 fg 4 1 0 2 0 0 0 0 0 0 7 % 6 versite 7 % versite 8 versite 9 2 0 2 0 3 4 0 1 0 versite 9 2 0 2 0 3 4 0 1 0 versite 9 2 0 2 0 3 4 0 1 0 versite 9 2 0 2 0 3 4 0 1 0 versite 9 2 0 2 0 3 4 0 1 0 versite 9 2 0 2 0 3 4 0 1 0 versite 9 2 0 2 0 3 4 0 1 0 versite 9 2 0 2 0 3 4 0 1 0 versite 9 2 0 2 0 0 0 0 0 0 0 versite 9 2 0 2 0 0 0 0 0 0 0 versite 9 2 0 2 0 0 0 0 0 0 0 0 versite 9 2 0 2 0 0 0 0 0 0 0 0 versite 9 2 0 2 0 0 0 0 0 0 0 versite 9 2 0 2 0 0 0 0 0 0 0 0 versite 9 2 0 2 0 0 0 0 0 0 0 0 0 versite 9 2 0 2 0 0 0 0 0 0 0 0 0 versite 9 2 0 2 0 0 0 0 0 0 0 0 0 0 0 versite 9 2 0 2 0 3 4 0 1 0 versite 9 2 0 2 0 3 4 0 1 0 versite 9 2 0 2 0 3 4 0 1 0 versite 9 2 0 2 0 3 4 0 1 0 versite 9 2 0 2 0 3 4 0 1 0 versite 9 2 0 2 0 3 4 0 1 0 versite 9 2 0 2 0 3 4 0 1 0 versite 9 2 0 2 0 3 4 0 1 0 versite 9 2 0 2 0 3 4 0 1 0 versite 9 2 0 2 0 3 4 0 1 0 versite 9 2 0 2 0 3 4 0 1 0 versite 9 2 0 2 0 3 4 0 1 0 versite 9 2 0 2 0 3 4 0 1 0 versite 9 2 0 2 0 3 4 0 1 0 versite 9 2 0 2 0 0 versite 9 2 0 2 0 0 versite 9 2 0 0 0 0 0 versite 9 2 0 0 0 0 0 0 versite 9 2 0 0 0 0 0 0 0 versite 9 2 0 0 0 0 0 0 0 0 0 0 0 0 0 0 0 0 0 0	versiti t fga 6 2 1 6 5 0 2 0 0 0 0 0 0 0 0 2 2 0 0 0 0 0 0 0	ty ft 1 0 9 0 0 0 0 0 0 0 0 0 0 0 0 0 0 0 0 0	fta 3 0 2 0 9 0 0 0 0 0 0 0 0 0 0 0 0 0 0 0 0	reh of 1 0 0 0 0 0 0 0 0 0 0 0 0 0 0 0 0 0 0	ounde 8 1 0 2 3 0 1 0 0 0 1 0 1 17 .3% 8% ounde 4 1 0 2 1 3 4 0 4 0	ds tot 9 1 0 2 5 0 1 0 0 0 1 0 2 21 ds tot 4 14 1 4 1	pf 4 3 1 4 3 0 0 1 1 0 2 1 20 Gaa Gaa f 2 1 2 2 1 2 2 1 2 2 0 1 2 2 0 0 1 2 0 0 1 2 0 0 1 2 0 0 0 1 2 0 0 0 1 2 0 0 0 1 2 0 0 0 1 2 0 0 0 1 2 0 0 0 1 2 0 0 0 1 2 0 0 0 1 2 0 0 0 1 2 0 0 0 1 2 0 0 0 1 0 0 0 1 0 0 0 1 0 0 0 0	21 3 6 23 0 0 0 0 0 0 0 0 0 0 0 0 0	2 0 2 0 3 0 0 3 1 0 0 3 1 0 0 3 1 0 0 3 1 3 7.3 9 3 1.8 9 78.6 9 2 0 3 1 0 0 3 1 0 0 3 1 0 0 0 3 1 0 0 0 3 1 0 0 0 3 1 0 0 0 3 1 0 0 0 3 1 0 0 0 0	423131000101 16 %%% to141200120	1 1 0 0 0 0 0 0 0 0 0 0 0 0 0	1 0 2 1 1 0 0 0 0 0 0 0 0 0 0 0 0 0 0 0	36 30 32 27 35 7 14 2 5 3 4 5 200 BALL UNDS BALL UNDS BALL 18 18 12 21 17
12/ VISI ## 24 42 10 20 30 04 12 14 22 34 450 TOT 3-Pt F TI HOI ## 03 55 00 01 04 02 05 10	10/03.700 pn (TORS: Weste Player KELIX, Sean KELIX, Sean KELIX, Sean KIELING, E TYNER, Key OLSON, Ch DAY, Robert HUTCHERS SUMMERS, SUMMERS, SUMMERS, SUMMERS, SUMMERS, HALL, Lary BARAUTIGAI MEDFORD, TEAM Totals FG% Irow % ME TEAM: BB Player BIGELOW, MARCH ARAUJO, R; WOODBERR HALL, Lary SHOFF, Jake SHOFF, Jake SHOFF, Jake SHOFF, Jake	n at Brights rm Oregori van f rin g g ris g g g g SON, Chris S g g S ON, Chris S S S S N, Chris S S S S N, Chris S S S S S N, Chris S S S S S N, Chris S S S S S S S S S S S S S S S S S S S	$\begin{array}{c} \mathrm{m} \ \mathrm{Ye} \\ \mathrm{fg} \\ \mathrm{s} \\ $	oung fg fga 16 3 2 6 17 0 5 0 5 0 5 10 5 1 3 6 4 9 10 6 9 5 10 6 9 5 10 6 9 5 10 6 9 5 10 6 9 5 10 6 9 5 10 6 9 5 10 6 9 10 6 9 10 6 9 10 10 5 10 5 10 5 10 5 10 5 10 5 10 5	Uni 3-pg 4 1 0 2 0 0 0 0 0 0 7 % versitt 5 2 0 2 0 3 4 0 1	versiti fga = 6 2 1 6 2 0 0 0 22 2 0 0 0 2 2 0 0 0 2 2 0 0 0 2 2 0 0 0 2 2 0 0 0 2 2 2 0 0 0 2 2 2 2 0 0 0 2 2 2 2 2 1 1 2 2 1 1 2 2 1 1 2 2 1 1 1 1 1 2 2 1 1 1 1 1 1 1 1	ty ft 1 0 9 0 0 0 0 0 0 0 0 0 0 0 0 11 Hal Hal Hal 1 2 1 1 2 1	fta 3 0 2 0 9 0 0 0 0 0 0 0 0 0 0 0 0 0 0 0 0	reb of 1 0 0 0 0 0 0 0 0 0 0 0 0 0 0 0 0 0 0	ounde 8 1 0 2 3 0 1 0 0 0 1 0 1 1 17 0.8% 8% ounde 4 1 0 2 1 3 4 0 4 0 0 1	ds tot 9 1 0 2 5 0 1 0 0 2 5 0 1 0 0 2 2 1 0 0 2 2 1 0 0 2 5 0 1 0 0 2 5 0 1 0 2 5 0 1 0 2 5 0 1 0 2 5 0 1 0 0 2 5 0 1 0 2 5 0 1 0 0 2 5 0 1 0 0 2 5 0 1 0 0 2 5 0 1 0 0 2 5 0 1 0 0 2 5 0 1 0 0 2 5 0 1 0 0 2 5 0 1 0 0 2 5 0 1 0 0 2 5 0 1 0 0 2 5 0 1 0 0 1 0 0 1 0 0 2 5 0 1 0 0 0 1 0 0 0 0 1 0	pf 4 3 1 4 3 0 0 1 1 0 2 1 20 Gaaa GGaaa pf 2 1 2 2 1 1 2 2 1 1 2 2 1 1 2 2 1	21 3 6 23 0 0 0 0 0 0 0 0 0 0 0 0 0	2 0 2 0 3 0 0 0 3 1 0 0 0 3 1 0 0 3 1 0 0 3 1 0 0 3 1 0 0 3 1 0 0 3 1 0 0 3 1 0 0 0 3 1 0 0 0 3 1 0 0 0 3 1 0 0 0 0	4 2 3 1 3 1 0 0 0 1 0 1 16 % % to 1 4 1 2 0 0 1 2	1 1 0 0 0 0 0 0 0 0 0 0 0 0 0	1 0 2 1 1 0 0 0 0 0 0 0 0 0 0 0 0 0 0 0	36 30 227 35 7 14 2 5 3 4 5 200 BALL UNDS BALL UNDS BALL 18 225 16 30 21 18 18 221
12/ VISJ ## 24 42 20 30 04 12 14 22 34 44 50 TOT 3-Pt F TI HOI ## 03 55 00 01 04 02 05 10 12 52 TOT 3-Pt 52 TOT	10/03.700 pn (TORS: Weste Player KELLY, Sean KIELING, E: TTNER, Key OLSON, Ch DAY, Robert HUTCHEESS SUMMERS, HALLLGAN HALL, Larry BARAUTIGAN MEDPORD, TEAM Totals	n at Brights rm Oregori van f rin g g ris g g g g SON, Chris S g g S ON, Chris S S S S N, Chris S S S S N, Chris S S S S S N, Chris S S S S S N, Chris S S S S S S S S S S S S S S S S S S S	$\begin{array}{c} \mathrm{m} \ \mathrm{Ye} \\ \mathrm{n} \ 5-2 \\ \mathrm{tot} \\ \mathrm{fg} \\ 8 \\ 1 \\ 1 \\ 2 \\ 7 \\ 0 \\ 0 \\ 0 \\ 0 \\ 0 \\ 0 \\ 0 \\ 0 \\ 0$	oung fg fga 16 3 2 6 17 0 5 0 0 1 1 0 5 0 0 0 1 1 0 5 0 0 0 1 1 0 5 0 0 1 0 5 0 0 1 0 5 0 0 1 0 5 0 0 1 0 5 0 0 0 1 1 0 5 0 0 0 1 0 5 0 0 5 1 0 5 0 0 0 1 1 0 5 0 0 0 1 0 5 0 0 0 1 0 5 0 0 0 1 0 5 0 0 0 0	Uni 3-pp fg4 1020000007 % rersitp 2020340100 12 %	versiti f_{fga} 6 2 1 6 5 0 2 0 0 0 2 2 0 0 0 0 2 2 2 0 0 0 0 2 2 2 0 0 0 0 2 2 2 2 0 0 0 0 0 2 2 2 2 2 2 2 2	ty ft 1 0 0 0 0 0 0 0 0 0 0 0 0 0 0 0 0 0 0 0	$\begin{array}{c} {\rm fta} \\ 3 \\ 0 \\ 2 \\ 0 \\ 9 \\ 0 \\ 0 \\ 0 \\ 0 \\ 0 \\ 0 \\ 0 \\ 0$	reb of 0 0 0 0 0 0 0 0 0 0 0 0 0 0 0 0 0 0	ounde 8 1 0 2 3 0 1 0 0 1 1 17 .8% ounde 4 1 0 2 1 3 4 0 4 0 0 1 29 .3.8% 5%	ds tot 9 1 0 2 5 0 1 0 0 0 1 0 2 21 ds tot 4 14 2 6 3 5 1 4 1 1 2 43	pf 4 3 1 4 3 0 0 1 1 0 2 1 20 Gaaa f 2 1 2 2 1 1 2 2 0 0 1 3 Gaaa f 2 1 2 2 0 0 1 1 0 2 1 2 0 0 1 1 0 2 1 2 0 0 1 1 0 2 1 2 0 0 1 1 0 2 1 2 0 0 1 1 0 2 1 2 0 0 1 1 0 2 1 2 0 0 1 1 1 0 0 1 1 0 0 1 1 0 0 1 1 0 0 1 1 0 0 1 1 1 0 0 1 1 1 0 0 1 1 0 0 1 1 1 1 2 1 1 1 2 1 1 2 1 1 2 1 1 2 1 1 2 1 1 2 1 1 2 1 1 2 1 1 2 1 1 2 1 1 2 1 1 2 1 1 2 1 1 2 1 1 1 2 1 1 1 1 1 2 1 1 2 1 1 1 1 2 1 1 1 1 2 1 1 1 1 1 2 1 1 1 2 1 2 1 1 1 1 1 2 1 1 1 1 1 1 1 1 2 1 1 1 2 1 1 2 1 1 2 1 1 1 1 1 2 1 1 1 1 2 1 1 1 2 1 1 2 1 1 2 1 1 2 1 1 2 1 1 2 1 1 2 1 1 2 1 1 2 1 1 2 1 1 2 1 1 2 1 1 2 1 1 1 1 1 2 1 1 1 2 1 1 2 1 1 2 1 1 2 1	21 3 6 23 0 0 0 0 0 0 0 0 0 0 0 0 0	2 0 2 0 3 0 0 3 1 0 0 3 1 0 0 3 1 0 0 11 3 3 1.8 5 8 8 8 8 8 8 8 8	423131000101 16 %%% to1412001200 11 %%	1 1 0 0 0 0 0 0 0 0 0 0 0 0 0	1 0 2 1 1 0 0 0 0 0 0 0 0 0 0 0 0 0 0 0	36 30 32 27 35 7 14 2 5 3 4 5 200 BALL UNDS 8 BALL UNDS 25 16 30 21 18 12 21 17 12
12/ VISI ## 24 42 20 30 04 12 14 22 34 44 50 TOT 3-Ptf F TI F TI 	10/03.700 pn (TORS: Weste Player KELLY, Sean KELLY, Sean KELLY, Sean KELLY, Sean KELLY, Sean KELLY, Sean HALL, Lary UTCHEPSS SUMMERS, HALL, LAT HALL, LAT HALL, LAT BARAUTIGAI MEDFORD, TEAM Totals ME TEAM: B Player ME TEAM: B SHOFF Jake NOODBERF, Mike SHOFF Jake NOSHEF, Totals CALFG% .FG% IFONSIN, JAC	n at Bright rm Oregot van f fun g ris g ris g Drew , Tony , Jeff Jeff Jst Half: 1st Ha	$\begin{array}{c} \text{m Y} \\ \text{m Y} \\ 15-2 \\ \text{tot} \\ fg \\ 8 \\ 1 \\ 1 \\ 2 \\ 7 \\ 0 \\ 0 \\ 0 \\ 0 \\ 0 \\ 0 \\ 0 \\ 0 \\ 0$	oung fg fga 3 2 6 17 0 5 17 0 5 17 0 5 17 0 5 17 0 5 17 0 5 17 0 5 17 0 5 17 0 5 10 5 10 5 10 6 9 5 10 6 9 5 10 6 9 5 10 3 3 5 9 5 10 3 2 6 17 0 5 0 0 1 1 0 5 10 3 2 6 17 0 5 10 3 2 6 17 0 5 10 5 10 3 2 6 17 0 5 10 5 10 5 10 5 10 5 10 5 10 5 10 5	Uni 3-pp fg 4 1 0 2 0 0 0 0 0 0 7 % rersiti 2 0 2 0 3 4 0 1 0 0 12 %	versiti t fga 6 2 1 6 5 0 2 0 0 0 0 0 0 2 2 2 0 0 0 0 0 0 2 2 2 0 0 0 0 0 0 2 2 2 0 0 0 0 0 2 2 2 0 0 0 0 0 0 2 2 0 0 0 0 0 0 0 2 2 0 0 0 0 0 0 0 0 0 0 0 0 0	ty ft 1 0 1 0 0 0 0 0 0 0 0 0 0 0 0 0 0 0 0 0	$\begin{array}{c} \text{fta} \\ 3 \\ 0 \\ 2 \\ 0 \\ 9 \\ 0 \\ 0 \\ 0 \\ 0 \\ 0 \\ 0 \\ 0 \\ 0$	reb of 1 0 0 0 0 0 0 0 0 0 0 0 0 0 0 0 0 0 0	ounde 8 1 0 2 3 0 1 0 0 1 1 17 .8% ounde 4 1 0 2 1 3 4 0 4 0 0 1 29 .3.8% 5%	ds tot 9 1 0 2 5 0 1 0 0 0 1 0 2 21 ds tot 4 14 2 6 3 5 1 4 1 1 2 43	pf 4 3 1 4 3 0 0 1 1 0 2 1 20 Gaaa f 2 1 2 2 1 1 2 2 0 0 1 3 Gaaa f 2 1 2 2 0 0 1 1 0 2 1 2 0 0 1 1 0 2 1 2 0 0 1 1 0 2 1 2 0 0 1 1 0 2 1 2 0 0 1 1 0 2 1 2 0 0 1 1 0 2 1 2 0 0 1 1 1 0 0 1 1 0 0 1 1 0 0 1 1 0 0 1 1 0 0 1 1 1 0 0 1 1 1 0 0 1 1 0 0 1 1 1 1 2 1 1 1 2 1 1 2 1 1 2 1 1 2 1 1 2 1 1 2 1 1 2 1 1 2 1 1 2 1 1 2 1 1 2 1 1 2 1 1 2 1 1 2 1 1 1 2 1 1 1 1 1 2 1 1 2 1 1 1 1 2 1 1 1 1 2 1 1 1 1 1 2 1 1 1 2 1 2 1 1 1 1 1 2 1 1 1 1 1 1 1 1 2 1 1 1 2 1 1 2 1 1 2 1 1 1 1 1 2 1 1 1 1 2 1 1 1 2 1 1 2 1 1 2 1 1 2 1 1 2 1 1 2 1 1 2 1 1 2 1 1 2 1 1 2 1 1 2 1 1 2 1 1 2 1 1 1 1 1 2 1 1 1 2 1 1 2 1 1 2 1 1 2 1	21 3 6 23 0 0 0 0 0 0 0 0 0 0 0 0 0	2 0 2 0 3 0 0 3 1 0 0 3 1 0 0 3 1 0 0 11 3 3 1.8 5 8 8 8 8 8 8 8 8	423131000101 16 %%% to1412001200 11 %%	1 1 0 0 0 0 0 0 0 0 0 0 0 0 0	1 0 2 1 1 0 0 0 0 0 0 0 0 0 0 0 0 0 0 0	36 30 32 27 35 7 4 2 5 3 4 5 200 BALL UNDS BALL 21 21 17 12 200 BALL
12/ VISI ## 24 10 20 04 12 14 22 34 44 50 TOT 3-Pt F TT HOI ## 03 55 00 01 04 02 52 TOT 3-Pt F TT F TT COT 3-Pt F TT COT 3-Pt COT COT COT COT COT COT COT COT COT COT	10/03/200 pn (TORS: Weste Player KELLY, Sean KELY, Sean KELY, Sean KELY, Sean KELY, Sean KELY, Sean KELY, Sean KELY, Sean KELY, Sean KELY, Sean HALL, Lary BARUTIGAI MEDFORD, TEAM Totals FG% Irow % ME TEAM: BI Player BIGELOW, N ARAUDO, R Player BIGELOW, N ARAUDO, R SHOFF, Jake SHOFF, JAKE SHOFF SH	n at Bright rm Oregot van f f fun g g ris g Drew , Tony , Jeff Jeff Jst Half: 1st Half	um Yi 15-2 tot fg 8 1 2 7 0 0 0 0 0 0 0 0 0 0 0 0 0	oung -fg fga 16 3 2 6 17 0 5 0 0 1 0 5 0 0 1 0 5 0 0 1 0 5 0 0 1 0 5 0 0 1 0 5 0 0 5 0 0 5 0 0 5 0 0 5 0 0 5 0 0 5 0 0 5 0 0 5 0 0 5 0 0 5 0 0 5 0 0 5 0 0 5 0 0 5 0 0 5 0 0 5 0 0 5 0 0 0 1 0 5 0 0 0 0 1 0 5 0 0 0 0 1 0 5 0 0 0 0 0 1 0 5 0 0 0 0 1 0 5 0 0 0 0 1 0 5 0 0 0 0 5 1 0 0 5 1 0 0 0 5 1 0 0 5 1 0 0 5 1 0 0 5 1 0 0 4 3 3 5 9 5 1 0 6 9 5 10 0 4 3 3 5 5 5 5 5 5 5 5 5 5 5 5 5	Uni 3 fg 4 1 0 2 0 0 0 0 0 7 % erersitt 5 0 2 0 0 0 0 0 7 % seresitt 7 1 0 2 0 0 0 0 0 0 0 0 0 0 0 0 0 0 0 0 0	versiti t fga 6 2 1 6 5 0 2 0 0 0 0 0 2 2 0 0 0 0 0 2 2 0 0 0 0 0 0 2 2 2 nd 2 1 6 5 0 2 0 0 0 0 0 0 0 0 0 0 0 0 0	ty ft 1 0 9 0 0 0 0 0 0 0 0 0 0 0 0 0 0 0 0 0	fta 3 0 2 0 0 0 0 0 0 0 0	reb of 1 0 0 2 0 0 0 0 0 0 0 0 0 0 0 0 0 0 0 0	ounde 8 1 0 2 3 0 1 0 0 0 1 17 .8% 8% ounde 4 10 2 1 3 4 0 0 1 29 5% 5.5.6%	$\begin{array}{c} \text{ds} \\ \text{tot} \\ 9 \\ 1 \\ 0 \\ 2 \\ 5 \\ 0 \\ 1 \\ 0 \\ 2 \\ 21 \\ \text{ds} \\ \text{tot} \\ 4 \\ 14 \\ 2 \\ 6 \\ 3 \\ 5 \\ 1 \\ 4 \\ 1 \\ 2 \\ 43 \\ \% \\ \% \end{array}$	pf 4 3 1 4 3 0 0 1 1 0 2 1 20 Gaaa GGaa ff 2 1 2 2 0 1 3 Gaaa GGaa GGaa GGaa	21 3 6 23 0 0 0 0 0 0 0 0 0 0 0 0 0	2 0 2 0 3 0 0 3 1 0 0 3 1 0 0 3 1 0 0 11 37.3° 381.8° 78.6° 1 3 1 3 1 3 1 3 1 3 1 3 1 1 3 1 1 3 1 1 3 1 1 3 1 1 1 3 1 1 1 1 3 1 1 1 1 1 1 1 1	423131000101 16 %%% to1412001200 11 %%	1 1 0 0 0 0 0 0 0 0 0 0 0 0 0	1 0 2 1 1 0 0 0 0 0 0 0 0 0 0 0 0 0 0 0	36 30 32 27 35 7 4 2 5 3 4 5 200 BALL UNDS BALL 21 21 17 12 200 BALL
12/ VISI ## 24 10 20 30 04 12 14 42 23 34 44 50 TOT 3-Pt F TI HO ## 03 55 00 01 02 05 10 4 22 34 4 50 TOT 3-Pt F TI F TI F TI F TI F TI F TI F TI F TI	10/03/200 pn (TORS: Weste Player KELLY, Sean KELY, Sean KELY, Sean KELY, Sean KIELING, E HUTCHERS SUMMERS, HALL, Larry BARNTIGAL MEDFORD, TEAM Totals METEAM: BRAUTIGAL MEDFORD, TEAM Totals ME TEAM: BR Player BIGELOW, N ME TEAM: BR CONSERVICE SHOFF, Jake NASHIF, TEAM Totals 	na Brighan rm Oregori van f frin g fris d fris d fr	m Yi 15-2 tot fg 8 1 1 2 7 0 0 0 0 0 0 0 0 0 0 0 0 0	oung -fg fga 16 3 2 6 17 0 5 0 0 1 1 0 5 0 0 1 1 0 5 0 0 1 1 0 5 0 0 1 1 0 5 0 0 1 1 0 5 0 0 1 1 0 5 0 0 1 1 0 5 0 0 1 1 0 5 0 0 1 1 0 5 0 0 1 1 0 5 0 0 1 1 0 5 0 0 1 1 0 5 0 0 1 1 0 5 0 0 1 1 0 5 0 0 0 1 1 0 5 0 0 0 1 1 0 5 0 0 0 1 1 0 5 0 0 0 1 1 0 5 0 0 0 1 1 0 5 0 0 0 1 1 0 5 1 0 0 5 1 0 0 5 1 0 0 5 1 0 0 5 1 0 0 5 1 0 0 5 1 0 0 5 1 0 0 5 1 0 0 5 1 0 0 4 2 0 0 4 2 0 0 4 2 0 0 4 2 5 10 0 4 3 3 5 5 5 5 5 5 5 5 5 5 5 5 5	Uni pp fg 4 102000000 7 % sersiti 2020340100 12 % n.e. B Tot: 56	versiti t fga 6 2 1 6 5 0 2 0 0 0 0 0 2 2 0 0 0 0 0 2 2 0 0 0 0 0 0 2 2 2 nd 2 1 6 5 0 2 0 0 0 0 0 0 0 0 0 0 0 0 0	ty ft 1 0 9 0 0 0 0 0 0 0 0 0 0 0 0 0 0 0 0 0	fta 3 0 2 0 0 0 0 0 0 0 0	reb of 1 0 0 2 0 0 0 0 0 0 0 0 0 0 0 0 0 0 0 0	ounde 8 1 0 2 3 0 1 0 0 0 1 17 .8% 8% ounde 4 10 2 1 3 4 0 0 1 29 5% 5.5.6%	$\begin{array}{c} \text{ds} \\ \text{tot} \\ 9 \\ 1 \\ 0 \\ 2 \\ 5 \\ 0 \\ 1 \\ 0 \\ 2 \\ 21 \\ \text{ds} \\ \text{tot} \\ 4 \\ 14 \\ 2 \\ 6 \\ 3 \\ 5 \\ 1 \\ 4 \\ 1 \\ 2 \\ 43 \\ \% \\ \% \end{array}$	pf 4 3 1 4 3 0 0 1 1 0 2 1 20 Gaaa GGaa ff 2 1 2 2 0 1 3 Gaaa GGaa GGaa GGaa	21 3 6 23 0 0 0 0 0 0 0 0 0 0 0 0 0	2 0 2 0 3 0 0 3 1 0 0 3 1 0 0 3 1 0 0 11 37.3° 381.8° 78.6° 1 3 1 3 1 3 1 3 1 3 1 3 1 1 3 1 1 3 1 1 3 1 1 3 1 1 1 3 1 1 1 1 3 1 1 1 1 1 1 1 1	423131000101 16 %%% to1412001200 11 %%	1 1 0 0 0 0 0 0 0 0 0 0 0 0 0	1 0 2 1 1 0 0 0 0 0 0 0 0 0 0 0 0 0 0 0	36 30 32 27 35 7 4 2 5 3 4 5 200 BALL UNDS BALL 21 21 17 12 200 BALL
12/ VISI ## 24 20 30 04 12 22 34 44 22 34 44 50 TOT 3-Pt F TT HOO 11 25 55 00 01 04 02 55 00 10 12 52 TOT 3-Pt F TT HOO 12 52 TOT 3-Pt F TT TTT 3-Pt F TT TTT 3-Pt F TT TTTT 3-Pt F TT TTTT 3-Pt F TT TTTT 3-Pt F TT TTTT 3-Pt F TTTTTTTTTTTTTTTTTTTTTTTTTTTTTTTTTTT	10/03.700 pn (TORS: Weste Player KELLY, Sean KELLY, Sean KELLY, Sean KELLY, Sean KELLY, Sean KELLY, Sean HALL, Lary UTCHEPSS SUMMERS, HALL, LAT HALL, LA	n at Bright rm Oregot a f f van f f va	m Yi 15-22 tot fg 8 1 1 2 7 0 0 0 0 0 0 0 0 0 0 0 0 0 0 0 0 0 0	oung -fg fg a 16 3 2 6 17 0 5 10 5 10 5 10 0 0 1 1 0 5 1 1 0 5 1 1 0 5 1 1 0 5 1 1 0 5 1 3 2 6 1 7 0 5 0 0 1 1 0 5 1 3 2 6 1 7 0 0 1 1 0 5 1 3 3 2 1 7 0 0 5 1 3 2 6 1 7 0 0 1 1 0 5 1 1 0 0 1 1 0 0 5 1 3 5 1 0 0 0 1 1 0 0 5 1 3 5 1 0 0 0 5 1 3 5 1 3 5 1 5 5	Uni pp 1 3 fg 4 1 0 2 0 0 0 0 0 0 7 % ersitpi fg 2 0 2 0 3 4 0 1 0 0 12 % 5 9 2 0 1 0 0 1 2 % 5 9 2 0 1 0 0 0 0 1 2 % 5 9 2 0 0 0 0 0 0 0 0 0 0 0 0 0 0 0 0 0 0	versiti fga 6 2 1 6 5 0 2 0 0 0 0 0 0 0 2 2 0 0 0 0 0 0 0 0 0 0 0 0 0	ty ft 1 0 1 0 9 9 0 0 0 0 0 0 0 0 0 0 1 11 Halal Halal Hal Halal Hal Halan Halan Hala Halan Halan Hala	fta 3 0 9 0 0 0 0 0 0 0 0 0 0 0 0 0	reb of 1 0 0 0 0 2 0 0 0 0 0 0 0 0 0 0 0 0 0 0 0	ounde 8 1 0 2 3 0 1 1 0 0 1 0 1 0 1 0 1 0 1 0 1 0 1 0 1 0 0 1 0 1 0 0 1 0 0 0 1 0 0 0 0 0 0 0 0 0 0 0 0 0	ds tot 9 1 0 2 5 0 1 0 0 2 5 0 1 0 0 2 5 0 1 0 0 2 5 0 1 0 0 2 5 0 1 0 0 2 5 0 1 0 0 2 5 0 1 0 0 2 5 0 1 0 0 1 0 0 2 2 1 0 0 1 0 0 0 1 0 0 0 1 0 0 0 1 0 0 2 2 1 0 0 0 1 0 0 0 1 0 0 0 1 0 0 0 0 1 0 0 0 0 0 1 0 0 0 0 0 0 0 0 0 0 0 0 0	pf 4 3 1 4 3 0 0 1 1 0 2 1 20 Gaa 1 2 2 1 1 2 2 1 1 2 2 1 1 2 2 0 0 1 3 Gaa Gaa Non	21 3 6 23 0 0 0 0 0 0 0 0 0 0 0 0 0	2 0 2 0 3 0 0 3 1 0 0 3 1 0 0 3 1 0 0 11 37.3° 381.8° 78.6° 1 3 1 3 1 3 1 3 1 3 1 3 1 1 3 1 1 3 1 1 3 1 1 3 1 1 1 3 1 1 1 1 3 1 1 1 1 1 1 1 1	423131000101 16 %%% to1412001200 11 %%	1 1 0 0 0 0 0 0 0 0 0 0 0 0 0	1 0 2 1 1 0 0 0 0 0 0 0 0 0 0 0 0 0 0 0	36 30 32 27 35 7 4 2 5 3 4 5 200 BALL UNDS BALL 21 21 17 12 200 BALL

Points in the paint-BY24,CAL26. Points off turnovers-BY14,CAL13. 2nd chance points-BY10,CAL13. Fast break points-BY4,CAL6. Bench points-BY20,CAL8. Score tied-2 times. Lead changes-9 times.

BYU @ Santa Clara (Cable Car Classic) - Game #11

rehounde

25 52 9 21 9 11 7 30 37 25 68 15 16 2 4 200

rehounde

35

pf 2

Game: 40.0%

Game: 35.7% Game: 70.0%

1st Half: 10-29 34.5% 2nd Half: 15-23 65.2% Game: 48.1% DEADBALL

2nd Half: 5-9 55.6% 2nd Half: 7-9 77.8%

pf 3 а 2

Game: 42.9% Game: 81.8%

0 0

REBOUNDS

DEADBALL

REBOUNDS

0

2 14

Dec. 30 8:00 p.m. at Santa Clara, Calif VISITORS: Brigham Young 9-2

Player HAIL, Mike f BIGELOW, Mark f ARAUJO, Rafael c WOODBERRY, Keving LEMES, Luiz g ROSE, Mike SHOFF, Jake NASHIF. Terry

NASHIF, Terry

MEADS, Garner

HOME TEAM: Santa Clara 8-6

JENSEN, Jared

TEAM

Totals

TOTALFG%

3-Pt. FG% F Throw %

Player

Totals

TOTALFG%

41 NIESEN Travis

Playe

01

tot-fø

fg fga 4 8

tot-fg

3-pt

1st Half: 4-12 33.3%

1st Half: 2-2 100%

f

g

fg 3

BYU vs. Southern California – Game #7 12/13/03 7:05 PM at Brigham Young University VISITORS: Southern California 3-3 nia 3-3 tot-fg 3-pi fg fga fg 0 1 0 0 4 0 5 6 0 4 5 2 4 11 0 6 8 1 - 11 0 rehounds rebounds of de tot 0 1 1 0 3 3 4 4 8 0 2 2 2 4 6 0 2 2 ## Player CURTIS, Nick STEWART, Lodrick MCMILLAN, Jeff ONEIL, Rory CRAVEN, Errick STEWART, Rodrick CRAVEN, Derrick FARMER, Desmon DAY, Quinton TFAM Player blk s Playe fga 0 3 0 2 3 3 3 4 2 ft 0 1 0 0 1 1 fta 1 3 0 2 2 3 0 3 0 3 0 tp 0 to 1 0 5 2 0 3 a 0 3 0 6 2 02 03 0 0 1 0 0 0 2 4 1 0 1 03 05 21 22 23 4 6 5 11 8 11 1 10 10 9 14 18 39 22 33 25 19 52 53 01 04 00 0 0 0 0 1 0 6 8 3 24 1 02 05 10 41 0300 33 44 0 0 1 1 2 0 1 0 26 11 TEAM $\begin{smallmatrix}&&2&3&5&&&1\\26&57&5&20&4&14&9&22&31&23&61&14&19&1&13&200\end{smallmatrix}$ Totals.. 2nd Half: 13-34 38.2% 2nd Half: 3-12 25.0% 2nd Half: 1-5 20.0% TOTALFG% 1st Half: 13-23 56.5% Game: 45.6% DEADBALL REBOUNDS 3-Pt. FG% 1st Half: 2-8 25.0% 1st Half: 3-9 33.3% Game: 25.0% F Throw % Game: 28.6% 2 HOME TEAM: Brigham Young University 6-1 tot-fg 3-pt tot-fg 3-pt fg fga fg 6 10 3 1 3 0 fga ft 4 2 0 1 5 6 4 4 4 0 4 2 3 0 0 3 0 1 0 0 tp 17 3 blk s Player tot 4 3 11 3 8 1 0 pf 3 3 to 1 0 mir a 3 1 03 52 BIGELOW Mark f f 1 0 30 16 34 32 37 21 9 Player ## 30 32 42 15 20 02 IENSEN Jared JENSEN, Jared ARAUJO, Rafael HALL, Mike LEMES, Luiz WOODBERRY, Kevin ROSE, Mike SHOFF, Jake NASHIF, Terry MEADS, Garner TEAM 1 3 10 15 2 6 1 7 55 01 04 00 02 1 3 3 1 28 9 2 11 11 0 0 0 2 0 1 3 8 4 0 g 2 1 0 12 05 10 41 3 1 0 0 1 0 04 23 31 44 1 0 1 2 0 0 0000 1 0 TEAM 1 2 3 27 51 12 24 19 30 10 28 38 17 85 21 19 6 5 200 Totals Game: 52.9% Game: 50.0% Game: 63.3% 1st Half: 13-25 52.0% 2nd Half: 14-26 53.8% DEADBALL REBOUNDS TOTALFG% 3-Pt. FG% F Throw % 1st Half: 8-14 57.1% 2nd Half: 4-10 40.0% 1st Half: 11-19 57.9% 2nd Half: 8-11 72.7% Officials: Bill Gracey, Greg Burks, Shawn Lehigh Technical fouls: Southern California-TEAM. Brigham Young University-None. Attendance: 15688 1st 2nd Total Score by Periods Southern California 31 30 61 45 40 85 Brigham Young University Points in the paint-SOCAL32,BY28. Points off turnovers-SOCAL15,BY27. 2nd chance points-SOCAL 11,BY9. Fast break points-SOCAL14,BY7. Bench points-SOCAL61,BY26. Score tied-5 times. Lead changes-5 times. BYU vs. Weber State – Game #8 12/20/03 7:07 at Brigham Young University VISITORS: Weber State University 5-4 tot-fg 3-pt fg fga fg 4 6 0 1 7 0 6 12 1 rebounds fga 2 0 2 fta of de 1 3 0 6 2 3 2 0 1 tot 3 5 1 tp 9 7 15 ft blk s Player SPARROW, Nic pf 4 a 1 to 3 mir 02 50 1 5 2 0 0 0 18 29 25 03 52 55 DANLEY, Patrick f 3 3 1 0 $\frac{1}{3}$ 0 0 ALLRED, Lance -HAMILTON, John g 41 ALLRED, Lance 22 55 3 9 3 3 3 0 0 6 0 0 3 2 2 0 0 0 0 0 0 0 0 0 0 2 2 18 2 5 6 1 0 0 3 0 0 0 0 0 0 0 0000 29 19 10 6 23 01 04 00 02 05 DAVIS, Ryan JACKSON, Anthony 0 00 03 04 EMADI Matt 0 1 0 0 2 0 0 0 2 2 3 2 2 3 1 JENKINS, Jamaal COX, Brett GOODELL, Troy NIPARAVICIUS, Matas 0 2 0 3 4 0 2 2 0 10 11 12 11 10 13 41 0 5 0 23 TEAM 23 50 5 16 14 18 7 18 25 21 65 14 15 0 3 200 Totals .. 2nd Half: 15-25 60.0% TOTALFG% 1st Half: 8-25 32.0% Game: 46.0% DEADBALL Game: 31.3% Game: 77.8% 3-Pt. FG% F Throw % 1st Half: 2-10 20.0% 1st Half: 6-9 66.7% 2nd Half: 3-6 50.0% 2nd Half: 8-9 88.9% REBOUNDS 2 HOME TEAM: Brigham Young University 7-1 tot-fg fg fga 3 10 3-pi fg 1 rebounds Player de tot 1 1 3 4 4 7 2 5 ft 2 fta 2 2 5 0 0 3 0 0 2 6 to blk s 1 0 1 min 23 24 29 25 21 8 13 13 31 34 fga 5 0 1 3 of 0 1 3 3 0 0 0 0 0 pf 1 tp 9 3 23 22 7 13 a 6 0 4 9 3 BIGELOW. Mark 0 0 1 03 1 52 55 01 0 2 2 42 11 23 JENSEN, Jared ARAUJO, Rafael $\begin{array}{ccc} 1 & 3 \\ 11 & 14 \end{array}$ 0 1 4 3 1 HALL, Mike 12 LEMES Luiz 4 2 05 10 1 4 2 0 0 0 1 0 0 1 5 4 2 2 0 4 2 2 0 1 2 1 5 02 00 WOODBERRY Kevin 3 WOODBERRY, F ROSE, Mike SHOFF, Jake NASHIF, Terry DRESSER, Mike MEADS, Garner TEAM 5 6 0 2 0 0 0 2 0 0 1 2 1 0 0 02 022 03 04 15 21 32 33 0 0 0 0 15 0 0 0 0 0 0 0 0 1 1 0 19 TEAM Totals.... 32 55 6 17 16 22 9 22 31 22 86 26 11 3 12 200 1st Half: 17-29 58.6% 1st Half: 2-7 28.6% 1st Half: 2-3 66.7% 2nd Half: 15-26 57.7% 2nd Half: 4-10 40.0% 2nd Half: 14-19 73.7% Game: 58.2% Game: 35.3% DEADBALL REBOUNDS TOTALFG% 3-Pt. FG% F Throw % Game: 72.7% 2 Officials: Bob Staffen, Bobby McRoy, Roosevelt Brown Technical fouls: Weber State University-None. Brigham Young University-None. Attendance: 12778 Score by Periods 1st 2nd Total 24 41 65 38 48 86 Score by Periods Brigham Young Idaho State Weber State University Brigham Young University

Points in the paint-WEBER 22.BY44, Points off turnovers-WEBER 6.BY22. 2nd chance points-WEBER 8,BY3. Fast break points-WEBER 0,BY12. Bench points-WEBER 14,BY22. Score tied-1 time. Lead changes-1 time.


BYU @ Utah State - Game #9 12-23-03 8:05 pm at Logan, Utah (Dee Glen Smith Spectrum) VISITORS: Brigham Young 7-2 tot-fø rebounds fta Ыk to 1 2 4 2 1 pf 0 3 3 3 2 a 4 tp 14 10 16 15 8 5 BIGELOW Mark 5 1 2 4 1 1 1 34 12 38 36 35 23 BIGELOW, Mark f JENSEN, Jared f ARAUJO, Rafael c HALL, Mike g LEMES, Luiz g WOODBERRY, Kevin ROSE, Mike SHOFE Jeke 4 2 5 1 0 2 0 0 2 0 1 0 0 0 0 0 1 2 SHOFF, Jake NASHIF, Terry 2 1 1 0 MEADS, Garner 0 TEAM 31 50 5 15 7 16 4 17 21 18 74 16 12 5 9 200 Totals 1st Half: 10-23 43.5% 2nd Half: 21-27 77.8% TOTALFG% Game: 62.0% DEADBALL 3-Pt. FG% F Throw % 1st Half: 1-9 11.1% 1st Half: 4-9 44.4% 2nd Half: 4-6 66.7% 2nd Half: 3-7 42.9% Game: 33.3% Game: 43.8% REBOUNDS 3.1 HOME TEAM: Utah State 6-1 tot-fg 3-pt rebounde blk s 0 0 0 1 1 0 0 0 0 2 0 0 0 5 0 0 0 0 0 0 0 0 0 0 Williams Jason f 19 Williams, Jason Nelson, Spencer Ahmad, Mike Butler, Cardell Brown, Mark Harvey, Quenton Harris, Nate Huber, Chris McVey, Ian Evans, Chad TEAM Totals. f 5 c 2 g 8 g 2 1 25 23 33 36 7 31 21 2 3 Totals 8 200 TOTALFG% 1st Half: 18-30 60.0% 2nd Half: 8-20 40.0% Game: 52.0% DEADBALL 3-Pt. FG% F Throw % 1st Half: 6-10 60.0% 2nd Half: 2-4 50.0% 1st Half: 9-10 90.0% 2nd Half: 7-10 70.0% Game: 57.1% Game: 80.0% REBOUNDS 1 Officials: Dick Cartmell (R), Randy McCall (U), Bob Staffen (U) Technical fouls: Brigham Young-None. Utah State-None. Attendance: 10270 Score by Periods 1st2nd Total Brigham Young Utah State 25 49 74 51 25 76 Points in the paint-BY30,UTAHST 24. Points off turnovers-BY22,UTAHST 15. 2nd chance points-BY6,UTAHST 7. Fast break points-BY0,UTAHST 0. Bench points-BY 11,UTAHST 20. Score tied-1 time. Lead changes-0 times. BYU vs. Idaho State (Cable Car Classic) – Game #10 Dec. 29 8:00 p.m. at Santa Clara, Calif VISITORS: Brigham Young 8-2 pt rebounds f fga ft fta of de toi 5 2 4 1 2 3 0 3 5 1 0 1 1 2 3 4 7 ¹¹ 1 3 ° fg fga 3 10 2 3 10 13 de tot pf 2 3 3 0 1 3 7 11 3 blk s 0 2 0 1 2 2 fg 2 tp 10 7 23 Player BIGELOW, Mark a 3 to 2 min 27 17 28 0 JENSEN, Jared ARAUJO, Rafael 2 1 0 1 2 15 20 5 HALL, Mike 9 8 7 3 5 3 6 0 6 6 2 03 1 6 3 0 3 0 0 3 1 0 1 6 4 3 2 2 0000 35 31 21 6 LEMES, Luiz 0 0 0 WOODBERRY, Kevin 0 ROSE, Mike SHOFF, Jake 3 0 02 $\begin{array}{ccc}
 1 & 3 \\
 0 & 0 \\
 1 & 3 \\
 1 & 1 \\
 1 & 1 \\
 1 & 1
 \end{array}$ ŏ 12 0 1 0 0 NASHIF, Jake NASHIF, Terry AINGE, Austin MEADS, Garner TEAM Totals 0 0 0 0 0 0 0 0 0 1 1 0 0 0 0 33 58 9 23 15 21 14 23 37 19 90 24 22 2 10 200 Game: 56.9% Game: 39.1% Game: 71.4% TOTALFG% 1st Half: 13-28 46.4% 2nd Half: 20-30 66.7% DEADBALL 3-Pt. FG% F Throw % 1st Half: 5-16 31.3% 1st Half: 8-13 61.5% 2nd Half: 4-7 57.1% 2nd Half: 7-8 87.5% REBOUNDS 1 HOME TEAM: Idaho State 3-8 $\begin{array}{ccccccc} rebounds\\ fta & of & de & to\\ 1 & 1 & 2 & 3\\ 0 & 0 & 1 & 1\\ 0 & 0 & 0 & 0\\ 5 & 0 & 1 & 1\\ 8 & 0 & 5 & 5\\ 2 & 0 & 1 & 1\\ 0 & 0 & 0 & 0\\ 0 & 0 & 1 & 1\\ 0 & 1 & 2 & 3\\ 0 & 0 & 0 & 0\\ 0 & 1 & 3 & 4\\ 1 & 3 & 4\\ \end{array}$ tot-fg 3-p fg fga fg 5 7 0 2 4 1 3-pt de tot 2 3 1 1 to 2 2 $\begin{array}{ccccccccc} fga & ft \\ 0 & 0 \\ 1 & 0 \\ 0 & 0 \\ 6 & 3 \\ 1 & 5 \\ 2 & 1 \\ 0 & 0 \\ 0 & 0 \\ 0 & 0 \\ 0 & 0 \\ 1 & 0 \end{array}$ pf 3 1 tp 10 5 blk s min a 1 HENRY, Scott f D'AMORE, Doug f 36 13 1 2 1 D AMORE, Doug SMITH, Jesse GARDNER, Jeff POOLE, Marquis LEWIS, Arzelle THOMAS, Maurice 6 10 23 19 32 4 22 11 3 0 0000 0 2 3 0 1 2 8 3 0 10 31 0 0 0 0 0 1 4 0 16 1 0 0 1 0 0 0 0 3 0 2 THOMAS, Maurie JORDAN, Che' REDE, Nate KEY, Sale' BRADLEY, Aaron TEAM 1 6 1 2 21 0 4 0 23 Totals... 25 48 7 11 9 16 4 16 20 17 66 17 22 2
 Ist Half:
 12:44
 50.0%
 2nd Half:
 13:42
 54.2%
 Game:
 52.1%
 DEADBALL

 Ist Half:
 2:4 50.0%
 2nd Half:
 5:771.4%
 Game:
 68.6%
 REBOUNDS

 Ist Half:
 1:3 33.3%
 2nd Half:
 5:771.4%
 Game:
 56.3%
 3
 TOTALFG% REBOUNDS 3 3-Pt. FG% F Throw % Officials: Bob Sitov, Melvin Landry, Scott Harris Technical fouls: Brigham Young-ARAUJO, Rafael. Idaho State-None. Attendance: 1903 1st2nd Total

39 51 90 27 39 66 First Round, Cable Car Classic

Points in the paint-BY44,IDAHOST 32. Points off turnovers-BY39,IDAHOST 29. 2nd chance points-BY10,IDAHOST 4. Fast break points-BY8,IDAHOST 10. Bench points-BY15,IDAHOST 14. Score tied-1 time. Lead changes-0 times.



3-Pt. FG% F Throw % 1st Half: 2-6 33.3% 2nd Half: 3-8 37.5% 1st Half: 8-11 72.7% 2nd Half: 13-19 68.4% Officials: Ken Ditty, Sam Haddad, Brian Rood Technical fouls: Brigham Young-TEAM. Santa Clara-None Attendance: 2418 Score by Periods 1st2nd Total

1st Half: 13-30 43.3% 2nd Half: 7-20 35.0%

Score by Period: Brigham Young Santa Clara ID-246347 26 42 68 36 30 66

Cable Car Classic, Championship Game

Points in the paint-BY24,SCU 20. Points off turnovers-BY10,SCU 21. 2nd chance points-BY9,SCU 10. Fast break points-BY4,SCU 4. Bench points-BY10,SCU 16. Score tied-8 times. Lead changes-13 times

BYU vs. Saint Mary's – Game #12 01/02/04 7:06 p.m. at Provo, UT

VIS	ITORS: Saint	Mary's Co	llege	8-6														
	$\begin{tabular}{ c c c c c c c c c c c c c c c c c c c$																	
##	Player		fg	fga	fg	fga	ft	fta	of	de	tot	pf	tp	а	to	blk	s	min
14	KIČKERT, D	aniel f	3	7	Ő	ĭ	2	2	2	3	5	5	8	0	4	0	0	21
50	ADJIWANO	U, Frederic f	2	4	0	1	4	4	2	1	3	1	8	0	3	0	0	27
02	ROWLAND	EJ. g	2	12	0	0	2	2	2	3	5	5	6	2	5	0	2	34
21	HERR, Tyler	r g	2	6	2	4	0	0	0	2	2	0	6	1	1	0	0	26
32	SANDERS, J	lonathan g	3	7	1	3	2	2	3	5	8	2	9	0	3	0	1	28
00	POOLE, Cha	ise	0	1	0	0	0	0	0	1	1	1	0	1	1	2	0	12
03	BOREMAN,	Jordan	0	0	0	0	0	0	0	0	0	0	0	0	0	0	0	2
15	RHALIMI, H	Reda	0	1	0	0	0	0	0	1	1	1	0	0	1	0	0	3
23	COLLINS, E	rett	1	4	0	1			1	0	1	1	4	0	0	0	0	6
			2		0		2	2	2	2	4	4		0	1	0	0	
55	MARIGNEY	, Paul	4	8	0	3	0	0	1	0	1	3	8	0	1	0	0	27
									2	3	5				1			
	Totals		19	53	3	13	14	16	15	21	36	23	55	4	21	2	3	200
TO	TALEC%	1st Half	13.98	16 4	96	2nd	Hal	f- 6.5	25.94	1.0%		Ga	mor	25.8	γ.	DF	ΔΠ	RALL
											%							0.120
• • •		150 1 1011.	• • •	0070		2110						Gu				•		
HO	ME TEAM: B	righam Yo	ung	Univ	ersit	y 10-	2											
##	Player		fg	fga	fg	fga	ft	fta	of	de	tot	pf	tp	а	to	blk	s	min
	BIGELOW,																	
		e g	2															
41		rner	0	1	0	0	2	3				3	2	0	0	0	0	13
			~	50				~ •					~~					000
	Totals		24	53	6	15	16	24	11	21	32	20	70	12	13	9	9	200
TO	TALFG%	1st Half:	12-23	7 44.4	%	2nd	Hal	f: 12	-26 4	16.29	%	Ga	me: 4	15.3	%	DE	AD	BALL
3-P1	t. FG%	1st Half:	4-10	40.09	6	2nd	Hal	f: 2-5	5 40.	0%		Ga	me: 4	10.0	%	RE	80	UNDS
FT	hrow %	1st Half:	7-10	70.09	6	2nd	Hal	f: 9-1	4 64	1.3%		Ga	me: (6.7	%	4		
000	iciale: Scott T	ornlov T	om ('Noi		ch Ll	orta											
									Rrig	ham	Voi	ınσ						
			3 00	nege	00	LLII	5 , D	icu.	5115	mann	1 100							
				1st	2pr	1 Tot=	ı											
	nt Mary's Col	ege				55												
	gham Young I			35														
2.16																		

Points in the paint-SMC 28,BY26. Points off turnovers-SMC 12,BY24. 2nd chance points-SMC 12,BY10. Fast break points-SMC 2,BY4. Bench points-SMC 18,BY10. Score tied-5 times. Lead changes-7 times.



BYU @ Air Force - Game #17 (MWC #4)

BYU @ North 01/07/04 8:00pm at RBC C	enter - Raleig	a State – Game	#13
3-Pt. FG% 1st Half:	$\begin{array}{cccccccccccccccccccccccccccccccccccc$	$ \begin{array}{cccccccccccccccccccccccccccccccccccc$	$ \begin{array}{c ccccccccccccccccccccccccccccccccccc$
HOME TEAM: NC State W ## Player 03 Evitmov, Ilian * 24 Assur, Engin * 24 Hordge, Julius * 24 Hordge, Julius * 25 Melvin, Marcus * 26 ODonnell, Mike 10 McCoy, Charreron 10 McCoy, Charreron 10 Warkins, Levi 22 Roach, Will 22 Collins, Jordan 34 Simons, Adam TEAM Totals	$\begin{array}{cccccccccccccccccccccccccccccccccccc$	$ \begin{array}{cccccccccccccccccccccccccccccccccccc$	$ \begin{array}{cccccccccccccccccccccccccccccccccccc$
	Rose, Ray Nat ars-None. NC 1st2nd To 34 28 62 48 41 89 CSTATE 42. 1 CSTATE 42. Fa TE 19. Score	State Wolfpack-None. ial Points off turnovers-BY7,N st break points-BY4,NCST ied-1 time. Lead changes-1	ATE 4.
01-12-04 706 pm PST at CC VISTORS: BRIGHAM YOU # Player 03 BIGELOW, Mark f 141 MEADS, Garner f 155 ARAUIO, Rafael c 01 HALL, Mike g 04 LEMES, Luiz g 00 WOODBERRY, Kevin 10 NASHIF, Terry 12 JENSEN, Jared TEAM Totals	x Arena at A: ING 10-4; 0-1 tot-fg 3-1 fg fga fg 5 12 2 4 6 0 5 11 2 1 4 0 0 3 0 1 3 0 1 3 0 0 0 0 1 5 0 21 52 4 2-27 44.4% F7 42.9%	$\begin{array}{cccccccccccccccccccccccccccccccccccc$	$ \begin{array}{cccccccccccccccccccccccccccccccccccc$
F Throw % 1st Half () HOME TEAM: SAN DIEG ## Player 03 WAITON, Chris f 43 SANDERS, Aerick f 42 SLAUGHTER, Marado 13 HEATH, Brandon g 02 STOKES, Wesley g 00 JOHNSON, Tommy 15 SHARPER, John 20 JOHNSON, Tommy 15 SHARPER, John 20 JOHNSON, Tommy 15 SHARPER, Chris TEAM Totals	D STATE 10-6 tot-fg 3-p fg fga fg 5 13 2 7 13 0 1 3 0 4 16 3	t rebounds	$ \begin{array}{cccccccccccccccccccccccccccccccccccc$
	2-31 38.7% 1-7 28.6% 1-7 71.4% Idie Jackson, YOUNG-No 1st2nd Tol 33 28 61 31 34 65 D 26. Points of D 16. Fast bree	2nd Half: 13-35 37.1% 2nd Half: 4-13 30.8% 2nd Half: 4-7 57.1% Kelly Self ne. SAN DIEGO STATE-Ne al ff turnovers-BY8.SD 27. ak points-BY0.SD 2.	Game: 37.9% DEADBALL Game: 30.0% REBOUNDS Game: 64.3% 3,1

BYU vs. Colorado State – Game #15 (MWC #2) rehounde tp a 16 0 12 2 5 1 2 1 3 1 0 1 pf 2 blk to 0 4 2 2 3 0 0 2 0 0 0 0 0 0 0 0 0 0 26 29 33 27 14 2 10 16 24 3 2 3 4 0 2 0 5 0 5 1 3 0 0 0 0 8 3 2 1 2 0 0 1 0 34 54 2 0 $\begin{array}{cccc} 0 & 0 & 0 \\ 0 & 0 & 0 \end{array}$ 5 0 0 0 15 4 0 0 0 NELSON, Matt 0 TEAM $\begin{smallmatrix}&&2&&2&&4\\20&59&3&&22&&10&18&7&25&32&24&53&7&14&2&7&200\end{smallmatrix}$ Totals 1st Half: 9-29 31.0% 2nd Half: 11-30 36.7% 2nd Half: 2-11 18.2% Game: 33.9% DEADBALL Game: 13.6% REBOUNDS TOTALFG% 3-Pt. FG% 1st Half: 1-11 9.1% F Throw % 1st Half: 4-8 50.0% 2nd Half: 6-10 60.0% Game: 55.6% 5 HOME TEAM: Brigham Young University 11-4, 1-1 ## Player to blk s 0 1 1 0 0 0 2 1 2 Player BIGELOW, Mark I MEADS, Garner I ARAUJO, Rafael HALL, Mike LEMES, Luiz I WOODBERRY, Kevin ROSE, Mike NASHIF, Terry AINGE, Austin DRESSER, Mike JENSEN, Lared 03 41 55 01 04 29 11 26 22 18 23 8 10 00 02 10 13 15 0 5 52 JENSEN, Jared TEAM 26 54 7 18 23 32 9 35 44 20 82 19 14 3 10 200 Totals..... TOTALFG% 1st Half: 15-27 55.6% 2nd Half: 11-27 40.7% Game: 48.1% DEADBALL
 1st Half: 6-10 60.0%
 2nd Half: 1-8 12.5%
 Game: 38.9%
 REBOUNDS

 1st Half: 13-18 72.2%
 2nd Half: 10-14 71.4%
 Game: 71.9%
 3
 3-Pt. FG% F Throw % Officials: Scott Thornley, Duane Allen, Milt Stowe Technical fouls: Colorado State-CLARK, Ronnie. Brigham Young Technical folis: Colorado Si University-JENSEN, Jared. Attendance: 17661 Score by Periods Colorado State 1st 2nd Total Colorado State 23 30 53 Brigham Young University 49 33 82 Points in the paint-CS 16,BY28. Points off turnovers-CS 12,BY14. 2nd chance points-CS 5,BY10. Fast break points-CS 2,BY 11. Bench points-CS 15,BY39. Score tied-1 time. Lead changes-4 times. BYU vs. Wyoming – Game #16 (MWC #3) 1/19/04 837 pm at Brigham Young University VISITORS: Univ of Wyoming 8-8, 1-2 3-pt t-fg rebounds ## Player 25 RIES, Joe fg fga 1 2 tp 2 f 6 20 5 31 03 05 19 0 2 23 00 04 13 20 24 32 0 0 0 0 0 0 0 0 10 0 0 0 23 50 6 14 12 17 9 19 28 26 64 10 17 2 3 200 Totals.....
 TOTALFC%
 1st Half: 11-25 44.0%
 2nd Half: 12-25 48.0%
 Game: 46.0%
 DEADBALL

 3-Pt. FG%
 1st Half: 4-6 66.7%
 2nd Half: 2-8 25.0%
 Game: 42.9%
 REBOUNDS

 F Throw %
 1st Half: 3-7 71.4%
 2nd Half: 7-10 70.0%
 Game: 70.6%
 1
 . 4.4% . 4.4% . 4000 $\begin{array}{c} {}_{2} \\ {}_{1} \\ {}_{2} \\ {}_{3} \\ {}_{4} \\ {}_{2} \\ {}_{3} \\ {}_{4} \\ {}_{4} \\ {}_{2} \\ {}_{3} \\ {}_{4} \\ {}_{6} \\ {}_{1} \\ {}_{2$ tp a 10 9 13 1 24 3 to blk s min 1 0 5 $\begin{array}{cccc} 4 & 4 \\ 1 & 3 \\ 12 & 17 \\ 0 & 0 \\ 3 & 4 \\ 0 & 0 \\ 0 & 0 \\ 0 & 2 \\ 0 & 0 \\ 0 & 0 \\ 0 & 0 \\ 0 & 0 \\ 0 & 0 \\ \end{array}$ 0 0 3 2 0 0 0 0 0 0 0 0 0 3 31 26 35 34 32 2 4 0 2 0 0 0 1 4 10 8 1 27 57 4 12 20 30 15 22 37 20 78 19 9 5 7 200
 Ist Half:
 15:31
 48.4%
 2nd Half:
 12:26
 46.2%
 Game:
 47.4%
 DEADBALL

 Ist Half:
 3:837.5%
 2nd Half:
 1:425.0%
 Game:
 33.3%
 REBOUNDS

 Ist Half:
 4:66.7%
 2nd Half:
 16:24.66.7%
 Game:
 66.7%
 6
 3-Pt. FG% F Throw % Officials: David Hall. Kelly Self. Bob Staffen Technical fouls: Univ of Wyoming-None. Brigham Young University-None. Attendance: 14229 1st 2nd Total Score by Periods Univ of Wyoming 31 33 64 37 41 78 Brigham Young University Points in the paint-WY20,BY38. Points off turnovers-WY 11,BY20. 2nd chance points-WY4,BY16. Fast break points-WY4,BY6. Bench points-WY12,BY8. Score tied-2 times. Lead changes-1 time.

1/24/04 4:07 p.m. at Clune Arena -- USAFA, Colo. VISITORS: BYU 12-5, 2-2 MWC Play pf 1 tp 2 19 12 3 2 0 a 2 0 0 2 Player HALL, Mike f BIGELOW, Mark f ARAUIO, Rafael c LEMES, Luiz g NASHIF, Terry g WOODBERRY, Kevin ROSF Mika 01 24 35 32 36 13 17 03 55 04 10 00 02 05 13 41 2 4 2 2 0 ROSE, Mike SHOFF, Jake AINGE, Austin MEADS, Garner 19 10 11 0 TEAM 16 37 3 14 17 24 6 14 20 18 52 6 13 0 5 200 Totals TOTALFG% 1st Half: 5-17 29.4% 2nd Half: 11-20 55.0% Game: 43.2% DEADBALL 3-Pt. FG% F Throw % 1st Half: 1-6 16.7% 2nd Half: 2-8 25.0% 1st Half: 8-12 66.7% 2nd Half: 9-12 75.0% Game: 21.4% Game: 70.8% REBOUNDS 4 $\begin{array}{c} \begin{array}{c} .2, 3 \cdot 0 \mbox{ MWC} \\ tot [g] & 3 \cdot pt \\ fg & [g_3 & g_3 & ft \\ fg & [g_3 & g_3 & g_3$ HOME TEAM: Air Force 13-2, 3-0 MWC Player tp 14 a 4 min 37 26 34 32 32 6 7 3 11 KUHLE, A.J. 10 KUHLE, A.J. GERLACH, Joel WELCH, Nick KELLER, Tim HOOD, Antoine McCRAW, Matt JENKINS, Marcus DILLINGER, Jared BURTSCHI, Jacob TEETS, Rvan 33 45 11 15 05 14 20 21 5 20 12 11 0 5 2 2 0 0 g TEETS, Ryan NWAELELE, Dan PETERSON, David BUCHANAN, Caleb TEAM 24 34 40 42 0 0 3 3 29 40 9 16 7 12 2 18 20 16 74 17 10 2 7 200 Totals..... TOTALFG% 1st Half: 16-22 72.7% 2nd Half: 13-18 72.2% Game: 72.5% DEADBALL Game: 56.3% REBOUNDS Game: 58.3% 0 3-Pt. FG% F Throw % 1st Half: 6-11 54.5% 1st Half: 4-6 66.7% 2nd Half: 3-5 60.0% 2nd Half: 3-6 50.0% Officials: Stanley Reynolds, Randy McCall, Shawn Lehigh Technical Youkis BYU-None Air Force-None. Attendance: 6359 (new Clune Arena record) Score by Periods 1st2nd Total BYU 19 33 52 Air Force 42 32 74 Points in the paint-BY8,AF 34. Points off turnovers-BY15,AF 18. 2nd chance points-BY5,AF 2. Fast break points-BY0,AF 0. Bench points-BY14,AF 12. Score tied-0 times. Lead changes-0 times BYU @ New Mexico – Game #18 (MWC #5) 01-26-04 10:05 PM MST at The Pit/Bob King Court VISITORS: BYU 12-6, 2-3 tot-fg 3-pt rebounds ## Plaver fg fga fg 2 9 1 a to blk s min 3 0 0 1 32 0 0 1 0 5 1 0 0 2 0 1 0 03 BIGELOW, Mark f f c MEADS, Garner ARAUJO, Rafael HALL, Mike 2 3 9 19 7 13 0 4 3 3 0 0 41 55 01 04 00 02 05 10 1 0 3 4 0 0 1 0 1 1 22 36 38 34 24 3 4 7 LEMES Luiz 02 WOODBERRY, Kevin WOODBERRY, F ROSE, Mike SHOFF, Jake NASHIF, Terry TEAM Totals..... 0000 23 52 5 13 12 17 9 26 35 19 63 12 9 2 4 200 TOTALFG% 1st Half: 12-31 38.7% 2nd Half: 11-21 52.4% Game: 44.2% DEADBALL 1st Half: 4-10 40.0% 2nd Half: 1-3 33.3% Game: 38.5% Game: 38.5% 3-Pt. FG% REBOUNDS 1st Half: 4-6 66.7% 2nd Half: 8-11 72.7% Game: 70.6% 2 F Throw % HOME TEAM: New Mexico 11-6, 2-2 tot-fg rebounds Player CHIOTTI, David f NEALE, Alfred f GRANGER, Danny f fg fga fg 3 10 0 fga ft 0 3 2 0 2 13 3 0 tp 9 а 2 13 4 9 4 2 3 27 3 5 0 14 0 8 1 0 0 0 1 0 1 0 0 0 13 $\frac{1}{3}$ 21 33 00 02 11 4 12 WALTERS, Mark g 2 DEVRIES, Troy g 5 TINDALL, Javin 9 7 12 2 4 5 9 2 6 0 2 0 0 0 0 0 0 0 0 0 3 1 0 1 2 0 0 0 0 0 1 3 3 6 2 4 0 2 0 0 0 0 0 0 TINDALL, Javin ASHCRAFT, Ryan HART, Jeff MILES, Lenny BENSON, Justin TEAM Totals...... 12 22 23 25 1 0 0 0 20 47 6 19 19 27 5 23 28 17 65 11 9 7 4 200 1st Half: 10-26 38.5% 2nd Half: 10-21 47.6% Game: 42.6% DEADBALL 1st Half: 2-10 20.0% 2nd Half: 4-9 44.4% Game: 31.6% REBOUNDS TOTALFG% 1st Half: 2-10 20.0% 2nd Half: 4-9 44.4% 1st Half: 11-11 100% 2nd Half: 8-16 50.0% 3-Pt. FG% F Throw % Game: 31.6% Game: 70.4% Officials: Dick Cartmell, Lonnie Dixon, Bob Staffen Technical fouls: BYU-BIGELOW, Mark. New Mexico-None. Attendance: 15540 1st2nd Total Score by Periods BYU 32 31 63 33 32 65 New Mexico

Points in the paint-BY35,NM 24. Points off turnovers-BY7,NM 10. 2nd chance points-BY12,NM 5. Fast break points-BY5,NM 4. Bench points-BY8,NM 8. Score tied-15 times. Lead changes-16 times.

BYU @ Colorado State - Game #23 (MWC #10)

BYU @ Utah - Game #19 (MWC #6) 01/31/04 1:04 P.M. at Huntsman Center - Salt Lake City, Utah VISITORS: BYU 12-7, 2-4 MWC tot-fø 3-n $\begin{array}{cccccccc} \text{tot-fg} & 3\text{-pt-}\\ fg & fg & fg & fg & ft & fta \\ 7 & 11 & 3 & 5 & 5 & 5 \\ 3 & 6 & 0 & 1 & 4 & 5 \\ 3 & 15 & 0 & 1 & 2 & 3 \\ 3 & 11 & 0 & 2 & 2 & 1 \\ 1 & 4 & 0 & 1 & 0 & 0 \\ 1 & 4 & 0 & 1 & 0 & 0 \\ 2 & 2 & 0 & 0 & 0 & 0 \end{array}$ rebounds a of de tot 0 3 3 3 2 5 4 5 9 0 1 1 0 1 1 0 0 0 2 1 3 6 1 7 a to bll 1 2 1 1 1 1 1 3 0 1 2 1 1 0 0 1 0 0 0 0 0 pf 1 blk s 1 0 1 1 0 4 1 2 0 2 0 0 0 0 tp 22 10 8 8 2 2 4 03 BIGELOW Mark 37 29 33 34 30 21 BIGELOW, Mark f MEADS, Garner f ARAUJO, Rafael c HALL, Mike g LEMES, Luiz g WOODBERRY, Kevin SHOFF, Jake TEAM $\begin{array}{cccc} 7 & 11 \\ 3 & 6 \\ 3 & 15 \\ 3 & 11 \\ 1 & 4 \\ 1 & 4 \\ 2 & 2 \end{array}$ 41 55 01 04 00 2 4 4 0 3 0 05 16 TEAM 6 1 7 20 53 3 12 13 15 15 14 29 14 56 6 8 3 9 200 Totals 1st Half: 13-27 48.1% 2nd Half: 7-26 26.9% Game: 37.7% TOTALFG% DEADBALI 3-Pt. FG% F Throw % 1st Half: 3-7 42.9% 1st Half: 5-5 100% 2nd Half: 0-5 0.0% 2nd Half: 8-10 80.0% Game: 25.0% Game: 86.7% REBOUNDS 0 HOME TEAM: Utah 16-5, 4-2 MWC tot-fg fg fga 9 13 3-pt $\begin{array}{ccccc} {} {\rm rebounds} \\ {\rm fga} & {\rm ft} & {\rm ft} & {\rm of} & {\rm de} & {\rm tot} \\ {\rm I} & {\rm oold} & {\rm oold} & {\rm oold} & {\rm oold} \\ {\rm I} & {\rm oold} & {\rm oold} & {\rm oold} & {\rm oold} \\ {\rm I} & {\rm oold} & {\rm oold} & {\rm oold} & {\rm oold} \\ {\rm I} & {\rm oold} & {\rm oold} & {\rm oold} & {\rm oold} \\ {\rm I} & {\rm oold} & {\rm oold} & {\rm oold} & {\rm oold} \\ {\rm I} & {\rm oold} & {\rm oold} & {\rm oold} & {\rm oold} \\ {\rm I} & {\rm oold} & {\rm oold} & {\rm oold} & {\rm oold} \\ {\rm I} & {\rm oold} & {\rm oold} & {\rm oold} & {\rm oold} \\ {\rm I} & {\rm oold} & {\rm oold} & {\rm oold} & {\rm oold} \\ {\rm I} & {\rm oold} & {\rm oold} & {\rm oold} & {\rm oold} \\ {\rm I} & {\rm oold} & {\rm oold} & {\rm oold} & {\rm oold} \\ {\rm I} & {\rm oold} & {\rm oold} & {\rm oold} & {\rm oold} \\ {\rm I} & {\rm oold} & {\rm oold} & {\rm oold} & {\rm oold} \\ {\rm I} & {\rm oold} & {\rm oold} & {\rm oold} & {\rm oold} \\ {\rm I} & {\rm oold} & {\rm oold} & {\rm oold} \\ {\rm I} & {\rm oold} & {\rm oold} & {\rm oold} \\ {\rm I} & {\rm oold} & {\rm oold} & {\rm oold} \\ {\rm I} & {\rm oold} & {\rm oold} & {\rm oold} \\ {\rm I} & {\rm oold} & {\rm oold} & {\rm oold} \\ {\rm I} & {\rm oold} & {\rm oold} & {\rm oold} \\ {\rm I} & {\rm oold} & {\rm oold} & {\rm oold} \\ {\rm I} & {\rm oold} & {\rm oold} & {\rm oold} \\ {\rm I} & {\rm oold} & {\rm oold} \\ {\rm I} & {\rm oold} & {\rm oold} \\ {\rm I} & {\rm oold} & {\rm oold} \\ {\rm I} & {\rm oold} & {\rm oold} \\ {\rm I} & {\rm oold} & {\rm oold} \\ {\rm I} & {\rm oold} & {\rm oold} \\ {\rm I} & {\rm oold} & {\rm oold} \\ {\rm I} & {\rm oold} & {\rm oold} \\ {\rm I} & {\rm oold} & {\rm oold} \\ {\rm I} & {\rm oold} & {\rm oold} \\ {\rm I} & {\rm oold} & {\rm oold} \\ {\rm I} & {\rm oold} \\ {\rm I} & {\rm oold} & {\rm oold} \\ {\rm I} & {\rm oold} & {\rm oold} \\ {\rm I} & {\rm oold} & {\rm oold} \\ {\rm I} & {\rm oold} & {\rm oold} \\ {\rm I} & {\rm oold} \\ {\rm I} & {\rm oold} \\ {\rm I} & {\rm oold} & {\rm oold} \\ {\rm I} & {\rm I} \\ {\rm I} & {\rm oold} & {\rm oold} \\ {\rm I} & {\rm I} \\ {\rm I} \\ {\rm I} & {\rm I} \\ {\rm I} \\ {$ rehounds pf tp 2 21 2 2 3 2 4 14 2 21 0 0 1 2 a to blk s min 3 3 2 0 34 0 1 1 1 33 3 1 0 0 29 2 4 0 1 30 fg 1 04 13 54 11 BOGUT, Andrew f CHANEY, Richard f 34 33 1 3 0 0 1 FROST, Tim DRISDOM, Tim 29 30 DRISDOM, Tim JACOBSON, Nick OLSEN, Josh HAWKINS, Justin MARKSON, Bryant JACKSON, Chris TEAM TEAM 37 15 02 05 20 30 0 0 0 0 0 0 0 g 0000 2 1 1 0 0 10 11 1 1 25 51 7 16 7 8 13 20 33 16 64 8 12 4 2 200 Totals..... 2nd Half: 16-28 57.1% 2nd Half: 6-9 66.7% 2nd Half: 7-8 87.5% TOTALFG% 1st Half: 9-23 39.1% Game: 49.0% DEADBALL Game: 43.8% REBOUNDS 3-Pt. FG% 1st Half: 1-7 14.3% F Throw % 1st Half: 0-0 0.0% Game: 87.5% 0 Officials: Scott Thornley, Randy McCall, Jim Danner Technical fouls: BYU-None, Utah-None Attendance: 14413 1st2nd Total Score by Periods BYU 34 22 56 19 45 64 Litah Points in the paint-BY12,UT 18. Points off turnovers-BY17,UT 9. 2nd chance points-BY16,UT 22. Fast break points-BY0,UT 0. Bench points-BY6,UT 4. Score tied-1 time. Lead changes-5 times. BYU vs. UNLV – Game #20 (MWC #7) 02/07/04 1:05 pm at PROVO, UT VISITORS: Nevada - Las Vegas 12-7, 3-4 production of the state of the st to blk s 5 0 2 3 2 2 2 0 0 2 0 1 pf 2 3 tp 15 12 a 0 1 mir ## 00 05 01 03 37 31 22 BLANKSON, Odarteyf EDWARDS, J.K. f HUNTER, Demetrius g 4 1 5 9 0 0 BECK. Romel 33 1 9 4 12 2 6 2 2 2 0 1 0 BLASSINGAME, Jatel g 38 12 9 10 0 0 0 0 2000 11 12 PETERS, James UMEH, Michael 0 0 0 0 0 0 0 0 0 0 AMUNDSON, Louis 1 33 WINSTON, John 0 ő 10 TEAM Totals.. 18 51 6 14 19 20 10 24 34 21 61 7 21 2 7 200 1st Half: 9-27 33.3% 1st Half: 0-3 0.0% 1st Half: 4-4 100% 2nd Half: 9-24 37.5% 2nd Half: 6-11 54.5% 2nd Half: 15-16 93.8% TOTALFG% 3-Pt. FG% F Throw % Game: 35.3% Game: 42.9% Game: 95.0% DEADBALL REBOUNDS 0,1 HOME TEAM: Brigham Young University 13-7, 3-4 fga ft fta of de tot a to bl 0 2 2 0 2 1 0 3 1 2 1 1 10 4 0 to blk s mir Player pf 3 4 3 0 3 tp 13 3 18 16 9 2 0 1 BIGELOW, Mark MEADS, Garner ARAUJO, Rafael
 In
 Ina
 or

 5
 6
 2

 1
 2
 1

 0
 0
 3

 10
 10
 3

 4
 4
 0

 0
 0
 0

 0
 0
 1

 1
 2
 1
 03 41 55 2 4 3 4 10 13 2 0 4 3 0 3 2 5 36 29 31 32 35 01 04 HALL. Mike 4 4 1 2 1 4 0 2 2 LEMES, Luiz 1 2 0 1 0 1 0 1 3 3 1 2 0 0 3 1 2 2 0 0 0 1 0 0 WOODBERRY, Kevin 0 1 0 2 1 11 6 00 02 ROSE, Mike SHOFF, Jake 05 12 0 1 1 52 IENSEN Jared 1 1 0 Ō 0 0 ō TFAM 21 58 1 15 21 24 14 24 38 19 64 12 15 7 11 200 Totals ... TOTAL FC% 1st Half: 12-31 38.7% 2nd Half: 9-27 33.3% Came: 36 2% DEADRALI 1st Half: 1-9 11.1% 1st Half: 6-6 100% 2nd Half: 0-6 0.0% 2nd Half: 15-18 83.3% 3-Pt. FG% F Throw % Game: 6.7% Game: 87.5% REBOUNDS 1 Officials: Scott Thornley, Jim Stupin, Greg Burks Technical fouls: Nevada - Las Vegas-None. Brigham Young University-None. Attendance: TOPAT Ist 2nd Total Nevada - Las Vega 22 39 61 31 33 64 Brigham Young University Points in the paint-LV 21,BY26. Points off turnovers-LV 12,BY24. 2nd chance points-LV 6,BY16. Fast break points-LV 5,BY10. Bench points-LV 8, BY5. Score tied-4 times. Lead changes-9 times.

BYU vs. San Diego State - Game #21 (MWC #8) 2/09/04 10:05 pm at Provo, UT VISITORS: San Diego State 12-11, 3-5 tot-fg fg fga 6 12 $\begin{array}{cccccccc} rebounds \\ of & de & tot \\ 2 & 6 & 8 \\ 0 & 6 & 6 \\ 4 & 5 & 9 \\ 0 & 0 & 0 \\ 0 & 0 & 0 \\ 0 & 1 & 1 \\ 0 & 0 & 0 \\ 1 & 1 & 2 \\ 1 & 0 & 1 \end{array}$ fga 4 tp a to 17 2 5 11 1 3 13 2 3 3 2 2 9 1 1 8 1 1 8 0 2 ## Plave fg 2 fta 3 4 2 2 3 pf 5 blk
 ft
 fta

 3
 3

 2
 3

 3
 4

 1
 2

 2
 2

 2
 3

 2
 2

 2
 2

 2
 2

 0
 0

 0
 0

 0
 0
 Player WALTON, Chris f SLAUGHTER, Marus f SANDERS, Aerick c HEATH, Brandon g STOKES, Wesley g JOHNSON, Tommy SHARPER, John DAVIS Trimaina 03 f 38 34 45 31 15 29 42 34 01 02 00 3 0 3 1 2 4 0 0 1 15 20 32 2 0 0 0 8 0 0 0 0 1 0 0 20 0 0 1 DAVIS, Trimaine WARDROP, Ben 0 0 2 4 33 MANKER, Chris 0 0 TEAM 24 52 6 18 15 19 8 19 27 24 69 10 20 2 11 225 Totals TOTALFG% 1st Half: 11-23 47.8% 2nd Half: 12-22 54.5% Game: 46.2% DEADBALL 3-Pt. FG% 1st Half: 2-8 25.0% 2nd Half: 4-6 66.7% Game: 33.3% REBOUNDS F Throw % 1st Half: 5-6 83.3% 2nd Half: 10-13 76.9% Game: 78.9% HOME TEAM: Brigham Young University 14-7, 4-4 tot-fg 3-pt tot-fg 3-pi fg fga fg f 4 11 0 rebounds $\begin{array}{ccccccc} rebounds\\ of & de & tot\\ 0 & 1 & 1\\ 5 & 3 & 8\\ 2 & 4 & 6\\ 2 & 3 & 5\\ 1 & 4 & 5\\ 0 & 1 & 1\\ 0 & 0 & 0\\ 3 & 1 & 4\\ 0 & 2 & 2\\ 1 & 2 & 3\\ 3 & 2 & 5\\ \end{array}$ to blk s 2 0 2 2 0 1 1 0 3 4 0 5 ## Player fga ft fta 5 2 3 pf tp a 4 10 5 min 36 03 BIGELOW Mark BIĞELOW, Mark f MEADS, Garner f ARAUJO, Rafael c HALL, Mike g LEMES, Luiz g WOODBERRY, Kevin ROSE, Mike SHOFF, Jake AINGE, Austin JENSEN, Jared TEAM Totals 0 2 4 1 2 4 4 6 0 0 0 0 0 0 1 2 0 0 41 55 01 04 00 02 05 13 52 0 2 5 4 2 0 1 0 4 2 3 0 1 0 2 19 7 20 11 10 0 4 2 0 34 27 41 37 14 5 1 0 0 0 0 0 0 0 4 15 4 13 0 0 0 0 29 61 4 19 21 26 17 23 40 20 83 16 17 2 12 225 Totals TOTALFG% 1st Half: 11-27 40.7% 2nd Half: 12-26 46.2% Game: 47.5% DEADBALL 3-Pt. FG% F Throw % 1st Half: 3-10 30.0% 2nd Half: 0-8 0.0% 1st Half: 5-7 71.4% 2nd Half: 13-16 81.3% Game: 21.1% Game: 80.8% REBOUNDS Officials: Tom O'Neill, Shawn Lehigh, Eric Curry Technical fouls: San Diego State-None. Brigham Young University-None. Attendance: 11695 Score by Periods 1st 2ndOT Total San Diego State Brigham Young University 29 38 2 69 30 37 16 83 Points in the paint-SD 22,BY46. Points off turnovers-SD 21,BY24. 2nd chance points-SD 10,BY10. Fast break points-SD 8,BY15. Bench points-SD 16,BY16. Score tied-6 times. Lead changes-7 times BYU @ Wyoming – Game #22 (MWC #9) 2-14-04 1:00 PM at Laranie, Wyo. (Arena Auditorium) VISITORS: Brigham Young Cougars 15-7 (5-4 MWC) tot-fg 3-pt rebounds fg fga 7 12 0 2 6 11 fga ft 7 3 0 0 0 0 3 1
 fta
 of
 de
 tot
 pf

 4
 0
 1
 1
 2

 2
 0
 1
 1
 2

 0
 0
 9
 9
 4

 2
 0
 1
 1
 1
 fg 4 0 2 tp 21 0 12 13 03 41 BIGELOW, Mark f 7 f 0 33 20 MEADS, Garner ARAUJO, Rafael 55 01 c 6 28 29 HALL, Mike 2 2 2 2 0 0 2 2 2 2 2 2 2 2 2 2 04 00 LEMES Luiz 69 4 5 0 1 0 30 26 2 1 0 0 1 4 0 0 0 1 0 0 2 1 9 6 0 4 2 WOODBERRY, Kevin 0 0 4 2 02 ROSE, Mike 0 Ō ō 05 52 SHOFF Jake 0 22 10 JENSEN, Jared Ô 0 TEAM Totals.... 24 47 7 15 12 16 4 26 30 16 67 11 13 2 11 200 1st Half: 12-25 48.0% 1st Half: 6-11 54.5% 1st Half: 0-2 0.0% 2nd Half: 12-22 54.5% 2nd Half: 1-4 25.0% 2nd Half: 12-14 85.7% Game: 51.1% Game: 46.7% Game: 75.0% TOTALFG% 3-Pt. FG% F Throw % DEADBALL REBOUNDS 3 HOME TEAM: Wyoming Cowboys 9-13 (2-7 MWC)
 Write Heave
 Council of a stress of the stress rebounds fta of de to t fga ft 2 1 0 2 0 0 4 1 5 0 blk pf 0 1 2 4 3 0 2 tp 1 6 7 5 0 6 7 6 to 4 3 0 2 1 min a 2 1 0 3 0 0 0 0 2 20 34 2 20 25 31 2 5 0 2 1 0 0 0 1 1 0 1 2 0 1 0 1 0 0 1 1 2 3 0 2 2 g 2 g 3 33 23 03 23 0 0 1 00 02 04 0 0 1 MAKUN, Omoniyi 0 6 5 3 0 10 6 10 1 2 0 2 2 1 0 3 1 0 0 0 0 0 2 0 3 3 0 0 2 WEBB, Jerry SHERRELL, Dion 19 33 20 0 2 13 24 DUNN, Alex WATSON, Mikel õ Ô 32 WILDENBORG, Ryan 0 TEAM 0 0 0 0 õ 0 1 Ő 0 Totals.... 22 59 2 21 7 16 16 20 36 14 53 8 14 2 4 200 TOTALEG% 1st Half: 11-29 37.9% 2nd Half: 11-30 36.7% Game: 37.3% DEADBALL Game: 9.5% REBOUNDS Game: 43.8% 4 1st Half: 1-9 11.1% 1st Half: 4-8 50.0% 2nd Half: 1-12 8.3% 2nd Half: 3-8 37.5% 3-Pt. FG% F Throw % Officials: Bill Gracey, Randy McCall and Ronnie Hernandez Technical fouls: Brigham Young Cougars-None. Wyoming Cowboys-None. Attendance: 10218 1st 2nd Total 30 37 67 27 26 53 Score by Periods Brigham Young Cougars Wyoming Cowboys Points in the paint-BY24.WY32. Points off turnovers-BY19.WY14. 2nd chance points-BY2,WY 11. Fast break points-BY12,WY0. Bench points-BY12,WY24. Score tied-1 time. Lead changes-0 times.

de tot 0 0 4 7 8 12 4 6 5 5 2 2 0 0 tp a to 10 2 5 5 0 1 21 1 0 14 1 2 of 0 3 hlk s pf 4 0 0 1 4 2 2 2 29 25 31 32 37 19 5 21 14 6 6 0 2 9 6 0 5 12 10 3 2 4 2 $\begin{array}{c} 0 & 1 \\ 1 & 1 \end{array}$ 1 0 1 0 TEAM 2 2 4 28 60 4 16 19 28 14 27 41 21 79 13 15 2 12 200 Totals TOTALFG% 1st Half: 15-37 40.5% 2nd Half: 13-23 56.5% Game: 46.7% DEADBALL REBOUNDS 3-Pt. FG% 1st Half: 3-12 25.0% 2nd Half: 1-4 25.0% 2nd Half: 17-24 70.8% Game: 25.0% F Throw % 1st Half: 2-4 50.0% Game: 67.9% 3 HOME TEAM: Colorado State 11-12 (3-7 MWC) reb of 1 2 tot-fg 3-pt fg fga fg 3 4 0 1 7 0 de tot 1 2 2 4 tp 8 2 ## Player 20 CLARK, Ronnie f 22 IOHNSON, Shelton f 42 WILLIAMS, Matt c 6 BOATNER, Dwight g 32 MORRIS, Micheal g 10 RAKIECKI, Jon 11 THOMASSON, Freddy 34 VERWERS, Stephen 54 NELSON, Katt TEAM Totals...... ## Player blk s min 20 34 29 34 30 2 10 15 pf 3 to a 0 0 2 0 1 ĭ 1 0 0 0 4 1 6 0 1 5 1 6 0 1 4 2 0 1 2 10 11 10 0 0 0 0 0 0 2 0 1 1 6 0 2 0 1 0 1 5 21 26 53 2 13 19 27 6 24 30 20 73 12 13 5 8 200 Totals..... 1st Half: 12-22 54.5% 2nd Half: 14-31 45.2% 1st Half: 1-4 25.0% 2nd Half: 1-9 11.1% 1st Half: 7-9 77.8% 2nd Half: 12-18 66.7% DEADBALL REBOUNDS Game: 49.1% TOTALFG% Game: 15.4% 3-Pt. FG% F Throw % Game: 70.4% Officials: David Hall, Scott Thornley, Larry Spaulding Technical fouls: Brigham Young University-None. Colorado State-None. Attendance: 4526 Score by Periods 1st 2nd Total Brigham Young University Colorado State 35 44 79 32 41 73 Points in the paint-BY46.CS 34. Points off turnovers-BY22.CS 10. 2nd chance points-BY15,CS 6. Fast break points-BY19,CS 0. Bench points-BY23,CS 32. Score tied-4 times. Lead changes-1 time. BYU vs. New Mexico – Game #24 (MWC #11) 02/21/047:07 PM at Brigham Young University VISITORS: Univ. of New Mexico 13-10, 4-6 tot-fg 3-p fg fga fg 2 8 0 3 9 1 2 5 0 fga ft 4 1 4 2 of de tot 3 4 7 1 2 3 pf 1 fta 2 4 5 2 tp 5 9 8 16 a 0 0 0 2 NEALE, Alfred GRANGER, Danny 21 33 1 2 4 1 3 0 1 13 CHIOTTL David 0 5 0 9 0 1 0 2 02 DEVRIES, Trov 12 11 TINDALL, Javin 00 WALTERS, Mark 01 WALTER, Kellen 12 0 3 3 2 0 0 0 0 3 0 1 2 0 2 0 0 0 0 6 2 3 1 2 1 0 0 1 0 2 0 0 0 0 0 0 3 0 2 0 0 0 0 0 4 2 0 3 0 2 WALTERS, Mark WALTER, Kellen 001 3 WALTER, Kellen FERRIS, Collins WALL, Ryan HART, Jeff MILES, Lenny BENSON, Justin MONETTE, Mikal TEAM Totals 05 20 3 2 18 7 9 13 2 2 8 2 8 0 0 0 2 ő ñ ŏ 1 1 0 0 1 1 0 0 34 23 56 14 32 11 18 9 19 28 20 71 13 13 1 6 200 Totals 1st Half: 11-27 40.7% 2nd Half: 12-29 41.4% Game: 41.1% DEADBALI TOTALFG% 3-Pt. FG% F Throw % 1st Half: 7-15 46.7% 1st Half: 7-13 53.8% 2nd Half: 7-17 41.2% 2nd Half: 4-5 80.0% Game: 43.8% Game: 61.1% REBOUNDS HOME TEAM: Brigham Young University 17-7, 7-4 tot-fg 3-pt fg fga fg 6 8 2 2 2 0 7 13 0 rebounds blk s min 0 0 30 1 0 8 3 0 27 0 2 36 0 1 31 0 0 24 0 0 12 0 0 7 0 0 7 fga ft 4 2 0 2 2 4 1 1 ## Plave fta pf 2 to 3 tp 16 6 18 16 12 4 9 4 0 0 0 3 a 4 03 BIGELOW, Mark 4 2 6 4 MEADS, Garner ARAUJO, Rafael HALL, Mike 41 55 1 3 2 2 3 1 01 11 Ō 04 LEMES Luiz 4 0 3 2 0 0 2 0 0 0 2 0 0 0 0 0 0 0 4 0 5 6 4 3 0 3 0 0 0 0 0 WOODBERRY Kevin 0 00 WOODBERRY, F ROSE, Mike SHOFF, Jake NASHIF, Terry AINGE, Austin DRESSER, Mike JENSEN, Jared TEAM Totals. 1 4 3 5 1 1 0 0 0 0 0 0 0 0 02 05 10 0 0 0 0 0 0 0 0 0 2 15 15 52 0 30 50 9 17 19 29 6 30 36 21 88 20 13 Totals.... TOTALFG% 1st Half: 15-28 53.6% 2nd Half: 15-22 68.2% Game: 60.0% DEADBALL 3-Pt. FG% F Throw % 1st Half: 5-10 50.0% 2nd Half: 4-7 57.1% 1st Half: 6-10 60.0% 2nd Half: 13-19 68.4% Game: 52.9% Game: 65.5% REBOUNDS Officials: Scott Thornley, Bill Kennedy, Kelly Self Technical fouls: Univ. of New Mexico-None. Brigham Young University-None. Attendance: 18367 - Attendance is season high to date. Score by Periods 1st 2nd Total Univ. of New Mexico 36 35 71 36 35 71 41 47 88 Brigham Young University

Points in the paint-NM 17.BY32. Points off turnovers-NM 17.BY19. 2nd chance points-NM 6.BY3. Fast break points-NM 7.BY9. Bench points-NM 21.BY20. Score tied-3 times. Lead changes-5 times.

BYU vs. Air For 02/23/04 7:07 PM at Brighar VISITORS: Air Force Academ	n Younş ny 19-5,	g Uni 9-2	iversi	e i	#2				/C	#	12	2)			
## Player 10 KUHLE AJ. f 33 GERLACH.Joel f 45 WELCH.Nick c 11 KELLER.Tim g 15 HOOD, Antoine g 05 McCRAW, Matt 14 JENKINS, Marcus 21 BURTSCHI, Jacob 34 NWAELELE, Dan 42 BUCHANAN, Caleb TEAM	tot-fg fg fga 3 6 1 5 5 9 5 10 4 8 0 0 0 0 2 4 1 1 0 2	3-p fg 3 1 2 2 1 0 0 1 0	fga 4 3 5 6 3 0 0 2 1 1	0 1 2 1 1 0 0 0 0	1 2 4 3 2 0 2 0 0 0	of 1 0 1 0 3 0 0 3 0 0 1	0 1 2 4 0 1 0 1 1 1	tot 1 1 2 7 0 0 4 0 1 2	1 4 4 4 4 0 0 2 0 2	9 4 16 14 10 1 0 4 3 0	3 0 0 0 0 0	3 1 3 2 2 0 0 2 0 1	0 0 0 0 0 0 0 0	0 0 2 3 0 0 1 2 0	min 39 19 33 38 37 1 2 21 4 7
Totals	21 45	10	25	9	17	9	10	19	21	61	14	14	0	8	201
TOTALFG% 1st Half: 9- 3-Pt. FG% 1st Half: 6- F Throw % 1st Half: 2-	14 42.9%	6	2nd	Hal	f: 12 f: 4-1 f: 7-1	11 30	6.4%		Ga	me: 4 me: 4 me: 5	40.0	%			BALL UNDS
HOME TEAM: Brigham You				7, 8-	4										
41 MEADS, Garner f 55 ARAUJO, Rafael c	1 2 9 10	fg 0 0 0	fga 2 0 0	7 1 3	7 3 4	of 1 0 2	2 0 6	tot 3 0 8	1 1 4	21 3 21	a 5 0 0	3 0 4	0 0 0	1 0 2	min 38 16 27
01 HALL, Mike g 04 LEMES, Luiz g 00 WOODBERRY, Kevin		0	2 0 1	2	2		1	3 1 3	2	7 4 0	3	1		1 1 0	32 29 26
02 ROSE, Mike	2 4 2 2	1	3	1	2	0			0	6 4	0		0	0	13 14
10 NASHIF, Terry	0 0 0	0	0	0 1	0 2	0 1 1	0 1 2	0 2 3	0 1		0			0	0+ 5
Totals	23 36	1	8	20	28	6	21	27	19	67	15	16	1	6	200
TOTALFG% 1st Half: 9- 3-Pt. FG% 1st Half: 0- F Throw % 1st Half: 5-	4 0.0%		2nd	Hal	f: 14 f: 1-4 f: 15	4 25.	0%		Ga	me: (me: 1 me: 1	12.5	%			BALL UNDS
Officials: Dick Cartmell, Ran Technical fouls: Air Force Ac Attendance: 17152	dy McC ademy-	all, F Non	conni e. Brig	e He ghai	ernai	nedz							7		
Score by Periods Air Force Academy Brigham Young University	26	35		d											
Points in the paint-AF 20,BY								19.							

2nd chance points-AF 5,BY7. Fast break points-AF 0,BY4. Bench points-AF 8,BY 11. Score tied-6 times. Lead changes-6 times.



2003-04 BYU Cougars BYU Cougars Combined Team Statistics (as of Feb 24, 2004) All games

		••	(10	4) -3)		(6-0 (6-0	•		-	2-4 2-3	-			-	0-0 2-0	-			
-	8 MinAvg	FG-FGA	. Pct		Pct	FT-FTA			Def	Tot	Avg								Avg
55 ARAUJO, Rafael 25-2				7-26		106-147	.721		179				2	29	79				18.4
3 BIGELOW, Mark 25-2	5 788 31.5	110-246	.447	34-114	.298	88-110	.800	22	71	93	3.7	57	1	74	41	12	22	342	13.7
)1 HALL, Mike 25-23	8 786 31.4	108-222	.486	18-59	.305	78-103	.757	45	45	90	3.6	49	1	43	53	12	37	312	12.5
04 LEMES, Luiz 25-2	5 782 31.3	65-151	. 430	27-65	.415	38-52	.731	9	72	81	3.2	41	0	112	60	5	32	195	7.8
0 WOODBERRY, Kevin 25-5	549 22.0	44-109	.404	25-68	.368	14-21	. 667	10	35	45	1.8	33	0	48	29	10	16	127	5.1
1 MEADS, Garner 24-13	389 16.2	42-76	.553	0-1	.000	29-44	. 659	29	42	71	3.0	61	2	8	22	8	6	113	4.7
02 ROSE, Mike 22-0	195 8.9	33-76	.434	27-58	.466	6-12	.500	4	14	18	0.8	10	0	9	12	1	3	99	4.5
52 JENSEN, Jared 22-8	279 12.7	26-49	.531	0-0	.000	36-48	.750	16	30	46		51	1	4	21	6	2	88	4.0
)5 SHOFF, Jake 22-0	259 11.8	20-34	.588	0-0	.000	14-23	.609	21	35	56		59	3	8	21		10		2.5
2 ROBERTS, Marc 5-0	43 8.6	2-6	.333	0-3	.000	4-6	. 667	2	5	7		1	0	3	2	0	1	8	1.6
AINGE, Austin 8-0	36 4.5	4-8	.500	1-4	.250	1-2	.500	0	3	3		6	0	6	6	1	0		1.3
10 NASHIF, Terry 20-1	169 8.5	6-21	.286		.231	7-9	.778	2	21		1.2		1	26	10	1	9		1.1
L5 DRESSER, Mike 5-0 TEAM	12 2.4	2-3	.667	0-0	.000	1-2	.500	0 35	1 37	1	0.2 2.9	0 1	0	1	0 2	0	1	5	1.0
TEAM											2.9	1 							
Total	5025					422-579		268	590	858	34.3	465	11	371 :	358	84 1	79	1836	73.4
Opponents 25	5026			146-430		307-446													
TEAM STATISTICS	I	BY	OP	P	DATE	2	OI	PONEN	T					W,	/L	sco	ORE	ATTE	IND
SCORING	183		161			21-03				AH UI	NIVER	SITY		W		88-		137	
Points per game	73		64.			26-03		lifo							L	46-		106	
Scoring margin	+8				· · · · ·	29/03					LE COI	LLEGE	2	W		84-		136	
FIELD GOALS-ATT	636-130		80-130- 44:		12/2	· .		DISE S						W W		75- 76-		162	908
Field goal pct 3 POINT FG-ATT	.48 142-41		146-43		· · · · ·	06/03 L0/03		STERN			Jnive	LSIL		W			-56	102	
3-point FG pct	.34		. 34		· · · · ·	L3/03		OUTHER			RNTA			w		85-		156	
3-pt FG made per game	5		5.		· · · · ·	20/03					VERSI	ΓY		W		86-		127	
FREE THROWS-ATT	422-5		307-44			23-03		ah St							L	74-		102	
Free throw pct	.72	29	. 68	В	Dec	. 29	vs Id	laho S	State					W		90-	-66	19	903
REBOUNDS	8	58	70	6	&Dec.	. 30	at Sa	anta (Clara					W		68-	-66	24	418
Rebounds per game	34	. 3	28.3	2	01/0	02/04	SA	AINT N	IARY '	s coi	LLEGE			W		70-	-55	138	327
Rebounding margin	+6	.1		-	01/0	07/04	at NC	C Stat	te Wo	lfpa	ck				L	62-	-89	125	548
ASSISTS	3'	71	29		*01-1		at SA	AN DIE	EGO S	TATE					L		-65	102	
Assists per game	14		11.		*01/1			LORAL						W		82-		176	
	3!		37		*1/19	· .		IN OF		MING				W	_	78-		142	
Turnovers per game	14		14.3		*1/24			r Foi							L	52-			359
Turnover margin	+0			-	*01-2		at Ne		100						L L		-65	155	
Assist/turnover ratio STEALS	1		0.3 17:		*01/3 *02/0	· .	at Ut NF	zan EVADA	— Т.A	SVF	CAS			W	ц	56- 64-	-61	144 170	
Steals per game	7		6.		*2/09			AN DIE			~~~~			W	от			116	
BLOCKS		84	5		*2-14			omino						w	••		-53	102	
Blocks per game		. 4	2.2		*02-1		-	lorad		-				W		79-			526
WINNING STREAK		6		-	*02/2		UN	NIV. C	OF NE	W ME	XICO			W		88-	-71	183	367
Home win streak	:	12		-	*02/2	23/04	AI	IR FOR	RCE A	CADE	YN			W		67-	-61	171	152
ATTENDANCE	17618		12228																
Home games-Avg/Game	12-1468		11-946																
Neutral site-Avg/Game		-	2-909	4															
SCORE BY PERIODS:		2nd		Total															
BYU Cougars		951	16 -	1836															
Opponents		817	2 -	1613															

2003-04 BYU Cougars BYU Cougars Combined Team Statistics (as of Feb 24, 2004) Conference games

RECORD: ALL GAMES CONFERENC NON-CONFE	Е				OVE (8- (8- (0-	4)		HOM (6-0 (6-0 (0-0))		(AWA 2-4 2-4 0-0	L)			(0-0 0-0))			
-			-	FG-FG		3-P1 3FG-FGA	Pct	FT-FTA		 Off				PF	FO	A	то	Blk	Stl	Pts	Av
5 ARAUJO, Rafael					 1		.000		.721	30	83	113	9.4	41	0	15	35		26	190	15.
3 BIGELOW, Mark	12-12	402	33.5	55-11	5.474	16-53	. 302	48-60	.800	10	35	45	3.8	29	1	39	23	5	11	174	14.
1 HALL, Mike	12-12	389	32.4	48-108	3.444	9-27	. 333	42-57	.737	16	23	39	3.3	22	1	18	21	6	23	147	12.
4 LEMES, Luiz	12-12	384	32.0	29-75	. 387	11-31	.355	20-27	.741	2	39	41	3.4	19	0	44	31	1	17	89	7.
1 MEADS, Garner	12-11	257	21.4	32-53	.604	0-1	.000	18-27	.667	21	26	47	3.9	40	2	4	15	5	5	82	6.
2 ROSE, Mike	10-0	91	9.1	11-30	.367	9-24	. 375	5-9	.556	1	5	6	0.6	7	0	3	5	0	1	36	З.
5 SHOFF, Jake	11-0	129	11.7	15-23	. 652	0-0	.000	8-12	.667	14	13	27	2.5	29	1	3	7	2	2	38	3.
WOODBERRY, Kevin	12-0	219	18.3	12-40	.300	6-24	.250	8-10	.800	5	17	22	1.8	9	0	17	7	5	5	38	3.
2 JENSEN, Jared	9-0	97	10.8	7-16	.438	0-0	.000	14-17	.824	7	18	25	2.8	18	0	1	9	1	1	28	3.
3 AINGE, Austin	5-0	31	6.2	3-6	.500	1-4	.250	1-2	.500	0	2	2	0.4	4	0	5	6	1	0	8	1.
NASHIF, Terry	7-1	55	7.9	2-4	.500	0-1	.000	4-4	1.000	1	9	10	1.4	5	0	8	0	1	4	8	1.
5 DRESSER, Mike	3-0	9	3.0	1-2	.500	0-0	.000	0-0	.000	0	1	1	0.3	0	0	1	0	0	0	2	0.
TEAM										19	20	39	3.3	0			0				
Total Opponents	12	2425 2426		288-61 276-62	7.467	52-174		212-286 144-213											95 75	840 773	
TEAM STATISTICS			T	BY	OP	D	DATI		01	PONEN	m					T	¶∕L		ORE	ATTE	
SCORING			84	10	77	3	*01-3	12-04	at SA	N DIE	GO S	TATE					L	61	-65	102	293
Points per game			70.	. 0	64.	4	*01/:	17/03	CO	LORAL	DO ST	ATE				V	1	82	2-53	176	561
Scoring margin			+5.	. 6		-	*1/19	9/04	UN	IN OF	WYO	MING				V	1	78	8-64	142	229
FIELD GOALS-ATT	• • • •	2	288-61	L7	276-62	9	*1/24	4/04	at Ai	r For	ce						L	52	2-74		359
Field goal pct			.46	57	. 43	9	*01-2	26-04	at Ne	w Mex	rico						L	63	8-65	155	540
3 POINT FG-ATT	• • • •		52-17	74	77-23	0	*01/:	31/04	at Ut	ah							L	56	5-64	144	113
3-point FG pct			.29		. 33			07/04		VADA			GAS			V			1-61	170	
3-pt FG made per ga		_	4		6.		*2/09			N DIE						V			8-69	116	
FREE THROWS-ATT		2	212-28		144-21		*2-14		at Wy	-	-	-				V			/-53	102	
Free throw pct			.74		. 67			16-04	at Co							V			9-73		526
REBOUNDS			41		34		· · · ·	21/04		IV. C						V			3-71	183	
Rebounds per game			34		29.		*02/2	23/04	AI	R FOF	RCE A	CADEI	ſΥ			V	1	67	-61	171	152
Rebounding margin			+5			-															
ASSISTS			15		13																
Assists per game			13		10.																
TURNOVERS			15		16																
Turnovers per game.			13.		13.																
Turnover margin			+0.			-															
Assist/turnover rat			1.		0.																
STEALS				95	7																
Steals per game			7.		6.																
BLOCKS				36	3																
Blocks per game			3.	.0 6	2.	8															
WINNING STREAK Home win streak				6		-															
ATTENDANCE			9615		6134																
Home games-Avg/Game		4	9613 5-1602		6-1022																
Neutral site-Avg/Game		C	5-1002	-	0-1022																
SCORE BY PERIODS:			1st	2nd	OT	Total															
			 394	430	 16 -	 840															
BYU Cougars																					