

2004-05 COUGAR BASKETBALL

Game 29 — BYU vs. UNLV

2004-05 BYU SCHEDULE / RESULTS

| NOAFMRFK | | | |
|-----------|--------------------------------|----------------|---|
| , , | BYU-Hawaii (exhibition) | 85-70 86-52 | |
| | Calgary (exhibition) | | |
| 22-24 | EA Sports Maui Invitational in | | |
| | .) vs. North Carolina (ESPN2) | 50-86 | L |
| | vs. Stanford | 53-62 | |
| | .) vs. Chaminade | 77-56 | |
| 27 (Sat.) | California (Comcast) | 64-67 | L |
| DECEMBER | | | |
| 1 (Wed.) | @ Utah State (KJZZ) | 57-71 | L |
| 4 (Sat.) | @ USC (Fox Sports Net 2) | 82-87 | L |
| 8 (Wed.) | Boise State (KBCI-TV) | 90-77 | W |
| 11 (Sat.) | vs. Wash. St. @ Delta Center | 46-49 | L |
| 18 (Sat.) | Utah State (SWP) | 62-84 | L |
| 21 (Tue.) | North Carolina St (SWP,FSNS |) 61-72 | L |
| 23 (Thu.) | @ Weber State | 79-61 | W |
| 28 (Tue.) | Southern Utah | 77-52 | W |
| 31 (Fri.) | Santa Clara | 87-74 | W |
| JANUARY | | | |
| 4 (Tue.) | @ Saint Mary's (Comcast) | 51-72 | L |
| 8 (Sat.) | *San Diego State (SWP-KSL) | 57-59 | L |
| 11 (Tue.) | Montana State-Billings | 110-70 | W |
| 15 (Sat.) | *@ Colorado State (ESPN+) | 67-74 | L |
| 17 (Mon.) | *@ Wyoming (ESPN) | 71-83 | L |
| 22 (Sat.) | *Air Force (ABC) | 49-52 | L |
| 24 (Mon.) | *New Mexico (SWP-UPN) | 68-53 | W |
| 31 (Mon.) | *Utah (ESPN) | 58-72 | L |
| FEBRUARY | | | |
| | | | |

| 5 (Sat.) | *@ UNLV (ESPN+) 8: | 2-72 (OT |) W |
|-----------|---------------------------|----------|-----|
| 7 (Mon.) | *@ San Diego St. (SWP-UPN | J) 58-66 | 6 L |
| 12 (Sat.) | *Wyoming (SWP-KSL) | 58-59 |) L |
| 14 (Mon.) | *Colorado State (SWP-UPN |) 50-49 | 9 W |
| 19 (Sat.) | *@ New Mexico (SWP-KSL) | 72-91 | L |
| 21 (Mon.) | *@ Air Force (SWP-UPN) | 39-70 |) L |
| 26 (Sat.) | *@ Utah (ESPN+) | 60-69 |) L |
| | | | |

MARCH

| 5 (Sat.) | *UNLV (SWP-KSL) | 7 p.m. |
|----------|--------------------------|-------------|
| 10-12 | @ MWC Tournament, Denver | (ESPN, ERT) |

Times are local to site and subject to change

BYU FINISHES REGULAR SEASON VS. UNLV SATURDAY

BYU (9-19, 3-10 MWC) will play the final game of the regular season when the Cougars meet the UNLV Rebels [14-12, 6-7] Saturday at 7 p.m. in the Marriott Center. The game will be broadcast by SportsWest Productions on KSLTV in Utah as well as being available via ESPN FULL COURT. The radio broadcast can be heard on KSL Newsradio 1160 (KSL.com).

UP NEXT FOR THE COUGARS

BYU heads to Denver for the Mountain West Conference Tournament next week. Quarterfinal games will be played Thursday (ESPN+Plus and ESPN). Brackets and game matchups will be announced Saturday night.

COUGAR QUICK HITS

- BYU (9-19, 3-10 MWC) is 6-7 at home, 2-9 away and 1-3 on a neutral floor. Last Saturday's game at Utah was BYU's fourth this season against a top-25 team (North Carolina, NC State and Utah). BYU's non-league schedule this season included four Pac-10 opponents and two ACC teams.
- BYU had held the lead or been tied in the second half of every league game but at UNM and at AFA. Overall, 10 of BYU's losses have been single-digit setbacks, including six by five points or less and five defeats of threepoints or less. Eight of BYU nine wins had been double-digit victories, including its overtime win at UNLV. It's last win was a one-point victory at home over Colorado State.
- With BYU's last victory against Colorado State, BYU coach Steve Cleveland passed Frank Arnold (1975-83) into fourth place on BYU's all-time victory list with 138 wins. He needs 14 more wins to equal Ott Romney (1927-35) and Roger Reid (1989-96) who both achieved 152 victories.
- · BYU coach Steve Cleveland has utilized 18 different starting lineups this season while dealing with injuries and inconsistent play from an inexperienced roster. Before using his 16th lineup at UNM due to Keena Young's injury, he had used the same lineup the prior six games - the only time this year the same five players started even three consecutive games.
- The 10 BYU players averaging double-digit minutes this season include six sophomores, three seniors and one freshman. Only three players - seniors Mike Hall and Jared Jensen and sophomore Garner Meads - averaged more than 10 minutes during a prior season as a Cougar. Of BYU's freshmen top-20 signing class, only F/C Chris Miles is currently playing as David Burgess (ankles) and Trent Plaisted (knees) are out while top guard prospect and Arizona Player of the Year Lee Cummard has not been with the team this year after opting to serve an LDS Church mission. After returning early, he will join BYU next season.
- · Senior guard Mike Hall leads BYU in scoring at 13.6 ppg. Sophomore point guard Austin Ainge contributes 9.6 ppg. Ainge leads BYU with 4.0 assists (3rd in MWC both overall and in league games with 4.5). Sophomore transfer Keena Young pulls down a team-best 5.6 rebounds but is out of action with a broken hand. Sophomore center Derek Dawes adds 4.7 rpg. Jared Jensen is No. 4 in the MWC in FG (.566) and FT (.836) percentage.

BYU GAME #29 FAST FACTS

BYU COUGARS (9-19, 3-10 MWC) vs. UNLV REBELS (14-12, 6-7 MWC)

SATURDAY, MARCH 5, 2005 MARRIOTT CENTER (22,700) PROVO, UT 7:07 p.m. MST

Coaches: .BYU, Steve Cleveland (138-106 in eighth season; same overall)

......UNLV, Lon Kruger (14-12 in first season; 332-245 in 19th season overall)

Series: ...BYU leads, 10-8 (The Cougars defeated the Rebels 82-72 in overtime earlier this season)

TV: SportsWest (KSLTV Channel 5 in Utah and available nationally via ESPN FULL COURT with Tom Kirkland call-

ing play-by-play and Blaine Fowler adding analysis)

Radio: KSL 1160, BYU Sports Network (Greg Wrubell calls play-by-play with Mark Durrant adding commentary) Web: Live audio and live stats are available at byucougars.com/basketball_m/ (see upcoming schedule)

| BYU'S F | ROJECTED STARTERS: | | | | | | | |
|-------------------------------------|--|----------------------------------|---------------------------------|---------------------------------|---|---------------------------------|---------------------------------|---|
| POS. # | · NAME | HT. | WT. | YR. | HOMETOWN / LAST TEAM | PPG | RPG | NOTE |
| F/C 5 | 4 Chris Miles | 6-11 | 235 | Fr. | Provo, UT / Timpview HS | 2.9 | 2.4 | Has five starts this year, most recently at New Mexico |
| C 4 | 3 Derek Dawes | 6-11 | 265 | So. | Salt Lake City, UT / Cottonwood HS | 4.9 | 4.7 | Started in eight of the last nine games |
| G/F 2 | 3 Jimmy Balderson | 6-6 | 200 | So. | Magrath, Alberta / Magrath HS | 6.7 | 2.1 | Started the last 11 games and 14 overall this year |
| G/F 1 | Mike Hall | 6-3 | 205 | Sr. | San Bernardino, CA / Dixie State College | 13.6 | 3.4 | Top returning scorer; 2004 MWC Defender of the Year |
| G 1 | 3 Austin Ainge | 6-2 | 180 | So. | Gilbert, AZ / Highland HS | 9.6 | 2.9 | Adds 4.0 apg No. 3 in MWC, scored 17 points at Utah |
| | | | | | | | | |
| BYU OFF THE BENCH: | | | | | | | | |
| D. 0 0. | | | | | | | | |
| POS. # | | HT. | WT. | YR. | HOMETOWN / LAST TEAM | PPG | RPG | NOTE |
| | NAME | HT. 6-2 | WT. 185 | YR. So. | HOMETOWN / LAST TEAM Houston, TX/Spring Woods HS | PPG 7.9 | RPG 1.7 | NOTE Leads team and is 3rd in MWC with 53 three-pointers |
| POS. # | NAME Mike Rose | | | | | | | |
| POS . # | NAME Mike Rose Keena Young | 6-2 | 185 | So. | Houston, TX/Spring Woods HS | 7.9 | 1.7 | Leads team and is 3rd in MWC with 53 three-pointers |
| POS. # G 2 F 3 F 4 | NAME Mike Rose Keena Young | 6-2 6-6 | 185 205 230 | So. So. | Houston, TX/Spring Woods HS Beaumont, TX / South Plains College | 7.9 7.2 | 1.7 5.6 | Leads team and is 3rd in MWC with 53 three-pointers Out (broken hand), leads team in rebounds per game |
| POS. # G 2 F 3 F 4 | Mike Rose Keena Young Joshua Burgess Terry Nashif | 6-2 6-6 6-8 | 185 205 230 | So. So. Jr. | Houston, TX/Spring Woods HS Beaumont, TX / South Plains College Irvine, CA / Irvine Valley College | 7.9 7.2 0.6 | 1.7 5.6 0.4 | Leads team and is 3rd in MWC with 53 three-pointers Out (broken hand), leads team in rebounds per game Has seen late action in five games, last at AFA |
| POS. # G 2 F 3 F 4 G 10 | NAME Mike Rose Keena Young Joshua Burgess Terry Nashif Brock Reichner | 6-2 6-6 6-8 5-10 | 185 205 230 165 | So. So. Jr. Sr. | Houston, TX/Spring Woods HS Beaumont, TX / South Plains College Irvine, CA / Irvine Valley College Vancouver, WA / Evergreen HS | 7.9 7.2 0.6 2.0 | 1.7 5.6 0.4 1.2 | Leads team and is 3rd in MWC with 53 three-pointers Out (broken hand), leads team in rebounds per game Has seen late action in five games, last at AFA Senior captain adds 1.8 assists per game |
| POS. # G 2 F 3 G 10 G 17 | Mike Rose Keena Young Joshua Burgess Terry Nashif Brock Reichner Sam Burgess | 6-2 6-6 6-8 5-10 6-4 | 185 205 230 165 205 | So. So. Jr. Sr. Jr. | Houston, TX/Spring Woods HS Beaumont, TX / South Plains College Irvine, CA / Irvine Valley College Vancouver, WA / Evergreen HS Provo, UT / Salt Lake Community College | 7.9 7.2 0.6 2.0 2.1 | 1.7 5.6 0.4 1.2 1.3 | Leads team and is 3rd in MWC with 53 three-pointers Out (broken hand), leads team in rebounds per game Has seen late action in five games, last at AFA Senior captain adds 1.8 assists per game Playing more the last 3 games, career-high 9 points at Utah |



BYU SERIES RECORD VS.

UNLV

Overall Series Record: BYU leads 10-8
BYU Record in Provo: 6-2
BYU Record in Las Vegas: 4-6
BYU Record at Neutral Sites: 0-0
BYU Record under Steve Cleveland: 8-4
BYU Record in Overtime Games: 2-0
Last OT Game: 2005, won in Las Vegas, 82-72
Longest BYU Win Streak: 3 (2004-present)
Longest UNILV Win Streak: 4 (1981-98)
Largest BYU Wargin of Victory: 28, 91-63 in 2001
Largest UNLV Margin of Victory: 23, 79-56 in 2000
Most Points Scored by BYU: 92 in 1981
Most Points Scored by UNILV: 90 in 1981

SERIES RESULTS

| Date | Opponent | Score | W/L |
|------------|-------------------|-------|-----|
| 01-03-81 | at UNLV (20T) | 92-90 | W |
| 02-06-81 | UNLV | 86-77 | W |
| 12-05-81 | UNLV | 63-66 | L |
| 02-12-82 | at UNLV | 50-52 | L |
| 01-22-98 | at UNLV | 63-76 | L |
| 02-21-98 | UNLV | 76-84 | L |
| 01-10-00 | at UNLV | 77-75 | W |
| 02-19-00 | UNLV | 83-82 | W |
| 03-11-00 | at UNLV* | 56-79 | L |
| 01-15-01 | UNLV | 91-63 | W |
| 02-10-01 | at UNLV | 56-68 | L |
| 01-15-02 | UNLV | 60-47 | W |
| 02-09-02 | at UNLV | 70-73 | L |
| 01-16-03 | UNLV | 84-77 | W |
| 02-14-03 | at UNLV | 54-61 | L |
| 02-07-04 | UNLV | 64-61 | W |
| 03-06-04 | at UNLV | 89-88 | W |
| 02-05-05 | at UNLV {OT} | 82-72 | W |
| *MWC Tourn | ament (Las Vegas) | | |

LOOKING AT UNLV

The Runnin' Rebels are 14-12 on the season and 6-7 in the Mountain West Conference heading into Saturday's final regular-season game. UNLV is 5-6 on the road including a 3-3 mark in road MWC play. The Rebels are led by 6-7 senior forward Odartey Blankson, who averages 18.2 points per game, which is fourth in the MWC. A 2004 USBWA All-District VIII Team selection, Blankson also leads the team and is fifth in the league with 8.3 rebounds per game. Senior Romel Beck, an All-MWC Honorable Mention pick last season, is second on the team in scoring with 13.9 ppg, which is eighth in the conference. Senior Jerel Blassingame, another 2004 All-District selection, is third for the Rebels in scoring with 9.3 ppg. The 5-10 guard also leads the league and is 23rd in the nation in assists per game, averaging 5.8. Junior Louis Amundson has come on strong this season, averaging 8.3 ppg while coming in second for the Rebels in rebounds with 8.1 per outing, which is sixth in the MWC. Amundson also shoots 54.8 percent from the floor, which is seventh in the league. As a team, UNLV shoots 44.5 percent from the field, including 34.3 percent from three-point range, while averaging 73.2 points per game, which is second in the conference. The Rebels allow their opponents to shoot 43.5 percent with a 33.9 percent efficiency from beyond the arc while averaging 72.6 points per game. UNLV also averages 37 rebounds per game while allowing its opponents to pull down 35.8 boards per outing. First-year Rebel head coach Lon Kruger owns a 332-245 record in his 19th season overall.

LAST OUTING - REBELS FALL TO LOBOS

LAS VEGAS (Feb. 28, 2005) - Danny Granger scored a game-high 22 points along with eight rebounds to lead New Mexico to a 77-66 win over UNLV on Monday night. Granger scored 15 second-half points as the Lobos won their fifth consecutive game and eighth in nine tries. Also for New Mexico (22-6, 9-4 Mountain West), Troy DeVries scored 18 points, going 6 of 8 from 3-point range. David Chiotti had 18 points, going 7 of 9 from the field, and Mark Walters added 14 points, going 9 of 11 from the free throw line. The Lobos were 10-for-20 from 3-point range for 50 percent, while the Rebels were 8-for-24 for 33 percent. From the field, New Mexico shot 58 percent compared with UNLV's 40 percent. New Mexico never trailed after leading 29-24 at half-time. For UNLV (14-12, 6-7), Odartey Blankson led with 20 points and eight rebounds. Michael Umeh had 18 points and Romel Beck added 10 points. The Rebels cut the lead to 37-36 with 13:46 left in the game, but New Mexico pulled away, eventually building its largest lead at 64-47 with 4:50 remaining. UNLV later cut the lead to seven on two occasions in the final 1:21 but came no closer.

UNLV'S PROJECTED STARTERS

| Po | s. # | Name | Ht. | Wt. | Yr. | PPG | RPG |
|----|------|-------------------|------|-----|-----|------|-----|
| F | 0 | Odartey Blankson | 6-7 | 220 | Sr. | 18.2 | 8.3 |
| F | 22 | Louis Amundson | 6-9 | 230 | Jr. | 8.3 | 8.1 |
| G | 1 | Romel Beck | 6-7 | 185 | Sr. | 13.9 | 2.6 |
| G | 3 | Michael Umeh | 6-2 | 185 | So. | 8.8 | 2.3 |
| G | 10 | Jerel Blassingame | 5-10 | 170 | Sr. | 9.3 | 1.8 |
| | | | | | | | |

SERIES NOTES

This will be the 19th meeting in the series between the two schools that dates back to 1981. The series has been a close one with BYU owning a slight 10-8 advantage by virtue of sweeping the season series last year and getting an overtime victory this season in Las Vegas. With those three wins, BYU is currently enjoying its longest series win streak. The series has been tied six times over the years, and the two teams split the regular season series with home wins each of the prior three years. The Cougars won the first two meetings in the series in 1981 before the Rebels ran off four straight victories. Prior to last season, the last time the Cougars swept the regular season series was in 1999-2000. The Rebels came back that year to achieve their largest margin of victory over BYU [23 points] in the title game of the 2000 MWC Tournament at the Thomas & Mack Center. BYU is 6-2 in Provo against UNLV and 4-6 in Las Vegas against the Rebels. BYU has won eight of the 12 games as MWC opponents.

KRUGER PLAYED IN BYU'S FIRST GAME IN THE MARRIOTT CENTER

UNLV coach Lon Kruger played against BYU as a member of the Kansas State Wildcats in BYU's first-ever game in the Marriott Center on Dec. 3, 1971. Kruger scored eight points in BYU's 78-72 victory, with Cougar star Kresimir Cosic totaling 30 points in front of 22,652 Cougar faithful. Kansas State went on to win the first of consecutive Blg Eight titles that season with Kruger being named the Big Eight Sophomore of the Year. He was honored as the Blg Eight's Player of the Year his final two seasons in 1973 and 1974.

THIS YEAR'S BOX SCORE - IN LAS VEGAS tp a to blk s 11 1 5 1 2 0 0 0 0 0 20 4 4 5 1 10 4 2 0 0 11 2 2 0 1 Player MARKSON, Bryant de tot 3 4 0 0 8 9 3 4 1 2 fta 0 2 8 4 3 of 1 0 1 1 ft 0 6 4 2 fga 7 0 10 7 6 pf 3 4 2 3 2 fg 5 0 7 fg 1 0 0 1 fga 1 0 3 3 32 6 37 37 30 JACKSON, Chris BOGUT, Andrew JACKSON, Marc DRISDOM, Tim 4 6 1 0 0 0 4 4 0 0 0 0 2 4 0 0 0 0 1 4 0 0 0 2 9 0 0 4 7 0 0 0 4 03 CALVIN, Jermaine 05 HAWKINS, Justin 10 IVERSON, Casey 0 0 2 4 0 0 2 2 0 0 0 0 0 1 1 0 0 0 0 1 1 0 0 1 0 0 0 0 0 0 0 0 0 0 1 0 3 0 0 1 0 3 0 0 0 0 0 0 0 2 23 CHANEY, Richard 14 GRANT. Chris ŏ LANGVAD, Jonas 2 0 0 0 0 0 0 TFAM 26 42 2 8 18 23 7 20 27 20 72 13 16 6 5 200 TOTAL FG% 1st Half: 9-18 50.0% 2nd Half: 17-24 70.8% Game: 61.9% DEADBALL HOME TEAM: Brigham Young 7-14, 1-5 Player HALL, Mike YOUNG, Keena 31 23 17 32 01 03 DAWES, Derek AINGE, Austin 20 BURGESS, Sam 41 MEADS, Garner MILES, Chris TFΔM 19 44 5 11 15 23 9 11 20 22 58 10 12 4 8 200 1st Half: 11-26 42.3% 2nd Half: 8-18 44.4% 1st Half: 3-7 42.9% 2nd Half: 2-4 50.0% 1st Half: 4-7 57.1% 2nd Half: 11-16 68.8% Game: 43.2% DEADBALL Game: 45.5% REBOUNDS Game: 65.2% 4 Officials: David Hall, Randy McCall, Larry Spaulding Technical fouls: University of Utah-MARKSON, Bryant. Brigham Young-HALL, Mike; MILES, Chris. Attendance: 14072 Sprogs by David. 1st 2nd Total 28 44 72 29 29 58 Score by Periods University of Utah Brigham Young Points in the paint-UT 44.BY 18. Points off turnovers-UT 17.BY 24. 2nd chance points-UT 8,8Y 5. Fast break points-UT 4,8Y 0. Bench points-UT 20,8Y 12. Score tied-4 times. Lead changes-12 times.

LAST YEAR'S BOX SCORE - IN PROVO

| | O, U | Т | | | | | | | | | | | | | | |
|--|--------------------------------------|--|---|---|---------------------------------------|---------------------------------------|---|--|--|---|--|---------------------------------------|---|---|---|--|
| VISITORS: Nevada - Las Ve | | | | | | | | | | | | | | | | |
| | | -fg | 3-p | | | | | oun | | | | | | | | |
| ## Player | fg | | | fga | | fta | of | de | tot | | tp | a | to | blk | | min |
| 00 BLÁNKSON, Odartey | | 10 | 1 | 3 | 6 | 6 | 2 | 10 | 12 | 2 | 15 | 0 | 5 | 0 | 2 | 37 |
| 05 EDWARDS, J.K. | 4 | 9 | 0 | 0 | 4 | 4 | 1 | 9 | 10 | 3 | | 1 | 3 | 2 | 2 | 31 |
| 01 HUNTER, Demetrius | 2 | 6 | 1 | 4 | 0 | 0 | 0 | 1 | 1 | 4 | 5 | 0 | 2 | 0 | 0 | 22 |
| 03 BECK, Romel | 2 | 8 | 1 | 3 | 4 | | 0 | 0 | 0 | 1 | 9 | 0 | 2 | 0 | 1 | 33 |
| 10 BLASSINGAME, Jarel | | 13 | 3 | 3 | 1 | 2 | 1 | 0 | 1 | 4 | 12 | 5 | 6 | 0 | 2 | 38 |
| 11 PETERS, James | 2 | 4 | 0 | 0 | 2 | 2 | 1 | 0 | 1 | 2 | 6 | 0 | 0 | 0 | 0 | 12 |
| 12 UMEH, Michael | | 1 | 0 | 0 | 0 | 0 | 1 | 0 | 1 | 2 | 0 | | 0 | 0 | 0 | 8 |
| 22 AMUNDSON, Louis 33 WINSTON, John | 0 | 0 | 0 | 0 | 0 | 0 | 0 | 0 | 0 | 1 | 0 | 0 | 2 | 0 | 0 | 10 |
| | U | U | U | U | U | U | | | | 1 | U | 1 | 2 | U | U | 10 |
| TEAM Totals | 10 | 51 | 6 | 14 | 19 | 20 | 4 10 | 4 24 | 8 34 | 21 | 61 | 7 | 21 | 2 | 7 | 200 |
| 10tais | 18 | 31 | О | 14 | 19 | 20 | 10 | 24 | 34 | 21 | 01 | / | 21 | 2 | / | 200 |
| TOTAL FG% 1st Half: | 0 27 | 22 20 | or. | 2nd | LI ₂ | f: 9-2 | 1/1 2 | 7 507 | | Ca | me: 3 | 25.2 | or. | DE | AT | BALL |
| 3-Pt. FG% 1st Half: | | | | | | f: 6-1 | | | | | me: | | | | | UNDS |
| F Throw % 1st Half: | | | | | | f: 15 | | | | | me: | | | 0.1 | - | |
| | | ,. | | | | | | , | | | | | , . | -,- | | |
| HOME TEAM: Brigham Yo | ung | Univ | ersit | y 13- | 7, 3 | 4 | | | | | | | | | | |
| Ü | tot | -fg | 3-p | ť | | | reb | oun | | | | | | | | |
| ## Player | 6- | r | | | | | | | | | | | | | | |
| | fg | rga | fg | fga | | fta | | | tot | pf | tp | a | to | blk | s | min |
| 03 BIGELOW, Mark f | 4 | 12 | 0 | fga 3 | 5 | 6 | 2 | 2 | 4 | pf 3 | 13 | 0 | 2 | 2 | s 2 | 36 |
| 03 BIGELOW, Mark f 41 MEADS, Garner f | 1 | 12 2 | 0 | 3 | 5 1 | 6 | 2 | 2 | 4 | 3 4 | 13 3 | 0 | 2 | 2 | 0 | 36 29 |
| 03 BIGELOW, Mark f 41 MEADS, Garner f 55 ARAUJO, Rafael c | 1 9 | 12 2 16 | 0 0 | 3 0 3 | 5 1 0 | 6 2 0 | 2 1 3 | 2 3 10 | 4 4 13 | 3 4 3 | 13 3 18 | 0 0 0 | 2 2 3 | 2 1 1 | 2 0 4 | 36 29 31 |
| 03 BIGELOW, Mark f 41 MEADS, Garner f 55 ARAUJO, Rafael c 01 HALL, Mike g | 4 1 9 3 | 12 2 16 13 | 0 0 0 0 | 3 0 3 2 | 5 1 0 10 | 6 2 0 10 | 2 1 3 3 | 2 3 10 1 | 4 4 13 4 | 3 4 3 0 | 13 3 18 16 | 0 0 0 2 | 2 2 3 1 | 2 1 1 1 | 2 0 4 1 | 36 29 31 32 |
| 03 BIĞELOW, Mark f 41 MEADS, Garner f 55 ARAUJO, Rafael c 01 HALL, Mike g 04 LEMES, Luiz g | 4 1 9 3 2 | 12 2 16 13 10 | 0 0 0 0 1 | 3 0 3 2 5 | 5 1 0 10 4 | 6 2 0 10 4 | 2 1 3 0 | 2 3 10 1 4 | 4 13 4 4 | 3 4 3 0 3 | 13 3 18 16 9 | 0 0 0 2 10 | 2 2 3 1 4 | 2 1 1 1 0 | 2 0 4 1 2 | 36 29 31 32 35 |
| 03 BIĞELOW, Mark f 41 MEADS, Garner f 55 ARAUJO, Rafael c 01 HALL, Mike g 04 LEMES, Luiz g 00 WOODBERRY, Kevin | 4 1 9 3 2 1 | 12 2 16 13 10 2 | 0 0 0 0 1 | 3 0 3 2 5 | 5 1 0 10 4 0 | 6 2 0 10 4 0 | 2 1 3 0 0 | 2 3 10 1 4 0 | 4 13 4 4 0 | 3 4 3 0 3 | 13 3 18 16 9 2 | 0 0 0 2 10 0 | 2 2 3 1 4 0 | 2 1 1 1 0 1 | 2 0 4 1 2 | 36 29 31 32 35 11 |
| 03 BIĞELOW, Mark f 41 MEADS, Garner f 55 ARAUJO, Rafael c 01 HALL, Mike g 04 LEMES, Luiz g 00 WOODBERRY, Kevin 02 ROSE, Mike | 4 1 9 3 2 1 0 | 12 2 16 13 10 2 | 0 0 0 0 1 0 0 | 3 0 3 2 5 1 | 5 1 0 10 4 0 0 | 6 2 0 10 4 0 0 | 2 1 3 0 0 1 | 2 3 10 1 4 0 0 | 4 4 13 4 4 0 1 | 3 4 3 0 3 1 | 13 3 18 16 9 2 0 | 0 0 0 2 10 0 0 | 2 2 3 1 4 0 2 | 2 1 1 1 0 1 0 | 2 0 4 1 2 1 | 36 29 31 32 35 11 6 |
| 03 BIĞELOW, Mark f 41 MEADS, Garner f 55 ARAUJO, Rafael c 01 HALL, Mike g 04 LEMES, Luiz g 00 WOODBERRY, Kevin 02 ROSE, Mike 05 SHOFF, Jake | 4 1 9 3 2 1 0 | 12 2 16 13 10 2 1 | 0 0 0 0 1 0 0 0 | 3 0 3 2 5 1 1 0 | 5 1 0 10 4 0 0 1 | 6 2 0 10 4 0 0 2 | 2 1 3 0 0 1 1 | 2 3 10 1 4 0 0 2 | 4 4 13 4 4 0 1 | 3 4 3 0 3 1 0 3 | 13 3 18 16 9 2 0 1 | 0 0 0 2 10 0 0 0 | 2 2 3 1 4 0 2 | 2 1 1 1 0 1 0 0 | 2 0 4 1 2 1 1 0 | 36 29 31 32 35 11 6 12 |
| 03 BIĞELOW, Mark f 41 MEADS, Garner f 55 ARAUJO, Rafael c 01 HALL, Mike g 04 LEMES, Luiz g 00 WOODBERRY, Kevin 02 ROSE, Mike 05 SHOFF, Jake 55 JENSEN, Jared | 4 1 9 3 2 1 0 | 12 2 16 13 10 2 | 0 0 0 0 1 0 0 | 3 0 3 2 5 1 | 5 1 0 10 4 0 0 | 6 2 0 10 4 0 0 | 2 1 3 0 0 1 1 1 | 2 3 10 1 4 0 0 | 4 4 13 4 4 0 1 3 | 3 4 3 0 3 1 | 13 3 18 16 9 2 0 | 0 0 0 2 10 0 0 | 2 2 3 1 4 0 2 | 2 1 1 1 0 1 0 | 2 0 4 1 2 1 | 36 29 31 32 35 11 6 |
| 03 BIĞELOW, Mark f 41 MEADS, Garmer f 55 ARAUJO, Rafael c 01 HALL, Mike g 04 LEMES, Luiz g 00 WOODBERRY, Kevin 02 ROSE, Mike 05 SHOFE, Jake 52 JENSEN, Jared TEAM | 4 1 9 3 2 1 0 0 | 12 2 16 13 10 2 1 1 | 0 0 0 0 1 0 0 0 0 | 3 0 3 2 5 1 1 0 0 | 5 1 0 10 4 0 0 1 | 6 2 0 10 4 0 0 2 | 2 1 3 0 0 1 1 1 2 | 2 3 10 1 4 0 0 2 2 | 4 4 13 4 4 0 1 3 3 | 3 4 3 0 3 1 0 3 2 | 13 3 18 16 9 2 0 1 2 | 0 0 0 2 10 0 0 0 | 2 2 3 1 4 0 2 0 1 | 2 1 1 1 0 1 0 0 1 | 2 0 4 1 2 1 1 0 0 | 36 29 31 32 35 11 6 12 8 |
| 03 BIĞELOW, Mark f 41 MEADS, Garner f 55 ARAUJO, Rafael c 01 HALL, Mike g 04 LEMES, Luiz g 00 WOODBERRY, Kevin 02 ROSE, Mike 05 SHOFF, Jake 52 JENSEN, Jared | 4 1 9 3 2 1 0 0 | 12 2 16 13 10 2 1 | 0 0 0 0 1 0 0 0 | 3 0 3 2 5 1 1 0 | 5 1 0 10 4 0 0 1 | 6 2 0 10 4 0 0 2 | 2 1 3 0 0 1 1 1 2 | 2 3 10 1 4 0 0 2 | 4 4 13 4 4 0 1 3 | 3 4 3 0 3 1 0 3 | 13 3 18 16 9 2 0 1 2 | 0 0 0 2 10 0 0 0 | 2 2 3 1 4 0 2 | 2 1 1 1 0 1 0 0 | 2 0 4 1 2 1 1 0 0 | 36 29 31 32 35 11 6 12 |

2nd Half: 0-6 0.0% 2nd Half: 15-18 83.3%

Game: 6.7% Game: 87.5%

REBOUNDS

1st Half: 1-9 11.1% 1st Half: 6-6 100%

Officials: Scott Thornley, Jim Stupin, Greg Burks Technical fouls: Nevada - Las Vegas-None. Brigham Young University-None

Attendance: 17047 Score by Periods

1st 2nd Total Nevada - Las Vegas Brigham Young University 22 39 61 31 33 64

Points in the paint-LV 21,BY 26. Points off turnovers-LV 12,BY 24. 2nd chance points-LV 6,BY 16. Fast break points-LV 5,BY 10. Bench points-LV 8,BY 5. Score tied-4 times. Lead changes-9 times.

THIS YEAR AT UNLY — BALDERSON SCORES BIG. AINGE STEPS UP IN OVERTIME IN COUGAR VICTORY

LAS VEGAS (Feb. 5, 2005) - Jimmy Balderson ignited the Cougars Saturday, scoring a careerhigh 23 points to overcome a tough UNLV team in overtime, 82-72, in the Thomas & Mack Center. BYU point guard Austin Ainge led the way in overtime, adding 12 of his 19 points and dishing out five assists. The Cougars battled hard against the Rebels, holding on to a small lead for nearly 14 minutes of the first half. The Cougars were carried by sophomore guard Balderson, who hit three three-pointers and finished the half with 11 points. Late in the half, UNLV's Odartey Blankson scored on a lay-up to give the Rebels a one-point advantage, which they extended to a 33-27 halftime lead. In the second half, the Cougars capitalized on a Mike Hall three-pointer and two more long-bombs from Balderson to regain the lead, 39-37. The Rebels would quickly regain their lead by sensational play from senior forward Blankson, who finished with a career-high 33 points and 13 rebounds. In the last two minutes of play, the Cougars went on a 6-0 run to only trail by one, 60-61 with 18.9 seconds on the clock. With less than 10 seconds to go, BYU center Derek Dawes missed a jump-hook, but Balderson came up with the rebound and was fouled on a three-point shot. Balderson made all three free throws to give BYU a 63-61 lead with 5.6 seconds left. However, UNLV's Jerel Blassingame drove to the basket and connected on a lay-up to send the game into overtime. BYU jumped on the Rebels to start the extra period, led by sophomore Ainge, who helped lift the Cougars to an eight-point lead. The Rebels never recovered from the Cougars' dominating play and 83.3 percent shooting in O.T., falling even with BYU at 2-5 in league play. Hall added 16 points for BYU, while Keena Young scored 10 points and grabbed six rebounds. BYU finished the game shooting 40.7 percent.

WHAT BYU COACH STEVE CLEVELAND HAD TO SAY AFTER THE GAME AT UNLY THIS YEAR "This group has had to overcome a lot this season and to win on the road here is just what the doctor ordered."

LAST YEAR AT BYU - HALL'S LATE HEROICS SEAL VICTORY FOR BYU

PROVO, Utah [Feb. 4, 2004] - Mike Hall's block of Demetrius Hunter and two free throws with 2.7 seconds left helped the Cougars seal a 64-61 victory over UNLV Saturday afternoon at the Marriott Center, Cleveland said he was pleased with his team's performance, even though the game wasn't very pretty. He said he felt his team showed a lot of toughness and resolve in winning the close contest. Both teams started the game off cold with BYU making only three field goals in the first 10 minutes, falling behind 10-7, before reeling off a 16-4 run to take a nine-point lead with just over five minutes to play in the first half. During the run, Hall and Rafael Araujo scored six points each while Mark Bigelow added four. The Cougars would extend their lead to 11 points in the opening half before the Rebels cut it back down to nine at the break. UNLV came out of the locker room determined, cutting the BYU's lead to just one at 40-39, before the Cougars ran off nine straight points to extend their advantage to 10 points. But the Rebels were not going to go away. UNLV kept the game close and eventually took the lead at 61-60 on two Odartey Blankson free throws with 41 seconds to go. BYU would reclaim the lead for good at 62-61 on two Bigelow free throws, setting the stage for Hall's heroics to put the game away. BYU shot 87.5 percent from the line, including a perfect 10-for-10 for Hall and 4-of-4 from Luiz Lemes. Araujo led the Cougars in scoring, finishing the game with 18 points and 13 rebounds to record his 12th double-double of the season, and Lemes added a career-high 10 assists. Araujo is now tied for fourth nationally in double-double games, while Lemes becomes the first Cougar to record double-digit assists since BYU all-time assist leader Matt Montague dished out 12 vs. UC Irvine in 2002. On the strength of his free throw shooting, Hall added 16 points while Bigelow chipped in 13. UNLV was led by Blankson's 15-point, 12-rebound performance. J.K. Edwards also added a double-double for the Rebels with 12 points and 10 rebounds, while UNLV point guard Jarel Blassingame scored 12 points and dished out a team-leading five assists. With the victory BYU improves to 3-4 in conference and 13-7 overall, ending a three-game losing skid. UNLV falls to 12-7 and 3-4.

WHAT COACH STEVE CLEVELAND HAD TO SAY AFTER THE GAME IN PROVO LAST YEAR ... "I thought it (Mike Hall's block) was a great individual effort. Someone has to make plays at the end to win a close game. I thought it was the most meaningful play of the game. A win like this means a lot more than coming in and winning by 15 (the Cougars had won their prior eight home games last year by an average of 24 points, with the closest margin being 14). Hopefully something like this will give us the confidence we need to get back playing well."



3-Pt. FG% F Throw %

2004-05 BYU NUMERICAL ROSTER

| NO. | NAME | POS. | HT. | WT | YR. | HOMETOWN (PREVIOUS SCHOOL) | | | |
|-----|-----------------|------|------|-----|-----|----------------------------|---|--|--|
| 1 | Mike Hall | G/F | 6-3 | 205 | Sr. | TR-1L | San Bernardino, CA / Dixie State College | | |
| 2 | Mike Rose | G | 6-2 | 185 | So. | 1L | Houston, TX / Spring Woods HS | | |
| 3 | Keena Young | F | 6-6 | 205 | So. | TR | Beaumont, TX / South Plains College | | |
| 4 | Joshua Burgess | F | 6-8 | 230 | Jr. | TR-RS | Irvine, CA / Irvine Valley College | | |
| 5 | Joshua Reisman | G | 6-1 | 180 | Jr. | TR | Mount Vernon, Wash. / San Jose City College | | |
| 10 | Terry Nashif | G | 5-10 | 165 | Sr. | ЗL | Vancouver, WA / Evergreen HS | | |
| 12 | Brock Reichner | G | 6-4 | 205 | Jr. | TR | Provo, UT / Salt Lake Community College | | |
| 13 | Austin Ainge | G | 6-2 | 180 | So. | RS-1L | Gilbert, AZ / Highland HS | | |
| 20 | Sam Burgess | G | 6-3 | 190 | So. | TR | Alpine, UT / Snow College | | |
| 23 | Jimmy Balderson | G | 6-6 | 200 | So. | 1L | Magrath, Alberta / Magrath HS | | |
| 34 | David Burgess | С | 6-10 | 265 | Fr. | HS | Irvine, CA / Woodbridge HS | | |
| 41 | Garner Meads | F | 6-8 | 225 | So. | RS-1L | Salt Lake City, UT / Brighton HS | | |
| 43 | Derek Dawes | С | 6-11 | 275 | So. | 1L-RS | Salt Lake City, UT / Cottonwood HS | | |
| 44 | Trent Plaisted | F | 6-11 | 220 | Fr. | HS | San Antonio, TX / Clark HS | | |
| 52 | Jared Jensen | F/C | 6-9 | 250 | Sr. | 3L | West Haven, UT / Fremont HS | | |
| 54 | Chris Miles | F | 6-11 | 235 | Fr. | HS | Provo, UT / Timpview HS | | |

Head Coach: Steve Cleveland , UC Irvine, 1976 Associate Head Coach: Dave Rose, Houston, 1983

Assistant Coaches: Andy Toolson, BYU, 1990; John Wardenburg, BYU, 1986

Director of Basketball Operations: Walter Roese, BYU-Hawaii, 1994

Team Trainer: Robert Ramos, BYU, 1995

PRONUNCIATION GUIDE

TERRY NASHIF

NASH-if

TRENT PLAISTED

PLAY-sted

BROCK REICHNER

RICH-ner

KEENA YOUNG

KEY-nah

WALTER ROESE

row-EESE

ROBERT RAMOS

RAY-mus

SEASON / CAREER HIGHS

| | | 02.100.11 | | |
|----|---------------------------------|--|--|--|
| # | PLAYER | POINTS | REBOUNDS | ASSISTS |
| 1 | HALL, Mike <i>Career:</i> | 24 at San Diego State same | 9 vs. Boise State same | 5 vs. Chaminade, vs. Boise State same |
| 2 | ROSE, Michael Career: | 26 vs. Santa Clara same (also vs. Southern Utah (2003) | 6 vs. San Diego State same | 5 vs. Santa Clara 6 vs. Southern Utah (2003) |
| 3 | YOUNG, Keena <i>Career:</i> | 14 (four times) last vs. New Mexico same | 11 vs. Air Force same | 4 at Weber State same |
| 4 | BURGESS, Joshua Career: | 3 vs. MSU-Billings same | 1 vs. Southern Utah, vs. Utah same | 1 vs. Southern Utah same |
| 10 | NASHIF, Terry <i>Career:</i> | 10 vs. MSU-Billings 11 at San Diego State (2003) | 8 vs. California same | 10 at USC same |
| 12 | REICHNER, Brock Career: | 9 at Utah same | 5 at Air Force same | 2 at Air Force same |
| 13 | AINGE, Austin <i>Career:</i> | 25 at Colorado State same | 7 vs. Santa Clara same | 8 vs. NC State, vs. MSU-Billings, vs. UNM same |
| 20 | BURGESS, Sam <i>Career:</i> | 9 at Air Force same | 3 vs. Chaminade, vs. MSU-Billings same | 4 vs. MSU-Billings same |
| 23 | BALDERSON, Jimmy Career: | 23 at UNLV same | 7 at UNLV, vs. Wyoming same | 4 at USC same |
| 41 | MEADS, Garner <i>Career:</i> | 10 at USC, at Weber State 19 vs. San Diego State (2004) | 11 vs. MSU-Billings same | 2 vs. Boise State, vs. Washington State same |
| 43 | DAWES, Derek <i>Career:</i> | 14 vs. New Mexico same | 10 (three times) last vs. UNM same | 2 vs. UNM same (also vs. Wyoming (2/15/01) |
| 52 | JENSEN, Jared <i>Career:</i> | 23 vs. Santa Clara same | 10 at Colorado State same (4 times - last at CSU 1-15-05) | 3 at Weber State same (also at San Diego State) |
| 54 | MILES, Chris <i>Career:</i> | 12 vs Santa Clara same | 7 at Colorado State same | 3 four times (last at New Mexico) same |



| BYU MARGIN OF VICTORY/DEFEAT | |
|--|-------------|
| | .OSSES |
| 1 point | |
| 3 points | |
| 4 points | |
| 5 points | |
| 6 points | |
| 8 points | |
| 9 points | 2 |
| 10 points1 (OT) | |
| 11 points | 1 |
| 13 points | ! |
| 14 points | 2 |
| 15 points | |
| 16-19 points | 1 [19] |
| 25-29 points | (,) |
| 30-plus points | 2 (31,36) |
| OUDDENT DVILLAGE (CDEAVE | |
| CURRENT BYU WIN/LOSS STREAKS At home | 1.0 |
| On the road | |
| On a neutral floor | 0-1 |
| At home vs. Nonconference | 3-0 |
| At home vs. MWC | |
| On the road vs. MWC | 0-2 |
| On a neutral floor vs. Nonconference | 0-1 |
| On a neutral floor vs. MWC | 0-1 |
| at regular season tournament | |
| at MWC Tournamentat NCAA Tournament | |
| at NIT | |
| DVIVE 2004 OF DECODE WILLIAM | |
| BYU'S 2004-05 RECORD WHEN At home | 6.7 |
| On the road | |
| On a neutral floor | 1-3 |
| On Television | 4-17 |
| On CBS On ESPN | |
| On ESPN2 | 0-2 |
| On ESPN+Plus | |
| On ABC | |
| On SportsWest On other local broadcast TV | |
| On Monday | |
| On Tuesday | 2-3 |
| On Wednesday | |
| On Thursday | |
| On Saturday | 1-10 |
| Coming off a win | 2-7 |
| Coming off a loss | |
| Had two or more days between last game Had only one day between last game | |
| Playing the next day after a game | |
| BYU scores 100 or more points | 1-0 |
| BYU scores between 90-99 points | |
| BYU scores between 80-89 points | |
| BYU scores between 60-69 points | |
| BYU scores below 60 points | 1-11 |
| Opponent scores 90 or more points | |
| Opponent scores between 80-89 points Opponent scores between 70-79 points | |
| Opponent scores between 60-69 points | 1-4 |
| Opponent scores between 50-59 points | 3-3 |
| Opponent scores below 50 points | |
| Opponent leads at half | 1-12 |
| Score tied at half | |
| BYU leads with 5 minutes left | 8-2 |
| Opponent leads with 5 min. left Score tied with 5 minutes left | 1-16 0.1 |
| BYU leads with 1 minute left | 8-1 |
| Opponent leads with 1 min. left | 1-18 |
| Score tied with 1 minute left | 0-0 |
| Game goes into overtime | 1-U Ω |
| Opponent shoots 50 % or better | 0-6 |
| BYU outshoots opponent | 9-1 |
| Opponent outshoots BYU | |
| BYU outrebounds opponent | |
| BYU and opponent tie in rebounds | |
| vs. top-25 ranked opponent | 0-4 |
| vs. 2004 conference championsvs. 2004 postseason teams | |
| va. E004 postacason reams | ⊆- ا∪ |

BYU'S LAST OUTING - UTES TOP COUGARS

SALT LAKE CITY (Feb. 26, 2005) - Despite a fast start, BYU lost an early lead and the game to in-state rival Utah, 69-60, Saturday in the Huntsman Center. The loss drops the Cougars to 9-19, 3-10 in Mountain West Conference play, while the No. 12 Utes improve to 24-4 and 12-1 in the MWC. "Our aggression level was good. We competed," BYU coach Steve Cleveland said. "A coach can't be upset with this kind of effort." BYU came out scrappy and very aggressive, taking an early 20-9 lead, while holding Utah to a 1-for-10 shooting start. Foul shots kept the Utes in the game early. Utah had 16 first half foul shots compared to BYU's two. Foul shooting helped propel a Ute 20-9 run to end the first half. Over the final 2:21 of the first half, Utah scored the last seven points to tie the Cougars at the half, 29-29. Associate head coach Dave Rose was encouraged with the way the Cougars came out after their demoralizing loss at Air Force. "The guys were able to bounce back, and had a good week in practice," he said. "It's just a shame we weren't able to take advantage of that early lead." Utah pulled away in the second half, going on a 21-9 in the first eight minutes of the second half to stretch the lead to 50-38. The Cougars put together a small run to cut the Utes' lead to five, 56-51. Utah was able to overcome the late surge to win the game by nine. Rose credits Utah for its ability to execute in the second half. "You have to give a lot of credit to Utah for their patience and execution in their half-court offense in the second half," Rose said. Austin Ainge led the way for the Cougars with 17 points in the losing cause. Walk-on Brock Reichner had a career-high 9 points on 3-for-3 shooting, including 2-for-2 from three-point range. Bogut led the Utes with 26 points. Justin Hawkins added 21.

LINEUPS AND INJURIES A PLENTY FOR COUGARS

The Cougars have used 18 different starting lineups this year with 12 different Cougars receiving a starting assignment. Due to injuries, BYU played the last three games with eight scholarship players among its 11 players currently available. Seven players have missed time due to injury this year. After helping BYU to a 3-3 record in six straight starts, the team's leading rebounder Keena Young became the most recent Cougar to go down (broken hand), missing the past three games. He is out for the year. Garner Meads is also out for the rest of the season with a leg injury, missing the last six games and 11 overall.

| BYU STARTING LINEUP | | | (0) | (4) | (F) |
|---|---|---|--|-------------------------------------|--------------------------|
| Opponent | (1) | (2) | (3) | (4) | (5) |
| v. North Carolina | Nashif | Rose | Hall | Meads | Jensen |
| v. Stanford | Nashif | Rose | Hall | Meads | Jensen |
| v. Chaminade | Nashif | Rose | Hall | Young | Jensen |
| California | Nashif | S. Burgess | Hall | Young | Jensen |
| at Utah State | Nashif | Hall | Young | Meads | Jensen |
| at USC | Ainge | Hall | Young | Meads | Jensen |
| Boise State | Nashif | Hall | Balderson | Meads | Jensen |
| v. Washington St | Nashif | Hall | Balderson | Meads | Jensen |
| Utah State | Ainge | Hall | Balderson | Meads | Dawes |
| NC State | | Hall | Young | Miles | Jensen |
| | Ainge | | | | |
| at Weber State | Ainge | Hall | Young | Jensen | Dawes |
| Southern Utah | Ainge | Rose | Hall | Young | Jensen |
| Santa Clara | Ainge | Hall | Young | Jensen | Dawes |
| at Saint Mary's | Ainge | Hall | Young | Jensen | Dawes |
| San Diego State | Ainge | Rose | Hall | Miles | Jensen |
| MSU-Billings | Ainge | Rose | Hall | Meads | Jensen |
| at Colorado State | Ainge | Rose | Hall | Miles | Jensen |
| at Wyoming | Ainge | Hall | Balderson | Miles | Jensen |
| Air Force | Ainge | Hall | Balderson | Meads | Jensen |
| New Mexico | Ainge | Hall | Balderson | Young | Dawes |
| Utah | Ainge | Hall | Balderson | Young | Dawes |
| | | | | Young | |
| at UNLV | Ainge | Hall | Balderson | | Dawes |
| at San Diego State | Ainge | Hall | Balderson | Young | Dawes |
| Wyoming _ | Ainge | Hall | Balderson | Young | Dawes |
| Colorado State | Ainge | Hall | Balderson | Young | Dawes |
| at New Mexico | Ainge | Hall | Balderson | Miles | Dawes |
| at Air Force | Ainge | Hall | Balderson | Reichner | Jensen |
| at Utah | Ainge | Hall | Balderson | Jensen | Dawes |
| CTARTING LINGUR REC | ODDC (10 4:6 | ioront linouno | | | |
| STARTING LINEUP REC RECORD | | | | (4) | (E) |
| | (1) | (2) | (3) | (4) | (5) |
| 0-2 | Nashif | Rose | Hall | Meads | Jensen |
| 1-0 | Nashif | Rose | Hall | Young | Jensen |
| 0-1 | Nashif | S. Burgess | Hall | Young | Jensen |
| 0-1 | Nashif | Hall | Young | Meads | Jensen |
| 0-1 | Ainge | Hall | Young | Meads | Jensen |
| 1-1 | Nashif | Hall | Balderson | Meads | Jensen |
| 0-1 | Ainge | Hall | Balderson | Meads | Dawes |
| 0-1 | Ainge | Hall | Young | Miles | Jensen |
| 2-1 | Ainge | Hall | Young | Jensen | Dawes |
| 1-0 | Ainge | Rose | Hall | Young | Jensen |
| 0-2 | Ainge | Rose | Hall | Miles | Jensen |
| 0-2 1-0 | | | | | |
| | Ainge | Rose Hall | Hall | Meads | Jensen |
| | | | Balderson | Miles | Jensen |
| 0-1 | Ainge | | | | |
| 0-1 0-1 | Ainge | Hall | Balderson | Meads | Jensen |
| 0-1 0-1 3-3 | Ainge Ainge | Hall Hall | Balderson Balderson | Meads Young | Dawes |
| 0-1 0-1 | Ainge | Hall | Balderson | Meads | |
| 0-1 0-1 3-3 0-1 0-1 | Ainge Ainge | Hall Hall | Balderson Balderson | Meads Young | Dawes |
| 0-1 0-1 3-3 0-1 | Ainge Ainge Ainge | Hall Hall Hall | Balderson Balderson Balderson | Meads Young Miles | Dawes Dawes |
| 0-1 0-1 3-3 0-1 0-1 0-1 | Ainge Ainge Ainge Ainge Ainge | Hall Hall Hall Hall | Balderson Balderson Balderson Balderson | Meads Young Miles Reichner | Dawes Dawes Jensen |
| 0-1 0-1 3-3 0-1 0-1 0-1 2004-05 RECORD WH | Ainge Ainge Ainge Ainge Ainge | Hall Hall Hall Hall Hall | Balderson Balderson Balderson Balderson | Meads Young Miles Reichner | Dawes Dawes Jensen |
| 0-1 0-1 3-3 0-1 0-1 0-1 2004-05 RECORD WH Mike Hall starts | Ainge Ainge Ainge Ainge Ainge EN 9-19 (28 star) | Hall Hall Hall Hall Hall | Balderson Balderson Balderson Balderson | Meads Young Miles Reichner | Dawes Dawes Jensen |
| 0-1 0-1 3-3 0-1 0-1 0-1 2004-05 RECORD WH Mike Hall starts Austin Ainge starts | Ainge Ainge Ainge Ainge Ainge Ainge EN 9-19 (28 starr 7-14 (21 starr) | Hall Hall Hall Hall Hall ts) | Balderson Balderson Balderson Balderson | Meads Young Miles Reichner | Dawes Dawes Jensen |
| 0-1 0-1 3-3 0-1 0-1 0-1 0-1 0-1 2004-05 RECORD WH Mike Hall starts Austin Ainge starts Jared Jensen starts | Ainge Ainge Ainge Ainge Ainge FN 9-19 (28 start 7-14 (21 start 6-14 (20 start | Hall Hall Hall Hall Hall Sis] | Balderson Balderson Balderson Balderson | Meads Young Miles Reichner | Dawes Dawes Jensen |
| 0-1 0-1 3-3 0-1 0-1 0-1 2004-05 RECORD WH Mike Hall starts Austin Ainge starts | Ainge Ainge Ainge Ainge Ainge Ainge EN 9-19 (28 starr 7-14 (21 starr) | Hall Hall Hall Hall Hall Sis] | Balderson Balderson Balderson Balderson | Meads Young Miles Reichner | Dawes Dawes Jensen |
| 0-1 0-1 3-3 0-1 0-1 0-1 0-1 0-1 2004-05 RECORD WH Mike Hall starts Austin Ainge starts Jared Jensen starts Keena Young starts | Ainge Ainge Ainge Ainge EN 9-19 (28 start 7-14 (21 start 6-14 (20 start 7-8 (15 starts 4-10 (14 start | Hall Hall Hall Hall Hall Hall SS S | Balderson Balderson Balderson Balderson | Meads Young Miles Reichner | Dawes Dawes Jensen |
| 0-1 0-1 3-3 0-1 0-1 0-1 0-1 0-1 2004-05 RECORD WH Mike Hall starts Austin Ainge starts Jared Jensen starts | Ainge Ainge Ainge Ainge Ainge EN 9-19 (28 start 7-14 (21 start 6-14 (20 start 7-8 (15 starts | Hall Hall Hall Hall Hall Hall SS S | Balderson Balderson Balderson Balderson | Meads Young Miles Reichner | Dawes Dawes Jensen |
| 0-1 0-1 3-3 0-1 0-1 0-1 0-1 2004-05 RECORD WH Mike Hall starts Austin Ainge starts Jared Jensen starts Keena Young starts Jimmy Balderson starts | Ainge Ainge Ainge Ainge EN 9-19 (28 start 7-14 (21 start 6-14 (20 start 7-8 (15 starts 4-10 (14 start 5-7 (12 starts | Hall Hall Hall Hall Hall Hall SS S | Balderson Balderson Balderson Balderson | Meads Young Miles Reichner | Dawes Dawes Jensen |
| 0-1 3-3 0-1 0-1 0-1 0-1 0-1 2004-05 RECORD WH Mike Hall starts Austin Ainge starts Jared Jensen starts Keena Young starts Jimmy Balderson starts Derek Dawes starts Garner Meads starts | Ainge Ainge Ainge Ainge Ainge EN 9-19 [28 start 7-14 [21 start 6-14 (20 start 7-8 [15 starts 4-10 [14 start 5-7 (12 starts 2-7 [9 starts] | Hall Hall Hall Hall Hall Hall SS S | Balderson Balderson Balderson Balderson | Meads Young Miles Reichner | Dawes Dawes Jensen |
| 0-1 0-1 3-3 0-1 0-1 0-1 0-1 0-1 2004-05 RECORD WH Mike Hall starts Austin Ainge starts Jared Jensen starts Keena Young starts Jimmy Balderson starts Derek Dawes starts Mike Rose starts Mike Rose starts | Ainge Ainge Ainge Ainge EN 9-19 (28 start 7-14 (21 start 6-14 (20 start 7-8 (15 starts 4-10 (14 start 5-7 (12 starts 2-7 (9 starts) 3-4 (7 starts) | Hall Hall Hall Hall Hall Hall SS S | Balderson Balderson Balderson Balderson | Meads Young Miles Reichner | Dawes Dawes Jensen |
| 0-1 0-1 3-3 0-1 0-1 0-1 0-1 2004-05 RECORD WH Mike Hall starts Austin Ainge starts Jared Jensen starts Keena Young starts Jimmy Balderson starts Derek Dawes starts Gamer Meads starts Mike Rose starts Terry Nashif starts | Ainge Ainge Ainge Ainge EN S-19 (28 start) 7-14 (21 start) 6-14 (20 start) 7-8 (15 starts 4-10 (14 start) 5-7 (12 starts) 3-4 (7 starts) 3-4 (7 starts) 3-5 (7 starts) | Hall Hall Hall Hall Hall Hall SS S | Balderson Balderson Balderson Balderson | Meads Young Miles Reichner | Dawes Dawes Jensen |
| 0-1 0-1 3-3 0-1 0-1 0-1 0-1 2004-05 RECORD WH Mike Hall starts Austin Ainge starts Jared Jensen starts Keena Young starts Jimmy Balderson starts Derek Dawes starts | Ainge Ainge Ainge Ainge EN 9-19 (28 start 7-14 (21 start 6-14 (20 start 7-8 (15 starts 4-10 (14 start 5-7 (12 starts 2-7 (9 starts) 3-4 (7 starts) | Hall Hall Hall Hall Hall Hall SS S | Balderson Balderson Balderson Balderson | Meads Young Miles Reichner | Dawes Dawes Jensen |





2004-05 MWC STANDINGS

| 200 1 00 11110 0 111110 1111 | | | | | |
|------------------------------|----------|-----|----------------|--|--|
| <u>Team</u> | <u>M</u> | WC | <u>Overall</u> | | |
| 1. Utah | 12 | 1 | 24 4 | | |
| 2. New Mexico | 9 | 4 | 22 6 | | |
| 3. Air Force | 8 | 5 | 17 11 | | |
| Wyoming | 7 | 6 | 15 11 | | |
| 5. UNLV | 6 | 7 | 14 12 | | |
| 6. San Diego St | ate 4 | . 9 | 10 16 | | |
| 7. BYU | 3 | 10 | 9 19 | | |
| Colorado Stat | :е 3 | 10 | 11 15 | | |

UPCOMING SCHEDULE:
Saturday, Mar. 5
WYOMING at AIR FORCE
UNLV at BYU
COLORADO STATE at NEW MEXICO
SAN DIEGO STATE at UTAH

STREET & SMITH'S NAMES BYU THE No.36 BASKETBALL PROGRAM ALL-TIME

The BYU men's basketball program has been named one of the nation's all-time greatest basketball programs. Street & Smith's has produced a publication (released Jan. 25) recognizing the "100 Greatest College Basketball Programs of All Time," ranking BYU No. 36 on its list. Kentucky is named the No. 1 basketball program, with UCLA, North Carolina, Kansas and Duke completing the top five. Indiana, Louisville, Arkansas, UConn and Cincinnati round out the top 10. Street & Smith's graded each program's basketball history on the basis of NCAA Tournament success. NIT success, national championships, conference regularseason and tournament titles, all-time win-loss percentage, graduation rate, NCAA infractions, NBA firstround draft picks and mascot ferocity. Five Mountain West Conference teams made the list with Utah ranked 11th, UNLV 28th, BYU 36th, Wyoming 42nd and New Mexico 98th. Other in-state schools recognized include Weber State at No. 51 and Utah State at No. 82. Since BYU's first season in 1903, Cougar fans have cheered BYU to 82 winning seasons, 26 conference titles, 21 NCAA invites and 2 NIT titles, while Cougar players have earned 40 All-America and 96 allconference citations, 43 NBA Draft selections and one National Player of the Year award. BYU entered the season No. 19 all-time in total victories and No. 36 in winning percentage.

PLAYERS IN THE PROS

In the past five years the BYU program has helped several players go on to professional basketball opportunities. Rafael Araujo was the No. 8 overall pick in this year's NBA draft, selected by the Toronto Raptors. Travis Hansen was the second-round pick of the Atlanta Hawks in 2003.After playing one year with the Hawks he signed a lucrative one-year contract to play in Spain. Others to play professionally over the past five years include Mekeli Wesley (Belgium), Terrell Lyday (France), Trent Whiting (Italy), Eric Nielsen (Spain) and Silester Rivers (Chile). In addition to Araujo, Mark Bigelow (Germany) and Luiz Lemes (Brazil) joined the professional ranks overseas from last year's team.

JENSEN HAD HOT HAND AT UNM

Jared Jensen went 9-of-10 from the floor to score 20 points in 21 minutes of play, despite missing practice with the flu and not feeling 100 percent in the Pit against UNM. His nine field goals made is a new career high. BYU lost for only the second time in the seven games this year when Jensen has taken at least eight shot attempts. Jensen leads the team and is fourth in the conference in both field goal (.566) and free throw (.836) accuracy.

COUGARS AMONG STATISTICAL LEADERS

Jared Jensen is fourth among MWC players in field goal (.566) and free throw (.836) percentage. Austin Ainge is No. 3 in overall assists (4.0) and assists in league games (4.5). Mike Hall ranks No. 5 in steals (1.5) and No. 4 in thefts in MWC games (1.7) while also ranking No. 8 in scoring (13.8) in league games. Jimmy Balderson ranks fifth in three-point percentage overall (.437) and fourth in MWC games (.458) while Mike Rose is No. 7 in overall games in three point percentage (.398) and is No. 3 in most threes made overall (53).

SHOOTING BAROMETER

BYU is 9-1 when the Cougars have the better shooting percentage. BYU is 4-2 when shooting 50 percent or above, suffering both losses in the last two games (at UNM, at Utah). At New Mexico, the Cougars shot 55 percent, their highest percentage during MWC play. The Lobos made 62 percent from the floor and 68.4 percent on threes, both highs by a BYU opponent this year. After its loss at Utah, BYU is now 0-6 when its opposition makes 50 percent or better and is 0-18 this season when being outshot. BYU made an even 50 percent at Utah while the Utes shot 58.5 percent.

DAWES NAMED MWC PLAYER OF THE WEEK (Jan. 31)

Sophomore center Derek Dawes earned MWC Player of the Week honors on Jan. 31 for his career night against New Mexico, marking the first award of his career. The 6-foot-11 Dawes set career bests of 14 points, 6-of-7 (.857) shooting, and 4 blocks while tying career marks of 10 rebounds, 2 assists and 1 steal in the victory. He was also perfect from the free-throw line (2-2) in 32 minutes of action. After his only missed shot of the game, Dawes used his hustle to regain the Cougar possesion by stealing a Lobo pass. Dawes' energy and effort in the post led the Cougars to a 68-53 win over the Lobos, their first MWC win of the season. The 14-point, 10-rebound double-double was the first of his career.

CLEVELAND NOW NO. 4 IN ALL-TIME WINS, NO. 2 ON MARRIOTT CENTER VICTORIES, NO. 1 IN MWC WINS

With a 138-106 overall record in his eighth season in Provo, BYU coach Steve Cleveland is fourth on BYU's career coaching victories list and is 15 wins from moving into second. Cleveland passed Frank Arnold (1975-83) with his victory over Colorado State in Provo on Feb. 14. Legendary Cougar coach Stan Watts has the most wins in school history with 372 triumphs from 1949-72. Ott Romney (1927-35) and Roger Reid (1989-96) both achieved 152 victories. Cleveland has guided BYU to the second-most Marriott Center wins and needs three more to have the most ever by a BYU coach. With his 90-25 record in the Cougars' home arena, he is currently second behind Roger Reid, who has 92 Marriott Center wins. Cleveland has 48 MWC wins, sharing top honors with Wyoming's Steve McClain.

BYU BASKETBALL ON KSL NEWSRADIO 1160

The "Voice of the Cougars" is KSL Newsradio 1160's Greg Wrubell. He is in his ninth season as the play-by-play voice of BYU basketball. Wrubell, also the voice of BYU football, is joined by color analyst Mark Durrant, a four-year BYU basketball letterman who graduated in 1995 as a three-time Academic All-WAC forward, or Brian Santiago, who was the WAC assist and three-point percentage leader at Fresno State. Durrant has been part of the KSL broadcast team for eight years while Santiago is in his fourth year providing analysis for select games. Stations on the Cougar Sports Network include:

Salt Lake City, Utah (Flagship) KSL 1160 AM St. George, Utah KDXU 890 AM Manti/Delta, Utah KMGR 95.7 FM Idaho Falls, Idaho KSSL 1260 AM Also, listen online at KSL.com

BYU COACHES ON KSL EACH WEEK ... Coach's Corner with Steve Cleveland The Steve Cleveland Show Cougar Hoops Weekly with Dave Rose



"Voice of the Cougars" Greg Wrubell

Wednesdays at 8:45 a.m. Wednesdays 6-7 p.m. Thursdays 6-7 p.m.



COUGAR ROSTER BREAKDOWN

STARTERS RETURNING (3)

Mike Hall G/F Sr. 12.8 PPG, 3.5 RPG, 1.4 SPG

(30 starts in 2003-04, 30 career starts)

Jared Jensen F/C Sr. 3.8 PPG, 2.1 RPG, .536 FG%

(8 starts in 2003-04, 58 career starts)

Garner Meads F So. 4.2 PPG, 2.9 RPG, .547 FG% (18 starts in 2003-04, 18 career starts)

STARTERS LOST (4)

Rafael Araujo C 6-11 18.4 PPG, 10.1 RPG, 1.4 SPG

(30 starts in 2003-04, 62 career starts)

Mark Bigelow F/G 6-7 13.4 PPG, 3.8 RPG, 2.8 APG (30 starts in 2003-04, 119 career starts)

Luiz Lemes G 6-3 8.7 PPG, 3.0 RPG, 4.5 APG

(30 starts in 2003-04, 30 career starts)

Kevin Woodberry G 6-0 5.0 PPG, 1.9 RPG, 2.1 APG

(5 starts in 2003-04, 31 career starts)

LETTERWINNERS RETURNING (8)

 Mike Hall
 G/F Sr.
 12.8 PPG, 3.5 RPG, 1.4 SPG

 Jared Jensen
 F/C Sr.
 3.8 PPG, 2.1 RPG, 5.36 FG%

 Terry Nashif
 G Sr.
 1.0 PPG, 1.0 RPG, 1.1 APG

 Austin Ainge
 G So.
 1.3 PPG, 0.4 RPG, 0.8 APG

 Garner Meads
 F So.
 4.2 PPG, 2.9 RPG, 5.47 FG%

 Mike Rose
 G So.
 3.9 PPG, 0.7 RPG, 459 3FG%

*Jimmy Balderson G So. 4.0 PPG, 1.5 RPG **Derek Dawes C So. 1.1 ppg, 2.0 rpg

LETTERWINNERS LOST (7)

 Rafael Araujo
 C
 Sr.
 18.4 PPG, 10.1 RPG, 1.4 SPG

 Mark Bigelow
 F/G Sr.
 13.4 PPG, 3.8 RPG, 2.8 APG

 Luiz Lemes
 G
 Sr.
 8.7 PPG, 3.0 RPG, 4.5 APG

 Kevin Woodberry
 G
 Sr.
 5.0 PPG, 1.9 RPG, 2.1 APG

 Jake Shoff
 F/C Sr.
 2.9 PPG, 2.7 RPG, 6.12 FG%

 Ricky Bower
 G
 Sr.
 Missed Sr. season due to injury

 +Marc Roberts
 G
 6-3
 (1.7 ppg, 1.1 rpg)

+ Left team after sixth game in 2003-04

RETURNING 2003-04 REDSHIRTS (2)

Joshua Burgess F 6-8 Jr. TR Derek Dawes C 6-11 So. 1L

NEWCOMERS (7)

David Burgess C 6-10 Fr.

(signed out of Woodbridge HS in Irvine, Calif.)

Sam Burgess G 6-3 So.

(Transfer back from LDS Mission (Snow College)
Chris Miles F 6-10 Fr

: Miles F 6-1U Fr. (Signed out of Timpview HS in Provo, Utah)

Trent Plaisted F 6-10 Fr.

(Signed out of Clark HS in San Antonio)

Brock Reichner G 6-4 Jr.

(Walkon transferring from Salt Lake CC)
Joshua Reisman G 6-1 Jr.

(Transfer signed out of San Jose City College (Calif.)

Keena Young G/F 6-6 So.

(Transfer signed out of South Plains College (Texas)

RETURNING FROM LDS CHURCH MISSIONS (2)

DOUBLE-FIGURE POINTS

BYU has struggled to receive consistent performances from its young roster this season, a significant reason for its 9-19 record despite being competitive in most games. The Cougars have proven a strong team when more than two players have been able to put up double-digit points in a game. BYU has had 11 games this year when three or more players scored in double figures and the Cougars are 8-3 in those games. When two or fewer Cougars reach double figures, however, BYU is a mere 1-16. The impact of not having at least three players consistently stepping up offensively in a given game has been significant when considering the fact that BYU has lost 10 games by single-digit margins, including five by three points or less. Listed below are some breakdowns on BYU's double-digit scoring this season.

BYU Record When ...

| 6 players reach double figures |
|---|
| 5 players reach double figures 2-1 |
| 4 players reach double figures |
| 3 players reach double figures |
| 2 players reach double figures |
| 1 players reach double figures |
| No players reach double figures0-1 |
| Mike Hall reaches double figures |
| Austin Ainge reaches double figures 5-7 |
| Jared Jensen reaches double figures 5-5 |
| Keena Young reaches double figures6-3 |
| Mike Rose reaches double figures5-4 |
| Jimmy Balderson reaches double figures2-4 |
| Derek Dawes reaches double figures 3-2 |
| Garner Meads reaches double figures 1-1 |
| Terry Nashif reaches double figures1-0 |
| Chris Miles reaches double figures1-0 |
| |

When seniors Mike Hall and Jared Jensen both score in double figures and are joined by any other Cougar with 10 or more points, BYU has not lost this season (5-0). But when Hall and Jensen are the only Cougars to reach double figures, BYU has a 5-4 record. The chart below shows the 10 Cougars who have scored in double figures at least once this season and BYU's record when joined by another teammate with double-digit points.

| Player | Hall | Rose | Young | Nashif | Ainge | Balder- son | Meads | Dawes | Jensen | Miles |
|----------------|------|------|-------|--------|-------|----------------|-------|-------|--------|-------|
| Hall | - | 5-2 | 6-2 | 1-0 | 5-3 | 2-2 | 1-1 | 3-2 | 5-4 | 1-0 |
| Rose | 5-2 | _ | 3-1 | 1-0 | 3-2 | 1-1 | 0-1 | 2-2 | 3-0 | 1-0 |
| Young | 6-2 | 3-1 | - | 1-0 | 3-1 | 1-1 | 1-0 | 2-1 | 4-0 | 0-0 |
| Nashif | 1-0 | 1-0 | 1-0 | - | 1-0 | 0-0 | 0-0 | 0-0 | 1-0 | 0-0 |
| Ainge | 5-3 | 3-2 | 3-1 | 1-0 | - | 2-2 | 0-0 | 1-0 | 2-0 | 0-0 |
| Balder- son | 2-2 | 1-1 | 1-1 | 0-0 | 2-2 | _ | 0-1 | 1-1 | 0-0 | 0-0 |
| Meads | 1-1 | 0-1 | 1-0 | 0-0 | 0-0 | 0-1 | _ | 0-1 | 1-0 | 0-0 |
| Dawes | 3-2 | 2-2 | 2-1 | 0-0 | 1-0 | 1-1 | 0-1 | - | 1-0 | 0-0 |
| Jensen | 5-4 | 3-0 | 4-0 | 1-0 | 2-0 | 0-0 | 1-0 | 1-0 | - | 1-0 |
| Miles | 1-0 | 1-0 | 0-0 | 0-0 | 0-0 | 0-0 | 0-0 | 0-0 | 1-0 | _ |



^{*}returning from mission; stats from 2001-02 season

^{**}redshirt last year after returning from mission, stats from 2000-01 season

WINNING BASKETBALL TRADITION

BYU has an all-time record of 1481-958. The Cougars entered the season ranked No. 19 all-time in Division I victories. The Cougars ranked 36th all-time in winning percentage among all Division I basketball programs. The Cougars have had 82 winning seasons in their 102 years of basketball and have made 30 postseason appearances, including 21 NCAA bids, and won 26 conference championships.

BYU AMONG 14 TEAMS TO HAVE A PLAYER DRAFTED EACH OF THE LAST TWO SEASONS

BYU is one of 14 teams to have at least one player drafted in each of the last two NBA drafts. Former BYU center Rafael Araujo was the No. 8 overall pick in the 2004 draft, being selected by the Toronto Raptors. Former BYU guard Travis Hansen was the No. 37 pick overall, taken in the second round by the Atlanta Hawks in the 2003 draft. Following is the list of teams that have had a player drafted the past two seasons (number of players drafted in parenthesis): Arizona (2), BYU (2), Connecticut (3), Duke (3), Georgia (2), Gonzaga (2), Memphis (2), Minnesota (2), Missouri (2), Oregon (2), Stanford (3), Texas (2), UCLA (2), Xavier (3).

ALL-AMERICA TRADITION

BYU players have received 40 All-America citations. Last year Rafael Araujo was named to the Basketball Times All-America Second Team and was an Associated Press honorable mention pick last season. Regarded as the nation's No. 2 center by Basketball Times, Araujo earned second-team honors while Connecticut center Omeka Okafor received first-team accolades and Duke center Shelden Williams was selected to the third team. Araujo led the Cougars in scoring last season at 18.4 points per game and pulled down a team-leading 10.1 boards per game, which ranks 11th nationally. He had the fourth highest combined points and rebounds averages in the nation last year. The MWC Co-Player of the Year, Araujo also topped BYU in steals (1.4 spg) and blocks (0.8 bpg) and led all MWC players in steals in league action. The 6foot-11 280-pound native of Sao Paulo, Brazil, recorded 16 double-doubles games, the fifth best single-season total all-time at BYU, while leading the Cougars to a 21-9 record and their second straight at-large NCAA Tournament berth. Araujo was joined on the second team by Wisconsin point guard Devin Harris, North Carolina wing Rashad McCants, Providence forward Ryan Gomes, and Mississippi State forward Lawrence Roberts. Araujo is the 19th Cougar basketball player to earn All-America honors and the first since 2001 when Mekeli Wesley earned Associated Press honorable mention honors. Araujo was also named an honorable mention AP selection, as Okafor was the only center selected to the three AP teams. Araujo is the first Cougar since Mike Smith in 1988 to receive second-team honors. He recorded career highs of 32 points and 17 rebounds in BYU's win over eventual No. 3 Oklahoma State and finished his season with 24 points and 12 rebounds against defending national champion Syracuse in the first round of the NCAA Tournament.

BYU SEED AT MWC TOURNAMENT

BYU will be the No. 7 seed and face No. 2-seed New Mexico if New Mexico defeats Colorado State in Albuquerque Saturday night. If the Rams upset the Lobos, BYU will be the No. 8 seed and will play MWC regular-season champion Utah in the opening round.

LOOKING TO EVEN RECORD AT HOME

BYU is 6-7 at home this year entering its home finale against UNLV Saturday. Since opening the Marriott Center for the 1971-72 season, BYU has had only two losing campaigns at home (1-13 in 1996-97 and 4-10 in 1997-98) and one .500 record (6-6 in 1976-77) while boasting 30 winning seasons.

AINGE LED BYU LAST WEEK

Austin Ainge led BYU last week by shooting 60 percent from the floor on 9-of-15 shooting, including 1-for-2 from 3-point range. He averaged 11 points in BYU's two games. Ainge scored a team-leading 17 points at No. 12 Utah as the Cougars fought the MWC champions before falling 69-60.

AINGE NOTABLES IN LEAGUE PLAY

- Entering final league game, Ainge ranks No. 3 in assists among MWC players at 4.54 assists per game and ranks 13th in free throw percentage (.771) and seventh in assist/turnover ratio (1.31).
- Leads BYU in assists (4.54) and is second in scoring (10.0), steals (1.0), free throw percentage (.771) and third in three-point shots made (1.15).
- Has led BYU in assists in 12 of 13 conference games while also leading BYU in steals four times, scoring three times and rebounds twice.
- Has eight games with at least five assists.
- Has scored in double figures in six of 13 conference games, including four games with 15 or more points.
- Scored career-high 25 points at Colorado State, making a career-best 5 three-point shots, while adding 6 assists and 3 rebounds. At Utah led BYU with 17 points, 6 assists and 5 rebounds.
- Scored 12 points in overtime and finished with 19 in the game to lead BYU on a 10-2 run to begin overtime at UNLV as BYU outscored UNLV 19-9 in overtime for the road win.

HALL NOTABLES IN LEAGUE PLAY

- Entering Saturday's final conference game, Hall is ranking eighth in scoring (13.7), tied for fourth in steals (1.69), ninth in 3-point shots made (1.62), 11th in free throw percentage (.782) and tied for 14th in blocked shots (0.54).
- He leads BYU in scoring [13.7], steals [1.69], free throw percentage (.782] and is second in assists [1.62] and three-point shots made [21] and third in blocks [7].
- Has scored in double figures in 10 of 13 conference games, including seven games with 16 or more points.
- Scored career-high 24 points at San Diego State, making 8-of-12 shots, including 4-for-4 on three-point attempts (is one of only three MWC players to go 4-for-4 from behind the arc in a game).
- Had two of the league's five conference-best 5-steal performances. Tied career high of 5 steals vs. Colorado State and at UNLV, both Cougar wins. His two steals in the final 3 minutes at UNLV helped the Cougars erase a six-point deficit and force overtime, where he hit a big three in the BYU win.
- Guarded the opponent's top perimeter player and has defended positions 1-4. Has held players he guarded to a combined 38 percent shooting from the floor and a mere 20 percent accuracy from three-point range.

HALL, JENSEN, NASHIF PLAYING FINAL HOME GAMES

BYU has three seniors on this year's team. Point guard Terry Nashif, guard/forward Mike Hall and forward/center Jared Jensen will be playing their final games in the Marriott Center Saturday against UNLV. Jensen has played in 118 games (currently tied for 15th all-time at BYU) as a Cougar, including 78 starts, during his four-year career in Provo. Nashif has played in 102 games in his four-year BYU career, including 8 starts. Hall has started 57 of the 59 games he has played since joining the Cougars for his final two seasons after transferring from Dixie State College.



Steve Cleveland is in his eighth year at the helm of the Cougars in 2004-05. During his tenure at BYU, Cleveland has proven to be a first-rate recruiter, an excellent coach and player developer, and above all, a winner.

Cleveland has guided BYU to five straight postseason appearances and four 20-win seasons in the last five years. Only three other BYU coaches have ever achieved more 20-win seasons. He ws recognized as the Mountain West Conference's top strategist in the 2004 Street & Smith College Basketball Preview. He was honored as the MWC Coach of the Year in 2002-03,

as voted by the league's coaches and media members, after guiding BYU to a share of the MWC regular season title and a 23-9 record.

In 2003-04, Cleveland coached the Cougars to a 76-71 win over then No. 25 and 2004 Final Four team Oklahoma State in the Delta Center. The Cougars finished second in the Mountain West Conference and advanced to the NCAA Tournament before losing 80-75 to defending national champion Syracuse. In 2002-03, Cleveland's team finished 23-9 and tied for the MWC title before earning an NCAA invite. In 2001-02, Cleveland coached BYU to a win over No. 13 Stanford and advanced to the second round of the NIT despite having lost four starters and six of his top seven players from the prior season. In 2000-01, Cleveland guided BYU to its first NCAA tournament bid since 1995, its first conference regular season title since 1993 and its first conference tournament championship since 1992. While rebuilding a program that finished 1-25 before his arrival, he has posted records of 9-21, 12-16, 22-11, 24-9, 18-12, 23-9 and 21-9. The 1999-2000, 2000-2001 and 2002-03 seasons all rank among the school's best years ever in terms of wins. In fact, since BYU's first season in 1903, only five BYU teams have ever recorded more wins than the 24-9 team in 2000-01.

Cleveland has brought the magic of the Marriott Center back in Provo. BYU averaged 15,300 fans in 2003-04, including the largest crowd (22,718) since 1992, to rank 11th nationally. BYU had the nation's largest percentage increase in attendance in 2003. The Cougars owned the nation's longest homecourt victory streak for much of the 2002 and 2003 seasons until it finally ended at 44 games. BYU has won 62 of its last 63 games at home, including unbeaten seasons in 2001, 2002 and 2004.

Cleveland's teams have traditionally been prepared to play their best at the end of the season. BYU ended the 2003-04 season on a nine-game winning streak through February and March until losing in the MWC semifinal game, earning its third NCAA bid in the last four years. BYU has been to the post-

season five straight years. In 2001-02 BYU won in the first round of the NIT before losing at eventual NIT champion Memphis. In 2000-01, BYU won five straight games on the road to secure a share of the MWC regular season title and earn the automatic NCAA bid by claiming the MWC Tournament in Las Vegas. The Cougars won six of their last eight games the prior season, including two MWC tournament wins and two NIT victories. In Cleveland's first year, BYU completed a rare sweep of No. 15 New Mexico and UTEP on the road to earn a WAC tournament berth. The road sweep of New Mexico and UTEP was the first for BYU since 1990-91 and the 83-62 upset of nationally ranked New Mexico in the Pit ended the Lobos' 41-game home winning streak. In Cleveland's second season the Cougars had a blowout win over UTEP before a 90-74 conference tournament upset victory over TCU to achieve BYU's first conference tournament win since 1994.

Cleveland's teams have advanced to the finals of the MWC tournament in two of the five seasons the event has been played, winning the title in 2001.

As a recruiter, Cleveland has made a similar impact on BYU's program. Cleveland's recruits have proven they are not only committed to Cleveland's vision but also are the kind of players to help make that vision a reality in Provo. Cleveland and his staff have been able to attract top talent and develop them into better players.

Cleveland's recruits have been honored with a string of conference newcomer or major awards in their first seasons at BYU. Eight players have been honored in Cleveland's seven years as the Cougar coach, including five who have been singled out as either the conference newcomer or freshman of the year. The last two years Rafael Araujo was named the Newcomer of the Year by the conference media members in a poll conducted by the Las Vegas Review-Journal (the MWC no longer has such an award) and Mike Hall was named MWC Defensive Player of the Year. Listed below is the list of award winners in their first season at BYU.

- Mike Hall (2003-2004 Defensive Player of the Year, All-MWC Third Team)
- Rafael Araujo (2002-2003 Newcomer of the Year by MWC media poll)
- Jared Jensen (2001-2002 MWC Co-Freshman of the Year)
- Trent Whiting (2000-2001 MWC Newcomer Team, 2nd Team All-MWC)
- Terrell Lyday (1999-2000 MWC Newcomer of the Year, All-Tournament Team)
- $\bullet\,$ Mark Bigelow (1998-99 WAC Freshman of the Year, Newcomer Team, 2nd Team All-WAC)
- Mekeli Wesley (1997-98 WAC Newcomer Team)
- $\bullet\,$ Ron Selleaze (1997-98 WAC Newcomer of the Year, Newcomer Team, 2nd Team All-WAC)

In October 2001, Cleveland signed a multi-year contract extension with BYU. Before taking the helm with the Cougars on March 11, 1997, Cleveland compiled a 157-77 record at Fresno City College in Fresno, Calif. Cleveland was named coach of the year two times while at FCC and led the Rams to post-season playoffs in each of his seven seasons in Fresno. Cleveland coached 10 years at Fresno's Clovis West High School, compiling a 180-70 record.

PLAYING CAREER

Cleveland played college basketball at UC Irvine and was the Anteaters' MVP and leading scorer his senior season in 1975-76. Prior to attending UC Irvine, Cleveland was Fresno City College's Most Outstanding Player in 1973-74. Cleveland received a B.A. degree in social science from UC Irvine in 1976, and received a Master's in education administration from Fresno Pacific in 1979.

PERSONAL

Cleveland, 53, was born in the Los Angeles area and spent most of his life in Fresno, Calif. He served a full-time mission for the Church of Jesus Christ of Latter-day Saints to England from 1971-73. Cleveland was the first head basketball or football coach at BYU to have served a church mission. Cleveland and his wife Kip have three children: sons Casey and Skyler and daughter Katio

| | | | CLEV | 'ELAND'S BYU LEI | OGER | |
|---------------|----------|-----|------|------------------|---------------|------------|
| BRIGHAM YOUNG | UNIVERSI | TY | | | | |
| Year | W | L | Pct. | Conference | Conf. Tourney | NCAA/NIT |
| 2004-2005 | 9 | 19 | .321 | 3-10 | | |
| 2003-2004 | 21 | 9 | .700 | 10-4 (2nd MWC) | 1-1 | O-1 NCAA |
| 2002-2003 | 23 | 9 | .719 | 11-3 (T-1st MWC) | 1-1 | O-1 NCAA |
| 2001-2002 | 18 | 12 | .600 | 7-7 (T-4th MWC) | 0-1 | 1-1 NIT |
| 2000-2001 | 24 | 9 | .727 | 10-4 (T-1st MWC) | 3-0 | O-1 NCAA |
| 1999-2000 | 22 | 11 | .667 | 7-7 (sixth MWC) | 2-1 | 2-1 NIT |
| 1998-1999 | 12 | 16 | .429 | 6-8 (fifth WAC) | 1-1 | |
| 1997-1998 | 9 | 21 | .300 | 4-10 (sixth WAC) | 0-1 | |
| Totals | 138 | 106 | .566 | 58-53 (.523) | 8-6 (.571) | 3-5 (.375) |
| | | | | • • | . , | • • |



MIKE HALL 6-3 • 205 • senior • guard San Bernardino, Calif.

NOTING HALL: Leads the Cougars in scoring at 13.6 ppg ... Has scored in double figures in a team-leading 22 games ... Scored 12 points at Utah ... Recorded 6 points at Air Force ... Scored 19 points on 6-of-12 shooting at UNM and a game-high 3 steals ... Led the team with 16 points while tying his career-high with five steals against Colorado State ... Had 9 points vs. Wyoming and did not record a rebound for the first time in his two years at BYU ... Scored a career-high 24 points at SDSU on 8-12 shooting, including a perfect 4-4 mark from three-point range ... Contributed 16 points and tied his career-high with five steals at UNLV ... Scored 16 points with 8 rebounds and 2 assists vs. New Mexico ... Posted a career-high three blocks while scoring 13 points against Air Force, with 3 treys, his first game with more than 2 treys since a career-best 5 treys at Weber State on Dec. 23 ... Led the Cougars with 16 points against Wyoming, including a dunk off of one of his two steals ... Scored 11 points at CSU, all in the second half ... Scored 14 points on 6-10 shooting against MSU-Billings... Led the Cougars with 16 points vs. San Diego State while going a perfect 8-for-8 from the line ... Scored team-high 12 points at Saint Mary's ... He was 5-of-7 vs.

Southern Utah while scoring 12 points ... Equaled his career-high with 23 points at Weber State, making a career-best 5 threes (5-7) and 9 field goals (9-12) ... Hall led BYU with 18 points vs. NC State ... Scored a team-leading 21 points on 58 percent (7-12) shooting while pulling down a career-high nine rebounds against Boise State ... Contributed 13 points at USC, including three buckets from behind the arc ... Recorded a team-high 19 points at Utah State, including 3-6 (.500) from behind the three-point line ... Achieved career-high 23 points vs. California, scoring the team's final 12 points ... Was out with an injured ankle the week leading up to the season opener ... Averaged 10.3 ppg at the Maui Invitational but lacked usual explosiveness while recovering from injury ... Dished out career-high 5 assists vs. Chaminade.

MORE ON HALL: A 6-foot-3 guard from San Bernardino, Calif., Hall is a first-team all-MWC candidate as a senior ... He earned MWC Defensive Player of the Year honors and All-MWC Third Team last year ... He is BYU's top returning scorer with the departure of NBA lottery pick Rafael Araujo and four-year starter Mark Bigelow ... Hall joined BYU as a junior from Dixie State College, where he was a first-team NJCAA All-American and Scenic West Athletic Conference and NJCAA Region 18 Player of the Year ... Hall began his college career at Pepperdine University in 2000-2001, playing 18 games for Jan van Breda Kolff in his final season coaching the Waves ... Last year filled the position vacated by graduated All-MWC guard Travis Hansen, who was selected by the Atlanta Hawks in the 2003 NBA Draft ... An unselfish, team-oriented player, Hall is an aggressive, slashing offensive scorer, solid rebounder and strong defender ... Last year he had 20 double-figure scoring games, including nine of the last 11 outings ... BYU was 15-5 when he scores in double digits ... Against Syracuse in the NCAA Tournament he had 17 points on 6-of-9 shooting, including 3-of-3 treys, while equaling his season high of 4 assists ... Against the Orangemen he not only hit from long range but had two head-turning dunks, including an ally-oop from Luiz Lemes ... He led BYU with 21 points on 8-of-10 shooting vs. Utah ... His dunk over MWC Co-Player of the Year Nick Welch of Air Force was the ESPN Play of the Day ... He had 16 points vs. New Mexico while holding Danny Granger to 9 points and 3 rebounds (Granger came in averaging 21 and 9) ... He shot 50 percent or better in 17 games .. Scored career-high 22 points vs. Weber State on 8-of-12 shooting.

PERSONAL: Born August 1982 in San Bernardino, Calif. ... parents are Clarance and Sharon Hogue ... brother Marcus Hall ... three-year-old son named Elijah Michael ... said he chose BYU because of good coaches, perfect fit for his position, good school, great community and fan support ... said the most influential people in his sports career are his stepfather and mother ... recreation management major.

| Mike Hall – 2004-0 | 05 Game | -by | y-G | amo | е | | | | | | | | | | | | | | | | | | | |
|----------------------------------|----------|-----|------|-----|------|------|-----|-------|-------|----|-----|-------|------|------|-----|-----|----|----|----|----|-----|-----|-----|------|
| | | | | TC | OTAL | | 3 | 3-PTS | | | | | REBO | UNDS | | | | | | | | | | |
| Opponent | Date | GS | Min | FG | FGA | Pct | 3FG | FGA | Pct | FT | FΤΑ | Pct | Off | Def | Tot | Avg | PF | FO | Α | TO | Blk | Stl | Pts | Avg |
| vs North Carolina | 11-22-04 | * | 25 | 4 | 15 | .267 | 2 | 8 | .250 | 0 | 2 | .000 | 1 | 3 | 4 | 4.0 | 4 | 0 | 0 | 4 | 1 | 1 | 10 | 10.0 |
| vs Stanford | 11-23-04 | * | 33 | 2 | 8 | .250 | 1 | 3 | .333 | 2 | 2 | 1.000 | 2 | 4 | 6 | 5.0 | 3 | 0 | 2 | 1 | 0 | 1 | 7 | 8.5 |
| s Chaminade | 11-24-04 | * | 38 | 5 | 12 | .417 | 2 | 5 | .400 | 2 | 2 | 1.000 | 3 | 3 | 6 | 5.3 | 0 | 0 | 5 | 1 | 0 | 4 | 14 | 10.3 |
| CALIFORNIA | 11/27/04 | * | 37 | 8 | 18 | .444 | 3 | 7 | .429 | 4 | 5 | .800 | 3 | 1 | 4 | 5.0 | 1 | 0 | 2 | 0 | 0 | 3 | 23 | 13.5 |
| at Utah State | 12/01/04 | * | 39 | 7 | 16 | .438 | 3 | 6 | .500 | 2 | 2 | 1.000 | 2 | 3 | 5 | 5.0 | 1 | 0 | 3 | 1 | 1 | 1 | 19 | 14.6 |
| et USC | 12/04/04 | * | 33 | 5 | 13 | .385 | 3 | 7 | .429 | 0 | 1 | .000 | 1 | 1 | 2 | 4.5 | 2 | 0 | 1 | 3 | 0 | 1 | 13 | 14.3 |
| BOISE STATE UNIVERSITY | 12/08/04 | * | 38 | 7 | 12 | .583 | 2 | 3 | .667 | 5 | 6 | .833 | 2 | 7 | 9 | 5.1 | 2 | 0 | 5 | 1 | 0 | 0 | 21 | 15.3 |
| s Washington State University | 12/11/04 | * | 36 | 1 | 10 | .100 | 1 | 6 | .167 | 0 | 0 | .000 | 0 | 1 | 1 | 4.6 | 4 | 0 | 2 | 3 | 0 | 2 | 3 | 13.8 |
| JTAH STATE | 12/18/04 | * | 22 | 1 | 4 | .250 | 0 | 2 | .000 | 2 | 2 | 1.000 | 1 | 3 | 4 | 4.6 | 0 | 0 | 1 | 3 | 0 | 0 | 4 | 12.7 |
| NORTH CAROLINA STATE | 12/21/04 | * | 30 | 7 | 17 | .412 | 1 | 5 | .200 | 3 | 4 | .750 | 0 | 4 | 4 | 4.5 | 3 | 0 | 3 | 0 | 0 | 3 | 18 | 13.2 |
| at Weber State | 12-23-04 | * | 35 | 9 | 12 | .750 | 5 | 7 | .714 | 0 | 0 | .000 | 1 | 1 | 2 | 4.3 | 2 | 0 | 4 | 3 | 0 | 2 | 23 | 14.1 |
| OUTHERN UTAH UNIVERSITY | 12/28/04 | * | 29 | 5 | 7 | .714 | 1 | 3 | .333 | 1 | 2 | .500 | 2 | 2 | 4 | 4.3 | 1 | 0 | 3 | 2 | 0 | 0 | 12 | 13.9 |
| SANTA CLARA | 12/31/04 | * | 37 | 3 | 7 | .429 | 1 | 3 | .333 | 3 | 3 | 1.000 | 0 | 1 | 1 | 4.0 | 4 | 0 | 2 | 3 | 1 | 2 | 10 | 13.6 |
| t Saint Mary's (CA) | 01/04/05 | * | 35 | 5 | 10 | .500 | 2 | 4 | .500 | 0 | 0 | .000 | 0 | 2 | 2 | 3.9 | 2 | 0 | 1 | 1 | 0 | 0 | 12 | 13.5 |
| AN DIEGO STATE | 01/08/05 | * | 36 | 3 | 12 | .250 | 2 | 7 | .286 | 8 | 8 | 1.000 | 3 | 3 | 6 | 4.0 | 1 | 0 | 1 | 4 | 0 | 0 | 16 | 13.7 |
| IONTANA STATE-BILLINGS | 01/11/05 | * | 24 | 6 | 10 | .600 | 0 | 2 | .000 | 2 | 2 | 1.000 | 3 | 2 | 5 | 4.1 | 0 | 0 | 1 | 3 | 0 | 0 | 14 | 13.7 |
| t Colorado State | 1-15-05 | * | 30 | 4 | 13 | .308 | 1 | 7 | .143 | 2 | 2 | 1.000 | 0 | 3 | 3 | 4.0 | 5 | 1 | 4 | 0 | 0 | 1 | 11 | 13.5 |
| t Wyoming Cowboys | 1-17-05 | * | 34 | 4 | 12 | .333 | 1 | 3 | .333 | 7 | 8 | .875 | 2 | 1 | 3 | 3.9 | 2 | 0 | 1 | 2 | 0 | 2 | 16 | 13.7 |
| IR FORCE | 01/22/05 | * | 38 | 5 | 10 | .500 | 3 | 6 | .500 | 0 | 0 | .000 | 0 | 3 | 3 | 3.9 | 4 | 0 | 2 | 3 | 3 | 1 | 13 | 13.6 |
| NEW MEXICO | 01/24/05 | * | 38 | 7 | 18 | .389 | 1 | 6 | .167 | 1 | 3 | .333 | 3 | 5 | 8 | 4.1 | 1 | 0 | 2 | 0 | 0 | 1 | 16 | 13.8 |
| JNIVERSITY OF UTAH | 01/31/05 | * | 31 | 1 | 7 | .143 | 0 | 3 | .000 | 2 | 2 | 1.000 | 0 | 1 | 1 | 4.0 | 3 | 0 | 1 | 0 | 2 | 2 | 4 | 13.3 |
| t UNLV | 02/05/05 | * | 39 | 3 | 12 | .250 | 2 | 8 | .250 | 8 | 10 | .800 | 1 | 1 | 2 | 3.9 | 1 | 0 | 1 | 1 | 0 | 5 | 16 | 13.4 |
| t SAN DIEGO STATE | 02-07-05 | * | 37 | 8 | 12 | .667 | 4 | 4 | 1.000 | 4 | 6 | .667 | 0 | 4 | 4 | 3.9 | 1 | 0 | 2 | 3 | 1 | 0 | 24 | 13.9 |
| VYOMING | 02/12/05 | * | 33 | 3 | 16 | .188 | 1 | 9 | .111 | 2 | 4 | .500 | 0 | 0 | 0 | 3.7 | 4 | 0 | 2 | 0 | 0 | 2 | 9 | 13.7 |
| COLORADO STATE | 02/14/05 | * | 38 | 5 | 10 | .500 | 2 | 4 | .500 | 4 | 5 | .800 | 0 | 2 | 2 | 3.6 | 1 | 0 | 2 | 3 | 0 | 5 | 16 | 13.8 |
| at New Mexico | 02/19/05 | * | 33 | 6 | 12 | .500 | 2 | 5 | .400 | 5 | 7 | .714 | 1 | 1 | 2 | 3.6 | 2 | 0 | 2 | 1 | 1 | 3 | 19 | 14.0 |
| at Air Force | 2-21-05 | * | 28 | 3 | 11 | .273 | 0 | 6 | .000 | 0 | 0 | .000 | 0 | 0 | 0 | 3.4 | 0 | 0 | 0 | 2 | 0 | 0 | 6 | 13.7 |
| at Utah | 02/26/05 | * | 37 | 5 | 12 | .417 | 2 | 5 | .400 | 0 | 0 | .000 | 0 | 3 | 3 | 3.4 | 2 | 0 | 1 | 3 | 0 | 0 | 12 | 13.6 |
| Totals | | 28 | 943 | 132 | 328 | .402 | 48 | 144 | .333 | 69 | 88 | .784 | 31 | 65 | 96 | 3.4 | 56 | 1 | 56 | 51 | 10 | 42 | 381 | 13.6 |
| Hall vs. UNLV [3 games, BYU reco | ord 3-0) | 3 | 33.3 | 9 | 30 | .300 | 3 | 12 | .250 | 23 | 26 | .887 | 5 | 3 | 8 | 2.7 | 5 | 0 | 5 | 5 | 2 | 6 | 45 | 15.0 |

BYU CAREER HIGHS:

POINTS: 24 at SDSU (2005)

FG MADE: 9 at Weber St.(2005)
FG ATT: 18 vs. California,
vs. UNM (2005)
FG%: 875 (7-8) vs. SUU (2004)
3FG MADE: 5 at Weber St.(2005)
3FG ATT: 9 vs. Wyoming (2005)
3FG%: 1.000 (4-4) at SDSU (2005)
FT MADE: 10 vs. UNLV (2004)
FT ATT: 10 at UNLV (2005), vs.
UNLV (2004)
FT %: 1.000 (10-10) vs. UNLV

ASSISTS: 5 vs. Chaminade (2005), vs. Boise State (2005) STEALS: 5 vs. Colorado State, at UNLV (2005), vs. SDSU (2004) BLOCKS: 3 vs. Air Force (2005) MINUTES: 41 vs. SDSU (2004)

REB: 9 vs. Boise State (2005)

HALL PRIOR YEARS' STATS

YFAR GP GS MIN AVG FG FGA PCT 3FG FT FTA PCT OFF TOT AVG F0 A AVG TO BLK STL PTS AVG FGA PCT DEF PF 2003-04 30 28 953 31.8 131 265 .494 24 69 .348 98 134 .731 48 56 104 3.5 60 54 1.8 58 14 42 384





MIKE ROSE 6-2 • 185 • sophomore • guard Houston, Texas

NOTING ROSE: Fourth on the team in scoring at 7.9 ppg ... 53 of his 73 successful field goals this year have been from behind the three-point arc ... His 53 threes is No. 3 among MWC players ... Is second on the team in three-point percentage with a .398 mark ... Has scored in double figures in nine games (BYU is 5-4 in those games) ... Did not score while contributing 1 rebound at both Utah and Air Force ... Scored 3 points with 2 rebounds in 20 minutes at UNM ... Posted 3 points, 2 rebounds and 2 steals against Colorado State ... Recorded 6 points vs. Wyoming ... Last reached double digits with game-high 21 points, including 5 treys, vs. New Mexico ... Had 13 points off the bench at Wyoming on 4-8 shooting ... Started at CSU, scoring 6 points in career-equaling 36 minutes (also vs. SDSU) ... Started against MSU-Billings, contributing 14 points on 4-7 shooting from three-point range and recording his first block of the season ... Made fifth start and played career-most 36 minutes vs. SDSU, grabbing career-best 6 rebounds but went 3-10 from the floor and 1-7 on threes ... Had 6 points and 3 rebounds at Saint Mary's ... Equaled career-high 26 points on 7-of-10 shooting, including 4

treys, to lead BYU over Santa Clara while adding 5 assists ... also had career marks of 8 FTs, 11 FTAs and 33 minutes ... Made his fourth start vs. SUU, scoring 14 points while hitting four treys ... Did not take a shot for the first time this season in 9 minutes off the bench at Weber State ... Scored 9 points on 3 treys in 20 minutes vs. NC State ... Scored in double figures in the prior four games while averaging 15.3 ppg in those games ... Scored 14 points vs. Utah State in 31 minutes ... Recorded 15 points and a career-high three steals against Washington State ... Connected on 6-of-9 three-pointers against Boise State en route to 19 points ... Came off the bench for 13 points on four three-pointers and one free throw at USC ... starting all three games at the Maui Invitational at shooting guard ... Scored 8 points vs. Stanford, with his 25 minutes vs. Stanford topping his high of 23 minutes played in a game last year as a freshman.

MORE ON ROSE: Rose is an excellent shooter out of Spring Woods High School in Houston who led the Mountain West Conference in three-point percentage (.459) as a freshman in 2003-04 ... He set the BYU record with eight treys in his first college game ... His 28 treys last year, despite mostly limited playing time, is the most by a returning player ... He is BYU's third-leading scorer returning from last season ... A strong scoring threat, he has range well beyond the three-point arc ... He utilizes a 37-inch vertical to shoot over taller defenders with a quick release at top of his leap and can dunk off either foot ... Last year he appeared in 26 of 30 games, averaging 3.9 points and 0.7 rebounds in 7.9 minutes per game while shooting 42 percent overall from the floor ... 28 of his 34 field goals were treys ... He totaled a game- and season-high 26 points, while also dishing out a season-best 6 assists, against Southern Utah ... He was a perfect 4-for-4 from the floor, including 3-of-3 on treys for 11 points in nine minutes vs. USC ... He scored 10 points, all in his 11 first-half minutes when he made 3-of-4 treys, and played 22 minutes vs. CSU ... He scored 9 points on 3-of-4 shooting from long range vs. New Mexico in 12 minutes ... He could play a much larger role for the Cougars in 2004-05.

PERSONAL: Rose was born October 1984 ... parents are Gordon and Sharon ... has two brothers, Greg (22) and Jordan (17) ... ranked sixth in his class of 365 seniors ... was recruited by Houston, St. Louis, Utah State, Colorado State, Texas Christian, Texas A&M, Tennessee and Illinois ... is the nephew of BYU Associate Head Coach Dave Rose ... open major:

| | Mike Rose – 2004-0 | 5 Gam | e-k | y-G | an | ne | | | | | | | | | | | | | | | | | | | |
|-----|-------------------------------------|----------|-----|-----|----|------|------|-----|-------|-------|----|-----|-------|------|------|-----|-----|----|----|----|----|-----|-----|-----|------|
| | | | | | TC | OTAL | | 3 | 3-PTS | | | | | REBO | UNDS | 3 | | | | | | | | | |
| | Opponent | Date | GS | Min | FG | FGA | Pct | 3FG | FGA | Pct | FT | FTA | Pct | Off | Def | Tot | Avg | PF | FO | Α | TO | Blk | Stl | Pts | Avg |
| | vs North Carolina | 11-22-04 | * | 15 | 2 | 7 | .286 | 1 | 5 | .200 | 0 | 0 | .000 | 0 | 1 | 1 | 1.0 | 0 | 0 | 0 | 1 | 0 | 0 | 5 | 5.0 |
| | vs Stanford | 11-23-04 | * | 25 | 2 | 5 | .400 | 2 | 5 | .400 | 2 | 4 | .500 | 0 | 2 | 2 | 1.5 | 0 | 0 | 0 | 3 | 0 | 0 | 8 | 6.5 |
| | vs Chaminade | 11-24-04 | * | 14 | 2 | 5 | .400 | 1 | 3 | .333 | 0 | 0 | .000 | 0 | 0 | 0 | 1.0 | 0 | 0 | 3 | 1 | 0 | 0 | 5 | 6.0 |
| | CALIFORNIA | 11/27/04 | | 17 | 0 | 4 | .000 | 0 | 4 | .000 | 1 | 2 | .500 | 0 | 3 | 3 | 1.5 | 3 | 0 | 1 | 0 | 0 | 1 | 1 | 4.8 |
| | at Utah State | 12/01/04 | | 4 | 1 | 3 | .333 | 1 | 2 | .500 | 0 | 0 | .000 | 0 | 0 | 0 | 1.2 | 2 | 0 | 0 | 0 | 0 | 0 | 3 | 4.4 |
| - 1 | at USC | 12/04/04 | | 16 | 4 | 7 | .571 | 4 | 6 | .667 | 1 | 2 | .500 | 0 | 3 | 3 | 1.5 | 4 | 0 | 0 | 1 | 0 | 0 | 13 | 5.8 |
| | BOISE STATE UNIVERSITY | 12/08/04 | | 23 | 6 | 9 | .667 | 6 | 9 | .667 | 1 | 2 | .500 | 0 | 3 | 3 | 1.7 | 1 | 0 | 1 | 3 | 0 | 0 | 19 | 7.7 |
| | vs Washington State University | 12/11/04 | | 25 | 6 | 13 | .462 | 3 | 9 | .333 | 0 | 0 | .000 | 0 | 2 | 2 | 1.8 | 3 | 0 | 1 | 2 | 0 | 3 | 15 | 8.6 |
| l | UTAH STATE | 12/18/04 | | 31 | 5 | 15 | .333 | 3 | 8 | .375 | 1 | 2 | .500 | 1 | 0 | 1 | 1.7 | 0 | 0 | 0 | 1 | 0 | 2 | 14 | 9.2 |
| | NORTH CAROLINA STATE | 12/21/04 | | 20 | 3 | 7 | .429 | 3 | 5 | .600 | 0 | 0 | .000 | 0 | 1 | 1 | 1.6 | 3 | 0 | 1 | 1 | 0 | 0 | 9 | 9.2 |
| | at Weber State | 12-23-04 | | 9 | 0 | 0 | .000 | 0 | 0 | .000 | 0 | 0 | .000 | 0 | 0 | 0 | 1.5 | 0 | 0 | 0 | 0 | 0 | 0 | 0 | 8.4 |
| | SOUTHERN UTAH UNIVERSITY | 12/28/04 | * | 25 | 5 | 9 | .556 | 4 | 7 | .571 | 0 | 0 | .000 | 0 | 1 | 1 | 1.4 | 0 | 0 | 1 | 1 | 0 | 0 | 14 | 8.8 |
| | SANTA CLARA | 12/31/04 | | 33 | 7 | 10 | .700 | 4 | 7 | .571 | 8 | 11 | .727 | 0 | 3 | 3 | 1.5 | 0 | 0 | 5 | 0 | 0 | 0 | 26 | 10.2 |
| | at Saint Mary's (CA) | 01/04/05 | | 16 | 2 | 5 | .400 | 2 | 3 | .667 | 0 | 0 | .000 | 0 | 3 | 3 | 1.6 | 1 | 0 | 2 | 3 | 0 | 0 | 6 | 9.9 |
| | SAN DIEGO STATE | 01/08/05 | * | 36 | 3 | 10 | .300 | 1 | 7 | .143 | 0 | 0 | .000 | 0 | 6 | 6 | 1.9 | 3 | 0 | 2 | 1 | 0 | 0 | 7 | 9.7 |
| ı | MONTANA STATE-BILLINGS | 01/11/05 | * | 22 | 5 | 10 | .500 | 4 | 7 | .571 | 0 | 0 | .000 | 0 | 2 | 2 | 1.9 | 1 | 0 | 3 | 0 | 1 | 1 | 14 | 9.9 |
| | at Colorado State | 1-15-05 | * | 36 | 2 | 9 | .222 | 2 | 9 | .222 | 0 | 0 | .000 | 1 | 0 | 1 | 1.9 | 1 | 0 | 2 | 3 | 0 | 0 | 6 | 9.7 |
| | at Wyoming Cowboys | 1-17-05 | | 17 | 4 | 8 | .500 | 1 | 5 | .200 | 4 | 4 | 1.000 | 1 | 2 | 3 | 1.9 | 2 | 0 | 0 | 2 | 0 | 0 | 13 | 9.9 |
| l | AIR FORCE | 01/22/05 | | 20 | 1 | 4 | .250 | 1 | 4 | .250 | 1 | 2 | .500 | 0 | 0 | 0 | 1.8 | 3 | 0 | 1 | 2 | 0 | 1 | 4 | 9.6 |
| | NEW MEXICO | 01/24/05 | | 29 | 7 | 12 | .583 | 5 | 9 | .556 | 2 | 2 | 1.000 | 1 | 2 | 3 | 1.9 | 1 | 0 | 1 | 1 | 0 | 1 | 21 | 10.2 |
| l | UNIVERSITY OF UTAH | 01/31/05 | | 23 | 1 | 2 | .500 | 1 | 1 | 1.000 | 0 | 0 | .000 | 0 | 1 | 1 | 1.9 | 3 | 0 | 0 | 2 | 0 | 0 | 3 | 9.8 |
| l | at UNLV | 02/05/05 | | 13 | 0 | 2 | .000 | 0 | 2 | .000 | 0 | 0 | .000 | 1 | 0 | 1 | 1.8 | 0 | 0 | 0 | 0 | 0 | 0 | 0 | 9.4 |
| | at SAN DIEGO STATE | 02-07-05 | | 13 | 1 | 6 | .167 | 0 | 4 | .000 | 0 | 0 | .000 | 0 | 1 | 1 | 1.8 | 0 | 0 | 1 | 0 | 0 | 0 | 2 | 9.0 |
| | WYOMING | 02/12/05 | | 17 | 2 | 5 | .400 | 2 | 5 | .400 | 0 | 0 | .000 | 0 | 1 | 1 | 1.8 | 0 | 0 | 1 | 1 | 0 | 0 | 6 | 8.9 |
| | COLORADO STATE | 02/14/05 | | 13 | 1 | 3 | .333 | 1 | 3 | .333 | 0 | 1 | .000 | 0 | 2 | 2 | 1.8 | 2 | 0 | 0 | 0 | 0 | 2 | 3 | 8.7 |
| | at New Mexico | 02/19/05 | | 20 | 1 | 2 | .500 | 1 | 2 | .500 | 0 | 0 | .000 | 0 | 2 | 2 | 1.8 | 1 | 0 | 4 | 0 | 0 | 0 | 3 | 8.5 |
| | at Air Force | 2-21-05 | | 14 | 0 | 2 | .000 | 0 | 2 | .000 | 0 | 0 | .000 | 0 | 1 | 1 | 1.7 | 0 | 0 | 0 | 1 | 0 | 0 | 0 | 8.1 |
| | at Utah | 02/26/05 | | 4 | 0 | 0 | .000 | 0 | 0 | .000 | 0 | 0 | .000 | 0 | 1 | 1 | 1.7 | 0 | 0 | 0 | 0 | 0 | 0 | 0 | 7.9 |
| | Totals | | 7 | 550 | 73 | 174 | .420 | 53 | 133 | .398 | 21 | 32 | .656 | 5 | 43 | 48 | 1.7 | 34 | 0 | 30 | 30 | 1 | 11 | 220 | 7.9 |
| | Rose vs. UNLV (3 games, BYU record: | 3-0) | 0 | 6.7 | 0 | 3 | .000 | 0 | 3 | .000 | 0 | 0 | .000 | 2 | 0 | 2 | 0.7 | 1 | 0 | 0 | 3 | 0 | 1 | 0 | 0.0 |
| | | | | | | | | | | | | | | | | | | | | | | | | | |


| POINTS: 26 vs. SUU (2004). |
|----------------------------------|
| vs. Santa Clara (2005) |
| FG MADE: 9 vs. SUU (2004) |
| FG ATT: 16 vs. SUU (2004) |
| FG%: 1.000 (44) vs. USC (2004) |
| 3FG MADE: 8 vs. SUU (2004) |
| 3FG ATT: 13 vs. SUU (2004) |
| 3FG%: 1.000 (3-3) vs. USC (2004) |
| FT MADE: 8 vs. Santa Clara |
| (2005) |
| FT ATT: 11 vs. Santa Clara |
| (2005) |
| FT%: 1.000 (4-4) at Wyoming |
| (2005) |
| REB: 6 vs. SDSU (2005) |
| ASSISTS: 6 vs. SUU (2004) |
| STEALS: 3 vs. Washington State |
| (2005) |
| BLOCKS: 1 vs. MSU-Billings |
| (2005), vs. WOU |
| (2004) |
| MINUTES: 36 vs. SDSU, |
| at CSU (2005) |

CARFFR HIGHS:

| ROSE PRIOR YEARS' | STATS |
|-------------------|-------|
|-------------------|-------|

YFAR AVG FG FGA PCT 3FG FGA PCT FTA PCT OFF DFF TOT AVG PF FO A AVG TO BLK STL PTS AVG MIN GS 2003-04 Π 206 81 .420 28 61 .459 12 .500 4 15 19 0.7 12 0.3 4





KEENA YOUNG 6-6 • 205 • sophomore • forward/guard Beaumont, Texas

NOTING YOUNG: Leads the Cougars with 5.6 rebounds per game but broke his shooting hand two weeks ago ... He missed his first action of the season at UNM and is out for the rest of the season ... Recorded 4 points and 4 rebounds against Colorado State ... Had 7 points and team-high 8 rebounds vs. Wyoming... Prior to the last three games, he had scored in double figures in five straight games while making a combined 25-of-42 (.600) from the floor ... Has scored in double figures in nine games (BYU is 6-3 in those games) ... Recorded 10 points and 6 rebounds in a career-high 39 minutes at UNLV ... Scored 10 points as a starter against Utah while adding 4 rebounds, 2 assists and 2 steals ... Started in win over New Mexico, equaling career-best 14 points on 6-of-8 shooting with 7 rebounds in 36 minutes ... Posted his first career double-double with a career-high-tying 14 points and a career-high 11 rebounds against Air Force ... His 7-for-9 shooting accuracy against Air Force was a season-best ... Recorded 10 points and five rebounds in 16 minutes at

Wyoming ... Had 2 points and 3 rebounds in only 5 minutes at CSU ... Tied his career-highs in steals and blocks with 2 apiece while contributing 10 points against MSU-Billings ... Played a season-low 4 minutes vs. SDSU ... Started the prior five games and has nine starts ... Tied career-highs of 14 points and 2 blocks at Weber State while setting new personal bests of .714 FG percentage (5-7), 4 assists and 35 minutes played ... Started and tied career-high of 10 rebounds vs. North Carolina State to equal his 10 boards vs. North Carolina... also dished out 3 assists vs. NC State ... Had 8 points and a team-leading 7 rebounds in 17 minutes vs. Utah State ... Came off the bench against Boise State to record 11 points on a career-high 66.7 percent shooting (4-6) while adding 8 rebounds ... Started and led the team in rebounds with 9 against Utah State while posting a career-high two blocks ... Had 5 points, 6 rebounds and 2 assists in second start at power forward in place of injured Garner Meads vs. California ... Impressed in his Cougar debut at the Maui Invitational, averaging 9.7 points and 6.7 rebounds in 22.7 minutes of play over three games ... Came off the bench vs. North Carolina (9 points, 10 rebounds in 23 minutes) and Stanford (6 points, 4 rebounds in 12 minutes) before starting in place of injured Garner Meads vs. Chaminade (14 points, 6 rebounds in 33 minutes).

MORE ON YOUNG: Young is a 6-foot-6 swingman who transferred from South Plains College in Levelland, Texas, after signing with BYU in the spring ... Young averaged 9.9 points, 7.2 rebounds and 2.1 assists as a freshman at South Plains College in 2003-04 as an honorable mention all-league selection ... He has a good mid-range offensive game and is a strong rebounder ... With his size and ability as a defender and rebounder he will contribute on the wing and could play at the four as well ... As a sophomore, Young has four seasons to play three for the Cougars.

PERSONAL: Born April 1985 in Beaumont, Texas ... son of Cleveland and Lavella Young ... has one brother, Torri ... Enjoys Playstation ... signed out of high school with the University of Memphis along with classmate Kendrick Perkins but decided to attend South Plains College after Perkins chose to enter the 2003 NBA draft ... Prior to signing with BYU he had verbally committed to Texas Tech ... pre-Law major.

| Keena Young – 20 | JU4-U3 Ga | 2111 | C-D | y-u | alli | E | | | | | | | | | | | | | | | | | | |
|--------------------------------|-------------|------|----------|-----|------|------|-----|------|------|----|-----|-------|------|------|-----|------|----|----|----|----|-----|-----|-----|------|
| | | | | TO | TAL | | 3 | -PTS | | | | | REBO | UNDS | 3 | | | | | | | | | |
| Opponent | Date | GS | Min | FG | FGA | Pct | 3FG | FGA | Pct | FT | FTA | Pct | Off | Def | Tot | Avg | PF | FO | Α | TO | Blk | Stl | Pts | Avg |
| vs North Carolina | 11-22-04 | | 23 | 3 | 8 | .375 | 0 | 2 | .000 | 3 | 5 | .600 | 5 | 5 | 10 | 10.0 | 1 | 0 | 0 | 0 | 1 | 0 | 9 | 9.0 |
| vs Stanford | 11-23-04 | | 12 | 2 | 4 | .500 | 0 | 0 | .000 | 2 | 3 | .667 | 1 | 3 | 4 | 7.0 | 0 | 0 | 0 | 1 | 0 | 0 | 6 | 7.5 |
| vs Chaminade | 11-24-04 | * | 33 | 7 | 12 | .583 | 0 | 0 | .000 | 0 | 0 | .000 | 3 | 3 | 6 | 6.7 | 2 | 0 | 0 | 0 | 0 | 2 | 14 | 9.7 |
| CALIFORNIA | 11/27/04 | * | 21 | 2 | 7 | .286 | 0 | 0 | .000 | 2 | 2 | 1.000 | 5 | 1 | 6 | 6.5 | 3 | 0 | 2 | 0 | 1 | 0 | 6 | 8.8 |
| at Utah State | 12/01/04 | * | 32 | 2 | 7 | .286 | 0 | 1 | .000 | 0 | 0 | .000 | 4 | 5 | 9 | 7.0 | 4 | 0 | 2 | 2 | 2 | 2 | 4 | 7.8 |
| at USC | 12/04/04 | * | 19 | 0 | 0 | .000 | 0 | 0 | .000 | 0 | 0 | .000 | 0 | 4 | 4 | 6.5 | 0 | 0 | 0 | 2 | 0 | 0 | 0 | 6.5 |
| BOISE STATE UNIVERSITY | 12/08/04 | | 20 | 4 | 6 | .667 | 0 | 0 | .000 | 3 | 4 | .750 | 3 | 5 | 8 | 6.7 | 2 | 0 | 0 | 2 | 1 | 1 | 11 | 7.1 |
| vs Washington State University | 12/11/04 | | 15 | 1 | 3 | .333 | 0 | 0 | .000 | 0 | 0 | .000 | 0 | 3 | 3 | 6.3 | 0 | 0 | 0 | 0 | 1 | 0 | 2 | 6.5 |
| UTAH STATE | 12/18/04 | | 17 | 4 | 9 | .444 | 0 | 0 | .000 | 0 | 1 | .000 | 5 | 2 | 7 | 6.3 | 4 | 0 | 0 | 1 | 1 | 0 | 8 | 6.7 |
| NORTH CAROLINA STATE | 12/21/04 | * | 28 | 1 | 5 | .200 | 0 | 0 | .000 | 0 | 0 | .000 | 3 | 7 | 10 | 6.7 | 0 | 0 | 3 | 0 | 0 | 1 | 2 | 6.2 |
| at Weber State | 12-23-04 | * | 35 | 5 | 7 | .714 | 0 | 0 | .000 | 4 | 4 | 1.000 | 3 | 3 | 6 | 6.6 | 3 | 0 | 4 | 0 | 2 | 0 | 14 | 6.9 |
| SOUTHERN UTAH UNIVERSITY | 12/28/04 | * | 21 | 3 | 7 | .429 | 0 | 0 | .000 | 0 | 0 | .000 | 2 | 2 | 4 | 6.4 | 2 | 0 | 1 | 0 | 1 | 0 | 6 | 6.8 |
| SANTA CLARA | 12/31/04 | * | 14 | 0 | 0 | .000 | 0 | 0 | .000 | 2 | 2 | 1.000 | 0 | 3 | 3 | 6.2 | 1 | 0 | 0 | 1 | 0 | 0 | 2 | 6.5 |
| at Saint Mary's (CA) | 01/04/05 | * | 24 | 3 | 5 | .600 | 0 | 0 | .000 | 0 | 0 | .000 | 2 | 2 | 4 | 6.0 | 2 | 0 | 1 | 1 | 1 | 1 | 6 | 6.4 |
| SAN DIEGO STATE | 01/08/05 | | 4 | 0 | 0 | .000 | 0 | 0 | .000 | 0 | 0 | .000 | 0 | 1 | 1 | 5.7 | 0 | 0 | 0 | 0 | 0 | 0 | 0 | 6.0 |
| MONTANA STATE-BILLINGS | 01/11/05 | | 20 | 3 | 6 | .500 | 0 | 0 | .000 | 4 | 8 | .500 | 2 | 4 | 6 | 5.7 | 1 | 0 | 0 | 1 | 2 | 2 | 10 | 6.3 |
| at Colorado State | 1-15-05 | | 5 | 1 | 2 | .500 | 0 | 0 | .000 | 0 | 1 | .000 | 1 | 2 | 3 | 5.5 | 1 | 0 | 0 | 0 | 0 | 0 | 2 | 6.0 |
| at Wyoming Cowboys | 1-17-05 | | 16 | 5 | 7 | .714 | 0 | 0 | .000 | 0 | 0 | .000 | 1 | 4 | 5 | 5.5 | 0 | 0 | 1 | 2 | 2 | 0 | 10 | 6.2 |
| AIR FORCE | 01/22/05 | | 32 | 7 | 9 | .778 | 0 | 0 | .000 | 0 | 2 | .000 | 4 | 7 | 11 | 5.8 | 1 | 0 | 0 | 2 | 0 | 0 | 14 | 6.6 |
| NEW MEXICO | 01/24/05 | * | 36 | 6 | 8 | .750 | 0 | 0 | .000 | 2 | 3 | .667 | 2 | 5 | 7 | 5.9 | 3 | 0 | 0 | 0 | 1 | 1 | 14 | 7.0 |
| UNIVERSITY OF UTAH | 01/31/05 | * | 23 | 3 | 6 | .500 | 0 | 0 | .000 | 4 | 7 | .571 | 1 | 3 | 4 | 5.8 | 3 | 0 | 2 | 2 | 0 | 2 | 10 | 7.1 |
| at UNLV | 02/05/05 | * | 39 | 4 | 12 | .333 | 0 | 0 | .000 | 2 | 2 | 1.000 | 2 | 4 | 6 | 5.8 | 2 | 0 | 0 | 4 | 0 | 2 | 10 | 7.3 |
| at SAN DIEGO STATE | 02-07-05 | * | 27 | 4 | 7 | .571 | 0 | 0 | .000 | 0 | 0 | .000 | 0 | 1 | 1 | 5.6 | 1 | 0 | 0 | 2 | 0 | 0 | 8 | 7.3 |
| WYOMING | 02/12/05 | * | 26 | 2 | 7 | .286 | 0 | 0 | .000 | 3 | 6 | .500 | 3 | 5 | 8 | 5.7 | 2 | 0 | 1 | 0 | 1 | 1 | 7 | 7.3 |
| COLORADO STATE | 02/14/05 | * | 13 | 2 | 5 | .400 | 0 | 0 | .000 | 0 | 1 | .000 | 4 | 0 | 4 | 5.6 | 3 | 0 | 0 | 0 | 0 | 0 | 4 | 7.2 |
| at New Mexico | 02/19/05 | | NP - Inj | ury | | | | | | | | | | | | | | | | | | | | |
| at Air Force | 2-21-05 | | NP - Inj | ury | | | | | | | | | | | | | | | | | | | | |
| at Utah | 02/26/05 | | NP - Inj | ury | | | | | | | | | | | | | | | | | | | | |
| Totals | | 15 | 555 | 74 | 149 | .497 | 0 | 3 | .000 | 31 | 51 | .608 | 56 | 84 | 140 | 5.6 | 41 | 0 | 17 | 23 | 17 | 15 | 179 | 7.2 |
| Young vs. UNLV (1 game, BYU | record 1-0) | 1 | 39 | 4 | 12 | .333 | 0 | 0 | .000 | 2 | 2 | 1.000 | 2 | 4 | 6 | 5.8 | 2 | 0 | 0 | 4 | 0 | 2 | 10 | 10.0 |

| CAREER HIGHS: POINTS: 14 vs. Chaminde, at Weber |
|--|
| St. vs. Air Force, vs. |
| |
| New Mexico (2005) |
| FG MADE: 7 vs. Chaminade, vs. Air Force (2005) |
| FG ATT: 12 at UNLV. vs. Chaminade |
| (2005) |
| FG%: .778 (7-9) vs. Air Force |
| (2005) |
| 3FG MADE: - |
| 3FG ATT: 2 vs. North Carolina |
| (2005) |
| 3FG %: .000 (0-2) vs. N. Carolina |
| (2005) |
| FT MADE: 4 at Weber St., vs. Utah |
| (2005) |
| FT ATT: 8 vs. MSU-Billings (2005) |
| FT%: 1.000 (4-4) at Weber St |
| , |
| (2005) |
| REB: 11 vs. Air Force (2005) |
| ASSISTS: 4 at Weber State (2005) |
| STEALS: 2 vs. MSU-Billings, vs. |
| Chaminade, at Utah |
| State, vs. Utah, at |
| UNLV (2005) |
| BLOCKS: 2 vs. MSÙ-Billings, at Utah |
| State, at Weber St., at |
| Wyoming (2005) |
| MINUTES: 39 at UNLV (2005) |
| 14 III 40 120. 00 00 01 4LV [L000] |





JOSHUA BURGESS 6-8 • 230 • junior • forward Irvine, Calif.

NOTING BURGESS: Has played in five games, last appearing at Air Force on Monday, logging one minute ... Knocked down a three-pointer against MSU-Billings ... Saw his prior regular-season action of the year vs. Southern Utah with one rebound and one assist in three minutes played ... Played in both exhibition games, logging an average of 4.0 minutes per game.


MORE ON BURGESS: Burgess joined the team in fall 2003 as a sophomore after playing at Irvine Valley College in 2003 ... He practiced with the team while sitting out due to transfer rules He is an aggressive rebounder with a good shooting touch with three-point range.

PERSONAL: Burgess was born March 1981 in Sandy, Utah ... parents are Kenneth and Sandi Burgess ... has three brothers and one sister ... brother Chris played at Duke and Utah before playing professionally overseas ... brother David is a freshman teammate at BYU this season and first cousin Sam Burgess is a sophomore who has joined the team after returning from a two-year mission ... sister Angela played on BYU's women's basketball team from 1998-99 ... served a two-year mission for the Church of Jesus Christ of Latter-day Saints in San Pablo, Philippines from August 2000 to July 2002 ... fitness and wellness management major.

| Joshua Burgess - | 2004-05 | Ga | me | -b | y-G | ame |) | | | | | | | | | | | | | | | | | |
|--------------------------------|----------|----|-----|--------|----------|----------|--------------|-------|-------|----|-----|------|------|------|-----|-----|----|----|---|----|-----|-----|-----|-----|
| | | | | TO | OTAL | | 3 | 3-PTS | | | | | REBO | UNDS | ; | | | | | | | | | |
| Opponent | Date | GS | Min | FG | FGA | Pct | 3FG | FGA | Pct | FT | FTA | Pct | Off | Def | Tot | Avg | PF | FO | Α | TO | Blk | Stl | Pts | Avg |
| vs North Carolina | 11-22-04 | | DN | P-co | oach's i | decision | | | | | | | | | | ŭ | | | | | | | | |
| vs. Stanford | 11-23-04 | | DN | P-co | oach's i | decision | | | | | | | | | | | | | | | | | | |
| vs Chaminade | 11-24-04 | | DN | P-co | oach's i | decision | | | | | | | | | | | | | | | | | | |
| CALIFORNIA | 11/27/04 | | DN | P-co | oach's i | decision | | | | | | | | | | | | | | | | | | |
| at Utah State | 12/01/04 | | DN | P-co | oach's i | decision | | | | | | | | | | | | | | | | | | |
| at USC | 12/04/04 | | DN | P-co | oach's i | decision | | | | | | | | | | | | | | | | | | |
| BOISE STATE UNIVERSITY | 12/08/04 | | DN | P-co | oach's i | decision | | | | | | | | | | | | | | | | | | |
| vs Washington State University | 12/11/04 | | DN | P - cc | ach's | decision | | | | | | | | | | | | | | | | | | |
| UTAH STATE | 12/18/04 | | DN | P-co | oach's i | decision | | | | | | | | | | | | | | | | | | |
| NORTH CAROLINA STATE | 12/21/04 | | DN | P-co | oach's i | decision | | | | | | | | | | | | | | | | | | |
| at Weber State | 12/23/04 | | DN | P-co | oach's i | decision | | | | | | | | | | | | | | | | | | |
| SOUTHERN UTAH UNIVERSITY | 12/28/04 | | 3 | 0 | 1 | .000 | 0 | 0 | .000 | 0 | 0 | .000 | 0 | 1 | 1 | 1.0 | 0 | 0 | 1 | 0 | 0 | 0 | 0 | 0.0 |
| SANTA CLARA | 12/31/04 | | DN | P-co | oach's i | decision | | | | | | | | | | | | | | | | | | |
| at Saint Mary's (CA) | 01/04/05 | | DN | P-co | oach's i | decision | | | | | | | | | | | | | | | | | | |
| SAN DIEGO STATE | 01/08/05 | | DN | P-co | oach's i | decision | | | | | | | | | | | | | | | | | | |
| MONTANA STATE-BILLINGS | 01/11/05 | | 6 | 1 | 1 | 1.000 | 1 | 1 | 1.000 | 0 | 0 | .000 | 0 | 0 | 0 | 0.5 | 0 | 0 | 0 | 0 | 0 | 0 | 3 | 1.5 |
| at Colorado State | 1-15-05 | | DN | P-co | oach's i | decision | | | | | | | | | | | | | | | | | | |
| at Wyoming | 1-17-05 | | DN | P-co | oach's | decision | | | | | | | | | | | | | | | | | | |
| AIR FORCE | 1-22-05 | | DN | P-co | oach's i | decision | | | | | | | | | | | | | | | | | | |
| NEW MEXICO | 01/24/05 | | DN | P-co | oach's i | decision | | | | | | | | | | | | | | | | | | |
| UNIVERSITY OF UTAH | 01/31/05 | | 1 | 0 | 0 | .000 | 0 | 0 | .000 | 0 | 0 | .000 | 1 | 0 | 1 | 0.7 | 0 | 0 | 0 | 0 | 0 | 0 | 0 | 1.0 |
| at UNLV | 02/05/05 | | DN | P-co | oach's i | decision | | | | | | | | | | | | | | | | | | |
| at SAN DIEGO STATE | 02-07-05 | | DN | P-co | oach's i | decision | | | | | | | | | | | | | | | | | | |
| WYOMING | 02/12/05 | | DN | P-co | oach's i | decision | | | | | | | | | | | | | | | | | | |
| COLORADO STATE | 02/14/05 | | DN | P-cc | oach's i | decision | | | | | | | | | | | | | | | | | | |
| at New Mexico | 02/19/05 | | 2 | 0 | 0 | .000 | 0 | 0 | .000 | 0 | 0 | .000 | 0 | 0 | 0 | 0.5 | 0 | 0 | 0 | 0 | 0 | 0 | 0 | 0.8 |
| at Air Force | 2-21-05 | | 1 | 0 | 1 | .000 | 0 | 1 | .000 | 0 | 0 | .000 | 0 | 0 | 0 | 0.4 | 0 | 0 | 0 | 0 | 0 | 0 | 0 | 0.6 |
| at Utah | 02/26/05 | | DN | P-co | oach's | decision | | | | | | | | | | | | | | | | | | |
| Totals | | 0 | 13 | 1 | 3 | .333 | 1 | 2 | .500 | 0 | 0 | .000 | 1 | 1 | 2 | 0.4 | 0 | 0 | 1 | 0 | 0 | 0 | 3 | 0.6 |

| CAREER HIGHS: |
|--------------------------------------|
| POINTS: - 3 vs. MSU-Billings (2005) |
| FG MADE: - 1 vs. MSU-Billings |
| (2005) |
| FG ATT: 1 vs. MSU-Billings (2005), |
| vs. Southern Utah |
| (2005) |
| FG %: 1.000 (1-1) vs. MSU-Billings |
| (2005) |
| 3FGMADE: - 1 vs. MSU-Billings |
| (2005) |
| 3FG ATT: - 1 vs. MSU-Billings |
| (2005) |
| 3FG%: - 1.000 (1-1) vs. MSU-Billings |
| (2005) |
| FT MADE:- |
| FT ATT:- |
| FT%:- |
| REB: 1 vs. Southern Utah, vs. Utah |
| (2005) |
| ASSISTS: 1 vs. Southern Utah |
| (2005) |
| STEALS:- |
| BLOCKS:- |
| MINUTES: 3 vs. Southern Utah |
| (2005) |





TERRY NASHIF 5-10 • 165 • senior • point guard Vancouver, Wash.

NOTING NASHIF: Scored 3 points while adding 2 assists and 1 steal in 5 minutes at Utah ... Contributed 5 points, 2 rebounds and 2 assists in 20 minutes at Air Force ... Played 3 minutes at New Mexico, dishing out 2 assists, including a heads-up entry to Jared Jensen that caught the Lobo defense unaware for two of Jensen's 20 points ... Did not play against Colorado State ... Came off the bench for 2 minutes vs. Wyoming and for three minutes at SDSU ... Played 2 minutes at UNLV ... He had 2 assists vs. Utah ... In BYU's win over New Mexico he logged a productive 12 minutes, contributing 3 points, 3 assists and 2 rebounds ... He did not play at Wyoming and vs. Air Force ... Has seven starts earlier in the year ... Played 5 minutes at CSU, going 0-3 with 1 rebound ... Scored a season-high 10 points in 11 minutes on 4-5 shooting vs. MSU-Billings and tied his career-high in steals with 3 ... Played season-low 2 minutes vs. SDSU ... Scored 5 points off the bench at Saint Mary's, including a clutch three when the Cougars were still in the game ... Made his sev-

enth start in of the year against Washington State but played just six minutes ... Dished out a career-high 10 assists in 25 minutes of action off the bench at USC ... Had 8 points, a career-best 8 rebounds and 5 assists in career-most 31 minutes vs. California ... Started all three games at the Maui Invitational, averaging 4.7 points and a team-leading 3.3 assists per game ... took a career-most 9 field goal attempts and 5 three-point attempts vs. Stanford ... also took 5 treys vs. Cal.

MORE ON NASHIF: Nashif is a solid floor leader with three years of reserve experience who earned the start at the point to begin the season ... He was the primary backup as a freshman and sophomore and played in 23 of 30 games last season as a junior ... He made seven starts in 76 appearances in his first three seasons ... A smart player and good distributor of the ball, he led BYU in assists (3.0) and ranked first among MWC players in Assist/TO Ratio during league games as a sophomore when he made six starts and saw his most extended playing time ... He can knock down the three-pointer and is an excellent ballhandler ... Last year he played a season-high 21 minutes and scored a season-high 6 points while adding 4 rebounds and 3 assists against Western Oregon ... He dished out a career-best 8 assists against Idaho State at the Cable Car Classic in 18 minutes ... As a sophomore matched up against UNLV's Marcus Banks, who went onto become an NBA first-round draft selection, Nashif had 2 blocks and 7 assists (1 turnover), adding 4 boards.

PERSONAL: Born July 1980 in Vancouver, Wash. ... parents are Bruce and Kathy Nashif ... ancestry comes from Lebanon ... served a mission for the Church of Jesus Christ of Latter-day Saints to Columbia, S.C., returning in July 2001 ... recruited by Harvard and Portland State ... engaged to marry Katie Williamson on Nov. 6, 2004 ... physical education major.

| | | | | TC | TAL | | 3 | 3-PTS | | | | | REBO | UNDS | 3 | | | | | | | | | |
|----------------------------------|------------|----|---------|---------|---------|------|-----|-------|-------|----|-----|-------|------|------|-----|-----|----|----|----|----|-----|-----|-----|-----|
| Opponent | Date | GS | Min | FG | FGA | Pct | 3FG | FGA | Pct | FT | FTA | Pct | Off | Def | Tot | Avg | PF | FO | Α | TO | Blk | Stl | Pts | Ανι |
| vs North Carolina | 11-22-04 | * | 23 | 1 | 3 | .333 | 1 | 3 | .333 | 0 | 0 | .000 | 0 | 1 | 1 | 1.0 | 1 | 0 | 4 | 8 | 0 | 1 | 3 | 3.0 |
| vs Stanford | 11-23-04 | * | 30 | 2 | 9 | .222 | 1 | 5 | .200 | 2 | 2 | 1.000 | 0 | 1 | 1 | 1.0 | 4 | 0 | 1 | 3 | 0 | 1 | 7 | 5.0 |
| vs Chaminade | 11-24-04 | * | 21 | 2 | 3 | .667 | 0 | 0 | .000 | 0 | 0 | .000 | 0 | 4 | 4 | 2.0 | 2 | 0 | 5 | 1 | 1 | 1 | 4 | 4.7 |
| CALIFORNIA | 11/27/04 | * | 31 | 3 | 8 | .375 | 2 | 5 | .400 | 0 | 0 | .000 | 0 | 8 | 8 | 3.5 | 4 | 0 | 5 | 3 | 0 | 0 | 8 | 5.5 |
| at Utah State | 12/01/04 | * | 10 | 0 | 0 | .000 | 0 | 0 | .000 | 0 | 0 | .000 | 0 | 0 | 0 | 2.8 | 0 | 0 | 1 | 2 | 0 | 0 | 0 | 4.4 |
| at USC | 12/04/04 | | 25 | 0 | 4 | .000 | 0 | 3 | .000 | 0 | 0 | .000 | 0 | 3 | 3 | 2.8 | 3 | 0 | 10 | 2 | 0 | 1 | 0 | 3.7 |
| BOISE STATE UNIVERSITY | 12/08/04 | * | 17 | 0 | 2 | .000 | 0 | 1 | .000 | 1 | 2 | .500 | 0 | 1 | 1 | 2.6 | 0 | 0 | 0 | 1 | 0 | 0 | 1 | 3.3 |
| vs Washington State University | 12/11/04 | * | 6 | 0 | 1 | .000 | 0 | 1 | .000 | 0 | 0 | .000 | 0 | 0 | 0 | 2.3 | 1 | 0 | 0 | 0 | 0 | 0 | 0 | 2.9 |
| UTAH STATE | 12/18/04 | | 12 | 0 | 2 | .000 | 0 | 1 | .000 | 0 | 0 | .000 | 0 | 0 | 0 | 2.0 | 0 | 0 | 4 | 1 | 0 | 1 | 0 | 2.6 |
| NORTH CAROLINA STATE | 12/21/04 | | 8 | 0 | 2 | .000 | 0 | 2 | .000 | 0 | 0 | .000 | 0 | 0 | 0 | 1.8 | 0 | 0 | 1 | 0 | 0 | 0 | 0 | 2.3 |
| at Weber State | 12-23-04 | | 6 | 0 | 0 | .000 | 0 | 0 | .000 | 0 | 0 | .000 | 0 | 0 | 0 | 1.6 | 0 | 0 | 0 | 1 | 0 | 0 | 0 | 2.1 |
| SOUTHERN UTAH UNIVERSITY | 12/28/04 | | 9 | 0 | 1 | .000 | 0 | 0 | .000 | 0 | 0 | .000 | 0 | 3 | 3 | 1.8 | 0 | 0 | 0 | 0 | 0 | 1 | 0 | 1.9 |
| SANTA CLARA | 12/31/04 | | 2 | 0 | 1 | .000 | 0 | 1 | .000 | 0 | 0 | .000 | 0 | 0 | 0 | 1.6 | 0 | 0 | 0 | 0 | 0 | 0 | 0 | 1.8 |
| at Saint Mary's (CA) | 01/04/05 | | 17 | 2 | 6 | .333 | 1 | 3 | .333 | 0 | 0 | .000 | 0 | 1 | 1 | 1.6 | 0 | 0 | 0 | 2 | 0 | 0 | 5 | 2.0 |
| SAN DIEGO STATE | 01/08/05 | | 2 | 0 | 0 | .000 | 0 | 0 | .000 | 0 | 0 | .000 | 0 | 0 | 0 | 1.5 | 0 | 0 | 0 | 0 | 0 | 0 | 0 | 1.9 |
| MONTANA STATE-BILLINGS | 01/11/05 | | 11 | 4 | 5 | .800 | 2 | 2 | 1.000 | 0 | 0 | .000 | 0 | 2 | 2 | 1.5 | 0 | 0 | 2 | 1 | 0 | 3 | 10 | 2.4 |
| at Colorado State | 1-15-05 | | 5 | 0 | 3 | .000 | 0 | 2 | .000 | 0 | 0 | .000 | 0 | 1 | 1 | 1.5 | 2 | 0 | 0 | 0 | 0 | 0 | 0 | 2.2 |
| at Wyoming | 1-17-05 | | NP - cc | ach's o | decisio | n | | | | | | | | | | | | | | | | | | |
| AIR FORCE | 1-22-05 | | NP - cc | ach's o | decisio | n | | | | | | | | | | | | | | | | | | |
| NEW MEXICO | 01/24/05 | | 12 | 0 | 1 | .000 | 0 | 1 | .000 | 3 | 4 | .750 | 0 | 2 | 2 | 1.5 | 0 | 0 | 3 | 1 | 0 | 1 | 3 | 2.3 |
| UNIVERSITY OF UTAH | 01/31/05 | | 9 | 0 | 1 | .000 | 0 | 0 | .000 | 0 | 0 | .000 | 0 | 0 | 0 | 1.4 | 0 | 0 | 2 | 1 | 0 | 0 | 0 | 2.2 |
| at UNLV | 02/05/05 | | 2 | 0 | 0 | .000 | 0 | 0 | .000 | 0 | 0 | .000 | 0 | 0 | 0 | 1.4 | 0 | 0 | 0 | 0 | 0 | 0 | 0 | 2.1 |
| at SAN DIEGO STATE | 02-07-05 | | 3 | 0 | 0 | .000 | 0 | 0 | .000 | 0 | 0 | .000 | 0 | 0 | 0 | 1.3 | 0 | 0 | 0 | 0 | 0 | 0 | 0 | 2.0 |
| WYOMING | 02/12/05 | | 2 | 0 | 0 | .000 | 0 | 0 | .000 | 0 | 0 | .000 | 0 | 1 | 1 | 1.3 | 1 | 0 | 0 | 1 | 0 | 0 | 0 | 1.9 |
| COLORADO STATE | 02/14/05 | | NP - cc | ach's o | decisio | n | | | | | | | | | | | | | | | | | | |
| at New Mexico | 02/19/05 | | 3 | 0 | 0 | .000 | 0 | 0 | .000 | 0 | 0 | .000 | 0 | 0 | 0 | 1.2 | 0 | 0 | 2 | 0 | 0 | 0 | 0 | 1.8 |
| at Air Force | 2-21-05 | | 20 | 2 | 6 | .333 | 1 | 3 | .333 | 0 | 0 | .000 | 1 | 1 | 2 | 1.3 | 1 | 0 | 2 | 2 | 0 | 1 | 5 | 1.9 |
| at Utah | 02/26/05 | | 5 | 1 | 2 | .500 | 1 | 2 | .500 | 0 | 0 | .000 | 0 | 0 | 0 | 1.2 | 1 | 0 | 2 | 0 | 0 | 1 | 3 | 2.0 |
| Totals | | 7 | 291 | 17 | 60 | .283 | 9 | 35 | .257 | 6 | 8 | .750 | 1 | 29 | 30 | 1.2 | 20 | 0 | 44 | 30 | 1 | 12 | 49 | 2.0 |
| Nashif vs. UNLV (6 games, BYU re | cord: 4-2) | 1 | 7.5 | 1 | 6 | .167 | 0 | 0 | .000 | 0 | 0 | .000 | 0 | 6 | 6 | 1.2 | 7 | 0 | 11 | 4 | 2 | 1 | 2 | 0.3 |

CAREER HIGHS:

FT %: 1.000 (6-6) vs. Rice REB: 8 vs. California (2005) ASSISTS: 10 at USC (2005) STEALS: 3 vs. MSU-Billings (2005), at AFA

FT ATT: 6 vs. CSUN (2002), Rice

(2004)
BLOCKS: 2 vs. UNLV
MINUTES: 31 vs. California (2005)

NASHIF PRIOR YEARS' STATS YEAR GP GS MIN AVG FG FGA PCT 3FG **FGA** PCT TOT AVG AVG BLK STL PTS 12 0.5 2001-02 21 0 60 2.9 1 3 333 0 2 .000 9 .750 0 9 9 0.4 9 0 10 0.5 9 0 2 11 2002-03 32 6 470 14.7 21 61 .344 10 26 .385 17 23 .739 5 47 52 1.6 43 0 68 21 23 3 18 69 2.2 2003-04 7 1.0 23 1 171 7.4 6 22 .273 3 13 .231 9 .778 2 22 24 1.0 21 1 26 1.1 10 1 9 22 7 701 3-Year Totals 41 7 4 29 102





BROCK REICHNER 6-4 • 205 • junior • guard Provo, Utah

NOTING REICHNER: Has played in 10 regular-season games ... Scored a career-high 9 points on 3-3 shooting while adding 3 rebounds, 1 assist and 1 steal in 22 minutes at Utah ... made his first start of the year at Air Force, recording team highs of 5 rebounds, 3 steals and 2 assists, all personal bests, in a career-most 32 minutes ... with Jimmy Balderson ailing (ankle), Reichner started the second half against New Mexico and hit a three to open the Cougar scoring in the half, totaling a career-tying 4 points overall in 17 minutes ... He added 1 assists, 1 rebound and 1 steal ... He played three minutes against Utah ... Also played one minute vs. New Mexico ... He played five minutes at Wyoming, six minutes vs. MSU-Billings, two minutes at Saint Mary's, four minutes vs. Southern Utah and saw late action vs. Chaminade ... Saw first-half action for the first time this year at Wyoming ... Scored 4 points on 2-3 shooting and pulled down two rebounds, both career highs, against MSUB ... He had 3 points, 1 rebound and 1 assist vs. SUU ... Played in one of two exhibitions, scoring 3 points vs. Calgary.

MORE ON REICHNER: Reichner unites with the Cougars this fall as a junior after being one of Salt Lake Community College's major contributors in 2004 ... The 6-foot-4 Reichner adds to BYU's backcourt a solid shooter and talented defender and rebounder ... Reichner played at the College of Eastern Utah and served a two-year mission for the Church of Jesus Christ of Latter-day Saints before transferred to SLCC for his sophomore year where Reichner earned honorable mention honors, leading the SWAC in free throw shooting at 89 percent ... He averaged 10.5 points, 4.5 rebounds and 2.1 assists and earned Academic All-American honors.

PERSONAL: Reichner was born July 1981 in Rexburg, Idaho ... parents are Mark and Irene Reichner ... married to Chanell Rose, who was a member of the BYU women's basketball team (2000-2003) and is the daughter of BYU associate head coach Dave Rose ... youngest of three brothers and two sisters ... brother David played at Utah and is now an assistant coach at San Jose State ... served a two year mission for the Church of Jesus Christ of Latter-day Saints in Portugal Lisbon South mission from October 2000 to December 2002 ... international relations major.

| | | | | TOT | ΆL | | 3 | -PTS | | | | | REBO | UNDS | i | | | | | | | | | |
|-------------------------------|----------|----|-----|----------|----------|-------|-----|------|-------|----|-----|------|------|------|-----|-----|----|----|---|----|-----|-----|-----|---|
| Opponent | Date | GS | Min | FG F | GA | Pct | 3FG | FGA | Pct | FT | FTA | Pct | Off | Def | Tot | Avg | PF | FO | Α | TO | Blk | Stl | Pts | Α |
| s North Carolina | 11-22-04 | | DN | IP - coa | ch's dec | ision | | | | | | | | | | | | | | | | | | |
| vs. Stanford | 11-23-04 | | DN | IP - coa | ch's dec | ision | | | | | | | | | | | | | | | | | | |
| s Chaminade | 11-24-04 | | 1 | 0 | | 000 | 0 | 0 | .000 | 0 | 0 | .000 | 0 | 0 | 0 | 0.0 | 0 | 0 | 0 | 1 | 0 | 0 | 0 | 0 |
| CALIFORNIA | 11/27/04 | | DN | IP - coa | ch's dec | ision | | | | | | | | | | | | | | | | | | |
| at Utah State | 12/01/04 | | D١ | IP - coa | ch's dec | ision | | | | | | | | | | | | | | | | | | |
| et USC | 12/04/04 | | DN | IP - coa | ch's dec | ision | | | | | | | | | | | | | | | | | | |
| BOISE STATE UNIVERSITY | 12/08/04 | | D١ | IP - coa | ch's dec | ision | | | | | | | | | | | | | | | | | | |
| s Washington State University | 12/11/04 | | DN | IP - coa | ch's dec | ision | | | | | | | | | | | | | | | | | | |
| JTAH STATE | 12/18/04 | | D١ | IP - coa | ch's dec | ision | | | | | | | | | | | | | | | | | | |
| NORTH CAROLINA STATE | 12/21/04 | | DN | IP - coa | ch's dec | ision | | | | | | | | | | | | | | | | | | |
| at Weber State | 12/23/04 | | D١ | IP - coa | ch's dec | ision | | | | | | | | | | | | | | | | | | |
| SOUTHERN UTAH UNIVERSITY | 12/28/04 | | 4 | 1 | 2 .5 | 500 | 1 | 2 | .500 | 0 | 2 | .000 | 1 | 0 | 1 | 0.5 | 0 | 0 | 1 | 0 | 0 | 0 | 3 | , |
| SANTA CLARA | 12/31/04 | | D١ | IP - coa | ch's dec | ision | | | | | | | | | | | | | | | | | | |
| at Saint Mary's (CA) | 01/04/05 | | 2 | 0 | 0 .0 | 000 | 0 | 0 | .000 | 0 | 0 | .000 | 0 | 0 | 0 | 0.3 | 0 | 0 | 0 | 0 | 0 | 0 | 0 | , |
| SAN DIEGO STATE | 01/08/05 | | DN | IP-coa | ch's dec | ision | | | | | | | | | | | | | | | | | | |
| MONTANA STATE-BILLINGS | 01/11/05 | | 6 | 2 | 3 .6 | 367 | 0 | 0 | .000 | 0 | 0 | .000 | 0 | 2 | 2 | 0.8 | 2 | 0 | 0 | 0 | 0 | 0 | 4 | 1 |
| at Colorado State | 1-15-05 | | DΝ | IP - coa | ch's dec | ision | | | | | | | | | | | | | | | | | | |
| at Wyoming Cowboys | 1-17-05 | | 5 | 0 | 0 .0 | 000 | 0 | 0 | .000 | 0 | 0 | .000 | 0 | 1 | 1 | 0.8 | 0 | 0 | 0 | 0 | 0 | 0 | 0 | 1 |
| AIR FORCE | 1-22-05 | | DΝ | IP - coa | ch's dec | ision | | | | | | | | | | | | | | | | | | |
| NEW MEXICO | 01/24/05 | | 1 | 0 | 0 .0 | 000 | 0 | 0 | .000 | 0 | 0 | .000 | 0 | 0 | 0 | 0.7 | 0 | 0 | 0 | 0 | 0 | 0 | 0 | 1 |
| JNIVERSITY OF UTAH | 01/31/05 | | 3 | 0 | 0 .0 | 000 | 0 | 0 | .000 | 0 | 0 | .000 | 0 | 0 | 0 | 0.6 | 0 | 0 | 0 | 0 | 0 | 0 | 0 | 1 |
| at UNLV | 02/05/05 | | DN | IP-coa | ch's dec | ision | | | | | | | | | | | | | | | | | | |
| at SAN DIEGO STATE | 02-07-05 | | DN | IP - coa | ch's dec | ision | | | | | | | | | | | | | | | | | | |
| WYOMING | 02/12/05 | | DN | IP - coa | ch's dec | ision | | | | | | | | | | | | | | | | | | |
| COLORADO STATE | 02/14/05 | | DN | .P - coa | ch's dec | ision | | | | | | | | | | | | | | | | | | |
| at New Mexico | 02/19/05 | | 17 | 1 | 2 . | 500 | 1 | 2 | .500 | 1 | 2 | .500 | Ω | 1 | 1 | 0.6 | Ω | Ο | 1 | 2 | Ο | 1 | 4 | 1 |
| at Air Force | 2-21-05 | * | 32 | 0 | 3 .0 | 000 | 0 | 0 | .000 | 1 | 2 | .500 | 1 | 4 | 5 | 1.1 | 2 | 0 | 2 | 2 | 0 | 3 | 1 | |
| at Utah | 02/26/05 | | 22 | 3 | 3 1.0 | 000 | 2 | 2 | 1.000 | 1 | 2 | .500 | 0 | 3 | 3 | 1.3 | 5 | 1 | 1 | 0 | 0 | 1 | 9 | 1 |
| otals | | 1 | 93 | 7 | 13 .5 | 538 | 4 | 6 | .667 | 3 | 8 | .375 | 2 | 11 | 13 | 1.3 | 9 | | 5 | 5 | п | 5 | 21 | |

CAREER HIGHS: POINTS: 9 at Utah (2005) FG MADE: 3 at Utah (2005) FG ATT: 3 vs. MSU-Billings, at Utah FG%: 1.000 (3-3) at Utah (2005) 3FGMADE: 2 at Utah (2005) 3FG ATT: 2 vs. Southern Utah, at UNM, at Utah (2005) 3FG%: 1.000 (2-2) at Utah (2005) FT MADE: 1 at AFA, at UNM, at Utah (2005) FT ATT: 2 vs. Southern Utah. at UNM, at AFA, at Utah (2005) FT%:.500 (1-2) at UNM, at AFA, at Utah (2005) REB: 5 at AFA (2005) ASSISTS: 2 at AFA (2005) STEALS: 3 at AFA (2005) BLOCKS: -MINUTES: 32 at AFA (2005)





AUSTIN AINGE 6-2 • 180 • sophomore • point guard Gilbert, Ariz.

NOTING AINGE: Third in the MWC in assists in league games (4.5 apg) and overall (4.0 apg) ... Leads the team in assists and second in scoring and steals ... Recorded a team-high 17 points at Utah while adding 6 assists and 5 rebounds ... Scored 5 points while adding 1 rebound at Air Force ... Had 9 points, hitting two threes, and added 4 assists and 1 steal at UNM ... Contributed 10 points, 6 rebounds and 5 assists against Colorado State ... Recorded 10 points, 4 rebounds and 3 assists vs. Wyoming ... Had 4 points, 3 assists and 2 rebounds at SDSU ... Scored 19 points, including 12 in overtime, to seal BYU's win at UNLV ... After going 1-for-19 over the prior three games, Ainge led BYU against Utah with 15 points on 5-8 shooting while adding five assists ... Tied career-best 8 assists with only 2 turnovers while grabbing 4 rebounds in 23 minutes vs. New Mexico ... Recorded 6 rebounds, 6 assists and 5 points against Air Force ... Had worst shooting night of the year at Wyoming, going 0-for-8 but contributed 4 rebounds, 3 assists, 2 steals and 2 points ... Scored career-best 25 points at CSU

with new personal bests of 8 FG, 14 FGA and 5 3FG (tying 9 3FGA) while adding a game-high 6 assists... Tied his career-high in assists with 8 against MSU-Billings along with contributing 10 points ... Logged career-most 38 minutes vs. SDSU with career-equaling 4 steals as well as 5 assists, 6 rebounds and 9 points ... Played 37 minutes vs. Santa Clara with 9 points, 7 rebounds, 7 assists and 2 steals ... His 7 rebounds was a career-high and his 7 assists was one shy of his career mark ... Made career-high 4 treys in 5 attempts vs. Southern Utah, scoring 14 points with 5 assists ... Played 34 minutes at Weber State with career-high 4 steals, along with 9 points, 4 rebounds and 3 assists ... In 32 minutes vs. NC State he dishing out a career-high 8 assists along with 9 points and 4 rebounds ... Got his second start of the year vs Utah State and scored a career-high 21 points on 6-of-9 shooting, including 3 treys, and 6-of-8 from the line ... Scored 16 points on 58 percent (7-12) shooting in 31 minutes against Washington State ... Came off the bench to dish out 5 assists while adding 14 points and 5 rebounds against Boise State ... Made his first start and scored 7 points on 2-2 shooting, including one three-pointer, at USC ... Scored 15 points at Utah State on Dec. 1 ... Played backup point minutes at the Maui Invitational, averaging 2.7 points and 1.0 assists ... Scored 6 points vs. North Carolina, going 2-of-3 from behind the extended three-point arc ... He played more minutes in each of the first three games this season than his game-high last year of 10 minutes.

MORE ON AINGE: Ainge has had the misfortune of being injured just prior to the start of the season the past two years ... He redshirted in 2002-03 and saw mostly limited action last year after returning ... He is a a smart player and leader and a good three-point shooter ... A point guard with an excellent understanding of the game, he is the son of former BYU All-American, NBA All-Star, and Phoenix Suns head coach Danny Ainge, who is currently the executive director of basketball operations for the Boston Celtics ... Last year he missed the first nine games with an injury before making his college debut, hitting his only shot to score two points and grabbing one rebound in two minutes vs. Idaho State at the Cable Car Classic ... He saw his first extended playing time vs. CSU in Provo, logging a season-best 10 minutes, including first-half action for the first time, while scoring a season-best 6 points on 2-of-3 shooting and adding a season-high 2 assists ... also played 10 minutes at Air Force ... Appeared in eight games overall, averaging 1.3 points, 0.4 rebounds and 0.8 assists in 4.5 minutes per outing.


PERSONAL: Born September 1981.... parents are Danny and Michelle Ainge has three brothers and two sisters ... first cousin Erik Ainge is a freshman quarterback at Tennessee ... served mission for the Church of Jesus Christ of Latter-day Saints to the Dominican Republic ... married Crystal Bluth of Gilbert, Ariz., on April 26, 2003 ... international relations major.

| Austin Ainge – 20 | | | • | TC | OTAL | | 3 | 3-PTS | | | | | REBC | UNDS | 3 | | | | | | | | | |
|---------------------------------|------------|----|-----|----|------|-------|-----|-------|-------|----|-----|-------|------|------|-----|-----|----|---|-----|----|-----|-----|-----|----|
| Opponent | Date | GS | Min | FG | FGA | Pct | 3FG | FGA | Pct | FT | FTA | Pct | Off | Def | Tot | Avg | PF | Ю | Α | TO | Blk | Stl | Pts | Δν |
| vs North Carolina | 11-22-04 | | 18 | 2 | 3 | .667 | 2 | 3 | .667 | 0 | 0 | .000 | 0 | 1 | 1 | 1.0 | 1 | 0 | 1 | 4 | 0 | 1 | 6 | 6. |
| vs Stanford | 11-23-04 | | 12 | 0 | 1 | .000 | 0 | 1 | .000 | 0 | 0 | .000 | 0 | 0 | 0 | 0.5 | 1 | 0 | 0 | 4 | 0 | 0 | 0 | 3. |
| vs Chaminade | 11-24-04 | | 14 | 1 | 3 | .333 | 0 | 1 | .000 | 0 | 0 | .000 | 0 | 4 | 4 | 1.7 | 3 | 0 | 2 | 3 | 0 | 0 | 2 | 2. |
| CALIFORNIA | 11/27/04 | | 9 | 0 | 2 | .000 | 0 | 1 | .000 | 2 | 2 | 1.000 | 0 | 1 | 1 | 1.5 | 0 | 0 | 0 | 1 | 0 | 0 | 2 | 2. |
| at Utah State | 12/01/04 | | 30 | 6 | 13 | .462 | 3 | 9 | .333 | 0 | 0 | .000 | 0 | 2 | 2 | 1.6 | 1 | 0 | 3 | 4 | 0 | 2 | 15 | 5. |
| et USC | 12/04/04 | * | 12 | 2 | 2 | 1.000 | 1 | 1 | 1.000 | 2 | 2 | 1.000 | 0 | 0 | 0 | 1.3 | 1 | 0 | 2 | 5 | 0 | 1 | 7 | 5. |
| BOISE STATE UNIVERSITY | 12/08/04 | | 25 | 4 | 8 | .500 | 2 | 4 | .500 | 4 | 6 | .667 | 0 | 5 | 5 | 1.9 | 3 | 0 | 5 | 3 | 0 | 1 | 14 | 6. |
| s Washington State University | 12/11/04 | | 31 | 7 | 12 | .583 | 2 | 6 | .333 | 0 | 0 | .000 | 0 | 2 | 2 | 1.9 | 1 | 0 | 4 | 1 | 0 | 0 | 16 | 7. |
| JTAH STATE | 12/18/04 | * | 30 | 6 | 9 | .667 | 3 | 5 | .600 | 6 | 8 | .750 | 0 | 2 | 2 | 1.9 | 0 | 0 | 3 | 4 | 0 | 1 | 21 | 9. |
| NORTH CAROLINA STATE | 12/21/04 | * | 32 | 3 | 10 | .300 | 1 | 3 | .333 | 2 | 2 | 1.000 | 0 | 4 | 4 | 2.1 | 4 | 0 | 8 | 6 | 0 | 1 | 9 | 9 |
| at Weber State | 12-23-04 | * | 34 | 4 | 9 | .444 | 1 | 3 | .333 | 0 | 0 | .000 | 1 | 3 | 4 | 2.3 | 2 | 0 | 3 | 1 | 0 | 4 | 9 | 9 |
| SOUTHERN UTAH UNIVERSITY | 12/28/04 | * | 31 | 5 | 9 | .556 | 4 | 5 | .800 | 0 | 0 | .000 | 0 | 3 | 3 | 2.3 | 1 | 0 | 5 | 2 | 0 | 3 | 14 | 9. |
| SANTA CLARA | 12/31/04 | * | 37 | 2 | 8 | .250 | 1 | 5 | .200 | 4 | 4 | 1.000 | 0 | 7 | 7 | 2.7 | 1 | 0 | 7 | 5 | 0 | 2 | 9 | 9 |
| at Saint Mary's (CA) | 01/04/05 | * | 19 | 3 | 7 | .429 | 0 | 2 | .000 | 0 | 0 | .000 | 0 | 1 | 1 | 2.6 | 4 | 0 | 2 | 6 | 0 | 2 | 6 | 9 |
| SAN DIEGO STATE | 01/08/05 | * | 38 | 4 | 11 | .364 | 0 | 3 | .000 | 1 | 3 | .333 | 1 | 5 | 6 | 2.8 | 1 | 0 | 5 | 5 | 0 | 4 | 9 | 9. |
| MONTANA STATE-BILLINGS | 01/11/05 | * | 23 | 3 | 5 | .600 | 2 | 3 | .667 | 2 | 2 | 1.000 | 0 | 2 | 2 | 2.8 | 3 | 0 | 8 | 2 | 0 | 0 | 10 | 9 |
| at Colorado State | 1-15-05 | * | 36 | 8 | 14 | .571 | 5 | 9 | .556 | 4 | 4 | 1.000 | 2 | 1 | 3 | 2.8 | 4 | 0 | 6 | 2 | 0 | 2 | 25 | 10 |
| at Wyoming Cowboys | 1-17-05 | * | 27 | 0 | 8 | .000 | 0 | 6 | .000 | 2 | 2 | 1.000 | 1 | 3 | 4 | 2.8 | 0 | 0 | 3 | 2 | 0 | 2 | 2 | 9 |
| AIR FORCE | 01/22/05 | * | 29 | 1 | 5 | .200 | 1 | 4 | .250 | 2 | 2 | 1.000 | 2 | 4 | 6 | 3.0 | 1 | 0 | 6 | 5 | 0 | 0 | 5 | 9. |
| NEW MEXICO | 01/24/05 | * | 23 | 0 | 6 | .000 | 0 | 4 | .000 | 0 | 0 | .000 | 0 | 4 | 4 | 3.1 | 4 | 0 | 8 | 2 | 0 | 1 | 0 | 9 |
| JNIVERSITY OF UTAH | 01/31/05 | * | 32 | 5 | 8 | .625 | 1 | 3 | .333 | 4 | 5 | .800 | 0 | 0 | 0 | 2.9 | 1 | 0 | 5 | 3 | 0 | 1 | 15 | 9. |
| at UNLV | 02/05/05 | * | 42 | 5 | 8 | .625 | 2 | 5 | .400 | 7 | 8 | .875 | 0 | 3 | 3 | 2.9 | 3 | 0 | 5 | 4 | 0 | 0 | 19 | 9 |
| at SAN DIEGO STATE | 02-07-05 | * | 29 | 2 | 7 | .286 | 0 | 4 | .000 | 0 | 0 | .000 | 0 | 2 | 2 | 2.9 | 0 | 0 | 3 | 2 | 0 | 1 | 4 | 9 |
| WYOMING | 02/12/05 | * | 36 | 3 | 8 | .375 | 2 | 5 | .400 | 2 | 3 | .667 | 0 | 4 | 4 | 2.9 | 3 | 0 | 3 | 3 | 0 | 0 | 10 | 9 |
| OOLORADO STATE | 02/14/05 | * | 37 | 4 | 14 | .286 | 1 | 5 | .200 | 1 | 2 | .500 | 3 | 3 | 6 | 3.0 | 0 | 0 | 5 | 5 | 0 | 0 | 10 | 9 |
| at New Mexico | 02/19/05 | * | 34 | 3 | 9 | .333 | 2 | 5 | .400 | 1 | 2 | .500 | 0 | 0 | 0 | 2.9 | 2 | 0 | 4 | 3 | 0 | 1 | 9 | 9 |
| at Air Force | 2-21-05 | * | 16 | 2 | 4 | .500 | 1 | 2 | .500 | 0 | 0 | .000 | 0 | 1 | 1 | 2.9 | 0 | 0 | 0 | 4 | 0 | 0 | 5 | 9. |
| et Utah | 02/26/05 | * | 35 | 7 | 11 | .636 | 0 | 0 | .000 | 3 | 4 | .750 | 1 | 4 | 5 | 2.9 | 5 | 1 | 6 | 5 | 1 | 1 | 17 | 9. |
| Totals | | 21 | 771 | 92 | 214 | .430 | 37 | 107 | .346 | 49 | 61 | .803 | 11 | 71 | 82 | 2.9 | 50 | 1 | 112 | 96 | 1 | 31 | 270 | 9 |
| Ainge vs. UNLV (1 game, BYU red | cord: 1-0) | 1 | 42 | 5 | 8 | .625 | 2 | 5 | .400 | 7 | 8 | .875 | 0 | 3 | 3 | 2.9 | 3 | 0 | 5 | 4 | 0 | 0 | 19 | 19 |

| CAREER HIGHS: |
|-----------------------------------|
| POINTS: 25 at Colorado State |
| (2005) |
| FG MADE: 8 at Colorado State |
| (2005) |
| FG ATT: 14 at Colorado St (2005) |
| FG%:667 (6-9) vs. Utah State |
| (2005) |
| 3FG MADE: 5 at CSU 2005) |
| 3FG ATT: 9 at Utah State, |
| at CSU (2005) |
| 3FG%: .800 (4-5) vs. SUU (2005) |
| FT MADE: 7 at UNLV (2005) |
| FT ATT: 8 vs. Utah State (2005) |
| FT%: 1.000 (4-4) vs. Santa Clara, |
| at CSU (2005) |
| REB: 7 vs. Santa Clara (2005) |
| ASSTS: 8 vs. MSU-Billings, |
| vs. NC State |
| vs. UNM (2005) |
| STEALS: 4 at Weber State, |
| vs. SDSU (2005) |
| BLOCKS: 1 at Utah (2005), vs. |
| New Mexico (2004) |
| MIN: 42 at UNLV (2005) |

YEAR MIN AVG FG FGA PCT 3FG FGA PCT FTA PCT OFF DEF TOT AVG PF FO A AVG TO BLK STL PTS AVG 2003-04 45 8 500 250 2 500 Π 3 3 Π4 6 Π 6 08 1 0





SAM BURGESS 6-3 • 190 • sophomore • guard Alpine, Utah

NOTING BURGESS: Recorded 2 points and one rebound at Utah ... Led the Cougars with a career-high 9 points, going 3-4 from beyond the arc, at Air Force while adding 2 rebounds in 18 minutes ... Saw his most time in a month with 15 minutes at UNM, scoring 5 points on 2-of-3 shooting while grabbing 2 boards and making 2 steals ... Did not play the prior game against Colorado State, missing his first action in last 18 games ... Played 4 minutes, missing both three attempts, vs. Wyoming ... Recorded 1 steal in 4 minutes of action at SDSU ... Pulled down 1 rebound and recorded 1 assist in 3 minutes of action at UNLV ... Played 2 minutes against Utah, 8 minutes vs. New Mexico and 3 minutes against Air Force ... Played 14 minutes as the backup point guard at Wyoming, knocking down a trey and adding 2 rebounds, 1 assist and 1 steal ... Played mostly limited action the prior 10 outings after not playing in two games ... Had 1 assist in 4 minutes at CSU ... Played 18 minutes vs. MSU-Billings, adding 6 points and a career-high 4 assists ... Saw 12 minutes on the floor vs.

Southern Utah, scoring 5 points ... Scored 5 points in 9 minutes vs. Utah State ... Played 4 minutes vs. Washington State at the Delta Center ... Scored 5 points in 12 minutes in his only start vs. California ... Scored 8 points with 3 rebounds, 3 blocks and 2 steals in season-high 26 minutes vs. Chaminade in BYU's win.

MORE ON BURGESS: Burgess is a 6-foot-3, 190-pound shooting guard who averaged 17.2 points per game during his one year at Snow College (Utah) prior to committing to BYU ... After playing at Snow, he left to serve a two-year mission for the Church of Jesus Christ of Latter-day Saints in Spokane, Wash., returning in May 2004 ... He is an excellent shooter and solid defender ... As a freshman prior to his mission and led the Scenic West Athletic Conference in three-point accuracy in 2001-02, making 49 percent (95-192) of his long range attempts while shooting 53 percent overall from the floor ... He shot 79 percent from the free throw line ... Burgess prepped at Lone Peak High School in Highland, Utah, where he was a first-team all-state athlete in three football, basketball and baseball.

PERSONAL: Born in November 1982, Burgess is a native of Alpine, Utah ... Parents are Andrew and Wealtha Burgess ... He is one of six children ... Two of his current teammates on BYU's team are his first cousins – brothers Joshua and David Burgess ... He served a two-year mission for the Church of Jesus Christ of Latter-day Saints in Spokane, Wash.

| Sam Burgess - 20 | 004-05 Ga | am | e-b | y-G | an | 1e | | | | | | | | | | | | | | | | | | |
|--------------------------------|----------------|----|-----|---------|-------|----------|-----|-------|-------|----|-----|-------|------|------|-----|-----|----|----|----|----|-----|-----|-----|-----|
| | | | | TC | TAL | | 3 | 3.PTS | | | | | REBO | UNDS | 6 | | | | | | | | | |
| Opponent | Date | GS | Min | FG | FGA | Pct | 3FG | FGA | Pct | FT | FTA | Pct | Off | Def | Tot | Avg | PF | FO | Α | TO | Blk | Stl | Pts | Avg |
| vs North Carolina | 11-22-04 | | 15 | 2 | 7 | .286 | 0 | 2 | .000 | 0 | 0 | .000 | 0 | 1 | 1 | 1.0 | 4 | 0 | 0 | 2 | 0 | 0 | 4 | 4.0 |
| vs Stanford | 11-23-04 | | 8 | 0 | 3 | .000 | 0 | 2 | .000 | 0 | 0 | .000 | 0 | 1 | 1 | 1.0 | 1 | 0 | 1 | 0 | 0 | 0 | 0 | 2.0 |
| vs Chaminade | 11-24-04 | | 26 | 3 | 11 | .273 | 2 | 6 | .333 | 0 | 0 | .000 | 1 | 2 | 3 | 1.7 | 3 | 0 | 0 | 2 | 3 | 2 | 8 | 4.0 |
| CALIFORNIA | 11/27/04 | * | 12 | 1 | 5 | .200 | 1 | 4 | .250 | 3 | 3 | 1.000 | 1 | 0 | 1 | 1.5 | 3 | 0 | 0 | 1 | 0 | 1 | 6 | 4.5 |
| at Utah State | 12/01/04 | | 9 | 1 | 2 | .500 | 0 | 0 | .000 | 0 | 0 | .000 | 0 | 1 | 1 | 1.4 | 0 | 0 | 0 | 1 | 0 | 0 | 2 | 4.0 |
| at USC | 12/04/04 | | Dì | NP - cc | ach's | decision | | | | | | | | | | | | | | | | | | |
| BOISE STATE UNIVERSITY | 12/08/04 | | Dì | NP - cc | ach's | decision | | | | | | | | | | | | | | | | | | |
| vs Washington State University | 12/11/04 | | 4 | 0 | 0 | .000 | 0 | 0 | .000 | 0 | 0 | .000 | 0 | 0 | 0 | 1.2 | 1 | 0 | 0 | 1 | 0 | 0 | 0 | 3.3 |
| UTAH STATE | 12/18/04 | | 9 | 2 | 5 | .400 | 1 | 1 | 1.000 | 0 | 0 | .000 | 0 | 0 | 0 | 1.0 | 2 | 0 | 0 | 0 | 0 | 1 | 5 | 3.6 |
| NORTH CAROLINA STATE | 12/21/04 | | 0 | 0 | 1 | .000 | 0 | 1 | .000 | 0 | 0 | .000 | 0 | 1 | 1 | 1.0 | 0 | 0 | 0 | 0 | 0 | 0 | 0 | 3.1 |
| at Weber State | 12-23-04 | | 1 | 0 | 0 | .000 | 0 | 0 | .000 | 0 | 0 | .000 | 0 | 0 | 0 | 0.9 | 0 | 0 | 0 | 0 | 0 | 0 | 0 | 2.8 |
| SOUTHERN UTAH UNIVERSITY | 12/28/04 | | 12 | 1 | 4 | .250 | 1 | 3 | .333 | 2 | 2 | 1.000 | 1 | 0 | 1 | 0.9 | 4 | 0 | 0 | 1 | 0 | 0 | 5 | 3.0 |
| SANTA CLARA | 12/31/04 | | 2 | 0 | 0 | .000 | 0 | 0 | .000 | 0 | 0 | .000 | 0 | 0 | 0 | 0.8 | 1 | 0 | 0 | 0 | 0 | 0 | 0 | 2.7 |
| at Saint Mary's (CA) | 01/04/05 | | 6 | 0 | 2 | .000 | 0 | 0 | .000 | 0 | 0 | .000 | 0 | 0 | 0 | 0.8 | 0 | 0 | 1 | 1 | 0 | 0 | 0 | 2.5 |
| SAN DIEGO STATE | 01/08/05 | | 2 | 0 | 1 | .000 | 0 | 1 | .000 | 0 | 0 | .000 | 0 | 1 | 1 | 0.8 | 1 | 0 | 0 | 1 | 0 | 0 | 0 | 2.3 |
| MONTANA STATE-BILLINGS | 01/11/05 | | 18 | 1 | 4 | .250 | 1 | 1 | 1.000 | 3 | 4 | .750 | 1 | 2 | 3 | 0.9 | 4 | 0 | 4 | 2 | 0 | 3 | 6 | 2.6 |
| at Colorado State | 1-15-05 | | 4 | 0 | 0 | .000 | 0 | 0 | .000 | 0 | 0 | .000 | 0 | 0 | 0 | 0.9 | 1 | 0 | 1 | 0 | 0 | 0 | 0 | 2.4 |
| at Wyoming Cowboys | 1-17-05 | | 14 | 1 | 2 | .500 | 1 | 2 | .500 | 0 | 0 | .000 | 0 | 2 | 2 | 0.9 | 1 | 0 | 1 | 2 | 0 | 1 | 3 | 2.4 |
| AIR FORCE | 01/22/05 | | 3 | 0 | 0 | .000 | 0 | 0 | .000 | 0 | 0 | .000 | 0 | 0 | 0 | 0.9 | 1 | 0 | 0 | 1 | 0 | 0 | 0 | 2.3 |
| NEW MEXICO | 01/24/05 | | 8 | 0 | 2 | .000 | 0 | 1 | .000 | 0 | 0 | .000 | 0 | 1 | 1 | 0.9 | 1 | 0 | 1 | 1 | 0 | 0 | 0 | 2.2 |
| UNIVERSITY OF UTAH | 01/31/05 | | 2 | 0 | 0 | .000 | 0 | 0 | .000 | 0 | 0 | .000 | 0 | 0 | 0 | 0.8 | 0 | 0 | 0 | 0 | 0 | 0 | 0 | 2.1 |
| at UNLV | 02/05/05 | | 3 | 0 | 0 | .000 | 0 | 0 | .000 | 0 | 0 | .000 | 0 | 1 | 1 | 0.9 | 1 | 0 | 1 | 0 | 0 | 0 | 0 | 2.0 |
| at SAN DIEGO STATE | 02-07-05 | | 4 | 0 | 2 | .000 | 0 | 1 | .000 | 0 | 0 | .000 | 0 | 0 | 0 | 0.8 | 0 | 0 | 0 | 0 | 0 | 1 | 0 | 1.9 |
| WYOMING | 02/12/05 | | 4 | 0 | 2 | .000 | 0 | 2 | .000 | 0 | 0 | .000 | 0 | 0 | 0 | 0.8 | 1 | 0 | 0 | 0 | 0 | 0 | 0 | 1.8 |
| COLORADO STATE | 02/14/05 | | | | | decision | | | | | | | | | | | | | | | | | | |
| at New Mexico | 02/19/05 | | 15 | 2 | 3 | .667 | 0 | 0 | .000 | 1 | 2 | .500 | 2 | 0 | 2 | 0.8 | 3 | 0 | 0 | 2 | 0 | 2 | 5 | 1.9 |
| at Air Force | 2-21-05 | | 18 | 3 | 8 | .375 | 3 | 4 | .750 | 0 | 0 | .000 | 1 | 1 | 2 | 0.9 | 2 | 0 | 1 | 2 | 0 | 0 | 9 | 2.2 |
| at Utah | 02/26/05 | | 5 | 1 | 2 | .500 | 0 | 0 | .000 | 0 | 0 | .000 | 1 | 0 | 1 | 0.9 | 1 | 0 | 0 | 1 | 0 | 0 | 2 | 2.2 |
| Totals | | 1 | 204 | 18 | 66 | .273 | 10 | 31 | .323 | 9 | 11 | .818. | 8 | 14 | 22 | 0.9 | 36 | 0 | 11 | 21 | 3 | 11 | 55 | 2.2 |
| Burgess vs. UNLV (1 game, BY | 'U record 1-0) | 0 | 3 | 0 | 0 | .000 | 0 | 0 | .000 | 0 | 0 | .000 | 0 | 1 | 1 | 0.9 | 1 | 0 | 1 | 0 | 0 | 0 | 0 | 0.0 |

CAREER HIGHS:

POINTS: 9 at AFA (2005) FG MADE: 3 vs. Chaminade, at AFA (2005)

FG ATT: 11 vs. Cheminade (2005)
FG % .667 (2:3) at UNM (2005)
3FG MADE: 3 at AFA (2005)
3FG ATT: 6 vs. Cheminade (2005)
3FG % 1.000 (1-1) vs. MSUBillings
(2005)

FT MADE: 3 vs. MSU-Billings, vs. California (2005) FT ATT: 4 vs. MSU-Billings (2005) FT %: 1.000 (3-3) vs. Cal (2005) REB: 3 vs. MSU-Billings, vs.

Chaminade (2005)
ASSISTS: 4 vs. MSU-Billings (2005)
STEALS: 3 vs. MSU-Billings (2005)
BLOCKS: 3 vs. Chaminade (2005)
MINUTES: 26 vs. Chaminade

(2005)





JIMMY BALDERSON 6-6 • 200 • sophomore • guard Magrath, Alberta, Canada

NOTING BALDERSON: Started the last 11 games ... Contributed 8 points, 4 rebounds and 2 steals at Utah ... Grabbed 4 rebounds and scored 3 points at Air Force ... Missed practice last week due to an inured ankle and played a limited 13 minutes at UNM, scoring 1 point and grabbing 2 rebounds ... Recorded 8 points and 4 rebounds against Colorado State (also injured his ankle), the first time in five games he did not scored in double-figures ... Scored team-high 11 points, his fourth straight double-figure outing, and tied career-best 7 rebounds vs. Wyoming, hitting 3-of-5 treys ... Had 14 points at SDSU ... Posted a career-high 23 points while going 5-9 from three-point range and tied his career-high with seven rebounds at UNLV ... Scored 13 points on 4-6 shooting, including 3-4 from three-point range against Utah ... Played 11 minutes vs. UNM without scoring and played a career-high 29 minutes against Air Force, scoring 5 points ... Started at Wyoming, recording 9 points and a season-high 4 rebounds ... Played four minutes at CSU, going 0-4 ... Was perfect from the field against MSU-Billings, going 3-3 and scoring 9

points ... scored 11 points in 14 minutes off the bench on 4-of-5 shooting vs. Southern Utah ... Played less than a minute at Weber State and did not play vs. NC State after starting the prior three games ... shot 2-of-15 from the floor in his three starts ... Recorded a career-high 22 points at USC on 6-12 shooting, including a career-best 5 three-pointers ... Scored 6 points on .500 shooting in 11-minute season debut at Utah State after coming out of redshirt year ... Sat out the first four games planning to redshirt after August return from his two-year LDS Church mission to the Marshall Islands.

MORE ON BALDERSON: Balderson is a 6-foot-6 guard who averaged 4.0 points per game and 1.5 rebounds per game as a freshman at BYU prior to serving a two-year mission for the Church of Jesus Christ of Latter-day Saints ... He returned in August ... A talented scorer, he has excellent range from the three-point arc and has good size. ... He plans to redshirt to allow time to get back into playing condition after his missionary service ... Balderson played in 27 of 30 games as a freshman reserve on BYU's 18-12 team that advanced to the second round of the NIT, logging 8.5 minutes per game while shooting .487 from the floor, .306 (11-of-36) on threes and .657 from the line ... His 48.7 percent shooting from the floor led all BYU perimeter players ... He was seventh on the team in scoring ... He appeared in all 14 league games, averaging 3.6 points and 1.3 rebounds in 8.3 minutes ... He scored double-digit points in three games ... He led BYU in scoring, rebounds and steals with season highs of 19 points, 7 rebounds and 3 steals in BYU's win over Fort Lewis College ... he totaled 14 points and 6 rebounds in a loss at Air Force and scored 11 points with 2 rebounds and a season-high 2 assists in a home win over Southern Utah ... He came off the bench cold in the closing moments of regulation at Pepperdine and promptly hit a three-pointer from the corner as time expired to send the game into overtime ... He scored in 21 of his 27 appearances and grabbed in a rebound in 17 outings.

PERSONAL: Born August 1983 in Magrath, Alberta, Canada ... parents are Wes and Lorraine Balderson ... one of seven children, three boys ... oldest brother was Canadian Interuniverstiy Player of the Year in Canada as shooting guard, while other brother currently plays football at the University of Alberta and little sister Debbie currently plays basketball for Lethbridge Community College ... served a two-year mission for the Church of Jesus Christ of Latter-day Saints in the Marshall Islands speaking Marshallese ... Business Finance major.

| Shorth Carolina 11-22-04 DNP- planned redshirit s. Stanford 11-23-04 DNP- planned redshirit s. Stanford 11-23-04 DNP- planned redshirit s. Chaminade 11-24-04 DNP- planned redshirit call-FIDRNA 11/27/04 DNP- planned redshirit stubah State 12/01/04 11 2 4 500 1 3 .333 1 2 .500 0 0 0 0 0 0 0 1 0 0 6 st USC 12/04/04 25 6 12 .500 5 8 .625 5 7 .714 0 1 1 0.5 3 0 4 2 0 0 22 | | | | | TC | OTAL | | 3 | 3-PTS | | | | | REBO | UNDS | i | | | | | | | | | |
|--|-------------------------------|------------|----|-----|----------|-------|----------|-----|-------|-------|----|-----|-------|------|------|-----|-----|----|----|----|----|-----|-----|-----|---|
| ENORTH Caroline | Doponent | Date | GS | Min | FG | FGA | Pct | 3FG | FGA | Pct | FT | FTA | Pct | Off | Def | Tot | Ava | PF | FO | Α | то | Blk | Stl | Pts | Δ |
| S Cheminade 11-24-04 11-27/04 11-27/04 11-27/04 11-27/04 11-27/04 11-2-4-500 11-27/04 11-2-4-500 11-27/04 11-2-4-5-5-1-2-500 12-204/04 11-2-4-5-500 12-204/04 11-2-4-5-500 12-204/04 11-2-4-5-500 12-204/04 11-2-4-5-500 12-204/04 11-2-4-5-500 12-204/04 11-2-4-5-500 12-204/04 11-2-4-5-500 12-204/04 11-2-4-5-500 12-204/04 11-2-4-5-500 11-2-1-4-5-500 11-2 | vs North Carolina | 11-22-04 | | DI | VP - pla | anned | redshirt | | | | | | | | | | | | | | | | | | |
| ALIFORNIA 11/27/04 DNP-planned redshirt it Utah Statute 12/01/04 11 2 4 5.00 1 3 3.333 1 2 5.00 0 0 0 0 0 0 0 0 0 0 0 0 0 0 0 0 6 it Utah Statute 12/01/04 11 2 4 5.00 1 3 8 6.25 5 7 7.714 0 1 1 0.5 3 0 4 2 0 0 2 BOISE STATE LINIVERSITY 12/08/04 * 18 1 6 167 1 4 250 0 0 0 0.00 0 0 2 2 10 0 0 1 0 0 0 0 0 0 3 is Washington State University 12/11/04 * 15 0 4 0.00 0 3 0.00 0 0 0 0.00 0 0 0 0 0 0 0 | vs. Stanford | 11-23-04 | | DI | VP - pla | anned | redshirt | | | | | | | | | | | | | | | | | | |
| The High State 12/01/04 11 2 4 500 1 3 333 1 2 500 0 0 0 0 0 0 0 0 1 0 0 0 2 2 2 2 2 2 2 | vs Chaminade | 11-24-04 | | DI | VP - pla | anned | redshirt | | | | | | | | | | | | | | | | | | |
| tit Lish State 12/01/04 11 2 4 500 1 3 333 1 2 500 0 0 0 0 0 0 0 0 0 1 0 0 0 2 2 2 2 2 2 | CALIFORNIA | 11/27/04 | | DI | VP - pla | anned | redshirt | | | | | | | | | | | | | | | | | | |
| THE LIST 12/04/04 25 6 12 500 5 8 6.25 5 7 .714 0 1 1 1 0.5 3 0 4 2 0 0 22 000 000 0000 0000 0000 0 | at Utah State | | | | | | | 1 | 3 | .333 | 1 | 2 | .500 | 0 | 0 | 0 | 0.0 | 0 | 0 | 0 | 1 | 0 | 0 | 6 | 6 |
| 12/08/04 * 18 1 6 167 1 4 250 0 0 0.000 0 2 2 1.0 0 0 1 0 0 0 3 | at USC | | | 25 | 6 | 12 | .500 | 5 | 8 | .625 | 5 | 7 | .714 | 0 | 1 | 1 | 0.5 | 3 | 0 | 4 | 2 | 0 | 0 | 22 | 1 |
| TITAL STATE 12/18/04 12/21/04 0 0 0 0 0 0 0 0 0 0 0 0 0 0 0 0 0 0 | BOISE STATE UNIVERSITY | | * | 18 | 1 | 6 | .167 | 1 | 4 | .250 | 0 | 0 | .000 | 0 | 2 | 2 | 1.0 | ō | 0 | 1 | 0 | | ō | 3 | 1 |
| JURIA STATE 12/21/04 12/21/04 DINP - coordins decision 12/23/04 0 0 0 0 0 0 0 0 0 0 0 0 0 0 0 0 0 0 | s Washington State University | 12/11/04 | * | 15 | 0 | 4 | .000 | 0 | 3 | .000 | 0 | 0 | .000 | 0 | 0 | 0 | 0.8 | 0 | 0 | 0 | 2 | 0 | 0 | 0 | |
| Colling Cambridge 12/21/O4 | | | * | 10 | 1 | 5 | .200 | Ω | 2 | .000 | Ω | Ω | .000 | Ω | Ω | Ω | 0.6 | 4 | Ο | 1 | 1 | Ο | Ω | 2 | |
| t Weber State 12:2904 0 0 0 0 0.000 0 0 0.000 0 0 1 1 1 0.7 0 0 0 0 0 0 0 0 0 0 0 0 0 0 0 0 0 0 | NORTH CAROLINA STATE | | | DI | VP-cc | ach's | decision | | | | | | | | | | | | | | | | | | |
| ANTA CLARA 12/31/04 6 0 3 000 0 1 000 0 0 0 0 0 0 0 0 | t Weber State | | | 0 | 0 | 0 | .000 | 0 | 0 | .000 | 0 | 0 | .000 | 0 | 1 | 1 | 0.7 | 0 | 0 | 0 | 0 | 0 | 0 | 0 | |
| ANTA CLARA 12/31/04 6 0 3 .000 0 1 .000 0 0 .000 0 0 .000 0 1 1 06 0 0 0 0 0 0 0 0 0 0 0 0 | OUTHERN UTAH UNIVERSITY | 12/28/04 | | 14 | 4 | 5 | | 1 | 1 | 1.000 | 2 | 2 | 1.000 | 0 | n | n | 0.6 | 2 | 0 | | 1 | 0 | 1 | 11 | |
| Esaint Manys (CA) | ANTA CLARA | | | 6 | 0 | 3 | .000 | Ö | 1 | .000 | 0 | 0 | .000 | 0 | 1 | 1 | 0.6 | 0 | 0 | 0 | 0 | ō | 0 | 0 | |
| AN DIGGO STATE | | , , | | 6 | 0 | 2 | .000 | 0 | 0 | .000 | 0 | 0 | .000 | 0 | n | n | 0.8 | 0 | 0 | 1 | 1 | 0 | 0 | 0 | |
| MONTANA STATE-BILLINGS 01/11/05 16 3 3 1.000 0 0 0.000 3 6 5.000 0 3 3 0.8 0 0 0 2 2 0 1 9 Colorado State 1.1505 4 0 4 0.000 0 3 3.000 0 0 0 0.000 0 0 0.000 0 0 0 | , , , | , , | | | 1 | 2 | .500 | 0 | 1 | .000 | 0 | 0 | .000 | 0 | 1 | 1 | 0.6 | 0 | 0 | 0 | 2 | 0 | 0 | 2 | |
| t Colorado State | MONTANA STATE-BILLINGS | | | 16 | 3 | 3 | 1.000 | 0 | n | .000 | 3 | 6 | .500 | 0 | 3 | 3 | 0.8 | 0 | 0 | 2 | 2 | 0 | 1 | 9 | |
| OFFICE O1/22/05 * 29 2 5 400 1 1 1000 O 0 000 O 2 2 2 11 1 0 0 2 1 0 0 5 | t Colorado State | , , | | 4 | 0 | 4 | .000 | 0 | 3 | .000 | 0 | 0 | .000 | 0 | 0 | 0 | 0.8 | 1 | 0 | | 0 | 0 | 1 | 0 | |
| INFORCE 01/22/05 * 29 2 5 400 1 1 1000 0 0 000 0 2 2 11 1 0 2 1 0 0 5 EWNMEXICO 01/24/05 * 11 0 4 000 0 2 000 0 0 000 0 3 3 12 1 0 0 2 0 0 0 INMERSITY OF UTAH 01/31/05 * 20 4 6 667 3 4 750 2 4 500 1 1 2 13 3 0 0 1 0 1 1 3 EUNILY 02/05/05 * 37 7 15 467 5 9 556 4 6 667 2 5 7 16 1 0 3 3 0 0 2 ESAN IDEO STATE 02/07/05 * 33 4 9 444 4 7 571 2 5 400 0 1 1 1 16 5 1 1 4 0 0 14 VOMING 02/12/05 * 28 4 7 571 3 5 600 0 0 0 000 4 3 7 18 5 1 0 4 0 3 11 OLDRADO STATE 02/14/05 * 33 3 8 375 2 5 400 0 0 0 000 4 4 2 0 1 0 0 1 0 8 ENNEW Mexico 02/19/05 * 13 0 2 000 0 2 000 1 2 500 0 2 2 2 2 2 2 2 2 2 2 2 2 2 2 2 2 | t Wyoming Cowhovs | 1-17-05 | * | 23 | 2 | 4 | 500 | 1 | 2 | 500 | 4 | 6 | 667 | n | 4 | 4 | 10 | 4 | n | n | n | n | n | 9 | |
| IEW MEXICO | | 01/22/05 | * | 29 | 2 | 5 | .400 | 1 | 1 | 1.000 | 0 | n | .000 | 0 | 2 | 2 | 11 | 1 | 0 | 2 | 1 | 0 | 0 | 5 | |
| INVERSITY OF UTAH O1/31/05 * 20 4 6 .667 3 4 .750 2 4 .500 1 1 2 13 3 0 0 1 0 1 0 1 13 tUNLV O2/05/05 * 37 7 15 .467 5 9 .566 4 6 .667 2 5 7 1.6 1 0 3 3 0 0 23 tSAN DEGO STATE O2/07/05 * 33 4 9 .444 4 7 .571 2 5 .400 0 1 1 1 6 5 1 1 4 0 0 14 VYONING O2/12/05 * 28 4 7 7 .571 3 5 .600 0 0 0.000 4 3 7 18 5 1 0 4 0 3 11 DIDICRADO STATE O2/14/05 * 33 3 8 .375 2 5 .400 0 0 0.000 4 3 7 18 5 1 0 4 0 3 11 DIDICRADO STATE O2/14/05 * 33 3 8 .375 2 5 .400 0 0 0.000 0 4 4 2.0 1 0 0 1 0 8 t New Mexico O2/19/05 * 26 1 8 .125 1 4 .250 0 0 .000 1 3 4 2.0 1 0 0 0 0 0 1 t Air Force 221.05 * 26 1 8 .125 1 4 .250 0 0 .000 0 4 4 2.1 5 1 1 1 0 2 8 t Utah O2/26/05 * 24 3 4 .750 2 3 .667 0 0 .000 0 4 4 2.1 5 1 1 1 0 2 8 | | | * | 11 | | 4 | | 0 | 2 | .000 | | 0 | .000 | 0 | | 3 | | 1 | 0 | | 2 | | 0 | 0 | |
| EUNLV 02/05/05 * 37 7 15 467 5 9 .556 4 6 .667 2 5 7 1.6 1 0 3 3 0 0 23 ESAN DEGO STATE 02:07-05 * 33 4 9 .444 4 7 .571 2 5 .400 0 1 1 1 1.6 5 1 1 4 0 0 14 WOMING 02/12/05 * 28 4 7 .571 3 5 .600 0 0 .000 4 3 7 1.8 5 1 0 4 0 3 11 DUCHADO STATE 02/14/05 * 33 3 8 .375 2 5 .400 0 1 0 .000 0 4 4 2.0 1 0 0 1 0 0 8 ENew Mexico 02/18/05 * 13 0 2 .000 0 2 .000 1 2 .500 0 2 2 2 2 .0 2 0 0 4 0 0 1 1 EAIF Force 22:105 * 26 1 8 .125 1 4 2:50 0 0 .000 1 3 4 2.0 1 0 0 0 0 0 3 EUNLA MEXICO 02/26/05 * 24 3 4 .750 2 3 .667 0 0 .000 0 4 4 2.1 5 1 1 1 0 2 2 8 | INIVERSITY OF LITAH | , , | * | 20 | 4 | 6 | .667 | 3 | 4 | .750 | 2 | 4 | .500 | 1 | 1 | 2 | | 3 | 0 | 0 | 1 | 0 | 1 | 13 | |
| ESAN DIEGO STATE 02-07-05 * 33 4 9 .444 4 7 .571 2 5 .400 0 1 1 1 1.6 5 1 1 4 0 0 14 WYDMING 02/12/05 * 28 4 7 .571 3 5 .600 0 0 .000 4 3 7 1.8 5 1 0 4 0 3 11 0LORADO STATE 02/14/05 * 33 3 8 .375 2 5 .400 0 0 .000 4 2 0 1 1 0 0 1 0 1 0 8 ENEW Mexico 02/19/05 * 13 0 2 .000 0 2 .000 1 2 .500 0 2 2 .2 2 0 2 0 0 4 0 0 1 EAFForce 221-05 * 26 1 8 .125 1 4 .250 0 0 .000 1 3 4 2 .0 1 0 0 0 0 0 3 ELIAN FORCE 1. AFFORCE 1. AFFORCE 221-05 * 26 1 8 .125 1 4 .250 0 0 .000 1 3 4 .2 1 5 1 1 1 0 0 2 8 | | | * | | 7 | _ | | | 9 | .556 | | 6 | | 2 | 5 | 7 | | - | _ | | 3 | | n | | |
| VYOMING | t SAN DIEGO STATE | , , | * | 33 | 4 | 9 | 444 | 4 | 7 | 571 | 2 | 5 | 400 | n | 1 | 1 | 16 | 5 | 1 | | 4 | n | n | 14 | |
| DIDRADO STATE 02/14/05 * 33 3 8 .375 2 5 .400 0 0 .000 0 4 4 2.0 1 0 0 1 0 0 8 I New Mexico 02/19/05 * 13 0 2 .000 0 2 .000 1 2 .500 0 2 2 2.0 2 0 0 4 0 0 1 LAir Force 221.05 * 26 1 8 .125 1 4 .250 0 0 .000 1 3 4 2.0 1 0 0 0 0 3 Liber Mexico 02/26/05 * 24 3 4 .750 2 3 .667 0 0 .000 0 4 4 2.1 5 1 1 1 0 2 8 | | | * | | 4 | - | | | 5 | | _ | - | | - | 3 | 7 | | - | 1 | | 4 | - | _ | | |
| t New Mexico 02/19/05 * 13 0 2 .000 0 2 .000 1 2 .500 0 2 2 2.0 2 0 0 4 0 0 1 t Air Force 221-05 * 26 1 8 .125 1 4 .250 0 0 .000 1 3 4 .20 1 0 0 0 0 3 t Utah 02/26/05 * 24 3 4 .750 2 3 .667 0 0 .000 0 4 4 .21 5 1 1 1 0 2 8 | | , , | * | | 3 | 8 | | | _ | .400 | _ | n | | n | 4 | 4 | | 1 | Ò | _ | 1 | n | _ | 8 | |
| t Air Force 22105 * 26 1 8 125 1 4 250 0 0 .000 1 3 4 20 1 0 0 0 0 3 t Utah 02/26/05 * 24 3 4 .750 2 3 .667 0 0 .000 0 4 4 21 5 1 1 1 0 2 8 | | , , | * | | - | - | | | _ | | _ | - | | - | 2 | | | 2 | _ | - | 4 | - | _ | - | |
| t Utah 02/26/05 * 24 3 4 .750 2 3 .667 0 0 .000 0 4 4 21 5 1 1 1 0 2 8 | | | * | | _ | _ | | - | _ | | 'n | - | | 1 | _ | - | | _ | n | - | 'n | - | n | 3 | |
| 3,2,3 | | | * | | | - | | - | 3 | | _ | _ | | | - | | | 5 | _ | _ | _ | _ | _ | _ | |
| otals 14 409 49 122 .402 31 71 .437 26 42 .619 8 41 49 21 40 3 17 32 0 9 155 | o Giai | 02/ 20/ 00 | | | _ | | ., 00 | _ | - | .00, | | _ | .000 | _ | | | | · | • | • | • | Ŭ | _ | | |
| | otals | | 14 | 409 | 49 | 122 | .402 | 31 | 71 | .437 | 26 | 42 | .619 | 8 | 41 | 49 | 2.1 | 40 | 3 | 17 | 32 | 0 | 9 | 155 | |


| CAREER HIGHS: |
|--|
| POINTS: 23 at UNLV (2005) FG MADE: 8 vs. Fort Lewis |
| (12/12/01) |
| FG ATT: 15 at UNLV (2005) |
| FG%: 1.000 (3-3) vs. MSU-Billings (2005) |
| 3FG MADE: 5 at UNLV. at USC |
| (2005) |
| 3FG ATT: 9 at UNLV (2005) |
| 3FG%: .750 (3-4) vs. Utah |
| (2005) |
| FT MADE: 5 at USC (2005) |
| FT ATT: 7 at USC (2005) |
| FT %: 1.000 (4-4) at AFA, UNLV |
| (2001-02) |
| REB: 7 vs. Wyoming, at UNLV |
| (2005), vs. Fort |
| Lewis (12/12/01) |
| ASSTS: 4 at USC (2005) |
| STEALS: 3 vs. Wyoming (2005) |
| Fort Lewis |
| (12/12/01) |
| BLOCKS: 1 at Wyoming (2/28/02) |
| MIN: 37 at UNLV (2005) |
| |

CADEED HICHS.

| BALDERSON | PRIO | R YE | AR TO | TALS |
|-----------|-------------|------|-------|------|
| | | | | |

| YEAR | GP | GS | MIN | AVG | FG | FGA | PCT | 3FG | FGA | PCT | FT | FTA | PCT | OFF | DEF | TOT | AVG | PF | FO | A | AVG | TO | BLK | STL | PTS | AVG |
|---------|----|----|-----|-----|----|-----|------|-----|-----|------|----|-----|------|-----|-----|-----|-----|----|----|----|-----|----|-----|-----|-----|-----|
| 2001-02 | 27 | 0 | 229 | 8.5 | 37 | 76 | .487 | 11 | 36 | .306 | 23 | 35 | .657 | 11 | 30 | 41 | 1.5 | 21 | 1 | 12 | 0.4 | 15 | 1 | 9 | 108 | 4.0 |





GARNER MEADS 6-8 · 225 · sophomore · forward Salt Lake City, Utah

NOTING MEADS: Averages 4.3 rebounds, third on the team ... Missed the last six games due to leg injury and is out for the remainder of the season ... Recorded 1 block in three minutes at UNLV in his last action ... Pulled down 4 rebounds while adding 4 points in 17 minutes against Utah ... Played 3 minutes off the bench vs. New Mexico after started against Air Force, scoring 6 points on 3-6 shooting in 27 minutes ... Recorded 3 points and 2 rebounds in 12 minutes at Wyoming ... Had 4 points and 4 rebounds in 18 minutes off the bench at CSU ... In his first start since Dec. 18, Meads recorded a career-high 11 rebounds against MSU-Billings ... Scored 5 points and grabbed 6 rebounds in 12 minutes vs. SDSU after missing the prior three games with a foot injury ... He missed two games earlier with an injured ankle ... After returning from the injured ankle, he had scored more than 4 points in a game only once (10 points at USC) in six outings before scoring 10 points at Weber

State in his last action prior to his recent foot injury ... shared team-high honors with 6 rebounds at Weber State ... Had 10 rebounds and two assists against Washington State ... also dished out a career-high two assists against Boise State, adding four points and three rebounds in 14 minutes ... Recorded a season-high 10 points with eight rebounds at USC ... Returned from injury at Utah State on Dec. 1, posting two blocked shots in 18 minutes ... Started the first two games but had to sit out the next two games after injuring his ankle against Stanford ... Averaged 5.5 points and team-best 7.0 rebounds over first two games.

MORE ON MEADS: Meads started 18 games, including 16 of the last 17 games, as a redshirt freshman in 2003-04 and showed promise of his abilities despite playing with injuries throughout much the year ... A heavily recruited McDonald's High School All-American, Meads entered his first year with BYU in 2000-01 after selecting the Cougars over Stanford and Utah, but suffered a punctured-lung injury the first week of practice and ended up deciding to redshirt ... He left to serve a two-year LDS Church mission at the semester, splitting his redshirt season between the fall of 2000 and the winter of 2003 ... He is an outstanding student-athlete who will be looked to as a leader on and off the floor ... He can bang inside but also has a nice mid-range game and should be a key player for the Cougars as a sophomore ... Overall last year, he appeared in 29 of 30 games, averaging 4.2 points and 2.9 rebounds while shooting .540 from the floor and .644 from the line in 16 minutes per game .. He shot 59 percent in league games, which would have rated second among MWC players but he hadn't taken the minimum three shots per game ... He had four double-figure scoring games and one double-digit rebounding outing ... He played a career-best 34 minutes vs. SDSU, scoring a personal-best 19 points on 7-of-11 shooting, including an aggressive one-handed slam through traffic in transition, and added 8 rebounds. .. He recorded a double-double with 13 points and a season-best 10 rebounds vs. Wyoming in Provo, going 6-for-9 from the floor in 26 minutes ... He played well in BYU's upset over nationally ranked and eventual Final Four participant Oklahoma State with 7 rebounds, including a key offensive rebound, and 6 points while playing 26 minutes.

PERSONAL: Born September 1981 in Salt Lake City ... parents are Garner and LeeAnn Meads ... has three sisters and two brothers ... enjoys playing the piano, cars, Sony PlayStation, swimming, water skiing and snow skiing ... was the student body historian at Brighton High his senior year and class vice president as a sophomore ... excercise science major with a business minor.

| | | | Tr | TAI | | 3 | -PTS | | | | | RERC | פרואונו | : | | | | | | | | | |
|-----------------------------|----------|----------|----------|-----|-------|-----|------|------|----|-----|-------|------|---------|-----|-----|----|----|---|----|-----|-----|-----|---|
| ponent | Date | GS Min | FG | | Pat | 3FG | | Pct | FT | FΤΑ | Pct | Off | Def | Tot | Avq | PF | FO | Δ | TO | Blk | Stl | Pts | Α |
| North Carolina | 11-22-04 | * 22 | 1 | 6 | .167 | 0 | 0 | .000 | 0 | 0 | .000 | 3 | 6 | 9 | 9.0 | 3 | 0 | 1 | 4 | 1 | 2 | 2 | 2 |
| Stanford | 11-23-04 | * 22 | 3 | 7 | .429 | 0 | 0 | .000 | 3 | 3 | 1.000 | 2 | 3 | 5 | 7.0 | 4 | 0 | 0 | 3 | 1 | 0 | 9 | 5 |
| Chaminade | 11-24-04 | DNP - In | iurv | | | | | | | | | | | | | | | | | | | | |
| ALIFORNIA | 11-27-04 | DNP - In | jury | | | | | | | | | | | | | | | | | | | | |
| Utah State | 12/01/04 | * 18 | , , O | 2 | .000 | 0 | 0 | .000 | 0 | 0 | .000 | 1 | 1 | 2 | 5.3 | 3 | 0 | 0 | 3 | 2 | 0 | 0 | 3 |
| USC | 12/04/04 | * 24 | 4 | 6 | .667 | 0 | 0 | .000 | 2 | 6 | .333 | 5 | 3 | 8 | 6.0 | 3 | 0 | 1 | 1 | 0 | 1 | 10 | 5 |
| DISE STATE UNIVERSITY | 12/08/04 | * 14 | 1 | 1 | 1.000 | 0 | 0 | .000 | 2 | 2 | 1.000 | 0 | 3 | 3 | 5.4 | 4 | 0 | 2 | 1 | 0 | 0 | 4 | 5 |
| Washington State University | 12/11/04 | * 28 | 0 | 2 | .000 | 0 | 0 | .000 | 2 | 2 | 1.000 | 1 | 9 | 10 | 6.2 | 2 | 0 | 2 | 2 | 0 | 0 | 2 | 4 |
| TAH STATE | 12/18/04 | * 23 | 2 | 5 | .400 | 0 | 0 | .000 | 0 | 0 | .000 | 0 | 1 | 1 | 5.4 | 5 | 1 | 1 | 0 | 1 | 1 | 4 | |
| ORTH CAROLINA STATE | 12/21/04 | 15 | 1 | 3 | .333 | 0 | 0 | .000 | 2 | 2 | 1.000 | 1 | 0 | 1 | 4.9 | 2 | 0 | 0 | 0 | 0 | 1 | 4 | 4 |
| Weber State | 12-23-04 | 27 | 3 | 6 | .500 | 0 | 1 | .000 | 4 | 4 | 1.000 | 0 | 6 | 6 | 5.0 | 3 | 0 | 0 | 2 | 0 | 0 | 10 | |
| OUTHERN UTAH UNIVERSITY | 12/28/04 | DNP - In | jury | | | | | | | | | | | | | | | | | | | | |
| ANTA CLARA | 12/31/04 | DNP - In | jury | | | | | | | | | | | | | | | | | | | | |
| Saint Mary's (CA) | 01/04/05 | DNP - In | jury | | | | | | | | | | | | | | | | | | | | |
| AN DIEGO STATE | 01/08/05 | 12 | 2 | 3 | .667 | 0 | 0 | .000 | 1 | 2 | .500 | 2 | 4 | 6 | 5.1 | 2 | 0 | 0 | 2 | 0 | 0 | 5 | |
| ONTANA STATE-BILLINGS | 01/11/05 | * 21 | 3 | 7 | .429 | 0 | 0 | .000 | 1 | 2 | .500 | 4 | 7 | 11 | 5.6 | 1 | 0 | 1 | 1 | 0 | 0 | 7 | |
| Colorado State | 1-15-05 | 18 | 2 | 9 | .222 | 0 | 0 | .000 | 0 | 0 | .000 | 2 | 2 | 4 | 5.5 | 2 | 0 | 0 | 0 | 0 | 1 | 4 | |
| Wyoming Cowboys | 1-17-05 | 12 | 1 | 2 | .500 | 0 | 0 | .000 | 1 | 2 | .500 | 0 | 2 | 2 | 5.2 | 2 | 0 | 0 | 2 | 0 | 1 | 3 | |
| R FORCE | 01/22/05 | * 27 | 3 | 6 | .500 | 0 | 0 | .000 | 0 | 2 | .000 | 0 | 1 | 1 | 4.9 | 1 | 0 | 0 | 1 | 0 | 0 | 6 | |
| EW MEXICO | 01/24/05 | 3 | 0 | 0 | .000 | 0 | 0 | .000 | 0 | 0 | .000 | 0 | 0 | 0 | 4.6 | 0 | 0 | 1 | 0 | 0 | 0 | 0 | |
| NIVERSITY OF UTAH | 01/31/05 | 17 | 2 | 6 | .333 | 0 | 0 | .000 | 0 | 0 | .000 | 3 | 1 | 4 | 4.6 | 1 | 0 | 0 | 1 | 1 | 0 | 4 | |
| UNLV | 02/05/05 | 3 | 0 | 0 | .000 | 0 | 0 | .000 | 0 | 0 | .000 | 0 | 0 | 0 | 4.3 | 2 | 0 | 0 | 1 | 1 | 0 | 0 | |
| SAN DIEGO STATE | 02-07-05 | DNP - In | | | | | | | | | | | | | | | | | | | | | |
| YOMING | 02/12/05 | DNP - In | jury | | | | | | | | | | | | | | | | | | | | |
| OLORADO STATE | 02/14/05 | DNP - In | , , | | | | | | | | | | | | | | | | | | | | |
| New Mexico | 02/19/05 | DNP - In | jury | | | | | | | | | | | | | | | | | | | | |
| Air Force | 02/21/05 | DNP - In | , , | | | | | | | | | | | | | | | | | | | | |
| Utah | 02/26/05 | DNP - In | jury | | | | | | | | | | | | | | | | | | | | |
| tals | | 9 306 | 28 | 71 | .394 | 0 | 1 | .000 | 18 | 27 | .667 | 24 | 49 | 73 | 4.3 | 40 | 1 | 9 | 24 | 7 | 7 | 74 | |


| CAREER I | HIGHS: |
|----------|--------|
| | |

POINTS: 19 vs. SDSU (2004)

FG MADE: 7 vs. SDSU (2004) FG ATT: 11 vs. SDSU (2004) FG%: .667 (6-9) vs. Wyoming (2004), at USC (2005) 3FG MADE -3FG ATT: 1 at Utah (2004), at Weber St. (2005) 3FG%: .000 (0-1) at Utah (2004) FT MADE: 5 vs. Weber St., vs. SDSU (2004) FT ATT: 6 vs. Weber St. (2004), at USC (2005) FT%: 1.000 (5-5) vs. SDSU(2004) REB: 11 vs. MSU-Billings (2005) ASSISTS: 2 vs. Washington State, vs. Boise State (2005) STEALS: 2 at Wyoming, vs. Utah (2004), vs. UNC (2005) BLOCKS: 2 vs. Utah in Provo, vs. Utah at MWC (2004), at Utah State (2005) MINUTES: 34 vs. SDSU (2004)

YFAR GS AVG FG FGA PCT 3FG FGA PCT FT FTA PCT OFF DFF TOT AVG PF FO A AVG TO BIK STI PTS 2003-04 465 16.0 47 87 .540 .000 29 45 .644 35 48 83 2.9 73





DEREK DAWES6-11 • 275 • sophomore • center Salt Lake City, Utah

NOTING DAWES: Second on the team with 4.8 rebounds per game ... After shooting 50 percent or better in four straight games, he did not reached 50 percent in the next three contests until going 1-for-2 at Air Force, scoring 3 points ... Shoots .452 on the year ... Added one point and one rebound in nine minutes at Utah after getting into early foul trouble ... Had 6 points and 6 rebounds in 19 minutes at UNM ... Posted 3 points and 3 rebounds against Colorado State ... Recorded 5 points and 5 rebounds vs. Wyoming ... Had 5 rebounds, 2 points and 2 blocks at SDSU ... Was close to a double-double with 9 points and 9 rebounds at UNLV ... Posted 4 points and 2 rebounds against Utah ... Recorded first career double-double with 14 points and 10 rebounds in home win over New Mexico ... Against the Lobos, he set career bests of 14 points, 6-of-7 (.857) shooting, and 4 blocks while tying career marks of 10 rebounds, 2 assists and 1 steal (made his steal after his only miss of the game to regain a Cougar possession) ... Grabbed 1 rebound and 1 block in 11 minutes vs. Air Force ... Scored a careerhigh 11 points at Wyoming off the bench ... Saw limited action the prior three games, not playing vs. MSU-Billings, due to a shoulder injury suffered at Saint Mary's ... Played 12 minutes at CSU with 2 rebounds and logged 8 minutes vs. SDSU with

3 rebounds ... Made fourth start at Saint Mary's, logging career-most 34 minutes ... He set personal bests of 4-for-6 shooting and tied his career-high 10 rebounds, while adding 9 points vs. the Gaels ... He fouled out vs. Santa Clara, playing 18 minutes with 5 points and 5 rebounds ... Was one rebound shy of a double-double against Southern Utah tying career-high 10 points with nine rebounds in 18 minutes, while adding 2 blocks and 1 steal ... Took a career-most 11 FT attempts vs. SUU ... Made his second start of the season at Weber State, scoring 7 points while attempting a career-most 8 shots ... Scored 5 points with 3 rebounds in 18 minutes vs. NC State ... Despite having to play with a broken thumb, he made his first start of the season vs. Utah State with regular starter Jared Jensen ill with food poisoning (Dawes had 4 rebounds in 14 minutes) ... Played 25 minutes against Washington State, contributing 6 points and 7 rebounds ... Tied his season-high with 10 points, including a career-best 6-7 (.857) from the free-throw line, in 20 minutes at USC ... Had 4 points, career-best 3 blocks and 8 rebounds in 19 minutes vs California ... Seeing the first playing time since his freshman year in 2000-01, he achieved career-high totals of 10 points (vs. Chaminade) and 10 rebounds (vs. Stanford) during the Maui Invitational, averaging 5.0 ppg, 5.3 rpg during the three games coming off the bench.

MORE ON DAWES: Dawes was a redshirt in 2003-04 after returning from a two-year LDS Church mission in August ... One of the most sought-after centers in the West out of Cottonwood High School (Salt Lake City), where he averaged 19 points, 14 rebounds and 8 blocked shots per game his senior year ... He appeared in 23 of 33 games, with one start, as a freshman on BYU's 24-9 2001 MWC Championship team before leaving to serve a two-year mission ... He redshirted last year ... He is an active player who runs the floor well, is a good free-throw shooter and has range to the three-point arc ... He has good shot blocking ability ... He averaged 1.1 points and 2.0 rebounds in 6.7 minutes per game as a freshman ... shared team-high honors with a season-best 7 rebounds in season-pening win over Elon College, also adding a season-high 6 points on 3-5 shooting in 12 minutes ... Grabbed a rebound in 20 of 23 appearances despite some limited minutes.

PERSONAL: Born October 1981 in Salt Lake City ... parents are Larry and Susan Dawes ... has two younger siblings, Cassidy 21 and Kelsey 16 ... is an Eagle scout ... graduated from Cottonwood High School ... served two-year mission for the Church of Jesus Christ of Latter-day Saints in New Hampshire ... recruited by Ohio State, Arizona State, Florida and San Diego State ... pre-communications major.

| Derek Dawes - 20 | 04-05 Ga | am | e-b | y-G | an | 1e | | | | | | | | | | | | | | | | | | |
|----------------------------------|------------|----|---------|------|------|-------|-----|------|------|----|-----|-------|------|------|-----|-----|----|----|----|----|-----|-----|-----|-----|
| | | | | | DTAL | | 3 | HPTS | | | | | REBO | UNDS | 3 | | | | | | | | | |
| Opponent | Date | GS | Min | FG | FGA | Pct | 3FG | FGA | Pct | FT | FTA | Pct | Off | Def | Tot | Avg | PF | FO | Α | TO | Blk | Stl | Pts | Avg |
| vs North Carolina | 11-22-04 | | 3 | 0 | 0 | .000 | 0 | 0 | .000 | 1 | 2 | .500 | 0 | 0 | 0 | 0.0 | 0 | 0 | 0 | 1 | 0 | 0 | 1 | 1.0 |
| vs Stanford | 11-23-04 | | 16 | 2 | 4 | .500 | 0 | 0 | .000 | 0 | 0 | .000 | 3 | 7 | 10 | 5.0 | 4 | 0 | 0 | 1 | 0 | 0 | 4 | 2.5 |
| vs Chaminade | 11-24-04 | | 19 | 4 | 7 | .571 | 0 | 0 | .000 | 2 | 2 | 1.000 | 0 | 6 | 6 | 5.3 | 1 | 0 | 1 | 2 | 1 | 1 | 10 | 5.0 |
| CALIFORNIA | 11/27/04 | | 19 | 2 | 7 | .286 | 0 | 0 | .000 | 0 | 0 | .000 | 4 | 4 | 8 | 6.0 | 1 | 0 | 0 | 2 | 3 | 0 | 4 | 4.8 |
| at Utah State | 12/01/04 | | 10 | 0 | 0 | .000 | 0 | 0 | .000 | 0 | 2 | .000 | 1 | 1 | 2 | 5.2 | 1 | 0 | 0 | 0 | 0 | 0 | 0 | 3.8 |
| at USC | 12/04/04 | | 20 | 2 | 4 | .500 | 0 | 0 | .000 | 6 | 7 | .857 | 3 | 2 | 5 | 5.2 | 2 | 0 | 0 | 1 | 1 | 0 | 10 | 4.8 |
| BOISE STATE UNIVERSITY | 12/08/04 | | 14 | 1 | 3 | .333 | 0 | 0 | .000 | 0 | 1 | .000 | 0 | 3 | 3 | 4.9 | 2 | 0 | 0 | 2 | 1 | 0 | 2 | 4.4 |
| vs Washington State University | 12/11/04 | | 25 | 1 | 1 | 1.000 | 0 | 0 | .000 | 4 | 7 | .571 | 3 | 4 | 7 | 5.1 | 1 | 0 | 1 | 1 | 2 | 0 | 6 | 4.6 |
| UTAH STATE | 12/18/04 | * | 14 | 0 | 2 | .000 | 0 | 0 | .000 | 0 | 0 | .000 | 0 | 4 | 4 | 5.0 | 3 | 0 | 0 | 2 | 1 | 0 | 0 | 4.1 |
| NORTH CAROLINA STATE | 12/21/04 | | 18 | 2 | 3 | .667 | 0 | 0 | .000 | 1 | 1 | 1.000 | 0 | 3 | 3 | 4.8 | 1 | 0 | 0 | 1 | 0 | 0 | 5 | 4.2 |
| at Weber State | 12-23-04 | * | 23 | 3 | 8 | .375 | 0 | 0 | .000 | 1 | 1 | 1.000 | 0 | 2 | 2 | 4.5 | 3 | 0 | 1 | 0 | 1 | 0 | 7 | 4.5 |
| SOUTHERN UTAH UNIVERSITY | 12/28/04 | | 18 | 2 | 6 | .333 | ō | 0 | .000 | 6 | 11 | .545 | 3 | 6 | 9 | 4.9 | ō | 0 | 1 | 2 | 2 | 1 | 10 | 4.9 |
| SANTA CLARA | 12/31/04 | * | 18 | 1 | 1 | 1.000 | Ω | Ω | .000 | 3 | 3 | 1.000 | Ω | 5 | 5 | 4.9 | 5 | 1 | 1 | 1 | 1 | Ω | 5 | 4.9 |
| at Saint Mary's (CA) | 01/04/05 | * | 34 | 4 | 6 | .667 | 0 | 0 | .000 | 1 | 1 | 1.000 | 3 | 7 | 10 | 5.3 | 2 | n | 0 | 3 | 0 | 0 | 9 | 5.2 |
| SAN DIEGO STATE | 01/08/05 | | 8 | Ó | 2 | .000 | ō | ō | .000 | 0 | Ó | .000 | 2 | 1 | 3 | 5.1 | 2 | 0 | ō | 0 | ō | ō | 0 | 4.9 |
| MONTANA STATE-BILLINGS | 01/11/05 | Г | NP - In | iurv | | | | | | | | | | | | | | | | | | | | |
| at Colorado State | 1-15-05 | | 12 | 1 | 4 | .250 | Ο | Ω | .000 | Ω | Ω | .000 | 2 | 0 | 2 | 4.9 | 4 | Ω | Ο | 4 | О | Ο | 2 | 4.7 |
| at Wyoming Cowboys | 1-17-05 | | 23 | 4 | 9 | .444 | 0 | 0 | .000 | 3 | 5 | .600 | 3 | 0 | 3 | 4.8 | 0 | 0 | 0 | 1 | 2 | 0 | 11 | 5.1 |
| AIR FORCE | 01/22/05 | | 11 | Ω | 1 | .000 | Ω | Ω | .000 | Ω | Ω | .000 | Ω | 1 | 1 | 4.6 | Ω | 0 | 0 | Ω | 1 | Ω | 0 | 4.8 |
| NEW MEXICO | 01/24/05 | * | 32 | 6 | 7 | .857 | 0 | 0 | .000 | 2 | 2 | 1.000 | 4 | 6 | 10 | 4.9 | 4 | 0 | 2 | 1 | 4 | 1 | 14 | 5.3 |
| UNIVERSITY OF UTAH | 01/31/05 | * | 17 | 2 | 3 | .667 | 0 | 0 | .000 | 0 | 0 | .000 | 1 | 1 | 2 | 4.8 | 5 | 1 | 0 | 2 | Ö | 1 | 4 | 5.2 |
| at UNIV | 02/05/05 | * | 24 | 3 | 6 | .500 | 0 | 0 | .000 | 3 | 3 | 1.000 | 2 | 7 | 9 | 5.0 | 4 | n | 1 | 3 | 1 | 0 | 9 | 5.4 |
| at SAN DIEGO STATE | 02-07-05 | * | 20 | 1 | 1 | 1.000 | 0 | 0 | .000 | 0 | 0 | .000 | 2 | 3 | 5 | 5.0 | 5 | 1 | 1 | 2 | 2 | 1 | 2 | 5.2 |
| WYOMING | 02/12/05 | * | 20 | 1 | 6 | 167 | n | 0 | .000 | 3 | 4 | .750 | 3 | 2 | 5 | 5.0 | 2 | 'n | 1 | 1 | 0 | 'n | 5 | 5.2 |
| COLOBADO STATE | 02/14/05 | * | 24 | 1 | 3 | .333 | 0 | 0 | .000 | 1 | 6 | .167 | 1 | 2 | 3 | 4.9 | 3 | 0 | 0 | 'n | n | n | 3 | 51 |
| at New Mexico | 02/19/05 | * | 19 | 3 | 7 | .429 | n | 0 | .000 | n | n | .000 | 2 | 4 | 6 | 4.9 | 3 | 0 | 1 | 2 | 0 | 1 | 6 | 5.2 |
| at Air Force | 2-21-05 | | 12 | 1 | , | .500 | n | 0 | .000 | 1 | 1 | 1.000 | 1 | 1 | ٥ | 4.8 | 0 | n | Ö | 5 | 0 | 'n | 3 | 51 |
| at Utah | 02/26/05 | * | 9 | o. | 1 | nnn | n | 0 | nnn | 1 | 2 | .500 | 'n | 1 | 1 | 4.7 | 4 | n | n | n | n | n | 1 | 4.9 |
| di Gidii | 02/ 20/ 00 | | | Ü | | .000 | | | .000 | | _ | .000 | Ü | | | 7.7 | - | ٠ | | Ü | Ü | | | 4.0 |
| Totals | | 12 | 482 | 47 | 104 | .452 | 0 | 0 | .000 | 39 | 61 | .639 | 43 | 83 | 126 | 4.7 | 62 | 3 | 11 | 37 | 23 | 6 | 133 | 4.9 |
| Dawes vs. UNLV (3 games, BYU rec | ord: 2-1) | 1 | 10.3 | 4 | 9 | .444 | 0 | 0 | .000 | 3 | 3 | 1.000 | 3 | 7 | 10 | 3.3 | 5 | 0 | 1 | 3 | 1 | 0 | 11 | 3.7 |

| FG IVIADE: 6 Vs. New IVIEXICO(2003) |
|-------------------------------------|
| FG ATT: 9 at Wyoming (2005) |
| FG%: .857 (6-7) vs. New Mexico |
| (2005) |
| 3FG Made: |
| 3FG ATT:- |
| 3FG%:- |
| FT MADE: 6 at USC, vs. |
| Southern Utah (2005) |

POINTS: 14 vs. New Mexico (2005)

CAREER HIGHS:

FT ATT: 11 vs. SUU (2005) FT%: 1.000 (3-3) at UNLV (2005) PEB: 10 vs. Stanford, at Saint Mary's, vs. New Mexico

(2005) ASSISTS: 2 vs Wyoming (2001), vs. New Mexico (2005) STEALS: 1 (5 times) last at UNM

(2005) BLOCKS: 4 vs. UNM (2005) MINUTES: 34 at Saint Mary's

(2005)

YFAR MIN AVG FG FGA PCT 3FG FGA PCT FT FTA PCT OFF DFF TOT AVG PF FO A AVG TO BLK STL PTS AVG GS 2000-01 23 155 67 8 22 364 Π n nnn 10 15 667 19 27 46 20 25 Ω 2 01 8 1 26





JARED JENSEN 6-9 • 250 • senior • forward/center West Haven, Utah

NOTING JENSEN: Has made 54 of his last 87 field goal attempts (.621) and has made 38 of his last 45 free throws (.844) ... On the season he leads the team in field goal percentage, shooting .566 from the floor, and free throw percentage, making .836 from the line ... He ranks fourth in the MWC in both shooting categories ... Third on the team averaging 8.0 points per game ... BYU is 5-2 this year when he takes at least 8 shots in a game ... Scored 2 points while adding 2 rebounds and 2 steals at Utah ... Played 10 minutes at Air Force and took only one shot ... Made a career-best 9 field goals (9-of-10 shooting) to scored 20 points in 21 minutes at UNM despite not being 100 percent (missed practice during the week with the flu), adding 5 rebounds ... Had 3 points and 3 rebounds against Colorado State as key spark off the bench in 17 minutes ... Contributed 6 points and 4 rebounds off the bench vs. Wyoming ... Had 3 points and 4 rebounds at SDSU ... Posted 3 points and 2 rebounds at UNLV ... Recorded 5 points and 3 rebounds in 17 minutes against Utah ... Did not play by coach's decision for the first time in his career vs. New Mexico (missed three games as a junior due to injury) ... Played limited minutes at Air Force, grabbing three rebounds and two points ... Had 4 points and 4 rebounds at

Wyoming ... One point shy of a double-double at CSU while tying career-high 10 rebounds ... Led the team with 16 points against MSU-Billings and recorded 7 rebounds ... also grabbed 7 rebounds in two prior games vs. San Diego State and at Saint Mary's ... In the first 12 games of the season, he averaged 3.2 rebounds but over the last five games he is averaging 7.2 rebounds per game ... Scored career-high 23 points, going 7-of-9 from the floor and a career best 9-for-9 (9 FTs also tied career-most) at the line, while tying a season-high 5 rebounds vs. Santa Clara ... Totaled 16 points at Weber State while setting new career marks in field goals made (8) and attempted (11) - also tying his career-high with 3 assists ... Scored 14 points vs. NC State playing a careerhigh 35 minutes after scoring a combined 4 points in the previous two games ... Did not start against Utah State due to illness (food poisoning) but played 10 minutes going 2-2 from the floor ... Recorded 13 points, going 7-8 from the free throw line, while posting five rebounds against Boise State ... Scored 12 points in 34 minutes vs. Cal ... Averaged team-leading 11.7 points at the Maui Invitational ... Led all players at the Maui Invitational with a .864 FG percentage, going 13-of-19 from the floor in three games.

MORE ON JENSEN: Jensen made 58 starts over his first three seasons ... Jensen earned All-MWC honorable mention in 2002-03 and MWC Co-Freshman of the Year honors in 2001-02 when he finished first in the Mountain West Conference with a team-leading 59.1 field goal percentage (sixth single-season best percentage in school history] ... A talented offensive player in the low-post, he can receive almost any entry pass with exceptionally soft hands ... He came to the Cougars as the most prized high school recruit from the state of Utah, earning the 2001 Deseret News Mr. Basketball Award, scoring 25.8 points and pulling down 13 rebounds per game at Fremont High School ... A smart player with a total understanding of the BYU's defensive scheme, he also finishes well when given the opportunity, shooting 58 percent from the floor over his first three seasons ... Last year Jensen appeared in 27 of 30 games, with 8 starts, and averaged 3.8 points and 2.1 rebounds while shooting .536 from the floor and .724 from the line in 12.1 minutes per game ... After missing three games - all BYU losses - due to a back sprain he suffered against Wyoming in Provo, Jensen returned and BYU went on a nine-game winning streak to finish the regular season with a second-place MWC placement ... The depth and defense he provided in the post was not always evident on a stat sheet but was demonstrated as BYU went 10-1 in MWC games with Jensen suited up and and 0-3 without him ... He went 14-17 (.824) from the line in MWC games ... He missed the first game of his career at Air Force after playing in 78 straight games for BYU ... In part due to injury, he saw more limited playing time as a junior, logging more than 20 minutes in a game only three times after averaging 20 minutes or better his first two years.

PERSONAL: Born March 1983 in Ogden, Utah ... parents are Arnold and Ruth Jensen ... married Shaylee P. Jensen in April 2004 in the Logan Temple ... started as a young child playing basketball with his parents ... recruited by Stanford, Utah, Weber State ... construction management major.

| Jared Jensen – 20 | 04-05 G | am | e-b | y-G | am | ne | | | | | | | | | | | | | | | | | | |
|----------------------------------|-----------|----|---------|--------|-------|-------|-----|-----|------|----|-----|-------|-----|-----|-----|-----|----|----|----|----|-----|-----|-----|------|
| Opponent | Date | GS | Min | FG | FGA | Pct | 3FG | FGA | Pct | FT | FTA | Pct | Off | Def | Tot | Avg | PF | FO | Α | TO | Blk | Stl | Pts | Avg |
| vs North Carolina | 11-22-04 | * | 26 | 3 | 4 | .750 | 0 | 0 | .000 | 2 | 3 | .667 | 0 | 3 | 3 | 3.0 | 4 | 0 | 1 | 1 | 0 | 1 | 8 | 8.0 |
| vs Stanford | 11-23-04 | * | 24 | 4 | 7 | .571 | 0 | 0 | .000 | 3 | 5 | .600 | 1 | 1 | 2 | 2.5 | 2 | 0 | 0 | 2 | 0 | 1 | 11 | 9.5 |
| vs Chaminade | 11-24-04 | * | 25 | 6 | 8 | .750 | 0 | 0 | .000 | 4 | 4 | 1.000 | 4 | 1 | 5 | 3.3 | 4 | 0 | 0 | 3 | 0 | 0 | 16 | 11.7 |
| CALIFORNIA | 11/27/04 | * | 34 | 4 | 10 | .400 | 0 | 0 | .000 | 4 | 5 | .800 | 2 | 0 | 2 | 3.0 | 4 | 0 | 2 | 0 | 0 | 1 | 12 | 11.8 |
| at Utah State | 12/01/04 | * | 32 | 3 | 6 | .500 | 0 | 0 | .000 | 2 | 2 | 1.000 | 0 | 4 | 4 | 3.2 | 4 | 0 | 1 | 0 | 0 | 2 | 8 | 11.0 |
| at USC | 12/04/04 | * | 16 | 1 | 3 | .333 | 0 | 0 | .000 | 1 | 1 | 1.000 | 2 | 3 | 5 | 3.5 | 0 | 0 | 0 | 3 | 0 | 0 | 3 | 9.7 |
| BOISE STATE UNIVERSITY | 12/08/04 | * | 25 | 3 | 9 | .333 | 0 | 0 | .000 | 7 | 8 | .875 | 2 | 3 | 5 | 3.7 | 1 | 0 | 1 | 0 | 0 | 2 | 13 | 10.1 |
| vs Washington State University | 12/11/04 | * | 6 | 0 | 1 | .000 | 0 | 0 | .000 | 0 | 0 | .000 | 0 | 0 | 0 | 3.3 | 0 | 0 | 0 | 1 | 0 | 1 | 0 | 8.9 |
| UTAH STATE | 12/18/04 | | 10 | 2 | 2 | 1.000 | 0 | 0 | .000 | 0 | 1 | .000 | 1 | 0 | 1 | 3.0 | 1 | 0 | 0 | 0 | 1 | 0 | 4 | 8.3 |
| NORTH CAROLINA STATE | 12/21/04 | * | 35 | 4 | 6 | .667 | 0 | 0 | .000 | 6 | 6 | 1.000 | 1 | 2 | 3 | 3.0 | 3 | 0 | 0 | 3 | 0 | 0 | 14 | 8.9 |
| at Weber State | 12-23-04 | * | 27 | 8 | 11 | .727 | 0 | 0 | .000 | 0 | 0 | .000 | 2 | 3 | 5 | 3.2 | 4 | 0 | 3 | 0 | 0 | 0 | 16 | 9.5 |
| SOUTHERN UTAH UNIVERSITY | 12/28/04 | * | 20 | 1 | 2 | .500 | 0 | 0 | .000 | 0 | 0 | .000 | 0 | 3 | 3 | 3.2 | 3 | 0 | 0 | 2 | 0 | 0 | 2 | 8.9 |
| SANTA CLARA | 12/31/04 | * | 34 | 7 | 9 | .778 | 0 | 0 | .000 | 9 | 9 | 1.000 | 3 | 2 | 5 | 3.3 | 4 | 0 | 1 | 3 | 0 | 0 | 23 | 10.0 |
| at Saint Mary's (CA) | 01/04/05 | * | 25 | 1 | 3 | .333 | 0 | 0 | .000 | 0 | 0 | .000 | 2 | 5 | 7 | 3.6 | 3 | 0 | 1 | 7 | 1 | 0 | 2 | 9.4 |
| SAN DIEGO STATE | 01/08/05 | * | 31 | 3 | 4 | .750 | 0 | 0 | .000 | 4 | 4 | 1.000 | 4 | 3 | 7 | 3.8 | 1 | 0 | 0 | 1 | 0 | 1 | 10 | 9.5 |
| MONTANA STATE-BILLINGS | 01/11/05 | * | 17 | 6 | 9 | .667 | 0 | 0 | .000 | 4 | 4 | 1.000 | 3 | 4 | 7 | 4.0 | 3 | 0 | 0 | 1 | 0 | 1 | 16 | 9.9 |
| at Colorado State | 1-15-05 | * | 31 | 3 | 5 | .600 | 0 | 0 | .000 | 3 | 4 | .750 | 3 | 7 | 10 | 4.4 | 4 | 0 | 0 | 1 | 1 | 1 | 9 | 9.8 |
| at Wyoming Cowboys | 1-17-05 | * | 26 | 2 | 7 | .286 | 0 | 0 | .000 | 0 | 0 | .000 | 2 | 2 | 4 | 4.3 | 4 | 0 | 1 | 1 | 1 | 0 | 4 | 9.5 |
| AIR FORCE | 01/22/05 | * | 11 | 1 | 2 | .500 | 0 | 0 | .000 | 0 | 0 | .000 | 1 | 2 | 3 | 4.3 | 0 | 0 | 0 | 0 | 0 | 0 | 2 | 9.1 |
| NEW MEXICO | 01/24/05 | [| DNP - c | oaches | decis | ion | | | | | | | | | | | | | | | | | | |
| UNIVERSITY OF UTAH | 01/31/05 | | 14 | 1 | 3 | .333 | 0 | 0 | .000 | 3 | 5 | .600 | 2 | 1 | 3 | 4.2 | 1 | 0 | 0 | 0 | 0 | 1 | 5 | 8.9 |
| at UNLV | 02/05/05 | | 15 | 1 | 2 | .500 | 0 | 0 | .000 | 1 | 4 | .250 | 1 | 1 | 2 | 4.1 | 1 | 0 | 0 | 0 | 0 | 0 | 3 | 8.6 |
| at SAN DIEGO STATE | 02-07-05 | | 16 | 1 | 2 | .500 | 0 | 0 | .000 | 1 | 1 | 1.000 | 2 | 2 | 4 | 4.1 | 1 | 0 | 0 | 0 | 0 | 0 | 3 | 8.4 |
| WYOMING | 02/12/05 | | 20 | 1 | 4 | .250 | 0 | 0 | .000 | 4 | 4 | 1.000 | 1 | 3 | 4 | 4.1 | 4 | 0 | 0 | 0 | 0 | 0 | 6 | 8.3 |
| COLORADO STATE | 02/14/05 | | 17 | 1 | 1 | 1.000 | 0 | 0 | .000 | 1 | 1 | 1.000 | 3 | 0 | 3 | 4.0 | 2 | 0 | 1 | 3 | 0 | 1 | 3 | 8.0 |
| at New Mexico | 02/19/05 | | 21 | 9 | 10 | .900 | 0 | 0 | .000 | 2 | 2 | 1.000 | 2 | 3 | 5 | 4.1 | 4 | 0 | 0 | 2 | 1 | 1 | 20 | 8.5 |
| at Air Force | 2-21-05 | * | 10 | 0 | 1 | .000 | 0 | 0 | .000 | 0 | 0 | .000 | 0 | 0 | 0 | 3.9 | 3 | 0 | 0 | 1 | 0 | 0 | 0 | 8.2 |
| at Utah | 02/26/05 | * | 23 | 1 | 5 | .200 | 0 | 0 | .000 | 0 | 0 | .000 | 1 | 1 | 2 | 3.9 | 2 | 0 | 1 | 1 | 1 | 2 | 2 | 8.0 |
| Totals | | 20 | 591 | 77 | 136 | .566 | 0 | 0 | .000 | 61 | 73 | .836 | 45 | 59 | 104 | 3.9 | 67 | 0 | 13 | 36 | 6 | 16 | 215 | 8.0 |
| Jensen vs. UNLV (7 games, BYU re | cord 5-2) | 4 | 18.6 | 21 | 36 | .583 | 0 | 0 | .000 | 12 | 19 | .632 | 19 | 14 | 33 | 4.7 | 15 | 1 | 1 | 8 | 2 | 2 | 54 | 7.7 |

| rΛI | DEE | DЬ | IIGŀ | 1C. |
|-----|-----|----|------|--------------|
| UM! | KEE | ЛΓ | IIUI | 1 3 . |
| | | | | |

POINTS: 23 vs. Santa Clara

(2005)

FG MADE: 9 at UNM (2005) FG ATT: 11 at Weber State(2005)

FG%: 1.000 (6-6) vs. Rice (also 9-10 at UNM in 2005)

3FG MADE: -3FG ATT: -

3FG%: -

FT MADE: 9 vs. SDSU, vs. Santa

Clara(2005) FT ATT: 12 vs. SDSU

FT %: 1.000 (9-9) vs. Santa Clara

(2005)

REB: 10 (4 times) last at CSU

(2005)

ASSISTS: 3 at San Diego State,

at Weber St (2005)

STEALS: 2 (8 times) last at Utah

(2005)

BLOCKS: 2 (four times)

MINUTES: 35 vs. NC State (2005)

| JENSEN PRIC |)r ye | ARS | 'STAT | S | | | | | | | | | | | | | | | | | | | | | | |
|---------------|-------|-----|-------|------|-----|-----|------|-----|-----|------|-----|-----|------|-----|-----|-----|-----|-----|----|----|-----|----|-----|-----|-----|-----|
| YEAR | GP | GS | MIN | AVG | FG | FGA | PCT | 3FG | FGA | PCT | FT | FTA | PCT | OFF | DEF | TOT | AVG | PF | F0 | Α | AVG | TO | BLK | STL | PTS | AVG |
| 2001-02 | 30 | 25 | 599 | 20.0 | 88 | 149 | .591 | 0 | 0 | .000 | 82 | 97 | .845 | 50 | 56 | 106 | 3.5 | 73 | 3 | 6 | 0.2 | 27 | 13 | 18 | 258 | 8.6 |
| 2002-03 | 32 | 25 | 693 | 21.7 | 81 | 141 | .574 | 0 | 0 | .000 | 77 | 96 | .802 | 39 | 66 | 105 | 3.3 | 99 | 6 | 14 | 0.4 | 32 | 9 | 8 | 239 | 7.5 |
| 2003-04 | 27 | 8 | 328 | 12.1 | 30 | 56 | .536 | 0 | 0 | .000 | 42 | 58 | .724 | 20 | 38 | 58 | 2.1 | 58 | 1 | 5 | 0.2 | 24 | 8 | 2 | 102 | 3.8 |
| 3-Year Totals | 89 | 58 | 1620 | 18.2 | 199 | 346 | .575 | 0 | 0 | .000 | 201 | 251 | .801 | 109 | 160 | 269 | 3.0 | 230 | 10 | 25 | 0.3 | 83 | 30 | 28 | 599 | 6.8 |





CHRIS MILES
6-11 • 235 • freshman • forward
Provo, Utah

NOTING MILES: Recorded 6 points, 3 rebounds and 3 blocks in a career-best 36 minutes at Utah ... Contributed 7 points, 3 rebounds and 2 blocks at Air Force ... Started at UNM in place of the injured Keena Young at power forward with Garner Meads still out and scored 4 points (2-for-2) with 2 rebounds, 1 block and tied his career-best 3 assists while having to guard UNM's versatile 6-foot-8 star Danny Granger ... Posted a career-high 4 blocks while adding 3 points and 1 rebound against Colorado State ... Recorded 4 points and 6 rebounds, one off his season high, vs. Wyoming ... Had 4 rebounds, 3 assists, 2 blocks and one point at SDSU ... Scored 2 points and grabbed 3 rebounds in 8 minutes at UNLV ... Played 8 minutes against Utah and 7 minutes vs. New Mexico after not playing against Air Force ... Earned his fourth career start at Wyoming, but played only 3 minutes ... Started and grabbed a career-best 7 rebounds, including a personal-high 5 offensive boards, to go along with 8 points in 19 minutes at CSU ... Assisted in holding CSU's leading scorer

Matt Nelson to just 11 points ... Recorded 7 points, 3 rebounds, a block and a steal in 16 minutes vs. MSU-Billings ... With Derek Dawes slowed by injuries, Miles made his second start vs. San Diego State, playing a career-most 25 minutes ... Had 8 points and tied career-high 5 rebounds but suffered 4-for-12 shooting ... Had tough outing at Saint Mary's, going 0-5 from the floor with 2 rebounds in 15 minutes ... Had career marks against Santa Clara of 12 points, 4 FG, 4 FT, 4 FTA and tied career-bests of 3 assists and 3 blocks while adding 3 rebounds in 17 minutes ... Played 14 minutes vs. Southern Utah, dishing out career-best 3 assists ... Made his first start, playing 14 minutes with 2 rebounds vs. NC State ... Logged career-best 22 minutes vs. Utah State while equaling a career-high 5 rebounds with a personal-best 3 blocks ... Recorded 2 blocks in 6 minutes against Boise State ... Contributed a career-high 4 points on 2-4 shooting in 8 minutes at USC, highlighted by taking a steal the length of the court for a slam dunk ... Played 18 minutes with 2 points, 1 rebound and 1 blocked shot vs. California ... Grabbed 5 rebounds in 7 minutes vs. North Carolina ... played only one minute vs. Chaminade, making both his free throw attempts to score his first points as a Cougar.

MORE ON MILES: Miles is Utah's two-time reigning 4A State MVP out of Timpview High School in Provo ... He was ranked as high as the No. 2 post player in the West ... He is an excellent shot-blocker and defender who runs the floor well ... He has worked hard during the summer and has the ability to be a significant contributor ... He averaged 14.9 points, 8.0 rebounds and 4.5 blocks for the Thunderbirds as a senior ... The repeat Deseret News 4A MVP finished his career at Timpview with nearly 300 blocks, second all-time in the Utah High School record book to former BYU and current NBA center Shawn Bradley.

PERSONAL: Miles is a native of Provo, Utah ...He was invited to the NBA Players Camp during the summer of 2003, where he was rated No. 47 among the nation's top high school players ... He was ranked as high as the No. 2 post player in the West ... Gonzaga, Utah State, Utah, Kansas, Oregon State, Connecticut, UCLA, Wyoming and Texas Tech also recruited Miles.

| | | | | | | | | | | | | | | UNDS | i | | | | | | | | | |
|--------------------------------|------------|----|-----|---------|-------|----------|---|---|------|----|----|-------|----|------|----|-----|----|---|----|----|----|---|----|-----|
| 11 | | GS | | | FGA | | | | | | | | | | | | | | | | | | | Ανί |
| | | | , | _ | 1 | | 0 | 0 | .000 | 0 | 0 | .000 | 3 | 2 | 5 | 5.0 | 1 | 0 | 0 | 1 | 1 | 0 | 0 | 0.0 |
| | | | DI | | | | | | | | | | | | | | | | | | | | | |
| vs Chaminade | 11-24-04 | | 1 | 0 | 0 | .000 | 0 | 0 | .000 | 2 | 2 | 1.000 | 0 | 0 | 0 | 2.5 | 0 | 0 | 0 | 0 | 0 | 0 | 2 | 1.0 |
| CALIFORNIA | 11/27/04 | | 18 | 1 | 3 | .333 | 0 | 0 | .000 | 0 | 0 | .000 | 0 | 1 | 1 | 2.0 | 0 | 0 | 0 | 1 | 1 | 0 | 2 | 1.0 |
| at Utah State | 12/01/04 | | 2 | 0 | 0 | .000 | 0 | 0 | .000 | 0 | 0 | .000 | 0 | 1 | 1 | 1.8 | 0 | 0 | 0 | 0 | 0 | 0 | 0 | 1.0 |
| at USC | 12/04/04 | | 8 | 2 | 4 | .500 | 0 | 0 | .000 | 0 | 0 | .000 | 1 | 1 | 2 | 1.8 | 1 | 0 | 0 | 0 | 0 | 1 | 4 | 1.6 |
| BOISE STATE UNIVERSITY | 12/08/04 | | 6 | 1 | 1 | 1.000 | 0 | 0 | .000 | 0 | 0 | .000 | 0 | 1 | 1 | 1.7 | 1 | 0 | 0 | 2 | 2 | 1 | 2 | 1.7 |
| vs Washington State University | 12/11/04 | | 9 | 1 | 1 | 1.000 | 0 | 0 | .000 | 0 | 0 | .000 | 1 | 1 | 2 | 1.7 | 1 | 0 | 1 | 1 | 0 | 0 | 2 | 1.7 |
| UTAH STATE | 12/18/04 | | 22 | 0 | 0 | .000 | 0 | 0 | .000 | 0 | 0 | .000 | 2 | 3 | 5 | 2.1 | 3 | 0 | 0 | 0 | 3 | 0 | 0 | 1.5 |
| NORTH CAROLINA STATE | 12/21/04 | * | 14 | 0 | 1 | .000 | 0 | 0 | .000 | 0 | 0 | .000 | 0 | 2 | 2 | 2.1 | 2 | 0 | 0 | 2 | 1 | 0 | 0 | 1.0 |
| at Weber State | 12-23-04 | | 3 | 0 | 0 | .000 | 0 | 0 | .000 | 0 | 0 | .000 | 0 | 0 | 0 | 1.9 | 2 | 0 | 0 | 0 | 0 | 0 | 0 | 1.2 |
| SOUTHERN UTAH UNIVERSITY | 12/28/04 | | 14 | 0 | 1 | .000 | 0 | 0 | .000 | 0 | 0 | .000 | 0 | 1 | 1 | 1.8 | 2 | 0 | 3 | 0 | 0 | 0 | 0 | 1. |
| SANTA CLARA | 12/31/04 | | 17 | 4 | 7 | .571 | 0 | 0 | .000 | 4 | 4 | 1.000 | 2 | 1 | 3 | 1.9 | 4 | 0 | 3 | 0 | 3 | 0 | 12 | 2.0 |
| at Saint Mary's (CA) | 01/04/05 | | 15 | 0 | 5 | .000 | 0 | 0 | .000 | 0 | 0 | .000 | 0 | 2 | 2 | 1.9 | 4 | 0 | 0 | 0 | 1 | 1 | 0 | 1.8 |
| SAN DIEGO STATE | 01/08/05 | * | 25 | 4 | 12 | .333 | 0 | 0 | .000 | 0 | 0 | .000 | 3 | 2 | 5 | 2.1 | 2 | 0 | 0 | 1 | 1 | 0 | 8 | 2.3 |
| MONTANA STATE-BILLINGS | 01/11/05 | | 16 | 3 | 10 | .300 | 0 | 0 | .000 | 1 | 2 | .500 | 2 | 1 | 3 | 2.2 | 1 | 0 | 2 | 0 | 1 | 1 | 7 | 2.6 |
| at Colorado State | 1-15-05 | * | 19 | 3 | 6 | .500 | 0 | 0 | .000 | 2 | 2 | 1.000 | 5 | 2 | 7 | 2.5 | 4 | 0 | 1 | 0 | 1 | 0 | 8 | 2.9 |
| at Wyoming Cowboys | 1-17-05 | * | 3 | 0 | 2 | .000 | 0 | 0 | .000 | 0 | 0 | .000 | 0 | 0 | 0 | 2.4 | 2 | 0 | 0 | 0 | 0 | 0 | 0 | 2.8 |
| AIR FORCE | 1-22-05 | | DI | NP - cc | ach's | decision | | | | | | | | | | | | | | | | | | |
| NEW MEXICO | 01/24/05 | | 7 | 0 | 0 | .000 | 0 | 0 | .000 | 0 | 0 | .000 | 0 | 1 | 1 | 2.3 | 1 | 0 | 0 | 2 | 0 | 0 | 0 | 2.6 |
| UNIVERSITY OF UTAH | 01/31/05 | | 8 | 0 | 2 | .000 | 0 | 0 | .000 | 0 | 0 | .000 | 0 | 0 | 0 | 2.2 | 2 | 0 | 0 | 0 | 1 | 0 | 0 | 2.5 |
| at UNLV | 02/05/05 | | 8 | 1 | 2 | .500 | 0 | 0 | .000 | 0 | 0 | .000 | 1 | 2 | 3 | 2.2 | 1 | 0 | 0 | 1 | 1 | 0 | 2 | 2.5 |
| at SAN DIEGO STATE | 02-07-05 | | 18 | 0 | 0 | .000 | 0 | 0 | .000 | 1 | 2 | .500 | 3 | 1 | 4 | 2.3 | 3 | 0 | 3 | 1 | 2 | 0 | 1 | 2.4 |
| WYOMING | 02/12/05 | | 14 | 2 | 5 | .400 | 0 | 0 | .000 | 0 | 2 | .000 | 1 | 5 | 6 | 2.5 | 1 | 0 | 0 | 1 | 0 | 0 | 4 | 2.5 |
| COLORADO STATE | 02/14/05 | | 25 | 1 | 4 | .250 | 0 | 0 | .000 | 1 | 1 | 1.000 | 0 | 1 | 1 | 2.4 | 3 | 0 | 1 | 2 | 4 | 0 | 3 | 2.5 |
| at New Mexico | 02/19/05 | * | 23 | 2 | 2 | 1.000 | 0 | 0 | .000 | 1 | 2 | .500 | 1 | 1 | 2 | 2.4 | 4 | 0 | 3 | 1 | 1 | 0 | 5 | 2.6 |
| at Air Force | 2-21-05 | | 23 | 2 | 4 | .500 | 0 | 0 | .000 | 3 | 5 | .600 | 2 | 1 | 3 | 2.4 | 4 | 0 | 0 | 1 | 2 | 0 | 7 | 2.8 |
| at Utah | 02/26/05 | | 36 | 2 | 6 | .333 | 0 | 0 | .000 | 2 | 2 | 1.000 | 1 | 2 | 3 | 2.4 | 3 | 0 | 1 | 1 | 3 | 1 | 6 | 2.9 |
| Totals | | 5 | 361 | 29 | 79 | .367 | 0 | 0 | .000 | 17 | 24 | .708 | 28 | 35 | 63 | 2.4 | 52 | 0 | 18 | 18 | 29 | 5 | 75 | 2.9 |
| Miles vs. UNLV (1 game, BYU re | ecord 1-0] | 0 | 8 | 1 | 2 | .500 | 0 | 0 | .000 | 0 | 0 | .000 | 1 | 2 | 3 | 2.2 | 1 | 0 | 0 | 1 | 1 | 0 | 2 | 2.0 |

FG MADE: 4 vs. Santa Clara, vs. SDSU (2005) FG ATT: 12 vs. SDSU (2005) FG%: .571 (4-7) vs. Santa Clara (2005)3FGMADE -3FG ATT:-3FG%:-FT MADE: 4 vs. Santa Clara (2005) FT ATT: 5 at AFA (2005) FT%: 1.000 (4-4) vs. Santa Clara (2005) REB: 7 at CSU (2005) ASSISTS: 3 (4 times) last at UNIM (2005)STEALS: 1 (5 times) last at Utah (2005)

POINTS: 12 vs. Santa Clara (2005)

CAREER HIGHS:



BLOCKS: 4 vs. Colorado State

MINUTES: 36 at Utah (2005)

(2005)

5 PLAYERS SCORE IN DOUBLE FIGURES

12/28/04 vs. Southern Utah Ainge (14), Rose (14), Hall (12), Balderson (11), Dawes (10)

6 PLAYERS SCORE IN DOUBLE FIGURES

1/11/05 vs. MSU-Billings 110-70 W, Jensen 16, Hall 14, Rose 14, Ainge 10, Nashif 10, Young 10

NO PLAYERS SCORES IN DOUBLE FIGURES

A PLAYER RECORD A DOUBLE-DOUBLE

vs. New Mexico
Derek Dawes, 14 points, 10 rebounds

TWO PLAYERS RECORD A DOUBLE-DOUBLE

vs. CS Northridge Mark Bigelow 23 points, 11 rebounds Nathan Cooper 15 points, 10 rebounds

TWO DOUBLE-DIGIT REBOUNDERS

12/30/03 at Santa Clara (Cable Car Classic) Rafael Araujo-12, Jake Shoff-12

SIX PLAYERS HAD 5 OR MORE REBOUNDS 1/8/05 vs. San Diego State, Jens

vs. San Diego State, Jensen-7, Hall-6, Rose-6 Meads-6, Ainge-6, Miles-5

FIVE PLAYERS HAD 6 OR MORE REBOUNDS
1/8/05 vs. San Diego State, Jensen-7, Hall-6, Rose-6
Meads-6, Ainge-6

TWO PLAYERS FOULED OUT 2/26/05 at Utah

Ainge, Balderson, Reichner

THREE OR MORE PLAYERS FOULED OUT

2/26/05 at Utah Ainge, Balderson, Reichner

A PLAYER EJECTED FROM THE GAME 11/23/02 vs. Kansas State Travis Hansen (2 technical fouls)

A BYU PLAYER RECEIVED A TECHNICAL FOUL 2/26/05 at Utah - Austin Ainge

A BYU COACH RECEIVED A TECHNICAL FOUL 3/3/03 at UNM - Steve Cleveland

AN OPPONENT COACH RECEIVED A TECHNICAL FOUL

12/13/03 vs USC - USC coach Henry Bibby

AN OPPONENT PLAYER RECEIVED A TECHNICAL FOUL 2/26/05 at Utah - Andrew Boguit

AT LEAST TWO PLAYERS SCORED 20+ POINTS

vs. Santa Clara Mike Rose-26, Jared Jensen-23

THREE PLAYERS SCORED 20+ POINTS
1/16/03 vs. UNLV Rafael Araujo-22
Mark Bigelow-21; Travis Hansen-20

FOUR PLAYERS SCORED 20+ POINTS

1/13/79 vs. UNM D. Ainge-27; Scott Runia-25; Devin Durrant-20; Alan Taylor-20.

TWO PLAYERS SCORED 25+ POINTS

at New Mexico Terrell Lyday-26; Mekeli Wesley-25

A PLAYER SCORED 30+ POINTS

12/06/03 vs. Oklahoma State (at Delta Center) Rafael Araujo-32

PLAYER ATTEMPTED 20 OR MORE FIELD GOALS 3/20/03 21, Travis Hansen vs. Connecticut (8-21)

A PLAYER WITH 5 STEALS

vs. Colorado State - Mike Hall

A PLAYER HAD DOUBLE-DIGIT ASSISTS

at USC Terry Nashif - 10

A PLAYER MADE DOUBLE-DIGIT FREE THROWS

vs. UNLV Mike Hall - 10-of-10

A PLAYER 100% AT FT LINE (MIN. 8 ATTS) 1/8/05 vs. SDSU - Mike Hall [8-8]

A PLAYER 100% FROM FLOOR (MIN. 5 ATTS)

1/02/03 vs. Pepperdine Jake Shoff (6-6)

A PLAYER 100% ON TREYS (MIN. 3 ATTS) 2/7/05 at SDSU - Mike Hall (4-4)

DID NOT MAKE A TREY (269 STRAIGHT GAMES WITH 3) 11/22/96 vs. CS Fullerton [0-9]

LAST TIME OPPONENT DID NOT MAKE A TREY

BYU HAD SIX OR FEWER TURNOVERS

3/10/00 vs. Utah, E

BYU COMMITTED 25-PLUS TURNOVERS

1/4/05 at Saint Mary's, 72-51 L (25)

BYU COMMITTED 11 OR LESS TEAM FOULS IN A GAME

BYU SCORED 90 POINTS

12/8/04 vs. Boise State 90-77 W

BYU SCORED 100 POINTS

1/11/05 vs. MSU-Billings 110-70 W

BYU SCORED 110 POINTS 1/11/05 vs. MSU-Billings 110-70 W

BYU SCORED LESS THAN 50 POINTS IN A GAME 2/21/05 at Air Force 39-70 L

HELD OPPONENT TO LESS THAN 50 POINTS IN A GAME 2/14/05 vs. Colorado State 50-49 W

BYU SCORED LESS THAN 40 POINTS IN A GAME

2/21/05 at Air Force 39-70 L

HELD OPPONENT TO LESS THAN 40 POINTS IN A GAME

SHOT 60% FG 12/23/04 @ Weber State, [.604] won, 79-61

OPPONENT SHOT 60% FG2/19/05 at New Mexico, 62.0 percent

SHOT 70% FG IN A HALF

12/31/04 vs. Santa Clara, (.727) 16-22

DID NOT MISS A 2-POINT ATTEMPT IN A HALF

2/23/04 vs. Air Force, 13-13 inside the arc, [14-17, .824

SHOT LESS THAN 30% FG 2/21/05 at Air Force, (.280) 14-50

SHOT 100% FT

1/4/05 @ Saint Mary's 3-for-3

SHOT 90% FT

12/31/04 vs. Santa Clara 91.7 percent 33-for-36

SHOT LESS THAN 50% FT

2/14/05 vs. Colorado State 47.1 percent (8-17)

SHOT 60% THREE-POINTERS

1/11/05 vs. MSU-Billings, 62.5 percent 10-for-16

SHOT 70% THREE-POINTERS rce 73.3 percent 11-for-15

OPPONENT SCORED LESS THAN 20 POINTS IN FIRST HALF 1/8/05 SDSU, 19 (BYU led 28-19)

SCORED LESS THAN 20 POINTS IN THE FIRST HALF 2/21/05 at Air Force, 13 (trailed 13-37)

SCORED LESS THAN 20 POINTS IN THE SECOND HALF

SCORED OVER 50 POINTS IN FIRST HALF 1/11/05 vs. MSU-Billings, 57

SCORED OVER 50 POINTS IN SECOND HALF 1/11/05 vs. MSU-Billings, 53

SCORED OVER 60 POINTS IN FIRST HALF 2/25/93 vs. Sacramento St. 62

SCORED OVER 60 POINTS IN SECOND HALF

ALLOWED OVER 50 POINTS IN A HALF 2/19/05 at New Mexico - 51 (first half)

WON BY 50 POINTS 2/25/93 vs. Sacramento State [50] 128-78 W

WON BY 40 POINTS 1/11/05 vs. MSU-Billings [40] 110-70 W

WON BY 30 POINTS

10/03 vs. Western Oregon (36) 92-56 W

WON BY 25 POINTS 12/28/04 vs. SUU (25) 77-52 W

LOST BY 35-plus POINTS 11/22/04 vs. North Carolina (36) 86-50 L

LOST BY 30 POINTS 2/21/05 @ Air Force (31) 39-70 L

LOST BY 25 POINTS

/04 @ NC State (27) 89-62 L

PLAYED OVERTIME GAME

2/5/05 at UNLV, 82-72 W

WON GAME IN SINGLE OVERTIME 2/5/05 at UNLV. 82-72 W

LOST IN OVERTIME 3/14/03 vs. CSU at MWC 80-86 L

PLAYED A DOUBLE OT GAME 3/5/88 vs. UTEP 80-83 L 20T

PLAYED A TRIPLE OT GAME 2/28/98 @ UTEP 76-75 W 30T

WON 15 STRAIGHT GAMES

WON 10 STRAIGHT GAMES 1992-93 [13]

WON 9 STRAIGHT GAMES 2003-04

WON 6 STRAIGHT GAMES 2003-04 (twice)

LOST 3 STRAIGHT GAMES

LIDST 3 STRAIGHT UNBELS 2004-05 (three times) vs. California, @ Utah State, @ USC vs. Wash St., Utah State, NC State @ Colorado State, @ Wyoming, vs. Air Force @ New Mexico, @ Air Force, @ Utah

LOST 4 STRAIGHT GAMES 1998-99 Fresno St., @ UTEP, @ UNM, Utah

LOST 5 STRAIGHT 1997-98 (9)

LOST 10 STRAIGHT GAMES 1996-97 (21) - school record

WENT TO AN NCAA GAME 3/18/04 vs. Syracuse 75-80 L

WON AN NCAA GAME

3/18/93 vs. SMU 80-71 W Then lost to Kansas 76-90 in second round

WON TWO NCAA GAMES

1980-81 Princeton 60-51, UCLA 78-55, Notre Dame 51-50 Then lost to Virginia 60-74 L

WON THREE NCAA GAMES
1980-81 Princeton 60-51, UCLA 78-55, Notre Dame 5150 Then lost to Virginia 60-74 L

WON FOUR NCAA GAMES

PLAYED IN THE NIT

2001-2002 Season

3/14/02 vs. UC Irvine 78-55 W

WON TWO NIT GAMES 1999-00 Bowling Green 81-54, So. Illinois 82-57 Then lost to Notre Dame in quarterfinals

WON THREE NIT GAMES

1965-66 NIT CHAMPIONS 1950-51 NIT CHAMPIONS

WON CONFERENCE TOURNEY

WON CONFERENCE REGULAR SEASON

2002-03 Tied with Utah WON CONFERENCE REGULAR SEASON OUTRIGHT

APPEARED ON ESPN 1/31/05 vs. Utah, 72-58 L

APPEARED ON ESPN 2

11/22/04 vs. North Carolina, 86-50 L

APPEARED ON ESPN+PLUS 2/26/05 @ Utah, 60-69 L

APPEARED ON CBS 3/15/03 vs. Syracuse 75-80 L

APPEARED ON ABC 1/22/05 vs. Air Force, 49-52 L WAS RANKED IN THE TOP-25 AP POLL

March 8, 1993 - Ranked 25th

FINISHED SEASON RANKED IN THE TOP-25 POLL

1987-88 Season 19th (AP), 17th (UPI)

BYU vs. No. 11 North Carolina – Game #1 (Maui)

11-22-04 4 p.m. at Lahaina Ci VISITORS: Brigham Young 0-1

| | | | tot | -fg | 3-pt | 5 | | | reb | oun | ds | | | | | | | |
|----|-----------------|---|-----|-----|------|-----|----|-----|-----|-----|-----|----|----|---|----|-----|---|-----|
| ## | Player | | fg | fga | fg | fga | ft | fta | of | de | tot | pf | tp | а | to | blk | S | min |
| 41 | MEADS, Garner | f | 1 | 6 | 0 | 0 | 0 | 0 | 3 | 6 | 9 | 3 | 2 | 1 | 4 | 1 | 2 | 22 |
| 52 | JENSEN, Jared | f | 3 | 4 | 0 | 0 | 2 | 3 | 0 | 3 | 3 | 4 | 8 | 1 | 1 | 0 | 1 | 26 |
| 01 | HALL, Mike | g | 4 | 15 | 2 | 8 | 0 | 2 | 1 | 3 | 4 | 4 | 10 | 0 | 4 | 1 | 1 | 25 |
| 02 | ROSE, Mike | g | 2 | 7 | 1 | 5 | 0 | 0 | 0 | 1 | 1 | 0 | 5 | 0 | 1 | 0 | 0 | 15 |
| 10 | NASHIF, Terry | g | 1 | 3 | 1 | 3 | 0 | 0 | 0 | 1 | 1 | 1 | 3 | 4 | 8 | 0 | 1 | 23 |
| 03 | YOUNG, Keena | | 3 | 8 | 0 | 2 | 3 | 5 | 5 | 5 | 10 | 1 | 9 | 0 | 0 | 1 | 0 | 23 |
| 13 | AINGE, Austin | | 2 | 3 | 2 | 3 | 0 | 0 | 0 | 1 | 1 | 1 | 6 | 1 | 4 | 0 | 1 | 18 |
| 20 | BURGESS, Sam | | 2 | 7 | 0 | 2 | 0 | 0 | 0 | 1 | 1 | 4 | 4 | 0 | 2 | 0 | 0 | 15 |
| 34 | BURGESS, David | | 0 | 1 | 0 | 0 | 0 | 0 | 0 | 0 | 0 | 2 | 0 | 0 | 0 | 0 | 1 | 5 |
| 43 | DAWES, Derek | | 0 | 0 | 0 | 0 | 1 | 2 | 0 | 0 | 0 | 0 | 1 | 0 | 1 | 0 | 0 | 3 |
| 44 | PLAISTED, Trent | | 0 | 2 | 0 | 0 | 2 | 2 | 1 | 2 | 3 | 0 | 2 | 1 | 1 | 0 | 0 | 18 |
| 54 | MILES, Chris | | 0 | 1 | 0 | 0 | 0 | 0 | 3 | 2 | 5 | 1 | 0 | 0 | 1 | 1 | 0 | 7 |
| | TEAM | | | | | | | | 2 | 3 | 5 | | | | | | | |
| | Totals | | 18 | 57 | 6 | 23 | 8 | 14 | 15 | 28 | 43 | 21 | 50 | 8 | 27 | 4 | 7 | 200 |

1st Half: 5-27 18.5% 2nd Half: 13-30 43.3% Game: 31.6% DEADBALL 1st Half: 3-13 23.1% 2nd Half: 3-10 30.0% Game: 26.1% REBOUNDS 1st Half: 5-8 62.5% 2nd Half: 3-6 50.0% Game: 57.1% 2

HOME TEAM: North Carolina 1-1

| HU | ME TEAM: North Car | olina | 1-1 | | | | | | | | | | | | | | | | |
|----|--------------------|-------|-----|-----|------|-----|----|-----|-----|-----|-----|----|----|----|----|-----|----|-----|--|
| | | | tot | fg | 3-pt | | | | reb | oun | ds | | | | | | | | |
| ## | Player | | fg | fga | fg | fga | ft | fta | of | de | tot | pf | tp | а | to | blk | S | min | |
| 21 | Williams, Jawad | f | 4 | 9 | Õ | 2 | 3 | 5 | 1 | 5 | 6 | 1 | 11 | 0 | 0 | 1 | 0 | 23 | |
| 42 | May, Sean | С | 7 | 11 | 0 | 0 | 4 | 6 | 3 | 5 | 8 | 2 | 18 | 0 | 3 | 0 | 3 | 23 | |
| 02 | Felton, Raymond | g | 2 | 10 | 2 | 7 | 0 | 0 | 0 | 2 | 2 | 3 | 6 | 7 | 2 | 0 | 2 | 26 | |
| 05 | Manuel, Jackie | g | 2 | 5 | 0 | 2 | 2 | 3 | 1 | 1 | 2 | 0 | 6 | 2 | 0 | 0 | 3 | 24 | |
| 32 | McCants, Rashad | g | 5 | 9 | 3 | 6 | 0 | 0 | 0 | 5 | 5 | 3 | 13 | 3 | 1 | 0 | 1 | 22 | |
| 01 | Scott, Melvin | - | 3 | 6 | 2 | 5 | 2 | 2 | 0 | 0 | 0 | 0 | 10 | 0 | 0 | 0 | 1 | 13 | |
| 03 | Terry, Reyshawn | | 2 | 3 | 1 | 2 | 0 | 0 | 1 | 0 | 1 | 1 | 5 | 0 | 3 | 0 | 0 | 6 | |
| 11 | Thomas, Quentin | | 0 | 1 | 0 | 0 | 0 | 0 | 0 | 0 | 0 | 0 | 0 | 2 | 1 | 0 | 0 | 8 | |
| 15 | Everett, Charlie | | 0 | 0 | 0 | 0 | 0 | 0 | 0 | 0 | 0 | 0 | 0 | 0 | 0 | 0 | 0 | 2 | |
| 22 | Miller, Wes | | 0 | 2 | 0 | 2 | 0 | 0 | 0 | 0 | 0 | 0 | 0 | 1 | 0 | 0 | 0 | 6 | |
| 24 | Williams, Marvin | | 1 | 4 | 0 | 0 | 6 | 6 | 3 | 3 | 6 | 3 | 8 | 1 | 2 | 0 | 3 | 20 | |
| 25 | Grant, Damion | | 0 | 4 | 0 | 0 | 0 | 0 | 2 | 0 | 2 | 0 | 0 | 0 | 0 | 0 | 0 | 4 | |
| 34 | Noel, David | | 3 | 4 | 0 | 0 | 1 | 1 | 2 | 5 | 7 | 4 | 7 | 3 | 0 | 0 | 2 | 17 | |
| 35 | Hooker, C.J. | | 0 | 0 | 0 | 0 | 0 | 0 | 0 | 0 | 0 | 0 | 0 | 0 | 0 | 0 | 0 | 2 | |
| 41 | Sanders, Byron | | 1 | 1 | 0 | 0 | 0 | 0 | 1 | 0 | 1 | 0 | 2 | 0 | 0 | 0 | 0 | 4 | |
| | TEAM | | | | | | | | | 2 | 2 | | | | | | | | |
| | Totals | | 30 | 69 | 8 | 26 | 18 | 23 | 14 | 28 | 42 | 17 | 86 | 19 | 12 | 1 | 15 | 200 | |

TOTAL FG/M 1st Half: 17-36 472/W 2nd Half: 13-33 39.4/W Game: 43.5/W DEADBALL 39Ft FG/M 1st Half: 3-13 231/M 2nd Half: 5-13 38.5/M Game: 30.8/M REBOUNDS FThrow/M 1st Half: 11-14 78.6/M 2nd Half: 7-9 77.8/M Game: 78.3/M 2

Officials: Bob Donato, Craig Peterson, J.D. Collins Technical fouls: Brigham Young-None. North Carolina-None. Attendance: 2500

1st 2nd Total Score by Periods Brigham Young North Carolina 18 32 50 48 38 86

Points in the paint-BY 16,NC 40. Points off turnovers-BY 6,NC 30. 2nd chance points-BY 8,NC 17. Fast break points-BY 7,NC 19. Bench points-BY 22,NC 32. Score tied-1 time. Lead changes-0 times.

BYU vs. Stanford - Game #2 (Maui Invitational)

11-23-04 11 a.m. at Lahaina Civic Center, Maui, Hawaii VISITORS: Brigham Young 0-2

| | | | tot | -fg | 3-pt | | | | ret | oun | ds | | | | | | | | |
|----|-----------------|---|-----|-----|------|-----|----|-----|-----|-----|-----|----|----|---|----|-----|---|-----|--|
| ## | Player | | fg | fga | fg | fga | ft | fta | of | de | tot | pf | tp | а | to | blk | S | min | |
| 41 | MEADS, Garner | f | 3 | 7 | Õ | Ő | 3 | 3 | 2 | 3 | 5 | 4 | 9 | 0 | 3 | 1 | 0 | 22 | |
| 52 | JENSEN, Jared | f | 4 | 7 | 0 | 0 | 3 | 5 | 1 | 1 | 2 | 2 | 11 | 0 | 2 | 0 | 1 | 24 | |
| 01 | HALL, Mike | g | 2 | 8 | 1 | 3 | 2 | 2 | 2 | 4 | 6 | 3 | 7 | 2 | 1 | 0 | 1 | 33 | |
| 02 | ROSE, Mike | g | 2 | 5 | 2 | 5 | 2 | 4 | 0 | 2 | 2 | 0 | 8 | 0 | 3 | 0 | 0 | 25 | |
| 10 | NASHIF, Terry | g | 2 | 9 | 1 | 5 | 2 | 2 | 0 | 1 | 1 | 4 | 7 | 1 | 3 | 0 | 1 | 30 | |
| 03 | YOUNG, Keena | - | 2 | 4 | 0 | 0 | 2 | 3 | 1 | 3 | 4 | 0 | 6 | 0 | 1 | 0 | 0 | 12 | |
| 13 | AINGE, Austin | | 0 | 1 | 0 | 1 | 0 | 0 | 0 | 0 | 0 | 1 | 0 | 0 | 4 | 0 | 0 | 12 | |
| 20 | BURGESS, Sam | | 0 | 3 | 0 | 2 | 0 | 0 | 0 | 1 | 1 | 1 | 0 | 1 | 0 | 0 | 0 | 8 | |
| 43 | DAWES, Derek | | 2 | 4 | 0 | 0 | 0 | 0 | 3 | 7 | 10 | 4 | 4 | 0 | 1 | 0 | 0 | 16 | |
| 44 | PLAISTED, Trent | | 0 | 0 | 0 | 0 | 1 | 4 | 1 | 3 | 4 | 1 | 1 | 0 | 1 | 0 | 0 | 18 | |
| | TEAM | | | | | | | | 1 | 2 | 3 | | | | | | | | |
| | Totals | | 17 | 48 | 4 | 16 | 15 | 23 | 11 | 27 | 38 | 20 | 53 | 4 | 19 | 1 | 3 | 200 | |
| | | | | | | | | | | | | | | | | | | | |

1st Half: 9:26 34.6% 2nd Half: 8:22 36.4% Game: 35.4% DEADBALL
1st Half: 29 22.2% 2nd Half: 2-7 28.6% Game: 25.0% PEBOUNDS
1st Half: 5-7 71.4% 2nd Half: 10-16 62.5% Game: 65.2% 4,1 TOTAL FG%

HOME TEAM: Stanford 2-1

| пи | VIE TEAIVI. SUBTITUTU 2- | | | | | | | | | | | | | | | | | |
|----|--------------------------|---|-----|-----|------|-----|----|-----|-----|-----|-----|----|----|----|----|-----|---|-----|
| | | | tot | -fg | 3-pt | | | | reb | oun | ds | | | | | | | |
| ## | Player | | fg | fga | fg | fga | ft | fta | of | de | tot | pf | tp | а | to | blk | S | min |
| 20 | Grunfeld, Dan | f | 6 | 12 | 1 | 4 | 7 | 8 | 1 | 6 | 7 | 1 | 20 | 0 | 1 | 0 | 1 | 31 |
| 52 | Haryasz, Matt | f | 3 | 10 | 0 | 0 | 0 | 0 | 2 | 6 | 8 | 4 | 6 | 1 | 1 | 3 | 1 | 23 |
| 42 | Little, Rob | С | 2 | 5 | 0 | 0 | 1 | 2 | 1 | 1 | 2 | 4 | 5 | 1 | 4 | 0 | 0 | 19 |
| 11 | Hernandez, Chris | g | 1 | 6 | 1 | 4 | 6 | 10 | 1 | 2 | 3 | 3 | 9 | 3 | 3 | 0 | 1 | 33 |
| 21 | Robinson, Nick | g | 4 | 8 | 0 | 1 | 0 | 0 | 4 | 4 | 8 | 3 | 8 | 2 | 2 | 0 | 3 | 33 |
| 10 | Morris, Tim | - | 3 | 6 | 0 | 1 | 4 | 4 | 0 | 2 | 2 | 1 | 10 | 4 | 0 | 0 | 0 | 21 |
| 31 | Finger, Taj | | 2 | 2 | 0 | 0 | 0 | 1 | 1 | 1 | 2 | 4 | 4 | 1 | 0 | 0 | 1 | 13 |
| 32 | Haas, Jason | | 0 | 1 | 0 | 1 | 0 | 0 | 0 | 0 | 0 | 0 | 0 | 0 | 0 | 0 | 0 | 14 |
| 44 | Washington, Fred | | 0 | 4 | 0 | 0 | 0 | 0 | 0 | 0 | 0 | 1 | 0 | 0 | 0 | 0 | 0 | 4 |
| 55 | Prowitt, Peter | | 0 | 1 | 0 | 0 | 0 | 0 | 1 | 1 | 2 | 2 | 0 | 1 | 0 | 1 | 0 | 9 |
| | TEAM | | | | | | | | | | | | | | | | | |
| | Totals | | 21 | 55 | 2 | 11 | 18 | 25 | 11 | 23 | 34 | 23 | 62 | 13 | 11 | 4 | 7 | 200 |

 TOTAL FG%
 1 st. Half: 10-30 33.3%
 2 nd Half: 11-25 44.0%
 Game: 38.2%
 DEADBALL

 3 Pt. FG%
 1 st. Half: 16 16.7%
 2nd Half: 1-5 20.0%
 Game: 18.2%
 FEBOUNDS

 F Throw %
 1 st. Half: 7-9 77.8%
 2nd Half: 11-16 68.8%
 Game: 72.0%
 2,1
 Officials: Tony Greene, Steve Skiles, Brian Forte

consider the period of the control o Brigham Young Stanford

Points in the paint-BY 20,STAN 34. Points off turnovers-BY 11,STAN 15. 2nd chance points-BY 7,STAN 10. Fast break points-BY 3,STAN 8. Bench points-BY 11,STAN 14. Score tied-4 times. Lead changes-3 times.

BYU vs. Chaminade - Game #3 (Maui Invitational)

11-24-04 2 p.m. at Lahaina Civic Center, Maui VISITORS: Brigham Young 1-2

| | | | tot | -rg | o-pi | 5 | | | rec | oun | OS | | | | | | | |
|----|-----------------|---|-----|-----|------|-----|----|-----|-----|-----|-----|----|----|----|----|-----|----|------|
| ## | Player | | fg | fga | fg | fga | ft | fta | of | de | tot | pf | tp | а | to | blk | S | min |
| 03 | YOUNG, Keena | f | 7 | 12 | 0 | 0 | 0 | 0 | 3 | 3 | 6 | 2 | 14 | 0 | 0 | 0 | 2 | 33 |
| 52 | JENSEN, Jared | С | 6 | 8 | 0 | 0 | 4 | 4 | 4 | 1 | 5 | 4 | 16 | 0 | 3 | 0 | 0 | 25 |
| 01 | HALL, Mike | g | 5 | 12 | 2 | 5 | 2 | 2 | 3 | 3 | 6 | 0 | 14 | 5 | 1 | 0 | 4 | 38 |
| 02 | ROSE, Mike | g | 2 | 5 | 1 | 3 | 0 | 0 | 0 | 0 | 0 | 0 | 5 | 3 | 1 | 0 | 0 | 14 |
| 10 | NASHIF, Terry | g | 2 | 3 | 0 | 0 | 0 | 0 | 0 | 4 | 4 | 2 | 4 | 5 | 1 | 1 | 1 | 21 |
| 05 | REISMAN, Joshua | | 1 | 1 | 0 | 0 | 0 | 0 | 0 | 0 | 0 | 2 | 2 | 0 | 1 | 0 | 0 | 5 |
| 12 | REICHNER, Brock | | 0 | 0 | 0 | 0 | 0 | 0 | 0 | 0 | 0 | 0 | 0 | 0 | 1 | 0 | 0 | 1 |
| 13 | AINGE, Austin | | 1 | 3 | 0 | 1 | 0 | 0 | 0 | 4 | 4 | 3 | 2 | 2 | 3 | 0 | 0 | 14 |
| 20 | BURGESS, Sam | | 3 | 11 | 2 | 6 | 0 | 0 | 1 | 2 | 3 | 3 | 8 | 0 | 2 | 3 | 2 | 26 |
| 43 | DAWES, Derek | | 4 | 7 | 0 | 0 | 2 | 2 | 0 | 6 | 6 | 1 | 10 | 1 | 2 | 1 | 1 | 19 |
| 44 | PLAISTED, Trent | | 0 | 1 | 0 | 0 | 0 | 0 | 0 | 0 | 0 | 0 | 0 | 0 | 0 | 0 | 0 | 3 |
| 54 | MILES, Chris | | 0 | 0 | 0 | 0 | 2 | 2 | 0 | 0 | 0 | 0 | 2 | 0 | 0 | 0 | 0 | 1 |
| | TEAM | | | | | | | | 1 | 1 | 2 | | | | | | | |
| | Totals | | 31 | 63 | 5 | 15 | 10 | 10 | 12 | 24 | 36 | 17 | 77 | 16 | 15 | 5 | 10 | 1200 |

 TOTAL FG%
 1st Half: 14:34 41.2%
 2nd Half: 17:29 58.6%
 Game: 49.2%
 DEADBALL Game: 33.7%

 3-Pt. FG%
 1st Half: 2-10 20.0%
 2nd Half: 3-5 60.0%
 Game: 33.3%
 FEBOUNDS

 F Throw %
 1st Half: 3-3 10.0%
 2nd Half: 7-7 10.0%
 Game: 10.0%
 Game: 10.0%

HOME TEAM: Chaminade 1-3

| | | | LUL | 19 | o-hi | | | | LAF | JUUIT | us | | | | | | | |
|----|----------------------|---|-----|-----|------|-----|----|-----|-----|-------|-----|----|----|----|----|-----|---|-----|
| ## | Player | | fg | fga | fg | fga | ft | fta | of | de | tot | pf | tp | а | to | blk | S | min |
| 50 | Frey, Nick | f | Ő | 1 | Õ | Õ | 0 | 0 | 0 | 1 | 1 | 3 | Ó | 1 | 0 | 1 | 0 | 5 |
| 01 | Mittelsteadt, Dustin | С | 3 | 8 | 0 | 0 | 1 | 2 | 1 | 2 | 3 | 4 | 7 | 0 | 2 | 0 | 0 | 31 |
| 20 | Reaves, Chris | g | 2 | 7 | 1 | 4 | 0 | 0 | 0 | 3 | 3 | 1 | 5 | 3 | 5 | 0 | 1 | 32 |
| 24 | McCune, Dylan | g | 4 | 11 | 3 | 9 | 0 | 0 | 0 | 1 | 1 | 1 | 11 | 2 | 2 | 0 | 2 | 32 |
| 25 | Whiting, Zack | g | 2 | 9 | 1 | 4 | 2 | 3 | 1 | 5 | 6 | 5 | 7 | 5 | 7 | 0 | 1 | 30 |
| 03 | Hirata, Ryan | | 0 | 1 | 0 | 1 | 0 | 2 | 0 | 0 | 0 | 0 | 0 | 0 | 0 | 0 | 1 | 1 |
| 10 | Keys, Eric | | 0 | 0 | 0 | 0 | 0 | 0 | 0 | 0 | 0 | 0 | 0 | 0 | 0 | 0 | 0 | 1 |
| 12 | Nelson, Chris | | 2 | 5 | 0 | 3 | 1 | 2 | 2 | 1 | 3 | 1 | 5 | 1 | 1 | 0 | 0 | 17 |
| 15 | Powell, Chris | | 0 | 1 | 0 | 0 | 2 | 4 | 2 | 3 | 5 | 1 | 2 | 0 | 2 | 3 | 0 | 12 |
| 21 | Campbell, Corey | | 3 | 4 | 1 | 2 | 0 | 0 | 0 | 1 | 1 | 0 | 7 | 0 | 1 | 0 | 0 | 19 |
| 30 | Kolaric, Marko | | 2 | 2 | 0 | 0 | 0 | 0 | 0 | 1 | 1 | 0 | 4 | 0 | 0 | 0 | 3 | 9 |
| 44 | Metcalf, Scott | | 4 | 4 | 0 | 0 | 0 | 0 | 1 | 1 | 2 | 0 | 8 | 0 | 1 | 0 | 0 | 11 |
| | TEAM | | | | | | | | 2 | 2 | 4 | | | | | | | |
| | Totals | | 22 | 53 | 6 | 23 | 6 | 13 | 9 | 21 | 30 | 16 | 56 | 12 | 21 | 4 | 8 | 200 |

TOTAL EG% 1st Half: 8-22 36.4% 2nd Half: 14-31 45.2% Game: 41.5% DEADBALL 1st Half: 1-5 20.07% 2nd Half: 5-18 27.8% Game: 26.1% REBOUNDS 1st Half: 4-7 57.1% 2nd Half: 2-6 33.3% Game: 46.2% 4 3-Pt. FG% F Throw %

Officials: Tom Lopes, Eric Curry, Brian Forte
Technical fouls: Brigham Young-YOUNG, Keena. Chaminade-Whiting, Zack. Attendance: 2500

1st 2nd Total 33 44 77 21 35 56 Score by Periods Brigham Young

Points in the paint-BY 38,CHAM 26. Points off turnovers-BY 29.CHAM 14. 2nd chance points-BY 14,CHAM 4. Fast break points-BY 14,CHAM 11. Bench points-BY 24,CHAM 26. Score tied-3 times. Lead changes-3 times.

BYU vs. California - Game #4

11/27/04 7:00 at Marriott Center VISITORS: CALIFORNIA 3-1

| | | | tot | -tg | 3-pi | Ē. | | | reb | oun | ds | | | | | | | |
|----|-------------------|---|-----|-----|------|-----|----|-----|-----|-----|-----|----|----|---|----|-----|---|-----|
| ## | Player | | fg | fga | fg | fga | ft | fta | of | de | tot | pf | tp | а | to | blk | S | min |
| 03 | MC GUIRE, Dominic | f | 3 | 5 | Õ | Ő | 0 | 0 | 2 | 4 | 6 | 3 | 6 | 2 | 1 | 1 | 1 | 25 |
| 35 | HARDIN, DeVon | f | 4 | 7 | 0 | 0 | 4 | 6 | 5 | 7 | 12 | 1 | 12 | 1 | 0 | 3 | 1 | 32 |
| 00 | BENSON, Rod | С | 6 | 11 | 0 | 0 | 2 | 5 | 2 | 0 | 2 | 3 | 14 | 1 | 0 | 0 | 0 | 29 |
| 15 | MIDGLEY, Richard | g | 4 | 9 | 3 | 5 | 4 | 4 | 0 | 2 | 2 | 3 | 15 | 0 | 2 | 0 | 0 | 31 |
| 25 | KATELY, Marquise | g | 5 | 11 | 0 | 2 | 0 | 1 | 3 | 4 | 7 | 3 | 10 | 0 | 5 | 0 | 0 | 31 |
| 14 | VIERNEISEL, Éric | | 0 | 2 | 0 | 2 | 0 | 0 | 0 | 2 | 2 | 0 | 0 | 1 | 1 | 0 | 1 | 15 |
| 20 | SMITH, Martin | | 2 | 4 | 0 | 0 | 2 | 4 | 1 | 2 | 3 | 1 | 6 | 1 | 1 | 0 | 0 | 18 |
| 32 | LANGFORD, Kevin | | 0 | 2 | 0 | 0 | 0 | 2 | 1 | 1 | 2 | 2 | 0 | 0 | 2 | 1 | 0 | 9 |
| 55 | PARIS, David | | 2 | 7 | 0 | 0 | 0 | 0 | 3 | 3 | 6 | 1 | 4 | 0 | 2 | 0 | 1 | 10 |
| | TEAM | | | | | | | | 1 | 2 | 3 | | | | | | | |
| | Totals | | 26 | 58 | 3 | 9 | 12 | 22 | 18 | 27 | 45 | 17 | 67 | 6 | 14 | 5 | 4 | 200 |
| | | | | | | | | | | | | | | | | | | |

1st Half: 16-33 48.5% 2nd Half: 10-25 40.0% Geme: 44.8% DEADBALL 1st Half: 16-16.7% 2nd Half: 2-3 66.7% Geme: 33.3% FEBOUNDS 1st Half: 6-9 66.7% 2nd Half: 6-13 46.2% Geme: 54.5% 3 TOTAL FG%

HOME TEAM: Brigham Young 1-3 tot-fg 3-pt

| ## | Player | | fg | fga | fg | fga | ft | fta | of | de | tot | pf | tp | а | to | blk | S | min |
|----|----------------|---|----|-----|----|-----|----|-----|----|----|-----|----|----|----|----|-----|---|-----|
| 01 | HALL, Mike | f | 8 | 18 | 3 | 7 | 4 | 5 | 3 | 1 | 4 | 1 | 23 | 2 | 0 | 0 | 3 | 37 |
| 03 | YOUNG, Keena | f | 2 | 7 | 0 | 0 | 2 | 2 | 5 | 1 | 6 | 3 | 6 | 2 | 0 | 1 | 0 | 21 |
| 52 | JENSEN, Jared | С | 4 | 10 | 0 | 0 | 4 | 5 | 2 | 0 | 2 | 4 | 12 | 2 | 0 | 0 | 1 | 34 |
| 10 | NASHIF, Terry | g | 3 | 8 | 2 | 5 | 0 | 0 | 0 | 8 | 8 | 4 | 8 | 5 | 3 | 0 | 0 | 31 |
| 20 | BURGESS, Sam | q | 1 | 5 | 1 | 4 | 3 | 3 | 1 | 0 | 1 | 3 | 6 | 0 | 1 | 0 | 1 | 12 |
| 02 | ROSE, Mike | | 0 | 4 | 0 | 4 | 1 | 2 | 0 | 3 | 3 | 3 | 1 | 1 | 0 | 0 | 1 | 17 |
| 13 | AINGE, Austin | | 0 | 2 | 0 | 1 | 2 | 2 | 0 | 1 | 1 | 0 | 2 | 0 | 1 | 0 | 0 | 9 |
| 34 | BURGESS, David | | 0 | 0 | 0 | 0 | 0 | 0 | 0 | 0 | 0 | 0 | 0 | 0 | 0 | 0 | 0 | 2 |
| 43 | DAWES, Derek | | 2 | 7 | 0 | 0 | 0 | 0 | 4 | 4 | 8 | 1 | 4 | 0 | 2 | 3 | 0 | 19 |
| 54 | MILES, Chris | | 1 | 3 | 0 | 0 | 0 | 0 | 0 | 1 | 1 | 0 | 2 | 0 | 1 | 1 | 0 | 18 |
| | TEAM | | | | | | | | 4 | 1 | 5 | | | | | | | |
| | Totals | | 21 | 64 | 6 | 21 | 16 | 19 | 19 | 20 | 39 | 19 | 64 | 12 | 8 | 5 | 6 | 200 |
| | | | | | | | | | | | | | | | | | | |

TOTAL FG% 1st Half: 9-33 27.3% 2nd Half: 12-31 38.7% Game: 32.8% DEADBALL 2nd Half: 3-10 30.0% Game: 28.6% REBOUNDS Game: 84.2% 0,1 1st Half: 3-11 27.3% 2nd Half: 3-10 30.09 1st Half: 10-13 76.9% 2nd Half: 6-6 100%

Officials: David Hall, Randy McCall, Tim Gabutero
Technical fouls: CALFERNIA-None. Brigham Young-None.
Attendance: 9857
Score by Periods
1st 2nd Total
CALIFORNIA 39 28 67

1st 2nd Total 39 28 67 31 33 64 Brigham Young

Points in the paint-CAL 22,BY 14. Points off turnovers-CAL 2,BY 9. 2nd chance points-CAL 21,BY 16. Fast break points-CAL 4,BY 0. Bench points-CAL 10,BY 9. Score tied-0 times. Lead changes-0 times.

BYU @ Utah State - Game #5

12/01/04 7:07 pm at Logan, Utah (Dee Glen Smith Sp VISITORS: Brigham Young 1-4

Fig. 18 fig. 1 ## Player
03 YOUNG, Keena
41 MEADS, Garner
52 JENSEN, Jared 01 HALL, Mike 10 NASHIF, Terry 39 10 4 02 ROSE, Mike 30 13 AINGE, Austin 20 BURGESS, Sam 23 BALDERSON, Jimmy 43 DAWES, Derek 44 PLAISTED, Trent 54 MILES, Chris 11 10 3 2

 TOTAL FG%
 1st Half: 14:28 50.0%
 2nd Half: 8:25 32.0%
 Game: 41.5%
 DEADBALL

 3+Pt: FG%
 1st Half: 6:9 66.7%
 2nd Half: 8:24 16.7%
 Game: 38.1%
 REBOUNDS

 F Throw %
 1st Half: 2:2 100%
 2nd Half: 3:6 50.0%
 Game: 62.5%
 2

22 53 8 21 5 8 11 19 30 17 57 10 15 5 7 200

TFAM

| | | | tot | -fg | 3-pt | | | | reb | oun | ds | | | | | | | |
|----|-----------------|---|-----|-----|------|-----|----|-----|-----|-----|-----|----|----|----|----|-----|---|-----|
| ## | Player | | fg | fga | fg | fga | ft | fta | of | de | tot | pf | tp | а | to | blk | S | min |
| 01 | Crane, Marques | f | 2 | 5 | Õ | 2 | 0 | 0 | 1 | 0 | 1 | 0 | 4 | 1 | 0 | 0 | 0 | 18 |
| 32 | Nelson, Spencer | f | 4 | 11 | 0 | 2 | 6 | 9 | 2 | 9 | 11 | 1 | 14 | 5 | 3 | 1 | 3 | 33 |
| 04 | Harris, Nate | С | 10 | 13 | 0 | 0 | 6 | 8 | 3 | 0 | 3 | 3 | 26 | 0 | 0 | 2 | 3 | 32 |
| 02 | Pak, David | g | 3 | 5 | 2 | 4 | 2 | 2 | 1 | 0 | 1 | 1 | 10 | 2 | 3 | 0 | 0 | 23 |
| 20 | Carroll, Jaycee | g | 5 | 10 | 1 | 4 | 2 | 2 | 2 | 9 | 11 | 0 | 13 | 1 | 0 | 0 | 1 | 34 |
| 03 | Matheus, Cass | - | 0 | 2 | 0 | 0 | 2 | 2 | 0 | 1 | 1 | 1 | 2 | 0 | 2 | 1 | 0 | 14 |
| 21 | Brown, Calvin | | 0 | 0 | 0 | 0 | 0 | 0 | 0 | 0 | 0 | 2 | 0 | 1 | 0 | 0 | 0 | 2 |
| 23 | Huber, Chris | | 0 | 4 | 0 | 3 | 0 | 0 | 0 | 1 | 1 | 2 | 0 | 2 | 0 | 0 | 0 | 17 |
| 25 | Neil, John | | 1 | 3 | 0 | 1 | 0 | 0 | 2 | 1 | 3 | 1 | 2 | 1 | 1 | 0 | 0 | 22 |
| 30 | Williams, Jason | | 0 | 1 | 0 | 1 | 0 | 0 | 0 | 0 | 0 | 0 | 0 | 0 | 0 | 0 | 1 | 3 |
| 31 | McVey, Ian | | 0 | 0 | 0 | 0 | 0 | 0 | 0 | 0 | 0 | 0 | 0 | 0 | 0 | 0 | 0 | 2 |
| | TEAM | | | | | | | | 1 | | 1 | | | | | | | |
| | Totals | | 25 | 54 | 3 | 17 | 18 | 23 | 12 | 21 | 33 | 11 | 71 | 13 | 9 | 4 | 8 | 200 |

 1st Half: 15-28 53.6%
 2nd Half: 10-26 38.5%
 Game: 46.3%
 DEADBALL

 1st Half: 3-9 33.3%
 2nd Half: 0-8 0.0%
 Game: 17.6%
 REBOUNDS

 1st Half: 3-5 60.0%
 2nd Half: 15-18 83.3%
 Game: 78.3%
 3
 TOTAL FG% 3-Pt. FG% F Throw %

Officials: Jim Stupin (R), Milt Stowe (U), Randy McCall (U) Technical fouls: Brigham Young-None. Utah State-None. Attendance: 9620

1st 2nd Total Score by Periods Brigham Young Utah State 36 21 57 36 35 71

Points in the paint-BY 14.USU 26, Points off turnovers-BY 7.USU 17. 2nd chance points-BY 8,USU 18. Fast break points-BY 0,USU 0. Bench points-BY 26,USU 4. Score tied-7 times. Lead changes-8 times.

BYU @ USC - Game #6

12/04/04 7:30 p.m. at Los Angeles, Calif. (Sports Arena) VISITORS: BYU 1-5

| VISI | TORS: BYU 1-5 | | | | | | | | | | | | | | | | | |
|------|------------------|---|-----|-----|------|-----|----|-----|-----|-----|-----|----|----|----|----|-----|---|-----|
| | | | tot | -fg | 3-pt | | | | reb | oun | ds | | | | | | | |
| ## | Player | | fg | fga | fg | fga | ft | fta | of | de | tot | pf | tp | а | to | blk | S | min |
| 03 | YOUNG, Keena | f | Ő | Ő | Õ | Õ | 0 | 0 | 0 | 4 | 4 | Ō | Ó | 0 | 2 | 0 | 0 | 19 |
| 41 | MEADS, Garner | f | 4 | 6 | 0 | 0 | 2 | 6 | 5 | 3 | 8 | 3 | 10 | 1 | 1 | 0 | 1 | 24 |
| 52 | JENSEN, Jared | С | 1 | 3 | 0 | 0 | 1 | 1 | 2 | 3 | 5 | 0 | 3 | 0 | 3 | 0 | 0 | 16 |
| 01 | HALL, Mike | g | 5 | 13 | 3 | 7 | 0 | 1 | 1 | 1 | 2 | 2 | 13 | 1 | 3 | 0 | 1 | 33 |
| 13 | AINGE, Austin | g | 2 | 2 | 1 | 1 | 2 | 2 | 0 | 0 | 0 | 1 | 7 | 2 | 5 | 0 | 1 | 12 |
| 02 | ROSE, Mike | | 4 | 7 | 4 | 6 | 1 | 2 | 0 | 3 | 3 | 4 | 13 | 0 | 1 | 0 | 0 | 16 |
| 10 | NASHIF, Terry | | 0 | 4 | 0 | 3 | 0 | 0 | 0 | 3 | 3 | 3 | 0 | 10 | 2 | 0 | 1 | 25 |
| 23 | BALDERSON, Jimmy | | 6 | 12 | 5 | 8 | 5 | 7 | 0 | 1 | 1 | 3 | 22 | 4 | 2 | 0 | 0 | 25 |
| 43 | DAWES, Derek | | 2 | 4 | 0 | 0 | 6 | 7 | 3 | 2 | 5 | 2 | 10 | 0 | 1 | 1 | 0 | 20 |
| 44 | PLAISTED, Trent | | 0 | 0 | 0 | 0 | 0 | 0 | 0 | 1 | 1 | 0 | 0 | 0 | 0 | 0 | 0 | 2 |
| 54 | MILES, Chris | | 2 | 4 | 0 | 0 | 0 | 0 | 1 | 1 | 2 | 1 | 4 | 0 | 0 | 0 | 1 | 8 |
| | TEAM | | | | | | | | 2 | 4 | 6 | | | | 1 | | | |
| | Totals | | 26 | 55 | 13 | 25 | 17 | 26 | 14 | 26 | 40 | 19 | 82 | 18 | 21 | 1 | 5 | 200 |
| | | | | | | | | | | | | | | | | | | |

 1st Half: 11-26 42.3%
 2nd Half: 15-29 51.7%
 Game: 47.3%

 1st Half: 6-11 54.5%
 2nd Half: 7-14 50.0%
 Game: 52.0%

 1st Half: 2-6 33.3%
 2nd Half: 15-20 75.0%
 Game: 65.4%
 TOTAL FG%

HOME TEAM: USC 2-2

| ## | Player | | fg | fga | fg | fga | ft | fta | of | de | tot | pf | tp | а | to | blk | S | min |
|----|---------------------|---|----|-----|----|-----|----|-----|----|----|-----|----|----|----|----|-----|----|-----|
| 01 | Young, Nick | f | 3 | 6 | 3 | 4 | 1 | 2 | 1 | 1 | 2 | 2 | 10 | 1 | 0 | 0 | 2 | 22 |
| 04 | Guenther, Gregg | f | 1 | 6 | 0 | 0 | 0 | 0 | 1 | 4 | 5 | 3 | 2 | 0 | 1 | 0 | 2 | 18 |
| 21 | O'Neil, Rory | С | 9 | 14 | 2 | 4 | 0 | 0 | 3 | 5 | 8 | 1 | 20 | 4 | 1 | 1 | 1 | 40 |
| 24 | Craven, Derrick | g | 0 | 5 | 0 | 2 | 2 | 4 | 0 | 1 | 1 | 2 | 2 | 4 | 4 | 0 | 0 | 15 |
| 34 | Pruitt, Gabriel | g | 6 | 9 | 2 | 4 | 2 | 2 | 0 | 1 | 1 | 2 | 16 | 6 | 0 | 0 | 2 | 28 |
| 02 | Curtis, Nick | | 4 | 5 | 1 | 1 | 1 | 2 | 1 | 4 | 5 | 5 | 10 | 0 | 0 | 1 | 0 | 22 |
| 03 | Stewart, Lodrick | | 7 | 16 | 2 | 6 | 6 | 7 | 3 | 2 | 5 | 1 | 22 | 2 | 3 | 0 | 2 | 30 |
| 15 | Shackleford, Dwayne | | 1 | 5 | 1 | 4 | 0 | 0 | 0 | 1 | 1 | 0 | 3 | 4 | 0 | 0 | 1 | 17 |
| 22 | Craven, Errick | | 1 | 1 | 0 | 0 | 0 | 0 | 1 | 0 | 1 | 3 | 2 | 0 | 2 | 0 | 0 | 8 |
| | TEAM | | | | | | | | | 1 | 1 | | | | | | | |
| | Totals | | 32 | 67 | 11 | 25 | 12 | 17 | 10 | 20 | 30 | 19 | 87 | 21 | 11 | 2 | 10 | 200 |
| | | | | | | | | | | | | | | | | | | |

 TOTAL FG%
 1st Half: 17-34 50.0%
 2nd Half: 15-33 45.5%
 Game: 47.8%
 DEADBALL

 3Pt. FG%
 1st Half: 5-13 38.5%
 2nd Half: 6-12 50.0%
 Game: 44.0%
 REBOUNDS

 FThrow %
 1st Half: 5-6 83.3%
 2nd Half: 7-11 63.6%
 Geme: 70.6%
 4,2
 REBOUNDS

Officials: Dave Libbey, Mike Reed, Kevin Brill
Technical fouls: BYU-None, USC-Pruitt, Gabriel,
Attendance: 2163
Score by Periods 1st 2nd Total
BYU 30 52 82
USC 44 43 87

Points in the peint-BY 26,USC 32. Points off turnovers-BY 11,USC 19. 2nd chance points-BY 12,USC 14. Fast break points-BY 10,USC 6. Bench points-BY 49,USC 37. Score tied-B times. Lead changes-4 times.



BYU vs. Boise State - Game #7

| | 100/04 7.00 p.m. at P | | | | | | | | | | | | | | | | | | |
|-----|-------------------------|------|--------|--------|------|-----|----|-----|-----|-----|-----|----|----|----|----|-----|---|-----|--|
| VIS | ITORS: Boise State Univ | /ers | sity 4 | l-3, 0 | +O W | /AC | | | | | | | | | | | | | |
| | | | tot | -fg | 3-pt | | | | reb | oun | ds | | | | | | | | |
| ## | Player | | fg | fga | fg | fga | ft | fta | of | de | tot | pf | tp | а | to | blk | S | min | |
| 21 | BLACKBURN, Jer. | f | 4 | 14 | Ō | 4 | 1 | 3 | 4 | 2 | 6 | 3 | 9 | 4 | 3 | 0 | 0 | 35 | |
| 25 | BANKS, Tezarray | f | 2 | 4 | 0 | 0 | 1 | 2 | 0 | 4 | 4 | 2 | 5 | 0 | 0 | 0 | 0 | 19 | |
| 45 | ELLIS, Jason | f | 9 | 16 | 0 | 0 | 2 | 4 | 5 | 5 | 10 | 4 | 20 | 2 | 4 | 1 | 0 | 26 | |
| 05 | KARL, Coby | q | 4 | 11 | 2 | 7 | 0 | 1 | 1 | 1 | 2 | 4 | 10 | 7 | 2 | 2 | 1 | 33 | |
| 35 | HARRIS, Franco | g | 4 | 9 | 4 | 8 | 0 | 0 | 0 | 3 | 3 | 2 | 12 | 2 | 3 | 0 | 0 | 27 | |
| 04 | ROBINSON, Seth | - | 0 | 2 | 0 | 0 | 0 | 0 | 0 | 2 | 2 | 1 | 0 | 0 | 0 | 0 | 0 | 9 | |
| 11 | THOMPSON, McNeal | | 6 | 14 | 4 | 9 | 3 | 3 | 2 | 0 | 2 | 2 | 19 | 1 | 0 | 0 | 1 | 27 | |
| 12 | LLOYD, Kareem | | 1 | 3 | 0 | 0 | 0 | 0 | 0 | 5 | 5 | 2 | 2 | 1 | 2 | 0 | 0 | 15 | |
| 44 | GAINOUS, Kenney | | 0 | 1 | 0 | 0 | 0 | 0 | 1 | 2 | 3 | 2 | 0 | 0 | 0 | 0 | 0 | 9 | |
| | TEAM | | | | | | | | 1 | 1 | 2 | | | | | | | | |
| | Total | | 00 | 74 | 40 | 00 | ~ | 40 | 4.4 | 0.5 | 00 | 00 | 77 | 47 | 44 | 0 | 0 | 000 | |

| TOTAL FG% | 1st Half: 13-29 .448 | 2nd Half: 17-45 .378 | Game: .405 | DEADBALL |
|-----------|----------------------|----------------------|------------|----------|
| 3-Pt. FG% | 1st Half: 5-12 .417 | 2nd Half: 5-16 .312 | Game: .357 | REBOUNDS |
| F Throw % | 1st Half N-2 DDD | 2nd Half 7-11 636 | Game: 538 | 1 |

30 74 10 28 7 13 14 25 39 22 77 17 14 3 2 200

HOME TEAM: Brigham Young 2-5, 0-0 MWC

| ## | Player | | fg | fga | fg | fga | ft | fta | of | de | tot | pf | tp | а | to | blk | S | min | |
|----|------------------|---|----|-----|----|-----|----|-----|----|----|-----|----|----|----|----|-----|---|-----|--|
| 41 | MEADS, Garner | f | 1 | 1 | Õ | Ő | 2 | 2 | 0 | 3 | 3 | 4 | 4 | 2 | 1 | 0 | 0 | 14 | |
| 52 | JENSEN, Jared | С | 3 | 9 | 0 | 0 | 7 | 8 | 2 | 3 | 5 | 1 | 13 | 1 | 0 | 0 | 2 | 25 | |
| 01 | HALL, Mike | g | 7 | 12 | 2 | 3 | 5 | 6 | 2 | 7 | 9 | 2 | 21 | 5 | 1 | 0 | 0 | 38 | |
| 10 | NASHIF, Terry | g | 0 | 2 | 0 | 1 | 1 | 2 | 0 | 1 | 1 | 0 | 1 | 0 | 1 | 0 | 0 | 17 | |
| 23 | BALDERSON, Jimmy | g | 1 | 6 | 1 | 4 | 0 | 0 | 0 | 2 | 2 | 0 | 3 | 1 | 0 | 0 | 0 | 18 | |
| 02 | ROSE, Mike | - | 6 | 9 | 6 | 9 | 1 | 2 | 0 | 3 | 3 | 1 | 19 | 1 | 3 | 0 | 0 | 23 | |
| 03 | YOUNG, Keena | | 4 | 6 | 0 | 0 | 3 | 4 | 3 | 5 | 8 | 2 | 11 | 0 | 2 | 1 | 1 | 20 | |
| 13 | AINGE, Austin | | 4 | 8 | 2 | 4 | 4 | 6 | 0 | 5 | 5 | 3 | 14 | 5 | 3 | 0 | 1 | 25 | |
| 43 | DAWES, Derek | | 1 | 3 | 0 | 0 | 0 | 1 | 0 | 3 | 3 | 2 | 2 | 0 | 2 | 1 | 0 | 14 | |
| 54 | MILES, Chris | | 1 | 1 | 0 | 0 | 0 | 0 | 0 | 1 | 1 | 1 | 2 | 0 | 2 | 2 | 1 | 6 | |
| | TEAM | | | | | | | | 1 | 2 | 3 | | | | | | | | |
| | Totale | | 28 | 57 | 11 | 91 | 23 | 21 | Ω | 35 | 13 | 16 | qη | 15 | 15 | Λ | 5 | onn | |

| TOTAL FG% 1st Half: 13-29 .448 2nd Half: 15-28 .536 Geme 3-Pt. FG% 1st Half: 7-12 .583 2nd Half: 49 .444 Geme F Throw % 1st Half: 6-8 .750 2nd Half: 17-23 .739 Geme | :.524 REBOUNDS |
|--|----------------|
|--|----------------|

Attendance: 8619 Score by Periods Boise State University 31 46 77 39 51 90 Brigham Young

Points in the paint-BOISE 18,BY 27. Points off turnovers-BOISE 15,BY 19. 2nd chance points-BOISE 18,BY 17. Fast break points-BOISE 4,BY 12. Bench points-BOISE 21,BY 48. Score tied-4 times. Lead changes-4 times.

BYU vs. Washington St. (Delta Center) - Game #8

| TORS: Washington Sta | ate l | Unive | ersity | 4-3, | 0-0 F | ac- | 10 | | | | | | | | | | |
|----------------------|--|--|--------|--------|--------|------|--------|--------|--------|--------|--------|--------|--------|--------|---|--------|--------|
| | | tot | -fg | 3-pt | ; | | | reb | oun | ds | | | | | | | |
| Player | | fg | fga | fg | fga | ft | fta | of | de | tot | pf | tp | а | to | blk | S | min |
| COWGILL, Robbie | f | 1 | 2 | 1 | 1 | 0 | 0 | 0 | 2 | 2 | 4 | 3 | 0 | 0 | 2 | 0 | 12 |
| VAREM, Jeff | f | 2 | 8 | 0 | 1 | 4 | 6 | 3 | 8 | 11 | 1 | 8 | 3 | 5 | 0 | 1 | 32 |
| HENRY, Chris | С | 1 | 4 | 0 | 0 | 0 | 0 | 0 | 0 | 0 | 0 | 2 | 0 | 0 | 0 | 0 | 15 |
| LOW, Derrick | g | 0 | 2 | 0 | 0 | 0 | 0 | 0 | 1 | 1 | 0 | 0 | 2 | 2 | 0 | 0 | 15 |
| KELATI, Thomas | g | 5 | 9 | 3 | 6 | 2 | 3 | 2 | 5 | 7 | 1 | 15 | 3 | 3 | 0 | 1 | 34 |
| AKOGNON, Josh | | 3 | 8 | 3 | 4 | 0 | 0 | 0 | 1 | 1 | 0 | 9 | 0 | 1 | 0 | 1 | 14 |
| SCHLATTER, Chris | | 1 | 3 | 0 | 1 | 0 | 0 | 0 | 4 | 4 | 2 | 2 | 3 | 1 | 0 | 0 | 26 |
| GREEN, Randy | | 2 | 4 | 2 | 4 | 0 | 0 | 0 | 0 | 0 | 0 | 6 | 0 | 1 | 0 | 2 | 14 |
| GILL, Shami | | 0 | 5 | 0 | 0 | 1 | 2 | 3 | 2 | 5 | 2 | 1 | 0 | 2 | 0 | 1 | 22 |
| WEAVER, Kyle | | 0 | 0 | 0 | 0 | 0 | 0 | 0 | 0 | 0 | 0 | 0 | 1 | 0 | 0 | 0 | 2 |
| SIMMONS, Isaiah | | 1 | 2 | 1 | 1 | 0 | 0 | 0 | 0 | 0 | 0 | 3 | 0 | 0 | 0 | 0 | 7 |
| HARMELING, Daven | | 0 | 2 | 0 | 1 | 0 | 0 | 0 | 1 | 1 | 1 | 0 | 1 | 0 | 0 | 0 | 7 |
| TEAM | | | | | | | | 2 | 2 | 4 | | | | | | | |
| Totals | | 16 | 49 | 10 | 19 | 7 | 11 | 10 | 26 | 36 | 11 | 49 | 13 | 15 | 2 | 6 | 200 |
| | Player COWGILL, Robbie VAREM, Jeff HENRY, Chris LOW, Dernick KELATI, Thomes AKDGNDN, Josh SCHLATTER, Chris GREEN, Randy GILL, Shami WEAVER, Kyle SIMMONS, Isaiah HARMELING, Daven TEAM | Player COWGILL, Robbie f VAREM, Jeff f HENDRY, Chris c LDW, Derrick g KELATI, Thomes AKOGNON, Josh SCHLATTER, Chris GREEN, Randy GILL, Shami WEAVER, Kyle SIMMONS, Isaieh HARMIRELING, Daven | Player | Player | Player | Name | Player | No. Polymer Polymer | Player | Player |

| 3-Pt. FG% 1s | st Half: 7-22 31.8% | 2nd Half: 9-27 33.3% | Game: 32.7% | DEADBALL |
|--------------|---------------------|----------------------|-------------|----------|
| | st Half: 3-7 42.9% | 2nd Half: 7-12 58.3% | Game: 52.6% | REBOUNDS |
| | st Half: 1-3 33.3% | 2nd Half: 6-8 75.0% | Game: 63.6% | 2 |

| | | | tot | -fg | 3-pt | | | | reb | oun | ds | | | | | | | |
|----|------------------|---|-----|-----|------|-----|----|-----|-----|-----|-----|----|----|---|----|-----|---|---|
| ## | Player | | fg | fga | fg | fga | ft | fta | of | de | tot | pf | tp | а | to | blk | S | m |
| 23 | BALDERSON, Jimmy | f | Ő | 4 | Õ | 3 | 0 | 0 | 0 | 0 | 0 | 0 | Ó | 0 | 2 | 0 | 0 | 1 |
| 41 | MEADS, Garner | f | 0 | 2 | 0 | 0 | 2 | 2 | 1 | 9 | 10 | 2 | 2 | 2 | 2 | 0 | 0 | 2 |
| 52 | JENSEN, Jared | С | 0 | 1 | 0 | 0 | 0 | 0 | 0 | 0 | 0 | 0 | 0 | 0 | 1 | 0 | 1 | |
| 01 | HALL, Mike | g | 1 | 10 | 1 | 6 | 0 | 0 | 0 | 1 | 1 | 4 | 3 | 2 | 3 | 0 | 2 | 3 |
| 10 | NASHIF, Terry | g | 0 | 1 | 0 | 1 | 0 | 0 | 0 | 0 | 0 | 1 | 0 | 0 | 0 | 0 | 0 | |
| | | | | | | | | | | | | | | | | | | |

| 01 | HALL, Mike | g | 1 | 10 | 1 | 6 | 0 | 0 | 0 | 1 | 1 | 4 | 3 | 2 | 3 | 0 | 2 | 36 |
|----|---------------|---|----|----|---|----|---|---|---|----|----|-----|----|----|-----|---|---|-----|
| 10 | NASHIF, Terry | g | 0 | 1 | 0 | 1 | 0 | 0 | 0 | 0 | 0 | 1 | 0 | 0 | 0 | 0 | 0 | 6 |
| 02 | ROSE, Mike | - | 6 | 13 | 3 | 9 | 0 | 0 | 0 | 2 | 2 | 3 | 15 | 1 | 2 | 0 | 3 | 25 |
| 03 | YOUNG, Keena | | 1 | 3 | 0 | 0 | 0 | 0 | 0 | 3 | 3 | 0 | 2 | 0 | 0 | 1 | 0 | 15 |
| 13 | AINGE, Austin | | 7 | 12 | 2 | 6 | 0 | 0 | 0 | 2 | 2 | 1 | 16 | 4 | 1 | 0 | 0 | 31 |
| 20 | BURGESS, Sam | | 0 | 0 | 0 | 0 | 0 | 0 | 0 | 0 | 0 | 1 | 0 | 0 | 1 | 0 | 0 | 4 |
| 43 | DAWES, Derek | | 1 | 1 | 0 | 0 | 4 | 7 | 3 | 4 | 7 | 1 | 6 | 1 | 1 | 2 | 0 | 25 |
| 54 | MILES, Chris | | 1 | 1 | 0 | 0 | 0 | 0 | 1 | 1 | 2 | 1 | 2 | 1 | 1 | 0 | 0 | 9 |
| | TEAM | | | | | | | | 1 | 3 | 4 | | | | | | | |
| | Totalo | | 17 | 40 | E | 25 | 6 | 0 | c | 25 | 21 | 1/1 | 46 | 11 | 1/1 | 2 | 6 | 200 |

| TOTAL FG% | 1st Half: 10-26 38.5% | 2nd Half: 7-22 31.8% | Game: 35.4% | DEADBALL |
|-----------|-----------------------|----------------------|-------------|----------|
| 3-Pt. FG% | 1st Half: 4-14 28.6% | 2nd Half: 2-11 18.2% | Game: 24.0% | REBOUNDS |
| F Throw % | 1st Half: 1-2 50.0% | 2nd Half: 5-7 71.4% | Game: 66.7% | 2 |

Officiels: Jim Danner, Tim Gebutero, Bill Gracey
Technical fouls: Weshington State University-None. Brighem Young-None. Attendance: 10208
Score by Pieriods
1st. 2nd Total
Weshington State University
18 31 49
Brighem Young
25 21 46

Points in the paint-WASHST 6,BY 18. Points off turnovers-WASHST 4,BY 13. 2nd chance points-WASHST 6,BY 1. Fast break points-WASHST 0,BY 6. Bench points-WASHST 21,BY 41. Score tied-3 times. Lead changes-4 times.

BYU vs. Utah State - Game #9

| VIOI | IUng. Utali grate 7-2 | | | | | | | | | | | | | | | | | |
|------|-----------------------|---|-----|-----|------|-----|----|-----|-----|------|-----|----|----|---|----|-----|---|--|
| | | | tot | -fg | 3-pt | | | | ret | ooun | ds | | | | | | | |
| ## | Player | | fg | fga | fg | fga | ft | fta | of | de | tot | pf | tp | а | to | blk | S | |
| 04 | HARRIS, Nate | f | 7 | 8 | 0 | 0 | 2 | 4 | 0 | 6 | 6 | 1 | 16 | 1 | 2 | 1 | 1 | |
| 25 | NEIL, John | f | 1 | 3 | 0 | 0 | 0 | 0 | 1 | 2 | 3 | 1 | 2 | 0 | 1 | 0 | 0 | |
| 32 | NELSON, Spencer | С | 9 | 13 | 1 | 2 | 7 | 7 | 6 | 5 | 11 | 3 | 26 | 7 | 6 | 0 | 1 | |
| 02 | PAK, David | g | 3 | 7 | 2 | 3 | 0 | 1 | 0 | 2 | 2 | 4 | 8 | 3 | 2 | 0 | 0 | |
| 20 | CARROLL, Jaycee | g | 7 | 14 | 4 | 7 | 3 | 4 | 0 | 5 | 5 | 2 | 21 | 4 | 1 | 0 | 3 | |
| Ω1 | CDANE Managing | | 2 | 2 | 1 | 1 | Π | Π | 9 | 0 | 4 | 9 | 5 | 4 | Π | Ω | 1 | |

| ## | Player | | fg | fga | fg | fga | ft | fta | of | de | tot | pf | tp | а | to | blk | S | min |
|----|-----------------|---|----|-----|----|-----|----|-----|----|----|-----|----|----|----|----|-----|---|-----|
| 04 | HARRIS, Nate | f | 7 | 8 | 0 | 0 | 2 | 4 | 0 | 6 | 6 | 1 | 16 | 1 | 2 | 1 | 1 | 36 |
| 25 | NEIL, John | f | 1 | 3 | 0 | 0 | 0 | 0 | 1 | 2 | 3 | 1 | 2 | 0 | 1 | 0 | 0 | 15 |
| 32 | NELSON, Spencer | С | 9 | 13 | 1 | 2 | 7 | 7 | 6 | 5 | 11 | 3 | 26 | 7 | 6 | 0 | 1 | 28 |
| 02 | PAK, David | g | 3 | 7 | 2 | 3 | 0 | 1 | 0 | 2 | 2 | 4 | 8 | 3 | 2 | 0 | 0 | 16 |
| 20 | CARROLL, Jaycee | g | 7 | 14 | 4 | 7 | 3 | 4 | 0 | 5 | 5 | 2 | 21 | 4 | 1 | 0 | 3 | 32 |
| 01 | CRANE, Marques | | 2 | 3 | 1 | 1 | 0 | 0 | 2 | 2 | 4 | 2 | 5 | 1 | 0 | 0 | 1 | 13 |
| 03 | MATHEUS, Cass | | 0 | 4 | 0 | 0 | 0 | 0 | 1 | 1 | 2 | 1 | 0 | 0 | 0 | 1 | 0 | 12 |
| 05 | COX, Robert | | 0 | 1 | 0 | 0 | 0 | 0 | 0 | 0 | 0 | 0 | 0 | 0 | 0 | 0 | 0 | 1 |
| 21 | BROWN, Calvin | | 0 | 1 | 0 | 1 | 0 | 2 | 0 | 1 | 1 | 2 | 0 | 4 | 0 | 0 | 1 | 17 |
| 23 | HUBER, Chris | | 1 | 2 | 1 | 2 | 0 | 0 | 0 | 0 | 0 | 2 | 3 | 2 | 1 | 0 | 0 | 13 |
| 30 | WILLIAMS, Jason | | 0 | 2 | 0 | 2 | 2 | 4 | 2 | 3 | 5 | 0 | 2 | 0 | 1 | 1 | 1 | 13 |
| 31 | MC VEY, Ian | | 0 | 1 | 0 | 0 | 1 | 2 | 1 | 0 | 1 | 0 | 1 | 0 | 1 | 1 | 0 | 4 |
| | TEAM | | | | | | | | 5 | 1 | 6 | | | | | | | |
| | Totals | | 30 | 59 | 9 | 18 | 15 | 24 | 18 | 28 | 46 | 18 | 84 | 22 | 15 | 4 | 8 | 200 |

| TOTAL FG% | 1st Half: 14-29 48.3% | 2nd Half: 16-30 53.3% | Game: 50.8% | DEADBALL |
|-----------|-----------------------|-----------------------|-------------|----------|
| 3-Pt. FG% | 1st Half: 5-10 50.0% | 2nd Half: 4-8 50.0% | Game: 50.0% | REBOUNDS |
| F Throw % | 1st Half: 8-9 88.9% | 2nd Half: 7-15 46.7% | Game: 62.5% | 2 |

HOME TEAM: Brigham Young 2-7

| | | | tot | -tg | 3-pt | 5 | | | ret | oun | ds | | | | | | | |
|----|------------------|---|-----|-----|------|-----|----|-----|-----|-----|-----|----|----|----|----|-----|---|-----|
| ## | Player | | fg | fga | fg | fga | ft | fta | of | de | tot | pf | tp | а | to | blk | S | min |
| 23 | BALDERSON, Jimmy | f | 1 | 5 | Õ | 2 | 0 | 0 | 0 | 0 | 0 | 4 | 2 | 1 | 1 | 0 | 0 | 10 |
| 41 | MEADS, Garner | f | 2 | 5 | 0 | 0 | 0 | 0 | 0 | 1 | 1 | 5 | 4 | 1 | 0 | 1 | 1 | 23 |
| 43 | DAWES, Derek | С | 0 | 2 | 0 | 0 | 0 | 0 | 0 | 4 | 4 | 3 | 0 | 0 | 2 | 1 | 0 | 14 |
| 01 | HALL, Mike | g | 1 | 4 | 0 | 2 | 2 | 2 | 1 | 3 | 4 | 0 | 4 | 1 | 3 | 0 | 0 | 22 |
| 13 | AINGE, Austin | g | 6 | 9 | 3 | 5 | 6 | 8 | 0 | 2 | 2 | 0 | 21 | 3 | 4 | 0 | 1 | 30 |
| 02 | ROSE, Mike | | 5 | 15 | 3 | 8 | 1 | 2 | 1 | 0 | 1 | 0 | 14 | 0 | 1 | 0 | 2 | 31 |
| 03 | YOUNG, Keena | | 4 | 9 | 0 | 0 | 0 | 1 | 5 | 2 | 7 | 4 | 8 | 0 | 1 | 1 | 0 | 17 |
| 10 | NASHIF, Terry | | 0 | 2 | 0 | 1 | 0 | 0 | 0 | 0 | 0 | 0 | 0 | 4 | 1 | 0 | 1 | 12 |
| 20 | BURGESS, Sam | | 2 | 5 | 1 | 1 | 0 | 0 | 0 | 0 | 0 | 2 | 5 | 0 | 0 | 0 | 1 | 9 |
| 52 | JENSEN, Jared | | 2 | 2 | 0 | 0 | 0 | 1 | 1 | 0 | 1 | 1 | 4 | 0 | 0 | 1 | 0 | 10 |
| 54 | MILES, Chris | | 0 | 0 | 0 | 0 | 0 | 0 | 2 | 3 | 5 | 3 | 0 | 0 | 0 | 3 | 0 | 22 |
| | TEAM | | | | | | | | 1 | 3 | 4 | | | | | | | |
| | Totals | | 23 | 58 | 7 | 19 | 9 | 14 | 11 | 18 | 29 | 22 | 62 | 10 | 13 | 7 | 6 | 200 |
| | | | | | | | | | | | | | | | | | | |

| TOTAL FG% | 1st Half: 9-24 37.5% | 2nd Half: 14-34 41.2% | Game: 39.7% | DEADBALL |
|-----------|----------------------|-----------------------|-------------|----------|
| 3-Pt. FG% | 1st Half: 3-6 50.0% | 2nd Half: 4-13 30.8% | Game: 36.8% | REBOUNDS |
| F Throw % | 1st Half: 6-8 75.0% | 2nd Half: 3-6 50.0% | Game: 64.3% | 1 |

Officials: Ronnie Hernandez, Shawn Lehigh, Michael Irving Technical fouls: Utah State-None. Brigham Young-None. Attendance: 11610 Score by Periods

41 43 84 27 35 62 Points in the paint-UTAHST 38.BY 22. Points off turnovers-UTAHST 15.BY 9. 2nd chance points-UTAHST 20,BY 11. Fast break points-UTAHST 8,BY 4. Bench points-UTAHST 11,BY 31. Score tied-1 time. Lead changes-0 times.

BYU vs. North Carolina State - Game #10

12/21/04 7:06 pm at Provo, UT VISITORS: North Carolina State 9-1

Brigham Young

| | | | tot | -fg | 3-pt | | | | reb | oun | ds | | | | | | | |
|----------|------------------|-----|------|------|------|-----|------|--------|------|------|-----|-----|-------|-----|----|-----|-----|-----|
| ## | Player | | fg | fga | fg | fga | ft | fta | of | de | tot | pf | tp | а | to | blk | S | min |
| 21 | WATKINS, Levi | f | 2 | 5 | Õ | 3 | 0 | 0 | 0 | 2 | 2 | 1 | 4 | 1 | 0 | 0 | 2 | 11 |
| 24 | HODGE, Julius | f | 9 | 13 | 0 | 2 | 4 | 7 | 1 | 6 | 7 | 1 | 22 | 2 | 2 | 1 | 0 | 36 |
| 32 | COLLINS, Jordan | С | 3 | 5 | 0 | 0 | 0 | 0 | 1 | 1 | 2 | 2 | 6 | 1 | 1 | 0 | 0 | 22 |
| 14 | ASTUR, Engin | g | 3 | 7 | 2 | 5 | 0 | 0 | 1 | 2 | 3 | 4 | 8 | 0 | 1 | 0 | 3 | 34 |
| 22 | BETHEL, Tony | g | 5 | 11 | 3 | 8 | 2 | 2 | 2 | 4 | 6 | 2 | 15 | 5 | 3 | 0 | 3 | 35 |
| 03 | EVTIMOV, Ilian | | 2 | 5 | 0 | 3 | 0 | 0 | 0 | 1 | 1 | 1 | 4 | 3 | 2 | 0 | 0 | 19 |
| 11 | GRANT, Gavin | | 0 | 0 | 0 | 0 | 1 | 2 | 0 | 0 | 0 | 0 | 1 | 0 | 0 | 0 | 0 | 2 |
| 13 13 | BENNERMAN, Camer | nor | | 0 | 7 | 0 | 5 | 0 | 0 | 1 | 3 | 4 | 0 | 0 | 1 | 0 | 0 | 0 |
| 33 | SIMMONS, Cedric | | Ω | Ω | Ω | Ω | Ω | Ω | 1 | Π | 1 | Ω | Ω | Π | Π | Ω | Ω | 5 |
| 40 | BRACKMAN, Andrew | | 4 | 7 | Ö | 2 | 4 | 5 | i | 6 | ż | 3 | 12 | ō | 1 | 2 | Ö | 23 |
| | TEAM | | | | | | | | 2 | | 2 | | | | | | | |
| | Totals | | 28 | 60 | 5 | 28 | 11 | 16 | 10 | 25 | 35 | 14 | 72 | 13 | 10 | 3 | 8 | 200 |
| TOT | ALECSA 1et Hol | f 1 | 7 22 | 51 5 | 207 | Ond | ⊔alf | - 11 0 | 37 A | n 70 | V. | Cor | mo: / | 6 7 | 34 | ne | מחו | ALL |

| TOTAL FG% | 1st Half: 17-33 51.5% | 2nd Half: 11-27 40.7% | Game: 46.7% | DEADBALL |
|-----------|-----------------------|-----------------------|-------------|----------|
| 3-Pt. FG% | 1st Half: 3-15 20.0% | 2nd Half: 2-13 15.4% | Game: 17.9% | REBOUNDS |
| F Throw % | 1st Half: 3-5 60.0% | 2nd Half: 8-11 72.7% | Game: 68.8% | 2 |

HOME TEAM: Brigham Young 2-8

| | | | tot | -fg | 3-pt | : | | | reb | oun | ds | | | | | | | |
|----|---------------|---|-----|-----|------|-----|----|-----|-----|-----|-----|----|----|----|----|-----|---|-----|
| ## | Player | | fg | fga | fg | fga | ft | fta | of | de | tot | pf | tp | а | to | blk | S | min |
| 03 | YOUNG, Keena | f | 1 | 5 | 0 | 0 | 0 | 0 | 3 | 7 | 10 | 0 | 2 | 3 | 0 | 0 | 1 | 28 |
| 52 | JENSEN, Jared | f | 4 | 6 | 0 | 0 | 6 | 6 | 1 | 2 | 3 | 3 | 14 | 0 | 3 | 0 | 0 | 35 |
| 54 | MILES, Chris | С | 0 | 1 | 0 | 0 | 0 | 0 | 0 | 2 | 2 | 2 | 0 | 0 | 2 | 1 | 0 | 14 |
| 01 | HALL, Mike | g | 7 | 17 | 1 | 5 | 3 | 4 | 0 | 4 | 4 | 3 | 18 | 3 | 0 | 0 | 3 | 30 |
| 13 | AINGE, Austin | g | 3 | 10 | 1 | 3 | 2 | 2 | 0 | 4 | 4 | 4 | 9 | 8 | 6 | 0 | 1 | 32 |
| 02 | ROSE, Mike | | 3 | 7 | 3 | 5 | 0 | 0 | 0 | 1 | 1 | 3 | 9 | 1 | 1 | 0 | 0 | 20 |
| 10 | NASHIF, Terry | | 0 | 2 | 0 | 2 | 0 | 0 | 0 | 0 | 0 | 0 | 0 | 1 | 0 | 0 | 0 | 8 |
| 20 | BURGESS, Sam | | 0 | 1 | 0 | 1 | 0 | 0 | 0 | 1 | 1 | 0 | 0 | 0 | 0 | 0 | 0 | 0+ |
| 41 | MEADS, Garner | | 1 | 3 | 0 | 0 | 2 | 2 | 1 | 0 | 1 | 2 | 4 | 0 | 0 | 0 | 1 | 15 |
| 43 | DAWES, Derek | | 2 | 3 | 0 | 0 | 1 | 1 | 0 | 3 | 3 | 1 | 5 | 0 | 1 | 0 | 0 | 18 |
| | TEAM | | | | | | | | 2 | 1 | 3 | | | | | | | |
| | Totals | | 21 | 55 | 5 | 16 | 14 | 15 | 7 | 25 | 32 | 18 | 61 | 16 | 13 | 1 | 6 | 200 |

| 43 DAVVES, Den TEAM | ek e | 2 | 3 | U | U | 1 | 1 | 2 | 1 | 3 | 1 | ם | U | 1 | U | U | 18 |
|-------------------------------------|---|-----|------|---|-------------------|-------|-----|------|----|----|-----|-------------------------|------|----|------------|---|-------------|
| Totals | | 21 | 55 | 5 | 16 | 14 | 15 | 7 | 25 | 32 | 18 | 61 | 16 | 13 | 1 | 6 | 200 |
| TOTAL FG% 3-Pt. FG% F Throw % | 1st Half: 5-1 1st Half: 2-1 1st Half: 6-1 | 8 2 | 5.0% | | 2nd 2nd 2nd | Half: | 3-8 | 37.5 | 5% | 6 | Gar | ne: 3 ne: 3 ne: 9 | 1.39 | 6 | DE/ REE | | ALL INDS |

Officials: David Hall, Scott Thornley, Randy McCall

Officials David Hall, South Thornley, Randy McCall Technical flouts North Caroline State-None. Brigham Young-None. Attendance: 9390 Score by Periods 1st 2nd Total North Carolina State 40 32 72 Brigham Young 18 43 61

Points in the paint-NCSU 24,BY 18. Points off turnovers-NCSU 16,BY 7. 2nd chance points-NCSU 11,BY 5. Fast break points-NCSU 6,BY 10. Bench points-NCSU 17,BY 18. Score tied-0 times. Lead changes-0 times.

BYU @ Weber State - Game #11

12-23-04 7:05pm at Dee Events Center - Ogden, Ut VISITORS: Brigham Young University 3-8

| | | | tot | -fg | 3-pt | | | | ret | ooun | ds | | | | | | | |
|----|------------------|---|-----|-----|------|-----|----|-----|-----|------|-----|----|----|----|----|-----|---|-----|
| ## | Player | | fg | fga | fg | fga | ft | fta | of | de | tot | pf | tp | а | to | blk | S | min |
| 03 | YOUNG, Keena | f | 5 | 7 | 0 | 0 | 4 | 4 | 3 | 3 | 6 | 3 | 14 | 4 | 0 | 2 | 0 | 35 |
| 52 | JENSEN, Jared | f | 8 | 11 | 0 | 0 | 0 | 0 | 2 | 3 | 5 | 4 | 16 | 3 | 0 | 0 | 0 | 27 |
| 43 | DAWES, Derek | С | 3 | 8 | 0 | 0 | 1 | 1 | 0 | 2 | 2 | 3 | 7 | 1 | 0 | 1 | 0 | 23 |
| 01 | HALL, Mike | g | 9 | 12 | 5 | 7 | 0 | 0 | 1 | 1 | 2 | 2 | 23 | 4 | 3 | 0 | 2 | 35 |
| 13 | AINGE, Austin | g | 4 | 9 | 1 | 3 | 0 | 0 | 1 | 3 | 4 | 2 | 9 | 3 | 1 | 0 | 4 | 34 |
| 02 | ROSE, Mike | | 0 | 0 | 0 | 0 | 0 | 0 | 0 | 0 | 0 | 0 | 0 | 0 | 0 | 0 | 0 | 9 |
| 10 | NASHIF, Terry | | 0 | 0 | 0 | 0 | 0 | 0 | 0 | 0 | 0 | 0 | 0 | 0 | 1 | 0 | 0 | 6 |
| 20 | BURGESS, Sam | | 0 | 0 | 0 | 0 | 0 | 0 | 0 | 0 | 0 | 0 | 0 | 0 | 0 | 0 | 0 | 1 |
| 23 | BALDERSON, Jimmy | | 0 | 0 | 0 | 0 | 0 | 0 | 0 | 1 | 1 | 0 | 0 | 0 | 0 | 0 | 0 | 0+ |
| 41 | MEADS, Garner | | 3 | 6 | 0 | 1 | 4 | 4 | 0 | 6 | 6 | 3 | 10 | 0 | 2 | 0 | 0 | 27 |
| 54 | MILES, Chris | | 0 | 0 | 0 | 0 | 0 | 0 | 0 | 0 | 0 | 2 | 0 | 0 | 0 | 0 | 0 | 3 |
| | TEAM | | | | | | | | | 1 | 1 | | | | 1 | | | |
| | Totals | | 32 | 53 | 6 | 11 | 9 | 9 | 7 | 20 | 27 | 19 | 79 | 15 | 8 | 3 | 6 | 200 |

| TOTAL FG% | 1st Half: 19-28 67.9% | 2nd Half: 13-25 52.0% | Game: 60.4% | DEADBALL |
|-----------|-----------------------|-----------------------|-------------|----------|
| 3-Pt. FG% | 1st Half: 4-6 66.7% | 2nd Half: 2-5 40.0% | Game: 54.5% | REBOUNDS |
| F Throw % | 1st Half: 0-0 0.0% | 2nd Half: 9-9 100% | Game: 100% | 0 |

HOME TEAM: Weber State 4-6

| | | | tot | -fg | 3-pt | : | | | reb | oun | ds | | | | | | | |
|----|------------------|---|-----|-----|------|-----|----|-----|-----|-----|-----|----|----|---|----|-----|---|-----|
| ## | Player | | fg | fga | fg | fga | ft | fta | of | de | tot | pf | tp | а | to | blk | S | mir |
| 01 | Riggs,Coric | f | Ő | 4 | Õ | 2 | 0 | 0 | 2 | 1 | 3 | 1 | Ó | 0 | 4 | 0 | 0 | 22 |
| 33 | Patten, David | f | 0 | 3 | 0 | 2 | 0 | 0 | 0 | 0 | 0 | 1 | 0 | 0 | 1 | 0 | 0 | 10 |
| 50 | Allred,Lance | С | 9 | 18 | 0 | 0 | 9 | 12 | 10 | 8 | 18 | 1 | 27 | 3 | 2 | 0 | 0 | 36 |
| 05 | Stovall, Terrell | g | 5 | 10 | 2 | 3 | 3 | 4 | 0 | 1 | 1 | 2 | 15 | 2 | 3 | 0 | 1 | 36 |
| 10 | Cox,Brett | g | 1 | 3 | 0 | 1 | 0 | 0 | 0 | 1 | 1 | 3 | 2 | 1 | 0 | 0 | 0 | 17 |
| 03 | Emadi,Matt | - | 0 | 2 | 0 | 1 | 0 | 0 | 0 | 0 | 0 | 0 | 0 | 0 | 0 | 0 | 0 | 5 |
| 04 | Jenkins,Jamaal | | 3 | 4 | 0 | 0 | 0 | 0 | 0 | 0 | 0 | 2 | 6 | 2 | 3 | 0 | 0 | 33 |
| 11 | Goodell, Troy | | 4 | 8 | 3 | 6 | 0 | 0 | 1 | 1 | 2 | 1 | 11 | 1 | 0 | 0 | 0 | 33 |
| 22 | Parsons,Dale | | 0 | 0 | 0 | 0 | 0 | 0 | 0 | 0 | 0 | 1 | 0 | 0 | 1 | 0 | 0 | Е |
| 41 | Barisic, Danko | | 0 | 1 | 0 | 0 | 0 | 0 | 0 | 0 | 0 | 0 | 0 | 0 | 0 | 0 | 0 | 2 |
| | TEAM | | | | | | | | 1 | 2 | 3 | | | | | | | |
| | Totals | | 22 | 53 | 5 | 15 | 12 | 16 | 14 | 14 | 28 | 12 | 61 | 9 | 14 | 0 | 1 | 200 |
| | | | | | | | | | | | | | | | | | | |

| TOTAL FG% | 1st Half: 10-27 37.0% | 2nd Half: 12-26 46.2% | Game: 41.5% | DEADBALL |
|-----------|-----------------------|-----------------------|-------------|----------|
| 3-Pt. FG% | 1st Half: 4-7 57:1% | 2nd Half: 1-8 12.5% | Game: 33.3% | REBOUNDS |
| F Throw % | 1st Half: 4-6 66.7% | 2nd Half: 8-10 80.0% | Game: 75.0% | 1 |

Officials: Brian Shelley, Eric Curry, Chris Rastatter Technical fouls: Brigham Young University-None. Weber State-None.

Attendance: 7043 Score by Periods Brigham Young University

1st 2nd Total 42 37 79 28 33 61 Weber State

Points in the paint-BY 42,WEBERST 28. Points off turnovers-BY 21,WEBERST 4. 2nd chance points-BY 10,WEBERST 10. Fast break points-BY 6,WEBERST 0. Bench points-BY 10,WEBERST 17. Score tied-0 times. Lead changes-0 times.

BYU vs. Southern Utah - Game #12

12/28/04 7:05 at Marriott Center, Provo,Utal VISITORS: Southern Utah University 6-4

| | | | tot | -fg | 3-pt | | | | reb | oun | ds | | | | | | | |
|----|------------------|---|-----|-----|------|-----|----|-----|-----|-----|-----|----|----|----|----|-----|---|-----|
| ## | Player | | fg | fga | fg | fga | ft | fta | of | de | tot | pf | tp | а | to | blk | S | min |
| 02 | GAINEY, Tim | f | 3 | 11 | 2 | 3 | 1 | 2 | 2 | 4 | 6 | 1 | 9 | 0 | 2 | 0 | 0 | 31 |
| 24 | NEWSOM, DeAngelo | f | 2 | 7 | 0 | 0 | 4 | 6 | 2 | 3 | 5 | 3 | 8 | 2 | 1 | 0 | 2 | 29 |
| 40 | JAMES. Mate | f | 0 | 2 | 0 | 0 | 0 | 0 | 1 | 2 | 3 | 3 | 0 | 1 | 0 | 0 | 0 | 14 |
| 23 | LINCOLN, Curtis | g | 3 | 8 | 1 | 2 | 0 | 0 | 0 | 3 | 3 | 0 | 7 | 5 | 3 | 0 | 3 | 24 |
| 30 | JANES, Rand | g | 3 | 6 | 1 | 2 | 2 | 2 | 0 | 0 | 0 | 2 | 9 | 1 | 1 | 0 | 2 | 25 |
| 01 | OLSOVSKY, Lubor | | 1 | 2 | 0 | 1 | 0 | 0 | 0 | 1 | 1 | 5 | 2 | 0 | 1 | 1 | 0 | 10 |
| 03 | MARTINI, Jeff | | 1 | 3 | 1 | 3 | 2 | 2 | 0 | 0 | 0 | 1 | 5 | 0 | 0 | 0 | 0 | 8 |
| 05 | BARNES, Steve | | 1 | 1 | 0 | 0 | 0 | 0 | 0 | 3 | 3 | 1 | 2 | 2 | 1 | 0 | 0 | 16 |
| 12 | BAKER, Jason | | 1 | 4 | 1 | 3 | 3 | 5 | 1 | 0 | 1 | 0 | 6 | 0 | 1 | 0 | 0 | 20 |
| 35 | HALL, Telton | | 0 | 0 | 0 | 0 | 0 | 0 | 0 | 0 | 0 | 1 | 0 | 0 | 1 | 0 | 0 | 4 |
| 41 | BONZANO, Estebam | | 0 | 0 | 0 | 0 | 0 | 0 | 0 | 0 | 0 | 2 | 0 | 0 | 0 | 1 | 0 | 7 |
| 50 | SCHOUTEN, Vaughn | | 2 | 3 | 0 | 1 | 0 | 0 | 0 | 3 | 3 | 0 | 4 | 1 | 4 | 0 | 1 | 12 |
| | TEAM | | | | | | | | 5 | 1 | 6 | | | | | | | |
| | Totals | | 17 | 47 | 6 | 15 | 12 | 17 | 11 | 20 | 31 | 19 | 52 | 12 | 15 | 2 | 8 | 200 |

| TOTAL FG% | 1st Half: 8-24 33.3% | 2nd Half: 9-23 39.1% | Game: 36.2% | DEADBALL |
|-----------|----------------------|----------------------|-------------|----------|
| 3-Pt. FG% | 1st Half: 3-8 37.5% | 2nd Half: 3-7 42.9% | Game: 40.0% | REBOUNDS |
| F Throw % | 1st Half 5-6 83 3% | 2nd Half: 7-11 63 6% | Game: 70.6% | 5 |

HOME TEAM: Brigham Young 4-8 tot-fg 3-pt

| ## | Player | | fg | fga | fg | fga | ft | fta | of | de | tot | pf | tp | а | to | blk | S | min |
|----|------------------|---|----|-----|----|-----|----|-----|----|----|-----|----|----|----|----|-----|---|-----|
| 01 | HALL, Mike | f | 5 | 7 | 1 | 3 | 1 | 2 | 2 | 2 | 4 | 1 | 12 | 3 | 2 | 0 | 0 | 29 |
| 03 | YOUNG, Keena | f | 3 | 7 | 0 | 0 | 0 | 0 | 2 | 2 | 4 | 2 | 6 | 1 | 0 | 1 | 0 | 21 |
| 52 | JENSEN, Jared | С | 1 | 2 | 0 | 0 | 0 | 0 | 0 | 3 | 3 | 3 | 2 | 0 | 2 | 0 | 0 | 20 |
| 02 | ROSE, Mike | g | 5 | 9 | 4 | 7 | 0 | 0 | 0 | 1 | 1 | 0 | 14 | 1 | 1 | 0 | 0 | 25 |
| 13 | AINGE, Austin | g | 5 | 9 | 4 | 5 | 0 | 0 | 0 | 3 | 3 | 1 | 14 | 5 | 2 | 0 | 3 | 31 |
| 04 | BURGESS, Joshua | | 0 | 1 | 0 | 0 | 0 | 0 | 0 | 1 | 1 | 0 | 0 | 1 | 0 | 0 | 0 | 3 |
| 10 | NASHIF, Terry | | 0 | 1 | 0 | 0 | 0 | 0 | 0 | 3 | 3 | 0 | 0 | 0 | 0 | 0 | 1 | 9 |
| 12 | REICHNER, Brock | | 1 | 2 | 1 | 2 | 0 | 2 | 1 | 0 | 1 | 0 | 3 | 1 | 0 | 0 | 0 | 4 |
| 20 | BURGESS, Sam | | 1 | 4 | 1 | 3 | 2 | 2 | 1 | 0 | 1 | 4 | 5 | 0 | 1 | 0 | 0 | 12 |
| 23 | BALDERSON, Jimmy | | 4 | 5 | 1 | 1 | 2 | 2 | 0 | 0 | 0 | 2 | 11 | 2 | 1 | 0 | 1 | 14 |
| 43 | DAWES, Derek | | 2 | 6 | 0 | 0 | 6 | 11 | 3 | 6 | 9 | 0 | 10 | 1 | 2 | 2 | 1 | 18 |
| 54 | MILES, Chris | | 0 | 1 | 0 | 0 | 0 | 0 | 0 | 1 | 1 | 2 | 0 | 3 | 0 | 0 | 0 | 14 |
| | TEAM | | | | | | | | 2 | | 2 | | | | | | | |
| | Totals | | 27 | 54 | 12 | 21 | 11 | 19 | 11 | 22 | 33 | 15 | 77 | 18 | 11 | 3 | 6 | 200 |

| TOTAL FG% | 1st Half: 12-31 38.7% | 2nd Half: 15-23 65.2% | Game: 50.0% | DEADBALL |
|-----------|-----------------------|-----------------------|-------------|----------|
| 3-Pt. FG% | 1st Half: 3-9 33.3% | 2nd Half: 9-12 75.0% | Game: 57.1% | REBOUNDS |
| F Throw % | 1st Half: 3-4 75.0% | 2nd Half: 8-15 53.3% | Game: 57.9% | 3 |

Officials: Bill Gracey, Stanley Reynolds, Lonnie Dixon Technical fouls: Southern Utah University-None. Brigham Young-None. Attendance: 10239 Socre by Periods 1st 2nd Total Southern Utah University 24 28 52 Perioder Views

24 28 52 30 47 77 Brigham Young

Points in the paint-SUU 16,BY 24. Points off turnovers-SUU 9,BY 20. 2nd chance points-SUU 7,BY 13. Fast break points-SUU 4,BY 6. Bench points-SUU 19,BY 29. Score tied-7 times. Lead changes-5 times.



BYU vs. Santa Clara - Game #13

| VIŚI | TOÁS: Santa Clara 7-8 | | | | | | | | | | | | | | | | | | |
|------|-----------------------|---|-----|-----|------|-----|----|-----|-----|-----|-----|----|----|---|----|-----|---|-----|--|
| | | | tot | -fg | 3-pt | | | | reb | oun | ds | | | | | | | | |
| ## | Player | | fg | fga | fg | fga | ft | fta | of | de | tot | pf | tp | а | to | blk | S | min | |
| 05 | ANGLEY, Brody | * | 4 | 9 | 3 | 5 | 0 | 0 | 2 | 2 | 4 | 3 | 11 | 3 | 3 | 0 | 1 | 28 | |
| 15 | DENISON, Sean | * | 0 | 2 | 0 | 0 | 2 | 2 | 1 | 2 | 3 | 3 | 2 | 1 | 1 | 0 | 0 | 10 | |
| 30 | PERKINS, Doron | * | 8 | 17 | 3 | 7 | 6 | 8 | 5 | 5 | 10 | 4 | 25 | 2 | 4 | 0 | 3 | 34 | |
| 40 | ROHDE, Ethan | * | 3 | 8 | 3 | 8 | 0 | 0 | 1 | 1 | 2 | 2 | 9 | 4 | 0 | 0 | 1 | 27 | |
| 41 | NIESEN, Travis | * | 3 | 7 | 0 | 0 | 0 | 1 | 2 | 3 | 5 | 5 | 6 | 0 | 2 | 0 | 0 | 19 | |
| 11 | BAILEY, Kyle | | 5 | 10 | 3 | 5 | 1 | 2 | 0 | 1 | 1 | 2 | 14 | 2 | 2 | 0 | 0 | 22 | |
| 12 | DOUGHERTY, Scott | | 0 | 1 | 0 | 1 | 0 | 0 | 0 | 0 | 0 | 3 | 0 | 1 | 0 | 0 | 0 | 10 | |
| 14 | NEUBURGER, Grahan | 1 | 0 | 0 | 0 | 0 | 0 | 0 | 0 | 0 | 0 | 0 | 0 | 0 | 0 | 0 | 0 | 1 | |
| 21 | HENKE, Mitch | | 0 | 0 | 0 | 0 | 0 | 0 | 0 | 1 | 1 | 0 | 0 | 0 | 1 | 0 | 0 | 3 | |
| 31 | BORCHART, Scott | | 0 | 3 | 0 | 0 | 0 | 0 | 1 | 2 | 3 | 2 | 0 | 0 | 0 | 0 | 0 | 9 | |
| 34 | PARHAM, Tristan | | 2 | 6 | 0 | 0 | 0 | 1 | 1 | 0 | 1 | 5 | 4 | 1 | 3 | 1 | 0 | 15 | |
| 43 | LEGGE, Jordan | | 1 | 1 | 0 | 0 | 1 | 2 | 2 | 0 | 2 | 2 | 3 | 2 | 1 | 0 | 0 | 22 | |
| | TEAM | | | | | | | | 4 | 1 | 5 | | | | | | | | |

 TOTAL FG%
 1st Half: 10-30 33.3%
 2nd Half: 16-34 47.1%
 Game: 40.6%
 DEADBALL

 3-Pt. FG%
 1st Half: 4-10 40.0%
 2nd Half: 8-16 50.0%
 Game: 46.2%
 REBOUNDS

 FThrow %
 1st Half: 47 57.1%
 2nd Half: 69 66.7%
 Game: 62.5%
 0

26 64 12 26 10 16 19 18 37 31 74 16 17 1 5 200

HOME TEAM: Brigham Young 5-8 tot-fg 3-pt

TEAM Totals.....

| | | | tot | -fg | 3-pt | | | | reb | oun | ds | | | | | | | | |
|----|------------------|---|-----|-----|------|-----|----|-----|-----|-----|-----|----|----|----|----|-----|---|-----|--|
| ## | Player | | fg | fga | fg | fga | ft | fta | of | de | tot | pf | tp | а | to | blk | S | min | |
| 03 | YOUNG, Keena | f | Ő | Ő | Õ | Ő | 2 | 2 | 0 | 3 | 3 | 1 | 2 | 0 | 1 | 0 | 0 | 14 | |
| 52 | JENSEN, Jared | f | 7 | 9 | 0 | 0 | 9 | 9 | 3 | 2 | 5 | 4 | 23 | 1 | 3 | 0 | 0 | 34 | |
| 43 | DAWES, Derek | С | 1 | 1 | 0 | 0 | 3 | 3 | 0 | 5 | 5 | 5 | 5 | 1 | 1 | 1 | 0 | 18 | |
| 01 | HALL, Mike | g | 3 | 7 | 1 | 3 | 3 | 3 | 0 | 1 | 1 | 4 | 10 | 2 | 3 | 1 | 2 | 37 | |
| 13 | AINGE, Austin | g | 2 | 8 | 1 | 5 | 4 | 4 | 0 | 7 | 7 | 1 | 9 | 7 | 5 | 0 | 2 | 37 | |
| 02 | ROSE, Mike | - | 7 | 10 | 4 | 7 | 8 | 11 | 0 | 3 | 3 | 0 | 26 | 5 | 0 | 0 | 0 | 33 | |
| 10 | NASHIF, Terry | | 0 | 1 | 0 | 1 | 0 | 0 | 0 | 0 | 0 | 0 | 0 | 0 | 0 | 0 | 0 | 2 | |
| 20 | BURGESS, Sam | | 0 | 0 | 0 | 0 | 0 | 0 | 0 | 0 | 0 | 1 | 0 | 0 | 0 | 0 | 0 | 2 | |
| 23 | BALDERSON, Jimmy | | 0 | 3 | 0 | 1 | 0 | 0 | 0 | 1 | 1 | 0 | 0 | 0 | 0 | 0 | 0 | 6 | |
| 54 | MILES, Chris | | 4 | 7 | 0 | 0 | 4 | 4 | 2 | 1 | 3 | 4 | 12 | 3 | 0 | 3 | 0 | 17 | |
| | TEAM | | | | | | | | | 2 | 2 | | | | | | | | |
| | Totale | | 24 | 46 | e | 17 | 22 | 26 | 5 | 25 | 20 | OΠ | 07 | 10 | 10 | 5 | Λ | 200 | |

1st Half: 8-24 33.3% 2nd Half: 16-22 72.7% Game: 52.2% DEADBALL 1st Half: 29 22.2% 2nd Half: 48 50.0% Game: 35.3% REBOUNDS 1st Half: 10-13 76.9% 2nd Half: 23-23 100% Game: 91.7% 2

Officials: Jim Danner, Shawn Lehigh, Larry Spaulding Technical fouls: Santa Clara-None. Brigham Young-None. Attendance: 9534 Score by Periods 1st 2nd Total

Santa Clara 28 46 74 28 59 87 Brigham Young

Points in the paint-STCL 26,BY 28. Points off turnovers-STCL 18,BY 18. 2nd chance points-STCL 19,BY 6. Fast break points-STCL 2,BY 8. Bench points-STCL 21,BY 38. Score tied-6 times. Lead changes-10 times

BYU @ Saint Mary's – Game #14 01/04/05 7:36 PM at Moraga, CA (McKeon Pavilion) VISITORS: Brigham Young 5:9

| VIOI | ruma, prignami tuung: | 0-3 | | | | | | | | | | | | | | | | | |
|------|-----------------------|-----|-----|-----|------|-----|----|-----|-----|-----|-----|----|----|---|----|-----|---|-----|--|
| | | | tot | fg | 3-pt | | | | reb | oun | ds | | | | | | | | |
| ## | Player | | fg | fga | fg | fga | ft | fta | of | de | tot | pf | tp | а | to | blk | S | min | |
| 01 | HALL, Mike | * | 5 | 10 | 2 | 4 | 0 | 0 | 0 | 2 | 2 | 2 | 12 | 1 | 1 | 0 | 0 | 35 | |
| 03 | YOUNG, Keena | * | 3 | 5 | 0 | 0 | 0 | 0 | 2 | 2 | 4 | 2 | 6 | 1 | 1 | 1 | 1 | 24 | |
| 13 | AINGE, Austin | * | 3 | 7 | 0 | 2 | 0 | 0 | 0 | 1 | 1 | 4 | 6 | 2 | 6 | 0 | 2 | 19 | |
| 43 | DAWES, Derek | * | 4 | 6 | 0 | 0 | 1 | 1 | 3 | 7 | 10 | 2 | 9 | 0 | 3 | 0 | 0 | 34 | |
| 52 | JENSEN, Jared | * | 1 | 3 | 0 | 0 | 0 | 0 | 2 | 5 | 7 | 3 | 2 | 1 | 7 | 1 | 0 | 25 | |
| 02 | ROSE, Mike | | 2 | 5 | 2 | 3 | 0 | 0 | 0 | 3 | 3 | 1 | 6 | 2 | 3 | 0 | 0 | 16 | |
| 10 | NASHIF, Terry | | 2 | 6 | 1 | 3 | 0 | 0 | 0 | 1 | 1 | 0 | 5 | 0 | 2 | 0 | 0 | 17 | |
| 12 | REICHNER, Brock | | 0 | 0 | 0 | 0 | 0 | 0 | 0 | 0 | 0 | 0 | 0 | 0 | 0 | 0 | 0 | 2 | |
| 20 | BURGESS, Sam | | 0 | 2 | 0 | 0 | 0 | 0 | 0 | 0 | 0 | 0 | 0 | 1 | 1 | 0 | 0 | 6 | |
| 23 | BALDERSON, Jimmy | | 1 | 2 | 1 | 1 | 2 | 2 | 0 | 0 | 0 | 1 | 5 | 0 | 0 | 0 | 0 | 7 | |
| 54 | MILES, Chris | | 0 | 5 | 0 | 0 | 0 | 0 | 0 | 2 | 2 | 4 | 0 | 0 | 0 | 1 | 1 | 15 | |
| | TEAM | | | | | | | | | 2 | 2 | | | | 1 | | | | |
| | Totals | | 21 | 51 | 6 | 13 | 3 | 3 | 7 | 25 | 32 | 19 | 51 | 8 | 25 | 3 | 4 | 200 | |

 1st Half: 12-26 46.2%
 2nd Half: 92-5 36.0%
 Game: 41.2%
 DEADBALL

 1st Half: 36 50.0%
 2nd Half: 37 42.9%
 Game: 46.2%
 REBOUNDS

 1st Half: 1-1 100%
 2nd Half: 2-2 100%
 Game: 100%
 0
 TOTAL FG% 3-Pt. FG% F Throw %

HOME TEAM: Saint Mary's (CA) 12-4

| | | | LUU | 19 | o-hi | | | | LED | JUUIT | us | | | | | | | |
|----|---------------------|---|-----|-----|------|-----|----|-----|-----|-------|-----|----|----|----|----|-----|----|-----|
| ## | Player | | fg | fga | fg | fga | ft | fta | of | de | tot | pf | tp | а | to | blk | S | min |
| 02 | ROWLAND, E.J. | * | 2 | 7 | 1 | 2 | 1 | 3 | 0 | 2 | 2 | 1 | 6 | 7 | 3 | 0 | 3 | 29 |
| 11 | MARIGNEY, Paul | * | 7 | 17 | 1 | 4 | 4 | 5 | 3 | 2 | 5 | 1 | 19 | 0 | 3 | 0 | 5 | 33 |
| 14 | KICKERT, Daniel | * | 9 | 15 | 5 | 7 | 0 | 0 | 3 | 3 | 6 | 2 | 23 | 2 | 2 | 0 | 0 | 29 |
| 21 | WALBERG, Jason | * | 0 | 3 | 0 | 3 | 2 | 2 | 0 | 2 | 2 | 1 | 2 | 4 | 2 | 1 | 1 | 29 |
| 32 | SANDERS, Jonathan | * | 4 | 6 | 0 | 0 | 0 | 1 | 1 | 5 | 6 | 2 | 8 | 0 | 1 | 0 | 2 | 26 |
| 00 | BOND, Erik | | 0 | 1 | 0 | 0 | 0 | 0 | 0 | 0 | 0 | 0 | 0 | 0 | 0 | 0 | 0 | 1 |
| 03 | DaSILVA, Rafael | | 0 | 0 | 0 | 0 | 0 | 0 | 0 | 0 | 0 | 0 | 0 | 2 | 1 | 0 | 0 | 4 |
| 05 | RHALIMI, Reda | | 1 | 1 | 0 | 0 | 0 | 0 | 0 | 0 | 0 | 0 | 2 | 0 | 0 | 0 | 0 | 1 |
| 10 | WADDY, Daniel | | 0 | 0 | 0 | 0 | 0 | 0 | 0 | 0 | 0 | 1 | 0 | 0 | 1 | 0 | 0 | 2 |
| 23 | COLLINS, Brett | | 2 | 6 | 0 | 1 | 0 | 1 | 0 | 1 | 1 | 2 | 4 | 0 | 1 | 1 | 0 | 15 |
| 24 | GOLDEN, Todd | | 0 | 0 | 0 | 0 | 0 | 0 | 0 | 0 | 0 | 0 | 0 | 0 | 0 | 0 | 0 | 2 |
| 33 | SHOLBERG, Blake | | 0 | 0 | 0 | 0 | 0 | 2 | 0 | 2 | 2 | 1 | 0 | 0 | 0 | 0 | 0 | 7 |
| 50 | ADJIWANOU, Frederic | 0 | 3 | 7 | 0 | 1 | 2 | 3 | 5 | 5 | 10 | 2 | 8 | 3 | 2 | 0 | 1 | 22 |
| | TEAM | | | | | | | | 3 | 1 | 4 | | | | | | | |
| | Totals | | 28 | 63 | 7 | 18 | 9 | 17 | 15 | 23 | 38 | 13 | 72 | 18 | 16 | 2 | 12 | 200 |

1st Half: 11-30 36.7% 2nd Half: 17-33 51.5% Game: 44.4% DEADBALL 1st Half: 3-8 37.5% 2nd Half: 4-10 40.0% Game: 38.9% PEBOUNDS 1st Half: 6-11 54.5% 2nd Half: 3-6 50.0% Game: 52.9% 3 TOTAL FG% 1st Half: 6-11 54.5% 2nd Half: 3-6 50.0%

Officials: Mark Reischling, Tim Gaburtero, Bruce Hicks Technical fouls: Brighem Young-MILES, Chris. Seint Mery's (CA}-None. Attendance: 2643 Score by Periods 1st 2nd Total Brigham Young 28 23 51 Seint Mery's (CA) 31 41 72

Points in the paint-BY 14,SMC 36. Points off turnovers-BY 16,SMC 35. 2nd chance points-BY 4,SMC 16. Fast break points-BY 0,SMC 12. Bench points-BY 16,SMC 14. Score tied-5 times. Lead changes-9 times.

BYU vs. San Diego State – Game #15 01/08/05 7.05 pm at Marriott Center, Provo, UT VISTORS: San Diego State 7-7, 1-0 tofa 3-ot rehounds

| | | | tot | tg – | 3-pt | | | | ret | oun | ds | | | | | | | | |
|----|-------------------|---|-----|------|------|-----|----|-----|-----|-----|-----|----|----|----|----|-----|---|-----|--|
| ## | Player | | fg | fga | fg | fga | ft | fta | of | de | tot | pf | tp | а | to | blk | S | min | |
| 20 | DAVIS, Trimaine | f | 2 | 6 | 0 | 0 | 0 | 0 | 3 | 0 | 3 | 3 | 4 | 0 | 1 | 0 | 0 | 12 | |
| 42 | SLAUGHTER, Marcus | f | 6 | 17 | 1 | 5 | 4 | 6 | 1 | 5 | 6 | 3 | 17 | 2 | 2 | 0 | 1 | 34 | |
| 50 | CAMARA, Mohamed | С | 0 | 1 | 0 | 0 | 0 | 0 | 1 | 1 | 2 | 2 | 0 | 0 | 1 | 1 | 1 | 15 | |
| 01 | HEATH, Brandon | g | 5 | 16 | 0 | 3 | 1 | 3 | 0 | 2 | 2 | 0 | 11 | 2 | 5 | 0 | 2 | 32 | |
| 11 | SMITH, Tyler | g | 0 | 0 | 0 | 0 | 0 | 0 | 0 | 2 | 2 | 1 | 0 | 6 | 0 | 0 | 1 | 20 | |
| 00 | JOHNSON, Tommy | | 0 | 1 | 0 | 0 | 0 | 0 | 0 | 1 | 1 | 1 | 0 | 1 | 0 | 0 | 0 | 10 | |
| 03 | WALTON, Chris | | 6 | 8 | 0 | 2 | 0 | 0 | 3 | 3 | 6 | 1 | 12 | 1 | 1 | 1 | 0 | 30 | |
| 15 | SHARPER, John | | 2 | 4 | 1 | 2 | 0 | 0 | 0 | 0 | 0 | 0 | 5 | 1 | 1 | 0 | 1 | 18 | |
| 21 | THOMAS, Matt | | 0 | 3 | 0 | 0 | 1 | 2 | 0 | 0 | 0 | 1 | 1 | 1 | 0 | 0 | 1 | 8 | |
| 33 | MANKER, Chris | | 4 | 6 | 0 | 2 | 1 | 1 | 1 | 5 | 6 | 4 | 9 | 3 | 1 | 0 | 1 | 21 | |
| | TEAM | | | | | | | | 2 | 3 | 5 | | | | | | | | |
| | Totals | | 25 | 62 | 2 | 14 | 7 | 12 | 11 | 22 | 33 | 16 | 59 | 17 | 12 | 2 | 8 | 200 | |

1st Half: 7-31 22.6% 2nd Half: 18-31 58.1% 1st Half: 1-9 11.1% 2nd Half: 1-5 20.0% 1st Half: 4-6 66.7% 2nd Half: 3-6 50.0% Game: 40,3% DEADBALI Game: 14,3% REBOUND Game: 58,3% 1 TOTAL FG% 3-Pt. FG% F Throw %

rebounds

HOME TEAM: Brigham Young 5-10, 0-1 tot-fg 3-pt

| ## | Player | | fg | fga | fg | fga | ft | fta | of | de | tot | pf | tp | а | to | blk | S | min |
|----|------------------|---|----|-----|----|-----|-----|-----|----|----|-----|----|----|---|----|-----|---|-----|
| 01 | HALL, Mike | f | 3 | 12 | 2 | 7 | 8 | 8 | 3 | 3 | 6 | 1 | 16 | 1 | 4 | 0 | 0 | 36 |
| 52 | JENSEN, Jared | f | 3 | 4 | 0 | 0 | 4 | 4 | 4 | 3 | 7 | 1 | 10 | 0 | 1 | 0 | 1 | 31 |
| 54 | MILES, Chris | С | 4 | 12 | 0 | 0 | 0 | 0 | 3 | 2 | 5 | 2 | 8 | 0 | 1 | 1 | 0 | 25 |
| 02 | ROSE, Mike | g | 3 | 10 | 1 | 7 | 0 | 0 | 0 | 6 | 6 | 3 | 7 | 2 | 1 | 0 | 0 | 36 |
| 13 | AINGE, Austin | g | 4 | 11 | 0 | 3 | 1 | 3 | 1 | 5 | 6 | 1 | 9 | 5 | 5 | 0 | 4 | 38 |
| 03 | YOUNG, Keena | | 0 | 0 | 0 | 0 | 0 | 0 | 0 | 1 | 1 | 0 | 0 | 0 | 0 | 0 | 0 | 4 |
| 10 | NASHIF, Terry | | 0 | 0 | 0 | 0 | 0 | 0 | 0 | 0 | 0 | 0 | 0 | 0 | 0 | 0 | 0 | 2 |
| 20 | BURGESS, Sam | | 0 | 1 | 0 | 1 | 0 | 0 | 0 | 1 | 1 | 1 | 0 | 0 | 1 | 0 | 0 | 2 |
| 23 | BALDERSON, Jimmy | | 1 | 2 | 0 | 1 | 0 | 0 | 0 | 1 | 1 | 0 | 2 | 0 | 2 | 0 | 0 | 6 |
| 41 | MEADS, Garner | | 2 | 3 | 0 | 0 | 1 | 2 | 2 | 4 | 6 | 2 | 5 | 0 | 2 | 0 | 0 | 12 |
| 43 | DAWES, Derek | | 0 | 2 | 0 | 0 | 0 | 0 | 2 | 1 | 3 | 2 | 0 | 0 | 0 | 0 | 0 | 8 |
| | TEAM | | | | | | | | 3 | 2 | 5 | | | | | | | |
| | Tetalo | | 20 | E7 | 9 | 40 | 4.4 | 47 | 40 | 20 | 47 | 40 | E7 | 0 | 17 | 4 | = | 200 |

1st Half: 9:33 273% 2nd Half: 11:24 45.8% Game: 35.1% DEADBALL 1st Half: 3:12 25.0% 2nd Half: 0:7 0.0% Game: 15.8% PEBOUNDS 1st Half: 7:8 87.5% 2nd Half: 7:9 77.8% Game: 82.4% 1

Officials: Scott Thornley, Bill Gracey, Mike Reed Technical fouls: San Diego State-None. Brigham Young-None. Attendance: 12633

1st 2nd Total 19 40 59 28 29 57 Score by Periods San Diego State Brigham Young

Points in the paint-SD 30,BY 24. Points off turnovers-SD 18,BY 11. 2nd chance points-SD 13,BY 13. Fast break points-SD 2,BY 2. Bench points-SD 27,BY 7. Score tied-5 times. Lead changes-3 times.

BYU vs. Montana State-Billings - Game #16

01/11/05 7:07PM at Marriott Center, Provo, Utal VISITORS: Montana State-Billings 8-5

| | | | tot | -fg | 3-pt | 5 | | | reb | oun | ds | | | | | | | |
|----|------------------|---|-----|-----|------|-----|----|-----|-----|-----|-----|----|----|----|----|-----|---|-----|
| ## | Player | | fg | fga | fg | fga | ft | fta | of | de | tot | pf | tp | а | to | blk | S | min |
| 01 | HASSELL, Justin | f | 8 | 15 | 3 | 3 | 3 | 4 | 6 | 5 | 11 | 4 | 22 | 1 | 4 | 2 | 3 | 35 |
| 04 | WALKER, Lucas | f | 2 | 10 | 0 | 0 | 1 | 2 | 1 | 3 | 4 | 5 | 5 | 0 | 2 | 1 | 1 | 18 |
| 21 | WILEY, Jonathan | f | 1 | 2 | 1 | 1 | 0 | 0 | 1 | 1 | 2 | 4 | 3 | 4 | 4 | 1 | 1 | 32 |
| 05 | WINDY BOY, Buddy | g | 5 | 14 | 5 | 14 | 0 | 0 | 1 | 4 | 5 | 0 | 15 | 1 | 3 | 1 | 1 | 37 |
| 23 | MUNOZ, Cameron | g | 6 | 18 | 4 | 11 | 4 | 4 | 3 | 2 | 5 | 2 | 20 | 4 | 1 | 1 | 1 | 38 |
| 02 | HUGHES, Carlin | | 1 | 8 | 1 | 6 | 2 | 2 | 0 | 0 | 0 | 3 | 5 | 4 | 4 | 0 | 0 | 21 |
| 10 | ARNOLD, Drew | | 0 | 2 | 0 | 1 | 0 | 0 | 0 | 3 | 3 | 2 | 0 | 0 | 3 | 0 | 1 | 11 |
| 32 | JAMISON, Jay | | 0 | 1 | 0 | 0 | 0 | 0 | 0 | 0 | 0 | 0 | 0 | 0 | 0 | 0 | 0 | 2 |
| 33 | SAMUELSON, Cody | | 0 | 0 | 0 | 0 | 0 | 0 | 3 | 0 | 3 | 3 | 0 | 0 | 2 | 0 | 0 | 6 |
| | TEAM | | | | | | | | 3 | 3 | 6 | | | | | | | |
| | Totals | | 23 | 70 | 14 | 36 | 10 | 12 | 18 | 21 | 39 | 23 | 70 | 14 | 23 | 6 | 8 | 200 |
| | | | | | | | | | | | | | | | | | | |

TOTAL FG% 1st Half: 11-36 30.6% 2nd Half: 12-34 35.3% Game: 32.9% DEADBALL 1st Half: 5-14 35.7% 2nd Half: 9-22 40.9% Game: 38.9% REBOUNDS 3-Pt. FG% 1st Half: 5-14 35.7% 2nd Half: 9-22 40.9% 1st Half: 3-4 75.0% 2nd Half: 7-8 87.5% F Throw % 1st Half: 3-4 75.0% Game: 83.3% 0

HOME TEAM: Brigham Young 6-10

| HUI | VIE TEAIVI: Brignam fol | ung | p-11 | J | | | | | | | | | | | | | | |
|-----|-------------------------|-----|------|-----|------|-----|----|-----|-----|-----|-----|----|-----|----|----|-----|----|-----|
| | | | tot | -fg | 3-pt | | | | reb | oun | ds | | | | | | | |
| ## | Player | | fg | fga | fg | fga | ft | fta | of | de | tot | pf | tp | а | to | blk | S | min |
| 01 | HALL, Mike | f | 6 | 10 | 0 | 2 | 2 | 2 | 3 | 2 | 5 | 0 | 14 | 1 | 3 | 0 | 0 | 24 |
| 41 | MEADS, Garner | f | 3 | 7 | 0 | 0 | 1 | 2 | 4 | 7 | 11 | 1 | 7 | 1 | 1 | 0 | 0 | 21 |
| 52 | JENSEN, Jared | С | 6 | 9 | 0 | 0 | 4 | 4 | 3 | 4 | 7 | 3 | 16 | 0 | 1 | 0 | 1 | 17 |
| 02 | ROSE, Mike | g | 5 | 10 | 4 | 7 | 0 | 0 | 0 | 2 | 2 | 1 | 14 | 3 | 0 | 1 | 1 | 22 |
| 13 | AINGE, Austin | g | 3 | 5 | 2 | 3 | 2 | 2 | 0 | 2 | 2 | 3 | 10 | 8 | 2 | 0 | 0 | 23 |
| 03 | YOUNG, Keena | | 3 | 6 | 0 | 0 | 4 | 8 | 2 | 4 | 6 | 1 | 10 | 0 | 1 | 2 | 2 | 20 |
| 04 | BURGESS, Joshua | | 1 | 1 | 1 | 1 | 0 | 0 | 0 | 0 | 0 | 0 | 3 | 0 | 0 | 0 | 0 | 6 |
| 10 | NASHIF, Terry | | 4 | 5 | 2 | 2 | 0 | 0 | 0 | 2 | 2 | 0 | 10 | 2 | 1 | 0 | 3 | 11 |
| 12 | REICHNER, Brock | | 2 | 3 | 0 | 0 | 0 | 0 | 0 | 2 | 2 | 2 | 4 | 0 | 0 | 0 | 0 | 6 |
| 20 | BURGESS, Sam | | 1 | 4 | 1 | 1 | 3 | 4 | 1 | 2 | 3 | 4 | 6 | 4 | 2 | 0 | 3 | 18 |
| 23 | BALDERSON, Jimmy | | 3 | 3 | 0 | 0 | 3 | 6 | 0 | 3 | 3 | 0 | 9 | 2 | 2 | 0 | 1 | 16 |
| 54 | MILES, Chris | | 3 | 10 | 0 | 0 | 1 | 2 | 2 | 1 | 3 | 1 | 7 | 2 | 0 | 1 | 1 | 16 |
| | TEAM | | | | | | | | 1 | | 1 | | | | | | | |
| | Totals | | 40 | 73 | 10 | 16 | 20 | 30 | 16 | 31 | 47 | 16 | 110 | 23 | 13 | 4 | 12 | 200 |

TOTAL FG% 1st Half: 19:31 61.3% 2nd Half: 21-42 50.0% Game: 54.8% DEADBALL 3-Pt. FG% 1st Half: 6-8 75.0% 2nd Half: 4-8 50.0% Game: 62.5% REBOUNDS 1st Half: 13-20 65.0% 2nd Half: 7-10 70.0% Game: 66.7% 6

Officials: Jim Danner Ronnie Hernandez Kenneth Wilson

Officials: Jim Danner, Ronne Hernandez, Kenneth Wilson Technical folus Montana State Billings-HASSELL, Justin. Brigham Young-None. Attendance: 9506 Score by Periods 1st. 2nd Total Montana State-Billings 30 40 70 Brigham Young 57 53 110

Points in the paint-MSUB 14,BY 50. Points off turnovers-MSUB 8,BY 23. 2nd chance points-MSUB 13,BY 15. Fast break points-MSUB 2,BY 12. Bench points-MSUB 5,BY 49. Score tied-0 times. Lead changes-2 times.

BYU @ Colorado State - Game #17

1-15-05 1:00 p.m. at Fort Collins, Colo. (Moby Arena) VISITORS: BYU 6-11, 0-2 MWC

| | | | tot | -tg | 3-pt | t | | | ret | oun | ds | | | | | | | |
|----|------------------|---|-----|-----|------|-----|----|-----|-----|-----|-----|----|----|----|----|-----|---|-----|
| ## | Player | | fg | fga | fg | fga | ft | fta | of | de | tot | pf | tp | а | to | blk | s | min |
| 54 | MILES, Chris | f | 3 | 6 | 0 | 0 | 2 | 2 | 5 | 2 | 7 | 4 | 8 | 1 | 0 | 1 | 0 | 19 |
| 52 | JENSEN, Jared | С | 3 | 5 | 0 | 0 | 3 | 4 | 3 | 7 | 10 | 4 | 9 | 0 | 1 | 1 | 1 | 31 |
| 01 | HALL, Mike | g | 4 | 13 | 1 | 7 | 2 | 2 | 0 | 3 | 3 | 5 | 11 | 4 | 0 | 0 | 1 | 30 |
| 02 | ROSE, Mike | g | 2 | 9 | 2 | 9 | 0 | 0 | 1 | 0 | 1 | 1 | 6 | 2 | 3 | 0 | 0 | 36 |
| 13 | AINGE, Austin | g | 8 | 14 | 5 | 9 | 4 | 4 | 2 | 1 | 3 | 4 | 25 | 6 | 2 | 0 | 2 | 36 |
| 03 | YOUNG, Keena | | 1 | 2 | 0 | 0 | 0 | 1 | 1 | 2 | 3 | 1 | 2 | 0 | 0 | 0 | 0 | 5 |
| 10 | NASHIF, Terry | | 0 | 3 | 0 | 2 | 0 | 0 | 0 | 1 | 1 | 2 | 0 | 0 | 0 | 0 | 0 | 5 |
| 20 | BURGESS, Sam | | 0 | 0 | 0 | 0 | 0 | 0 | 0 | 0 | 0 | 1 | 0 | 1 | 0 | 0 | 0 | 4 |
| 23 | BALDERSON, Jimmy | | 0 | 4 | 0 | 3 | 0 | 0 | 0 | 0 | 0 | 1 | 0 | 0 | 0 | 0 | 1 | 4 |
| 41 | MEADS, Garner | | 2 | 9 | 0 | 0 | 0 | 0 | 2 | 2 | 4 | 2 | 4 | 0 | 0 | 0 | 1 | 18 |
| 43 | DAWES, Derek | | 1 | 4 | 0 | 0 | 0 | 0 | 2 | 0 | 2 | 4 | 2 | 0 | 4 | 0 | 0 | 12 |
| | TEAM | | | | | | | | 1 | | 1 | | | | | | | |
| | Totals | | 24 | 69 | 8 | 30 | 11 | 13 | 17 | 18 | 35 | 29 | 67 | 14 | 10 | 2 | 6 | 200 |

 TOTAL FG%
 1st Half: 7-37 18.9%
 2nd Half: 17-32 53.1%
 Geme: 34.8%
 DEADBALL

 3+Pt: FG%
 1st Half: 4-19 21.1%
 2nd Half: 4-11 36.4%
 Game: 26.7%
 REBOUNDS

 F Throw %
 1st Half: 4-5 80.0%
 2nd Half: 7-8 87.5%
 Game: 84.6%
 1

HOME TEAM: Colorado State 9-6, 1-1 MWC

| | | | tot | fg | 3-pt | | | | reb | oun | ds | | | | | | | |
|----|--------------------|---|-----|-----|------|-----|----|-----|-----|-----|-----|----|----|----|----|-----|---|-----|
| ## | Player | | fg | fga | fg | fga | ft | fta | of | de | tot | pf | tp | а | to | blk | S | min |
| 14 | SMITH, Jason | f | 8 | 12 | 1 | 1 | 2 | 2 | 2 | 2 | 4 | 2 | 19 | 0 | 3 | 2 | 0 | 26 |
| 30 | CREASON, Stuart | f | 3 | 6 | 0 | 0 | 0 | 0 | 1 | 3 | 4 | 1 | 6 | 2 | 0 | 1 | 0 | 20 |
| 54 | NELSON, Matt | С | 3 | 6 | 0 | 0 | 5 | 9 | 2 | 8 | 10 | 2 | 11 | 5 | 6 | 3 | 0 | 30 |
| 04 | BALL, Nick | g | 1 | 1 | 1 | 1 | 0 | 0 | 0 | 0 | 0 | 1 | 3 | 0 | 4 | 0 | 1 | 12 |
| 21 | PATTERSON, Andrew | g | 2 | 5 | 1 | 4 | 3 | 4 | 2 | 1 | 3 | 2 | 8 | 1 | 0 | 1 | 1 | 33 |
| 01 | MORRIS, Sean | - | 4 | 9 | 1 | 4 | 3 | 6 | 1 | 7 | 8 | 2 | 12 | 4 | 3 | 0 | 1 | 25 |
| 10 | RAKIECKI, Jon | | 0 | 3 | 0 | 3 | 4 | 4 | 0 | 1 | 1 | 3 | 4 | 0 | 0 | 0 | 1 | 21 |
| 11 | THOMASSON, Phillip | | 0 | 0 | 0 | 0 | 0 | 0 | 0 | 0 | 0 | 0 | 0 | 0 | 0 | 0 | 0 | 2 |
| 32 | MORRIS, Micheal | | 0 | 2 | 0 | 0 | 8 | 12 | 1 | 3 | 4 | 3 | 8 | 3 | 0 | 0 | 2 | 20 |
| 34 | VERWERS, Stephen | | 1 | 1 | 0 | 0 | 1 | 1 | 0 | 2 | 2 | 1 | 3 | 0 | 0 | 0 | 0 | 11 |
| | TEAM | | | | | | | | 1 | 2 | 3 | | | | | | | |
| | Totals | | 22 | 45 | 4 | 13 | 26 | 38 | 10 | 29 | 39 | 17 | 74 | 15 | 16 | 7 | 6 | 200 |

 1st Half: 11:20 55.0%
 2nd Half: 11:25 44.0%
 Game: 48.9%

 1st Half: 2-8 25.0%
 2nd Half: 2-5 40.0%
 Game: 30.8%

 1st Half: 8-10 80.0%
 2nd Half: 18-28 64.3%
 Game: 68.4%

Officials: Bob Staffen, Shawn Lehigh, Chris Rastatter Technical fouls: BYU-None. Colorado State-None. Attendance: 3287

1st 2nd Total 22 45 67 32 42 74 Score by Periods BYU Colorado State

Points in the paint-BY 24.CS 30. Points off turnovers-BY 20.CS 9. 2nd chance points-BY 10,CS 8. Fast break points-BY 6,CS 4. Bench points-BY 8,CS 27. Score tied-2 times. Lead changes-3 times.

BYU @ Wyoming - Game #18

-17-05 10:05 p.m. at Laramie, Wyo. Introde: Reigham Young Cougars 6-12, 0-3 MWC

| | | | tot | -fg | 3-pt | : | | | reb | oun | ds | | | | | | | |
|----|------------------|---|-----|-----|------|-----|----|-----|-----|-----|-----|----|----|---|----|-----|---|-----|
| ## | Player | | fg | fga | fg | fga | ft | fta | of | de | tot | pf | tp | а | to | blk | S | min |
| 01 | HALL, Mike | f | 4 | 12 | 1 | 3 | 7 | 8 | 2 | 1 | 3 | 2 | 16 | 1 | 2 | 0 | 2 | 34 |
| 54 | MILES, Chris | f | 0 | 2 | 0 | 0 | 0 | 0 | 0 | 0 | 0 | 2 | 0 | 0 | 0 | 0 | 0 | 3 |
| 52 | JENSEN, Jared | С | 2 | 7 | 0 | 0 | 0 | 0 | 2 | 2 | 4 | 4 | 4 | 1 | 1 | 1 | 0 | 26 |
| 13 | AINGE, Austin | g | 0 | 8 | 0 | 6 | 2 | 2 | 1 | 3 | 4 | 0 | 2 | 3 | 2 | 0 | 2 | 27 |
| 23 | BALDERSON, Jimmy | g | 2 | 4 | 1 | 2 | 4 | 6 | 0 | 4 | 4 | 4 | 9 | 0 | 0 | 0 | 0 | 23 |
| 02 | ROSE, Mike | | 4 | 8 | 1 | 5 | 4 | 4 | 1 | 2 | 3 | 2 | 13 | 0 | 2 | 0 | 0 | 17 |
| 03 | YOUNG, Keena | | 5 | 7 | 0 | 0 | 0 | 0 | 1 | 4 | 5 | 0 | 10 | 1 | 2 | 2 | 0 | 16 |
| 12 | REICHNER, Brock | | 0 | 0 | 0 | 0 | 0 | 0 | 0 | 1 | 1 | 0 | 0 | 0 | 0 | 0 | 0 | 5 |
| 20 | BURGESS, Sam | | 1 | 2 | 1 | 2 | 0 | 0 | 0 | 2 | 2 | 1 | 3 | 1 | 2 | 0 | 1 | 14 |
| 41 | MEADS, Garner | | 1 | 2 | 0 | 0 | 1 | 2 | 0 | 2 | 2 | 2 | 3 | 0 | 2 | 0 | 1 | 12 |
| 43 | DAWES, Derek | | 4 | 9 | 0 | 0 | 3 | 5 | 3 | 0 | 3 | 0 | 11 | 0 | 1 | 2 | 0 | 23 |
| | TEAM | | | | | | | | 4 | 3 | 7 | | | | | | | |
| | Totals | | 23 | 61 | 4 | 18 | 21 | 27 | 14 | 24 | 38 | 17 | 71 | 7 | 14 | 5 | 6 | 200 |
| | | | | | | | | | | | | | | | | | | |

 TOTAL F6%
 1st Half: 11-33 33.3%
 2nd Half: 12-28 42.9%
 Game: 37.7%
 DEADBALL 13-25.2%

 3-Pc F5%
 1st Half: 39 33.3%
 2nd Half: 19-111%
 Game: 22.2%
 REBOUNDS

 F Throw%
 1st Half: 68 75.0%
 2nd Half: 15-19 78.9%
 Game: 77.8%
 32.2%

HOME TEAM: Wyoming Cowboys 9-7, 1-2 MWC

| ı | | | | tot- | fg | 3-pt | 5 | | | reb | oun | ds | | | | | | | |
|---|----|-------------------|---|------|-----|------|-----|----|-----|-----|-----|-----|----|----|----|----|-----|---|-----|
| ı | ## | Player | | fg | fga | fg | fga | ft | fta | of | de | tot | pf | tp | а | to | blk | S | min |
| ı | 01 | LEVEN,Steve | f | 1 | 10 | 1 | 5 | 0 | 0 | 0 | 3 | 3 | 0 | 3 | 3 | 2 | 0 | 0 | 26 |
| ı | 21 | WILLIAMS, Justin | f | 8 | 9 | 0 | 0 | 3 | 3 | 1 | 6 | 7 | 2 | 19 | 1 | 4 | 4 | 0 | 30 |
| ı | 13 | DUNN, Alex | С | 4 | 10 | 0 | 0 | 2 | 4 | 4 | 5 | 9 | 4 | 10 | 1 | 2 | 0 | 0 | 22 |
| ı | 00 | SHERRELL, Dion | g | 7 | 11 | 5 | 9 | 0 | 0 | 0 | 2 | 2 | 1 | 19 | 4 | 0 | 0 | 1 | 32 |
| ı | 03 | STRAIGHT, Jay | g | 6 | 14 | 2 | 6 | 0 | 1 | 1 | 5 | 6 | 1 | 14 | 5 | 1 | 0 | 1 | 40 |
| ı | 02 | WEBB, Jerry | | 2 | 4 | 1 | 2 | 1 | 2 | 1 | 0 | 1 | 5 | 6 | 0 | 1 | 0 | 1 | 15 |
| ı | 05 | LEWIS, Kevin | | 0 | 1 | 0 | 1 | 0 | 0 | 0 | 0 | 0 | 0 | 0 | 0 | 0 | 0 | 1 | 7 |
| ı | 34 | ANDERSON,Chris | | 0 | 0 | 0 | 0 | 0 | 2 | 1 | 2 | 3 | 0 | 0 | 0 | 2 | 0 | 0 | 3 |
| ı | 54 | WABBINGTON, Derek | | 4 | 4 | 0 | 0 | 4 | 8 | 1 | 3 | 4 | 4 | 12 | 1 | 1 | 0 | 0 | 25 |
| ı | | TEAM | | | | | | | | 3 | 1 | 4 | | | | | | | |
| ı | | Totals | | 32 | 63 | 9 | 23 | 10 | 20 | 12 | 27 | 39 | 17 | 83 | 15 | 13 | 4 | 4 | 200 |

TOTAL FG% 1st Half: 12-29 41.4% 2nd Half: 20-34 58.8% Game: 50.8% DEADBALL 3-Pt. FG% F Throw % 1st Half: 5-12 41.7% 2nd Half: 4-11 36.4% 1st Half: 6-13 46.2% 2nd Half: 4-7 57.1% Game: 39.1% REBOUNDS Game: 50.0% 5

Officiels: Steve Welmer, Verne Harnis, Mark Whitehead Technical fouls: Brighem Young Coupars-None. Wyoming Cowboys-None. Attendance: 730s Score by Periods 1st 2nd Total Brighem Young Coupars 31 40 71 Wyoming Cowboys 35 48 83

Points in the paint-BY 30,WY 38. Points off turnovers-BY 16,WY 15. 2nd chance points-BY 17,WY 12. Fast break points-BY 4,WY 2. Bench points-BY 40,WY 18. Score tied-2 times. Lead changes-2 times.



BYU vs. Air Force – Game #19

01/22/05 11:01 at Marriot Center, Provo, UT VISITORS: Air Force 12-6, 3-0

| | | | tot | -fg | 3-pt | t | | | reb | oun | ds | | | | | | | |
|----|-----------------|---|-----|-----|------|-----|----|-----|-----|-----|-----|----|----|----|----|-----|----|-----|
| ## | Player | | fg | fga | fg | fga | ft | fta | of | de | tot | pf | tp | а | to | blk | S | min |
| 21 | BURTSCHI, Jacob | f | 2 | 5 | 1 | 3 | 0 | 0 | 0 | 6 | 6 | 2 | 5 | 2 | 2 | 0 | 1 | 30 |
| 45 | WELCH, Nick | С | 6 | 12 | 4 | 5 | 0 | 0 | 0 | 4 | 4 | 2 | 16 | 1 | 1 | 0 | 2 | 38 |
| 05 | McCRAW, Matt | g | 5 | 7 | 2 | 3 | 2 | 2 | 0 | 2 | 2 | 0 | 14 | 3 | 0 | 0 | 5 | 37 |
| 11 | KELLER, Tim | g | 2 | 4 | 0 | 1 | 0 | 0 | 0 | 2 | 2 | 1 | 4 | 6 | 0 | 0 | 1 | 38 |
| 15 | HOOD, Antoine | g | 5 | 10 | 0 | 1 | 0 | 0 | 0 | 2 | 2 | 4 | 10 | 1 | 3 | 0 | 3 | 31 |
| 12 | ANDERSON, Tim | | 0 | 1 | 0 | 1 | 0 | 0 | 0 | 0 | 0 | 0 | 0 | 0 | 0 | 1 | 0 | 3 |
| 34 | NWAELELE, Dan | | 1 | 4 | 0 | 2 | 0 | 0 | 0 | 1 | 1 | 2 | 2 | 0 | 1 | 0 | 0 | 11 |
| 35 | HOLUM, Marc | | 0 | 0 | 0 | 0 | 1 | 2 | 1 | 1 | 2 | 2 | 1 | 0 | 0 | 0 | 0 | 6 |
| 42 | BUCHANAN, Caleb | | 0 | 0 | 0 | 0 | 0 | 0 | 0 | 0 | 0 | 0 | 0 | 0 | 1 | 0 | 0 | 6 |
| | TEAM | | | | | | | | 1 | 1 | 2 | | | | | | | |
| | Totals | | 21 | 43 | 7 | 16 | 3 | 4 | 2 | 19 | 21 | 13 | 52 | 13 | 8 | 1 | 12 | 200 |
| | | | | | | | | | | | | | | | | | | |

1st Half: 12-24 50.0% 2nd Half: 9-19 47.4% Game: 48.8% DEADBALL
1st Half: 4-10 40.0% 2nd Half: 3-6 50.0% Game: 43.8% REBOUNDS
1st Half: 1-2 50.0% 2nd Half: 2-2 100% Game: 75.0% 0 TOTAL EG%

HOME TEAM: Brigham Young 6-13, 0-4

TFAM 20 42 6 15 3 8 7 21 28 12 49 11 15 4 2 200 Totals

 TOTAL FG%
 1st Half: 11-24 45.8%
 2nd Half: 9-18.50.0%
 Game: 47.6%
 DEADBALL

 3Pt FG%
 1st Half: 49 44.4%
 2nd Half: 26 33.3%
 Game: 40.0%
 REBOUNDS

 F Throw %
 1st Half: 35 60.0%
 2nd Half: 03 0.0%
 Game: 37.5%
 1

Officials: Scott Thomley, Bill Gracey, Kelly Self
Technical fouls: Air Force-BURTSCHI, Jacob. Brighern Young-None.
Attendance: 10041
Score by Periods 1st 2nd Total
Air Force 29 23 52
Belsten Vision 20 26 26 1st 2nd Total 29 23 52 29 20 49 Brigham Young

Points in the paint-AF 28,BY 22. Points off turnovers-AF 14,BY 10. 2nd chance points-AF 1,BY 6. Fast break points-AF 6,BY 2. Bench points-AF 3,BY 18. Score tied-8 times. Lead changes-12 times.

BYU vs. New Mexico - Game #20

01/24/05 8:07 PM at Marriot Center, Provo, UT VISITORS: New Mexico 14-5, 1-3

| | | | tot | tg . | 3-pt | t | | | reb | oun | ds | | | | | | | |
|----|------------------|---|-----|------|------|-----|----|-----|-----|-----|-----|----|----|---|----|----|---|-----|
| ## | Player | | fg | fga | fg | fga | ft | fta | of | de | tot | pf | tp | а | to | Ыk | S | min |
| 13 | CHIOTTI, David | f | 2 | 3 | 0 | 0 | 0 | 2 | 1 | 3 | 4 | 0 | 4 | 1 | 1 | 1 | 0 | 11 |
| 21 | NEALE, Alfred | f | 5 | 15 | 1 | 5 | 1 | 1 | 3 | 3 | 6 | 3 | 12 | 2 | 1 | 0 | 0 | 33 |
| 02 | DEVRIES, Troy | g | 2 | 5 | 2 | 4 | 0 | 0 | 0 | 3 | 3 | 2 | 6 | 0 | 2 | 0 | 0 | 30 |
| 03 | COLLINS, Kris | g | 2 | 5 | 0 | 1 | 3 | 6 | 1 | 3 | 4 | 1 | 7 | 4 | 3 | 0 | 1 | 33 |
| 05 | WALTERS, Mark | g | 3 | 12 | 1 | 2 | 2 | 2 | 0 | 2 | 2 | 4 | 9 | 0 | 0 | 0 | 2 | 32 |
| 00 | OSBY, Bambale | | 0 | 1 | 0 | 0 | 0 | 0 | 0 | 1 | 1 | 1 | 0 | 0 | 2 | 0 | 0 | 8 |
| 20 | WALL, Ryan | | 1 | 1 | 0 | 0 | 0 | 0 | 0 | 1 | 1 | 2 | 2 | 0 | 0 | 0 | 1 | 9 |
| 22 | HART, Jeff | | 0 | 0 | 0 | 0 | 0 | 0 | 0 | 0 | 0 | 0 | 0 | 0 | 0 | 0 | 0 | 1 |
| 24 | PRENTICE, Darren | | 1 | 2 | 1 | 1 | 0 | 0 | 0 | 0 | 0 | 1 | 3 | 0 | 0 | 0 | 0 | 5 |
| 25 | HARDEN, Blake | | 0 | 0 | 0 | 0 | 1 | 2 | 0 | 2 | 2 | 0 | 1 | 1 | 2 | 0 | 0 | 10 |
| 32 | DANRIDGE, Tony | | 1 | 5 | 0 | 0 | 0 | 0 | 2 | 3 | 5 | 1 | 2 | 0 | 0 | 0 | 0 | 15 |
| 35 | PHALER, Sean | | 1 | 6 | 0 | 2 | 5 | 5 | 2 | 1 | 3 | 0 | 7 | 1 | 0 | 0 | 0 | 13 |
| | TEAM | | | | | | | | 1 | 2 | 3 | | | | | | | |
| | Totals | | 18 | 55 | 5 | 15 | 12 | 18 | 10 | 24 | 34 | 15 | 53 | 9 | 11 | 1 | 4 | 200 |
| | | | | | | | | | | | | | | | | | | |

1st Half: 10-29 34.5% 2nd Half: 8-26 30.8% Game: 32.7% DEADBALL 1st Half: 47 57.1% 2nd Half: 1-8 12.5% Game: 33.3% FEBOUNDS 1st Half: 1-4 25.0% 2nd Half: 11-14 78.6% Game: 66.7% 4

HOME TEAM: Brigham Young 7-13, 1-4

| 10.00 | - | | | ř | | , | | | | | | | | | | | | | |
|-------|------------------|---|----|-----|----|-----|----|-----|----|----|-----|----|----|----|----|-----|---|-----|--|
| ## | Player | | fg | tga | tg | tga | ft | fta | ot | de | tot | pt | tp | а | to | blk | S | min | |
| 03 | YOUNG, Keena | f | 6 | 8 | 0 | 0 | 2 | 3 | 2 | 5 | 7 | 3 | 14 | 0 | 0 | 1 | 1 | 36 | |
| 23 | BALDERSON, Jimmy | f | 0 | 4 | 0 | 2 | 0 | 0 | 0 | 3 | 3 | 1 | 0 | 0 | 2 | 0 | 0 | 11 | |
| 43 | DAWES, Derek | С | 6 | 7 | 0 | 0 | 2 | 2 | 4 | 6 | 10 | 4 | 14 | 2 | 1 | 4 | 1 | 32 | |
| 01 | HALL, Mike | g | 7 | 18 | 1 | 6 | 1 | 3 | 3 | 5 | 8 | 1 | 16 | 2 | 0 | 0 | 1 | 38 | |
| 13 | AINGE, Austin | g | 0 | 6 | 0 | 4 | 0 | 0 | 0 | 4 | 4 | 4 | 0 | 8 | 2 | 0 | 1 | 23 | |
| 02 | ROSE, Mike | | 7 | 12 | 5 | 9 | 2 | 2 | 1 | 2 | 3 | 1 | 21 | 1 | 1 | 0 | 1 | 29 | |
| 10 | NASHIF, Terry | | 0 | 1 | 0 | 1 | 3 | 4 | 0 | 2 | 2 | 0 | 3 | 3 | 1 | 0 | 1 | 12 | |
| 12 | REICHNER, Brock | | 0 | 0 | 0 | 0 | 0 | 0 | 0 | 0 | 0 | 0 | 0 | 0 | 0 | 0 | 0 | 1 | |
| 20 | BURGESS, Sam | | 0 | 2 | 0 | 1 | 0 | 0 | 0 | 1 | 1 | 1 | 0 | 1 | 1 | 0 | 0 | 8 | |
| 41 | MEADS, Garner | | 0 | 0 | 0 | 0 | 0 | 0 | 0 | 0 | 0 | 0 | 0 | 1 | 0 | 0 | 0 | 3 | |
| 54 | MILES, Chris | | 0 | 0 | 0 | 0 | 0 | 0 | 0 | 1 | 1 | 1 | 0 | 0 | 2 | 0 | 0 | 7 | |
| | TEAM | | | | | | | | 1 | | 1 | | | | | | | | |
| | Totals | | 26 | 58 | 6 | 23 | 10 | 14 | 11 | 29 | 40 | 16 | 68 | 18 | 10 | 5 | 6 | 200 | |

 TOTAL FG%
 1st Half: 14:31 45:2%
 2nd Half: 12:27 44.4%
 Game: 44.8%
 DEADBALL

 3-Pt. FG%
 1st Half: 2:10 20.0%
 2nd Half: 4:13 30.8%
 Game: 26.1%
 REBOUNDS

 F Throw %
 1st Half: 3:3 10.0%
 2nd Half: 7:11 63.6%
 Game: 71.4%
 1
 REBOUNDS

Officials: Bob Staffen, Stanley Reynolds, Mark Whitehead Technical fouls: New Mexico-None. Brigham Young-None. Attendance: 12161
Score by Periods 1st 2nd Total
New Mexico 25 28 53
Periother Vivine 22 26 69

25 28 53 33 35 68 Brigham Young

Points in the paint-NM 26,BY 34. Points off turnovers-NM 9,BY 17. 2nd chance points-NM 7,BY 11. Fast break points-NM 0,BY 10. Bench points-NM 15,BY 24. Score tied-0 times. Lead changes-1 time.

BYU vs. Utah - Game #21

01/31/05 10:01 PM at Marriot Center, Provo, UT VISITORS: University of Utah 18-3, 6-0

| | | | tot | -fg | 3-pt | t | | | reb | oun | ds | | | | | | | |
|----|------------------|---|-----|-----|------|-----|----|-----|-----|-----|-----|----|----|----|----|-----|---|-----|
| ## | Player | | fg | fga | fg | fga | ft | fta | of | de | tot | pf | tp | а | to | blk | s | min |
| 20 | MARKSON, Bryant | f | 5 | 7 | 1 | 1 | 0 | 0 | 1 | 3 | 4 | 3 | 11 | 1 | 5 | 1 | 2 | 32 |
| 30 | JACKSON, Chris | f | 0 | 0 | 0 | 0 | 0 | 2 | 0 | 0 | 0 | 4 | 0 | 0 | 0 | 0 | 0 | 6 |
| 04 | BOGUT, Andrew | С | 7 | 10 | 0 | 0 | 6 | 8 | 1 | 8 | 9 | 2 | 20 | 4 | 4 | 5 | 1 | 37 |
| 02 | JACKSON, Marc | g | 3 | 7 | 0 | 3 | 4 | 4 | 1 | 3 | 4 | 3 | 10 | 4 | 2 | 0 | 0 | 37 |
| 11 | DRISDOM, Tim | g | 4 | 6 | 1 | 3 | 2 | 3 | 1 | 1 | 2 | 2 | 11 | 2 | 2 | 0 | 1 | 30 |
| 03 | CALVIN, Jermaine | | 0 | 0 | 0 | 0 | 0 | 0 | 0 | 0 | 0 | 0 | 0 | 0 | 0 | 0 | 0 | 2 |
| 05 | HAWKINS, Justin | | 4 | 4 | 0 | 0 | 1 | 1 | 2 | 2 | 4 | 2 | 9 | 1 | 1 | 0 | 0 | 23 |
| 10 | IVERSON, Casey | | 0 | 0 | 0 | 0 | 0 | 0 | 0 | 0 | 0 | 0 | 0 | 0 | 0 | 0 | 0 | 1 |
| 13 | CHANEY, Richard | | 2 | 4 | 0 | 0 | 3 | 3 | 0 | 2 | 2 | 4 | 7 | 1 | 1 | 0 | 0 | 14 |
| 15 | GRANT, Chris | | 0 | 0 | 0 | 0 | 0 | 0 | 0 | 0 | 0 | 0 | 0 | 0 | 1 | 0 | 0 | 1 |
| 51 | LANGVAD, Jonas | | 1 | 4 | 0 | 1 | 2 | 2 | 0 | 0 | 0 | 0 | 4 | 0 | 0 | 0 | 1 | 17 |
| | TEAM | | | | | | | | 1 | 1 | 2 | | | | | | | |
| | Totals | | 26 | 42 | 2 | 8 | 18 | 23 | 7 | 20 | 27 | 20 | 72 | 13 | 16 | 6 | 5 | 200 |

1st Half: 9-18 50.0% 2nd Half: 17-24 70.8% 1st Half: 1-6 15.7% 2nd Half: 1-2 50.0% 1st Half: 9-12 75.0% 2nd Half: 9-11 81.8% Game: 61.9% DEADBALL 3-Pt. FG% F Throw %

HOME TEAM: Brigham Young 7-14, 1-5

| ## | Player | | fg | fga | fg | fga | ft | fta | of | de | tot | pf | tp | а | to | blk | S | min |
|----|------------------|---|----|-----|----|-----|----|-----|----|----|-----|----|----|----|----|-----|---|-----|
| 01 | HALL, Mike | f | 1 | 7 | Ő | 3 | 2 | 2 | 0 | 1 | 1 | 3 | 4 | 1 | 0 | 2 | 2 | 31 |
| 03 | YOUNG, Keena | f | 3 | 6 | 0 | 0 | 4 | 7 | 1 | 3 | 4 | 3 | 10 | 2 | 2 | 0 | 2 | 23 |
| 43 | DAWES, Derek | С | 2 | 3 | 0 | 0 | 0 | 0 | 1 | 1 | 2 | 5 | 4 | 0 | 2 | 0 | 1 | 17 |
| 13 | AINGE, Austin | g | 5 | 8 | 1 | 3 | 4 | 5 | 0 | 0 | 0 | 1 | 15 | 5 | 3 | 0 | 1 | 32 |
| 23 | BALDERSON, Jimmy | g | 4 | 6 | 3 | 4 | 2 | 4 | 1 | 1 | 2 | 3 | 13 | 0 | 1 | 0 | 1 | 20 |
| 02 | ROSE, Mike | - | 1 | 2 | 1 | 1 | 0 | 0 | 0 | 1 | 1 | 3 | 3 | 0 | 2 | 0 | 0 | 23 |
| 04 | BURGESS, Joshua | | 0 | 0 | 0 | 0 | 0 | 0 | 1 | 0 | 1 | 0 | 0 | 0 | 0 | 0 | 0 | 1 |
| 10 | NASHIF, Terry | | 0 | 1 | 0 | 0 | 0 | 0 | 0 | 0 | 0 | 0 | 0 | 2 | 1 | 0 | 0 | 9 |
| 12 | REICHNER, Brock | | 0 | 0 | 0 | 0 | 0 | 0 | 0 | 0 | 0 | 0 | 0 | 0 | 0 | 0 | 0 | 3 |
| 20 | BURGESS, Sam | | 0 | 0 | 0 | 0 | 0 | 0 | 0 | 0 | 0 | 0 | 0 | 0 | 0 | 0 | 0 | 2 |
| 41 | MEADS, Garner | | 2 | 6 | 0 | 0 | 0 | 0 | 3 | 1 | 4 | 1 | 4 | 0 | 1 | 1 | 0 | 17 |
| 52 | JENSEN, Jared | | 1 | 3 | 0 | 0 | 3 | 5 | 2 | 1 | 3 | 1 | 5 | 0 | 0 | 0 | 1 | 14 |
| 54 | MILES, Chris | | 0 | 2 | 0 | 0 | 0 | 0 | 0 | 0 | 0 | 2 | 0 | 0 | 0 | 1 | 0 | 8 |
| | TEAM | | | | | | | | | 2 | 2 | | | | | | | |
| | Totals | | 19 | 44 | 5 | 11 | 15 | 23 | 9 | 11 | 20 | 22 | 58 | 10 | 12 | 4 | 8 | 200 |
| | | | | | | | | | | | | | | | | | | |

 TOTAL FG%
 1st Half: 11:26 42:3%
 2nd Half: 8-18 44:4%
 Geme: 43:2%
 DEADBALL

 3-Pt. FG%
 1st Half: 3-7 42:9%
 2nd Half: 24 50:0%
 Geme: 45:5%
 REBOUNDS

 F Throw %
 1st Half: 47 57:1%
 2nd Half: 11:16 68:8%
 Geme: 65:2%
 4

Officials: David Hall, Randy McCall, Larry Spaulding
Technical fouls: University of Utah-MARKSON, Bryant. Brigham Young-HALL,

Mike; MILES, Chris. Attendance: 14072

Score by Periods University of Utah 28 44 72 29 29 58 Brigham Young

Points in the paint-LLT 44 BY 18. Points off turnovers-LLT 17 BY 24. 2nd chance points-UT 8,BY 5. Fast break points-UT 4,BY 0.
Bench points-UT 20,BY 12. Score tied-4 times. Lead changes-12 times.

BYU @ UNLV - Game #22

02/05/05 12:00 PM at Thomas & Mack Center, Las Vegas, Nev. VISITORS: BYU 8-14, 25 MWC tot/fg 3-nt ceheured

| | | | tot | tg . | 3-pi | Ē. | | | ret | oun | IS | | | | | | | |
|----|------------------|---|-----|------|------|-----|----|-----|-----|-----|-----|----|----|----|----|-----|---|-----|
| ## | Player | | fg | fga | fg | fga | ft | fta | of | de | tot | pf | tp | а | to | blk | s | min |
| 03 | YOUNG, Keena | f | 4 | 12 | 0 | 0 | 2 | 2 | 2 | 4 | 6 | 2 | 10 | 0 | 4 | 0 | 2 | 39 |
| 23 | BALDERSON, Jimmy | f | 7 | 15 | 5 | 9 | 4 | 6 | 2 | 5 | 7 | 1 | 23 | 3 | 3 | 0 | 0 | 37 |
| 43 | DAWES, Derek | С | 3 | 6 | 0 | 0 | 3 | 3 | 2 | 7 | 9 | 4 | 9 | 1 | 3 | 1 | 0 | 24 |
| 01 | HALL, Mike | g | 3 | 12 | 2 | 8 | 8 | 10 | 1 | 1 | 2 | 1 | 16 | 1 | 1 | 0 | 5 | 39 |
| 13 | AINGE, Austin | g | 5 | 8 | 2 | 5 | 7 | 8 | 0 | 3 | 3 | 3 | 19 | 5 | 4 | 0 | 0 | 42 |
| 02 | ROSE, Mike | | 0 | 2 | 0 | 2 | 0 | 0 | 1 | 0 | 1 | 0 | 0 | 0 | 0 | 0 | 0 | 13 |
| 10 | NASHIF, Terry | | 0 | 0 | 0 | 0 | 0 | 0 | 0 | 0 | 0 | 0 | 0 | 0 | 0 | 0 | 0 | 2 |
| 20 | BURGESS, Sam | | 0 | 0 | 0 | 0 | 0 | 0 | 0 | 1 | 1 | 1 | 0 | 1 | 0 | 0 | 0 | 3 |
| 41 | MEADS, Garner | | 0 | 0 | 0 | 0 | 0 | 0 | 0 | 0 | 0 | 2 | 0 | 0 | 1 | 1 | 0 | 3 |
| 52 | JENSEN, Jared | | 1 | 2 | 0 | 0 | 1 | 4 | 1 | 1 | 2 | 1 | 3 | 0 | 0 | 0 | 0 | 15 |
| 54 | MILES, Chris | | 1 | 2 | 0 | 0 | 0 | 0 | 1 | 2 | 3 | 1 | 2 | 0 | 1 | 1 | 0 | 8 |
| | TEAM | | | | | | | | 2 | 2 | 4 | | | | 1 | | | |
| | Totals | | 24 | 59 | 9 | 24 | 25 | 33 | 12 | 26 | 38 | 16 | 82 | 11 | 18 | 3 | 7 | 225 |
| | | | | | | | | | | | | | | | | | | |

1st Half: 9-33 27.3% 2nd Half: 10-20 50.0% Game: 40.7% DEADBALL 1st Half: 4-13 30.8% 2nd Half: 3-9 33.3% Game: 37.5% REBOUNDS 1st Half: 5-5 100% 2nd Half: 13-20 65.0% Game: 75.8% 5 TOTAL EG%

HOME TEAM: UNLV 9-10, 2-5 MWC

| | | | w | ٦y | Orbe | | | | ICL | uuiii | 20 | | | | | | | |
|----|--------------------|---|----|-----|------|-----|----|-----|-----|-------|-----|----|----|----|----|-----|---|-----|
| ## | Player | | fg | fga | fg | fga | ft | fta | of | de | tot | pf | tp | а | to | blk | S | min |
| 00 | BLANKSON, Odartey | f | 11 | 20 | 1 | 4 | 10 | 10 | 5 | 8 | 13 | 5 | 33 | 1 | 2 | 2 | 0 | 37 |
| 22 | AMUNDSON, Louis | С | 1 | 7 | 0 | 0 | 1 | 2 | 2 | 4 | 6 | 2 | 3 | 1 | 1 | 2 | 1 | 24 |
| 01 | BECK, Romel | g | 4 | 11 | 1 | 6 | 0 | 0 | 1 | 2 | 3 | 2 | 9 | 3 | 1 | 0 | 0 | 27 |
| 03 | UMEH, Michael | g | 1 | 5 | 1 | 2 | 2 | 2 | 1 | 2 | 3 | 2 | 5 | 1 | 3 | 0 | 0 | 28 |
| 10 | BLASSINGAME, Jerel | g | 3 | 9 | 0 | 3 | 3 | 4 | 2 | 0 | 2 | 1 | 9 | 5 | 7 | 0 | 4 | 36 |
| 05 | TERRY, Curtis | | 0 | 3 | 0 | 2 | 0 | 0 | 1 | 0 | 1 | 1 | 0 | 1 | 0 | 0 | 0 | 17 |
| 11 | MORGAN, Ricky | | 0 | 1 | 0 | 0 | 1 | 2 | 0 | 0 | 0 | 2 | 1 | 2 | 0 | 0 | 1 | 9 |
| 12 | HANNAN, Andy | | 1 | 2 | 0 | 0 | 0 | 0 | 0 | 2 | 2 | 1 | 2 | 0 | 1 | 0 | 1 | 19 |
| 30 | ANTHONY, Joel | | 0 | 0 | 0 | 0 | 0 | 0 | 0 | 1 | 1 | 1 | 0 | 1 | 0 | 3 | 0 | 7 |
| 41 | VILLEPIGUE, Dustin | | 4 | 6 | 0 | 0 | 2 | 2 | 3 | 4 | 7 | 3 | 10 | 0 | 2 | 1 | 0 | 21 |
| | TEAM | | | | | | | | | 3 | 3 | | | | 2 | | | |
| | Totals | | 25 | 64 | 3 | 17 | 19 | 22 | 15 | 26 | 41 | 20 | 72 | 15 | 19 | 8 | 7 | 225 |
| | | | | | | | | | | | | | | | | | | |

 1st Half: 12-31 38.7%
 2nd Half: 10-23 43.5%
 Game: 39.1%
 DEADBALL

 1st Half: 9-10 90.0%
 2nd Half: 24 50.0%
 Game: 17.6%
 REBOUNDS

 1st Half: 9-10 90.0%
 2nd Half: 8-10 80.0%
 Game: 86.4%
 1
 TOTAL FG% REBOUNDS

| Officials: Stanley Reynolds, Greg Burks, Eric Curry | Technical fluis: BYLI-Mone. UNILV-Mone. Attendance: 11591 | Score by Periods | 1st 2nd 0T T BYLI 27 36 19 E UNILV 33 30 9 7 1st 2nd OT Total 27 36 19 82 33 30 9 72

Points in the paint-BY 28,LV 34. Points off turnovers-BY 16,LV 14. 2nd chance points-BY 17,LV 14. Fast break points-BY 2,LV 2. Bench points-BY 5,LV 13. Score tied-9 times. Lead changes-9 times.

BYU @ San Diego State - Game #23

02-07-05 7:07 pm PST at Cox Arena at Aztec Bowl (San Diego, C VISITORS: BRIGHAM YOUNG 8-15 (2-6 MWC)

| | | | tot | -fg | 3-pt | t | | | reb | oun | ds | | | | | | | | |
|----|------------------|---|-----|-----|------|-----|----|-----|-----|-----|-----|----|----|----|----|-----|---|-----|--|
| ## | Player | | fg | fga | fg | fga | ft | fta | of | de | tot | pf | tp | а | to | blk | S | min | |
| 03 | YOUNG, Keena | f | 4 | 7 | 0 | 0 | 0 | 0 | 0 | 1 | 1 | 1 | 8 | 0 | 2 | 0 | 0 | 27 | |
| 23 | BALDERSON, Jimmy | f | 4 | 9 | 4 | 7 | 2 | 5 | 0 | 1 | 1 | 5 | 14 | 1 | 4 | 0 | 0 | 33 | |
| 43 | DAWES, Derek | С | 1 | 1 | 0 | 0 | 0 | 0 | 2 | 3 | 5 | 5 | 2 | 1 | 2 | 2 | 1 | 20 | |
| 01 | HALL, Mike | g | 8 | 12 | 4 | 4 | 4 | 6 | 0 | 4 | 4 | 1 | 24 | 2 | 3 | 1 | 0 | 37 | |
| 13 | AINGE, Austin | g | 2 | 7 | 0 | 4 | 0 | 0 | 0 | 2 | 2 | 0 | 4 | 3 | 2 | 0 | 1 | 29 | |
| 02 | ROSE, Mike | | 1 | 6 | 0 | 4 | 0 | 0 | 0 | 1 | 1 | 0 | 2 | 1 | 0 | 0 | 0 | 13 | |
| 10 | NASHIF, Terry | | 0 | 0 | 0 | 0 | 0 | 0 | 0 | 0 | 0 | 0 | 0 | 0 | 0 | 0 | 0 | 3 | |
| 20 | BURGESS, Sam | | 0 | 2 | 0 | 1 | 0 | 0 | 0 | 0 | 0 | 0 | 0 | 0 | 0 | 0 | 1 | 4 | |
| 52 | JENSEN, Jared | | 1 | 2 | 0 | 0 | 1 | 1 | 2 | 2 | 4 | 1 | 3 | 0 | 0 | 0 | 0 | 16 | |
| 54 | MILES, Chris | | 0 | 0 | 0 | 0 | 1 | 2 | 3 | 1 | 4 | 3 | 1 | 3 | 1 | 2 | 0 | 18 | |
| | TEAM | | | | | | | | | 2 | 2 | | | | | | | | |
| | Totals | | 21 | 46 | 8 | 20 | 8 | 14 | 7 | 17 | 24 | 16 | 58 | 11 | 14 | 5 | 3 | 200 | |

 TOTAL FG%
 1st Half: 10-21 476%
 2nd Half: 11-25 44.0%
 Game: 45.7%
 DEADBALL

 3-Pt: F6%
 1st Half: 3-8 37.5%
 2nd Half: 5-12 41.7%
 Game: 40.0%
 PEBOUNDS

 F Throw%
 1st Half: 3-5 60.0%
 2nd Half: 5-9 55.6%
 Game: 57.1%
 3,1

HOME TEAM: SAN DIEGO STATE 10-11 (4-4 MWC)

| | | | tot- | fg | 3-pt | ; | | | reb | oun | ds | | | | | | | |
|----|-------------------|---|------|-----|------|-----|----|-----|-----|-----|-----|----|----|----|----|-----|---|-----|
| ## | Player | | fg | fga | fg | fga | ft | fta | of | de | tot | pf | tp | а | to | blk | s | min |
| 20 | DAVIS, Trimaine | f | 6 | 11 | 0 | 0 | 0 | 2 | 5 | 3 | 8 | 1 | 12 | 2 | 2 | 0 | 1 | 24 |
| 42 | SLAUGHTER, Marcus | f | 7 | 14 | 0 | 0 | 2 | 3 | 2 | 9 | 11 | 4 | 16 | 1 | 5 | 2 | 0 | 40 |
| 50 | CAMARA, Mohamed | С | 0 | 0 | 0 | 0 | 0 | 1 | 2 | 1 | 3 | 1 | 0 | 1 | 2 | 0 | 0 | 21 |
| 01 | HEATH, Brandon | g | 3 | 12 | 0 | 6 | 7 | 8 | 0 | 0 | 0 | 1 | 13 | 2 | 1 | 0 | 1 | 34 |
| 15 | SHARPER, John | g | 2 | 4 | 1 | 3 | 0 | 0 | 0 | 0 | 0 | 0 | 5 | 0 | 0 | 0 | 2 | 24 |
| 00 | JOHNSON, Tommy | | 0 | 0 | 0 | 0 | 0 | 0 | 0 | 0 | 0 | 0 | 0 | 1 | 0 | 0 | 0 | 2 |
| 11 | SMITH, Tyler | | 4 | 5 | 3 | 4 | 1 | 2 | 2 | 2 | 4 | 2 | 12 | 2 | 1 | 0 | 0 | 25 |
| 21 | THOMAS, Matt | | 3 | 7 | 0 | 0 | 2 | 2 | 1 | 2 | 3 | 2 | 8 | 2 | 0 | 1 | 3 | 24 |
| 33 | MANKER, Chris | | 0 | 0 | 0 | 0 | 0 | 0 | 0 | 0 | 0 | 2 | 0 | 2 | 2 | 0 | 0 | 6 |
| | TEAM | | | | | | | | 2 | 1 | 3 | | | | | | | |
| | Totals | | 25 | 53 | 4 | 13 | 12 | 18 | 14 | 18 | 32 | 13 | 66 | 13 | 13 | 3 | 7 | 200 |
| | | | | | | | | | | | | | | | | | | |

 TOTIAL FG%
 1st Half. 12-27 44.4%
 2nd Half. 13-26 50.0%
 Game: 47.2%
 DEADBALL

 3-Pt. FG%
 1st Half. 3-9 33.3%
 2nd Half. 1-4 25.0%
 Game: 30.8%
 FEBOUNDS

 FThrow %
 1st Half. 6-8 75.0%
 2nd Half. 6-10 60.0%
 Game: 66.7%
 2,3

Officials: David Hall, Bill Kennedy, Michael Irving Technical fouls: BRIGHAM YOUNG-None. SAN DIEGO STATE-None. Attendance: 6387

Score by Periods BRIGHAM YOUNG 26 32 58 33 33 66 SAN DIEGO STATE

Points in the paint-BY 14,SD 34. Points off turnovers-BY 21,SD 14. 2nd chance points-BY 9,SD 16. Fast break points-BY 4,SD 4. Bench points-BY 6,SD 20. Score tied-1 time. Lead changes-3 times.

BYU vs. Wyoming - Game #24

02/12/05 7:05 at Marriott Cente VISITORS: Wyoming 14-8, 6-3

| | | | tot | -tg | 3-pi | Ē. | | | ret | oun | IS | | | | | | | |
|----|-------------------|---|-----|-----|------|-----|----|-----|-----|-----|-----|----|----|----|----|-----|---|-----|
| ## | Player | | fg | fga | fg | fga | ft | fta | of | de | tot | pf | tp | а | to | blk | S | min |
| 02 | WEBB, Jerry | f | 1 | 3 | Ō | 1 | 0 | 0 | 1 | 5 | 6 | 3 | 2 | 2 | 2 | 0 | 1 | 19 |
| 13 | DUNN, Alex | f | 1 | 3 | 0 | 0 | 2 | 6 | 2 | 10 | 12 | 2 | 4 | 1 | 3 | 0 | 0 | 33 |
| 21 | WILLIAMS, Justin | С | 5 | 8 | 0 | 0 | 1 | 2 | 0 | 5 | 5 | 4 | 11 | 0 | 1 | 4 | 0 | 25 |
| 00 | SHERRELL, Dion | g | 4 | 8 | 1 | 3 | 0 | 2 | 0 | 4 | 4 | 3 | 9 | 1 | 3 | 0 | 3 | 30 |
| 03 | STRAIGHT, Jay | g | 6 | 15 | 2 | 7 | 9 | 10 | 0 | 3 | 3 | 1 | 23 | 5 | 3 | 0 | 1 | 40 |
| 01 | LEVEN, Steve | | 2 | 4 | 0 | 2 | 0 | 0 | 1 | 2 | 3 | 2 | 4 | 1 | 3 | 1 | 1 | 20 |
| 05 | LEWIS, Kevin | | 2 | 2 | 1 | 1 | 0 | 0 | 0 | 0 | 0 | 0 | 5 | 0 | 1 | 0 | 0 | 10 |
| 34 | ANDERSON, Chris | | 0 | 0 | 0 | 0 | 0 | 0 | 0 | 0 | 0 | 1 | 0 | 0 | 0 | 0 | 0 | 4 |
| 54 | WABBINGTON, Derek | | 0 | 1 | 0 | 0 | 1 | 2 | 0 | 1 | 1 | 3 | 1 | 0 | 1 | 1 | 0 | 19 |
| | TEAM | | | | | | | | 2 | 3 | 5 | | | | | | | |
| | Totals | | 21 | 44 | 4 | 14 | 13 | 22 | 6 | 33 | 39 | 19 | 59 | 10 | 17 | 6 | 6 | 200 |
| | | | | | | | | | | | | | | | | | | |

1st Half: 11-22 50.0% 2nd Half: 10-22 45.5% Game: 47.7% DEADBALL TOTAL FG% 3-Pt. FG% F Throw % 1st Half: 1-6 16.7% 2nd Half: 3-8 37.5% Game: 28.6% REBOUNDS 1st Half: 5-11 45.5% 2nd Half: 8-11 72.7% Game: 59.1% 1

HOME TEAM: Brigham Young 8-16, 2-7

| | | | w | ٦y | o.hr | | | | ICL | uuiii | 13 | | | | | | | |
|----|------------------|---|----|-----|------|-----|----|-----|-----|-------|-----|----|----|---|----|-----|---|-----|
| ## | Player | | fg | fga | fg | fga | ft | fta | of | de | tot | pf | tp | а | to | blk | S | min |
| 01 | HALL, Mike | f | 3 | 16 | 1 | 9 | 2 | 4 | 0 | 0 | 0 | 4 | 9 | 2 | 0 | 0 | 2 | 33 |
| 03 | YOUNG, Keena | f | 2 | 7 | 0 | 0 | 3 | 6 | 3 | 5 | 8 | 2 | 7 | 1 | 0 | 1 | 1 | 26 |
| 43 | DAWES, Derek | С | 1 | 6 | 0 | 0 | 3 | 4 | 3 | 2 | 5 | 2 | 5 | 1 | 1 | 0 | 0 | 20 |
| 13 | AINGE, Austin | g | 3 | 8 | 2 | 5 | 2 | 3 | 0 | 4 | 4 | 3 | 10 | 3 | 3 | 0 | 0 | 36 |
| 23 | BALDERSON, Jimmy | g | 4 | 7 | 3 | 5 | 0 | 0 | 4 | 3 | 7 | 5 | 11 | 0 | 4 | 0 | 3 | 28 |
| 02 | ROSE, Mike | | 2 | 5 | 2 | 5 | 0 | 0 | 0 | 1 | 1 | 0 | 6 | 1 | 1 | 0 | 0 | 17 |
| 10 | NASHIF, Terry | | 0 | 0 | 0 | 0 | 0 | 0 | 0 | 1 | 1 | 1 | 0 | 0 | 1 | 0 | 0 | 2 |
| 20 | BURGESS, Sam | | 0 | 2 | 0 | 2 | 0 | 0 | 0 | 0 | 0 | 1 | 0 | 0 | 0 | 0 | 0 | 4 |
| 52 | JENSEN, Jared | | 1 | 4 | 0 | 0 | 4 | 4 | 1 | 3 | 4 | 4 | 6 | 0 | 0 | 0 | 0 | 20 |
| 54 | MILES, Chris | | 2 | 5 | 0 | 0 | 0 | 2 | 1 | 5 | 6 | 1 | 4 | 0 | 1 | 0 | 0 | 14 |
| | TEAM | | | | | | | | 5 | 1 | 6 | | | | | | | |
| | Totals | | 18 | 60 | 8 | 26 | 14 | 23 | 17 | 25 | 42 | 23 | 58 | 8 | 11 | 1 | 6 | 200 |

TOTAL FG% 1st Half: 11-37 29.7% 2nd Half: 7-23 30.4% Geme: 30.0% DEADBALL 3-Pt. FG% 1st Half: 4-15 26.7% 2nd Half: 4-11 36.4% Game: 30.8% REBOUNDS FThrow % 1st Half: 3-6 50.0% 2nd Half: 11-17 64.7% Game: 60.9% 1

Officials: Bob Staffen, Tim Gabutero, Mike Giarratano Technical fouls: Wyoming-None. Brigham Young-None. Attendance: 10996 Score by Periods 1st 2nd Total 1st 2nd Total 28 31 59 29 29 58

Points in the paint-WY 24,BY 18. Points off turnovers-WY 13,BY 21. 2nd chance points-WY 1,BY 8. Fast break points-WY 10,BY 4. Bench points-WY 10,BY 16. Score tied-12 times. Lead changes-7 times.



| BYU vs. Colorado State – Game #25 02/14/05 805 PM themot Center, Prove, UT WISTIDPS: Colorado State 9-14, 1-9 | BYU @ Air Force — Game #27 2:1-05 7:05 p.m. st USAFA Colo. (Clune Arene) VISITORS Brighem Young 9:18, 39 MWC |
|--|--|
| Fig. | ## Player |
| HOME TEAM: Brigham Young 9-16, 3-7 totig 3-pt rebounds | HOME TEAM: Air Force 16-10, 7-4 MWC |
| ## Player fg fga fg fga ft fta of de tot pf tp a to blk s min hall blike f 5 10 2 4 4 5 0 2 2 1 1 10 2 3 3 3 0 5 3 3 3 3 1 2 4 0 0 0 0 5 38 3 3 3 3 1 1 2 4 0 0 0 0 0 1 1 2 1 2 3 3 3 3 6 1 1 2 3 3 3 3 6 1 2 2 3 3 3 6 1 3 3 3 3 1 1 2 4 0 0 0 0 0 1 2 3 3 3 3 6 1 2 5 1 2 3 3 3 6 1 3 1 3 0 1 1 2 3 3 3 3 6 1 2 5 1 3 3 3 6 1 3 1 3 0 1 1 3 3 3 3 1 1 2 4 0 0 0 0 0 0 0 0 0 0 0 0 0 0 0 0 0 0 | totig 3pt rebounds ## Player fg figs fg fgs ft fts of de tot pf tp a to blk s mir 21 BURTSCH, Jacob f 1 2 0 1 0 0 1 3 4 1 2 1 0 1 2 1 3 4 NMAELELE Den f 4 5 3 4 0 0 1 2 3 1 11 0 2 0 2 2 2 4 5 MELDH, Nick c 3 4 1 1 3 3 0 4 4 2 10 1 2 1 0 1 1 1 1 1 1 1 1 1 1 1 1 1 |
| TOTAL FG% 1st Helf: 10:30 33.3% 2nd Helf: 8:18 44.4% Geme: 37.5% DEADBALL 3F-16% 1st Helf: 2:11 27.3% 2nd Helf: 8:5 50.0% Geme: 35.3% FEBOUNDS Fibrow % 1st Helf: 4:5 80.0% 2nd Helf: 4:12 33.3% Geme: 47.1% 3 | 24 TEETS, Ryan |
| fficials: Steve Welmer, Tom O'Neill, Jim Stupin | 40 PETERSON, Devid 2 2 0 0 0 0 1 1 2 0 4 0 0 0 0 1 42 BUCHANAN, Caleb 1 4 0 3 1 2 1 2 3 2 3 3 2 2 0 10 |
| echnical fouls: Colorado State-None. Brigham Young-None. tittendance: B481 score by Periods 1st 2nd Total | 44 MAPEN, Keith 0 0 0 0 0 0 0 0 0 0 0 0 0 0 5 FHYE, John 0 0 0 0 0 0 0 0 0 0 0 0 0 0 0 1 0 0 0 1 1 0 0 0 1 1 0 0 0 0 1 1 0 |
| kolorado State 21 28 49 righam Young 27 23 50 | Totals |
| With the win, BYU coach Steve Cleveland moves into fourth on BYU's all-time victory list, passing Frank Arnold (1975-83) | 3-Pt. FG% 1st Half. 5-11 45.5% 2nd Half. 2-8 25.0% Game: 36.8% REBOUND: F Throw % 1st Half. 4-5 B0.0% 2nd Half. 5-7 71.4% Game: 75.0% 2 |
| | Score by Periods 1st |
| DWI C Nov. Marine Course #200 | Brigham' Young 13 26 39 Air Force 37 33 70 Points in the paint-BY 10,AF 38, Points off turnovers-BY 7AF 22. 2nd chance points-BY 6AF 11, Fast break points-BY 2AF 16. Bench points-BY 24AF 26. Score tied-0 times, Lead changes-0 times. |
| 02/19/05 7:05 PM MST at The Pit - Albuquerque, NM VISITORS: BYU 9:17, 3:8 MWC | Brigham Young 13 26 39 Air Force 37 33 70 Points in the paint-BY 10.AF 38. Points off turnovers-BY 7AF 22. 2nd chance points-BY 6AF 11. Fast break points-BY 2AF 16. Bench points-BY 24AF 26. Score tied-0 times, Lead changes-0 times. BYU @ Utah — Game #28 02/26/05 104 pm et Sabt Lake Cby, UTAH (Huntsman Center) VISTIORES Brigham Young 3-19, 3-10 MWC |
| Name | Brighem Young 13 26 39 Air Force 37 33 70 Points in the paint-BY 10 AF 38. Points off turnovers-BY 7AF 22. 2nd chance points-BY 8.AF 11. Fest break points-BY 2.AF 16. Bench points-BY 24.AF 26. Score tied 0 times. Lead changes-0 times. BYU @ Utah — Game #28 02/26/05 104 pm at 5ait Lake Cby, UTAH (Huntsman Center) |
| Total | Brighem Young 13 26 39 Air Force 37 33 70 Points in the paint-BY 10.AF 38. Points off turnovers-BY 7AF 22. 2nd chance points-BY 9AF 11 Fast break point-BY 2AF 16. Bench points-BY 24AF 26. Score tied-0 times. Lead changes-0 times. BYU @ Utah — Game #28 02/26/05 1:04 pm at Sait Lake Cby, UTAH (Funtaman Center) VISTIORE: Brigham Young 9-19, 2-10 MWC rebounds 14 Player 15 10 10 10 1 1 1 1 1 1 1 1 1 1 1 1 1 1 |
| ## Player | Brighem Young 13 26 39 Air Force 37 33 70 Points in the paint:BY 10.AF 98. Points off turnovers-BY 7AF 22. 2nd chance points-BY 8AF 11. Fast break points-BY 2AF 18. Bench points-BY 24.AF 26. Score tied 0 times. Lead changes-0 times. BYU@Utah — Game #28 C2/26/05 10.4 pm at Salt Lake City, UTAH (Huntsman Center) VISITORS: Brigham Young 9-19, 3-10 MMC ## Player fg fgs fgs ft tat of de tot pf tp a to blk s min of 11 HALL Mike f 5 12 5 0 0 0 3 3 2 12 13 0 0 3 3 52. LENSEN, Jared f 1 5 0 0 0 0 0 1 1 1 2 2 2 1 1 1 1 2 2 4 13 0 0 0 3 52. LENSEN, Jared f 1 5 0 0 0 0 0 1 1 1 2 2 2 1 1 1 1 2 2 4 13 AIMSE, AUSTINIAN g 7 11 0 0 3 4 1 4 5 5 17 6 5 1 1 3 23 BALDERSON, Jimmy g 7 11 0 0 3 4 1 4 5 5 17 6 5 1 1 3 23 BALDERSON, Jimmy g 3 4 2 3 0 0 0 4 4 5 8 1 1 0 2 2 6 2 20 20 20 20 20 20 20 20 20 20 20 20 2 |
| Technology Tec | Brighem Young 13 2 6 39 Air Force 37 33 70 Prints in the paint-BY 10.AF 38. Points off turnovers-BY 7AF 22. 2nd chance point-BY 10.AF 38. Points off turnovers-BY 7AF 22. 2nd chance point-BY 10.AF 38. Points off turnovers-BY 7AF 22. 2nd chance point-BY 10.AF 38. Points off turnovers-BY 7AF 22. 2nd chance point-BY 10.AF 38. Points off 24.AF 26. Score tied 0 times. Lead changes-0 times. BYU @ Utah — Game #28 C2/26/05 1.04 pm at Salt Lake Cby, UTAH (Hunterman Center) VISTIONE: Brightem Young 9-19, 3-10 MWC today rebounds ## Player of fig. 1/2 5 0 0 3 3 2 12 1 3 0 0 3 52 LBNSEN, Jared fi 1 5 0 0 0 0 1 1 2 2 2 1 1 1 2 2 52 LBNSEN, Jared fi 1 5 0 0 0 0 1 1 2 2 2 1 1 1 2 2 53 DAMES, Derek c 0 1 0 0 1 2 0 1 1 4 1 0 0 0 0 0 1 13 ANNE, Austin g 7 11 0 0 3 4 1 4 5 5 17 6 5 1 1 3 23 BALDERSON, Jarmy g 3 4 2 3 0 0 4 4 5 8 1 1 0 2 2 C2 POSE, Mike 0 0 0 0 0 0 0 1 1 0 0 0 0 0 0 1 1 10 NASHE Terry 1 2 1 2 0 0 0 0 0 1 3 2 0 1 1 12 PBD-MSER, Brook 3 3 2 2 1 2 3 3 6 1 1 0 2 2 C8 DBLORSS, Sam 1 2 0 0 0 0 0 1 1 2 0 0 0 0 1 1 12 BLORSS, Sam 1 2 0 0 0 0 1 1 2 0 1 1 14 EAM 1 10 1 2 4 2 6 0 13 13 5 8 20 TOTAL F6% 1st Half: 13-27 481% 2nd Half: 10-19 52.6% Game: 50.0% DEADBALL HDME TEAM Utah 24-4, 12-1 MWC |
| Text | Brighem Young 13 26 38 Air Force 37 33 70 Prints in the paint-BY 10.AF 38. Points off turnovers-BY 7AF 22. 2nd chance points-BY 9AF 11. Fast break points-BY 2AF 16. Bench points-BY 9AF 11. Fast break points-BY 2AF 16. Bench points-BY 2AF 26. Score tied-0 times. Lead changes-0 times. ■ BYU @ Utah — Game #28 ©2/26/05 1.04 pm at Sait Lake City, UTAH (Huntsman Center) VoSTORE Brighem Young 3-19, 3-10 MWC 10 19 3pt rebounds ## Player fg fga fg fga ft fta of de tot pf tp a to blk s m 01 HALL Milke f 5 12 2 5 0 0 0 3 3 2 12 1 3 0 0 3 \$2 UENSEN, Usered f 1 5 0 0 0 0 1 1 2 2 2 1 1 1 2 0 \$3 DAMES, Derek c 0 1 0 0 1 2 0 1 1 4 4 1 0 0 0 0 13 AINSE, Austan g 7 11 0 0 3 4 1 4 5 5 17 6 5 1 1 3 \$3 BALDESFORD, Jimmy g 3 4 2 3 0 0 0 4 4 5 8 1 1 0 2 2 ©2 PLOSE, Mike 0 0 0 0 0 0 0 1 1 0 0 0 0 0 0 0 10 NASHE frery 1 2 1 2 0 0 0 0 1 1 2 0 0 1 1 2 0 0 0 1 12 RBIOHNER, Brook 3 3 2 2 1 2 0 3 3 5 9 1 0 0 1 2 ©3 BURDESS, Sam 1 2 0 0 0 0 1 1 1 0 0 0 1 2 0 0 1 12 RBIOHNER, Brook 3 3 2 2 1 2 2 3 3 6 1 1 3 1 3 TEAM Totals |
| 122,119_LOS 705 FM MST at The Pit: Albuquerque, NM visitorions BYU-917.8 M/NC 105 fg 3gt rebounds rebounds 122 fg 3gt rebounds 123 fg 124 fg 12 | Brighem Young 13 2 6 39 Air Force 37 33 70 Prints in the paint-BY 10.AF 3B. Points off turnovers-BY 7AF 22. 2nd chance points-BY 9AF 11. Fast break points-BY 2AF 16. Bench points-BY 9A AF 26. Score tied 0 times. Lead changes-0 times. BYU @ Ultah — Game #28 G2/26/05 1:04 pm at Salt Lake Dip, UTAH (Huntsman Center) VISTIORS. Brightem Young 9:19, 3-10 MWC tofig 3pt rebounds ## Player fig 19 fig 16 fit at 0 de tot pf 10 at 0 blk s m 01 HALL. Mike f 5 12 5 0 0 3 3 2 12 1 3 0 0 3 52 UBNSEN. Jarred f 1 5 0 0 0 1 1 2 2 2 1 1 1 2 0 52 UBNSEN. Jarred f 1 5 0 0 0 0 1 1 2 2 2 1 1 1 0 0 0 13 AINSE. Austin g 7 11 0 0 3 4 1 4 5 5 17 6 5 1 1 3 53 BALDESFORD. Jimmy g 3 4 2 3 0 0 0 4 4 5 8 1 1 0 2 2 62 POSE. Mike 0 0 0 0 0 0 0 1 1 0 0 0 0 0 0 0 10 NASH. Flerry 1 2 1 2 0 0 0 0 0 1 3 2 0 0 1 12 RBDHNER. Brock 3 3 2 2 1 2 3 3 6 1 1 3 1 3 12 BURSESS. Sam 1 2 0 0 0 0 1 1 1 2 0 1 1 3 1 0 0 14 BURSES. Sam 1 2 0 0 0 0 1 1 1 2 0 1 0 0 15 UBN HESS. Sam 1 2 0 0 0 0 1 1 1 2 0 1 0 0 16 UBN HESS. Sam 1 2 0 0 0 0 0 1 1 2 0 0 0 0 17 Totals |
| 12,191/05 7:05 PM MST at The Pix - Abuquerque, NM STSTORS BY U 9-17, 3-8 MWC | Brigham Young 13 ≥ 6 39 Air Force 97 33 7 0 Priorits in the paint-EY 10.AF 38. Points off turnovers-BY 7AF 22. 2nd chance points-BY 8AF 11. Fast break points-BY 2AF 18. Bench points-BY 2AF 26. Score tied 0 times. Lead changes-0 times. BYU @ Utah — Game #28 02/26/05 1:04 pm at Salt Lake City, UTAH (Huntsman Center) VISTORS: Brightam Young 9:19, 3-10 MWC 18# Player of figure |



Points in the paint-BY 34,NM 32. Points off turnovers-BY 10,NM 19. 2nd chance points-BY 15,NM 11. Fast break points-BY 6,NM 4. Bench points-BY 32,NM 18. Score tied-0 times. Lead changes-0 times.

2004-05 BYU Season Stats BYU Cougars Combined Team Statistics (as of Feb 26, 2005) All games

| RECORD: ALL GAMES CONFERENCE NON-CONFERENC | | OVERALL (9-19) (3-10) (6-9) | HOM (6-7 (2-4 (4-3 |)) | AWAY (2-9) (1-6) (1-3) | | EUTI 1-3; 0-0; 1-3; |)) | |
|--|-----------------------------------|--------------------------------------|-----------------------------|-------------|---------------------------------|-------------------|------------------------------|----------------|-------------------|
| | TOT | AL 3-P1 | rs | R | EBOUNDS | | | | |
| ## Player GP-GS | MinAvg FG-FGA | | | | ef Tot Avg | PF FO A | TO B | lk Stl | Pts Avg |
| 01 HALL, Mike 28-28 | | | | .784 31 | 65 96 3.4 | 56 1 56 | 51 | 10 42 | 381 13.6 |
| 13 AINGE, Austin 28-21 | | | .346 49-61 | | 71 82 2.9 | 50 1 112 | | 1 31 | |
| 52 JENSEN, Jared 27-20 | 591 21.9 77-136 | .566 0-0 | .000 61-73 | .836 45 | 59 104 3.9 | 67 0 13 | 36 | 6 16 | 215 8.0 |
| 02 ROSE, Mike 28-7 | 550 19.6 73-174 | .420 53-133 | .398 21-32 | .656 5 | 43 48 1.7 | 34 0 30 | 30 | 1 11 | 220 7.9 |
| 03 YOUNG, Keena 25-15 | | | .000 31-51 | | 84 140 5.6 | 41 0 17 | | | 179 7.2 |
| 23 BALDERSON, Jimmy 23-14 | | | .437 26-42 | | 41 49 2.1 | 40 3 17 | | | 155 6.7 |
| 43 DAWES, Derek 27-12 41 MEADS, Garner 17-9 | 482 17.9 47-104 306 18.0 28-71 | .452 0-0 .394 0-1 | .000 39-61 .000 18-27 | | 83 126 4.7 49 73 4.3 | 62 3 11 40 1 9 | | 23 6 7 7 | 133 4.9 74 4.4 |
| 54 MILES, Chris 26-5 | 361 13.9 29-79 | .367 0-0 | .000 18-27 | | 35 63 2.4 | 52 0 18 | | , , 29 5 | 74 4.4 |
| 20 BURGESS, Sam 25-1 | 204 8.2 18-66 | .273 10-31 | .323 9-11 | | 14 22 0.9 | 36 0 11 | | 3 11 | 55 2.2 |
| 12 REICHNER, Brock 10-1 | 93 9.3 7-13 | .538 4-6 | .667 3-8 | | 11 13 1.3 | 9 1 5 | | 0 5 | 21 2.1 |
| 05 REISMAN, Joshua 1-0 | 5 5.0 1-1 | 1.000 0-0 | .000 0-0 | .000 0 | 0 0 0.0 | 2 0 0 | 1 | 0 0 | 2 2.0 |
| 10 NASHIF, Terry 25-7 | 291 11.6 17-60 | .283 9-35 | .257 6-8 | .750 1 | 29 30 1.2 | 20 0 44 | 30 | 1 12 | 49 2.0 |
| 04 BURGESS, Joshua 5-0 | 13 2.6 1-3 | .333 1-2 | .500 0-0 | .000 1 | 1 2 0.4 | 0 0 1 | | 0 0 | 3 0.6 |
| 44 PLAISTED, Trent 5-0 | 44 8.8 0-3 | .000 0-0 | .000 3-6 | .500 2 | 6 8 1.6 | 2 0 1 | | 0 0 | 3 0.6 |
| 34 BURGESS, David 2-0 | 7 3.5 0-1 | .000 0-0 | .000 0-0 | .000 0 | 0 0.0 | 2 0 0 | | 0 1 | 0 0.0 |
| TEAM | | | | 47 | 42 89 3.2 | 0 | 6 | | |
| Total 28 | 5625 645-152 | 4 .423 193-533 | .362 352-492 | .715 312 6 | 33 945 33.8 | 513 10 345 | 412 | 98 171 | 1835 65.5 |
| Opponents 28 | 5625 691-155 | 7 .444 176-503 | .350 351-518 | .678 332 6 | 42 974 34.8 | 474 - 401 | 399 | 96 206 | 1909 68.2 |
| TEAM STATISTICS | ВУ | OPP | DATE | OPPONENT | , | | W/L | SCORE | ATTEND |
| SCORING | 1835 | 1909 | 11-22-04 | vs North Ca | | | | 50-86 | 2500 |
| Points per game | 65.5 | 68.2 | 11-23-04 | vs Stanford | | | L | 53-62 | 2500 |
| Scoring margin | -2.6 | - | 11-24-04 | vs Chaminad | | | w – | 77-56 | 2500 |
| FIELD GOALS-ATT | 645-1524 6 | 91-1557 | 11/27/04 | CALIFORN | IA | | L | 64-67 | 9857 |
| Field goal pct | . 423 | . 444 | 12/01/04 | at Utah Sta | te | | L | 57-71 | 9620 |
| 3 POINT FG-ATT | 193-533 | 176-503 | 12/04/04 | at USC | | | L | 82-87 | 2163 |
| 3-point FG pct | . 362 | . 350 | 12/08/04 | | ATE UNIVERSIT | | W | 90-77 | 8619 |
| 3-pt FG made per game | 6.9 | 6.3 | 12/11/04 | - | on State Univ | ersity | L | 46-49 | 10283 |
| FREE THROWS-ATT | | 351-518 | 12/18/04 | UTAH STA | | | L L | 62-84 | 11610 9390 |
| Free throw pct REBOUNDS | .715 945 | . 678 974 | 12/21/04 12-23-04 | at Weber St | ROLINA STATE | | W | 61-72 79-61 | 7043 |
| Rebounds per game | 33.8 | 34.8 | 12/28/04 | | UTAH UNIVERS | | W | 77-52 | 10239 |
| Rebounding margin | -1.0 | - | 12/31/04 | SANTA CL | | | W | 87-74 | 9534 |
| ASSISTS | 345 | 401 | 01/04/05 | at Saint Ma | | | L | 51-72 | 2643 |
| Assists per game | 12.3 | 14.3 | *01/08/05 | SAN DIEG | O STATE | | L | 57-59 | 12633 |
| TURNOVERS | 412 | 399 | 01/11/05 | | STATE-BILLING | S | | 110-70 | 9506 |
| Turnovers per game | 14.7 | 14.3 | *1-15-05 | at Colorado | | | L | 67-74 | 3287 |
| Turnover margin | -0.5 | 1 0 | *1-17-05 *01/22/05 | at Wyoming | - | | L | 71-83 | 7360 |
| Assist/turnover ratio | 0.8 171 | 1.0 206 | *01/22/05 *01/24/05 | AIR FORC | E | | L W | 49-52 68-53 | 10041 12161 |
| STEALSSteals per game | 6.1 | 7.4 | *01/24/05 | | TY OF UTAH | | w L | 58-72 | 14072 |
| BLOCKS | 98 | 96 | *02/05/05 | at UNLV | II OI OIMI | | W OT | | 11591 |
| Blocks per game | 3.5 | 3.4 | *02-07-05 | at SAN DIEG | O STATE | | L | 58-66 | 6387 |
| WINNING STREAK | 0 | - | *02/12/05 | WYOMING | | | L | 58-59 | 10996 |
| Home win streak | 1 | - | *02/14/05 | COLORADO | STATE | | W | 50-49 | 8481 |
| ATTENDANCE | 137139 | 102984 | *02/19/05 | at New Mexi | | | L | 72-91 | 16087 |
| Home games-Avg/Game | 13-10549 | 11-7746 | *2-21-05 | at Air Forc | e | | L | 39-70 | 4006 |
| Neutral site-Avg/Game | - | 4-4446 | *02/26/05 | at Utah | | | L | 60-69 | 15014 |
| SCORE BY PERIODS: | | OT Total | | | | | | | |
| BYU Cougars | | 19 - 1835 9 - 1909 | | | | | | | |

2004-05 BYU Season Stats BYU Cougars Overall/Conference Statistics (as of Feb 26, 2005) All games

| | 1 | | | OVERAL | т стап | TOMTO | , | | | | | | CON | renew. | CE CE | , шт ст | TCC | | | |
|-------------------------------|-------|--------------|----------------|--------------------|--------------|----------------|------|----------------|--------------|--------------|----------------|--------------|--------------|--------------|--------|----------------|----------------|----------------|------------|--------------|
| SUMMARY | GP-GS | | | G% 3PT% | | R/G | | | | • | • | Min/G | FG% | 3PT% | | | | | | PTS/G |
| | | | | | | | | | | | | | | | | | | | | |
| HALL, Mike | 28-28 | 33. | 7.4 | 02 .333 | .784 | 3.4 | 2.0 | 42 | 10 | 13.6 | 13-13 | 34.8 | .363 | .288 | . 782 | 2 2. | 8 1. | 6 22 | 7 | 13.7 |
| AINGE, Austin | | 27. | | 30 .346 | .803 | | 4.0 | | 1 | 9.6 | 13-13 | | .389 | .273 | | | | | | 10.0 |
| JENSEN, Jared | | 21. | | 66 .000 | .836 | | 0.5 | | 6 | 8.0 | 12-6 | 19.6 | .522 | .000 | | | | | | 5.6 |
| ROSE, Mike | | 19. | | 20 .398 | . 656 | | 1.1 | | 1 | 7.9 | 13-2 | 19.6 | .354 | .283 | | | | | | 5.2 |
| YOUNG, Keena | | 22. | | 97 .000 | . 608 | | 0.7 | | 17 | 7.2 | 10-6 | 22.1 | .540 | .000 | | | | | | 7.9 |
| BALDERSON, Jimmy DAWES, Derek | | 17.8 17.8 | | 02 .437 52 .000 | .619 | | 0.7 | | 0 23 | 6.7 4.9 | 13-11 13-8 | 22.1 17.8 | .397 .442 | .458 | | | | | | 7.5 4.6 |
| MEADS, Garner | | 18. | | 94 .000 | . 667 | | 0.5 | | 7 | 4.4 | 7-1 | 13.1 | .385 | .000 | | | | | | 3.1 |
| MILES, Chris | | 13. | | 67 .000 | .708 | | 0.7 | | 29 | 2.9 | 12-4 | 17.4 | .378 | .000 | | | | | | 3.7 |
| BURGESS, Sam | | 8.: | | 73 .323 | .818 | | 0.4 | | 3 | 2.2 | 12-0 | 6.8 | .318 | .364 | | | | | | 1.6 |
| REICHNER, Brock | | 9.3 | | 38 .667 | .375 | | 0.5 | 5 | 0 | 2.1 | 6-1 | 13.3 | .500 | .750 | | | | 7 5 | 0 | 2.3 |
| REISMAN, Joshua | 1-0 | 5.0 | 0 1.0 | 00 .000 | .000 | 0.0 | 0.0 | 0 | 0 | 2.0 | | | | | | | | | | |
| NASHIF, Terry | | 11. | | 83 .257 | .750 | | 1.8 | | 1 | 2.0 | 10-0 | 6.3 | .231 | .250 | . 750 | 0. | 6 1. | 1 3 | 0 | 1.1 |
| PLAISTED, Trent | | 8. | | 00 .000 | .500 | | 0.2 | | 0 | 0.6 | | | | | | | _ | | | |
| BURGESS, Joshua | | 2. | | 33 .500 | .000 | | 0.2 | | 0 | 0.6 | 3-0 | 1.3 | .000 | .000 | .000 | 0. | 3 0. | 0 0 | 0 | 0.0 |
| BURGESS, David | | 3. | | | .000 | | 0.0 | | 0 | 0.0 | 12 | | 402 | 224 | 67. | 7 21 | 0 10 | 0 70 | 4.4 | 60.7 |
| Total | | | | 23 .362 44 .350 | . 678 | 33.8 34.8 | | | 98 96 | 65.5 68.2 | 13 13 | | .402 .476 | .324 | | | 9 10. 2 14. | | | 60.7 66.8 |
| Opponents | 20 | | . 4 | 44 .330 | . 676 | 34.0 | 14.3 | 200 | 96 | 00.2 | 13 | | .4/6 | .344 | . 000 | 33 | 2 14. | 1 96 | 33 | 66.6 |
| | | | | OVERAL | L STAT | ISTICS | 3 | | | 1 | 1 | | con | FEREN | CE ST | ATIST | ics | | | 1 |
| SCORING | FG-I | FGA | FG% | 3FG-FGA | 3PT % | FT-I | TA | | | PTS/G | FG-1 | | s 3FG | -FGA | | FT- | FTA | FT% | | PTS/G |
| HALL, Mike | 132-3 | 328 | . 402 | 48-144 | . 333 | 69-8 | 38 | .784 | 381 | 13.6 | 57-1 | .57 .363 | 3 21 | -73 | .288 | 43- | 55 | .782 | 178 | 13.7 |
| AINGE, Austin | | 214 | .430 | 37-107 | .346 | 49-6 | 51 | .803 | 270 | 9.6 | 44-1 | .13 .389 | 9 15 | -55 | .273 | 27- | 35 | .771 | 130 | 10.0 |
| JENSEN, Jared | | 136 | .566 | 0-0 | .000 | 61-7 | 73 | .836 | 215 | 8.0 | 24-4 | .522 | 2 0 | -0 | .000 | 19- | 25 | .760 | 67 | 5.6 |
| ROSE, Mike | | | .420 | 53-133 | | 21-3 | | . 656 | 220 | 7.9 | 23-0 | | | -53 | .283 | 7- | | .778 | 68 | 5.2 |
| YOUNG, Keena | | | . 497 | 0-3 | .000 | 31-5 | | . 608 | 179 | 7.2 | 34-6 | | | -0 | .000 | 11- | | .500 | 79 | 7.9 |
| BALDERSON, Jimmy | | | .402 | 31-71 | . 437 | 26-4 | | . 619 | 155 | 6.7 | 31-7 | | | -48 | . 458 | 13- | | . 565 | 97 | 7.5 |
| DAWES, Derek | | | . 452 . 394 | 0-0 0-1 | .000 | 39-6 18-2 | | . 639 . 667 | 133 74 | 4.9 4.4 | 23-5 10-2 | | | -0 -0 | .000 | 14-: 2- | | . 609 . 333 | 60 22 | 4.6 3.1 |
| MEADS, Garner MILES, Chris | | | .367 | 0-0 | .000 | 17-2 | | .708 | 75 | 2.9 | 17-4 | | | -0 | .000 | 10- | | . 625 | 44 | 3.7 |
| BURGESS, Sam | | | .273 | 10-31 | .323 | 9-1 | | .818 | 55 | 2.2 | 7-2 | | | -11 | .364 | 1-: | | .500 | 19 | 1.6 |
| REICHNER, Brock | | | . 538 | 4-6 | . 667 | 3-8 | | .375 | 21 | 2.1 | 4-8 | | | -4 | .750 | 3- | | .500 | 14 | 2.3 |
| REISMAN, Joshua | 1-1 | 1 1 | .000 | 0-0 | .000 | 0-0 |) | .000 | 2 | 2.0 | | | | | | | | | | |
| NASHIF, Terry | 17-6 | 60 | .283 | 9-35 | .257 | 6-8 | 3 | .750 | 49 | 2.0 | 3-1 | .3 .231 | L 2 | -8 | .250 | 3- | 4 | .750 | 11 | 1.1 |
| PLAISTED, Trent | | | .000 | 0-0 | .000 | 3-6 | | .500 | 3 | | | | | | | | | | | |
| BURGESS, Joshua | | | . 333 | 1-2 | .500 | 0-0 | | .000 | 3 | | 0-1 | .000 |) 0 | -1 | .000 | 0- | 0 | .000 | 0 | 0.0 |
| BURGESS, David | | | .000 | 0-0 | .000 | 0-0 | | .000 | 0 | 0.0 | 077 | | | 050 | 204 | 150 | 006 | 677 | 700 | co = |
| Total | | 1524 | | 193-533 176-503 | | 352-4 351-5 | | | 1835 1909 | 65.5 68.2 | 277-6 315-6 | | | -253 -189 | | 153-: 174-: | | . 677 . 688 | 789 869 | 60.7 66.8 |
| Opponents | 691-1 | 1557 | . 444 | 176-303 | . 350 | 331-3 | 010 | .070 | 1909 | 00.2 | 313-6 | 002 .4/6 | 5 63 | -109 | . 344 | 1/4- | 255 | . 666 | 009 | 00.0 |
| | | | | OVERAL | L STAT | ISTICS | 3 | | | 1 | 1 | | con | FEREN | CE ST | ATIST | ics | | | 1 |
| TOTALS | O-REB | | | | FO | | | | Hi Pt | • | | D-REB | | PF | FO | A | | A/TO | | |
| HALL, Mike | 31 | 6 | 5 | 96 56 | 1 | 56 5 | 51 | 1.1 | 2 | 4 | 10 | 27 | 37 | 27 | 1 | 21 | 22 | 1.0 | 2 | 24 |
| AINGE, Austin | 11 | 7: | 1 | 82 50 | 1 1 | .12 | 96 | 1.2 | 2 | 5 | 10 | 34 | 44 | 24 | 1 | 59 | 45 | 1.3 | 2 | 25 |
| JENSEN, Jared | | 5 | 9 1 | 04 67 | 0 | 13 3 | 36 | 0.4 | 2 | 3 | 22 | 25 | 47 | 27 | 0 | 3 | 10 | 0.3 | 2 | 20 |
| ROSE, Mike | | 4: | | 48 34 | 0 | | | 1.0 | 2 | | . 4 | | 23 | 16 | 0 | 12 | 13 | 0.9 | | 21 |
| YOUNG, Keena | | 8 | | 40 41 | 0 | | | 0.7 | 1 | | 18 | | 50 | 16 | 0 | 4 | 12 | 0.3 | | 4 |
| BALDERSON, Jimmy | | 4: | | 49 40 | 3 | | | 0.5 | 2 | | 8 | | 41 | 30 | 3 | 7 | 23 | 0.3 | | 23 |
| DAWES, Derek | | 8: | | 26 62 | 3 | | | 0.3 | 1 | | 23 | | 52 | 36 | 2 | 6 | 18 | 0.3 | _ | 4 |
| MEADS, Garner MILES, Chris | | 4: | | 73 40 63 52 | 1 | | | 0.4 1.0 | 1 | | 17 | | 17 35 | 10 30 | 0 0 | 1 9 | 7 11 | 0.1 | | 6 8 |
| BURGESS, Sam | | 1 | _ | 22 36 | 0 | | | 0.5 | _ | 9 | 1 | | 10 | 13 | 0 | 5 | 10 | 0.5 | | 9 |
| REICHNER, Brock | | 1: | | 13 9 | 1 | 5 | | 1.0 | | 9 | | | 10 | 7 | 1 | 4 | 4 | 1.0 | | 9 |
| REISMAN, Joshua | | | 0 | 0 2 | 0 | | | 0.0 | | 2 | - | | | | _ | - | - | | | - |
| NASHIF, Terry | | 2 | 9 | 30 20 | 0 | | | 1.5 | 1 | | 1 | . 5 | 6 | 5 | 0 | 11 | 5 | 2.2 | | 5 |
| PLAISTED, Trent | | | 6 | 8 2 | 0 | 1 | 2 | 0.5 | | 2 | | | | | | | | | | |
| BURGESS, Joshua | | | 1 | 2 0 | 0 | 1 | | 0.0 | | 3 | 1 | . 0 | 1 | 0 | 0 | 0 | 0 | 0.0 | | 0 |
| BURGESS, David | | | 0 | 0 2 | 0 | 0 | | 0.0 | | 0 | | | | | | | | | | |
| Total | | 63: | | 45 513 | | 345 41 | | 0.8 | 11 | | 152 | | 415 | 241 | | | 182 | 0.8 | - | 32 |
| Opponents | 332 | 643 | 29 | 74 474 | - 4 | 101 39 | 99 | 1.0 | 9 | 1 | 129 | 302 | 431 | 208 | 2 : | 183 | 182 | 1.0 | 9 | 91 |

2004-05 BYU Season Stats BYU Cougars Combined Team Statistics (as of Feb 15, 2005) Home games

| RECORD: ALL GAMES CONFERENCE | | OVERALL (6-7) (2-4) | HOM (6-7) (2-4) |) | ((| AWAY 0-0) 0-0) | | NEUT (0-0 |) | |
|--|--------------------------|---------------------------|-----------------------|-------|-------------|----------------------|-------|--------------|---------|----------------|
| NON-CONFEREN | CE | (4-3) | (4-3) |) | ((| 0-0) | | (0-0 |)) | |
| | I MOI | ח כו דגוו | me I | | l DEDOL | TATING I | | | | |
| ## Player GP-GS | MinAvg FG-FG | | | Pot | Off Def | | DE EO | Δ ΠΟ | B1k S+1 | Dts Ava |
| www.riayer Gr-GS | MIN AVG FG FG | | | | | | | | | |
| 01 HALL, Mike 13-13 | 431 33.2 61-14 | 8 .412 17-60 | .283 37-46 | .804 | 17 34 | 51 3.9 | 25 0 | 27 22 | 6 19 | 176 13.5 |
| 02 ROSE, Mike 13-3 | 309 23.8 46-10 | 0 .460 35-76 | .461 14-22 | . 636 | 2 25 | 27 2.1 | 20 0 | 17 13 | 1 8 | 141 10.8 |
| 13 AINGE, Austin 13-11 | 382 29.4 40-10 | 3 .388 18-50 | .360 30-39 | .769 | 6 44 | 50 3.8 | 22 0 | 68 46 | 0 14 | 128 9.8 |
| 52 JENSEN, Jared 12-8 | 268 22.3 34-61 | .557 0-0 | .000 42-47 | .894 | 23 23 | 46 3.8 | 27 0 | 5 13 | 1 7 | 110 9.2 |
| 03 YOUNG, Keena 13-8 | 275 21.2 37-75 | .493 0-0 | .000 20-36 | . 556 | 34 45 | 79 6.1 | 25 0 | 9 9 | 8 8 | 94 7.2 |
| 23 BALDERSON, Jimmy 11-7 | 191 17.4 23-54 | .426 11-26 | .423 7-12 | . 583 | 5 20 | 25 2.3 | 17 1 | | 0 6 | 64 5.8 |
| 43 DAWES, Derek 12-6 | 213 17.8 18-44 | .409 0-0 | .000 16-28 | .571 | 18 38 | 56 4.7 | 28 2 | | 13 3 | 52 4.3 |
| 41 MEADS, Garner 8-4 | 132 16.5 14-31 | .452 0-0 | .000 6-10 | . 600 | 10 17 | 27 3.4 | 16 1 | | 2 2 | 34 4.3 |
| 54 MILES, Chris 12-2 | 186 15.5 16-46 | .348 0-0 | .000 6-9 | . 667 | 10 19 | 29 2.4 | 22 0 | | 17 2 | 38 3.2 |
| 20 BURGESS, Sam 11-1 | 72 6.5 5-24 | .208 4-14 | .286 8-9 | . 889 | 3 5 | 8 0.7 | 18 0 | | 0 5 | 22 2.0 |
| 10 NASHIF, Terry 11-2 | 115 10.5 7-23 | .304 4-13 | .308 4-6 | . 667 | 0 17 | 17 1.5 | 5 0 | | 0 6 | 22 2.0 |
| 12 REICHNER, Brock 4-0 04 BURGESS, Joshua 3-0 | 14 3.5 3-5 10 3.3 1-2 | .600 1-2 .500 1-1 | .500 0-2 1.000 0-0 | .000 | 1 2 1 1 | 3 0.8 2 0.7 | 0 0 | | 0 0 | 7 1.8 3 1.0 |
| 34 BURGESS, David 1-0 | 2 2.0 0-0 | .000 0-0 | .000 0-0 | .000 | 0 0 | 0 0.0 | 0 0 | | 0 0 | 0 0.0 |
| TEAM | 2 2.0 0-0 | .000 0-0 | .000 0-0 | .000 | 22 18 | 40 3.1 | 0 | 0 0 | 0 0 | 0 0.0 |
| | | | | | | | | | | |
| Total | 2600 305-71 | 6 .426 91-242 | .376 190-266 | .714 | 152 308 | 460 35.4 | 227 4 | 177 165 | 48 80 | 891 68.5 |
| Opponents | 2600 309-73 | | | | 163 305 | | | | | 840 64.6 |
| | | | | | | | | | | |
| TEAM STATISTICS | ву | OPP | DATE | | PPONENT | | | W/L | SCORE | ATTEND |
| SCORING | 891 | 840 | 11/27/04 | CZ | ALIFORNIA | | | L | 64-67 | 9857 |
| Points per game | 68.5 | 64.6 | 12/08/04 | В | DISE STATE | UNIVERSIT | Y | W | 90-77 | 8619 |
| Scoring margin | +3.9 | - | 12/18/04 | | TAH STATE | | | L | 62-84 | 11610 |
| FIELD GOALS-ATT | 305-716 | 309-730 | 12/21/04 | NC | ORTH CAROLI | NA STATE | | L | 61-72 | 9390 |
| Field goal pct | . 426 | . 423 | 12/28/04 | sc | OUTHERN UTA | AH UNIVERS | ITY | W | 77-52 | 10239 |
| 3 POINT FG-ATT | 91-242 | 81-237 | 12/31/04 | SI | ANTA CLARA | | | W | 87-74 | 9534 |
| 3-point FG pct | .376 | . 342 | *01/08/05 | | N DIEGO ST | | | L | 57-59 | 12633 |
| 3-pt FG made per game | 7.0 | 6.2 | 01/11/05 | MC | ONTANA STAT | E-BILLING | S | W | 110-70 | 9506 |
| FREE THROWS-ATT | 190-266 | 141-213 | *01/22/05 | | IR FORCE | | | L | 49-52 | 10041 |
| Free throw pct | .714 | . 662 | *01/24/05 | | EW MEXICO | | | W | 68-53 | 12161 |
| REBOUNDS | 460 | 468 | *01/31/05 | | NIVERSITY C | OF UTAH | | L | 58-72 | 14072 |
| Rebounds per game | 35.4 | 36.0 | *02/12/05 | | OMING | | | L | 58-59 | 10996 |
| Rebounding margin | -0.6 | 170 | *02/14/05 | CC | DLORADO STA | ATE | | W | 50-49 | 8481 |
| ASSISTS Assists per game | 177 13.6 | 172 13.2 | | | | | | | | |
| TURNOVERS | 165 | 191 | | | | | | | | |
| Turnovers per game | 12.7 | 14.7 | | | | | | | | |
| Turnover margin | +2.0 | | | | | | | | | |
| Assist/turnover ratio | 1.1 | 0.9 | | | | | | | | |
| STEALS | 80 | 84 | | | | | | | | |
| Steals per game | 6.2 | 6.5 | | | | | | | | |
| BLOCKS | 48 | 46 | | | | | | | | |
| Blocks per game | 3.7 | 3.5 | | | | | | | | |
| WINNING STREAK | 1 | - | | | | | | | | |
| Home win streak | 1 | - | | | | | | | | |
| ATTENDANCE | 137139 | 0 | | | | | | | | |
| Home games-Avg/Game | 13-10549 | 0-0 | | | | | | | | |
| Neutral site-Avg/Game | - | 0-0 | | | | | | | | |
| SCORE BY PERIODS: | 1st 2nd | Total | | | | | | | | |
| BYU Cougars | | - 891 | | | | | | | | |
| Opponents | | | | | | | | | | |

2004-05 BYU Season Stats BYU Cougars Combined Team Statistics (as of Feb 26, 2005) Away games

| RECORD: ALL GAMES CONFERENCE. NON-CONFERE | | | | OVEI (2-9 (1-0 (1-9 | 5) | | HOM (0-0 (0-0 |) | | (| AWA 2-9 1-6 1-3 | 9) 5) | | | (| EUT 0-0 0-0 |) | L | | |
|--|--------------|---------------|--------------------|------------------------------|------------------|--------------|---------------------|----------------|--------|--------|--------------------------|----------|--------|----|------------|-------------------|----------|------------|------------|--------------|
| ## Player GP- | | _ | FG-FGA | Pct | 3-PT 3FG-FGA | Pct | FT-FTA | | Off | | | | PF | FO | A | TO 1 | Blk | Stl | Pts | Avg |
| 01 HALL, Mike 11- | | 34.5 | 59-135 | | 25-62 | | 28-36 | .778 | 8 | 20 | 28 | 2.5 | 20 | 1 | 20 | 20 | 3 | 15 | 171 | 15.5 |
| 13 AINGE, Austin 11- | | 28.5 | 42-92 | . 457 | | | 19-22 | .864 | 5 | 20 | | 2.3 | | 1 | 37 | 38 | 1 | | | 10.7 |
| 23 BALDERSON, Jimmy 11- | 6 203 | 18.5 | 26-64 | .406 | 20-42 | . 476 | 19-30 | . 633 | 3 | 21 | 24 | 2.2 | 23 | 2 | 9 | 15 | 0 | 3 | 91 | 8.3 |
| 03 YOUNG, Keena 8- | 6 197 | 24.6 | 24-47 | .511 | 0-1 | .000 | 6-7 | . 857 | 13 | 25 | 38 | 4.8 | 13 | 0 | 8 | 13 | 7 | 5 | 54 | 6.8 |
| 52 JENSEN, Jared 11- | 8 242 | 22.0 | 30-55 | .545 | 0-0 | .000 | 10-14 | .714 | 17 | 31 | 48 | 4.4 | 30 | 0 | 7 | 16 | 5 | 6 | 70 | 6.4 |
| 43 DAWES, Derek 11- | | 18.7 | | . 458 | 0-0 | .000 | | .727 | 19 | 28 | 47 | | | 1 | 4 | 18 | 7 | 2 | 60 | 5.5 |
| 41 MEADS, Garner 6- | | 17.0 | 10-25 | .400 | 0-1 | .000 | 7-12 | . 583 | 8 | 14 | 22 | 3.7 | | 0 | 1 | 9 | 3 | 3 | | 4.5 |
| 02 ROSE, Mike 11- | | | 15-44 | .341 | 11-35 | .314 | 5-6 | . 833 | 3 | 13 | 16 | | | 0 | 9 | 10 | 0 | 0 | | 4.2 |
| 54 MILES, Chris 11- | | 14.4 | 12-31 | .387 | 0-0 | .000 | 9-13 | . 692 | 14 | 13 | 27 | | | 0 | 8 | 5 | 11 0 | 3 5 | | 3.0 |
| 12 REICHNER, Brock 5- 20 BURGESS, Sam 10- | | 3 15.6 7.9 | 4-8 8-21 | .500 .381 | 3-4 4-7 | .750 .571 | 3-6 1-2 | .500 .500 | 1 4 | 9 5 | 10 9 | | 7 9 | 1 | 4 5 | 4 9 | 0 | 4 | | 2.8 2.1 |
| 10 NASHIF, Terry 10- | | 9.6 | 5-21 | .238 | 3-13 | .231 | | .000 | 1 | 6 | 7 | | | 0 | 17 | 9 | 0 | 3 | | 1.3 |
| 44 PLAISTED, Trent 2- | | 2.5 | 0-0 | .000 | 0-0 | .000 | | .000 | 0 | 1 | 1 | | 1 | 0 | 0 | Ō | Ō | 0 | | 0.0 |
| 04 BURGESS, Joshua 2- | | 1.5 | 0-1 | .000 | 0-1 | .000 | | .000 | 0 | 0 | 0 | 0.0 | 0 | 0 | 0 | 0 | 0 | 0 | 0 | 0.0 |
| TEAM | | | | | | | | | 20 | 15 | 35 | 3.2 | 0 | | | 6 | | | | |
| | | | | | | | | | | | | | | | | | | | | |
| Total | 2225 2225 | | 257-592 293-601 | | 81-212 69-187 | | 123-170 161-233 | .724 .691 | | | | | | | 129 172 | | 37 39 | | 718 816 | 65.3 74.2 |
| TEAM STATISTICS | | | ву | OPE | • | DAT | E | | PPONEN | | | | | | | I/L | sc | ORE | ATTE | :ND |
| SCORING | | 7: | | 816 | | | 01/04 | at Ut | | | | | | | | L | 57 | -71 | 96 | 520 |
| Points per game | | 65 | | 74.2 | | ٠. | 04/04 | at US | | | | | | | | L | | -87 | | .63 |
| Scoring margin | | -8 | . 9 | - | | 12- | 23-04 | at We | ber S | State | | | | | W | ī | 79 | -61 | 70 | 143 |
| FIELD GOALS-ATT | | 257-5 | 92 | 293-601 | | 01/ | 04/05 | at Sa | int N | Mary' | s (C | A) | | | | L | 51 | -72 | 26 | 43 |
| Field goal pct | | . 43 | | .488 | | *1-1 | | at Co | lorac | lo St | ate | | | | | L | | -74 | | 287 |
| 3 POINT FG-ATT | | 81-2 | | 69-187 | | *1-1 | | at Wy | _ | J Cow | boys | | | | | L | | -83 | | 360 |
| 3-point FG pct | | . 38 | | . 369 | | | 05/05 | at UN | | | | | | | W | TOT | | -72 | 115 | |
| 3-pt FG made per game. | | 122_1 | | 6.3 | | | 07-05 10/05 | at SA | | | TATE | | | | | L L | | -66 -91 | | 887 |
| FREE THROWS-ATT Free throw pct | | 123-1 | | 161-233 . 691 | | *2-2 | 19/05 1-05 | at Ne at Ai | | | | | | | | L | | -91 -70 | 160 | 006 |
| REBOUNDS | | 3: | | 364 | | | 26/05 | at Ut | | .ce | | | | | | L | | -69 | 150 | |
| Rebounds per game | | 30 | | 33.1 | | V=7 | _0,00 | | | | | | | | | | • | | | |
| Rebounding margin | | -2 | | - | | | | | | | | | | | | | | | | |
| ASSISTS | | 1: | 29 | 172 | | | | | | | | | | | | | | | | |
| Assists per game | | 11 | .7 | 15.6 | | | | | | | | | | | | | | | | |
| TURNOVERS | • | 1' | 72 | 149 | | | | | | | | | | | | | | | | |
| Turnovers per game | | 15 | | 13.5 | | | | | | | | | | | | | | | | |
| Turnover margin | | -2 | | 1 0 | | | | | | | | | | | | | | | | |
| Assist/turnover ratio. | | | . 8 65 | 1.2 | | | | | | | | | | | | | | | | |
| STEALS Steals per game | | | . 9 | 7.8 | | | | | | | | | | | | | | | | |
| BLOCKS | | | . <i>3</i> 37 | 39 | | | | | | | | | | | | | | | | |
| Blocks per game | | | . 4 | 3.5 | | | | | | | | | | | | | | | | |
| WINNING STREAK | | | 0 | _ | | | | | | | | | | | | | | | | |
| Home win streak | | | 0 | - | | | | | | | | | | | | | | | | |
| ATTENDANCE | | | 0 | 85201 | | | | | | | | | | | | | | | | |
| Home games-Avg/Game | | 0- | -0 | 11-7746 | | | | | | | | | | | | | | | | |
| Neutral site-Avg/Game. | • | | - | 0-0 | | | | | | | | | | | | | | | | |
| SCORE BY PERIODS: | | 1st | 2nd | OT I | otal | | | | | | | | | | | | | | | |
| BYU Cougars | | 316 | 383 | 19 - | 718 | | | | | | | | | | | | | | | |
| Opponents | | 389 | 418 | 9 - | 816 | | | | | | | | | | | | | | | |

2004-05 BYU Season Stats BYU Cougars Combined Team Statistics (as of Feb 15, 2005) Games won

| RECORD: ALL GAMES CONFERENC NON-CONFE | Ε | | | | OVE (9-6 (3-6 | 0) | | HOM (6-0 (2-0 (4-0 |) | | (| AWA 2-0 1-0 |)) | | | (| EU1 1-0 0-0 |) | L | | |
|--|------------|------|---------------|---------------|---------------------|-------------|--------------|-----------------------------|----------------|----------------|----------|-------------------|------------|---------|----|--------|-------------------|--------|------------|----------|------------|
| ## Player | GP-GS | Min- | Avg | TOT | • | 3-P | • | FT-FTA | Pct | Off | _ | | | PF | FO | A | TO | Blk | Stl | Pts | Avg |
| 01 HALL, Mike | | | 35.1 | 50-100 | .500 | 16-41 | .390 | 26-33 | .788 | 15 | 24 | 39 | 4.3 | 12 | 0 | 25 | 17 | 1 | 19 | 142 | 15.8 |
| 52 JENSEN, Jared | | | 22.5 | 33-51 | . 647 | 0-0 | .000 | 26-30 | .867 | 18 | 17 | 35 | 4.4 | 22 | 0 | 6 | 12 | 0 | 4 | | 11.5 |
| 02 ROSE, Mike | 9-3 | 181 | 20.1 | 33-60 | .550 | 25-47 | . 532 | 11-16 | . 688 | 2 | 13 | 15 | 1.7 | 5 | 0 | 14 | 6 | 1 | 4 | 102 | 11.3 |
| 13 AINGE, Austin | 9-7 | 266 | 29.6 | 28-70 | .400 | 13-35 | .371 | 18-22 | .818 | 4 | 34 | 38 | 4.2 | 20 | 0 | 48 | 27 | 0 | 11 | 87 | 9.7 |
| 03 YOUNG, Keena | 9-7 | | 25.7 | 34-63 | .540 | 0-0 | .000 | 17-24 | .708 | 21 | 29 | 50 | 5.6 | 19 | 0 | 5 | 8 | 7 | 8 | 85 | 9.4 |
| 43 DAWES, Derek | 8-5 | | 21.5 | 21-41 | .512 | 0-0 | .000 | 18-29 | . 621 | 10 | 37 | 47 | 5.9 | | 1 | 7 | 11 | 11 | 3 | 60 | 7.5 |
| 23 BALDERSON, Jimmy | 8-4 5-2 | | 16.9 13.6 | 18-44 7-14 | .409 .500 | 9-22 0-1 | .409 .000 | 9-14 7-8 | . 643 . 875 | 2 4 | 19 16 | 21 20 | 2.6 4.0 | 5 10 | 0 | 8 4 | 9 5 | 0 1 | 2 | 54 21 | 6.8 4.2 |
| 41 MEADS, Garner 54 MILES, Chris | 9-0 | | 10.8 | 10-25 | .400 | 0-0 | .000 | 8-9 | .889 | 5 | 8 | 13 | 1.4 | 15 | 0 | 9 | 7 | 11 | 2 | 28 | 3.1 |
| 20 BURGESS, Sam | | | 10.0 | 5-21 | .238 | 4-11 | .364 | 5-6 | .833 | 3 | 6 | 9 | 1.3 | 14 | 0 | 6 | 6 | 3 | 5 | 19 | 2.7 |
| 10 NASHIF, Terry | 8-2 | | 10.0 | 6-13 | .462 | 2-5 | .400 | 4-6 | . 667 | 0 | 12 | 12 | 1.5 | 2 | 0 | 10 | 5 | 1 | 6 | 18 | 2.3 |
| 05 REISMAN, Joshua | 1-0 | 5 | 5.0 | 1-1 | 1.000 | 0-0 | .000 | 0-0 | .000 | 0 | 0 | 0 | 0.0 | 2 | 0 | 0 | 1 | 0 | 0 | 2 | 2.0 |
| 12 REICHNER, Brock | 4-0 | 12 | 3.0 | 3-5 | .600 | 1-2 | .500 | 0-2 | .000 | 1 | 2 | 3 | 0.8 | 2 | 0 | 1 | 1 | 0 | 0 | 7 | 1.8 |
| 04 BURGESS, Joshua | | 9 | | 1-2 | .500 | 1-1 | 1.000 | 0-0 | .000 | 0 | 1 | 1 | 0.5 | 0 | 0 | 1 | 0 | 0 | 0 | 3 | |
| 44 PLAISTED, Trent | 1-0 | 3 | 3.0 | 0-1 | .000 | 0-0 | .000 | 0-0 | .000 | 0 | 0 | 0 | 0.0 | 0 | 0 | 0 | 0 | 0 | 0 | 0 | 0.0 |
| TEAM | | | | | | | | | | 10 | 11 | 21 | 2.3 | 0 | | | 2 | | | | |
| Total | | 1825 | | 250-511 | .489 | 71-165 | .430 | 149-199 | .749 | | 229 | 324 | 36.0 | 150 | 1 | 144 | 117 | 36 | 64 | 720 | 80.0 |
| Opponents | | 1825 | | 201-532 | | 63-185 | | 99-141 | | 129 | | | 35.7 | | | 114 | | 31 | 49 | | 62.7 |
| TEAM STATISTICS | | | | 3Y | OPI | | DATI | 3 | | PONEN | | | | | | | /L | | ORE | ATTI | |
| SCORING | | | 72 | 20 | 564 | | | 24-04 | | amina | | | | | | W | | | -56 | | 500 |
| Points per game | | | 80. | . 0 | 62.7 | 1 | 12/0 | 08/04 | BC | ISE S | TATE | UNIV | ERSI' | TY | | W | ľ | 90 | -77 | 86 | 519 |
| Scoring margin | | | +17. | | . | | | 23-04 | | ber S | | | | | | W | | | -61 | | 043 |
| FIELD GOALS-ATT | | 2 | 250-51 | | 201-532 | | | 28/04 | | UTHER | | | IIVER | SITY | | W | | | -52 | 102 | |
| Field goal pct | | | .48 | | .378 | | | 31/04 | | NTA C | | | | ~~ | | W | | | -74 | | 534 |
| 3 POINT FG-ATT 3-point FG pct | | | 71-16 | | 63-185 .341 | | | 11/05 24/05 | | NTANA W MEX | | TE-B | LTTTIN | GS | | W | | | -70 -53 | 12: | 506 161 |
| 3-pt FG made per ga | | | 7. | | 7.0 | | | 05/05 | at UN | | .100 | | | | | W | | | -72 | 115 | |
| FREE THROWS-ATT | | | 149-19 | | 99-141 | | | 14/05 | | LORAD | O ST | ATE | | | | W | | | -49 | | 181 |
| Free throw pct | | | .74 | | .702 | | , | , | | | | | | | | | | | | | |
| REBOUNDS | | | 32 | 24 | 321 | L | | | | | | | | | | | | | | | |
| Rebounds per game | | | 36. | . 0 | 35.7 | ' | | | | | | | | | | | | | | | |
| Rebounding margin | | | +0. | . 3 | - | | | | | | | | | | | | | | | | |
| ASSISTS | | | 14 | | 114 | | | | | | | | | | | | | | | | |
| Assists per game | | | 16. | | 12.7 | | | | | | | | | | | | | | | | |
| TURNOVERS | | | 11 13. | | 153 17.0 | | | | | | | | | | | | | | | | |
| Turnover margin | | | +4. | | | | | | | | | | | | | | | | | | |
| Assist/turnover rat | | | 1. | | 0.7 | | | | | | | | | | | | | | | | |
| STEALS | | | | 54 | 49 | | | | | | | | | | | | | | | | |
| Steals per game | | | 7. | .1 | 5.4 | l | | | | | | | | | | | | | | | |
| BLOCKS | | | 3 | 36 | 31 | L | | | | | | | | | | | | | | | |
| Blocks per game | | | 4. | | 3.4 | ļ | | | | | | | | | | | | | | | |
| WINNING STREAK | | | | 9 | - | | | | | | | | | | | | | | | | |
| Home win streak | | | FOF | 6 | 0112 | | | | | | | | | | | | | | | | |
| ATTENDANCE Home games-Avg/Game | | | 5854 6-975 | | 21134 2-9317 | | | | | | | | | | | | | | | | |
| Neutral site-Avg/Game | | | 0-375 | - | 1-2500 | | | | | | | | | | | | | | | | |
| SCORE BY PERIODS: | | | 1st | 2nd | OT 1 | otal | | | | | | | | | | | | | | | |
| BYU Cougars | | | 316 | 385 | 19 - | 720 | | | | | | | | | | | | | | | |
| Opponents | | | 241 | | 9 - | 564 | | | | | | | | | | | | | | | |

2004-05 BYU Season Stats BYU Cougars Combined Team Statistics (as of Feb 26, 2005) Games lost

| RECORD: ALL GAMES. CONFERENCE NON-CONFER | | | | | OVE: (0-) (0-) | 10) | | HOM (0-7 (0-4 (0-3 |) | | (| AWA 0-9 0-6 |) 5) | | | (| EU1 0-3 0-0 |) | L | | |
|---|-----|--------------|-------------|---------------------|----------------------|-----------------|---------------|-----------------------------|----------------|--------|------------|-------------------|--------------|----------|-----|------------|-------------------|-------|------------|--------------|------------|
| ## Player GP | -GS | Min- | Avg | TOTA | | 3-P! 3FG-FGA | | FT-FTA | Pct | · | _ | UNDS- Tot | Avg | PF | FO | A | то | Blk | Stl | Pts | Avg |
| 01 HALL, Mike 19 | | 627 | 33.0 | 82-228 | .360 | 32-103 | .311 | 43-55 | .782 | 16 | 41 | 57 | 3.0 | 44 | 1 | 31 | 34 | 9 | 23 | 239 | 12.6 |
| 13 AINGE, Austin 19 | | | 26.6 | 64-144 | .444 | 24-72 | .333 | | .795 | 7 | 37 | 44 | 2.3 | | 1 | 64 | 69 | 1 | 20 | 183 | 9.6 |
| 23 BALDERSON, Jimmy 15 | -10 | 274 | 18.3 | 31-78 | .397 | 22-49 | . 449 | 17-28 | . 607 | 6 | 22 | 28 | 1.9 | 35 | 3 | 9 | 23 | 0 | 7 | 101 | 6.7 |
| 52 JENSEN, Jared 19 | -14 | 411 | 21.6 | 44-85 | .518 | 0-0 | .000 | 35-43 | .814 | 27 | 42 | 69 | 3.6 | 45 | 0 | 7 | 24 | 6 | 12 | 123 | 6.5 |
| 02 ROSE, Mike 19 | -4 | 369 | 19.4 | 40-114 | .351 | 28-86 | . 326 | 10-16 | . 625 | 3 | 30 | 33 | 1.7 | 29 | 0 | 16 | 24 | 0 | 7 | 118 | 6.2 |
| 03 YOUNG, Keena 16 | 5-8 | 324 | 20.3 | 40-86 | .465 | 0-3 | .000 | 14-27 | .519 | 35 | 55 | 90 | 5.6 | 22 | 0 | 12 | 15 | 10 | 7 | 94 | 5.9 |
| 41 MEADS, Garner 12 | | | 19.8 | 21-57 | .368 | 0-0 | .000 | | .579 | 20 | 33 | 53 | 4.4 | 30 | 1 | 5 | 19 | 6 | 7 | 53 | 4.4 |
| 43 DAWES, Derek 19 | | | 16.3 | 26-63 | .413 | 0-0 | .000 | | . 656 | 33 | 46 | 79 | 4.2 | | 2 | 4 | 26 | 12 | 3 | 73 | 3.8 |
| 54 MILES, Chris 17 | | | 15.5 | 19-54 | .352 | 0-0 | .000 | 9-15 | . 600 | 23 | 27 | 50 | 2.9 | 37 | 0 | 9 | 11 | 18 | 3 | 47 | 2.8 |
| 12 REICHNER, Brock 6 | | | 13.5 | 4-8 | .500 | 3-4 | .750 | 3-6 | .500 | 1 | 9 | 10 | 1.7 | 7 | 1 | 4 | 4 | 0 | 5 | 14 | 2.3 |
| 20 BURGESS, Sam 18 | | | 7.4 12.4 | 13-45 11-47 | .289 | 6-20 7-30 | .300 | 4-5 2-2 | .800 1.000 | 5 1 | 8 17 | 13 18 | 0.7 1.1 | 22 18 | 0 | 5 34 | 15 25 | 0 | 6 6 | 36 31 | 2.0 1.8 |
| 10 NASHIF, Terry 17 44 PLAISTED, Trent 4 | | | 10.3 | 0-2 | .000 | 0-0 | .000 | 3-6 | .500 | 2 | 6 | 8 | 2.0 | 2 | 0 | 1 | 23 | 0 | 0 | 31 | 0.8 |
| 04 BURGESS, Joshua 3 | | | 1.3 | 0-1 | .000 | 0-1 | .000 | 0-0 | .000 | 1 | 0 | 1 | 0.3 | 0 | 0 | 0 | 0 | 0 | 0 | 0 | 0.0 |
| 34 BURGESS, David 2 | | | 3.5 | 0-1 | .000 | 0-0 | .000 | 0-0 | .000 | 0 | 0 | 0 | 0.0 | 2 | 0 | 0 | 0 | 0 | 1 | 0 | 0.0 |
| TEAM | | | | | | | | | | 37 | 31 | 68 | 3.6 | 0 | | | 4 | | | | |
| | | | | | | | | | | | | | | | | | | | | | |
| Total | | 3800 3800 | | 395-1013 490-102 | | | | 203-293 252-377 | . 693 . 668 | | 404 450 | | 32.7 34.4 | | | 201 287 | | | | 1115 1345 | |
| TEAM STATISTICS | | | | зұ | OPI | • | DAT | | | PONE | | | | | | | I/L | | ORE | ATTE | |
| SCORING | | | 11: | 15 | 1345 | 5 | | 22-04 | vs No | rth (| | | | | | _ | L | | -86 | 25 | 500 |
| Points per game | | | 58 | | 70.8 | | | 23-04 | vs St | | | | | | | | L | | -62 | | 500 |
| Scoring margin | | | -12 | | - | | | 27/04 | | LIFO | | | | | | | L | | -67 | | 357 |
| FIELD GOALS-ATT | | 39 | 95-10: | 13 49 | 90-1025 | 5 | 12/ | 01/04 | at Ut | ah S | tate | | | | | | L | 57 | -71 | 96 | 520 |
| Field goal pct | | | . 3 | 90 | . 478 | 3 | 12/ | 04/04 | at US | SC . | | | | | | | L | 82 | -87 | 21 | L63 |
| 3 POINT FG-ATT | | 1 | 122-3 | 68 : | 113-318 | 3 | 12/ | 11/04 | vs Wa | shin | gton | State | e Uni | versi | .ty | | L | 46 | -49 | 102 | 283 |
| 3-point FG pct | • • | | . 3: | | . 355 | | | 18/04 | | 'AH S' | | | | | | | L | | -84 | 116 | |
| 3-pt FG made per game | | | 6 | | 5.9 | | | 21/04 | | RTH (| | | | | | | L | | 72 | | 390 |
| FREE THROWS-ATT | | 2 | 203-2 | | 252-377 | | | 04/05 | at Sa | | _ | | A) | | | | L | | -72 | | 543 |
| Free throw pct | | | . 6 | | . 668 | | | 08/05 | | N DII | | | | | | | L | | -59 | 126 | |
| REBOUNDS | | | 32 | 21 7 | 653 34.4 | | *1-1: *1-1 | | at Co | | | | | | | | L L | | -74 -83 | | 287 360 |
| Rebounds per game Rebounding margin | | | -1 | | J4 | | | 7-05 22/05 | at Wy | R FOI | - | DOYS | | | | | L | | -52 | 100 | |
| ASSISTS | | | | ., 01 | 287 | | | 31/05 | | IIVER | | חד זוי | нαч | | | | L | | -72 | 140 | |
| Assists per game | | | 10 | | 15.1 | | | 07-05 | at SA | | | | | | | | L | | -66 | | 387 |
| TURNOVERS | | | | 95 | 246 | | | 12/05 | | OMINO | | | | | | | L | | -59 | 109 | |
| Turnovers per game | | | 15 | . 5 | 12.9 |) | *02/ | 19/05 | at Ne | w Me | xico | | | | | | L | 72 | -91 | 160 | 087 |
| Turnover margin | | | -2 | . 6 | - | - | *2-2 | 1-05 | at Ai | r Fo | rce | | | | | | L | 39 | -70 | 4(| 006 |
| Assist/turnover ratio | ٠ | | 0 | . 7 | 1.2 | 2 | *02/ | 26/05 | at Ut | ah | | | | | | | L | 60 | -69 | 150 | 14 |
| STEALS | | | 10 | 07 | 157 | 1 | | | | | | | | | | | | | | | |
| Steals per game | | | 5 | . 6 | 8.3 | 3 | | | | | | | | | | | | | | | |
| BLOCKS | | | (| 52 | 65 | 5 | | | | | | | | | | | | | | | |
| Blocks per game | • • | | 3 | . 3 | 3.4 | l | | | | | | | | | | | | | | | |
| WINNING STREAK | | | | 0 | - | - | | | | | | | | | | | | | | | |
| Home win streak | | | | 0 | - | - | | | | | | | | | | | | | | | |
| ATTENDANCE | | _ | 785 | | 81850 | | | | | | | | | | | | | | | | |
| Home games-Avg/Game | | 7 | 7-112 | | 9-7396 | | | | | | | | | | | | | | | | |
| Neutral site-Avg/Game | | | | _ | 3-5094 | ŧ | | | | | | | | | | | | | | | |
| SCORE BY PERIODS: | | | 1st | 2nd | Total | | | | | | | | | | | | | | | | |
| BYU Cougars | | | 506 | 609 - | 1115 | | | | | | | | | | | | | | | | |
| Opponents | | | 646 | | 1345 | | | | | | | | | | | | | | | | |

2004-05 BYU Season Stats BYU Cougars Team Game-by-Game (as of Feb 26, 2005) All games

TEAM STATISTICS

| | | | | TOTAI | L | 3-PTF | RS | | |] | REBO | UNDS- | | | | | | | | |
|-----------------------|----------|--------|-----|----------|-------|---------|-------|---------|-------|-------|---------|-------|------|-----|-----|-----|-----|-----|----------|------|
| Opponent | Date | Score | W/L | FG-FGA | Pct | 3FG-FGA | Pct | FT-FTA | Pct | Off I | Def | Tot | Avg | PF | A | TO | Blk | Stl | Pts- | Avg |
| vs North Carolina | 11-22-04 | | L | 18-57 | .316 | 6-23 | .261 | 8-14 | .571 | 15 | 28 | 43 | 43.0 | 21 | 8 | 27 | 4 | 7 | 50 | 50.0 |
| vs Stanford | 11-23-04 | 53-62 | L | 17-48 | . 354 | 4-16 | .250 | 15-23 | .652 | 11 | 27 | 38 | 40.5 | 20 | 4 | 19 | 1 | 3 | 53 | 51.5 |
| vs Chaminade | 11-24-04 | 77-56 | W | 31-63 | . 492 | 5-15 | .333 | 10-10 | 1.000 | 12 | 24 | 36 | 39.0 | 17 | 16 | 15 | 5 | 10 | 77 | 60.0 |
| CALIFORNIA | 11/27/04 | 64-67 | L | 21-64 | .328 | 6-21 | .286 | 16-19 | .842 | 19 | 20 | 39 | 39.0 | 19 | 12 | 8 | 5 | 6 | 64 | 61.0 |
| at Utah State | 12/01/04 | 57-71 | L | 22-53 | . 415 | 8-21 | .381 | 5-8 | . 625 | 11 | 19 | 30 | 37.2 | 17 | 10 | 15 | 5 | 7 | 57 | 60.2 |
| at USC | 12/04/04 | 82-87 | L | 26-55 | . 473 | 13-25 | .520 | 17-26 | .654 | 14 | 26 | 40 | 37.7 | 19 | 18 | 21 | 1 | 5 | 82 | 63.8 |
| BOISE STATE UNIVERSIT | 12/08/04 | 90-77 | W | 28-57 | .491 | 11-21 | .524 | 23-31 | .742 | 8 | 35 | 43 | 38.4 | 16 | 15 | 15 | 4 | 5 | 90 | 67.6 |
| vs Washington State U | 12/11/04 | 46-49 | L | 17-48 | . 354 | 6-25 | .240 | 6-9 | .667 | 6 | 25 | 31 | 37.5 | 14 | 11 | 14 | 3 | 6 | 46 | 64.9 |
| UTAH STATE | 12/18/04 | 62-84 | L | 23-58 | .397 | 7-19 | .368 | 9-14 | .643 | 11 | 18 | 29 | 36.6 | 22 | 10 | 13 | 7 | 6 | 62 | 64.6 |
| NORTH CAROLINA STATE | 12/21/04 | 61-72 | L | 21-55 | . 382 | 5-16 | .313 | 14-15 | .933 | 7 | 25 | 32 | 36.1 | 18 | 16 | 13 | 1 | 6 | 61 | 64.2 |
| at Weber State | 12-23-04 | 79-61 | W | 32-53 | . 604 | 6-11 | .545 | 9-9 | 1.000 | 7 | 20 | 27 | 35.3 | 19 | 15 | 8 | 3 | 6 | 79 | 65.5 |
| SOUTHERN UTAH UNIVERS | 12/28/04 | 77-52 | W | 27-54 | .500 | 12-21 | .571 | 11-19 | .579 | 11 | 22 | 33 | 35.1 | 15 | 18 | 11 | 3 | 6 | 77 | 66.5 |
| SANTA CLARA | 12/31/04 | 87-74 | W | 24-46 | . 522 | 6-17 | .353 | 33-36 | .917 | 5 | 25 | 30 | 34.7 | 20 | 19 | 13 | 5 | 4 | 87 | 68.1 |
| at Saint Mary's (CA) | 01/04/05 | 51-72 | L | 21-51 | . 412 | 6-13 | .462 | 3-3 | 1.000 | 7 | 25 | 32 | 34.5 | 19 | 8 | 25 | 3 | 4 | 51 | 66.9 |
| SAN DIEGO STATE | 01/08/05 | 57-59 | L | 20-57 | .351 | 3-19 | .158 | 14-17 | .824 | 18 | 29 | 47 | 35.3 | 13 | 8 | 17 | 1 | 5 | 57 | 66.2 |
| MONTANA STATE-BILLING | 01/11/05 | 110-70 | W | 40-73 | .548 | 10-16 | . 625 | 20-30 | .667 | 16 | 31 | 47 | 36.1 | 16 | 23 | 13 | 4 | 12 | 110 | 68.9 |
| at Colorado State | 1-15-05 | 67-74 | L | 24-69 | .348 | 8-30 | .267 | 11-13 | .846 | 17 | 18 | 35 | 36.0 | 29 | 14 | 10 | 2 | 6 | 67 | 68.8 |
| at Wyoming Cowboys | 1-17-05 | 71-83 | L | 23-61 | .377 | 4-18 | .222 | 21-27 | .778 | 14 | 24 | 38 | 36.1 | 17 | 7 | 14 | 5 | 6 | 71 | 68.9 |
| AIR FORCE | 01/22/05 | 49-52 | L | 20-42 | . 476 | 6-15 | .400 | 3-8 | .375 | 7 | 21 | 28 | 35.7 | 12 | 11 | 15 | 4 | 2 | 49 | 67.9 |
| NEW MEXICO | 01/24/05 | 68-53 | W | 26-58 | .448 | 6-23 | .261 | 10-14 | .714 | 11 | 29 | 40 | 35.9 | 16 | 18 | 10 | 5 | 6 | 68 | 67.9 |
| UNIVERSITY OF UTAH | 01/31/05 | 58-72 | L | 19-44 | . 432 | 5-11 | .455 | 15-23 | . 652 | 9 | 11 | 20 | 35.1 | 22 | 10 | 12 | 4 | 8 | 58 | 67.4 |
| at UNLV | 02/05/05 | 82-72 | Wot | 24-59 | .407 | 9-24 | .375 | 25-33 | .758 | 12 | 26 | 38 | 35.3 | 16 | 11 | 18 | 3 | 7 | 82 | 68.1 |
| at SAN DIEGO STATE | 02-07-05 | 58-66 | L | 21-46 | . 457 | 8-20 | .400 | 8-14 | .571 | 7 | 17 | 24 | 34.8 | 16 | 11 | 14 | 5 | 3 | 58 | 67.7 |
| WYOMING | 02/12/05 | 58-59 | L | 18-60 | .300 | 8-26 | .308 | 14-23 | .609 | 17 | 25 | 42 | 35.1 | 23 | 8 | 11 | 1 | 6 | 58 | 67.2 |
| COLORADO STATE | 02/14/05 | 50-49 | W | 18-48 | . 375 | 6-17 | .353 | 8-17 | .471 | 13 | 17 | 30 | 34.9 | 15 | 9 | 14 | 4 | 8 | 50 | 66.6 |
| at New Mexico | 02/19/05 | 72-91 | L | 27-49 | .551 | 6-16 | .375 | 12-19 | .632 | 11 | 14 | 25 | 34.5 | 21 | 17 | 17 | 3 | 9 | 72 | 66.8 |
| at Air Force | 2-21-05 | 39-70 | L | 14-50 | .280 | 6-22 | .273 | 5-8 | .625 | 11 | 13 | 24 | 34.1 | 13 | 5 | 17 | 2 | 4 | 39 | 65.7 |
| at Utah | 02/26/05 | | L | 23-46 | .500 | | . 583 | 7-10 | .700 | 5 | 19 | 24 | 33.8 | 28 | 13 | 13 | 5 | 8 | 60 | 65.5 |
| BYU Cougars | | 1835 | | 645-1524 | | | .362 | 352-492 | .715 | 312 | 633 | 945 | 33.8 | 513 | 345 | 412 | 98 | 171 | 1835 | 65.5 |
| Opponents | | 1909 | | 691-1557 | . 444 | 176-503 | .350 | 351-518 | . 678 | 332 | 642 | 974 | 34.8 | 474 | 401 | 399 | 96 | 206 | 1909 | 68.2 |

Games played: 28
Points/game: 65.5
FG Pct: 42.3
3FG Pct: 36.2
FT Pct: 71.5

Rebounds/game: 33.8
Assists/game: 12.3
Turnovers/game: 14.7
Assist/turnover ratio: 0.8

Steals/game: 6.1 Blocks/game: 3.5

2004-05 BYU Season Stats BYU Cougars Opponent Game-by-Game (as of Feb 26, 2005) All games

OPPONENT STATISTICS

| | | | | TOTAI | L | 3-PTE | RSI | | | | REBO | UNDS- | | | | | | | | |
|-----------------------|----------|--------|-----|----------|-------|---------|-------|---------|-------|-----|---------|-------|------|-----|-----|-----|-----|-----|------|------|
| Opponent | Date | Score | W/L | FG-FGA | Pct | 3FG-FGA | Pct | FT-FTA | Pct | Off | Def | Tot | Avg | PF | A | TO | Blk | Stl | Pts- | Avg |
| vs North Carolina | 11-22-04 | 50-86 | L | 30-69 | . 435 | 8-26 | .308 | 18-23 | .783 | 14 | 28 | 42 | 42.0 | 17 | 19 | 12 | 1 | 15 | 86 | 86.0 |
| vs Stanford | 11-23-04 | 53-62 | L | 21-55 | . 382 | 2-11 | .182 | 18-25 | .720 | 11 | 23 | 34 | 38.0 | 23 | 13 | 11 | 4 | 7 | 62 | 74.0 |
| vs Chaminade | 11-24-04 | 77-56 | W | 22-53 | . 415 | 6-23 | .261 | 6-13 | .462 | 9 | 21 | 30 | 35.3 | 16 | 12 | 21 | 4 | 8 | 56 | 68.0 |
| CALIFORNIA | 11/27/04 | 64-67 | L | 26-58 | .448 | 3-9 | .333 | 12-22 | .545 | 18 | 27 | 45 | 37.8 | 17 | 6 | 14 | 5 | 4 | 67 | 67.8 |
| at Utah State | 12/01/04 | 57-71 | L | 25-54 | . 463 | 3-17 | .176 | 18-23 | .783 | 12 | 21 | 33 3 | 36.8 | 11 | 13 | 9 | 4 | 8 | 71 | 68.4 |
| at USC | 12/04/04 | 82-87 | L | 32-67 | . 478 | 11-25 | .440 | 12-17 | .706 | 10 | 20 | 30 | 35.7 | 19 | 21 | 11 | 2 | 10 | 87 | 71.5 |
| BOISE STATE UNIVERSIT | 12/08/04 | 90-77 | W | 30-74 | . 405 | 10-28 | .357 | 7-13 | .538 | 14 | 25 | 39 | 36.1 | 22 | 17 | 14 | 3 | 2 | 77 | 72.3 |
| vs Washington State U | 12/11/04 | 46-49 | L | 16-49 | . 327 | 10-19 | .526 | 7-11 | . 636 | 10 | 26 | 36 | 36.1 | 11 | 13 | 15 | 2 | 6 | 49 | 69.4 |
| UTAH STATE | 12/18/04 | 62-84 | L | 30-59 | .508 | 9-18 | .500 | 15-24 | . 625 | 18 | 28 | 46 | 37.2 | 18 | 22 | 15 | 4 | 8 | 84 | 71.0 |
| NORTH CAROLINA STATE | 12/21/04 | 61-72 | L | 28-60 | .467 | 5-28 | .179 | 11-16 | . 688 | 10 | 25 | 35 | 37.0 | 14 | 13 | 10 | 3 | 8 | 72 | 71.1 |
| at Weber State | 12-23-04 | 79-61 | W | 22-53 | . 415 | 5-15 | .333 | 12-16 | .750 | 14 | 14 | 28 | 36.2 | 12 | 9 | 14 | 0 | 1 | 61 | 70.2 |
| SOUTHERN UTAH UNIVERS | 12/28/04 | 77-52 | W | 17-47 | .362 | 6-15 | .400 | 12-17 | .706 | 11 | 20 | 31 3 | 35.8 | 19 | 12 | 15 | 2 | 8 | 52 | 68.7 |
| SANTA CLARA | 12/31/04 | 87-74 | W | 26-64 | .406 | 12-26 | . 462 | 10-16 | . 625 | 19 | 18 | 37 | 35.8 | 31 | 16 | 17 | 1 | 5 | 74 | 69.1 |
| at Saint Mary's (CA) | 01/04/05 | 51-72 | L | 28-63 | . 444 | 7-18 | .389 | 9-17 | .529 | 15 | 23 | 38 | 36.0 | 13 | 18 | 16 | 2 | 12 | 72 | 69.3 |
| SAN DIEGO STATE | 01/08/05 | 57-59 | L | 25-62 | .403 | 2-14 | .143 | 7-12 | .583 | 11 | 22 | 33 3 | 35.8 | 16 | 17 | 12 | 2 | 8 | 59 | 68.6 |
| MONTANA STATE-BILLING | 01/11/05 | 110-70 | W | 23-70 | .329 | 14-36 | .389 | 10-12 | .833 | 18 | 21 | 39 | 36.0 | 23 | 14 | 23 | 6 | 8 | 70 | 68.7 |
| at Colorado State | 1-15-05 | 67-74 | L | 22-45 | . 489 | 4-13 | .308 | 26-38 | .684 | 10 | 29 | 39 | 36.2 | 17 | 15 | 16 | 7 | 6 | 74 | 69.0 |
| at Wyoming Cowboys | 1-17-05 | 71-83 | L | 32-63 | .508 | 9-23 | .391 | 10-20 | .500 | 12 | 27 | 39 | 36.3 | 17 | 15 | 13 | 4 | 4 | 83 | 69.8 |
| AIR FORCE | 01/22/05 | 49-52 | L | 21-43 | . 488 | 7-16 | . 438 | 3-4 | .750 | 2 | 19 | 21 3 | 35.5 | 13 | 13 | 8 | 1 | 12 | 52 | 68.8 |
| NEW MEXICO | 01/24/05 | 68-53 | W | 18-55 | . 327 | 5-15 | .333 | 12-18 | . 667 | 10 | 24 | 34 3 | 35.5 | 15 | 9 | 11 | 1 | 4 | 53 | 68.1 |
| UNIVERSITY OF UTAH | 01/31/05 | 58-72 | L | 26-42 | .619 | 2-8 | .250 | 18-23 | .783 | 7 | 20 | 27 | 35.0 | 20 | 13 | 16 | 6 | 5 | 72 | 68.2 |
| at UNLV | 02/05/05 | 82-72 | Wot | 25-64 | .391 | 3-17 | .176 | 19-22 | .864 | 15 | 26 | 41 3 | 35.3 | 20 | 15 | 19 | 8 | 7 | 72 | 68.4 |
| at SAN DIEGO STATE | 02-07-05 | 58-66 | L | 25-53 | . 472 | 4-13 | .308 | 12-18 | . 667 | 14 | 18 | 32 | 35.2 | 13 | 13 | 13 | 3 | 7 | 66 | 68.3 |
| WYOMING | 02/12/05 | 58-59 | L | 21-44 | . 477 | 4-14 | .286 | 13-22 | .591 | 6 | 33 | 39 | 35.3 | 19 | 10 | 17 | 6 | 6 | 59 | 67.9 |
| COLORADO STATE | 02/14/05 | 50-49 | W | 18-52 | .346 | 2-10 | .200 | 11-14 | .786 | 19 | 23 | 42 | 35.6 | 20 | 10 | 19 | 6 | 6 | 49 | 67.2 |
| at New Mexico | 02/19/05 | 72-91 | L | 31-50 | . 620 | 13-19 | . 684 | 16-23 | .696 | 8 | 14 | 22 | 35.1 | 14 | 22 | 12 | 1 | 10 | 91 | 68.1 |
| at Air Force | 2-21-05 | 39-70 | L | 27-48 | . 563 | 7-19 | .368 | 9-12 | .750 | 9 | 27 | 36 | 35.1 | 10 | 13 | 14 | 6 | 13 | 70 | 68.1 |
| at Utah | 02/26/05 | 60-69 | L | 24-41 | . 585 | 3-8 | .375 | 18-27 | . 667 | 6 | 20 | 26 | 34.8 | 14 | 18 | 12 | 2 | 8 | 69 | 68.2 |
| Opponents | | 1909 | | 691-1557 | .444 | 176-503 | .350 | 351-518 | . 678 | 332 | 642 | 974 | 34.8 | 474 | 401 | 399 | 96 | 206 | 1909 | 68.2 |
| BYU Cougars | | 1835 | | 645-1524 | . 423 | 193-533 | . 362 | 352-492 | .715 | 312 | 633 | 945 | 33.8 | 513 | 345 | 412 | 98 | 171 | 1835 | 65.5 |

Games played: 28
Points/game: 68.2
FG Pct: 44.4
3FG Pct: 35.0
FT Pct: 67.8

Rebounds/game: 34.8
Assists/game: 14.3
Turnovers/game: 14.3
Assist/turnover ratio: 1.0

Steals/game: 7.4 Blocks/game: 3.4

2004-05 BYU Season Stats BYU Cougars Game-by-Game Points-Rebounds-Assists (as of Feb 26, 2005) All games

| | | | | 01 | 02 | 03 | 04 | 05 | 10 | 12 | 13 | 20 |
|------------------------|-----------|--------|-----|-----------|-----------|------------|------------|-----------|------------|------------|------------|---------|
| Opponent | Date | Score | WT. | | | | | | | | AINGE, AUS | |
| | | | | | | | | | | | | |
| vs North Carolina | 11-22-04 | 50-86 | L | 10- 4- 0 | 5- 1- 0 | 9-10- 0 | DNP | DNP | 3- 1- 4 | DNP | 6- 1- 1 | 4- 1- 0 |
| vs Stanford | 11-23-04 | 53-62 | L | 7- 6- 2 | 8- 2- 0 | 6- 4- 0 | DNP | DNP | 7- 1- 1 | DNP | 0- 0- 0 | 0- 1- 1 |
| vs Chaminade | 11-24-04 | 77-56 | W | 14- 6- 5 | 5- 0- 3 | 14- 6- 0 | DNP | 2- 0- 0 | 4-4-5 | 0- 0- 0 | 2- 4- 2 | 8- 3- 0 |
| CALIFORNIA | 11/27/04 | 64-67 | L | 23- 4- 2 | 1- 3- 1 | 6- 6- 2 | DNP | DNP | 8- 8- 5 | DNP | 2- 1- 0 | 6- 1- 0 |
| at Utah State | 12/01/04 | 57-71 | L | 19- 5- 3 | 3- 0- 0 | 4- 9- 2 | DNP | DNP | 0- 0- 1 | DNP | 15- 2- 3 | 2- 1- 0 |
| at USC | 12/04/04 | 82-87 | L | 13- 2- 1 | 13- 3- 0 | 0-4-0 | DNP | DNP | 0- 3-10 | DNP | 7- 0- 2 | DNP |
| BOISE STATE UNIVERSITY | 12/08/04 | 90-77 | W | 21- 9- 5 | 19- 3- 1 | 11- 8- 0 | DNP | DNP | 1- 1- 0 | DNP | 14- 5- 5 | DNP |
| vs Washington State Un | i12/11/04 | 46-49 | L | 3- 1- 2 | 15- 2- 1 | 2- 3- 0 | DNP | DNP | 0- 0- 0 | DNP | 16- 2- 4 | 0- 0- 0 |
| UTAH STATE | 12/18/04 | 62-84 | L | 4- 4- 1 | 14- 1- 0 | 8- 7- 0 | DNP | DNP | 0- 0- 4 | DNP | 21- 2- 3 | 5- 0- 0 |
| NORTH CAROLINA STATE | 12/21/04 | 61-72 | L | 18- 4- 3 | 9- 1- 1 | 2-10- 3 | DNP | DNP | 0- 0- 1 | DNP | 9- 4- 8 | 0- 1- 0 |
| at Weber State | 12-23-04 | 79-61 | W | 23- 2- 4 | 0- 0- 0 | 14- 6- 4 | DNP | DNP | 0- 0- 0 | DNP | 9- 4- 3 | 0- 0- 0 |
| SOUTHERN UTAH UNIVERSI | T12/28/04 | 77-52 | W | 12- 4- 3 | 14- 1- 1 | 6- 4- 1 | 0- 1- 1 | DNP | 0- 3- 0 | 3- 1- 1 | 14- 3- 5 | 5- 1- 0 |
| SANTA CLARA | 12/31/04 | 87-74 | W | 10- 1- 2 | 26- 3- 5 | 2- 3- 0 | DNP | DNP | 0- 0- 0 | DNP | 9- 7- 7 | 0- 0- 0 |
| at Saint Mary's (CA) | 01/04/05 | 51-72 | L | 12- 2- 1 | 6- 3- 2 | 6- 4- 1 | DNP | DNP | 5- 1- 0 | 0- 0- 0 | 6- 1- 2 | 0- 0- 1 |
| SAN DIEGO STATE | 01/08/05 | 57-59 | L | 16- 6- 1 | 7- 6- 2 | 0- 1- 0 | DNP | DNP | 0- 0- 0 | DNP | 9- 6- 5 | 0- 1- 0 |
| MONTANA STATE-BILLINGS | 01/11/05 | 110-70 | W | 14- 5- 1 | 14- 2- 3 | 10- 6- 0 | 3- 0- 0 | DNP | 10- 2- 2 | 4- 2- 0 | 10- 2- 8 | 6- 3- 4 |
| at Colorado State | 1-15-05 | 67-74 | L | 11- 3- 4 | 6- 1- 2 | 2- 3- 0 | DNP | DNP | 0- 1- 0 | DNP | 25- 3- 6 | 0- 0- 1 |
| at Wyoming Cowboys | 1-17-05 | 71-83 | L | 16- 3- 1 | 13- 3- 0 | 10- 5- 1 | DNP | DNP | DNP | 0- 1- 0 | 2- 4- 3 | 3- 2- 1 |
| AIR FORCE | 01/22/05 | 49-52 | L | 13- 3- 2 | 4- 0- 1 | 14-11- 0 | DNP | DNP | DNP | DNP | 5- 6- 6 | 0- 0- 0 |
| NEW MEXICO | 01/24/05 | 68-53 | W | 16- 8- 2 | 21- 3- 1 | 14- 7- 0 | DNP | DNP | 3- 2- 3 | 0- 0- 0 | 0- 4- 8 | 0- 1- 1 |
| UNIVERSITY OF UTAH | 01/31/05 | 58-72 | L | 4- 1- 1 | 3- 1- 0 | 10- 4- 2 | 0- 1- 0 | DNP | 0- 0- 2 | 0- 0- 0 | 15- 0- 5 | 0- 0- 0 |
| at UNLV | 02/05/05 | 82-72 | WO | 16- 2- 1 | 0- 1- 0 | 10- 6- 0 | DNP | DNP | 0- 0- 0 | DNP | 19- 3- 5 | 0- 1- 1 |
| at SAN DIEGO STATE | 02-07-05 | 58-66 | L | 24- 4- 2 | 2- 1- 1 | 8- 1- 0 | DNP | DNP | 0- 0- 0 | DNP | 4- 2- 3 | 0- 0- 0 |
| WYOMING | 02/12/05 | 58-59 | L | 9- 0- 2 | 6- 1- 1 | 7- 8- 1 | DNP | DNP | 0- 1- 0 | DNP | 10- 4- 3 | 0- 0- 0 |
| COLORADO STATE | 02/14/05 | 50-49 | W | 16- 2- 2 | 3- 2- 0 | 4-4-0 | DNP | DNP | DNP | DNP | 10- 6- 5 | DNP |
| at New Mexico | 02/19/05 | 72-91 | L | 19- 2- 2 | 3- 2- 4 | DNP | 0- 0- 0 | DNP | 0- 0- 2 | 4- 1- 1 | 9- 0- 4 | 5- 2- 0 |
| at Air Force | 2-21-05 | 39-70 | L | 6- 0- 0 | 0- 1- 0 | DNP | 0- 0- 0 | DNP | 5- 2- 2 | 1- 5- 2 | 5- 1- 0 | 9- 2- 1 |
| at Utah | 02/26/05 | 60-69 | L | 12- 3- 1 | 0- 1- 0 | DNP | DNP | DNP | 3- 0- 2 | 9- 3- 1 | 17- 5- 6 | 2- 1- 0 |
| | | | | | | | | | | | | |
| | | | | | | | | | | | | |
| | | | | 23 | 34 | 41 | 43 | 44 | 52 | 54 | | |
| Opponent | Date | Score | WL | BALDERSON | BURGESS,D | MEADS, GAR | DAWES, DER | PLAISTED, | JENSEN, JA | MILES, CHR | | |
| | | | | | | | | | | | | |
| vs North Carolina | 11-22-04 | 50-86 | L | DNP | 0- 0- 0 | 2- 9- 1 | 1- 0- 0 | _ | 8- 3- 1 | 0- 5- 0 | | |
| vs Stanford | 11-23-04 | | L | DNP | DNP | 9- 5- 0 | 4-10- 0 | | 11- 2- 0 | DNP | | |
| vs Chaminade | 11-24-04 | 77-56 | W | DNP | DNP | DNP | 10- 6- 1 | | 16- 5- 0 | 2- 0- 0 | | |
| CALIFORNIA | 11/27/04 | | L | DNP | 0- 0- 0 | DNP | 4- 8- 0 | | 12- 2- 2 | 2- 1- 0 | | |
| at Utah State | 12/01/04 | | L | 6- 0- 0 | DNP | 0- 2- 0 | 0- 2- 0 | | 8- 4- 1 | 0- 1- 0 | | |
| at USC | 12/04/04 | | L | 22- 1- 4 | DNP | 10- 8- 1 | 10- 5- 0 | | 3- 5- 0 | 4- 2- 0 | | |
| BOISE STATE UNIVERSITY | 12/08/04 | 90-77 | W | 3- 2- 1 | DNP | 4- 3- 2 | 2- 3- 0 | DNP | 13- 5- 1 | 2- 1- 0 | | |

| | | | | 23 | 34 | 41 | 43 | 44 | 52 | 54 |
|------------------------|-----------|--------|----|-----------|-----------|------------|------------|-----------|------------|------------|
| Opponent | Date | Score | WL | BALDERSON | BURGESS,D | MEADS, GAR | DAWES, DER | PLAISTED, | JENSEN, JA | MILES, CHR |
| vs North Carolina | 11-22-04 | 50-86 | L | DNP | 0- 0- 0 | 2- 9- 1 | 1- 0- 0 | 2- 3- 1 | 8- 3- 1 | 0- 5- 0 |
| vs Stanford | 11-23-04 | 53-62 | L | DNP | DNP | 9- 5- 0 | 4-10- 0 | 1- 4- 0 | 11- 2- 0 | DNP |
| vs Chaminade | 11-24-04 | 77-56 | W | DNP | DNP | DNP | 10- 6- 1 | 0- 0- 0 | 16- 5- 0 | 2- 0- 0 |
| CALIFORNIA | 11/27/04 | 64-67 | L | DNP | 0- 0- 0 | DNP | 4- 8- 0 | DNP | 12- 2- 2 | 2- 1- 0 |
| at Utah State | 12/01/04 | 57-71 | L | 6- 0- 0 | DNP | 0- 2- 0 | 0- 2- 0 | 0- 0- 0 | 8- 4- 1 | 0- 1- 0 |
| at USC | 12/04/04 | 82-87 | L | 22- 1- 4 | DNP | 10- 8- 1 | 10- 5- 0 | 0- 1- 0 | 3- 5- 0 | 4- 2- 0 |
| BOISE STATE UNIVERSITY | 12/08/04 | 90-77 | W | 3- 2- 1 | DNP | 4- 3- 2 | 2- 3- 0 | DNP | 13- 5- 1 | 2- 1- 0 |
| vs Washington State Un | i12/11/04 | 46-49 | L | 0- 0- 0 | DNP | 2-10- 2 | 6- 7- 1 | DNP | 0- 0- 0 | 2- 2- 1 |
| UTAH STATE | 12/18/04 | 62-84 | L | 2- 0- 1 | DNP | 4- 1- 1 | 0- 4- 0 | DNP | 4- 1- 0 | 0- 5- 0 |
| NORTH CAROLINA STATE | 12/21/04 | 61-72 | L | DNP | DNP | 4- 1- 0 | 5- 3- 0 | DNP | 14- 3- 0 | 0- 2- 0 |
| at Weber State | 12-23-04 | 79-61 | W | 0- 1- 0 | DNP | 10- 6- 0 | 7- 2- 1 | DNP | 16- 5- 3 | 0- 0- 0 |
| SOUTHERN UTAH UNIVERSI | T12/28/04 | 77-52 | W | 11- 0- 2 | DNP | DNP | 10- 9- 1 | DNP | 2- 3- 0 | 0- 1- 3 |
| SANTA CLARA | 12/31/04 | 87-74 | W | 0- 1- 0 | DNP | DNP | 5- 5- 1 | DNP | 23- 5- 1 | 12- 3- 3 |
| at Saint Mary's (CA) | 01/04/05 | 51-72 | L | 5- 0- 0 | DNP | DNP | 9-10- 0 | DNP | 2- 7- 1 | 0- 2- 0 |
| SAN DIEGO STATE | 01/08/05 | 57-59 | L | 2- 1- 0 | DNP | 5- 6- 0 | 0- 3- 0 | DNP | 10- 7- 0 | 8- 5- 0 |
| MONTANA STATE-BILLINGS | 01/11/05 | 110-70 | W | 9- 3- 2 | DNP | 7-11- 1 | DNP | DNP | 16- 7- 0 | 7- 3- 2 |
| at Colorado State | 1-15-05 | 67-74 | L | 0- 0- 0 | DNP | 4-4-0 | 2- 2- 0 | DNP | 9-10- 0 | 8- 7- 1 |
| at Wyoming Cowboys | 1-17-05 | 71-83 | L | 9- 4- 0 | DNP | 3- 2- 0 | 11- 3- 0 | DNP | 4- 4- 1 | 0- 0- 0 |
| AIR FORCE | 01/22/05 | 49-52 | L | 5- 2- 2 | DNP | 6- 1- 0 | 0- 1- 0 | DNP | 2- 3- 0 | DNP |
| NEW MEXICO | 01/24/05 | 68-53 | W | 0- 3- 0 | DNP | 0- 0- 1 | 14-10- 2 | DNP | DNP | 0- 1- 0 |
| UNIVERSITY OF UTAH | 01/31/05 | 58-72 | L | 13- 2- 0 | DNP | 4- 4- 0 | 4- 2- 0 | DNP | 5- 3- 0 | 0- 0- 0 |
| at UNLV | 02/05/05 | 82-72 | WO | 23- 7- 3 | DNP | 0- 0- 0 | 9- 9- 1 | DNP | 3- 2- 0 | 2- 3- 0 |
| at SAN DIEGO STATE | 02-07-05 | 58-66 | L | 14- 1- 1 | DNP | DNP | 2- 5- 1 | DNP | 3- 4- 0 | 1- 4- 3 |
| WYOMING | 02/12/05 | 58-59 | L | 11- 7- 0 | DNP | DNP | 5- 5- 1 | DNP | 6- 4- 0 | 4- 6- 0 |
| COLORADO STATE | 02/14/05 | 50-49 | W | 8- 4- 0 | DNP | DNP | 3- 3- 0 | DNP | 3- 3- 1 | 3- 1- 1 |
| at New Mexico | 02/19/05 | 72-91 | L | 1- 2- 0 | DNP | DNP | 6- 6- 1 | DNP | 20- 5- 0 | 5- 2- 3 |
| at Air Force | 2-21-05 | 39-70 | L | 3- 4- 0 | DNP | DNP | 3- 2- 0 | DNP | 0- 0- 0 | 7- 3- 0 |
| at Utah | 02/26/05 | 60-69 | L | 8- 4- 1 | DNP | DNP | 1- 1- 0 | DNP | 2- 2- 1 | 6- 3- 1 |

2004-05 BYU Season Stats BYU Cougars Game-by-Game Highs (as of Feb 26, 2005) All games

| Opponent | Date | Score | WL | POINTS | REBOUNDS | ASSISTS | STEALS | BLOCKED SHOTS |
|---------------------------|----------|--------|----|--------------------------------|--|-------------------------------|--|---|
| | 11-22-04 | | L | | 10-YOUNG, Keena | | | |
| vs Stanford | 11-23-04 | 53-62 | L | 11-JENSEN, Jared | 10-DAWES, Derek | 2-HALL, Mike | 1-HALL, Mike JENSEN, Jared NASHIF, Terry | 1-MEADS, Garner |
| vs Chaminade | 11-24-04 | 77-56 | W | 16-JENSEN, Jared | 6-YOUNG, Keena DAWES, Derek HALL, Mike | 5-HALL, Mike NASHIF, Terry | 4-HALL, Mike | 3-BURGESS, Sam |
| CALIFORNIA | 11/27/04 | 64-67 | L | 23-HALL, Mike | 8-DAWES, Derek NASHIF, Terry | 5-NASHIF, Terry | 3-HALL, Mike | 3-DAWES, Derek |
| at Utah State | 12/01/04 | 57-71 | L | 19-HALL, Mike | 9-YOUNG, Keena | 3-HALL, Mike AINGE, Austin | | 2-MEADS, Garner YOUNG, Keena |
| at USC | 12/04/04 | 82-87 | L | 22-BALDERSON, Ji | 8-MEADS, Garner | 10-NASHIF, Terry | 1-NASHIF, Terry HALL, Mike MEADS, Garner MILES, Chris AINGE, Austin | 1-DAWES, Derek |
| BOISE STATE UNIVERSITY | 12/08/04 | 90-77 | W | 21-HALL, Mike | 9-HALL, Mike | 5-HALL, Mike AINGE, Austin | 2-JENSEN, Jared | 2-MILES, Chris |
| vs Washington State Unive | 12/11/04 | 46-49 | L | 16-AINGE, Austin | 10-MEADS, Garner | 4-AINGE, Austin | 3-ROSE, Mike | 2-DAWES, Derek |
| UTAH STATE | 12/18/04 | 62-84 | L | 21-AINGE, Austin | 7-YOUNG, Keena | 4-NASHIF, Terry | 2-ROSE, Mike | 3-MILES, Chris |
| NORTH CAROLINA STATE | 12/21/04 | 61-72 | L | 18-HALL, Mike | 10-YOUNG, Keena | 8-AINGE, Austin | 3-HALL, Mike | 1-MILES, Chris |
| at Weber State | 12-23-04 | 79-61 | W | 23-HALL, Mike | 6-YOUNG, Keena MEADS, Garner | 4-HALL, Mike YOUNG, Keena | 4-AINGE, Austin | 2-YOUNG, Keena |
| SOUTHERN UTAH UNIVERSITY | 12/28/04 | 77-52 | W | 14-AINGE, Austin ROSE, Mike | 9-DAWES, Derek | 5-AINGE, Austin | 3-AINGE, Austin | 2-DAWES, Derek |
| SANTA CLARA | 12/31/04 | 87-74 | W | 26-ROSE, Mike | 7-AINGE, Austin | 7-AINGE, Austin | 2-HALL, Mike AINGE, Austin | 3-MILES, Chris |
| at Saint Mary's (CA) | 01/04/05 | 51-72 | L | 12-HALL, Mike | 10-DAWES, Derek | 2-ROSE, Mike AINGE, Austin | 2-AINGE, Austin | 1-JENSEN, Jared MILES, Chris YOUNG, Keena |
| SAN DIEGO STATE | 01/08/05 | 57-59 | L | 16-HALL, Mike | 7-JENSEN, Jared | 5-AINGE, Austin | 4-AINGE, Austin | 1-MILES, Chris |
| MONTANA STATE-BILLINGS | 01/11/05 | 110-70 | W | 16-JENSEN, Jared | 11-MEADS, Garner | 8-AINGE, Austin | 3-BURGESS, Sam NASHIF, Terry | 2-YOUNG, Keena |
| at Colorado State | 1-15-05 | 67-74 | L | 25-AINGE, Austin | 10-JENSEN, Jared | 6-AINGE, Austin | 2-AINGE, Austin | 1-MILES, Chris JENSEN, Jared |
| at Wyoming Cowboys | 1-17-05 | 71-83 | L | 16-HALL, Mike | 5-YOUNG, Keena | 3-AINGE, Austin | 2-HALL, Mike AINGE, Austin | 2-DAWES, Derek YOUNG, Keena |
| AIR FORCE | 01/22/05 | 49-52 | L | 14-YOUNG, Keena | 11-YOUNG, Keena | 6-AINGE, Austin | 1-HALL, Mike ROSE, Mike | 3-HALL, Mike |
| NEW MEXICO | 01/24/05 | | | 21-ROSE, Mike | 10-DAWES, Derek | 8-AINGE, Austin | ROSE, Mike HALL, Mike DAWES, Derek NASHIF, Terry AINGE, Austin | 4-DAWES, Derek |
| UNIVERSITY OF UTAH | 01/31/05 | 58-72 | ь | 15-AINGE, Austin | 4-YOUNG, Keena MEADS, Garner | 5-AINGE, Austin | YOUNG, Keena | 2-HALL, Mike |

2004-05 BYU Season Stats BYU Cougars Game-by-Game Highs (as of Feb 26, 2005) All games

| Opponent | Date | Score | WL | POINTS | REBOUNDS | ASSISTS | STEALS | BLOCKED SHOTS |
|--------------------|----------|-------|----|------------------|-----------------|-----------------|-----------------|-----------------|
| at UNLV | 02/05/05 | 82-72 | WO | 23-BALDERSON, Ji | 9-DAWES, Derek | 5-AINGE, Austin | 5-HALL, Mike | 1-MEADS, Garner |
| | | | | | | | | MILES, Chris |
| | | | | | | | | DAWES, Derek |
| at SAN DIEGO STATE | 02-07-05 | 58-66 | L | 24-HALL, Mike | 5-DAWES, Derek | 3-MILES, Chris | 1-AINGE, Austin | 2-DAWES, Derek |
| | | | | | | AINGE, Austin | DAWES, Derek | MILES, Chris |
| | | | | | | | BURGESS, Sam | |
| WYOMING | 02/12/05 | 58-59 | L | 11-BALDERSON, Ji | 8-YOUNG, Keena | 3-AINGE, Austin | 3-BALDERSON, Ji | 1-YOUNG, Keena |
| COLORADO STATE | 02/14/05 | 50-49 | W | 16-HALL, Mike | 6-AINGE, Austin | 5-AINGE, Austin | 5-HALL, Mike | 4-MILES, Chris |
| at New Mexico | 02/19/05 | 72-91 | L | 20-JENSEN, Jared | 6-DAWES, Derek | 4-AINGE, Austin | 3-HALL, Mike | 1-HALL, Mike |
| | | | | | | ROSE, Mike | | JENSEN, Jared |
| | | | | | | | | MILES, Chris |
| at Air Force | 2-21-05 | 39-70 | L | 9-BURGESS, Sam | 5-REICHNER, Bro | 2-REICHNER, Bro | 3-REICHNER, Bro | 2-MILES, Chris |
| | | | | | | NASHIF, Terry | | |
| at Utah | 02/26/05 | 60-69 | L | 17-AINGE, Austin | 5-AINGE, Austin | 6-AINGE, Austin | 2-BALDERSON, Ji | 3-MILES, Chris |
| | | | | | | | JENSEN, Jared | |

BYU Cougars - TEAM GAME HIGHS

| POINTS | 110 90 | vs Montana State-Billings (01/11/05) vs Boise State University (12/08/04) |
|-----------------------|-----------|--|
| | 87 | vs Santa Clara (12/31/04) |
| | 82 | at UNLV (02/05/05) |
| | 82 | at USC (12/04/04) |
| FIELD GOALS MADE | 40 | vs Montana State-Billings (01/11/05) |
| | 32 | at Weber State (12-23-04) |
| FIELD GOAL ATTEMPTS | 73 | vs Montana State-Billings (01/11/05) |
| | 69 | at Colorado State (1-15-05) |
| FIELD GOAL PERCENTAGE | .604 (32 | -53) at Weber State (12-23-04) |
| | .551 (27 | -49) at New Mexico (02/19/05) |
| 3 PT FIELD GOALS MADE | 13 | at USC (12/04/04) |
| | 12 | vs Southern Utah University (12/28/04) |
| 3 PT FG ATTEMPTS | 30 | at Colorado State (1-15-05) |
| | 26 | vs Wyoming (02/12/05) |
| 3 PT FG PERCENTAGE | .625 (10 | -16) vs Montana State-Billings (01/11/05) |
| | .583 (7 | -12) at Utah (02/26/05) |
| FREE THROWS MADE | 33 | vs Santa Clara (12/31/04) |
| | 25 | at UNLV (02/05/05) |
| FREE THROW ATTEMPTS | 36 | vs Santa Clara (12/31/04) |
| | 33 | at UNLV (02/05/05) |
| FREE THROW PERCENTAGE | | |
| | 1.000 (9 | -9) at Weber State (12-23-04) |
| | 1.000 (3 | -3) at Saint Mary's (CA) (01/04/05) |
| REBOUNDS | 47 | vs Montana State-Billings (01/11/05) |
| | 47 | vs San Diego State (01/08/05) |
| ASSISTS | 23 | vs Montana State-Billings (01/11/05) |
| | 19 | vs Santa Clara (12/31/04) |
| STEALS | 12 | vs Montana State-Billings (01/11/05) |
| | 10 | vs Chaminade (11-24-04) |
| BLOCKED SHOTS | 7 | vs Utah State (12/18/04) |
| | 5 | at Utah (02/26/05) |
| | 5 | at SAN DIEGO STATE (02-07-05) |
| | 5 | vs New Mexico (01/24/05) |
| | 5 | at Wyoming Cowboys (1-17-05) |
| | 5 | vs Santa Clara (12/31/04) |
| | 5 | at Utah State (12/01/04) |
| | 5 | vs CALIFORNIA (11/27/04) |
| | 5 | vs Chaminade (11-24-04) |
| TURNOVERS | 27 | vs North Carolina (11-22-04) |
| | 25 | at Saint Mary's (CA) (01/04/05) |
| FOULS | 29 | at Colorado State (1-15-05) |
| | 28 | at Utah (02/26/05) |

Opponent - GAME HIGHS

| POINTS | 91 | at New Mexico (02/19/05) |
|-----------------------|-------------|---|
| | 87 | at USC (12/04/04) |
| | 86 | vs North Carolina (11-22-04) |
| | 84 | vs Utah State (12/18/04) |
| | 83 | at Wyoming Cowboys (1-17-05) |
| FIELD GOALS MADE | 32 | at Wyoming Cowboys (1-17-05) |
| | 32 | at USC (12/04/04) |
| FIELD GOAL ATTEMPTS | 74 | vs Boise State University (12/08/04) |
| | 70 | vs Montana State-Billings (01/11/05) |
| FIELD GOAL PERCENTAGE | .620 (31-50 |) at New Mexico (02/19/05) |
| | .619 (26-42 | vs University of Utah (01/31/05) |
| 3 PT FIELD GOALS MADE | 14 | vs Montana State-Billings (01/11/05) |
| | 13 | at New Mexico (02/19/05) |
| 3 PT FG ATTEMPTS | 36 | vs Montana State-Billings (01/11/05) |
| | 28 | vs North Carolina State (12/21/04) |
| | 28 | vs Boise State University (12/08/04) |
| 3 PT FG PERCENTAGE | .684 (13-19 | at New Mexico (02/19/05) |
| | .526 (10-19 | vs Washington State University (12/11/04) |
| FREE THROWS MADE | 26 | at Colorado State (1-15-05) |
| | 19 | at UNLV (02/05/05) |
| FREE THROW ATTEMPTS | 38 | at Colorado State (1-15-05) |
| | 27 | at Utah (02/26/05) |
| FREE THROW PERCENTAGE | • | · · · · · · · · · · · · · · · · · · · |
| | .833 (10-12 | vs Montana State-Billings (01/11/05) |
| REBOUNDS | 46 | vs Utah State (12/18/04) |
| | 45 | vs California (11/27/04) |
| ASSISTS | 22 | at New Mexico (02/19/05) |
| | 22 | vs Utah State (12/18/04) |
| STEALS | 15 | vs North Carolina (11-22-04) |
| | 13 | at Air Force (2-21-05) |
| BLOCKED SHOTS | 8 | at UNLV (02/05/05) |
| | 7 | at Colorado State (1-15-05) |
| TURNOVERS | 23 | vs Montana State-Billings (01/11/05) |
| | 21 | vs Chaminade (11-24-04) |
| FOULS | 31 | vs Santa Clara (12/31/04) |
| | 23 | vs Montana State-Billings (01/11/05) |
| | 23 | vs Stanford (11-23-04) |

| | BYU Cou | ıgars | - GAME LOWS |
|-----------------------|----------|-------|---|
| POINTS | 39 | | at Air Force (2-21-05) |
| | 46 | | vs Washington State University (12/11/04) |
| | 49 | | vs Air Force (01/22/05) |
| | 50 | | vs North Carolina (11-22-04) |
| | 50 | | vs Colorado State (02/14/05) |
| FIELD GOALS MADE | 14 | | at Air Force (2-21-05) |
| | 17 | | vs Stanford (11-23-04) |
| | 17 | | vs Washington State University (12/11/04) |
| FIELD GOAL ATTEMPTS | 42 | | vs Air Force (01/22/05) |
| | 44 | | vs University of Utah (01/31/05) |
| FIELD GOAL PERCENTAGE | .280 (14 | -50) | at Air Force (2-21-05) |
| | .300 (18 | 8-60) | vs Wyoming (02/12/05) |
| 3 PT FIELD GOALS MADE | 3 | | vs San Diego State (01/08/05) |
| | 4 | | vs Stanford (11-23-04) |
| | 4 | | at Wyoming Cowboys (1-17-05) |
| 3 PT FG ATTEMPTS | 11 | | at Weber State (12-23-04) |
| | 11 | | vs University of Utah (01/31/05) |
| 3 PT FG PERCENTAGE | .158 (3 | 3-19) | vs San Diego State (01/08/05) |
| | .222 (4 | 1-18) | at Wyoming Cowboys (1-17-05) |
| FREE THROWS MADE | 3 | | at Saint Mary's (CA) (01/04/05) |
| | 3 | | vs Air Force (01/22/05) |
| FREE THROW ATTEMPTS | 3 | | at Saint Mary's (CA) (01/04/05) |
| | 8 | | at Utah State (12/01/04) |
| | 8 | | vs Air Force (01/22/05) |
| | 8 | | at Air Force (2-21-05) |
| FREE THROW PERCENTAGE | | | vs Air Force (01/22/05) |
| | | | vs Colorado State (02/14/05) |
| REBOUNDS | 20 | | vs University of Utah (01/31/05) |
| | 24 | | at SAN DIEGO STATE (02-07-05) |
| | 24 | | at Air Force (2-21-05) |
| | 24 | | at Utah (02/26/05) |
| ASSISTS | 4 | | vs Stanford (11-23-04) |
| | 5 | | at Air Force (2-21-05) |
| STEALS | 2 | | vs Air Force (01/22/05) |
| | 3 | | vs Stanford (11-23-04) |
| | 3 | | at SAN DIEGO STATE (02-07-05) |
| BLOCKED SHOTS | 1 | | vs Stanford (11-23-04) |
| | 1 | | at USC (12/04/04) |
| | 1 | | vs North Carolina State (12/21/04) |
| | 1 | | vs San Diego State (01/08/05) |
| MIDNOVEDC | 1 | | vs Wyoming (02/12/05) |
| TURNOVERS | 8 | | vs CALIFORNIA (11/27/04) |
| FOULS | 8 12 | | at Weber State (12-23-04) |
| гоода | 13 | | vs Air Force (01/22/05) |
| | 13 | | vs San Diego State (01/08/05) at Air Force (2-21-05) |
| | 13 | | at All Force (2-21-05) |

Opponent - GAME LOWS

| POINTS |
|---|
| 52 |
| FIELD GOALS MADE 16 vs Washington State University (12/11/04) 17 vs Southern Utah University (12/28/04) FIELD GOAL ATTEMPTS 41 at Utah (02/26/05) 42 vs University of Utah (01/31/05) FIELD GOAL PERCENTAGE 327 (16-49) vs Washington State University (12/11/04) .327 (18-55) vs New Mexico (01/24/05) 3 PT FIELD GOALS MADE 2 vs Stanford (11-23-04) 2 vs San Diego State (01/08/05) 2 vs University of Utah (01/31/05) 3 PT FG ATTEMPTS 8 vs University of Utah (01/31/05) 3 PT FG ATTEMPTS 8 vs University of Utah (01/31/05) 3 PT FG PERCENTAGE 143 (2-14) vs San Diego State (01/08/05) 3 PT FG PERCENTAGE 143 (2-14) vs San Diego State (01/08/05) .176 (3-17) at Utah State (12/01/04) |
| FIELD GOALS MADE 16 vs Washington State University (12/11/04) 17 vs Southern Utah University (12/28/04) FIELD GOAL ATTEMPTS 41 at Utah (02/26/05) 42 vs University of Utah (01/31/05) FIELD GOAL PERCENTAGE 327 (16-49) vs Washington State University (12/11/04) .327 (18-55) vs New Mexico (01/24/05) 3 PT FIELD GOALS MADE 2 vs Stanford (11-23-04) 2 vs San Diego State (01/08/05) 2 vs University of Utah (01/31/05) 3 PT FG ATTEMPTS 8 vs University of Utah (01/31/05) 3 PT FG ATTEMPTS 8 vs University of Utah (01/31/05) 3 PT FG PERCENTAGE 143 (2-14) vs San Diego State (01/08/05) 3 PT FG PERCENTAGE 143 (2-14) vs San Diego State (01/08/05) .176 (3-17) at Utah State (12/01/04) |
| 17 vs Southern Utah University (12/28/04) FIELD GOAL ATTEMPTS |
| 17 vs Southern Utah University (12/28/04) FIELD GOAL ATTEMPTS |
| ### TIPLID GOAL ATTEMPTS |
| FIELD GOAL PERCENTAGE |
| FIELD GOAL PERCENTAGE |
| .327 (18-55) vs New Mexico (01/24/05) 3 PT FIELD GOALS MADE 2 vs Stanford (11-23-04) 2 vs San Diego State (01/08/05) 2 vs University of Utah (01/31/05) 3 PT FG ATTEMPTS 8 vs University of Utah (01/31/05) 8 vs University of Utah (01/31/05) 8 vs University of Utah (01/31/05) 8 at Utah (02/26/05) 3 PT FG PERCENTAGE143 (2-14) vs San Diego State (01/08/05) .176 (3-17) at Utah State (12/01/04) |
| 2 vs San Diego State (01/08/05) 2 vs University of Utah (01/31/05) 2 vs Colorado State (02/14/05) 3 PT FG ATTEMPTS |
| 2 vs University of Utah (01/31/05) 2 vs Colorado State (02/14/05) 3 PT FG ATTEMPTS 8 vs University of Utah (01/31/05) 8 vs University of Utah (01/31/05) 8 at Utah (02/26/05) 3 PT FG PERCENTAGE143 (2-14) vs San Diego State (01/08/05) .176 (3-17) at Utah State (12/01/04) |
| 2 vs University of Utah (01/31/05) 2 vs Colorado State (02/14/05) 3 PT FG ATTEMPTS 8 vs University of Utah (01/31/05) 8 vs University of Utah (01/31/05) 8 at Utah (02/26/05) 3 PT FG PERCENTAGE143 (2-14) vs San Diego State (01/08/05) .176 (3-17) at Utah State (12/01/04) |
| 2 vs Colorado State (02/14/05) 3 PT FG ATTEMPTS 8 vs University of Utah (01/31/05) 8 at Utah (02/26/05) 3 PT FG PERCENTAGE143 (2-14) vs San Diego State (01/08/05) .176 (3-17) at Utah State (12/01/04) |
| 8 at Utah (02/26/05) 3 PT FG PERCENTAGE143 (2-14) vs San Diego State (01/08/05) .176 (3-17) at Utah State (12/01/04) |
| 8 at Utah (02/26/05) 3 PT FG PERCENTAGE143 (2-14) vs San Diego State (01/08/05) .176 (3-17) at Utah State (12/01/04) |
| .176 (3-17) at Utah State (12/01/04) |
| |
| .176 (3-17) at UNLV (02/05/05) |
| : : , : , *** ***** *=! *** |
| FREE THROWS MADE |
| 6 vs Chaminade (11-24-04) |
| FREE THROW ATTEMPTS 4 vs Air Force (01/22/05) |
| 11 vs Washington State University (12/11/04) |
| FREE THROW PERCENTAGE462 (6-13) vs Chaminade (11-24-04) |
| .500 (10-20) at Wyoming Cowboys (1-17-05) |
| REBOUNDS |
| 22 at New Mexico (02/19/05) |
| ASSISTS 6 vs CALIFORNIA (11/27/04) |
| 9 at Weber State (12-23-04) |
| 9 vs New Mexico (01/24/05) |
| STEALS 1 at Weber State (12-23-04) |
| 2 vs Boise State University (12/08/04) |
| BLOCKED SHOTS 0 at Weber State (12-23-04) |
| 1 vs North Carolina (11-22-04) |
| 1 vs Santa Clara (12/31/04) |
| 1 vs Air Force (01/22/05) |
| 1 vs New Mexico (01/24/05) |
| 1 at New Mexico (02/19/05) |
| TURNOVERS 8 vs Air Force (01/22/05) |
| 9 at Utah State (12/01/04) |
| FOULS |
| 11 at Utah State (12/01/04) |
| 11 vs Washington State University (12/11/04) |

BYU Cougars - INDIVIDUAL GAME HIGHS

| POINTS | 26 | ROSE, Mike vs Santa Clara (12/31/04) |
|--------------------------|---------------|---|
| | 25 | AINGE, Austin at Colorado State (1-15-05) |
| | 24 | HALL, Mike at SAN DIEGO STATE (02-07-05) |
| | 23 | BALDERSON, Jimmy at UNLV (02/05/05) |
| | 23 | JENSEN, Jared vs Santa Clara (12/31/04) |
| | 23 | HALL, Mike at Weber State (12-23-04) |
| | 23 | HALL, Mike vs CALIFORNIA (11/27/04) |
| FIELD GOALS MADE | 9 | JENSEN, Jared at New Mexico (02/19/05) |
| | 9 | HALL, Mike at Weber State (12-23-04) |
| FIELD GOAL ATT | 18 | HALL, Mike vs New Mexico (01/24/05) |
| | 18 | HALL, Mike vs CALIFORNIA (11/27/04) |
| FG PCT (min 5 made) | .900 (9-10) | JENSEN, Jared at New Mexico (02/19/05) |
| | .857 (6-7) | DAWES, Derek vs New Mexico (01/24/05) |
| 3 PT FG MADE | 6 | ROSE, Mike vs Boise State University (12/08/04) |
| | 5 | BALDERSON, Jimmy at UNLV (02/05/05) |
| | 5 | ROSE, Mike vs New Mexico (01/24/05) |
| | 5 | AINGE, Austin at Colorado State (1-15-05) |
| | 5 | HALL, Mike at Weber State (12-23-04) |
| | 5 | BALDERSON, Jimmy at USC (12/04/04) |
| 3 PT FG ATTEMPTS | 9 | HALL, Mike vs Wyoming (02/12/05) |
| | 9 | BALDERSON, Jimmy at UNLV (02/05/05) |
| | 9 | ROSE, Mike vs New Mexico (01/24/05) |
| | 9 | ROSE, Mike at Colorado State (1-15-05) |
| | 9 | AINGE, Austin at Colorado State (1-15-05) |
| | 9 | ROSE, Mike vs Washington State University (12/11/04 |
| | 9 | ROSE, Mike vs Boise State University (12/08/04) |
| | 9 | AINGE, Austin at Utah State (12/01/04) |
| 3-PT FG PCT (min 2 made) | 1.000 (4-4) | HALL, Mike at SAN DIEGO STATE (02-07-05) |
| | 1.000 (2-2) | REICHNER, Brock at Utah (02/26/05) |
| | 1.000 (2-2) | NASHIF, Terry vs Montana State-Billings (01/11/05) |
| FREE THROWS MADE | 9 | JENSEN, Jared vs Santa Clara (12/31/04) |
| | 8 | HALL, Mike at UNLV (02/05/05) |
| | 8 | HALL, Mike vs San Diego State (01/08/05) |
| | 8 | ROSE, Mike vs Santa Clara (12/31/04) |
| FREE THROW ATT | 11 | ROSE, Mike vs Santa Clara (12/31/04) |
| | 11 | DAWES, Derek vs Southern Utah University (12/28/04) |
| FT PCT (min 5 made) | 1.000 (9-9) | JENSEN, Jared vs Santa Clara (12/31/04) |
| | | HALL, Mike vs San Diego State (01/08/05) |
| | 1.000 (6-6) | JENSEN, Jared vs North Carolina State (12/21/04) |
| REBOUNDS | 11 | YOUNG, Keena vs Air Force (01/22/05) |
| | 11 | MEADS, Garner vs Montana State-Billings (01/11/05) |
| ASSISTS | 10 | NASHIF, Terry at USC (12/04/04) |
| | 8 | AINGE, Austin vs New Mexico (01/24/05) |
| | 8 | AINGE, Austin vs Montana State-Billings (01/11/05) |
| | 8 | AINGE, Austin vs North Carolina State (12/21/04) |
| STEALS | 5 | HALL, Mike vs Colorado State (02/14/05) |
| | 5 | HALL, Mike at UNLV (02/05/05) |
| BLOCKED SHOTS | 4 | MILES, Chris vs Colorado State (02/14/05) |
| | 4 | DAWES, Derek vs New Mexico (01/24/05) |
| TURNOVERS | 8 | NASHIF, Terry vs North Carolina (11-22-04) |
| FOULS | 5 | BALDERSON, Jimmy at Utah (02/26/05) |
| | 5 | AINGE, Austin at Utah (02/26/05) |
| | 5 | REICHNER, Brock at Utah (02/26/05) |
| | | |