No. 17 All-Time Victories NCAA Division I • 2 National Titles (NIT 1951, 1966) • 29 Regular Season Conference Titles • 26 NCAA Tournaments • 10 NIT Appearances 1 National Player of the Year • 2 Basketball Hall of Fame Inductees • 79 All-America Citations • 44 NBA Draft Selections • 116 All-Conference Citations

# BYU COUGAR BASKETBALL Game 37 – NCAA Regional Semis vs. Florida

After defeating Wofford and Gonzaga in the second and third rounds of the 2011 NCAA Tournament, No. 3-seed BYU will take on No. 2-seed Florida in the Southeast Regional Semifinals on Thursday, March 21, at 6:27 p.m. CT in the New Orleans Arena. The game is a rematch of last season's first round matchup that saw the No. 7-seed Cougars defeat the No. 10-seed Gators 99-92 in double overtime. The Cougars are making their first appearance in the Sweet 16 since 1981. BYU finished the 2010-11 regular season as co-champions of the Mountain West Conference and is currently 32-4 overall, a program record for wins in a season. Jimmer Fredette scored 32 points and had seven assists in BYU's 74-66 second round-win against No. 14-seed Wofford. Against Gonzaga, Fredette posted 34 points and six assists while Jackson Emery added 16 points, four assists and three steals. Fredette currently leads the nation in scoring at 28.8 points per game, has been named to several All-America teams and is a finalist for the Naismith Award. Jackson Emery was the MWC Defensive Player of the Year and averages 12.6 points, 3.6 rebounds, 2.7 assists and 2.8 steals for the Cougars. Florida advanced to the Regional Semifinals of the NCAA Tournament with a 73-65 win over No. 7-seed UCLA on Saturday. Erving Walker and Kenny Boynton lead the Gators in scoring at 14.7 and 14.0 points per game, respectively. Chandler Parsons and Vernon Macklin add 11.4 and 11.3 points per game, respectively. Thursday's game can be heard live on KSL Newsradio beginning with the pregame show at 5:30 p.m. CT on 102.7 FM and 1160 AM out of Salt Lake City. The game will be televised live

on TBS with Gus Johnson, Len Elmore and Reggie Miller on the call and Marty Snider reporting courtside.

New Orleans Arena vs. the winner of No. 8 Butler and No. 4 Wisconsin.

a Naismith Men's College Player of the Year Award Finalist.

earned All-District honors from the USBWA and the NABC.

Regional Semifinals Game 1 - 6:27 p.m. CT on TBS NO. 3 BYU (32-4) VS. NO. 2 FLORIDA (28-7) Regional Semifinals Game 2 - 8:57 p.m. CT on TBS NO. 8 BUTLER (25-9) VS. NO. 4 WISCONSIN (25-8)

Abouo adds 7.3 points and 4.9 rebounds per game.

.889 winning percentage is also a school record.

THURSDAY, MARCH 24, 2011

The winner of No. 3 BYU vs. No. 2 Florida will advance to the Southeast Regional Final of the NCAA Tournament at the

- No. 10/12-ranked BYU head coach and MWC Co-Coach of the Year Dave Rose is 159-44 in his six seasons at BYU and is the program's all-time leader in winning percentage at .783. He is second all-time in wins behind Stan Watts, a member of the Basketball Hall of Fame. Rose has been named MWC Coach of the Year a league record three times and has won four regular season titles, also a conference record. Rose was also named the USBWA District VIII Coach of the Year. - MWC Player of the Year Jimmer Fredette leads the nation in scoring at 28.8 points per game and adds 4.3 assists and 1.3 steals per game. Fredette also earned AlI-MWC First Team honors, has been named a USBWA AlI-American and

- MWC Defensive Player of the Year Jackson Emery leads the MWC in steals at 2.8 per game and adds 12.6 points, 3.6 rebounds and 2.7 assists per game. Emery was named second-team AlI-MWC and to the AlI-Defensive Team and

Noah Hartsock adds 8.6 points per game on .504 shooting from the field and .446 shooting from three. Charles

- At 32-4, BYU has the best 36-game record in program history and the most wins in a season in school history. The

- Brandon Davies received All-MWC Third Team honors and Hartsock was named honorable mention.

SOUTHEAST REGION BRACKET IN NEW ORLEANS - NEW ORLEANS ARENA

**COUGARS TO FACE FLORIDA IN SWEET 16** 

2010	)-11 SCHEDI	ULE	
OCTO	RFR		
		Laval (Exhibition)	W, 101-55
	MBER		
<u>5</u> 12	(Fri.)	BYU-Hawaii (Exh-BYUTV)	W, 85-60
$\frac{12}{17}$	(Fri.) (Wed.)	Fresno State Utah State (The Mtn.)	W, 83-56 W, 78-72
	(Sat.)	Chicago State (BYUtv)*	W, 109-60
	(Tue.)	Mississippi Valley State (BYUtv)*	W. 84-34
26	(Fri.)		77-75 (20T)
27	(Sat.)	vs. Saint Mary's (FCS)*	W, 74-73
DECE.	(Wed.)	@ Creighton ^	W, 77-65
4	(Sat.)	vs. Hawaii (BYUtv)	W. 78-57
	(000.)	(EnergySolutions Arena)	11,7007
8	(Wed.)	vs. Vermont (CBS C)	W, 86-58
		(Glens Falls Civic Center).	
<u>11</u>	(Sat.)	vs. Arizona (BYUtv)	W, 87-65
10	(0,1)	(EnergySolutions Arena)	1 70.00
<u>18</u>	(Sat.)	vs. UCLA (FSN, FSW)# (Honda Center in Anaheim, Calif.)	L, 79-86
21	(Tue.)	@ Weber State	W, 72-66
23	(Thu.)	UTEP	W, 89-68
30		@ Buffalo	W. 90-82
	(		
JANU			
1	<u>(Sat.)</u>	Fresno Pacific	W, 93-57
<u>5</u> 8	(Wed.)	@ UNLV (CBS C) Air Force (The Mtn.)	W, 89-77 W, 76-66
<u>8</u> 11	(Sat.) (Tue.)	@ Utah (The Mtn.)	W, 76-66 W, 104-79
	(Tue.)	TCU (The Mtn.)	W, <u>104-75</u> W, 83-67
	(Sat.)	@ Colorado State (The Mtn.)	W, 94-85
26	(Wed.)	San Diego State (CBS C)	W, 71-58
29	(Sat.)	@ New Mexico (VERSUS)	L, 77-86
rrnn	UARY		
	(Wed.)	@ Wyoming (The Mtn.)	W. 69-62
	(Sat.)	UNLV (VERSUS)	W, 78-64
9	(Wed.)	@ Air Force (The Mtn.)	W. 90-52
12	(Sat.)	Utah (The Mtn.)	W, 90-52 W, 72-59
<u>19</u>		@ TCU (The Mtn.)	W, 79-56
23	(Wed.)	Colorado State (The Mtn.)	W, 84-76
26 (	Sat.)	@ San Diego State (CBS)	W, 80-67
MAR	CH		
	Ved.)	New Mexico (The Mtn.)	L, 64-82
5 (S		Wyoming (The Mtn.)	W, 102-78
	Thu.)	vs. TCU (The Mtn.)~	W, 64-58
	Fri.)	vs. New Mexico (CBS C)~	W, 87-76
12 (	Sat.)	vs. San Diego State (VERSUS)~	L, 54-72
	Thu.)	vs. Wofford (CBS)%	W, 74-66
	Sat.) Thu.)	vs. Gonzaga (CBS)% vs. Florida (TBS)@	<u>W, 89-67</u> 6:27 p.m.
44	u./	v3. 1 10/100 (1 D3/09	0.27 p.m.

South Padre Island Invitational Mountain West-Missouri Valley Challenge

# John R. Wooder

Conoco MWC C

% NCAA Tournament Second/Third Round (Denver) @ NCAA Regional Semifinals (New Orleans)

DVII'C	DDODADIC	CTADTEDC	

BIU	5 PRU	BABLE	<b>JIAK</b>	I ER:
DOC	#	MART		

n Classic	
Championships	
ant Second/Third Round (Denver)	

SATURDAY, MARCH 26, 2011

Regional Final - TBA GAME 1 WINNER VS. GAME 2 WINNER

UP NEXT

COUGAR OUICK HITS

BIU	5 PRU	BABLE STARTERS							
POS.	#	NAME	HT.	WT.	YR.	HOMETOWN / LAST TEAM	PPG	RPG	NOTES
G/F	1	Charles Abouo	6-5	215	Jr.	Abidjan, Cote d'Ivoire/ Brewster Academy	7.3	4.9	Has started 21 games including the last 12, shooting .424 FG and .750 FT
G	4	Jackson Emery	6-3	190	Sr.	Alpine, Utah / Lone Peak HS	12.6	3.6	Owns BYU's single-season steals record with 99, averaging 2.8 steals per game
G	31	Kyle Collinsworth	6-6	210	Fr.	Provo, Utah / Provo HS	5.8	4.8	Is shooting .481 from the field and averages 2.1 assists per game
G	32	Jimmer Fredette	6-2	195	Sr.	Glens Falls, N.Y. / Glens Falls HS	28.8	3.5	Holds BYU career, single-season and single-game scoring records
F	34	Noah Hartsock	6-8	230	Jr.	Bartlesville, Okla. / Bartlesville HS	8.6	5.9	Fourth all-time in career blocks in BYU history with 121
BYU	'S BEN	CH							
F	12	Logan Magnusson	6-6	210	Sr.	Heber City, Utah / Salt Lake CC	2.1	2.5	Season highs of 11 points, 7 boards, 4 assists and 3 steals
G/F	13	Brock Zylstra	6-6	210	So.	La Verne, Calif. / Bonita HS	1.2	0.9	Season highs of 11 points, 3 boards, 2 assists and 2 steals
G	14	Nick Martineau	6-0	170	So.	Fruit Heights, Utah / Davis HS	0.7	0.4	Has posted 3 assists three times this season
F/C	15	James Anderson	6-10	240	Jr.	Page, Ariz. / Page HS	1.2	1.3	Posted 2 points, 1 assist and 2 blocks vs. Gonzaga
F		Stephen Rogers	6-8	195	So.	Mesa, Ariz. / Mesa CC	4.0	2.1	Hit 3-of-4 from the field and 3-of-3 from the free line for 10 points vs. Gonzaga
INJU	RED/R	EDSHIRTS							
G	20	Anson Winder	6-3	190	Fr.	Las Vegas, Nev. / Bishop Gorman HS	—	—	Is redshirting the 2010-11 season
G	33	Matt Carlino	6-1	175	Fr.	Scottsdale, Ariz. / Bloomington HS (Ind.)	_	_	Transferred from UCLA, eligible following 2011 Fall Semester
F	41	Chris Collinsworth	6-9	235	So.	Provo, Utah / Provo HS	5.9	5.6	Out for the season with a knee injury (microfracture surgery)

BYUCDUGARS.COM For unparalleled coverage of the entire athletics department at BYU, access the Cougars online at www.BYUCougars.com. The official site of BYU athletics features in-depth coverage of BYU players, coaches and staff and the latest game notes, player biographies and happenings of the BYU basketball program.





#### 2011 NCAA TOURNAMENT SOUTHEAST REGIONAL SEMIFINALS NEW ORLEANS • NEW ORLEANS ARENA

 Regional Semifinals Game Day: Thursday, March 24, 2011
 6:27 p.m. CT
 No. 3 BYU vs. No. 2 Florida

8:57 p.m. CT No. 8 Butler vs. No. 4 Wisconsin

## WEDNESDAY INTERVIEW TIMES (CT)

at New Orleans Arena

1 p.m. 1:15 p.m. 1:30 p.m. 1:45 p.m. 2 p.m. 2:15 p.m. 2:30 p.m. 2:45 p.m.	BYU coach BYU student-athletes Florida student-athletes Florida coach Butler coach Butler student-athletes Wisconsin student-athletes
2:45 p.m.	Wisconsin coach

#### WEDNESDAY PRACTICE TIMES (CT)

at New Orleans Arena

12-12:50 p.m.	BYU
1-1:50 p.m.	Butler
2:10-3 p.m.	Florida
3:10-4 p.m.	Wisconsin

\*Wednesday practices are open to media and the general public



## **BYU GAME #37 FAST FACTS**

# NO. 3 BYU (32-4)

NO. 2 FLORIDA (28-7) Thursday, March 24, 2011 New Orleans Arena (18,500) New Orleans 6:27 p.m. CT



BYU ATHLETIC COMMUNICATIONS

CONTACTS IN NEW OBLEANS

BYU Assoc. AD Communications

Duff Tittle

Kyle Chilton

Cell: 801-372-4401

Cell: 801-372-2080

Email: duff tittle@byu.edu

BYU Men's Basketball SID

Email: kyle chilton@byu.edu

Coaches. . . . . BYU, Dave Rose (159-44 in sixth season at BYU; same overall) Florida, Billy Donovan (358-146 in 15th season at Florida; 393-166 in 17th season overall)

- Series . . . . . . BYU leads 3-0 all-time vs. Florida, including last season's 99-92, 20T NCAA Tournament win
- Radio ......KSL Newsradio (102.7 FM/1160 AM) and the Cougar Sports Network

VS.

- (Greg Wrubell, play-by-play; Mark Durrant, game analysis)
- TV......CBS (Gus Johnson, play-by-play; Len Elmore and Reggie Miller, game analysis; Marty Snider, courtside) Web .....Live stats links are available on the men's basketball schedule page at www.byucougars.com/basketball m/

#### MEDIA INTERVIEWS

News conferences will be conducted on the day before each game (see the schedule of events) and also immediately after each game. Each participating institution shall make student-athletes available at all scheduled news conferences. All interviews at the facility shall occur in the media interview room or the locker room area.

**Cameras, Recorders.** All electronic media desiring to record the proceedings in the interview room will be required to use the connecting devices supplied by the NCAA designee, Hammond Communications. No individual filming of the interviews will be permitted.

Telephone Interviews. Neither coaches nor student-athletes may conduct interviews via telephone until 30 minutes after the cooling-off period ends, or until after their postgame obligations to all media have been met, whichever comes later.

Uplink. Hammond Communications will uplink all formal news conferences.

#### LOCKER ROOMS

**Game Days.** The locker rooms will be open to the media for a minimum of 30 minutes after the cooling-off period ends, provided media representatives are present the entire time. Student-athletes who do not play in the game and student-athletes selected for drug testing may depart earlier if they are not requested for interviews and are not participants in the postgame press conference.

**Open Practice Days.** On open practice days, any of each team's top seven student-athletes who are not in the media interview room, and any others requested by the media, shall be available to the media in the locker room area during the time the coach and selected student-athletes are participating in the news conference.

#### NEWS CONFERENCE FORMAT

Two minutes (maximum) – Overview by head coach Eight minutes (maximum) – Questions to student-athletes (dismiss student-athletes at conclusion)

Light minutes (maximum) – Questions to student-athletes (dismiss student-athletes at conclusion) Ten minutes – Questions to head coach

#### BLOGGING

Each Credential Holder (including institutional, television, Internet, new media, and print publications) has the privilege to blog (or update Facebook or Twitter accounts) during competition through the Credential Entity. However, the blog may not produce in any form a "real-time" description of the event. Real-time is defined by the NCAA as a continuous play-by-play account or live, extended live/real-time statistics, or detailed description of an event. Live-video/ digital images or live audio are not permitted. Each of the aforementioned descriptions is exclusive to the NCAA's Web site and/or any other Web site designated by the NCAA and its rightsholders. Periodic updates of scores, statistics or other brief descriptions of the competition throughout the event are acceptable. Credential Holder agrees that the determination of whether a blog is posting a real-time description of the contest, the NCAA's sole discretion. If the NCAA deems that a Credential Holder is producing a real-time description of the contest, the NCAA reserves all actions against Credential Holder, including but not limited to the revocation of the credential.

If media intend to blog at an NCAA championship event, the media entity must indicate so through the credentialing process. Any media entity posting a blog during an NCAA championship must submit a direct link to the blog to NCAA.com Blog Central. In return, all media entities entering a blog must post the NCAA.com logo/link on their site. All blogs must be free of charge to readers. All must adhere to the conditions and limitations of this NCAA Blogging Policy.



## NCAA TOURNAMENT INFORMATION

#### COUGARS IN THE NCAA TOURNAMENT **BYU NCAA RESULTS** - This season marks BYU's 26th NCAA Tournament appearance in the program's history. The Cougars have a 14-28 record in the NCAA Tournament. Western Regional Semis (Kansas City) Baylor 56, BYU 55 Western Consolation (Kansas City) BYU 83, UCLA 62 1950 With an 89-67 win over Gonzaga in the third round, BYU advanced to the Regional Semifinals for the first time since 1981. West First Round (Kansas City) BYU 68, San Jose State 61 West Regional Semifinals (Kansas City) Kansas State 64, BYU 54 West Regional Consolation (Kansas City) Washington 80, BYU 67 1951 - This season marked BYU's second NCAA Tournament appearance in Denver. In 2004 the Cougars were a No. 12 seed and lost to No. 5 seed Syracuse 80-75. This season marks BYU's first NCAA Tournament appearance in New Orleans. - BYU has gone to the NCAA Tournament eight out of the last 11 seasons (2001, 2003, 2004, 2007, 1957 2008, 2009, 2010, 2011). BYU has earned a postseason tournament invite in 11 of the last 12 years West Regional Semifinals (Corvallis, Ore.) Vest Regional Consolation (Corvallis, Ore.) BYU 65, Idaho State 54 (NIT in 2000, 2002, 2006). - By earning a No. 3 seed in 2011, the Cougars matched their best seed in program history. BYU was West Regional Semifinals (Provo) UCLA 100, BYU 76 West Regional Consolation (Provo) Oklahoma City 112, BYU 102 1965 also a No. 3 seed in 1980. BYU was a No. 4 seed in 1988. Other single-digit seeds included being a No. 5 seed in 1979, a No. 6 seed in 1981 (the year the Cougars advanced to the Elite Eight), a No. 7 seed in 1993 and 2010, and No. 8 seeds in 1984, 1995, 2007, 2008 and 2009. BYU has been a No. West First Round (Las Cruces, N.M.) New Mexico State 74, BYU 62 12 seed in 2001. 2003 and 2004. 1969 West First Round (Logan, Utah) BYU 91, Utah State 82 West Reg. Semifinals (Salt Lake) UCLA 91, BYU 73 West Reg. Consolation (Salt Lake) Pacific 84, BYU 81 BYU's 99-92 win over Florida in double overtime in 2010 was the program's first NCAA Tournament 1971 victory since 1993 when the No. 7 seed Cougars defeated SMU, 80-71, in Chicago. BYU lost to No. 2-seed Kansas, 90-76, in the second round that year. - BYU is 9-17 in its opening round games in NCAA Tournament play. West First Round (Pocatello, Idaho) Long Beach State 95, BYU 90 1972 - BYU has won two games in the NCAA Tournament for the first time since 1981 when the Cougars (as a No. 6 seed), defeated Princeton, 60-51 before upsetting No. 3-seed UCLA 78-55. BYU went on West Second Round (Tuscon, Ariz.) (4) San Francisco 86 (5) BYU 63 1979 to defeat No. 2-seed Notre Dame on Danny Ainge's last-second, length-of-the-court dash, 51-50, to advance to the Regional Finals before losing to Ralph Sampson and No. 1-seed Virginia, 74-60. West First Round (Ogden, Utah) (6) Clemson 71 (3) BYU 66 1980 - Current Cougar head coach Dave Rose is 3-4 all-time in NCAA Tournament play. Legendary BYU East Regional (Providence, R.I.) (6) BYU 60, (11) Princeton 51 (6) BYU 78, (3) UCLA 55 East Regional Semifinals (Atlanta) (6) BYU 51, (2) Notre Dame 50 East Regional Finals (Atlanta) (1) Virginia 74, (6) BYU 60 1981 coach Stan Watts has the most NCAA Tournament wins with a 4-10 record in seven appearances followed by Frank Arnold (3-3 in three appearances), Ladell Andersen (2-3 in three appearances), Roger Reid (2-5) in five appearances) and Steve Cleveland (0-3) in three appearances) BYU head coach Dave Rose played in the NCAA Championship game for Houston's "Phi Slamma Jamma" team that lost to North Carolina State at the final buzzer in 1983. BYU associate head coach Mideast Regional (Birmingham, Ala.) (8) BYU 84, (9) UAB 68 (1) Kentucky 93, (8) BYU 68 1984 Dave Rice was a member of UNLV's 1990 National Championship and 1991 Final Four teams that won a school record 45-consecutive games. SE First Round (Birmingham, Ala.) (7) New Orleans 83, (10) BYU 79 1987 Dating back to 2010, BYU has won three of its last four NCAA Tournament games. Mideast Regional (Birmingham, Ala.) (4) BYU 98, (13) NC-Charlotte 92 (OT) (5) Louisville 97, (4) BYU 76 1988 **2011 NCAA TOURNAMENT LEADERS BYU PLAYER - RANK** ACTUAL Points Per Game Jimmer Fredette - 1 33.0 1990 East First Round (Hartford, Conn.) (5) Clemson 49, (12) BYU 47 Assists Per Game Jimmer Fredette - 15 6.5 100.0 (6/6) Free Throw Percentage Charles Abouo - T1 West First Round (Salt Lake) (10) BYU 61, (7) Virginia 48 West Second Round (Salt Lake) (2) Arizona 76, (10) BYU 61 1991 Steals Per Game Kyle Collinsworth - 5 3.5 Three-Point Field Goal Pct 83.3 (5/6) Noah Hartsock -4 Jimmer Fredette - T5 Three-Point Field Goals/Game 4.5 70 West First Round (Boise, Idaho) (7) LSU 94, (10) BYU 83 Assist/Turnover Ratio Jackson Emery - T15 1992 Minutes Played Jimmer Fredette - T10 39.5 Blocked Shots Per Game Noah Hartsock - 84 1.7 Midwest First Round (Chicago) (7) BYU 80, (10) SMU 71 Midwest Second Round (Chicago) (2) Kansas 90, (7) BYU 76 1993 Midwest First Round (Memphis,Tenn) (9) Tulane 76, (8) BYU 70 1995 2001 West First Round (San Diego, Calif.) (5) Cincinnati 84, (12) BYU 59 South First Round (Spokane, Wash.) (5) Connecticut 58, (12) BYU 53 2003 Phoenix Region First Round (Denver, Colo.) (5) Syracuse 80, (12) BYU 75 2004 South Region First Round (Lexington, Ky.) (9) Xavier 79, (8) BYU 77 2007 West Region First Round (Anaheim, Calif.) (9) Texas A&M 67, (8) BYU 62 2008 West Region First Round (Philadelphia, Pa.) (9) Texas A&M 79, (8) BYU 66 2009 West Region First/Second Round (Oklahoma City, Okla.) (7) BYU 99, (10) Florida 92, 20T (2) Kansas State 84, (7) BYU 72 2010 Southeast Region Second/Third Round (Denver) (3) BYU 74, (14) Wofford 66 (3) BYU 89, (11) Gonzaga 67

10, Shawn Bradley vs Virginia (3/14/91) 4, Greg Kite vs UCLA (3/14/81)

10, Shawn Bradley vs virginia (3/14/31) 4, Greg Kite vs UCLA (3/14/81) 2, Jeff Chatman vs Louisville (3/19/88) 2, Kenneth Roberts vs Arizona (3/16/91) 2, Stave Schreiner vs Arizona (3/16/91) 2, Jared Miller vs Arizona (3/16/91) 2, Jared Miller vs Arizona (3/16/91) 2, Travis Hansen vs. UConn (3/20/03) 2, James Anderson vs. Gonzaga (3/19/11)

TEALS Robbie Reid vs Tulane (3/16/95) Michael Loyd, Jr. vs. Florida (3/18/10)-20T Nathan Call vs Louisiana State (3/19/92) Jimmer Fredette vs. Texas A&M (3/19/09) Kyle Collinsworth vs. Wofford (3/17/11) Jonathan Tavernari vs. Florida (3/18/10)-20T Alan Taylor vs San Francisco (3/10/79) Danny Ainge vs UCLA (3/14/81) Danny Ainge vs Notre Dame (3/19/81) Andy Toolson vs Clemson (3/15/90) Travis Hansen vs. UConn (3/20/03) Jackson Emery vs. Gonzaga (3/19/11)

3, Jackson Emery vs. Gonzaga (3/19/11) 3, Kyle Collinsworth vs. Gonzaga (3/19/11)

40, Fred Roberts vs Princeton (3/12/81)
40, Danny Ainge vs Princeton (3/12/81)
40, Steve Trumbo vs Notre Dame (3/19/81)
40, Danny Ainge vs Notre Dame (3/19/81)
40, Andy Toolson vs Clemson (3/15/90)
40, Gary Trost vs SMU (3/18/93)
40, Luiz Lemes vs. Syracuse (3/18/04)
40, Jimmer Fredette vs. Wofford (3/17/11)
40, Jackson Emery vs. Wofford (3/17/11)

46, Jimmer Fredette vs. Florida (3/18/10)-20T 42, Michael Smith vs NC Charlotte (3/17/88)-0T 40, Jackson Emery vs. Florida (3/18/10)-20T 40, Fred Roberts vs Princeton (3/12/81)

BLOCKED SHOTS

STEALS ă 4

333

3

MINUTES

CAREER POINTS

Jimmer Fredette - 152 Danny Ainge – 107 Kresimir Cosic – 89 Michael Smith – 80 Bernie Fryer – 75

Fred Roberts – 75 Devin Durrant – 67 Jim Usevitch – 63

Jeff Chatman – 61 Steve Kelly – 58 Russell Larson – 57

Jackson Emery – 53 Nick Sanderson – 52 Noah Hartsock – 49

Notin Harlsbuck – 43 Gary Trost – 46 Alan Taylor – 43 Nate Call – 40 Mark Bigelow – 39 John Fairchild – 39 Steve Craig – 38 Marty Haws – 37 Jonathan Tavernari – 37 Lee Cummard – 36 Phil Tollestrup – 32 Rafael Araujo – 30 Mike Gardner – 30 Jared Miller – 30 Jim Miller – 30 Steve Kramer – 28 Michael Loyd, Jr. – 28 Andy Toolson – 27 Mark Heslop – 26 Steve Schreiner – 26 Steve Trumbo – 26 Kevin Nixon – 24 Doug Richards – 24 Brian Taylor – 24 Keenar Young – 24 Trent Plaisted – 22 Charles Abouo – 22 Greg Kite – 20 Logan Magnusson – 10 Stephen Rogers – 10 Chris Miles – 8

Kyle Collinsworth – 8 Sam Burgess – 6 Brandon Davies – 5

James Anderson - 4

4

#### POINTS

- POINTS
  37, Jimmer Fredette vs Florida (3/18/10)-20T
  37, Danny Ainge vs UCLA (3/14/81)
  34, Jimmer Fredette vs. Gonzaga (3/19/11)
  32, Jimmer Fredette vs Wofford (3/17/11)
  30, Kresimir Cosic vs Utah State (3/13/71)
  29, Michael Smith vs NC Charlotte (3/17/88)
  27, Kresimir Cosic vs Long Beach (3/11/72)
  27, Alan Taylor vs Clemson (3/8/80)
  26, Michael Loyd, Jr. (3/18/10)-20T
  26, Gary Trost vs SMU (3/18/93)
  25, Jeff Chatman vs New Orleans (3/12/87)
  25, Mekeli Wesley vs Cincinnati (3/15/01)
  24, Bob Quinney vs OCU (3/13/65)
  24, Steve Kelly vs UCLA (3/18/71)
  24, Nick Sanderson vs Kansas (3/20/93)
  24, Reaa Young vs Xavier (3/15/07)
  23, John Fairchild vs UCLA (3/12/65)
  21, Jimmer Fredette vs. Kansas State (3/20/10)
  21, Danny Ainge vs Princeton (3/12/81)
  21, Michael Smith vs Louisville (3/19/88)
  21, Travis Hansen vs. UConn (3/20/03)
  20, Renneth Roberts vs Tulane (3/16/95)
  EIELD GOALS

#### FIELD GOALS

- FIELD GOALS 14, Danny Ainge vs UCLA (3/14/81) 13, Jimmer Fredette vs. Florida (3/18/10)-20T 11, Jeff Chatman vs New Orleans (3/12/87) 11, Michael Smith vs NC Charlotte (3/17/88) 11, Jimmer Fredette vs. Gonzaga (3/19/11) 10, Bob Quinney vs OCU (3/13/65) 10, Kresimir Cosic vs Utah State (3/13/71) 10, Kenneth Roberts vs Tulane (3/16/95) 10, Keena Young vs Xavier (3/15/07) 10, Jimmer Fredette vs Wolford (3/17/11) 9, Steve Kelly vs UCLA (3/18/71) 9, Kresimir Cosic vs Long Beach (3/11/72) 9, Doug Richards vs Long Beach (3/11/72) 9, Russell Larson vs SMU (3/18/93) 9, Rafael Araujo vs. Syracuse (3/18/04) 8, John Fairchild vs UCLA (3/12/65) 8, Michael Smith vs Louisville (3/19/88)

- 8, John Fairchild vs UCLA (3/12/65)
  8, Michael Smith vs Louisville (3/19/88)
  8, Mekeli Wesley vs Cincinnati (3/15/01)
  8, Travis Hansen vs. UConn (3/20/03)
  7, Michael Loyd, Jr. vs. Florida (3/18/10)-20T
  7, Kari Liimo vs NMSU (3/8/69)
  7, Jim Miller vs Pacific (3/20/71)
  7, Scott Runia vs San Francisco (3/10/79)
  7, Danny Ainge vs Princeton (3/12/81)
  7, Kevin Nixon vs Louisiana State (3/19/92)
  7. Nick Sanderson vs Kansas (3/20/93)

- 7, Nick Sanderson vs Kansas (3/20/93)

- Nick Sanderson vs Kansas (3/20/93)
   FIELD GOALS ATTEMPTED
   26, Jimmer Fredette vs. Florida (3/18/10)-20T
   25, Michael Smith vs New Orleans (3/12/87)
   25, Jimmer Fredette vs. Wofford (3/17/11)
   23, Dick Nemelka vs OCU (3/13/65)
   23, Keena Young vs Xavier (3/15/07)
   23, Jimmer Fredette vs. Gonzaga (3/19/11)
   22, Danny Ainge vs UCLA (3/14/81)
   21, Steve Kelly vs Pacific (3/20/71)
   21, Travis Hansen vs. UConn (3/20/03)
   20, Kresimir Cosic vs Long Beach (3/11/72)
   20, Michael Smith vs Louisville (3/19/88)
   19, Kresimir Cosic vs Utah State (3/13/71)
   19, Bernie Fryer vs UCLA (3/18/71)
   18, Kevin Nixon vs Louisaina State (3/19/92)
   18, Nick Sanderson vs Kansas (3/20/93)
   17, John Fairchild vs UCLA (3/12/65)
   17, Alan Taylor vs San Francisco (3/10/79)
   17, Michael Smith vs NCC Charlotte (3/17/88)
   16, Doug Howard vs NMSU (3/8/69)
   16, Kenneth Roberts vs Tulane (3/16/95)
   2 ADINT EIELD COALS

#### 3-POINT FIELD GOALS

- **3-POINT FIELD GOALS** 7, Jimmer Fredette vs. Gonzaga (3/19/11) 6, Nick Sanderson vs Kansas (3/20/93) 5, Nick Sanderson vs Louisiana State (3/19/92) 5, Mike Rose vs Xavier (3/15/07) 4, Michael Smith vs Louisville (3/19/88) 4, Luiz Lemes vs. Syracuse (3/18/04) 3, Jackson Emery vs. Kansas State (3/20/10) 3, Jimmer Fredette vs. Florida (3/18/10)-20T 3, Michael Loyd, Jr. vs. Florida (3/18/04) 3, Robbie Reid vs. Tulane (3/16/95) 3, Trent Whiting vs. Cincinnati (3/15/01) 3, Jonathan Tavernari vs. Texas A&M (3/20/08) 3, Jonathan Tavernari vs. Texas A&M (3/19/09) 3, Jackson Emery vs. Gonzaga (3/19/11) 3, Noah Hartock vs. Gonzaga (3/19/11)



#### **3-POINT FIELD GOALS ATTEMPTED**

- Nick Sanderson vs Kansas (3/20/93) Nick Sanderson vs Louisiana State (3/19/92)

- 13, Nick Sanderson vs Louisiana State (3/19/92)
  13, Nick Sanderson vs Louisiana State (3/19/91)
  10, Mark Bigelow vs. Syracuse (3/18/04)
  9, Michael Smith vs Louisville (3/19/88)
  9, Jonathan Tavernari vs. Texas A&M (3/20/08)
  9, Jimmer Fredette vs. Wofford (3/17/11)
  8, Jimmer Fredette vs. Florida (3/18/10)-20T
  8, Trent Whiting vs Cincinnati (3/15/01)
  8, Jimmer Fredette vs. Texas A&M (3/20/08)
  8, Jackson Emery vs. Gonzaga (3/19/11)
  7, Mark Bigelow vs. UConn (3/20/03)
  7, Luiz Lemes vs. Syracuse (3/18/04)
  7, Austin Ainge vs Xavier (3/15/07)
  6, Jackson Emery vs. Kansas State (3/20/10)
  6, Andy Toolson vs Clemson (3/15/90)
  6, Robie Reid vs Tulane (3/16/95)
  6, Mike Rose vs Xavier (3/15/07)

FREE THROWS

6, 6,

9

6

FREE THROWS 13, Bernie Fryer vs Utah State (3/13/71) 10, Jimmer Fredette vs. Kansas State (3/20/10) 10, Jimmer Fredette vs. Wofford (3/17/11) 9, Michael Loyd, Jr. vs. Florida (3/18/10)-20T 9, Kresimir Cosic vs Long Beach (3/11/72) 9, Danny Ainge vs UCLA (3/14/81) 9, Jim Usevitch vs Louisville (3/19/88) 8, Jimmer Fredette vs. Florida (3/18/10)-20T 8, John Fairchild vs OCU (3/13/65) 8, Marty Haws vs NC Charlotte (3/17/88) 8, Mekeli Wesley vs Cincinnati (3/15/01) 7, John Fairchild vs UCLA (3/12/65) 7, Fred Roberts vs Princeton (3/12/81) 7, Gary Trost vs SMU (3/18/93) 6, Steve Kelly vs UCLA (3/18/71)

Steve Kelly vs UCLA (3/18/71) Randy Reid vs Kansas (3/20/93) Rafael Araujo vs. Syracuse (3/18/04)

**FREE THROWS ATTEMPTED** 15, Bernie Fryer vs Utah State (3/13/71) 12, John Fairchild vs OCU (3/13/65) 12, Jimmer Fredette vs. Wofford (3/17/11) 11, Jimmer Fredette vs. Kansas State (3/20/10) 0, Michael Loyd, Jr. vs. Florida (3/18/10)-20T 10, Jimmer Fredette vs. Florida (3/18/10)-20T 10, Fred Roberts vs Princeton (3/12/81) 10 Danny Ainge vs. IICIA (3/14/81)

10, Danny Ainge vs UCLA (3/14/81) 10, Jim Usevitch vs Louisville (3/19/88) 10, Gary Trost vs SMU (3/18/93)

10, Jimmer Fredette vs. Texas A&M (3/19/09)
9, Kresimir Cosic vs Long Beach (3/11/72)
9, Marty Haws vs NC Charlotte (3/17/88)

9, Mekeli Wesley vs Cincinnati (3/15/01) **REBOUNDS** 23, Kresimir Cosic vs UCLA (3/18/71) 21, John Fairchild vs OCU (3/13/65) 15, Michael Smith vs New Orleans (3/12/87) 13, John Fairchild vs UCLA (3/12/65) 13, Paul Ruffner vs NMSU (3/8/69) 13, Kresimir Cosic vs Long Beach (3/11/72) 13, Kresimir Cosic vs Long Beach (3/11/72) 13, Kresimir Cosic vs Long Beach (3/11/72) 13, Steve Trumbo vs UCLA (3/14/81) 13, Michael Smith vs NC Charlotte (3/17/88) 12, Steve Kramer vs Temple (3/14/66) 12, Rafael Araujo vs. Syracuse (3/18/04) 11, Kresimir Cosic vs Utah State (3/13/71) 11, Michael Smith vs Louisville (3/14/91) 11, Gary Trost vs Virginia (3/14/91) 11, Gary Trost vs Virginia (3/16/91) 11, Kyle Collinsworth vs Wolford (3/17/11) 10, Steve Trumbo vs Washington (3/10/82) 10, Jared Miller vs Sknus (3/12/93) 10, Jared Miller vs Kansas (3/20/93) 10, Keena Young vs Xavier (3/15/07) **ASSISTS** 

ASSISTS 9, Luiz Lemes vs. Syracuse (3/18/04) 8, Randy Reid vs SMU (3/18/93) 8, Gary Trost vs Kansas (3/20/93) 7, Steve Craig vs UCLA (3/14/81) 7, Nathan Call vs Arizona (3/16/91) 7, Nathan Call vs Louisiana State (3/19/92) 7, Jimmer Fredette vs. Wofford (3/17/11) 6, Bernie Fryer vs UCLA (3/18/71) 6, Steve Kelly vs Pacific (3/20/71) 6, Brian Taylor vs NC Charlotte (3/17/88) 6 Rohbie Reid vs. Tulane (3/16/95)

Robbie Reid vs Tulane (3/16/95) Lee Cummard vs. Texas A&M (3/19/09) Jimmer Fredette vs. Gonzaga (3/19/11)

www.byucougars.com

Mekeli Wesley vs Cincinnati (3/15/01)

BYU VS. WOFF( 03/17/11 5:15 p.m. at I VISITORS: Wofford 21-13	lenver, Co	olo. (Pepsi	Center)	D RO		MARC	:H 17, 2	011
3-Pt. FG% 1st Half	g 5 g 3 0 0 3 2 2 11-26 4 3 1-26 4	2 0 10 0 14 1 14 1 10 1 0 0 1 0 5 1 2 56 4 2.3%	0 9 4 5 0 0 1 19 2nd Hal 2nd Hal	ft fta 2 2 10 15 0 0 3 3 0 0 0 0 0 0 0 0 0 0 3 4 18 24 ff: 11-30 ff: 3-13	of de 4 7 2 7 0 3 0 2 0 0 0 4 0 0 1 2 1 7 29 36.7% 23.1%	tot pf 11 2 9 2 3 4 3 4 2 4 0 1 4 2 0 0 3 1 1 36 20 Gam	e: 39.3% e: 21.1%	2         0         1         31           4         0         1         34           0         0         34           2         2         35           2         0         35           0         0         4           2         0         13           0         0         1           2         0         13           3         4         4         200           DEADBALL REBOUNDS         REBOUNDS
F Throw % 1st Half HOME TEAM: BYU 31-4	: 6-10 60	.0%	2nd Hal	lf: 12-14	85.7%	Gam	e: 75.0%	4
## Player 01 ABOUO, Charles 34 HARTSOCK, Noah 4 EMERY, Jackson 31 COLLINSWORTH, Ki 32 FREDETTE, Jimmer 12 MAGENSON, Loga 5 ANDERSON, James 51 ROGERS, Stephen TEAM Totals	g 1 n 3 1	8 0 6 2 8 0 5 0 0 25 2 6 2 2 0	3 4 9 3 0 0	ft fta 4 4 0 0 4 4 0 2 10 12 2 2 0 0 0 0 0 0 20 24		bunds           tot         pf           5         5           5         4           5         1           11         3           4         2           7         3           0         3           1         1           1         39           22	tp a t 10 1 2 10 0 0 8 3 1 2 3 2 32 7 4 10 0 0 2 0 1 0 0 0 74 14 1	$\begin{array}{cccccccccccccccccccccccccccccccccccc$
3-Pt. FG% 1st Half	12-35 3 4-15 26 5-6 83.3	.7%	2nd Hal	lf: 12-26 lf: 2-7 21 lf: 15-18	3.6%	Gam	e: 39.3% e: 27.3% e: 83.3%	DEADBALL REBOUNDS 2
Officials: Tom Eades, Ke Technical fouls: Wofford-	ly Self, D	onnie Epple	y				5: 00.0 /6	L
Attendance: 19216 Score by Periods 1 Wofford 2 BYU 3 Second Round - 2011 N	3 41	66 74	-	onships				
20         HÅRRS, Elias           NARRS, Robert         SACRE, Robert           20         CARTER, Marquise           31         GOODSON, Demetri           41         RARY, Steven           10         RACP, Mangisto           11         STOCKTON, David           12         UNYK, Kelly           25         MCENNIKHOFF, N           26         KEITA, Mathis           30         DOWER, Sam	g 6 (	12 0 9 0 6 0 16 2 0 0 3 0 3 0 0 0 1 0 1 0	1 0 5 0 0 0 0 0	2 2 7 9 0 0 1 2 4 4 0 0 0 0 1 2 0 0 0 0 0 0 0 0 2 2	$\begin{array}{cccccccccccccccccccccccccccccccccccc$	tot pf 8 2 7 3 5 2 1 2 3 4 0 0 2 2 2 0 1 2 0 0 1 0 4 2	$\begin{array}{cccccccccccccccccccccccccccccccccccc$	i     4     1     28       0     0     31       2     0     1     19       i     0     1     38       0     0     1       0     0     18       0     0     18       0     0     18       0     0     18       0     0     2       0     0     3
TEAM Totals		4 57 2	-	17 21	2	2 36 19	1	
3-Pt. FG% 1st Half	13-33 3 1-7 14.3 11-13 8	1%	2nd Hal	lf: 11-24 lf: 1-2 5  lf: 6-8 7!	).0%	Gam	e: 42.1% e: 22.2% e: 81.0%	DEADBALL REBOUNDS 2
HOME TEAM: BYU 32-4 ## Player 01 ABOUO, Charles 34 HARTSOCK, Noah 4 EMERY, Jackson 31 COLLINSWORTH, Ky 25 RFEDETTE, Jimmer 21 MAGNUSSON, Loga 31 ZYLSTRA, Brock 4 MARTINEAU, Nick ANDERSON, James 21 ROGERS, Stephen	g 1	$\begin{array}{cccccccccccccccccccccccccccccccccccc$	2 3 1 12 0 0 0	ft fta 2 2 0 0 1 2 2 3 5 5 0 0 0 0 0 0 0 0 3 3	rebi of de 0 4 1 2 0 3 1 6 0 2 0 1 0 0 0 0 0 0 0 0 0 3	tot pf 4 3 3 3 7 1 2 0 1 4 0 0 0 0 0 4 3 1	tp a t 8 1 2 13 2 0 16 4 0 6 2 2 34 6 3 0 1 1 0 0 0 0 0 0 0 0 0 10 0	1       2       26         1       1       20         0       3       37         1       3       34         0       1       39         0       0       13         0       0       1         0       0       1         0       0       1         0       0       1         0       0       1         0       0       1         0       0       1
TEAM Totals	-	1 59 1		13 15	2 2 4 23	4 27 19		
3-Pt. FG% 1st Half	: 15-28 5 : 9-17 52 : 6-7 85.7	.9%	2nd Hal	lf: 16-31 lf: 5-11 lf: 7-8 8	15.5%	Gam	e: 52.5% e: 50.0% e: 86.7%	DEADBALL REBOUNDS 2
Officials: Les Jones, Tom Technical fouls: Gonzaga Attendance: 19328	Eades, T -None. B	ony Greene YU-None.	1					
	5 44	67 89	-	ships				
Points in the paint-GON 2nd chance points-GON Bench points-GON 13,B1 Last FG-GON 2nd-O0:18 Largest lead-GON by 3 1	7,BY 0. Fi ' 12. Scor , BY 2nd-	ast break p e tied-4 tir D1:16.	oints-GO nes. Lead	N 2,BY 8 I change		L		

#### BYU VS. WOFFORD, NCAA SECOND ROUND - COUGARS DOWN TERRIERS TO ADVANCE

DENVER, Colo. (Mar. 17, 2011) - For the second-straight year, the No. 3 seeded BYU men's basketball team advanced in the NCAA Tournament, defeating No. 14 seed Wofford 74-66 Thursday at the Pepsi Center in Denver.

Senior guard Jimmer Fredette scored a game-high 32 points on 10-of-25 shooting, adding eight assists and five rebounds. Charles Abouo, Noah Hartsock and Logan Magnusson each joined Fredette in double figures, posting 10 points apiece, with Magnusson adding seven rebounds and Abouo and Hartsock adding five boards each.

The Cougars grabbed the early 7-6 lead on a Fredette layup in the first four minutes of play. Hartsock scored three points and added a block during that stretch. Hartsock's block moved him into fourth place all-time at BYU with the 120th of his career.

However, the Terriers fought back and would tie the score at 17 with 8:03 remaining in the first half on the heels of a 7-0 run. The Cougars would retake the lead after finishing the first half with a 12-4 run to give BYU a 33-29 edge.

Fredette led the Cougars in the first half with 15 points on 5-of-12 shooting and five assists, while Hartsock added 10 points on 4-of-5 shooting, with four rebounds, two steals and two blocks. Freshman Kyle Collinsworth grabbed seven rebounds in the first half, just three shy of his career high. He would set a new career high in the second half, finishing with 11 rebounds on the night.

BYU went on a 6-2 run to begin the second half and take a 39-32 lead. Fredette continued to lead the Cougars, starting the second half with eight points in the first six minutes of the second frame.

A three-pointer by Magnusson at the 7:56 mark gave the cougars a 55-47 lead and Fredette his seventh assist of the game. Magnusson scored eight of his 10 points in the second half.

Before fouling out at the 1:51 mark, Abouo scored 10 points, all in the second half, while adding five rebounds and one steal on the night.

A free throw at the 2:58 mark added to Fredette's game-high total of 32 and gave the Cougars their biggest lead of the night, a 14-point 67-53 advantage. Fredette now has 1,002 points this season to become the first BYU player with 1,000 points in one season.

#### BYU VS. GONZAGA, NCAA THIRD ROUND - COUGARS ADVANCE TO SWEET 16 WITH WIN OVER GONZAGA

DENVER, Colo. (Mar. 19, 2011) – BYU men's basketball advanced to the Sweet 16 in the NCAA tournament for the first time since 1981 with a convincing 89-67 victory over Gonzaga in Denver on Saturday.

Jimmer Fredette led the Cougars with 34 points and six assists. Three other players contributed double-digit points as Jackson Emery and Noah Hartsock scored 16 and 13 points, respectively, while Stephen Rogers added 10. Hartsock shot a perfect 5-for-5 from the field and 3-for-3 from long-range. Meanwhile, it was the freshman Kyle Collinsworth who led the BYU rebounding effort with seven.

Despite trailing 2-0 off an early bucket by the Bulldogs, the Cougars proceeded to go on a 5-0 run to take an 8-4 lead off an Emery three followed by a Charles Abouo basket. Emery would go on to hit two more treys in the first half and Fredette converted 4-for-6 from behind the arc.

BYU's post presence was plagued early as Hartsock got called for two fouls in the first five minutes of play. Rogers and James Anderson came into the game and played valuable minutes as Rogers scored 10 first half points and Anderson added two blocks.

BYU took their largest lead of the first half with 1:10 remaining as Collinsworth made a jumper to give the Cougars a nine-point advantage. Gonzaga would score two more from the free throw line to make the half-time score 45-38.

The Cougars opened up the second half with an 11-2 run to extend their lead to 17. The Bulldogs battled back, and with 12:24 remaining, Steven Gray hit a three-pointer to cut the BYU lead to eight and cap a 7-0 run while forcing Cougar head coach Dave Rose to call a timeout. BYU came out of the huddle and immediately stopped the Gonzaga run with an Emery jumper.

Fredette and Hartsock hit back-to-back threes to give the Cougars a 20-point lead with 8:17 remaining. BYU never let up and with 4:41 to play, an and-one lay up by Fredette followed by a Hartsock steal and dish to Emery for a layup gave the Cougars their largest lead of the night, 82-59.

After another Hartsock three-pointer, and with just over a minute to play, Rose cleared the BYU bench en route to an 89-67 win.



#### MEDIA RELATIONS INFORMATION

Basketball Media Relations Director: Kyle Chilton Office: (801) 422-4909; Cell: (801) 372-2080 Email: kyle\_chilton@byu.edu

Associate AD/Communications: Duff Tittle Office: (801) 422-8948; Cell: (801) 372-4401 Email: duff\_tittle@byu.edu

Assistant Basketball Media Relations: Jake Drzayich Office: (801) 422-8999; Cell: (208) 830-1181 Email: golf\_sid@byu.edu

Assistant Basketball Media Relations: Morgan Jones Office: (801) 422-8999; Cell: (252) 578-7795 Email: gymnastics sid@byu.edu

Athletic Communications Fax: (801) 422-0633 Mailing Address: 30 SFH, Provo, UT 84602-2239 Marriott Center Pressrow Phone: (801) 422-3675

## 2010-11 BYU QUICK FACTS

#### BYU - UNIVERSITY INFO

Location: Provo, Utah 84602 Elevation: 4,553 feet Enrollment: 32,955 (Daytime) Founded: October 15, 1875 Owned: The Church of Jesus Christ of Latter-day Saints Nickname: Cougars Mascot: Cosmo Colors: Blue and White Arena (capacity): Marriott Center (22,700) Conference: Mountain West President: Cecil O. Samuelson (Utah, 1966) Athletic Director: Tom Holmoe (BYU, 1983) Athletic Website: byucougars.com Tickets: 422-BYU1 or 1-800-322-BYU1

#### BYU COACHING STAFF

Head Coach: Dave Rose Alma Mater (year): Houston (1983) Record at School (years): 159-44 (6th year) Career Div. I Record (years): same Office phone for head coach: Call SID Best time/day to reach coach: Call SID Basketball Office Fax: (801) 422-5965 Associate Head Coach (Alma Mater, year) Dave Rice (UNLV, 1991) Assistant Coaches (Alma Mater, year) Terry Nashif (BYU, 2005) Tim LaComb (Utah, 2006)

Dir. of Basketball Operations: Mike Hall (BYU, 2005)

#### BYU TEAM INFO

2009-10 Overall Record: 30-6 Conference Record/Finish: 13-3 (2nd Mountain West) 2010 Postseason: (1-1) Lost, NCAA Second Round (Oklahoma City) vs. Kansas State, 72-84 2010 Final National Ranking: 17/22 Starters Returning/Lost: 3/2 Lettermen Returning/Lost: 10\*/5 Newcomers: 3 \*includes two letterwinners returning who did not play in games last year

#### BYU HISTORY

First Year of Basketball: 1903 Overall All-Time Record: 1640-1004 (.620) Winning Seasons: 88 (last 2011) Conference Championships: 28 (last 2009) Postseason Appearances (record): 35 (24-36) Total NCAA Appearances (record): 25 (12-28) Last NCAA Appearance: 2010 Result: (1-1) Lost, NCAA Second Round (Oklahoma City) vs. Kansas State, 72-84 Total NIT Appearances (Record): 10 (12-8) Last NIT Appearance: 2006 Result: (0-1) lost at Houston, 77-67

## LOOKING AT FLORIDA

2010-11 Record: 28-7, 13-3 Conference: Southeastern

#### Highlights:

Florida has advanced to the Southeast Regional Semifinals with wins over No. 15-seed UC Santa Barbara (79-51) and No. 7-seed UCLA (73-65). Prior to the NCAA Tournament, The Gators advanced to the SEC Tournament tile game where they fell 70-54 to Kentucky. Florida finished the regular season first in the SEC Eastern Division standings.
 Erving Walker and Kenny Boynton lead the Gators in scoring at 14.7 and 14.0 points per game, respectively. Chandler Parsons and Vernon Macklin add 11.4 and 11.3 points per game, respectively. Parsons leads the team in rebounding (7.7 boards per game) and assists (3.7 assists per game) while Walker adds 3.3 assists per game.
 Coach: Billy Donovan (15th season at Florida)

FLORIDA'S PROBABLE STARTERS

POS.	#	NAME	HT.	WT.	YR.	PPG	RPG
F	23	Alex Tyus	6-8	220	Sr.	8.6	5.7
F	25	Chandler Parsons	6-10	215	Sr.	11.4	7.7
G	1	Kenny Boynton	6-2	183	So.	14.0	1.4
G	11	Erving Walker	5-8	171	Jr.	14.7	2.9
G	32	Vernon Macklin	6-10	240	Sr.	11.3	5.4

#### FLORIDA'S LAST OUTING - FLORIDA DEFEATS UCLA TO ADVANCE

TAMPA, Fla. (AP)—Erving Walker backpedaled toward midcourt, jumped as high as he could and pulled the inbound pass away from Malcolm Lee's outstretched hands.

Walker dribbled a few times, peaked over his shoulder to see how close Lee was and then launched a 3-pointer.

It felt as good as it looked.

Walker scored 21 points and made several clutch shots down the stretch, none bigger than that 3 with 1:14 remaining, as Florida beat UCLA 73-65 in the NCAA tournament Saturday.

"He came through for us tonight like no other," teammate Vernon Macklin said.

That might be an understatement.

Walker scored 10 of Florida's final 12 points. He made four free throws in the final 33 seconds, sinking both ends of 1-and-1s. He made a driving bank shot, a can't-believe-that-went-in prayer that came after the diminutive point guard he's generously listed at 5-foot-8—slammed into the belly of 6-foot-10, 325-pound center Josh Smith.

Walker showed courage, determination and the willingness to put everything on his shoulders after fellow guard Kenny Boynton went down with an ankle injury.

The second-seeded Gators (28-7) needed every bit of it to eliminate the No. 7 seed Bruins (23-11) from the NCAA tournament for the third time in the last six years.

His biggest shot of the season gave Florida a 69-65 lead and forced the Bruins into desperation mode.

UCLA wasted several chances down the stretch, much like it did Thursday against Michigan State. The Bruins survived that one. They had no such luck against Florida, which advanced to the round of 16 in the Southeast region. The Gators will play third-seeded BYU on Thursday in New Orleans.

"It definitely feels good," Chandler Parsons said. "You know, we've worked so hard all year long, and for us to accomplish what we've accomplished this year really feels good to get to this point. But like I've said before, we're not satisfied, we want to keep going."

Boynton finished with 12 points, five assists and ice on his left ankle. He landed awkwardly on Smith's foot with 4:24 remaining and had to be helped to the locker room. He returned a few minutes later, but was hobbling around the court, so Donovan pulled him.

#### SERIES NOTES

Thursday's game will be the fourth meeting between BYU and Florida. The Cougars are 3-0 all-time against the Gators, including last season's 99-92 double-overtime win in the first round of the 2010 NCAA Tournament. The first two meetings took place in 1959 (BYU 74, Florida 65 in Provo) and 1991 (BYU 79, Florida 73 in Orlando).

#### COMPARING THE STATS - BYU VS. FLORIDA

DIG TOTION	
BYU	FLORIDA
81.6	71.8
67.5	62.7
38.4	37.3
35.4	31.3
14.6	13.9
8.0	5.9
4.1	3.5
10.9	12.3
.453	.465
.413	.423
.365	.357
8.4	6.3
.328	.315
.763	.671
	81.6 67.5 38.4 35.4 14.6 8.0 4.1 10.9 .453 .413 .365 8.4 .328



## 2011 MWC TOURNAMENT RECAP

BYU VS. SAN DIEGO STATE. MWC FINAL

03/12/11 4:00 pm at Las Vegas, Nev. (Thomas & Mack Center)

<b>BYU VS. TCU, MW</b> 03/10/11 12:00 pm at Las Ve VISITORS: TCU 11-22	'egas, Nev. (1	Thomas & Mac	k Center					
33     GREEN, Garlon     1       10     THORNS, Hank     1       23     CADOT, J.R.     1       25     HILL, Greg     1       01     RAY, Jarvis     0       04     FIELDS, Amric	tot-fg fg fga f 2 4 f 4 6 g 6 12 g 4 9 g 4 12 0 0 0 1 0 1	$\begin{array}{cccccccccccccccccccccccccccccccccccc$	fta 0 1 0 2 1 0 1 6 1 4 1 0 0 2 0 0 0	0     4     4       1     1     2       1     4     5       1     5     6       1     4     5       0     0     0       0     0     2       2     2	4 4 4 11 4 15 5 12 1 15 1 0	3 3 1 3 6 3 3 3 1 0 0 0	0 1 0 1 0 0 1 1 0 0 0 1 0 1 0 1	min 31 37 38 30 35 6 15 8
TOTAL FG% 1st Half: 1	20 45 11-22 50.0 7-12 58.3%	% 2nd Half	9-23	39.1%	20 58 Game: 44 Game: 47	.4%		
F Throw % 1st Half: 5					Game: 60		4	
HOME TEAM: #8/#8 BYU 29								
32         FREDETTE, Jimmer 1           12         MAGNUSSON, Logan           13         ZYLSTRA, Brock           15         ANDERSON, James           21         ROGERS, Stephen TEAM           Totals         Totals           TOTAL FG%         1st Half: 1:           3-Pt. FG%         1st Half: 4           F Throw %         1st Half: 4	f 1 1 f 3 4 g 3 13 g 7 21 1 1 0 0 0 2 21 50 12-25 48.0' 1-13 30.8% 5-8 62.5%	1 2 1 0 0 3 0 1 4 1 8 2 4 11 6 0 0 0 0 0 0 0 1 0 6 23 16 % 2nd Halt 2nd Halt 2nd Halt 	fta c 2 3 5 5 2 0 6 1 0 0 0 0 0 0 0 0 5 21 1 5 2 5 2 6 2 5 5 5 5 6 2 6 1 0 0 0 0 0 0 0 0 0 0 0 0 0 0 0	3         5         8           2         6         8           5         2         7           0         3         3           1         2         3           0         4         4           0         0         0           0         0         0           11         22         33           36.0%         20.0%	4 14 3 5 2 10 2 9 1 24 1 2 0 0 1 0	4 2 3 2 2 5 0 1 0 0 0 0 0 0 13 12 .0%	0 2 0 3 3 0 1 1 0 1 0 0 0 0 0 0 0 0	37 40 9 4 2 6 200
Attendance: 14697								
TCU	1st 2nd 34 24 33 31	58						
2011 Conoco Mountain West No. 1 seed BYU Advances to I			ionships	Quarterfin	al #1			
Points in the paint-TC 20,BY 2 2nd chance points-TC 2,BY 1 Bench points-TC 1,BY 2. Scor Last FG-TC 2nd-00:25, BY 2n Largest lead-TC by 4 1st-01;3	17. Fast brea re tied-9 tim nd-01:41.	k points-TC 2,1 ies. Lead chan;	BY 4.					

#### COUGARS DEFEAT TCU IN MWC QUARTERFINALS

LAS VEGAS, Nev. (Mar. 10, 2011) – In the quarterfinals of the Mountain West Conference tournament, the BYU men's basketball team defeated the TCU Horned Frogs, 64-58, on Thursday afternoon.

First-seed BYU was led by point guard Jimmer Fredette with 24 points. Charles Abous contributed 14 points while Abous and Kyle Collinsworth led the team on the boards with eight rebounds each. Noah Hartsock added 10 points and seven rebounds.

Strong shooting by Fredette and Abouo led the Cougars to take an early 13-8 lead and force the TCU coaching staff to call an early timeout. Fredette and Abouo scored eight and five points, respectively, while also shooting 100 percent from the field in the early going.

The Horned Frogs battled back to tie the score at 20 and eventually took the 24-22 lead as the two teams would exchange baskets and try to pull away throughout much of the first half. Aboue continued to be the driving force for BYU as he remained perfect from the field, scoring five more points on his way to 10 first-half points. A Fredette trey ended a 6-0 TCU run and brought the Cougars within one as the buzzer rang for halftime.

BYU opened the second half on a 7-0 run. A Hartsock free throw and another Abouo basket helped the Cougars regain the lead, 36-34. A three-on-two break by BYU led to an Emery layup and extended the Cougar lead to four, followed by a lay-in by Kyle Collinsworth off a Fredette dish.

Once again the Horned Frogs showed their persistence, clawing back to knot the game at 40. Junior forward Noah Hartsock scored five straight BYU points, including an and-one play, to give the Cougars a 48-44 lead with under 10 minutes left in regulation.

BYU continued its efforts to pull away when a Fredette triple gave the Cougars an eight-point lead, the largest margin of the day up to that point, with just 1:35 remaining. Two free throws by Hartsock with less than a minute to go extended the Cougar lead to nine points.

Greg Hill took over for TCU, single-handedly scoring seven points in the last 43 seconds of regulation to cut the BYU lead to two with just 25 seconds on the clock. However, the Homed Frogs ran out of time. An Emery block followed by two Emery free throws sealed the win for the Cougars.

BYU AT NEW MEXICO, MWC SEMIFINALS 03/11/11 6:00 pm at Las Vegas, Nev. (Thomas & Mack Center VISITORS: New Mexico 21-12 fta of de tot pf tp a 5 3 2 5 4 11 0 2 5 10 15 4 17 1 ##Playe fg fga fg fga ft 4 6 0 0 3 8 14 0 0 1 00 HARDEMAN, A.J. 35 12 0 0 0 31 33 32 GORDON, Drew 05 GARY, Dairese 2 1 0 g 4 8 g 5 14 21 34 32 05 10 WILLIAMS, Kendall 23 McDONALD. Phillip 0 04 ADAMS, Chad 13 FENTON, Jamal 24 21 SNELL, Tony 4 41 BAIRSTOW Cameron 0 TFAM 30 62 9 25 7 11 12 24 36 20 76 15 15 1 2 200 Totals. TOTAL FG% 1st Half: 17-32 53.1% 2nd Half: 13-30 43.3% Game: 48.4% 3-Pt. FG% 1st Half: 5-13 38.5% 2nd Half: 4-12 33.3% Game: 36.0% DEADBALL RBDS F Throw % 1st Half: 3-4 75.0% 2nd Half: 4-7 57.1% Game: 63.6% 3.1 HOME TEAM: #8/#8 BYU 30-3 tot-fo 3-nt rehounds fg fga fg fga ft fta of de tot 1 5 0 3 0 0 3 4 7 5 6 0 0 1 3 5 4 9 tp a 2 0 11 0 # # Plauo pf 5 1 to blk ABOUO, Charles 1 0 33 01 31 COLLINSWORTH, Kyle f 5 6 1 1 34 34 HARTSOCK, Noah 04 EMERY, Jackson 32 FREDETTE, Jimmer 0 1 2 7 7 8 14 1 1 0 34 5 39 1 40f 3 8 0 2 1 3 2 / 2 1 2 14 5 0 2 52 4 2 2 1 0 1 g 3 11 g 22 37 1 7 0 0 0 1 0 12 MAGNUSSON, Logan 1 1 2 0 0 16 0 0+ 14 MARTINEAU, Nick 0 0 0 0 0 0 0 21 ROGERS, Stephen 0 0 Ö Õ 0 0 0 0 0 0 0 TEAM Totals 34 68 8 25 11 16 12 21 33 14 87 11 6 3 9 200 
 TOTAL FG%
 1st Half: 20-39 51.3%
 2nd Half: 14-29 48.3%
 Game: 50.0%

 3-Pt. FG%
 1st Half: 5-15 33.3%
 2nd Half: 3-10 30.0%
 Game: 32.0%

 F Throw %
 1st Half: 2-3 66.7%
 2nd Half: 9-13 69.2%
 Game: 68.8%
 DEADBALL RBDS Officials: Randy McCall, Larry Spaulding, Eric Curry Technical fouls: New Mexico-GORDON, Drew. #8/#8 BYU-HARTSOCK, Noah Attendance: 18500 Score by Periods New Mexico 1st 42 2nd 34 Total 76 47 #8/#8 BYU 40 87 2011 Mountain West Conference Men's Championships Semifinal #1 No. 1 seed BYU Advances to Saturday's Men's Final Points in the paint-NM 36,BY 28. Points off turnovers-NM 5,BY 24. 2nd chance points-NM 14 BY 15. Fast break points-NM 3 BY 14 Bench points-NM 18,BY 1. Score tied-8 times. Lead changed-14 times. Last FG-NM 2nd-00:39, BY 2nd-00:54. Largest lead-NM by 4 1st-11:02, BY by 11 2nd-04:07

#### FREDETTE'S 52 PROPEL BYU TO CHAMPIONSHIP GAME

LAS VEGAS (March 11, 2011) - Jimmer Fredette scored 52 points to break the BYU career and single-game scoring records and lead the Cougars to an 87-76 Conoco MWC Tournament semifinal victory over New Mexico on Friday.

Fredette hit a jumper at the 4:25 mark in the second half to record his 49th point of the game and break Danny Ainge's 30-year-old BYU scoring record. Ainge scored 2,467 career points and Fredette now has 2,471 points. With a BYU-record 33 points in the first half and a game-high 52, he also passed his own BYU single-game record and set a new MWC Tournament single game record.

Senior Jackson Emery and freshman Kyle Collinsworth joined Fredette in double figures, scoring 14 and 11, respectively. Collinsworth was also one rebound shy of a double-double, grabbing nine. The Cougars turned the ball over just six times and shot 34-of-68 (.500) from the field to avenge two regular-season losses to the Lobos.

Fredette started hot for the Cougars, scoring their first 10 points of the game on 4-of-6 (.667) shooting, including two three-pointers and besting the Lobos by five in the first three minutes of play.

After the Lobos took a 24-20 lead at the 9:31 mark, Fredette sparked an 8-2 run with two-consecutive three-pointers to help BYU retake the lead at 28-26 with 8:02 remaining in the half. In a back-and-forth first half that saw 13 lead changes, both teams shot better than 50 percent from the field with the Cougars shooting at a 20-of-37 (.513) clip, including 5-of-15 (.333) from long range.

Fredette spearheaded an 11-5 Cougar run to end the half and give BYU a 47-42 advantage heading into the break. Junior Noah Hartsock and freshman Kyle Collinsworth each added five points and three rebounds in the first half.

Fredette finished the first half with 33 points on 14-of-20 shooting, including 5-for-8 from three-point range to go along with two rebounds and one assist. The 33-points in the first half are a BYU and Thomas and Mack Center record for points in a half. Fredette has now scored 30-plus points in a half three times in his career. The pace slowed to begin the second half, with the Lobos going on a 7-2 run to tie the score at 49 after Lobo guard Dairese Gary left the game with an injury.

#### VISITORS: #7/#6 San Diego State 32-2 tot-fg 3-pi

rer MAS, Malcolm MAS, Malcolm MAS, Markh HE, Chase I, D.J. LIVELL, Brian LTON, Tim ON, James NKLIN, Jamaal M Jas FG% 1st Hal % 1st	f f g g f: 17- f: 4-7 f: 5-6	4 9 7 5 0 1 1 1 0 28 -31 5 7.5 5 .0 1 1 1 0 28 -31 5 5 .5 .5 .5 .5 .5 .5 .5 .5 .5 .5 .5 .5	16 12 10 3 1 5 2 62 54.8 1%	0 2 0 2 0 0 1 0 0 5 %	0 3 0 4 2 0 1 3 2 15 2nd I 2nd I	1 0 7 2 0 1 0 0 0 1 1 1 1 1 1	3 0 7 2 0 2 0 0 0 14	2 3 7 0 1 0 1 0 2 16	5 5 3 1 1 1 1 2 25	12 3 1 2 1	2 2 2 2 1 0 2 1	9 20 21 14 0 3 2 0	1 2 1 2 0 0 2 1	0 3 2 1 0 0 0 0 0	0 0 0 0 0 0 0	1 0 5 2 0 0 0 0 0 0	31 27 34 11 5 16 8
NARD, Kawhi TE, Bily LEY, Chase , D.J. ELY, Chase , D.J. ELY, Chase , D.J. ELY, Chase , J.S. MKLIN, Jamaal M Jak	f f g g f: 17- f: 4-7 f: 5-6	9 7 5 0 1 1 1 0 28 31 57. 57. 57. 583.	16 12 10 3 1 5 2 62 54.8 1%	2 0 2 0 1 0 5 %	3 0 4 2 0 1 3 2 15 2nd I 2nd I	0 7 2 0 1 0 0 0 1 1 1 1 1 1 1	0 7 2 0 2 0 0 0 14	3 7 0 1 0 1 0 2 16	5 3 1 1 1 1 2 25	8 12 3 1 2 1 2 1 4	2 2 1 0 2 1	20 21 14 0 3 2 0	1 2 1 2 0 0 2 1	3 2 1 0 0 0 0 0	0 0 0 0 0 0 0	0 5 2 0 0 0 0 0	35 31 27 34 11 5 16 8
ITE, Billy LEY, Chase , D.J. RLWELL, Brian LTON, James INKLIN, James INKLIN, Jamaal M Jas	f: 17- f: 4-7 f: 5-6	7 5 0 1 1 1 0 28 -31 57.57 83.	12 10 3 1 5 2 62 54.8 .1%	0 2 0 1 0 5 %	0 4 2 0 1 3 2 15 2nd I 2nd I	7 2 0 1 0 0 1 1 1 1	7 2 0 2 0 0 14 11-3	7 0 1 0 1 0 2 16	5 1 1 1 1 2 25	12 3 1 2 1 2 1 4	2 1 0 2 1	21 14 3 3 2 0	2 1 2 0 2 1	2 1 0 0 0 0	0 0 0 0 0 0	5 2 0 0 0 0	31 27 34 11 5 16 8
LEY, Chase , D.J. RLWELL, Brian LITON, Tim HON, James INKLIN, Jamaal M als G% 1st Hal % 1st Hal % 1st Hal 2AM: #8/#8 BY yer	g f: 17- f: 4-7 f: 5-6	5 0 1 1 28 31 57. 583.	10 3 1 5 2 62 54.8 .1%	2 0 1 0 5 %	4 0 1 3 2 15 2nd H 2nd H	2 0 1 0 0 1 1 1	2 0 2 0 0 14 11-3	0 1 0 1 0 2 16	3 1 1 1 1 2 25	3 1 2 1 2 1 4	2 1 0 2 1	14 0 3 2 0	1 2 0 2 1	1 0 0 0 0	0 0 0 0 0	2 0 0 0 0	27 34 11 5 16 8
Y, D.J. KLWELL, Brian ELTON, Tim KON, James INKLIN, Jamaal M als G% 1st Hal % 1st Hal % 1st Hal EAM: #8/#8 BY yer	g f: 17- f: 4-7 f: 5-6	0 1 1 0 28 31 57. 583.	3 1 5 2 62 54.8 1%	0 0 1 0 5 %	2 0 1 3 2 15 2nd H 2nd H	0 1 0 0 11 11 Half:	0 2 0 0 14 11-3	0 1 0 1 2 16	1 1 1 1 2 25	1 2 1 2 1 4	1 0 2 1	0 3 2 0	2 0 2 1	0 0 0 0	0 0 0 0	0 0 0 0	34 11 5 16 8
Y, D.J. KLWELL, Brian ELTON, Tim KON, James INKLIN, Jamaal M als G% 1st Hal % 1st Hal % 1st Hal EAM: #8/#8 BY yer	g f: 17- f: 4-7 f: 5-6	0 1 1 0 28 31 57. 583.	3 1 5 2 62 54.8 1%	0 0 1 0 5 %	2 0 1 3 2 15 2nd H 2nd H	0 1 0 0 11 11 Half:	0 2 0 0 14 11-3	0 1 0 1 2 16	1 1 1 1 2 25	1 2 1 2 1 4	1 0 2 1	0 3 2 0	0 2 1	0 0 0	0 0 0	0 0 0	11 5 16 8
:LTON, Tim HON, James INKLIN, Jamaal M als FG% 1st Hal % 1st Hal % 1st Hal FAM: #8/#8 By yer	f: 17- f: 4-7 f: 5-6	1 0 28 31 57. 83.	1 5 2 62 54.8 .1%	1 0 5 %	1 3 2 15 2nd I 2nd I	0 0 11 Half:	0 0 14 11-3	0 1 0 2 16	1 1 2 25	1 2 1 4	0 2 1	3 2 0	0 2 1	0 0 0	0 0 0	0 0 0	5 16 8
:LTON, Tim HON, James INKLIN, Jamaal M als FG% 1st Hal % 1st Hal % 1st Hal FAM: #8/#8 By yer	f: 17- f: 4-7 f: 5-6	1 0 28 31 57. 83.	1 5 2 62 54.8 .1%	1 0 5 %	1 3 2 15 2nd I 2nd I	0 0 11 Half:	0 0 14 11-3	0 1 0 2 16	1 1 2 25	1 2 1 4	0 2 1	3 2 0	0 2 1	0 0 0	0 0 0	0 0 0	16 8
KON, James INKLIN, Jamaal M als GG% 1st Hal % 1st Hal GAM: #8/#8 BY yer	f: 17- f: 4-7 f: 5-6	0 28 31 57. 83.	2 62 54.8' .1%	0 5 %	2 15 2nd I 2nd I	0 11 Half:	0 14 11-3	0 2 16	1 2 25	1 4	1	0	1	0	0	0	8
M FG% 1st Hal % 1st Hal % 1st Hal FAM: #8/#8 BY ver	f: 17- f: 4-7 f: 5-6	28 -31 57. 83.	62 54.8 1%	5 %	15 2nd I 2nd I	11 Half:	14 11-3	2 16	2 25	4	-	-	-	-	-	-	
als FG% 1st Hal % 1st Hal % 1st Hal FAM: #8/#8 BY yer	f: 4-7 f: 5-6	31 57. 83.	54.8 1%	%	2nd I 2nd I	Half:	11-3	16	25		12	72	12	6	2	8	200
% 1st Hal % 1st Hal CAM: #8/#8 BY ver	f: 4-7 f: 5-6	57. 83.	1%		2nd I			21.2									
% 1st Hal AM: #8/#8 BY ver	f: 5-6	83				lalf.		01 J	5.5	% 0	iame	: 45	.2%		DE	ADE	BALL
CAM: #8/#8 BY			.3%			iun.	1-8	12.	5%	G	iame	: 33	.3%		RB	DS	
ver	U 30-	4			2nd I	lalf:	6-8	75.0	)%	G	iame	: 78	.6%		1		
ver	U 30-	4															
		tot	-fg	3-	at			mh	ound	6							
						۵.	۵.			tot	-4	4-1		4.	LII.		
	1			ıg 1	fga 3		11.a 0			ιοι 5		φ 5		1	blk 0	0	min 32
LINSWORTH, Kv										э 7							30
TSUCK, NOAT		4	10	0	5	0	0	2	4	0	2	4	2	1	2	1	36
DETTE limmor	g	4	11	3	7	0	11	1	C E	с С	2	20	2	0	0	1	
DETTE, JIMMer	g.	10	20	2	6												
																	4
																	14
																	14
		U	1	U	1	2	2				U	2	U	1	U	U	
		10	50	c	24	10	12				10	64	7	0	4	2	200
115		19	39	0	24	10	15	10	20	30	10	34	'	3	4	2	200
																	BALL
																DS	
% 1st Hal	f: 7-7	10	0%		2nd I							: 76	.9%		2		
	DETTE, Jimmer SNUSSON, Logar STRA, Brock ERSON, James IERS, Stephen M Is G% 1st Hal % 1st Hal % 1st Hal	DETTE, Jimmer g SNUSSON, Logan STRA, Brock ERSON, James ERS, Stephen M Is	DETTE, limmer         g         10           INUSSON, Logan         0         INUSSON, Logan         0           ISRA, Brock         0         ERSON, James         0           IERS, Stephen         0         M         Is           Is         19         Is         Is         19           'G%         1st Half: 10-30         %         1st Half: 4-13         3           '%         1st Half: 7-7         10	DETTE, limmer         g         10         25           NUSSON, Logan         0         0         0         0           STRA, Brock         0         0         0         0           JERA, Brock         0         0         0         0           JERA, Brock         0         0         0         0           JERA, Stephen         0         1         0         1           M         19         59         59         56           G%         1st Half: 10-30         33.3         30.8%         1st Half: 4-13         30.8%           %         1st Half: 7-7         100%         1         1         1         1	DETEE, Jimmer         g         10         25         2           MUSSON, Logan         0         0         0         0           STRA, Brock         0         0         0         0           ERSON, James         0         3         0         ERSON, James         0         1         0           M         Ist         1         9         59         6         G%         1st Half: 10-30         33.3%         %         1st Half: 4-13         30.8%         %         1st Half: 7-7         100%	IDETEF, limmerer         g         10.25         2         7           SUNSSON, Logan         0	g         10         25         2         7         8           XNUSSON, Logan         0	DFTE, Jimmer         g         10         25         2         7         8         11           WISSON Logan         0 </td <td><math display="block"> \begin{array}{c ccccccccccccccccccccccccccccccccccc</math></td> <td>DETLE, limmer         g         10         25         2         7         8         11         1         5           SUNSSON, Logan         0         <td0< td=""><td>DETEL, Immer         g         10         25         2         7         8         11         1         5         6           NURSSON, Logan         0</td><td>DFTE, Jimmer         g         10         25         2         7         8         11         1         5         6         0           SRA, Brock         0<td><math display="block"> \begin{array}{c ccccccccccccccccccccccccccccccccccc</math></td><td><math display="block"> \begin{array}{c ccccccccccccccccccccccccccccccccccc</math></td><td>DFTE, Jimmer         g         10         25         2         7         8         11         1         5         6         00         20         4           MUSSONL Logan         0</td><td><math display="block"> \begin{array}{c ccccccccccccccccccccccccccccccccccc</math></td><td>STRA Brock         0</td></td></td0<></td>	$ \begin{array}{c ccccccccccccccccccccccccccccccccccc$	DETLE, limmer         g         10         25         2         7         8         11         1         5           SUNSSON, Logan         0 <td0< td=""><td>DETEL, Immer         g         10         25         2         7         8         11         1         5         6           NURSSON, Logan         0</td><td>DFTE, Jimmer         g         10         25         2         7         8         11         1         5         6         0           SRA, Brock         0<td><math display="block"> \begin{array}{c ccccccccccccccccccccccccccccccccccc</math></td><td><math display="block"> \begin{array}{c ccccccccccccccccccccccccccccccccccc</math></td><td>DFTE, Jimmer         g         10         25         2         7         8         11         1         5         6         00         20         4           MUSSONL Logan         0</td><td><math display="block"> \begin{array}{c ccccccccccccccccccccccccccccccccccc</math></td><td>STRA Brock         0</td></td></td0<>	DETEL, Immer         g         10         25         2         7         8         11         1         5         6           NURSSON, Logan         0	DFTE, Jimmer         g         10         25         2         7         8         11         1         5         6         0           SRA, Brock         0 <td><math display="block"> \begin{array}{c ccccccccccccccccccccccccccccccccccc</math></td> <td><math display="block"> \begin{array}{c ccccccccccccccccccccccccccccccccccc</math></td> <td>DFTE, Jimmer         g         10         25         2         7         8         11         1         5         6         00         20         4           MUSSONL Logan         0</td> <td><math display="block"> \begin{array}{c ccccccccccccccccccccccccccccccccccc</math></td> <td>STRA Brock         0</td>	$ \begin{array}{c ccccccccccccccccccccccccccccccccccc$	$ \begin{array}{c ccccccccccccccccccccccccccccccccccc$	DFTE, Jimmer         g         10         25         2         7         8         11         1         5         6         00         20         4           MUSSONL Logan         0	$ \begin{array}{c ccccccccccccccccccccccccccccccccccc$	STRA Brock         0

Points in the paint-SU 40(8) 16. Points or tumovers-SU 13(8) 4. 2nd chance points-SD 21(8) 9. Fast break points-SD 14(8) 5. Bench points-SD 8(8) 2. Score tied-1 time. Lead changed-2 times. Last FG-SD 2nd-00.34, BY 2nd-00.11. Largest lead-SD by 23 2nd-10.57, BY by 1 1st-17.53.

#### BYU FALLS TO SAN DIEGO STATE IN MWC FINAL

LAS VEGAS, Nev. (Mar. 12, 2011) – The No. 8-ranked and top-seeded BYU Cougars fell to the second-seeded and No. 7/6 San Diego State Aztecs in the championship game of the Mountain West Conference tournament on Saturday, 72-54.

The Cougars (30-4) were unable to find their stroke, shooting 32 percent from the field, while the Aztecs (32-2) shot 45 percent to average their only two losses this season--both 13-point defeats to BYU.

Jimmer Fredette, the MWC Tournament MVP, led the Cougars with 30 points, six rebounds and two assists. Kyle Collinsworth led BYU on the boards with seven. Jackson Emery added 11 points, five rebounds and two assists.

Both teams came out hot from long range in the early going, hitting all four attempts from behind the arc in the first three minutes of play. The Aztecs jumped out to a 12-6 lead on 50 percent shooting from the field, but the Cougars battled back to tie the game at 12-all on a Noah Hartsock jumper with 14:34 remaining the half. SDSU proceeded to go on a 6-0 run before an and-one layup and free throw from Fredette off a spin-move in the lane ended the BYU drought.

The Aztecs continued to give the Cougars all they could handle throughout the remainder of the first half and extended their lead to 14. However, with 28.5 seconds remaining in the half SDSU was called for a technical foul sending Fredette to the line to cut the lead to twelve. Fredette then made a three-pointer to end the half, but after review the shot was ruled to have come after the halftime horn.

The Aztecs opened the second half with a 10-4 run, forcing Dave Rose to call a timeout with 15:20 left to play. Still, BYU struggled to stop the SDSU run and the Aztecs continued to pull away, extending their lead to a game-high 23 points.

BYU responded with scores by Charles Abouo and Hartsock to ignite a 15-2 Cougar run to bring the deficit to 10 points with five minutes to go. With the score 60.42 with 6:58 remaining, Fredette made a layup as part of a quick eight points scored by the Cougars in less than two minutes. The 15-2 run was capped by an Emery trey to cut the Aztec lead to 10 at 62-52. SDSU, however, answered again with a 10-0 run of its own, ending any hopes of a BYU comeback.



# **BYU NOTES**

IN THE RANKINGS BYU was ranked in the preseason top 25 for the first time since 1980. The Cougars were No. 24 in the AP Preseason Poll and received votes in the ESPN/USA Today Preseason Coaches Poll. The Cougars are currently No. 10 in the AP Poll No. 12 and in the ESPN/USA Today Coaches Poll.
NATIONAL RANKINGS

NATIONAL RANKINGS	
AP TOP 25 (MARCH 14)	ESPN/USA TODAY (MARCH 14)
1. Ohio State (51)	1. Ohio State (26)
2. Kansas (14)	2. Kansas (5)
3. Duke	3. Duke
4. Pittsburgh	4. Pittsburgh
5. Notre Dame	5. San Diego State
6. San Diego State	6. Notre Dame
7. North Carolina	7. North Carolina
8. Texas	8. Connecticut
9. Connecticut	9. Texas
10. BYU	10. Kentucky
11. Kentucky	11. Louisville
12. Syracuse	12. BYU
13. Purdue	13. Florida
14. Louisville	14. Syracuse
15. Florida	15. Purdue
16. Wisconsin	16. Wisconsin
17. Arizona	17. Utah State
18. St. John's	18. Arizona
19. Utah State	19. St. John's
20. Xavier	20. Texas A&M
21. Kansas State	21. Vanderbilt
22. West Virginia	22. Xavier
23. Washington	23. Washington
24. Texas A&M	24. Kansas State
25. Vanderbilt	25. Georgetown
Others Receiving Votes:	Others Receiving Votes: Temple
Georgetown 129, Temple 124,	46, West Virginia 42, Richmond
Cincinnati 115, Old Dominion	35, Cincinnati 25, Old Dominion
65, Richmond 47, UNLV 38,	18, Gonzaga 17, Missouri 16,
Gonzaga 30, Butler 18, Villanova	George Mason 14, UCLA 10,
17, Missouri 13, Belmont 13,	UNLV 9, Butler 5, Penn St. 3,
George Mason 10, Memphis 7,	Princeton 3, Memphis 2, St.
Clemson 4, UCLA 3, Marquette	Mary's 2
3, Colorado 3, Long Island 1	

RPI (MARCH 13)	HIGHEST RAN	IKING	
1. Kansas	YEAR	AP	COACHES
<ol><li>Ohio State</li></ol>	1950-51	11	10
<ol><li>San Diego State</li></ol>	1953-54	19	
4. Duke	1955-56	5	
5. BYU	1964-65	9	
<ol><li>North Carolina</li></ol>	1965-66	6	6
<ol><li>Kentucky</li></ol>	1966-67	7	
8. Florida	1970-71	20	
9. Notre Dame	1971-72	6	
10. Pittsburgh	1972-73	12	
11. Texas	1979-80	12	
12. Purdue	1980-81	15	
<ol><li>Georgetown</li></ol>	1981-82	15	
14. Connecticut	1987-88	3	2
15. Utah State	1992-93	21	
<ol><li>Wisconsin</li></ol>	2006-07	21	22
17. Louisville	2007-08	20	21
<ol><li>Syracuse</li></ol>	2008-09	25	NR
19. Arizona	2009-10	12	10
20. Old Dominion	2010-11	3	3
21. West Virginia			
22. Xavier			
<ol><li>Kansas State</li></ol>			
24. George Mason			
25. UNLV			

#### **BYU AS A RANKED TEAM** Home: 99-14

Overall: 185-67
Road: 53-32
Under Rose: 57-15

Under Rose	e: 57-15	In 2010-11	: 32-4		
CONSECUTIVE WEEKS RANKED (AP POLL)					
CONSEC. WEE	EKS IN A SEA	SON*	CONSEC. WEE	KS OVERALL	*
2010-11	19		1979-82	32	
1000 01	10		2000 11	20	

CONJEC. WEEKJ IN A JEAJON			011JEC. MAPP.			
	2010-11	19	1	1979-82	32	
	1980-81	16	2	2009-11	30	
	1971-72	16	1	l971-72	21	
	1979-80	15				
	2009-10	11				
	* Includes I	Preseason Polls				

Neutral: 33-21

RECORD	Μπτρυ
NELUNU	WAILD

### BYU SEASON RECORDS

BIU SEASUN RELURDS	
PUNTS           1. Jimmer Fredette (2010-11)           2. Devin Durrant (1983-84)           3. Danny Ainge (1980-81)           4. Michael Smith (1988-89)           5. Jimmer Fredette (2009-10)	<b>1,036</b> 866 782 765 751
<b>STEALS</b> <b>1. Jackson Emery (2010-11)</b> 2. Jackson Emery (2009-10) 3. Marty Haws (1989-90)	<b>99</b> 91 66
THREE-POINT FIELD GOALS 1. Jimmer Fredette (2010-11) 2. Jackson Emery (2010-11) 3. Jonathan Tavernari (2007-08) T4. Jackson Emery (2009-10) T4. Jonathan Tavernari (2008-09)	<b>121</b> <b>89</b> 88 85 85
BYU CAREER RECORDS           FIELD GOALS MADE           1. Danny Ainge (1977-81)           2. Michael Smith (1983-84, 86-89)           3. Devin Durrant (1978-80, 82-84)           4. Jimmer Fredette (2007-present)           5. Jeff Chatman (1984-88)	987 886 832 <b>827</b> 751
THREE-POINT FIELD GOALS           1. Jimmer Fredette (2007-present)           2. Jonathan Tavernari (2006-10)           3. Jackson Emery (2005-06, 08-present)           4. Mark Bigelow (1998-99, 01-04)	<b>293</b> 265 <b>227</b> 213
THREF-POINT FIELD GOAL ATTEMPTS 1. Jimmer Fredette (2007-present) 2. Jonathan Tavernari (2006-10) 3. Jackson Emery (2005-06, 08-present) 4. Mark Bigelow (1998-99, 01-04)	<b>737</b> 698 <b>594</b> 559
FREE THROWS           1. Devin Durrant (1978-80, 82-84)         2. Jimmer Fredette (2007-present)           3. Russell Larson (1991-95)	621 <b>620</b> 541
FREE THROW PERCENTAGE1. Tyler Haws (2009-10)2. Jimmer Fredette (2007-present)3. Michael Smith (1983-84, 86-89)	.917 <b>.881</b> .878
ASSISTS 1. Matt Montague (1996-97, 99-02) 2. Danny Ainge (1997-81) 3. Nathan Call (1986-88, 90-92) 4. Jimmer Fredette (2007-present) 5. Marty Haws (1985-90) 6. Randy Reid (1992-96)	570 539 528 <b>510</b> 502 458
STERLS           1. Jackson Emery (2005-06, 08-present)           2. Danny Ainge (1977-81)           3. Marty Haws (1986-90)           4. Jimmer Fredette (2007-present)           5. Jonathan Tavernari (2006-10)           PUINTS	<b>247</b> 195 182 <b>166</b> 165
<ol> <li>Jimmer Fredette (2007-present)</li> <li>Danny Ainge (1977-81)</li> <li>Michael Smith (1983-84, 86-89)</li> <li>Devin Durrant (1978-80, 82-84)</li> </ol>	<b>2567</b> 2467 2319 2285

## DAVE ROSE COACHING RECORDS (MWC)

CAREER WINNING PERCENTAGE - OVERALL (AT MWC PROGRAM)*			
Dave Rose, BYU	.783 (159-44)		
Jeff Bzdelik, Air Force	.758 (50-16)		
Rick Majerus, Utah	.752 (85-31)		
Steve Alford, New Mexico *Minimum 50 Games	.721 (98-38)		

## CAREER VICTORIES - OVERALL (AT MWC PROGRAM)

Steve Fishe	r, SDSU	232, 12 years

Sleve Fisher, SDSU	Z3Z, IZ Y6
lon Krugor LINUV	161 7 102

<i>Steve i isilei, 5000</i>	202,	IZ yours
on Kruger, UNLV	161,	7 years

on	Kruger.	UNLV	161.7 \	/ea

Dave Rose, BYU	159, 6 years
Steve McClain, Wyoming	157, 8 years

CAREER WINNING PERCENTAGE - MWC GAMES*	CAREER	WINNING	PERCENTAGE	- MWC GAMES*
--	--------	---------	------------	--------------

Dave Rose, BYU Rick Majerus, Utah Steve Alford, New Mexico Jeff Bzdelik, Air Force Lon Kruger, UNLV

\*Minimum 30 Games

MWC GAMES*						
.813	(78-18)					
.723	(34-13)					
.703	(45-19)					
.689	(22-10)					
.655	(72-38)					

WINS PLAYED IN 1. Jimmer Fredette (2007-present) 2. Jackson Emery (2005-06, 08-present) 3. Jonathan Tavernari (2006-10) 4. Lee Cummard (2005-09)	<b>112</b> <b>106</b> 103 97
<b>30-POINT GAMES</b> <b>1. Jimmer Fredette (2007-present)</b> T2. Michael Smith (1983-84, 86-89) T2. Devin Durrant (1978-80, 82-84) 4. Danny Ainge (1977-81)	<b>23</b> 17 17 12
<b>BLOCKS</b> 1. Greg Kite (1979-83) 2. Shawn Bradley (1990-91) 3. Russell Larson (1991-95) <b>4. Noah Hartsock (2008-present)</b> 5. Alan Taylor (1976-80)	208 177 166 <b>121</b> 119
MWC CAREER RECORDS POINTS SCORED 1. Jimmer Fredette, BYU (2007-present) 2. Brandon Heath, SDSU (2003-07)	<b>2567</b> 2189
FIELD GOALS MADE 1. Jimmer Fredette, BYU (2007-present) 2. Brandon Heath, San Diego St. (2003-07)	<b>827</b> 749
FIELD GOAL ATTEMPTS 1. Brandon Heath, San Diego St. (2003-07) 2. Jimmer Fredette, BYU (2007-present) 3. Wink Adams, UNLV (2005-09)	1815 <b>1814</b> 1562
THREE-POINT FIELD GOALS 1. Jimmer Fredette, BYU (2007-present) 2. Nick Jacobsen, Utah (2000-04) 3. Brandon Heath, San Diego St. (2003-07) 4. Chad Toppert, New Mexico (2005-09) 5. Jonathan Tavernari, BYU (2006-10)	<b>293</b> 287 281 266 265
THREE-POINT FIELD GOAL ATTEMPTS 1. Brandon Heath, San Diego St. (2003-07) 2. Jimmer Fredette, BYU (2007-present) 3. Jonathan Tavernari, BYU (2006-10) 4. Nick Jacobson, Utah (2000-04)	798 <b>737</b> 698 673
FREE THROWS MADE 1. Brandon Ewing, Wyoming (2005-09) 2. Jimmer Fredette, BYU (2007-present)	697 <b>620</b>
ASSISTS 1. Dairese Gary, New Mexico (2007-present) 2. Jimmer Fredette, BYU (2007-present) 3. Richie Williams, San Diego St. (2005-09) 4. Brandon Ewing (2005-09)	558 <b>510</b> 479 471
STEALS 1. Jackson Emery, BYU (2005, 08-present) 2. Richie Williams, San Diego St. (2005-09) 3. Brandon Heath, San Diego St. (2003-07)	<b>247</b> 246 217

WINNINGEST ACTIVE COACHES BY PERCENTA	GE (THROUGH 3/20/11)
<ol> <li>Roy Williams, North Carolina</li> </ol>	.799 (645-162)
<ol><li>Mark Few, Gonzaga</li></ol>	.792 (316-83)
3. Dave Rose, BYU	.783 (159-44)
<ol><li>Jamie Dixon, Pittsburgh</li></ol>	.780 (213-60)
<ol><li>Bruce Pearl, Tennessee</li></ol>	.765 (463-142)

#### **CAREER VICTORIES - MWC GAMES** Ste

Steve Fisher, SDSU	94, 12 years
Dave Rose, BYU	78, 6 years
Lon Kruger, UNLV	72, 7 years

#### DAVE ROSE COACHING RECORDS (BYU) CA

CAREER VICTORIES	
Stan Watts	371
Dave Rose	159
Roger Reid	152
G. Ott Romney	139
Steve Cleveland	138

#### CAREER WINNING PERCENTAGE (MIN 100 GAMES)

Dave Rose	.783 (159-44)
Roger Reid	.664 (152-77)
G. Ott Romney	.662 (139-71)
E.L. Roberts	.640 (87-49)
LaDell Andersen	.616 (114-71)
Stan Watts	.594 (371-254)



### WHAT OTHERS HAVE SAID

#### STEVE FISHER, SAN DIEGO STATE

"That is a really good team we just played. They are led by as good a player (Fredette) as I have ever coached against; he is just sensational and extremely hard to guard."

#### KEVIN DURRANT TWEET

"Jimmer Fredette is the greatest scorer in the world!!"

#### JOHN WALL TWEET

"Jimmer Fredette is cold #respect"

#### DELL CURRY

"He has wonderful form. Regardless of where he's at on the court, every shot is the same. He has unlimited and unbelievable range. That's what makes him so dangerous. You can't let your guard down at all. He's very crafty and he knows when and how he wants to shoot it. I may be biased but any time you can shoot the basketball there should be a place for you on a team. In the NBA, you don't see a lot of shooters. I think Steph is more of a point guard but in the right system. [Fredette] is a guy who can shoot the basketball and there will be a place for him in the league."

#### JIM CHRISTIAN, TCU COACH

"Jackson Emery is the most underrated player in the league. To me, Emery was the key. I told Coach Rose before the game that if I could trade for anyone in the league, I'd want Jackson Emery."

#### ANDY KATZ, ESPN.COM

"As sensational as Walker and Sullinger have been, as much as Kyrie Irving's toe injury was and is a storyline at Duke and throughout the sport, as much as Michigan State's implosion and Bruce Pearl's suspension have been constant subplots, the face of the sport right now is unquestionably Jimmer Fredette.

#### EAMONN BRENNON, ESPN.COM

"Consider this your last and final warning, America. If you don't go out of your way to check out what the Cougars and Fredette do on a nightly basis -- their crazy, uptempo, let's-chuck-fromanywhere, oh-my-goodness-what-a-shot approach to every single game they play -- you're missing out on the most entertaining show college hoops has to offer. Call your cable provider, find a shady Internet site, find highlights on an obscure satellite TV channel, do whatever."

#### **REGGIE WITHERSPOON, BUFFALO COACH**

"Going down the stretch, the last 12 minutes, he got going. Some of those — it wasn't that anything backfired — it was like, Jimmer Fredette, that's a first-team All-American and some of those we were in great position and he pulls and fires. If you do a bad job on him, he gets 50. I said before the game I was trying to recall there being a better visiting college player to this area and I don't think I have a debate now. He's a bad dude. The guy can play."

#### DICK VITALE, ESPN

"I'm telling you, that's a dangerous team in BYU. Why? Jimmer Fredette. Remember the name, Jimmer Fredette. Jimmer Fredette. The guy can flat-out score. Call Donovan up — 37 on the Gators. Fourty-nine against Arizona. If he's stroking it, and they get to the free-throw line, and it's a close game, they're the best free throw shooting team in America."

#### SEAN MILLER, ARIZONA

(In 2010) "He (Jimmer Fredette) is a terrific guard. Today was just another example of how well he can play offensively. He makes everything easier for his team and we just had no answer for him today. We tried to guard him as a team but he is clever with the ball in his hands and has a good supporting cast."

#### JIM BOYLEN, UTAH

"I think he's the best player in the league in a long time. I haven't been in this league that long but he's the best player we've played against this year and we've played a heck of a schedule. He's a terrific player, a terrific competitor. He's a great kid. I think he represents BYU with a lot of class and pride. You should be proud of him. He's a great player."

## BY THE NUMBERS

Jimmer Fredette's ranking among NCAA scoring leaders. Through 36 games, his average is 28.8 points per game.

**5** Consecutive seasons — including the current season — being ranked in the top 25, winning at least 25 games (2006-11) and earning an at-large bid to the NCAA Tournament. All three are program records.

**6** The number of 40-point games for senior guard Jimmer Fredette in his career. He had two 40-point games last season and has four this season. Fredette scored 47 at Utah, 42 at Colorado State, 43 vs. San Diego State and set a BYU record with 52 vs. New Mexico in the semifinals of the MWC Tournament.

**6** The number of 20-win seasons for BYU head coach Dave Rose. He is the second coach in BYU history to begin his career with six-straight 20-win seasons. Rose is tied with Reid and Stan Watts for the most 20-win seasons in BYU history. Including this season, Rose has guided the Cougars to five-straight 25-win seasons, a program record.

**9** The number of consecutive weeks BYU has been ranked in the top 10 - a program record. The Cougars were in the top 10 four-consecutive weeks during the 1987-88 and the 1971-72 seasons. BYU is currently No. 10 in the AP Poll and No. 12 in the ESPN/USA Today Coaches Poll.

15 The number of three-pointers BYU made at Air Force. The number ties the BYU record for most threes in a game.

16 The number of free throw attempts for Jimmer Fredette without a miss vs. UNLV, a BYU single-game record.

17 BYU's ranking for all-time wins in NCAA history. The Cougars have 1,640 total victories.

**52** Jimmer Fredette's BYU, MWC and MWC Tournament record point total against New Mexico in the MWC Semifinals. He scored 33 points in the first half, also BYU, MWC and MWC Tournament records. It is also the most points in a conference tournament game in any conference since 1997.

**99** Jackson Emery's steals total this season, a BYU single-season record.

121 The number of career blocks for Noah Hartsock. He is the eighth Cougar with 100 career blocks and is currently fourth all-time in program history.

**159** BYU head coach Dave Rose's win total. He is second all-time in career wins at BYU behind Stan Watts, a member of the Basketball Hall of Fame. Including this season, he has averaged 26.5 wins per season.

**247** Jackson Emery's career steals total, first all-time at BYU. His 200th steal came at Colorado State. He broke the career record previously held by Danny Ainge with a steal in the first half at Utah.

**1,226** Jackson Emery's career point total. He is now 22nd all-time in scoring at BYU and 58 from tying Alan Taylor for 21st.

**2,567** Jimmer Fredette's career point total. He is the all-time leading scorer in BYU and MWC history and the all-time leader in the history of Division I men's basketball in the state of Utah. Utah's Keith Van Horn is No. 2 with 2,542 points.

#### BYU ON THE ROAD

BYU was a big draw in road games this season. The Cougars consistently out-draw their opponents' average attendance. Season Average vs. BYU Difference

	Season Average	vs. BYU	Differenc
At Creighton	15.026	15.532	+502
At Weber State	5.827	10,453	+4.625
At Buffalo	2,055	5.803	+3,748
At UNLV	12.965	17.942	+4.977
At Utah	8.422	11.243	+2,821
At Colorado State	5,008	8,745	+3,737
At New Mexico	14.879	15.411	+532
At Wyoming	4.346	5.131	+785
At Air Force	2,212	6.028	+3.816
At TCU	4,285	7,258	+2,973
At San Diego State	11,668	12,414	+746

#### FREDETTE'S 30-POINT GAMES

Jimmer Fredette has scored 30-plus points a BYU record 23 times in his career, 10 at neutral sites, eight on the road and five in the Marriott Center. BYU is 19-4 in those games.

Date	Opponent	H/A/N	Pts	W/L	Date	Opponent	H/A/N	Pts	W/L
12/22/09	Nevada	N	33	W	1/11/11	Utah	A	47	W
12/28/09	Arizona	N	49	W	1/22/11	Colorado State	A	42	W
1/23/10	San Diego State	A	33	W	1/26/11	San Diego State	н	43	W
1/30/10	Utah	н	36	W	1/29/11	New Mexico	A	32	L
2/17/10	Colorado State	A	36	W	2/23/11	Colorado State	н	34	W
3/11/10	TCU	N	45	W	3/2/11	New Mexico	н	33	L
3/12/10	UNLV	A	30	L	3/5/11	Wyoming	н	38	W
3/18/10	Florida	N	37	W	3/11/11	New Mexico	N	52	W
11/26/10	South Florida	N	32	W	3/12/11	San Diego State	N	30	L
12/11/10	Arizona	N	33	W	3/17/11	Wofford	N	32	W
12/30/10	Buffalo	A	34	W	3/19/11	Gonzaga	N	34	W
1/5/11	UNLV	A	39	W		2			



At home	13-1
On the road On a neutral floor	<u>10-1</u> 9-2
On Television	28-3
On The Mtn.	12-1
On VERSUS	12-1
On CBS	3-0
On CBS College Sports	4-0
On The Mtn./CBS College Sports	0-0
On BYUty	4-0
On FCS	2-0
On FSN	0-1
On KJZZ	1-0
Other	1-0
On Monday	0-0
On Tuesday	4-0
On Wednesday	8-1
On Thursday	4-0
On Friday	3-0
On Saturday	13-3
Coming off a win	27-4
Coming off a loss	4-0
Had two or more days between last game	27-3
Had only one day between last game	2-0
Playing the next day after a game	2-1
BYU scores 100 or more points	3-0
BYU scores between 90-99 points	4-0
BYU scores between 80-89 points	11-0
BYU scores between 70-79 points	12-2
BYU scores between 60-69 points	2-1
BYU scores below 60 points	0-1
Opponent scores 90 or more points	0-0
Opponent scores between 80-89 points	2-3
Opponent scores between 70-79 points	8-1
Opponent scores between 60-69 points	12-0
Opponent scores between 50-59 points	<u> </u>
Opponent scores below 50 points	27-1
BYU leads at half Opponent leads at half	3-3
Score tied at half	2-0
BYU leads with 5 minutes left	31-0
Opponent leads with 5 min. left	1-4
Score tied with 5 minutes left	0-0
BYU leads with 1 minute left	31-0
Opponent leads with 1 min. left	0-4
Score tied with 1 minute left	1-0
Game goes into overtime	1-0
BYU shoots 50 % or better	10-1
Opponent shoots 50 % or better	1-2
BYU outshoots opponent	22-1
Opponent outshoots BYU	9-3
Teams shoot equal from the field	1-0
BYU outrebounds opponent	21-1
Opponent outrebounds BYU	10-3
BYU and opponent tie in rebounds	1-0
vs. top-25 ranked opponent	3-1
vs. 2010 regular-season conference champions	6-2
vs. 2010 postseason teams	16-3
# OF DI AVEDE IN DOIDI E EICHDEC. 10-11	-
# OF DI AVEDE IN DOUDI E FICUDEE. 10-11	

# OF PLAYERS IN DOUBLE FIGURES:	10-11	CON
One Player	0-0	0-
Two Players	2-2	1
Three Players	14-2	5
Four Players	10-0	5
Five Players	5-0	3.
Six Players	1_0	0

LATE FREE THROWS	5:00-2:00	2:00-0:00	OT
Jimmer Fredette	29-31 (.935)	36-39 (.923)	_
Noah Hartsock	8-10 (.800)	9-10 (.900)	_
Jackson Emery	8-10 (.800)	14-16 (.875)	1-2 (.500)
Brandon Davies	10-16 (.625)	3-5 (.600)	1-4 (.250)
Charles Abouo	12-14 (.857)	9-10 (.900)	_
Chris Collinsworth	2-2 (.000)		_
Kyle Collinsworth	11-20 (.550)	0-3 (.000)	_
James Anderson	1-3 (.333)	2-6 (.333)	_
Stephen Rogers	4-4 (1.000)		_
Brock Zylstra	2-3 (.667)	_	_
Logan Magnusson		1-2 (.500)	
Team	87-113 (.770)	74-91 (.813)	2-6 (.333)

BYU's 71-58 victory over San Diego State was the Cougars' first victory in a top-10 matchup and the first meeting of top 10 teams in the history of the Marriott Center. BYU defeated San Diego State on the road for another victory in a top-10 matchup. BYU lost the third meeting between the teams, also a top-10 matchup, in the MWC title game.

Date	Opponent	BYU Rank	H/A/N	Result
3/12/11	No. 7/6 San Diego State	No. 8/8	Ν	L, 72-54
2/26/11	No. 6/4 San Diego State	No. 7/7	A	W, 80-67
1/26/11	No. 4/4 San Diego State	No. 9/9	Н	W, 71-58
12/28/71	No. 7 Indiana	No. 8	Ν	L, 61-50
3/11/65	No. 5 Long Beach State	No. 8	Ν	L, 95-90 (OT) in NCAA Tournament
3/13/65	No. 2 UCLA	No. 9	H*	L, 100-76 in NCAA Tournament
12/21/55	No. 2 NC State	No. 5	A	L, 95-81
*Smith Field	dhouse			

#### FREDETTE'S DOUBLE FIGURES STREAK

Senior guard Jimmer Fredette has scored in double figures in every game this season. Including the last five games of the 2009-10 season, he has scored in double figures in 41-straight games. His previous best streak was 23 games that included the final 14 games of the 2008-09 season and the first nine of the 2009-10 season.

#### **CONSECUTIVE GAMES WITH A THREE**

Senior guard Jimmer Fredette has hit a three in 35 of 36 games this season, including each of the last 27 games. His current streak is a BYU single-season and career record.

#### WIN STREAKS UNDER ROSE

BYU has recorded 14 winning streaks of five-plus games in six seasons under Dave Rose. This season marks the first time in program history the Cougars have won 10-straight games twice in a season. BYU also owns a seven-game winning streak this season.

Season	Length of Streak(s)	Season	Length of Streak(s)
2005-06	6	2008-09	10, 5, 5
2006-07	7, 8	2009-10	5, 15
2007-08	5, 9, 6	2010-11	10, 10, 7

### PLAYERS TO WATCH

JIMMER FREDETTE • SR. • 6 • 6-2 • 195 • ALL-AMERICAN, NATIONAL PLAYER OF THE YEAR, MWC PLAYER OF THE YEAR, ALL-MWC FIRST TEAM

- First in the nation in scoring at 28.8 points per game, and adds 4.3 assists and 1.3 steals per game while shooting .455 from the field, .406 from three and .891 from the free throw line
- Averaging 33.0 points, 6.5 assists, 3.0 rebounds and 4.5 threes in the NCAA Tournament.
  Set BYU and MWC single-game records with 52 points against New Mexico in the MWC Tournament on 22-of-37 shooting from the field; posted a BYU and MWC record 33 points in the first half
- Season highs of 52 points, 7 threes, 9 rebounds, 9 assists, 5 steals
  Became the 19th player in NCAA Division I history to score 1,000 points in a season, reaching 1,002 after scoring 32 in NCAA Second Round game vs. Wofford; currently has 1,036
  Has 32 games with 20-plus points, 15 games with 30-plus points and four 40-point games this season

- · Scored 32 points in the first half at Utah and finished with 47 points, six assists and two steals
- Scored 42 points at Colorado State, including 4-of-9 shooting from three and 16-of-17 free throw shooting
   Against San Diego State at home posted 43 points on 14-of-24 shooting from the field, 5-of-8 shooting from three and
- 10-of-11 shooting from the free throw line.
- Scored 39 points on 12-of-25 shooting from the field, 7-of-13 from three and 8-of-10 from the free throw line and
- added six boards and five assists at UNLV
   Named MVP of the South Padre Invitational where he averaged 28.0 points, 4.0 assists and 4.0 steals
- · Posted 33 points and a career-best 9 boards vs. Arizona
- Had 34 points including 28 in the second half and 6 assists at Buffalo
  Hit a BYU record 16-of-16 from the free throw line and had 29 points and seven assists vs. UNLV
- · An eight-time MWC Player of the Week
- Twice named player of the week by ESPN.com Weekly Watch and Dick Vitale
   Named a Naismith Player of the Year Finalist

Posted 23 points 6 boards 6 steals (tied

· Named to Wooden Award Ballot

0

- · An Oscar Robertson Trophy and Cousy Award finalist
- Named national player of the year by CBSSports.com and SI.com
   Named a first-team All-American by the USBWA, Yahoo! Sports, CBSSports.com, SI.com and FoxSports.com

#### JACKSON EMERY • SR. • 6-3 • 190 • ALL-MWC SECOND TEAM, MWC DEFENSIVE PLAYER OF THE YEAR, ALL-DISTRICT

Posted 23 points, 6 boards, 6 steals (tied a career high) and hit a career-best 6		•
threes vs. UTEP	2010-11 STAT LEADER	
<ul> <li>Scored 22 points on 8-of-13 shooting from the field and 6-of-9 shooting from</li> </ul>	SCORING	PPG
three at UNLV	Jimmer Fredette	28.8
<ul> <li>Had 20 points on 5-of-7 shooting from downtown at Utah to reach the 1,000-</li> </ul>	Jackson Emery	12.6
point club	Noah Hartsock	8.6
<ul> <li>Owns BYU career steals record with 247 and single-season record with 99</li> </ul>	Charles Abouo	7.3
<ul> <li>Posted 20 points, five threes and three steals vs. South Florida</li> </ul>		
<ul> <li>Had 17 points and hit 5-of-7 threes vs. TCU and added two steals</li> </ul>	REBOUNDING	RPG
Currently averaging 12.6 points, 3.6 rebounds, 2.7 assists and 2.8 steals per game	Noah Hartsock	5.9
<ul> <li>Named to South Padre Island Invitational All-Tournament Team</li> </ul>	Charles Abouo	4.9
<ul> <li>Season highs of 23 points, 6 threes, 6 rebounds, 6 steals</li> </ul>	Kyle Collinsworth	4.8
<ul> <li>Has 18 games with three-plus steals and 12 with four-plus steals</li> </ul>		
	ASSISTS	APG
NOAH HARTSOCK • JR. • 6-8 • 230 • ALL-MWC HONORABLE MENTION	Jimmer Fredette	4.3
<ul> <li>Hit the game winner as time expired in the second overtime vs. South Florida</li> </ul>	Jackson Emery	2.7
• Averaging 8.6 points, 5.9 rebounds and 1.7 blocks per game while shooting .504	Kyle Collinsworth	2.1
from the field, .446 from three and .821 from the free throw line	Noah Hartsock	1.6
<ul> <li>Had a streak of eight-straight games with a three</li> </ul>	inour nurtsoon	1.0
• Hit 6-of-7 from the field and 3-of-4 from three for 15 points and added 5 boards,	STEALS	SPG
3 assists and 4 blocks at San Diego State	Jackson Emery	2.8
<ul> <li>Posted a double-double with 14 points and 13 boards vs. Vermont</li> </ul>	Jimmer Fredette	1.3
<ul> <li>Had a double-double 12 points and 11 boards vs. Air Force</li> </ul>	Kyle Collinsworth	1.1
<ul> <li>Season highs of 21 points, 13 rebounds, 4 assists, 5 blocks, 2 steals</li> </ul>	Nyle Collinsworth	1.1
<ul> <li>Had 19 points on 8-of-13 shooting from the field, including 3-of-3 from three, 6</li> </ul>	BLOCKS	BPG
boards and 3 blocks at Buffalo	Noah Hartsock	1.7
<ul> <li>Posted 10 points, seven boards, four assists and three blocks vs. TCU in the</li> </ul>	James Anderson	0.6
MWC Quarterfinals	Kyle Collinsworth	0.5
		0.5
	L	



BYU SEASON AND CAREER 1	OTALS	
DOUBLE-DIGIT SCORING	10-11	CAREER
Jimmer Fredette	36 (32-4)	104 (83-21) 59 (51-8)
Jackson Emery Brandon Davies	26 (23-3) 21 (19-2)	27 (25-2)
Noah Hartsock	15(1/1-1)	25 (22-3)
Charles Abouo Kyle Collinsworth Stephen Rogers Chris Collinsworth	9 (9-0)	14 (13-1)
Kyle Collinsworth	10 (10-0)	10 (10-0)
Stephen Rogers	6 (6-0)	6 (6-0)
Chris Collinsworth	3 (3-0)	4 (4-0)
James Anderson Brock Zylstra	-	2 (2-0)
Brock Zylstra	1 (1-0)	1 (1-0)
Logan Magnusson	2 (2-0)	2 (2-0)
20+ POINTS	<b>10-11</b>	CAREER
Jimmer Fredette Jackson Emery	32 (28-4)	<u>62 (52-10)</u> 8 (8-0)
Brandon Davies	2 (2-0)	3 (3-0)
Charles Abouo		
Noah Hartsock	1 (1-0)	1 (1-0)
<b>30+ POINTS</b> Jimmer Fredette	<b>10-11</b>	<b>CAREER</b>
DOUBLE-FIGURE REBOUNDING Noah Hartsock Brandon Davies	<b>10-11</b> 2 (2-0)	<b>CAREER</b> 4 (4-0)
Brandon Davies	3 (3-0)	4 (4-0)
Chris Collinsworth	-	3 (2-1)
Kyle Collinsworth	3 (3-0)	3 (3-0)
Kyle Collinsworth Charles Abouo	2 (2-0)	2 (2-0)
DOUBLE-DOUBLES	10-11	CAREER
Brandon Davies	3 (3-0)	4 (4-0)
Noah Hartsock	2 (2-0)	3 (3-0)
Jimmer Fredette	-	2 (1-1)
Chris Collinsworth	-	1 (1-0)
Kye Collinsworth Charles Abouo	1 (1-0)	1 (1-0)
Charles Abouo	1 (1-0)	1 (1-0)
3-PLUS STEALS	10-11	CAREER
Jackson Emery Jimmer Fredette Kyle Collinsworth	19 (17-2)	39 (35-4)
Jimmer Fredette	6 (4-2)	17 (14-3)
Kyle Collinsworth	5 (5-0)	5 (5-0)
LOgan Iviagnusson	1 (1-0)	1 (1-0)
Brandon Davies	1 (1-0)	1 (1-0)
3-PLUS THREE-POINT FGS	10-11	CAREER
Jimmer Fredette	21 (20-1)	
Jackson Emery	16 (14-2)	32 (29-3)
Stephen Rogers Noah Hartsock	3 (3-0)	3 (3-0) 3 (3-0)
Noah Hartsock	3 (3-0)	2 (2-0)
Charles Abouo Brock Zylstra	1 (1-0)	1 (1-0)
	10.11	OTREP
Jimmer Fredette	<b>10-11</b> 34 (30-4)	CAREER 69 (55-14)
Jackson Emery	-	4 (4-0)
Noah Hartsock	-	1 (1-0)
Brandon Davies	1 (1-0)	2 (2-0)
Stephen Rogers	1 (1-0)	1 (1-0)
REBOUND LEADERS	10-11	CAREER
Noah Hartsock	9 (8-1)	24 (20-4)
Brandon Davies	10 (9-1)	14 (12-2)
Jackson Emery	-	11 (10-1)
Chris Collinsworth	4 (3-1)	11 (8-3)
Kyle Collinsworth	10 (9-1)	10 (9-1)
Charles Abouo	7 (7-0)	9 (9-0)
Jimmer Fredette	2 (2-0)	6 (4-2)
Stephen Rogers	1 (1-0)	1 (1-0)
ASSIST LEADERS Jimmer Fredette	<b>10-11</b> 21 (20-1)	<b>CAREER</b> 70 (60-10)
Jackson Emery	4 (4-0)	18 (17-1)
Noah Hartsock	4 (4-0)	5 (4-1)
Kyle Collinsworth	5 (3-2)	5 (3-2)
Brandon Davies	5 (3-2) 2 (2-0)	5 (3-2) 2 (2-0)
Chris Collinsworth	-	1 (0-1)
Charles Abouo	1 (1-0)	1 (1-0)
Nick Martineau	-	1 (1-0)
Logan Magnusson Record in such games ()	1 (1-0)	1 (1-0)
-		
DUNKS	<b>10-11</b>	CAREER
Jackson Emery	7	19

Chris Collinsworth	-	1 (0-1)
Charles Abouo	1 (1-0)	1 (1-0)
Nick Martineau	-	1 (1-0)
Logan Magnusson	1 (1-0)	1 (1-0)
Record in such games ()		
DUNKS	10-11	CAREER
Jackson Emery	7	19
Charles Abouo	5	13
James Anderson	1	8
Brandon Davies	19	24
Jimmer Fredette	2	6
Chris Collinsworth	1	4
Noah Hartsock	2	5
Kyle Collinsworth	8	8
Brock Zylstra	-	1
Stephen Rogers	1	-
BYU	46	
Opponents	55	

Fredette Fredette Fredette Fredette Fredette Fredette Fredette Fredette Fredette Fredette Fredette Fredette Fredette Fredette	Emery Emery Emery Emery Emery Emery	(3) Abouo Abouo Abouo K. Collinsworth K. Collinsworth K. Collinsworth K. Collinsworth K. Collinsworth	C. Collinsworth C. Collinsworth C. Collinsworth C. Collinsworth Hartsock Hartsock Hartsock Hartsock	(5) Davies Hartsock Hartsock Hartsock Davies Davies Davies Davies
Fredette Fredette Fredette Fredette Fredette Fredette Fredette Fredette Fredette	Emery Emery Emery Emery K. Collinsworth Emery Emery	Abouo Abouo K. Collinsworth K. Collinsworth Abouo K. Collinsworth	C. Collinsworth C. Collinsworth Hartsock Hartsock Hartsock Hartsock	Hartsock Hartsock Davies Davies Davies
Fredette Fredette Fredette Fredette Fredette Fredette Fredette Fredette Fredette	Emery Emery Emery K. Collinsworth Emery Emery	Abouo K. Collinsworth K. Collinsworth Abouo K. Collinsworth	Hartsock Hartsock Hartsock Hartsock	Hartsock Davies Davies Davies
Fredette Fredette Fredette Fredette Fredette Fredette Fredette Fredette	Emery Emery K. Collinsworth Emery Emery	K. Collinsworth K. Collinsworth Abouo K. Collinsworth	Hartsock Hartsock Hartsock Hartsock	Davies Davies Davies
Fredette Fredette Fredette Fredette Fredette Fredette	Emery K. Collinsworth Emery Emery	K. Collinsworth Abouo K. Collinsworth	Hartsock Hartsock Hartsock Hartsock	Davies Davies
Fredette Fredette Fredette Fredette Fredette	K. Collinsworth Emery Emery	Abouo K. Collinsworth	Hartsock Hartsock	Davies
Fredette Fredette Fredette Fredette	Emery Emery	K. Collinsworth	Hartsock	
Fredette Fredette Fredette	Emery			1)av/iec
Fredette Fredette		K Collinsworth		
Fredette	Emery		Hartsock	Davies
Fredette		K. Collinsworth	Hartsock	Davies
Fredette	Emery	K. Collinsworth	Hartsock	Davies
		Abouo	Hartsock	Davies
	K. Collinsworth		Hartsock	Davies
	K. Collinsworth		Hartsock	Davies
	K. Collinsworth	ADOUO	Hartsock	Davies
				Davies
		K. Collinsworth		Davies
		K. Collinsworth		Davies
		K. Collinsworth		Davies
				Davies Davies
				Davies
		K Collinsworth		Davies Davies
				Davies Davies
				Davies
			Hartsock	Andersor
			K Collinsworth	Hartsock
				Hartsock
				Hartsock
			K Collinsworth	Hartsock
				Hartsock
				Hartsock
Fredette	Emery	K. Collinsworth	Hartsock	<b>(5)</b> Davies Hartsock
				Davies
				Davies
Fredette			C Collinsworth	Hartsock
				Davies
				Andersor
	Fredette Fredette	Fredette     Emery       Fredette	Fredette     Emery     K. Collinsworth       Fredette     Emery     Abouo       Fredette     K. Collinsworth	Fredette       Emery       K. Collinsworth       Hartsock         Fredette       Emery       Abouo       K. Collinsworth         Fredette       Emery       Abouo       K. Collinsworth         Fredette       Emery       Abouo

Fredette	28	2/2/11 - 2/12/11
Rogers	27	12/30/10 - present
Fredette	25	1/5/11 - 1/18/11
Fredette	21	3/5/11 - 3/12/11
Fredette	20	12/1/10 - 12/11/10
Fredette	19	2/19/11 - 2/23/11
Emery	19	12/30/10 - 2/19/11
Fredette	15	12/18/10 - 12/30/10
Fredette	14	3/20/10 - 11/17/10

MARGIN	OF	VICTORY	
MADCIN			

MARGIN	WINS	LOSSES
1 point	1	
2 points	1	
3 points		
4 points		
5 points		
6 points	3	
7 points	1	1
8 points	3	
9 points	1	1
10 points	1	
11 points	1	
12 points	2	
13 points	3	
14 points	1	
15 points		
16-19 points	1 (16)	2 (18)
	(21, 22, 21, 23, 24, 22)	
25-29 points		
30-plus points	4 (49, 50, 36, 40)	

STREAKS		
STREAK	10-11	OVERALL
Current won/loss streak	2 wins	same
At home	1 win	same
On the road	4 wins	same
On a neutral floor	2 wins	same
At home vs. Nonconference	6 wins	15 wins
At home vs. MWC	1 win	same
On the road vs. Nonconference	3 wins	5 wins
On the road vs. MWC	4 wins	same
On a neutral floor vs. Nonconf	2 wins	same
On a neutral floor vs. MWC	1 loss	same
at regular-season tournament	4 wins	9 wins
at MWC Tournament	1 loss	same
at NCAA Tournament	2 wins	same
at NIT	-	2 losses
Games With a Three-Point Mak	e 36	474

#### GAMES PLAYED

	2010-11	CAREER
Jimmer Fredette	36 (32-4)	138 (112-26)
Jackson Emery	36 (32-4)	132 (106-26)
Charles Abouo	36 (32-4)	105 (87-18)
Noah Hartsock	36 (32-4)	99 (82-17)
James Anderson	30 (26-4)	86 (73-13)
Brandon Davies	29 (27-2)	64 (57-7)
Chris Collinsworth	9 (8-1)	44 (35-9)
Logan Magnusson	34 (30-4)	57 (50-7)
Brock Zylstra	28 (24-4)	49 (42-6)
Nick Martineau	25 (23-2)	45 (41-4)
Kyle Collinsworth	35 (31-4)	35 (31-4)
Stephen Rogers	35 (31-4)	35 (31-4)

## GAMES STARTED

	2010-11	CAREER
Jimmer Fredette	36 (32-4)	101 (83-18)
Jackson Emery	31 (27-4)	98 (80-18)
Noah Hartsock	35 (31-4)	65 (56-9)
Brandon Davies	25 (24-2)	27 (24-3)
Kyle Collinsworth	26 (23-3)	26 (23-3)
Charles Abouo	21 (19-2)	25 (23-2)
Chris Collinsworth	4 (4-0)	11 (9-1)
James Anderson	1 (0-1)	1 (0-1)



## **RECAPPING FREDETTE'S RECORDS**

With 4:24 remaining in BYU's 87-76 victory over New Mexico in the MWC Tournament Semifinals, BYU senior guard Jimmer Fredette completed a three-point play to put the finishing touches on a re-write of several Cougar basketball and league records.

The shot Fredette made as part of the three-point play put him one point ahead of Danny Ainge for first in career scoring at BYU, a record that had stood for 30 years. The free throw to complete the three point play gave the national player of the year candidate 50 points, also a BYU record. Fredette now owns six of the top eight single-game scoring records in BYU history.

### Danny Ainge on Fredette:

"Jimmer has had an incredible career. Nothing says that more that the 22,000 that fill the Marriott Center each game. His remarkable shot-making ability has every basketball fan in America familiar with his game and the BYU program. He has young kids everywhere emulating his step back, step through, cross over and spin moves. He's been a great representative of his family and of the university. Thanks, Jimmer for the many highlights. Congratulations on becoming the best offensive basketball player in BYU history, although Devin Durrant and Mike Smith may want to challenge you to a one-on-one match to validate. Good luck in the NCAA Tournament and to a successful career. Your greatest fan, Danny Ainge."

#### More fun facts from ESPN Stats and Information:

-- No NBA player has scored 52 in a game this season. The two 50-point games were by LeBron James (51) and Carmelo Anthony (50).

-- The last NBA player to score 50 while playing for a Utah team came back in 1998, when Karl Malone scored a 50 for the Jazz. -- Last Friday (March 11) night, Fredette easily outscored both Penn State (36) and 13th-ranked Wisconsin (33). Those two combined for 28 made field goals (Fredette had 22) and five 3-pointers (Fredette had seven). In fact, Jimmer scored as many points in the first half as the Badgers did the entire game. Fredette also tallied more points than ACC teams Boston College (47) and Florida State (51), and equaled the total of Virginia Tech (52).

## FREDETTE'S SCORING RECORDS

NCAA's Active Career Scoring Leaders 1. Jimmer Fredette, BYU - 2,567

- 2. Andrew Goudelock, Charleston 2,540
- 3. Charles Jenkins, Hofstra 2,513

## BYU's All-Time Career Scoring Leaders

- 1. Jimmer Fredette 2,567
- 2. Danny Ainge 2,467 3. Michael Smith - 2,319
- 4. Devin Durrant 2,285

- BYU's Single-Season Scoring Leaders 1. Jimmer Fredette (2010-11) - 1,036
- 2. Devin Durrant (1983-84) 866
- 3. Danny Ainge (1980-81) 782 4. Michael Smith (1988-89) - 765
- 5. Jimmer Fredette (2009-10) 751

#### BYU's Single-Game Scoring Records

- 1. Jimmer Fredette 52 vs. New Mexico. 2011 2. Jimmer Fredette - 49 at Arizona, 2010
- 3. Bob Skousen 47 vs. UCLA, 1961
- 3. Jimmer Fredette 47 at Utah, 2011
- 5. Jimmer Fredette 45 vs. TCU, 2010
- 6. Dave Eastis 44 vs. New Mexico, 1960
- 7. Jimmer Fredette 43 vs. San Diego State, 2011
- 8. Jimmer Fredette 42 at Colorado State, 2011

#### Most Career Points, Utah Division I Basketball

- 1. Jimmer Fredette, BYU 2,567
- 2. Keith Van Horn, Utah 2,542

#### MWC All-Time Career Scoring Leaders

- 1. Jimmer Fredette, BYU 2,567
- 2. Brandon Heath, San Diego State 2,189 3. Brandon Ewing, Wyoming - 2,168

## MWC Single-Season Scoring Leaders

- 1. Jimmer Fredette, BYU (2010-11) 1,036 2. Ruben Douglas, New Mexico (2002-03) - 783
- 3. Jimmer Fredette, BYU (2009-10) 751

MWC Single-Game Scoring Records 1. Jimmer Fredette, BYU - 52 vs. New Mexico, 2011 T2. Jimmer Fredette, BYU - 49 at Arizona, 2010 T2. Trevor Diggs, UNLV - 49 vs. Wyoming, 2001 4. Jimmer Fredette, BYU - 47 at Utah, 2011 5. Jimmer Fredette, BYU - 45 vs. TCU, 2010

#### Total Points in the MWC Tournament

1. Jimmer Fredette, BYU - 106, 2011 2. Jimmer Fredette, BYU - 75, 2010

#### Other Records Held by Fredette

RYLI -Career 30-point games: 23 -Career 40-point games: 6 -Three-pointers in a season: 121 -Career three-pointers: 293 -Wins played in: 112

#### MWC

-Field goals made: 827

#### Most points in a Division I game this season

- 52 -- Jimmer Fredette, BYU
- 52 -- Marshon Brooks, Providence 52 -- Mike James, Lamar
- 47 -- Jimmer Fredette, BYU

#### Most points in a conf. tournament game Past 15 seasons

52 -- Jimmer Fredette, BYU (2011 vs. New Mexico) 49 -- Richard Toussaint, Bethune-Cookman (2003 vs. Morgan St.)

- 45 -- Jimmer Fredette, BYU (2010 vs. TCU)
- 45 -- Joe Knight, Lehigh (2005 vs. Colgate) 45 -- Senecca Wall, Sam Houston St. (2001 vs. UTSA)

#### Most Points in a conf. tournament game Past 5 seasons

- 52 -- Jimmer Fredette, BYU (2011 vs. New Mexico) 45 -- Jimmer Fredette, BYU (2009 vs. TCU)
- 43 -- Stephen Curry, Davidson (2008 vs Appalachian St.) 43 -- Mike Singletary, Texas Tech (2009 vs. Texas A&M) 43 -- Klay Thompson, Washington St. (2011 vs. Washington)

2010-11 SCORING BY HAI												
	<b>1ST HALF</b>	(MARGIN)	FG %	2ND HALF	(MARGIN)	FG %	OT	(MARGIN)	FG %	FINAL	(MARGIN)	FG %
Fresno State	45-26	+19	50.0-33.3	38-30	+8	48.5-37.0	_			83-56	+27	49.2-35.1
Utah State	33-33	0	35.7-47.8	45-39	+6	41.2-48.3		_	_	78-72	+6	38.7-48.1
Chicago State	<b>60</b> -29	+31	50.0-33.3	49-31	+18	42.5-36.4			_	<b>109</b> -60	+49	46.3-34.9
Mississippi Valley State	37- <b>10</b>	+27	37.5- <b>12.0</b>	49-26	+23	40.0-34.3	_	_	_	86- <b>36</b>	+50	38.9- <b>25.0</b>
vs. South Florida (20T)	23-28	-5	30.0-34.6	38-33	+5	33.3-50.0	16-14	+2	33.3-62.5	77-75	+2	32.1-44.4
<u>vs. St. Mary's</u>	43-40	+3	<b>64.0</b> -52.0	31-33	-2	44.4-46.2			_	74-73	+1	53.8-49.0
at Creighton	34-28	+6	42.4-36.4	43-37	+6	53.1-42.9	_	_	_	77-65	+12	47.7-39.3
<u>vs. Hawaii</u>	43-27	+16	52.9-29.6	35-30	+5	45.8- <b>31.3</b>	_	_	_	78-57	+21	50.0-30.5
vs. Vermont	38-25	+13	46.9-34.6	48-33	+15	66.7-35.3	_	_	_	86-58	+28	55.9-35.0
vs. Arizona	44-25	+19	55.6-28.1	43-40	+3	48.3-42.9	_		_	87-65	+22	51.8-35.0
vs. UCLA	37-43	-6	60.9-48.1	42-43	-1	46.4-47.1	_	_	_	79-86	-7	52.9-47.5
at Weber State	35-23	+12	38.2-31.0	37-43	-6	36.4-44.8	_	_	_	72-66	+6	37.3-37.9
UTEP	39-26	+13	41.4-31.0	50-42	+8	48.6-55.9	_	_	_	89-68	+21	45.3-44.4
at Buffalo	39-37	+2	38.2-53.3	51-45	+6	60.7-58.6	_	_	_	90-82	+8	48.4-55.9
Fresno Pacific	44-24	+20	53.6-36.7	49-33	+16	46.9-40.0	_	_	_	93-57	+36	50.0-38.5
at UNLV	38-35	+3	38.2-41.2	51-42	+9	51.7-40.6		_	_	89-77	+12	44.4-40.9
Air Force	37-30	+7	38.7-44.0	39-36	+3	46.2-47.8			_	76-66	+10	42.1-45.8
at Utah	53-42	+11	50.0-50.0	51-37	+14	44.7-38.5	_	_	_	104-79	+25	47.4-44.8
TCU	47-30	+17	54.5-40.0	36-37	-1	40.9-37.1		_	_	83-67	+16	49.1-38.5
at Colorado State	55-40	+15	62.5-45.2	39-45	-6	36.7-52.0		_	_	94-85	+9	50.0-48.2
San Diego State	30-31	-1	44.8-40.0	41-27	+14	44.4-31.3	_	_	_	71-58	+13	44.6-35.5
at New Mexico	36-32	+4	42.4-45.2	41-54	-13	41.2-56.7	_	_	_	77-86	-9	41.8-50.8
at Wyoming	28-28	0	34.4-41.7	41-34	+7	48.1-40.7	_	_	_	69-62	+7	40.7-41.2
UNLV	38-27	+11	39.3-25.8	40-37	+3	41.4-34.5	_	_	_	78-64	+14	40.4-30.0
at Air Force	36-25	+11	46.4-35.7	54-27	+27	<b>69.0</b> -33.3			_	90-52	+38	<b>57.9</b> -34.5
Utah	31-30	+1	38.7-46.4	41-29	+12	50.0-41.4	_	_	_	72-59	+13	43.6-43.9
at TCU	45-28	+17	56.5-40.0	34-28	+6	36.0-34.3	_	_	_	79-56	+23	45.8-36.9
Colorado State	44-36	+8	42.4-36.7	40-40	0	33.3-57.1	_	_	_	84-76	+8	38.6-46.6
at San Diego State	38-35	+3	46.4-45.2	42-32	+10	46.7-34.4		_	_	80-67	+13	46.6-39.7
New Mexico	26-42	-16	26.7-46.9	38-40	-2	41.4-46.2	_	_	_	64-82	-18	33.9-46.6
Wyoming	38-35	+3	42.4-50.0	64-43	+21	67.7-46.9	_	_	_	102-78	+24	54.7-48.3
MWC Quarters-TCU	33-34	-1	48.0-50.0	31-24	+7	36.0-39.1			_	64-58	+6	42.0-44.4
MWC Semis-New Mexic		+5	51.3-53.1	40-34	+6	48.3-43.3				87-76	+11	50.0-48.4
MWC Final-San Diego S		-12	33.3-54.8	23-29	-6	31.0-35.5				54-72	-18	32.2-45.2
NCAA 2nd Rd-Wofford	33-29	+4	34.3-42.3	41-37	+4	46.2-36.7				74-66	+8	39.3-39.3
NCAA 3rd Rd-Gonzaga	45-38	+7	53.6-39.4	41-37	+15	51.6-45.8				89-67	+22	52.5-42.1
NCAA Sweet 16-Florida		71	55.0-59.4	44-29	+15	51.0-45.0				09-07	+22	32.3-42.1
SEASON TOTALS	39.0-31.6	+7.4	44.8-40.4	42.2-35.5	+6.7	46.0-42.0	16-14	+2	33.3-62.5	81.6-67.5	+14.1	45.3-41.3
	00.0 01.0	.1.4	-1-UF U.FF	7L.L JJ.J	.0.1	70.0 7L.0	10 14	·E	JJ.J UL.J	31.0 01.3	.1.1.1	10.0 11.0



#### BYU BASKETBALL ON KSL NEWSRADIO (102.7 FM AND 1160 AM)

The "Voice of the Cougars" is KSL Newsradio's Greg Wrubell, in his 15th season as the play-by-play broadcaster for BYU Basketball. Joining Wrubell on the broadcasts is former Cougar letterman Mark Durrant, in his 14th year as game analyst.



Fans in the Marriott Center can listen to home game broadcasts by tuning their portable/ headset radios to KSL's delay-

free and static-free in-arena translator at 1100 AM.

#### NETWORK AFFILIATES

OTHER WAYS TO LISTEN

KMGR 95.9 FM - Manti, Utah KUNF 1210 AM - St. George, Utah KTHK 105.5 FM - Blackfoot, Idaho Falls, Pocatello, Idaho

#### FREDETTE HONORS IN 2010-11

-Basketball Times National Player of the Year -CBSSports.com National Player of the Year -SI.com National Player of the Year -USBWA All-America First Team -CBSSports.com All-America First Team -SI.com All-America First Team -Yahoo! Sports All-America First Team -FoxSports.com All-America First Team -MWC Player of the Year -All-MWC First Team -NABC All-District 17 First Team -USBWA All-District VIII First Team -USBWA District VIII Player of the Year -USBWA National Player of the Week (Dec. 13) -Dick Vitale National Player of the Week (Dec. 13, Jan. 10, Jan. 17) -SSPN.com Weekly Watch National Player of the Week (Jan. 10, Jan. 17) -MWC Player of the Week (Nov. 29, Dec. 13, Jan. 3, Jan. 10, Jan. 17, Jan. 24, Feb. 7, Feb. 28) -South Padre Island Invitational MVP -John R. Wooden Award Final Ballot -Naismith Finalist -Oscar Robertson Trophy Finalist -Bob Cousy Award Finalist (Final 5) -Lowe's Senior CLASS Award Finalist


#### SELLOUTS IN A SEASON

BYU played in front of eight sellout crowds in the Marriott Center this season, including Fresno State, Air Force, San Diego State, UNLV, Utah, Colorado State, New Mexico and Wyoming. The eight sellouts mark the most in a season during Dave Rose's tenure as head coach at BYU. The Cougars sold out two games in 2009-10, two in 2008-09, one in 2007-08 and two in 2006-07.

2010-11 OFFENSIVE TREN	DS (BYU-OPI	PONENT)										
	PTS/PAINT	(MARGIN)	PTS OFF T.O.	(MARGIN)	2ND CHANCE PTS	(MARGIN)	FASTBREAK PTS	(MARGIN)	BENCH PTS	(MARGIN)	BIG RUN	BIG LEAD
Fresno State	38-34	+4	13-10	+3	10-11	-1	6-4	+2	34-18	+16	8-0/6-0	36/2
Utah State	28-34	-6	21-7	+14	12-8	+4	4-2	+2	7-23	-16	7-0/9-0	8/3
Chicago State	<b>44</b> -26	+18	32-4	+28	14-8	+6	<b>18</b> -2	+16	<b>50</b> -22	+28	13-0/6-0	<b>51</b> /0
Mississippi Valley State	30-22	+8	26-7	+19	16-6	+10	6-0	+6	38-12	+26	<b>25-0</b> /6-0	<b>51</b> /0
vs. South Florida	26-28	-2	20-11	+9	14-9	+5	4-2	+2	10-26	-16	9-0/7-0	4/10
vs. St. Mary's	26-30	-4	14-17	-3	6-12	-6	4-3	+1	9-27	-18	9-0/9-0	9/3
at Creighton	<b>44</b> -30	+14	9-5	+4	13-11	+2	12-2	+10	16-13	+3	10-6/6-0	12/2
<u>vs. Hawaii</u>	32-20	+12	15-6	+9	10-15	-5	8-0	+8	31-24	+7	10-0/5-0	24/2
vs. Vermont	31-20	+11	23-15	+8	12-10	+2	15-2	+13	21-21	0	10-0/5-0	30/2
vs. Arizona	26-18	+8	15-5	+10	8-11	-3	8-0	+8	21-15	+6	14-0/7-0	24/0
vs. UCLA	36-34	+2	15-21	-6	10-17	-7	4-2	+2	13-10	+3	11-0/10-0	10/13
at Weber State	28-20	+8	12-6	+6	9-14	-5	2-2	0	19-9	+10	10-0/8-0	17/3
UTEP	20-48	-28	20-25	-5	9-17	-8	4-10	-6	34-15	+19	10-0/9-0	28/11
at Buffalo	32-48	-16	25-14	+11	9-9	0	8-4	+4	12-23	-11	10-0/10-0	11/0
Fresno Pacific	30-24	+6	15-12	+3	19-8	+11	4-4	0	46-10	+36	18-0/7-0	39/2
at UNLV	22-34	-12	8-14	-6	13-8	+5	2-4	-2	4-36	-32	9-0/13-0	21/10
Air Force	26-22	+4	14-13	+1	18-4	+14	6-2	+4	17-22	-5	9-0/7-0	18/5
at Utah	28-44	-16	<b>33</b> -6	+27	11-15	-4	5-8	-3	2-10	-8	11-0/7-0	29/5
TCU	22-26	-4	15-13	+2	11-6	+5	2-8	-6	8-17	-9	12-0/9-0	23/2
at Colorado State	34-32	+2	11-6	+5	10-13	-3	4-9	-5	5-13	-8	7-0/8-0	19/2
San Diego State	26-22	+4	16-10	+6	2-13	-11	4-6	-2	4-10	-6	7-0/4-0	13/4
at New Mexico	32-38	-6	19-16	+3	6-11	-5	13-4	+9	9-30	-21	5-0/12-0	13/11
at Wyoming	26-26	0	18-14	+4	11-11	0	6-8	-2	7-2	+5	15-0/10-0	10/6
UNLV	28-18	+10	20-11	+9	6-19	-13	14-6	+8	22-8	+14	11-0/6-0	16/1
at Air Force	28-16	+12	26-8	+18	7-1	+6	6-8	-2	21-12	+9	16-0/11-0	40/0
<u>Utah</u>	30-28	+2	22-10	+12	12-9	+3	<b>18</b> -0	+18	4-18	-14	14-0/8-0	14/4
at TCU	20-30	-10	7-16	-9	8-9	-1	8-10	-2	19-6	+13	11-0/6-0	23/0
Colorado State	24-36	-12	14-21	-7	13-11	+2	6-0	+6	6-20	-14	14-0/7-0	14/3
at San Diego State	22-32	-10	12-10	+2	9-7	+2	6-10	-4	5-14	-9	6-0/6-0	13/2
New Mexico	26-26	0	12-12	0	9-15	-6	10-6	+4	8-11	-3	6-0/11-0	0/24
Wyoming	46-26	+20	12-10	+2	11-6	+5	6-4	+2	5-27	-22	13-0/8-0	25/3
MWC Quarters-TCU	26-20	+6	21-13	+8	<b>17</b> -2	+15	4-2	+2	2-1	+1	10-0/7-0	9/4
MWC Semis-New Mexic		+8	24-5	+19	15-14	+1	14-3	+11	1-18	-17	6-0/7-0	11/4
MWC Final-San Diego S		-24	4-15	-11	9-21	-12	5-14	-9	2-8	-6	8-0/10-0	1/23
NCAA 2nd Rd-Wofford	34-18	+16	14-6	+8	5-5	0	10-0	+10	12-10	+2	9-0/7-0	14/4
NCAA 3rd Rd-Gonzaga	20-38	-18	20-6	+14	0-7	-7	8-2	+6	12-13	-1	12-0/7-0	24/3
NCAA Sweet 16-Florida												
SEASON TOTALS TIMES LED, RECORD (W/L/T)	1,035-1,042 19-1/12-3/1-0	-7	617-401 27-1/5-3/0-0	+216	374-373 17-0/12-4/3-0	+1	264-153 20-3/10-1/2-0	+111	536-574 15-1/16-3/1-0	-38		



## MOUNTAIN WEST CONFERENCE



## 2010-11 ALL-MWC AWARDS

All-MWC First Team Jimmer Fredette, BYU, Sr., G Andy Ogide, Colorado State, Sr., F Dairese Gary, New Mexico, Sr., G D.J. Gay, San Diego State, Sr., G Kawhi Leonard, San Diego State, So., F

#### All-MWC Second Team

Jackson Emery, BYU, Sr., G Drew Gordon, New Mexico, Jr., F/C Malcolm Thomas, San Diego State, Sr., F Tre'Von Willis, UNLV, Sr., G Will Clyburn, Utah, Jr., F

#### All-MWC Third Team

Michael Lyons, Air Force, So., G Brandon Davies, BYU, So., F, 6-9 Hank Thoms, TCU, Jr., G Oscar Bellfield, UNLV, Jr., G Chase Stanback, UNLV, Jr., G/F

#### MWC All-Defensive Team

Jackson Emery, BYU, Sr., G Dairese Gary, New Mexico, Sr., G Kawhi Leonard, San Diego State, So., F Malcolm Thomas, San Diego State, Sr., F David Foster, Utah, Jr., C

**Co-Coach of the Year** Dave Rose, BYU Steve Fisher, San Diego State

Player of the Year Jimmer Fredette, BYU, Sr., G,

Defensive Player of the Year Jackson Emery, BYU, Sr., G

Sixth Man of the Year Pierce Hornung, Colorado State, So., F

Freshman of the Year Kendall Williams, New Mexico, Fr., G

Newcomer of the Year Drew Gordon, New Mexico, Jr., F/C

MWC All-Tournament Team Jimmer Fredette, BYU (MVP) Kawhi Leonard, San Diego State Bill White, San Diego State D.J. Gay, San Diego State Tre'Von Willis, UNLV



#### MWC ANNOUNCES 2011 HONORS

COLORADO SPRINGS, Colo. - The Mountain West Conference announced its 2010-11 men's basketball awards today. The league's nine men's head coaches, along with a select media panel, picked the all-Conference teams, as well as the coach, player, newcomer, freshman, sixth man and defensive awards.

BYU head coach Dave Rose and San Diego State head coach Steve Fisher shared MWC Coach of the Year honors, while BYU's Jimmer Fredette was a unanimous selection as the Player of the Year. Additionally, P8U's Jackson Emery gamered Defensive Player of the Year accolades, New Mexico's Drew Gordon was selected as the Newcomer of the Year, New Mexico's Kendall Williams was chosen as the Freshman of the Year and Colorado State's Pierce Hornung received the Sixth Man of the Year award.

Eight student-athletes are repeat selections to the all-Conference list in 2010-11, while the remaining seven make their first appearance on the team. BYU's Jimmer Fredette becomes the first three-time, first-team honoree in the 12-year history of the Mountain West Conference, while New Mexico's Dairese Gary and San Diego State's Kawhi Leonard received first-team accolades for the second straight season.

Rose collected his third MWC coaching honor after guiding the Cougars to their sixth Mountain West regular-season title and fourth under Rose. BYU posted a 14-2 record in Conference play this season, matching a school record for most MWC wins.

Fisher received his first MWC coaching award after leading the Aztecs to their second Mountain West regular-season crown. San Diego State set a program record for MWC victories en route to a 14-2 finish in Conference play in 2010-11.

Fredette, a 6-2, 195-pound senior guard, set a Mountain West Conference single-season record for most points in league play (502), while his 31.4 scoring average was second-best in MWC history. In addition, the Glens Falls, N.Y., native led the MWC in free throw percentage (.901) and made 3-pointers (3.6), while ranking second in minutes played (36.8), third in 3-point field goal percentage (.429), fourth in assists (4.3), tied for fourth in steals (1.5) and eighth in field goal percentage (.439) against MWC opponents.

Emery, a 6-3, 190-pound senior guard from Alpine, Utah, averaged a league-best 2.7 steals per game against MWC opponents in 2010-11. His 43 steals in Conference play set a league record for most by a senior and rank second all-time on the league's single-season charts.

TEAM		
MWC STATS (3/13/11)	ALL	CONF
Scoring Offense	1st	1st
Scoring Defense	5th	6th
Scoring Margin	1st	1st
FT Percentage	1st	1st
FG Percentage	6th	3rd
FG Percentage Defense	4th	3rd
3FG Percentage	2nd	2nd
3FG Percentage Defense	5th	7th
3-FG Made	1st	1st
Rebounding Offense	1st	2nd
Rebounding Defense	7th	7th
Rebounding Margin	3rd	4th
Blocked Shots	3rd	3rd
Assists	4th	4th
Steals	2nd	1st
Turnover Margin	2nd	2nd
Assist/Turnover Ratio	1st	3rd
Offensive Rebounds	3rd	4th
Defensive Rebounds	1st	1st
Defensive Reb Pct	3rd	5th
Offensive Reb Pct	4th	4th

NCAA STATS (3/19/11)	RANK	ACTUAL
Won-Lost Percentage	4	88.9
Scoring Offense	8	81.6
Scoring Defense	163	67.5
Scoring Margin	5	14.1
Field-Goal Percentage	87	45.3
Field-Goal Pct Defense	72	41.3
3-Point Field Goals/Game	17	8.4
3-Point Field-Goal Pct	70	36.5
Three Pt FG Defense	78	32.8
Free-Throw Percentage	10	76.3
Rebound Margin	79	3.0
Assists Per Game	56	14.6
Assist Turnover Ratio	16	1.34
Blocked Shots Per Game	75	4.1
Steals Per Game	40	8.0
Turnovers Per Game	17	10.9
Turnover Margin	16	3.5
Personal Fouls Per Game	72	17.4

INDIVIDUAL		
MWC (3/13/11)	TOP BYU PLAYER - ALL	TOP BYU PLAYER - CONF
Scoring	Jimmer Fredette - 1st	Jimmer Fredette - 1st
Rebounding	Brandon Davies - 5th	Brandon Davies - 6th
FG Percentage	Jimmer Fredette - 5th	Jackson Emery - 5th
Assists	Jimmer Fredette - 3rd	Jimmer Fredette - 4th
FT Percentage	Jimmer Fredette - 1st	Jimmer Fredette - 1st
Steals	Jackson Emery - 1st	Jackson Emery - 1st
3FG Percentage	Jimmer Fredette - 3rd	Jimmer Fredette - 3rd
3FG Made/Game	Jimmer Fredette - 1st	Jimmer Fredette - 1st
Blocked Shots	Noah Hartsock - 3rd	Noah Hartsock - 3rd
Assist/TO Ratio	Jimmer Fredette - 10th	_
Offensive Rebounds	Brandon Davies - 5th	Brandon Davies - 8th
Defensive Rebounds	Brandon Davies - 6th	Brandon Davies - 7th
Minutes Played	Jimmer Fredette - 1st	Jimmer Fredette - 2nd

MWC PLAYER HIGHS	<b>BYU PLAYER - RANK</b>	ACTUAL
Points	Jimmer Fredette - 1st	52 vs. New Mexico
	Jimmer Fredette - 2nd	47 at Utah
	Jimmer Fredette - 3rd	43 vs. San Diego State
	Jimmer Fredette - 4th	42 at Colorado State
Field Goals Made	Jimmer Fredette - 1st	22 vs. New Mexico
	Jimmer Fredette - 2nd	16 at Utah
	Jimmer Fredette - T3rd	14 vs San Diego State
Field Goal Attempts	Jimmer Fredette - 1st	37 vs. New Mexico
	Jimmer Fredette - 2nd	28 at Utah
	Jimmer Fredette - 3rd	26 at UNM, CSU, vs. UNM
3-Pt Field Goals Made	Jimmer Fredette - T1st	7 at UNLV, vs. New Mexico
3-Pt Field Goal Attempts	Jimmer Fredette - 1st	14 vs. Utah State, New Mexico
	Jackson Emery - T3rd	13 vs. South Florida
	Jimmer Fredette - T2nd	13 at Weber State, at UNLV
3-Pt Field Goal Pct	Jimmer Fredette - T1st	.833 (5-6) vs. Chicago St.
Free Throws Made	Jimmer Fredette - 1st	16 at Colorado State, vs. UNLV
	Jimmer Fredette - T3rd	14 vs. Colorado State
Free Throws Attempts	Jimmer Fredette - 1st	17 at Colorado State
	Jimmer Fredette - T2nd	16 vs. UNLV, vs. Colorado State
	Brandon Davies - T2nd	16 vs. Colorado State
Free Throw Percentage	Jimmer Fredette - T1st	1.000 (16-16) vs. UNLV
	Jimmer Fredette - T1st	1.000 (12-12) vs. New Mexico
	Stephen Rogers - T1st	1.000 (11-11) vs. Fresno Pacific
Steals	Jackson Emery - T2nd	6 vs. UTEP, vs. Utah
	Jackson Emery - T4th	5 vs. MVSU, Saint Mary's, Vermon
	Jimmer Fredette - T4th	5 vs. South Florida

NCAA INDIV. (3/19/11)	<b>BYU PLAYER - RANK</b>	ACTUAL	
Points Per Game	Jimmer Fredette - 1	28.8	
Field Goal Percentage	Jimmer Fredette - 145	45.5	
3-Point Field Goals/Game	Jimmer Fredette - 3	3.4	
	Jackson Emery - 74	2.5	
Three-Point Field Goal Pct	Jimmer Fredette - 28	40.6	
Free-Throw Pct	Jimmer Fredette - 16	89.1	
Assists Per Game	Jimmer Fredette - 104	4.3	
Blocked Shots Per Game	Noah Hartsock - 84	1.7	
Steals Per Game	Jackson Emery - 6	2.8	

NO.	NAME	POS.	HT.	WT.	YR.	EXP.	HOMETOWN (PREVIOUS SCHOOL)
1	Charles Abouo	G/F	6-5	215	Jr.	2L	Abidjan, Cote d'Ivoire (Brewster Academy)
4	Jackson Emery	G	6-3	190	Sr.	3L	Alpine, Utah (Lone Peak HS)
12	Logan Magnusson	F	6-6	210	Sr.	1L	Heber City, Utah (Salt Lake CC)
<u>13</u>	Brock Zylstra	G/F	6-6	210	So.	1L	La Verne, Calif. (Bonita HS)
<u>14</u>	Nick Martineau	G	6-0	170	So.	1L	Fruit Heights, Utah (Davis HS)
<u>15</u>	James Anderson	F/C	6-10	240	Jr.	2L	Page, Ariz. (Page HS)
<u>20</u>	Anson Winder	G	6-3	195	Fr.	HS	Las Vegas, Nev. (Bishop Gorman HS)
<u>21</u>	Stephen Rogers	F	6-8	195	So.	TR	Mesa, Ariz. (Mesa CC)
<u>31</u>	Kyle Collinsworth	G	6-6	210	Fr.	HS	Provo, Utah (Provo HS)
32	Jimmer Fredette	G	6-2	195	Sr.	3L	Glens Falls, N.Y. (Glens Falls HS)
<u>34</u>	Noah Hartsock	F	6-8	230	Jr.	2L	Bartlesville, Okla. (Bartlesville HS)
41	Chris Collinsworth	F	6-9	235	So.	1L	Provo, Utah (Provo HS)

Head Coach: Dave Rose, 6th year (Houston, 1983) Associate Head Coach: Dave Rice (UNLV, 1991) Assistant Coaches: Terry Nashif (BYU, 2005); Tim LaComb (Utah, 2006) Director of Basketball Operations: Mike Hall (BYU, 2005) Team Trainer: Robert Ramos (BYU, 1995)

#### PRONUNCIATION GUIDE

CHARLES ABOUO a–BOO–oh

JIMMER FREDETTE Frah–debt

LOGAN MAGNUSSON MAHG-nuh-sun

NICK MARTINEAU Nick MART-in-oh

ANSON WINDER AN-son WINE-der

BROCK ZYLSTRA ZIL-stra

TERRY NASHIF NASH–if

ROBERT RAMOS RAY-mus

	2010-11 SEASON / CAREER HIGHS								
#	PLAYER	ASSISTS							
1	ABOUO, Charles	25 vs. Wyoming	10 vs. MVSU, Utah	4 vs. Creighton					
	Career:	same	same	same					
4	EMERY, Jackson	23 vs. UTEP	6 vs. MVSU, Creighton, UTEP, SDSU	5, five times, last vs. New Mexico at MWC Tourn.					
	Career:	25 vs. Nevada (09-10)	8 vs. Nebraska (09-10)	9 vs. Pepperdine (08-09), at UTEP (09-10)					
12	MAGNUSSON, Logan Career:	11 vs. Hawaii same	7 at Air Force, vs. Wofford (NCAA Tourn.) same	4 vs. Wyoming same					
13	ZYLSTRA, Brock Career:	11 vs. Chicago State same	3, four times, last vs. Fresno Pacific 5 vs. Eastern New Mexico (09-10)	2 vs. Chicago State, vs. MVSU, vs. Vermont same					
14	MARTINEAU, Nick (2007-08)	5 vs. MVSU	2 vs. MVSU, vs. Hawaii	3 vs. MVSU, vs. Fresno Pacific					
	Career:	6 vs. Loyola Marymount (07-08)	2, four times, last vs. Hawaii (10-11)	4 vs. Loyola Marymount (07-08)					
15	ANDERSON, James	9 vs. MVSU	6 vs. Chicago State, vs. Arizona	1, six times, last vs Gonzaga (NCAA Tourn.)					
	Career:	16 vs. CSU (08-09)	7 vs. Boise State, vs. CSU (08-09)	2 vs. Boise State (08-09)					
21	ROGERS, Stephen	16 vs. Fresno Pacific	8 vs. UNLV	2 vs. Chicago State, Hawaii, UNLV					
	Career:	same	same	same					
31	COLLINSWORTH, Kyle	16 at Colorado State	11 vs. Wofford (NCAA Tourn.)	6 at Colorado State					
	Career:	same	same	same					
32	FREDETTE, Jimmer Career:	52 vs. New Mexico at MWC Tourney same	9 vs. Arizona same	9 vs. UTEP, at SDSU 10 at Utah (08-09), vs. Southern (09-10)					
34	HARTSOCK, Noah	21 vs. Fresno State	13 vs. Vermont	4 vs. TCU-MWC					
	Career:	same	same	6 vs. Eastern New Mexico (09-10)					
41	COLLINSWORTH, Chris	15 vs. Chicago State	8 vs. Utah State, vs. Fresno Pacific	3 vs. Chicago State, at Buffalo					
	Career:	same	11 at UNLV (07-08)	3 four times, last vs. Chicago State (10-11)					





Since becoming head coach of the BYU men's basketball program on April 11, 2005, Dave Rose has guided the Cougars to an impressive array of on-the-court awards and accolades while his unassuming approach to service and the community has been recognized at the top of his profession.

With a 159-44 record, Rose has produced a five-year resume that is nearly unmatched. His five-year resume ranks among the best in the history of NCAA Division I basketball. His 127 victories through his first five seasons placed him fifth for best career starts (through five seasons) by wins in NCAA history, ahead of the likes of Jerry Tarkanian, Jim Boeheim and Thad Matta. He currently holds the school record for winning percentage (.783) and the MWC record for winning percentage in league games (.817).

Equally committed to excellence off the court, Rose

was honored on April 6, 2008, by the National Association of Basketball Coaches with its Game Pillar Award for Service, one of only four Pillar Awards (Education, Leadership, Service and Advocacy) that the Association annually bestows on the most deserving among its vast membership. While Rose has never sought such attention, his actions and accomplishments — both on the court and in the community — have commanded the praises of faithful followers and casual observers alike. In April 2008 Rose became the 63rd recipient of the Dale Rex Memorial Award, given annually to the person who has done the most for amateur athletics in the state of Utah. Another evidence of Rose's commitment to excellence is that his basketball program ranks in the top 10 percent nationally in multi-year NCAA Academic Progress Rate scores. As a result, the NCAA honored BYU with Public Recognition awards for three-straight seasons (2007 to 2010) for their high academic achievement. BYU is the only program in the nation to earn public recognition from the NCAA and an NCAA Tournament bid in each of the last four seasons.

Cougar fans have had plenty to "Rise and Shout" about with Rose at the helm. A tireless worker, gifted motivator and talented strategist, Rose has returned BYU to the national stage with four-straight seasons appearing in the top-25 polls and four-straight trips to the NCAA Tournament — both firsts in program history. In his first season, Rose and his staff produced the nation's second-most improved team by turning a 9-21 squad that finished tied for last with three wins in the Mountain West Conference into a 20-9 NIT qualifier and 12-4 second-place MWC finisher. Under his tutelage from 2007 to 2009, the Cougars achieved the MWC's first two-time outright league championships (2007 and 2008) while adding to the streak with a share of the regular season title in 2009 to make it three-consecutive. In 2010, BYU set a program record with 30 victories and defeated Florida in the first round of the NCAA Tournament, the programs first tournament victory since 1993. In addition to the record-setting win total, the 2009-10 Cougar squad set program records for winning percentage, scoring margin, field goals, three-point field goals, turnover margin and steals. Nationally, BYU finished the season first in free throw percentage, second in scoring offense, scoring margin and three-point field goal percentage.

The only BYU men's basketball coach to ever win top conference coaching honors in back-toback seasons, Rose was named MWC Coach of the Year in 2006 and 2007. In his second season, Rose coached the 2006-07 Cougars to a 25-9 overall record and NCAA berth after winning the MWC regular-season title with a 13-3 mark. In his first season, Rose received conference and USBWA District VIII Coach of the Year accolades as well as honorable mention for National Coach of the Year by Scout.com.

Rose first came to BYU as an assistant in 1997 to help newly hired head coach Steve Cleveland rebuild the Cougar program after a 1-25 season. Rose served eight seasons with Cleveland, including the last five as Associate Head Coach, before being promoted to BYU's head job just two days after Cleveland announced his departure. Rose fulfilled a variety of responsibilities under Coach Cleveland, including defensive coordinator and recruiting coordinator. His efforts earned notice, such as being named the top assistant in the Mountain West Conference by Street & Smith in the 2004-05 College Basketball Preview.

Proving that Rose has excelled in recruiting and developing players, 11 recruits have earned conference newcomer honors or a major league award in their first season as a Cougar in the 13 years Rose has been in Provo. Seven BYU players have been singled out as either the conference newcomer or freshman of the year. Most recently, Jonathan Tavernari was named the 2007 MWC Freshman of the Year after fellow Cougar and second-team Freshman All-American Trent Plaisted received the same honor in 2006. In 2010 Tyler Haws was named third-team All-MWC as a freshman and set the BYU record with 48-consecutive free throws without a miss.

With 27 years of coaching experience including 15 seasons as a head coach at the Division I, junior college, and high school levels, Rose has a proven record of constant success. Prior to coming to BYU as an assistant in 1997, Rose compiled a 167-57 record at Dixie State College (St. George, Utah) while guiding six of his seven teams to top-20 rankings, including a national ranking as high as No. 2. He earned three conference titles and was honored by his peers as the 1993 Scenic West Athletic Conference Coach of the Year. While at Dixie, Rose coached three NJCAA All-Americans as well as long-time NBA player Keon Clark. At BYU, Rose has coached six players who have received All-America recognition–Mekeli Wesley (2001 AP honorable mention), Rafael Araujo (2004 Basketball Times Second Team, AP honorable mention), Trent Plaisted (2006 Scout.com Freshman Second Team), Keena Young (2007 AP honorable mention), Lee Cummard (2008 AP honorable mention, FVASports.com Fourth Team) and Jimmer Fredette (2010 third-team Sporting News and NABC, AP Honorable Mention and Lute



Rose was a two-sport athlete at Dixie State College in St. George, Utah, before the Texas native returned to his hometown, transferring to the University of Houston where he completed his degree and was a shooting guard and co-captain of the famous "Phi Slamma Jamma" team

Hansen (2003) and Araujo (2004)

before coming to BYU.

PLAYING CAREER

featuring Hakeem Olajuwon and Clyde Drexler. In 1983 his Houston team was ranked No. 1 nationally and finished as the national runner-up after suffering a buzzer-beating defeat to North Carolina State in the NCAA Championship game. Rose spent three years at Houston, playing in 1980-81, redshirting in 1981-82 and concluding his career in 1982-83.

Olson All-America team)--and two players who have been selected in the NBA Draft--Travis

Before being promoted to the head coaching position at Dixie, Rose served as a Rebel assistant

coach under Ken Wagner for three seasons. Rose coached multiple sports at Millard and Pine View high schools in Utah before joining the staff at Dixie. He was the head basketball coach

at Millard for three years from 1983-86. Rose is the 17th person to guide the Cougar basket-

ball program since its first season in 1903. He follows the coaching pedigree of Basketball Hall

of Fame coach Stan Watts, who is BYU's all-time leader in coaching victories with a 371-254

record from 1949-72. Watts also coached at Millard High School and Dixie State College

#### PERSONAL

A native of Houston, Texas, Rose and his wife Cheryl have three children and two grandchildren. Rose followed Steve Cleveland as the second BYU head coach to have served a full-time mission for The Church of Jesus Christ of Latter-day Saints. Rose served in Manchester, England, from 1977-79 between his two years as a player at Dixie State College.

#### **COMMUNITY SERVICE**

Currently the Honorary Chairman of the Children with Cancer Christmas Foundation, Rose works with his wife, Cheryl, and the team to annually serve and comfort local families who endure the challenges of raising a child who has cancer. The National Association of Basketball Coaches honored Rose with its Game Pillar Award for Service in April 2008. While at Dixie State College, Rose became the first coach in the State of Utah to participate in the American Cancer Society's nationwide Coaches vs. Cancer campaign and served on the Academic Excellence Committee at Dixie. He has also been a volunteer coach for youth groups. Dave and Cheryl were Chamber of Commerce Citizens of the Year in St. George. Cheryl is extremely committed to serving in the community, receiving the Beacon of Hope Award in 2005.

The fight against Cancer became more personal for the family when Dave was diagnosed with pancreatic neuroendocrine tumor cancer in June 2009. Since the emergency surgery to remove the tumor, no other cancer has been found. Scans since the surgery by doctors at the Huntsman Cancer Institute have all come back clear. The United States Basketball Writers Association recognized Rose for his efforts with its Most Courageous Award.

#### WORTH NOTING

-- Dave Rose has led BYU to back-to-back 30-win seasons the past two years and has set the program record for wins with 32 this season. The team's .889 winning percentage is also a program record. The 2009-10 squad set the previous records with 30 victories and an .833 winning percentage.

-- Dave Rose has a .763 winning percentage as a college head coach (325-101), including a 30-6 (.833) mark in 2009-10, a 25-8 (.758) record in 2008-09, a 27-8 (.771) record 2007-08, a 25-9 (.735) mark in 2006-07, a 20-9 (.690) season in his first year at BYU and a 167-57 (.746) record in seven seasons at Dixie State College.

-- Dave Rose was named the Mountain West Conference Coach of the Year each of his first two seasons, becoming the first-ever BYU men's basketball coach to win back-to-back league coach-of-the-year honors. He shared the honor with SDSU's Steve Fisher this season. -- With a record of 78-18 in MWC games, Rose has the highest league winning percentage

 With a record of 78-18 in MWC games, Rose has the highest league winning percentage (.813) in conference history.
 By winning a share of the MWC regular season title this season, Rose has won the most

- By winning a share of the invoc regular season ture this season, rose has won the host titles in league history with four and is the only coach to have two outright regular season titles. - BYU was the second-most improved team in the nation in 2005-06 under Rose and his coaching staff in their first season.

-- The BYU coaching staff has more than 60 years of combined coaching experience. -- The BYU coaching staff has playing experience in NCAA Final Fours, including a National Championship.

ROSE D	IVISION I COA	CHING LEDGER			
SCHOOL	SEASON	OVERALL	MWC	MWC TOURNEY	NCAA/NIT
BYU	2005-06	20-9	12-4	0-1	0-1 NIT
BYU	2006-07	25-9	13-3	2-1	0-1 NCAA
BYU	2007-08	27-8	14-2	2-1	0-1 NCAA
BYU	2008-09	25-8	12-4	1-1	0-1 NCAA
BYU	2009-10	30-6	13-3	1-1	1-1 NCAA
BYU	2010-11	32-4	14-2	2-1	2-0 NCAA
DIVISI	ON I TOTAL	159-44 (.783)	78-18 (.813)	8-6 (.571)	3-5



#### **CHARLES ABOUO**

#### 6-5 • 215 • Junior • Guard/Forward Abidjan, Cote D'Ivoire / Brewster Academy

LAST GAME: Posted 8 points with 4 rebounds, 1 assist, 1 block and 2 steals against Gonzaga

SUMMARY: A versatile player, Abouo was the Utah 3A Player of the Year in 2007 out of Logan High School before playing for Brewster Academy in 2007-08, where he helped his team earn a 31-4 record. Abouo played in all 33 games as a freshman in 2008-09 and helped the Cougars finish 25-8, win a share of the MWC regular season title and make a trip to the NCAA Tournament. He averaged 2.9 points and 1.9 rebounds while shooting 42.9 percent from downtown.

**ABOUD IN 2010-11**: Tallied 13 points and 6 rebounds on 4-of-6 shooting and a perfect 4-for-4 from the free-throw line in his fourth career start against Fresno State ... went 6-for-6 from the line en route to scoring 13 points and grabbing 4 rebounds against Utah State ... had 2 points and tied a career high with 8 boards vs. Chicago State ... had 8 points and 8 boards vs. South Florida ... hit a game-tying three with 33 seconds remaining in regulation ... against Saint Mary's had a key rebound and made two free throws with two seconds remaining to preserve the victory ... finished with 4 points and 4 boards ... tied a career high with 7 rebounds, adding 5 points, 4 assists and 1 steal against Creighton ... recorded 2 points, 1 assist, 1 block and 1 rebound against Hawaii ... connected on a career-high 3 three pointers against Vermont, scoring 11 points, grabbing 6 rebounds with 2 assists, 1 block and 1 steal ... grabbed 5 rebounds, with 9 points and 5 steal against Arizona ... posted 4 points, 9 boards, 2 assists and 1 block vs. Weber State ... posted 4 points on 4-of-4 shooting from the free throw line and 5 rebounds, 2 assists and 2 steals at Buffalo ... grabbed 5 rebounds to go along with 6 points, 3 assists and 1 block against Fresno Pacific ... recorded a career-high 3 steals to go along with 5 rebounds against Utah ... scored 2 points in 18 minutes against Utah ... scored 2 points and rassist and 1 steal in 16 minutes against TCU ... grabbed 5 rebounds and recorded 1 block to go along with 5 points against Clorado State ... grabbed 4 rebounds and scored 2 points 1 steal in 15 minutes against Stud ... grabbed 5 rebounds and scored 2 points in 18 minutes against Utah ... scored 3 points with 4 rebounds and scored 2 points in 9 minutes against Stud ... grabbed 4 rebounds and scored 2 points in 19 minutes against Stud ... grabbed 5 rebounds and scored 2 points in 10 minutes against Utah ... scored 4 rebounds and scored 2 points in 15 minutes against Stud ... grabbed 4 rebounds and scored 2 points, with 1 st

San Diego State ... was 4-tor-8 from the field, scoring 9 points with 2 rebounds and 1 steal against New Mexico ... grabbed 4 rebounds accored 3 points with 1 assist in 17 minutes against Wyoming ... shot 4-of-8 from the field, scoring 10 points with 1 rebound against UNUX ... scored 7 points with 4 rebounds, 2 assists and 2 steals against Air Force ... tied a career high with 22 points while recording 10 rebounds to post his first-career doulbe double, adding 2 steals against Utah ... grabbed 7 rebounds to go with 5 points against TCU ... scored 9 points, snaged 2 rebounds and recorded 2 blocks against Colorado State ... hit a career-high 4 three-pointers, scoring 18 points and adding 9 rebounds, 1 assist and 1 block against San Diego State ... scored 8 points with 3 rebounds, 1 assist, 1 block and 1 steal against UNM ... scored 1 a point 25 points on 9-of-12 shooting while adding 7 rebounds and 2 steals against Wyoming ... scored 14 points on 6-of-8 shooting to go along with 8 rebounds, 2 assists and 2 steals against TCU ... grabbed 7 rebounds and scored 2 points with 2 steals in 33 minutes vs. New Mexico in the MWC Semifinal victory ... scored 5 points and grabbed 5 rebounds against San Diego State in the MWC Tournament Final ... scored 10 points and recorded 5 rebounds, 1 assist and 1 steal against Wofford.

PERSONAL: Parents are Ernest and Yvonne Abouo ... enjoys cooking, drawing, playing soccer, eating, sleeping and watching movies ... favorite book is Into Thin Air and favorite movie is Blue Streak ... played for the Cote d'Ivoire Senior National Team during the summer of 2009 ... helped Cote d'Ivoire finish second at FIBA Afrobasket and earn a spot in the 2010 FIBA World Championship in Turkey ... played in the 2010 World Championships in Turkey with the Cote d'Ivoire National Team.

CHARLES ABOUO	- 2010-11 GAME-BY-GAME				CAREER HIGHS:	
	B.1. 00	TOTAL	3-PTS	REBOUNDS	POINTS: 25 vs. Wyoming (2011)	
Opponent	Date GS Mi 11/12/10 * 2		3FG FGA Pct FT FTA 1 2 .500 4 4 1	Pct         Off         Def         Tot         Avg         PF         FO         A         TO         Bik         Stil         Pts         Avg         Avg         Display=0         Display=0 <thdisplay=0< th=""> <thdisplay< td=""><td>FG MADE: 9 vs. Wyoming (2011)</td></thdisplay<></thdisplay=0<>	FG MADE: 9 vs. Wyoming (2011)	
FRESNO STATE	11/12/10 2		1 2 1000 1 1 1		FG ATT: 12 vs. Wyoming (2011)	
UTAH STATE		0 3 8 .375		.000 1 3 4 5.0 3 0 0 0 1 0 13 13.0		
CHICAGO STATE		2 1 6 .167	0 2 .000 0 0	.000 3 5 8 6.0 2 0 1 0 0 0 2 9.3	FG %: .750 (9-12) vs. Wyoming	
MISSISSIPPI VALLEY		6 2 8 .250	1 2 .500 0 0	.000 3 7 10 7.0 0 0 0 4 0 1 5 8.3	(2011), (6-8) vs. TCU (2011)	
vs South Florida	1.4.5	1 3 8 .375		.167 4 4 8 7.2 3 0 0 1 0 0 8 8.2	3FG MADE: 4 vs. SDSU (2011)	
vs St. Mary's College		9 0 1 .000		.000 0 4 4 6.7 1 0 1 1 0 0 4 7.5	3FG ATT: 6 vs. MVSU (2010)	
at Creighton	12/01/10 * 2		1 3 .333 0 0	.000 2 5 7 6.7 1 0 4 0 0 1 5 7.1	3FG %: 1.000 (2-2) vs. CSU	
vs Hawaii		3 1 4 .250	0 1 .000 0 0	.000 0 1 1 6.0 0 0 1 1 1 0 2 6.5		
vs Vermont		2 4 7 .571	3 4 .750 0 0	.000 1 5 6 6.0 1 0 2 1 1 1 11 7.0	(2009), at TCU (2010)	
vs Arizona		5 1 4 .250	0 3 .000 7 10	.700 1 4 5 5.9 1 0 0 2 0 1 9 7.2	FT MADE: 7 vs. Arizona (2010)	
at UCLA		6 0 2 .000	0 0 .000 0 0	.000 0 1 1 5.5 1 0 0 2 0 0 0 6.5	FT ATT: 10 vs. Arizona (2010)	
at Weber State	12/21/10 * 2	4 1 5 .200	0 2 .000 2 4	.500 3 6 9 5.8 2 0 2 0 1 0 4 6.3	FT %: 1.000 (6/6) three times, last	
UTEP	12/23/10 *	3 1 3 .333	0 1 .000 0 0	.000 0 1 1 5.4 2 0 0 2 0 0 2 6.0	vs. Wyoming (2011)	
at Buffalo	12/30/10 * 2	000. 0 0 0	0 0 .000 4 4 1	.000 1 4 5 5.4 3 0 2 3 0 2 4 5.9	REB: 10 vs. MVSU (2010), Utah	
FRESNO PACIFIC		5 2 4 .500	0 2 .000 2 2 1	.000 1 4 5 5.3 0 0 3 2 1 0 6 5.9		
at UNLV		8 0 2 .000		.000 2 3 5 5.3 3 0 0 2 0 0 2 5.6	(2011)	
AIR FORCE		6 3 7 .429	1 4 .250 1 2	500 1 3 4 5.2 3 0 1 0 0 1 8 5.8	ASSISTS: 4 at Creighton (2010)	
at Utah		9 0 4 .000	0 1 .000 0 2	.000 1 2 3 5.1 2 0 1 0 0 3 0 5.4	BLOCKS: 2 vs. Colorado State (2011)	
TCU		9 1 3 .333	0 2 .000 0 0		STEALS: 3 at Utah (2011)	
at Colorado State		7 2 2 1.000	1 1 1.000 0 0		MINUTES: 34 vs. SDSU (2011)	
SAN DIEGO STATE		5 0 5 .000		.000 2 2 4 4.7 2 0 0 0 0 0 2 5.1	WINTOTED: 34 V3. 30000 (2011)	
at New Mexico		4 4 8 .500	0 2 .000 1 2	500 0 2 2 4.6 2 0 0 1 0 1 9 5.3		
at Wyoming		7 1 2 .500	1 2 .500 0 0	000 1 3 4 4.6 4 0 1 0 0 0 3 5.2	SEASON-HIGH POINTS (10-11):	
UNLV		4 4 8 .500		000 0 1 1 4.4 1 0 0 2 0 0 10 5.4	First Half: 17 vs. Utah	
at Air Force	02/09/11 * 2		1 2 .500 0 0	000 1 3 4 4.4 2 0 2 1 0 2 7 5.4		
UTAH		9 8 11 .727	2 3 .667 4 7	571 3 7 10 4.6 4 0 0 2 0 2 22 6.1	Second Half: 21 vs. Wyoming	
at TCU	00,10,11	0 1 3 .333	1 3 .333 2 4	500 1 6 7 4.7 2 0 0 0 0 0 5 6.0	Game: 25 vs. Wyoming	
COLORADO STATE			1 3 .333 2 3	.667 1 1 2 4.6 4 0 1 0 2 1 9 6.1		
	02/20/11				PERCENTAGE MINIMUMS -	
at San Diego State	02/20/11 0		1 0 .000 L L 1	.000         3         6         9         4.8         3         0         1         1         1         2         18         6.6         857         0         3         3         4.7         3         0         1         1         1         8         6.6         7.2 <th7.2< th=""> <th 7.<="" td=""><td></td></th></th7.2<>	<td></td>	
NEW MEXICO	00/02/11				4 FG, 2 3FG, 3 FT MADE	
WYOMING		9 9 12 .750		.000 3 4 7 4.8 2 0 0 2 0 2 25 7.2		
vs TCU		2 6 8 .750	1 2 .500 1 2	500 3 5 8 4.9 4 0 2 2 0 2 14 7.4		
vs New Mexico		3 1 5 .200	0 3 .000 0 0	.000 3 4 7 4.9 5 1 0 1 0 2 2 7.2		
vs. San Diego State		2 2 5 .400	1 3 .333 0 0	.000 2 3 5 4.9 1 0 0 1 0 0 5 7.2		
vs Wofford		6 3 8 .375		.000 0 5 5 4.9 5 1 1 2 0 1 10 7.3		
vs Gonzaga	03/19/11 * 2	6 3 7 .429	0 2 .000 2 2 1	.000 0 4 4 4.9 3 0 1 2 1 2 8 7.3		
T		F 00 000 000	04 00 000 00 00	750 50 107 177 40 00 0 00 40 11 00 000 70		
Totals	21 74	5 86 203 .424	24 80 .300 66 88	.750 50 127 177 4.9 80 2 29 40 11 29 262 7.3		
ABOUO YEAR-RY-	-YEAR BYU STATS					
YEAR	GP GS MIN AVG I	G FGA PCT	3FG FGA PCT FT	FTA PCT OFF DEF TOT AVG PF FO A	TO BLK STL PTS AVG	
2008-09	33 1 354 10.7 3		9 21 .429 27		22 3 9 96 2.9	
2009-10			11 27 .407 39		29 9 19 164 4.6	
2010-11			24 80 .300 66		40 11 29 262 7.3	
TOTAL 1	105 24 1563 14.9 17	3 400 .433	44 128 .344 132	185 .714 103 246 349 3.3 169 4 73	91 23 57 522 5.0	





## **JACKSON EMERY** 6-3 • 190 • Senior • Guard Alpine, Utah / Lone Peak HS

LAST GAME: Hit 6-of-11 from the field and 3-of-8 from three for 16 points to go with 4 assists and 3 steals against Gonzaga

SUMMARY: A good shooter from long range, he also has the athleticism and creativity to convert inside when going to the basket. In 2008-09 as a sophomore, Emery started 32 of 33 games and was named to the MWC All-Defensive Team. He averaged 7.8 points, 3.8 rebounds and 3.0 assists while adding 49 steals. Emery helped BYU win a share of the MWC regular season title and a spot in the NCAA Tournament.

EMERY IN 2010-11: Named MWC Defensive Player of the Year ... named to MWC All-Defensive Team and All-MWC Second Team ... recorded 3 assists, 4 rebounds and 7 points against Fresno State ... scored all of his 10 points in the second half against Utah State, grabbing 3 rebounds and recording 1 steal ... posted 10 points, 2 boards and 4 steals vs. Chicago State ... had 15 points, 6 boards, 2 assists and 5 steals vs. Mississippi Valley State ... posted 20 points, 5 threes, 3 boards, 2 assists and 3 steals vs. South Florida ... had 14 of BYU's 15 points during a 5 minute stretch late in the second half ... totaled 15 points, 3 boards, 1 block and 5 steals vs. Saint Mary's ... named to the South Padre Island Invitational All-Tournament Team ... came off the bench due to an injury against Creighton, posting 13 points and 6 rebounds to go along with 3 assists ... against Hawaii, recorded a season-high 4 assists to go along with 6 points and 3 rebounds ... tied a season high with 4 assists to go along with 11 points, 5 steals and 5 rebounds against Vermont

EMERY'S CAREER HONORS

2011 USBWA All-District VIII 2011 NABC All-District 17 Second Team 2011 MWC Defensive Player of the Year 2011 All-MWC Second Team 2011 MWC All-Defensive Team 2011 MWC Player of the Week (Feb. 14) 2010 SPI Invitational All-Tournament 2010 USBWA All-District VIII 2010 NABC All-District 17 Second Team 2010 All-MWC Second Team 2010 MWC All-Defensive Team 2010 Academic All-MWC 2010 CollegeHoops.net High-Major All-America Honorable Mention 2009 HoopTV LV Classic All-Tournament 2009 MWC All-Defensive Team 2009 Academic All-MWC 2008 Academic All-MWC

... recorded a team-high 4 assists and 4 steals to go along with 7 points and 3 rebounds against Arizona ... had 15 points, 4 rebounds and 1 steal vs. UCLA ... hit 6-of-7 from the free throw line ... posted eight points, 2 boards and three steals at Weber State ... scored a season-best 23 points on 6-of-9 shooting from three and 5-of-6 shooting from the free throw line ... set a career high with 6 threes and tied a career high with 6 steals and added 6 rebounds ... had 5 points, 4 rebounds, 5 assists and 4 steals at Buffalo ... shot 4-of-7 from the field with 12 points, 5 rebounds, 4 assists and 1 steal against Fresno Pacific ... shot 6-of-9 from 3-point range to score 22 points, with 4 rebounds and 2 steals against UNLV ... tied Danny Ainge's all-time BYU steals record with the 195th of this career .... grabbed 3 rebounds to go along with 8 points, 5 assists and 1 block against Air Force ... surpassed Danny Ainge for first place on the BYU all-time steals list, recording his 196th career take away while going 5-for-7 from three-point range en route to scoring 20 points with 3 rebounds, 3 assists and 1 block against UALM ... shot 5-of-7 from three-point range, totalling 17 points with 2 rebounds, 1 assist, 1 block and 2 steals ... posted 16 points on 6-of-12 shooting to go along with 3 assists, 1 rebound and 1 steal against Colorado State ... recorded 4 steals, scored 4 points and added 6 rebounds, 2 assists and 1 block against San Diego State ... scored 6 points to go along with 4 rebounds, 3 assists and 3 steals against New Mexico ... Was 4-for-4 from the free-throw line, scoring 12 points with 3 steals, 2 rebounds and 1 assist against Woming ... scored 15 points on 6-of-12 shoulds, with 5 rebounds, 4 assists and 4 steals against UNLV ... shot 5-of-11 from three-point range, scoring 17 points with 5 assists, 2 steals and 1 rebound againt Air Force ... tallied 17 points with 5 assists, 4 rebounds and tied a career-high 6 steals against Utah ... shot 4-of-7 from the field, scoring 11 points with 3 rebounds, 2 assists and 1 steal against TCU ... recorded 4 steals and 3 rebounds to go along with 11 points against Colorado State ... scored 13 points and added 3 rebounds, 2 assists, 1 block and 3 steals against San Diego State ... scored 11 points and grabbed 3 rebounds to go along with 2 assists and 4 steals against New Mexico ... went 4-for-5 from three-point range, scoring 18 points with 2 assists, 1 steal and 1 rebound against Wyoming ... handed out 3 assists to go along with 9 points, 3 rebounds, 1 block and 1 steal against TCU ... scored 14 points with 5 rebounds, 5 assists and 5 steals, setting BYU and MWC single-season steals marks (93) against New Mexico ... scored 11 points and grabbed 5 rebounds with 1 steal against San Diego State in the MWC Tournament Final ... grabbed 5 rebounds and posted 8 points to go along with 3 assists and 2 steals against Wolford.

																		1
JACKSON EMERY - 2010-11 GA	AME-BY-GAME																	CAREER HIGHS:
			TOTAL		3-PTS				REBOUNDS									POINTS: 25 vs. Nevada (2009)
Opponent	Date GS	S Min	FG FGA	Pct	3FG FGA	Pct	FT FT/	A Pct	Off Def	Tot	Avg	PF FO	A TO	Blk	Stl	Pts	Avg	FG MADE: 8, four times, last at UNLV
FRESNO STATE	11/12/10 *	* 25	27	.286	26	.333	1 2	.500	0 4	4	4.0	3 0	30	0	1	7	7.0	(2011)
UTAH STATE	11/17/10 *	* 24	4 11	.364	1 5	.200	1 1	1.000	1 2	3	3.5	4 0	0 0	0	1	10	8.5	FG ATT: 15 vs. South Florida (2010)
CHICAGO STATE	11/20/10 *	* 24	38	.375	27	.286	2 /	.500	0 2	2	3.0	2 0	1 0	0	4	10	9.0	FG %: .857 (6-7) vs. EWU (2009),
MISSISSIPPI VALLEY	11/23/10 *	* 26	4 12	.333	3 10	.300	4 5		2 4	6	3.8	2 0	22	0	5	15	10.5	vs. SDSU (2010)
vs South Florida	11/26/10 *	* 37	6 15	.400	5 13	.385	3 /	.750	1 2	3	3.6	3 0	2 0	0	3	20	12.4	3FG MADE: 6 vs. UTEP (2010), at
vs St. Mary's College	11/27/10 *	* 38	6 11	.545	36	.500	0 0	.000	0 3	3	3.5	2 0	1 2	1	5	15	12.8	UNLV (2011)
at Creighton	12/01/10	30	57	.714	3 5	.600	0 0	.000	0 6	6	3.9	1 0	3 0	0	1	13	12.9	3FG ATT: 13 vs. South Florida
vs Hawaii	12/04/10 *	* 31	25	.400	2 5	.400	0 (	.000	0 3	3	3.8	2 0	4 0	0	0	6	12.0	
vs Vermont	12/08/10 *	* 29	58	.625	1 3	.333	0 (	.000	1 4	5	3.9	4 0	4 2	0	5	11	11.9	(2010)
vs Arizona	12/11/10 *	20	27	.286	0 4	.000	3 /	.,	0 3	3	3.8	3 0	4 2	0	4	7	11.4	3FG %: 1.000 (3-3) vs. UNM
at UCLA	12/18/10 *	* 32	4 8	.500	1 5	.200	6	.007	0 4	4	3.8	4 0	1 1	0	1	15	11.7	(2009)
at Weber State	12/21/10	25	3 10	.300	1 6	.167	1 2	.500	0 2	2	3.7	3 0	1 0	0	3	8	11.4	FT MADE: 7 vs. Air Force (2009),
UTEP	12/23/10	36	6 11	.545	69	.667	5 6	.833	0 6	6	3.8	3 0	4 0	1	6	23	12.3	vs. Nebraska (2010), UNM (2011)
at Buffalo	12/30/10	36	1 4	.250	0 3	.000	3 /	.750	1 3	4	3.9	4 0	5 0	0	4	5	11.8	FT ATT: 9 vs. Air Force (2009)
FRESNO PACIFIC	01/01/11	22	4 7	.571	4 7	.571	0 0	.000	1 4	5	3.9	1 0	4 3	0	1	12	11.8	FT %: 1.000 (7-7) vs. Nebraska
at UNLV	01/05/11 *	* 34	8 13	.615	69	.667	0 (	.000	0 4	4	3.9	4 0	0 0	0	2	22	12.4	(2010)
AIR FORCE	01/08/11 *	* 37	2 11	.182	2 11	.182	2 2	2 1.000	1 2	3	3.9	1 0	53	0	1	8	12.2	REB: 8 vs. Nebraska (2009)
at Utah	01/11/11 *	* 35	6 11	.545	57	.714	3 3	1.000	0 3	3	3.8	2 0	3 1	1	2	20	12.6	ASSISTS: 9 at Pepperdine (2008),
TCU	01/18/11 *	* 31	6 8	.750	57	.714	0 (	.000	0 2	2	3.7	4 0	1 0	1	2	17	12.8	at UTEP (2010)
at Colorado State	01/22/11 *	* 38	6 12	.500	4 10	.400	0 (	.000	0 1	1	3.6	1 0	3 0	0	1	16	13.0	BLOCKS: 2, four times, last at TCU
SAN DIEGO STATE	01/26/11 *	* 39	1 7	.143	0 5	.000	2 2	2 1.000	1 5	6	3.7	2 0	2 0	1	4	4	12.6	(2010)
at New Mexico	01/29/11 *	* 26	28	.250	27	.286	0 (	.000	1 3	4	3.7	4 0	32	0	3	6	12.3	STEALS: 6, four times, last vs. Utah
at Wyoming	02/02/11 *	* 33	39	.333	28	.250	4 4	1.000	0 2	2	3.7	3 0	1 2	0	3	12	12.3	(2011)
UNLV	02/05/11 *	* 37	6 12	.500	39	.333	0 (	.000	0 5	5	3.7	4 0	4 1	0	4	15	12.4	MINUTES: 40, Five times, last vs.
at Air Force	02/09/11 *	* 29	6 12	.500	5 11	.455	0 (		0 1	1	3.6	3 0	52	0	2	17	12.6	Wofford
UTAH	02/12/11 *	* 39	6 12	.500	0 2	.000	5 5	5 1.000	1 3	4	3.6	2 0	5 0	0	6	17	12.7	Wolloid
at TCU	02/19/11 *	* 26	4 7	.571	2 5	.400	1 2	.500	0 3	3	3.6	3 0	2 1	0	1	11	12.7	SEASON-HIGH POINTS (10-11):
COLORADO STATE	02/23/11 *	* 34	39	.333	28	.250	3 /	.750	1 2	3	3.6	3 0	22	1	4	11	12.6	
at San Diego State	02/26/11 *	10	4 10	.400	26	.333	3 3	1.000	0 3	3	3.6	1 0	2 3	1	3	13	12.6	First Half: 11 vs. Saint Mary's, Gonzaga
NEW MEXICO	03/02/11 *	* 30	4 12	.333	39	.333	0 (	.000	0 3	3	3.5	4 0	22	0	4	11	12.6	Second Half: 16 vs. South Florida,
WYOMING	03/05/11 *	* 26	6 8	.750	4 5	.800	2 2		0 1	1	3.5	3 0	2 0	0	1	18	12.7	at UNLV
vs TCU	03/10/11 *	* 40	3 13	.231	1 8	.125	2 2		0 3	3	3.4	2 0	32	1	1	9	12.6	Game: 23 vs. UTEP
vs New Mexico	03/11/11 *	* 39	3 11	.273	1 7	.143	7 8		0 5	5	3.5	2 0	5 0	0	5	14	12.7	
vs. San Diego State	03/12/11 *	* 36	4 11	.364	38	.375	0 (	.000	0 5	5	3.5	2 0	0 0	0	1	11	12.6	PERCENTAGE MINIMUMS -
vs Wofford	03/17/11 *	* 40	28	.250	0 4	.000	4 4	1.000	2 3	5	3.6	1 0	3 1	0	2	8	12.5	4 FG. 2 3FG. 3 FT MADE
vs Gonzaga	03/19/11 *	* 37	6 11	.545	38	.375	1 2	.500	0 3	3	3.6	3 0	4 0	0	3	16	12.6	110, 2010, 011 1405
Totals	31	1 1169	148 346	.428	89 248	.359	68 82	.829	14 114	128	3.6	95 0	96 34	8	99	453	12.6	

#### **EMERY YEAR-BY-YEAR BYU STATS**

YEAR	GP	GS	MIN	AVG	FG	FGA	PCT	3FG	FGA	PCT	FT	FTA	PCT	OFF	DEF	TOT	AVG	PF	FO	A	TO	BLK	STL	PTS	AVG	
2005-06	28	6	279	10.0	28	70	.400	13	43	.302	10	13	.769	14	27	41	1.5	38	1	19	19	7	10	79	2.8	
2008-09	33	32	942	28.5	85	177	.480	40	106	.377	48	65	.738	16	109	125	3.8	88	5	100	36	10	47	258	7.8	
2009-10	35	35	1011	28.9	145	298	.487	85	197	.431	61	82	.744	27	129	156	4.5	90	1	96	42	11	91	436	12.5	
2010-11	36	31	1169	32.5	148	346	.428	89	248	.359	68	82	.829	14	114	128	3.6	95	0	96	34	8	99	453	12.6	
TOTAL	132	104	3401	25.8	406	891	.456	227	594	.382	187	242	.773	71	379	450	3.4	311	7	311	131	36	247	1226	9.3	





## LOGAN MAGNUSSON 6-6 • 210 • Senior • Forward Heber City, Utah / Salt Lake CC

LAST GAME: Had 1 assist and 1 rebound in 13 minutes vs. Gonzaga.

SUMMARY: Logan Magnusson, known for his versatility and toughness, comes to BYU after achieving great success at Wasatch High School, Dixie State and Salt Lake Community College. At Wasatch he won two state titles and was twice named first-team all-state. At Dixie State his freshman year he helped lead the Rebels to the Region 18 championship game. As a sophomore he did it all for SLCC, averaging 8.3 points, 5.6 rebounds and 3.5 assists while helping lead the Bruins to the NJCAA Division I National Title. In his first season with BYU, he played a vital role on the scout team and helped the Cougars to a 30-6 record and a trip to the second round of the NCAA Tournament ... went 4-for-5 from the field to post a career-high 11 points to go along with 3 rebound against Hawaii.

MAGNUSSON IN 2010-11: Against Fresno State grabbed 2 rebounds in 7 minutes of playing time ... grabbed 3 rebounds and scored 1 point with 1 assist against Utah State ... posted 4 points, 3 rebounds and 1 steal vs. Chicago State ... had 2 points, 5 boards and 1 assists vs Mississippi Valey State ... had 2 points and 4 boards in 17 minutes vs. Saint Mary's ... grabbed 2 boards to go along with 2 assists and 3 points against Creighton ... scored 3 points and 1 rebound in 7 minutes vs. Saint Mary's ... grabbed 2 boards to go along with 2 assists and 3 points against Creighton ... scored 3 points and 1 rebound in 7 minutes vs. UCLA ... had 2 points and 2 boards vs. UTEP ... played 5 minutes at Buffalo ... grabbed 3 rebounds, scored 2 points and rebounds in 7 minutes against Fresno Pacific ... scored 2 points and grabbed 3 rebounds in 7 minutes against UCLA ... had 2 points and 2 boards vs. UTEP ... played 5 minutes against UNLV ... scored 3 points, grabbed 4 rebounds in 7 minutes against UNLV ... grabbed 1 rebound in 15 minutes against Utah ... recorded 1 steal in 7 minutes against TGU ... grabbed 2 rebounds in 10 minutes against Clorado State ... played 1 minute against New Mexico ... had 3 steals and 2 rebounds in 13 minutes against Wyoming ... posted 2 rebounds in 4 minutes against Utah ... grabbed 4 rebounds and against Clorado State ... played 1 minute against TCU ... scored 2 points and grabbed 1 rebound against Clorado State ... played 4 rebounds and scored 3 points and grabbed 1 rebound against Clorado State ... provide 4 rebounds and scored 3 points against TCU ... scored 2 points and grabbed 1 rebounds and against Clorado State ... played 4 rebounds and dished out a career-high 4 assists against Wyoming ... grabbed 4 rebounds and scored 3 points against TCU ... scored 2 rebounds in 2 minutes against Clorado State ... played 4 rebounds and dished out a career-high 4 assists against Wyoming ... grabbed 4 rebounds and scored 3 points against TCU ... scored 2 rebounds in 2 minutes against Clorado State ... gra

against San Diego State ... grabbed 2 rebounds to go along with 2 points against New Mexico ... grabbed 6 rebounds and dished out a career-high 4 assists against Wyoming ... grabbed 4 rebounds and scored 2 points in 9 minutes against TCU ... grabbed 2 rebounds and scored 1 point in 16 minutes in win over New Mexico ... played 2 minutes against San Diego State ... scored 10 points on 3-of-6 shooting to go along with 7 rebounds against Wofford.

**BEFORE BYU:** SALT LAKE COMMUNITY COLLEGE: Started for Norm Parrish at SLCC in 2008-09 ... helped lead the Bruins to the 2009 NJCAA Division I National Title, the first in program history, and a 31-6 overall record ... SLCC defeated 4 top 10 opponents in the NJCAA National Tournament ... started in 31 of 34 games ... averaged 8.3 points, 5.6 rebounds and a team-best 3.5 assists ... shot .530 from the field, .464 from downtown and .794 from the free throw line ... named honorable mention all-region. DIXIE STATE COLLEGE: Averaged 8.8 points, 6.5 rebounds and 2.8 assists at Dixie State College while playing for Jon Judkins ... helped the Rebels to a 21-12 record and a trip to the Region 18 championship game. WASATCH HIGH SCHOOL: Played for his father, Lonnie Magnusson ... named first-team all-state by the Deseret News as a senior while averaging 11.2 points, 8 rebounds and 4 assists ... as a junior earned first-team all-state honorable mention all-state by the Deseret News as a sophomore ... helped lead Wasatch High School to back-to-back state titles in 2003 and 2004 ... also played for Chris Jones for the Utah Heat and for Todd Phillips for the Utah Pump-N-Run club teams.

**PERSONAL**: Parents are Lonnie and Lori Magnusson ... has two brothers and one sister ... wife's name is Natalie ... older brothers Lance and Luke played basketball at Snow College ... served a mission for The Church of Jesus Christ of Latter-day Saints in Vancouver, British Columbia.

	- 2010-11 CAME-DV-CAME			LOGAN MAGNUSSON - 2010-11 GAME-BY-GAME TOTAL 3-PTS REBOUNDS Deponent Date GS Min FG FGA Pct 3FG FGA Pct FT FTA Pct Off Def Tot Avg PF F0 A TO Bik St Pts Avg FC MADE: 4 vs Housei (2010) FC MADE: 4 vs Housei (2010)													
FOOWN MINONO220N	- COTO-TT OVIME-D I-OVIME	TOTAL	2 DTC	REBOUNDS													
Opponent	Data CS Min																
FRESNO STATE	11/12/10 7	0 1 .000		0 .000 0 2 2 2.0	PF FO         A         TO         Blk         Sti         Pts         Avg           2         0         1         0         0         0.0	FG MADE: 4 vs. Hawaii (2010)											
		0 1 .000				FG ATT: 6 vs. Wofford (2011)											
UTAH STATE	11/17/10 6					FG %: .800 (4-5) vs. Hawaii (2010)											
CHICAGO STATE	11/20/10 13	2 4 .500		0 .000 2 1 3 2.7	1 0 0 2 0 1 4 1.7	3FG MADE: 2 vs. Wofford (2011)											
MISSISSIPPI VALLEY	11/23/10 11	0 3 .000			1 0 1 0 0 0 2 1.8												
vs South Florida	11/26/10 13	0 2 .000		2 .500 1 0 1 2.8	2 0 0 0 0 0 1 1.6	3FG ATT: 3 vs. Wofford (2011),											
vs St. Mary's College	11/27/10 17	1 3 .333		0 .000 1 3 4 3.0	2 0 0 1 0 0 2 1.7	3FG%: .667 (2-3) vs. Wofford (2011)											
at Creighton	12/01/10 15	1 3 .333		0 .000 0 2 2 2.9	1 0 2 0 0 1 3 1.9	FT MADE: 2 vs. MVSU (2010), vs.											
vs Hawaii	12/04/10 19	5 7 .714		2 .500 1 2 3 2.9	2 0 0 0 0 0 11 3.0	Wofford (2011)											
vs Vermont	12/08/10 5	1 3 .333	33 1 1 1.000 0	0 .000 1 2 3 2.9	0 0 2 1 0 0 3 3.0	FT ATT: 2, six times, last vs. Wofford											
vs Arizona	12/11/10 17	1 2 .500	0 1 1 1.000 0	0 .000 1 3 4 3.0	1 0 1 0 0 0 3 3.0												
at UCLA	12/18/10 7	1 1 1.000	0 000. 0 0	0 .000 1 0 1 2.8	4 0 0 0 0 0 2 2.9	(2011)											
at Weber State	12/21/10 7	0 0 .000	0 000. 0 0	0 .000 0 1 1 2.7	1 0 0 0 0 0 0 2.7	FT %: —											
UTEP	12/23/10 4	1 2 .500	0 000. 0 0	0 .000 1 1 2 2.6	0 0 0 1 0 0 2 2.6	REB: 7 at Air Force (2011), vs.											
at Buffalo	12/30/10 5	0 1 .000		0 .000 0 0 0 2.4	0 0 0 0 0 0 0 2.4	Wofford (2011)											
FRESNO PACIFIC	01/01/11 8	1 4 .250		0 .000 2 1 3 2.5	0 0 1 1 0 0 2 2.4	ASSISTS: 4 vs. Wyoming (2011)											
at UNLV	01/05/11 7	1 1 1.000		2 .000 1 2 3 2.5	4 0 0 1 0 0 2 2.4												
AIR FORCE	01/08/11 10	1 2 .500		0 .000 1 1 2 2.5	4 0 0 0 0 0 3 2.4	STEALS: 3 at Wyoming (2011)											
at Utah	01/00/11 10	0 0 .000		0 .000 0 1 1 2.4		BLOCKS:											
TCU		0 1 .000				MINUTES: 26 vs. Wofford											
		0 1 .000				(2011)											
at Colorado State	01/22/11 9	0 2 .000	0 0 2 .000 0	0 .000 1 0 1 2.2	0 0 0 0 0 0 0 2.1	(2011)											
SAN DIEGO STATE	01/26/11 DNP																
at New Mexico	01/29/11 0	000.00		0 .000 0 0 0 2.1	0 0 0 0 0 0 0 2.0	SEASON-HIGH POINTS (10-11):											
at Wyoming	02/02/11 13	0 1 .000		1 .000 0 2 2 2.1	1 0 0 1 0 3 0 1.9	First Half: 9 vs. Hawaii											
UNLV	02/05/11 4	000. 0 0			0 0 1 0 0 0 1.8	Second Half: 8 vs. Wofford											
at Air Force	02/09/11 18	3 4 .750	50 0 1 .000 0	1 .000 2 5 7 2.3	0 0 2 0 0 0 6 2.0												
UTAH	02/12/11 11	1 1 1.000	0 000. 0 0	0 .000 1 1 2 2.3	0 0 1 0 0 0 2 2.0	Game: 10 vs. Wofford											
at TCU	02/19/11 15	1 1 1.000	0 1 1 1.000 0	0 .000 0 4 4 2.3	1 0 0 0 0 0 3 2.0												
COLORADO STATE	02/23/11 12	1 2 .500	0 0 1 .000 0	0 .000 0 1 1 2.3	3 0 0 1 0 0 2 2.0	PERCENTAGE MINIMUMS											
at San Diego State	02/26/11 DNP					4 FG, 2 3FG, 3 FT MADE											
NEW MEXICO	03/02/11 21	1 1 1.000	0 000. 0 0	0 .000 1 1 2 2.3	3 0 0 1 0 0 2 2.0	4 FO, E 5FO, 5 FI WADE											
WYOMING	03/05/11 25	0 1 .000		2 .500 2 4 6 2.4	4 0 4 0 0 0 1 2.0												
vs TCU	03/10/11 9	1 1 1.000		0 .000 0 4 4 2.5	1 0 0 1 0 0 2 2.0												
vs New Mexico	03/11/11 16	0 1 .000		2 .500 1 1 2 2.5													
vs. San Diego State	03/12/11 10	0 0 1 .000															
vs. Sall Diego State	03/17/11 26	3 6 .500															
vs Gonzaga	03/19/11 13	0 1 .000	0 000. 0 0 00	0 .000 0 1 1 2.5	4 0 1 1 0 0 0 2.1												
Totals	0 387	27 63 .429	29 7 22 .318 9	18 .500 27 57 84 2.5	48 0 19 15 0 6 70 2.1												
L																	
MAGNUSSON YEAR-E	BY-YEAR BYU STATS																
YEAR GP	GS MIN AVG FG	FGA PCT	3FG FGA PCT	FT FTA PCT OFF DE	EF TOT AVG PF FO A	TO BLK STL PTS AVG											
2009-10 23	0 90 3.9 4		2 4 .500		8 22 1.0 2 0 7	4 0 2 13 0.6											
TOTAL 57	0 477 8.4 31	73 .425	9 26 .346	12 23 .522 31 7	75 106 1.9 50 0 26	19 0 8 83 1.5											





#### **BROCK ZYLSTRA**

6-6 • 210 • Sophomore • Guard/Forward La Verne, Calif. / Bonita HS

LAST GAME: Played 1 minute against Gonzaga.

SUMMARY: Brock Zylstra is part of a competitive group of young wing players on the Cougar roster. The sophomore has good size and is a proven all-around player out of Bonita High School in La Verne, Calif., where he averaged 22 points, 12 rebounds three steals and one block as a senior while earning his second Miramonte League MVP award. In 2009-10, Zylstra played a vital role on the scout team and helped the Cougars to a 30-6 record and a trip to the second round of the NCAA Tournament.

**ZYLSTRA IN 2010-11**: Recored 3 rebounds to go along with 3 points against Fresno State ... recorded 1 rebound in 4 minutes of play against Utah State ... posted career highs of 11 points, 3 threes, 2 assists and 2 steals vs. Chicago State ... had 5 points, 3 rebounds, 2 assists and 2 steals vs. Mississippi Valley State ... gosted 1 point, 1 rebound, 1 assist and 1 steal vs. South Florida ... played 1 minute vs. Saint Mary's ... scored 3 points with 1 steal in 9 minutes against Hawaii ... grabbed 2 rebounds in 3 minutes against Vermont ... completed a three-point play vs. UCLA ... had 1 rebound in 1 minute at Buffalo ... grabbed 3 rebounds against Fresno Pacific ... played 2 minutes against Vermont ... completed a three-point play vs. UCLA ... had 1 rebound in 1 minute against J... grabbed 3 rebounds against Fresno Pacific ... played 3 minutes against VINLV ... scored 4 points with 2 rebounds and 1 assist in 8 minutes against Air Force ... played 1 minutes against Utah ... posted 1 rebound in 2 minutes against TCU ... posted 1 rebound in 5 minutes against Woming ... played 4 minutes against TCU ... cored 3 points with 1 rebound and 1 steal in 11 minutes against New Mexico ... posted 2 rebounds in 5 minutes against Wyoming ... played 4 minutes against TCU ... did not play vs. New Mexico ... played 5 minutes against San Diego State ... did not play against Wofford.


BEFORE BYU: BONITA HIGH SCHOOL: Averaged 22 points, 12 rebounds, three steals and one block per game as a senior at Bonita HS ... named first-team All-CIF as both a junior and a senior ... selected as the Most Valuable Player of the Miramonte League for the second year in a row and the league Player of the Year by

the San Gabriel Valley Tribune in addition to being named first-team All-League by the Inland Valley Daily Bulletin as a senior ... also named the team MVP and school Athlete of the Year after breaking school records in scoring, three-pointers made and steals ... jersey retired following the 2005-06 season ... Miramonte League MVP as a junior ... also earned first-team All-San Gabriel Valley (Tribune) and second-team All-Inland Valley (Daily Bulletin) recognition ... multiple tournament MVP and all-tournament citations ... coached by Greg Eckler ... also named all-league twice in golf ... active in choir, Boy's Athletic Association and Letterman's Club ... named to the Principal's Honor Roll all four years ... received the Order of Merit for students above a 4.0 GPA and the President's Award for Educational Excellence ... Exemplary and Life member of the California Scholastic Federation.

PERSONAL: Parents are Dave and Maxine Zylstra ... wife's name is Sarah ... served a mission for The Church of Jesus Christ of Latter-day Saints in New Zealand ... dad played football and basketball in college ... began playing basketball at the age of five ... enjoys golf ... recruited by Yale, Harvard, UC Davis, UC Irvine, UC Santa Barbara and Dartmouth ... pre-business management major.

Image: Select Se
Opposet         Due GS Min         FG FGA         Pet J         Pf T         PA         Pet J         ATO Bik         Stil         Pis Aro         No. 1         Character         FGM ADE:         Stil         FGM ADE:         Stil<         FGM ADE:         Stil<         FGM ADE:         Stil<         FGM ADE:         Stil<         FGM ADE:         FGM ADE:         Stil<         FGM ADE:
THESMON STATE       11/2/10       11       1       3       33       1       2       500       0
IITAN STATE       III/1/10       4       0       0       00       0
OHMCAD STATE         11/20/10         16         3         7         4/8         3         6         5/0         2         2         100         0         3         3         2.3         3         0         2         1         4/7         FG %: 4.29 (3-7) vs. Chicago State           MSSSSPP VMILTY         11/2/10         1         0         0         0         0         0         1         2.3         3         0         2         1         4/7         FG %: 4.29 (3-7) vs. Chicago State         (2010)           VS SUMF Florida         11/2/10         1         0
INSERSIPY VALLY       11/2/10       17       2       5       40       1       3       33       0       0       0       3       3       2       2       0       1       0       1       0       1       0       1       0       1       0       1       0       1       0       1       0 </td
vs St. Mary Scollage       11/2/10       1       0       1       0       1       2       0       0       1       2       0       1       1       40       33       33       1       2       0       0       1       0       0       1       40       <
is St May's College       11/27/10       1       0
at Creightin       1201/10 DNP         vs Hawaii       1204/10       9       1       3       333       1       3       333       0       0       000       0       16       3       0       0       0       1       333       333       0       0       000       0       0       1       333       333       0       0       000       0
vs Namaii       12/4V/0       9       1       3       333       1       3       333       0       0       00       0       1       3       333       3
vs Memont       1208/10       3       0       1       000       0
vs Arzana       12/11/0       3       0       0       000       0
at UCLA       12/18/10       8       1       1       1.000       0       0       0       1       0       0       1       0       0       3       2.6       FT MADE: 3 vs. ENM (2009)         at Webr State       12/21/10       3       0       1       0.000       0       0.000       0       0       1.1       0 </td
at Weber State       1221/10       3       0       1       000       0
UTEP       12/23/10       2       0       0       0       0       0       0       1       0 <th< td=""></th<>
at Buffalo       1/30/10       1       0       0       0.000       0       0.000       1       0       1       1.1       0
FRESNO PACIFIC       0/01/11       10       0       3       .000       0       2       .000       1       2       3       1.2       0       0       0       0       0       1       9       ASSISTS: 2 vs. Chicago State (2010), vs. MVSU (2010)         at Utah       01/11/11       3       0
at UNLY       01/05/11 DNP         AIR FORCE       01/05/11 DNP         at Unly       01/05/11 DNP         at Object       01/05/11 DNP         at Colorado State       01/22/11 DNP         at Mew Mexico       01/29/11       0       0       0.00
AIR FORCE       01/08/11       2       0       1       0.00       0
at Utah       0/1/1/11       3       0       0       000       0       0.000       0       0       0.000       0       0.000       0       0.000       0       0.000       0       0.000       0       0.000       0       0.000       0       0.000       0       0.000       0       0.000       0       0.000       0       0.000       0       0.000       0       0.
TCU       0/18/11       3       0       0       000       0       0.000       0       0.000       0       1       1       1.1       0
at Colorado State       01/22/11 DNP       0       0       0.000       0
Introduction of the transmission of the transmission of the transmission of the transmission of transmissing transmission of transmission of transmission of tr
at New Mexico       01/29/11       0       0       0.000       0       0       0       0       0       0       0       0<
at Wyoming       02/02/11       2       0       0.000       0       0.00       0       0.00       0       0.00       0       0.00       0       0.00       0       0.00       0       0.00       0       0.00       0       0.00       0       0.00       0       0.00       0       0.00       0       0.00       0       0.00       0       0.00
UNUV       02/05/11       3       0       0.000       0 <th< td=""></th<>
at Air Force       02/09/11       8       1       4       .250       0       2       .000       2       2       1.0       2       0       1       0       0       0.020 State       Jark         UTAH       02/12/11       1       0       0       .000       0       0       0.000       0       0 </td
UTAH       02/12/11       1       0       0.000       0 <th< td=""></th<>
Gamma       Hawaii         at San Diego State       02/26/11       1       1       1       0.000       0       0.000       1       0       1       0       1       0       1       0       1       0       1       0       1       0       1       0       1       0       1       0       0       0       0       0       0       0       0       0       1       0       1       0       1       0       1       0       1       0       1       0       1       0       1       0       1       0       1       0       1       0       1       0       1       0
at San Diego State       02/26/11 DNP       New II       Hawaii         NEW MEXICO       03/02/11       11       1       1.000       0       0.000       1       2       5.00       1       0       1       3       1.4         WYOMING       03/02/11       5       0       0.000       0       2       0.000       0       0       0       0       0       1       3       1.4       Hawaii         vs TCU       03/02/11       5       0       0.000       0       0.000       2       2       1.0       0       0       0       1.3       1.4         vs State       03/12/11       4       0       0.000       0
NEW MEXICO         03/02/11         11         1         1         1         0.000         1         2         500         1         0         1         0.9         2         0         0         0         1.4           WYOMING         03/02/11         5         0         0.000         0         0.000         2         0.000         0         0         0         0         1.3         1.4           WYOMING         03/05/11         5         0         0.000         0         2         0.00         0
WYOMING       03/05/11       5       0       0.000       0       0.000       0       2       0.000       0
vs TCU       03/10/11       4       0       0.000       0
vs. New Mexico 03/11/11 DNP vs. San Diego State 03/12/11 5 0 0 .000 0 0 .000 0 0 .000 0 0 0.9 0 0 0 0
W. San Diego State 03/12/11 5 0 0 .000 0 0 .000 0 0 .000 0 0 0 0.9 0 0 0 0
Vs. Wollord U3/1/11 UNP
vs Gonzaga 03/19/11 1 0 0 .000 0 0 .000 0 0 .000 0 0 0 0
Intais 0 149 10 32 313 6 22 273 7 12 583 5 19 24 09 13 0 8 4 0 8 33 12
Totals 0 149 10 32 .313 6 22 .273 7 12 .583 5 19 24 0.9 13 0 8 4 0 8 33 1.2
ZYLSTRA YEAR-BY-YEAR BYU STATS
YEAR GP GS MIN AVG FG FGA PCT 3FG FGA PCT FT FTA PCT OFF DEF TOT AVG PF F0 A TO BLK STL PTS AVG
2009-10 20 0 63 3.2 7 18 .389 0 3 .000 5 8 .625 2 11 13 0.7 4 0 2 4 1 1 19 1.0
TOTAL 48 0 212 4.4 17 50 .340 6 25 .240 12 20 .600 7 30 37 0.8 17 0 10 8 1 9 52 1.1





## NICK MARTINEAU 6-0 • 170 • Sophomore • Guard Fruit Heights, Utah / Davis HS

LAST GAME: Played 1 minute against Gonzaga.

SUMMARY: A point guard out of Fruit Heights, Utah, Nick Martineau came to BYU from a very successful high school program and is known for his competitive drive. The McDonald's High School America nominee has the ability to contribute at the point in BYU's up-tempo system and will provide leadership both on and off the court. He played in 20 games as a true freshman.

MARTINEAU IN 2010-11: Posted 1 assist, 1 rebound and 1 steal against Fresno State ... posted 3 assists, 2 boards and 2 steals vs. Chicago State ... had 1 board, 1 steal and 1 assist vs. South Florida ... posted 3 points in 4 minutes vs. Saint Mary's ... played 4 minutes against Creighton ... scored 2 points with 2 rebounds and 2 assists in 12 minutes of play against Hawaii ... recorded 1 steal in 6 minutes of play against Vermont ... grabbed 1 rebound to go along with 4 points in 7 minutes of play against Arizona ... played 5 minutes at Buffalo ... dished out 3 assists with 3 points and 1 rebound against Fresno Pacific ... played 1 minute against Utah ... played 1 minute against TCU ... played 2 minutes against New Mexico ... recorded 1 assist in 1 minute against Wyoming ... saw late action in win over New Mexico ... did not play against San Diego State in MWC Tournament Final ... did not play against Wofford.

BEFORE BYU: DAVIS HIGH SCHOOL: McDonald's All-America nominee and Wendy's High School Heisman award winner ... averaged 15 points and six assists per game at Davis High School, earning first-team all-state honors ... also named a UHSBCA All-Star ... named region MVP as a senior of first team all project as a junior. Solt Jako Talyana concent house third team all testas as a living ... bet the team in the start of the senior of the senior senio

and first-team all-region as a junior ... Salt Lake Tribune second-team all-state and Deseret News third-team all-state as a junior ... led the team in scoring, assists and minutes played ... career highs of 27 points and 10 assists ... also played soccer for one year and earned first-team all-state accolades as a wide receiver in football ... honored by the National Football Foundation Hall of Fame ... earned Academic all-state recognition after posting a 3.98 GPA ... served as the seminary president ... coached by Jay Welk.

**PERSONAL:** Parents are Chris and Sherrie ... has three brothers and one sister ... brother Chad is an athletic trainer for the Oakland Raiders ... served a mission for The Church of Jesus Christ of Latter-day Saints in Chile ... also garnered recruiting attention as a wide receiver in football ... sports hero is Steve Prefontaine ... also recruited by Southern Utah, Penn, Columbia, Princeton, Stanford, Air Force, Utah State and Utah.

NICK MARTINEA	U - 2010-1	11 GAM	E-BY-	GAME																							CAREER					
						T01				PTS					REBO													S: 6 vs.		• • •	- /	
Opponent				te GS		FG F	GA	Pct	3FG I	GA	Pct	FT	FTA	Pct	Off	Def	Tot	Avg	PF F	0	A TO	DE	Blk St		Avg	F	G MA	DE: 2 v	s. MV	SU (2	2010)	
FRESNO STATE			11/12/		8	0	1	.000	0	1	.000	0	0	.000	0	1	1	1.0	1	•	1	1	0 1	0	0.0	F	G ATT	: 3 vs.	MVSU	(20	10)	
UTAH STATE			11/17/	10	1	0	0	.000	0	0	.000	0	0	.000	0	0	0	0.5	1	0		0	0 0		0.0		- G%:					
CHICAGO STATE			11/20/	10	17	0	2	.000	0	2	.000	0	0	.000	0	2	2	1.0	0	0	3	1	0 2	0	0.0					11/20	008), vs.	
MISSISSIPPI VALLEY			11/23/	10	15	2	3	.667	1	2	.500	0	0	.000	0	2	2	1.3	0	0	3 (	0	0 0	5	1.3	-						~
vs South Florida			11/26/	10	4	0	1	.000	0	0	.000	0	0	.000	0	1	1	1.2	1	0	1 (	0	0 1	0	1.0						/lary's (201	
vs St. Mary's College			11/27/	10	4	1	1	1.000	1	1	1.000	0	0	.000	0	0	0	1.0	1	0	0 3	2	0 0	3	1.3	3	3FG AT	T: 2 vs	s. Chica	ago S	State (2010	)),
at Creighton			12/01/	10	4	0	0	.000	0	0	.000	0	0	.000	0	0	0	0.9	0	0	0 (	0	0 0	0	1.1		VS.	MVSU	(2010	)		
vs Hawaii			12/04/	10	12	1	3	.333	0	1	.000	0	0	.000	0	2	2	1.0	Ó	0	2 (	0	0 0	2	1.3	-	3FG%:					
vs Vermont			12/08/		6	0	0	.000	0	Ō	.000	0	0	.000	0	0	0	0.9	0	0	0 0	0	0 1	0	1.1			DE: 4 v		1 (20	000	
vs Arizona			12/11/		7	1	1	1.000	0	0	.000	2	2	1.000	0	1	1	0.9	0	0		0	0 0	4	1.4							
at UCLA			12/18/		5	Ô	0	.000	Ő	Ő	.000	0	0	.000	ő	Ô	Ō	0.8	õ	ñ		0	0 0	•	1.3			: 4 vs.				
at Weber State			12/21/		3	0	2	.000	0	1	.000	0	0	.000	0	1	1	0.8	1	n		n	0 0		1.3	F	-T %: 1	1.000 (	(4-4) v	s. LN	/IU (2008)	
UTEP			12/21/		2	0	2	.000	0	1	.000	0	0	.000	0	0	0	0.8	-	0	-	0	0 0		1.2	F	REB: 2	, five ti	mes, la	ast vs	s. Hawaii	
at Buffalo			12/23/		3	0	0	.000	0	0	.000	0	0	.000	0	0	0	0.8	-	0		0	0 0		1.1			10)				
FRESNO PACIFIC			01/01/		3 18	1	2	.000	1	2	.000	0	0	.000	0	1	1	0.7	-	0	-	0		-	1.0			S: 4 vs	LMU	(20)	ายา	
at UNLV					1ŏ	1	2	.000	1	2	.500	U	U	.000	U	1	1	U./	U	U	3 1	U	υί	3	1.1				. LIVIU	(201	50)	
AIR FORCE				11 DNP																							BLOCK					
				11 DNP				000		0	000			000			~	0.7								S	STEALS	S: 2 vs.	Chica	go St	ate (2010)	1,
at Utah			01/11/		1	0	0	.000	0	0	.000	0	0	.000	0	0	0	0.7				0	0 0		1.1		VS.	MVSU	(2010	)		
TCU			01/18/		1	0	0	.000	0	0	.000	0	0	.000	0	0	0	0.6	0	0	0 (	0	0 0	0	1.0	N		ES: 18	vs Fr	, esno	Pacific	
at Colorado State				11 DNP																								11)	vo. 11	cono	1 deme	
SAN DIEGO STATE				11 DNP																							(20	11)				
at New Mexico				11 DNP																												
at Wyoming				11 DNP																						S	EASON-	HIGH PO	INTS (1	0-11):		
UNLV			02/05/	11	0	0	0	.000	0	0	.000	0	0	.000	0	0	0	0.6	0	0		0	0 0	0	0.9	F	First Ha	alf. 3 ve	MVS	II S	aint Mary's	
at Air Force			02/09/	11	5	0	1	.000	0	0	.000	0	0	.000	0	0	0	0.6	0	0	0 (	0	0 0	0	0.9			resno P		0,0	unic mary s	'
UTAH			02/12/	11	1	0	0	.000	0	0	.000	0	0	.000	0	0	0	0.6	0	0	0 (	0	0 0	0	0.9							
at TCU			02/19/	11	1	0	2	.000	0	1	.000	0	0	.000	0	0	0	0.5	0	0	0 (	0	0 0	0	0.8					1850	, vs. Hawa	
COLORADO STATE			02/23/	11 DNP																						6	Game:	5 vs. N	IVSU			
at San Diego State			02/26/	11 DNP																												
NEW MEXICO			03/02/	11	2	0	0	.000	0	0	.000	0	0	.000	0	0	0	0.5	0	0	0 (	0	0 0	0	0.8	D	FRCENT	TAGE MI	NIMIM	c		
WYOMING			03/05/		0	0	0	.000	0	0	.000	0	0	.000	0	0	0	0.5				0	0 0	0	0.7					J -		
vs TCU				11 DNP	0		•		•	Ŭ	.000	Ŭ	Ũ	.000	Ŭ			0.0	•	•	-	•	0 0		0.7	4	I FG, 23	FG, 3 FT	MADE			
vs New Mexico			03/11/		0	0	0	.000	0	0	.000	0	0	.000	0	0	0	0.5	0	0	0 0	0	0 0	0	0.7							
vs. San Diego State				11 DNP			v	.000	0	0	.000	0	0	.000	0		0	0.0	0	•	5 1	č	5 0	0	0.7							
vs. Wofford				11 DNP																												
vs. Gonzaga			03/19/		1	0	1	.000	0	0	.000	0	0	.000	0	0	0	0.4	0	0	0 0	0	0 0	0	0.7							
VS GUIIZaga			03/19/	11	1	U	1	.000	U	U	.000	U	U	.000	U	U	U	0.4	U	U	0 1	U	0 0	U	0.7							
Totals				0	121	6	22	.273	3	12	.250	2	2	1.000	0	11	11	0.4	7	0	14	4	0 5	17	0.7							
Totald				U	121	U		.213	5	12	.200	4	2	1.000	U	11	11	0.4	'	•		-	5 5	1/	0.7							
																										]						
MARTINEAU YE	AR-BY-YE	AR BYU	J STAT	"S																												
YEAR	GP G			AVG	FG	FGA		PCT	3FG	FG		PCT	F.			PCT	OF		EF	TOT		VG	PF	FO	A	TO		STL	PT		AVG	
2007-08	20	0 11	15	5.8	4	14	.2	86	1		5.2	200	2	ļ	6.	667	-	2	6	8	0	.4	13	0	14	9	0	3	13	3	0.7	
2010-11	25	0 12		4.8	6	22		73	3			250	2	>	21.				11	11		.4	7	0	14	4	. 0	5	1		0.7	
TOTAL		0 23		5.2	10	36		78	4			235	é		8 .				17	19		.4	20	Ő	28	13	-	8	30		0.7	
IOTAL	40	0 23	0	5.2	10	50	.2	/0	4	1	/ .2	.55	Ċ	,	υ.	/50	4	<u>-</u> .	. /	19	0	.4	20	0	20	13	0	0	50	5	0.7	





## JAMES ANDERSON

6-10 • 240 • Junior • Forward/Center Page, Ariz. / Page HS

LAST GAME: Posted 2 blocks to go along with 1 assist and 2 points against Gonzaga.

SUMMARY: A 6-foot-10 forward/center from Page, Ariz., Anderson is known for his athleticism, hard work and ability to run the floor. The McDonalds High School All-America nominee redshirted in 2007-08 after returning from a two-year mission for The Church of Jesus Christ of Latter-day Saints to Guatemala City. In 2008-09 he developed into a consistent post player off the bench, averaging 2.5 points and 1.6 rebounds. Anderson developed as a shot blocker, turning back 15 shots and blocking more than one shot in five games. In 2009-10, Anderson helped BYU to a 30-6 record and advance to the second round of the NCAA Tournament.

ANDERSON IN 2010-11: In 10 minutes of play against Fresno State, recorded 2 points, 2 rebounds and 1 assist ... Scored 2 points with 1 rebound and 1 assist against Utah State ... posted 2 points, 6 boards and 1 steal vs. Chicago State ... had 9 points, 5 rebounds, 1 block and 1 steal vs. Mississippi Valley State ... played 3 minutes vs. Saint Mary's ... grabbed 1 board in 5 minutes against Creighton ... played 4 minutes against Hawaii ... grabbed 2 rebounds to go along with 1 point against Vermont ... tied a season high with 6 rebounds to go along with 3 points, 2 blocks and 1 steal against Arizona ... scored 2 points and had 1 board and 1 assist in 2 minutes vs. UTEP ... did not play at Buffalo ... scored 2 points and grabbed 1 rebound with 1 block against Fresno Pacific ... did not play against V Force ... grabbed 2 rebounds and had 1 block against Utah ... played 1 minute against TCU ... Recorded 2 rebounds with 1 assist and 1 block against Colorado State ... blocked 5 shots to go along with 3 rebounds, 2 points, 1 assist and 1 steal in 14 minutes of play against San Diego State ... played 7 minutes against New Mexico ... played 1 minute against Wyoming ... played 2 minutes against UNLV ... did not play against Air Force due to injury (separated shoulder) ... played 1 minute against Utah ... played 1 minute against TCU ... grabbed 1 rebound in 3 minutes against Colorado State ... recorded 2 rebounds in 5 minutes against San Diego State ... scored 4 points and recorded 3 blocks in his first-career start against New Mexico ... scored 2 points in 7 minutes against Nyoming ... played 2 minutes against TCU ... did not play against New Mexico ... posted 2 blocks and grabbed 2 rebounds against San Diego State ... scored 2 points in 9 minutes 2 minutes against New Mexico ... posted 2 blocks and grabbed 2 rebounds against San Diego State ... scored 2 points in 9 minutes

against Wofford.

BEFOR BYU: PAGE HIGH SCHOOL: McDonald's All-America nominee ... named first-team all-state as a senior after leading his team to a 25-4 overall record and the Grand Canyon Region Championship for the fourth straight year ... also named the Grand Canyon Region Player of the Year and the Navajo Times Four Corners All-Area Player of the Year ... averaged 17 points, nine rebounds and six blocks per game ... set a state record with 14 blocks in a game ... Elite Eight in the state tournament ... averaged 14 points, eight rebounds and five blocks as a junior while pacing his team to a 26-3 overall record, Grand Canyon Region Championship and Elite Eight state tournament appearance ... named first-team all-state, Grand Canyon All-Region First Team and Navajo Times Four Corners All-Area First Team ... father Aaron Anderson was also his high school coach ... graduated in the top 10 in his class with a 3.8 GPA.

PERSONAL: Parents are Aaron and Julie Anderson ... has three sisters ... wife's name is Stephanie ... served a two-year mission for The Church of Jesus Christ of Latter-day Saints in the Guatemala City North Mission from May 2005 to May 2007 ... favorite food is lasagna ... enjoys March Madness, boating and playing the guitar ... sports hero is Michael Jordan ... also recruited by Oregon State and Wyoming.

	0010 11 071/7 DV 071/																					CAREER H	Tette			
JAMES ANDERSON	- 2010-11 GAME-BY-GAM	5	TOTAL		21	PTS				REBO	IINDS													CSU (20	00)	
Opponent	Date GS	S Min	FG FGA	Pct	3FG F		Pct I	T FTA	Pct			Tot	Avg	PF FC	D I	A TO	BI	k Stl	Pts	Avg				630 (20 6 CSU (20		
FRESNO STATE	11/12/10	10	1 1	1.000	0			0 0	.000	0	2	2	2.0	5 1	1	1 1	(		2	2.0				CSU (20		
UTAH STATE	11/17/10	14	1 2	.500	0	0	000	0 2	.000	0	1	1	1.5	1 (	0 .	0	(	0 0	2	2.0						
CHICAGO STATE	11/20/10	14	1 7	.143	Ō	0	.000	0 2	.000	5	1	6	3.0	1 (	0 0	0	(	0 1	2	2.0				-11) VS C	SU (2009)	
MISSISSIPPI VALLEY	11/23/10	12	2 4	.500	Ō		.000	5 8	.625	Ō	5	5	3.5	2 (	0 0	0	1	1 1	9	3.8		3FG MA				
vs South Florida	11/26/10	6	0 0	.000	Ō			0 4	.000	Ō	Ō	Ō	2.8	0 0	0 0	0	(	0 0	Ō	3.0		3FG AT	Г:			
vs St. Marv's College	11/27/10	3	0 0	.000	0	0	.000	0 0	.000	0	0	0	2.3	3 (	0 (	) ()	(	0 0	0	2.5		3FG %:				
at Creighton	12/01/10	5	0 2	.000	Ō			0 0	.000	1	Ō	1	2.1	1 (	0 0	) 1	(	0 0	Ō	2.1		FT MAD	E: 5 vs	MVSU (	2010)	
vs Hawaii	12/04/10	4	0 1	.000	0	0	.000	0 0	.000	0	0	0	1.9	1 (	0 (	) 1	(	0 0	Ó	1.9				IVSU (20		
vs Vermont	12/08/10	7	0 0	.000	0	0	.000	1 2	.500	Ó	2	2	1.9	3 (	0 (	) 0	(	0 0	1	1.8				4] vs Wa		
vs Arizona	12/11/10	25	1 4	.250	0	0	.000	1 2	.500	2	4	6	2.3	5 1	1 (	) ()	2	2 1	3	1.9		[200		-+] V5 VVC	giici	
at UCLA	12/18/10	4	0 1	.000	Ō			0 3	.000	0	1	1	2.2	1 (	0 0	) 1	(		Ō	1.7				a		
at Weber State	12/21/10 DNF	, ,																							2008), vs	
UTEP	12/23/10	2	1 1	1.000	0	0	.000	0 0	.000	0	1	1	2.1	0 (	0	1 0	(	0 0	2	1.8			(2009			
at Buffalo	12/30/10 DNF		-		-			-								-		-		-	1	ASSISTS	5: 2 vs	Boise Sta	te (2008)	
FRESNO PACIFIC	01/01/11	5	1 3	.333	0	0	.000	0 0	.000	1	0	1	2.0	2 (	0 (	) ()	1	1 0	2	1.8		BLOCKS	: 5 vs	Boise Sta	te (2008), vs	
at UNLV	01/05/11 DNF	-	- 0	.000	· ·	<u> </u>		- 0	.000	•	v	•	2.0		- '	. 0		- 0	-	1.0				State (20		
AIR FORCE	01/08/11 DNF																								e (2008),	
at Utah	01/00/11 01	13	0 0	.000	0	0	.000	0 2	.000	1	1	2	2.0	3 (	0 0	0 0	1	1 0	0	1.6					e (2006),	
TCU	01/18/11	10	0 0	.000	ő	•		0 0	.000	Ô	Ô	0	1.9		0 1	, i	ć	0 0	Ő	1.5			hern (2		_	
at Colorado State	01/22/11	14	0 0	.000	Ő			0 0	.000	Ő	2	2	1.9	4 (	-	í Ó	1		Ő	1.4				vs Boise	State	
SAN DIEGO STATE	01/26/11	14	1 4	.250	Ő			0 0	.000	2	1	3	1.9	3 (	n '	i 0	ļ		2	1.5		(200	)8)			
at New Mexico	01/29/11	7	0 0	.000	Ő			0 0	.000	0	Ô	0	1.8	2 (	0 0	1	í	0 0	0	1.4						
at Wyoming Cowboys	02/02/11	1	0 0	.000	Ő			0 0	.000	Ő	Ő	Ő	1.7	0 0	n i	0	í		Ő	1.3		CEXCON.L	ווכע סמו	NTS (10-11)	1.	
UNLV	02/05/11	2	0 0	.000	Ő			0 0	.000	Ő	Ő	Ő	1.7	0 0	-		í		Ő	1.3					1:	
at Air Force	02/09/11 DNF		0 0	.000	0				.000			0				, ,			0	1.0		First Ha				
UTAH	02/12/11	1	0 0	.000	0	0	.000	0 0	.000	0	0	0	1.6	0 0	0 0	) ()	(	0 0	0	1.2				vs. MVS	J	
at TCU	02/19/11	1	0 0	.000	0			0 0	.000	0	0	0	1.5	0 0	0 1	) 0	(	0 0	0	1.1		Game: 9	) vs. M	VSU		
COLORADO STATE	02/23/11	3	0 0	.000	Ő			0 0	.000	Ő	1	1	1.5	2 (	o i		í		Ő	1.1						
at San Diego State	02/26/11	5	0 0	.000	Ő			0 0	.000	1	î	2	1.5	1 (	-	0	í		Ő	1.0	1	PERCENT	AGE MIN	IMUMS -		
NEW MEXICO	03/02/11 *	11	2 3	.667	Ō			0 1	.000	1	0	1	1.5	3 (	0 0	0	-	3 0	4	1.2		4 FG. 2 3E				
WYOMING	03/05/11	7	1 2	.500	0			0 0	.000	0	0	0	1.4	2 (	0 0	) 0	(	0 0	2	1.2		4 FO, E JI	0, 3 1 1 1	MADE		
vs TCU	03/10/11	2	0 0	.000	Ő	-		0 0	.000	Ő	Ő	Ő	1.4	1 (	o i	0	í	0 0	0	1.1						
vs. New Mexico	03/11/11 DNF				-	-				-	-	-							-							
vs. San Diego State	03/12/11	14	0 3	.000	0	0	.000	0 0	.000	1	1	2	1.4	3 (	0 (	) ()	2	2 0	0	1.1						
vs Wofford	03/17/11	9	1 2	.500	0			0 0	.000	0	0	0	1.3	3 (	0 0	) 1	(	0 0	2	1.1						
vs Gonzaga	03/19/11	18	1 2	.500	Ő			0 0	.000	Ő	Ő	Ő	1.3	4 (		i o	2		2	1.2						
to donedBa	00/10/11	10		.000	0				.000			0	1.0		•				-	1.2						
Totals	1	234	14 42	.333	0	0	.000	7 26	.269	15	24	39	1.3	56 2	2 (	57	18	84	35	1.2						
												_	_	_			_									
ANDERSON YEAR-E	YYYEAR BYU STATS																									
YEAR G	P GS MIN AVG	FG	FGA	PCT	3FG	FGA	PC	T	FT F	ГА	PCT	OF	FD	EF	TOT	AV	G	PF	FO	A	TC	) BLK	STL	PTS	AVG	
2008-09 2		31		.564	0	0	.00				333	18		25	43	1.		51	1	5	6		6	68	2.5	
2009-10 2		12		.480	Ő	0	.00				667	1		15	28	1.		31	Ō	3	5		2	34	1.2	
2010-11 3		12		.480	0	0	.00				269	1		24	39	1.		56	2	6	7		4	34	1.2	
TOTAL 8				.333 .467	0	0	.00				269	4				1.		138	2	14	18		12	35 137	1.2	
IUIAL 8	0 1 544 6.3	5/	122	.407	0	0	.00	0 2	.5 :	. 60	390	40	5 6	. 40	110	1.	3	138	3	14	15	5 38	12	137	1.0	





## STEPHEN ROGERS

#### 6-8 • 195 • Sophomore • Forward Mesa, Ariz, / Mesa CC

LAST GAME: Went 3-of-4 from the field, scoring 10 points with 3 rebounds and 1 block against Gonzaga.

SUMMARY: A junior college All-American at Mesa Community College, Stephen Rogers is an excellent scorer and shooter. In his only season at Mesa, he averaged 21.3 points, hit 85 threes and shot .499 from the field, .427 from three and .810 from the free throw line. Rogers prepped at Mountain View High School in Mesa and won back-to-back state titles.

**ROGERS IN 2010-11:** Posted 4 points, going 2-for-5 from the field with 3 rebounds in 7 minutes of play vs. Fresno State ... recorded 6 rebounds, 1 assist and 1 block in 6 minutes of play against Utah State ... collected 7 boards to go with 6 points, 2 assists and 1 block vs. Chicago State ... played 7 minutes vs. Saint Mary's ... went 4-of-7 from the field including 3-of-4 from three-point range to record a career-high 13 points to go along with 5 rebounds, 2 assists and 1 steal ... went 2-of-3 from there-point range to tally 6 points, grabbing 1 rebound with 1 steal and 1 assist against Vermont ... scored 2 points and recorded a career-high 16 points, including a perfect 11-of-11 from the free-throw line, with 5 rebounds and 1 assist against Fresno Pacific ... posted 4 points and steal against UNLV ... posted 6 points with 1 rebound, 1 assist and steal against Air Force ... scored 2 points in 4 minutes against Utah ... shot 3-of-4 from the field, scoring 6 points to go along with 4 assist against TCU ... Grabbed 1 rebound in 6 minutes against Colorado State ... played 4 minutes against San Diego State ... played 4 minutes against UNLV ... soored 4 points with 1 steal and 1 assist against TCU ... Grabbed 1 rebound in 6 minutes against UNLY ... posted 6 points to go along with 4 assist against TCU ... Grabbed 1 rebound in 6 minutes against UNLV ... shot 3-of-4 from the field, scoring 6 points with 2 assists in 21 minutes against UNLV ... shot 3-of-4 from there-point range, posting 11 points with 5 rebounds, scoring 12 points with 2 assists in 21 minutes against UNLV ... whot 3-of-4 from there-point range, posting 11 points with 1 rebound against Air Force ... grabbed 1 rebound in 10 minutes against UNLV ... shot 3-of-4 from there-point range, scoring 15 points with 1 rebound against Air Force ... grabbed 1 rebound in 6 minutes against UNLV ... shot 3-of-4 from there-point range, scoring 15 points with 1 rebound against Air Force ... grabbed 1 rebound in 6 minutes against UNLV ... shot 3-of-4 from there-point ra

points and grabbed 2 rebounds in 10 minutes against San Diego State ... grabbed 3 rebounds and scored 3 points with 1 steal against New Mexico ... scored 2 points to go along with 3 rebounds in 11 minutes against Wyoming ... played 2 minutes against TCU ... played 4 minutes against New Mexico ... scored 2 points with 1 rebound in 7 minutes against San Diego State ... grabbed 1 rebound in 3 minutes against Wyofford.

BEFORE BYU: MESA COMMUNITY COLLEGE: Played one season at Mesa Community College for Sam Ballard ... earned junior college All-America honors while leading Mesa to a 25-7 record and the NJCAA Region I Championship ... averaged 21.3 points, 5.3 rebounds, 1.5 assists and 1.3 steals and made 85 threes ... shot .499 from the field, .427 from three and .810 from the free throw line ... redshirted one season at Arizona State prior to playing at Mesa.

MOUNTAIN VIEW HIGH SCHOOL: Lettered three years at Mountain View High School for Gary Ernst ... led Mountain View to a 61-4 record his junior and senior seasons ... led team to back-to-back state titles in 2005 and 2006 ... averaged 15.3 points and 6.6 rebounds and shot 86 percent from the free throw line as a senior ... named all-state by the Arizona Coaches Association and All-Arizona by Varsity.com ... a two-time all-region honoree.

**PERSONAL**: Parents are Kimball and Sharon Rogers ... is the youngest of seven children ... served a mission for The Church of Jesus Christ of Latter-day Saints in Clevaland, Ohio ... sister Lindsay played volleyball at Arizona ... uncle Brent Stephenson was the WAC Student Athlete of the Year at BYU and played hoops for 1985 junior college champion Dixie College ... cousin Korie Rogers played volleyball at BYU and was a two-time All-American ... enjoys playing Xbox, long boarding, laser tag and music ... also recruited by Providence, Utah, Utah State, New Mexico, Hawaii and UC Santa Barbara.

<b>STEPHEN ROGERS</b> ·	- 2010-11 GA	ME-BY	-GAME																						CA	REER H	IIGHS:			
					T01	AL		3-	PTS					REBO	UNDS										P	DINTS	: 16 v	s. Fresi	10 Pa	cific (2011)
Opponent		D	Date GS	Min	FG F	GA	Pct	3FG	FGA	Pct	FT	FTA	Pct	Off	Def	Tot	Avg	PF FO	A	T0	Blk	Stl	Pts	Avg	F	G MAD	DE: 4 v	s. Hav	aii (2	2010), at
FRESNO STATE		11/12	2/10	7	2	5	.400	0	3	.000	0	2	.000	2	1	3	3.0	0 0	0	0	0	0	4	4.0		Air F	Force (	2011)		,
UTAH STATE		11/17	7/10	8	0	1	.000	0	1	.000	0	0	.000	2	4	6	4.5	0 0	1	0	1	0	0	2.0	E			Hawai	: (20	10)
CHICAGO STATE		11/20	0/10	15	1	5	.200	0	2	.000	4	5	.800	0	7	7	5.3	2 0	2	0	1	0	6	3.3						
MISSISSIPPI VALLEY		11/23	3/10	9	0	1	.000	0	1	.000	0	0	.000	0	0	0	4.0	0 0	0	1	0	1	0	2.5						rce (2011)
vs South Florida		11/26		3	0	0	.000	Ó	0	.000	0	0	.000	0	0	0	3.2	0 0	0	0	0	0	0	2.0	31					(2010), at
vs St. Mary's College		11/27		7	0	1	.000	Ó	Ó	.000	0	0	.000	0	0	0	2.7	1 0	0	Ó	0	0	0	1.7		Air F	Force (	2011),	at T	CU (2011)
at Creighton			1/10 DNP	, .																					31	G AT	T: 5 at	TCU (	2011	), Colorado
vs Hawaii		12/04	4/10	19	4	7	.571	3	4	.750	2	2	1.000	0	5	5	3.0	1 0	2	2	0	1	13	3.3		ate (2				,,
vs Vermont		12/08		8	2	4	.500	2	3	.667	0	0	.000	1	0	1	2.8	0 0	1	1	0	1	6	3.6				2 1).	Ha	vaii (2010)
vs Arizona		12/00		13	1	2	.500	Õ	1	.000	Ő	Ő	.000	n	ñ	0	2.4	1 0	Ó	1	2	0	2	3.4	31					vali (2010)
at UCLA		12/11		14	1	1	1.000	1	-	1.000	1	2	.500	0	4	4	2.6	1 0	0	Ô	1	ñ	4	3.5				e (201		
at Weber State		12/10		5	0	0	.000	0	0	.000	0	0	.000	0	1	1	2.0	0 0	0	1	ů.	n	0	3.2	F			vs. Fre	sno F	Pacific
UTFP		12/23	· · ·	14	0	1	.000	0	1	.000	5	5	1.000	0	2	2	2.3	1 0	0	2	0	0	5	3.3		(20)	11)			
at Buffalo		12/23		14 9	2	3	.000	1	-	.000	5 2	5 4	.500	1	4	2	2.4	1 0	0	4	0	0	5 7	3.3 3.6	FI			Fresh	o Par	cific (2011)
AT BUTTAIO FRESNO PACIFIC		12/30		9 17	2	3 6	.667	1	3	.333	-	4	.500 1.000	2	1	2	2.4 2.6	0 0	0	1	U	U	16	3.6 4.5				(11-11)		
					2	р 2		-				0		2	3	5			1	1	U	U	10		F				) vs.	Fresho
at UNLV		01/05		3	-	-	.000	0	2	.000	0	•	.000	•	1	1	2.5	0 0	0	0	0	0	•	4.2			fic (20	/		
AIR FORCE		01/08		17	3	5	.600	0	2	.000	0	0	.000	0	1	1	2.4	4 0	1	2	0	1	6	4.3	R	EB: 8	vs. UN	VLV (20	)11)	
at Utah		01/11		4	1	1	1.000	0	0	.000	0	0	.000	0	0	0	2.2	0 0	0	0	0	0	2	4.2	AS	SSISTS	S: 2, th	hree tim	nes, l	ast vs.
TCU		01/18		14	3	4	.750	0	1	.000	0	0	.000	0	4	4	2.3	4 0	1	2	0	0	6	4.3			V (20		,	
at Colorado State		01/22		6	0	1	.000	0	1	.000	0	0	.000	0	1	1	2.3	1 0	0	1	0	0	0	4.1	D				n ()	010), at Air
SAN DIEGO STATE		01/26		4	0	0	.000	0	0	.000	0	0	.000	0	0	0	2.2	0 0	0	0	0	0	0	3.9	DI				1d (2)	510), at Air
at New Mexico		01/29	9/11	4	0	0	.000	0	0	.000	0	0	.000	0	0	0	2.0	0 0	0	0	0	0	0	3.7			e (201			
at Wyoming		02/02	2/11	10	2	3	.667	0	0	.000	0	0	.000	0	1	1	2.0	1 0	0	1	0	1	4	3.7				Air For		
UNLV		02/05	5/11	21	4	10	.400	2	5	.400	2	2	1.000	2	6	8	2.3	20	2	0	0	0	12	4.0	M	INUTE	ES: 21	vs. UN	NLV (	2011)
at Air Force		02/09	9/11	20	4	5	.800	3	4	.750	0	0	.000	0	5	5	2.4	0 0	0	1	2	2	11	4.3						
UTAH		02/12	2/11	5	0	2	.000	0	1	.000	0	0	.000	1	0	1	2.3	0 0	0	1	0	0	0	4.2		× 0017 1				
at TCU		02/19	9/11	15	4	6	.667	3	5	.600	4	4	1.000	0	1	1	2.3	1 0	0	0	0	0	15	4.6				INTS (10		
COLORADO STATE		02/23	3/11	12	0	5	.000	0	3	.000	0	0	.000	1	1	2	2.3	0 0	1	1	0	0	0	4.4	Fi	rst Ha	lf: 11 '	vs. Hav	vaii	
at San Diego State		02/26		10	1	1	1.000	1	1	1.000	2	2	1.000	1	1	2	2.3	0 0	0	0	0	0	5	4.4	Se	econd	Half: 1	13 vs. I	Fresn	o Pacific
NEW MEXICO		03/02		16	i	Â	.250	1	3	.333	0	0	.000	Ô	ŝ	3	2.3	1 0	Ő	1	Ő	1	3	4.4	G	ame• '	16 vs	Fresno	Paci	fic
WYOMING		03/05		11	Ô	4	.000	Ô	2	.000	2	2	1.000	2	1	3	2.3	0 0	Ő	1	ñ	Ô	2	4.3			10 10.	1105110	i uci	10
vs TCU		03/10		6	0	2	.000	0	1	.000	Ó	0	.000	0	ů.	0	2.2	0 0	0	0	0	0	0	4.2						
vs New Mexico		03/11		4	0	0	.000	0	0	.000	0	0	.000	0	ñ	0	2.2	0 0	0	0	ñ	n	0	4.0	PE	RCENT	AGE MI	NIMUMS	i	
vs. San Diego State		03/11		7	0	1	.000	0	1	.000	2	2	1.000	1	0	1	2.2	0 0	0	1	0	0	2	4.0	4	FG. 2 31	G, 3 FT	MADE		
vs. Sall Diego State				3	0	1	.000	0	0	.000	0	0	.000	1	0	1	2.1	1 0	0	0	0	0	0	4.0 3.9		,	-,			
		03/17		3 11	3	4	.000	1		.000	3	3	1.000	1	3	3	2.1	1 0	0	0	1	0	10	3.9 4.0						
vs Gonzaga		03/19	9/11	11	3	4	./50	1	2	.500	3	3	1.000	U	3	3	Z.1	1 0	0	U	1	U	10	4.0						
Totals			0	351	41	98	.418	19	55	.345	40	46	.870	17	57	74	2.1	24 0	12	22	8	8	141	4.0						
ROGERS YEAR-BY-	YEAR BYU S	TATS																												
VEED					TOT		DOT	070							<b>DO</b>											DIW	0777	DE		
		MIN	AVG	FG	FGA		PCT	3FG	FGA		PCT	Fl			PCT	OF.			TOT	AVG		PF	FO	A	TO	BLK	STL	PTS		AVG
			10.0	41	98		18	19	55		45	40			870	17			74	2.1		24	0	12	22	8	8	141	-	4.0
TOTAL 3	35 0 3	351 3	10.0	41	98	.4	18	19	55	i.3	45	40	) 4	6.8	870	17	7 5	57	74	2.1	2	24	0	12	22	8	8	141	L	4.0





## KYLE COLLINSWORTH 6-6 • 210 • Freshman • Guard Provo. Utah / Provo HS

LAST GAME: Recorded a team-high 7 rebounds to go along with 6 points, 3 steals, 2 assists and 1 block against Gonzaga.

SUMMARY: A versatile guard, Kyle Collinsworth is a gifted ball-handler and passer who was ranked by ESPN.com among the nations top 80 high school shooting guards. A triple double threat known for his ability to drive to the basket, Collinsworth earned first-team all-state honors as a sophomore, junior and senior and was named Utahs Deseret News Mr. Basketball and the Gatorade Player of the Year as a senior.

**COLLINSWORTH IN 2010-11**: Scored 4 points, posted 3 assists and 2 steals in his first-career appearance against Fresno State ... went 2-for-4 from the field against Utah State, scoring 4 points, while recording 2 assists and 2 steals in 21 minutes of play ... stuffed the stat sheet with 12 points, 7 boards, 5 assists and 3 steals vs. Chicago State ... recorded 4 points, 3 boards, 3 assists and 2 steals in 21 minutes of play ... stuffed the stat sheet with 12 points, 7 boards, 5 assists and 3 steals vs. Chicago State ... recorded his first career double-double against 2 assists vs. South Florida ... Posted 10 points, 2 assists, 1 block and 1 steal in 33 minutes vs. Saint Mary's ... recorded his first career double-double against Creighton, posting 12 points and a career-high 10 rebounds to go along with 2 assists and 1 block ... scored 8 points to go along with 2 rebounds, 3 assists and 1 steal against Hawaii ... posted 2 points to go along with 3 assists and 3 assists vs. UCLA ... posted 5 points, 5 boards, 3 blocks and 2 steals a thereounds and 1 block against Arizona ... posted 2 points, posted 3 points, and 3 boards and 2 baards at Buffalo ... shot 4-of-8 from the field, scoring 10 points and grabing 5 rebounds with 3 rebounds and 3 assists against Tresno Pacific ... posted 3 points, with 3 rebounds and 3 assists against Fresno Pacific ... posted 3 points, with 3 rebounds and 3 assists against Tresno Pacific ... posted 3 points, with 3 rebounds and 3 assists against UNLV ... grabbed 6 rebounds and scored 7 points, adding 3 assists and 1 block against Fresno Pacific ... posted 3 points, with 3 rebounds and 3 assists and 2 steals against TCU ... Recorded career highs in points (16) and assists (6) while adding 6 rebounds against Clorado State ... grabbed 2 rebounds and had 2 assists, 1 block and 1 steal against Clorado State ... spabed 2 rebounds and 1 block and 1 steal against Clorado State ... grabbed 2 rebounds and had 2 assists, 1 block and 1 steal against Clorado State .... posted 3 points, with 3 reboun

... scored 5 points with 6 rebounds, 1 assist and 1 steal against New Mexico ... posted 5 rebounds to go along with 2 points, 1 steal and 1 block against Wyoming ... scored 6 points with 2 rebounds, 1 assist and 1 steal in 14 minutes against UNLV ... did not play against Air Force due to injury (concussion) ... posted 5 rebounds, 2 points and 1 assist in 14 minutes against UNLY ... did not play against Air Force due to injury (concussion) ... posted 5 rebounds, 2 points and 1 assist in 14 minutes against UNLY ... did not play against Air Force due to injury (concussion) ... posted 5 rebounds, 2 points and 1 assist in 14 minutes against ULA ... grabbed 8 rebounds, 4 points and 3 assists against Colorado State ... grabbed 2 rebounds in 5 minutes against San Diego State ... handed out 2 assists and grabbed 1 rebound against New Mexico ... scored 11 points with a team-high 8 rebounds, 1 assist, 1 block and 1 steal against Wyoming ... grabbed 8 rebounds to go along with 5 points, 2 assists and 3 steals against TCU ... led team with 9 rebounds while acoing 11 points on 54-ro-6 shooting and adding 1 steal in 34 minutes ... led team with 7 rebounds while adding 2 points, 3 assists and 1 steal against San Diego State ... recorded a career-high in rebounds (1) and steals (4) while adding 2 points and 3 assists against Wofford.

BEFORE BYD: PROVO HIGH SCHOOL: Played for Craig Drury ... helped Provo High to state titles as a freshman and sophomore, a second-place state finish as a junior and a trip to the state semifinals as a senior ... named to Long Beach Press-Telegram Best in the West First Team ... played in the High School Academic All-American Classic ... received the Shooter's Touch Community Service Award at the classic ... named Deseret News Mr. Basketball, Salt Lake Tribune Male Athlete of the Year and Utah Gatorade Player of the Year as a senior ... earned first-team all-state honors from the Deseret News and the Salt Lake Tribune and was the Daily Herald's All-Valley Player of the Year ... averaged 23.7 points, 10.0 rebounds, 7.8 assists and 3.4 steals and recorded five triple doubles ... led Provo to a 19-4 record ... participated in the NBA Players' Association Camp prior to senior season ... earned first-team all-state honors as a junior ... averaged 14.4 points, 5.4 rebounds and 7.0 assists and led Provo to a 24-1 record ... named first-team all-state as a sophomore ... averaged 14.7 points, 4.8 rebounds and 3.0 assists and led Provo to a 22-3 record ... played for Utah Pump 'N Run Red AAU team.

<b>KYLE COLLINSWO</b>	DTU - 2010.	11 CAME.D	.cπM	æ																					_							
KILE COLLINGWO	NIN - COIO	TT OVINE-DI	-OHIV	16	TOTAL		2	PTS					REBOI	INDS											C	AREE	B HI	GHS.				
Opponent FRESNO STATE UTAH STATE CHICAGO STATE MISSISSIPPI VALLEY vs South Florida		11/12/10 11/17/10 11/20/10 11/23/10 11/26/10	*	22 21 22 21 21 21	<b>FG FGA</b> 1 1 2 4 5 11 1 3 2 6	Pct 1.000 .500 .455 .333 .333	<b>3FG</b> 0 0 0 0 0	FGA 0 2 0 1	Pct .000 .000 .000 .000 .000	2 0 2 2 1	4 2 6 3 2	Pct .500 .000 .333 .667 .500	0ff 0 2 4 1 1	Def 1 0 3 2 1	Tot 1 2 7 3 2	1.0 1.5 3.3 3.3 3.0	4 1 0 0	0 0 0 0 0	A · · 3 2 5 3 2	<b>TO</b> 3 1 0 0 1	Bik 0 0 0 0 0	Stl 2 3 2 0	Pts 4 4 12 4 5	Avg 4.0 4.0 6.7 6.0 5.8	F	G M C G A at	IADE olora TT: t Cre	E: 6 a ado St 11 vs eightoi	t Creig ate (2 . Chica n (201	hton 011) ago St 0)	tate (20 (2010), tate (20 J (2011	at 10),
vs St. Mary's College at Creighton vs Hawaii vs. Vermont vs Arizona at UCLA at Weber State		11/27/10 12/01/10 12/04/10 12/08/10 12/11/10 12/18/10 12/21/10	* * * *	33 31 28 22 31 29 23	4 6 6 11 3 5 1 2 5 7 2 6 2 4	.667 .545 .600 .500 .714 .333 .500	0 0 0 0 0 0	0 2 1 0 0 1 2	.000 .000 .000 .000 .000 .000 .500	2 0 2 0 2 2 0	4 2 3 0 3 4 0	.500 .000 .667 .000 .667 .500 .000	0 3 1 0 1 0 1	0 7 1 3 3 2 4	0 10 2 3 4 2 5	2.5 3.6 3.4 3.3 3.4 3.3 3.4 3.3 3.4	3 4 2 1 2	0 0 0 0 0 0 0	2 3 3 0 2 2	4 1 2 2 2 1	1 0 0 1 0 3	1 0 1 0 0 0 2	10 12 8 2 12 6 5	6.5 7.3 7.4 6.8 7.3 7.2 7.0	(1) (1) (1)	BFG / BFG / BFG% T M	MAE ATT: t Cre 6: — ADE	DE:	. Chica n (201 s. Air F	ago St 0) <sup>F</sup> orce	(2011),	10),
UTEP at Buffalo FRESNO PACIFIC at UNLV AIR FORCE at Utah		12/23/10 12/30/10 01/01/11 01/05/11 01/08/11 01/11/11	* * * * *	22 14 20 32 25 35	1 4 1 2 4 8 0 4 2 5 4 11	.250 .500 .500 .000 .400 .364	1 0 2 0 0 1	3 1 5 1 1 3	.333 .000 .400 .000 .000 .333	0 1 0 3 3 2	0 1 0 4 4 2	.000 1.000 .000 .750 .750 1.000	0 0 1 1 3 4	0 3 2 2 3 4	0 3 3 3 6 8	3.2 3.1 3.1 3.1 3.3 3.6	4 0 5 0 3	0 0 0 1 0 0	3 0 0 3 3 2 4	1 1 1 4 2 2	0 0 1 0 1 0	0 0 3 0 0 2	3 3 10 3 7 11	6.7 6.4 6.7 6.4 6.5 6.7	F	T A1 T % 2 REB:	FT: 6 : .7 011 11	5 vs. ( 50 (3- ), at ( vs. W	-4) vs. Colorac 'offord	o Stat Air F lo Sta (201	ate (201	1)
TCU at Colorado State SAN DIEGO STATE at New Mexico at Wyoming UNLV at Air Force		01/18/11 01/22/11 01/26/11 01/29/11 02/02/11 02/05/11 02/09/11	* * * *	32 36 27 29 22 14	4 4 6 8 0 1 2 4 1 4 1 4	1.000 .750 .000 .500 .250 .250	0 1 0 0 0 1	0 1 0 0 1	.000 1.000 .000 .000 .000 1.000	2 3 0 1 0 3	2 4 0 2 2 4	1.000 .750 .000 .500 .000 .750	2 2 1 2 0 1	7 4 1 5 1	9 6 2 6 5 2	3.8 4.0 3.9 4.0 4.0 3.9	3	0 0 0 0 0 0	4 2 1 0 1	4 2 2 0 1 3	0 1 1 1 0	2 0 1 1 1 1	10 16 0 5 2 6	6.9 7.4 7.0 6.9 6.7 6.7	S	STEA vs /INU	LS: s. Fr	4 vs. esno S: 36	WSU Woffor Pacific at Colo	rd (20 (201	011), .1)	
UTAH at TCU COLORADO STATE at San Diego State NEW MEXICO WYOMING		02/12/11 02/12/11 02/23/11 02/26/11 03/02/11 03/05/11		14 24 22 5 19 29	0 1 0 0 1 1 0 0 0 2 5 8	.000 .000 1.000 .000 .000 .625	0 0 0 0 0	0 0 0 0 1	.000 .000 .000 .000 .000 .000	2 1 2 0 0 1	2 2 2 0 0	1.000 .500 1.000 .000 .000 1.000	0 3 0 0 0 1	5 5 8 2 1 7	5 8 2 1 8	4.0 4.1 4.3 4.2 4.1 4.2	-	0 0 0 0 0	1 3 0 2 1	0 1 2 0 2 1	1 1 0 0 1	0 1 0 0 1	2 1 4 0 0 11	6.5 6.3 6.2 6.0 5.8 5.9	F	irst l Secor	Half: nd H	: 13 a Ialf: 8	NTS (10 it Color vs. Ar olorado	rado s izona		
vs TCU vs New Mexico vs. San Diego State vs Wofford vs Gonzaga		03/10/11 03/11/11 03/12/11 03/17/11 03/19/11	* * *	30 34 30 35 34	1 1 5 6 1 4 1 5 2 5	1.000 .833 .250 .200 .400	0 0 0 0 0	0 0 0 1	.000 .000 .000 .000 .000	3 1 0 0 2	6 3 0 2 3	.500 .333 .000 .000 .667	2 5 6 3 1	6 4 1 8 6	8 9 7 11 7	4.3 4.5 4.5 4.7 4.8	3	0 0 0 0 0	2 0 3 3 2	0 1 2 2 2	0 0 0 1	3 1 1 4 3	5 11 2 2 6	5.9 6.1 5.9 5.8 5.8	_			GE MIN , 3 FT 1	IIMUMS MADE	;-		
Totals			26 8	88	76 158	.481	7	27	.259	45	79	.570	52	116	168	4.8	70	1	74	54	16	38	204	5.8								
COLLINSWORTH	YEAR-BY-YE	AR BYU ST <i>i</i>	ITS																													
2010-11	<b>GP GS</b> 35 26 35 26	MIN AV 888 25. 888 25.	4 :			<b>PCT</b> .481 .481	<b>3FG</b> 7 7	<b>FG</b> 2 2	7.2	<b>PCT</b> 259 259	<b>FT</b> 45 45	79	9.5	<b>PCT</b> 570 570	<b>OF</b> 52 52	2 11		<b>TOT</b> 168 168	; .	<b>AVG</b> 4.8 4.8	7	<b>PF</b> 70 70	<b>FO</b> 1 1	<b>A</b> 74 74	<b>T0</b> 54 54	1		<b>STL</b> 38 38	<b>PT9</b> 204 204	ļ	AVG 5.8 5.8	



## JIMMER FREDETTE

2011 Basketball Times National Player of the Year 2011 Oscar Robertson Trophy Finalist 2011 Naismith Award Finals

2011 Wooden Award Ballot 2011 National Player of the Year (CBSSports.com,

2011 All-America First Team (CBSSports.com, Sl.com Yahoo! Sports, FoxSports.com) 2011 USBWA All-District VIII

2011 USBWA AII-District VIII 2011 USBWA AII-District VIII Player of the Year 2011 NABC AII-District 17 2011 MWC Player of the Year 2011 MWC Player of the Year 2011 MWC Player of the Week (Nov, 23, Dec. 13, an. 3, Jan. 10, Jan. 17, Jan. 24, Feb. 7, Feb. 28) 2010-11 USBWA National Player of the Week (Ner. 13)

FREDETTE'S CAREER HONORS

SI.com) 2011 USBWA All-America



#### JIMMER FREDETTE 6-2 • 190 • Senior • Guard Glens Falls, N.Y. / Glens Falls HS

LAST GAME: Went 7-for-12 from three-point range, scoring 34 points, with 6 assists, 2 rebounds and 1 steal against Gonzaga.

**PREDETTE IN 2010-11:** Named the MWC Player of the Year and to All-MWC First Team ... named the National Player of the Year by CBSSports.com and S1.com ... named an All-American by CBSSports.com, S1.com, Yahool Sports and Fox Sports.com ... scored a game-high 24 points with 8 assists, including going 5-for-5 form the free-throw line, with 3 rebounds and 2 steals against Fresno State ... scored 20+ points for the 32nd time in his career, netting 26 on 8-of-21 shooting, including 5 three-pointers, 5 assists and 3 steals vs. Utah State ... posted 27 points in 21 minutes on 9-of-12 shooting from the field and 5-of-6 form three vs. Chicago State ... scored 32 points to go with 4 assists, 1 block and a career-high tying 5 steals vs. Subt Horida ... scored 24 points to go with 4 assists and 3 steals vs. Saint Mary's ... named the South Padre Island Invitational MVP ... tallied 13 points against Creighton to go along with 5 rebounds, 3 assists and 2 steals ... was a perfect 4-for-4 from the free throw line en route to scoring 16 points, with 4 rebounds and 1 assist gainst Hawaii ... scored a game-high 26 points, with 3 assists and 1 steal against Vermont ... grabed a career-high 9 rebounds to go along with a season-high 33 points, with 3 assists and 1 steal against Arizona ... named MWC Player of the Week for the second time this season ... Posted 25 points on 8-of-15 shooting from the field and 7-of-8 from the free throw line to go with 3 rebounds, 4 assists and 1 steal ... posted a near triple-double vs. UTEP with 25 points, 8 rebounds and 9 assists ... scored 34 points, 4 assists and 1 steal ... posted a near triple-double vs. UTEP with 25 points, 8 rebounds and 9 assists ... scored 34 points - ... scored 13 points and 1 steal ... posted a season-high 39 points on 12-of-25 shooting 7-of-13 from 3-point range, tog along with 5 resourds and 2 seasists and 1 steal ... posted a seasist 1 steal ... posted a

5 assists and 1 steal against UNLV ... shot a perfect 7-of-7 from the free-throw line to post 22 points with 3 rebounds and 2 assists against Air Force ... shot 16-of-28 from the field, including 6-of-9 from there-point range and 9-of-9 from the free-throw line to post a season-high 47 points against Utah, adding 6 assists, 4 rebounds and 2 steals ... Scored 21 points to go along with 3 rebounds and 5 assists against TOU ... when the free-throw line to post a season-high 47 points against Utah, adding 6 assists, 4 rebounds and 2 steals against Colorado State ... Scored a Marriott Center all-time high 43 points on 14-of-24 shooting including 5-of-8 from the three-point ine and made 10-of-11 free throws while adding 4 rebounds and 1 ateal against Star Diego State ... scored 32 points with 5 rebounds, 7 assists and 3 steals against New Mexico ... scored a game-high 25 points with 4 rebounds, 5 assists and 1 ateal against Wyoming ... dished out 7 assists togo along with 3 rebounds and 1 steal against UNLV ... scored a game-high 32 points, adding 2 rebounds and 3 asteals against Air Force ... Scored 25 points with 5 assists, 2 rebounds and 1 steal against Utah ... scored a game-high 25 points with 4 rebounds, 5 assists and 3 steals against San Diego State ... scored 25 points in the second half to tal 33 while tallying 6 assists, 4 steals and 5 rebounds against UNM ... scored a game-high 34 points on 12-of-24 shooting, adding 4 rebounds and 2 assists against Vorming ... scored a game-high 24 point s and a steal against TOU ... scored a career-high 38 points on 12-of-24 shooting, adding 4 rebounds and 2 assists against Vorming ... scored 25 points on 22-of-37 shooting, including 7-of-14 from three-point range. Passed Danny Ainge as school's all-time scoring leader. Added 4 assists, 2 rebounds and 1 steal to move into a fourth place tie all-time at BYU in steals with 165 ... scored a game-high 30 points with a seal adding 4 assists against San Diego State ... scored a game-high 32 points with 3 rebounds, and 2 assists

JIMMER FREDETTE - 2010-11 G				TO	TAL		3-PTS					REBO	UNDS										CAREER HIGHS: POINTS: 52 vs. UNM at MWC
Opponent	Date	GS	Min	FG	FGA	Pct	3FG FGA	Po		FTA	Pct	Off	Def	Tot	Avg	PF FC	0	A TO	Blk	Stl	Pts	Avg	(2011)
FRESNO STATE	11/12/10	*	29	9	15	.600	1 4	.25		5	1.000	0	3	3	3.0	0 (	0	8 1	0	2	24	24.0	FG MADE: 22 vs. UNM at MWC
UTAH STATE	11/17/10	*	39	8	21	.381	5 14	.35	7 5	6	.833	0	1	1	2.0	0 (	0	53	0	3	26	25.0	
CHICAGO STATE	11/20/10	*	21	9	12	.750	56	.83			.667	1	0	1	1.7	0 (	0	22	0	0	27	25.7	(2011)
MISSISSIPPI VALLEY	11/23/10	*	25	7	16	.438	28	.25		0	.000	2	1	3	2.0	1 (	0	6 0	0	1	16	23.3	FG ATT: 37 vs. UNM at MWC (201
vs South Florida	11/26/10	*	46	10	25	.400	4 8	.50		8	1.000	0	3	3	2.2	2 (	0	42	1	5	32	25.0	FG%: .857 (6-7) vs. Hartford (2008
vs St. Mary's College	11/27/10	*	35	10	18	.556	1 6	.16			.750	0	3	3	2.3	2 (	0	4 2	0	3	24	24.8	vs. Portland (2008)
at Creighton	12/01/10	*	36	5	15	.333	1 5	.20		3	.667	0	5	5	2.7	1 (	0	3 4	0	2	13	23.1	3FG MADE: 9 vs. Arizona (2009)
vs Hawaii	12/04/10	*	28	6	13	.462	0 4	.00			1.000	2	2	4	2.9	1 (	0	1 2	0	0	16	22.3	3FG ATT: 14 vs. Weber State (2010
vs Vermont	12/08/10	*	34	9	19	.474	26	.33		-	1.000	0	0	0	2.6	0 (	0	54	0	1	26	22.7	vs. UNM at MWC (2011)
vs Arizona	12/11/10	*	31	11	22	.500	36	.50		-	.889	3	6	9	3.2	1 (	0	32	0	1	33	23.7	3FG%: .833 (5-6) vs. Chicago State
at UCLA	12/18/10	*	34	8	15	.533	28	.25			.875	0	2	2	3.1	4 (	0	1 7	0	0	25	23.8	
at Weber State	12/21/10	*	37	10	23	.435	5 13	.38			1.000	1	2	3	3.1	3 (	0	4 5	0	1	28	24.2	(2010)
UTEP	12/23/10	*	37	8	18	.444	4 7	.57			1.000	2	6	8	3.5	1 (	0	95	0	0	25	24.2	FT MADE: 23 vs. TCU-MWC (2010
at Buffalo	12/30/10	*	37	11	24	.458	4 12	.33			.800	0	2	2	3.4	1 (	0	63	0	1	34	24.9	FT ATT: 24 vs. TCU-MWC (2010)
RESNO PACIFIC	01/01/11	*	22	4	7	.571	35	.60			1.000	1	0	1	3.2	1 (	0	51	0	1	13	24.1	FT %: 1.000 (12-12) vs. UNLV-MV
at UNLV	01/05/11	*	40	12	25	.480	7 13	.53			.800	1	5	6	3.4	0 (	0	53	0	1	39	25.1	(2010), (16-16) vs. UNLV (202
IR FORCE	01/08/11	*	38	6	14	.429	38	.37		'	1.000	0	3	3	3.4	1 (	0	24	0	0	22	24.9	REB: 9 vs. Arizona (2010)
t Utah	01/11/11	*	35	16	28	.571	69	.66		-	1.000	1	3	4	3.4	1 (	0	62	0	2	47	26.1	ASSISTS: 10 at Utah (2009), vs.
CU	01/18/11	*	36	6	16	.375	2 5	.40			.875	0	3	3	3.4	2 (	0	53	0	0	21	25.8	
at Colorado State	01/22/11	*	38	11	24	.458	49	.44			.941	0	4	4	3.4	2 (	0	4 2	0	2	42	26.7	Southern [2009]
SAN DIEGO STATE	01/26/11	*	39	14	24	.583	58	.62			.909	0	4	4	3.4	1 (	0	04	0	1	43	27.4	BLOCKS: 1, 12 times, last vs. Sout
at New Mexico	01/29/11	*	36	12	26	.462	69	.66			.400	1	4	5	3.5	2 (	0	74	0	3	32	27.6	Florida (2010)
at Wyoming	02/02/11	*	37	7	21	.333	2 11	.18			.909	1	2	3	3.5	2 (	0	1 4	0	2	26	27.6	STEALS: 5 at SDSU (2009), vs.
JNLV	02/05/11	*	39	6	14	.429	1 5	.20			1.000	0	3	3	3.5	1 (	0	75	0	1	29	27.6	South Florida (2010)
at Air Force	02/09/11	*	35	8	16	.500	58	.62			1.000	0	4	4	3.5	0 (	0	56	0	3	25	27.5	MINUTES: 46 vs. Florida (2010), v
ITAH	02/12/11	*	36	7	19	.368	2 5	.40			.875	1	1	2	3.4	2 (	•	53	0	1	23	27.3	South Florida (2010)
at TCU	02/19/11	*	31	6	16	.375	39	.33		-	.889	0	2	2	3.4	0 (	0	26	0	0	23	27.2	0000111101100 (2010)
COLORADO STATE	02/23/11	*	37	9	26	.346	28	.25			.875	2	3	5	3.4	3 (	0	2 7	0	2	34	27.4	
t San Diego State	02/26/11	*	40	8	23	.348	4 8	.50		-	.833	1	2	3	3.4	4 (	0	94	0	2	25	27.3	SEASON-HIGH POINTS (10-11):
IEW MEXICO	03/02/11	*	34	10	26	.385	1 9	.11			1.000	1	4	5	3.5	2 (	0	6 3	0	4	33	27.5	First Half: 33 vs. UNM at MWC
WOMING	03/05/11	*	38	12	24	.500	4 9	.44			.833	1	3	4	3.5	0 (	0	2 4	0	0	38	27.9	Second Half: 28 at Buffalo
rs TCU	03/10/11	*	40	7	21	.333	4 11	.36		-	1.000	1	2	3	3.5	1 (	0	2 5	0	1	24	27.8	Game: 52 vs. UNM at MWC
rs New Mexico	03/11/11	*	40	22	37	.595	7 14	.50			1.000	0	2	2	3.4	2 (	0	4 2	0	1	52	28.5	
rs. San Diego State	03/12/11	*	40	10	25	.400	2 7	.28			.727	1	5	6	3.5	0 (	U	2 4	0	0	30	28.5	
vs Wofford	03/17/11	*	40	10	25	.400	2 9	.22			.833	0	4	4	3.5	2 (	0	/ 4	0	0	32	28.6	PERCENTAGE MINIMUMS -
vs Gonzaga	03/19/11	*	39	11	23	.478	7 12	.58	3 5	5	1.000	0	2	2	3.5	0 (	0	63	0	1	34	28.8	4 FG, 2 3FG, 3 FT MADEV
Totals		36	1279	335	736	.455	121 298	.40	5 245	275	.891	24	101	125	3.5	46 (	0 1	155 125	1	48	1036	28.8	

#### FREDETTE YEAR-BY-YEAR BYU STATS

YEAR	GP	GS	MIN	AVG	FG	FGA	PCT	3FG	FGA	PCT	FT	FTA	PCT	OFF	DEF	TOT	AVG	PF	FO	Ā	TO	BLK	STL	PTS	AVG	
2007-08	35	0	647	18.5	83	204	.407	43	128	.336	35	41	.854	8	29	37	1.1	44	0	61	41	3	27	244	7.0	
2008-09	33	32	1090	33.0	184	383	.480	52	136	.382	116	137	.847	18	80	98	3.0	43	0	135	85	3	50	536	16.2	
2009-10	34	33	1059	31.1	225	491	.458	77	175	.440	224	251	.892	25	80	105	3.1	36	0	159	93	5	41	751	22.1	
2010-11	36	36	1279	35.5	335	736	.455	121	298	.406	245	275	.891	24	101	125	3.5	46	0	155	125	1	48	1036	28.8	
TOTAL	138	101	4075	29.5	827	1814	.456	293	737	.398	620	704	.881	75	290	365	2.6	169	0	510	344	12	166	2567	18.6	



(Dec. 13) 2010-11 Dick Vitale Player of the Week (Dec. 13, Jan. 10) ESPN.com Weekly Watch National Player of the Week (Jan. 10) 2010 SPI Invitational MVP 2010 Basketball Times All-America Second Team 2010 NABC State Farm Coaches' Division I All-America Third Team 2010 APA Al-America Third Team 2010 APA Al-America Third Team 2010 APA Al-America Third Team 2010 NABC All-District 171 2010 USBWA All-District 171 2010 USBWA All-District VIII 2010 All-MVC First Team 2010 All-WC First Team 2009-10 Naismith Trophy Midseason Candidate 2009-10 Naismith Trophy M



#### NOAH HARTSOCK 6-8 • 230 • Junior • Forward Bartlesville, Okla. / Bartlesville HS

LAST GAME: Shot a perfect 5-for-5 from the field including 3-for-3 from three-point range, scoring 13 points with 3 rebounds, 2 assists, 1 block and 1 steal against Gonzaga.

SUMMARY: A highly skilled offensive player with strong post moves, Hartsock has a soft touch from midrange and a solid stroke behind the three-point arc. He has excellent quickness and strength to complement his size. After suffering through an injury early in his freshman campaign, Hartsock stepped up his game late in the season and posted strong performances in the postseason. He finished the year averaging 2.4 points and 2.3 rebounds while shooting 58.1 percent from the field. As a softhour in 2009-10, Hartsock started 30 games and emerged as a shot-blocking presence with 46 rejections while averaging 6.5 points and a team-best 5.1 boards per game. He shot .554 from the field and .864 from the free throw line. Hartsock prepped at Bartlesville High School in Oklahoma where he averaged 27.6 points per game, third in the state, as a senior in 2005-06 and was an all-state selection.

HARTSOCK IN 2010-11: Named All-MWC Honorable Mention ... posted a career-high 21 points to go along with 5 rebounds and 1 block against Fresno State ... finished in double figures in points for the second-consecutive game, totaling 15 to go along with 5 boards, 4 blocks, 1 steal and 1 assist vs. Utah State ... posted 5 points, 3 boards and 3 assists vs. Chicago State ... had 12 points on 4-of-6 shooting to go with 6 boards and 1 block vs. Mississippi Valley State ... posted 5 points, 3 boards and 3 assists vs. Chicago State ... had 12 points on 4-of-6 shooting to go with 6 boards, 4 assists, 2 blocks and 2 steals ... posted 7 points, 5 rebounds, 2 assists, 1 block and 2 steals vs. Saint Mary's ... named to the South Padre Island All-Tournament ... recorded 5 blocks and 2 steals against Creighton to go along with 7 points, 4 rebounds and 2 assists ... tied a season high with 7 rebounds to go along with 8 points, 1 assist and 2 blocks and 1 block against Hawaii ... posted a double-double for the first time this season, scoring 14 points and grabbing a career-high 13 rebounds, with 2 assists, 1 block and 1 shocks and 3 blocks at Weber State ... scored 10 points on 4-of-7 shooting and added 5 boards sv. UTEP ... hit 8-of-13 from the field — including a career-best 3-of-3 from three — at Buffalo to go with 6 boards, 3 blocks and 2 steals ... scored 14 points with 5 rebounds, 2 assists

and 1 block against Fresno Pacific ... scored 6 points and posted 7 rebounds with 1 block against UNLV ... recorded his second double-double of the season, scoring 12 points and posting 11 rebounds while adding 2 assists against Air Force ... posted 12 points with 6 rebounds, 3 assists and 1 steal against Utah ... shot a perfect 5-for-5 from the charly stripe, scoring 14 points and posting 9 rebounds, 1 assist and 1 block against TCU ... Scored 3 points with 3 rebounds, 1 assist and 2 blocks in 19 minutes against Colorado State ... scored 6 points, grabbed 7 rebounds and added 3 assists against San Diego State ... was 6-for-8 from the free-throw line, scoring 10 points with 8 rebounds, 1 assist and 1 steal against New Mexico ... posted 8 rebounds with 2 points, 3 assists and 3 blocks against Wyoming ... posted 7 boards with 2 points, 3 blocks and 1 steal ... scored 7 points with 7 rebounds, 3 assists and a career-high 3 blocks against Air Force ... scored 4 points with 3 rebounds, 1 assist scored 10 points, grabbed 8 rebounds, recorded 1 block and handed out 3 assists against TCU ... shot 4-4 from the field and 2-2 from the line for 10 points and recorded 6 rebounds against Colorado State ... shot 3-of-4 from three-point range, scoring 15 points with 5 rebounds, 3 assists and 4 blocks against San Diego State ... grabbed 6 rebounds with 3 against New Mexico ... scored 5 points to go along with 4 rebounds, 3 assists and 1 block against Wyoming ... scored 10 points with 7 rebounds, a season-high 4 assists and 3 blocks against TCU ... scored 7 points with 6 rebounds, 3 blocked shots and 2 assists against New Mexico ... grabbed 6 rebounds to go along with 4 points, 2 assists and 2 blocks against San Diego State ... scored 10 points to go along with 5 rebounds, 2 steals and 1 block against Wyoming ... scored 5 points wofford.

BEFORE BYD: BARTLESVILLE HIGH SCHOOL: McDonalds High School All-America nominee ... averaged 27.6 points per game as a senior at Bartlesville High School and was the third-highest scorer in the state of Oklahoma and the highest in the 6A division ... Oklahoma Tipoff Magazine Fab 5 pick ... scored 32 points and pulled down 10 rebounds in BHS loss to Union in the Frontier Conference title game.

NOAH HARTSOCK -	2010-11 CAME-R	V.CAM	c																					пене			
NUAN NANI JUCA -	COID-II OAME-D	I-OAIVI	6	TOTAL		3-F	ore				REBO	UNDS										_	AREER H		-	- 01-1-	
Opponent		Date (	GS Min	FG FGA	Pct	3FG F		Pct F	F FTA	Pct	Off		Tot	Avg F	PF FO	۵	TO	Bik	Sti	Pts	Avg					o State	
FRESNO STATE	11/	12/10	25	9 15	.600	1			2 3	.667	1	4	5	5.0	1 0	Ô	2	1	0	21	21.0					no State	9
UTAH STATE	,	17/10	* 35	5 12	.417	Ô			5 5	1.000	4	1	5		3 0	1	2	4	1	15	18.0				. Fresno		
CHICAGO STATE		20/10	* 13	2 6	.333	Ő		000		.500	0	3	3		0 0	3	0	0	1	5	13.7	F	G %: 1	.000 (	6-6) El	NM (20	)10),
MISSISSIPPI VALLEY			* 25	4 6	.667	0			1 5	.800	3	3	6		0 0	0	2	1	Ō	12	13.3	(	4-4) vs	. Color	ado Sta	te (201	1), 5-5
vs South Florida		20/10	* 44	3 10	.300	0			, J J O	.000	6	1	7	5.2	4 0	1	1	2	2	6	11.8				011, N		,,
vs St. Mary's College	,		* 36	3 5	.600	Ő		000	1	1.000	Ő	5	5	5.2	1 0	2	1	1	2	7	11.0					alo (20	10) at
at Creighton			* 30	3 8	.375	1			) 0	.000	1	3	4	5.0	3 0	2	n i	5	2	7	10.4	~				Gonza	
vs Hawaii		01/10	* 17	3 4	.750	0			2 2	1.000	2	5	7	5.3	4 0	1	0	2	0	8	10.4	,			L1), VS.	Gonzag	ga
vs Vermont			* 36	68	.750	Ő			2 2	1.000	2	11	13	6.1	2 0	1	2	1	1	14	10.6		2011,				
vs Arizona			* 7	1 2	.500	1			) 0	.000	0	1	1	5.6	1 0	Ô	ñ	2	Ô	3	9.8	3	BFG AT	T: 4 at	SDSU	(2011)	
at UCLA			* 11	1 1	1.000	Ô			) 0	.000	1	1	2	5.3	2 0	n	1	1	Ő	2	9.1	Э	3FG %:	1.000	(3-3) a	at Buffa	lo
at Weber State			* 25	3 6	.500	Ő			) 0	.000	3	3	6	5.3	1 0	ň	1	3	Ő	6	8.8		(20)	1), (3	-3) vs.	Gonzag	a (2011,
UTEP			* 31	4 7	.571	1			2	.500	2	3	5	5.3	4 0	1	1	Ő	Ő	10	8.9	P	(AA)			U	
at Buffalo			* 33	8 13	.615	3			) 0	.000	3	3	6	5.4	1 0	Ô	ń	3	2	19	9.6			F. 6 a	t CSU (	2010)	
FRESNO PACIFIC	,		* 21	6 8	.750	1			1	1.000	0	5	5	5.3	0 0	2	2	1	0	14	9,9						6 at
at UNLV			* 37	2 7	.286	1		333		1.000	1	6	7	5.4	2 0	0	2	1	0	6	9.7	F				2010),	0 al
AIR FORCE		00/11	* 36	5 8	.625	2			) 0	.000	1	7	11	5.8	4 0	2	0	0	0	12	9.8			(2010			
at Utah		00/11	* 35	4 8	.500	2			2 2	1.000	1	5	6		3 0	3	0	0	1	12	9,9					CSU (2	
TCU			* 36	4 9	.444	1			5 5	1.000	3	6	9	5.9	2 0	1	1	1	Ô	14	10.2	F	REB: 13	3 vs. V	ermont	(2010)	
at Colorado State			* 19	1 5	.200	1			0	.000	1	2	3	5.8	4 0	1	1	2	Ő	3	9.8	A	SSIST	6 vs.	ENM (	(2009)	
SAN DIFGO STATE			* 36	3 7	.429	0			) 0	.000	2	5	7	5.9	2 0	3	0	0	0	6	9.6	E		5 5 at	Creight	on (201	10)
at New Mexico		20/11	* 36	2 7	.286	0			5 8	.000	2	6	8	6.0	1 0	1	1	0	1	10	9.6				0	e (201	
at Wyoming		20/11	* 28	1 4	.250	0			) 0	.000	1	4	8	6.0	4 0	3	0	3	0	2	9.3					th Flori	
UNLV		02,11	* 37	1 6	.167	0			) 0	.000	1	6	7	6.1	2 0	0	1	3	1	2	9.0	P			vs. 500	iun Fiori	ida
at Air Force		00/11	* 25	3 5	.600	1			) 0	.000	2	5	7	6.1	3 0	3	2	3	0	7	8.9		(20)	10)			
UTAH		00/11	* 26	1 3	.333	0			2 2	1.000	0	3	3	6.0	3 0	1	2	1	0	4	8.7						
at TCU		1411	* 32	3 5	.600	1			3 4	.750	0	8	8	6.1	2 0	3	0	1	0	10	8.8	S	EASON-H	IIGH POI	NTS (10	-111:	
COLORADO STATE		10/11	* 31	4 4	1.000	0			2 2	1.000	4	2	6	6.1	3 0	2	2	0	1	10	8.8				at Buffa	-	
at San Diego State		20/11	* 39	6 7	.857	3			0	.000	1	4	5		2 0	3	1	4	0	15	9.0					resno S	toto
NEW MEXICO			* 30	0 4	.000	0	• •		) 0	.000	2	4	6	6.0	2 0	1	1	3	0	0	8.7	_					lale
WYOMING		00,11	* 30	2 5	.400	0			i 2	.500	2	2	4	6.0	4 0	3	1	1	0	5	8.6	Ģ	ame: 2	21 VS.	Fresno	State	
vs TCU		00/11	* 37	3 4	.400	0		000		.800	5	2	7	6.0	2 0	1	2	3	0	10	8.7						
vs New Mexico		10/11	* 34	38	.730	0			+ J L 2	.500	2	4	6		2 0	2	1	3	0	7	8.6	P	ERCENT	AGE MII	IIMUMS	-	
vs. San Diego State			* 34	2 10	.200	0			) 0	.000	2	4	6		2 0	2	1	2	0	4	8.5		FG, 2 3E	6 3 FT	MANE		
vs. San Diego State			* 31	4 6	.200	2			) 0	.000	1	4	5		4 0	0	0	1	2	10	8.5		10, 1 31	0,011	- TUDE		
vs Gonzaga			* 20	5 5	1.000	3			) 0	.000	1	2	3		3 0	2	0	1	1	13	8.6						
vs dunzaga	03/	13/11	20	J J	1.000	3	5 1.	000	0	.000	1	2	5	3.5	3 0	2	U	1	1	15	0.0						
Totals		:	35 1058	120 238	.504	25	56 .	146 4	5 56	.821	69	143	212	5.9 8	83 0	57	34	60	18	311	8.6						
HARTSOCK YEAR-E	BY-YEAR BYU STA	TS																									
					-							-									-	-		0.007			
	GP GS MIN	AVG	FG	FGA		3FG	FGA	PC			ГА	PCT	OFI			-	AVG	-	PF	FO	A	TO		STL	PTS	AV	
	27 0 304	11.3	25	43	.581	0	0	.00				593	25			-	2.3		43	0	7	14	15	6	66	2.	
2009-10 3	36 30 878	24.4	97		.554	1	4	.25				864	56	5 128			5.1		78	1	42	21	46	18	233	6.	5
2010-11 3	36 35 1058	29.4	120	238	.504	25	56	.44	54	6 5	56.	821	69	9 143	3 21	2	5.9	)	83	0	57	34	60	18	311	8.	6
	65 2240	22.6			.531	26	60	.43	3 10			787	150	309			4.6		04	1	106	69	121	42	610	6.	
	00 1210		2,2			10	00		0	- 11		,	100			5			2.	•	100	00			010	0.	





## CHRIS COLLINSWORTH 6-9 • 235 • Sophomore • Forward Provo. Utah / Provo HS

LAST GAME: Out for the rest of the season after knee injury (microfracture surgey).

SUMMARY: A top 80 ESPN.com high school shooting guard, Anson Winder possess the ability to score inside and outside and a high basketball IQ. Winder competes on the defensive end and rebounds well for a guard. At Bishop Gorman High School in Las Vegas, Winder won back-to-back state titles as a junior and senior.

**COLLINSWORTH IN 2010-11:** Posted a team-high 7 rebounds with 1 assist and 3 points against Fresno State ... led the team in rebounds with 8 for the second-consecutive game while adding 7 points against Utah State ... scored a career-best 15 points on 5-of-8 shooting to go with 6 boards, 3 assists and 2 steals vs. Chicago State ... did not play vs. Saint Mary's, at Creighton, vs. Hawaii, or vs. Arizona due to an ankle sprain ... played for the first time since Nov. 23 and had 4 points, 7 boards and 1 assist vs. UCLA ... scored 11 points to go with 3 boards, 1 assist and 1 steal vs. Weber State ... hit 7-of-8 from the free throw line ... posted 2 points, 7 rebounds and 1 assist vs. UTEP ... posted 4 boards and 3 assists at Buffalo ... grabbed a team-high 8 rebounds and scored 11 points on 4-of-5 shooting from the field against Fresno Pacific ... did not play against Air Force due to a knee injury ... did not play at Utah due to a knee injury ... did not play against TCU due to a knee injury.


**BEFORE BYU:** PROVO HIGH SCHOOL: Named the 2007 Gatorade Utah Boys' Basketball Player of the Year after helping his team win the state title with 27 points in the championship game ... first-team all-state ... also received Deseret News 4A and All-Valley MVP honors ... averaged 12 rebounds and 16.6 points per game despite playing most of the season with a fracture in his right index finger ... averaged 14.1 points, 6.5 rebounds

and 3.3 assists per game to go along with 38 steals and 28 blocks while shooting 56 percent from the field as a junior ... earned first-team all-state honors after leading his team to the state championship game, scoring 20 points on 8-for-10 shooting from the field ... also named All-Valley Co-MVP by the Deseret News and All-Valley First Team by the Provo Daily Herald ... first-team Region 7 in a vote of area coaches... broke his foot as a sophomore ... state champions as a freshman... coached by Craig Drury.

**PERSONAL:** Parents are Jeff and Alisa ... has two sisters and two brothers ... brother Kyle also plays for BYU ... served a mission for The Church of Jesus Christ of Latter-day Saints in Australia ... enjoys Harry Potter, movies, music and graphic art ... sports hero is Larry Bird ... recruited by North Carolina, N.C. State, West Virginia, Oregon State, Idaho State, USC, Arizona, Arizona State, Utah State, Air Force, Washington State, Colorado, Colorado State and Utah.

CHAILS CULLINSWORTH - 201-11 CRAFTY-BAUE       CHAILS CULLINSWORTH - 201-11 CRAFTS       CHAILS CULIINS       CHAILS CULLINSWORTH - 201-11 CRAFT						
Opposed         Dep 66         Min         F6         F6         F6         F7         F0         F0         A         D0         Bit         Pic         Avg         Pic	CHRIS COLLINSWORTH	- 2010-11 GAME-BY-GAME				CAREER HIGHS:
TRESUMPORT       11/2010       * 17       1       5       200       1       2       500       1       0       0       0       3       33       10       10       10       0       0       3       33       10       10       0       0       3       33       10       0       0       0       3       10       0       0       3       10       0       0       0       3       10       0						
UTMINISTRE       11/71/0       *       17       1       1       2       500       0						
CHORMSSTRY       11/2/10       *       20       5       8       625       1       2       500       4       7       71       2       4       6       70       1       0       3       1       0       2       15       83         WSSSSPF MULT       11/2/2/10       MP       11/2/2/10       MP       1       0 <td></td> <td></td> <td></td> <td></td> <td></td> <td>FG ATT: 8 vs. Chicago State (2010)</td>						FG ATT: 8 vs. Chicago State (2010)
CHORDSSPIR       11/2010       *       20       5       8       663       1       2       500       4       7       571       2       4       6       7.0       1       0       2       15       83       83       11/2/10       Person       Pacifie (2011)       3F6       ATT       3       1       0 <td></td> <td></td> <td></td> <td></td> <td></td> <td>FG%: .800 (4-5) vs. CSU-MWC</td>						FG%: .800 (4-5) vs. CSU-MWC
mixescarpering       112330       0						
na Same than or in 12710 00 PP is 12710 00 PP is 12710 00 PP is 12000 0P is 1200 0P is 1200 0P is 1200 0P is 1200 0P		11/20/10 0	0 1 .000	0 0 0 .000 0 0	.000 0 0 0 5.3 0 0 0 1 0 0 0 6.3	
at Chargebra       1201/10 DUP       vs. Promat.       1201/10 DUP       1101/10 DUP	vs. South Florida	11/26/10 DNP				
vs. Hvisiti       1204/10 00P       vs. Hvisiti       1204/10 0P       1201/10 0P       11       0       1       1       0       1       1       0       1       1       0       1       1       0       1       1       0       1       0       1       1       0       1       1       0       1       0       0       1       0       1       1       0       1       0	vs. Saint Mary's	11/27/10 DNP				Chicago State (2010)
vs. Arona       1208/10 MP       FT MADE 7 at VSU (2010)         vs. Arona       121/10 MP       vs. Arona       FT MADE 7 at VSU (2010)       FT MADE 7 at VSU (2010)         at UCA       121/21 MP       Vs. Arona       Mathematical Mathmatematical Mathematical Mathmatical Mathmate	at Creighton	12/01/10 DNP				3FG ATT: 3 vs. Pep., at UNM (2008)
vs. Arona       1208/10 MP       FT MADE 7 at VSU (2010)         vs. Arona       121/10 MP       vs. Arona       FT MADE 7 at VSU (2010)       FT MADE 7 at VSU (2010)         at UCA       121/21 MP       Vs. Arona       Mathematical Mathmatematical Mathematical Mathmatical Mathmate	vs. Hawaii	12/04/10 DNP				3FG%
vs. Arona       121/100       Vs. Arona       121/100       Vs. Arona       121/100       Vs. Arona	vs. Vermont	12/08/10 DNP				
attUCA       12/21/0       20       2       6       333       0       2       000       0       000       7       5       3       0       1       2       0       1       4       55       3       0       1       2       1       4       55       1       0       1       1       0       1       1       0       1       1       0       1       1       0       1       0       1       0       1       0       1       0       1       0       0       1       0       1       0						
at Week State       122/10       19       2       5       400       1       000       7       8       875       1       2       3       52       2       0       1       0       0       1       16       6       1       16       1       16       1 <t< td=""><td></td><td></td><td>2 6 333</td><td>3 0 2 .000 0 0</td><td>.000 3 4 7 5.6 3 0 1 2 0 1 4 58</td><td></td></t<>			2 6 333	3 0 2 .000 0 0	.000 3 4 7 5.6 3 0 1 2 0 1 4 58	
UTEP       12/24710       18       1       6       167       0       0       0       0       00       0						FT %: 1.000 (3-3) at LBSU (2008)
ODE       122410       13       1       0       1.00       0       1       0       0.00       1       3       4       5       1       0       1       0       1.00       0       0       0.00       1       3       4       5       1       0       1       0       1.00       0       0       0.00       1       3       4       5       1       0       1       0       1       0       1       0       1       0						REB: 11 at UNLV (2008)
TRESSIONATION       0100/11       19       4       5       800       0       0000       3       4       750       3       5       8       56       0       1       0       0       11       53       53       6       0       1       0       0       11       53       53       53       53       53       55       50       0       0       11       53       53       53       55       55       50       0       0       11       53       53       53       55       55       50       0       0       11       53       53       53       55       55       50       0       0       11       53       53       53       55       55       50       0       0       11       53       53       55 <td></td> <td></td> <td></td> <td></td> <td></td> <td></td>						
at INAV       0.05/11 DMP       DMP       Image: State S						
AIP FORCE       01/0/11 NP       CSU-MWC (2008)       CSU-MWC (2008)         st Ubh       01/1/11 NP       V		,,	4 D .800	0 0 0 .000 3 4	./00 5 0 8 5.0 0 0 1 0 0 11 5.9	
at Uah in China Marking Markin						
vs TCU 0/1/8/11 DNP 0/1/8/11 DN						CSU-MWC (2008)
at Colorado State       01/22/11 DNP						STEALS: 2 vs. Texas A&M-NCAA
at Contract State at Working ■ U/22/11 DNP ■ U/						(2008) vs. Chicago State (2010)
Sind Account       01/2911 DMP         4 flow Medicio       01/2911 DMP         at Work Medicio       02/29/11 DMP         VIDAU       02/05/11 DMP         at Air Force       02/09/11 DMP         UTAH       02/02/11 DMP         vs TGU       03/02/11 DMP         vs TGU       03/02/11 DMP         vs Grouzga       03/02/11 DMP         vs. Medicio       03/02/11 DMP         vs. Sonozaga       03/02/11 DMP						
at Woming 0202/11 DWP 02/5/11		01/26/11 DNP				WINDTES: 25 VS. Jackson St. (2008)
UNLY 0205/11 DNP 02/09/11 DNP 0	at New Mexico	01/29/11 DNP				
af Air Force       02/09/11 DNP         uTAH       02/12/11 DNP         uTAH       02/21/11 DNP         at GUC       02/21/11 DNP         uTAH       02/23/11 DNP         utat       02/23/11 DNP         vs ToU       03/05/11 DNP         vs San Diego State       02/22/11 DNP         vs San Diego State       03/12/11 DNP         vs Wothord       03/12/11 DNP         vs. Wothord       03/12/11 DNP         vs. San Diego State       03/12/11 DNP         vs. Subte       03/12/11 DNP         vs. Subte       03/12/11 DNP         vs. Wothord       03/12/11 DNP         vs. Subte       03/12/11 DNP	at Wyoming	02/02/11 DNP				SEASON-HIGH POINTS (10-11):
at Air Force 02/09/11 0NP 02/12/11 0NP 02/12/11 0NP 02/12/11 0NP 02/12/11 0NP 02/12/11 0NP 02/12/11 0NP 02/23/11 0NP 02/23	UNLV	02/05/11 DNP				First Half, 11 vs. Chicago State
UIAH 02/12/11 DNP 4TCU 02/23/11 DNP 4TCU 02/23/11 DNP 4t San Diego State 02/26/11 DNP WYOMING 030/07/11 DNP vs Cut 040/07/11 DNP vs Cut 040/07/11 DNP vs Cut 040/07/11 DN	at Air Force	02/09/11 DNP				
arrow       bold 1911 and weight       and the construction of the constructi	UTAH	02/12/11 DNP				
COLORADO STATE       02/23/11 DNP       VID	at TCU	02/19/11 DNP				Game: 15 vs. Chicago State
at San Diego State 02/26/11 DNP NEW MEXICO 03/02/11 DNP vs TCU 03/10/11 DNP vs TCU 03/10/11 DNP vs San Diego State 03/11/11 DNP vs. San D						
NEW MEXICO WYOMING 0306/11 DNP vs TCU 03010/11 DNP vs New Mexico 03011/11 DNP vs. San Diego State 03012/11 DNP vs. Sonzaga 03012/11 DNP vs. Wordford 0302/11 DNP vs. Sonzaga 03012/11 DNP vs. Wordford 0302/11 DNP vs. Wordford 0301/11 DNP vs. Wordf						PERCENTAGE MINIMIMS
WYOMING       03/05/11 DNP       VIC       03/05/11 DNP       VIC       03/02/11 DNP						
vs TCU 03/10/11 DNP vs. Sam Diego State vs. Sam Diego State vs. Sam Diego State vs. Sam Diego State 03/10/11 DNP vs. Gonzaga 03/10/11 DNP vs. Gonzaga 10/10 P vs. Gonz						4 FG, 2 3FG, 3 FT MADE
vs New Mexico vs. San Diego State vs. Som Dieg						
vs. San Diego State 03/12/11 DNP vs. Wofford 03/17/11 DNP vs. Gonzaga 03/17/11 DNP vs. Gonzaga 03/17/11 DNP rotats 4 147 16 39 410 1 8 .125 20 27 .741 16 34 50 5.6 16 1 12 8 0 4 53 5.9 COLLINSWORTH YEAR-BY-YEAR BYJ STATS YEAR 6P 6S MIN AV6 F6 F6A PCT 3F6 F6A PCT FT FT FT PCT 0FF DEF TOT AV6 PF F0 A T0 BLK STL PTS AV6 2007-08 35 6 557 15.9 42 112 .375 6 33 .182 22 51 .431 47 122 169 4.8 53 0 19 32 14 9 112 3.2 2010-11 9 4 147 16.3 16 39 .410 1 8 .125 20 27 .741 16 34 50 5.6 16 1 12 8 0 4 53 5.9						
vs. Gonzaga Galaxi J DNP vs. Gonzaga Galaxi J DNP Science and Concept and						
vs. Gonzága Totals						
Totals       4       14       16       39       410       1       8       125       20       27       741       16       34       50       5.6       16       1       12       8       0       4       53       5.9         COLLINSWORTH YEAR-BY-YEAR BYU STATS         YEAR       6P       6S       MIN       AVG       F6       F6A       PCT       SFG       F7T       FT       PCT       OFF       DEF       TOT       AVG       PF       F0       A       TO       BLK       STL       PTS       AVG         2007-08       35       6       557       15.9       42       112       .375       6       33       .182       22       51       .431       47       122       169       4.8       53       0       19       32       14       9       112       3.2         2010-11       9       4       147       16.3       16       39       .410       1       8       .125       20       27       .741       16       34       50       5.6       16       1       12       8       0       4       53       5.9						
COLLINSWORTH YEAR-BY-YEAR BYU STATS         YEAR       GP       65       MIN       AVG       FG       FG       PCT       ST       FTA       PCT       OFF       DEF       TOT       AVG       PF       FO       A       TO       BLK       STL       PTS       AVG         2007-08       35       6       557       15.9       42       112       .375       6       33       .182       22       51       .431       47       122       169       4.8       53       0       19       32       14       9       112       3.2         2010-11       9       4       147       16.3       16       39       .410       1       8       .125       20       27       .741       16       34       50       5.6       16       1       12       8       0       4       53       5.9						
YEAR         GP         GS         MIN         AVG         FG         FGA         PCT         ST         FTA         PCT         OFF         DEF         TOT         AVG         PF         FO         A         TO         BLK         STL         PTS         AVG           2007-08         35         6         557         15.9         42         112         .375         6         33         .182         22         51         .431         47         122         169         4.8         53         0         19         32         14         9         112         3.2           2010-11         9         4         147         16.3         16         39         .410         1         8         .125         20         27         .741         16         34         50         5.6         16         1         12         8         0         4         53         5.9	Totals	4 147	16 39 .410	0 1 8 .125 20 27	.741 16 34 50 5.6 16 1 12 8 0 4 53 5.9	
2007-08         35         6         557         15.9         42         112         .375         6         33         .182         22         51         .431         47         122         169         4.8         53         0         19         32         14         9         112         3.2           2010-11         9         4         147         16.3         16         39         .410         1         8         .125         20         27         .741         16         34         50         5.6         16         1         12         8         0         4         53         5.9	COLLINSWORTH YEAR	-BY-YEAR BYU STATS				
2007-08         35         6         557         15.9         42         112         .375         6         33         .182         22         51         .431         47         122         169         4.8         53         0         19         32         14         9         112         3.2           2010-11         9         4         147         16.3         16         39         .410         1         8         .125         20         27         .741         16         34         50         5.6         16         1         12         8         0         4         53         5.9	VEXD CD			250 507 507 57	T ETA DET OEE DEE TOT AVE DE TO A "	
2010-11 9 4 147 16.3 16 39 .410 1 8 .125 20 27 .741 16 34 50 5.6 16 1 12 8 0 4 53 5.9						
TOTAL 44 10 704 16.0 58 151 .384 7 41 .171 42 78 .538 63 156 219 5.0 69 1 31 40 14 13 165 3.8						
	TOTAL 44	10 704 16.0 58	151 .384	7 41 .171 42	2 78 .538 63 156 219 5.0 69 1 31 4	40 14 13 165 3.8





#### BRANDON DAVIES 6-9 • 235 • Sophomore • Forward Provo, Utah / Provo HS

NOTE: Suspended from the team for the remainder of the 2010-11 season due to an honor code violation.

SUMMARY: An athletic big man and excellent low post scorer, Davies helped lead Provo High School to back-to-back 4A state titles as a sophomore and junior and a second-place finish as a senior. As a freshman in 2009-10, Davies helped BYU to a 30-6 record and advance to the second round of the NCAA Tournament. He averaged 5.4 points and 3.0 rebounds while shooting .539 from the field.

**DAVIES IN 2010-11:** Earned All-MWC Third Team honors ... posted 5 rebounds and 2 points in his second-career start against Fresno State ... Posted 15 points on a career-best 6-of-6 shooting from the field to go with 6 boards and 1 block vs. Chicago State ... had a double-double with 13 points, 10 boards and 3 block vs. Mississippi Valley State ... posted 4 points, 6 boards, 1 assist and 1 block vs. South Florida ... totaled 9 points, 6 boards and 1 block vs. South Florida ... totaled 9 points, 6 boards and 1 block vs. South Florida ... totaled 9 points, 6 boards and 1 block vs. South Florida ... totaled 9 points, 6 boards and 1 block vs. South Florida ... totaled 9 points, 6 boards and 1 block vs. South Mary's ... posted a career-high 24 points on 9-of-11 shooting from the field, scoring the Cougars last 13 point and adding 6 rebounds against Creighton ... scored 9 points to go along with 4 rebounds, a career-high 3 assist, 1 block and 1 steal against Hawaii ... shot 5-of-7 from the field, totalling 12 points, 1 rebound, 2 assists and 2 steals against Vermont ... shot a perfect 5-of-5 from the field, scoring 11 points and grabbing 1 rebound against Arizona ... scored 18 points, a boards, 1 block and two steals at Weber State ... scored 15 points on 6-of-9 shooting to go with 7 boards, 2 assists and a steal vs. UTEP ... scored 18 points, 8 boards, 1 block and two steals at Weber State ... scored 1 steal at Buffalo ... tied a career high with 3 assist to go along with 5 rebounds and 5 points and 5 points and 1 rebound in 15 points and grabbing 10 rebounds on 5-of-9 shooting at UNLV ... scored 14 points the fired with 6 rebounds, 1 assist and 1 rebounds in 15 points and rabeing 7 free throws on 11 attempts en route to scoring 13 points with 9 rebounds, 2 assists, 1 block and 1 rebound in 15 minutes against Utah ... tied a career high by making 7 free throws on 114 attempts en route to scoring 13 points with 9 rebounds, 2 assists, 1 block and 1 rebound in 12 points.

1 steal against TCU ... was one rebound shy of a double-double against Colorado State, grabbing 9, with 12 points, 2 assists, 1 block and 1 steal ... scored 14 points to go along with 5 rebounds, 2 assists, 2 blocks and 1 steal against San Diego State ... scored 15 points with 8 rebounds, 2 assists and 1 steal against New Mexico ... scored 20+ points for the second time this season, finishing with 20 while adding 9 rebounds, 2 blocks and 2 steals against Wyoming ... tied a career high with 3 blocks while scoring 4 points with 3 rebounds and 1 assist against UNLV ... shot a perfect 5-of-5 from the field, scoring 13 points with 8 boards, a career-high 6 assists and 1 block against Air Force ... grabbed 7 rebounds with 4 assists, 3 steals and 1 block against Utah ... scored 11 points with 6 rebounds, 4 assists and 1 block against TCU ... posted a double-double with 14 points and 15 rebounds against Colorado State ... posted 6 rebounds to go along with 4 points, 3 assists, 1 block and 1 steal against San Diego State.

BEFORE BYTE: PROVO HIGH SCHOOL: Played for Craig Drury at Provo High School ... helped lead the Bulldogs to state titles as a sophomore and junior and a second-place finish as a senior ... named first-team all-state by the Salt Lake Tribune and Deseret News as a senior ... averaged 14.0 points and 6.0 rebounds while leading Provo to a 17-1 record, including 10-0 in region place ... named to Long Beach Press-Telegram Best in the West Second Team played in Utah Valley All-Star Classic and earned MVP honors ... played in UBCA All-Star game.

**PERSONAL:** Mother is Linda Kathleen Davies ... has one brother and one sister ... lists Dwight Howard as his sports hero ... also recruited by Utah, Gonzaga, Utah State, Cal Berkeley, Washington State, Penn State and Santa Clara.

BRANDON DAVIES	- 2010-11 GAME-BY-GAI	ИE										CAREER HIGHS
Opponent FRESNO STATE UTAH STATE CHICAGO STATE MISSISSIPPI VALLEY vs South Florida vs St. Mary's College at Creighton vs Hawaii vs Vermont vs Arizona at UCLA at Weber State UTEP at Buffalo FRESNO PACIFIC at UNLV AIR FORCE at UIDA TCU SAN DIEGO STATE at Colorado State SAN DIEGO STATE at New Mexico UTAH at TCU COLORADO STATE at San Diego state NEW MEXICO WYOMING vs. TCU vs. New Mexico vs. Son Diego State VS. Mexico vs. Son Diego State VS. Mexico vs. Son Diego State VS. Motion vs. Son Diego State VS. Mexico vs. Son Diego State VS. Motion vs. Gonzaga	Date 11/12/10 11/17/10 11/20/10 11/23/10 11/25/10 11/25/10 11/25/10 12/04/10 12/04/10 12/04/10 12/11/10 12/11/10 12/21/10 12/23/10 12/30/10 01/01/11 01/08/11 01/08/11 01/22/11 01/25/11 01/25/11 02/05/11 02/05/11 02/05/11 02/05/11 02/05/11 02/12/11 02/12/11 02/12/11 02/12/11 02/25/1 02/25/11	GS Min 4 1 1 3 4 4 4 4 4 4 4 4 4 4 4 4 4	TOTAL           FG         FGA           0         1           0         0           6         4           1         10           3         6           9         11           6         9           7         5           7         9           4         11           6         9           1         3           5         9           2         4           1         3           2         6           8         6           14         3           10         3           10         10           10         10           11         10           10         10           10         10           10         10           11         10           11         10           11         10           11         10           11         10           11         10           11         10           12         10           13	3. Pet 3FG .000 0 .000 0 .000 0 .100 0 .400 0 .500 0 .818 0 .500 0 .714 0 .500 0 .714 0 .500 0 .714 0 .500 0 .714 0 .500 0 .556 0 .556 0 .556 0 .556 0 .556 0 .550 0 .556 0 .550 0 .333 0 .429 0 .333 0	PTS GA Pet 0 .000 0	FT       FTA         2       2         0       0         3       4         5       5         6       9         3       4         2       3         1       1         4       4         4       4         5       7         6       7         4       4         5       7         7       11         4       2         4       7         2       4         3       3         5       7         1       4         2       2         3       3         5       2         2       3         3       0         5       7         12       16         0       1	Pet         Off         Def           1.000         0         5           1.000         1         5           1.000         3         3           3.33         4         2           5.00         3         3           .667         5         1           1.000         3         5           .750         2         2           .667         0         1           .000         0         1           .000         3         5           .750         2         2           .667         5         1           .500         1         4           .714         4         6           .636         1         8           .500         5         1           .500         5         1           .500         2         2           .636         1         8           .500         1         2           .500         2         1           .500         1         2           .500         1         2           .500         1	$\begin{array}{cccccccccccccccccccccccccccccccccccc$	FF         FO         A           0         0         0         0         0           3         0         1         3         0         1           4         0         1         1         0         0         3           5         1         1         0         0         3         0         3           3         0         3         0         2         3         0         1           2         0         1         2         3         0         1           2         0         3         0         1         1         2         0         1           2         0         1         1         2         2         1         0         1           4         0         0         1         1         2         2         2         4         0         1           3         0         4         0         1         3         3         4         1           4         0         1         4         0         3         3         1         4	$ \begin{array}{cccccccccccccccccccccccccccccccccccc$	Pts         Avg           2         2.0           0         1.0           15         5.7           13         7.5           4         6.8           9         7.2           24         9.6           9         9.5           12         9.8           11         9.9           18         10.6           10         10.6           15         10.9           18         11.4           4         10.9           18         11.1           12         11.2           10         11.1           12         11.2           13         11.3           14         11.4           15         11.6           20         12.0           4         11.6           13         11.7           2         11.3           14         11.4           4         11.1	<ul> <li>POINTS: 24 at Creighton (2010)</li> <li>FG MADE: 9 at Creighton (2010), at Wyoming (2011)</li> <li>FG ATT: 15 at Wyoming (2011)</li> <li>FG &amp; ATT: 15 at Wyoming (2011)</li> <li>FG &amp; ATT: 15 at Wyoming (2011)</li> <li>FT MADE: 12 vs. Colorado State (2010)</li> <li>FT MADE: 12 vs. Colorado State (2011)</li> <li>FT ATT: 16 vs. Colorado State (2010)</li> <li>RE ATT: 16 vs. Colorado State (2010)</li> <li>REB: 15 vs. Colorado State (2011)</li> <li>ASSISTS: 6 at Air Force (2011)</li> <li>ASSISTS: 6 at Air Force (2011)</li> <li>STEALS: 2, three times, last at Wyoming (2011)</li> <li>BLOCKS: 3, four times, last vs. Utah (2011)</li> <li>MINUTES: 38 vs. New Mexico (2011)</li> <li>SEASON-HIGH POINTS (10-11):</li> <li>First Half: 12 at UNLV Second Half: 19 at Creighton Game: 24 at Creighton</li> <li>PERCENTAGE MINIMUMS - 4 FG, 2 3FG, 3 FT MADE</li> </ul>
Totals		26 721	115 219	.525 0	0 .000	93 138	.674 63 117	180 6.2	90 4 43	44 27 20	323 11.1	
DAVIES YEAR-BY-Y	ZEAR BYU STATS											
2009-10 3 2010-11 2	GS         MIN         AV/           35         1         474         13.5           39         26         721         24.5           34         27         1195         18.7	69 69 115	128 .5 219 .5	<b>PCT 3FG</b> 539 0 525 0 530 0	1 .( 0 .(	<b>PCT FT</b> 000 50 000 93 000 143	88 .568 138 .674	<b>OFF DE</b> 30 74 63 111 93 193	4 104 7 180	AVGPF3.0916.2904.4181	FO         A           1         9           4         43           5         52	TO         BLK         STL         PTS         AVG           47         14         13         188         5.4           44         27         20         323         11.1           91         41         33         511         8.0



#### **5 PLAYERS SCORED IN DOUBLE FIGURES**

vs. TCU, 79-56 W, Fredette-23, Rogers-15, Emery-11, Davies-11, Hartsock-10 2/19/11

6 PLAYERS SCORED IN DOUBLE FIGURES 1/1/11 vs. Fresno Pacific, 93-57 W, Rogers-16, Hartsock-14, Fredette-13, Emery-12, C. Collinsworth-11, K. Collinsworth-10

at Air Force, 39-70 I

ONE PLAYER RECORDED A DOUBLE-DOUBLE vs. Colorado State Brandon Davies, 14 points, 15 rebounds 2/23/11

TWO PLAYERS RECORD A DOUBLE-DOUBLE 2/2/08

TWO DOUBLE-DIGIT REBOUNDERS 11/23/10

SIX PLAYERS HAD 5 OR MORE REBOUNDS

**FIVE PLAYERS HAD 6 OR MORE REBOUNDS** vs. Chicago State, Abouo-8, K. Collinsworth-7, Rogers-7, Anderson-6, C. Collinsworth-6, Davies-6 11/20/10

FOUR PLAYERS HAD 9 OR MORE REBOUNDS 12/30/06 vs. Seton Hall, Cummard-12, Plaisted-9 Young-9, Ainge-9

vs. Wake Forest Chris Miles, Gavin MacGregor, Charles Abouo

vs. San Diego Sta

vs. SUU - Dave Rose

at UNLV - Bench 1/5/11

vs. Kansas State Travis Hansen (2 technical fouls)

1/30/10 vs. Utah Marshall Henderson (flagrant foul)

vs. Lamar (at Delta Center) Lamar coach Billy Tubbs (2 tech. fouls)

vs Wyoming-Jimmer Fredette, 38, Charles Abouo, 25

at TCU Tavernari 23, Emery 22, Abouo 22

vs. UNM, D. Ainge-27, Scott Runia-25, Devin Durrant-20, Alan Taylor-20 1/13/79

3/18/10 vs. Florida-NCAA 1st Round Jimmer Fredette 37, Michael Loyd, Jr. 26

vs. Gonzaga, Jimmer Fredette, 34

3/19/11 vs. Gonzaga, Jimmer Fredette, 23

vs. Utah, Jackson Emery, 6

11/24/09

A PLAYER MADE DOUBLE-DIGIT FREE THROWS 3/17/11

A PLAYER 100% AT FT LINE (MIN. 8 ATTS) 3/2/11 vs. New Mexico, Jimmer Fredette (12-12)

A PLAYER 100% FROM FLOOR (MIN. 5 ATTS)

vs. Gonzaga, Noah Hartsock (3-3) 3/19/10

NO PLAYERS SCORED IN DOUBLE FIGURES

at Wyoming Trent Plaisted, 17 points, 10 rebounds Jonathan Tavernari, 10 points, 10 rebounds

vs. Mississippi Valley State Brandon Davies-10, Charles Abouo-10

vs. Fresno Pacific, C. Collinsworth-8, Rogers-5, Emery-5, Hartsock-5, Abouo-5, Davies-5

TWO PLAYERS FOULED OUT 3/20/10 vs. Kansas State-NCAA 2nd Round Brandon Davies, Noah Hartsock

THREE OR MORE PLAYERS FOULED OUT 1/3/09

A BYU PLAYER RECEIVED A TECHNICAL FOUL 3/17/11 vs. Wofford- James Anderson

AN OPPONENT PLAYER RECEIVED A TECHNICAL FOUL

A BYU COACH RECEIVED A TECHNICAL FOUL

AN OPPONENT COACH RECEIVED A TECHNICAL FOUL

A BYU PLAYER EJECTED FROM A GAME

AN OPPONENT PLAYER EJECTED FROM A GAME

A COACH EJECTED FROM THE GAME 11/30/05

AT LEAST TWO PLAYERS SCORED 20+ POINTS

THREE PLAYERS SCORED 20+ POINTS

FOUR PLAYERS SCORED 20+ POINTS

TWO PLAYERS SCORED 25+ POINTS

A PLAYER SCORED 30+ POINTS 3/19/11 vs. Gonzaga Lin

A PLAYER ATTEMPTED 20 OR MORE FIELD GOALS

A PLAYER WITH 5 OR MORE STEALS

A PLAYER HAD DOUBLE-DIGIT ASSISTS

vs. Southern, Jimmer Fredette, 10

vs. Wofford, Jimmer Fredette (10-12)

vs. Gonzaga, Noah Hartsock (5-5)

A PLAYER 100% ON TREYS (MIN. 3 ATTS)

DID NOT MAKE A TREY vs. CS Fullerton (0-9) 11/22/96

THE LAST TIME ...

LOST BY 30-PLUS POINTS

WON IN SINGLE OVERTIME

PLAYED A DOUBLE OT GAME

PLAYED A TRIPLE OT GAME

WON 15 STRAIGHT GAMES

WON 10 STRAIGHT GAMES

LOST 3 STRAIGHT GAMES

LOST 4 STRAIGHT GAMES 2004-05 @ New Me

LOST 10 STRAIGHT GAMES

1996-97 (21) - school record

WON FOUR NCAA TOURNAMENT GAMES

vs. UC Irvine 78-55 W

1999-00 Bowling Green 81-54, So. Illinois 82-57 Then lost to Notre Dame in quarterfinals

PLAYED IN THE NIT 3/15/06 at Houston 67-77 L

WON AN NIT GAME

WON TWO NIT GAMES

WON THREE NIT GAMES

1965-66 NIT CHAMPIONS 1950-51 NIT CHAMPIONS

WON CONFERENCE TOURNEY

WON CONFERENCE REGULAR SEASON 2010-11

**DEFEATED A RANKED TEAM** 2/26/11 at SDSU (4/6), 80-67

DEFEATED A RANKED TEAM AT HOME vs. SDSU (4/4), 71-58

DEFEATED A RANKED TEAM ON THE ROAD

Ranked 10th

Ranked 12th FINISHED SEASON RANKED IN THE TOP 25 POLLS

WAS RANKED IN THE TOP 25 COACHES POLL

pg

at SDSU (6/4), 80 WAS RANKED IN THE TOP 25 AP POLL

WON CONFERENCE REGULAR SEASON OUTRIGHT

3/14/02

1/26/11

2/26/11

3/14/11

3/14/11

LOST 5 STRAIGHT

LOST 9 STRAIGHT

1997-98

2010-11 (10)

LOST IN OVERTIME

1/27/09

LOST BY 25-PLUS POINTS 1/15/08 at UNLV (29) 70-41

at Air Force (31) 39-70

PLAYED AN OVERTIME GAME 11/26/10 vs. South Florida, 77-75 (20T)

at Utah. 88-94

11/26/10 vs. South Florida, 77-75 (20T)

at UTEP 76-75 W 30T

2004-05 (three times) last time - @ New Mexico, @ Air Force, @ Utah

2004-05 @ UNM, @ AFA, @ Utah, UNLV, vs. UNM (at MWC)

PLAYED AN NCAA TOURNAMENT GAME 3/19/11 vs. Gonzaga-NCAA 3rd Round, 89-67

WON AN NCAA TOURNAMENT GAME 3/19/11 vs. Gonzaga-NCAA 3rd Round, 89-67

 WON TWO NCAA TOURNAMENT GAMES

 1980-81
 Princeton 60-51, UCLA 78-55, Notre Dame 51-50, then lost to Virginia 60-74

 2010-11
 Wofford 74-66, Gonzaga 89-67

 WON THREE NCAA TOURNAMENT GAMES

 1980-81
 Princeton 60-51, UCLA 78-55, Notre Dame

 51-50, then lost to Virginia 60-74

@ New Mexico, @ Air Force, @ Utah, UNLV

at New Mexico, 70-69

LAST TIME OPPONENT DID NOT MAKE A TREY 2/2/08 at Wyoming (0-15)

BYU HAD SIX OR FEWER TURNOVERS 1/11/11 at Utah,

**BYU COMMITTED 25-PLUS TURNOVERS** vs. Pepperdine, 86-67 W (29) 12/15/07

BYU COMMITTED 11 OR LESS TEAM FOULS IN A GAME 3/12/11 vs. San Diego State, 10

BYU SCORED 90 POINTS vs. Wyoming, 102-78 W 3/5/11

BYU SCORED 100 POINTS vs. Wyoming, 102-78 W 3/5/11

BYU SCORED 110 POINTS vs. Nevada 110-104 W

BYU SCORED LESS THAN 50 POINTS IN A GAME 1/15/08 at UNLV 41-70 L

HELD OPPONENT TO LESS THAN 50 POINTS IN A GAME vs. Mississippi Valley State 83-36 W

BYU SCORED LESS THAN 40 POINTS IN A GAME at Air Force 39-70

HELD OPPONENT TO LESS THAN 40 POINTS IN A GAME 11/23/10 vs. Mississippi Valley State 83-36 W

**SHOT 60% FG** 3/6/10 at TCU, (.623), 38-61

**OPPONENT SHOT 60% FG** 12/22/05 at Utah State, (.600), 36-60

SHOT 70% FG IN A HALF at TCU, (.720). 18-25 3/6/10

DID NOT MISS A 2-POINT ATTEMPT IN A HALF 2/23/04 vs. Air Force, 13-13 inside the arc, (14-17, .824 overall)

SHOT LESS THAN 30% FG 2/21/05 at Air Force, (.280), 14-50

SHOT 100% FT 1/23/10 at San Diego State (8-8)

SHOT 90% FT (AT LEAST 10 ATTEMPTS) 2/5/11 vs. UNLV. (.960), 24-25

SHOT LESS THAN 50% FT 11/20/08 vs. North Florida, (.400), 4-10

SHOT 60% THREE-POINTERS 2/13/10 vs. Air Force, (.600), 12-20

SHOT 70% THREE-POINTERS vs. New Mexico, (.813), 13-16

**OPPONENT SCORED LESS THAN 20 POINTS IN FIRST HALF** vs. Mississippi Valley State, 10 (37-10, 83-36 W) 11/23/10

OPPONENT SCORED LESS THAN 20 POINTS IN SECOND HALF 1/13/10 at Air Force, 18 (31-18, 67-49 W)

BYU SCORED LESS THAN 20 POINTS IN THE FIRST HALF at Air Force, 13 (BYU trailed 13

BYU SCORED LESS THAN 20 POINTS IN THE SECOND HALF 1/15/00 vs. Utah. 19

**OPPONENT SCORED 50 OR MORE POINTS IN A HALF** 1/11/11 at Utah, 53 (first half)

BYU SCORED 50 OR MORE POINTS IN FIRST HALF

BYU SCORED 50 OR MORE POINTS IN SECOND HALF 3/5/11 vs. Wyoming, 64

BYU SCORED 60 OR MORE POINTS IN FIRST HALF 11/20/10 vs. Chicago State, 60

BYU SCORED 60 OR MORE POINTS IN SECOND HALF 12/22/09 vs. Nevada, 64

WON BY 50 OR MORE POINTS (LARGEST MARGIN EVER) 12/22/06 vs. W. Oregon (62) 102-40

WON BY 50 OR MORE POINTS 11/23/10 vs. Mississippi Valley State (50) 86-36

WON BY 40 OR MORE POINTS 11/23/10 vs. Mississippi Valley State (50) 86-36

vs. North Carolina (36) 86-50

www.byucougars.com-

WON BY 30 OR MORE POINTS at Air Force (38) 90-52

WON BY 25 OR MORE POINTS at Utah (25) 104-79 1/11/11 LOST BY 35-PLUS POINTS

# BYU VS. FRESNO STATE • NOV. 12, 2010 BYU VS. CHICAGO STATE • NOV. 20, 2010 11/20/10 8:06 pm at Provo, Uta VISITORS: Chicago State 1-3 ## Player tot-fig 3-pt 1 MONTGOMERY, Cari f 1.6 0 1 0 0 4 LOFTON, Antonio f 4.6 0 1 0 0 4 LOFTON, Antonio f 4.6 0 1 0 0 WARTIN, Hainj f 1.4 0 1 0 0 WARTIN, Hainj f 1.6 0 4 7 3 3 MARTIN, Hainj 2 8 1 3 0 0 MONTGOMERY, Jonathan 2 7 0 2 3 4 UKAGKWE, Quincy 2 5 0 0 0 0 MREIDASA, Parel 2 4 0 0 0 0 1 TEAM 2 2 0 0 0 0 1

21 24 35

20 23 02

21 31

Totals.....

HOME TEAM: BYU Cougars 3-0

Totals.....

Score by Periods Chicago State BYU Cougars

## Player 22 SMITH,Orlando 23 JONES,Falando 42 HOLMES,Jason 03 JOYNER, Terrence

JACKSON, D'Angelo

LAMB,Ricky STUDIVANT,Amos COX,Cor-J BURWELL,Kevin HOLMES,Mark TEAM Tetalo Totals..... TOTAL FG% 1st Half: 3-25 12.0%

3-Pt. FG% 1st Half: 1-6 16.7% F Throw % 1st Half: 3-9 33.3%

11

01 05 DONALD, Darian HARRIS, Jerome I AMR Rick 10 12 21 25 30

 TOTAL FG%
 1st Half: 10-30 33.3%
 2nd Half: 12-33 36.4%

 3-Pt. FG%
 1st Half: 3-9 33.3%
 2nd Half: 2-9 22.2%

 F Throw %
 1st Half: 6-7 85.7%
 2nd Half: 5-9 55.6%

 HOME TEAM: BYU Cougars 3-0
 Tet-fg
 3-pt
 rebounds

 ## Player
 fg
 fg
 fg
 fg
 ft
 ft
 of
 de
 tot

 01
 ABOUO, Charles
 ft
 6
 0
 0
 3
 pt
 rebounds

 4H ARTSOCK, Noah
 f
 2
 6
 0
 1
 2
 0
 3
 5
 8

 4H ARTSOCK, Noah
 f
 2
 6
 0
 1
 2
 4
 0
 2
 0
 3
 4
 0
 2
 2
 3
 4
 0
 2
 2
 4
 0
 2
 2
 3
 16
 0
 1
 4
 0
 1
 0
 0
 0
 1
 1
 0
 0
 0
 1
 1
 1
 1
 0
 1
 1
 1
 1
 1
 1
 1
 1
 1
 1
 1
 1
 1
 1
 1
 1
 1
 1

3-Pt. FG% 1st Half: 8-17 47.1% 2nd Half: 3-14 21.4% F Throw % 1st Half: 10-15 66.7% 2nd Half: 12-23 52.2%

BYU VS. MISSISSIPPI VALLEY STATE • NOV. 23, 2010 11/23/10 7.06 pm 4P revo. Utah. Marriott Center VISITORS: Mississippi Valley State 0-4 to 1-fg 3-pt rebounds

Officials: Mike Reed, K.C. Ely, Glen Mayberry Technical fouls: Chicago State-None. BYU Cougars-None. Attendance: 11544

1st 2nd 29 31 60 49 Total 60 109 Points in the paint-CHIST 26,BY 44. Points off turnovers-CHIST 4,BY 32. 2nd chance points-CHIST 8,87 14. Fast break points-CHIST 2,87 18. Bench points-CHIST 2,87 50. Score tied-0 times. Lead changed-0 times. Last FG-CHIST 2nd-02:28, BY 2nd-00:50.

Largest lead-CHIST None, BY by 51 2nd-10:22.

 merumussum, togen
 2
 4
 0
 2
 0
 2
 1
 3
 1
 4
 0
 2

 ZUSTRA, Brock
 3
 7
 6
 2
 0
 0
 2
 3
 3
 1
 2
 1
 4
 0
 2
 2
 3
 3
 1
 2
 1
 1
 2
 1
 3
 3
 1
 2
 1
 3
 1
 4
 0
 2
 2
 3
 3
 1
 2
 1
 Martineku, Nick
 0
 2
 0
 0
 0
 2
 2
 0
 0
 0
 2
 1
 6
 1
 0
 0
 0
 2
 5
 1
 6
 2
 0
 0
 0
 2
 4
 5
 0
 7
 7
 2
 6
 2
 0
 0
 1
 1
 1
 1
 1
 1
 1
 1
 0
 1
 1
 1
 1</td

TOTAL FG% 1st Half: 21-42 50.0% 2nd Half: 17-40 42.5% Game: 46.3% DEADBALL

VISITORS: Fresno State 0-1			Aarrio														
## Player 15 Golubovic, Nedeljko 04 Smith, Greg Wills, Jonathan 05 Steed, Tim 17 Rhodes, Bennie 10 Johnson, Tyler 20 Johnson, Garrett 23 Olekaibe, Kevin 45 Funk, Bracken TEAM Totals	f c g g	tot: fg 5 1 3 2 3 2 0 3 1 20	fg fga 14 2 6 9 4 1 8 7 57	3-fg 2 0 0 0 0 0 0 0 2	ot fga 7 0 3 1 3 1 0 4 2 21	ft 0 5 2 1 0 3 1 2 0 14	fta 0 8 3 4 1 4 2 3 2 27	reb of 2 3 1 0 1 0 1 0 1 9	de 6 4 1 4 1 3 0 1 4 3 27	is tot 7 2 4 2 3 1 1 5 3 6	pf 1 3 1 3 2 0 1 1 1 5	ф 12 7 8 5 6 7 1 8 2 56	a 2 1 1 1 1 1 1 1 1 9	to 1 3 1 1 2 2 2 16	blk 1 0 1 0 1 0 0 0 3	s 0 0 3 1 2 0 3 1 1 0 3 1	min 31 24 32 29 18 17 9 22 18 200
TOTAL FG%         1st Half: 10           3-Pt. FG%         1st Half: 2-           F Throw %         1st Half: 4-	-13	15.4	%		2nd H 2nd H 2nd H	lalf: (	0-8 0	.0%			Gam Gam Gam	e: 9.5	5%			ADBA 30UI	
HOME TEAM: BYU 1-0 ## Player		tot		3-p		<u>ь</u>	<u>a.</u>		ound		-4	-	_		blk		min
00 DAVIES, Brandon	f	ig O	fga 1	fg O	fga O	ft 2	fta 2	01	de 5	τοι 5	pf O	ф 2	а 0	to 3	О	s 0	14
41         COLLINSWORTH, Chris           01         ABOUD Charles           02         EMERY, Jackson           32         FREDETTE, Jimmer           13         ZMSITRA, Brock           13         ZMSITRA, Brock           14         MARTINEAU, Nick           15         ANDERSON, Lagean           16         MARTINEAU, Nick           17         ROGERS, Stephen           16         OLLINSWORTH, Kyle           17         ARTISOCK, Noah           TEAM         Totals		9 0 1 0 1 2 1 9	5 6 7 15 1 3 1 5 1 15 61	0 1 2 1 0 1 0 0 0 0 1 6	2 6 4 0 2 1 0 3 0 1 21	1 4 1 5 0 0 0 0 0 2 2 17	2 4 2 5 0 0 0 0 2 4 3 24	2 3 0 0 0 0 0 0 2 0 1 1 9	5 3 4 3 2 3 1 2 1 1 4 34	7 6 4 3 2 3 1 2 3 1 5 1 43	2 2 3 0 2 1 1 5 0 3 1 20	3 13 7 24 0 3 0 2 4 4 21 83	1 3 8 0 0 1 1 0 3 0 1 8	0 0 1 1 1 1 1 0 3 2 13	0 0 0 0 0 0 0 0 1	0 1 2 0 0 1 0 2 0 7	17 25 29 7 11 8 10 7 22 25 200
TOTAL FG% 1st Half: 1 3-Pt. FG% 1st Half: 3					2nd H 2nd H						Gam Gam	e: 28	.6%			ADB/ BOUI	
F Throw % 1st Half: 1- Officials: Steve Welmer, Erio Technical fouls: Fresno Stat	c Cu	rry, I	Ruber	n Rar	2nd H mos	lalf: 3					Gam	e: 70	.8%		2		
Attendance: 22700				otal													
Score by Periods 1st Fresno State 26 BYU Cougars 45 Sellout.		2nd 30 38	5	0121 16 13													
Points in the paint-FS 34,B' 2nd chance points-FS 11,B' Bench points-FS 18,BY 34. Last FG-FS 2nd-00:30, BY 3	Y 10 Scoi 2nd-	). Fa: re tie -01:3	st bre :d-3 t 15.	ak p imes	oints-l s. Lead	FS 4, I cha	BY 6.		nes.								
Largest lead-FS by 2 1st-14 BYU VS. UTAH S' 11/17/10 7:02 pm at Provo	ra	TE	• N	ov	. 17,		)10										
BYU VS. UTAH S 11/17/10 7:02 pm at Provo VISITORS: Utah State 1-1	ra	<b>TE</b> ah, N tot:	• N Narrio -fg	OV tt Ce 3-p	<b>. 17</b> , enter	, 20		reb	ound		of	to.		**	ыц		min
<b>BYU VS. UTAH S</b> 11/17/10 7:02 pm at Provo	f f g	TE ah, N tot- fg 4 9 2 2 0 0 2 6 0	• N Aarrio	OV tt Ce	<b>. 17</b> enter	ft 2 1 4 2 1 1 0 0	fta 3 6 6 4 2 2 3 0 0 2 6	of 4 1 0 0 2 0 2 0 2		tot 12 8 3 0 2 6 0 1 5	pf 4 5 3 4 1 2 1 0 23	tp 10 19 8 10 2 1 5 17 0 72	a 0 3 3 1 2 0 0 0 12	to 1 4 4 0 1 2 1 1 0 14	blk 3 0 0 0 1 2 0 0 0 6	s 0 0 0 1 1 0 0 0 2	min 28 25 26 29 12 24 26 4 200
BYU VS. UTAH ST 11/17/10 7.02 pm at Provo VST0RS: Ubat State 1-1 ## Player 22 Jardine, Brady 42 Wesley, Tai 03 Pane, Brockeith 05 Williams, Pooh 05 Williams, Pooh 05 Williams, Pooh 04 Newbold, Tyler 15 Walker III, Janes 21 Grim, Morgan 23 Green, Brian 44 Formisano, Matt TEAM Totals	f f g g f 1-23	TE ah, N fg 4 9 2 0 0 2 6 0 2 6 0 2 5 3 47. 0.09	• N Marrio fg 9 11 11 4 2 1 6 7 1 52 8%	0V tt Ce 3-fg 0 0 2 0 0 2 0 0 5 0 7	nter ot fga 0 0 1 3 1 0 0 6 0 0 11 2nd H 2nd H	ft 2 1 4 2 1 1 0 0 15 1alf: 1	fta 3 6 4 2 3 0 0 26 14-29 4-5	of 4 1 0 0 2 0 2 10 3 48. 0.0%	de 8 7 2 0 2 4 0 1 3 27 3%	tot 12 8 3 0 2 6 0 1 5	4 5 3 4 1 2 1 0 23 Gam Gam	10 19 8 10 2 1 5 17 0 72 e: 48 e: 63	0 3 3 1 2 0 0 0 12 12 .1%	1 4 0 1 2 1 1 0 14	3 0 0 0 1 2 0 0 0 6 REI	0 0 0 1 1 0 0 0	28 25 26 29 12 24 26 4 200
BYU VS. UTAH S7 11/17/10 7.02 pm at Prov VSTIORS: Utah State 1-1 ## Player 22 Jardine, Brady 42 Wesley, Tai 33 Pane, Brockeith 05 Williams, Pooh 24 Newbold, Fyler 15 Walker III, James 24 Gren, Brian 24 Formisano, Matt TEAM Totals	f f g g 1-23 -6 5 -13	TE ah, N fg 4 9 2 0 0 2 6 0 2 6 0 2 5 3 47. 0.09	• N Marrio fg 9 11 11 4 2 1 6 7 1 52 8%	0V tt Ce 3-fg 0 0 2 0 0 2 0 0 5 0 7	t 17, enter fga 0 0 1 3 1 0 0 6 0 1 1 1 2 1 1 1 2 1 1 1 2 1	ft 2 1 4 2 1 1 0 0 15 1alf: 1	fta 3 6 4 2 3 0 0 26 14-29 4-5	of 4 1 0 0 2 0 2 10 3 48. 0.0%	de 8 7 2 0 2 4 0 1 3 27 3%	tot 12 8 3 0 2 6 0 1 5	4 5 3 4 1 2 1 0 23 Gam	10 19 8 10 2 1 5 17 0 72 e: 48 e: 63	0 3 3 1 2 0 0 0 12 12 .1%	1 4 0 1 2 1 1 0 14	3 0 0 0 1 2 0 0 0 6 DE	0 0 1 1 0 0 0 2	28 25 26 29 12 24 26 4 200
BYU VS. UTAH S'           11/17/10 742 pm st Provo           VISTORS: Utah State 1-1           ## Player           22           Jardine, Brady           24           Vesky, Tai           03           13           14           15           14           15           15           16           17           18           18           19           19           11           11           12           12           13           14           15           15           16           17           18           18           18           18           19           11           12           13           13           14           14           14           12           14           14           14           15           17           18	f f g g g 1-23 -65 -13 2-0 f f g g	TE ah, N tot- fg 4 9 2 2 0 0 2 6 0 25 3 0.0% 6 1.5 1 3 4 8 0 0 0 1 0 2	• Narrio fg fga 9 111 4 2 1 6 7 1 52 8% % fg fga 12 2 8 11 2 1 0 0 2 1 4	OV tt Ce 3-r f 0 0 2 0 0 0 5 0 7 3-f g 0 0 2 0 0 0 5 0 7 3-f g 0 0 1 1 5 0 0 0 0 0 0 0 0 0 0 0 0 0 0 0	t 17, 50 minter 5,	$\begin{array}{c} ft \\ 2 \\ 1 \\ 4 \\ 2 \\ 1 \\ 1 \\ 0 \\ 0 \\ 15 \\ 1 \\ 1 \\ 0 \\ 1 \\ 5 \\ 5 \\ 6 \\ 1 \\ 5 \\ 0 \\ 1 \\ 0 \\ 0 \\ 0 \\ 0 \\ 0 \\ 0 \\ 0 \\ 0$	fta 3 6 4 2 2 3 0 0 2 6 4 4 -25 8 7-13 fta 5 6 6 1 6 0 2 0 2 0 2 0 2 0 2 0 2 0 2 0 2 0 2 6 2 5 6 4 2 2 3 0 0 0 2 6 14 -2 2 3 0 0 0 2 6 2 2 3 0 0 0 2 6 14 -2 2 3 0 0 0 2 6 14 -2 2 3 0 0 0 2 6 14 -2 2 3 0 0 0 2 6 14 -2 2 3 0 0 0 2 2 3 0 0 0 2 2 3 0 0 0 2 2 3 0 0 2 2 3 0 0 0 2 2 3 0 0 0 2 2 3 0 0 2 2 3 0 0 2 2 3 0 0 2 2 3 0 0 2 2 2 3 0 0 2 2 2 3 0 0 2 2 2 3 0 0 2 2 2 3 2 2 2 2	of 4 1 0 0 2 0 0 2 10 0 2 10 0 2 10 0 2 10 0 2 10 0 2 10 0 2 10 0 2 10 0 2 10 0 2 10 0 2 10 0 2 10 0 2 10 0 2 10 0 2 10 0 2 2 10 0 2 10 0 2 2 0 0 2 2 10 0 2 2 10 0 2 2 10 0 2 2 10 0 2 2 10 2 2 10 2 2 2 2	de 8 7 2 0 0 2 4 0 1 3 % 0 0 2 4 0 1 3 % 0 0 2 4 0 1 3 2 7 3% % 0 0 2 4 0 1 3 2 7 3% % 0 0 0 2 4 0 1 3 2 7 3% % 0 0 1 3 2 7 3% % 0 0 1 7 1 2 1	tot 12 8 3 0 0 2 6 0 1 5 37 Is tot 5 8 4 3 1 1 3 1 0 1 6 2 5	4 5 3 4 1 2 1 0 23 Gam Gam Gam 1 0 0 1 1 0 4	10 19 8 10 2 1 5 17 0 72 e: 48 e: 63 e: 57 tp 15 7 13 10 2 0 2 1 5 17 0 2 17 0 2 15 17 0 2 17 0 2 15 17 0 2 15 17 0 2 17 0 2 15 17 0 2 15 17 0 2 15 17 0 2 17 0 2 17 0 2 15 17 0 2 15 17 0 2 15 17 0 2 15 17 0 2 15 17 0 2 10 2 10 2 10 2 10 2 10 2 10 2 10 2 10 2 10 2 10 2 10 2 10 2 10 2 10 2 10 2 10 10 2 10 10 2 10 10 2 10 10 10 2 10 10 2 10 10 2 10 10 10 2 10 10 2 10 10 2 10 10 2 0 10 10 2 0 10 10 10 2 0 10 10 10 2 0 10 10 2 0 10 10 2 0 10 10 2 0 10 10 2 0 10 10 10 10 10 10 10 10 10	0 3 3 1 2 0 0 0 12 1% 6% .7% a 1 1 0 0 5 0 1 0 1 2 0 0 1 2 0 0 0 1 2 0 0 0 1 2 0 0 0 1 2 0 0 0 1 2 0 0 0 1 2 0 0 0 1 2 0 0 0 1 2 0 0 0 1 2 0 0 0 1 2 0 0 0 1 2 0 0 0 1 1 2 0 0 0 0 1 2 0 0 0 1 1 2 0 0 0 0 1 2 0 0 0 0 1 2 0 0 0 0 0 0 1 1 0 0 0 0 0 0 0 0 0 0 0 0 0	1 4 4 0 1 2 1 1 0 14 to 2 2 0 0 3 1 0 0 0 0 1	3 0 0 0 1 2 0 0 6 DEJ 2 0 0 0 0 0 0 0 0 0 0 0 0 0 0 0 0 0 0	0 0 0 1 1 0 0 2 3000 5 1 0 0 1 3 0 0 0 1 3 0 0 0 2 2 3000 7 2 3000 7 3000000 7 300000000	28 25 26 29 12 24 26 4 200 VLL VDS 17 30 24 39 1 6 4 1 14 8 21
BYU VS. UTAH ST 11/17/10 742 pm 157 11/17/10 742 pm 157 12/17/10 742 pm 157 12/17/10 742 pm 157 13/17/17/17 742 13/17/17/17/17/17/17/17/17/17/17/17/17/17/	f f g g g g 1-223	TE Ah, N tot- fg 4 92200260 2530.09 61.5 tot- fg 5 1348000 0102 24335.2	• Narrio fg fg 9 11 11 4 2 1 6 7 1 52 8% % fg fg 12 2 8 11 2 1 0 0 2 1 4 62 7%	OV tt Ce 3-r fg 0 0 2 0 0 0 5 0 7 3-r fg 0 0 1 1 5 0 0 0 0 0 7 7	t 17, enter ot fga 0 1 3 1 0 0 6 0 0 1 2nd H 2nd H 2nd H 2nd H 0 0 6 5 5 14 0 0 0 0 1 2nd H 2nd	ft 2 1 4 4 2 1 1 0 0 15 5 6 1 5 5 6 1 5 0 1 0 0 0 0 0 23 alalf: 2 1 4 4 2 1 1 1 0 0 15 5 6 1 5 0 1 0 0 0 0 0 0 0 0 0 0 0 0 0 0 0 0	fta 3 6 6 4 2 2 3 0 0 2 6 14-22 3 0 0 2 6 14-25 8 7-13 fta 5 6 6 1 6 0 2 0 0 2 0 2 3 0 0 2 14-24 5 8 7-13 1 6 1 6 1 6 1 6 1 6 1 6 1 6 1 6 1 6 1	of 4 1 0 0 2 0 0 2 10 2 0 0 2 10 0 2 0 0 2 10 0 2 10 0 2 10 0 2 10 0 2 10 0 2 10 0 2 10 0 2 10 0 2 10 0 2 10 0 2 10 0 2 10 0 2 10 0 2 10 0 0 2 10 0 10 0 2 10 0 10 0 2 10 0 10 0 2 10 0 10 0 2 10 0 10 10 10 10 10 10 10 10 10 10 10 1	de 8 7 2 0 0 2 4 0 1 3 27 3% wund de 1 7 3 2 1 2 1 2 1 3 % wund de 1 7 2 0 0 2 4 0 1 3 27 3% w de 1 7 2 1 2 1 3 27 3% w de 2 1 2 2 2 % %	tot 12 8 3 0 0 2 6 0 1 5 37 Is tot 5 8 4 3 1 1 3 1 0 1 6 2	4 5 3 4 1 2 1 0 23 Gam Gam Gam Gam Gam Gam Gam Gam Gam Gam	10 19 8 10 2 15 17 0 72 e: 48 e: 63 e: 57 tp 15 7 13 10 2 0 1 0 2 0 4 78 e: 48 e: 63 e: 57 10 0 2 0 10 2 10 2 10 2 10 10 2 10 10 2 10 10 2 10 10 2 10 10 10 10 10 10 10 10 10 10	0 3 3 1 2 0 0 0 12 .6% .7% a 1 1 0 0 1 2 .6% .7% a 1 0 0 1 2 .6% .7% .6% .7% .6% .7% .7% .6% .7% .7% .7% .6% .7% .7% .7% .7% .7% .7% .7% .7	1 4 4 0 1 2 1 1 0 14 to 2 2 0 0 3 1 0 0 0 0 1 9	30 00 00 12 00 6 DEJ REI 2 blk 4 0 1 0 0 0 0 0 1 0 0 0 0 0 1 0 0 0 0 0	0 0 0 1 1 0 0 0 2 30UT 5 1 0 0 1 3 0 0 0 0 0 0 0 0 0 0 0 0 0 0 0	28 25 26 29 12 24 26 4 200 VLL NDS 29 24 20 24 24 26 4 20 24 20 24 24 26 24 24 20 24 24 24 26 24 24 24 24 24 24 24 24 24 24 24 24 24
BYU VS. UTAH S': 11/17/10 7.02 pm #Prow VSTORS: Utah State 1-1           ## Player           22         Jardine, Brady           22         Wesley, Tai           03         Pane, Brockeith           03         Pane, Brockeith           04         Newhold, Tyler           15         Walker III, James           21         Grim, Morgan           23         Green, Bian           44         Formisano, Matt           TEAM         Totals           TOTAL FG%         1st Haif: 1           3-PL FG%         1st Haif: 3           HOME TEAM. BYU Cougars         ## Player           4         HARTSDCK, Neah           11         COLLINSWORTH, Chris           12         MARTINESON, Logan           24         MARTINESON, Logan           24         MARTINEAL, Nick           13         2VLSTRA, Brock           14         MARTINEAL, Nick           15         MADERSON, Lagan           21         ROEERS, Stephen           31         COLLINSWORTH, Kyle           TEAM         Totals           TOTAL FG%         Ist Haif: 1           3-PL FG%         Ist Haif. 3 <t< td=""><td>f f g g g g 1-235 - 13 - 22-0 - 26 - 25 - 13 - 25 - 25 - 13 - 13 - 13 - 13 - 13 - 13 - 13 - 1</td><td>TE ah, N tot- fg 4 9 2 2 0 0 2 6 0 2 5 1 3 4 8 0 0 2 6 0 2 5 1 3 4 8 0 0 2 6 0 2 5 1 3 4 8 0 0 2 6 0 2 5 1 3 4 7 9 2 2 0 0 2 6 0 2 6 0 2 5 1 5 1 5 1 5 1 5 1 5 1 5 1 5 1 5 1 5</td><td>• Na fg fg 9 11 11 4 2 1 6 7 1 5 2 8% 6 9 11 1 4 2 1 6 7 1 5 2 8% 6 7 1 2 8 11 2 1 0 1 0 0 2 1 4 6 2 7% 7% 7% 7% 7% 7% 7% 7% 7% 7% 7% 7% 7%</td><td>OV tt Ce 3-fg 0 0 0 0 0 0 0 0 0 0 0 0 0</td><td>2. 17, enter ot fga 0 0 1 3 1 0 0 6 0 0 1 1 2nd H 2nd H 2nd</td><td>ft 2 1 4 4 2 1 1 0 0 15 5 1 alaff: 2 1 1 1 0 0 15 5 5 6 1 5 5 6 1 5 5 6 1 5 5 6 1 1 5 0 0 0 0 0 0 0 2 3 alalf: 2 1 0 0 0 0 0 0 0 0 0 0 0 0 0 0 0 0 0 0 0</td><td>fta 3 6 6 4 2 2 3 0 0 2 6 14-22 3 0 0 2 6 14-25 8 7-13 fta 5 6 6 1 6 0 2 0 0 2 0 2 3 0 14-3/4 4-13</td><td>of 4 1 0 0 2 0 0 2 10 2 0 0 2 10 0 2 0 0 2 10 0 2 10 0 2 10 0 2 10 0 2 10 0 2 10 0 2 10 0 2 10 0 2 10 0 2 10 0 2 10 0 2 10 0 2 10 0 2 10 0 0 2 10 0 10 0 2 10 0 10 0 2 10 0 10 0 2 10 0 10 0 2 10 0 10 10 10 10 10 10 10 10 10 10 10 1</td><td>de 8 7 2 0 0 2 4 0 1 3 27 3% wund de 1 7 3 2 1 2 1 2 1 3 % wund de 1 7 2 0 0 2 4 0 1 3 27 3% w de 1 7 2 1 2 1 3 27 3% w de 2 1 2 2 2 % %</td><td>tot 12 8 3 0 0 2 6 0 1 5 37 Is tot 5 8 4 3 1 1 3 1 0 1 6 2 5</td><td>4 5 3 4 1 2 1 0 23 Gam Gam Gam Gam Gam 0 1 0 0 1 1 0 4 22 Gam</td><td>10 19 8 10 2 15 17 0 72 e: 48 e: 63 e: 57 tp 15 7 13 10 2 0 1 0 2 0 4 78 e: 48 e: 63 e: 57 10 0 2 0 10 2 10 2 10 10 2 10 10 2 10 10 2 10 10 2 10 10 10 10 10 10 10 10 10 10</td><td>0 3 3 1 2 0 0 0 12 .6% .7% a 1 1 0 0 1 2 .6% .7% a 1 0 0 1 2 .6% .7% .6% .7% .6% .7% .7% .6% .7% .7% .7% .6% .7% .7% .7% .7% .7% .7% .7% .7</td><td>1 4 4 0 1 2 1 1 0 14 to 2 2 0 0 3 1 0 0 0 0 1 9</td><td>30 00 00 12 00 6 DE/ REI 2 blk 40 10 00 00 01 0 00 00 00 00 00 00 00 00</td><td>0 0 0 1 1 0 0 2 ADB/ 30UI 3 0 0 1 3 0 0 0 0 2 7 ADB/</td><td>28 25 26 29 12 24 26 4 200 VLL NDS 29 24 20 24 24 26 4 20 24 20 24 24 26 24 24 20 24 24 24 26 24 24 24 24 24 24 24 24 24 24 24 24 24</td></t<>	f f g g g g 1-235 - 13 - 22-0 - 26 - 25 - 13 - 25 - 25 - 13 - 13 - 13 - 13 - 13 - 13 - 13 - 1	TE ah, N tot- fg 4 9 2 2 0 0 2 6 0 2 5 1 3 4 8 0 0 2 6 0 2 5 1 3 4 8 0 0 2 6 0 2 5 1 3 4 8 0 0 2 6 0 2 5 1 3 4 7 9 2 2 0 0 2 6 0 2 6 0 2 5 1 5 1 5 1 5 1 5 1 5 1 5 1 5 1 5 1 5	• Na fg fg 9 11 11 4 2 1 6 7 1 5 2 8% 6 9 11 1 4 2 1 6 7 1 5 2 8% 6 7 1 2 8 11 2 1 0 1 0 0 2 1 4 6 2 7% 7% 7% 7% 7% 7% 7% 7% 7% 7% 7% 7% 7%	OV tt Ce 3-fg 0 0 0 0 0 0 0 0 0 0 0 0 0	2. 17, enter ot fga 0 0 1 3 1 0 0 6 0 0 1 1 2nd H 2nd	ft 2 1 4 4 2 1 1 0 0 15 5 1 alaff: 2 1 1 1 0 0 15 5 5 6 1 5 5 6 1 5 5 6 1 5 5 6 1 1 5 0 0 0 0 0 0 0 2 3 alalf: 2 1 0 0 0 0 0 0 0 0 0 0 0 0 0 0 0 0 0 0 0	fta 3 6 6 4 2 2 3 0 0 2 6 14-22 3 0 0 2 6 14-25 8 7-13 fta 5 6 6 1 6 0 2 0 0 2 0 2 3 0 14-3/4 4-13	of 4 1 0 0 2 0 0 2 10 2 0 0 2 10 0 2 0 0 2 10 0 2 10 0 2 10 0 2 10 0 2 10 0 2 10 0 2 10 0 2 10 0 2 10 0 2 10 0 2 10 0 2 10 0 2 10 0 2 10 0 0 2 10 0 10 0 2 10 0 10 0 2 10 0 10 0 2 10 0 10 0 2 10 0 10 10 10 10 10 10 10 10 10 10 10 1	de 8 7 2 0 0 2 4 0 1 3 27 3% wund de 1 7 3 2 1 2 1 2 1 3 % wund de 1 7 2 0 0 2 4 0 1 3 27 3% w de 1 7 2 1 2 1 3 27 3% w de 2 1 2 2 2 % %	tot 12 8 3 0 0 2 6 0 1 5 37 Is tot 5 8 4 3 1 1 3 1 0 1 6 2 5	4 5 3 4 1 2 1 0 23 Gam Gam Gam Gam Gam 0 1 0 0 1 1 0 4 22 Gam	10 19 8 10 2 15 17 0 72 e: 48 e: 63 e: 57 tp 15 7 13 10 2 0 1 0 2 0 4 78 e: 48 e: 63 e: 57 10 0 2 0 10 2 10 2 10 10 2 10 10 2 10 10 2 10 10 2 10 10 10 10 10 10 10 10 10 10	0 3 3 1 2 0 0 0 12 .6% .7% a 1 1 0 0 1 2 .6% .7% a 1 0 0 1 2 .6% .7% .6% .7% .6% .7% .7% .6% .7% .7% .7% .6% .7% .7% .7% .7% .7% .7% .7% .7	1 4 4 0 1 2 1 1 0 14 to 2 2 0 0 3 1 0 0 0 0 1 9	30 00 00 12 00 6 DE/ REI 2 blk 40 10 00 00 01 0 00 00 00 00 00 00 00 00	0 0 0 1 1 0 0 2 ADB/ 30UI 3 0 0 1 3 0 0 0 0 2 7 ADB/	28 25 26 29 12 24 26 4 200 VLL NDS 29 24 20 24 24 26 4 20 24 20 24 24 26 24 24 20 24 24 24 26 24 24 24 24 24 24 24 24 24 24 24 24 24
BYU VS. UTAH S'           L1/17/10 742 pm st Provo           VISITORS: Utah State 1-1           ## Player           22           Jardine, Brady           42           Vesley, Tatine, Brady           42           Vesley, Tatine, Brady           42           Vesley, Tatine, Brady           24           24           Vesley, Tatine, Brady           24           24           25           2670, Bran, Brockeith           26           27           27           28           29           29           20           20           21           707AL FG%           21           29           20           20           20           21           21           21           21           21           21           21           22           23           24           25           26           27           28	f f g g g g 1-235 g g g f f f g g g g f f f g g g g f f f g g g g	TTEE total tot	• Narrio Marrio fg fg 9 11 1 4 2 1 6 7 1 52 8% % fg fg 12 2 8 11 21 0 0 0 2 1 4 62 7% 7% 7% 7% 7%	OV 3-ffg 0 0 0 0 0 0 0 0 0 0 0 0 0	2. 17, enter ot fga 0 0 1 3 1 0 0 6 0 0 1 1 2nd H 2nd	ft 2 1 4 4 2 1 1 0 0 15 5 1 alaff: 2 1 1 1 0 0 15 5 5 6 1 5 5 6 1 5 5 6 1 1 5 0 0 0 0 0 0 0 2 3 alalf: 2 1 0 0 0 0 0 0 0 0 0 0 0 0 0 0 0 0 0 0 0	fta 3 6 6 4 2 2 3 0 0 2 6 14-22 3 0 0 2 6 14-25 8 7-13 fta 5 6 6 1 6 0 2 0 0 2 0 2 3 0 14-3/4 4-13	of 4 1 0 0 2 0 0 2 10 2 0 0 2 10 0 2 0 0 2 10 0 2 10 0 2 10 0 2 10 0 2 10 0 2 10 0 2 10 0 2 10 0 2 10 0 2 10 0 2 10 0 2 10 0 2 10 0 2 10 0 0 2 10 0 10 0 2 10 0 10 0 2 10 0 10 0 2 10 0 10 0 2 10 0 10 10 10 10 10 10 10 10 10 10 10 1	de 8 7 2 0 0 2 4 0 1 3 27 3% wund de 1 7 3 2 1 2 1 2 1 3 % wund de 1 7 2 0 0 2 4 0 1 3 27 3% w de 1 7 2 0 0 2 4 0 1 3 27 3% w de 1 7 3 2 1 7 3 2 1 7 3 2 1 7 3 2 1 7 3 2 1 7 3 2 1 7 3 2 1 7 3 2 1 7 3 2 1 1 2 2 2 2 2 2 2 2 2 2 2 2 2	tot 12 8 3 0 0 2 6 0 1 5 37 Is tot 5 8 4 3 1 1 3 1 0 1 6 2 5	4 5 3 4 1 2 1 0 23 Gam Gam Gam Gam Gam Gam Gam Gam Gam Gam	10 19 8 10 2 15 17 0 72 e: 48 e: 63 e: 57 tp 15 7 13 10 2 0 1 0 2 0 4 78 e: 48 e: 63 e: 57 10 0 2 0 10 2 10 2 10 10 2 10 10 2 10 10 2 10 10 2 10 10 10 10 10 10 10 10 10 10	0 3 3 1 2 0 0 0 12 .6% .7% a 1 1 0 0 12 .6% .7% a 1 0 0 12 .6% .7% a 1 0 0 0 12 .7% .6% .7% .7% .7% .7% .6% .7% .7% .7% .7% .7% .7% .7% .7	1 4 4 0 1 2 1 1 0 14 to 2 2 0 0 3 1 0 0 0 0 1 9	30 00 00 12 00 6 DEJ REI 2 blk 4 0 1 0 0 0 0 0 1 0 0 0 0 0 1 0 0 0 0 0	0 0 0 1 1 0 0 2 ADB/ 30UI 3 0 0 1 3 0 0 0 0 2 7 ADB/	28 25 26 29 12 24 26 4 200 VLL NDS 29 24 20 24 24 26 4 20 24 20 24 24 26 24 24 20 24 24 24 26 24 24 24 24 24 24 24 24 24 24 24 24 24
BYU VS. UTAH S'           L1/17/10 74 pm at Provo           VISTORS: Utah State 1-1           ## Player           22           Jardine, Brady           42           Vesley, Tai           03           14           Pane, Brocketh           03           15           Walker III, Janes           21           Gren, Brän           44           Totals           Totals           Totals           Totals           Totals           TOTAL FC%           15           Totals           Totals           Totals           Totals           Totals           Totals           Totals           14           MARTSOCK, Noah           11<	f f g g g g 1-2:2-2-2-2-2-2-2-2-2-2-2-2-2-2-2-2-2-2-	TTE fg 4 9 2 2 0 0 2 2 6 0 0 2 2 6 0 0 2 2 3 4 8 0 0 0 2 2 3 4 7 4 8 0 0 0 2 2 2 0 0 0 2 2 2 0 0 0 2 2 0 0 0 2 2 0 0 0 2 2 0 0 0 2 2 0 0 0 2 2 0 0 0 2 2 0 0 0 2 2 0 0 0 0 2 2 0 0 0 0 2 2 0 0 0 0 2 2 0 0 0 0 2 2 0 0 0 0 2 2 0 0 0 0 2 2 1 3 4 4 8 0 0 0 0 0 2 2 1 3 4 4 8 0 0 0 0 2 2 1 3 4 4 8 0 0 0 0 2 2 2 1 3 4 4 8 0 0 0 0 2 2 2 1 1 3 4 2 2 1 1 3 3 5 1 3 3 5 1 3 3 5 1 3 3 5 1 3 3 5 1 2 2 1 1 1 1 1 1 1 1 1 1 1 1 1	• Narrio fg fg 9 11 1 4 2 1 6 7 1 52 8% fg fg 12 2 8 11 2 1 0 1 0 0 2 1 4 6 2 7% 77 Tor 77 77 Tor 77 77 1 7	OV 3-Fig 0 0 0 0 0 0 0 0 0 0 0 0 0 0 0 0 0 0 0	2. 17, enter ot fga 0 0 1 3 1 0 0 6 0 0 1 1 2nd H 2nd	ft 2 1 4 4 2 1 1 0 0 15 5 1 alaff: 2 1 1 1 0 0 15 5 5 6 1 5 5 6 1 5 5 6 1 1 5 0 0 0 0 0 0 0 2 3 alalf: 2 1 0 0 0 0 0 0 0 0 0 0 0 0 0 0 0 0 0 0 0	fta 3 6 6 4 2 2 3 0 0 2 6 14-22 3 0 0 2 6 14-25 8 7-13 fta 5 6 6 1 6 0 2 0 0 2 0 2 3 0 14-3/4 4-13	of 4 1 0 0 2 0 0 2 10 2 0 0 2 10 0 2 0 0 2 10 0 2 10 0 2 10 0 2 10 0 2 10 0 2 10 0 2 10 0 2 10 0 2 10 0 2 10 0 2 10 0 2 10 0 2 10 0 2 10 0 0 2 10 0 10 0 10 10 10 10 10 10 10 10 10 10	de 8 7 2 0 0 2 4 0 1 3 27 3% wund de 1 7 3 2 1 2 1 2 1 3 % wund de 1 7 2 0 0 2 4 0 1 3 27 3% w de 1 7 2 0 0 2 4 0 1 3 27 3% w de 1 7 3 2 1 7 3 2 1 7 3 2 1 7 3 2 1 7 3 2 1 7 3 2 1 7 3 2 1 7 3 2 1 7 3 2 1 1 2 2 2 2 2 2 2 2 2 2 2 2 2	tot 12 8 3 0 0 2 6 0 1 5 37 Is tot 5 8 4 3 1 1 3 1 0 1 6 2 5	4 5 3 4 1 2 1 0 23 Gam Gam Gam Gam Gam Gam Gam Gam Gam Gam	10 19 8 10 2 15 17 0 72 e: 48 e: 63 e: 57 tp 15 7 13 10 2 0 1 0 2 0 4 78 e: 48 e: 63 e: 57 10 0 2 0 10 2 10 2 10 10 2 10 10 2 10 10 2 10 10 2 10 10 10 10 10 10 10 10 10 10	0 3 3 1 2 0 0 0 12 .6% .7% a 1 1 0 0 12 .6% .7% a 1 0 0 12 .6% .7% a 1 0 0 0 12 .7% .6% .7% .7% .7% .7% .6% .7% .7% .7% .7% .7% .7% .7% .7	1 4 4 0 1 2 1 1 0 14 to 2 2 0 0 3 1 0 0 0 0 1 9	30 00 00 12 00 6 DEJ REI 2 blk 4 0 1 0 0 0 0 0 1 0 0 0 0 0 1 0 0 0 0 0	0 0 0 1 1 0 0 2 ADB/ 30UI 3 0 0 1 3 0 0 0 0 2 7 ADB/	28 25 26 29 12 24 26 4 200 VLL NDS 29 24 20 24 24 26 4 20 24 20 24 24 26 24 24 20 24 24 24 26 24 24 24 24 24 24 24 24 24 24 24 24 24

Last FG-USU 2nd-04:22, BY 2nd-02:50. Largest lead-USU by 3 2nd-19:45, BY by 8 1st-12:53.

 
 Converse LF 1-376
 3

 HOME TEAM: BYLI Cougars 4-0
 rebounds
 rebounds

 ## Player
 fig figs fig figs fit fits of de tot pf to a to blk s

 34 HARTSOCK, Noah f
 4
 6
 0
 0
 4
 5
 3
 3
 6
 0
 1
 0
 0

 14
 6
 0
 0
 0
 0
 0
 0
 0
 0
 0
 0
 0
 0
 0
 0
 0
 0
 0
 0
 0
 0
 0
 0
 0
 0
 0
 0
 0
 0
 0
 0
 0
 0
 0
 0
 0
 0
 0
 0
 0
 0
 0
 0
 0
 0
 0
 0
 0
 0
 0
 0
 0
 0
 0
 0
 0
 0
 0
 0
 0
 0
 0
 0
 0
 0
 0
 0
 0
 28 72 8 27 22 28 19 38 57 11 86 17 13 5 13 200 Totals..... 
 TOTAL FG%
 1st Half: 12-32 37.5%
 2nd Half: 16-40 40.0%
 Game: 38.9%

 3-Pt: FG%
 1st Half: 5-15 33.3%
 2nd Half: 3-12 25.0%
 Game: 29.6%

 F Throw %
 1st Half: 8-10 80.0%
 2nd Half: 14-18 77.8%
 Game: 78.6%
 Officials: Steve Welmer Duane Allen Brad Ferrie Technical fouls: Mississippi Valley-None. BYU Cougars-None Attendance: 9207 Score by Periods1st2ndTotalMississippi Valley102636BYU Cougars374986 Points in the paint-MVSM 22,BY 30. Points off turnovers-MVSM 7,BY 26. 2nd chance points-MVSM 6,BY 16. Fast break points-MVSM 0,BY 6. Bench points-MVSM 12,BY 38. Score tied-0 times. Lead changed-0 times. Last FG-MVSM 2nd-00:54, BY 2nd-01:01 Largest lead-MVSM None, BY by 51 2nd-01:01.

GO STATE • NOV. 20, 2010 ovo, Utah, Marriott Center	BYU VS. SOUTH FLORIDA • NOV. 26, 2010 11/26/10 5.00 p.m. at SPI, TX (SPI Convention Center) VISITORS: South Florida 3-3
$ \begin{array}{cccccccccccccccccccccccccccccccccccc$	Wish Units: South Findual -S         Telg         3-pt         rebounds           ## Player         fg         f
f: 10-30 33.3% 2nd Half: 12-33 36.4% Game: 34.9% DEADBALL f: 3-9 33.3% 2nd Half: 2-9 22.2% Game: 27.8% REBOUNDS f: 6-7 85.7% 2nd Half: 5-9 55.6% Game: 68.8% 1	TOTAL FG%         1st Half: 9-26 34.6%         2nd Half: 10-20 50.0%         Game: 44.4%         DEADBALL           3-PL: FG%         1st Half: 3-7 42.9%         2nd Half: 3-9 33.3%         Game: 36.8%         REBOUNDS           F Throw %         1st Half: 7-8 37.5%         2nd Half: 10-12 83.3%         Game: 76.9%         3.1
ars 3-0 tot-fg 3-pt rebounds	HOME TEAM: BYU Cougars 5-0 tot-fg 3-pt rebounds
$ \begin{array}{cccccccccccccccccccccccccccccccccccc$	###Player         fg fg fg fg fg fg fg fg ft fla         of the         of e         tot         of ta         to         0         0         NR
3 3 38 82 11 31 22 38 18 39 57 16 109 23 7 2 16 200 f: 21-42 50.0% 2nd Haff: 17-40 42.5% Game: 46.3% DEADBALL	Totals
f: 8-17 47.1% 2nd Half: 3-14 21.4% Game: 35.5% REBOUNDS f: 10-15 66.7% 2nd Half: 12-23 52.2% Game: 57.9% 8 2. Ely, Glen Mayberry	F Throw % 1st Half: 3-11 27.3% 2nd Half: 12-17 70.6% Game: 50.0% 9,3 Officials: Freddie Williams, Brian Shey, Matt Potter Technical fouls: South Florida-Glichrist, Augustus. BYU-None.
State-None. BYU Cougars-None.	Attendance: 1100 Score by Peniods 1st 2nd 10T 20T Total
lst 2nd Total 19 31 60 10 49 109	South Florida         28         33         8         6         75           BYU         23         38         8         8         77           Delate in the callet USE 28 DV2         Beinde aff through USE 11 EV 20
T 26,BY 44. Points off turnovers-CHIST 4,BY 32. T 8,BY 14. Fast break points-CHIST 2,BY 18. BY 50. Score teid-0 times. Lead changed-0 times. 8, BY 2nd-00.5, BY 2nd-01.5. e, BY by 51 2nd-10.22.	Points in the paint-USF 28.897 26. Points off turnovers-USF 11.97 20. 2nd chance points-USF 38.91 44. Fast break points-USF 2.87 4. Bench points-USF 26.87 10. Score tied-15 times. Lead changed-9 times. Last FG-USF 012-00:59, BY 012-00:01. Largest lead-USF by 10 2nd-16-19, BY by 4 1st-10:55.
SSIPPI VALLEY STATE • NOV. 23, 2010 ovo, Utah, Marriott Center	BYU VS. SAINT MARY'S • NOV. 27, 2010 11/27/10 7.05 p.m. at SPI, TX (SPI Convention Center) VISITORS: St. Mary's College 6-1
$ \begin{array}{c c c c c c c c c c c c c c c c c c c $	$ \begin{array}{c c c c c c c c c c c c c c c c c c c $
15 60 3 15 3 11 12 28 40 22 36 5 25 6 7 200 f: 3-25 12.0% 2nd Half: 12-35 34.3% Game: 25.0% DEADBALL f 16 16 7% 2nd Half: 2.0.22 2% Comp. 20.0% PEDDUIND	F Throw % 1st Half: 13-16 81.3% 2nd Half: 6-9 66.7% Game: 76.0% 2,1 HOME TEAM: BYU Cougars 6-0
f. 1-61.61%         2nd Half: 2-92.22%         Game: 20.0%         REBOUNDS           f. 3-9 33.3%         2nd Half: 0-2 .00%         Game: 27.3%         3           ars 4-0         tot-fg         3-pt         rebounds         tot pf         p         a           fg         fg         fg         fg         ff         fa         of         b         bk         s           firs         0         0         4         0         0         0         0         0         1         0         2           fris         1         1         0         0         0         0         0         0         0         1         0         6           g         2         1         2         0         3         7         10         0         1         2         5         2         6         1         2         0         1         2         1         1         6         0         1         1         2         5         2         1         1         1         1         1         1         1         1         1         1         1         1         1         1         1         1	## Player         tpt-fg         3-pt         rebounds         rebounds <threbounds< th=""> <threbounds< th=""> <threb< td=""></threb<></threbounds<></threbounds<>
yle 1 3 0 1 0 1 0 0 0 0 0 0 0 0 1 0 1 9 4 4	TOTAL FG%         1st Half: 16-25 64.0%         2nd Half: 12-27 44.4%         Game: 53.8%         DEADBALL           3-PL FG%         1st Half: 4-6 66.7%         2nd Half: 12-2%         Game: 53.7%         REBOUNDS           F Throw %         1st Half: 16-85 %         2nd Half: 6-87.50%         Game: 84.84%         4
28 72 8 27 22 28 19 38 57 11 86 17 13 5 13 200 f: 12-32 37.5% 2nd Half: 16-40 40.0% Game: 38.9% DEADBALL f: 5-15 33.3% 2nd Half: 3-12 25.0% Game: 29.6% REBOUNDS	Officials: Fred Williams, Ron Groover, Brian Shey Technical fouls: St. Many's College-None. BYU-None. Attendance: 1300
f: 8-10 80.0% 2nd Half: 14-18 77.8% Game: 78.6% 3  Duane Allen, Brad Ferrie	Score by Periods 1st 2nd Total St. Mary's College 40 33 73
ippi Valley-None. BYU Cougars-None. ist 2nd Total 0 26 36	BYU 43 31 74 Points in the paint-SMC 30BY 26. Points off turnovers: SMC 17,BY 14. 2nd chance points-SMC 12,BY 6. Fast break points-SMC 3,BY 4. Bench point-SMC 27,BY 5. Some tail-6 times. Lead changed-11 times.
77 49 86 M 22, BY 30. Points off turnovers-MVSM 7, BY 26. M 6, BY 16. Fast break points-MVSM 0, BY 6. BY 38. Score tied times. Lead changed-0 times. 54, BY 2nd-01:01. e, BY by 51 2nd-01:01.	Last FG-SMC 2nd-00-01, BY 2nd-00-11 Largest lead-SMC by 3 2nd-04-14, BY by 9 1st-16-11.

# 2010-11 BOX SCORES

www.byucougars.com

## 2010-11 BOX SCORES

#### BYU VS. CREIGHTON • DEC. 1, 2010 12/1/10 7:05 p.m. at Oma VISITORS: #21 BYU 7-0 TIORS: #21 BYU 7-0 tof-fg # Player fg fga fg DAVES: Brandon f 9 10 HARTDOCK Moah f 8 1 ABUID, Chales g 2.8 1 ABUUD, Chales g 6 11 0 FRED.FITE\_JIMMER g 6 11 0 MARTINEAU, Nick 0 0 ANAETTWEAU, Nick 0 ANAETTWEAU, Nick 0 0 ANDERSON, James 2 0 TEAM TEAM 1 2 1 1 to blk s min 0 0 0 27 0 5 2 30 0 0 1 22 1 1 0 31 4 0 2 36 0 0 1 30 tp a 24 0 7 2 5 4 00 DAVIES, Brandon 34 HARTSOCK, Noah 01 ABOUO, Charles 31 32 04 12 14 15 0 0 0 0 TEAM Totals..... 31 65 7 19 8 14 14 29 43 14 77 16 6 6 7 200 2nd Half: 17-32 53.1% 2nd Half: 3-9 33.3% 2nd Half: 6-11 54.5% TOTAL FG% 1st Half: 14-33 42.4% Game: 47.7% DEADBALL REBOUNDS 3 3-Pt. FG% 1st Half: 4-10 40.0% F Throw % 1st Half: 2-3 66.7% Game: 36.8% Game: 57.1% HOME TEAM: Creighton 4-3 ## Player 03 McDermott,Doug 25 Lawson Jr.,Kenny 15 Korver,Kaleb 24 Ashford,Daryl 30 Young,Antoine 05 Jones,Josh 12 Manigat,Jahenns 23 Runnels,Wayne 34 Wragge,Ethan TEAM to blk s 0 0 1 3 0 0 0 1 1 3 0 1 0 1 1 0 1 1 0 0 1 0 1 0 0 0 0 0 0 Wragge,Ethan TFAM Totals..... 24 61 7 25 10 12 10 23 33 15 65 13 7 3 4 200 TOTAL FG% 1st Half: 12-33 36.4% 2nd Half: 12-28 42.9% Game: 39.3% 3-PL FG% 1st Half: 1-9 11.1% 2nd Half: 6-16 37.5% Game: 28.0% F Throw% 1st Half: 3-3 100% 2nd Half: 7-9 77.8% Game: 83.3% DEADBALL REBOUNDS Officials: Randy McCall, Scott Thornley, Mark Whitehead Technical fouls: #21 BYU-None. Creighton-None. Attendance: 15532 1st 2nd Total 34 43 77 28 37 65 Score by Periods #21 BYU Creighton Mountain West/Missouri Valley Conference Challenge Series Doug McDermott is first Creighton freshman with double/double since 1988. Points in the paint-BY 44,CU 30. Points off turnovers-BY 9,CU 5. 2nd chance points-BY 13,CU 11. Fast break points-BY 12,CU 2. Bench points-BY 16,CU 13. Score tied+4 times. Lead changed-1 time. Last Fe-BY 2nd-b56, CU 2nd-02-22. Largest lead-BY by 12 1st-09.39, CU by 2 1st-19.49. BYU VS. HAWAII • DEC. 4. 2010 12/4/10 4:06 pm at Salt Lake City, Utah, EnergySolutions VISITORS: Hawaii 5-2 ## Player 05 Thomas, Joston 20 Wiseman, Trevor 15 Joaquim, Vander 01 Miles, Bobby 24 Barnes, Bo tp a to blk 12 1 5 1 2 0 1 0 12 0 3 0 5 2 3 0 2 1 0 0 15 1 2 0 6 1 1 0 s 1 0 0 0 0 02 Thompson, Hiram Johnson, Zane 1

	Brumfield,	Dominick		0	0	0	0	4 0		0		1 0	0		0	0	0	0	29
	Coleman, J					0			0			1		0				0	1
34	Kurtz, Dou	glas		1	2	0	0	1	1	1	2		3	3	0	1	0	0	6
	TEAM							~~	~	3	5	8						~	
	Totals			18	59	1	13	20	23	20	23	43	18	57	6	16	1	2	201
	AL FG%	1st Half: 8-	27 2	29.6	%		2nd H	lalf: i	0-32	31.3	3%		Gam	e: 30	.5%		DE/	ADB.	ALL
3-Pt		1st Half: O-					2nd H						Gam				REE	30U	NDS
F Th	row %	1st Half: 11	-12	91.	7%		2nd H	lalf: 9	-11	81.8	%		Gam	e: 87	.0%		0		
HON	IE TEAM: BY	/U Cougars (	3-0																
					tot-	fg	3-pt				reb	oun	ls						
##	<sup>£</sup> Player			fg	fga	fg		ft	fta	of	de	tot	pf	tp	а		blk	s	min
	HARTSOCK		f		4	Ő	Ő	2	2	2	5	7	4	8			2	0	17
00	DAVIES, Br	andon	С	3		0		3	4	2	2	4	3	9	3		1	1	20
04	EMERY, Ja	ckson	g	2		2		0	0	0	3		2	6			0	0	31
31	COLLINSW	ORTH, Kyle	g	3	5	0	1	2	3	1	1	2	4	8	3	1	0	1	28
32	FREDETTE,	Jimmer	g	6	13	0	4	4		2	2		1	16	1	2	0	0	28
01	ABOUO, Ch	narles		1	4	0	1	0		0		1	0	2	1	1	1	0	13
12	MAGNUSS	ON, Logan		5	7	0	0	1	2	1	2	3	2	11	0	0	0	0	19
13	ZYLSTRA, E	Brock		1		1	3	0	0	0	0		3	3	0	0	0	1	9
14	MARTINEA	U, Nick		1	3	0	1	0	0	0		2	0	2	2	0	0	0	12
15	ANDERSON	V, James		0	1	0	0	0	0	0	0	0	1	0	0	1	0	0	4
21	ROGERS, S	Stephen		4	7	3	4	2	2	0	5	5	1	13	2	2	0	1	19
	TEAM									1	1	2							
	Totals			29	58	6	19	14	17	9	24	33	21	78	17	9	4	4	200
TOT	AL FG%	1st Half: 18	-34	52	9%		2nd H	lalf: i	1-24	45.	8%		Gam	e: 50	0%		DFA	ADB	ALL
		1st Half: 4-					2nd H						Gam				RFF	300	NDS
F Th	irow %	1st Half: 3-					2nd H						Gam				0	,00	
		Lot Hull: J-		/	·		-110 1							u. uz	. 7/0		0		
Offic	cials: Bill Gra	acey, Brad G	asto	ın, G	ilen I	Nayb	erry												
	nical fouls: ndance: 133	Hawaii-Non 312	e. B'	YU (	Couga	ars-N	lone.												
C	- h. Deried	s 1st		nd		Fotal													
5cor Haw	re by Period:	s 1st 27		2na 30		i otai 57													
				80 85		57 78													
BIU	Cougars	43	3	50		/0													
Poin	its in the nai	int_UH 20 R	132	Poi	nte r	off tou	movor	s-11H	6 RY	15									

Points in the paint-UH 20,BY 32. Points off turnovers-UH 6,BY 15. 2nd chance points-UH 15,BY 10. Fast break points-UH 0,BY 8. Bench points-UH 24,BY 31. Score tied-1 time. Lead changed-1 time. Last FG-UH 2nd-01:35, BY 2nd-01:18. Largest lead-UH by 2 1st-19:28, BY by 24 2nd-01:18.



	BYU VS. VERMON 12/08/10 7:00 p.m. at Glens VISITORS: BYU 9-0				
min 27 30 22 31 36 30 15 4 5 200 XALL INDS	04 EMERY, Jackson 31 COLLINSWORTH, Kyle 32 FREDETTE, Jimmer	1 54.5%	$\begin{array}{c c c c c c c c c c c c c c c c c c c $	$\begin{array}{cccccccccccccccccccccccccccccccccccc$	5         29           0         5           1         34           1         36           1         36           1         36           1         22           0         5           0         5           0         0           1         6           0         7           0         7           1         8           2         12           DEADBALL           REBOUNDS
min 35 17 28 37 35 9 12 22 5 200 XALL INDS	20 Bald, Brendan 23 Voelkel, Brian 32 Fjeld, Evan	tot-fg fga fg * 0 0 0 * 6 152 * 3 10 0 * 2 7 0 * 2 11 2 0 0 0 5 9 2 0 3 0 0 0 0 0 0 0 0 0 0 0 0 0	$\begin{array}{cccccccccccccccccccccccccccccccccccc$		2     23       4     27       2     1       3     30       1     1       15     1       30     15       0     0       0     0       0     2       0     0       15     0       0     0       15     0       0     0       15     0       0     0       15     0
	45 Kissel, Garrett TEAM Totals TOTAL FG% 1st Half: 9-2 3-Pt. FG% 1st Half: 3-1	0 30.0%	0 1 4 3 2 5 18 10 18 11 21 32 2nd Half: 12-34 35.3% 2nd Half: 3-8 37.5%	Game: 35.0% D	
	F Throw % 1st Half: 4-5 Officials: David Hall, Randy M Technical fouls: BYU-None. Ve	cCall, Scott The	2nd Half: 6-13 46.2% rnley	Game: 55.6% 2	2
	Attendance: 6300 Score by Periods 1st BYU 38 Vermont 25	2nd Tota 48 86 33 58			
	Points in the paint-BY 31,VER 2nd chance points-BY 12,VER Bench points-BY 21,VERMON Last FG-BY 2nd-01:41, VERM	MONT 20. Poin MONT 10. Fast T 21. Score tied ONT 2nd-01:52	break points-BY 15,VERMON -1 time. Lead changed-1 time	F 2.	
	Largest lead-BY by 30 2nd-01	:41, VERMONT	by 2 1st-18:33		
min 27	BYU VS. ARIZONA 12/11/10 4:06 pm at Salt Lak VISITORS: Arizona 8-2, 0-0	• <b>DEC. 11,</b> ie City, EnergyS	2010 olutions Arena		
27 26 27 29 27 29 1 1 6 201 XALL	BYU VS. ARIZONA 12/11/10 4.06 pm at Salt Lak VISITORS: Arizona 8-2, 0-0 ## Player 12 Jones, Lamont 21 Fogg, Kyle 23 Williams, Derrick 24 Horne, Lamelle	• DEC. 11,	2010	$ \begin{array}{cccccccccccccccccccccccccccccccccccc$	$\begin{array}{cccccccccccccccccccccccccccccccccccc$
27 26 27 29 27 29 1 1 6 201 8ALL INDS	BYU VS. ARIZONA 12/11/10 4:06 pm at skit Lai VISTORS: Arzona 8-2, 0-0 ## Player 12 Jones, Lamont 12 Fogg, Kyle 23 Williams, Derrick 4 Horne, Jamelle 4 Hill, Solomon 01 Natyazhko, Kynyl 03 Parcm, Kevin 20 Mayes, Jordin 24 Lavender, Kendon 33 Perry, Jesse TEAM	DEC. 11, tot-fg fga fga	Solutions Arenal           3-pt         rebound           fga         ft         fta         of         de         toil           5         0         0         0         1         1         3         6         1         5         2         0         0         0         1         1         1         3         6         1         5         2         2         1         3         4         2         2         0         3         3         0         2         2         1         3         4         2         2         0         3         3         0         2         2         0         0         1         1         1         3         4         0         0         1         1         1         1         3         4         0         0         1         1         0         0         1         1         0         0         0         1         1         0         0         0         1         1         0         0         0         0         1         1         0         0         0         0         1         1         0         0         0	$\begin{array}{cccccccccccccccccccccccccccccccccccc$	0 0 27 1 19 1 34 0 1 23 0 1 21 0 1 11 0 1 21 0 1 11 0 0 18 0 0 12 0 0 20 0 0 15 1 5 201 DEADBALL REBOUNDS
27 26 27 29 27 29 1 1 6	BYU VS. ARIZONA 12/11/10 4:06 pm at sait Lai WSITORS: Arizona 8-2, 0-0 ## Player 12 Jones, Lamont 12 Fogg, Kyle 23 Williams, Derrick 44 Hil, Solomon 10 Natyzabko, Kyrju 39 Parom, Kevin 20 Mayes, Jordin 24 Lavender, Brendon 39 Perry, Jasse TEAM Totals	• DEC. 11, te City, EnergyS tot-fg fg fga 7 11 4 * 3 100 1 3 0 1 4 1 0 3 0 0 4 0 1 7 0 21 60 6 2 28.1% 14.3% 75.0% -0, 0-0 tot-fg fga fga fg 5 7 0	POILO           3-pt         rebound           Tega         ft         ft         of         de         tol           5         2         2         0         0         0         1         1           5         2         2         0         0         0         1         1           1         3         6         1         5         2         2         1         3         4           2         2         2         0         3         4         2         2         2         1         3         4           0         2         2         2         0         3         4         1	$ \begin{array}{cccccccccccccccccccccccccccccccccccc$	0         0         27           0         1         19           1         1         34           1         1         33           1         1         21           0         1         21           0         1         11           0         1         11           0         1         11           0         1         21           0         0         12           0         0         12           0         0         15           I         5         201           DEADBALL         CEBOUNDS           I         0         31           2         0         7           0         1         25           0         1         25           0         1         25           0         1         31           0         7         2           1         25         1         33
27 26 27 27 29 1 1 6 201 201 4 MALL NDDS min 17 20 31 28 28 13 9 9 220 4 19 9 200 8 4L	BYU VS. ARTZONA 12/11/10 4.06 pm at Salt Lai WSITORS: Anzona 8-2, 0-0 ## Player 12 Jones, Lamont 12 Iragg, Kyle 23 Williams, Derrick 24 Horne, Jannelle 44 Hill, Solomon 10 Natyzałko, Kyrl 03 Parom, Kevin 20 Mayes, Jordin 24 Lavender, Brendon 33 Perry, Jesse TEAM Totals	DEC. 11, is a city, EnergyS     tot-fg     fg fga fga     fg 7 11 4     * 5 9 0     * 3 10 1     1 3 0     0 4 0     1 3 0     0 4 0     1 3 0     0 4 0     1 7 0     228.1%     14.3%     75.0%     14.3%     70.0-0     tot-fg     fga fga fg     fg 7 1 2     1     2     1     2     1     2     1     2     1     2     0     2     28.5%		$ \begin{array}{cccccccccccccccccccccccccccccccccccc$	0         0         27           0         1         19           1         1         34           1         1         33           1         1         23           1         1         21           0         1         21           0         1         21           0         1         11           0         1         21           0         0         20           0         1         20           0         1         31           2         0         7           0         1         33           1         2         7           0         1         31           1         2         1           2         1         25           0         1         31           0         1         25           0         1         31           0         1         25           0         1         31           1         2         1           2         1         32           2         1
27 26 27 27 29 1 1 6 201 201 4 MALL NDDS min 17 20 31 28 28 13 9 9 220 4 19 9 200 8 4L	BYU VS. ARIZONA           L2/11/10 4.06 pm at Salt Lai           VISTORS: Anzona 8-2, 0-0           ## Player           12 Jones, Lamont           12 Fogg, Kyle           23 Williams, Derrick           41 Hore, Jamelie           44 Hill, Solomon           10 Natyzahko, Kyrl           20 Mayes, Jordin           24 Lavender, Brenkon           29 Mayes, Jordin           24 Lavender, Brenkon           20 Mayes, Jordin           24 Lavender, Brenkon           21 Natyzahko, Kyrl           23 Perry, Jesse           TCAL           24 Lavender, Brenkon           25 Perry, Jesse           TCAL           26 Stenson           27 STRA FORS           28 HartiSOCK, Naah           20 ADVES, Stendon           21 COLLINSWORTH, Kyle           21 AROUO, Charles           21 MONUSSON, Logan           22 MANUSSON, Logan           23 APR FOSK           21 MORCERON, James           21 ROCERON, Staphen           TCAL           TCAL           21 ROCERON, Staphen           TCAL           TCAL           22 Staphen           <	• DEC. 11, the City, EnergyS tot-fig fig figa 7 3 100 1 3 00 0 1 3 00 1 3 00 1 3 00 1 4 1 0 3 00 1 4 1 0 3 00 1 4 1 0 3 00 1 4 0 1 7 00 21 60 6 2 28.1% 14.3% 75.0% -0.0-0 tot-fig fig figa fig 5 7 00 3 1 2 0 2 7 50 0 1 4 2 0 2 9 56 5 2 7556% 4 478.6% 	2010           3-pt         rebound fs         1           3-pt         fta         of         de         tof           5         0         0         0         1         1           3         6         1         5         2         0         0         0           5         0         0         0         1         1         3         6         1         5           2         2         2         0         3         0         2         2         0         3         0         2         2         0         3         0         0         0         0         1         1         0         0         0         0         0         0         0         0         0         0         0         0         0         0         0         0         1         1         0         1         1         0         1         1         0         1         1         0         1         1         0         1         1         0         1         1         0         1         1         1         1         1         1	$ \begin{array}{cccccccccccccccccccccccccccccccccccc$	0         0         27           0         1         19           1         1         34           1         1         33           1         1         23           1         1         21           0         1         21           0         1         21           0         1         11           0         1         21           0         0         20           0         1         20           0         1         31           2         0         7           0         1         33           1         2         7           0         1         31           1         2         1           2         1         25           0         1         31           0         1         25           0         1         31           0         1         25           0         1         31           1         2         1           2         1         32           2         1
27 26 27 27 29 1 1 6 201 201 4 MALL NDDS min 17 20 31 28 28 13 9 9 220 4 19 9 200 8 4L	BYU VS. ARIZONA           L2/11/10 4.06 pm at Salt Lai           VISTORS: Anzona 8-2, 0-0           ## Player           12 longs, Lamont           12 hones, Lamont           12 hones, Lamont           12 hones, Lamont           23 Williams, Derrick           24 horne, Lamelle           44 Hill, Solomon           10 Natyzałko, Kryti           03 Parzon, Kevin           20 Mayes, Jordin           24 Lavender, Brendon           3 Petry, Jesse           Totals           10 TOLA FG%           14 Half, Solomon           10 Mayes, Jordin           24 Lavender, Brendon           3 Petry, Jesse           Totals           10 TOLA FG%           11 AbloWort FLAM: SPVU Cougars 11           ## Player           31 COLLINSWORTH, Kyle +           31 COLLINSWORTH, Kyle +           13 ADUD, Charles           14 MARTINEA, Nick           15 ANDERSON, Lapan           16 ADUD, Standon           17 ADERSON, Lapan           18 ADUERSON, Lapan           19 ADUERSON, Lapan           10 TAL FG% Ist Half: 1-1           Totals.           Totals.	• DEC. 11, the City, EnergyS tot-fig fig figa 7 3 100 1 3 00 0 1 3 00 1 3 00 1 3 00 1 4 1 0 3 00 1 4 1 0 3 00 1 4 1 0 3 00 1 4 0 1 7 00 21 60 6 2 28.1% 14.3% 75.0% -0.0-0 tot-fig fig figa fig 5 7 00 3 1 2 0 2 7 50 0 1 4 2 0 2 9 56 5 2 7556% 4 478.6% 	POIL: Jost rebound figa ft fta of de to 5 0 0 0 1 1 1 3 4 2 2 2 0 3 0 0 1 1 1 3 4 2 2 2 0 3 0 0 0 1 2 2 2 0 3 0 2 2 2 0 0 3 0 0 0 1 1 1 3 4 2 2 2 0 3 0 0 0 0 1 1 0 1	$ \begin{array}{cccccccccccccccccccccccccccccccccccc$	0         0         27           0         1         19           1         1         34           1         1         33           1         1         23           1         1         21           0         1         21           0         1         21           0         1         11           0         1         21           0         0         20           0         1         20           0         1         31           2         0         7           0         1         33           1         2         7           0         1         31           1         2         1           2         1         25           0         1         31           0         1         25           0         1         31           0         1         25           0         1         31           1         2         1           2         1         32           2         1

12/18/10 2:30 PM at Anah VISITORS: BYU 10-1	)E( eim,				Cente												
## Player 00 DAVIES, Brandon 34 HARTSOCK, Noah 44 ENETX, Jackson 13 COLLINSWORTH, Kyle 23 FREDETTE, Jimmer 14 ABOUG, Charles 12 MAGNUSSON, Lagan 24 NGTR, Brock 14 MARTINEAU, Nick 5 ANDERSoN, James 21 ROGERS, Stephen 14 COLLINSWORTH, Chris TEAM Totals	gg	8 0 1 0 0 1 2 27	tot- fga 9 1 8 6 15 2 1 1 0 1 1 6 51		3-pr fga 0 5 1 8 0 0 0 0 0 0 0 0 1 2 17	ft 4 0 6 2 7 0 0 1 0 0 1 0 2 1 0 2 1	fta 6 0 7 4 8 0 1 0 3 2 0 31		de 1 4 2 2 1 0 0 0 1 4 4 3 23	tot 6 2 4 2 2 1 1 0 0 1 4 7 5 35	pf 5 2 4 2 4 1 4 0 0 1 1 3 27		0 0 0 1 5	to 2 1 1 2 7 2 0 1 0 1 0 2 19		0 0 1 0 0 0 0 0 0 0 1 2	min 30 11 32 29 34 6 7 8 5 4 14 20 200
TOTAL FG%         1st Half: 1           3-Pt. FG%         1st Half: 3           F Throw %         1st Half: 6	-65	0.0%	6		2nd H 2nd H 2nd H	lalf:	1-11	9.1%	6			ie: 52 ie: 23 ie: 67	1.5%			ADBA 30UI	
HOME TEAM: UCLA 6-4 ## Player 22 Nison, Reeves 23 Honeycutt, Tyler 34 Smith, Joshua 33 Lee, Malcolm 11 Jones, Lazeric 00 Stover, Anthony 01 Lamb, Tyler 05 Anderson, Jerime 21 Lane, Brendan TEAM Totals	c g g	3 5 0 1 2 29	tot- fga 15 12 7 11 7 0 2 3 4 61 1%		3-p fga 2 4 0 4 3 0 2 1 0 16 2nd H	ft 7 2 7 3 0 0 0 2 1 22		0 0 2 2 16	de 3 4 3 1 0 0 1 1 3 1 17	tot 4 8 3 0 1 1 5 3 33	pf 2 4 4 4 0 0 1 2 21	tp 23 17 15 9 12 0 5 5 86 86 18:47		to 1 2 3 1 1 0 2 0 0 10		s 0 1 1 2 0 0 0 0 4	min 32 30 20 33 24 3 15 18 25 200 ALL
3-Pt. FG% 1st Half: 3 F Throw % 1st Half: 1	-74	2.9%	6		2nd H 2nd H	lalf: 3	3-93	3.3%	ć		Garr	ie: 37	.5%			3001	
Officials: Tony Greene, Mike Technical fouls: BYU-None. Attendance: 12499	e Na UCI	nce, _A-N	Glen one.	Tuit	t												
Score by Periods 1st BYU 37 UCLA 43 Game 2 17th Annual John F		2nd 42 43		Total 79 86 assic													
Bench points-BY 13,UCLA 1 Last FG-BY 2nd-00:16, UCI Largest lead-BY by 10 1st-	A 2	nd-O	11:04					5u-1	unic.								
12/21/10 7:00pm at Dee E VISITORS: BYU 11-1 ## Player 00 DAVIES, Brandon	vent f	s Ce fg 4	nter - tot- fga 11	0g fg fg 0	<b>C. 2</b> gden, L 3-p fga 0	<b>1, 2</b> π t ft 2	<b>01</b> fta 4	of 3	de 5	ouni tot 8	pf 3	tp 10	a 1	to 1	blk 1	s 2	min 29
12/21/10 7-00pm at Dee E VISITORS: BYU 11-1 ## Player 00 DAVIES, Brandon 00 DAVIES, Brandon 14 ABOUD, Charles 31 COLLINSWORTH, Kyle 27 FREDFTE, Jimmer 04 ENERY, Jackson 12 MAGNUSSON, Logan 13 ZVISTRA, Brock 14 MARTINEAU, Nick 21 ROGERS, Stephen 41 COLLINSWORTH, Chris TEAM	f f g g	s Ce fg 4 3 1 2 10 3 0 0 0 0 2	nter · tot- fga	0g ·fg fg	<b>C. 2</b> gden, L 3-p fga	<b>1, 2</b> л t	fta 4 0 4 0 3 2 0 0 0 0 8	of 3 3 1 1 0 0 0 0 1 1	de	tot 8 6 9 5 3 2 1 0 1 1 3 2	pf 3 1 2 1 3 1 0 1 0 2	10 6 4 5 28 8 0 0 0 0 11		1 1 0 1 5 0 0 0 0 0 1 0		s 2 0 2 1 3 0 0 0 1 9	
12/21/10 7-00pm at Dee E           VISITORS: BYU 11-1           ## Player           00 DAVIES, Brandon           01 ABCUD, Charles           01 ABCUD, Charles           02 TREDETE, Immer           04 ENERY, Jackson           12 MGGURSON, Logan           13 COLLINSWORTH, Kroit           14 MARTINEAU, Nick           11 COLLINSWORTH, Chris           TEAM           12 ROGGERS, Stephen           11 COLLINSWORTH, Chris           TEAM           Totals           TOTAL FG%           151 Half: 3           -PLFG%           151 Half: 3	f f g g 3-34 -10	s Ce fg 4 3 1 2 10 3 0 0 0 2 25 4 38. 30.0	nter fga 11 6 5 4 23 10 0 1 2 0 5 67 2% %	0g fg fg 0 0 1 5 1 0 0 0 0 7	<b>C. 2</b> gden, L 3-p fga 0 0 2 2 13 6 0 1 1 0 1 2 6 0 1 1 2 2 13 6 0 1 1 2 2 13 6 0 0 1 2 2 13 6 0 0 1 2 2 13 6 0 0 1 2 2 13 6 0 0 1 2 2 1 2 1 2 1 2 1 2 1 1 2 1 1 1 1 1 1 1 1 1 1 1 1 1	L, 2 T t ft 2 0 2 0 3 1 0 0 0 7 15 talf:::	fta 4 0 4 0 3 2 0 0 0 0 8 21 12-3: 4-16	of 3 3 1 1 0 0 0 0 0 1 1 1 3 3 3.6. 25.0	de 5 3 6 4 2 2 1 0 1 1 2 1 28 4% %	tot 8 6 9 5 3 2 1 0 1 1 3 2 41	pf 3 1 2 1 3 3 1 0 1 0 2 17 Garr Garr	10 6 4 5 28 8 0 0 0 0 11	1 0 2 4 1 0 0 0 1 11 1.3%	1 1 0 1 5 0 0 0 0 0 1 0 9	1 3 0 0 0 0 0 0 0 0 0 0 0 0 0 8 8 REF	2 0 2 1 3 0 0 0 1	29 25 24 23 37 25 7 3 5 19 200 ALL
12/21/10 7-00pm at Dee E           VISITORS: BYU 11-1           ## Player           00 DAVES, Brandon           01 AAVES, Brandon           034 HARTSOCK, Noah           01 ABOUQ, Charles           21 COLLINSWORTH, Kyo           22 FREDETE, Jimmer           04 ENERY, Jackson           12 MAGRUSSON, Logan           13 ZVISTRA, Brock           14 MARTINEAU, Nick           21 ROGCRS, Stephen           14 COLLINSWORTH, Chris           TEAM           TOTAL FC%         1st Haif: 3           FThrow %         1st Haif: 6           HOME TEAM: Weber State 6	f f g g g 3-34-10 -6 1	s Ce fg 4 3 1 2 10 3 0 0 0 2 25 4 38. 30.0 00%	nter tot- fga 11 6 5 4 23 10 0 1 2 0 5 67 2% % tot- tot- 5 4 23 0 1 2 0 5 67 2% % 5 tot- 5 4 2% 6 5 4 2% 6 5 4 2% 6 5 4 2% 6 5 4 2% 6 5 4 2% 6 5 4 2% 6 5 4 2% 6 5 4 2% 6 5 4 2% 6 5 4 2% 6 5 4 2% 6 5 4 2% 6 5 4 2% 6 5 4 2% 6 5 4 2% 6 5 4 2% 6 5 5 4 5 4 2% 6 5 5 4 5 5 4 2% 6 7 7 7 7 7 7 7 7 7 7 7 7 7	Og fg fg 0 0 0 1 5 1 0 0 0 0 0 7 fg	C. 2 gden, L 3-pp fga 0 0 2 2 13 6 0 1 1 0 1 2 2 13 4 0 0 1 2 2 13 6 0 0 1 2 2 13 6 0 0 1 2 2 13 6 0 0 1 2 2 13 6 0 0 1 2 2 13 6 0 0 1 2 2 13 6 0 0 1 2 2 13 6 0 0 1 2 2 1 3 6 0 0 1 2 2 1 3 6 0 0 1 2 2 1 3 6 0 0 1 2 2 1 3 6 0 1 1 2 2 1 3 6 0 1 1 2 2 1 3 6 0 1 2 2 2 1 3 6 0 1 2 2 2 1 3 6 0 1 2 2 2 1 3 1 2 2 1 1 2 2 1 3 2 2 1 2 1 2 2 1 3 2 2 1 2 2 1 3 2 1 2 2 2 2 2 2 2 2 2 2 2 2 2	L, 2 T t t t 2 0 2 0 3 1 0 0 0 7 15 talf:: t t t t t t t t t t t t t	fta 4 0 4 0 0 0 0 8 21 12-3: 4-16 9-15	of 3 3 1 1 0 0 0 0 1 1 3 3 3 60.0	de 5 3 6 4 2 2 1 0 1 1 2 1 28 4% % 7 8 7 8 7 8 7 8 7 8 7 8 7 8 7 8 7 8	tot 8 9 5 3 2 1 0 1 1 3 2 41	pf 3 1 2 1 3 3 1 0 1 0 2 17 Garr Garr Garr ds	10 6 4 5 28 0 0 0 11 72 11 72 11 72 11 72 11 72	1 2 2 4 1 0 0 0 1 11 2.3%	1 1 0 1 5 0 0 0 0 1 0 9	1 3 0 0 0 0 0 0 0 0 0 0 0 0 0 0 0 0 0 0	2 0 2 1 3 0 0 0 0 1 9 30UI	29 25 24 23 37 25 7 3 5 19 200 ALL NDS
12/21/10 7-00pm at Dee E VISITORS: BYU 11-1 ## P1ayer 00 DAVIES, Brandan 01 ABOUQ. Charles 31 OCULINSWORTH, Kosh 31 COULINSWORTH, Kork 21 RREDETE, Jimmer 04 EMERY, Jackson 22 MR2DETE, Jimmer 04 EMERY, Jackson 21 MGRUSSON, Logan 13 ZVISTRA, Brock 14 MARTINEAU, Nick 12 ROGCERS, Stephen 14 COULINSWORTH, Chris TEAM Totals	vent f f g g s 3-34 -10 -6 1 5-5 f c g g	s Ce fg 4 3 1 2 10 3 0 0 0 2 25 4 3 0 0 0 2 25 4 3 0 0 0 2 25 4 3 0 0 0 0 2 5 4 3 0 0 0 0 0 1 2 1 0 0 0 0 0 0 0 1 2 1 0 0 0 0 0 0 0 0 0 0 0 0 0	nter fga 11 6 5 4 23 10 0 1 2 0 5 67 2% 5	0 g fg 0 0 0 1 5 1 0 0 0 0 0 7 fg fg 2 0 0 5 2 1 0 0 0	<b>C. 2</b> 3-pp fga 0 0 2 2 13 6 0 1 1 0 1 2 2 1 2 1 2 1 2 1 2 1 2 1 2 1 2 1 3 - 1 - 2 - 2 - 1 - - - - - - - - - - - - -	L, 2 T t t 2 0 2 0 3 1 0 0 0 0 7 15 t t t t t t 2 0 3 1 0 0 0 7 7 15 t t t t t t t t t t t t t	fta 4 0 4 0 0 0 0 8 21 12-3: 4-16 9-15	of 3 3 1 1 0 0 0 0 0 0 1 1 3 3 3 6 0.0 6 0.0 0 1 1 3 0 0 0 0 0 0 0 0 0 1 1 1 3 3 6 6.0 0 0 0 0 0 0 0 0 0 0 0 0 0 0 0 0 0	de 5 3 6 4 2 2 1 0 1 1 2 1 28 4% % relide 12 4 3 1 6 1 1 1 1 1	tot 8 6 9 5 3 2 1 0 1 1 3 2 41 tot 1 3 2 41 tot 1 3 2 6 9 5 3 2 1 0 1 1 3 2 41 0 1 3 2 41 0 1 3 2 41 0 1 1 3 2 41 0 1 1 3 2 41 0 1 1 3 2 41 0 1 1 3 2 41 0 1 1 3 2 41 0 1 1 3 2 41 0 1 1 3 2 41 0 1 1 3 2 41 0 1 1 3 2 41 0 1 1 3 2 41 0 1 1 1 3 2 41 1 1 3 2 41 1 1 3 2 41 1 1 1 3 2 6 1 1 1 1 3 2 6 1 1 1 3 2 6 1 1 1 3 2 6 1 1 1 3 2 6 1 1 1 3 2 6 1 1 1 3 2 6 1 1 4 2 2 6 1 1 4 2 2 6 1 1 4 2 2 6 1 1 4 2 2 6 1 1 4 2 2 6 1 1 4 2 2 6 1 1 4 2 2 6 1 1 4 2 2 6 1 1 4 2 2 6 1 1 4 2 2 6 1 1 4 2 2 6 1 1 4 2 2 6 1 1 4 2 2 6 1 1 4 2 2 6 1 1 4 2 2 6 1 1 1 4 2 2 6 1 1 1 4 2 2 6 1 1 1 1 1 1 1 1 1 1 1 1 1	pf 3 1 2 1 3 3 1 0 2 17 6 arr Garr Garr Garr ds pf	10 6 4 5 28 8 0 0 0 0 11 72 12 5 8 17 15 3 0 6 0 0 0 0 0 0 0 0 0 0 0 0 0	1 0 2 4 1 0 0 0 1 11 3.3% 2.3% 2.4% 1.4% a 2 0 1 2 4 1 0 1 2 4 1 0 1 2 0 1 2 4 1 0 0 0 0 1 1 1 2 3%	1 1 0 1 5 0 0 0 0 1 0 9	1 3 1 3 0 0 0 0 0 0 0 0 0 0 0 0 0	2 0 2 1 3 0 0 0 0 1 9 30UI	29 25 24 23 37 25 7 3 5 19 200 ALL
12/21/10 7-00pm at Dee E VISITORS: BYU 11-1 ## P1ayer 00 DAVIES, Brandan 13 ANRES, BYU 11-1 4 HARTSOCK, Noah 14 HARTSOCK, Noah 13 ANRES, ANNORTH, Konch 24 FREDETE, Jimmer 04 EMERY, Jackson 13 ZVISTRA, Brock 12 MGARUSSON, Logan 13 ZVISTRA, Brock 14 MARTINE-LI, Jimmer 04 EMERY, Jackson 13 ZVISTRA, Brock 14 MARTINE-LIMINER, Kork 15 MGRES, Stephen 16 COLLINSWORTH, Chris TEAM Totals 107LL FG% 1st Haif: 1 3 PLF C% 1st Haif: 1 6 TOTAL FG% 1st Haif: 1 7 THORY 1st Haif: 3 7 Throw % 1st Haif: 6 15 HUGHEY, Lindsey 02 PORTER, Sont 15 HUGHEY, Lindsey 02 PORTER, Sont 5 FULTON, Byron 14 TESNAK, Kyle TEAM	vent f f g g g 3-34 -10 -6 1 5-5 f f c g g -29 2	s Ce fg 4 3 1 2 10 3 0 0 0 2 25 4 30.0 0 0 2 25 4 30.0 0 0 2 25 4 30.0 0 0 2 25 4 30.0 0 0 2 25 4 30.0 0 0 2 25 4 30.0 0 0 2 25 4 30.0 0 0 2 25 4 30.0 0 0 2 25 4 30.0 0 0 2 25 4 30.0 0 0 2 25 30.0 0 0 2 25 30.0 0 0 2 25 30.0 0 0 2 2 5 30.0 0 2 2 5 30.0 0 2 2 5 30.0 0 2 2 5 30.0 0 2 2 5 30.0 0 2 2 5 30.0 0 2 2 5 30.0 0 2 2 5 30.0 0 2 2 5 30.0 0 2 2 5 30.0 2 30.0 2 30.0 2 2 5 30.0 2 2 5 30.0 2 30.0 2 2 5 30.0 2 2 5 30.0 2 2 5 30.0 2 2 5 30.0 2 2 3 30.0 2 2 3 30.0 2 2 3 30.0 2 2 2 5 31.0 2 2 2 5 31.0 2 2 2 31.0 2 2 31.0 2 2 3 3 2 3 2 3 3 2 3 3 3 3 3 3 3 3 3 3 3 3 3	nter tot- fg1 6 5 4 2 0 0 1 2 0 5 6 7 1 6 5 4 2 3 0 0 1 2 0 5 6 7 2 % tot- fg1 6 5 4 2 3 0 0 1 2 0 5 6 7 1 6 5 4 2 3 0 0 1 2 0 5 6 7 1 6 5 4 2 3 0 0 1 2 0 5 6 7 7 1 6 5 4 2 3 0 0 1 2 0 5 6 7 1 6 7 1 6 7 1 6 7 1 6 7 1 6 7 1 6 7 1 7 1 6 7 1 1 1 1 1 1 1 1 1 1 1 1 1	0 g fg 0 0 0 1 5 1 0 0 0 0 0 7 fg fg 2 0 0 5 2 1 0 0 0	C. 2 gden, L 3-p fga 0 0 2 2 1 3 6 0 1 1 2 6 0 1 1 2 2 1 3 6 0 1 1 2 2 1 3 6 0 1 1 2 2 1 3 6 0 1 1 2 2 1 3 6 0 1 1 2 2 1 3 6 0 1 1 2 2 1 3 6 0 1 1 2 2 1 3 6 0 1 1 2 2 1 3 6 0 1 2 2 1 3 6 0 1 2 2 1 3 6 0 1 2 2 1 3 6 0 1 2 2 1 3 6 0 1 2 2 1 3 6 0 1 2 2 2 1 3 6 0 1 2 2 2 1 3 6 0 1 2 2 2 1 3 6 0 1 2 2 2 1 1 0 1 2 2 1 1 0 1 2 2 1 1 0 1 2 2 1 2 1 2 1 2 1 1 2 1 2 1 1 2 1 1 2 1 1 2 1 1 2 1 1 2 1 1 2 1 1 2 1 1 2 1 1 2 1 1 2 1 1 2 1 1 2 1 1 2 1 1 2 1 1 2 1 1 2 1 1 2 1 1 1 2 1 1 1 2 1 1 1 2 1 1 1 1 2 1 1 1 1 1 1 1 1 1 1 1 1 1	L, 2 T t t t t 2 0 2 0 3 1 0 0 0 7 15 1 1 0 0 0 7 15 1 1 1 1 1 1 1 1 1 1 1 1 1	fta 4 0 4 0 0 0 8 21 12-33 2 0 0 0 8 21 12-33 2 5 0 6 0 0 0 0 16 13-225 8-15	of 3 3 1 1 0 0 0 0 0 1 1 3 3 3 3 3 3 3 3 3 3 3 3 3	de 5 3 6 4 2 2 1 0 1 1 2 1 28 4% % reh de 1 2 4 3 1 6 1 1 1 1 1 31 8% %	tot 8 6 9 5 3 2 1 0 1 1 3 2 41 tot 1 3 2 41 tot 1 3 2 6 9 5 3 2 1 0 1 1 3 2 41 0 1 3 2 41 0 1 3 2 41 0 1 1 3 2 41 0 1 1 3 2 41 0 1 1 3 2 41 0 1 1 3 2 41 0 1 1 3 2 41 0 1 1 3 2 41 0 1 1 3 2 41 0 1 1 3 2 41 0 1 1 3 2 41 0 1 1 3 2 41 0 1 1 1 3 2 41 1 1 3 2 6 1 1 1 3 2 41 1 1 1 3 2 6 1 1 1 1 1 3 2 6 1 1 1 3 2 6 1 1 1 3 2 6 1 1 1 3 2 6 1 1 1 1 3 2 6 1 1 1 1 3 2 6 1 1 4 2 2 6 1 1 4 2 2 6 1 1 4 2 2 6 1 1 4 2 2 6 1 1 4 2 2 6 1 1 4 2 2 6 1 1 4 2 2 6 1 1 4 2 2 6 1 1 4 2 2 6 1 1 4 2 2 6 1 1 4 2 2 6 1 1 4 2 2 6 1 1 1 4 2 2 6 1 1 1 4 2 2 6 1 1 1 4 2 2 6 1 1 1 4 2 2 6 1 1 1 1 1 1 1 1 1 1 1 1 1	pf 3 1 2 1 3 3 1 0 1 0 2 17 Garr Garr Garr Garr Garr Garr Garr Gar	10 6 4 5 28 8 0 0 0 11 72 28 8 0 0 0 11 72 5 8 17 12 5 8 17 12 5 8 17 15 3 0 6 0 6 0 11 12 5 8 12 8 12 12 12 12 12 12 12 12 12 12	1 0 2 2 4 1 0 0 0 0 1 1 1 3% 2 9% 4 1 0 1 2 4 1 0 1 2 4 1 0 1 2 2 4 1 0 0 0 0 1 1 1 2 2 4 1 0 0 0 0 0 1 1 2 2 4 1 0 0 0 0 0 1 1 1 2 2 4 1 0 0 0 0 0 0 0 1 1 1 2 2 4 1 0 0 0 0 0 0 1 1 1 2 2 4 1 0 0 0 0 0 0 0 1 1 1 1 2 2 4 1 0 0 0 0 0 0 0 1 1 1 2 2 4 1 0 0 0 0 0 1 1 2 2 4 1 0 0 0 0 0 1 1 2 2 4 1 0 0 0 0 0 1 1 2 2 4 1 0 0 0 0 0 1 1 2 2 4 1 0 0 0 0 1 1 2 2 4 1 2 2 4 1 0 0 0 0 1 1 2 2 4 1 2 2 1 2 2 1 2 1 2 2 1 2 1 2	1 1 0 1 5 0 0 0 0 1 0 9 to 2 2 1 2 4 0 1 4 0 1 5 0 0 0 1 0 9 1 5 0 0 0 0 1 1 5 0 0 0 0 1 0 1 0 1 0 1	1 3 1 3 0 0 0 0 0 0 0 0 0 0 0 0 0	2 0 2 1 3 0 0 0 1 9 3 0 0 1 3 0 1 1 0 0 1 1 0 0 1 1 0 0 1 1 0 0 0 1 1 3 0 0 0 0	29 25 24 23 37 25 7 3 5 19 200 ALL NDS 30 31 30 32 36 200 2 9 10 200 4LL
12/21/10 7:00pm at Dee E VISITORS: BYU 11-1 ## Player 00 DAVIES, Brandon 31 AMERY, Brandon 34 HARTSOCK, Noah 31 COLLINSWORTH, Kyle 32 FREDETE, Jimmer 04 EMERY, Jackson 32 FREDETE, Jimmer 04 EMERY, Jackson 32 FREDETE, Jimmer 04 EMERY, Jackson 32 FREDETE, Jimmer 04 COLLINSWORTH, Chris Totals	f f g g g g s 3 3-32 4 7 7 5 5 5 5 5 7 6 7 6 7 7 7 7 7 7 7 7 7	s Ce fg 4 3 1 2 10 3 0 0 0 2 25 30.0 0 0 2 25 30.0 0 0 2 25 30.0 0 0 0 2 25 30.0 0 0 0 0 0 0 2 25 30.0 0 0 0 0 0 0 0 0 0 0 0 0 0	nter tot-	Og fg fg 0 0 0 1 5 1 0 0 0 0 7 fg fg 2 0 0 5 2 1 0 0 0 10 Jimr	C. 22 gden, L 3-p fga 0 0 2 2 13 6 0 1 1 2 2 1 1 2 0 1 1 2 2 1 1 2 0 1 1 2 2 1 1 2 0 1 1 2 2 1 3 6 0 0 1 2 2 1 3 6 0 0 1 2 2 1 3 6 0 0 1 2 2 1 3 6 0 0 1 2 2 1 3 6 0 0 1 2 2 1 3 6 0 0 1 2 2 1 3 6 0 0 1 2 2 1 3 6 0 0 1 2 2 1 1 2 2 1 1 2 2 1 1 2 2 1 1 2 2 1 1 2 2 1 1 2 2 1 1 2 2 1 1 2 2 1 1 2 2 1 1 1 2 1 1 1 2 1 1 1 1 1 1 1 1 1 1 1 1 1	L, 2 T t t t t 2 0 0 0 0 0 0 0 0 1 t t t t 2 0 3 1 0 0 0 0 7 15 t t t 1 0 0 0 0 7 1 0 0 0 0 0 0 0 0 0 0 0 0 0	fta 4 0 4 0 0 0 8 21 12-33 2 0 0 0 8 21 12-33 2 5 0 6 0 0 0 0 112-33 2 5 0 6 0 0 0 0 112-33 2 5 0 0 0 0 0 112-33 2 5 0 0 0 0 0 0 0 0 12-33 2 0 0 0 0 0 0 0 0 0 12-33 2 0 0 0 0 0 0 0 0 0 0 0 0 0 0 0 0 0 0	of 3 3 1 1 0 0 0 0 0 1 1 3 3 3 3 3 3 3 3 3 3 3 3 3	de 5 3 6 4 2 2 1 0 1 1 2 1 28 4% % reh de 1 2 4 3 1 6 1 1 1 1 1 31 8% %	tot 8 6 9 5 3 2 1 0 1 1 3 2 41 tot 1 3 2 41 tot 1 3 2 6 9 5 3 2 1 0 1 1 3 2 41 0 1 3 2 41 0 1 3 2 41 0 1 1 3 2 41 0 1 1 3 2 41 0 1 1 3 2 41 0 1 1 3 2 41 0 1 1 3 2 41 0 1 1 3 2 41 0 1 1 3 2 41 0 1 1 3 2 41 0 1 1 3 2 41 0 1 1 3 2 41 0 1 1 1 3 2 41 1 1 3 2 6 1 1 1 3 2 41 1 1 1 3 2 6 1 1 1 1 1 3 2 6 1 1 1 3 2 6 1 1 1 3 2 6 1 1 1 3 2 6 1 1 1 1 3 2 6 1 1 1 1 3 2 6 1 1 4 2 2 6 1 1 4 2 2 6 1 1 4 2 2 6 1 1 4 2 2 6 1 1 4 2 2 6 1 1 4 2 2 6 1 1 4 2 2 6 1 1 4 2 2 6 1 1 4 2 2 6 1 1 4 2 2 6 1 1 4 2 2 6 1 1 4 2 2 6 1 1 1 4 2 2 6 1 1 1 4 2 2 6 1 1 1 4 2 2 6 1 1 1 4 2 2 6 1 1 1 1 1 1 1 1 1 1 1 1 1	pf 3 1 2 1 3 3 1 0 2 17 Gam Gam Gam Gam Gam Gam Gam Gam	10 6 4 5 28 8 0 0 0 11 72 28 8 0 0 0 11 72 5 8 17 12 5 8 17 12 5 8 17 15 3 0 6 0 6 0 11 12 5 8 12 8 12 12 12 12 12 12 12 12 12 12	1 0 2 2 4 1 0 0 0 0 1 1 1 3% 2 9% 4 1 0 1 2 4 1 0 1 2 4 1 0 1 2 2 4 1 0 0 0 0 1 1 1 2 2 4 1 0 0 0 0 0 1 1 2 2 4 1 0 0 0 0 0 1 1 1 2 2 4 1 0 0 0 0 0 0 0 1 1 1 2 2 4 1 0 0 0 0 0 0 1 1 1 2 2 4 1 0 0 0 0 0 0 0 1 1 1 2 2 4 1 0 0 0 0 0 0 1 1 1 2 2 4 1 0 0 0 0 0 0 1 1 2 2 4 1 0 0 0 0 0 1 1 2 2 4 1 0 0 0 0 0 1 1 2 2 4 1 0 0 0 0 0 1 1 2 2 4 1 0 0 0 0 0 1 1 2 2 4 1 2 2 4 1 0 0 0 0 1 1 2 2 4 1 2 2 1 2 2 1 2 1 2 2 1 2 1 2	1 1 0 1 5 0 0 0 0 1 0 9 to 2 2 1 2 4 0 1 4 0 1 5 0 0 0 1 0 9 1 5 0 0 0 0 1 1 5 0 0 0 0 1 0 1 0 1 0 1	1 3 1 3 0 0 0 0 0 0 0 0 0 0 0 0 0	2 0 2 1 3 0 0 0 0 1 9 8 0 0 1 3 0 0 1 3 0 0 1 3 0 0 1 7 7	29 25 24 23 37 25 7 3 5 19 200 ALL NDS 30 31 30 32 36 200 2 9 10 200 4LL
12/21/10 7-00pm at Dee E VISITORS: BYU 11-1 ## P1ayer 00 DAVIES, Brandon 14 ARATSDCK, Noah 14 ARATSDCK, Noah 14 ARATSDCK, Noah 13 COLLINSWORTH, Kyo 21 REDETE, Jimmer 04 EMERY, Jackson 13 ZVLSTRA, Brock 12 MGQUSSON, Logan 13 ZVLSTRA, Brock 14 MARTINE-LIMSWORTH, Chris TEAM Totals	f f g g g g s 3-3-3-0 -10 -6 1 f f c g g g g -29 2 -29 2 -27	s Ce fg 4 3 1 2 10 3 0 0 0 2 25 30.0 0 0 2 25 30.0 0 0 2 25 30.0 0 0 0 2 25 30.0 0 0 0 0 0 0 2 25 30.0 0 0 0 0 2 25 30.0 0 0 0 0 0 0 0 0 0 0 0 0 0	nter tot- fga 11 6 5 4 23 10 0 1 2 0 5 67 2% tot- fga 8 4 7 15 4 4 2 8 4 7 15 4 4 2 8 4 7 15 4 2 3 10 0 5 4 2 3 10 0 5 4 2 3 10 0 5 6 7 8 8 4 7 15 6 5 4 2 3 10 0 5 6 7 10 6 5 4 2 3 10 0 5 6 7 10 6 5 4 2 3 10 0 5 6 7 15 15 10 1 2 0 5 6 7 15 15 10 10 1 2 0 5 6 7 15 15 15 10 10 1 2 10 10 10 10 10 10 10 10 10 10	Og fg fg 0 0 0 1 5 1 0 0 0 0 7 fg fg 2 0 0 5 2 1 0 0 0 10 Jimr	C. 22 gden, L 3-pp fga 0 2 2 1 3 6 0 1 1 2 6 0 1 2 2 1 3 6 0 1 2 2 2 1 3 6 0 1 2 2 2 1 3 6 0 1 2 2 2 2 1 3 6 0 1 2 2 2 2 1 3 6 0 1 2 2 2 2 1 3 6 0 1 2 2 2 2 1 3 6 0 1 2 2 2 1 3 6 0 1 2 2 2 1 3 6 0 1 2 2 2 1 3 6 0 1 2 2 2 1 1 2 2 2 1 3 - 1 2 2 2 2 1 1 2 2 2 2 1 1 2 2 2 2 1 1 2 2 2 2 1 1 2 2 2 2 1 1 2 2 1 1 2 2 2 1 1 2 1 2 2 1 1 2 1 1 2 1 1 2 1 1 2 1 1 1 2 1 1 2 1 1 1 2 1 1 1 2 1 1 1 2 1 1 1 2 1 1 1 2 1 1 1 2 1 1 1 2 1 1 1 2 1 1 1 2 1 1 1 2 1 1 1 2 1 1 1 2 1 1 1 2 1 1 1 1 1 1 1 1 1 1 1 1 1	L, 2 T t t t t 2 0 0 0 0 0 0 0 0 1 t t t t 2 0 3 1 0 0 0 0 7 15 t t t 1 0 0 0 0 7 1 0 0 0 0 0 0 0 0 0 0 0 0 0	fta 4 0 4 0 0 0 8 21 12-33 2 0 0 0 8 21 12-33 2 5 0 6 0 0 0 0 112-33 2 5 0 6 0 0 0 0 112-33 2 5 0 0 0 0 0 112-33 2 5 0 0 0 0 0 0 0 0 12-33 2 0 0 0 0 0 0 0 0 0 12-33 2 0 0 0 0 0 0 0 0 0 0 0 0 0 0 0 0 0 0	of 3 3 1 1 0 0 0 0 0 1 1 3 3 3 6 0.0 6 0.0 6 0.0 6 0.0 6 0.0 6 0.0 6 0.0 1 1 1 3 3 3 6.2 5.0 6 0.0 0 0 0 0 0 0 0 0 0 0 0 0 0 0 0 0	de 5 3 6 4 2 2 1 0 1 1 2 1 28 4% % reh de 1 2 4 3 1 6 1 1 1 1 1 31 8% %	tot 8 6 9 5 3 2 1 0 1 1 3 2 41 tot 1 3 2 41 tot 1 3 2 6 9 5 3 2 1 0 1 1 3 2 41 0 1 3 2 41 0 1 3 2 41 0 1 1 3 2 41 0 1 1 3 2 41 0 1 1 3 2 41 0 1 1 3 2 41 0 1 1 3 2 41 0 1 1 3 2 41 0 1 1 3 2 41 0 1 1 3 2 41 0 1 1 3 2 41 0 1 1 3 2 41 0 1 1 1 3 2 41 1 1 3 2 6 1 1 1 3 2 41 1 1 1 3 2 6 1 1 1 1 1 3 2 6 1 1 1 3 2 6 1 1 1 3 2 6 1 1 1 3 2 6 1 1 1 1 3 2 6 1 1 1 1 3 2 6 1 1 4 2 2 6 1 1 4 2 2 6 1 1 4 2 2 6 1 1 4 2 2 6 1 1 4 2 2 6 1 1 4 2 2 6 1 1 4 2 2 6 1 1 4 2 2 6 1 1 4 2 2 6 1 1 4 2 2 6 1 1 4 2 2 6 1 1 4 2 2 6 1 1 1 4 2 2 6 1 1 1 4 2 2 6 1 1 1 4 2 2 6 1 1 1 4 2 2 6 1 1 1 1 1 1 1 1 1 1 1 1 1	pf 3 1 2 1 3 3 1 0 2 17 Gam Gam Gam Gam Gam Gam Gam Gam	10 6 4 5 28 8 0 0 0 11 72 28 8 0 0 0 11 72 5 8 17 12 5 8 17 12 5 8 17 15 3 0 6 0 6 0 11 12 5 8 12 8 12 12 12 12 12 12 12 12 12 12	1 0 2 2 4 1 0 0 0 0 1 1 1 3% 2 9% 4 1 0 1 2 4 1 0 1 2 4 1 0 1 2 2 4 1 0 0 0 0 1 1 1 2 2 4 1 0 0 0 0 0 1 1 2 2 4 1 0 0 0 0 0 1 1 1 2 2 4 1 0 0 0 0 0 0 0 1 1 1 2 2 4 1 0 0 0 0 0 0 1 1 1 2 2 4 1 0 0 0 0 0 0 0 1 1 1 2 2 4 1 0 0 0 0 0 0 1 1 1 2 2 4 1 0 0 0 0 0 0 1 1 2 2 4 1 0 0 0 0 0 1 1 2 2 4 1 0 0 0 0 0 1 1 2 2 4 1 0 0 0 0 0 1 1 2 2 4 1 0 0 0 0 0 1 1 2 2 4 1 2 2 4 1 0 0 0 0 1 1 2 2 4 1 2 2 1 2 2 1 2 1 2 2 1 2 1 2	1 1 0 1 5 0 0 0 0 1 0 9 to 2 2 1 2 4 0 1 4 0 1 5 0 0 0 1 0 9 1 5 0 0 0 0 1 1 5 0 0 0 0 1 0 1 0 1 0 1	1 3 1 3 0 0 0 0 0 0 0 0 0 0 0 0 0	2 0 2 1 3 0 0 0 0 1 9 8 0 0 1 3 0 0 1 3 0 0 1 3 0 0 1 7 7	29 25 24 23 37 25 7 3 5 19 200 ALL NDS 30 31 30 32 36 200 2 9 10 200 4LL

Points in the paint-BY 28,WSU 20, Points of turnovers-BY 12,WSU 2. 2nd chance points-BY 9,WSU 14. Fast break points-BY 2,WSU 2. Bench points-BY 19,WSU 9. Score tied-3 times. Lead changed-1 time. Last FG-BY 2nd-02:12, WSU 2nd-00:12. Largest lead-BY ty 17 1st-04:37, WSU by 3 1st-17:26.

## 2010-11 BOX SCORES

BYU VS. UTEP - DEC. 23, 2010 12/23/10 7/05 pm at Provo, Utah, Marriott Center VISITORS: UTEP 9-3	BYU VS. FRESNO PACIFIC • JAN. 1, 2011 01/01/117.05 pm at Marnitt Center, Provo, Utah VISITORS: Fresno Pacific 10-3
tot-fg         3-pt         rebounds         webounds           ## Player         fg         fga         fg         fa         fa <t< th=""><th>1         01. Kn/D0, Adam         * 3         8         1         4         1         1         0         4           04         CHRISTMAN, Matt         * 2         11         0         7         0         0         1         1         2           15         LEGRE, Deshaun         * 1         4         1         3         0         0         0         0         1         1         2           20         WILD, Jordan         * 3         9         1         4         0         0         3         3           32         WORGAN, Iserarite         * 1         1         0         0         1         0         1         3         4         0         0         3         3         1         0         0         1         3         4         0         0         1         3         4         0         1         3         4         0         1         4         1         1         0         0         1         3         3         1         1         1         1         1         1         1         1         1         1         1         1         1         1         1&lt;</th></t<>	1         01. Kn/D0, Adam         * 3         8         1         4         1         1         0         4           04         CHRISTMAN, Matt         * 2         11         0         7         0         0         1         1         2           15         LEGRE, Deshaun         * 1         4         1         3         0         0         0         0         1         1         2           20         WILD, Jordan         * 3         9         1         4         0         0         3         3           32         WORGAN, Iserarite         * 1         1         0         0         1         0         1         3         4         0         0         3         3         1         0         0         1         3         4         0         0         1         3         4         0         1         3         4         0         1         4         1         1         0         0         1         3         3         1         1         1         1         1         1         1         1         1         1         1         1         1         1         1<
TOTAL FG%         1st Half: 9-29 31.0%         2nd Half: 19-34 55.9%         Game: 44.4%         DEADBALL           3-PL: FG%         1st Half: 1-6 16.7%         2nd Half: 1-4 25.0%         Game: 20.0%         REBOUNDS           F Throw %         1st Half: 7-887.5%         2nd Half: 3-10 30.0%         Game: 55.6%         4	TOTAL FG%         1st Half: 11-30 36.7%         2nd Half: 14-35 40           3-Pt. FG%         1st Half: 1-12 8.3%         2nd Half: 3-11 27.3           F Throw %         1st Half: 1-1 100%         2nd Half: 2-2 100%
HOME TEAM: BYU 12-1 tot-fg 3-pt rebounds	HOME TEAM: BYU Cougars 14-1 tot-fg 3-pt rebou
## Player         for transmission	## Player         fg         fg
TOTAL FG% 1st Half: 12-29 41.4% 2nd Half: 17-35 48.6% Game: 45.3% DEADBALL 3-PL FG% 1st Half: 7-13 53.8% 2nd Half: 5-12 41.7% Game: 48.0% REBOUNDS F Throw % 1st Half: 8-9 88.9% 2nd Half: 11-13 84.6% Game: 86.4% 2	TOTAL FG%         1st Half:         15-28         53.6%         2nd Half:         15-32         46.9%           3-Pt. FG%         1st Half:         5-12         41.7%         2nd Half:         7-18         38.9%           F Throw %         1st Half:         9-10         90.0%         2nd Half:         12-14         85.7%
Officials: Rick Hartzell, Kelly Self, Brent Dugas Technical fouls: UTEP-None. BYU Cougars-None.	Officials: Bill Gracey, Ruben Ramos, Casey McClellan Technical fouls: Fresno Pacific-None. BYU Cougars-None.
Attendance: 13403 Score by Periods 1st 2nd Total UTEP 26 42 68	Attendance: 12762 Score by Periods 1st 2nd Totz Fresno Pacific 24 33 57
BYU Cougars 39 50 89 Points in the paint-UTEP 48, BY 20. Points off turnovers-UTEP 25, BY 20. 2nd chance points-UTEP 17, BY 9. Fast break points-UTEP 10, BY 4.	BYU Cougars 44 49 93 Points in the paint-FPU 24,BY 30. Points off turnovers-FPU 12,BY 15. 2nd chance points-FPU 8,BY 19. Fast break points-FPU 4,BY 4.
Bench points-UTEP 15,BV 34. Score tied-0 times. Lead changed-1 time. Last FG-UTEP 2nd-00:59, BV 2nd-00:42. Largest lead-UTEP by 11 1st-14:18, BY by 28 2nd-10:45.	Bench points-FPU 10,8Y 46. Score tied-2 times. Lead changed-2 times. Last FG-FPU 2nd-00:18, BY 2nd-00:29. Largest lead-FPU by 2 1st-15:50, BY by 39 2nd-06:03.
BYU AT BUFFALO • DEC. 30, 2010 12/30/10 7:00 pm at Alumni Arena (Buffalo, MY) VISITORS: BYU 13-1	BYU AT UNLV • JAN. 5, 2011 01/05/11 7-00 PM at Tarkanian Court, Thomas & Mack Center VISITORS: BYU 15-1, 1-0
## Player         tot-fg         3-pt         rebounds           ## Player         fg         fg         fa         ff         fa         fa <t< td=""><td>OD         DM/ES         Brandon         f         5         9         0         5         7         4         6         7           34         HARTSOCK, Noah         f         2         7         1         3         1         1         6         7           04         EMERY, Lackson         g         2         7         1         3         1         1         6         7           31         CULINSWORTH, Myke         g         0         0         0         4         4         1         2         3         1         1         1         6         7           32         FREDERTE, Limmer         1         2         2         7         1         3         4         1         2         3         1         1         1         0         0         2         2         2         3         1         1         1         0         0         2         2         2         3         1         1         1         1         0         0         2         1         2         1         2         1         2         1         2         1         2         1         2</td></t<>	OD         DM/ES         Brandon         f         5         9         0         5         7         4         6         7           34         HARTSOCK, Noah         f         2         7         1         3         1         1         6         7           04         EMERY, Lackson         g         2         7         1         3         1         1         6         7           31         CULINSWORTH, Myke         g         0         0         0         4         4         1         2         3         1         1         1         6         7           32         FREDERTE, Limmer         1         2         2         7         1         3         4         1         2         3         1         1         1         0         0         2         2         2         3         1         1         1         0         0         2         2         2         3         1         1         1         1         0         0         2         1         2         1         2         1         2         1         2         1         2         1         2
Totals         30         62         8         20         22         29         13         22         35         18         90         17         13         5         10         201           TOTAL FG%         1st Hafi: 13-34 38.2%         2nd Hafi: 17-28 60.7%         Game: 48.4%         DEADBALL           3-Pt: FG%         1st Hafi: 5-13 38.5%         2nd Hafi: 3-7 42.9%         Game: 40.0%         REBOUNDS	<ul> <li>3-Pt. FG%</li> <li>1st Haff: 7-16 43.8%</li> <li>2nd Haff: 7-12 58.3</li> <li>F Throw %</li> <li>1st Half: 5-5 100%</li> <li>2nd Half: 14-21 66</li> <li>HOME TEAM: UNLV 12-3, 0-1</li> </ul>
5 Throw 1 Ist Half: 8-12 66.7% 2nd Half: 14-17 82.4% Game: 75.9% 3 HOME TEAM: Buffalo 7-3	tot-fg 3-pt rebut ##Player fg fga fg fga ft fta of de t 12 MASSAMBA, Brice c 4 7 0 0 2 4 5 1 6
thrt-fg         apt         rebounds           ## Player         fg         fga         fg         fga         ft	00         BELLFIELD, Oscar         g         3         9         2         5         2         2         0         3           10         JASPER-Derrick         g         0         0         0         0         0         1         0         1         2         1         1         0         0         2         1         1         1         1         0         0         2         5         1         1         0         0         2         5         1         1         0         0         1         1         2         3         3         WILLS, The Yan         g         1         1         2         0         0         1         1         2         3         6         1         1         2         3         6         1         2         3         6         1         2         2         0         0         1         2         2         1         1         2         3         1         2         2         1         1         2         2         1         1         2         2         1         1         2         2         1         1         1         2         2
TELAM 1 1 2 TOTAL STATES 1 2 2 2 2 2 2 2 2 2 2 2 2 2 2 2 2 2 2	3-Pt. FG% 1st Half: 3-8 37.5% 2nd Half: 4-11 36.4%
TOTAL FG%         1st Haif:         16-30         53.3%         2nd Haif:         17-29         58.6%         Game:         55.9%         DEADBALL           3-PL FG%         1st Haif:         2-30         33.3%         2nd Haif:         5-8         62.5%         Game:         50.0%         REBOUNDS           F Throw %         1st Haif:         3-60.0%         2nd Haif:         6-9         67.7%         Game:         64.3%         0	
Officials: Larry Spaulding, Duane Allen, Martin Cota Technical fouls: BYU-None. Buffalo-None. Attendance: 5803	Attendance:         17942           Score by Periods         1st         2nd         Totz           BYU         38         51         89
Score by Periods 1st 2nd Total BYU 39 51 90 Buffalo 37 45 82	BYU 38 51 89 UNLV 35 42 77 Points in the paint-BY 22,LV 34. Points off turnovers-BY 8,LV 14.
Points in the paint-BY 32,UB 46. Points off turnovers-BY 25,UB 14.	2nd chance points BY 22,LV 34, Founts on Unitovers-BY 8,LV 14, 2nd chance points-BY 13,LV 8, Fast break points-BY 2,LV 4. Bench points-BY 4,LV 36. Score fied-1 time. Lead changed-6 times. Last FG-BY 2nd-00:47, LV 2nd-01:00.

Points in the paint-by 32,09 46, Points on turnovers-by 23,09 14. 2nd chance points-BY 9,08 9, Fast break points-BY 8,08 4. Bench points-BY 12,08 23. Score fiel-3 times. Lead changed-0 times. Last FG-BY 70-01:12, UB 270-00-26. Largest lead-BY by 11 1st-14:24, UB None.

# ny 27 66 7 19 16 25 15 25 40 17 77 15 12 4 8 20 f: 14-34 41.2% 2nd Half: 13-32 40.6% Game: 40.9% f: 3-8 37.5% 2nd Half: 4-11 36.4% Game: 36.8% f: 4-9 44.4% 2nd Half: 12-16 75.0% Game: 64.0% , Dick Cartmell, John Higgins one. UNLV-THOMAS, Quintrell; TEAM. Total 89 77 2nd 51 42 1st 38 35 2.LV 34. Points off turnovers-BY 8.LV 14. 3.LV 8. Fast break points-BY 2.LV 4 2nd charde points-by 13,1V 8, Past break points-by 2,1V 4. Bench points-By 4,1V 36. Score field-1 time. Lead changed-6 times. Last FG-BY 2nd-00:47, LV 2nd-01:00. Largest lead-BY by 21 2nd-04:34, LV by 10 1st-06:55.

D PACIFIC • JAN. 1, 2011 riott Center, Provo, Utah 10-3	BYU VS. AIR FORCE • JAN. 8, 2011 01/08/11 1.02 pm at Marriott Center, Provo, Utah VISITORS: Air Force 10-5, 1-1 MWC
$ \begin{array}{cccccccccccccccccccccccccccccccccccc$	### Player         fits         fag         fits         ga         ft         fta
1st Half: 11-30 36.7%         2nd Half: 14-35 40.0% Game: 38.5%         DEADBALL           1st Half: 1-12 8.3%         2nd Half: 3-11 27.3%         Game: 17.4%         REBOUNDS           1st Half: 1-1 100%         2nd Half: 2-2 100%         Game: 100%         0	TOTAL FC%         1st Hait: 11-25 44.0%         2nd Hait: 11-23 47.8%         DEADBALL           3-Pt FG%         1st Hait: 3-11 27.3%         2nd Hait: 3-6 50.0%         Game: 45.3%         REBOUNDOS           FInrow %         1st Hait: 5-9 55.6%         2nd Hait: 147.86%         Game: 69.5%         3.1
s 14-1 tot-fg 3-pt rebounds	HOME TEAM: BYU Cougars 16-1, 2-0 MWC tot-fg 3-pt rebounds
$ \begin{array}{cccccccccccccccccccccccccccccccccccc$	###Player         fg
ris 4 5 0 0 3 4 3 5 8 0 11 1 0 0 0 19 2 1 3 30 60 12 30 21 24 16 32 48 6 93 23 11 4 5 200	TOTAL FG%         1st Half:         12-31         38.7%         2nd Half:         12-26         46.2%         Game:         42.1%         DEADBALL           3-Pt FG%         1st Half:         4-15         26.7%         2nd Half:         5-15         33.3%         Game:         30.0%         REBOUNDS
15-28         53.6%         2nd Half:         15-32         46.9%         Game:         50.0%         DEADBALL           5-12         41.7%         2nd Half:         7-18         38.9%         Game:         40.0%         REBOUNDS           9-10         90.0%         2nd Half:         12-14         85.7%         Game:         87.5%         1	F Throw % 1st Half: 9-10 90.0% 2nd Half: 10-12 83.3% Game: 86.4% 2 
en Ramos, Casey McClellan crífic-None. BYU Cougars-None.	Attendance: 22700           Score by Periods         1st         2nd         Total           Air Force         30         36         66           BVI Courars         37         39         76
t 2nd Total 33 57 49 933 48Y 30. Points off turnovers-FPU 12,BY 15. BY 19. Fast break points-FPU 4,BY 4. 46. Score biel-2 times. Lead changed-2 times. BY 2nd-00.29.	BYU Cougars         37         39         76           Jackson Emery ties Damy Ainge for school record in career steals         195.           Points in the paint-AF 22.BY 26. Points off turnoverts-AF 13,BY 14.         20           Zud chance points-AF 22.BY 27.         22.BY 26. Points off turnoverts-AF 12,BY 14.           Zud chance points-AF 42 PU 18, Es tartex points-AF 22.BY 14.         20           Last For AF 20-10-10.19, BY 27:nd-00-43.         Largest lead-AF by 5 1st-18:39, BY by 18 2nd-14:10.
t=15:50, BY by 39 2nd-06:03.	BYU VS. UTAH • JAN. 11, 2011
JAN. 5, 2011	01/11/11 6:32 p.m. at Salt Lake City, Utah (Huntsman Center) VISITORS: BYU 17-1, 3-0 MWC
JAN. 5, 2011           kanian Court, Thomas & Mack Center           tot-fg         ga fg         ga ft         ta         o         o           f         ga         ft         ft <th< td=""><td>01/11/11 6.32 p.m. at Salt Lake City, Ubah Huntsman Center) VISITORS: BYU 17-1, 3-0 MWC ## Player 00 DAVIES, Brandon f 5 130 0 0 2 4 1 0 1 4 12 0 0 2 1 15 34 HARTSOCK, Nosh f 4 8 2 4 2 2 1 5 6 3 12 3 0 0 1 2 35 34 HARTSOCK, Nosh f 4 15 7 3 0 3 0 3 2 2 0 3 1 1 2 35 31 OLINISWORTH, Kyle 4 11 1 3 2 2 4 4 8 3 11 2 2 0 2 35 31 OLINISWORTH, Kyle 4 11 1 3 2 2 4 4 8 3 11 4 7 6 2 0 2 35 31 OLINISWORTH, Kyle 6 4 11 1 1 3 2 2 4 4 8 3 11 4 7 6 2 0 2 35 31 OLINISWORTH, Kyle 7 4 8 6 9 9 9 1 3 4 4 8 3 11 4 7 6 2 0 2 35 31 ALTSOCK, Nagh 6 1 1 1 1 3 2 1 4 7 6 2 0 1 2 3 31 PL PL</td></th<>	01/11/11 6.32 p.m. at Salt Lake City, Ubah Huntsman Center) VISITORS: BYU 17-1, 3-0 MWC ## Player 00 DAVIES, Brandon f 5 130 0 0 2 4 1 0 1 4 12 0 0 2 1 15 34 HARTSOCK, Nosh f 4 8 2 4 2 2 1 5 6 3 12 3 0 0 1 2 35 34 HARTSOCK, Nosh f 4 15 7 3 0 3 0 3 2 2 0 3 1 1 2 35 31 OLINISWORTH, Kyle 4 11 1 3 2 2 4 4 8 3 11 2 2 0 2 35 31 OLINISWORTH, Kyle 4 11 1 3 2 2 4 4 8 3 11 4 7 6 2 0 2 35 31 OLINISWORTH, Kyle 6 4 11 1 1 3 2 2 4 4 8 3 11 4 7 6 2 0 2 35 31 OLINISWORTH, Kyle 7 4 8 6 9 9 9 1 3 4 4 8 3 11 4 7 6 2 0 2 35 31 ALTSOCK, Nagh 6 1 1 1 1 3 2 1 4 7 6 2 0 1 2 3 31 PL
	0/1/1/1632 p.m. at Satt Lake City, Ubth Huntsman Center)         WSITORS: BYU 17-1, 3-0 MWC         ## Player       Tot, g. 3-pt       rebounds         0/1/1/1632 p.m. at Satt Lake City, Ubth Huntsman Center)         WSITORS: BYU 17-1, 3-0 MWC         ## Player       Tot fg. ga fg. fg. ga       rebunds         0/1/1/1632 p.m. at Satt Lake City, Ubth Huntsman Center)       1       0       1       1       1       0       1       1       1       1       4       1       0       1       4       1       0       1       4       1       0       1       4       1       1       4       1       2       0       0       1       1       5       3       0       3       2       2       1       5       6       3       12       0       0       1       2       2       2       3       1       1       2       2       2       3       1       1       2       2       2       1       1       1       2       2       2       1       1       1       3       3       3       1       1       2       2       2       2       1       1       1       3       3       1
kanian Court, Thomas & Mack Center           tot-fg         rebounds           fg	01/1/11 6.32 p.m. at Salt Lake City, Ubah Huntsman Center) VISITORS: BYU 17-1, 3-0 MWC ## Player 0 DAVIES, Brandon f 5 13 0 0 2 4 1 0 1 4 12 0 0 2 1 15 34 HARTSOCK, Noah f 4 8 2 4 2 2 1 5 6 3 12 3 0 0 1 2 35 31 OLLINSWORTH, Kyle g 4 11 1 3 2 2 4 4 8 3 11 2 2 0 2 3 1 12 31 OLLINSWORTH, Kyle g 4 11 1 3 2 2 4 4 8 3 11 2 2 0 2 3 1 1 31 OLLINSWORTH, Kyle g 4 11 1 1 3 2 2 4 4 8 3 11 2 2 0 2 3 1 2 FREDETE, Immer g 16 26 6 9 9 9 1 3 4 4 17 0 1 4 17 6 2 0 0 2 1 3 31 OLLINSWORTH, Kyle g 4 11 1 1 3 2 2 4 4 8 3 11 2 2 0 2 3 31 OLLINSWORTH, Kyle g 4 11 1 1 3 2 2 1 4 4 8 3 11 2 2 0 2 3 31 OLLINSWORTH, Kyle g 4 10 1 0 2 1 2 3 2 0 1 1 0 0 2 0 0 1 1 3 PREDETE, Immer g 16 26 6 9 9 9 1 3 4 4 1 0 1 0 1 0 2 0 0 0 1 1 0 0 1 3 12 MAQUISSON Lagan 0 0 0 0 0 0 0 0 1 1 1 0 0 2 0 0 1 1 0 0 1 1 3 ZYLSTRA, Brock 0 0 0 0 0 0 0 0 0 0 0 0 0 0 0 1 0 1 0
kanian Court, Thomas & Mack Center : kanian Court, Thomas & Mack Center : tot-fg fag fag ft ff and ft fag fag ft ff fag fag fag fag fag fag fag fag fag	01/1/11 6 32 p.m. at Satt Lake City, Ubah Humtsman Center)         VISITORS: BYU 17-1, 3-0 MWC         ## Player         01/1/11 6 32 p.m. at Satt Lake City, Ubah Humtsman Center)         ## Player         ## Player         fg fga fg fga fg fga fg fga fg fga fg fga fga
kanian Court, Thomas & Mack Center : kanian Court, Thomas & Mack Center : tot-fg fag fg	01/1/11 6 32 p.m. at Satt Laje City, Ubth Huntsman Center)         VISITORS: BY0 17-1, 3-0 MWC         ## Player       fg       fg <td< td=""></td<>
kanian Court, Thomas & Mack Center : kanian Court, Thomas & Mack Center : tot-fg fag fag ft ft fa of de fot pf tp a to blk s min f 5 9 fg fag ft ft fa of de fot pf tp a to blk s min f 5 9 fg fag ft ft fa f ft fag g 8 13 6 9 0 0 0 4 4 4 4 22 0 0 2 3 0 2 34 g 12 25 7 13 8 10 1 5 6 0 39 5 3 0 1 40 g 12 25 7 13 8 10 1 5 6 0 39 5 3 0 1 40 g 12 25 7 13 8 10 1 2 3 5 3 2 0 2 0 1 0 0 7 0 2 0 0 2 2 2 3 5 3 2 0 2 0 1 0 0 7 0 2 0 0 0 2 1 2 3 4 2 1 89 9 13 2 3 200 Ist Haft 13-34 38.2% 2nd Haft 14-21 66.7% Game: 73.1% EGUIDED STATE	01/1/11 6 32 p.m. at Satt Lake City, Ubth Huntsman Center)         VISITORS: BYU 17-1, 3-0 MWC         ## Player       fg. fga. fg. fga. fg. fga. ft. fla. of de tot pf. tp. a. to blk.s. min.         00 DAMES, Brandon       f. 5       1       0       1       1       1       2       0       2       1       15         34       HARSDOCK, Neah       f. 5       1       0       0       2       1       1       1       4       1       0       1       2       2       2       1       5       6       3       12       0       0       1       2       3       0       0       2       1       1       1       4       1       0       1       1       2       2       2       1       1       1       2       2       2       1       1       1       2       2       2       1       1       1       2       2       2       1       1       1       2       2       2       1       1       1       2       2       2       1       1       1       1       1       2       2       2       1       1       1       1       1       1       1       1
kanian Court, Thomas & Mack Center tatical Court, Thomas & Mack Center tatical Court, Thomas & Mack Center tatical Court of the tatical Center tatical Court of the tatical Center tatical Center tatic	01/1/11 6.32 p.m. at Satt Lake City, Ubth Huntsman Center) VISITORS: BYO 17-1, 3-0 MWC +# Player 00 DMMTS, Brandon 14 EXERNATIONEL 14 HARTSOCK, Noah 15 ANDRES, Brandon 15 ANDRES, Brandon 16 EXERNATIONEL 16 EXERNATIONEL 16 EXERNATIONEL 17 ANDRES, Brandon 17 ANDRES, Brandon

Points in the paint-12 a/J0 44. Points on turnovers-of 3/J0 6. 2nd chance points-BY 11,UU 15. Fast break points-BY 5,UU 8. Bench points-BY 2,UU 10. Score tied-5 times, Lead changed-4 times. Last FG-BY 2nd-01:10, UU 2nd-02:06. Largest lead-BY by 29 2nd-06:18, UU by 5 1st-13:32.



## 2010-11 BOX SCORES

2 26

1 010 0 3 0

0

3 0 0

blk 2 3

0

1 0

0 0 0

2 1 4

Game: 41.2% Game: 28.6%

Game: 72.7%

s 2 0 to 6 0

0

DEADBALL

REBOUNDS

DEADBALL

DEADBALL

REBOUINDS

21

1

DEADBALL

REBOUNDS

REBOLINDS

10

3-pt fga 0 2

fg O O

1 0 0

2nd Half: 10-14 71.4%

0 0 2 0
1
4 0 1 6

 1st Half:
 11-32 34.4%
 2nd Half:
 13-27 48.1% Game:
 40.7%

 1st Half:
 2-14 14.3%
 2nd Half:
 3-10 30.0%
 Game:
 20.8%

 1st Half:
 4-7 57.1%
 2nd Half:
 12-16 75.0% Game:
 69.6%

24 59 5 24 16 23 12 28 40 22 69 6 15 6 12 200

1 1 2 21 51 4 14 16 22 7 27 34 21 62 6 18 5 8 200

1 1 0

Game: 40.4% Game: 34.8% Game: 96.0%

 1st Half:
 8-31 25.8%
 2nd Half:
 10-29 34.5% Game:
 30.0%

 1st Half:
 3-12 25.0%
 2nd Half:
 3-11 27.3% Game:
 26.1%

 1st Half:
 8-10 80.0%
 2nd Half:
 1-11 27.3% Game:
 84.6%

2nd Half: 12-29 41.4%

2nd Half: 5-14 35.7% 2nd Half: 11-11 100%

fg 1

g

rehound

g

HOME TEAM: Wyoming Cowboys 8-14 (1-7 MWC)

g g

1st Half: 2-5 40.0% 1st Half: 6-8 75.0%

 Score by Periods
 1st
 2nd
 Totz

 No. 8/9 BYU
 28
 41
 69

 Wyoming Cowboys
 28
 34
 62

BYU VS UNLV • FEB. 5, 2011 02/05/11 2:06 pm at Provo, Utah, Marriott Center VISITORS: UNLV 17-6, 5-4 MWC

HOME TEAM: BYU Cougars 22-2, 8-1 MWC

EMERY, Jackson g COLLINSWORTH, Kyle g

FREDETTE, Jimmer ABOUO, Charles MAGNUSSON, Logan

Officials: Larry Spaulding, Tony Padilla and Rick Batsell Technical fouls: No. 8/9 BYU-None. Wyoming Cowboys-None Attendance: 5131

Points in the paint-BY 26, WY 26. Points off turnovers-BY 18, WY 14. Points in the paint-bit 20 will 20. Founds on uninversibilities (Will 14, 20 chance points-BY 11,WY 11, Tast break points-BY 6,WY 8. Bench points-BY 7,WY 2. Score tied-7 times. Lead Changed-7 times. Last FG-BY 20-00.71, WY 20-01-22-60. Largest lead-BY by 10 2nd-06:05, WY by 6 1st-12:26.

TOTAL FG% 1st Half: 10-24 41.7% 2nd Half: 11-27 40.7% 3-Pt FG% 1st Half: 2-5 40.0% 2nd Half: 2-9 22.2%

Total

3-pt tot-fa

BYU AT WYOMING • FEB. 2. 2011

BYU AT WYUMING 2/2/11 6:02 p.m. at Laranie, Wyo. (Arena-VISITORS: No. 8/9 BYU 21-2 (7-1 MWC) tot-fg

# Player DAVIES, Brandon f HARTSOCK, Noah f EMERY, Jackson g COLLINSWORTH, Kyle g

FREDETTE, Jimmer

MAGNUSSON, Logan

ABOUO, Charles

ZYI STRA Brock ANDERSON, James ROGERS, Stephen TEAM

Totals.....

TOTAL FG%

3-Pt. FG% F Throw %

##Plave

## Player 04 CRUZ, Francisco 22 M'BAYE, Amath 31 THIAM, Djibril 01 LUSTER, JayDee 03 JACKSON, Desmar 02 BOUEDO, Arthur 15 WADDELL, Adam TEAM

TEAM

3-Pt. FG% F Throw %

##Plave

01 THOMAS, Quintrell 22 STANBACK, Chace

22 SIANBACK, Chace 00 BELLFIELD, Oscar 03 MARSHALL, Anthony 03 WILLIS, Tre Yon 05 JASPER, Derrick 11 LOPEZ, Carlos 11 AWKINS, Justin TEAM

TEAM Totals.....

TOTAL FG%

3-Pt FG%

F Throw %

## Player 00 DAVIES, Brandon 34 HARTSOCK, Noah 04 EMERY, Jackson 31 COLLINSWORTH, K

Totals.....

15 21

	—
BYU VS.TCU • JAN. 18, 2011 0/18/11 8:02 pm at Provo, Utah, Marriott Centerr VISTICRS: TCU 1-10.1-4	BYU VS. SAN DIEGO STATE • JAN. 26, 2011 0/26/11 8:15 pm. at Provo. Utah, Marriott Center WSITORS: San Dego State 20-1, 5-1
## Player         Tet	tot-fig: 3-pt         rebounds           ## Player         fg: fg: fg: fg: ff: ff: af         of af
TOTAL FG%         1st Half:         12-30         40.0%         2nd Half:         13-35         37.1%         Game:         38.5%         DEADBALL           3-PL:         FC%         1st Half:         3-35.5%         2nd Half:         5.105.00%         Game:         44.9%         REBOUNDS           F Throw %         1st Half:         5.110%         2nd Half:         6.115.45%         Game:         44.3%         11	TOTAL FG%         1st Half: 12-30 40.0%         2nd Half: 10-32 31.3% Game: 35.5%         DEADBALL           3-Pt: FG%         1st Half: 3-74.29%         2nd Half: 2-13 15.4%         Game: 25.0%         REBOUNDS           F Throw %         1st Half: 4-5 80.0%         2nd Half: 5-10 00%         Game: 60.0%         2
HOME TEAM: BYU Cougars 18-1, 4-0	HOME TEAM: BYU Cougars 20-1, 6-0
### Player         tot-fg         3-pt         rebounds         rebounds           00         DAVES, Brandon         f         3         10         0         0         7         11         1         8         9         1         3         1         0         0         7         11         1         8         9         1         3         2         1         1         1         0         36         9         2         14         1         1         1         0         36         9         2         14         1         1         1         2         31         0         14         1         1         1         2         32         3         10         0         2         2         7         9         3         10         4         0         2         32         32         15         3         0         3         0         3         0         3         0         3         0         3         0         3         0         3         0         3         0         3         0         3         0         3         0         3         0         3         0         3         0	tot-fg: 3-pt         rebounds           ## Player         fg: fg: fg: fg: ff: fa         ff: fa         of         ft: fa         of         fa         ff: fa         of         ft: fa         of         fa         fa         of         fa         of         fa         fa         fa         fa         of         fa
Totals         27         55         8         18         21         26         8         34         42         16         83         14         13         3         6         200           TOTAL FG%         1st Haif:         18-33         54.5%         2nd Haif:         9-22         40.9%         Game:         49.1%         DEADBALL	3-Pt. FG% 1st Half: 3-8 37.5% 2nd Half: 2-7 28.6% Game: 33.3% REBOUNDS F Throw % 1st Half: 1-2 50.0% 2nd Half: 15-17 88.2% Game: 84.2% 1
3-Pt: FG% 1st Half: 6-11 54.5% 2nd Half: 2-7 28.6% Game: 44.4% REBOUNDS F Throw % 1st Half: 5-7 71.4% 2nd Half: 16-19 84.2% Game: 80.8% 1	Officials: Randy McCall, Verne Harris, Mike Reed Technical fauls: San Diego State-None. BYU Cougars-None. Attendance: 22700
Officials: Tom O'Neill, Mark Whitehead, Eric Curry Technical Rous: TCU-HILL, Greg. BYU Cougars-None. Attendance: 16170	Score by Periods 1st 2nd Total San Diego State 31 27 58 BYU Coupars 30 41 71
Score by Peniods 1st 2nd Total TCU 30 37 67 BYU Cougars 47 36 83	Marriott Center sellout. Points in the paint-SDSU 22,BY 26. Points off turnovers-SDSU 10,BY 16.
Points in the paint-TC 26,BY 22. Points off turnovers-TC 13,BY 15. 2nd chance points-TC 6,BY 11. Fast break points-TC 8,BY 2. Bench points-TC 17,BY 8. Score tied-1 time. Lead changed-1 time. Last FG-TC 2nd-00-24, BY 2nd-03-03. Largest lead'-TC by 2 1st-19407, BY by 23 2nd-02-03.	2nd chance points-SOSU 13 BY 2. Fast break points-SOSU 6, BY 4. Bench points-SOSU 10, BY 4. Score tied-7 times. Lead changed-15 times. Last FG-SOSU 2nd-00-23, BY 2nd-00-39. Largest lead-SOSU by 4 1st-15-30, BY by 13 2nd-01:55.
BYU AT COLORADO STATE • JAN. 22, 2011 01/22/11 7:02 p.m. MT at Fort Collins, Colo. (Mody Arena)	BYU AT NEW MEXICO - JAN. 29, 2011           01/29/11 2/06 p.m. at The PthBob King Court           WISTORS: BYU 20-2, (6-1 MWC)           tot-fg         3-pt           rebounds
WISTORS: BVU 19-1, 5-0 MWC           tot-fg         3-pt         rebounds           ## Player         fg	### Player         fg. fga fga fg. fga
TOTAL FG%         1st Half: 20-32 62.5%         2nd Half: 11-30 36.7%         Game: 50.0%         DEADBALL           3-PL FG%         1st Half: 8-14 57.1%         2nd Half: 3-12 25.0%         Game: 42.3%         REBOUNDS	TOTAL FG%         1st Haif: 14-33 42.4%         2nd Haif: 14-34 41.2%         Game: 41.8%         DEADBALL           3-PL: FG%         1st Haif: 2-72.86%         2nd Haif: -13 46.2%         Game: 40.0%         REBOUNDS           F Throw %         1st Haif: 6-96.67%         2nd Haif: -11 63.3%         Game: 65.0%         3
F Throw % 1st Half: 7-7 100% 2nd Half: 14-18 77.8% Game: 84.0% 2	HOME TEAM: New Mexico 15-7, (3-4 MWC)
HOME: TEAM: Colorado State 13-6, 3-2 MWC           return fg         tert fg         rebounds           ##Player         tert fg         rebounds           rebounds         rebo	tot-fg         3-pt         rebounds         rebounds         rebounds         s         bits         s         min           32         GORDON, Drew         f         7         11         0         0         1         2         4         12         2         15         0         3         0         3         13           32         GORDON, Drew         f         7         11         0         0         0         2         2         15         0         3         2         0         3         14         10         3         2         0         0         0         0         0         2         2         15         3         4         3         14         10         3         0         0         2         3         3         4         16         2         1         0         0         2         3         1         16         0         0         2         3         3         4         16         2         1         0         0         2         3         1         16         0         0         11         1         0         0         0         0         0         0
Totals 27 56 7 14 24 33 12 22 34 21 85 17 12 4 4 200	TOTAL FG%         1st Half:         14:31:45.2%         2nd Half:         17:30:56.7%         Game:         50.8%         DEADBALL           3-PL:         FG%         1st Half:         1-5:20.0%         2nd Half:         7-15:46.7%         Game:         40.0%         REBOUNDS
TOTAL FG%         1st Haff: 14-31 45.2%         2nd Haff: 13-25 52.0%         Game: 48.2%         DEADBALL           3-Pt: FG%         1st Haff: 3-6 50.0%         2nd Haff: 4-8 50.0%         Game: 50.0%         REBOUNDS           F Throw %         1st Haff: 9-12 75.0%         2nd Haff: 15-21 71.4%         Game: 72.7%         4	F Throw % 1st Haff: 3-5 60.0% 2nd Half: 13-14 92.9% Game: 84.2% 2,1 Officials: Bob Staffen, Kevin Brill, Shawn Lehigh Technical fouls: BVU-None. New Mexico-None.
Officials: Bill Gracey, Larry Spaulding, Hal Lusk Technical fouls: BVU-Hone. Colorado State-None. Mendence, 215	Attendance: 15411
Attendance: 8745	Score by Periods         1st         2nd         Total           BU         36         41         77           New Mexico         32         54         86
Score by Periods 1st 2nd Total	
Score by Prehous         1st         2rm         forain           BYU         55         39         94           Colorado State         40         45         85           Points in the paint-BY 34 (CS 32. Points off turnovers-BY 11, CS 6.         56	Points in the paint-BY 32,NM 38. Points off turnovers-BY 19,NM 16. 2nd chance points-BY 6,NM 11. Fast break points-BY 13,NM 4. Bench points-BY 9,NM 30. Score tied-6 times. Lead changed-8 times.

Points in the paint-BY 34 CS 32. Points off turnovers-BY 11 CS 6. 2nd chance points-BY 10,CS 13. Fast break points-BY 4,CS 9. Bench points-BY 5,CS 13. Score tied-1 time. Lead changed-3 times. Last FG-BY 2nd-00:59, CS 2nd-01:43. Largest lead-BY by 19 2nd-18:42, CS by 2 1st-19:05.

MAGNUSSON, Loga ZYLSTRA, Brock MARTINEAU, Nick ANDERSON, James ROGERS, Stephen TEAM Totals..... 

 3
 3
 1
 16
 1
 1
 0
 1
 25

 0
 0
 1
 2
 0
 1
 1
 0
 6

 3
 4
 29
 37
 19
 86
 17
 11
 3
 6
 200

 23 57 8 23 24 25 8 26 34 17 78 16 12 6 7 200 Game: 50.8% TOTAL FG% 1st Half: 11-28 39.3% DEADBALL Game: 40.0% Game: 84.2% REBOUNDS 2,1 3-Pt. FG% F Throw % 1st Half: 3-9 33.3% 1st Half: 13-14 92.9% Officials: Scott Thornley, Dick Cartmell, Doran Gotschall Technical fouls: UNLV-THOMAS, Quintrell; LOPEZ, Carlos. BYU Cougars-None. Attendance: 22700 1st 2nd Total 27 37 64 38 40 78 Score by Periods UNLV BYU Cougars

32 01 12

Points in the paint-LV 18,BY 28. Points off turnovers-LV 11,BY 20. 2nd chance points-LV 19,BY 6. Fast break points-LV 6,BY 14. Bench points-LV 8, BY 22. Score tied-3 times. Lead changed-3 times Last FG-LV 2nd-02:45. BY 2nd-00:46. Largest lead-LV by 1 1st-19:44, BY by 16 2nd-07:18.



Last EG-BY 2nd-01-15 NM 2nd-01-25 Largest lead-BY by 13 2nd-14:37, NM bv 11 2nd-00:49

## 2010-11 BOX SCORES

		NWC	,	tot-		3-pt			,		ound							
# Player DAVIES, I		f	tg 5	tga 5	fg O	tga O	3	fta 3	of O	8	tot 8	pf 3	ф 13	a 6	to 2	blk 1	0	min 31
ABOUO, O HARTSOC		f	3 3	5 5	1	2 2	0	0 0	1 2	3 5	4 7	2 3	7 7	2 3	1 2	0 3	2 0	29 25
EMERY, J	lackson E, Jimmer	g	6 8	12 16	5 5	11 8	0 4	0 4	0 0	1 4	1 4	3 0	17 25	5 5	2 6	0 0	2 3	29 35
MAGNUS	SON, Logan	5	3	4	0	1	Ó	1	2	5	7	0	6	2	0	0	0	18
ZYLSTRA, MARTINE			1 0	4 1	0 0	2 0	2 0	3 0	0 0	2 0	2 0	2 0	4 0	1 0	0 0	0 0	0 0	8 5
ROGERS, TEAM			4	5	3	4	0	Ó	0	5 2	5 3	0	11	0	1	2	2	20
Totals			33	57	15	30	9	11	6	35	3 41	13	90	24	14	6	9	200
AL FG%	1st Half: 1	3-28	3 46.	4%		2nd H	lalf:	20-29	69.	0%		Gam	e: 57	.9%		DE/	ADB/	ALL
t. FG% irow %	1st Half: 8 1st Half: 2	-18	44.4	%		2nd H 2nd H						Gam Gam	e: 50	.0%		REE O	3001	NDS
ME TEAM: /	Air Force 13-	10, 4	1-6 I															
¥ Player			fg	tot- fga	fg fg	3-pt fga	t ft	fta	of		ound tot	s pf	to	а	to	blk	s	min
FOŴ, Tor		f	4	11 6	3	7 1	0	0	1	2	3	1	11 6	3	0	0	0 1	30 22
FLETCHE	UIS, Taylor R, Todd	C g	2	6	1	2	0	0	0	3	3	2	ь 5	4	3	0	1	30
LYONS, N		g	4 3	14 7	1	5 1	2	4	2	1 6	3 7	1 2	11 7	1	3 4	0	1 0	35 28
FITZGERA	ALD, Mike	5	2	4	Ō	2	Ō	0	0	2	2	1	4	1	1	1	Ō	19
BOHANN	uw, zach F, Taylor		0 0	1 3	0 0	0 0	0 1	0 2	0 1	1 0	1 1	4 1	0 1	0 0	2 0	0 0	0 0	11 6
BROOKS, HEMPSE	Derek		3 0	6 0	1	3 0	0 0	0 0	1 0	0 1	1	3 0	7 0	1	1 0	0	2 0	17
TEAM										1	1							-
Totals				58	8	21	4	8	6		26	17			16		5	200
AL FG% . FG% row %	1st Half: 1 1st Half: 5 1st Half: 0	-10	50.0	1%		2nd H 2nd H 2nd H	lalf:	3-11	27.3	%		Gam Gam Gam	e: 38	.1%			ADB/ 30UI	
	Hartzell, Eric s: BYU-None. 028																	
re by Perio			2nd		Fotal													
orce	36 25		54 27		90 52													
nts in the p	aint-BY 28,A	F 16	. Poi	nts o	ff tur	novers	s-BY	26.AF	8.									
chance po	pints-BY 7,AF BY 21,AF 12.	1. F	ast	break	poir	its-BY	6,AF	8.										
t FG-BY 2n	id-01:27, AF	2nd-	-00:4	13.		s. lead	i CN3	nikeq	-u Til	nes.								
gest lead-E	3Y by 40 2nd	-01:2	27, A	F No	ne.													
	JTAH •																	
12/11 4:02	2 pm at Provo	J, UG	an, r	namu	JUL UI	siitei)												
	2 pm at Provo h 10-15, 3-8					3-pt	t			reh	ound	s						
FORS: Uta Player	h 10-15, 3-8	MW	C fg	tot- fga	fg fg	3-pt fga	ft	fta	of	de	tot	pf	ф	a	to	blk	s	min
FORS: Utal Player GLOVER, FOSTER,	h 10-15, 3-8 Shawn David		fg 1 3	tot- fga 5 3	fg fg 0 0	3-pt fga 2 0	ft 0 1	0 2	1 3	de 3 5	tot 4 8	pf 2 3	2 7	0 0	2 0	0 1	0 1	23 27
TORS: Utal <sup>4</sup> Player GLOVER, FOSTER, WATKINS	h 10-15, 3-8 Shawn David S, Josh	f c g	fg 1 3 2	tot- fga 5 3 11	fg fg 0 0 0	3-pt fga 2 0 3	ft 0 1 0	0 2 1	1 3 0	de 3 5 4	tot 4 8 4	pf 2 3 4	2 7 4	0 0 4	2 0 4	0 1 0	0 1 4	23 27 37
TORS: Utal Player GLOVER, FOSTER, WATKINS O'BRIEN, CLYBURM	h 10-15, 3-8 Shawn David S, Josh J.J. N, Will	f c	fg 1 3 2 5 7	tot- fga 5 3 11 9 14	fg 0 0 0 0 2	3-pt fga 2 0 3 0 6	ft 0 1 0 2	0 2 1 1 3	1 3 0 2 0	de 3 5 4 5 4	tot 4 8 4 7 4	pf 2 3 4 3 2	2 7 4 10 18	0 0 4 1 0	2 0 4 3 3	0 1 0 0 0	0 1 4 0	23 27 37 36 38
TORS: Utal Player GLOVER, FOSTER, WATKINS O'BRIEN, CLYBURM HINES, C	h 10-15, 3-8 Shawn David S, Josh J.J. N, Will hris	f c g g	fg 1 3 2 5 7 0	tot- fga 5 3 11 9 14 0	fg 0 0 0 0 2 0	3-pi fga 2 0 3 0 6 0	ft 0 1 0 2 0	0 2 1 1 3 0	1 3 0 2 0 0	de 3 5 4 5 4 0	tot 4 8 4 7 4 0	pf 2 3 4 3 2 0	2 7 4 10 18 0	0 4 1 0 0	2 0 4 3 3 0	0 1 0 0 0 0	0 1 4 0 0 0	23 27 37 36 38 38
TORS: Utal Player GLOVER, FOSTER, WATKINS O'BRIEN, CLYBURM HINES, C KUPETS, WASHBU	h 10-15, 3-8 Shawn David S, Josh J.J. N, Will hris	f c g g	fg 1 3 2 5 7	tot- fga 5 3 11 9 14	fg 0 0 0 0 2	3-pt fga 2 0 3 0 6	ft 0 1 0 2	0 2 1 1 3	1 3 0 2 0 0 0 1	de 3 5 4 5 4 0 1 1	tot 4 8 4 7 4 0 1 2	pf 2 3 4 3 2	2 7 4 10 18	0 0 4 1 0	2 0 4 3 3	0 1 0 0 0	0 1 4 0	23 27 37 36 38
TORS: Utal # Player GLOVER, FOSTER, WATKINS O'BRIEN, CLYBURN HINES, C KUPETS,	h 10-15, 3-8 David 5, Josh J.J. 4, Will hris Chris RN, Jason	f c g g	fg 1 3 2 5 7 0 5 2	tot- fga 5 11 9 14 0 13	fg 0 0 0 0 2 0 3	3-pi fga 2 0 3 0 6 0 8	ft 0 1 0 2 0 1	0 2 1 3 0 1	1 3 0 2 0 0 0	de 3 5 4 5 4 0 1 1 1	tot 4 8 4 7 4 0 1	pf 2 3 4 3 2 0 4	2 7 4 10 18 0 14 4	0 4 1 0 2	2 4 3 0 2	0 1 0 0 0 0 0 1	0 1 4 0 0 0 0	23 27 37 36 38 3 23
FORS: Utal Player GLOVER, FOSTER, WATKINS O'BRIEN, CLYBURN HINES, C KUPETS, WASHBU TOTAIS	h 10-15, 3-8 Shawn David 5, Josh J.J. 4, Will hris Chris IRN, Jason	f c g g g	fg 1 3 2 5 7 0 5 2 25	tot- fga 5 11 9 14 0 13 2 57	fg 0 0 0 2 0 3 0	3-pt fga 2 0 3 0 6 0 8 0 19	ft 0 1 0 2 0 1 0 4	0 2 1 1 3 0 1 0 8	1 3 0 2 0 0 0 1 1 8	de 3 5 4 5 4 0 1 1 1 24	tot 4 8 4 7 4 0 1 2 2	pf 2 3 4 3 2 0 4 2 20	2 7 4 10 18 0 14 4 59	0 4 1 0 2 0 7	2 4 3 0 2 3 17	0 1 0 0 0 0 1 2	0 1 4 0 0 0 0 0	23 27 37 36 38 3 23 13 200
IORS: Utal Player GLOVER, FOSTER, WATKINS O'BRIEN, CLYBURN HINES, C KUPETS, WASHBU Totals AL FG% . FG%	h 10-15, 3-8 David 5, Josh J.J. 4, Will hris Chris RN, Jason	f c g g 3-28	fg 1 3 2 5 7 0 5 2 25 2 25 3 46. 1.19	tot- fga 5 3 11 9 14 0 13 2 57 4% 6	fg 0 0 0 2 0 3 0	3-pt fga 2 0 3 0 6 0 8 0	ft 0 1 0 2 0 1 0 4 4 alf:	0 2 1 3 0 1 0 8 12-29 4-10	1 3 0 2 0 0 1 1 8 9 41. 40.0	de 3 5 4 5 4 0 1 1 1 24 4% %	tot 4 8 4 7 4 0 1 2 2	pf 2 3 4 3 2 0 4 2	2 7 4 10 18 0 14 4 59 e: 43 e: 26	0 4 1 0 2 0 7 .9%	2 0 4 3 0 2 3 17	0 1 0 0 0 0 0 1 2 DE/	0 1 4 0 0 0 0 0 5	23 27 37 36 38 3 23 13 200
TORS: Utal # Player GLOVER, FOSTER, WATKINS O'BRIEN, CLYBURN HINES, C KUPETS, WASHBU TEAM Totals AL FG% t. FG% Irow %	h 10-15, 3-8 Shawn David S, Josh JJ, Will hris Chris RN, Jason  1st Half: 1 1st Half: 1	f c g g -91 -56	C fg 1 2 5 7 0 5 2 2 5 7 0 5 2 2 5 46. 1.19 0.09	tot- fga 5 3 11 9 14 0 13 2 57 4% 6 6 6 6 6 6 6 7 1 M	fg fg 0 0 0 2 0 3 0 5 WC	3-pi fga 0 3 0 6 0 8 0 19 2nd H 2nd H 2nd H	ft 0 1 0 2 0 1 0 4 4alf: 1 alf: 1 4alf:	0 2 1 3 0 1 0 8 12-29 4-10	1 3 0 2 0 0 1 1 8 9 41. 40.0	de 3 5 4 5 4 0 1 1 24 4% %	tot 4 8 4 7 4 0 1 2 2 32	pf 2 3 4 3 2 0 4 2 20 Gam Gam	2 7 4 10 18 0 14 4 59 e: 43 e: 26	0 4 1 0 2 0 7 .9%	2 0 4 3 0 2 3 17	0 1 0 0 0 0 0 1 2 REE	0 1 4 0 0 0 0 5 5	23 27 37 36 38 3 23 13 200
TORS: Utal CLOVER, FOSTER, WATKINS O'BRIEN, CLYBURN, CLYBURN, CLYBURN, TOLYBURN, Totals AL FG% ITOW % ME TEAM: 1 #Player	h 10-15, 3-8 Shawn David S, Josh JJ. V, Will hris Chris RN, Jason Ist Half: 1 1st Half: 1 1st Half: 3 St Half: 3	f c g g -91 -56 24-:	C fg 1 3 2 5 7 0 5 2 2 5 2 2 5 46. 1.19 0.09 2,10	tot- fga 5 3 11 9 14 0 13 2 57 4% 6	fg fg 0 0 0 2 0 3 0 5 WC fg	3-pt fga 2 0 3 0 6 0 8 0 19 2nd H 2nd H	ft 0 1 0 2 0 1 0 4 4alf: 1 alf: t t t	0 2 1 3 0 1 0 8 12-29 4-10 1-3 3	1 3 0 2 0 0 1 1 1 8 40.0 3.3%	de 3 5 4 5 4 0 1 1 1 24 4% % 5 7 7 8 7 8 7 8 7 8 7 8 7 8 7 8 7 8 7 8	tot 4 8 4 7 4 0 1 2 2	pf 2 3 4 3 2 0 4 2 20 Gam Gam Sam	2 7 4 10 18 0 14 4 59 e: 43 e: 26	0 4 1 0 2 0 7 .9%	2 0 4 3 0 2 3 17	0 1 0 0 0 0 0 1 2 REE	0 1 4 0 0 0 0 5 5 ADB/	23 27 37 36 38 3 23 13 200
TORS: Utal CLOVER, FOSTER, WATKINS O'BRIEN, CLYBURN CLYBURN HINES, C KUPETS, WASHBU TEAM Totals AL FG% IFG% ME TEAM: I Player DAVIES, I	h 10-15, 3-8 Shawn David J.J. J.J. V. Will hris Chris	f c g g -91 -56 24-: f	C fg 1 3 2 5 7 0 5 2 25 3 46. 1.19 0.09 2,10 fg 1	tot- fga 5 3 11 9 14 0 13 2 57 4% 6 -1 M tot- fga 6	fg fg 0 0 0 2 0 3 0 5 WC fg fg 0	3-pl fga 2 0 3 0 6 0 8 0 19 2nd H 2nd H 2nd H 3-pl fga 0	ft 0 0 2 0 1 0 4 4alf: 1 4alf: 1 4alf: 1 0 t t 0	0 2 1 3 0 1 0 8 12-29 4-10 1-3 3 fta 0	1 3 0 2 0 0 1 1 8 9 41. 40.0 3.3% of 1	de 3 5 4 5 4 0 1 1 1 24 4% % 5 4 0 1 1 24 4% % 5 6	tot 4 8 4 7 4 0 1 2 32 0 0 1 2 32 0 0 0 1 7 32	pf 2 3 4 3 2 0 4 2 20 Gam Gam S pf 3	2 7 4 10 18 0 14 4 59 e: 43 e: 26 e: 50 tp 2	0 4 1 0 2 0 7 .9% .3% .0% a 4	2 0 4 3 0 2 3 17 to 2	0 1 0 0 0 0 0 1 2 2 0 2 0 0 1 2 0 0 1 1 2 0 0 1 0 0 0 0	0 1 4 0 0 0 5 5 ADB/ 30UI	23 27 36 38 3 23 13 200 ALL NDS min 37
TORS: Utal	h 10-15, 3-8 Shawn David J, Josh J,J, Will hris Chris RN, Jason Ist Half: 1 1st Half: 1 1st Half: 3 BYU Cougars Brandon Charles X, Noah	f c g g g 3-28 -5 6 24-: f f	C fg 1 3 2 5 7 0 5 2 25 3 46. 1.1% 0.0% 2,10 fg 1 8 1	tot- fga 5 3 11 9 14 0 13 2 57 4% 6 57 4% 6 11 3	fg fg 0 0 0 2 0 3 0 5 WC fg fg 0 2 0	3-pl fga 2 0 3 0 6 0 8 0 19 2nd H 2nd H 2nd H 2nd H 2nd H 1 2nd J 1 3-pl 3 1	ft 0 1 0 2 0 1 0 4 lalf: t ft 0 4 2 4 2	0 2 1 3 0 1 0 8 12-29 4-10 1-3 3 fta 0 7 2	1 3 0 2 0 0 1 1 8 9 41. 40.0 3.3% of 1 3 0	de 3 5 4 5 4 0 1 1 1 24 4% % 5 reb 6 7 3	tot 4 8 4 7 4 0 1 2 2 32 ound tot 7 10 3	pf 2 3 4 2 0 4 2 20 Gam Gam Gam S 5 7 3 4 3 4 3	2 7 4 10 18 0 14 4 59 e: 43 e: 26 e: 50 tp 2 22 4	0 4 1 0 2 0 7 3% .3% .0% a 4 0 1	2 0 4 3 0 2 3 17 to 2 2 2 2	0 1 0 0 0 0 0 1 2 DE/ REE 0 blk 1 0 1	0 1 4 0 0 0 5 5 ADB/ 3 30UI	23 27 37 36 38 3 23 13 200 ALL NDS min 37 29 26
TORS: Utal Player GLOVER, FOSTER, WATKINS O'BRIEN, CLYBURN HINES, C KUPETS, WASHBU TEAM Totals AL FG% L FG% ITOW % ME TEAM: I Player DAVIES, I ABOUO, ( HARTSOC EMERY, J	h 10-15, 3-8 Shawn David J, Josh J,J, Will hris Chris RN, Jason Ist Half: 1 1st Half: 1 1st Half: 3 BYU Cougars Brandon Charles X, Noah	f c g g g 3-28 -91 -56 24-: f f g	C fg 1 3 2 5 7 0 5 2 25 3 46. 1.1% 0.0% 2,10 fg 1 8	tot- fga 5 3 11 9 14 0 13 2 57 4% 6 1 1 tot- fga 6 11	fg fg 0 0 0 2 0 3 0 5 WC fg fg 0 2	3-pl fga 2 0 3 0 6 0 8 0 19 2nd H 2nd H 2nd H 3-pl fga 0 3	ft 0 2 0 1 0 4 4alf: t 1 4alf: t 0 4	0 2 1 3 0 1 0 8 12-29 4-10 1-3 3 fta 0 7	1 3 0 2 0 0 1 1 8 40.0 3.3% of 1 3	de 3 5 4 5 4 0 1 1 1 24 4% % 6 7	tot 4 8 4 7 4 0 1 2 2 32 ound tot 7 10	pf 2 3 4 3 2 0 4 2 20 Gam Gam Gam S 5 4	2 7 4 10 18 0 14 4 59 e: 43 e: 26 e: 50 tp 2 22	0 4 1 0 2 0 7 .9% .3% .0% a 4 0	2 0 4 3 0 2 3 17 to 2 2	0 1 0 0 0 0 0 1 2 2 DE/ REE 0 blk 1 0	0 1 4 0 0 0 5 5 ADB/ 3 3000 5 3 2	23 27 36 38 3 23 13 200 ALL NDS min 37 29
TORS: Utal Player GLOVER, FOSTER, WATKINS O'BRIEN, CLYBURH HINES, C KUPETS, WASHBU TEAM Totals AL FG% FG% FG% HOMES, ABOUO, HARTSOC EMERY, FREDETT MACNUS	h 10-15, 3-8 Shawn David S, Josh JJ. J, Will hris Chris RN, Jason Ist Half: 1 Ist Half: 1 Ist Half: 3 BYU Cougars Brandon Charles X, Noah lackson E, Jinnmer SON, Logan	f c g g g 3-28 -5 6 24-: f f	C fg 1 3 2 5 7 0 5 2 5 7 0 5 2 25 3 46. 1.1% 0.0% 2,10 fg 1 8 1 6 7 1	tot- fga 5 3 11 9 14 0 13 2 57 4% 6 11 3 12 19 1	fg fg 0 0 0 2 0 3 0 5 WC fg fg 0 2 0 2 0 2 0 2 0 2 0 2 0 2 0 2 0 2 0	3-pl fga 2 0 3 0 6 0 8 0 1 2 nd H 2 2nd H 2 2nd H 2 2 0 3 1 2 5 0	ft 0 1 0 0 2 0 1 0 4 fills: t ft 0 4 2 5 7 0	0 2 1 1 3 0 1 0 8 12-25 4-10 1-3 3 fta 0 7 2 5 8 0	1 3 0 2 0 0 1 1 8 40.0 3.3% of 1 3 0 1 1 1 1	de 3 5 4 5 4 0 1 1 1 24 4% 6 7 3 1 1 1 24 1 1 24 1 1 24 1 1 24 1 1 24 1 1 24 1 1 1 24 1 1 1 24 1 1 1 24 1 1 1 1 24 1 1 1 1 24 1 1 1 1 1 1 1 1 1 1 1 1 1	tot 4 8 4 7 4 0 1 2 2 32 0 0 1 2 2 32 0 0 0 0 0 1 2 2 32 0 0 0 0 1 2 2 32	pf 2 3 4 3 2 0 4 2 0 4 2 20 Gam Gam Gam Gam 5 5 7 3 4 3 2 2 0	2 7 4 10 18 0 14 4 59 e: 43 e: 26 e: 50 tp 2 222 4 17 23 2	0 4 1 0 2 0 7 .9% .3% .0% a 4 0 1 5 5 1	2 0 4 3 3 0 2 3 17 to 2 2 2 0 3 0	0 1 0 0 0 0 1 2 DE/ REE 0 0 blk 1 0 1 0 0 0	0 1 4 0 0 0 5 5 ADB/ 3 0 0 6 1 0	23 27 37 36 38 3 23 13 200 ALL NDS min 37 29 26 39 36 11
TORS: Utal 4 Player GLOVER, FOSTER, WATKINS O'BRIEN, WATKINS O'BRIEN, WATKINS CLYBURN HINES, C KUPETS, WASHBU Totals AL FG% FG% RETAM: FG% Player ABOUD, ABOUD, ABOUD, ABOUD, ABOUD, ABOUD, MARTINE MARTINE MARTINE MARTINE MARTINE	h 10-15, 3-8 Shawn David S, Josh J,J, H, Will hris Chris RN, Jason  1st Half: 1 1st Half: 1 1st Half: 3 BYU Cougars Brandon Charles XX, Noah lackson E. Jimmer SON, Logan Brock AU, Nick AU, Nick	f c g g g 3-28 -91 -56 24-: f f g	C fg 3 2 5 7 0 5 2 5 7 0 5 2 25 3 46. 1.19 0.09 2,10 fg 1 8 1 6 7	tot- fga 5 3 11 9 14 0 13 2 57 4% 6 11 3 12 19	fg fg 0 0 0 2 0 3 0 5 WC fg fg 0 2 0 0 2	3-pl fga 2 0 3 0 6 0 8 0 1 2nd H 2nd H 5 3 1 2 5	ft 0 1 0 2 0 1 0 4 4alf: t ft 0 4 2 5 7	0 2 1 1 3 0 1 0 8 12-25 4-10 1-3 3 fta 0 7 2 5 8	1 3 0 2 0 0 1 1 8 40.0 3.3% of 1 3 0 1 1	de 3 5 4 5 4 0 1 1 1 24 4% % 6 7 3 1 1 24 1 1 24 1 24 1 24 1 24 1 24 24 24 24 24 24 24 24 24 24	tot 4 8 4 7 4 0 1 2 2 32 ound tot 7 10 3 4 2	pf 2 3 4 3 2 0 4 2 0 4 2 20 Gam Gam Gam Gam 5 5 7 3 4 3 2 2 2	2 7 4 10 18 0 14 4 59 e: 43 e: 26 e: 50 tp 2 22 4 17 23	0 4 1 0 2 0 7 .9% .3% .0% a 4 0 1 5 5	2 0 4 3 0 2 3 17 to 2 2 2 0 3	0 1 0 0 0 0 1 2 DE/ REE 0 blk 1 0 1 0	0 1 4 0 0 0 5 5 ADB/ 3 3 0 6 1	23 27 37 36 38 3 23 13 200 ALL NDS min 37 29 26 39 36
TORS: Utal Player GLOVER, FOSTER, WATKINS O'BRIEN, WATKINS O'BRIEN, WASHUS L FG% L FG% L FG% FTEAM Totals ABOUO, HARTSOC EMERY, J FREDET DAVIES, ABOUO, MARTING MARTIN	h 10-15, 3-8 Shawn David S, Josh J, J, Will hris Chris RN, Jason  1st Half: 1 1st Half: 1 1st Half: 3 BYU Cougars Brandon Charles X, Noah lackson E, Jimmer SON, Logan Brock AU, Nick NJ, James	f c g g g 3-28 -91 -56 24-: f f g	C fg 1 3 2 5 7 0 5 2 25 7 0 5 2 25 3 46. 1.19 0.09 fg 1 8 1 6 7 1 0 0 0 0	tot- fga 5 3 11 9 14 0 13 2 57 4% 6 11 3 12 19 1 0 0 0	fg fg 0 0 0 2 0 3 0 5 WC fg fg 0 2 0 0 2 0 3 0 5 WC fg fg 0 2 0 0 2 0 0 0	3-pt fga 2 0 3 0 6 0 8 0 19 2nd H 2nd H 2nd H 2nd H 2nd H 2nd H 2 0 3 1 2 5 0 0 0 0 0	ft 0 1 0 2 0 1 0 4 faif: t ft 0 4 2 5 7 0 0 0 0	0 2 1 1 3 0 1 0 8 12-25 4-10 1-3 3 fta 0 7 2 5 8 0 0 0 0 0 0 0 0 0 0 0 0 0	1 3 0 2 0 0 1 1 8 9 41. 40.0 3.3% of 1 3 0 1 1 1 0 0 0	de 3 5 4 5 4 0 1 1 2 4 % 6 7 3 3 1 0 0 0 0	tot 4 8 4 7 4 0 1 2 2 32 0 0 0 0	pf 2 3 4 3 2 0 4 2 20 Gam Gam Gam Gam Gam Gam Gam 0 0 0 0 0	2 7 4 10 18 0 14 4 59 e: 43 e: 26 e: 50 tp 2 222 4 17 23 2 0 0 0	0 4 1 0 2 0 7 .9% .3% .0% a 4 0 1 5 5 1 0 0 0 0	2 0 4 3 3 0 2 3 17 to 2 2 2 0 3 0 0 0 0	0 1 0 0 0 0 1 2 DE/ REE 0 0 1 0 0 0 0 0 0 0 0 0 0 0 0 0 0 0 0	0 1 4 0 0 0 5 5 3 2 0 6 1 0 0 0 0 0	23 27 37 36 38 3 23 13 200 ALL NDS min 37 29 26 39 36 39 36 11 1 1
TORS: Utal Player GLOVER, FOSTER, WATKINS O'BRIEN, KUPETS, K	h 10-15, 3-8 Shawn David S, Josh J, J, Will hris Chris RN, Jason  1st Half: 1 1st Half: 1 1st Half: 3 BYU Cougars Brandon Charles X, Noah lackson E, Jimmer SON, Logan Brock AU, Nick NJ, James	: MWW f c g g g :-91 i-56 24-: f f g g	C fg 1 3 2 5 7 0 5 2 2 5 7 0 5 2 2 5 7 0 5 2 2 5 7 0 5 2 2 5 7 0 5 2 2 5 7 0 5 2 2 5 7 0 5 2 2 5 7 0 5 2 2 5 7 0 5 2 5 7 0 5 2 5 7 0 5 2 5 7 0 5 2 5 7 0 5 2 5 7 0 5 2 5 7 0 5 2 5 7 0 5 2 5 7 0 5 2 5 7 0 5 2 5 7 0 5 2 5 7 0 5 2 2 5 7 0 5 2 2 5 7 0 5 2 2 5 7 0 5 2 2 5 7 0 5 2 2 5 7 0 5 2 2 5 7 0 5 2 2 5 7 0 5 2 2 5 7 0 5 2 2 5 7 0 5 2 2 5 7 0 0 5 2 2 5 1 1 1 1 2 2 5 7 0 0 5 2 2 5 2 2 5 1 1 1 2 2 5 1 1 1 2 2 5 2 1 1 1 2 2 5 1 1 1 2 2 5 1 1 1 2 2 5 1 1 1 1	tot- fga 5 3 11 9 14 0 13 2 57 4% 6 -1 M tot- fga 6 11 3 12 19 1 0 0	fg fg 0 0 0 2 0 3 0 5 WC fg fg 0 2 0 0 2 0 0 0	3-pt fga 2 0 6 0 8 0 2nd H 2nd H 2nd H 3-pt fga 0 3 1 2 5 0 0 0 0	ft 0 1 0 2 0 1 0 4 4alf: t ft 0 4 2 5 7 0 0 0	0 2 1 1 3 0 1 0 8 12-25 4-10 1-3 3 fta 0 7 2 5 8 0 0 0 0 0 0 0 0 0 0 0 0 0	1 3 0 2 0 0 1 1 8 40.0 3.3% of 1 3 0 1 1 1 0 0	de 3 5 4 5 4 0 1 1 1 24 4% 6 7 3 3 1 1 0 0 0 5 5 4 5 6 7 3 3 1 1 0 0 0 0 5 5 6 7 3 3 1 1 0 0 0 0 5 5 5 6 7 3 3 1 1 0 0 0 0 5 5 7 3 3 1 1 0 0 0 0 5 5 5 5 5 5 5 5 7 5 7 5 7 5 7 5 7 5 7 5 7 5 7 5 7 5 7 5 7 5 7 5 7 7 7 7 7 7 7 7 7 7 7 7 7	tot 4 8 4 7 4 0 1 2 2 32 0 0 1 5 0 0 1 5	pf 2 3 4 3 2 0 4 2 20 Gam Gam Gam Gam 0 0 0 0	2 7 4 10 18 0 14 4 59 e: 43 e: 26 e: 50 tp 2 222 4 17 23 2 0 0	0 4 1 0 2 0 7 .9% .3% .0% a 4 0 1 5 5 1 0 0	2 0 4 3 3 0 2 3 17 to 2 2 2 0 3 0 0 0	0 1 0 0 0 0 0 0 0 1 2 2 0 0 1 2 0 0 1 0 0 0 0	0 1 4 0 0 0 5 3 0 6 1 0 0 0 0 0 0 0 0 0 0 0 0 0 0 0 0 0	23 27 37 36 38 3 23 13 200 ALL NDS min 37 29 26 39 36 11 1
TORS: Utal FPlayer GLOVER, FOSTER, WATKINS O'BRIEN, HINES, C CLYBUR HINES, C HINES, C CLYBUR HINES, C CLYBUR HINES, C CLYBUR HINES, C CLYBUR HINES, C CLYBUR HINES, C CLYBUR HINES, C CLYBUR HINES, C CLYBUR HINES, C HINES, C	h 10-15, 3-8 Shawn David J, Josh JJ, J, JJ, J, JJ, Thris Chris Chris Chris RN, Jason List Half: 1 1st Half: 1 1st Half: 1 1st Half: 1 1st Half: 3 BYU Cougars Brandon Charles XX, Noah Lackson E. Jimmes SON, Logan Brock AU, Nick Stephen WORTH, Kyle	: MWW f c g g g :-91 i-56 24-: f f g g	C fg 1 3 2 5 7 0 5 2 25 3 46. 1.1% 0.0% 2,10 fg 1 8 1 6 7 1 0 0 0 0 0 0 0 0	tot- fga 5 3 11 9 14 0 13 2 57 4% 6 11 3 12 19 1 0 0 0 2	fg fg 0 0 0 2 0 3 0 5 WC fg fg 0 2 0 0 2 0 3 0 5 WC fg fg 0 2 0 0 2 0 0 0 0	3-pf fga 2 0 3 0 6 0 8 0 1 2 nd H 2 nd H 2 nd H 2 nd H 2 nd H 2 0 3 1 2 5 0 0 0 1 2 5 0 0 1 2 1 2 1 9	ft 0 1 0 2 0 1 0 4 lalf: t ft 0 4 2 5 7 0 0 0 0 2 0 0 0 2 0 0 0 0 0 0 0 0 0 0	0 2 1 1 3 0 1 0 8 12-25 4-10 1-3 3 fta 0 7 2 5 8 0 0 0 0 0 0 0 0 0 0 0 0 0	1 3 0 2 0 0 1 1 8 40.0 3.3% of 1 3 0 1 1 1 0 0 1 1 1 0 0 1 1 1 0 0 1 1 1 3 0 1 1 1 3 0 1 1 1 8	de 3 5 4 5 4 0 1 1 1 24 4% % reb 6 7 3 3 1 1 0 0 0 5 2	tot 4 8 4 7 4 0 1 2 2 32 0 0 1 0 0 1 0 0 1 0 0 1 0 0 1 0 0 0 0 0 0 0 0 0 0 0 0 0	pf 2 3 4 3 2 0 4 2 20 6 am Gam Gam Gam Gam Gam 0 0 0 0 0 0 0 0 0	2 7 4 10 18 0 14 4 59 e: 43 e: 26 e: 50 tp 2 22 4 17 23 2 0 0 0 0	0 4 1 0 2 0 7 .9% .3% .0% a 4 0 1 5 5 1 0 0 0 1	2 0 4 3 3 0 2 3 17 to 2 2 2 0 3 0 0 0 1	0 1 0 0 0 0 0 0 0 0 0 0 0 0 0	0 1 4 0 0 0 0 5 5 3 2 0 6 1 0 0 0 0 0 0 0 0 0 0 0 0 0 0 0 0 0	23 27 37 36 38 38 3 23 13 200 ALL NDS min 37 29 26 39 36 11 1 1 1 5
TORS: Utal 4 Player GLOVER, FOSTER, WATKINS, O'BRIEN, O'BRIEN, O'BRIEN, WASHBU TEAM TI Class 4 LFG% AKUPETS, WASHBU TEAM TOTALS THEAM TOTALS TOLING TOTALS TOLING TOTALS	h 10-15, 3-8 Shawn David J, Josh J, Josh J, Josh J, Jili J, Ji	f c g g -91 -56 24-: f f g g	C fg 1 3 2 5 7 0 5 2 25 3 466 1.19 0.09 2,10 fg 1 8 1 6 7 1 0 0 0 0 0 2 2 4 0 5 2 2 5 7 0 5 2 2 2 5 2 2 5 2 2 5 2 2 5 2 2 5 2 2 2 5 2 2 2 5 2 2 2 5 2 2 2 5 2 2 2 5 2 2 2 5 2 2 2 5 2 2 2 5 2 2 2 2 5 2 2 2 5 2 2 2 2 2 5 2	tot-fga 5 3 11 9 14 0 13 2 57 4% 6 -1 Mt-tga 6 11 3 12 19 1 0 0 2 1 55	fg fg 0002030 5 WC fg fg 02002000000	3-pi fga 2 0 3 0 6 0 8 0 19 2nd H 2nd H 2nd H 2nd H 2nd H 2 2nd H 12 5 0 0 0 1 2 5 0 0 12 12	ft 0 0 0 1 0 4 talf:: t ft 0 4 2 5 7 0 0 0 2 0 2 0 2 0 1 0 2 0 1 0 2 0 1 0 2 0 1 0 2 0 1 0 2 0 1 0 2 0 1 0 2 0 1 0 2 0 1 0 2 0 1 0 2 0 1 0 2 0 1 0 2 0 1 0 2 0 1 0 2 0 1 0 2 0 2 0 2 0 1 0 2 0 2 0 1 0 2 0 2 0 2 0 2 0 2 0 2 0 2 0 2 0 2 0 2 0 2 0 2 0 2 0 2 0 2 0 2 0 0 2 0 0 0 2 0 0 2 2 0 0 0 0 0 0 0 2 2 0 0 0 0 0 0 0 2 2 0 0 0 0 0 0 2 2 2 0 0 0 0 0 0 0 2 2 2 0 0 0 0 0 0 0 0 0 0 0 0 0	0 2 1 1 3 0 1 0 8 12-25 4-10 1-3 3 fta 0 7 2 5 8 0 0 0 0 2 2 4 2 2 4 2 5 8 0 0 0 2 2 5 8 0 0 0 2 2 5 8 0 0 2 2 5 8 0 0 0 2 2 5 8 0 0 0 0 2 5 8 0 0 0 0 2 5 8 0 0 0 0 0 2 5 8 0 0 0 0 0 0 0 0 0 0 0 0 0	1 3 0 2 0 0 1 1 8 9 41. 40.0 3.3% of 1 1 0 0 1 1 8 9 41. 40.0 3.3% 0 1 1 8 9 41. 40.0 0 3.3% 0 1 1 8 8 9 41. 40.0 0 3.3% 0 1 1 8 8 9 41. 40.0 0 1 1 8 8 9 41. 40.0 8 8 8 9 41. 1 8 8 8 8 8 8 8 8 8 8 8 8 8	de 3 5 4 5 4 0 1 1 2 4 % 6 7 3 3 1 1 0 0 0 5 2 28	tot 4 8 4 7 4 0 1 2 2 32 0 0 0 1 5 2 0 0 0 1 5 2	pf 2 3 4 2 0 4 2 20 Gam Gam Gam S pf 3 4 3 2 2 0 0 0 0 0 0 0 0 14	2 7 4 10 18 0 14 4 59 e: 43 e: 26 e: 50 tp 2 22 4 17 23 2 0 0 0 0 2 72	0 4 1 0 2 0 7 .9% .3% .0% a 4 0 1 5 5 1 0 0 0 1 17 17	2 0 4 3 3 0 2 3 17 to 2 2 2 0 3 0 0 0 0 1 0 10	0 1 0 0 0 0 0 0 0 0 0 0 0 0 0 0 0 0 0 0	0 1 4 0 0 0 5 3 2 0 6 1 0 0 0 0 12	23 27 37 36 38 3 23 13 200 ALL NDS min 37 29 26 39 36 11 1 1 1 5 14 200
TORS: Utal Player GLOVER, FOSTER, WATKINS, O'OBRIEN, CLYBURN HINNES, C O'OBRIEN, CLYBURN HINES, C O'OBRIEN, CLYBURN HINES, C O'OBRIEN, CLYBURN HINES, C O'OBRIEN, WASHUG TEAM: HINES, C O'OBRIEN, HINES, Player DAVIES, A ABOUG, OC HARTSOC MACONIC PLAYER, MACHUS MACHUS HINES, COLLINS TEAM MACHUS ADDRESS, ADDRESS	h 10-15, 3-8 Shawn David , Josh , Jos	f c g g g -91 -56 24- f f g g 22-31 -74	rc fg 1 3 2 5 7 0 5 2 25 3 466 1.19 0.09 2,10 fg 1 8 1 6 7 1 0 0 0 0 24 1.38. 2.99	tot- tga 5 3 11 9 14 0 13 2 57 4% 6 11 13 12 19 1 0 0 0 2 1 55 7% 6	fg fg 0002030 5 WC fg fg 02002000000	3-pi fga 0 6 0 8 0 19 2nd H 2nd H 3-pi fga 0 3 1 2 5 0 0 0 1 2 12 2 2nd H 2 2 1 2 1 2 1 2 1 2 1 2 1 2 1 2 1 3 1 2 1 2	ft 0 1 0 2 0 1 0 4 fi:fi: 0 4 fi:fi:fi: t ft 0 4 2 5 7 0 0 0 0 2 20 fi:fi: lalf:	0 2 1 1 3 0 1 0 8 12-25 4-10 1-3 3 fta 0 7 2 5 8 0 0 0 2 2 4 1 0 1-3 3 1 0 1 2 5 8 0 0 1 0 1 2 5 8 0 0 1 1 0 1 2 5 8 0 0 1 1 0 1 2 5 8 0 0 1 1 0 1 0 1 0 1 0 1 0 1 0 1 0 1 0 1 0 1 0 1 0 1 0 1 0 1 0 1 0 1 0 1 0 1 1 0 1 0 1 1 0 1 1 0 1 1 1 3 3 1 1 1 1 3 3 1 1 1 1 3 3 1 1 1 3 1 1 1 1 1 1 1 1 1 1 1 1 1	1 3 0 2 0 0 1 1 8 9 41.0 3.3% of 1 3 0 1 1 1 0 0 1 0 0 1 0 8 8 9 41.0 3.3% of 1 3 0 1 1 1 8 9 41.0 3.3% of 1 1 8 9 41.0 3.3% of 1 9 9 9 9 9 9 9 9 9 9 9 9 9 9 9 9 9 9 9	de 3 5 4 5 4 0 1 1 1 2 4 % reb 6 7 3 3 1 1 0 0 0 5 2 2 8 % 6 7 3 3 1 1 0 0 0 0 0 0 0 0 0 0 0 0 0	tot 4 8 4 7 4 0 1 2 2 32 0 0 0 1 5 2 0 0 0 1 5 2	pf 2 3 4 2 20 6 am Gam Gam Gam Gam Gam 0 0 0 0 0 0 14 Gam Gam	2 7 4 10 18 0 14 4 59 e: 43 e: 26 e: 50 tp 2 22 4 17 23 2 0 0 0 2 72 e: 43 e: 26 e: 50 tp 2 22 4 17 23 2 0 0 0 2 72 e: 43 e: 33 e: 50 e: 43 e: 50 e: 50 e 50 e 50 e 50 e: 50 e: 50 e 50 e 50 e 50 e 50 e 50 e 50 e 50 e	0 4 1 0 2 0 7 .9% .3% .0% a 4 0 1 5 5 1 0 0 0 1 17 .6% .3%	2 0 4 3 0 2 3 17 to 2 2 2 0 3 0 0 0 1 0 10	0 1 0 0 0 0 0 0 0 0 0 0 0 0 0 0 0 0 0 0	0 1 4 0 0 0 0 5 5 3 2 0 6 1 0 0 0 0 0 0 0 0 0 0 0 0 0 0 0 0 0	23 27 37 36 38 23 13 200 ALL NDS min 37 29 26 39 36 11 1 1 1 5 14 200 ALL 200 ALL
TORS: Utal P Payer GLOVER, FOSTER, WATKINS, O'BRIEN, CLYBURN, KUPETS, WASHBU TEAM Totals AL FG% MATTING ADDAVES, ANDERSK A	h 10-15, 3-8 Shawn David J, Josh J, Josh J, Josh J, Jill H, Jill H, Jill H, Janon M, Janon M, Janon J, Stahl H, Janon J, Stahl H, Janon J, Stahl H, Janon M, Janos Stephen Brandon Zharles Brandon Zharles Brandon Zharles Brandon Strate, J, Moah Backson J, Names Stephen WORTH, Kyle H, Janos Stephen WORTH, Kyle H, Janos J, Janos	f C g g g 3-28 -91 i-56 24-: f f g g 2-31 i-74 -775	C fg 1 3 2 5 7 0 5 2 25 3 46. 1.19 0.09 2,10 fg 1 8 1 6 7 1 0 0 0 0 2 24 1. 32 5 7 0 5 2 2 5 7 0 5 2 2 5 7 0 5 2 2 5 7 0 5 2 2 5 7 0 5 2 2 5 7 0 5 2 2 5 7 0 5 2 2 5 7 0 5 2 2 5 7 0 5 2 2 5 7 0 5 2 2 5 7 0 5 2 2 5 7 0 5 2 2 5 2 1.19 0 0 0 0 0 0 0 0 0 0 0 0 0	tot- tot-	fg fg 0 0 0 2 0 3 0 5 WC fg fg 0 2 0 0 2 0 3 0 5 4	3-pi fga 2 0 6 0 8 0 19 2nd H 2 2nd H 2 2 0 3 1 2 5 0 0 0 3 1 2 5 0 0 0 1 0 12 2 nd H 2 nd H 2 2 0 8 0 19 2 nd H 2 2 0 6 0 8 0 19 2 nd H 2 2 0 6 0 8 0 19 2 2 0 6 0 8 0 19 2 2 0 6 0 8 0 19 2 19 2 19 2 19 2 19 2 19 2 19 2 19	ft 0 1 0 2 0 1 0 4 fi:fi: 0 4 fi:fi:fi: t ft 0 4 2 5 7 0 0 0 0 2 20 fi:fi: lalf:	0 2 1 1 3 0 1 0 8 12-25 4-10 1-3 3 fta 0 7 2 5 8 0 0 0 2 2 4 1 0 1-3 3 1 0 1 2 5 8 0 0 1 0 1 2 5 8 0 0 1 1 0 1 2 5 8 0 0 1 1 0 1 2 5 8 0 0 1 1 0 1 0 1 0 1 0 1 0 1 0 1 0 1 0 1 0 1 0 1 0 1 0 1 0 1 0 1 0 1 0 1 0 1 1 0 1 0 1 1 0 1 1 0 1 1 1 3 3 1 1 1 1 3 3 1 1 1 1 3 3 1 1 1 3 1 1 1 1 1 1 1 1 1 1 1 1 1	1 3 0 2 0 0 1 1 8 9 41.0 3.3% of 1 3 0 1 1 1 0 0 1 0 0 1 0 8 8 9 41.0 3.3% of 1 3 0 1 1 1 8 9 41.0 3.3% of 1 1 8 9 41.0 3.3% of 1 9 9 9 9 9 9 9 9 9 9 9 9 9 9 9 9 9 9 9	de 3 5 4 5 4 0 1 1 1 2 4 % reb 6 7 3 3 1 1 0 0 0 5 2 2 8 % 6 7 3 3 1 1 0 0 0 0 0 0 0 0 0 0 0 0 0	tot 4 8 4 7 4 0 1 2 2 32 0 0 0 1 5 2 0 0 0 1 5 2	pf 2 3 4 3 2 0 4 2 2 0 4 2 2 0 4 2 2 0 0 0 0 0 0 0	2 7 4 10 18 0 14 4 59 e: 43 e: 26 e: 50 tp 2 22 4 17 23 2 0 0 0 2 72 e: 43 e: 26 e: 50 tp 2 22 4 17 23 2 0 0 0 2 72 e: 43 e: 33 e: 50 e: 43 e: 50 e: 50 e 50 e 50 e 50 e: 50 e: 50 e 50 e 50 e 50 e 50 e 50 e 50 e 50 e	0 4 1 0 2 0 7 .9% .3% .0% a 4 0 1 5 5 1 0 0 0 1 17 .6% .3%	2 0 4 3 0 2 3 17 to 2 2 2 0 3 0 0 0 1 0 10	1 0 0 0 0 0 0 0 0 0 0 0 0 0 0 0 0 0 0 0	0 1 4 0 0 0 5 3 2 0 6 1 0 0 0 0 0 0 0 12 40B/	23 27 37 36 38 23 13 200 ALL NDS min 37 29 26 39 36 11 1 1 1 5 14 200 ALL 200 ALL
TIORS: Utal P Player GLOVER, CALVER, FOSTER, WATKINSO OBRIEN, CLYBURN, WATKINSO OBRIEN, CLYBURN, WATKINSO CLYBURN, WATKINSO Totals AL FG% L FG% TEAM: I ANDERSI, ROGERS, ANDERSI, ROGERS, ANDERSI, ROGERS, ANDERSI, ROGERS, ANDERSI, ROGERS, ANDERSI, FG% L FG% COLLINS TEAM. ANDERSI, ROGERS, ANDERSI, COLLINS TEAM. ANDERSI, ROGERS, COLLINS TEAM. ANDERSI, ROGERS, COLLINS TEAM. ANDERSI, ROGERS, COLLINS TEAM. ANDERSI, ROGERS, COLLINS TEAM. ANDERSI, COLLINS TEAM. ANDERSI, COLLINS TEAM. ANDERSI, COLLINS TEAM. ANDERSI, COLLINS TEAM. ANDERSI, COLLINS TEAM. ANDERSI, COLLINS TEAM. ANDERSI, COLLINS TEAM. ANDERSI, COLLINS TEAM. ANDERSI, COLLINS TEAM. ANDERSI, COLLINS TEAM. ANDERSI, COLLINS TEAM. ANDERSI, COLLINS TEAM. ANDERSI, COLLINS TEAM. ANDERSI, COLLINS TEAM. ANDERSI, COLLINS TEAM. ANDERSI, COLLINS TEAM. ANDERSI, COLLINS TEAM. ANDERSI, COLLINS TEAM. ANDERSI, CALVER, CA	h 10-15, 3-8 Shawn David J, Josh H, Mill H, Will H, Will H, Will H, Will H, Mill H, Mi	f c g g g 3-28 -91 -56 24-: f f g g 2-31 -74 -75 Ree	C fg 1 3 2 5 7 0 5 2 2 5 1 1 1 9 0 0 9 1 0 1 0 9 1 0 1 0 1 0 1 0	tot- fga 5 3 11 9 14 0 13 2 57 4% 6 -1 tot- fga 6 11 3 12 19 1 0 0 0 2 1 55 7% 6	fg fg 0 0 0 2 0 3 0 5 WC fg fg 0 2 0 0 2 0 3 0 5 wc fg fg 0 2 0 0 0 0 0 4 iiarra	3-pi fga 0 6 0 8 0 19 2nd H 2nd H 2nd H 3-pi fga 0 3 1 2 5 0 0 0 0 1 2 0 1 2 2nd H 2nd H 2	ft 0 1 0 2 0 1 0 4 fi:fi: 0 4 fi:fi:fi: t ft 0 4 2 5 7 0 0 0 0 2 20 fi:fi: lalf:	0 2 1 1 3 0 1 0 8 12-25 4-10 1-3 3 fta 0 7 2 5 8 0 0 0 2 2 4 1 0 1-3 3 1 0 1 2 5 8 0 0 1 0 1 2 5 8 0 0 1 1 0 1 2 5 8 0 0 1 1 0 1 2 5 8 0 0 1 0 1 2 5 8 0 0 1 1 0 1 2 5 8 0 0 1 1 2 5 8 0 0 1 1 2 5 8 0 0 0 1 1 2 5 8 0 0 0 0 0 1 2 5 8 0 0 0 0 0 0 1 2 5 8 0 0 0 0 0 2 5 8 0 0 0 0 0 0 2 5 8 0 0 0 0 0 2 5 8 0 0 0 0 0 2 5 8 0 0 0 0 0 2 2 5 8 0 0 0 0 0 2 2 5 8 0 0 0 0 0 2 2 1 1 1 2 5 8 0 0 0 0 0 2 2 1 1 1 2 5 8 0 0 0 0 2 2 4 1 1 1 2 2 4 1 1 1 1 1 1 1 1 1 1 1 1 1	1 3 0 2 0 0 1 1 8 9 41.0 3.3% of 1 3 0 1 1 1 0 0 1 0 0 1 0 8 8 9 41.0 3.3% of 1 3 0 1 1 1 8 9 41.0 3.3% of 1 1 8 9 41.0 3.3% of 1 9 9 9 9 9 9 9 9 9 9 9 9 9 9 9 9 9 9 9	de 3 5 4 5 4 0 1 1 1 2 4 % reb 6 7 3 3 1 1 0 0 0 5 2 2 8 % 6 7 3 3 1 1 0 0 0 0 0 0 0 0 0 0 0 0 0	tot 4 8 4 7 4 0 1 2 2 32 0 0 0 1 5 2 0 0 0 1 5 2	pf 2 3 4 2 20 6 am Gam Gam Gam Gam 0 0 0 0 0 0 0 0 0 0 0 0 0 0 0 0 0 0 0	2 7 4 10 18 0 14 4 59 e: 43 e: 26 e: 50 tp 2 22 4 17 23 2 0 0 0 2 72 e: 43 e: 26 e: 50 tp 2 22 4 17 23 2 0 0 0 2 72 e: 43 e: 33 e: 50 e: 43 e: 50 e: 50 e 50 e 50 e 50 e: 50 e: 50 e 50 e 50 e 50 e 50 e 50 e 50 e 50 e	0 4 1 0 2 0 7 .9% .3% .0% a 4 0 1 5 5 1 0 0 0 1 17 .6% .3%	2 0 4 3 0 2 3 17 to 2 2 2 0 3 0 0 0 1 0 10	0 1 0 0 0 0 0 0 0 0 0 0 0 0 0 0 0 0 0 0	0 1 4 0 0 0 5 3 2 0 6 1 0 0 0 0 0 0 0 12 40B/	23 27 37 36 38 23 13 200 ALL NDS min 37 29 26 39 36 11 1 1 1 5 14 200 ALL 200 ALL
ITORS: Uta # Player GLOVER, F GLOVER, WATKINS OFBREIN, CLYBURN, KUPETS, KUPETS, WASHBU TEAM HINES, C. CANNER WASHBU TEAM ME TEAM: ± FG% ME TEAM: ± FG% MATINE ABOUQ. ZYLSTRA MACTINE ADVES, J. ACOUNT ADVES,	h 10-15, 3-8 Shawn David J, Josh J, Josh J, Josh J, Josh J, Jiki J, Jiki J, Jiki J, Jiki J, Jiki J, Saon J, Jiki J, Saon J, Sa	f C g g g 3-28 -91i-56 24-: f f g g 2-31 -74: -75 Reee	C fg fg 32 2 5 5 7 0 5 2 2 5 7 0 5 2 2 5 5 7 0 5 2 2 5 5 7 0 5 2 2 5 5 2 2 5 5 2 2 5 5 2 2 5 5 2 2 5 5 2 2 5 5 2 2 5 5 2 2 5 5 2 2 5 5 2 2 5 5 2 2 5 5 2 2 5 5 2 2 5 5 2 2 5 5 2 2 5 5 2 2 5 5 2 5	tot- fga 3 11 9 14 0 13 2 57 4% 6 11 3 12 19 1 0 0 2 1 55 7% 6 ilike G ugars	fg fg 0 0 0 2 0 3 0 5 WC fg fg 0 2 0 0 2 0 0 2 0 3 0 5 VC fg fg 0 0 2 0 5 VC fg fg 0 0 0 2 0 0 0 2 0 0 2 0 0 0 2 0 0 0 0 0	3-pi fga 0 6 0 8 0 19 2nd H 2nd H 2nd H 3-pi fga 0 3 1 2 5 0 0 0 0 1 2 0 1 2 2nd H 2nd H 2	ft 0 1 0 2 0 1 0 4 fi:fi: 0 4 fi:fi:fi: t ft 0 4 2 5 7 0 0 0 0 2 20 fi:fi: lalf:	0 2 1 1 3 0 1 0 8 12-25 4-10 1-3 3 fta 0 7 2 5 8 0 0 0 2 2 4 1 0 1-3 3 1 0 1 2 5 8 0 0 1 0 1 2 5 8 0 0 1 1 0 1 2 5 8 0 0 1 1 0 1 2 5 8 0 0 1 0 1 2 5 8 0 0 1 1 0 1 2 5 8 0 0 1 1 2 5 8 0 0 1 1 2 5 8 0 0 0 1 1 2 5 8 0 0 0 0 0 1 2 5 8 0 0 0 0 0 0 1 2 5 8 0 0 0 0 0 2 5 8 0 0 0 0 0 0 2 5 8 0 0 0 0 0 2 5 8 0 0 0 0 0 2 5 8 0 0 0 0 0 2 2 5 8 0 0 0 0 0 2 2 5 8 0 0 0 0 0 2 2 1 1 1 2 5 8 0 0 0 0 0 2 2 1 1 1 2 5 8 0 0 0 0 2 2 4 1 1 1 2 2 4 1 1 1 1 1 1 1 1 1 1 1 1 1	1 3 0 2 0 0 1 1 8 9 41.0 3.3% of 1 3 0 1 1 1 0 0 1 0 0 1 0 8 8 9 41.0 3.3% of 1 3 0 1 1 1 8 9 41.0 3.3% of 1 1 8 9 41.0 3.3% of 1 9 9 9 9 9 9 9 9 9 9 9 9 9 9 9 9 9 9 9	de 3 5 4 5 4 0 1 1 1 2 4 % reb 6 7 3 3 1 1 0 0 0 5 2 2 8 % 6 7 3 3 1 1 0 0 0 0 0 0 0 0 0 0 0 0 0	tot 4 8 4 7 4 0 1 2 2 32 0 0 0 1 5 2 0 0 0 1 5 2	pf 2 3 4 2 20 6 am Gam Gam Gam Gam 0 0 0 0 0 0 0 0 0 0 0 0 0 0 0 0 0 0 0	2 7 4 10 18 0 14 4 59 e: 43 e: 26 e: 50 tp 2 22 4 17 23 2 0 0 0 2 72 e: 43 e: 26 e: 50 tp 2 22 4 17 23 2 0 0 0 2 72 e: 43 e: 33 e: 50 e: 43 e: 50 e: 50 e 50 e 50 e 50 e: 50 e: 50 e 50 e 50 e 50 e 50 e 50 e 50 e 50 e	0 4 1 0 2 0 7 .9% .3% .0% a 4 0 1 5 5 1 0 0 0 1 17 .6% .3%	2 0 4 3 0 2 3 17 to 2 2 2 0 3 0 0 0 1 0 10	0 1 0 0 0 0 0 0 0 0 0 0 0 0 0 0 0 0 0 0	0 1 4 0 0 0 5 3 2 0 6 1 0 0 0 0 0 0 0 12 40B/	23 27 37 36 38 23 13 200 ALL NDS min 37 29 26 39 36 11 1 1 1 5 14 200 ALL 200 ALL
TORS: Utal P Player CLUVER, FOSTER, WATKINSO OBRIEN, CLYBURN, WATKINSO OBRIEN, CLYBURN, WATKINSO CLUBRE, TEAM HINES, C. CAUSE, CLYBURN, WATKINSO TEAM MATTING WASHBU TEAM HARTSOC EMERY, ZLYSTRA, MARTING ANDERSS ROGENS, ZLYSTRA, ANDERSS ROGENS, ZLYSTRA, ANDERSS ROGENS, ZLYSTRA, ANDERSS ROGENS, ZLYSTRA, MARTING CULLINS TEAM MATTING CULLINS TEAM MATTING TOTALS. CLIST COLLINS TEAM MATTING TOTALS. COLLINS TEAM MATTING TOTALS. COLLINS TEAM MATTING COLLINS TEAM MATTING TOTALS. CLIST COLLINS TEAM MATTING TOTALS. CLIST COLLINS TEAM MATTING TOTALS. CLIST COLLINS TEAM MATTING TOTALS. CLIST CLI	h 10-15, 3-8 Shawn David J, Josh H, Mill H, Mi	f c g g g g 3-28 -911-56 24-: f f g g g 2-31 -74 -75 e BY	C fg 1 3 2 5 7 0 5 2 2 5 7 0 0 9 2 2 5 7 1 0 0 0 0 0 0 0 0 0 0 0 0 0	tot- fga 5 3 11 9 14 0 13 2 57 4% 6 11 3 12 19 1 0 0 2 1 55 7% 6 10 10 10 10 10 10 10 10 10 10	fg fg 0 0 0 2 0 3 0 5 5 WC fg fg 0 2 0 3 0 5 5 0 0 2 0 0 2 0 0 2 0 0 0 0 4	3-pi fga 0 6 0 8 0 19 2nd H 2nd H 2nd H 3-pi fga 0 3 1 2 5 0 0 0 0 1 2 0 1 2 2nd H 2nd H 2	ft 0 1 0 2 0 1 0 4 fi:fi: 0 4 fi:fi:fi: t ft 0 4 2 5 7 0 0 0 0 2 20 fi:fi: lalf:	0 2 1 1 3 0 1 0 8 12-25 4-10 1-3 3 fta 0 7 2 5 8 0 0 0 2 2 4 1 0 1-3 3 1 0 1 2 5 8 0 0 1 0 1 2 5 8 0 0 1 1 0 1 2 5 8 0 0 1 1 0 1 2 5 8 0 0 1 0 1 2 5 8 0 0 1 1 0 1 2 5 8 0 0 1 1 2 5 8 0 0 1 1 2 5 8 0 0 0 1 1 2 5 8 0 0 0 0 0 1 2 5 8 0 0 0 0 0 0 1 2 5 8 0 0 0 0 0 2 5 8 0 0 0 0 0 0 2 5 8 0 0 0 0 0 2 5 8 0 0 0 0 0 2 5 8 0 0 0 0 0 2 2 5 8 0 0 0 0 0 2 2 5 8 0 0 0 0 0 2 2 1 1 1 2 5 8 0 0 0 0 0 2 2 1 1 1 2 5 8 0 0 0 0 2 2 4 1 1 1 2 2 4 1 1 1 1 1 1 1 1 1 1 1 1 1	1 3 0 2 0 0 1 1 8 9 41.0 3.3% of 1 3 0 1 1 1 0 0 1 0 0 1 0 8 8 9 41.0 3.3% of 1 3 0 1 1 1 8 9 41.0 3.3% of 1 1 8 9 41.0 3.3% of 1 9 9 9 9 9 9 9 9 9 9 9 9 9 9 9 9 9 9 9	de 3 5 4 5 4 0 1 1 1 2 4 % reb 6 7 3 3 1 1 0 0 0 5 2 2 8 % 6 7 3 3 1 1 0 0 0 0 0 0 0 0 0 0 0 0 0	tot 4 8 4 7 4 0 1 2 2 32 0 0 0 1 5 2 0 0 0 1 5 2	pf 2 3 4 2 20 6 am Gam Gam Gam Gam 0 0 0 0 0 0 0 0 0 0 0 0 0 0 0 0 0 0 0	2 7 4 10 18 0 14 4 59 e: 43 e: 26 e: 50 tp 2 22 4 17 23 2 0 0 0 2 72 e: 43 e: 26 e: 50 tp 2 22 4 17 23 2 0 0 0 2 72 e: 43 e: 32 e: 43 e: 50 e: 43 e: 50 e: 50 e: 43 e: 50 e: 43 e: 50 e: 50 e: 50 e: 43 e: 50 e: 50 e: 43 e: 50 e: 50 e 50 e: 50 e 50 e: 50 e 50 e 50 e 50 e 50 e 50 e 50 e 50 e	0 4 1 0 2 0 7 .9% .3% .0% a 4 0 1 5 5 1 0 0 0 1 17 .6% .3%	2 0 4 3 0 2 3 17 to 2 2 2 0 3 0 0 0 1 0 10	0 1 0 0 0 0 0 0 0 0 0 0 0 0 0 0 0 0 0 0	0 1 4 0 0 0 5 3 2 0 6 1 0 0 0 0 0 0 0 12 40B/	23 27 37 36 38 23 13 200 ALL NDS min 37 29 26 39 36 11 1 1 1 5 14 200 ALL 200 ALL
TORS: Utal Player GLOVER, FOSTER, VMATKINS O'BRIEN, CLYSURM WATKINS O'BRIEN, CLYSURM WATKINS O'BRIEN, CLYSURM WATKINS O'BRIEN, CALS FOS AWATKINS COLLINS TEAM HARTSOC EMERY, J ANDERSI ROGENS, FOS ANDERSI TEAM MARTING ANDERSI TEAM MARTING ANDERSI FOS FOS ANDERSI FOS ANDES	h 10-15, 3-8 Shawn David J, Josh J, Josh J, Josh J, Josh Chris Chris Chris Chris Chris Chris Chris Chris Chris Chris Chris Chris Chris Chris Chris List Half. 11 List Half. 21 List Half	MWW f c c g g g g g 3-2t 24 56 62 24 7 7 4 8 8 8 8 9 1 - 56 62 9 1 9 1 9 1 9 1 9 1 9 1 9 1 9 9 9 9 9	C C fg fg 1 3 2 2 5 7 7 0 5 2 2 5 7 7 0 5 2 2 2 5 7 7 0 5 2 2 2 5 7 7 0 5 2 2 2 5 7 7 0 5 2 2 2 5 1 1 0 0 0 7 1 0 0 0 0 0 2 2 1 1 8 8 1 0 0 7 7 1 0 0 0 0 0 0 0 2 2 4 1 3 8 8 2 .9 9 7 .7 .7 9 2 9 1 3 8 2 .9 9 2 .9 9 4 1 1 0 0 0 0 0 0 0 0 0 0 0 0 0 0 0 0 0	tot- fga 5 3 11 9 14 0 13 2 57 4% 6 11 3 12 19 1 4 0 0 2 1 55 7% 6 1 iiiiiiiiiiiiiiiiiiiiiiiiiiiiiiiiiiii	fg fg 0 0 0 0 2 0 0 0 3 0 5 5 WC c 0 0 0 0 2 0 0 0 2 0 0 0 0 0 0 0 0 0 0	3-pi fga 2 0 3 0 6 0 8 0 1 2 nd H 2 nd H 3-pi fga 0 3 1 2 5 0 0 0 1 0 1 2 2 nd H 2 nd H 2 nd H 2 2 1 2 1 2 2 0 3 0 1 9 2 1 9 2 0 8 0 1 9 2 1 9 2 1 9 2 0 8 0 8 0 1 9 2 1 9 2 1 9 2 1 9 2 0 8 0 8 0 8 0 1 9 2 1 9 1 9 2 1 9 1 9 2 1 9 1 9 2 1 9 1 9	ft 0 10 20 10 4 4 4 4 4 4 2 5 7 0 0 0 2 2 4 4 4 4 4 4 4 2 5 7 0 0 0 2 0 1 0 4 4 4 4 4 4 4 4 4 4 4 4 4	0 2 1 1 3 0 1 0 8 12-25 4-10 1-3 3 fta 0 7 2 5 8 0 0 0 0 2 24 12-25 1 	1 3 0 2 0 0 0 0 0 0 1 1 1 8 441.1 40.0 0 1 1 1 1 1 0 0 0 0 1 1 1 1 1 0 0 0 0	de 3 5 4 5 4 0 1 1 1 2 4 % 5 7 3 3 1 1 0 0 0 5 2 2 8 0 % 1 % 1 1 1 2 4 1 1 1 2 4 1 1 2 4 1 1 2 4 1 1 2 4 1 1 1 2 4 1 1 1 1	tot 4 8 4 7 4 0 1 2 2 32 0 0 0 1 5 2 0 0 0 1 5 2	pf 2 3 4 2 20 6 am Gam Gam Gam Gam 0 0 0 0 0 0 0 0 0 0 0 0 0 0 0 0 0 0 0	2 7 4 10 18 0 14 4 59 e: 43 e: 26 e: 50 tp 2 22 4 17 23 2 0 0 0 2 72 e: 43 e: 26 e: 50 tp 2 22 4 17 23 2 0 0 0 2 72 e: 43 e: 32 e: 43 e: 50 e: 43 e: 50 e: 50 e: 43 e: 50 e: 43 e: 50 e: 50 e: 50 e: 43 e: 50 e: 50 e: 43 e: 50 e: 50 e 50 e: 50 e 50 e: 50 e 50 e 50 e 50 e 50 e 50 e 50 e 50 e	0 4 1 0 2 0 7 .9% .3% .0% a 4 0 1 5 5 1 0 0 0 1 17 .6% .3%	2 0 4 3 0 2 3 17 to 2 2 2 0 3 0 0 0 1 0 10	0 1 0 0 0 0 0 0 0 0 0 0 0 0 0 0 0 0 0 0	0 1 4 0 0 0 5 3 2 0 6 1 0 0 0 0 0 0 0 12 40B/	23 27 37 36 38 23 13 200 ALL NDS min 37 29 26 39 36 11 1 1 1 5 14 200 ALL 200
TORS: Utal P Payer CQLOVER, FOSTER, CUYBURN, O'BRIEN, CLYBURN, WATKINSO O'BRIEN, CLYBURN, WATKINSO O'BRIEN, CUYBURN, WATKINSO O'BRIEN, O'BRIEN, Colassissi ALFG% LFG% ALFG% LFG% ABOUD, AMOENSI FAMPION MARTINO COLLINS TEAM MATTINO COLLINS TEAM MADERSI COLLINS TEAM MADERSI FOST ColLINS TEAM MATINO ColLINS TEAM MADERSI ColLINS TEAM MADERSI COLLINS TEAM MADERSI COLLINS TEAM MADERSI COLLINS COLLI	h 10-15, 3-8 Shawn David J, Josh V, Will V, Will V, Will V, Will V, Will V, Will V, Will Statis Lst Half. 3 Lst Half. 4 Lst Half. 3 Lst Half. 4 Lst Ha	MWW f c c g g g g g g 3-2t2 -5 6 6 7 -5 2 24 f f f g g g g g	C fg fg 32 25 57 70 55 2 25 57 70 55 2 25 57 2 25 57 2 25 57 2 25 57 2 25 57 2 25 57 2 25 57 2 25 25 2 25 70 1.179 70 1.	tot- fga 5 3 11 9 14 0 13 2 57 4% 6 -1 M tot- fga 6 11 3 12 9 14 0 13 2 57 4% 6 -1 M tot- fga 6 11 3 12 9 14 0 0 2 1 5 5 7% 6       	fg fg 0 0 0 0 2 0 3 0 0 5 5 WCC 2 0 0 0 0 2 2 0 5 5 WCC 4 0 0 0 0 0 0 0 0 0 0 0 0 0 0 0 0 0 0	3-pt fga 2 0 8 0 6 0 8 0 19 H 2nd H 2nd H	ft 0 1 0 0 0 2 0 1 0 0 2 0 1 0 0 4 4alf. 4	0 2 1 1 3 0 1 2 4 -10 1 -3 3 fta 0 7 2 5 8 0 0 7 2 5 8 0 0 2 2 4 -10 1 -3 3 0 1 0 2 5 8 0 0 0 1 -3 3 0 1 -3 3 0 1 -3 3 0 1 -3 -3 -2 -2 -2 -2 -2 -2 -2 -2 -2 -2	1 3 0 2 0 0 0 0 0 0 1 1 1 8 440.0.0 0 0 1 1 1 3 3 0 1 1 1 3 3 0 1 1 1 1 1	de 3 5 4 6 1 1 1 2 4 % % 6 reb de 6 6 7 3 3 1 1 0 0 0 0 0 5 2 2 8 % 6 % 6 % 6 % 6 % 6 % 6 % 6 % 6 % 6 %	tot 4 8 4 7 4 0 1 2 2 32 0 0 0 1 5 2 0 0 0 1 5 2	pf 2 3 4 2 20 6 am Gam Gam Gam Gam 0 0 0 0 0 0 0 0 0 0 0 0 0 0 0 0 0 0 0	2 7 4 10 18 0 14 4 59 e: 43 e: 26 e: 50 tp 2 22 4 17 23 2 0 0 0 2 72 e: 43 e: 26 e: 50 tp 2 22 4 17 23 2 0 0 0 2 72 e: 43 e: 32 e: 43 e: 50 e: 43 e: 50 e: 50 e: 43 e: 50 e: 43 e: 50 e: 50 e: 50 e: 43 e: 50 e: 50 e: 43 e: 50 e: 50 e 50 e: 50 e 50 e: 50 e 50 e 50 e 50 e 50 e 50 e 50 e 50 e	0 4 1 0 2 0 7 .9% .3% .0% a 4 0 1 5 5 1 0 0 0 1 17 .6% .3%	2 0 4 3 0 2 3 17 to 2 2 2 0 3 0 0 0 1 0 10	0 1 0 0 0 0 0 0 0 0 0 0 0 0 0 0 0 0 0 0	0 1 4 0 0 0 5 3 2 0 6 1 0 0 0 0 0 0 0 12 40B/	23 27 37 36 38 23 13 200 ALL NDS min 37 29 26 39 36 11 1 1 1 5 14 200 ALL 200
IORS: Utal Player (GLOVER, FOSTER, VATKINS, C UTBURN HINES, C (LYBURN HINES, C (LYBURN) HINES, C (LYBURN HINES, C (LYBURN) HINES, C (LY	h 10-15, 3-8 Shawn David , Josh , Jos	MWW f c c g g g g 3 3-2{ g g g g } 3-91 1-56 6 f f f g g g 2 2-3: -7.4 -7.7 -7.4 -7.5 -7.4 -7.5 -7.4 -8. BYY 3/3 (2) -7.4 -7.5 -7.5 -7.4 -7.5 -7.5 -7.4 -7.5 -7.5 -7.4 -7.5 -7.5 -7.4 -7.5 -7.5 -7.4 -7.5 -7.	C C fg 1 1 3 2 2 5 7 7 0 5 2 2 5 2	tot-fga 5 3 11 9 14 0 13 2 57 4% 6 -1 Mt-fga 6 11 3 12 19 1 0 0 0 2 1 55 7% 6 	fg         fg           0         0         0           2         0         3         0           5         WC         2         0           0         0         2         0         0           0         0         2         0         0         0           0	3-pt fga 2 3 0 6 0 8 0 19 2nd H 2nd	ft ft 0 1 0 2 0 1 0 4 4 4 4 4 4 4 4 4 2 5 7 0 0 0 2 2 0 1 0 4 4 4 4 4 4 4 4 4 4 4 4 4	0 2 1 1 3 0 1 2 4 -10 1 -3 3 fta 0 7 2 5 8 0 0 7 2 5 8 0 0 2 2 4 -10 1 -3 3 0 1 0 2 5 8 0 0 0 1 -3 3 0 1 -3 3 0 1 -3 3 0 1 -3 -3 -2 -2 -2 -2 -2 -2 -2 -2 -2 -2	1 3 0 2 0 0 0 0 0 0 1 1 1 8 440.0.0 0 0 1 1 1 3 3 0 1 1 1 3 3 0 1 1 1 1 1	de 3 5 4 6 1 1 1 2 4 % % 6 reb de 6 6 7 3 3 1 1 0 0 0 0 0 5 2 2 8 % 6 % 6 % 6 % 6 % 6 % 6 % 6 % 6 % 6 %	tot 4 8 4 7 4 0 1 2 2 32 0 0 0 1 5 2 0 0 0 1 5 2	pf 2 3 4 2 20 6 am Gam Gam Gam Gam 0 0 0 0 0 0 0 0 0 0 0 0 0 0 0 0 0 0 0	2 7 4 10 18 0 14 4 59 e: 43 e: 26 e: 50 tp 2 22 4 17 23 2 0 0 0 2 72 e: 43 e: 26 e: 50 tp 2 22 4 17 23 2 0 0 0 2 72 e: 43 e: 32 e: 43 e: 50 e: 43 e: 50 e: 50 e: 43 e: 50 e: 43 e: 50 e: 50 e: 50 e: 43 e: 50 e: 50 e: 43 e: 50 e: 50 e 50 e: 50 e 50 e: 50 e 50 e 50 e 50 e 50 e 50 e 50 e 50 e	0 4 1 0 2 0 7 .9% .3% .0% a 4 0 1 5 5 1 0 0 0 1 17 .6% .3%	2 0 4 3 0 2 3 17 to 2 2 2 0 3 0 0 0 1 0 10	0 1 0 0 0 0 0 0 0 0 0 0 0 0 0 0 0 0 0 0	0 1 4 0 0 0 5 3 2 0 6 1 0 0 0 0 0 0 0 12 40B/	23 27 37 36 38 23 13 200 ALL NDS min 37 29 26 39 36 11 1 1 1 5 14 200 ALL 200

#### U AT TCU • FEB. 19. 2011 19/11 3:32 p.m. at Fort Worth, TX (Daniel-Meyer Coliseum) ITORS: BYU 25-2 (11-1 MWC) rebounds # de tot pf 1 5 6 1 0 8 8 2 0 3 3 3 0 2 2 0 0 4 4 1 1 0 1 1 0 0 0 0 0 1 1 3 3 5 8 2 2 2 2 2 tot-fg blk s 1 0 1 0 0 0 Player DAVIES, Brandon HARTSOCK, Noah fg 0 1 fga 7 5 tp 11 10 to 2 0 0 min 32 32 3 7 16 0 0 0 20 26 31 5 11 23 ABOUO, Charles g 1 0 EMERY, Jackson 4 6 2 3 2 16 1 0 g FREDETTE, Jimmer 1 0 0 1 1 2 0 0 0 0 0 0 MAGNUSSON, Logan 1 0 0 3 0 3 0 0 15 ZYI STRA Brock 0 0 0 MARTINFALL Nick ANDERSON, James 0 2 0 0 4 6 0 0 0 0 1 0 0 1 15 0 1 3 ROGERS, Stephen COLLINSWORTH, Kyle 15 24 TEAM 22 48 11 25 24 32 8 34 42 10 79 14 10 3 2 200 Totals.. AL FG% 1st Half: 13-23 56.5% 2nd Half: 9-25 36.0% Game: 45.8% DFADBALL t. FG% 1st Half: 9-15 60.0% hrow % 1st Half: 10-15 66.7% 2nd Half: 2-10 20.0% 2nd Half: 14-17 82.4% Game: 44.0% Game: 75.0% REBOUNDS 3 ME TEAM: TOU 10-18 (1-12 MWC) '' tot-fo 3-nt $\begin{array}{ccccc} rebounds\\ {\rm of} & {\rm de} & {\rm tot} & {\rm pf}\\ 2 & 4 & 6 & 5\\ 0 & 3 & 3 & 4\\ 1 & 6 & 7 & 4\\ 5 & 4 & 9 & 3\\ 0 & 3 & 3 & 1\\ 0 & 0 & 0 & 0\\ 0 & 1 & 1 & 2\\ 1 & 2 & 3 & 2\\ \end{array}$ rehounds tot-1 fg fga f 3 5 f 4 11 g 3 17 g 8 11 g 3 10 0 1 blk s 1 1 1 0 0 2 0 1 0 1 0 0 1 0 fg 0 2 ft 1 0 Plave fga 0 3 6 0 7 fta 2 0 3 1 0 tp 7 10 7 17 9 to 0 1 min 22 22 40 35 37 CERINA Nikola GREEN, Garlon THORNS, Hank CADOT, J.R. HILL, Greg Ô 12 1 1 3 2 1 0 0 3 1 1 0 0 0 0 0 RAY, Jarvis 0 1 0 0 0 FIELDS, Amric 2 4 2 2 0 $\begin{array}{ccc} 1 & 1 \\ 0 & 0 \end{array}$ 0 0 23 18 GACESÁ, Nikola TEAM 24 65 5 19 3 6 9 23 32 21 56 17 8 3 5 200 Totals 2nd Half: 12-35 34.3% Game: 36.9% Game: 26.3% Game: 50.0% AL FG% 1st Half: 12-30 40.0% DFADBALL HL FG% I. FG% Irow % 1st Half: 3-9 33.3% 1st Half: 1-2 50.0% 2nd Half: 2-10 20.0% 2nd Half: 2-4 50.0% REBOUNDS cials: Eric Curry, Doran Gotschall, K.C. Ely hnical fouls: BYU-None. TCU-None. endance: 7258 re by Periods 1st 2nd Total 45 34 28 28 79 56 nts in the paint-BY 20,TC 30. Points off turnovers-BY 7,TC 16. d chance points-BY 8,TC 9. Fast break points-BY 8,TC 10. nch points-BY 19,TC 6. Score tied-0 times. Lead changed-0 tim t FG-BY 2nd-0119, TC 2nd-02.24. gest lead-BY by 23 2nd-12.51, TC None. anged-0 times U VS. COLORADO STATE • FEB. 23, 2011 23/11 6:02 pm at Provo. Utah. Marriott Center TORS: Colorado State 18-9, 8-5 MWC tot-fo 3-nt rehounds Player FRANKLIN, Travis FRANKLIN, Travis OGIDE, Andy SMITH, Greg NIGON, Adam GREEN, Dorian EIKMEIER, Wes HORNUNG, Pierce CARP, Jesso g 4 g 0 1 CARR, Jesse McFARLAND, Andre BELL Will SMITH Dwight TFAM 27 58 5 17 17 26 8 21 29 30 76 16 16 4 8 199 Totals. ALEG% 1st Half: 11-30 36 7% 2nd Half: 16-28 57 1% Game: 46 6% DEADBALL t. FG% 1st Half: 1-8 12.5% hrow % 1st Half: 13-17 76.5% 2nd Half: 4-9 44.4% 2nd Half: 4-9 44.4% Game: 29.4% Game: 65.4% REBOUNDS 2 ME TEAM: BYU Cougars 26-2, 12-1 MWC tot-fg 3-pt rebounds fg fga fg f 1 3 0 f 3 7 1 f 4 4 0 fga ft fta of 0 12 16 5 3 2 3 1 0 2 2 4 de tot pf 10 15 4 1 2 4 2 6 3 to blk s min 4 0 1 32 0 2 1 17 2 0 1 31 tp a 14 1 9 1 10 2 Plaver DAVIES, Brandon ABOLIO Charles HARTSOCK Noah HARI SUCK, Noah EMERY, Jackson FREDETTE, Jimmer MAGNUSSON, Logan ANDERSON, James ROGERS, Stephen COLLINSWORTH, Kyle TEAM g 3 g 9 1 10 2 11 2 34 2 2 0 8 8 1 3 5 1 34 37 12 q 3 3 3 2 2 7 1 4 2 0 0 0 0 3 0 0 3 0 1 1 1 2 8 8 3 2 2 0 0 0 1 4 1 1 3 2 TEAM 4 1 5 22 57 5 23 35 43 18 30 48 23 84 12 19 4 9 200 Totals..... AL FG% 1st Half: 14-33 42.4% 2nd Half: 8-24 33.3% Game: 38.6% DFADBALL 1st Half: 4-14 28.6% 1st Half: 12-14 85.7% 2nd Half: 1-9 11.1% 2nd Half: 23-29 79.3% Game: 21.7% Game: 81.4% REBOUNDS t. FG% Irow % cials: Chris Rastatter, Gerry Pollard, Rick Randall hnical fouls: Colorado State-None. BYU Cougars-None. endance: 22700 re by Periods 1st rado State 36 40 44 40 76 Cougars 44 40 84 riott Center sold out 4th consecutive time; 6th this season. nts in the naint-CS 36 RY 24 Points off turnovers-CS 21 RY 14 chance points-CS 11 BY 13 Fast break points-CS 0 BY 6 chance points-us 11,61 13. Fast orear points-us 0,61 6. ch points-CS 20,8Y 6. Score tied-5 times. Lead changed-3 times FG-CS 2nd-00:33, BY 2nd-03:45. gest lead-CS by 3 1st-17:37, BY by 14 1st-09:41. Larg

#### BYU AT SAN DIEGO STATE • FEB. 26. 2011 02/26/11 11:05 am PT at Viejas Arena at Aztec Bowl (San VISITORS: BRIGHAM YOUNG 27-2 (13-1 MWC) i3-1 MV. tot-fg ga fg 0 3 3-pt fga 0 4 5 6 8 rohound tot-t fg fga f 2 6 f 6 7 g 6 11 g 4 10 g 8 23 0 0 blk s 1 1 4 0 min 27 39 34 40 40 ✓ Player DAVIES, Brandon HARTSOCK, Noah ABOUO, Charles ENERGY (http://www.science.com/ ABOUO, Charles 00 34 01 04 32 EMERY, Jackson FREDETTE, Jimmer 15 ANDERSON, James 0 21 31 ROGERS Stenhen 10 0 COLLINSWORTH Kyle TFAM 27 58 14 24 12 14 8 25 33 15 80 18 12 7 8 200 Totals... TOTAL FG% 1st Half: 13-28 46.4% 2nd Half: 14-30 46.7% 3-Pt FG% 1st Half: 7-10 70.0% 2nd Half: 7-14 50.0% F Throw % 1st Half: 5-6 83.3% 2nd Half: 7-8 87.5% Game: 46.6% Game: 58.3% Game: 85.7% DFADBAL I REBOUNDS HOME TEAM: SAN DIEGO STATE 27-2 (12-2 MWC) 2 (12-. tot-fg نتa fg 0 3-pt fga 1 3 tot-fg fg fga 3 10 6 14 5 9 4 11 2 7 2 2 0 2 3 8 rebounds ## Player blk s 1 0 0 3 to 3 3 tp 9 17 a 1 4 min 31 34 26 27 35 10 10 27 04 THOMAS, Malcolm 15 LEONARD, Kawhi f f f ĭ LEUNARD, Kawhi WHITE, Billy TAPLEY, Chase GAY, D.J. CARLWELL, Brian SHELTON, Tim RAHON, James TEAM 1/ 4 10 2 11 1 6 3 4 0 0 0 10 3 0 5 5 Ô 1 2 1 32 22 23 05 10 11 200 1 3 0 0 0 1 1 2 0 0 2 g g 0 0 3 0 0 TEAM 25 63 6 17 11 16 15 24 39 13 67 14 11 3 8 200 Totals... TOTAL FG% 1st Half: 14-31 45.2% 2nd Half: 11-32 34.4% Game: 39.7% DFADBALL 3-Pt. FG% F Throw % 1st Half: 2-8 25.0% 1st Half: 5-6 83.3% 2nd Half: 4-9 44.4% 2nd Half: 6-10 60.0% Game- 35.3% REBOLINDS Game: 68.8% 3 Officials: Scott Thornley, Mike Reed, Tony Padilla Technical fouls: BRIGHAM YOUNG-None. SAN DIEGO STATE-None. Attendance: 12414 Score by Periods1st2ndBRIGHAM YOUNG3842SAN DIEGO STATE3532 Total 80 67 Points in the paint-BY 22,SDSU 32. Points off turnovers-BY 12,SDSU 10. 2nd chance points-BY 9,SDSU 7. Fast break points-BY 6,SDSU 10. Bench points-BY 5,SDSU 14. Score tied-1 time. Lead changed-1 time. Last FG\_RV 2nd\_00.3/ SDSU 2nd\_03.00 Largest lead-BY by 13 2nd-08:20, SDSU by 2 1st-19:39. BYU VS NEW MEXICO • MAR. 2, 2011 03/02/11 8:02 pm at Provo, Utah, Marriott Center VISITORS: New Mexico 19-11, 7-8 MWC tot-fg rebounds de tot pf 6 8 4 13 16 1 5 5 4 2 2 1 0 0 0 1 1 2 0 0 0 1 1 2 0 0 2 0 0 0 3 9 rebounds tot-fg fg fga fg f 2 6 0 f 5 13 0 g 0 3 0 g 6 11 3 g 9 14 5 0 0 0 5-рі fga ft fta of 0 0 0 2 0 5 6 3 2 11 14 0 ##Player to blk s min 4 1 1 31 3 0 2 34 5 0 1 24 tp 4 а 1 00 HARDEMAN, A.J. 32 GORDON, Drew 05 GARY, Dairese 31 34 29 34 1 16 21 2 8 11 14 0 0 3 3 0 0 0 0 0 0 0 0 0 0 0 0 WILLIAMS, Kendall 10 23 04 13 21 41 0 0 0 0 0 1 0000 1 0 0 0 0 WILLIAWS, Kendali McDONALD, Phillip ADAMS, Chad FENTON, Jamal SNELL Tony 0 2 0 0 SNELL, Tony BAIRSTOW, Cameron 53 KIRK, Alex 1 0 0 TEAM 6 3 9 27 58 9 20 19 23 12 33 45 20 82 16 18 3 6 200 Totals..... TOTAL FG% 1st Half: 15-32 46 9% 2nd Half: 12-26 46 2% Game- 46.6% DEADBALL 3-Pt. FG% 1st Half: 5-10 50.0% F Throw % 1st Half: 7-7 100% 2nd Half: 4-10 40 0% Game: 45.0% REBOLINDS 2nd Half: 12-16 75.0% Game: 82.6% HOME TEAM: BYU Cougars 27-3, 13-2 MWC tot-fg fga fg 6 0 4 0 $\begin{array}{ccccccc} \text{rebounds} \\ \hline de & tot & pf & tp \\ 3 & 3 & 3 & 8 \\ 4 & 6 & 2 & 0 \\ 0 & 1 & 3 & 4 \\ 3 & 3 & 4 & 11 \\ 4 & 5 & 2 & 33 \\ 1 & 2 & 3 & 2 \\ 0 & 1 & 2 & 3 \\ 0 & 0 & 0 & 0 \end{array}$ fg fgz i 1 6 f 0 / c 2 g 4 $\begin{array}{ccccccc} \text{blk} & \text{s} & \min \\ 1 & 1 & 26 \\ 3 & 0 & 30 \\ 3 & 0 & 11 \\ 0 & 4 & 30 \\ 0 & 4 & 34 \\ 0 & 0 & 21 \\ 0 & 1 & 11 \\ 0 & 0 & 2 \end{array}$ 3-pt fga ft fta of 3 6 7 0 2 0 0 2 0 0 1 1 9 0 0 0 to 1 1 ABOUO, Charles 34 15 04 HARTSOCK, Noah ANDERSON, James 3 12 0 3 0 2 0 2 0 9 9 0 EMERY, Jackson 10 26 1 1 1 1 2 12 1 0 1 2 1 32 12 13 6 0 0 FREDETTE, limmer g 12 3 1 1 0 0 1 0 MAGNUSSON, Logan 0 ň ZYI STRA Brock MARTINEAU, Nick ROGERS, Stephen COLLINSWORTH, Kyle TEAM Totals..... 0 0 0 0 0 0 14 21 31 0 3 0 0 0 0 031 0 3 1 0 0 2 0 1 2 0 0 0 0 1 0 16 19 1 3 4 20 59 5 26 19 22 7 22 29 21 64 12 11 7 11 200 TOTAL FG% 1st Half: 8-30 26.7% 2nd Half: 12-29 41.4% Game: 33.9% DFADBALL 3-Pt. FG% F Throw % 1st Half: 3-16 18.8% 1st Half: 7-8 87.5% 2nd Half: 2-10 20.0% 2nd Half: 12-14 85.7% Game: 19.2% Game: 86.4% REBOUNDS Officials: Verne Harris, Randy McCall, Dick Cartmell Technical fouls: New Mexico-None. BYU Cougars-MAGNUSSON, Logan. Attendance: 22700 Score by Periods 1st 2nd Total New Mexico 42 40 82 BYU Cougars 26 38 64 Marriott Center sold out. 5th consecutive sellout; 8th for season. 38 64

Points in the paint-NM 26,BY 26. Points off turnovers-NM 12,BY 12. 2nd chance points-NM 15,BY 9. Fast break points-NM 6,BY 10. Bench points-NM 11,BY 8. Score tied-0 times. Lead changed-0 times Last FG-NM 2nd-01:44, BY 2nd-02-21. Largest lead-NM by 24 2nd-11:19, BY None.

min 34 04 32 HARTSOCK, Noah

BYU VS WYOMING • MAR. 5. 2011

03/05/11 1:32 pm at Provo, Utah, Marriott Ce VISITORS: Wyoming 10-20, 3-13 MWC

## X SCORES

Bit bit State for the second state of the	ìLL	2010-11 BOX SCORES
$ \begin{array}{c} e^{\mu} F_{\text{Perce}} \\ e^{\mu} F_{\text{Perce}} \\ f^{\mu} F_{\mu} \\ f^{\mu} F_$	03/11/11 6:00 pm at Las Vegas, Nev. (Thomas & Mack Center) VISITORS: New Mexico 21-12	3/17/11 5:15 p.m. at Denver, Colo. (Pepsi Center) VISITORS: Wofford 21-13
$ \begin{array}{c}   \text{Dist}(r) = 0 \\   D$	###Payer         fga fg fga fg fga ft ffa of de tot pf tp a to blk s min           00         HABORDMAN, Al.         f         6         0         0         3         5         3         2         5         4         11         0         0         0         0         0         0         3         33           05         GARY, Darese         g         4         8         1         3         0         0         2         2         1         9         7         1         0         0         0         33           05         GARY, Darese         g         4         8         1         0         0         0         2         2         1         9         7         1         0         0         2         1         1         1         0         0         2         1         4         0         0         1         4         0         0         0         0         0         0         2         1         1         0         0         0         0         0         0         0         0         0         0         0         0         0         0         0         0         0         0<	##P Payer         fg
$ \begin{array}{c} p = p_{acc} & b_{b} & b_{c} & $	3-PL FG% 1st Half: 5-13 38.5% 2nd Half: 4-12 33.3% Game: 36.0% REBOUNDS F Throw % 1st Half: 3-4 75.0% 2nd Half: 4-7 57.1% Game: 63.6% 3,1	TOTAL FG% 1st Half: 11-26 42.3% 2nd Half: 11-30 36.7% Game: 39.3% DEADBALL 3-Pt: FG% 1st Half: 1-6 16.7% 2nd Half: 3-13 23.1% Game: 21.1% REBOUNDS
PA-FCP0         Lith 64-513.33.%         2nd Hall-310.02%         Comme 32.%         PERSON           Filterwow         Lith 23.43.6.%         2nd Hall-310.22%         Comme 32.%         PERSON           Genesia frame         Comme 20.%         Filterwow         Lith 44-55.33.%         2nd Hall-312.83.%         2nd Hall-312.83.%         Comme 32.%         ECRUE           Genesia frame         Comme 20.%         Filterwow         Lith 44-55.33.%         2nd Hall-312.83.%         2nd Hall-312.83.% <td>###Player         tot-fg         3-pt         rebounds           01         ABDU0, Charles         f         1         5         0         3         4         7         5         2         0         1         0         3         3         4         7         5         2         0         1         0         3         3         4         7         5         2         0         1         0         3         3         3         4         7         5         2         0         1         0         1         3         3         4         7         5         2         1         1         0         1</td> <td>tort-fg. 3-pt         recounds           ## Player         fg. ga fg. fg. aft. fa         ft. fa         of de tot pf         to         of boto         to         ft. aft. aft. aft. aft. aft. aft. aft. a</td>	###Player         tot-fg         3-pt         rebounds           01         ABDU0, Charles         f         1         5         0         3         4         7         5         2         0         1         0         3         3         4         7         5         2         0         1         0         3         3         4         7         5         2         0         1         0         3         3         3         4         7         5         2         0         1         0         1         3         3         4         7         5         2         1         1         0         1	tort-fg. 3-pt         recounds           ## Player         fg. ga fg. fg. aft. fa         ft. fa         of de tot pf         to         of boto         to         ft. aft. aft. aft. aft. aft. aft. aft. a
Instructionals: New Mace-CoRROND. New, #3/#8 BNI-HARTSOOK, Neah.           Mindance: 13:20           Score IP prodis: 14         24         Total: New Mace-Correspondence Marine 2.           Mindance: 13:20         23         Total: New Mace-Correspondence Marine 2.         Total: New Mace-Correspondence Marine 2.           Score IP prodis: 14         24         34         7         5           Mindance: 13:20         Contrast Mill Score	3 -Pt. FG% 1st Half: 5-15 33.3% 2nd Half: 3-10 30.0% Game: 32.0% REBOUNDS F Throw % 1st Half: 2-3 66.7% 2nd Half: 9-13 69.2% Game: 68.8% 2	3-Pt. FG% 1st Half: 4-15 26.7% 2nd Half: 2-7 28.6% Game: 27.3% REBOUNDS
New Macio       42       34       76 $2\%$ eV B CM $4\%$ eV B CM $4\%$ eV B CM $3\%$ eV B CM $3\%$ eV B CM         2211       Juantain Web Cohemone Mult (Championships SMm 3 Final       Score By Prinds 1 $23\%$ eV B CM $33\%$ eV B CM $41\%$ eV         Prints in the pair + MM SR C2 By Dist of throors + MU S Y L4.       Zord throne pairt-MU SR V1 A Joint 60 S4.       Joint H Dist Pitter A M SR V2 By Dist 2 Socie 4 4 4 Hints.       Joint H Dist Pitter A M SR V1 A Dist O S4.         Larst GM M L4P US SAN DIECO STATE - MAR. 12, 2011.       Joint H Dist Pitter A M SR V1 A Dist O S4.       Joint H Dist Pitter A M SR V1 A Dist O S4.         USURDR: <i>A</i> into A Dist Dist D S4.       Text D S Socie 4 4 Hints.       Larst GM M Dist O S4.       Larst GM M Dist O S4.         USURDR: <i>A</i> into A Dist D S4.       Text D S Socie 4 4 Hints.       Larst GM M Dist O S4.       Larst GM M Dist O S4.         USURDR: <i>A</i> into A Dist D S4.       Text D S Socie 4 Hints.       Larst GM M Dist O S4.       Larst GM M Dist O S4.         USURDR: <i>A</i> into A Dist D S4.       Text D S Socie 4 Hints.       Larst GM M Dist O S4.       Larst GM M Dist O S4.         USURDR: <i>A</i> into A Dist D S4.       Text D S Socie 4 Hints.       Larst GM M Dist O S4.       Larst GM M Dist O S4.         USURDR: <i>A</i> into A Dist D S4.       Text D S Socie 4 Hints.       Larst GM M Dist O S4.       Larst GM M Dist O S4.	Technical fouls: New Mexico-GORDON, Drew. #8/#8 BYU-HARTSOCK, Noah. Attendance: 18,500	Technical fouls: Wofford-None. BYU-ANDERSON, James.
No. 1 and BVU Advances to Subating's Mars Final           Prints in the paint-MV 36, BY 24, Drints of turnovers-MV 56, BY 14, 2011           Control and the paint-MV 36, BY 24, Drints of turnovers-MV 56, BY 14, 2011           Distance to Subating's Mars Final           Parts in the paint-MV 12, BY 12, 2014, Drints of turnovers-MV 56, BY 14, 2011           Struct SS AN DIEGO STATE - MARE 12, 2011           SU2(21) 14.00 mm 16 by Mars, Micro 14, 100, D 1 and 2, 2011           SU2(21) 14.00 mm 16 by Mars, Micro 14, 100, D 1 and 2, 2, 7, 2, 9, and D 1, 2, 2, 2, 0, and D 1, 2, 2, 2, 6, 8, 2, 2, 1, 2, 2, 2, 0, 1, 2, 2, 2, 0, 1, 2, 2, 2, 0, 1, 2, 2, 2, 0, 1, 2, 2, 2, 0, 1, 2, 2, 2, 0, 1, 2, 2, 2, 0, 1, 2, 2, 2, 0, 1, 2, 2, 2, 0, 1, 2, 2, 2, 0, 1, 2, 2, 2, 0, 1, 2, 2, 2, 0, 1, 2, 2, 2, 0, 1, 2, 2, 2, 0, 1, 1, 1, 0, 1, 0, 2, 1, 1, 2, 2, 2, 0, 0, 0, 1, 1, 2, 2, 2, 0, 1, 1, 3, 3, 0, 0, 1, 1, 2, 2, 2, 0, 0, 0, 1, 1, 1, 0, 1, 0, 2, 0, 1, 1, 0, 1, 0, 0, 0, 0, 1, 1, 2, 2, 2, 0, 1, 1, 3, 3, 0, 0, 1, 1, 2, 2, 2, 0, 0, 0, 1, 1, 1, 0, 1, 0, 0, 0, 0, 1, 1, 2, 2, 2, 0, 1, 1, 3, 3, 0, 0, 1, 1, 2, 2, 2, 0, 0, 0, 1, 1, 1, 0, 1, 0, 0, 0, 0, 0, 1, 1, 2, 2, 2, 0, 0, 0, 1, 1, 3, 3, 0, 0, 1, 1, 2, 2, 2, 0, 0, 0, 1, 1, 3, 3, 0, 0, 1, 1, 2, 2, 2, 0, 0, 0, 1, 1, 3, 3, 0, 0, 1, 1, 2, 2, 2, 0, 0, 0, 0, 1, 1, 3, 3, 0, 0, 1, 1, 2, 2, 2, 0, 0, 0, 0, 0, 1, 1, 3, 3, 0, 0, 1, 1, 2, 2, 2, 0, 0, 0, 0, 0, 0, 0, 0, 0, 0, 0, 0, 0,	New Mexico 42 34 76 #8/#8 BYU 47 40 87	Wofford         29         37         66           BYU         33         41         74
BYU VS SAN DIEGO STATE - MAR. 12, 2011           GUI211 1450, and Lab Vega, We, Unitomas & Mack Center)           VISTORS, #7 #6 San bags 2 bits 32: $d^+ g$ Payer         total Vga, Sym, Unitomas & Mack Center)           VISTORS, #7 #6 San bags 2 bits 32: $d^+ g$ Payer         total Vga, Sym, Units 2 bits 1 bits 2 bits 1 bits 2 bits 1 bits 2 bits 1 bits 1 bits 2 bits 2 bits 1 bits 1 bits 2 bits 2 bits 1 bits 2 bits 2 bits 1 bits 2 bits 1 bits 1 bits 2 bits 2 bits 1 bits 2 bits 1 bits 2 bits 2 bits 1 bits 2 bits 2 bits 1 bits 2	No. 1 seed BYU Advances to Saturday's Men's Final Points in the paint-NM 36,BY 28. Points off turnovers-NM 5,BY 24. 2nd chance points-NM 14 BY 15. Fast break points-NM 3,BY 14. Bench points-NM 18,BY 1. Score field-8 times. Lead changed-14 times. Last FG-NM 2nd-00.39, BY 2nd-00-54.	Points in the paint-WOF 18.BY 34 Points off turnovers-WOF 6.BY 14. 2nd chance points-WOF 5.BY 5. Fast break points-WOF 0.BY 10. Bench points-WOF 10.BY 12. Score tied-4 times. Lead changed-5 times. Last FG-WOF 2nd-00.01, BY 2nd-10.43.
$ \begin{array}{                                    $	03/12/11 4:00 pm at Las Vegas, Nev. (Thomas & Mack Center)	3/19/11 5:55 p.m. at Denver, Colo. (Pepsi Center) VISITORS: Gonzaga 25-10
HOME TEAM: #8/#8 BYU 30-4       tot-fg       3-pt       rebounds       FTmow %       1st Haif: 11-13 84.6%       2nd Haif: 6-8 75.0%       Game: 81.0%       2         ## PPager       fg       <	$ \begin{array}{c c c c c c c c c c c c c c c c c c c $	$ \begin{array}{c} \# P \ \mbox{product} \end{tabular} \$
31       COLLINSWORTH, Kyle       f       1       4       0       0       0       1       7       2       2       3       2       0       1       0       1       0       0       0       1       0       1       0	tot-fg 3-pt rebounds ##Player fg fga fg fga ft fta of de tot pf tp a to blk s min	F Throw % 1st Half: 11-13 84.6% 2nd Half: 6-8 75.0% Game: 81.0% 2 HOME TEAM: BYU 32-4
TOTAL FC%:         1st Hait         1:0:0:0:3:3%         2mt Hait         2:2         4           3-Pt: FC%:         1st Hait         1:0:0:0:3:3%         2mt Hait         2:2         4           3-Pt: FC%:         1st Hait         1:0:0:0:3:3%         2mt Hait         2:2         4           Totals         1:0:0:0:0:0:0:0:0:0:0:0:0:0:0:0:0:0:0:0	$ \begin{array}{cccccccccccccccccccccccccccccccccccc$	##P Payer         fg
Officials: Scott Thornley, Randy McCall, Lary Spaulding         3-Pt: FG%         3-Pt: FG%         Came: 80.0%         REBOUN           Technical flows: #7/#6 San Diego State-THOMAS, Malcolm. #8/#8 BYU-None.         FItnow %         1st Half: -9.17 52.9%         2nd Half: 5-11 45.5%         Game: 80.0%         REBOUN           Attendance: 18500         500         Total         Officials: Les Jones, Tom Eades, Tomy Greene         0         0         1st Half: -9.17 52.9%         2 M Half: 5-11 45.5%         Game: 80.7%         2           Score by Periods         1st         2nd         Total         Technical fouls: Gonzaga-None. BYU-None.         1         <	3-Pt. FG% 1st Half: 4-13 30.8% 2nd Half: 2-11 18.2% Game: 25.0% REBOUNDS	TEAM         2         2         4           Totals         31         59         14         28         13         15         4         23         27         19         89         17         8         6         10         200
Score by Periods         1st         2nd         Total         Technical fouls: Sonzaga-None.         BYU-None.           #17##5         BND lago State         43         29         72         Attendance:         BYU-None.           #8/#8 BYU         31         23         54         Score by Periods         1st         2nd         Total           2011 Concoco Mountain West Conference Men's Championships Final         Conzaga         38         29         67	Technical fouls: #7/#6 San Diego State-THOMAS, Malcolm. #8/#8 BYU-None.	3-Pt FG% 1st Half: 9-17 52.9% 2nd Half: 5-11 45.5% Game: 50.0% REBOUNDS F Throw % 1st Half: 6-7 85.7% 2nd Half: 7-8 87.5% Game: 86.7% 2
2011 Conoco Mountain West Conference Men's Championships Final Gonzaga 38 29 67	#7/#6 San Diego State 43 29 72	Technical fouls: Conzaga-None. BYU-None. Attendance: 19328
NO. 2 seed Safi Uligo State wints would and west Contention of the contrament     BrU     4     83       Points in the paint-S0 40,BY 16. Points off tumovers-S0 15,BY 4.     Third Round - 2011 NCAA Division I Men's Championships       Points in the paint-S0 2,BY 2. Score tise1 fam. Lead changed-2 times.     Points in the paint-G0N 38,BY 20. Points off tumovers-G0N 6,BY 20.       Last FG-S0 2nd-00:34, BY 2nd-00:11.     Largest lead-S0 by 23 2nd-10:57, BY by 1 1st-17-53.     Points in the paint-GON 34,BY 2nd-01:16.       Largest lead-GON by 3 1st-11:56, BY by 24 2nd-01:16.     Largest lead-GON by 3 1st-11:56, BY by 24 2nd-01:16.	No. 2 seed San Diego State wins Mountain West Conference Tournament Points in the paint-SD 40,BY 16. Points off turnovers-SD 15,BY 4. 2nd chance points-SD 21,BY 9. Fast break points-SD 14,BY 5. Bench points-SD 8,BY 2. Score tied-1 time. Lead changed-2 times. Last FG-SD 2n-10-34,BY 2nd-00-11.	Conzaga         38         29         67           BYU         45         44         89           Third Round - 2011 NCAA Division I Men's Championships           Points in the paint-GON 38.BY 20. Points off turnovers-GON 6.BY 20.           2nd chance points-GON 7.BY 0. Fast break points-GON 2.BY 8.           Bernch points-GON 13.BY 12. Score tied-4 times. Lead changed-9 times.           Last FG-GON 7.Morio.18. BY 20-10.16.

## Player				tot- fga		3-pt fga		fta	of		ouni tot		tp	а	to	blk	s	mir
22 M'BAYE, 23 THIAM, D	Amath	f f		13 4	0	1	4	4	2	5	7	4	12 7	2	2	1	1	28
35 HARRISO	)N, Daylen	f	5	7	1	2	1	2	1	1	2	1	12	0	3	0	1	25
D1 LUSTER, D4 CRUZ, Fr		g g	0	2	0	0 4	2	4 2	1	2	3	4	2 18	7	2 0	0	0 2	29
00 GIBSON,	Brian	ъ	0	0	Ō	Ó	Ō	2	Ō	2	2	Ō	0	Ō	0	0	0	1
02 BOUEDO 03 JACKSON	, Arthur 1, Desmar		3 3	4 6	3 0	4	0 4	0 4	0	2	2	0 5	9 10	0 1	0 2	0 1	0 0	13
15 WADDEL	L, Adam		1	8	0	0	0	2	1	1	2	3	2	2	0	0	1	26
21 HUDSON TEAM Totals			2 28	3 58	2 9	2 14	0 13	0 22	0 1 6	1 2 21	1 3 27	2 24	6 78	0 13	0 9	0 3	0 6	7 200
TOTAL FG% 3-Pt. FG% F Throw %	1st Half: 13 1st Half: 3 1st Half: 6	-65	0.0%	6		2nd H 2nd H 2nd H	lalf: 6	6-87	5.0%	Ś		Gam	ie: 48 ie: 64 ie: 59	.3%		DE/ Ree 6		ALL NDS
	BYU Cougars				wc	2101			00.0	,0		Guin				Ū		
## Player			fg	tot- fga		3-pt fga	: #	fta	of	reb	ouni tot	ds pf	tp	а	to	blk	ç	mir
01 ABOUO,		f	9	12	1	3	6	6	3	4	7	2	25	0	2	0	2	29
31 COLLINS 34 HARTSO	WORTH, Kyle CK, Noah	f f	5 2	8 5	0 0	1	1	1	1	7 2	8 4	4	11 5	1	1	1	1	29 30
04 EMERY,	lackson	g	6	8	4	5	2	2	0	1	1	3	18	2	0	Ō	1	2
32 FREDETT 12 MAGNUS	E, Jimmer SSON, Logan	g	12 0	24 1	4 0	9 1	10 1	12 2	1	3 4	4 6	0 4	38 1	2 4		0	0 0	3
13 ZYLSTRA	, Brock		0	0	0	0	Ō	2	0	2	2	0	Ō	0	0	0	0	1
14 MARTINE 15 ANDERSI	:AU, Nick ON, James		0 1	0 2	0 0	0 0	0 0	0 0	0 0	0 0	0 0	0 2	0 2	1 0	0 0	0 0	0 0	0+
	, Stephen		0	4	0	2	2	2	2	1 3	3 3	0	2	0	1	0	0	1
Totals			35	64	9	23	23	29	11	3 27		19	102	13	9	2	4	20
FOTAL FG% 3-Pt. FG% F Throw %	1st Half: 14 1st Half: 4 1st Half: 6	-12	33.3	%		2nd H 2nd H 2nd H	lalf: 5	5-11	45.5	%		Gam	ie: 54 ie: 39 ie: 79	0.1%		DE/ REE 3		ALL NDS
	Staffen, Mich: s: Wyoming-C 2700						Igars	-Non	e.									
Score by Perio			2nd		[otal													
Vyoming BYU Cougars	35 38		43 64		78 102													
Marriott Cente	er sold out. 7th AWC regular-s																	
2nd chance pi Bench points- .ast FG-WY 2n .argest lead-V BYU VS 1	oints-WY 6,BY WY 27,BY 5. S nd-01:33, BY NY by 3 1st-1: TCU • M	3cor 2nd 8:01 <b>AF</b>	e tier -01: 1, BY	1-4 ti 04. by 2 <b>0, 2</b>	mes 5 2m <b>201</b>	:. Lead 1d-00:2 <b>11</b>	chan 1.	iged-		ies.								
2nd chance p Bench points- Last FG-WY 2n Largest lead-V BYU VS 1 D3/10/11 12:0	bints-WY 6,BY WY 27,BY 5, S nd-01:33, BY WY by 3 1st-1; TCU • M D0 pm at Las	3cor 2nd 8:01 <b>AF</b>	e tier -01: 1, BY	d-4 ti 04. by 2 <b>0, 2</b> lev. (	mes 5 2m 201 Thor	:. Lead 1d-00:2 1 <b>1</b> mas & 1	char 1. Mack	iged-			0.00	40						
2nd chance p Bench points- Last FG-WY 2n Largest lead-V BYU VS ' D3/10/11 12:0 VISITORS: TCL ## Player	oints-WY 6,BY WY 27,BY 5, 5 nd-01:33, BY WY by 3 1st-1; WY by 3 1st-1; DO pm at Las J 11-22	Scor 2nd 8:01 <b>AF</b> Vegi	e tier -01: 1, BY <b>1. 1</b> as, N	d-4 ti D4. by 2 <b>O, 2</b> lev. ( tot- fga	mes 5 2n 201 Thor fg	s. Lead 1d-00:2 11 mas & 1 3-pt fga	chan 1. Mack t ft	iged- Cen fta	ter) of	reb de		pf	tp 4	a		blk		
2nd chance pi Bench points- Last FG-WY 2i Largest lead-V BYU VS ' 03/10/11 12:( VISITORS: TCL ## Player 12 CERINA, 33 GREEN, (	oints-WY 6,BY WY 27,BY 5, 5 nd-01:33, BY WY by 3 1st-1: <b>TCU • M</b> D0 pm at Las J 11-22 Nikola Garlon	Scor 2nd 8:01 AF Vega f	e tier -01: 1, BY <b>1, BY</b> <b>1, BY</b> <b>1</b> as, N fg 2 4	1-4 ti 04. by 2 0, 2 lev. ( tot- fga 4 6	mes 5 2n 5 2n Thor fg fg 0 2	s. Lead 1d-00:2 1 1 1 1 1 1 1 1 1 1 1 1 1 1 1 1 1 1 1	char 1. Mack	cent fta 1 2	ter)	reb de 4 1	tot 4 2	pf 4 4	4 11	a 3 1	3 3	0 0	s 1 1	3
2nd chance pi Bench points- Last FG-WY 2r Largest lead-V BYU VS 1 D3/10/11 12:0 VISITORS: TCL ## Player 12 CERINA, 33 GREEN, 0 10 THORNS,	oints-WY 6,BY WY 27,BY 5, 5 nd-01:33, BY WY by 3 1st-1: <b>TCU • M</b> D0 pm at Las J 11-22 Nikola Garlon , Hank	Scor 2nd 8:01 AF Veg f f g	e tier -01: 1, BY 1, BY	1-4 ti D4. by 2 <b>0, 2</b> lev. ( tot- fga 4 6 12	mes 5 2n 5 2n 1hor fg 0 2 3	s. Lead 1d-00:2 11 mas & 1 mas & 1 1 fga 0 3 4	char 11. Mack ft 0 1 0	ged- t Cent tta 2 0	ter) of 1 1	reb de 4 1 4	tot 4 2 5	pf 4 4 4	4 11 15	3 1 6	3 3 3	0 0 0	1 1 0	3 3 3
2nd chance pi Bench points- Last FG-WY 21 Largest lead-V 03/10/11 12: VISITORS: TCL ## Player 12 CERINA, 33 GREEN, (10 10 THORNS, 23 CADOT, 125 HILL, Gre	pints-WY 6,BY WY 27,BY 5, 5, nd-01:33, BY WY by 3 1st-1: <b>TCU • M</b> D0 pm at Las J 11-22 Nikola Garlon Hank J.R. Jg	Scor 2nd 8:01 AF Veg f f g g	e tier -01: I, BY I, BY	1-4 ti 04. by 2 0, 2 lev. ( tot- fga 4 6	mes 5 2n 5 2n Thor fg fg 0 2	s. Lead 1d-00:2 1 1 1 1 1 1 1 1 1 1 1 1 1 1 1 1 1 1 1	chan 1. Mack ft 0 1	cent fta 1 2	ter) of 0 1	reb de 4 1	tot 4 2 5 6 5	pf 4 4	4 11	3 1 6 3 1	3 3	0 0	1 1	3 3 3 3
2nd chance pr Bench points- Last FG-WY 2r Largest lead-W 03/10/11 12: VISITORS: TCL ## Player 12 CERINA, 33 GREEN, 10 THORNS, 23 CADOT, 1, 25 HILL, Green 01 RAY, Jan	oints-WY 6,BY WY 27,BY 5, S nd-01:33, BY WY by 3 1st-1: <b>FCU • M</b> D0 pm at Las J 11-22 Nikola Garlon Hank I.R. sg ris	Scor 2nd 8:01 AF Veg f f g	e tier -01: 1, BY 1, BY	1-4 ti 04. by 2 0, 2 lev. ( tot- fga 4 6 12 9 12 0	mes 5 2n 5 2n 1hor fg 0 2 3 0 4 0	it. Lead id=00:2 mas & 1 mas & 1 fga 0 3 4 2 9 0	char 11. 11. 11. 11. 11. 11. 11. 11. 11. 11	ged- t Cen 1 2 0 6 4 0	ter) 0 1 1 1 0	reb de 4 1 4 5 4 0	tot 4 2 5 6 5 0	pf 4 4 5 1 1	4 11 15 12 15 0	3 6 3 1 0	3 3 3 0 0	0 0 1 0 0	1 0 1 0 1	mii 3: 3: 3: 3: 3: 3: 3: 3: 3: 3: 3: 3: 3:
2nd chance pi Bench points- Last FG-WY 21 Largest lead-V BYUUVS 1 03/10/11 12:0 VISITORS: TCL ## Player 12 CERINA, 33 GREEN, 10 THORNS, 23 CADOT, J 25 HILL, Gre 11 RY, Jan. 4 FIELDS, J	pints-WY 6,BY WY 27,BY 5, 5, di -01:33, BY WY by 3 1st-1: <b>TCU • M</b> D0 pm at Las J 11-22 Nikola Garlon , Hank I,R. vg <i>i</i> s Ammic	Scor 2nd 8:01 AF Veg f f g g	e tier -01: I, BY I, BY	1-4 ti 04. by 2 0, 2 lev. ( tot- fga 4 6 12 9 12	mes 5 2n 5 2n 701 701 70 70 70 70 70 70 70 70 70 70 70 70 70	<ul> <li>Lead</li> <li>id-00:2</li> <li< td=""><td>char 11. Mack 1 0 4 3</td><td>ged- t Cent tta 1 2 0 6 4</td><td>ter) 0 1 1 1 1</td><td>reb de 4 1 4 5 4</td><td>tot 4 2 5 6 5</td><td>pf 4 4 5 1</td><td>4 11 15 12 15</td><td>3 1 6 3 1</td><td>3 3 3 0</td><td>0 0 1 0</td><td>1 0 1 0</td><td>3 3 3 3 3</td></li<></ul>	char 11. Mack 1 0 4 3	ged- t Cent tta 1 2 0 6 4	ter) 0 1 1 1 1	reb de 4 1 4 5 4	tot 4 2 5 6 5	pf 4 4 5 1	4 11 15 12 15	3 1 6 3 1	3 3 3 0	0 0 1 0	1 0 1 0	3 3 3 3 3
2nd chance pi           Bench points           Largest lead-V           BYU VS 1           03/10/11 12:0           visitoRs: Tcl           ## Player           12 CERINA,           13 GREEN, dADOT, J.           23 GREEN, dADOT, J.           25 HILL, Gre           01 RAY, Jan.           14 FIELDS, J.           15 GACESA, TEAM	oints-WY 6,BY WY 27,BY 5, 6 dr 0-1.33, BY WY by 3 1st-1: <b>TCU • M</b> D0 pm at Las J 11-22 Nikola Garlon , Hank , R , R , R , ris Sans Amric Nikola	Scor 2nd 8:01 AF Veg f f g g	e tied -01: L, BY L, BY	1-4 ti D4. by 2 0, 2 lev. ( tot- fga 4 6 12 9 12 0 1 1	mes 5 2n 5 2n 700 700 700 700 700 700 700 700 700 70	s. Lead Id-00:2 mas & l 3-pi fga 0 3 4 2 9 0 1 0	char 11. Mack 1 0 4 3 0 1	tta (Cen tta ( ) ( ) ( ) ( ) ( ) ( ) ( ) ( ) ( ) (	ter) 0 1 1 1 0 0 1	reb de 4 1 4 5 4 0 2 0	tot 4 2 5 6 5 0 2 0 1	pf 4 4 5 1 1 0 1	4 11 15 12 15 0 1 0	3 6 3 1 0 1	3 3 0 0 0 1	0 0 1 0 0 0 0	1 0 1 0 1 1	3 3 3 3 3 3 3 1 1
2nd chance p Bench points- Last FG-W 2 Jazt FG-W 2 Jazt FG-W 2 Jazt FG-W 2 Jazt 2 Jaz	oints-WY 6, BY WY 27, BY 5, S 40-01.33, BY WY by 3 1st-1: <b>FCU - M</b> D0 pm at Las J 11-22 Nikola Garlon Hank I,R Amric Nikola	Scor 2nd 8:01 AF Vega f g g g	e tie -01: , BY L,	1-4 ti D4. by 2 0, 2 lev. ( tot- fga 4 6 12 9 12 0 1 1 1 45	mes 5 2n 5 2n 1hor fg 6 7 0 2 3 0 4 0 0 0 0 0	s. Lead Id-00:2 I I mas & I fga 0 3 4 2 9 0 1 0 1 0 1 9	chan (1. Mac) t ft 0 1 0 4 3 0 1 0 9	rged-: t Cent 1 2 0 6 4 0 2 0 15	ter) 0 1 1 1 0 0 1 5	reb de 4 1 4 5 4 0 2 0 20	tot 4 2 5 6 5 0 2 0	pf 4 4 5 1 1 0 1 20	4 11 15 12 15 0 1 0 58	3 1 6 3 1 0 1 1 15	3 3 3 0 0 0 0 1 13	0 0 1 0 0 0 0	1 0 1 0 1 1 0 5	3 3 3 3 3 3 3 3 1 1 1 1 1 1 1 20
2nd chance p           3ench points	oints-WW 6, BY WY 27, BY 5, S di -0.1:33, BY WY by 3 1st-1: <b>TCU - M</b> 20 pm at Las J 11-22 Nikola Do pm at Las J 11-22 Nikola Amric Nikola Ist Haif: 1 1st Haif: 5	Scor 2nd 8:01 AF Veg f f g g f 1-22 -12 -8 6	e tier -01: , BY 1, BY 2 4 6 4 4 0 0 20 2 58.3 2.5%	1-4 ti D4. by 2 <b>D, 2</b> lev. ( tot-ifga 4 6 12 9 12 0 1 1 45 0% %	mes 5 2n 5 2n 1hor fg 6 7 0 2 3 0 4 0 0 0 0 0	s. Lead Id-00:2 mas & l 3-pi fga 0 3 4 2 9 0 1 0	chan (1. Mack ft 0 1 0 4 3 0 1 0 9 8 alf: 2 1 0 9	rged t Cen fta 1 2 0 6 4 0 2 0 15 2-23 2-7 2	ter) 0 1 1 1 0 0 0 1 5 39.1	reb de 4 1 4 5 4 0 2 0 20 %	tot 4 2 5 6 5 0 2 0 1	pf 4 4 5 1 1 0 1 20 Gam Gam	4 11 15 12 15 0 1 0	3 1 6 3 1 0 1 15 .4%	3 3 3 0 0 0 0 1 13	0 0 1 0 0 0 0 1 1 DE#	1 0 1 0 1 0 5 NDB	3 3 3 3 3 3 3 3 1 1 1 1 1 1 1 20
2nd chance p Bench points- Last FG-WY 21 argest lead-V BYU VS 2 03/10/11 12: VISITORS: TCL 22 CERINA, 33 GREEN, 12 CERINA, 33 GREEN, 12 CERINA, 33 GREEN, 12 CERINA, 33 GREEN, 13 GREEN, 15 GACESA, TEAM Totals TOTAL FG% 5 Throw %	oints-WW 6, BY WY 27, BY 5, S di -0.1:33, BY WY by 3 1st-1: <b>TCU - M</b> 20 pm at Las J 11-22 Nikola Do pm at Las J 11-22 Nikola Amric Nikola Ist Haif: 1 1st Haif: 5	Scor 2nd 8:01 AF Veg f f g g f 1-22 -12 -8 6	e tier -01: I, BY Aas, N fg 2 4 6 4 4 0 0 20 2 2 58.3 2.5% 3	1-4 ti D4. by 2 0, 2 lev. ( tot- fga 4 6 12 9 12 0 1 1 45 0% % 6 tot-	mes 5 2n 5 2n Thor fg fg 0 2 3 0 4 0 0 0 9	s. Lead id-00:2 id mas & I fga 0 3 4 2 9 0 1 0 19 2nd H 2nd H 2nd H 2nd H 2nd H 2nd H	chan (1. Mac) t ft 0 4 3 0 1 0 9 8 alf: 2 kalf: 4	fta 1 2 0 4 0 2 0 15 2-7 2 1-7 5	ter) 0 1 1 1 0 0 1 5 39.1 8.6% 7.1%	reb de 4 1 4 5 4 0 2 0 20 %	tot 4 2 5 6 5 0 2 0 1 25	pf 4 4 5 1 1 0 1 20 Gam Gam Gam	4 11 15 12 15 0 1 0 58 ie: 44 ie: 44	3 1 6 3 1 0 1 15 .4%	3 3 3 0 0 0 0 1 13	0 0 1 0 0 0 0 1 EE/ REE 4	1 0 1 1 0 5 800	3: 3; 3; 3; 3; 3; 3; 3; 3; 3; 3; 3; 3; 3;
2nd chance pi Baench points- ast FG-WY 21 Largest lead-V BYU VS 1 03/10/11 12:0 VISTORS: TCL ## Player 12 CCRINA, 33 GREEN, 10 THORNS, 23 CADOT, 12 CHILL, GR 10 THORNS, 24 CADOT, 15 S GACESA, 15 GACESA, 15 GACESA, 16 GACESA, 16 GACESA, 17 CASA 18 CASA 18 CASA 19 CASA 10	oints-WW 6, BY WY 27, BY 5, S, nd-01:33, BY WY by 3 1st-1: <b>TCU - M</b> D0 pm at Las J 11-22 Nikola Garlon Hank .R. R. R. R. R. Nikola Amric Nikola Maric Nikola Maric Nikola Maric Nikola Maric Nikola Maric Nikola Maric Nikola Maric Maric Nikola Maric Maric Nikola Maric Man	Scor 2nd 8:01 AF Vega f f g g s 1-22 -12 -8 6 29-	e tier -01: , BY fg 2 4 6 4 0 0 20 250. 58.3 2.5% 3 fg	1-4 ti D4. by 2 by 2 c, 2 lev. ( tot fga 4 6 12 9 12 0 1 1 45 0% % 5 tot fga	mes 5 2n 5 2n Thor fg fg 0 2 3 0 4 0 0 9 9	<ul> <li>Lead</li> <li>id-00:2</li> <li< td=""><td>chan 11. Mack t ft 0 4 3 0 1 0 9 9 lalf: 2 i t ft</td><td>(cerr fta 1 2 0 6 4 0 2 0 15 2-7 2 1-7 5 fta</td><td>ter) of 1 1 1 1 0 0 1 5 39.1 8.6% 7.1% of</td><td>reb de 4 1 4 5 4 0 2 0 20 % 5 7 reb de</td><td>tot 4 2 5 6 5 0 2 0 1 25 0 1 25</td><td>pf 4 4 5 1 1 0 1 20 Gam Gam ds pf</td><td>4 11 15 12 15 0 1 0 58 10 58 10 58 10 58 10 58 10 58 10 58 10 58 10 58 10 58 10 58 10 58 10 58 10 58 10 58 10 58 10 58 10 50 10 10 10 10 10 10 10 10 10 10 10 10 10</td><td>3 1 6 3 1 0 1 15 1.4% 0.0%</td><td>3 3 3 0 0 0 0 1 13 to</td><td>0 0 1 0 0 0 0 1 DE/ REE 4 blk</td><td>1 0 1 0 5 5 30U s</td><td>3: 3: 3: 3: 3: 3: 3: 3: 3: 3: 3: 3: 3: 3</td></li<></ul>	chan 11. Mack t ft 0 4 3 0 1 0 9 9 lalf: 2 i t ft	(cerr fta 1 2 0 6 4 0 2 0 15 2-7 2 1-7 5 fta	ter) of 1 1 1 1 0 0 1 5 39.1 8.6% 7.1% of	reb de 4 1 4 5 4 0 2 0 20 % 5 7 reb de	tot 4 2 5 6 5 0 2 0 1 25 0 1 25	pf 4 4 5 1 1 0 1 20 Gam Gam ds pf	4 11 15 12 15 0 1 0 58 10 58 10 58 10 58 10 58 10 58 10 58 10 58 10 58 10 58 10 58 10 58 10 58 10 58 10 58 10 58 10 58 10 50 10 10 10 10 10 10 10 10 10 10 10 10 10	3 1 6 3 1 0 1 15 1.4% 0.0%	3 3 3 0 0 0 0 1 13 to	0 0 1 0 0 0 0 1 DE/ REE 4 blk	1 0 1 0 5 5 30U s	3: 3: 3: 3: 3: 3: 3: 3: 3: 3: 3: 3: 3: 3
2nd chance p Bench points- Last FG-WW 2: Last FG-WW 2: Last FG-WW 2: BYUU VS 1 33/10/11 12: WISTIORS: TCL WISTIORS: TCL WISTIORS: TCL WISTIORS: TCL WISTIORS: TCL WISTIORS: TCL WISTIORS: TCL WISTIORS: TCL WISTIORS: TCL WISTICK COLORY TCL WISTICK TCL WISTICK TCL WISTICK TCL WISTICK WISTI	Dints-WY 6, BY WY 27, BY 5.2 nd-01.33, BY WY by 3 1st-1: <b>TCU - M</b> 00 pm at Las J 11-22 Nikola Garlon , Hank LR. , Barlon , Hank LR. , Barlon , Nikola Sarlon , Hank LR. , Barlon , Hank , Hath, Haff, Ha	Scor 2nd 8:01 AF f g g f f g g f 1-22 -12 -8 6 29 f f	e tiet -01::, BY 1, BY 2 4 6 4 4 0 0 0 200 2 50. 58.3 2.5% 3 fg 6 1	1-4 ti D4. by 2 <b>0, 2</b> fga 4 6 12 9 12 0 1 1 45 0% % tot- fga 4 6 12 9 12 0 1 1 45 0% % 6 12 9 12 0% % 6 12 9 12 0% % 6 12 9 12 0% 8 12 12 12 12 12 12 12 12 12 12	mes 5 2n 5 2n 1hor fg fg 0 2 3 0 4 0 0 0 9 fg fg 1 0	<ul> <li>Lead</li> <li>Id-00:2</li> <li< td=""><td>chan (1. Mack t ft 0 4 3 0 4 3 0 4 3 0 4 3 0 9 9 9 8  alf: 2 2 t ft 1 3</td><td>(ged-) (cent (fta) (1) (cent)</td><td>ter) of 1 1 1 0 0 1 5 39.1 8.6% 7.1% of 3 2</td><td>reb de 4 1 4 5 4 0 2 0 20 % 5 6</td><td>tot 4 2 5 6 5 0 2 0 1 25 0 1 25 0 0 1 25</td><td>pf 4 4 5 1 1 0 1 20 Gam Gam Gam Gam Js pf 4 3</td><td>4 11 15 12 15 0 1 0 58 we: 44 we: 47 we: 60 tp 14 5</td><td>3 6 3 1 0 0 1 15 1.4% 1.4% 1.4% 1.0% 2 2</td><td>3 3 3 0 0 0 0 0 1 13 to 2 0</td><td>0 0 1 0 0 0 0 1 DE/ REE 4 blk 0 0</td><td>1 0 1 0 5 ADB 30U s 2 3</td><td>3: 3: 3: 3: 3: 3: 3: 4: 20: ALL NDS MIS MIS 3: 3: 3: 3: 3: 3: 3: 3: 3: 3: 3: 3: 3:</td></li<></ul>	chan (1. Mack t ft 0 4 3 0 4 3 0 4 3 0 4 3 0 9 9 9 8  alf: 2 2 t ft 1 3	(ged-) (cent (fta) (1) (cent)	ter) of 1 1 1 0 0 1 5 39.1 8.6% 7.1% of 3 2	reb de 4 1 4 5 4 0 2 0 20 % 5 6	tot 4 2 5 6 5 0 2 0 1 25 0 1 25 0 0 1 25	pf 4 4 5 1 1 0 1 20 Gam Gam Gam Gam Js pf 4 3	4 11 15 12 15 0 1 0 58 we: 44 we: 47 we: 60 tp 14 5	3 6 3 1 0 0 1 15 1.4% 1.4% 1.4% 1.0% 2 2	3 3 3 0 0 0 0 0 1 13 to 2 0	0 0 1 0 0 0 0 1 DE/ REE 4 blk 0 0	1 0 1 0 5 ADB 30U s 2 3	3: 3: 3: 3: 3: 3: 3: 4: 20: ALL NDS MIS MIS 3: 3: 3: 3: 3: 3: 3: 3: 3: 3: 3: 3: 3:
2nd chance pi Bench points- Last FG-WY 2i Largest lead-V BYUU VS 1 303/10/11 12:4 WISTORS: TCL # # Player 12 CERINA, 33 GREEN, (10 THORNS, 23 CADOT, J 25 HILL, Green, 10 THORNS, 26 HILL, Green, 15 GACESA, TEAM TOTAL FG% 3-Pt FG% F Throw % HOME TEAM: ## Player 10 ABOUD, 31 COLLINS 34 HARTSO	bints-WW 6,BY WY 27,BY 5.3, nd-01:33, BY WY by 3 1st-1: <b>FCU - M</b> 00 pm at Las J 11-22 Nikola Garlon H, Hank I, Hank Hank Hank Hank Hank Hank Hank Hank	Scor 2nd 8:01 AF f g g f f g g f 1-22 -12 -8 6 29 f f f	e tiet -01::, BY I, BY fg 2 4 6 4 4 0 0 200 258.3 2.59 3 fg 6 1 3	1-4 ti D4. by 2 <b>D, 2</b> lev. ( tot fga 4 6 12 9 12 0 1 1 45 0% % tot fga 8 1 4 5 1 4 5 1 4 5 1 4 5 1 4 5 1 4 5 1 1 1 1 1 1 1 1 1 1 1 1 1	mes 5 2n 5 2n 1hor fg fg 0 2 3 0 4 0 0 0 9 fg fg 1 0 0	:. Lead Md-00:2 mas & l mas & l 3-pi fga 0 3-4 2 9 0 1 2nd H 2nd H	chan (1. Mack t ft 0 4 3 0 1 0 4 3 0 1 0 9 kalf: 2 k t t 1 3 4	(cent fta 1 2 0 6 4 0 2 0 15 2 -7 2 1-7 5 fta 2 6 5	ter) of 0 1 1 1 0 0 1 5 39.1 8.6% 7.1% of 3 2 5	reb de 4 1 4 5 4 0 2 0 20 % 5 6 2	tot 4 2 5 6 5 0 2 0 1 25 0 1 25 0 1 25 0 1 25 0 1 25 0 1 25 7	pf 4 4 5 1 1 0 1 20 Gam Gam Gam Gam Gam Gam Gam Gam Gam Gam	4 11 15 12 15 0 1 0 58 we: 44 we: 47 we: 60 tp 14 5 10	3 1 6 3 1 0 0 1 15 1.4% 0.0% a 2 4	3 3 3 0 0 0 0 1 13 to 2 0 2	0 0 0 0 0 0 0 0 0 0 0 0 0 0 0 0 0 0 0	1 0 1 0 5 300 300 300 300	3: 3: 3: 3: 3: 3: 3: 4 201 ALL NDS mii 3: 3: 3: 3: 3: 3: 3: 3: 3: 3: 3: 3: 3:
2nd chance p Bench points- Last FG-WW 2: Jargest lead-V BYU VS 2 03/10/11 12:0 WSITORS: TCL WSITORS: TCL WSITORS: TCL WSITORS: TCL WSITORS: TCL WSITORS: TCL TCL ST HILL, GR CDL ST GACESA, TCA 11, ASOU COLLINS 3-PL FG% 7 Throw % HOME TEAM: ## Player 11 ABOUD, 01 ABOUD, 01 A BAOUD,	Dints-WY 6, BY WY 27, BY 5. nd-01.33, BY WY by 3 1st-1: <b>TCU • M</b> 00 pm at Las J 11-22 Nikola Sarlon , Hank , Hanh	Scor 2nd 8:01 AF f g g f f g g f 1-22 -12 -8 6 29 f f	e tied -01:: , BY 2 4 6 4 4 0 0 2 2 50. 58.3 2.5% 3 fg 6 1 3 3 7	1-4 ti D4. 104. 104. 104. 104. 104. 104. 104. 10	mes 5 2n 5 2n 1 1 1 1 1 1 1 1 1 1 1 1 1 1 1 1 1 1 1	:. Lead id-00:2 ind-00:2 ind mas & l 3-pl fga 0 3 4 2 0 1 0 19 2nd H 2nd H 2	chan (1. Mack t ft 0 1 0 4 3 0 1 0 9 9 1 alf: 2 4 3 4 2 6	read fta 1 2 0 6 4 0 2 0 15 3-23 2-7 2 fta 2 6 5 2 6 5 2 6 5 2 6 5 2 6 5 2 6 5 2 6 5 2 6 5 5 6 5 6 6 6 6 7 7 7 7 7 7 7 7 7 7 7 7 7	ter) of 1 1 1 0 0 1 5 39.1 8.6% 7.1% of 3 2 5 0 1 1 1 0 0 1 5 39.1 1 1 1 1 1 1 0 0 1 1 1 1 1 1 1 1 1 1 1 1 1	reb de 4 1 4 5 4 0 2 0 20 % 5 6 2 3 2	tot 4 2 5 6 5 0 2 0 1 25 1 25 1 2 1 2 1 2 1 2 1 2 1 2 1 2 1 2 1 2 1 2 1 2 2 2 1 2 2 2 2 2 2 2 2 2 2 2 2 2	pf 4 4 5 1 1 0 1 20 Gam Gam Gam Gam Gam Gam 1 2 2 1	4 11 15 12 15 0 1 0 58 lie: 44 lie: 44 lie: 47 14 5 10 9 24	3 1 6 3 1 0 0 1 15 1.4% 0.0% a 2 4 3 2 4 3 2	3 3 3 0 0 0 0 0 1 13 to 2 0 2 2 5	0 0 1 0 0 0 0 0 0 0 0 0 0 0 0 0 0 0 0 0	1 0 1 0 5 ADB 300 1 1 1 1 1 1 1 1 1 1 1 1 1 1 1 1 1 1	3: 3: 3: 3: 3: 3: 4: 201 ALL NDS mii 3: 3: 4: 4: 4: 4: 4: 4: 4: 4: 4: 4: 4: 4: 4:
2nd chance p Bench points- Last F6-WW 2: Largest lead-V BYU VS 1 33/10/11 12: WISTIORS: TCL WISTIORS: TCL WISTIORS	bints_WY 6, BY WY 27, BY 5, 5, nd-01.33, BY WY by 3 1st-1: <b>ICU - M</b> D0 pm at Las J 11-22 Nikola Garlon , Hank , Hank , Hank , IR, Barlon , Hank , S , S , S , S , S , S , S , S , S , S	Scor 2nd 8:01 AF 5 g g 1-22 -12 -8 6 29- f f g	e tied -01:: I, BY L, BY	1-4 ti D4. by 2 by 2 <b>0</b> , <b>2</b> lev. ( tot fga 4 6 12 0 1 1 45 0% % 6 tot fga 8 1 4 13 21 1 1	mes 5 2n 5 2n Thor fg fg fg 0 2 3 0 4 0 0 0 9 fg fg 1 0 0 1 4 0	i. Lead id-00:2 imas & imas & imas & image a image	chan (1. Mack t ft 0 4 3 0 1 0 4 3 0 1 0 9 (alf: 2 t t 1 3 4 2 6 0	read fta 1 2 0 6 4 0 2 0 15 2 -7 2 6 5 2 6 0 1 2 0 1 5 2 6 5 2 6 0 0 1 2 0 6 4 0 2 0 1 2 0 6 4 0 2 0 1 2 0 6 4 0 2 0 5 2 7 2 6 4 0 2 0 6 5 2 7 2 6 5 2 7 2 6 5 2 7 2 6 5 2 7 2 6 5 2 7 2 6 5 7 6 6 7 7 7 5 7 7 7 5 7 7 7 7 7 7 7 7 7 7 7 7 7	ter) of 1 1 1 1 0 0 1 5 39.1 8.6% 7.1% of 3 2 5 0 1 0 1 0 0 1 5 39.1 1 0 0 1 5 39.1 1 0 0 0 1 1 1 0 0 0 1 1 1 0 0 0 1 1 1 0 0 0 1 5 39.1 1 0 0 0 1 1 1 0 0 0 1 1 1 0 0 0 1 5 3 9.1 1 0 0 0 1 5 3 9.1 1 0 0 0 1 5 3 9.1 1 0 0 0 1 5 0 1 1 0 0 0 1 5 0 0 1 0 0 0 1 0 0 0 1 0 0 0 1 0 0 0 0 0 0 0 0 0 0 0 0 0	reb de 4 1 4 5 4 0 2 0 20 % 5 6 2 3 2 4	tot 4 2 5 6 5 0 2 0 1 2 5 0 1 2 5 0 1 2 5 0 1 2 5 0 2 0 1 2 5 0 2 0 1 2 5 0 2 0 1 2 5 0 2 0 1 2 5 0 2 0 1 1 2 5 0 2 5 0 2 5 0 2 5 0 2 5 0 2 5 0 2 5 0 2 5 0 2 5 0 2 5 0 2 5 0 2 5 0 2 5 0 2 5 0 2 5 0 2 5 0 2 5 0 2 5 0 2 5 0 2 5 5 5 5	pf 4 4 5 1 1 0 1 20 Gam Gam Gam Gam Gam 1 1	4 11 15 12 15 0 1 0 58 lie: 44 lie: 44 lie: 47 lie: 60 tp 14 5 10 9 24 2	3 1 6 3 1 0 0 1 15 1.4% 1.4% 1.4% 1.0% a 2 4 3 2 0 0 1 15 1.4% 1.0%	3 3 3 0 0 0 0 1 13 to 2 0 2 2 5 1	0 0 1 0 0 0 0 0 0 0 0 0 0 0 0 0 0 0 1 0 0 3 1 0 0 0	1 0 1 0 5 ADB 30U s 2 3 0 1 1 0	3: 3: 3: 3: 3: 3: 3: 4: 201 ALL NDS MIS 3: 3: 4: 4: 4: 4: 4: 4: 4: 4: 4: 4: 4: 4: 4:
2nd chance p           Bench points- Last FG-WW 2:           Largest lead-V           BYU VS 1           MSITORS: TCL           ## Player           12 CERINA, 33 GREEN, U           10 THORNS, 23 CADDT, 12:           25 HUL, Gr           10 THORNS, 23 CADDT, 12:           25 HUL, Gr           10 THORNS, 23 CADDT, 12:           25 ACDT, 14:           10 THORNS, 23 CADDT, 14:           25 HUL, Gr           10 RY, Jan - 74 FIELDS, 15           GACESA, TEAM Totals           TOTAL FG%           3-PL FG%           3-NDERS           3- MOERS           3- ADDERS           3- ADDERS           3- ADDERS	bints_WY 6, BY WY 27, BY 5, 5, nd-01.33, BY WY by 3 1st-1: <b>ICU - M</b> D0 pm at Las J 11-22 Nikola Garlon , Hank , H	Scor 2nd 8:01 AF 5 g g 1-22 -12 -8 6 29- f f g	e tied -01: , BY , BY	J-4 ti D4. 2 by 2 <b>0</b> , <b>2</b> lev. ( tot-ifga 4 6 12 9 12 0 1 1 4 5 0% % 5 tot-ifga 8 1 4 13 21 0 0 0 %	mes 5 2n 5 2n Thor fg fg 0 2 3 0 4 0 0 9 fg fg 1 0 0 1 4 0 0 1 4 0 0 0	i. Lead id-00:2 ind-00:2 ind-00:2 ind-10	chan (1. Mack t ft 0 1 0 4 3 0 1 0 9 8 alaf: 2 4 2 6 0 0 0 0	rged- fta 1 2 0 6 4 0 2 0 15 2 -7 2 -7 2 -7 2 -7 2 -7 2 -7 2 -7 2 -7 2 0 0 -2 0 -2 -2 -2 -7 -2 0 -2 -7 -7 -7 -7 -7 -7 -7 -7 -7 -7	ter) of 1 1 1 0 0 1 1 1 0 0 1 5 3 9.1 8.6% 7.1% of 3 2 5 0 1 0 0 0 1 5 1 1 0 0 0 1 5 1 1 0 0 0 1 5 0 1 1 1 0 0 0 1 5 0 1 1 1 0 0 0 1 5 0 1 1 1 0 0 0 1 5 0 1 1 1 0 0 0 1 5 0 1 1 1 0 0 0 1 5 0 1 1 1 0 0 0 1 5 0 1 1 1 0 0 0 1 5 0 1 1 1 0 0 0 1 5 0 0 0 1 1 1 0 0 0 1 5 0 0 0 1 0 0 0 0 0 0 1 0 0 0 0 0 0 0 0 0 0 0 0 0	reb de 4 1 4 5 4 0 2 0 20 % 5 6 2 3 2 4 0 0	tot 4 2 5 6 5 0 2 0 1 25 1 25 1 2 1 25 1 2 1 2 1 2 1 2 1 2 1 2	pf 4 4 5 1 1 0 1 20 Gam Gam Gam Gam Gam Gam Gam Gam Gam Gam	4 11 15 12 15 0 1 0 58 tp 14 5 10 9 24 2 0 0	3 1 6 3 1 0 0 1 15 1.4% 1.4% 1.4% 1.0% a 2 2 4 3 2 0 0 0 0 1 15 1.4% 1.0% 1.4% 1.0% 1	3 3 3 0 0 0 0 1 13 to 2 0 2 2 5 1 0 0	0 0 1 0 0 0 0 0 0 0 1 0 0 3 1 0 0 0 0 0	1 0 1 0 1 0 5 ADB 300 1 1 0 0 1 0 0 0	3: 3: 3: 3: 3: 3: 3: 4: 201 ALL NDS MDS
2nd chance p           2nd chance p           Berch points- Last FG-WW 2:           Largest lead-V           BYU VS 1           03/10/11 12:           MSITORS: TCL           ## Player           12 CERINA,           33 GREEN, VI           13 GREEN, VI           10 THORNS,           25 HULL, GR           11 RAY, Jar.           12 GERANG           13 GREEN, VI           15 GACESA, TEAM           TOTAL FG%           3-PL FG%           3-PL FG%           31 COLLINS           10 ABOUDO,           12 MAGNUS           13 COLLINS           12 MAGNUS           13 CAUST, IS ANDERS'S           15 ANDERS'S           15 ANDERS'S	bints_WY 6,BY WY 27,BY 5,3 and-01.33, BY WY by 3 1st-1: <b>ICU - M</b> 00 pm at Las J 11-22 Nikola Garlon , Hank , Hank	Scor 2nd 8:01 AF 5 g g 1-22 -12 -8 6 29- f f g	e tied -01: I, BY <b>1</b> , BY <b>2</b> 4 6 4 4 0 0 2 5 8.3 7 1 0 0 0 5 8.3 7 1 0 0 0 0 0 0 0 0 0 0 0 0 0	J-4 ti D4. 2 by 2 lev. ( tota 4 6 12 9 12 0 1 1 4 5 0% % 6 tot- tga 8 1 4 13 21 0 0 2	mes 5 2n Thor fg fg 0 2 3 0 4 0 0 0 9 fg fg 1 0 0 1 4 0 0 0 1 4 0 0 0 0	<ul> <li>Lead</li> <li>i. Lead</li> <li>i. Lead</li> <li>i. d</li> <li>i. d</li></ul>	chan (11. Mack t ft 0 4 3 0 1 0 9 9 8 1alf: 2 2 6 0 0 0 0 0 0 0	red= fta 1 2 0 4 0 2 0 2 0 2 0 2 0 2 0 2 0 2 0 2 0 2 0 2 0 2 0 2 0 2 0 2 0 2 0 1 5 2 0 6 4 0 2 0 1 2 0 6 4 0 2 0 1 2 0 6 4 0 2 0 1 2 0 6 4 0 2 0 1 2 0 6 4 0 2 0 1 2 0 6 4 0 2 0 1 2 0 6 4 0 2 0 1 5 2 1 2 0 6 5 2 1 5 2 1 5 2 1 5 2 1 5 2 1 5 2 1 5 2 1 5 2 1 5 2 1 5 2 1 5 2 1 5 2 1 5 2 1 5 2 1 5 2 1 5 2 1 5 2 1 5 2 1 5 2 1 5 2 0 0 0 0 0 0 0 0 0 0 0 0 0	ter) of 0 1 1 1 0 0 0 1 5 39.1 8.6% 7.1% of 3 2 5 0 1 0 0 0 1 5 39.1 8.6% 7.1% 0 0 0 0 1 1 0 0 0 0 1 1 0 0 0 0 0 1 5 0 0 0 0 0 0 0 0 1 5 0 0 0 0 0 0 0 0 0 0 0 0 0	reb de 4 1 4 5 4 0 2 0 20 % 5 6 2 3 2 4 0 0 0	tot 4 2 5 6 5 0 2 0 1 25 1 25 1 2 1 25 1 1 25 1 1 1 1 1 1 1 1 1 1 1 1 1	pf 4 4 5 1 0 1 20 Gam Gam Gam Gam Gam Gam Gam Gam Gam Gam	4 11 15 12 15 0 1 0 58 44 16 58 44 16 58 47 10 9 24 2 0 0 0	3 1 6 3 1 0 0 1 15 1.4% 1.4% 1.0% a 2 2 4 3 2 0 0 0 0 0 0 0	3 3 3 0 0 0 0 0 1 13 to 2 0 2 2 5 1 0 0 0	0 0 1 0 0 0 0 0 1 E F 4 5 8 1 0 0 0 0 0 0 0 0 0 0 0	1 1 0 1 0 1 0 5 ADB. 300 1 1 0 0 0 0 0 0 0 0	3 3 3 3 3 3 3 3 3 3 4 1 2 0 1 2 1 2
2nd chance p           2nd chance p           Berch points- Last FG-WW 2:           Largest lead-V           BYU VS 1           03/10/11 12:           MSITORS: TCL           ## Player           12 CERINA,           33 GREEN, VI           13 GREEN, VI           10 THORNS,           25 HULL, GR           11 RAY, Jan-           12 GERANG           13 GREEN, VI           15 GACESA, TEAM           TOTAL FG%           3-PL FG%           3 HARTSON           13 COLLINS           24 HARTSON           25 ANDERS, A HARRY           13 COLLINS           27 FREDET12           MAGNUS           13 COLLINS           21 ROGERS, TEAM           15 ANDERS'           15 ANDERS'	bints_WY 6,BY WY 27,BY 5.2 and-01.33, BY WY by 3 1st-1: <b>ICU - M</b> 00 pm at Las J 11-22 Nikola Garlon , Hank , Hank	Score 2nd 2nd 8:01 AF g g g g f f f f g g g g f f f g g g	e tied -01:: , BY fg 2 4 6 4 4 0 0 2 58.3 2.5% 3 fg 6 1 3 3 7 1 0 0 21	1-4 ti 1-4 ti 1-4 ti 104. 2 10 10 10 10 10 10 10 10 10 10	mes 5 2n 5 2n Thor fg fg 0 2 3 0 4 0 0 9 fg fg 1 0 0 1 4 0 0 1 4 0 0 0	i. Lead id-00:2 ind-00:2 ind-00:2 ind-10	chan (11. Mack t ft 0 1 0 4 3 0 1 0 9 9 8 alf: 2 1 0 9 1 alf: 2 1 3 4 2 6 0 0 0 0 1 6 1 1 1 0 4 3 0 1 0 1 1 0 4 3 0 1 1 0 4 3 0 1 1 0 4 3 0 1 1 0 4 3 0 1 1 0 4 3 0 1 1 0 4 3 0 1 1 0 4 3 0 1 1 0 4 3 0 1 1 0 4 3 0 1 1 0 4 3 0 1 1 0 4 3 0 1 1 0 4 3 0 1 1 0 4 3 0 1 1 0 4 3 0 1 1 0 4 3 0 1 1 0 4 3 0 1 1 0 4 3 0 1 1 0 4 1 1 1 1 1 1 1 1 1 1 1 1 1 1 1	read fta 1 2 0 6 4 0 2 0 15 2 -7 2 6 5 2 6 5 2 6 0 0 0 2 -7 2 6 2 0 2 -7 2 6 2 0 2 0 2 0 2 -7 2 0 2 0 2 -7 2 0 2 0 2 -7 2 0 2 -7 2 0 2 -7 2 0 2 0 2 -7 2 0 2 -7 2 0 2 -7 2 -7 2 0 -7 2 0 -7 2 0 -7 2 -7 -2 -7 -2 -7 -2 -7 -2 -7 -2 -7 -2 -7 -2 -7 -2 -7 -2 -7 -2 -7 -2 -7 -2 -7 -2 -7 -2 -7 -2 -7 -2 -2 -7 -2 -7 -2 -7 -2 -7 -2 -7 -2 -2 -7 -2 -7 -2 -7 -2 	ter) of 0 1 1 1 0 0 1 1 1 0 0 1 5 3 9.1 8.6% 7.1% of 3 2 5 0 1 0 0 1 1 1 0 0 1 1 1 0 0 1 1 1 0 0 0 1 1 1 0 0 0 1 1 1 0 0 0 1 1 1 0 0 0 1 1 1 0 0 0 1 1 1 0 0 0 1 1 5 3 9.1 1 8.6% 7.1% 0 0 1 1 1 0 0 0 1 1 1 0 0 0 1 1 5 0 0 1 1 1 1 0 0 0 1 1 1 1 0 0 0 1 1 1 1 0 0 0 1 1 1 1 0 0 0 1 1 1 1 0 0 0 1 1 0 0 1 1 0 0 0 1 1 0 0 1 1 0 0 0 1 1 0 0 1 0 0 1 1 0 0 0 1 1 0 0 0 1 1 0 0 0 1 1 0 0 0 1 1 0 0 0 1 1 0 0 0 0 0 0 0 1 1 0 0 0 0 0 0 0 0 0 0 0 0 0	reb de 4 4 5 4 0 20 20 20 20 5 6 2 3 2 4 0 0 22 20 20 20 20 20 20 20 20 20 20 20	tot 4 2 5 6 5 0 2 0 1 25 1 25 1 2 1 25 1 1 25 1 1 1 1 1 1 1 1 1 1 1 1 1	pf 4 4 5 1 1 0 1 20 Gam Gam Gam Gam J 1 0 1 0 1 1 0 1 1 0 1 1 0 1 1 0 1 1 0 1 1 1 1 0 1 1 1 1 0 1 1 1 1 0 1 1 1 1 1 0 1	4 11 15 12 15 0 1 0 58 tp 14 5 10 9 24 2 0 0	3 1 6 3 1 0 0 1 15 .4% .4% .4% .0% a 2 2 4 3 2 0 0 0 1 15 .4% .4% .4% .4% .15 .10 0 1 15 .10 0 1 .15 .15 .10 .0% .15 .15 .15 .15 .15 .15 .15 .15	3 3 3 3 0 0 0 0 0 1 13 to 2 0 2 2 5 1 0 0 0 12	0 0 1 0 0 0 0 0 1 E F 4 5 8 1 0 0 0 0 0 0 0 0 0 0 0	1 1 0 1 0 1 0 1 0 5 ADB 300 S 2 3 0 1 0 0 0 7 7	3 3 3 3 3 3 3 3 3 4 1 1 1 2 0 0 8 3 3 3 3 3 4 4 4 4 4 4 4 4 4 4 4 4 4 4
2nd chance p           2nd chance p           Bench points- Last FG-WW 2:           Largest lead-V           BYU WS 2:           03/10/11 12:           MSITORS: TCL           ## Player           12 CERINA,           33 GREEN, (L)           75 HILL, GR           10 THORNS,           23 CADDT,           25 HILL, GR           11 RY, Jan.           12 GERSA,           TEAM           13 GOLLINS           4 FIELDS, 15 GACESA,           THOW %           40ME TEAMS           11 ASOUO, 01 ASOUO, 01           12 ORDERSA,           27 FREDETI           13 COLLINS           21 RODERS,           123 CHERY,           124 HARTSON           103 ABOUO, 01           125 ANDERSS           21 RODERS, TEAM           Totals           TOTAL FG%           3-Pt. FG%           3-Pt. FG%           3-Pt. FG%	Dints-WY 6, BY WY 27, BY 5.2 nd-01.33, BY WY by 3 1st-1: <b>ICCU • M</b> 00 pm at Las J 11-22 Nikola Garlon , Hank , S , Stephen , Steph	f f g g g g f f f g g g g g 1-2:2:4:4 - 12:2:4 - 12:2:4 - 12:4 - 12:2:4 - 12:4	e tied -01:: , BY <b>1.</b> BY	1-4 ti D4. 2 D, 2 0, 2 0, 2 1, 2 1	$\begin{array}{c} \text{mess}\\ \text{mess}\\ \text{fg}\\ \text{fg}\\ \text{fg}\\ \text{fg}\\ \text{fg}\\ \text{fg}\\ \text{fg}\\ \text{fg}\\ 1\\ 0\\ 0\\ 0\\ 0\\ 0\\ 0\\ 0\\ 0\\ 0\\ 0\\ 0\\ 0\\ 0\\$	s. Lead Id-00:2 Ia nas & I fga 0 3 4 2 9 0 1 0 1 2 0 1 1 2 0 1 2 2 0 1 2 2 0 1 2 2 0 1 2 2 0 1 2 2 0 1 2 2 0 1 2 2 0 1 2 2 0 1 2 2 0 1 2 2 0 1 2 2 0 1 2 2 0 1 2 2 0 1 2 2 2 0 1 2 2 2 0 1 2 2 2 2 2 0 1 2 2 2 2 2 2 2 2 2 2 2 2 2	chan (1.) Mack t ft 0 1 0 4 3 0 1 0 9 (2) 4 3 0 1 0 9 9 (2) 2 (1) 1 0 9 (2) 2 (1) 2 (1) (1) (1) 2 (1) (1) (1) (1) (1) (1) (1) (1) (1) (1)	read- fta 1 2 0 6 4 0 2 0 15 3-27 2 6 5 2 6 0 0 0 0 2 1 -7 5 2 6 0 0 0 0 2 0 0 6 4 0 0 6 4 0 0 6 4 0 0 6 5 2 0 0 6 5 2 0 0 6 5 2 0 0 6 5 2 0 0 6 5 2 0 0 6 5 2 0 0 6 5 2 0 0 6 5 2 0 0 0 0 0 0 0 0 0 0 0 0 0	ter) of 0 1 1 1 0 0 0 1 5 39.1 8.6% 7.1% of 3 2 5 0 1 0 0 1 1 1 1 0 0 0 1 1 1 1 0 0 0 1 1 1 0 0 0 1 1 1 0 0 0 1 1 1 0 0 0 1 1 1 0 0 0 1 1 1 0 0 0 1 1 1 0 0 0 1 1 1 0 0 0 1 1 1 0 0 0 1 5 3 9.1 3 0 0 1 5 0 0 1 1 3 0 0 1 0 0 1 5 0 0 1 0 0 1 0 0 1 0 0 0 1 0 0 0 1 0 0 0 1 0 0 0 0 0 0 0 0 0 0 0 0 0	reb de 4 1 4 5 4 0 2 0 20 % 5 6 7 8 6 7 8 7 8 7 8 7 8 7 8 7 8 7 8 7 8	tot 4 2 5 6 5 0 2 0 1 25 1 25 1 2 1 25 1 1 25 1 1 1 1 1 1 1 1 1 1 1 1 1	pf 4 4 5 1 1 0 1 20 Gam Gam Gam Gam 1 0 1 0 1 4 3 2 2 1 1 0 1 0 1 4 3 2 2 1 1 0 0 1 5 6 1 1 0 1 20 Gam Gam Gam Gam Gam Gam Gam Gam Gam Gam	4 11 15 12 15 0 1 0 58 12 15 0 1 0 58 12 10 58 12 10 58 12 10 58 12 10 58 12 10 0 58 14 5 10 10 58 12 10 10 58 12 10 10 58 12 10 10 58 12 12 15 0 10 10 58 12 12 15 0 10 10 58 12 12 15 0 10 10 58 12 12 15 0 10 10 58 12 12 15 0 10 10 58 12 12 15 0 10 10 58 12 12 15 0 10 10 58 12 12 15 0 10 10 58 14 14 15 10 10 10 58 14 14 15 10 10 10 10 10 10 10 10 10 10 10 10 10	3 1 6 3 1 0 0 1 15 4.4% 0.0% a 2 4 3 2 0 0 0 1 1 5 4.4% 0.0% a 2 4 3 2 0 0 0 1 1 5 1 0 0 1 1 5 1 0 0 1 1 1 1 1 1 1 1 1 1 1 1 1	3 3 3 3 0 0 0 0 1 13 to 2 0 2 2 5 1 0 0 0 12	0 0 0 1 0 0 0 0 0 0 0 0 0 0 0 0 0 0 0 0	1 1 0 1 0 1 0 5 ADB 300 s 2 3 0 1 1 0 0 0 7 ADB	3 3 3 3 3 3 3 3 3 4 1 1 1 2 0 0 8 3 3 3 3 3 4 4 4 4 4 4 4 4 4 4 4 4 4 4
10 THORNS, 23 CADDT, 25 HILL, Gre 01 RAY, Jan, 15 GACESA, TEAM TOTAL FG% 3-PL FG% 3-PL FG% 3-PL FG% 3-PL FG% 3-PL FG% 3-PL GMC 4 EMERY, 13 COLLINS 31 COLLINS 31 ABOUD, 14 ABOUD, 21 ROGERS, TEAM Totals TOTAL FG% 3-PL FG% 5 FThrow %	Dints-WY 6, BY WY 27, BY 5, 5 nd-01.33, BY WY by 3 1st-1: <b>TCU • M</b> 00 pm at Las J 11-22 Nikola Sarlon • A Hank Las J 11-22 Nikola Sarlon • A Hank I.R. 98 75 75 11 11 22 Nikola Sarlon • A Hank I.R. 98 75 75 11 12 2 11 12 2 Nikola Sarlon • A Nikola Sarlon • A Hank I.R. 98 75 75 11 12 2 11 12 2 Nikola Sarlon • A Hank I.R. 98 75 75 11 12 2 11 12 2 Nikola Sarlon • A Hank I.R. 98 75 75 11 12 2 11 12 2 Nikola Sarlon • A Hank I.R. 98 75 75 75 75 75 75 75 75 75 75 75 75 75	5coro2nd 8:01 AF f f g g g g l1-222 12 22-22 f f f f g g g g l2-2-22 Ely, I,	te tiete tietee tiete ti	1-4 ti D4. 2 0, i to ti- 1 - 4 to ti-	mess 5 2 n Thor fg fg 0 2 3 0 0 0 0 0 0 0 0 0 0 0 0 0 0 0 0 0	s. Lead wd-00:2 mas & l mas & l mas & l a-pi fga 0 1 2nd H 2nd H 2 2 0 1 2 nd H 2 2 0 1 2 nd H 2 2 0 1 2 nd H 2 2 0 1 2 nd H 2 2 0 1 2 nd H 2 2 0 1 2 1 1 2 1 1 2 1 1 2 1 1 2 1 1 2 1 1 2 1 1 2 1 1 2 1 1 1 2 1 1 1 2 1 1 1 2 1 1 1 2 1 1 1 2 1 1 1 2 1 1 1 2 1 1 1 2 1 1 1 2 1 1 1 2 1 1 2 1 1 2 1 1 2 1 1 2 1 1 2 1 1 1 2 1 1 1 2 1 1 1 1 1 1 1 1 1 1 1 1 1	chan (1). (1). (1). (1). (1). (1). (1). (1).	read- fta 1 2 0 6 4 0 2 0 15 3-27 2 6 5 2 6 0 0 0 0 2 1 -7 5 2 6 0 0 0 0 2 0 0 6 4 0 0 6 4 0 0 6 4 0 0 6 5 2 0 0 6 5 2 0 0 6 5 2 0 0 6 5 2 0 0 6 5 2 0 0 6 5 2 0 0 6 5 2 0 0 6 5 2 0 0 0 0 0 0 0 0 0 0 0 0 0	ter) of 0 1 1 1 0 0 0 1 5 39.1 8.6% 7.1% of 3 2 5 0 1 0 0 1 1 1 1 0 0 0 1 1 1 1 0 0 0 1 1 1 0 0 0 1 1 1 0 0 0 1 1 1 0 0 0 1 1 1 0 0 0 1 1 1 0 0 0 1 1 1 0 0 0 1 1 1 0 0 0 1 1 1 0 0 0 1 5 3 9.1 3 2 5 0 1 0 0 1 5 0 0 1 0 0 1 0 0 1 5 0 0 1 3 2 5 0 1 0 0 0 1 0 0 0 1 0 0 0 1 0 0 0 0 0 0 1 0 0 0 0 0 0 0 0 0 0 0 0 0	reb de 4 1 4 5 4 0 2 0 20 % 5 6 7 8 6 7 8 7 8 7 8 7 8 7 8 7 8 7 8 7 8	tot 4 2 5 6 5 0 2 0 1 2 5 0 1 2 5 0 1 2 5 0 1 2 5 0 1 2 5 0 2 0 1 2 5 0 2 0 1 2 5 0 2 0 1 2 5 0 2 0 1 2 5 0 0 2 0 1 2 5 0 0 2 0 1 2 5 0 0 1 2 5 0 2 5 0 1 2 5 0 1 2 5 0 1 2 5 0 1 2 5 0 2 5 0 1 2 5 0 1 2 5 0 1 2 5 0 1 2 5 0 1 2 5 0 1 2 5 0 1 2 5 0 1 2 5 0 1 2 5 0 1 2 5 0 1 2 5 0 1 2 5 0 1 2 5 0 1 2 5 0 1 2 5 5 1 2 5 5 1 2 5 2 5	pf 4 4 5 1 1 0 1 20 Gam Gam Gam Gam 1 0 1 0 1 4 3 2 2 1 1 0 1 0 1 4 3 2 2 1 1 0 0 1 5 6 1 1 0 1 20 Gam Gam Gam Gam Gam Gam Gam Gam Gam Gam	4 11 15 12 15 0 1 0 58 12 10 58 10 58 10 58 10 58 10 58 14 50 14 50 9 24 20 0 60 64 10 54 10 10 58 10 10 10 10 10 10 10 10 10 10	3 1 6 3 1 0 0 1 15 4.4% 0.0% a 2 4 3 2 0 0 0 1 1 5 4.4% 0.0% a 2 4 3 2 0 0 0 1 1 5 1 0 0 1 1 5 1 0 0 1 1 1 1 1 1 1 1 1 1 1 1 1	3 3 3 3 0 0 0 0 1 13 to 2 0 2 2 5 1 0 0 0 12	0 0 0 1 0 0 0 0 0 0 0 0 0 0 0 0 0 0 0 0	1 1 0 1 0 1 0 5 ADB 300 s 2 3 0 1 1 0 0 0 7 ADB	3 33 33 31 31 31 31 31 31 31 31 31 31 31
Ind chance pictures           and paints           ast FG-W2           angest lead-V           instrome           instre           instrome	Dints-WY 6, BY WY 27, BY 5, 5 nd-01.33, BY WY by 3 1st-1: <b>TCU • M</b> 00 pm at Las J 11-22 Nikola Sarlon • A Hank Las J 11-22 Nikola Sarlon • A Hank I.R. 98 75 75 11 11 22 Nikola Sarlon • A Hank I.R. 98 75 75 11 12 2 11 12 2 Nikola Sarlon • A Nikola Sarlon • A Hank I.R. 98 75 75 11 12 2 11 12 2 Nikola Sarlon • A Hank I.R. 98 75 75 11 12 2 11 12 2 Nikola Sarlon • A Hank I.R. 98 75 75 11 12 2 11 12 2 Nikola Sarlon • A Hank I.R. 98 75 75 75 75 75 75 75 75 75 75 75 75 75	Scororado Scoror	e tied -01:: , BY L, BY L, BY fg 2 4 6 4 4 0 0 2 5 8 3 7 1 0 0 2 5 8 3 7 1 0 0 2 5 8 3 7 1 0 0 2 5 8 3 7 1 0 0 2 5 8 3 7 1 0 0 0 2 5 8 3 7 1 0 0 0 5 8 3 7 1 0 0 0 5 8 3 7 1 0 0 0 0 5 8 3 7 1 0 0 0 0 5 8 3 7 1 0 0 0 0 5 8 3 7 1 0 0 0 0 5 8 3 7 1 0 0 0 0 5 8 3 7 1 0 0 0 0 0 5 8 3 7 1 0 0 0 0 5 8 3 7 1 0 0 0 0 0 0 0 0 0 0 0 0 0	1-4 ti D4. 2 1-4 ti by 2 0, 2 1-4 1-4 1-4 1-4 1-4 1-4 1-4 1-4	mess 5 5 2 n Thor Thor Thore 5 5 2 n fg fg 0 2 3 3 0 4 0 0 0 0 9 9 fg fg 1 0 0 0 0 1 1 4 0 0 0 0 0 1 1 4 0 0 0 0	s. Lead wd-00:2 mas & l mas & l mas & l a-pi fga 0 1 2nd H 2nd H 2 2 0 1 2 nd H 2 2 0 1 2 nd H 2 2 0 1 2 nd H 2 2 0 1 2 nd H 2 2 0 1 2 nd H 2 2 0 1 2 1 1 2 1 1 2 1 1 2 1 1 2 1 1 2 1 1 2 1 1 2 1 1 2 1 1 1 2 1 1 1 2 1 1 1 2 1 1 1 2 1 1 1 2 1 1 1 2 1 1 1 2 1 1 1 2 1 1 1 2 1 1 1 2 1 1 2 1 1 2 1 1 2 1 1 2 1 1 2 1 1 1 2 1 1 1 2 1 1 1 1 1 1 1 1 1 1 1 1 1	chan (1). (1). (1). (1). (1). (1). (1). (1).	read- fta 1 2 0 6 4 0 2 0 15 3-27 2 6 5 2 6 0 0 0 0 2 1 -7 5 2 6 0 0 0 0 2 0 0 6 4 0 0 6 4 0 0 6 4 0 0 6 5 2 0 0 6 5 2 0 0 6 5 2 0 0 6 5 2 0 0 6 5 2 0 0 6 5 2 0 0 6 5 2 0 0 6 5 2 0 0 0 0 0 0 0 0 0 0 0 0 0	ter) of 0 1 1 1 0 0 0 1 5 39.1 8.6% 7.1% of 3 2 5 0 1 0 0 1 1 1 1 0 0 0 1 1 1 1 0 0 0 1 1 1 0 0 0 1 1 1 0 0 0 1 1 1 0 0 0 1 1 1 0 0 0 1 1 1 0 0 0 1 1 1 0 0 0 1 1 1 0 0 0 1 1 1 0 0 0 1 5 3 9.1 3 2 5 0 1 0 0 1 5 0 0 1 0 0 1 0 0 1 5 0 0 1 3 2 5 0 1 0 0 0 1 0 0 0 1 0 0 0 1 0 0 0 0 0 0 1 0 0 0 0 0 0 0 0 0 0 0 0 0	reb de 4 1 4 5 4 0 2 0 20 % 5 6 7 8 6 7 8 7 8 7 8 7 8 7 8 7 8 7 8 7 8	tot 4 2 5 6 5 0 2 0 1 2 5 0 1 2 5 0 1 2 5 0 1 2 5 0 1 2 5 0 2 0 1 2 5 0 2 0 1 2 5 0 2 0 1 2 5 0 2 0 1 2 5 0 0 2 0 1 2 5 0 0 2 0 1 2 5 0 0 1 2 5 0 2 5 0 1 2 5 0 1 2 5 0 1 2 5 0 1 2 5 0 2 5 0 1 2 5 0 1 2 5 0 1 2 5 0 1 2 5 0 1 2 5 0 1 2 5 0 1 2 5 0 1 2 5 0 1 2 5 0 1 2 5 0 1 2 5 0 1 2 5 0 1 2 5 0 1 2 5 0 1 2 5 5 1 2 5 5 1 2 5 2 5	pf 4 4 5 1 1 0 1 20 Gam Gam Gam Gam 1 0 1 0 1 4 3 2 2 1 1 0 1 0 1 4 3 2 2 1 1 0 0 1 5 6 1 1 0 1 20 Gam Gam Gam Gam Gam Gam Gam Gam Gam Gam	4 11 15 12 15 0 1 0 58 12 10 58 10 58 10 58 10 58 10 58 14 50 14 50 9 24 20 0 60 64 10 54 10 10 58 10 10 10 10 10 10 10 10 10 10	3 1 6 3 1 0 0 1 15 4.4% 0.0% a 2 4 3 2 0 0 0 1 1 5 4.4% 0.0% a 2 4 3 2 0 0 0 1 1 5 1 0 0 1 1 5 1 0 0 1 1 1 1 1 1 1 1 1 1 1 1 1	3 3 3 3 0 0 0 0 1 13 to 2 0 2 2 5 1 0 0 0 12	0 0 0 1 0 0 0 0 0 0 0 0 0 0 0 0 0 0 0 0	1 1 0 1 0 1 0 5 ADB 300 s 2 3 0 1 1 0 0 0 7 ADB	3 3 3 3 3 3 3 3 3 1 1 20 ALL 20 ALL 20 ALL
2nd chance p Bench points- Last FG-WW 2: Jargest lead-V BYU VS 1 03/10/11 12:0 WSITORS: TCL WSITORS: TCL WSITORS: TCL WSITORS: TCL WSITORS: TCL SI GACESA, TEAM TEAM TEAM TEAM TEAM TEAM TEAM TEAM	Dints-WY 6, BY WY 27, BY 5. and-01.33, BY WY by 3 1st-1. <b>TCU • M</b> 00 pm at Las J 11-22 Nikola Sarlon • Marka Nikola Sarlon • Marka J 11-22 Nikola Sarlon • Marka Nikola Sarlon • Marka J 12-22 Nikola Sarlon • Marka Marka Sarlon • Marka Marka Sarlon • Marka Marka Sarlon • Marka Marka Sarlon • Marka Marka Marka Sarlon • Marka	Scororado Scoror	te tiele tie	1-4 ti D4. 2 1-4 ti by 2 0, 2 1-4 1-4 1-4 1-4 1-4 1-4 1-4 1-4	mess 5 5 2 n POD Thor fg fg 0 2 3 0 4 0 0 0 9 fg fg 1 0 0 0 1 1 4 0 0 0 0 1 0 0 6 fg fg fg 5 fg fg 7 fg 7 fg fg 7 fg	s. Lead wd-00:2 mas & l mas & l mas & l a-pi fga 0 1 2nd H 2nd H 2 2 0 1 2 nd H 2 2 0 1 2 nd H 2 2 0 1 2 nd H 2 2 0 1 2 nd H 2 2 0 1 2 nd H 2 2 0 1 2 1 1 2 1 1 2 1 1 2 1 1 2 1 1 2 1 1 2 1 1 2 1 1 2 1 1 1 2 1 1 1 2 1 1 1 2 1 1 1 2 1 1 1 2 1 1 1 2 1 1 1 2 1 1 1 2 1 1 1 2 1 1 1 2 1 1 2 1 1 2 1 1 2 1 1 2 1 1 2 1 1 1 2 1 1 1 2 1 1 1 1 1 1 1 1 1 1 1 1 1	chan (1). (1). (1). (1). (1). (1). (1). (1).	read- fta 1 2 0 6 4 0 2 0 15 3-27 2 6 5 2 6 0 0 0 0 2 1 -23 2 -7 5 2 6 0 0 0 0 -23 2 -7 2 -23 -23 -21 -23 -23 -23 -23 -23 -23 -23 -23	ter) of 0 1 1 1 0 0 0 1 5 39.1 8.6% 7.1% of 3 2 5 0 1 0 0 1 1 1 1 0 0 0 1 1 1 1 0 0 0 1 1 1 0 0 0 1 1 1 0 0 0 1 1 1 0 0 0 1 1 1 0 0 0 1 1 1 0 0 0 1 1 1 0 0 0 1 1 1 0 0 0 1 1 1 0 0 0 1 5 3 9.1 3 2 5 0 1 0 0 1 5 0 0 1 0 0 1 0 0 1 5 0 0 1 3 2 5 0 1 0 0 0 1 0 0 0 1 0 0 0 1 0 0 0 0 0 0 1 0 0 0 0 0 0 0 0 0 0 0 0 0	reb de 4 1 4 5 4 0 2 0 20 % 5 6 7 8 6 7 8 7 8 7 8 7 8 7 8 7 8 7 8 7 8	tot 4 2 5 6 5 0 2 0 1 2 5 0 1 2 5 0 1 2 5 0 1 2 5 0 1 2 5 0 2 0 1 2 5 0 2 0 1 2 5 0 2 0 1 2 5 0 2 0 1 2 5 0 0 2 0 1 2 5 0 0 2 0 1 2 5 0 0 1 2 5 0 2 5 0 1 2 5 0 1 2 5 0 1 2 5 0 1 2 5 0 2 5 0 1 2 5 0 1 2 5 0 1 2 5 0 1 2 5 0 1 2 5 0 1 2 5 0 1 2 5 0 1 2 5 0 1 2 5 0 1 2 5 0 1 2 5 0 1 2 5 0 1 2 5 0 1 2 5 0 1 2 5 5 1 2 5 5 1 2 5 2 5	pf 4 4 5 1 1 0 1 20 Gam Gam Gam Gam 1 0 1 0 1 4 3 2 2 1 1 0 1 0 1 4 3 2 2 1 1 0 0 1 5 6 1 1 0 1 20 Gam Gam Gam Gam Gam Gam Gam Gam Gam Gam	4 11 15 12 15 0 1 0 58 12 10 58 10 58 10 58 10 58 10 58 14 50 14 50 9 24 20 0 60 64 10 54 10 10 58 10 10 10 10 10 10 10 10 10 10	3 1 6 3 1 0 0 1 15 4.4% 0.0% a 2 4 3 2 0 0 0 1 1 5 4.4% 0.0% a 2 4 3 2 0 0 0 1 1 5 1 0 0 1 1 5 1 0 0 1 1 1 1 1 1 1 1 1 1 1 1 1	3 3 3 3 0 0 0 0 1 13 to 2 0 2 2 5 1 0 0 0 12	0 0 0 1 0 0 0 0 0 0 0 0 0 0 0 0 0 0 0 0	1 1 0 1 0 1 0 5 ADB 300 s 2 3 0 1 1 0 0 0 7 ADB	3 3 3 3 3 3 3 3 3 1 1 20 ALL 20 ALL 20 ALL

2nd chance points-10 2,BY 17. Fast break points-10 2,BY 4. Bench points-TC 1,BY 2. Score tied-9 times. Lead changed-9 times. Last FG-TC 2nd-00:25, BY 2nd-01:41. Largest lead-TC by 4 1st-01:37, BY by 9 2nd-00:52..



## THE STAT CREW SYSTEM BYU Cougars Combined Team Statistics (as of Mar 19, 2011) All games

Overall record: 32-4 Conf: 14-2 Home: 13-1 Away: 10-1 Neutral: 9-2

					Total		3-Poir	nt	F-Thro	w		Rebou	inds									
##	Player	gp-gs	min	avg		fg%		3fg%	ft-fta	ft%	off	def	tot	avg	pf	dq	а	to	blk	stl	pts	avg
32	FREDETTE, Jimmer	36-36	1279	35.5	335-736	.455	121-298	.406	245-275	.891	24	101	125	3.5	46	0	155	125	1	48	1036	28.8
04	EMERY, Jackson	36-31	1169	32.5	148-346	.428	89-248	.359	68-82	.829	14	114	128	3.6	95	0	96	34	8	99	453	12.6
00	DAVIES, Brandon	29-26	721	24.9	115-219	.525	0-0	.000	93-138	.674	63	117	180	6.2	90	4	43	44	27	20	323	11.1
34	HARTSOCK, Noah	36-35	1058	29.4	120-238	.504	25-56	.446	46-56	.821	69	143	212	5.9	83	0	57	34	60	18	311	8.6
01	ABOUO, Charles	36-21	745	20.7	86-203	.424	24-80	.300	66-88	.750	50	127	177	4.9	80	2	29	40	11	29	262	7.3
41	COLLINSWORTH, Chri	9-4	147	16.3	16-39	.410	1-8	.125	20-27	.741	16	34	50	5.6	16	1	12	8	0	4	53	5.9
31	COLLINSWORTH, Kyl	35-26	888	25.4	76-158	.481	7-27	.259	45-79	.570	52	116	168	4.8	70	1	74	54	16	38	204	5.8
21	ROGERS, Stephen	35-0	351	10.0	41-98	.418	19-55	.345	40-46	.870	17	57	74	2.1	24	0	12	22	8	8	141	4.0
12	MAGNUSSON, Logan	34-0	387	11.4	27-63	.429	7-22	.318	9-18	.500	27	57	84	2.5	48	0	19	15	0	6	70	2.1
13	ZYLSTRA, Brock	28-0	149	5.3	10-32	.313	6-22	.273	7-12	.583	5	19	24	0.9	13	0	8	4	0	8	33	1.2
15	ANDERSON, James	30-1	234	7.8	14-42	.333	0-0	.000	7-26	.269	15	24	39	1.3	56	2	6	7	18	4	35	1.2
14	MARTINEAU, Nick	25-0	121	4.8	6-22	.273	3-12	.250	2-2	1.000	0	11	11	0.4	7	0	14	4	0	5	17	0.7
	Team										56	55	111					1				
	Total	36	7249		994-2196	.453	302-828	.365	648-849	.763	408	975	1383	38.4	628	10	525	392	149	287	2938	81.6
	Opponents	36	7250		871-2109	.413	207-632	.328	480-689	.697	385	890	1275	35.4	706	•	441	518	119	207	2429	67.5

TEAM STATISTICS	BY	OPP	Date	e Opponent		Score	Att.
SCORING	2938	2429	11/1	2/10 FRESNO STATI	E w	83-56	22700
Points per game	81.6	67.5	11/1	7/10 UTAH STATE	W	78-72	17303
Scoring margin	+14.1	-	11/2	20/10 CHICAGO STAT	ſE w	109-60	11544
FIELD GOALS-ATT	994-2196	871-2109	11/2	23/10 MISSISSIPPI VA	ALLEY w	86-36	9207
Field goal pct	.453	.413	11/2	26/10 vs South Florida	Wo2	77-75	1100
3 POINT FG-ATT	302-828	207-632		27/10 vs St. Mary's Co	llege w	74-73	1300
3-point FG pct	.365	.328	12/0	01/10 at Creighton	W	77-65	15532
3-pt FG made per game	8.4	5.8	12/0	04/10 vs Hawaii	W	78-57	13312
FREE THROWS-ATT	648-849	480-689	12/0	08/10 vs Vermont	W	86-58	6300
Free throw pct	.763	.697	12/1	1/10 vs Arizona	W	87-65	15814
F-Throws made per game	18.0	13.3	12/1	8/10 vs UCLA	L	79-86	12499
REBOUNDS	1383	1275	12/2	21/10 at Weber State	W	72-66	10453
Rebounds per game	38.4	35.4	12/2	23/10 UTEP	W	89-68	13403
Rebounding margin	+3.0	-	12/3	30/10 at Buffalo	W	90-82	5803
ASSISTS	525	441	01/0	)1/11 FRESNO PACIF	FIC w	93-57	12762
Assists per game	14.6	12.3	* 01/0	05/11 at UNLV	W	89-77	17942
TURNOVERS	392	518	* 01/0	08/11 AIR FORCE	W	76-66	22700
Turnovers per game	10.9	14.4	* 01/1	1/11 at Utah	W	104-79	11243
Turnover margin	+3.5	-	* 01/1	8/11 TCU	W	83-67	16170
Assist/turnover ratio	1.3	0.9	* 01/2	22/11 at Colorado Stat	e w	94-85	8745
STEALS	287	207	* 01/2	26/11 SAN DIEGO ST.	ATE w	71-58	22700
Steals per game	8.0	5.8	* 01/2	29/11 at New Mexico	L	77-86	15411
BLOCKS	149	119	* 02/0	2/11 at Wyoming Cov	vboys w	69-62	5131
Blocks per game	4.1	3.3	* 02/0	05/11 UNLV	W	78-64	22700
ATTENDANCE	261989	256526	* 02/0	09/11 at Air Force	W	90-52	6028
Home games-Avg/Game	14-18714	11-10542	* 02/1	2/11 UTAH	W	72-59	22700
Neutral site-Avg/Game	-	11-12779	* 02/1	9/11 at TCU	W	79-56	7258
			* 02/2	23/11 COLORADO ST	ATE w	84-76	22700
Score by Periods 1st 2nd			* 02/2	26/11 at SAN DIEGO S	STATE w	80-67	12414
BYU Cougars 1403 151		8 2938	* 03/0	2/11 NEW MEXICO	L	64-82	22700
Opponents 1136 127	98	6 2429	* 03/0	05/11 WYOMING	W	102-78	22700
			03/1	0/11 vs TCU	W	64-58	14697
			03/1	1/11 vs New Mexico	W	87-76	18500
			03/1	2/11 vs #7/#6 San Die	ego State L	54-72	18500
			03/1	7/11 vs Wofford	W	74-66	19216
			3/19	9/11 vs Gonzaga	W	89-67	19328

\* - Conference game

# THE STAT CREW SYSTEM BYU Cougars Combined Team Statistics (as of Mar 19, 2011) NCAA Tournament

RECORD:	OVERALL	HOME	AWAY	NEUTRAL
ALL GAMES	2-0	0-0	0-0	2-0
CONFERENCE	0-0	0-0	0-0	0-0
NON-CONFERENCE	2-0	0-0	0-0	2-0

					Tota	I	3-Poi	nt	F-Thre	w	I	Rebou	nds									
##	Player	gp-gs	min	avg	fg-fga	fg%	3fg-fga	3fg%	ft-fta	ft%	off	def	tot	avg	pf	dq	а	to	blk	stl	pts	avg
32	FREDETTE, Jimmer	2-2	79	39.5	21-48	.438	9-21	.429	15-17	.882	0	6	6	3.0	2	0	13	7	0	1	66	33.0
04	EMERY, Jackson	2-2	77	38.5	8-19	.421	3-12	.250	5-6	.833	2	6	8	4.0	4	0	7	1	0	5	24	12.0
34	HARTSOCK, Noah	2-2	51	25.5	9-11	.818	5-6	.833	0-0	.000	2	6	8	4.0	7	0	2	0	2	3	23	11.5
01	ABOUO, Charles	2-2	42	21.0	6-15	.400	0-5	.000	6-6	1.000	0	9	9	4.5	8	1	2	4	1	3	18	9.0
12	MAGNUSSON, Logan	2-0	39	19.5	3-7	.429	2-3	.667	2-2	1.000	3	5	8	4.0	7	0	1	1	0	0	10	5.0
21	ROGERS, Stephen	2-0	14	7.0	3-5	.600	1-2	.500	3-3	1.000	1	3	4	2.0	2	0	0	0	1	0	10	5.0
31	COLLINSWORTH, Kyl	2-2	69	34.5	3-10	.300	0-1	.000	2-5	.400	4	14	18	9.0	4	0	5	4	1	7	8	4.0
15	ANDERSON, James	2-0	27	13.5	2-4	.500	0-0	.000	0-0	.000	0	0	0	0.0	7	0	1	1	2	0	4	2.0
14	MARTINEAU, Nick	1-0	1	1.0	0-1	.000	0-0	.000	0-0	.000	0	0	0	0.0	0	0	0	0	0	0	0	0.0
13	ZYLSTRA, Brock	1-0	1	1.0	0-0	.000	0-0	.000	0-0	.000	0	0	0	0.0	0	0	0	0	0	0	0	0.0
	Team										2	3	5									
	Total	2	400		55-120	.458	20-50	.400	33-39	.846	14	52	66	33.0	41	1	31	18	7	19	163	81.5
	Opponents	2	400		46-113	.407	6-28	.214	35-45	.778	19	53	72	36.0	39	-	30	28	9	8	133	66.5

TEAM STATISTICS	BY	OPP	Date
SCORING	163	133	03/17/11
Points per game	81.5	66.5	3/19/11
Scoring margin	+15.0	-	
FIELD GOALS-ATT	55-120	46-113	* = Conference
Field goal pct	.458	.407	
3 POINT FG-ATT	20-50	6-28	
3-point FG pct	.400	.214	
3-pt FG made per game	10.0	3.0	
FREE THROWS-ATT	33-39	35-45	
Free throw pct	.846	.778	
F-Throws made per game	16.5	17.5	
REBOUNDS	66	72	
Rebounds per game	33.0	36.0	
Rebounding margin	-3.0	-	
ASSISTS	31	30	
Assists per game	15.5	15.0	
TURNOVERS	18	28	
Turnovers per game	9.0	14.0	
Turnover margin	+5.0	-	
Assist/turnover ratio	1.7	1.1	
STEALS	19	8	
Steals per game	9.5	4.0	
BLOCKS	7	9	
Blocks per game	3.5	4.5	
ATTENDANČE	0	38544	
Home games-Avg/Game	0-0	0-0	
Neutral site-Avg/Game	-	2-19272	
Score by Periods 1st	2nd Totals		

Score by Periods	1 <b>S</b> T	2nd	lotais	
BYU Cougars	78	85	163	
Opponents	67	66	133	

e game

Opponent

vs Wofford

vs Gonzaga

Score

74-66

89-67

W

W

Att.

## THE STAT CREW SYSTEM BYU Cougars Combined Team Statistics (as of Mar 12, 2011) MWC Tournament

RECORD:	OVERALL	HOME	AWAY	NEUTRAL
ALL GAMES	2-1	0-0	0-0	2-1
CONFERENCE	0-0	0-0	0-0	0-0
NON-CONFERENCE	2-1	0-0	0-0	2-1

					Tota	I	3-Poi	nt	F-Thre	w	I	Rebou	nds									
##	Player	gp-gs	min	avg	fg-fga	fg%	3fg-fga	3fg%	ft-fta	ft%	off	def	tot	avg	pf	dq	а	to	blk	stl	pts	avg
32	FREDETTE, Jimmer	3-3	120	40.0	39-83	.470	13-32	.406	15-18	.833	2	9	11	3.7	3	0	8	11	0	2	106	35.3
04	EMERY, Jackson	3-3	115	38.3	10-35	.286	5-23	.217	9-10	.900	0	13	13	4.3	6	0	8	2	1	7	34	11.3
34	HARTSOCK, Noah	3-3	105	35.0	8-22	.364	0-6	.000	5-7	.714	9	10	19	6.3	6	0	8	4	8	0	21	7.0
01	ABOUO, Charles	3-3	97	32.3	9-18	.500	2-8	.250	1-2	.500	8	12	20	6.7	10	1	2	4	0	4	21	7.0
31	COLLINSWORTH, Kyl	3-3	94	31.3	7-11	.636	0-0	.000	4-9	.444	13	11	24	8.0	6	0	5	3	0	5	18	6.0
12	MAGNUSSON, Logan	3-0	27	9.0	1-2	.500	0-1	.000	1-2	.500	1	5	6	2.0	3	0	0	2	0	0	3	1.0
21	ROGERS, Stephen	3-0	17	5.7	0-3	.000	0-2	.000	2-2	1.000	1	0	1	0.3	0	0	0	1	0	0	2	0.7
15	ANDERSON, James	2-0	16	8.0	0-3	.000	0-0	.000	0-0	.000	1	1	2	1.0	4	0	0	0	2	0	0	0.0
13	ZYLSTRA, Brock	2-0	9	4.5	0-0	.000	0-0	.000	0-0	.000	0	0	0	0.0	0	0	0	0	0	0	0	0.0
14	MARTINEAU, Nick	1-0	0	0.0	0-0	.000	0-0	.000	0-0	.000	0	0	0	0.0	0	0	0	0	0	0	0	0.0
	Team										4	2	6									
	Total	3	600		74-177	.418	20-72	.278	37-50	.740	39	63	102	34.0	38	1	31	27	11	18	205	68.3
	Opponents	3	600		78-169	.462	23-59	.390	27-40	.675	33	69	102	34.0	52	-	42	34	4	15	206	68.7

TEAM STATISTICS		BY	OPP
SCORING		205	206
Points per game		68.3	68.7
Scoring margin		-0.3	-
FIELD GOALS-ATT		74-177	78-169
Field goal pct		.418	.462
3 POINT FG-ATT		20-72	23-59
3-point FG pct		.278	.390
3-pt FG made per game		6.7	7.7
FREE THROWS-ATT		37-50	27-40
Free throw pct		.740	.675
F-Throws made per game		12.3	9.0
REBOUNDS		102	102
Rebounds per game		34.0	34.0
Rebounding margin		+0.0	-
ASSISTS		31	42
Assists per game		10.3	14.0
TURNOVERS		27	34
Turnovers per game		9.0	11.3
Turnover margin		+2.3	-
Assist/turnover ratio		1.1	1.2
STEALS		18	15
Steals per game		6.0	5.0
BLOCKS		11	4
Blocks per game		3.7	1.3
ATTENDANCE		0	51697
Home games-Avg/Game		0-0	0-0
Neutral site-Avg/Game		-	3-17232
Score by Periods 1s	t 2nd	Totals	

Date	Opponent		Score	Att.
03/10/11	vs TCU	W	64-58	14697
03/11/11	vs New Mexico	W	87-76	18500
03/12/11	vs #7/#6 San Diego State	L	54-72	18500

\* - Conference game

Score by Periods	1st	2nd	Totals
BYU Cougars	111	94	205
Opponents	119	87	206

## THE STAT CREW SYSTEM BYU Cougars Combined Team Statistics (as of Mar 10, 2011) Conference games

RECORD:	OVERALL	HOME	AWAY	NEUTRAL			
ALL GAMES	14-2	7-1	7-1	0-0			
CONFERENCE	14-2	7-1	7-1	0-0			
NON-CONFERENCE	0-0	0-0	0-0	0-0			

					Total		3-Poir	nt	F-Throw		Rebounds											
##	Player	gp-gs	min	avg	fg-fga	fg%	3fg-fga	3fg%	ft-fta	ft%	off	def	tot	avg	pf	dq	а	to	blk	stl	pts	avg
32	FREDETTE, Jimmer	16-16	589	36.8	150-342	.439	57-133	.429	145-161	.901	10	50	60	3.8	23	0	68	64	0	24	502	31.4
04	EMERY, Jackson	16-16	534	33.4	73-161	.453	47-119	.395	25-27	.926	5	43	48	3.0	44	0	42	19	5	43	218	13.6
00	DAVIES, Brandon	14-14	395	28.2	54-111	.486	0-0	.000	51-74	.689	30	72	102	7.3	46	2	29	25	16	13	159	11.4
01	ABOUO, Charles	16-7	333	20.8	46-96	.479	14-36	.389	29-40	.725	19	49	68	4.3	40	0	8	13	5	15	135	8.4
34	HARTSOCK, Noah	16-16	513	32.1	42-94	.447	12-33	.364	22-26	.846	30	75	105	6.6	43	0	30	15	23	4	118	7.4
31	COLLINSWORTH, Kyl	15-10	365	24.3	26-57	.456	3-8	.375	23-31	.742	20	59	79	5.3	31	1	32	26	8	10	78	5.2
21	ROGERS, Stephen	16-0	172	10.8	23-53	.434	10-30	.333	10-10	1.000	7	26	33	2.1	14	0	5	11	2	5	66	4.1
12	MAGNUSSON, Logan	14-0	167	11.9	9-17	.529	2-8	.250	1-6	.167	10	23	33	2.4	21	0	10	5	0	4	21	1.5
13	ZYLSTRA, Brock	11-0	40	3.6	2-7	.286	0-3	.000	3-7	.429	2	5	7	0.6	4	0	2	0	0	2	7	0.6
15	ANDERSON, James	13-1	80	6.2	4-9	.444	0-0	.000	0-3	.000	5	6	11	0.8	20	0	2	2	10	1	8	0.6
14	MARTINEAU, Nick	8-0	11	1.4	0-3	.000	0-1	.000	0-0	.000	0	0	0	0.0	2	0	1	0	0	0	0	0.0
	Team										25	26	51									
	Total	16	3199		429-950	.452	145-371	.391	309-385	.803	163	434	597	37.3	288	3	229	180	69	121	1312	82.0
	Opponents	16	3200		395-944	.418	101-284	.356	223-313	.712	169	395	564	35.2	313	-	212	218	51	96	1114	69.6

TEAM STATISTICS	BY	OPP	_	Date	Opponent		Score	Att.
SCORING	1312	1114	*	01/05/11	at UNLV	W	89-77	17942
Points per game	82.0	69.6	*	01/08/11	AIR FORCE	W	76-66	22700
Scoring margin	+12.4	-	*	01/11/11	at Utah	W	104-79	11243
FIELD GOALS-ATT	429-950	395-944	*	01/18/11	TCU	W	83-67	16170
Field goal pct	.452	.418	*	01/22/11	at Colorado State	W	94-85	8745
3 POINT FG-ATT	145-371	101-284	*	01/26/11	SAN DIEGO STATE	W	71-58	22700
3-point FG pct	.391	.356	*	01/29/11	at New Mexico	L	77-86	15411
3-pt FG made per game	9.1	6.3	*	02/02/11	at Wyoming Cowboys	W	69-62	5131
FREE THROWS-ATT	309-385	223-313	*	02/05/11	UNLV	W	78-64	22700
Free throw pct	.803	.712	*	02/09/11	at Air Force	W	90-52	6028
F-Throws made per game	19.3	13.9	*	02/12/11	UTAH	W	72-59	22700
REBOUNDS	597	564	*	02/19/11	at TCU	W	79-56	7258
Rebounds per game	37.3	35.2	*	02/23/11	COLORADO STATE	W	84-76	22700
Rebounding margin	+2.1	-	*	02/26/11	at SAN DIEGO STATE	W	80-67	12414
ASSISTS	229	212	*	03/02/11	NEW MEXICO	L	64-82	22700
Assists per game	14.3	13.3	*	03/05/11	WYOMING	W	102-78	22700
TURNOVERS	180	218						
Turnovers per game	11.3	13.6	*	- Conference	game			
Turnover margin	+2.4	-			-			
Assist/turnover ratio	1.3	1.0						

STEALS

BLOCKS

Steals per game

Blocks per game

Score by Periods BYU Cougars

Opponents

Home games-Avg/Game Neutral site-Avg/Game

ATTENDANČE

121

7.6

69

4.3

-

1114

175070

8-21884

 1st
 2nd
 Totals

 620
 692
 1312

526 588

96 6.0

51

3.2

84172

8-10522 0-0