

## **BYU COUGAR BASKETBALL**

### Game 1 - No. 24 BYU vs. Fresno State

#### 2010-11 SCHEDULE

OCTO						
<u>29</u>	(Fri.)	Laval (Exhibition)	<u>W, 101-55</u>			
	MBER	DVIII II	W 05 60			
5		BYU-Hawaii (Exh-BYUTV)	W, 85-60			
12	(Fri.)	Fresno State	7 p.m.			
17	(Wed.)	Utah State (The Mtn.)	7 p.m.			
20 23	(Sat.) (Tue.)	Chicago State (BYUtv)* Mississippi Valley State (BYUtv)*	8 p.m.			
_	(Fri.)	vs. South Florida (FCS)*	7 p.m.			
<u>26</u> 27	(Sat.)	vs. Texas Tech or St. Marv's (TBA)*	<u>5 p.m.</u> TBA			
21	(Sal.)	VS. Texas Tech or St. Mary's (TDA)	IDA			
DECE	MBER					
1	(Wed.)	@ Creighton ^	7 p.m.			
4	(Sat.)	vs. Hawaii (BYUtv)	4 p.m.			
		(EnergySolutions Arena)				
8	(Wed.)	vs. Vermont (CBS C)	7 p.m.			
		(Glens Falls Civic Center).				
11	(Sat.)	vs. Arizona (BYUtv)	4 p.m.			
		(EnergySolutions Arena)				
<u>18</u>	(Sat.)	vs. UCLA (FSN, FSW)#	2:30 p.m.			
		(Honda Center in Anaheim, Calif.)				
21	(Tue.)	@ Weber State	7 p.m.			
23	(Thu.)	UTEP	7 p.m.			
<u>30</u>	(Thu.)	@ Buffalo	7 p.m.			
JANUA	IRV					
1	(Sat.)	Fresno Pacific	7 p.m.			
5	(Wed.)	@ UNLV (CBS C)	7 p.m.			
8	(Sat.)	Air Force (The Mtn.)	1 p.m.			
11	(Tue.)	@ Utah (The Mtn.)	6:30 p.m.			
18	(Tue.)	TCU (The Mtn.)	8 p.m.			
22	(Sat.)	@ Colorado State (The Mtn.)	7 p.m.			
26	(Wed.)	San Diego State (CBS C)	8 p.m.			
29	(Sat.)	@ New Mexico (VERSUS)	2 p.m.			
FEBRU						
2	(Wed.)	@ Wyoming (The Mtn.)	6 p.m.			
5	(Sat.)	UNLV (VERSUS)	2 p.m.			
	(Wed.)	@ Air Force (The Mtn.)	8 p.m.			
	(Sat.)	Utah (The Mtn.)	4 p.m.			
19	(Sat.)	@ TCU (The Mtn.)	3:30 p.m.			
23	(Wed.)	Colorado State (The Mtn.)	6 p.m.			
26 (	Sat.)	@ San Diego State (CBS)	11 a.m.			
MARC	•п					
	/ed.)	New Mexico (The Mtn.)	8 p.m.			
		Wyoming (The Mtn.)	1:30 p.m.			
	5 (Sat.) Wyoming (The Mtn.) 1:30 p.m. 9-12 @ MWC Basketball Tournament TBA					
<u>9-12</u>	. WINTO	(The Mtn./CBS C/VERSUS)	IDA			
	(THE MILL, ODO O, VEROOO)					

- \* South Padre Island Invitational
- ^ Mountain West-Missouri Valley Challenge # John R. Wooden Classic
- # John R. Wooden Classic

#### 2010-11 SEASON OPENS FRIDAY AGAINST FRESNO STATE

No. 24 BYU (0-0) men's basketball opens the 2010-11 season on Friday, Nov. 12, at 7 p.m. at home against Fresno State (0-0) of the Western Athletic Conference. The Cougars are coming off a 30-win season and a trip to the second round of the 2010 NCAA Tournament. Fresno State is coached by former BYU head coach Steve Cleveland. The Bulldogs were 15-18 and 7-9 in the WAC last season, including a 72-67 home loss to the Cougars. BYU welcomes back preseason All-American Jimmer Fredette for his senior season while Fresno State is led by sophomore center Greg Smith. Friday's game can be heard live on KSL Newsradio beginning with the pregame show at 6 p.m. MT on 102.7 FM and 1160 AM out of Salt Lake City or via the Internet at KSL.com.

#### **UP NEXT**

BYU will host Utah State on Wednesday, Nov. 17, at 7 p.m. in the Marriott Center. Follow the game live via GameTracker on www.byucougars.com and listen live on the radio beginning with the pregame show at 6 p.m. MT on KSL Newsradio 102.7 FM and 1160 AM out of Salt Lake City or via the Internet at KSL.com. The game will be televised live on The Mtn.

#### COUGAR OUICK HITS

- No. 24 BYU is 3-2 in season openers under head coach Dave Rose including wins in its last three openers.
- BYU head coach Dave Rose is 127-40 in his five seasons at BYU and is the program's all-time leader in winning percentage at .760. He has led BYU to four-straight 25-win seasons, four-straight seasons ranked in the top 25 and four-straight trips to the NCAA Tournament.
- The Cougars are opening the season ranked in the AP Preseason Poll for the first time since the 1980-81 season.
- BYU welcomes back its starting backcourt of seniors Jimmer Fredette and Jackson Emery. This will mark the thirdstraight season the duo has started for Dave Rose.
- Jimmer Fredette has been named to five preseason All-America teams (AP, Sporting News, Athlon, Dick Vitale and Blue Ribbon).
- The Cougars return three starters and five other letterwinners from a squad that went 30-6 overall and advanced to the second round of the NCAA Tournament for the first time since 1993. Two lettermen from 2007-08 also return after serving two-year missions for The Church of Jesus Christ of Latter-day Saints.

#### BYU GAME #1 FAST FACTS

#### NO. 24 BYU (0-0) VS.

#### FRESNO STATE (0-0)

Friday, Nov. 12, 2010 Marriott Center Provo, Utah 7 p.m. MT



Coaches . . . . . BYU, Dave Rose (127-40 in sixth season; same overall)

Fresno State, Steve Cleveland (78-81 in sixth season; 216-189 in 13th season overall)

Series . . . . . . . BYU leads, 12-5, including a 72-67 win at Fresno State last season

TV.....None

Radio . . . . . . KSL Newsradio (102.7 FM/1160 AM) and the Cougar Sports Network (6 p.m. MT pregame show —

Greg Wrubell, play-by-play; Mark Durrant, game analysis)

Web . . . . . . Live audio and live stats links are available on the basketball schedule page at

www.byucougars.com/basketball\_m/

2009-10

#### 2010-11 NUMERICAL ROSTER

1	POS.	#	NAME	HT.	WT.	YR.	HOMETOWN / LAST TEAM	PPG	RPG	NOTES
- 1	F	0	Brandon Davies	6-9	235	So.	Provo, Utah / Provo HS	5.4	3.0	Shot .539 from the field and scored in double figures 6 times
(	G/F	1	Charles Abouo	6-5	215	Jr.	Abidjan, Cote d'Ivoire/ Brewster Academy	4.6	3.1	Shot .467 from the field, .407 from three
(	G	4	Jackson Emery	6-3	190	Sr.	Alpine, Utah / Lone Peak HS	12.5	4.5	Earned All-District and second-team All-MWC honors, a team captain
- 1	F	12	Logan Magnusson	6-6	210	Sr.	Heber City, Utah / Salt Lake CC	0.6	1.0	Named a team captain for 2010-11 season
(	G/F	13	Brock Zylstra	6-6	210	So.	La Verne, Calif. / Bonita HS	1.0	0.7	Played in 20 games last season
(	G	14	Nick Martineau	6-0	170	So.	Fruit Heights, Utah / Davis HS	0.7	0.4^	Appeared in 20 games as a freshman in 2007-08
- 1	F/C	15	James Anderson	6-10	240	Jr.	Page, Ariz. / Page HS	1.2	1.0	Played in 29 games and named Academic All-MWC
(	G	20	Anson Winder	6-3	190	Fr.	Las Vegas, Nev. / Bishop Gorman HS	17.0	7.0*	Earned first-team all-Southwest League and all-Sunset Division honors
- 1	F	21	Stephen Rogers	6-8	195	So.	Mesa, Ariz. / Mesa CC	21.3	5.3*	Earned JC All-America honors, led Mesa to a 25-7 record
(	G	31	Kyle Collinsworth	6-6	210	Fr.	Provo, Utah / Provo HS	23.7	10.0*	Deseret News Mr. Basketball, first-team all-state, averaged 7.8 assists
(	G	32	Jimmer Fredette	6-2	195	Sr.	Glens Falls, N.Y. / Glens Falls HS	22.1	3.1	Preseason All-American (AP, Sporting News, Athlon, Blue Ribbon)
- 1	F	34	Noah Hartsock	6-8	230	Jr.	Bartlesville, Okla. / Bartlesville HS	6.5	5.1	Led team in blocks, rebounds, shot .554 from the field, .864 on FTs
- 1	F	41	Chris Collinsworth	6-9	235	So.	Provo, Utah / Provo HS	3.2	4.8^	Tied for 13th in the league in rebounds in MWC play in 07-08
4	* Stats from previous school ^ Stats from 2007-08 season at BYU									

BYUCOUGARS.COM For unparalleled coverage of the entire athletics department at BYU, access the Cougars online at BYUCougars.com. The official site of BYU athletics features in-depth coverage of BYU players, coaches and staff and the latest game notes, player biographies and happenings of the BYU basketball program.



#### BYU SERIES RECORD VS. FRESNO STATE

Overall Series Record: BYU leads 12-5 BYU Record in Provo: 7-1 BYU Record at Fresno State: 4-3 BYU Record at Neutral Sites: 1-1 BYU Record Under Dave Rose: 1-0 BYU Record in Overtime Games: N/A Longest BYU Win Streak: 7 (1935-94) Longest Fresno State Win Streak: 3 (1996-99)

Largest BYU Margin of Victory: 31, 72-41 in 1935 Largest Fresno State Margin of Victory: 12, 95-83 in 1996

Most Points Scored by BYU: 97 in 1996

#NIT Tournament (SLC)

Most Points Scored by Fresno State: 95 in 1996

12-30-35	Fresno State	63-54	W		
12-31-35	Fresno State	72-41	W		
1-4-37	at Fresno State	38-30	W		
1-5-37	at Fresno State	45-44	W		
1-14-93	at Fresno State	72-57	W		
2-18-93	Fresno State	90-74	W		
1-13-94	Fresno State	73-65	W		
2-19-94	at Fresno State	68-73	L		
3-11-94	vs. Fresno State+	87-72	W		
3-22-94	at Fresno State#	66-68	L		
1-9-95	at Fresno State	69-61	W		
2-23-95	Fresno State	81-59	W		
1-10-96	Fresno State	97-84	W		
2-24-96	at Fresno State	83-95	L		
1-23-99	Fresno State	75-79	L		
2-18-99	at Fresno State	71-80	L		
12-12-09	at Fresno State	72-67	W		
+WAC Tournament (SLC)					

#### LOOKING AT FRESNO STATE

Fresno State opens the 2010-11 season at BYU. The Bulldogs were 15-18 overall and 7-9 in the WAC—fifth place—in 2009-10. The team's top returning player is sophomore center Greg Smith, who averaged 11.5 points and 5.8 rebounds last season. Also back is Stephen Shepp, who started 27 games and averaged 5.5 points per game. In an exhibition against Fresno Pacific, Fresno State started Smith, Nedeljko Golubovic (started one game last season), Jonathan Wills (a transfer from New Mexico who sat out last season) and junior college transfers Tim Steed and Bennie Rhodes. The Bulldogs are coached by Steve Cleveland, who prior to coaching at Fresno State, was BYU's head coach for eight seasons. Cleveland is 78-81 in five seasons at Fresno State and 216-189 in 13 years as an NCAA Division I head coach.

#### FRESNO STATE'S PROBABLE STARTERS (STATS FROM 2009-10)

POS.	#	NAME	HT.	WT.	YR.	PPG	RPG
G	5	Tim Steed	6-4	215	Jr.	NA	NA
G	11	Bennie Rhodes	6-6	190	Jr.	NA	NA
F	2	Jonathan Wills	6-6	185	Jr.	NA	NA
F	15	Nedeljko Golubovic	6-8	240	Sr.	3.0	1.9
С	4	Greg Smith	6-10	250	So.	11.5	5.8
*Stat	s from 2	2009-10 season					

#### FRESNO STATE'S LAST OUTING - FRESNO STATE DOWNS FRESNO PACIFIC IN EXHIBITION

FRESNO, Calif. - Sophomore center Greg Smith led the way with a game-high 16 points and eight rebounds in only 26 minutes of action Saturday night at the Save Mart Center to help propel the Fresno State men's basketball team to a 71-50 exhibition victory over the NAIA's Fresno Pacific. Garrett Johnson, a returning sophomore guard from Pomona, Calif., also made significant contributions coming off the bench grabbing six rebounds and scoring 12 points by going 4 for 5 from the field and notched a perfect 3-3 clip at the free throw line. The Bulldogs came out aggressive on the defensive end by not allowing the Sunbirds to score in the first 3:45 of the game. On the night, the Dogs held Fresno Pacific to only 50 points, the fewest by FPU against Fresno State in the past seven seasons, and 31 percent from the field. The highlight of the first half came with 1:35 left when junior guard Tim Steed delivered a perfect pass to Smith for a strong layup and a foul. Smith's free throw made it 28-16, the Dogs' largest lead in the first session, and entered the locker room with a 28-19 advantage. The Bulldogs wasted no time getting to work in the second half when junior guard Jonathan Wills flew in from the right base line to tip-in a miss with only nine seconds off the clock. In a test of playing against solely zone defense, Cleveland's squad kept fighting and pulled away late with the help of back-to-back three pointers from Kevin Olekaibe, a freshman guard from Las Vegas, Nev., which gave the Dogs' their biggest of the game at 68-45. During the evening, the Bulldogs shot 46 percent from the field and 16 of their 26 baskets came by way of assisted passes.

#### SERIES NOTES

Friday's game will be the 18th meeting between BYU and Fresno State with the Cougars owning a 12-5 advantage. BYU won last season's meeting 72-67 at Fresno State with Jimmer Fredette leading the way with 24 points. Friday's game also marks Steve Cleveland's return to the Marriott Center. Prior to taking the reigns at Fresno State in 2005, Cleveland was BYU's head coach for eight seasons.

#### COMPARING THE STATS - BYU VS. FRESNO STATE (2009-10 FINAL STATS)

SEASON AVERAGES OVERALL	BYU	FSU
Points Scored/Game	83.1	66.3
Points Allowed/Game	66.4	66.9
Rebounds/Game	37.0	33.5
Rebounds Allowed/Game	32.8	35.0
Assists/Game	15.8	14.1
Steals/Game	8.5	7.9
Blocks/Game	3.5	4.3
Turnovers	11.6	14.0
FG Percentage	.483	.425
FG Percentage Defense	.408	.426
3FG Percentage	.417	.319
3FG/Game	8.1	6.5
3FG Percentage Defense	.333	.372
FT Percentage	.790	.678



#### BYU AT FRESNO STATE • DEC. 12, 2009 12/12/09 7 pm at Save Mart Center, Fresno, Californi VISITORS: BYU 8-1 fga 5 fg O fga O of de tot 1 10 11 min 26 28 15 tp 9 0 4 17 a 0 U 1 3 0 0 0 5 2 2 5 0 34 HARTSOCK, Noah 54 MILES, Chris 0 2 0 EMERY, Jackson 8 11 HAWS, Tyler 3 1/ 2 24 3 1 2 0 0 3 0 4 32 FREDETTE limmer 35 16 4 4 5 1 4 3 2 0 0 0 DAVIES, Brandon ABOUO, Charles 0 0 0 0 1 0 1 2 1 2 4 0 0 1 4 1 0 0 0 0 2 0 0 0 1 0 0 0 0 0 MORGAN, JR., Lamont LOYD, IR., Michael 15 ANDERSON, James TAVERNARI, Jonathan 0 0 0 0 4 11 2 6 TEAM Totals... 27 60 10 27 8 14 10 25 35 20 72 17 18 4 10 200 TOTAL FG% 1st Half: 14-32 43.8% 2nd Half: 13-28 46.4% Game: 45.0% 3-Pt. FG% F Throw % 1st Half: 6-15 40.0% 2nd Half: 4-12 33.3% Game: 37.0% REBOUNDS 1st Half: 1-1 100% 2nd Half: 7-13 53.8% Game: 57.1% HOME TEAM: Fresno State 4-5 tot-fg 3-pt ## Player 24 George, Paul fga ft fta of 3 5 5 3 5 2 4 1 0 5 7 2 fga 10 fg 1 tp 14 16 21 13 6 34 30 Seay, Sylvester 22 Smith, Greg 12 Shepp, Steven 16 35 36 26 32 Sperling, Bra 01 Ladd, Mike Sperling, Brandon 0 8 0 1 0 0 0 0 0 0 2 4 0 1 0 0 0 0 0 0 21 Kelly, Taylor Brown, Jerry Webster, Brandon 42 TFAM 24 56 4 15 15 20 9 25 34 15 67 15 21 2 14 200 TOTAL FG% 1st Half: 10-26 38.5% 2nd Half: 14-30 46.7% Game: 42.9% DEADBALL 3-Pt. FG% 1st Half: 1-7 14.3% 2nd Half: 3-8 37.5% Game: 26.7% REBOUNDS 1st Half: 8-12 66.7% Game: 75.0%

Officials: Larry Spaulding, Bobby McRoy, Jimmy Casas Technical fouls: BYU-None. Fresno State-None. Attendance: 4144

 Score by Periods
 1st
 2nd
 Total Total Total Total Total Structure

 BYU
 35
 37
 72

 Fresno State
 29
 38
 67

Points in the paint-BY 22,FS 38. Points off turnovers-BY 22,FS 22. 2nd chance points-BY 14,FS 9. Fast break points-BY 19,FS 6. Bench points-BY 18,FS 12. Score fied-2 times. Lead changed-6 times. Last FG-BY 2nd-01:29, FS 2nd-00.05. Largest lead-BY by 17 2nd-09:10, FS by 5 1st-10:20.

#### LAST YEAR AT FRESNO STATE - FREDETTE'S 24 LEADS COUGARS PAST FRESNO STATE

FRESNO, Calif. (Dec. 12, 2009) - Jimmer Fredette scored 18 points in the second half, finishing with 24, lifting BYU to a 72-67 win on the road against Fresno State Saturday. The Cougars improve to 8-1 on the year while the Bulldogs drop to 4-5. Tyler Haws tied the career high he set against Arizona State, scoring 17 points on 7-of-11 shooting and added four rebounds. Noah Hartsock was a point away from a double-double, grabbing a career best 11 rebounds and nine points. "It was a really competitive game," said BYU head coach Dave Rose. "It wasn't the cleanest game but I think that's because both teams were really trying to compete." Chris Miles tied his own career high with eight rebounds on a night when the Cougars went up against a big and long Bulldog team. "Man he played hard, he played really hard," Rose said. "He is getting to where he feels more comfortable. We needed him in the game tonight against their big post players." BYU, which has never trailed at halftime this season, led the Bulldogs 35-29 after the first period. The Cougars stayed in front in large part to six three-pointers. Two treys by Tyler Haws and Jonathan Tavernari for six unanswered points opened up a 29-27 lead to 35-27. Fredette came out in the second period firing, hitting 6-of-10 from the field. The junior guard also dished out seven assists and had three rebounds and two steals. With BYU's lead down to five at 42-37 in the second half, the Cougars sprinted to their first double-digit lead on a 7-0 run that included back-to-back buckets by Fredette and a three by Jonathan Tavenari. After a Mike Ladd layup ended the run BYU reeled off seven more points, including five from Fredette and another bucket by Tavernari, to give the Cougars their biggest lead of 17 at 58-41. Playing against former BYU coach Steve Cleveland, now head coach of the Bulldogs, the Cougars were playing Fresno State for the first time since 1999. The win was the first of BYU over its former WAC foe since a 97-84 win in early 1996.

#### WHAT WAS SAID AFTER THE GAME ...

#### BYU HEAD COACH DAVE ROSE

- "It was a really competitive game. It wasn't the cleanest game but I think that's because both teams were really trying to compete."
- On zone defenses: "It was a little different for us with the zone they were in; it made us shoot early. We were just a little sunsettled in the first half. We went to the zone late and I thought it gave us a couple steals and got us out in transition and some easy baskets."
- On Chris Miles: "Man he played hard, he played really hard. He is getting more to where he feels more comfortable. We needed him in the game tonight against their big post players."
- On Noah Hartsock: "Noah was really active in there and got his hands on a lot of balls. We're playing him a lot more minutes. It's really, really important that you keep that intes. That's a young player and he's getting better and that's good for our team."

#### NOTES FROM LAST YEAR AT FRESNO STATE

#### PLAYER NOTES

- After making his first four free throws on the night, Jimmer Fredette missed his fifth, ending his consecutive free throw streak at 39. a new BYU record. Fredette is now 52 for his last 54.
- Noah Hartsock was one point away from his first career double-double with 9 points and 11 rebounds.
- Hartsock's 11 rebounds are a new career-high. His previous high was 7 boards, accomplished twice.
- Fredette posted 7 assists, his sixth of nine games and third-straight with 5 or more. He leads the team with 5.8 apg, second-best in the MWC.
- Fredette 18 points in the second half, shooting 6-of-10 from the field. He finished with 24 points on 8-of-16, including 4-of-8 from three.
- Dating back to last season, with 24 points against Fresno State, Jimmer Fredette has now scored in double figures in 23 consecutive games. It's the longest streak in double-digits since Russell Larsen put together 44 consecutive games scoring at least 10 points during the 1993-94 and 1994-95 seasons.
- Tyler Haws tied the career-high he set last game against ASU with 17 points. His 7 makes and 11 attempts are both new career highs.
- Jackson Emery finished with 4 steals, his third game this season with at least 4 or more.
- Chris Miles had a season-high 3 assists, one short of his career high and 8 rebounds, tying his career best.
- Michael Loyd, Jr., also had a season-high 3 assists, tying his career high for the seventh time.

#### TEAM NOTES

- Having lost its last three games against the Bulldogs, BYU won its first against Fresno State since a 97-84 win on 1/10/96.
- BYU's 10 team three-pointers are the second-most in this season's nine games, three fewer than the Cougars' 13 against Southern.
- The Cougars scored 19 fast-break points, second-most behind their 21 versus San Francisco.

#### **GAME TRENDS**

- BYU has held a lead at halftime in all nine games this season.
- Back-to-back treys by Haws and Jonathan Tavernari gave the Cougars a 6-0 to go from 29-27 to 35-27 in the first half.
- BYU has now won 10 straight games when Fredette scores 20 points or more.



#### MEDIA RELATIONS INFORMATION

Basketball Media Relations Director: Kyle Chilton Office: (801) 422-4909; Cell: (801) 372-2080 Email: kyle\_chilton@byu.edu

Assistant Basketball Media Relations: Jake Drzayich Office: (801) 422-8999; Cell: (208) 830-1181

Email: golf\_sid@byu.edu

Assistant Basketball Media Relations: Morgan Jones Office: (801) 422-8999; Cell: (252) 578-7795 Email: golf\_sid@byu.edu

Associate AD/Communications: Duff Tittle Office: (801) 422-8948; Cell: (801) 372-4401

Email: duff tittle@byu.edu

Athletic Communications Fax: (801) 422-0633 Mailing Address: 30 SFH, Provo, UT 84602-2239 Marriott Center Pressrow Phone: (801) 422-3675

#### 2010-11 BYU QUICK FACTS

#### BYU - UNIVERSITY INFO

Location: Provo, Utah 84602 Elevation: 4,553 feet Enrollment: 32,955 (Daytime) Founded: October 15, 1875

Owned: The Church of Jesus Christ of Latter-day Saints

Nickname: Cougars Mascot: Cosmo Colors: Blue and White

Arena (capacity): Marriott Center (22,700)

Conference: Mountain West President: Cecil O. Samuelson (Utah, 1966) Athletic Director: Tom Holmoe (BYU, 1983)

Athletic Website: byucougars.com Tickets: 422-BYU1 or 1-800-322-BYU1

#### BYU COACHING STAFF

Head Coach: Dave Rose
Alma Mater (year): Houston (1983)
Record at School (years): 127-40 (3rd year)
Career Div. I Record (years): same
Office phone for head coach: Call SID
Best time/day to reach coach: Call SID
Basketball Office Fax: (801) 422-5965
Assistant Head Coaches (Alma Mater, year)
Dave Rice (UNLV, 1991)

Assistant Coaches (Alma Mater, year) Terry Nashif (BYU, 2005) Tim LaComb (Utah, 2006)

Dir. of Basketball Operations: Mike Hall (BYU, 2005)

#### BYU TEAM INFO

2009-10 Overall Record: 30-6

Conference Record/Finish: 13-3 (2nd Mountain West) 2010 Postseason: (1-1) Lost, NCAA Second Round (Oklahoma City) vs. Kansas State, 72-84

2010 Final National Ranking: 17/22 Starters Returning/Lost: 3/2 Lettermen Returning/Lost: 10\*/5

Newcomers: 3

\*includes two letterwinners returning who did not play in games last year

#### BYU HISTORY

First Year of Basketball: 1903

Overall All-Time Record: 1608-1000 (.617) Winning Seasons: 87 (last 2010) Conference Championships: 28 (last 2009) Postseason Appearances (record): 35 (24-36) Total NCAA Appearance: (record): 25 (12-28) Last NCAA Appearance: 2010

Result: (1-1) Lost, NCAA Second Round (Oklahoma City)

vs. Kansas State, 72-84 Total NIT Appearances (Record): 10 (12-8) Last NIT Appearance: 2006

Result: (0-1) lost at Houston, 77-67

#### LAST TIME OUT - COUGARS CALM SEASIDERS

PROVO, Utah (Nov. 5, 2010) - BYU claimed the battle of the sister schools in the Cougars' second exhibition game, defeating BYU-Hawaii 85-60 on Friday at the Marriott Center. Senior Jimmer Fredette led all scorers with 18 points to go with four assists, three rebounds, one block and one steal. Junior Noah Hartsock and sophomore Chris Collinsworth both flirted with double-doubles with Hartsock scoring 10 points and grabbing nine rebounds while Collinsworth finished with eight points and nine rebounds. The Seasiders gave BYU trouble in the first half, maintaining a lead over the Cougars until the 12:39 mark in the first half. Sophomore Stephen Rogers hit a spot up three-pointer while getting sent to the floor by a BYU-Hawaii defender and converted the four-point play to give BYU its first lead. The first period was plagued with fouls, including 16 by the Seasiders and 11 for the Cougars. BYU shot 22 free throws in the first half alone, converting 15 to go to the locker room with a 41-32 lead at halftime. BYU came out much more energetic in the second half, outscoring BYU-Hawaii 44-28 in the period. The Cougars also improved their shooting percentage from 33-percent to 55-percent from the field. Up by 14 at 53-39 a few minutes into the second frame. BYU pushed its lead after Fredette converted a three-point play on a double-clutch layup and free throw. After a blocked shot by Noah Hartsock on the Seasiders' ensuing possession, Kyle Collinsworth hit Abouo with a behind-the-back pass for a jumper along the baseline. On the next Cougar possession, Fredette lost his man on a lightning-quick crossover before converting the layup to extend the lead to 57-39 with 12:47 remaining. BYU ultimately pulled away with less than six minutes remaining on back-toback fast break dunks by Kyle Collinsworth and Chris Collinsworth to take an 80-46 lead. Four players scored in doubledigits for BYU, including Brock Zylstra who hit three treys in the second half and had four steals. About contributed 14 points, 10 in the first half. The junior hit two treys midway through the first half to help the Cougars gain some breathing room before sitting most of the second half.

#### WHAT WAS SAID AFTER THE GAME ...

#### **BYII HEAD COACH DAVE BOSE**

"I was pleased with the game. I thought it was a great test for our team. A couple of our guys who didn't get off to a great start were able to recover. In the second half we were much more engaged and tried to challenge them. We've got a lot of things to work on. I'm glad we have a week before we play Fresno State."

"There are a handful of guys that have played quite a few minutes to see who rises to the top. I am really proud of Brock and how he's making good use of opportunities."

"I think Chris is really active for a big guy. He'll get his hands on the ball. He is always trying to get to the ball."

"BYU-Hawaii was really physical with us and they defended the ball well."

#### BYU-HAWAII HEAD COACH KEN WAGNER

"It was a good experience for our players to come here to Provo and play against a good team. They were a great team to learn against and we appreciate the opportunity to come here and play."

"We have a lot of new people on our team, so we are still working those things out, but we just turned the ball over too much tonight to come out with a win."

"We hope that BYU has a great season."

#### BYU NOTES FROM LAST OUTING

#### PLAYER NOTES

- Brock Zylstra made his first career start for the Cougars after an impressive performance against Laval last Friday. Zylstra shot 3-for-6 and posted 8 points against Laval. Zystra posted 13 points and 4 steals against BYU-H.
- Noah Hartsock returned to the court for the Cougars after sitting out the first exhibition game.
- Jimmer Fredette has made every free throw attempted in BYU's preseason exhibition games shooting 6-of-6 from the charity stripe.
- Chris Collinsworth nearly had a double-double on the night posting 9 points, 8 rebounds and 4 assists.
- Noah Hartsock posted 10 points and 9 rebounds for a near double-double.
- Jimmer Fredette led the Cougars in scoring with 18 points. Fredette also posted 4 assists and 3 rebounds.

Team Highs (Both Exhibition Games)
Points- Jimmer Fredette (34)
Rebounds- Chris Collinsworth (13)
Assists- Jimmer Fredette (8)
Steals- Brock Zylstra (6)
Blocks- Brandon Davies and Noah Hartsock (2)
Minutes- Jimmer Fredette (48)

#### TEAM NOTES

- The Cougars started the same line-up they used in the Laval game with the exception of Jackson Emery who was sidelined with a minor sprained foot. Zylstra started in Emery's absence.
- The last time BYU and BYU-Hawaii met was in 2004. Playing in that game for the Cougars were the Burgess brothers, David and Joshua. This season there is another tandem of brothers playing for BYU, Chris and Kyle Collinsworth.
- The Seasiders 32 points in the first half was the most points the Cougars have allowed in the first half of an exhibition game since 2006 against Montevallo.

#### GAME TRENDS

- BYU did not lead until the 12:39 mark when Stephen Rogers hit a three-pointer that would send him to the free-throw line for an and-one opportunity. Rogers made the free throw to give the Cougars a 13-10 lead.
- Charles Abouo provided a needed spark for BYU scoring on back-to-back baskets for the Cougars and extending their lead to nine with 6:31 left in the first half.
- BYU started two new players in the second half with Nick Martineau and Noah Hartsock joining Fredette, Abouo and Chris Collinsworth.
- In the second half, Chris and Kyle Collinsworth dunked on back-to-back possessions to bring Cougar fans to their feet and giving BYU their largest lead of the night to that point with a 34 point advantage over the Seasiders with 5:16 remaining.



405

372

355

#### IN THE RANKINGS

BYU is ranked in the preseason top 25 for the first time since 1980. The Cougars are No. 24 in the AP Poll and are receiving votes in the ESPN/USA Today Coaches Poll. The Cougars finished the 2009-10 season ranked No. 17 in the AP Poll and No. 22 in the ESPN/USA Today Coaches Poll. BYU was been ranked as high as No. 12 in the AP Poll and No. 10 in the ESPN/USA Today Coaches Poll.

#### NATIONAL RANKINGS

AP TOP 25 (PRESEASON)	ESPN/USA TODAY (PRESEASON)
1. Duke (55)	1. Duke (29)
2. Michigan State (8)	2. Michigan State (2)
3. Kansas State (2)	3. Kansas State
4. Ohio State	<ol><li>Pittsburgh</li></ol>
<ol><li>Pittsburgh</li></ol>	5. Ohio State
6. Villanova	<ol><li>Villanova</li></ol>
7. Kansas	7. Kansas
8. North Carolina	8. Purdue
9. Florida	9. North Carolina
<ol><li>Syracuse</li></ol>	<ol><li>Kentucky</li></ol>
11. Kentucky	11. Florida
12. Gonzaga	12. Gonzaga
13. Illinois	<ol><li>Syracuse</li></ol>
14. Purdue	14. Baylor
<ol><li>15. Missouri</li></ol>	<ol><li>15. Missouri</li></ol>
16. Baylor	<ol><li>Illinois</li></ol>
17. Butler	<ol><li>Washington</li></ol>
18. Washington	18. Butler
<ol><li>Memphis</li></ol>	<ol><li>Memphis</li></ol>
20. Georgetown	<ol><li>Tennessee</li></ol>
21. Virginia Tech	21. Georgetown
22. Temple	22. Temple
23. Tennessee	23. Virginia Tech
24. BYU	<ol><li>Wisconsin</li></ol>
25. San Diego State	25. Texas
Others Receiving Votes: Wiscon-	<ul> <li>Others Receiving Votes: San</li> </ul>
sin 126, Texas 107, Georgia 67,	
West Virginia 65, Minnesota 55,	
Florida State 28, Wichita State	Florida State 31, UNLV 19,

28, UNLV 21, Richmond 17, Murray State 15, Vanderbilt 14, North Carolina State 10, Arizona 8, Connecticut 8, Colorado 7, Mississippi State 7, UCLA 5, Ohio 4, Miami (FL) 4, Utah State 4, Xavier 4, Dayton 3, Old Dominion 2, New Mexico 1, Georgia Tech 1, Wofford 1

24. Wisconsin
25. Texas
Others Receiving Votes: San
Diego State 73, BYU 55, West
Virginia 49, Minnesota 41,
Florida State 31, UNLV 19,
Wichita State 13, UCLA 12,
Vanderbilt 11, North Carolina
State 10, Richmond 9, Georgia
<ol><li>Xavier 8, Mississippi State</li></ol>
7, Utah State 6, Texas A&M
5, California 5, Murray State
4, New Mexico 4, Louisville 3,
Marquette 2, Maryland 2, Day-
ton 2, Saint Mary's 2, Arizona 2,
Northwestern 1

RPI (NA)	HIGHEST RANKING				
NA	YEAR	AP	COACHES		
	1950-51	11	10		
	1953-54	19			
	1955-56	5			
	1964-65	9			
	1965-66	6	6		
	1966-67	7			
	1970-71	20			
	1971-72	6			
	1972-73	12			
	1979-80	12			
	1980-81	15			
	1981-82	15			
	1987-88	3	2		
	1992-93	21			
	2006-07	21	22		
	2007-08	20	21		
	2008-09	25	NR		
	2009-10	12	10		
	2010-11	24	NR		

#### BYU AS A RANKED TEAM

Overall: 153-63 Home: 86-13 Neutral: 24-20 In 2010-11: NA Road: 24-20 Under Rose: 25-11

#### CONSECUTIVE WEEKS RANKED (AP POLL)

CONSEC. WEEKS IN A SEASO	DN*	CONSEC. WEEL	KS OVERALL*
1980-81 16		1979-82	32
1971-72 16		1971-72	18
1979-80 15		2009-10	12
2009-10 11			
* Includes Preseason P	olls		

		rch.

RECURD WATCH		6. Scott Ruilla (1976-60)
THREE-POINT FIELD GOALS		7. Lee Cummard (2005-09)
1. Jonathan Tavernari (2006-10)	265	8. Jimmer Fredette (2007-present)
2. Mark Bigelow (1998-99, 01-04)	213	
3. Jimmer Fredette (2007-present)	172	STEALS
4. Mike Rose (2003-07)	163	1. Danny Ainge (1977-81)
5. Lee Cummard (2005-09)	153	2. Marty Haws (1986-90)
6. Andy Toolson (1984-85, 87-90)	141	3. Jonathan Tavernari (2006-10)
7. Jackson Emery (2005-06, 08-present)	138	4. Jackson Emery (2005-06, 08-pre
•		<ol><li>Scott Sinek (1981-85)</li></ol>
THREE-POINT FIELD ATTEMPTS		6. Nathan Call (1986-88, 90-92)
1. Jonathan Tavernari (2006-10)	698	7. Russell Larson (1991-95)
2. Mark Bigelow (1998-99, 01-04)	559	8. Lee Cummard (2005-09)
3. Jimmer Fredette (2007-present)	439	<ol><li>Matt Montague (1996-97, 99-02)</li></ol>
4. Mike Rose (2003-07)	381	10. Jimmer Fredette (2007-present)
T-5. Lee Cummard (2005-09)	355	
T-5. Randy Reid (1992-96)	355	POINTS
7. Nick Sanderson (1991-93)	350	1. Danny Ainge (1977-81)
8. Jackson Emery (2005-06, 08-present)	<b>346</b>	2. Michael Smith (1983-84, 86-89)
o. Jackson Emery (2003-00, 00-present)	340	
FREE THROWS		8. Mark Bigelow (1998-99, 01-04)
	467	9. Ken Roberts (1990-91, 93-96)
6. Fred Roberts (1978-82) 7. Michael Smith (1983-84, 86-89)	431	10. Lee Cummard (2005-09)
	431	11. Jimmer Fredette (2007-present)
8. Mark Bigelow (1998-99, 01-04) 9. Kresimir Cosic (1970-73)		TITO OF THE PROPERTY OF THE PR
10. Jimmer Fredette (2007-present)	381 <b>375</b>	WINS PLAYED IN
10. Jilliner Fredette (2007-present)	3/3	1. Jonathan Tavernari (2006-10)
TREE SUPON PERONUMENT		2. Lee Cummard (2005-09)
FREE THROW PERCENTAGE		3. Russell Larson (1991-95)
1. Tyler Haws (2009-10)	.917	T-4. Chris Miles (2004-05, 07-10)
2. Michael Smith (1983-84, 86-89)	.878	T-4. Mark Durrant (1989-90, 92-95)
3. Jimmer Fredette (2007-present)	.874	T-4. Shane Knight (1991-95)
ASSISTS		<del>-</del>
4. Marty Haws (1986-90)	502	Jimmer Fredette (2007-present)
5. Randy Reid (1992-96)	JUZ	Jackson Emery (2005-06, 08-presen
	158	Jackson Linery (2005-00, 00-presen
5. Kalluy Kelu (1992-96)	458	Jackson Enlery (2003-00, 00-presen

#### **GAMES PLAYED**

	2010-11	CAREER
Jimmer Fredette	_	102 (80-22)
Jackson Emery	_	96 (74-22)
Charles Abouo	_	69 (55-14)
Noah Hartsock	_	63 (50-13)
James Anderson	_	56 (47-9)
Brandon Davies	_	35 (30-5)
Chris Collinsworth	_	35 (27-8)
Logan Magnusson	_	23 (20-3)
Brock Zylstra	_	20 (18-2)
Nick Martineau	_	20 (18-2)

STEALS	
1. Danny Ainge (1977-81)	195
2. Marty Haws (1986-90)	182
3. Jonathan Tavernari (2006-10)	165
4. Jackson Emery (2005-06, 08-present)	148
5. Scott Sinek (1981-85)	140
6. Nathan Call (1986-88, 90-92)	138
7. Russell Larson (1991-95)	131
8. Lee Cummard (2005-09)	129
9. Matt Montague (1996-97, 99-02)	124
10. Jimmer Fredette (2007-present)	118
POINTS	
1. Danny Ainge (1977-81)	2467
2. Michael Smith (1983-84, 86-89)	2319
· · · · · · · · · · · · · · · · · ·	1715
9. Ken Roberts (1990-91, 93-96)	1652
10. Lee Cummard (2005-09)	1569
11. Jimmer Fredette (2007-present)	1531
WINS PLAYED IN	
1. Jonathan Tavernari (2006-10)	103
2. Lee Cummard (2005-09)	97
3. Russell Larson (1991-95)	94
T-4. Chris Miles (2004-05, 07-10)	90
T-4. Mark Durrant (1989-90, 92-95)	90
T-4. Shane Knight (1991-95)	90
Jimmer Fredette (2007-present)	80
Jackson Emery (2005-06, 08-present)	74

6. Scott Runia (1976-80)

#### **GAMES STARTED**

	5010-11	CAREER
Jackson Emery	_	67 (53-14)
Jimmer Fredette	_	65 (51-14)
Noah Hartsock	_	30 (25-5)
Chris Collinsworth	_	6 (5-1)
Charles Abouo	_	3 (3-0)
Brandon Davies	_	1 (0-1)

#### DAVE ROSE COACHING RECORDS (MWC)

CAREER WINNING	PERCENTAGE	(MIN 50	GAMES
----------------	------------	---------	-------

AKEEK WINNING PEKCENTAGE (MIN 50 GAMES)		
Dave Rose, BYU	.760 (127-40)	
Jeff Bzdelik, Air Force	.758 (50-16)	
Rick Majerus, Utah	.752 (85-31)	
Steve Alford, New Mexico	.703 (76-32)	
Lon Kruger, UNLV	.688 (137-62)	

#### MWC WINNING PERCENTAGE (MIN 30 GAMES)

Dave Rose, BYU	.800 (64-16)
Steve Alford, New Mexico	.771 (37-11)
Rick Majerus, Utah	.723 (34-13)
Jeff Bzdelik, Air Force	.688 (22-10)
Lon Kruger, UNLV	.649 (61-33)

#### CAREER MWC VICTORIES

Steve Fisher, SDSU	80, 11 year
Dave Rose, BYU	64, 5 years
Lon Kruger, UNLV	61, 6 years
Steve McCain, Wyoming	60, 8 years

#### CAREER VICTORIES OVERALL (AT MWC PROGRAM)

Ollimani alolomino canimin (ill	
Steve Fisher, SDSU	198, 11 year
Steve McCain, Wyoming	157, 8 years
Lon Kruger, UNLV	137, 6 years
Dave Rose, BYU	127. 5 years

#### DAVE ROSE COACHING RECORDS (BYU)

#### CAREER VICTORIES Stan Watts

371 Roger Reid 152 G. Ott Romney 139 Steve Cleveland 138 Glen Potter 137 Dave Rose 127 LaDell Andersen 114 Floyd Millett 104

#### CAREER WINNING PERCENTAGE (MIN 100 GAMES)

Dave Rose	./60 (12/-40)
Roger Reid	.664 (152-77)
G. Ott Romney	.662 (139-71)
E.L. Roberts	.640 (87-49)
LaDell Andersen	.616 (114-71)
Stan Watts	.594 (371-254)



#### WHAT OTHERS HAVE SAID

#### DICK VITALE, ESPN

"I'm telling you, that's a dangerous team in BYU. Why? Jimmer Fredette. Remember the name, Jimmer Fredette. Jimmer Fredette. The guy can flat-out score. Call Donovan up — 37 on the Gators. Fourty-nine against Arizona. If he's stroking it, and they get to the free-throw line, and it's a close game, they're the best free throw shooting team in America."

#### HUBERT DAVIS, ESPN

"(On Fredette) He's been fun to watch this year. I think people are going to see probably the best scoring point guard in the country. He's terrific in a pick and role situation because if you go underneath he has the ability to knock down a perimeter jump shot. If you go over and force him into the lane he has the ability to use the nice floater. He can take it to the rim, he can use both hands, he's crafty. Ever time I watch him he reminds me more — I'm not saying he's Steve Nash — but the way that he approaches the game in terms of dribble penetration and keeping the ball alive, he looks like Steve Nash. He does a terrific job of passing the basketball."

#### TIM MILES, COLORADO STATE

"Fredette is a special player and his numbers are remarkable. We tried multiple defenders, we tried traps and he still finds ways to hurt vou."

#### JIM CHRISTIAN. TCU

"Jimmer Fredette's one of the top players in the country. Period. He's a guy that's never rattled. He's never out of control. He sees the floor extremely well. He makes shots. But I also think the thing that's not talked about nationally is how good the team is. When you've got that many pieces around you it enables you to have an open floor and to make plays. You've got to make decisions because they have so many good players and they can hurt you in so many ways and that obviously adds to his strength."

#### STEVE FISHER, SAN DIEGO STATE

"Jimmer is the best in the league. He is hard to stop, but I felt like we did a pretty good job against him during certain parts of the game. But he is as good a guard as I have seen in this league, period."

#### SETH DAVIS, SPORTSILLUSTRATED.COM

"Jimmer Fredette is a superb setup man, and his 49-point explosion at Arizona ranks as the single best individual performance of the season."

#### SEAN MILLER, ARIZONA

"I have to give credit where credit is deserved. I can't say much post-game that I didn't say pre-game about BYU. The fact that they're not ranked gives almost no credibility to the rankings. I look at them and they're definitely a top-25 team, and I believe they will be competing for a high seed in the tournament."

"Jimmer Fredette played a great game. Did we have something to do with that? Yes. We struggled to defend the other team's best perimeter player. Their victory tonight was largely thanks to his play. He reminds me a lot of Mark Price, who played at Georgia Tech and had a long career in the NBA. I'm not an NBA manager, but I would put Fredette against a lot of guards in the country."

#### JIM LES, BRADLEY

"Jimmer Fredette is a very special player. He is special in his demeanor on the floor and is special in his skill on the floor so it's not surprising that BYU has been so successful during his tenure here."

#### JIM BOYLEN. UTAH

"I think he's the best player in the league in a long time. I haven't been in this league that long but he's the best player we've played against this year and we've played a heck of a schedule. He's a terrific player, a terrific competitor. He's a great kid. I think he represents BYU with a lot of class and pride. You should be proud of him. He's a great player."

#### BY THE NUMBERS

1 Only one men's basketball program has earned multi-year Academic Progress Rate (APR) recognition from the NCAA and an NCAA Tournament bid in each of the last four seasons—BYU.

f 4 Consecutive seasons of reaching the NCAA Tournament, being ranked in the top 25 and winning at least 25 games.

**5** The number of preseason All-America teams that senior guard Jimmer Fredette was selected to, including AP, Sporting News, Athlon Sports, Blue Ribbon and Dick Vitale.

f 7 Jimmer Fredette's national scoring rank in 2009-10. He averaged 22.1 points per game.

**8** The number of games in 2009-10 that Jimmer Fredette eclipsed 30 points.

10 The number returning lettermen to the 2010-11 squad, including eight from last season's 30-win team and two from the 2007-08 squad—Chris Collinsworth and Nick Martineau—who served two-year missions for The Church of Jesus Christ of Latter-day Saints after their freshman seasons.

**24** BYU's preseason ranking in the AP Top 25, the first time the Cougars have been ranked in the preseason since 1980-81, Danny Ainge's senior season.

**85** The number of threes made by Jackson Emery in 2009-10, tied for second most in a season at BYU.

**91** Jackson Emery's steal total from 2009-10, a BYU record and tied for the most in a season in MWC history.

127 BYU head coach Dave Rose's win total. Through five seasons coaching the Cougars he has averaged 25.4 wins per season.

148 Jackson Emery's career steals total, fourth all-time at BYU and 47 from tying Danny Ainge for first.

**227** The number of points Jackson Emery needs to reach 1,000 for his career

1531 Jimmer Fredette's career point total. He is currently 11th all-time at BYU in scoring.



#### BYU'S 2010-11 RECORD WHEN... 0-0 At home On the road 0-0 On a neutral floor 0-0 On Television 0-0 On The Mtn 0-0 On VERSUS 0-0 On CBS 0-0 On CSTV/CBS C 0-0 On The Mtn./CBS C 0-0 On BYUTV 0-0 On KJZZ/BYUTV 0-0 On FSN 0-0 0-0 On The CW30 Other On Monday 0-0 On Tuesday On Wednesday 0-0 On Thursday 0-0 On Friday 0-0 On Saturday 0-0 0-0 Coming off a win Coming off a loss 0-0 Had two or more days between last game 0-0 Had only one day between last game 0-0 Playing the next day after a game 0-0 0-0 BYU scores 100 or more points BYU scores between 90-99 points BYU scores between 80-89 points 0-0 BYU scores between 70-79 points 0-0 BYU scores between 60-69 points 0-0 BYU scores below 60 points 0-0 Opponent scores 90 or more points 0-0 Opponent scores between 80-89 points Opponent scores between 70-79 points 0-0 Opponent scores between 60-69 points 0-0 Opponent scores between 50-59 points 0-0 0-0 Opponent scores below 50 points BYU leads at half 0-0 Opponent leads at half 0-0 Score tied at half 0-0 BYU leads with 5 minutes left 0-0 Opponent leads with 5 min. left 0-0 Score tied with 5 minutes left 0-0 BYU leads with 1 minute left Opponent leads with 1 min. left 0-0 Score tied with 1 minute left 0-0 Game goes into overtime 0-0 0-0 BYU shoots 50 % or better 0-0 Opponent shoots 50 % or better BYU outshoots opponent 0-0 Opponent outshoots BYU 0-0 Teams shoot equal from the field 0-0 0-0 BYU outrebounds opponent Opponent outrebounds BYU 0-0 BYU and opponent tie in rebounds 0-0 vs. top-25 ranked opponent 0-0 vs. 2008 regular-season conference champions 0-0 vs. 2008 postseason teams 0-0

# OF PLAYERS IN DOUBLE FIGURES: One Player	<b>10-11</b> O-O	CONF. O-O
Two Players	0-0	0-0
Three Players	0-0	0-0
Four Players	0-0	0-0
Five Players	0-0	0-0
Six Players	0-0	0-0

#### LATE FREE THROWS 5:00-2:00 2:00-0:00 OT

#### PLAYERS TO WATCH

#### JIMMER FREDETTE · SR. · G · 6-2 · 195 · ALL-AMERICA, NATIONAL PLAYER OF THE YEAR CANDIDATE

- Named to the John R. Wooden Award Preseason Top 50
- Named a preseason All-American by the Associated Press, Dick Vitale, Athlon Sports, Sporting News and the Blue Ribbon College Basketball Yearbook.
- Received five All-America citations in 2009-10, including NABC State Farm Coaches' Division I Third Team, Sporting News Third Team, Lute Olsen, AP Honorable Mention and Basketball Times Second Team
- · Named NABC and USBWA All-District and USBWA District VIII Player of the Year
- Named to All-MWC First Team and MWC All-Tournament Team
- · Five-time MWC Player of the Week
- An Oscar Robertson Trophy Finalist and Wooden Award and Naismith Trophy Finalist
- · Led team in scoring (22.1 ppg) and assists (4.7 apg) while shooting .458 from the field, .440 from three and .892 from the free throw line
- Was ranked in the top 10 in eight statistical categories in the MWC
- · Nationally was seventh in scoring, 12th in free throw percentage and 69th in assists
- · Led team in scoring 23 times and assists 26 times
- Set BYU single-game records with 49 points and nine threes at Arizona
- Scored an MWC Tournament record 45 points vs. TCU and had a tournament total record of 75 points in two games
- · Currently 11th at BYU in career points, tied for fifth in career assists and third in career threes

#### JACKSON EMERY • SR. • 6-3 • 190 • ALL-CONFERENCE, ALL-DISTRICT CANDIDATE

- Named to All-MWC Second Team and All-MWC Defensive Team in 2009-10
- · Received All-District honors from the NABC (Second Team) and the USBWA
- Was second on the team in scoring (12.5 ppg), rebounding (4.5 rpg) and assists (2.7 apg)
- Set a BYU and tied an MWC record with 91 steals (2.6 spg)
- Led the team with 85 threes, tied for second most in program history
- . Shot .487 from the field, .431 from three and .744 from the free throw line
- Was ranked in the top 10 in five statistical categories in the MWC
- Was 10th in the nation in steals per game
- Scored in double figures 23 times and 20-plus points four times
- Had multiple steals 25 times
- Led the team in scoring four times, rebounds nine times, assists eight times and steals 25 times

#### NOAH HARTSOCK • JR. • 6-8 • 230 • ALL-CONFERENCE CANDIDATE

- Played in 36 games and started 30 as a sophomore in 2009-10
- Led the team in rebounding (5.1 rpg) and blocks (46) and added 6.5 points per game
- . Shot .554 from the field and .864 from the free throw line
- . Made his last 17 free throw attempts of the season
- · Scored in double figures eight times and had double-digit rebounds twice
- Led the team or tied for team lead in blocks 24 times and rebounds 13 times.

#### TEAM/PLAVER NOTEROOK

- With a final record of 30-6, the 2009-10 BYU men's basketball squad set the Cougar record for regular season wins (28) and the overall record for wins (30). The 2007-08 team set the previous regular season records with 25 regular season victories and finished 27-8 after the postseason. The 1950-51 team was 24-7 in the regular season and finished with what was a program record 28 wins overall to go with nine losses.

- In 2009-10, BYU men's basketball entered the top-25 rankings for the first time this season on Jan. 4 at No. 25 in the AP Poll and No. 23 in the ESPN/USA Today Coaches Poll. The Cougars finished the season ranked No. 17 in the AP Poll and No. 22 in the ESPN/USA Today Coaches Poll. BYU was been ranked as high as No. 12 in the AP Poll and No. 10 in the ESPN/USA Today Coaches Poll. Rose has led his teams to the rankings in each of the last four seasons to become the first Cougar coach to lead BYU into the rankings in four-straight seasons. BYU is ranked in the preseason AP Top 25, giving the Cougars a fifth-straight season appearing in

- At 13-3 in the MWC in 2009-10, BYU finished second to go with another second-place finish (2006) and three conference titles (2007, 2008 and 2009) under Dave Rose. BYU is tied for seventh among all NCAA Division I programs for most regular-season titles won or shared with 28. BYU's 112 MWC wins in the 11-year history of the league lead all MWC teams.

- Junior guard Jimmer Fredette led BYU with 22.1 points and 4.7 assists per game. His totals of 751 points and 159 assists rank fourth all-time at BYU in a single season in their respective categories. Fredette enters the 2010-11 season 11th in career scoring (1,531) and eighth in career assists (355).

— With 91 steals in 2009-10, Jackson Emery set the BYU single season record for steals in a season, held previously by Marty Haws who had 66 in 1989-90. The 91 steals also ties the MWC record for steals in a season, set previously by Marcus Banks in 2002-03. Emery is currently fourth at BYU with 148 career steals, 48 from surpassing Danny Ainge for first.

RETURNING LEADERS SCORING	PPG
Jimmer Fredette	22.1
Jackson Emery	12.5
Noah Hartsock	6.5
Brandon Davies	5.4
REBOUNDING	RPG
Noah Hartsock	5.1
Jackson Emery	4.5
Jimmer Fredette	3.1
Charles Abouo	3.1
Brandon Davies	3.0
ASSISTS	APG
Jimmer Fredette	4.7
Jackson Emery	2.7
Noah Hartsock	1.2
STEALS	SPG
Jackson Emery	2.6
limmer Fredette	1.2
Charles Abouo	0.5
Noah Hartsock	0.5
INUAN HARISOCK	0.5
BLOCKS	RPG
Noah Hartsock	1.3
	1.0



DOUBLE-DIGIT SCORING	10-11	CAREER
Jimmer Fredette		69 (52-17)
Jackson Emery		
Noah Hartsock		
Brandon Davies Charles Abouo		
James Anderson		2 (2-0)
Chris Collinsworth		
20+ POINTS	10-11	CAREER
Jimmer Fredette	-	30 (24-6)
Jackson Emery	-	4 (4-0)
Brandon Davies	-	1 (1-0)
Charles Abouo	-	1 (1-0)
RO+ POINTS	10-11	CAREER
30+ POINTS Jimmer Fredette	-	8 (7-1)
DOUBLE-FIGURE REBOUNDING	10-11	CAREER
Chris Collinsworth	-	3 (2-1)
Noah Hartsock	-	2 (2-0)
Brandon Davies	-	1 (1-0)
DOUBLE-DOUBLES	10-11	CAREER
Jimmer Fredette	-	2 (1-1)
Noah Hartsock	-	1 (1-0)
Chris Collinsworth	-	1 (1-0)
Brandon Davies		
3-PLUS STEALS	10-11	CAREER
Jackson Emery	-	20 (18-2)
Jimmer Fredette	-	11 (10-1)
3-PLUS THREE-POINT FGS	10-11	CAREER
3-PLUS THREE-POINT FGS Jimmer Fredette	-	25 (20-5)
Jackson Emery	=	16 (15-1)
SCORING LEADERS	10-11	CAREER
Jimmer Fredette	-	35 (24-11)
Jackson Emery	-	4 (4-0)
Noah Hartsock		
Brandon Davies		1 (1-0)
REBOUND LEADERS Noah Hartsock	10-11	CAREER
Jackson Emery	-	15 (12-3) 11 (10-1)
Chris Collinsworth	_	7 (5-2)
Brandon Davies	-	4 (3-1)
Charles Abouo		2 (2-0)
Jimmer Fredette		4 (2-2)
ASSIST LEADERS	10-11	CAREER
Jimmer Fredette	-	49 (40-9)
Jackson Emery	-	14 (13-1)
Noah Hartsock Nick Martineau		1 (0-1) 1 (1-0)
Chris Collinsworth		
Record in such games ( )		
-		
<b>DUNKS</b> Jackson Emery	10-11 -	<b>Career</b> 12
Jimmer Fredette		4
James Anderson	-	
Charles Abouo	-	8
Brandon Davies	-	
Noah Hartsock	-	
Brock Zylstra		1

BYU STARTING LINEUPS					
OPPONENT	(1)	(2)	(3)	(4)	(5)
Fresno State			(-,		
Utah State					
Chicago State					
Mississippi Valley State					
vs. South Florida					
vs. St. Mary's or Texas T	ech				
at Creighton					
vs. Hawaii					
vs. Vermont					
vs. Arizona					
vs. UCLA					
at Weber State					
UTEP					
at Buffalo					
Fresno Pacific					
at UNLV					
Air Force					
at Utah					
TCU					
at Colorado State					
San Diego State					
at New Mexico					
at Wyoming					
UNLV					
at Air Force					
<u>Utah</u>					
at TCU					
Colorado State					
at San Diego State					
New Mexico					
Wyoming					
		_			
WON-LOSS RECORDS/STA				***	
RECORD	(1)	(2)	(3)	(4)	(5)

#### FREE THROW STREAKS

BYU led the nation in free throw shooting in 2009-10 at .790. The Cougars have had 13 individual streaks of 10 attempts or more without a miss this season, including a BYU record 48 from Tyler Haws and streaks of 39 and 37 from Jimmer Fredette, the second and third-best streaks in program history, respectively.

#### 2009-10 FREE THROW STREAKS

Haws	48	2/13/10-present	Emery	14	12/19/09 - 1/6/10
Fredette	39	11/17/09 - 12/12/09	Haws	13	1/9/10 - 1/23/10
Fredette	37	3/11/10 - 3/18/10	Fredette	13	11/13/09 - 11/17/09
Fredette	23	1/30/10 - 2/6/10	Fredette	12	3/3/10 - 3/6/10
Haws	20	12/5/09 - 1/2/10	Tavernari	11	11/27/09 - 1/6/10
Fredette	20	12/19/09 - 12/23/09	Fredette	11	2/17/10 - 2/20/10
Hartsock	17	2/2/10 - present			

#### **MARGIN OF VICTORY**

PHINOIN OF STOTOT	-	
MARGIN	WINS	LOSSES
1 point		
2 points		
3 points		
4 points		
5 points		
6 points		
7 points		
8 points		
9 points		
10 points		
11 points		
12 points		
13 points		
14 points		
15 points		
16-19 points		
20-24 points		
25-29 points		
30-plus points		

Fredette	13	11/13/09 - 11/17/09
Fredette	12	3/3/10 - 3/6/10
Tavernari	11	11/27/09 - 1/6/10
Fredette	11	2/17/10 - 2/20/10

#### **STREAKS**

STREAK	10-11	OVERALL
Current won/loss streak	-	1 loss
At home	-	1 loss
On the road	-	1 loss
On a neutral floor	-	1 loss
At home vs. Nonconference	-	9 wins
At home vs. MWC	-	1 loss
On the road vs. Nonconference	-	3 wins
On the road vs. MWC	-	1 loss
On a neutral floor vs. Nonconf	-	1 loss
On a neutral floor vs. MWC	-	1 win
at regular-season tournament	-	5 wins
at MWC Tournament	-	1 loss
at NCAA Tournament	-	1 loss
at NIT	-	2 losses
Games With a Three-Point Make	-	438

BYU is 84-24 (.778) all-time in home openers, including a 28-11 (.718) mark in the Marriott Center. Last season BYU defeated Bradley 70-60 in their home opener behind 25 points from Jimmer Fredette.



#### **COUGAR ROSTER BREAKDOWN**

#### STARTERS RETURNING (3)

Pos. Cl. 2009-10 Stats Name Jimmer Fredette Sr. (22.1, 3.1, 4.7, 0.1) G Sr. (12.5, 4.5, 2.7, 0.3) Jackson Emery G Noah Hartsock Jr. (6.5, 5.1, 1.2, 1.3)

#### STARTERS LOST (2)

C Sr. (4.5, 3.4, 0.9, 0.6) Chris Miles Tyler Haws G Fr. (11.3, 4.2, 1.5, 0.1)

#### OTHER LETTERWINNERS RETURNING (7)

Brandon Davies F So. (5.4, 3.0, 0.3, 0.4) Charles Abouo G/F Jr. (4.6, 3.1, 0.9, 0.3) Logan Magnusson F Sr. (0.6, 1.0, 0.3, 0.0) Brock Zylstra G/F So. (1.0, 0.7, 0.1, 0.1)
James Anderson F/C Jr. (1.2, 1.0, 0.1, 0.2) Chris Collinsworth F So. (3.2, 4.8, 0.5, 0.4)\*
Nick Martineau G So. (0.7, 0.4, 0.7, 0.0)\* \*Stats from 2007-08

#### OTHER LETTERWINNERS LOST (3)

Jonathan Tavernari F Sr. (10.1, 4.4, 1.5, 0.2) Lamont Morgan, Jr. G Sr. (1.9, 0.6, 1.4, 0.0) Michael Loyd, Jr. G So. (5.1, 1.2, 1.1, 0.1)

#### NEWCOMERS (3)

Kyle Collinsworth G 210 Fr. 6-6 Stephen Rogers 6-8 195 So. Anson Winder G 195 Fr.

#### JIMMER FREDETTE'S PRESEASON HONORS

- John R. Wooden Award Preseason Top 50
- Associated Press Preseason All-America
- Blue Ribbon College Basketball Yearbook Preseason All-America First Team
- All-American First Team Athlon Sports
   All-America First Team Sporting News
- Dickie V's Preseason All-America First Team
   Nation's Best Point Guard Sporting News
- Rivals.com All-Senior Team
- · Rivals.com Most Explosive Player
- Nation's Top Point Guard Lindy's
- Mountain West Conference Preseason Player of the Year
- MWC Player of the Year Lindy's
- All-MWC First Team Lindy's
- All-MWC First Team Athlon Sports
- All-MWC First Team Sporting News
- MWC's Top Shooter Lindy's
- MWC's Most Entertaining Lindy's
- MWC's best shooter Sporting News
- · Lowe's Senior CLASS Award Candidate

#### **HOME OPENER ATTENDANCE MARKS**

The 16,276 on hand to witness the 2009-10 home opener—a 70-60 win over Bradley—was the largest crowd for a home opener since 1994-95 when there were 17,654 in the stands for BYU's 96-80 win over Nevada. The attendance for home openers has increased each year since 2006-07, when 8,854 were on hand to see BYU outlast Idaho State 84-78 in overtime. In 2007-08 the Cougars got the best of Idaho State again, winning 90-69 with 12,153 in the Marriott Center. In 2008-09, 15,753 seats were full as BYU defeated Long Beach State 75-65 in the home opener.

#### NATIONAL TEAM EXPERIENCE

Junior guard/forward Charles Abouo has gained valuble experience during the summers of 2009 and 2010 playing for the Cote d'Ivoire national team. In 2009, Abouo and Cote d'Ivoire qualified for the 2010 FIBA World Championships in Turkey by taking second at the FIBA Afrobasket Tournament. That summer he averaged 5.2 points and 2.2 rebounds in nine contests. In 2010 he suited up at the World Championships where Cote d'Ivoire finished 1-4. He averaged 6.6 points and 2.6 rebounds and posted 19 points in and 88-79 win against Puerto Rico.

	1ST HALF	(MARGIN)	FG %	2ND HALF	(MARGIN)	FG %	OT	(MARGIN)	FG %	FINAL	(MARGIN)	FG %
BRADLEY	32-25	(+7)	37.5-27.3	38-35	(+3)	43.5-42.9	_	_	_	70-60	(+10)	40.0-36.0
DAHO STATE	43-24	(+19)	43.3-26.7	44-29	(+15)	50.0-34.6			_	87-53	(+34)	46.9-30.4
at Hawai'i	41-31	(+10)	54.5-50.0	42-34	(+8)	57.1-31.0	_	_	_	83-65	(+18)	55.7-39.6
SOUTHERN	57-22	(+35)	53.7-38.5	50-29	(+21)	54.1-32.3	_	_	_	107-51	(+56)	53.8-35.1
WEBER STATE	38-34	(+4)	37.9-41.9	49-36	(+13)	63.6-37.9	_	_	_	87-70	(+17)	49.0-40.0
t Utah State	35-32	(+3)	46.4-38.7	26-39	(-13)	30.8-47.6	_	_	_	61-71	(-10)	38.9-42.3
s. San Francisco	35-24	(+11)	53.8-43.5	34-19	(+15)	47.8-26.1	_	_	_	69-43	(+26)	51.0-34.8
ARIZONA STATE	39-23	(+16)	43.3-40.0	42-45	(-3)	44.4-48.1	_	_	_	81-68	(+13)	43.9-44.7
resno State	35-29	(+6)	43.8-38.5	37-38	(-1)	46.4-46.7	_	_	_	72-67	(+5)	45.0-42.9
VAGNER	41-23	(+18)	53.6-26.5	36-38	(-2)	41.9-36.1	_	_	_	77-61	(+16)	47.5-31.4
ASTERN WASHINGT	ON 55-14	(+41)	68.8-24.0	36-20	(+16)	57.1-30.4	_	_	_	91-34	(+57)	64.2-27.1
s. Nevada	46-50	(-4)	58.6-63.3	64-54	(+10)	63.3-58.8	_	_	_	110-104	(+6)	63.3-58.8
s. Nebraska	49-35	(+14)	66.7-34.5	39-31	(+8)	56.0-52.2	_	_	_	88-66	(+22)	61.2-42.3
t Arizona	51-36	(+15)	59.4-43.3	48-33	(+15)	54.5-50.0	_	_	_	99-69	(+30)	56.9-46.
ASTERN NEW MEXIC	CO 57-27	(+30)	73.3-35.5	38-22	(+16)	46.4-26.5	_	_	_	95-49	(+46)	60.3-30.
INLV	33-32	(+1)	26.8-41.2	44-41	(+3)	51.9-51.7	_	_	_	77-73	(+4)	36.8-46.
t UTEP	37-34	(+3)	48.1-30.0	46-43	(+3)	54.9-36.2				83-77	(+6)	54.9-36.
t Air Force	36-31	(+5)	56.0-44.4	31-18	(+13)	39.1-22.2	_	_	_	67-49	(+18)	47.9-33.
OLORADO STATE	38-22	(+16)	53.8-37.5	53-25	(+28)	62.5-25.9	_	_	_	91-47	(+44)	58.6-31.
VYOMING	41-33	(+8)	46.4-41.4	40-33	(+7)	43.8-52.2	_	_	_	81-66	(+15)	45.0-46.
t San Diego State	35-34	(+1)	43.3-44.1	36-35	(+1)	46.7-36.4	_	_	_	71-69	(+2)	45.0-40.
t New Mexico	32-36	(-4)	31.3-31.4	40-40	(0)	45.2-46.4	_	_	_	72-76	(-4)	38.1-38.
JTAH	44-30	(+14)	50.0-41.4	38-39	(-1)	40.6-43.8	_	_	_	82-69	(+13)	45.5-42.
CU	35-21	(+14)	39.4-35.7	41-35	(+6)	37.9-34.4	_	_	_	76-56	(+20)	38.7-35.
t UNLV	34-56	(-22)	33.3-64.5	40-32	(+8)	41.7-40.0	_	_	_	88-74	(+14)	38.1-52.
IR FORCE	53-20	(+33)	66.7-33.3	38-28	(+10)	43.5-42.9	_		_	91-48	(+43)	56.6-37.
t Colorado State	38-28	(+10)	44.8-30.4	54-42	(+12)	58.1-47.1	_	_	_	92-70	(+22)	51.7-40.
t Wyoming	40-28	(+12)	41.0-40.7	45-35	(+10)	48.1-40.7	_	_	_	85-63	(+22)	43.9-40.
AN DIEGO STATE	36-28	(+8)	41.4-35.5	46-40	(+6)	46.9-50.0	_	_	_	82-68	(+14)	44.3-42.
EW MEXICO	35-43	(-8)	43.8-54.3	46-40	(+6)	46.2-44.8			_	81-83	(-2)	46.2-50.
t Utah	36-24	(+12)	35.5-28.6	35-27	(+8)	38.5-25.8	_	_	_	71-51	(+20)	36.8-26.
t TCU	57-43	(+14)	59.3-55.6	50-34	(+16)	72.0-40.0	_	_	_	107-77	(+30)	62.3-49.
s. TCU	39-40	(-1)	46.4-50.0	56-45	(+11)	50.0-54.2	_	_	_	95-85	(+10)	48.1-51.
s. UNLV	34-41	(-7)	46.2-61.5	32-29	(+3)	33.3-47.4	_	_	_	66-70	(-4)	39.6-55.
s. Florida	35-33	(+2)	51.7-46.2	40-42	(-2)	50.0-55.6	24-17	(+7)	40.0-28.0	99-92	(+7)	49.2-43.
s. Kansas State	31-41	(-10)	37.5-34.4	41-43	(-2)	41.4-50.0			_	72-84	(-12)	39.6-41.
EASON TOTALS	1453-1127	(+9.1)	47.9-40.7	1515-1248	(+7.4)	48.9-41.2	24-17	(+7)	40.0-28.0	2992-2392	(+16.7)	48.3-40.8



#### BYU BASKETBALL ON KSL NEWSRADIO

#### (102.7 FM AND 1160 AM)

The "Voice of the Cougars" is KSL Newsradio's Greg Wrubell, in his 15th season as the play-by-play broadcaster for BYU Basketball. Joining Wrubell on the broadcasts is former Cougar letterman Mark Durrant, in his 14th year as game analyst.

# 15th season as broadcaster ball. Joining broadcasts is etterman Mark 14th year as ISTEN rriott Center can game broad-

#### OTHER WAYS TO LISTEN

Fans in the Marriott Center can listen to home game broadcasts by tuning their portable/ headset radios to KSL's delay-

free and static-free in-arena translator at 1100 AM.

#### NETWORK AFFILIATES

KMGR 95.9 FM - Manti, Utah KUNF 1210 AM - St. George, Utah

KTHK 105.5 FM - Blackfoot, Idaho Falls, Pocatello, Idaho

KIOV 1450 AM - Boise, Idaho

#### "BYU BASKETBALL WITH HEAD COACH DAVE ROSE" ON KSL NEWSRADIO

Dave Rose's weekly radio show is broadcast live from Legends Grille on the BYU campus, Mondays from 7 to 8 p.m. (beginning Nov. 29). The show will feature appearances by BYU players and coaches, and a live question-and-answer segment with Coach Rose.

#### THE DAVE ROSE SHOW ON KSL-TV

Dave Rose's weekly television show airs Sunday evenings at 11 p.m., beginning Dec. 5 and will be rebroadcast on The Mtn. (check weekly listings for scheduled air times). The show will include weekly features on BYU players and coaches, and an "X's and O's" segment with Coach Rose.

#### NONCONFERENCE HOOPS SCHEDULE ANNOUNCED

PROVO, Utah (Aug. 4, 2010) - BYU basketball coach Dave Rose announced the 2010-11 schedule today, which features matchups with Arizona and UCLA, a trip to the South Padre Island Invitational and a nationally televised game at San Diego State on CBS. The Mountain West Conference also announced the games that will be televised by broadcast partners CBS College Sports Network (CBS C), VERSUS and The Mtn. The nonconference schedule includes teams from 10 different leagues and seven teams that qualified for postseason play. Including conference foes, the Cougars will face 11 teams that qualified for postseason play — seven of which played in the NCAA Tournament. BYU's game at San Diego State on Feb. 26 will be televised live on CBS while CBS C (at UNLV on Jan. 5 and vs. San Diego State on Jan. 26) and VERSUS (at New Mexico on Jan. 29 and vs. UNLV on Feb. 5) will broadcast two conference games apiece. The Mtn. will broadcast the remaining conference games as well as the Nov. 17 home game against Utah State. The Cougars will open the season by welcoming former coach Steve Cleveland and Fresno State to the Marriott Center on Nov. 12. That will be followed by the Utah State tilt and home matchups with Chicago State and Mississippi Valley State as part of the South Padre Island Invitational on Nov. 20 and 23, respectively. The Cougars will travel to South Padre Island, Texas, for a pair of games on Nov. 26 and 27 with potential opponents St. Mary's, Texas Tech and South Florida. BYU will remain on the road for a Dec. 1 matchup with Creighton as part of the Mountain West-Missouri Valley Challenge. On Dec. 4 BYU will face Hawaii at EnergySolutions Arena followed by a meeting with Vermont in Glens Falls, N.Y., at the Glens Falls Civic Center on Dec. 8. The Cougars head back to EnergySolutions on Dec. 11 to face Arizona of the Pac 10. On Dec. 18, BYU faces its second-straight Pac 10 foe in UCLA at the John R. Wooden Classic in Anaheim, Calif., at the Honda Center. The Cougars then play at Weber State on Dec. 21 before returning home to play UTEP on Dec. 23. BYU will also play at Buffalo (Dec. 30) and at home vs. Fresno Pacific before opening conference play at UNLV on Jan. 5. Following the conference opener the Cougars finish January with home games against Air Force (Jan. 8), TCU (Jan. 18) and San Diego State (Jan. 26) and road games at Utah (Jan. 11), Colorado State (Jan. 22) and New Mexico (Jan. 29). February starts with a road game at Wyoming (Feb. 2) to conclude the first half of the MWC slate. The second half of the league schedule starts with UNLV at home (Feb. 5) followed by a trip to Air Force (Feb. 9). The Cougars also host Utah (Feb. 12), Colorado State (Feb. 23), New Mexico (March 2) and Wyoming (March 5) in the second half and play at TCU (Feb. 19) and San Diego State (Feb. 26).

#### BENCH POWER

The bench played a key role to BYU's success in 2009-10 as the Cougar reserves averaged 25.8 points per game compared to 19.7 by the opponent bench. The bench eclipsed 30 points 13 times and scored a season-best 61 points at TCU.

BRADLEY         16-1           IDAHO STATE         36-1           at Hawai'i         40-2           SOUTHERN         48-2           WEBER STATE         24-2           at Utah State         16-2           vs. San Francisco         33-2           ARIZONA STATE         24-2           Fresno State         22-3           WAGNER         36-2           EASTERN WASHINGTON         46-1           vs. Nevada         42-4           vs. Nebraska         30-2           at Arizona         28-3           EASTERN NEW MEXICO         44-2           UNLV         30-3           at UTEP         26-2           at Air Force         26-1           COLORADO STATE         32-1           WOMING         28-2           AT San Diego State         18-4	28 (22 (26 (26 (26 (26 (26 (26 (26 (26 (26	(0) (+20) (+12) (+26) (-2) (-10) (+11) (-2) (-16) (+8) (+28) (-6)	19-12 25-4 32-8 40-7 16-18 5-4 20-7 8-4 22-22 11-12 20-4	(+7) (+21) (+24) (+33) (-2) (+1) (+13) (+4) (0) (-1)	15-11 19-12 13-10 25-10 14-7 5-13 9-5 16-2 14-9	(+4) (+7) (+3) (+15) (+7) (-8) (+4) (+14)	0-2 10-0 2-0 12-2 8-8 0-0 21-2	(-2) (+10) (+2) (+10) (0) (0) (+19)	21-24 30-12 23-21 46-11 25-20 11-13 23-15	(-3) (+18) (+2) (+35) (+5) (-2) (+8)	8-0/8-0 15-0/6-0 13-0/5-0 14-0/5-0 13-0/8-0 9-0/8-0 10-0/6-0	13/2 35/3 22/2 56/2 18/3 8/15 32/1
at Hawai'i 40-2 SOUTHERN 48-2 WEBER STATE 24-2 at Utah State 16-2 vs. San Francisco 33-2 ARIZONA STATE 24-2 Fresno State 22-3 WAGNER 36-2 WAGNER 36-2 WAGNER 46-1 vs. Nevada 42-4 vs. Nebraska 30-2 at Arizona 28-3 EASTERN NEW MEXICO 44-2 UNLV 30-3 at UTEP 26-2 at Air Force 26-1 COLORADO STATE 32-1 WYOMING 28-2	28 (22 (26 (26 (22 (26 (28 (28 (28 (28 (28 (28 (28 (28 (28 (28	(+12) (+26) (-2) (-10) (+11) (-2) (-16) (+8) (+28) (-6)	32-8 40-7 16-18 5-4 20-7 8-4 22-22 11-12 20-4	(+24) (+33) (-2) (+1) (+13) (+4) (0) (-1)	13-10 25-10 14-7 5-13 9-5 16-2 14-9	(+3) (+15) (+7) (-8) (+4) (+14)	2-0 12-2 8-8 0-0 21-2	(+2) (+10) (0) (0) (+19)	23-21 46-11 25-20 11-13 23-15	(+2) (+35) (+5) (-2)	13-0/5-0 14-0/5-0 13-0/8-0 9-0/8-0	22/2 56/2 18/3 8/15
SOUTHERN	22 (26 (26 (26 (22 (26 (28 (28 (28 (28 (28 (28 (28 (28 (28 (28	(+26) (-2) (-10) (+11) (-2) (-16) (+8) (+28) (-6)	40-7 16-18 5-4 20-7 8-4 22-22 11-12 20-4	(+33) (-2) (+1) (+13) (+4) (0) (-1)	25-10 14-7 5-13 9-5 16-2 14-9	(+15) (+7) (-8) (+4) (+14)	12-2 8-8 0-0 21-2	(+10) (0) (0) (+19)	46-11 25-20 11-13 23-15	(+35) (+5) (-2)	14-0/5-0 13-0/8-0 9-0/8-0	56/2 18/3 8/15
WEBER STATE         24-2           at Utah State         16-2           vs. San Francisco         33-2           ARIZONA STATE         24-2           Fresno State         22-3           WAGNER         36-2           EASTERN WASHINGTON         46-1           vs. Nevada         30-2           vs. Nebraska         30-2           at Arizona         28-3           EASTERN NEW MEXICO         44-2           UNLV         30-3           at UTEP         26-2           at Air Force         26-1           COLORADO STATE         32-1           WYOMING         28-2	26 (26 (22 (26 (38 (38 (38 (38 (38 (38 (38 (38 (38 (38	(-2) (-10) (+11) (-2) (-16) (+8) (+28) (-6)	16-18 5-4 20-7 8-4 22-22 11-12 20-4	(-2) (+1) (+13) (+4) (0) (-1)	14-7 5-13 9-5 16-2 14-9	(+7) (-8) (+4) (+14)	8-8 0-0 21-2	(0) (0) (+19)	25-20 11-13 23-15	(+5) (-2)	13-0/8-0 9-0/8-0	18/3 8/15
at Utah State 16-2 vs. San Francisco 33-2 ARIZONA STATE 24-2 Fresno State 22-3 WAGNER 36-2 EASTERN WASHINGTON 46-1 vs. Nevada 42-4 vs. Nebraska 30-2 at Arizona 28-3 EASTERN NEW MEXICO 44-2 UNLV 30-3 at UTEP 26-2 at Air Force 26-1 COLORADO STATE 32-1 WYOMING 28-2	26 (22 (26 (38 (38 (38 (38 (38 (38 (38 (38 (38 (38	(-10) (+11) (-2) (-16) (+8) (+28) (-6)	5-4 20-7 8-4 22-22 11-12 20-4	(+1) (+13) (+4) (0) (-1)	5-13 9-5 16-2 14-9	(-8) (+4) (+14)	0-0 21-2	(0) (+19)	11-13 23-15	(-2)	9-0/8-0	8/15
vs. San Francisco         33-2           ARIZONA STATE         24-2           Fresno State         22-3           WAGNER         36-2           EASTERN WASHINGTON         46-1           vs. Nevada         42-4           vs. Netraska         30-2           at Arizona         28-3           EASTERN NEW MEXICO         44-2           UNLV         30-3           at UTEP         26-2           at Air Force         26-1           COLORADO STATE         32-1           WYOMING         28-2	22 (2 26 (3 38 (2 28 (3 34 (3 34 (3 24 (3 34 (3	(+11) (-2) (-16) (+8) (+28) (-6)	20-7 8-4 22-22 11-12 20-4	(+13) (+4) (0) (-1)	9-5 16-2 14-9	(+4) (+14)	21-2	(+19)	23-15			
ARIZONA STATE 24-2 Fresno State 22-3 WAGNER 36-2 EASTERN WASHINGTON 46-1 vs. Nevada 42-4 vs. Nebraska 30-2 at Arizona 28-3 EASTERN NEW MEXICO 44-2 UNLV 30-3 at UTEP 26-2 at Air Force 26-1 COLORADO STATE 32-1 WYOMING 28-2	26 ( 38 ( 28 ( 8 ( 18 ( 24 ( 34 (	(-2) (-16) (+8) (+28) (-6)	8-4 22-22 11-12 20-4	(+4) (0) (-1)	16-2 14-9	(+14)				(+8)	10-0/6-0	22/1
Fresno State         22-3           WAGNER         36-2           EASTERN WASHINGTON         46-1           vs. Nevada         42-4           vs. Nebraska         30-2           at Arizona         28-3           EASTERN NEW MEXICO         44-2           UNLV         30-3           at UTEP         26-2           at Air Force         26-1           COLORADO STATE         32-1           WYOMING         28-2	38 (28 (28 (48 (48 (48 (48 (48 (48 (48 (48 (48 (4	(-16) (+8) (+28) (-6)	22-22 11-12 20-4	(0) (-1)	14-9		C 0					3 <u>2/1</u>
WAGNER         36-2           EASTERN WASHINGTON 46-1         42-4           vs. Nevada         42-4           vs. Nebraska         30-2           at Arizona         28-3           EASTERN NEW MEXICO         44-2           UNLV         30-3           at UTEP         26-2           at Air Force         26-1           COLORADO STATE         32-1           WYOMING         28-2	28 ( 8 ( 18 ( 24 ( 34 (	(+8) (+28) (-6)	11-12 20-4	(-1)			6-8	(-2)	18-19	(-1)	7-0/9-0	20/3
EASTERN WASHINGTON     46-1       vs. Nevada     42-4       vs. Nebraska     30-2       at Arizona     28-3       EASTERN NEW MEXICO     44-2       UNLV     30-3       at UTEP     26-2       at Air Force     26-1       COLORADO STATE     32-1       WYOMING     28-2	.8 (1 18 (24 (1 184 (1	(+28) (-6)	20-4			(+5)	19-6	(+13)	18-12	(+6)	7-0/10-0	17/5
vs. Nevada 42-4 vs. Nebraska 30-2 at Arizona 28-3 EASTERN NEW MEXICO 44-2 UNLV 30-3 at UTEP 26-2 at Air Force 26-1 COLORADO STATE 32-1 WYOMING 28-2	18 ( 24 ( 34 (	(-6)			12-18	(-6)	12-2	(+10)	32-34	(-2)	14-0/5-0	22/0
vs. Nebraska 30-2 at Arizona 28-3 EASTERN NEW MEXICO 44-2 UNLV 30-3 at UTEP 26-2 at Air Force 26-1 COLORADO STATE 32-1 WYOMING 28-2	24 ( 34 (		01 1 4	(+16)	19-0	(+19)	8-4	(+4)	34-9	(+25)	33-0/5-0	58/2
at Arizona 28-5 EASTERN NEW MEXICO 44-2 UNLV 30-3 at UTEP 26-2 at Air Force 26-1 COLORADO STATE 32-1 WYOMING 28-2	34 (	( , ( )	21-14	(+7)	12-18	(-6)	0-0	(0)	15-14	(+1)	6-0/6-0	10/4
EASTERN NEW MEXICO       44-2         UNLY       30-3         at UTEP       26-2         at Air Force       26-1         COLORADO STATE       32-1         WYOMING       28-2		(+6)	18-16	(+2)	8-3	(+5)	8-0	(+8)	26-43	(-17)	13-0/9-0	32/0
UNLV         30-3           at UTEP         26-2           at Air Force         26-1           COLORADO STATE         32-1           WYOMING         28-2	20 (	(-6)	27-17	(+10)	6-11	(-5)	8-2	(+6)	12-10	(+2)	15-0/10-0	33/2
at UTEP 26-2 at Air Force 26-1 COLORADO STATE 32-1 WYOMING 28-2		(+24)	14-14	(0)	16-11	(+5)	10-2	(+8)	41-22	(+19)	14-0/4-0	49/0
at Air Force 26-1 COLORADO STATE 32-1 WYOMING 28-2		(+4)	16-14	(+2)	15-12	(+3)	4-12	(-8)	28-26	(+2)	7-0/6-0	5/8
COLORADO STATE 32-1 WYOMING 28-2	24 (	(+2)	21-24	(-3)	2-10	(-8)	4-5	(-1)	40-23	(+17)	8-0/7-0	13/7
WYOMING 28-2	.4 (	(+12)	12-9	(+3)	6-7	(-1)	4-2	(+2)	25-30	(-5)	13-0/6-0	27/2
		(+14)	30-10	(+20)	11-6	(+5)	14-0	(+14)	43-19	(+24)	12-0/5-0	46/1
at Can Diogo State 10 /		(+6)	15-11	(+4)	10-8	(+2)	4-6	(-2)	18-25	(-7)	12-0/5-0	18/0
		(-22)	8-14	(-6)	11-14	(-3)	4-9	(-5)	9-20	(-11)	15-0/9-0	12/5
at New Mexico 28-3	32 (	(-4)	13-13	(0)	14-16	(-2)	15-8	(+7)	19-19	(0)	6-0/6-0	3/9
UTAH 38-2	24 (	(+14)	16-10	(+6)	8-10	(-2)	12-0	(+12)	16-18	(-2)	6-0/6-0	18/0
TCU 18-2		(-6)	11-6	(+5)	12-4	(+8)	4-4	(0)	21-30	(-9)	10-0/5-0	20/0
at UNLV 22-2		(-6)	11-17	(-6)	10-12	(-2)	4-6	(-2)	30-25	(+5)	7-0/13-0	0/29
AIR FORCE 24-1	2 (	(+12)	30-11	(+19)	14-6	(+8)	4-0	(+4)	37-22	(+15)	13-0/7-0	46/1
at Colorado State 28-2		(0)	11-11	(0)	15-7	(+8)	4-6	(-2)	16-17	(-1)	7-0/6-0	24/1
at Wyoming 26-2		(+2)	12-5	(+7)	19-7	(+12)	2-0	(+2)	24-14	(+10)	11-0/5-0	22/0
SAN DIEGO STATE 34-3	38	(-4)	23-9	(+14)	7-10	(-3)	20-4	(+16)	23-13	(+10)	11-0/7-0	18/2
NEW MEXICO 40-3		(+4)	16-5	(+11)	17-16	(+1)	10-4	(+6)	34-14	(+20)	7-0/7-0	5/10
at Utah 28-1		(+12)	15-7	(+8)	8-12	(-4)	6-5	(+1)	44-29	(+15)	14-0/7-0	29/0
at TCU 34-2	28	(+6)	32-17	(+15)	10-14	(-4)	4-4	(0)	61-36	(+25)	11-0/11-0	32/14
vs. TCU 28-2		(+2)	16-15	(+1)	8-4	(+4)	4-9	(-5)	19-20	(-1)	8-0/8-0	15/3
vs. UNLV 20-2		(-6)	12-17	(-5)	0-4	(-4)	10-2	(+8)	12-22	(-10)	8-0/9-0	5/11
vs. Florida 28-4		(-16)	25-7	(+18)	11-16	(-5)	2-4	(-2)	34-11	(+23)	10-0/8-0	13/7
vs. Kansas State 22-1		(+6)	17-14	(+3)	8-14	(-6)	6-6	(0)	16-15	(+1)	10-0/10-0	10/13
SEASON TOTALS 1041-9	30 (	[+111]	643-395	(+248)	411-335	(+76)	259-128	(+131)	928-708	(+220)		





#### 2010-11 MWC STANDINGS (AS OF 11/11/10)

	MWC	OVERALL	STREAK
Air Force	0-0	0-0	_
BYU	0-0	0-0	_
Colorado State	0-0	0-0	_
New Mexico	0-0	0-0	_
San Diego State	0-0	0-0	_
TCU	0-0	0-0	_
UNLV	0-0	0-0	_
Utah	0-0	0-0	_
Wyoming	0-0	0-0	_

#### 2010-11 MWC PLAYERS OF THE WEEK

N/A

#### PRESEASON MWC MEDIA POLL

School (First-place votes) Points

- 1. San Diego State (21)—261
- 2. BYU (5)—220
- 3. New Mexico (3)-214
- 4. UNLV (1)—203
- 5. Colorado State-132
- 6. Utah—105
- 7. TCU—92
- 8. Wyoming—88
- 9. Air Force—35

#### PRESEASON ALL-MWC

Jimmer Fredette, Sr., G, BYU Dairese Gary, Sr., G, New Mexico Kawhi Leonard, So., F, San Diego State Malcolm Thomas, Sr., F, San Diego State Tre'Von Willis, Jr., G, UNLV

#### PRESEASON PLAYER OF THE YEAR

Jimmer Fredette, Sr., G, BYU

#### PRESEASON NEWCOMER OF THE YEAR

Drew Gordon, Jr., F, New Mexico

#### PRESEASON FRESHMAN OF THE YEAR

Kyle Collinsworth, Fr., G, BYU

#### PRESEASON MWC POLL

DENVER (Oct. 12, 2010) – BYU guard Jimmer Fredette received Mountain West Conference Preseason Player of the Year honors at the league's media day being held today at The MountainWest Sports Network studios. Kyle Collinsworth was also named the Preseason Freshman of the Year and the Cougars were picked to finish second in the MWC by the league's media.

Fredette, a preseason first-team All-American and national player-of-the-year candidate, repeats as the league's preseason player of the year. Also named to the preseason all-conference team, Fredette is a two-time All-MWC First Team honoree and last season led the league in scoring at 22.1 points per game while adding 4.7 assists.

Collinsworth is a versatile guard out of Provo High School who was named Utah's Mr. Basketball and the state's Gatorade Player of the Year as a senior. At Provo he helped the Bulldogs win two state titles and was a three-time first-team all-state honoree.

San Diego State was picked to finish first in the league and garnered 21 first-place votes compared to five for the Cougars. Last season, BYU was picked to finish first in the league and finished the season second in the regular season standings while setting a program record with 30 wins and advancing to the second round of the NCAA Tournament.

This marks the third time the Cougars were picked to finish second in the preseason media poll — the other years being the 2006-07 and 2008-09 seasons. BYU finished first in the MWC regular season in 2007 and tied for first in 2009.

#### TEAM MWC STATS (FINAL) ALL CONF Scoring Offense 1st 1st Scoring Defense 5th 5th Scoring Margin 1st 1st FT Percentage 1st FG Percentage 1st 3rd FG Percentage Defense 3rd 2nd 3FG Percentage 1st 1st 3FG Percentage Defense 3rd Rebounding Offense 2nd 2nd Rebounding Defense 4th Rebounding Margin 3rd 3rd Blocked Shots 4th Assists 2nd 2nd 1st Steals 1st Turnover Margin 2nd 1st Assist/Turnover Ratio 2nd 2nd 3rd Offensive Rebounds 4th Defensive Rebounds 1st \_\_ 1st Defensive Reb Pct 2nd 2nd Offensive Reb Pct 4th 4th 3-FG Made 1st 1st

NCAA STATS (FINAL)	KANK	ACTU.
Won-Lost Percentage	10	83.3
Scoring Offense	2	83.1
Scoring Defense	127	66.4
Scoring Margin	2	16.7
Field-Goal Percentage	13	48.3
Field-Goal Pct Defense	58	40.8
3-Point Field Goals/Game	25	8.1
3-Point Field-Goal Pct	2	41.7
Three Pt FG Defense	127	33.3
Free-Throw Percentage	1	79.0
Rebound Margin	48	4.2
Assists Per Game	22	15.8
Assist Turnover Ratio	15	1.36
Blocked Shots Per Game	144	3.5
Steals Per Game	23	8.5
Turnovers Per Game	33	11.6
Turnover Margin	7	4.1
Personal Fouls Per Game	75	17.3

INDIVIDUAL		
MWC (FINAL)	TOP BYU PLAYER - ALL	TOP BYU PLAYER - CONF.
Scoring	Jimmer Fredette - 1st	Jimmer Fredette - 2nd
Rebounding	Noah Hartsock - 12th	Noah Hartsock - 13th
FG Percentage	Jackson Emery - 5th	Jackson Emery - 7th
Assists	Jimmer Fredette - 3rd	Jimmer Fredette - T6th
FT Percentage	Tyler Haws - 1st	Tyler Haws - 1st
Steals	Jackson Emery - 1st	Jackson Emery - 1st
3FG Percentage	Jimmer Fredette - 1st	Jimmer Fredette - 1st
3FG Made/Game	Jackson Emery - 2nd	Jimmer Fredette - 2nd
Blocked Shots	Noah Hartsock - 3rd	Noah Hartsock - 2nd
Assist/TO Ratio	Jimmer Fredette - 4th	Jimmer Fredette - 5th
Offensive Rebounds	N/A	N/A
Defensive Rebounds	Jonathan Tavernari - 7th	Jonathan Tavernari - 8th
Minutes Played	Jimmer Fredette - 10th	N/A

MWC TEAM HIGHS	BYU RANK	ACTUAL
Margin	1st	57 vs. Eastern Washington
	2nd	56 vs. Southern
Field Goals Made	2nd	42 vs. Southern
Field Goal Attempts	2nd	78 vs. Southern
Field Goal %	1st	.642 (34-53) vs. Eastern Washington
	2nd	.633 (38-60) vs. Nevada
3-Pt Field Goals Made	T2nd	14 at Arizona
Free Throw Pct	1st	1.000 (12-12) vs. San Francisco
	1st	1.000 (8-8) at San Diego State
Rebounds	2nd	50 vs. Eastern New Mexico
Assists	T1st	27 vs. Southern

MWC PLAYER HIGHS	BYU PLAYER - RANK	ACTUAL
Points	Jimmer Fredette - 1st	49 at Arizona
	Jimmer Fredette - 2nd	45 vs. TCU, MWC
Field Goals Made	Jimmer Fredette - 1st	16 at Arizona
	Jimmer Fredette - T2nd	13 vs. Florida, NCAA
Field Goal Attempts	Jimmer Fredette - 1st	26 vs. Florida, NCAA
	Jimmer Fredette - T2nd	23 at Arizona
	Jimmer Fredette - T2nd	23 vs. Utah
	Jimmer Fredette - T2nd	23 vs. TCU, MWC
3-Pt Field Goals Made	Jimmer Fredette - 1st	9 at Arizona
3-Pt Field Goal Pct	Jackson Emery - 2nd	.833 (5-6) vs. TCU-MWC
Free Throws Made	Jimmer Fredette - 1st	23 vs. TCU, MWC
Free Throw Attempts	Jimmer Fredette - 1st	24 vs. TCU, MWC
Free Throw %	Jimmer Fredette - T1st	1.000 vs. UNLV-MWC
	Jimmer Fredette - T1st	1.000 vs. Weber State
	Tyler Haws - T1st	1.000 at Wyoming
Steals	Jackson Emery - 1st	6 vs. Utah
	Jackson Emery - T2nd	5 vs. Southern
	Jackson Emery - T2nd	5 vs. SDSU
	Jackson Emery - T2nd	5 vs. New Mexico
	Jackson Emery - T2nd	5 at TCU

NCAA (FINAL)	BYU PLAYER - RANK	ACTUAL	
Points Per Game	Jimmer Fredette - 7	22.1	
Field Goal Percentage	Jimmer Fredette - 134	45.8	
3-Point Field Goals/Game	Jimmer Fredette - 82	2.4	
	Jackson Emery - 116	2.3	
Free-Throw Pct	Tyler Haws - 4	91.7	
	Jimmer Fredette - 12	89.2	
Assists Per Game	Jimmer Fredette - 69	4.7	
Blocked Shots Per Game	Noah Hartsock - 171	1.3	
Steals Per Game	Jackson Emery - 10	2.6	
Assist Turnover Ratio	Jimmer Fredette - 155	1.71	



#### 2010-11 NUMERICAL ROSTER

NO.	NAME	POS.	HT.	WT.	YR.	EXP.	HOMETOWN (PREVIOUS SCHOOL)
0	Brandon Davies	F	6-9	235	So.	1L	Provo, Utah (Provo HS)
1	Charles Abouo	G/F	6-5	215	Jr.	2L	Abidjan, Cote d'Ivoire (Brewster Academy)
4	Jackson Emery	G	6-3	190	Sr.	3L	Alpine, Utah (Lone Peak HS)
12	Logan Magnusson	F	6-6	210	Sr.	1L	Heber City, Utah (Salt Lake CC)
13	Brock Zylstra	G/F	6-6	210	So.	1L	La Verne, Calif. (Bonita HS)
14	Nick Martineau	G	6-0	170	So.	1L	Fruit Heights, Utah (Davis HS)
<u>15</u>	James Anderson	F/C	6-10	240	Jr.	2L	Page, Ariz. (Page HS)
20	Anson Winder	G	6-3	195	Fr.	HS	Las Vegas, Nev. (Bishop Gorman HS)
21	Stephen Rogers	F	6-8	195	So.	TR	Mesa, Ariz. (Mesa CC)
31	Kyle Collinsworth	G	6-6	210	Fr.	HS	Provo, Utah (Provo HS)
<u>32</u>	Jimmer Fredette	G	6-2	195	Sr.	3L	Glens Falls, N.Y. (Glens Falls HS)
34	Noah Hartsock	F	6-8	230	Jr.	2L	Bartlesville, Okla. (Bartlesville HS)
41	Chris Collinsworth	F	6-9	235	So.	1L	Provo, Utah (Provo HS)

Head Coach: Dave Rose, 6th year (Houston, 1983) Associate Head Coach: Dave Rice (UNLV, 1991)

Assistant Coaches: Terry Nashif (BYU, 2005); Tim LaComb (Utah, 2006)

Director of Basketball Operations: Mike Hall (BYU, 2005)

Team Trainer: Robert Ramos (BYU, 1995)

#### PRONUNCIATION GUIDE

CHARLES ABOUO a–BOO–oh

JIMMER FREDETTE Frah-debt

LOGAN MAGNUSSON MAHG-nuh-sun

NICK MARTINEAU Nick MART-in-oh

ANSON WINDER AN-son WINE-der

BROCK ZYLSTRA ZIL-stra

TERRY NASHIF NASH-if

ROBERT RAMOS RAY-mus

		2	009-10 SEASON / CAREER HIGHS	
#	PLAYER	POINTS	REBOUNDS	ASSISTS
0	DAVIES, Brandon Career:	21 at Utah same	10 at Air Force same	2 at TCU same
1	ABOUO, Charles Career:	22 at TCU same	8 vs. Eastern New Mexico, vs. CSU same	3 five times, last at TCU same
4	EMERY, Jackson Career:	25 vs. Nevada same	8 vs. Nebraska same	9 at UTEP 9 vs. Pepperdine (08-09), at UTEP [09-10]
12	MAGNUSSON, Logan Career:	6 vs. Eastern New Mexico same	5 vs. Southern same	1, seven times, last at Wyo same
13	ZYLSTRA, Brock Career:	5 vs. Eastern New Mexico same	5 vs. Eastern New Mexico same	1 vs. Eastern New Mexico same
14	MARTINEAU, Nick (2007-08) Career:	6 vs. Loyola Marymount same	2 at Long Beach State, vs. Jackson State same	4 vs. Loyola Marymount same
15	ANDERSON, James Career:	7 vs. Wagner 16 vs. CSU (08-09)	5 vs. Wagner 7 vs. Boise State, vs. CSU (08-09)	1 vs. ENM, vs. TCU 2 vs. Boise State (08-09)
32	FREDETTE, Jimmer Career:	49 at Arizona same	7 at Utah State, at Arizona, at UNLV 8 at Wyoming (08-09)	10 vs. Southern 10 at Utah (08-09), vs. Southern [09-10]
34	HARTSOCK, Noah Career:	17 vs. UNLV same	12 at Colorado State same	6 vs. Eastern New Mexico same
41	COLLINSWORTH, Chris (2007-0 Career:	8) 12 vs. CSU-MWC same	11 at UNLV same	3 vs. CSU-MWC, Texas A&M-NCAA same





Since becoming head coach of the BYU men's basketball program on April 11, 2005, Dave Rose has guided the Cougars to an impressive array of on-the-court awards and accolades while his unassuming approach to service and the community has been recognized at the top of his profession.

With a 127-40 record, Rose has produced a fiveyear resume that is nearly unmatched. His five-year resume ranks among the best in the history of NCAA Division I basketball. His 127 victories place him fifth for best career starts by wins in NCAA history, ahead of the likes of Jerry Tarkanian, Jim Boeheim and Thad Matta. He currently holds the school record for winning percentage (.760) and the MWC record for winning percentage in league games (.800).

Equally committed to excellence off the court, Rose was honored on April 6, 2008, by the National

Association of Basketball Coaches with its Game Pillar Award for Service, one of only four Pillar Awards (Education, Leadership, Service and Advocacy) that the Association annually bestows on the most deserving among its vast membership. While Rose has never sought such attention, his actions and accomplishments — both on the court and in the community — have commanded the praises of faithful followers and casual observers alike. In April 2008 Rose became the 63rd recipient of the Dale Rex Memorial Award, given annually to the person who has done the most for amateur athletics in the state of Utah. Another evidence of Rose's commitment to excellence is that his basketball program ranks in the top 10 percent nationally in multi-year NCAA Academic Progress Rate scores. As a result, the NCAA honored BYU with Public Recognition awards for three-straight seasons (2007 to 2010) for their high academic achievement. BYU is the only program in the nation to earn public recognition from the NCAA and an NCAA Tournament bid in each of the last four seasons.

Cougar fans have had plenty to "Rise and Shout" about with Rose at the helm. A tireless worker, gifted motivator and talented strategist, Rose has returned BYU to the national stage with four-straight seasons appearing in the top-25 polls and four-straight trips to the NCAA Tournament — both firsts in program history. In his first season, Rose and his staff produced the nation's second-most improved team by turning a 9-21 squad that finished tied for last with three wins in the Mountain West Conference into a 20-9 NIT qualifier and 12-4 second-place MWC finisher. Under his tutelage from 2007 to 2009, the Cougars achieved the MWC's first two-time outright league championships (2007 and 2008) while adding to the streak with a share of the regular season title in 2009 to make it three-consecutive. In 2010, BYU set a program record with 30 victories and defeated Florida in the first round of the NCAA Tournament, the programs first tournament victory since 1993. In addition to the record-setting win total, the 2009-10 Cougar squad set program records for winning percentage, scoring margin, field goals, three-point field goals, turnover margin and steals. Nationally, BYU finished the season first in free throw percentage, second in scoring offense, scoring margin and three-point field goal percentage.

The only BYU men's basketball coach to ever win top conference coaching honors in back-to-back seasons, Rose was named MWC Coach of the Year in 2006 and 2007. In his second season, Rose coached the 2006-07 Cougars to a 25-9 overall record and NCAA berth after winning the MWC regular-season title with a 13-3 mark. In his first season, Rose received conference and USBWA District VIII Coach of the Year accolades as well as honorable mention for National Coach of the Year by Scout.com.

Rose first came to BYU as an assistant in 1997 to help newly hired head coach Steve Cleveland rebuild the Cougar program after a 1-25 season. Rose served eight seasons with Cleveland, including the last five as Associate Head Coach, before being promoted to BYU's head job just two days after Cleveland announced his departure. Rose fulfilled a variety of responsibilities under Coach Cleveland, including defensive coordinator and recruiting coordinator. His efforts earned notice, such as being named the top assistant in the Mountain West Conference by Street & Smith in the 2004-05 College Basketball Preview.

Proving that Rose has excelled in recruiting and developing players, 11 recruits have earned conference newcomer honors or a major league award in their first season as a Cougar in the 13 years Rose has been in Provo. Seven BYU players have been singled out as either the conference newcomer or freshman of the year. Most recently, Jonathan Tavernari was named the 2007 MWC Freshman of the Year after fellow Cougar and second-team Freshman All-American Trent Plaisted received the same honor in 2006. In 2010 Tyler Haws was named third-team All-MWC as a freshman and set the BYU record with 48-consecutive free throws without a miss.

With 27 years of coaching experience including 15 seasons as a head coach at the Division I, junior college, and high school levels, Rose has a proven record of constant success. Prior to coming to BYU as an assistant in 1997, Rose compiled a 167-57 record at Dixie State College (St. George, Utah) while guiding six of his seven teams to top-20 rankings, including a national ranking as high as No. 2. He earned three conference titles and was honored by his peers as the 1993 Scenic West Athletic Conference Coach of the Year. While at Dixie, Rose coached three NJCAA All-Americans as well as long-time NBA player Keon Clark. At BYU, Rose has coached six players who have received All-America recognition—Mekeli Wesley (2001 AP honorable mention), Rafael Araujo (2004 Basketball Times Second Team, AP honorable mention), Trent Plaisted (2006 Scout.com Freshman Second Team), Keena Young (2007 AP honorable mention), Lee Cummard (2008 AP honorable mention, FOXSports.com Fourth Team) and Jimmer Fredette (2010 third-team Sporting News and NABC, AP Honorable Mention and Lute

Olson All-America team)--and two players who have been selected in the NBA Draft--Travis Hansen (2003) and Araujo (2004).

Before being promoted to the head coaching position at Dixie, Rose served as a Rebel assistant coach under Ken Wagner for three seasons. Rose coached multiple sports at Millard and Pine View high schools in Utah before joining the staff at Dixie. He was the head basketball coach at Millard for three years from 1983-86. Rose is the 17th person to guide the Cougar basketball program since its first season in 1903. He follows the coaching pedigree of Basketball Hall of Fame coach Stan Watts, who is BYU's all-time leader in coaching victories with a 371-254 record from 1949-72. Watts also coached at Millard High School and Dixie State College before coming to BYU.

#### PLAYING CAREER

Rose was a two-sport athlete at Dixie State College in St. George, Utah, before the Texas native returned to his hometown, transferring to the University of Houston where he completed his degree and was a shooting guard and co-captain of the famous "Phi Slamma Jamma" team featuring Hakeem Olajuwon and Clyde Drexler. In 1983 his Houston team was ranked No. 1 nationally and finished as the national runner-up after suffering a buzzer-beating defeat to North Carolina State in the NCAA Championship game. Rose spent three years at Houston, playing in 1980-81, redshirting in 1981-82 and concluding his career in 1982-83.

#### PERSONA

A native of Houston, Texas, Rose and his wife Cheryl have three children and two grandchildren. Rose followed Steve Cleveland as the second BYU head coach to have served a full-time mission for The Church of Jesus Christ of Latter-day Saints. Rose served in Manchester, England, from 1977-79 between his two years as a player at Dixie State College.

#### COMMUNITY SERVICE

Currently the Honorary Chairman of the Children with Cancer Christmas Foundation, Rose works with his wife, Cheryl, and the team to annually serve and comfort local families who endure the challenges of raising a child who has cancer. The National Association of Basketball Coaches honored Rose with its Game Pillar Award for Service in April 2008. While at Dixie State College, Rose became the first coach in the State of Utah to participate in the American Cancer Society's nationwide Coaches vs. Cancer campaign and served on the Academic Excellence Committee at Dixie. He has also been a volunteer coach for youth groups. Dave and Cheryl were Chamber of Commerce Citizens of the Year in St. George. Cheryl is extremely committed to serving in the community, receiving the Beacon of Hope Award in 2005.


The fight against Cancer became more personal for the family when Dave was diagnosed with pancreatic neuroendocrine tumor cancer in June 2009. Since the emergency surgery to remove the tumor, no other cancer has been found. Scans since the surgery by doctors at the Huntsman Cancer Institute have all come back clear. The United States Basketball Writers Association recognized Rose for his efforts with its Most Courageous Award.

#### WORTH NOTING

- -- The 2009-10 squad set program records with 30 victories and an .833 winning percentage -- Dave Rose has a .752 winning percentage as a college head coach (294-97), including a 30-6 (.833) mark in 200-10, a 25-8 (.758) record in 2008-09, a 27-8 (.771) record 2007-08, a 25-9 (.735) mark in 2006-07, a 20-9 (.690) season in his first year at BYU and a 167-57 (.746) record in seven seasons at Dixie State College.
- -- Dave Rose was named the Mountain West Conference Coach of the Year each of his first two seasons, becoming the first-ever BYU men's basketball coach to win back-to-back league coach-of-the-year honors.
- -- With a record of 64-16 in MWC games, Rose has the highest league winning percentage (.800) in conference history.
- -- By winning a share of the MWC regular season title in 2008-09, Rose is tied for the most titles in league history and is the only coach to have two outright regular season titles.
  -- BYU was the second-most improved team in the nation in 2005-06 under Rose and his coaching staff in their first season.
- -- The BYU coaching staff has more than 60 years of combined coaching experience.
- -- The BYU coaching staff has playing experience in NCAA Final Fours, including a National Championship.

ROSE I	IVISION I COA	CHING LEDGER			
SCHOOL	SEASON	OVERALL	MWC	MWC TOURNEY	NCAA/NIT
BYU	2005-06	20-9	12-4	0-1	0-1 NIT
BYU	2006-07	25-9	13-3	2-1	0-1 NCAA
BYU	2007-08	27-8	14-2	2-1	0-1 NCAA
BYU	2008-09	25-8	12-4	1-1	0-1 NCAA
BYU	2009-10	30-6	13-3	1-1	1-1 NCAA
DIVISI	ON I TOTAL	127-40 (.760)	64-16 (.800)	6-5 (.545)	1-5





BRANDON DAVIES
6-9 • 235 • Sophomore • Forward
Provo, Utah / Provo HS

**SUMMARY:** An athletic big man and excellent low post scorer, Davies helped lead Provo High School to back-to-back 4A state titles as a sophomore and junior and a second-place finish as a senior. Known for his ability to run the floor and his soft hands, Davies earned first-team all-state honors his senior year. As a freshman in 2009-10, Davies helped BYU to a 30-6 record and advance to the second round of the NCAA Tournament. He averaged 5.4 points and 3.0 rebounds while shooting .539 from the field.

#### **DAVIES IN 2010-11:** NA

BEFORE BYU: PROVO HIGH SCHOOL: Played for Craig Drury at Provo High School ... helped lead the Bulldogs to state titles as a sophomore and junior and a second-place finish as a senior ... named first-team all-state by the Salt Lake Tribune and Deseret News as a senior ... averaged 14.0 points and 6.0 rebounds while leading Provo to a 17-1 record, including 10-0 in region place ... named to Long Beach Press-Telegram Best in the West Second Team played in Utah Valley All-Star Classic and earned MVP honors ... played in UBCA All-Star game ... played for Mike OConnor, Todd Phillips and John Palica for Utah Pump-N-Run club team.

PERSONAL: Mother is Linda Kathleen Davies ... has one brother and one sister ... lists Dwight Howard as his sports hero ... also recruited by Utah, Gonzaga, Utah State, Cal Berkeley, Washington State, Penn State and Santa Clara.

					TAL			3-PTS					REB0	UNDS										
Opponent	Date	GS	Min	FG	FGA	Pct	3FG	FGA	Pct	FT	FTA	Pct	Off	Def	Tot	Avg	PF	F0	Α	TO	Blk	StI	Pts	Αv
BRADLEY	11/13/09		10	1	1	1.000	0	0	.000	1	4	.250	3	0	3	3.0	4	0	0	2	1	0	3	3.
DAHO STATE	11/17/09		14	0	1	.000	0	0	.000	2	2	1.000	1	3	4	3.5	2	0	1	0	1	0	2	2.
ıt Hawai`i	11/20/09		10	3	3	1.000	0	0	.000	0	0	.000	0	1	1	2.7	1	0	1	1	0	0	6	3
SOUTHERN	11/24/09		18	4	7	.571	0	0	.000	0	0	.000	2	6	8	4.0	3	0	0	2	1	1	8	4
VEBER STATE	11/27/09		11	3	3	1.000	0	0	.000	4	4	1.000	2	2	4	4.0	1	0	0	0	0	1	10	5
it Utah State	12/02/09		7	0	1	.000	0	0	.000	0	0	.000	0	0	0	3.3	1	0	0	1	0	0	0	4
s San Francisco	12/05/09		15	1	2	.500	0	0	.000	2	2	1.000	0	3	3	3.3	3	0	0	4	1	0	4	4
ARIZONA STATE	12/08/09		17	1	1	1.000	0	0	.000	0	0	.000	1	2	3	3.3	3	0	1	1	0	0	2	4
it Fresno State	12/12/09		6	0	0	.000	0	0	.000	1	4	.250	1	1	2	3.1	3	0	1	0	1	0	1	4
VAGNER	12/17/09		15	0	3	.000	0	0	.000	0	2	.000	1	2	3	3.1	1	0	1	2	1	0	0	3
ASTERN WASHINGTON	12/19/09		17	5	5	1.000	0	0	.000	2	2	1.000	0	0	0	2.8	2	0	0	0	1	0	12	4
rs NEVADA	12/22/09		10	3	5	.600	0	0	.000	2	2	1.000	1	2	3	2.8	4	0	0	1	0	1	8	L
s Nebraska	12/23/09		14	6	7	.857	0	0	.000	2	6	.333	2	2	4	2.9	4	0	0	2	0	0	14	5
at Arizona	12/28/09		13	2	5	.400	0	0	.000	2	3	.667	1	1	2	2.9	4	0	0	0	0	1	6	Ę
ASTERN NEW MEXICO	01/02/10		14	3	6	.500	0	0	.000	2	2	1.000	0	1	1	2.7	2	0	0	2	1	1	8	
JNLV	01/06/10		11	2	5	.400	0	0	.000	0	0	.000	2	2	4	2.8	1	0	0	3	0	1	4	
t UTEP	01/09/10		17	5	6	.833	0	0	.000	4	6	.667	0	1	1	2.7	4	0	1	3	0	0	14	
at Air Force	01/13/10		26	3	10	.300	0	0	.000	5	5	1.000	4	6	10	3.1	3	0	0	2	3	0	11	6
COLORADO STATE	01/16/10		15	3	4	.750	0	0	.000	2	6	.333	1	3	4	3.2	4	0	0	2	1	0	8	6
VYOMING	01/20/10		13	2	6	.333	0	0	.000	1	2	.500	1	0	1	3.1	3	0	0	2	0	0	5	6
at San Diego State	01/23/10		7	1	2	.500	0	0	.000	0	0	.000	0	2	2	3.0	4	0	0	2	0	0	2	6
at #23/rv New Mexico	01/27/10		6	0	0	.000	0	0	.000	0	0	.000	2	2	4	3.0	4	0	0	2	0	1	0	
JTAH	01/30/10		10	2	6	.333	0	1	.000	0	0	.000	0	1	1	3.0	1	0	0	0	0	0	4	
CU	02/02/10		3	0	1	.000	0	0	.000	0	0	.000	0	0	0	2.8	0	0	0	0	0	0	0	
JNLV	DNP																							
AIR FORCE	02/13/10		12	0	2	.000	0	0	.000	3	7	.429	0	2	2	2.8	2	0	0	2	0	2	3	
t Colorado State	02/17/10		6	0	1	.000	0	0	.000	0	2	.000	0	0	0	2.7	1	0	1	0	0	0	0	
t Wyoming	02/20/10		6	0	1	.000	0	0	.000	0	0	.000	0	1	1	2.6	2	0	0	0	0	0	0	
AN DIEGO STATE	02/24/10		12	3	5	.600	0	0	.000	0	1	.000	0	3	3	2.6	2	0	0	1	0	0	6	
IEW MEXICO	02/27/10		11	2	4	.500	0	0	.000	3	6	.500	0	1	1	2.6	1	0	0	0	1	0	7	
t Utah	03/03/10		25	7	9	.778	0	0	.000	7	11	.636	3	4	7	2.7	4	0	0	2	0	1	21	
rt TCU	03/06/10		24	4	7	.571	0	0	.000	1	1	1.000	0	8	8	2.9	3	0	2	3	0	1	9	
s #7 TCU	03/10/10		18	1	3	.333	Ō	Ō	.000	0	0	.000	Ō	1	1	2.8	4	0	0	0	0	0	2	
t #3 UNLV	03/12/10	*	29	i	3	.333	Ö	Ö	.000	1	2	.500	1	5	6	2.9	i	Ö	0	1	Ö	Ö	3	
s Florida	03/18/10		19	Ô	1	.000	Ö	Ö	.000	Ô	2	.000	i	5	6	3.0	4	Ö	0	2	1	1	0	
s Kansas State	03/20/10		13	1	2	.500	0	0	.000	3	4	.750	0	1	1	3.0	5	1	0	2	Ô	1	5	
Totals	00,20,10	1	474		128	.539	0	1	.000	50	88	.568	30	74	104	3.0	91	1	9	47	14	13	188	ì

#### CAREER HIGHS

POINTS: 21 at Utah (2010)
FG MADE: 7 at Utah (2010)
FG MADE: 7 at Utah (2010)
FG ATT: 10 at Air Force (2010)
FG %: 1.000 (5-5) vs. Eastern
Washington (2009)
FT MADE: 7 at Utah (2010)
FT ATT: 11 at Utah (2010)
FT %: 1.000 (5-5) at Air Force
(2010)
REB: 10 at Air Force (2010)
ASSISTS: 2 at TCU (2010)
STEALS: 2 vs. Air Force (2010)
BLOCKS: 3 at Air Force (2010)
MINUTES: 29 at UNLV [2010]

#### SEASON-HIGH POINTS (09-10):

First Half: -- 10 vs. Weber State Second Half: -- 15 at Utah Game: -- 21 at Utah

PERCENTAGE MINIMUMS - 4 FG. 2 3FG. 3 FT MADE

DAVIES '	VEXD.I	DV-VEXD	DVII	CTATC

YEAR	GP	GS	MIN	AVG	FG	FGA	PCT	3FG	FGA	PCT	FT	FTA	PCT	OFF	DEF	TOT	AVG	PF	FO	Ā	TO	BLK	STL	PTS	AVG
2009-10	35	1	474	13.5	69	128	.539	0	1	.000	50	88	.568	30	74	104	3.0	91	1	9	47	14	13	188	5.4
TOTAL	35	1	474	13.5	69	128	.539	0	1	.000	50	88	.568	30	74	104	3.0	91	1	9	47	14	13	188	5.4





CHARLES ABOUO 6-5 • 215 • Junior • Guard/Forward Abidjan, Cote D'Ivoire / Brewster Academy

SUMMARY: A versatile player, Abouo was the Utah 3A Player of the Year in 2007 out of Logan High School before playing for Brewster Academy in 2007-08, where he helped his team earn a 31-4 record. Abouo played in all 33 games as a freshman in 2008-09 and helped the Cougars finish 25-8, win a share of the MWC regular season title and make a trip to the NCAA Tournament. He averaged 2.9 points and 1.9 rebounds while shooting 42.9 percent from downtown. Played with the Cote d'Ivoire (Ivory Coast) National Team during the summer of 2009 that finished second in the FIBA Africa Championships and qualified for the 2010 World Championships. Abouo is a good defender with a solid mid-range game and the ability to drive to the hoop or pull up and hit the three. He has excellent length and athleticism.

#### **ABOUO IN 2010-11:** NA

BEFORE BYU: BREWSTER ACADEMY: Helped Brewster Academy (Wolfeboro, N.H.) set a school record with 31 wins while compiling a 31-4 overall record in 2007-08 ... team won the New England Preparatory School Athletic Conference (NEPSAC) Class A Championship ... advanced to the National Prep School Championship Final Four where Abouo scored 19 points in a semifinal loss ... team also won the Maine Central Institute Invitational, Brewster Invitational and New Hampton School Invitational titles ... defeated the China Junior All-Star Team, 111-47 ... coached by Jason Smith.

PERSONAL: Parents are Ernest and Yvonne Abouo ... enjoys cooking, drawing, playing soccer, eating, sleeping and watching movies ... favorite food is his Mom's African cooking ... favorite book is Into Thin Air and favorite movie is Blue Streak ... played for the Utah Pump and Run AAU team with former BYU players Chris Collinsworth and Nick Martineau (both played in 2007-08 and are now serving two-year missions) ... also recruited by San Diego State, Wichita State, Utah State, Loyola, Montana, Tulsa and Virginia Commonwealth ... played for the Cote d'Ivoire Senior National Team during the summer of 2009 ... helped Cote d'Ivoire finish second at FIBA Afrobasket and earn a spot in the 2010 FIBA World Championship in Turkey.

					TAL			3-PTS					REB0	UNDS										
)pponent	Date	GS	Min	FG		Pct	3FG		Pct	FT	FTA	Pct	Off	Def	Tot	Avg	PF		Α	TO	Blk	StI	Pts	A
BRADLEY	11/13/09	*	18	2	7	.286	0	1	.000	0	0	.000	3	2	5	5.0	2	0	0	2	1	2	4	L
DAHO STATE	11/17/09	*	10	3	4	.750	0	0	.000	2	2	1.000	2	4	6	5.5	1	0	1	1	1	1	8	6
t Hawai`i	11/20/09		14	1	3	.333	0	0	.000	0	0	.000	1	0	1	4.0	2	0	0	1	0	1	2	4
OUTHERN	11/24/09		17	3	5	.600	2	2	1.000	3	4	.750	1	2	3	3.8	0	0	3	1	1	1	11	
VEBER STATE	11/27/09		13	0	4	.000	0	2	.000	5	6	.833	2	1	3	3.6	1	0	1	0	1	1	5	
t Utah State	12/02/09		15	1	1	1.000	0	0	.000	3	5	.600	0	2	2	3.3	4	0	0	3	0	0	5	
s San Francisco	12/05/09		8	1	4	.250	0	1	.000	2	2	1.000	1	1	2	3.1	0	0	1	1	0	1	4	
RIZONA STATE	12/08/09		10	2	2	1.000	1	1	1.000	0	0	.000	0	0	0	2.8	3	0	0	0	0	0	5	
t Fresno State	12/12/09		3	0	1	.000	0	0	.000	0	0	.000	0	0	0	2.4	2	0	0	0	0	0	0	
VAGNER	12/17/09		19	1	4	.250	0	1	.000	0	2	.000	3	2	5	2.7	3	0	3	3	0	1	2	
ASTERN WASHINGTON	12/19/09		17	2	3	.667	1	1	1.000	4	6	.667	1	1	2	2.6	2	0	2	0	0	0	9	
s NEVADA	12/22/09		8	1	2	.500	0	0	.000	0	0	.000	0	2	2	2.6	0	0	0	0	0	0	2	
s Nebraska	12/23/09		3	0	1	.000	0	0	.000	1	2	.500	0	0	0	2.4	0	0	0	0	0	0	1	
t Arizona	12/28/09		5	1	1	1.000	0	0	.000	0	0	.000	0	0	0	2.2	0	0	0	0	0	0	2	
ASTERN NEW MEXICO	01/02/10		20	1	6	.167	0	2	.000	1	1	1.000	2	6	8	2.6	0	0	1	4	0	0	3	
INLV	01/06/10		8	0	1	.000	0	0	.000	0	0	.000	2	1	3	2.6	0	0	0	0	1	0	0	
t UTFP	01/09/10		8	2	2	1.000	0	0	.000	1	2	.500	0	3	3	2.6	1	0	0	1	0	1	5	
t Air Force	01/13/10		7	0	2	.000	0	1	.000	0	0	.000	0	0	0	2.5	0	0	0	0	0	0	0	
COLORADO STATE	01/16/10		17	4	5	.800	Ō	ō	.000	2	3	.667	3	5	8	2.8	3	Ō	3	Ō	0	1	10	
VYOMING	01/20/10		9	3	5	.600	0	ō	.000	0	Ō	.000	0	3	3	2.8	2	0	1	0	0	0	6	
t San Diego State	01/23/10		11	2	4	.500	0	0	.000	0	0	.000	1	4	5	2.9	- 1	0	0	0	1	1	4	
t #23/rv New Mexico	01/27/10		15	ī	3	.333	0	0	.000	0	0	.000	i	3	4	3.0	3	ñ	2	0	î	i	2	
ITAH	01/30/10		10	3	4	.750	0	0	.000	0	0	.000	Ô	3	3	3.0	0	ñ	0	1	0	Ô	6	
CU	02/02/10		20	0	4	.000	Ō	2	.000	5	6	.833	1	3	4	3.0	3	0	3	1	1	1	5	
t UNLV	02/06/10		18	3	5	.600	1	2	.500	2	2	1.000	i	2	3	3.0	3	0	n	1	0	1	9	
IR FORCE	02/13/10		14	1	2	.500	i	1	1.000	0	0	.000	4	0	4	3.0	1	0	1	2	n	i	3	
t Colorado State	02/17/10		16	i	2	.500	i	2	.500	0	0	.000	0	7	7	3.2	2	0	î	0	ñ	i	3	
t Wyoming	02/20/10		12	2	5	.400	Ô	2	.000	0	0	.000	2	0	2	3.1	2	0	î	2	0	i	4	
AN DIFGO STATE	02/24/10		15	2	4	.500	0	1	.000	0	0	.000	0	4	4	3.2	ī	0	Ô	1	1	1	4	
IFW MFXICO	02/27/10		8	0	0	.000	0	Ô	.000	0	0	.000	1	0	1	3.1	3	0	1	0	Ô	Ô	0	
t Utah	03/03/10		14	1	4	.250	0	0	.000	1	2	.500	2	1	3	3.1	0	0	i	0	n	1	3	
rt TCU	03/06/10		26	8	11	.727	2	2	1.000	4	6	.667	3	2	5	3.2	1	0	3	2	0	Ô	22	
s #7 TCU	03/10/10		9	1	1	1.000	1	1	1.000	0	0	.000	0	1	1	3.1	4	0	0	0	0	0	3	
t #3 UNLV	03/12/10		26	3	6	.500	1	2	.500	1	1	1.000	2	3	5	3.1	5	1	1	2	0	0	8	
s Florida	03/12/10		10	1	2	.500	0	0	.000	0	0	.000	0	1	1	3.1	0	0	1	0	0	0	2	
s Kansas State	03/20/10		11	0	2	.000	0	0	.000	2	3	.667	1	1	2	3.1	1	0	0	0	0	0	2	
3 Natioas State	03/20/10		11	U		.000	U	U	.000		J	.007	1	1		3.1	1	U	U	U	U	U		

#### CAREER HIGHS-

POINTS: 22 at TCU (2010) FG MADE: 8 at TCU (2010) FG ATT: 11 at TCU (2010) FG %: .727 (8-11) at TCU (2010) 3FG MADE: 2 at CSU (2009), vs. CSU (2009), at TCU (2010) 3FG ATT: 3 at CSU (2009) 3FG %: 1.000 (2-2) vs. CSU (2009), at TCU (2010) FT MADE: 6 at Pepperdine (2008) FT ATT: 6, five times, last at TCU (2010) FT %: 1.000 (6/6) at Pepperdine (2008)REB: 8 vs. Eastern New Mexico (2009), vs. Colorado St. (2010) ASSISTS: 3, five times, last at TCU (2010) BLOCKS: 1, 12 times, last vs. SDSU (2010) STEALS: 2 vs. SDSU (2009), vs. Bradley (2009)
MINUTES: 26 at TCU (2010), at
UNLV-MWC (2010)

#### SEASON-HIGH POINTS (09-10):

First Half: 5 vs. Eastern Washington Second Half: 8 vs. Idaho State, Southern Game: 22 at TCU

PERCENTAGE MINIMUMS – 4 Fg, 2 3Fg, 3 FT MADE

YEAR-BY-YEAR	

YEAR	GP	GS	MIN	AVG	FG	FGA	PCT	3FG	FGA	PCT	FT	FTA	PCT	OFF	DEF	TOT	AVG	PF	FO	Ā	TO	BLK	STL	PTS	AVG
2008-09	33	1	354	10.7	30	75	.400	9	21	.429	27	42	.643	13	49	62	1.9	33	1	13	22	3	9	96	2.9
2009-10	36	2	464	12.9	57	122	.467	11	27	.407	39	55	.709	40	70	110	3.1	56	1	31	29	9	19	164	4.6
TOTAL	69	3	818	11.9	87	197	.442	20	48	.417	66	97	.680	53	119	172	2.5	89	2	44	51	12	28	260	3.8





#### JACKSON EMERY 6-3 • 190 • Senior • Guard Alvine, Utah / Lone Peak HS

**SUMMARY:** Known for his competitiveness and clutch play, Jackson Emery is a quick player and solid defender with outstanding leaping ability. A good shooter from long range, he also has the athleticism and creativity to convert inside when going to the basket. In 2008-09 as a sophomore, Emery started 32 of 33 games and was named to the MWC All-Defensive Team. He averaged 7.8 points, 3.8 rebounds and 3.0 assists while adding 49 steals. Emery helped BYU win a share of the MWC regular season title and a spot in the NCAA Tournament. As a junior Emery established himself as one of the top defensive players and long distance shooters in the MWC as he set a BYU record and tied an MWC record with 91 steals and hit 85 threes, tied for second in BYU history. He averaged 12.5 points, 4.5 boards and 2.7 steals per game.

#### EMERY IN 2010-11: NA

BEFORE BYD: LONE PEAK HS: All-American nominee ... named the 2005 Mr. Basketball (Deseret Morning News), 4A-MVP (Salt Lake Tribune) and All-Valley (Daily Herald) while leading the Knights to the Class 4A State Championship his senior year ... averaged 20.8 points, 8.7 rebounds and 3.6 assists while recording 86 steals, nearly four a game, and 40 blocks during the season ... scored 24.8 points per game during the state tournament to earn MVP honors, finishing with 27 points on 7-of-11 shooting, 4-of-6 from three-point range, 9-of-10 free throws, 8 rebounds, 6 assists, 5 steals and 1 block in the title game against Box Elder ... knocked down a 40-foot shot at the first-period buzzer, and followed that with another clutch three-pointer just before the halftime hom ... all-time Lone Peak steals leader and second all-time in scoring ... career highlights of 11 steals, 30 points and one triple-double.

**PERSONAL:** Parents are Derek and Patti Emery ... has two brothers, Nick and Alex, and one sister, Annie ... married Cherese Creer in fall 2008 ... served a mission for The Church of Jesus Christ of Latter-day Saints in Mexico ... sports hero is Michael Jordan ... began playing basketball with his dad as a child ... enjoys March Madness and reading Harry Potter ... recruited by Utah, Princeton, Air Force, Utah State, Weber State, Snow College, Westminster, UVSC and Dixie State College.

#### **EMERY'S CAREER HONORS**

2010 USBWA All-District VIII 2010 NABC All-District 17 Second Team

2010 All-MWC Second Team 2010 MWC All-Defensive Team 2010 Academic All-MWC

2010 CollegeHoops.net High-Major All-America Honorable Mention 2009 HoopTV LV Classic All-Tournament

2009 HoopTV LV Classic All-Tourname 2009 MWC All-Defensive Team 2009 Academic All-MWC

2009 Academic All-MWC 2008 Academic All-MWC

				TO	OTAL		3	3-PTS					REBO	OUNDS										
Opponent	Date	GS	Min	FG	FGA	Pct	3FG	FGA	Pct	FT	FTA	Pct	Off	Def	Tot	Avg	PF	F0	Α	TO	Blk	StI	Pts	Avg
BRADLEY	11/13/09	*	22	1	4	.250	1	3	.333	2	2	1.000	0	6	6	6.0	4	0	2	1	0	1	5	5.0
IDAHO STATE	11/17/09	*	26	6	9	.667	5	8	.625	2	2	1.000	3	4	7	6.5	4	0	3	2	0	3	19	12.0
at Hawai`i	11/20/09	*	27	4	7	.571	1	4	.250	2	4	.500	2	4	6	6.3	2	0	2	2	1	3	11	11.7
SOUTHERN	11/24/09	*	23	5	10	.500	4	6	.667	2	2	1.000	0	3	3	5.5	2	0	2	1	0	5	16	12.8
WEBER STATE	11/27/09	*	22	5	8	.625	4	6	.667	1	2	.500	0	3	3	5.0	4	0	1	1	0	2	15	13.2
at Utah State	12/02/09	*	26	2	6	.333	2	6	.333	2	2	1.000	0	0	0	4.2	4	0	0	0	0	1	8	12.3
vs San Francisco	12/05/09	*	29	5	7	.714	3	5	.600	1	1	1.000	0	4	4	4.1	3	0	2	3	0	4	14	12.6
ARIZONA STATE	12/08/09	*	26	5	9	.556	5	9	.556	2	3	.667	0	5	5	4.3	3	0	2	1	0	1	17	13.1
at Fresno State	12/12/09	*	15	1	8	.125	0	5	.000	2	2	1.000	0	0	0	3.8	2	0	0	0	0	4	4	12.1
WAGNER	12/17/09	*	16	1	4	.250	0	3	.000	0	0	.000	0	3	3	3.7	3	0	5	2	2	0	2	11.1
EASTERN WASHINGTON	12/19/09	*	23	6	7	.857	2	3	.667	1	3	.333	2	5	7	4.0	0	0	4	1	0	3	15	11.5
vs NEVADA	12/22/09	*	37	8	12	.667	5	7	.714	4	4	1.000	1	1	2	3.8	4	0	3	0	0	3	25	12.6
vs Nebraska	12/23/09	*	35	6	9	.667	4	6	.667	7	7	1.000	0	8	8	4.2	1	0	3	1	0	3	23	13.4
at Arizona	12/28/09	*	31	5	10	.500	3	7	.429	0	0	.000	1	6	7	4.4	1	0	8	0	1	2	13	13.4
EASTERN NEW MEXICO	DNP																							
UNLV	01/06/10	*	34	3	11	.273	1	8	.125	2	2	1.000	1	2	3	4.3	1	0	1	2	0	2	9	13.
at UTEP	01/09/10	*	35	3	9	.333	1	6	.167	1	2	.500	0	2	2	4.1	4	0	9	4	0	4	8	12.8
at Air Force	01/13/10	*	34	8	13	.615	5	10	.500	0	0	.000	0	5	5	4.2	1	0	3	1	1	2	21	13.2
COLORADO STATE	01/16/10	*	20	3	6	.500	1	4	.250	0	0	.000	1	2	3	4.1	3	0	1	2	0	3	7	12.9
WYOMING	01/20/10	*	25	4	11	.364	1	6	.167	6	8	.750	1	4	5	4.2	4	0	3	1	1	4	15	13.0
at San Diego State	01/23/10	*	27	1	9	.111	0	6	.000	0	0	.000	0	5	5	4.2	2	0	4	1	0	3	2	12.
at #23/rv New Mexico	01/27/10	*	32	3	10	.300	1	7	.143	1	2	.500	0	6	6	4.3	3	0	0	0	0	3	8	12.
UTAH	01/30/10	*	34	3	10	.300	2	6	.333	0	2	.000	2	5	7	4.6	1	0	4	0	0	6	8	12.
TCU	02/02/10	*	37	4	9	.444	4	8	.500	0	0	.000	2	2	4	4.4	1	0	6	1	2	2	12	12.0
at UNLV	02/06/10	*	26	3	9	.333	1	6	.167	3	4	.750	1	2	3	4.3	3	0	1	2	0	1	10	12.
AIR FORCE	02/13/10	*	26	7	9	.778	4	6	.667	0	0	.000	1	4	5	4.4	0	0	3	1	0	1	18	12.
at Colorado State	02/17/10	*	22	6	10	.600	2	3	.667	2	3	.667	1	3	4	4.3	3	0	1	2	0	1	16	12.
at Wyoming	02/20/10	*	31	3	7	.429	1	4	.250	3	5	.600	0	5	5	4.4	1	0	2	0	0	1	10	12.
SAN DIEGO STATE	02/24/10	*	38	6	7	.857	1	2	.500	4	5	.800	1	6	7	4.5	3	0	3	0	0	5	17	12.4
NEW MEXICO	02/27/10	*	35	3	9	.333	2	5	.400	3	4	.750	2	5	7	4.6	4	0	1	2	0	5	11	12.4
at Utah	03/03/10	*	33	3	11	.273	3	5	.600	2	2	1.000	1	2	3	4.5	3	0	3	2	0	2	11	12.
at TCU	03/06/10	*	31	8	10	.800	5	6	.833	1	1	1.000	0	2	2	4.4	3	0	5	1	2	5	22	12.0
vs #7 TCU	03/10/10	*	39	5	7	.714	4	5	.800	1	2	.500	1	6	7	4.5	2	0	3	2	0	2	15	12.
at #3 UNLV	03/12/10	*	23	3	7	.429	2	5	.400	0	0	.000	1	2	3	4.5	5	1	2	0	Ō	2	8	12.0
vs Florida	03/18/10	*	40	2	7	.286	2	5	.400	2	4	.500	2	5	7	4.5	4	0	1	1	Ō	1	8	12.
vs Kansas State	3/20/10	*	31	4	7	.571	3	6	.500	2	2	1.000	0	2	2	4.5	2	0	3	2	1	1	13	12.
Totals	0,20,10	35	1011	145	298	.487	85	197	.431	61	82	.744	27	129	156	4.5	90	1	96	42	11	91	436	12.

#### CAREER HIGHS:

POINTS: 25 vs. Nevada (2009) FG MADE: 8 vs. Nevada (2009), at Air Force [2010], at TCU (2010)

FG ATT: 13 at Air Force [2010] FG %: .857 (6-7) vs. EWU (2009), vs. SDSU (2010)

3FG MADE: 5, five times, last at TCU (2010)

3FG ATT: 10 at Air Force [2010] 3FG %: 1.000 (3-3) vs. UNM (2009)

FT MADE: 7 vs. Air Force (2009), vs. Nebraska (2010) FT ATT: 9 vs. Air Force (2009)

FT %: 1.000 (7-7) vs. Nebraska (2010)

REB: 8 vs. Nebraska (2009)
ASSISTS: 9 at Pepperdine [2008], at UTEP (2010)
PLOCKS: 2 four times lost at TCU

BLOCKS: 2, four times, last at TCU (2010) STEALS: 6 vs. Air Force (2009), vs.

Utah (2010) MINUTES: 40 vs. Air Force (2009), vs. Florida (2010)

#### SEASON-HIGH POINTS (09-10):

First Half: 13 vs. Southern Second Half: 18 vs. Nevada Game: 25 vs. Nevada

PERCENTAGE MINIMUMS – 4 FG, 2 3FG, 3 FT MADE

YEAR	GP	GS	MIN	AVG	FG	FGA	PCT	3FG	FGA	PCT	FT	FTA	PCT	OFF	DEF	TOT	AVG	PF	FO	A	TO	BLK	STL	PTS	AVG
2005-06	28	6	279	10.0	28	70	.400	13	43	.302	10	13	.769	14	27	41	1.5	38	1	19	19	7	10	79	2.8
2008-09	33	32	942	28.5	85	177	.480	40	106	.377	48	65	.738	16	109	125	3.8	88	5	100	36	10	47	258	7.8
2009-10	35	35	1011	28.9	145	298	.487	85	197	.431	61	82	.744	27	129	156	4.5	90	1	96	42	11	91	436	12.5



**TOTAL** 

**EMERY YEAR-BY-YEAR BYU STATS** 

96 73 2232 23.3 258 545 .473 138 346 .399 119 160 .744 57 265 322 3.4 216 7 215 97 28 148 773

#### 2010-11 BYU MEN'S BASKETBALL



LOGAN MAGNUSSON 6-6 • 210 • Senior • Forward Heber City, Utah / Salt Lake CC

SUMMARY: Logan Magnusson, known for his versatility and toughness, comes to BYU after achieving great success at Wasatch High School, Dixie State and Salt Lake Community College. At Wasatch he won two state titles and was twice named first-team all-state. At Dixie State his freshman year he helped lead the Rebels to the Region 18 championship game. As a sophomore he did it all for SLCC, averaging 8.3 points, 5.6 rebounds and 3.5 assists while helping lead the Bruins to the NJCAA Division I National Title. In his first season with BYU, he played a vital role on the scout team and helped the Cougars to a 30-6 record and a trip to the second round of the NCAA Tournament.

#### MAGNUSSON IN 2010-11: NA

BEFORE BYU: SALT LAKE COMMUNITY COLLEGE: Started for Norm Parrish at SLCC in 2008-09 ... helped lead the Bruins to the 2009 NJCAA Division I National Title, the first in program history, and a 31-6 overall record ... SLCC defeated 4 top 10 opponents in the NJCAA National Tournament ... started in 31 of 34 games ... averaged 8.3 points, 5.6 rebounds and a team-best 3.5 assists ... shot .530 from the field, .464 from downtown and .794 from the free throw line ... named honorable mention all-region. DIXIE STATE COLLEGE: Averaged 8.8 points, 6.5 rebounds and 2.8 assists at Dixie State College while playing for Jon Judkins ... helped the Rebels to a 21-12 record and a trip to the Region 18 championship game. WASATCH HIGH SCHOOL: Played for his father, Lonnie Magnusson ... named first-team all-state by the Deseret News as a senior while averaging 15 points, 8 rebounds and 4 assists ... as a junior earned first-team all-state honors from the Deseret News while averaging 11.2 points and 6.4 rebounds ... named honorable mention all-state by the Deseret News as a sophomore ... helped lead Wasatch High School to back-to-back state titles in 2003 and 2004 ... also played for Chris Jones for the Utah Heat and for Todd Phillips for the Utah Pump-N-Run club teams.

PERSONAL: Parents are Lonnie and Lori Magnusson ... has two brothers and one sister ... wife's name is Natalie ... older brothers Lance and Luke played basketball at Snow College ... served a mission for The Church of Jesus Christ of Latter-day Saints in Vancouver, British Columbia.

					TAL			3-PTS					REB0	UNDS										
Opponent	Date	GS	Min	FG	FGA	Pct	3FG	FGA	Pct	FT	FTA	Pct	Off	Def	Tot	Avg	PF	F0	Α	TO	Blk	Stl	Pts	
BRADLEY	11/13/09		2	0	1	.000	0	0	.000	0	0	.000	1	1	2	2.0	0	0	1	0	0	0	0	
IDAHO STATE	11/17/09		6	1	2	.500	0	0	.000	0	0	.000	0	3	3	2.5	0	0	0	0	0	0	2	
at Hawai`i	11/20/09		2	0	0	.000	0	0	.000	0	0	.000	0	0	0	1.7	0	0	0	0	0	0	0	
SOUTHERN	11/24/09		11	1	2	.500	1	2	.500	0	0	.000	2	3	5	2.5	0	0	1	1	0	0	3	
WEBER STATE	11/27/09		1	0	0	.000	0	0	.000	0	0	.000	0	0	0	2.0	0	0	0	0	0	0	0	
it Utah State	12/02/09		1	0	0	.000	0	0	.000	0	0	.000	0	1	1	1.8	0	0	0	0	0	0	0	
s San Francisco	12/05/09		3	0	1	.000	0	0	.000	0	0	.000	0	1	1	1.7	1	0	1	0	0	0	0	
IRIZONA STATE	DNP																							
t Fresno State	DNP																							
VAGNER	12/17/09		4	0	0	.000	0	0	.000	0	0	.000	0	0	0	1.5	0	0	0	0	0	0	0	
ASTERN WASHINGTON	12/19/09		12	0	0	.000	0	0	.000	0	0	.000	0	2	2	1.6	0	0	0	0	0	0	0	
s. NEVADA	DNP																							
s Nebraska	12/23/09		2	0	0	.000	0	0	.000	0	0	.000	0	0	0	1.4	0	0	0	0	0	0	0	
t Arizona	12/28/09		2	0	0	.000	0	0	.000	0	0	.000	0	0	0	1.3	0	0	0	0	0	0	0	
ASTERN NEW MEXICO	01/02/10		14	2	3	.667	1	1	1.000	1	1	1.000	1	1	2	1.3	0	0	1	0	0	0	6	
NIV	DNP			_	-		-	_		-	_		_	-	_		-	-	-	-	-	-	-	
ITEP	DNP																							
t Air Force	01/13/10		3	0	0	.000	0	0	.000	0	0	.000	0	0	0	1.2	0	0	0	0	0	0	0	
OLORADO STATE	01/16/10		3	0	0	.000	0	0	.000	1	2	.500	0	1	1	1.2	1	0	1	0	0	0	1	
YOMING	DNP		•	•	٠	.000	·	•	.000	•	-	.000	٠	•	-		•	•	-	·	٠	•	•	
t San Diego State	DNP																							
t #23/rv New Mexico	DNP																							
ITAH	01/30/10		1	0	0	.000	0	0	.000	1	2	.500	0	0	0	1.1	0	0	0	0	0	0	1	
CU	DNP		-		0	.000	·	٠	.000	-	_	.000	Ü	Ü	٠	1.1	·	Ü	٠	٠	U	U	-	
t UNLV	02/06/10		1	0	0	.000	0	0	.000	0	0	.000	0	0	0	1.1	0	0	0	1	0	0	0	
IR FORCE	02/13/10		9	0	0	.000	0	0	.000	0	0	.000	0	2	2	1.1	0	0	1	0	0	1	0	
t Colorado State	02/17/10		4	0	0	.000	0	0	.000	0	Ö	.000	0	1	1	1.1	0	0	0	1	0	0	0	
t Wyoming	02/20/10		1	0	0	.000	0	0	.000	0	0	.000	0	2	2	1.2	0	0	1	0	0	0	0	
AN DIEGO STATE	02/24/10		1	0	0	.000	0	0	.000	0	0	.000	0	0	0	1.1	0	0	0	0	0	0	0	
IFW MFXICO	DNP		1	U	U	.000	U	U	.000	U	U	.000	U	U	U	1.1	U	U	U	U	U	U	U	
t Utah	03/03/10		2	0	0	.000	0	0	.000	0	0	.000	0	0	0	1.0	0	0	0	0	0	1	0	
t TCU	03/06/10		4	0	1	.000	0	1	.000	0	0	.000	0	0	0	1.0	0	0	0	1	0	0	0	
s. TCU	03/00/10 DNP		4	U	1	.000	U	1	.000	U	U	.000	U	U	U	1.0	U	U	U	1	U	U	U	
s. ICU † UNI V	DNP																							
is, Florida	DNP																							
s. riuliua s Kansas State	3/20/10		1	0	0	.000	0	0	.000	0	0	.000	0	0	0	1.0	0	0	0	0	0	0	0	
is narisas state intals	3/20/10	0	90	4	10	.400	2	4	.500	3	5	.600	4	18	22	1.0	2	0	7	4	0	2	13	

#### CAREER HIGHS

POINTS: 6 vs. Eastern New Mexico [2009]

FG MADE: 2 vs. ENM [2009] FG ATT: 3 vs. ENM [2009]

3FG MADE: 1 vs. ENM [2009] 3FG ATT: 1 vs. ENM [2009] 3FG%:

FT MADE: 1 vs. ENM [2009] FT ATT: 2 vs. Colorado St. [2010]

REB: 5 vs. Southern (2009) ASSISTS: 1, seven times [2009-

10] STEALS: 1 vs. Air Force (2010), at

Utah (2010) BLOCKS:

MINUTES: 14 vs. ENM (2009)

#### SEASON-HIGH POINTS (09-10):

First Half: Second Half: 6 vs. Eastern New

Mexico

Game: 6 vs. Eastern New Mexico

PERCENTAGE MINIMUMS -4 FG. 2 3FG. 3 FT MADE

MAGNUSSON YEAR-E	Y-YEAR	BYU	STATS
------------------	--------	-----	-------

YEAR	GP	GS	MIN	AVG	FG	FGA	PCT	3FG	FGA	PCT	FT	FTA	PCT	OFF	DEF	TOT	AVG	PF	FO	Ā	TO	BLK	STL	PTS	AVG
2009-10	23	0	90	3.9	4	10	.400	2	4	.500	3	5	.600	4	18	22	1.0	2	0	7	4	0	2	13	0.6
TOTAL	23	0	90	3.9	4	10	.400	2	4	.500	3	5	.600	4	18	22	1.0	2	0	7	4	0	2	13	0.6



AVG

1.0

PTS

19

RI.K

STI.



**BROCK ZYLSTRA** 6-6 • 210 • Sophomore • Guard/Forward La Verne, Calif. / Bonita HS

SUMMARY: Brock Zylstra is part of a competitive group of young wing players on the Cougar roster. The freshman has good size and is a proven allaround player out of Bonita High School in La Verne, Calif., where he averaged 22 points, 12 rebounds three steals and one block as a senior while earning his second Miramonte League MVP award. In 2009-10, Zylstra played a vital role on the scout team and helped the Cougars to a 30-6 record and a trip to the second round of the NCAA Tournament

#### ZYLSTRA IN 2010-11: NA

BEFORE BYU: BONITA HIGH SCHOOL: Averaged 22 points, 12 rebounds, three steals and one block per game as a senior at Bonita HS ... named first-team All-CIF as both a junior and a senior ... selected as the Most Valuable Player of the Miramonte League for the second year in a row and the league Player of the Year by the San Gabriel Valley Tribune in addition to being named first-team All-League by the Inland Valley Daily Bulletin as a senior ... also named the team MVP and school Athlete of the Year after breaking school records in scoring, three-pointers made and steals ... jersey retired following the 2005-06 season ... Miramonte League MVP as a junior ... also earned first-team All-San Gabriel Valley (Tribune) and second-team All-Inland Valley (Daily Bulletin) recognition ... multiple tournament MVP and all-tournament citations ... coached by Greg Eckler ... also named all-league twice in golf ... active in choir, Boy's Athletic Association and Letterman's Club ... named to the Principal's Honor Roll all four years ... received the Order of Merit for students above a 4.0 GPA and the President's Award for Educational Excellence ... Exemplary and Life member of the California Scholastic Federation.

PERSONAL: Parents are Dave and Maxine Zylstra ... wife's name is Sarah ... served a mission for The Church of Jesus Christ of Latter-day Saints in New Zealand ... dad played football and basketball in college ... began playing basketball at the age of five ... enjoys golf ... recruited by Yale, Harvard, UC Davis, UC Irvine, UC Santa Barbara and Dartmouth ... pre-business management maior.

BROCK ZYLSTRA - 2009-10	GAME-BY-GAM	Ē.	1	OTAL		3	-PTS					REB0	UNDS											CAREER HIGHS POINTS: 5 vs. Eastern New Mexico
Opponent	Date G	S Min	r FG	FGA	Pct	3FG	FGA	Pct	FT	FTA	Pct	Off	Def	Tot	Avg	PF	F0	A 1	0	Blk	Stl	Pts	Avg	[2009]
BRADLEY	Did Not Play																							FG MADE: 1, six times [2009]
IDAHO STATE	11/17/09	2	2 0	0	.000	0	0	.000	0	0	.000	0	0	0	0.0	1	0	0	0	0	0	0	0.0	
at Hawai`i	11/20/09	1	1	1	1.000	0	0	.000	0	0	.000	0	0	0	0.0	0	0	0	0	0	0	2	1.0	FG ATT: 3, three times [2009]
SOUTHERN	11/24/09	5	5 1	3	.333	0	1	.000	0	0	.000	0	1	1	0.3	0	0	0	0	0	0	2	1.3	FG %:
WEBER STATE	11/27/09	1	. 0	0	.000	0	0	.000	0	0	.000	0	0	0	0.3	0	0	0	0	0	0	0	1.0	3FG MADE:
at Utah State	12/02/09	1	. 0	0	.000	0	0	.000	0	0	.000	0	0	0	0.2	0	0	0	0	0	0	0	0.8	3FG ATT: 1, three times [2009]
vs San Francisco	12/05/09	2	2 0	0	.000	0	0	.000	0	0	.000	0	0	0	0.2	0	0	0	0	0	0	0	0.7	3FG%:
ARIZONA STATE	DNP																							FT MADE: 3 vs. ENM [2009]
at Fresno State	DNP																							
WAGNER	12/17/09	4	1 0	1	.000	0	1	.000	0	0	.000	0	0	0	0.1	1	0	0	0	1	0	0	0.6	FT ATT: 4 vs. ENM [2009]
EASTERN WASHINGTON	12/19/09	6	5 1	3	.333	0	0	.000	0	0	.000	1	3	4	0.6	0	0	0	1	0	0	2	0.8	FT %: .750 [3/4] ENM (2009)
vs. NEVADA	DNP																							REB: 5 vs. ENM [2009]
vs Nebraska	12/23/09	0	0 (	0	.000	0	0	.000	0	0	.000	0	0	0	0.6	0	0	0	0	0	0	0	0.7	ASSISTS: 1 vs. ENM
at Arizona	12/28/09	1	. 0	0	.000	0	0	.000	0	0	.000	0	1	1	0.6	0	0	0	0	0	0	0	0.6	STEALS: 1 vs. ENM
EASTERN NEW MEXICO	01/02/10	15	5 1	3	.333	0	0	.000	3	4	.750	0	5	5	1.0	0	0	1	1	0	1	5	1.0	BLOCKS: 1 vs. Wagner [2009]
UNLV	DNP																							MINUTES: 15 vs. ENM
UTEP	DNP																							WIINUTES: 15 VS. LINIVI
at Air Force	01/13/10	2	2 0	0	.000	0	0	.000	1	2	.500	0	0	0	0.9	0	0	0	0	0	0	1	1.0	
COLORADO STATE	01/16/10	3	3 0	0	.000	0	0	.000	0	0	.000	0	0	0	0.8	0	0	1	0	0	0	0	0.9	SEASON-HIGH POINTS (09-10):
WYOMING	DNP																							First Half: 2 vs. Eastern New Mexic
at San Diego State	DNP																							Second Half: 3 vs. Eastern New
at #23/rv New Mexico	DNP																							Mexico
UTAH	DNP																							***************************************
TCU	DNP																							Game: 5 vs. Eastern New Mexico
UNLV	DNP																							
AIR FORCE	02/13/10	8	3 0	1	.000	0	0	.000	1	2	.500	0	0	0	0.8	1	0	0	1	0	0	1	0.9	PERCENTAGE MINIMUMS -
at Colorado State	02/17/10	2	2 0	0	.000	0	0	.000	0	0	.000	0	1	1	0.8	0	0	0	1	0	0	0	0.9	4 FG. 2 3FG. 3 FT MADE
at Wyoming	02/20/10	1	1	2	.500	0	0	.000	0	0	.000	1	0	1	0.8	0	0	0	0	0	0	2	0.9	410, L 310, 3 11 MINDL
SAN DIEGO STATE	02/24/10	1	1	1	1.000	0	Ō	.000	0	Ō	.000	0	0	0	0.8	0	0	0	0	0	0	2	1.0	
NEW MEXICO	DNP	•	-	-		-	-		-	-		-	-	-		-	-	-		-	-	_		
at Utah	03/03/10	3	3 0	1	.000	0	0	.000	0	0	.000	0	0	0	0.7	1	0	0	0	0	0	0	0.9	
at TCU	03/06/10	4			.500	0	1	.000	0	0	.000	0	0	0	0.7	0	0	0	0	0	0	2	1.0	
vs. TCU	DNP			-		-	-		-	-		-	-	-		-	-	-		-	-	_		
at UNLV	DNP																							
vs. Florida	DNP																							
vs Kansas State	03/20/10	1	0	0	.000	0	0	.000	0	0	.000	0	0	0	0.7	0	0	0	0	0	0	0	1.0	
Totals	13/20/10	0 63		-	.389	0	3	.000	5	8	.625	2	11	13	0.7	4	0	2	4	1	í	19	1.0	

PCT

000

3 .000



YEAR

2009-10

TOTAL

ZVI.STRA YEAR-BY-YEAR BYU STATS

20 0 63 3.2

MIN AVG

GS

FGA

18 .389

18

PCT 3FG FGA

0

FG

FTA PCT

.625

8 .625 8 .625


FT

OFF DEF

> 2 11 13 0.7

TOT AVG

PF FN Ā TO



**NICK MARTINEAU** 6-0 • 170 • Sophomore • Guard Fruit Heights, Utah / Davis HS

SUMMARY: A point guard out of Fruit Heights, Utah, Nick Martineau came to BYU from a very successful high school program and is known for his competitive drive. The McDonald's High School America nominee has the ability to contribute at the point in BYU's up-tempo system and will provide leadership both on and off the court. He played in 20 games as a true freshman.

#### MARTINEAU IN 2010-11: NA

BEFORE BYU: DAVIS HIGH SCHOOL: McDonald's All-America nominee and Wendy's High School Heisman award winner ... averaged 15 points and six assists per game at Davis High School, earning first-team all-state honors ... also named a UHSBCA All-Star ... named region MVP as a senior and first-team all-region as a junior ... Salt Lake Tribune second-team all-state and Deseret News third-team all-state as a junior ... led the team in scoring, assists and minutes played ... career highs of 27 points and 10 assists ... also played soccer for one year and earned first-team all-state accolades as a wide receiver in football ... honored by the National Football Foundation Hall of Fame ... earned Academic all-state recognition after posting a 3.98 GPA ... served as the seminary president ... coached by Jay Welk.

PERSONAL: Parents are Chris and Sherrie ... has three brothers and one sister ... brother Chad is an athletic trainer for the Oakland Raiders ... served a mission for The Church of Jesus Christ of Latter-day Saints in Chile ... also garnered recruiting attention as a wide receiver in football ... sports hero is Steve Prefontaine ... also recruited by Southern Utah, Penn, Columbia, Princeton, Stanford, Air Force, Utah State and Utah.

NICK MARTINEAU - 2007-08	GAME-BY-GA	AME																						
				TO	TAL			3-PTS					REBO	DUNDS										
Opponent	Date	GS	Min	FG	FGA	Pct	3FG	FGA	Pct	FT	FTA	Pct	Off	Def	Tot	Avg	PF	F0	Α	TO	Blk	Stl	Pts	Avg
at Long Beach State	11/10/07		11	1	1	1.000	0	0	.000	0	0	.000	0	2	2	2.0	0	0	0	2	0	0	2	2.0
IDAHO STATE	11/14/07		7	1	1	1.000	1	1	1.000	0	0	.000	0	0	0	1.0	1	0	3	1	0	0	3	2.5
JACKSON STATE	11/16/07		13	1	2	.500	0	0	.000	0	0	.000	1	1	2	1.3	3	0	2	0	0	0	2	2.3
HARTFORD	11/20/07		2	0	0	.000	0	0	.000	0	0	.000	0	0	0	1.0	0	0	0	0	0	1	0	1.8
at Portland	12/01/07		10	0	1	.000	0	0	.000	0	0	.000	0	1	1	1.0	3	0	1	1	0	0	0	1.4
WEBER STATE	12/05/07		2	0	0	.000	0	0	.000	0	0	.000	0	0	0	0.8	1	0	0	0	0	0	0	1.2
LAMAR	12/12/07		7	0	2	.000	0	1	.000	0	0	.000	1	0	1	0.9	0	0	1	0	0	0	0	1.0
PEPPERDINE	12/15/07		1	0	0	.000	0	0	.000	0	0	.000	0	0	0	0.8	1	0	0	0	0	0	0	0.9
SOUTHERN UTAH	12/21/07		7	0	0	.000	0	0	.000	0	0	.000	0	0	0	0.7	0	0	2	0	0	0	0	0.8
at BOISE STATE	12/29/07		4	0	0	.000	0	0	.000	0	0	.000	0	0	0	0.6	1	0	0	1	0	0	0	0.7
LOYOLA MARYMOUNT	01/03/08		17	1	2	.500	0	1	.000	4	4	1.000	0	1	1	0.6	0	0	4	0	0	0	6	1.2
at Wake Forest	01/08/08		6	0	1	.000	0	0	.000	0	0	.000	0	0	0	0.6	1	0	1	0	0	0	0	1.1
COLORADO STATE	01/12/08		4	0	2	.000	0	1	.000	0	0	.000	0	0	0	0.5	0	0	0	1	0	1	0	1.0
at UNLV	01/15/08		5	0	0	.000	0	0	.000	0	0	.000	0	0	0	0.5	0	0	0	1	0	0	0	0.9
NEW MEXICO	01/26/08		5	0	0	.000	0	0	.000	0	2	.000	0	1	1	0.5	1	0	0	0	0	1	0	0.9
at Colorado State	02/13/08		1	0	0	.000	0	0	.000	0	0	.000	0	0	0	0.5	0	0	0	0	0	0	0	0.8
UNLV	02/16/08		3	0	0	.000	0	0	.000	0	0	.000	0	0	0	0.5	0	0	0	1	0	0	0	0.8
AIR FORCE	03/01/08		5	0	2	.000	0	1	.000	0	0	.000	0	0	0	0.4	1	0	0	0	0	0	0	0.7
WYOMING	03/05/08		1	0	0	.000	0	0	.000	0	0	.000	0	0	0	0.4	0	0	0	0	0	0	0	0.7
vs Colorado State	03/13/08		4	0	0	.000	0	0	.000	0	0	.000	0	0	0	0.4	0	0	0	1	0	0	0	0.7
Totals		0	115	4	14	.286	1	5	.200	4	6	.667	2	6	8	0.4	13	0	14	9	0	3	13	0.7

## CAREER HIGHS-

POINTS: 6 vs. LMU (2008) FG MADE: 1, four times, last vs. LMU (2008)FG ATT: 2, five times, last vs. LMU (2008) FG%:

3FG MADE: 1 vs. ISU (2008) 3FG ATT: 1 five times, last vs. Air Force (2008) 3FG%: --

FT MADE: 4 vs. LMU (2008)

FT ATT: 4 vs. LMU (2008) FT %: 1.000 (4-4) vs. LMU (2008) REB: 2 at LBSU, vs. Jackson St. (2008)

ASSISTS: 4 vs. LMU (2008) BLOCKS: --

STEALS: 1 vs. Hartford, CSU, New Mexico (2008) MINUTES: 17 vs. LMU (2008)

#### SEASON-HIGH POINTS:

First Half: Second Half: 6 vs. LMU Game: 6 vs. LMU

PERCENTAGE MINIMUMS -4 FG, 2 3FG, 3 FT MADE

#### MARTINEAU YEAR-BY-YEAR BYU STATS

YEAR	GP	GS	MIN	AVG	FG	FGA	PCT	3FG	FGA	PCT	FT	FTA	PCT	OFF	DEF	TOT	AVG	PF	FO	A	TO	BLK	STL	PTS	AVG
2007-08	20	0	115	5.8	4	14	.286	1	5	.200	4	6	.667	2	6	8	0.4	13	0	14	9	0	3	13	0.7
TOTAL	20	0	115	5.8	4	14	.286	1	5	.200	4	6	.667	2	6	8	0.4	13	0	14	9	0	3	13	0.7





JAMES ANDERSON 6-10 · 240 · Junior · Forward/Center Page, Ariz. / Page HS

**SUMMARY:** A 6-foot-10 forward/center from Page, Ariz., Anderson is known for his athleticism, hard work and ability to run the floor. The McDonalds High School All-America nominee redshirted in 2007-08 after returning from a two-year mission for The Church of Jesus Christ of Latter-day Saints to Guatemala City. In 2008-09 he developed into a consistent post player off the bench, averaging 2.5 points and 1.6 rebounds. Anderson developed as a shot blocker, turning back 15 shots and blocking more than one shot in five games. In 2009-10, Anderson helped BYU to a 30-6 record and advance to the second round of the NCAA Tournament.

#### ANDERSON IN 2010-11: NA

BEFOR BYU: PAGE HIGH SCHOOL: McDonald's All-America nominee ... named first-team all-state as a senior after leading his team to a 25-4 overall record and the Grand Canyon Region Championship for the fourth straight year ... also named the Grand Canyon Region Player of the Year and the Navajo Times Four Corners All-Area Player of the Year ... averaged 17 points, nine rebounds and six blocks per game ... set a state record with 14 blocks in a game ... Elite Eight in the state tournament ... averaged 14 points, eight rebounds and five blocks as a junior while pacing his team to a 26-3 overall record, Grand Canyon Region Championship and Elite Eight state tournament appearance ... named first-team all-state, Grand Canyon All-Region First Team and Navajo Times Four Corners All-Area First Team ... father Aaron Anderson was also his high school coach ... graduated in the top 10 in his class with a 3.8 GPA.

**PERSONAL:** Parents are Aaron and Julie Anderson ... has three sisters ... wife's name is Stephanie ... served a two-year mission for The Church of Jesus Christ of Latter-day Saints in the Guatemala City North Mission from May 2005 to May 2007 ... favorite food is lasagna ... enjoys March Madness, boating and playing the guitar ... sports hero is Michael Jordan ... also recruited by Oregon State and Wyoming.

					TAL			-PTS					REB0	UNDS										
Opponent	Date	GS	Min	FG	FGA	Pct	3FG	FGA	Pct	FT	FTA	Pct	Off	Def	Tot	Avg	PF	F0	Α	TO	Blk	StI	Pts	Av
BRADLEY	11/13/09		2	0	0	.000	0	0	.000	0	0	.000	0	0	0	0.0	2	0	0	0	0	0	0	0.0
IDAHO STATE	11/17/09		4	1	1	1.000	0	0	.000	1	2	.500	1	1	2	1.0	0	0	0	0	0	0	3	1.5
at Hawai`i	11/20/09		10	0	1	.000	0	0	.000	0	0	.000	3	1	4	2.0	2	0	0	0	0	0	0	1.0
SOUTHERN	11/24/09		6	2	3	.667	0	0	.000	0	0	.000	1	0	1	1.8	2	0	0	1	0	2	4	1.8
WEBER STATE	11/27/09		2	0	0	.000	0	0	.000	0	0	.000	0	1	1	1.6	0	0	0	0	0	0	0	1.
at Utah State	12/02/09		2	0	0	.000	0	0	.000	0	0	.000	0	0	0	1.3	1	0	0	0	0	0	0	1.3
vs San Francisco	12/05/09		4	0	2	.000	0	0	.000	0	0	.000	0	1	1	1.3	1	0	0	0	0	0	0	1.0
ARIZONA STATE	DNP																							
at Fresno State	12/12/09		3	0	0	.000	0	0	.000	0	0	.000	0	0	0	1.1	1	0	0	1	0	0	0	0.9
WAGNER	12/17/09		6	2	2	1.000	0	0	.000	3	4	.750	1	4	5	1.6	2	0	0	0	0	0	7	1.6
EASTERN WASHINGTON	12/19/09		8	1	1	1.000	0	0	.000	0	0	.000	1	3	4	1.8	3	0	0	1	0	0	2	1.6
/s NEVADA	12/22/09		3	0	0	.000	0	0	.000	0	0	.000	0	0	0	1.6	1	0	0	1	0	0	0	1.5
vs Nebraska	12/23/09		2	0	1	.000	0	0	.000	1	2	.500	1	0	1	1.6	0	0	0	0	0	0	1	1.4
at Arizona	12/28/09		4	1	2	.500	0	0	.000	0	0	.000	0	0	0	1.5	2	0	0	0	0	0	2	1.5
EASTERN NEW MEXICO	01/02/10		7	1	2	.500	0	0	.000	0	0	.000	1	0	1	1.4	0	0	1	0	0	0	2	1.5
JNLV	01/06/10		1	0	1	.000	0	0	.000	0	0	.000	0	0	0	1.3	0	0	0	0	0	0	0	1.4
at UTEP	01/09/10		1	0	0	.000	0	0	.000	0	0	.000	0	0	0	1.3	0	0	0	0	0	0	0	1.3
at Air Force	01/13/10		1	Ō	ō	.000	Ō	Ō	.000	0	Ō	.000	Ō	Ō	Ō	1.2	Ō	Ō	Ō	Ō	Ō	Ō	Ō	1.2
COLORADO STATE	01/16/10		3	Ō	ō	.000	Ō	Ō	.000	1	3	.333	Ō	1	1	1.2	Ō	Ō	Ō	Ō	1	Ō	1	1.2
VYOMING	DNP																							
at San Diego State	01/23/10		2	0	0	.000	0	0	.000	0	0	.000	0	0	0	1.1	1	0	0	0	0	0	0	1.2
at #23/rv New Mexico	01/27/10		5	0	0	.000	Ō	Ō	.000	0	ō	.000	0	1	1	1.1	3	0	0	0	1	0	0	1.1
JTAH	DNP																							
ICU .	02/02/10		10	1	3	.333	0	0	.000	2	2	1.000	2	1	3	1.2	1	0	1	1	1	0	4	1.2
t UNLV	02/06/10		1	i	1	1.000	0	0	.000	0	0	.000	0	î	1	1.2	3	0	0	0	0	0	2	1.3
IR FORCE	02/13/10		4	1	2	.500	0	0	.000	2	2	1.000	0	0	Ô	1.1	1	0	0	0	0	0	4	1.4
rt Colorado State	02/17/10		4	0	0	.000	0	0	.000	0	0	.000	0	0	0	1.1	3	0	0	0	1	0	0	1.3
t Wyoming	02/20/10		4	0	2	.000	Ö	Ö	.000	Ö	0	.000	1	0	1	1.1	1	0	1	0	Ô	0	0	1.3
SAN DIEGO STATE	02/24/10		0	0	0	.000	0	0	.000	0	0	.000	Ô	0	0	1.0	0	0	0	0	0	0	0	1.3
NEW MEXICO	DNP		,	Ü	3	.500	·	·	.000	٠	·	.500	Ü	·	٠	1.0	٠	,	0	,	·	Ü		1
it Utah	03/03/10		2	1	1	1.000	0	0	.000	0	0	.000	0	0	0	1.0	1	0	0	0	0	0	2	1.3
at TCU	03/06/10		3	Ô	Ô	.000	0	0	.000	0	n	.000	0	0	0	1.0	Ô	0	0	0	0	0	0	1.2
vs. TCU	DNP		,	Ü	3	.500	·	·	.000	٠	·	.500	Ü	٠	٠	1.0	٠	3	Ü	,	·	Ü	٠	1.0
at UNLV	DNP																							
vs. Florida	DNP																							
vs. Kansas State	03/20/10		2	0	0	.000	0	0	.000	0	0	.000	1	0	1	1.0	0	0	0	0	1	0	0	1.3
vs naisas siaie Totals	03/20/10	0	106	12	25	.480	0	0	.000	10	15	.667	13	15	28	1.0	31	0	3	5	5	2	34	1.2

#### CAREER HIGHS:

POINTS: 16 vs CSU (2009)
FG MADE: 8 vs CSU (2009)
FG ATT: 11 vs CSU (2009)
FG %: .727 (8-11) vs CSU (2009)
3FG MADE: -3FG ATT: -3FG %: -FT MADE: 3 vs Wagner [2009]
FT ATT: 5 vs Roise State (2008)

FT ATT: 5 vs Boise State (2008) FT %: .750 [3-4] vs Wagner [2009] REB: 7 vs Boise State (2008), vs

CSU (2009)
ASSISTS: 2 vs Boise State (2008)
BLOCKS: 5 vs Boise State (2008)
STEALS: 2 vs Boise State (2008),
Southern (2009)

MINUTES: 27 vs Boise State (2008)


#### SEASON-HIGH POINTS (09-10):

First Half: 4 vs. TCU Second Half: 7 vs. Wagner Game: 7 vs. Wagner

PERCENTAGE MINIMUMS – 4 Fg, 2 3Fg, 3 FT MADE

YEAR	GP	GS	MIN	AVG	FG	FGA	PCT	3FG	FGA	PCT	FT	FTA	PCT	OFF	DEF	TOT	AVG	PF	FO	Ā	TO	BLK	STL	PTS	AVG
2008-09	27	0	204	7.6	31	55	.564	0	0	.000	6	18	.333	18	25	43	1.6	51	1	5	6	15	6	68	2.5
2009-10	29	0	106	3.7	12	25	.480	0	0	.000	10	15	.667	13	15	28	1.0	31	0	3	5	5	2	34	1.2
TOTAL	56	0	310	5.5	43	80	.538	0	0	.000	16	33	.485	31	40	71	1.3	82	1	8	11	20	8	102	1.8





#### ANSON WINDER 6-3 • 195 • Freshman • Guard Las Vegas, Nev. / Bishop Gorman HS

**SUMMARY:** A top 80 ESPN.com high school shooting guard, Anson Winder possess the ability to score inside and outside and a high basketball IQ. Winder competes on the defensive end and rebounds well for a guard. At Bishop Gorman High School in Las Vegas, Winder won back-to-back state titles as a junior and senior.

**WINDER IN 2010-11:** NA

**BEFORE BYU:** BISHOP GORMAN HIGH SCHOOL: Coached by Grant Rice ... helped lead Bishop Gorman to back-to-back Nevada 4A state titles ... averaged 17 points and seven boards as a senior and led Bishop Gorman to a 30-2 record ... earned first-team all-Southwest League and first-team all-Southwest Division honors ... as a junior averaged 13.8 points, 8.2 rebounds and 3.0 assists and helped Bishop Gorman to a 28-5 record ... earned all-Southwest League honors and Bishop Gormans Sportsmanship Award as a junior ... earned all-tournament honors at the Wyoming Energy Classic ... played for Triple Double Elite AAU team coached by Terrell Jamerson.

PERSONAL: Parents are Chuck Winder and Teresa Williams ... has one sister ... also recruited by Nevada, SMU, Portland, UC Riverside and Idaho.

ANSON WINDER - 2010-11 GAME-BY-GAME

TOTAL 3-PTS REBOUNDS
Opponent Date GS Min FG FGA Pct 3FG FGA Pct FT FTA Pct Off Def Tot Avg PF FO A TO BIk Sti Pts

CAREER HIGHS: POINTS: —

FG MADE: — FG ATT: —

FG%: — 3FG MADE: —

3FG ATT: — 3FG%: —

FT MADE: — FT ATT: — FT %: —

FT %: — REB: — ASSISTS: —

BLOCKS: —

STEALS: — MINUTES: —

SEASON-HIGH POINTS:

First Half: — Second Half: — Game: —

PERCENTAGE MINIMUMS – 4 Fg, 2 3Fg, 3 FT Made





STEPHEN ROGERS
6-8 • 195 • Sophomore • Forward
Mesa, Ariz. / Mesa CC

**SUMMARY**: A junior college All-American at Mesa Community College, Stephen Rogers is an excellent scorer and shooter. In his only season at Mesa, he averaged 21.3 points, hit 85 threes and shot .499 from the field, .427 from three and .810 from the free throw line. Rogers prepped at Mountain View High School in Mesa and won back-to-back state titles.

ROGERS IN 2010-11: NA

**BEFORE BYU:** MESA COMMUNITY COLLEGE: Played one season at Mesa Community College for Sam Ballard ... earned junior college All-America honors while leading Mesa to a 25-7 record and the NJCAA Region I Championship ... averaged 21.3 points, 5.3 rebounds, 1.5 assists and 1.3 steals and made 85 threes ... shot .499 from the field, .427 from three and .810 from the free throw line ... redshirted one season at Arizona State prior to playing at Mesa.

MOUNTAIN VIEW HIGH SCHOOL: Lettered three years at Mountain View High School for Gary Ernst ... led Mountain View to a 61-4 record his junior and senior seasons ... led team to back-to-back state titles in 2005 and 2006 ... averaged 15.3 points and 6.6 rebounds and shot 86 percent from the free throw line as a senior ... named all-state by the Arizona Coaches Association and All-Arizona by Varsity.com ... a two-time all-region hopogene

**PERSONAL:** Parents are Kimball and Sharon Rogers ... is the youngest of seven children ... served a mission for The Church of Jesus Christ of Latterday Saints in Clevaland, Ohio ... sister Lindsay played volleyball at Arizona ... uncle Brent Stephenson was the WAC Student Athlete of the Year at BYU and played hoops for 1985 junior college champion Dixie College ... cousin Korie Rogers played volleyball at BYU and was a two-time All-American ... enjoys playing Xbox, long boarding, laser tag and music ... also recruited by Providence, Utah, Utah State, New Mexico, Hawaii and UC Santa Barbara.

STEPHEN ROGERS - 2010-11 GAME-BY-GAME

TOTAL 3-PTS REBOUNDS

Opponent Date GS Min FG FGA Pct 3FG FGA Pct FT FTA Pct Off Def Tot Avg PF FO A TO BIK Sti Pts Av

CAREER HIGHS: POINTS: -FG MADE: -FG ATT: — FG%: -3FG MADE: — 3FG ATT: 3FG%: -FT MADE: -FT ATT: -FT %: — REB: -ASSISTS: -BLOCKS: -STEALS: -MINUTES: -

SEASON-HIGH POINTS: First Half: — Second Half: — Game: —

PERCENTAGE MINIMUMS – 4 Fg, 2 3Fg, 3 FT MADE





KYLE COLLINSWORTH 6-6 • 210 • Freshman • Guard Provo, Utah / Provo HS

SUMMARY: A versatile guard, Kyle Collinsworth is a gifted ball-handler and passer who was ranked by ESPN.com among the nations top 80 high school shooting guards. A triple double threat known for his ability to drive to the basket, Collinsworth earned first-team all-state honors as a sophomore, junior and senior and was named Utahs Deseret News Mr. Basketball and the Gatorade Player of the Year as a senior.

**COLLINSWORTH IN 2010-11:** NA

BEFORE BYU: PROVO HIGH SCHOOL: Played for Craig Drury ... helped Provo High to state titles as a freshman and sophomore, a second-place state finish as a junior and a trip to the state semifinals as a senior ... named to Long Beach Press-Telegram Best in the West First Team ... played in the High School Academic All-American Classic ... received the Shooter's Touch Community Service Award at the classic ... named Deseret News Mr. Basketball, Salt Lake Tribune Male Athlete of the Year and Utah Gatorade Player of the Year as a senior ... earned first-team all-state honors from the Deseret News and the Salt Lake Tribune and was the Daily Herald's All-Valley Player of the Year ... averaged 23.7 points, 10.0 rebounds, 7.8 assists and 3.4 steals and recorded five triple doubles ... led Provo to a 19-4 record ... participated in the NBA Players' Association Camp prior to senior season ... earned first-team all-state honors as a junior ... averaged 18.4 points, 5.4 rebounds and 7.0 assists and led Provo to a 24-1 record ... named first-team all-state as a sophomore ... averaged 14.7 points, 4.8 rebounds and 3.0 assists and led Provo to a 22-3 record ... played for Utah Pump 'N Run Red AAU team.

PERSONAL: Parents are Jeff and Alisa ... has two sisters and two brothers ... brother is Chris Collinsworth, a forward for the Cougars ... also enjoys tennis and long boarding ... also recruited by Kansas, Oklahoma State, Arizona State, Utah, Marquette, Virginia, Stanford and USC.

KYLE COLLINSWORTH - 2010-11 GAME-BY-GAME

TOTAL 3-PTS REBOUNDS
Opponent Date GS Min FG FGA Pct 3FG FGA Pct FT FTA Pct Off Def Tot Avg PF FO A TO Blk Stl Pts

TBD

CAREER HIGHS:

POINTS: — FG MADE: — FG ATT: —

FG%: — 3FG MADE: — 3FG ATT: —

3FG%: — FT MADE: —

FT ATT: — FT %: — REB: —

ASSISTS: — BLOCKS: — STEALS: —

MINUTES: —

SEASON-HIGH POINTS:

First Half: — Second Half: — Game: —

PERCENTAGE MINIMUMS – 4 Fg, 2 3Fg, 3 FT Made





JIMMER FREDETTE 6-2 • 190 • Senior • Guard Glens Falls, N.Y. / Glens Falls HS

SUMMARY: A prolific scorer, guard Jimmer Fredette is a tough, hard-nosed competitor who was ranked by ESPN.com among the nations top 75 high school shooting guards. Known for his shooting touch, Fredette set the league scoring record at Glens Falls High School (Glens Falls, N.Y.) with 2,404 career points. He was a significant contributor as a freshman, averaging 7.0 points off the bench. In 2008-09 he became BYUs first point guard to earn first-team all-conference honors since Marty Haws in 1990. Fredette averaged 16.2 points and 4.1 assists while contributing a teambest 50 steals. Fredette was inducted into the Capital District Basketball Hall of Fame in the summer of 2009. In 2009-10, Fredette's junior season, he raised his game to another level, averaging 22.1 points and 4.7 assists. Fredette was named to five All-America teams and led the Cougars to a program record 30 wins and advance to the second round of the NCAA Tournament.

FREDETTE IN 2010-11: Named to the John R. Wooden Award Preseason Top 50 ... named a preseason first-team All-American by Blue Ribbon, Dick Vitale, Athlon Sports and Sporting News ... named the nation's top point guard (preseason) by Lindy's and Sporting News ... named to Rivals.com All-Senior Team and most explosive by Rivals.com ... named Mountain West Conference Preseason Player of the Year ... named an AP Preseason All-American.

BEFORE BYU: GLENS FALLS HIGH SCHOOL: Ranked among the nation's top 75 shooting guards by ESPN. com ... Section II and GFHS all-time leading scorer, ranking sixth on New York's all-time scoring list, with 2,404 points ... named first-team all-state by the New York State Sportswriters Association and the Times Union as a junior and senior ... honored as the 2007 Player of the Year by the channel 7 and 10 News

while being named a Number 1 All-Star by channel 13 ... averaged 28.8 points per game while making 81 three-pointers and shooting .920 from the free-throw line as a senior ... season-high 46 points while scoring more than 30 points in 12 games ... led his team to a 25-2 record and the Class A State Championship game ... 2006 Times Union and Post-Star Chronicle Player of the Year ... averaged 29.3 ppg, making 76 three-pointers and shooting .830 from the free-throw line, while helping his team earn a 21-2 record as a junior ... season-high 43 points while scoring more than 30 points in 12 of 23 games ... led the Indians to the Section II Class A championship game, scoring 33 points, including nine in the final 1:36 to get his team to within one point before falling 54-51 ... averaged 30.1 ppg for a Glen Falls summer team that won the Stellar "Catch A Rising Star" Basketball Showcase in Allentown, Pa., earning MVP honors ... NYSSWA fifth-team all-state as a sophomore ... also an all-state wide receiver as a junior ... named a Student-Athlete Scholar all four years.

PERSONAL: Has one brother and one sister ... enjoys computer games ... favorite actor is Denzel Washington ... sports hero is John Stockton ... attend BYU basketball camp the summer before his junior year of high school ... also recruited by Utah, Syracuse, Wake Forest, Seton Hall, Marshall, Fordham, Siena, George Mason, West Virginia, Virginia Tech, Penn St. and N.C. State ... American studies major.

#### FREDETTE'S CAREER HONORS

2010 Basketball Times All-America Second Team 2010 NABC State Farm Coaches' Division I All-America Third Team 2010 Lute Olson All-America

2010 AP All-America Honorable Mention 2010 Sporting News All-America Third Team 2010 NABC All-District 17

2010 USBWA All-District VIII

2010 USBWA All-District VIII Player of the Year 2010 CollegeHoops.net High-Major All-America

First Team 2010 MWC All-Tournament

2010 MWC All-MWC First Team 2009-10 MWC Player of the Week (Nov. 16, Dec. 28, Jan. 4, Feb. 1, Feb. 22)

USBWA Oscar Robertson National Player of the Week (Jan. 4) 2009-10 Naismith Trophy Midseason Candidate

2009-10 Oscar Robertson Trophy Finalist

2009-10 Wooden Award Candidate 2009 HoopTV Las Vegas Classic MVP 2009 Fiesta Bowl Classic MVP

2009 CollegeHoops.net High-Major All-America Honorable Mention 2009 USBWA All-District VIII

2009 MWC First Team 2009 MWC All-Tournament

2008-09 MWC Player of the Week (two times)

				T	DTAL		3	-PTS					REB0	UNDS										
pponent	Date	GS	Min		FGA	Pct	3FG		Pct	FT	FTA	Pct	Off	Def	Tot	Avg	PF	F0	Α	TO	Blk	Stl	Pts	1
RADLEY	11/13/09	*	37	6	14	.429	1	5	.200	12	14	.857	1	4	5	5.0	1	0	4	2	0	0	25	2
DAHO STATE	11/17/09	*	30	7	13	.538	2	3	.667	6	7	.857	2	1	3	4.0	0	0	2	3	0	3	22	2
t Hawai`i	11/20/09	*	32	9	14	.643	0	2	.000	2	2	1.000	0	0	0	2.7	2	0	8	2	1	2	20	2
OUTHERN	11/24/09	*	18	5	11	.455	2	2	1.000	0	0	.000	2	1	3	2.8	1	0	10	0	0	4	12	1
/EBER STATE	11/27/09	*	32	5	13	.385	3	5	.600	10	10	1.000	0	2	2	2.6	1	0	7	2	1	1	23	2
t Utah State	12/02/09	*	35	5	15	.333	3	6	.500	6	6	1.000	2	5	7	3.3	1	0	2	3	0	1	19	2
s San Francisco	12/05/09	*	28	4	8	.500	1	2	.500	4	4	1.000	0	3	3	3.3	1	0	6	5	0	2	13	
RIZONA STATE	12/08/09	*	38	1	13	.077	0	5	.000	8	8	1.000	0	4	4	3.4	0	0	6	0	0	1	10	
t Fresno State	12/12/09	*	35	8	16	.500	4	8	.500	4	5	.800	2	1	3	3.3	2	0	7	7	0	2	24	
/AGNER	12/17/09	*	28	2	5	.400	0	1	.000	5	6	.833	0	1	1	3.1	0	0	2	3	0	2	9	
ASTERN WASHINGTON	12/19/09	*	22	7	14	.500	1	4	.250	5	5	1.000	1	1	2	3.0	0	0	6	2	0	2	20	
s NEVADA	12/22/09	*	34	11	16	.688	2	5	.400	9	9	1.000	0	1	1	2.8	1	0	6	5	0	3	33	
s Nebraska	12/23/09	*	34	8	12	.667	0	2	.000	8	9	.889	0	3	3	2.8	3	0	4	3	1	1	24	
t Arizona	12/28/09	*	36	16	23	.696	9	13	.692	8	9	.889	1	6	7	3.1	2	0	9	5	0	2	49	
ASTERN NEW MEXICO	DNP						-			-	-		-	-			_	-	_	-	-	_		
NLV	01/06/10	*	25	2	10	.200	1	2	.500	2	2	1.000	0	1	1	3.0	0	0	1	3	0	0	7	
TEP	DNP																							
t Air Force	01/13/10		18	2	4	.500	1	2	.500	3	5	.600	0	1	1	2.9	0	0	3	1	0	0	8	
OLORADO STATE	01/16/10	*	24	8	18	.444	2	5	.400	3	3	1.000	1	i	2	2.8	1	0	4	3	0	0	21	
YOMING	01/20/10	*	32	3	11	.273	1	4	.250	4	7	.571	2	4	6	3.0	2	0	3	0	0	2	11	
t San Diego State	01/23/10	*	38	11	19	.579	5	8	.625	6	6	1.000	1	2	3	3.0	1	0	5	3	1	1	33	
t #23/rv New Mexico	01/27/10	*	34	8	21	.381	4	6	.667	7	7	1.000	0	1	1	2.9	2	0	7	3	0	1	27	
TAH	01/30/10	*	35	11	23	.478	4	5	.800	10	12	.833	i	3	Ā	2.8	3	0	2	3	0	î	36	
CU	02/02/10	*	29	8	17	.471	4	6	.667	6	6	1.000	Ô	4	4	3.0	0	0	3	1	0	i	26	
† UNI V	02/06/10	*	37	4	15	.267	2	7	.286	11	13	.846	2	5	7	3.2	1	0	6	2	0	2	21	
IR FORCE	02/13/10	*	27	3	6	.500	1	3	.333	2	2	1.000	1	0	1	3.1	1	0	6	1	0	0	-9	
t Colorado State	02/17/10	*	36	12	22	.545	6	10	.600	6	7	.857	2	3	5	3.2	î	n	6	6	0	1	36	
: Wyoming	02/20/10	*	36	7	14	.500	3	6	.500	5	5	1.000	0	1	1	3.1	î	0	4	1	0	Ô	22	
AN DIEGO STATE	02/24/10	*	36	8	17	.471	4	8	.500	6	11	.545	1	5	6	3.2	1	0	5	1	0	0	26	
EW MEXICO	02/27/10	*	16	3	7	.429	0	2	.000	0	0	.000	0	2	2	3.1	0	0	2	2	0	0	6	
t Utah	03/03/10	*	19	1	7	.143	0	1	.000	6	6	1.000	0	5	5	3.2	2	0	0	2	0	0	8	
t TCU	03/06/10	*	22	5	11	.455	1	Ā	.250	7	8	.875	Ö	0	n	3.1	ī	Ö	5	2	0	2	18	
s #7 TCU	03/10/10	*	38	10	23	.435	2	10	.200	23	24	.958	1	3	4	3.1	Ô	0	6	3	0	0	45	
t #3 UNLV	03/12/10	*	36	7	20	.350	4	11	.364	12	12	1.000	1	2	3	3.1	1	0	4	4	0	1	30	
s Florida	03/18/10	*	46	13	26	.500	3	8	.375	8	10	.800	1	1	2	3.1	1	0	3	5	1	2	37	
s Kansas State	03/20/10	*	36	5	13	.385	1	4	.250	10	11	.909	0	3	3	3.1	2	0	5	5	0	1	21	
otals	03/20/10		1059	225	491	.458	77	175	.440	224	251	.892	25	80	105	3.1	36	0	159	93	5	41	751	

#### CARFER HIGHS.

POINTS: 49 vs. Arizona (2009) FG MADE: 16 vs. Arizona (2009) FG ATT: 26 vs. Florida (2010) FG%: .857 (6-7) vs. Hartford (2008), vs. Portland (2008) 3FG MADE: 9 vs. Arizona (2009) 3FG ATT: 13 vs. Arizona (2009) 3FG%: .800 (4-5) vs. Hartford (2008), at AFA (2009), vs. Utah

(2010) FT MADE: 23 vs. TCU-MWC (2010) FT ATT: 24 vs. TCU-MWC (2010) FT %: 1.000 (12-12) vs. UNLV-MWC

(2010)REB: 8 at Wyoming (2009) ASSISTS: 10 at Utah (2009), vs. Southern [2009]

BLOCKS: 1, 10 times STEALS: 5 at SDSU (2009) MINUTES: 46 vs. Florida (2010)

#### SEASON-HIGH POINTS (09-10):

First Half: 24 vs. Arizona Second Half: 30 vs. TCU-MWC Game: 49 vs. Arizona

PERCENTAGE MINIMUMS -4 FG. 2 3FG. 3 FT MADE

#### FREDETTE YEAR-BY-YEAR BYU STATS

YEAR	GP	GS	MIN	AVG	FG	FGA	PCT	3FG	FGA	PCT	FT	FTA	PCT	OFF	DEF	TOT	AVG	PF	FO	Ā	TO	BLK	STL	PTS	AVG
2007-08	35	0	647	18.5	83	204	.407	43	128	.336	35	41	.854	8	29	37	1.1	44	0	61	41	3	27	244	7.0
2008-09	33	32	1090	33.0	184	383	.480	52	136	.382	116	137	.847	18	80	98	3.0	43	0	135	85	3	50	536	16.2
2009-10	34	33	1059	31.1	225	491	.458	77	175	.440	224	251	.892	25	80	105	3.1	36	0	159	93	5	41	751	22.1
TOTAL	102	65	2796	27.4	492	1078	.456	172	439	.392	375	429	.874	51	189	240	2.4	123	0	355	219	11	118	1531	15.0





#### NOAH HARTSOCK 6-8 • 230 • Junior • Forward Bartlesville, Okla. / Bartlesville HS

**SUMMARY:** A highly skilled offensive player with strong post moves, Hartsock has a soft touch from midrange and a solid stroke behind the three-point arc. He has excellent quickness and strength to complement his size. After suffering through an injury early in his freshman campaign, Hartsock stepped up his game late in the season and posted strong performances in the postseason. He finished the year averaging 2.4 points and 2.3 rebounds while shooting 58.1 percent from the field. As a sophomore in 2009-10, Hartsock started 30 games and emerged as a shot-blocking presence with 46 rejections while averaging 6.5 points and a team-best 5.1 boards per game. He shot .554 from the field and .864 from the free throw line. Hartsock prepped at Bartlesville High School in Oklahoma where he averaged 27.6 points per game, third in the state, as a senior in 2005-06 and was an all-state selection.

#### HARTSOCK IN 2010-11: NA

**BEFORE BYU:** BARTLESVILLE HIGH SCHOOL: McDonalds High School All-America nominee ... averaged 27.6 points per game as a senior at Bartlesville High School and was the third-highest scorer in the state of Oklahoma and the highest in the 6A division ... led the Bruins in rebounds with 8.0 per game while recording 100 blocks in 27 outings ... named all-state by the Tulsa World ... recipient of the KTUL-TV Elite 8 Champions Award as the best boys basketball player in his area of the state ... Oklahoma Tipoff Magazine Fab 5 pick ... scored 32 points and pulled down 10 rebounds in BHS loss to Union in the Frontier Conference title game.

**PERSONAL:** Parents are David and Leslie Hartsock ... wife Kendalyn plays volleyball at BYU ... served a mission for The Church of Jesus Christ of Latter-day Saints in Salt Lake City ... has five brothers and one sister ... brother Nate played two seasons at Oklahoma Wesleyan University and brother Jeremiah played one season at the University of Missouri-Kansas City ... two other older brothers attended BYU ... sister-in-law Lindsy Hartsock was a middle blocker for the BYU womens volleyball team and was the MWC Player of the Year in 2006 ... also recruited by Utah State and Oklahoma State.

				TO	TAL		3-	-PTS					REBO	OUNDS										
Opponent	Date	GS	Min	FG	FGA	Pct	3FG	FGA	Pct		FTA	Pct	Off	Def	Tot	Avg	PF	F0	A	TO	Blk	Stl	Pts	Av
BRADLEY	11/13/09		15	2	2	1.000	0	0	.000	0	0	.000	2	0	2	2.0	3	0	0	0	0	0	4	4.
DAHO STATE	11/17/09		21	2	3	.667	0	0	.000	2	2	1.000	2	3	5	3.5	0	0	2	0	2	1	6	5.
t Hawai`i	11/20/09		26	2	4	.500	0	0	.000	1	1	1.000	3	4	7	4.7	3	0	0	2	1	1	5	5.
OUTHERN	11/24/09		14	3	5	.600	0	0	.000	2	2	1.000	2	3	5	4.8	1	0	0	1	0	0	8	5.
VEBER STATE	11/27/09		19	2	3	.667	1	1	1.000	0	0	.000	0	3	3	4.4	0	0	0	0	1	1	5	5.
t Utah State	12/02/09		22	2	3	.667	0	0	.000	0	0	.000	0	4	4	4.3	2	0	1	0	2	0	4	5.
s San Francisco	12/05/09	*	28	1	2	.500	0	0	.000	0	0	.000	0	5	5	4.4	2	0	2	0	2	2	2	4.
RIZONA STATE	12/08/09	*	25	6	9	.667	0	0	.000	1	1	1.000	1	3	4	4.4	1	0	0	0	0	1	13	5.
at Fresno State	12/12/09	*	26	4	5	.800	0	0	.000	1	3	.333	1	10	11	5.1	2	0	0	0	1	0	9	6.
VAGNER	12/17/09	*	24	5	8	.625	0	0	.000	2	3	.667	3	5	8	5.4	4	0	4	0	3	1	12	6.
ASTERN WASHINGTON	12/19/09	*	20	1	3	.333	0	0	.000	0	0	.000	0	2	2	5.1	2	0	0	1	2	0	2	6.
s NEVADA	12/22/09	*	24	5	6	.833	0	0	.000	2	2	1.000	3	3	6	5.2	4	0	3	1	1	0	12	6.
/s Nebraska	12/23/09	*	25	2	4	.500	0	0	.000	0	0	.000	0	3	3	5.0	2	0	2	2	1	0	4	6.
at Arizona	12/28/09	*	21	2	7	.286	0	0	.000	1	2	.500	4	1	5	5.0	3	0	0	0	1	0	5	6.
ASTERN NEW MEXICO	01/02/10	*	21	6	6	1.000	0	0	.000	0	0	.000	4	4	8	5.2	0	0	6	1	1	0	12	6.
INIV	01/06/10	*	27	6	13	.462	Ō	Ō	.000	5	6	.833	3	3	6	5.3	2	Ō	1	Ō	1	1	17	7.
t UTEP	01/09/10	*	24	1	2	.500	0	0	.000	0	0	.000	0	4	4	5.2	4	0	0	1	2	1	2	7.
t Air Force	01/13/10	*	7	0	0	.000	0	0	.000	0	0	.000	0	1	1	4.9	3	0	0	1	0	0	0	6.
OLORADO STATE	01/16/10	*	23	3	4	.750	0	0	.000	0	0	.000	1	2	3	4.8	1	0	3	1	4	0	6	6.
YOMING	01/20/10	*	26	3	4	.750	0	0	.000	2	2	1.000	0	4	4	4.8	0	0	0	0	1	2	8	6.
t San Diego State	01/23/10	*	22	2	4	.500	0	Ō	.000	0	0	.000	Ō	2	2	4.7	2	Ō	2	Ō	4	0	4	6.
at #23/rv New Mexico	01/27/10	*	32	4	7	.571	ō	Ō	.000	2	3	.667	1	6	7	4.8	0	Ō	1	0	1	Ō	10	6.
JTAH	01/30/10	*	24	1	2	.500	0	Ō	.000	0	0	.000	ō	3	3	4.6	1	Ō	0	0	1	Ō	2	6.
CU	02/02/10	*	30	6	9	.667	0	1	.000	2	2	1.000	3	3	6	4.8	1	0	0	2	1	1	14	6.
t UNI V	02/06/10	*	25	3	9	.333	0	1	.000	2	2	1.000	3	1	4	4.7	4	Ō	1	0	2	ō	8	7.
IR FORCE	02/13/10	*	25	4	7	.571	ō	ō	.000	0	0	.000	2	4	6	4.8	2	Ō	2	1	0	Ō	8	7.
it Colorado State	02/17/10	*	32	3	4	.750	ō	Ō	.000	6	6	1.000	2	10	12	5.0	3	Ō	2	1	2	Ō	12	7.
t Wyoming	02/20/10	*	18	1	4	.250	0	1	.000	0	0	.000	2	1	3	5.0	4	0	2	0	1	1	2	7.
SAN DIEGO STATE	02/24/10	*	26	Ô	5	.000	0	Ô	.000	0	0	.000	0	4	4	4.9	2	0	0	1	Ô	Ô	0	6.
NEW MEXICO	02/27/10	*	31	4	8	.500	0	n	.000	0	0	.000	2	4	6	5.0	2	0	3	0	2	0	8	6.
it Utah	03/03/10	*	28	0	1	.000	0	0	.000	2	2	1.000	2	6	8	5.1	3	0	0	1	2	1	2	6.
at TCU	03/06/10	*	15	1	1	1.000	0	0	.000	0	0	.000	1	2	3	5.0	3	0	1	1	1	0	2	6.
us #7 TCU	03/10/10	*	29	3	3	1.000	0	0	.000	1	1	1.000	3	4	7	5.1	4	0	0	1	1	2	7	6.
at #3 UNIV	03/12/10	*	34	1	4	.250	0	0	.000	0	0	.000	1	5	6	5.1	2	0	1	1	1	1	2	6.
rs Florida	03/18/10	*	38	3	7	.429	0	0	.000	2	2	1.000	1	2	3	5.0	1	0	1	1	0	0	8	6.
rs Fioriua rs Kansas State	03/20/10	*	31	3	7	.429	0	0	.000	2	2	1.000	4	4	8	5.1	5	1	2	0	0	1	8	6.
rs nansas state Fotals	03/20/10	30	31 878		175	.554	1	4	.250	38	44	.864	56	128	184	5.1	78	1	42	21	46	18	233	6.
iulais		30	0/0	37	1/3	.334	1	4	.200	JO	44	.004	JO	120	104	J.I	/0	1	42	41	40	10	233	C

#### CAREER HIGHS:

POINTS: 17 vs. UNLV (2010) FG MADE: 6, four times, last vs. TCU (2010) FG ATT: 13 vs. UNLV [2010] FG %: 1.000 (6/6) ENM (2010) 3FG MADE: 1 vs. Weber St (2009) 3FG ATT: 1 vs. Weber St (2009), vs. TCU (2010) 3FG %-FT MADE: 6 at CSU (2010) FT ATT: 6 vs. UNLV (2010), 6 at CSU (2010) FT %: 1.000 (6-6) at CSU (2010) REB: 12 at Colorado State (2010) ASSISTS: 6 vs. ENM [2009] BLOCKS: 4 vs. Colorado St. (2010), vs. San Diego State (2010) STEALS: 2 at SDSU (2009), vs. San Francisco [2009], vs. Wyoming (2010), vs. TCU-MWC (2010)

#### SEASON-HIGH POINTS (09-10):

MINUTES: 38 vs. Florida (2010)

First Half: 13 vs. UNLV Second Half: 8 vs. Nevada Game: 17 vs. UNLV

PERCENTAGE MINIMUMS -4 Fg, 2 3Fg, 3 FT MADE

HARTSOCK	VEAR-RV-VE	IR BYU STATS

YEAR	GP	GS	MIN	AVG	FG	FGA	PCT	3FG	FGA	PCT	FT	FTA	PCT	OFF	DEF	TOT	AVG	PF	FO	A	TO	BLK	STL	PTS	AVG
2008-09	27	0	304	11.3	25	43	.581	0	0	.000	16	27	.593	25	38	63	2.3	43	0	7	14	15	6	66	2.4
2009-10	36	30	878	24.4	97	175	.554	1	4	.250	38	44	.864	56	128	184	5.1	78	1	42	21	46	18	233	6.5
TOTAL	63	30	1182	18.8	122	218	.560	1	4	.250	54	71	.761	81	166	247	3.9	121	1	49	35	61	24	299	4.7





Colorado State and Utah.

CHRIS COLLINSWORTH
6-9 • 235 • Sophomore • Forward
Provo, Utah / Provo HS

**SUMMARY:** A top 80 ESPN.com high school shooting guard, Anson Winder possess the ability to score inside and outside and a high basketball IQ. Winder competes on the defensive end and rebounds well for a guard. At Bishop Gorman High School in Las Vegas, Winder won back-to-back state titles as a junior and senior.

#### **COLLINSWORTH IN 2010-11: NA**

**BEFORE BYU:** PROVO HIGH SCHOOL: Named the 2007 Gatorade Utah Boys' Basketball Player of the Year after helping his team win the state title with 27 points in the championship game ... first-team all-state ... also received Deseret News 4A and All-Valley MVP honors ... averaged 12 rebounds and 16.6 points per game despite playing most of the season with a fracture in his right index finger ... averaged 14.1 points, 6.5 rebounds and 3.3 assists per game to go along with 38 steals and 28 blocks while shooting 56 percent from the field as a junior ... earned first-team all-state honors after leading his team to the state championship game, scoring 20 points on 8-for-10 shooting from the field ... also named All-Valley Co-MVP by the Deseret News and All-Valley First Team by the Provo Daily Herald ... first-team Region 7 in a vote of area coaches... broke his foot as a sophomore ... state champions as a freshman... coached by Craig Drury.

**PERSONAL:** Parents are Jeff and Alisa ... has two sisters and two brothers ... brother Kyle also plays for BYU ... served a mission for The Church of Jesus Christ of Latter-day Saints in Australia ... enjoys Harry Potter, movies, music and graphic art ... sports hero is Larry Bird ... recruited by North Carolina, N.C. State, West Virginia, Oregon State, Idaho State, USC, Arizona, Arizona State, Utah State, Air Force, Washington State, Colorado,

CHRIS COLLINSWORTH - 2007-0	8 GAME-	BY-6	SAME																					
					TAL			3-PTS						OUNDS										
Opponent	Date	GS	Min	FG	FGA	Pct	3FG	FGA	Pct		FTA	Pct	Off	Def	Tot	Avg	PF	F0	Α	TO	Blk	StI	Pts	Avg
at Long Beach State	11/10/07		20	3	4	.750	0	1	.000	3	3	1.000	3	3	6	6.0	0	0	0	2	0	0	9	9.0
IDAHO STATE	11/14/07		15	0	3	.000	0	1	.000	0	2	.000	0	1	1	3.5	2	0	2	0	1	0	0	4.5
JACKSON STATE	11/16/07		25	0	3	.000	0	1	.000	1	4	.250	3	7	10	5.7	3	0	1	1	1	0	1	3.3
HARTFORD	11/20/07		12	0	0	.000	0	0	.000	3	4	.750	0	3	3	5.0	2	0	1	1	0	0	3	3.3
vs No. 6 Louisville	11/23/07		13	1	3	.333	0	0	.000	0	0	.000	1	4	5	5.0	4	0	0	0	0	0	2	3.0
vs No. 1 North Carolina	11/24/07		15	0	0	.000	0	0	.000	0	0	.000	1	3	4	4.8	2	0	0	2	0	1	0	2.5
at Portland	12/01/07		11	0	1	.000	0	0	.000	1	2	.500	0	5	5	4.9	4	0	0	2	0	1	1	2.3
WEBER STATE	12/05/07		14	2	4	.500	0	1	.000	0	0	.000	1	6	7	5.1	2	0	0	2	0	0	4	2.5
vs No. 9 Michigan State	12/08/07		19	1	1	1.000	0	0	.000	2	2	1.000	2	1	3	4.9	2	0	0	1	0	0	4	2.7
LAMAR	12/12/07	*	15	2	5	.400	1	1	1.000	0	2	.000	4	2	6	5.0	3	0	0	0	1	0	5	2.9
PEPPERDINE	12/15/07	*	22	3	7	.429	0	3	.000	0	0	.000	2	2	4	4.9	2	0	2	4	0	0	6	3.2
SOUTHERN UTAH	12/21/07	*	13	0	0	.000	0	0	.000	0	0	.000	0	1	1	4.6	1	0	0	2	2	0	0	2.9
at BOISE STATE	12/29/07	*	17	1	4	.250	0	1	.000	0	0	.000	0	4	4	4.5	1	0	0	0	1	0	2	2.8
LOYOLA MARYMOUNT	01/03/08	*	24	1	4	.250	0	1	.000	1	4	.250	1	3	4	4.5	0	0	1	1	0	0	3	2.9
at Wake Forest	01/08/08		10	0	1	.000	0	0	.000	0	0	.000	1	3	4	4.5	0	0	0	3	0	0	0	2.7
COLORADO STATE	01/12/08	*	14	3	7	.429	0	1	.000	3	7	.429	6	3	9	4.8	0	0	0	3	0	0	9	3.1
at UNLV	01/15/08		18	0	3	.000	0	2	.000	0	0	.000	1	10	11	5.1	0	0	0	2	0	0	0	2.9
at Utah	01/19/08		16	3	5	.600	0	0	.000	0	1	.000	2	6	8	5.3	0	0	0	0	0	0	6	3.1
SAN DIEGO STATE	01/23/08		18	0	1	.000	0	0	.000	0	2	.000	0	4	4	5.2	0	0	0	0	0	0	0	2.9
NEW MEXICO	01/26/08		17	2	5	.400	0	0	.000	0	0	.000	2	2	4	5.2	0	0	0	0	0	0	4	3.0
at Air Force	01/30/08		17	1	2	.500	0	0	.000	0	0	.000	0	3	3	5.0	2	0	0	0	0	0	2	2.9
at Wyoming	02/02/08		8	1	1	1.000	0	0	.000	0	Ō	.000	0	0	0	4.8	3	Ō	0	0	Ō	0	2	2.9
TCU	02/06/08		15	3	4	.750	1	2	.500	0	0	.000	1	6	7	4.9	1	0	0	0	0	1	7	3.0
at Colorado State	02/13/08		12	1	4	.250	0	0	.000	1	1	1.000	2	2	4	4.9	Ō	Ō	0	1	2	1	3	3.0
UNLV	02/16/08		15	2	6	.333	Ō	2	.000	1	3	.333	3	6	9	5.0	1	Ō	0	1	1	1	5	3.1
UTAH	02/20/08		8	0	1	.000	0	0	.000	0	2	.000	0	1	1	4.9	2	0	1	0	0	0	0	3.0
at SAN DIFGO STATE	02/23/08		16	1	7	.143	1	3	.333	0	0	.000	2	4	6	4.9	2	0	Ô	0	1	0	3	3.0
at New Mexico	02/26/08		23	i	3	.333	i	3	.333	2	4	.500	2	3	5	4.9	2	0	1	2	Ô	0	5	3.1
AIR FORCE	03/01/08		20	i	5	.200	ō	2	.000	0	Ö	.000	ī	6	7	5.0	3	0	2	0	1	0	2	3.0
WYOMING	03/05/08		10	1	1	1.000	0	0	.000	0	0	.000	0	1	1	4.9	1	0	2	0	0	1	2	3.0
at TCU	03/08/08		15	Ô	2	.000	0	0	.000	0	0	.000	1	4	5	4.9	2	0	0	0	n	Ô	0	2.9
vs Colorado State	03/13/08		21	4	5	.800	1	2	.500	3	4	.750	3	7	10	5.0	1	0	3	1	2	1	12	3.2
vs San Diego State	03/14/08		13	1	2	.500	0	1	.000	1	2	.500	1	í	2	4.9	1	0	0	0	0	0	3	3.2
at UNIV	03/15/08		17	2	5	.400	1	3	.333	0	0	.000	0	2	2	4.9	2	0	0	0	0	0	5	3.2
vs Texas A&M	03/20/08		19	1	3	.333	0	2	.000	0	2	.000	1	3	Δ	4.8	2	0	3	1	1	2	2	3.2
Totals	03/20/00	6	557		112	.375	6	33	.182	22	51	.431	47	122	169	4.8	53	0	19	32	14	9	112	3.2
Totals		U	557	44	112	.3/3	U	33	.102	44	31	.431	4/	122	103	4.0	JJ	U	13	JZ	14	3	112	3.2

#### CAREER HIGHS:

POINTS: 12 vs. CSU-MWC (2008) FG MADE: 4 vs. CSU-MWC (2008) FG ATT: 7 vs. Pep., CSU (2008) FG%: .800 (4-5) vs. CSU-MWC (2008) 3FG MADE: 1 vs. Lamar, TCU, at UNM, vs. CSU-MWC (2008) 3FG ATT: 3 vs. Pep., at UNM (2008) 3FG%: --

TT MADE: 3 at LBSU, vs. Hartford, CSU (2008) FT ATT: 7 vs. CSU (2008) FT %: 1.000 (3-3) at LBSU (2008) REB: 11 at UNLV (2008)

ASSISTS: 3 vs. CSU-MWC, vs. Texas A&M-NCAA (2008) BLOCKS: 2 at CSU, vs. SUU, vs. CSU-MWC (2008) STEALS: 2 vs. Texas A&M-NCAA (2008)

MINUTES: 25 vs. Jackson St. (2008)

#### SEASON-HIGH POINTS:

First Half: 8 vs. CSU-MWC Second Half: 7 at LBSU Game: 12 vs. CSU-MWC

PERCENTAGE MINIMUMS – 4 Fg, 2 3Fg, 3 FT MADE

#### COLLINSWORTH YEAR-BY-YEAR BYU STATS

YEAR	GP	GS	MIN	AVG	FG	FGA	PCT	3FG	FGA	PCT	FT	FTA	PCT	OFF	DEF	TOT	AVG	PF	FO	Ā	TO	BLK	STL	PTS	AVG
2007-08	35	6	557	15.9	42	112	.375	6	33	.182	22	51	.431	47	122	169	4.8	53	0	19	32	14	9	112	3.2
TOTAL	35	6	557	15.9	42	112	.375	6	33	.182	22	51	.431	47	122	169	4.8	53	0	19	32	14	9	112	3.2



5 PLAYERS SCORED IN DOUBLE FIGURES

vs. Southern, 107-51 W, Emery-16, Miles-14, Tavernari-14, Fredette-12, Abouo-11

6 PLAYERS SCORED IN DOUBLE FIGURES 12/22/06 vs. W. Oregon, 102-40 W, Tavernari-17, Cummard-14, Balderson-13, Young-10, Burgess-10, Ivanovic-10

NO PLAYERS SCORED IN DOUBLE FIGURES

at Air Force, 39-70 I

ONE PLAYER RECORDED A DOUBLE-DOUBLE

at Colorado State Noah Hartsock, 12 points, 12 rebounds

TWO PLAYERS RECORD A DOUBLE-DOUBLE

at Wyoming Trent Plaisted, 17 points, 10 rebounds Jonathan Tavernari, 10 points, 10 rebounds

TWO DOUBLE-DIGIT REBOUNDERS

at Wyoming Trent Plaisted-10, Jonathan Tavernari-10

SIX PLAYERS HAD 5 OR MORE REBOUNDS 1/2/10 vs. Eastern New Mexico, Hartsock-8, Abouo-8, Tavernari 7, Miles-6, Haws-6, Zylstra-5

FIVE PLAYERS HAD 6 OR MORE REBOUNDS

vs. Eastern New Mexico, Hartsock-8, Abouo-8, Tavernari-7, Miles-6, Haws-6

FOUR PLAYERS HAD 9 OR MORE REBOUNDS 12/30/06 vs. Seton Hall, Cummard-12, Plaisted-9 Young-9, Ainge-9

TWO PLAYERS FOULED OUT
3/20/10 vs. Kansas State-NCAA 2nd Round
Brandon Davies, Noah Hartsock

THREE OR MORE PLAYERS FOULED OUT

vs. Wake Forest Chris Miles, Gavin MacGregor, Charles Abouo

A BYU PLAYER RECEIVED A TECHNICAL FOUL 3/13/09 vs. San Diego State - Jackson Emery

AN OPPONENT PLAYER RECEIVED A TECHNICAL FOUL

A BYU COACH RECEIVED A TECHNICAL FOUL vs. SUU - Dave Rose

AN OPPONENT COACH RECEIVED A TECHNICAL FOUL

at Wyoming - Heath Schroye

A BYU PLAYER EJECTED FROM A GAME

vs. Kansas State Travis Hansen (2 technical fouls)

AN OPPONENT PLAYER EJECTED FROM A GAME

vs. Utah Marshall Henderson (flagrant foul)

A COACH EJECTED FROM THE GAME

vs. Lamar (at Delta Center) Lamar coach Billy Tubbs (2 tech. fouls)

AT LEAST TWO PLAYERS SCORED 20+ POINTS

vs. Florida-NCAA 1st Round Jimmer Fredette 37, Michael Loyd, Jr. 26

THREE PLAYERS SCORED 20+ POINTS at TCU Tavernari 23, Emery 22, Abouo 22

FOUR PLAYERS SCORED 20+ POINTS

vs. UNM, D. Ainge-27, Scott Runia-25, Devin Durrant-20, Alan Taylor-20

TWO PLAYERS SCORED 25+ POINTS

vs. Florida-NCAA 1st Round Jimmer Fredette 37, Michael Loyd, Jr. 26

A PLAYER SCORED 30+ POINTS
3/18/10 vs. Florida-NCAA 1st Round, Jimmer Fredette, 37

**A PLAYER ATTEMPTED 20 OR MORE FIELD GOALS**3/18/10 vs. Florida-NCAA 1st Round, Jimmer Fredette, 26

A PLAYER WITH 5 OR MORE STEALS

A PLAYER HAD DOUBLE-DIGIT ASSISTS

vs. Southern, Jimmer Fredette (10)

A PLAYER MADE DOUBLE-DIGIT FREE THROWS vs. Kansas State-NCAA, Jimmer Fredette (10-11)

A PLAYER 100% AT FT LINE (MIN. 8 ATTS) 2/24/10 vs. UNLV-MWC Semis, Jimmer Fredette (12-12)

A PLAYER 100% FROM FLOOR (MIN. 5 ATTS)

vs. Eastern New Mexico, Noah Hartsock [6-6]

A PLAYER 100% ON TREYS (MIN. 3 ATTS)

vs. Eastern New Mexico, Jonathan Tavernari (3-3)

DID NOT MAKE A TREY

LAST TIME OPPONENT DID NOT MAKE A TREY

**BYU HAD SIX OR FEWER TURNOVERS** 2/20/10 at Wyoming, 6

**BYU COMMITTED 25-PLUS TURNOVERS** 12/15/07 vs. Pepperdine, 86-67 W (29)

BYU COMMITTED 11 OR LESS TEAM FOULS IN A GAME

BYU SCORED 90 POINTS vs. Florida-NCAA 1st Round 99-92 W

**BYU SCORED 100 POINTS** 3/6/10 at TCU 107-77 W

BYU SCORED 110 POINTS

vs. Nevada 110-104 W

BYU SCORED LESS THAN 50 POINTS IN A GAME

HELD OPPONENT TO LESS THAN 50 POINTS IN A GAME

vs. Air Force 91-48 W BYU SCORED LESS THAN 40 POINTS IN A GAME

HELD OPPONENT TO LESS THAN 40 POINTS IN A GAME

SHOT 60% FG at TCU, (.623), 38-61 3/6/10

**OPPONENT SHOT 60% FG**12/22/05 at Utah State, (.600), 36-60

SHOT 70% FG IN A HALF

at TCU, (.720), 18-25

DID NOT MISS A 2-POINT ATTEMPT IN A HALF

vs. Air Force, 13-13 inside the arc, (14-17, .824

SHOT LESS THAN 30% FG

at Air Force, (.280), 14-50

**SHOT 100% FT** 1/23/10 at San Diego State (8-8)

SHOT 90% FT (AT LEAST 10 ATTEMPTS)

**SHOT LESS THAN 50% FT** 11/20/08 vs. North Florida. (.400). 4-10

SHOT 60% THREE-POINTERS

vs. Air Force, (.600), 12-20 2/13/10

SHOT 70% THREE-POINTERS

vs. New Mexico, (.813), 13-16

OPPONENT SCORED LESS THAN 20 POINTS IN FIRST HALF

OPPONENT SCORED LESS THAN 20 POINTS IN SECOND HALF

1/13/10 at Air Force, 18 (31-18, BYU won 67-49)

**BYU SCORED LESS THAN 20 POINTS IN THE FIRST HALF** 2/21/05 at Air Force, 13 (BYU trailed 13-37)

BYU SCORED LESS THAN 20 POINTS IN THE SECOND HALF

OPPONENT SCORED 50 OR MORE POINTS IN A HALF

at UNLV, 56 (first half

**BYU SCORED 50 OR MORE POINTS IN FIRST HALF** 3/6/10 at TCU, 57

BYU SCORED 50 OR MORE POINTS IN SECOND HALF

BYU SCORED 60 OR MORE POINTS IN FIRST HALF

vs. Sacramento St., 6

BYU SCORED 60 OR MORE POINTS IN SECOND HALF 12/22/09 vs. Nevada, 64

WON BY 50 OR MORE POINTS (LARGEST MARGIN EVER) 12/22/06 vs. W. Oregon (62) 102-40

WON BY 50 OR MORE POINTS (LARGEST VS DIVISION I) vs. Eastern Washington (57) 91-34

WON BY 40 OR MORE POINTS vs. Air Force (43) 91-48 2/13/10

**WON BY 30 OR MORE POINTS** 3/6/10 at TCU (30) 107-77

WON BY 25 OR MORE POINTS at TCU (30) 107-77

LOST BY 35-PLUS POINTS 11/22/04 vs. North Carolina (36) 86-50

LOST BY 30-PLUS POINTS

at Air Force (31) 39-70

LOST BY 25-PLUS POINTS

at LINLV (29) 70-41

PLAYED AN OVERTIME GAME 3/18/10 vs. Florida-NCAA 1st Round, 99-92 (20T)

WON IN SINGLE OVERTIME 2/26/08 at New Mexico, 70-69

LOST IN OVERTIME

at Utah, 88-94

PLAYED A DOUBLE OT GAME
3/18/10 vs. Florida-NCAA 1st Round. 99-92

PLAYED A TRIPLE OT GAME 2/28/98 at UTEP 76-75 W 30T

WON 15 STRAIGHT GAMES

**WON 10 STRAIGHT GAMES** 

**WON 9 STRAIGHT GAMES** Vs. San Francisco, Arizona State, at Fresno State, Wagner, Eastern Washington, vs. Nevada, vs. Nebraska, at Arizona, vs. Eastern New Mexico 2009-10

WON 8 STRAIGHT GAMES งร. San Francisco, Arizona State, at Fresno State, Wagner, Eastern Washington, vs. Nevada, vs. Nebraska, at Arizona

LOST 3 STRAIGHT GAMES

2004-05 (three times) last time - @ New Mexico, @ Air Force, @ Utah

LOST 4 STRAIGHT GAMES @ New Mexico, @ Air Force, @ Utah, UNLV

**LOST 5 STRAIGHT** @ UNM, @ AFA, @ Utah, UNLV, vs. UNM (at 2004-05 MWC)

LOST 9 STRAIGHT 1997-98

LOST 10 STRAIGHT GAMES

PLAYED AN NCAA TOURNAMENT GAME 3/20/10 vs. Kansas State-NCAA 2nd Round, 84-72

WON AN NCAA TOURNAMENT GAME

vs. Florida-NCAA 1st Round, 99-92

WON TWO NCAA TOURNAMENT GAMES
1980-81 Princeton 60-51, UCLA 78-55, Notre Dame
51-50, then lost to Virginia 60-74

**WON THREE NCAA TOURNAMENT GAMES** Princeton 60-51, UCLA 78-55, Notre Dame 51-50, then lost to Virginia 60-74

WON FOUR NCAA TOURNAMENT GAMES

PLAYED IN THE NIT at Houston 67-77 L

WON AN NIT GAME 3/14/02 vs. UC Irvine 78-55 W

WON TWO NIT GAMES

1999-00 Bowling Green 81-54, So. Illinois 82-57
Then lost to Notre Dame in quarterfinals

WON THREE NIT GAMES

1965-66 NIT CHAMPIONS 1950-51 NIT CHAMPIONS

WON CONFERENCE TOURNEY

WON CONFERENCE REGULAR SEASON

WON CONFERENCE REGULAR SEASON OUTRIGHT

DEFEATED A RANKED TEAM vs. Louisville (6/6), 78-76

DEFEATED A RANKED TEAM AT HOME

vs. UNLV (NR/25), 90-63

DEFEATED A RANKED TEAM ON THE ROAD

at Air Force (20/25), 62-58 WAS RANKED IN THE TOP 25 AP POLL

WAS RANKED IN THE TOP 25 COACHES POLL

FINISHED SEASON RANKED IN THE TOP 25 POLLS

2009-10 Season - 17th (AP), 22nd (Coaches)



## 2009-10 SEASON STATISTICS BYU Cougars Combined Team Statistics (as of Mar 20, 2010) All games

RECORD:	OVERALL	HOME	AWAY	NEUTRAL
ALL GAMES	30-6	15-1	10-4	5-1
CONFERENCE	13-3	7-1	6-2	0-0
NON-CONFERENCE	17-3	8-0	4-2	5-1

					Total		3-Poir	nt	F-Thro	w		Rebou	ınds									
##	Player	gp-gs	min	avg	fg-fga	fg%	3fg-fga	3fg%	ft-fta	ft%	off	def	tot	avg	pf	dq	а	to	blk	stl	pts	avg
32	FREDETTE, Jimmer	34-33	1059	31.1	225-491	.458	77-175	.440	224-251	.892	25	80	105	3.1	36	0	159	93	5	41	751	22.1
04	EMERY, Jackson	35-35	1011	28.9	145-298	.487	85-197	.431	61-82	.744	27	129	156	4.5	90	1	96	42	11	91	436	12.5
23	HAWS, Tyler	35-33	924	26.4	131-263	.498	25-68	.368	110-120	.917	49	97	146	4.2	53	0	54	41	5	26	397	11.3
45	TAVERNARI, Jonathan	36-7	849	23.6	132-318	.415	63-163	.387	35-43	.814	15	142	157	4.4	64	1	54	44	7	50	362	10.1
34	HARTSOCK, Noah	36-30	878	24.4	97-175	.554	1-4	.250	38-44	.864	56	128	184	5.1	78	1	42	21	46	18	233	6.5
00	DAVIES, Brandon	35-1	474	13.5	69-128	.539	0-1	.000	50-88	.568	30	74	104	3.0	91	1	9	47	14	13	188	5.4
10	LOYD, JR., Michael	36-2	506	14.1	65-123	.528	19-45	.422	35-52	.673	2	42	44	1.2	29	0	39	39	3	24	184	5.1
01	ABOUO, Charles	36-2	464	12.9	57-122	.467	11-27	.407	39-55	.709	40	70	110	3.1	56	1	31	29	9	19	164	4.6
54	MILES, Chris	36-35	588	16.3	62-119	.521	0-0	.000	37-55	.673	36	87	123	3.4	78	0	34	26	20	13	161	4.5
02	MORGAN, JR., Lamon	26-2	238	9.2	19-30	.633	9-13	.692	3-5	.600	3	13	16	0.6	9	0	37	18	0	7	50	1.9
15	ANDERSON, James	29-0	106	3.7	12-25	.480	0-0	.000	10-15	.667	13	15	28	1.0	31	0	3	5	5	2	34	1.2
13	ZYLSTRA, Brock	20-0	63	3.2	7-18	.389	0-3	.000	5-8	.625	2	11	13	0.7	4	0	2	4	1	1	19	1.0
12	MAGNUSSON, Logan	23-0	90	3.9	4-10	.400	2-4	.500	3-5	.600	4	18	22	1.0	2	0	7	4	0	2	13	0.6
	Team										65	59	124					4				
	Total	36	7250		1025-2120	.483	292-700	.417	650-823	.790	367	965	1332	37.0	621	5	567	417	126	307	2992	83.1
	Opponents	36	7250		836-2049	.408	220-661	.333	500-733	.682	372	809	1181	32.8	668	10	445	565	105	217	2392	66.4

TEAM STATISTICS	ВҮ	OPP		Date	Opponent		Score	Att.
SCORING	2992	2392		11/13/09	BRADLEY BRAVES	W	70-60	16276
Points per game	83.1	66.4		11/17/09	IDAHO STATE	W	87-53	8637
Scoring margin	+16.7	-		11/20/09	at Hawai`i	W	83-65	5891
FIELD GOALS-ATT	1025-2120	836-2049		11/24/09	SOUTHERN	W	107-51	9596
Field goal pct	.483	.408		11/27/09	WEBER STATE	W	87-70	11892
3 POINT FG-ATT	292-700	220-661		12-02-09	at Utah State	L	61-71	10270
3-point FG pct	.417	.333		12/05/09	vs San Francisco	W	69-43	10106
3-pt FG made per game	8.1	6.1		12/08/09	ARIZONA STATE	W	81-68	11587
FREE THROWS-ATT	650-823	500-733		12/12/09	at Fresno State	W	72-67	4853
Free throw pct	.790	.682		12/17/09	WAGNER	W	77-61	8031
F-Throws made per game	18.1	13.9		12/19/09	EASTERN WASHINGTON	W	91-34	8003
REBOUNDS	1332	1181		12/22/09	vs NEVADA	W	110-104	3521
Rebounds per game	37.0	32.8		12/23/09	vs Nebraska	W	88-66	1817
Rebounding margin	+4.2	-	%	12/28/09	at Arizona	W	99-69	13992
ASSISTS	567	445		01/02/10	EASTERN NEW MEXICO	W	95-49	11293
Assists per game	15.8	12.4	*	01/06/10	UNLV	W	77-73	15546
TURNOVERS	417	565		01/09/10	at UTEP	W	83-77	8687
Turnovers per game	11.6	15.7	*	1/13/10	at Air Force	W	67-49	3185
Turnover margin	+4.1	-	*	01/16/10	COLORADO STATE	W	91-47	20155
Assist/turnover ratio	1.4	0.8	*	01/20/10	WYOMING	W	81-66	10931
STEALS	307	217	*	01-23-10	at SAN DIEGO STATE	W	71-69	12414
Steals per game	8.5	6.0	*	1/27/10	at #23/rv New Mexico	L	72-76	14586
BLOCKS	126	105	*	01/30/10	UTAH	W	82-69	22644
Blocks per game	3.5	2.9	*	02/02/10	TCU	W	76-56	11454
ATTENDANCE	224460	198096	*	02/06/10	at UNLV	L	74-88	18557
Home games-Avg/Game	16-14029	14-10086	*	02/13/10	AIR FORCE	W	91-48	15647
Neutral site-Avg/Game	-	6-9483	*	02/17/10	at Colorado State	W	92-70	3738
			*	2-20-10	at Wyoming Cowboys	W	85-63	5154
	2nd OT OT		*	02/24/10	SAN DIEGO STATE	W	82-68	20124
BYU Cougars 1453		8 2992	*	02/27/10	NEW MEXICO	L	81-83	22644
Opponents 1127	1248 6 1	1 2392	*	03/03/10	at Utah	W	71-51	14901
			*	03-06-10	at TCU	W	107-77	6469
				03/10/10	vs #7 TCU	W	95-85	12405
				03/12/10	at #3 UNLV	L	66-70	18500
				03/18/10	vs Florida	Wo2	99-92	13382
				00/10/10	vo i lolida	VV UZ	33-32	10002

<sup>\* =</sup> Conference game

# 2009-10 SEASON STATISTICS BYU Cougars Combined Team Statistics (as of Mar 06, 2010) Conference games

RECORD:	OVERALL	HOME	AWAY	NEUTRAL
ALL GAMES	13-3	7-1	6-2	0-0
CONFERENCE	13-3	7-1	6-2	0-0
NON-CONFERENCE	0-0	0-0	0-0	0-0

					Total		3-Poir	nt	F-Thro	W		Rebou	ınds									
##	Player	gp-gs	min	avg	fg-fga	fg%	3fg-fga	3fg%	ft-fta	ft%	off	def	tot	avg	pf	dq	а	to	blk	stl	pts	avg
32	FREDETTE, Jimmer	16-15	464	29.0	96-222	.432	39-79	.494	84-100	.840	11	38	49	3.1	17	0	62	34	1	11	315	19.7
04	EMERY, Jackson	16-16	485	30.3	68-151	.450	34-92	.370	27-38	.711	14	60	74	4.6	36	0	41	18	6	46	197	12.3
23	HAWS, Tyler	16-16	424	26.5	57-129	.442	14-37	.378	51-55	.927	24	40	64	4.0	18	0	28	18	2	13	179	11.2
45	TAVERNARI, Jonathan	16-0	404	25.3	61-133	.459	33-73	.452	22-27	.815	7	69	76	4.8	23	0	27	18	4	27	177	11.1
34	HARTSOCK, Noah	16-16	391	24.4	41-82	.500	0-3	.000	21-23	.913	22	56	78	4.9	33	0	18	9	23	6	103	6.4
00	DAVIES, Brandon	15-0	187	12.5	29-63	.460	0-1	.000	22-41	.537	13	35	48	3.2	35	0	3	21	5	6	80	5.3
01	ABOUO, Charles	16-0	220	13.8	31-61	.508	5-13	.385	14-19	.737	21	38	59	3.7	25	0	17	10	5	10	81	5.1
10	LOYD, JR., Michael	16-0	185	11.6	24-49	.490	3-13	.231	13-20	.650	1	20	21	1.3	12	0	16	11	1	10	64	4.0
54	MILES, Chris	16-16	275	17.2	23-51	.451	0-0	.000	17-24	.708	18	41	59	3.7	32	0	15	13	10	4	63	3.9
02	MORGAN, JR., Lamont	9-1	72	8.0	7-12	.583	4-6	.667	0-1	.000	0	4	4	0.4	4	0	6	4	0	1	18	2.0
13	ZYLSTRA, Brock	8-0	24	3.0	3-7	.429	0-1	.000	2-4	.500	1	1	2	0.3	2	0	1	2	0	0	8	1.0
15	ANDERSON, James	13-0	40	3.1	4-10	.400	0-0	.000	5-7	.714	3	4	7	0.5	14	0	2	1	4	0	13	1.0
12	MAGNUSSON, Logan	10-0	29	2.9	0-1	.000	0-1	.000	2-4	.500	0	6	6	0.6	1	0	3	3	0	2	2	0.2
	Team										35	32	67					3				
	Total	16	3200		444-971	.457	132-319	.414	280-363	.771	170	444	614	38.4	252	0	239	165	61	136	1300	81.2
	Opponents	16	3200		380-924	.411	104-316	.329	189-289	.654	155	398	553	34.6	289	2	206	242	61	86	1053	65.8

TEAM STATISTICS	ВУ	OPP
SCORING	1300	1053
Points per game	81.2	65.8
Scoring margin	+15.4	-
FIELD GOALS-ATT	444-971	380-924
Field goal pct	.457	.411
3 POINT FG-ATT	132-319	104-316
3-point FG pct	.414	.329
3-pt FG made per game	8.3	6.5
FREE THROWS-ATT	280-363	189-289
Free throw pct	.771	.654
F-Throws made per game	17.5	11.8
REBOUNDS	614	553
Rebounds per game	38.4	34.6
Rebounding margin	+3.8	-
ASSISTS	239	206
Assists per game	14.9	12.9
TURNOVERS	165	242
Turnovers per game	10.3	15.1
Turnover margin	+4.8	-
Assist/turnover ratio	1.4	0.9
STEALS	136	86
Steals per game	8.5	5.4
BLOCKS	61	61
Blocks per game	3.8	3.8
ATTENDANCE	139145	79004
Home games-Avg/Game	8-17393	8-9876
Neutral site-Avg/Game	-	0-0

Score by Periods	1st	2nd	Totals
BYU Cougars	623	677	1300
Opponents	509	544	1053

	Date	Opponent		Score	Att.
*	01/06/10	UNLV	W	77-73	15546
*	1/13/10	at Air Force	W	67-49	3185
*	01/16/10	COLORADO STATE	W	91-47	20155
*	01/20/10	WYOMING	W	81-66	10931
*	01-23-10	at SAN DIEGO STATE	W	71-69	12414
*	1/27/10	at #23/rv New Mexico	L	72-76	14586
*	01/30/10	UTAH	W	82-69	22644
*	02/02/10	TCU	W	76-56	11454
*	02/06/10	at UNLV	L	74-88	18557
*	02/13/10	AIR FORCE	W	91-48	15647
*	02/17/10	at Colorado State	W	92-70	3738
*	2-20-10	at Wyoming Cowboys	W	85-63	5154
*	02/24/10	SAN DIEGO STATE	W	82-68	20124
*	02/27/10	NEW MEXICO	L	81-83	22644
*	03/03/10	at Utah	W	71-51	14901
*	03-06-10	at TCU	W	107-77	6469

<sup>\* =</sup> Conference game