No. 17 All-Time Victories NCAA Division I • 2 National Titles (NIT 1951, 1966) • 28 Regular Season Conference Titles • 25 NCAA Tournaments • 10 NIT Appearances 1 National Player of the Year • 2 Basketball Hall of Fame Inductees • 79 All-America Citations • 44 NBA Draft Selections • 113 All-Conference Citations

# BYU COUGAR BASKETBALL Game 24 – No. 8/9 BYU vs. UNLV

## 2010-11 SCHEDULE

осто	nrn		
	(Fri.)	Laval (Exhibition)	W. 101-55
	(111)	Edital (Estimoliton)	11, 101 00
NOVE	MBER		
5	(Fri.)	BYU-Hawaii (Exh-BYUTV)	W, 85-60
12	(Fri.)	Fresno State	W. 83-56
17	(Wed.)	Utah State (The Mtn.)	W, 78-72
20	(Sat.)	Chicago State (BYUtv)*	W, 109-60
23	(Tue.)	Mississippi Valley State (BYUtv)*	W, 84-34
26	(Fri.)		, 77-75 (20T)
27	(Sat.)	vs. Saint Mary's (FCS)*	W, 74-73
		· · ·	
DECE	MBER		
1	(Wed.)	@ Creighton ^	W, 77-65
4	(Sat.)	vs. Hawaii (BYUtv)	W, 78-57
		(EnergySolutions Arena)	
8	(Wed.)	vs. Vermont (CBS C)	W, 86-58
		(Glens Falls Civic Center).	
11	(Sat.)	vs. Arizona (BYUtv)	W, 87-65
		(EnergySolutions Arena)	
18	(Sat.)	vs. UCLA (FSN, FSW)#	L, 79-86
		(Honda Center in Anaheim, Calif	.)
21	(Tue.)	@ Weber State	W, 72-66
23	(Thu.)	UTEP	W, 89-68
30	(Thu.)	@ Buffalo	W, 90-82
JANU.			
1	(Sat.)	Fresno Pacific	W, 93-57
5		@ UNLV (CBS C)	W, 89-77
8	(Sat.)	Air Force (The Mtn.)	W, 76-66
11	(Tue.)	@ Utah (The Mtn.)	W, 104-79
<u>18</u>	(Tue.)	TCU (The Mtn.)	W, 83-67
	(Sat.)	@ Colorado State (The Mtn.)	W, 94-85
	(Wed.)	San Diego State (CBS C)	W, 71-58
29	(Sat.)	@ New Mexico (VERSUS)	L, 77-86

## FEBRUARY

2	(Wed.)	@ Wyoming (The Mtn.)	W, 69-62
5	(Sat.)	UNLV (VERSUS)	2 p.m.
9	(Wed.)	@ Air Force (The Mtn.)	8 p.m.
12	(Sat.)	Utah (The Mtn.)	4 p.m
19	(Sat.)	@ TCU (The Mtn.)	3:30 p.m
23	(Wed.)	Colorado State (The Mtn.)	6 p.m.
26 (	(Sat.)	@ San Diego State (CBS)	11 a.m

## MARCH

G

G/F

F/C

G

G

G

F

2 (Wed.)	New Mexico (The Mtn.)	8 p.m.
5 (Sat.)	Wyoming (The Mtn.)	1:30 p.m.
9-12	@ MWC Basketball Tournament	TBA
	(The Mtn./CBS C/VERSUS)	

\* South Padre Island Invitational

Mountain West-Missouri Valley Challenge
 # John R. Wooden Classic

## **BYU'S PROBABLE STARTERS**

POS.	#	NAME
G	32	Jimmer Frede
G	4	Jackson Eme

1 Charles Abouo

14 Nick Martineau

15 James Anderson

21 Stephen Rogers

20 Anson Winder

33 Matt Carlino

41 Chris Collinsworth

13 Brock Zylstra

12 Logan Magnusson

OFF THE BENCH G/F

INJURED/REDSHIRTS

o rnu	DADLE STARTERS				
#	NAME	HT.	WT.	YR.	HOMETOWN / L
32	Jimmer Fredette	6-2	195	Sr.	Glens Falls, N
4	Jackson Emery	6-3	190	Sr.	Alpine, Utah
31	Kyle Collinsworth	6-6	210	Fr.	Provo, Utah /
34	Noah Hartsock	6-8	230	Jr.	Bartlesville, C
0	Brandon Davies	6-9	235	So.	Provo, Utah /
TUE D	ENCU				

210 So. La Verne, Calif. / Bonita HS

6-0 170 So. Fruit Heights, Utah / Davis HS

6-10 240 Jr. Page, Ariz. / Page HS

6-8 195 So. Mesa, Ariz. / Mesa CC

6-9 235 So. Provo, Utah / Provo HS

6-6

6-3 190

6-1 175

## COUGARS BEGIN SECOND HALF OF MWC PLAY WITH UNLV

No. 8/9 BYU basketball begins the second half of the conference season on Saturday, Feb. 5, against UNLV in the Marriott Center at 2 p.m. MT. The Cougars are 21-2 overall and 7-1 in MWC action and are coming off a 69-62 win at Wyoming. Jimmer Fredette scored 26 points and Brandon Davies contributed 20 points, nine boards and two blocks in the victory. Fredette leads the nation in scoring at 27.6 points per game and is shooting .418 from three. Jackson Emery adds 12.3 points per game and Brandon Davies is third on the team in scoring at 12.0 points per game. UNLV is 17-5 overall and 5-3 in the MWC. The Rebels have won three-straight games including a 67-54 home win against Utah. UNLV's other MWC victories have come against TCU and New Mexico at home and at Air Force and Wyoming. Chace Stanback leads the team in scoring and rebounding at 13.0 points and 5.5 rebounds per game. Saturday's game can be heard live on KSL Newsradio beginning with the pregame show at 1 p.m. MT on 102.7 FM and 1160 AM out of Salt Lake City or via the Internet at KSL.com. The game will be televised live on VERSUS.

## **UP NEXT**

No. 8/9 BYU will play at Air Force on Wednesday, Feb. 9, at 8 p.m. MT in Clune Arena. Live stats and audio links will be available on www.byucougars.com and fans can listen live on the radio beginning with the pregame show at 7 p.m. MT on KSL Newsradio 102.7 FM and 1160 AM out of Salt Lake City. The game will be televised live on The Mtn.

## COUGAR OUICK HITS

- No. 8/9 BYU head coach Dave Rose is 148-42 in his six seasons at BYU and is the program's all-time leader in winning percentage at .779. He is third in wins and four from tying Roger Reid for second all-time.

- In MWC action, Jimmer Fredette is averaging 34.0 points, 4.4 threes and 3.8 assists while shooting .472 from the field, .486 from three and .885 from the free throw line.

- Jimmer Fredette was named to eight preseason All-America teams and is a Wooden Award and Cousy Award midseason candidate and a preseason candidate for the Naismith Trophy. Fredette leads the nation in scoring at 27.6 points per game and adds 4.2 assists and 1.4 steals per game.

- Senior guard Jackson Emery is second on the team in scoring at 12.3 points per game and adds 3.7 rebounds, 2.5 assists and a team-best 2.7 steals per game. He has posted four-plus steals seven times this season and is the program's all-time leader in career steals. Brandon Davies is third on the team in scoring at 12.0 points per game on .540 shooting. He has scored in double figures 17 times this season, including the last eight games and 14 of the last 15 games. - At 21-2, BYU has tied the best 23-game record in program history with last season's squad and the 1987-88 team.



- 1.4 0.9 Has season highs of 11 points, 3 boards, 2 assists and 2 steals
- 1.0 0.6 Has posted 3 assists three times this season
- 1.3 17 Has season highs of 9 points, 6 rebounds and 5 blocks
- 2.0 3.7 Posted 4 points, 1 board and 1 steal at Wyoming
- Fr. Las Vegas, Nev. / Bishop Gorman HS Is redshirting the 2010-11 season \_ Fr. Scottsdale, Ariz. / Bloomington HS (Ind.)
  - Transferred from UCLA, eligible following 2011 Fall Semester 5.9
    - 5.6 Out for the season with a knee injury (microfracture surgery)

BYUCOUGARS.COM For unparalleled coverage of the entire athletics department at BYU, access the Cougars online at www.BYUCougars.com. The official site of BYU athletics features in-depth coverage of BYU players, coaches and staff and the latest game notes, player biographies and happenings of the BYU basketball program.



1

Overall Serie BYU Record BYU Record BYU Record BYU Record BYU Record Last Overtim Longest BYL Longest BYL Largest BYU Largest UNL Most Points	RECORD VS. UNLV s Record: UNLV leads 1 in Provo: 10-4 (10-4 in in Las Vegas: 5-14 (4-1) at Neutral Sites: 0-0 under Dave Rose: 5-9 in Overtime Games: 2-0 e Game: 2005, won in Uwin Streak: 3 (2004-2 UWin Streak: 4 (1981- Margin of Victory: 28, 9 V Margin of Victory: 28, 9 Scored by BYU: 92 in 1 Scored by UNLV: 90 in	the Marriott Cd 4 in the Thom Las Vegas, 82- 005) -98) 91-63 in 2001 70-41 in 2003	as & Mack
$\begin{array}{c} 1.3\cdot81\\ 2\cdot6\cdot81\\ 12\cdot5\cdot81\\ 2\cdot12\cdot82\\ 1\cdot22\cdot98\\ 2\cdot21\cdot98\\ 1\cdot10\cdot00\\ 3\cdot11\cdot00\\ 3\cdot11\cdot00\\ 1\cdot15\cdot01\\ 2\cdot10\cdot01\\ 1\cdot15\cdot01\\ 2\cdot10\cdot01\\ 1\cdot15\cdot02\\ 2\cdot9\cdot02\\ 1\cdot16\cdot03\\ 2\cdot14\cdot03\\ 2\cdot7\cdot04\\ 3\cdot6\cdot04\\ 2\cdot5\cdot05\\ 3\cdot5\cdot05\\ 1\cdot11\cdot06\\ 2\cdot11\cdot06\\ 1\cdot13\cdot07\\ 2\cdot3\cdot07\\ 3\cdot5\cdot08\\ 1\cdot21\cdot09\\ 2\cdot21\cdot09\\ 2\cdot21\cdot$	at UNLV (OT) UNLV No. 18 UNLV at UNLV UNLV at UNLV at UNLV at UNLV uNLV at UNLV uNLV at UNLV uNLV at UNLV uNLV at UNLV uNLV at UNLV uNLV at UNLV uNLV at UNLV at UNLV	92-90 86-77 63-65 50-52 63-76 76-84 77-75 83-82 56-79 91-63 56-68 60-47 70-73 85-77 54-61 64-61 89-88 82-72 66-76 72-82 75-72 75-83 90-63 70-78 41-70 74-48 61-76 74-75 77-73 74-88	W W L L L W W L W L W L W L W L W L W L

LOOKING AT UNLV

2010-11 Record: 17-5, 5-3 Conference: Mountain West 2009-10 Record: 25-9, 11-5 (T3rd) 2010 Postseason: NCAA first round

Highlights:

- UNLV is 17-5 overall and 5-3 in Mountain West Conference play. The Rebels are 9-3 at home, 5-2 on the road and 3-0 in neutral games. The Rebels opened MWC play with a loss to BYU and then defeated TCU on the road. Following loss at San Diego State, UNLV has since won four of its last five and is riding a three-game win streak, including wins against New Mexico, at Wyoming and at home against Utah. - Chace Stanback leads UNLV with 13 points, 5.5 rebounds and 0.6 blocks per game. He shoots .489 from the field,

.349 from three and .780 from the free throw line. Tre'Von Willis averages 11.8 points and 1.5 steals and shoots .411 from the field and Oscar Bellfield averages 10.9 points and a team-best 3.8 assists per game.

- UNLV averages 72.0 points and shoots .466 from the field and .301 from three. Rebel opponents average 61.1 points and shoot .391 from the field against UNLV.

Coach: Lon Kruger (7th season at UNLV)

## **UNLV'S PROBABLE STARTERS**

POS.	#	NAME	HT.	WT.	YR.	PPG	RPG
G	0	Oscar Bellfield	6-2	185	Jr.	10.9	2.3
G	3	Anthony Marshall	6-3	200	So.	10.2	3.8
G	33	Tre'Von Willis	6-4	195	Sr.	11.8	3.4
F	1	Quintrell Thomas	6-8	245	So.	5.6	4.9
F	22	Chace Stanback	6-8	210	Jr.	13.0	5.5

## UNLV'S LAST OUTING - UNLV TOPS UTAH, 67-54

LAS VEGAS (AP) - Quintrell Thomas had season highs with 15 points and 16 rebounds as UNLV defeated cold-shooting Utah 67-54 on Wednesday night.

Thomas, a redshirt freshman, had 13 first-half points. He went 5 of 5 from the free-throw line and had two blocks.

Carlos Lopez had a 14 points and nine rebounds and Chace Stanback added 11 points, six rebounds and three blocks for UNLV (17-5, 5-3 Mountain West), which won its third straight.

The Utes, who shot 30 percent (17 of 57) from the field and 14 of 25 (56 percent) from the free-throw line, scored a season low in points and dropped their second straight.

Will Clyburn led Utah (10-12, 3-5) with 17 points and 12 rebounds, and Josh Watkins had 15 points.

#### SERIES NOTES

UNLV leads the all-time series against BYU 18-15. The Cougars are 5-9 against the Rebels under Dave Rose, including an 89-77 win at UNLV on Jan. 11, 2011.

COMPARING THE STATS – BYU VS. UNLV							
SEASON AVERAGES OVERALL	BYU	UNLV					
National Ranking	8/9	-					
Points Scored/Game	83.5	72.0					
Points Allowed/Game	67.7	61.1					
FG Percentage	.456	.466					
FG Percentage Defense	.410	.391					
3FG Percentage	.367	.301					
3FG/Game	8.3	5.0					
3FG Percentage Defense	.316	.335					
FT Percentage	.736	.675					
Rebounds/Game	39.7	34.7					
Rebounds Allowed/Game	36.0	34.4					
Assists/Game	14.7	15.5					
Turnovers	10.9	12.6					
Steals/Game	8.2	8.7					
Blocks/Game	4.0	4.0					



3-12-10 1-5-11

at LINLV\*

UNLV \*MWC Tournament (Las Vegas) 66-70 89-77

L W

BYU AT UNLV • JAN. 5, 2011																
01/05/11 7:00 PM at Tarka VISITORS: BYU 15-1, 1-0	anian					Cente	er									
## Player 00 DAVIES, Brandon 34 HARTSOCK, Noah 04 EMERY, Jackson 11 COLLINSWORTH, Kyle 32 FREDETTE, Jimmer 01 ABOUO, Charles 12 MAGNUSSON, Logan 12 ROGERS, Stephen	f g g	fg f 5 9 2 7 8 1 0 4 12 2 0 2	2 0	0 3 9 1 13 0 0	ft 5 1 0 3 8 2 0	7 1 0 4 10 2	2 1 0	de 6 6 4 2 5 3 2 1	10 7 4 3 6 5 3 1	pf 3 2 4 5 0 3 4	15 6 22 3 39 2 2	1 0 3 5 0	1 2 0 4 3 2	0 0	0 0 2 0 1	32 40-
TEAM Totals	;	28 6	3 14	28	19	26	2 12	1 30	3 42	21	89	9	13	2	3	200
	1st 1st	Half:	13-34 7-16 4 5-5 10	3.8%	2nc	l Half	7-1	2 58	3.3%		ne: 5	0.0%	6	DEA REE 5		ALL NDS
HOME TEAM: UNLV 12-3, 0	-1	t	ot-fg	3-pt					ound							
## Player 12 MASSAMBA, Brice 00 BELLIFELD, Oscar 05 JASPER, Derrick 22 STANBACK, Chace 33 WILLS, Tre'Von 01 THOMAS, Quintrell 03 MARSHALL, Anthony 11 LOPEZ, Carlos 31 HAWKINS, Justin TFAM	C g g g g	4 7 3 9 0 6 3 5 4 1 0 2 9 1	2 5 6 1 6 2 0 1 2 2 0 1 2 2 0	0 5 2 1 8 0	2 0 4 0 6 2	4 2 0 4 0	5 0 1 2 4 1 1	1 7 5 3 2 2	6 3 7 7 3 3	1 2 1 2 2 2 1	10 10 7 14 0 26 6	1 2 2 0 2 0	1 2 0 4 2 0 2	0	0 2 1 1 1	min 21 35 27 29 36 5 24 9 14
	1	27 6	6 7	19	16	25	15			17	77	15	12	4	8	200
TOTAL FG% 1st Half: 1- 3-Pt. FG% 1st Half: 3- F Throw % 1st Half: 4-	8 37.	.5%	-	2nd H 2nd H 2nd H	alf: 4	-11	36.4	%		Gam	e: 36	.8%		DE/ REE 3		ALL NDS
Officials: Randy McCall, Dick Cartmell, John Higgins Technical fouls: BYU-None. UNLV-THOMAS, Quintrell, TEAM.																

Total

Technical fouls: BYU-None. UNLV-THOMAS, Quintrell; TEAM. Attendance: 17942

1st

Score by Periods

 BYU
 38
 51
 8

 UNLV
 35
 42
 7

 Points in the paint-BY 22,LV 34. Points off tumovers-BY 8,LV 14.
 2
 7

 And chance points-BY 13,LV 8. Fast break points-BY 2,LV 4.
 8
 2
 1

 Bench points-BY 14,LV 36. Score tied-1 time. Lead changed-5 times.
 1
 1
 1
 1
 1
 1
 1
 1
 1
 1
 1
 1
 1
 1
 1
 1
 1
 1
 1
 1
 1
 1
 1
 1
 1
 1
 1
 1
 1
 1
 1
 1
 1
 1
 1
 1
 1
 1
 1
 1
 1
 1
 1
 1
 1
 1
 1
 1
 1
 1
 1
 1
 1
 1
 1
 1
 1
 1
 1
 1
 1
 1
 1
 1
 1
 1
 1
 1
 1
 1
 1
 1
 1
 1
 1
 1
 1</td

## LAST TIME VS. UNLV - SENIOR GUARD DUO LEADS THE WAY FOR COUGARS

PROVO, Utah (Jan. 5, 2011) – For the first time during the Dave Rose era, BYU defeated UNLV in Las Vegas, 89-77, on Wednesday.

The senior guard tag-team of Jimmer Fredette and Jackson Emery led the way for the Cougars scoring 39 and 22 points respectively. Brandon Davies also contributed 15 points and 10 rebounds in the victory.

The game was neck-and-neck for the first ten minutes of play as both teams struggled with shooting early on. After the Cougars took a 15-12 lead, the Rebels went on an 13-0 run to take their largest lead of the night with the score 25-15. The Cougars shot 5-of-25 in the opening 14 minutes of play as BYU struggled to battle back.

However, Emery and Fredette got hot in the following 26 minutes. Three treys from Fredette and a dunk by Davies ignited the Cougars as they pulled within two of UNLV, 32-30. BYU would eventually take a 38-35 lead to go into the half off yet another Fredette three-pointer. After beginning the half 1-for-6, Fredette ended the half with 17 points on 6-for-13 shooting.

On the opening scoring play of the second half, Emery fed Noah Hartsock for an and-one layup. The combined forces of Emery and Fredette tallied eleven points in the first 4:30 of the second half to extend the Cougar lead to 52-38. Logan Magnusson took an elbow to the face with 13:49 remaining, resulting in a technical foul call. Less than a minute later another technical foul was called on the UNLV bench. Fredette sank 3-of-4 on the technical foul shots to give BYU a 57-42 lead.

Seven-straight Emery points allowed BYU to extend the lead to 17. A layup by Davies and a Fredette three-pointer from beyond NBA range gave the Cougars an 18-point advantage with 7:53 remaining.

The Rebels did not go down without a fight, cutting the Cougar lead to 10 after going on a 13-2 run but another Fredette trey would silence the Thomas & Mack Center crowd momentarily. Still, four straight UNLV points cut the BYU lead to eight. Time ran out for the Rebels though as they would be forced to foul and send Fredette to line to close out the victory.

## WHAT WAS SAID AFTER THE GAME ...

BYU HEAD COACH DAVE ROSE

"I thought we spaced the floor really well and shared the ball. And we have a great player in Jimmer (Fredette)."

"I was happy for our two senior guards. It was big for them to get a win here."

"This is a really competitive group. I thought we'd have a chance in the second half if we could stay with them and sustain their runs in the first half."

#### BYU GUARDJIMMER FREDETTE

"I was just hitting shots tonight. I saw the ball going into the basket. My teammates did a great job of screening and finding me when I was open."

"You have to get yourself mentally ready. They have a great crowd and a great arena and fortunately we came out with a win."

## BYU NOTES FROM LAST OUTING

#### PLAYER NOTES

-Jackson Emery tied a career high with 6 three pointers and finished with 22 points.

-After scoring only 3 points in the first 15 minutes, Jimmer Fredette went 4-for-5 from 3-point range to score 14 points in the last 5 minutes of the first half.

-Brandon Davies scored in double figures for the 10th time this season, finishing with 15 on 5-of-9 shooting from the field. He finished with a double-double, adding 10 rebounds to his 15 points.

-Jimmer Fredette scored 30+ points for the 4th time of the season and the 12th time of his career. He finished with a season-high 39 points on 12-of-25 shooting, including 7-of-13 from 3-point range. -Emery scored 20+ for the 3rd time of the season and 7th time of his career.

-Emery and Fredette combined for 61 of BYU's 89 points.

## TEAM NOTES

-The victory marks the Cougars' first at the Thomas and Mack Center since 2005.

-For the 1st time in 3 games, The Cougars went with the starting lineup of Fredette, Jackson Emery, Kyle Collinsworth, Noah Hartsock and Brandon Davies.

-Only 4 Cougars scored in the first half; Fredette (14), Davies (12), Emery (6), Hartsock (3).

-The victory gave the Cougars their first over a ranked opponent since defeating Louisville in 2007.

## RECORD WATCH

-With BYU's 15th win of the season, Fredette played in his 95th victory as a Cougar. He is now in 3rd place all time behind former teammates Lee Cummard (97) and Jonathan Tavernari (103).

-Dave Rose now has 142 career victories at BYU, sitting in 3rd place all time, just 10 wins behind Roger Reid. -With 2 steals, Emery moved within 1 one Danny Ainge for the BYU all-time lead.

## GAME TRENDS

-UNLV jumped out to a 7-3 lead on the heels on a 7-0 run to start the game.

-The Cougars answered with a 7-0 run of their own to take a 15-12 lead with 10:51 remaining in the first half. -Another shift in momentum brought on a 13-0 UNLV run, giving the Rebels a 25-15 lead at the 6:58 mark. -The Cougars overcame the 10-point deficit to take a 38-35 lead into halftime after Fredette scored 14 points,

including 4 three pointers during the 23-10 run. -BYU started the second half with a 14-3 run and extended their lead to 14 points at 52-38 with 15:38 left in the game.

-The Cougars biggest lead of the game came with 4:18 left in the game when a Kyle Collinsworth free throw made the score 78-57.



Basketball Media Relations Director: Kyle Chilton Office: (801) 422-4909; Cell: (801) 372-2080 Email: kyle\_chilton@byu.edu

Assistant Basketball Media Relations: Jake Drzayich Office: (801) 422-8999; Cell: (208) 830-1181 Email: golf\_sid@byu.edu

Assistant Basketball Media Relations: Morgan Jones Office: (801) 422-8999; Cell: (252) 578-7795 Email: gymnastics sid@byu.edu

Associate AD/Communications: Duff Tittle Office: (801) 422-8948; Cell: (801) 372-4401 Email: duff tittle@byu.edu

Athletic Communications Fax: (801) 422-0633 Mailing Address: 30 SFH, Provo, UT 84602-2239 Marriott Center Pressrow Phone: (801) 422-3675

## 2010-11 BYU QUICK FACTS

## BYU - UNIVERSITY INFO

Location: Provo, Utah 84602 Elevation: 4,553 feet Enrollment: 32,955 (Daytime) Founded: October 15, 1875 Owned: The Church of Jesus Christ of Latter-day Saints Nickname: Cougars Mascot: Cosmo Colors: Blue and White Arena (capacity): Marriott Center (22,700) Conference: Mountain West President: Cecil O. Samuelson (Utah, 1966) Athletic Director: Tom Holmoe (BYU, 1983) Athletic Website: byucougars.com Tickets: 422-BYU1 or 1-800-322-BYU1

## BYU COACHING STAFF

Head Coach: Dave Rose Alma Mater (year): Houston (1983) Record at School (years): 148-42 (6th year) Career Div. I Record (years): same Office phone for head coach: Call SID Best time/day to reach coach: Call SID Basketball Office Fax: (801) 422-5965 Assistant Head Coaches (Alma Mater, year) Dave Rice (UNLV, 1991) Assistant Coaches (Alma Mater, year) Terry Nashif (BYU, 2005) Tim LaComb (Utah, 2006) Dir, of Basketball Operations: Mike Hall (BYU, 2005)

#### BYU TEAM INFO

2009-10 Overall Record: 30-6 Conference Record/Finish: 13-3 (2nd Mountain West) 2010 Postseason: (1-1) Lost, NCAA Second Round (Oklahoma City) vs. Kansas State, 72-84 2010 Final National Ranking: 17/22 Starters Returning/Lost: 3/2 Lettermen Returning/Lost: 10\*/5 Newcomers: 3 \*includes two letterwinners returning who did not play in games last vear

#### BYU HISTORY

First Year of Basketball: 1903 Overall All-Time Record: 1629-1002 (.619) Winning Seasons: 87 (last 2010) Conference Championships: 28 (last 2009) Postseason Appearances (record): 35 (24-36) Total NCAA Appearances (record): 25 (12-28) Last NCAA Appearance: 2010 Result: (1-1) Lost, NCAA Second Round (Oklahoma City) vs. Kansas State, 72-84 Total NIT Appearances (Record): 10 (12-8) Last NIT Appearance: 2006 Result: (0-1) lost at Houston, 77-67

## LAST TIME OUT - COUGARS HOLD ON FOR ROAD VICTORY

LARAMIE, Wyoming (February 2, 2011) – Jimmer Fredette and Brandon Davies combined to scored 46 points to lead the BYU men's basketball team to a 69-62 victory over Wyoming Wednesday in Laramie, Wyoming.

"This was a great team win," BYU head coach Dave Rose said. "Wyoming had a lot of fight in them and we couldn't get rid of them. Wyoming did a great job defending us and we could never really get into a rhythm offensively."

With 47 seconds remaining in the game, senior Jimmer Fredette converted on a three-point play to make the score 64-60 and seal the Cougars' seventh conference victory of the season. Fredette, who leads the nation in scoring (27.6 ppg), finished with a game-high 26-points and added three rebounds and two steals. Davies finished one rebound shy of a double-double, posting nine rebounds to go along with 20 points, two blocks and two steals in the Cougars' 21st victory of the season. Senior Jackson Emery added 12 points and three steals to improve his BYU all-time leading total to 210.

After falling behind 14-8, the Cougars found their shooting touch and went on a 15-0 run to take a 23-14 lead with 6:03 remaining in the first half. Up to that point, Davies and Fredette combined for 15 of the Cougars' 23 points. With 8:39 remaining in the first half, senior Logan Magnusson recorded BYU's eighth steal of the night. The Cougars, who average eight steals per game this year, finished the game with 12 takeaways.

The Cowboys did not let up before the break, riding a 10-0 run to take a 26-25 lead after a Desmar Jackson threepointer at the 2:01 mark. Fredette would put the Cougars back on top with a three-pointer before the Cowboys tied the game at 28 going into the break.

Davies got things going for the Cougars in the second half, scoring four quick points to give the Cougars a 37-34 lead at the 16:07 mark. Back-and-forth play continued as the Cowboys took a 41-39 lead with 13:59 remaining in the game. Wyoming capitalized on 15 Cougar turnovers, nearly five more than their 10.7 per game average.

"You have to find different ways to win," Rose said. "We really like it when we can get out in transition and get shots possession after possession and tonight we just couldn't do that because they wouldn't let us."

Despite extending their lead to as much as 10, the Cougars nearly relinquished the lead with the Cowboys pulling with one at 61-60 with 2:01 remaining in the game.

## WHAT WAS SAID AFTER THE GAME ...

## BYU HEAD COACH DAVE ROSE

"This was a great team win. Wyoming had a lot of fight in them and we couldn't get rid of them. Wyoming did a great job defending us and we could never really get into a rhythm offensively."

"You have to find different ways to win. We really like it when we can get out in transition and get shots possession after possession and tonight we just couldn't do that because they wouldn't let us."

#### BYU GUARD CHARLES ABOUO

"They're a great team here at home. Early on we couldn't get anything going and we didn't have a lot of energy but we were able to grind it out in the end to get the win."

On Jimmer Fredette's clutch play: "It's hard to believe Jimmer has been doing that all year. Some guys will play well in one game but will not play as well in the next game. With Jimmer it's every game. When he makes a great play one game, he forgets about it and comes back ready to do it again in the next game. That's his approach and it's great to have a guy like that on your team."

## BYU NOTES FROM LAST OUTING

#### PLAYER NOTES

-In the first half, Stephen Rogers came off the bench to provide a spark for BYU with 4 points and a steal in his first two minutes of play.

-Jackson Emery was able to heat up in the second half, making two treys to finish with 12 points and 3 steals. -Brandon Davies provided a solid post presence for the Cougars scoring 20 points and recording 9 rebounds on the night.

-Despite an uncharacteristically poor scoring night, Jimmer Fredette was clutch under pressure for BYU driving into the lane to hit a shot and draw the foul with 47 seconds remaining. Fredette would complete the three-point play. Fredette finished with 26 points on the night on 7-for-21 shooting.

#### TEAM NOTES

-The Cougars struggled to find their groove offensively in the first half shooting just 34.4% from the field including 2-for-14 from behind the arc in the first half. Meanwhile, Wyoming shot 41.7% from the field and 40% from long range.

-BYU came out very active defensively, tallying 10 team steals in the first half with four players recording at least one steal in the half. The Cougars finished with 15 steals on the game.

#### **RECORD WATCH**

-With 8:03 remaining Jimmer Fredette hit two free throws to move the senior guard into 4th place all-time in BYU history for free throws made. Later in the game three more free throws would move the All-American guard into 3rd place all-time in free throws made. Fredette would finish 10 free throws against Wyoming, giving him made 514 free throws during his career. The 4th place spot was previously held by Mekeli Wesley who made 509 free throws during his time as a Cougar. The 3rd place spot was previously held by Kenneth Roberts who tallied 511 free throws over the course of his career.

-Jimmer Fredette is now just three wins away from becoming the winningest player in BYU history. Jonathan Tavernari currently holds that record with 103 career wins. With the win over Wyoming, Fredette has recorded 101 career victories.

#### GAME TRENDS

he Cowboys took an early lead over the Cougars as they demonstrated smothering defense with 3 blocks in the first eight minutes of play and went on a 6-0 run to give the Pokes a 14-8 lead. Back-to-back steals by Emery and Fredette sparked a 15-0 BYU run.

-The two teams remained neck-and-neck through the first 10 minutes of the second half but a trey by Charles Abouo ignited the BYU offense and gave the Cougars a four point lead, 49-45. Abouo's three-pointer was followed by Wyoming's leading scorer Desmar Jackson receiving his 4th foul on the other end of the floor which seemed temporarily to be a game-changing exchange in favor of BYU.



## www.byucougars.com-

4

## BYU NOTES

# IN THE RANKINGS

BYU was ranked in the preseason top 25 for the first time since 1980. The Cougars were No. 24 in the AP Preseason Poll and received votes in the ESPN/USA Today Preseason Coaches Poll. The Cougars are currently No. 8 in the AP Poll and No. 9 the ESPN/USA Today Coaches Poll.

#### NATIONAL RANKING AP TOP 25 (JAN. 31)

ESPN/USA TODAY (JAN. 31) 1. Ohio State (31) 1. Ohio State (65) 2. Kansas 2. Kansas Texas 3. Texas 4. Pittsburgh (1) 4. Pittsburgh 5. Duke 6. San Diego State 5. Duke (1) 6. Connecticut 7. San Diego State 7. Connecticut 8. BYU 8. Notre Dame 9. BYU 9. Notre Dame 10. Kentucky 10. Purdue 11. Purdue 12. Villanova 11. Kentucky 12. Villanova 13. Georgetown 13. Louisville 14. Missouri 15. Louisville 14. Georgetown 15. Missouri 16. Texas A&M 16. Texas A&M 17. Syracuse 18. Minnesota 17. Syracuse 18. Wisconsin 19. Wisconsin 19. Washington 20. Washington 21. Arizona 20. Minnesota 21. Utah State 22. Utah State 22. Arizona 23. Vanderbilt 23. Florida 24. North Carolina 24. Illinois 25. West Virginia Others Receiving Votes: Xavier 92, Florida 80, Illinois 49, 24. Vanderbilt Others Receiving Votes: North Carolina 38, West Virginia 36, Florida St. 43, Cincinnati 31, VCU 24, Marquette 23, Temple 15, Duquesne 15, Penn St. 14, St. Mary's 33, Xavier 18, UNLV 13, VCU 9, Cleveland St. 9, Ten-nessee 7, Florida St. 7, Nebraska 6, Coastal Carolina 6, Temple 4, Northern Iowa 3, Missouri St. 3, Wichita St. 2, Valparaiso 2, Coastal Carolina 8, UNLV 7, St. Mary's 6, Wichita St. 6, Tennessee 4, Cleveland St. 3, Northern lowa 3, Belmont 3, Nebraska 2, Colorado St. 2, Washington St. 1, St. John's 1, Harvard 1, Old Marquette 2, Duquesne 2, UTEP 1, Baylor 1 Dominion 1

RPI (FEB. 3)	HIGHEST RAN	IKING	
1. Kansas	YEAR	AP	COACHES
2. BYU	1950-51	11	10
<ol><li>San Diego State</li></ol>	1953-54	19	
<ol><li>Ohio State</li></ol>	1955-56	5	
5. Georgetown	1964-65	9	
6. Texas	1965-66	6	6
<ol><li>Pittsburgh</li></ol>	1966-67	7	
8. Notre Dame	1970-71	20	
9. Duke	1971-72	6	
10. Purdue	1972-73	12	
<ol> <li>Connecticut</li> </ol>	1979-80	12	
12. Kentucky	1980-81	15	
<ol><li>North Carolina</li></ol>	1981-82	15	
14. West Virginia	1987-88	3	2
15. Villanova	1992-93	21	
16. Syracuse	2006-07	21	22
17. Florida	2007-08	20	21
<ol><li>Tennessee</li></ol>	2008-09	25	NR
19. Arizona	2009-10	12	10
20. St. Johns	2010-11	8	9
21. Wisconsin			-
22. Louisville			
23. Texas A&M			
24. Washington			
25. Vanderbilt			

## **BYU AS A RANKED TEAM**

Overall: 174-65 Home: 95-13 Road: 50-32 Neutral: 29-20 Under Rose: 46-13 In 2010-11: 21-2

CONSECUTIVE WEEKS RANKED (AP POLL)							
CONSEC. WEI	EKS IN A SEASON*	CONSEC. WEEKS	OVERALL*				
1980-81	16	1979-82	32				
1971-72	16	2009-11	24				
1979-80	15	1971-72	20				
2010-11	13						
2009-10	11						
* Includes	Preseason Polls	6					

## RECORD WATCH

RECORD WATCH	
<u>BYU CAREER RECORDS</u> FIELD GOALS MADE 3. Devin Durrant (1978-80, 82-84) 4. Jeff Chatman (1984-88) 5. Jimmer Fredette (2007-present)	832 751 <b>701</b>
THREE-POINT FIELD GOALS           1. Jonathan Tavernari (2006-10)         2. Jimmer Fredette (2007-present)           3. Mark Bigelow (1998-99, 01-04)         4. Jackson Emery (2005-06, 08-present)           5. Mike Rose (2003-07)         5. Mike Rose (2003-07)	265 <b>249</b> 213 <b>198</b> 163
<ul> <li>THREE-POINT FIELD GOAL ATTEMPTS</li> <li>1. Jonathan Tavemari (2006-10)</li> <li>2. Jimmer Fredette (2007-present)</li> <li>3. Mark Bigelow (1998-99, 01-04)</li> <li>4. Jackson Emery (2005-06, 08-present)</li> <li>5. Mike Rose (2003-07)</li> </ul>	698 <b>623</b> 559 <b>504</b> 381
FREE THROWS           1. Devin Durrant (1978-80, 82-84)           2. Russell Larson (1991-95)           3. Jimmer Fredette (2007-present)           4. Kenneth Roberts (1991-96)           5. Mekeli Wesley (1998-01)	621 541 <b>514</b> 511 509
FREE THROW PERCENTAGE 1. Tyler Haws (2009-10) 2. Michael Smith (1983-84, 86-89) 3. Jimmer Fredette (2007-present)	.917 .878 <b>.877</b>
ASSISTS 4. Marty Haws (1985-90) 5. Randy Reid (1992-96) 6. Jimmer Fredette (2007-present)	502 458 <b>451</b>
STEALS           1. Jackson Emery (2005-06, 08-present)           2. Danny Ainge (1977-81)           3. Marty Haws (1986-90)           4. Jonathan Tavemari (2006-10)           5. Jimmer Fredette (2007-present)	<b>210</b> 195 182 165 <b>150</b>
POINTS 1. Danny Ainge (1977-81) 2. Michael Smith (1983-84, 86-89) 3. Devin Durrant (1978-80, 82-84) 4. Jimmer Fredette (2007-present)	2467 2319 2285 <b>2165</b>
DAVE ROSE COACHING RECORDS (MWC)	

## CAREER WINNING PERCENTAGE - OVERALL (AT MWC PROGRAM)\*

Dave Rose, BYU .779 (148-42) Jeff Bzdelik, Air Force 758 (50-16) Rick Majerus, Utah 752 (85-31) Steve Alford, New Mexico .736 (92-33) \*Minimum 50 Games

## CAREER VICTORIES - OVERALL (AT MWC PROGRAM)

220, 12 years

157, 8 years

154, 7 years

148, 6 years

Steve Fisher, SDSU Steve McCain, Wyoming Lon Kruger, UNLV Dave Rose, BYU

## **CAREER WINNING PERCENTAGE - MWC GAMES\***

Dave Rose, BYU	.807 (71-17)
Steve Alford, New Mexico	.732 (41-15)
Rick Majerus, Utah	.723 (34-13)
Jeff Bzdelik, Air Force	.688 (22-10)
Lon Kruger, UNLV	.647 (66-36)
*Minimum 30 Games	

	2010-11	CAREER
Jimmer Fredette	23 (21-2)	125 (101-24)
Jackson Emery	23 (21-2)	119 (95-24)
Charles Abouo	23 (21-2)	92 (76-16)
Noah Hartsock	23 (21-2)	86 (71-15)
James Anderson	19 (17-2)	75 (64-11)
Brandon Davies	23 (21-2)	58 (51-7)
Chris Collinsworth	9 (8-1)	44 (35-9)
Logan Magnusson	22 (20-2)	45 (40-5)
Brock Zylstra	19 (17-2)	39 (35-4)
Nick Martineau	17 (16-1)	37 (34-3)
Kyle Collinsworth	23 (21-2)	23 (21-2)
Stephen Rogers	22 (20-2)	22 (20-2)

WINS PLAYED IN 1. Jonathan Tavernari (2006-10) 2. Jimmer Fredette (2007-present) 3. Lee Cummard (2005-09) 4. Jackson Emery (2005-06, 08-present)	103 <b>101</b> 97 <b>95</b>
<b>30-POINT GAMES</b> T-1. Michael Smith (1983-84, 86-89) T-1. Devin Durrant (1978-80, 82-84) <b>3. Jimmer Fredette (2007-present)</b> 4. Danny Ainge (1977-81)	17 17 <b>16</b> 12
MWC CAREER RECORDS POINTS SCORED 1. Brandon Heath, SDSU (2003-07) 2. Brandon Ewing, Wyo (2005-06) 3. Jimmer Fredette, BYU (2007-present)	2189 2168 <b>2165</b>
FIELD GOALS MADE 1. Brandon Heath, San Diego St. (2003-07) 2. Jimmer Fredette, BYU (2007-present)	749 <b>701</b>
FIELD GOAL ATTEMPTS 2. Wink Adams, UNLV (2005-09) 3. Jimmer Fredette, BYU (2007-present)	1562 <b>1519</b>
THREE-POINT FIELD GOALS 4. Jonathan Tavernari, BYU (2006-10) 5. Jimmer Fredette, BYU (2007-present)	265 <b>249</b>
THREE-POINT FIELD GOAL ATTEMPTS 4. Wink Adams, UNLV (2005-09) 5. Jimmer Fredette, BYU (2007-present)	625 <b>623</b>
FREE THROWS MADE 2. Luke Nevill (2005-09) 3. Jimmer Fredette, BYU (2007-present)	520 <b>514</b>
ASSISTS 2. Brandon Ewing (2005-09) 3. Jay Straight, Wyo (2001-05) 4. Jimmer Fredette, BYU (2007-present)	471 453 <b>451</b>

- Similer Frederice, BTO (2007 present)	101
STEALS	
2. Brandon Heath, SDSU (2003-07)	217
3. Wink Adams, UNLV (2005-09)	213
4. Jackson Emery, BYU (2005, 08-present)	210

#### **CAREER VICTORIES - MWC GAMES**

Steve Fisher, SDSU	87, 12 years
Dave Rose, BYU	71, 6 years
Lon Kruger, UNLV	66, 7 years

## DAVE ROSE COACHING RECORDS (BYU)

CAREER VICTORIES	
Stan Watts	371
Roger Reid	152
Dave Rose	148
G. Ott Romney	139
Steve Cleveland	138

CAREER WINNING	PERCENTAGE (MIN 100 GAMES)
Dave Rose	.779 (148-42)

Dave Rose	.779 (148-42)
Roger Reid	.664 (152-77)
G. Ott Romney	.662 (139-71)
E.L. Roberts	.640 (87-49)
LaDell Andersen	.616 (114-71)
Stan Watts	.594 (371-254)

## **GAMES STARTED**

	2010-11	CAREER
Jimmer Fredette	23 (21-2)	88 (72-16)
Jackson Emery	18 (16-2)	85 (69-16)
Noah Hartsock	22 (20-2)	52 (45-7)
Brandon Davies	20 (18-2)	21 (18-3)
Kyle Collinsworth	19 (17-2)	19 (17-2)
Chris Collinsworth	4 (4-0)	11 (9-1)
Charles Abouo	9 (9-0)	13 (13-0)



5

## WHAT OTHERS HAVE SAID

## STEVE FISHER. SAN DIEGO STATE

"That is a really good team we just played. They are led by as good a player (Fredette) as I have ever coached against; he is just sensational and extremely hard to guard."

### SETH DAVIS TWEETS (1/22/11)

"The Jimmer has 21 pts and it is not even halftime. Halftime is the only thing that can guard The Jimmer."

"When The Jimmer crosses the street, the cars have to look both wavs.'

"The Jimmer does not need a George Foreman grill. He cooks meat with his hot hand. The Jimmer's hand is always hot.'

## JIM CHRISTIAN, TCU COACH

"Jackson Emery is the most underrated player in the league. To me, Emery was the key. I told Coach Rose before the game that if I could trade for anyone in the league, I'd want Jackson Emery.'

### JASON KING, YAHOO! SPORTS

With a scoring average of 24.9 points per game, the senior from Glens Falls, N.Y., has more than lived up to his billing as a preseason All-American. Not many players - if any - in college basketball are playing as well as Fredette, who also averaged 4.3 assists for the No. 15 Cougars, who are 16-1.

## EAMONN BRENNON, ESPN.COM

"Consider this your last and final warning, America. If you don't go out of your way to check out what the Cougars and Fredette do on a nightly basis -- their crazy, uptempo, let's-chuck-fromanywhere, oh-my-goodness-what-a-shot approach to every single game they play -- you're missing out on the most entertaining show college hoops has to offer. Call your cable provider, find a shady Internet site, find highlights on an obscure satellite TV channel, do whatever,"

"Fredette's final college season ends in four months. You won't want to miss out."

## **REGGIE WITHERSPOON, BUFFALO COACH**

"Going down the stretch, the last 12 minutes, he got going. Some of those — it wasn't that anything backfired — it was like, Jimmer Fredette, that's a first-team All-American and some of those we were in great position and he pulls and fires. If you do a bad job on him, he gets 50. I said before the game I was trying to recall there being a better visiting college player to this area and I don't think I have a debate now. He's a bad dude. The guy can play."

## DICK VITALE, ESPN

"I'm telling you, that's a dangerous team in BYU. Why? Jimmer Fredette. Remember the name, Jimmer Fredette. Jimmer Fredette. The guy can flat-out score. Call Donovan up — 37 on the Gators. Fourty-nine against Arizona. If he's stroking it, and they get to the free-throw line, and it's a close game, they're the best free throw shooting team in America."

## TIM MILES. COLORADO STATE

"Fredette is a special player and his numbers are remarkable. We tried multiple defenders, we tried traps and he still finds ways to hurt vou."

## SEAN MILLER, ARIZONA

(In 2010) "He (Jimmer Fredette) is a terrific guard. Today was just another example of how well he can play offensively. He makes everything easier for his team and we just had no answer for him today. We tried to guard him as a team but he is clever with the ball in his hands and has a good supporting cast.'

## IIM BOYLEN, UTAH

"I think he's the best player in the league in a long time. I haven't been in this league that long but he's the best player we've played against this year and we've played a heck of a schedule. He's a terrific player, a terrific competitor. He's a great kid. I think he represents BYU with a lot of class and pride. You should be proud of him. He's a great player."

## BY THE NUMBERS

J Jimmer Fredette's rankning among NCAA scoring leaders. Through 22 games, his average is 27.6 points per game.

4 Consecutive seasons of reaching the NCAA Tournament, being ranked in the top 25 and winning at least 25 games (2006-10)

f 5 The number of 40-point games for senior guard Jimmer Fredette in his career. He had two 40-point games last season and has three this season, all in the last four games. Fredette scored 47 at Utah, 42 at Colorado State and 43 vs. San Diego State.

f b The number of 20-win seasons for BYU head coach Dave Rose. He is the second coach in BYU history to begin his career with six-straight 20-win seasons. Rose is tied with Reid and Stan Watts for the most 20-win seasons in BYU history

f B The number of 30-point games for Jimmer Fredette this season. He scored 32 vs. South Florida, 33 vs. Arizona, 34 at Buffalo, 39 at UNLV, 47 at Utah, 42 at Colorado State, 43 vs. San Diego State and 32 at New Mexico. Fredette has 16 career 30-point games, one behind Devin Durrant and Michael Smith for first in program history.

BYU's current ranking in the AP Poll, BYU's highest ranking this season and highest since 1987-88. The Cougars are No. 9 in the ESPN/USA Today Coaches Poll.

**LL** The number of free throw attempts for Stephen Rogers without a miss vs. Fresno Pacific. Rogers' 11 attempts without a miss tied for the fourth-most attempts without a miss in BYU history.

14 The number of three-pointers BYU made at UNLV and at Utah. The number ties the second most in a single game in BYU history.

**15.9** BYU's average margin of victory in 2010-11.

17 The number of consecutive free throws BYU made vs. UTEP. The Cougars finished the game 19-of-22.

24 BYU's preseason ranking in the AP Top 25, the first time the Cougars have been ranked in the preseason since 1980-81. Danny Ainge's senior season.

148 BYU head coach Dave Rose's win total. He is third all-time in career wins at BYU and four from tying Roger Reid for second. Through five full seasons coaching the Cougars he has averaged 25.4 wins per season.

210 Jackson Emery's career steals total, first all-time at BYU. His 200th steal came at Colorado State. He broke the career record previously held by Danny Ainge with a steal in the first half at Utah.

1,055 Jackson Emery's career point total. He reached the milestone with a 20-point effort at Utah. He is now 39th all-time in scoring at BYU and 13 from tying Keena Young for 38th.

2,165 Jimmer Fredette's career point total. He is currently fourth all-time at BYU in scoring and 120 points from tving Devin Durrant for third.

## BYU ON THE ROAD

BYU has been a big draw in road games this season. The Cougars consistently out-draw their opponents' average attendance

	Season Average	vs. BYU	Difference
At Creighton	15,065	15,532	+467
At Weber State	6,111	10,453	+4,342
At Buffalo	1,924	5,803	+3,879
At UNLV	12,466	17,942	+5,476
At Utah	8,182	11,243	+3,061
At Colorado State	4,435	8,745	+4,310
At New Mexico	14,774	15,411	+637
At Wyoming	4,240	5,131	+891

## FREDETTE'S 30-POINT GAMES

Jimmer Fredette has scored 30-plus points 15 times in his BYU career, six at neutral sites, seven on the road and two in the Marriott Center.

Date	Opponent	H/A/N	Pts	W/L	Date	Opponent	H/A/N	Pts	W/L
12/22/09	Nevada	Ν	33	W	12/11/10	Arizona	N	33	W
12/28/09	Arizona	Ν	49	W	12/30/10	Buffalo	A	34	W
1/23/10	San Diego State	Α	33	W	1/5/11	UNLV	A	39	W
1/30/10	Utah	Н	36	W	1/11/11	Utah	A	47	W
2/17/10	Colorado State	Α	36	W	1/22/11	Colorado State	A	42	W
3/11/10	TCU	Ν	45	W	1/26/11	San Diego State	Н	43	W
3/12/10	UNLV	Α	30	L	1/29/11	New Mexico	A	32	L
3/18/10	Florida	Ν	37	W					
11/26/10	South Florida	N	32	W					



## BYU'S 2010-11 RECORD WHEN...

At home		9-0
On the road		7-1
On a neutral floor		5-1
On Television		17-2
On The Mtn.		
On VERSUS		0-1
On CBS College Sports		3-0
On The Mtn./CBS College Sports		
On BYUtv On FCS		2-0
On FSN		
On KJZZ		1-0
Other		1-0
On Monday		
On Tuesday		4-0
On Wednesday		
On Thursday		
On Friday		2-0
On Saturday		7-2
Coming off a win		
Coming off a loss		2-0
Had two or more days between last game		
Had only one day between last game		
Playing the next day after a game		
BYU scores 100 or more points		2-0
BYU scores between 90-99 points		3-0
BYU scores between 80-89 points		7-0
BYU scores between 70-79 points		8-2
BYU scores between 60-69 points		1-0
BYU scores below 60 points		0-0
Opponent scores 90 or more points Opponent scores between 80-89 points		0-0
Opponent scores between 80-89 points		2-2
Opponent scores between 70-79 points		5-0
Opponent scores between 60-69 points		8-0
Opponent scores between 50-59 points		5-0
Opponent scores between 60-59 points Opponent scores between 50-59 points Opponent scores between 50-59 points		1-0
BYU leads at half		17-1
Opponent leads at half		2-1
Score tied at half		2-0
BYU leads with 5 minutes left		20-0
Opponent leads with 5 min. left		1-2
Score tied with 5 minutes left		0-0
BYU leads with 1 minute left		20-0
Opponent leads with 1 min. left Score tied with 1 minute left		0-2
Score tied with 1 minute left		1-0
Game goes into overtime		1-0
BYU shoots 50 % or better		6-1
Opponent shoots 50 % or better		1-1
Opponent outshoots BYU		6-1
Teams shoot equal from the field		
BYU outrebounds opponent		
BYU and opponent tie in rebounds		1-0
vs. top-25 ranked opponent		2-0
vs. 2010 regular-season conference champic	DINS	3-1
vs. 2010 postseason teams		10-1
	10.11	003
# OF PLAYERS IN DOUBLE FIGURES: One Player	<b>10-11</b> 0-0	CON O
	2-0	0
Two Players Three Players	<u>2-0</u> 9-2	1
Four Players	<u>9-2</u> 5.0	3

Two Players	2-0	10
Three Players	9-2	3-1
Four Players	5-0	1-0
Five Players	4-0	2-0
Six Players	1-0	0-0

LATE FREE THROWS	5:00-2:00	2:00-0:00	OT
Jimmer Fredette	16-18 (.889)	25-26 (.962)	
Noah Hartsock	8-10 (.800)	4-4 (1.000)	
Jackson Emery	4-4 (1.000)	2-4 (.500)	1-2 (.500)
Brandon Davies	7-12 (.583)	3-5 (.600)	1-4 (.250)
Charles Abouo	6-8 (.750)	4-4 (1.000)	
Chris Collinsworth	2-2 (.000)	_	_
Kyle Collinsworth	10-18 (.556)	0-2 (.000)	
James Anderson	1-2 (.500)	2-6 (.333)	_
Stephen Rogers	4-4 (1.000)	_	
Team	58-78 (.744)	40-51 (.784)	2-6 (.333)

#### TOP 10 MATCHIPS

BYU's 71-58 victory over San Diego State was the Cougars' first victory in a top 10 matchup and the first meeting of top 10 teams in the history of the Marriott Center.

Date	Opponent	BYU Rank	H/A/N	Result
1/26/11	No. 4 San Diego State	No. 9	Н	W, 71-58
12/28/71	No. 7 Indiana	No. 8	Ν	L, 61-50
3/11/65	No. 5 Long Beach State	No. 8	Ν	L, 95-90 (OT) in NCAA Tournament
3/13/65	No. 2 UCLA	No. 9	H*	L, 100-76 in NCAA Tournament
12/21/55	No. 2 NC State	No. 5	A	L, 95-81
*Smith Field	dhouse			

## FREDETTE'S DOUBLE FIGURES STREAK

Senior guard Jimmer Fredette has scored in double figures in every game this season. Including the last five games of the 2009-10 season, he has scored in double figures in 28-straight games. His previous best streak was 23 games that included the final 14 games of the 2008-09 season and the first nine of the 2009-10 season.

### CONSECUTIVE GAMES WITH A THREE

Senior guard Jimmer Fredette has hit a three in 22 of 23 games this season, including each of the last 15 games. He has hit at least two threes in each of the last 15 games. In those 15 games he has shot 58-of-129 (.450) from three.

## WIN STREAKS UNDER BOSE

BYU has recorded 12 winning streaks of five-plus games under Dave Rose. This season marks the first time in program history the Cougars have won 10-straight games twice in a season. k(s)

Season	Length of Streak(s)	Season	Length of Streak
2005-06	6	2008-09	10, 5, 5
2006-07	7, 8	2009-10	5, 15
2007-08	5, 9, 6	2010-11	10, 10

#### PLAYERS TO WATCH

#### JIMMER FREDETTE • SR. • G • 6-2 • 195 • ALL-AMERICA, NATIONAL PLAYER OF THE YEAR CANDIDATE

• First in the nation in scoring at 27.6 points per game, and adds 4.2 assists and 1.4 steals per game while shooting 474 from the field, .418 from three and .885 from the free throw line

- Season highs of 47 points, 7 threes, 9 rebounds, 9 assists, 5 steals
- Has 19 games with 20-plus points, eight 30-point games and three 40-point games this season
- · Scored 32 points in the first half at Utah and finished with 47 points, six assists and two steals
- · Scored 42 points at Colorado State, including 4-of-9 shooting from three and 16-of-17 free throw shooting
- Posted 43 points on 14-of-24 shooting from the field, 5-of-8 shooting from three and 10-of-11 shooting from the free throw line.

• Scored 39 points on 12-of-25 shooting from the field, 7-of-13 from three and 8-of-10 from the free throw line and added six boards and five assists at UNLV

- Named MVP of the South Padre Invitational where he averaged 28.0 points, 4.0 assists and 4.0 steals
- Posted 33 points and a career-best 9 boards vs. Arizona
  Had 34 points including 28 in the second half and 6 assists at Buffalo
- Had a near triple-double vs. UTEP with 25 points, 9 assists and 8 rebounds
- · A six-time MWC Player of the Week
- Twice named player of the week by ESPN.com Weekly Watch and Dick Vitale
- Named to the Naismith Trophy preseason watch list
- Named a midseason candidate for the Cousy Award and the John R. Wooden Award

• Named a preseason All-American by the Associated Press, SI.com/Sports Illustrated, ESPN.com, Basketball Times, Dick Vitale, Athlon Sports, Sporting News and the Blue Ribbon College Basketball Yearbook

## JACKSON EMERY • SR. • 6-3 • 190 • ALL-CONFERENCE, ALL-DISTRICT CANDIDATE

- Posted 23 points, 6 boards, 6 steals (tied a career high) and hit a career-best 6 threes vs. UTEP
   Scored 22 points on 8-of-13 shooting from the field and 6-of-9 shooting from three at UNLV
- - Had 20 points on 5-of-7 shooting from down at Utah to reach the 1,000-point club
  - · Owns BYU career steals record after a first half swipe at Utah, currently at 207 **2010-11 STAT LEADERS** career steals SCORING
  - Posted 20 points, five threes and three steals vs. South Florida
  - Had 17 points and hit 5-of-7 threes vs. TCU and added two steals

• Currently averaging 12.3 points, 3.7 rebounds, 2.5 assists and 2.7 steals per game

- · Named to South Padre Island Invitational All-Tournament Team
- · Season highs of 23 points, 6 threes, 6 rebounds, 6 steals
- · Has 11 games with three-plus steals and eight with four-plus steals

## NOAH HARTSOCK • JR. • 6-8 • 230 • ALL-CONFERENCE CANDIDATE

- · Hit the game winner as time expired in the second overtime vs. South Florida Averaging 9.3 points, 6.0 rebounds and 1.5 blocks per game while shooting .500
- from the field, .484 from three and .846 from the free throw line • Hit a three in eight-straight games
- · Posted a double-double with 14 points and 13 boards vs. Vermont
- · Had a double-double 12 points and 11 boards vs. Air Force
- Season highs of 21 points, 13 rebounds, 4 assists, 5 blocks, 2 steals
  Had 19 points on 8-of-13 shooting from the field, including 3-of-3 from three, 6 boards and 3 blocks at Buffalo

## BRANDON DAVIES • SO. • F • 6-9 • 235 • ALL-CONFERENCE CANDIDATE

- Averaging 12.0 points and 5.9 boards while shooting .540 from the field and 651 from the free throw line
- · Has scored in double figures 17 times, including 14 of the last 15 games and eight-straight games
- · Posted 20 points, 9 rebounds, 2 blocks and 2 steals at Wyoming
- · Has shot .700 or better (minimum five FG attempts) six times
- Had a double-double with 15 points and 10 boards at UNLV
- Posted a career-best 24 points on 9-of-11 shooting at Creighton
- · Had a double-double with 13 points and 10 boards vs. Mississippi Valley State
- · Posted 18 points, 6 boards, 2 blocks and 1 steal at Buffalo



PPG

27.6

12.3

12.0

9.3

RPG

60

5.9

4.6

4.0

APG

4.2

25

2.3

1.3

SPG

2.7

14

1.0

BPG

1.5

7

Jimmer Fredette

Jackson Emery

Brandon Davies

Noah Hartsock

Noah Hartsock

Brandon Davies

Kyle Collinsworth

limmer Fredette

Jackson Emerv

Noah Hartsock

Jackson Emerv

Noah Hartsock

limmer Fredette

Kyle Collinsworth

Kyle Collinsworth

Charles Abouo

REBOUNDING

ASSISTS

STEALS

BLOCKS

## **BVIL SEASON AND CAREER TOTALS**

BYU SEASON AND CAREER TOTALS				
DOUBLE-DIGIT SCORING Jimmer Fredette	<b>10-11</b> 23 (21-2)	<b>CAREER</b> 91 (72-19)		
Jackson Emery	15 (14-1)	48 (42-6)		
Brandon Davies	17 (15-2)	23 (21-2)		
	10 (9-1)	20 (17-3)		
Charles Abouo	3 (3-0)	8 (7-1)		
Kyle Collinsworth	8 (8-0)	8 (8-0)		
	3 (3-0)	4 (4-0)		
James Anderson	-	2 (2-0)		
	1 (1-0)	1 (1-0)		
Logan Magnusson	1 (1-0)	1 (1-0)		
Stephen Rogers	2 (2-0)	2 (2-0)		
20+ POINTS	10-11	CAREER		
Jimmer Fredette	19 (17-2)	49 (41-8)		
Jackson Emery	4 (4-0)	8 (8-0)		
Brandon Davies	2 (2-0)	3 (3-0)		
Noah Hartsock	1 (1-0)	1 (1-0)		
Charles Abouo	-	1 (1-0)		
30+ POINTS	<b>10-11</b>			
Jimmer Fredette		16 (14-2)		
DOUBLE-FIGURE REBOUNDING	10-11	CAREER		
Chris Collinsworth	-	3 (2-1)		
Noah Hartsock	2 (2-0)	4 (4-0)		
Brandon Davies	2 (2-0)	3 (3-0)		
Charles Abouo	1 (1-0)	1 (1-0)		
Kyle Collinsworth	1 (1-0)	1 (1-0)		
DOUBLE-DOUBLES	10-11	CAREER		
Jimmer Fredette	-	2 (1-1)		
Noah Hartsock	2 (2-0)			
Chris Collinsworth	-	1 (1-0)		
Brandon Davies	2 (2-0)	3 (3-0)		
Kye Collinsworth	1 (1-0)	1 (1-0)		
3-PLUS STEALS	10.11	CADEED		
Jackson Emery	<b>10-11</b> 12 (11-1)	CAREER 32 (29-3)		
Logan Magnusson		1 (1-0)		
Jimmer Fredette				
Kyle Collinsworth	2 (2-0)	2 (2-0)		
<b>3-PLUS THREE-POINT FGS</b>	10-11	CAREER		
Jimmer Fredette	14 (13-1)	39 (33-6)		
Jackson Emery	10 (10-0)	<u>39 (33-6)</u> 26 (25-1)		
Brock Zylstra	1 (1-0)	1 (1-0)		
Stephen Rogers	1 (1-0)	1 (1-0)		
Charles Abouo	1 (1-0)	1 (1-0)		
Noah Hartsock	1 (1-0)	1 (1-0)		
SCORING LEADERS	10-11	CAREER		
Jimmer Fredette	21 (19-2)	56 (43-13)		
Jackson Emery	-	4 (4-0)		
Noah Hartsock	-	1 (1-0)		
Brandon Davies		2 (2-0)		
Stephen Rogers	1 (1-0)	1 (1-0)		
REBOUND LEADERS	10-11			
Noah Hartsock		CAREER		
	7 (6-1)	22 (18-4)		
Jackson Emery	7 (6-1)	<u>22 (18-4)</u> 11 (10-1)		
Jackson Emery Chris Collinsworth	7 (6-1)	<u>22 (18-4)</u> <u>11 (10-1)</u> 11 (8-3)		
Jackson Emery Chris Collinsworth Brandon Davies	7 (6-1) 	22 (18-4) 11 (10-1) 11 (8-3) 12 (10-2)		
Jackson Emery Chris Collinsworth Brandon Davies Charles Abouo	7 (6-1) - - 4 (3-1) 8 (7-1) 4 (4-0)	22 (18-4) 11 (10-1) 11 (8-3) 12 (10-2) 6 (6-0)		
Jackson Emery Chris Collinsworth Brandon Davies Charles Abouo Jimmer Fredette	7 (6-1) - - 4 (3-1) 8 (7-1) 4 (4-0) 2 (2-0)	22 (18-4) 11 (10-1) 11 (8-3) 12 (10-2) 6 (6-0) 6 (4-2)		
Jackson Emery Chris Collinsworth Brandon Davies Charles Abouo	7 (6-1) - - 4 (3-1) 8 (7-1) 4 (4-0)	22 (18-4) 11 (10-1) 11 (8-3) 12 (10-2) 6 (6-0)		
Jackson Emery Chris Collinsworth Brandon Davies Charles Abouo Jimmer Fredette	7 (6-1) - - 4 (3-1) 8 (7-1) 4 (4-0) 2 (2-0)	22 (18-4) 11 (10-1) 11 (8-3) 12 (10-2) 6 (6-0) 6 (4-2)		
Jackson Emery Chris Collinsworth Brandon Davies Charles Abouo Jimmer Fredette Kyle Collinsworth ASSIST LEADERS	7 (6-1) - 4 (3-1) 8 (7-1) 4 (4-0) 2 (2-0) 3 (3-0) 10-11	22 (18-4) 11 (10-1) 11 (8-3) 12 (10-2) 6 (6-0) 6 (4-2) 3 (3-0) CAREER		
Jackson Emery Chris Collinsworth Brandon Davies Charles Abouo Jimmer Fredette Kyle Collinsworth ASSIST LEADERS Jimmer Fredette	7 (6-1) 4 (3-1) 8 (7-1) 4 (4-0) 2 (2-0) 3 (3-0)	22 (18-4) 11 (10-1) 11 (8-3) 12 (10-2) 6 (6-0) 6 (4-2) 3 (3-0) CAREER 64 (54-10)		
Jackson Emery Chris Collinsworth Brandon Davies Charles Abouo Jimmer Fredette Kyle Collinsworth ASSIST LEADERS Jimmer Fredette Jackson Emery	7 (6-1) - 4 (3-1) 8 (7-1) 4 (4-0) 2 (2-0) 3 (3-0) 10-11 15 (14-1)	22 (18-4) 11 (10-1) 11 (8-3) 12 (10-2) 6 (6-0) 6 (4-2) 3 (3-0) <b>CAREER</b> 64 (54-10) 16 (15-1) 4 (3-1)		
Jackson Emery Chris Collinsworth Brandon Davies Charles Abouo Jimmer Fredette Kyle Collinsworth ASSIST LEADERS Jimmer Fredette	7 (6-1) 4 (3-1) 8 (7-1) 4 (4-0) 2 (2-0) 3 (3-0) 10-11 15 (14-1) 2 (2-0) 3 (3-0) -	22 (18-4) 11 (10-1) 11 (8-3) 12 (10-2) 6 (6-0) 6 (4-2) 3 (3-0) <b>CAREER</b> 64 (54-10) 16 (15-1) 4 (3-1)		
Jackson Emery Chris Collinsworth Brandon Davies Charles Abouo Jimmer Fredette Kyle Collinsworth ASSIST LEADERS Jimmer Fredette Jackson Emery Noah Hartsock	7 (6-1) - 4 (3-1) 8 (7-1) 4 (4-0) 2 (2-0) 3 (3-0) 10-11 15 (14-1) 2 (2-0)	22 (18-4) 11 (10-1) 11 (8-3) 12 (10-2) 6 (6-0) 6 (4-2) 3 (3-0) <b>CAREER</b> 64 (54-10) 16 (15-1) 4 (3-1) 1 (1-0) 3 (2-1)		
Jackson Emery Chris Collinsworth Brandon Davies Charles Abouo Jimmer Fredette Kyle Collinsworth ASSIST LEADERS Jimmer Fredette Jackson Emery Noah Hartsock Nick Martineau Kyle Collinsworth Chris Collinsworth	7 (6-1) 4 (3-1) 8 (7-1) 4 (4-0) 2 (2-0) 3 (3-0) 10-11 15 (14-1) 2 (2-0) 3 (3-0) - - -	22 (18-4) 11 (10-1) 11 (8-3) 12 (10-2) 6 (6-0) 6 (4-2) 3 (3-0) <b>CAREER</b> 64 (54-10) 16 (15-1) 4 (3-1) 1 (1-0) 3 (2-1) 1 (0-1)		
Jackson Emery Chris Collinsworth Brandon Davies Charles Abouo Jimmer Fredette Kyle Collinsworth ASSIST LEADERS Jimmer Fredette Jackson Emery Noah Hartsock Nick Martineau Kyle Collinsworth Chris Collinsworth Charles Abouo	7 (6-1) 4 (3-1) 8 (7-1) 4 (4-0) 2 (2-0) 3 (3-0) 10-11 15 (14-1) 2 (2-0) 3 (3-0) -	22 (18-4) 11 (10-1) 11 (8-3) 12 (10-2) 6 (6-0) 6 (4-2) 3 (3-0) <b>CAREER</b> 64 (54-10) 16 (15-1) 4 (3-1) 1 (1-0) 3 (2-1)		
Jackson Emery Chris Collinsworth Brandon Davies Charles Abouo Jimmer Fredette Kyle Collinsworth ASSIST LEADERS Jimmer Fredette Jackson Emery Noah Hartsock Nick Martineau Kyle Collinsworth Chris Collinsworth	7 (6-1) 4 (3-1) 8 (7-1) 4 (4-0) 2 (2-0) 3 (3-0) 10-11 15 (14-1) 2 (2-0) 3 (3-0) - - -	22 (18-4) 11 (10-1) 11 (8-3) 12 (10-2) 6 (6-0) 6 (4-2) 3 (3-0) <b>CAREER</b> 64 (54-10) 16 (15-1) 4 (3-1) 1 (1-0) 3 (2-1) 1 (0-1)		
Jackson Emery Chris Collinsworth Brandon Davies Charles Abouo Jimmer Fredette Kyle Collinsworth ASSIST LEADERS Jimmer Fredette Jackson Emery Noah Hartsock Nick Martineau Kyle Collinsworth Chris Collinsworth Charles Abouo Record in such games ( ) DUNKS	7 (6-1) 	22 (18-4) 11 (10-1) 11 (8-3) 12 (10-2) 6 (6-0) 6 (4-2) 3 (3-0) CAREER 64 (54-10) 16 (15-1) 4 (3-1) 1 (1-0) 3 (2-1) 1 (0-1) 1 (1-0) CAREER		
Jackson Emery Chris Collinsworth Brandon Davies Charles Abouo Jimmer Fredette Kyle Collinsworth ASSIST LEADERS Jimmer Fredette Jackson Emery Noah Hartsock Nick Martineau Kyle Collinsworth Chris Collinsworth Charles Abouo Record in such games ( ) DUNKS Jackson Emery	7 (6-1)  4 (3-1) 8 (7-1) 4 (4-0) 2 (2-0) 3 (3-0) 10-11 15 (14-1) 2 (2-0) 3 (3-0) - - 3 (2-1) - - 1 (1-0) 10-11 3	22 (18-4) 11 (10-1) 11 (8-3) 12 (10-2) 6 (6-0) 6 (4-2) 3 (3-0) CAREER 64 (54-10) 16 (15-1) 4 (3-1) 1 (1-0) 3 (2-1) 1 (0-1) 1 (1-0) CAREER 15		
Jackson Emery Chris Collinsworth Brandon Davies Charles Abouo Jimmer Fredette Kyle Collinsworth ASSIST LEADERS Jimmer Fredette Jackson Emery Noah Hartsock Nick Martineau Kyle Collinsworth Chris Collinsworth Charles Abouo Record in such games ( ) DUNKS Jackson Emery Charles Abouo	7 (6-1) 	22 (18-4) 11 (10-1) 11 (8-3) 12 (10-2) 6 (6-0) 6 (4-2) 3 (3-0) CAREER 64 (54-10) 16 (15-1) 4 (3-1) 1 (1-0) 3 (2-1) 1 (0-1) 1 (1-0) CAREER 15 13		
Jackson Emery Chris Collinsworth Brandon Davies Charles Abouo Jimmer Fredette Kyle Collinsworth ASSIST LEADERS Jimmer Fredette Jackson Emery Noah Hartsock Nick Martineau Kyle Collinsworth Chris Collinsworth Charles Abouo Record in such games () DUNKS Jackson Emery Charles Abouo James Anderson	7 (6-1) - (3-1) 8 (7-1) 4 (4-0) 2 (2-0) 3 (3-0) 10-11 15 (14-1) 2 (2-0) 3 (3-0) - 3 (3-0) - 3 (2-1) - 1 (1-0) 10-11 3 5 5 -	22 (18-4) 11 (10-1) 11 (8-3) 12 (10-2) 6 (6-0) 6 (4-2) 3 (3-0) CAREER 64 (54-10) 16 (15-1) 4 (3-1) 1 (1-0) 3 (2-1) 1 (0-1) 1 (1-0) CAREER 15 13 7		
Jackson Emery Chris Collinsworth Brandon Davies Charles Abouo Jimmer Fredette Kyle Collinsworth ASSIST LEADERS Jimmer Fredette Jackson Emery Noah Hartsock Nick Martineau Kyle Collinsworth Charles Abouo Record in such games () DUNKS Jackson Emery Charles Abouo James Anderson Brandon Davies	7 (6-1)  4 (3-1) 8 (7-1) 4 (4-0) 2 (2-0) 3 (3-0) 10-11 15 (14-1) 2 (2-0) 3 (3-0) - 3 (3-0) - - 3 (2-1) - - 1 (1-0) 10-11 3 5 - - 13	22 (18-4) 11 (10-1) 11 (8-3) 12 (10-2) 6 (6-0) 6 (4-2) 3 (3-0) CAREER 64 (54-10) 16 (15-1) 4 (3-1) 1 (1-0) 3 (2-1) 1 (1-0) CAREER 15 13 7 18		
Jackson Emery Chris Collinsworth Brandon Davies Charles Abouo Jimmer Fredette Kyle Collinsworth ASSIST LEADERS Jimmer Fredette Jackson Emery Noah Hartsock Nick Martineau Kyle Collinsworth Chris Collinsworth Charles Abouo Record in such games () DUNKS Jackson Emery Charles Abouo Jackson Emery Charles Abouo Jackson Emery Charles Abouo Jackson Emery Charles Abouo James Anderson Brandon Davies Jimmer Fredette	7 (6-1) - 4 (3-1) 8 (7-1) 4 (4-0) 2 (2-0) 3 (3-0) 10-11 15 (14-1) 2 (2-0) 3 (3-0) 15 (14-1) 2 (2-0) 3 (3-0) - - - 1 (1-0) 10-11 3 5 - - 13 2	22 (18-4) 11 (10-1) 11 (8-3) 12 (10-2) 6 (6-0) 6 (4-2) 3 (3-0) <b>CAREER</b> 64 (54-10) 16 (15-1) 4 (3-1) 1 (1-0) 3 (2-1) 1 (1-0) 1 (1-0) <b>CAREER</b> 15 13 7 18 6		
Jackson Emery Chris Collinsworth Brandon Davies Charles Abouo Jimmer Fredette Kyle Collinsworth ASSIST LEADERS Jimmer Fredette Jiackson Emery Noah Hartsock Nick Martineau Kyle Collinsworth Chris Collinsworth Charles Abouo Record in such games () DUNKS Jackson Emery Charles Abouo James Anderson Brandon Davies Jimmer Fredette Chris Collinsworth	7 (6-1)  4 (3-1) 8 (7-1) 4 (4-0) 2 (2-0) 3 (3-0) - 10-11 15 (14-1) 2 (2-0) 3 (3-0) - - 3 (2-1) - 1 (1-0) - - - - - - - - - - - - -	22 (18-4) 11 (10-1) 11 (8-3) 12 (10-2) 6 (6-0) 6 (4-2) 3 (3-0) CAREER 64 (54-10) 16 (15-1) 4 (3-1) 1 (1-0) 3 (2-1) 1 (1-0) CAREER 15 13 7 18 6 4 4		
Jackson Emery Chris Collinsworth Brandon Davies Charles Abouo Jimmer Fredette Kyle Collinsworth ASSIST LEADERS Jimmer Fredette Jackson Emery Noah Hartsock Nick Martineau Kyle Collinsworth Charles Abouo Record in such games () DUNKS Jackson Emery Charles Abouo James Anderson Brandon Davies Jimmer Fredette Chris Collinsworth Noah Hartsock	7 (6-1)  4 (3-1) 8 (7-1) 4 (4-0) 2 (2-0) 3 (3-0) 10-11 15 (14-1) 2 (2-0) 3 (3-0) - 3 (2-1) - - - 1 (1-0) 10-11 - - - - - - - - - - - - -	22 (18-4) 11 (10-1) 11 (8-3) 12 (10-2) 6 (6-0) 6 (4-2) 3 (3-0) <b>CAREER</b> 64 (54-10) 16 (15-1) 4 (3-1) 1 (1-0) 3 (2-1) 1 (1-0) 3 (2-1) 1 (1-0) <b>CAREER</b> 15 13 7 18 6 4 5		
Jackson Emery Chris Collinsworth Brandon Davies Charles Abouo Jimmer Fredette Kyle Collinsworth ASSIST LEADERS Jimmer Fredette Jackson Emery Noah Hartsock Nick Martineau Kyle Collinsworth Chris Collinsworth Charles Abouo Jackson Emery Charles Abouo Jackson Emery Charles Abouo Jackson Emery Charles Abouo Jackson Emery Charles Abouo Jackson Emery Charles Abouo Jackson Emery Charles Abouo James Anderson Brandon Davies Jimmer Fredette Chris Collinsworth Noah Hartsock Kyle Collinsworth	7 (6-1) - 4 (3-1) 8 (7-1) 4 (4-0) 2 (2-0) 3 (3-0) 10-11 15 (14-1) 2 (2-0) 3 (3-0) - 3 (3-0) - 3 (3-0) - 3 (3-0) - 1 (1-0) 10-11 3 5 - - 1 (1-0) 10-11 3 5 - - 1 2 2 7	22 (18-4) 11 (10-1) 11 (8-3) 12 (10-2) 6 (6-0) 6 (4-2) 3 (3-0) <b>CAREER</b> 64 (54-10) 16 (15-1) 4 (3-1) 1 (1-0) 3 (2-1) 1 (1-0) 1 (1-0) <b>CAREER</b> 15 13 7 18 6 4 5 7		
Jackson Emery Chris Collinsworth Brandon Davies Charles Abouo Jimmer Fredette Kyle Collinsworth ASSIST LEADERS Jimmer Fredette Jackson Emery Noah Hartsock Nick Martineau Kyle Collinsworth Chris Collinsworth Charles Abouo Record in such games () DUNKS Jackson Emery Charles Abouo James Anderson Brandon Davies Jimmer Fredette Chris Collinsworth Noah Hartsock Kyle Collinsworth Noah Hartsock	7 (6-1)  4 (3-1) 8 (7-1) 4 (4-0) 2 (2-0) 3 (3-0) 10-11 15 (14-1) 2 (2-0) 3 (3-0) - - 3 (3-0) - - 1 (1-0) 10-11 3 - - - - - - - - - - - - -	22 (18-4) 11 (10-1) 11 (8-3) 12 (10-2) 6 (6-0) 6 (4-2) 3 (3-0) <b>CAREER</b> 64 (54-10) 16 (15-1) 16 (15-1) 1 (1-0) 3 (2-1) 1 (1-0) 3 (2-1) 1 (1-0) <b>CAREER</b> 15 13 7 18 6 4 5 7 1 1		
Jackson Emery Chris Collinsworth Brandon Davies Charles Abouo Jimmer Fredette Kyle Collinsworth ASSIST LEADERS Jimmer Fredette Jackson Emery Noah Hartsock Nick Martineau Kyle Collinsworth Chris Collinsworth Charles Abouo Jackson Emery Charles Abouo Jackson Emery Charles Abouo Jackson Emery Charles Abouo Jackson Emery Charles Abouo Jackson Emery Charles Abouo Jackson Emery Charles Abouo James Anderson Brandon Davies Jimmer Fredette Chris Collinsworth Noah Hartsock Kyle Collinsworth	7 (6-1) - 4 (3-1) 8 (7-1) 4 (4-0) 2 (2-0) 3 (3-0) 10-11 15 (14-1) 2 (2-0) 3 (3-0) - 3 (3-0) - 3 (3-0) - 3 (3-0) - 1 (1-0) 10-11 3 5 - - 1 (1-0) 10-11 3 5 - - 1 2 2 7	22 (18-4) 11 (10-1) 11 (8-3) 12 (10-2) 6 (6-0) 6 (4-2) 3 (3-0) <b>CAREER</b> 64 (54-10) 16 (15-1) 4 (3-1) 1 (1-0) 3 (2-1) 1 (1-0) <b>CAREER</b> 15 13 7 18 6 4 5 7		
Jackson Emery Chris Collinsworth Brandon Davies Charles Abouo Jimmer Fredette Kyle Collinsworth ASSIST LEADERS Jimmer Fredette Jackson Emery Noah Hartsock Nick Martineau Kyle Collinsworth Charles Abouo Record in such games () DUNKS Jackson Emery Charles Abouo James Anderson Brandon Davies Jimmer Fredette Chris Collinsworth Noah Hartsock Kyle Collinsworth Noah Hartsock Kyle Collinsworth Brock Zylstra	7 (6-1)  4 (3-1) 8 (7-1) 4 (4-0) 2 (2-0) 3 (3-0) 10-11 15 (14-1) 2 (2-0) 3 (3-0) - 3 (2-1) - - 1 (1-0) 10-11 3 5 - - 13 2 - 13 2 7 - - 1 1 2 2 7 - - 1 1 2 2 - - - - - - - - - - - - -	22 (18-4) 11 (10-1) 11 (8-3) 12 (10-2) 6 (6-0) 6 (4-2) 3 (3-0) <b>CAREER</b> 64 (54-10) 16 (15-1) 16 (15-1) 1 (1-0) 3 (2-1) 1 (1-0) 3 (2-1) 1 (1-0) <b>CAREER</b> 15 13 7 18 6 4 5 7 1 1		

BYU STARTING LINEUPS					
OPPONENT	ເມ	(2)	(3)	(4)	(5)
Fresno State	Fredette	Emery	Abouo	C. Collinsworth	Davies
Utah State	Fredette	Emery	Abouo	C. Collinsworth	Hartsock
Chicago State	Fredette	Emery	Abouo	C. Collinsworth	Hartsock
Mississippi Valley State	Fredette	Emery	Abouo	C. Collinsworth	Hartsock
vs. South Florida	Fredette	Emery	K. Collinsworth	Hartsock	Davies
vs. St. Marv's	Fredette	Emery	K. Collinsworth	Hartsock	Davies
at Creighton	Fredette	K. Collinsworth		Hartsock	Davies
vs. Hawaii	Fredette	Emery	K. Collinsworth	Hartsock	Davies
vs. Vermont	Fredette	Emery	K. Collinsworth	Hartsock	Davies
vs. Arizona	Fredette	Emery	K. Collinsworth	Hartsock	Davies
vs. UCLA	Fredette	Emery	K. Collinsworth	Hartsock	Davies
at Weber State	Fredette	K. Collinsworth		Hartsock	Davies
UTEP	Fredette	K. Collinsworth		Hartsock	Davies
at Buffalo	Fredette	K. Collinsworth		Hartsock	Davies
Fresno Pacific	Fredette	K. Collinsworth		Hartsock	Davies
at UNLV	Fredette	Emery	K. Collinsworth	Hartsock	Davies
Air Force	Fredette	Emery	K. Collinsworth	Hartsock	Davies
at Utah	Fredette	Emery	K. Collinsworth	Hartsock	Davies
TCU	Fredette	Emery	K. Collinsworth	Hartsock	Davies
at Colorado State	Fredette	Emery	K. Collinsworth	Hartsock	Davies
San Diego State	Fredette	Emery	K. Collinsworth	Hartsock	Davies
at New Mexico	Fredette	Emery	K. Collinsworth	Hartsock	Davies
at Wyoming	Fredette	Emery	K. Collinsworth	Hartsock	Davies
UNLV					
at Air Force					
Utah					
at TCU					
Colorado State					
at San Diego State					
New Mexico					
Wyoming					
WON-LOSS RECORDS/STAI					
RECORD	(1)	(2)	(3)	(4)	(5)
1-0	Fredette	Emery	Abouo	C. Collinsworth	Davies
5-0	Fredette	K. Collinsworth	Abouo	Hartsock	Davies
12-2	Fredette	Emery	K. Collinsworth	Hartsock	Davies
3-0	Fredette	Emery	Abouo	C. Collinsworth	Hartsock

**FREE THROW STREAKS** In 2009-10, the Cougars had 13 individual streaks of 10 free throw attempts or more without a miss, including a BYU record 48 from Tyler Haws and streaks of 39 and 37 from Jimmer Fredette, the second and third-best streaks in program history, respectively. See the longest streaks of 2010-11 below.

## 2010-11 FREE THROW STREAKS

Fredette	25	1/5/11 - 1/18/11
Fredette	20	12/1/10 - 12/11/10
Fredette	15	12/18/10 - 12/30/10
Emery	14	12/30/11 - present
Fredette	14	3/20/10 - 11/17/10
Rogers	12	12/30/10 - present
Abouo	10	11/12/10 - 11/17/10

## MARGIN OF VICTORY

MARGIN	WINS	LOSSES
1 point	1	
2 points	1	
<u>3 points</u>		
<u>4 points</u>		
5 points		
6 points	2	
7 points	1	1
8 points	1	
9 points	1	1
10 points	1	
11 points		
12 points	2	
13 points	1	
14 points		
15 points		
16-19 points	1 (16)	
20-24 points	3 (21, 22, 21)	
25-29 points	3 (27, 28, 25)	
<u>30-plus points</u>	3 (49, 50, 36)	

Hartsock	10	12/23/10 - 1/29/11
Fredette	10	1/18/11 - 1/22/11
Fredette	10	1/26/11 - 1/29/11

STREAKS		
STREAK	10-11	OVERALL
Current won/loss streak	1 win	same
At home	9 wins	same
On the road	1 win	same
On a neutral floor	1 loss	same
At home vs. Nonconference	6 wins	15 wins
At home vs. MWC	3 wins	same
On the road vs. Nonconference	3 wins	5 wins
On the road vs. MWC	1 win	same
On a neutral floor vs. Nonconf	1 loss	same
On a neutral floor vs. MWC	-	1 win
at regular-season tournament	4 wins	9 wins
at MWC Tournament	-	1 loss
at NCAA Tournament	-	1 loss
at NIT	-	2 losses
Games With a Three-Point Mak	e 23	461

#### ARTERS RETURNING (2)

STARTERS RETURNIN	G (3)				
Name	Pos.	CI.	2009-10	Stats	
Jimmer Fredette	G	Sr.	(22.1, 3.1	, 4.7, 0.1)	
Jackson Emery	G	Sr.	(12.5, 4.5	5, 2.7, 0.3)	
Noah Hartsock	F	Jr.	(6.5, 5.1,	1.2, 1.3)	
STARTERS LOST (2)					
Chris Miles	С	Sr.	(4.5, 3.4,	0.9, 0.6)	
Tyler Haws	G	Fr.		2, 1.5, 0.1)	
			, .	, , , , ,	
OTHER LETTERWINNE		FURNI	NG (7)		
Brandon Davies	F	So.	(5.4, 3.0,		
Charles Abouo	G/F	Jr.		0.9, 0.3)	
Logan Magnusson	F	Sr.	(0.6, 1.0,	0.3, 0.0)	
Brock Zylstra	G/F	So.			
James Anderson	F/C	Jr.	(1.2, 1.0,	0.1, 0.2)	
Chris Collinsworth	F		(3.2, 4.8,		
Nick Martineau	G	So.	(0.7, 0.4,	0.7, 0.0)*	
*Stats from 2007-	08				
OTHER LETTERWINNE	RS LOS	6T (3)			
Jonathan Tavernari		Sr.		, 1.5, 0.2)	
Lamont Morgan, Jr		Sr.			
Michael Loyd, Jr.	G	So.	(5.1, 1.2,	1.1, 0.1)	
NEWCOMERS (3)					
Kyle Collinsworth		G	6-6	210	Fr.
Stephen Rogers		F	6-8	195	So.
Anson Winder		G	6-3	195	Fr.

## FREDETTE HONORS IN 2010-11

-MWC Player of the Week (Nov. 29, Dec. 13, Jan. 3, Jan. 10, Jan. 17, Jan. 24) -USBWA National Player of the Week (Dec. 13) -Dick Vitale National Player of the Week (Dec. 13, Jan. 10, Jan. 17) -ESPN.com Weekly Watch National Player of the Week (Jan. 10, Jan. 17) -South Padre Island Invitational MVP -John R. Wooden Award Midseason Top 30

### JIMMER FREDETTE'S PRESEASON HONORS

- John R. Wooden Award Preseason Top 50
- Associated Press Preseason All-America
- Naismith Award Preseason Watch List • SI.com/Sports Illustrated Preseason All-America
- ESPN.com Preseason All-America
- Basketball Times Preseason All-America
- Blue Ribbon College Basketball Yearbook Preseason All-America First Team
- All-American First Team Athlon Sports
- All-America First Team Sporting News
- Dickie V's Preseason All-America First Team
- Nation's Best Point Guard Sporting News
- Rivals.com All-Senior Team
- Rivals.com Most Explosive Player
- Nation's Top Point Guard Lindy's
- · Mountain West Conference Preseason Player of the Year

- MWC Player of the Year Lindy's
  All-MWC First Team Lindy's
  All-MWC First Team Athlon Sports
- All-MWC First Team Sporting News
- MWC's Top Shooter Lindy's
  MWC's Most Entertaining Lindy's
- MWC's best shooter Sporting News
- Lowe's Senior CLASS Award Candidate

## SELLOUTS IN A SEASON

BYU has sold out three games this season, including Fresno State, Air Force and San Diego State. The three sellouts mark the most in a season during Dave Rose's tenure as head coach at BYU. The Cougars sold out two games in 2009-10, two in 2008-09, one in 2007-08 and two in 2006-07. BYU's next home game, vs. UNLV on Feb. 5, has been announced a sellout.

2010-11 SCORING BY HALF (BYU-OPPONENT)												
	<b>1ST HALF</b>	(MARGIN)	FG %	2ND HALF	(MARGIN)	FG %	OT	(MARGIN)	FG %	FINAL	(MARGIN)	FG %
Fresno State	45-26	+19	50.0-33.3	38-30	+8	48.5-37.0	_			83-56	+27	49.2-35.1
Utah State	33-33	0	35.7-47.8	45-39	+6	41.2-48.3				78-72	+6	38.7-48.1
Chicago State	<b>60</b> -29	+31	50.0-33.3	49-31	+18	42.5-36.4	_	_	_	109-60	+49	46.3-34.9
Mississippi Valley State	37- <b>10</b>	+27	37.5- <b>12.0</b>	49- <b>26</b>	+23	40.0-34.3				86- <b>36</b>	+50	38.9- <b>25.0</b>
vs. South Florida (20T)	23-28	-5	30.0-34.6	38-33	+5	33.3-50.0	16-14	+2	33.3-62.5	77-75	+2	32.1-44.4
rs. St. Mary's	43-40	+3	<b>64.0</b> -52.0	31-33	-2	44.4-46.2	_	_	_	74-73	+1	53.8-49.0
at Creighton	34-28	+6	42.4-36.4	43-37	+6	53.1-42.9				77-65	+12	47.7-39.3
vs. Hawaii	43-27	+16	52.9-29.6	35-30	+5	45.8- <b>31.3</b>				78-57	+21	50.0-30.5
vs. Vermont	38-25	+13	46.9-34.6	48-33	+15	<b>66.7</b> -35.3		_	_	86-58	+28	<b>55.9</b> -35.0
vs. Arizona	44-25	+19	55.6-28.1	43-40	+3	48.3-42.9	_			87-65	+22	51.8-35.0
rs. UCLA	37-43	-6	60.9-48.1	42-43	-1	46.4-47.1	_			79-86	-7	52.9-47.5
at Weber State	35-23	+12	38.2-31.0	37-43	-6	36.4-44.8		_	_	72-66	+6	37.3-37.9
JTEP	39-26	+13	41.4-31.0	50-42	+8	48.6-55.9		_	_	89-68	+21	45.3-44.4
t Buffalo	39-37	+2	38.2-53.3	<b>51</b> -45	+6	60.7-58.6		_	_	90-82	+8	48.4-55.9
resno Pacific	44-24	+20	53.6-36.7	49-33	+16	46.9-40.0	_	_	_	93-57	+36	50.0-38.5
at UNLV	38-35	+3	38.2-41.2	<b>51</b> -42	+9	51.7-40.6	_	_	_	89-77	+12	44.4-40.9
Air Force	37-30	+7	38.7-44.0	39-36	+3	46.2-47.8		_	_	76-66	+10	42.1-45.8
it Utah	53-42	+11	50.0-50.0	<b>51</b> -37	+14	44.7-38.5		_	_	104-79	+25	47.4-44.8
CU	47-30	+17	54.5-40.0	36-37	-1	40.9-37.1	_	_	_	83-67	+16	49.1-38.5
t Colorado State	55-40	+15	62.5-45.2	39-45	-6	36.7-52.0	_	_	_	94-85	+9	50.0-48.2
San Diego State	30-31	-1	44.8-40.0	41-27	+14	44.4-31.3	_		_	71-58	+13	44.6-35.5
t New Mexico	36-32	+4	42.4-45.2	41-54	-13	41.2-56.7	_	_	_	77-86	-9	41.8-50.8
t Wyoming	28-28	0	34.4-41.7	41-34	+7	48.1-40.7	_	_	_	69-62	+7	40.7-41.2
JNLV												
t Air Force												
Jtah												
at TCU												
Colorado State												
t San Diego State												
New Mexico												
Wyoming												
SEASON TOTALS	39.9-30.1	+9.8	45.9-38.7	42.9-37.0	+6.0	45.7-42.9	16-14	+2	33.3-62.5	83.5-67.7	+15.9	45.6-41.0



9

## BYU BASKETBALL ON KSL NEWSRADIO (102.7 FM AND 1160 AM)

The "Voice of the Cougars" is KSL Newsradio's Greg Wrubell, in his 15th season as the play-by-play broadcaster for BYU Basketball. Joining Wrubell on the broadcasts is former Cougar letterman Mark Durrant, in his 14th year as game analyst.

## OTHER WAYS TO LISTEN

Fans in the Marriott Center can listen to home game broadcasts by tuning their portable/ headset radios to KSL's delay-

free and static-free in-arena translator at 1100 AM.

#### NETWORK AFFILIATES

KMGR 95.9 FM - Manti, Utah KUNF 1210 AM - St. George, Utah KTHK 105.5 FM - Blackfoot, Idaho Falls, Pocatello, Idaho

#### "BYU BASKETBALL WITH HEAD COACH DAVE ROSE" ON KSL NEWSRADIO

Dave Rose's weekly radio show is broadcast live from Legends Grille on the BYU campus, Mondays from 7 to 8 p.m. (beginning Nov. 29). The show will feature appearances by BYU players and coaches, and a live question-and-answer segment with Coach Rose.

### **"BYU BASKETBALL WITH HEAD COACH DAVE ROSE" ON KSL TV**

Dave Rose's weekly television show airs Sunday evenings at 11 p.m., beginning Dec. 5 and will be rebroadcast on The Mtn. (check weekly listings for scheduled air times). The show will include weekly features on BYU players and coaches, and an "X's and O's" segment with Coach Rose.

## FREDETTE NAMED TO WOODEN AWARD MIDSEASON TOP 30

Los Angeles (January 6, 2011)— BYU senior guard Jimmer Fredette has been named to the John R. Wooden Award Midseason Top 30 that was announced today by The Los Angeles Athletic Club. Selected by the Wooden Award National Advisory Board, the list is made up of 30 student-athletes who, based on their performances in November and December, are the early frontrunners for college basketball's most prestigious honor.

Returning players from past Wooden Award ballots include a pair of seniors: Duke's Kyle Singler (2009, 2010) and BYU's Jimmer Fredette (2010). Singler was the MVP of the 2010 Final Four and is averaging 17.5 points and 5.8 rebounds in 2010-11 for the undefeated Blue Devils; Fredette was an All-Mountain West Conference player as a junior and so far this year posts a 25.1 ppg scoring average.

Fredette is among the nation's scoring leaders and has led BYU to a 15-1 record and a No. 14 national ranking. The Glens Falls, N.Y., native has scored 20-plus points 12 times and has eclipsed 30 points four times.

Transfers, freshmen and medical redshirts are eligible for this midseason list but did not appear on the preseason Top 50. All players nationally who excel throughout the season will be evaluated and considered for the official voting ballot released in March. The National Ballot consists of approximately 20 top players who have proven to their universities that they are also making progress toward graduation and maintaining at least a cumulative 2.0 GPA. The Wooden Award All-American Team will be announced the week of the "Elite Eight" round during the NCAA Tournament, making it unique among college postseason awards.

The Big 10 and Big 12 conferences boast the largest number of players chosen to the list, with six each. Other conferences with multiple players represented include the ACC (5), Big East (5), Pac-10 (3), and the Mountain West (2). The Horizon, SEC and Ohio Valley each had one player selected.

Purdue (JaJuan Johnson, E'Twaun Moore) and No. 1-ranked Duke (Singler, Nolan Smith) were the only schools with two players on the Midseason List. In a change from the past several years, half of the players chosen are seniors. Only two freshmen made the list: Ohio State's Jared Sullinger and Terrence Jones of Kentucky.

The 35th annual Wooden Award ceremony, which will include the announcement of the Men's and Women's Wooden Award winners, a special tribute to Coach Wooden and Wooden Award founder Duke Llewellyn, and the presentation of the Wooden Award All American Teams and the Legends of Coaching Award, will take place the weekend of April 8-10, 2011.

2010-11 OFFENSIVE TREN												
	PTS/PAINT	(MARGIN)	PTS OFF T.O.	(MARGIN)	2ND CHANCE PTS	(MARGIN)	FASTBREAK PTS	(MARGIN)	BENCH PTS	(MARGIN)	BIG RUN	BIG LEAD
Fresno State	38-34	+4	13-10	+3	10-11	-1	6-4	+2	34-18	+16	8-0/6-0	36/2
Utah State	28-34	-6	21-7	+14	12-8	+4	4-2	+2	7-23	-16	7-0/9-0	8/3
Chicago State	<b>44</b> -26	+18	<b>32</b> -4	+28	14-8	+6	<b>18</b> -2	+16	<b>50</b> -22	+28	13-0/6-0	<b>51</b> /0
Mississippi Valley State	30-22	+8	26-7	+19	<b>16</b> -6	+10	6-0	+6	38-12	+26	<b>25-0</b> /6-0	<b>51</b> /0
vs. South Florida	26-28	-2	20-11	+9	14-9	+5	4-2	+2	10-26	-16	9-0/7-0	4/10
<u>vs. St. Mary's</u>	26-30	-4	14-17	-3	6-12	-6	4-3	+1	9-27	-18	9-0/9-0	9/3
at Creighton	<b>44</b> -30	+14	9-5	+4	13-11	+2	12-2	+10	16-13	+3	10-6/6-0	12/2
<u>vs. Hawaii</u>	32-20	+12	15-6	+9	10-15	-5	8-0	+8	31-24	+7	10-0/5-0	24/2
vs. Vermont	31-20	+11	23-15	+8	12-10	+2	15-2	+13	21-21	0	10-0/5-0	30/2
vs. Arizona	26-18	+8	15-5	+10	8-11	-3	8-0	+8	21-15	+6	14-0/7-0	24/0
vs. UCLA	36-34	+2	15-21	-6	10-17	-7	4-2	+2	13-10	+3	11-0/10-0	10/13
at Weber State	28-20	+8	12-6	+6	9-14	-5	2-2	0	19-9	+10	10-0/8-0	17/3
UTEP	20-48	-28	20-25	-5	9-17	-8	4-10	-6	34-15	+19	10-0/9-0	28/11
<u>at Buffalo</u>	32-48	-16	25-14	+11	9-9	0	8-4	+4	12-23	-11	10-0/10-0	11/0
Fresno Pacific	30-24	+6	15-12	+3	19-8	+11	4-4	0	46-10	+36	18-0/7-0	39/2
at UNLV	22-34	-12	8-14	-6	13-8	+5	2-4	-2	4-36	-32	9-0/13-0	21/10
Air Force	26-22	+4	14-13	+1	18-4	+14	6-2	+4	17-22	-5	9-0/7-0	18/5
<u>at Utah</u>	28-44	-16	33-6	+27	11-15	-4	5-8	-3	2-10	-8	11-0/7-0	29/5
TCU	22-26	-4	15-13	+2	11-6	+5	2-8	-6	8-17	-9	12-0/9-0	23/2
at Colorado State	34-32	+2	11-6	+5	10-13	-3	4-9	-5	5-13	-8	7-0/8-0	19/2
San Diego State	26-22	+4	16-10	+6	2-13	-11	4-6	-2	4-10	-6	7-0/4-0	13/4
at New Mexico	32-38	-6	19-16	+3	6-11	-5	13-4	+9	9-30	-21	5-0/12-0	13/11
at Wyoming	26-26	0	18-14	+4	11-11	0	6-8	-2	7-2	+5	15-0/10-0	10/6
UNLV												
at Air Force												
<u>Utah</u>												
at TCU												
Colorado State												
at San Diego State												
New Mexico												
Wyoming												
SEASON TOTALS TIMES LED, RECORD (W/L/T)	687-678 12-1/8-1/1-0	+9	409-258 18-1/3-1/0-0	+151	253-247 10-0/9-2/2-0	+6	149-88 12-2/7-0/2-0	+61	417-408 10-1/10-1/1-0	+9		





## 2010-11 MWC STANDINGS (AS OF 2/3/11)

	MWC	OVERALL	STREAK
San Diego State (7/6)	7-1	22-1	W2
BYU (8/9)	7-1	21-2	W1
UNLV (RV/RV)	5-3	17-5	W3
Colorado State	5-3	15-7	L1
New Mexico	4-4	16-7	W3
Air Force	3-5	12-9	L1
Utah	3-5	10-12	L2
TCU	1-7	10-13	L5
Wyoming	1-7	8-14	L6

## **2010-11 MWC PLAYERS OF THE WEEK**

Nov. 15	Kawhi Leonard, So., F, San Diego State
Nov. 22	Kawhi Leonard, So., F, San Diego State
Nov. 29	Jimmer Fredette, Sr., G, BYU
	Chace Stanback, Jr., G/F, UNLV
Dec. 6	Malcolm Thomas, Sr., F, San Diego State
Dec. 13	Jimmer Fredette, Sr., G, BYU
Dec. 20	Malcolm Thomas, Sr., F, San Diego State
Dec. 27	Travis Franklin, Sr., F, Colorado State
Jan. 3	Jimmer Fredette, Sr., G, BYU
Jan. 10	Jimmer Fredette, Sr., G, BYU
	Malcolm Thomas, Sr., F, San Diego State
Jan. 17	Jimmer Fredette, Sr., G, BYU
Jan. 24	Jimmer Fredette, Sr., G, BYU
Jan. 31	Andy Ogide, Sr., F, Colorado State
	Drew Gordon, Jr., F, New Mexico

## PRESEASON MWC MEDIA POLL

- School (First-place votes) Points 1. San Diego State (21)—261
- 2. BYU (5)—220
- 3. New Mexico (3)-214
- 4. UNLV (1)-203
- 5. Colorado State—132
- 6. Utah—105
- 7. TCU—92
- 8. Wyoming—88 9. Air Force—35

## PRESEASON ALL-MWC

Jimmer Fredette, Sr., G, BYU Dairese Gary, Sr., G, New Mexico Kawhi Leonard, So., F, San Diego State Malcolm Thomas, Sr., F, San Diego State Tre'Von Willis, Jr., G, UNLV

## PRESEASON PLAYER OF THE YEAR

Jimmer Fredette, Sr., G, BYU

PRESEASON NEWCOMER OF THE YEAR Drew Gordon, Jr., F, New Mexico

## PRESEASON FRESHMAN OF THE YEAR

Kyle Collinsworth, Fr., G, BYU

#### PRESEASON MWC POLL

DENVER (Oct. 12, 2010) – BYU guard Jimmer Fredette received Mountain West Conference Preseason Player of the Year honors at the league's media day being held today at The MountainWest Sports Network studios. Kyle Collinsworth was also named the Preseason Freshman of the Year and the Cougars were picked to finish second in the MWC by the league's media.

Fredette, a preseason first-team All-American and national player-of-the-year candidate, repeats as the league's preseason player of the year. Also named to the preseason all-conference team, Fredette is a two-time All-MWC First Team honoree and last season led the league in scoring at 22.1 points per game while adding 4.7 assists.

Collinsworth is a versatile guard out of Provo High School who was named Utah's Mr. Basketball and the state's Gatorade Player of the Year as a senior. At Provo he helped the Bulldogs win two state titles and was a three-time first-team all-state honoree.

San Diego State was picked to finish first in the league and garnered 21 first-place votes compared to five for the Cougars. Last season, BYU was picked to finish first in the league and finished the season second in the regular season standings while setting a program record with 30 wins and advancing to the second round of the NCAA Tournament.

This marks the third time the Cougars were picked to finish second in the preseason media poll — the other years being the 2006-07 and 2008-09 seasons. BYU finished first in the MWC regular season in 2007 and tied for first in 2009.

INDIVIDIAL

TEAM		
MWC STATS (2/3/11)	ALL	CONF
Scoring Offense	1st	1st
Scoring Defense	6th	7th
Scoring Margin	1st	1st
FT Percentage	1st	1st
FG Percentage	6th	3rd
FG Percentage Defense	4th	2nd
3FG Percentage	2nd	2nd
3FG Percentage Defense	1st	5th
3-FG Made	1st	1st
Rebounding Offense	1st	3rd
Rebounding Defense	9th	9th
Rebounding Margin	3rd	6th
Blocked Shots	3rd	3rd
Assists	4th	5th
Steals	2nd	2nd
Turnover Margin	2nd	1st
Assist/Turnover Ratio	1st	1st
Offensive Rebounds	1st	T4th
Defensive Rebounds	1st	3rd
Defensive Reb Pct	3rd	8th
Offensive Reb Pct	5th	5th
NCAA STATS (1/30/11)	RANK	ACTUA
Won-Lost Percentage	4	90.9
Scoring Offense	5	84.2
Scoring Defense	174	67.9
Scoring Margin	9	16.3
Field-Goal Percentage	79	45.8
Field-Goal Pct Defense	77	41.0
3-Point Field Goals/Game	20	8.5
3-Point Field-Goal Pct	59	37.5
Three Pt FG Defense	71	31.8
Free-Throw Percentage	37	73.7
Rebound Margin	70	3.6
Assists Per Game	54	15.0
1	10	1 41

1.41

4.0

8.0

4.3

18.0

10.7

12

99

55

8

13

100

Assist Turnover Ratio

Steals Per Game

Turnover Margin

Turnovers Per Game

Blocked Shots Per Game

Personal Fouls Per Game

MWC (2/3/11)	TOP BYU PLAYER - ALL	TOP BYU PLAYER - CONF.
Scoring	Jimmer Fredette - 1st	Jimmer Fredette - 1st
Rebounding	Noah Hartsock - 5th	Noah Hartsock - 7th
FG Percentage	Jimmer Fredette - 4th	Brandon Davies - 5th
Assists	Jimmer Fredette - 4th	Jimmer Fredette - 5th
FT Percentage	Jimmer Fredette - 1st	Jimmer Fredette - 4th
Steals	Jackson Emery - 1st	Jackson Emery - 2nd
3FG Percentage	Jimmer Fredette - 6th	Jimmer Fredette - 2nd
3FG Made/Game	Jimmer Fredette - 1st	Jimmer Fredette - 1st
Blocked Shots	Noah Hartsock - 3rd	Brandon Davies - 6th
Assist/TO Ratio	Jimmer Fredette - 9th	_
Offensive Rebounds	Brandon Davies - 5th	Brandon Davies - 4th
Defensive Rebounds	Noah Hartsock - 7th	Noah Hartsock - 8th
Minutes Played	Jimmer Fredette - 2nd	Jimmer Fredette - 1st
-		

MWC PLAYER HIGHS	BYU PLAYER - RANK	ACTUAL
Points	Jimmer Fredette - 1st	47 at Utah
	Jimmer Fredette - 2nd	43 vs. San Diego State
	Jimmer Fredette - 3rd	42 at Colorado State
Field Goals Made	Jimmer Fredette - 1st	16 at Utah
	Jimmer Fredette - T2nd	14 vs San Diego State
Field Goal Attempts	Jimmer Fredette - 1st	28 at Utah
	Jimmer Fredette - 2nd	26 at New Mexico
3-Pt Field Goals Made	Jimmer Fredette - T1st	7 at UNLV
3-Pt Field Goal Attempts	Jimmer Fredette - 1st	14 vs. Utah State
	Jackson Emery - T2nd	13 vs. South Florida
	Jimmer Fredette - T2nd	13 at Weber State, at UNLV
3-Pt Field Goal Pct	Jimmer Fredette - T1st	.833 (5-6) vs. Chicago St.
Free Throws Made	Jimmer Fredette - 1st	16 at Colorado State
Free Throws Attempts	Jimmer Fredette - 1st	17 at Colorado State
Free Throw Percentage	Stephen Rogers - T1st	1.000 (11-11) vs. Fresno Pacific
Steals	Jackson Emery - T2nd	6 vs. UTEP
	Jackson Emery - T4th	5 vs. MVSU, Saint Mary's, Vermont
	Jimmer Fredette - T4th	5 vs. South Florida
NCAA INDIV. (1/30/11)	BYU PLAYER - RANK	ACTUAL
Points Per Game	Jimmer Fredette - 1	27.6

Points Per Game	Jimmer Fredette - 1	27.6
Field Goal Percentage	Jimmer Fredette - 118	48.1
3-Point Field Goals/Game	Jimmer Fredette - 3	3.4
	Jackson Emery - 49	2.6
Three-Point Field Goal Pct	Jimmer Fredette - 23	43.4
	Jackson Emery - 54	38.7
Free-Throw Pct	Jimmer Fredette - 28	88.4
Assists Per Game	Jimmer Fredette -103	4.3
Blocked Shots Per Game	Noah Hartsock - 134	1.4
Steals Per Game	Jackson Emery - 11	2.7
Assist Turnover Ratio	Jimmer Fredette - 241	1.46



NO.	NAME	POS.	HT.	WT.	YR.	EXP.	HOMETOWN (PREVIOUS SCHOOL)
0	Brandon Davies	F	6-9	235	So.	1L	Provo, Utah (Provo HS)
1	Charles Abouo	G/F	6-5	215	Jr.	2L	Abidjan, Cote d'Ivoire (Brewster Academy)
4	Jackson Emery	G	6-3	190	Sr.	3L	Alpine, Utah (Lone Peak HS)
<u>12</u>	Logan Magnusson	F	6-6	210	Sr.	1L	Heber City, Utah (Salt Lake CC)
<u>13</u>	Brock Zylstra	G/F	6-6	210	So.	1L	La Verne, Calif. (Bonita HS)
14	Nick Martineau	G	6-0	170	So.	1L	Fruit Heights, Utah (Davis HS)
<u>15</u>	James Anderson	F/C	6-10	240	Jr.	2L	Page, Ariz. (Page HS)
<u>20</u>	Anson Winder	G	6-3	195	Fr.	HS	Las Vegas, Nev. (Bishop Gorman HS)
21	Stephen Rogers	F	6-8	195	So.	TR	Mesa, Ariz. (Mesa CC)
31	Kyle Collinsworth	G	6-6	210	Fr.	HS	Provo, Utah (Provo HS)
32	Jimmer Fredette	G	6-2	195	Sr.	3L	Glens Falls, N.Y. (Glens Falls HS)
34	Noah Hartsock	F	6-8	230	Jr.	2L	Bartlesville, Okla. (Bartlesville HS)
41	Chris Collinsworth	F	6-9	235	So.	1L	Provo, Utah (Provo HS)

Head Coach: Dave Rose, 6th year (Houston, 1983) Associate Head Coach: Dave Rice (UNLV, 1991) Assistant Coaches: Terry Nashif (BYU, 2005); Tim LaComb (Utah, 2006) Director of Basketball Operations: Mike Hall (BYU, 2005) Team Trainer: Robert Ramos (BYU, 1995)

## **BYU ROSTER**

## PRONUNCIATION GUIDE

CHARLES ABOUO a–BOO–oh

JIMMER FREDETTE Frah–debt

LOGAN MAGNUSSON MAHG-nuh-sun

NICK MARTINEAU Nick MART-in-oh

ANSON WINDER AN-son WINE-der

BROCK ZYLSTRA ZIL-stra

TERRY NASHIF NASH-if

ROBERT RAMOS RAY-mus

	2010-11 SEASON / CAREER HIGHS												
#	PLAYER	POINTS	REBOUNDS	ASSISTS									
0	DAVIES, Brandon	24 vs. Creighton	10 vs. MVSU, at UNLV	3 vs. Hawaii, vs. Fresno Pacific									
	Career:	same	10 at Air Force (09-10), vs. MVSU (10-11)	same									
1	ABOUO, Charles	13 vs. Fresno State, Utah State	10 vs. MVSU	4 vs. Creighton									
	Career:	22 at TCU (09-10)	same	same									
4	EMERY, Jackson	23 vs. UTEP	6 vs. MVSU, Creighton, UTEP, SDSU	5 at Buffalo, vs. Air Force									
	Career:	25 vs. Nevada (09-10)	8 vs. Nebraska (09-10)	9 vs. Pepperdine (08-09), at UTEP (09-10)									
12	MAGNUSSON, Logan	11 vs. Hawaii	5 vs. MVSU	2 vs. Creighton, vs. Vermont, at Utah									
	Career:	same	5 vs. Southern (09-10), vs. MVSU (10-11)	same									
13	ZYLSTRA, Brock Career:	11 vs. Chicago State same	3, four times, last vs. Fresno Pacific 5 vs. Eastern New Mexico (09-10)	2 vs. Chicago State, vs. MVSU, vs. Vermont same									
14	MARTINEAU, Nick (2007-08)	5 vs. MVSU	2 vs. MVSU, vs. Hawaii	3 vs. MVSU, vs. Fresno Pacific									
	Career:	6 vs. Loyola Marymount (07-08)	2, four times, last vs. Hawaii (10-11)	4 vs. Loyola Marymount (07-08)									
15	ANDERSON, James	9 vs. MVSU	6 vs. Chicago State, vs. Arizona	1, five times, last vs SDSU									
	Career:	16 vs. CSU (08-09)	7 vs. Boise State, vs. CSU (08-09)	2 vs. Boise State (08-09)									
21	ROGERS, Stephen	16 vs. Fresno Pacific	7 vs. Chicago State	2 vs. Chicago State, Hawaii									
	Career:	same	same	same									
31	COLLINSWORTH, Kyle	16 at Colorado State	10 vs. Creighton	6 at Colorado State									
	Career:	same	same	same									
32	FREDETTE, Jimmer	47 at UNLV	9 vs. Arizona	9 vs. UTEP									
	Career:	49 at Arizona (09-10)	same	10 at Utah (08-09), vs. Southern (09-10)									
34	HARTSOCK, Noah Career:	21 vs. Fresno State same	13 vs. Vermont same	3 at Utah, at Wyoming 6 vs. Eastern New Mexico (09-10)									
41	COLLINSWORTH, Chris	15 vs. Chicago State	8 vs. Utah State, vs. Fresno Pacific	3 vs. Chicago State, at Buffalo									
	Career:	same	11 at UNLV (07-08)	3 four times, last vs. Chicago State (10-11)									





Since becoming head coach of the BYU men's basketball program on April 11, 2005, Dave Rose has guided the Cougars to an impressive array of on-the-court awards and accolades while his unassuming approach to service and the community has been recognized at the top of his profession.

With a 148-42 record, Rose has produced a five-year resume that is nearly unmatched. His five-year resume ranks among the best in the history of NCAA Division I basketball. His 127 victories through five seasons place him fifth for best career starts (through five seasons) by wins in NCAA history, ahead of the likes of Jerry Tarkanian, Jim Boeheim and Thad Matta. He currently holds the school record for winning percentage (.779) and the MWC record for winning percentage in league games (.805).

Equally committed to excellence off the court, Rose

was honored on April 6, 2008, by the National Association of Basketball Coaches with its Game Pillar Award for Service, one of only four Pillar Awards (Education, Leadership, Service and Advocacy) that the Association annually bestows on the most deserving among its vast membership. While Rose has never sought such attention, his actions and accomplishments — both on the court and in the community — have commanded the praises of faithful followers and casual observers alike. In April 2008 Rose became the 63rd recipient of the Dale Rex Memorial Award, given annually to the person who has done the most for amateur athletics in the state of Utah. Another evidence of Rose's commitment to excellence is that his basketball program ranks in the top 10 percent nationally in multi-year NCAA Academic Progress Rate scores. As a result, the NCAA honored BYU with Public Recognition awards for three-straight seasons (2007 to 2010) for their high academic achievement. BYU is the only program in the nation to earn public recognition from the NCAA and an NCAA Tournament bid in each of the last four seasons.

Cougar fans have had plenty to "Rise and Shout" about with Rose at the helm. A tireless worker, gifted motivator and talented strategist, Rose has returned BYU to the national stage with four-straight seasons appearing in the top-25 polls and four-straight trips to the NCAA Tournament — both firsts in program history. In his first season, Rose and his staff produced the nation's second-most improved team by turning a 9-21 squad that finished tied for last with three wins in the Mountain West Conference into a 20-9 NIT qualifier and 12-4 second-place MWC finisher. Under his tutelage from 2007 to 2009, the Cougars achieved the MWC's first two-time outright league championships (2007 and 2008) while adding to the streak with a share of the regular season title in 2009 to make it three-consecutive. In 2010, BYU set a program record with 30 victories and defeated Florida in the first round of the NCAA Tournament, the programs first tournament victory since 1993. In addition to the record-setting win total, the 2009-10 Cougar squad set program records for winning percentage, scoring margin, field goals, three-point field goals, turnover margin and steals. Nationally, BYU finished the season first in free throw percentage, second in scoring offense, scoring margin and three-point field goal percentage.

The only BYU men's basketball coach to ever win top conference coaching honors in back-toback seasons, Rose was named MWC Coach of the Year in 2006 and 2007. In his second season, Rose coached the 2006-07 Cougars to a 25-9 overall record and NCAA berth after winning the MWC regular-season title with a 13-3 mark. In his first season, Rose received conference and USBWA District VIII Coach of the Year accolades as well as honorable mention for National Coach of the Year by Scout.com.

Rose first came to BYU as an assistant in 1997 to help newly hired head coach Steve Cleveland rebuild the Cougar program after a 1-25 season. Rose served eight seasons with Cleveland, including the last five as Associate Head Coach, before being promoted to BYU's head job just two days after Cleveland announced his departure. Rose fulfilled a variety of responsibilities under Coach Cleveland, including defensive coordinator and recruiting coordinator. His efforts earned notice, such as being named the top assistant in the Mountain West Conference by Street & Smith in the 2004-05 College Basketball Preview.

Proving that Rose has excelled in recruiting and developing players, 11 recruits have earned conference newcomer honors or a major league award in their first season as a Cougar in the 13 years Rose has been in Provo. Seven BYU players have been singled out as either the conference newcomer or freshman of the year. Most recently, Jonathan Tavernari was named the 2007 MWC Freshman of the Year after fellow Cougar and second-team Freshman All-American Trent Plaisted received the same honor in 2006. In 2010 Tyler Haws was named third-team All-MWC as a freshman and set the BYU record with 48-consecutive free throws without a miss.

With 27 years of coaching experience including 15 seasons as a head coach at the Division I, junior college, and high school levels, Rose has a proven record of constant success. Prior to coming to BYU as an assistant in 1997, Rose compiled a 167-57 record at Dixie State College (St. George, Utah) while guiding six of his seven teams to top-20 rankings, including a national ranking as high as No. 2. He earned three conference titles and was honored by his peers as the 1993 Scenic West Athletic Conference Coach of the Year. While at Dixie, Rose coached three NJCAA All-Americans as well as long-time NBA player Keon Clark. At BYU, Rose has coached six players who have received All-America recognition–Mekeli Wesley (2001 AP honorable mention), Rafael Araujo (2004 Basketball Times Second Team, AP honorable mention), Trent Plaisted (2006 Scout.com Freshman Second Team), Keena Young (2007 AP honorable mention), Lee Cummard (2008 AP honorable mention, FVASports.com Fourth Team) and Jimmer Fredette (2010 third-team Sporting News and NABC, AP Honorable Mention and Lute



www.byucougars.com—

Olson All-America team)--and two players who have been selected in the NBA Draft--Travis Hansen (2003) and Araujo (2004).

Before being promoted to the head coaching position at Dixie, Rose served as a Rebel assistant coach under Ken Wagner for three seasons. Rose coached multiple sports at Millard and Pine View high schools in Utah before joining the staff at Dixie. He was the head basketball coach at Millard for three years from 1983-86. Rose is the 17th person to guide the Cougar basketball program since its first season in 1903. He follows the coaching pedigree of Basketball Hall of Fame coach Stan Watts, who is BYU's all-time leader in coaching victories with a 371-254 record from 1949-72. Watts also coached at Millard High School and Dixie State College before coming to BYU.

### PLAYING CAREER

Rose was a two-sport athlete at Dixie State College in St. George, Utah, before the Texas native returned to his hometown, transferring to the University of Houston where he completed his degree and was a shooting guard and co-captain of the famous "Phi Slamma Jamma" team featuring Hakeem Olajuwon and Clyde Drexler. In 1983 his Houston team was ranked No. 1 nationally and finished as the national runner-up after suffering a buzzer-beating defeat to North Carolina State in the NCAA Championship game. Rose spent three years at Houston, playing in 1980-81, redshirting in 1981-82 and concluding his career in 1982-83.

#### PERSONAL

A native of Houston, Texas, Rose and his wife Cheryl have three children and two grandchildren. Rose followed Steve Cleveland as the second BYU head coach to have served a full-time mission for The Church of Jesus Christ of Latter-day Saints. Rose served in Manchester, England, from 1977-79 between his two years as a player at Dixie State College.

#### **COMMUNITY SERVICE**

Currently the Honorary Chairman of the Children with Cancer Christmas Foundation, Rose works with his wife, Cheryl, and the team to annually serve and comfort local families who endure the challenges of raising a child who has cancer. The National Association of Basketball Coaches honored Rose with its Game Pillar Award for Service in April 2008. While at Dixie State College, Rose became the first coach in the State of Utah to participate in the American Cancer Society's nationwide Coaches vs. Cancer campaign and served on the Academic Excellence Committee at Dixie. He has also been a volunteer coach for youth groups. Dave and Cheryl were Chamber of Commerce Citizens of the Year in St. George. Cheryl is extremely committed to serving in the community, receiving the Beacon of Hope Award in 2005.

The fight against Cancer became more personal for the family when Dave was diagnosed with pancreatic neuroendocrine tumor cancer in June 2009. Since the emergency surgery to remove the tumor, no other cancer has been found. Scans since the surgery by doctors at the Huntsman Cancer Institute have all come back clear. The United States Basketball Writers Association recognized Rose for his efforts with its Most Courageous Award.

#### WORTH NOTING

-- The 2009-10 squad set program records with 30 victories and an .833 winning percentage -- Dave Rose has a .757 winning percentage as a college head coach (306-98), including a 30-6 (.833) mark in 200-10, a 25-8 (.758) record in 2008-09, a 27-8 (.771) record 2007-08, a 25-9 (.735) mark in 2006-07, a 20-9 (.690) season in his first year at BYU and a 167-57 (.746) record in seven seasons at Dixie State College.


-- Dave Rose was named the Mountain West Conference Coach of the Year each of his first two seasons, becoming the first-ever BYU men's basketball coach to win back-to-back league coach-of-the-year honors.

- With a record of 64-16 in MWC games, Rose has the highest league winning percentage (.800) in conference history.

 By winning a share of the MWC regular season title in 2008-09, Rose is tied for the most titles in league history and is the only coach to have two outright regular season titles.
 BYU was the second-most improved team in the nation in 2005-06 under Rose and his coaching staff in their first season.

The BYU coaching staff has more than 60 years of combined coaching experience.
 The BYU coaching staff has playing experience in NCAA Final Fours, including a National Championshi

ROSE D	ROSE DIVISION I COACHING LEDGER														
SCHOOL	SEASON	OVERALL	MWC	MWC TOURNEY	NCAA/NIT										
BYU	2005-06	20-9	12-4	0-1	0-1 NIT										
BYU	2006-07	25-9	13-3	2-1	0-1 NCAA										
BYU	2007-08	27-8	14-2	2-1	0-1 NCAA										
BYU	2008-09	25-8	12-4	1-1	0-1 NCAA										
BYU	2009-10	30-6	13-3	1-1	1-1 NCAA										
BYU	2010-11	21-2	6-0	0-0	—										
DIVISIO	ON I TOTAL	148-42 (.779)	71-17 (.807)	6-5 (.545)	1-5										



## **BRANDON DAVIES**

## 6-9 • 235 • Sophomore • Forward Provo, Utah / Provo HS

LAST GAME: Scored 20+ points for the second time this season, finishing with 20 while adding 9 rebounds, 2 blocks and 2 steals against Wyoming.

SUMMARY: An athletic big man and excellent low post scorer, Davies helped lead Provo High School to back-to-back 4A state titles as a sophomore and junior and a second-place finish as a senior. Known for his ability to run the floor and his soft hands, Davies earned first-team all-state honors his senior year. As a freshman in 2009-10, Davies helped BYU to a 30-6 record and advance to the second round of the NCAA Tournament. He averaged 5.4 points and 3.0 rebounds while shooting .539 from the field.

**DAVIES IN 2010-11:** Posted 5 rebounds and 2 points in his second-career start against Fresno State ... Posted 15 points on a career-best 6-of-6 shooting from the field to go with 6 boards and 1 block vs. Chicago State ... had a double-double with 13 points, 10 boards and 3 blocks vs. Mississippi Valley State ... posted 4 points, 6 boards, 1 assist and 1 block vs. South Florida ... totaled 9 points, 6 boards and 1 block vs. Suth Florida ... totaled 9 points, 6 boards and 1 block vs. Suth State ... posted 15 points and career-high 24 points on 9-of-11 shooting from the field, scoring the Cougars last 13 point and adding 6 rebounds against Creighton ... scored 9 points to go along with 4 rebounds, a career-high 3 assists, 1 block and 1 steal against Hawaii ... shot 5-of-7 from the field, totalling 12 points, 1 rebound, 2 assists and 2 steals against Vermont ... shot a perfect 5-of-5 from the field and had 6 boards — 5 on the offensive glass ... posted 10 points, 8 boards, 1 block at words the second half — against UCLA ... hit 7-of-9 from the field and had 6 boards, 2 assists and a steal vs. UTEP ... scored 18 points on 7-of-14 shooting and added 6 boards, 2 assist, 2 blocks and 1 steal against freson double-double with 5 rebounds and 5 points against Fresno Pacific ... recorded his second double-double of the season, scoring 15 points and grabules 10 solor. So along with 5 rebounds and 5 points against Fresno Pacific ... recorded his second double-double of the season, scoring 15 points and grabules for the field voluble of the season, scoring 15 points and grabules for points to go along with 6 rebounds, 1 assist and 1 steal against Air Force ... posted 12 points to go along with 2 blocks, 1 steal and 1 rebound in 15 minutes against UtAh ...

with 6 rebounds, 1 assist and 1 steal against Air Force ... posted 12 points to go along with 2 blocks, 1 steal and 1 rebound in 15 minutes against Utah ... tied a career high by making 7 free throws on 11 attempts en route to scoring 13 points with 9 rebounds, 2 assists, 1 block and 1 steal against TCU ... was one rebound shy of a double-double against Colorado State, grabbing 9, with 12 points, 2 assists, 1 block and 1 steal against San Diego State ... scored 15 points with 8 rebounds, 2 assists, and 1 steal against New Mexico.

BEFORE BYU: PROVO HIGH SCHOOL: Played for Craig Drury at Provo High School ... helped lead the Bulldogs to state titles as a sophomore and junior and a second-place finish as a senior ... named first-team all-state by the Salt Lake Tribune and Deseret News as a senior ... averaged 14.0 points and 6.0 rebounds while leading Provo to a 17-1 record, including 10-0 in region place ... named to Long Beach Press-Telegram Best in the West Second Team played in Utah Valley All-Star Classic and earned MVP honors ... played in UBCA All-Star game ... played for Mike OConnor, Todd Phillips and John Palica for Utah Pump-N-Run club team.

PERSONAL: Mother is Linda Kathleen Davies ... has one brother and one sister ... lists Dwight Howard as his sports hero ... also recruited by Utah, Gonzaga, Utah State, Cal Berkeley, Washington State, Penn State and Santa Clara.

DAVIES VS. UN	DAVIES VS. UNLV																								
YEAR	GP	GS	MIN	AVG	FG	FGA	PCT	3FG	FGA	PCT	FT	FTA	PCT	OFF	DEF	TOT	AVG	PF	FO	A	TO	BLK	STL	PTS	AVG
2009-10	2	1	40	20.0	3	8	.375	0	0	.000	1	2	.500	3	7	10	5.0	2	0	0	4	0	1	7	3.5
2010-11	1	1	29	29.0	5	9	.556	0	0	.000	5	7	.714	4	6	10	10.0	3	0	1	1	1	0	15	15.0
TOTAL	3	2	69	23.0	8	17	.471	0	0	.000	6	9	.667	7	13	20	6.7	5	0	1	5	1	1	22	7.3

BRANDON DAVIES - 2010-11 GAME-BY-GAME				CAREER HIGHS
BRANUUN DAVIES - 2010-11 GAME-BY-GAME           Opponent         Date GS         Mil           PRESNO STATE         11/12/10         *         1           UTAN STATE         11/12/10         1         1           WS DUT FORDA         11/22/10         1         1           MISSISPPI VALLEY         11/23/10         1         1           VS South Fiorida         11/26/10         *         3           vs St. Mary's College         11/27/10         *         1           at Creighton         12/04/10         *         2           vs Vermont         12/08/10         *         2           vs Vermont         12/08/10         *         2           vs Vermont         12/20/10         *         2           vs Vermont         12/20/10         *         2           vs Vermont         12/20/10         *         2           us Verber State         12/21/10         *         2           ut ULA         12/11/10         *         1         2           at Weber State         12/20/10         *         3         1         1         1         1         1         1         1         1         1	$ \begin{array}{cccccccccccccccccccccccccccccccccccc$	$ \begin{array}{cccccccccccccccccccccccccccccccccccc$	PF         FO         A         TO         Bik         Sti         Pts         Avg           0         0         3         0         0         2         2.0           3         0         1         0         0         1         0         0         2.20           3         0         1         0         0         1.3         0         1.5         5.7           3         0         1         0         1         0         9.0         7.5           4         0         1         0         1         0         9.72         3.0         3.0         3.0         3.0         3.0         3.0         3.0         2.1         1         9.9         5.57           3         0         2         2         0         2         12.0         19.0         1.0         1.1         9.9         5.57         1.0         1.1         1         2         10         10.6         2         1.0         1.1         1.5         10.0         1.1         1.5         10.9         3         0         1         1.1         1.1         1.1         1.1         1.1         1.1         1.1         1	CAREEN HIGHS           POINTS: 24 at Creighton (2010), at Wyoming (2011)           FG MADE: 9 at Creighton (2010), at Wyoming (2011)           FG ATT: 15 at Wyoming (2011)           FG ATT: 15 at Wyoming (2011)           FG ATT: 15 at Wyoming (2011)           FG X: 1.000 (6-6) vs. Chicago State (2010)           FT MADE: 7 at Utah (2010), vs. TCU (2011)           FT ATT: 11 at Utah (2010), vs. TCU (2011)           FT %: 1.000 (5-5) at Air Force (2010), vs. MVSU (2010)           REB: 10 at Air Force (2010), vs. MVSU (2010), at UNLV (2011)           ASSISTS: 3 vs. Hawaii (2010), vs. Fresno Pacific (2011)           STEALS: 2, three times, last at Wyoming (2011)           BLOCKS: 3 at Air Force (2010), vs. MVSU (2010)           MINUTES: 38 vs. New Mexico (2011)           SEASON-HIGH POINTS (10-11): First Half: 12 at UNLV Second Half: 19 at Creighton Game: 24 at Creighton           PERCENTAGE MINIMUMS - 4 FG, 2 3FG, 3 FT MADE
DAVIES YEAR-BY-YEAR BYU STATS	0 101 100 00		N MOM AUG DU FO -	
YEAR         GP         GS         MIN         AVG         F           2009-10         35         1         474         13.5         6           2010-11         23         20         543         23.6         10           TOTAL         58         21         1017         17.5         17	9 128 .539 2 189 .540	IFG         FGA         PCT         FT         FTA         PCT         OFF         DH           0         1         .000         50         88         .568         30         7           0         0         .000         71         109         .651         55         8           0         1         .000         121         197         .614         85         15	4 104 3.0 91 1 9 0 135 5.9 71 4 24	TO         BLK         STL         PTS         AVG           47         14         13         188         5.4           31         20         15         275         12.0           78         34         28         463         8.0





## **CHARLES ABOUO**

6-5 • 215 • Junior • Guard/Forward Abidjan, Cote D'Ivoire / Brewster Academy

LAST GAME: Grabbed 4 rebounds and scored 3 points with 1 assist in 17 minutes against Wyoming.

SUMMARY: A versatile player, Abouo was the Utah 3A Player of the Year in 2007 out of Logan High School before playing for Brewster Academy in 2007-08, where he helped his team earn a 31-4 record. Abouo played in all 33 games as a freshman in 2008-09 and helped the Cougars finish 25-8, win a share of the MWC regular season title and make a trip to the NCAA Tournament. He averaged 2.9 points and 1.9 rebounds while shooting 42.9 percent from downtown. Played with the Cote d'Ivoire (Ivory Coast) National Team during the summer of 2009 that finished second in the FIBA Africa Championships and qualified for the 2010 World Championships. Abouo is a good defender with a solid mid-range game and the ability to drive to the hoop or pull up and hit the three. He has excellent length and athleticism.

ABOUD IN 2010-11: Tallied 13 points and 6 rebounds on 4-of-6 shooting and a perfect 4-for-4 from the free-throw line in his fourth career start against Fresno State went 6-for-6 from the line en route to scoring 13 points and grabbing 4 rebounds against Utah State ... had 2 points and tied a career high with 8 boards vs. Chicago State ... had 8 points and 8 boards vs. South Florida ... hit a game-tying three with 33 seconds remaining in regulation ... against Saint Mary's had a key rebound and made two free throws with two seconds remaining to preserve the victory ... finished with 4 points and 4 boards ... tied a career high with 7 rebounds, adding 5 points, 4 assists and 1 steal against Creighton ... recorded 2 points, 1 assist, 1 block and 1 rebound against Hawaii ... connected on a career-high 3 three pointers against Vermont, scoring 11 points, grabbing 6 rebounds with 2 assists, 1 block and 1 steal ... grabbed 5 rebounds, with 9 points and 1 steal against Arizona ... posted 4 points, 9 boards, 2 assists and 1 block vs. Weber State ... posted 4 points on 4-of-4 shooting from the free throw line and 5 rebounds, 2 assists and 2 steals at Buffalo ... grabbed 5 rebounds to go along with 6 points, 3 assists and 1 block against Fresno Pacific ... grabbed 5 rebounds and scored 2 points in 18 minutes at UNLV ... scored 8 points with 4 rebounds, 1 assist and 1 steal in 16 minutes against Air Force ... recorded a career-high 3 steals to go along with 3 rebounds and 1 assist in 9 minutes against Utah ... scored 2 points and grabbed 3 rebounds in 9 minutes against TCU ... grabbed 5 rebounds and recorded 1 block to go along with 5

points against Colorado State ... grabbed 4 rebounds and scored 2 points, with 1 steal in 15 minutes against San Diego State ... was 4-for-8 from the field, scoring 9 points with 2 rebounds and 1 steal against New Mexico

BEFORE BYD: BREWSTER ACADEMY: Helped Brewster Academy (Wolfeboro, N.H.) set a school record with 31 wins while compiling a 31-4 overall record in 2007-08 ... team won the New England Preparatory School Athletic Conference (NEPSAC) Class A Championship ... advanced to the National Prep School Championship Final Four where Abous scored 19 points in a semifinal loss ... team also won the Maine Central Institute Invitational, Brewster Invitational and New Hampton School Invitational titles ... defeated the China Junior All-Star Team, 111-47 ... coached by Jason Smith.

PERSONAL: Parents are Ernest and Yvonne Abouo ... enjoys cooking, drawing, playing soccer, eating, sleeping and watching movies ... favorite food is his Mom's African cooking ... favorite book is Into Thin Air and favorite movie is Blue Streak ... played for the Utah Pump and Run AAU team with BYU players Chris Collinsworth and Nick Martineau ... also recruited by San Diego State, Wichita State, Utah State, Loyola, Montana, Tulsa and Virginia Commonwealth ... played for the Cote d'Ivoire Senior National Team during the summer of 2009 ... helped Cote d'Ivoire finish second at FIBA Afrobasket and earn a spot in the 2010 FIBA World Championship in Turkey ... played in the 2010 World Championships in Turkey with the Cote d'Ivoire National Team. ABOUO VS. UNI.V

UD000 42. 0101																										
YEAR	GP	GS	MIN	AVG	FG	FGA	PCT	3FG	FGA	PCT	FT	FTA	PCT	OFF	DEF	TOT	AVG	PF	FO	A	TO	BLK	STL	PTS	AVG	
2008-09	2	0	27	13.5	3	5	.600	1	2	.500	0	2	.000	0	0	0	0.0	3	0	2	0	0	1	7	3.5	
2009-10	3	0	52	17.3	6	12	.500	2	4	.500	3	31	.000	5	6	11	3.7	8	1	1	3	1	1	17	5.7	
2010-11	1	0	18	18.0	0	2	.000	0	0	.000	2	21	.000	2	3	5	5.0	3	0	0	2	0	0	2	2.0	
TOTAL	6	0	97	16.2	9	19	.474	3	6	.500	5	7	.714	7	9	16	2.7	14	1	3	5	1	2	26	4.3	

Opponent         Date         GS         Min         FG         FG         Pcl         SF         FF         Pcl         FT         FT         Pcl         Of         Out         S1         S1         S1         Pcl         MADE         S1         Pcl         S1         Pcl         MI         Pcl         MI         Pcl         MI         Pcl         MI         Pcl         MI         Pcl         MI         Made         S1         Pcl         MI         S1         <	CHARLES ABOUO - 2010-11 GAME-BY-GAN	Æ						CAREER HIGHS:
at Wyoming 02/02/11 17 1 2 .500 1 2 .500 0 0 .000 1 3 4 4.6 4 0 1 0 0 0 3 52 Totals 9 398 36 107 .336 11 43 .256 36 50 .720 30 75 105 4.6 41 0 20 23 6 12 119 52 PERCENTAGE MINIMUMS - 4 FG, 2 3FG, 3 FT MADE	FRESNO STATE         11/12/10           UTAH STATE         11/12/10           UTAH STATE         11/12/10           CHICAGO STATE         11/20/10           MISSISSIPPI VALLEY         11/23/10           vs South Florida         11/26/10           vs St. Mary's College         11/27/10           at Creighton         12/01/10           vs Hawaii         12/04/10           vs Vermont         12/08/10           vs Arizona         12/11/10           at Weber State         12/22/10           UTEP         12/23/10           HERSIN PACIFIC         01/06/11           At UNLV         01/05/11           At UNLV         01/06/11           at Utah         01/11/11           TCU         01/18/11           at Clorado State         01/22/11           SAN DIEGO STATE         01/26/11	GS         Min           *         25           *         30           *         12           *         16           *         22           *         22           *         22           *         25           *         6           *         24           *         3           *         20           *         15           *         16           *         9           *         15           *         9           *         15           *         16           *         9           *         15           *         15           *         15           *         15           *         15	FG         FGA         Pct           4         6         667           3         8         375           1         6         .167           2         8         .250           3         8         .375           1         6         .167           2         8         .250           3         8         .375           1         4         .250           1         4         .250           1         4         .250           1         4         .250           1         5         .200           1         5         .200           1         5         .200           1         5         .200           2         .000         .2           0         0         .000           3         .333         .2           0         4         .000           1         3         .333           2         1.000         .000           1         3         .333           2         .000         .000	3FG         FGA         Pct           1         2         500           1         2         500           1         2         500           1         2         500           1         2         500           1         2         500           1         2         500           1         3         333           0         1         000           3         4         .750           0         3         0.000           0         2         .000           0         2         .000           0         2         .000           0         2         .000           1         4         .250           0         1         .000           1         1.000         .000           0         2         .000           1         1.000         .000	$\left(\begin{array}{ccccc} 4 & 4 & 1.000\\ 6 & 6 & 1.000\\ 0 & 0 & .000\\ 0 & 0 & .000\\ 1 & 6 & .167\\ 4 & 4 & 1.000\\ 0 & 0 & .000\\ 0 & 0 & .000\\ 7 & 10 & .700\\ 0 & 0 & .000\\ 7 & 10 & .700\\ 0 & 0 & .000\\ 2 & 4 & .500\\ 0 & 0 & .000\\ 4 & 4 & 1.000\\ 2 & 2 & 1.000\\ 2 & 2 & 1.000\\ 2 & 2 & .000\\ 0 & 0 & .000\\ 0 & 0 & .000\\ 0 & 0 & .000\\ 2 & 2 & 1.000\\ \end{array}\right)$	Off         Def         Tot         Avg         PF         FO           3         3         6         6.0         2         0           3         3         6         6.0         2         0           3         5         8         6.0         2         0           3         7         10         7.0         0         0           4         4         8         7.2         3         0           4         4         8         7.2         3         0           0         4         4         6.7         1         0           2         5         7         6.6         6.0         1         0           1         1         5.5         1         0         0         1         1         0           1         1         5.5         5.4         3         0         0           1         1         5         5.4         3         0         0           2         3         5         5.3         3         0         0           1         4         5         5.3         3         0         0	$ \begin{array}{cccccccccccccccccccccccccccccccccccc$	POINTS: 22 at TCU (2010) FG MADE: 8 at TCU (2010) FG ATT: 11 at TCU (2010) FG %: .727 (8-11) at TCU (2010) 3FG MADE: 3 vs. Vermont (2010) 3FG ATT: 6 vs. MVSU (2010) 3FG %: 1.000 (2-2) vs. CSU (2009), at TCU (2010) FT MADE: 7 vs. Arizona (2010) FT MADE: 7 vs. Arizona (2010) FT %: 1.000 (6/6) vs. Utah State 2010), at Pepperdine (2008) REB: 10 vs. MVSU (2010) ASSISTS: 4 at Creighton (2010) BLOCKS: 1, 15 times, last vs. Fresno Pacific (2011) STEALS: 3 at Utah (2011) MINUTES: 31 vs. South Florida (2010)
4 FG, 2 3FG, 3 FT MADE								First Half: 10 vs. Fresno State
ABOUO YEAR-BY-YEAR BYU STATS								
YEAR GP GS MIN AVG FG FGA PCT 3FG FGA PCT FT FTA PCT OFF DEF TOT AVG PF F0 A TO BLK STL PTS AVG								

PTS 2008-09 10.7 9 42 96 2.9 33 1 354 30 75 .400 21 .429 27 .643 13 49 62 1.9 33 1 13 22 3 9 110 2009-10 36 2 464 12.9 57 122 .467 11 27 .407 39 55 .709 40 70 3.1 56 1 31 29 9 19 164 4.6 2010-11 23 9 36 107 .336 43 .256 36 50 .720 30 75 4.6 41 0 20 23 6 12 119 398 17.3 11 105 5.2 12 1216 123 91 147 83 194 277 130 2 64 74 TOTAL 92 13.2 304 .405 31 .341 102 .694 3.0 18 40 379 4.1





## **JACKSON EMERY**

6-3 • 190 • Senior • Guard Alpine, Utah / Lone Peak HS

LAST GAME: Was 4-for-4 from the free-throw line, scoring 12 points with 3 steals, 2 rebounds and 1 assist against Wyoming.

SUMMARY: Known for his competitiveness and clutch play, Jackson Emery is a quick player and solid defender with outstanding leaping ability. A good shooter from long range, he also has the athleticism and creativity to convert inside when going to the basket. In 2008-09 as a sophomore, Emery started 32 of 33 games and was named to the MWC All-Defensive Team. He averaged 7.8 points, 3.8 rebounds and 3.0 assists while adding 49 steals. Emery helped BYU win a share of the MWC regular season title and a spot in the NCAA Tournament. As a junior Emery established himself as one of the top defensive players and long distance shooters in the MWC as he set a BYU record and tied an MWC record with 91 steals and hit 85 threes, tied for second in BYU history. He averaged 12.5 points, 4.5 boards and 2.7 steals per game.

EMERY IN 2010-11: Recorded 3 assists, 4 rebounds and 7 points against Fresno State ... scored all of his 10 points in the second half against Utah State, grabbing 3 rebounds and recording 1 steal ... posted 10 points, 2 boards and 4 steals vs. Chicago State ... had 15 points, 6 boards, 2 assists and 5 steals vs. Mississippi Valley State ... posted 20 points, 5 threes, 3 boards, 2 assists and 3 steals vs. South Florida ... had 14 of BYU's 15 points during a 5 minute stretch late in the second half totaled 15 points, 3 boards, 1 block and 5 steals vs. Saint Mary's ... named to the South Padre Island Invitational All-Tournament Team ... came off the bench due to an injury against Creighton, posting 13 points and 6 rebounds to go along with 3 assists ... against Hawaii, recorded a season-high 4 assists to go along with 6 points and 3 rebounds ... tied a season high with 4 assists to go along with 11 points, 5 steals and 5 rebounds against Vermont ... recorded a team-high 4 assists and

A steals to go along with 7 points and 3 rebounds against Arizona ... had 15 points, 4 rebounds and 1 steal vs. UCLA hit 6-of-7 from the free throw line ... posted eight points, 2 boards and three steals at Weber State ... scored a season-best 23 points on 6-of-9 shooting from three and 5-of-6 shooting from the free throw line ... set a career high with 6 threes and tied a career high with 6 steals and added 6 rebounds ... had 5 points, 4 rebounds, 5 assists and 4 steals at Buffalo ... shot 4-of-7 from the field with 12 points, 5 rebounds, 4 assists and 1 steal against Fresno Pacific ... shot

6-of-9 from 3-point range to score 22 points, with 4 rebounds and 2 steals against UNLV ... tied Danny Ainge's all-time BYU steals record with the 195th of this career .... grabbed 3 rebounds to go along with 8 points, 5 assists and 1 block against Air Force ... surpassed Danny Ainge for first place on the BYU all-time steals list, recording his 196th career take away while going 5-for-7 from three-point range en route to scoring 20 points with 3 rebounds, 3 assists and 1 block against Utah ... shot 5-of-7 from three-point range, totalling 17 points with 2 rebounds, 1 assist, 1 block and 2 steals ... posted 16 points on 6-of-12 shooting to go along with 3 assists, 1 rebound and 1 steal against Colorado State ... recorded 4 steals, scored 4 points and added 6 rebounds, 2 assists and 1 block against San Diego State ... scored 6 points to go along with 4 rebounds, 3 assists and 3 steals against New Mexico.

EMERY'S CAREER HONORS

2010 SPI Invitational All-Tournament 2010 USBWA All-District VIII 2010 NABC All-District 17 Second Team 2010 All-MWC Second Team 2010 MWC All-Defensive Team 2010 Academic All-MWC 2010 CollegeHoops.net High-Major All-America Honorable Mention 2009 HoopTV LV Classic All-Tournament 2009 MWC All-Defensive Team 2009 Academic All-MWC 2008 Academic All-MWC

BEFORE BYU: LONE PEAK HS: All-American nominee ... named the 2005 Mr. Basketball (Deseret Morning News), 4A-MVP (Salt Lake Tribune) and All-Valley (Daily Herald) while leading the Knights to the Class 4A State Championship his senior year ... averaged 20.8 points, 8.7 rebounds and 3.6 assists while recording 86 steals, nearly four a game, and 40 blocks during the season ... all-time Lone Peak steals leader and second all-time in scoring ... career highlights of 11 steals, 30 points and one triple-double ... graduated with honors (3.957 GPA) ... involved in Operation Smile. EMEDV VC IIMI V

EMERY VS. UNL	V																								
YEAR	GP	GS	MIN	AVG	FG	FGA	PCT	3FG	FGA	PCT	FT	FTA PCT	OFF	DEF	TOT	AVG	PF	FO	Ā	TO	BLK	STL	PTS	AVG	
2005-06	1	0	9	9.0	1	4	.250	0	2	.000	0	0 .000	1	0	1	1.0	1	0	1	0	0	2	2	2.0	
2008-09	2	2	65	32.5	6	13	.462	1	6	.167	4	4 1.000	1	7	8	4.0	8	1	8	1	0	2	17	8.5	
2009-10	3	3	83	27.7	9	27	.333	4	19	.211	5	6 .833	3	6	9	3.0	9	1	4	4	0	5	27	9.0	
2010-11	1	1	34	34.0	8	13	.615	6	9	.667	0	0 .000	0	4	4	4.0	4	0	0	0	0	2	22	22.0	
TOTAL	7	6	191	27.3	24	57	.421	11	36	.306	9	10 .900	5	17	22	3.1	22	2	13	5	0	11	68	9.7	

JACKSON EMERY - 2010-11 (	GAME-BY-GAN	/IE		TC	TAL		3	-PTS					REBO	DUNDS											CAREER HIGHS: POINTS: 25 vs. Nevada (2009)
Opponent	Date	GS	Min	FG	FGA	Pct	3FG	FGA	Pct	FT	FTA	Pct	Off	Def	Tot	Avg	PF	F0	A	T0	Blk	Stl	Pts	Avg	FG MADE: 8, four times, last at UNLV
FRESNO STATE	11/12/10	*	25	2	7	.286	2	6	.333	1	2	.500	0	4	4	4.0	3	0	3	0	0	1	7	7.0	(2011)
UTAH STATE	11/17/10	*	24	4	11	.364	1	5	.200	1	1	1.000	1	2	3	3.5	4	0	0	0	0	1	10	8.5	FG ATT: 15 vs. South Florida (2010)
CHICAGO STATE	11/20/10	*	24	3	8	.375	2	7	.286	2	4	.500	0	2	2	3.0	2	0	1	0	0	4	10	9.0	FG %: .857 (6-7) vs. EWU (2009),
MISSISSIPPI VALLEY	11/23/10	*	26	4	12	.333	3	10	.300	4	5	.800	2	4	6	3.8	2	0	2	2	0	5	15	10.5	vs. SDSU (2010)
vs South Florida	11/26/10	*	37	6	15	.400	5	13	.385	3	4	.750	1	2	3	3.6	3	0	2	0	0	3	20	12.4	3FG MADE: 6 vs. UTEP (2010), at
vs St. Mary's College	11/27/10	*	38	6	11	.545	3	6	.500	0	0	.000	0	3	3	3.5	2	0	1	2	1	5	15	12.8	UNLV (2011)
at Creighton	12/01/10		30	5	7	.714	3	5	.600	0	0	.000	0	6	6	3.9	1	0	3	0	0	1	13	12.9	3FG ATT: 13 vs. South Florida
vs Hawaii	12/04/10	*	31	2	5	.400	2	5	.400	0	0	.000	0	3	3	3.8	2	0	4	0	0	0	6	12.0	(2010)
vs Vermont	12/08/10	*	29	5	8	.625	1	3	.333	0	0	.000	1	4	5	3.9	4	0	4	2	0	5	11	11.9	3FG %: 1.000 (3-3) vs. UNM
vs Arizona	12/11/10	*	28	2	7	.286	0	4	.000	3	4	.750	0	3	3	3.8	3	0	4	2	0	4	7	11.4	(2009)
at UCLA	12/18/10	*	32	4	8	.500	1	5	.200	6	7	.857	0	4	4	3.8	4	0	1	1	0	1	15	11.7	FT MADE: 7 vs. Air Force (2009),
at Weber State	12/21/10		25	3	10	.300	1	6	.167	1	2	.500	0	2	2	3.7	3	0	1	0	0	3	8	11.4	vs. Nebraska (2010)
UTEP	12/23/10		36	6	11	.545	6	9	.667	5	6	.833	0	6	6	3.8	3	0	4	0	1	6	23	12.3	FT ATT: 9 vs. Air Force (2009)
at Buffalo	12/30/10		36	1	4	.250	0	3	.000	3	4	.750	1	3	4	3.9	4	0	5	0	0	4	5	11.8	FT %: 1.000 (7-7) vs. Nebraska
FRESNO PACIFIC	01/01/11		22	4	7	.571	4	7	.571	0	0	.000	1	4	5	3.9	1	0	4	3	0	1	12	11.8	(2010)
at UNLV	01/05/11	*	34	8	13	.615	6	9	.667	0	0	.000	0	4	4	3.9	4	0	0	0	0	2	22	12.4	REB: 8 vs. Nebraska (2009)
AIR FORCE	01/08/11	*	37	2	11	.182	2	11	.182	2	2	1.000	1	2	3	3.9	1	0	5	3	0	1	8	12.2	ASSISTS: 9 at Pepperdine (2008),
at Utah	01/11/11	*	35	6	11	.545	5	7	.714	3	3	1.000	0	3	3	3.8	2	0	3	1	1	2	20	12.6	
TCU	01/18/11	*	31	6	8	.750	5	7	.714	0	0	.000	0	2	2	3.7	4	0	1	0	1	2	17	12.8	at UTEP (2010)
at Colorado State	01/22/11	*	38	6	12	.500	4	10	.400	0	0	.000	0	1	1	3.6	1	0	3	0	0	1	16	13.0	BLOCKS: 2, four times, last at TCU
SAN DIEGO STATE	01/26/11	*	39	1	7	.143	0	5	.000	2	2	1.000	1	5	6	3.7	2	0	2	0	1	4	4	12.6	(2010)
at New Mexico	01/29/11	*	26	2	8	.250	2	7	.286	0	0	.000	1	3	4	3.7	4	0	3	2	0	3	6	12.3	STEALS: 6 vs. Air Force (2009), vs.
at Wyoming	02/02/11	*	33	3	9	.333	2	8	.250	4	4	1.000	0	2	2	3.7	3	0	1	2	0	3	12	12.3	Utah (2010), vs. UTEP (2010)
																					_				MINUTES: 40 vs. Air Force (2009),
Totals		18	716	91	210	.433	60	158	.380	40	50	.800	10	74	84	3.7	62	0	57	20	5	62	282	12.3	vs. Florida (2010)
																									CERCON LICE DOINTS (10.11).

#### .... ER HIGHS: NTS: 25 vs. Nevada (2009)

#### SEASON-HIGH POINTS (10-11):

First Half: 11 vs. Saint Marv's Second Half: 16 vs. South Florida, at UNLV Game: 23 vs. UTEP

PERCENTAGE MINIMUMS -4 FG, 2 3FG, 3 FT MADE

#### **EMERY YEAR-BY-YEAR BYU STATS**

YEAR	GP	GS	MIN	AVG	FG	FGA	PCT	3FG	FGA	PCT	FT	FTA	PCT	OFF	DEF	TOT	AVG	PF	FO	A	TO	BLK	STL	PTS	AVG
2005-06	28	6	279	10.0	28	70	.400	13	43	.302	10	13	.769	14	27	41	1.5	38	1	19	19	7	10	79	2.8
2008-09	33	32	942	28.5	85	177	.480	40	106	.377	48	65	.738	16	109	125	3.8	88	5	100	36	10	47	258	7.8
2009-10	35	35	1011	28.9	145	298	.487	85	197	.431	61	82	.744	27	129	156	4.5	90	1	96	42	11	91	436	12.5
2010-11	23	18	716	31.1	91	210	.433	60	158	.380	40	50	.800	10	74	84	3.7	62	0	57	20	5	62	282	12.3
TOTAL	119	91	2948	24.8	349	755	.462	198	504	.393	159	210	.757	67	339	406	3.4	278	7	272	117	33	210	1055	8.9





## LOGAN MAGNUSSON 6-6 • 210 • Senior • Forward Heber City, Utah / Salt Lake CC

LAST GAME: Had 3 steals and 2 rebounds in 13 minutes against Wyoming.

SUMMARY: Logan Magnusson, known for his versatility and toughness, comes to BYU after achieving great success at Wasatch High School, Dixie State and Salt Lake Community College. At Wasatch he won two state titles and was twice named first-team all-state. At Dixie State his freshman year he helped lead the Rebels to the Region 18 championship game. As a sophomore he did it all for SLCC, averaging 8.3 points, 5.6 rebounds and 3.5 assists while helping lead the Bruins to the NJCAA Division I National Title. In his first season with BYU, he played a vital role on the scout team and helped the Cougars to a 30-6 record and a trip to the second round of the NCAA Tournament ... went 4-for-5 from the field to post a career-high 11 points to go along with 3 rebound against Hawaii.

MAGNUSSON IN 2010-11: Against Fresno State grabbed 2 rebounds in 7 minutes of playing time ... grabbed 3 rebounds and scored 1 point with 1 assist against Utah State ... posted 4 points, 3 rebounds and 1 steal vs. Chicago State ... had 2 points, 5 boards and 1 assists vs Mississippi Valley State ... had 2 points, 5 boards in 17 minutes vs. Saint Mary's ... grabbed 2 boards to go along with 2 assists and 3 points grainst Creighton ... scored 3 points with 2 assists and 3 rebounds in 5 minutes of play against Vermont ... scored 3 points, grabbed 4 rebounds and dished out 1 assist against Arizona ... had 2 points and 1 rebound in 7 minutes against VELA ... had 2 points, grabbed 3 rebounds in 5 minutes against Arizona ... had 2 points and 1 rebound in 7 minutes against Fresno Pacific ... scored 2 points and grabbed 3 rebounds in 7 minutes against UNLY ... scored 3 points and grabbed 1 rebounds in 10 minutes against Evend 2 rebounds in 10 minutes against Clorado State ... played 1 rebound in 15 minutes against Clorado State ... played 1 rebound in 9 minutes against Clorado State ... played 1 rebound in 9 minutes against Clorado State ... played 1 minute against New Mexico

**BEFORE BYU:** SALT LAKE COMMUNITY COLLEGE: Started for Norm Parrish at SLCC in 2008-09 ... helped lead the Bruins to the 2009 NJCAA Division I National Title, the first in program history, and a 31-6 overall record ... SLCC defeated 4 top 10 opponents in the NJCAA National Tournament ... started in 31 of 34 games ... averaged 8.3 points, 5.5 rebounds and a team-best 3.5 assists ... shot.530 from the field, ...464 from downtown and ..794 from the free throw line ... named honorable mention all-region. DIXIE STATE COLLEGE: Averaged 8.8 points, 6.5 rebounds and 2.8 assists at Dixie State College while playing for Jon Judkins ... helped the Rebels to a 21-12 record and a trip to the Region 18 championship game. WASATCH HIGH SCHOOL: Played for his father, Lonnie Magnusson ... named first-team all-state by the Deseret News as a senior while averaging 15 points, 8 rebounds and 4 assists ... as a junior earned first-team all-state honors from the Deseret News while averaging 11.2 points and 6.4 rebounds ... named honorable mention all-state by the Deseret News as a sophomore ... helped lead Wasatch High School to back-to-back state titles in 2003 and 2004 ... also played for Chris Jones for the Utah Heat and for Todd Phillips for the Utah Pump-N-Run club teams.

**PERSONAL:** Parents are Lonnie and Lori Magnusson ... has two brothers and one sister ... wife's name is Natalie ... older brothers Lance and Luke played basketball at Snow College ... served a mission for The Church of Jesus Christ of Latter-day Saints in Vancouver, British Columbia.

MAGNUSSON V	is. Unli	1																							
YEAR	GP	GS	MIN	AVG	FG	FGA	PCT	3FG	FGA	PCT	FT	FTA	PCT	OFF	DEF	TOT	AVG	PF	FO	A	TO	BLK	STL	PTS	AVG
2009-10	1	0	1	1.0	0	0	.000	0	0	.000	0	0	.000	0	0	0	0.0	0	0	0	1	0	0	0	0.0
2010-11	1	0	7	7.0	1	1	1.000	0	0	.000	0	2	.000	1	2	3	3.0	4	0	0	1	0	0	2	2.0
TOTAL	2	0	8	4.0	1	1	1.000	0	0	.000	0	2	.000	1	2	3	1.5	4	0	0	2	0	0	2	1.0

LOGAN MAGNUSS	ON - 201	10-11 GAMI	-BY-GA	ME																		CA	REER H	GHS			
Opponent FRESNO STATE UTAH STATE MISSISSIPPI VALLEY vs South Florida vs St. May's College at Creighton vs Hawaii vs Vermont vs Arazona at UCLA at Weber State UTEP at Buffalo FRESNO PACIFIC at UILV AIR FORCE at Utah TCU at Colorado State SAN DIEGO STATE at New Mexico at Wyoming Totals		11, 11, 11, 11, 11, 11, 11, 12, 12	Date         G           12/10         12/10           12/10         20/10           20/10         23/10           23/10         23/10           27/10         11/10           11/10         18/10           21/10         23/10           30/10         11/11           18/10         11/11           18/11         12/11           22/11         20/11           02/11         02/11	S Min 7 6 13 11 13 17 15 19 5 17 7 7 4 5 8 7 10 15 8 7 10 5 7 9 9	TOTAL           FG         FG/FG           0         1           2         4           0         2           1         2           1         3           1         3           1         3           1         1           0         1           1         1           0         1           1         1           0         0           0         0           1         1           0         0           0         0           16         44	A         Pct           1         .000           1         .000           2         .000           3         .000           2         .000           3         .333           3         .333           3         .333           2         .500           1         .000           2         .500           1         .000           2         .500           1         .000           2         .500           1         .000           2         .500           1         .000           2         .000           2         .000           2         .000           2         .000           2         .000           2         .000           2         .000           2         .000           1         .000           2         .000	3FG 1 0 0 0 0 0 0 0 1 1 1 0 0 0 0 0 0 0 0 0	0          0          2          1          0          0          0          0          0          0          0          0          0          0          0          0          0          1          0          1	000 000 000 000 000 000 500 000 000 000	FT         FTA           0         1         2           0         0         2         2           0         0         1         2           0         0         0         0         0           0         0         0         0         0         0           0	.0. 5. 5. 0. 0. 0. 0. 0. 0. 0. 0. 0. 0. 0. 0. 0.	REB           Pct         0ff           060         1           000         2           000         1           000         1           000         1           000         1           000         1           000         1           000         1           000         1           000         0           000         1           000         0           000         0           000         0           000         0           000         0           000         0           000         0           000         0           000         0           000         0           000         0           000         0           000         0           0100         0           0100         0           0100         0           0100         0           0100         0           0100         0           0100         0           0100         0 <th>2 2 1 4 0 3 2 2 2 2 3 3 0 1 1 1 0 1 2 1 1 0 0 0 2 2</th> <th>Tot 2 3 3 5 1 4 2 3 3 4 1 1 2 0 3 3 2 1 0 1 0 2 46</th> <th>2.0 2.5 2.7 3.3 2.8 3.0 2.9 2.9 2.9 2.9 2.9 2.9 3.0 2.8 2.7 2.6 2.4 2.5 2.5 2.5 2.5 2.5 2.4 2.3 2.2 2.1 2.1</th> <th>PF         FO           2         0           1         0           2         0           1         0           2         0           1         0           2         0           1         0           0         0           1         0           0         0           0         0           0         0           0         0           0         0           1         0           0         0           2         0</th> <th><b>A</b> 0 1 0 2 0 2 1 0 0 0 0 0 0 0 0 0 0 0 0 0</th> <th>TO         E           1         0           2         0           0         1           0         0           1         0           0         1           0         1           0         1           0         1           0         1           1         0           1         1           0         1           10         1</th> <th>SH         Sti           0         0         0           0         1         0         0           0         0         0         0           0         0         0         0           0         0         0         0           0         0         0         0           0         0         0         0           0         0         0         0           0         0         0         0           0         0         0         0           0         0         0         0           0         0         0         0           0         0         0         0           0         0         0         0           0         0         0         0           0         0         0         0</th> <th>Pts 0 1 4 2 1 1 2 3 3 3 2 0 2 2 0 2 2 3 0 0 2 2 3 0 0 0 2 41</th> <th>Avg 0.0 0.5 1.7 1.8 3.0 3.0 3.0 2.9 2.7 2.6 2.4 2.4 2.4 2.4 2.4 2.2 2.1 1.9 1.9</th> <th>PCF FC FC 3F FT FT FT FT RI BL M SE G G 2 FT FT FT FT FT FT FT FT FT FT FT FT FT</th> <th>DINTS: Constant of the second second</th> <th>11 vs. E: 4 vs 5 vs. + 4 OOO (4- DE: 1, 7 orce (2: 2 vs. eighton (2: 2 vs. E: 2 vs. 2, four E: 2 vs. 2, four S: Sout J (201 S: 19 v O) S: 19 vs. Half: 4 vs. Ha</th> <th>five time 011) Chicago (2010) . MVSU times, la thern (20 0) Creightor Utah (2 Vyoming vs. Hawaii vs. Chica waii IMUMS –</th> <th>(2010) (2010) (2010) awaii (2010) s, last vs. State (2010) (2010) ast vs. Haw (2010), vs. (2010), vs. (2010), vs. (2011) (2011) iii</th> <th>.0), raii</th>	2 2 1 4 0 3 2 2 2 2 3 3 0 1 1 1 0 1 2 1 1 0 0 0 2 2	Tot 2 3 3 5 1 4 2 3 3 4 1 1 2 0 3 3 2 1 0 1 0 2 46	2.0 2.5 2.7 3.3 2.8 3.0 2.9 2.9 2.9 2.9 2.9 2.9 3.0 2.8 2.7 2.6 2.4 2.5 2.5 2.5 2.5 2.5 2.4 2.3 2.2 2.1 2.1	PF         FO           2         0           1         0           2         0           1         0           2         0           1         0           2         0           1         0           0         0           1         0           0         0           0         0           0         0           0         0           0         0           1         0           0         0           2         0	<b>A</b> 0 1 0 2 0 2 1 0 0 0 0 0 0 0 0 0 0 0 0 0	TO         E           1         0           2         0           0         1           0         0           1         0           0         1           0         1           0         1           0         1           0         1           1         0           1         1           0         1           10         1	SH         Sti           0         0         0           0         1         0         0           0         0         0         0           0         0         0         0           0         0         0         0           0         0         0         0           0         0         0         0           0         0         0         0           0         0         0         0           0         0         0         0           0         0         0         0           0         0         0         0           0         0         0         0           0         0         0         0           0         0         0         0           0         0         0         0	Pts 0 1 4 2 1 1 2 3 3 3 2 0 2 2 0 2 2 3 0 0 2 2 3 0 0 0 2 41	Avg 0.0 0.5 1.7 1.8 3.0 3.0 3.0 2.9 2.7 2.6 2.4 2.4 2.4 2.4 2.4 2.2 2.1 1.9 1.9	PCF FC FC 3F FT FT FT FT RI BL M SE G G 2 FT FT FT FT FT FT FT FT FT FT FT FT FT	DINTS: Constant of the second	11 vs. E: 4 vs 5 vs. + 4 OOO (4- DE: 1, 7 orce (2: 2 vs. eighton (2: 2 vs. E: 2 vs. 2, four E: 2 vs. 2, four S: Sout J (201 S: 19 v O) S: 19 vs. Half: 4 vs. Ha	five time 011) Chicago (2010) . MVSU times, la thern (20 0) Creightor Utah (2 Vyoming vs. Hawaii vs. Chica waii IMUMS –	(2010) (2010) (2010) awaii (2010) s, last vs. State (2010) (2010) ast vs. Haw (2010), vs. (2010), vs. (2010), vs. (2011) (2011) iii	.0), raii
MAGNUSSON YEA	AR-BY-Y	EAR BYU S	FATS																								
<b>YEAR</b> 2009-10 2010-11 TOTAL	23 22	GS         MIN           0         90           0         215           0         305	AVG 3.9 9.8 6.8	<b>FG</b> 4 16 20	<b>FGA</b> 10 44 54	<b>PCT</b> .400 .364 .370	<b>3FG</b> 2 4 6	<b>FGA</b> 4 14 18		)0 86	<b>FT</b> 3 5 8	<b>FTA</b> 5 11 16	<b>PCT</b> .600 .455 .500	0F 16 20	41 53	.8 2 10 4	<b>0T</b> 22 46 58	AVG 1.0 2.1 1.5	<b>PF</b> 2 27 29	<b>FO</b> 0 0	<b>A</b> 7 10 17	<b>TO</b> 4 10 14	<b>BLK</b> 0 0 0	<b>STL</b> 2 6 8	<b>PTS</b> 13 41 54	AVG 0.6 1.9 1.2	





## **BROCK ZYLSTRA**

6-6 • 210 • Sophomore • Guard/Forward La Verne, Calif. / Bonita HS

LAST GAME: Played 2 minutes against Wyoming.

SUMMARY: Brock Zylstra is part of a competitive group of young wing players on the Cougar roster. The sophomore has good size and is a proven allaround player out of Bonita High School in La Verne, Calif., where he averaged 22 points, 12 rebounds three steals and one block as a senior while earning his second Miramonte League MVP award. In 2009-10, Zylstra played a vital role on the scout team and helped the Cougars to a 30-6 record and a trip to the second round of the NCAA Tournament.

**ZYLSTRA IN 2010-11:** Recored 3 rebounds to go along with 3 points against Fresno State ... recorded 1 rebound in 4 minutes of play against Utah State ... posted career highs of 11 points, 3 threes, 2 assists and 2 steals vs. Chicago State ... had 5 points, 3 rebounds, 2 assists and 2 steals vs. Mississippi Valley State ... posted 1 point, 1 rebound, 1 assist and 1 steal vs. South Florida ... played 1 minute vs. Saint Mary's ... scored 3 points with 1 steal in 9 minutes against Hawaii ... grabbed 2 rebounds in 3 minutes against Vermont ... completed a three-point play vs. UCLA ... had 1 rebound in 1 minute at Buffalo ... grabbed 3 rebounds against Fresno Pacific ... played 2 minutes against Air Force ... recorded 1 assist in 3 minutes against Utah ... posted 1 rebound in 3 minutes against TCU ... played 1 minute against New Mexico.

**BEFORE BYU:** BONITA HIGH SCHOOL: Averaged 22 points, 12 rebounds, three steals and one block per game as a senior at Bonita HS ... named first-team All-CIF as both a junior and a senior ... selected as the Most Valuable Player of the Miramonte League for the second year in a row and the league Player of the Year by the San Gabriel Valley Tribune in addition to being named first-team All-League by the Inland Valley Daily Bulletin as


a senior ... also named the team MVP and school Athlete of the Year after breaking school records in scoring, three-pointers made and steals ... jersey retired following the 2005-06 season ... Miramonte League MVP as a junior ... also earned first-team All-San Gabriel Valley (Tribune) and second-team All-Inland Valley (Daily Bulletin) recognition ... multiple tournament MVP and alltournament citations ... coached by Greg Eckler ... also named all-league twice in golf ... active in choir, Boy's Athletic Association and Letterman's Club ... named to the Principal's Honor Roll all four years ... received the Order of Merit for students above a 4.0 GPA and the President's Award for Educational Excellence ... Exemplary and Life member of the California Scholastic Federation.

**PERSONAL:** Parents are Dave and Maxine Zylstra ... wife's name is Sarah ... served a mission for The Church of Jesus Christ of Latter-day Saints in New Zealand ... dad played football and basketball in college ... began playing basketball at the age of five ... enjoys golf ... recruited by Yale, Harvard, UC Davis, UC Irvine, UC Santa Barbara and Dartmouth ... pre-business management major.

ZYLSTRA VS. U	NLV																								
YEAR	GP	GS	MIN	AVG	FG	FGA	PCT	3FG	FGA	PCT	FT	FTA	PCT	OFF	DEF	TOT	AVG	PF	FO	A	TO	BLK	STL	PTS	AVG
2009-10	0	0	0	0.0	0	0	.000	0	0	.000	0	0	.000	0	0	0	0.0	0	0	0	0	0	0	0	0.0
TOTAL	0	0	0	0.0	0	0	.000	0	0	.000	0	0	.000	0	0	0	0.0	0	0	0	0	0	0	0	0.0

BROCK ZYLSTRA - 20	10-11 GAME-BY-GAME																					CA	REER H	IGHS			
			TOT	AL	:	I-PTS				1	REBOL	JNDS													Chicago	) State (2010	5
Opponent	Date GS		FG F				Pct	FT F					Tot	Avg	PF FO	A	TO	Blk	Stl	Pts	Avg					o State (201	
FRESNO STATE	11/12/10	11	1	3 .333		2	.500		0	.000	0	3	3	3.0	1 0	0	1	0	0	3	3.0					State (2010)	~
UTAH STATE	11/17/10	4	0	0 .000	-	0	.000		0	.000	0	1	1	2.0	0 0	0	0	0	0	0	1.5					hicago State	
CHICAGO STATE	11/20/10	16	3	7 .429		6	.500			1.000	0	3	3	2.3	3 0	2	1	0	2	11	4.7	T C	(201		/) vs. ci	licago State	
MISSISSIPPI VALLEY	11/23/10	17	2	5 .400		3	.333		0	.000	0	3	3	2.5	2 0	2	1	0	2	5	4.8		•		o	<u>.</u>	
vs South Florida	11/26/10	11	0	1 .000		1	.000	1	2	.500	1	0	1	2.2	0 0	1	0	0	1	1	4.0	31			s. Chica	go State	
vs St. Mary's College	11/27/10	1	0	0 .000	) ()	0	.000	0	0	.000	0	0	0	1.8	0 0	0	0	0	0	0	3.3		(201				
at Creighton	12/01/10 DNF																					3F	G ATT	Г: 6 vs.	Chicago	State (2010	)
vs Hawaii	12/04/10	9	1	3 .333		3	.333	-	0	.000	0	0	0	1.6	3 0	0	0	0	1	3	3.3	ЗF	G%: .	500 (3	-6) vs. C	hicago State	
vs Vermont	12/08/10	3	0	1 .000			.000		0	.000	0	2	2	1.6	0 0	0	0	0	0	0	2.9		(201	0)		U	
vs Arizona	12/11/10	3	0	0 .000		0	.000		0	.000	0	0	0	1.4	0 0	0	0	0	0	0	2.6	FT			. ENM (2	2009)	
at UCLA	12/18/10	8	1	1 1.000		0	.000			1.000	0	0	0	1.3	0 0	0	1	0	0	3	2.6				NM (20		
at Weber State	12/21/10	3	0	1 .000		1	.000		0	.000	0	0	0	1.2	0 0	0	0	0	0	0	2.4						
UTEP	12/23/10	2	0	0 .000		0	.000		0	.000	0	0	0	1.1	0 0	1	0	0	0	0	2.2				4) ENM		
at Buffalo	12/30/10	1	0	0 .000		0	.000		0	.000	1	0	1	1.1	0 0	0	0	0	0	0	2.0				1 (2009		
FRESNO PACIFIC	01/01/11	10	0	3 .000	) ()	2	.000	0	0	.000	1	2	3	1.2	0 0	0	0	0	0	0	1.9	AS				State (2010	Ι,
at UNLV	01/05/11 DNF																						vs. N	AVSU (2	2010)		
AIR FORCE	01/08/11	2	0	1 .000		1	.000		0	.000	0	0	0	1.1	0 0	0	0	0	0	0	1.7	ST	EALS:	: 2 vs. (	Chicago S	State (2010)	
at Utah	01/11/11	3	0	0 .000		0	.000		0	.000	0	0	0	1.1	0 0	1	0	0	1	0	1.6			AVSU (			
TCU	01/18/11	3	0	0 .000	) ()	0	.000	0	0	.000	0	1	1	1.1	0 0	0	0	0	0	0	1.5	BI			Wagner	(2009)	
at Colorado State	01/22/11 DNF																									(2009) J (2010)	
SAN DIEGO STATE	01/26/11 DNF																					IVI	INUTE	5:1/1	/s. IVIV50	) (2010)	
at New Mexico	01/29/11	0	0	0 .000		0	.000	0	0	.000	0	0	0	1.0	0 0	0	0	0	0	0	1.4						
at Wyoming	02/02/11	2	0	0 .000	) ()	0	.000	0	0	.000	0	0	0	0.9	0 0	0	0	0	0	0	1.4	SE	ASON-H	IGH POII	ITS (10-11	]:	
									-							-			-			Fit	st Hal	f∙8 vs	Chicago	State	
Totals	ι	) 109	8	26 .308	6	20	.300	4	5	.800	3	15	18	0.9	90	/	4	0	/	26	1.4				vs. Fresr		
																						00			te, vs. M		
																						0					
																						Ga			nicago s	state, vs.	
																							Haw	all			
																						PE	RCENT/	AGE MIN	MUMS -		
																								'G, 3 FT N			
																						41	o, c ar	U, 3 FI N	IADE		
						_	_	_				_	_		_	_	_		_	_							
ZYLSTRA YEAR-BY-Y	EAR BYU STATS																										
YEAR GP	GS MIN AVG	FG	FGA	PCT	3FG	FGA	1	PCT	FT	FT/		PCT	OF	F D	EF T	OT	AVG		PF	FO	A	TO	BLK	STL	PTS	AVG	
2009-10 20	0 63 3.2	7	18	.389	0	3		00	5			525				13	0.7		4	0	2	4	1	1	19	1.0	
																			•				_	-			
2010-11 19	0 109 5.7	8	26	.308	6	20		00	4			300				18	0.9		9	0	7	4	0	7	26	1.4	
TOTAL 39	0 172 4.4	15	44	.341	6	23	.2	61	9	13	3.6	592	Ę	52	26 3	31	0.8		13	0	9	8	1	8	45	1.2	





president ... coached by Jay Welk.

## **NICK MARTINEAU** 6-0 • 170 • Sophomore • Guard Fruit Heights, Utah / Davis HS

LAST GAME: Did not play against Wyoming.

SUMMARY: A point guard out of Fruit Heights, Utah, Nick Martineau came to BYU from a very successful high school program and is known for his competitive drive. The McDonald's High School America nominee has the ability to contribute at the point in BYU's up-tempo system and will provide leadership both on and off the court. He played in 20 games as a true freshman.

MARTINEAU IN 2010-11: Posted 1 assist, 1 rebound and 1 steal against Fresno State ... posted 3 assists, 2 boards and 2 steals vs. Chicago State ... had 1 board, 1 steal and 1 assist vs. South Florida ... posted 3 points in 4 minutes vs. Saint Mary's ... played 4 minutes against Creighton ... scored 2 points with 2 rebounds and 2 assists in 12 minutes of play against Hawaii ... recorded 1 steal in 6 minutes of play against Vermont ... grabbed 1 rebound to go along with 4 points in 7 minutes of play against Arizona ... played 5 minutes at Buffalo ... dished out 3 assists with 3 points and 1 rebound against Fresno Pacific ... did not play against Air Force ... played 1 minute against Utah ... played 1 minute against TCU ... Did not play against Colorado State.

BEFORE BYU: DAVIS HIGH SCHOOL: McDonald's All-America nominee and Wendy's High School Heisman award winner ... averaged 15 points and six assists per game at Davis High School, earning first-team all-state honors ... also named a UHSBCA All-Star ... named region MVP as a senior and first-team all-region as a junior ... Salt Lake Tribune second-team all-state and Deseret News third-team all-state as a junior ... led the team in scoring, assists and minutes played ... career highs of 27 points and 10 assists ... also played soccer for one year and earned first-team all-state

accolades as a wide receiver in football ... honored by the National Football Foundation Hall of Fame ... earned Academic all-state recognition after posting a 3.98 GPA ... served as the seminary

PERSONAL: Parents are Chris and Sherrie ... has three brothers and one sister ... brother Chad is an athletic trainer for the Oakland Raiders ... served a mission for The Church of Jesus Christ of Latter-day Saints in Chile ... also garnered recruiting attention as a wide receiver in football ... sports hero is Steve Prefontaine ... also recruited by Southern Utah, Penn, Columbia, Princeton, Stanford, Air Force, Utah State and Utah,

MARTINEAU V	S. UNLV																								
YEAR	GP	GS	MIN	AVG	FG	FGA	PCT	3FG	FGA	PCT	FT	FTA	PCT	OFF	DEF	TOT	AVG	PF	FO	A	TO	BLK	STL	PTS	AVG
2007-08	2	0	8	4.0	0	0	.000	0	0	.000	0	0	.000	0	0	0	0.0	0	0	0	2	0	0	0	0.0
TOTAL	2	0	8	4.0	0	0	.000	0	0	.000	0	0	.000	0	0	0	0.0	0	0	0	2	0	0	0	0.0

NICK MARTINEAU - 2010-1	11 GAME-BY-GAME					CAREER HIGHS:
NICK MARTINEAU - 2UIU- Opponent FRESNO STATE UTAH STATE CHICAGO STATE MISSISSIPPI VALLEY vs South Florida vs St. May's College at Creighton vs Hawaii vs Aramont vs Aramont vs Aramont vs Aramont at UCLA at Weber State UTEP at Buffalo FRESNO PACIFIC at UNLY AIR FORCE at UNLY AIR FORCE at UNLY AIR FORCE at UNLY AIR FORCE at UNA TCU at Colorado State SAN DIEGO STATE at New Mexico at Wyoming Totals	Date         GS         Mi           11/12/10         11/17/10           11/20/10         1           11/26/10         1           11/26/10         1           11/27/10         1           12/01/10         1           12/04/10         1           12/04/10         1           12/11/10         12/11/10           12/21/10         12/23/10           12/30/10         12/30/10           01/05/11         1           01/05/11         1P           01/05/11         DNP           01/08/11         DNP           01/08/11         DNP	$\begin{array}{cccccccccccccccccccccccccccccccccccc$	J-PTS           9Fd         3FG         FGA         PCt           000         0         1         0.000           000         0         0.000         0.000           000         0         2         0.000           000         0         0         0.000           000         0         0         0.000           000         0         0         0.000           000         0         0         0.000           000         0         0         0.000           000         0         0         0.000           000         0         0.000         0           000         0         1         .0000           000         0         1         .0000           000         0         1         .0000           000         1         2         .5000           0000         0         0         .0000           0000         0         0         .0000           0000         0         0         .0000           0000         0         0         .0000           0000         0         0	FT         FA         Pct         Of         Det           0         0         0.000         0         1           0         0         0.000         0         1           0         0         0.000         0         2           0         0         0.000         0         2           0         0         0.000         0         2           0         0         0.000         0         1           0         0         0.000         0         2           0         0         0.000         0         2           0         0         0.000         0         0           0         0         0.000         0         1           0         0         0.000         0         1           0         0         0.000         0         1           0         0         0.000         0         1           0         0         0.000         0         0           0         0         0.000         0         0           0         0         0.000         0         0           0	Avg         PF         FO         A         TO         Bik         Sti         Pts         Avg           1         1.0         1         0         1         1         0         1         0         0.00           2         1.0         0         0         0         0         0         0         0         0           2         1.3         0         0         3         1         0         2         0         0.0           2         1.3         0         0         3         0         0         5         1.3           1         1.2         1         0         1         0         0         3         1.3           0         0.9         0         0         2         0         0         3         1.3           0         0.9         0         0         0         0         0         2         1.3           0         0.9         0         0         0         0         0         1         1.1           1         0.9         0         0         0         0         0         1.3         1.4           0         <	POINTS: 6 vs. LMU (2008) FG MADE: 2 vs. MVSU (2010) FG ATT: 3 vs. MVSU (2010) FG%: 3FG MADE: 1 vs. ISU (2008), vs. MVSU (2010), Saint Mary's (2010) 3FG ATT: 2 vs. Chicago State (2010), vs. MVSU (2010) 3FG%: FT MADE: 4 vs. LMU (2008) FT ATT: 4 vs. LMU (2008) FT ATT: 4 vs. LMU (2008) FT %: 1.000 (4-4) vs. LMU (2008) REB: 2, five times, last vs. Hawaii (2010) ASSISTS: 4 vs. LMU (2008) BLOCKS: STEALS: 2 vs. Chicago State (2010), vs. MVSU (2010) MINUTES: 18 vs. Fresno Pacific (2011) <b>SEASON-HIGH POINTS (10-11):</b> First Half: 3 vs. MVSU, Saint Mary's, Fresno Pacific Second Half: 2 vs. MVSU, vs. Hawaii
MARTINEAU YEAR-BY-YE	AR BYU STATS					Game: 5 vs. MVSU Percentage minimums – 4 FG, 2 3FG, 3 FT MADE
					017 DTT 000 TUO DT 10 T	
2010-11 17 (	0 115 5.8	<b>G FGA PC</b> 4 14 .286 5 18 .333 0 32 .313	6 1 5.2 3 3 11.2	PCT         FT         FTA         PCT           200         4         6         .667           273         2         2         1.000           250         6         8         .750	OFF         DEF         TOT         AVG         PF         FO         A           2         6         8         0.4         13         0         14           0         11         11         0.6         7         0         13           2         17         19         0.5         20         0         27	TO         BLK         STL         PTS         AVG           9         0         3         13         0.7           4         0         5         17         1.0           13         0         8         30         0.8





## JAMES ANDERSON

6-10 • 240 • Junior • Forward/Center Page, Ariz. / Page HS

LAST GAME: Played 1 mintue against Wyoming.

SUMMARY: A 6-foot-10 forward/center from Page, Ariz., Anderson is known for his athleticism, hard work and ability to run the floor. The McDonalds High School All-America nominee redshirted in 2007-08 after returning from a two-year mission for The Church of Jesus Christ of Latter-day Saints to Guatemala City. In 2008-09 he developed into a consistent post player off the bench, averaging 2.5 points and 1.6 rebounds. Anderson developed as a shot blocker, turning back 15 shots and blocking more than one shot in five games. In 2009-10, Anderson helped BYU to a 30-6 record and advance to the second round of the NCAA Tournament.

**ANDERSON IN 2010-11:** In 10 minutes of play against Fresno State, recorded 2 points, 2 rebounds and 1 assist ... Scored 2 points with 1 rebound and 1 assist against Utah State ... posted 2 points, 6 boards and 1 steal vs. Chicago State ... had 9 points, 5 rebounds, 1 block and 1 steal vs. Mississippi Valley State ... played 3 minutes vs. Saint Mary's ... grabbed 1 board in 5 minutes against Creighton ... played 4 minutes against Hawaii ... grabbed 2 rebounds to go along with 1 point against Vermont ... tied a season high with 6 rebounds to go along with 3 points, 2 blocks and 1 steal against Arizona ... scored 2 points and had 1 board and 1 assist in 2 minutes vs. UTEP ... did not play at Buffalo ... scored 2 points and grabbed 1 rebound with 1 block against Fresno Pacific ... did not play against Air Force ... grabbed 2 rebounds and 1 block against Utah ... played 1 minute against TCU ... Recorded 2 rebounds with 1 assist and 1 block against Colorado State ... blocked 5 shots to go along with 3 rebounds, 2 points, 1 assist and 1 steal steal in 14 minutes of play against San Diego State ... played 7 minutes against New Mexico.

BEFOR BYU: PAGE HIGH SCHOOL: McDonald's All-America nominee ... named first-team all-state as a senior after leading his team to a 25-4 overall record and the Grand Canyon Region Championship for the fourth straight year ... also named the Grand Canyon Region Player of the Year and the Navajo Times Four Corners All-Area Player of the Year ... averaged 17 points, nine rebounds and six blocks per game ... set a state record with 14 blocks in a game ... Elite Eight in the state tournament ... averaged 14 points, eight rebounds and five blocks as a junior while pacing his team to a 26-3 overall record, Grand Canyon Region Championship and Elite Eight state tournament appearance ... named first-team all-state, Grand Canyon All-Region First Team and Navajo Times Four Corners All-Area First Team ... father Aaron Anderson was also his high school coach ... graduated in the top 10 in his class with a 3.8 GPA.

**PERSONAL:** Parents are Aaron and Julie Anderson ... has three sisters ... wife's name is Stephanie ... served a two-year mission for The Church of Jesus Christ of Latter-day Saints in the Guatemala City North Mission from May 2005 to May 2007 ... favorite food is lasagna ... enjoys March Madness, boating and playing the guitar ... sports hero is Michael Jordan ... also recruited by Oregon State and Wyoming.

ANDERSON VS.	. UNLV																								
YEAR	GP	GS	MIN	AVG	FG	FGA	PCT	3FG	FGA	PCT	FT	FTA	PCT	OFF	DEF	TOT	AVG	PF	FO	A	TO	BLK	STL	PTS	AVG
2009-10	2	0	2	1.0	1	2	.500	0	0	.000	0	0	.000	0	1	1	0.5	3	0	0	0	0	0	2	1.0
TOTAL	2	0	2	1.0	1	2	.500	0	0	.000	0	0	.000	0	1	1	0.5	3	0	0	0	0	0	2	1.0

JAMES ANDERSON -	2010-11 GAME-BY-GAI	ME												CAREER HIGHS:
Dranes ANDERSON T Opponent FRESNO STATE UTAH STATE CHICAGO STATE MISSISSIPPI VALLEY vs South Florida vs St. Mary's College at Creighton vs Hawaii vs Vermont vs Hawaii vs Vermont vs Atawaii vs Vermont vs Atawaii t UCLA at Weber State UTEP at UTAH TGU at UMLV AIR FORCE at UTAH TGU at Colorado State SAN DIEGO STATE at Webrico at Wyoming Cowboys Totals		GS Min 10 14 14 12 6 3 5 4 7 25 4 7 25 4 NP 2 NP 5 NP	TOTAL           FG         FGA           1         1           1         2           1         7           2         4           0         0           0         2           0         1           1         1           1         1           1         1           1         3           0         0           0         0           1         4           0         0           0         0           1         4           0         0           0         0           0         0           1         4           0         0           0         0           9         30	Pct 3 1.000 .500 .143 .500 .000 .000 .000 .000 .000 .000 1.000 .333 .000 .000	3-PTS 3FG FGA 0 0 0 0 0 0 0 0 0 0 0 0 0 0 0	Pct         FT           .000         0           .000         7	2 2 8 4 0 0 2 2 3 0 0 2 2 3 0 0 0 0 0 0 0 0	REB           Pct         Off           0,000         0           0,000         0           0,000         0           0,000         0           0,000         0           0,000         0           0,000         0           5,000         2           0,000         0           0,000         0           0,000         1           0,000         1           0,000         1           0,000         0           0,000         0           0,000         1           0,000         1           0,000         0           0,000         2           0,000         0           0,000         1           0,000         0           0,2800         12	2 1 5 0 0 0 0 2 4 1 1 0 2 1 0 0 0	ot         Avg           2         2.0           1         1.5           6         3.0           5         3.5           7         1.9           6         2.3           1         2.1           1         2.2           1         2.1           1         2.2           1         2.1           1         2.2           0         1.9           2         1.9           0         1.9           2         1.0           3         1.9           33         1.7	PF         FO           5         1           1         0           2         0           3         0           1         0           2         0           3         0           2         0           3         0           4         0           3         0           4         0           3         0           4         0           3         0           0         0           3         0           3         0           3         0           3         0           3         0           3         0           3         0           3         0           3         0           3         0           3         0           3         0           3         0           3         0           3         0           3         0           3         0           3         0           3         0	A         TO         Bik         Sti           1         1         0         0         0         1           0         0         0         1         1         0         0           0         0         0         1         1         0 <th>Pts         Avg           2         2.0           2         2.0           2         2.0           9         3.8           0         0.0           2         2.0           9         3.8           0         0.25           0         2.1           0         1.7           2         1.8           0         1.6           0         1.4           2         1.3</th> <th>POINTS: 16 vs CSU (2009)         FG MADE: 8 vs CSU (2009)         FG ATT: 11 vs CSU (2009)         FG MADE: -         3FG MADE: -         3FG ATT: -         3FG ATT: -         3FG ATT: -         3FG MADE: -         FF MADE: 5 vs MVSU (2010)         FT TT: 8 vs MVSU (2010)         FT %: .750 [3-4] vs Wagner         [2009]         REB: 7 vs Boise State (2008), vs         CSU (2009)         ASSISTS: 2 vs Boise State (2008), vs.         San Diego State (2008), vs.         Southern (2009)         MINUTES: 27 vs Boise State (2008), southern (2009)         MINUTES: 27 vs Boise State (2008), southern (2009)         Second Half: 3 vs. MVSU         Second Half: 6 vs. MVSU         Game: 9 vs. MVSU         PERCENTAGE MINIMUMS -         4 FG, 2 3FG, 3 FT MADE</th>	Pts         Avg           2         2.0           2         2.0           2         2.0           9         3.8           0         0.0           2         2.0           9         3.8           0         0.25           0         2.1           0         1.7           2         1.8           0         1.6           0         1.4           2         1.3	POINTS: 16 vs CSU (2009)         FG MADE: 8 vs CSU (2009)         FG ATT: 11 vs CSU (2009)         FG MADE: -         3FG MADE: -         3FG ATT: -         3FG ATT: -         3FG ATT: -         3FG MADE: -         FF MADE: 5 vs MVSU (2010)         FT TT: 8 vs MVSU (2010)         FT %: .750 [3-4] vs Wagner         [2009]         REB: 7 vs Boise State (2008), vs         CSU (2009)         ASSISTS: 2 vs Boise State (2008), vs.         San Diego State (2008), vs.         Southern (2009)         MINUTES: 27 vs Boise State (2008), southern (2009)         MINUTES: 27 vs Boise State (2008), southern (2009)         Second Half: 3 vs. MVSU         Second Half: 6 vs. MVSU         Game: 9 vs. MVSU         PERCENTAGE MINIMUMS -         4 FG, 2 3FG, 3 FT MADE
ANDERSON YEAR-BY	YEAR BYU STATS													
YEAR         GP           2008-09         27           2009-10         29           2010-11         19           TOTAL         75	GS         MIN         AVG           0         204         7.6           0         106         3.7           0         161         8.5           0         471         6.3	31 12 9	25 . 30 .	<b>PCT</b> 3 564 480 300 473	<b>BFG FG</b> 0 0 0 0 0 0 0 0	000. ( 000. ( 000. (	6 10 7	15 25	<b>PCT</b> .333 .667 .280 .397	18	<b>DEF TOT</b> 25 43 15 28 21 33 61 104	3         1.6         51           3         1.0         31           3         1.7         37	FO         A           1         5           0         3           2         5           3         13	TO         BLK         STL         PTS         AVG           6         15         6         68         2.5           5         5         2         34         1.2           6         11         4         25         1.3           17         31         12         127         1.7





## **STEPHEN ROGERS**

6-8 • 195 • Sophomore • Forward Mesa, Ariz, / Mesa CC

LAST GAME: Scored 4 points with 1 steal and 1 rebound in 10 minutes against Wyoming.

**SUMMARY:** A junior college All-American at Mesa Community College, Stephen Rogers is an excellent scorer and shooter. In his only season at Mesa, he averaged 21.3 points, hit 85 threes and shot .499 from the field, .427 from three and .810 from the free throw line. Rogers prepped at Mountain View High School in Mesa and won back-to-back state titles.

**ROGERS IN 2010-11:** Posted 4 points, going 2-for-5 from the field with 3 rebounds in 7 minutes of play vs. Fresno State ... recorded 6 rebounds, 1 assist and 1 block in 6 minutes of play against Utah State ... collected 7 boards to go with 6 points, 2 assists and 1 block vs. Chicago State ... played 7 minutes vs. Saint Mary's ... went 4-of-7 from the field including 3-of-4 from three-point range to record a career-high 13 points to go along with 5 rebounds, 2 assists and 1 steal ... went 2-of-3 from three-point range to tally 6 points, grabbing 1 rebound with 1 steal and 1 assist against Vermont ... scored 2 points and recorded a career-high 2 blocks against Arizona ... posted 4 points and 4 boards vs. UCLA ... scored 5 points, including a perfect 11-of-11 from the free-throw line, with 5 rebounds and 1 assist against Fresno Pacific ... posted 1 rebound in 3 minutes against UNLV ... posted 6 points with 1 rebound, 1 assist and a steal against Air Force ... scored 2 points in 4 minutes against Utah ... shot 3-of-4 from the field, scoring 6 points to go along with 4 rebounds and 1 assist against TCU ... Grabbed 1 rebound in 6 minutes against Colorado State ... played 4 minutes against San Diego State ... played 4 minutes against New Mexico.

**BEFORE BYU:** MESA COMMUNITY COLLEGE: Played one season at Mesa Community College for Sam Ballard ... earned junior college All-America honors while leading Mesa to a 25-7 record and the NJCAA Region I Championship ... averaged 21.3 points, 5.3 rebounds, 1.5 assists and 1.3 steals and made 85 threes ... shot .499 from the field, .427 from three and .810 from the free throw line ... redshirted one season at Arizona State prior to playing at Mesa.

MOUNTAIN VIEW HIGH SCHOOL: Lettered three years at Mountain View High School for Gary Ernst ... led Mountain View to a 61-4 record his junior and senior seasons ... led team to back-toback state titles in 2005 and 2006 ... averaged 15.3 points and 6.6 rebounds and shot 86 percent from the free throw line as a senior ... named all-state by the Arizona Coaches Association and All-Arizona by Varsity.com ... a two-time all-region honoree.

**PERSONAL:** Parents are Kimball and Sharon Rogers ... is the youngest of seven children ... served a mission for The Church of Jesus Christ of Latter-day Saints in Clevaland, Ohio ... sister Lindsay played volleyball at Arizona ... uncle Brent Stephenson was the WAC Student Athlete of the Year at BYU and played hoops for 1985 junior college champion Dixie College ... cousin Korie Rogers played volleyball at BYU and was a two-time All-American ... enjoys playing Xbox, long boarding, laser tag and music ... also recruited by Providence, Utah, Utah State, New Mexico, Hawaii and UC Santa Barbara.



22

TOTAL

8 36 44 2.0 18 0 9 16

5

5 81

0 210 9.5 24 53 .453 8 27 .296 25 31 .806

37



## KYLE COLLINSWORTH 6-6 • 210 • Freshman • Guard Provo. Utah / Provo HS

LAST GAME: Posted 5 rebounds to go along with 2 points, 1 steal and 1 block against Wyoming.

SUMMARY: A versatile guard, Kyle Collinsworth is a gifted ball-handler and passer who was ranked by ESPN.com among the nations top 80 high school shooting guards. A triple double threat known for his ability to drive to the basket, Collinsworth earned first-team all-state honors as a sophomore, junior and senior and was named Utahs Deseret News Mr. Basketball and the Gatorade Player of the Year as a senior.

**COLLINSWORTH IN 2010-11:** Scored 4 points, posted 3 assists and 2 steals in his first-career appearance against Fresno State ... went 2-for-4 from the field against Utah State, scoring 4 points, while recording 2 assists and 2 steals in 21 minutes of play ... stuffed the stat sheet with 12 points, 7 boards, 5 assists and 3 steals vs. Chicago State ... recorded 4 points, 3 boards, 3 assists and 2 steals vs. Mississippi Valley State ... made first career start and had 5 points, 2 boards and 2 assists vs. South Florida ... Posted 10 points, 2 assists, 1 block and 1 steal in 33 minutes vs. Saint Mary's ... recorded his first career double-double against Creighton, posting 12 points and a career-high 10 rebounds to go along with 2 assists and 1 block ... scored 8 points to go along with 2 rebounds, 3 assists and 1 steal against Hawaii ... posted 2 points to go along with 3 assists and 3 assists vs. UTEP ... posted 3 points, 2 boards and 3 boards and 1 block against Arizona ... posted 6 points, 2 boards and 2 boards and 2 boards and 2 boards and 1 block against Fresno Pacific ... posted 3 points, with 3 rebounds and 3 boards at 8 buffalo ... shot 4-of-8 from the field, scoring 10 points, adding 3 assists and 1 block against fresno Pacific ... posted 3 points, with 3 rebounds and 3 assists against Fresno Pacific ... posted 3 points, with 3 rebounds and 3 assists and 1 block against Air Force ... was 2 rebounds shy of a double-double against Utah, posting 8 boards and 11 points to go along with 2 assists and 2 steals ... made 4 freshounds and 1 block against Air Force ... was 2 rebounds shy of a double-double against Utah, posting 8 boards and 1 block against form the field, sessits and 2 steals ... grabbed 6 rebounds and scored 7 points, adding 3 assists and 1 block against force ... was 2 rebounds shy of a double-double against Utah, posting 8 boards and 1 points to go along with 2 assists on 2 steals ... grabbed 6 rebounds against Clu... Recorded career highs in points (16) and assists (6) while adding 6 rebounds a

... scored 5 points with 6 rebounds, 1 assist and 1 steal against New Mexico.

BEFORE BYD: PROVO HIGH SCHOOL: Played for Craig Drury ... helped Provo High to state titles as a freshman and sophomore, a second-place state finish as a junior and a trip to the state semifinals as a senior ... named to Long Beach Press-Telegram Best in the West First Team ... played in the High School Academic All-American Classic ... received the Shooter's Touch Community Service Award at the classic ... named Deseret News Mr. Basketball, Salt Lake Tribune Male Athlete of the Year and Utah Gatorade Player of the Year as a senior ... earned first-team all-state honors from the Deseret News and the Salt Lake Tribune and was the Daily Herald's All-Valley Player of the Year ... averaged 23.7 points, 10.0 rebounds, 7.8 assists and 3.4 steals and recorded five triple doubles ... led Provo to a 19-4 record ... participated in the NBA Player' Association Camp prior to senior season ... earned first-team all-state honors as a junior ... averaged 18.4 points, 5.4 rebounds and 7.0 assists and led Provo to a 24-1 record ... named first-team all-state as a sophomore ... averaged for Utah Pump 'N Run Red AAU team.

PERSONAL: Parents are Jeff and Alisa ... has two sisters and two brothers ... brother is Chris Collinsworth, a forward for the Cougars ... also enjoys tennis and long boarding ... also recruited by Kansas, Oklahoma State, Arizona State, Utah, Marquette, Virginia, Stanford and USC.

COLLINSWORT	H VS. U	NLV																							
YEAR	GP	GS	MIN	AVG	FG	FGA	PCT	3FG	FGA	PCT	FT	FTA	PCT	OFF	DEF	TOT	AVG	PF	FO	A	TO	BLK	STL	PTS	AVG
2010-11	1	1	32	32.0	0	4	.000	0	1	.000	3	4	.750	1	2	3	3.0	5	1	3	4	0	0	3	3.0
TOTAL	1	1	32	32.0	0	4	.000	0	1	.000	3	4	.750	1	2	3	3.0	5	1	3	4	0	0	3	3.0

KYLE COLLINSWORTH - 2010-11 GAME-I	BY-G	AME																							AREER HIGHS:
Opponent         Date           FRESNO STATE         11/12/1           UTAH STATE         11/12/1           UTAH STATE         11/12/1           CHICAGO STATE         11/20/1           MISSISSIPPI VALLEY         11/23/1           vs South Florida         11/27/1           at Creighton         12/01/1           vs St. Mary's College         11/27/1           at Creighton         12/01/1           vs. Vermont         12/08/1           vs. Vermont         12/08/1           vs Arzona         12/11/1           at Weber State         12/27/1           at Buffalo         12/30/1           FRESNO PACIFIC         01/01/1           at Buffalo         12/30/1           FRESNO PACIFIC         01/05/1           AUR FORCE         01/08/1           at UNIV         01/05/1           AIR FORCE         01/08/1           at Colorado State         01/22/1           SAN DIEGO STATE         01/28/1           at Wexico         01/29/1           at Woming         02/02/1	$\begin{array}{cccccccccccccccccccccccccccccccccccc$	22 21 22 21 21 33 31 31 4 5 5 5 5 5 5 5 5 5 5 5 5 5 5 5 5 5 5	FG 1 2 5 1 2 4 6 3 1 5 2 2 1 1 4 0 2 4 4 6 0 2 1	TAL           FGA           1           4           11           3           6           611           5           2           7           6           4           2           7           6           4           2           8           5           11           4           5           11           4           4           4           4	Pct 1.000 500 4.55 3.33 6.67 5.45 6.000 7.714 3.33 5.000 5.500 5.500 5.500 5.500 4.000 4.000 7.750 0.000 2.550	33FG F 0 0 0 0 0 0 0 0 0 0 0 0 0 0 0 0 0 1 1 0 0 1 0 0 1 0	PTS GA 0 2 0 1 0 2 1 0 1 2 1 0 1 2 3 1 5 1 1 3 0 0 0 0 0 0 0 0 0 0 0 0 0	Pct .000 .000 .000 .000 .000 .000 .000 .0	FT   1 2 0 2 2 1 2 0 2 2 0 2 2 0 2 2 0 0 1 0 3 3 2 2 3 0 1 0 1 0 2 0 2 0 2 0 2 0 2 2 0 2 0 2 0	<b>FTA</b> 4 2 6 3 2 4 2 3 0 3 4 0 0 1 0 4 4 2 2 4 0 2 2 2		REBOU Off 0 2 4 1 1 0 3 1 0 1 0 1 0 1 0 1 0 1 0 1 3 4 2 2 1 2 0		Tot 1 2 7 3 2 0 10 2 3 4 2 5 0 3 3 3 6 8 9 6 2 6 5 5 5 5 5 5 5 5 5 5 5 5 5	Avg 1.0 1.5 3.3 3.0 2.5 3.6 3.4 3.3 3.4 3.3 3.4 3.3 3.4 3.3 3.4 3.3 3.4 3.3 3.4 3.3 3.4 3.3 3.4 3.3 3.4 3.1 3.1 3.3 3.4 3.3 3.4 3.5 3.4 3.5 3.6 3.4 3.1 3.1 3.1 3.2 3.4 3.5 3.4 3.5 3.4 3.4 3.5 3.6 3.4 3.1 3.1 3.1 3.1 3.2 3.4 3.4 3.1 3.1 3.1 3.4 3.1 3.1 3.1 3.1 3.1 3.1 3.1 3.1	PF F1 3 4 1 0 1 1 2 1 2 1 4 2 1 3 4 0 5 0 3 1 4 3 1 4 3 3 1 4 4 3 4 4 3 4 4 5 6 6 6 7 7 8 8 8 8 8 8 8 8 8 8 8 8 8	0 0 0 0 0 0 0 0 0 0 0 0 0 0 0 0 0 0 0	<b>A</b> 3 2 5 3 2 2 2 3 3 0 2 2 3 0 0 3 3 2 4 6 2 1 0	TO         I           3         1           0         0           1         4           1         2           2         1           1         1           2         2           1         1           4         2           2         1           1         1           4         2           2         4           2         2           0         1	Bik : 0 0 0 0 0 1 1 0 0 1 0 0 1 0 0 1 0 0 1 0 0 1 1 0 0 1 1 0 0 1 1 0 0 1 1 0 0 1 1 0	<b>Stl</b> 2 2 3 2 0 1 0 1 0 0 0 2 0 0 3 0 0 2 2 0 1 1 1 1	Pts 4 4 12 4 5 10 12 8 2 12 6 5 3 3 10 3 7 11 10 10 3 7 11 10 5 2 2 6 5 3 3 7 11 10 5 5 3 3 7 10 10 3 7 10 10 3 7 10 10 3 7 10 10 10 10 10 10 10 10 10 10	Avg 4.0 4.0 6.7 6.0 5.8 6.5 7.3 7.4 6.5 6.7 6.4 6.7 6.4 6.5 6.7 6.4 6.5 6.7 6.4 7.0 6.5 6.5 7.0 6.4 6.5 6.5 7.0 6.5 8 6.5 7.0 6.5 8 7.0 6.5 8 7.0 7.0 6.5 8 7.0 7.0 6.5 8 7.0 7.0 6.5 8 7.0 7.0 6.5 8 7.0 7.0 7.0 6.5 8 7.0 7.0 7.0 6.5 8 7.0 7.0 7.0 6.5 8 7.0 7.0 7.0 6.5 8 7.0 7.0 7.0 6.5 8 7.0 7.0 6.5 7.0 7.0 6.5 7.0 7.0 6.5 7.0 7.0 6.5 7.0 7.0 6.5 7.0 7.0 6.5 7.0 7.0 6.5 7.0 7.0 6.5 7.0 7.0 6.5 7.0 7.0 6.5 7.0 6.5 7.0 7.0 6.5 7.0 7.0 6.5 7.0 7.0 6.5 7.0 7.0 6.5 7.0 6.5 7.0 6.5 7.0 6.5 7.0 6.5 7.0 6.5 7.0 6.5 7.0 6.5 7.0 6.5 7.0 6.5 7.0 6.5 7.0 6.5 7.0 6.5 7.0 6.5 7.0 6.5 7.0 6.5 7.0 6.5 7.0 6.5 6.5 7.0 6.5 6.5 7.0 6.5 6.5 7.0 6.5 6.5 6.5 6.5 6.5 6.5 6.5 6.5 6.5 6.5	F F 3 3 F F F R A B S	<ul> <li>POINTS: 16 at Colorado State (2011)</li> <li>FG MADE: 6 at Creighton (2010), at Colorado State (2011)</li> <li>FG ATT: 11 vs. Chicago State (2010), at Creighton (2010)</li> <li>FG TT: 1 vs. Chicago State (2010), at Creighton (2010)</li> <li>FFG MADE: —</li> <li>FFG ATT: 2 vs. Chicago State (2010), at Creighton (2010)</li> <li>FFG XT: 2 vs. Chicago State (2011), at Colorado State (2011), at Colorado State (2011)</li> <li>TATT: 6 vs. Chicago State (2010)</li> <li>T XFT: 6 vs. Chicago State (2011)</li> <li>TATT: 6 vs. Chicago State (2011)</li> <li>TATT: 6 vs. Chicago State (2011)</li> <li>SSISTS: 6 at Colorado State (2011)</li> <li>BLOCKS: 3 vs. WSU (2010)</li> <li>STEALS: 3 vs. Chicago State (2010), vs. Fresno Pacific (2011)</li> <li>MINUTES: 36 at Colorado State (2011)</li> <li>MINUTES: 36 at Colorado State (2011)</li> </ul>
Totals	19	) 598	59	121	.488	6	24	.250	30	54	.556	30	62	92	4.0	51	1	53	38	11	23	154	6.7	F S G P	EASON-HIGH POINTS (10-11): inst Half: 13 at Colorado State Second Half: 8 vs. Arizona Same: 16 at Colorado State PERCENTAGE MINIMUMS – 1 FG, 2 3FG, 3 FT MADE

## COLLINSWORTH YEAR-BY-YEAR BYU STATS

YEAR	GP	GS	MIN	AVG	FG	FGA	PCT	3FG	FGA	PCT	FT	FTA	PCT	OFF	DEF	TOT	AVG	PF	FO	Ā	TO	BLK	STL	PTS	AVG
2010-11	23	19	598	26.0	59	121	.488	6	24	.250	30	54	.556	30	62	92	4.0	51	1	53	38	11	23	154	6.7
TOTAL	23	19	598	26.0	59	121	.488	6	24	.250	30	54	.556	30	62	92	4.0	51	1	53	38	11	23	154	6.7



## JIMMER FREDETTE

FREDETTE'S CAREER HONORS



## JIMMER FREDETTE 6-2 • 190 • Senior • Guard Glens Falls, N.Y. / Glens Falls HS

LAST GAME: Scored a game-high 26 points with 3 rebounds, 2 steals and 1 assist against Wyoming.

SUMMARY: A prolific scorer, guard Jimmer Fredette is a tough, hard-nosed competitor who was ranked by ESPN.com among the nations top 75 high school shooting guards. Known for his shooting touch, Fredette set the league scoring record at Glens Falls High School (Glens Falls, N.Y.) with 2,404 career points. He was a significant contributor as a freshman, averaging 7.0 points off the bench. In 2008-09 he became BYUs first point guard to earn first-team all-conference honors since Marty Haws in 1990. Fredette averaged 16.2 points and 4.1 assists while contributing a team-best 50 steals. Fredette was inducted into the Capital District Basketball Hall of Fame in the summer of 2009. In 2009-10, Fredette's junior season, he raised his game to another level, averaging 22.1 points and 4.7 assists. Fredette was named to five All-America teams and led the Cougars to a program record 30 wins and advance to the second round of the NCAA Tournament.

FREDETTE IN 2010-11: Named to the John R. Wooden Award Preseason Top 50 ... named a preseason first-team All-American by the Associated Press, Blue Ribbon, Dick Vitale, Athlon Sports, SI.com/Sports Illustrated, ESPN.com, Basketball Times and Sporting News ... named the nation's top point guard (preseason) by Lindy's and Sporting News ... named to Rivals.com All-Senior Team and most explosive by Rivals.com ... named Mountain West Conference Preseason Player of the Year ... named an AP Preseason All-American ... scored a game-high 24 points with 8 assists, including going 5-for-5 from the free-throw line, with 3 rebounds and 2 steals ... scored 20+ points for the 32nd time in his career, netting 26 on 8-of-21 shooting, including 5 three-pointers, 5 assists and 3 steals vs. Utah State ... posted 27 points in 21 minutes on 9-of-12 shooting from the field and 5-of-6 from three vs. Chicago State ... scored 32 points to go with 4 assists, 1 block and a career-high tying 5 steals vs. South Florida ... scored 24 points to go with 4 assists and 3 steals vs. Saint Mary's ... named the South Padre Island

Invitational MVP ... tallied 13 points against Creighton to go along with 5 rebounds, 3 assists and 2 steals ... was a perfect 4-for-4 from the free throw line en route to scoring 16 points, with 4 rebounds and 1 assist against Hawaii ... scored a game-high 26 points, with 5 assists and 1 steal against Vermont ... grabbed a career-high 9 rebounds to go along with a season-high 33 points, with 3 assists and 1 steal against Arizona ... named MWC Player of the Week for the second time this season ... Posted 25 points on 8-of-15 shooting from the field and 7-of-8 from the free throw line to go with 2 boards and 1 assist vs. UCLA ... scored 28 points at Weber State, including 20 in the second half, to go with 3 rebounds, 4 assists and 1 steal ... posted a near triple-double vs. UTEP with 25 points, 8 rebounds and 9 assists ... scored 34 points — including 28 in the second half — at Buffalo ... added 6 assists, 2 boards and a steal ... in 22 minutes of play against Fresno Pacific scored 13 points with 5 assists and 1 steal

... posted a season-high 39 points on 12-of-25 shooting, including 7-for-13 from 3-point range, to go along with 6 rebounds, 5 assists and 1 steal against UNLV ... shot a perfect 7-of-7 from the free-throw line to post 22 points with 3 rebounds and 2 assists against Air Force ... shot 16-of-28 from the field, including 6-of-9 from three-point range and 9-of-9 from the free-throw line to post a season-high 47 points against Utah, adding 6 assists, 4 rebounds and 2 steals ... Scored 21 points to go along with 3 rebounds and 5 assists against TCU ... Went 16-for-17 from the free-throw line en route to scoring 42 points with 4 assists, 4 rebounds and 2 steals against Colorado State ... Scored a Marriott Center alltime high 43 points on 14-of-24 shooting including 5-of-8 from the three-point line and made 10-of-11 free throws while adding 4 rebounds and 1 steal against San Diego State scored 32 points with 5 rebounds, 7 assists and 3 steals against New Mexico.

FREDETTE VS	. UNLV																								
YEAR	GP	GS	MIN	AVG	FG	FGA	PCT	3FG	FGA	PCT	FT	FTA	PCT	OFF	DEF	TOT	AVG	PF	FO	A	TO	BLK	STL	PTS	AVG
2007-08	3	0	61	20.3	8	16	.500	2	6	.333	11	13	.846	2	2	4	1.3	3	0	5	4	0	2	29	9.7
2008-09	2	2	74	37.0	11	29	.379	2	7	.286	8	11	.727	2	5	7	3.5	3	0	4	5	0	1	32	16.0
2009-10	3	3	98	32.7	13	45	.289	7	20	.350	25	27	.926	3	8	11	3.7	2	0	11	9	0	3	58	19.3
2010-11	1	1	40	40.0	12	25	.480	7	13	.538	8	10	.800	1	5	6	6.0	0	0	5	3	0	1	39	39.0
TOTAL	9	6	273	30.3	44	115	.383	18	46	.391	52	61	.852	8	20	28	3.1	8	0	25	21	0	7	158	17.6

JIMMER FREDETTE - 201	0-11 GAME-BY-GAME	TOTAL	3-PTS		REBOUNDS		CAREER HIGHS:
Opponent	Date GS Min					PF FO A TO BIk Sti Pts Avg	POINTS: 49 vs. Arizona (2009)
FRESNO STATE	11/12/10 * 29		00 1 4 .250	5 5 1.000	0 3 3 3.0	0 0 8 1 0 2 24 24.0	FG MADE: 16 at Utah (2011) vs.
UTAH STATE	11/17/10 * 39	8 21 .38		5 6 .833	0 1 1 2.0	0 0 5 3 0 3 26 25.0	Arizona (2009)
CHICAGO STATE	11/20/10 * 21		50 5 6 .833	4 6 .667	1 0 1 17	0 0 2 2 0 0 27 25.7	FG ATT: 28 at Utah (2011)
MISSISSIPPI VALLEY	11/23/10 * 25		38 2 8 .250	0 0 .000	2 1 3 2.0		FG%: .857 (6-7) vs. Hartford (2008),
vs South Florida	11/26/10 * 46		00 4 8 .500	8 8 1.000	0 3 3 2.2	2 0 4 2 1 5 32 25.0	vs. Portland (2008)
vs St. Mary's College	11/27/10 * 35	10 18 .55	56 1 6 .167	3 4 .750	0 3 3 2.3	2 0 4 2 0 3 24 24.8	3FG MADE: 9 vs. Arizona (2009)
at Creighton	12/01/10 * 36	5 15 .33	33 1 5 .200	2 3 .667	0 5 5 2.7	1 0 3 4 0 2 13 23.1	3FG ATT: 14 vs. Weber State (2010)
vs Hawaii	12/04/10 * 28	6 13 .46	62 0 4 .000	4 4 1.000	2 2 4 2.9	1 0 1 2 0 0 16 22.3	3FG%: .833 (5-6) vs. Chicago State
vs Vermont	12/08/10 * 34	9 19 .47	74 2 6 .333	6 6 1.000	0 0 0 2.6	0 0 5 4 0 1 26 22.7	(2010)
vs Arizona	12/11/10 * 31	11 22 .50	00 3 6 .500	8 9 .889	3 6 9 3.2	1 0 3 2 0 1 33 23.7	FT MADE: 23 vs. TCU-MWC (2010)
at UCLA	12/18/10 * 34		33 2 8 .250	7 8 .875	0 2 2 3.1	4 0 1 7 0 0 25 23.8	
at Weber State	12/21/10 * 37		35 5 13 .385	3 3 1.000	1 2 3 3.1	3 0 4 5 0 1 28 24.2	FT ATT: 24 vs. TCU-MWC (2010)
UTEP	12/23/10 * 37		44 4 7 .571	5 5 1.000	2 6 8 3.5	1 0 9 5 0 0 25 24.2	FT %: 1.000 (12-12) vs. UNLV-MWC
at Buffalo	12/30/10 * 37		58 4 12 .333	8 10 .800	0 2 2 3.4	1 0 6 3 0 1 34 24.9	(2010)
FRESNO PACIFIC	01/01/11 * 22	4 7 .57		2 2 1.000	1 0 1 3.2	1 0 5 1 0 1 13 24.1	REB: 9 vs. Arizona (2010)
at UNLV	01/05/11 * 40		80 7 13 .538	8 10 .800	1 5 6 3.4	0 0 5 3 0 1 39 25.1	ASSISTS: 10 at Utah (2009), vs.
AIR FORCE	01/08/11 * 38	6 14 .42		7 7 1.000	0 3 3 3.4	1 0 2 4 0 0 22 24.9	Southern [2009]
at Utah	01/11/11 33	16 28 .57		9 9 1.000	1 3 4 3.4	1 0 6 2 0 2 47 26.1	BLOCKS: 1, 12 times, last vs. South
TCU	01/18/11 * 36		75 2 5 .400	7 8 .875	0 3 3 3.4	2 0 5 3 0 0 21 25.8	Florida (2010)
at Colorado State	01/22/11 * 38		58 4 9 .444	16 17 .941	0 4 4 3.4	2 0 4 2 0 2 42 26.7	STEALS: 5 at SDSU (2009), vs.
SAN DIEGO STATE at New Mexico	01/20/11 05		83 5 8 .625 62 6 9 .667	10 11 .909 2 5 .400	0 4 4 3.4	1 0 0 4 0 1 43 27.4 2 0 7 4 0 3 32 27.6	
	01/23/11 30				1 4 5 3.5		South Florida (2010)
at Wyoming	02/02/11 * 37	7 21 .33	33 2 11 .182	10 11 .909	1 2 3 3.5	2 0 1 4 0 2 26 27.6	MINUTES: 46 vs. Florida (2010), vs.
Totals	23 790	209 441 .47	74 77 184 .418	139 157 .885	16 64 80 3.5	29 0 96 69 1 32 634 27.6	South Florida (2010)
10113	20 700	203 441 .47	14 11 104 .410	105 107 .000	10 04 00 0.0	23 0 30 03 1 02 004 27.0	
							SEASON-HIGH POINTS (10-11):
							First Half: 32 at Utah
							Second Half: 28 at Buffalo
							Game: 47 at Utah
1							

FREDETTE YEAR-BY-YEAR BYU STATS

YEAR	GP	GS	MIN	AVG	FG	FGA	PCT	3FG	FGA	PCT	FT	FTA	PCT	OFF	DEF	TOT	AVG	PF	FO	A	TO	BLK	STL	PTS	AVG
2007-08	35	0	647	18.5	83	204	.407	43	128	.336	35	41	.854	8	29	37	1.1	44	0	61	41	3	27	244	7.0
2008-09	33	32	1090	33.0	184	383	.480	52	136	.382	116	137	.847	18	80	98	3.0	43	0	135	85	3	50	536	16.2
2009-10	34	33	1059	31.1	225	491	.458	77	175	.440	224	251	.892	25	80	105	3.1	36	0	159	93	5	41	751	22.1
2010-11	23	23	790	34.3	209	441	.474	77	184	.418	139	157	.885	16	64	80	3.5	29	0	96	69	1	32	634	27.6
TOTAL	125	88	3586	28.7	701	1519	.461	249	623	.400	514	586	.877	67	253	320	2.6	152	0	451	288	12	150	2165	17.3



2010-11 MWC Player of the Week (Nov. 23, Dec. 13, Jan. 3, Jan. 10) 2010-11 USBWA National Player of the Week (Dec. 13) 2010-11 Dick Vitale Player of the Week (Dec. 13, Jan. 10) ESPN.com Weekly Watch National Player of the Week (Jan. 10) 2010 SPI Invitational MVP 2010 Basketball Times All-America Second Team 2010 NABC State Farm Coaches' Division I All-America Third Team 2010 Lute Olson All-America 2010 AP All-America Honorable Mention 2010 Sporting News All-America Third Team 2010 NABC All-District 17 2010 USBWA All-District VIII 2010 USBWA All-District VIII Player of the Year 2010 CollegeHoops.net High-Major All-Ame First Team 2010 MWC All-Tournament 2010 All-MWC First Team 2009-10 MWC Player of the Week (Nov. 16, Dec. 28, Jan. 4, Feb. 1, Feb. 22) USBWA Oscar Robertson National Player of the Week (Jan. 4) 2009-10 Naismith Trophy Midseason Candidat 2009-10 Oscar Robertson Trophy Finalist 2009-10 Wooden Award Candidate 2009 HoopTV Las Vegas Classic MVP 2009 Fiesta Bowl Classic MVP 2009 CollegeHoops.net High-Major All-America Honorable Mention 2009 USBWA All-District VIII 2009 MWC First Team

2009 MWC All-Tournament

2008-09 MWC Player of the Week (two times)

- s. Weber State (2010) 5-6) vs. Chicago State
- vs. TCU-MWC (2010) TCU-MWC (2010) 12-12) vs. UNLV-MWC ona (2010)

- t Utah (2009), vs. 20091 2 times, last vs. South
- 10) SDSU (2009), vs.
- da (2010)
- vs. Florida (2010), vs. da (2010)

#### NTS (10-11):

## PERCENTAGE MINIMUMS -

4 FG. 2 3FG. 3 FT MADE



## NOAH HARTSOCK

## 6-8 • 230 • Junior • Forward Bartlesville, Okla. / Bartlesville HS

LAST GAME: Posted 8 rebounds with 2 points, 3 assists and 3 blocks against Wyoming.

SUMMARY: A highly skilled offensive player with strong post moves, Hartsock has a soft touch from midrange and a solid stroke behind the three-point arc. He has excellent quickness and strength to complement his size. After suffering through an injury early in his freshman campaign, Hartsock stepped up his game late in the season and posted strong performances in the postseason. He finished the year averaging 2.4 points and 2.3 rebounds while shooting 58.1 percent from the field. As a sophomore in 2009-10, Hartsock started 30 games and emerged as a shot-blocking presence with 46 rejections while averaging 6.5 points and a team-best 5.1 boards per game. He shot .554 from the field and .864 from the free throw line. Hartsock prepped at Bartlesville High School in Oklahoma where he averaged 27.6 points per game, third in the state, as a senior in 2005-06 and was an all-state selection.

**HARTSOCK IN 2010-11:** Posted a career-high 21 points to go along with 5 rebounds and 1 block against Fresno State ... finished in double figures in points for the second-consecutive game, totaling 15 to go along with 5 boards, 4 blocks, 1 steal and 1 assist vs. Utah State ... posted 5 points, 3 boards and 3 assists vs. Chicago State ... had 12 points on 4-of-6 shooting to go with 6 boards and 1 block vs. Mississippi Valley State ... hit the game winner as time expired in the second overtime vs. South Florida ... finished with 6 points, 7 boards, 4 assists, 2 blocks and 2 steals ... posted 7 points, 5 rebounds, 2 assists, 1 block and 2 steals vs. Saint Mary's ... named to the South Padre Island All-Tournament ... recorded 5 blocks and 2 steals against Creighton to go along with 7 points, 4 rebounds and 2 assists ... tied a season high with 7 rebounds to go along with 8 points, 1 assist and 2 blocks against Hawaii ... posted 6 points, 6 boards and 3 blocks at Weber State ... scored 10 points on 4-of-7 shooting and added 5 boards vs. UTEP ... hit 8-of-13 from the field — including a career-high 12 second overlaw with 5 rebounds, 2 assists and 1 block against Fresno Pacific ... scored 6 points and posted 7 rebounds with 1 block against UNLV ... recorded his second double-double of the season, scoring 12 points and posting 11 rebounds while

adding 2 assists against Air Force ... posted 12 points with 6 rebounds, 3 assists and 1 steal against Utah ... shot a perfect 5-for-5 from the charity stripe, scoring 14 points and posting 9 rebounds, 1 assist and 1 block against TCU ... Scored 3 points with 3 rebounds, 1 assist and 2 blocks in 19 minutes against Colorado State ... scored 6 points, grabbed 7 rebounds and added 3 assists against San Diego State ... was 6-for-8 from the free-throw line, scoring 10 points with 8 rebounds, 1 assist and 1 steal against New Mexico.

BEFORE BYD: BARTLESVILLE HIGH SCHOOL: McDonalds High School All-America nominee ... averaged 27.6 points per game as a senior at Bartlesville High School and was the third-highest scorer in the state of Oklahoma and the highest in the 6A division ... led the Bruins in rebounds with 8.0 per game while recording 100 blocks in 27 outings ... named all-state by the Tulsa World ... recipient of the KTUL-TV Elite 8 Champions Award as the best boys basketball player in his area of the state ... Oklahoma Tipoff Magazine Fab 5 pick ... scored 32 points and pulled down 10 rebounds in BHS loss to Union in the Frontier Conference title game.

HARTSOCK VS	. UNLV																								
YEAR	GP	GS	MIN	AVG	FG	FGA	PCT	3FG	FGA	PCT	FT	FTA	PCT	OFF	DEF	TOT	AVG	PF	FO	Ā	TO	BLK	STL	PTS	AVG
2008-09	2	0	5	2.5	0	1	.000	0	0	.000	0	0	.000	1	1	2	1.0	1	0	0	0	0	0	0	0.0
2009-10	3	3	86	28.7	10	26	.385	0	1	.000	7	8	.875	7	9	16	5.3	8	0	3	1	4	2	27	9.0
2010-11	1	1	37	37.0	2	7	.286	1	3	.333	1	11	.000	1	6	7	7.0	2	0	0	2	1	0	6	6.0
TOTAL	6	4	128	21.3	12	34	.353	1	4	.250	8	9	.889	9	16	25	4.2	11	0	3	3	5	2	33	5.5

NOAH HARTSOCI	K - 2010-11 G/	AME-BY-GA	ME															CAREEF	HIGHS:		
Opponent FRESINO STATE UTAH STATE CHICAGO STATE MISSISSIPPI VALLEY vs South Florida vs St. Mary's College at Creighton vs Hawaii vs Vermont vs Arzona at UCLA at Weber State UTEP at Buffalo FRESINO PACIFIC at UNLV AIR FORCE at UTAH TCU at Colorado State SAN DIEGO STATE at New Mexico at Wyorning Totals		Date 11/12/10 11/27/10 11/26/10 11/26/10 12/04/10 12/04/10 12/14/10 12/14/10 12/24/10 12/24/10 01/01/11 01/08/11 01/08/11 01/26/11 01/26/11 01/26/11	GS Min 22 * 3 * 1; * 22 * 4 * 4 * 3 * 3 * 3 * 3 * 3 * 3 * 3 * 3 * 3 * 2 * 2 * 4 * 4 * 4 * 4 * 4 * 4 * 4 * 4 * 4 * 2 * 2 * 4 * 4 * 4 * 4 * 3 * 3 * 3 * 3 * 3 * 4 * 3 * 4 * 4 * 4 * 4 * 3 * 3 * 3 * 3 * 3 * 3 * 3 * 3 * 3 * 3	9         5         5         6         7         6         7         6         7         7         6         7         7         7         8         7         8         7         6         7 <td< th=""><th>A         Pct           15         .600           15         .600           16         .333           6         .667           10         .300           5         .600           8         .750           2         .500           7         .501           1         1.000           6         .500           7         .286           8         .500           9         .444           5         .2000           7         .286           4         .250</th><th>3-PTS 3FG FGA 1 1 0 0 0 0 0 0 1 0 1 2 3 3 1 1 1 3 2 2 2 4 1 3 3 1 2 0 2 0 2 0 2 0 2 15 31</th><th>Pct 1.000 .000 .000 .000 .000 .000 .000 .0</th><th>FT         FTA           2         3           5         5           1         2           2         2           2         2           2         2           2         2           2         2           0         0           0         0           1         1           0         0           1         1           0         0           0         1           1         1           0         0           0         0           0         0           0         0           3         39</th><th>Pct 667 1.000 500 .000 1.000 1.000 1.000 1.000 0.000 .000 .000 0.000 1.0</th><th><math display="block">\begin{array}{cccccccccccccccccccccccccccccccccccc</math></th><th>Tot         Av           5         5         5         5         5         5         5         6         4         7         5         5         7         7         5         5         7         7         5         5         7         7         5</th><th></th><th>0         A           0         0         0         0           0         1         0         3         0           0         4         0         2         0         1           0         0         1         0         0         0         0           0         1         0         0         0         0         0         0         0         0         0         0         0         0         0         0         0         0         0         0         0         1         0         3         0         1         0         3         0         31         0         31</th><th>2 2 0 2 1 1 0 0 2 0 1 1 1 0 2 2 0 0 1 1 1 0 0 2 0 1 1 1 0 0 2 0 1 1 0 0 2 0 1 1 0 0 2 0 1 1 0 0 2 0 1 1 0 0 0 0</th><th>Bik         Stil         0           4         1         0         1           0         1         1         0         1           1         2         2         2         1         2           2         2         2         0         1         1         1           1         1         0         0         0         1         1         0         0         0         1         1         0         0         0         1         1         0         0         0         1         1         0         0         0         1         1         0         0         0         0         1         1         0         0         0         0         1         1         0         0         0         0         0         1         1         0         0         0         0         1         1         3         0         3         1         3         1         3         1         3         1         3         1         3         1         3         1         3         1         3         1         3         1         3         1         3<th>Pts 21 15 5 12 6 7 7 8 14 3 2 6 6 10 19 9 14 6 12 12 12 12 12 14 3 6 10 2 2 214</th><th>Avg 21.0 18.0 13.7 13.3 11.8 11.0 10.4 10.1 9.8 9.9 9.7 9.8 8.8 9.9 9.7 9.8 8.8 9.9 9.7 9.7 9.8 9.9 9.7 9.8 9.0 9.3 9.3</th><th>FG M/ FG AT FG %: 3FG M 3FG A 3FG 7 (2) FT MA FT AT CS FT %: REB: ASSIS BLOCI STEAL BL MINU (2) SEASON First H Secon Game:</th><th>DE: 9 vs T: 15 vs 1.000 ( IADE: 3 at 1.1000 ( IADE: 3 at 1.000 ( IDE: 6 at 1.000 ( IDE: 6 vs. 1 U (2010 1.000 ( I.000 ( I.000 ( I.000 ( I.3 vs. Ve TS: 6 vs. 1 U (2010 I.000 ( I.000 (</th><th>)) 6-6) at C ermont (2 ENM (2) Creighton ht times, 10) vs. South <b>NTS (10-11</b> it Buffalo 1 vs. Free Fresno Sta</th><th>State State (2010) (2010) 2010) Buffalo (10) (1</th></th></td<>	A         Pct           15         .600           15         .600           16         .333           6         .667           10         .300           5         .600           8         .750           2         .500           7         .501           1         1.000           6         .500           7         .286           8         .500           9         .444           5         .2000           7         .286           4         .250	3-PTS 3FG FGA 1 1 0 0 0 0 0 0 1 0 1 2 3 3 1 1 1 3 2 2 2 4 1 3 3 1 2 0 2 0 2 0 2 0 2 15 31	Pct 1.000 .000 .000 .000 .000 .000 .000 .0	FT         FTA           2         3           5         5           1         2           2         2           2         2           2         2           2         2           2         2           0         0           0         0           1         1           0         0           1         1           0         0           0         1           1         1           0         0           0         0           0         0           0         0           3         39	Pct 667 1.000 500 .000 1.000 1.000 1.000 1.000 0.000 .000 .000 0.000 1.0	$\begin{array}{cccccccccccccccccccccccccccccccccccc$	Tot         Av           5         5         5         5         5         5         5         6         4         7         5         5         7         7         5         5         7         7         5         5         7         7         5		0         A           0         0         0         0           0         1         0         3         0           0         4         0         2         0         1           0         0         1         0         0         0         0           0         1         0         0         0         0         0         0         0         0         0         0         0         0         0         0         0         0         0         0         0         1         0         3         0         1         0         3         0         31         0         31	2 2 0 2 1 1 0 0 2 0 1 1 1 0 2 2 0 0 1 1 1 0 0 2 0 1 1 1 0 0 2 0 1 1 0 0 2 0 1 1 0 0 2 0 1 1 0 0 2 0 1 1 0 0 0 0	Bik         Stil         0           4         1         0         1           0         1         1         0         1           1         2         2         2         1         2           2         2         2         0         1         1         1           1         1         0         0         0         1         1         0         0         0         1         1         0         0         0         1         1         0         0         0         1         1         0         0         0         1         1         0         0         0         0         1         1         0         0         0         0         1         1         0         0         0         0         0         1         1         0         0         0         0         1         1         3         0         3         1         3         1         3         1         3         1         3         1         3         1         3         1         3         1         3         1         3         1         3         1         3 <th>Pts 21 15 5 12 6 7 7 8 14 3 2 6 6 10 19 9 14 6 12 12 12 12 12 14 3 6 10 2 2 214</th> <th>Avg 21.0 18.0 13.7 13.3 11.8 11.0 10.4 10.1 9.8 9.9 9.7 9.8 8.8 9.9 9.7 9.8 8.8 9.9 9.7 9.7 9.8 9.9 9.7 9.8 9.0 9.3 9.3</th> <th>FG M/ FG AT FG %: 3FG M 3FG A 3FG 7 (2) FT MA FT AT CS FT %: REB: ASSIS BLOCI STEAL BL MINU (2) SEASON First H Secon Game:</th> <th>DE: 9 vs T: 15 vs 1.000 ( IADE: 3 at 1.1000 ( IADE: 3 at 1.000 ( IDE: 6 at 1.000 ( IDE: 6 vs. 1 U (2010 1.000 ( I.000 ( I.000 ( I.000 ( I.3 vs. Ve TS: 6 vs. 1 U (2010 I.000 ( I.000 (</th> <th>)) 6-6) at C ermont (2 ENM (2) Creighton ht times, 10) vs. South <b>NTS (10-11</b> it Buffalo 1 vs. Free Fresno Sta</th> <th>State State (2010) (2010) 2010) Buffalo (10) (1</th>	Pts 21 15 5 12 6 7 7 8 14 3 2 6 6 10 19 9 14 6 12 12 12 12 12 14 3 6 10 2 2 214	Avg 21.0 18.0 13.7 13.3 11.8 11.0 10.4 10.1 9.8 9.9 9.7 9.8 8.8 9.9 9.7 9.8 8.8 9.9 9.7 9.7 9.8 9.9 9.7 9.8 9.0 9.3 9.3	FG M/ FG AT FG %: 3FG M 3FG A 3FG 7 (2) FT MA FT AT CS FT %: REB: ASSIS BLOCI STEAL BL MINU (2) SEASON First H Secon Game:	DE: 9 vs T: 15 vs 1.000 ( IADE: 3 at 1.1000 ( IADE: 3 at 1.000 ( IDE: 6 at 1.000 ( IDE: 6 vs. 1 U (2010 1.000 ( I.000 ( I.000 ( I.000 ( I.3 vs. Ve TS: 6 vs. 1 U (2010 I.000 ( I.000 (	)) 6-6) at C ermont (2 ENM (2) Creighton ht times, 10) vs. South <b>NTS (10-11</b> it Buffalo 1 vs. Free Fresno Sta	State State (2010) (2010) 2010) Buffalo (10) (1
HARTSOCK YEA	R-BY-YEAR BY	YU STATS																			
YEAR 2008-09 2009-10 2010-11 TOTAL		MIN         Av           304         11.           878         24.           652         28.           1834         21.	3 2! 4 9: 3 8:	5 43	<b>PCT</b> .581 .554 .500 .534	0 1 15	0 .0 4 .2 31 .4	000 1 250 3 184 3	<b>FT FTA</b> 16 27 38 44 33 39 37 110	<b>PCT</b> .593 .864 .846 .791	46	93	<b>TOT</b> 63 184 139 386	AVG 2.3 5.1 6.0 4.5	<b>PF</b> 43 78 49 170	<b>FO</b> 0 1 0 1	<b>A</b> 7 42 31 80	TO         BLJ           14         15           21         46           20         34           55         95	6 18 13	<b>PTS</b> 66 233 214 513	AVG 2.4 6.5 9.3 6.0





## CHRIS COLLINSWORTH 6-9 • 235 • Sophomore • Forward Provo. Utah / Provo HS

LAST GAME: Out for the rest of the season after knee injury (microfracture surgey).

SUMMARY: A top 80 ESPN.com high school shooting guard, Anson Winder possess the ability to score inside and outside and a high basketball IQ. Winder competes on the defensive end and rebounds well for a guard. At Bishop Gorman High School in Las Vegas, Winder won back-to-back state titles as a junior and senior.

**COLLINSWORTH IN 2010-11:** Posted a team-high 7 rebounds with 1 assist and 3 points against Fresno State ... led the team in rebounds with 8 for the second-consecutive game while adding 7 points against Utah State ... scored a career-best 15 points on 5-of-8 shooting to go with 6 boards, 3 assists and 2 steals vs. Chicago State ... did not play vs. Saint Mary's, at Creighton, vs. Hawaii, or vs. Arizona due to an ankle sprain ... played for the first time since Nov. 23 and had 4 points, 7 boards and 1 assist vs. UCLA ... scored 11 points to go with 3 boards, 1 assist and 1 steal vs. Weber State ... hit 7-of-8 from the free throw line ... posted 2 points, 7 rebounds and 1 assist vs. UTEP ... posted 4 boards and 3 assists at Buffalo ... grabbed a team-high 8 rebounds and scored 11 points on 4-of-5 shooting from the field against Fresno Pacific ... did not play against Air Force due to a knee injury ... did not play at Utah due to a knee injury ... did not play against TCU due to a knee injury.

BEFORE BYU: PROVO HIGH SCHOOL: Named the 2007 Gatorade Utah Boys' Basketball Player of the Year after helping his team win the state title with 27 points in the championship game ... first-team all-state ... also received Deseret News 4A and All-Valley MVP honors ... averaged 12

rebounds and 16.6 points per game despite playing most of the season with a fracture in his right index finger ... averaged 14.1 points, 6.5 rebounds and 3.3 assists per game to go along with 38 steals and 28 blocks while shooting 56 percent from the field as a junior ... earned first-team all-state honors after leading his team to the state championship game, scoring 20 points on 8-for-10 shooting from the field ... also named All-Valley Co-MVP by the Deseret News and All-Valley First Team by the Provo Daily Herald ... first-team Region 7 in a vote of area coaches... broke his foot as a sophomore ... state champions as a freshman... coached by Craig Drury.

**PERSONAL:** Parents are Jeff and Alisa ... has two sisters and two brothers ... brother Kyle also plays for BYU ... served a mission for The Church of Jesus Christ of Latter-day Saints in Australia ... enjoys Harry Potter, movies, music and graphic art ... sports hero is Larry Bird ... recruited by North Carolina, N.C. State, West Virginia, Oregon State, Idaho State, USC, Arizona, Arizona State, Utah State, Air Force, Washington State, Colorado, Colorado State and Utah.

COLLINSWORT	H VS. U	NLV																							
YEAR	GP	GS	MIN	AVG	FG	FGA	PCT	3FG	FGA	PCT	FT	FTA	PCT	OFF	DEF	TOT	AVG	PF	FO	A	TO	BLK	STL	PTS	AVG
2007-08	3	0	50	16.7	4	14	.286	1	7	.143	1	3	.333	4	18	22	7.3	3	0	0	3	1	1	10	3.3
TOTAL	3	0	50	16.7	4	14	.286	1	7	.143	1	3	.333	4	18	22	7.3	3	0	0	3	1	1	10	3.3

CHRIS COLLINSWORTH - 2010-11 GAME-BY-GAME           Opponent         Date         GS         Min           FRESNO STATE         11/2/10         *         17           UTAH STATE         11/17/10         *         17           UTAH STATE         11/17/10         *         17           VITAH STATE         11/2/10         *         17           UTAH STATE         11/2/10         *         17           VITAH STATE         11/2/10         *         17           VITAH STATE         11/2/10         *         6           vs. South Florida         11/2/10         NP         *           vs. Saint May's         11/2/10         DNP         *           vs. Vermont         12/0/10         DNP         vs. Varizona         12/11/10         DNP           at Weber State         12/2/10         19         UTF         20         at         Weber State         12/2/10         19           UTFP         12/23/10         18         at Buffalo         12/30/10         11         FRESNO PACIFIC         01/0/11         19           at UNLV         01/05/11         DNP         at UNLV         01/05/11         DNP         At UNLV         01/22/11 </th <th>TOTAL         FG         FGA         Pct           1         5         .200         1         2         .500           1         2         .500         1         .000           2         6         .333         2         5         .400           1         6         .167         0         1         .000           4         5         .800         .410</th> <th>0       0       2       .000       1       2       .5         0       0       0       .000       5       6       .8         5       1       2       .500       4       7       .5         0       0       0       .000       0       0       .00         3       0       2       .000       0       0       .00         3       0       2       .000       7       8       .8         7       0       1       .000       7       8       .8         7       0       1       .000       7       8       .8         7       0       1       .000       0       0       .6         0       0       .000       3       4       .3</th> <th>REBOUNDS         PF F0         A T0         Bik         Sti         Pts         Arg           500         2         5         7         7.0         2         0         1         0         0         3         3.0           530         1         7         8         7.5         5         1         1         2         0         0         0         3         3.0           571         2         4         6         7.0         1         0         3         1         0         2         15         8.3           000         0         0         5.3         0         0         1         0         0         6.3           31         1         2         0         1         4         5.8         COOM         5.3         0         0         0         0         0         0         6.3           300         3         4         7         5.6         3         0         1         2         0         1         4         5.8           1         2         3         5         2         0         1         0         0         2         6.0         0</th>	TOTAL         FG         FGA         Pct           1         5         .200         1         2         .500           1         2         .500         1         .000           2         6         .333         2         5         .400           1         6         .167         0         1         .000           4         5         .800         .410	0       0       2       .000       1       2       .5         0       0       0       .000       5       6       .8         5       1       2       .500       4       7       .5         0       0       0       .000       0       0       .00         3       0       2       .000       0       0       .00         3       0       2       .000       7       8       .8         7       0       1       .000       7       8       .8         7       0       1       .000       7       8       .8         7       0       1       .000       0       0       .6         0       0       .000       3       4       .3	REBOUNDS         PF F0         A T0         Bik         Sti         Pts         Arg           500         2         5         7         7.0         2         0         1         0         0         3         3.0           530         1         7         8         7.5         5         1         1         2         0         0         0         3         3.0           571         2         4         6         7.0         1         0         3         1         0         2         15         8.3           000         0         0         5.3         0         0         1         0         0         6.3           31         1         2         0         1         4         5.8         COOM         5.3         0         0         0         0         0         0         6.3           300         3         4         7         5.6         3         0         1         2         0         1         4         5.8           1         2         3         5         2         0         1         0         0         2         6.0         0
COLLINSWORTH YEAR-BY-YEAR BYU STATS           YEAR         GP         GS         MIN         AVG         FG           2007-08         35         6         557         15.9         42           2010-11         9         4         147         16.3         16           TOTAL         44         10         704         16.0         58	39 .410	<b>3F6 FGA PCT FT</b> 6 33 .182 22 1 8 .125 20 7 41 .171 42	2         51         .431         47         122         169         4.8         53         0         19         32         14         9         112         3.2           0         27         .741         16         34         50         5.6         16         1         12         8         0         4         53         5.9



#### **5 PLAYERS SCORED IN DOUBLE FIGURES**

vs. TCU, 83-67 W, Fredette-21, Emery-17, Hartsock-14, Davies-13, K. Collinsworth-10

6 PLAYERS SCORED IN DOUBLE FIGURES 1/1/11 vs. Fresno Pacific, 93-57 W, Rogers-16, Hartsock-14, Fredette-13, Emery-12, C. Collinsworth-10 Collinsworth-10

at Air Force, 39-70 I

ONE PLAYER RECORDED A DOUBLE-DOUBLE vs. Air Force Noah Hartsock, 12 points, 11 rebounds 1/8/11

TWO PLAYERS RECORD A DOUBLE-DOUBLE 2/2/08

vs. Mississippi Valley State Brandon Davies-10, Charles Abouo-10 11/23/10

SIX PLAYERS HAD 5 OR MORE REBOUNDS vs. Fresno Pacific, C. Collinsworth-8, Rogers-5, Emery-5, Hartsock-5, Abouo-5, Davies-5

**FIVE PLAYERS HAD 6 OR MORE REBOUNDS** vs. Chicago State, Abouo-8, K. Collinsworth-7, Rogers-7, Anderson-6, C. Collinsworth-6, Davies-6 11/20/10

FOUR PLAYERS HAD 9 OR MORE REBOUNDS 12/30/06 vs. Seton Hall, Cummard-12, Plaisted-9 Young-9, Ainge-9

TWO PLAYERS FOULED OUT 3/20/10 vs. Kansas State-NCAA 2nd Round Brandon Davies, Noah Hartsock

vs. Wake Forest Chris Miles, Gavin MacGregor, Charles Abouo

vs. TCU

vs. SUU - Dave Rose

at UNLV - Bench 1/5/11

vs. Kansas State Travis Hansen (2 technical fouls)

1/30/10 vs. Utah Marshall Henderson (flagrant foul)

vs. Lamar (at Delta Center) Lamar coach Billy Tubbs (2 tech. fouls)

at Wyoming-Jimmer Fredette, 26, Brandon Davies, 20

at TCU Tavernari 23, Emery 22, Abouo 22

vs. UNM, D. Ainge-27, Scott Runia-25, Devin Durrant-20, Alan Taylor-20 1/13/79

3/18/10 vs. Florida-NCAA 1st Round Jimmer Fredette 37, Michael Loyd, Jr. 26

2/2/11 at Wyoming, Jimmer Fredette, 21

A PLAYER WITH 5 OR MORE STEALS vs. UTEP, Jackson Emery, 6

11/24/09 vs. Southern, Jimmer Fredette, 10

A PLAYER MADE DOUBLE-DIGIT FREE THROWS at Wyoming, Jimmer Fredette (10-11) 2/2/11

A PLAYER 100% AT FT LINE (MIN. 8 ATTS) 1/11/11 at Utah. Jimmer Fredette (9-9)

vs. Arizona, Brandon Davies (5-5)

at Buffalo, Noah Hartsock (3-3)

1/18/11

**NO PLAYERS SCORED IN DOUBLE FIGURES** 

at Wyoming Trent Plaisted, 17 points, 10 rebounds Jonathan Tavernari, 10 points, 10 rebounds

TWO DOUBLE-DIGIT REBOUNDERS

THREE OR MORE PLAYERS FOULED OUT 1/3/09

A BYU PLAYER RECEIVED A TECHNICAL FOUL 3/13/09 vs. San Diego State - Jackson Emery

AN OPPONENT PLAYER RECEIVED A TECHNICAL FOUL

A BYU COACH RECEIVED A TECHNICAL FOUL

AN OPPONENT COACH RECEIVED A TECHNICAL FOUL

A BYU PLAYER EJECTED FROM A GAME

AN OPPONENT PLAYER EJECTED FROM A GAME

A COACH EJECTED FROM THE GAME 11/30/05

AT LEAST TWO PLAYERS SCORED 20+ POINTS

**THREE PLAYERS SCORED 20+ POINTS** 

FOUR PLAYERS SCORED 20+ POINTS

TWO PLAYERS SCORED 25+ POINTS

A PLAYER SCORED 30+ POINTS 1/28/11 at New Mexico, Jimmer Fredette, 32

A PLAYER ATTEMPTED 20 OR MORE FIELD GOALS

A PLAYER HAD DOUBLE-DIGIT ASSISTS

A PLAYER 100% FROM FLOOR (MIN. 5 ATTS)

A PLAYER 100% ON TREYS (MIN. 3 ATTS)

12/30/10

DID NOT MAKE A TREY vs. CS Fullerton (0-9) 11/22/96 LAST TIME OPPONENT DID NOT MAKE A TREY 2/2/08 at Wyoming (0-15) THE LAST TIME ...

LOST BY 30-PLUS POINTS

WON IN SINGLE OVERTIME

PLAYED A DOUBLE OT GAME

PLAYED A TRIPLE OT GAME

WON 15 STRAIGHT GAMES

WON 10 STRAIGHT GAMES

WON 9 STRAIGHT GAMES

2010-11 (10)

LOST 5 STRAIGHT

LOST 9 STRAIGHT

LOST 10 STRAIGHT GAMES

1996-97 (21) - school record

WON AN NCAA TOURNAMENT GAME

WON THREE NCAA TOURNAMENT GAMES

WON FOUR NCAA TOURNAMENT GAMES

vs. UC Irvine 78-55 W

1999-00 Bowling Green 81-54, So. Illinois 82-57 Then lost to Notre Dame in quarterfinals

PLAYED IN THE NIT 3/15/06 at Houston 67-77 L

2004-05 MWC)

3/18/10

1980-81

WON AN NIT GAME

WON TWO NIT GAMES

WON THREE NIT GAMES

1965-66 NIT CHAMPIONS 1950-51 NIT CHAMPIONS

WON CONFERENCE TOURNEY

DEFEATED A RANKED TEAM

1/26/11

1/5/11

1/31/11

1/31/11

WON CONFERENCE REGULAR SEASON 2008-09

DEFEATED A RANKED TEAM AT HOME 1/26/11 vs. SDSU (4/4), 71-58

DEFEATED A RANKED TEAM ON THE ROAD

WAS RANKED IN THE TOP 25 AP POLL

Ranked 8th

Ranked 9th

WAS RANKED IN THE TOP 25 COACHES POLL

FINISHED SEASON RANKED IN THE TOP 25 POLLS 2009-10 17th (AP), 22nd (Coaches)

26

WON CONFERENCE REGULAR SEASON OUTRIGHT

vs. SDSU (4/4). 71-58

at UNLV (25/NR), 89-7

2010-11

LOST IN OVERTIME

1/27/09

LOST BY 25-PLUS POINTS 1/15/08 at UNLV (29) 70-41

at Air Force (31) 39-70

PLAYED AN OVERTIME GAME 11/26/10 vs. South Florida, 77-75 (20T)

at Utah. 88-94

11/26/10 vs. South Florida, 77-75 (20T)

at UTEP 76-75 W 30T

at Ogden, vs. UTEP, at Buffalo, vs. Fresno Pacific, at UNLV, vs. Air Force, at Utah, vs. TCU, at Colorado State

@ UNM, @ AFA, @ Utah, UNLV, vs. UNM (at

WON 8 STRAIGHT GAMES 2010-11 at Ogden, vs. UTEP, at Buffalo, vs. Fresno Pacific, at UNLV, vs. Air Force, at Utah, vs. TCU

LOST 3 STRAIGHT GAMES 2004-05 (three times) last time - @ New Mexico, @ Air Force, @ Utah

LOST 4 STRAIGHT GAMES 2004-05 @ New Mexico, @ Air Force, @ Utah, UNLV

PLAYED AN NCAA TOURNAMENT GAME 3/20/10 vs. Kansas State-NCAA 2nd Round, 84-72

vs. Florida-NCAA 1st Round, 99-92

Princeton 60-51, UCLA 78-55, Notre Dame 51-50, then lost to Virginia 60-74

WON TWO NCAA TOURNAMENT GAMES 1980-81 Princeton 60-51, UCLA 78-55, Notre Dame 51-50, then lost to Virginia 60-74

at New Mexico, 70-69

BYU HAD SIX OR FEWER TURNOVERS

1/11/11 at Utah, BYU COMMITTED 25-PLUS TURNOVERS

vs. Pepperdine, 86-67 W (29) 12/15/07

BYU COMMITTED 11 OR LESS TEAM FOULS IN A GAME vs. Fresno Pacific. 6 1/1/11

BYU SCORED 90 POINTS at Colorado State, 94-85 W 1/22/11 BYU SCORED 100 POINTS

at Utah, 104-79 W 1/11/11

BYU SCORED 110 POINTS vs. Nevada 110-104 W

BYU SCORED LESS THAN 50 POINTS IN A GAME 1/15/08 at UNLV 41-70 L

HELD OPPONENT TO LESS THAN 50 POINTS IN A GAME vs. Mississippi Valley State 83-36 W

BYU SCORED LESS THAN 40 POINTS IN A GAME at Air Force 39-70

HELD OPPONENT TO LESS THAN 40 POINTS IN A GAME 11/23/10 vs. Mississippi Valley State 83-36 W

**SHOT 60% FG** 3/6/10 at TCU, (.623), 38-61

**OPPONENT SHOT 60% FG** 12/22/05 at Utah State, (.600), 36-60

SHOT 70% FG IN A HALF at TCU, (.720). 18-25 3/6/10

DID NOT MISS A 2-POINT ATTEMPT IN A HALF 2/23/04 vs. Air Force, 13-13 inside the arc, (14-17, .824 overall)

SHOT LESS THAN 30% FG 2/21/05 at Air Force, (.280), 14-50

**SHOT 100% FT** 1/23/10 at San Diego State (8-8)

SHOT 90% FT (AT LEAST 10 ATTEMPTS) 12/22/09 vs. Nevada, (.964), 27-28

SHOT LESS THAN 50% FT 11/20/08 vs. North Florida, (.400), 4-10

SHOT 60% THREE-POINTERS 2/13/10 vs. Air Force, (.600), 12-20

SHOT 70% THREE-POINTERS vs. New Mexico, (.813), 13-16

**OPPONENT SCORED LESS THAN 20 POINTS IN FIRST HALF** vs. Mississippi Valley State, 10 (37-10, 83-36 W) 11/23/10

OPPONENT SCORED LESS THAN 20 POINTS IN SECOND HALF 1/13/10 at Air Force, 18 (31-18, 67-49 W)

BYU SCORED LESS THAN 20 POINTS IN THE FIRST HALF at Air Force, 13 (BYU trailed 13

BYU SCORED LESS THAN 20 POINTS IN THE SECOND HALF 1/15/00 vs. Utah. 19

**OPPONENT SCORED 50 OR MORE POINTS IN A HALF** 1/11/11 at Utah, 53 (first half)

BYU SCORED 50 OR MORE POINTS IN FIRST HALF

BYU SCORED 50 OR MORE POINTS IN SECOND HALF 1/11/11 at Utab 51

BYU SCORED 60 OR MORE POINTS IN FIRST HALF 11/20/10 vs. Chicago State, 60

BYU SCORED 60 OR MORE POINTS IN SECOND HALF 12/22/09 vs. Nevada, 64

WON BY 50 OR MORE POINTS (LARGEST MARGIN EVER) 12/22/06 vs. W. Oregon (62) 102-40 WON BY 50 OR MORE POINTS 11/23/10 vs. Mississippi Valley State (50) 86-36

WON BY 40 OR MORE POINTS 11/23/10 vs. Mississippi Valley State (50) 86-36

at Utah (25) 104-79

vs. Fresno Pacific (36) 93-57

vs. North Carolina (36) 86-50

www.byucougars.com-

WON BY 30 OR MORE POINTS

WON BY 25 OR MORE POINTS

LOST BY 35-PLUS POINTS

1/1/11

1/11/11

## 2010-11 BOX SCORES

_			_	_		_					_	_			_	_	_	_		
11/1	<b>U VS. FRI</b> 2/10 7:05 pm ; 70RS: Fresno Si	at Provo,		ih, M	larriot	t Ce	enter	12,	201											<b>BY</b> 11/2 VISF
15 04 02 05 11 01 20 23 45	Player Golubovic, Nec Smith, Greg Wills, Jonathar Steed, Tim Rhodes, Benni Johnson, Tyler Johnson, Garre Olekaibe, Kevi Funk, Bracken TEAM Totals	e ett	f c g g g	2 0 3 1 20	fga 14 2 6 9 4 1 8 7 57	3-1 fg 2 0 0 0 0 0 0 0 0 2	ot fga 7 0 3 1 3 1 0 4 2 21 2nd H		fta 0 8 3 4 1 4 2 3 2 27	of 2 3 1 0 1 0 1 9	6 4 1 4 1 3 0 1 4 3 27	s tot 8 7 2 4 2 3 1 1 5 3 36	pf 1 3 1 2 0 1 1 15 Gam		a 2 1 1 1 1 1 1 1 9	to 1 3 1 1 2 2 2 16	1 0 1 0 1 0 0 0 3	s 0 0 3 1 2 0 3 1 10	min 31 24 32 29 18 17 9 22 18 200	## 21 24 35 20 23 02 03 15 34 44
3-Pt	. FG% 1st	Half: 2- Half: 4-	13 1	15.4	%		2nd H 2nd H 2nd H	alf: 0	)-8 ().	0%			Gam Gam	e: 9.5	5%			30UI		TOT/ 3-Pt
HOM	ie team: byu 1	-0		tot	fa	3.	-+			rah	ound									F Th
	Player			tot- fg		3-  fg	fga	ft	fta		de		pf	ф	а	to	blk	s	min	##
41 01 32 12 13 14 15	DAVIES, Brand COLLINSWORT ABOUO, Charle EMERY, Jackso FREDETTE, Jir MAGNUSSON, ZYLSTRA, Broc MARTINEAU, N ANDERSON, Ja ROGERS, Step ROGERS, Step COLLINSWORT HARTSOCK, M TEAM Totals	H, Chris es imer Logan k lick imes hen H, Kyle bah	f g g g	0 1 4 2 9 0 1 0 1 2 1 9 30	1 5 6 7 15 1 3 1 1 5 1 15 1 5 1 15 1 5 1 5 1 5	0 1 2 1 0 1 0 0 0 1 0 0 1 6	0 2 6 4 0 2 1 0 3 0 1 21	2 1 4 1 5 0 0 0 0 2 2 1 7	2 4 2 5 0 0 0 2 4 3 24	0 2 3 0 0 0 0 0 0 2 0 1 1 9	5 5 3 4 3 2 3 1 2 1 1 4 34	5     7     6     4     3     2     3     1     2     3     1     5     1     43     43	0 2 3 0 2 1 1 5 0 3 1 20	2 3 13 7 24 0 3 0 2 4 4 21 83	0 1 3 8 0 0 1 1 0 3 0 1 8 1 1 1 0 3 0 1 1 8	3 0 0 1 1 1 1 1 0 3 2 13	0 0 0 0 0 0 0 0 0 0 1	0 1 1 2 0 0 1 0 0 2 0 7	14 17 25 29 7 11 8 10 7 22 25 200	01 34 41 04 32 00 12 13 14 15 21 31
3-Pt F Thi Offic	. FG% 1st row % 1st ials: Steve Weli	Half: 14 Half: 3- Half: 14	9 33 -20 Cur	3.3% 70.0 ту, F	)% tuben	Rai	2nd H 2nd H 2nd H 2nd H mos	alf: 3 alf: 3	3-12 2	25.03	%		Gam Gam Gam	e: 28	.6%			ADB/ BOUI		TOTA 3-Pt F Th  Offic
Atter Scon	nical fouls: Fre 1dance: 22700 e by Periods no State	sno State 1st 26	2	2nd 20		otal	gars-Ni	one.												Tech Atter Scor Chic
BYU Sello	Cougars iut.	45	3	38	8	3														BYU
2nd Benc Last	ts in the paint-I chance points- ch points-FS 18 FG-FS 2nd-OO est lead-FS by 2	FS 11,BY ,BY 34. S :30, BY 2	10. Scor nd-I	Fas e tie 01:3	t brea d-3 ti 5.	ak p mes	oints-F s. Lead	S 4,E char	BY 6.		nes.									2nd Ben Last Larg
11/1	<b>U VS. UT</b> 7/10 7:02 pm	at Provo,						20	10											<b>BY</b> 11/2 VISI
## 22 42 03 05 24 15 21 23	ORS: Utah Stai Player Jardine, Brady Wesley, Tai Pane, Brockeit Williams, Pooh Newbold, Tyler Walker III, Jam Grim, Morgan Green, Brian Formisano, Ma TEAM Totals	h	f f g g	tot- fg 4 9 2 0 0 2 6 0 25	fga 9 11 11 4 2 1 6 7 1	3-  fg 0 0 2 0 0 5 0 7	ot fga 0 1 3 1 0 0 6 0 11	ft 2 1 4 2 1 1 0 0 15	fta 3 6 4 2 3 0 0 2 6	of 4 1 0 0 2 0 2 0 2	ound de 7 2 0 2 4 0 1 3 27	tot 12 8 3 0 2 6 0 1 5	pf 4 5 3 4 1 2 1 0 23	tp 10 19 8 10 2 1 5 17 0 72	a 0 3 3 1 2 0 0 0 12	to 1 4 0 1 2 1 1 0 14	3 0 0 0 1 2 0 0	s 0 0 0 1 1 0 0 0 2	min 28 25 26 29 12 24 26 4 200	## 22 23 42 03 11 01 05 10 12 21 25 30
3-Pt	. FG% 1st	: Half: 11 : Half: 3-I : Half: 8-	6 50	).0%			2nd H 2nd H 2nd H	alf: 4	1-5 80	).0%	Ś		Gam Gam Gam	e: 63	.6%		00	ADB/ 30UI		T0T/ 3-P1
## 34 41 01 04 32 00 12 13 14 15 21 31	E TEAM: BYU C Player HARTSOCK, N COLLINSWORT, Jacks EMERY, Jacks FREDETTE, Jin DAVIES, Brand MAGNUSSON, Jz ANDERSON, Jz ROGERS, Step COLLINSWORT TEAM Totals.	bah 'H, Chris as on mer lon Logan k lick imes hen 'H, Kyle	f f g g g	5 1 3 4 8 0 0 0	fga 12 2 8 11 21 0 1 0 2 1 4	3-  fg 0 1 1 5 0 0 0 0 0 0 0 7	ot fga 0 6 5 14 0 0 0 0 1 0 26	5 5 0 1 0 0 0 0 0 0	2 0 2 0 2 0 2	of 4 1 1 0 0 1 0 0 2 2 2 2	1 7 3 2 1 1 2 1 0 1 4 0 3	tot 5 8 4 3 1 1 3 1 0 1 6 2 5	3 5 3 4 0 1 0	0 2 0 4	1 0 5 0 1 0	2 2 0 3 1 0 0 0 0 0 1	4 0 1	1 0 1 3 0	min 35 17 30 24 39 1 6 4 1 14 8 21 200	3-FT F Th HON ## 34 41 01 32 00 12 13 14 15 21 31
3-Pt	AL FG% 1st . FG% 1st row % 1st	Half: 10 Half: 3- Half: 10	-28 13 2 -15	35.1 23.1 66.1	1% % 1%		2nd H 2nd H 2nd H	alf: 4	-13 3	30.83	%		Gam Gam Gam	e: 26	.9%			ADB/ BOUI		TOT/ 3-P1
Tech	ials: Randy Mc nical fouls: Uta ndance: 17303							e.	-	-	-									F Th Offic

YU VS. CHICAGO STATE • NOV. 20. 2010 /20/10 8:06 pm at Provo, Utah, M: SITORS: Chicago State 1-3 to blk s min 4 1 0 20 3 0 2 29 0 0 0 22 ft fta 0 0 5 9 0 0 fga 6 6 4 fg 0 0 0 fga 1 tg 1 4 1 MONTGOMERY, Carl 20 29 22 25 27 21 14 20 11 11 0 LOFTON, Antonio f f MARTIN, Haiii 
 MARKIN, Hajij
 T
 1
 4
 0
 1
 0
 0

 WALL, Christian
 2
 8
 0
 3
 0
 0
 SOTT, Victor
 g
 5
 10
 4
 7
 3
 MARTIN, RS, Victor
 g
 5
 10
 4
 7
 3
 MARTIN, RS, Victor
 2
 5
 10
 4
 7
 3
 MARTIN, RS, Victor
 2
 8
 1
 3
 0
 0

 HARRIS, Jamili
 2
 8
 1
 3
 0
 0
 0
 0
 0
 0
 0
 0
 0
 0
 0
 0
 0
 0
 0
 0
 0
 0
 0
 0
 0
 0
 0
 0
 0
 0
 0
 0
 0
 0
 0
 0
 0
 0
 0
 0
 0
 0
 0
 0
 0
 0
 0
 0
 0
 0
 0
 0
 0
 0
 0
 0 1 2 0 0 UKAIGWE, Quincy KIELBASA, Pawel TEAM 22 63 5 18 11 16 6 34 40 26 60 10 21 2 6 200 Totals..... TAL FG% 1st Half: 10-30 33.3% 2nd Half: 12-33 36.4% Pt. FG% 1st Half: 3-9 33.3% 2nd Half: 2-9 22.2% Throw % 1st Half: 6-7 85.7% 2nd Half: 5-9 55.6% Game: 34.9% Game: 27.8% DEADBALL REBOUNDS Game: 68.8% 1 
 ME TEAM: BVU Cougars 3-0
 rebuild

 Player
 fbr
 fga
 fg
 ffa
 off
 off
 off
 ta
 ta

 ME TEAM: BYU Cougars 3-0 to blk 0 0 0 0 1 0 0 0 2 0 # Player ABOLIO\_Charles s O min 12 13 20 24 21 13 13 2 4 0 0 1 0 1 0 2 2 1 16 17 14 1 0 0 3 15 22 38 82 11 31 22 38 18 39 57 16 109 23 7 2 16 200 Totals..... TAL FG% 1st Half: 21-42 50.0% 2nd Half: 17-40 42.5% Game: 46.3% DEADBALL Pt. FG% 1st Half: 8-17 47.1% 2nd Half: 3-14 21.4% Throw % 1st Half: 10-15 66.7% 2nd Half: 12-23 52.2% Game: 35.5% Game: 57.9% REBOUNDS 8 ficials: Mike Reed, K.C. Ely, Glen Mayberry chnical fouls: Chicago State-None. BYU Cougars-None. endance: 11544 ore by Periods icago State U Cougars 1st 2nd 29 31 60 49 Total 60 109 nts in the paint-CHIST 26,BY 44. Points off turnovers-CHIST 4,BY 32. d chance points-CHIST 8,8Y 14. Fast break points-CHIST 4,9H 26. nch points-CHIST 22,8Y 50. Score tied-0 times. Lead changed-0 times. st FG-CHIST 2nd-02:28, BY 2nd-00:50. rgest lead-CHIST None, BY by 51 2nd-10:22. YU VS. MISSISSIPPI VALLEY STATE • NOV. 23, 2010 /23/10 7:06 pm at Provo, Utah, Marriott Center SITORS: Mississippi Valley State 0-4 tot-fg 3-pt # Player SMITH,Orlando JONES, Falando HOLMES.Jason JOYNER.Terrence JACKSON, D'Angelo DONALD, Darian HARRIS, Jerome I AMR Rick LAMB,Ricky STUDIVANT,Amos COX,Cor-J BURWELL,Kevin HOLMES,Mark TEAM Tetalo Totals..... TAL FG% 1st Half: 3-25 12.0% 2nd Half: 12-35 34.3% Game: 25.0% DEADBALL Pt. FG% 1st Half: 1-6 16.7% hrow % 1st Half: 3-9 33.3% 2nd Half: 2-9 22.2% 2nd Half: 0-2 0.0% Game: 20.0% Game: 27.3% REBOUNDS 3 
 OME TEAM:
 BYU Cougars 4-0

 ## Player
 fg. fga

 4
 HARTSOCK, Noah
 fd. 6

 1
 OLOLINSWORTH, Chris f
 0

 1
 ABOUQ, Charles
 g. 2

 8
 HARTSOCK, Noah
 4

 1
 ADOUQ, Charles
 g. 2

 4
 HARTSOCK, Noah
 4

 1
 ABOUQ, Charles
 g. 2

 4
 HARTSOCK, Noah
 4

 2
 REDETE, Jimmer
 g. 7

 10
 DAVIES, Brandon
 4

 2
 REDETTE, Jimmer
 g. 7

 2
 MARTSORO
 2
 3

 2
 JYLSTRA, Brock
 2
 5

 4
 MARTSORO
 2
 3

 2
 JYLSTRA, Brock
 2
 3
 ME TEAM: BYU Cougars 4-0 min 25 6 16 to 2 1 4 2 0 2 blk 1 0 0 0 0 3 s 0 0 1 a 0 0 0 26 25 17 2 6 0 1 0 2 3 0 0 1 0 0 0 1 2 3 0 2 0 11 17 15 õ 12 0 1 0 1 0 2 21 TEAM 28 72 8 27 22 28 19 38 57 11 86 17 13 5 13 200 Totals..... 
 TAL FG%
 1st Half: 12-32 37.5%
 2nd Half: 16-40 40.0%
 Game: 38.9%

 PL FG%
 1st Half: 5-15 33.3%
 2nd Half: 3-12 25.0%
 Game: 29.6%

 Throw %
 1st Half: 8-10 80.0%
 2nd Half: 14-18 77.8%
 Game: 78.6%
 DEADBAL REBOUNDS 3 Officials: Steve Welmer, Duane Allen, Brad Ferrie Technical fouls: Mississippi Valley-None. BYU Cougars-None Attendance: 9207 Score by Periods1st2ndTotalMississippi Valley102636BYU Cougars374986

Points in the paint-MVSM 22,BY 30. Points off turnovers-MVSM 7,BY 26. 2nd chance points-MVSM 68Y 16. Fast break points-MVSM 0,BY 6. Bench points-MVSM 12,BY 88. Score tie-04 times. Lead changed-0 times. Last FG-MVSM 24-00-54, BY 2nd-01.01. Largest lead-MVSM None, BY by 51 2nd-01.01. BYU VS. SOUTH FLORIDA • NOV. 26, 2010 11/26/10 5:00 p.m. at SPI, TX (SPI Convention Center) VISITORS: South Florida 3-3

34 03	Gilchriet A.	alletine	T f	4	6 10	fg O 1	fga O 2	0	0 5	2	de 11 4	13 5	pf 5 4	tp 8 14	a 2 0	to 6 2	blk 2 2	0 0	min 28 29
23 34 03	Player Anderson Jr, Gilchrist, Au Poland, Jaw Burwell, Mik	anza	g	4	12	2	4	2	2	2	3	5	3	12	1	2	0	1	32
03	Burwell, Mik Robertson, K	ie Huch	g ø	2	4 5 0 3 6	0 1	1	5 1	7 2	0	4	4	3 5	9 6	4	6 0	1 0	0 1	44 23
	Dority, Lavo	nte	ь	õ	Ö	Ō	3 0 3	Ô	Ō	ŏ	Ō	Ô	ŏ	ŏ	ŏ	ŏ	Ŏ	0	4
	Haynes, She Noriega, Sha	idrick aun		2	3	1	3 4	0 0	0 0	0	1 0 1 2	2	0 2	6 0 3 5	2	2	0	1 0	12 35
31	Famous, Jar	rid		2	5	U	1	4	4	1	3	4	1	8	1	2	2	0	25
	Fitzpatrick, TEAM			2		1	1	5	6	3 2	2	11 4	3		0		2	0	18
	Totals						19			11	39			75				3	
3-Pt F Th	. FG%	Lst Half: 9- Lst Half: 3- Lst Half: 7-	-26 -7 4 -8 8	34.6 2.99 7.59	% 6 6		2nd H 2nd H 2nd H	lalf: 3	3-93	3.3%	6		Gam	ie: 44 ie: 36 ie: 76	.8%				ALL NDS
HOM	e team: Byl	J Cougars	5-0	tot	-fg	3-р	t			reb	ounc	ls							
##	Player DAVIES Bra	ndon	f	fg 1	fga 10	fg O	fga O	ft 2	fta 6	of 4	de 2	tot 6	pf 4	tp 4	a 1	to O	blk 1	s O	min 34
34	DAVIES, Bra HARTSOCK, EMERY, Jac	Noah	f	3	10	Ō	1		Ō	6	1	7	4	6	4		2	2	44
31	COLLINSWO	RTH. Kvle	g	2	6	5 0	13 1	3 1	4 2	1	2 1	3 2	3 0	20 5	2	0	0	3 0	37 21
32	FREDETTE,	immer	g	10	25	4	1 8 2	8	8	0 4	1 3 4	3	2	32	4	2	1	5	46
01 12	MAGNUSSO	iries N, Logan		0	2	0	0	1	ь 2	4	4 0	8 1	3 2	8 1	2400	0	0	0 0	31 13
13	FREDETTE, J ABOUO, Cha MAGNUSSO ZYLSTRA, BI MARTINFALI	ock		0	1	0	1	1	2		0		0	1	1	0	0	1	11
15	ANDERSON.	James		Ö	1 0 0	0	0	U	4	U	1	Ô		0 0	1 0 0	Ö	0	1 0	6
21	ROGERS, St TEAM	ephen					0	0	U	0	0 5	U 8	0				0	0	3
	Totals			25	78	10	26	17	34	21	19	40	19	77	15	5	4	12	250
3-M		Lst Half: 9- Lst Half: 2- Lst Half: 3-	·/ Zi	8.67	6		2nd H 2nd H 2nd H	lalf: 1 lalf: ( lalf: (	10-30 5-14 12-17	) 33. 42.9 7 70	3% % 6%			ie: 32 ie: 38 ie: 50				ADB/ Boui	
Offic	ials: Freddie nical fouls: S	Williams, I	Briar	n Sh	ey, M	att P	otter							10. 00	.070		5,5		
Atter	idance: 1100 e by Periods	)		2nd		logus	20		Tot	al									
	h Florida	28 23	1	33 38		3	6		75 77										
Last Larg	ch points-USI FG-USF 0T2 est lead-USF	-00:59, BY by 10 2nd	-16	:19,	BY by				20	10									
Last Larg BY 11/2	FG-USF 0T2	-00:59, BY by 10 2nd AINT N m. at SPI,	-16 IA TX (	:19, <b>RY</b> SPI ( 1	BY by ' <b>S •</b> Conve	<b>NC</b> entior	<b>IV.</b> 1 Cent	27,	20)		00000	s							
Last Larg BY 11/2 VISIT ## 11	FG-USF 0T2 est lead-USF <b>U VS. SJ</b> 7/10 7:05 p. 'ORS: St. Ma Player Steindl. Clin	-00:59, BY by 10 2nd AINT N m. at SPI, ry's College t	I-16 IA TX ( ≥ 6-1	:19, <b>RY</b> SPI 1 tot: fg 1	BY by 'S • Conve fga 1	NC entior 3-p fg 0	t 1 Cent	<b>27,</b> ter) ft 2	fta	reb	ounc de 3	tot	pf 3	tp 4	a 1	to 0	blk 0	1	min 22
Last Larg 11/2 VISIT ## 11	FG-USF 0T2 est lead-USF <b>U VS. SJ</b> 7/10 7:05 p. 'ORS: St. Ma Player Steindl. Clin	-00:59, BY by 10 2nd AINT N m. at SPI, ry's College t	I-16 IA TX ( ≥ 6-1	:19, <b>RY</b> SPI 1 tot: fg 1	BY by 'S • Conve fga 1	NC entior 3-p fg 0	t fga	<b>27,</b> ter) ft 2	fta 3	reb of 0	de 3	tot 3	pf 3 2 3	tp 4 18 1	a 1 0	to 0 4 0	blk 0 0	1 0	22 37
Last Larg 11/2 VISIT ## 11	FG-USF 0T2 est lead-USF <b>U VS. SJ</b> 7/10 7:05 p. 'ORS: St. Ma Player Steindl. Clin	-00:59, BY by 10 2nd AINT N m. at SPI, ry's College t	I-16 IA TX ( ≥ 6-1	:19, <b>RY</b> SPI 1 tot: fg 1	BY by 'S • Conve fga 1	NC entior 3-p fg 0	t fga	<b>27,</b> ter) ft 2	fta 3	reb of 0	de 3	tot 3	3 2 3 2	4 18 1 11	1 0 0 5	0 4 0 5	0 0 0 1	1 0 0 1	22 37 7 37
Last Larg BY 11/2 VISIT ## 11 22 30 04 32	FG-USF 0T2 est lead-USF U VS. SJ 7/10 7.05 p. ORS: St. Ma Player Steindl, Clin Jones, Rob Walker II, Ke Dellavedova Mcconnel, N	-00:59, BY by 10 2nd AINT N m. at SPI, ry's Collegy t enton , Matthew fickey	+16 TA TX ( e 6- f f g g	:19, <b>RY</b> SPI 1 fg 1 7 0 3 4	BY by S • Conve fga 1 15 2 8 7	<b>NC</b> ention 3-p fg 0 1 0 1 2	t fga 0 4 0 3 4	<b>27,</b> ter) ft 2 3 1 4 2	fta 3 3 2 4 2	reb of 0 0 1	de 3 5 1 2 2	tot 3 5 1 3 2	3 2 3 2 1	4 18 1 11 12	1 0 5 1	0 4 0 5 2	0 0 1 0	1 0 1 0	22 37 7 37 37
Last Larg BY 11/2 VISIT ## 11 22 30 04 32 01 03	FG-USF 012 est lead-USF 7/10 7:05 p. ORS: St. Ma Player Steindl, Clin Jones, Rob Walker II, Kc Dellavedova Mcconnel, N Page, Jorder Young, Mitcl	-00:59, BY by 10 2nd AINT N m. at SPI, ry's Collegy t enton , Matthew lickey 1 hell	+16 TA TX ( e 6- f f g g	:19, SPI 1 tot: 1 7 0 3 4 2 5	BY by <b>'S •</b> Conver- fga 1 15 2 8 7 3 8	8-p fg 0 1 0 1 2 0 0	t fga 0 4 0 3 4 0 0 0 0 0	27, ft 2 3 1 4 2 0 2	fta 3 2 4 2 5	reb of 0 0 1 0 1 2	de 3 5 1 2 2 0 2	tot 3 5 1 3 2 1 4	3 2 3 2 1 0 2	4 18 1 11 12	1 0 5 1	0 4 0 5 2	0 0 1 0	1 0 1 0 2	22 37 37 37 37 37 20
Last Larg 11/2 VISIT 22 30 04 32 01 03 14	FG-USF 012 sst lead-USF U VS. SJ 7/10 7:05 p. ORS: St. Ma Player Steindl, Clin Jones, Rob Walker II, Ké Dellavedova Mcconnel, N Page, Jorder Young, MtCl Holt, Stephe	-00:59, BY by 10 2nd AINT N m. at SPI, ry's College t enton , Matthew fickey 1 hell n	+16 TA TX ( e 6- f f g g	:19, SPI 1 tot: 1 7 0 3 4 2 5 1	BY by <b>'S •</b> Conve fg 1 15 2 8 7 3 8 3 3 3	NC ention 3-p fg 0 1 0 1 2 0 0 0	1 Cent t fga 0 4 0 3 4 0 0 1	<b>27,</b> ter) ft 2 3 1 4 2 0	fta 3 2 4 2 5 2	reb of 0 1 0 1 2 2	de 3 5 1 2 2 0 2 1	tot 3 5 1 3 2 1 4 3	3 2 3 2 1 0 2 3	4 18 11 12 4 12 3	1 0 5 1 0 0 0	0 4 0 5 2 0 2 2	0 0 1 0 0 0 0	1 0 1 0 2 1	22 37 37 37 37 37 20 16
Last Larg 11/2 VISIT ## 11 22 30 04 32 01 03 14 25	FG-USF 012 est lead-USF U VS. SI 7/10 7:05 p. ORS: St. Ma Player Steindl, Clin Jones, Rob Walker II, Ké Dellavedova Mcconnel, N. Page, Jorder Young, Mitcl Holt, Stephe Williams, Tin TEAM	-00:59, BY by 10 2nd AINT N m. at SPI, ry's Collegy t enton , Matthew fickey hell n m	-16  TA ( p 6-)  f   f   g   g	:19, SPI 1 tot: 1 7 0 3 4 2 5 1 2	BY by <b>35</b> • Conve fg 1 15 2 8 7 3 8 3 4	NC ention 3-p fg 0 1 0 1 2 0 0 0 0 0	t fga 0 4 0 3 4 0 0 1 0	<b>27,</b> ter) ft 2 3 1 4 2 0 2 1 4	fta 3 2 4 2 0 5 2 4	reb of 0 1 2 2 1 2	de 3 5 1 2 2 0 2 1 3	tot 3 5 1 3 2 1 4 3 2 5	3 2 1 0 2 3 2	4 18 11 12 4 12 3 8	1 0 5 1 0 0 1	0 4 0 5 2 0 2 2 2	0 0 1 0 0 0 0	1 0 1 0 2 1 1	22 37 37 37 37 20 16 17
Last Larg 11/2 VISIT ## 11 22 30 04 32 01 03 14 25	FG-USF 012 est lead-USF 7/10 7:05 p. ORS: St. Ma Player Steindl, Clin Jones, Rob Walker Ii, Ke Dellavedova Mcconnel, N Page, Jorde Young, Mitcl Holt, Stephe Williams, Tii TEAM Totals L FG%	-00:59, BY by 10 2nd AINT N m. at SPI, ry's Collegy t enton , Matthew (lickey 1 hell n n  Lst Half: 13	I-16 TX () f f g g 3-25	19, <b>RY</b> SPI tot: fg 1 7 0 3 4 2 5 1 2 5 5 2. 5 5 2.	BY by <b>'S •</b> Conve fg 1 1 2 8 7 3 8 3 4 51 0%	NC ention 3-F 0 1 0 1 2 0 0 0 0 0 0 4	IV. 1 fga 0 4 0 3 4 0 1 0 1 2 12 2nd H	<b>27,</b> ft 2 3 1 4 2 0 2 1 4 19 falf: :	fta 3 2 4 2 5 2 4 25 12-26	reb of 0 1 2 1 2 9 5 46.	de 3 5 1 2 2 0 2 1 1 3 20 2%	tot 3 5 1 3 2 1 4 3 2 5 29	3 2 1 0 2 3 2 18 Gam	4 18 11 12 4 12 3 8 73 we: 49	1 0 5 1 0 0 1 8	0 4 0 5 2 0 2 2 2 17	0 0 1 0 0 0 0 0 1 1 DE	1 0 1 0 2 1 1 6 ADB/	22 37 7 37 37 20 16 17 200 4LL
Last Larg BY 11/2 VISIT ## 11 22 30 04 32 01 03 14 25 TOT/ 3-Pt F Thi	FG-USF 012 est lead-USF 017 7:05 p. 018%: St. Ma Player Steindl, Clini Jones, Rob Walker II, Ke Dellavedova Mcconnel, N Page, Jorder Young, MtCl Holt, Stephe Williams, Tir TEAM Totals L FG% FG% Fow %	-00:59, BY by 10 2nd AINT IV m. at SPI, ry's College t enton , Matthew fickey h hell n n lat Half: 11 Lst Half: 13	I-16 TX ( e 6-: f f g g 3-25 3-16	19, 19, 10, 10, 10, 10, 10, 10, 10, 10	BY by <b>'S •</b> Conve -fg 1 1 5 2 8 7 3 8 3 4 51 0% 6	NC ention 3-F 1 0 1 2 0 0 0 0 0 4	t fga 0 4 0 3 4 0 1 0 1 0	<b>27,</b> ft 2 3 1 4 2 0 2 1 4 19 talf: :	fta 3 2 4 2 5 2 4 25 2 4 25 12-26 3-7 4	reb of 0 1 2 2 1 2 9 5 46.	de 3 5 1 2 2 0 2 1 1 3 20 2%	tot 3 5 1 3 2 1 4 3 2 5 29	3 2 3 2 1 0 2 3 2 18 Gam Gam	4 18 11 12 4 12 3 8 73	1 0 5 1 0 0 1 8 .0%	0 4 0 5 2 0 2 2 2 2 17	0 0 1 0 0 0 0 0 1 1 DE	1 0 1 0 2 1 1 6 ADB/ 30UI	22 37 7 37 37 20 16 17 200 4LL
Last Larg 11/2 VISIT ## 12 20 04 32 01 03 14 25 TOT/ 3-Pt F Thi HOM	FG-USF 012 est lead-USF U VS. SJ 7/10 7/05 p. ORS: St. Ma Player Steindl, Clin Jones, Rob Walker II, Ke Dellavedova Walker II, Ke Dellavedova Maker II, Ke Dellavedova Maker II, Ke Dellavedova Maker II, Ke Nage, Jordet Young, Mitcl Holt, Stephen Williams, Tir TEAM Totals	-00:59, BY by 10 2nd AINT IV m. at SPI, ry's College t enton , Matthew fickey h hell n n lat Half: 11 Lst Half: 13	I-16 TX ( e 6-: f f g g 3-25 3-16	19, SPI 0 1 tot- fg 1 7 0 3 4 2 5 1 2 5 5 2. 5 5 2. 5 5 2. 5 5 2. 5 5 2. 5 5 2. 5 5 5 5 5 5 5 5 5 5 5 5 5	BY by <b>'S</b> • Convec fg fga 1 15 2 8 7 3 8 3 4 51 0% 3% fg 3%	NC ention 3-F 0 1 0 1 2 0 0 0 0 4 3-F	1 Cent t fga 0 4 0 3 4 0 1 0 1 2nd H 2nd H 2nd H	<b>27,</b> ter) ft 2 3 1 4 2 0 2 1 4 19 talf: : talf: :	fta 3 2 4 2 5 2 4 25 2 4 25 12-26 3-7 4 5-9 6	reb of 0 1 2 2 1 2 9 5 46. 7% 6.7% reb	de 3 5 1 2 0 2 1 3 20 2% 6 6 6 6 6 6 6 6 6 6 6 6 6	tot 3 5 1 3 2 1 4 3 2 5 29 Is	3 2 3 2 1 0 2 3 2 18 Gam Gam	4 18 1 11 12 4 12 3 8 73 ne: 49 ne: 33 ne: 76	1 0 5 1 0 0 1 8 .0%	0 4 0 5 2 0 2 2 2 17	0 0 1 0 0 0 0 0 1 EE 2,1	1 0 1 0 2 1 1 6 ADB/ 50UI	22 37 7 37 20 16 17 200 ALL NDS
Last Larg 11/2 VISIT ## 12 30 04 32 01 03 14 25 TOT/ 3-Pt F Thi HOM ## 00	FG-USF 012 est lead-USF U VS. SJ 710 7:05 p. ORS: St. Ma Player Steindl, Clin Jones, Rob Walker II, Ke Dellavedova Mcconnel, N Roconnel, N Page, Jorder Young, MrCl Holt, Stephe Williams, Ti TEAM Totals L FG% FG% FG% FG% FG% FG% FG% FG% FG% FG%	-00:59, BY by 10 2nd AINT N m, at SPI, m, at SPI, t enton , Matthew Ma	I=16 TX () f f f g g 3-25 3-16 6-0 f	:19, <b>RY</b> SPI 1 tot: fg 1 7 0 3 4 2 5 1 2 25 5 52. 0.0% 81. tot: fg 3	BY by <b>'S</b> • Conve. fg fga 1 15 2 8 7 3 8 3 4 51 0% 6 7 1 6 1 1 5 2 8 7 3 8 3 4 51 0% 6 1 5 6 1 1 5 2 8 3 4 5 1 5 1 5 2 8 3 4 5 1 5 1 5 2 8 3 4 5 1 5 1 5 2 8 3 4 5 1 5 1 5 2 8 3 4 5 1 5 1 5 1 5 2 8 3 4 5 1 5 1 5 1 5 2 8 3 4 5 1 5 1 5 1 5 1 5 1 5 1 5 1 5 1 5 1 5 1 5 2 8 3 4 5 1 5 1 5 1 5 1 5 1 5 1 5 1 5 1 5 1 5 1 5 1 5 1 5 1 5 1 5 1 5 1 5 1 5 1 5 5 1 1 1 5 1 1 1 1 1 1 1 1 1 1 1 1 1	NC ention 3-F fg 0 1 2 0 0 1 2 0 0 0 4 3-F g 0	V. 1 fga 0 4 0 3 4 0 1 0 1 2 nd H 2 nd H 2 nd H 2 nd H 2 nd H 0 1 2 0 1 2 0 1 2 1 2 1 2 1 2 1 2 1 2 1	<b>27,</b> ter) ft 2 3 1 4 2 0 2 1 4 2 1 4 19 Half: 1 Half: 0 ft 3	fta 3 2 4 2 0 5 2 4 25 2 4 25 12-26 3-7 4 5-9 6 fta 6	ret: of 0 1 2 2 1 2 9 6.7% ret: of 3	de 3 5 1 2 2 0 2 1 1 3 20 2 % 6 0 20 2% 6 0 0 20 2% 6 0 0 2 0 2 1 1 3 20 20 2 0 2 0 2 1 1 3 20 20 20 2 0 2 0 2 0 2 0 2 0 2 0 2 0	tot 3 5 1 3 2 1 4 3 2 5 29 Is tot 6	3 2 3 2 1 0 2 3 2 18 Gam Gam Gam 5	4 18 1 12 4 12 3 8 73 we: 49 we: 33 we: 76 tp 9	1 0 5 1 0 0 1 8 .0% .3% .0%	0 4 0 5 2 0 2 2 2 17 to 1	0 0 1 0 0 0 0 0 1 DEJ REI 2,1 blk 1	1 0 0 2 1 1 6 ADB/ 30UI	22 37 7 37 37 20 16 17 200 ALL NDS min 17
Last Larg 11/2 VISIT ## 11 22 30 04 32 01 03 14 25 TOTA 3-Pt F Thi HOM ## 00 34	FG-USF 012 est lead-USF U VS. SJ 710 7:05 p. ORS: St. Ma Player Steindl, Clin Jones, Rob Walker II, Kc Dellavedow Mcconnel, N Page, Jorder Young, Mitcl Holt, Stephe Williams, Tir TEAM U FG% FG% FG% E TEAM: BYL Player DAVIES, Bra HARTSOCK,	-00:59, BY by 10 2nd AINT N m. at SPI, m. at SPI, y's College t t errton Matthew lickey n m Matthew lickey n m Lst Half: 12 Lst Half: 1	I=16 TA TX (0 = 6-1 f f g g 3-25 -5 20 -5 20 -5 -16 6-0 f f	19, <b>RY</b> SPI 1 tot 1 7 0 3 4 2 5 1 2 5 5 2 5 5 2 5 5 2 5 5 2 5 5 2 5 5 2 5 5 2 5 5 5 1 1 5 5 1 1 5 5 1 5 5 5 5 5 5 5 5 5 5 5 5 5	BY by <b>*S</b> • convecting fg fg a 1 15 2 8 7 3 8 3 4 51 0% 6 5	NC ention 3-F 1012000 004 3-F 10000 4	V. 1 fga 0 4 0 3 4 0 1 0 1 2 nd H 2 nd H 2 nd H 2 nd H 1 2 nd H 0 0 0 1 0 0 0 1 0 0 1 0 0 1 0 0 1 0 0 1 0 0 1 0 0 0 1 0 0 0 1 0 0 0 1 0 0 0 1 0 0 0 0 0 1 0 0 0 0 0 1 0 0 0 0 1 1 0 0 0 0 0 0 1 1 0	<b>27,</b> ter) ft 2 3 1 4 2 0 2 1 4 19 talf: : ( ft 3 1 4 19 talf: : 1 1 1 1 1 1 1 1 1 1 1 1 1	fta 3 2 4 2 0 5 2 4 25 2 4 25 12-26 3-7 4 5-9 6 1	ret: of 0 1 2 2 1 2 9 6.7% ret: of 3 0	de 3 5 1 2 0 2 1 3 20 2% 6 5 5 5 5 5 5 5 5 5 5 5 5 5	tot 3 5 1 3 2 1 4 3 2 5 29 Is tot 6 5	3 2 3 2 1 0 2 3 2 18 Gam Gam Gam 5 1	4 18 1 11 12 4 12 3 8 73 12 3 8 73 12 3 8 73 12 12 3 8 73 12 12 3 8 73 10 12 12 12 12 12 12 12 12 12 12	1 0 5 1 0 0 1 8 .0% 6.0% a 0 2	0 4 0 5 2 0 2 2 2 17 to 1 1	0 0 1 0 0 0 0 0 1 DE REI 2,1 blk 1 1	1 0 0 2 1 1 6 ADB/ 80UI	22 37 7 37 20 16 17 200 ALL NDS min 17 36
Last Larg BY 11/2 VISIT ## 11 22 30 04 25 TOT/ 3-Pt HOM ## 400 34 04 31	FG-USF 0147 FG-USF 0147 7/10 7.05 p. 078: St. Ma Player Steind, Clim Gross, Rob Walker 1k, Gross, Rob Walker 1k, Gross, Rob Player Page, Jorder Page, Jorder Micconel, A. 1970 2014 1970 2014 1970 2014 2015 2014 2015 2014 2015 2014 2015	-00:59, BY by 10 2nd AINT N m, at SPI, m, at	I=16 TA TX (0 = 6-: f f g 3-25 3-16 6-0 f g g	19, SPI tot: fg 1 7 0 3 4 2 5 1 2 5 5 2 5 5 2 5 5 2 5 5 2 5 5 2 5 5 2 5 5 2 5 5 5 5 5 5 5 5 5 5 5 5 5	BY by <b>Source</b> fg fga 1 15 2 8 7 3 8 3 4 51 0% 3% fg fga 6 5 11 6	NC ention 3-F 0 1 0 1 2 0 0 0 0 4 3-F fg 0 0 0 3 0	V. i cent i fga 0 4 0 4 0 1 0 1 2nd H 2nd H 2nd H t fga 0 6 0	<b>27,</b> ft 2 3 1 4 2 0 2 1 4 19 19 11 19 11 11 11 11 11 11	fta 3 2 4 2 0 5 2 4 25 2 4 25 2 4 25 12-26 3-7 4 5-9 6 1 0 4	reb of 0 1 2 2 1 2 9 6.7% reb of 3 0 0 0	de 3 5 1 2 2 0 2 1 3 20 2% 6 0 0 2% 6 0 0 0 0 0 0 0 0 0 0 0 0 0	tot 3 5 1 3 2 1 4 3 2 5 29 Is tot 6 5 3 0	3 2 3 2 1 0 2 3 2 18 Gam Gam Gam Gam J 2 1 2 1	4 18 1 12 4 12 3 8 73 12 3 8 73 12 3 8 73 12 3 8 73 12 5 12 12 3 8 73 12 12 12 12 3 8 73 10 12 12 12 12 12 12 12 12 12 12	1 0 5 1 0 0 1 8 .0% 3.3% 3.0% a 0 2 1 2	0 4 0 5 2 0 2 2 2 17 to 1 1 2 4	0 0 1 0 0 0 0 0 0 0 0 0 0 0 0 0 0 0 0 0	1 0 0 2 1 1 6 ADB/ 30UI 5 1	22 37 7 37 20 16 17 200 4LL NDS min 17 36 38 33
Last Larg BY 11/2 VISIT ### 11 230 04 32 01 03 14 25 TOT/ 3-Pt HOM ## 00 34 04 32 03 14 25 TOT/ 3-Pt HOM ## 32 04 32 04 32 05 11 25 11 11 25 11 11 11 12 13 14 25 15 15 15 15 15 15 15 15 15 1	FG-USF OIX Stellard-USF V710 7.05 p. ORS: St. Ma Player Disers, Rob. Walker II, Ko Steind, Clinitoria Steind, Clinitor	-00:59, BY by 10 2nd AINT IN m. at SPI, m. at SPI, science t t t enton m. Matthew n n tell thaff: 1: 1 st Haff: 1: 1 st Haff: 12 st Haff:	I=16 TA TX (0 = 6-: f f g 3-25 3-16 6-0 f g g	19, SPI 1 tot: fg 1 7 0 3 4 2 5 1 2 5 52. 0.0% 8 1. tot: fg 3 6 4 10	BY by <b>Source</b> fg fga 1 15 2 8 7 3 8 3 4 51 0% 3% fga 6 5 11 6 18	NC ention 3-F 0 1 0 1 2 0 0 0 4 3-F 0 0 3 0 1	DV. i cent t fga 0 4 0 3 4 0 0 1 2 nd H 2 nd H 2 nd H 2 nd H 2 nd H 0 0 1 0 0 1 0 0 1 0 0 1 0 0 4 0 0 3 4 0 0 1 0 1 2 nd H 1 0 4 0 0 4 0 0 1 0 1 0 1 0 1 0 1 0 1 0	<b>27,</b> ft 2 3 1 4 2 0 2 1 4 19 4 19 4 19 4 11 5 1 0 2 3 1 4 2 0 2 1 4 2 0 2 1 4 2 0 2 1 4 2 0 2 1 4 2 0 2 1 4 2 0 2 1 4 2 0 2 1 4 2 0 2 1 4 2 0 2 1 4 2 0 2 1 4 2 0 2 1 4 2 0 2 1 4 2 0 2 1 4 2 0 2 1 4 2 1 4 2 0 2 1 4 2 1 5 2 2 1 4 2 1 5 2 2 1 4 2 1 5 2 2 3 1 0 2 2 3 2 3 2 3 2 3 2 3 2 3 2 3 2 3 2 3 2 3 2 3 2 3 2 3 2 3 2 3 2 3 2 3 2 3 2 3 3 2 3 3 2 3 3 3 3 3 3 3 3 3 3 3 3 3	fta 3 2 4 2 0 5 2 4 25 2 4 25 1 2-26 3-7 4 5-9 6 1 0 4 4	reb of 0 1 2 2 1 2 9 6.7% reb 0 0 0 0 0	de 3 5 1 2 2 0 2 1 3 20 2% 6 0 0 0 0 2% 6 0 0 0 2 0 2 0 2 1 3 20 2% 6 0 0 2 0 0 0 0 0 0 0 0 0 0 0 0 0	tot 3 5 1 3 2 1 4 3 2 5 29 Is tot 6 5 3 0 3	3 2 3 2 1 0 2 3 2 18 Gam Gam Gam 5 1 2 1 2 1 2	4 18 1 11 12 4 12 3 8 73 10 24 4 12 3 8 73 10 24	1 0 5 1 0 0 1 8 .0% 3.3% 3.0% a 0 2 1 2 4	0 4 0 5 2 0 2 2 2 17 to 1 1 2 4 2	0 0 0 0 0 0 0 0 0 0 0 0 0 0 0 0 0 0 0	1 0 0 2 1 1 6 ADB/ 30UI 5 1 3	22 37 7 37 20 16 17 200 ALL NDS min 17 36 38 33 35
Last Larg BY 11/2 VISIT ## 11/2 VISIT # 22 30 04 32 01 03 14 25 TOT/ 3-Pt HOM # # 00 34 32 01 32 01 32 11/2 1	FG-USF OIX State Lad-USF V7/10 7.05 p. ORS: St. Ma Player Stanid, Clinic Jones, Rob Stanid, Clinic Jones, Rob Walker II, K Dellavedova Page, Jorde Walker II, K Dellavedova Page, Jorde Vanag, Mich, Stephe Williams, TI FG% FG% FG% Player DAVRS: Space Harry Social State St	-00:59, BY by 10 2nd AINT N AINT N ar ASPI, ry's College t t enton fickey n n m kitheati List Half: 11 List Half: 11 List Half: 12 J Cougars ndon Noah rsson R7IH, Kyle immer arles Noah	I=16 TA TX (0 = 6-: f f g 3-25 3-16 6-0 f g g	19, <b>RY</b> SPI tot fg 1 7 0 3 4 2 5 5 2 5 5 2 5 5 2 5 5 2 5 5 2 5 5 2 5 5 2 5 5 2 5 5 1 1 5 1 1 7 0 3 4 2 5 1 2 5 5 1 2 5 5 1 2 5 5 1 1 7 0 3 4 2 5 1 2 5 5 2 5 2 5 2 5 5 2 5 5 2 5 5 2 5 5 2 5 5 2 5 5 5 5 5 2 5 5 2 5 5 5 5 5 5 5 5 2 5 5 2 5 5 5 5 5 5 5 5 5 5 5 5 5	BY by <b>'S</b> • Conve fg fga 1 15 2 8 7 3 8 3 4 51 0% 6 5 11 6 18 1 3	NC ention 3-F 0 1 0 1 2 0 0 0 4 3-F 0 0 3 0 1 0 0 3 0 1 0 0 0 0 0 0 0	12 12 12 12 12 12 12 12 12 12	<b>27,</b> ft 2 3 1 4 2 0 2 1 4 4 alf: : 3 1 0 2 3 4 alf: : 3 0 2 3 4 0	fta 3 2 4 2 5 2 4 25 2 4 25 2 4 25 12-26 6 1 0 4 4 4 0	reb of 0 1 2 2 9 6.7% reb of 3 0 0 0 1	de 3 5 1 2 2 0 2 1 1 3 20 2% 6 0 2% 6 0 0 2 1 3 20 2% 6 0 0 2 1 3 20 2 1 3 20 2 1 3 20 2 1 3 20 2 1 3 20 2 1 3 20 2 3 20 2 3 20 2 3 20 2 3 20 2 3 20 2 3 20 2 3 20 2 3 20 2 3 20 2 3 20 2 3 20 2 2 3 20 2 2 2 2 2 2 2 2 2 2 2 2 2	tot 3 5 1 3 2 1 4 3 2 5 29 Is tot 6 5 3 0 3 4 4	3 2 3 2 1 0 2 3 2 18 Gam Gam Gam 5 1 2 1 2 1 2 1 2	4 18 1 11 12 4 12 3 8 73 10 24 4 2 15 10 24 4 2	1 0 5 1 0 0 1 8 .0% 3.3% .0% a 0 2 1 2 4 1 0	0 4 0 5 2 0 2 2 2 17 to 1 1 2 4 2 1 1	0 0 0 0 0 0 0 0 0 0 0 0 0 0 0 0 0 0 0	1 0 1 0 2 1 1 6 ADB/ BOUI 5 1 3 0 0	22 37 7 37 200 16 17 200 ALL NDS min 17 36 38 33 35 9 17
Last Larg BY 11/2 VISIT ## 11/2 VISIT # 11/2 230 04 32 01 03 14 25 TOT/ 3-Pt HOM # # # 00 34 01 03 12 13 12 13	FG-USF 017 JV US, SI JV10 745 p. JV10 745	-00:59, BY by 10 2nd AINT IN m at SPI, ny's Collegy t t t t t t t t t t t t t t t t t t t	I=16 TA TX (0 = 6-: f f g 3-25 3-16 6-0 f g g	19, SPI tot: fg 7 0 3 4 2 5 5 2 5 5 2 5 5 2 5 5 2 5 5 2 5 5 2 5 5 2 5 5 2 5 5 1 1 5 1 7 0 3 4 2 5 1 2 5 5 1 1 7 0 3 4 2 5 1 2 5 5 2 5 5 2 5 5 1 5 5 1 5 5 1 5 5 1 5 5 5 5 5 5 5 5 5 5 5 5 5	BY by <b>'S</b> • Converse fg fga 15 2 8 7 3 8 3 4 51 0% 6 5 11 6 11 6 11 15 2 8 7 3 8 3 4 51 0% 6 5 11 6 11 15 2 8 7 3 8 3 4 51 15 15 2 8 7 3 8 3 4 51 15 15 2 8 7 3 8 3 4 51 15 2 8 7 3 8 3 4 51 15 15 2 8 7 3 8 3 4 51 15 15 15 15 15 15 15 15 15	NC ention 3-F 10120000 4 3-F 00301003010000	t fga 0 3 4 0 1 2nd H 2nd H 2nd H 2nd H 1 2nd H 0 0 6 0 6 0 6 0 6 0 0 0	<b>27,</b> ft 2 3 1 4 2 0 2 1 4 4 19 14alf: 2 1 4 19 11 4 19 10 2 3 1 4 2 0 2 1 4 19 2 3 1 4 2 0 2 1 4 19 1 0 2 3 1 4 2 0 2 1 4 19 1 0 2 3 1 4 2 0 2 1 4 19 1 0 2 3 1 4 2 0 2 1 4 0 2 1 4 0 2 1 4 0 2 1 4 0 2 1 4 0 2 1 4 0 0 2 1 4 0 2 1 4 0 2 1 4 1 9 1 0 0 2 1 4 1 9 1 0 1 0 1 0 1 0 1 0 1 0 1 0 1 0	fta 3 2 4 2 5 2 4 25 2 4 25 2 4 25 2 4 25 5 2 4 25 6 1 0 4 4 4 0 0 4 4 0 0	reb of 0 1 2 2 9 6.7% reb of 3 0 0 0 0 1 0	de 3 5 1 2 2 0 2 1 1 3 20 2% 6 0 2 1 3 20 2% 6 0 0 2 1 3 20 2% 6 0 0 2 1 3 20 2 0 2 1 3 20 2 0 2 1 3 20 2 0 2 1 3 20 2 0 2 1 3 20 2 0 2 1 3 20 2 0 2 1 3 20 2 0 2 1 3 20 2 0 2 1 3 20 2 2 0 2 1 3 20 0 2 1 3 20 0 2 1 3 20 0 2 1 1 3 20 0 1 1 1 3 20 0 1 1 1 3 20 0 1 1 1 1 1 1 1 1 1 1 1 1 1	tot 3 5 1 3 2 1 4 3 2 5 29 Is tot 6 5 3 0 3 4 4 0	3 2 3 2 1 0 2 3 2 18 Gam Gam Gam 5 1 2 1 2 1 2 1 2 0	4 18 1 11 12 4 12 3 8 73 10 24 4 2 0	1 0 5 1 0 0 1 8 .0% 3.3% .0% a 0 2 1 2 4 1 0 0	0 4 0 5 2 0 2 2 2 17 to 1 1 2 4 2 1 1 0	0 0 0 0 0 0 0 0 0 0 0 0 0 0 0 0 0 0 0	1 0 0 2 1 1 6 ADB/ BOUI 5 1 3 0 0 0	22 37 7 37 200 16 17 200 ALL NDS MDS MDS 38 33 35 9 17 1
Last Larg BY 11/2 VISIT #1 122 30 04 32 01 14 25 TOT/ 3-Pt HOM #4 03 14 25 TOT/ 3-Pt 13 14 15	FG-USF 0175 Stst lead-USF VID 745, SL VID	-00:59, BY by 10 2nd AINT N AINT N m af SPI, ry's College t t enton Matthew fickey fickey f	I=16 TA TX (0 = 6-: f f g 3-25 20 3-16 6-0 f g g	19, SPI 1 1 tot: 1 7 0 3 4 2 5 1 2 25 5 52. 0.0% 5 81. tot: 1 7 0 3 4 2 5 1 2 5 5 2. 0.0% 5 81. tot: 1 0 1 0 1 0 1 0 1 0 1 0 1 0 1 0 1 0 1 0	BY by <b>'S</b> • Convector fg fg 1 15 2 8 7 3 8 3 4 51 0% 6 5 11 6 18 1 3 0 1 0 1 0	NC ention 3-F fg 0 1 0 1 2 0 0 0 0 4 3-F fg 0 1 0 0 0 4 3-F fg 0 1 0 1 0 0 0 1 0 0 0 0 0 1 0 0 1 0	V. 1 fga 0 4 0 0 1 2 nd H 2 nd H 2 nd H 2 nd H 0 0 6 1 0 0 1 0 0 1 0 0 1 0 0 1 0 0 1 0 0 1 2 0 1 2 1 2	<b>27,</b> ft 2 3 1 4 2 0 2 1 4 2 1 4 2 0 2 1 4 19 4 alf: : : : 10 2 3 4 0 0 2 3 4 0 0 0 0 0	fta 3 2 4 2 0 5 2 4 2 5 2 4 2 5 2 4 2 5 2 4 2 5 2 4 2 5 2 4 2 5 2 4 2 5 2 4 2 5 2 4 2 5 2 4 2 5 2 4 2 5 2 4 2 5 2 4 2 5 5 2 4 2 5 5 2 4 2 5 5 7 4 2 5 5 7 4 2 5 7 4 2 5 7 4 2 5 7 4 8 5 7 4 8 5 7 9 6 10 9 10 9 10 9 10 9 10 9 10 9 10 9	reb of 0 1 2 2 1 2 9 5 46. 7% reb of 3 0 0 0 0 0 0 0 0 0 0 0 0 0 0 0 0 0 0	de 3 5 1 2 2 0 2 1 1 3 20 2 2 2 2 2 2 2 1 1 3 20 2 2 2 2 2 2 2 2 2 2 2 2 2	tot 3 5 1 3 2 1 4 3 2 5 29 Is tot 6 5 3 0 3 4 4 0 0 0	3 2 3 2 10 2 3 2 18 Gam Gam Gam Gam Gam J 2 1 2 1 2 1 2 1 2 1 3	4 18 1 11 12 4 12 3 8 73 12 4 12 3 8 73 10 24 4 2 0 3 0	1 0 5 1 0 0 1 8 .0% a 0 2 1 2 4 1 0 0 0 0 0 0 0 2 1 2 4 1 0 0 0 0 0 0 0 0 0 0 0 0 0 0 0 0 0 0	0 4 0 5 2 0 2 2 2 17 to 1 1 2 4 2 1 1 0 2 0	0 0 0 0 0 0 0 0 0 0 0 0 0 0 0 0 0 0 0	1 0 0 2 1 1 6 ADB/ BOUI 5 1 3 0 0 0 0 0 0	22 37 7 37 20 16 17 200 ALL NDS MIN 36 38 33 35 9 17 1 4 3 3 35 9 17
Last Larg Last Larg BY 11/2 VISIT 22 00 42 03 14 25 TOTA 3-Pt HOM # 00 34 03 12 13 14 21 14 15 21	FG-USF 0175 Stst lead-USF VID VSL S1 VID VID VSL S1 VID VSL S1	-00:59, BY by 10 2nd AINT N AINT N TY's College t t enton Matthew fickey fickey fi	I=16 TA TX (0 = 6-: f f g 3-25 20 3-16 6-0 f g g	19, SPI 1 1 tot- fg 1 7 0 3 4 2 5 1 2 2 5 5 52.0.0% 5 81. tot- fg 3 3 6 4 10 0 1 0 1 0 1 0 0	BY by S Converse fg fga 1 15 2 8 7 3 8 3 4 5 1 6 5 11 6 18 1 3 0 1 0 1 1 0 1	<b>NC</b> ention 3-F fg 0 1 0 0 0 0 4 3-F fg 0 0 3 0 1 0 0 0 1 0 0 0 1 0 0 0 0 0 0 0	12 12 12 12 12 12 12 12 12 12	<b>27,</b> ft 2 3 1 4 2 0 2 1 4 4 4 4 4 4 4 4 4 4 4 4 4 4 4 4 4 4	fta 3 2 4 2 5 5 2 4 2 5 5 2 4 2 5 5 2 4 2 5 5 2 4 2 5 5 2 4 2 5 5 2 4 2 5 5 2 4 2 5 5 2 4 2 5 5 5 6 5 6 5 6 6 5 7 4 5 5 5 5	reb of 0 1 2 2 9 5 46. 2.9% 6.7% reb of 0 0 0 0 0 0 0 0 1 0 0 0 0 1 0 0 0 1 0 1 2 2 1 2 9 5 46. 2.9% 6.7%	de 3 5 1 2 2 0 2 1 1 3 2 0 2 1 1 3 2 0 2 1 1 3 2 0 2 1 1 3 2 0 2 1 1 3 2 0 2 1 3 2 0 2 1 1 3 2 0 2 1 3 2 0 2 1 3 2 0 2 1 3 2 0 2 1 3 2 0 2 1 3 2 0 2 1 3 2 0 2 1 3 2 0 2 1 3 2 0 2 1 3 2 0 3 5 3 0 3 4 3 0 3 4 3 0 3 4 3 0 3 4 3 0 0 3 4 3 0 0 3 4 3 0 0 3 4 3 0 0 0 0 3 4 3 0 0 0 0 3 4 3 0 0 0 0 0 0 0 0 3 4 3 0 0 0 0 0 0 0 0 0 0 0 0 0	tot 3 5 1 3 2 1 4 3 2 5 29 Is tot 6 5 3 0 3 4 4 0 0 0 0 1	3 2 3 2 1 0 2 3 2 1 8 Gam Gam Gam Gam Gam 1 2 1 2 1 2 1 2 1 2 1 2 1 2 1 2 1 2 3 2 1 0 2 3 2 1 0 2 3 2 1 0 2 3 2 1 0 2 3 2 1 0 2 3 2 1 0 2 3 2 1 0 2 3 2 1 0 2 3 2 1 0 2 3 2 1 0 2 3 2 1 0 2 3 2 1 0 2 3 2 1 0 2 3 2 1 0 2 3 2 1 0 2 3 2 1 0 2 3 2 1 0 1 0 1 0 1 0 1 0 1 0 1 0 1 0 1 0 1	4 18 1 11 12 4 12 3 8 73 12 4 12 3 8 73 12 4 12 3 8 73 15 10 24 4 20 30 0 0 0 0 0 0 0 0 0 0 0 0 0	1 0 5 1 0 0 1 8 .0% 3.3% 3.0% a 0 2 1 2 4 1 0 0 0 0 0 0 2 1 2 4 1 0 0 0 0 0 1	0 4 0 5 2 0 2 2 2 2 17 to 1 1 2 4 2 1 1 0 2 0 0	0 0 0 0 0 0 0 0 0 0 0 0 0 0 0 0 0 0 0	1 0 0 2 1 1 6 ADB/ 3 0 0 2 5 1 3 0 0 0 0 0 0 0 0 0	22 37 7 37 20 16 17 200 4LL NDS MIL NDS 38 33 35 9 17 1 4 3 3 7
Last Large BY 201 11/2 VISIT 11/2 VISIT 11/2 200 201 201 201 201 201 201 201 201 201	FG-USF 0175 State laad-USF VID VS. SI VID VS. SI V	-00:59, BY by 10 2nd m, at SPI, m, at SPI, m, scollege t t t enton m, Matthew M, M, Matthew M, M, M	-16 <b>IA</b> IX () g g g g g g	19, SPI 1 tot. fg 1 7 0 3 4 2 5 1 2 5 52. 0.0% 5 81. tot. fg 3 3 6 4 10 0 1 0 28	BY by S Conversion for figure 1 15 2 18 7 3 8 3 4 51 0% 6 3% figure 6 5 11 6 18 1 3 0 1 0 1 52	NC 2000 4 3-F 1012000 4 3-F 1000301000 10005	V. 1 t fga 0 4 0 3 4 0 0 1 2nd H 2nd H 2nd H 2nd H 2nd H 12 12 12 12 12 12 12 12 12 12	<b>27,</b> ft 2 3 1 4 2 1 4 19 4 11 4 19 4 11 4 11 5 6 6 7 1 4 1 2 1 4 1 1 2 3 4 0 0 0 0 0 0 1 1 1 1 1 1 1 0 2 3 4 0 0 0 0 0 0 0 1 1 1 1 1 1 1 1 1 1 1 1 1	fta 3 2 4 2 5 2 4 2 5 2 4 2 5 2 4 2 5 2 4 2 5 2 4 3 - 7 4 6 1 0 4 4 4 0 0 0 0 19	ret of 0 0 1 2 2 9 5 46. 7% ret of 3 0 0 0 1 0 0 1 2 2 9 5 46. 7% ret 0 0 0 1 2 2 1 2 9 5 46. 7% 0 0 1 2 2 1 2 9 5 46. 7% 0 0 0 1 2 2 1 2 9 5 46. 7% 0 0 0 1 2 2 1 2 9 5 46. 7% 0 0 0 0 1 0 0 0 1 2 2 1 2 9 5 6 7% 0 0 0 0 0 0 0 0 0 0 0 0 0	de 3 5 1 2 2 0 2 1 1 3 20 2 2 2 2 1 1 3 20 2 2 2 2 2 2 2 2 2 2 2 2 2	tot 3 5 1 3 2 1 4 3 2 5 29 Is tot 6 5 3 0 3 4 4 0 0 0 0	3 2 3 2 10 2 3 2 18 Gam Gam Gam Gam 1 2 1 2 1 2 1 2 1 2 1 2 1 3 1 1 9	4 18 1 11 12 4 12 3 8 73 10 12 4 12 3 8 73 10 12 4 12 3 8 73 10 12 4 12 3 8 73 10 12 12 3 8 73 10 10 12 12 3 8 73 10 10 12 12 3 10 10 10 10 10 10 10 10 10 10	1 0 0 5 1 0 0 1 8 .0% 3.3% 5.0% a 0 2 1 2 4 1 0 0 0 0 1 2 4 1 0 0 0 1 2 1 2 4 1 0 0 0 1 1 8 .0% 2 1 2 1 0 0 0 1 0 0 1 1 0 0 0 1 1 0 0 0 1 1 0 0 0 1 1 0 0 0 1 1 0 0 0 1 1 1 0 0 0 1 1 0 0 0 1 1 1 2 1 1 0 0 0 1 1 1 0 0 0 1 1 1 0 0 0 1 1 1 0 0 1 1 1 0 0 0 1 0 0 1 0 1 1 1 1 0 0 0 1 1 1 0 1 1 1 0 0 1 1 1 0 1 1 0 0 1 1 0 0 1 1 0 0 1 1 0 1 1 1 1 1 0 1	0 4 0 5 2 0 2 2 2 17 to 1 1 2 4 2 1 1 0 2 0 0 14	0 0 0 0 0 0 0 0 0 0 0 0 0 0 0 0 0 0 0	1 0 0 2 1 1 6 ADB/ 30UI 5 1 3 0 0 0 0 0 0 0 0 0 1 1	22 37 7 37 200 16 17 200 ALL NDS MDS MDS 33 35 9 17 1 4 33 35 9 17 1 200 200
Last Large BY 11/2 11/2 11/2 11/2 11/2 11/2 11/2 11/	FG-USF 017 State Lad-USF UVS. St 7/10 7.405 Player Stand, Clin Player Stand, Clin Player Stand, Clin Player Stand, Clin Valker, I, K Dellavedows Valker, I, K Dellavedows Harros Coult. Novang, Mich Martin, State Le FG% ANDERSVA MARDESON, MARDESON, MARDESON, MARDESON, MARDESON, MARDESON, MARDESON, MARDESON, Coll. State MARDESON, M	-00:59, BY by 10 2nd AINT N AINT N TY's College t t enton Matthew fickey fickey fi	-16 <b>IA</b> TX () 26 6- 7 7 8 8 8 -25 21 -25 -25 -25 -25 -6 -0 -25 -25 -25 -25 -25 -25 -25 -25	19, SPI 1 tot: fg 1 7 0 3 4 2 5 1 2 5 52. 0.0% 5 81. tot: fg 3 3 6 4 10 0 1 0 0 28 6 64. 6.7%	BY by S Conversion of the figure of the fig	NC antion 3-F fg 0 1 0 1 2 0 0 0 0 4 3-F fg 0 0 3 0 1 0 0 1 0 0 0 1 0 0 0 5	The second secon	<b>27,</b> ter) ft 2 3 1 4 2 0 2 1 4 19 4 19 4 14 19 4 14 15 3 1 0 2 3 4 0 2 1 4 1 4 1 1 4 2 1 4 2 1 4 1 4 2 1 4 1 1 1 0 2 3 4 0 0 0 0 0 0 0 0 0 0 0 0 0	fta 3 2 4 2 5 2 4 4 2 5 5 2 4 4 2 5 5 2 4 4 2 5 5 2 4 4 2 5 5 2 4 4 5 5 2 4 4 5 5 2 4 4 5 5 7 4 6 10 0 10 10 10 10 10 10 10 10 10 10 10 1	reb of 0 0 1 2 2 9 6.7% reb of 3 0 0 0 0 1 0 0 0 1 5 44. 2.5%	de 3 5 1 2 2 0 2 1 1 3 2 0 2 1 1 3 2 0 2 1 1 3 2 0 2 1 1 3 2 0 2 1 1 3 2 0 2 1 1 3 2 0 2 1 1 3 2 0 2 1 1 3 2 0 2 1 1 3 2 0 2 1 1 3 2 0 2 3 4 3 0 3 4 3 0 0 3 4 3 0 0 3 4 3 0 0 0 1 1 3 2 0 2 % % % % % % % % % % % % %	tot 3 5 1 3 2 1 4 3 2 5 29 Is tot 6 5 3 0 3 4 4 0 0 0 0 1 26	3 2 3 2 1 0 2 3 2 1 8 Gam Gam Gam Gam 1 2 1 2 1 2 1 2 1 2 1 2 1 2 1 2 1 2 3 2 3	4 18 1 11 12 4 12 3 8 73 12 4 12 3 8 73 12 4 12 3 8 73 15 10 24 4 20 30 0 0 0 0 0 0 0 0 0 0 0 0 0	1 0 0 5 1 0 0 0 1 8 .0% 3 % .0% a 0 2 1 2 4 1 0 0 0 0 1 2 4 1 0 0 0 1 8 .0% 3 % .0% 6 .0% 1 .0% 0 0 1 8 .0% 0 0 1 .0% 0 0 1 .0% 0 0 1 .0% 0 0 1 .0% 0 0 0 1 .0% 0 0 0 1 .0% 0 0 0 0 1 .0% 0 0 0 0 1 .0% 0 0 0 0 0 0 0 0 0 0 0 0 0 0 0 0 0 0	0 4 0 5 2 0 2 2 2 17 to 1 1 1 2 4 2 1 1 0 2 0 0 14	0 0 0 0 0 0 0 0 0 0 0 0 0 0 0 0 0 0 0	1 0 0 2 1 1 6 ADB/ 3 0 0 2 5 1 3 0 0 0 0 0 0 0 0 0	22 37 7 37 200 16 17 200 ALL NDS MDS 33 35 9 17 1 4 33 35 9 17 1 200 4 1 200 0 ALL
Last Large <b>BY</b> VISIT ## 11/2 VISIT 22 30 04 32 01 25 TOT/ 3-Pt F Thi ## 00 34 03 14 15 21 TOT/ 3-Pt F Thi 	FG-USF 0174 543 tead-USF VIO 74.05 st bia Player Stend, Clim Player Stend, Clim Player Stend, Clim Player Diarles, Rob Vange, Mich Holt, Stepher Vange, Mich Holt, Stepher Vange, Mich Milliams, Ti Player DiAMES, Bra HARTSOCK, HONES, Bra HARTSOCK, MARTINEAU ANDERSON VISTRA MARTINEAU ANDERSON VISTRA MARTINEAU ANDERSON VISTRA MARTINEAU ANDERSON VISTRA MARTINEAU ANDERSON VISTRA MARTINEAU ANDERSON VISTRA MARTINEAU ANDERSON VISTRA MARTINEAU ANDERSON VISTRA MARTINEAU ANDERSON VISTRA VISTR	-00:59, BY by 10 2nd AINTT N m, at SPI, m, at SPI, m, scollege t t t t t t t t t t t t st Haif: 11 ist Haif: 11 ist Haif: 11 J Cougars n n n n t ist Haif: 11 J Cougars n cok , Nicka J ames ephen 	-16 <b>IA</b> TX (i ≥ 6- f f f g g g 3-25 2 3-26 6 -0 - f f f g g g - - - - - - - - - - - - -	SPI 1 1 1 1 7 0 3 4 2 5 5 1 2 2 5 5 1 2 2 5 5 1 2 2 5 5 1 2 2 5 5 1 2 2 5 5 1 2 2 5 5 1 2 2 5 5 1 2 2 5 5 1 1 7 7 0 3 4 2 5 5 1 1 1 7 7 0 3 3 4 2 5 5 1 1 7 7 0 3 3 4 2 5 5 1 1 1 7 7 0 3 3 4 2 5 5 1 1 7 7 0 3 3 4 2 5 5 1 1 2 5 5 1 1 2 5 5 1 1 2 5 5 1 1 2 5 5 1 2 5 5 1 2 5 5 1 2 5 5 1 2 5 5 1 2 5 5 1 2 5 5 1 2 5 5 5 1 2 5 5 5 1 2 5 5 5 1 2 5 5 5 1 2 5 5 5 1 2 5 5 5 1 2 5 5 5 1 2 5 5 5 1 2 5 5 5 1 2 5 5 5 1 2 5 5 5 1 2 5 5 5 2 5 5 1 2 5 5 5 2 5 5 2 5 5 2 5 5 2 5 5 2 5 5 2 5 5 2 5 5 2 5 5 5 2 5 5 5 2 5 5 2 5 5 5 2 5 5 5 2 5 5 5 2 5 5 2 5 5 2 5 5 5 2 5	BY by S • Conve -fg fga 1 5 2 8 7 3 8 3 4 5 1 0% 3% -fg fga 6 5 1 1 6 18 1 3 0 1 52 0% 6 5 1 1 6 18 1 3 0 1 0 1 52 0% 6 5 1 1 6 18 1 3 0 1 0 1 5 2 8 7 3 8 3 4 5 1 6 5 1 1 7 5 1 1 7 7 8 3 4 5 1 1 7 7 8 3 4 5 1 1 7 7 8 3 4 5 1 1 7 7 8 3 8 3 4 5 1 1 7 8 7 8 7 8 7 8 7 8 7 8 7 8 7 8	NC antion 3-F fg 0 1 2 0 0 0 4 3-F fg 0 0 1 0 0 4 5 5	12 12 12 12 12 12 12 12 12 12	<b>27,</b> ter) ft 2 3 1 4 2 0 2 1 4 4 1 5 2 3 1 4 4 2 1 4 4 1 5 2 3 1 4 4 1 5 2 3 1 4 4 1 5 2 3 1 4 4 1 5 2 3 1 4 4 1 5 2 3 4 1 5 2 3 4 1 5 5 5 5 5 5 5 5 5 5 5 5 5	fta 3 2 4 2 5 2 4 4 2 5 5 2 4 4 2 5 5 2 4 4 2 5 5 2 4 4 2 5 5 2 4 4 5 5 2 4 4 5 5 2 4 4 5 5 7 4 6 10 0 10 10 10 10 10 10 10 10 10 10 10 1	reb of 0 0 1 2 2 9 6.7% reb of 3 0 0 0 0 1 0 0 0 1 5 44. 2.5%	de 3 5 1 2 2 0 2 1 1 3 2 0 2 1 1 3 2 0 2 1 1 3 2 0 2 1 1 3 2 0 2 1 1 3 2 0 2 1 1 3 2 0 2 1 1 3 2 0 2 1 1 3 2 0 2 1 1 3 2 0 2 1 1 3 2 0 2 3 4 3 0 3 4 3 0 0 3 4 3 0 0 3 4 3 0 0 0 1 1 3 2 0 2 % % % % % % % % % % % % %	tot 3 5 1 3 2 1 4 3 2 5 29 Is tot 6 5 3 0 3 4 4 0 0 0 0 1 26	3 2 3 2 1 0 2 3 2 1 8 Gam Gam Gam Gam 1 2 1 2 1 2 1 2 1 2 1 2 1 2 1 2 1 2 3 2 3	4 18 1 11 12 4 12 4 12 3 8 73 12 4 12 3 8 73 12 4 12 3 8 73 12 4 9 7 15 10 24 20 3 10 12 4 9 7 15 10 24 10 24 10 10 24 10 10 24 10 24 10 24 10 10 10 10 10 10 10 10 10 10	1 0 0 5 1 0 0 0 1 8 .0% 3 % .0% a 0 2 1 2 4 1 0 0 0 0 1 2 4 1 0 0 0 1 8 .0% 3 % .0% 6 .0% 1 .0% 0 0 1 8 .0% 0 0 1 .0% 0 0 1 .0% 0 0 1 .0% 0 0 1 .0% 0 0 0 1 .0% 0 0 0 1 .0% 0 0 0 0 1 .0% 0 0 0 0 1 .0% 0 0 .0% 0.0% 0 .0% 0 .0% 0 .0% 0 .0% 0 .0% 0 .0% 0 .0% 0 0 0% 0.0% 0 0% 0%	0 4 0 5 2 0 2 2 2 17 to 1 1 1 2 4 2 1 1 0 2 0 0 14	0 0 0 0 0 0 0 0 0 0 0 0 0 0 0 0 0 0 0	1 0 0 2 1 1 6 ADB/ 80UI 5 1 3 0 0 0 0 0 0 1 1 3 0 0 0 0 0 0 0 1 1 3 0 0 0 0	22 37 7 37 200 16 17 200 ALL NDS MDS 33 35 9 17 1 4 33 35 9 17 1 200 4 1 200 0 ALL
Last Larg BY 2014 11/2 11/2 11/2 11/2 11/2 11/2 11/2 11	FG-USF 017 FG-USF 017 JU VS. SJ J/10 7 J05 p Player Steind, Clin Player Steind, Clin Jones, Rob Steind, Clin Jones, Rob Vanar, Midi Malkeri, K. Dellavedovy Avanc, Midi Malkeri, K. Dellavedovy Malkeri, K. Malkeri, K. Malk	-00:59, BY by 10 2nd AINTT N m. at SPI, m. at SPI, m. at SPI, M. Matthew M. M	-16 (14)	SPI 1 1 1 1 7 0 3 4 2 5 5 1 2 2 5 5 1 2 2 5 5 1 2 2 5 5 1 2 2 5 5 1 2 2 5 5 1 2 2 5 5 1 2 2 5 5 1 2 2 5 5 1 1 7 7 0 3 4 2 5 5 1 1 1 7 7 0 3 3 4 2 5 5 1 1 7 7 0 3 3 4 2 5 5 1 1 1 7 7 0 3 3 4 2 5 5 1 1 7 7 0 3 3 4 2 5 5 1 1 2 5 5 1 1 2 5 5 1 1 2 5 5 1 1 2 5 5 1 2 5 5 1 2 5 5 1 2 5 5 1 2 5 5 1 2 5 5 1 2 5 5 1 2 5 5 5 1 2 5 5 5 1 2 5 5 5 1 2 5 5 5 1 2 5 5 5 1 2 5 5 5 1 2 5 5 5 1 2 5 5 5 1 2 5 5 5 1 2 5 5 5 1 2 5 5 5 1 2 5 5 5 2 5 5 1 2 5 5 5 2 5 5 2 5 5 2 5 5 2 5 5 2 5 5 2 5 5 2 5 5 2 5 5 5 2 5 5 5 2 5 5 2 5 5 5 2 5 5 5 2 5 5 5 2 5 5 2 5 5 2 5 5 5 2 5	BY by S • Conve fg fga 1 15 2 8 7 3 8 3 4 5 1 0% 3% fg fga 6 5 11 6 18 1 3 0 1 52 0% % 	NC antion 3-F fg 0 1 2 0 0 0 4 3-F fg 0 0 1 0 0 4 5 5	12 12 12 12 12 12 12 12 12 12	<b>27,</b> ter) ft 2 3 1 4 2 0 2 1 4 4 1 5 2 3 1 4 4 2 1 4 4 1 5 2 3 1 4 4 1 5 2 3 1 4 4 1 5 2 3 1 4 4 1 5 2 3 1 4 4 1 5 2 3 4 1 5 2 3 4 1 5 5 5 5 5 5 5 5 5 5 5 5 5	fta 3 2 4 2 5 2 4 4 2 5 5 2 4 4 2 5 5 2 4 4 2 5 5 2 4 4 2 5 5 2 4 4 2 5 5 2 4 4 5 5 7 4 6 10 0 10 10 10 10 10 10 10 10 10 10 10 1	reb of 0 0 1 2 2 9 6.7% reb of 3 0 0 0 0 1 0 0 0 1 5 44. 2.5%	de 3 5 1 2 2 0 2 1 1 3 2 0 2 1 1 3 2 0 2 1 1 3 2 0 2 1 1 3 2 0 2 1 1 3 2 0 2 1 1 3 2 0 2 1 1 3 2 0 2 1 1 3 2 0 2 1 1 3 2 0 2 1 1 3 2 0 2 3 4 3 0 3 4 3 0 0 3 4 3 0 0 3 4 3 0 0 0 1 1 3 2 0 2 % % % % % % % % % % % % %	tot 3 5 1 3 2 1 4 3 2 5 29 Is tot 6 5 3 0 3 4 4 0 0 0 0 1 26	3 2 3 2 1 0 2 3 2 1 8 Gam Gam Gam Gam 1 2 1 2 1 2 1 2 1 2 1 2 1 2 1 2 1 2 3 2 3	4 18 1 11 12 4 12 4 12 3 8 73 12 4 12 3 8 73 12 4 12 3 8 73 12 4 9 7 15 10 24 20 3 10 12 4 9 7 15 10 24 10 24 10 10 24 10 10 24 10 10 10 10 10 10 10 10 10 10	1 0 0 5 1 0 0 0 1 8 .0% 3 % .0% a 0 2 1 2 4 1 0 0 0 0 1 2 4 1 0 0 0 1 8 .0% 3 % .0% 6 .0% 1 .0% 0 0 1 8 .0% 0 0 1 .0% 0 0 1 .0% 0 0 1 .0% 0 0 1 .0% 0 0 0 1 .0% 0 0 0 1 .0% 0 0 0 0 1 .0% 0 0 0 0 1 .0% 0 0 .0% 0.0% 0 .0% 0 .0% 0 .0% 0 .0% 0 .0% 0 .0% 0 .0% 0 0 0% 0.0% 0 0% 0%	0 4 0 5 2 0 2 2 2 17 to 1 1 1 2 4 2 1 1 0 2 0 0 14	0 0 0 0 0 0 0 0 0 0 0 0 0 0 0 0 0 0 0	1 0 0 2 1 1 6 ADB/ 80UI 5 1 3 0 0 0 0 0 0 1 1 3 0 0 0 0 0 0 0 1 1 3 0 0 0 0	22 37 7 37 200 16 17 200 ALL NDS MDS 33 35 9 17 1 4 33 35 9 17 1 200 4 1 200 0 ALL
Last Larg BY 11/2 11/2 2 30 0 4 32 2 5 5 7 07 1 4 2 5 5 7 7 7 7 7 7 7 7 7 7 7 7 7 7 7 7 7	FG-USF 017 Stat lead-USF U VS. SJ 2007	-00:59, BY by 10 2nd AINTT N m. at SPI, m. at SPI, m. at SPI, M. Matthew M. M	-16 (14)	RY SPI 1 fg 1 7 0 3 4 2 25 5 5 2 25 5 5 2 2 5 5 5 2 2 5 5 5 2 2 5 5 5 2 2 5 5 5 2 2 5 5 5 2 2 5 5 5 2 2 5 5 5 2 2 5 5 2 2 5 5 2 2 5 5 1 2 2 5 5 5 1 2 2 5 5 5 1 2 2 5 5 5 1 2 2 5 5 5 1 2 2 5 5 5 2 5 5 1 2 2 5 5 5 5	BY by S • Converse fg fg 1 1 15 2 8 7 3 8 3 4 5 1 6 1 1 15 2 8 7 3 8 3 4 5 1 6 5 1 1 6 1 1 5 2 8 7 3 8 3 4 5 1 6 5 1 6 1 3 0 1 5 2 0% 6 7 8 7 8 3 4 5 1 1 5 2 8 7 3 8 3 4 5 1 1 5 2 8 7 3 8 3 4 5 1 6 5 1 1 5 2 8 7 3 8 3 4 5 1 6 5 1 1 5 2 8 7 3 8 3 4 5 1 6 5 1 1 6 1 1 5 2 8 7 3 8 3 4 5 1 6 5 1 1 6 1 1 5 2 8 7 3 8 3 4 5 1 6 1 1 5 2 8 7 3 8 3 4 5 1 6 5 1 6 1 8 1 3 0 1 5 2 8 7 8 8 7 8 8 7 8 7 8 7 8 7 8 7 8 7 8 7 8 7 8 7 8 7 8 7 8 7 8 7 8 7 8 7 8 8 8 8 8 8 8 8 8 8 8 8	NC 3-Ff 5 tg 0 1 1 0 0 0 0 0 4 4 3-ft 7 tg 0 0 0 0 1 2 0 0 0 0 4 3-Ff 5 5 5 5 5	12 12 12 12 12 12 12 12 12 12	<b>27,</b> ter) ft 2 3 1 4 2 0 2 1 4 4 1 5 2 3 1 4 4 2 1 4 4 1 5 2 3 1 4 4 1 5 2 3 1 4 4 1 5 2 3 1 4 4 1 5 2 3 1 4 4 1 5 2 3 1 4 4 1 5 2 3 4 1 5 1 0 2 3 4 0 0 0 0 0 0 0 0 0 0 0 0 0	fta 3 2 4 2 5 2 4 4 2 5 5 2 4 4 2 5 5 2 4 4 2 5 5 2 4 4 2 5 5 2 4 4 2 5 5 2 4 4 5 5 7 4 6 10 0 10 10 10 10 10 10 10 10 10 10 10 1	reb of 0 0 1 2 2 9 6.7% reb of 3 0 0 0 0 1 0 0 0 1 5 44. 2.5%	de 3 5 1 2 2 0 2 1 1 3 2 0 2 1 1 3 2 0 2 1 1 3 2 0 2 1 1 3 2 0 2 1 1 3 2 0 2 1 1 3 2 0 2 1 1 3 2 0 2 1 1 3 2 0 2 1 1 3 2 0 2 1 1 3 2 0 2 3 4 3 0 3 4 3 0 0 3 4 3 0 0 3 4 3 0 0 0 1 1 3 2 0 2 % % % % % % % % % % % % %	tot 3 5 1 3 2 1 4 3 2 5 29 Is tot 6 5 3 0 3 4 4 0 0 0 0 1 26	3 2 3 2 1 0 2 3 2 1 8 Gam Gam Gam Gam 1 2 1 2 1 2 1 2 1 2 1 2 1 2 1 2 1 2 3 2 3	4 18 1 11 12 4 12 4 12 3 8 73 12 4 12 3 8 73 12 4 12 3 8 73 12 4 9 7 15 10 24 20 3 10 12 4 9 7 15 10 24 10 24 10 10 24 10 10 24 10 10 10 10 10 10 10 10 10 10	1 0 0 5 1 0 0 0 1 8 .0% 3 % .0% a 0 2 1 2 4 1 0 0 0 0 1 2 4 1 0 0 0 1 8 .0% 3 % .0% 6 .0% 1 .0% 0 0 1 8 .0% 0 0 1 .0% 0 0 1 .0% 0 0 1 .0% 0 0 1 .0% 0 0 0 1 .0% 0 0 0 1 .0% 0 0 0 0 1 .0% 0 0 0 0 1 .0% 0 0 .0% 0.0% 0 .0% 0 .0% 0 .0% 0 .0% 0 .0% 0 .0% 0 .0% 0 0 0% 0.0% 0 0% 0%	0 4 0 5 2 0 2 2 2 17 to 1 1 1 2 4 2 1 1 0 2 0 0 14	0 0 0 0 0 0 0 0 0 0 0 0 0 0 0 0 0 0 0	1 0 0 2 1 1 6 ADB/ 80UI 5 1 3 0 0 0 0 0 0 1 1 3 0 0 0 0 0 0 0 1 1 3 0 0 0 0	22 37 7 37 200 16 17 200 ALL NDS MDS 33 35 9 17 1 4 33 35 9 17 1 200 4 1 200 0 ALL



Score by Periods1st2ndUtah State3339BYU Cougars3345

Total 72 78

Points in the paint-USU 34 BY 28. Points off turnovers-USU 7 BY 21. 2nd chance points-USU 8.BY 12. Fast break points-USU 2.BY 4. Bench points-USU 23.BY 7. Score field-7 times. Lead changed-9 times. Last FG-USU 2nd-422. BY 2nd-62.50. Largest lead-USU by 3 2nd-19:45, BY by 8 1st-12:53.

## 2010-11 BOX SCORES

#### **BYU VS. CREIGHTON • DEC. 1, 2010** 12/1/10 7:05 p.m. at Omaha, Neb. (Qwest Center) VISITORS: #21 BYU 7-0 $\begin{array}{cccc} \text{rebounds} \\ \text{de tot} & \text{pf} \\ 1 & 6 & 3 \\ 3 & 4 & 3 \\ 5 & 7 & 1 \\ 7 & 10 & 3 \\ 5 & 5 & 1 \\ 6 & 6 & 1 \\ 2 & 2 & 1 \\ 0 & 0 & 0 \\ 0 & 1 & 1 \end{array}$ tot-fg fg fga fg 9 11 0 3 8 1 2 8 1 6 11 0 5 15 1 5 7 3 1 3 1 tot-fg 3-pt fga 0 2 3 2 5 5 2 0 0 0 blk 0 5 0 of de 5 1 1 3 2 5 3 7 0 5 0 6 0 2 0 0 1 0 00 DAVIES, Brandon 34 HARTSOCK, Noah 01 ABOUO, Charles 中 24 7 5 to 0 0 0 min 27 30 22 31 36 30 a 0 2 4 0 2 1 g ABOUU, Chanes s COLLINSWORTH, Kyle g FREDETTE, Jimmer g 5 4 12 2 13 3 13 3 31 32 04 12 14 15 1 4 0 1 0 0 0 2 1 FREDETTE, Jimmer EMERY, Jackson 1 3 1 0 0 MAGNUSSON, Logan MARTINEAU, Nick ANDERSON, James ň 15 0 0 0 2 0 0 0 0 TEAM Totals.... 31 65 7 19 8 14 14 29 43 14 77 16 6 6 7 200 2nd Half: 17-32 53.1% 2nd Half: 3-9 33.3% 2nd Half: 6-11 54.5% TOTAL FG% 1st Half: 14-33 42.4% Game: 47.7% DEADBALL REBOUNDS 3 3-Pt. FG% 1st Half: 4-10 40.0% F Throw % 1st Half: 2-3 66.7% Game: 36.8% Game: 57.1% HOME TEAM: Creighton 4-3 tot-fg fg fga fg f 9 17 1 c 2 6 0 g 0 4 0 g 3 8 2 g 5 14 3 0 1 0 1 4 0 3 4 0 1 3 1 $\begin{array}{ccccc} 3-pt & & \\ fga & ft & fta \\ 4 & 1 & 1 \\ 2 & 1 & 2 \\ 4 & 0 & 0 \\ 5 & 4 & 4 \\ 5 & 2 & 3 \\ 0 & 0 & 0 \\ 2 & 0 & 0 \\ 0 & 2 & 2 \\ 3 & 0 & 0 \end{array}$ rebound: of de tot 5 7 12 0 1 1 0 2 2 1 6 7 1 2 1 0 1 0 0 0 1 3 4 0 2 2 1 1 2 1 0 1 0 2 2 1 1 2 1 0 1 0 1 2 1 1 2 1 0 1 0 2 2 1 1 2 1 0 1 0 1 2 1 1 0 2 2 1 1 2 1 0 1 0 1 2 1 1 0 2 2 1 1 2 1 0 1 0 1 2 1 2 1 0 1 0 1 2 1 2 1 0 1 0 1 2 1 0 1 0 1 2 1 0 1 0 1 2 1 0 1 0 1 2 1 0 1 0 1 2 1 0 1 0 1 2 1 0 1 0 1 0 0 0 0 1 3 4 0 2 2 1 1 2 1 0 2 2 1 0 1 0 0 0 0 1 1 2 1 1 2 1 1 2 1 1 2 1 1 2 1 1 2 1 1 2 1 1 2 1 1 2 1 1 2 1 1 2 1 1 2 1 1 2 1 1 2 1 1 2 1 1 2 1 1 2 1 1 2 1 1 0 1 0 2 2 1 1 0 2 1 0 2 2 1 1 0 2 1 0 2 2 1 1 0 2 1 rehounds ## Player 3 McDermott,Doug 25 Lawson Jr.,Kenny 15 Korver,Kaleb 24 Ashtorid Daryl 30 Young,Antoine 05 Jones,Josh 12 Manigat,Jahenns 23 Runnels,Wayne 34 Wragge,Ethan TEAM to blk s 0 0 1 3 0 0 0 1 1 3 0 1 0 1 1 0 1 1 0 0 1 0 1 0 0 0 0 0 0 of 5 0 1 1 1 a 3 1 pf 2 3 2 3 0 ф 20 5 0 12 15 mir 35 17 28 37 35 1 3 1 0 2 2 2 8 0 3 1 1 0 0 12 22 5 TFAM Totals..... 24 61 7 25 10 12 10 23 33 15 65 13 7 3 4 200 TOTAL FG% 1st Half: 12-33 36.4% 3-Pt. FG% 1st Half: 1-9 11.1% F Throw % 1st Half: 3-3 100% 2nd Half: 12-28 42.9% 2nd Half: 6-16 37.5% 2nd Half: 7-9 77.8% Game: 39.3% Game: 28.0% Game: 83.3% DEADBALL REBOUNDS Officials: Randy McCall, Scott Thornley, Mark Whitehead Technical fouls: #21 BYU-None. Creighton-None. Attendance: 15532 1st 2nd Total 34 43 77 28 37 65 Score by Periods #21 BYU Creighton Mountain West/Missouri Valley Conference Challenge Series Doug McDermott is first Creighton freshman with double/double since 1988. Points in the paint-BY 44,CU 30. Points off turnovers-BY 9,CU 5. 2nd chance points-BY 13,CU 11. Fast break points-BY 12,CU 2. Bench points-BY 16,CU 13. Score tied+4 times. Lead changed-1 time. Last Fe-BY 2nd-b56, CU 2nd-02-22. Largest lead-BY by 12 1st-09.39, CU by 2 1st-19.49. BYU VS. HAWAII • DEC. 4. 2010 12/4/10 4:06 pm at Salt Lake City, Utah, EnergySolutions VISITORS: Hawaii 5-2 ## Player 5 Thomas, Joston 20 Wiseman, Trevor 15 Joaquim, Vander 01 Miles, Bobby 24 Barnes, Bo 02 Thompson, Hiram 03 Johnson, Zane 21 Brumfield, Domini 23 Coltanes, Joston to blk 5 1 1 0 3 0 0 0 2 0 1 0 0 0 0 0 1 0 1 0 min 27 26 27 27 29 27 29 27 29 1 0 0 0 0 Thompson, Hiram Johnson, Zane Brumfield, Dominick 1 0 0 Coleman, Jordan Kurtz, Douglas TEAM 23 34 0 Totals..... 18 59 1 13 20 23 20 23 43 18 57 6 16 1 2 201

3-Pt. FG%	1st Half: 8- 1st Half: 0-					2nd H 2nd H							ie: 30 ie: 7.1					ALL NDS
F Throw %	1st Half: 1					2nd H							ie: 7.1			0	1001	1100
HOME TEAM: B	YU Cougars	8-0																
				tot-	fg	3-pt				reb	ound	ls						
## Player			fg	fga	fg	fga	ft				tot	pf	tp	а		blk	S	min
34 HARTSOCH		f	3		0	0	2		2		7	4		1	0	2	0	17
00 DAVIES, B			3	6	0	0		4	2 0	2 3	4	3	9	3 4	2	1	1	20
04 EMERY, Ja			2		2	5	0				3	2	6	4	0	0	0	31
	ORTH, Kyle	g		5		1	2		1		2	4			1	0	1	28
32 FREDETTE		g	6	13	0	4	4	4	2	2	4	1		1	2	0	0	28
01 ABOUO, C			1	4	0	1	0	0	0	1	1	0	2	1	1	1	0	13
	ON, Logan			7	0	0	1	2	1		3	2		0	0	0	0	19
13 ZYLSTRA,			1	3	1	3	0	0	0		0	3	3	0	0	0	1	9
14 MARTINEA			1	3	0	1	0		0	2	2	0		2	0	0	0	12
15 ANDERSO				1	0	0	0	0	0		0	1			1	0	0	4
21 ROGERS, S	Stephen		4	7	3	4	2	2	0	5	5	1	13	2	2	0	1	19
TEAM									1	1	2							
Totals			29	58	6	19	14	17	9	24	33	21	78	17	9	4	4	200
TOTAL FG%	1st Half: 18	3-34	1.52	9%		2nd H	alf: i	11-24	45	8%		Gam	ie: 50	0%		DFA	ADB	ALL
3-Pt. FG%	1st Half: 4-	13	30.8	%		2nd H	alf: 2	2-6.3	3.3%	6		Gam	e: 31	6%		RFF	3011	NDS
F Throw %	1st Half: 3-	56	0.0%	5		2nd H	alf: 1	1-12	91.	7%		Gam	ie: 82	.4%		0		
Officials: Bill Gr																		
Technical fouls:		ie. E	SYU (	Couga	ars-l	Vone.												
Attendance: 13	312																	
Score by Period	s 1st		2nd	1	[otal													
Hawaii	27		30	Ę	57													
BYU Cougars	43		35	- 1	8													

2nd Half, 10 32 31 39 Came, 30 59 DEADRALL

Points in the paint-UH 20.BY 32. Points off turnovers-UH 6.BY 15. 2nd chance points-UH 15.BY 10. Fast break points-UH 0.BY 8. Bench points-UH 24.BY 31. Score tied-1 time. Lead changed-1 time. Last FG-UH 2nd-103.5, BY 2nd-10:18. Largest lead-UH by 2 1st-19:28, BY by 24 2nd-01:18.



TOTAL EC% 1st Half, 8 27 20 6%

02 April 4 Elba and 5 April 2 Caris 4 Elba and 5 April 2	s.	None. 1 1 st 38 25 31, VE 12, VE ERMO 1, VER 0 2nd-1 ERMO 1, VER 0 2nd-1 CONI Salt Li 2, 0-0 4 (12, VE CONI Salt Li 2, 0-0 (12, VE (12, VE (12, VE CONI Salt Li (12, VE (12, VE) (12, VE (12, VE	10 10 10 10 10 10 10 10 10 10 10 10 10 1	34.6.0 300.0.09 300.0.09 300.00 301.00 302.00 303.00 30	% 20.0.5Cotto 20.0.10 20.0.	Thomas           Fortal           Fast           Fig.           rg           rg	s off tu break , by 2 1: 	rmovis intervention of the second se	rs-BW1 rs-BW1 i chan 33 a fta 2 2 2 2 2 2 2 2 2 2 2 2 2 2 2 2 2 2 2	5% 5% 5% 5% 52% 52% 52% 52% 52% 52% 52%	ebourn e to to 1 1 time e to to 1 1 1 time e to to 1 1 1 time e to to 1 1 1 time e to to 5 5 5 5 5 5 5 5 5 5 5 5 5 5 5 5 5 5 5	Garager Garage	ne: 3: 3: 5: 5: 5: 5: 5: 5: 5: 5: 5: 5: 5: 5: 5:	a 33% 3.3% 3.6% a 10 0 0 0 0 0 0 0 0 0 0 0 0 0 0 0 0 0	to 1 2 4 1 3 0 0 0 3 1 0 15 to 2 0 0 1 2 2 2 2 0 0 0 0 0 1 1 10	DEFE 2 blk 0 0 1 1 DEFE 1 blk 1 2 0 0 0 0 0 0 0 0 0 0 0 0 0 0 0 0 0 0	12 ADB4 ADB4 ADB4 ADB4 ADB4 SOUL S 0 0 0 0 5 5 0 0 0 0 0 0 0 0 0 0 0 0 0
02 April 2 03 Acca 12 Caris 14 Elba 30 Bergr 14 Elba 30 Bergr 14 Elba 30 Bergr 14 Elba 30 Bergr 15 April 24 Elba 15 April 26 45 Kisse 17 Total 45 17 Total 45 10 Dotal 45 10 Dotal 45 10 Dotal 45 10 Dotal 45 10 Dotal 45 10 Dotal 45 11 Total 45	S	lalif: 3- lalif: 4- lalif: 4- lalif: 4- lalif: 4- lalif: 4- lalif: 4- lalif: 9- lalif: 9- lalif: 9- lalif: 9- lalif: 1- lalif: 6- ugars : , Kyle h h h	10:10:58 MGC Verr FRMMCVerr FRMMOIDI:44 * * * * 32:2 32:2 10:0 f f c c g g g	34.6.0 0.0.07 	% % 6 South 20.0. South 20.0.	Thoin Thoin 155 157 157 157 157 157 157 157 157 157	2nd H 2nd H 3-ptr fga 0 1 2 2 2 2 0 4 0 2 1 1 2 2 2 0 4 0 2 1 1 2 2 1 1 2 2 0 1 1 2 2 1 1 2 2 1 1 1 1	alf: 3: ali: 6: 6: 7: 7: 7: 7: 7: 7: 7: 7: 7: 7: 7: 7: 7:	8.37.34 rs-BY1 BY1 d char 33 a fta 2 2 0 0 0 6 2 2 2 0 0 0 6 2 2 2 2 0 0 0 6 2 2 2 2	5% 5% 5% 52% 52% 52% 52% 52% 52% 52% 52%	ERMON E ebourne e to 0 0 1 1 6 6 5 5 5 6 6 6 6 7 1 1 1 0 0 0 5 7 1 3 2 5 5 5 6 6 7 1 1 1 1 1 1 1 1 1 1 1 1 1 1	Garager Garage	ne: 3: 3: 3: 3: 3: 3: 3: 3: 3: 3: 3: 3: 3:	a 1 0 2 2 1 0 0 0 0 0 0 0 0 0 0 0 0 0 0 0	to 1 2 4 1 3 0 0 3 1 1 0 0 0 3 1 1 2 2 2 0 0 1 1 2 2 2 2 0 0 0 0 0 0 1 1 1 0 0 0 0	DEF 2 2 blk 0 0 1 0 0 0 0 1 0 0 0 0 0 0 0 0 0 0 0	S 0 1 1 1 1 1 1 1 1 1 1 1 1 1 1 1 1 1 1
02 April 4 Elba 12 Caris 4 Elba 30 Bergy 11 Elba 4 Elba 30 Bergy 11 Elba 4 Elba 30 Bergy 11 Elba 4 Elba 12 Caris 12 Caris 13 Ruggy 14 Elba 4 Elba 15 Ruggy 16 Monte 16 Monte	t Sound Hall, Sound Hall Deavid Hall, Sound Hall, So	lalif: 3- ialif: 3- ialif: 4- ialif: 4- ialif: 3- ialif: 3- ialif: 9- ialif: 1- ialif: 6- ugars :	10:10:5 80	344.63 2nd 2nd 2nd 2nd 2nd 2nd 2nd 2nd	%%% Scott -Nor 10. Ene tot- fga 11 10 96 3 3 4 7 60 % 60 % 60 0 tot-	Total B6 58 Fast 1:52 ONT <b>11,</b> 6 fg fg fg fg fg fg fg fg fg fg fg fg fg	2nd H 2nd H 2nd H 2nd H 2nd H 2nd H 2nd H 201 201 201 201 201 201 201 201 201 201	alf: 3. alf: 6. points e. Lead st-18: 0 st-18: 0 st-18: 0 st-18: 2 0 0 0 17 alf: 1: alf: 5. alf: 1:	-8 37. -13 4/  -BY 1 1 char 33 a fta 2 0 6 2 2 2 0 0 6 2 2 2 2 0 0 6 2 2 2 0 0 6 2 2 2 2	5% 5.2% 5,2% 5,VEF 1, 3 0, 1 1, 5 0, 1 1, 3 0, 1 1, 3 0, 1 1, 3 0, 1 1, 3 0, 1 1, 3 1, 3 0, 1 1, 3 1, 3 1, 4 1, 1 1, 2 1, 7 1, 7 1	ERMO0 RMON 1 time 2 to 2 to 3 to 4 to 5 to 5 to 5 to 5 to 5 to 5 to 5 to 5	Gar Gar I 15 3 3 4 2 1 0 6 3 3 4 2 6 3 3 4 2 6 6 3 3 4 2 6 6 7 6 7 8 7 8 7 8 7 8 7 8 7 8 7 8 7 8	ne: 35 ne: 35 ne: 55 j. tp 200 7 13 8 2 4 3 0 0 8 65 8 65 8 65 10: 35 0 0 8 65 11: 27 0 12: 35 11: 12: 12: 12: 12: 12: 12: 12: 12: 12:	a 1 0 2 1 0 3 2 1 0 3 2 1 0 3 2 1 0 3 2 1 0 3 2 1 0 3 2 1 0 3 2 1 0 3 2 1 0 3 2 1 0 3 2 1 0 3 2 1 0 1 1 1 1 1 1 1 1 1 1 1 1 1	to 1241300310 15	DE/ REE 2 blk 0 1 0 0 0 0 0 0 0 0 0 0 0 0 0 0 0 0 0	S 0 1 1 1 1 0 0 0 5 ADB4 80UM
02 April 4 Elba 12 Caris 4 Elba 13 Rugg 14 Elba 16 Moké 16 Moké 16 Moké 16 Moké 17 A Elba 16 Moké 17 A Elba 17 A Elba 17 A Elba 17 A Elba 17 A Elba 17 A Elba 18 A Elba 18 A Elba 18 A Elba 18 A Elba 18 A Elba 19 A Elba 19 A Elba 10	t S	lalf: 3- lalf: 3- Randy None. ' 1st 38 25 ' 31,VE ' 12,VE ' 21,VE ' 21	-10 : 5 80 McC Verr ERMO ERM NT 2 MOP D1:4	34.6 30.0 0.0%  call, mont 2nd 48 33 0NT 21.5 10 0 1 1 0 1 21 28.1	% % Scotti -Nor 20.1 10. Score nd-O ERM 20.1 10. Ene tot- fga 11 10 9 6 3 4 7 60 %	Total 86 58 Point Fast 11:52 ONT 11, rgySc fg fg fg 4 1 0 0 0 0 1 0 0 0 0 0 0 0 0 0	2nd H 2nd H 2nd H 2nd H break ( by 2 1: by 2 1: by 2 1: <b>201</b> 9 0 1 2 2 0 4 0 2 1 2 2 0 2 1 2 2 0 2 1 2 2 0 2 1 2 2 0 2 2 1 2 2 0 2 2 1 2 2 0 2 2 1 2 2 0 2 2 1 2 2 0 2 2 1 2 2 2 2	alf: 3 alf: 6 points t. Leac st-18: t 2 0 3 2 2 0 0 0 6 17 alf: 12	-8 37. -13 4/ -BY 1 -BY 1 -BY 1 -BY 1 -BY 1 -BY 1 -BY 1 - -Calor - - - - - - - - - - - - - - - - - - -	5% 5.2% 5,VEF 5,VEF 1ged- of c 0 0 0 1 1 5 1 3 0 4 1 1 0 0 0 0 1 1 0 0 0 4 1 1 3 2 42.9%	ebourn e to 0 1 time 6 to 0 1 1 6 4 3 6 1 1 1 0 5 7 1 34	Gar Gar I 1 Gas I 2 Gas Gar Gar	ne: 38 ne: 33 ne: 55 j. tp 20 7 13 8 2 4 3 0 0 8 65 ne: 35	a 1 0 2 1 0 3 2 1 0 3 2 1 0 3 2 1 0 3 2 1 0 3 2 1 0 3 2 1 0 3 2 1 0 5.0%	to 1 2 4 1 3 0 0 3 1 0 15	DE/ REE 2 blk 0 0 0 0 0 0 0 0 0 0 0 0 0 0 0 0 0 0 0	ADBA 30UM 1 1 1 1 0 0 0 5 ADBA
02 April 2 Caris 33 Accaa 14 Elbau 14 Elbau 10 McK 15 April 2 Caris 10 Regr 10 Regr 10 Net 10	i       %       1st H       1st H       1st H       1st H       1st H       2avid Hall, F       fouls: BYU-I       e: 6300       'eriods       he paint-BY       repoints-By       rts-BY 21, V       Y 2nd-01.4.       ad-BY by 3C       S. ARIZ       4:06 pm at	lalf: 3- lalf: 4- Randy None. ' 1st 38 25 ' 31,VE ' 12,VE ' 21,VER O 2nd-I ' Salt Li Salt Li	-10 : -5 81  McC Verr Verr ERM NT 2 MOI D1:4	34.6 30.0 0.0%  Call, nonf 2nd 48 33 0NT 21. S NT 2 1. S NT 2 1, V	% % Scott -Nor 20. I 10. Score nd-0 ERM	Total B6 58 Point Fast tied- 1:52 ONT <b>11,</b> rgySc	2nd H 2nd H rnley s off tu break   1 time by 2 1: <b>201</b>	alf: 3- alf: 6- points e. Leao st-18: 0 S Aren	-8 37. -13 4  -BY 1 1 char 33	5% 5.2%  5,VEF 1ged-	ERMO RMON 1 time	Gar Gar NT 15 7 2.	ne: 33 ne: 33 ne: 55	5.0% 3.3%		DE/ REE	ADBA
02 Apfel 03 Acca 12 Caris 14 Elbaa 30 Bergr 31 Rugg 40 McKe 45 Kisse TEAM Total: TOTAL FG? 3-Pt. FG% 	1 8 5 5 1st H 5 1st H 1 1st H 1 1st H 1 1st H 1 1st H 1 1st H 1 1st H 1 1st H 1 1st H 1.	lalf: 3- lalf: 4- Randy None.	-10 : -5 8 McC Verr	34.6 30.0 0.0% Call, nont	% % Scott	: Tho ie.	2nd H 2nd H	alf: 3-	8 37.	5%		Gar	ne: 35 ne: 33	5.0% 3.3%		DE/ REE	ADBA
02 Apfel 03 Accai 12 Caris 14 Elbau 30 Bergr 31 Rugg 40 McKe 45 Kisse TEAN Total:	1 s % 1st H	lalf: 9-	-26	34.6	%	U	2nd H	alf: 13	2-34 :	35.39	ś	Gar	ne: 35	5.0%			
02 Apfel 03 Accar 12 Caris 14 Elbau 30 Bergr 31 Rugg 40 McKe 45 Kisse						6	18	10	18	11 2	1 32	18	58				
## Playe 15 Mars 20 Bald, 23 Voelk 32 Fjeld,	alis, Simeor Brendan el, Brian , Evan s, Matt d, Luke oui, Joey simo, Sand um, Josh mann, Pat , Clancy eaney, Ryan	n	* * * *	fg 0 6 3 2 2 0 5 0 0 0 0 3	tot- fga 0 15 10 7 11 0 9 3 0 0 0 0 5	fg fg 0 2 0 0 2 0 0 0 0 0 0 0 0 0 0 0 0 0 0	3-pt fga 0 4 2 1 5 0 5 1 0 0 0 0 0 0	ft 0 2 1 4 0 0 0 2 0 2 0	0 0 4 3 5 0 0 0 0 0 0 0 0 0		1 7 9 4 2 1 1 0 1 0 0		tp 0 14 8 5 10 0 12 0 0 2 0 0 7	a 1 3 1 0 1 0 0 0 0 0 0 0	to 1 4 4 2 0 2 1 0 0 0 1	blk 0 2 1 1 0 0 0 0 0 0 0	s 0 2 4 1 3 1 1 0 0 0 0 0 0
TOTAL FG% 3-Pt. FG% F Throw %	1st H 1st H	lalf: 15 lalf: 6- lalf: 2-	-11 !	54.5	%		2nd H 2nd H 2nd H	alf: 3-	7 42.	9%	,	Gar	ne: 59 ne: 50 ne: 84	).0%			ADBA BOUN
04 EMEF 31 COLL 32 FRED 34 HART 01 ABOL 12 MAGI 13 ZYLS 14 MART 15 ANDE 21 ROGE TEAN	ES, Brandor RY, Jackson JNSWORTH, JETTE, Jimm SOCK, Noai JO, Charles NUSSON, Lo TRA, Brock TINEAU, Nic ERSON, Jam ERS, Stephe I s	, Kyle her h ogan sk nes	* * * *	fg 5 5 1 9 6 4 1 0 0 2 33	tga 7 8 2 19 8 7 3 1 0 4 59	fg 0 1 0 2 0 3 1 0 0 0 2 9	fga 0 6 0 4 1 1 0 3 18	0 0 6 2 0 0 0 0 1 0	0 6 2 0 0 0 0 2 0	1 5 1 2 0 2 0 0 1 0 2	5 3 1 13 6 3 2 0 2 1	1 0 0 3 0	12 11 2 26 14 11 3 0 0 1 6 86	2 4 3 5 1 2 2 0 0 0 1 20	2 2 4 2 1 1 0 0 0 1 15	0 0 1 1 0 0 0 0 0 0 2	2 5 0 1 1 1 0 0 1 0 1 1 1 2 1 2

# BYU VS. UCLA • DEC. 18, 2010 12/18/10 2:30 PM at Anaheim, Calif., Honda Cer VISITORS: BYU 10-1

VISITORS: BYU		51111,	Gali															
32 FREDETTI 01 ABOUO, C 12 MAGNUSS 13 ZYLSTRA, 14 MARTINE 15 ANDERSC 21 ROGERS,	K, Noah ackson VORTH, Kyle 5, Jimmer 2harles SON, Logan Brock AU, Nick IN, James Stephen VORTH, Chris	f g g g	0 1 0 0 1 2	tot- fga 9 1 8 6 15 2 1 1 0 1 1 6 51		3-p fga 0 5 1 8 0 0 0 0 0 0 1 2 17	ft 4 0 6 2 7 0 0 1 0 1 0 1 0	fta 6 0 7 4 8 0 1 0 3 2 0 31	of 5 1 0 0 0 0 0 0 0 0 0 3 2 12		ound 6 2 4 2 2 1 1 0 0 1 4 7 5 35	15 15 2 4 2 4 2 4 1 4 0 0 1 1 3 27	tp 18 2 15 6 25 0 2 3 0 0 4 4 79	a 0 1 2 1 0 0 0 0 0 1 5	to 2 1 1 2 7 2 0 1 0 1 0 2 19	blk 1 0 0 0 0 0 0 0 0 1 0 3	s 0 1 0 0 0 0 0 0 0 1 2	min 30 11 32 29 34 6 7 8 5 4 14 20 200
TOTAL FG% 3-Pt. FG% F Throw %	1st Half: 14 1st Half: 3- 1st Half: 6-	-65	0.0%	6		2nd H 2nd H 2nd H	lalf: 1	1-11	9.1%	5		Gam Gam Gam	e: 23	8.5%			ADB/ BOUI	
HOME TEAM: L ## Player 22 Nelson, R 23 Honeycut 34 Smith, Jos 03 Lee, Malc 11 Jones, La 00 Stover, Ar 10 Lamb, Tyl 05 Anderson 21 Lane, Bre	eeves t, Tyler shua olm zeric tthony ier , Jerime	f c g g	fg 8 4 3 5 0 1 2	tot- fga 15 12 7 11 7 0 2 3 4		3-p fga 2 4 0 4 3 0 2 1 0		fta 13 4 9 4 0 0 4 2	of 1 4 5 2 0 0 0 2	de 3 4 3 1 0 0 1 1 3	tot 4 8 3 0 1 1 5	is 2 4 4 4 0 0 1 2	tp 23 17 15 9 12 0 5 5	a 2 3 1 7 0 2 0 2	to 1 2 3 1 1 0 2 0 0	blk 0 0 0 0 0 0 1	s 0 1 1 2 0 0 0 0	min 32 30 20 33 24 3 15 18 25
TEAM Totals TOTAL FG%	1st Half: 13		7 48.		6	16 2nd H			47.		3 33	Gam		.5%		DE	4 Adb/	
3-Pt. FG% F Throw %	1st Half: 3- 1st Half: 14					2nd H 2nd H						Gam Gam				REI 7	3001	NDS
Officials: Tony Technical fouls Attendance: 12	: BYU-None.	Na UCI	nce, _A-N	Glen one.	Tuitt													
UCLA Game 2 17th A Points in the pi 2nd chance po Bench points-E Last FG-BY 2ni Largest lead-B	aint-BY 36,U0 ints-BY 10,U0 3Y 13,UCLA 1 d-00:16, UCL	r. W Cla Cla .0. S .a 2	34. I 17. Score nd-0	n Cla Point Fast tied 1:04	s off brea -1 tir	k poin ne. Le	ts-BY ad ch	' 4,UC iange	CLA 2		-							
BYU AT 1 12/21/10 7:00	<b>NEBER S</b> pm at Dee Ev	ST.	ATI	E۰	DE	C. 2	1, 2		ו									
32 FREDETTI 04 EMERY, J: 12 MAGNUS 13 ZYLSTRA, 14 MARTINE 21 ROGERS,	Brandon K, Noah Charles VORTH, Kyle E, Jimmer ackson SON, Logan Brock AU, Nick Stephen VORTH, Chris	f g g g	3 0 0 0 2	tot- fga 11 6 5 4 23 10 0 1 2 0 5 67		3-p fga 0 2 2 13 6 0 1 1 0 1 26		fta 4 0 3 2 0 0 0 8 21	of 3 3 1 1 0 0 0 0 1 1 13		ound tot 8 6 9 5 3 2 1 0 1 1 3 2 41	ds pf 3 1 2 1 3 1 0 1 0 2 17	tp 10 6 4 5 28 8 0 0 0 11 72	a 1 2 2 4 1 0 0 0 1 1 11	to 1 1 0 1 5 0 0 0 1 0 9	blk 1 3 1 3 0 0 0 0 0 0 0 0 8	s 2 0 2 1 3 0 0 0 0 1 9	min 29 25 24 23 37 25 7 3 3 5 19 200
TOTAL FG% 3-Pt. FG% F Throw %	1st Half: 13 1st Half: 3- 1st Half: 6-	-10	30.0	%		2nd H 2nd H 2nd H	łalf: 4	1-16	25.0	%		Gam Gam Gam	e: 26	5.9%			ADB/ BOUI	
HOME TEAM: V ## Player 03 BULLING 30 MAHONE 55 MORRIS, 04 BAMFORT 55 HUGHEY, 02 PORTER, 05 RICHARD 25 FULTON, 44 TRESNAK TEAM Totals	ER, Kyle 7, Darin Trevor 14, Scott Lindsey B.J. SON, Jordan Byron , Kyle	f f c g	4 1 3 0	tot- fga 4 7 15 14 4 0 4 2 58	fg 2 0 5 2 1 0 0 0 0	3-p fga 4 0 9 7 3 0 0 0 24	ft 2 1 4 0 5 0 0 0 0	fta 3 2 5 0 6 0 0 0 16	0 0 3 1	de 12 4 3 1	7 2 6 1 1 4 2 2	pf 2 4 3 2 4 0 0 2	tp 12 5 8 17 15 3 0 6 0 66	2 4 1 0 1 0	2 2 1	0 0 1 0 0	s 1 3 0 1 1 0 0 1 7	min 30 31 30 20 2 9 10 200
TOTAL FG% 3-Pt. FG% F Throw %	1st Half: 9- 1st Half: 2- 1st Half: 3-	-92	2.2%	6		2nd H 2nd H 2nd H	lalf: 8	3-15	53.3	%		Gam Gam Gam	e: 41	7%			ADB/ Boui	
					-	-												
Officials: Chris Technical fouls Attendance: 10								e.										

Points in the paint-BY 28,WSU 20. Points off turnovers-BY 12,WSU 6. 2nd chance points-BY 9,WSU 14. Fast break points-BY 2,WSU 2. Bench points-BY 19,WSU 9. Score tied-3 times. Lead changed-1 time. Last Fe-BY 2nd-212, WSU 2nd-00-12. Largest lead-BY by 17 1st-04.37, WSU by 3 1st-17.26.

## 2010-11 BOX SCORES

03 OLIPPER, Bandy * 1 8 1 4 1 1 1 2 3 5 4 3 3 0 1 28 0.1 51 STME, June * 3 5 0 1 2 0 1 4 4 3 4 1 1 2 1 1 5 0 3 0 1 22 1 5 1 3 31 52 BRTEL, Caude * 5 8 0 1 1 4 3 3 6 4 11 0 4 1 3 0 1 2 2 1 3 4 1 4 0 1 3 0 1 2 0 1 8 4 1 1 0 1 2 0 1 1 5 0 0 1 1 2 0 1 8 4 1 1 0 1 2 0 1 1 5 0 0 0 1 1 2 0 1 8 0 1 0 0 1 2 0 1 1 0 0 0 1 2 0 1 1 0 0 0 0	00 34 01 31 32 04 12 31 41 10 3-PF F TI H01 #21 30 24 03 12 32 T07 3-PF TI  Offi	COLLINSWE FREDETTE, EMERY, Jac MAGNUSSZ 274.STRA, B MAGNUSSZ 274.STRA, B MAGTINEAL ROGERS, SI COLLINSWE TEAM Totals TAL FG% + FG% Hrow % ME TEAM: Bu # Player WATT, MICK, Jac BARNETI, C BARNETI,	ckson Brock Brock U, Nick Stephen ORTH, Chri 1st Half: 1 1st Half: 1 1st Half: 2 1st Half: 2 1st Half: 1 1st Half: 1 1st Half: 1 1st Half: 1 1st Half: 2 1st Half:	is 5-13 8-12 f g g g 16-30 2-63 3-56  Duan	2 0 30 4 38. 38.5 66.7 fg 8 1 7 4 4 1 6 2 33 0 53. 3.3? i0.0? ie Alli	1 62 2% % tot- fga 10 2 13 10 8 3 8 5 59 3% 6 6 6 6	fg fg 0 1 4 2 0 0 7 7 Iartin	2nd H 2nd H 3-pi fga 0 0 3 7 3 1 0 0 0 14 2nd H 2nd H 2nd H	Half: 3 Half: 1 t t t t t t t 1 2 3 0 9 Half: 1 lalf: 1 lalf: 1	3-7 4 (4-17) fta 2 3 1 0 2 2 4 0 14	2.9% of 1 0 0 0 2 2 1 9 58.0 2.5%	reb de 5 2 3 1 6 2 2 1 1 2 3 6 %	tot 2 3 1 6 5 4 3 2	Gam Gam Js pf 2 4 2 2 2 5 21 Gam Gam	e: 40. e: 75. tp 17 3 16 12 11 4 15 4 82 e: 55. e: 50.	4% 0% 9% a 2 0 8 2 2 0 3 0 17 9%	to 2 2 3 4 2 2 3	DE/ REE 3 blk 3 0 0 0 0 0 1 0 4 DE/ REE	ADBA 30UN 5 1 0 2 0 1 0 2 0 1 0 2 0 6 ADBA	MLL NDS 14 40- 38 30 14 23 11 200 MLL	F TI HOV ## 12 00 05 22 33 301 03 11 31 31 TOT 3-P F TI 	AL FG% t. FG% wrow % ME TEAI # Player MASS BELLF JASPE STANI WILLIS THOM MARS STANI WILLIS THOM MARS STANI WILLIS THOM MARS COPE TABA TOTALS
$\begin{array}{cccccccccccccccccccccccccccccccccccc$	00 34 01 31 32 04 12 13 14 21 3-P F TI H01 ## 21 30 02 05 24 03 12 32	COLLINSWC FREDETTE, EMERY, Jac MAGNUSSC ZYLSTRA, B MARTINEAL ROGERS, SI COLLINSWC TEAM Totals FAL FG% % FG% ME TEAM: Bu # Flayer WATT, MICKEY, By FILZEN, Zac BARNETT, I, OLDHAM, J. MCCREA, J: ALSTON, Ja TEAM Totals	Ickson iON, Logan Brock WJ, Nick Stephen INT, Nick Stephen Ist Half: 1 Ist Half: 1 Ist Half: 2 Ist Hal	is 13-34 5-13 8-12 f g g g	2 0 30 4 38.5 38.5 66.7 fg 8 1 7 4 4 1 6 2 33	1 62 2% % tot- fga 10 2 13 10 8 3 8 5 59	fg 0 1 4 2 0 0 7	2nd H 2nd H 3-pl fga 0 0 3 7 3 1 0 0 1 4	Half: 3 Half: 1 t t t t t t 1 2 3 0 9	63-7 4 14-17 1 2 3 1 0 2 2 4 0 14	0 0 0 0 0 0 0 2 2 1 9	reb de 5 2 3 1 6 2 2 1 1 2 3	tot 2 3 1 6 5 4 3 2	Gam Gam Js Pf 2 4 4 2 0 2 2 5 21	e: 40. e: 75. tp 17 3 16 12 11 4 15 4 82	4% 0% 9% a 2 0 8 2 2 0 3 0 17	to 2 2 3 4 2 2 3	DE/ REE 3 blk 3 0 0 0 0 0 1 0 4	ADBA 80UM 1 0 2 0 1 0 2 0 6	MLL NDS 30 14 40- 38 30 14 23 11 200	F TH HOI ## 12 00 05 22 33 01 03 11 31 31 TOT 3-P	t. FG% hrow % ME TEAI MASS BELLF JASPE STANI WILLIS THOM MARSS LOPEZ HAWKK TEAM Totals AL FG%
30       CULPPPER, Randy       * 1       8       1	00 34 01 31 32 04 12 13 14 21 41 T0T 3-P F TI	COLLINSWO FREDETTE, EMERY, Jac MAGNUSSO ZYLSTRA, B MARTINEAL ROGERS, SI COLLINSWO TEAM Totals FAL FG% hrow %	ickson iON, Logan Brock VJ, Nick Stephen /ORTH, Chri /ORTH, Chri 1st Half: 1 1st Half: 1 1st Half: 1	is 13-34 5-13	2 0 30 4 38. 38.5	1 62 2% %		2nd H	lalf: 3	3-74	2.9%	5		Gam	e: 40	.4% .0%	13	DE/ Ree	ADBA	ALL	F Ti H0! ##	t. FG% hrow % ME TEAI # Player
33       CULPPPER, Randy       * 1       8       1	00 34 01 31 32 04 12 13 14 21 41 T0T	COLLINSWO FREDETTE, EMERY, Jac MAGNUSSC ZYLSTRA, B MARTINEAL ROGERS, SI COLLINSWO TEAM Totals	ickson GON, Logan Brock AU, Nick Stephen /ORTH, Chri  1st Half: 1	is 13-34	2 0 30 4 38.	1 62 2%										.4%	13	DE/	ADBA	ALL	FT	t. FG% hrow %
03       GULPPPER, Randy       * 1       8       1       4       1       1       1       2       3       5       4       3       3       0       1       28       01         05       STONE, Juyan       * 3       5       0       2       4       1       1       1       1       1       1       1       1       3       1       1       22       15       1       3       1       1       22       15       1       3       1       1       22       15       1       3       1       1       22       15       1       1       0       1       1       1       0       0       1       1       1       0       0       1	10	# Player DAVIES, Bra HARTSOCK,	randon K, Noah harles /ORTH, Kyle	f g g g	7 8 0 1 11 11 1 0	fga 14 13 0 2 24 4 1 0 0	fg 0 3 0 4 0 0 0 1 0	fga 0 3 0 1 12 3 0 0 0 1 0	ft 4 1 8 3 0 0 2 0	6 0 4 1 0 4 0 0 4 0	3 3 1 0 1 0 1 0 1 1 2	de 3 4 3 2 3 0 0 0 1 3 22	tot 6 5 3 2 4 0 1 0 2 4 2 4 2	pf 3 1 3 4 1 4 0 0 0 1 1	18 19 4 34 5 0 0 7 0	1 0 2 0 6 5 0 0 0 0 3	2 0 3 1 3 0 0 0 0 1 2 1	2 3 0 0 0 0 0 0 0 0	1 2 0 1 4 0 0 0 0 0	31 33 20 14 37 36 5 1 3 9	## 00 34 04 31 32 01 12 21	✓ Player DAVIE HART EMER COLLI FRED ABOU
03       GULEPPEPER, Randy       * 1       8       1       4       1       1       1       2       3       5       4       3       3       0       1       28       01         05       STONE, Juyan       * 3       5       0       0       2       1       15       0       0       1       1       21       15       0       0       1       1       0       1       0       1       0       1       0       1       1       0       1       0       1       0       1       0       0       1       1       0       0       1       1       0       0       1       1       0       0       0       1       1       0       0       0       1       1       0       1 </td <td>Atte Sco UTE BYL Poin Ber Las Lan 12/</td> <td>endance: 134 pre by Periods EP J Cougars nts in the pain d chance poin st FG-UTEP 2r gest lead-UTE <b>YU AT BI</b> (30/10 7:00 p</td> <td>403 is 1st 26 39 init-UTEP 4 nts-UTEP 1 ITEP 15,BY 2nd-00:59, IEP by 11 1 SUFFAL pm at Alum</td> <td>18,BY 17,BY 34. S BY 2 Ist-14</td> <td>2nd 42 50 20. I 9. F Score nd-0 4:18,</td> <td>Point: ast b tied- 0:42. BY b</td> <td>Fotal 68 89 s off : reak -0 tin - y 28 <b>30,</b></td> <td>turnov points nes. Le 2nd-1 <b>201</b></td> <td>-UTE ead c 10:45</td> <td>P 10, hang</td> <td>BY 4</td> <td></td> <td></td> <td></td> <td></td> <td></td> <td></td> <td></td> <td></td> <td></td> <td>Atte Sco Fres BYL Poir 2nd Ben Las Larg 01/</td> <td>endance re by Pe sno Pac J Couga nts in th I chance ich poin t FG-FP gest lea <b>(U A1</b> 05/11</td>	Atte Sco UTE BYL Poin Ber Las Lan 12/	endance: 134 pre by Periods EP J Cougars nts in the pain d chance poin st FG-UTEP 2r gest lead-UTE <b>YU AT BI</b> (30/10 7:00 p	403 is 1st 26 39 init-UTEP 4 nts-UTEP 1 ITEP 15,BY 2nd-00:59, IEP by 11 1 SUFFAL pm at Alum	18,BY 17,BY 34. S BY 2 Ist-14	2nd 42 50 20. I 9. F Score nd-0 4:18,	Point: ast b tied- 0:42. BY b	Fotal 68 89 s off : reak -0 tin - y 28 <b>30,</b>	turnov points nes. Le 2nd-1 <b>201</b>	-UTE ead c 10:45	P 10, hang	BY 4										Atte Sco Fres BYL Poir 2nd Ben Las Larg 01/	endance re by Pe sno Pac J Couga nts in th I chance ich poin t FG-FP gest lea <b>(U A1</b> 05/11
03       CULEPPEPR, Randy       * 1       8       1       4       1       1       1       2       3       5       4       3       3       0       1       28       01         05       STONE, Juyan       * 3       5       0       0       2       1       15       0       1	F TI	hrow % 	1st Half: 8 lartzell, Kell	8-9 8 ly Sel	8.9% If, Br	6 ent D	ugas	2nd H											sour	ND2	F Th Offi	hrow % cials: Bi
03         CULPEPPER, Randy         * 1         8         1         4         1         1         1         2         3         5         4         3         3         0         1         28         01           05         STONE, Juyan         * 3         5         0         2         4         1         1         1         2         3         1         3         0         1         28         011           32         BRITEN, Claude         * 6         1         2         0         3         4         1         1         1         3         3         0         1         20         15         0         1         1         1         3         3         6         4         1         0         1         3         3         1         1         3         2         1         0         1         3         1         1         3         3         6         4         1         0         1         3         2         1         1         3         2         1         1         3         2         1         1         3         2         1         1         3         1	## 00 01 31 32 34 04 12 13 14 15 21 41 T0T	# Player DAVIES, Br. ABOUO, Ch. COLLINSWC FREDETTE, HARTSOCK, EMERY, Jac MAGNUSSC ZYLSTRA, B MARTINEAL ANDERSON ROGERS, SI COLLINSWC TEAM Totals TAL FG%	randon harles ORTH, Kyle , Jimmer K, Noah ickson Brock Brock U, Nick N, James Stephen JORTH, Chri  1st Half: 1	* * * *	6 1 8 4 6 1 0 0 1 0 1 29 29 9 41.	fga 9 3 4 18 7 11 2 0 2 1 1 6 64 4%	fg 0 1 4 1 6 0 0 0 0 0 0 0 1 2	fga 0 1 3 7 2 9 0 0 1 0 1 1 2 5 2nd H	ft 3 0 5 1 5 0 0 0 5 0 19 19 1alf: 1	4 0 5 2 6 0 0 0 5 0 2 2 2 2 2 2 2 2 2 2 0 0 0 5 2 0 0 0 5 2 0 0 0 5 2 6 0 0 0 0 5 2 6 0 0 0 0 0 0 0 0 0 0 0 0 0 0 0 0 0 0	3 0 2 2 0 1 0 0 0 0 0 3 2 13 5 48.0	de 4 1 0 6 3 6 1 0 0 1 2 4 1 29 5%	tot 7 1 0 8 5 6 2 0 1 2 7 3	pf 2 2 3 1 4 3 0 0 0 0 1 2 18 Gam	15 2 3 25 10 23 2 0 0 2 5 2 89 e: 45.	2 0 3 9 1 4 0 1 0 1 0 1 22 3%	2 2 1 5 1 0 1 0 0 2 0	0 0 0 0 1 0 0 0 0 0 0 0 0 0 0 0 0 0 0 0	1 0 0 0 0 0 0 0 0 0 0 0 0 0 0 0 0 0 0 0	29 37 31 36 4 2 2 14 18 200	### 00 01 31 32 34 04 12 13 14 15 21 41	ABOU COLLI FREDI HART EMER MAGN ZYLST ANDE ROGE COLLI TEAM Totals
03         CULPEPPER, Randy         * 1         8         1         4         1         1         1         2         3         5         4         3         3         0         1         28         [01]           05         STONE, Luyan         * 3         5         0         0         2         4         1         1         2         3         1         33         0         1         28         [01]           32         BRITTEN, Claude         * 6         12         0         0         3         4         1         1         2         1         15         0         0         1         23         BRITTEN, Claude         * 6         1         1         1         4         3         6         4         11         0         1         0         0         1         30         1         22         15         1           44         POLC, Christian         * 7         1         1         1         2         1         1         0         0         1         33         0         1         23         1         3         1         1         2         0         1         3         3 <td>3-P</td> <td>ት. FG%</td> <td>1st Half: 1</td> <td>1-61</td> <td>6.7%</td> <td>6</td> <td></td> <td>2nd H</td> <td>lalf: 1</td> <td>l-4 2</td> <td>5.0%</td> <td>Ś</td> <td></td> <td>Gam</td> <td>e: 20.</td> <td>.0%</td> <td></td> <td>REE</td> <td></td> <td></td> <td>3-P</td> <td>"AL FG% t. FG% hrow %</td>	3-P	ት. FG%	1st Half: 1	1-61	6.7%	6		2nd H	lalf: 1	l-4 2	5.0%	Ś		Gam	e: 20.	.0%		REE			3-P	"AL FG% t. FG% hrow %
tot-fg 3-pt rebounds ##Player fg fga fg fga ft fta of de tot pf tp a to blk s min ##F					20	63	0 0 0 0	1 4 1 0 0	3 1 0 1 2 0	4 4 0 2 3 0	1 3 1 0 1 2 0	2 6 1 3 2 1 0 3 1 4	3 7 2 6 3 1 5 1 4	5 4 1 4 0 5 1 0	4 15 11 15 0 9 6 0	5 0 0 0 0 0 1 0	2 3 4 0 2 1 0 0	1 0 0 0 2 0 1	1 1 0 1 0 0	31 22 30 38 6 18 11 16	04 15 20 32 02 10 21	CHRIS LEGRE WILD, MORG

2nd chance points-BY 9,UB 9. Fast break points-BY 8,UB 4. Bench points-BY 12,UB 23. Score tied-3 times. Lead changed-0 times. Last FG-BY 70-01:12, UB 2nd -00-26. Largest lead-BY by 11 1st-14:24, UB None.

SNO PACIFIC • JAN. 1. 2011 at Marriott acific 10-3 rebounds de tot 4 4 1 2 0 0 fga 4 7 3 fta blk 0 0 1 fga 8 11 fg ft pf O tp 8 to 0 1 0 fg 3 2 37 31 19 0 2 0 0 1 2 \* /att 0 0 0 0 2 0 1 aun 4 0 0 0 4 4 33 27 22 0 1 0 3 1 nte n 12 18 1 0 0 1 6 4 25 2 0 1 0 0 5 6 Ô î 0 1 0 0 0 1 0 0 0 2 0 1 1 2 1 2 0 17 lall or 3 0 0 25 65 4 23 3 3 8 16 24 16 57 9 9 3 6 200 
 1st Half:
 11-30 36.7%
 2nd Half:
 14-35 40.0% Game:
 38.5%

 1st Half:
 1-12 8.3%
 2nd Half:
 3-11 27.3%
 Game:
 17.4%

 1st Half:
 1-1 100%
 2nd Half:
 2-2 100%
 Game:
 100%
 DEADBALL REBOUNDS 0 Cougars 14-1 tot-fo 3-nt rehounds blk s 0 0 1 0 1 3 fga 3 4 fga 0 2 5 5 1 fta 4 2 0 2 1 de tot 4 5 4 5 2 3 0 1 5 5 4 5 1 3 2 3 fg O O ft 2 2 0 of 1 pf 2 0 1 0 tp 4 6 10 13 14 12 2 0 to 0 2 1 min 23 15 20 22 21 22 us .'H, Kyle .1mer .oah \* \* \* 1 1 0 1 0 0 4 3 1 2 1 1 0 0 2 0 0 0000 Logan 0 0 0 0 0 0 0 0 8 10 1 4 3 2 2 0 3 1 0 1 0 lick 1 0 1 0 0 0 0 0 1 11 11 2 0 0 1 0 1 0 2 1 1 3 3 0 18 mes 2 0 16 1 0 0 3 5 1 5 8 6 17 11 1 0 0 0 H. Chris 4 5 Ô Ő 3 4 3 19 30 60 12 30 21 24 16 32 48 6 93 23 11 4 5 200 2nd Half: 15-32 46.9% 2nd Half: 7-18 38.9% 2nd Half: 12-14 85.7% Game: 50.0% Game: 40.0% Game: 87.5% DEADBALL REBOUNDS Half: 15-28 53.6% Half: 5-12 41.7% Half: 9-10 90.0% 1 . Ruben Ramos, Casev McClellan sno Pacific-None. BYU Cougars-None 1st 24 44 2nd 33 49 Total 57 93 FPU 24,BY 30. Points off turnovers-FPU 12,BY 15. FPU 8,BY 19. Fast break points-FPU 4,BY 4. 10,BY 46. Score tied-22 times. Lead changed-2 times. 0:18. BY 2nd-00:29 / 2 1st-15:50, BY by 39 2nd-06:03. V • JAN. 5. 2011 at Tarkanian Court, Thomas & Mack Center 1, 1-0 tot-fa 3-pt rohound fg f 5 5 f 2 7 g 8 13 g 0 4 g 12 25 0 ? ft 5 1 fta de tot 6 10 6 7 4 4 2 3 5 6 3 5 2 3 1 1 fg 0 of 4 1 0 pf 3 2 4 5 0 fga 0 3 9 1 13 tp 15 6 22 3 39 to 1 2 0 4 3 2 s 0 0 on Dah 29 37 34 32 40-0 4 10 0 in g H, Kyle g 6 3 4 8 10 2 2 0 2 0 0 0 7 1 imer 0 0 0 2 2 18 ıs Logan 1 1 0 1 28 63 14 28 19 26 12 30 42 21 89 9 13 2 3 200 
 Ist Half:
 13-34
 38.2%
 2nd Half:
 15-29
 51.7%
 Game:
 44.4%
 DEADBALL

 Ist Half:
 7-16
 43.8%
 2nd Half:
 7-12
 58.3%
 Game:
 50.0%
 REBOUNDS

 Ist Half:
 5-5
 100%
 2nd Half:
 14-21
 66.7%
 Game:
 73.1%
 5
 12-3.0-1 tot-fo 3-pt rehounds de tot pf 1 6 4 3 3 1 to blk s 1 0 0 2 0 2 fga 0 5 ft 2 2 fta 4 2 of 5 0 tp 10 10 fg 4 3 fga 7 fg 0 2 a 1 min rice car 21 35 27 29 36 5 24 9 14 ģ 00 00 00 00 03 0 877 1 2 4 1 1 1 0 :x hace n itrell nthony 5 16 0 1 2 2 2 1 2 5 3 2 0 0 8 0 3 0 0 4 10 0 2 9 12 2 5 2 4 0 6 2 0 0 8 5 0 0 2 0 1 3 3 1 0 tin 0 27 66 7 19 16 25 15 25 40 17 77 15 12 4 8 200 2nd Half: 13-32 40 6% Half: 14-34 41 2% Game: 40.9% DFADRALI Half: 3-8 37 5% 2nd Half: 4-11 36 4% Game: 36.8% REBOLINDS Half: 4-9 44 4% 2nd Half: 12-16 75.0% Game: 64.0% Call, Dick Cartmell, John Higgins J-None. UNLV-THOMAS, Quintrell; TEAM Total 89 77 1st 38 35 2nd 51 42 RY 22 LV 34 Points off turnovers-RY 8 LV 14 RY 13 I V 8 Fast break points-RY 2 I V 4 2nd charlee points-by 13,12 %, rask break points-by 2,12 4. Bench points-BY 4,1V 36. Score tied-1 time. Lead changed-6 times Last FG-BY 2nd-00-47, 1V 2nd-01:00. Largest lead-BY by 21 2nd-04:34, LV by 10 1st-06:55.

#### BYU VS. AIR FORCE • JAN. 8, 2011 01/08/11 1:02 pm at Marriott Center, Provo, Utah VISITORS: Air Force 10-5, 1-1 MWC 3-pt fga 5 1 3 de tot 2 3 3 3 2 3 fg 3 fta blł of fga 8 5 6 fg 2 0 0 mir 2 2 2 2 tp 8 9 5 14 FOW, Tom 0 6 2 20 34 10 0 3 1 1 0 1 1 2 2 0 0 0 0 0 3 20 30 28 36 15 8 22 11 BROEKHUIS, Taylor FLETCHER, Todd c 3 2 g 14 LYONS, Michael 9 0 4 4 3 4 1 0 0 1 0 3 2 2 0 35 05 WASHINGTON Evan 0 0 4 1 62 4 8 13 1 0 5 3 0 FITZGERALD Mike ŝ 13 24 32 0 1 0 0 2 2 2 2 2 0 0 0 0 7 2 BOHANNON, Zach 0 0 0 2 1 0 4 0 0 0 2 1 BROOKS, Derek HEMPSEY, Shawn 2 0 0 0 2 0 3 0 TEAM Totals..... 22 48 6 17 16 23 5 20 25 19 66 10 12 1 8 200 TOTAL FG% 1st Half: 11-25 44.0% 2nd Half: 11-23 47.8% Game: 45.8% DEADBALL 3-Pt. FG% F Throw % 1st Half: 3-11 27.3% 2nd Half: 3-6 50.0% Game: 35.3% 1st Half: 5-9 55.6% 2nd Half: 11-14 78.6% Game: 69.6% REBOUNDS 3,1 HOME TEAM: BYU Cougars 16-1, 2-0 MWC fga f 4 ( 8 3-nt rohound ft fta 6 7 0 0 2 2 3 4 7 7 rebound de tot 3 6 7 11 2 3 3 6 3 3 2 4 fga 0 2 of 3 4 ## Pla fg 2 5 2 fg 0 2 рf 5 4 to 2 0 3 2 4 bik 0 0 0 tp 10 12 8 7 22 s 1 0 min 19 36 37 25 38 16 10 2 17 ## Player 00 DAVIES, Brandon 34 HARTSOCK, Noah 04 EMERY, Jackson 31 COLLINSWORTH, Kyle 32 FREDETTE, Jimmer 14 APRILO, Charles a 1 2 5 11 11 1 3 0 g 0 5 14 8 g 01 12 13 ABOUO, Charles 1 4 0 0 0 2 4 2 0 0 8 3 0 0 0 0 1 0 0 1 1 1 0 0 1 0 0 0 MAGNUSSON, Logan 2 1 1 2 0 0 4 0 4 Ô ZYLSTRA, Brock 21 ROGERS, Stephen 3 5 2 0 0 1 6 1 0 TEAM Totals 24 57 9 30 19 22 13 25 38 22 76 15 13 1 4 200 TOTAL FG% 3-Pt. FG% F Throw % 1st Half: 12-31 38.7% 1st Half: 4-15 26.7% 1st Half: 9-10 90.0% 2nd Half: 12-26 46.2% 2nd Half: 5-15 33.3% 2nd Half: 10-12 83.3% Game: 42.1% Game: 30.0% Game: 86.4% DEADBALL REBOUNDS Officials: Rick Batsell, Tony Padilla, Glen Mayberry Technical fouls: Air Force-None. BYU Cougars-None Attendance: 22700 Score by Periods 1st 2nd Total Air Force BYU Cougars 30 37 36 39 66 76 Jackson Emery ties Danny Ainge for school record in career steals - 19 Points in the paint-AF 22,BY 26. Points off turnovers-AF 13,BY 14. 2nd chance points-AF 4,BY 18. Fast treak points-AF 2,BY 6. Bench points-AF 22,DY 17. Sone feet 2 times. Lead changed-3 times Last FG-AF 2nd-01.19, BY 2nd-00.43. Last FG-AF 2nd-01.19, BY 2nd-00.43. - 195 Largest lead-AF by 5 1st-18:39, BY by 18 2nd-14:10... BYU VS. UTAH • JAN. 11. 2011 01/11/11 6:32 p.m. at Salt Lake City, Utah (Huntsman Center) VISITORS: BYU 17-1, 3-0 MWC 3-pt fga 0 4 7 tot-f fg fga 5 13 4 8 6 11 4 11 16 28 # # Plauo tot 1 6 3 fg 0 2 5 ft 2 2 3 fta 4 2 3 2 9 2 0 0 0 of 1 1 0 4 1 1 de 0 5 3 tp 12 20 11 47 0 0 0 0 to 0 0 1 blk 2 0 1 min 15 35 35 35 35 9 15 3 1 # Player DAVIES, Brandon HARTSOCK, Noah EMERY, Jackson COLLINSWORTH, Kyle FREDETTE, Jimmer ABOUO, Charles MACNUSSON Learen 4 3 2 3 00 34 04 31 32 01 g 4 g 8 4 3 2 2 0 0 0 0 0000 2 2 3 0 1 0 3 g 9 1 1 0 4 0 0 0 0 0 0 ŏ 0 0 0 0 0 0 0 0 12 MAGNUSSON, Logan 0 0 0 0 0 0 1 0 0 1 0 0 1 0 0 0 0 2 13 14 ZYLSTRA, Brock MARTINEAU, Nick 0 ANDERSON, James ROGERS, Stephen TEAM 0 0 1 1 3 0 0 2 15 21 0 0 0 2 2 0 0 0 0 13 1 0 1 0 0 Totals.. 36 76 14 24 18 24 11 19 30 21 104 18 5 4 12 200 1st Half: 19-38 50.0% 2nd Half: 17-38 44.7% Game: 47.4% DEADBALL TOTAL FG% 3-Pt. FG% F Throw % 1st Half: 8-14 57.1% 2nd Half: 6-10 60.0% Game: 58.3% 1st Half: 7-9 77.8% 2nd Half: 11-15 73.3% Game: 75.0% REBOUNDS HOME TEAM: Utah 7-10, 0-3 MWC tot-fa 3-pt fga 0 5 0 1 3 ındı to blk s 3 0 0 6 0 2 2 3 0 4 0 1 1 3 0 1 0 0 4 0 0 ft fta of 5 6 6 8 9 3 0 0 1 ## Player fga 9 fg 0 de tot 5 11 1 4 11 12 3 3 8 10 1 1 0 0 0 0 1 1 fg 4 7 3 pf 3 4 0 4 1 3 ## Player 20 O'BRIEN, JJ. 21 CLYBURN, Will 51 FOSTER, David 15 WATKINS, Josh 32 GLOVER, Shawn 00 HINES, Chris 26 KUPFTS, Chris tp 13 23 6 19 a 0 2 1 7 0 1 0 2 0 1 0 0 0 34 39 27 27 25 15 14 f f c 8 0 11 16 3 9 10 0 12 0 0 0 2 0 0 0 0 g g 0 0 8 3 0 5 02 10 42 KUPETS, Chris 0 3 0 4 0 DIMARIA, Antonio 0 0023 0 0 0 0 0 0 0 0 0 2 0 0 0 0 0 0 6 13 WASHBURN, Jason TFAM 1 2 3 26 58 3 12 24 27 13 32 45 18 79 11 22 6 3 200 Totals 1st Half: 16-32 50.0% 1st Half: 1-3 33.3% 1st Half: 9-10 90.0% 2nd Half: 10-26 38.5% 2nd Half: 2-9 22.2% 2nd Half: 15-17 88.2% Game: 44.8% Game: 25.0% Game: 88.9% TOTAL FG% DEADRALL 3-Pt. FG% F Throw % REBOUNDS Officials: David Hall, Ed Hightower, Larry Spaulding Technical fouls: BYU-None. Utah-None. Attendance: 11243 2nd 51 37 Score by Periods 1st Total BYU 53 42 104 Utah 70 Points in the paint-BY 28,UU 44. Points off turnovers-BY 33,UU 6. 2nd chance points-BY 11,UU 15. Fast break points-BY 5,UU 8. Bench points-BY 2,UU 10. Score tied-5 times. Lead changed-4 times. Last FeB Y2nd-110, UU 2nd-02nd6. Largest lead-BY by 29 2nd-06:18, UU by 5 1st-13:32.



## 2010-11 BOX SCORES

fg O O

1 0 0

0 1 1 10

1

0

BYU AT WYOMING • FEB. 2. 2011

BYU AT WYUNING 2/2/11 6:02 p.m. at Laramie, Wyo. (Arena-A VISITORS: No. 8/9 BYU 21-2 (7-1 MWC) tot-fg

## Player fg 00 DAVIES, Brandon f 9 34 HARTSOCK, Noah f 104 EMERY, Jackson g 31 COLLINSWORTH, Kyle g 12 FREDETE, Jimmer g 101 ABOUD, Charles 1 12 MAGNUSSON, Logan 0 13 ZVISTRA, Brook 0 13 EMDERDON Lenzer 0

15 ANDERSON, James 21 ROGERS, Stephen TEAM

3-Pt. FG% F Throw %


## Player

TEAM

BYU VS.T 01/18/11 8:02 VISITORS: TCU 1	pm at Provo,	<b>l. 18</b> Utah,	Marrio	ott Ce													01/2	<b>U VS S</b> 26/11 8:15 FORS: San	p.m. at	Provo	, Uta
## Player 04 FIELDS, An 12 CERINA, N 33 GREEN, Ga 05 MOSS, Ror 10 THORNS, F 15 GACESA, N 23 CADOT, J.F. 25 HILL, Greg TEAM Totals	likola arlon nnie Hank Vikola R. S	g 2 2 4 1	5 8 0 17 9 7 6		3-pt fga 1 0 5 5 3 2 0 2 18	0 2 4 2 0 1 0	2 0 2 5 3 1 0	of 1 2 3 1 2 1 0	reboun de toi 3 4 3 3 3 5 3 6 7 3 5 2 3 0 0 1 1 24 34	pf 3 3 1 2 3 2 4 2	中 2 4 10 27 7 5 9 3 67	2 0 0 10 1 3	1 0 0	1 0 0 0 0 1 0	s 1 1 1 0 0 1 5	min 30 22 28 34 34 18 22 12 200	04 15 32 22 23 05 10	Player THOMAS, LEONARD WHITE, Bi TAPLEY, C GAY, D.J. CARLWEL SHELTON RAHON, J TEAM Totals	, Kawhi Illy Chase L, Brian , Tim ames		f f g
TOTAL FG% 3-Pt. FG% F Throw %	1st Half: 12 1st Half: 3- 1st Half: 3-3	8 37.5	%		2nd H 2nd H 2nd H	alf: 5-	-10 5	0.0%	6	Gar	ne: 38 ne: 44 ne: 64	.4%		DEA Ree 1			3-Pt	AL FG% : FG% row %			1st   1st   1st
HOME TEAM: BY				f.~					rebour		10. 0	.070		•				ie team: e	BYU Coug	ars 2	
## Player 00 DAVIES, Br 34 HARTSOCK 04 EMERY, Ja 11 COLLINSW 32 FREDETTE, 01 ABOUO, Cf 12 MAGNUSS 13 ZYLSTRA, E 14 MARTINEA 15 ANDERSON 21 ROGERS, S 16 TEAM Totals	K, Noah ickson /ORTH, Kyle ;, Jimmer harles iON, Logan Brock AU, Nick N, James Stephen	g 6 1 0 0 0 3	g fga 10 9 8 4 16 3 1 0 0 0	fg 0 1 5 0	3-pt fga 0 3 7 0 5 2 0 0 0 0 0 1 1 8	7 5 2 7 0 0 0 0 0	11 5 0 2 8 0 0 0 0 0 0 0	of 1 3 0 2 0 0 0 0 0 0 0 0 0 0 0 0 0 0 0 0 0	rebound de toi 8 9 6 9 2 2 7 9 3 3 3 3 0 0 1 1 0 0 0 0 4 4 2 34 42	pf 1 2 4 3 2 0 0 0 0 0 0 4	tp 13 14 17 10 21 2 0 0 0 0 6 83	2 1 4 5 0 0 0 0 1	to 1 0 4 3 0 1 0 0 1 2 13	blk 1 1 0 0 0 0 0 0 0 0 0 3	s 1 2 2 0 0 1 0 0 0 0 0 0 0 0 0 0 0	min 30 36 31 32 36 9 7 3 1 1 1 1 4 200	00 34 04 31 32 01 15 21 TOT 3-Pt	Player DAVIES, E HARTSOC EMERY, J; COLLINSV FREDETH ABOUD, C ANDERSC ROGERS, TEAM Totals AL FG%	K, Noah ackson VORTH, F E, Jimme Charles IN, Jame Stephen  1st Ha 1st Ha	(yle r s lf: 13-1	g ( ( ( ( ( ( ( ( ( ( ( ( ( ( ( ( ( ( (
3-Pt. FG%	1st Half: 18 1st Half: 6- 1st Half: 5-	11 54	.5%		2nd H 2nd H 2nd H	alf: 2-	7 28	.6%		Gan	ne: 49 ne: 44 ne: 80	.4%		DEA Ree 1			Offic	row % ials: Rand inical fouls	1st Ha y McCall San Die	Vern	ie Ha
Officials: Tom O Technical fouls: Attendance: 161	TCU-HILL, G	Whiteh reg. B	iead, E YU Coi	ric C Jgars	urry s-None												Scor San	ndance: 22 re by Perior Diego Stat	ds e	1st 31	2r 27
Score by Periods TCU	ls 1st 30	2n 37		Fotal 67													Mar	Cougars riott Center	sellout.	30	4
BYU Cougars Points in the pai 2nd chance poir Bench points-TC Last FG-TC 2nd Largest lead-TC	nts-TC 6,BY 1 C 17,BY 8. Sc I-00:24, BY 2	l 1. Fa :ore tii nd-03	oints o st brea ed-1 tir e03.	ik po me. I	ints-TC Lead cl	8,BY ange	2.										2nd Ben Last	ts in the pa chance po ch points-S FG-SDSU jest lead-S	ints-SDS SDSU 10, 2nd-00:3	U 13, BY 4. 23, B'	,BY 2 . Scor Y 2nd
BYU AT C 01/22/11 7:02 VISITORS: BYU 1	p.m. MT at Fi	ort Co	llins, C	olo.	(Moby /					da							01/2	<b>U AT 1</b> 29/11 2:06 Fors: Byu	p.m. at	The P	'it/Bo
## Player 00 DAVIES, Br 34 HARTSOCK 04 EMERY, Ja 31 COLLINSW 32 FREDETTE, 01 ABOUO, Cf 12 MAGNUSS 15 ANDERSON 21 ROGERS, S TEAM Totals	K, Noah ickson /ORTH, Kyle :, Jimmer harles iON, Logan N, James Stephen	g 1 2 0 0 0	8 5 12 8 1 24 2 2 0	fg 0 1 4 1 4 1 0 0 0	3-pt fga 0 2 10 1 9 1 2 0 1 2 0	2 0 3 16 0 0 0 0	4 0 4 17 0 0 0 0	of 5 1 0 2 0 1 0 2 0 2	reboun de toi 4 9 2 3 1 1 4 6 4 4 0 0 0 1 2 2 1 1 4 6 2 3 3 3 3 4 4 6 2 3 3 1 4 6 4 4 0 0 0 1 2 3 1 1 4 6 4 4 5 2 3 1 1 4 6 4 4 5 6 6 7 1 1 1 4 6 7 1 1 1 1 1 1 1 1 1 1 1 1 1	pf 5 4 1 3 2 3 0 4 1	tp 12 3 16 42 5 0 0 0 94	2 3 6 4 0 1 0	to 0 1 0 2 2 1 0 0 1 7	blk 1 2 0 0 1 0 1 0 5	s 1 0 1 0 2 0 0 0 0 4	min 23 19 38 36 38 17 9 14 6 200	00 34 04 31 32	Player DAVIES, E HARTSOC EMERY, J; COLLINSV FREDETTI ABOUO, C MAGNUS: ZYLSTRA, ANDERSC ROGERS, TEAM Totals	K, Noah ackson VORTH, F Jimme Charles SON, Log Brock IN, Jame Stephen	(yle r an s	f ( f g g g ) ( (
TOTAL FG% 3-Pt. FG% F Throw %		1st H		14 5	62.5% 7.1% 0%	2nd	Half:	3-12		6 Ga	me: 4	2.3%	5	DEA Ree 2				AL FG%			1st   1st
HOME TEAM: Co	olorado State			IWC	3-ot				rebour	ds				-				row % 1e team: N	lew Mevi	ico 1º	1st I
## Player 01 FRANKLIN, 32 OGIDE, AN 02 EIKMEIER, 12 NIGON, Ad 22 GREEN, DO 4 HORNUNG 05 WILTZ, Mor 11 CARR, Jess 23 BELL, Will 23 SMITH, Dw 44 SMITH, Gre TEAM Totals	dy , Wes Jam orian &, Pierce ee se vight eg	f 6 f 6 g 9 g 2 0 g 2 0 0 1 1 2	g fga 10 11 19 0 7 3 1 0 0 1	" fg 0 0 5 0 1 0 0 1 0 0 1 0 7	fga 0 9 0 3 0 1 0 1 0 1 4	ft 9 6 2 0 3 0 0 0 0 2	8 2 0 4 0 0 0 2 3	of 2 5 1 0 0 1 0 0 0 1 0 0	de to 2 4 5 10 4 5 0 0 2 2 1 2 0 0 2 2 1 2 2 2 1 2 2 2 1 2 1 2 1 2	pf 2 3 2 2 4 1 0 1 1 3 2	tp 21 18 25 0 8 4 0 0 5 4 85	1 5 0 0 1 0 1	3 1 0 1 1 0 0 0 0 3	2 0 0 0 0 0 0 1 1	s 1 0 1 1 0 0 0 0 0 1 4	min 27 33 36 12 34 15 3 6 4 12 18 200	## 32 53 05 10 23 00	Player GORDON, KIRK, Ale: GARY, Da WILLIAMS McDONAI HARDEM/ ADAMS, C FENTON, SNELL, TO BAIRSTON TEAM Totals	Drew c S, Kendal JD, Philli AN, A.J. Chad Jamal Jamal N, Camer	l	f c ( g g (
TOTAL FG% 3-Pt. FG% F Throw %	1st Half: 14 1st Half: 3- 1st Half: 9-	-31 4 6 50.0	5.2% 1%		2nd H 2nd H 2nd H 2nd H	alf: 13 alf: 4-	3-25 -8 50	52.0 .0%	%	Gar Gar	ne: 48 ne: 50 ne: 72	.2%		DEA REE 4	DBA	ALL.	3-Pt	AL FG% . FG% row %	1st Ha 1st Ha 1st Ha	lf: 1-5	5 20.
Officials: Bill Gra Technical fouls: Attendance: 874	acey, Larry S BYU-None. (	pauldi	ng, Ha	l Lus te-Ni	ik												Tech	ials: Bob S inical fouls ndance: 15	Staffen, M : BYU-No	evin	Brill,
Score by Period: BYU Colorado State	is 1st 55 40	2n 39 45	9	Fotal 94 85													BYU	re by Period Mexico	:	1st 36 32	2r 41 54
Points in the pai 2nd chance poir Bench points-B Last FG-BY 2nd	nts-BY 10,CS	13. F	ast bre	eak p	ioints-E	Y 4,0	S 9.										2nd	ts in the pa chance po ch points-B	ints-BY 6	6,NM	11. F

#### STATE • JAN. 26, 2011 tah, Marriott Center , 5-1 3-pt fga ft 0 2 5 5 2 0 5 0 5 0 5 2 0 0 tot-fg fga f 11 ( 20 rehounds fta 2 8 of 2 9 fg 4 8 fg 0 1 min 36 36 34 28 37 9 7 7 0 2 0 2 0 3 1 0 1 3 0 0 0 1 0 0 4 1 3 3 5 6 19 22 62 5 20 9 15 18 24 42 14 58 10 12 4 5 200 Haif: 12-30 40.0% 2nd Haif: 10-32 31.3% Game: 35.5% DEADBALL Haif: 3-7 42.9% 2nd Half: 2-13 15.4% Game: 25.0% REBOUNDS Haif: 4-5 80.0% 2nd Half: 5-10 50.0% Game: 60.0% 2 . 6-0 tot-fg 3-pt rebounds fg fga 6 8 3 7 1 7 fga 0 2 fg 0 0 ň 0 1 14 24 0 8 0 0 0 5 5 4 0 0 0 0 1 1 3 4 25 56 5 15 16 19 9 26 35 14 71 10 7 9 8 200 44.8% 2nd Half: 12-27 44.4% Game: 44.6% DEADBALL 2nd Half: 2-7 28.6% 2nd Half: 15-17 88.2% Game: 33.3% Game: 84.2% REBOUNDS 1 7.5% 0.0% Harris, Mike Reed e-None. BYU Cougars-None. Total 58 71 2nd 27 41 / 26. Points off turnovers-SDSU 10,BY 16. / 2. Fast break points-SDSU 6,BY 4. core tied-7 times. Lead changed-15 times. 2nd-00:39. #30, BY by 13 2nd-01:55. CO • JAN. 29, 2011 ob King Court 3-pt fga 0 2 7 tot-fa rehounds min 38 36 26 29 36 24 0+ 0+ 7 28 67 8 20 13 20 13 23 36 17 77 14 10 1 10 200 t Half: 14-33 42.4% 2nd Half: 14-34 41.2% Game: 41.8% DEADBALL t Half: 2-7 28.6% 2nd Half: 6-13 46.2% Game: 40.0% REBOUNDS t Half: 6-9 66.7% 2nd Half: 7-11 63.6% Game: 65.0% 3 (3-4 MWC) 3-pt tot-fg rebounds fg 7 de tot pf 8 12 2 tp 15 0 14 16 2 4 3 1 3 4 233 046 4 16 4 11 2 3 0 7 1 2 1 16 1 2 10 2 11 2 3 0 7 1 935 2 1 3 2 2 4 0 0 1 1 0 0 0 0 2 0 0 3 3 3 0 1 6 0 0 0 2 2 0 0 2 9 1 0 4 0 2 3 0 1 3 4 31 61 8 20 16 19 8 29 37 19 86 17 11 3 6 200 45.2% 2nd Half: 17-30 56.7% Game: 50.8% DFADBALL 0.0% 2nd Half: 7-15 46.7% 2nd Half: 13-14 92.9% Game: 40.0% Game: 84.2% REBOUNDS 2.1 , Shawn Lehigh Mexico-None Total 77 86 2nd 41 54 Points off turnovers-BY 19.NM 16. . Fast break points-BY 13,NM 4. re tied-6 times. Lead changed-8 times. .01.25

Largest lead-BY by 13 2nd-14:37, NM by 11 2nd-00:49.



Points in the paint-BY 26,WY 26. Points off turnovers-BY 18,WY 14. 2nd chance points-BY 11,WY 11. Fast break points-BY 6,WY 8. Bench points-BY 7,WY 2. Score tied-7 times. Lead changed-7 times. Last FG-BY 2nd-00.71, WY 2nd-02.26. Largest lead-BY by 10 2nd-06.05, WY by 6 1st-12.26.

# THE STAT CREW SYSTEM BYU Cougars Combined Team Statistics (as of Feb 02, 2011) All games

RECORD:	OVERALL	HOME	AWAY	NEUTRAL
ALL GAMES	21-2	9-0	7-1	5-1
CONFERENCE	7-1	3-0	4-1	0-0
NON-CONFERENCE	14-1	6-0	3-0	5-1

					Total		3-Poir	nt	F-Thro	w	I	Rebou	inds									
##	Player	gp-gs	min	avg	fg-fga	fg%	3fg-fga	3fg%	ft-fta	ft%	off	def	tot	avg	pf	dq	а	to	blk	stl	pts	avg
32	FREDETTE, Jimmer	23-23	790	34.3	209-441	.474	77-184	.418	139-157	.885	16	64	80	3.5	29	0	96	69	1	32	634	27.6
04	EMERY, Jackson	23-18	716	31.1	91-210	.433	60-158	.380	40-50	.800	10	74	84	3.7	62	0	57	20	5	62	282	12.3
00	DAVIES, Brandon	23-20	543	23.6	102-189	.540	0-0	.000	71-109	.651	55	80	135	5.9	71	4	24	31	20	15	275	12.0
34	HARTSOCK, Noah	23-22	652	28.3	83-166	.500	15-31	.484	33-39	.846	46	93	139	6.0	49	0	31	20	34	13	214	9.3
31	COLLINSWORTH, Kyl	23-19	598	26.0	59-121	.488	6-24	.250	30-54	.556	30	62	92	4.0	51	1	53	38	11	23	154	6.7
41	COLLINSWORTH, Chri	9-4	147	16.3	16-39	.410	1-8	.125	20-27	.741	16	34	50	5.6	16	1	12	8	0	4	53	5.9
01	ABOUO, Charles	23-9	398	17.3	36-107	.336	11-43	.256	36-50	.720	30	75	105	4.6	41	0	20	23	6	12	119	5.2
21	ROGERS, Stephen	22-0	210	9.5	24-53	.453	8-27	.296	25-31	.806	8	36	44	2.0	18	0	9	16	5	5	81	3.7
12	MAGNUSSON, Logan	22-0	215	9.8	16-44	.364	4-14	.286	5-11	.455	16	30	46	2.1	27	0	10	10	0	6	41	1.9
13	ZYLSTRA, Brock	19-0	109	5.7	8-26	.308	6-20	.300	4-5	.800	3	15	18	0.9	9	0	7	4	0	7	26	1.4
15	ANDERSON, James	19-0	161	8.5	9-30	.300	0-0	.000	7-25	.280	12	21	33	1.7	37	2	5	6	11	4	25	1.3
14	MARTINEAU, Nick	17-0	111	6.5	6-18	.333	3-11	.273	2-2	1.000	0	11	11	0.6	7	0	13	4	0	5	17	1.0
	Team										39	38	77					1				
	Total	23	4650		659-1444	.456	191-520	.367	412-560	.736	281	633	914	39.7	417	8	337	250	93	188	1921	83.5
	Opponents	23	4650		553-1350	.410	125-395	.316	325-469	.693	252	576	828	36.0	451	11	259	348	84	135	1556	67.7

TEAM STATISTICS	BY	OPP	Date	Opponent		Score	Att.
SCORING	1921	1556	11/12/10	FRESNO STATE	W	83-56	22700
Points per game	83.5	67.7	11/17/10	UTAH STATE	w	78-72	17303
Scoring margin	+15.9	-	11/20/10	CHICAGO STATE	W	109-60	11544
FIELD GOALS-ATT	659-1444	553-1350	11/23/10	MISSISSIPPI VALLEY	W	86-36	9207
Field goal pct	.456	.410	11/26/10	vs South Florida	Wo2	77-75	1100
3 POINT FG-ATT	191-520	125-395	11/27/10	vs St. Mary's College	W	74-73	1300
3-point FG pct	.367	.316	12-01-10	at Creighton	W	77-65	15532
3-pt FG made per game	8.3	5.4	12/4/10	vs Hawaii	W	78-57	13312
FREE THROWS-ATT	412-560	325-469	12/08/10	vs Vermont	W	86-58	6300
Free throw pct	.736	.693	12/11/10	vs Arizona	W	87-65	15814
F-Throws made per game	17.9	14.1	12/18/10	vs UCLA	L	79-86	12499
REBOUNDS	914	828	12/21/10	at Weber State	W	72-66	10453
Rebounds per game	39.7	36.0	12/23/10	UTEP	W	89-68	13403
Rebounding margin	+3.7	-	12/30/10	at Buffalo	W	90-82	5803
ASSISTS	337	259	01/01/11	FRESNO PACIFIC	W	93-57	12762
Assists per game	14.7	11.3	* 01/05/11	at UNLV	W	89-77	17942
TURNOVERS	250	348	* 01/08/11	AIR FORCE	W	76-66	22700
Turnovers per game	10.9	15.1	* 01/11/11	at Utah	W	104-79	11243
Turnover margin	+4.3	-	* 01/18/11	TCU	W	83-67	16170
Assist/turnover ratio	1.3	0.7	* 01/22/11	at Colorado State	W	94-85	8745
STEALS	188	135	* 01/26/11	SAN DIEGO STATE	W	71-58	22700
Steals per game	8.2	5.9	* 01-29-11	at New Mexico	L	77-86	15411
BLOCKS	93	84	* 2-2-11	at Wyoming Cowboys	W	69-62	5131
Blocks per game	4.0	3.7					
ATTENDANCE	148489	140585	* = Conference	e game			
Home games-Avg/Game	9-16499	8-11282					
Neutral site-Avg/Game	-	6-8388					

Score by Periods	1st	2nd	от	OT2	Totals
BYU Cougars	918	987	8	8	1921
Opponents	692	850	8	6	1556

## THE STAT CREW SYSTEM BYU Cougars Combined Team Statistics (as of Feb 02, 2011) **Conference games**

RECORD:	OVERALL	HOME	AWAY	NEUTRAL
ALL GAMES	7-1	3-0	4-1	0-0
CONFERENCE	7-1	3-0	4-1	0-0
NON-CONFERENCE	0-0	0-0	0-0	0-0

					Total		3-Poi	nt	F-Throw Rebounds		nds											
##	Player	gp-gs	min	avg	fg-fga	fg%	3fg-fga	3fg%	ft-fta	ft%	off	def	tot	avg	pf	dq	а	to	blk	stl	pts	avg
32	FREDETTE, Jimmer	8-8	299	37.4	84-178	.472	35-72	.486	69-78	.885	4	28	32	4.0	11	0	30	26	0	11	272	34.0
00	DAVIES, Brandon	8-8	217	27.1	41-81	.506	0-0	.000	29-45	.644	22	35	57	7.1	27	2	10	12	9	8	111	13.9
04	EMERY, Jackson	8-8	273	34.1	34-79	.430	26-64	.406	11-11	1.000	3	22	25	3.1	21	0	18	8	3	18	105	13.1
34	HARTSOCK, Noah	8-8	263	32.9	22-55	.400	7-20	.350	14-16	.875	18	41	59	7.4	22	0	14	5	7	2	65	8.1
31	COLLINSWORTH, Kyl	8-8	238	29.8	19-41	.463	2-6	.333	14-20	.700	15	30	45	5.6	22	1	21	17	4	7	54	6.8
01	ABOUO, Charles	8-0	125	15.6	11-33	.333	3-12	.250	6-10	.600	7	18	25	3.1	19	0	3	4	1	5	31	3.9
21	ROGERS, Stephen	8-0	62	7.8	9-16	.563	0-6	.000	0-0	.000	0	8	8	1.0	10	0	2	6	0	2	18	2.3
12	MAGNUSSON, Logan	7-0	61	8.7	2-7	.286	1-4	.250	0-3	.000	3	6	9	1.3	10	0	2	3	0	4	5	0.7
15	ANDERSON, James	6-0	50	8.3	1-4	.250	0-0	.000	0-2	.000	3	4	7	1.2	12	0	2	2	7	1	2	0.3
14	MARTINEAU, Nick	2-0	2	1.0	0-0	.000	0-0	.000	0-0	.000	0	0	0	0.0	2	0	0	0	0	0	0	0.0
13	ZYLSTRA, Brock	5-0	10	2.0	0-1	.000	0-1	.000	0-0	.000	0	1	1	0.2	0	0	1	0	0	1	0	0.0
	Team										14	14	28									
	Total	8	1600		223-495	.451	74-185	.400	143-185	.773	89	207	296	37.0	156	3	103	83	31	59	663	82.9
	Opponents	8	1600		201-467	.430	48-134	.358	130-178	.730	88	203	291	36.4	149	1	102	110	29	47	580	72.5

TEAM STATISTICS	BY	OPP		Date	Opponent		Score	Att.
SCORING	663	580	*	01/05/11	at UNLV	W	89-77	17942
Points per game	82.9	72.5	*	01/08/11	AIR FORCE	W	76-66	22700
Scoring margin	+10.4	-	*	01/11/11	at Utah	W	104-79	11243
FIELD GOALS-ATT	223-495	201-467	*	01/18/11	TCU	W	83-67	16170
Field goal pct	.451	.430	*	01/22/11	at Colorado State	W	94-85	8745
3 POINT FG-ATT	74-185	48-134	*	01/26/11	SAN DIEGO STATE	W	71-58	22700
3-point FG pct	.400	.358	*	01-29-11	at New Mexico	L	77-86	15411
3-pt FG made per game	9.3	6.0	*	2-2-11	at Wyoming Cowboys	W	69-62	5131
FREE THROWS-ATT	143-185	130-178			, , ,			
Free throw pct	.773	.730	*	= Conference	e game			
F-Throws made per game	17.9	16.3			0			
REBOUNDS	296	291						
Rebounds per game	37.0	36.4						
Rebounding margin	+0.6	-						
ASSISTS	103	102						
Assists per game	12.9	12.8						
TURNOVERS	83	110						
Turnovers per game	10.4	13.8						
Turnover margin	+3.4	-						
Assist/turnover ratio	1.2	0.9						
STEALS	59	47						
Steals per game	7.4	5.9						
BLOCKS	31	29						
Blocks per game	3.9	3.6						
ATTENDANCE	61570	58472						

Home games-Avg/Game Neutral site-Avg/Game

Score by Periods BYU Cougars

Opponents

3-20523

1st 2nd Totals 324 339

268 312

-

663

580

5-11694 0-0